

2014 @CANESFOOTBALL GAME NOTES University of Miami Athletic Communications • 5821 San Amaro Drive • Coral Gables, FL 33146 • HurricaneSports.com

Assistant AD - Media Relations: Tom Symonds • E: symonds@miami.edu • 0: 305-284-3248 • C: 305-240-9142 • @Tom Symonds Assistant Director: Camron Ghorbi • E: c.ghorbi@miami.edu • 0: 305-284-3230 • C: 786-877-7329 • @CamronGhorbi Assistant Director: David Vilavicencio • E: DavidV@miami.edu • 0: 305-284-3230 • C: 786-877-7329 • @dvillavicencio6

#5THINGS

- 1 Miami is making its 38th overall bowl appearance in school history.
- 19-18 in bowl games.
- 3 RB Duke Johnson became the Hurricanes' all-time leading rusher in Miami's season finale against Pittsburgh.
- 4 QB Brad Kaaya set the single season all-time freshman record for passing yards, passing touchdowns and completions.
- 5 Tight end Clive Walford and linebacker Denzel Perryman were both named Third Team All-Americans by the Associated Press. Perryman and Walford became Miami's first AP All-Americans since Kenny Phillips was recognized with thirdteam honors in 2007.

2 The Hurricanes have an all-time record of

NRINR SOUTH CAROLINA GAMECOCKS (6-6; 3-5 SEC)

Head Coach: Steve Spurrier (Florida, 1967)

Head Coach: Al Golden (Penn State, 1991)

Record at South Carolina: 83-45 (10th season), Career Record: 225-82-2 (25th season)

GAME 13 - DUCK COMMANDER INDEPENDENCE BOWL

NR/NR MIAMI HURRICANES (6-6; 3-5 ACC)

Record at Miami: 28-21 (fourth season). Career Record: 55-55 (ninth season)

DEC. 27, 2014 • 3:30 P.M ET • Shreveport, La. • Independence Stadium (49,565)

Series History: Miami leads 8-5-2

Last Meeting: Miami won 20-16 (Miami, Fla., 1987)

ABC • Dave Neal, PxP • Andre Ware, Analyst • Laura Rutledge, Sideline Reporter

WQAM 560 AM • Joe Zagacki, PXP • Don Bailey Jr., Analyst • Josh Darrow, Sideline Reporter

SPORTS USA • Eli Gold, PXP • Charles Arbuckle, Analyst

RADIO CARACOL 1260 AM ● Roly Martin, PXP ● Pepe Campos, Analyst ● Joe Martinez, Analyst

SCHEDULE / RESULTS

SEPTEMBER

1	at Louisville* ESPN	L, 31-13
6	Florida A&M <i>ESPN3</i>	W, 41-7
13	Arkansas State ESPNU	W, 41-20
20	at Nebraska <i>ESPN2</i>	L, 41-31
27	Duke* <i>ESPN2</i>	W 22-10

OCTOBER

4	at Georgia Tech* <i>ESPN2</i>	L, 28-17
11	Cincinnati	W, 55-34
23	at Virginia Tech* ESPN	W. 30-6

1	North Carolina* <i>RSN</i>	W, 47-20
15	Florida State* ABC	L, 30-26
22	at Virginia*	L, 30-13
29	Pittsburgh*	L, 35-23

DECEMBER

27 South Carolina 3:30 p.m. (Duck Commander Independence Bowl)

* - ACC Game

COACHES: ON THE FIELD

Head Coach: Al Golden

Offensive Line: Art Kehoe

Offensive Coordinator: James Coley **Defensive Line**: Jethro Franklin Linebackers: Hurlie Brown Wide Receivers: Brennan Carroll Tight Ends: Larry Scott

COACHES: IN THE BOOTH Defensive Coordinator: Mark D'Onofrio Running Backs: Tim "Ice" Harris **Defensive Backs: Paul Williams**

STATISTICAL LEADERS

RUSHING

	G	ATT	GAIN	LOSS	NET	AVG	TD	LG	YPG	
Duke Johnson	12	218	1,548	28	1,520	7.0	10	90	126.7	
Joe Yearby	11	80	500	11	489	6.1	1	62	44.5	
Gus Edwards	11	55	333	9	324	5.9	5	40	29.5	

PASSING

	G	EFF	C-A-I	PCT	YDS	TD	LG	AVG/G	
Brad Kaaya	12	148.21	202-345-11	58.6	2,962	25	79	246.8	
Jake Heaps	6	85.7	6-12-0	50.0	51	0	17	8.5	

RECEIVING

	G	NO	YDS	AVG	TD	LG	AVG/G	
Clive Walford	12	44	676	15.4	7	61	56.3	
Duke Johnson	12	33	370	11.2	3	37	30.8	
Phillip Dorsett	12	31	826	26.6	9	79	68.8	

CANES MAKE 38TH BOWL APPEARANCE AGAINST SOUTH CAROLINA

- Miami's appearance in the 2014 Duck Commander Independence Bowl will mark the 38th time the Hurricanes have competed in a bowl game.
- The Hurricanes own a 19-18 overall record in 37 previous bowl games.
- Miami's appearance in the Duck Commander Independence Bowl marks the second-consecutive season in which it has competed in the postseason.
- The Canes will be search of the their first bowl win since their 21-20 victory over Nevada in the 2006 MPC Computers Bowl in Boise, Idaho.
- Miami's visit to the Duck Commander Independence Bowl marks the Canes' fifth trip to the state of Louisiana for a bowl game.
- Miami's matchup against South Carolina marks the first time the two teams have faced off against one another since 1987.
- The Canes have not lost to South Carolina since their matchup with the Gamecocks in 1947. Miami has won each of the last six meetings against South Carolina.





#LIFEINTHEACC

STANDINGS ATLANTIC DIVISION

ATLANTIC DIVISION				
Team	C	onf.	Ove	rall
Florida State	8-0	1.000	13-0	1.000
Clemson	6-2	.750	9-3	.750
Louisville	5-3	.625	9-3	.750
Boston College	4-4	.500	7-5	.583
NC State	3-5	.375	7-5	.583
Syracuse	1-7	.125	3-9	.250
Wake Forest	1-7	.125	3-9	.250

COASTAL STANDINGS

Friday, Dec. 26, 2014

Monday, Dec. 29

Thursday, Jan. 1

Team	Co	onf.	Ove	rall
Georgia Tech	6-2	.750	10-3	.769
Duke	5-3	.625	9-3	.750
North Carolina	4-4	.500	6-6	.500
Pittsburgh	4-4	.500	6-6	.500
Miami	3-5	.375	6-6	.500
Virginia Tech	3-5	.375	6-6	.500
Virginia	3-5	.375	5-7	.417

THE ACC BOWL LINEUP

North Carolina vs. Rutgers (Quick Lane Bowl) (ESPN)	4:30 p.m.
NC State vs. UCF (Bitcoin St. Petersburg Bowl) (ESPN)	8 p.m.
Saturday, Dec. 27, 2014 Virginia Tech vs. Cincinnati (Military Bowl Presented by Northrop Grumman) (ESPN)	1 p.m.
Duke vs. Arizona State (Hyundai Sun Bowl) (CBS)	2 p.m.
Miami vs. South Carolina (Duck Commander Independence Bowl) (ABC)	3:30 p.m.
Boston College vs Penn State (New Era Pinstripe Bowl (ESPN)	4:30 p.m.

(ESPN)	0.00 p
Louisville vs. Georgia (Belk Bowl) (ESPN)	6:45 p.m.

5-30 n m

s Oklahoma (Russoll Athletic Rowl)

Wednesday, Dec. 31 Georgia Tech vs. Mississippi State	8 p.m.
(Capital One Orange Bowl) (ESPN)	

Florida State vs. Oregon (National Semifinals, Rose Bowl) (ESPN)	5 p.m.
Friday, Jan. 2 Pittsburgh vs. Houston	Noon

PLAYERS OF THE WEEK

(Lockheed Martin Armed Forces Bowl)

Phillip Dorsett - Receiver	Sept. 15
Justin Vogel - Specialist	Sept. 29
Phillip Dorsett - Receiver	Oct. 13
Tyriq McCord - Linebacker	Oct. 13
Brad Kaaya - Rookie	Oct. 13
Duke Johnson - Offensive Back	Oct. 27
Shane McDermott - Offensive Line	Oct. 27
Jermaine Grace - Linebacker	Oct. 27

CANES VS. THE SEC

- Miami's matchup with South Carolina marks a rare meeting between the Canes and a team from the Southeastern Conference.
- Since 1990, Miami has played just 10 games against teams from the SEC. Six of those 10 games have come against Florida. The Canes own a 6-4 record in those contests.
- Arkansas (1991), Alabama (1992), Tennessee (2003) and LSU (2005) are the only other SEC teams Miami have faced since 1990.

19 SENIORS TO SUIT UP FOR THE FINAL TIME

 Seniors Raphael Akpejiori, Thurston Armbrister, Ricky Carroll, Anthony Chickillo, Hugo Delapenha, Phillip Dorsett, Jon Feliciano, Nantambu Fentress, Ladarius Gunter, Sean Harvey, Jake Heaps, Shane McDermott, Anthony Naser, Denzel Perryman, Olsen Pierre, Ronnie Regula, Jordan Tolson, Clive Walford and Ryan Williams will suit for the final time as Hurricanes in the 2014 Duck Commander Independence Bowl.

WHAT TO WATCH FOR

- Running back Duke Johnson needs 234 yards rushing to surpass Willis McGahee's single season all-time rushing record.
- With one touchdown run, Johnson will stand alone in fifth place for career rushing touchdowns.
 Johnson also needs just one touchdown to crack into the school's all-time Top 10 single season touchdown list.
- Johnson needs just one more 100-yard plus rushing performance to tie the program's all-time record for most career 100-yard rushing games.
- Quarterback Brad Kaaya needs just 66 passing yards to crack into the school's all-time Top 10 for
 passing yards in a single season and just 39 yards to top 3,000 yards for the year. He also needs
 just 277 yards to pass former Hurricane Vinny Testaverde for sixth all-time in single season passing
 yards.
- Kaaya needs four passing touchdowns to tie former quarterback Steve Walsh's all-time single season touchdown record of 29 (1988) and just two to pass Testaverde for third.
- Kaaya needs just seven pass attempts to crack into the school's all-time Top 10 for passing attempts in a single season.
- Kaaya needs just three pass completions to crack into the school's all-time Top 10 for passing completions in a single season.
- Wide receiver Phillip Dorsett needs just two touchdown receptions to pass former Cane greats Lamar Thomas (1992), Reggie Wayne (2000) and Andre Johnson (2001) for third all-time on the single season receiving touchdown list.
- Kick returner Stacy Coley stands just 14 kickoff return yards behind Mark Rush for sixth on the all-time career list.
- Coley also stands just 35 kickoff return yards behind Devin Hester for seventh on the all-time single season list.
- Defensive lineman Anthony Chickillo stands just one fumble recovery behind five players for fifth and two behind George Mira, Jr. for fourth on the all-time career list.

PERRYMAN AND WALFORD EARN AP ALL-AMERICA HONORS

- Senior linebacker Denzel Perryman and senior tight end Clive Walford were among those recognized with third-team All-America honors from the Associated Press, it was announced on Dec. 16.
- Perryman, who was a finalist for the Butkus Award honoring the top linebacker in the country, earned the recognition following another impressive season where he led the team in tackles (102) and tackles for loss (8.5).
- Walford, a finalist for the Mackey Award, earned the recognition after he caught 44 passes for 676 yards with seven touchdowns in his final season. He also eclipsed the top career totals of any Hurricane tight end in program history.
- Perryman and Walford became Miami's first AP All-Americans since Kenny Phillips was recognized with third-team honors in 2007.



DUKE JOHNSON BECOMES CANES ALL-TIME LEADING RUSHER

- Junior running back Duke Johnson is Miami's all-time leading rusher with 3,387 yards.
- Johnson has rushed for 1,520 yards on the year, which ranks second all-time for a single season.
 He is currently 233 yards shy of setting the program's single season rushing standard (Willis McGahee, 1,753 2002).
- Following the year, Johnson was named All-ACC First Team by the league's coaches and by the ACSMA.
- Johnson currently ranks in the top 10 nationally in two statistical categories.
- Johnson had his consecutive 100 yard games streak snapped at Virginia. Johnson finished the game with 88 yards rushing, which marked the first time since Sept. 20 in which he did not run for 100 yards or more.
- Johnson has rushed for no fewer than 85 yards all year.
- He currently has 13 career 100-yard games. Johnson's next 100-yard game would tie him for first all time with Clinton Portis and Edgerrin James for the most 100-yard games in school history.
- Against Cincinnati, he became the Hurricanes' career leader in all-purpose yards as he passed former Miami receiver Santana Moss, who had held the record since 2000. He currently has 5,343 all-purpose yards.
- Miami is 17-3 when Johnson rushes for a touchdown. In 2014, Johnson has scored 10 touchdowns.

JOHNSON BECOMES WINS PICCOLO AWARD

- Miami running back Duke Johnson was named the recipient of the Atlantic Coast Conference's 2014 Brian Piccolo Award on Dec. 4.
- The Piccolo Award is been given annually since 1970 in memory of the late Brian Piccolo to the "most courageous" football player in the ACC.
- Johnson suffered a fractured fibula and a dislocated ankle in the fourth quarter of Miami's game
 against Florida State in November of 2013. He underwent surgery two days later to repair his
 ankle, prematurely ending a stellar sophomore season in which he rushed for 920 yards in less than
 eight full games.

YIPPEE KAAYA

- Quarterback Brad Kaaya was named the Atlantic Coast Conference Offensive and Overall Rookie of the year following the 2014 regular season.
- Kaaya finished the year by throwing for 12 touchdowns and just two interceptions in the final six weeks of the season.
- During, Kaaya is one of only 14 quarterbacks in the country to throw for over 2,900 yards, 25-ormore touchdowns and fewer than 11-or-less interceptions. He is ONLY true freshman quarterback in the country to accomplish this feat.
- Kaaya has thrown for over 200 yards in eight of the Canes' 12 games this season.

MIAMI FOOTBALL PLAYERS OF THE WEEK

Each week the Miami coaching staff selects its weekly players of the week. Listed are this year's player of the week on offense, defense and special teams.

	Offense	Defense	Special Teams
Louisville:	Clive Walford	Denzel Perryman	Justin Vogel
FAMU:	Duke Johnson	Thurston Armbrister	Antonio Crawford
Arkansas State:	Phillip Dorsett	Thurston Armbrister	Justin Vogel
Nebraska:	Brad Kaaya	Anthony Chickillo	Michael Badgley
Duke:	Duke Johnson	Jermaine Grace	Justin Vogel
Georgia Tech:	Duke Johnson	Olsen Pierre	Stacy Coley
Cincinnati:	Phillip Dorsett	Ladarius Gunter	Michael Badgley
Virginia Tech:	Duke Johnson	Deon Bush	Justin Vogel
North Carolina:	Duke Johnson	Denzel Perryman	Justin Vogel
Florida State:	Phillip Dorsett	Denzel Perryman	Deon Bush
Virginia	Clive Walford	Denzel Perryman	Garrett Kidd
Pittsburgh	Duke Johnson	Denzel Perryman	Michael Badgley



Media Schedule (Dec. 20-27 – All Times are CST)

Dec. 20 - Saturday: Players off

Dec. 21 - Sunday: Players off

Dec. 22 – Monday: Travel to Shreveport, practice 1:45-3:15 p.m. (media viewing: 1:45-2 p.m.). Coach Golden, defensive coordinator Mark D'Onofrio and players will be available after practice at the Red River Ballroom inside the Shreveport Convention Center.

Dec. 23 – Tuesday: Practice time 12:20-2:10 p.m. (media viewing: 12:20-12:35 p.m.). Coach Golden, offensive coordinator James Coley and players will be available after practice at the Red River Ballroom inside the Shreveport Convention Center.

Dec. 24 – Wednesday: Practice time 12:05-1:50 p.m. (media viewing: 12:05-12:20 p.m.). Coach Golden will be available after practice at the Red River Ballroom inside the Shreveport Convention Center.

Dec. 25 – Thursday: Practice time 11:45 a.m.-1 p.m. No media availability. Merry Christmas!

Dec. 26 – Friday: Press Conference at the Independence Bowl Media Room 10 a.m. (Al Golden, Denzel Perryman and Duke Johnson · will available at the press conference). Practice time 1:10–1:40 p.m. No media availability.

Dec. 27 – Saturday: Gameday. Kickoff is set for 2:30 p.m.

CollegePressBox.com

CollegePressBox.com is the official media website for ACC football. Access and download weekly game notes, stats, media guides and more for the ACC and each of its 14 member schools. Hi-and low-resolution head shots, action shots and logos are available for download, as well as information and photographs for Miami sports. Login information will be distributed by the conference office to accreedited media, or you can apply for a password by sending an e-mail to password@collegepressbox.com.







#BYTHENUMBERS

2

Quarterback Brad Kaaya has thrown just two interceptions in the last five weeks.

12

Miami has 12 scoring drives this season in which it has used three-or-less plays to find the endzone.

25

QB Brad Kaaya leads the Atlantic Coast Conference with 25 touchdown passes.

26.6

Receiving yards per catch for senior Phillip Dorsett, tops among all NCAA pass-catchers.

39

Quarterback Brad Kaaya needs just 39 yards to surpass 3,000 yards for the season.

52

Miami's six losses this season have come against teams that have a combined for 52 wins in 2014.

100

Junior running back Duke Johnson surpassed 100 yards rushing for the 13th time in his career against Florida State on Nov. 15.

102

Senior linebacker Denzel Perryman has a teambest 102 tackles this season.

2,000

Phillip Dorsett is one of just seven receivers in Miami history to surpass 2,000 yards for his career.

- Kaaya threw for a freshman record 359 yards at Nebraska (Sept. 20).
- Kaaya's 359 passing yards surpassed the previous school standard, which he posted the previous week in the Canes' victory over Arkansas State.

ALL GOOD THINGS MUST COME TO AN END

- On Miami's final offensive series against Florida State, Miami quarterback Brad Kaaya made a rare mistake as he threw an interception.
- Kaaya's interception was his first pick in over a month and his first in 90 pass attempts.
- During those 90 attempts, Kaaya passed for 883 yards and nine touchdowns.
- In the Hurricanes final five games, Kaaya threw just two interceptions.

AMONG THE BEST

- Kaaya's numbers are among the very best in the nation among true freshmen quarterbacks. Listed below are his stats for the season, and how he ranks against other rookie signal-callers:
 - -Completions per game: 16.8, No. 7 nationally.
 - -Passing yards per completion: 14.7, No. 1 nationally.
 - -Completion percentage: 58.6, No. 3 nationally.
 - -Yards: 2,962, No. 2 nationally.
 - -Touchdowns: 25, No. 3 nationally.

DEFENSIVE MENTALITY

- Following its performance against Pittsburgh, Miami ranks 14 nationally in total defense, allowing
 just 327.6 yards per game. The Hurricanes also rank No. 9 nationally in passing yards allowed,
 limiting opponents to just 184.1 yards per game.
- Opposing quarterbacks have an average 110.13 rating against Miami this season, putting the Hurricanes 21st-best nationally in that department.
- Miami is 44th nationally in scoring defense, at 24.3 points per game.
- The defense ranks 34th nationally in turnovers gained with 23.
- Miami has recovered 13 fumbles and has intercepted 10 passes in 2014.

WALFORD AMONG ELITE COMPANY

- Against Virginia, Walford hauled in 105 yards and became the first UM pass catcher to post backto-back 100 yards games since Allen Hurns do so on 11/23/13 against Virginia and 11/29/13 vs. USF
- The week before against Florida State, senior tight end Clive Walford recorded a season-high 127 receiving yards. It also marked the first time since 2012 in which he has tallied 100-or-more receiving yards.
- On Nov. 1 against the Tar Heels and in the process became the first Miami tight end to record two touchdowns in the same game since Greg Olsen did so against Temple on Oct. 15, 2005.
- Walford finished the regular season second on the team lead with seven touchdowns. He also led
 the team in receptions with 44. He is one of just nine tight ends in the country that leads his team
 in receiving.

Tight End Team Receiving Leaders - FBS

Jonnu Smith, FIU	61 rec.	710 yards 8 TDs
Cam Serigne, Wake Forest	54 rec.	531 yards 5 TDs
Jimmay Mundine, Kansas	45 rec.	584 yards 3 TDs
Clive Walford, Miami	44 rec.	676 yards 7 TDs
Bradley Miller, Texas State	44 rec.	431 yards 1 TDs
Steven Scheu, Vanderbilt	39 rec.	525 yards 4 TDs
Kennard Backman, UAB	39 rec.	399 yards 3 TDs
Tyreese Russell, EMU	39 rec.	523 yards 3 TDs
Maxx Williams, Minnesota	29 rec.	471 yards 7 TDs



MIAMI IN BOWL GAMES | 19-18 OVERALL

1933	Palm Festival	Manhattan	W, 6-0
1934	Palm Festival	Duquesne	L, 6-33
1935	Orange Bowl	Bucknell	L, 0-26
1946	Orange Bowl	Holy Cross	W, 13-6
1951	Orange Bowl	Clemson	L, 14-15
1952	Gator Bowl	Clemson	W, 14-0
1961	Liberty Bowl	Syracuse	L, 14-15
1962	Gotham Bowl	Nebraska	L, 34-36
1966	Liberty Bowl	Virginia Tech	W, 14-7
1967	Bluebonnet Bowl	Colorado	L, 21-31
1981	Peach Bowl	Virginia Tech	W, 20-10
1984	Orange Bowl	Nebraska	W, 31-30
1985	Fiesta Bowl	UCLA	L, 37-39
1986	Sugar Bowl	Tennessee	L, 6-35
1987	Fiesta Bowl	Penn State	L, 14-10
1988	Orange Bowl	Oklahoma	W, 20-14
1989	Orange Bowl	Nebraska	W, 23-3
1990	Sugar Bowl	Alabama	W, 33-25
1991	Cotton Bowl	Texas	W, 46-3
1992	Orange Bowl	Nebraska	W, 22-0
1993	Sugar Bowl	Alabama	L, 13-34
1994	Fiesta Bowl	Arizona	L, 0-29
1995	Orange Bowl	Nebraska	L, 17-24
1996	Carquest Bowl	Virginia	W, 31-21
1998	Micron PC Bowl	NC State	W, 46-23
2000	Gator Bowl	Georgia Tech	W, 28-13
2001	Sugar Bowl	Florida	W, 37-20
2002	Rose Bowl	Nebraska	W, 37-14
2003	Fiesta Bowl	Ohio State	L-20T, 24-31
2004	Orange Bowl	Florida State	W, 16-14
2004	Peach Bowl	Florida	W, 27-10
2005	Peach Bowl	LSU	L, 3-40
2006	MPC Computers Bowl	Nevada	W, 21-20
2008	Emerald Bowl	Cal	L, 17-24
2009	Champs Sports Bowl	Wisconsin	L, 14-20
2010	Hyundai Sun Bowl	Notre Dame	L, 17-33
2013	Russell Athletic Bowl	Louisville	L, 9-36

PERRYMAN NAMED BUTKUS FINALIST

- Miami senior linebacker Denzel Perryman was selected as a finalist for the 2014 Butkus Award, which annually honors the nation's top football linebacker.
- Perryman was one of five finalists named by the Butkus Award Foundation and he is the only linebacker to represent the ACC.
- A Coral Gables High School graduate, Perryman started all 12 games this season for the Hurricanes and has started 25-consecutive games dating back to the start of the 2013 season.
- He finished the year as Miami's leading tackler with 102 stops on the season. Perryman also ranks first in both solo tackles (73) and assisted tackles (29).
- Joining Perryman on the list of Butkus Award finalists are fellow linebackers Eric Kendricks (UCLA), Hau'oli Kikaha (Washington), Jake Ryan (Michigan) and Jaylon Smith (Notre Dame).

WALFORD NAMED MACKEY FINALIST

- Senior tight end Clive Walford was selected as one of three finalists for the John Mackey Award, annually recognizing the most outstanding collegiate tight end.
- Walford led all Miami pass-catchers with 44 receptions this season and ranked second on the team with 676 receiving yards during the regular season.
- The 6-4 senior has 1,753 career receiving yards and 14 career receiving touchdowns both all-time bests for the position.
- Joining Walford as a finalists for the Mackey Award is Nick O'Leary (Florida State) and Maxx Williams (Minnesota).

VOGEL NAMED RAY GUY AWARD SEMIFINALIST

- Sophomore Justin Vogel was selected as one of 10 semifinalists for the 2014 Ray Guy Award.
- After spending the 2013 season with the University of Florida, Vogel has made a big impact with the Hurricanes' special teams unit. During the 2014 regular season, Vogel averaged 43.7 yards per punt and 62.1 yards on kickoffs.
- The candidates were evaluated on their overall statistics and contribution to the team.
- Particular emphasis was placed on the punter's net average, percentage of total punts inside the 20-yard line and percentage of punts not returned.

WINNING THE GROUND GAME

- Miami has outrushed its opponents by an average of 204.8-133.2 yards per game in its last five outrings.
- Duke Johnson alone has out rushed Miami's opponents by a 733-666 count in the last five games.

STARTING FAST

- In seven of the last 11 weeks, Miami has scored on its opening offensive possession.
- Miami has outscored its opponents by a 111-49 mark in the first quarter.
- The Hurricanes are 23-9 under head coach Al Golden when scoring first.

TAKE THREE

- Miami forced three turnovers in its 30-26 setback against Florida State Nov. 15. In the Al Golden
 era, that's usually been enough for the Hurricanes to prevail.
- Following the loss to Florida State, the Hurricanes are now 13-1 in the Golden era when forcing
 three or more turnovers, plus the Canes have won 58 of their last 63 games when recording at
 least three takeaways.

The list of three-takeaway games in the Golden era:

Oct. 22, 2011: Miami 24, Georgia Tech 7, 3 turnovers forced.

Sept. 1, 2012: Miami 41, Boston College 32, 3 turnovers forced.

Sept. 29, 2012: Miami 44, N.C. State 37, 6 turnovers forced.

Nov. 1, 2012: Miami 30, Virginia Tech 12, 3 turnovers forced.

Nov. 17, 2012: Miami 40, USF 9, 3 turnovers forced.

Sept. 7, 2013: Miami 21, Florida 16, 5 turnovers forced.

Sept. 21, 2013: Miami 77, Savannah State 7, 4 turnovers forced.





- | 5 National Titles | 20 National Award Winners | 38 Bowl Appearances | 74 All-Americans

LONG PLAYS

(25-plus yards from scrimmage) \mid Miami has 45 plays of 25 yards-or-more Opponent (Qtr.) **Yards** Play 90 Johnson - rush North Carolina (2nd) 80 Cincinnati (1st) Johnson - rush 79 Kaaya to Dorsett - pass Cincinnati (3rd) 63 Kaaya to Dorsett - pass Arkansas State (3rd) 63 Kaaya to Dorsett - pass Arkansas State (1st) 62 Yearby - rush Cincinnati (4th) 61 Kaaya to Walford - pass Florida State (2nd) 55 Johnson - rush FAMU (2nd) 51 Pittsburgh (2nd) Kaava to Dorsett - pass 51 Arkansas State (1st) Kaava to Dorsett - pass 47 Kaaya to Dorsett - pass Virginia (1st) 47 Kaaya to Yearby - pass Duke (4th) 42 Kaaya to Walford - pass North Carolina (3rd) 40 Cincinnati (4th) Edwards - rush 39 Kaaya to Dorsett - pass Louisville (2nd) 38 Edwards - rush Virginia Tech (4th) 37 Kaaya to Johnson - pass North Carolina (3rd) 37 Georgia Tech (1st) Kaaya to Dorsett - pass 36 Kaaya to Dorsett - pass Cincinnati (1st) 36 Kaaya to Dorsett - pass Florida State (1st) 33 Kaaya to Berrios - pass Arkansas State (3rd) 33 Johnson - rush Arkansas State (1st) 32 Kaaya to Walford Virginia (4th) 32 FAMU (2nd) Kaava to Dorsett - pass 32 Kaaya to Dorsett - pass Nebraska (4th) 31 Kaaya to Walford - pass Pittsburgh (2nd) 30 Kaaya to Waters - pass Duke (1st) 29 Johnson - rush Virginia Tech (1st) 29 Johnson - rush Virginia Tech (3rd) 29 Virginia Tech (4th) Johnson - rush 28 Johnson - rush Pittsburgh (4th) 28 Florida State (4th) Johnson - rush 28 Kaaya to Dorsett - pass Cincinnati (2nd) 28 Kaaya to Johnson - pass Georgia Tech (4th) 28 Kaaya to Waters - pass Duke (3rd) 27 Johnson - rush Cincinnati (3rd) 27 Edwards - rush Arkansas State (2nd) 27 Kaaya to Dorsett - pass Florida State (1st) 26 Kaaya to Yearby - pass North Carolina (2nd) 26 Kaaya to Waters - pass Cincinnati (2nd) 26 Kaaya to Waters - pass Louisville (2nd) 26 Nebraska (1st) Kaaya to Johnson - pass 25 Virginia (3rd) Kaava to Johnson - pass 25 Kaaya to Edwards - pass Virginia Tech (1st) 25 Johnson - rush Virginia Tech (2nd) Sept. 28, 2013: Miami 49, USF 21, 3 turnovers forced.

Oct. 5, 2013: Miami 45, Georgia Tech 30, 3 turnovers forced.

Nov. 23, 2013: Miami 45, Virginia 26, 4 turnovers forced.

Sept. 27, 2014: Miami 22, Duke 10, 3 turnovers forced.

Oct. 11, 2014: Miami 55, Cincinnati 34, 3 turnovers forced.

Oct. 23, 2014: Miami 30, Virginia Tech 6, 3 turnovers forced.

Nov. 15, 2014: Florida State 30, Miami 26, 3 turnovers forced.

ALMOST PERFECT 10

- Teams don't beat Miami when scoring only 10 points.
- The Hurricanes are now 157-2 in their last 159 games when holding opponents to 10 points or less, after winning 30-6 at Virginia Tech on Oct. 23. That run goes back to Oct. 1, 1977, ironically, a season that began with Miami holding its first two opponents to exactly 10 points apiece and still losing both of those games.
- The only 10 points allowed-or-less losses since: Nov. 8, 2003 to Tennessee (10-6) and Sept. 5, 2005 to Florida State (10-7).

SPREADING THE WEALTH

- In 2014, 13 different Miami players have caught passes for the Hurricanes.
- Nine Miami pass catchers have 100 yards-or-more receiving this season.
- The Hurricanes are one of only four schools in the ACC to have nine pass catchers with 100 yards or more.
- Seven Hurricane receivers have 15-or-more receptions.

READY ... DORSETT ... GO!

- Wide receiver Phillip Dorsett is averaging an incredible 26.6 yards per catch, which leads the NCAA. His 26.6 receiving yards per game leads the ACC by a longshot. The next closest receiver is DeAndre Smelter (Georgia Tech), who is averaging 20.4 yards per catch.
- Of Miami's 45 plays of 25-plus yards from scrimmage, 14 have been passes to Dorsett. In addition, eight of his nine touchdowns have gains of 27 yards or more.
- He now is seventh on UM's all-time receiving list with 2,087 career yards and needs 60 yards to pass former Cane Travis Benjamin (2008-11) for sixth all-time and just 74 yards to pass former Cane Leonard Handerson (2007-10) for fifth all-time.

TOUGH SLEDDING

- Miami's six losses in 2014 have all come at night with the Hurricanes falling to Louisville, Nebraska, Georgia Tech, Florida State, Virginia and Pittsburgh. Four of those losses came on the road.
- The combined record of these six teams at the end of the regular season is 51-21.
- The Hurricanes 2014 opponents have a combined winning percentage .645, which is the fourth toughest at the FBS level.
- Miami has faced 10 bowl eligible teams in 2014.
- Miami's 2014 schedule has featured eight night games.
- The Hurricanes are one of only three FBS teams that have played all of their road games at night.
 LSU and San Diego State are the only other schools that have played all of their road games at night.

THE 1-2 PUNCH

- Against North Carolina, the Miami rushing attack featured two running backs that surpassed 100
 yards on the ground as Duke Johnson and Joe Yearby rushed for 177 and 104 yards, respectively.
- It marked just the 12th time since 1980 that Miami had two running backs surpass 100 yards rushing in the same game.
- Prior to this season, two running backs at Miami had not surpassed 100 yards rushing in the same game since Jarrett Payton (131) and Tyrone Moss (115) did so against Pittsburgh on Nov. 29, 2003.
- In its 30-6 victory over Virginia Tech, Johnson rushed for a Lane Stadium record 249 yards and





RECORD BREAKDOWN

Current Streak	Lost 3
Current Home Streak	Lost 2
Current Road Streak	Lost 1
Last Win	. 47-20 vs. North Carolina(11/1/14)
Last Road Win	30-6 at Virginia Tech (10/23/14)
Last Home Loss	35-23 vs. Pittsburgh (11/29/14)
Last Road Loss	30-13 at Virginia (11/22/14)

Last Road Loss		
2001 11000 2000	TO at Thymna	(11/22/11/
	2014	AG
Home	5-2	19-8
Away	1-4	9-12
Natural Grass	6-4	26-17
Artificial Turf	0-2	1-3
vs. Ranked Opponents	1-2	4-7
Leading at Halftime	6-1	23-2
Trailing at Halftime	0-4	3-17
Tied at Halftime	0-1	2-1
Scoring First	6-4	23-9
Opponent Scoring First	0-2	5-11
Score < 20 Points	0-3	1-9
Score 20 + Points	6-2	26-10
Score 30+ Points	6-1	21-4
Score 40 + Points	4-0	15-1
Opponent Scores < 20 Points	3-0	14-1
Opponent Scores 20 + Points	3-2	14-15
Opponent Scores 30 + Points	1-4	7-13
Opponent Scores 40 + Points	0-1	1-7
Gain < 20 First Downs		
Gain 20 + First Downs	6-2	21-8
Opponent Gains < 20 First Downs	4-1	12-4
Opponent Gains 20+ First Downs	2-5	16-16
More Rushing Yards Than Opponent	6-1	15-5
Fewer Rushing Yards Than Opponent		
Rush For < 100 Yards	0-3	6-9
Rush For 100 + Yards	6-3	22-11
Opponent Rushes For < 100 Yards	5-0	9-2
Opponent Rushes For 100 + Yards		
More Passing Yards Than Opponent		
Fewer Passing Yards Than Opponent		
Equal Passing Yards	0-0	0-1
Pass For < 200 Yards	2-1	7-4
Pass For 200+ Yards	4-4	21-16
Opponent Passes For < 200 Yards	4-4	15-8
Opponent Passes For 200+ Yards	2-2	13-12
More Total Yards Than Opponent	6-2	20-7
Fewer Total Yards Than Opponent	0-3	7-12
Gain < 300 Total Yards		
Gain 300 + Total Yards	6-4	26-14
Opponent Gains < 300 Total Yards	4-0	9-1
Opponent Gains 300 + Total Yards	2-5	19-18
Commit No Turnovers	1-0	7-3
Commit < 3 Turnovers		
Commit 3+ Turnovers	1-3	5-7
Force < 3 Turnovers	3-4	15-16
Force 3+ Turnovers		
Commit < 6 Penalties	2-2	10-8
Commit 6+ Penalties	4-4	18-12
3rd Down % < 25		
3rd Down % 25-49	3-3	15-15
3rd Down % 50+		
Opponent 3rd Down % < 25		
Opponent 3rd Down % 25-49		
Opponent 3rd Down % 50+		
Trail Time of Possession		
Lead Time of Possession		

- sophomore Gus Edwards rumbled for 115 yards. Both rushing totals served as single game career highs.
- Prior to its game against Virginia Tech, the Hurricanes cruised to a 55-34 victory over Cincinnati. In that contest Johnson and Yearby rushed for 162 and 113 yards, respectively.

REDSHIRTS

- This season, head coach Al Golden will redshirt 16 players.
- The 16 redshirted freshman are the most Golden and his staff have redshirted since arriving on campus in 2011.
- Listed below is a list of the 16 players the Hurricanes plan on redshirting this year.

-Earl Moore	-Darrell Langham
-Ryan Mayes	-David Njoku
-Jelani Hamilton	-Tyler Grimsley
-KC McDermott	-Joe Brown
-Rashawn Scott	-Demetrius Jackson
-Alquadin Muhammad	-Malik Rosier
-Terry McCray	-Matt Goudis
-Michael Smith	-Rayshawn Jenkins

THE SPECIALIST

- After spending the 2013 season with the University of Florida, walk-on sophomore punter Justin Vogel has made a big impact with the Hurricanes' special teams unit.
- In 2014, Vogel is averaging 43.7 yards per punt and 62.1 yards on kickoffs.
- In addition, Vogel has dropped 42.9 percent of his punts inside the 20-yard line, which leads the nation.

Percentage of Punts Inside-The-20

Rk.	Name	Games	No.	In 20	Pct.	In 10
1.	J.K. Scott, Alabama (Fr.)	12	48	26	54.2	(8)
2.	Will Gleeson, Mississippi (Fr.)	10	50	23	46.0	(12)
3.	Tyler Wedel, Northern Illinois (Sr.)	13	59	27	45.8	(15)
4.	Tom Hackett, Utah (Jr.)	12	77	35	45.5	(19)
5.	Nick O'Toole, West Virginia (Jr.)	12	52	23	44.2	(6)
6.	Daniel Cadona, Louisiana (Sr.)	12	55	24	43.6	(11)
7.	Scott Arellano, BYU (Sr.)	12	60	26	43.3	(12)
8.	Ethan Perry, TCU (Jr.)	12	60	26	43.3	(7)
9.	Justin Vogel, Miami-Fla. (Soph.)	12	49	21	42.9	(8)
10.	Sam Irwin-Hill, Arkansas (Sr.)	12	54	24	42.6	(12)

PERRYMAN CRACKS CAREER TOP 10

- Senior linebacker Denzel Perryman tallied a career-high 15 tackles at Virginia on Nov. 22 and moved into the all-time Top 10 for career tackles.
- He currently has 343 career tackles, which is tied for ninth all-time with former Hurricane linebacker James Burgess.
- Perryman currently leads the team with 102 tackles and 8.5 tackles for loss.

MIAMI ADDS WASHINGTON AND JONES FOR 2015

- Miami's 2015 signing class has already opened on a high note with the signing of a pair of topranked junior college student-athletes in tight end Jerome Washington and offensive linemen Jahair longs
- Washington, a 6-foot-5, 255-pound standout from Elizabeth, N.J., will have four years of eligibility with the Hurricanes. Jones, a 6-foot-5, 315-pound standout from Edgewater, Md. will have three years of eligibility and will en roll in January.
- Washington was a consensus four star-ranked player by 247Sports, Rivals and ESPN, and was ranked the 19th overall junior college prospect by ESPN.
- Jones is listed as a three-star recruit according to ESPN.com and 247Sports.com.





MOST DRAFT PICKS

Since	2000;	Includes	2014	NFL	Draft
1.	Ohio St	ate			

Ι.	Unio State	91
2.	USC	87
3.	Miami	86
4.	Georgia	84
5.	LSU	83
6.	Florida State	82
7.	Florida	79
8.	Tennessee	72
	Alabama	72
10.	Oklahoma	69

MOST FIRST-ROUND DRAFT PICKS Since 2000: Includes 2014 NFL Draft

Oillo	c 2000, indidded 2014 iti E Did	
1.	Miami	26
2.	Ohio State	19
	Florida State	19
4.	Alabama	18
	USC	18
6.	Florida	16
7.	LSU	15
	Texas	15
9.	Tennessee	14
10.	Oklahoma	13
	Georgia	13

FOUR #PROCANES NAMED TO NFL NETWORK TOP 100 LIST

Former Hurricanes standouts Jimmy Graham, Andre Johnson, Frank Gore and Antrel Rolle
were named to the NFL Network's Top 100 List for 2014. Miami was one of just six programs with
least four members on the Top 100 list, joining USC, UGa, Oklahoma, Cal & Wisconsin

10.	Jimmy Graham, TE	New Orleans Saints
21.	Andre Johnson, WR	Houston Texans
46.	Frank Gore, RB	San Francisco 49ers
72.	Antrel Rolle, S	New York Giants

#KELLYTOUGH

- Cancer-free and #KellyTough, Hurricanes football great Jim Kelly served as the Grand Marshal for the 2014 Alumni Weekend and Homecoming festivities on the University of Miami campus.
- Kelly then served as the Honorary Captain for the Homecoming football game against North Carolina on Nov. 1.

RING OF HONOR ADDS TWO MORE

- During the Hurricanes' homecoming matchup against North Carolina, Miami honored former greats
 Jerome Brown and Russell Maryland.
- Brown and Maryland were the 17th and 18th members to join the Hurricanes' ring of honor.

DO-IT-ALL CRAWFORD NOMINATED FOR AFCA GOOD WORKS TEAM

- Miami Hurricanes junior safety Dallas Crawford is one of a record-breaking 182 student-athletes nominated for the 2014 Allstate AFCA Good Works Team[®].
- Seven Hurricanes have been named to the prestigious Allstate AFCA Good Works Team® –
 Robert Bass (1993), Tony Coley (1996), Ryan Clement (1997), Nate Brooks (1998), Joaquin
 Gonzalez (2001), Mike James (2012) and Stephen Morris (2013).
- A native of Fort Myers, Fla., Crawford has served as the project manager for Miami's annual Marrow Donor Drive for each of the last three years. In 2014, the UM Marrow Donor Drive saw more than 200 new registrations. He has served as a youth football instructor during the Hurricanes' "Deserve Victory" tour throughout Miami-Dade and Broward counties, and is also the football team's representative for Autism Speaks Miami Walk and is the 2014 SAAC rep.

SUN LIFE STADIUM MODERNIZATION PLAN APPROVED

- Miami Dolphins owner Stephen Ross and the stadium owners will finance and construct \$350
 million of modernization improvements to Sun Life Stadium that will make the stadium state-of-theart and extend its ability to attract marquee events for the next 25 years.
- Dolphins President/CEO Tom Garfinkel said the modernization of the stadium would be done in two stages. The goal is to have all of the work done before the start of the 2016 season.

CANES UNVEIL NEW UNIFORMS FOR 2014

- Miami has utilized two different uniform combinations in its first two games of the 2014 season.
 The uniforms were unveiled to the public at the 2014 UNite Spring Game.
- Miami will now feature four interchangeable uniform colors: the tonal colors of the lbis logo (green, orange, and white) inform three of the four new looks.



2014 AWARD WINNERS

INDIVIDUAL HONORS (as of Dec. 20, 2014)

DEON BUSH

All-ACC, Honorable Mention (ACSMA) All-ACC, Honorable Mention (Coaches)

ANTHONY CHICKILLO

All-ACC, Third Team (Coaches) All-ACC, Honorable Mention (ACSMA) Phil Steele, All-ACC Third Team

PHILLIP DORSETT

All-ACC, Second Team (ACSMA)
All-ACC, Second Team (Coaches)
Phil Steele, All-ACC Second Team
ACC Receiver of the Week, Oct. 13
ACC Receiver of the Week, Sept. 15

NANTAMBU-AKIL FENTRESS

Burlsworth Trophy nominee

JON FELICIANO

All-ACC, Honorable Mention (ACSMA) All-ACC, Honorable Mention (Coaches)

ERECK FLOWERS

All-ACC, Second Team (ACSMA) All-ACC, Second Team (Coaches) Phil Steele, All-ACC Second Team

JERMAINE GRACE

ACC Linebacker of the Week, Oct. 27

DUKE JOHNSON

All-ACC, First Team (ACSMA)
All-ACC, First Team (Coaches)
Brian Piccolo Award Winner (ACC)
Phil Steele, All-ACC Second Team
Doak Walker Award semifinalist
Maxwell Award semifinalist
Walter Camp Award player to watch
ACC Offensive Back of the Week, Oct. 27

BRAD KAAYA

ESPN.com, All-America Freshman Team
The Sporting News, Freshman All-America Team
ACC Rookie of the Year (ACSMA)
ACC Offensive Rookie of the Year (ACSMA)
ACC Rookie of the Year (Coaches)
ACC Offensive Rookie of the Year (Coaches)
All-ACC, Honorable Mention (ACSMA)
ACC Rookie of the Week, Oct. 13

TYRIQ McCORD

ACC Co-Linebacker of the Week, Oct. 13

SHANE McDERMOTT

All-ACC, First Team (Coaches)
All-ACC, Honorable Mention (ACSMA)
Phil Steele, All-ACC Second Team
ACC Offensive Lineman of the Week, Oct. 27

DENZEL PERRYMAN

Associated Press, All-America Third Team Phil Steele, All-America Third Team

PERRYMAN AWARDS ... CONTINUED

All-ACC, First Team (ACSMA)
All-ACC, First Team (Coaches)
All-America, Second Team (CBSSports.com)
Phil Steele, All-ACC Second Team
Butkus Award finalist
Bednarik Award semifinalist

OLSEN PIERRE

All-ACC, Honorable Mention (ACSMA) All-ACC, Honorable Mention (Coaches)

JUSTIN VOGEL

All-ACC, Third Team (ACSMA)
All-ACC, Third Team (Coaches)
Ray Guy Award semifinalist
Phil Steele, All-ACC Third Team
ACC Co-Specialist of the Week, Sept. 29

CLIVE WALFORD

Associated Press, All-America Third Team Phil Steele, All-America Third Team Phil Steele, All-ACC Second Team All-ACC, Second Team (ACSMA) All-ACC, Second Team (Coaches) Mackey Award finalist



2014 ACC Rookie of the Year Brad Kaaya



THE LAST TIME...

SPECIAL TEAMS

Kickoff Return For TD By Hurricane: Stacy Coley vs. Savannah State, 9/21/13

By Opponent: Corvin Lamb, Louisville, 9/1/14, 97 yards, UL 31-13

Punt Return For TD By Hurricane: Stacy Coley at Duke, 11/16/13 By Opponent: Greg Reid, Florida State, 11/12/11

Missed Extra Point By Hurricanes: Michael Badgley, vs. Florida State, blocked, 11/15/14

By Opponent: Nick Weiler, North Carolina, 11/1/14

Blocked Punt Return For TD By Hurricane: Hugo Delapenha, Jr. at Virginia, 11/22/14, recovered in end zone, blocked by Garrett Kidd By Opponent: Bill Schautz, Virginia, 11/07/09, 20 yard return, blocked by Trey Womack, UM 52-17

Blocked Field Goal By Hurricane: Artie Burns at North Carolina, 10/17/13

By Opponent: Ryne Giddins, South Florida, blocked 41-yard attempt, 11/19/11

Blocked Punt By Hurricane: Garrett Kidd vs. Virginia, 11/22/14 By Opponent: Loucheiz Purifoy, Florida, 9/7/13

60-69 Yard Punt By Hurricane: Justin Vogel vs. North Carolina, 61 yards, 11/1/14

By Opponent: Sam Geraci, Cincinnati, 10/11/14, 60 yards

70 + Yard Punt By Hurricane: Pat O'Donnell vs. Virginia, 11/23/13, 71 yards

By Opponent: Ben Arndt, Georgia Tech, 11/19/05, 78 yards

50 + Yard Field Goal By Hurricane: Matt Bosher at Ohio State, 9/11/10, 51 yards

By Opponent: Roberto Aguayo, Florida State, 11/15/14, 53 yards

Four Field Goals-Game By Hurricane: Jake Wieclaw vs. USF, 11/17/12, (39, 22, 37, 33), UM 40-9

By Opponent: Dustin Hopkins, Florida State, 10/20/12 (33, 46, 35, 48), FSU 33-20

Five Field Goals-Game By Hurricane: Jon Peattie vs. West Virginia, 10/2/03, (22, 32, 43, 30, 23), UM 22-20

By Opponent: Devin Barclay, Ohio State, 9/11/10 (24, 41, 21, 24, 24), OSU 36-24

DEFENSE

Interception Return For TD By Hurricane: Tyriq McCord vs. Cincinnati, 10/11/14, 46 yards, UM 55-34

By Opponent: Julius Forte, USF, 9/28/13, 11 yards, UM 49-21

Fumble Return For TD By Hurricane: David Gilbert vs. Virginia, 11/23/13

By Opponent: Cayson Collins, North Carolina, 11/1/14

Safety Recorded By Hurricanes: vs. North Carolina, 11/11/14

By Opponent: at Boston College, 9/1/12

Shutout at Home By Hurricanes: vs. Florida A&M, 9/2/10

By Opponent: vs. Virginia, 11/10/07

Shutout On Road By Hurricanes: at Syracuse, 11/18/00, UM 26-0

By Opponent: at Florida State, 10/4/97, FSU 47-0

OFFENSE

100-Yard Rushing-Game By Hurricane: Duke Johnson vs. Florida State, 130 yards, 11/15/14

By Opponent: Marshawn Williams, Virginia Tech, 100 yards, 10/23/14

200-Yard Rushing-Game By Hurricane: Duke Johnson vs. Virginia Tech, 249 yards, 29 carries, 10/23/14

By Opponent: Ameer Abdullah, Nebraska, 229 yards, 35 carries, 9/20/14

300-Yard Passing-Game By Hurricane: Brad Kaaya vs. Florida State, 11/15/14, 316 yards, 16 of 34, FSU 30-26

By Opponent: Jameis Winston, Florida State, 11/15/14, 304 yards

400-Yard Passing-Game By Hurricane: Stephen Morris vs. USF, 11/27/12, 413 yards, 21 of 32, UM 40-9

By Opponent: Teddy Bridgewater, Louisville, 12/28/13, 447 yards, 35 of 45

500-Yard Passing-Game By Hurricane: Stephen Morris vs. NC State, 9/29/12, 26 of 49

By Opponent: Cade McNown, UCLA, 12/5/98, 513 yards, 26 of 35

100-199 Yard Receiving-Game By Hurricane: Phillip Dorsett vs. Pittsburgh, 11/29/14, 103 yards, 5 receptions

By Opponent: DeVante Parker, Louisville, 12/28/13, 142 yards, 9 receptions

200 + Yard Receiving-Game By Hurricane: Phillip Dorsett vs. Arkansas State, 9/13/14, 201 yards, 4 receptions, UM 41-20

By Opponent: Jamison Crowder, Duke, 11/24/12, 203 yards, 8 receptions

Three TDs-Game By Hurricane: Duke Johnson vs. North Carolina, 11/1/14 (1, 90, 37), UM 47-20

By Opponent: Ameer Abdullah, Nebraska, 9/20/14 (3, 6, 10), UN 41-31

Three Rushing TDs-Game By Hurricane: Gus Edwards vs. Savannah State, 9/21/13 (1, 3, 9)

By Opponent: (4) Brandon Connette, Duke, 11/16/13, (2, 3, 1, 4), DU 48-30 (Last With Exactly Three: Tevin Washington, Georgia Tech, 9/22/12 (2, 10, 2), UM 42-36 (OT))

Four Rushing TDs-Game By Hurricane: Tyrone Moss vs. North Carolina, 10/29/05 (1, 1, 4, 15), UM 34-16

By Opponent: Brandon Connette, Duke, 11/16/13, (2, 3, 1, 4)

Three Passing TDs-Game By Hurricane: Brad Kaaya vs. North Carolina, 11/1/14 (14, 14, 37)

By Opponent: Gunner Kiel, Cincinnati, 10/11/14 (11, 3, 45)



U

2014 STATISTICS (OVERALL: 6-6, ACC: 3-5, HOME: 5-2, AWAY: 1-4, NEUTRAL: 0-0)

RESULT	S				6-6	(3-5 ACC)
DATE	UM	OPP	OPPONENT	W/L	SCORE	ATT
Sept. 1	RV	RV	at Louisville	L	31-13	55,428
Sept. 6	NR	NR	Florida A&M	W	41-7	48,254
Sept. 13	NR	NR	Arkansas State	W	41-20	41,519
Sept. 20	NR	24	at Nebraska	L	41-31	91,585
Sept. 27	NR	23	Duke	W	22-10	44,559
Oct. 4	NR	RV	at Georgia Tech	L	28-17	52,221
Oct. 11	NR	NR	Cincinnati	W	55-34	43,953
Oct. 23	NR	NR	at Virginia Tech	W	30-6	64,007
Nov. 1	NR	NR	North Carolina	W	47-20	51,702
Nov. 15	RV	2	Florida State	L	30-26	76,530
Nov. 22	RV	NR	at Virginia	L	30-13	39,112
Nov. 29	NR	NR	Pittsburgh	L	35-23	61,106

TF/	۸۸	CI	ГΛТ	riei	rics
16	4 IV				160

	UM	OPP				
SCORING	359	292				
Points Per Game	29.9	24.3				
Points Off Turnovers	116	92				
FIRST DOWNS	237	233				
Rushing	104	106				
Passing	117	99				
Penalty	16	28				
RUSHING YARDAGE	2159	1722				
Yards gained rushing	2443	2093				
Yards lost rushing	284	371				
Rushing Attempts	406	468				
Average Per Rush	5.3	3.7				
Average Per Game	179.9	143.5				
TDs Rushing	18	20				
PASSING YARDAGE	3013	2209				
Comp-Att-Int	208-358-11	207-363-10				
Average Per Pass	8.4	6.1				
Average Per Catch	14.5	10.7				
Average Per Game	251.1	184.1				
TDs Passing	251.1	12				
TOTAL OFFENSE	5172					
Total Plays	764	3931				
		831				
Average Per Play	6.8	4.7				
Average Per Game	431.0	327.6				
KICK RETURNS: #-Yards	33-673	49-1202				
PUNT RETURNS: #-Yards	22-145	15-104				
INT RETURNS: #-Yards	10-93	11-123				
KICK RETURN AVERAGE	20.4	24.5				
PUNT RETURN AVERAGE	6.6	6.9				
INT RETURN AVERAGE	9.3	11.2				
FUMBLES-LOST	18-11	26-13				
PENALTIES-Yards	88-787	67-585				
Average Per Game	65.6	48.8				
PUNTS-Yards	49-2142	62-2559				
Average Per Punt	43.7	41.3				
Net punt average	41.2	37.6				
KICKOFFS-Yards	72-4350	51-3191				
Average Per Kick	60.4	62.6				
Net kick average	36.8	38.6				
TIME OF POSSESSION/Game	29:21	30:34				
3RD-DOWN Conversions	54/149	69/176				
3rd-Down Pct	36%	39%				
4TH-DOWN Conversions	13/20	11/21				
4th-Down Pct	65%	52%				
SACKS BY-Yards	25-171	19-147				
MISC YARDS	0	80				
TOUCHDOWNS SCORED	45	36				
FIELD GOALS-ATTEMPTS	16-21	12-16				
ON-SIDE KICKS	0-1	1-2				
RED-ZONE SCORES	(34-44) 77%	(34-41) 83%				
RED-ZONE TOUCHDOWNS	(23-44) 52%	(26-41) 63%				
PAT-ATTEMPTS	(39-43) 91%	(34-36) 94%				
ATTENDANCE						
Games/Avg Per Game	7/52518	302353 5/60471				
Neutral Site Games	7/32310	0/0				
Medital Oile dalles		0/0				
SCORE RY OHARTERS	1st 2nd 3rd 4th Tota					

SCORE BY QUARTERS	1st	2nd	3rd	4th	Total
Miami	111	112	78	58	359
Opponents	49	84	62	97	292

RUSHING

RUSHING	GP	Att	Gain	Loss	Net	Avg	TD	Long	Avg/G
Duke Johnson	12	218	1548	28	1520	7.0	10	90	126.7
Joe Yearby	11	80	500	11	489	6.1	1	62	44.5
Gus Edwards	11	55	333	9	324	5.9	5	40	29.5
Trayone Gray	6	6	27	3	24	4.0	1	10	4.0
Stacy Coley	11	4	20	6	14	3.5	0	10	1.3

Ronald Regula	6	1	1	0	1	1.0	0	0	0.2
Herb Waters	12	1	0	0	0	0.0	0	0	0.0
Walter Tucker	10	1	0	3	-3	-3.0	0	0	-0.3
Phillip Dorsett	12	2	1	7	-6	-3.0	0	1	-0.5
Jake Heaps	6	3	3	13	-10	-3.3	0	2	-1.7
TEAM	10	11	0	70	-70	-6.4	0	0	-7.0
Brad Kaaya	12	24	10	134	-124	-5.2	1	5	-10.3
Total	12	406	2443	284	2159	5.3	18	90	179.9
Opponents	12	468	2093	371	1722	3.7	20	44	143.5

PASSING

	G	EFFIC	CMP-ATT-INT	PCT	YDS	TD	LNG	AVG/G
Brad Kaaya	12	148.21	202-345-11	58.6	2962	25	79	246.8
Jake Heaps	6	85.70	6-12-0	50.0	51	0	17	8.5
Ryan Williams	2	0.00	0-1-0	0.0	0	0	0	0.0
Total	12	145.70	208-358-11	58.1	3013	25	79	251.1
Opponents	12	113.54	207-363-10	57.0	2209	12	45	184.1

RECEIVING

	G	No.	Yds	Avg	TD	Long	Avg/G
Clive Walford	12	44	676	15.4	7	61	56.3
Duke Johnson	12	33	370	11.2	3	37	30.8
Phillip Dorsett	12	31	826	26.6	9	79	68.8
Malcolm Lewis	11	23	192	8.3	1	24	17.5
Herb Waters	12	20	277	13.9	1	28	23.1
Braxton Berrios	11	20	218	10.9	3	33	19.8
Stacy Coley	11	19	153	8.1	0	22	13.9
Joe Yearby	11	7	111	15.9	1	47	10.1
Standish Dobard	11	6	115	19.2	0	23	10.5
Gus Edwards	11	2	44	22.0	0	25	4.0
D'Mauri Jones	8	1	13	13.0	0	13	1.6
Jake O'Donnell	7	1	10	10.0	0	10	1.4
Walter Tucker	10	1	8	8.0	0	8	0.8
Total	12	208	3013	14.5	25	79	251.1
Opponents	12	199	2103	10.6	11	43	175.2

TOTAL OFFENSE

	G	Plays	Rush	Pass	Total	Avg/G
Brad Kaaya	12	369	-124	2962	2838	236.5
Duke Johnson	12	218	1520	0	1520	126.7
Joe Yearby	11	80	489	0	489	44.5
Gus Edwards	11	55	324	0	324	29.5
Jake Heaps	6	15	-10	51	41	6.8
Trayone Gray	6	6	24	0	24	4.0
Stacy Coley	11	4	14	0	14	1.3
Ronald Regula	6	1	1	0	1	0.2
Walter Tucker	10	1	-3	0	-3	-0.3
Phillip Dorsett	12	2	-6	0	-6	-0.5
TEAM	10	11	-70	0	-70	-7.0
Total	12	764	2159	3013	5172	431.0
Opponents	12	831	1722	2209	3931	327.6

SCORING

	TD	FGs	PAT	RUSH	RCV	PASS	DXP	SAF	PTS
Duke Johnson	13	0-0	0-0	0-0	0	0-0	0	0	78
Michael Badgley	0	12-15	33-37	0-0	0	0-0	0	0	69
Phillip Dorsett	9	0-0	0-0	0-0	0	0-0	0	0	54
Clive Walford	7	0-0	0-0	0-0	0	0-0	0	0	42
Gus Edwards	5	0-0	0-0	0-0	0	0-0	0	0	30
Matt Goudis	0	4-6	6-6	0-0	0	0-0	0	0	18
Braxton Berrios	3	0-0	0-0	0-0	0	0-0	0	0	18
Joe Yearby	2	0-0	0-0	0-0	0	0-0	0	0	12
Herb Waters	1	0-0	0-0	0-0	0	0-0	0	0	6
Tyriq McCord	1	0-0	0-0	0-0	0	0-0	0	0	6
Malcolm Lewis	1	0-0	0-0	0-0	0	0-0	0	0	6
Hugo Delepenha	1	0-0	0-0	0-0	0	0-0	0	0	6
Brad Kaaya	1	0-0	0-0	0-0	0	0-2	0	0	6
Trayone Gray	1	0-0	0-0	0-0	0	0-0	0	0	6
TEAM	0	0-0	0-0	0-0	0	0-0	0	1	2
Total	45	16-21	39-43	0-0	0	0-2	0	1	359
Opponents	36	12-16	34-36	0-0	0	0-1	0	0	292

KICKOFFS

	NO	YDS	AVG	LG	OB	RET	NET	YDLN
Justin Vogel	53	3292	62.1	15	1			
Michael Badgley	19	1058	55.7	5	1			
Total	72	4350	60.4	20	2	1202	36.8	28
Onnononto	E1	2101	626	22	2	672	20.6	26



SCORING DRIVES

SCURING L		5		
Opponent	Plays	Yards	Time	Result
Louisville	6	38	4:02	TD
Louisville	9	88	5:15	FG
Louisville	4	1	1:48	FG
Florida A&M	6	49	1:56	TD
Florida A&M	2	13	0:39	TD
Florida A&M	4	83	2:21	TD
Florida A&M	5	54	3:02	TD
Florida A&M	11	66	5:27	FG
Florida A&M	7	42	3:58	TD
Florida A&M	4	3	1:36	FG
Arkansas State	2	67	0:37	TD
Arkansas State	3	70	0:42	TD
Arkansas State	6	66	2:47	FG
Arkansas State	7	69	3:39	TD
Arkansas State	3	60	0:53	TD
Arkansas State	9	65	2:56	TD
Nebraska	9	73	4:34	TD
Nebraska	4	56	1:38	TD
Nebraska	10	76	4:51	TD
Nebraska	8	47	3:46	FG
Nebraska	14*	79	3:49	TD
Duke	9	63	3:59	FG
Duke	8	76	2:49	TD
Duke	7	32	3:04	TD
Duke	4	66	1:29	TD
Georgia Tech	6	75	4:19	TD
Georgia Tech	3	92^	1:25	TD
Georgia Tech	10	71	4:39	FG
Cincinnati	1	80	0:13	TD
Cincinnati	7	85	1:52	TD
Cincinnati	5	74	2:52	TD
Cincinnati	8	52	4:13	TD
Cincinnati	9	59	3:41	FG
Cincinnati	1	79	0:18	TD
Cincinnati	4	75	1:55	TD
Cincinnati	2	43	0:56	TD
Virginia Tech	9	51	4:02	FG
Virginia Tech	12	79	5:17	TD
Virginia Tech	1	24	0:05	TD
Virginia Tech	7	80	3:52	TD
North Carolina	13	84	7:10!	TD
North Carolina	7	61	3:57	TD
North Carolina	1	90	0:13	TD
North Carolina	7	56	1:51	TD
North Carolina	5	75	2:23	TD
North Carolina	3	12	1:19	TD
North Carolina	7	30	3:01	TD
Florida State	9	83	4:53	TD
Florida State	8	71	3:55	TD
Florida State	4	-1	1:28	FG
Florida State	4	75	1:57	TD
Florida State	9	46	3:44	FG
Virginia	3	66	1:05	TD
Pittsburgh	11	52	4:59	FG
Pittsburgh	4	79	1:52	TD
Pittsburgh	11	49	4:59	FG
Pittsburgh	6	81	2:28	TD
Pittsburgh	13	56	5:36	FG
•				

^{* -} Most Plays | ^ - Most Yards | ! - Most Time

INTERCEPTIONS

	NU	L L L	AVG	עו	LU	
Raphael Kirby	2	9	4.5	0	10	
Ladarius Gunter	2	18	9.0	0	18	
Deon Bush	2	0	0.0	0	0	
Tyriq McCord	1	46	46.0	1	46	
Tracy Howard	1	0	0.0	0	0	
Denzel Perryman	1	20	20.0	0	20	
lamal Cartor	1	n	nη	n	n	

KICK RETURNS

	NU	103	AVU	עו	LU	
Stacy Coley	24	541	22.5	0	41	
Phillip Dorsett	6	85	14.2	0	22	
Herb Waters	1	17	17.0	0	17	
Walter Tucker	1	3	3.0	0	3	
Artie Burns	1	27	27.0	0	27	
Total	33	673	20.4	0	41	
Opponents	49	1202	24.5	1	97	

PUNT RETURNS

	NO	YDS	AVG	TD	LG
Stacy Coley	15	105	7.0	0	29
Braxton Berrios	4	20	5.0	0	14
Herb Waters	1	1	1.0	0	1
Garrett Kidd	1	12	12.0	0	0
Phillip Dorsett	1	-6	-6.0	0	0
Hugo Delepenha	0	13	0.0	1	13
Total	22	145	6.6	1	29
Opponents	15	104	6.9	0	34

FUMBLE RETURNS

	No.	Yds	Avg	TD	Long	
Corn Elder	1	8	8.0	0	8	
Jermaine Grace	1	7	7.0	0	7	
Total	2	15	7.5	0	8	
Opponents	4	125	31.2	4	57	

ALL-PURPOSE YARDS

	G	RUSH	REC	PR	KR	IR	TOT	AVG/G	
Duke Johnson	12	1520	370	0	0	0	1890	157.5	
Phillip Dorsett	12	-6	826	-6	85	0	899	74.9	
Stacy Coley	11	14	153	105	541	0	813	73.9	
Clive Walford	12	0	676	0	0	0	676	56.3	
Joe Yearby	11	489	111	0	0	0	600	54.5	
Gus Edwards	11	324	44	0	0	0	368	33.5	
Herb Waters	12	0	277	1	17	0	295	24.6	
Braxton Berrios	11	0	218	20	0	0	238	21.6	
Malcolm Lewis	11	0	192	0	0	0	192	17.5	
Standish Dobard	11	0	115	0	0	0	115	10.5	
Tyriq McCord	12	0	0	0	0	46	46	3.8	
Artie Burns	12	0	0	0	27	0	27	2.2	
Trayone Gray	6	24	0	0	0	0	24	4.0	
Denzel Perryman	12	0	0	0	0	20	20	1.7	
Ladarius Gunter	12	0	0	0	0	18	18	1.5	
D'Mauri Jones	8	0	13	0	0	0	13	1.6	
Hugo Delepenha	8	0	0	13	0	0	13	1.6	
Garrett Kidd	10	0	0	12	0	0	12	1.2	
Jake O'Donnell	7	0	10	0	0	0	10	1.4	
Raphael Kirby	12	0	0	0	0	9	9	0.8	
Walter Tucker	10	-3	8	0	3	0	8	0.8	
Ronald Regula	6	1	0	0	0	0	1	0.2	
Jake Heaps	6	-10	0	0	0	0	-10	-1.7	
TEAM	10	-70	0	0	0	0	-70	-7.0	
Brad Kaaya	12	-124	0	0	0	0	-124	-10.3	
Total	12	2159	3013	145	673	93	6083	506.9	
Opponents	12	1722	2103	104	1202	123	5254	437.8	

PUNTING

	NO	YDS	AVG	LG	TB	FC	120	BLK
Justin Voael	49	2142	43.7	65	1	18	21	0

FIELD GOALS

	FG	PCT	0-19	20-29	30-39	40-49	50-99	LG	BLK
Matt Goudis	4-6	66.7	0-0	4-4	0-1	0-1	0-0	24	0
Michael Raduley	12.15	ያበ በ	n. n	4.5	3.4	5.5	N.1	48	1



DEFENSIVE STATIS	STICS														
	GP-GS	UA	AT	TT TF	L-YDS	SACK-YDS	INT-YDS	S PBU	QBH	FR-YDS	FF	BLK SAF			
52 Denzel Perryman	12-12	73	29	02 8	.5-22	2.0-10	1-20	4			3				
5 Jermaine Grace	12-0		23		.5-21	3.0-17		1_	2	2-7					
34 T. Armbrister	12-12		17		.0-65	5.0-54		1		1-0	2				
28 N. Fentress	12-7	32	19		.0-16	•									
56 Raphael Kirby 2 Deon Bush	12-12 11-10		23 12		. <u>5-5</u> .0-19	2.0-18	2-9 2-0	<u>2</u> 1	<u>.</u> 1	1-0 1-0	<u>2</u> 5				
17 Tyrig McCord	12-11	23	20		. <u>0-19</u> .5-15	2.0-16	1-46	3	2	1-0	1				
71 A. Chickillo	12-11		20		.5-24	2.0-11	1-40	3	5	2-0	1				
1 Artie Burns	12-11	21	16		.0-12	2.0-12		6			<u> </u>	•			
25 Dallas Crawford	12-5	17	18		.5-1			2							
47 Ufomba Kamalu	12-1	20	12	32 4	.0-22	3.5-19		2	2						
91 Olsen Pierre	12-12		11		.5-6			2	2	1-0					
29 Corn Elder	12-1	22	9		.0-8	1.0-5		3		2-8					
6A Jamal Carter	12-2		<u>11</u>	26	•		1.0	5							
37 Ladarius Gunter	12-12		7	26			2-18	6	<u>.</u> 1	1.0	•		•		
93 C. Heurtelou 3 Tracy Howard	12-11 12-1	<u>6</u> 16	16 4	20	•		1-0	1	ı	1-0	.				
58 Darrion Owens	11-0		9	20	•	•	1-0	1	3	•					
21 A. Crawford	12-0		<u></u>		.0-2	1.0-2		5		1-0	1				
33 Trent Harris	11-1	9	6		.0-2	1.0 2			•			•			
92 Courtel Jenkins	11-0		7	14			· ·		1						
11 Michael Wyche	9-0		6		.5-2	0.5-2									
9A Chad Thomas	10-0		4	6					1						
16 Justin Vogel	12-0			5											
83 Braxton Berrios	11-5		1	4											
51 Juwon Young	11-0		1	3											
4 Phillip Dorsett	12-12			3											
48 Hugo Delepenha	8-0			3											
7 Gus Edwards	11-0 12-4	<u>2</u> 1	 1	2	•	•									
6 Herb Waters 95 Anthony Moten	9-0		1	2	•	•	•		1	•	•				
46 Clive Walford	12-9		1	1	•	•			- '	•	•				
8B Joseph Rodgers	2-0		•	1	•	•		•		•	•	•	•		
24 Michael Badgley	10-0		<u>.</u> 1	1			<u> </u>								
3D Marques Gayot	7.0			1											
TM TEAM	10-0	1		1 1	.0-3	1.0-3						. 1			
2A Joe Yearby	11-0	1		1											
74 Ereck Flowers	10-10		1	1											
39 Ronald Regula	6-0			1											
9 Malcolm Lewis	11-7	1		1	•										
87 Garrett Kidd	10-0		206 (E 24E	25 171	10.02		. 21	12.15	16	<u>1</u> .	•		
Total Opponents	12-0 12-0				<u>5-245</u> .0-192	25-171 19-147	10-93 11-123	48 33	21 21	13-15 11-125	16 10	1 1 3			
Орронента	12-0	737	222 (70 40.	.0-132	10-147	11-123			11-123					
STARTERS															
Offense		LT	LG	C	RG	RT		WR/TE	-	WR/TE	WR		WR	RB	QB
Louisville		Flowers	Feliciano	McDermott	Isidor			Walford		Lewis	Dorset	t	Coley	Johnson	Kaaya
Florida A&M		Flowers	Feliciano		Isidor			Waters		Brady	Dorset		Berrios	Johnson	Kaaya
Arkansas State		Flowers	Feliciano	McDermott	Isidor			Walford		Lewis	Dorset		Berrios	Johnson	Kaaya
Nebraska		Flowers	Feliciano	McDermott	Isidor			Walford		Lewis	Dorset		Dobard	Johnson	Kaaya
Duke Coorgie Teeb		Flowers	Feliciano	McDermott	Isidor			Walford		Tucker	Dorset		Waters	Johnson	Kaaya
Georgia Tech		Flowers	Linder Linder	McDermott McDermott	Isidor			Walford Walford		Lewis	Dorset		Berrios Borrios	Johnson	Kaaya
Cincinnati Virginia Tech		Flowers Flowers	Linder	McDermott	Isidor Isidor			Walford		elepenha Lewis	Dorset Dorset		Berrios Berrios	Johnson Johnson	Kaaya Kaaya
North Carolina		Feliciano	Linder	McDermott	Isidor			Walford		Coley	Dorset		Waters	Johnson	Kaaya
Florida State		Flowers	Feliciano	McDermott	Isidor			Walford		Dobard	Dorset		Coley	Johnson	Kaaya
Virginia		Flowers	Feliciano	McDermott	Isidor			Walford		Coley	Dorset		Waters	Johnson	Kaaya
Pittsburgh		Flowers	Feliciano	McDermott	Isidor			Walford		Dobard	Dorset		Lewis	Johnson	Kaaya
Defense		DE	DT	DT	DE	LB		LB		LB	CB		CB	S	S
Louisville		Chickillo	Heurtelou		McCo			Perrymai		Kirby	Burns		Gunter	Bush	Crawford
Florida A&M		Chickillo	Heurtelou		McCo			Perrymai		Kirby	Burns		Gunter	Bush	Crawford
Arkansas State		Chickillo	Heurtelou		McCoi			Perrymai		Kirby	Burns		Gunter	Bush	Crawford
Nebraska		Chickillo	Heurtelou		McCo			Perrymai		Kirby	Burns		Gunter	Bush	Crawford
Duke Coorgio Took		Chickillo	Heurtelou		McCo			Perrymai		Kirby	Burns		Gunter	Bush	Fentress
Georgia Tech		Chickillo Chickillo	Kamalu	Pierre	McCoi McCoi			Perrymai		Kirby Kirby	Elder Elder		Gunter	Bush	Fentress
Cincinnati Virginia Tech		Chickillo	Heurtelou Heurtelou		McCoi			Perrymai Perrymai		Kirby	Burns		Gunter Gunter	Bush Bush	Fentress Fentress
North Carolina		Chickillo	Heurtelou		McCoi			Perrymai		Kirby	Burns		Gunter	Bush	Fentress
Florida State		Chickillo	Heurtelou		McCoi			Perrymai		Kirby	Burns		Gunter	Bush	Fentress
Virginia		Chickillo	Heurtelou		McCoi			Perrymai		Kirby	Burns		Gunter	Carter	Fentress
Pittsburgh		Chickillo	Heurtelou		Harris			Perrymai		Kirby	Burns		Gunter	Carter	Fentress
	_														



Passing													
#15 Brad Kaaya	Att	Comp	Int	Pct	Yards	TD	Long	Sack	Yds	Effic			
LOUISVILLE	29	17	2	58.6	174	1	39	2	16	106.6			
FAMU	22	12	2	54.5	177	2	32	1	1	133.9			
Arkansas State	24	16	1	66.7	342	4	63	3	18	233.0			
Nebraska	42	28	2	66.7	359	3	32	2	25	152.5			
Duke	34	20	0	58.8	223	2	47	0	0	133.3			
Georgia Tech	25	16	2	64.0	245	1	37	2	9	143.5			
Cincinnati	24	17	0	70.8	286	3	79	2	14	212.2			
Virginia Tech	16	7	0	43.8	92	1	25	0	0	112.7			
North Carolina	17	11	0	64.7	189	3	42	2	18	216.3			
Florida State	34	16	1	47.1	316	2	61	0	0	138.7			
Virginia	33	20	1	60.6	263	1	47	4	33	131.5			
Pittsburgh	45	22	0	48.9	296	2	51	0	0	118.8			
TOTALS	345	202	11	58.6	2962	25	79	18	134	148.2			
#6B Jake Heaps	Att	Comp	Int	Pct	Yards	TD	Long	Sack	Yds	Effic			
FAMU	8	5	0	62.5	41	0	17	0	0	105.6			
Arkansas State	2	0	0	0.0	0	0	0	0	0	0.0			
North Carolina	2	1	0	50.0	10	0	10	0	0	92.0			
TOTALS	12	6	0	50.0	51	0	17	1	13	85.7			
#1A Ryan William:	s Att	Comp	Int	Pct	Yards	TD	Long	Sack	Yds	Effic			
Cincinnati	11	0	0	0.0	0	0	0	0	0	0.0			-
TOTALS	1	00	0	0.0	00	0	0	0	0	0.0			
Rushing	No-Yds/TD	LOU	FAMU	ASU	NEB	DU	GT	CIN	VT	NC	FS	VA	UP
Duke Johnson	218-1520/10	20-90/0	9-97/1	14-90/1	18-93/1	25-155/1	14-100/1	10-162/1	29-249/1	19-177/2	27-130/1	15-88/0	18-89/0
Joe Yearby	80-489/1	-	14-95/0	10-32/0	10-00/1	9-61/0	2-16/0	8-113/0	DNP	22-104/1	10-34/0	3-14/0	2-20/0
Gus Edwards	55-324/5	3-1/0	4-31/1	2-38/1	3-8/0	3-3/0	2-10/0	11-85/1	20-115/2	3-22/0	DNP	3-14/0	6-21/0
Trayone Gray	6-24/1	3-1/0	3-13/1	2-30/1	DNP	DNP	DNP	1.2/0	DNP	DNP	. DIVI	DNP	0-21/0
Stacy Coley	4-14/0	16/0	- 10/1	DNP					1-2/0	1-10/0	1-8/0		
Ronald Regula	1-1/0	-		1-1/0				DNP	DNP	DNP	DNP	DNP	DNP
Herb Waters	1-0/0	-	-		-		1-0/0						
Walter Tucker	13/0	-	-		DNP			DNP	-	13/0		-	
Phillip Dorsett	26/0	1-1/0	-	17/0									
Jake Heaps	310/0	DNP	1-1/0	1-2/0	DNP	DNP		113/0			DNP	DNP	DNP
TEAM	1170/0	DNP	138/0										16/0
Brad Kaaya				11/11		316/0	DNP	11/0	22/0	-	11/0	15/0	
			138/0	11/0 318/0		316/0 1-0/0	DNP 29/0	11/0 313/1	22/0 1-0/0	315/0	11/0 1-5/0	15/0 433/0	
	24124/1	216/0			225/0			11/0 313/1				15/0 433/0	1-1/0
Receiving	24124/1 ATT-YDS/TD	216/0 Louisville	11/0 FAMU	318/0 ASU	225/0 Nebraska		29/0 GT	313/1 Cincinnati	1-0/0 Virginia Tech	315/0 North Carolina	1-5/0 FSU	433/0 Virginia	1-1/0 Pittsburgh
Phillip Dorsett	24124/1	216/0 Louisville 1-39/0	11/0 FAMU 3-44/2	318/0	225/0	1-0/0 Duke	29/0 GT 3-75/0	313/1	1-0/0	315/0 North Carolina 1-7/0	1-5/0	433/0	1-1/0
Phillip Dorsett Clive Walford	24124/1 ATT-YDS/TD	216/0 Louisville 1-39/0 3-38/1	11/0 FAMU	318/0 ASU	225/0 Nebraska	1-0/0	29/0 GT	313/1 Cincinnati	1-0/0 Virginia Tech 2-15/0	315/0 North Carolina 1-7/0 6-89/2	1-5/0 FSU 4-90/1 4-127/1	433/0 Virginia 3-61/1 7-105/0	1-1/0 Pittsburgh
Phillip Dorsett	24124/1 ATT-YDS/TD 31-826/9	216/0 Louisville 1-39/0 3-38/1 1-5/0	11/0 FAMU 3-44/2 2-31/0	318/0 ASU 4-201/2	225/0 Nebraska 2-48/0	1-0/0 Duke	29/0 GT 3-75/0	3-13/1 Cincinnati 3-143/2 4-40/1 4-16/0	1.0/0 Virginia Tech 2.15/0	315/0 North Carolina 1-7/0	1-5/0 FSU 4-90/1	433/0 Virginia 3-61/1 7-105/0 5-44/0	1-1/0 Pittsburgh 5-103/1
Phillip Dorsett Clive Walford	24124/1 ATT-YDS/TD 31-826/9 44-676/7	216/0 Louisville 1-39/0 3-38/1	11/0 FAMU 3-44/2	318/0 ASU 4-201/2 3-57/1	225/0 Nebraska 2-48/0 7-80/1 5-84/0	1-0/0 Duke - 2-23/0	29/0 GT 3-75/0 2-37/0	3-13/1 Cincinnati 3-143/2 4-40/1	1-0/0 Virginia Tech 2-15/0	315/0 North Carolina 1-7/0 6-89/2 2-49/1	1-5/0 FSU 4-90/1 4-127/1	433/0 Virginia 3-61/1 7-105/0	1-1/0 Pittsburgh 5-103/1 4-49/0 3-16/1
Phillip Dorsett Clive Walford Duke Johnson	24124/1 ATT-YDS/TD 31-826/9 44-676/7 33-370/3 20-277/1 20-218/3	216/0 Louisville 1-39/0 3-38/1 1-5/0	11/0 FAMU 3-44/2 2-31/0 - 3-42/0 6-63/0	318/0 ASU 4-201/2 3-57/1 2-20/0 1-9/0 3-44/1	225/0 Nebraska 2-48/0 7-80/1 5-84/0 - 4-43/1	1-0/0 Duke 2-23/0 2-10/0 5-81/1 1-7/0	29/0 GT 3-75/0 2-37/0 3-52/0 2-20/0 2-29/1	3-13/1 Cincinnati 3-143/2 4-40/1 4-16/0 2-44/0 1-18/0	1-0/0 Virginia Tech 2-15/0 - 2-37/1 -	315/0 North Carolina 1-7/0 6-89/2 2-49/1 - DNP	1.5/0 FSU 4.90/1 4.127/1 4.37/0	433/0 Virginia 3-61/1 7-105/0 5-44/0 1-20/0 1-6/0	1-1/0 Pittsburgh 5-103/1 4-49/0 3-16/1 - 1-9/0
Phillip Dorsett Clive Walford Duke Johnson Herb Waters	24124/1 ATT-YDS/TD 31-826/9 44-676/7 33-370/3 20-277/1 20-218/3 23-192/1	216/0 Louisville 1-39/0 3-38/1 1-5/0 6-61/0 11/0	11/0 FAMU 3-44/2 2-31/0 - 3-42/0	3-18/0 ASU 4-201/2 3-57/1 2-20/0 1-9/0 3-44/1 3-11/0	225/0 Nebraska 2-48/0 7-80/1 5-84/0 - 4-43/1 5-40/1	1-0/0 Duke	29/0 GT 3-75/0 2-37/0 3-52/0 2-20/0 2-29/1 2-30/0	313/1 Cincinnati 3-143/2 4-40/1 4-16/0 2-44/0 1-18/0 1-6/0	1-0/0 Virginia Tech 2-15/0 - 2-37/1 - 1-2/0	315/0 North Carolina 1-7/0 6-89/2 2-49/1	1.5/0 FSU 4.90/1 4.127/1 4.37/0 1.2/0	433/0 Virginia 3-61/1 7-105/0 5-44/0 1-20/0 1-6/0 2-15/0	1-1/0 Pittsburgh 5-103/1 4-49/0 3-16/1 - 1-9/0 2-33/0
Phillip Dorsett Clive Walford Duke Johnson Herb Waters Braxton Berrios Malcolm Lewis Stacy Coley	24124/1 ATT-YDS/TD 31-826/9 44-676/7 33-370/3 20-277/1 20-218/3 23-192/1 19-153/0	216/0 Louisville 1-39/0 3-38/1 1-5/0 6-61/0 11/0	11/0 FAMU 3-44/2 2-31/0 - 3-42/0 6-63/0	318/0 ASU 4-201/2 3-57/1 2-20/0 1-9/0 3-44/1	2-25/0 Nebraska 2-48/0 7-80/1 5-84/0 - 4-43/1 5-40/1 3-22/0	1-0/0 Duke 2-23/0 2-10/0 5-81/1 1-7/0	29/0 GT 3-75/0 2-37/0 3-52/0 2-20/0 2-29/1	313/1 Cincinnati 3-143/2 4-40/1 4-16/0 2-44/0 1-18/0 1-6/0 2-19/0	1-0/0 Virginia Tech 2-15/0 - 2-37/1 -	3-15/0 North Carolina 1-7/0 6-89/2 2-49/1 - DNP DNP -	1-5/0 FSU 4-90/1 4-127/1 4-37/0 - 1-2/0 2-27/0	433/0 Virginia 3-61/1 7-105/0 5-44/0 1-20/0 1-6/0	1-1/0 Pittsburgh 5-103/1 4-49/0 3-16/1 1-9/0 2-33/0 4-42/0
Phillip Dorsett Clive Walford Duke Johnson Herb Waters Braxton Berrios Malcolm Lewis Stacy Coley Standish Dobard	24124/1 ATT-YDS/TD 31-826/9 44-676/7 33-370/3 20-277/1 20-218/3 23-192/1 19-153/0 6-115/0	216/0 Louisville 1-39/0 3-38/1 1-5/0 6-61/0 11/0 - 3-9/0	11/0 FAMU 3-44/2 2-31/0 - 3-42/0 6-63/0 2-25/0	3-18/0 ASU 4-201/2 3-57/1 2-20/0 1-9/0 3-44/1 3-11/0	2-25/0 Nebraska 2-48/0 7-80/1 5-84/0 - 4-43/1 5-40/1 3-22/0 1-20/0	1-0/0 Duke - 2-23/0 2-10/0 5-81/1 1-7/0 4-28/0 2-7/0	2-9/0 GT 3-75/0 2-37/0 3-52/0 2-20/0 2-20/0 2-29/1 2-30/0 1-2/0	313/1 Cincinnati 3-143/2 4-40/1 4-16/0 2-44/0 1-18/0 1-6/0	1-0/0 Virginia Tech 2-15/0 . 2-37/1 1-2/0 1-13/0 .	3-15/0 North Carolina 1-7/0 6-89/2 2-49/1 DNP DNP 1-18/0	1.5/0 FSU 4.90/1 4.127/1 4.37/0 1.2/0	433/0 Virginia 3-61/1 7-105/0 5-44/0 1-20/0 1-6/0 2-15/0	1-1/0 Pittsburgh 5-103/1 4-49/0 3-16/1 - 1-9/0 2-33/0
Phillip Dorsett Clive Walford Duke Johnson Herb Waters Braxton Berrios Malcolm Lewis Stacy Coley Standish Dobard Joe Yearby	24-124/1 ATT-YDS/TD 31-826/9 44-676/7 33-370/3 20-277/1 20-218/3 23-192/1 19-153/0 6-115/0 7-111/1	216/0 Louisville 1-39/0 3-38/1 1-5/0 6-61/0 11/0 - 3-9/0 - 1-4/0	11/0 FAMU 3-44/2 2-31/0	3-18/0 ASU 4-201/2 3-57/1 2-20/0 1-9/0 3-44/1 3-11/0 DNP	2-25/0 Nebraska 2-48/0 7-80/1 5-84/0 - 4-43/1 5-40/1 3-22/0	1-0/0 Duke - 2-23/0 2-10/0 5-81/1 1-7/0 4-28/0 2-7/0	2-9/0 GT 3-75/0 2-37/0 3-52/0 2-20/0 2-29/1 2-30/0 1-2/0	313/1 Cincinnati 3-143/2 4-40/1 4-16/0 2-44/0 1-18/0 1-6/0 2-19/0	1-0/0 Virginia Tech 2-15/0 2-37/1 . 1-2/0 1-13/0 . DNP	3-15/0 North Carolina 1-7/0 6-89/2 2-49/1 - DNP DNP -	1-5/0 FSU 4-90/1 4-127/1 4-37/0 1-2/0 2-27/0 1-33/0	433/0 Virginia 3-61/1 7-105/0 5-44/0 1-20/0 1-6/0 2-15/0 1-12/0	1-1/0 Pittsburgh 5-103/1 4-49/0 3-16/1 1-9/0 2-33/0 4-42/0
Phillip Dorsett Clive Walford Duke Johnson Herb Waters Braxton Berrios Malcolm Lewis Stacy Coley Standish Dobard Joe Yearby Gus Edwards	24-124/1 ATT-YDS/TD 31-826/9 44-676/7 33-370/3 20-277/1 20-218/3 23-192/1 19-153/0 6-115/0 7-111/1 2-44/0	216/0 Louisville 1-39/0 3-38/1 1-5/0 6-61/0 11/0 . 3-9/0 1-4/0 1-19/0	1-1/0 FAMU 3-44/2 2-31/0	318/0 ASU 4-201/2 3-57/1 2-20/0 1-9/0 3-44/1 3-11/0 DNP	2-25/0 Nebraska 2-48/0 7-80/1 5-84/0 - 4-43/1 5-40/1 3-22/0 1-20/0	1-0/0 Duke - 2-23/0 2-10/0 5-81/1 1-7/0 4-28/0 2-7/0	2-9/0 GT 3-75/0 2-37/0 3-52/0 2-20/0 2-20/0 2-29/1 2-30/0 1-2/0	3-13/1 Cincinnati 3-143/2 4-40/1 4-16/0 2-44/0 1-18/0 1-6/0 2-19/0 DNP	1-0/0 Virginia Tech 2-15/0	315/0 North Carolina 1-7/0 6-89/2 2-49/1 - DNP DNP - 1-18/0 1-26/0	1-5/0 FSU 4-90/1 4-127/1 4-37/0 	433/0 Virginia 3-61/1 7-105/0 5-44/0 1-20/0 1-6/0 2-15/0 1-12/0	1-1/0 Pittsburgh 5-103/1 4-49/0 3-16/1 1-9/0 2-33/0 4-42/0
Phillip Dorsett Clive Walford Duke Johnson Herb Waters Braxton Berrios Malcolm Lewis Stacy Coley Standish Dobard Joe Yearby	24-124/1 ATT-YDS/TD 31-826/9 44-676/7 33-370/3 20-277/1 20-218/3 23-192/1 19-153/0 6-115/0 7-111/1	216/0 Louisville 1-39/0 3-38/1 1-5/0 6-61/0 11/0 - 3-9/0 - 1-4/0	1-1/0 FAMU 3-44/2 2-31/0 - 3-42/0 6-63/0 2-25/0 -	3-18/0 ASU 4-201/2 3-57/1 2-20/0 1-9/0 3-44/1 3-11/0 DNP	2-25/0 Nebraska 2-48/0 7-80/1 5-84/0 - 4-43/1 5-40/1 3-22/0 1-20/0	1-0/0 Duke - 2-23/0 2-10/0 5-81/1 1-7/0 4-28/0 2-7/0 - 3-59/1	29/0 GT 3-75/0 2-37/0 3-52/0 2-20/0 2-29/1 2-30/0 1-2/0 .	3-13/1 Cincinnati 3-143/2 4-40/1 4-16/0 2-44/0 1-18/0 1-6/0 2-19/0 DNP DNP	1-0/0 Virginia Tech 2-15/0 2-37/1 . 1-2/0 1-13/0 . DNP	315/0 North Carolina 1-7/0 6-89/2 2-49/1 DNP DNP 1-18/0 1-26/0	1-5/0 FSU 4-90/1 4-127/1 4-37/0 - 1-2/0 2-27/0 1-33/0 - DNP	433/0 Virginia 3-61/1 7-105/0 5-44/0 1-20/0 1-6/0 2-15/0 1-12/0 .	1-1/0 Pittsburgh 5-103/1 4-49/0 3-16/1 1-9/0 2-33/0 4-42/0
Phillip Dorsett Clive Walford Duke Johnson Herb Waters Braxton Berrios Malcolm Lewis Stacy Coley Standish Dobard Joe Yearby Gus Edwards	24-124/1 ATT-YDS/TD 31-826/9 44-676/7 33-370/3 20-277/1 20-218/3 23-192/1 19-153/0 6-115/0 7-111/1 2-44/0	216/0 Louisville 1-39/0 3-38/1 1-5/0 6-61/0 11/0 . 3-9/0 1-4/0 1-19/0	1-1/0 FAMU 3-44/2 2-31/0	3-18/0 ASU 4-201/2 3-57/1 2-20/0 1-9/0 3-44/1 3-11/0 DNP	2-25/0 Nebraska 2-48/0 7-80/1 5-84/0 - 4-43/1 5-40/1 3-22/0 1-20/0 1-22/0	1-0/0 Duke 2-23/0 2-10/0 5-81/1 1-7/0 4-28/0 2-7/0 3-59/1	29/0 GT 3-75/0 2-37/0 3-52/0 2-20/0 2-29/1 2-30/0 1-2/0 .	3-13/1 Cincinnati 3-143/2 4-40/1 4-16/0 2-44/0 1-18/0 1-6/0 2-19/0 DNP	1-0/0 Virginia Tech 2-15/0	315/0 North Carolina 1-7/0 6-89/2 2-49/1 - DNP DNP - 1-18/0 1-26/0	1-5/0 FSU 4-90/1 4-127/1 4-37/0 - 1-2/0 2-27/0 1-33/0 - DNP	4-:33/0 Virginia 3-61/1 7-105/0 5-44/0 1-20/0 1-6/0 2-15/0 1-12/0	1-1/0 Pittsburgh 5-103/1 4-49/0 3-16/1 1-9/0 2-33/0 4-42/0

Red	zone	T	rips

										Failed	to score ins	ide RZ			
				Times	Times	Total		Rush	Pass	FGs	FG				
Date	Opponent	Score	In RZ	Scored	Pts	TDs	TDs	TDs	Made	Attempted	Downs	Int	Fumb	Half	Game
*Sept. 1	at LOUISVILLE	L,13-31	5	3	13	1	0	1	2	0	0	1	1	0	0
Sept. 6	FAMU	W, 41-7	8	6	34	4	3	1	2	1	0	1	0	0	0
Sept. 13	Arkansas State	W, 41-20	2	2	14	2	0	2	0	0	0	0	0	0	0
Sep 20	at Nebraska	L, 31-41	5	5	31	4	1	3	1	0	0	0	0	0	0
*Sep 27	Duke	W, 22-10	3	3	16	2	1	1	1	0	0	0	0	0	0
*0ct 04	at Georgia Tech	L, 17-28	2	1	3	0	0	0	1	0	0	1	0	0	0
Oct 11	Cincinnati	W, 55-34	3	3	17	2	1	1	1	0	0	0	0	0	0
*0ct 23	at Virginia Tech	W, 30-6	4	3	16	2	1	1	1	0	1	0	0	0	0
*Nov 01	North Carolina	W, 47-20	5	5	31	4	2	2	1	0	0	0	0	0	0
*Nov 15	Florida State	L, 26-30	2	1	6	1	1	0	0	1	0	0	0	0	0
*Nov 22	at Virginia	L, 13-30	2	0	0	0	0	0	0	1	1	0	0	0	0
*Nov 29	Pittsburgh	L, 23-35	3	2	10	1	0	1	1	0	1	0	0	0	0
	Totals		44	34	191	23	10	13	11	3	3	3	1	0	0
	34 of 44 (77.3%)														

^{* -} Conference Game

U

Total Tackles Denzel Perryman	73-29-102	Louisville 11-1	3-3	ASU 5-2	Nebraska 2-4	Duke 4-1	GT 7⋅2	Cincinnati 4-2	Virginia Tech 6-5	North Carolina 9-1	7-2	Virginia 13-2	Pittsburgh 2-4
Jermaine Grace	34-23-57	1-1	4-1	2-2	1-2	5-0	4-1	5-3	3-1	3-5	4-1	1.3	1.3
T. Armbrister	36-17-53	4-1	3-0	5-4	3-4	5-0 5-1	5-0	2.2	1-2	J-:J	3.0	4-1	1-3
N. Fentress	32-19-51	3.0	1.1	0-1	2-2	3-0	1.1	5-2	7-2	0-2	3-2	5-2	2-4
Raphael Kirby	27-23-50	5-0	1-1	1.1	3-4	4-2	3-0	1-2	1-3	1.1	2-3	3-2	2-4
Deon Bush	36-12-48	5-1	1-2	5-1	2-2	1-3	6-1	6-0	3-1	4-1	3-0	DNP	
Tyriq McCord	23-20-43	4-0	0-3	1-3	2-3	3-0	4-0	2-0	1-2	3-0	1-1	1-5	1-3
A. Chickillo	18-20-38	5-1	2-2	2-5	2-2	0-1	2-1	0-1	1-1	0-1	1-0	-	3-5
Artie Burns	21-16-37	2-1	1-0	2-1	2-4	2-3	1.1	2-1	1-1	3-0	2-1	1-1	2-2
Dallas Crawford	17-18-35	3-4	0-2	2-3	1-2		1-0	3-1	0-2		2-0	2-3	3-1
Ufomba Kamalu	20-12-32	3-1	0-1	3-0	2-3	-	5-1	1-0	3-2	1-2	1-1	1-0	0-1
Corn Elder	22-9-31			2-1	1-4	3-0	2-0	6-1	1-0	4-3	1-0	1-0	1-0
Olsen Pierre	20-11-31	1-1	<u> </u>	2-0	3-1	2-0	8-2		0-3	1-0	1-1	1-2	1-1
Ladarius Gunter	19-7-26	0-2	2-0	1-0	2-1	0-1	4-0	2-0	0-1	2-0	•	2-2	4-0
Jamal Carter	15-11-26	0-1	2-1	2-4	2-0	2-2	1-0	1.0	2-0	0-1	•	1.1	2-1
C. Heurtelou	6-16-22	- DND	2-2	0-1	0-1		0-1	1.1	0-2	1.1	. 1.0	1-2	1-5
Darrion Owens	11-9-20 16-4-20	DNP 1-0	1-0	3-0 3-0	4-3 0-1	1-1 1-0	1.0	1-2 2-1	3-1	1-1 3-0	1-0 1-0		0-2 0-1
Tracy Howard A. Crawford	14-1-15	1-1	3-0	1.0	1-0	1-0	. 1-0	2-1	1-0	3-0	. 1-0	1-0	U- I
Trent Harris	9-6-15	2-1	2-0	2-1	0-1	. 1-0		1-1	1-1	DNP		1-0	0-1
Courtel Jenkins	7-7-14	1-3	1.0	2.2	1.0	<u> </u>	DNP	0-2		2-0			0-1
Michael Wyche	3-6-9		2-0	DNP	DNP		DNP		0-1	0-1	0-2	0-2	1-0
Chad Thomas	2-4-6	1-0	1-0		DNP			0-3		DNP	· .	0-1	
Justin Vogel	5-0-5			2-0					2-0				1-0
Braxton Berrios	3-1-4	-	1-0		-			-		DNP	1-0	1-1	
Juwon Young	2-1-3		0-1		-			1-0		DNP		-	1-0
Hugo Delepenha	3-0-3	DNP	DNP		-	1-0		DNP	1-0	1-0	DNP	-	-
Phillip Dorsett	3-0-3	1-0	1-0		-		1-0	-				-	-
Herb Waters	1-1-2					•	1-0		0-1		-		<u>.</u>
Gus Edwards	2-0-2			1-0	-		•	-		1-0	DNP		<u> </u>
Anthony Moten	1-1-2	DNP	•	DNP	-	1-0	DNP	0-1		•	•	-	
Joe Yearby	1.0.1	1-0		•	•	•	•	•	DNP	•	•	-	<u>-</u>
TEAM	1-0-1	- DND	1-0	- DND	DND	-	. 1.0	- DND	•	- DND	•	•	<u> </u>
Marques Gayot	1-0-1	DNP		DNP	DNP	•	1-0	DNP	•	DNP DNP	•	•	
Malcolm Lewis Ronald Regula	1-0-1 1-0-1	1.0	•	· .	1-0	•	•	DNP	DNP	DNP	DNP	DNP	DNP
Clive Walford	1-0-1	1-0	· ·	<u> </u>	-	<u> </u>		DINF .	. DINF	. DINF	DINF.	1-0	DINF
Michael Badgley	0-1-1	DNP	DNP		•	0-1	<u> </u>	<u> </u>	· ·	· ·		. 1-0	
Ereck Flowers	0-1-1	·			-		0-1	DNP		DNP		-	
Joseph Rodgers	1-0-1	DNP	DNP		DNP	DNP	DNP	DNP	DNP	DNP	DNP	1-0	DNP
Tackles For Loss													
I donies I UI LUSS	UA-A-T	Louisville	FAMU	ASU	Nebraska	Duke	GT	Cincinnati	Virginia Tech	North Carolina	FSU	Virginia	Pittsburgh
Denzel Perryman	8-1-8.5	3.0-8	1.0-3		Nebraska	Duke			<u>.</u>	North Carolina 1.0-7	FSU 1.0-1	1.0-1	1.5-2
Denzel Perryman T. Armbrister	8-1-8.5 7-2-8.0	3.0-8 1.0-18	1.0-3 2.0-17	1.0-11				1.0-5	Virginia Tech · 1.0-4	1.0-7			1.5-2 0.5-1
Denzel Perryman T. Armbrister Tyriq McCord	8-1-8.5 7-2-8.0 4-3-5.5	3.0-8 1.0-18 1.0-1	1.0-3 2.0-17 0.5-0	1.0-11 1.0-1			1.0-8 -	1.0-5 1.0-3	1.0-4	1.0-7 - 1.0-8	1.0-1	1.0-1 0.5-1	1.5-2
Denzel Perryman T. Armbrister Tyriq McCord Jermaine Grace	8-1-8.5 7-2-8.0 4-3-5.5 5-1-5.5	3.0-8 1.0-18 1.0-1	1.0·3 2.0·17 0.5·0 1.5·2	1.0-11 1.0-1		1.0-2	1.0·8	1.0-5 1.0-3 1.0-3	1.0-4 1.0-9	1.0-7 1.0-8	1.0-1 1.0-5	1.0-1 0.5-1	1.5-2 0.5-1
Denzel Perryman T. Armbrister Tyriq McCord Jermaine Grace Ufomba Kamalu	8·1·8.5 7·2·8.0 4·3·5.5 5·1·5.5 3·2·4.0	3.0-8 1.0-18 1.0-1 - 1.0-8	1.0-3 2.0-17 0.5-0 1.5-2	1.0-11 1.0-1 - 2.0-9		1.0-2	1.0-8	1.0-5 1.0-3 1.0-3	1.0-4 - 1.0-9	1.0-7 - 1.0-8 - 1.0-5	1.0-1 - - 1.0-5	1.0-1 0.5-1	1.5-2 0.5-1
Denzel Perryman T. Armbrister Tyriq McCord Jermaine Grace Ufomba Kamalu Raphael Kirby	8-1-8.5 7-2-8.0 4-3-5.5 5-1-5.5 3-2-4.0 2-3-3.5	3.0-8 1.0-18 1.0-1 1.0-8	1.0-3 2.0-17 0.5-0 1.5-2	1.0·11 1.0·1 1.0·1		1.0-2 1.0-2	1.0-8	1.0-5 1.0-3 1.0-3	1.0-4 - 1.0-9 - 1.0-2	1.0-7 1.0-8 1.0-5	1.0·1 · 1.0·5 · 1.0·1	1.0-1 0.5-1	1.5-2 0.5-1
Denzel Perryman T. Armbrister Tyriq McCord Jermaine Grace Ufomba Kamalu Raphael Kirby A. Chickillo	8-1-8.5 7-2-8.0 4-3-5.5 5-1-5.5 3-2-4.0 2-3-3.5 3-1-3.5	3.0-8 1.0-18 1.0-1 1.0-8	1.0-3 2.0-17 0.5-0 1.5-2	1.0-11 1.0-1 - 2.0-9		1.0-2 1.0-2	1.0-8	1.0·5 1.0·3 1.0·3	1.0-4 - 1.0-9 - 1.0-2 1.0-13	1.0-7 1.0-8 1.0-5	1.0-1 - - 1.0-5 - 1.0-1	1.0-1 0.5-1	1.5-2 0.5-1 1.0-2
Denzel Perryman T. Armbrister Tyriq McCord Jermaine Grace Ufomba Kamalu Raphael Kirby A. Chickillo N. Fentress	8-1-8.5 7-2-8.0 4-3-5.5 5-1-5.5 3-2-4.0 2-3-3.5 3-1-3.5 3-0-3.0	3.0·8 1.0·18 1.0·1 · · 1.0·8 · 1.0·5	1.0-3 2.0-17 0.5-0 1.5-2	1.0-11 1.0-1 2.0-9		1.0·2 1.0·2	1.0-8 - - - - - - 1.0-3	1.0-5 1.0-3 1.0-3	1.0-4 - 1.0-9 - 1.0-2 1.0-13	1.0-7 1.0-8 1.0-5 0.5-3	1.0-1 1.0-5 1.0-1	1.0-1 0.5-1 0.5-0	1.5-2 0.5-1
Denzel Perryman T. Armbrister Tyriq McCord Jermaine Grace Ufomba Kamalu Raphael Kirby A. Chickillo N. Fentress Deon Bush	8-1-8.5 7-2-8.0 4-3-5.5 5-1-5.5 3-2-4.0 2-3-3.5 3-1-3.5 3-0-3.0 3-0-3.0	3.0-8 1.0-18 1.0-1 1.0-8 1.0-5	1.0-3 2.0-17 0.5-0 1.5-2	1.0-11 1.0-1 - 2.0-9		1.0-2 1.0-2 1.0-2	1.0-8	1.0-5 1.0-3 1.0-3	1.0-4 - 1.0-9 - 1.0-2 1.0-13 - 1.0-1	1.0-7 1.0-8 1.0-5 0.5-3	1.0-1 1.0-5 1.0-1	1.0-1 0.5-1	1.5-2 0.5-1 1.0-2
Denzel Perryman T. Armbrister Tyriq McCord Jermaine Grace Ufomba Kamalu Raphael Kirby A. Chickillo N. Fentress Deon Bush Olsen Pierre	8-1-8.5 7-2-8.0 4-3-5.5 5-1-5.5 3-2-4.0 2-3-3.5 3-1-3.5 3-0-3.0 3-0-3.0 2-1-2.5	3.0·8 1.0·18 1.0·1 1.0·8	1.0-3 2.0-17 0.5-0 1.5-2	1.0-11 1.0-1 2.0-9		1.0·2 1.0·2	1.0-8	1.0-5 1.0-3 1.0-3	1.0-4 - 1.0-9 - 1.0-2 1.0-13	1.0-7 1.0-8 1.0-5 0.5-3 1.0-3	1.0-1 1.0-5 1.0-1	1.0-1 0.5-1 0.5-0	1.5-2 0.5-1 1.0-2
Denzel Perryman T. Armbrister Tyriq McCord Jermaine Grace Ufomba Kamalu Raphael Kirby A. Chickillo N. Fentress Deon Bush Olsen Pierre Corn Elder	8-1-8-5 7-2-8-0 4-3-5-5 5-1-5-5 3-2-4-0 2-3-3-5 3-1-3-5 3-0-3-0 3-0-3-0 2-1-2-5 2-0-2-0	3.0-8 1.0-18 1.0-1 1.0-8 1.0-5	1.0-3 2.0-17 0.5-0 1.5-2	1.0-11 1.0-1 2.0-9	- - - - - - - -	1.0-2 1.0-2 1.0-2	1.0-8 1.0-3	1.0-5 1.0-3 1.0-3	1.0-4 1.0-9 1.0-2 1.0-13 1.0-1 0.5-0	1.0-7 1.0-8 1.0-5 0.5-3	1.0-1 1.0-5 1.0-1 1.0-3	1.0-1 0.5-1 - - 0.5-0 - - - DNP	1.5-2 0.5-1 1.0-2
Denzel Perryman T. Armbrister Tyriq McCord Jermaine Grace Ufomba Kamalu Raphael Kirby A. Chickillo N. Fentress Deon Bush Olsen Pierre	8-1-8.5 7-2-8.0 4-3-5.5 5-1-5.5 3-2-4.0 2-3-3.5 3-1-3.5 3-0-3.0 3-0-3.0 2-1-2.5	3.0-8 1.0-18 1.0-1 - 1.0-8 - 1.0-5 - - 1.0-3	1.0-3 2.0-17 0.5-0 1.5-2	1.0-11 1.0-1 2.0-9 - - 1.0-15	- - - - - - - -	1.0-2 1.0-2 1.0-2 1.0-2	1.0-8 1.0-3	1.0-5 1.0-3 1.0-3 1.0-3 	1.0-4 1.0-9 1.0-2 1.0-13 1.0-1 0.5-0	1.0-7 1.0-8 1.0-5 0.5-3 1.0-3	1.0-1 1.0-5 1.0-1 1.0-3	1.0-1 0.5-1 - - 0.5-0 - - - DNP	1.5-2 0.5-1 1.0-2
Denzel Perryman T. Armbrister Tyrig McCord Jermaine Grace Ufomba Kamalu Raphael Kirby A. Chickillo N. Fentress Deon Bush Olsen Pierre Corn Elder Artie Burns	8:1-8:5 7:2-8:0 4:3-5:5 5:1-5:5 3:2-4:0 2:3-3:5 3:1-3:5 3:0-3:0 3:0-3:0 2:1-2:5 2:0-2:0	3.0-8 1.0-18 1.0-1 1.0-8 1.0-5	1.0-3 2.0-17 0.5-0 1.5-2	1.0-11 1.0-1 2.0-9 1.0-15		1.0-2 1.0-2 1.0-2	1.0-8	1.0-5 1.0-3 1.0-3 1.0-3 1.0-11 1.0-4	1.0-4 1.0-9 1.0-2 1.0-13 1.0-1 0.5-0	1.0-7 1.0-8 1.0-5 0.5-3 1.0-3 1.0-5 1.0-8	1.0·1 1.0·5 - 1.0·1 1.0·1 1.0·3	1.0-1 0.5-1 	1.5-2 0.5-1 1.0-2
Denzel Perryman T. Armbrister Tyriq McCord Jermaine Grace Ufomba Kamalu Raphael Kirby A. Chickillo N. Fentress Deon Bush Olsen Pierre Corn Elder Artie Burns TEAM	8.1-8.5 7-2-8.0 4.3-5.5 5-1-5.5 3-2-4.0 2-3-3.5 3-1-3.5 3-0-3.0 3-0-3.0 2-1-2.5 2-0-2.0 1-0-1.0	3.0-8 1.0-18 1.0-1 1.0-8 1.0-5 1.0-3	1.0-3 2.0-17 0.5-0 1.5-2 	1.0-11 1.0-1 2.0-9 - 1.0-15 - 1.0-3		1.0-2 - 1.0-2 - 1.0-2 - - -	1.0-8 1.0-3	1.0-5 1.0-3 1.0-3 1.0-3 1.0-11 1.0-4	1.0-4 1.0-9 1.0-2 1.0-13 1.0-1 0.5-0	1.0-7 1.0-8 1.0-5 0.5-3 1.0-3 1.0-5	1.0-1 1.0-5 1.0-1 1.0-3	1.0-1 0.5-1 	1.5-2 0.5-1 1.0-2
Denzel Perryman T. Armbrister Tyriq McCord Jermaine Grace Ufomba Kamalu Raphael Kirby A. Chickillo N. Fentress Deon Bush Olsen Pierre Corn Elder Artie Burns TEAM Trent Harris	8-1-8.5 7-2-8.0 4-3-5.5 5-1-5.5 3-2-4.0 2-3-3.5 3-1-3.5 3-0-3.0 3-0-3.0 2-1-2.5 2-0-2.0 2-0-2.0 1-0-1.0	3.0-8 1.0-18 1.0-1 1.0-8	1.0-3 2.0-17 0.5-0 1.5-2 	1.0-11 1.0-1 2.0-9 - - 1.0-15 - 1.0-3		1.0-2 1.0-2 1.0-2 1.0-2	1.0-8	1.0-5 1.0-3 1.0-3 	1.0-4 1.0-9 1.0-2 1.0-13 1.0-1 0.5-0	1.0-7 1.0-8 1.0-5 0.5-3 1.0-3 1.0-5 1.0-8	1.0·1 1.0·5 1.0·1 1.0·3	1.0-1 0.5-1 	1.5-2 0.5-1 1.0-2
Denzel Perryman T. Armbrister Tyriq McCord Jermaine Grace Ufomba Kamalu Raphael Kirby A. Chickillo N. Fentress Deon Bush Olsen Pierre Corn Elder Artie Burns TEAM Trent Harris A. Crawford	8-1-8.5 7-2-8.0 4-3-5.5 5-1-5.5 3-2-4.0 2-3-3.5 3-1-3.5 3-0-3.0 2-1-2.5 2-0-2.0 2-0-2.0 1-0-1.0 1-0-1.0	3.0-8 1.0-18 1.0-1 - 1.0-8 - 1.0-5 - - 1.0-3	1.0-3 2.0-17 0.5-0 1.5-2 	1.0-11 1.0-1 2.0-9 		1.0-2 1.0-2 1.0-2 1.0-2 1.0-2 1.0-2 1.0-2	1.0-8 1.0-3	1.0-5 1.0-3 1.0-3 1.0-11 1.0-4	1.0-4 1.0-9 1.0-2 1.0-13 1.0-1 0.5-0	1.0-7 . 1.0-8 	1.0-1 1.0-5 1.0-1 1.0-3	1.0-1 0.5-1 	1.5-2 0.5-1 1.0-2
Denzel Perryman T. Armbrister Tyriq McCord Jermaine Grace Ufomba Kamalu Raphael Kirby A. Chickillo N. Fentress Deon Bush Olsen Pierre Corn Elder Artie Burns Treat TEAM Trent Harris A. Crawford Dallas Crawford Michael Wyche	8-1-8.5 7-2-8.0 4-3-5.5 5-1-5.5 3-2-4.0 2-3-3.5 3-1-3.5 3-0-3.0 3-0-3.0 2-1-2.5 2-0-2.0 1-0-1.0 1-0-1.0 1-0-1.0 0-1-0.5	3.0-8 1.0-18 1.0-1 1.0-8	1.0-3 2.0-17 0.5-0 1.5-2 1.0-3 1.0-3 1.0-2	1.0-11 1.0-1 2.0-9 1.0-15 1.0-3		1.0-2 1.0-2 1.0-2	1.0-8 1.0-3	1.0-5 1.0-3 1.0-3 1.0-3 1.0-11 1.0-4	1.0-4 1.0-9 1.0-2 1.0-13 1.0-1 0.5-0 1.0-1 1.0-1 1.0-1 1.0-1 1.0-1 1.0-1 1.0-1 1.0-1 1.0-1 1.0-1	1.0-7 . 1.0-8 . 1.0-5 . 0.5-3 . 1.0-3 . 1.0-5 1.0-8 DNP . 0.5-2	1.0-1 	1.0-1 0.5-1 	1.5·2 0.5·1 1.0·2
Denzel Perryman T. Armbrister Tyriq McCord Jermaine Grace Ufomba Kamalu Raphael Kirby A. Chickillo N. Fentress Deon Bush Olsen Pierre Corn Elder Artie Burns TEAM Trent Harris A. Crawford Dallas Crawford Michael Wyche	8-1-8.5 7-2-8.0 4-3-5.5 5-1-5.5 3-2-4.0 2-3-3.5 3-1-3.5 3-0-3.0 2-1-2.5 2-0-2.0 2-0-2.0 1-0-1.0 1-0-1.0 0-1-0.5 UA-A-T	3.0-8 1.0-18 1.0-1 1.0-8 - 1.0-5 - 1.0-3 Louisville	1.0-3 2.0-17 0.5-0 1.5-2 1.0-3 1.0-2	1.0-11 1.0-1 2.0-9 2.0-9 1.0-15 1.0-3 2.0-9 1.0-3 4.0-			1.0-8 1.0-3	1.0-5 1.0-3 1.0-3 1.0-11 1.0-4	1.0-4 . 1.0-9 . 1.0-2 1.0-13 . 1.0-1 0.5-0 	1.0-7 . 1.0-8 1.0-5 1.0-3 1.0-5 1.0-8	1.0-1 1.0-5 . 1.0-1	1.0-1 0.5-1 0.5-0 DNP	1.5-2 0.5-1 1.0-2
Denzel Perryman T. Armbrister Tyriq McCord Jermaine Grace Ufomba Kamalu Raphael Kirby A. Chickillo N. Fentress Deon Bush Olsen Pierre Corn Elder Artie Burns TEAM Trent Harris A. Crawford Dallas Crawford Michael Wyche Sacks T. Armbrister	8-1-8.5 7-2-8.0 4-3-5.5 5-1-5.5 3-2-4.0 2-3-3.5 3-1-3.5 3-0-3.0 2-1-2.5 2-0-2.0 2-0-2.0 1-0-1.0 1-0-1.0 0-1-0.5 0-1-0.5 UA-A-T 5-0-5.0	3.0-8 1.0-18 1.0-1 - 1.0-8 - 1.0-5 1.0-3	1.0-3 2.0-17 0.5-0 1.5-2 1.0-3 1.0-3 1.0-2 FAMU 2.0-17				. 1.0-8	1.0-5 1.0-3 1.0-3 1.0-11 1.0-4	1.0-4 1.0-9 1.0-2 1.0-13 1.0-1 0.5-0 1.0-1	1.0-7 . 1.0-8 1.0-5 . 0.5-3 . 1.0-3 . 1.0-5 1.0-8 DNP . 0.5-2	1.0-1	1.0-1 0.5-1 0.5-0 DNP	1.5·2 0.5·1 1.0·2
Denzel Perryman T. Armbrister Tyriq McCord Jermaine Grace Ufomba Kamalu Raphael Kirby A. Chickillo N. Fentress Deon Bush Olsen Pierre Corn Elder Artie Burns TEAM Trent Harris A. Crawford Dallas Crawford Michael Wyche Sacks T. Armbrister Ufomba Kamalu	8-1-8.5 7-2-8.0 4-3-5.5 5-1-5.5 3-2-4.0 2-3-3.5 3-1-3.5 3-0-3.0 3-0-3.0 2-1-2.5 2-0-2.0 1-0-1.0 1-0-1.0 0-1-0.5 UA-A-T 5-0-5.0 3-1-3.5	3.0-8 1.0-18 1.0-1 1.0-8 . 1.0-5 . 1.0-3	1.0-3 2.0-17 0.5-0 1.5-2 1.0-3 1.0-3 1.0-2	1.0-11 1.0-1 2.0-9		1.0-2 1.0-2 1.0-2 1.0-2 1.0-2 1.0-2 1.0-2 1.0-2 1.0-2 1.0-2 1.0-2 1.0-2 1.0-2 1.0-2 1.0-2 1.0-2 1.0-2 1.0-2 1.0-2	. 1.0-8	1.0-5 1.0-3 1.0-3 1.0-3 1.0-11 1.0-4 Cincinnati	1.0-4 . 1.0-9 . 1.0-2 1.0-13 . 1.0-1 0.5-0	1.0-7 . 1.0-8 1.0-5 . 0.5-3 . 1.0-5 1.0-8 0.5-2 North Carolina . 0.5-2	1.0-1 1.0-5 - 1.0-1 1.0-3	1.0-1 0.5-1 0.5-0 0.5-0 DNP Virginia	1.5·2 0.5·1 1.0·2
Denzel Perryman T. Armbrister Tyriq McCord Jermaine Grace Ufomba Kamalu Raphael Kirby A. Chickillo N. Fentress Deon Bush Olsen Pierre Corn Elder Artie Burns TEAM Trent Harris A. Crawford Michael Wyche Sacks T. Armbrister Ufomba Kamalu Jermaine Grace	8-1-8.5 7-2-8.0 4-3-5.5 5-1-5.5 3-2-4.0 2-3-3.5 3-1-3.5 3-0-3.0 3-0-3.0 2-1-2.5 2-0-2.0 1-0-1.0 1-0-1.0 1-0-1.0 1-0-1.0 5-1-0.5 UA-A-T 5-0-5.0 3-1-3.5 3-0-3.0	3.0-8 1.0-18 1.0-1	1.0-3 2.0-17 0.5-0 1.5-2 1.0-3 1.0-2	1.0-11 1.0-11 2.0-9 1.0-15 1.0-3 DNP ASU 1.0-11 2.0-9		1.0-2 1.0-2 1.0-2 1.0-2 1.0-2 1.0-2 1.0-2 1.0-2 1.0-2 1.0-2 1.0-2	. 1.0-8	1.0-5 1.0-3 1.0-3 1.0-3 1.0-11 1.0-11 1.0-4 1.0-4 1.0-1 1.0-4 1.0-1 1.0-1 1.0-1 1.0-1	1.0-4 1.0-9 1.0-1 1.0-1 1.0-1 0.5-0 1.0-1 1.0-1 1.0-1 1.0-1 1.0-1 1.0-1 1.0-1 1.0-1 1.0-1 1.0-1 1.0-1	1.0-7 . 1.0-8 . 1.0-5 . 0.5-3 . 1.0-5 1.0-8 DNP . 0.5-2 North Carolina	1.0-1 1.0-5 . 1.0-1	1.0-1 0.5-1 0.5-0 DNP Virginia	1.5·2 0.5·1 1.0·2 1.0·3
Denzel Perryman T. Armbrister Tyriq McCord Jermaine Grace Ufomba Kamalu Raphael Kirby A. Chickillo N. Fentress Deon Bush Olsen Pierre Corn Elder Artie Burns TEAM Trent Harris A. Crawford Dallas Crawford Michael Wyche Sacks T. Armbrister Ufomba Kamalu Jermaine Grace Tyriq McCord	8-1-8.5 7-2-8.0 4-3-5.5 5-1-5.5 3-2-4.0 2-3-3.5 3-1-3.5 3-0-3.0 2-1-2.5 2-0-2.0 2-0-2.0 1-0-1.0 1-0-1.0 0-1-0.5 0-1-0.5 UA-A-T 5-0-5.0 3-1-3.5 3-0-3.0 2-0-2.0	3.0-8 1.0-18 1.0-1 - 1.0-8 - 1.0-5 1.0-3	1.0-3 2.0-17 0.5-0 1.5-2 1.0-3 1.0-2	1.0-11 1.0-11 2.0-9 			1.0-8 1.0-3 DNP GT 1.0-8	1.0-5 1.0-3 1.0-3 1.0-11 1.0-4 1.0-4 1.0-1 1.0-4 1.0-1 1.0-3 1.0-3	1.0-4 . 1.0-9 . 1.0-2 1.0-13 . 1.0-1 0.5-0	1.0-7 . 1.0-8 . 1.0-5 . 0.5-3 . 1.0-5 . 1.0-5 . DNP 0.5-2 North Carolina . 0.5-2 . 1.0-8	1.0-1 1.0-5 . 1.0-1	1.0-1 0.5-1 0.5-0 DNP Virginia	1.5·2 0.5·1 1.0·2 1.0·3
Denzel Perryman T. Armbrister Tyriq McCord Jermaine Grace Ufomba Kamalu Raphael Kirby A. Chickillo N. Fentress Deon Bush Olsen Pierre Corn Elder Artie Burns TEAM Trent Harris A. Crawford Dallas Crawford Michael Wyche Sacks T. Armbrister Ufomba Kamalu Jermaine Grace Tyriq McCord Denzel Perryman	8-1-8.5 7-2-8.0 4-3-5.5 5-1-5.5 3-2-4.0 2-3-3.5 3-1-3.5 3-0-3.0 2-1-2.5 2-0-2.0 2-0-2.0 1-0-1.0 1-0-1.0 0-1-0.5 0-1-0.5 UA-A-T 5-0-5.0 3-1-3.5 3-0-3.0 2-0-2.0 2-0-2.0 2-0-2.0	3.0-8 1.0-18 1.0-1 1.0-8 . 1.0-5 1.0-3	1.0-3 2.0-17 0.5-0 1.5-2 1.0-3 1.0-2	1.0-11 1.0-1 2.0-9 2.0-9 1.0-15 1.0-3 2.0-9 1.0-15 1.0-3 2.0-9 1.0-11 2.0-9			. 1.0-8	1.0-5 1.0-3 1.0-3 1.0-11 1.0-1 1.0-4 1.0-4 1.0-1 1.0-3 1.0-3 1.0-3	1.0-4 . 1.0-9 . 1.0-2 1.0-13 1.0-1 0.5-0	1.0·7 . 1.0·8 . 1.0·5 . 0.5·3 . 1.0·5 1.0·5 1.0·5 1.0·5 1.0·8 DNP 0.5·2 North Carolina . 1.0·5 1.0·8 1.0·7	1.0-1	1.0-1 0.5-1 0.5-0 DNP	1.5·2 0.5·1 1.0·2 1.0·3
Denzel Perryman T. Armbrister Tyriq McCord Jermaine Grace Ufomba Kamalu Raphael Kirby A. Chickillo N. Fentress Deon Bush Olsen Pierre Corn Elder Artie Burns TEAM Trent Harris A. Crawford Dallas Crawford Michael Wyche Sacks T. Armbrister Ufomba Kamalu Jermaine Grace Tyriq McCord Denzel Perryman Deon Bush	8-1-8.5 7-2-8.0 4-3-5.5 5-1-5.5 3-2-4.0 2-3-3.5 3-1-3.5 3-0-3.0 2-1-2.5 2-0-2.0 1-0-1.0 1-0-1.0 1-0-1.0 1-0-1.0 5-0-1-0.5 UA-A-T 5-0-5.0 3-1-3.5 3-0-3.0 2-0-2.0 2-0-2.0 2-0-2.0 2-0-2.0 2-0-2.0 2-0-2.0	3.0-8 1.0-18 1.0-1 - 1.0-8 - 1.0-5 1.0-3	1.0-3 2.0-17 0.5-0 1.5-2 1.0-3 1.0-3 1.0-2			1.0-2 1.0-2 1.0-2 1.0-2 1.0-2 1.0-2 1.0-2 1.0-2 1.0-2 1.0-2 1.0-2 1.0-2 1.0-2 1.0-2 1.0-2 1.0-2 1.0-2	. 1.0-8	1.0-5 1.0-3 1.0-3 1.0-11 1.0-11 1.0-4 1.0-4 1.0-1 1.0-4 1.0-3 1.0-3	1.0-4 . 1.0-9 . 1.0-2 1.0-13 . 1.0-1 0.5-0	1.0-7 . 1.0-8 . 1.0-5 . 0.5-3 . 1.0-5 1.0-8 0.5-2 North Carolina . 0.5-2 . 1.0-8 1.0-8 1.0-7 1.0-8	1.0-1	1.0-1 0.5-1 0.5-0	1.5·2 0.5·1 1.0·2
Denzel Perryman T. Armbrister Tyriq McCord Jermaine Grace Ufomba Kamalu Raphael Kirby A. Chickillo N. Fentress Deon Bush Olsen Pierre Corn Elder Artie Burns TEAM Trent Harris A. Crawford Dallas Crawford Michael Wyche Sacks T. Armbrister Ufomba Kamalu Jermaine Grace Tyriq McCord Denzel Perryman Deon Bush A. Chickillo	8-1-8.5 7-2-8.0 4-3-5.5 5-1-5.5 3-2-4.0 2-3-3.5 3-1-3.5 3-0-3.0 2-1-2.5 2-0-2.0 1-0-1.0 1-0-1.0 1-0-1.0 1-0-1.0 5 UA-A-T 5-0-5.0 3-1-3.5 3-0-3.0 2-0-2.0 2-0-2.0 2-0-2.0 2-0-2.0 2-0-2.0 2-0-2.0 2-0-2.0 2-0-2.0 2-0-2.0 2-0-2.0	3.0-8 1.0-18 1.0-1 1.0-8 . 1.0-5 1.0-3	1.0-3 2.0-17 0.5-0 1.5-2 1.0-3 1.0-2	1.0-11 1.0-1 2.0-9 2.0-9 1.0-15 1.0-3 2.0-9 1.0-15 1.0-3 2.0-9 1.0-11 2.0-9			. 1.0-8	1.0-5 1.0-3 1.0-3 1.0-11 1.0-11 1.0-4 1.0-4 1.0-1 1.0-3 1.0-3 1.0-3	1.0-4 . 1.0-9 . 1.0-2 1.0-13 1.0-1 0.5-0	1.0-7 . 1.0-8 . 1.0-5 . 0.5-3 . 1.0-5 1.0-8 0.5-2 North Carolina 1.0-5	1.0-1	1.0-1 0.5-1 0.5-0 DNP	1.5·2 0.5·1 1.0·2
Denzel Perryman T. Armbrister Tyriq McCord Jermaine Grace Ufomba Kamalu Raphael Kirby A. Chickillo N. Fentres Corn Elder Artie Burns TEAM Trent Harris A. Crawford Dallas Crawford Michael Wyche Sacks T. Armbrister Ufomba Kamalu Jermaine Grace Tyriq McCord Denzel Perryman Deon Bush	8-1-8.5 7-2-8.0 4-3-5.5 5-1-5.5 3-2-4.0 2-3-3.5 3-1-3.5 3-0-3.0 2-1-2.5 2-0-2.0 1-0-1.0 1-0-1.0 1-0-1.0 1-0-1.0 5-0-1-0.5 UA-A-T 5-0-5.0 3-1-3.5 3-0-3.0 2-0-2.0 2-0-2.0 2-0-2.0 2-0-2.0 2-0-2.0 2-0-2.0	3.0-8 1.0-18 1.0-1 1.0-8 . 1.0-5 . 1.0-3	1.0-3 2.0-17 0.5-0 1.5-2 1.0-3 1.0-3 1.0-2				. 1.0-8	1.0-5 1.0-3 1.0-3 1.0-11 1.0-11 1.0-4 1.0-4 1.0-1 1.0-4 1.0-3 1.0-3	. 1.0-4	1.0-7 . 1.0-8 . 1.0-5 . 0.5-3 . 1.0-5 1.0-8 0.5-2 North Carolina . 0.5-2 . 1.0-8 1.0-8 1.0-7 1.0-8	1.0-1	1.0-1 0.5-1 0.5-0 0.5-0 DNP	1.5·2 0.5·1 1.0·2 1.0·3
Denzel Perryman T. Armbrister Tyriq McCord Jermaine Grace Ufomba Kamalu Raphael Kirby A. Chickillo N. Fentress Deon Bush Olsen Pierre Corn Elder Artie Burns TEAM Trent Harris A. Crawford Dallas Crawford Michael Wyche Sacks T. Armbrister Ufomba Kamalu Jermaine Grace Tyriq McCord Denzel Perryman Deon Bush A. Chickillo Artie Burns	8-1-8.5 7-2-8.0 4-3-5.5 5-1-5.5 3-2-4.0 2-3-3.5 3-1-3.5 3-0-3.0 2-1-2.5 2-0-2.0 2-0-2.0 1-0-1.0 1-0-1.0 1-0-1.0 5-0-1-0.5 UA-A-T 5-0-5.0 3-1-3.5 3-1-3.5 3-1-3.5 3-1-3.5 3-1-3.5 3-1-3.5 3-1-3.5 2-0-2.0 2-0-2.0 2-0-2.0 2-0-2.0 2-0-2.0 2-0-2.0 2-0-2.0	3.0-8 1.0-18 1.0-1 1.0-8 1.0-5	1.0-3 2.0-17 0.5-0 1.5-2 1.0-3 1.0-2	1.0-11 1.0-11 2.0-9 			. 1.0-8	. 1.0-5 1.0-3 1.0-3	1.0-4 1.0-9 1.0-13 1.0-13 1.0-1 0.5-0 1.0-5-1 1.0-1 1.0-1 1.0-1 1.0-1 1.0-1 1.0-1 1.0-1	1.0-7 . 1.0-8 . 1.0-5 . 0.5-3 . 1.0-5 1.0-8 0.5-2 North Carolina . 0.5-2 . 1.0-8 1.0-8 1.0-7 1.0-8 1.0-7 1.0-8 1.0-7 1.0-3 . 1.0-8	1.0-1 1.0-5 . 1.0-1	1.0-1 0.5-1 0.5-0 DNP	1.5·2 0.5·1 1.0·2
Denzel Perryman T. Armbrister Tyriq McCord Jermaine Grace Ufomba Kamalu Raphael Kirby A. Chickillo N. Fentress Deon Bush Olsen Pierre Corn Elder Artie Burns TEAM Trent Harris A. Crawford Dallas Crawford Michael Wyche Sacks T. Armbrister Ufomba Kamalu Jermaine Grace Tyriq McCord Denzel Perryman Deon Bush A. Chickillo Artie Burns	8-1-8.5 7-2-8.0 4-3-5.5 5-1-5.5 3-2-4.0 2-3-3.5 3-1-3.5 3-0-3.0 2-1-2.5 2-0-2.0 2-0-2.0 1-0-1.0 1-0-1.0 0-1-0.5 UA-A-T 5-0-5.0 3-1-3.5 3-0-3.0 2-0-2.0 2-0-2.0 2-0-2.0 2-0-2.0 2-0-2.0 2-0-2.0 2-0-2.0 1-0-1.0	3.0-8 1.0-18 1.0-1 - 1.0-8 - 1.0-5	1.0-3 2.0-17 0.5-0 1.5-2				. 1.0-8	. 1.0-5 1.0-3 1.0-3	1.0-4 . 1.0-9 . 1.0-2 1.0-13 . 1.0-1 0.5-0	1.0-7 . 1.0-8 . 1.0-5 . 0.5-3 . 1.0-5 . 1.0-5 . DNP 0.5-2 North Carolina . 1.0-8 1.0-8 1.0-7 1.0-3 .	1.0-1 1.0-5 . 1.0-1	1.0-1 0.5-1 0.5-0 DNP	1.5·2 0.5·1 1.0·2



INDIVIDUAL GAME HIGHS							
Rushes	29	Duke Johnson at Virginia Tech (Oct 23, 2014)					
Yards Rushing	249	Duke Johnson at Virginia Tech (Oct 23, 2014)					
TD Rushes	2	Gus Edwards at Virginia Tech (Oct 23, 2014)					
		Duke Johnson vs North Carolina (Nov 01, 2014)					
Long Rush	90	Duke Johnson vs North Carolina (Nov 01, 2014)					
Pass attempts	45	Brad Kaaya vs Pittsburgh (Nov 29, 2014)					
Pass completions	28	Brad Kaaya at Nebraska (Sep 20, 2014)					
Yards Passing	359	Brad Kaaya at Nebraska (Sep 20, 2014)					
TD Passes	4	Brad Kaaya vs Arkansas State (Sep 13, 2014)					
Long Pass	79	Brad Kaaya vs Cincinnati (Oct 11, 2014)					
Receptions	7	Clive Walford at Nebraska (Sep 20, 2014)					
		Clive Walford at Virginia (Nov 22, 2014)					
Yards Receiving	201	Phillip Dorsett vs Arkansas State (Sep 13, 2014)					
TD Receptions	2	Phillip Dorsett vs FAMU (Sep 06, 2014)					
		Phillip Dorsett vs Arkansas State (Sep 13, 2014)					
		Phillip Dorsett vs Cincinnati (Oct 11, 2014)					
		Clive Walford vs North Carolina (Nov 01, 2014)					
Long Reception	79	Phillip Dorsett vs Cincinnati (Oct 11, 2014)					
Field Goals	3	Michael Badgley vs Pittsburgh (Nov 29, 2014)					
Long Field Goal	48	Michael Badgley vs Pittsburgh (Nov 29, 2014)					
Punts	8	Justin Vogel vs Duke (Sep 27, 2014)					
Punting Avg	50.4	Justin Vogel vs North Carolina (Nov 01, 2014)					
Long Punt	65	Justin Vogel vs Cincinnati (Oct 11, 2014)					
Punts inside 20	4	Justin Vogel vs Cincinnati (Oct 11, 2014)					
		Justin Vogel vs North Carolina (Nov 01, 2014)					
Long Punt Return	29	Stacy Coley vs FAMU (Sep 06, 2014)					
Long Kickoff Retu	rn 41	Stacy Coley vs Cincinnati (Oct 11, 2014)					
Tackles	15	Denzel Perryman at Virginia (Nov 22, 2014)					
Sacks	2.0	T. Armbrister vs FAMU (Sep 06, 2014)					
		Ufomba Kamalu vs Arkansas State (Sep 13, 2014)					
Tackles For Loss	3.0	Denzel Perryman at LOUISVILLE (Sep 01, 2014)					
Interceptions	1	Raphael Kirby vs Arkansas State (Sep 13, 2014)					
		Tracy Howard at Nebraska (Sep 20, 2014)					
		Ladarius Gunter vs Duke (Sep 27, 2014)					
		Denzel Perryman vs Duke (Sep 27, 2014)					
		Raphael Kirby vs Cincinnati (Oct 11, 2014)					
		Ladarius Gunter vs Cincinnati (Oct 11, 2014)					
		Tyriq McCord vs Cincinnati (Oct 11, 2014)					
		Deon Bush vs North Carolina (Nov 01, 2014)					
		Deon Bush vs Florida State (Nov 15, 2014)					
		Jamal Carter at Virginia (Nov 22, 2014)					

TEAM GAME HIC	SHS	<u></u>
Rushes	53	at Virginia Tech (Oct 23, 2014)
Yards Rushing	364	at Virginia Tech (Oct 23, 2014)
Yards Per Rush	9.6	vs Cincinnati (Oct 11, 2014)
TD Rushes	3	vs FAMU (Sep 06, 2014)
		vs Cincinnati (Oct 11, 2014)
		at Virginia Tech (Oct 23, 2014)
		vs North Carolina (Nov 01, 2014)
Pass attempts	45	vs Pittsburgh (Nov 29, 2014)
Pass completions	28	at Nebraska (Sep 20, 2014)
Yards Passing	359	at Nebraska (Sep 20, 2014)
Yards Per Pass	13.2	vs Arkansas State (Sep 13, 2014)
TD Passes	4	vs Arkansas State (Sep 13, 2014)
Total Plays	75	vs Duke (Sep 27, 2014)
Total Offense	621	vs Cincinnati (Oct 11, 2014)
Yards Per Play	10.4	vs Cincinnati (Oct 11, 2014)
Points	55	vs Cincinnati (Oct 11, 2014)
Sacks By	6	vs North Carolina (Nov 01, 2014)
First Downs	24	at Nebraska (Sep 20, 2014)
Penalties	13	vs Cincinnati (Oct 11, 2014)
Penalty Yards	155	vs Cincinnati (Oct 11, 2014)
Turnovers	3	at LOUISVILLE (Sep 01, 2014)
		vs FAMU (Sep 06, 2014)
		at Nebraska (Sep 20, 2014)
		vs Florida State (Nov 15, 2014)
Interceptions By	3	vs Cincinnati (Oct 11, 2014)
Punts	8	vs Duke (Sep 27, 2014)
Punting Avg	50.4	vs North Carolina (Nov 01, 2014)
Long Punt	65	vs Cincinnati (Oct 11, 2014)
Punts inside 20	4	vs Cincinnati (Oct 11, 2014)
		vs North Carolina (Nov 01, 2014)
Long Punt Return	29	vs FAMU (Sep 06, 2014)





PARTICIPATION													
lame	GP/GS	LOU	FAMU	ASU START	NEB Start	DU Start	GT Start	CIN Start	VT Start	NC Start	FS START	UVA Start	UP Start
4 T. Armbrister 4 Michael Badgley	12/12 10/-	START 	START 	XXX	XXX	XXX	XXX	XXX	XXX	XXX	XXX	XXX	XXX
3 Braxton Berrios	11/5	XXX	START	START	XXX	XXX	START	START	START		XXX	XXX	XXX
2 Tyre Brady	4/1		START	XXX		XXX					•••		XXX
i Joe Brown Artie Burns	4/- 12/11	START	START	START	XXX START	START	XXX	START	START	XXX START	START	XXX START	START
Deon Bush	11/10	START	START	START	START	START	START	START	START	START	START		XXX
) Ricky Carroll	1/-	XXX				•••			***	•••			
A Jamal Carter	12/2	XXX	XXX	XXX	XXX	XXX	XXX	XXX	XXX	XXX	XXX	START	START
l A. Chickillo l W. Chickillo	12/12 1/-	START	START	START 	START	START	START	START XXX	START 	START	START	START	START
A Stacy Coley	11/3	START	XXX		XXX	XXX	XXX	XXX	XXX	START	XXX	START	XXX
I A. Crawford	12/-	XXX	XXX	XXX	XXX	XXX	XXX	XXX	XXX	XXX	XXX	XXX	XXX
Dallas Crawford	12/5 5/-	START XXX	START	START	START XXX	START	XXX	XXX	XXX	XXX	XXX	XXX	XXX
O Gray Crow B Trevor Darling	8/4		XXX	XXX	۸۸۸		XXX		XXX	START	START	START	START
Hugo Delepenha	8/-		•••	XXX	XXX	XXX	XXX		XXX	XXX		XXX	XXX
A Standish Dobard	11/3	XXX	XXX	XXX	START	XXX	XXX		XXX	XXX	START	XXX	START
Phillip Dorsett Gus Edwards	12/12 11/-	START XXX	START XXX	START XXX	START XXX	START XXX	START XXX	START XXX	START XXX	START XXX	START	START XXX	START XXX
Corn Elder	12/1	XXX	XXX	XXX	XXX	XXX	START	XXX	XXX	XXX	XXX	XXX	XXX
Jon Feliciano	12/12	START	START	START	START	START	START	START	START	START	START	START	START
N. Fentress	12/7	XXX	XXX	XXX	XXX	XXX	START	START	START	START	START	START	START
Ereck Flowers Frank Gabriel	10/10 7/-	START XXX	START	START	START	START XXX	START		START XXX	XXX	START XXX	START XXX	START XXX
Taylor Gadbois	5/5	START	START	START	START	START							
' Alex Gall	6/-	XXX	XXX	XXX				XXX		XXX			XXX
Marques Gayot	7 -		XXX			XXX	XXX		XXX		XXX	XXX	XXX
A Matt Golden 3 Matt Goudis	2 - 4 -	XXX	XXX		•••			XXX	•••	XXX	•••	•••	•••
Jermaine Grace	12/-	XXX	XXX	XXX	XXX	XXX	XXX	XXX	XXX	XXX	XXX	XXX	XXX
? Trayone Gray	6/-	XXX	XXX	XXX				XXX			XXX		XXX
Ladarius Gunter	12/12	START	START	START	START	START	START	START	START	START	START	START	START
Trent Harris	11/1	XXX	XXX	XXX	XXX	XXX	XXX	XXX	XXX		XXX	XXX	START
Sean Harvey Jake Heaps	6 - 6 -		XXX	XXX	XXX	XXX	XXX	XXX	XXX	XXX	•••	•••	XXX
Chris Herndon	6/-		XXX	XXX				XXX		XXX	XXX		XXX
! Kiy Hester	2/-							XXX		XXX			
C. Heurtelou	12/11	START	START	START	START	START	XXX	START	START	START	START	START	START
Tracy Howard B Danny Isidora	12/1 11/11	XXX START	XXX START	XXX START	XXX START	XXX START	XXX START	XXX	XXX START	XXX START	START START	XXX START	XXX START
A D. Jackson	2/-						XXX			XXX			
2 Courtel Jenkins	11/-	XXX	XXX	XXX	XXX	XXX		XXX	XXX	XXX	XXX	XXX	XXX
R. Jenkins	- -												
Duke Johnson 3 D'Mauri Jones	12/12 8/-	START	START XXX	START XXX	START XXX	START XXX	START XXX	START	START	START	START XXX	START XXX	START XXX
Brad Kaaya	12/12	START	START	START	START	START	START	START	START	START	START	START	START
7 Ufomba Kamalu	12/1	XXX	XXX	XXX	XXX	XXX	START	XXX	XXX	XXX	XXX	XXX	XXX
Garrett Kidd	10/-		XXX	XXX	XXX	XXX	XXX	XXX	XXX		XXX	XXX	XXX
) Corey King 3 Raphael Kirby	5/- 12/12	START	START	START	START	XXX	XXX START	START	XXX	XXX	XXX	START	
Malcolm Lewis	11/7	START	XXX	START	START	START START	START	XXX	START START	START 	START XXX	XXX	START START
3 Nick Linder	9/3		XXX	XXX		XXX	START		START	START	XXX	XXX	XXX
' Ryan Mayes	4 -		XXX	XXX				XXX		XXX			
7 Tyriq McCord	12/11	START	START	START	START	START	START	START	START	START	START	START	XXX
3 KC McDermott 2 S. McDermott	4/- 12/12	START	XXX START	XXX START	XXX START	XXX START	START	START	START	START	START	START	START
? Earl Moore	1/-	XXX											
Anthony Moten	9/-		XXX		XXX	XXX		XXX	XXX	XXX	XXX	XXX	XXX
A. Muhammad	2 -							XXX		XXX			
l Anthony Naser 3 Jake O'Donnell	2 - 7 -	XXX	XXX	XXX	XXX			XXX	XXX	XXX			XXX
S Sunny Odogwu	8 -			XXX	XXX	XXX		XXX	XXX		XXX	XXX	XXX
B Darrion Owens	11/-		XXX	XXX	XXX	XXX	XXX	XXX	XXX	XXX	XXX	XXX	XXX
Denzel Perryman	12/12	START	START	START	START	START	START	START	START	START	START	START	START
Olsen Pierre Ronald Regula	12/12 6/-	START XXX	START XXX	START XXX	START XXX	START XXX	START XXX	START	START	START	START	START	START
Joseph Rodgers	2 -			XXX								XXX	
Malik Rosier	2 -							XXX		XXX			
3 Jon Semerene	2 -	***						XXX		XXX			
i D. Sicilian A Chad Thomas	2/- 10/-	XXX	XXX	XXX		XXX	XXX	XXX	XXX	XXX	XXX	XXX	XXX
3 Jordan Tolson	1/-		XXX										
Walter Tucker	10/1	XXX	XXX	XXX		START	XXX		XXX	XXX	XXX	XXX	XXX
3 Justin Vogel	12/-	XXX	XXX	XXX	XXX	XXX	XXX	XXX	XXX	XXX	XXX	XXX	XXX
Clive Walford	12/9	START	XXX	START	START	START	START	XXX	XXX	START	START	START	START
Herb Waters Hunter Wells	12/4 6/-	XXX	START XXX	XXX	XXX	XXX	XXX	XXX	START	START	XXX	START XXX	XXX
A Ryan Williams	2/-							XXX		XXX			
Michael Wyche	9/-	XXX	XXX			XXX		XXX	XXX	XXX	XXX	XXX	XXX
A Joe Yearby	11/-	XXX	XXX	XXX	XXX	XXX	XXX	XXX		XXX	XXX	XXX	XXX
1 Juwon Young	11/-	XXX	XXX	XXX	XXX	XXX	XXX	XXX	XXX		XXX	XXX	XXX



2014 SINGLE GAME CAREER-HIGHS

#1 ARTIE BURNS

Solo Tackles: 5 vs Wake Forest (Oct. 26, 2013) Asst. Tackles: 4 at Nebraska (Sept. 20, 2014) Total Tackles: 6 at Nebraska (Sept. 20, 2014) Sacks: 1.0 vs. North Carolina (Nov. 1, 2014) TFL: 1.0 (2X)(last) vs. North Carolina (Nov. 1, 2014) Fumble Recovery: N/A

Forced Fumble: 1 vs Louisville (Dec. 28, 2013) Interceptions: 1 at Pittsburgh (Nov. 29, 2013) PBU'S: 3 vs. Cincinnati (Oct. 11, 2014) Field Goal Block: 1 at UNC (Oct. 17, 2013)

#2 DEON BUSH

Solo Tackles: 6(4X)(last) vs. Cincinnati (Oct. 11, 2014) Asst. Tackles: 3 vs Duke (Sept. 27, 2014) Total Tackles: 7 (2X)(last) at Georgia Tech (Oct. 4, 2014)

Sacks: 1(4X)(last) vs. North Carolina (Nov. 1, 2014) TFL: 1(5X)(last) at Virginia Tech (Oct. 23, 2014) Fumble Recovery: 1 at Virginia Tech (Oct. 23, 2014) Forced Fumble: 2 vs Notre Dame (Oct. 6, 2012) Interceptions: 1(2X) vs. Florida State (Nov. 15, 2014) PBU'S: 1(5X)(last) vs Duke (Sept. 27, 2014)

#2 JOSEPH YEARBY

Carries: 22 vs. North Carolina (Nov. 1, 2014) Rushing Yards: 113 vs. Cincinnati (Oct. 11, 2014) Rushing Touchdowns: 1 vs. North Carolina (Nov. 1, 2014)

Long Rush: 62 vs. Cincinnati (Oct. 11, 2014) Receptions: 3 vs Duke (Sept. 27, 2014) Receiving Yards: 59 vs Duke (Sept. 27, 2014) Receiving Touchdowns: 1 vs Duke (Sept. 27, 2014)

#3 STACY COLEY

Receptions: 4 (2X) (last) vs. Pittsburgh (Nov. 29, 2014) Receiving Yards: 96 at USF (Sept. 28, 2014) Long Reception: 81 vs Virginia Tech (Nov. 9,2014) Receiving Touchdowns: 2 (2X) (Last)at Pittsburgh (Nov. 29,2013)

Rush TD: 73 at Pittsburgh (Nov. 29, 2013)
Punt Return Yards: at Duke (Nov. 16, 2013)
Long Return: 79 at Duke (Nov. 16, 2013)
Punt Return TD's: 1 at Duke (Nov. 16, 2013)
Kick Return Yards: 172 vs Louisville (Dec. 28,2013)
Long Return: 88 vs Savannah State (Sept. 21, 2013)
Kick Return TD's: 1 vs Savannah State (Sept. 21, 2013)

#3 TRACY HOWARD

Solo Tackles: 5 vs Virginia Tech (Nov. 9, 2013) Asst. Tackles: 2 (2X)(last) at Duke (Nov. 16, 2013) Total Tackles: 6 vs Virginia Tech (Nov. 9, 2013) Sacks: N/A

TFL: 0.5 (2X)(last) vs Georgia Tech (Oct. 5, 2013) Fumble Recovery: N/A

Forced Fumble: 1(2X) at Virginia Tech (Oct. 23, 2014) Interceptions: 2 at UNC (Oct. 17, 2013) PBU'S: 2 at Duke (Nov. 24, 2012)

#4 PHILLIP DORSETT

Receptions: 12 vs USF (Nov. 17, 2012) Receiving Yards: 201 vs Arkansas State (Sept. 13, 2014)

Long Reception: 79 vs. Cincinnati (Oct. 11, 2014) Receiving Touchdowns: 2 (3X)(Last) vs. Cincinnati (Oct. 11, 2014)

Punt Return Yards: 24 at Duke (Nov. 24, 2012) Long Return: 20 at Duke (Nov. 24, 2012) Punt Return TD's: N/A

Kick Return Yards: 90 vs North Carolina (Oct. 13, 2012) Long Kick Return: 37 at Boston College (Sept. 1, 2012) Kick Return TD'S: N/A

#5 JERMAINE GRACE

Solo Tackles: 5 (2X)(last) vs. Cincinnati (Oct. 11, 2014) Asst Tackles: 5 vs. North Carolina (Nov. 1, 2014) Total Tackles: 8 (2X)(last) vs. North Carolina (Nov. 1, 2014)

TFL: 1.5 vs FAMU (Sept. 6, 2014)

Sacks: 1.0 (3X)(last) vs. Florida State (Nov. 15, 2014)

Forced Fumbles: N/A

Fumble Recovery: 2 at Virginia Tech (Oct. 23, 2014)

Interceptions: N/A

PBU: 1 vs. North Carolina (Nov. 1, 2014)

#6 JAMAL CARTER

Solo Tackles: 2(5X)(last) vs. Pittsburgh (Nov. 29, 2014) Asst. Tackles: 4 vs Arkansas State (Sept. 13, 2014) Total Tackles: 6 vs Arkansas State (Sept. 13, 2014) Sacks: N/A

TFL: N/A

Fumble Recovery: N/A Forced Fumble: N/A Interceptions: N/A

PBU'S: 1(2X)(last) vs Arkansas State (Sept. 27, 2014)

#6 HERB WATERS

Receptions: 9 at Duke (Nov. 16, 2013) Receiving Yards: 130 vs USF (Nov 17, 2012) Long Reception: 87 vs USF (Nov. 17, 2012) Receiving Touchdowns: 2 at Duke (Nov. 16, 2013)

#7 GUS EDWARDS

Carries: 20 at Virginia Tech (Oct. 23, 2014) Rushing Yards: 115 at Virginia Tech (Oct. 23, 2014) Rushing Touchdowns: 3 vs Savannah State (Sept. 21,2014)

#8 DUKE JOHNSON

Carries: 30 vs Wake Forest (Oct. 26,2014)
Rushing Yards: 249 at Virginia Tech (Oct. 23, 2014)
Rushing Touchdowns: 3 at Duke (Nov. 24,2012)
Receptions: 5 (2X) at Virginia (Nov. 22, 2014)
Receiving Yards: 84 at Nebraska (Sept. 20, 2014)
Receiving Touchdowns: 1 (3X)(last) vs. North Carolina (Nov. 1, 2014)

Longest Kick Return: 95 (2X) (Last) vs Savannah State (Sep. 21, 2013)

Kick Return TDs: 1 TD (2X) (last) @ Virginia (Nov. 20,2012)

#9 MALCOLM LEWIS

Receptions: 5 at Nebraska (Sept. 20, 2014) Receiving Yards: 42 at Boston College (Sept. 1,2012) Long Reception: 25 at Duke (Nov. 16, 2013) Receiving Touchdowns: 1 (2X)(Last) (Sept. 20, 2014)

#9 CHAD THOMAS

Solo Tackles: 1 (2X) last vs FAMU (Sept. 6, 2014) Asst. Tackles: 3 vs. Cincinnati (Oct. 11, 2014) Total Tackles: 3 vs. Cincinnati (Oct. 11, 2014) TFL: N/A

Sacks: N/A Forced Fumbles: N/A Fumble Recovery: N/A

#15 BRAD KAAYA

Pass Attempts: 45 vs. Pittsburgh (Nov. 29, 2014)
Pass Completions: 28 at Nebraska (Sept. 20, 2014)
Passing Yards: 359 at Nebraska (Sept. 20, 2014)
Long Pass: 79 vs. Cincinnati (Oct. 18, 2014)
Passing Touchdowns: 4 vs Arkansas State (Sept. 13, 2014)

Carries: 4 at Virginia (Nov. 22, 2014)

Rush yards: N/A Long Run: N/A Rushing Touchdowns: N/A

#16 JUSTIN VOGEL

Punts: 8 vs Duke (Sept. 27, 2014)
Punting Yards: 347 vs Duke (Sept. 27, 2014)
Punting Average: 50.4 vs. North Carolina (Nov. 1, 2014)
Longest Punt: 65 vs. Cincinnati (Oct. 11, 2014)

#17 TYRIQ MCCORD

Solo Tackles: 4(3X)(last) at Georgia Tech (Oct. 4, 2014)
Asst. Tackles: 5 at Virginia (Nov. 22, 2014)
Total Tackles: 5 at Virginia (Nov. 22, 2014)
TFL: 2 vs Bethune Cookman (Sept. 15, 2012)
Sacks: 2 vs Bethune Cookman (Sept. 15, 2012)
Forced Fumbles: 1 (4X) (last) vs Arkansas State (Sept. 13, 2014)
Fumble Recovery: 1(2X) (last) vs Florida (Sept. 7, 2013)

Interceptions: 1(3X)(last) vs. Cincinnati (Oct. 11, 2014)

#18 MATT GOUDIS

Field Goal Attempts: 4 vs FAMU (Sept. 6, 2014) Field Goal Made: 3 at Duke (Nov. 16, 2013) Long: 49 vs Virginia Tech (Nov. 9, 2013) Kickoff Attempts: 4 vs Savannah State (Sept. 21, 2013)

Kickoff Yards: 257 vs Savannah State (Sep.t 21, 2013) Average per kick: 64.2

PAT Attempts: 11 vs Savannah State (Sept. 21, 2013) PAT Made: 11 vs Savannah State (Sept. 21, 2013)

#21 ANTONIO CRAWFORD

Solo Tackles: 7 at Pittsburgh (Nov. 29, 2013) Asst. Tackles: 2 vs UNC (Oct. 17, 2013) Total Tackles: 7 at Pittsburgh (Nov. 29, 2013) Sacks: N/A

TFL: 1 vs Duke (Sept. 27, 2014)
Fumble Recovery: 1 vs Duke (Sept. 27, 2014)
Forced Fumble: 1 vs FAMU (Sept. 6, 2014)
Interceptions: 1 vs Wake Forest (Oct. 26, 2013)
PBU'S: 2 vs. North Carolina (Nov. 1, 2014)

#24 MICHAEL BADGLEY

Field Goal Attempts: 3 vs. Florida State (Nov. 15, 2014)
Field Goal Made: 3 vs. Pittsburgh (Nov. 29, 2014)
Long: 48 vs. Pittsburgh (Nov. 29, 2014)
PAT Attempts: 7 vs. Cincinnati (Oct. 11, 2014)
PAT Made: 7 vs. Cincinnati (Oct. 11, 2014)
Kickoff Attempts: 7 vs. North Carolina (Nov. 1, 2014)
Kickoff Yards: 385 vs. North Carolina (Nov. 1, 2014)
Average per kick: 58 vs Duke (Sept. 27, 2014)

#25 DALLAS CRAWFORD

Solo Tackles: 3 (3X) (last) vs. Pittsburgh (Nov. 29,

Asst. Tackles: 4 at Louisville (Sept. 1, 2014) Total Tackles: 7 at Louisville (Sept. 1, 2014) Sacks: N/A



2014 SINGLE GAME CAREER-HIGHS

TFL: 0.5 at Virginia Tech (Oct. 23, 2014)

Fumble Recovery: N/A Forced Fumble: N/A

Interceptions: 1 vs Bethune Cookman (Sept. 15, 2012) PBU'S: 1 (2X)(last) vs. Pittsburgh (Nov. 29, 2014)

#28 NANTAMBU-AKIL FENTRESS

Solo Tackles: 7 at Virginia Tech (Oct. 23, 2014) Asst. Tackles: 4 vs. Pittsburgh (Nov. 29, 2014) Total Tackles: 9 at Virginia Tech (Oct. 23, 2014)

Sacks: N/A TFL: 1 vs. Cincinnati (Oct. 11, 2014)

Fumble Recovery: N/A Forced Fumble: N/A Interceptions: N/A

PBU'S: 1 vs Louisville (Dec. 28, 2013)

#29 CORN ELDER

Solo Tackles: 6 vs. Cincinnati (Oct. 11, 2014) Asst. Tackles: 4 at Nebraska (Sept. 20, 2014) Total Tackles: 7 (2X)(last) vs. North Carolina (Nov. 1,

Sacks: 1 vs. vs. North Carolina (Nov. 1, 2014) TFL: 1 (2X)(last) vs. North Carolina (Nov. 1, 2014) Fumble Recovery: 1(2X)(last) vs. Florida State (Nov. 15,

Forced Fumble: N/A Interceptions: N/A

PBU'S: 2 vs Duke (Sept. 27, 2014)

#33 TRENT HARRIS

Solo Tackles: 2(2X)(Last) vs Arkansas Stae (Sept. 13,

Asst. Tackles: 1(5X)(Last) at Virginia Tech (Oct. 23,

2014)

Total Tackles: 3(2X)(Last) vs Arkansas State (Sept. 13,

2014)

TFL: 1 vs FAMU (Sept. 6, 2014)

Sacks: N/A Forced Fumbles: N/A Fumble Recovery:N/A

#34 THURSTON ARMBRISTER

Solo Tackles: 5 (2X)(last) at Georgia Tech (Oct. 4,

Asst Tackles: 4(3X) (last) vs Arkansas State (Sept. 13, 2014)

Total Tackles: 9 vs Arkansas State (Sept. 13, 2014) TFL: 2 (2X)(last) vs FAMU (Sept. 6, 2014)

Sacks: 2 vs FAMU (Sept. 6, 2014)

Forced Fumbles: 1 (2X) (last) vs FAMU (Sept. 6, 2014) Fumble Recovery: 1 (2X)(last) at Louisville (Sept. 1,

2014)

Interceptions: N/A

PBU: 1 at Nebraska (Sept 20. 2014)

#37 LADARIUS GUNTER

Solo Tackles: 8 vs UNC (Oct. 13, 2012) Asst. Tackles: 2 (3X)(last) at Duke (Nov. 16, 2013) Total Tackles: 8 vs UNC (Oct. 13, 2012)

Sacks: N/A

TFL: 1(2X)(last) vs FSU (Nov. 2, 2013)

Fumble Recovery: 1(2X)(last) vs NC State (Sept. 29,

Forced Fumble: 1 vs Virginia Tech (Nov. 9, 2013) Interceptions: 1(6X)(last) vs. Cincinnati (Oct. 11, 2014)

PBU'S: 3 at Virginia (Nov. 10, 2012) Field Goal Block TD: 1 at UNC (Oct. 17, 2013)

#46 CLIVE WALFORD

Receptions: 7 (2X)(Last) at Virginia (Nov. 22, 2014) Receiving Yards: 135 vs USF (Nov. 17, 2012) Long Reception: 65 vs USF (Nov. 17, 2012) Receiving Touchdowns: 2 vs. North Carolina (Nov. 1, 2014)

#47 UFOMBA KAMALU

Solo Tackles: 5 at Georgia Tech (Oct. 4, 2014) Asst. Tackles: 3 at Nebraska (Sept. 20, 2014) Total Tackles: 6 at Georgia Tech (Oct. 4, 2014) TFL: 2 vs Arkansas State (Sept. 13, 2014) Sacks: 2 vs Arkansas State (Sept. 13, 2014)

Forced Fumbles: N/A Fumble Recovery: N/A

#52 DENZEL PERRYMAN

Solo Tackles: 13 at Virginia (Nov. 22, 2014) Asst Tackles: 9 at Duke (Nov. 11, 2013)

Total Tackles: 15(2X)(Last)at Virginia (Nov. 22, 2014) TFL: 3(4X)(Last) at Louisville (Sept. 1, 2014) Sacks: 1.5 vs Virginia Tech (Nov. 9, 2013) Forced Fumbles: 1(6X)(last) at Virginia Tech (Oct. 23,

2014) Fumble Recovery: N/A

Interceptions: 1(2X)(last) vs Duke (Sept. 27, 2014)

PBU: 2 vs FAU (Aug. 30, 2013)

#56 RAPHAEL KIRBY

Solo Tackles: 5 at Louisville (Sept. 1, 2014) Asst Tackles: 4 vs Notre Dame (Oct. 6, 2013) Total Tackles: 7 at Nebraska (Sept. 20, 2014) TFL: 2.5 at USF (Sept. 28,2013) Sacks: 1 at USF (Sept. 28, 2013)

Forced Fumbles: 1 vs. Pittsburgh (Nov. 29, 2014)

Fumble Recovery: N/A

Interceptions: 1 (2X) vs. Cincinnati (Oct. 11, 2014) PBU: 1(2X)(last) vs. Florida State (Nov. 15, 2014)

#58 DARRION OWENS

Solo Tackles: 4 at Nebraska (Sept. 20, 2014) Asst Tackles: 3 at Nebraska (Sept. 20, 2014) Total Tackles: 7 at Nebraska (Sept. 20, 2014)

TFL: N/A Sacks: N/A Forced Fumbles: N/A Fumble Recovery: N/A Interceptions: N/A PBU: N/A

#71 ANTHONY CHICKILLO

Solo Tackles: 7 at Georgia Tech (Sept. 22, 2012) Asst. Tackles: 5 (4X) (last) vs. Pittsburgh (Nov. 29, 2014)

Total Tackles: 8 (3X)(last) vs. Pittsburgh (Nov. 29, 2014)

TFL: 3 at Virginia (Nov. 10, 2012) Sacks: 2 at Virginia (Nov. 10, 2012)

Forced Fumbles: 1(2X) last at Louisville (Sept. 1, 2014) Fumble Recovery: 1(5X) (Last) at Nebraska (Sept. 20,

Field Goal Block: 1 vs USF (Nov. 17, 2012)

#83 BRAXTON BERRIOS

Receptions: 6 vs FAMU (Sept. 6, 2014) Receiving Yards: 63 vs FAMU(Sept. 6, 2014)

Long Reception: 33 VS Arkansas State (Sept. 13, 2014)

Receiving Touchdowns: 1 (2X)(Last) vs Nebraska (Sept. 20,2014)

Punt Return Yards: 21 vs FAMU (Sept. 6.2014) Long Return: 14 vs FAMU (Sept. 6,2014)

Punt Return TD'S: N/A

#91 OLSEN PIERRE

Solo Tackles: 8 at Georgia Tech (Oct. 4, 2014) Asst. Tackles: 4 at Duke (Sept. 24, 2012) Total Tackles: 10 (2X) at Georgia Tech (Oct. 4, 2014) TFL: 1 (5X) (last) at Louisville (Sept. 1, 2014) Sacks: 1 (2X) (last) vs FAU (Aug. 30, 2014) Forced Fumbles: 1 (2X) (last) at Duke (Nov. 24, 2012) Fumble Recovery: 1 vs Arkansas State (Sept. 13, 2014) Field Goal Block: 1 vs Virginia (Nov. 23, 2014)

#92 COURTEL JENKINS

Solo Tackles: 2 (2X)(last) vs. North Carolina (Nov. 1, 2014)

Asst. Tackles: 3 at Louisville (Sept. 1, 2014) Total Tackles: 4 (2x) Last vs Arkansas State (Sept. 13,

2014) TFL: N/A Sacks: N/A Forced Fumbles: N/A Fumble Recovery: N/A

#93 CALVIN HUERTELOU

Solo Tackles: 2 vs FAMU (Sept. 6, 2014) Asst. Tackles: 5 vs. Pittsburgh (Nov. 29, 2014) Total Tackles: 6 vs. Pittsburgh (Nov. 29, 2014) TFL: N/A

Sacks: N/A Forced Fumbles: N/A

Fumble Recovery: 1 vs. Florida State (Nov. 15, 2014)



MIAMI IN THE ACC STATS

As of Dec. 13

Team

Top 3 in BOLD	
Category	Rank/Value
Scoring Offense	8th/29.9
Scoring Defense	T-8th/24.3
Total Offense	4th/431.0
Total Defense	4th/328.4
Rushing Offense	6th/179.9
Rushing Defense	6th/144.3
Passing Offense	4th/251.1
Passing Defense	2nd/184.1
Pass Efficiency	2nd/145.7
Pass Defense Efficiency	5th/113.5
Kickoff Returns	8th/20.4
Punt Return Average	10th/6.6
Interceptions	7th/251.1
Punting	2nd/43.7
Kickoff Coverage	14th/36.8
Field Goals	6th/.762
PAT Kicking	13th/.907
Sacks By	10th/25
Sacks Against	5th/19
First Downs	11th/237
Opponent First Downs	8th/234
3rd-Down Conversions	12th/36.2
Opponent 3rd-Down Conversions	8th/39.8
4th Down Conversions	3rd/61.9
Opponent 4th Down Conversions	T-7th/52.4
Penalties	14th/65.6
Opponent Penalties	7th/48.8
Time of Possession	8th/29:20
Turnover Margin	T-7th/0.08
Redzone Offense	12th/77.3
Redzone Defense	T-7th/82.9

Individual

1 ob 3 iu Rafa	
Category - Player	Rank/Value
Rushing · Duke Johnson	2nd/126.7
Passing YPG - Brad Kaaya	3rd/246.8
Passing Efficiency - Brad Kaaya	1st/148.2
Receiving YPG - Phillip Dorsett	6th/68.8
Receiving YPG - Clive Walford	10th/56.3
Total Offense - Brad Kaaya	5th/236.5
Scoring - Michael Badgley	9th/6.9
Scoring - Duke Johnson	10th/6.5
Scoring TDs - Duke Johnson	T2nd/6.5
Scoring (Kick) - Michael Badgley	8th/6.9
Punt Return Avg - Stacy Coley	5th/7.0
Kick Return Avg Stacy Coley	6th/22.5
All Purpose - Duke Johnson	1st/157.5
Punting - Justin Vogel	2nd/43.7
Field Goals - Michael Badgley	8th/1.20
Tackles - Denzel Perryman	9th/8.5
Fumbles Forced - Deon Bush	1st/0.50
Fumbles Forced - Denzel Perryman	T6th/0.17
Fumbles Recovered - Jermaine Grace	T-6th/0.17

MIAMI IN THE NCAA STATS (TEAM) - Top 10 in BOLD (As of Dec. 13)

INITAINITIN THE INCAA STATS	(IEAIVI) - TOP TUIN BU	ILD (AS OT DEC. 13)
Category	Rank/Value	National Leader/Value
3rd Down Conversion Pct (125 ranked)	97/.362	Georgia Tech/.570
3rd Down Conversion Pct Defense (125 ranked)	56/.392	Virginia Tech/.273
4th Down Conversion Pct (125 ranked)	22/.619	Two teams tied/.857
4th Down Conversion Pct Defense (125 ranked)	65/.524	Penn State/.188
Blocked Kicks (59 ranked)	66/1	Four teams tied/6
Blocked Kicks Allowed (124 ranked)	93/3	31 teams tied/0
Completion Percentage (125 ranked)	66/.581	Two teams tied/.701
Fewest Penalties (125 ranked)	104/88	Navy/28
Fewest Penalties Per Game (125 ranked)	105/7.33	Navy/2.33
Fewest Penalty Yards (125 ranked)	103/787	Navy/277
Fewest Penalty Yards Per Game (125 ranked)	106/65.58	Navy/23.08
First Downs Defense (125 ranked)	41/233	Clemson/168
First Downs Offense (125 ranked)	86/237	Baylor/366
Fumbles Lost (125 ranked)	88/11	Three teams tied/3
Fumbles Recovered (121 ranked)	14/13	Two teams tied/19
Kickoff Return Defense (125 ranked)	115/24.53	UConn/15.49
Kickoff Returns (125 ranked)	75/20.39	UAB/28.15
Net Punting (125 ranked)	10/41.18	Idaho/43.45
Passes Had Intercepted (125 ranked)	58/11	Two teams tied/2
Passes Intercepted (121 ranked)	76/10	Two teams tied/25
Passing Offense (125 ranked)	45/251.1	Washington State/477.7
Passing Yards Allowed (125 ranked)	9/184.1	San Jose State/117.8
Passing Yards per Completion (125 ranked)	15/14.49	Georgia Tech/17.75
Punt Return Defense (125 ranked)	53/6.93	TCU/-1.00
Punt Returns (125 ranked)	87/6.59	Stanford/18.29
Red Zone Defense (120 ranked)	48/.833	Mississippi State/.600
Red Zone Offense (125 ranked)	99/.767	Memphis/.943
Rushing Defense (125 ranked)	38/143.5	Penn State/84.8
Rushing Offense (125 ranked)	48/179.9	Navy/345.1
Sacks Allowed (125 ranked)	28/1.58	Oklahoma/0.67
Scoring Defense (125 ranked)	44/24.3	Ole Miss/13.8
Scoring Offense (125 ranked)	58/29.9	Baylor/48.8
Tackles for Loss Allowed (125 ranked)	9/4.33	Duke/3.33
Team Passing Efficiency (125 ranked)	24/145.70	Oregon/185.34
Team Passing Efficiency Defense (125 ranked)	26/113.54	LSU/98.70
Team Sacks (125 ranked)	65/2.08	Utah/4.33
Team Tackles for Loss (125 ranked)	109/4.6	Clemson/10.2
Time of Possession (125 ranked)	83/29:07	Michigan State/35:14
Total Defense (125 ranked)	14/327.6	Clemson/259.6
Total Offense (125 ranked)	45/431.0	Baylor/581.3
Turnover Margin (125 ranked)	55/0.08	Michigan State/1.67
Turnovers Gained (120 ranked)	34/23	Louisiana Tech/40
Turnovers Lost (124 ranked)	79/22	Oregon/8
Winning Percentage (119 ranked)	65/.500	Florida State/1.000

MIAMI IN THE NCAA STATS (INDIVIDUAL) - Top 50 only (top 10 in BOLD)

IVITAIVIT IN THE INCAA STATS (II	NDIVIDUAL) -	Top 50 only (top TO in BULD)
Category - Individual	Rank/Value	National Leader- School/Value
All-Purpose - Duke Johnson	7/157.50	Melvin Gordon - Wisconsin/191.31
Combined kick returns - Stacy Coley	42/646	JJ Nelson - UAB/1,120
Field goal percentage - Michael Badgley	29/.800	Brad Craddock - Maryland/.947
Field goals per game - Michael Badgley	50/1.20	Josh Lambert - West Virginia/2.25
Forced fumbles - Deon Bush	4/0.45	Nigel Harris - USF/0.55
Forced fumbles - Denzel Perryman	29/0.25	
Fumbles recovered - Anthony Chickillo	T-41/41	Seven players tied/4
Fumbles recovered - Jermaine Grace	T-41/41	
Fumbles recovered - Corn Elder	T-41/41	
Passing efficiency - Brad Kaaya	19/148.2	Marcus Mariota - Oregon/186.3
Passing touchdowns - Brad Kaaya	19/25	Brandon Doughty - WKU/44
Passing yards - Brad Kaaya	32/2,962	Brandon Doughty - WKU/4,344
Passing yards per game - Brad Kaaya	32/246.8	Connor Halliday - Washington St./430.3
Passing yards per completion - Brad Kaaya	9/14.66	Connor Cook - Michigan St./15.43
Points responsible for - Brad Kaaya	37/156	Marcus Mariota - Oregon/318
Points responsible for per game - Brad Kaaya	38/13.3	Marcus Mariota - Oregon/24.5
Punt returns - Stacy Coley	47/7.0	Tyler Lockett - Kansas St./19.0
Punting - Justin Vogel	22/43.7	Austin Rehkow - Idaho/47.8
Receiving TDs - Phillip Dorsett	19/9	Rashard Higgins - Colorado St./17
Receiving TDs - Clive Walford	46/7	
Rushing yards per carry - Duke Johnson	7/6.97	Devon Johnson - Marshall/8.57
Rushing yards - Duke Johnson	12/1,520	Melvin Gordon - Wisconsin/2,336
Rushing yards per game - Duke Johnson	14/126.7	Melvin Gordon - Wisconsin/179.7
Solo tackles - Denzel Perryman	16/6.1	Eric Kendricks - UCLA/8.0
Yards per attempt - Brad Kaaya	14/8.59	Marcus Mariota, Oregon/10.17
Yards per reception - Phillip Dorsett	1/26.65	Phillip Dorsett, Miami/26.65





2014 DEPTH CHART

VIDE RECIEVER		END	
Phillip Dorsett	5-10, 187 - SR	71 Anthony Chickillo	6-4, 282 - S
Malcolm Lewis	6-0, 189- R-FR	9 Chad Thomas OR	6-5, 265 - F
EFT TACKLE		47 Ufomba Kamalu	6-6, 295 - J
4 Ereck Flowers	6-6, 324 - JR	TAOKIE	
O Jonathan Feliciano	6-5, 316, SR	TACKLE 93 Calvin Heurtelou OR	6-3, 315- J
EFT GUARD		92 Courtel Jenkins OR	6-1, 315 - J 6-3, 332-J
O Jonathan Feliciano	6-5, 316, SR	11 Michael Wyche	6-3, 332-3
8 Nick Linder	6-3, 293 - FR	TACKLE	
ENTER		91 Olsen Pierre	6-5, 300- S
2 Shane McDermott	6-4, 300- R-SR	47 Ufomba Kamalu OR	6-6, 295 - J
8 Nick Linder	6-3, 293 - FR	95 Anthony Moten	6-4, 295 - F
IIGHT GUARD	0.4.040. 0.00	END	
3 Daniel Isidora	6-4, 318 - R-SO	17 Tyriq McCord	6-3, 248- J
4 Hunter Wells	6-6, 312- R-SO	33 Trent Harris	6-2, 238- F
IGHT TACKLE		OLB	
3 Trevor Darling	6-5, 310 - FR	34 Thurston Armbrister	6-3, 241 - S
66 Sunny Odogwu	6-8, 312 - R-FR	58 Darrion Owens	6-3, 235 - F
IGHT ENDS		MLB	
Standish Dobard	6-4, 255 - SO	52 Denzel Perryman	6-0, 241- S
3 Christopher Herndon IV	6-4, 245 - FR	51 Juwon Young	6-2, 240- F
ULLBACK			
4 Walter Tucker	6-0, 226- SO	OLB	
3 Christopher Herndon	6-2, 252- FR	56 Raphael Kirby	6-1, 238- J
UARTERBACK		5 Jermaine Grace	6-1, 212- S
5 Brad Kaaya	6-4, 209 - FR	CORNER	
6 Jake Heaps	6-1, 208 - GR	1 Artie Burns	6-0, 196- S
1 Ryan Williams	6-5, 222 - R-SR	3 Tracy Howard	5-11, 188- J
UNNING BACK		SAFETY	
Duke Johnson	5-9, 206- JR	2 Deon Bush	6-1, 198 - J
Gus Edwards OR	6-2, 230- SO	6 Jamal Carter	6-1, 209- S
Joe Yearby	5-9, 192 - FR		2 1, 220 2
SLOT		SAFETY	E 0, 200, 0
Malcolm Lewis	6-0, 189- R-FR	28 Nantambu-Akil Fentress 25 Dallas Crawford	5-9, 200 - S
3 Braxton Berrios	5-9, 183 - FR	25 Dalias Crawford	5-10, 196- R-J
VIDE RECEIVER		CORNER	
Herb Waters	6-2, 195 - SO	37 Ladarius Gunter	6-2, 197- S
Stacy Coley	6-3, 185 - SO	29 Corn Elder	5-10, 188- S
		21 Antonio Crawford	5-11, 191- J

PUNTER 16 Justin Vogel 27 Ricky Carroll	6-4, 208 - SO 6-3, 198- R-SR	SHORT SNAPPER 55 Frank Gabriel 68 Nick Linder	6-3, 215- JR 6-3, 293 - FR
FG'S 24 Michael Badgley 18 Matt Goudis	5-10, 180 - FR 6-0, 170 - JR	PUNT RETURNS 3 Stacy Coley 4 Phillip Dorsett	6-3, 185 - SO 5-10, 187 - SR
KICKOFFS 16 Justin Vogel 24 Michael Badgley	6-4, 208 - SO 5-10, 180 - FR	KICKOFF RETURNS 3 Stacy Coley 4 Phillip Dorsett	6-3, 185 - SO 5-10, 187 - SR
HOLDER 25 Dallas Crawford 16 Justin Vogel	5-10, 196- R-JR 6-4, 208 - SO		
LONG SNAPPER 55 Frank Gabriel 25 Dallas Crawford	6-3, 215- JR 5-10, 196- R-JR		





2014 ROSTER

20											
ALPI	HABETICAL ROSTER		NI	JMERICAL ROS	TER						
NO		POS				шт	WT	CL EVD	HOMETOWN / INCH COHOO! (DDEVIOUS COHOO!)		
47	Raphael Akpejiori	TE	NO 1	NAME Artie Burns	POS DB	HT 6-0	WT 196	CLEXP So.	HOMETOWN / HIGH SCHOOL (PREVIOUS SCHOOL)		
45	Collin Alford	RB	1 2	Deon Bush	DB	6-1	198	Jr.	Miami, Fla. (Miami Northwestern HS) Miami, Fla. (Columbus HS)		
34	Thurston Armbrister	LB	2	Joseph Yearby	RB	5-9	192	Fr.	Miami, Fla. (Miami Central HS)		
77	Adam Arnaout	OL V	3	Stacy Coley	WR	6-1	185	So.	Pompano Beach, Fla. (Northeast HS)		
48	Josh Bacon Michael Badgley	K K/P	3	Tracy Howard	DB	5-11	188	Jr.	Miramar, Fla. (Miramar HS)		
83	Braxton Berrios	WR	4	Phillip Dorsett	WR	5-10	195	Sr.	Ft. Lauderdale, Fla. (St. Thomas Aquinas HS)		
82		WR	5	Standish Dobard	TE	6-4	255	So.	New Orleans, La. (Edna Karr HS)		
55	, ,	DT	5	Jermaine Grace	LB	6-1	212	So.	Miami Gardens, Fla. (Miramar HS)		
1	Artie Burns	DB	6	Jamal Carter	S	6-1	213	So.	Homestead, Fla. (Miami Southridge HS)		
2		DB	6	Herb Waters	WR	6-2	198	Jr.	Homestead, Fla. (Homestead HS)		
27	Ricky Carroll	P	7	Gus Edwards	RB	6-2	230	So.	Staten Island, N.Y. (Tottenville HS)		
6	Jamal Carter	S	8	Duke Johnson	RB	5-9	206	Jr.	Miami, Fla. (Miami Norland HS)		
30	Quincy Casimir	S	9 9	Malcolm Lewis Chad Thomas	WR DE	6-0 6-5	189 265	RSo. Fr.	Miramar, Fla. (Miramar HS) Miami, Fla. (Booker T. Washington HS)		
71	Anthony Chickillo	DL	11	Ryan Williams	QB	6-6	222	Sr.	Pembroke Pines, Fla. (Memphis) (Miramar HS)		
41	Wyatt Chickillo	DB	11	Michael Wyche	DT	6-4	335	Jr.	Chesapeake, Va. (East L.A. College) (Oscar Smith HS)		
40	Grant Coffman	P/K	12	Malik Rosier	QB	6-1	208	Fr.	Mobile, Ala. (Faith Academy)		
3	Stacy Coley	WR	13	Gray Crow	QB	6-3	235	So.	Clearwater, Fla. (Countryside HS)		
97	JC Contorakes	K/P	13	Marques Gayot	S	6-1	205	Fr.	Lake Worth, Fla. (Park Vista Community HS)		
21	Antonio Crawford Dallas Crawford	DB	15	Brad Kaaya	QΒ	6-4	209	Fr.	West Hills, Calif. (Chaminade College Prep)		
25		DB QB	16	Jake Heaps	QΒ	6-1	208	Sr.	Sammamish, Wash. (Skyline HS)		
13 73	Gray Crow Trevor Darling		16	Justin Vogel	P	6-4	210	So.	Tampa, Fla. (Florida) (Berkeley Prep)		
48	Hugo Delapenha Jr.	OL DB	17	Isaac Hoza	QΒ	6-3	190	RFr.	Ft. Lauderdale, Fla. (Calvary Christian Academy)		
5	Standish Dobard	TE	17	D'Mauri Jones	WR	6-4	196	So.	Leesburg, Fla. (Leesburg HS)		
4	Phillip Dorsett	WR	17	Tyriq McCord	LB	6-3	248	Jr.	Tampa, Fla. (Jefferson HS)		
7	Gus Edwards	RB	18	Matt Goudis	K	6-0	170	Jr.	West Hills, Calif. (Chaminade College Prep)		
29	Corn Elder	DB	18	Michael Welch	QB	6-3	215	RFr.	Winnetka, III. (New Trier HS)		
70	Jon Feliciano	OL	20 21	Ray Lewis III Antonio Crawford	DB DB	5-9 5-11	188 191	RFr.	Longwood, Fla. (Lake Mary Prep)		
28	Nantambu-Akil	DB	21	Josh Johnson	DB	5-11 5-5	168	Jr. RFr.	Tampa, Fla. (H.B. Plant) Jacksonville, Fla. (The Bolles School)		
	Fentress		23	Christopher Herndon IV	TE	6-4	245	Fr.	Norcross, Ga. (Norcross HS)		
74	Ereck Flowers	OL	23	Terry McCray	LB	6-3	227	Fr.	Pompano Beach, Fla. (Blanche Ely HS)		
55	Frank Gabriel	LS	24	Michael Badgley	K/P	5-10	180	Fr.	Summit, N.J. (Fork Union Military Academy) (Summit Senior HS)		
76	•	OL	25	Dallas Crawford	DB	5-10	196	Jr.	Fort Myers, Fla. (South Fort Myers HS)		
67	Alex Gall	OL	26	Rayshawn Jenkins	DB	6-1	202	Jr.	St. Petersburg, Fla. (Admiral Farragut Academy)		
13	Marques Gayot	S	27	Ricky Carroll	Р	6-3	198	RSr.	Mission Viejo, Calif. (Orange Coast College)		
79	Justin Goldberg	OL.	27	Ryan Mayes	DB	6-1	197	Fr.	Miami, Fla. (Miami Northwestern HS)		
84	•	WR	28	Nantambu-Akil Fentress	DB	5-9	200	Sr.	Nashville, Tenn. (The Ensworth School)		
40	Matt Golden	FB	29	Corn Elder	DB	5-10	188	So.	Nashville, Tenn. (The Ensworth School)		
53 18	Jared Goldenberg Matt Goudis	LB K	30	Quincy Casimir	S	6-0	195	Sr.	Miami, Fla. (Fairmont State) (Miami Norland HS)		
5	Jermaine Grace	LB	32	Trayone Gray	RB/WR	6-2	215	Fr.	Miami, Fla. (Carol City High School)		
		RB/WR	33 34	Trent Harris	DE	6-2	238	Fr.	Winter Park, Fla. (Winter Park HS)		
69	Tyler Grimsley	OL		Thurston Armbrister	LB	6-3	241	Sr.	Hollywood, Fla. (Hollywood Hills HS) Carmel, Ind. (Carmel HS)		
37	Ladarius Gunter	DB	35 36	Austin Pfenninger Teddy Stavetski	WR LB	5-8 6-4	165 208	Fr. Fr.	Haddonfield, N.J. (Haddonfield HS)		
99	Jelani Hamilton	DL	37	Ladarius Gunter	DB	6-2	198	Sr.	Montgomery, Ala. (Jefferson Davis)		
33	Trent Harris	DE	38	Joseph Rogers	WR	6-2	238	Jr.	Miami, Fla. (Miami Sunset HS)		
75	Sean Harvey	OL	38	Jordan Tolson	DB	6-1	200	Sr.	Inglewood, Calif. (Harvard-Westlake School)		
16	Jake Heaps	QB	39	Ronald Regula	FB	6-2	240	Sr.	Miami, Fla. (Palmetto)		
23	Christopher Herndon I	VTE	39	Chuck Sullivan	LB	5-11	223	Fr.	Cupertino, Calif. (De Anza College)		
93	Calvin Heurtelou	DL	40	Grant Coffman	P/K	5-8	182	RFr.	Dublin, Ohio (Dublin Coffman HS)		
3	Tracy Howard	DB	40	Matt Golden	FB	5-11	220	Fr.	Colts Neck, N.J. (Red Bank Catholic HS)		
17	Isaac Hoza	QΒ	41	Wyatt Chickillo	DB	6-0	224	RFr.	Miami, Fla. (Miami Palmetto HS)		
63	Danny Isidora	OL .	43	Tyler Odems	FB	6-0	240	So.	Manassas, Va. (Dean JC) (Osbourn Park HS)		
44	Demetrius Jackson	DE	44	Demetrius Jackson	DE	6-5	240	Fr.	Miami, Fla. (Booker T. Washington HS)		
65	•	OL DI	44	Walter Tucker	RB	6-0	226	So.	Plantation, Fla. (American Heritage HS)		
92		DL	45	Collin Alford	RB	5-9	200		Miami, Fla.		
26	Rayshawn Jenkins Duke Johnson	DB	46	Clive Walford	TE TE	6-4	258	Sr.	Belle Glade, Fla. (Glades Central HS)		
21	Josh Johnson	RB DB	47 47	Raphael Akpejiori Ufomba Kamalu	DL	6-9 6-6	248 295	Gr. RJr.	Lagos, Nigeria (Sunrise Christian Academy) Fayetteville, Ga. (Butler CC) (Starr's Mill HS)		
17		WR	48	Josh Bacon	K	5-11	185	RFr.	Melville, N.Y. (St. Anthony's HS)		
15	Brad Kaaya	QB	48	Hugo Delapenha Jr.	DB	5-11	193	RSr.	Cape Coral, Fla. (Bishop Verot HS)		
47	Ufomba Kamalu	DL	51	Juwon Young	LB	6-2	226	Fr.	Albany, Ga. (Albany HS)		
87	Garrett Kidd	WR	52	Kc McDermott	OL	6-6	305	Fr.	Wellington, Fla. (Palm Beach Central HS)		
90	Corey King	DL	52	Denzel Perryman	LB	6-0	242	Sr.	Coral Gables, Fla. (Coral Gables HS)		
56	Raphael Kirby	LB	53	Jared Goldenberg	LB	6-0	221	RFr.	Ramsey, N.J. (Don Bosco HS)		
54	Hunter Knighton	OL	54	Hunter Knighton	OL	6-6	312	RFr.	Pottstown, Pa. (The Hun School of Princeton)		
81	Darrell Langham	WR	55	Joe Brown	DT	6-4	318	Fr.	Paramount, Calif. (Paramount HS)		
			55	Frank Gabriel	LS	6-3	215	Jr.	Monmouth Beach, N.J. (Red Bank Catholic HS)		
			56	Raphael Kirby	LB	6-1	238	Jr.	Stone Mountain, Ga. (Stephenson HS)		

2014 ROSTER

NU	NUMERICAL ROSTER									
NO	NAME	POS	HT	WT	CLEXP	HOMETOWN / HIGH SCHOOL (PREVIOUS SCHOOL)				
57	Mike Smith	DE	6-1	225	Fr.	Miami, Fla. (Miami Northwestern HS)				
58	Darrion Owens	LB	6-3	235	Fr.	Orange Park, Fla. (Oakleaf HS)				
59	Michael McGinnis	LB	6-2	225	Fr.	Allentown, N.J. (East Coast Prep) (Allentown HS)				
62	Shane McDermott	OL	6-4	300	Sr.	Lake Worth, Fla. (Palm Beach Central HS)				
63	Danny Isidora	OL	6-4	318	So.	Weston, Fla. (Cypress Bay HS)				
64	Hunter Wells	OL	6-6	312	Jr.	Canton, III. (Canton HS)				
65	Sterling Jackson	OL	6-2	280	Fr.	Oviedo, Fla. (Hagerty HS)				
66	Sunny Odogwu	OL	6-8	312	RFr.	Ezeagu, Nigeria (Hargrave Military Academy)				
67	Alex Gall	OL	6-5	305	So.	Mason, Ohio (Archbishop Moeller HS)				
68	Nick Linder	OL	6-3	290	Fr.	Ft. Lauderdale, Fla. (St. Thomas Aquinas HS)				
69	Tyler Grimsley	OL	6-3	285	Fr.	Green Cove Springs, Fla. (Clay HS)				
70	Jon Feliciano	OL	6-5	316	Sr.	Davie, Fla. (Western HS)				
71	Anthony Chickillo	DL	6-4	282	Sr.	Tampa, Fla. (Alonso HS)				
72	Earl Moore	DL	6-1	304	Jr.	Tampa, Fla. (Hillsborough HS)				
73	Trevor Darling	OL	6-5	310	Fr.	Miami, Fla. (Miami Central HS)				
74	Ereck Flowers	OL	6-6	324	Jr.	Miami, Fla. (Miami Norland HS)				
75	Sean Harvey	OL	6-4	293	Sr.	Largo, Fla. (UCF) (Indian Rocks HS)				
76	Taylor Gadbois	OL	6-8	316	So.	Dallas, Ga. (East Paulding HS)				
77	Adam Arnaout	OL	6-0	275	Fr.	Westlake Village, Calif. (Westlake HS)				
79	Justin Goldberg	OL	6-2	310	Fr.	Weston, Fla. (Cypress Bay HS)				
80	Rashawn Scott	WR	6-2	203	Sr.	Melbourne, Fla. (Melbourne Central HS)				
81	Darrell Langham	WR	6-4	220	Fr.	Lantana, Fla. (Santaluces HS)				
82	Tyre Brady	WR	6-3	200	Fr.	Homestead, Fla. (South Dade HS)				
83	Braxton Berrios	WR	5-9	183	Fr.	Raleigh, N.C. (Leesville Road HS)				
84	Greg Golden	WR	6-3	195	RFr.	Red Bank, N.J. (Red Bank Catholic HS)				
85	Michael Tashman	TE	6-2	220	Unk	Los Angeles, Calif. (Windward High School)				
86	David Njoku	WR	6-4	230	Fr.	Cedar Grove, N.J. (Cedar Grove HS)				
87	Garrett Kidd	WR	6-2	190	Jr.	Midland, Mich. (Herbert Henry Dow HS)				
88	Jake O'Donnell	TE	6-7	258	So.	Doylestown, Pa. (Central Bucks East HS)				
90	Corey King	DL	6-1	295	Jr.	Boca Raton, Fla. (West Boca Raton HS)				
91	Olsen Pierre	DL	6-5	300	Sr.	Rahway, N.J. (Fork Union Military Academy) (Rahway HS)				
92	Courtel Jenkins	DL	6-1	315	Fr.	Wayne, N.J. (DePaul Catholic HS)				
93	Calvin Heurtelou	DL	6-3	315	Jr.	Spring Valley, N.Y. (Scottsdale CC) (Spring Valley HS)				
94	Anthony Naser	DE	6-4	260	RJr.	San Francisco, Calif. (City College of San Francisco) (Torrey Pines HS)				
95	Anthony Moten	DL	6-4	295	Fr.	Ft. Lauderdale, Fla. (St. Thomas Aquinas HS)				
97	JC Contorakes	K/P	6-1	185	Fr.	Miami, Fla. (Palmetto Senior HS)				
99	Jelani Hamilton	DL	6-5	290	Jr.	Fort Lauderdale, Fla. (St. Thomas Aquinas HS)				

ALPHABETICAL ROSTER							
NO	NAME	POS					
9	Malcolm Lewis	WR					
20	Ray Lewis III	DB					
68	Nick Linder	OL					
27	Ryan Mayes	DB					
17	Tyriq McCord	LB					
23	Terry McCray	LB					
52	Kc McDermott	0L					
62	Shane McDermott	OL					
59	Michael McGinnis	LB					
72	Earl Moore	DL					
95	Anthony Moten	DL					
94	Anthony Naser	DE					
86	David Njoku	WR					
88	Jake O'Donnell	TE					
43	Tyler Odems	FB					
66	Sunny Odogwu	0L					
58	Darrion Owens	LB					
52	Denzel Perryman	LB					
35	Austin Pfenninger	WR					
91	Olsen Pierre	DL					
39	Ronald Regula	FB					
38	Joseph Rogers	WR					
12	Malik Rosier	QB					
80	Rashawn Scott	WR					
57	Mike Smith	DE					
36	Teddy Stavetski	LB					
39	Chuck Sullivan	LB					
85	Michael Tashman	TE					
9	Chad Thomas	DE					
38	Jordan Tolson	DB					
44	Walter Tucker	RB					
16	Justin Vogel	Р					
46	Clive Walford	TE					
6	Herb Waters	WR					
18	Michael Welch	QB					
64	Hunter Wells	OL					
11	Ryan Williams	QB					
11	Michael Wyche	DT					
2	Joseph Yearby	RB					
51	Juwon Young	LB					

FOOTBALL STAFF

COACHING STAFF

Head Coach / Special Teams Coordinator: Al Golden
Assistant Head Coach / Defensive Coordinator: Mark
D'Opofrio

Offensive Coordinator / Quarterbacks: James Coley Senior Defensive Assistant / Defensive Line: Jethro Franklin

Tight Ends: Larry Scott Running Backs: Tim "Ice" Harris Offensive Line: Art Kehoe

Wide Receivers / National Recruiting Coordinator: Brennan Carroll

Defensive Backs: Paul Williams Linebackers: Hurlie Brown

Graduate Assistant / Slot Receivers: Derron Montgomery Graduate Assistant / OL Assistant: Cole Pemberton Graduate Assistant / Linebackers: Michael Zuckerman Graduate Assistant / Defensive Tackles: Kareem Brown

SUPPORT STAFF

Director of Football Operations: Don Corzine
Director of Player Development: Ryan McNamee
Assistant Director of Football Operations: Kevin Beard
Assistant Director of Football Operations / Recruiting:
Lindsay Bohlen

Director of Player Personnel: Matt Doherty
Assistant Director of Player Personnel: Eric Josephs
Assistant Director of Player Personnel: Jorge Baez
Head Football Athletic Trainer: Vinny Scavo
Assistant Athletic Trainer: Dustin West
Assistant Athletic Trainer: Karl Rennells

Head Strength and Conditioning Coach: Andreu Swasey Assistant Strength and Conditioning Coach: Cols Colas Assistant Strength and Conditioning Coach: Victor Ishmael Assistant Strength and Conditioning Coach: Andrew Klich

Equipment Manager: David Case

Assistant Equipment Manager: Ralph Nogueras
Assistant Equipment Manager: Preston "Stick" Rogers

Video Coordinator: Andrew Rossetti Assistant Video Coordinator: Jared Myers

Administrative Assistant to Head Coach: Monica Bustillo

PRONUNCIATIONS

Malik Rosier - Roh-zeer Marques Gayot - Mar-kiss | GAY-ott Brad Kaaya - KYE-uh D'Mauri Jones - duh-MAR-ee Tyriq McCord- ty-REEK Nantambu Fentress - nahn-TOM-boo Trayone Gray- TRAY-on Ronald Regula - Reg-voo-luh Jon Semerene - sem-er-EE-nee Demetrius Jackson - duh-MEET-ree-us Raphael Akpejiori - Ack-peh-JOR-ee Ufomba Kamalu - oo-FOM-buh | kuh-MAHL-oo Hugo Delapenha Jr. - del-uh-PAIN-uh Juwon Young- juh-WAHN Danny Isidora - iz-uh-DORA Sunny Odogwu - uh-DOG-woo Alex Gall - gahl Taylor Gadbois - GAD-bwah Rashawn Scott - Ruh-SHAWN Darrell Langham - LANG-um Tyre Brady - TY-ree David Njoku - slight n sound - JOE-koo Calvin Heurtelou - HUR-tell-on Anthony Moten- MOH-ten Al-Quadin Muhammad - Al-cuh-DEEN





HEAD COACH AL GOLDEN



AL GOLDEN

Head Coach, Fourth Season Penn State, 1991

Al Golden, the University of Miami's 22nd head football coach, is in his fourth season at the helm of the Hurricanes' program. Under his leadership, the 44-year old Golden laid a foundation and process to return the storied program to prominence. Golden led the Hurricanes to a 9-4 record in 2013 and a berth in the Russell Athletic Bowl in Orlando - Miami's first bowl appearance since 2010.

Led by first-team selections Duke Johnson, Shane McDermott and Denzel Perryman, the Hurricanes placed 12 players on All-ACC teams in 2014, while true freshman quarterback Brad Kaaya hauled in ACC Rookie of the Year honors.

The 2013 season began with a 7-0 start, including a win over No. 12 Florida as the Hurricanes jumped as high as No. 7 in the BCS rankings. Miami was led by nine All-ACC selections, including first-team LB Denzel Perryman and P Pat O'Donnell, who set the school single-season record for punting average. Miami is 11-4 in its last 15 games under Golden after the Hurricanes started 11-11 through the first 22 games.

Prior to Miami's bowl game in Orlando, Golden was the recipient of the 2013 Lombardi Award for Excellence in Coaching at the 44th Rotary Lombardi Award Ceremony.

In his second season at the helm, Golden led the Hurricanes, which were picked to finish fifth in the ACC Coastal Division, to a 7-5 record and a 5-3 league mark, earning a share of the 2012 ACC Coastal Division title. The 2012 season was highlighted by the rise of junior QB Stephen Morris, who threw for a career-best 3,345 passing yards and racked up a school-record 3,415 yards of total offense. Freshman Duke Johnson became Miamii's first All-American since 2005 when he earned second-team All-America honors as a kick returner by the Walter Camp Football Foundation and FWAA Freshman All-America honors. Johnson rushed for a UM freshman-record 947 yards and amassed 2,060 all-purpose yards in his rookie season.

The Golden Era. Golden's brand of football--tough, smart and disciplined--was accepted and strides were made in that direction. From 2010 to 2011, the Canes improved 19-plus spots among the nation's FBS schools in turnover margin (+19), fewest penalties per game (+63) and fewest yards penalized per game (+85).


Golden oversaw an offense that was one of the most efficient in the country and produced lauded 2011 seasons for quarterback Jacory Harris, wide receiver Tommy Streeter and running back Lamar Miller. His persuasion on the defense was evident, as the Canes held several top-rated offenses to 20-plus points below their season averages. The Miami defense finished the season ranked No. 21 in the nation in scoring defense and tied for ninth in red zone defense.

With a commitment to community service, Golden instituted the Be the Match-Bone Marrow drive at Miami. Members of the football staff and team took an active part in registering members of the UM and South Florida communities for the national organization.

Golden arrived in Coral Gables after spending five seasons (2006-2010) as the head coach at Temple University. Over five seasons at Temple, Golden took the Owls to unprecedented heights. Before his arrival, TU had just two winning seasons over its previous 26 years and had only won 22 percent of its games over the previous 30 years.

In 2010, Golden led the Owls to an 8-4 overall record, 5-3 in Mid-American Conference (MAC) games and saw eight players named to the All-MAC first team. The 2009 season saw the Owls reach unparalleled success. Golden guided the Owls to new heights, finishing the season at 9-4 overall and tying for first place in the MAC East Division with a 7-1 mark. Temple recorded its first winning season since 1990 and made its first bowl appearance in 30 years. The Owls' bowl game was just the third in 111 years of Temple football. The MAC East championship was the Owls' best conference finish since joining the league in 2003. TU won a single-season record nine consecutive games.

The Colts Neck, N.J., native was named the Owls' 24th head football



GOLDEN FILE

PERSONAL

Hometown Colts Neck, N.J.

Education Penn State, 1991 (B.A., Pre-Law)

Virginia, 1996 (M.Ed., Sports Psychology)

Family wife Kelly; son AJ; daughters Addison and Grace

COACHING EXPERIENCE

1993 Offensive Coordinator, Red Bank Catholic HS

1994-96 Graduate Assistant, Virginia 1997-99 Linebackers, Boston College 2000 Linebackers, Penn State 2001-05 Defensive Coordinator, Virginia 2006-10 Head Coach, Temple

2006-10 Head Coach, Temple 2011-present Head Coach, Miami

COACHING HONORS

2004 Jersey Shore Sports Hall of Fame inductee

2009 MAC Coach of the Year

2009 Maxwell Club's Tri-State Coach of the Year 2013 Lombardi Award for College Coaching & Leadership

BOWL EXPERIENCE, COACH (2)

2009 EagleBank Bowl (Temple)2013 Russell Athletic Bowl (Miami)

PLAYING EXPERIENCE

1987-91 Penn State1992 New England Patriots

COACHING RECORD

CUACHING RECURD							
OVERALL CONFERENCE							
YEAR	SCHOOL	RECORD	RECORD	FINISH	POSTSEASON		
2006	Temple	1-11					
2007	Temple	4-8	4-4	t4th, MAC East			
2008	Temple	5-7	4-4	t2nd, MAC East			
2009	Temple	9-4	7-1	t1st, MAC East	EagleBank		
2010	Temple	8-4	5-3	3rd, MAC East			
2011	Miami	6-6	3-5	5th, ACC Coastal			
2012	Miami	7-5	5-3	t1st, ACC Coastal			
2013	Miami	9-4	5-3	t2nd, ACC Coastal	Russell Athletic		
2014	Miami	6-6	3-5	t5th, ACC Coastal	Independence		
NINE SEASONS		55-55	36-28				
	Temple	27-34	20-12				
	Miami	28-21	16-16				

HEAD COACH AL GOLDEN

coach on December 6, 2005, after spending the prior five seasons as defensive coordinator at the University of Virginia.

Named the 2009 MAC Coach of the Year and the Maxwell Club's Tri-State Coach of the Year, Golden also saw an unprecedented 15 Owls earn All-MAC honors, including a school record eight first-team All-MAC honorees. All-American Bernard Pierce was named the MAC Freshman of the Year, while sophomore Adrian Robinson garnered MAC Defensive Player of the Year accolades.

The Owls also received recognition for their community service efforts. In 2009, the Temple team was awarded the Robert P. Levy Community Service Award, presented by the Philadelphia Sports Congress, and the Athletic Department's inaugural T.E.A.M. [Temple's Exceptional Acts for Mankind] Award for community service.

Off the field, Golden has mentored the Owls through the greatest academic turnaround in the NCAA APR Reform Era. In his third season, Golden guided the Owls to a 5-7 mark, the team's most wins most since 1990, and a second-place finish in the MAC East. Facing five opponents that went on to postseason play, the Owls persevered to new heights, despite losing three games on the very last play of the game.

In 2008, Golden saw five Owls earn All-MAC honors, including senior DT Terrance Knighton, Temple's then-only first-team selection. Temple showed significant improvement on special teams, leading the nation in kickoff returns. The Owls out-scored their opponents for the season for the first time since 1990. During his second season in 2007, Golden once again played the nation's most true freshmen (20) and started the nation's most true freshmen (12). He led the Owls to a 4-8 overall record and a 4-4 mark during their inaugural season in the Mid-American Conference.

Along the way, TU won three consecutive games. The fourth win tied Temple's mark for the most conference wins since 1967. Led by All-MAC players DT Andre Neblett and DB Dominique Harris, the Cherry & White defense led the MAC in total defense, red zone defense, and pass defense. The Owls' red zone defense ranked first nationally.

In his first campaign in Owl Country, Golden played 22 true freshmen, the most in the nation, against the third most difficult schedule in the country. Only national champion Florida (10) and Stanford (9) played more bowl participants during the regular season than the Owls, who competed against eight teams that earned postseason berths. Thirty-eight players saw their first major college football action under Golden in 2006, including 27 freshmen.

Golden captured his first victory at the helm when the Owls defeated Bowling Green, 28-14, at Lincoln Financial Field on Oct. 28, 2006. The win was the largest accomplishment for the Owls on the field, but a multitude of goals were achieved off the field during Golden's initial campaign. Temple unveiled the most comprehensive academic support team in the Mid-American Conference and teamed with Adidas as the team's official outfitter. The program was also successful in assembling a regional, nonconference schedule for years to come.

Recruiting has also been a tremendous success under Golden's leadership. His initial signing class in 2006 was rated best in the MAC by CollegeFootballNews.com, while the 2007 and 2008 classes earned top honors in the league from Scout.com.

With a commitment to community service and academics at the core of Golden's program, a multitude of individual honors were bestowed upon the Owls in 2006. Seven student-athletes were named to the 2006 Philadelphia Inquirer Academic All-Area Football team, providing Temple the most honorees of the 10 Delaware Valley institutions that sponsor football. Three players were named to the 2006 Eastern College Athletic Conference Division I-A Football All-Star Team, marking the most for the Owls on the ECAC squad since a trio also earned recognition in 1997.

In addition, three football student-athletes were named honorable mention freshman All-Americans by The Sporting News. It signaled the largest number of rookies to receive national recognition in program history.

Golden was named the youngest defensive coordinator in Division I-A by Virginia head coach Al Groh in January 2001, after spending the previous season at his alma mater, serving as linebackers coach and recruiting coordinator under Joe Paterno. From 2001 to 2004, the Cavaliers' defense improved under his tutelage, ranking 108th in total defense in his first year to ranking 18th in total defense in 2004. In the same time period, Virginia's scoring defense went from 74th in the nation

(27.6 ppg) to 17th (17.7 ppg) utilizing Golden's 3-4 scheme.

In addition to his responsibilities as defensive coordinator, Golden directed the inside linebackers from 2001-04 before shifting to the secondary in 2005. In 2004, he oversaw a defense that featured the nation's best group of linebackers, according to Athlon, The Sporting News, and ESPN The Magazine. Under his guidance, Ahmad Brooks blossomed into a finalist for the Butkus Award. In 2003, Brooks and Kai Parham earned Freshman All-America honors. Golden was responsible for recruiting Brooks, the USA Today National Defensive Player of the Year—the highest ranked recruit to ever attend U.Va. Golden signed the Virginia High School Player of the Year in both 2002 (Brooks) and 2004 (Olu Hall).

During his first two seasons at Virginia, Golden helped develop two-time All-ACC linebacker Angelo Crowell, who currently plays with the Buffalo Bills, and 2003 Hula Bowl participant Merrill Robertson. Following the 2001 season, Golden was an assistant coach for the Gray team in the 64th Annual Blue-Gray All-Star Football Classic.

Golden began his coaching career in 1993 as offensive coordinator at Red Bank (N.J.) Catholic High School. He then served as a graduate assistant under George Welsh at Virginia from 1994 to 1996, where he worked primarily with the linebackers and the kickoff and punting teams. He helped develop All- ACC linebackers James Farrior and Jamie Sharper, both of whom were chosen in the 1997 NFL draft. Farrior was a first-round pick (#8) by the New York Jets, while Sharper was a secondround selection (#34) by the Baltimore Ravens. Golden then coached the linebackers at Boston College from 1997 to 1999 under Tom O'Brien. While at BC, Golden coached All-Big East and NFL linebackers Frank Chamberlin (Tennessee Titans) and Erik Storz (Jacksonville Jaguars). The Eagles finished the 1999 regular season with an 8-3 record and a top-25 national ranking, while making their first postseason bowl appearance since 1994.

Golden was a three-year (1989-91) letterwinner and two-year starter at tight end for Penn State, where he received the 1991 Ridge Riley Award, given annually to a player who displays excellence in scholarship, sportsmanship, friendship and leadership. As a junior in 1990, Golden played a key role in Penn State's nationally televised 24-21 upset of No. 1-ranked Notre Dame at South Bend.

His touchdown reception late in the fourth quarter tied the score at 21 as Penn State rallied from a 21-7 deficit. Golden captained the Nittany Lions his senior year and helped lead them to a 42-17 win over Tennessee in the 1992 Fiesta Bowl. Following that victory, Penn State finished with an 11-2 record and ranked third in the nation in the final 1991 AP poll.

After his tenure as a player in State College, Golden spent one season in the NFL with the New England Patriots.


Golden earned his undergraduate degree in pre-law from Penn State in 1991 before receiving his master's in sports psychology from Virginia in December, 1996.

A 2004 inductee of the Jersey Shore Sports Hall of Fame, he is married to the former Kelly Hanna of Lock Haven, Pa. The couple has three children--son A.J. (7), and daughters Addison (6) and Grace (3).





HEAD COACH AL GOLDEN



GOLDEN VS. ALL OPPONENTS

	OVERALL	TU	UM		OVERALL	TII	UM
Akron	4-0	4-0	_	Minnesota	0.1	0-1	_
Arkansas State	1-0	_	1-0	Navy	1-3	1-3	_
Army	3-1	3-1	-	Nebraska	0-1	_	0-1
Ball State	1-0	1-0	-	North Carolina	3-1	_	3-1
Bethune-Cookman	2-0	-	2-0	NC State	1-0	_	1-0
Boston College	1-1	-	1-1	Northern Illinois	1-2	1-2	-
Bowling Green	2-1	2-1	-	Notre Dame	0-1	-	0-1
Buffalo	2-3	2-3	-	Ohio	1-3	1-3	_
Central Michigan	1-2	1-2	-	Ohio State	1-0	-	1-0
Cincinnati	1-0	-	1-0	Penn State	0-5	0-5	-
Clemson	0-1	0-1	-	Pitt	1-1	-	1-1
Connecticut	1-2	1-2	-	Savannah State	1-0	-	1-0
Duke	3-1	-	3-1	Toledo	1-0	1-0	_
Eastern Michigan	2-0	2-0	-	UCLA	0-1	0-1	-
Florida	1-0	-	1-0	USF	3-0	-	3-0
Florida A&M	1-0	-	1-0	Vanderbilt	0-1	0-1	-
Florida Atlantic	1-0	-	1-0	Villanova	1-1	1-1	-
Florida State	0-4	-	0-4	Virginia	1-3	-	1-3
Georgia Tech	3-1	-	3-1	Virginia Tech	2-2	-	2-2
Kansas State	0-2	-	0-2	Wake Forest	1-0	_	1-0
Kent State	3-2	3-2	-	Western Michigan	0-3	0-3	-
Louisville	0-2	0-1	0-1				
Maryland	0-1	-	0-1				
Miami, Ohio	3-1	3-1	-				

S 25

02

09

0 16

0 23

0 30

N 6

N 16

at Army

at Buffalo*

at Kent State*

Akron*

Ohio* at Miami, Ohio*

at (23) Penn State

at Northern Illinois*

Bowling Green* [HC]

13-22

42-35

7-31

28-27

42-0

30-0 28-10

YEAR-BY-YEAR RESULTS

	AII DI IEA						
<u>at t</u>	EMPLE (2006-20	110)		AT MIAMI (2011-PRESENT)			
	(1-11)			2011 (6-6, 3-5 ACC)			
DATE	OPPONENT	W/L	SCORE	DATE	OPPONENT	W/L	SCORE
A 31	at Buffalo от	L	3-9	S 5	at Maryland*	L	24-32
S 9	(13) Louisville	L	0-62	S 17	(17) Ohio State	W	24-6
S 16	at Minnesota	L	0-62	S 24	Kansas State	L	24-28
S 23	at Western Michigan	L	7-41	0 1	Bethune-Cookman	W	45-14
S 30	at Vanderbilt	L	14-43	0 8	at (21) Virginia Tech*	L	35-38
07	Kent State	L	17-28	0 15	at North Carolina*	W	30-24
0 12 0 21	vs. (12) Clemson at Northern Illinois	L	9-63 21-43	0 22	(22) Georgia Tech*	W.	24-7
0 21	Bowling Green (HC)	w	28-14	0 27	Virginia*	L L	21-28
U 20 N 4	Central Michigan	w L	26-14	N 5	Duke* [HC]	W	49-14
N 11	at Penn State	Ĺ	0-47	N 12	at Florida State* at USF	L W	19-23
N 18	at Navy	Ĺ	6-42	N 19 N 25	Boston College*	W L	6-3 17-24
2007	(4-8, 4-4 MAC)			2012	/7 E E 2 ACC)		
DATE	OPPONENT	W/L	SCORE	DATE	(7-5, 5-3 ACC) OPPONENT	W/L	SCORE
A 31	Navy	L	19-30	S 1	at Boston College*	W	41-32
S 8	Buffalo*	ī	7-42	S 8	at (20) Kansas State	W L	13-52
S 15	at Connecticut	Ĺ	17-22	S 15	Bethune-Cookman	w	38-10
S 22	at Bowling Green*	L	35-48	S 22	at Georgia Tech* ot	W	42-36
S 29	at Army	L	21-37	S 29	NC State*	w	44-37
0 6	Northern Illinois* [HC]	W	16-15	0.6	at (9) Notre Dame	Ë	3-41
0 13	at Akron*	W	24-20	0 13	North Carolina*	Ĺ	14-18
0 20	Miami, Ohio*	W	24-17	0 20	(14) Florida State* [нс]	L	20-33
N 2	at Ohio*	L	7-23	N 1	Virginia Tech*	W	30-12
N 10	(25) Penn State	L	0-31	N 10	at Virginia*	L	40-41
N 17	Kent State*	W	24-14	N 17	USF	W	40-9
N 24	at Western Michigan*	L	3-16	N 24	at Duke*	W	52-45
	(5-7, 4-4 MAC)			2013	(9-4, 5-3 ACC)		
DATE	OPPONENT	W/L	SCORE	DATE	OPPONENT	W/L	SCORE
A 29	at Army	W .	35-7	A 30	FAU	W	34-6
S 6	Connecticut or	L	9-12	S 7	(12) Florida	W	21-16
S 13	at Buffalo*	L	28-30	S 21	Savannah State	W	77-7
S 20	at (16) Penn State	L	3-45	S 28	at USF	W	49-21
S 27 O 4	Western Michigan* [нс] at Miami, Ohio*	L W	3-7 28-10	05	Georgia Tech*	W	45-30
0 10	at Central Michigan*	W L	14-24	0 17	at North Carolina*	W W	27-23 24-21
0 21	Ohio*	w	14-10	0 26 N 2	Wake Forest* at (3) Florida State*	W L	14-41
N 1	at Navy ot	" L	27-33	N 9	Virginia Tech* (HC)	L	24-42
N 12	at Kent State*	ī	38-41	N 16	at Duke*	Ĺ	30-48
N 22	Eastern Michigan*	w	55-52	N 23	Virginia*	w	45-26
N 28	Akron*	W	27-6	N 29	at Pitt*	w	41-31
					Russell Athletic Bowl		
	(9-4, 7-1 MAC)			D 28	Louisville	L	9-36
MAC Date	CO-EAST CHAMPION OPPONENT	IS W/L	SCORE	2014	(6-6, 3-5 ACC)		
S 3	Villanova	L	24-27	DATE	OPPONENT	W/L	SCORE
S 19	at (5) Penn State	ī	6-31	S 1	at Louisville	L	13-31
S 26	Buffalo*	W	37-13	S 6	Florida A&M	W	41-7
03	at Eastern Michigan*	W	24-12	S 13	Arkansas State	W	41-20
0 10	Ball State*	W	24-19	S 20	at Nebraska	L	31-41
0 17	Army [HC]	W	27-13	S 27	Duke	W	22-10
0 24	at Toledo*	W	40-24	0 4	at Georgia Tech	L	17-28
0 31	at Navy	W	27-24	0 11	Cincinnati	W	55-34
N 5	Miami, Ohio*	W	34-32	0 23	at Virginia Tech	W	30-6
N 13	at Akron*	W	56-17	N 1	North Carolina	W	47-20
N 21	Kent State*	W	47-13	N 15	Florida State	L	30-26
N 27	at Ohio*	L	17-35	N 22	at Virginia	L	30-13
2009 I D 29	EagleBank Bowl UCLA	L	21-30	N 29	Pittsburgh	L	35-23
		-	00				
2010 Date	(8-4, 5-3 MAC) OPPONENT	W/L	SCORE				
S 3	Villanova	W	31-24				
S 9	Central Michigan* ot	W	13-10				
S 18	Connecticut	w	30-16				
6 25	at (22) Popp State		12 22				



COACHING STAFF



MARK D'ONOFRIO

ASSISTANT HEAD COACH / DEFENSIVE COORDINATOR PENN STATE, 1992

Mark D'Onofrio is in his fourth season as Miami's defensive coordinator. In 2013, he guided a defense that has tallied 29 sacks, more than doubling the Canes' 2012 production (14 sacks) and forced 27 turnovers, including 18 interceptions. Also in 2013, LB Denzel Perryman earned first-team All-ACC status and was a Dick Butkus Award semifinalist.

In his first season at Miami, D'Onofrio's defense finished the season ranked ninth in the nation in red zone defense and 21st in scoring defense, holding opponents to an average of 20.08 points per game. The defense, under D'Onofrio's guidance, finished strong and proved stingy, giving up an average of only 13.5 points in the last five games of the season.

Prior to the 2011 season, D'Onofrio saw two of his Temple standouts drafted, now are active on NFL rosters. Defensive end Muhammad Wilkerson was taken in the first round by the New York Jets and free safety Jaiqwaun Jarrett went in the second round to the Philadelphia Eagles. In all, three Owls were drafted during D'Onofrio's tenure and five former players are active in the NFL.

D'ONOFRIO FILE

PERSONAL

Hometown North Bergen, N.J.

Education Penn State, 1992 (B.A., Labor and Industrial Relations) Family

wife Lucia; sons Jack and Thomas

COACHING EXPERIENCE

Offensive Coordinator, Red Bank Catholic HS 1993 1999 Linebackers, Saint Peter's (N.J.)

Defensive Assistant, Georgia 2000 2001 Linebackers, Rutgers

2002-03 Linebackers / Recruiting Coordinator, Rutgers 2004 Tight Ends / Special Teams, Virginia 2005 Inside Linebackers / Special Teams, Virginia

2006-07 **Defensive Coordinator Temple**

2008-09 Assistant Head Coach / Defensive Coordinator, Temple 2010 Assistant Head Coach / Def. Coordinator / LBs, Temple Assistant Head Coach / Defensive Coordinator, Miami 2011-pres.

BOWL EXPERIENCE, COACH (2)

2009 EagleBank Bowl (Temple) 2013 Russell Athletic Bowl (Miami)



JAMES COLEY

OFFENSIVE COORDINATOR / QUARTERBACKS FLORIDA STATE, 1997

James Coley is in his second season as offensive coordinator and quarterbacks coach for the Hurricanes.

In his first season, the Hurricanes averaged 425.8 yards of total offense and 33.8 points. Stephen Morris posted his second consecutive 3,000-yard passing season and Allen Hurns set the school single-season receiving mark (1,162). His offense produced four All-ACC performers, including Hurns, Morris, senior OL Brandon Linder and sophomore RB Duke Johnson.

Coley spent five seasons in Tallahassee on Jimbo Fisher's staff - all five as tight ends coach and the last three as the offensive coordinator. As the recruiting coordinator at Florida State in 2008 and 2009, he was instrumental in the Seminoles landing back-to-back Top 10 signing classes and was also named the ACC's top recruiter in 2010 by ESPN.com.

Prior to Florida State, Coley spent one season in his hometown of Miami as the offensive coordinator and quarterbacks coach at FIU. He completely overhauled the Golden Panthers offense and established new standards for rushing yardage, as the unit doubled its production over the second half of the season.

COLEY FILE

PERSONAL

Hometown

Florida State, 1997 (B.A.) Education

LSU, 2004 (M.S., kinesiology)

Family wife Kenia; daughter Madison and son Brady

COACHING EXPERIENCE


1997-99 Quarterbacks Coach, Miami Senior HS 2000-02 Assistant Head Coach/Off, Coordinator, Norland HS

2003-04 Graduate Assistant, LSU

2005-06 Offensive Assistant, Miami Dolphins 2007 Offensive Coordinator/Quarterbacks, FIU 2008-09 Tight Ends/Recruiting Coordinator, Florida State 2010-12 Offensive Coordinator/Tight Ends. Florida State 2013 Offensive Coordinator/Quarterbacks, Miami

BOWL EXPERIENCE, COACH (8)

2003 Sugar Bowl (LSU) 2004 Capital One Bowl (LSU) Champs Sports Bowl (Florida State) 2008 2009 Gator Bowl (Florida State) 2010 Chick-fil-A Bowl (Florida State) 2011 Champs Sports Bowl (Florida State) 2012 Orange Bowl (Florida State) Russell Athletic Bowl (Miami) 2013



JETHRO FRANKLIN

SENIOR DEFENSIVE ASSISTANT / DEF. LINE FRESNO STATE, 1989

Jethro Franklin is in his fourth season as the University of Miami's defensive line coach. Prior to arriving in Coral Gables, Franklin spent 20 years coaching defensive lines at the NFL and collegiate levels. The St. Lazaire, France, native has mentored some of the top defensive linemen in the NFL, including former Cane Russell Maryland. Franklin has also coached Packers' standouts Gilbert Brown and Santana Dotson and Pro Bowlers Mario Williams, Vonnie Holliday, Kabeer-Gbaja-Biamila and Maryland.

In 2011, Franklin's line helped the Canes to a No. 9 national ranking in red zone defense and 21st in scoring defense, holding opponents to an average of 20.08 points per game in his first season at Miami. Senior Marcus Robinson and freshman Anthony Chickillo combined for 10 sacks for a loss of 47 yards. Franklin's former standout lineman at Temple, Muhammad Wilkerson, was taken in the first round of the 2011 NFL Draft by the New York Jets.

Prior to joining the Hurricanes' staff, Franklin spent one season at Temple on Al Golden's staff as the line coach.

FRANKLIN FILE

PERSONAL

Hometown St. Lazaire France

Education Fresno State, 1989 (B.A., Criminology) wife Cherise; son Kahlil; daughter Takara

COACHING EXPERIENCE

Defensive Line, Fresno State 1991-98 1999-2000 Interior Defensive Line, UCLA 2000-04 Defensive Line, Green Bay Packers 2005-06 Defensive Line, USC 2006-07 Defensive Line, Tampa Bay Buccaneers 2007-08 Defensive Line, Houston Texans 2009-10 Defensive Line, USC


2010 Defensive Line, Temple University 2011-pres. Defensive Line, University of Miami

BOWL EXPERIENCE, COACH (6)

1991 California Bowl (Fresno State) Freedom Bowl (Fresno State) 1992 1993 Aloha Bowl (Fresno State) 2006 Rose Bowl (USC) Emerald Bowl (USC) 2009 Russell Athletic Bowl (Miami)



COACHING STAFF



BRENNAN CARROLL

WIDE RECEIVERS / NATIONAL RECRUITING COORDINATOR PITTSBURGH. 2001

Brennan Carroll is in his fourth season as the University of Miami's national recruiting coordinator and his second as the wide receivers coach. Carroll was also the tight ends coach during his first two seasons at UM. In his first year of coaching receivers, he tutored senior Allen Hurns, who has posted one of the greatest receiving seasons in program history. The second-team All-ACC receiver set the school single-season receiving record with 1,162 yards.

Carroll came to Coral Gables after spending eight years with Southern California's football program, including six as a full-time assistant. He is the eldest son of former USC head coach and current Seattle Seahawks head coach Pete Carroll.

During his career, Carroll has tutored four NFL talents in Anthony McCoy (Seattle Seahawks), Fred Davis (Washington Redskins), Dominique Byrd (Washington Redskins) and Jordan Cameron (Cleveland Browns).

While at USC, the 33-year old, coached the tight ends. He took on the additional duty of recruiting coordinator beginning in 2007.

CARROLL FILE

PERSONAL

Hometown Saratoga, Calif

Education Pittsburgh, 2001 (B.S., Social Sciences)
Family wife Amber; son Dillon; daughter Colbie

COACHING EXPERIENCE

2002 Offensive Assistant / Special Teams, USC 2003 Offensive Assistant / Tight Ends, USC

2004-06 Tight Ends, USC

2007-10 Tight Ends / Recruiting Coordinator, USC
 2011-12 Tight Ends / National Recruiting Coordinator, Miami
 2013 Wide Receivers / National Recruiting Coordinator, Miami

BOWL EXPERIENCE, COACH (8)

2002 Orange Bowl (USC) 2003 Rose Bowl (USC) 2004 Orange Bowl (USC) 2005 Rose Bowl (USC) Rose Bowl (USC) 2006 2007 Rose Bowl (USC) 2008 Rose Bowl (USC) Russell Athletic Bowl (Miami) 2013



TIM "ICE" HARRIS

RUNNING BACKS MIAMI

Tim "Ice" Harris is in his first season on the Miami Hurricanes coaching staff as running backs coach.

Harris was named Assistant Director of Football Operations on Al Golden's staff on March 3, 2014, where he served as the primary liaison with high school coaches. He also assisted in coordinating community service events for current student-athletes.

Harris has more than 24 years of high school coaching experience and returns to Miami after a second successful stint as the head coach of Booker T. Washington (2003-07, 2011-13), where he compiled a 99-10 record in eight seasons. He was named Florida Dairy Farm Florida Coach of the Year in 2012 and 2013 after guiding Booker T. Washington to back-to-back Class 4A state championships. Booker T. Washington finished No. 1 in the final MaxPreps national football rankings.

A native of Miami, Harris played three years as a defensive back at Carthage College in Kenosha, Wisconsin.

HARRIS FILE

PERSONAL

Hometown Miami, Fla.

Education Miami, expected

Family wife Chonita; sons Brandon, Tim Jr., and Treon

COACHING EXPERIENCE

1986-96 Head Coach, Miami High School 1997-98 Offensive Coordinator, Northwestern HS 1999-00 Offensive Coordinatpr, Miami Central HS 2001-02 Offensive Coordinator, Northwestern HS 2003-07 Head Coach, Booker T. Washington HS 2011-13 Head Coach, Booker T. Washington HS 2014-14 Assistant Director of Football Operations, Miami 2014 Running Backs Coach, Miami



ART KEHOE

OFFENSIVE LINE MIAMI, 1982

Art Kehoe is in his fourth season as the offensive line coach on Al Golden's staff and his 30th year overall as a Miami Hurricane. Kehoe, an integral part of the U Football legacy, has coached some of the best offensive linemen to ever play the game.

His 2013 offensive line paved the way for four All-ACC selections.

In his first season back at Miami since 2005, Kehoe coached a 2011 line that helped UM to one of its most efficient offensive seasons in memory. The line blocked for the likes of Lamar Miller (1,272 rushing yards) and protected quarterback Jacory Harris (2,486 passing yards) en route to a national ranking of No. 3 in offensive efficiency, according to Footballoutsiders.com.

Kehoe's tenure of 28 years at Miami, a span during which he has either played or coached for six head football coaches, ranks among the longest of any UM athletics figure.

KEHOE FILE

PERSONAL

Hometown Conshohocken, Pa

Education Miami, 1982 (B.A., Business Administration)
Family wife Dee; son Jake; daughter Madison

COACHING EXPERIENCE

1981 Student Assistant, Miami 1982-84 Graduate Assistant, Miami 1985-91 Offensive Line Assistant, Miami

1992-94 Tight Ends / Offensive Line Assistant, Miami

1995 Interim Coach, Miami 1995-2001 Offensive Line, Miami

2002-05 Assistant Head Coach / Offensive Line, Miami 2006-07 Assistant Head Coach / Offensive Line, Ole Miss 2008-10 Offensive Line, UFL California Redwoods

2011-pres. Offensive Line, Miami

BOWL EXPERIENCE, COACH (21)

All at the University of Miami

All at	uie oiiiveisity	UI IVIIC	,,,,,		
1984	Orange	1991	Cotton	2000	Gator
1985	Fiesta	1992	Orange	2001	Sugar
1986	Sugar	1993	Sugar	2002	Rose
1987	Fiesta	1994	Fiesta	2003	Fiesta
1988	Orange	1995	Orange	2004	Orange
1989	Orange	1996	Carquest	2005	Peach
1990	Sugar	1998	Micron PC	2013	Russell Athletic

COACHING STAFF



LARRY SCOTT

TIGHT ENDS USF, 2000

Florida native Larry Scott was named the Miami Hurricanes tight ends coach on Feb. 25,

Scott, a native of Sebring, Fla., had spent the previous eight seasons at USF, beginning in 2005 as the director of high school relations. In 2006, he moved to a graduate assistant role before coaching tight ends in 2007-08 and again in 2010-11. Between tight end coaching stints, he coached the offensive line in 2009. Last season, he coached the running backs and became an offensive assistant in 2013.

During his second stint as the Bulls' TE coach, Scott and his group helped USF to its fifthstraight eight-win season, making it one of only 15 programs nationally and one of just 10 in BCS leagues to accomplish the feat.

Scott's biggest impact on USF came in recruiting within Miami-Dade and Broward counties. USF's 2008 class was considered to be among the best in program history until the Bulls' 2009 class was ranked No. 21 nationally.



PAUL WILLIAMS

DEFENSIVE BACKS DELAWARE, 1996

Paul Williams, who has 18 seasons of collegiate coaching experience, is in his fourth year as the University of Miami's defensive backs coach. Williams' unit has helped the Canes amassed 18 interceptions on defense - the ninth-most in the nation in 2013.

In his first year at Miami, the Canes were the 21st-rated scoring defense in the nation, holding opponents to an average of 20.08 points per game.

Prior to arriving in Coral Gables, Williams spent five seasons as defensive backs coach at Temple University under Al Golden.

Williams' defensive backs helped lead Temple to a successful 2010 campaign, finishing 8-4 and 5-3 in the Mid-American Conference. Standout defensive back Jaiquawn Jarrett garnered All-MAC first-team honors for the second year in a row, headlining a group of four defensive players earning all-conference accolades. Jarrett was a second-round NFL draft pick by the Philadelphia Eagles.



HURLIE BROWN

LINEBACKERS MIAMI, 1992

Hurlie Brown is in his second season as the Miami Hurricanes' running backs coach, ascending to the post on Feb. 10, 2013. Under his watch in 2013, sophomore Duke Johnson rushed for 920 yards, while sophomore Dallas Crawford rushed for 12 touchdowns.

Brown spent the previous two seasons as a member of Golden's staff as the senior football operations coordinator and was responsible for community outreach and recruiting official visits among other administrative duties.

Prior to returning to his alma mater, Brown spent four-plus years at Louisiana-Lafavette, where he served as defensive backs/kickoff team coordinator (2007-10) and secondary coach (2010-11).

The Merritt Island, Fla., native was a standout safety for the Hurricanes from 1988-91. After winning two national titles under Jimmy Johnson and Dennis Erickson, he began his coaching career as a graduate assistant under Erickson for the 1992 season.

SCOTT FILE

PERSONAL

Sebring, Fla. Hometown USF. 2000 Education

Family wife Shakiera; sons Larry and Jalen; daughter Jurnee

COACHING EXPERIENCE

2001 Run Game Coordinator / Offensive Line, Wharton HS 2001-03 Offensive Coordinator / Offensive Line, Freedom HS Co-Offensive Coordinator, Sebring HS 2004 2005 Director of High School Relations, USF 2006 Graduate Assistant, USF 2007-08 Tight Ends, USF

Offensive Line, USF 2009 2010-11 Tight Ends, USF Running Backs, USF 2012 2013 Tight Ends, Miami

BOWL EXPERIENCE, COACH (6)

2006 Papajohns.com Bowl (USF) 2007 Brut Sun Bowl (USF) 2008

MagicJack St. Petersburg Bowl (USF) 2009 International Bowl (USF) Meineke Car Care Bowl (USF) 2010 2013 Russell Athletic Bowl (Miami)

WILLIAMS FILE

PERSONAL

Hometown Newark, Del.

Delaware, 1996 (B.A., Physical Education) Education

Family wife Nicole: son Austin

COACHING EXPERIENCE

1996 Assistant Defensive Line, Lafayette College Assistant Secondary / Special Teams, Pennsylvania 1997-98 1999-2000 Wide Receivers / Special Teams, Delaware 2001-04 Secondary / Special Teams, Western Michigan

2005-06 Safeties, Western Michigan 2006-10 Defensive Backs, Temple 2011-pres. Defensive Backs, Miami

BOWL EXPERIENCE, COACH (2) 2009 EagleBank Bowl (Temple)

2013 Russell Athletic Bowl (Miami)

BROWN FILE

PERSONAL

Merritt Island, Fla. Hometown Miami, 1992 Education Family wife Tawny

COACHING EXPERIENCE

1992 Graduate Assistant, Miami 1998 Defensive Backs, Dillard HS

1999-2001 Special Teams Coordinator / DBs, Merritt Island HS

2001-06 Defensive Backs, FIU Secondary Coach, Louisiana-Lafayette 2006-10 Senior Football Operations Coordinator, Miami 2011-12

Running Backs, Miami 2013

BOWL EXPERIENCE, COACH (2)

1992 Orange Bowl (Miami) 2013 Russell Athletic Bowl (Miami)



| 5 National Titles | 20 National Award Winners | 38 Bowl Appearances | 74 All-Americans

GAME 1 | SEPT. 1 | LOUISVILLE, KY.

MIAMI	13
LOUISVILLE	31

Score by Quarters	1	2	3	4	Score
Miami (0-1; 0-1)	0	10	3	0	13
Louisville (1-0; 1-0)	7	7	7	10	31

Scor	ing Sumn	nary	
1st	6:39	LOU	Standberry 2 yd pass from Gardner
			(Wallace kick), 12-93 5:55, UM 0 - LOU 7
2nd	14:21	UM	Walford 2 yd pass from Kaaya (Goudis kick)
			6-38 4:02, UM 7 - LOU 7
	4:51	UM	Goudis 24 yd field goal
			9-88 5:15, UM 10 - LOU 7
	4:37	LOU	Lamb 97 yd kickoff return
			(Wallace kick), , UM 10 - LOU 14
3rd	10:54	UM	Goudis 24 yd field goal
			4-1 1:48, UM 13 - LOU 14
	3:34	LOU	Brown 15 yd run (Wallace, J. kick)
			6-51 2:32, UM 13 - LOU 21
4th	13:11	LOU	Wallace, J. 28 yd field goal
			9-39 4:09, UM 13 - LOU 24
	1:43	LOU	Christian 10 yd pass from Gardner
			(Wallace, J. kick), 14-67 7:47, UM 13 - LOU 31

	UM	LOU
FIRST DOWNS	12	21
RUSHES-YARDS (NET)	27-70	43-130
PASSING YDS (NET)	174	206
Passes Att-Comp-Int	29-17-2	28-20-0
TOTAL OFFENSE PLAYS-YARDS	56-244	71-336
Fumble Returns-Yards	0-0	0-0
Punt Returns-Yards	2-22	2-6
Kickoff Returns-Yards	2-57	3-132
Interception Returns-Yards	0-0	2-65
Punts (Number-Avg)	6-46.8	5-44.4
Fumbles-Lost	1-1	2-2
Penalties-Yards	7-46	7-57
Possession Time	26:43	33:17
Third-Down Conversions	1 of 13	7 of 15
Fourth-Down Conversions	1 of 2	2 of 2
Red-Zone Scores-Chances	3-5	4-4
Sacks By: Number-Yards	4-34	2-16

RUSHING: Miami-Johnson 20-90; Dorsett 1-1; Edwards 3-1; Coley 1-minus 6; Kaaya 2-minus 16. LOUISVILLE Brown, D. 33-143; Quick, J. 1-12; Scott, L. 3-2; Gardner, W. 6-minus 27.

PASSING: Miami-Kaaya 17-29-2-174. LOUISVILLE-Gardner 20-28-0-206

RECEIVING: Miami-Waters 6-61; Walford 3-38; Stacy Coley 3-9; Dorsett 1-39; Edwards 1-19; Johnson 1-5; Yearby 1-4; Berrios 1-minus 1. LOUISVILLE-Christian 6-59; Rogers 5-65; Quick 3-40; DeLa Cruz 2-10; Harris 1-12; Brown 1-9; Atkins 1-9; Standberry 1-2.

GAME 2 | SEPT. 6 | MIAMI GARDENS, FLA. |

FAMU	7
MIAMI	41

Score by Quarters	1	2	3	4	Score
FAMU (0-2)	0	7	0	0	7
Miami (1-1)	14	14	3	10	41

Scor	ing Sumr	nary	
1st	11:27	UM	Dorsett 4 yd pass from Kaaya
			(Goudis kick), 6-49 1:56, FAMU 0 - UM 7
	2:49	UM	Johnson 1 yd run (Goudis kick)
			2-13 0:39, FAMU 0 - UM 14
2nd	10:11	UM	Edwards 15 yd run (Goudis kick)
			4-83 2:21, FAMU 0 - UM 21
	2:02	UM	Dorsett 32 yd pass from Kaaya (Goudis kick)
			5-54 3:02, FAMU 0 - UM 28
	0:23	FAMU	Boston O yd fumble recovery (Varnadore kick)
			FAMU 7 - UM 28
3rd	2:11	UM	Matt Goudis 20 yd field goal
			11-66 5:27, FAMU 7 - UM 31
4th	4:17	UM	Gray 10 yd run (Goudis kick)
			7-42 3:58, FAMU 7 - UM 38
	2:31	UM	Goudis 23 yd field goal
			4-3 1:36, FAMU 7 - UM 41

	FAMU	UM
FIRST DOWNS	5	21
RUSHES-YARDS (NET)	33-25	33-198
PASSING YDS (NET)	89	218
Passes Att-Comp-Int	17-6-0	30-17-2
TOTAL OFFENSE PLAYS-YARDS	50-114	63-416
Fumble Returns-Yards	0-0	1-8
Punt Returns-Yards	0-0	6-69
Kickoff Returns-Yards	6-91	2-25
Interception Returns-Yards	2-22	0-0
Punts (Number-Avg)	10-38.7	1-43.0
Fumbles-Lost	2-2	2-1
Penalties-Yards	4-39	4-40
Possession Time	29:32	30:28
Third-Down Conversions	2 of 15	2 of 10
Fourth-Down Conversions	1 of 1	2 of 3
Red-Zone Scores-Chances	0-1	6-8
Sacks By: Number-Yards	1-1	3-20

RUSHING: FAMU-Holloway 15-32; Hearns 9-10; Paul 2-2; Royal 1-minus 3; Fleming 6-minus 16. Miami-Johnson 9-97; Yearby 14-95; Edwards 4-31; Gray 3-13; Heaps 1-1; Kaaya 1-minus 1; TEAM 1-minus 38.

PASSING: FAMU-Fleming 6-14-0-89; Royal 0-3-0-0. Miami-Kaaya 12-22-2-177; Heaps 5-8-0-41.

RECEIVING: FAMU-Norwood 3-74; Glines 2-18; Williams 1-minus 3. Miami-Berrios 6-63; Dorsett 3-44; Waters 3-42; Walford 2-31; Lewis 2-25; D'Mauri Jones 1-13.

GAME 3 | SEPT. 13 | MIAMI GARDENS, FLA.

ARKANSAS STATE	20
MIAMI	41

Score by Quarters	1	2	3	4	Score
Arkansas State (1-2)	7	7	0	6	20
Miami (2-1)	7	10	14	10	41

Scor	ing Sumr	nary	
1st	11:52	UM	Dorsett 63 yd pass from Kaaya Badgley kick)
			2-67 0:37, ASU 0 - UM 7
	9:03	ASU	Knighten 1 yd run (Ferguson kick)
			11-65 2:49, ASU 7 - UM 7
	8:21	UM	Walford 19 yd pass from Kaaya (Badgley kick)
			3-70 0:42, ASU 7 - UM 14
	3:12	UM	Johnson 33 yd run (Badgley kick failed)
			6-66 2:47, ASU 7 - UM 20
2nd	1:16	UM	Edwards 27 yd run (Badgley kick)
			7-69 3:39, ASU 7 - UM 27
	0:23	ASU	Knighten 19 yd pass from Houston
			(Ferguson, Luke kick), 3-60 0:53,
			ASU 14 - UM 27
3rd	8:32	UM	Dorsett 63 yd pass from Kaaya (Badgley kick)
			3-60 1:12, ASU 14 - UM 34
	4:11	UM	Berrios 6 yd pass from Kaaya (Badgley kick)
			9-65 2:56, ASU 14 - UM 41
4th	9:59	ASU	White, Johnston 7 yd run (Ferguson kick failed)
			16-89 5:54, ASU 20 - UM 41

	ASU	UM
FIRST DOWNS	24	20
RUSHES-YARDS (NET)	47-93	35-146
PASSING YDS (NET)	236	342
Passes Att-Comp-Int	42-23-1	26-16-1
TOTAL OFFENSE PLAYS-YARDS	89-329	61-488
Fumble Returns-Yards	0-0	0-0
Punt Returns-Yards	0-0	27
Kickoff Returns-Yards	5-126	3-54
Interception Returns-Yards	1-6	11
Punts (Number-Avg)	6-38.5	4-45.0
Fumbles-Lost	5-1	2-1
Penalties-Yards	9-84	11-93
Possession Time	32:06	27:54
Third-Down Conversions	9 of 21	5 of 12
Fourth-Down Conversions	1 of 3	1 of 1
Red-Zone Scores-Chances	3-5	2-2
Sacks By: Number-Yards	3-18	4-35

RUSHING: Arkansas State-White, Johnston 14-83; Hollingsworth 6-24; Williams, D. 3-5; Knighten, Fredi 19-5; Gyprer, Brandon 3-4; TEAM 2-minus 28. Miami-Duke Johnson 14-90; Gyps Edwards 2-38; Joe Yearby 10-32; Trayone Gray 2-9; Jake Heaps 1-2; Ronald Regula 1-1; TEAM 1-minus 1; Phillip Dorsett 1-minus 7; Brad Kaaya 3-minus 18.

PASSING: Arkansas State-Knighten, Fredi 22-40-0-217; Houston, Tres 1-1-0-19; Ferguson, Luke 0-1-1-0. Miami-Brad Kaaya 16-24-1-342; Jake Heaps 0-2-0-0.

RECEIVING: Arkansas State-McKissic, J.D. 7-59; Cox 5-29; Mays 2-38; Houston 2-22; Griswold 2-21; Knighten 1-19; Mack 1-18; Paschal 1-18; Byner 1-9; Williams, D. 1-3. Miami-Dorsett 4-201; Walford 3-57; Berrios 3-44; Lewis 3-11; Johnson 2-20; Waters 1-9.



5 National Titles | 20 National Award Winners | 38 Bowl Appearances | 74 All-Americans |

GAME 4 | SEPT. 20 | LINCOLN, NEB.

MIAMI	31
24/22 NEBRASKA	41

Score by Quarters	1	2	3	4	Score
Miami (2-2)	7	7	7	10	31
24/22 Nehraska (4-Ω)	7	10	14	10	41

Scori	ing Sumr	nary	
1st	10:26	UM	Johnson 2 yd run (Badgley kick)
		9-75	4:34, UM 7 - NEB 0
	8:12	NEB	Bell 40 yd pass from Armstrong Jr. (Brown kick)
			6-81 2:06, UM 7 - NEB 7
2nd	13:52	UM	Walford 6 yd pass from Kaaya (Badgley kick),
			4-56 1:38, UM 14 - NEB 7
	7:10	NEB	Abdullah 3 yd pass from Armstrong Jr.
			(Brown kick), 14-79 6:35, UM 14 - NEB 14
	0:00	NEB	Brown 19 yd field goal,
			11-50 6:01, UM 14 - NEB 17
3rd	10:06	NEB	Abdullah (Brown kick)
			11-75 4:54, UM 14 - NEB 24
	5:09	UM	Malcolm 9 yd pass from Kaaya (Badgley kick)
			10-76 4:51, UM 21 - NEB 24
	2:23	NEB	Mitchell 57 yd fumble recovery (Brown kick)
			UM 21 - NEB 31
4th	13:37	UM	Badgley 34 yd field goal
			8-47 3:46, UM 24 - NEB 31
	9:21	NEB	Brown 39 yd field goal
			8-54 4:09, UM 24 - NEB 34
	4:13	NEB	Abdullah 10 yd run (Brown kick)
			6-40 3:05, UM 24 - NEB 41
	:18	UM	Berrios 4 yd pass from Kaaya (Badgley kick)
			14-79 3:49, UM 31 - NEB 41

UM	NEB
24	27
23-76	54-343
359	113
42-28-2	13-9-1
65-435	67-456
0-0	1-57
0-0	2-11
3-53	4-81
1-0	2-5
2-39.0	1-49.0
2-1	2-1
9-82	7-69
26:40	33:20
4 of 10	7 of 10
2 of 2	0 of 0
5-5	4-4
0-0	2-25
	24 23-76 359 42-28-2 65-435 0-0 0-0 3-53 1-0 2-39.0 2-1 9-82 26:40 4 of 10 2 of 2 5-5

RUSHING: Miami-Duke Johnson 18-93; Gus Edwards 3-8; Brad Kaaya 2-minus 25. Nebraska-Abdullah, Ameer 35-229; Armstrong Jr. 13-96; Cross, Imani 3-13; Newby, Terrell 1-8; Pierson-El, D. 1-0; TEAM 1-minus 3.

PASSING: Miami-Brad Kaaya 28-42-2-359. Nebraska-Armstrong Jr. 9-13-1-113.

RECEIVING: Miami-Clive Walford 7-80; Duke Johnson 5-84; Malcolm Lewis 5-40; Braxton Berrios 4-43; Stacy Coley 3-22; Phillip Dorsett 2-48; Joe Yearby 1-22; Standish Dobard 1-20. Nebraska-Bell, Kenny 4-70; Moore, Alonzo 3-26; Westerkamp, J. 1-14; Abdullah, Ameer 1-3. GAME 5 | SEPT. 27 | MIAMI GARDENS, FLA.

RV/23 DUKE	10
MIAMI	22

Score by Quarters	1	2	3	4	Score
RV/23 Duke (4-1; 0-1)	0	7	3	0	10
Miami (3-2; 1-1)	9	0	7	6	22

Scori	ing Sumr	nary	
1st	11:01	UM	Badgley 29 yd field goal,
			9-63 3:59, DU 0 - UM 3
	6:57	UM	Duke Johnson 7 yd run (Badgley kick failed)
			8-76 2:49, DU 0 - UM 9
2nd	11:22	DU	Shaquille Powell 7 yd run (Ross Martin kick)
			6-73 1:33, DU 7 - UM 9
3rd	10:18	UM	Waters 28 yd pass from Kaaya (Badgley kick)
			7-32 3:04, DU 7 - UM 16
	3:57	DU	Ross Martin 33 yd field goal
			7-29 3:02, DU 10 - UM 16
4th	8:27	UM	Yearby 47 yd pass from Kaaya
			(Kaaya pass failed), 4-66 1:29, DU 10 - UM 22

	DUKE	UM
FIRST DOWNS	17	21
RUSHES-YARDS (NET)	25-85	41-203
PASSING YDS (NET)	179	223
Passes Att-Comp-Int	51-22-2	34-20-0
TOTAL OFFENSE PLAYS-YARDS	76-264	75-426
Fumble Returns-Yards	0-0	0-0
Punt Returns-Yards	3-8	4-17
Kickoff Returns-Yards	3-57	2-34
Interception Returns-Yards	0-0	2-20
Punts (Number-Avg)	9-49.2	8-43.4
Fumbles-Lost	4-1	2-2
Penalties-Yards	8-50	8-93
Possession Time	27:10	31:50
Third-Down Conversions	2 of 16	2 of 13
Fourth-Down Conversions	0 of 3	1 of 1
Red-Zone Scores-Chances	2-3	3-3
Sacks By: Number-Yards	0-0	1-2

RUSHING: Duke-Powell 8-58; Wilson 8-31; Boone 4-10; Snead 2-7; Ajeigbe 1-3; TEAM 2-minus 24. Miami-Johnson 25-155; Yearby 9-61; Edwards 3-3; Kaaya 1-0; TEAM 3-minus 16.

PASSING: Duke-Boone 22-51-2-179. Miami-Kaaya 20-34-0-223.

RECEIVING: Duke-Crowder 7-47; Wilson 6-74; Blakeney 3-14; Powell 3-12; Barnes 1-29; Schneider 1-2; Snead 1-1. Miami-Waters 5-81; Lewis 4-28; Yearby 3-59; Walford 2-23; Johnson 2-10; Coley 2-7; Tucker 1-8; Berrios 1-7.

GAME 6 | OCT. 4 | ATLANTA, GA.

MIAMI	17
GEORGIA TECH	28

Score by Quarters	1	2	3	4	Score
Miami (3-3; 1-2)	14	0	3	0	17
Georgia Tech (5-0; 2-0)	7	7	7	7	28

ng Sumr	nary	
12:19	UM	Berrios 21 yd pass from Kaaya (Badgley kick)
		6-75 2:41, UM 7 - GT 0
7:48	GT	Thomas, J. 1 yd run (Butker kick)
		8-62 4:19, UM 7 - GT 7
0:00	UM	Johnson 24 yd run (Badgley kick)
		3-92 1:25, UM 14 - GT 7
10:05	GT	Zenon, T. 6 yd run
		(Butker, H. kick), 9-69 0:00, UM 14 - GT 14
8:10	GT	Bostic, B. 2 yd run (Butker, H. kick)
		13-75 6:50, UM 14 - GT 21
3:25	UM	Badgley 27 yd field goal
		10-71 4:39, UM 17 - GT 21
11:31	GT	Hill, D. 8 yd run (Butker, H. kick)
		13-75 6:54, UM 17 - GT 28
	12:19 7:48 0:00 10:05 8:10 3:25	7:48 GT 0:00 UM 10:05 GT 8:10 GT 3:25 UM

	UM	GT
FIRST DOWNS	19	21
RUSHES-YARDS (NET)	19-107	65-318
PASSING YDS (NET)	245	53
Passes Att-Comp-Int	25-16-2	7-4-0
TOTAL OFFENSE PLAYS-YARDS	44-352	72-371
Fumble Returns-Yards	0-0	0-0
Punt Returns-Yards	1-4	0-0
Kickoff Returns-Yards	3-83	2-67
Interception Returns-Yards	0-0	2-19
Punts (Number-Avg)	2-41.5	3-38.3
Fumbles-Lost	0-0	0-0
Penalties-Yards	5-38	7-69
Possession Time	19:15	40:45
Third-Down Conversions	1 of 5	9 of 14
Fourth-Down Conversions	1 of 1	2 of 2
Red-Zone Scores-Chances	1-2	4-4
Sacks By: Number-Yards	1-8	2-9

RUSHING: Miami-Duke Johnson 14-100; Joe Yearby 2-16; Herb Waters 1-0; Brad Kaaya 2-minus 9. Georgia Tech-Laskey, Z. 29-133; Perkins, C. 7-65; Thomas, J. 13-27; Zenon, T. 5-22; Bostic, B. 2-21; Days, S. 3-19; Hill, D. 2-16; Rodwell, R. 1-10; Andrews, D. 1-9; TEAM 2-minus 4.

PASSING: Miami-Brad Kaaya 16-25-2-245. Georgia Tech-Thomas, J. 4-7-0-53.

RECEIVING: Miami-Dorsett 3-75; Johnson 3-52; Walford 2-37; Lewis 2-30; Berrios 2-29; Waters 2-20; Coley 1-2; 1-0. Georgia Tech-Zenon, T. 2-39; Summers, M. 2-14.





Score by Quarters

4:27

| 5 National Titles | 20 National Award Winners | 38 Bowl Appearances | 74 All-Americans

Score

30

GAME 7 | OCT. 11 | MIAMI GARDENS, FLA.

CINCINNATI	34
MIAMI	55

Cincinnati (2-3; 0-1)		7	3	3	21	34					
Miam	i (4-3; 1-2	2)	14	10	17	14	55				
Scor	ing Sumr	nary									
1st	11:17	UM	Duke John	Duke Johnson 80 yd run (Badgley kick)							
			1-80 0:13,	CIN 0 -	UM 7						
	6:54	CIN	Washingto	n 11 yd	pass fr	om Kiel (Gar	ntz kick)				
			13-80 4:23	3, CIN 7	- UM 7						
	5:02	UM	Walford 14	l yd pas	s from I	(aaya (Badg	jley kick)				
			7-85 1:52,	CIN 7 -	UM 14						
2nd	7:57	UM	Dorsett 28	yd pass	from k	Caaya (Badg	ley kick)				
			5-74 2:52,	CIN 7 -	UM 21						
	4:59	CIN	Gantz 33 y	d field g	joal						
			11-59 2:58	3, CIN 1	0 - UM	21					
	0:46	UM	Badgley 42	2 yd field	d goal						
			8-52 4:13,	CIN 10	- UM 2	4					
3rd	14:15	UM	McCord 46	3 yd inte	rceptio	ı return (Ba	dgley kick)				
			CIN 10 - U	M 31							
	6:10	UM	Badgley 25	yd field	d goal						
			9-59 3:41,	CIN 10	- UM 3	4					
	3:34	CIN	Gantz 46 y	d field g	joal						
			8-44 2:36,	CIN 13	- UM 3	4					
	3:16	UM	Dorsett 79	yd pass	s from k	Caaya (Badg	ley kick)				
			1-79 0:18,	CIN 13	- UM 4	1					
4th	14:55	CIN	McKay 3 y	d pass f	rom Kie	l (Gantz kic	k)				
			12-75 3:2	1, CIN 2	0 - UM	41					
	13:00	UM	Kaaya 1 yo	d run (Ba	adgley k	ick)					
			4-75 1:55,	CIN 20	- UM 4	8					
	12:17	CIN	Morrison 4	5 yd pa	ss from	Kiel (Gantz	kick)				
			4-75 0:43,								
	9:02	UM	Gus Edwar	ds 40 y	d run (B	adgley kick)				
			2-43 0:56,	CIN 27	- UM 5	5					

	CIN	UM
FIRST DOWNS	26	20
RUSHES-YARDS (NET)	29-67	35-335
PASSING YDS (NET)	355	286
Passes Att-Comp-Int	60-31-3	25-17-0
TOTAL OFFENSE PLAYS-YARDS	89-422	60-621
Fumble Returns-Yards	1-27	0-0
Punt Returns-Yards	11	1-1
Kickoff Returns-Yards	4-88	6-138
Interception Returns-Yards	0-0	3-74
Punts (Number-Avg)	6-39.8	5-46.6
Fumbles-Lost	0-0	1-1
Penalties-Yards	5-54	13-155
Possession Time	31:14	28:46
Third-Down Conversions	8 of 20	3 of 10
Fourth-Down Conversions	2 of 3	0 of 0
Red-Zone Scores-Chances	3-3	3-3
Sacks By: Number-Yards	3-27	3-10

CIN Jacobs 27 yd fumble recovery (Gantz kick)

CIN 34 - UM 55

RUSHING: Cincinnati - Jon Vincent 14-27; Mason Antoun 7-21; Marcus Tappan 3-14; David Niehaus 1-3; Kyle Taubenheim 4-2. Miami - Duke Johnson 10-162; Joe Yearby 8-113; Gus Edwards 11-85; Trayone Gray 1-2; TEAM 1-minus 1; Brad Kaaya 3-minus 13; Jake Heaps 1-minus 13.

PASSING: Cincinnati · Kyle Taubenheim 31-57-3-355; Mason Antoun 0-2-0-0; Nick Temple 0-1-0-0. Miami · Brad Kaaya 17-24-0-286; Ryan Williams 0-1-0-0; Jake Heaps 0-0-0-0.

RECEIVING: Cincinnati - Howard Wilder 6-74; Nick Temple 6-65; Shaq Washington 5-83; Marcus Tappan 3-18; Grant Coleman 2-6; Jon Vincent. Miami - Clive Walford 4-40; Duke Johnson 4-16; Phillip Dorsett 3-143; Herb Waters 2-44; Stacy Coley 2-19; Braxton Berrios 1-18; Malcolm Lewis 1-6.

GAME 8 | OCT. 23 | BLACKSBURG, VA.

MIAMI	30
VIRGINIA TECH	6

Virgir	nia Tech (4-4; 1-3) 0	0	0	6	6
Scor	ing Sumi	mary					
1st	6:30	UM	Michael Ba	adgley F	ield Goa	al	
			9-51 4:02				
2nd	14:11	UM	Edwards 3	yd run	(Badgle	y kick)	
			12-79 5:1	7, UM 1	0 - VT ()	
	6.21	LINA	Johnson 2	1	/Dodal	ov kiek)	

3 21 0 6

Score by Quarters

Miami (5-3: 2-2)

Score

14:11 UM Edwards 3 yr full (badyley kick)
12:79 5:17, UM 10 · VT 0
1:24 0:05, UM 17 · VT 0
0:03 UM Johnson 22 yd pass from Kaaya (Badgley kick)
9-65 4:15, UM 24 · VT 0
4th 4:14 UM Edwards 38 yd run (Badgley kick blocked)
7-80 3:52, UM 30 · VT 0
1:30 VT Ford 14 yd pass from Leal (Leal pass failed)

10-77 2:39, UM 30 - VT 6

	UM	VT
FIRST DOWNS	22	15
RUSHES-YARDS (NET)	53-364	31-120
PASSING YDS (NET)	92	142
Passes Att-Comp-Int	16-7-0	28-18-0
TOTAL OFFENSE PLAYS-YARDS	69-456	59-262
Fumble Returns-Yards	1-7	0-0
Punt Returns-Yards	3-8	2-5
Kickoff Returns-Yards	1-23	5-128
Interception Returns-Yards	0-0	0-0
Punts (Number-Avg)	5-39.0	7-44.0
Fumbles-Lost	0-0	3-3
Penalties-Yards	4-28	4-40
Possession Time	37:52	22:08
Third-Down Conversions	7 of 15	3 of 12
Fourth-Down Conversions	1 of 2	1 of 1
Red-Zone Scores-Chances	3-4	0-2
Sacks By: Number-Yards	2-22	0-0

RUSHING: Miami-Duke Johnson 29-249; Gus Edwards 20-115; Stacy Coley 1-2; Brad Kaaya 1-0; TEAM 2-minus 2. Virginia Tech-Williams, M 21-100; Rogers, S 3-18; Wright, J 3-9; Leal, M 1-7; Brewer. M 3-minus 14.

PASSING: Miami-Brad Kaaya 7-16-0-92. Virginia Tech-Brewer, M 13-20-0-80; Leal, M 5-8-0-62.

RECEIVING: Miami-Duke Johnson 2-37; Phillip Dorsett 2-15; Gus Edwards 1-25; Stacy Coley 1-13; Malcolm Lewis 1-2. Virginia Tech-Hodges, B 4-27; Rogers, S 3-47; Phillips, C 3-22; Ford, I 2-23; Malleck, R 2-8; Caleb, J 1-13; Byrn, W 1-3; Newsome, D 1-0; Williams, M 1-minus 1.

GAME 9 | NOV. 1 | MIAMI GARDENS, FLA.

NORTH CAROLINA	20
MIAMI	47

Score by Quarters	1	2	3	4	Score
North Carolina (4-5; 2-3)	0	6	7	7	20
Miami (6-3; 3-2)	7	23	14	3	47

Scor	ing Sumr	nary	
1st	5:43	UM	Johnson 1 yd run (Badgley kick)
			13-84 7:10, NC 0 - UM 7
2nd	13:57	UM	TEAM safety
			NC 0 - UM 9
	13:37	NC	Cayson Collins 39 yd fumble recovery
			(Weiler kick failed), NC 6 - UM 9
	5:17	UM	Clive Walford 14 yd pass from Kaaya
			(Badgley kick), 7-61 3:57, NC 6 - UM 16
	2:55	UM	Johnson 90 yd run
			(Badgley kick), 1-90 0:13, NC 6 - UM 23
	0:26	UM	Walford 14 yd pass from Kaaya
			(Badgley kick), 7-56 1:51, NC 6 - UM 30
3rd	12:37	UM	Johnson 37 yd pass from Kaaya
			(Badgley kick), 5-75 2:23, NC 6 - UM 37
	7:12	UM	Yearby 1 yd run
			(Badgley kick), 3-12 1:19, NC 6 - UM 44
	5:11	NC	Williams 10 yd run (Moore kick), 6-65
			2:01, NC 13 - UM 44
4th	13:19	UM	Badgley 37 yd field goal
			7-30 3:01, NC 13 - UM 47
	9:20	NC	Williams 1 yd run (Moore kick)
			11-75 3:59, NC 20 - UM 47

	UNC	UM
FIRST DOWNS	17	23
RUSHES-YARDS (NET)	32-6	49-295
PASSING YDS (NET)	252	199
Passes Att-Comp-Int	38-24-1	19-12-0
TOTAL OFFENSE PLAYS-YARDS	70-258	68-494
Fumble Returns-Yards	1-39	0-0
Punt Returns-Yards	2-24	12
Kickoff Returns-Yards	5-98	1-30
Interception Returns-Yards	0-0	1-0
Punts (Number-Avg)	5-44.2	5-50.4
Fumbles-Lost	3-1	1-1
Penalties-Yards	5-28	6-45
Possession Time	24:59	35:01
Third-Down Conversions	5 of 15	6 of 13
Fourth-Down Conversions	0 of 4	1 of 1
Red-Zone Scores-Chances	2-2	5-5
Sacks By: Number-Yards	2-18	6-35

RUSHING: North Carolina-Romar Morris 5-23; T.J. Logan 8-20; Ryan Switzer 1-6; Mitch Trubisky 1-5; Marquise Williams 14-4; Khris Francis 1-3; TEAM 2-minus 55. Miami-Duke Johnson 19-177; Joe Yearby 22-104; Gus Edwards 3-22; Stacy Coley 1-10; Walter Tucker 1-minus 3; Brad Kaaya 3-minus 15.

PASSING: North Carolina-Marquise Williams 22-32-1-191; Mitch Trubisky 2-6-0-61. Miami-Brad Kaaya 11-17-0-189; Jake Heaps 1.2-0-10.

RECEIVING: North Carolina-Ryan Switzer 9-44; T.J. Thorpe 4-66; Bug Howard 3-58; Mack Hollins 2-11; Kendrick Singleton 1-34; Damien Washington 1-27; Khris Francis 1-7; Austin Proehl 1-7; Romar Morris 1-4; Marquise Williams 1-minus 6. Miami-Clive Walford 6-89; Duke Johnson 2-49; Joe Yearby 1-26; Standish Dobard 1-18; Jake 0'Donnell 1-10; Phillip Dorsett 1-7.



5 National Titles | 20 National Award Winners | 38 Bowl Appearances | 74 All-Americans |

GAME 10 | NOV. 15 | MIAMI GARDENS, FLA.

GAME 11	NOV. 22	CHARLOTTESVILLE, VA.
---------	---------	----------------------

FLORIDA STATE	30
MIAMI	26

Score by Quarters	1	2	3	4	Score
Florida State (10-0; 7-0)	0	10	7	13	30
Miami (6-4: 3-3)	13	10	0	3	26

Scor	ing Sumr	nary	
1st	6:57	UM	Dorsett 27 yd pass from Kaaya
			(Badgley kick), 9-83 4:53, FS 0 - UM 7
	1:27	UM	Johnson 1 yd run (Badgley kick blockd)
			8-71 3:55, FS 0 - UM 13
2nd	14:51	UM	Badgley 45 yd field goal,
			41 1:28, FS 0 - UM 16
	13:34	FS	Cook 44 yd run (Aguayo kick)
			5-69 1:17, FS 7 - UM 16
	11:37	UM	Walford 61 yd pass from Kaaya
			(Badgley kick), 4-75 1:57, FS 7 - UM 23
	8:10	FS	Aguayo 43 yd field goal
			9-50 3:27, FS 10 - UM 23
3rd	4:19	FS	Williams 11 yd pass from Winston
		(Agua	ayo kick), 11-85 4:20, FS 17 - UM 23
4th	14:45	FS	Aguayo 37 yd field goal
			8-47 2:27, FS 20 - UM 23
	11:01	UM	Badgley 46 yd field goal
			9-46 3:44, FS 20 - UM 26
	7:12	FS	Aguayo 53 yd field goal
			9-37 3:49, FS 23 - UM 26
	3:05	FS	Cook 26 yd run (Aguayo kick)
			5-62 2:06, FS 30 - UM 26

	FSU	U M
FIRST DOWNS	20	19
RUSHES-YARDS (NET)	19-114	40-176
PASSING YDS (NET)	304	316
Passes Att-Comp-Int	42-25-1	34-16-1
TOTAL OFFENSE PLAYS-YARDS	61-418	74-492
Fumble Returns-Yards	1-2	0-0
Punt Returns-Yards	2-34	1-8
Kickoff Returns-Yards	4-99	1-26
Interception Returns-Yards	1-0	1-0
Punts (Number-Avg)	3-41.7	3-42.0
Fumbles-Lost	3-2	2-2
Penalties-Yards	2-15	5-51
Possession Time	24:23	35:37
Third-Down Conversions	5 of 11	10 of 18
Fourth-Down Conversions	0 of 0	1 of 2
Red-Zone Scores-Chances	2-3	1-2
Sacks By: Number-Yards	0-0	1-5

RUSHING: Florida State-Dalvin Cook 7-92; Karlos Williams 4-10; Kermit Whitfield 1-7; Mario Pender 4-4; Jameis Winston 2-3; TEAM 1-minus 2. Miami-Duke Johnson 27-130; Joe Yearby 10-34; Stacy Coley 1-8; Brad Kaaya 1-5; TEAM 1-minus 1.

PASSING: Florida State-Jameis Winston 25-42-1-304. Miami-Brad Kaaya 16-34-1-316.

RECEIVING: Florida State-Travis Rudolph 4-65; Rashad Greene 4-53; Nick O'Leary 4-42; Kermit Whitfield 3-60; Karlos Williams 3-10; Ermon Lane 2-27; Dalvin Cook 2-18; Jesus Wilson 1-21; Mario Pender 1-7; Freddie Stevenson 1-1. Miami-Clive Walford 4-127; Phillip Dorsett 4-90; Duke Johnson 4-37; Stacy Coley 2-27; Standish Dobard 1-33; Malcolm Lewis 1-2.

MIAMI	13
VIRGINIA	30

Score by Quarters	1	2	3	4	Score
Miami (6-5; 3-4)	7	0	0	6	13
Virginia (5-6; 3-4)	0	13	7	10	30

Scor	ing Sumn	nary	
1st	3:03	UM	Dorsett 47 yd pass from Kaaya
			(Badgley kick), 3-66 1:05, UM 7 - UVA 0
2nd	11:16	UVA	Frye 20 yd field goal
		13-64	6:47, UM 7 - UVA 3
	3:21	UVA	Severin 23 yd pass from Lambert
			(Frye kick), 4-82 4:47, UVA 10 - UM 7
	0:00	UVA	Frye 17 yd field goal
			4-82 0:29, UVA 13 - UM 7
3rd	1:37	UVA	Jennings 1 yd run
			(Frye kick), 10-61 5:42, UVA 20 - UM 7
4th	11:35	UVA	Frye 22 yd field goal
			7-19 2:27, UVA 23 - UM 7
	8:30	UVA	Shepherd 4 yd run
			(Frye kick) 5-34 2:22, UVA 30 - UM 7
	1:24	UM	Delepenha 13 yd blocked punt return
			(Kaaya pass failed)

	UM	UVA
FIRST DOWNS	15	18
RUSHES-YARDS (NET)	23-64	43-195
PASSING YDS (NET)	263	146
Passes Att-Comp-Int	20-33-1	17-25-1
TOTAL OFFENSE PLAYS-YARDS	56-327	17-341
Fumble Returns-Yards	0-0	0-0
Punt Returns-Yards	1-25	1-17
Kickoff Returns-Yards	2-117	2-45
Interception Returns-Yards	1-0	1-6
Punts (Number-Avg)	4-40.2	3-23.0
Fumbles-Lost	3-1	1-0
Penalties-Yards	9-59	3-30
Possession Time	24:04	35:56
Third-Down Conversions	5 of 12	7 of 17
Fourth-Down Conversions	0 of 2	1 of 1
Red-Zone Scores-Chances	0-2	5-5
Sacks By: Number-Yards	0-0	4-33

RUSHING: Miami-Duke Johnson 15-88; Joe Yearby 3-14; TEAM 1-minus 5; Brad Kaaya 4-minus 33. Virginia-Shepherd, K 22-95; Mizzell, T 8-55; Jennings, D 6-40; Parks, K 3-6; Lambert, G 1-2; TEAM 3-minus 3.

PASSING: Miami-Brad Kaaya 20-33-1-263. Virginia-Lambert, G 17-25-1-146.

RECEIVING: Miami-Clive Walford 7-105; Duke Johnson 5-44; Phillip Dorsett 3-61; Malcolm Lewis 2-15; Herb Waters 1-20; Stacy Coley 1-12; Braxton Berrios 1-6. Virginia-Shepherd, K 5-16; Severin, C 4-55; Jennings, D 2-32; Levrone, A 2-24; Mizzell, T 2-7; Swanson, Z 1-7; Johnson, K 1-5.

PITTSBURGH	35
MIAMI	23

Score by Quarters	1	2	3	4	Score
Pittsburgh (6-6; 4-4)	14	7	7	7	35
Miami (6-6; 3-5)	3	10	10	0	23

1st	12:49	UP	James Conner 13 yd run
			(Blewitt kick), 4-60 2:11, UP 7 - UM 0
	07:50	UM	Badgley 40 yd field goal
			11-52 4:59, UP 7 - UM 3
	02:50	UP	Boyd 12 yd pass from Voytik
			(Blewitt kick), 8-82 5:00, UP 14 - UM 3
2nd	13:01	UM	Dorsett 51 yd pass from Kaaya
			(Badgley kick), 4-79 1:52, UP 14 - UM 10
	07:14	UP	Conner 2 yd run (Blewitt kick), 11-70
			5:47, UP 21 - UM 10
	02:15	UM	Badgley 48 yd field goal
			11-49 4:59, UP 21 - UM 13
3rd	12:32	UM	Johnson 17 yd pass from Kaaya
			(Badgley kick), 6-81 2:28, UP 21 - UM 20
	09:53	UP	James 15 yd run (Blewitt kick)
			5-43 2:39, UP 28 - UM 20
	04:17	UM	Badgley 36 yd field goal
			13-56 5:36, UP 28 - UM 23
4th	13:13	UP	Voytik 1 yd run (Blewitt kick)
			7-51 3:30, UP 35 - UM 23

	PITT	U M	
FIRST DOWNS	22	21	
RUSHES-YARDS (NET)	47-226	28-125	
PASSING YDS (NET)	134	296	
Passes Att-Comp-Int	12-8-0	45-22-0	
TOTAL OFFENSE PLAYS-YARDS	59-360	73-421	
Fumble Returns-Yards	0-0	0-0	
Punt Returns-Yards	0-0	0-0	
Kickoff Returns-Yards	6-190	4-59	
Interception Returns-Yards	0-0	0-0	
Punts (Number-Avg)	4-37.5	4-40.8	
Fumbles-Lost	1-0	2-0	
Penalties-Yards	6-50	7-57	
Possession Time	32:01	27:59	
Third-Down Conversions	5 of 10	8 of 18	
Fourth-Down Conversions	1 of 1	2 of 3	
Red-Zone Scores-Chances	5-5	2-3	
Sacks By: Number-Yards	0-0	0-0	

RUSHING: Pittsburgh-James Conner 16-75; Isaac Bennett 12-60; Chris James 11-58; Chad Voytik 4-26; Rachid Ibrahim 2-11; TEAM 2-minus 4. Miami-Duke Johnson 18-89; Gus Edwards 6-21; Joe Yearby 2-20; Brad Kaaya 1-1; TEAM 1-minus 6.

PASSING: Pittsburgh-Chad Voytik 8-12-0-134. Miami-Brad Kaaya 22-45-0-296.

RECEIVING: Pittsburgh-Tyler Boyd 5-72; James Conner 1-40; Isaac Bennett 1-15; Kevin Weatherspoon 1-7. Miami-Phillip Dorsett 5-103; Clive Walford 4-49; Stacy Coley 4-42; Standish Dobard 3-44; Duke Johnson 3-16; Malcolm Lewis 2-33; Braxton Berrios 1-9.