

2018-19 @CANESWBB GAME NOTES

Miami Athletics Communications • 5821 San Amaro Drive • Coral Gables, FL 33146 • HurricaneSports.com Associate Director of Communications: Alex Schwartz • Email: alexschwartz@miami.edu • Phone: 609-802-3674/305-284-3249 Twitter: @CanesWBB | Instagram: @CanesWBB | Facebook: /CanesWBB

BOOKS AND BALL

Three (3) Miami players earned 2017-18 All-ACC Academic Team honors: Endia Banks, Emese Hof and Kelsey Marshall.

SUNSHINE STATE SHOWDOWNS

Including their exhibition game against Nova Southeastern, the Hurricanes will play four (4) in-state teams in 2018-19. 4

HALF THE SQUAD

Just six (6) of the Hurricanes' 12 players competed for Miami last season, while four redshirted and two are newcomers.

DOUBLE-DIGIT W'S

Miami, Duke and Florida State are the only teams with 10plus ACC victories in six of the past eight years.

VICTORIES

The Hurricanes have recorded 20-plus wins in eight of the past nine seasons after doing so once in the prior 16 years.

PRESEASON POLLS

The Hurricanes earned preseason top-25 spots from Athlon and Lindy's, checking in at No. 22 and No. 25, respectively.

SHARK TAGGING

37.3 In three exhibitions against Nova Southeastern the past four years, Miami has averaged a 37.3-point margin of victory.

SITTING IN SECOND

With a **52.8** field goal percentage (310-of-587), Emese Hof enters her senior season with the second-best career mark in program history, trailing only Cordelia Fulmore (54.3 percent).

CONSISTENT CANES

With a 180-79 record since the start of the 2010-11 season, 695 Miami's .695 winning percentage is the third-best of any team that has been in the ACC for that entire stretch.

2018-19 SCHEDUL

DATE OPPONENT TIME	ME/SCORE (TV)
OCT. 29 NOVA SOUTHEASTERN (EXH.)	7 p.m. (ACCNE)
Nov. 6 at FIU	7 p.m. (ESPN+)
NOV. 9 STEPHEN F. AUSTIN&	11 a.m. (ACCNE)
NOV. 11 TBD&	1 p.m. (ACCNE)
NOV. 15 TBD&	7 p.m. (ACCNE)
Nov. 18 TBD\$ (if applicable)	4:30 p.m. (CBSSN)
NOV. 23 NEBRASKA#	3 p.m. (ACCNE)
NOV. 25 TEMPLE#	2 p.m. (ACCNE)
Nov. 29 at Purdue+	7 p.m. (BTN Plus)
DEC. 2 COLORADO	1 p.m. (ACCNE)
DEC. 9 NEW ORLEANS	1 p.m. (ACCNE)
DEC. 16 UMES	1 p.m. (ACCNE)
Dec. 20 vs. Vanderbilt@	8:30 p.m. (FloSports)
Dec. 21 vs. Alabama@	6:15 p.m. (FloSports)
DEC. 28 FLORIDA A&M%	7 p.m. (ACCNE)
DEC. 30 CENTRAL MICHIGAN%	4 p.m. (ACCNE)
JAN. 3 VIRGINIA TECH*	2 p.m. (ACCNE)
Jan. 6 at Wake Forest*	1 p.m. (ACCNE)
JAN. 10 CLEMSON*	11 a.m. (ACCNE)
Jan. 17 at Duke*	7 p.m. (ACCNE)
JAN. 20 NORTH CAROLINA*	2:30 p.m. (RSN)
Jan. 23 at Syracuse* JAN. 27 BOSTON COLLEGE*	7 p.m. (ACCNE)
Jan. 31 at Florida State*	1 p.m. (ACCNE) 7 p.m. (ACCNE)
FEB. 3 VIRGINIA*	1 p.m. (ACCNE)
FEB. 7 NOTRE DAME*	7 p.m. (ACCNE)
Feb. 10 at Pittsburgh*	2 p.m. (ACCNE)
Feb. 17 at Louisville*	3 p.m. (ESPN2)
Feb. 21 at Virginia Tech*	7 p.m. (ACCNE)
FEB. 24 FLORIDA STATE*	12 p.m. (ESPN2/U)
FEB. 28 GEORGIA TECH*	7 p.m. (RSN)
March 3 at NC State*	2:30 p.m. (RSN)
March 6-10 ACC Tournament (Greensboro, N.C.)	TBD (multiple)
, ,	, ,
BOLD CAPS - home game, played at the Watsco Center in Co	
[#/#] - Miami's Associated Press Poll/USA TODAY Coaches Poll ra	ankings

- & Preseason WNIT (Coral Gables, Fla.)
- Preseason WNIT Championship (location TBD)
- # Miami Thanksgiving Classic (Coral Gables, Fla.) + ACC/Big Ten Challenge (Coral Gables, Fla.) @ Florida Sunshine Classic (Winter Park, Fla.)
- % Miami Holiday Classic (Coral Gables, Fla.)
 All times Eastern and subject to change

EXHIB. | OCT. 29, 2018 • 7 P.M. ET • CORAL GABLES, FLA.



MIAMI HURRICANES

Head Coach: Katie Meier (Duke, 1989 [B.A.], 1990 [M.A.]) Record at UM: 252-163 (14th season), Career Record: 328-208 (18th season)



Nova Southeastern Sharks

Head Coach: LeAnn Freeland (Southern Indiana, 1997) Record at NSU: 150-64 (eighth season), Career Record: 239-99 (12th season)

The Hurricanes and Sharks, who have never met in the regular season, are squaring off in an exhibition contest for the fourth time in five years. Most recently, Miami registered a 102-47 home victory on Oct. 31, 2017.

BROADCAST INFORMATION

ACC Network Extra • Play-by-Play: Joe Zagacki • Color: Alyssa Baron | https://es.pn/2CKx5ea WVUM 90.5 FM • Evan Siegel | Maxwell Trink | WVUM.org

NEWS & NOTES

BACK TO BALLING

Miami welcomes four players to the court this year who were on the roster in 2017-18, but did not compete, two of whom will make their team debuts. Redshirt junior Beatrice Mompremier, a former top-15 recruit, is eligible after sitting out last year as a transfer from Baylor. Redshirt junior Laura Cornelius, Miami's career 3-point percentage leader, and her fellow co-captain Khaila Prather are both back from injury, as is redshirt freshman Rebecca Ripley.

SUPER SOPHOMORES

Miami's four returning sophomores—Endia Banks, Mykea Gray, Taylor Mason and Kelsey Marshall—combined for 127 of a possible 128 games played last year and notched 64 combined starts. The group collectively averaged 29.6 points, 9.6 rebounds and 7.0 assists in 2017-18. Gray ranked second on the team in scoring (11.7), with Marshall fourth (8.0) and Banks fifth (7.7), while Banks placed first in assists (2.7) and Gray finished third (2.3).

The Hurricanes lost four players to graduation from last year's 21-11 (10-6 ACC) team in guard/forward Shaneese Bailey, forward/center Erykah Davenport, forward Keyanna Harris and guard Neydja Petithomme.

Last year, for the third time—first since 2011-12—three Hurricanes received ACC postseason distinction. Erykah Davenport was a Second Team All-ACC pick by the Blue Ribbon Panel and ACC Coaches. Mykea Gray earned All-Freshman Team honors from both and Kelsey Marshall got the accolade from the former. It was the first time, in any league, two Hurricanes made the all-freshman team and they were the third and fourth to do so in the ACC.

ELITE ACCOMPLISHMENTS

Miami was the lone school in the men's and women's NCAA Tournaments and a bowl game the last three years. In 2017-18, only Miami, Ohio State and Oklahoma were in both NCAA Tournaments and a New Year's Six Bowl.

POSTSEASON PLAY

Miami has reached the postseason nine straight years, tripling the previous program record (2002-04) and well surpassing its total (six) from the prior 16 seasons. Additionally, the Hurricanes have made the NCAA Tournament seven times in the last eight years after making three appearances in the previous 17 seasons.

NOVA SOUTHEASTERN

The Sharks' leading returning scorer is senior guard Alison Hughes, who averaged 13.1 points per game last year. Nova Southeastern, tied for fourth in the SSC preseason poll, finished 13-14 (9-11 SSC) in 2017-18.

ED STARTERS PROJECT

LAURA CORNELIUS 5-8 | G | RJr. Groningen, Netherlands



CAREER HIGHS Points: 24 Rebounds: 8 Assists: 7

Steals: 3 Blocks: 1 Minutes: 36

MYKEA GRAY 5-4 | G | So. Upper Marlboro, Md.

CAREER HIGHS Points: 27 Rebounds: 7

Steals: 4 Blocks: 0 Assists: 5 Minutes: 35

KELSEY MARSHALL 5-9 | G | So. Davie, Fla.

CAREER HIGHS Points: 19 Rebounds: 8

Steals: 4 Blocks: 1 Minutes: 28 Assists: 6

EMESE HOF 6-3 | F/C | Sr. Utrecht, Netherlands

Points: 26 Rebounds: 15 Assists: 4

CAREER HIGHS

Steals: 4 Blocks: 4 Minutes: 33

BEATRICE MOMPREMIER

6-4 | F | RJr. Miami, Fla.



CAREER HIGHS Points: 22 Rebounds: 17 Assists: 4

Steals: 3 Blocks: 5 Minutes: 26

ROSTER BREAKDOWN

NO.	NAME	POS	HT	CL	HOMETOWN / LAST SCHOOL
1	Laura Cornelius	G	5-8	RJr.	Groningen, Netherlands / Caland Lyceum
3	Endia Banks	G	5-9	So.	Duluth, Ga. / Duluth
5	Mykea Gray	G	5-4	So.	Upper Marlboro, Md. / National Christian Academy
12	Sarah Mortensen	G/F	6-1	Jr.	Copenhagen, Denmark / Long Island Luthern (N.Y.)
3	Taylor Mason	G	5-9	So.	Decatur, Ga. / Norcross
15	Jamir Huston	F	6-0	Fr.	Cleveland, Ohio / John Hay
20	Kelsey Marshall	G	5-9	So.	Davie, Fla. / Miami Country Day School
21	Emese Hof	F/C	6-3	Sr.	Utrecht, Netherlands / Caland Lyceum
23	Rebecca Ripley	G/F	6-0	RFr.	Stratham, N.H. / New Hampton School
25	Khaila Prather	F	6-1	RSr.	Upper Marlboro, Md. / Riverdale Baptist
32	Beatrice Mompremier	F	6-4	RJr.	Miami, Fla. / Baylor / Miami Senior
33	Destiny Harden*	F	6-0	So.	Chicago, III. / West Virginia / Morgan Park

NO.	NAME	POS	HT	CL	HOMETOWN / LAST SCHOOL
3	Endia Banks	G	5-9	So.	Duluth, Ga. / Duluth
1	Laura Cornelius	G	5-8	RJr.	Groningen, Netherlands / Caland Lycecum
5	Mykea Gray	G	5-4	So.	Upper Marlboro, Md. / National Christian Academy
33	Destiny Harden*	F	6-0	So.	Chicago, Ill. / West Virginia / Morgan Park
21	Emese Hof	F/C	6-3	Sr.	Utrecht, Netherlands / Caland Lyceum
15	Jamir Huston	F	6-0	Fr.	Cleveland, Ohio / John Hay
20	Kelsey Marshall	G	5-9	So.	Davie, Fla. / Miami Country Day School
13	Taylor Mason	G	5-9	So.	Decatur, Ga. / Norcross
32	Beatrice Mompremier	F	6-4	RJr.	Miami, Fla. / Baylor / Miami Senior
12	Sarah Mortensen	G/F	6-1	Jr.	Copenhagen, Denmark / Long Island Luthern (N.Y.)
25	Khaila Prather	F	6-1	RSr.	Upper Marlboro, Md. / Riverdale Baptist
23	Rebecca Ripley	G/F	6-0	RFr.	Stratham, N.H. / New Hampton School

^{*} Sitting out the 2018-19 season in accordance with NCAA transfer rules

COACHES & STAFF

Head Coach: Katie Meier (Duke '89 [B.A] & '90 [M.A.], 14th season)
Assistant Coach: Octavia Blue (Miami '98, seventh season) Assistant Coach: Tia Jackson (lowa '95, fourth season)

Assistant Coach: Fitzroy Anthony (Palm Beach Atlantic '08, fourth season))

Director of Basketball Operations & Special Projects: Margie Gill (Florida '03, fifth season)
Director of Basketball Operations / Coordinator of Recruiting: Lonnette Hall (Cal State Northridge '94, 12th season) Associate Director of Video Coaching Operations & Creative Content: Michael Whalen (Ohio State '16, third season) Assistant Video Coordinator / Analytics: Jay Carroll (North Carolina '16, second season)

Coordinator of Program & Player Development: Sakellie Daniels (Charlotte '06, second season)

Athletic Trainer: Natalie Fontela (Miami '13, fourth season)

Strength & Conditioning Coach: Brandi Walker (Towson '08, first season)

RETURNEES (10)

No. 1 Laura Cornelius No. 3 Endia Banks No. 5 Mykea Gray No. 12 Sarah Mortensen No. 13 Taylor Mason No. 20 Kelsey Marshall No. 21 Emese Hof Rebecca Ripley No. 23 Khaila Prather No. 25 Beatrice Mompremier

FRESHMAN (2)

No. 15 Jamir Huston No. 23 Rebecca Ripley (redshirt)

SOPHOMORES (5)

No. 3 Endia Banks No. 5 Mykea Gray No. 13 Taylor Mason No. 20 Kelsey Marshall

No. 33 Destiny Harden (redshirting as a transfer)

JUNIORS (3)

Laura Cornelius (redshirt) No. 12 Sarah Mortensen Beatrice Mompremier (redshirt)

NEWCOMERS (2) SENIORS (2)

Jamir Huston No. 21 Emese Hof No. 33 Destiny Harden (redshirting as a transfer) No. 25 Khaila Prather (redshirt)

GEOGRAPHIC BREAKDOWN

FLORIDA (2)

No. 20 Kelsey Marshall No. 32 Beatrice Mompremier

GEORGIA (2)

No. 3 Endia Banks No. 13 Taylor Mason

MARYLAND (2)

No. 5 Mykea Gray No. 25 Khaila Prather

NETHERLANDS (2)

Laura Cornelius No. 21 Emese Hof

DENMARK (1)

No. 12 Sarah Mortensen

ILLINOIS (1)

No. 33 Destiny Harden

NEW HAMPSHIRE (1)

No. 23 Rebecca Ripley

OHIO (1)

No. 15 Jamir Huston

PRONUNCIATION GUIDE

HC Katie **Meier**: MY-Urr

CPPD Sakellie Daniels: Suh-KELL-Ee

No. 3 Endia Banks: IN-Dee-Uh (like the country)

No. 5 Mykea Gray: My-KEY-Uh No. 15 **Jamir Huston**: Juh-MEER HUE-Stin (last name like the city)

No. 21 Emese Hof: Uh-MASE-Uh HOFF

No. 25 Khaila Prather: KAY-Luh PRAY-Thur

No. 32 **Beatrice Mompremier:** BEE-Uh-Triss MOM-Prih-Meer

PLAYER SPOTLIGHTS



#1 LAURA CORNELIUS RJr. • G • 5-8 Groningen, Netherlands

	GP-GS	PPG	RPG	APG	MPG
2017-18	-	-	-	-	-
CAREER	64-6	6.8	2.6	2.7	24.0



#12 SARAH MORTENSEN

Jr. • G/F • 6-1

Copenhagen, Denmark

	GP-GS	PPG	RPG	APG	MPG
2017-18	26-5	3.6	2.2	0.3	13.3
CAREER	56-5	3.0	1.9	0.4	10.1



#20 KELSEY MARSHALL So. • G • 5-9 Davie, Fla.

	GP-GS	PPG	RPG	APG	MPG
2017-18	31-0	8.0	2.2	1.3	8.0
CAREER	31-0	8.0	2.2	1.3	8.0



#25 KHAILA PRATHER

RSr. • F • 6-1

Upper Marlboro, Md.

	GP-GS	PPG	RPG	APG	MPG		
2017-18	-	-	-	-	-		
CAREER	93-2	1.7	2.8	0.1	10.4		



#3 ENDIA BANKS So. • G • 5-9 Duluth, Ga.

	GP-GS	PPG	RPG	APG	MPG
2017-18	32-32	7.7	4.4	2.7	26.4
CAREER	32-32	7.7	4.4	2.7	26.4



#13 TAYLOR MASON So. • G • 5-9 Decatur, Ga.

	GP-GS	PPG	RPG	APG	MPG
2017-18	32-0	2.4	1.4	0.7	12.4
CAREER	32-0	2.4	1.4	0.7	12.4



#21 EMESE HOF Sr. • F/C • 6-3 Utrecht, Netherlands

	GP-GS	PPG	RPG	APG	MPG
2017-18	29-25	9.0	5.4	1.0	22.4
CAREER	93-40	8.0	5.0	0.9	19.2



#32 BEATRICE MOMPREMIER
RJr. • F • 6-4
Miami, Fla.

	GP-GS	PPG	RPG	APG	MPG
2017-18	-	-	-	-	-
CAREER	70-36	7.7	6.3	0.6	14.7



#5 MYKEA GRAY So. • G • 5-4 Upper Marlboro, Md.

	GP-GS	PPG	RPG	APG	MPG
2017-18	32-32	11.7	1.6	2.3	25.9
CAREER	32-32	11.7	1.6	2.3	25.9



#15 JAMIR HUSTON
Fr. • F • 6-0
Cleveland, Ohio

	GP-GS	PPG	RPG	APG	MPG
2017-18	-	-	-	-	-
CAREER	-	-	-	-	-



#23 REBECCA RIPLEY

RFr. • G/F • 6-0

Stratham, N.H.

	GP-GS	PPG	RPG	APG	MPG
2017-18	-	-	-	-	-
CAREER	-	-	-	-	-



#33 DESTINY HARDEN
So. • F • 6-0
Chicago, III.

			- ,		
	GP-GS	PPG	RPG	APG	MPG
2017-18	35-0	2.5	1.5	0.3	8.2
CAREER	35-0	2.5	1.5	0.3	8.2



UPCOMING CAREER MILESTONES

Endia Banks is one made field goal away from 100 and three points from 250 . . . Laura Cornelius is 14 points away from 450 . . . Mykea Gray is three made 3-pointers away from 50 . . . Emese Hof is two free-throw attempts away from 200 and four points from 750 . . . Kelsey Marshall is two points away from 250 . . . Taylor Mason is four points away from 50 . . . Beatrice Mompremier is nine rebounds away from 450 and 10 points from 550.

JUST KEEP DANCING

The Hurricanes are one of just 21 teams in the nation to reach the NCAA Tournament each of the last four seasons. Additionally, 2015-18 marked the first time in school history a Miami basketball team, regardless of gender, made the NCAA Tournament four straight years. Redshirt senior Khaila Prather, who sat out last year due to injury, is looking to become the first Miami basketball player to be on five NCAA Tournament rosters.

ALL IN THE FAMILY

Four Hurricanes have older brothers who play(ed) college basketball. Kelsey Marshall's brother, Khyle, was a three-year starter at Butler and made the 2011 NCAA title game. Taylor Mason's brother, Nate, was a First Team All-Big Ten pick at Minnesota in 2016-17. Beatrice Mompremier's brother, Wadly, played at Ohio for three years and at Arkansas-Little Rock for one. Sarah Mortensen's brother, Daniel, was a CoSIDA Academic All-District pick as a junior at Barry last season and played his freshman year at Wright State. Both of Mortensen's parents also played basketball growing up. In addition, three other Miami players have direct relatives who play(ed) basketball. Emese Hof's parents both played and her sister, Roos, is a professional player in the Netherlands. Khaila Prather's father, Craig, was a teammate of David Robinson at Navy and was on the 1986-87 team that went 30-5. Rebecca Ripley's mother, Jen, played at UMass Dartmouth. Seven of the 12 Hurricanes have a sibling and/or parent who played basketball in college and/or professionally.

GREAT EXPECTATIONS

Beatrice Mompremier was one of four players, including the lone transfer, named to both the ACC Coaches' and Blue Ribbon Panel's ACC Newcomer Watch List in October. Since the preseason honor started in 2010-11, Mompremier is the first Hurricane to garner the reocognition.

FAMILIAR WITH FIBA

Four Hurricanes—Laura Cornelius, Emese Hof, Beatrice Mompremier and Sarah Mortensen—have represented their home nations at the youth level in FIBA continental and/or world championships. Cornelius and Hof have also played for the Netherlands' senior national team. Additionally, Katie Meier has served as a head coach for the United States at the youth level, guiding the U19 team to the 2013 FIBA world title in Lithuania.

TV TIME

For the second straight season, each of Miami's games will be broadcast live, with three on RSN and two on ESPN2/ESPNU. Additionally, for the fourth consecutive year, all the Hurricanes' home games will be televised.

MAYOR JAMES

Miami's all-time leading scorer, Tamara James, was elected as the mayor of Dania Beach, Fla., on Nov. 6, 2016. A three-time conference scoring champion and four-time all-conference pick, James scored 2,406 points from 2002-06. A UM Sports Hall of Fame member and an ACC Legend, James was a 2006 WBNS Second Team All-American. One of two players in program history to lead the Hurricanes in scoring four times, James went eighth overall in the 2006 WNBA Draft to the Washington Mystics.

RECORDS VS. 2017-18 OPPONENTS

OPPONENT	REC.	STREAK	LAST MEETING
FIU	36-22	W4	11/10/17, W, 77-69, home
Stephen F. Austin	0-1	L1	1/5/90, L, 69-62, neutral
Opp. TBD			
Opp. TBD			
Nebraska	0-3	L3	11/17/10, L, 99-85, away
Temple	3-1	W3	1/2/00, W, 64-44, home
Purdue	2-3	W1	12/19/91, W, 65-63, home
Colorado	0-1	L1	11/18/17, L, 67-61, away
New Orleans	1-0	W1	11/26/84, W, 77-57, neutral
UMES	2-0	W2	11/27/04, W, 88-64, neutral
Vanderbilt	1-1	W1	12/29/03, W, 79-57, home
Alabama	0-2	L2	12/29/96, L, 73-43, home
Florida A&M	12-9	W4	12/29/14, W, 83-47, home
Central Michigan	n/a		
Virginia Tech	20-6	W14	2/25/18, W, 76-46, home
Wake Forest	11-9	W1	3/1/18, W, 68-60, neutral (ACCT)
Clemson	11-6	W4	1/14/18, W, 72-60, away
Duke	3-14	W1	12/31/17, W, 51-48, home
North Carolina	9-13	W3	2/4/18, W, 92-72, away
Syracuse	19-9	W1	1/18/18, W, 72-60, home
Boston College	27-17	W4	1/21/18, W, 65-43, away
Florida State	14-44	L3	3/2/18, L, 73-69, neutral (ACCT)
Virginia	9-9	W2	2/18/18, W, 77-62, away
Notre Dame	4-19	L5	1/4/18, L, 83-76, away
Pittsburgh	21-9	W4	2/15/18, W, 82-58, home
Louisville	1-4	L4	1/25/18, L, 84-74, home
Georgia Tech	15-14	L1	2/22/18, L, 70-51, away
NC State	11-10	W3	2/8/18, W, 52-48, home
All information is as	of the start of	the 2018-19 se	eason

All information is as of the start of the 2018-19 season

MEIER AT MIAMI

One of two coaches with over 250 wins at Miami, Katie Meier has led the team to a 202-93 (.685) mark since 2009-10, including 180-79 (.695) since 2010-11. Her 10 postseason appearances in 13 full seasons with the Hurricanes are just one fewer than the program's six other coaches combined for in 33 years.

HOME IN THE HALL

Katie Meier was a part of the University of Miami Sports Hall of Fame's Class of 2017. The fourth Miami basketball coach, male or female, to be in inducted, Meier was joined by Ryan Braun, Jeremy Shockey and six others in the class. She is one of five female coaches in the UMSHoF, three of whom are still at Miami. Most recently, Chanivia Broussard (2000-04) became the 10th ex-Miami women's basketball player to make the UMSHoF, as one of nine Class of 2018 honorees, alongside Frank Gore, Devin Hester, John Salmons and five others.

MEIER'S PROCANES

Twenty of Katie Meier's players at Miami have played professionally: Diane Barnes, Maria Brown, Charmaine Clark, LaToya Drake, Keyona Hayes, Tamara James, Shenise Johnson, Suriya McGuire, Adrienne Motley, Laura Quevedo, Maurita Reid, Necole Sterling, Morgan Stroman, Renee Taylor, Jessica Thomas, Carla Williams, Jassany Williams, Riquna Williams, Shawnice Wilson and Stefanie Yderstrom. James, Johnson and Williams have played in WNBA regular season games. Motley was a draftee, while Hayes, Thomas and Wilson had WNBA deals.

ONE OF THREE

Miami, Notre Dame and Louisville are the lone teams in the ACC picked in the top five of the conference's preseason poll by the Blue Ribbon Panel and/or ACC Coaches in each of the past three years (2016-18).

QUICK FACTS

UNIVERSITY INFORMATION	
Location	Coral Gables, Fla.
Enrollment	17,348
Founded	1925
Nickname	Hurricanes
Colors	Orange (PMS 1665), Green (PMS 3435) and White
President	Dr. Julio Frenk
Director of Athletics	Blake James
Faculty Athletics Representative	Dr. Marvin Dawkins
Conference	Atlantic Coast Conference
Arena / Capacity	Watsco Center / 7,972
Ticket Office Phone	1-800-GO-CANES
Press Row Phone	305 - 284-2111
Website	HurricaneSports.com
Mailing Address	5821 San Amaro Drive, Coral Gables, FL 33146
COACHING STAFF	
Head Coach	Katie Meier (Duke, 1989 [B.A.], 1990 [M.A.])

Record at Miami 252-163 (14th season) Career Record 328-208 (18th season) Assistant Coach Octavia Blue (Miami '98, seventh season) **Assistant Coach** Tia Jackson (Iowa '95, fourth season) **Assistant Coach** Fitzrov Anthony (Palm Beach Atlantic '08, fourth season) Director of Ops / Coord. of Recruiting Lonnette Hall (Cal State Northridge '94, 12th season) **Director of Ops & Special Projects** Margie Gill (Florida '03, fifth season)

Assoc. Director of Video Coaching Ops & Creative Content Michael Whalen (Ohio State '16, third season) Assistant Video Coordinator / Analytics Jay Carroll (North Carolina '16, second season Coord. of Program & Player Development Sakellie Daniels (Charlotte '06, second season) Athletic Trainer Natalie Fontela (Miami '13, fourth season) Strength & Conditioning Coach Brandi Walker (Towson '08, first season)

PROGRAM INFORMATION

First Year of Basketball All-Time Record All-Time ACC Record NCAA Tournament Apps. Last NCAA Tournament Opp WNIT Appearances Last WNIT Opponent), '92, '93,	Quinnipiac, 2 Six (1		t Round) '10, '14)
2017-18 Overall Record Home / Away / Neutral ACC Record / Finish Letter Winners Returning / I Starters Returning / Lost Newcomers				1 2 (plus an eligible	,
RETURNING STARTERS	CL	POS	PPG	RPG	APG

Endia Banks	So.	G	7.7	4.4	2.7
Mykea Gray	So.	G	11.7	1.6	2.3
Emese Hof	Sr.	F/C	9.0	5.4	1.0
KEY LOSSES (5.0+ PPG)		POS	PPG	RPG	APG
Shaneese Bailey (graduation)		G/F	7.4	3.5	1.0
Erykah Davenport (graduation))	F/C	12.5	8.6	1.0
Keyanna Harris (graduation)		F	6.9	4.5	2.5
RETURNING NUMBERS		AVG/NU	М	PCT	
Points		40.7		.572	
Rebounds (includes team rebo	ounds)	20.4		.518	
Assists		8.2		.592	
Blocks		1.5		.445	
Steals		4.7		.484	
Starts		94 of 160		.588	
NEWCOMERS		POS	HT	CL	
Destiny Harden (redshirting as	a transfer)	F	6-0	So.	
Jamir Huston		F	6-0	Fr.	
Beatrice Mompremier (redshirt	ed last year)	F	6-4	Jr.	

NINE STRAIGHT POSTSEASON BERTHS

Miami has now made the postseason in each of the last nine years, tripling the program's prior top streak of three, which was set from 2002 to 2004.

2009-10: WNIT Finals (22-14, 4-10 ACC)

2010-11: NCAA Tournament Second Round (28-5, 12-2 ACC)

2011-12: NCAA Tournament Second Round (26-6, 14-2 ACC)

2012-13: NCAA Tournament First Round (21-11, 11-7 ACC)

2013-14: WNIT First Round (16-15, 8-8 ACC)

2014-15: NCAA Tournament Second Round (20-13, 8-8 ACC) 2015-16: NCAA Tournament First Round (24-9, 10-6 ACC) 2016-17: NCAA Tournament Second Round (24-9, 10-6 ACC)

2017-18: NCAA Tournament First Round (21-11, 10-6 ACC)

THE LAST TIME IT HAPPENED...

TEAM SCORING

Miami scored 100+ points 100 vs. North Carolina (1/26/17) An opponent scored 100+ points 105 by [13/12] Florida State (1/11/18) Miami scored 90-99 points 92 at North Carolina (2/4/18) An opponent scored 90-99 points 91 by [12/12] Florida State (2/11/18) Miami scored 80-89 points 82 vs. Pittsburgh (2/15/18) An opponent scored 80-89 points 84 by [4/4] Louisville (1/25/18)

MARGIN OF VICTORY

Miami won by 50+ points 51 vs. Illinois State (11/28/14) An opponent won by 50+ points 58 by [1/1] Maryland (1/10/07) Miami won by 40-49 points 46 vs. Bethune-Cookman (12/28/17) An opponent won by 40-49 points 40 by [5/5] Maryland (1/31/08) Miami won by 30-39 points 30 vs. Virginia Tech (2/25/18) An opponent won by 30-39 points 38 by [13/12] Florida State (1/11/18)

OVERTIME

Miami won in overtime 94-89 (OT) at [9/10] Ohio State (12/1/16) Miami lost in overtime 72-67 (OT) vs. Florida State (3/6/14)

RANKINGS

52-48 vs. [23/23] NC State (2/8/18) Miami defeated a ranked opponent 73-69 vs. [11/11] Florida State (3/2/18) Miami lost to a ranked opponent 51-48 vs. [14/15] Duke (12/31/17) Miami defeated a top 11-15 opponent Miami lost to a top 11-15 opponent 73-69 vs. [11/11] Florida State (3/2/18) Miami defeated a top 6-10 opponent 56-54 vs. [8/12] Florida State (3/3/17) Miami lost to a top 6-10 opponent 63-59 at [9/8] Louisville (1/15/17) 78-63 vs. [4/4] Notre Dame (1/8/15) Miami defeated a top 5 opponent Miami lost to a top 5 opponent 84-74 vs. [4/4] Louisville (1/25/18)

POINTS

A UM player scored 40+ points 42 by Renee Taylor at Houston (12/19/05) An opponent scored 40+ points 43 by Monique Currie of Duke (2/19/06) A UM player scored 30-39 points 30 by Adrienne Motley vs. Washington (3/20/15) An opponent scored 30-39 points 31 by Paris Kea of North Carolina (2/4/18)

REBOUNDS

A UM player had 20+ rebounds 21 by Tamara James vs. USF (11/22/02) An opponent had 20+ rebounds 22 by Crystal Langhorne of Maryland (2/17/05) A UM player had 15-19 rebounds 15 by Erykah Davenport vs. Maryland (11/26/17) 17 by Maya Singleton of St. John's (12/3/17) An opponent 15-19 rebounds

Assists

A UM player had 10+ assists 10 by Riguna Williams at Cornell (12/21/09) An opponent had 10+ assists 10 by Nausia Woolfolk of Florida State (2/11/18)

A UM player had 5+ steals 5 by Erykah Davenport vs. Wake Forest (3/1/18) An opponent had 5+ steals 7 by Kierra Fletcher of Georgia Tech (2/22/18)

BLOCKED SHOTS

A UM player had 5+ blocks 5 by Erykah Davenport at Loyola Chicago (11/21/15) An opponent had 5+ blocks 6 by Brianna Turner of Notre Dame (2/14/16)

ATHLETICS COMMUNICATIONS

Associate Director of Communications (WBB Primary) Alex Schwartz Phone C: 609-802-3674 / O: 305-284-3249 alexschwartz@miami.edu **Email** Twitter @AlexJSchwartz Communications Assistant (WBB Co-Secondary) Ashleigh Young

Phone / Email C: 786-423-1320 / ashleigh.young@miami.edu Communications Assistant (WBB Co-Secondary)

Phone / Email C: 305-389-6612 / ksi9@miami.edu Twitter @CanesWBB | @MiamiHurricanes Instagram Facebook

@CanesWBB | @Miami Hurricanes /CanesWBB | /MiamiHurricanes Coach Meier & Blake James Twitter @CoachKatieMeier | @CanesAllAccess

Kevin Ivany



HEAD COACH KATIE MEIER

14TH SEASON | DUKE, 1989 (B.A.) | DUKE, 1990 (M.A.)

Hometown: Wheaton, III. | Head Coach: Charlotte, 2001-05 | Miami, 2005-pres.

MEIER'S CAREER

Assistant Coach

1993-94 **UNC Asheville** 1994-99 Tulane

Associate Head Coach 1999-2001 Tulane

Head Coach

2001-05 Charlotte 2005-pres. Miami

EDUCATION

Wheaton Central High School, 1985 Duke University, 1989

B.A. English (Literature) Duke University, 1990

M.A. English (Teaching English)

NCAA APPEARANCES

2003 - Charlotte - First Round

2011 - Miami - Second Round

2012 - Miami - Second Round

2013 - Miami - First Round

2015 - Miami - Second Round

2016 - Miami - First Round

2017 - Miami - Second Round

2018 - Miami - First Round

WNIT APPEARANCES

2004 - Charlotte - Second Round

2005 - Charlotte - First Round

2006 - Miami - Second Round

2010 - Miami - Finals

2014 - Miami - First Round

PLAYING CAREER

Wheaton Central High School, 1981-85 Duke University, 1985-90 BBC Mini-Flat Waregem (Belgium), 1990-93

MISCELLANEOUS

ACC Rookie of the Year, 1986 GTE Academic All-American, 1988 First Team All-ACC, 1990 Kodak/WBCA District All-American, 1990 Duke Hall of Honor Inductee, 2002 ACC 50th Anniversary Team, 2002 C-USA Coach of the Year, 2003 WBCA Region 4 Coach of the Year, 2003 ACC Legend, 2006 Wheaton Central HS HOF Inductee, 2009 ACC Coach of the Year, 2011 WBCA Region 2 Coach of the Year, 2011 AP National Coach of the Year, 2011 USA Basketball Coach of the Year, 2013 UM Sports HOF Inductee, 2017

Katie Meier completed her 13th season at the helm of the Hurricanes' women's basketball program in 2017-18. A well-known and respected figure in women's basketball with 17 years of head coaching experience, Meier has worked tirelessly to put her mark on Miami's program and to build a winning tradition.

In 2017-18, Meier guided her team to a ninth consecutive postseason, including a seventh trip to the NCAA Tournament in the last eight years and fourth straight trip to the NCAA Tournament for the first time ever. Miami also reached 20-plus wins for the eighth time in nine years and double-digit ACC victories for the sixth time in eight seasons, both program firsts.

Following the 2016-17 season, Meier was inducted into the University of Miami Sports Hall of Fame, becoming the fourth basketball coach, male or female, to garner the prestigious honor.

In January 2014, Meier was named a co-recipient of the 2013 USA Basketball National Coach of the Year award after leading the USA U19 team to a gold medal and perfect 9-0 record at the 2013 FIBA U19 World Championship.

All of her hard work was rewarded after the 2010-11 season when she was named the Associated Press National Coach of

the Year - sharing the award with Connecticut's Geno Auriemma and Stanford's Tara VanDerveer.

That season, Meier led the Hurricanes into the NCAA tournament for the first time since 2004 and their win over Gardner-Webb in the first round was the first tournament win for Miami since 1993. The Canes entered the 2010-11 season with high internal expectations, but were picked eighth in the Preseason ACC Poll after a season in which they were the No. 12 seed in the Atlantic Coast Conference Tournament.

However, the Hurricanes exceeded all of the outside expectations and, at one point, won 17 straight games. They were a perfect 20-0 inside the BankUnited Center and finished 12-2 in ACC play - earning their first regular season conference title since joining the league in 2004. As a reward, Meier was named the ACC Coach of the Year and later would be selected as the WBCA/RUSSELL ATHLETIC Region 2 Coach of the Year, as voted on by her peers.

Meier continued that success into the 2011-12 season, a year in which the Canes accomplished many firsts for the program.

Miami defeated Maryland - the eventual ACC Tournament champ - twice during the regular season, the first when the Terrapins were ranked fifth in the nation. It was the first time in program history that the Hurricanes had defeated a top-five

team. Later in the year, UM ascended to its highest ranking ever, also at No. 5.

The Hurricanes have proved to be formidable on the court in the BankUnited Center, as the 2011-12 season saw Miami go undefeated at home for the second consecutive season. Their 16-0 mark on the year pushed the Canes record home win streak to 40 straight games. Only Stanford ended the season with a longer active streak.

For her dedication to the University of Miami and the athletic department, Meier was signed to a two-year contract extension, securing the Wheaton, Ill., native through the 2017-18 season. Prior to the 2014-15 season, Meier received another extension, through the 2020-21 campaign, and donated \$75,000 back to the school to go towards women's athletics as well as challenged to community to contribute as well.

Meier earned another well-deserved extension after a 2016-17 season that included the Hurricanes hosting NCAA Tournament play for the first time since 1993. The new deal added three years to her contract, which now runs through the

Five people who have been assistants for Meier during her head coaching career have gone on to earn Division I head coaching positions: Lynn Bria (Stetson), Amanda Butler (Florida and Clemson), Darrick Gibbs (North Florida), Carolyn Kieger (Marquette) and Stephanie McCormick (Western Carolina). Additionally, 20 of Meier's players at Miami have gone on to play

professionally after their college careers.

Through the 2017-18 campaign, Meier has a career record of 321-208, including a 252-163 mark at Miami.

Hired April 19, 2005, Meier was appointed by then-Miami AD Paul Dee in front of national and local media, fans, alumni and support staff, signifying the beginning of a new era.

Following an unprecedented career as one of the greatest athletes to ever play in the Atlantic Coast Conference, Meier quickly established herself in the

MEIER'S	CAREER F	RECOF	RDS
School	Years	Overall	Conf.
Charlotte	2001-05	76-45	36-20
Miami	2005-pres.	252-163	99-99
Overall	17	328-208	135-119

coaching ranks. Following an impressive four-year tenure as the head coach at Charlotte where she helped bring the 49er program into national prominence, Meier made it clear that her goal was to make Miami one of the premier women's basketball programs in the country.

Creating a Winning Program
In her first season, Meier wasted little time in making the first steps towards those goals. After receiving little attention in the ACC preseason polls, the Hurricanes posted an impressive overall record of 17-13. They fought through a conference that would send nine teams to the postseason, including three to the NCAA Final Four. Miami finished with a sixth-place, 6-8 record in ACC play en route to earning a berth into the second round of the 2006 Women's National Invitation Tournament.

During the season, Miami posted wins over ranked teams such as No. 25 Mississippi, No. 21 Boston College and No. 25 Virginia Tech, and nearly knocked off then-No. 1 Duke in double overtime. The Hurricanes also recorded wins over two eventual conference champions in Hartford (America East) and Oakland (Mid-Continent). Under Meier's direction, in 2005-06, standout Tamara James produced one of the greatest seasons ever seen by a UM player, becoming the Miami's all-time leading scorer. James was selected with the eighth overall pick in the 2006 WNBA Draft by the Washington Mystics.

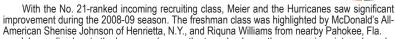
In Meier's second season in 2006-07, the Hurricanes got off to a strong start, winning seven of their first eight games-including a 79-70 win over Indiana to claim the UM Thanksgiving Tournament title. On Dec. 1, Meier picked up her 100th career victors as the Nurricanes defeated, leaken State, 77.50.

victory as the Hurricanes defeated Jackson State, 77-50.

Renee Taylor emerged as the ACC's leading scorer, upholding Miami's streak of producing the league's leading scorer in all three years it had been a member. The All-ACC Second Team selection a set school records in single-game scoring with 42 points at Houston. In addition, transfer Maurita Reid emerged as a defensive threat, tying the school record with 10 steals

versus Wake Forest and finishing among the ACC's leaders and NCAA's top 10 in steals per game. The 2007-08 season, Meier's third with the Hurricanes, saw Maurita Reid continue her rise among the ACC elite. The senior was nothing short of impressive shooting beyond the arc and picking opponent's pockets. She hit four or more 3-pointers on 10 different occasions and finished the season with 110 steals, good for second in the conference and fifth in the NCAA. The Queens, N.Y. native led the team in points (15.3 ppg) and rebounding (5.6 rpg) and was named to the All-ACC Defensive Team.

@CANESWBB EXHIBITION



Johnson lived up to the hype, as she was the team leader on the season in points, rebounds, assists and steals. Under Meier's guidance, Johnson was named the ACC Rookie of the Week on three occasions and was named to the ACC All-Freshmen team as well as ACC Honorable Mention. The versatile guard/forward also led the U19 USA team to a gold medal finish in the 2009 World Championships in Bangkok, Thailand.

The 2009-10 season was one of the most successful in program history. Under Meier's vision, the Hurricanes advanced to the WNIT Championship game. Miami posted a 22-14 overall record the first 20-win campaign since the 2002-03 season and just the eighth all-time in history.

In her sophomore season, Johnson was joined by a healthy Riquna Williams and the duo racked up accolades throughout the season. Johnson was named first team All-ACC, while Williams garnered second-team honors. The tandem led Miami to a 5-1 WNIT record - the deepest postseason run in team history, with both earning all-tournament honors along the way.

Following the 2009-10 campaign, then-Miami AD Kirby Hocutt announced that Meier signed a

contract extension through 2015.

Miami's success proved to be immediate, as it earned a conference regular season title in 2010and returned to the NCAA Tournament for the first time in seven seasons.

Johnson and Williams turned out to be the All-America candidates that they were expected to become. In fact, Johnson was named to four different All-America squads and became the second player in program history to be named the conference player of the year (Frances Savage - BIG EAST - 1992). Johnson also garnered All-ACC Defensive Team honors for the second straight season and was named to the ACC All-Tournament Team. Williams, along with Johnson, was named First Team All-ACC and was the conference scoring leader, posting 21.7 points per game.

The duo combined for seven ACC Player of the Week accolades on the season as Williams

took home the award on four occasions. No other team in the league was recognized more than twice for the weekly honor.

Miami's success continued into the 2011-12 season. The Canes finished second in the conference standings with a record of 14-2 and were 26-6 overall. UM also defeated the eventual conference tournament champion, Maryland, both times they played in the regular season.

Seniors Shenise Johnson and Riquna Williams continued to live up to the hype of being the nation's top backcourt duo as they were second and third in the league in scoring and each were again named First Team All-ACC. The accolade was the third straight honor for Johnson and the second for Williams. Johnson was also named to the All-ACC Defensive Team for the third consecutive season. Johnson earned a place on five different All-America teams, including the WBCA squad for the second straight year. Williams earned AP All-America third team recognition in her final collegiate campaign as well.

Unfortunately, junior forward Morgan Stroman, a former McDonald's All-American who was a Third Team All-ACC pick in 2010-11 after posting a team-best 11 double-doubles, suffered a season-ending injury midway through the conference schedule. However, junior guard Stefanie Yderstrom stepped up and ended the season with more 3-pointers than any other player in the league and was rewarded with a Third Team All-ACC nod.

Miami once again advanced to the NCAA Tournament as a No. 3 seed. The Canes traveled to Spokane, Wash., and defeated the No. 14 seed, Idaho State in the first round, but fell to host Gonzaga in the second.

The Hurricanes went to a school record third straight NCAA Tournament in 2012-13, earning a No. 8 seed. Miami dropped its first round contest to ninth-seeded lowa, the host school, but picked up two top-10 wins during the season. Meier's Hurricanes defeated No. 6/7 Penn State and knocked off No. 5/4 Duke on senior day, marking the first win over a team in the top four of either poll in program history and the school's first win over the Blue Devils, who went 20-1 against ACC opponents that season, including winning the ACC Tournament. Stroman averaged 12.9 points and 8.8 rebounds, while Ydestrom posted 11.7 points per game, and both received First Team All-ACC honors.

After reaching the WNIT in 2014, Meier guided the Hurricanes back to the NCAA Tournament in 2015 and the 11th-seeded Hurricanes defeated No. 6 seed Washington in the first

round, before dropping their second round matchup against third-seeded lowa, the host school. The victory over the Huskies made Meier the first coach in program history to win an NCAA Tournament game in three different years.

Earlier in the 2014-15 season, Meier also led the Hurricanes to the program's first win over a team in the top four of the AP Poll. They defeated No. 4/4 Notre Dame, 78-63, the Fighting Irish's only loss in their first two years in the ACC. Sophomore guard Adrienne Motley went on to be named a consensus First Team All-ACC pick after averaging 16.9 points on 49.2 percent shooting. Meier also earned her 250th career win during the season.

In 2015-16, Meier led Miami to a 24-9 record to tie for the fifth-most wins in a season in program history. The Hurricanes defeated No. 14/10 Florida State, 74-56, to reach the ACC Tournament semifinals for the second time. Miami received a No. 5 seed the NCAA Tournament and made its fifth appearance in the field in the past six years.

The 2015-16 campaign also saw the Hurricanes beat both Duke and North Carolina in the same year for the first time. The victory at North Carolina was good for the 200th of Meier's tenure at Miami. Adrienne Motley was also tabbed as a consensus First Team All-ACC honoreé for the second straight year, in addition to garnering WBCA All-America Team Honorable Mention recognition.

In 2016-17, Meier guided the Hurricanes to a second straight 24-9 record. In the quarterfinals of the ACC Tournament, Miami again defeated a Florida State team ranked in the top 10, downing the No. 8/12 Seminoles, 56-54, to earn back-to-back semifinal appearances for the first time. The Hurricanes beat four top-25 teams, defeating three ranked teams – two of which were in the top 10 - away from home for the first time in the ACC era. Miami earned a No. 4 seed in the NCAA Tournament, hosting the first two rounds of play, and reached the second round for the fourth time in seven years.

Adrienne Motley and Jessica Thomas were both Second Team All-ACC picks in 2016-17, with Motley becoming Miami's fifth WNBA Draft pick. In addition, Motley, Thomas and Keyona Hayes formed the second Miami teammate trio to all reach 1,000 points and each signed a WNBA contract, the first time three Hurricanes in the same class did so.

Despite losing so many talented players to graduation and others to injury, Meier led the Hurricanes to a 21-11 finish in 2017-18 and surpassed 250 wins in her tenure with the program. Erykah Davenport, a Second Team All-ACC honoree, and Keyanna Harris became the first Miami seniors to make four straight NCAA Tournaments. Miami had two freshman all-league honorees for the first time since 1992-93 in the BIG EAST, as Mykea Gray and Kelsey Marshall both made the cut. The Hurricanes upended three top-25 foes, including a pair that reached the Sweet 16 in No. 14/15 Duke and No. 23/23 NC State.

Establishing Her Legacy as a Player

Meier's success as a coach is a direct reflection of her playing career as a standout at Duke University. A four-year letter winner for the Blue Devils under head coach Debbie Leonard from 1986-90, Meier's name is scattered throughout the Duke record books.

She currently ranks among the school's all-time career leaders in scoring average (16.2 points per game), steals (232), free throws made (447) and free throws attempted (624). She is also listed among Duke's leaders in career points (1,761), field goals made (653), field goals attempted (1,283), assists (409) and rebounding average (6.1 rebounds per

Méier wasted no time making her mark at Duke, earning ACC Rookie of the Year and Basketball Yearbook Freshman All-America honors in 1986. Meier injured her knee in 1988 during her junior season and ultimately missed the entire 1988-89 campaign while recovering

Meier returned to Duke for her senior season in 1990 without missing a beat, earning Kodak/WBCA District 2 All-America and All-ACC first team accolades while being named the Blue Devils' most valuable player.

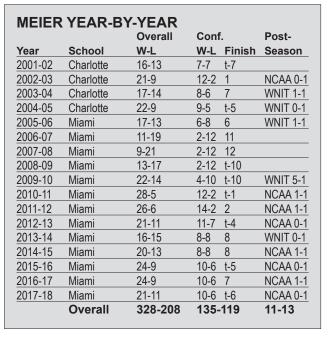
In 2002, Meier was honored by Duke for her efforts as a player when she was named to the inaugural induction class in the Blue Devils' Hall of Honor. That same year, Meier was named to the ACC's 50th Anniversary Team. In 2006, she was once again honored by the conference when she was named an ACC Legend at the 2006 ACC Women's Basketball Tournament.

Meier's success on the court was only outdone by her accomplishments in the classroom. She was named to the Dean's List from 1986-88. In 1988 she also earned GTE Academic All-America Second Team honors.

After receiving a bachelor's degree in English literature with cum laude honors in 1989, Meier went on to earn a master's degree in teaching English from Duke in 1990.

Following her career at Duke, Meier moved overseas to play three seasons with BBC Mini-Flat Waregem in Belgium from 1990-93. There, she helped lead her team to three First Division regular season titles and one Belgian Cup Championship. While in Belgium, Meier also spent time teaching classes of conversational English while coaching teams of

A native of Wheaton, Ill., Meier graduated from Wheaton Central High School in 1985 and in October 2009 was inducted into her high school's athletic hall of fame.





ENDIA BANKS

SOPHOMORE | GUARD | 5-9

Duluth, Ga. | Duluth

- Joined teammate Kelsey Marshall and Syracuse's Digna Strautmane as the lone freshmen on the 2017-18 All-ACC Academic Team
- One of four Hurricanes to play in every contest this season and one of two
- In the ninth game of her career, against No. 20/23 Kentucky (12/10/17), became the first Hurricane in over a year to record eight assists in an outing
- Possesses a high basketball IQ, has great command on the court and knows where everyone should be
- Made a very smooth transition to the college game, can be a go-to scorer when needed and made a lot of big shots as a freshman

As a Freshman (2017-18): All-ACC Academic Team

One of four Hurricanes to play in all 32 games and one of two to start each of them ... Posted one double-double ... Registered double-digit points on 10 occasions, including eight times in 16 non-conference games and four in a row, logging 15 twice to bookend the season ... Grabbed five-plus rebounds on 11 occasions, with eight-plus four times and 10 twice ... Tallied five-plus assists a team-high nine times, with six-plus in four outings ... Paced the Hurricanes in assists (2.7) and minutes (26.4) ... Finished third on the team in rebounding (4.4) and field goal percentage (min. 2 FGM per game, 44.6) ... Placed fourth in made field goals (99) and steals (1.1), as well as fifth in scoring (7.7) and offensive rebounding (1.1) ... Led or co-led the Hurricanes in assists 11 times, scoring five times, steals five times and rebounding three times ... Tied for the team lead in most assists (eight) and minutes (36) in a single game ... One of two Hurricanes to make six free throws in a game without a miss and one of

three to connect on multiple 3-pointers in an outing without a miss ... Posted the fourth-best field goal percentage (70.0, 7-of-10) in an NCAA Tournament game in program history

... Ranked third among ACC freshmen in assists, fourth in field goal percentage (min. 2 FGM per game) and fifth in steals (min. 15 GP), as well as seventh in scoring (min. 15 GP) and eighth in rebounding ... In ACC-only action, placed second among league freshmen in assists (2.5) and fourth in field goal percentage (min. 2 FGM per game, 44.4), plus sixth in rebounding (4.1) and ninth in scoring (6.8) ... Joined classmate Mykea Gray as the first Miami freshmen to start every game since Shenise Johnson in 2008-09 ... One of three freshmen to earn All-ACC Academic Team recognition ... In her first collegiate game, totaled a season-high 15 points on 7-of-13 shooting, the former a season best in makes, to go along with eight rebounds and four assists in 34 minutes versus FIU (11/10) ... Notched a game-high five assists against Vermont (11/12) ... Led Miami in points (11) and assists (five) at Colorado (11/18) ... Scored 10 points on 5-of-8 shooting while notching a season- and co-game-high three steals against No. 15/15 Maryland (11/26) ... Totaled 10 points in the triumph over Michigan State (11/30), connecting on all six of her free throws to set a season high in makes ... Had a team-high 10 points along with six rebounds and her first made 3-pointer versus St. John's (12/3) ... Compiled a team-high 13 points with a season- and game-high eight assists in the win over No. 20/23 Kentucky (12/10) ... Co-led Miami with three steals, tying a season high, against Alabama State (12/15), adding six boards ... Pulled down a season- and co-game-high 10 boards and added five assists versus Sacramento State (12/18) ... Recorded a co-game-high 14 points, co-team-high six rebounds and game-high five assists in a season- and game-high 36 minutes, adding a season-high-tying three steals and season-best eight free-throw attempts, against Southern Illinois (12/20) ... Notched a game-high four assists and season-high-tying three steals in the victory over No. 14/15 Duke (12/31) ... At second-ranked Notre Dame (1/4), totaled eight points, six rebounds and a team-high six assists ... Scored a team-high 14 points, her most in ACC play, on 6-of-10 shooting and dished out a team-best six assists at No. 13/12 Florida State (1/11) ... Stuffed the stat sheet at North Carolina (2/4), compiling nine points, eight rebounds and a game-high six assists in a team-best 32 minutes ... Had four assists and seven boards versus Pittsburgh (2/15) ... Tallied a game-leading six assists in her homecoming outing at Georgia Tech (2/22) ... Posted 12 points on 5-of-7 shooting, including making both her 3-pointers, and added a co-game-high three steals in the home finale against Virginia Tech (2/25) ... Led all players with five assists in 34 minutes versus No. 11/11 Florida State in the ACC Tournament quarterfinals (3/2) 🗋 Earned her first double-double by tying her season highs in points (15) and rebounds (game-high 10) in the first round of NCÁA Tournament against Quinnipiac (3/17), playing 33 minutes and finishing 7-of-10 from the floor to tie her top mark in makes.

FIU								
FIU								
Pephen F. Austin - Vermont 3 4 E		P	R	<u>A</u>				<u>A</u>
10		-	-	-				
190		-	-	-				5
Maine		-	-	-				5
Bebraska Maryland 10 3 3 1 1 1 1 1 1 1 1		-	-	-				2
Michigan State 10 2 2 2 2 2 2 2 2 2		-	-	-				2
Purdue		-	-	-				1
Normal N		-	-	-	Michigan State	10		1
ew Orleans - Alabama State 7 6 6 MES - - vs. Sacramento State 6 10 5 Vanderbilt - - vs. Southern Illinois 14 6 6 6 Alabama - - Bethune-Cookman 4 3 1 6 6 3 4 entral Michigan - - Duke 6 7	Purdue	-	-	-	St. John's	10		0
MES	olorado	-	-	-	Kentucky			8
Vanderbilt		-	-	-				3
Alabama	MES	-	-	-	vs. Sacramento State	6		5
orida A&M - - Duke 6 3 4 entral Michigan - - at Notre Dame 8 6 3 4 grijal Tech - - Wake Forest 8 4 1 Wake Forest - - at Clemson 4 6 emson - - at Clemson 4 4 6 Duke - - Syracuse 5 4 5 2 5 4 5 2 5 4 5 2 2 6 5 2 2 1 4 6 5 2 2 2 6 5 2 2 2 2 6 5 2 2 2 6 5 2 2 2 4 4 5 2 2 2 4 4 5 2 2 2 4 4 5 2 2 2 <td>. Vanderbilt</td> <td>-</td> <td>-</td> <td>-</td> <td>vs. Southern Illinois</td> <td>14</td> <td></td> <td>5</td>	. Vanderbilt	-	-	-	vs. Southern Illinois	14		5
entral Michigan - - at Notre Dame 8 6 6 riginia Tech - - - Wake Forest 8 4 1 Wake Forest - - at Florida State 4 6 1 emson - - at Clemson 8 4 6 buke - - at Sostan College 6 5 2 syracuse - - Louisville 9 2 6 5 2 Syracuse - - Louisville 9 2 6 5 2 Florida State - - at North Carolina 9 8 6 6 2 2 1 1 6 5 7 4 4 5 2 1 1 1 7 4 4 5 2 2 1 1 1 1 1 2 2 2 2 <		-	-	-	Bethune-Cookman	4		1
Wake Forest S 4 1 Wake Forest S S Wake Forest S S S Wake Forest S S S Wake Forest S S S S S S S S S	orida A&M	-	-	-		6		4
Wake Forest - - at Florida State 14 6 emson - - at Clemson 8 4 C Duke - - Syracuse 5 4 3 orth Carolina - - at Boston College 6 5 2 Syracuse - - at Virginia Tech 4 5 2 Florida State - - at North Carolina 9 8 6 riginia - - NC State 0 1 2 ribre Dame - - Florida State 6 2 2 Pittsburgh - - Pittsburgh 5 7 4 Louisville - - at Virginia 6 5 7		-	-	-	at Notre Dame	8		6
emson - - at Clemson 8 4 C Duke - - Syracuse 5 4 5 2 Syracuse - - at Boston College 6 5 2 Syracuse - - Louisville 9 2 C Florida State - - at North Carolina 9 8 6 riginia - - NO State 0 1 1 pittsburgh - - Pittsburgh 5 7 4 Louisville - - Pittsburgh 6 5 7 Virginia - - at Georgia Tech 2 4 6	rginia Tech	-	-	-	Wake Forest	8		1
Duke - Syracuse 5 4 3 vrh Carolina - - - 4 8 2 Louisville 9 2 C yracuse - - - - At Virginia Tech 4 5 2 2 -	Wake Forest	-	-	-	at Florida State	14	6	1
orth Carolina - - at Boston College 6 5 2 Syracuse - - Louisville 9 2 - at Virginia Tech 4 5 2 Florida State - - at North Carolina 9 8 6 rginia - - NC State 0 1 2 rbre Dame - - Florida State 6 2 2 Pittsburgh - - Pittsburgh 5 7 4 Louisville - - at Virginia 6 5 7 Virginia Tech - - at Georgia Tech 2 4 6	emson	-	-	-	at Clemson			0
Syracuse	Duke	-	-	-	Syracuse	5	4	3
25ton College	orth Carolina	-	-	-	at Boston College	6		2
Florida State	Syracuse	-	-	-	Louisville	9		0
rginia NC State 0 1 1 otre Dame Florida State 6 2 2 Pittsburgh Pittsburgh 5 7 Louisville at Virginia 6 5 1 Virginia Tech at Georgia Tech 2 4 6	oston College	-	-	-	at Virginia Tech	4	5	2
tre Dame Florida State 6 2 2 Pittsburgh Pittsburgh 5 7 4 Louisville at Virginia 6 5 Virginia Tech at Georgia Tech 2 4 6	Florida State	-	-	-	at North Carolina	9	8	6
Pittsburgh	rginia	-	-	-	NC State	0		1
Louisville at Virginia 6 5 1 Virginia Tech at Georgia Tech 2 4 6	otre Dame	-	-	-	Florida State	6		2
Virginia Tech at Georgia Tech 2 4 6	Pittsburgh	-	-	-	Pittsburgh	5		4
	Louisville	-	-	-	at Virginia	6	5	1
11 01 1 7 1 10 0	Virginia Tech	-	-	-	at Georgia Tech	2	4	6
orida State Virginia Tech 12 0 1	orida State	-	-	-	Virginia Tech	12	0	1
	eorgia Tech	-	-	-		8	3	0
		-	-	-	vs. Florida State	7	2	5
vs. Quinnipiac 15 10 0					vs. Quinnipiac	15	10	0

Banks Season / Career Highs **Points**

Season: 15+*, vs. Quinnipiac, 3/17/18 Career: 15+*, vs. Quinnipiac, 3/17/18 ACC: 14, at Florida State, 1/11/18

Rebounds

Season: 10+*, vs. Quinnipiac, 3/17/18 Career: 10+*, vs. Quinnipiac, 3/17/18 8, at North Carolina, 2/4/18

Assists

Season: 8, vs. Kentucky, 12/10/17 Career: 8, vs. Kentucky, 12/10/17 ACC: 6*, at Georgia Tech, 2/22/18

Steals

Season: 3*, vs. Virginia Tech, 2/25/18 Career: 3*, vs. Virginia Tech, 2/25/18 ACC: 3*, vs. Virginia Tech, 2/25/18

Blocked Shots

Season: 1+*, vs. Quinnipiac, 3/17/18 Career: 1+*, vs. Quinnipiac, 3/17/18 ACC: 1*, vs. NC State, 2/8/18

Field Goals Made

Season: 7+*, vs. Quinnipiac, 3/17/18 Career: 7+*, vs. Quinnipiac, 3/17/18 ACC: 6, at Florida State, 1/11/18

Field Goal Attempts Season: 13, vs. FIU, 11/10/17 Career: 13, vs. FIU, 11/10/17

10, at Florida State, 1/11/18 ACC: Free Throws Made

Season: 6, vs. Michigan State, 11/30/17 Career: 6, vs. Michigan State, 11/30/17 2*, at Clemson, 1/14/18

Free Throw Attempts

Season: 8, vs. Southern Illinois, 12/20/17 Career: 8, vs. Southern Illinois, 12/20/17 ACC: 2*, vs. Louisville, 1/28/17

3-Point Field Goals Made

Season: 2, vs. Virginia Tech, 2/25/18 Career: 2, vs. Virginia Tech, 2/25/18

ACC: 2, vs. Virginia Tech, 2/25/18
3-Point Field Goal Attempts Season: 3*, vs. Sacramento State, 12/18/17 Career: 3*, vs. Sacramento State, 12/18/17 2*, vs. Virginia Tech, 2/25/18

Minutes

Season: 36, vs. Southern Illinois, 12/20/17 36, vs. Southern Illinois, 12/20/17 Career: 32, at North Carolina, 2/4/18

* Recorded more than once with most recent listed

+ NCAA Tournament game

High School: Graduated from Duluth High School ... Listed by ProspectsNation.com as a four-star recruit and the No. 53 player in the country, including the No. 13 guard and the eighth-best player in Georgia ... McDonald's All-American Game nominee ... As a senior, named the Region 6-7A Player of the Year by the league's coaches and a Gwinnett Daily Post Super Six selection ... Helped lead her team to the state Sweet 16 while serving as a captain ... Tabbed as a Second Team All- Region 7-6A pick following a junior year in which she averaged 13.6 points, 7.0 rebounds, 3.9 assists, 2.4 steals and 1.3 blocks per game ... Also chosen as a Second Team All-Region 6-7A pick as a sophomore ... George Rogers, the 1980 Heisman Trophy winner and first pick in the 1981 NFL Draft, also attended Duluth, as did Brian McCann of the Houston Astros and former MLB player Nick Green.

Personal: Full name is Endia Nakyra Banks ... First name is pronounced IN-Dee-Uh, like the country ... Born Feb. 9, 1999 in Starkville, Miss. ... Parents are Dewitt Banks and Yalunda Winters ... Has two younger sisters, Olivia and London ... Intends to major in physical therapy ... Enjoys playing the piano and drawing ... Favorite athlete is LeBron James because he is a champion and it is so rare to find a player with his size and athleticism ... Best sports memory is defeating her top rival, Norcross High School, as a freshman ... Chose Miami because of the way the coaches treated her and the family-oriented nature of the program ... Committed to Miami over Auburn, Cincinnati and Georgia Tech.

CAREE	ATI	STICS					3-Point			Free Throws										Sco	ring				
Year	GP	GS	Min	Avg	FG	FGA	Pct	FG	FGA	Pct	FT	FTA	Pct	Off	Def	Tot	Avg	PF	FO	Ast	TO	Blk	StI	Pts	Avg
2017-18	32	32	845	26.4	99	222	.446	12	48	.250	37	55	.673	36	105	141	4.4	55	0	87	90	3	34	247	7.7
2018-19																									
TOTAL	32	32	845	26.4	99	222	.446	12	48	.250	37	55	.673	36	105	141	4.4	55	0	87	90	3	34	247	7.7



LAURA CORNELIUS

Opposition

at Kentucky
vs. Albany
Charlotte
at St. John's
Grambling State
Texas Tech
at Ohio State
Old Dominion

Loyola Chicago at FIU Coppin State

Florida State

at Pittsburgh at NC State

Notre Dame

Virginia Tech at Louisville

at Syracuse

North Carolina Boston College at Wake Forest

at Florida State

at Virginia Tech Georgia Tech vs. Georgia Tech

vs. Florida State

FGCU Quinnipiac

Virginia Clemson at Duke

Maine

at Kentucky

REDSHIRT JUNIOR | GUARD | 5-8

Stephen F. Austin TRD

TBD

Temple at Purdue

Colorado

New Orleans

UMES vs. Vanderbilt

vs. Alabama

Virginia Tech

Florida A&M Central Michigan

at Wake Forest Clemson at Duke

North Carolina

at Syracuse Boston College

at Florida State

Virginia Notre Dame at Pittsburgh

at Louisville

at Virginia Tech Florida State

Georgia Tech at NC State

Groningen, Netherlands | Caland Lyceum

- In her first 45 games at Miami, recorded three of the 18 occurrences in program history of a player making at least six 3-pointers

- Has twice shot 6-of-6 from 3-point range, something no other Hurricane has done even once, doing so against NC State (12/30/15) in her first-career ACC game and at Pittsburgh (1/2/17)

- Missed Miami's game at St. John's as a sophomore due her to participation in the 2017 FIBA EuroBasket Qualifiers with the Dutch National Team and then did not play in the next game versus Grambling State as a coach's decision

- Verbally committed to Gonzaga as a class of 2014 prospect, but reopened her recruitment after a right knee injury

- While injured last season, served phenomenally on the sidelines helping

the coaches, as well as taking the other guards under her

wing and aiding in the film room

- Second-year team captain is true court leader who excels in the pick-and-roll game and possesses both a world-class basketball mind and court vision

As a Junior (2017-18): Team co-captain redshirted due to left leg injury.

As a Sophomore (2016-17): All-ACC Academic Team ... Miami Thanksgiving Tournament All-Tournament Team

Played in 31 of 33 games and earned six starts ... Scored in double figures 10 times, including posting 20-plus twice ... Led Miami in 3-point percentage (min. 1 3PM per game, 37.3) and placed second in assists (2.8) ... Ranked third on the team in minutes (25.8) and 3-pointers made (44) ... Finished fourth among Hurricanes in scoring (8.0), steals (1.2) and defensive rebounding (2.5), as well as tied for fifth in field goals made (87) ... Recorded the most 3-pointers made (six), 3-pointers made without a miss (six) and field goals made without a miss (eight) by a Hurricane all season ... Led or co-led Miami in scoring four times, in rebounding twice and in assists eight times ... Posted a top-10 single-season 3-point percentage for the second year in a row, tying for No. 10 in the Miami record book ... Connected on six 3-pointers in a game without a miss for the second straight season, something no other Hurricane has done even once ... Logged the 17th and 18th

Opposition ____ Wright State Bethune-Cookma at Loyola Chicago at Charlotte Milwauke La Salle Illinois Coppin State UMass Lowell vs. Baylor 12 vs. Indiana NC State at Virginia Pittsburgh at Clemson Wake Forest at North Carolina Florida State at Virginia Tech Syracuse at Boston College at Georgia Tech at Notre Dame 14 10 Virginia Tech Louisville at Florida State vs. Pittsburgh vs. Florida State

vs. Notre Dame 2 vs. South Dakota State 18

Cornelius Season / Career Highs **Points** Season: N/A Career: 24, at Pittsburgh, 1/2/17

ACC: 24, at Pittsburgh, 1/2/17 Rebounds

Season: N/A Career: 8, at North Carolina, 1/17/16 8, at North Carolina, 1/17/16 Assists

Season: N/A Career: 7*, at Kentucky, 11/11/16 ACC:

7, at North Carolina, 1/17/16 Season: N/A

Career: 3*, at Wake Forest, 2/2/17 3*, at Wake Forest, 2/2/17 **Blocked Shots**

Season: N/A Career: 1, at Georgia Tech, 2/11/16

1, at Georgia Tech, 2/11/16 Field Goals Made

Season: N/A Career: 8*, at Pittsburgh, 1/2/17 8, at Pittsburgh, 1/2/17 Field Goal Attempts

Season: N/A Career: 14, vs. North Carolina, 1/26/17

14, vs. North Carolina, 1/26/17 ACC: Free Throws Made Season: N/A

Career: 4!*, vs. Georgia Tech, 3/2/17 ACC: 3*, at Duke, 2/19/17 Free Throw Attempts

Season: N/A Career: 6, at Ohio State, 12/1/16 4*, at Duke, 2/19/17 3-Point Field Goals Made

Season: N/A Career: 6*, at Pittsburgh, 1/2/17 ACC: 6*, at Pittsburgn, 1/2/1/ 3-Point Field Goal Attempts

Season: N/A

Career: 10, vs. Texas Tech, 11/27/16 8*, vs. North Carolina, 1/26/17

Minutes Season: N/A

Career: 36, vs. North Carolina, 1/26/17 36, vs. North Carolina, 1/26/17

* Recorded more than once with most recent listed ! ACC Tournament game

occurences in program history of a Miami player making at least six 3-pointers in a game ... Lone player in the ACC all season to make eight field goals in a game without a miss and to make six 3-pointers without a miss ... Ranked No. 14 in the conference in 3-point percentage and placed No. 10 in ACC-only play (39.1) ... In conference action only, also finished No. 11 in assist/turnover ratio (1.26:1) and No. 13 in assists (3.1) ... Making her first start as a collegian, logged a career-high-tying seven assists, good for a game best, at No. 19/19 Kentucky (11/11) in the season opener ... Had a team-best 12 points on 5-of-7 shooting, plus a co-season-high three steals, tying for the game lead, in a team-high 27 minutes versus Albany (11/13) ... Missed Miami's game at St. John's (11/20) due to her participation in the 2017 FIBA EuroBasket Qualifiers with the Dutch National Team and then did not play in the following game versus Grambling State (11/25) due to a coach's decision ... Upon returning to the court, scored a game-high 22 points, then a career best, against Texas Tech (11/27), shooting 8-of-13 from the field, including 6-of-10 from long range, with both marks cocareer-highs in makes ... Logged 11 points and three assists in the overtime triumph at No. 9/10 Ohio State (12/1) ... Scored 13 points versus Loyola Chicago (12/6) ... Pulled down a team-best six boards at FIU (12/16) ... Tallied a season- and game-high 24 points in just 21 minutes at Pittsburgh (1/2), hitting all eight of her field goal attempts, including finishing 6-of-6 from beyond the arc ... Scored nine points and dished out a co-game-high five assists, with just one turnover, in 34 minutes in the win at RV/No. 23 NC State (1/5) ... Posted eight points at No. 9/8 Louisville (1/15) ... Recorded a team-best six assists versus No. 7/6 Notre Dame (2/8) ... Finished

LAURA CORNELIUS

with 13 points and six rebounds against No. 15/16 Virginia Tech (1/11) ... Playing a career- and game-high 36 minutes, registered 19 points, shooting 5-of-8 from 3-point range, and grabbed six boards versus North Carolina (1/26) ... Notched 15 points, tying for the team lead, against Boston College (1/29), shooting 5-of-6 from the floor, including 3-of-4 from beyond the arc ... At Wake Forest (2/2), logged eight points, a co-team-best five assists and a season-high-tying three steals ... Scored 14 points against Clemson (2/12) ... Had 10 points and a game-leading five assists at No. 13/14 Duke ... Tallied six boards at Virginia Tech (2/23) ... Scored eight points, grabbed a co-game-best five boards and tied her career high in free throws made by finishing 4-of-4 at the line versus Georgia Tech (3/2) in the ACC Tournament opener ... Logged nine points and a team-high four assists in the ACC Tournament quarterfinal win over No. 8/12 Florida State (3/3) ... Pulled down a season-best seven rebounds against FGCU (3/18) in the first round of the NCAA Tournament.

As a Freshman (2015-16): Played in all 33 games, logging double-digit points in six of them ... Led the team in 3-point percentage (42.3) and finished third in 3-pointers made (47) ... Also tied for third on the team in assists (2.5) and ranked fifth in minutes (22.4) ... Posted the third-best 3-point percentage in a single season in program history ... Tied the school record with four 3-pointers made in an NCAA Tournament game ... Became the first Hurricane to make six 3-pointers in a game without a miss and was the eighth (16th occurrence) with at least a half-dozen 3-pointers in a contest ... Finished third in the ACC in 3-point percentage and also ranked third in conference-only games with a 43.6 percent clip ... Ranked fourth among ACC freshmen in assists ... One of two ACC players to make six 3-pointers in game without a miss and the only one to do so in an ACC contest ... Made her Hurricane debut against Wright State (11/13), finishing with six points and four assists in 24 minutes ... Scored eight points and dished out a game-high five assists at Old Dominion (11/17) ... Logged her first double-digit scoring game with 10 points against Milwaukee (11/27), shooting 4-of-4 from the floor and 2-of-2 at the stripe ... Tallied a co-game-high five assists to go along with two assists, her first-career multi-steal game, versus UMass Lowell (12/6) ... Scored 12 points in the win over Indiana (12/20) ... In the first ACC game of her career, shot 6-of-6 from 3-point range and 2-of-2 at the line to tally a season-high 20 points in the victory against NC State (12/30) ... Posted five assists and a season-high three steals versus Pittsburgh (1/7) ... Poured in 17 points and shot 5-of-8 from 3-point range at Clemson (1/10) ... Filled the stat sheet in Miami's win at North Carolina (1/17), tallying 13 points, a team-best eight rebounds and a season- and game-high seven assists in a season-high 34 minutes ... Registered co-game-high five assists versus No. 10/10 Louisville (2/25) ... Scored 18 points on 7-of-11 shooting from the floor, including 4-of-6 from beyond the arc, in the NCAA Tournament against South Dakota State (3/19).

High School/Prior to Miami: Graduated from Caland Lyceum ... Played for CTO Amsterdam in Women's First Division in the Netherlands ... Averaged 15.8 points, 6.1 rebounds, 3.3 assists and 2.7 steals per game in 2013-14 ... Listed by ProspectsNation.com as a five-star prospect and the third-best international prospect in her class, including the top point guard ... Named to the Women's First Division All-Star Team in 2014 and helped her team reach the playoff semifinals ... Set the CTO Amsterdam career records for points, assists and steals, as well as ranked third in rebounds ... Named the Rookie of the Year in the Dutch Eredivisie in 2012-13 after posting 12.0 points, 4.3 rebounds, 4.0 assists and 1.6 steals per game ... Helped her team advance to the playoff semifinals that season ... Recorded 6.7 points, 3.3 rebounds, 2.8 assists and 1.0 steal per game in 2011-12 ... In July 2015, led the FIBA U19 World Championship in assists (6.7) and ranked fifth in average efficiency rating (18.1) ... Part of the first Dutch team regardless of age or gender to win a top-flight medal at a European Championship, earning bronze at the FIBA U20 European Championship in July 2015 ... Ranked eighth in the tournament in 3-point percentage (42.9) and ninth in assists (2.9) ... Averaged 11.4 points per game at the FIBA U19 World Championship in July 2013 ... Selected to the All-Star Five at the FIBA U18 European Championship Division A in July 2013 after finishing first in free throw percentage (85.2), seventh in 3-point percentage (40.0), eighth in field goal percentage (42.7) and ninth in assists (3.0) ... Also played in four other FIBA competitions from 2010-15, for a total of eight.

Personal: Full name is Laura Cornelius ... Born Feb. 8, 1996 ... Parents are Ernst-Jan Cornelius and Marie-Louise Cornelius-DeJonge ... Father is an agriculture official and mother works at a law firm ... Has a younger brother, Stefan ... Intends to major in public health ... Favorite athletes are Stephen Curry because of his shooting ability and great skills, and LeBron James because of his strong mentality and athleticism ... Best sports memory is winning the bronze medal at the 2015 U20 FIBA European Championship Division A ... Chose Miami because of its basketball program and high-level academics ... Committed to Miami over Duke, Gonzaga, lowa State and Kansas State.

CAREE	CAREER STATISTICS						Total			3-Point			ws			Reb	ounds	;						Sco	ring
Year	GP	GS	Min	Avg	FG	FGA	Pct	FG	FGA	Pct	FT	FTA	Pct	Off	Def	Tot	Avg	PF	FO	Ast	TO	Blk	Stl	Pts	Avg
2015-16	33	0	738	22.4	66	167	.395	47	111	.423	8	10	.800	14	53	67	2.0	55	1	84	56	1	23	187	5.7
2016-17	31	6	799	25.8	87	215	.405	44	118	.373	31	41	.756	25	77	102	3.3	59	1	88	77	0	38	249	8.0
2017-18	DNF)																							
2018-19																									
TOTAL	64	6	1537	24.0	153	382	.401	91	229	.397	39	51	.765	39	130	169	2.6	114	2	172	133	1	61	436	6.8



MYKEA GRAY

SOPHOMORE | GUARD | 5-4

Upper Marlboro, Md. | National Christian Academy

- One of Miami's four ACC All-Freshman Team honorees, along with Kelsey Marshall (2017-18), Adrienne Motley (2013-14) and Shenise Johnson (2008-09)

One of two players in program history to win multiple ACC Rookie of the Week honors, along with Shenise Johnson (three in 2008-09)
- Scored double-digit points in each of her first six collegiate games, posting over

20 in three of them

- Meier's second recruit at Miami from Maryland, following teammate Khaila Prather, who is also from Upper Marlboro

 Fourth player 5-foot-4 or shorter whom Katie Meier has coached at Miami, along with 5-foot-2-inch Renee Taylor (2005-07), 5-foot-3-inch Lee Anna Osei (2009-10) and 5-foot-4-inch Tara Schwitter (2013-14)

- Electrifying, attacking point guard who reminds Katie Meier of Renee Taylor, a 2006-07 First Team All-ACC selection at Miami

Plays downhill all the time offensively and is also a deceptively good, smart

As a Freshman (2017-18): Blue Ribbon Panel ACC All-Freshman Team & ACC Coaches ACC All-Freshman Team ... Two-time ACC Rookie of the Week (11/13, 11/27) ... Miami Thanksgiving Tournament All-Tournament Team

One of four Hurricanes to play in all 32 games and one of two to start all of them ... Scored in double figures 18 times, including each of her first six outings, with 15-plus 10 times and 20-plus four times, including three of her first six and each of her first two appearances ... Dished out five assists on four occasions ... Paced Miami in

two appearances ... Dished out five assists on four occasions ... Paced Miami in free throw percentage (min. 1 FTM per game, 74.8) ... Ranked second on the team in scoring (11.7), made field goals (121), made 3-pointers (48), 3-point percentage (min. 1 3PM per game, 31.6), made free throws (83), free-throw attempts (111), steals (1.4) and minutes (25.9) ... Also finished third in assists (2.3) ... Led or co-led the Hurricanes in assists eight times, steals eight times and scoring six times ... Had the highest single-game scoring total (27) by a Hurricane ... Logged four of the six occurrences of a Miami player making four 3-pointers in a contest ... Placed No. 26 in the ACC in scoring ... Tied for No. 13 in ACC-only free throw percentage (78.6) ... Among ACC freshmen, tied for first in made field goals and 3-pointers, plus fifth in assists ... In ACC-only action, finished second among league freshmen in free throw percentage (min. 1 FTM per game) and made free throw attempts (42), fourth in scoring (9.3) and made 3-pointers (22), fifth in assists (1.9) and tied for fifth in made field goals (47) ... Joined classmate Endia Banks as the first Miami freshmen to start every game since Shenise Johnson in 2008-09 ... Second player in program history to earn multiple ACC Freshman Team honorees in program history ... Facing FIU (11/10) in her first-career outing, tallied season highs in points (game-high 27), assists (co-game-high three steals ... Scored a game-best 21 points and shot 4-of-8 from 3-point range against Vermont (11/12) ... Had 10 points and went 5-of-5 at the line ... Scored a game-best 21 points and shot 4-of-8 from 3-point range against Vermont (11/12) ... Had 10 points and went 5-of-5 at the line at Colorado (11/18) ... Notched 13 points and four assists versus New Orleans (11/21) ... Posted 16 points, shooting 6-of-11 from the floor and 3-of-6 beyond the arc, to go along with a team-leading four assists against Maine (11/24) ... Registered a team-high 21 points, shooting 8-of-15 from the field and 3-of-4 from deep, versus No. 15/15 Maryland (11/26) to cap her double-digit scoring streak ... Notched 12 points and shot 6-of-8 from the stripe in the win over No. 20/23 Kentucky (12/10) ... Scored a game-best 18 points on 8-of-13 shooting and had a co-game-high five assists, tying her top mark, against Alabama State (12/15) ... Tallied 10 points, four assists and a season- and team-high four steals versus Sacramento State (12/18) ... Amassed 24 points, a then-season-high four rebounds, co-team-high three assists and three steals against Bethune-Cookman (12/25), shooting 8-of-12 from the floor, 4-of-6 beyond the arc and 4-of-4 at the line ... Had 11 points and went 6-of-7 at the line at No. 13/12 Florida State (1/11) ... Turned in a 14-point performance at Clemson (1/14) ... Posted a game-high three steals at Boston College (1/21) ... Totaled 13 points and a team-leading four assists in a game-high 34 minutes against fourth-ranked Louisville (1/25) ... Logged 14 points at North Carolina (2/4) ... Tied for the team lead with a season-high seven rebounds in the victory over No. 23/23 NC State (2/8) ... Turned in a team-leading and season-high-tying five assists in a team-best 30 minutes, adding a trio of steals, against No. 12/12 Florida State (2/11) ... Compiled 17 points on 6-of-10 shooting, including a 4-of-6 mark from 3-point range, and dished out a season-high-tying five assists versus Pittsburgh (2/15) ... At Georgia Tech (2/22), notched team highs in points (18), steals (three) and minutes (33), connecting on 4-of-7 3-pointers ... Recorded 15 points in a team-best and season-high-tying 35 minutes against No. 11/11 Florida State (3/2) in the ACC Tournament

quarterfinals ... In the season finale, scored 10 points versus Quinnipiac (3/17) in the NCAA Tournament opening round.

High School: Graduated from SHABACH! Christian Academy Homeschool and played basketball for National Christian Academy ... Listed by ProspectsNation.com as a four-star recruit, the No. 60 overall player and the No. 16 point guard ... Ranked as a four-star prospect and the No. 69 prospect in the country by espnW HoopGurlz, as well as the No. 14 points guard and third-best player in Maryland ... Two-time Washington Post First Team All-Met selection and a McDonald's All-American Game nominee ... Averaged 18.9 points per game as a senior, helping her team to a 25-7 record and a No. 3 finish in the Washington Post's area rankings ... Tabbed as the Maryland Gatorade Player of the Year and a USA TODAY First Team All-State pick as a junior ... Logged 18.1 points, 4.2 assists and 2.9 assists, as her team finished a perfect 30-0 ... Attended Capital Christian Academy as a freshman ... Member of the honor society ... Played on the AAU circuit with the Fairfax Stars and won the Nike EYBL championship in 2015 ... Dante Taylor, a 2013 McDonald's All-American, also played for National Christian Academy, as did Kevin Durant for his first two years of high school.

Personal: Full name is Mykea Denise Gray ... First name is pronounced My-KEY-Uh ... Nickname is Kea ... Born May 19, 1998 ... Parents are Michael II and Nakia Gray ... Father is a realtor and mother is a lawyer ... Has a younger brother, Michael III ... Intends to major in criminal justice ... Career goal is to be an FBI agent ... Enjoys dancing and listening to music ... Favorite athlete is Kyrie Irving because of how difficult he is to guard ... Best sports memory is hitting a game-winning shot at the buzzer while playing up in age as a seventh grader and hugging her dad afterwards ... Chose Miami because it was the best school she visited in terms of the combination of academics and basketball ... Committed to Miami over DePaul, George Washington, Georgia, Penn State, Rhode Island, Seton Hall, USF and Temple.

000.90	······9	, .	, J. G. G. G.					0.0	,		.p.o.														
CAREE	R ST	ATIS	STICS		Tota	al		3-P	oint		Free	Thro	ws			Reb	ounds	•						Sco	ring
Year	GP	GS	Min	Avg	FG	FGA	Pct	FG	FGA	Pct	FT	FTA	Pct	Off	Def	Tot	Avg	PF	FO	Ast	TO	Blk	Stl	Pts	Avg
2017-18	32	32	830	25.9	121	335	.361	48	152	.316	83	111	.748	8	44	52	1.6	74	0	74	86	0	45	373	11.7
2018-19																									
TOTAL	32	32	830	25.9	121	335	.361	48	152	.316	83	111	.748	8	44	52	1.6	74	0	74	86	0	45	373	11.7

2018-19	_	_		2017-18		_	
Opposition	Ρ	R	_ <u>A</u>	Opposition	P	R	_ <u>A</u>
at FIU	-	-	-	FIU	27	3	5
Stephen F. Austin	-	-	-	Vermont	21	1	0
TBD	-	-	-	at Colorado	10	2	3
TBD	-	-	-	New Orleans	13	2	4
TBD	-	-	-	Maine	16	1	4
Nebraska	-	-	-	Maryland	21	0	0
Temple	-	-	-	Michigan State	4	3	2
at Purdue	-	-	-	St. John's	5	0	2
Colorado	-	-	-	Kentucky	12	1	1
New Orleans	-	-	-	Alabama State	18	3	5
UMES	-	-	-	vs. Sacramento State	10	3	4
vs. Vanderbilt	-	-	-	vs. Southern Illinois	9	1	3
vs. Alabama	-	-	-	Bethune-Cookman	24	4	3
Florida A&M	-	-	-	Duke	7	1	0
Central Michigan	-	-	-	at Notre Dame	7	1	2
Virginia Tech	-	-	-	Wake Forest	2	3	0
at Wake Forest	-	-	-	at Florida State	11	1	1
Clemson	-	-	-	at Clemson	14	0	0
at Duke	-	-	-	Syracuse	9	2	2
North Carolina	-	-	-	at Boston College	7	1	0
at Syracuse	-	-	-	Louisville	13	0	4
Boston College	-	-	-	at Virginia Tech	5	0	3
at Florida State	-	-	-	at North Carolina	14	1	3
Virginia	-	-	-	NC State	4	7	2
Notre Dame	-	-	-	Florida State	8	1	5
at Pittsburgh	-	-	-	Pittsburgh	17	1	5
at Louisville	-	-	-	at Virginia	8	2	2
at Virginia Tech	-	-	-	at Georgia Tech	18	1	0
Florida State	-	-	-	Virginia Tech	5	2	2
Georgia Tech	-	-	-	vs. Wake Forest	9	2	2
at NC State	_	-	-	vs. Florida State	15	0	3
						-	

Gray Season / Career Highs Points

Season: 27, vs. FIU, 11/10/17 Career: 27, vs. FIU, 11/10/17 ACC: 18, at Georgia Tech, 2/22/18

Rebounds

Season: 7, vs. NC State, 2/8/18 Career: 7, vs. NC State, 2/8/18
ACC: 7, vs. NC State, 2/8/18

Assists

Season: 5*, vs. Pittsburgh, 2/18/18 Career: 5*, vs. Pittsburgh, 2/18/18 ACC: 5*, vs. Pittsburgh, 2/18/18

Steals

Season: 4, vs. Sacramento State, 12/18/17 Career: 4, vs. Sacramento State, 12/18/17 3*, at Georgia Tech, 2/22/18

Blocks

Field Goals Made

Season: 8*, vs. Bethune-Cookman, 12/28/17 Career: 8*, vs. Bethune-Cookman, 12/28/17 ACC: 6*, at Georgia Tech, 2/22/18

Field Goal Attempts

Season: 17, vs. Vermont, 11/12/17 Career: 17, vs. Vermont, 11/12/17 16*, at Georgia Tech, 2/22/18

Free Throws Made

Season: 8, vs. FIU, 11/10/17 Career: 8, vs. FIU, 11/10/17 6, at Florida State, 1/11/18

Free Throw Attempts Season: 11, vs. FIU, 11,10/17

Career: 11, vs. FIU, 11/10/17 ACC: 7, at Florida State, 1/11/18
3-Point Field Goals Made

Season: 4*, at Georgia Tech, 2/22/18 Career: 4*, at Georgia Tech, 2/22/18 4*, at Georgia Tech, 2/22/18 3-Point Field Goal Attempts

Season: 8*, vs. Vermont, 11/12/17 Career: 8*, vs. Vermont, 11/12/17 7*, at Georgia Tech, 2/22/18

Minutes

Season: 35!*, vs. Florida State, 3/2/18 Career: 35!*, vs. Florida State, 3/2/18 34, vs. Louisville, 1/28/17



DESTINY HARDEN

#33

SOPHOMORE | FORWARD | 6-0

Chicago, III. | West Virginia | Morgan Park

- Sitting out the 2018-19 season in accordance with NCAA transfer rules after joining the Hurricanes following one season at West Virginia University
- Shot 50 percent over five 2018 WNIT games, helping the Mountaineers reach the tournament semifinals
- The first player Katie Meier has signed at Miami who hails from her home state of Illinois
- Versatile, threatening player who will almost always mimic the opponent's best player as Miami prepares for games
- One of the Hurricanes' best one-one-one players and isolation scorers

As a Freshman at West Virginia (2017-18): Played in 35 of 37 games ... Averaged 2.5 points and 1.5 rebounds in 8.2 minutes per game, shooting 44.3 percent from the floor ... Made her collegiate debut against Central Connecticut State (11/10), notching seven points and a season-high four steals in 18 minutes ... Tallied co-season-highs in points (eight), rebounds (six), blocks (two) and free throws made (four) in 18 minutes of action versus Sacramento State (11/14) ... Totaled six points on 3-of-3 shooting against North Florida (11/19), adding two steals and tying her season highs in rebounds (six) and blocks (two) ... Logged six points and two steals in a season-high 20 minutes versus Coppin State (12/10) ... Posted a season-high-tying eight points against Radford (12/16), finishing 4-of-4 at the line and notching two assists in 18 minutes ... Tallied a season-best three

2017-18 (at West Virginia) Opposition
Central Connecticut State
Sacramento State North Florida vs. Butler vs. Drexel vs. Virginia Tech at Texas A&M Pittsburgh Coppin State vs. Radford Morgan State Morehead State at TCU at Texas Kansas State Iowa State at Kansas TCU at Oklahoma State at Iowa State Texas Tech Baylor at Oklahoma Texas at Texas Tech Kansas Oklahoma at Kansas State Oklahoma State vs. Texas Bucknell St. Joseph's James Madison St. John's

Harden Career Highs (Recorded at West Virginia University)
Points Career: 8#*, vs. St. Joseph's, 3/18/18 Rebounds Career: 6*, vs. North Florida, 11/19/17 Career: 3, vs. Morgan State, 12/18/17 Career: 4#*, vs. Bucknell, 3/15/18 **Blocked Shots** Career: 2*, vs. Morehead State, 12/21/17 **Field Goals Made** Career: 4#*, vs. St. Joseph's, 3/18/18 **Field Goal Attempts** Career: 7#*, vs. Bucknell, 3/15/18
Free Throws Made Career: 4*, vs. Kansas, 2/14/18 Free Throw Attempts Career: 9, vs. Kansas, 2/14/18

3-Point Field Goals Made Career: N/A 3-Point Field Goal Attempts Career: N/A Minutes Career: 20, vs. Coppin State, 12/10/17 Recorded more than once with most recent listed

steals in 18 minutes of action versus Morgan State (12/18) ... Recorded two assists and a co-season-high two blocks against Morehead State (12/21) ... Scored six points on 3-of-3 shooting and added two steals at eighth-ranked Texas (12/31) ... Scored five points at Oklahoma (2/3) ... At Kansas (2/14), scored six points and shot 4-of-9 at the stripe, tying her season high in makes and setting a top mark in attempts ... In the WNIT Round of 64 against Bucknell, equaled her season bests in points (eight), made field goals (four) and steals (four) ... Again scored eight points and made four field goals, this time on five attempts, in the WNIT Round of 32 versus St. Joseph's (3/18) ... Made her final appearance for the Mountaineers against Virginia Tech (3/28) in the WNIT semifinals.

High School: Graduated from Morgan Park High School ... Listed by ProspectsNation.com as a four-star recruit ... Ranked by espnW HoopGurlz as a three-star prospect and the No. 19 wing player in the class ... McDonald's All-American Game nominee ... Averaged 18.0 points, 8.0 rebounds and 4.0 assists as a senior, leading her team to a regional title ... Finished No. 11 in Illinois Ms. Basketball voting ... Earned Champaign-Urbana News-Gazette First Team All-State, Chicago Tribune Second Team All-State and USA TODAY All-USA Illinois Second Team honors ... Also garnered IBCA 3A/4A Third Team All-State and Daily Southtown First Team All-Area distinction ... As a junior, averaged 13.2 points and 11.4 rebounds per game ... Received Champaign-Urbana News-Gazette Second Team All-State, IBCA 3A/4A Second Team All-State and USA TODAY All-USA Illinois Second Team accolades... Also logged Chicago Tribune All-State Special Mention and Daily Southtown Second Team All-Area honors ... Played varsity all four years of high school, including at Christ the King Jesuit College Prep as a freshman ... Played on the Nike EYBL circuit with the Mac Irvin Fire ... Multiple NFL and MLB players also attended Morgan Park, as did Mae Jemison, the first African-American woman to go to space, and musician Jermih.

Personal: Full name is Lorraine Harden ... Nickname is Des ... Born Sept. 24, 1998 ... Parents are Lamar Harden and Tyesa Chambers ... Has an older sister (Daija), an older brother (Daijon), two younger sisters (Dovion and Demaria) and a younger brother (Darius) ... Favorite athlete is Dwyane Wade ... Best sports memory is scoring a game-winning basket in overtime of an AAU game in North Carolina in 2016 with Katie Meier watching ... Chose Miami because the coaches made her feel comfortable and she felt it would help her go far as a basketball player ... Committed to Miami over Marquette, among many others.

С	AREE	R ST	ATIS	STICS		Tota	ı		3-Pc	oint		Free	Thro	ws			Reb	ounds							Sco	ring
Y	ear	GP	GS	Min	Avg	FG	FGA	Pct	FG	FGA	Pct	FT	FTA	Pct	Off	Def	Tot	Avg	PF	FO	Ast	ТО	Blk	StI	Pts	Avg
20)17-18*	35	0	286	8.2	35	79	.443	0	0	.000	18	41	.439	25	26	51	1.5	34	0	12	23	10	19	88	2.5
20	018-19																									
TO	DTAL	35	0	286	8.2	35	79	.443	0	0	.000	18	41	.439	25	26	51	1.5	34	0	12	23	10	19	88	2.5
* .	- at Wes	st Virg	ginia	Univers	sity																					



EMESE HOF

Opposition

<u>A</u> FIU

Vermont

at Colorado

New Orleans Maine

Maryland Michigan State St. John's Kentucky

at Florida State

Syracuse at Boston College

at Virginia Tech at North Carolina

NC State

Florida State

Pittsburgh

at Georgia Tech Virginia Tech vs. Wake Forest

vs. Florida State vs. Quinnipiac

at Clemson

Alabama State vs. Sacramento State vs. Southern Illinois Bethune-Cookman

SENIOR | FORWARD/CENTER | 6-3



Utrecht, Netherlands | Caland Lyceum

5

2

0

11

2 4 5

- One of two threetime All-ACC Academic honorees Team program history, along with Stefanie Yderstrom (2011-13)
- Currently sits in sixth place on Miami's career blocks leaderboard and is one of eight Hurricanes to reach triple digits
- Has five double-doubles in her career
- Tallied 20-plus points three times last season after doing so once previously
- Tied for fifth in field goal percentage (60.0 percent, 15-of-25) and ninth in scoring (17.0) at the 2018 ACC Tournament
- Tied for third in field goal percentage (71.4
- percent, 15-of-21) at the 2016 ACC Tournament
- Logged 15 rebounds in the fifth game of her career, the most by a Miami freshman in a game away from home during the Meier era

2018-19

Opposition

at FILL

TBD

TBD

at Purdue

UMES

Colorado New Orleans

vs. Vanderbilt vs. Alabama Florida A&M

Central Michigan

Virginia Tech at Wake Forest

North Carolina at Syracuse Boston College

at Florida State

at Pittsburgh at Louisville at Virginia Tech Florida State

Georgia Tech at NC State

Virginia Notre Dame

Clemson

at Duke

PRA

- Although she played with fellow Hurricane freshman Laura Cornelius in the Netherlands, the two made independent decisions to attend Miami
- Played through a significant ankle injury in 2016-17 and served as a point forward in 2017-18 due to the team's youth at the point guard position
- Has tremendous touch for a post player, shares the ball as well as any Hurricane and plays with great flow to her game
- Experienced player has extended her offensive game to 15 feet and is a high-level defender

As a Junior (2017-18): All-ACC Academic Team
Team co-captain played in 29 of 32 games, missing two due to injury and one with a fever ... Started 25 contests, including each of the final 11 ... Tallied three double-doubles, second-most on the team ... Recorded double-digit points 11 times, with 16-plus four times and 20-plus three times ... Logged seven-plus rebounds on nine occasions, reaching double figures in four outings ... Notched multiple blocks 10 times, with three-plus in five contests ... Led Miami in blocks (1.4) and ranked second in rebounding (5.4), offensive rebounding (2.1) and field goal percentage (52.5) ... Placed third on the team in scoring (9.0) and made field goals (106), as well as fourth in both free throws made (49) and attempted (72) ... Led or co-led the team in blocks 15 times, rebounding eight times and scoring four times ... Tied for the best single-game field goal percentage among Hurricanes at 83.3 (10-of-12) and was one of two Miami players to make six free throws in a game without a miss ... Recorded two of the three four-block games by a Hurricane ... Tied for the third-most made field goals (nine) in ACC Tournament game in program history ... Ranked eighth in the ACC in field goal percentage and ninth in blocked shots ... Placed sixth in the league in ACC-only blocks (1.5) and tied for eighth in

Opposition PR Wright State Bethune-Cookmar A at Kentucky vs. Albany Charlotte 5 5 at Old Dominion at Loyola Chicago at Charlotte Milwaukee at St. John's Grambling State Texas Tech 15 7 6 6 5 La Salle at Ohio State Illinois Coppin State UMass Lowell Old Dominion Loyola Chicago vs. Baylor vs. Indiana FIU at FIU Coppin State Maine Florida State NC State at Virginia Pittsburgh at Clemson at Pittsburgh at NC State Notre Dame Virginia Tech Wake Forest at North Carolina Florida State at Louisville at Syracuse North Carolina at Virginia Tech Syracuse at Boston College Duke Boston College at Wake Forest at Florida State Virginia at Georgia Tech Clemson at Notre Dame Virginia Tech at Duke
at Virginia Tech
Georgia Tech
vs. Georgia Tech
vs. Florida State
vs. Duke
FGCU Louisville at Florida State vs. Pittsburgh vs. Florida State vs. South Dakota State 17 Quinnipiac

2016-17

Opposition

Hof Season / Career Highs **Points**

Season: 21!*, vs. Florida State, 3/2/18 26, vs. Indiana, 12/20/15 Career: ACC: 20, vs. Louisville, 1/28/17

Rebounds

Season: 12, at Virginia, 2/18/18 15, at Charlotte, 11/23/15 12, at Virginia, 2/18/18

Assists

Season: 3*, at North Carolina, 2/4/18 Career: 4*, at Pittsburgh, 1/2/17 4, at Pittsburgh, 1/2/17

Steals

Season: 3+*, vs. Quinnipiac, 3/17/18 Career: 4, vs. La Salle, 11/29/15 ACC: 3*, at Notre Dame, 1/4/18

Blocked Shots

Season: 4*, vs. Wake Forest, 1/7/18 Career: 4*, vs. Wake Forest, 1/7/18 4*, vs. Wake Forest, 1/7/18

Field Goals Made

Season: 10*, vs. Sacramento State, 12/18/17 Career: 10*, vs. Sacramento State, 12/18/17 ACC: 7*, vs. Louisville, 1/28/17

Field Goal Attempts

Season: 16!, vs. Florida State, 3/2/18 Career: 16!, vs. Florida State, 3/2/18 16!, vs. Florida State, 3/2/18 ACC:

Free Throws Made

Season: 6, vs. Louisville, 1/28/17 Career: 9, vs. Virginia Tech, 2/21/16 9, vs. Virginia Tech, 2/21/16

Free Throw Attempts

Season: 8, vs. Alabama State, 12/15/17 Career: 11, vs. Virginia Tech, 2/21/16 11, vs. Virginia Tech, 2/21/16

3-Point Field Goals Made

Career: N/A

3-Point Field Goals Attempts Season: 1!, vs. Florida State, 3/2/18 Career: 1!*, vs. Florida State, 3/2/18

N/Á

! ACC Tournament game

Minutes

Season: 33+*, vs. Quinnipiac, 3/17/18 Career: 33+*, vs. Quinnipiac, 3/17/18 33*, vs. NC State, 2/8/18

Recorded more than once with most recent listed + NCAA Tournament game

ACC-only field goal percentage (50.0) ... Ranked fifth in field goal percentage (60.0, 15-of-25) and ninth in scoring (17.0) at the ACC Tournament ... Became the eighth Hurricane with over 100 career blocks and ended the season in sixth place with 113 ... Became the second three-time All-ACC Academic Team honoree in program history ... Missed two of the first four games with an injury ... Pulled down a game-high nine rebounds in the victory over Michigan State (11/30) ... Notched a double-double with 13 points and a co-game-high 10 rebounds against Alabama State (12/15), also setting season highs in assists (three) and freethrow attempts (eight) ... Registered her second consecutive double-double with a game-high 21 points and co-game-high 10 rebounds versus Sacramento State (12/18), adding a season- and game-high four blocks while shooting 10-of-12, setting a career high in makes ... Finished with nine points, a co-team-leading six boards and a game-high two blocks against Southern Illinois (12/20) ... Tied for the team lead with a season-best three steals in the triumph over No. 14/15 Duke (12/31) ... In a career-high 33 minutes at second-ranked Notre Dame (1/4), totaled 14 points, a game- and season-high-tying three steals and a team-best two blocks ... Scored a team-best 14 points on 7-of-9 shooting, adding a co-team-high five boards and game-leading four blocked shots in a team-high 28 minutes versus Wake Forest (1/7) ... Grabbed a co-game-high 11 rebounds in a team-leading 31 minutes at Clemson (1/14) ... Co-led the team with a season-high-tying three assists in the victory over Syracuse (1/18) ... Did not play at Boston College (1/21) due to a fever ... Returned to the court with a team-high 20 points against fourth-ranked Louisville (1/25), shooting 7-of-9 from the floor and 6-of-6 at the line, setting a season high in made free throws ... Matched her season high with three assists at North Carolina (2/4) ... In a career-high-tying and team-leading 33 minutes in the triumph over No. 23/23 NC State (2/8), scored 13 points and led all players with three blocks ... Registered 11 points and a game-best eight boards to go along with a co-game-high two blocked shots versus Pittsburgh (2/15) ... Recorded a double-double with 13 points and a season-best 12 rebounds at Virginia (2/18), adding a game-high three blocks ... Tied for the game lead with three blocks at Georgia Tech (2/22) ... Pulled down a co-team-high eight boards in the home finale against Virginia Tech (2/25) ... Scored 13 points and shot 6-of-9 in 30 minutes of action in the win over Wake Forest (3/1) in the ACC Tournament second round ... Logged a game-high 21 points on 9-of-16 shooting and a team-best two blocks versus No. 11/11 Florida State (3/2) in the ACC Tournament quarterfinals ... Posted 16 points on 6-of-11 shooting and seven boards to go along with a co-season- and co-game-high three steals in a career-high-tying 33 minutes in the NCAA Tournament Round of 64 against Quinnipiac (3/17).

EMESE HOF

As a Sophomore (2016-17): All-ACC Academic Team

Played in 31 of 33 games, making three starts ... Registered double-digit points eight times ... Led Miami in blocked shots (31) ... Placed third in field goal percentage (min. 1 FGM per game, 51.5), rebounding (4.1) and defensive rebounding (2.8) ... Also ranked fifth on the team in offensive rebounding (1.4) and free throws attempted (45), plus tied for fifth in field goals made (87) ... Topped Miami in scoring once, led or co-led the Hurricanes in rebounding seven times and tied for the lead in assists once ... Tied for No. 13 in the ACC in blocks per game (1.0) ... In ACC play only, shot 53.8 percent, good for the seventh-best mark in the conference ... Also tied for No. 13 in ACC-only acion with 1.1 blocks per outing ... Logged eight points and five rebounds in the home opener against Charlotte (11/16) ... Missed Miami's game at St. John's (11/20) due to her participation in the 2017 FIBA EuroBasket Qualifiers with the Dutch National Team and then did not play in the following game versus Grambling State (11/25) due to injury ... Recorded a co-season-high three blocked shots, good for the game lead, against Loyola Chicago (12/6) ... Had eight points and six rebounds versus Coppin State (12/19) ... Registered 12 points on 5-of-7 shooting to go along with six rebounds and a game-best two blocks against seventh-ranked Florida State (12/29) ... Notched eight points and a career-high-tying four assists, matching the team high, at Pittsburgh (1/2) ... Posted 11 points and a team-leading six rebounds in a co-season-best 26 minutes versus No. 7/6 Notre Dame (1/8) ... Logged a co-season-best 14 points to go along with a team- and season-high seven rebounds against No. 15/16 Virginia Tech (1/11), connecing on a season-high seven field goals ... Totaled 10 points on 5-of-7 shooting, plus five rebounds, in a season-high-tying 26 minutes of action at No. 9/8 Louisville (1/15) ... Scored in double figures for the fourth straight game with a co-team-best 12 points at RV/No. 24 Syracuse (1/22) in her first start of the ye

As a Freshman (2015-16): All-ACC Academic Team

Played in all 33 games, starting 12 of them ... Scored in double figures 12 times and tallied a pair of double-doubles ... Led the Hurricanes in field goal percentage (54.2), offensive rebounding (2.2) blocked shots (42) ... Ranked second on the team in rebounding (5.5), free throws made (50) and free throws attempted (81) ... Fourth on Miami in scoring (8.6) and field goals made (117) ... Scored the most points (26) and field for the most rebounds (15) by a Hurricane all season ... Recorded the fourth-best single-season field goal percentage in program history, as well as the No. 10 single-season blocks total ... Tied the program record with four blocked shots in an NCAA Tournament game ... Became the first Hurricane in the Katie Meier era to log 15 rebounds in a game away from home ... Ranked fifth in the ACC in field goal percentage ... Also finished No. 11 in the ACC in blocked shots (1.3) and tied for No. 12 in conference-only games (1.1) ... Ranked second among ACC freshmen in both field goal percentage and blocked shots ... Also finished sixth among ACC freshmen in rebounding and No. 12 (min. 10 games played) in scoring ... Tied for the third-best field goal percentage at the 2016 ACC Tournament (71.4, 15-of-21) ... Made her Miami debut with six points and eight rebounds versus Wright State (11/13) ... Recorded eight points, the first three steals of her career and her first multi-block game at Old Dominion (11/17) ... Tallied her first double-digit scoring game with 14 points at Loyola Chicago (11/21), shooting 6-of-6 from the floor and 2-of-2 at the line, to go along with seven rebounds ... Registered her first double-double with 11 points and a season- and game-high 15 rebounds at Charlotte (11/23) ... Against La Salle (11/29), scored 12 points, shot 4-of-4 at the stripe and set season highs in assists (four) ... Logged 13 points on 6-of-10 shooting in the win over Illinois (12/2) ... Posted 11 points versus UMass Lowell (12/6) ... In the first start of her career, against Indiana (12/20), poured in a

High School/Prior to Miami: Graduated from Caland Lyceum ... Played for CTO Amsterdam in the Women's First Division in the Netherlands ... Listed by ProspectsNation.com as a four-star recruit and the No. 14 international prospect in her class, including fifth among post players ... Named to the Women's First Division All-Star Team in 2015 and helped lead the team to the playoff semifinals ... Set the CTO Amsterdam career records for rebound and blocks, while ranking second in points and steals, as well as fourth in assists ... At the FIBA U19 World Championship in July 2015, ranked in the top five of the tournament in six different categories, finishing second in average efficiency rating (24.4) and free throw percentage (83.3), third in field goal percentage (51.8), fourth in both scoring (16.9) and rebounding (10.0) and fifth in blocks (2.1) ... Selected to the All-Star Five at the FIBA U20 European Championship Division A in July 2015 after helping the Netherlands win the bronze medal, the nation's first top-flight medal at the European Championship, regardless of age or gender ... Led all players in the tournament in field goal percentage (55.0), tied for third in double-doubles (three), ranked fourth in scoring (14.8) and finished fifth in blocks (1.1) and sixth in rebounding (7.9) at the FIBA U18 European Championship Division A in July 2014 ... Ranked fourth in field goal percentage (43.2), sixth in blocks (1.2) and seventh in offensive rebounds (3.0) at the FIBA U18 European Championship Division A in July 2013 ... Averaged a double-double with 13.7 points and 11.7 rebounds in the FIBA U16 European Championship in July 2012 ... Also participated in four other FIBA competitions from 2011-15, for a total of nine.

Personal: Full name is Emese Eva Hof ... Name is pronounced Uh-MASE-Uh HOFF ... Nickname is Mese ... Born May 29, 1996 ... Parents are Ed Hof and Lia Mourits ... Father is an ICT system analyst and mother runs a physiotherapy practice ... Has an older sister, Roos, and a younger brother, Rik ... Parents both played basketball and sister plays professionally in the Netherlands ... Major is undecided ... Favorite athlete is Elena Delle Donne of the Chicago Sky ... Best sports memory is winning the bronze medal at the 2015 U20 FIBA European Championship Division A ... Chose Miami because she felt it would help her grow on and off the court, as well as its academic quality and scenic campus ... Committed to Miami over Syracuse and Vanderbilt.

CAREE	R ST	ATIS	STICS		Tota	ı		3-Pc	oint		Free	Thro	ws			Reb	ounds	;						Sco	ring
Year	GP	GS	Min	Avg	FG	FGA	Pct	FG	FGA	Pct	FT	FTA	Pct	Off	Def	Tot	Avg	PF	FO	Ast	TO	Blk	Stl	Pts	Avg
2015-16	33	12	631	19.1	117	216	.542	0	1	.000	50	81	.617	73	107	180	5.5	88	1	24	57	42	25	284	8.6
2016-17	31	3	510	16.5	87	169	.515	0	1	.000	27	45	.600	42	86	128	4.1	84	4	26	41	31	15	201	6.5
2017-18	29	25	649	22.4	106	202	.525	0	1	.000	49	72	.681	52	106	158	5.4	80	1	30	49	40	23	261	9.0
2018-19																									
TOTAL	93	40	1790	19.2	310	587	.528	0	3	.000	126	198	.636	167	299	466	5.0	252	6	80	147	113	63	746	8.0





JAMIR HUSTON

#15

Freshman | Forward | 6-0

Cleveland, Ohio | John Hay

- The first player from Ohio whom Katie Meier has signed at Miami and the second she has coached, joining Selena Eskinazi-Budge, a member of her first team in 2005-06
- The lone true freshman on Miami's roster and one of two newcomers, along with transfer Destiny Harden
- A versatile player and tremendous offensive rebounder with a strong lower body who brings similar energy to Morgan Stroman, a two-time All-ACC honoree at Miami
- Possesses the ability to fit at multiple spots in Miami's press defensively and can play in the team's uptempo system

High School: Graduated from John Hay High School ... Tabbed as a three-star recruit and the No. 14 wing prospect in the nation by espnW HoopGurlz ... One of just 11 McDonald's All-American Game nominees from Ohio ... Averaged 20.4 points, 11.5 rebounds, 2.2 assists and 4.1 steals as a senior ... Won league MVP, as well as earned Cleveland.com First Team All-Star, OPSWA DI First Team All-District and OPSWA Second Team All-Ohio accolades ... Aided her team to an 18-3 record and a conference championship, district semifinal berth and its first city title ... Attended Shaker Heights High School her first three years at the prep level ... Averaged 13.8 points and 12.7 rebounds as a junior, serving as team captain and garnering team MVP distinction ... Tallied 14.9 points per game as a sophomore, receiving OPSWA DI Third Team All-District honors ... Amassed 10.0 points and 9.0 rebounds per game as a freshman ... Helped lead her AAU team, Sports City U, to the championship game of the U.S. Junior Nationals U17 National Championship in National Harbor, Md., in July 2018 ... Served as the NAACP treasurer at Shaker Heights,

2018-19
At FIU
A

where she was also a MAC Sister Scholar and mentored local youth through the Student Group on Race Relations ... Four-year honor roll student ... Charles Oakley and Ruben Patterson also attended John Hay, as did multiple ex-NFL players, including Wesley Carroll, a two-time national champion at Miami, and College Football Hall of Famer, John Hicks.

Personal: Full name is Jamir Carolyn Huston ... First name is pronounced Juh-MEER and last name is pronounced HUE-Stin, like the city ... Born Feb. 16, 2000 ... Parents are Monté Driscal and Jacquelyn Huston ... Father is a correctional officer and mother is self-employed ... Has two older brothers, Jacqueri and Jalen, as well as a younger brother, Mason ... Intends to major in business ... Cousin, Denzel Ward, plays for the Cleveland Browns and was the fourth pick in the 2018 NFL Draft ... Has two cousins who are current college athletes; Mike Davis plays basketball at Alderson Broaddus and Asim Rose plays football at Kentucky ... Favorite athlete and role model is LeBron James ... Best sports memory is making a game-winning shot in the district playoffs as a senior ... Committed to Miami over Florida State, Michigan, Michigan State and Purdue.

CAREE	R ST	ATI	STICS		Tota	I		3-Pc	oint		Free	Thro	ws			Reb	ounds	;						Sco	oring
Year	GP	GS	Min	Avg	FG	FGA	Pct	FG	FGA	Pct	FT	FTA	Pct	Off	Def	Tot	Avg	PF	FO	Ast	TO	Blk	StI	Pts	Avg
2018-19																									
TOTAL	0	0	0.0	0	0	0	.000	0	0	.000	0	0	.000	0	0	0	0.0	0	0	0	0	0	0	0	0.0



KELSEY MARSHALL

SOPHOMORE | GUARD | 5-9

Davie, Fla. | Miami Country Day School

- One of four ACC All-Freshman Team honorees in program history, along with Mykea Gray (2017-18), Adrienne Motley (2013-14) and Shenise Johnson (2008-09)
- Joined teammaté Endia Banks and Syracuse's Digna Strautmane as the lone freshmen on the 2017-18 All-ACC Academic Team
- Season highs as a freshman in points (19), rebounds (eight), assists (six), field goals made (six), free throws made (five), free throw attempts (six), 3-point field goals made (four) and minutes (28) all came either at Clemson (1/14/18) or against Virginia Tech (1/28/18)
- Did not play in the 2017-18 season opener due to a family matter
- Miami's first player from Broward County since fellow Davie native Jassany Williams (2013-15)
- Has a winning pédigree, a scorer's mentality and great shooting range, as well as a very high basketball IQ that translates into her ability to find shots - A confident player who believes she is ready for any challenge and is adaptive to whatever is needed on the floor

As a Freshman (2017-18): Blue Ribbon Panel ACC All-Freshman Team ... All-ACC Academic Team

Played in 31 of 32 games, missing only the opener due to a family matter ... Scored double-digit points 10 times, with nine in a span of 13 ACC games and five coming consecutively, reaching 14 in five outings and 17-plus twice ... Paced Miami in made 3-pointers (51) and 3-point percentage (min. 1 3PM per game, 32.9) ... Finished third among Hurricanes in free throw

percentage (min. 1 FTM per game, 74.0), as well as fourth in scoring (8.0) and fifth in assists (1.3) ... Led or co-led the team in assists three and in scoring twice ... Logged two

of the six occurrences of a Hurricane making four 3-pointers in a game and had the most 3-point attempts (nine) in a game on the season ... Placed seventh in ACC-only action with a 39.4 percent clip from 3-point range ... Finished second among ACC freshmen in made 3-pointers, third in free throw percentage (min. 1 FTM per game) and fifth in 3-point percentage (min. 1 3PM per game), plus sixth in scoring ... In ACC-only action, ranked first among conference freshmen in free throw percentage (min. 1 FTM per game, 82.1), second in 3-point percentage (min. 1 3PM per game, 39.4), third in made 3-pointers (28), fourth in made free throws (23) and fifth in both scoring (8.9) and field goal percentage (min. 2 FGM per game, 41.4) ... Joined classmate Mykea Gray as the third and fourth ACC All-Freshman Team honorees in program history ... One of three freshmen to earn All-ACC Academic Team recognition ... Posted five points, three assists and a season-high four steals in her collegiate debut against Vermont (11/12) ... Logged three steals and shot 4-of-6 at the line, setting a season high in attempts, versus New Orleans (11/21) ... Recorded her first double-digit scoring output against No. 15/15 Maryland (11/26), finishing with 11 points ... Tallied 11 points and shot 3-of-5 from deep, adding two steals, in the win over Michigan State (11/30) ... Registered nine points in the triumph over No. 20/23 Kentucky (12/10) ... Logged 10 points and five boards against Southern Illinois (12/20) ... Totaled 14 points, shot 4-of-8 from 3-point range and added a co-team-high three assists versus Bethune-Cookman (12/28) ... Turned in an 11-point performance at No. 13/12 Florida State (1/11) ... Notched a season- and game-best 19 points along with a co-game-high four assists, then a season high, in 25 minutes at Clemson (1/14), shooting 5-of-7 from the floor, 4-of-5 beyond the arc and 5-of-6 at the line, setting highs in free throws made and attempted ... Scored 11 points against fourth-ranked Louisville (1/25) ... Posted 14 points and a team-high two steals in a season-best 28 minutes of action at Virginia Tech (1/28) ... Tallied 10 points in 25 minutes at North Carolina (2/4) ... Registered 14 points on 5-of-9 shooting in 25 minutes, chipping in two steals, in the victory over No. 23/23 NC State (2/8) ... Capped her five-game streak of scoring in double figures with 10-point showing against No. 12/12 Florida State (2/11) ... Had three assists versus Pittsburgh (2/15) ... Compiled 12 points and shot 3-of-6 from 3-point range at Virginia (2/18) ... In the home finale against Virginia Tech (2/25), logged a game-high 17 points and set season highs in rebounds (team-high eight), assists (game-high six) and made field goals (six), adding a pair of steals in 25 minutes.

2018-19			
Opposition	P	R	<u>A</u>
at FIU	-	-	-
Stephen F. Austin	-	-	-
TBD	-	-	-
TBD	-	-	-
TBD	-	-	-
Nebraska	-	-	-
Temple	-	-	-
at Purdue	-	-	-
Colorado	-	-	-
New Orleans	-	-	-
UMES	-	-	-
vs. Vanderbilt	-	-	-
vs. Alabama	-	-	-
Florida A&M	-	-	-
Central Michigan	-	-	-
Virginia Tech	-	-	-
at Wake Forest	-	-	-
Clemson	-	-	-
at Duke	-	-	-
North Carolina	-	-	-
at Syracuse	-	-	_
Boston College	-	_	_
at Florida State	-	_	_
Virginia	-	_	-
Notre Dame	_		
at Pittsburgh	_		
at Louisville	_	_	
at Virginia Tech			
Florida State			
Georgia Tech			
at NC State			Ĺ
at 140 otato			

Marshall Season / Career Highs **Points**

Season: 19, at Clemson, 1/14/18 Career: 19, at Clemson, 1/14/18 19, at Clemson, 1/14/18

Rebounds

Season: 8, vs. Virginia Tech, 2/25/18 Career: 8, vs. Virginia Tech, 2/25/18 8, vs. Virginia Tech, 2/25/18

Season: 6, vs. Virginia Tech, 2/25/18 Career: 6, vs. Virginia Tech, 2/25/18 6, vs. Virginia Tech, 2/25/18

Steals

Season: 4, vs. Vermont, 11/12/17 Career: 4, vs. Vermont, 11/12/17
ACC: 2*, vs. Virginia Tech, 2/25/18

Blocked Shots

Season: 1, at Georgia Tech, 2/22/18 Career: 1, at Georgia Tech, 2/22/18 ACC: 1, at Georgia Tech, 2/22/18

Field Goals Made

Field Goals Made
Season: 6, vs. Virginia Tech, 2/25/18
Career: 6, vs. Virginia Tech, 2/25/18
ACC: 6, vs. Virginia Tech, 2/25/18
Field Goal Attempts
Season: 11*, vs. Kentucky, 12/10/17
Career: 11*, vs. Kentucky, 12/10/17
ACC: 10*, vs. Virginia Tech, 2/25/18
Free Throws Made

Season: 5, at Clemson, 1/14/18 Career: 5, at Clemson, 1/14/18 5, at Clemson, 1/14/18

Free Throw Attempts

Season: 6*, at Clemson, 1/14/18 Career: 6*, at Clemson, 1/14/18 6, at Clemson, 1/14/18

3-Point Field Goals Made Season: 4*, at Clemson, 1/14/18 Career: 4*, at Clemson, 1/14/18 4, at Clemson, 1/14/18

3-Point Field Goal Attempts Season: 9, vs. Maryland, 11/26/17 Career: 9, vs. Maryland, 11/26/17 7*, vs. Virginia Tech, 2/25/18

Minutes

Season: 28, at Virginia Tech, 1/28/18 Career: 28, at Virginia Tech, 1/28/18 28, at Virginia Tech, 1/28/18

* Recorded more than once with most recent listed

High School: Graduated from Miami Country Day School ... Listed by espnW HoopGurlz as a five-star prospect and the No. 44 player in the nation, including the No. 13 guard and third-best Floridian ... Considered a four-star recruit by ProspectsNation.com, which ranked her No. 90 overall, No. 20 among guards and eighth in the state Four-year starter, three-time Miami Herald First Team All-Dade selection and a McDonald's All-American Game nominee ... Aided her team to four state titles and the DICK's Nationals crown as both a senior and sophomore ... Served as a captain as a senior and averaged 18.5 points, 7.5 rebounds and 4.5 assists ... Led her team to a 29-1 and No. 1 national ranking in the USA TODAY Super 25 Expert Rankings in 2016-17 ... Posted 17.5 points, 6.2 rebounds and 4.7 assists per outing during a 21-6 junior campaign ... Attended The Sagemont School as a freshman ... Member of the honor roll her senior year ... Manny Diaz, the defensive coordinator of the Miami football team, also attended MCDS, as did singer Emily Estefan and actresses Zoë Kravitz and Navi Rawat.

Personal: Full name is Kelsey Allysandra Marshall ... Nickname is Kels ... Born Feb. 26, 1999 ... Parents are Joseph and Myrline Marshall ... Father is a culinary arts teacher and mother is the head manager of a hospital ... Has two older brothers, Khyle and Brandon ... Khyle, a former professional basketball player, was a three-year starter at Butler and played in the 2011 national title game ... Major is undecided ... Enjoys listening to music ... Favorite athlete is LeBron James because he is so versatile and is a hard worker ... Best sports memory is winning the DICK's Nationals title at Madison Square Garden in 2015 ... Chose Miami because of how much she liked the coaches and players when she visited ... Committed to Miami over Illinois and USF.

CAREE	R ST	ATI	STICS		Tota	ıl		3-Pc	oint		Free	Thro	ws			Reb	ounds	;						Sco	ring
Year	GP	GS	Min	Avg	FG	FGA	Pct	FG	FGA	Pct	FT	FTA	Pct	Off	Def	Tot	Avg	PF	FO	Ast	TO	Blk	Stl	Pts	Avg
2017-18	31	0	599	19.3	80	221	.362	51	155	.329	37	50	.740	11	57	68	2.2	49	0	39	49	1	25	248	8.0
2018-19																									
TOTAL	31	0	599	19.3	80	221	.362	51	155	.329	37	50	.740	11	57	68	2.2	49	0	39	49	1	25	248	8.0



TAYLOR MASON

2018-19

Opposition at FIU

TBD

TBD

Nebraska

Temple at Purdue Colorado

UMES

New Orleans

vs. Vanderbilt vs. Alabama Florida A&M

Central Michigan Virginia Tech at Wake Forest

North Carolina

Boston College at Florida State Virginia Notre Dame

at Pittsburgh at Louisville at Virginia Tech Florida State

at Syracuse

Clemson

at Duke

Stephen F. Austi

#13

SOPHOMORE | GUARD | 5-9

Decatur, Ga. | Norcross

- The lone Miami player without a start to participate in every game last season
- Attended the rival high school of fellow Miami sophomore Endia
- Coached at Norcross by Angie Hembree, who was an assistant under Katie Meier at Miami from 2005-07 and coached Maya Moore in high school
- Defensive stopper is fearless competitor who plays with both speed and poise
- A gritty, gutsy and tough player who has added to her offensive game at all three levels and is expected to have more of an impact in 2018-19

As a Freshman (2017-18): One of four Hurricanes to play in all 32 games ... Averaged 2.4 points and 1.4 rebounds in 12.4 minutes per outing ... Made her collegiate debut with one assist in 13 minutes versus FIU (11/10) ... Posted six points and four rebounds against Vermont (11/12), as well as set a season high in free-throw attempts, finishing 4-of-6 ... Logged a season-best nine points and three made field goals against New Orleans (11/21), shooting 3-of-3 from the floor and 3-of-4 at the stripe ... Notched multiple steals for the first time versus Maine (11/24) ... Made her

first-career 3-pointer in the win over Michigan State (11/30) ... Hit both of her free throws

versus St. John's (12/3), marking the fifth time in her first eight games she made multiple shots at the line ... Logged four rebounds and two steals against Alabama State (12/15) ... Tied her season high with two steals versus Southern Illinois (12/20) ... Posted a season- and co-game-high three assists in a then-season-high 18 minutes against Bethune-Cookman (12/28) ... Made a 3-pointer in ACC play for the first time at Virginia Tech (1/28) ... Totaled six points and two assists versus No. 12/12 Florida State (2/11), connecting on her lone 3-point attempt ... Pulled down five boards in a then-season-high-tying 18 minutes in the victory over Pittsburgh (2/15) ... At Virginia (2/18), scored seven points, set a season high in free throws made (five) and tied her top mark in attempts (six) ... Playing a season-best 25 minutes in her homecoming at Georgia Tech (2/22), scored seven points, tied for the game lead with a season-high seven rebounds and shot 3-of-5 from the floor to tie her best mark in makes ... Totaled three assists and made a 3-pointer in the home finale versus Virginia Tech (2/25).

High School: Graduated from Norcross High School ... Tabbed by espnW HoopGurlz as a four-star prospect and the nation's No. 66 recruit, including No. 21 among guards and sixth in Georgia ... Ranked as a four-star player by ProspectsNation.com, which ranks her No. 82 overall, No. 18 at the guard position and No. 13 among Georgians ... McDonald's All-American Game nominee ... Aided her team to the region title every year and earned all-county honors three times ... As a senior, selected as a 7A North All-State pick and First Team All-Region 7-7A choice by the coaches ... Also tabbed as a Gwinnett Daily Post First Team All-

2017-18 Opposition FIU Vermont at Colorado New Orleans Maine Maryland Michigan State St. John's Kentucky Alabama State vs. Sacramento State vs. Southern Illinois Bethune-Cookman Duke at Notre Dame Wake Forest at Florida State at Clemson Syracuse at Boston College Louisville at Virginia Tech at North Carolina NC State Florida State Pittsburgh at Virginia at Georgia Tech 7 0 1 Virginia Tech vs. Wake Forest vs. Florida State

vs. Quinnipiac

Mason Season / Career Highs

Season: 9, vs. New Orleans, 11/21/17 Career: 9, vs. New Orleans, 11/21/17 7*, at Georgia Tech, 2/22/18

Rebounds

Season: 7, at Georgia Tech, 2/22/18 Career: 7, at Georgia Tech, 2/22/18 7, at Georgia Tech, 2/22/18

Assists

Season: 3*, vs. Virginia Tech, 2/25/18 Career: 3*, vs. Virginia Tech, 2/25/18 3, vs. Virginia Tech, 2/25/18

Steals

Season: 2*, vs. Southern Illinois, 12/20/17 Career: 2*, vs. Southern Illinois, 12/20/17 1, vs. Pittsburgh, 2/15/18

Blocked Shots Career: N/A

Field Goals Made

Season: 3*, at Georgia Tech, 2/22/18 Career: 3*, at Georgia Tech, 2/22/18 ACC: 3, at Georgia Tech, 2/22/18

Field Goal Attempts

Season: 5*, at Georgia Tech, 2/22/18 Career: 5*, at Georgia Tech, 2/22/18 ACC: 5*, at Georgia Tech, 2/22/18

Free Throws Made

Season: 5, at Virginia, 2/18/18 Career: 5, at Virginia, 2/18/18 5, at Virginia, 2/18/18

Free Throw Attempts

Season: 6*, at Virginia, 2/18/18 Career: 6*, at Virginia, 2/18/18 6, at Virginia, 2/18/18

3-Point Field Goals Made Season: 1*, vs. Virginia Tech, 2/25/18 Career: 1*, vs. Virginia Tech, 2/25/18

1*, vs. Virginia Tech, 2/25/18 3-Point Field Goal Attempts

Season: 2*, vs. Virginia Tech, 2/25/18 Career: 2*, vs. Virginia Tech, 2/25/18 2*, vs. Virginia Tech, 2/25/18

Minutes

Season: 25, at Georgia Tech, 2/22/18 Career: 25, at Georgia Tech, 2/22/18 25, at Georgia Tech, 2/22/18

* Recorded more than once with most recent listed

County and Super Six honoree ... Served as a captain and helped her team to the 7A state championship game, while finishing 29-3 ... Posted 17 points and eight rebounds in the state final ... As a junior, chosen as a Gwinnett Daily Post Second Team All-County pick, as well as a The Atlanta Journal Constitution Class 6A all-state honorable mention ... Team captain as a junior and led her team to a 25-5 record ... Averaged 10.8 points, 6.4 rebounds and 2.4 assists per outing ... Gwinnett Daily Post Third Team All-County choice as a sophomore ... Reached the 6A state championship game ... Teammate of Diamond DeShields as a freshman ... Won the 2016 Nike EYBL title with Team Elite ... NBA players Al-Faroug Aminu, Jeremy Lamb, Gani Lawal and Jodie Meeks also attended Norcross, as did NFL players Jeff Backus, Brice Butler, Geremy Davis, Max Garcia, Larry Grant and Alvin Kamara.

Personal: Full name is Taylor Symone Mason ... Nickname is Taymay ... Born Sept. 8, 1998 in Baltimore ... Parents are Nate and LaTonya Mason ... Father is a car dealer and mother is a letter carrier ... Has an older brother, Nate, who plays basketball at Minnesota and was a First Team All-Big Ten pick in 2016-17 ... Intends to major in human development ... Career goal is play basketball and be an entrepreneur ... Enjoys running, writing poetry, meditating and listening to music ... Favorite athlete is Maya Moore because she is an all-around player who never quits or shows weakness Chose Miami because of the coaching staff, the genuine love the school is filled with and the family feeling of the basketball program ... Committed to Miami over Auburn, Georgia, Ole Miss and Virginia.

CAREE	R ST	ATIS	STICS		Tota	ıl		3-P	oint		Free	Thro	ws			Reb	ounds	;						Sco	ring
Year	GP	GS	Min	Avg	FG	FGA	Pct	FG	FGA	Pct	FT	FTA	Pct	Off	Def	Tot	Avg	PF	FC	Ast	то	Blk	Stl	Pts	Avg
2017-18	32	0	398	12.4	26	79	.329	4	15	.267	22	37	.595	16	30	46	1.4	34	0	23	26	0	13	78	2.4
2018-19																									
TOTAL	32	0	398	12.4	26	79	.329	4	15	.267	22	37	.595	16	30	46	1.4	34	0	23	26	0	13	78	2.4



BEATRICE MOMPREMIER #32

REDSHIRT JUNIOR | FORWARD | 6-4

Miami, Fla. | Baylor | Miami Senior

- First Hurricane to earn ACC Newcomer Watch List distinction since the honor started in 2009-10
- Former consensus top-20 prospect is one of the most highly-recruited players to ever attend Miami
- In her 12th game as a freshman at Baylor, earned her third collegiate start versus the Hurricanes, finishing with five points and seven rebounds in 12 minutes of action in a neutral-site contest in Winter Park, Fla.
- Great help in Miami practices last year, making her fellow post players better
- Intense competitor who has added a pinch-post game is mobile, rangy and makes it difficult to get shots off against
- Relentlessly pursues the ball and has the ability to play at Miami's pace and still find shots

2018-19	_	_	
Opposition	P	R	_/
at FIU	-	-	
Stephen F. Austin	-	-	
TBD	-	-	
TBD	-	-	
TBD	-	-	
Nebraska	-	-	
Temple	-	-	
at Purdue	-	-	
Colorado	-	-	
New Orleans	-	-	
UMES	-	-	
vs. Vanderbilt	-	-	
vs. Alabama	-	-	
Florida A&M	-	-	
Central Michigan	-	-	
Virginia Tech	-	-	
at Wake Forest	-	-	
Clemson	-	-	
at Duke	-	-	
North Carolina	-	-	
at Syracuse	-	-	
Boston College	-	-	
at Florida State	-	-	
Virginia	-	-	
Notre Dame	-	-	
at Pittsburgh		-	
at Louisville	-	-	
at Virginia Tech	-	-	
Florida State	_	_	
Georgia Tech	_		
at NC State			

204C 47 (-+ D		\	
2016-17 (at Ba	ayio P	R R	Α
Houston Baptist	14	7	1
UCLA	3	4	1
at Connecticut	6	10	1
Mississippi Valley State	11	15	2
Southeastern Louisiana	18	3	0
vs. Kent State	13	6	1
vs. DePaul	14	6	0
vs. Ohio State	13	14	1
Abilene Christian	2	3	0
at Tennessee	6	8	0
Texas State	12	4	1
Winthrop	9	17	1
Kansas State	7	8	0
Kansas	15	10	1
at West Virginia	12	8	0
at Oklahoma State	12	2	0
TCU	8	4	0
at Kansas	3	7	1
Iowa State	2	2	0
West Virginia	8	2	0
at Kansas State	-	-	-
Oklahoma	-	-	-
at Iowa State	-	-	-
at Texas Tech	-	-	-
Texas	-	-	-
at TCU	0	0	0
Oklahoma State	6	6	0
at Texas	4	2	0
Texas Tech	11	11	1
at Oklahoma	8	9	1
vs. Texas Tech	0	1	0
vs. Kansas State	4	2	0
vs. West Virginia	0	1	0
Texas Southern	22	11	4
California	7	8	0

vs. Louisville 14 vs. Mississippi State 3

2015-16 (at E	Sayıc	"	
Opposition	P	Ŕ	Α
UT Arlington	8	6	0
Southern Miss	9	7	1
USF	0	0	0
DePaul	8	4	0
vs. Cincinnati	5	6	4
vs. Michigan State	2	7	0
Rice	0	0	0
Northwestern State	12	7	1
Grambling State	18	8	0
McNeese State	15	13	3
Oral Roberts	8	5	2
vs. Miami	5	7	0
vs. James Madison	14	17	1
at Oklahoma State	10	7	0
Oklahoma	0	5	2
at Kansas	1	4	0
TCU	18	5	1
West Virginia	3	6	0
at Texas	1	2	1
at Iowa State	7	6	0
Texas Tech	6	6	0
at West Virginia	16	15	0
Kansas State	6	6	1
Kansas	14	12	0
at TCU	5	7	0
at Texas Tech	4	1	0
Oklahoma State	6	7	0
Iowa State	8	4	0
at Oklahoma	9	9	0
at Kansas State	5	5	1
Texas	9	10	0
vs. Texas Tech	5	5	4
vs. Oklahoma	6	6	0
vs. Texas	15	9	2
Idaho	6	5	0
Auburn	5	2	1
vs. Florida State	2	1	0
vs. Oregon State	2	1	0

Mompremier Season / Career Highs (Recorded at Baylor University)

Season: N/A

Career: 22+, vs. Texas Southern, 3/18/17

Career: 17*, vs. Winthrop, 12/15/16

Season: N/A

Career: 4+*, vs. Texas Southern, 3/18/17 Steals

Season: N/A

Career: 3*, at Kansas State, 2/27/16

Blocked Shots

Season: N/A

Career: 5. vs. Oklahoma State. 2/17/16

Field Goals Made

Season: N/A

Career: 10+, vs. Texas Southern, 3/18/17
Field Goal Attempts

Season: N/A

Career: 15, at West Virginia, 1/30/16

Free Throws Made

Season: N/A

Career: 9, vs. Kansas, 1/1/17

Free Throw Attempts

Season: N/A

Career: 13, vs. TCU, 1/9/16
3-Point Field Goals Made

Career: N/A

3-Point Field Goal Attempts Career: N/A

Minutes

Season: N/A

Career: 26*, vs. DePaul, 11/26/16

* Recorded more than once with most recent listed + NCAA Tournament game

As a Redshirt Junior (2018-19): Blue Ribbon Panel ACC Newcomer Watch List & ACC Coaches ACC Newcomer Watch List

As a Junior (2017-18): Transferred from Baylor University ... Sat out season due to NCAA transfer rules.

As a Sophomore at Baylor (2016-17): Played in 32 of 37 games and started 10, all consecutively to open the season ... Scored double-digit points 13 times, doing so in 10 of the first 16 games and tallying 15-plus three times ... Finished with double figures in the rebounding column eight times, including 15-plus twice ... Recorded six double-doubles ... Ranked second on the team in rebounds per game (6.5), as well as third in both offensive (2.2) and defensive (4.3) board per game ... Also ranked third in blocks (47) and free throw attempts (102) ... Placed fourth in field goal percentage (55.0) and free throws made (59), plus fifth in points per game (8.3) and field goals made (104) ... Opened the year with 14 points on 7-of-11 shooting and seven rebounds against Houston Baptist (11/11) ... Pulled down 10 boards at top-ranked Connecticut (11/17) ... Notched 11 points and 15 rebounds against Mississippi Valley State (11/20), shooting 7-of-10 at the line and blocking three shots ... Scored 18 points on 8-of-9 shooting against Southeastern Louisiana (11/22) ... Registered 14 points on 6-of-9 shooting in a season-high 26 minutes versus No. 18/17 DePaul (11/26) ... Posted 13 points, 14 rebounds and a co-season-best four blocks in a win over eighth-ranked Ohio State (11/27) ... Scored 12 points against Texas State (12/6) ... Tallied nine points, a season-best 17 boards and a season-high-tying four blocks versus Winthrop (12/15) ... Had 15 points, 10 rebounds and a co-season-high four blocked shots against Kansas (1/1) and went 9-of-12 at the line, both career bests ... Recorded 12 points and eight rebounds in the victory at No. 17/16 West Virginia (1/4) ... Scored 12 points at Oklahoma State (1/7) ... Logged 11 points and 11 rebounds versus Texas Tech (2/25) ... Registered nine points and eight boards in the win at No. 19/16 Óklahoma (2/27) ... Tallied a career-high 22 points on 10-of-14 shooting, both season bests, and added 11 rebounds, a season-high four assists and three blocks in just 21 minutes versus Texas Southern (3/18) in the opening round of the NCAA Tournament ... Posted 14 points and 13 rebounds in the victory over No. 13/12 Louisville (3/24) in the Sweet 16.

As a Freshman at Baylor (2015-16): Big 12 All-Freshman Team (unanimous) ... Two-time Big 12 Freshman of the Week (12/28/15, 3/3/16)

One of five Lady Bears to play in all 38 games ... Earned 26 starts, including each of the final 22 ... Scored in double figures nine times, including 15-plus on five occasions ... Grabbed double-digit rebounds in five outings, recording 15-plus twice ... Tallied four double-doubles ... Notched three-plus blocks 10 times ... Co-led the team in rebounds (6.1) and offensive rebounds per game (2.3), as well as placed second in defensive rebounds per game (3.9) ... Also paced Baylor in blocked shots (60) ... Ranked fourth in field goal percentage (53.5), field goals made (116) and free throws attempted (101), as well as fifth in points

BEATRICE MOMPREMIER

per game (7.2) and steals (25) ... Posted eight points and six rebounds in 14 minutes in her college debut against UT Arlington (11/13) ... Notched nine points, seven boards and her first two collegiate blocks and steals versus Southern Miss (11/16) ... Tallied a co-season-best four assists versus Cincinnati (11/26) ... Registered 12 points of 6-of-7 shooting to go along with seven rebounds against Northwestern State (12/4) ... Posted co-season-highs in points and field goals made against Grambling State (12/6), finishing with 18 points on 8-of-11 shooting and adding eight rebounds ... Recorded her first double-double with 15 points and 13 boards in her opening start against McNeese State (12/13), going 7-of-9 from the floor and posting a trio of both assists and blocks ... Playing against No. 23/21 Miami (12/19), had five points and seven rebounds ... In a co-season-high 26 minutes versus James Madison (12/21), tallied 14 points and a season-best 17 rebounds ... Logged 10 points and seven boards at Oklahoma State (12/30) in her first conference game ... Scored a season-high-tying 18 points on a co-season-best eight made field goals against TCU (1/9) and set a season high with 13 free throw attempts ... Registered 16 points and 15 rebounds at No. 24/RV West Virginia (1/30) and set or tied season highs in minutes (26), field goals made (eight) and field goal attempts (15) ... Notched 14 points and 12 rebounds against Kansas (2/6) and made a season-best four free throws on five attempts ... Set a season high with five blocks in the win over No. 17/24 Oklahoma State (2/17) ... Finished with nine points and nine rebounds at No. 20/21 Oklahoma (2/22) ... Against No. 6/8 Texas (2/29), notched nine points, 10 rebounds and three blocked shots ... Tied a season high with four assists in the Big 12 Tournament quarterfinals versus Texas Tech (3/5) ... Blocked four shots in the semifinals in a win over No. 24/22 Oklahoma (3/6) ... Tallied 15 points on 6-of-10 shooting and added nine boards versus seventh-ranked Texas (3/7)

High School: Graduated from Miami Senior High School ... Started in the McDonald's All-American Game and also made the Jordan Brand Classic ... Ranked as a four-star prospect and the No. 11 player in the country, including third-best post recruit and top Floridian, by ProspectsNation.com ... Tabbed by espnW HoopGurlz as a five-star recruit, the No. 20 overall prospect, third-ranked post player and second-best Floridian ... Helped the USA to a FIBA U18 Americas Championship gold medal in 2014 ... Played in all five games in the tournament, averaging 9.0 points and 5.4 rebounds, shooting 58.1 percent from the field, fourth-best among all players ... Two-time Florida Gatorade Player of the Year, three-time first team all-state pick and the 2015 Miss Florida Basketball honoree ... Two-time South Florida player of the year and three-time Miami Herald First Team All-Dade selection ... Named the Miami Herald All-Dade 8A-6A Girls' Athlete of the Year as a senior, becoming the first Miami High athlete to win the award in any classification ... Also tabbed as the 8A-6A Player of the Year as a senior ... Garnered 8A state tournament MVP honors and USA TODAY Florida Player of the Year recognition as a junior ... Won back-to-back 8A state titles to conclude her career after finishing as the runner-up her sophomore season ... Averaged a double-double all four years ... Posted 25.2 points, 15.2 rebounds, 5.0 blocks, 3.5 steals and 2.6 assists per game as a senior, shooting 63.2 percent and helping the team finish 29-3 ... As a junior, logged 14.2 points and 13.6 rebounds per outing, as the team went 31-1 ... Averaged 11.9 points and 14.5 rebounds per game in a 25-7 campaign as a sophomore ... Tallied 10.5 points and 13.5 rebounds per game her freshman year ... Also competed in volleyball and cross country ... Volunteered as a youth basketball instructor and scorekeeper with the school's special education program, as well as with Key Club International and Kiwanis International ... Among the many notable Miami High alumni are former University of Miami stars Eddie Brown, Doug Edwards, Andre Johnson Gardnar Mulloy and Roscoe Parrish, basketball coaches Anthony Grant and Frank Martin, Udonis Haslem of the Miami HEAT, Atlanta Falcons defensive coordinator Marquand Manuel, 1953 American League MVP Al Rosen, Pulitzer Prizewinning poet Donald Justice and 18-year U.S. Senator George Smathers.

Personal: Full name is Beatrice Mompremier ... Name is pronounced BEE-Uh-Triss MOM-Prih-Meer ... Nickname is "B" ... Born Aug. 8, 1996 ... Parents are Madilien Mompremier and Marie Claude Edouard ... Has three older brothers, Clifford, Wadly and Claudy, a younger brother, Rodney, and a younger sister, Marilyn ... Wadly plays basketball at Arkansas-Little Rock ... Intends to major within the business school ... Enjoys singing, reading comic books and doing yoga ... Speaks Creole ... Favorite athlete is Chris Bosh because he is a great athlete and she would like to expand her game like his ... Best sports memories are winning two state titles in high school ... Chose Miami because of the environment, the proximity to home and the quality of business school ... Committed to Miami over Florida State.

CAREE	R ST	ATIS	STICS		Tota	ıl		3-P	oint		Free	Thro	ws			Reb	ounds							Sco	ring
Year	GP	GS	Min	Avg	FG	FGA	Pct	FG	FGA	Pct	FT	FTA	Pct	Off	Def	Tot	Avg	PF	FO	Ast	TO	Blk	StI	Pts	Avg
2015-16*	38	26	568	14.9	116	217	.535	0	0	.000	41	101	.406	86	147	233	6.1	66	0	25	69	60	25	273	7.2
2016-17*	32	10	464	14.5	104	189	.550	0	0	.000	59	102	.578	69	139	208	6.5	52	1	17	55	47	3	267	8.3
2017-18	DNF)																							
2018-19																									
TOTAL	70	36	1032	14.7	220	406	.542	0	0	.000	100	203	.493	155	286	441	6.3	118	1	42	124	107	28	540	7.7
* - at Bayı	lor Ur	nivers	sity																						



SARAH MORTENSEN

#12

Junior | Guard/Forward | 6-1

Copenhagen, Denmark | Long Island Lutheran (N.Y.)

Opposition

vs. Florida State

vs. Quinnipiac

- Earned the first start of her career in Miami's 2017-18 season opener against FIU, beginning a stretch of five consecutive starting nods

Made all three of her field goals in her first ACC Tournament appearance, a win over Georgia Tech (3/2/17) - The Denmark native represents the ninth nation Katié Meier has had a player from at Miami (Belgium, Canada, Denmark, England, Jamaica, Lithuania, the Netherlands, Sweden and the U.S.)

Swing player with deep 3-point range who is also a deceptive offensive rebounder and a quality back-side rebounder on the defensive end

- Highly coachable, has strong fundamentals, does things the right way on the court and has a great nose for the ball

As a Sophomore (2017-18): Played in 26 of 32 games, missing five with a right hand injury ... Started the season's first five contests ... Twice registered double-digit points ... Tied for third on the team in made 3-pointers

Opposition TBD TBD Nebraska Temple at Purdue Colorado New Orleans UMES vs. Vanderbilt vs. Alabama Florida A&M Central Michigan Virginia Tech at Wake Forest Clemson at Duke North Carolina Boston College at Florida State Virginia Notre Dame at Pittsburgh at Louisville at Virginia Tech Florida State

at Colorado New Orleans Maine Maryland Michigan State St. John's Kentucky Alabama State
vs. Sacramento State
vs. Southern Illinois Bethune-Cookman Duke at Notre Dame Wake Forest at Florida State at Clemson Syracuse at Boston College Louisville at Virginia Tech at North Carolina NC State Florida State Pittsburgh at Virginia at Georgia Tech Virginia Tech vs. Wake Forest

vs. Albany Charlotte at St. John's Grambling State Texas Tech at Ohio State Old Dominion Loyola Chicago at FIU Coppin State Maine Florida State at Pittsburgh at NC State Notre Dame Virginia Tech at Louisville at Syracuse North Carolina Boston College at Wake Forest at Florida State Virginia Clemson at Duke at Virginia Tech Georgia Tech vs. Georgia Tech vs. Florida State vs. Duke FGCU

Opposition

with 15 ... Lone Hurricane to make three 3-pointers in a game without a miss ... Earned her first-career start in the opener versus FIU (11/10) and played 20 minutes ... In a start against Vermont (11/12), logged a season-high four rebounds and set career highs in free-throws made (three) and attempted (four) while playing 20 minutes ... Scored nine points and shot 4-of-6 from the floor in her start at Colorado (11/18) ... Tallied six points on a pair of 3-pointers

while playing a career-high 23 minutes in her start against
New Orleans (11/21) ... Grabbed four rebounds in her final
start, a win over Maine (11/24) ... Had five points and a season-high-tying four boards
versus No. 15/15 Maryland (11/26) ... In the win over Michigan State (11/30), tied her

season high with four rebounds for the third game in a row ... Scored six points versus St. John's (12/3) ... Missed the final five games of non-conference play due to injury ... Totaled seven points and a career-best two steals, as well as made both her free throws at No. 13/12 Florida State (1/11) ... Posted seven points in the victory over Syracuse (1/18) ... Logged 11 points on 4-of-7 shooting from the floor, including a 3-of-5 clip from long range to set a career high in makes, while playing an ACC-high 21 minutes at Boston College (1/21) ... Tallied eight points and shot 2-of-3 from 3-point range at Virginia Tech (1/28) ... Scored a career-high 13 points at North Carolina (2/4), finishing with career bests in field goals made (five) and attempted (nine), as well as a co-season-high four boards and season-best two assists to go along with a 3-of-3 mark from deep to tie her top career number in makes ... Scored five points and made both her free throws at Virginia (2/18).

As a Freshman (2016-17): Played in 30 of 33 games ... Averaged 2.4 points and 1.7 rebounds per outing ... Twice scored in double As a Presiman (2016-17): Played in 30 of 35 games ... Averaged 2.4 points and 1.7 rebounds per outing ... Wice scored in double figures ... Shot 40.0 percent from 3-point range, the best mark on the team (no min.) ... Ranked fifth on Miami in 3-pointers made (16) ... Led the Hurricanes in rebounding on one occasion and tied for the lead in assists once ... Made her collegiate debut with one assist in five minutes of play at No. 19/19 Kentucky (11/11) ... Pulled down the first four rebounds of her career versus Albany (11/13) ... Got in the scoring column for the first time by posting two points in the home opener against Charlotte (11/16) ... Recorded six points, four rebounds and the first steal of her career in a season-high 20 minutes versus Grambling State (11/25) ... Posted six points, six rebounds and a co-season-best three assists against Loyola Chicago (12/6) ... Scored a season-high 12 points in 12 minutes at FIU (12/16), shooting 4-of-5 from the field, including 3-of-3 from beyond the arc ... Notched six points and a season-best seven rebounds, good for a game high, versus Coppin State (12/19) ... Tied her season high with a co-team-leading three assists against seventh-ranked Florida State (12/29) ... Registered 10 points in 15 minutes against No. 15/16 Virginia Tech (1/11), tying a season high with four made field goals and recording her first blocked shot ... Grabbed four rebounds at RV/No. 24 Syracuse (1/22) ... Totaled six points at fifth-ranked Florida State (2/6), making both of her shots from 3-point range ... Scored six points, connecting on both of her long range attempts, at No. 13/14 Duke (2/19) ... Logged seven points in the ACC Tournament opener against Georgia Tech (3/2), hitting all three of her shots from the floor.

High School: Attended Long Island Lutheran (N.Y.) High School as a senior ... Went to Falkonergården in Denmark prior to coming to the United States ... Ranked by ProspectsNation.com as a four-star recruit and the No. 15 international player in her class, including third among wings ... Led Long Island Lutheran to the AA state title game as a senior in 2015-16, as the team finished 19-5 and ranked third in the MSG Varsity tri-state (CT/NJ/NY) rankings ... Named by MSG Varsity as the Long Island Player of the Year and an All-Metro First Team pick as a senior ... Also selected as the team MVP after averaging 22.5 points, 9.5 rebounds and 3.0 assists, while shooting 57.0 percent from the field ... Averaged 14.0 points, 8.4 rebounds and 2.6 assists at the FIBA U18 European Championship Division B in July 2015 ... Recorded two doubles in the tournament, including posting 26 points and 13 rebounds against the host nation of Romania ...

Led all players in the tournament in free throw percentage (85.7), while ranking fourth in free throws made per game (3.6), eighth in scoring and ninth in rebounding ... Tallied 14.3 points and 8.1 rebounds per game at the FIBA U16 European Championship Division B in July 2013 ... Averaged 13.7 points and 11.1 rebounds at the FIBA U16 European Championship Division B in July 2012 ... Led Denmark to the U18 Nordic Championship title in May 2015 and was selected as the tournament MVP ... Played club basketball with BMS at both the senior and U19 level in 2014-15 ... Named tournament MVP after the U19 team won the Nordic Championship ... In the senior age group, averaged 18.1 points, 9.3 rebounds, 2.3 assists and shot 45.8 percent from the field, en route to earning the Talent of the Year award, given to the top young player ... Played in the Eastern European Basketball League with BMS at the U18 level in 2013-14 and the U17 level in 2012-13 ... Selected as an all-star both years after leading the league in scoring ... Named to the honor roll her senior year ... Three-time NBA champion Bill Wennington also attended Long Island Lutheran.

Personal: Full name is Sarah Sofie Mortensen ... Nickname is Sosa ... Born May 5, 1997 ... Parents are René and Pia Mortensen ... Father is an appraiser and mother is a secretary ... Both parents played basketball growing up ... Has an older brother, Daniel, and a younger sister, Josefine ... Brother plays basketball at Barry ... Intends to major within the arts and sciences department ... Enjoys cooking and baking ... Favorite athlete is Maya Moore because of how she plays the game and how humble and likeable she is ... Best sports memories are winning Nordic Championships with both her club team and national team ... Chose Miami because of the coaching staff, family atmosphere and the hard competition in the ACC ... Committed to Miami over Boston College, George Washington and Virginia Tech.

CAREE	R S	ΓΑΤΙ	STICS		Tota	al		3-P	oint		Free	Thro	ws			Reb	ounds	;						Sco	ring
Year	GF	' GS	Min	Avg	FG	FGA	Pct	FG	FGA	Pct	FT	FTA	Pct	Off	Def	Tot	Avg	PF	FO	Ast	TO	Blk	Stl	Pts	Avg
2016-17	30	0	217	7.2	26	69	.377	16	40	.400	4	9	.444	18	32	50	1.7	28	0	13	13	2	4	72	2.4
2017-18	26	5	346	13.3	34	90	.378	15	51	.294	11	17	.647	22	34	56	2.2	29	0	8	11	5	9	94	3.6
2018-19																									
TOTAL	56	5	563	10.1	60	159	.377	31	91	.341	15	26	.577	40	66	106	1.9	57	0	21	24	7	13	166	3.0

Mortensen Season / Career Highs Points

Season: 13, at North Carolina, 2/4/18 Career: 13, at North Carolina, 2/4/18

13, at North Carolina, 2/4/18 Rebounds Season: 4*, at North Carolina, 2/4/18

Career: 7, vs. Coppin State, 12/19/16 4*, at North Carolina, 2/4/18 Assists

Season: 2, at North Carolina, 2/4/18 Career: 3*, vs. Florida State, 12/29/16 3, vs. Florida State, 12/29/16

Steals Season: 2, at Florida State, 1/11/18 Career: 2, at Florida State, 1/11/18 at Florida State, 1/11/18

Blocked Shots Season: 1*, at Georgia Tech, 2/22/18 Career: 1*, at Georgia Tech, 2/22/18

1*. at Georgia Tech, 2/22/18 Field Goals Made

Season: 5, at North Carolina, 2/4/18 Career: 5, at North Carolina, 2/4/18 5, at North Carolina, 2/4/18 Field Goal Attempts

Season: 9, at North Carolina, 2/4/18 Career: 9, at North Carolina, 2/4/18 9, at North Carolina, 2/4/18

Free Throws Made Season: 3, vs. Vermont, 11/12/17 Career: 3, vs. Vermont, 11/12/17 ACC: 2*, at Virginia, 2/18/18

Free Throw Attempts Season: 4*, vs. St. John's, 12/3/17 Career: 4*, vs. St. John's, 12/3/17 ACC: 2*, at Virginia, 2/18/18 **3-Point Field Goals Made**

Season: 3*, at North Carolina, 2/4/18 Career: 3*, at North Carolina, 2/4/18 3*, at North Carolina, 2/4/18

3-Point Field Goal Attempts Season: 6, vs. New Orleans, 11/21/17 Career: 6, vs. New Orleans, 11/21/17 5, at Boston College, 1/21/18

Minutes

Season: 23, vs. New Orleans, 11/21/17 Career: 23, vs. New Orleans, 11/21/17 21. at Boston College, 1/21/18



KHAILA PRATHER

25

REDSHIRT SENIOR | FORWARD | 6-1

Upper Marlboro, Md. | Riverdale Baptist

- Missed the 2017-18 season, as well as the 2017 ACC Tournament and the NCAA Tournament, due to injury

 Katie Meier's first recruit at Miami from Maryland

- Served on Miami's Student-Athlete Advisory Committee (SAAC) Executive Board in 2017-18

- Team co-captain possesses both the length and energy typically seen on successful Miami teams

A tremendous leader who is incredibly intelligent, plays with high mental energy, can defend anywhere on the floor and is relentless on the glass

As a Senior (2017-18): Redshirted after offseason surgery for a left leg injury.

As a Junior (2016-17): Allstate WBCA Good Works Team Nominee

Played in 27 games ... Missed the final five games of the

season with a left leg injury

... Averaged 1.2 points and 2.5 rebounds ... Ranked third among Hurricanes in offensive rebounding (1.5) ... Co-led the team in rebounding one time ... Registered a co-season-high five points to go along with four rebounds against Charlotte (11/16) ... Posted a season-high-tying five points versus Grambling State (11/25), also pulling down five rebounds ... Notched two points and five rebounds against

Opposition at FIU Stephen F. Austin TBD TBD Nehraska Temple at Purdue Colorado New Orleans UMES vs. Vanderbilt vs. Alabama Florida A&M Central Michigan Virginia Tech at Wake Forest Clemson at Duke North Carolina at Florida State Virginia Notre Dame at Pittsburgh at Louisville at Virginia Tech Florida State Georgia Tech at NC State

Opposition at Kentucky vs. Albany Charlotte at St. John's Grambling State
Texas Tech
at Ohio State Old Dominion Loyola Chicago Coppin State 0 Florida State at Pittsburgh at NC State Notre Dame Virginia Tech at Syracuse North Carolina Boston College at Wake Forest at Florida State Virginia Clemson at Duke at Virginia Tech Georgia Tech vs. Georgia Tech vs. Florida State vs. Duke FGCU

Wright State Bethune-Cookman at Old Dominion at Loyola Chicago at Charlotte Milwaukee La Salle Illinois Coppin State UMass Lowell vs. Baylor vs. Indiana NC State at Virginia Pittsburgh at Clemsor Wake Forest at North Carolina Florida State at Virginia Tech Syracuse at Boston College Duke at Georgia Tech at Notre Dame Virginia Tech Louisville at Florida State vs. Pittsburgh vs. Florida State vs. Notre Dame

Tulsa Wisconsin Jacksonville Coppin State vs. UCLA at Tulane Florida A&M LSU Notre Dame at Virginia Tech Clemson at Duke Virginia at Louisville at Pittsburgh Virginia Tech at Florida State 10 at Syracuse Georgia Tech at NC State North Carolina at Wake Forest Florida State vs. Virginia vs. Notre Dame vs. Washington

<u>A</u> Oakland

North Florida

Arizona State

Illinois State

at Middle Tennessee

Prather Season / Career Highs Points Season: N/A Career: 6*, at Notre Dame, 2/14/16

6, at Notre Dame, 2/14/16

Rebounds Season: N/A

Career: 10. at Florida State. 2/8/15 10, at Florida State, 2/8/15 ACC:

Assists Season: N/A

Career: 2, vs. Virginia Tech, 2/5/15 2, vs. Virginia Tech, 2/5/15 ACC:

Steals Season: N/A

Career: 3, at Notre Dame, 2/14/16 ACC: 3, at Notre Dame, 2/14/16

Blocked Shots

Season: N/A

Career: 3, at Notre Dame, 2/14/16 3, at Notre Dame, 2/14/16

Field Goals Made

Season: N/A

Career: 3*, at Notre Dame, 2/14/16 3, at Notre Dame, 2/14/16

Field Goal Attempts

Season: N/A

Career: 7, at Old Dominion, 11/17/15 5, at North Carolina, 1/17/16

Free Throws Made

Season: N/A

Career: 3*, vs. Grambling State, 11/25/16 ACC: 3, vs. NC State, 12/30/15

Free Throw Attempts

Season: N/A

Career: 6, vs. Loyola Chicago, 12/6/16 ACC: 4*, at Virginia Tech, 2/23/17

3-Point Field Goals Made

Career: N/A

3-Point Field Goal Attempts

Career: N/A Minutes Season: N/A

Career: 27, at Florida State, 2/8/15 27, at Florida State, 2/8/15

* Recorded more than once with most recent listed

As a Sophomore (2015-16): Played in all 33 games and earned a pair of starts ... Averaged 1.9 points and 2.7 rebounds ... Finished fifth on the team in both blocked shots (níne) and offensive rebounds (38) ... Scored four points and grabbed six rebounds in 20 minutes against Bethune-Cookman (11/15) ... Tallied six points and made both of her free throw attempts versus Milwaukee (11/27) ... Led all players with eight rebounds in Miami's win over UMass Lowell (12/6) ... Recorded six boards and attempted a career-high six free throws against FIU (12/22) ... Pulled down seven rebounds in a co-season-high 21 minutes in the Hurricanes' victory at North Carolina (1/17) ... Blocked two shots at Boston College (2/4) ... Logged six points on 3-of-4 shooting to go along with a team-best six rebounds, a game- and career-high three blocked shots and a co-game-high, career-high-typing three steals at third-ranked Notre Dame (3/5) ... Made the first start of her career in an overtime win versus Virginia Tech (2/21) ... Also received the starting nod against No. 10/10 Louisville (2/25).

Loyola Chicago (12/6) ... Blocked a season-best two shots, good for a game high, and had two rebounds at FIU (12/16) ... Posted two points and four rebounds against No. 15/16 Virginia Tech (1/11) ... Tallied a season-high six rebounds, tied for the most on the team, at No. 9/8 Louisville (1/15)

... Registered two points and five boards at Wake Forest (2/2) ... Finished with four points, two rebounds and a season-high two steals, tied for the game lead, at fifth-ranked Florida State (2/6) ... Recorded four points and four rebounds in a season-high 17 minutes at No. 13/14 Duke (2/19) ... Suffered a season-ending injury in Miami's regular season finale versus Georgia Tech (2/26).

As a Freshman (2014-15): Played in all 33 games and ranked third on the team with 15 blocked shots ... Grabbed 105 rebounds on the season ... Made her Miami debut against Oakland (11/14), scoring four points in the game ... Had a then-career-best six rebounds in 13 minutes in the win over North Florida (11/21) to tie for the game high ... Grabbed five rebounds against Illinois State (11/28) ... Her five rebounds in 11 minutes against

Jacksonville (12/6) ted for the game high ... Set career highs with six points and three made field goals against Florida A&M (12/28), also grabbing five rebounds in the game ... Matched career highs with six points, a team-high six rebounds, three made field goals and two steals in the Miami Holiday Tournament championship game against LSU (12/29) ... Blocked multiple shots for the first time in her career in the win over Boston College (1/4) ... Matched a then-career high with six rebounds in 20 minutes of action at Virginia Tech (1/11) ... Set a then-career high with 23 minutes played against Virginia (1/21) and also equaled her then-career best with six rebounds ... Blocked two shots at fourth-ranked Louisville (1/25), tying her season best ... Recorded multiple assists for the first time in her career against Virginia Tech (2/5) and also equaled her season high with two blocks ... Grabbed a team-leading, career-high 10 rebounds at No. 9/8 Florida State (2/8) and also played a career-high 27 minutes in the game.

High School: Graduated from Riverdale Baptist School ... Averaged 12 points, 12 rebounds and 2.5 blocks as a senior, and her team was ranked No. 10 by ESPN ... Won the Dick's Sporting Goods High School National Tournament at Madison Square Garden as a senior and the National Association of Christian Athletes championship ... McDonald's All-American Game nominee and MVP of the 2014 Roundball Classic ... Selected to the All-Gazette Second Team as a senior and the North Point High School, helped the team to a 4A state title and the first undefeated season in school history at 27-0, finishing No. 25 in the ESPN rankings ... Started every game of her high school basketball career ... Received two varsity letters in cross country and two in track and field ... Won the Minds in Motion Scholar Award and the Scholar Athlete Award at North Point ... Riverdale Baptist Distinguished Honor Roll as a senior, North Point Highest Honors and Honor Roll the prior three years .. Member of the National Honor Society ... Three-year WNBA veteran Tianna Hawkins also attended Riverdale Baptist.

Personal: Full name is Khaila Alese Prather ... Name is pronounced KAY-Luh PRAY-Thur ... Nicknames are "KP" and "KK" ... Born June 21, 1996 ... Parents are Craig and Susan Prather ... Has an older brother, Craig, Jr. ... Father is a captain in the U.S. Navy and played basketball at the U.S. Naval Academy, where he was a teammate of eventual NBA Hall of Famer David Robinson on the 1986-87 team that went 30-5 ... Career goal is to be a pediatrician ... Enjoys writing poetry and reading ... Athletic role models are Elena Delle Donne of the Washington Mystics and Candace Parker of the Los Angeles Sparks

CAREE	R ST	ATIS	STICS		Tota	ıl		3-P	oint		Free	• Thro	ws			Reb	ounds	;						Sco	ring
Year	GP	GS	Min	Avg	FG	FGA	Pct	FG	FGA	Pct	FT	FTA	Pct	Off	Def	Tot	Avg	PF	FO	Ast	TO	Blk	StI	Pts	Avg
2014-15	33	0	393	11.9	22	69	.319	0	0	.000	17	36	.472	41	64	105	3.2	61	0	7	30	15	11	61	1.8
2015-16	33	2	351	10.6	24	67	.358	0	0	.000	14	35	.400	38	50	88	2.7	48	0	5	40	9	16	62	1.9
2016-17	27	0	220	8.1	12	43	.279	0	0	.000	9	26	.346	41	26	67	2.5	36	1	1	19	6	11	33	1.2
2017-18	DNF)																							
2018-19																									
TOTAL	93	2	964	10.4	58	179	.324	0	0	.000	40	97	.412	120	140	260	2.8	145	1	13	89	30	38	156	1.7





REBECCA RIPLEY

#23

Freshman | Guard/Forward | 6-0

Stratham, N.H. | New Hampton School

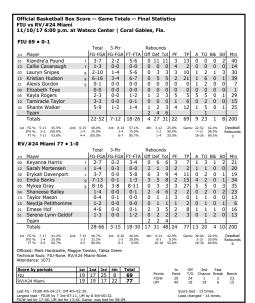
- Missed last season after having surgery on Nov. 22, 2017 for a lower extremity injury
- The first player from New England whom Meier has signed in her tenure at Miami
- Only member of Miami's five-player freshman class who is not a pure guard and is over 5-foot-9
- Can stretch the floor with her shooting range and brings physicality to the guard/forward spot
- Relentless competitor on the glass who rebounds well

As a Freshman (2017-18): Redshirted due to lower extremity injury.

High School: Graduated from New Hampton School ... Ranked by ProspectsNation.com as a four-star recruit and the No. 125 player in the nation, including No. 21 among wings ... Four-year high school starter competed in the 2017 Rose Classic and was a McDonald's All-American Game nominee ... Averaged 20.0 points, 10.0 rebounds and 2.0 assists per game as a senior ... Garnered MVP honors and All-NEPSAC distinction for the second year in a row ... Aided her team to a 20-7 record and a berth in the NEPSAC AA championship game ... Named the New Hampshire Gatorade Player of the Year as a junior ... Posted 15.2 points, 10.5 points, 1.9 assists and 1.3 blocks per game ... Helped her team to a 21-7 mark and a NEPSAC AA semifinals appearance ... Averaged 15.0 points and 9.0 rebounds per game as a sophomore ... Logged 13.0 points and 8.0 rebounds an outing during her freshman season ... Member of the high honor roll her final three years of high school ... For her AAU basketball, played with the New York Gauchos on the Nike EYBL circuit ... Current NBA players Tyler Lydon and Noah Vonleh also attended New Hampton, as did former NBA players Rashad McCants and Darius Songaila, two-time MLB All-Star Roberto Hernandez, former U.S. Supreme Court justice Nathan Clifford and three ex-governors.

Personal: Full name is Rebecca Rae Ripley ... Goes by Becca ... Born Nov. 11, 1998 ... Parents are Jen and Bill Ripley ... Mother, a teacher, played Division III basketball at UMass Dartmouth ... Has an older brother, Neil ... Intends to major in marketing ... Career goal is to own a business or work at a large corporation ... Enjoys surfing, swimming and doing community service ... Favorite athlete is LeBron James because of his relentlessness, effort and ability ... Best sports memory is defeating the top team her league, Worcester Academy, to reach the championship game as a senior ... Chose Miami because of its location, the quality of the ACC and the coaching staff, with whom she formed a great bond ... Committed to Miami over Ohio State, St. John's and Syracuse.

CAREE	R S	ΓΑΤΙ	ISTICS		Tota	al		3-Pc	oint		Free	Thro	ws			Reb	ounds	;						Sco	ring
Year	GF	GS	S Min	Avg	FG	FGA	Pct	FG	FGA	Pct	FT	FTA	Pct	Off	Def	Tot	Avg	PF	FO	Ast	TO	Blk	StI	Pts	Avg
2017-18	DN	P																							
2018-19																									
TOTAL	0	0	0.0	0	0	0	.000	0	0	.000	0	0	.000	0	0	0	0.0	0	0	0	0	0	0	0	0.0



Vermont vs RV/#24 Mi 11/12/17 2:02 p.m. at	ami			als Fi oral Ga										
Vermont 49 • 0-2														
		Total	3-Ptr			boun								
** Player				FT-FTA		Def		PF	TP		TO		Stl	Min
3 Sydney Smith	*	1-6	0-1	0-0	0	0	0	3	2	0	4	0	0	16
10 Hanna Crymble	*	3-6	0-1	3-3	1	2	3	4	9	0	1	0	0	21
12 Katie Lavelle	*	1-3	0-0	4-6	2	1	3	3	6	4	6	0	1	30
13 Kristina White	*	4-12	2-7	1-3	1	2	3	2	11	3	3	0	3	30
s Cassidy Derda	*	0-2	0-2	0-0	0	2	2	3	0	1	2	0	1	17
oz Josie Larkins		0-2	0-2	0-0	0	0	0	2	0	0	0	1	0	10
14 Hayley Robertson		0-7	0-1	0-0	1	4	5	2	0	2	3	0	1	24
s Kianna Funderburk		2-3	0-0	1-2	0	1	1	5	5	1	4	0	1	10
11 Candice Wright		1-3	0-1	2-2	2	4	6	2	4	0	4	0	0	21
14 Lauren Handy		4-6	2-3	0-0	0	2	2	2	10	1	1	0	0	15
21 Courtney Wright		0-0	0-0	0-0	0	1	1	0	0	0	1	0	0	5
24 Carmen Handy		0-0	0-0	2-2	0	0	0	0	2	0	0	0	0	1
Team					4	5	9		_		1		_	
Totals		16-50	4-18	13-18	11	24	35	28	49	12	30	1	7	200
1st - FG %: 4-12 33.3% 2nd: 3FG %: 1-3 33.3% FT %: 4-5 80.0% RV/#24 Miami 73 • 2-6	6-14 1-6 0-2	42.9% 16.7% 0.0%	3rd: 2-9 0-3 2-2	22.2% 0.0% 100.0%		2-6 7-9	73	5.7% 5.3% 7.8%	Gam	4-: 13-	8 2	2.0% 2.2% 2.2%		Deadba eboun: 2
		Total	3-Ptr			boun								
Player			FG-FGA	FT-FTA		Def '		PF	TP		TO	Blk	Stl	Min
o Keyanna Harris	*	5-9	0-0	0-0	3	1	4	2	10	2	2	0	5	24
3 Endia Banks	*	1-2	0-0	1-2	0	4	4	2	3	5	2	0	1	28
os Mykea Gray	*	8-17	4-8	1-2	0	1	1	2	21	0	1	0	1	25
12 Sarah Mortensen	*	0-4	0-3	3-4	3	1	4	1	3	0	4	1	1	20
30 Erykah Davenport	*	4-7	0-0	2-5	2	4	6	2	10	0	3	0	1	15
04 Shaneese Bailey		1-3	0-0	0-0	1	4	5	1	2	2	1	0	0	23
13 Taylor Mason		1-2	0-1	4-6	3	1	4	3	6	1	2	0	1	14
s Neydja Petithomme		2-5	2-4	0-2	0	5	5	0	6	2	0	0	0	13
20 Kelsey Marshall		1-9	1-5	2-2	1	1	2	3	5	3	2	0	4	20
51 Serena-Lynn Geldof		2-2	0-0	3-4	1	2	3	3	7	0	4	4	1	18
Team					3	2	5				2			
Totals		25-60	7-21	16-27	17	26	43	19	73	15	23	5	15	200
1st - FG %: 5-16 31.3% 2nd: 3FG %: 1-5 20.0% FT %: 4-6 66.7% Officials: Eric Brewton, Norma J echnical fouls: Vermont-None.				25.0%	4th:	6-16 3-8 1-5	37	7.5% 7.5% 3.0%	Gam	7-; 16-	1 3	1.7% 3.3% 9.3%		Deadba eboun: 5
Attendance: 777	_	2nd 3rd		Total				In	0	T.	2nd	Fa	ct	
Vermont	13	13 6	17	49		Point		Paint	T/	0 0	hance	Bre	ak	Bench
RV/#24 Miami	15	22 20	16	73		VERN UM	ION	18 32	1 3		8 17	1		21 26
ast FG - VERMONT 4th-01:32, UM argest lead - VERMONT by 2 1st-0			-4 03-37						core t	ed - 4				

	/18/17 1:02 p.m. at		uc., cc	(60	O.S EVE		cente	,						
R۷	/#24 Miami 61 • 2-:	1												
			Total	3-Ptr	i		ounds						1	
**	Player				FT-FTA		Def To		TP		TO		Sti	Min
00	Keyanna Harris	f	1-4	0-0	1-2	2		3 5	3	1	4	0	0	24
12	Sarah Mortensen	f	4-6	1-2	0-0	1		3 3	9	0	0	1	1	18
30	Erykah Davenport	c	3-7	0-0	0-0	0		8 3	6	0	2	0	1 2	24
03	Endia Banks Mykea Gray	9	4-11 2-11	0-2 1-7	3-4 5-5	3		4 3	11	5	3	0	2	25
05	Shaneese Bailey	9	3-6	2-3	0-0	2		4 1	8	1	3	1	1	20
13	Taylor Mason		0-2	0-0	0-0	0		2 1	0	1	1	0	0	14
15	Nevdia Petithomme		0-2	0-0	0-2	1		1 0	0	1	1	0	0	10
20	Kelsev Marshall		1-7	0-0	1-2	0		2 1	3	2	1	0	0	17
21			3-6	0-0	0-0	0		2 4	6	0	2	1	0	18
51	Serena-Lvnn Geldof		2-6	0-0	1-2	3		4 2	5	0	0	0	1	9
	Team Team		١٠٠	١٠٠		0		3 2	,	_	ŭ	Ü		,
	Totals		23-67	4-18	11-17	12	26 3	8 27	61	14	19	3	8	200
	- FG %: 0-16 0.0% 2nd: 3FG %: 0-4 0.0% FT %: 1-2 50.0%	9-16 3-6 2-2	56.3% 50.0% 100.0%	3rd: 4-18 1-3 3-4	22.2% 33.3% 75.0%	4th:	10-17 0-5 5-9	58.8% 0.0% 55.6%	Gam	8: 23- 4-1 11-	8 2	54.3% 12.2% 54.7%		eadba ebouni 3
			Total	3-Ptr		Reb	ounds							
	Player		FG-FGA	FG-FGA	FT-FTA	Off	Def To	ot PF	TP	Α	то	Blk	stil	Min
01	Janea Bunn	- 1	3-6	0-0	2-3	1	8	9 4	8	0	2	3	0	28
25	Annika Jank	f	6-14	0-2	2-2	1	11 1	2 3	14	1	4	1	0	36
00	Quinessa Caylao-Do	9	1-2	0-0	0-2	1		3 2	2	1	4	1	2	17
14	Kennedy Leonard	9	1-8	0-4	9-16	1		3 2	11	8	3	0	5	38
24	Aubrey Knight	9	2-5	0-1	0-0	2		7 4	4	1	1	0	2	28
02	Alexis Robinson		3-6	1-3	0-0	1		1 0	7	0	0	0	0	13
	Brecca Thomas		7-9	0-1	2-2	0		0 2	16	1	6	0	1	25
13			1-1	0-0	3-7	0		3 1	5	0	2	0	0	11
15	Zoe Correal		0-1	0-1	0-0	0		1 0	0	0	1	0	0	4
15	Mya Hollingshed									0	0	0	0	0+
15	Mya Hollingshed Mathilde Diop		0-0	0-0	0-0	0		0 0	0					
15	Mya Hollingshed Mathilde Diop Team				0-0	1	3	4	_	12	1	5	10	200
15 21 23	Mya Hollingshed Mathilde Diop Team Totals	7-12 0-3 3-5	0-0 24-52 58.3% 0.0% 60.0%		0-0 18-32 60.0% 25.0%	8	3		67	12 :: 24- 1-1 18-	24	5 16.2% 8.3% 16.3%		
15 21 23 1st Offi Fed Atte	Mya Hollingshed Mathilde Diop Team Totals - 16 %: 3-12 25.0% 2nd: 316 %: 0-3 0.0% - 17 %: 0-3 0.0% - 17 %: 0-3 0.0% - 18 %: 0	0-3 3-5 nberly None. VBCA pleft in	24-52 58.3% 0.0% 60.0% Hobbs, C Colorado soll the 4th	1-12 3rd: 9-15 1-4 7-12 heryll Blu -None.	0-0 18-32 60.0% 25.0% 58.3%	8	3 35 4 5-13 0-2	4 3 18 38.5% 0.0% 70.0%	67 Game	s: 24- 1-1 18-	24	16.2% 8.3% 16.3%	R	eadba
15 21 23 1st Offic Miar Miar	Mya Hollingshed Mathilde Diop Team Totals - 96 %: 3-12 25.0% 2nd: 97 %: 1-5 20.0% 2nd: 10 15 20.0% 2nd: 10 16 20 20 20 20 20 20 20 20 20 20 20 20 20	0-3 3-5 nberly None. VBCA pleft in	24-52 58.3% 0.0% 60.0% Hobbs, C Colorado coll the 4th	1-12 3rd: 9-15 1-4 7-12 heryll Blu -None.	0-0 18-32 60.0% 25.0% 58.3%	8	3 35 4 5-13 0-2 7-10	4 3 18 38.5% 0.0% 70.0%	67 Gam	a: 24- 1-1 18-	24 52 4 2 32 5	16.2% 8.3% 16.3%	E R	leadba ebound 8
15 21 23 1st Offi Ted Atte Mian Mian	Mya Hollingshed Mathilde Diop Team Totals - 1-69 %: 31-12 25.0% 2nd: 376 %: 0-3 0.0% 2nd: 376 %: 0-3 0.0% 2nd: 176 %: 1-3 0.0% 2nd: 177 %: 1-3 0.0% 2nd: 176 %: 1-3 0.0% 2nd: 176 %: 1-3 0.0% 2nd: 176	0-3 3-5 nberly None. VBCA pleft in	24-52 58.3% 0.0% 60.0% Hobbs, C Colorado coll the 4th 2nd 3re 23 12	1-12 3rd: 9-15 1-4 7-12 heryll Blu -None.	0-0 18-32 60.0% 25.0% 58.3% e	8	3 35 4 5-13 0-2 7-10 Points UM	4 3 18 38.5% 0.0% 70.0% In Paint 32	67 Gam	8: 24- 1-1 18- 17 0 C	24 52 4 2 32 5 2nd hanci	16.2% 8.3% 16.3% Far e Bre 8	E Ro st ak	Bench
15 21 23 1st Offi Ted Atte Mian Mian	Mya Hollingshed Mathilde Diop Team Totals - 96 %: 3-12 25.0% 2nd: 97 %: 1-5 20.0% 2nd: 10 15 20.0% 2nd: 10 16 20 20 20 20 20 20 20 20 20 20 20 20 20	0-3 3-5 nberly None. VBCA pleft in	24-52 58.3% 0.0% 60.0% Hobbs, C Colorado coll the 4th	1-12 3rd: 9-15 1-4 7-12 heryll Blu -None.	0-0 18-32 60.0% 25.0% 58.3%	8	3 35 4 5-13 0-2 7-10	4 3 18 38.5% 0.0% 70.0%	Gam	8: 24- 1-1 18- 17 0 C	24 52 4 2 32 5 2nd hanci	16.2% 8.3% 16.3%	E Ro st ak	leadba abouni 8

	icial Basketball Box S w Orleans vs/#24 /21/17 11:02 a.m. at	Miar	mi							cs						
								-,								
Ne	w Orleans 46 • 1-3		Tota	vi.	3-Ptr		Dob	ound	to.							
	Discourse					I FT-FTA				PF	TP		то	ъ		Min
21	Player Whitlow Larny		0-2		0-0	0-0	011	Jer 1	1 1	3	0	A 0	10	RIK	Sti 0	Min 17
	Whitley Larry Randi Brown		9-11		5-12	3-4	0	4	4	1	26	0	7	0	2	36
22	Mariah Wright		0-3		0-0	0-0	1	3	4	2	26	3	3	0	1	36
30	Shania Woods	*	2-10		0-0	3-3	3	6	9	3	7	0	0	1	2	24
32	Kavla Mundy		4-7		2-3	0-0	0	0	0	5	10	0	5	0	0	29
00	Halie Matthews		0-6		0-0	0-0	1	5	6	3	0	1	0	0	0	21
01	lada Duncantell		0-3		0-1	0-0	î	0	1	0	0	0	2	0	0	7
03	Dionihae Thomas		0-0		0-0	0-0	Ô	0	0	1	0	0	0	0	0	3
11	Annalise Brisco		0-1		0-0	0-0	0	0	0	1	0	0	0	0	0	3
20	Jada Swafford		0-0		0-0	0-0	0	0	0	2	0	0	2	0	0	5
24	Katarina Maricic		0-1		0-0	0-0	0	0	0	1	0	0	0	0	0	3
25	Alyssa Quixley		0-2		0-1	0-0	0	0	0	1	0	0	3	0	0	8
31	Asia Woods		1-5		0-0	0-4	4	1	5	1	2	2	0	0	1	12
33	Nicole Hutchins		0-0)	0-0	1-2	0	1	1	1	1	0	0	0	0	2
	Team Totals		16-5	_	7-17	7-13	13	25	7 38	25	46	6	23	1	6	200
	- PG %: 3-15 20.0% 2nd: 3PG %: 1-2 50.0% PT %: 1-3 33.3% #24 Miami 76 • 3-1	4-11 1-6 0-0	36.4% 16.7% 0.0%		3rd: 7-17 4-5 1-2	41.2% 66.7% 50.0%	4th:	2-15 1-3 5-8	62	.3% .3% .5%	Game	7- 7-	17 4	7.6% 11.2% 13.8%		
/	3rG %: 1-2 50.0% PT %: 1-3 33.3% #24 Miami 76 ● 3-1	1-6	16.7% 0.0% Tota	al .	4-6 1-2 3-Ptr	66.7%	Reb	1-3 5-8 ound	33 62 Is	3%	TP	7-	17 4	11.2% 13.8%		ebour 4
/	3rg %: 1-2 50.0% PT %: 1-3 33.3% #24 Miami 76 • 3-1 Player	1-6 0-0	Tota	el GA I	3-Ptr FG-FGA	66.7% 50.0%	Reb Off I	ound	is Fot	3% .5% PF	ТР	7- 7-	17 4 13 5	11.2% 13.8% Blk	Sti	Min
/	3rG %: 1-2 50.0% PT %: 1-3 33.3% #24 Miami 76 ● 3-1	1-6	16.7% 0.0% Tota	BI GA I	4-6 1-2 3-Ptr	66.7% 50.0%	Reb	1-3 5-8 ound	33 62 Is	.5%		7-	17 4	11.2% 13.8%	F	eboun 4
/ 00 03	37G %: 1-2 50.0% FT %: 1-3 33.3% #24 Miami 76 • 3-1 Player Keyanna Harris	1-6	Tota FG-F0	al GA I	3-Ptr FG-FGA 0-3	66.7% 50.0% FT-FTA	Reb Off I	ound	is Fot	2% .5% PF 0	TP 2	7- 7- A	TO 2	Blk	Sti 5	Mir 20
/ 00 03 05	376 %: 1-2 50.0% FT %: 1-3 33.3% #24 Miami 76 • 3-1 Player Keyanna Harris Endia Banks	1-6 0-0	Tota FG-FC 1-5	GA I	3-Ptr FG-FGA 0-3 0-2	66.7% 50.0% FT-FTA 0-0 0-1	Reb Off I	ound	is Fot 3	PF 0 3	TP 2 2 2	7- 7- A 6 2	TO 2 3	Blk 1 0	Sti 5	Min 20
00 03 05 12	#24 Miami 76 • 3-1 Player Keyanna Harris Endia Banks Mykea Gray Sarah Mortensen Erykah Davenport	1-6 0-0	Tota FG-FC 1-5 1-5 4-1: 2-8 5-9	GA I	3-Ptr FG-FGA 0-3 0-2 0-4 2-6 0-0	FT-FTA 0-0 0-1 5-8 0-0 6-9	Reb Off I 0 1 1 2 7	0und Def 5 2 1 1	is Fot 3 2 3 19	PF 0 3 2 1 0	TP 2 2 13 6 16	A 6 2 4 0	TO 2 3 3 0 1	Blk 1 0 0 2	Sti 5 1 2 0 1	Mir 20 22 26 23 30
/ 00 03 05 12 30	376 %: 1-2 50.0% 177 %: 1-3 33.3% #24 Miami 76 ● 3-1 Player Keyanna Harris Endia Banks Mykea Gray Sarah Mortensen Erykah Davenport Shaneese Bailey	1-6 0-0	Tota FG-FC 1-5 1-5 4-1: 2-8 5-9 5-9	GA 1 1 3 3 3 3 3 3 3 3	3-Ptr FG-FGA 0-3 0-2 0-4 2-6 0-0 0-1	FT-FTA 0-0 0-1 5-8 0-0 6-9 4-5	Reb Off I 1 1 2 7 5	0unc Def 5 2 1 1 12 2	is Fot 3 2 3 19 7	PF 0 3 2 1 0 4	TP 2 2 13 6 16 14	A 6 2 4 0 0	TO 2 3 3 0 1 3	Blk 1 0 0 0 2	Stl 5 1 2 0 1 2	Mir 20 22 26 23 30 18
00 03 05 12 30 04	#24 Miami 76 • 3-1 Player Keyanna Harris Endia Banks Mykea Gray Sarah Mortensen Erykah Davenport Shaneese Bailey Taylor Mason	1-6 0-0	Tota FG-FC 1-5 1-5 4-1 2-8 5-9 5-9 3-3	GA GA GA GA GA GA GA GA	3-Ptr FG-FGA 0-3 0-2 0-4 2-6 0-0 0-1 0-0	FT-FTA 0-0 0-1 5-8 0-0 6-9 4-5 3-4	Reb Off I 0 1 1 2 7 5	0und Def 5 2 1 1 12 2	is Fot 3 2 3 19 7	PF 0 3 2 1 0 4 2	TP 2 2 13 6 16 14 9	A 6 2 4 0 0 2 0	TO 2 3 3 0 1 3 1	Blk 1 0 0 0 2 0 0 0	Stl 5 1 2 0 1 2 0 0	Mir 20 22 26 23 30 18
/ 00 03 05 12 30 04 13	#24 Miami 76 • 3-1 Player Keyanna Harris Endia Banks Mykea Gray Sarah Mortensen Erykah Davenport Shaneese Bailey Taylor Mason Neydja Petithomme	1-6 0-0	Tota FG-FC 1-5 1-5 4-1: 2-8 5-9 5-9 3-3 0-1	GA I	3-Ptr FG-FGA 0-3 0-2 0-4 2-6 0-0 0-1 0-0 0-1	FT-FTA 0-0 0-1 5-8 0-0 6-9 4-5 3-4 1-2	Reb Off I 1 1 2 7 5 0	5 2 1 1 12 2 1	1s Fot 3 2 3 19 7	PF 0 3 2 1 0 4 2 0	TP 2 2 13 6 16 14 9 1	A 6 2 4 0 0 2 0	TO 2 3 3 0 1 3 1 0	Blk 1 0 0 0 2 0 0 0 0	Sti 5 1 2 0 1 2 0 0 0	Mir 20 22 26 23 30 18
00 03 05 12 30 04 13 15 20	#24 Miami 76 • 3-1 Player Keyanna Harris Endia Banks Mykea Gray Sarah Mortensen Erykah Davenport Shaneese Balley Taylor Mason Neydja Petithomme Kelsey Marshall	1-6 0-0	Tota FG-FC 1-5 1-5 4-1: 2-8 5-9 5-9 3-3 0-1	5 1 1 3 3 3 3 3 3 3 3 3 3 3 3 3 3 3 3 3	3-Ptr FG-FGA 0-3 0-2 0-4 2-6 0-0 0-1 0-0 1-8	65.7% 50.0% FT-FTA 0-0 0-1 5-8 0-0 6-9 4-5 3-4 1-2 4-6	Reb Off I 1 2 7 5 0 0	5 2 1 1 1 2 2 1 0	sis Fot 5 3 2 3 19 7 1	PF 0 3 2 1 0 4 2 0 1	TP 2 2 13 6 16 14 9 1 7	A 6 2 4 0 0 2 0 1	TO 2 3 3 0 1 3 1 0 1	Blk 1 0 0 0 2 0 0 0	Sti 5 1 2 0 1 2 0 0 3	Mir 20 22 26 23 30 18
00 00 03 05 12 30 04 13 15 20	370% : 12 30.0% #24 Miami 76 • 3-1 Player Keyanna Harris Endia Banks Mykea Gray Sarah Mortensen Erykah Davenport Shaneese Balley Taylor Mason Neydja Petithomme Kelsey Marshall	1-6 0-0	Tota FG-FC 1-5 1-5 4-1: 2-8 5-9 5-9 3-3 0-1	5 1 1 3 3 3 3 3 3 3 3 3 3 3 3 3 3 3 3 3	3-Ptr FG-FGA 0-3 0-2 0-4 2-6 0-0 0-1 0-0 0-1	FT-FTA 0-0 0-1 5-8 0-0 6-9 4-5 3-4 1-2	Reb Off I 0 1 1 2 7 5 0 0 0	5 2 1 1 1 2 2 1 1 0 2	is Fot 5 3 2 3 19 7 1 1 0 3	PF 0 3 2 1 0 4 2 0	TP 2 2 13 6 16 14 9 1	A 6 2 4 0 0 2 0	TO 2 3 3 0 1 3 1 0 1 1 1	Blk 1 0 0 0 2 0 0 0 0	Sti 5 1 2 0 1 2 0 0 0	Mir 20 22 26 23 30 18
00 00 03 05 12 30 04 13 15 20	#24 Miami 76 • 3-1 Player Keyanna Harris Endia Banks Mykea Gray Sarah Mortensen Erykah Davenport Shaneese Balley Taylor Mason Neydja Petithomme Kelsey Marshall	1-6 0-0	Tota FG-FC 1-5 1-5 4-1: 2-8 5-9 5-9 3-3 0-1	55 11 13 3 3 3 3 3 3 3 3 3 3 3 3 3 3 3 3	3-Ptr FG-FGA 0-3 0-2 0-4 2-6 0-0 0-1 0-0 1-8	65.7% 50.0% FT-FTA 0-0 0-1 5-8 0-0 6-9 4-5 3-4 1-2 4-6	Reb Off I 1 2 7 5 0 0	5 2 1 1 12 2 1 0 2	sis Fot 5 3 2 3 19 7 1	PF 0 3 2 1 0 4 2 0 1	TP 2 2 13 6 16 14 9 1 7 6	A 6 2 4 0 0 2 0 1	TO 2 3 3 0 1 3 1 0 1	Blk 1 0 0 0 2 0 0 0	Sti 5 1 2 0 1 2 0 0 3	Min 20 22 26 23 30 18 16 14
/ 00 03 05 12 30 04 13 15 20 51	370% : 12 30.0% #24 Miami 76 • 3-1 Player Keyanna Harris Endia Banks Mykea Gray Sarah Mortensen Erykah Davenport Shanesee Balley Taylor Mason Neydja Petithomme Kelsey Marshall Serena-Lynn Geldof Team Totals	1-6 0-0 * * * * * * * * * *	Tota FG-FC 1-5 1-5 4-1: 2-8 5-9 5-9 3-3 0-1 1-8 3-5 25-6	GA II 55 57 11 13 13 13 14 15 16 16 16 16 16 16 16 16 16 16	3-Ptr FG-FGA 0-3 0-2 0-4 2-6 0-0 0-1 1-8 0-0 3-25 3rd: 7-18 0-5 6-11 0-0 0-5	65.7% 50.0% FT-FTA 0-0 0-1 5-8 0-0 6-9 4-5 3-4 1-2 4-6 0-2 23-37	Reb Off I 1 2 7 5 0 0 1 1 2 7	5 2 1 1 12 2 1 0 2	sis Fot 5 3 2 3 19 7 1 1 0 3 6 5	PF 0 3 2 1 0 4 2 0 1 2	TP 2 2 13 6 16 14 9 1 7 6	A 6 2 4 0 0 2 0 1 1 0 0 16 E 25 3-	TO 2 3 3 0 1 1 3 1 1 1 1 1 1 1 1 1 1 1 1 1 1	Blk 1 0 0 0 2 0 0 0 1 1	Stil 5 1 2 0 1 2 0 0 3 0 0 14	Mirr 200 22 26 30 18 16 7 24 14 200 Deadb
/ 00 03 05 12 30 04 13 15 20 51	270 to 1.2 50.50 t	1-6 0-0 * * * * * * * * * * * * *	Tota FG-FC 1-5 1-5 4-1: 2-8 5-9 5-9 3-3 0-1 1-8 3-5 25-6	GA I	3-Ptr FG-FGA 0-3 0-2 0-4 2-6 0-0 0-1 0-0 1-8 0-0 3-25 3rd: 7-18 0-5 6-21 0-9 0-1 0-1 0-0	65.7% 50.0% FT-FTA 0-0 0-1 5-8 0-0 6-9 4-5 3-4 1-2 4-6 0-2 23-37	Reb Off I 0 1 1 2 7 5 0 0 0 1 1 2 7 5 0 0 4 1 1 2 1 4 4 4 4 4 4 4 4 4 4 4 4 4 4 4	1-3 5-8 ounce Def 5 2 1 1 12 2 1 1 1 0 2 4 31 8-14 7-12	is Fot 5 3 2 3 19 7 1 1 0 3 6 5 5 5 5 5 5 5 5 5 5 5 5 5 5 5 5 5 5	PF 0 3 2 1 1 0 4 2 0 1 1 2 1 1 5 1 1 1 1 1 1 1 1 1 1 1 1 1 1	TP 2 2 2 13 6 16 14 9 1 7 6 Games	7-7-7-7-7-7-7-7-7-7-7-7-7-7-7-7-7-7-7-	TO 2 3 3 0 1 1 1 1 1 1 6 64 3 3 3 7 6	Blk 1 0 0 0 2 0 0 0 1 1 4 4 Fa	Stil 5 1 2 0 0 1 2 0 0 3 0 0 14	Mirr 20 22 26 23 30 18 16 7 24 14 200 Deadbelour 9
/ 00 03 05 12 30 04 13 15 20 51 1st Office Tech	270 to 1.2 50.50 t	1-6 0-0 * * * * * * * * * * * * *	Total FG-FC 1-5 1-5 1-5 1-5 1-5 1-5 1-5 1-5 1-5 1-5	GA I	3-Ptr FG-FGA 0-3 0-2 0-4 2-6 0-0 0-1 0-0 1-8 0-0 3-25 3rd: 7-18 0-5 6-21 0-9 0-1 0-1 0-0	65.7% 50.0% FT-FTA 0-0 0-1 5-8 0-0 6-9 4-5 3-4 1-2 4-6 0-2 23-37 54.5% street	Reb Off 1 0 1 1 2 7 5 0 0 0 0 1 1 2 2 7 5 4 4 4 4 4 4 4 4 4 4 4 4 4 4 4 4 4 4	0 ounc Def 5 2 1 1 1 2 1 1 0 2 4 31	sis Fot 5 3 2 3 19 7 1 1 0 3 6 50	PF 0 3 2 1 0 4 4 2 0 1 1 2 1 1 1 1 1 1 1 1 1 1 1 1 1 1 1	TP 2 2 2 13 6 16 14 9 1 7 6 Games	A 6 2 4 0 0 2 2 0 1 1 1 0 16 15 3 3 3 2 3	TO 2 3 3 0 0 1 1 1 1 1 1 1 1 6 6 4 1 1 1 6 6 4 1 1 1 1	Blk 1 0 0 0 2 0 0 0 1 1 4 4 Fa	Stil 2 0 0 1 2 0 0 3 0 14	Mir 20 22 26 23 30 18 16 7 24 14 200 Deadb

Mai	icial Basketball Box : ine vs Miami /24/17 4:20 p.m. at												
Ma	ine 70 • 3-2												
			Total	3-Ptr		Ret	oound	s.					
	Player		FG-FGA	FG-FGA	FT-FTA	Off	Def 1	ot PF	TP	A	TO	Blk !	Stl Min
12	Parise Rossignol		1-1	1-1	0-0	0	0	0 3	3	0	0	0	1 10
15	Dor Saar	*	3-6	2-5	1-2	0	2	2 0	9	5	6	0	1 29
22	Blanca Millan		6-16	4-8	5-6	0	4	4 0	21	3	0	1	6 39
23	Tanesha Sutton	*	2-6	0-1	1-1	4	2	6 5	5	4	4	0	0 20
51	Fanny Wadling		4-7	1-1	0-2	0	7	7 2	9	2	5	1	1 30
02	Sierra Tapley		0-0	0-0	0-0	0	0	0 1	0	0	0	0	0 0
04	Maddy McVicar		0-1	0-1	1-2	0	0	0 1	1	0	2	0	0 9
05	Maeve Carroll		0-0	0-0	0-0	1	0	1 1	0	0	2	0	0 3
10	Julie Brosseau		5-12	3-9	7-8	1	3	4 3	20	2	1	0	0 33
32	Kira Barra		0-2	0-0	0-0	0	2	2 2	0	0	0	0	0 9
33	Kirsten Johnson		1-2	0-0	0-0	1	1	2 3	2	0	2	0	0 18
	Team					3	3	6	_		1		-
	Totals		22-53	11-26	15-21	10	24	34 21	70	16	23	2	9 200
	- FG %: 4-10 40.0% 2nd: 3FG %: 3-7 42.9% FT %: 5-6 83.3%	7-11 4-5 3-4	63.6% 80.0% 75.0%	3rd: 4-16 0-6 6-10	0.0%	4th:	7-16 4-8 1-1	43.8% 50.0% 100.0%	Gam	e: 22- 11- 15-	26 4	1.5% 2.3% 1.4%	Deadbal Rebound 5
MIZ	ami 80 • 4-1		Total	3-Ptr		D - 1	nound	-					
	Player				FT-FTA		Def 1		TP		то	nu	stil Min
**			4-9	0-0	2-2	3	3	6 3	10	A 3		0	3 27
00	Keyanna Harris		2-3	0-0	0-0	1	2	3 2	4	2	4	0	
03	Endia Banks		6-11	3-6	1-3	0	1	1 3	16	4	4	0	2 28
05	Mykea Gray		0-3	0-3	0-0	0	4	4 0	16	0	0	0	0 14
12	Sarah Mortensen Erykah Davenport		6-11	0-3	8-10	7		11 1	20	2	1	0	2 32
30			1-3	0-0	3-5	0	1	1 1	20	0	0	0	0 19
04	Shaneese Bailey		1-3	0-2		0			4	1	3	0	
13	Taylor Mason				2-2		1			2			
15	Neydja Petithomme		2-3	0-1		0	1	1 1	6		1	0	
20	Kelsey Marshall		1-7	1-7	2-4	0	1			0	1	0	
21	Emese Hof		1-3	0-0	2-2 0-1	1	1	2 2	4	0	0	0	0 11
51	Serena-Lynn Geldof Team		3-4	0-0	0-1	0	2	2 2	ь	U	1	U	1 9
	Totals		27-58	4-19	22-31			35 19	80	14	16	0	3 200
	- FG %: 11-18 61.1% 2nd: 3FG %: 1-6 16.7% FT %: 3-5 60.0%	3-11 0-4 5-6	27.3% 0.0% 83.3%	3rd: 8-17 1-4 12-1	47.1% 25.0%		5-12 2-5 2-4	41.7% 40.0% 50.0%		e: 27- 4-1 22-	58 4	6.6% 1.1% 1.0%	Deadbal Rebound 3
Tech	cials: Billy Smith, Joanne Alc nnical fouls: Maine-None. Mi ndance: 713	ami-N	one.										
	re by periods		2nd 3rd		Total		Points	In Pair	. 0		2nd	Fas Brea	
		16	21 14		70		Points		t T/	υC 1	7	Brea 9	k Bench 23
Mair			11 29	14	80		UM	44	2		10	14	30
	mi	26	11 25										

Official Basketball Box #15/15 Maryland vs Mi		e Gai	ne Tota	als Fi	nal	Stat	isti	ics						
11/26/17 12:02 p.m. a		tsco Ce	nter	Coral G	able	s, F	la.							
#15/15 Maryland 79 •	5-2													
		Total	3-Ptr		Rel	oun	ds							
## Player		FG-FGA	FG-FGA	FT-FTA	Off	Def	Tot	PF	TP	Α	TO	Blk	Stl	Min
03 Channise Lewis	*	5-11	0-2	2-2	1	4	5	0	12	3	3	2	1	40-
os Kaila Charles		9-13	0-0	0-0	4	8	12	4	18	1	7	0	3	31
12 Kristen Confroy		4-14	2-10	0-0	1	2	3	4	10	5	3	0	3	36
22 Blair Watson	*	1-8	1-7	0-0	2	1	3	1	3	1	2	1	0	15
24 Stephanie Jones	٠	4-6	0-0	2-4	2	2	4	3	10	1	2	1	1	29
01 Ieshia Small		7-10	0-1	9-10	5	5	10	4	23	3	2	0	1	32
21 Sarah Myers		0-0	0-0	0-0	0	0	0	0	0	0	0	0	0	0+
34 Brianna Fraser		1-3	0-0	1-1	1	3	4	3	3	1	1	1	0	17
Team Totals		31-65	3-20	14-17	17	27	44	19	79	15	20	5	_	200
lotais		31-65	3-20	14-17	11/	21	44	19	791	15	20	5	9	200
	8-19	42.1%	3rd: 9-20		4th	8-14		7.1%	Game			7.7%		Deadball
3FG %: 1-4 25.0% FT %: 3-4 75.0%	0-6 4-4	0.0%	2-9 2-3	22.2% 66.7%		0-1 5-6	8	0.0% 3.3%		3-2	17 8	5.0%	R	ebounds 0.2
Miami 71 • 4-2														
		Total	3-Ptr		Pol	noun	de							
## Plaver				FT-FTA		Def		PF	TP	Δ	TO	RIL	Stil	Min
on Keyanna Harris	-	0-4	0-1	1-2	0	0	0	3	1	2	3	0	0	13
ns Endia Banks		5-8	0-1	0-0	2	1	3	2	10	1	2	0	3	30
os Mykea Grav		8-15	3-4	2-4	0	0	0	4	21	0	1	0	1	24
21 Emese Hof	*	2-7	0-0	0-0	5	0	5	2	4	0	0	0	0	20
30 Erykah Davenport		2-11	0-0	1-2	5	10	15	3	5	2	3	1	1	31
04 Shaneese Bailey		0-3	0-2	0-0	2	2	4	0	0	0	0	0	0	14
12 Sarah Mortensen		2-6	0-2	1-1	4	0	4	0	5	1	0	0	1	11
13 Taylor Mason		1-2	0-0	2-2	1	0	1	1	4	1	2	0	1	12
15 Neydja Petithomme		2-5	1-2	0-0	0	2	2	1	5	1	1	0	0	9
20 Kelsey Marshall		4-11	3-9	0-0	0	2	2	1	11	0	1	0	0	22
51 Serena-Lynn Geldof Team		2-3	0-0	1-2	1	2	2	2	5	1	2	1	0	14
Totals		28-75	7-21	8-13	20	20	40	19	71	9	16	2	7	200
1st - FG %: 9-18 50.0% 2nd:	6-19	31.6%	3rd: 8-19	42.1%	4th	5-19	21	5.3%	Game	: 28-	75 3	7.3%		Deadball
3FG %: 2-6 33.3% FT %: 0-0 0.0%	2-4	50.0%	3-6 3-5	50.0%		0-5		0.0% 5.7%		7-2 8-1		3.3%	R	ebound:
										-				3
Officials: Joseph Vaszily, Maj Fo Technical fouls: #15/15 Maryla														
Attendance: 884	1401	rc. r-idilli	reune.											
Score by periods	1 st	2nd 3rd	1 4th	Total				In	Ωf	ŕ	2nd	Fa	ct	
#15/15 Maryland	16	20 22		79		Point		Paint	T/0	· c	hance	Bre	ak	Bench
Miami	20	15 22		71		UMD		38 36	15		16 19	1		26 30
						U11		20	15		-9			
Last FG - UMD 4th-01:01, UM 4th-0 Largest lead - UMD by 11 4th-02:5		4 1-4 00	.01						ore ti					

Mic	icial Basketball Box Sc higan State vs Miami /30/17 7:00 p.m. at W							tics					
Mic	chigan State 57 • 4-2												
			Total	3-Ptr			ounds						
**	Player		FG-FGA	FG-FGA	FT-FTA	Off I	Def Tot	PF	TP	Α	TO I	Blk St	1 Min
01	Sidney Cooks	f	3-5	2-3	1-2	1	1 2	4	9	1	1	0 0	15
02	Mardrekia Cook	f	2-5	0-0	2-4	4	0 4		6	1	3		18
15	Victoria Gaines	f	1-4	0-2	0-0	2	3 5		2	1	2	1 :	
00	Shay Colley	g	2-11	1-5	3-7	1	3 4		8	6	3	2 3	
04	Taryn McCutcheon	9	5-8	4-4	0-0	1	1 2		14	3	4	0 0	
10	Branndais Agee		1-3	1-3	0-0	1	3 4		3	0	6		15
12	Nia Hollie		1-2	0-0	0-0	0	1 1		2	2	0	0 0	
24	Lexi Gussert		1-3	1-3	0-0	0	0 0		3	1	1	0 (
32	Taya Reimer		3-9	0-0	0-1	1	6 7		6	1	4	1 (
	Jenna Allen		2-3	0-1	0-0	0	2 2		4	0	3	1 (
55			0-1	0-0	0-0	1	1 2		0	0	0	0 :	1 8
	Team Totals		21-54	9-21	6-14	15	3 6 24 39		57	16	28	5 8	3 200
	- FG %: 7-18 38.9% 2nd: 4-	-5	28.6% 40.0% 0.0%	3rd: 5-10 0-1 1-6		4th:	5-12 4-5 4-7	41.7% 80.0% 57.1%		9-2 6-1	54 38	1.9%	Deadball Rebound: 4
			Total	3-Ptr			ounds						
	Player				FT-FTA				TP		TO I		
00	Keyanna Harris	f	2-8	0-2	0-0	0	5 5		4	0	3	0 3	
21	Emese Hof	f	1-5	0-0	0-0	3	6 9		2	2	1		26
30	Erykah Davenport	r	4-10	0-0	4-6	4	2 6		12	0	0	1 (
03	Endia Banks	9	2-8	0-3	6-6	0	2 2		10	1	3	0 (
05		9	1-5	0-3	2-2	2	1 3		4	2	3	0 2	
			1-3	1-2	5-7	1	0 1		8	0	1	0 (
12	Sarah Mortensen		2-4	0-1	0-0	2	2 4		4	0	1	0 0	
13	Taylor Mason		1-3	1-1	0-0	0	2 2		3	1	0		9
15			2-4	1-3	4-4	1	1 2		9	5	0	0 0	
20	Kelsey Marshall		4-6 0-1	3-5 0-0	0-2	1	1 2		11	0	4	0 2	22
51	Serena-Lynn Geldof Team		0-1	0-0	0-0	2	0 2		U	U	U	0 (, ,
	Totals		20-57	6-20	21-27	17	22 39		67	11	16	1 (200
Offic	FT%: 6-7 85.7% 2 cials: Denise Brooks, Karen Pre nical fouls: Michigan State-No	-6 -2 ato			28.6% 40.0% 70.0%	4th:	2-4	64.4% 50.0% 75.0%		20- 6-2 21-	57 35	i.1% 1.0% 7.8%	Deadbal Rebound 2
Atte	ndance: 1062												
			2nd 3rd		Total			In	Of		2nd	Fast	
		8	10 11	18	57		Points	Paint 12	T/0	o c	hance 18	Break 1	Bench 18
Miar	mi 1	9	15 17	16	67		UM	24	30	1	14	12	35

St.	John's 74 • 5-2														
			Total	3-Ptr		Reb	ound	İs							
	Player		FG-FGA	FG-FGA	FT-FTA	Off	Def 1	rot	PF	TP	Α	TO	Blk	Sti	Min
34	Maya Singleton	f	7-15	0-0	1-2	5		17	5	15	4	3	3	3	37
35		f	1-3	0-0	2-3	2	1	3	4	4	0	1	2	0	25
03	Tiana England	g	5-9	0-2	3-3	0	1	1	1	13	6	3	0	1	39
20	Akina Wellere	g	5-12	2-5	0-0	1	0	1	3	12	1	3	0	1	21
21	Oadashah Honnie	9	6-10	4-7	0-0	0	2	2	1	16	2	3	1	2	36
01	Tamesha Alexander	,	0-2	0-0	0-2	0	1	1	Ô	0	1	1	Ô	1	7
11	Kavla Charles		0-1	0-0	1-2	3	3	6	3	1	0	1	0	0	7
15	Andravah Adams		4-10	2-5	3-4	0	0	0	2	13	2	0	0	0	28
	Team			_		1	2	3	-	-	_	2	_	_	
	Totals		28-62	8-19	10-16			34	19	74	16	17	6	8	200
1st	3FG %: 2-4 50.0%	6-18 0-4	33.3%	3rd: 8-11 5-6	72.7% 83.3%	4th:	6-17 1-5	20	.3%	Game	28-1	9 4	2.1%		Deadbai ebound
	FT %: 2-2 100.0%	3-6	50.0%	1-2	50.0%		4-6		.7%		10-		2.5%	- "	3
## 00	Player Kevanna Harris	,	FG-FGA 4-6	FG-FGA 1-2	FT-FTA 0-0	Off	Def 1	Tot 3	PF 1	TP 9	A 4	TO 2	Blk 0	Stl 1	Min 25
21	Emese Hof	f	2-3	0-0	2-2	1	4	5	3	6	0	2	1	1	21
30	Erykah Davenport	Ť	2-5	0-0	3-3	2	6	8	3	7	2	3	0	1	31
30	Endia Banks		4-10	1-2	1-1	3	3	6	1	10	0	4	0	0	26
		9	4-10 1-9					6							26
03	Mykea Gray	9		1-2	1-1	3	3		1	10	0	4	0	0	
03			1-9	1-2 1-5	1-1	3	3	0	1	10	0	4	0	0	20
03 05 04	Mykea Gray Shaneese Bailey		1-9 2-4	1-2 1-5 0-0	1-1 2-2 3-4	0 2	0	0	1 3 1	10 5 7	0 2 0	4 2 0	0	0	20 15
03 05 04 12	Mykea Gray Shaneese Bailey Sarah Mortensen		1-9 2-4 2-2	1-2 1-5 0-0 1-1	1-1 2-2 3-4 1-4	3 0 2	3 0 3 0	0 5 1	1 3 1 2	10 5 7 6	0 2 0 1	4 2 0 0	0 0 0	0 1 0 0	20 15 10
03 05 04 12 13	Mykea Gray Shaneese Bailey Sarah Mortensen Taylor Mason		1-9 2-4 2-2 0-2	1-2 1-5 0-0 1-1 0-0	1-1 2-2 3-4 1-4 2-2	3 0 2 1	3 0 3 0	0 5 1	1 3 1 2 2	10 5 7 6 2	0 2 0 1 1	4 2 0 0	0 0 0 0	0 1 0 0	20 15 10 12
03 05 04 12 13 15 20	Mykea Gray Shaneese Bailey Sarah Mortensen Taylor Mason Neydja Petithomme		1-9 2-4 2-2 0-2 0-2	1-2 1-5 0-0 1-1 0-0 0-1	1-1 2-2 3-4 1-4 2-2 0-0	3 0 2 1 1 0	3 0 3 0 0	0 5 1 1	1 3 1 2 2 0	10 5 7 6 2 0	0 2 0 1 1	4 2 0 0 1 3	0 0 0 0 0	0 1 0 0 1 1	20 15 10 12 11
03 05 04 12 13 15 20	Mykea Gray Shaneese Bailey Sarah Mortensen Taylor Mason Neydja Petithomme Kelsey Marshall Serena-Lynn Geldof Team		1-9 2-4 2-2 0-2 0-2 3-11 1-4	1-2 1-5 0-0 1-1 0-0 0-1 2-7 0-0	1-1 2-2 3-4 1-4 2-2 0-0 0-0	3 0 2 1 1 0 0 4 4	3 0 3 0 0 1 1 1	0 5 1 1 1 1 5 5	1 3 1 2 2 0 3 2	10 5 7 6 2 0 8 4	0 2 0 1 1 0 2	4 2 0 0 1 3 3 3	0 0 0 0 0 0 0	0 1 0 0 1 1	20 15 10 12 11 22
03 05 04 12 13 15 20	Mykea Gray Shaneese Bailey Sarah Mortensen Taylor Mason Neydja Petithomme Kelsey Marshall Serena-Lynn Geldof		1-9 2-4 2-2 0-2 0-2 3-11	1-2 1-5 0-0 1-1 0-0 0-1 2-7	1-1 2-2 3-4 1-4 2-2 0-0 0-0	3 0 2 1 1 0 0 4	3 0 3 0 0 1 1 1	0 5 1 1 1 1 5	1 3 1 2 2 0 3	10 5 7 6 2 0 8	0 2 0 1 1 0 2	4 2 0 0 1 3 3 3	0 0 0 0 0 0 0	0 1 0 0 1 1	20 15 10 12 11 22 7
03 05 04 12 13 15 20 51	Mykea Gray Shaneese Bailey Sarah Mortensen Taylor Mason Neydja Petithomme Kelsey Marshall Serena-Lynn Geldof Team Totals	g 5-12	1-9 2-4 2-2 0-2 0-2 3-11 1-4 21-58	1-2 1-5 0-0 1-1 0-0 0-1 2-7 0-0 6-18	1-1 2-2 3-4 1-4 2-2 0-0 0-0 2-2 16-20	3 0 2 1 1 0 0 4 4	3 0 3 0 0 1 1 1 1 23	0 5 1 1 1 1 5 5	1 3 1 2 2 0 3 2	10 5 7 6 2 0 8 4	0 2 0 1 1 0 2 0	4 2 0 0 1 3 3 3 3	0 0 0 0 0 0 0 2	0 1 0 0 1 1 0 0	20 15 10 12 11 22 7 200
03 05 04 12 13 15 20 51	Mykea Gray Shaneese Bailey Sarah Mortensen Taylor Mason Neydja Petithomme Kelsey Marshall Serena-Lynn Geldof Team Totals	9	1-9 2-4 2-2 0-2 0-2 3-11 1-4	1-2 1-5 0-0 1-1 0-0 0-1 2-7 0-0	1-1 2-2 3-4 1-4 2-2 0-0 0-0 2-2	3 0 2 1 1 0 0 4 4	3 0 3 0 0 1 1 1 1 23	0 5 1 1 1 1 5 5 41	1 3 1 2 2 0 3 2	10 5 7 6 2 0 8 4	0 2 0 1 1 0 2 0	4 2 0 0 1 3 3 3 3	0 0 0 0 0 0 0 2	0 1 0 0 1 1 0 0	20 15 10 12 11 22 7 200 Deadbal
03 05 04 12 13 15 20 51	Mykea Gray Shaneese Bailey Sarah Mortensen Taylor Mason Neydja Petithomme Kelsey Marshall Serena-Lynn Geldof Team Totals -FG %: 3-11 27-3% 2nd: 3FG %: 14 35-0% 2nd: TT %: 9-10 90.0%	9 5-12 2-6 0-0	1-9 2-4 2-2 0-2 0-2 3-11 1-4 21-58 41.7% 33.3% 0.0%	1-2 1-5 0-0 1-1 0-0 0-1 2-7 0-0 6-18 3rd: 6-18 1-3 5-5	1-1 2-2 3-4 1-4 2-2 0-0 0-0 2-2 16-20	3 0 2 1 1 0 0 4 4	3 0 3 0 0 1 1 1 1 23	0 5 1 1 1 1 5 5 41	1 3 1 2 2 0 3 2	10 5 7 6 2 0 8 4	0 2 0 1 1 0 2 0	4 2 0 0 1 3 3 3 3	0 0 0 0 0 0 0 2	0 1 0 0 1 1 0 0	20 15 10 12 11 22 7 200
03 05 04 12 13 15 20 51	Mykea Gray Shaneese Bailey Sarah Mortensen Taylor Mason Neydja Petithomme Kelsey Marshall Serena-Lynn Geldof Team Totals	5-12 2-6 0-0 Jones,	1-9 2-4 2-2 0-2 0-2 3-11 1-4 21-58 41.7% 33.3% 0.0%	1-2 1-5 0-0 1-1 0-0 0-1 2-7 0-0 6-18 3rd: 6-18 1-3 5-5	1-1 2-2 3-4 1-4 2-2 0-0 0-0 2-2 16-20	3 0 2 1 1 0 0 4 4	3 0 3 0 0 1 1 1 1 23	0 5 1 1 1 1 5 5 41	1 3 1 2 2 0 3 2	10 5 7 6 2 0 8 4	0 2 0 1 1 0 2 0	4 2 0 0 1 3 3 3 3	0 0 0 0 0 0 0 2	0 1 0 0 1 1 0 0	20 15 10 12 11 22 7 200 Deadbal
03 05 04 12 13 15 20 51	Mykea Gray Shaneses Bailey Sarah Mortensen Taylor Mason Neydja Petithomme Kelsey Marshall Serena-Lynn Geldof Team Totals 370 %: 1-4 25.0% Ff %: 0-10 0.00 Normanical folds: St. John's-None	5-12 2-6 0-0 Jones,	1-9 2-4 2-2 0-2 0-2 3-11 1-4 21-58 41.7% 33.3% 0.0%	1-2 1-5 0-0 1-1 0-0 0-1 2-7 0-0 6-18 3rd: 6-18 1-3 5-5 Bryant	1-1 2-2 3-4 1-4 2-2 0-0 0-0 2-2 16-20	3 0 2 1 1 0 0 4 4	3 0 3 0 0 1 1 1 1 23	0 5 1 1 1 1 5 5 41	1 3 1 2 2 0 3 2	10 5 7 6 2 0 8 4	0 2 0 1 1 0 2 0	4 2 0 0 1 3 3 3 3	0 0 0 0 0 0 0 2	0 1 0 0 1 1 0 0 0	20 15 10 12 11 22 7 200 Deadbal
03 05 04 12 13 15 20 51 Offic Atte	Mykea Gray Shanesse Bailey Sarah Mortensen Taylor Mason Neydja Petithormer Kelsey Marshall Serena-Lynn Geldof Totals Totals 12 23% 20% ids: 11 22 3% 20% ids: 11 10 500 50% ids: 11 10 5	5-12 2-6 0-0 Jones,	1-9 2-4 2-2 0-2 0-2 3-11 1-4 21-58 41.7% 33.3% 0.0%	1-2 1-5 0-0 1-1 0-0 0-1 2-7 0-0 6-18 3rd: 6-18 1-3 5-5 Bryant	1-1 2-2 3-4 1-4 2-2 0-0 0-0 2-2 16-20	3 0 2 1 1 0 0 4 4 4 18	3 0 3 0 0 1 1 1 1 23	0 5 1 1 1 1 5 5 41	1 3 1 2 2 0 3 2 2 21 246 10%	10 5 7 6 2 0 8 4	0 2 0 1 1 0 2 0	4 2 0 0 1 3 3 3 3 3 23	0 0 0 0 0 0 0 0 2 33.5%	0 1 0 0 1 1 0 0 0 6	20 15 10 12 11 22 7 200 Deadball

12,	/10/17 1:02 p.m. at	Wat	sco Ce	nter C	orar Ga	Dies,	, FIC								
#2	0/23 Kentucky 54 •	8-3													
			Total	3-Ptr		Reb	oun	ds							
	Plaver		FG-FG	A FG-FGA	FT-FTA	Off I	Def '	Tot	PF	TP	Α	то	Blk	Stl	Min
14	Tatvana Wvatt	f	2-8	2-4	0-0	1	1	2	2	6	0	1	0	0	20
22	Makenzie Cann	f	0-6	0-4	1-2	2	2	4	5	1	2	2	0	1	33
45	Alvssa Rice	c	4-8	0-0	3-4	4	8	12	5	11	0	2	1	0	31
04	Maci Morris	g	7-22	2-8	2-2	2	5	7	3	18	1	4	1	2	35
24	Taylor Murray		3-8	1-1	1-2	1	7	8	4	8	2	1	0	0	34
03	Keke Mckinney		0-1	0-0	0-0	0	1	1	0	0	0	1	0	1	4
12	Amanda Paschal		1-3	0-1	2-2	1	1	2	3	4	1	0	0	1	20
15	Jessica Hardin		0-0	0-0	0-0	0	1	1	0	0	0	0	0	0	3
20	Dorie Harrison		1-3	0-0	0-0	0	0	0	3	2	0	0	0	0	5
23	Kameron Roach		2-4	0-1	0-0	0	0	0	0	4	0	4	0	0	15
	Team					2	2	4							
	Totals		20-63	5-19	9-12	13	28	41	25	54	6	15	2	5	200
	3FG %: 2-6 33.3% FT %: 0-0 0.0%	0-3 2-4	0.0%	3-5 7-8	60.0% 87.5%		0-5	-	0.0%		9-1	9 2	6.3% 5.0%	R	4
Mi	FT %: 0-0 0.0% ami 65 • 6-3			3-Ptr	87.5%	Reb	ouni		1.0% 1.0%			19 2	16.3% 15.0%	R	
Mi	FT %: 0-0 0.0%		50.0% Total	7-8	87.5%		o-o ouni	ds .	0.0% PF	ТР	9-1	19 2 12 7	5.0%		
	FT %: 0-0 0.0% ami 65 ● 6-3		50.0% Total	7-8 3-Ptr	87.5%	Off I	o-o ouni	ds .	1.0%	TP 8	9-1	12 7	5.0%		4
	FT%: 0-0 0.0% ami 65 ● 6-3 Player	2-4	Total FG-FG	3-Ptr	87.5% FT-FTA	Off I	ouni Def	ds Tot	0.0% PF		9-1 A	12 7 TO	5.0% Blk	Sti 1	4 Min
## 21	ami 65 • 6-3 Player Emese Hof	2-4 f	Total FG-FG.	3-Ptr A FG-FGA 0-0	87.5% FT-FTA 2-4	Off I	ound Def	ds Tot 7 12	PF 2	8	9-1 A	TO 1	5.0% Blk 1	Sti 1 1 2	4 Min 27
## 21 30	FT %: 0-0 0.0% ami 65 ● 6-3 Player Emese Hof Erykah Davenport	2-4 f	Total FG-FG. 3-7 5-7	3-Ptr A FG-FGA 0-0 0-0	87.5% FT-FTA 2-4 2-4	Off I	0-0 ouni Def ' 3 7 2 5	ds Tot 7 12 2	PF 2 2 2 1	8 12 13 11	9-1 A 1 3 8	TO 1 0 4 0	5.0% Blk 1 3	Sti 1 1 2 0	Min 27 35 30 30
## 21 30 03	FT %: 0-0 0.0% ami 65 • 6-3 Player Emese Hof Erykah Davenport Endia Banks	2-4 f f	Total FG-FG 3-7 5-7 5-9	3-Ptr A FG-FGA 0-0 0-0 0-1	87.5% FT-FTA 2-4 2-4 3-6	0ff I 4 5 0	ound Def	ds Tot 7 12	PF 2 2 2 2	8 12 13	A 1 3 8	TO 1 0 4	Blk 1 3 0	Sti 1 1 2	Min 27 35 30
## 21 30 03 04	er %: 0-0 0.0% ami 65 ● 6-3 Player Emese Hof Erykah Davenport Endia Banks Shaneese Bailey	f f g g	Total FG-FG. 3-7 5-7 5-9 4-8	3-Ptr A FG-FGA 0-0 0-0 0-1 1-2	87.5% FT-FTA 2-4 2-4 3-6 2-5	0ff I 4 5 0	0-0 ouni Def ' 3 7 2 5	ds 7 12 2 5 1	PF 2 2 2 1 3 3 3	8 12 13 11 12 0	9-1 A 1 3 8	TO 1 0 4 0	Blk 1 3 0 1 0	Sti 1 1 2 0 2	Min 27 35 30 30
## 21 30 03 04 05 00 13	FT %: 0-0 0.0% ami 65 • 6-3 Player Emese Hof Erykah Davenport Endia Banks Shanese Bailey Mykea Gray Keyanna Harris Taylor Mason	f f g g	Total FG-FG. 3-7 5-7 5-9 4-8 3-12 0-1 0-4	7-8 3-Ptr A FG-FGA 0-0 0-1 1-2 0-4 0-0 0-1	87.5% FT-FTA 2-4 2-4 3-6 2-5 6-8 0-0 0-0	0 0 0 0 0 0 0	0-0 Ouni Def 7 2 5 1 1	1s 7 12 2 5 1	PF 2 2 2 1 3 3 2 2	8 12 13 11 12 0	9-1 3 8 1 1 0	TO 1 0 4 0 3 0 0 0	Blk 1 3 0 1 0	Stl 1 2 0 2 0 1	Min 27 35 30 30 34 10
## 21 30 03 04 05	FT %: 0-0 0.0% ami 65 • 6-3 Player Emese Hof Erykah Davenport Endia Banks Shaneese Bailey Mykea Gray Keyanna Harris	f f g g	Total FG-FG 3-7 5-7 5-9 4-8 3-12 0-1	7-8 3-Ptr A FG-FGA 0-0 0-0 0-1 1-2 0-4 0-0	87.5% FT-FTA 2-4 2-4 3-6 2-5 6-8 0-0 0-0	Off I	0-0 Ouni Def 7 2 5 1	ds 7 12 2 5 1 1 1 2	PF 2 2 2 1 3 3 2 0	8 12 13 11 12 0 0	9-1 3 8 1 1	TO 1 0 4 0 3 0 0 1	Blk 1 3 0 1 0 1	Stl 1 1 2 0 2 0 1 0 0	Min 27 35 30 30 34 10 10 4
21 30 03 04 05 00 13 15 20	Ff %: 00 0.0% ami 65 • 6-3 Player Emese Hof Erykah Davenport Endia Banks Shaneese Bailey Mykea Gray Keyanna Harris Taylor Mason Neydja Petithomme Kelsey Marshall	f f g g	Total FG-FG. 3-7 5-7 5-9 4-8 3-12 0-1 0-4 0-1 4-11	7-8 3-Ptr A FG-FGA 0-0 0-1 1-2 0-4 0-0 0-1 0-1 1-6	87.5% FT-FTA 2-4 2-4 3-6 2-5 6-8 0-0 0-0 0-1	0ff 4 5 0 0 0 0 0 0 0 0	0-0 Ouni Def 3 7 2 5 1 1 1 2 4	ds 7 12 2 5 1 1 1 2 4	PF 2 2 2 1 3 3 2 0 2	8 12 13 11 12 0 0 0	9-1 3 8 1 1 0 0 0 1	TO 1 0 4 0 3 0 0 1 2	5.0% Blk 1 3 0 1 0 1 0 0	Stl 1 1 2 0 2 0 1 1 0 1	Min 27 35 30 30 34 10 4 18
## 21 30 03 04 05 00 13 15	FT%: 00 0.0% ami 65 • 6-3 Player Emese Hof Erykah Davenport Endia Banks Shaneese Bailey Mykea Gray Keyanna Harris Taylor Mason Neydja Petthomme Kelsey Marshall Serena-Lynn Geldof	f f g g	Total FG-FG. 3-7 5-7 5-9 4-8 3-12 0-1 0-4 0-1	7-8 3-Ptr A FG-FGA 0-0 0-0 0-1 1-2 0-4 0-0 0-1 0-1 0-1	87.5% FT-FTA 2-4 2-4 3-6 2-5 6-8 0-0 0-0	0ff 4 5 0 0 0 0 0 0 0 0	0-0 Ound 7 2 5 1 1 1 2 4 0	ds Tot 7 12 2 5 1 1 1 2 4 0	PF 2 2 2 1 3 3 2 0	8 12 13 11 12 0 0	9-1 3 8 1 1 0 0	TO 1 0 4 0 3 0 0 1 2 0	Blk 1 3 0 1 0 1	Stl 1 1 2 0 2 0 1 0 0	Min 27 35 30 30 34 10 10 4
21 30 03 04 05 00 13 15 20	Ami 65 • 6-3 Player Ermese Hof Erykah Davenport Endia Banks Shaneese Bailey Keyanna Harris Taylor Mason Neydja Petithonme Kelsey Marshall Serena-Lynn Geldof Team	f f g g	50.0% Total FG-FG. 3-7 5-7 5-9 4-8 3-12 0-1 0-4 0-1 4-11 0-0	7-8 3-Ptr A FG-FGA 0-0 0-0 0-1 1-2 0-4 0-0 0-1 0-1 1-6 0-0	87.5% ETI-FTA 2-4 2-4 3-6 2-5 6-8 0-0 0-0 0-1 0-0	Off 1 4 5 0 0 0 0 0 0 0	0-0 Ounr Def ' 2 5 1 1 1 2 4 0 3	ds 7 12 2 5 1 1 1 2 4 0 8	PF 2 2 2 1 3 3 2 0 2 0	8 12 13 11 12 0 0 0 9	A 1 3 8 1 1 0 0 0	TO 1 0 4 0 3 0 0 1 2 0 1	Blk 1 3 0 1 0 0 0 0 0 0	Stl 1 1 2 0 2 0 1 1 0 1 1	Min 27 35 30 30 34 10 4 18 2
21 30 03 04 05 00 13 15 20	FT%: 00 0.0% ami 65 • 6-3 Player Emese Hof Erykah Davenport Endia Banks Shaneese Bailey Mykea Gray Keyanna Harris Taylor Mason Neydja Petthomme Kelsey Marshall Serena-Lynn Geldof	f f g g	Total FG-FG. 3-7 5-7 5-9 4-8 3-12 0-1 0-4 0-1 4-11	7-8 3-Ptr A FG-FGA 0-0 0-0 0-1 1-2 0-4 0-0 0-1 0-1 1-6 0-0	87.5% FT-FTA 2-4 2-4 3-6 2-5 6-8 0-0 0-0 0-1	Off 1 4 5 0 0 0 0 0 0 0	0-0 Ounr Def ' 2 5 1 1 1 2 4 0 3	ds Tot 7 12 2 5 1 1 1 2 4 0	PF 2 2 2 1 3 3 2 0 2	8 12 13 11 12 0 0 0	A 1 3 8 1 1 0 0 0	TO 1 0 4 0 3 0 0 1 2 0	5.0% Blk 1 3 0 1 0 1 0 0	Stl 1 1 2 0 2 0 1 1 0 1	Min 27 35 30 30 34 10 10 4 18 2
## 21 30 03 04 05 00 13 15 20 51	FT%: 00 0.0% aami 65 • 6-3 Player Ermese Hof Erykah Davenport Endia Banks Shaneese Bailey Mykea Gray Keyanna Harris Taylor Mason Nevdja Petithomme Kelsey Marshall Serena-Lynn Geldof Team Totals	f f g g	50.0% Total FG-FG. 3-7 5-7 5-9 4-8 3-12 0-1 0-4 0-1 4-11 0-0	7-8 3-Ptr A FG-FGA 0-0 0-0 0-1 1-2 0-4 0-0 0-1 0-1 1-6 0-0	87.5% FT-FTA 2-4 2-4 2-5 6-8 0-0 0-0 0-1 0-0 15-28	Off 1 4 5 0 0 0 0 0 0 0 0 0	0-0 Ounr Def ' 2 5 1 1 1 2 4 0 3	1s Tot 7 12 2 5 1 1 1 2 4 0 8	PF 2 2 2 1 3 3 2 0 2 0	8 12 13 11 12 0 0 0 9 0	A 1 3 8 1 1 0 0 0	TO 1 0 4 0 3 0 0 1 2 0 1 1 2 1 2	Blk 1 3 0 1 0 0 0 0 0 6	Sti 1 1 2 0 2 0 1 1 0 1 1 1 9	Min 27 35 30 30 34 10 4 18 2
## 21 30 03 04 05 00 13 15 20 51	nn 65 • 6-3 Player Ernese Hof Erykah Davenport Endia Banks Shaneese Bailey Mykea Gray Keyanna Harris Taylor Mason Nevdja Petithomme Kelsey Marshall Serena-Lynn Geldof Team 170 totals 170 tals 6-15 46.0% 2nd: 370 % 6-2 0.	2-4 f f g g g g	Total FG-FG. 3-7 5-7 5-9 4-8 3-12 0-1 0-4 0-1 4-11 0-0 24-60	7-8 3-Ptr A FG-FGA 0-0 0-1 1-2 0-4 0-0 0-1 1-1 1-6 0-0 0-1 3-d: 11-1	87.5% FT-FTA 2-4 2-4 3-6 2-5 6-8 0-0 0-0 0-1 0-0 15-28 573.3% 25.0%	Off 1 4 5 0 0 0 0 0 0 0 0 0	0-0 ouni Def ' 7 2 5 1 1 1 2 4 0 3 29	ds Tot 7 12 2 5 1 1 1 2 4 0 8 43	PF 2 2 2 1 3 3 2 0 2 0 17 1.4% 5.0%	8 12 13 11 12 0 0 0 9 0	9-1 A 1 3 8 1 1 0 0 0 1 1 1 1 1 1 1 1 1 1 1 1 1	TO 1 0 4 0 3 0 0 0 1 2 0 0 1 1 1 2 1 2 1 5 5 1 1 5 5 1 1 5 1 5 1 5	Bik 1 3 0 1 0 0 1 0 0 0 0 0	Sti 1 1 2 0 2 0 1 1 0 1 1 1 9	Min 27 35 30 30 34 10 10 4 18 2 200 Deadbal
21 30 03 04 05 00 13 15 20 51	man 65 e 6-3 Player Emese Hof Erykah Dovenport Endia Banks Shaneese Bailey Mykea Gray Keyanna Harris Taylor Mason Neydja Petthorma Neydja Petthorma Totalo Team Totals -16 % 6-15 460% 20d: -17 % 15 6 40 0 0 0 0 0 0 0 0 0 0 0 0 0 0 0 0 0	2-4 f f g g g	Total FG-FG. 3-7 5-7 5-9 4-8 3-12 0-1 0-4 0-1 4-11 0-0 24-60 25.0%	7-8 3-Ptr A FG-FGA 0-0 0-0 0-1 1-2 0-4 0-0 0-1 0-1 1-6 0-0 2-15 3rd: 11-1 5-7	87.5% FT-FTA 2-4 2-4 3-6 2-5 6-8 0-0 0-0 0-1 0-0	Off 1 4 5 0 0 0 0 0 0 0 0 0	0-0 ouni Def ' 3 7 2 5 1 1 1 2 4 0 3 29	ds Tot 7 12 2 5 1 1 1 2 4 0 8 43	PF 2 2 2 2 1 3 3 2 0 0 2 0 17	8 12 13 11 12 0 0 0 9 0	9-1 A 1 3 8 1 1 0 0 0 1 1 1 1 1 1 1 1 1 1 1 1 1	TO 1 0 4 0 3 0 0 0 1 2 0 0 1 1 1 2 1 2 1 5 5 1 1 5 5 1 1 5 1 5 1 5	Blk 1 3 0 1 0 0 0 0 0 0 6 0.0%	Sti 1 1 2 0 2 0 1 1 0 1 1 1 9	Min 27 35 30 30 34 10 10 4 18 2
21 30 03 04 05 00 13 15 20 51	ami 65 e 6-3 Player Emese Hof Errykah Dawenport Endia Banks Staneese Balley Mykea Gray Mykea Gray Mykea Gray Mykea Gray Taylor Mason Neydja Petithomme Kelsey Marshall Serena-Lynn Geldof Team Totals 1-6 % 6-15 40.0% 2nd	2-4 f f f g g g g	Total FG-FG. 3-7 5-9 4-8 3-12 0-1 0-4 0-1 4-11 0-0 24-60 25.0% a. Jennif	7-8 3-Ptr A FG-FGA 0-0 0-0 0-1 1-2 0-4 0-0 0-1 1-6 0-0 1 2-15 3rd: 11-1 5-7 er Rezac	87.5% FT-FTA 2-4 2-4 3-6 2-5 6-8 0-0 0-0 0-1 0-0 15-28 573.3% 25.0%	Off 1 4 5 0 0 0 0 0 0 0 0 0	0-0 ouni Def ' 7 2 5 1 1 1 2 4 0 3 29	ds Tot 7 12 2 5 1 1 1 2 4 0 8 43	PF 2 2 2 1 3 3 2 0 2 0 17 1.4% 5.0%	8 12 13 11 12 0 0 0 9 0	9-1 A 1 3 8 1 1 0 0 0 1 1 1 1 1 1 1 1 1 1 1 1 1	TO 1 0 4 0 3 0 0 0 1 2 0 0 1 1 1 2 1 2 1 5 5 1 1 5 5 1 1 5 1 5 1 5	Bik 1 3 0 1 0 0 1 0 0 0 0 0	Sti 1 1 2 0 2 0 1 1 0 1 1 1 9	Min 27 35 30 30 34 10 10 4 18 2 200 Deadbal ebound
21 30 03 04 05 00 13 15 20 51	man 65 e 6-3 Player Emese Hof Erykah Dovenport Endia Banks Shaneese Bailey Mykea Gray Keyanna Harris Taylor Mason Neydja Petthorma Neydja Petthorma Totalo Team Totals -16 % 6-15 460% 20d: -17 % 15 6 40 0 0 0 0 0 0 0 0 0 0 0 0 0 0 0 0 0	2-4 f f f g g g g	Total FG-FG. 3-7 5-9 4-8 3-12 0-1 0-4 0-1 4-11 0-0 24-60 25.0% a. Jennif	7-8 3-Ptr A FG-FGA 0-0 0-0 0-1 1-2 0-4 0-0 0-1 1-6 0-0 1 2-15 3rd: 11-1 5-7 er Rezac	87.5% FT-FTA 2-4 2-4 3-6 2-5 6-8 0-0 0-0 0-1 0-0 15-28 573.3% 25.0%	Off 1 4 5 0 0 0 0 0 0 0 0 0	0-0 ouni Def ' 7 2 5 1 1 1 2 4 0 3 29	ds Tot 7 12 2 5 1 1 1 2 4 0 8 43	PF 2 2 2 1 3 3 2 0 2 0 17 1.4% 5.0%	8 12 13 11 12 0 0 0 9 0	9-1 A 1 3 8 1 1 0 0 0 1 1 1 1 1 1 1 1 1 1 1 1 1	TO 1 0 4 0 3 0 0 0 1 2 0 0 1 1 1 2 1 2 1 5 5 1 1 5 5 1 1 5 1 5 1 5	Bik 1 3 0 1 0 0 1 0 0 0 0 0	Sti 1 1 2 0 2 0 1 1 0 1 1 1 9	Min 27 35 30 30 34 10 10 4 18 2 200 Deadbal ebound
21 30 03 04 05 00 13 15 20 51	FTN: 00 00% ammit 55 e 6-3 Player Emese Hof Emylsh Davenport. Endis Banks English Davenport. Endis Banks Keyana Harris Taylor Mason Neydja Petithomer Neydja Petithomer Totals T	2-4 f f f g g g g g	Total FG-FG. 3-7 5-9 4-8 3-12 0-1 4-11 0-0 24-60 25.0% e. Jennifee. Mian	7-8 3-Ptr A FG-FGA 0-0 0-0 0-1 1-2 0-4 0-0 1 1-6 0-0 2-15 3rd: 11-1 5-7 er Rezac i-None.	87.5% ET-FTA 2-4 2-4 3-6 2-5 6-8 0-0 0-0 0-1 0-0 15-28 5 73.3% 71.4%	Off 1 4 5 0 0 0 0 0 0 0 0 0	0-0 ouni Def ' 7 2 5 1 1 1 2 4 0 3 29	ds Tot 7 12 2 5 1 1 1 2 4 0 8 43	PF 2 2 2 1 3 3 2 0 0 17 1.4% 5.0% 3.3%	8 12 13 11 12 0 0 0 9 0	9-1 3 8 1 1 0 0 0 1 1 0 0 15 15 15 15 15 15 15 15 15 15 15 15 15	TO 1 0 4 4 0 0 3 3 0 0 1 1 2 0 0 1 1 1 1 2 1 5 5 1 5 1 5 1 5 1 5 1 5 1 5	Bik 1 3 0 1 0 0 0 0 0 0 0 0 0 0 0 0 0	Sti 1 1 2 0 2 0 1 1 0 1 1 1 1 9	Min 27 35 30 30 34 10 10 4 18 2 200 Deadbal ebound
21 30 03 04 05 00 13 15 20 51 1st Office Atte	IT No. 00 Gah. Mani 65 • 6-3 Player Emese Hof Errykah Dawnport. Erykah Dawnport. Erykah Dawnport. Shanesee Balley Mykea Gray Keyanna Harris Taylor Mason Neydja Pestihonum. Neydja Pestihonum. Serena-Lyun Geldof Team Todals	2-4 f f f g g g g	Total FG-FG. 3-7 5-7 5-7 5-9 4-8 3-12 0-1 0-4 0-1 4-11 0-0 25.0% 25.0% Le. Mian	7-8 3-Ptr A FG-FGA 0-0 0-0 0-1 1-2 0-4 0-0 0-1 1-6 0-0 1-1 1-6 1-6 1-7 2-15 3rd: 11-1 1-7 2-7 2-7 2-7 3-7 3-7 3-7 3-7 3-7 3-7 3-7 3-7 3-7 3	87.5% FT-FTA 2-4 2-4 3-6 2-5 6-8 0-0 0-0 0-1 0-0 15-28 573.3% 71.4%	Off 4	0-0 ouning Def ' 3 7 2 5 1 1 2 4 0 3 29 3-14 7-12	ds Tot 7 12 2 5 1 1 1 2 4 4 0 8 43	PF 2 2 2 1 3 3 2 0 0 2 0 17 1.4% 6.5% 1.3%	8 12 13 11 12 0 0 0 9 0 Game	9-1 A 1 3 8 1 1 0 0 0 1 0 1 1 1 1 1 1 1 1 1 1 1 1 1	TO 1 0 4 0 3 0 0 1 1 2 0 1 1 1 2 8 5 1 5 1 5 1 5 1 5 1 5 1 5 1 5 1 5 1 5	Blk 1 3 0 1 0 0 0 0 0 0 0 0 0 6 6 0.0% 3.3% 33.6%	Sti 1 1 2 0 2 0 1 1 1 9 F	Min 27 35 30 30 34 10 10 4 18 2 200 Deadbal 7
21 30 03 04 05 00 13 15 20 51 1st Office Atte	FT% 0-0 0-0% amin 65 + 6-3 Player Emese Hof Emylsh Davenport Endis Banks Shaneese Balley Hykea Clay Taylor Mason Neydja Petithome Taylor Mason Neydja Petithome Taylor Mason Todals Serena-Lynn Geldof Team Todals	2-4 f f f g g g g g	Total FG-FG. 3-7 5-7 5-9 4-88 3-12 0-1 0-4 0-1 4-11 0-0 25.0% e. Jennif e.e. Mian 2nd 312 11	7-8 3-Ptr A FG-FGA 0-0 0-0 0-1 1-2 0-4 0-0 0-1 1-6 0-0 1-1 1-6 1-6 1-7 2-15 3rd: 11-1 1-7 2-7 2-7 2-7 3-7 3-7 3-7 3-7 3-7 3-7 3-7 3-7 3-7 3	87.5% ET-FTA 2-4 2-4 3-6 2-5 6-8 0-0 0-0 0-1 0-0 15-28 5 73.3% 71.4%	Off 1 4 5 0 0 0 0 0 0 0 0 0 0 0 1 4 1 1 1 1 4 1 4	0-0 ouni Def ' 7 2 5 1 1 1 2 4 0 3 29	ds Tot 7 12 2 5 1 1 1 2 4 4 0 8 43	PF 2 2 2 1 3 3 2 0 0 17 1.4% 5.0% 3.3%	8 12 13 11 12 0 0 0 9 0	9-1 A 1 3 8 1 1 0 0 0 1 0 1 1 1 1 1 1 1 1 1 1 1 1 1	TO 1 0 4 4 0 0 3 3 0 0 1 1 2 0 0 1 1 1 1 2 1 5 5 1 5 1 5 1 5 1 5 1 5 1 5	Blk 1 3 0 1 0 0 0 0 0 0 0 0 0 6 6 0.0% 3.3% 33.6%	Sti 1 1 2 0 2 0 1 1 1 1 9 R R	Min 27 35 30 30 34 10 10 4 18 2 200 Deadbal ebound

Official Basketball Box Sc Alabama State vs Miami 12/15/17 7:04 p.m. at W								ics						
Alabama State 31 • 1-8														
		Total	3-Ptr		Dal	noun	de							
## Player	- 1			FT-FTA				PF	TP	Α	то	Blk	CH	Min
22 Kavla Stephens	f	1-4	0-0	2-2	011	3	3	0	4	0	3	U	0	24
54 Tatvana Calhoun	c	1-3	0-0	0-2	2	2	4	5	2	0	3	1	0	13
oz Kenva Pve	g	0-5	0-0	0-0	ő	1	1	3	0	1	4	0	0	14
03 Keimeshia Walker	g	4-19	2-9	2-2	0	1	1	3	12	Ô	5	0	1	29
11 Shamviah Smith	g g	1-4	0-2	0-0	0	0	0	0	2	4	5	0	2	23
os Alivah Nelson	9	0-1	0-0	1-1	2	5	7	1	1	0	1	0	0	15
10 Courtney Lee		0-7	0-2	0-0	ñ	1	1	1	Ô	0	4	0	0	23
21 Nia Sapp		0-2	0-1	3-4	3	0	3	0	3	0	2	0	0	10
23 Arleatha Gipson		1-2	0-0	2-2	ō	0	0	1	4	1	0	0	4	15
25 Amber Hunt		1-6	1-3	0-0	0	3	3	1	3	0	2	0	0	11
34 Victoria Harvey		0-4	0-0	0-0	2	4	6	3	0	0	1	1	0	23
Team					4	4	8		_		1		Ť	
Totals		9-57	3-19	10-13	13	24	37	18	31	6	31	2	7	200
	-3	10.0% 33.3% 100.0%	3rd: 1-1 0-2 5-3	0.0%		0-5 3-4	7	1.8% 0.0% 5.0%	Gam	8: 9-5 3-1 10-	9 1	5.8% 5.8% 6.9%		Deadball ebounds 3
		Total	3-Ptr			ooun								
## Player	-			FT-FTA					TP					Min
21 Emese Hof	f	4-8	0-0	5-8	5	5	10	3	13	3	0	2	2	19
30 Erykah Davenport	f	6-11	0-0	2-4	3	4	7	4	14	3	1	0	3	24
03 Endia Banks	q	3-8	1-2	0-0	4	2	6	0	7	3	2	0	3	26
04 Shaneese Bailey	9	2-8	0-2	1-2	4	6	10	0	5	0	2	0	2	24
os Mykea Gray	Q	8-13	2-6 0-3	0-0	3	4	7	3	18	5	1	0	3	26
00 Keyanna Harris 13 Taylor Mason		0-2	0-3	0-0	1	3	4	1	0	2	2	0	1	16
	_	1-2	1-2	0-0	0	1	1	0	3	1	0	0	0	5
15 Neydja Petithomme 20 Kelsev Marshall		2-8	1-6	0-0	0	2	2	2	5	0	2	0	0	18
51 Serena-Lynn Geldof		4-8	0-0	0-2	4	3	7	2	8	1	1	3	1	19
Team		4-0	0-0	0-2	0	2	2		- 0	-	-	,	_ 1	19
Totals		33-77	5-21	8-16	24	35	59	15	79	23	19	5	17	200
	-4 l-2 ohre			42.9%	4th:	9-13 1-5 0-0	2	2.9% 0.0% 0.0%	Gam	s: 33-1 5-2 8-1	1 2	2.9% 3.8% 0.0%		Deadball ebounds 4
		2nd 3rd		Total		Point		In Paint	O T/		2nd	Fa Bro		Bench
Alabama State 1		5 7	7	31		ALST		6	1	1	1	- :		11
Miami 1	У	15 26	19	79		UM		50	2	4	18	1	9	22
Last FG - ALST 4th-04:44, UM 4th-00: Largest lead - ALST None, UM by 48 4t		0:30.								ied - 1				

	/18/17 4:30 p.m. at Co	-													
Мі	ami 82 • 8-3		Total	3-Ptr		0-6	nun								
	Pri .	1		FG-FGA										اا	
::	Player									TP		TO			Min
03	Litura Dariks		2-6	1-3	1-2 3-4	0	10	10	1	6	5	7	0	1	25
04	Situation Dutiney		5-9	0-1			3			13			0	1	29
05			3-9	1-5	3-5	0	3	3	2	10	4	2	0	4	23
21		*	10-12	0-0	1-1	1	9	10	1	21	0	1	4	0	17
30	Erykah Davenport	•	2-2	0-0	0-1	0	3	6	1 4	4	2	2	0	2	29
00			1-5 2-4	0-0	0-2	0	0	0	0	4	0	0	0	0	13
13	Taylor Mason		2-4	0-0	2-2	0	2	2	2	6	6	3	0	0	20
15 20	Neydja Petithomme Kelsev Marshall		3-7	2-6	0-0	0	2	2	0	8	0	3	0	0	21
20 51			4-6	0-0	0-0	3	5	8	5	8	0	2	3	0	20
51	Team	-	4-0	0-0	0-0	2	5	7	3	0	U	2	2	U	20
-	Totals	+	34-64	4-16	10-17		43		17	02	20	25	7	0	200
٠.	cramento State E6 a 2-								0.0%		10-1	1/ 5	8.8%		2
Sa	cramento State 56 • 2-	8	Total	3-Ptr		Ret	oun	ds .			10-1	17 5	8.8%		2
	cramento State 56 • 2-	٠.		3-Ptr FG-FGA	FT-FTA					ТР		TO		Sti	
	Player Tiara Scott	٠.	FG-FGA 1-8	FG-FGA 0-3	3-4	Off 0	Def 4	Tot 4	PF 1	5	A 4	<u>TO</u>	Blk 0	0	Min 25
## 03	Player Tiara Scott Dana Degraffenreid		FG-FGA 1-8 1-7	0-3 0-0	3-4 4-4	Off 0	Def 4 3	Tot 4 3	PF 1 5	5	A 4 0	TO 3	Blk 0 0	0	Mir 25
## 03 11 22	Player Tiara Scott Dana Degraffenreid Maranne Johnson		1-8 1-7 5-13	FG-FGA 0-3 0-0 3-7	3-4 4-4 0-2	Off 0 0 3	Def 4 3 2	Tot 4 3 5	PF 1 5 4	5 6 13	A 4 0 2	TO 3 1 2	0 0 0	0 1 5	Mir 25 18 27
## 03 11 22	Player Tiara Scott Dana Degraffenreid Maranne Johnson Hannah Friend		1-8 1-7 5-13 4-18	0-3 0-0 3-7 1-9	3-4 4-4 0-2 4-7	Off 0 0 3	Def 4 3 2 3	Tot 4 3 5	PF 1 5 4 1	5 6 13 13	A 4 0 2 0	TO 3 1 2 6	0 0 0 0	0 1 5	Min 25 18 27 27
03 11 22 32 33	Player Tiara Scott Dana Degraffenreid Maranne Johnson Hannah Friend Kennedy Nicholas		1-8 1-7 5-13 4-18 1-5	FG-FGA 0-3 0-0 3-7 1-9 0-0	3-4 4-4 0-2 4-7 0-0	Off 0 0 3 3	Def 4 3 2 3 3	Tot 4 3 5 6 6	PF 1 5 4 1 5	5 6 13 13 2	A 4 0 2 0 1	TO 3 1 2 6 3	0 0 0 0 0	0 1 5 3 2	Min 25 18 27 27 31
## 03 11 22 32 33 04	Player Tiara Scott Dana Degraffenreid Maranne Johnson Hannah Friend Kennedy Nicholas Justyce Dawson		FG-FGA 1-8 1-7 5-13 4-18 1-5 4-7	FG-FGA 0-3 0-0 3-7 1-9 0-0 3-4	3-4 4-4 0-2 4-7 0-0 0-0	Off 0 0 3 3 3	Def 4 3 2 3 3 3	Tot 4 3 5 6 6 4	PF 1 5 4 1 5 1	5 6 13 13 2 11	A 4 0 2 0 1	TO 3 1 2 6 3 2	0 0 0 0 0 3	0 1 5 3 2	Mir 25 18 27 27 31 26
33 11 22 32 33 04 12	Player Tiara Scott Dana Degraffenreid Maranne Johnson Hannah Friend Kennedy Nicholas Justyce Dawson Anna Weibel		FG-FGA 1-8 1-7 5-13 4-18 1-5 4-7 0-1	FG-FGA 0-3 0-0 3-7 1-9 0-0 3-4 0-0	3-4 4-4 0-2 4-7 0-0 0-0	Off 0 0 3 3 3 1	Def 4 3 2 3 3 3	Tot 4 3 5 6 4 2	PF 1 5 4 1 5 1 1	5 6 13 13 2 11 0	A 4 0 2 0 1 0 0	TO 3 1 2 6 3 2	0 0 0 0 3 0	0 1 5 3 2 1 0	Min 25 18 27 27 31 26
33 11 22 32 33 04 12 14	Player Tiara Scott Dana Degraffenreid Maranne Johnson Hannah Friend Kennedy Nicholas Justyce Dawson Anna Weibel Quayonna Harris		FG-FGA 1-8 1-7 5-13 4-18 1-5 4-7 0-1 0-6	FG-FGA 0-3 0-0 3-7 1-9 0-0 3-4 0-0 0-2	3-4 4-4 0-2 4-7 0-0 0-0 0-0	Off 0 0 3 3 3 1 1 2	Def 4 3 2 3 3 3 1 0	Tot 4 3 5 6 4 2 2	PF 1 5 4 1 5 1 1 0	5 6 13 13 2 11 0	A 4 0 2 0 1 0 0	TO 3 1 2 6 3 2 1	Blk 0 0 0 0 0 3 0 0	0 1 5 3 2 1 0 0	Mir 25 18 27 27 31 26
33 11 22 32 33 04 12	Player Tiara Scott Dana Degraffenreid Maranne Johnson Hannah Friend Kennedy Nicholas Justyce Dawson Anna Weibel Quayonna Harris Raegen Rohn		FG-FGA 1-8 1-7 5-13 4-18 1-5 4-7 0-1	FG-FGA 0-3 0-0 3-7 1-9 0-0 3-4 0-0	3-4 4-4 0-2 4-7 0-0 0-0	Off 0 0 3 3 3 1 1 2 0	Def 4 3 2 3 3 3 1 0	Tot 4 3 5 6 4 2 2	PF 1 5 4 1 5 1 1	5 6 13 13 2 11 0	A 4 0 2 0 1 0 0	TO 3 1 2 6 3 2	0 0 0 0 3 0	0 1 5 3 2 1 0	Mir 25 18 27 27 31 26
33 11 22 32 33 04 12	Player Tiara Scott Dana Degraffenreid Maranne Johnson Hannah Friend Kennedy Nicholas Justyce Dawson Anna Weibel Quayonna Harris Raegen Rohn Team		FG-FGA 1-8 1-7 5-13 4-18 1-5 4-7 0-1 0-6 3-9	FG-FGA 0-3 0-0 3-7 1-9 0-0 3-4 0-0 0-2 0-5	3-4 4-4 0-2 4-7 0-0 0-0 0-0 0-0	Off 0 3 3 3 1 1 2 0 2	Def 4 3 2 3 3 3 1 0 1	Tot 4 3 5 6 4 2 2 1	PF 1 5 4 1 5 1 1 0 2	5 6 13 13 2 11 0 0 6	A 4 0 2 0 1 0 0 1	TO 3 1 2 6 3 2 1 1	Blk 0 0 0 0 3 0 0	0 1 5 3 2 1 0 0	Mir 25 18 27 27 31 26 9
33 11 22 32 33 04 12	Player Tiara Scott Dana Degraffenreid Maranne Johnson Hannah Friend Kennedy Nicholas Justyce Dawson Anna Weibel Quayonna Harris Raegen Rohn		FG-FGA 1-8 1-7 5-13 4-18 1-5 4-7 0-1 0-6	FG-FGA 0-3 0-0 3-7 1-9 0-0 3-4 0-0 0-2	3-4 4-4 0-2 4-7 0-0 0-0 0-0	Off 0 3 3 3 1 1 2 0 2	Def 4 3 2 3 3 3 1 0	Tot 4 3 5 6 4 2 2	PF 1 5 4 1 5 1 1 0 2	5 6 13 13 2 11 0	A 4 0 2 0 1 0 0 1	TO 3 1 2 6 3 2 1	Blk 0 0 0 0 3 0 0	0 1 5 3 2 1 0 0	Min 25 18 27 27 31 26 9 9 28
32 32 33 04 12 14 20	Player Tiara Scott Dana Degraffenreid Maranne Johnson Hannah Friend Kennedy Nicholas Justyce Dawson Anna Weibel Quayonna Harris Raegen Rohn Team	* * * * *	FG-FGA 1-8 1-7 5-13 4-18 1-5 4-7 0-1 0-6 3-9	FG-FGA 0-3 0-0 3-7 1-9 0-0 3-4 0-0 0-2 0-5 7-30	3-4 4-4 0-2 4-7 0-0 0-0 0-0 0-0	Off 0 0 3 3 3 1 1 2 0 2	Def 4 3 2 3 3 3 1 0 1	Tot 4 3 5 6 6 4 2 2 1 7 40	PF 1 5 4 1 5 1 1 0 2	5 6 13 13 2 11 0 0 6	A 4 0 2 0 1 0 0 0 1 0 0 8	TO 3 1 2 6 3 2 1 1 1	Blk 0 0 0 0 0 0 0 0 0 0 0 0 0 0 0 0 0 0 0	0 1 5 3 2 1 0 0 0	Min 25 18 27 27 31 26 9 9 28 200 Deadba
98 03 11 22 32 33 04 12 14 20	Player Tiara Scott Dana Degraffenreid Maranne Johnson Hannah Friend Kennedy Nicholas Justyce Dawson Anna Weibel Quayonna Harris Raegen Rohn Team Totals	* * * * * * * * * * * * * * * * * * *	FG-FGA 1-8 1-7 5-13 4-18 1-5 4-7 0-1 0-6 3-9 19-74 13.3% 66.7% elect McDo	FG-FGA 0-3 0-0 3-7 1-9 0-0 3-4 0-0 0-2 0-5 7-30 3rd: 9-20 3-3 W	3-4 4-4 0-2 4-7 0-0 0-0 0-0 0-0 0-0 11-17	Off 0 0 3 3 3 1 1 2 0 2	Def 4 3 2 3 3 3 3 1 0 1 5 25	Tot 4 3 5 6 6 4 2 2 1 7 40	PF 1 5 4 1 5 1 1 0 2 2 20 0.0%	5 6 13 13 2 11 0 0 6	A 4 0 2 0 1 0 0 0 1 0 0 8	TO 3 1 2 6 3 2 1 1 1 1 20	Blk 0 0 0 0 0 0 0 0 0 0 0 0 0 0 0 0 0 0 0	0 1 5 3 2 1 0 0 0	Min 25 18 27 27 31 26 9 9 28 200
33 11 22 32 33 04 12 14 20 Office Tecl	Player Tiara Scott Dana Degraffenreid Maranne Johnson Hannah Frienda Kennedy Nicholas Hannah Frienda Kennedy Nicholas Anna Weibel Quayonna Harris Raegen Rohn Team Totals Totals Ortic, Palto 7118, 2062 2-1, 2075 Calasi: Ded Ortiz, Pasto Torres, Loadis- conditional Totals Totals Care Totals	* * * * * * * * * * * * * * * * * * *	FG-FGA 1-8 1-7 5-13 4-18 1-5 4-7 0-1 0-6 3-9 19-74 13.3% 66.7% 66.7% 66.7% cert McDonto State	FG-FGA 0-3 0-0 3-7 1-9 0-0 3-4 0-0 0-2 0-5 7-30 3rd: 9-20 3rd: 9-20 3rd: 9-20 4th	3-4 4-4 0-2 4-7 0-0 0-0 0-0 0-0 11-17 45.0% 50.0%	Off 0 0 3 3 3 1 1 2 0 2	Def 4 3 2 3 3 3 1 0 1 5 25 4-22-7 1-4	Tot 4 3 5 6 6 4 2 2 1 7 40	PF 1 5 4 1 5 1 1 0 2 2 20	5 6 13 13 2 11 0 0 6	A 4 0 2 0 1 0 0 1 0 0 1 0 8	TO 3 1 2 6 3 2 1 1 1 1 20 20 27 6 22 2 1 2 2 2 2 2 2 2 2 2 2 2 2 2 2 2	Blk 0 0 0 0 3 0 0 0 0 0 0 3 3 3 6 7 8 8 8 8 8 8 8 8 8 8 8 8 8 8 8 8 8 8	0 1 5 3 2 1 0 0 0	Min 25 18 27 27 31 26 9 9 28 200 Desado: a bound 3
33 11 22 32 33 04 12 14 20 Offin Tecl Atte	Player Tiara Scott Dana Degraffenreid Maranne Johnson Hannah Frienda Kennedy Nichola Hannah Frienda Kennedy Nichola Anna Weibel Quayonna Harris Raegen Rohn Team Totals Totals Ortic, Pasto Tiaras, 2016 21:13 20	* * * * * * * * * * * * * * * * * * *	FG-FGA 1-8 1-7 5-13 4-18 1-5 4-7 0-1 0-6 3-9 19-74 13.3% 0.0% 66.7% ert McDonto State	FG-FGA 0-3 0-0 3-7 1-9 0-0 3-4 0-0 0-2 0-5 7-30 3rd: 9-20 3rd: 9-20 3rd: 9-20 3rd: 9-20 3rd: 9-20 3rd: 3rd: 3rd: 3rd: 3rd: 3rd: 3rd: 3rd:	3-4 4-4 0-2 4-7 0-0 0-0 0-0 0-0 11-17 45.0% 50.0% 100.0%	Off 0 0 3 3 3 1 1 2 0 2	Def 4 3 2 3 3 3 3 1 0 1 5 25	Tot 4 3 5 6 6 4 2 2 1 7 40	PF 1 5 4 1 5 1 1 0 2 2 20 0.0%	5 6 13 13 2 11 0 0 6	A 4 0 2 0 1 0 0 1 0 0 1 0 0 1 1 0 0	TO 3 1 2 6 3 2 1 1 1 20 20 27 6 6 7 6	Blk 0 0 0 0 3 0 0 0 0 0 0 3 3 3 6 7 8 8 8 8 8 8 8 8 8 8 8 8 8 8 8 8 8 8	0 1 5 3 2 1 0 0 0 0	Min 25 18 27 27 31 26 9 9 28 200 0eadbareboun

	/20/17 2:00 p.m. at	Cons	eo Rut	en Zay	as Mon	tane	z, P	.к.							
So	uthern Illinois 65 •	5-6													
			Total	3-Ptr		Reb	ound	is .							
	Player		FG-FGA	FG-FGA	FT-FTA	Off	Def 1	Γot	PF	TP	Α	TO	Blk	Stl	Min
12	Makenzie Silvey	*	2-10	0-5	0-0	1	4	5	1	4	0	2	0	0	32
23	Kristen Nelson	*	5-11	1-4	3-4	0	0	0	2	14	2	7	0	2	29
32	Kylie Giebelhausen		5-12	2-7	0-0	0	2	2	1	12	1	2	1	1	37
34	Nicole Martin	*	5-6	0-0	4-4	2	3	5	4	14	0	0	0	1	21
35	Celina VanHyfte	*	0-3	0-0	2-2	2	1	3	2	2	0	2	0	0	17
10	Brittney Patrick		0-2	0-0	0-0	0	1	1	2	0	2	4	0	0	13
22	Tiajaney Hawkins		0-1	0-0	0-0	1	0	1	0	0	0	0	0	0	1
25	Abby Brockmeyer		1-4	0-1	4-6	3	6	9	2	6	1	2	0	0	26
31	Lauren Hartman		1-2	0-0	0-0	2	0	2	0	2	0	0	0	0	5
33	Rachel Pudlowski		0-0	0-0	2-2	0	0	0	4	2	0	1	0	2	8
42	Ashley Hummel		3-8	1-1	2-3	2	1	3	0	9	1	2	0	0	11
	Team					0	5	5							
	Totals		22-59	4-18	17-21	13	23	36	18	65	7	22	1	6	200
	ami 75 • 9-3		Total	3-Ptr	FT-FTA		ound		PF	TP	Α		Blk	cul	Min
98	Kevanna Harris	-	6-8	7-2	0-0	Off 1	Der i	3 TO	4	14	A 2	2	RIK	5ti	32 32
03			5-9												36
					4.0	0	6	6	4	14	E	4	0		
04	Endia Banks	- :		0-2	4-8	0	6	6	1	14	5	4	0	3	22
04	Shaneese Bailey		2-6	0-2	4-4	0	4	4	3	8	1	4	0	0	23
05	Shaneese Bailey Mykea Gray		2-6 3-9	0-2	4-4 3-3	0	4	4	3	8	1	4	0	0	26
	Shaneese Bailey Mykea Gray Emese Hof		2-6	0-2	4-4	0	4	4	3	8 9 9	1	4	0	0	26 29
05 21	Shaneese Bailey Mykea Gray		2-6 3-9 3-7	0-2 0-3 0-0	4-4 3-3 3-4	0 0 2	1 4	4 1 6	0 2	8	3 2	1 3	0	0	26
05 21 13 15	Shaneese Bailey Mykea Gray Emese Hof Taylor Mason		2-6 3-9 3-7 1-1	0-2 0-3 0-0 0-0	4-4 3-3 3-4 0-2	0 0 2 0	4 1 4 2	4 1 6 2	3 0 2 0	8 9 9	1 3 2 0	4 1 3 1	0 0 2 0	0 0 0 2	26 29 7
05 21 13 15	Shaneese Bailey Mykea Gray Emese Hof Taylor Mason Neydja Petithomme Kelsey Marshall		2-6 3-9 3-7 1-1 3-5	0-2 0-3 0-0 0-0 1-1	4-4 3-3 3-4 0-2 2-2	0 0 2 0 1	4 1 4 2 2	4 1 6 2 3	3 0 2 0 2	8 9 9 2 9	1 3 2 0 0	4 1 3 1 3	0 0 2 0 0	0 0 2 0	26 29 7 18
05 21 13 15 20	Shaneese Bailey Mykea Gray Emese Hof Taylor Mason Neydja Petithomme		2-6 3-9 3-7 1-1 3-5 3-7	0-2 0-3 0-0 0-0 1-1 1-4	4-4 3-3 3-4 0-2 2-2 3-3	0 0 2 0 1 2	4 1 4 2 2 3	4 1 6 2 3 5	3 0 2 0 2 2 2	8 9 9 2 9	1 3 2 0 0	4 1 3 1 3 1	0 0 2 0 0	0 0 0 2 0	26 29 7 18 18
05 21 13 15 20	Shaneese Bailey Mykea Gray Emese Hof Taylor Mason Neydja Petithomme Kelsey Marshall Serena-Lynn Geldof		2-6 3-9 3-7 1-1 3-5 3-7	0-2 0-3 0-0 0-0 1-1 1-4 0-0	4-4 3-3 3-4 0-2 2-2 3-3	0 0 2 0 1 2	4 1 4 2 2 3 2 0	4 1 6 2 3 5 3	3 0 2 0 2 2 2	8 9 9 2 9	1 3 2 0 0 1	4 1 3 1 3 1	0 0 2 0 0	0 0 0 2 0	26 29 7 18 18
05 21 13 15 20 51	Shaneese Bailey Mykea Gray Emese Hof Taylor Mason Neydja Petithomme Kelsey Marshall Serena-Lynn Geldof Team Totals 16 % 1-3 38.5% 26 36 % 1-3 38.5% 16 % 1-3 33.3% 17 % 16 12 83.3% 16 13 13 15 % 16 12 83.3% 16 13 13 15 %	: 10-16 0-3 2-2	2-6 3-9 3-7 1-1 3-5 3-7 0-2 26-54 62.5% 100.0% rres, Carlo	0-2 0-3 0-0 0-0 1-1 1-4 0-0 4-14 3rd: 4-13 2-6 os Alvarez	4-4 3-3 3-4 0-2 2-2 3-3 0-0 19-26	0 0 2 0 1 2 1 1	4 1 4 2 2 3 2 0	4 1 6 2 3 5 3 1 34	3 0 2 0 2 2 2 2	8 9 9 2 9 10 0	1 3 2 0 0 1 0	4 1 3 1 3 1 1 1	0 0 2 0 0 0 1 3	0 0 0 2 0 1 2	26 29 7 18 18 11 200
05 21 13 15 20 51 1st Officed Atte	Shaneese Bailey Mykea Gray Emese Hof Taylor Mason Neydja Petithomme Kelsey Marshall Serena-Lynn Geldof Team Totals 13 33.5% 2007 78 120 23 33.8 cials: Carlos Villanueva, Parhincal fouls: Southern Illino indance: 116	: 10-16 0-3 2-2 stor Toris-Non	2-6 3-9 3-7 1-1 3-5 3-7 0-2 26-54 62.5% 0.0% 100.0% rres, Carlo	0-2 0-3 0-0 0-0 1-1 1-4 0-0 4-14 3rd: 4-13 1-5 2-6 os Alvarez None.	4-4 3-3 3-4 0-2 2-2 3-3 0-0 19-26	0 0 2 0 1 2 1 1	4 1 4 2 2 3 2 0 26:	4 1 6 2 3 5 3 1 34	3 0 2 0 2 2 2 2 2 2 3%	8 9 9 2 9 10 0	1 3 2 0 0 1 0 14 14: 26-4 4-1 19-4	4 1 3 1 3 1 1 1 20	0 0 2 0 0 0 1 3 88.1% 88.6% 73.1%	0 0 0 2 0 1 2	26 29 7 18 18 11 200 Deadbal
05 21 13 15 20 51 1st Offi Teci Atte	Shaneese Bailey Mykea Gray Ernese Hof Taylor Mason Neydja Petithomme Kelsey Marshall Serena-Lynn Geldof Team Totals 15-13 38-5% 2nd 37-6% 1-10 31-30-15% Carbonical First 10-12 8-13% Carbonical First 10-12% Carbonical Fir	: 10-16 0-3 2-2 stor Too is-Non	2-6 3-9 3-7 1-1 3-5 3-7 0-2 26-54 62.5% 0.0% 100.0% res, Carle	0-2 0-3 0-0 0-0 1-1 1-4 0-0 4-14 3rd: 4-13 1-5 2-6 os Alvarez None.	4-4 3-3 3-4 0-2 2-2 3-3 0-0 19-26	0 0 2 0 1 2 1 1	4 1 4 2 2 3 2 0 26: 	4 1 6 2 3 5 3 1 34	3 0 2 0 2 2 2 2 2 2 2 3% .7%	8 9 9 9 2 9 10 0	1 3 2 0 0 1 0 14 14 19-5	4 1 3 1 3 1 1 1 20 20 20	0 0 2 0 0 0 0 1 3 88.1% 88.6% 73.1%	0 0 0 2 0 1 2 14	26 29 7 18 18 11 200 Deadbal sebound
05 21 13 15 20 51 1st Offi Teci Atte	Shaneese Bailey Mykea Gray Emese Hof Taylor Mason Neydja Petithomme Kelsey Marshall Serena-Lynn Geldof Team Totals 1-63 %: 51-33 38-5% 2076 %: 103 33-3% cidst: Carries Villanueva, Parshinical foults: Southern Illino indance: 116 rere by periods Athem Illinois	: 10-16 0-3 2-2 stor Too is-Non	2-6 3-9 3-7 1-1 3-5 3-7 0-2 26-54 62.5% 0.0% 100.0% res, Carke e. Miami-l	0-2 0-3 0-0 0-0 1-1 1-4 0-0 4-14 3rd: 4-13 1-5 2-6 os Alvarez None.	4-4 3-3 3-4 0-2 2-2 3-3 0-0 19-26 30.8% 20.0% 33.3%	0 0 2 0 1 2 1 1	4 1 4 2 2 3 2 0 26:	4 1 6 2 3 5 3 1 34	3 0 2 0 2 2 2 2 2 2 3%	8 9 9 9 2 9 10 0 75 Game	1 3 2 0 0 1 1 0	4 1 3 1 1 3 1 1 1 1 20 20 2nd hance	0 0 2 0 0 0 1 3 88.1% 88.6% 73.1%	0 0 0 2 0 1 2 14	26 29 7 18 18 11 200 Deadbal
05 21 13 15 20 51 1st Offi Teci Atte	Shaneese Bailey Mykea Gray Emese Hof Taylor Mason Neydja Petithomme Kelsey Marshall Serena-Lynn Geldof Team Totals 1-63 %: 51-33 38-5% 2076 %: 103 33-3% cidst: Carries Villanueva, Parshinical foults: Southern Illino indance: 116 rere by periods Athem Illinois	: 10-16 0-3 2-2 stor Too is-Non	2-6 3-9 3-7 1-1 3-5 3-7 0-2 26-54 62.5% 0.0% 100.0% res, Carle	0-2 0-3 0-0 0-0 1-1 1-4 0-0 4-14 3rd: 4-13 1-5 2-6 os Alvarez None.	4-4 3-3 3-4 0-2 2-2 3-3 0-0 19-26	0 0 2 0 1 2 1 1	4 1 4 2 2 3 2 0 26: 7-12 2-3 5-6	4 1 6 2 3 5 3 1 34	3 0 2 0 2 2 2 2 2 2 3% .7% .3%	8 9 9 9 2 9 10 0	1 3 2 0 0 1 0 14 14: 26-4 4-1 19-2	4 1 3 1 3 1 1 1 20 20 20	0 0 2 0 0 0 0 1 1 3 88.1% 88.6% 73.1%	0 0 0 2 0 1 2 14	26 29 7 18 18 11 200 Deadbal sebound 4

Bethune-Cookman vs M														
12/28/17 7:02 p.m. at	Wat	sco Cei	nter C	oral Ga	bles	, Fla	э.							
Bethune-Cookman 39	8-4													
		Total	3-Ptr			oun	ds .							
** Player		FG-FGA	FG-FGA	FT-FTA	Off I	Def :	Tot	PF	TP	Α	TO	Blk	Stl	Min
11 Ashanti Hunt	f	2-4	1-2	2-4	1	3	4	2	7	2	7	0	1	28
12 Chasimmie Brown	f	3-9	0-0	1-2	1	2	3	4	7	0	1	0	2	22
22 Lyndsey Edwards	f	0-1	0-0	0-0	0	1	1	0	0	0	1	0	0	8
01 Emily Williams	9	1-5	1-4	0-0	0	0	0	1	3	4	2	0	2	28
24 Angel Golden	9	2-7	1-2	2-2	0	2	2	1	7	0	4	0	4	28
03 Brianna Battle		0-2	0-1	0-0	0	0	0	1	0	1	3	0	1	16
os Armani Walker		1-2	0-0	1-3	1	1	2	2	3	0	3	0	0	14
10 Briana Hardee		2-5	0-0	1-1	0	3	3	0	5	1	0	0	0	12
15 Amani Ball		0-2	0-1	0-0	0	3	3	0	0	0	0	0	0	9
21 Amaya Scott		1-3	0-0	0-2	0	3	3	2	2	0	4	0	0	16
23 Kanesha Battle		1-5	1-1	0-0	0	0	0	0	3	0	1	0	0	9
25 Jayla Powers		1-1	0-0	0-0	2	1	3	2	2	0	1	0	0	8
42 Chardanae Hamilton		0-1	0-0	0-0	0	0	0	0	0	0	1	0	0	2
Team					4	1	5							
Totals		14-47	4-11	7-14	9	20	29	15	39	- 8	28	0	10	200
3FG %: 1-3 33.3% FT %: 2-2 100.0%	1-10 0-4 0-2	10.0% 0.0% 0.0%	3rd: 6-10 1-1 3-5	60.0% 100.0% 60.0%	4th:	4-14 2-3 2-5	28	3.6% 5.7% 3.0%		14-1 4-1 7-1	47 2 1 3	9.8% 6.4% 0.0%		
3FG %: 1-3 33.3% FT %: 2-2 100.0%	0-4	0.0%	1-1	100.0%	-	2-3	22 66 40	5.6%		: 14-	47 2 1 3	9.8%		eboun
3FG %: 1-3 33.3% FT %: 2-2 100.0% Miami 85 • 10-3	0-4	0.0% 0.0%	1-1 3-5	100.0%	Reb	2-3 2-5 ouni	22 66 40	5.6%		14-4-1 7-1	47 2 1 3	9.8% 6.4% 0.0%		eboun 2
3FG %: 1-3 33.3% FT %: 2-2 100.0% Miami 85 • 10-3	0-4	0.0% 0.0%	3-5 3-5 3-Ptr	100.0%	Reb	2-3 2-5 ouni	22 66 40	3.6% 5.7% 3.0%	Game	14-4-1 7-1	47 2 1 3 4 5	9.8% 6.4% 0.0%	R	eboun 2
#F %: 1-3 33.3% FT %: 2-2 100.0% Miami 85 ● 10-3 ## Player 21 Emese Hof	0-4	0.0% 0.0% Total FG-FGA	3-5 3-Ptr FG-FGA	100.0% 60.0%	Reb Off I	2-3 2-5 ound	ds Tot	8.6% 5.7% 5.0%	Game	14-1 4-1 7-1	17 2 1 3 4 5	9.8% 6.4% 0.0%	Sti	eboun 2 Min 19
## Player ### Player ### Player ### Emese Hof ### Emese Hof ### Erykah Davenport	0-4 0-2	Total FG-FGA	3-Ptr FG-FGA	FT-FTA 0-0	Reb Off I	ouni Def	ds Tot	9.6% 5.7% 5.0% PF	Game TP	14 4-1 7-1 A	17 2 1 3 4 5	9.8% 6.4% 0.0% Blk	Sti 0	eboun 2 Min 19
# 13 33.3% F 1%: 2.2 100.0% Miami 85 ● 10-3 Player 21 Emese Hof 30 Erykah Davenport 03 Endia Banks	0-4 0-2	0.0% Total FG-FGA 3-4 6-9	3-Ptr FG-FGA 0-0 0-0	FT-FTA 0-0 0-0	Reb Off 1	ound Def	ds Tot 9	9.6% 5.7% 3.0% PF 3	TP 6 12	A 1	TO 1	9.8% 6.4% 0.0% Blk 1	Stl 0 2 1 1	Min 19 24
3r6 %: 1-3 33.3% Ff %: 2-2 100.0% Miami 85 • 10-3 ** Player 21 Emese Hof 30 Erykah Davenport 03 Endia Banks 04 Shaneese Bailey	0-4 0-2	Total FG-FGA 3-4 6-9 1-4	3-Ptr FG-FGA 0-0 0-0 0-2 0-2 4-6	FT-FTA 0-0 0-0 2-2	Reb Off I 1 3	2-3 2-5 ound Def 4 6 1 3	ds Tot 5 9 3 4	PF 3 2 1	TP 6 12 4	A 1 1	TO 1 5	9.8% 6.4% 0.0% Blk 1 1	Sti 0 2 1 1 3	Min 19 24 19 20
3r6 %: 1-3 33.3% F7 %: 2-2 100.0% Miami 85 ● 10-3 Player 21 Emese Hof 30 Erykah Davenport 30 Erykah Davenport 40 Shaneese Balley 50 Mykea Gray	0-4 0-2 f f g	Total FG-FGA 3-4 6-9 1-4 2-6	3-Ptr FG-FGA 0-0 0-0 0-2 0-2	FT-FTA 0-0 0-0 2-2 3-4 4-4 0-0	Reb Off I 3 2	0uni Def 4 6 1 3	ds Tot 5 9 3 4 4	PF 3 2 1 3 1 1	TP 6 12 4 7	A 1 1 3 3 1	TO 1 5 0 2	9.8% 6.4% 0.0% Blk 1 0 0	Stl 0 2 1 1	Min 19 24 19 20 22
3rG %: 1-3 33.3% FT %: 2-2 100.0% Miami 85 • 10-3 Player 21 Emese Hof 30 Erykah Davenport 31 Endia Banks 40 Mykea Gray 50 Mykea Gray 50 Keyanna Harris 51 Taylor Masoon	0-4 0-2 f f g	Total FG-FGA 3-4 6-9 1-4 2-6 8-12 2-6 1-5	3-Ptr FG-FGA 0-0 0-0 0-2 0-2 4-6 0-1 0-2	FT-FTA 0-0 0-0 2-2 3-4 4-4 0-0 2-2	Reb Off I 3 2 1 1 0	2-3 2-5 ound Def 4 6 1 3 3 5	ds Tot 5 9 3 4 4 5	PF 3 2 1 3 1 1 0	TP 6 12 4 7 24 4 4	A 1 1 3 3 1 3	TO 1 5 0 2 1 2 0	9.8% 6.4% 0.0% Blk 1 1 0 0 0 0	Stl 0 2 1 1 3 5 1	Min 19 24 19 20 22 19
3fG %: 1-3 33.3% Ff %: 2-2 100.0% Miami 85 • 10-3 ** Player Emse Hof Erykah Davenport 31 Endia Banks 4 Shaneese Bailey 5 Mykea Gray 0 Keyanna Harris 13 Taylor Mason 15 Neydja Petithomme	0-4 0-2 f f g	70tal FG-FGA 3-4 6-9 1-4 2-6 8-12 2-6 1-5 2-6	3-Ptr FG-FGA 0-0 0-0 0-2 0-2 4-6 0-1 0-2 2-4	FT-FTA 0-0 0-0 2-2 3-4 4-4 0-0 2-2 0-0	Reb Off I 3 2 1 1 0 0	2-3 2-5 ound Def 4 6 1 3 3 5 3	ds Tot 5 9 3 4 4 5 3 2	PF 3 2 1 3 1 1 0 0	TP 6 12 4 7 24 4 4 6	A 1 1 3 3 1 3 3	TO 1 5 0 2 1 2 0 3	9.8% 6.4% 0.0% Blk 1 0 0 0 0 0	Sti 0 2 1 1 3 5 1 2	Min 19 24 19 20 22 19 18 24
34°G 1-3 33.3% FT %: 2-2 100.5% Mlami 85 • 10-3 Player 21 Emese Hof 30 Erykah Davenport 30 Erykah Davenport 30 Endia Banks 40 Shaneese Bailey 50 Mykea Gray 50 Keyanna Harris 13 Taylor Mason 15 Neydja Petithomme 20 Kelsey Marshall	0-4 0-2 f f g	70tal FG-FGA 3-4 6-9 1-4 2-6 8-12 2-6 1-5 2-6 4-8	3-Ptr FG-FGA 0-0 0-0 0-2 0-2 4-6 0-1 0-2 2-4 4-8	FT-FTA 0-0 0-0 2-2 3-4 4-4 0-0 2-2 0-0 2-2	Reb Off I 3 2 1 1 0 0	2-3 2-5 ound Def 4 6 1 3 3 5 3 5	ds Tot 5 9 3 4 4 5 3 2	PF 3 2 1 3 1 1 0 0 3	TP 6 12 4 7 24 4 4 6 14	A 1 1 3 3 1 3 3 3 3	TO 1 5 0 2 1 2 0 3 1	9.8% 6.4% 0.0% Blk 1 1 0 0 0 0 0 0 0 0 0 0 0 0 0 0 0 0 0	Sti 0 2 1 1 3 5 1 2 0	Min 19 24 19 20 22 19 18 24 21
3rG %: 1-3 33.3% Ff %: 2-2 100.0% Miami 85 • 10-3 ** Player Emse Hof Erykah Davenport 31 Endia Banks 40 Shaneese Bailey 51 Mykea Gray 52 Keyanna Harris 13 Taylor Mason 51 Neydja Petithomme 20 Kelsey Marshall 51 Serena-Lynn Geldof	0-4 0-2 f f g	70tal FG-FGA 3-4 6-9 1-4 2-6 8-12 2-6 1-5 2-6	3-Ptr FG-FGA 0-0 0-0 0-2 0-2 4-6 0-1 0-2 2-4	FT-FTA 0-0 0-0 2-2 3-4 4-4 0-0 2-2 0-0	Reb Off I 3 2 1 1 0 0 0	2-3 2-5 ounr Def 4 6 1 3 3 5 3 2 0 2	ds Tot 5 9 3 4 4 5 3 2 1	PF 3 2 1 3 1 1 0 0	TP 6 12 4 7 24 4 4 6	A 1 1 3 3 1 3 3	TO 1 5 0 2 1 2 0 3 1	9.8% 6.4% 0.0% Blk 1 0 0 0 0 0	Sti 0 2 1 1 3 5 1 2	Min 19 24 19 20 22 19 18 24 21
arche: 1-3 3.33% [The: 2-2 10.05%] Miami 85 • 10-3 ** Player 21 Emese Hof 30 Errykah Davenport 30 Endia Banks 30 Shaneese Bailey 30 Kykan Gray 50 Mykas Gray 50 Mykas Gray 50 Keyanna Harris 31 Taylor Mason 50 Neydja Petithomne 50 Kelsey Marshall 51 Serena-Lynn Geldof Team	0-4 0-2 f f g	Total FG-FGA 3-4 6-9 1-4 2-6 8-12 2-6 1-5 2-6 4-8 2-4	3-Ptr FG-FGA 0-0 0-2 0-2 4-6 0-1 0-2 2-4 4-8 0-0	100.0% 60.0% FT-FTA 0-0 0-0 2-2 3-4 4-4 0-0 2-2 0-0 2-2 0-0	Reb Off 1 3 2 1 0 0 0 1 1	2-3 2-5 ound Def 4 6 1 3 3 5 3 5 2 0 2 1	ds Tot 5 9 3 4 4 5 3 2 1 3 2	PF 3 2 1 3 1 1 0 0 3 3 3	TP 6 12 4 7 24 4 4 6 14 4	A 1 1 1 3 3 3 1 3 3 0 0	TO 1 5 0 2 1 2 0 3 1 0 1	9.8% 6.4% 0.0% Blk 1 1 0 0 0 0 0 0 0 0 3	Sti 0 2 1 1 3 5 1 2 0 2 2	Min 19 24 19 20 22 19 18 24 21
3rG %: 1-3 33.3% Ff %: 2-2 100.0% Miami 85 • 10-3 ** Player Emse Hof Erykah Davenport 31 Endia Banks 40 Shaneese Bailey 51 Mykea Gray 52 Keyanna Harris 13 Taylor Mason 51 Neydja Petithomme 20 Kelsey Marshall 51 Serena-Lynn Geldof	0-4 0-2 f f g	Total FG-FGA 3-4 6-9 1-4 2-6 8-12 2-6 1-5 2-6 4-8 2-4	3-Ptr FG-FGA 0-0 0-0 0-2 0-2 4-6 0-1 0-2 2-4 4-8	100.0% 60.0% FT-FTA 0-0 0-0 2-2 3-4 4-4 0-0 2-2 0-0 2-2 0-0	Reb Off 1 3 2 1 0 0 0 1 1	2-3 2-5 ound Def 4 6 1 3 3 5 3 5 2 0 2 1	ds Tot 5 9 3 4 4 5 3 2 1	PF 3 2 1 3 1 1 0 0 3 3 3	TP 6 12 4 7 24 4 4 6 14	A 1 1 3 3 1 3 3 3 3	TO 1 5 0 2 1 2 0 3 1	9.8% 6.4% 0.0% Blk 1 1 0 0 0 0 0 0 0 0 3	Sti 0 2 1 1 3 5 1 2 0	Min 19 24 19 20 22 19 18 24 21
section 1.3 3.13.5% Final 1.3	0-4 0-2 f f f g g g	Total FG-FGA 3-4 6-9 1-4 2-6 8-12 2-6 1-5 2-6 4-8 2-4 31-64 37.5% 33.3% Jenna S	3-Ptr FG-FGA 0-0 0-0 0-2 4-6 0-1 0-2 2-4 4-8 0-0 10-25 3rti: 7-11 2-7 4-4	FT-FTA 0-0 0-0 2-2 3-4 4-4 0-0 2-2 0-0 13-14	Reb Off 1 3 2 1 1 0 0 0 1 1 1 1	2-3 2-5 ound Def 4 6 1 3 3 5 3 5 2 0 2 1	ds Tot 5 9 3 4 4 5 5 3 2 1 3 2 41	PF 3 2 1 3 1 1 0 0 3 3 3	TP 6 12 4 7 24 4 4 6 6 14 4 85	A 1 1 1 3 3 3 1 3 3 0 0	TO 1 5 0 2 1 2 0 3 1 1 0 1 1 1 1 6 4 4 4 4 5 4 4 4 5 4 4 4 5 4 4 5 4 4 4 4 5 4 4 4 4 5 4 4 4 4 5 4 4 4 4 5 4 4 4 4 5 4 4 4 4 5 4 4 4 4 5 4 4 4 4 5 4	9.8% 6.4% 0.0% Blk 1 1 0 0 0 0 0 0 0 0 3	Sti 0 2 1 1 3 5 1 2 0 2 17	Min 19 24 19 20 22 19 18 24 21 14
970 at 13 313% Principles 13 131% Principles 2 10-3 131% Principles 2 10-3 131% Principles 2 131% Prin	0-4 0-2 f f f g g g	Total FG-FGA 3-4 6-9 1-4 2-6 8-12 2-6 1-5 2-6 4-8 2-4 31-64 31.5%	3-Ptr FG-FGA 0-0 0-0 0-2 0-2 4-6 0-1 0-2 2-4 4-8 0-0 10-25 3rd: 7-11 4-4 throeder ii-None.	FT-FTA 0-0 0-0 2-2 3-4 4-4 0-0 2-2 0-0 13-14 4:2% 2:56% 100.0%	Reb Off 1 3 2 1 1 0 0 0 1 1 1 1	2-3 2-5 ounr Def 4 6 1 3 3 5 5 3 2 0 2 1 3 3 6 6 1 6 6 6 6 6 6 6 6 6 6 7 8 7 8 7 8 7 8 7 8	ds Tot 5 9 3 4 4 5 5 3 2 1 3 2 41	PF 3 2 1 3 1 1 1 0 0 3 3 3 177 2.9%	TP 6 12 4 7 24 4 4 6 14 4 85 Game	A 1 1 1 3 3 3 1 3 3 0 0 19 10 13 10 10 13 10 10 10 10 10 10 10 10 10 10 10 10 10	TO 1 5 0 2 1 2 0 0 3 1 1 16 64 4 4 9	9.8% 6.4% 0.0% BIK 1 1 0 0 0 0 0 0 0 0 3 5 5 8.4% 0.0% 2.9%	Sti 0 2 1 1 3 5 1 2 0 2 2 17	Min 19 24 19 20 22 19 18 24 21 14
srow 1.3 3.33% Winner 1.5 1.0-3 Winner 1.5 Wedgia Petithomne 1.5 Nevgia Petithomne 1	0-4 0-2 f f f g g g	Total FG-FGA 3-4 6-9 1-4 2-6 8-12 2-6 1-5 2-6 4-8 2-4 31-64 37.5% 33.3% Jenna S	3-Ptr FG-FGA 0-0 0-0 0-2 0-2 4-6 0-1 0-2 2-4 4-8 0-0 10-25 3mi: 7-13 2-7 4-4 chroeder ii-None.	100.0% 60.0% FT-FTA 0-0 0-0 2-2 3-4 4-4 0-0 2-2 0-0 13-14 41.2% 28.6%	Reb Off 1 1 3 2 1 1 0 0 0 0 1 1 1 1 1 1 1 1 4 4 4 4 4 4	2-3 2-5 ounr Def 4 6 1 3 3 5 5 3 2 0 2 1 3 3 6 6 1 6 6 6 6 6 6 6 6 6 6 7 8 7 8 7 8 7 8 7 8	ds Tot 5 9 3 4 4 5 3 2 1 3 2 2 4 1	PF 3 2 1 3 1 1 0 0 3 3 3 177 22.9%	TP 6 12 4 7 7 24 4 4 4 6 6 14 4 8 5 Game	A 1 1 1 3 3 1 3 3 3 0 0 19	TO 1 5 0 2 1 2 0 0 3 1 1 1 1 1 1 1 1 1 1 1 1 1 1 1 1 1	9.8% 6.4% 0.0% Blk 1 1 0 0 0 0 0 0 0 3	Stl 0 2 1 1 3 5 1 2 0 2 17 R	Min 19 24 19 20 22 19 18 24 21 14

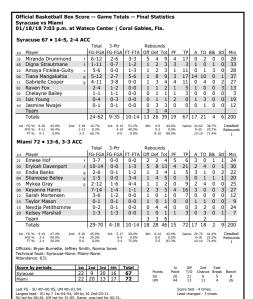
Official Basketball Box 5 #14/15 Duke vs Miami 12/31/17 12:32 p.m. at								cs						
					٠	٠, .								
#14/15 Duke 48 • 11-3	5, 0-	Total	3-Ptr		Dok	noun	de							
## Player			FG-FGA	ET-FTA				PF	TP	Δ	то	RIL	SH	Min
os Leaonna Odom	f	5-10	0-0	2-2	3	4	7	1	12	0	3	1	1	35
35 Frin Mathias	- 6	2-6	0-0	1-2	2	5	7	3	5	2	5	0	0	30
02 Haley Gorecki	9	7-15	2-5	0-2	0	3	3	1	16	3	2	0	1	37
04 Lexie Brown	9	3-12	1-5	3-4	0	3	3	3	10	1	9	1	8	36
23 Rebecca Greenwell	9	2-8	0-5	0-0	0	6	6	3	4	1	0	0	3	32
14 Faith Suggs	- "	0-0	0-0	0-0	1	0	1	0	0	0	1	0	0	4
21 Bego Faz Davalos		0-1	0-0	0-0	0	0	ō	2	0	1	0	0	0	8
25 Jade Williams		0-2	0-0	0-0	1	1	2	3	0	0	1	1	0	8
32 Javda Adams		0-1	0-1	1-2	0	0	0	0	1	0	0	0	0	10
Team					5	1	6				1		Ť	
Totals		19-55	3-16	7-12	12	23	35	16	48	8	22	3	13	200
1st - FG %: 7-15 46.7% 2nd: 3FG %: 0-2 0.0% FT %: 0-2 0.0% Miami 51 • 11-3, 1-0 AG	2-4 5-6	25.0% 50.0% 83.3%	3rd: 5-14 0-5 1-2	35.7% 0.0% 50.0%	4th:	4-14 1-5 1-2	20	3.6% 3.0% 3.0%	Game	3: 3: 7:	16 1	14.5% 18.8% 18.3%		Deadbal ebound 1,1
Midili 51 • 11-3, 1-0 A		Total	3-Ptr		Dok	noun	de							
## Player			FG-FGA	l				PF	TP		то	DII.	cul	Min
## Player 21 Emese Hof	f	2-3	0-0	0-0	2	4	6	4	4	0	1	1	3	23
30 Ervkah Davenport	f	5-9	0-0	3-4	3	11	14	1	13	2	1	2	0	34
ms Endia Banks		2-6	0-0	2-2	1	2	3	1	6	4	7	0	3	26
04 Shaneese Bailey	q	6-11	0-2	1-2	Ô	2	2	1	13	0	3	0	0	31
os Mykea Grav	9	2-11	1-7	2-2	1	0	1	2	7	0	2	0	2	19
00 Keyanna Harris	9	1-3	0-1	1-2	3	3	6	3	3	2	2	0	2	26
12 Sarah Mortensen		0-0	0-0	0-0	0	0	0	0	0	0	0	0	0	3
13 Taylor Mason		0-0	0-0	0-0	0	0	0	2	0	0	1	0	0	8
15 Nevdia Petithomme		2-6	1-5	0-0	0	0	0	ĩ	5	3	3	0	1	17
20 Kelsey Marshall		0-4	0-4	0-0	0	2	2	1	0	0	0	0	Ô	13
Team					0	3	3		_	_	1	_	_	
Totals		20-53	2-19	9-12	10	27	37	16	51	11	21	3	11	200
1st - FG %: 4-16 25.0% 2nd: 3FG %: 0-7 0.0% FT %: 1-2 50.0%	7-16 1-5 0-0	43.8% 20.0% 0.0%	3rd: 6-12 1-5 2-2	50.0% 20.0% 100.0%	4th:	3-9 0-2 6-8	- 0	3.3% 3.0% 5.0%	Game	20- 2- 9-	53 3 19 1 12 7	17.7% 10.5% 15.0%		Deadbal ebound 3
Officials: Edward Sidlasky, Jeffre Fechnical fouls: #14/15 Duke-No Attendance: 878														
Score by periods		2nd 3rd		Total				In	0		2nd		st	
	14	13 11	10	48		Point	s	Paint 28	T/		hano		aak 2	Bench 1
#14/15 Duke		15 15	12	51		IIM		26	1		9	-		8
#14/15 Duke Miami	9	15 15	12	31		UM								

Mia	icial Basketball Box ami vs #2/2 Notre D /04/18 7:00 p.m. at	ame							cs						
Mi	ami 76 • 11-4, 1-1 A	сс													
			Total	3-Ptr			oun								
::	Player			FG-FGA			Def		PF	TP			Blk		Min
21	Emese Hof	f	6-14	0-0	2-4	1	5	6	2	14	2	5	2	3	33
30	Erykah Davenport	f	12-19	0-0	0-0	2	2	4	4	24	0	1	0	1	23
03	Endia Banks	9	4-8	0-2	0-0	1	5	6	3	13	6	6	0	2	31
04	Shaneese Bailey Mykea Gray	9	4-9 2-7	0-0	5-6 2-2	3	1	1	1	7	4	2	0	0	35 20
05	Kevanna Harris	9	1-2	0-1	0-0	0	5	5	1	2	0	2	0	0	19
13	Taylor Mason		0-0	0-1	0-0	1	0	1	0	0	0	1	0	0	6
15	Neydja Petithomme		2-5	2-4	0-0	1	2	3	1	6	0	2	0	0	18
20	Kelsev Marshall		1-4	0-1	0-0	0	3	3	1	2	2	0	0	2	15
-	Team		1	V 1		2	3	5	•	-	-	Ŭ	Ŭ	ì	13
_	Totals		32-68	3-11	9-12	11	31	42	18	76	16	21	2	8	200
	FG %: 10-19 52 6%. 2nd:	6:13	46.7%	3nt 9-19	47.4%	٠	7-17		2%	. '	. 32-		47 1%	- '	Deadhall
190	FG %: 10-19 52.6% 2nd: 3FG %: 0-1 0.0% FT %: 2-3 66.7%	1-3 1-1	33.3% 100.0%	3/0: 9-19 1-4 0-0	25.0% 0.0%	4th:	1-3	33	.2% .3% .0%	Gam	3-1 9-1	1 3	47.1% 27.3% 75.0%		ebounds 2
#2	2/2 Notre Dame 83 •	14-	1, 3-0 A	cc											
			Total	3-Ptr			oun								
::	Player			FG-FGA							Α				Min
23	Jessica Shepard	f					Def		PF	TP			Blk	Stl	
			4-10	0-0	4-5	1	5	6	3	12	1	4	3	0	28
33	Kathryn Westbeld	f	5-10	0-2	4-5 0-0	1	5	6	3	12 10	1	4	3	0	28 31
03	Kathryn Westbeld Marina Mabrey	f g	5-10 7-14	0-2 3-8	4-5 0-0 4-4	1 1 0	5 2 4	6 3 4	3 4 2	12 10 21	1 3 7	4 1 4	3 0 0	0 2 1	28 31 40-
03 05	Kathryn Westbeld Marina Mabrey Jackie Young	f g	5-10 7-14 5-10	0-2 3-8 0-1	4-5 0-0 4-4 1-2	1 1 0 2	5 2 4 5	6 3 4 7	3 4 2 0	12 10 21 11	1 3 7 5	4 1 4 3	3 0 0	0 2 1 3	28 31 40- 38
03 05 24	Kathryn Westbeld Marina Mabrey Jackie Young Arike Ogunbowale	f g	5-10 7-14 5-10 4-17	0-2 3-8 0-1 0-1	4-5 0-0 4-4 1-2 12-13	1 1 0 2 2	5 2 4 5 4	6 3 4 7 6	3 4 2 0 3	12 10 21 11 20	1 3 7 5 4	4 1 4 3 3	3 0 0 0	0 2 1 3 2	28 31 40- 38 37
03 05 24 02	Kathryn Westbeld Marina Mabrey Jackie Young Arike Oqunbowale Kaitlin Cole	f g	5-10 7-14 5-10 4-17 0-0	0-2 3-8 0-1 0-1 0-0	4-5 0-0 4-4 1-2 12-13 0-0	1 1 0 2 2	5 2 4 5 4 0	6 3 4 7 6 0	3 4 2 0 3 0	12 10 21 11 20 0	1 3 7 5 4 0	4 1 4 3 3 0	3 0 0 0 0	0 2 1 3 2	28 31 40- 38 37 0+
03 05 24 02 21	Kathryn Westbeld Marina Mabrey Jackie Young Arike Oqunbowale Kaitlin Cole Kristina Nelson	f g	5-10 7-14 5-10 4-17 0-0 2-4	0-2 3-8 0-1 0-1 0-0 0-0	4-5 0-0 4-4 1-2 12-13 0-0 0-0	1 1 0 2 2 0	5 2 4 5 4 0 2	6 3 4 7 6 0	3 4 2 0 3 0	12 10 21 11 20 0 4	1 3 7 5 4 0 2	4 1 4 3 3 0 1	3 0 0 0 0 0	0 2 1 3 2 0 1	28 31 40- 38 37 0+ 12
03 05 24 02	Kathryn Westbeld Marina Mabrey Jackie Young Arike Oqunbowale Kaitlin Cole Kristina Nelson Danielle Patterson	f g	5-10 7-14 5-10 4-17 0-0	0-2 3-8 0-1 0-1 0-0	4-5 0-0 4-4 1-2 12-13 0-0	1 1 0 2 2 0 1 3	5 2 4 5 4 0 2	6 3 4 7 6 0 3 5	3 4 2 0 3 0	12 10 21 11 20 0	1 3 7 5 4 0	4 1 4 3 3 0	3 0 0 0 0	0 2 1 3 2	28 31 40- 38 37 0+
03 05 24 02 21	Kathryn Westbeld Marina Mabrey Jackie Young Arike Oqunbowale Kaitlin Cole Kristina Nelson	f g	5-10 7-14 5-10 4-17 0-0 2-4	0-2 3-8 0-1 0-1 0-0 0-0	4-5 0-0 4-4 1-2 12-13 0-0 0-0	1 1 0 2 2 0	5 2 4 5 4 0 2	6 3 4 7 6 0	3 4 2 0 3 0	12 10 21 11 20 0 4	1 3 7 5 4 0 2	4 1 4 3 3 0 1	3 0 0 0 0 0	0 2 1 3 2 0 1	28 31 40- 38 37 0+ 12
03 05 24 02 21 32	Kathryn Westbeld Marina Mabrey Jackie Young Arike Ogunbowale Kaitlin Cole Kristina Nelson Danielle Patterson Team Totals	f g	5-10 7-14 5-10 4-17 0-0 2-4 2-4	0-2 3-8 0-1 0-1 0-0 0-0 0-0	4-5 0-0 4-4 1-2 12-13 0-0 0-0 1-2	1 1 0 2 2 0 1 3 2	5 2 4 5 4 0 2 2	6 3 4 7 6 0 3 5 4 38	3 4 2 0 3 0 0	12 10 21 11 20 0 4 5	1 3 7 5 4 0 2	4 1 4 3 3 0 1 0	3 0 0 0 0 0	0 2 1 3 2 0 1 0	28 31 40- 38 37 0+ 12 14
03 05 24 02 21 32 Offi Ted	Kathryn Westbeld Marina Mabrey Jackie Young Arike Oqunbowale Kaitlin Cole Kristina Nelson Danielle Patterson Team Totals 25 MB 28 MB	9-22 1-1 3-5	5-10 7-14 5-10 4-17 0-0 2-4 2-4 29-69 40.9% 60.0% s, Fatou C	0-2 3-8 0-1 0-1 0-0 0-0 0-0 3-12 3rd: 6-17 2-2 issoko-Sb	4-5 0-0 4-4 1-2 12-13 0-0 0-0 1-2 22-26 35.3% 14.3% 100.0%	1 1 0 2 2 0 1 3 2	5 2 4 5 4 0 2 2 2 2 26	6 3 4 7 6 0 3 5 4 38	3 4 2 0 3 0 0 0	12 10 21 11 20 0 4 5	1 3 7 5 4 0 2 0	4 1 4 3 3 0 1 0	3 0 0 0 0 0 0 0 0 0 3	0 2 1 3 2 0 1 0	28 31 40- 38 37 0+ 12 14 200
03 05 24 02 21 32 Officed Atte	Kathryn Westbeld Marina Mabrey Jackie Young Arike Ogunbowale Kaitlin Cole Kristina Nelson Danielle Patterson Team Totals Totals 1-6 % 5-15 33.3% 2nd: 1-7 % 7-8 2-5 % 2nd: 1-7 % 7-8 2-7 % 2nd: 1-1 % 7-8 7-8 7-8 % 2nd: 1-1 % 7-8 7-8 7-8 % 2nd: 1-1 % 7-8 7-8 7-8 % 2nd: 1-1 % 7-8 7-8 % 2nd: 1-1 % 7-8 % 2nd: 1-1 % 7-8 % 7-8	9-22 1-1 3-5 Morri 2/2 No	5-10 7-14 5-10 4-17 0-0 2-4 2-4 29-69 40.9% 50.0% s, Fatou C	0-2 3-8 0-1 0-1 0-0 0-0 3-12 3rd: 6-17 1-7 2-2 issoko-St-None.	4-5 0-0 4-4 1-2 12-13 0-0 0-0 1-2 22-26 35.3% 14.3% 100.0% ephens	1 1 0 2 2 0 1 3 2	5 2 4 5 4 0 2 2 2 2 2 26	6 3 4 7 6 0 3 5 4 38	3 4 2 0 3 0 0 0 0 0	12 10 21 11 20 0 4 5	1 3 7 5 4 0 2 0	4 1 4 3 3 0 1 0 16	3 0 0 0 0 0 0 0 0 0 0 3 42.0%	0 2 1 3 2 0 1 0	28 31 40- 38 37 0+ 12 14 200 Deadball ebounds
03 05 24 02 21 32 0ffi Ted Atte	Kathryn Westbeld Marina Mabrey Jackie Young Arike Ogunbowale Kaitlin Cole Kristina Nelson Danielle Patterson Team Totals 15-15 33.3% 20d. 375 48 25.5% 20d. 375 48 25.5% 20d. 38 25.5% 2	9-22 1-1 3-5 Morri 2/2 No	5-10 7-14 5-10 4-17 0-0 2-4 2-4 29-69 40.9% 60.0% 60.0% 50.0% 100	0-2 3-8 0-1 0-1 0-0 0-0 0-0 3-12 3rd: 6-17 1-7 2-2 issoko-St -None.	4-5 0-0 4-4 1-2 12-13 0-0 0-0 1-2 22-26 35.3% 14.3% 100.0% ephens	1 1 0 2 2 0 1 3 2	5 2 4 5 4 0 2 2 2 2 2 26 9-15 0-10-1	6 3 4 7 6 0 3 5 4 38	3 4 2 0 3 0 0 0 0 0 12	12 10 21 11 20 0 4 5	1 3 7 5 4 0 2 0	4 1 4 3 3 0 1 0 16 69 226 8	3 0 0 0 0 0 0 0 0 0 0 0 0 0 0 0 0 0 0 0	0 2 1 3 2 0 1 0 9	28 31 40- 38 37 0+ 12 14 200 Deadball ebounds
03 05 24 02 21 32 Office Tedd Atte	Kathryn Westbeld Marina Mabrey Jackie Young Arike Ogunbowale Kaitlin Cole Kristina Nelson Danielle Patterson Team Totals 15-15 33.3% 20d. 375 48 25.5% 20d. 375 48 25.5% 20d. 38 25.5% 2	9-22 1-1 3-5 Morri 2/2 No	5-10 7-14 5-10 4-17 0-0 2-4 2-4 29-69 40.9% 50.0% s, Fatou C	0-2 3-8 0-1 0-1 0-0 0-0 0-0 3-12 3rd: 6-17 1-7 2-2 issoko-St -None.	4-5 0-0 4-4 1-2 12-13 0-0 0-0 1-2 22-26 35.3% 14.3% 100.0% ephens	1 1 0 2 2 0 1 3 2	5 2 4 5 4 0 2 2 2 2 2 26	6 3 4 7 6 0 3 5 4 38	3 4 2 0 3 0 0 0 0 0	12 10 21 11 20 0 4 5	1 3 7 5 4 0 2 0	4 1 4 3 3 0 1 0 16	3 0 0 0 0 0 0 0 0 0 0 0 0 0 0 0 0 0 0 0	0 2 1 3 2 0 1 0 9	28 31 40- 38 37 0+ 12 14 200 Deadball ebounds
03 05 24 02 21 32 Offi Ted Atte	Kathryn Westbeld Marrina Mabrey Jackie Young Arike Oqunbowale Kaitlin Cole Kristina Nelson Danielle Patterson Team Totals Totals 235% 245% 246% 246% 246% 246% 246% 246% 246% 246	9-22 1-1 3-5 Morri 22 18	5-10 7-14 5-10 4-17 0-0 2-4 2-4 29-69 40.9% 60.0% 60.0% 50.00 tre Dame 2nd 3re 14 19 22 15	0-2 3-8 0-1 0-1 0-0 0-0 0-0 3-12 3rd: 6-17 1-7 2-2 issoko-St-None.	4-5 0-0 4-4 1-2 12-13 0-0 0-0 1-2 22-26 35.3% 14.3% 100.0% ephens	1 1 0 2 2 0 1 3 2	5 2 4 5 4 0 2 2 2 2 2 2 0-0-10-11	6 3 4 7 6 0 3 5 4 38	3 4 2 0 3 0 0 0 0 0 12 12 10 10 10 10 10 10 10 10 10 10 10 10 10	12 10 21 11 20 0 4 5 83 Game	1 3 7 5 4 0 2 0 22 0 22 3:1 22:	4 1 4 3 3 0 1 0 16 69 12 226 8 10 12 12 12 13 14 14 15 16 16 16 16 16 16 16 16 16 16 16 16 16	3 0 0 0 0 0 0 0 0 0 0 0 0 0 0 0 0 0 0 0	0 2 1 3 2 0 1 0 9 8 8 8 8 8	28 31 40- 38 37 0+ 12 14 200 Deadball ebounds 1

	ficial Basketball Box S ike Forest vs Miami														
01	/07/18 12:02 p.m. at	Wa	tsco Ce	nter	Coral G	able	s, F	la.							
w	ake Forest 61 • 10-6,	2-1	ACC												
			Total	3-Ptr			oun								
00	Player			FG-FGA						TP					Min
02	Amber Campbell	*	8-17	0-2	6-6	7	1	8	2	22	3	2	1	7	38
14		*	3-9	1-2	2-2	3	3	6	2	9	3	5	1	1	32
25	Ariel Stephenson	*	2-8	0-3	0-0	1	1	2	4	4	3	2	0	1	23
41	Elisa Penna	*	5-16	1-8	1-2	1	6	7	1	12	3	1	0	3	38
44	Ona Udoh	*	0-1	0-0	0-0	1	1	2	1	0	0	0	0	0	5
05	Gina Conti		0-2	0-1	0-0	0	1	1	0	0	1	0	0	1	11
11	Ivana Raca		0-0	0-0	0-0	0	1	1	0	0	0	1	0	0	4
15			2-4	0-1	0-0	1	0	1	2	4	0	0	0	0	12
21	Raegyn Branch		2-6	1-2	0-2	2	3	5	0	5	1	0	0	0	24
42	Tyra Whitehead		2-5	0-0	1-2	1	1	2	2	5	0	1	2	1	13
	Team					5	1	6		_				_	
	Totals		24-68	3-19	10-14	22	19	41	14	61	14	12	4	14	200
Mi	ami 50 • 11-5, 1-2 AC	c	Total	3-Ptr		Reb	oun	ds							
	Player			FG-FGA	FT-FTA				PF	TP	А	TO	Blk	Stil	Min
03	Endia Banks	*	4-9	0-2	0-0	1	3	4	3	8	1	5	0	0	27
04	Shaneese Bailey	*	5-6	0-0	0-0	1	3	4	1	10	0	2	0	0	27
05	Mykea Gray	*	1-4	0-1	0-0	1	2	3	0	2	0	4	0	0	15
21	Emese Hof	*	7-9	0-0	0-2	0	5	5	2	14	0	3	4	1	28
		*													22
30	Erykah Davenport		2-5	0-0	2-2	2	3	5	3	6	0	2	0	0	22
	Keyanna Harris	·	2-5	1-1	0-0	2	2	3	3	5	2	4	1	1	25
30		Ť				1 0	2	3	3	5 0				1	25
30	Keyanna Harris Sarah Mortensen Taylor Mason		2-5 0-1 0-0	1-1	0-0 0-0 0-0	2 1 0 0	1 0	1 0	3 2 0	5 0 0	0	4	0 0	0 0	25 3 7
30 00 12	Keyanna Harris Sarah Mortensen Taylor Mason		2-5 0-1	1-1 0-1	0-0 0-0 0-0 0-0	1 0	2 1 0	3 1 0	3 2 0 1	5 0 0	0 1 3	4 0 0	1	0 0 2	25 3 7 18
30 00 12 13 15	Keyanna Harris Sarah Mortensen Taylor Mason		2-5 0-1 0-0	1-1 0-1 0-0	0-0 0-0 0-0	2 1 0 0 0	2 1 0 1 3	3 1 0 1 3	3 2 0 1 2	5 0 0 0 5	2 0 1 3 2	0	0 0	1 0 0 2	25 3 7 18 26
30 00 12 13 15 20	Keyanna Harris Sarah Mortensen Taylor Mason Neydja Petithomme Kelsey Marshall Serena-Lynn Geldof		2-5 0-1 0-0 0-3	1-1 0-1 0-0 0-2	0-0 0-0 0-0 0-0	2 1 0 0 0 0	2 1 0 1 3 0	3 1 0 1 3 0	3 2 0 1	5 0 0	0 1 3	4 0 0	0 0 0	0 0 2	25 3 7 18 26
30 00 12 13 15 20	Keyanna Harris Sarah Mortensen Taylor Mason Neydja Petithomme Kelsey Marshall Serena-Lynn Geldof Team	,	2-5 0-1 0-0 0-3 1-6 0-0	1-1 0-1 0-0 0-2 1-4 0-0	0-0 0-0 0-0 0-0 2-2 0-0	1 0 0 0 0 0	2 1 0 1 3 0 2	3 1 0 1 3 0 4	3 2 0 1 2 0	5 0 0 0 5	2 0 1 3 2 0	4 0 0 1 3 0	1 0 0 0 0	1 0 0 2 1 0	25 3 7 18 26 2
30 00 12 13 15	Keyanna Harris Sarah Mortensen Taylor Mason Neydja Petithomme Kelsey Marshall Serena-Lynn Geldof		2-5 0-1 0-0 0-3 1-6	1-1 0-1 0-0 0-2 1-4 0-0	0-0 0-0 0-0 0-0 2-2	2 1 0 0 0 0	2 1 0 1 3 0	3 1 0 1 3 0	3 2 0 1 2 0	5 0 0 0 5	2 0 1 3 2 0	4 0 0 1 3	1 0 0 0	1 0 0 2	25 3 7 18 26 2
30 00 12 13 15 20 51	Keyanna Harris Sarah Mortensen Taylor Mason Neydja Petithomme Kelsey Marshall Serena-Lynn Geldof Team	5-15 0-4 2-4 Spurio	2-5 0-1 0-0 0-3 1-6 0-0 22-48 33.3% 50.0%	1-1 0-1 0-0 0-2 1-4 0-0 2-11 3rd: 7-11 1-3 2-2	0-0 0-0 0-0 0-0 2-2 0-0 4-6 63.6% 33.3% 100.0%	1 0 0 0 0 0	2 1 0 1 3 0 2	3 1 0 1 3 0 4 33	3 2 0 1 2 0	5 0 0 5 0	2 0 1 3 2 0	4 0 0 1 3 0	1 0 0 0 0	1 0 0 2 1 0	25 3 7 18 26 2 200
30 00 12 13 15 20 51 1st Offi Tec Atte	Keyanna Harris Sarah Mortensen Taylor Mason Neydis Petithomme Kelsey Marshall Serena-Lynn Geldof Team Totals 10-10 0.0% 1	5-15 0-4 2-4 Spurlo ne. Mi	2-5 0-1 0-0 0-3 1-6 0-0 22-48 33.3% 0.0% 50.0% sck, Michaiami-None	1-1 0-1 0-0 0-2 1-4 0-0 2-11 3rd: 7-11 1-3 2-2 el Schmic	0+0 0+0 0+0 0+0 2+2 0+0 4+6 63.6% 33.3% 100.0%	2 1 0 0 0 0 0 2	2 1 0 1 3 0 2 25	3 1 0 1 3 0 4 33	3 2 0 1 2 0 17 0.0% 3.3% 0.0%	5 0 0 5 0 5 0	2 0 1 3 2 0 9 22-2 2-3-4-4	4 0 0 1 3 0	1 0 0 0 0 0 0 5 5 8.2% 6.7%	1 0 0 2 1 0	25 3 7 18 26 2 200 Deadba
30 00 12 13 15 20 51 1st Offi Tec Atte	Keyanna Harris Sarah Mortensen Taylor Mason Neydis Petithomme Kelsey Marshall Serena-Lynn Geldof Team Totals 10-10 0.0% 1	5-15 0-4 2-4 Spurlo ne. Mi	2-5 0-1 0-0 0-3 1-6 0-0 22-48 33.3% 50.0%	1-1 0-1 0-0 0-2 1-4 0-0 2-11 3rd: 7-11 1-3 2-2 el Schmic	0-0 0-0 0-0 0-0 2-2 0-0 4-6 63.6% 33.3% 100.0%	2 1 0 0 0 0 0 2	2 1 0 1 3 0 2 25	3 1 0 1 3 0 4 33 5 3	3 2 0 1 2 0	5 0 0 5 0 5 0 Game	2 0 1 3 2 0	4 0 0 1 3 0 24 48 4 1 1 1 5 6	1 0 0 0 0 0 5	1 0 0 2 1 0 5 R	25 3 7 18 26 2 200 Deadba

Official Basketball Box Scor Miami vs #13/12 Florida St		me Tota	als Fi	nal	Stati	stic	S						
01/11/18 7:00 p.m. at The		Center	- Talla	has	ee.	FL.							
	· ucito	come			,,,,	-							
Miami 67 • 11-6, 1-3 ACC	Total	3-Ptr			nound								
. Discord		3-Ptr IFG-FGA	l		ouna Def T		PF	TP		TO	DII.	stil	Min
30 Erykah Davenport f	1-7	0-0	0-2	1	2	3	2	2	1	4	n O	3u	23
30 Erykah Davenport f 21 Emese Hof c	0-3	0-0	2-2	0	1	1	3	2	0	2	0	0	10
03 Endia Banks g	6-10	1-2	1-1	2	4	6	4	14	1	3	0	1	27
04 Shaneese Bailey o	3-6	0-0	4-4	1	2	3	2	10	0	4	0	1	29
os Mykea Gray g	2-7	1-4	6-7	Ô	ĩ	1	2	11	1	1	0	ô	21
oo Kevanna Harris	2-8	0-2	1-2	2	0	2	3	5	2	3	0	2	23
12 Sarah Mortensen	2-5	1-3	2-2	1	2	3	2	7	1	1	0	2	17
13 Taylor Mason	1-5	0-2	0-2	1	0	1	1	2	1	0	0	0	18
15 Neydja Petithomme	1-1	1-1	0-0	0	0	0	1	3	0	1	0	1	10
20 Kelsey Marshall	3-6	2-4	3-4	0	1	1	2	11	0	1	0	1	14
51 Serena-Lynn Geldof Team	0-2	0-0	0-0	1	2	3	1	0	0	0	1	0	8
Totals	21-60	6-18	19-26				23	67	7	20	1	9	200
											_		
1st - FG %: 4-14 28.6% 2nd: 6-13 3FG %: 1-3 33.3% 1-4	46.2% 25.0%	3rd: 4-15	26.7%	4th:	7-18 3-8	38.5		Game	6-1	60 3 8 3	5.0%		ebounds
	100.0%	3-6	50.0%		7-9	77.3	8%			26 7	3.1%		5,2
#13/12 Florida State 105	15-2.	3-1 AC											
	Total	3-Ptr		Rel	ound	s							
## Player	FG-FGA	FG-FGA	FT-FTA	Off	Def T	ot	PF	TP	Α	то	Blk	Stil	Min
20 Shakavla Thomas f	6-9	0-0	0-0	5	3	8	3	12	1	1	0	0	17
25 Ama Degbeon f	2-2	0-0	0-1	2	1	3	2	4	2	3	0	2	23
so Chatrice White c	6-9	1-3	1-3	2	6	8	3	14	1	0	1	2	24
04 AJ Alix g	3-12	2-8	2-2	0	2	2	1	10	6	3	0	1	27
32 Imani Wright g	6-11	4-6	1-2	0	1	1	4	17	3	2	0	1	24
11 Iho Lopez	0-2	0-0	1-2	2	1	3	1	1	0	2	1	1	14
12 Nicki Ekhomu	5-8	1-2	6-8	2	5	7	3	17	5	1	0	3	31
13 Nausia Woolfolk	9-13	2-4	3-4	1	4	5	2	23	2	4	0	1	27
31 Savannah Wilkinson										-			
	2-4	2-3	1-2	1	2	3	2	7	0	1	0	0	13
Team				1	4	5			Ť				13
	39-70	2-3 12-26		1	4	5		7 105	Ť	1		0 11	13
Team	39-70		15-24	16	4	5	21	105	Ť	17		11	200 Deadball ebounds
Team Totals 1st - FG %: 12-18 66.7% 2nd: 10-19 3FG %: 3-6 50.0% 2-5	39-70 52.6% 40.0% 75.0% her, Marc	12-26 3rd: 10-21 5-10 3-4 Merritt	15-24 50.0% 50.0% 75.0%	1 16 4th:	7-13 2-5	5 15 33 40	21	105	20	17	2 5.7% 6.2%	11	13 200 Deadball
Team Totals 1st FG %: 12-18 66.7% 2nd: 10-19 3FG %: 3-6 50.0% 2-5 FT %: 2-3 66.7% 6-8 Officials: Eric Brewton, Thomas Dana Technical fouls: Miami-Keyanna Harri	39-70 52.6% 40.0% 75.0% her, Marc	12-26 3rd: 10-21 5-10 3-4 Merritt Florida S	15-24 50.0% 50.0% 75.0%	1 16 4th:	7-13 2-5 4-9	5 15 33 40 44	21 : 8% 0% 4%	105 Game	20 139- 12- 15-	17 70 5 26 4 24 6	2 5.7% 6.2% 2.5%	11	200 Deadball ebounds
Team Totals 1st - FG %: 12-18 66.7% 2nd: 10-19 3FG %: 3-6 50.0% 2-5 FT %: 2-3 66.7% 6-8 Officials: Eric Brewton, Thomas Dana Technical Fouls: Maimi-Keyanna Harri Attendance: 3281	39-70 52.6% 40.0% 75.0% her, Marc s. #13/12	12-26 3rd: 10-21 5-10 3-4 Merritt Florida S	15-24 50.0% 50.0% 75.0%	1 16 4th:	7-13 2-5	5 15 33 40 44	21 8% 0% 4%	105 Game	20 : 39- 12- 15-	17 70 5 26 4 24 6	2 5.7% 6.2% 2.5%	11 ER	200 Deadball ebounds

Official Basketball Box Miami vs Clemson	Scor	e Ga	ne Tota	als Fi	nal :	Stat	isti	cs						
01/14/18 2:00 p.m. at	Clen	nson, S	.C. (Lit	tlejohn	Coli	seu	m)							
Miami 72 • 12-6, 2-3	cc													
		Total	3-Ptr		Reb	oun	ds .							
* Player		FG-FGA	FG-FGA	FT-FTA	Off	Def	Tot	PF	TP	Α	то	Blk	StI	Min
1 Emese Hof	f	2-7	0-0	0-0	3	8	11	3	4	2	6	1	1	31
80 Erykah Davenport	c	3-6	0-0	4-6	5	6	11	4	10	2	0	1	4	27
3 Endia Banks	g	3-8	0-1	2-2	1	3	4	3	8	0	2	0	0	20
4 Shaneese Bailey	g	1-3	0-0	3-4	2	0	2	2	5	1	3	0	0	14
5 Mykea Gray	9	5-11	2-4	2-2	0	0	0	4	14	0	4	0	1	23
o Keyanna Harris		2-4	0-1	0-0	0	1	1	4	4	1	1	0	1	23
2 Sarah Mortensen		2-4	0-1	0-0	0	3	3	2	4	0	0	0	1	12
13 Taylor Mason		2-5	0-0	0-0	0	0	0	2	4	0	1	0	0	18
s Neydja Petithomme		0-0	0-0	0-0	0	0	0	0	0	0	0	0	0	5
No Kelsey Marshall		5-7	4-5	5-6	0	3	3	2	19	4	1	0	1	25
51 Serena-Lynn Geldof		0-1	0-0	0-0	0	0	0	0	0	0	0	0	0	2
Team					1	1	2							
Totals		25-56	6-12	16-20	12	25	37	26	72	10	18	2	9	200
1st - FG %: 9-15 60.0% 2nd	: 6-14	42.9%	3rd: 5-13	38.5%	dele	5.14	26	7%	Game	. 26.		14 6%		Deadball
3FG %: 1-1 100.0%	1-4	25.0%	2-4	50.0%		2-3	66	.7%	Commission	6-1	2 5	60.0%		ebounds
FT %: 4-6 66.7%	1-2	50.0%	7-8	87.5%		4-4	100	.0%		16-	20 8	90.0%		4
Clemson 60 • 10-8, 0-	5 AC	С												
		Total	3-Ptr		Reb	oun	ds							
# Player		FG-FGA	FG-FGA	FT-FTA	Off	Def	Tot	PF	TP	Α	TO	Blk	Stl	Min
4 Ivv Atkism	f	2-5	0-0	1-4	0	2	2	1	5	1	1	0	1	19
4 Kobi Thornton	f	7-9	0-0	4-6	3	6	9	1	18	1	5	3	2	35
5 Danielle Edwards	q	4-13	2-6	2-2	1	0	1	4	12	4	2	1	4	34
o Fran. Tagliapietra	g	1-2	0-0	0-0	1	4	5	2	2	1	2	1	0	22
3 Alexis Carter	9	1-4	0-1	0-0	0	1	1	3	2	2	4	0	2	27
1 Destiny Thomas		1-2	1-1	0-0	0	1	1	1	3	0	1	0	1	19
2 Jenise Strover		0-0	0-0	0-0	0	0	0	0	0	0	0	0	0	5
15 Jaia Alexander		6-14	0-0	6-8	1	4	5	4	18	1	4	0	1	31
o Sirah Diarra		0-1	0-0	0-2	0	0	0	1	0	0	1	0	0	2
22 Keniece Purvis		0-0	0-0	0-0	0	0	0	1	0	0	0	0	0	0+
ss Tylar Bennett		0-0	0-0	0-2	2	0	2	2	0	0	0	0	0	6
Team					1	1	2		\rightarrow				_	
Totals		22-50	3-8	13-24	9	19	28	20	60	10	20	5	11	200
	: 8-15	53.3%	3rd: 6-12 1-3	50.0% 33.3% 60.0%	4th:	5-12 0-1 4-8	0	.7%	Game	3-	50 4 8 3 24 5	14.0% 17.5%		Deadball ebounds
3FG %: 0-1 0.0%	2-3					+-0	50	-0.00		23-	4- 3	r.2%		5
3FG %: 0-1 0.0% FT %: 6-10 60.0%	0-1	0.0%	3-5	00.010										
3FG %: 0-1 0.0% FT %: 6-10 60.0% Officials: Joseph Vaszily, Tiara Technical fouls: Miami-None. C	0-1 Cruse,	0.0% Talisa Gn		00.010										
3FG %: 0-1 0.0% FT %: 6-10 60.0% Officials: Joseph Vaszily, Tiara Technical fouls: Miami-None. C	0-1 Cruse,	0.0% Talisa Gn		00.010										
3FG %: 0-1 0.0% FT %: 6-10 60.0% Officials: Joseph Vaszily, Tiara fechnical fouls: Miami-None. C kttendance: 830	0-1 Cruse, Jemson	Talisa Gn 1-None.	een	Total				In	or		2nd	Fa		
3fG %: 0-1 0.0% FT %: 6-10 60.0% Officials: Joseph Vaszily, Tiara fechnical fouls: Miami-None. C kttendance: 830 Score by periods	0-1 Cruse, Jemson	Talisa Gr n-None.	een	Total 72		Point	s	Paint	T/0		hance	e Bro	ak	Bench
3FG %: 0-1 0.0%	0-1 Cruse, Jemson	Talisa Gn 1-None.	een	Total		Point UM	s						ak	Bench 31



		_		_		-							
	icial Basketball Box S		e Gar	ne Tota	ıls Fi	nal S	Stati	istics					
	mi vs Boston College 21/18 1:05 pm at C		Eorum	(Char	n+ Wil	1 M	٠.						
01,	21/10 1.03 pin at C	onice	i oi uiii	(Cires	uc iiii	,	٠,						
Mia	ami 65 • 14-6, 4-3 A	CC											
			Total	3-Ptr		Reb	ound	İs					
	Player		FG-FGA	FG-FGA	FT-FTA	Off	Def 1	Tot PF	TP	Α.	TO BIK	Stl	Min
00	Keyanna Harris	f	3-9	1-2	0-0	3	6	9 0	7	3	3 0	2	26
30	Erykah Davenport	c	4-11	0-0	2-6	5	5	10 3	10	1	2 0		20
03	Endia Banks	g	2-5	1-1	1-2	0	5	5 0	6	2	1 1	0	21
04	Shaneese Bailey	9	4-8	0-1	4-4	1	4	5 3	12	3	1 1		23
05	Mykea Gray	9	2-7	1-3	2-2	0	1	1 0	7	0	2 0		24
12	Sarah Mortensen		4-7	3-5	0-0	1	2	3 0	11	0	0 1		21
13	Taylor Mason		1-2	0-0	0-2	0	0	0 0	2	0	0 0		15
15	Neydja Petithomme		0-3	0-1	0-0	0	0	0 2	0	3	1 0		17
20	Kelsey Marshall		3-7	1-3	0-0	1	0	1 2	7	2	0 0		16
51	Serena-Lynn Geldof		1-2	0-0	1-2	0	2	2 2	3	1	1 1	2	17
_	Team					3	1	40 12			1		
	Totals		24-61	7-16	10-18	14	26 4	40 12	65	15	12 4	10	200
	FG %: 8-19 42.1% 2nd: 3FG %: 3-6 50.0% FT %: 0-0 0.0%		46.7% 100.0% 100.0%	3rd: 5-13 1-3 3-8	38.5% 33.3% 37.5%	4th:	4-14 0-4 3-6	28.6% 0.0% 50.0%	Game	7-16 10-1		6 8	Deadball ebounds 3
Bo	ston College 43 • 6-1	12 1	-E ACC										
-	oton conege 45 - 0 .	, -	Total	3-Ptr		Dob	nund	i.					
	Player			FG-FGA	FT-FTA		Def 1		TP	Δ.	TO BIK	Stl	Min
02	Georgia Pineau	f	6-9	0-0	4-5	1	7	8 2	16	1	2 1	1	29
11	Emma Guy	ŕ	2-8	0-0	0-0	3	5	8 3	4	1	2 3		28
03	Andie Anastos	q	0-2	0-1	0-0	0	3	3 1	0	4	3 0		31
04	Taylor Ortlepp	q	2-10	0-6	0-0	0	2	2 3	4	1	5 0	0	26
23	Milan Bolden-Morris	9	4-12	2-8	1-2	1	3	4 1	11	1	2 0	2	34
05	Rachel Gartner		0-0	0-0	0-0	0	1	1 0	0	0	1 0		3
21	Martina Mosetti		1-4	1-2	0-0	0	1	1 0	3	0	1 0	0	17
31	Sydney Lowery		2-5	1-1	0-0	2	4	6 4	5	0	2 0		28
42	Katie Quandt		0-1	0-0	0-0	0	0	0 0	0	2	0 0	- 0	4
	Team					2	1	3			2		
	Totals		17-51	4-18	5-7	9	27	36 14	43	10	20 4	- 4	200
1st	- FG %: 5-13 38.5% 2nd:		25.0%	3rd: 5-13	38.5%	4th:	4-13	30.8%	Game	: 17-5	1 33.39		Deadball
	3FG %: 0-2 0.0% FT %: 0-0 0.0%	1-6 3-4	16.7% 75.0%	1-3 0-1	33.3%		2-7	28.6%		4-18 5-7	22.29 71.49		ebounds 1.1
000	ials: Denise Brooks, Jules G		Marit Da				-						1,1
	ials: Denise Brooks, Jules G inical fouls: Miami-None. Bo												
	ndance: 1232												
		1st	2nd 3rd	4th	Total				-				
Miar	re by periods	1st 19	2nd 3rd		65		Points	In Pair			2nd F ance B	ast	Bench
	ton College	10	10 11	12	43		UM	22	22		9	2	23
1003	tori college	10	10 11	1 1 2	73		BC	22	8		12	5	8
	FG - UM 4th-03:09, BC 4th-00:								Score ti				
Large	est lead - UM by 28 4th-03:45, ed for 38:53. BC led for 00:00.	BC No	ne.	01-07					Lead ch	anged	- 0 time	s.	
um H	ru iui 36.33. pc led for UU:UU.	uame	was bed t	UI U1:U/.									

01/25/18 11:02 a.m. at #4/4 Louisville 84 e 21 ## Player Ox Myisha Hines-Allen Sxam Fuehring Azmine Jones Jarnine Jones Azmine Jones Azmore Durr Dana Evans Sydney Zambrotta Kylee Shook Jessica Learmle Jessica Learmle Jessica Dunham Team	-1, 3	7-1 AC	3-Ptr FG-FGA 1-1 1-1 0-1 0-0 0-3 2-2 1-2 0-0 0-0		Ret Off 2 2 2 0 0 0 2 0 0	ound	ls .	PF TP 4 26 4 17 3 6 5 10 3 7 5 9 1 5 1 0	A 1 2 7 0 1 1 1 1 0	TO 2 1 4 3 3 1 0 0 1	Blk 1 0 0 0 0 0	Stl 1 0 0 1 2 1 0	Min 32 26 33 23 31 22
es Player 2 Myisha Hines-Allen 3 Sam Fuehring 11 Arica Carter 23 Jazmine Jones 5 Asia Durr 10 Dana Evans 10 Sydney Zambrotta 11 Kylee Shook 24 Jessica Leemmle 35 Bionca Dunham Team	6-13	Total FG-FGA 11-13 6-7 1-4 3-7 1-7 3-5 1-2 0-3 0-0 1-1	3-Ptr FG-FGA 1-1 1-1 0-1 0-0 0-3 2-2 1-2 0-2 0-0	3-4 4-6 4-4 4-6 5-7 1-2 2-2 0-0 0-0	Off 2 2 2 0 0 0 2 0 0	Def T 9: 2 2 2 2 1 2 0 2	ot 11 4 4 2 1 2 2 2 2 0	4 26 4 17 3 6 5 10 3 7 5 9 1 5 1 0	1 2 7 0 1 1 1 1 0	2 1 4 3 3 1 0 0	1 0 0 0 0	1 0 0 1 2	32 26 33 23 31 22
02 Myisha Hines-Allen 03 Sam Fuehring 11 Arica Carter 23 Jazmine Jones 25 Asia Durr 10 Dana Evans 10 Sydney Zambrotta 21 Kylee Shook 24 Jessica Laemmle 33 Bionca Dunham Team	6-13	FG-FGA 11-13 6-7 1-4 3-7 1-7 3-5 1-2 0-3 0-0 1-1	A FG-FGA 1-1 1-1 0-1 0-0 0-3 2-2 1-2 0-2 0-0 0-0	3-4 4-6 4-4 4-6 5-7 1-2 2-2 0-0 0-0	Off 2 2 2 0 0 0 2 0 0	Def T 9: 2 2 2 2 1 2 0 2	ot 11 4 4 2 1 2 2 2 2 0	4 26 4 17 3 6 5 10 3 7 5 9 1 5 1 0	1 2 7 0 1 1 1 1 0	2 1 4 3 3 1 0 0	1 0 0 0 0	1 0 0 1 2	32 26 33 23 31 22
oz Myisha Hines-Allen os Sam Fuehring 11 Arica Carter 23 Jazmine Jones 25 Asia Durr ol Dana Evans o Sydney Zambrotta 21 Kylee Shook 24 Jessica Laemmle 33 Bionca Dunham Team	6-13	11-13 6-7 1-4 3-7 1-7 3-5 1-2 0-3 0-0 1-1	1-1 1-1 0-1 0-0 0-3 2-2 1-2 0-2 0-0 0-0	3-4 4-6 4-4 4-6 5-7 1-2 2-2 0-0 0-0	2 2 2 0 0 0 2 0 0	9 : 2 2 2 1 2 0 2 0	11 4 4 2 1 2 2 2 2	4 26 4 17 3 6 5 10 3 7 5 9 1 5 1 0	1 2 7 0 1 1 1 1 0	2 1 4 3 3 1 0 0	1 0 0 0 0	1 0 0 1 2	32 26 33 23 31 22
o3 Sam Fuehring 11 Arica Carter 23 Jazmine Jones 25 Asia Durr 10 Dana Evans 10 Sydney Zambrotta 21 Kylee Shook 24 Jessica Laemmle 33 Bionca Dunham Team	6-13	6-7 1-4 3-7 1-7 3-5 1-2 0-3 0-0 1-1	1-1 0-1 0-0 0-3 2-2 1-2 0-2 0-0	4-6 4-4 4-6 5-7 1-2 2-2 0-0 0-0	2 2 0 0 0 2 0 0	2 2 2 1 2 0 2	4 4 2 1 2 2 2 2	4 17 3 6 5 10 3 7 5 9 1 5 1 0	2 7 0 1 1 1 0	1 4 3 3 1 0 0	1 0 0 0 0	0 0 1 2	26 33 23 31 22
11 Arica Carter 23 Jazmine Jones 25 Asia Durr 01 Dana Evans 10 Sydney Zambrotta 21 Kylee Shook 24 Jessica Laemmle 33 Bionca Dunham Team	6-13	1-4 3-7 1-7 3-5 1-2 0-3 0-0 1-1	0-1 0-0 0-3 2-2 1-2 0-2 0-0	4-4 4-6 5-7 1-2 2-2 0-0 0-0	2 0 0 0 2 0 0	2 2 1 2 0 2	4 2 1 2 2 2 0	3 6 5 10 3 7 5 9 1 5 1 0	7 0 1 1 1 1 0	4 3 3 1 0 0	0 0 0 0	0 1 2	33 23 31 22
23 Jazmine Jones 25 Asia Durr 01 Dana Evans 05 Sydney Zambrotta 21 Kylee Shook 24 Jessica Laemmle 33 Bionca Dunham Team	6-13	3-7 1-7 3-5 1-2 0-3 0-0 1-1	0-0 0-3 2-2 1-2 0-2 0-0 0-0	4-6 5-7 1-2 2-2 0-0 0-0	0 0 0 2 0 0	2 1 2 0 2 0	2 1 2 2 2 0	5 10 3 7 5 9 1 5 1 0 1 0	0 1 1 1 1 0	3 3 1 0 0	0 0 0	1 2 1	23 31 22
25 Asia Durr 01 Dana Evans 05 Sydney Zambrotta 21 Kylee Shook 24 Jessica Laemmle 33 Bionca Dunham Team	6-13	1-7 3-5 1-2 0-3 0-0 1-1	0-3 2-2 1-2 0-2 0-0 0-0	5-7 1-2 2-2 0-0 0-0	0 0 2 0 0	1 2 0 2	1 2 2 2 0	3 7 5 9 1 5 1 0	1 1 1 1 0	3 1 0 0	0	2	31
01 Dana Evans 10 Sydney Zambrotta 21 Kylee Shook 24 Jessica Laemmle 33 Bionca Dunham Team	6-13	3-5 1-2 0-3 0-0 1-1	2-2 1-2 0-2 0-0 0-0	1-2 2-2 0-0 0-0	0 2 0 0	2 0 2 0	2 2 0	5 9 1 5 1 0 1 0	1 1 1 0	1 0 0	0	1	22
10 Sydney Zambrotta 21 Kylee Shook 24 Jessica Laemmle 33 Bionca Dunham Team	6-13	1-2 0-3 0-0 1-1	1-2 0-2 0-0 0-0	2-2 0-0 0-0	2 0 0	2	2 0	1 5 1 0 1 0	1 0	0 0 1	0		
21 Kylee Shook 24 Jessica Laemmle 33 Bionca Dunham Team	6-13	0-3 0-0 1-1	0-2 0-0 0-0	0-0	0 0	2	0	1 0 1 0	1	0		0	
24 Jessica Laemmle 33 Bionca Dunham Team	6-13	0-0 1-1	0-0	0-0	0	0	0	1 0	0	1	0		8
33 Bionca Dunham Team	6-13	1-1	0-0		1							0	6
Team	6-13			2-4		2	2		1		0	0	3
	6-13	27-49	5-12					3 4		1	1	0	16
	6-13	27-49	5-17		3	3	6			2			
Totals	6-13		1 2,15	25-35	12	25	37 3	0 84	15	18	3	5	200
1st - FG %: 7-15 46.7% 2nd: 3FG %: 0-3 0.0% FT %: 7-10 70.0%	2-3 2-4	46.2% 66.7% 50.0%	3rd: 8-10 2-2 8-10	100.0%	4th:	6-11 1-4 8-11	54.5 25.0 72.7	%		49 5 12 4 35 7	5.1% 1.7% 1.4%		eadball ebounds 6,1
Miami 74 • 14-7, 4-4 AC	CC												
		Total	3-Ptr			ound							
## Player		FG-FGA	FG-FGA	FT-FTA	Off	Def T	ot I	PF TP	Α	TO	Blk	Stl	Min
oo Keyanna Harris	*	1-3	1-2	0-0	0	1	1	5 3	1	0	0	0	11
03 Endia Banks	*	4-6	0-1	1-2	0	2	2	3 9	0	3	0	0	25
04 Shaneese Bailey	*	1-6	0-1	6-9	1	0	1	3 8	1	0	0	0	21
os Mykea Gray	*	4-16	1-6	4-5	0	0	0	4 13	4	3	0	0	34
30 Erykah Davenport	*	4-7	0-0	2-5	6	3	9	4 10	0	2	0	6	30
12 Sarah Mortensen		0-2	0-1	0-0	0	3	3	2 0	0	1	0	0	18
13 Taylor Mason		0-1	0-0	0-0	0	0	0	1 0	0	0	0	0	11
15 Neydja Petithomme		0-1	0-1	0-0	0	0	0	0 0	2	1	0	1	11
20 Kelsey Marshall		3-9	3-7	2-2	0	2	2	3 11	0	1	0	0	18
21 Emese Hof		7-9	0-0	6-6	0	2	2	1 20	1	0	0	2	21
Team					4	1	5			1			
Totals		24-60	5-19	21-29	11	14 2	25 2	6 74	9	12	0	9	200
1st - FG %: 6-15 40.0% 2nd: 3FG %: 1-5 20.0% FT %: 3-6 50.0%	6-15 2-8 0-0	40.0% 25.0% 0.0%	3rd: 5-10 1-2 10-14	50.0%	4th:	7-20 1-4 8-9	35.0 25.0 88.9	%	e: 24- 5- 21-	19 2	0.0% 6.3% 2.4%		leadball ebounds 7
Officials: Luis Gonzalez, Angela L Technical fouls: #4/4 Louisville-N Attendance: 2706	Lewis, None.	, Frank S Miami-N	teratore lone.										
	1st	2nd 3r		Total				In O		2nd	Fas		
	21	16 26		84		Points		aint T/		hance	Bre	ak I	Bench 10
Miami	16	14 2	1 23	74		UM		34 1		13	3		31
Last FG - UL 4th-02:36, UM 4th-00:1 Largest lead - UL by 16 4th-08:47, U UL led for 39:03. UM led for 00:32.	JM by							Score t Lead ch					

	icial Basketball Box ami vs Virginia Tech				DI11										
	/28/18 2:00 p.m. at		en co	iiseum,	віаскы	ourg,	va								
Mi	ami 82 • 15-7, 5-4 <i>l</i>	ACC													
			Total				oun								
**	Player			A FG-FGA				Tot	PF	TP		TO		Stl	
03	Endia Banks		1-8	0-2	2-2	1	4	5	1	4	2	3	0	0	22
04	Shaneese Bailey		1-3	0-0	4-6	2	1	3	1	6	3	2	0	1	23
05	Mykea Gray		2-10		0-0	0	0	0	1	5	3	2	0	1	29
21	Emese Hof	*	2-3	0-0	3-4	0	4	4	4	7	0	0	2	0	16
30	Erykah Davenport		6-8	0-0	10-12	3	2	5	4	22	0	3	2	1	29
00	Keyanna Harris		4-5	1-1	4-5	2	8	10	2	13	1	3	0	0	25
12	Sarah Mortensen		3-5	2-3	0-0	1	1	2	1	8	0	1	0	1	18
13	Taylor Mason		1-3	1-1	0-0	2	0	2	0	3	0	0	0	0	7
20	Kelsey Marshall		5-10		2-2	1	2	3	3	14	1	1	0	2	28
51	Serena-Lynn Geldof		0-1	0-0	0-2	0	0	0	0	0	0	0	0	0	3
	Team					2	0	2						_	
	Totals		25-56	7-16	25-33	14	22	36	17	82	10	15	4	6	200
	- FG %: 7-17 41.2% 2nd	1: 7:13	53.8%	3rd: 8.11	50.0%	est.	3.10		0.0%		e: 25:		14 6%		Teadha
150	3FG %: 2-2 100.0% FT %: 4-7 57.1%	4-6 9-13	66.7%	3ru: 8-11 1-4 2-2	25.0%	win:	0.4		0.0%	Gam	7-1		3.8%		eboun
	F1 76: 4-7 37.176											22 2	15.00		
···					100.0%		10-1	1 9	0.9%		25-	33 7	5.8%		5
Vii	ginia Tech 78 • 14-	8, 3-	ACC Total	3-Ptr	100.0%	Reb	oun		3.9%		25-	33 7	5.8%		5
Vii	rginia Tech 78 • 14-	8, 3-	Total	3-Ptr A FG-FGA			oun	ds .		TP	25-	33 7 TO	5.8%	Sti	
	-	8, 3-	Total	A FG-FGA			oun	ds .		TP 14	25-	33 7	5.8%		
	Player		Total FG-FG	A FG-FGA	FT-FTA	Off	oun Def	ds Tot	PF		25- A	33 7 TO	5.8% Blk	Sti	Min 36
## 01	Player Taylor Emery	•	FG-FG 6-12	A FG-FGA	FT-FTA	Off 2	oun Def	ds Tot	PF 1	14	A 1	33 7 TO 3	5.8% Blk 1	Stl 0	Min 36 23
## 01 10	Player Taylor Emery Kendyl Brooks		Total FG-FG 6-12 1-5	1-4 1-5 4-6	FT-FTA 1-2 0-0	Off 2 0	oun Def 6	ds Tot 8	PF 1 3	14 3 17	A 1 0	TO 3 0	Blk 1 0	Stl 0	Min 36 23 34
01 10 11	Player Taylor Emery Kendyl Brooks Regan Magarity		Total FG-FG 6-12 1-5 5-9	1-4 1-5 4-6	FT-FTA 1-2 0-0 3-4	Off 2 0 5	oun Def 6 0	ds Tot 8 0	PF 1 3 3	14	A 1 0 1	TO 3 0 5	Blk 1 0 1	Stl 0 0	Min 36 23 34 35
## 01 10 11 23	Player Taylor Emery Kendyl Brooks Regan Magarity Rachel Camp Alexis Jean		Total FG-FG 6-12 1-5 5-9 9-15	1-4 1-5 4-6	FT-FTA 1-2 0-0 3-4 6-7	Off 2 0 5	oun Def 6 0 4	ds Tot 8 0 9 5	PF 1 3 3 2	14 3 17 25 0	A 1 0 1 2	TO 3 0 5 1	Blk 1 0 1 0	Stl 0 0 1 0	Min 36 23 34 35 21
## 01 10 11 23 25	Player Taylor Emery Kendyl Brooks Regan Magarity Rachel Camp		Total FG-FG 6-12 1-5 5-9 9-15 0-5	1-4 1-5 4-6 1-4 0-1	FT-FTA 1-2 0-0 3-4 6-7 0-0	Off 2 0 5 2 0	oun Def 6 0 4 3	ds Tot 8 0 9	PF 1 3 3 2 4	14 3 17 25	A 1 0 1 2 2	TO 3 0 5 1 2	Blk 1 0 1 0	Stl 0 0 1 0	Min 36 23 34 35 21 15
## 01 10 11 23 25 02	Player Taylor Emery Kendyl Brooks Regan Magarity Rachel Camp Alexis Jean Aisha Sheppard		Total FG-FG 6-12 1-5 5-9 9-15 0-5 2-7	1-4 1-5 4-6 1-4 0-1 1-5	FT-FTA 1-2 0-0 3-4 6-7 0-0 1-1	Off 2 0 5 2 0	oun Def 6 0 4 3 2	ds Tot 8 0 9 5 2	PF 1 3 3 2 4 4 2	14 3 17 25 0 6	A 1 0 1 2 2 1	TO 3 0 5 1 2 1	Blk 1 0 1 0 0	Stl 0 0 1 0 1	Min 36 23 34 35 21 15 29
## 01 10 11 23 25 02 12	Player Taylor Emery Kendyl Brooks Regan Magarity Rachel Camp Alexis Jean Aisha Sheppard Chanette Hicks Kaela Kinder		Total FG-FG 6-12 1-5 5-9 9-15 0-5 2-7 4-7	1-4 1-5 4-6 1-4 0-1 1-5 0-0	FT-FTA 1-2 0-0 3-4 6-7 0-0 1-1 5-8	Off 2 0 5 2 0 0	oun 6 0 4 3 2 1	ds Tot 8 0 9 5 2 1 3	PF 1 3 3 2 4 2 5	14 3 17 25 0 6 13	A 1 0 1 2 2 1 4	TO 3 0 5 1 2 1 2	Blk 1 0 1 0 0 1	Stl 0 0 1 0 1 0	Min 36 23 34 35 21 15 29
01 10 11 23 25 02 12	Player Taylor Emery Kendyl Brooks Regan Magarity Rachel Camp Alexis Jean Aisha Sheppard Chanette Hicks		Total FG-FG 6-12 1-5 5-9 9-15 0-5 2-7 4-7 0-0	A FG-FGA 1-4 1-5 4-6 1-4 0-1 1-5 0-0 0-0	FT-FTA 1-2 0-0 3-4 6-7 0-0 1-1 5-8 0-0	Off 2 0 5 2 0 0 2	oun Def 6 0 4 3 2 1 1	ds Tot 8 0 9 5 2 1 3	PF 1 3 3 2 4 2 5 2	14 3 17 25 0 6 13	A 1 0 1 2 2 1 4 0 0	TO 3 0 5 1 2 1 2 2 2	Blk 1 0 1 0 0 1 1 0 0	Stl 0 0 1 0 1 0 1 0 0 1	Min 36 23 34 35 21 15 29
01 10 11 23 25 02 12	Player Taylor Emery Kendyl Brooks Regan Magarity Rachel Camp Alexis Jean Aisha Sheppard Chanette Hicks Kaela Kinder Michelle Berry		Total FG-FG 6-12 1-5 5-9 9-15 0-5 2-7 4-7 0-0	A FG-FGA 1-4 1-5 4-6 1-4 0-1 1-5 0-0 0-0	FT-FTA 1-2 0-0 3-4 6-7 0-0 1-1 5-8 0-0	Off 2 0 5 2 0 0 2 0 1	oun Def 6 0 4 3 2 1 1 1	ds Tot 8 0 9 5 2 1 3	PF 1 3 3 2 4 2 5 2	14 3 17 25 0 6 13	A 1 0 1 2 2 1 4 0 0	TO 3 0 5 1 2 1 2 2 2	Blk 1 0 1 0 0 1 1 0 0	Stl 0 0 1 0 1 0 1 0 0 1	Min 36 23 34 35 21 15 29 4
## 01 10 11 23 25 02 12 14 20	Player Taylor Emery Kendyl Brooks Regan Magarity Rachel Camp Alexis Jean Aisha Sheppard Chanette Hicks Kaela Kinder Michelle Berry Team Totals		Total FG-FG 6-12 1-5 5-9 9-15 0-5 2-7 4-7 0-0 0-2	A FG-FGA 1-4 1-5 4-6 1-4 0-1 1-5 0-0 0-0 0-1	1-2 0-0 3-4 6-7 0-0 1-1 5-8 0-0 0-0	Off 2 0 5 2 0 0 2 0 1 1	oun 0ef 6 0 4 3 2 1 1 1 1 1 1	ds Tot 8 0 9 5 2 1 3 1 2 1	PF 1 3 3 2 4 2 5 2 2	14 3 17 25 0 6 13 0	A 1 0 1 2 2 1 4 0 0	TO 3 0 5 1 2 1 2 0	Blk 1 0 1 1 0 0 1 1 1 0 1 1 5	Sti 0 0 1 0 1 0 0 0 0 3	Min 36 23 34 35 21 15 29 4 3
## 01 10 11 23 25 02 12 14 20	Player Taylor Emery Kendyl Brooks Regan Magarity Rachel Camp Alexis Jean Alexis Jean Alisha Sheppard Chanette Hicks Kaela Kinder Michelle Berry Team Totals 160 % 617 363.5% 2nd 376 % 52.10 375.5% 2nd	: 5-12 1: 5-12	Total FG-FG 6-12 1-5 5-9 9-15 0-5 2-7 4-7 0-0 0-2 27-62	A FG-FGA 1-4 1-5 4-6 1-4 0-1 1-5 0-0 0-0 0-1 2 8-26 3rd: 9-11 3-6	FT-FTA 1-2 0-0 3-4 6-7 0-0 1-1 5-8 0-0 0-0	Off 2 0 5 2 0 0 2 0 1 1	oun Def 6 0 4 3 2 1 1 1 1 0 7-15 2-4	ds Tot 8 0 9 5 2 1 3 1 2 1 32	PF 1 3 3 2 4 2 5 5 2 2 2 24 5.7%	14 3 17 25 0 6 13 0	A 1 0 1 2 2 1 4 0 0 0 111 8: 27-8:	TO 3 0 5 1 2 1 2 2 0 16 62 48 66 3	Blk 1 0 1 1 0 0 1 1 5 5 13.5%	Sti 0 0 1 1 0 1 0 0 0 3	Min 36 23 34 35 21 15 29 4 3
## 01 10 11 23 25 02 12 14 20	Player Taylor Emery Kendyl Brooks Regan Magarity Rachel Camp Alexis Jean Alsha Sheppard Chanette Hicks Kaela Kinder Michelle Berry Team Totals	* * * * *	Total FG-FG 6-12 1-5 5-9 9-15 0-5 2-7 4-7 0-0 0-2 27-62	A FG-FGA 1-4 1-5 4-6 1-4 0-1 1-5 0-0 0-0 0-1 2 8-26	FT-FTA 1-2 0-0 3-4 6-7 0-0 1-1 5-8 0-0 0-0	Off 2 0 5 2 0 0 2 0 1 1	oun Def 6 0 4 3 2 1 1 1 0 19	ds Tot 8 0 9 5 2 1 3 1 2 1 32	PF 1 3 3 2 4 2 5 5 2 2 2 24 5.7%	14 3 17 25 0 6 13 0	A 1 0 1 2 2 1 4 4 0 0 0 11 11 is: 27-	TO 3 0 5 1 2 1 2 2 0 16 62 48 66 3	Blk 1 0 1 1 0 0 1 1 1 0 1 5 335%	Sti 0 0 1 1 0 1 0 0 0 3	Min 36 23 34 35 21 15 29 4
98 01 10 11 23 25 02 12 14 20	Player Taylor Emery Kendyl Brooks Regan Magarity Rachel Camp Alexis Jean Alexis Jean Alexis Jean Alisha Sheppard Chanette Hicks Kaela Kinder Michelle Berry Team Totals	: 5-12 1-6 5-7	Total FG-FG 6-12 1-5 5-9 9-15 0-5 2-7 4-7 0-0 0-2 27-6; 41.7% 71.4% h, Dawr	A FG-FGA 1-4 1-5 4-6 1-4 0-1 1-5 0-0 0-1 2 8-26 3rd: 9-11 3-6 8 Marsh	FT-FTA 1-2 0-0 3-4 6-7 0-0 1-1 5-8 0-0 0-0	Off 2 0 5 2 0 0 2 0 1 1	oun Def 6 0 4 3 2 1 1 1 1 0 7-15 2-4	ds Tot 8 0 9 5 2 1 3 1 2 1 32	PF 1 3 3 2 4 2 5 5 2 2 2 24 5.7%	14 3 17 25 0 6 13 0	A 1 0 1 2 2 1 4 0 0 0 111 8: 27-8:	TO 3 0 5 1 2 1 2 2 0 16 62 48 66 3	Blk 1 0 1 1 0 0 1 1 5 5 13.5%	Sti 0 0 1 1 0 1 0 0 0 3	Min 366 233 344 355 211 155 299 44 3
## 01 10 11 23 25 02 12 14 20 Office Tech	Player Taylor Emery Kendyl Brooks Regan Magarity Rachel Camp Alexis Jean Alexis Jean Alisha Sheppard Chanette Hicks Kaela Kinder Michelle Berry Team Totals Fig. 81: 61:7 35.3% 370: 81: 21:00 20:0% Tif. 81: 61:7 35.3% 20:0%	: 5-12 1-6 5-7	Total FG-FG 6-12 1-5 5-9 9-15 0-5 2-7 4-7 0-0 0-2 27-6; 41.7% 71.4% h, Dawr	A FG-FGA 1-4 1-5 4-6 1-4 0-1 1-5 0-0 0-1 2 8-26 3rd: 9-11 3-6 8 Marsh	FT-FTA 1-2 0-0 3-4 6-7 0-0 1-1 5-8 0-0 0-0	Off 2 0 5 2 0 0 2 0 1 1	oun Def 6 0 4 3 2 1 1 1 1 0 7-15 2-4	ds Tot 8 0 9 5 2 1 3 1 2 1 32	PF 1 3 3 2 4 2 5 5 2 2 2 24 5.7%	14 3 17 25 0 6 13 0	A 1 0 1 2 2 1 4 0 0 0 111 8: 27-8:	TO 3 0 5 1 2 1 2 2 0 16 62 48 66 3	Blk 1 0 1 1 0 0 1 1 5 5 13.5%	Sti 0 0 1 1 0 1 0 0 0 3	Min 366 233 344 355 211 155 299 44 3
01 10 11 23 25 02 12 14 20 1st Offic Tech	Player Taylor Emery Kandyl Brooks Regan Magarity Redel Carm Alexa Seachel Carm Alexa Seac	: 5-12 1: 5-12 5-7 en Lync	Total FG-FG 6-12 1-5 5-9 9-15 0-5 2-7 4-7 0-0 0-2 27-62 41.7% 71.4% h, Dawr Tech-No	A FG-FGA 1-4 1-5 1-6 1-4 0-1 1-5 0-0 0-1 2 8-26 3rd: 9-11 3-6 6-8 a Marsh	FT-FTA 1-2 0-0 3-4 6-7 0-0 1-1 5-8 0-0 0-0 16-22 50.0% 75.0%	Off 2 0 5 2 0 0 2 0 1 1	oun Def 6 0 4 3 2 1 1 1 1 0 7-15 2-4	ds Tot 8 0 9 5 2 1 3 1 2 1 32	PF 1 3 3 2 4 2 5 2 2 2 2 2 2 2 4 1.0%	14 3 17 25 0 6 13 0 0	25- A 1 0 1 2 2 1 4 0 0 0 11 11 8: 27-8-216-	TO 3 0 5 1 2 1 2 2 0 16 62 48 62 7	Blk 1 0 1 0 1 1 0 1 1 0 1 1 0 1 1 0 1 1 0 1 1 0 1 1 0 1 1 0 1 1 0 1 1 1 1 1 1 1 1 1 1 1 1 1	Sti 0 0 1 1 0 1 1 0 0 0 3	Min 366 233 344 355 211 155 299 44 3
## 01 10 11 23 25 02 12 14 20 Office Tech Atte	Player Taylor Emery Kendyl Brooks Regan Magarity Rachel Camp Alexis Sean Alsha Sheppard Chanette Hicks Kaela Kinder Michelle Berry Team Totals Totals Totals Totals Totals Alexis Totals Alexis	1: 5-12 5-7 en Lync	Total FG-FG 6-12 1-5 5-9 9-15 0-5 2-7 4-7 0-0 0-2 27-62 41.7% 16.7% 71.4% h, Dawr Tech-No	A FG-FGA 1-4 1-5 4-6 1-4 0-1 1-5 0-0 0-1 2 8-26 3rd: 9-11 3rd: 9-16 6-8 n Marsh one.	FT-FTA 1-2 0-0 3-4 6-7 0-0 1-1 5-8 0-0 0-0 16-22 50.0% 75.0%	Off 2 0 5 2 0 0 2 0 1 1	oun Def 6 0 4 3 2 1 1 1 1 1 1 1 1 1 1 1 1 1	ds Tot 8 0 9 5 2 1 3 1 2 1 3 2 7	PF 1 3 3 2 4 2 5 2 2 2 2 2 2 1 1 1 1 1 1 1 1 1 1 1 1	14 3 17 25 0 6 13 0 0 78 Gam	25- A 1 0 1 1 2 2 1 4 0 0 1 1 1 1 1 1 1 1 1 1 1 1 1	TO 3 0 5 1 2 2 0 16 62 4 3 522 7	Blk 1 0 0 1 1 1 0 0 1 1 1 5 5 13.5% 62.7%	Stil 0 0 1 1 0 0 1 1 0 0 0 3	Min 36 23 34 35 21 15 29 4 3 200 Deadby leboun 6,1
9 8 9 01 10 11 23 25 02 12 14 20 Office Tech Atte	Player Taylor Emery Kendyl Brooks Regan Magarity Rachel Camp Alexis Dean Alexis Dean Alexis Dean Alexis Dean Alexis Sheppard Chanette Hicks Kaela Kinder Hichelle Berry Team Totals Totals Totals The Section Control of the Section Control This to 0.0% Th	i: 5-12 1-6 5-7 en Lync	Total FG-FG 6-12 1-5 5-9 9-15 0-5 2-7 4-7 0-0 0-2 27-6; 41.7% 16.7% 71.4% h, Dawr Tech-No	A FG-FGA 1-4 1-5 4-6 1-4 0-1 1-5 0-0 0-0 0-1 2 8-26 3rd: 9-11 3-6 6-8 n Marsh	1-2 0-0 3-4 6-7 0-0 1-1 5-8 0-0 0-0 16-22 50.0% 50.0% 75.0%	Off 2 0 5 2 0 0 2 0 1 1	oun Def 6 0 4 3 2 1 1 1 1 0 19 7-15 2-4 5-7	ds Tot 8 0 9 5 2 1 3 1 2 1 3 2 7	PF 1 3 3 2 4 2 5 5 2 2 2 24 1.4%	14 3 17 25 0 6 13 0 0	A 1 0 1 2 2 1 4 0 0 0 1 1 1 2 1 8:2 16-6	TO 3 0 5 1 2 2 1 2 2 0 16 62 4 866 3 7 7 7 2 2 7 7 2 2 7 7 2 2 7 7 2 2 7 7 2 2 7 7 2 2 7 7 2 2 7 7 2 7 2 7 7 2 7 7 2 7 7 2 7 7 7 2 7 7 7 7 2 7	Blk 1 0 0 1 1 0 0 1 1 1 0 0 1 1 1 5 5 (3.5% 6) 0.8% 6	Sti 0 0 1 1 0 1 1 0 0 0 3 I Result	Min 36 23 34 35 21 15 29 4 3 200 6,1
9 8 9 01 10 11 23 25 02 12 14 20 Office Tech Atte	Player Taylor Emery Kendyl Brooks Regan Magarity Rachel Camp Alexis Sean Alsha Sheppard Chanette Hicks Kaela Kinder Michelle Berry Team Totals Totals Totals Totals Totals Alexis Totals Alexis	1: 5-12 5-7 en Lync	Total FG-FG 6-12 1-5 5-9 9-15 0-5 2-7 4-7 0-0 0-2 27-6; 41.7% 16.7% 71.4% h, Dawr Tech-No	A FG-FGA 1-4 1-5 4-6 1-4 0-1 1-5 0-0 0-1 2 8-26 3rd: 9-11 3rd: 9-16 6-8 n Marsh one.	FT-FTA 1-2 0-0 3-4 6-7 0-0 1-1 5-8 0-0 0-0 16-22 50.0% 75.0%	Off 2 0 5 2 0 0 2 0 1 1	oun Def 6 0 4 3 2 1 1 1 1 1 1 1 1 1 1 1 1 1	ds Tot 8 0 9 5 2 1 3 1 2 1 3 2 7	PF 1 3 3 2 4 2 5 2 2 2 2 2 2 1 1 1 1 1 1 1 1 1 1 1 1	14 3 17 25 0 6 13 0 0 78 Gam	A 1 0 1 2 2 1 4 0 0 0 1 1 1 2 1 8:2 16-6	TO 3 0 5 1 2 2 0 16 62 4 3 522 7	Blk 1 0 0 1 1 1 0 0 1 1 1 5 5 13.5% 62.7%	Sti 0 0 1 1 0 1 1 0 0 0 3 I Result	Min 36 23 34 35 21 15 29 4 3 200 Deadby leboun 6,1

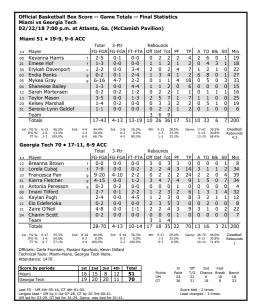
	mi vs North Carolina '04/18 2:00 p.m. at Ca	arn	nichael	Arena,	Chape	l Hill									
Mia	ami 92 • 16-7, 6-4 ACC	С													
			Total	3-Ptr			oun								
**	Player			FG-FGA						TP		TO		Stl	Min
21	Emese Hof	f	3-6	0-0	1-2	0	5	5	3	7	3	1	1	0	18
30	Erykah Davenport	f	9-16	0-0	2-2	3	8	11	4	20	0	0	1	2	26
03	Endia Banks	q	4-7	1-1	0-0	3	5	8	2	9	6	2	0	0	32
04	Shaneese Bailey	9	4-6	0-0	3-4	2	2	4	1	11	1	0	0	1	23
05 00	Mykea Gray	q	4-12 2-5	2-5 0-1	4-4 0-0	0	1	1 2	3	14	3	1	0	1	23
12	Keyanna Harris Sarah Mortensen		5-9	3-3	0-0	1	3	4	1	13	2	0	0	1	20
13	Taylor Mason		2-5	0-0	0-0	0	1	1	1	4	1	1	0	o o	11
20	Kelsev Marshall		4-8	2-4	0-0	0	4	4	0	10	2	2	0	1	25
51	Serena-Lynn Geldof		0-1	0-0	0-0	1	0	1	0	10	0	0	0	0	6
,,	Team		0 1			5	2	4						_	
	Totals		37-75	8-14	10-12			45	18	92	21	8	2	7	200
160	- FG %: 10-20 50.0% 2nd: 9		37.5%	3rd: 12-11		4th:	6-13		5.2%	Game	: 37-		9.3%		
	3FG %: 1-3 33.3% 3	3-5 1-2	60.0% 50.0%	3rd: 12-11 3-4 1-2	75.0% 50.0%	4th:	6-13 1-2 6-6	50	5.2% 0.0% 0.0%	Game	8-1		7.1%		
	3FG %: 1-3 33.3% 3 FT %: 2-2 100.0% 1	3-5 1-2	60.0% 50.0% -6 ACC Total	3-4 1-2 3-Ptr	75.0% 50.0%	Reb	1-2 6-6	ioi ds	0.0%		8-1	4 5	7.1%		eboun 2,2
No	390 %: 1-3 33.3% 3 1 1 1 1 1 1 1 1 1 1 1 1 1 1 1 1 1 1	3-5 1-2), 4	60.0% 50.0% -6 ACC Total FG-FGA	3-4 1-2 3-Ptr FG-FGA	75.0% 50.0% FT-FTA	Reb Off I	ouni Oef	ds Tot	0.0% 0.0%	ТР	8-1 10-	4 5 12 8	7.1% 3.3% Blk	Sti	eboun 2,2 Min
No	360 %: 1-3 33.3% FT %: 2-2 100.0% 3 rth Carolina 72 • 14-9 Player Jaelynn Murray	3-5 1-2), 4	60.0% 50.0% -6 ACC Total FG-FGA 1-6	3-4 1-2 3-Ptr FG-FGA 0-2	75.0% 50.0% FT-FTA 0-0	Reb Off I	ouni Oef	ds Tot	PF 2	TP 2	8-1 10-	TO 0	7.1% 3.3% Blk 4	Sti 0	Min 2,2
No ## 30 44	360 %: 1-3 33.3% FT %: 2-2 100.0% 1 rth Carolina 72 • 14-9 Player Jaelynn Murray Janelle Bailey	1-2), 4	60.0% 50.0% -6 ACC Total FG-FGA 1-6 5-10	3-4 1-2 3-Ptr FG-FGA 0-2 0-0	75.0% 50.0% FT-FTA 0-0 4-5	Reb Off I	0uni 0ef 7	ds Tot 8	PF 2 4	TP 2 14	8-1 10-	TO 0 3	7.1% 3.3% Blk 4 3	Sti 0	Min 2,2 25 32
No 30 44 01	3°G %: 1-3 33.3% Ff %: 2-2 10.0% rth Carolina 72 ● 14-9 Player Jaelynn Murray Janelle Bailey Taylor Koenen	f c g	60.0% 50.0% -6 ACC Total FG-FGA 1-6 5-10 4-13	3-4 1-2 3-Ptr FG-FGA 0-2 0-0 0-5	75.0% 50.0% FT-FTA 0-0 4-5 0-2	Reb Off I 1 1	0uni 0ef 7 5	ds Tot 8 6	PF 2 4 1	TP 2 14 8	A 1 1 5	TO 0 3 1	7.1% 3.3% Blk 4 3	Sti 0 1	Min 2,2 25 32 32
No 30 44 01	360 %: 1-3 33.5% 3 FT %: 2-2 100.5% 3 rth Carolina 72 ◆ 14-9 Player Jaelynn Murray Janelle Bailey Taylor Koenen Jamie Cherry	f c g	60.0% 50.0% -6 ACC Total FG-FGA 1-6 5-10 4-13 2-11	3-4 1-2 3-Ptr FG-FGA 0-2 0-0 0-5 2-7	75.0% 50.0% FT-FTA 0-0 4-5 0-2 6-6	Reb Off I 1 1 1	0uni 0ef 7 5 0	ds Tot 8 6 6	PF 2 4 1 1 1	TP 2 14 8 12	A 1 1 5 5	TO 0 3 1 4	7.1% 3.3% Blk 4 3 3	Stl 0 1 1 0	Min 2,2 Min 25 32 32 36
No 30 44 01 10 22	380 %: 1-3 33.3% 57 ft : 2-2 100.6% 3 57 ft : 2-2	f c g	60.0% 50.0% -6 ACC Total FG-FGA 1-6 5-10 4-13 2-11 11-16	3-4 1-2 3-Ptr FG-FGA 0-2 0-0 0-5 2-7 5-5	75.0% 50.0% FT-FTA 0-0 4-5 0-2 6-6 4-5	Reb Off I 1 1 1 1	0uni 0ef 7 5 0 2	ds Tot 8 6 6 1 3	PF 2 4 1 1 3	TP 2 14 8 12 31	A 1 1 5 5	TO 0 3 1 4 2	7.1% 3.3% Blk 4 3 3 0	Stl 0 1 1 0 2	Min 25 32 32 36 39
No 30 44 01 10 22 04	380 %: 1-3 33.3% 1 rth Carolina 72 ● 14-9 Player Jaelynn Murray Janelle Bailey Taylor Koenen Jamie Cherry Paris Kea Jocelyn Jones	f c g	60.0% 50.0% -6 ACC Total FG-FGA 1-6 5-10 4-13 2-11 11-16 1-1	3-4 1-2 3-Ptr FG-FGA 0-2 0-0 0-5 2-7 5-5 0-0	75.0% 50.0% FT-FTA 0-0 4-5 0-2 6-6 4-5 0-0	Reb Off I 1 1 1 1 1 0	0uni 0ef 7 5 5 0 2	ds Tot 8 6 6 1 3	PF 2 4 1 1 3 0	TP 2 14 8 12 31 2	A 1 1 5 5 1 0	TO 0 3 1 4 2 2 2	8lk 4 3 3 0 1	Sti 0 1 1 0 2 0	Min 25 32 32 36 39
No 30 44 01 10 22 04	360 %: 1-3 33.3% 17 17 18: 2-2 100 18 18: 3-3	f c g	FG-FGA 1-6 5-10 4-13 2-11 11-16 1-1 0-0	3-4 1-2 3-Ptr FG-FGA 0-2 0-0 0-5 2-7 5-5 0-0 0-0	75.0% 50.0% FT-FTA 0-0 4-5 0-2 6-6 4-5 0-0 0-0	Reb Off I 1 1 1 1 1 0	0uni 0ef 7 5 0 2 1	ds Tot 8 6 6 1 3	PF 2 4 1 1 3 0 0 0	TP 2 14 8 12 31 2 0	8-1 10- 1 5 5 1 0	TO 0 3 1 4 2 2 0	8lk 4 3 3 0 1 0 0	Stl 0 1 1 0 2 0 0	Min 25 32 32 36 39 2
No 30 44 01 10 22 04 11	950 %: 1-3 33.3% 1 rth Carolina 72 • 14-9 Player Jaelynn Murray Janelle Bailey Taylor Koenen Jamie Cherry Paris Kea Jocelyn Jones Emily Sullivan	f c g	FG-FGA 1-6 5-10 4-13 2-11 11-16 1-1	3-4 1-2 3-Ptr FG-FGA 0-2 0-0 0-5 2-7 5-5 0-0	75.0% 50.0% FT-FTA 0-0 4-5 0-2 6-6 4-5 0-0	Reb Off I 1 1 1 1 1 0	0uni 0ef 7 5 5 0 2	ds Tot 8 6 6 1 3	PF 2 4 1 1 3 0	TP 2 14 8 12 31 2	A 1 1 5 5 1 0	TO 0 3 1 4 2 2 2	8lk 4 3 3 0 1	Sti 0 1 1 0 2 0	Min 2,2 32 32 36 39 2 1
No 30 44 01 10 22 04 11 14 15	370 %: 1-3 33.3% 17%: 17%: 2-2 10.05% 13-37% rth Carolina 72 • 14-9 Player Jaelynn Murray Janelle Bailey Taylor Koenen Jamie Cherry Paris Kea Jocelyn Jones Emily Sullivan Liz Roberts	f c g	60.0% 50.0%	3-Ptr FG-FGA 0-2 0-0 0-5 2-7 5-5 0-0 0-0	75.0% 50.0% FT-FTA 0-0 4-5 0-2 6-6 4-5 0-0 0-0	Reb Off I 1 1 1 1 0 0	0 0 0 0 0 0 0 0 0 0 0 0 0 0 0 0 0 0 0	si 100 dis Tot 8 6 6 1 3 1 0 0 0	PF 2 4 1 1 3 0 0 0 0	TP 2 14 8 12 31 2 0 0	8-1 10- 1 1 5 5 1 0 0	TO 0 3 1 4 2 2 0 0	Blk 4 3 3 0 1 0 0	Sti 0 1 1 1 0 2 0 0 0 0	Min 25 32 36 39 2
No 30 44 01 10 22 04 11 14 15 20	### 13 33.3% rth Carolina 72 • 14-9 Player Jaelynn Murray Janelle Bailey Taylor Koenen Jamie Cherry Paris Kea Jocelyn Jones Emily Sullivan Liz Roberts Olivia Smith	f c g	60.0% 50.0% 50.0% FG-FGA 1-6 5-10 4-13 2-11 11-16 1-1 0-0 0-0 0-1	3-Ptr FG-FGA 0-2 0-0 0-5 2-7 5-5 0-0 0-0 0-1	75.0% 50.0% FT-FTA 0=0 4-5 0-2 6-6 4-5 0=0 0=0 0-0	Reb Off I 1 1 1 1 0 0 0 0	1-2 6-6 0uni 0ef 7 5 5 0 2 1 0 0 1 3	55 101 dds Tot 8 6 6 1 3 1 0 0 1 3 1 1	PF 2 4 1 1 3 0 0 0 0 0 0	TP 2 14 8 12 31 2 0 0 0	A 1 1 5 5 1 0 0 0 1	TO 0 3 1 4 2 2 0 0 0 0	Blk 4 3 3 0 1 0 0 0	Sti 0 1 1 0 2 0 0 0 0 0 0	Min 2,2 32 32 36 39 2 2 1 11 15
No 30 44 01 10 22 04 11 14 15 20	30% 1-3 33.3% Trib. 22 100.0% 14-9 Player Jaelynn Murray Jamile Bailey Taylor Koenen Jamile Cherry Paris Kea Jocelyn Jones Emily Sullivan Liz Roberts Olivia Smith Leah Church	f c g	60.0% 50.0% 50.0% FG-FGA 1-6 5-10 4-13 2-11 11-16 0-0 0-0 0-1 1-6 0-0	3-4 1-2 3-Ptr FG-FGA 0-2 0-0 0-5 2-7 5-5 0-0 0-0 0-0 1-5 0-0	75.0% 50.0% FT-FTA 0-0 4-5 0-2 6-6 4-5 0-0 0-0 0-0 0-0	Reb Off 1 1 1 1 1 0 0 0 0 0	0uni 0ef 7 5 5 0 2 1 0 0 1 3	ds Tot 8 6 6 6 1 3 1 0 0 0 1 3 1 1	PF 2 4 1 1 3 0 0 0 0 0 2 0 0	TP 2 14 8 12 31 2 0 0 0 3 0	A 1 1 5 5 1 0 0 0 0	TO 0 3 1 4 2 2 0 0 0 0 0 0	8lk 4 3 3 0 1 0 0 0 0 0	Sti 0 1 1 0 2 0 0 0 0 0 0 0	Min 2,2 32 32 36 39 2 2 1
No 30 44 01 10 22 04 11 14 15 20	Jacob Land James Land James Land James Cherry Janelle Bailey Taylor Koenen Jamie Cherry Paris Kea Jocelyn Jones Emily Sullivan Liz Roberts Olivia Smith Leah Church Naomi Van Nes	f c g	60.0% 50.0% 50.0% FG-FGA 1-6 5-10 4-13 2-11 11-16 1-1 0-0 0-0 0-1 1-6	3-4 1-2 3-Ptr FG-FGA 0-2 0-0 0-5 2-7 5-5 0-0 0-0 0-0 1-5 0-0	75.0% 50.0% FT-FTA 0-0 4-5 0-2 6-6 4-5 0-0 0-0 0-0 0-0	Reb Off 1 1 1 1 1 0 0 0 0 0	1-2 6-6 0uni 0ef 7 5 5 0 2 1 0 0 1 3	55 101 dds Tot 8 6 6 1 3 1 0 0 1 3 1 1	PF 2 4 1 1 3 0 0 0 0 0 2 0 0	TP 2 14 8 12 31 2 0 0 0 3 0	A 1 1 5 5 1 0 0 0 0	TO 0 3 1 4 2 2 0 0 0 0 0	8lk 4 3 3 0 1 0 0 0 0 0	Sti 0 1 1 0 2 0 0 0 0 0 0 0 0 0	Min 25 32 36 39 2 2 1 11 15 5
No 30 44 01 10 22 04 11 14 15 20 34	## Section 1 - 14-9 Player	g g g g	50.0% 50.0%	3-4 1-2 3-Ptr FG-FGA 0-2 0-0 0-5 2-7 5-5 0-0 0-0 0-1 1-5 0-0 8-25 3rd: 5-17	75.0% 50.0% FT-FTA 0-0 4-5 0-2 6-6 4-5 0-0 0-0 0-0 0-0 0-0 14-18	Reb Off 1 1 1 1 1 1 1 0 0 0 0 0 0 0 0 1 6	0uni 0ef 7 5 5 0 2 1 0 0 1 3	si ds Tot 8 6 6 6 1 3 1 0 0 1 3 1 1 3 1 3 1	PF 2 4 1 1 3 0 0 0 0 0 2 0 0	TP 2 14 8 12 31 2 0 0 0 3 0 72	A 1 1 5 5 1 0 0 0 0	TO 0 3 1 4 2 2 0 0 0 0 0 0 12	8lk 4 3 3 0 1 0 0 0 0 0	Sti 0 1 1 1 0 0 0 0 0 0 0 0 0 0 0 0 0 0 0	Min 25 32 36 39 2 2 11 15 5
No 30 44 01 10 22 04 11 14 15 20 34	Jacobia 13.3 33.3 33.3 33.3 33.3 33.3 33.3 33.	9 9 9	50.0% 50.0%	3-4 1-2 3-Ptr FG-FGA 0-2 0-0 0-5 2-7 5-5 0-0 0-0 0-1 1-5 0-0 8-25 3rd: 5-17 1-4 5-6	75.0% 50.0% FT-FTA 0-0 4-5 0-2 6-6 4-5 0-0 0-0 0-0 0-0 0-0 14-18	Reb Off 1 1 1 1 1 1 1 0 0 0 0 0 0 0 0 1 6	0uni 0ef 7 5 5 0 2 1 0 0 1 3 1 0 25	si ds Tot 8 6 6 6 1 3 1 0 0 1 3 1 1 3 1 3 1	PF 2 4 1 1 3 0 0 0 0 2 0 0 13 7.1% 8.4%	TP 2 14 8 12 31 2 0 0 0 3 0 72	A 1 1 5 5 1 0 0 0 0 1 1 4 8 2 25 8 2	TO 0 3 1 4 2 2 0 0 0 0 0 0 12	8lk 4 3 3 0 1 0 0 0 0 0 1 1 1 1 1 1 1 1 1	Sti 0 1 1 1 0 0 0 0 0 0 0 0 0 0 0 0 0 0 0	Min 25 32 32 36 39 2 2 11 15 5
No 30 44 01 10 22 04 11 14 15 20 34	396 % 13 313 % 1 14-9 Mr. 27 14-9 Player Jaelynn Murray Jaelynn Murray Jaelynn Murray Jaelynn Murray Jaelynn Murray Jaelynn Keen Jaelynn Murray Jaelynn Murray Jaelynn Murray Jaelynn Murray Jaelynn Murray Jaelynn Murray Jaelynn Murray Jaelynn Murray Jaelynn Murray Jaelynn Murray Jaelyn Murray Ja	g g g g g	60.0% 50.0% 50.0% 70.0%	3-4 1-2 3-Ptr FG-FGA 0-2 0-0 0-5 2-7 5-5 0-0 0-0 0-1 1-5 0-0 8-25 3rd: 5-17 1-4 5-6 erritt	75.0% \$0.0% \$0.0% PT-FTA 0-0 4-5 0-2 6-6 4-5 0-0 0-0 0-0 0-0 0-0 14-18 29.4% 25.0% 83.3%	Reb Off ! 1 1 1 1 1 0 0 0 0 0 0 0 1 6	1-2 6-6 0uni Oef 7 5 5 0 2 1 0 0 1 3 1 0 25 8-4-9 0-2	ds Tot 8 6 6 6 1 3 1 0 0 1 3 3 1 1 3 1 4 4 4 4	PF 2 4 1 1 3 0 0 0 0 2 0 0 13 7.1% k.4% 0.00%	TP 2 14 8 12 31 2 0 0 0 3 0 0 72 Game	8-1 10- 11 5 5 1 0 0 0 0 1 14 8-2 14-	TO 0 3 1 4 2 2 0 0 0 0 0 12 2nd	7.1% 3.3% Blk 4 3 3 0 0 0 0 0 0 0 0 0 0 0 0 0 0 0 0 0	Sti 0 1 1 1 0 0 0 0 0 0 0 0 0 0 0 0 0 0 0	Min 25 32 32 36 39 2 2 1 11 15 5 2000 deadb:
98 30 44 01 10 22 04 11 14 15 20 34 1st Office Fech Atte	### A ### A	g g g g	60.0% 50.0% 50.0% 70.0%	3-4 1-2 3-Ptr FG-FGA 0-2 0-0 0-5 2-7 5-5 0-0 0-0 0-1 1-5 0-0 8-25 3rd: \$-17 1-4 5-6 erritt	75.0% 50.0% FT-FTA 0-0 4-5 0-2 6-6 4-5 0-0 0-0 0-0 0-0 0-0 14-18 29.4% 83.3%	Rebb Off 1 1 1 1 1 1 1 1 1 1 1 0 0 0 0 0 0 0 0	0uni 0ef 7 5 5 0 2 1 0 0 1 3 1 0 25	ds Tot 8 6 6 6 1 3 1 0 0 1 3 3 1 1 3 1 4 4 4 4	PF 2 4 1 1 3 0 0 0 0 2 0 0 13 77.1% 6.4% 0.0%	TP 2 14 8 12 31 2 0 0 0 3 0 0 72 Game	A 1 1 5 5 1 0 0 0 0 1 1 0 0 0 0 1 1 4 1 1 1 1 1 1	TO 0 3 1 4 2 2 0 0 0 0 0 0 0 0 12 64 3 3 18 7	7.1% 3.3% Blk 4 3 3 0 0 0 0 0 0 0 0 0 0 0 0 0 0 0 0 0	Stil 0 1 1 1 0 2 0 0 0 0 0 0 4 ER	Min 25 32 32 36 39 2 2 11 15 5

Off	icial Baskethall Box	Scor	e Gai	ne Tota	ıls Fi	nal s	Statis	stics					
	3/23 NC State vs Mi 08/18 7:02 p.m. at		sco Cen	ter I C	oral Ga	hlee	Fla						
	3/23 NC State 48 •						,						
	-,		Total	3-Ptr		Rah	nund						
	Plaver				FT-FTA		Def T		TP	А ТС	DIL	Stil Mi	in
01	Aislinn Konia	-	2-13	1-9	0-0	011	4	4 1	5	2 1			18
02	Kaila Ealev		1-11	1-4	3-4	1	4	5 2	6	2 5			16
05	Chelsea Nelson	- :	5-9	0-0	1-4	2	3	5 5	11	1 2			8
11	Kiara Leslie		3-13	0-5	5-7	1	4	5 4	11	2 4			18
	Akela Maize	- :	0-8	0-5	2-2	1	5	6 2	2	1 1			7
	Kai Crutchfield	_	0-0	0-0	0-0	0	0	0 0	0	0 (0 0	
24	Frika Cassell		5-7	1-3	0-0	8		1 1	11	1 1			5
	Armani Hawkins		1-3	0-2	0-0	0	0	0 0	2	0 (8
50			1-3	0-2	0-0				- 2	U	U	U	8
	Team			0.00		2	4	6					_
	Totals		17-64	3-23	11-17	15	27 4	2 15	48	9 14	4	9 20	U
ist	FG %: 6-20 30.0% 2nd: 3FG %: 1-8 12.5% FT %: 4-5 80.0%	2-13 0-4 5-6	15.4% 0.0% 83.3%	3rd: 5-14 2-6 0-2	35.7% 33.3% 0.0%	4th:	4-17 0-5 2-4	23.5% 0.0% 50.0%	Game:		26.6% 13.0% 64.7%	Dead Rebox	unds
Mia	ımi 52 • 17-7, 7-4 A	CC											
			Total	3-Ptr			ound						
::	Player		FG-FGA	FG-FGA	FT-FTA	Off	Def To	ot PF	TP	A TO	Blk	Stl Mi	in
03	Endia Banks		0-3	0-1	0-0	0	1	1 1	0	1 2	1	0 2	24
04	Shaneese Bailey		1-4	0-0	2-2	0	0	0 2	4	0 2	1	0 1	8
05	Mykea Gray		2-7	0-2	0-0	0	7	7 3	4	2 3	0	1 2	9
21	Emese Hof		5-8	0-0	3-6	0	5	5 3	13	1 5	3	0 3	3
30	Erykah Davenport		0-2	0-0	0-0	1	4	5 3	0	0 3	2	0 1	8
00	Kevanna Harris		7-11	2-3	1-3	1	6	7 1	17	1 (0	3 3	1
12	Sarah Mortensen		0-2	0-1	0-0	0	2	2 1	0	0 0	0		2
13	Taylor Mason		0-0	0-0	0-0	0	1	1 1	0	0 0	0	0	5
20	Kelsev Marshall		5-9	2-5	2-2	0	2	2 0	14	0 1			5
51	Serena-Lynn Geldof		0-1	0-0	0-0	0	2	2 3	0	0 0			5
	Team					0	2	2	-	2			-
_	Totals		20-47	4-12	8-13	2		4 18	52	5 18		6 20	0
1st	3FG %: 3-5 60.0%	4-15 0-5	26.7% 0.0%	3rd: 5-8 1-2	62.5% 50.0%	4th:	5-10 0-0	50.0%	Game:	4-12	42.6% 33.3%	Dead Rebox	
	FT %: 4-6 66.7%	0-0	0.0%	0-0	0.0%		4-7	57.1%		8-13	61.5%	3	
	ials: Maj Forsberg, Billy Sm				erota								
	nical fouls: #23/23 NC Sta ndance: 786	te-Nor	e. Miami-	TEAM.									
Scn	re by periods	1st	2nd 3rd	4th	Total			In	Off	2no	Fa.	st	
	/23 NC State	17	9 12		48		Points	Paint	T/0	Chan	ce Bre	ak Bene	
Miar		19	8 11	14	52		ST	14 28	6	11	0		
	FG - ST 4th-02:26, UM 4th-00 est lead - ST by 7 3rd-06:08. U		1st-04:20				OM	s	core tie	d - 7 tin	nes.	31	
	d for 11:44. UM led for 24:31.							-					
_													_

0 Blk Stl Min
? 1 2 24
1 1 1 29
1 1 3 25
2 0 1 2
2 0 1 36
1 0 0 3
2 0 0 2
5 1 4 3
0 1 8
4 13 200
BIK Stil Mir
2 0 0 18
7 2 3 27
0 0 2
0 2 2
3 0 3 30
1 0 2 28
0 2 28
1 0 0 17 2 0 0 13 3 0 0 18
1 0 0 17 2 0 0 13
1 0 0 17 2 0 0 13 3 0 0 18

Pittsburgh vs Miami		e Ga					tics						_
02/15/18 7:02 p.m. at			iter C	oral Ga	bles,	Fla.							
Pittsburgh 58 • 10-16,	2-11												
		Total	3-Ptr			ounds							
## Player				FT-FTA	Off I			TP			Blk !		
03 Jasmine Whitney	*	5-14	0-1	4-5	0	1 1		14	3	3	0		4
os Kauai Bradley	*	0-0	0-0	2-2	0	1 1		2	1	1	0		6
12 Yacine Diop	*	3-16	0-3	1-2	1	3 4		7	7	4	0		1
23 Alayna Gribble	*	6-8	4-5	1-2	0	1 1		17	0	1	0		13
32 Kalista Walters	*	4-4	0-0	0-1	3	2 5		8	0	1	2		2
01 Danielle Garven		2-4	0-0	2-2	0	4 4		6	0	3	0		8.
10 Cassidy Walsh		0-1	0-0	0-0	0	0 0		0	0	0	0		2
11 Cara Judkins		0-1	0-0	0-0	1	0 1		0	0	0	0		2
13 Kyla Nelson		0-3	0-1	2-2	0	0 0		2	0	1	0		.3
20 Pika Rodriguez		0-0	0-0	0-0	0	0 0		0	0	0	0		2
22 Jaala Henry		1-4	0-0	0-0	1	1 2		2	0	0	0	1 1	.7
Team Totals		21-55	4-10	12-16	8	3 5 16 24		58	11	1.4	2	9 20	_
TOTALS		21-33	4-10	12-10	١ ۰	10 24	113	201	11	14	-	9 20	U
1st - FG %: 8-17 47.1% 2nd 3FG %: 3-6 50.0% FT %: 1-3 33.3%	6-11 1-2 2-3	54.5% 50.0% 66.7%	3rd: 4-15 0-1 5-6	26.7% 0.0% 83.3%	4th:	0-1	25.0% 0.0% 00.0%	Game	4-1 12-		8.2% 0.0% 5.0%	Rebox 2.	und
												-,	•
Miami 82 • 18-8, 8-5 A	ICC												
		Total	3-Ptr			ounds							
## Player				FT-FTA				TP		TO		Stl M	
oo Keyanna Harris	*	5-14	1-4	2-2	3	3 6		13	7	1	0		5
03 Endia Banks	*	2-5	1-2	0-0	1	6 7		5	4	2	0		!7
os Mykea Gray		6-10	4-6	1-2	0	1 1		17	5	3	0		7
21 Emese Hof	*	5-8	0-0	1-2	5	3 8		11	2	0	2		2
30 Erykah Davenport		10-12	0-0	0-1	2	2 4		20	4	4	1		5
12 Sarah Mortensen		1-4	0-3	0-0	0	1 1		2	0	0	1		.1
13 Taylor Mason		1-5	0-1	0-0	2	3 5		2	0	2	0		8
		2-6					1 2	6	3	1	0	0 2	
			2-5	0-0	0	3 3							
51 Serena-Lynn Geldof		3-4	0-0	0-0	1	3 4	3	6	1	1	2	0 1	2
					1 4		3		1		6	7 20	2
51 Serena-Lynn Geldof Team Totals	- 10-16	3-4 35-68	0-0 8-21	0-0	1 4 18	3 4 2 6 27 45	17	6 82	26	14	6		2
51 Serena-Lynn Geldof Team Totals 1st - FG %: 10-16 62.5% 2nd 3FG %: 4-7 57.1%	: 10-16 1-5	3-4 35-68 62.5% 20.0%	0=0 8=21 3rd: 9-21 1-3	0-0 4-7 42.9% 33.3%	1 4 18	3 4 2 6 27 45 6-15 2-6	17 40.0% 33.3%	82	26 :: 35- 8-3	14	6	7 20 Dead Rebox	.2 IO Iball
51 Serena-Lynn Geldof Team Totals 1st - FG %: 10-16 62.5% 2nd 3FG %: 4-7 57.1% FT %: 3-5 60.0%	1-5 0-0	3-4 35-68 62.5% 20.0% 0.0%	0-0 8-21 3rd: 9-21	0-0 4-7 42.9%	1 4 18	3 4 2 6 27 45 6-15 2-6	17	82	26 a: 35-	14	6	7 20 Dead	.2 IO Iball
51 Serena-Lynn Geldof Team Totals 1st - F6 %: 10-16 62.5% 2nd 3F6 %: 4-7 57.1% 2nd FF %: 3-5 60.0% Officials: Jules Gallien, Mark Re	1-5 0-0 sch, Li	3-4 35-68 62.5% 20.0% 0.0% inda Miles	0=0 8=21 3rd: 9-21 1-3	0-0 4-7 42.9% 33.3%	1 4 18	3 4 2 6 27 45 6-15 2-6	17 40.0% 33.3%	82	26 :: 35- 8-3	14	6	7 20 Dead Rebox	.2 IO Iball
\$1 Serena-Lynn Geldof Team Totals 1st - FG %: 10-16 62.5% 2nd 3FG %: 4-7 57.1% FF %: 3-5 60.0% OFFids: Jules Gallien, Mark Re Technical fouls: Pittsburgh-Non	1-5 0-0 sch, Li	3-4 35-68 62.5% 20.0% 0.0% inda Miles	0=0 8=21 3rd: 9-21 1-3	0-0 4-7 42.9% 33.3%	1 4 18	3 4 2 6 27 45 6-15 2-6	17 40.0% 33.3%	82	26 :: 35- 8-3	14	6	7 20 Dead Rebox	.2 IO Iball
S1 Serena-Lynn Geldof Team Totals 1st - FG %: 10-16 62.5% 2nd 3FG %: 4-7 57.1% Ff %: 35-60.0% Officials: Jules Gallien, Mark Re Technical Fouls: Pittsburgh-Non Attendance: 840	1-5 0-0 esch, Li e. Miar	3-4 35-68 62.5% 20.0% 0.0% inda Miles	0=0 8=21 3rd: 9-21 1-3 0-0	0-0 4-7 42.9% 33.3%	1 4 18	3 4 2 6 27 45 6-15 2-6	17 40.0% 33.3%	82	26 8: 35- 8-2 4-	14	6	7 20 Dead Rebox 1,	2 IO Iball and
S1 Serena-Lynn Geldof Team Totals 1st - FG %: 10-16 62.5% 2nd 3FG %: 4-7 57.1% Ff %: 35-60.0% Officials: Jules Gallien, Mark Re Technical Fouls: Pittsburgh-Non Attendance: 840	1-5 0-0 esch, Li e. Miar	3-4 35-68 62.5% 20.0% 0.0% inda Miles mi-None.	0=0 8=21 3rd: 9-21 1-3 0-0	0-0 4-7 42.9% 33.3% 0.0%	1 4 18 4th:	3 4 2 6 27 45 6-15 2-6 1-2	3 17 40.0% 33.3% 50.0%	6 82 Game	26 8: 35- 8-2 4-	14 68 5 11 3 7 5	6 1.5% 8.1% 7.1% Fas	7 20 Dead Rebou 1,	.2 IO Ibal Jund 1
\$1 Serena-Lynn Geldof Team Totals 1st - F0 %: 10-16 62.5% 2nd 3F0 %: 4-7 57.1% F7 %: 35 60.0% Officials: Jules Gallien, Mark Re Technical fouls: Pittsburgh-Non Attendance: 840 (Score by periods	1-5 0-0 esch, Li e. Miar	3-4 35-68 62.5% 20.0% 0.0% inda Miles mi-None.	0=0 8=21 3rd: 9-21 1-3 0-0	0-0 4-7 42.9% 33.3% 0.0%	1 4 18 4th:	3 4 2 6 27 45 6-15 2-6 1-2	3 17 40.0% 33.3% 50.0%	6 82 Game	26 8: 35- 8-2 4-	14 68 5 11 3 7 5	6 1.5% 8.1% 7.1%	7 20 Dead Rebou	10 Ibali

	icial Basketball Box	Scor	e Gai	ne Tota	als Fi	nal s	Stat	istics					_	
	ımi vs Virginia /18/18 12:30 p.m. a	t JPJ	Arena,	Charle	ottesvill	le, V	a.							
u:	ami 77 • 19-8, 9-5 A	cc												
	aiiii // • 19-0, 9-3 A		Total	3-Ptr		Reh	nunn	łe						
	Player				FT-FTA		Def 1		TP	A	TO	Blk	SH	Min
21	Emese Hof	f	5-13	0-0	3-4	8		12 3		2	0	3	1	24
30	Erykah Davenport	f	7-16	0-0	5-8	9	5	14 1	19	2	3	2	3	28
00	Kevanna Harris	q	2-8	1-4	0-0	0	4	4 1	5	4	1	0	2	30
03	Endia Banks	9	2-5	1-2	1-1	0	5	5 1		1	1	0	0	28
05	Mykea Grav	g	3-9	1-5	1-3	ō	2	2 4		2	2	0	0	28
12	Sarah Mortensen		1-1	1-1	2-2	0	0	0 1	5	1	0	0	0	14
13	Taylor Mason		1-2	0-1	5-6	0	1	1 2	7	1	0	0	0	17
20	Kelsey Marshall		3-8	3-6	3-4	0	1	1 2	12	0	0	0	1	18
51	Serena-Lynn Geldof		1-2	0-0	0-0	0	1	1 1	2	1	1	0	0	13
	Team					1	8	9						
	Totals		25-64	7-19	20-28	18	31	49 16	77	14	8	5	7	200
1st	- FG %: 9-19 47.4% 2nd 3FG %: 2-5 40.0% FT %: 4-4 100.0%	6-17 2-9 3-4	35.3% 22.2% 75.0%	3rd: 6-16 2-4 5-6	37.5% 50.0% 83.3%	4th:	4-12 1-1 8-14	33.3% 100.0% 57.1%	Gam	e: 25 7- 20-	64 3 19 3 28 7	9.1% 6.8% 1.4%		Deadball ebounds 4
Vit	ginia 62 • 16-11, 9-	5 AC	С											
			Total	3-Ptr			ound							
22	Player				FT-FTA		Def 1				TO		Stl	
13	Jocelyn Willoughby	f	2-8	2-4	0-0	5	3	8 5	6	0	1	1	1	31
30	Felicia Aiyeotan	c	4-4	0-0	1-2	1	7	8 0		0	0	1	1	24
01	Brianna Tinsley	g	4-6	4-4	1-4	0	1	1 2		1	1	0	0	28
04	Dominique Toussaint	g	6-15	2-7	4-6	1	8	9 3		7	2	1	4	37
23	Aliyah Huland El	g	0-11	0-5	0-0	1	1	2 4		1	2	1	0	20
	Lauren Moses		1-5	0-0	1-2		2	4 3	3	1	1	0	0	16
03						2								
03 05	Khyasia Caldwell		0-0	0-0	0-0	0	0	0 1		0	0	0	0	1
03 05 10	Khyasia Caldwell J'Kyra Brown		0-0 3-10	0-0 1-5	0-0 4-4	0	0	0 1	11	4	4	0	0	28
03 05 10	Khyasia Caldwell J'Kyra Brown Lisa Jablonowski		0-0	0-0	0-0	0	2	0 1 2 3 1 2	11					
03 05 10	Khyasia Caldwell J'Kyra Brown Lisa Jablonowski Team		0-0 3-10 1-2	0-0 1-5 0-1	0-0 4-4 0-0	0 0 0 3	0 2 1 0	0 1 2 3 1 2 3	11 2	4	4	0	0	28 15
03	Khyasia Caldwell J'Kyra Brown Lisa Jablonowski		0-0 3-10	0-0 1-5	0-0 4-4	0	0 2 1 0	0 1 2 3 1 2	11 2	4	4	0	0	28 15
03 05 10 14	Khyasia Caldwell J'Kyra Brown Lisa Jablonowski Team Totals	8-16 3-4 1-2	0-0 3-10 1-2	0-0 1-5 0-1	0-0 4-4 0-0	0 0 0 3	0 2 1 0 25 5-16 3-10	0 1 2 3 1 2 3	11 2 62 Gam	4 0 14 e: 21	4 2 13	0 0 4 4.4%	0	28 15 200 Deadball
03 05 10 14 1st Offic Tech	Khyasia Caldwell J'Kyra Brown Lisa Jablonowski Team Totals Totals 16 %: 512 41.7% 2nd 376 %: 255 40.0% 517 %: 12 50.0% Lials: Dec Kantner, Bruce M inical folis: Miami-None. Vi diance: 3890	3-4 1-2 orris, l irginia-	0-0 3-10 1-2 21-61 50.0% 75.0% 50.0% Nic Cappe None.	0-0 1-5 0-1 9-26 3rd: 3-17 3-8	0-0 4-4 0-0 11-18 17.6% 14.3% 37.5%	0 0 0 3	0 2 1 0 25 5-16 3-10 6-6	0 1 2 3 1 2 3 3 38 23 31.3% 30.0%	11 2 62 Gam	4 0 14 e: 21- 9: 11-	4 2 13 61 3 26 3 18 6	0 0 4 4.4% 4.6% 11.1%	0 0 6 R	28 15 200 Deadball ebounds 3
03 05 10 14 1st Offic Tech Atte	Khyasia Caldwell J'Kyra Brown Lisa Jablonowski Team Totals Totals 16 %: 512 41.7% 2nd 376 %: 255 40.0% 517 %: 12 50.0% Lials: Dec Kantner, Bruce M inical folis: Miami-None. Vi diance: 3890	3-4 1-2 orris, l irginia	0-0 3-10 1-2 21-61 50.0% 75.0% 50.0% Nic Cappe None.	0-0 1-5 0-1 9-26 3rd: 3-17 3-8	0-0 4-4 0-0 11-18 17.6% 14.3% 37.5%	0 0 0 3	0 2 1 0 25 5-16 3-10	0 1 2 3 1 2 3 3 38 23 31.3% 30.0%	62 Gam	4 0 14 e: 21- 9: 11-	4 2 13 61 3 26 3 18 6	0 0 4 4.4% 4.6% 1.1%	0 0 0 6 R	28 15 200 Deadball ebounds



02/25/18 4:02 p.m. at	Wat	sco Cen	iter C	oral Ga	bles	, Fla	١.							
Virginia Tech 46 • 17-	12, 6	-10 AC	0											
-	-	Total	3-Ptr		Ret	ounc	İs							
## Plaver		FG-FGA	FG-FGA	FT-FTA	Off	Def 1	Tot	PF	TP	Α	то	Blk	Stl	Min
11 Regan Magarity	f	3-12	1-4	1-2	3	6	9	3	8	2	7	1	1	34
25 Alexis Jean	f	2-10	0-5	0-0	2	6	8	4	4	3	0	0	0	26
1 Taylor Emery	q	3-9	1-4	0-0	1	0	1	0	7	2	4	0	1	32
02 Aisha Sheppard	9	3-7	2-5	0-1	1	2	3	3	8	1	2	0	0	29
23 Rachel Camp	9	2-8	2-4	7-10	3	4	7	2	13	2	3	1	1	32
10 Kendyl Brooks	,	0-2	0-2	0-0	0	0	0	0	0	0	1	0	1	18
20 Michelle Berry		3-5	0-0	0-0	3	5	8	0	6	0	2	0	0	25
40 Erinn Brooks		0-0	0-0	0-0	0	0	0	0	0	0	0	0	0	4
Team					0	2	2	-	-	_	1		_	
Totals		16-53	6-24	8-13	13	25	38	12	46	10	20	2	4	200
1st - FG %: 4-15 26.7% 2nd:	4-13	30.8%	3rd: 3-10	30.0%	4th-	5-15	33	.3%	Game	: 16-	53 3	0.2%		Deadbal
3FG %: 2-7 28.6% FT %: 1-2 50.0%	2-8	25.0%	1-4 5-8	25.0% 62.5%		1-5	20	1.0%		6-2	24 2	5.0%		ebound
F1 %: 1·2 30.0%	0.1	0.0%	3:0	02.370		2-2	100	.076		0.1	13 0	1.579		2
Miami 76 • 20-9, 10-6	ACC													
		Total	3-Ptr			ounc								
## Player			FG-FGA	FT-FTA	Off	Def 1		PF	TP	Α	TO	Blk	Stl	Min
o Kevanna Harris	f													
		4-10	1-3	0-0	0	3	3	1	9	1	3	1	1	28
21 Emese Hof	f	1-3	0-0	4-4	0	8	8	3	6	0	1	0	0	17
21 Emese Hof 30 Erykah Davenport		1-3 4-9	0-0	4-4 0-0	0 2	8	8	3	6	0	1	0	0	17 28
Emese Hof Erykah Davenport Endia Banks	f	1-3 4-9 5-7	0-0 0-0 2-2	4-4 0-0 0-0	0 2 0	8 4 0	8 6 0	3 2 1	6 8 12	1	0 0	0 1 0	3	17 28 22
Emese Hof Erykah Davenport Endia Banks Mykea Gray	f	1-3 4-9 5-7 2-5	0-0 0-0 2-2 1-4	4-4 0-0 0-0 0-2	0 2 0 1	8 4 0 1	8 6 0 2	3 2 1 1	6 8 12 5	0 1 1 2	1 0 0 3	0 1 0 0	3 3	17 28 22 26
Emese Hof Erykah Davenport Endia Banks Mykea Gray Shaneese Bailey	f f	1-3 4-9 5-7 2-5 6-10	0-0 0-0 2-2 1-4 1-2	4-4 0-0 0-0 0-2 0-1	0 2 0 1	8 4 0 1	8 6 0 2 2	3 2 1 1	6 8 12 5 13	0 1 1 2	1 0 0 3	0 1 0 0	0 3 1 3	17 28 22 26 23
Emese Hof Erykah Davenport Endia Banks Mykea Gray Shaneese Bailey Sarah Mortensen	f f	1-3 4-9 5-7 2-5 6-10 0-0	0-0 0-0 2-2 1-4 1-2 0-0	4-4 0-0 0-0 0-2 0-1 1-2	0 2 0 1 1	8 4 0 1 1 0	8 6 0 2 2 1	3 2 1 1 1	6 8 12 5 13	0 1 1 2 1 0	1 0 0 3 1	0 1 0 0 0	0 3 3 1 3 0	17 28 22 26 23 13
Emese Hof Erykah Davenport Erykah Davenport Erykah Davenport Endia Banks Mykea Gray Shaneese Bailey Sarah Mortensen Taylor Mason	f f	1-3 4-9 5-7 2-5 6-10 0-0 1-4	0-0 0-0 2-2 1-4 1-2 0-0 1-2	4-4 0-0 0-0 0-2 0-1 1-2 0-0	0 2 0 1 1 1 0	8 4 0 1 1 0 0	8 6 0 2 2 1 0	3 2 1 1 1 1 1	6 8 12 5 13 1 3	0 1 1 2 1 0 3	1 0 0 3 1 0	0 1 0 0 0 0	0 3 3 1 3 0 0	17 28 22 26 23 13 16
Emese Hof Description Erykah Davenport Erykah Davenport Erykah Davenport Sendia Banks Mykea Gray Shaneese Bailey Sarah Mortensen Taylor Mason Kelsey Marshall	f f	1-3 4-9 5-7 2-5 6-10 0-0 1-4 6-10	0-0 0-0 2-2 1-4 1-2 0-0 1-2 3-7	4-4 0-0 0-0 0-2 0-1 1-2 0-0 2-2	0 2 0 1 1 1 0	8 4 0 1 1 0 0 7	8 6 0 2 2 1 0 8	3 2 1 1 1 1 1 0	6 8 12 5 13 1 3 17	0 1 1 2 1 0 3 6	1 0 0 3 1 0 1	0 1 0 0 0 0 0	0 3 3 1 3 0 0 2	17 28 22 26 23 13 16 25
Emese Hof DETYKAH DAVENPORT SENDIA BANKS Mykea Gray Shaneese Bailey Sarah Mortensen Taylor Mason Kelsey Marshall Serena-Lynn Geldof	f f	1-3 4-9 5-7 2-5 6-10 0-0 1-4	0-0 0-0 2-2 1-4 1-2 0-0 1-2	4-4 0-0 0-0 0-2 0-1 1-2 0-0	0 2 0 1 1 1 0 1	8 4 0 1 1 0 0 7	8 6 0 2 2 1 0 8 0	3 2 1 1 1 1 1	6 8 12 5 13 1 3	0 1 1 2 1 0 3	1 0 0 3 1 0 1 0	0 1 0 0 0 0	0 3 3 1 3 0 0	17 28 22 26 23 13 16
Emese Hof Erykah Davenport Erykah Davenport Erykah Davenport Erykah Davenport Erykah Davenport Erykah Davenport Mykea Gray Mykea Gray Ashanese Bailey Esarah Mortensen Taylor Mason Essey Marshall Eserena-Lynn Geldof Team	f f	1-3 4-9 5-7 2-5 6-10 0-0 1-4 6-10 1-1	0-0 0-0 2-2 1-4 1-2 0-0 1-2 3-7 0-0	4-4 0-0 0-0 0-2 0-1 1-2 0-0 2-2 0-0	0 2 0 1 1 1 0 1	8 4 0 1 1 0 0 7 0 2	8 6 0 2 2 1 0 8 0 3	3 2 1 1 1 1 1 0 0	6 8 12 5 13 1 3 17 2	0 1 1 2 1 0 3 6	1 0 0 3 1 0 1 0 0	0 1 0 0 0 0 0 0	0 3 3 1 3 0 0 2	17 28 22 26 23 13 16 25 2
Emese Hof DETYKAH DAVENPORT SENDIA BANKS Mykea Gray Shaneese Bailey Sarah Mortensen Taylor Mason Kelsey Marshall Serena-Lynn Geldof	f f	1-3 4-9 5-7 2-5 6-10 0-0 1-4 6-10	0-0 0-0 2-2 1-4 1-2 0-0 1-2 3-7	4-4 0-0 0-0 0-2 0-1 1-2 0-0 2-2	0 2 0 1 1 1 0 1	8 4 0 1 1 0 0 7 0 2	8 6 0 2 2 1 0 8 0	3 2 1 1 1 1 1 0	6 8 12 5 13 1 3 17	0 1 1 2 1 0 3 6	1 0 0 3 1 0 1 0	0 1 0 0 0 0 0	0 3 3 1 3 0 0 2	17 28 22 26 23 13 16 25
21 Emese Hof 20 Erykah Davenport 21 Endia Banks 22 Endia Banks 25 Mykea Gray 21 Shaneses Bailey 22 Sarah Mortensen 23 Taylor Mason 20 Kelsey Marshall 5 Serena-Lynn Geldof Team 21 Team 21 Team 21 Team 22 Team 23 Team 24 Team 25 Team 26 Team 27 Team 26 Team 27 Team 27 Team 28 Team 28 Team 28 Team 28 Team 29 Team 20 Tea	f f g g	1-3 4-9 5-7 2-5 6-10 0-0 1-4 6-10 1-1	0-0 0-0 2-2 1-4 1-2 0-0 1-2 3-7 0-0	4-4 0-0 0-0 0-2 0-1 1-2 0-0 2-2 0-0 7-11	0 2 0 1 1 1 0 1	8 4 0 1 1 0 0 7 0 2 26	8 6 0 2 2 1 0 8 0 3 3	3 2 1 1 1 1 1 0 0	6 8 12 5 13 1 3 17 2	0 1 1 2 1 0 3 6 0	1 0 0 3 1 0 1 0 0 1	0 1 0 0 0 0 0 0 0 0 0 0 0 0 0 0 0 0 0 0	0 3 3 1 3 0 0 2 0	17 28 22 26 23 13 16 25 2
Emese Hof	f f g g	1-3 4-9 5-7 2-5 6-10 0-0 1-4 6-10 1-1 30-59	0-0 0-0 2-2 1-4 1-2 0-0 1-2 3-7 0-0	4-4 0-0 0-0 0-2 0-1 1-2 0-0 2-2 0-0 7-11	0 2 0 1 1 1 0 1 0 1 7	8 4 0 1 1 0 0 7 0 2 26	8 6 0 2 2 1 0 8 0 3 3 33	3 2 1 1 1 1 1 0 0	6 8 12 5 13 1 3 17 2	0 1 1 2 1 0 3 6 0	1 0 0 3 1 0 1 0 1 1 0 1	0 1 0 0 0 0 0 0 0 0	0 3 3 1 3 0 0 2 0	17 28 22 26 23 13 16 25 2
21 Emese Hof 22 Emese Hof 23 Ericka Davenport 23 Endla Banks 25 Mykea Gray 24 Shaneses Balley 21 Sarah Mortensen 21 Taylor Mason 26 Kelsey Marshall 25 Serena-tynn Geldof Team 7 Totals 21 51 51 51 51 51 51 51 51 51 51 51 51 51	f f g g	1-3 4-9 5-7 2-5 6-10 0-0 1-4 6-10 1-1 30-59 38.5% 60.0% 0.0%	0-0 0-0 2-2 1-4 1-2 0-0 1-2 3-7 0-0 9-20 3rd: 9-19 2-6 1-4	4-4 0-0 0-0 0-2 0-1 1-2 0-0 2-2 0-0 7-11 47.4% 33.3% 25.0%	0 2 0 1 1 1 0 1 0 1 7	8 4 0 1 1 0 0 7 0 2 26	8 6 0 2 2 1 0 8 0 3 3 33	3 2 1 1 1 1 1 0 0	6 8 12 5 13 1 3 17 2	0 1 1 2 1 0 3 6 0	1 0 0 3 1 0 1 0 1 1 0 1	0 1 0 0 0 0 0 0 0 0 0 0 0 0 0 0 0 0 0 0	0 3 3 1 3 0 0 2 0	17 28 22 26 23 13 16 25 2
21 Emese Hof 21 Emese Hof 22 Emese Hof 22 Emese Hof 23 Endia Banks Mykea Gray 34 Shaneese Bailey 12 Sarah Mortensen 13 Taylor Mason 26 Kelsey Marshall 51 Serena-1yrn Geldof Team 12 Hof 25 Hof	f f g g	1-3 4-9 5-7 2-5 6-10 0-0 1-4 6-10 1-1 30-59 38.5% 60.0% 60.0%	0-0 0-0 2-2 1-4 1-2 0-0 1-2 3-7 0-0 3rd: 9-19 2-6 1-4	4-4 0-0 0-0 0-2 0-1 1-2 0-0 2-2 0-0 7-11 47.4% 33.3% 25.0%	0 2 0 1 1 1 0 1 0 1 7	8 4 0 1 1 0 0 7 0 2 26	8 6 0 2 2 1 0 8 0 3 3 33	3 2 1 1 1 1 1 0 0	6 8 12 5 13 1 3 17 2	0 1 1 2 1 0 3 6 0	1 0 0 3 1 0 1 0 1 1 0 1	0 1 0 0 0 0 0 0 0 0	0 3 3 1 3 0 0 2 0	17 28 22 26 23 13 16 25 2 200 Deadball
212 Emese Hof 212 Emese Hof 213 Englan Davenport 213 Englan Banks 214 Englan Banks 215 Mykea Gray 215 Sarah Mortensen 213 Taylor Mason 214 Englan Banks 215 Eng	f f g g	1-3 4-9 5-7 2-5 6-10 0-0 1-4 6-10 1-1 30-59 38.5% 60.0% 60.0%	0-0 0-0 2-2 1-4 1-2 0-0 1-2 3-7 0-0 3rd: 9-19 2-6 1-4	4-4 0-0 0-0 0-2 0-1 1-2 0-0 2-2 0-0 7-11 47.4% 33.3% 25.0%	0 2 0 1 1 1 0 1 0 1 7	8 4 0 1 1 0 0 7 0 2 26	8 6 0 2 2 1 0 8 0 3 3 33	3 2 1 1 1 1 1 0 0	6 8 12 5 13 1 3 17 2	0 1 1 2 1 0 3 6 0	1 0 0 3 1 0 1 0 1 1 0 1	0 1 0 0 0 0 0 0 0 0	0 3 3 1 3 0 0 2 0	17 28 22 26 23 13 16 25 2 200 Deadball
22 Emese Hof 20 Erykah Davenport 30 Endia Banks 50 Mykea Gray 50 Mykea Gray 50 Mykea Gray 50 Mykea Gray 50 Mykea Gray 50 Mykea Gray 50 Mykea Gray 51 Sanh Mortensen 51 Taylor Mason 52 Kelsey Marshall 51 Serena-Lynn Geldof Team 51 Totals 51 Ferena-Lynn Geldof Team 51 Mykea Gray 51 Mykea 51 My	f f g g	1-3 4-9 5-7 2-5 6-10 0-0 1-4 6-10 1-1 30-59 38.5% 60.0% 60.0% 60.0% iffren, To liami-Non	0-0 0-0 2-2 1-4 1-2 0-0 1-2 3-7 0-0 3rd: 9-19 2-6 1-4 m Halleade	4-4 0-0 0-0 0-2 0-1 1-2 0-0 2-2 0-0 7-11 47,4% 33,3% 25,0%	0 2 0 1 1 1 0 1 0 1 7	8 4 0 1 1 0 0 7 0 2 26	8 6 0 2 2 1 0 8 0 3 3 33	3 2 1 1 1 1 1 1 1 1 0 0 0	6 8 12 5 13 1 3 17 2	0 1 1 2 1 0 3 6 0 0	1 0 0 3 1 0 0 1 0 0 1 10 50 10 10 10 10 10 10 10 10 10 10 10 10 10	0 1 0 0 0 0 0 0 0 0 0 0 0 0 0 0	0 3 3 1 3 0 0 2 0	17 28 22 26 23 13 16 25 2 200 Deadball
22 Emese Hof 22 Emese Hof 23 Endia Banks 25 Mykea Gray 26 Shaneese Balley 26 Shaneese Balley 26 Shaneese Balley 26 Shaneese Balley 26 Shaneese Balley 26 Shaneese Balley 26 Shaneese Balley 26 Shaneese 27 Shaneese 28 Shanees	f f f g g g g : 5-13 3-5 0-0	1-3 4-9 5-7 2-5 6-10 0-0 1-4 6-10 1-1 30-59 38.5% 60.0% 0.0% 14ffren, To iiami-Non	0-0 0-0 2-2 1-4 1-2 0-0 1-2 3-7 0-0 9-20 3rd: 9-19 2-6 1-4 m Halleace.	4-4 0-0 0-0 0-2 0-1 1-2 0-0 2-2 0-0 7-11 47.4% 33.3% 25.0%	0 2 0 1 1 1 0 1 0 1 7	8 4 0 1 1 0 0 7 0 2 26 9-13 2-5 4-4	8 6 0 2 2 1 0 8 0 3 3 3 3 1 100	3 2 1 1 1 1 1 1 1 1 0 0 0	6 8 8 12 5 13 1 3 17 2 76 Game	0 1 1 2 1 0 3 6 0 0	1 0 0 3 1 0 1 0 0 1 10 10 10 10 11 10 11 10 11 10 11 10 11 10 11 10 11 10 11 10 10	0 1 0 0 0 0 0 0 0 0 0 0 0 0 0 0 0 0 0 0	0 3 3 1 3 0 0 2 0	17 28 22 26 23 13 16 25 2 200 Deadbal ebound 1,1
Emese Hof	f f g g	1-3 4-9 5-7 2-5 6-10 0-0 1-4 6-10 1-1 30-59 38.5% 60.0% 60.0% 60.0% iffren, To liami-Non	0-0 0-0 2-2 1-4 1-2 0-0 1-2 3-7 0-0 3rd: 9-19 2-6 1-4 m Halleace	4-4 0-0 0-0 0-2 0-1 1-2 0-0 2-2 0-0 7-11 47,4% 33,3% 25,0%	0 2 0 1 1 1 0 1 0 1 7	8 4 0 1 1 0 0 7 0 2 26	8 6 0 2 2 1 0 8 0 3 3 3 3 1 100	3 2 1 1 1 1 1 1 1 1 0 0 0	6 8 12 5 13 1 3 17 2	0 1 1 2 1 0 3 6 0 0	1 0 0 3 1 0 0 1 0 0 1 10 50 10 10 10 10 10 10 10 10 10 10 10 10 10	0 1 0 0 0 0 0 0 0 0 0 0 0 0 0 0 0 0 0 0	0 3 3 1 3 0 0 0 2 0	17 28 22 26 23 13 16 25 2

	ke Forest 60 • 14-17.	5-11 A	cc										
•••	INC 1 01 CSC 00 - 1-1 277	Tot			Reb	ounds							
	Plaver	IFG-F	GA FG-FGA	FT-FTA	Off	Def To	t PF	TP	А	то	Blk :	SH	М
41	Flisa Penna	r 6-1		3-3	1	4 1	3	17	2	3	1	2	3
44	Ona Udoh	r 2-		2-2	6	1		6	0	1	0	1	1
02	Amber Campbell	0-		0-0	2	1 3		0	3	2	1	2	3
05	Gina Conti	9 0-1	0-0	0-0	0	0 0	1 2	0	1	3	0	0	Ĭ
14	Alex Sharp	0 7-1	7 1-4	2-2	5	8 1	3 3	17	3	5	0	ō	3
11	Ivana Raca	1-1	3 0-2	0-0	0	2 2	1	2	1	0	0	1	1
15	Kortni Simmons	1-1-		2-2	1	1 3		4	Ô	2	0	1	1
21	Raegyn Branch	1-1		0-0	0	2 2		3	0	0	2	Ô	ı
25	Ariel Stephenson	2-1		0-0	0	0 0		5	2	3	o o	0	1
42	Tyra Whitehead	3		0-0	1	2		6	1	2	0	1	1
	Team			- 0	Ô	0 0			-	_	,	1	-
	Totals	23-	52 5-25	9-9	16	21 3		60	13	21	4	8	20
	- FG %: 4-14 28.6% 2nd: 9-1 3FG %: 1-7 14.3% 2-1 FT %: 0-0 0.0% 0-1	40.09	6 1-6	16.7%	4th:	1-7	31.6% 14.3% 00.0%	Game	5-2 9-	5 2	7.1% 3.0% 3.0%		boi 0,
Mi	ami 68 • 21-9, 10-6 AC												
		Tot				ounds							
**	Player		GA FG-FGA			Def To		TP		TO		Sti	M
00	Keyanna Harris	r 3-1		7-8	1	4 !		13	8	3	0	2	3
21	Emese Hof	f 6-		1-2	1	3 4		13	1	3	1	0	3
30	Erykah Davenport	c 5-		6-7	1	7 8		16	0	4	2	5	3
03	Endia Banks	g 3-		2-2	2	1 3		8	0	2	0	1	2
05	Mykea Gray	9 3-		1-2	0	2 2		9	2	2	0	0	3
04	Shaneese Bailey	3		0-0	0	0 (6	1	1	0	2	1
	Sarah Mortensen	0-		0-0	0	1 :		0	0	0	0	0	
12		0-1		0-0	0	1 :		0	0	1	0	1	1
13	Taylor Mason			0-0	Ω	1 :		3	0	2	0	0	1
13	Kelsey Marshall	1-3									0		
13	Kelsey Marshall Serena-Lynn Geldof	0-0		0-0	0	0 (0	0	0		0	U
13	Kelsey Marshall Serena-Lynn Geldof Team	0-1	0-0	0-0	0	2	3	-	_	_	_		_
13 20 51	Kelsey Marshall Serena-Lynn Geldof Team Totals	24-	0 0-0 50 3-12	0-0 17-21	0	22 28	3 15 66.7%	68	12	18	3.0%	11	20
13 20 51	Kelsey Marshall Serena-Lynn Geldof Team Totals -FG %: 8-17 47.1% 2nd: 7-1 3FG %: 0-3 0.0% 2nd: 7-1	24-1 3 53.89 50.09	0 0-0 50 3-12 6 3rd: 3-1:	0-0 17-21 27.3% 20.0%	0	2 28 6-9 0-0	3 15 66.7% 0.0%	68	12	18	8.0% 5.0%	11 D	20 ead
13 20 51 1st Offici Atte 201	Kelsey Marshall Serena-Lynn Geldof Team Totals -FG %: 8-17 47.1% 2nd: 7-1 3FG %: 0-3 0.0% 2nd: 7-1	24-1 3 53.89 50.09 71.49 Pualani Miami-h	0 0-0 50 3-12 5 3rd: 3-1: 5 3-4 Spurlock ione.	0-0 17-21 27.3% 20.0% 75.0%	0 1 6 4th:	2 28 22 28 6-9 0-0 9-10	3 15 66.7%	68	12	18	3.0%	11 D	20 ead bou 2,1
13 20 51 1st Offic Tech Atte 201 #6-	Kelsey Marshall Serena-Lynn Geldof Team Totals 170 tals 8-17 47.1% 20d: 7-1 370 %: 0-3 0.0% 2- 17% 0-0 3 0.0% 3- 17% 0-0 8-1 1845: Dee Kantner, Mark Resch, micral fouls: Wake Forest-None. 8 ACC Women's Tournament - 5 8 acc Women's Tournament - 5 8 acc Seed Miami advances to face # 5 ree by periods 15	0=1 24-1 3 53.81 50.01 7 71.41 Pualani Miami-Piecond Ri-seed Fi	0 0=0 50 3=12 5 3rd: 3-1: 5 1-5 6 3-4 Spurlock lone. 10und orida State -	0=0 17-21 27.3% 20.0% 75.0% Friday at	0 1 6 4th:	2 22 28 6-9 0-0 9-10	3 15 66.7% 0.0% 90.0%	68 Game	12 : 24- 3-1 17-	18 50 40 12 21 21 8	8.0% 5.0% 1.0%	111	20 ead bou 2,1
13 20 51 1st Offic Tech Atte 201 #6-	Kelsey Marshall Serena-Lynn Geldof Team Totals -10 % 8-27 47 1% 2016 27 2016 27 2016 27 2016 27 2016 27 2016 27 2016 27 2016 27 2016 27 2016 27 2016 2016 2016 2016 2016 2016 2016 2016	24-: 3 53.89 50.09 7 71.49 Pualani Miami-Niecond Ri-seed FI	0 0=0 50 3=12 5 3=12 5 3=1:5 5 3-4 Spurlock Jone. Sound Journd State -	0-0 17-21 27.3% 20.0% 75.0%	0 1 6 4th:	2 28 22 28 6-9 0-0 9-10	3 15 66.7% 0.0% 90.0%	68 Game	12 :: 24- 3-: 17-	18 50 41 12 22 21 8	8.0% 5.0% 1.0%	111	20 ead

Official Basketball Box Sco Miami vs #11/11 Florida S	tate			
03/02/18 8:00 pm at the	Greensboro Col	seum - Gree	nsboro, NC	
Miami 69 • 21-10, 10-6 AG	c			
	Total 3-Ptr	Rebo		
## Player	FG-FGA FG-FGA	FT-FTA Off De	ef Tot PF TP	A TO Blk Stl Min
00 Keyanna Harris	2-7 1-1	1-4 2	5 7 3 6	2 3 0 3 28
21 Emese Hof	9-16 0-1	3-4 1	1 2 4 21	1 0 2 1 27
30 Erykah Davenport	4-7 0-0		7 11 5 10	0 4 0 1 29
03 Endia Banks	3-9 1-1		1 2 0 7	5 2 0 2 34
os Mykea Gray	6-14 1-5	2-2 0	0 0 1 15	3 0 0 2 35
04 Shaneese Bailey	2-3 0-0		1 2 2 4	1 1 0 1 14
12 Sarah Mortensen	0-2 0-2		1 2 2 0	1 0 0 0 11
13 Taylor Mason	0-0 0-0		0 0 1 0	0 0 0 0 6
20 Kelsey Marshall	2-5 2-5		0 1 1 6	2 0 0 0 16
Team			2 6	
Totals	28-63 5-15	8-12 15 1	8 33 19 69	15 10 2 10 200
1st - FG %: 7-16 43.8% 2nd: 7-1 3FG %: 0-2 0.0% 2-5 FT %: 0-0 0.0% 0-0	43.8% 3rd: 6-13 40.0% 1-1 0.0% 4-4	100.0%	3-18 44.4% Game 2-7 28.6% 4-8 50.0%	28-63 44.4% Deadba 5-15 33.3% Reboun 8-12 66.7% 2
#11/11 Florida State 73 •				
	Total 3-Ptr FG-FGA FG-FGA	Rebo		
## Player				A TO Blk Stl Min
	3-9 0-0			1 5 0 0 27
			4 7 0 10 3 9 3 12	0 0 4 0 29
			1 1 1 5	4 5 0 1 26
	1 1		4 5 0 20	3 2 0 1 37
32 Imani Wright 12 Nicki Ekhomu	3-7 0-2		0 2 1 8	2 0 0 0 24
12 Nicki Eknomu 13 Nausia Woolfolk	3-7 0-2		2 3 1 8	1 1 0 1 28
13 Nausia Woolfolk Team	3-7 0-1		0 1 8	1 1 0 1 28
Totals	25-56 5-12			12 14 4 4 200
	23-30 3-12	10-21 14 2	7 22 0 12	
1st - FG %: 7-18 38.9% 2nd: 7-1 3FG %: 2-6 33.3% 2-3 FT %: 2-2 100.0% 2-3	66.7% 3rd: 8-14 66.7% 1-3 66.7% 2-2	33.3%	3-8 37.5% Game 0-0 0.0% 2-14 85.7%	: 25-56 44.6% Deadbo 5-12 41.7% Reboun 18-21 85.7% 2.1
Officials: Joseph Vaszily, Karen Prea Fechnical fouls: Miami-Emese Hof. & Attendance: 4316 2018 ACC Women's Tournament - Q #3-seed Florida State advances to f	11/11 Florida State- uarterfinal 4		rday	2,4
Score by periods 1st	2nd 3rd 4th	Total	In Of	f 2nd Fast
Miami 14	16 17 22	69 Pc	pints Paint T/0	Chance Break Bench
#11/11 Florida State 18	18 19 18	U U	M 42 22 LST 32 12	15 8 10 18 4 16
Last FG - UM 4th-00:20, FLST 4th-02:55 Largest lead - UM by 8 1st-07:01, FLST	y 17 4th-05:00.			ed - 4 times. anged - 3 times.

Play Pau Jen Carl Ede Aryi	er a Stra	6 • 28-5 utmane	5, 18-0	Total FG-FGA 6-11	3-Ptr FG-FGA 1-3			ooun Def		PF	трІ				اسم	
Pau Jen Carl Ede Ary	a Stra Fay y Fabb			FG-FGA 6-11	FG-FGA					DE	Tol				ا	
Pau Jen Carl Ede Ary	a Stra Fay y Fabb			6-11			Off	Def	Tot	DE	TO					
Jen S Carl Ede S Ary	Fay y Fabb				1.2								TO	Blk	Stl	Mir
S Carl	y Fabb	_	f			2-3	2	4	6	4	15	2	2	1	1	35
1 Ede 15 Aryı				6-15	3-11	4-6	4	2	6	4	19	2	4	0	1	35
1 Ede 15 Aryı			q	4-6	4-6	2-2	0	2	2	3	14	2	1	0	2	36
s Aryı				6-15	1-9	1-2	0	- 1	1	2	14	0	0	0	0	2
	McCl		9	3-9	0-0	7-8	3	6	9	3	13	9	3	3	3	36
n lade	n War		,	0-0	0-0	0-0	0	0	0	1	0	0	0	0	0	-
	e War			0-1	0-0	0-0	0	1	1	2	ő	1	0	0	0	13
	anv M			3-4	1-2	4-4	2	2	4	3	11	0	1	0	1	17
Tea		arum		3.4	1-2	4.4	1	2	3	,	11	0	3	U	-	1.
Tota				28-61	10-31	20-25		20	32	22	86	16	14	4	8	200
				50.0%												nadi:
1st - FG % 3FG %	1.7	42.9%	2nd: 7-14 3-9	33.3%	3rd: 7-17	41.2% 37.5%	4th:	8-16	43	2.9%	Game	10		2.3%		ebour
FT %	1-2	50.0%	1-2	50.0%	4-5	80.0%		14-1	6 87	7.5%		20-	25 8	0.0%		3
Wiami '	72 • 2	1-11, 1	0-6 40	r												
-iiaiiii .		1-11, 1	0-0 AC	Total	3-Ptr		Dok	nun	de							
					FG-FGA	l					-al				٠١	
# Play										PF	TP		TO		Stl 2	Mit
	anna F		f	3-8	0-0	2-6	3	5	8	5	8	6	0	0		36
		venport	f	8-10	0-0	5-8	7	2	9	3	21	0	2	1	0	3:
	se Ho		С	6-11	0-0	4-6	3	4	7	4	16	2	4	1	3	3:
	a Banl		g	7-10	1-2	0-0	1	9	10	4	15	0	2	1	0	3:
	ea Gra		9	2-10	1-3	5-8	0	2	2	4	10	2	4	0	1	28
	neese			1-5	0-0	0-0	0	0	0	3	2	1	1	0	1	12
		tensen		0-0	0-0	0-0	0	0	0	0	0	0	0	0	0	0+
	or Mas			0-3	0-0	0-0	1	1	2	2	0	0	0	0	0	14
n Kels	ey Ma	rshall		0-3	0-2	0-0	1	0	1	0	0	0	3	0	0	13
1 Sere	ena-Ly	nn Geldo	ıf	0-0	0-0	0-0	0	0	0	0	0	0	0	0	0	0+
Tea	n						1	0	1				1			
Tota	ıls			27-60	2-7	16-28	17	23	40	25	72	11	17	3	7	200
1st - FG %	7.16	42.00	2nd: 7:13	53.8%	3rd: 5:16	31 3%	dite	8-19		346	Come	: 27-	co a	c no.		nadt
3FG %	1-1	100.0%	0-3	0.0%	0-0	0.0%	401.	1-3	33	3.3%	Garrie	2-	7 2	8.6%		ebou
FT %	2-4	50.0%	4-6	66.7%	9-12	75.0%		1-6	16	5.7%		16-	28 5	7.1%		8
		50.0% zalez, Cati	4-6 hi Cornell	66.7% Nykesha	9-12 Thompso			1-6	16	5.7%		16-	28 5	7.1%		
FT %	2-4	50.0%	4-6	66.7%	9-12	75.0%						16-	7 2 28 5	8.6% 7.1%	R	



Miami Player High/Low Analysis (as of Mar 17, 2018) All games

Miami - INDIVIDUAL GAME HIGHS

Points	27		Mykea Gray vs FIU (11/10/17)
ronnes	24		Erykah Davenport at #2/2 Notre Dame (01/04/18)
	24		Mykea Gray vs Bethune-Cookman (12/28/17)
	22		Erykah Davenport at Virginia Tech (01/28/18)
	21		Erykah Davenport at Virginia Tech (01/20/10) Erykah Davenport vs Quinnipiac (03/17/18)
	21		Emese Hof vs #11/11 Florida State (03/02/18)
	21		Erykah Davenport vs #12/12 Florida State (02/11/18)
	21		Erykah Davenport vs #12/12 Horida State (02/11/18) Erykah Davenport vs Syracuse (01/18/18)
	21		, , , , , , , , , , , , , , , , , , , ,
	21		Emese Hof vs Sacramento State (12/18/17)
	21		Mykea Gray vs #15/15 Maryland (11/26/17) Mykea Gray vs Vermont (11/12/17)
Field Goals Made	12		Erykah Davenport at #2/2 Notre Dame (01/04/18)
rielu doais Made	10		
	10		Erykah Davenport vs Pittsburgh (02/15/18)
			Erykah Davenport vs Syracuse (01/18/18)
Field Cool Att	10		Emese Hof vs Sacramento State (12/18/17)
Field Goal Att.	19		Erykah Davenport at #2/2 Notre Dame (01/04/18)
FC Dat (main F manda)	17	(10 12)	Mykea Gray vs Vermont (11/12/17)
FG Pct (min 5 made)	.833	(10-12)	Erykah Davenport vs Pittsburgh (02/15/18)
	.833	(10-12)	
2 D : 1 FO M	.833	(5-6)	Shaneese Bailey vs Wake Forest (01/07/18)
3-Point FG Made	4		Mykea Gray at Georgia Tech (02/22/18)
	4		Mykea Gray vs Pittsburgh (02/15/18)
	4		Kelsey Marshall at Clemson (01/14/18)
	4		Kelsey Marshall vs Bethune-Cookman (12/28/17)
	4		Mykea Gray vs Bethune-Cookman (12/28/17)
	4		Mykea Gray vs Vermont (11/12/17)
3-Point FG Att.	9		Kelsey Marshall vs #15/15 Maryland (11/26/17)
	8		Kelsey Marshall vs Bethune-Cookman (12/28/17)
	8		Kelsey Marshall vs New Orleans (11/21/17)
	8		Mykea Gray vs Vermont (11/12/17)
	8		Mykea Gray vs FIU (11/10/17)
3-Pt FG Pct (min 2 made)	1.000	(3-3)	Sarah Mortensen at North Carolina (02/04/18)
	1.000	(2-2)	Endia Banks vs Virginia Tech (02/25/18)
	1.000	(2-2)	Keyanna Harris vs Southern Illinois (12/20/17)
Free Throws Made	10		Erykah Davenport at Virginia Tech (01/28/18)
	8		Erykah Davenport vs Maine (11/24/17)
	8		Mykea Gray vs FIU (11/10/17)
Free Throw Att.	12		Erykah Davenport at Virginia Tech (01/28/18)
	11		Mykea Gray vs FIU (11/10/17)
FT Pct (min 3 made)	1.000	(6-6)	Emese Hof vs #4/4 Louisville (01/25/18)
	1.000	(6-6)	Endia Banks vs Michigan State (11/30/17)
	1.000	(5-5)	Erykah Davenport vs #12/12 Florida State (02/11/18)
	1.000	(5-5)	Mykea Gray at Colorado (11/18/17)
	1.000	(4-4)	Emese Hof vs Virginia Tech (02/25/18)
	1.000	(4-4)	Shaneese Bailey at Georgia Tech (02/22/18)
	1.000	(4-4)	Mykea Gray at North Carolina (02/04/18)
	1.000	(4-4)	Shaneese Bailey at Boston College (01/21/18)
	1.000	(4-4)	Mykea Gray vs Syracuse (01/18/18)
	1.000	(4-4)	Shaneese Bailey at #13/12 Florida State (01/11/18)
	1.000	(4-4)	Mykea Gray vs Bethune-Cookman (12/28/17)
	1.000	(4-4)	Shaneese Bailey vs Southern Illinois (12/20/17)
	1.000	(4-4)	Neydja Petithomme vs Michigan State (11/30/17)
	1.000	(3-3)	Kelsey Marshall vs Southern Illinois (12/20/17)

	1.000	(3-3)	Mykea Gray vs Southern Illinois (12/20/17)
	1.000	(3-3)	Erykah Davenport vs St. John's (12/03/17)
Rebounds	19		Erykah Davenport vs New Orleans (11/21/17)
	15		Erykah Davenport vs #15/15 Maryland (11/26/17)
Assists	8		Keyanna Harris vs Wake Forest (03/01/18)
	8		Endia Banks vs #20/23 Kentucky (12/10/17)
Steals	6		Erykah Davenport vs #4/4 Louisville (01/25/18)
	6		Keyanna Harris vs Southern Illinois (12/20/17)
Blocked Shots	4		Emese Hof vs Wake Forest (01/07/18)
	4		Emese Hof vs Sacramento State (12/18/17)
	4		Serena-Lynn Geldof vs Vermont (11/12/17)
Turnovers	8		Endia Banks at Georgia Tech (02/22/18)
	8		Mykea Gray vs Alabama State (12/15/17)
Fouls	5		Keyanna Harris vs Quinnipiac (03/17/18)
	5		Erykah Davenport vs #11/11 Florida State (03/02/18)
	5		Keyanna Harris vs #4/4 Louisville (01/25/18)
	5		Emese Hof vs Syracuse (01/18/18)
	5		Shaneese Bailey at #2/2 Notre Dame (01/04/18)
	5		Serena-Lynn Geldof vs Sacramento State (12/18/17)
	5		Keyanna Harris at Colorado (11/18/17)
Minutes	36		Keyanna Harris vs Quinnipiac (03/17/18)
	36		Endia Banks vs Southern Illinois (12/20/17)
	35		Mykea Gray vs #11/11 Florida State (03/02/18)
	35		Keyanna Harris vs Pittsburgh (02/15/18)
	35		Shaneese Bailey at #2/2 Notre Dame (01/04/18)
	35		Erykah Davenport vs #20/23 Kentucky (12/10/17)
	35		Mykea Gray vs FIU (11/10/17)



Miami Team High/Low Analysis (as of Mar 17, 2018) All games

Miami - TEAM GAME HIGHS

POINTS	92		at North Carolina (02/04/18)
	85		BETHUNE-COOKMAN (12/28/17)
	82		PITTSBURGH (02/15/18)
	82		at Virginia Tech (01/28/18)
	82		vs Sacramento State (12/18/17)
FIELD GOALS MADE	37		at North Carolina (02/04/18)
	35		PITTSBURGH (02/15/18)
FIELD GOAL ATTEMPTS	77		ALABAMA STATE (12/15/17)
	75		at North Carolina (02/04/18)
	75		#15/15 MARYLAND (11/26/17)
FIELD GOAL PERCENTAGE	.531	(34-64)	vs Sacramento State (12/18/17)
	.515	(35-68)	PITTSBURGH (02/15/18)
3 PT FIELD GOALS MADE	10		BETHUNE-COOKMAN (12/28/17)
	9		VIRGINIA TECH (02/25/18)
3 PT FG ATTEMPTS	25		BETHUNE-COOKMAN (12/28/17)
	25		NEW ORLEANS (11/21/17)
3 PT FG PERCENTAGE	.571	(8-14)	at North Carolina (02/04/18)
	.500	(6-12)	at Clemson (01/14/18)
FREE THROWS MADE	25		at Virginia Tech (01/28/18)
	23		NEW ORLEANS (11/21/17)
FREE THROW ATTEMPTS	37		NEW ORLEANS (11/21/17)
	33		at Virginia Tech (01/28/18)
FREE THROW PERCENTAGE	.929	(13-14)	BETHUNE-COOKMAN (12/28/17)
	.833	(10-12)	at North Carolina (02/04/18)
REBOUNDS	59		ALABAMA STATE (12/15/17)
	53		vs Sacramento State (12/18/17)
ASSISTS	26		PITTSBURGH (02/15/18)
	23		ALABAMA STATE (12/15/17)
STEALS	17		BETHUNE-COOKMAN (12/28/17)
	17		ALABAMA STATE (12/15/17)
BLOCKED SHOTS	8		#23/23 NC STATE (02/08/18)
	7		vs Sacramento State (12/18/17)
TURNOVERS	33		at Georgia Tech (02/22/18)
	25		vs Sacramento State (12/18/17)
FOULS	27		at Colorado (11/18/17)
	26		#4/4 LOUISVILLE (01/25/18)
	26		at Clemson (01/14/18)



Miami Season Schedule/Results & Leaders (as of Mar 17, 2018) All games

RECORD:	OVERALL	HOME	AWAY	NEUTRAL
ALL GAMES	21-11	13-5	5-4	3-2
CONFERENCE	10-6	5-3	5-3	0-0
NON-CONFERENCE	11-5	8-2	0-1	3-2

Date	Opponent		Score		Att.	High Points	High Rebounds
11/10/17	FIU	W	77-69		1073	(27)Mykea Gray	(9)Erykah Davenport
11/12/17	VERMONT	W	73-49		777	(21)Mykea Gray	(6)Erykah Davenport
11/18/17	at Colorado		61-67	L	1450	(11)Endia Banks	(8)Erykah Davenport
11/21/17	NEW ORLEANS	W	76-46		2005	(16)Erykah Davenport	(19)Erykah Davenport
11/24/17	^MAINE	W	80-70		713	(20)Erykah Davenport	(11)Erykah Davenport
11/26/17	^#15/15 MARYLAND		71-79	L	884	(21)Mykea Gray	(15)Erykah Davenport
11/30/17	!MICHIGAN STATE	W	67-57		1062	(12)Erykah Davenport	(9)Emese Hof
12/03/17	ST. JOHN'S		64-74	L	665	(10)Endia Banks	(8)Erykah Davenport
12/10/17	#20/23 KENTUCKY	W	65-54			(13)Endia Banks	(12)Erykah Davenport
12/15/17	ALABAMA STATE	W	79-31		929	(18)Mykea Gray	(10)Emese Hof
							(10)Shaneese Bailey
12/18/17	#vs Sacramento State	W	82-56		105	(21)Emese Hof	(10)Endia Banks
							(10)Emese Hof
12/20/17	#vs Southern Illinois	W	75-65		116	(14)Keyanna Harris	(6)Éndia Banks
						(14)Endia Banks	(6)Emese Hof
12/28/17	BETHUNE-COOKMAN	W	85-39		793	(24)Mykea Gray	(9)Erykah Davenport
12/31/17	*#14/15 DUKE	W	51-48			(13)Erykah Davenport	(14)Erykah Davenport
						(13)Shaneese Bailey	
01/04/18	*at #2/2 Notre Dame		76-83	L	7828	(24)Erykah Davenport	(8)Shaneese Bailey
01/07/18	*WAKE FOREST		50-61	L	1138	(14)Emese Hof	(5)Emese Hof
						· ,	(5)Erykah Davenport
01/11/18	*at #13/12 Florida State		67-105	L	3281	(14)Endia Banks	(6)Endia Banks
01/14/18	*at Clemson	W	72-60		830	(19)Kelsey Marshall	(11)Emese Hof
							(11)Erykah Davenport
01/18/18	*SYRACUSE	W	72-67		631	(21)Erykah Davenport	(13)Erykah Davenport
01/21/18	*at Boston College	W	65-43		1232	(12)Shaneese Bailey	(10)Erykah Davenport
01/25/18	*#4/4 LOUISVILLE		74-84	L	2706	(20)Emese Hof	(9)Erykah Davenport
01/28/18	*at Virginia Tech	W	82-78		2878	(22)Erykah Davenport	(10)Keyanna Harris
02/04/18	*at North Carolina	W	92-72		3549	(20)Erykah Davenport	(11)Erykah Davenport
02/08/18	*#23/23 NC STATE	W	52-48		786	(17)Keyanna Harris	(7)Mykea Gray
							(7)Keyanna Harris
02/11/18	*#12/12 FLORIDA STATE		71-91	L	2527	(21)Erykah Davenport	(12)Erykah Davenport
02/15/18	*PITTSBURGH	W	82-58		840	(20)Erykah Davenport	(8)Emese Hof
02/18/18	*at Virginia	W	77-62		3890	(19)Erykah Davenport	(14)Erykah Davenport
02/22/18	*at Georgia Tech		51-70	L	1476	(18)Mykea Gray	(7)Taylor Mason
02/25/18	*VIRGINIA TECH	W	76-46		1165	(17)Kelsey Marshall	(8)Kelsey Marshall
						-	(8)Emese Hof
03/01/18	+vs Wake Forest	W	68-60		4008	(16)Erykah Davenport	(8)Erykah Davenport
03/02/18	+vs #11/11 Florida State		69-73	L	4316	(21)Emese Hof	(11)Erykah Davenport
03/17/18	%vs Quinnipiac		72-86	L	6154	(21)Erykah Davenport	(10)Endia Banks

^{* =} Conference game

Attendance Summary	Games	Attend	Avg/Game
Home	18	20440	1136
Away	9	26414	2935
Neutral	5	14699	2940
Total	32	61553	1924

^{^ =} Conference game ^ = Miami Thanksgiving Tournament (Coral Gables, Fla.) ! = Big Ten/ACC Challenge (Coral Gables, Fla.) # = Puerto Rico Classic (Trujillo Alto, P.R.) + = ACC Tournament (Greensboro, N.C.) % = NCAA Tournament (Storrs, Conn.)



Miami Team Game-by-Game (as of Mar 17, 2018) All games

TEAM STATISTICS

				Total		3-Point	ers	Free thr	ows		Rebou	ınds								
Opponent	Date	Score		fg-fga	pct	3fg-fga	pct	ft-fta	pct	off	def	tot	avg	pf	а	t/o	blk	stl	pts	avg
FIU	11/10/17	77-69	W	28-66	.424	3-15	.200	18-30	.600	17	31	48	48.0	24	13	20	4	10	77	77.0
VERMONT	11/12/17	73-49	W	25-60	.417	7-21	.333	16-27	.593	17	26	43	45.5	19	15	23	5	15	73	75.0
at Colorado	11/18/17	61-67	L	23-67	.343	4-18	.222	11-17	.647	12	26	38	43.0	27	14	19	3	8	61	70.3
NEW ORLEANS	11/21/17	76-46	W	25-64	.391	3-25	.120	23-37	.622	19	31	50	44.8	15	16	16	4	14	76	71.8
MAINE	11/24/17	80-70	W	27-58	.466	4-19	.211	22-31	.710	13	22	35	42.8	19	14	16	0	13	80	73.4
#15/15 MARYLAND	11/26/17	71-79	L	28-75	.373	7-21	.333	8-13	.615	20	20	40	42.3	19	9	16	2	7	71	73.0
MICHIGAN STATE	11/30/17	67-57	W	20-57	.351	6-20	.300	21-27	.778	17	22	39	41.9	21	11	16	1	9	67	72.1
ST. JOHN'S	12/03/17	64-74	L	21-58	.362	6-18	.333	16-20	.800	18	23	41	41.8	21	12	23	3	6	64	71.1
#20/23 KENTUCKY	12/10/17	65-54	W	24-60	.400	2-15	.133	15-28	.536	14	29	43	41.9	17	15	12	6	9	65	70.4
ALABAMA STATE	12/15/17	79-31	W	33-77	.429	5-21	.238	8-16	.500	24	35	59	43.6	15	23	19	5	17	79	71.3
vs Sacramento State	12/18/17	82-56	W	34-64	.531	4-16	.250	10-17	.588	10	43	53	44.5	17	20	25	7	8	82	72.3
vs Southern Illinois	12/20/17	75-65	W	26-54	.481	4-14	.286	19-26	.731	8	26	34	43.6	16	14	20	3	14	75	72.5
BETHUNE-COOKMAN	12/28/17	85-39	W	31-64	.484	10-25	.400	13-14	.929	11	30	41	43.4	17	19	16	5	17	85	73.5
#14/15 DUKE	12/31/17	51-48	W	20-53	.377	2-19	.105	9-12	.750	10	27	37	42.9	16	11	21	3	11	51	71.9
at #2/2 Notre Dame	01/04/18	76-83	L	32-68	.471	3-11	.273	9-12	.750	11	31	42	42.9	18	16	21	2	8	76	72.1
WAKE FOREST	01/07/18	50-61	L	22-48	.458	2-11	.182	4-6	.667	8	25	33	42.2	17	9	24	5	5	50	70.8
at #13/12 Florida State	01/11/18	67-105	L	21-60	.350	6-18	.333	19-26	.731	12	16	28	41.4	23	7	20	1	9	67	70.5
at Clemson	01/14/18	72-60	W	25-56	.446	6-12	.500	16-20	.800	12	25	37	41.2	26	10	18	2	9	72	70.6
SYRACUSE	01/18/18	72-67	W	29-70	.414	4-18	.222	10-14	.714	18	28	46	41.4	15	17	18	2	9	72	70.7
at Boston College	01/21/18	65-43	W	24-61	.393	7-16	.438	10-18	.556	14	26	40	41.3	12	15	12	4	10	65	70.4
#4/4 LOUISVILLE	01/25/18	74-84	L	24-60	.400	5-19	.263	21-29	.724	11	14	25	40.6	26	9	12	0	9	74	70.6
at Virginia Tech	01/28/18	82-78	W	25-56	.446	7-16	.438	25-33	.758	14	22	36	40.4	17	10	15	4	6	82	71.1
at North Carolina	02/04/18	92-72	W	37-75	.493	8-14	.571	10-12	.833	13	32	45	40.6	18	21	8	2	7	92	72.0
#23/23 NC STATE	02/08/18	52-48	W	20-47	.426	4-12	.333	8-13	.615	2	32	34	40.3	18	5	18	8	6	52	71.2
#12/12 FLORIDA STATE	02/11/18	71-91	L	25-59	.424	5-14	.357	16-24	.667	7	22	29	39.8	23	13	20	2	10	71	71.2
PITTSBURGH	02/15/18	82-58	W	35-68	.515	8-21	.381	4-7	.571	18	27	45	40.0	17	26	14	6	7	82	71.6
at Virginia	02/18/18	77-62	W	25-64	.391	7-19	.368	20-28	.714	18	31	49	40.4	16	14	8	5	7	77	71.8
at Georgia Tech	02/22/18	51-70	L	17-43	.395	4-13	.308	13-19	.684	10	26	36	40.2	17	10	33	6	7	51	71.0
VIRGINIA TECH	02/25/18	76-46	W	30-59	.508	9-20	.450	7-11	.636	7	26	33	40.0	11	15	10	2	13	76	71.2
vs Wake Forest	03/01/18	68-60	W	24-50	.480	3-12	.250	17-21	.810	6	22	28	39.6	15	12	18	3	11	68	71.1
vs #11/11 Florida State	03/02/18	69-73	L	28-63	.444	5-15	.333	8-12	.667	15	18	33	39.4	19	15	10	2	10	69	71.0
vs Quinnipiac	03/17/18	72-86	L	27-60	.450	2-7	.286	16-28	.571	17	23	40	39.4	25	11	17	3	7	72	71.1
Miami		2274		835-1944	.430	162-535	.303	442-648	.682	423	837	1260	39.4	596	441	558	110	308	2274	71.1
Opponents		2051		730-1890	.386	183-619	.296	408-589	.693	396	771	1167	36.5	613	398	624	109	267	2051	64.1

Games played: 32 Points/game: 71.1 FG Pct: 43.0 3FG Pct: 30.3 FT Pct: 68.2 Rebounds/game: 39.4 Assists/game: 13.8 Turnovers/game: 17.4 Assist/turnover ratio: 0.8 Steals/game: 9.6 Blocks/game: 3.4



Miami Combined Team Statistics (as of Feb 25, 2018) Conference games only

RECORD:	OVERALL	HOME	AWAY	NEUTRAL
ALL GAMES	10-6	5-3	5-3	0-0
CONFERENCE	10-6	5-3	5-3	0-0
NON-CONFERENCE	0-0	0-0	0-0	0-0

					Tota		3-Poi	nt	F-Thro	W		Rebou	ınds									
##	Player	gp-gs	min	avg	fg-fga	fg%	3fg-fga	3fg%	ft-fta	ft%	off	def	tot	avg	pf	dq	а	to	blk	stl	pts	avg
30	Erykah Davenport	16-16	412	25.8	87-156	.558	0-0	.000	39-60	.650	54	74	128	8.0	50	0	16	38	15	27	213	13.3
05	Mykea Gray	16-16	406	25.4	47-153	.307	22-70	.314	33-42	.786	4	20	24	1.5	36	0	31	44	0	17	149	9.3
20	Kelsey Marshall	16-0	315	19.7	46-111	.414	28-71	.394	23-28	.821	4	37	41	2.6	26	0	24	22	1	14	143	8.9
04	Shaneese Bailey	14-12	325	23.2	39-83	.470	1-6	.167	41-52	.788	16	27	43	3.1	25	1	14	21	3	10	120	8.6
21	Emese Hof	15-14	336	22.4	49-98	.500	0-0	.000	26-38	.684	22	57	79	5.3	41	1	16	30	23	14	124	8.3
00	Keyanna Harris	16-6	392	24.5	50-118	.424	11-32	.344	12-19	.632	19	52	71	4.4	38	1	35	31	2	24	123	7.7
03	Endia Banks	16-16	404	25.3	44-99	.444	7-22	.318	13-18	.722	13	53	66	4.1	30	0	40	47	2	13	108	6.8
12	Sarah Mortensen	15-0	207	13.8	21-50	.420	11-28	.393	6-8	.750	6	21	27	1.8	15	0	4	5	3	6	59	3.9
13	Taylor Mason	16-0	204	12.8	15-41	.366	3-9	.333	7-15	.467	9	11	20	1.3	12	0	11	11	0	1	40	2.5
15	Neydja Petithomme	8-0	120	15.0	5-21	.238	4-15	.267	0-0	.000	1	7	8	1.0	6	0	14	11	0	5	14	1.8
51	Serena-Lynn Geldof	12-0	79	6.6	8-17	.471	0-0	.000	1-4	.250	3	12	15	1.3	11	0	3	4	5	2	17	1.4
	Team										34	39	73					8				
	Total	16	3200		411-947	.434	87-253	.344	201-284	.708	185	410	595	37.2	290	3	208	272	54	133	1110	69.4
	Opponents	16	3200		390-965	.404	90-309	.291	206-300	.687	201	381	582	36.4	290	-	220	271	63	142	1076	67.2

TEAM STATISTICS	UM	OPP
SCORING	1110	1076
Points per game	69.4	67.2
Scoring margin	+2.1	-
FIELD GOALS-ATT	411-947	390-965
Field goal pct	.434	.404
3 POINT FG-ATT	87-253	90-309
3-point FG pct	.344	.291
3-pt FG made per game	5.4	5.6
FREE THROWS-ATT	201-284	206-300
Free throw pct	.708	.687
F-Throws made per game	12.6	12.9
REBOUNDS	595	582
Rebounds per game	37.2	36.4
Rebounding margin	+0.8	-
ASSISTS	208	220
Assists per game	13.0	13.8
TURNOVERS	272	271
Turnovers per game	17.0	16.9
Turnover margin	-0.1	-
Assist/turnover ratio	8.0	0.8
STEALS	133	142
Steals per game	8.3	8.9
BLOCKS	54	63
Blocks per game	3.4	3.9
ATTENDANCE	10671	24964
Home games-Avg/Game	8-1334	8-3120
Neutral site-Avg/Game	-	0-0

Score by Periods	1st	2nd	3rd	4th	Totals
Miami	303	267	273	267	1110
Opponents	273	269	269	265	1076

	Date	Opponent		Score	Att.
*	12/31/17	#14/15 DUKE	W	51-48	878
*	01/04/18	at #2/2 Notre Dame	L	76-83	7828
*	01/07/18	WAKE FOREST	L	50-61	1138
*	01/11/18	at #13/12 Florida State	L	67-105	3281
*	01/14/18	at Clemson	W	72-60	830
*	01/18/18	SYRACUSE	W	72-67	631
*	01/21/18	at Boston College	W	65-43	1232
*	01/25/18	#4/4 LOUISVILLE	L	74-84	2706
*	01/28/18	at Virginia Tech	W	82-78	2878
*	02/04/18	at North Carolina	W	92-72	3549
*	02/08/18	#23/23 NC STATE	W	52-48	786
*	02/11/18	#12/12 FLORIDA STATE	L	71-91	2527
*	02/15/18	PITTSBURGH	W	82-58	840
*	02/18/18	at Virginia	W	77-62	3890
*	02/22/18	at Georgia Tech	L	51-70	1476
*	02/25/18	VIRGINIA TECH	W	76-46	1165

^{* =} Conference game
^ = Miami Thanksgiving Tournament (Coral Gables, Fla.)
! = Big Ten/ACC Challenge (Coral Gables, Fla.)
= Puerto Rico Classic (Trujillo Alto, P.R.)



Miami Combined Team Statistics (as of Mar 17, 2018) All games

RECORD:	OVERALL	HOME	AWAY	NEUTRAL
ALL GAMES	21-11	13-5	5-4	3-2
CONFERENCE	10-6	5-3	5-3	0-0
NON-CONFERENCE	11-5	8-2	0-1	3-2

					Total		3-Poir	nt	F-Thro	W		Rebou	ınds									
##	Player	gp-gs	min	avg	fg-fga	fg%	3fg-fga	3fg%	ft-fta	ft%	off	def	tot	avg	pf	dq	а	to	blk	stl	pts	avg
30	Erykah Davenport	31-31	799	25.8	152-277	.549	0-0	.000	85-129	.659	110	157	267	8.6	89	1	30	69	26	47	389	12.5
05	Mykea Gray	32-32	830	25.9	121-335	.361	48-152	.316	83-111	.748	8	44	52	1.6	74	0	74	86	0	45	373	11.7
21	Emese Hof	29-25	649	22.4	106-202	.525	0-1	.000	49-72	.681	52	106	158	5.4	80	1	30	49	40	23	261	9.0
20	Kelsey Marshall	31-0	599	19.3	80-221	.362	51-155	.329	37-50	.740	11	57	68	2.2	49	0	39	49	1	25	248	8.0
03	Endia Banks	32-32	845	26.4	99-222	.446	12-48	.250	37-55	.673	36	105	141	4.4	55	0	87	90	3	34	247	7.7
04	Shaneese Bailey	30-17	640	21.3	74-167	.443	5-26	.192	69-93	.742	38	67	105	3.5	52	1	29	47	5	23	222	7.4
00	Keyanna Harris	32-18	778	24.3	89-224	.397	15-51	.294	29-49	.592	40	105	145	4.5	81	3	80	67	5	66	222	6.9
12	Sarah Mortensen	26-5	346	13.3	34-90	.378	15-51	.294	11-17	.647	22	34	56	2.2	29	0	8	11	5	9	94	3.6
15	Neydja Petithomme	21-0	282	13.4	22-62	.355	12-36	.333	11-14	.786	4	28	32	1.5	15	0	36	28	0	12	67	3.2
51	Serena-Lynn Geldof	27-0	234	8.7	32-65	.492	0-0	.000	9-21	.429	24	34	58	2.1	38	1	5	19	25	11	73	2.7
13	Taylor Mason	32-0	398	12.4	26-79	.329	4-15	.267	22-37	.595	16	30	46	1.4	34	0	23	26	0	13	78	2.4
	Team										62	70	132					17				
	Total	32	6400		835-1944	.430	162-535	.303	442-648	.682	423	837	1260	39.4	596	7	441	558	110	308	2274	71.1
	Opponents	32	6400		730-1890	.386	183-619	.296	408-589	.693	396	771	1167	36.5	613	-	398	624	109	267	2051	64.1

TEAM STATISTICS	UM	OPP		Date	Opponent		Score	Att.
SCORING	2274	2051	_	11/10/17	FIU	W	77-69	1073
Points per game	71.1	64.1		11/12/17	VERMONT	W	73-49	777
Scoring margin	+7.0	-		11/18/17	at Colorado	L	61-67	1450
FIELD GOALS-ATT	835-1944	730-1890		11/21/17	NEW ORLEANS	W	76-46	2005
Field goal pct	.430	.386	٨	11/24/17	MAINE	W	80-70	713
3 POINT FG-ATT	162-535	183-619	٨	11/26/17	#15/15 MARYLAND	L	71-79	884
3-point FG pct	.303	.296	!	11/30/17	MICHIGAN STATE	W	67-57	1062
3-pt FG made per game	5.1	5.7		12/03/17	ST. JOHN'S	L	64-74	665
FREE THROWS-ATT	442-648	408-589		12/10/17	#20/23 KENTUCKY	W	65-54	868
Free throw pct	.682	.693		12/15/17	ALABAMA STATE	W	79-31	929
F-Throws made per game	13.8	12.8	#	12/18/17	vs Sacramento State	W	82-56	105
REBOUNDS	1260	1167	#	12/20/17	vs Southern Illinois	W	75-65	116
Rebounds per game	39.4	36.5		12/28/17	BETHUNE-COOKMAN	W	85-39	793
Rebounding margin	+2.9	-	*	12/31/17	#14/15 DUKE	W	51-48	878
ASSISTS	441	398	*	01/04/18	at #2/2 Notre Dame	L	76-83	7828
Assists per game	13.8	12.4	*	01/07/18	WAKE FOREST	L	50-61	1138
TURNOVERS	558	624	*	01/11/18	at #13/12 Florida State	L	67-105	3281
Turnovers per game	17.4	19.5	*	01/14/18	at Clemson	W	72-60	830
Turnover margin	+2.1	-	*	01/18/18	SYRACUSE	W	72-67	631
Assist/turnover ratio	8.0	0.6	*	01/21/18	at Boston College	W	65-43	1232
STEALS	308	267	*	01/25/18	#4/4 LOUISVILLE	L	74-84	2706
Steals per game	9.6	8.3	*	01/28/18	at Virginia Tech	W	82-78	2878
BLOCKS	110	109	*	02/04/18	at North Carolina	W	92-72	3549
Blocks per game	3.4	3.4	*	02/08/18	#23/23 NC STATE	W	52-48	786
ATTENDANCE	20440	41113	*	02/11/18	#12/12 FLORIDA STATE	L	71-91	2527
Home games-Avg/Game	18-1136	9-2935	*	02/15/18	PITTSBURGH	W	82-58	840
Neutral site-Avg/Game	-	5-2940	*	02/18/18	at Virginia	W	77-62	3890
			*	02/22/18	at Georgia Tech	L	51-70	1476
Score by Periods 1s			*	02/25/18	VIRGINIA TECH	W	76-46	1165
Miami 585			+	03/01/18	vs Wake Forest	W	68-60	4008
Opponents 502	2 487 547 51	5 2051	+	03/02/18	vs #11/11 Florida State	L	69-73	4316
			%	03/17/18	vs Quinnipiac	L	72-86	6154

^{* =} Conference game

^{^ =} Miami Thanksgiving Tournament (Coral Gables, Fla.)
! = Big Ten/ACC Challenge (Coral Gables, Fla.)
= Puerto Rico Classic (Trujillo Alto, P.R.)

^{+ =} ACC Tournament (Greensboro, N.C.)

^{% =} NCAA Tournament (Storrs, Conn.)