

2018 MIAMI BASEBALL GAME NOTES

Contact: Camron Ghorbi • Miami Athletic Communications • 5821 San Amaro Drive • Coral Gables, FL 33146 Website: HurricaneSports.com • Facebook • Twitter • Instagram: @CanesBaseball

Home to Four National Championships (1982, 1985, 1999, 2001) and 45 NCAA Postseason Appearances

SERIES INFORMATION

Dates: Friday, April 20, 2018 - Sunday, April 22, 2018 Game Times (ET): 7 p.m. | 7 p.m. | 1 p.m. Site: Coral Gables, Fla. | Alex Rodriguez Park (4,999)

TV: ACC Network Extra (all home games)

Flagship Radio: 790 The Ticket (Friday, Sunday)

Student Radio: WVUM 90.5 FM | WVUM.org (all games)

Spanish Radio: 990 AM ESPN Deportes (Saturday only)

Twitter Updates: @CanesBaseball / @MiamiHurricanes Live Stats: HurricaneSports.com Postgame Recap: HurricaneSports.com

Series History: Miami leads, 17-1 Coral Gables: Miami leads, 12-0 Pittsburgh: Miami leads, 5-1 Neutral Site: N/A First Meeting: March 25, 1969 - Miami won, 8-2 Last Meeting: April 15, 2017 - Miami won, 5-3 Streak: Miami, two wins

MIAMI

Sunday:

16-20, 9-9 ACC

2017: Last Game:	31-27, 16-13 ACC (third place, Coastal) April 18, 2018 (Coral Gables, Fla.) 8-1 win, FGCU	
Head Coac DI Caree at Mian vs. Pitt:	r: 1,582-710-4 (37th season)	
Friday: Saturday: Sunday:	SR LHP Jeb Bargfeldt (2-3, 4.26 ERA) SO RHP Evan McKendry (5-4, 3.62 ERA) JR RHP Andrew Cabezas (3-4, 5.19 ERA)	
PITTSB	·	
2017:	23-30, 9-21 ACC (seventh place, Coastal)

2017: Last Game	23-30, 9-21 ACC (seventh place, Coastal) April 18, 2018 (Kent, Ohio) 0-2 loss, at Kent State
Head Coac DI Care at Pitt:	
Twitter:	@Pitt_BASE
Friday: Saturday:	SO RHP Dan Hammer (2-2, 9.67 ERA) R-SR RHP Matt Pidich (4-1, 3.11 ERA)




R-JR RHP Blair Calvo (1-2, 4.50 ERA)



WEEKEND STORYLINES & NEWS

- Miami's 25th and final season under the direction of Jim Morris continues with a weekend series vs. Pitt (April 20-22).
- The Hurricanes lead the all-time series with the Panthers, 17-1, and won two of three games last year in Pittsburgh. Miami is a perfect 12-0 all-time against the Panthers at Mark Light Field, and swept Pittsburgh in its last trip to UM in 2015
- The Hurricanes have won three of their past four games, including a 8-1 midweek win over FGCU last time out on April 18.
- Entering the week. Miami had the No. 1 strength of schedule nationwide according to WarrenNolan.com (from April 16).
- Morris, the fifth-winningest coach in the history of college baseball, has compiled 1,582 wins as a Division I head coach.
- Senior LHP Jeb Bargfeldt (2-3, 4.26 ERA) will start the series opener opposite Pitt RHP Dan Hammer (2-2, 9.67 ERA).
- . Freshman Willy Escala has reached base in 16 straight games entering Friday's opener; he has started 35 of 36 games.
- . The Canes were ranked No. 24 in the preseason USA TODAY coaches' poll released in late January. Miami also picked up a No. 9 preseason ranking from Perfect Game and a No. 20 preseason ranking from Collegiate Baseball Newspaper.
- UM added a recruiting class ranked as the eighth-best nationwide by Baseball America to a group of 15 returning players.
- Miami has gualified for the College World Series 25 times the second-most of any program nationwide, trailing only Texas (35). The Hurricanes' four national championships (1982, 1985, 1999, 2001) are tied for fifth-most all-time.


PROJECTED STARTING PITCHERS



Game 1: LHP Jeb Bargfeldt 2-3, 4.26 ERA



Game 2: RHP Evan McKendry 5-4, 3.62 ERA



Game 3: RHP Andrew Cabezas 3-4, 5.19 ERA

	POSSIBLE STARTING LINEUP										
Pos.	#	Player	AVG	AB	R	Η	2B	3B	HR	RBI	SB-SBA
С	31	Isaac Quinones	.323	96	13	31	7	0	0	14	0-0
1B	30	Alex Toral	.173	81	9	14	4	0	1	10	3-4
2B	9	Willy Escala	.310	126	18	39	4	0	1	8	6-9
3B	10	Romy Gonzalez	.227	128	19	29	2	2	3	18	9-11
SS	16	Freddy Zamora	.324	136	20	44	8	3	1	20	11-14
LF	21	Hunter Tackett	.250	84	12	21	2	1	0	11	1-3
CF	4	Michael Burns	.232	138	18	32	7	2	0	17	6-8
RF	43	Gabe Rivera	.325	40	6	13	2	1	2	9	0-1
DH	24	Michael Amditis	.245	53	7	13	2	0	0	5	0-0

2018 SCHEDULE (16-20, 9-9 ACC)

DATE	DAY	OPPONENT	TIME / RESULT
eb. 13	Saturday	FanFest & Alumni Game**	W. 2-0
eb. 15	Friday	RUTGERS %	W, 2-C
Feb. 17	Saturday	RUTGERS	W, 8-5
Feb. 18	Sunday	RUTGERS %	L, 5-7
Feb. 21	Wednesday	MISSOURI	L, 0-9
Feb. 23	Friday	FLORIDA	L, 3-7
Feb. 24	Saturday	FLORIDA	L, 2-8
Feb. 25	Sunday	FLORIDA %	W, 2-0
eb. 28	Wednesday	at FAU %	L, 4-5
MARCH (9-			
DATE	DAY	OPPONENT	TIME / RESULT
March 2	Friday	MAINE %	L, 1-6
March 3	Saturday	MAINE	W, 7-6 (16)
March 4	Sunday	MAINE %	W, 7-
March 7	Wednesday	at FIU % NOTRE DAME* %	L, 3-5
March 9 March 10	Friday		W, 3-0
	Saturday	NOTRE DAME* (Game 1)	W, 9-0
March 10 March 14	Saturday Wednesday	NOTRE DAME* (Game 2) at UCF	L, 5-9 (10) W, 4-3
March 14 March 16	Fridav	at Duke*	vv, 4-3 L. 3-4
March 17	Saturday	at Duke*	L, 3-4 L, 1-4
March 18	Sundav	at Duke*	L, 1-2 W, 8-2
March 21	Wednesday	FAU	vv, o-2 L, 9-1
March 23	Friday	VIRGINIA*	W, 3-2 (11)
March 24	Saturday	VIRGINIA* %	W, 3-2 (1) W, 1-0
March 25	Sundav	VIRGINIA*	W, PC W, 8-
March 27	Tuesday	at Miami Marlins (exhibitio	
March 28	Wednesday	at FGCU	L, 0-
March 30	Friday	at Georgia Tech*	L, 1-6
March 31	Saturday	at Georgia Tech*	L. 4-13
APRIL (4-6		ODDONIENT	
DATE	DAY	OPPONENT at Coorgia Tach*	TIME / RESULT
April 1 April 4	Sunday Wednesday	at Georgia Tech* FAU	L, 1-4 L, 4- 7
April 6	Friday	NORTH CAROLINA*	L, 4-8 (12)
-		NORTH CAROLINA*	L, 4 0 (12)
Anril 7	Saturday	NORTH CAROLINA	
April 7 April 8	Saturday Sunday	NORTH CAROLINA* %	W 7-5 (5)
April 8	Sunday	NORTH CAROLINA* % UCF	W, 7-5 (5) L. 0-4
April 8 April 11	Sunday Wednesday	UCF	L, 0-4
April 8 April 11 April 13	Sunday Wednesday Friday	UCF at Clemson*	L, 0-4 W, 12-11 (12)
April 8 April 11 April 13 April 14	Sunday Wednesday Friday Saturday	UCF at Clemson* at Clemson* (Game 1)	L, 0-2 W, 12-11 (12) W, 6-
April 8 April 11 April 13	Sunday Wednesday Friday	UCF at Clemson*	L, 0-4 W, 12-11 (12)
April 8 April 11 April 13 April 14 April 14	Sunday Wednesday Friday Saturday Saturday	UCF at Clemson* at Clemson* (Game 1) at Clemson* (Game 2)	L, 0-4 W, 12-11 (12) W, 6- L, 3-8
April 8 April 11 April 13 April 14 April 14 April 18	Sunday Wednesday Friday Saturday Saturday Wednesday	UCF at Clemson* at Clemson* (Game 1) at Clemson* (Game 2) FGCU	L, 0-2 W, 12-11 (12) W, 6- L, 3-8 W, 8- 7 p.m
April 8 April 11 April 13 April 14 April 14 April 18 April 20	Sunday Wednesday Friday Saturday Saturday Wednesday Friday	UCF at Clemson* at Clemson* (Game 1) at Clemson* (Game 2) FGCU PITTSBURGH*	L, 0-2 W, 12-11 (12) W, 6- L, 3-8 W, 8-
April 8 April 11 April 13 April 14 April 14 April 18 April 20 April 21	Sunday Wednesday Friday Saturday Saturday Wednesday Friday Saturday	UCF at Clemson* at Clemson* (Game 1) at Clemson* (Game 2) FGCU PITTSBURGH* PITTSBURGH*	L, O-2 W, 12-11 (12) W, 6- L, 3-8 W, 8- 7 p.m 7 p.m 1 p.m
April 8 April 11 April 13 April 14 April 14 April 18 April 20 April 21 April 22 April 25 April 27	Sunday Wednesday Friday Saturday Saturday Wednesday Friday Saturday Sunday	UCF at Clemson* at Clemson* (Game 1) at Clemson* (Game 2) FGCU PITTSBURGH* PITTSBURGH* PITTSBURGH*	L, 0-4 W, 12-11 (12 W, 6- L, 3-{ W, 8- 7 p.m 7 p.m 1 p.m 6 p.m
April 8 April 11 April 13 April 14 April 14 April 14 April 18 April 20 April 21 April 22 April 25 April 27 April 28	Sunday Wednesday Friday Saturday Wednesday Friday Saturday Saturday Sunday Wednesday	UCF at Clemson* at Clemson* (Game 1) at Clemson* (Game 2) FGCU PITTSBURGH* PITTSBURGH* PITTSBURGH* FIU	L, 0-4 W, 12-11 (12 W, 6- L, 3-4 W, 8- 7 p.m 7 p.m 1 p.m 6 p.m 6 p.m
April 8 April 11 April 13 April 14 April 14 April 18 April 20 April 21 April 22 April 25 April 27	Sunday Wednesday Friday Saturday Saturday Wednesday Friday Saturday Sunday Wednesday Friday	UCF at Clemson* at Clemson* (Game 1) at Clemson* (Game 2) FGCU PITTSBURGH* PITTSBURGH* PITTSBURGH* FIU at Florida State*	L, 0-2 W, 12-11 (12) W, 6- L, 3-8 W, 8- 7 p.m 7 p.m
April 8 April 11 April 13 April 14 April 14 April 20 April 20 April 22 April 25 April 25 April 28 April 29 MAY (0-0)	Sunday Wednesday Friday Saturday Saturday Wednesday Friday Sunday Wednesday Friday Saturday Sunday	UCF at Clemson* at Clemson* (Game 1) at Clemson* (Game 2) FGCU PITTSBURGH* PITTSBURGH* PITTSBURGH* FIU at Florida State* at Florida State* at Florida State*	L, 0-4 W, 12-11 (12) W, 6- L, 3-8 W, 8- 7 p.m 7 p.m 1 p.m 6 p.m 6 p.m 1 p.m
April 8 April 11 April 13 April 14 April 18 April 20 April 21 April 22 April 23 April 24 April 25 April 28 April 29 MAY (0-0) DATE	Sunday Wednesday Friday Saturday Wednesday Friday Saturday Sunday Wednesday Friday Saturday Saturday Saturday Saturday	UCF at Clemson* at Clemson* (Game 1) at Clemson* (Game 2) FGCU PITTSBURGH* PITTSBURGH* PITTSBURGH* FIU at Florida State* at Florida State* at Florida State*	L, 0-4 W, 12-11 (12) W, 6- L, 3-8 W, 8- 7 p.m 7 p.m 1 p.m 6 p.m 6 p.m 1 p.m
April 8 April 11 April 13 April 14 April 18 April 20 April 21 April 22 April 23 April 24 April 25 April 29 MAY (0-0) DATE May 4	Sunday Wednesday Friday Saturday Wednesday Friday Saturday Sunday Wednesday Friday Sunday DAY Friday	UCF at Clemson* at Clemson* (Game 1) at Clemson* (Game 2) FGCU PITTSBURGH* PITTSBURGH* PITTSBURGH* FIU at Florida State* at Florida State* at Florida State* BETHUNE-COOKMAN	L, 0-4 W, 12-11 (12' W, 6- L, 3-{ W, 8- 7 p.m 7 p.m 7 p.m 6 p.m 6 p.m 6 p.m 1 p.m 7 p.m 7 p.m
April 8 April 11 April 13 April 14 April 18 April 20 April 21 April 22 April 23 April 24 April 25 April 29 MAY (0-0) DATE May 5	Sunday Wednesday Friday Saturday Wednesday Friday Sunday Wednesday Friday Sunday Wednesday Friday Saturday Sunday DAY Friday Saturday Saturday	UCF at Clemson* at Clemson* (Game 1) at Clemson* (Game 2) FGCU PITTSBURGH* PITTSBURGH* PITTSBURGH* FIU at Florida State* at Florida State* at Florida State* BETHUNE-COOKMAN BETHUNE-COOKMAN	L, 0-4 W, 12-11 (12' W, 6- L, 3-{ W, 8- 7 p.m 7 p.m 7 p.m 6 p.m 6 p.m 6 p.m 1 p.m 7 p.m 7 p.m 7 p.m 7 p.m
April 8 April 11 April 13 April 14 April 18 April 20 April 21 April 22 April 23 April 24 April 25 April 29 MAY (0-0) DATE May 4 May 5 May 6	Sunday Wednesday Friday Saturday Wednesday Friday Saturday Sunday Wednesday Friday Saturday Saturday Sunday Friday Saturday Sunday	UCF at Clemson* at Clemson* (Game 1) at Clemson* (Game 2) FGCU PITTSBURGH* PITTSBURGH* FIU at Florida State* at Florida State* at Florida State* at Florida State* BETHUNE-COOKMAN BETHUNE-COOKMAN	L, 0-4 W, 12-11 (12 W, 6- L, 3-4 W, 8- 7 p.m 7 p.m 1 p.m 6 p.m 6 p.m 6 p.m 1 p.m 7 p.m 7 p.m 7 p.m 7 p.m
April 8 April 11 April 13 April 14 April 14 April 12 April 20 April 21 April 22 April 23 April 24 April 25 April 25 April 29 MAY (0-0) DATE May 4 May 5 May 6 May 9	Sunday Wednesday Friday Saturday Saturday Wednesday Friday Sunday Wednesday Friday Saturday Sunday DAY Friday Saturday Sunday Wednesday	UCF at Clemson* at Clemson* (Game 1) at Clemson* (Game 2) FGCU PITTSBURGH* PITTSBURGH* FIU at Florida State* at Florida State* at Florida State* at Florida State* at Florida State* BETHUNE-COOKMAN BETHUNE-COOKMAN BETHUNE-COOKMAN FGCU	L, 0-4 W, 12-11 (12' W, 6- L, 3-{ W, 8- 7 p.m 7 p.m 6 p.m 6 p.m 6 p.m 6 p.m 1 p.m 7 p.m 7 p.m 7 p.m 7 p.m
April 8 April 11 April 13 April 14 April 14 April 18 April 21 April 22 April 23 April 24 April 25 April 25 April 29 MAY (0-0) DATE May 4 May 5 May 6 May 9 May 11	Sunday Wednesday Friday Saturday Saturday Wednesday Friday Sunday Wednesday Friday Saturday Sunday DAY Friday Saturday Sunday Wednesday Friday Saturday	UCF at Clemson* at Clemson* (Game 1) at Clemson* (Game 2) FGCU PITTSBURGH* PITTSBURGH* PITTSBURGH* FIU at Florida State* at Florida State* at Florida State* at Florida State* BETHUNE-COOKMAN BETHUNE-COOKMAN BETHUNE-COOKMAN BETHUNE-COOKMAN FGCU at Virginia Tech*	L, 0-4 W, 12-11 (12 W, 6- L, 3-4 W, 8- 7 p.m 7 p.m 6 p.m 6 p.m 6 p.m 6 p.m 7 p.m 7 p.m 7 p.m 7 p.m 7 p.m 7 p.m 9 p.m 7 p.m
April 8 April 11 April 13 April 14 April 14 April 18 April 21 April 22 April 23 April 24 April 25 April 25 April 27 April 28 April 29 MAY (0-0) DATE May 4 May 5 May 6 May 9 May 11 May 12	Sunday Wednesday Friday Saturday Saturday Wednesday Friday Saturday Sunday Wednesday Friday Saturday Sunday DAY Friday Saturday Sunday Wednesday Friday Saturday Saturday Saturday Sunday	UCF at Clemson* at Clemson* (Game 1) at Clemson* (Game 2) FGCU PITTSBURGH* PITTSBURGH* FIU at Florida State* at Virginia Tech* at Virginia Tech*	L, 0-4 W, 12-11 (12' W, 6- L, 3- 7 p.m 7 p.m 6 p.m 6 p.m 6 p.m 6 p.m 7 p.m 7 p.m 7 p.m 7 p.m 7 p.m 7 p.m 9 p.m 6 p.m 3 p.m
April 8 April 11 April 13 April 14 April 14 April 12 April 20 April 21 April 22 April 23 April 24 April 25 April 27 April 28 April 29 MAY (0-0) DATE May 4 May 5 May 9 May 11 May 12 May 13	Sunday Wednesday Friday Saturday Wednesday Friday Saturday Sunday Wednesday Friday Saturday Sunday DAY Friday Saturday Sunday Wednesday Friday Saturday Sunday Friday Saturday Sunday Saturday Sunday Saturday Sunday	UCF at Clemson* at Clemson* (Game 1) at Clemson* (Game 2) FGCU PITTSBURGH* PITTSBURGH* FIU at Florida State* at Virginia Tech* at Virginia Tech*	L, 0-4 W, 12-11 (12 W, 6- L, 3-4 W, 8- 7 p.m 7 p.m 6 p.m 6 p.m 6 p.m 6 p.m 7 p.m 7 p.m 7 p.m 7 p.m 7 p.m 6 p.m 1 p.m 7 p.m 9 p.m 1 p.m
April 8 April 11 April 13 April 14 April 14 April 12 April 20 April 21 April 22 April 23 April 24 April 25 April 29 MAY (0-0) DATE May 4 May 5 May 9 May 11 May 12 May 13 May 15	Sunday Wednesday Friday Saturday Wednesday Friday Saturday Sunday Wednesday Friday Saturday Sunday DAY Friday Saturday Sunday Friday Saturday Sunday Friday Saturday Sunday Tuesday	UCF at Clemson* at Clemson* (Game 1) at Clemson* (Game 2) FGCU PITTSBURGH* PITTSBURGH* PITTSBURGH* FIU at Florida State* at Florida State* at Florida State* OPPONENT BETHUNE-COOKMAN BETHUNE-COOKMAN BETHUNE-COOKMAN BETHUNE-COOKMAN BETHUNE-COOKMAN BETHUNE-COOKMAN BETHUNE-COOKMAN SETHUNE-COOKMAN SETHUNE-COOKMAN SETHUNE-COOKMAN SETHUNE-COOKMAN SETHUNE-COOKMAN SETHUNE-COOKMAN SETHUNE-COOKMAN SETHUNE-COOKMAN SETHUNE-COOKMAN SETHUNE-COOKMAN	L, 0-4 W, 12-11 (12' W, 6- L, 3-{ W, 8- 7 p.m 7 p.m 6 p.m 6 p.m 6 p.m 7 p.m 7 p.m 7 p.m 7 p.m 7 p.m 7 p.m 3 p.m 3 p.m 1 p.m
April 8 April 11 April 13 April 14 April 14 April 12 April 20 April 21 April 22 April 23 April 24 April 25 April 25 April 29 MAY (0-0) DATE May 4 May 5 May 6 May 11 May 12 May 13 May 15 May 17	Sunday Wednesday Friday Saturday Wednesday Friday Saturday Sunday Wednesday Friday Saturday Sunday Priday Saturday Sunday Friday Saturday Sunday Friday Saturday Sunday Friday Saturday Sunday Tuesday Thursday	UCF at Clemson* at Clemson* (Game 1) at Clemson* (Game 2) FGCU PITTSBURGH* PITTSBURGH* PITTSBURGH* FIU at Florida State* at Florida State* at Florida State* BETHUNE-COOKMAN BETHUNE-COOKMAN BETHUNE-COOKMAN BETHUNE-COOKMAN BETHUNE-COOKMAN BETHUNE-COOKMAN BETHUNE-COOKMAN BETHUNE-COOKMAN STETSON BOSTON COLLEGE*	L, 0-4 W, 12-11 (12' W, 6- L, 3-{ W, 8- 7 p.m 7 p.m 6 p.m 6 p.m 6 p.m 7 p.m 7 p.m 7 p.m 7 p.m 6 p.m 1 p.m 7 p.m 1 p.m 7 p.m 7 p.m 7 p.m 7 p.m 7 p.m
April 8 April 11 April 13 April 14 April 14 April 12 April 20 April 21 April 22 April 23 April 24 April 25 April 29 MAY (0-0) DATE May 4 May 5 May 9 May 11 May 12 May 13 May 15	Sunday Wednesday Friday Saturday Wednesday Friday Saturday Sunday Wednesday Friday Saturday Sunday DAY Friday Saturday Sunday Friday Saturday Sunday Friday Saturday Sunday Tuesday	UCF at Clemson* at Clemson* (Game 1) at Clemson* (Game 2) FGCU PITTSBURGH* PITTSBURGH* PITTSBURGH* FIU at Florida State* at Florida State* at Florida State* OPPONENT BETHUNE-COOKMAN BETHUNE-COOKMAN BETHUNE-COOKMAN BETHUNE-COOKMAN BETHUNE-COOKMAN BETHUNE-COOKMAN BETHUNE-COOKMAN SETHUNE-COOKMAN SETHUNE-COOKMAN SETHUNE-COOKMAN SETHUNE-COOKMAN SETHUNE-COOKMAN SETHUNE-COOKMAN SETHUNE-COOKMAN SETHUNE-COOKMAN SETHUNE-COOKMAN SETHUNE-COOKMAN	L, 0-4 W, 12-11 (12' W, 6- L, 3-{ W, 8- 7 p.m 7 p.m 6 p.m 6 p.m 6 p.m 7 p.m 7 p.m 7 p.m 7 p.m 7 p.m 7 p.m 3 p.m 3 p.m 1 p.m

Home games in CAPS, played at Mark Light Field in Coral Gables, Fla.

* indicates Atlantic Coast Conference game

% indicates game will be carried on 790 The Ticket | all games carried on WVUM 90.5 FM All home games carried on ACC Network Extra

UNIVERSITY INFORMATION

Location	Coral Gables, Fla.
Enrollment	15,629
Founded	1925
Nickname	Hurricanes
Colors	Orange (PMS 1665), Green (PMS 3435) and White
President	Dr. Julio Frenk
Athletics Director	Blake James
Conference	Atlantic Coast Conference
Stadium / Capacity	Alex Rodriguez Park at Mark Light Field / 4,999
Ticket Office Phone	305-284-2263

BASEBALL COACHING / SUPPORT STAFF

DASEDALE COACHING / SO	
Head Coach Record at Miami / Seasons Career Division I Record / Seasons Career Coaching Record / Seasons	Jim Morris 1,078-466-3 (.710) / 24+ 1,582-710-4 (.697) / 36+ 1,713-749-4 (.702) / 40+
Associate Head Coach / Recruiting Coor. / H Assistant Coach / Pitching Assistant Coach / Catchers Norb	itting Gino DiMare (Miami, 1998) J.D. Arteaga (Miami, 2002) erto Lopez (Nova Southeastern, 1999)
Strength & Conditioning Coach Athletic Trainer	Brian Gabriel (Incarnate Word, 1996) H.R. Powell (Montclair State, 2013)
Director of Baseball Operations / Camps	Robert "G.M." McDaniel (FIU, 2003)
PROGRAM HISTORY	
First Year of Baseball All-Time Program Record College World Series Appearances / Last College World Series Record NCAA Regional Appearances/ Last NCAA Regional Record NCAA Super Regional Appearances / Last NCAA Super Regional Record Last Postseason Opponent	1940 2,552-1,050-18 (.707) 25 / 2016 48-42 (.533) 45 / 2016 125-44 (.740) 12 / 2016 18-11 (.621) UC Santa Barbara / 2016 College World Series (Omaha, Neb.)
Result	Lost, 3-5

POSTSEASON HISTORY

National Championships: 4 (1982, 1985, 1999, 2001)

College World Series Appearances: 25 (1974, 1978, 1979, 1980, 1981, 1982, 1984, 1985, 1986, 1988, 1989, 1992, 1994, 1995, 1996, 1997, 1998, 1999, 2001, 2003, 2004, 2006, 2008, 2015, 2016)

Super Regional Appearances: 12 (1999, 2000, 2001, 2002, 2003, 2004, 2005, 2006, 2008, 2010, 2015, 2016)

Super Regional Titles: 8 (1999, 2001, 2003, 2004, 2006, 2008, 2015, 2016)

NCAA Regional Appearances: 45 (1971, 1973, 1974, 1975, 1976, 1977, 1978, 1979, 1980, 1981, 1982, 1983, 1984, 1985, 1986, 1987, 1988, 1989, 1990, 1991, 1992, 1993, 1994, 1995, 1996, 1997, 1998, 1999, 2000, 2001, 2002, 2003, 2004, 2005, 2006, 2007, 2008, 2009, 2010, 2011, 2012, 2013, 2014, 2015, 2016)

NCAA Regional Titles: 29 (1974, 1978, 1979, 1980, 1981, 1982, 1984, 1985, 1986, 1988, 1989, 1992, 1994, 1995, 1996, 1997, 1998, 1999, 2001, 2002, 2003, 2004, 2005, 2006, 2008, 2010, 2015, 2016)







3256B2

2018 UNIVERSITY OF MIAMI BASEBALL ROSTER

No.	Name	B/T	POS.	HT.	WT.	Year	Hometown / High School / Previous School
0	Gregory Veliz	L/R	RHP	6-2	205	So.	Key West, Fla. (North Broward Prep)
2	Danny Reyes	R/R	OF	6-2	215	Jr.	Miami Springs, Fla. (Broward) (Florida) (Mater Academy)
4	Michael Burns	R/R	OF	5-9	180	RSr.	Littleton, Colo. (Cisco College) (Wichita St.) (Columbine)
7	Chris McMahon	R/R	RHP	6-2	190	Fr.	West Chester, Pa. (West Chester Bayard Rustin)
9	Willy Escala	R/R	INF	5-10	180	Fr.	Miami, Fla. (South Dade)
10	Romy Gonzalez	R/R	INF	6-2	200	Jr.	Miami, Fla. (American Senior)
13	Tyler Paige	R/R	INF	5-10	185	Fr.	Miami, Fla. (Westminster Christian)
14	Evan McKendry	R/R	RHP	6-3	210	So.	Pembroke Pines, Fla. (North Broward Prep)
16	Freddy Zamora	R/R	INF	6-1	180	Fr.	Miami, Fla. (Miami Killian Senior)
18	Michael Mediavilla	R/L	LHP	6-5	225	Sr.	Hialeah, Fla. (Mater Academy)
19	Jeb Bargfeldt	L/L	LHP	6-0	175	Sr.	Owasso, Okla. (Cisco College) (Wichita St.) (Owasso)
21	Hunter Tackett	R/R	OF	6-3	186	Sr.	Knoxville, Tenn. (NW Fla. St.) (Auburn) (Anderson County)
22	Albert Maury, Jr.	R/R	RHP	6-2	205	Sp.	Miami, Fla. (Belen Jesuit)
24	Michael Amditis	R/R	С	5-11	190	RFr	Boca Raton, Fla. (Boca Raton Community)
27	Daniel Epstein	L/L	LHP	6-0	175	RJr.	Weston, Fla. (University School)
28	Raymond Gil	R/R	3B	6-0	215	Fr.	Miami, Fla. (Gulliver Prep)
30	Alex Toral	L/L	1B	6-1	225	Fr.	Davie, Fla. (Archbishop McCarthy)
31	Isaac Quinones	R/R	С	5-9	189	Fr.	Pembroke Pines, Fla. (West Broward)
32	Alex Ruiz	R/R	RHP	6-1	195	Fr.	Miami, Fla. (Westminster Christian)
34	Daniel Rivero	R/R	RHP	6-3	200	So.	Davie, Fla. (Pembroke Pines Charter)
35	Andrew Cabezas	R/R	RHP	6-0	180	Jr.	Miami Gardens, Fla. (Coral Gables Senior)
36	Jeremy Cook	L/L	LHP	6-1	205	Fr.	Weston, Fla. (Flanagan)
37	Kam Lane	R/R	OF	6-2	195	Jr.	Eagle, Idaho (Salt Lake Community College) (Eagle)
38	Connor Allen	L/L	1B	6-4	210	Fr.	Merritt Island, Fla. (Merritt Island)
39	Cooper Hammond	R/R	RHP	6-3	205	RSr.	Venice, Fla. (Venice Senior)
43	Gabe Rivera	R/R	OF	5-11	210	Fr.	Miami, Fla. (Miami Killian Senior)
44	Dylan Cloonan	L/L	LHP/OF	6-2	194	Fr.	Cutler Bay, Fla. (Westminster Christian)
45	Joe Sparber	R/R	С	6-1	205	Fr.	Lincroft, N.J. (Christian Brothers Academy)
47	Michael Perez	R/R	RHP	6-1	210	RSr.	Miami, Fla. (Miami Dade College) (FIU) (Killian)
51	Tony Jenkins	R/R	OF	6-0	190	Fr.	Rockledge, Fla. (Holy Trinity Episcopal)
52	Frankie Bartow	R/R	RHP	6-3	200	Jr.	Miami, Fla. (TERRA)
99	Daniel Federman	L/R	RHP	6-0	195	Fr.	Pembroke Pines, Fla. (Archbishop McCarthy)

Head Coach: Jim Morris, Elon (1973), 25th season Assistant Coaches: Gino DiMare, Miami (1998), 19th season J.D. Arteaga, Miami (2002), 16th season Norberto Lopez, Nova Southeastern (1999), third season Student Coach: Chris Diaz, Miami (first season) Strength & Conditioning Coach: Brian Gabriel, Incarnate Word (1996), fifth season Director of Baseball Operations & Camps: Robert McDaniel, FIU (2003), 16th season Athletic Trainer: H.R. Powell, Montclair State (2013), third season **Communications**: Camron Ghorbi, Miami (2011), seventh season

PRONUNCIATION GUIDE

Michael Amditis J.D. Arteaga Jeb Bargfeldt Frankie **Bartow** Andrew Cabezas Gino **DiMare** Michael Mediavilla Isaac Quinones Danny **Reyes** Gregory Veliz

am-DEE-tiss ar-tee-AH-gah BARG-feld bar-TOE kuh-BAY-suss duh-MAWR-ee med-EE-uh-VEE-uh keh-NYO-nez RAY-iss vuh-LEEZ







CanesBaseball MiamiHurricanes

3 JIM MORRIS

HEAD COACH

THE HURRICANES' SKIPPER

1999 & 2001 National Coach of the Year (**CBN**) 1999 & 2001 National Coach of the year (**ABCA**) 1994 Coach of the Year (**Baseball America**) 2008 ACC Coach of the Year



It doesn't matter if his roster is full of rookies or veterans, University of Miami head coach Jim Morris continues to produce some of college baseball's most consistent and dominant teams entering his 25th and final season in Coral Gables. With a talented staff around him, Morris' Hurricanes are continually the class of collegiate baseball, having won national titles in 1999 and 2001 and the ACC Baseball Regular Season Championship in 2008, 2014 and 2016.

In his 24-season tenure at Miami, no program has qualified for the College World Series as much as Morris and his Hurricanes. Miami, which has qualified for the NCAA Tournament on 45 occasions, has made it to Omaha in 13 of Morris' 24 seasons in Coral Gables - including most recently in 2016, when Miami was awarded the No. 3 national seed for the NCAA postseason.

Morris set an NCAA record for guiding a program to the CWS in each of his first six years at UM. In addition, Morris has won 17 of 23 NCAA Regional appearances at UM, including a record 13 straight to start his tenure in Coral Gables. His teams qualified for NCAA Regionals for a streak of 32 straight years, beginning with his final nine seasons (1985-1993) at Georgia Tech and his first 23 seasons at Miami (1994-2016).

A three-time national coach of the year and 2008 Atlantic Coast Conference Coach of the Year, Morris has directed the Hurricanes to a 1,078-465-3 (.703) mark since arriving in 1994. Including his 12 seasons at Georgia Tech (1982-93), Morris has forged a 1,582-710-4 (.693) Division I record in 36 years as a head coach. Overall, Morris has been the head coach at the collegiate level for 40-plus seasons, spending the first four at DeKalb (Ga.) C.C. from 1976-79, and has recorded a 1,713-748-4 (.698) mark.

In addition to carrying on Miami's great baseball reputation in the last 24 years, Morris personally led the charge in the construction of Alex Rodriguez Park, and logged hundreds of hours raising funds for the stadium's renovation prior to its reopening in 2009.

Two Hurricanes were selected in the 2017 Major League Baseball First-Year Player Draft; junior outfielder Carl Chester was selected in the 12th round by Tampa Bay and junior righhander Jesse Lepore was drafted in the 24th round by Colorado. The Hurricanes finished sixth in the overall ACC standings in 2017 and advanced to the semifinals of the ACC Championship in Louisville, Ky.

Morris reached two coaching milestones in 2016, as he led the program to its 25th College World Series appearance in history, its third straight ACC Coastal Division title and the program's second ACC Regular Season Championship in a three-year span.

Morris became just the sixth coach in the history of Division I baseball to reach the 1,500-win plateau when Miami topped Louisville 8-4 in dramatic fashion on March 18, 2016. Eight days later, Miami topped Clemson 5-4 in 11 innings - also in walk-off fashion - to send Morris to his 1,000th win at the helm of the Hurricanes.

Under his direction, the Hurricanes set the program record for fielding percentage with a sparkling .983 mark in 2016, a figure that ranked best nationwide. Seven Hurricanes were selected in the 2016 Major League Baseball First-Year Player Draft, including the program's first first-round selection since 2010 in catcher Zack Collins (No. 10, Chicago



White Sox). Morris also helped guide two Hurricanes to a pair of major awards: Collins became the first Hurricane to win the Johnny Bench Award as the nation's top collegiate catcher in 2016, while Bryan Garcia set the program saves record and became the first Hurricane to win the NCBWA Stopper of the Year Award.

Morris entered 2015 as among the winningest active coaches in Division I baseball with 1,435 wins. He wasted little time in moving up the record books, moving into sole possession of eighth place in all-time wins (1,439) on Feb. 15 with a 25-4 win over Rutgers and then seventh place with a 9-5 win over Louisville on March 7 (1,445).

Miami captured the 2014 ACC Regular Season Championship under his watch, recording 24 wins in conference play for the first time in program history. Morris reached two coaching milestones in the first half of the 2014 season. He became just the eighth Division I coach to reach 1,400 wins in a 5-2 win over Boston College on March 8, and won his 900th game at Miami in a 7-1 upset of No. 3 Virginia on March 22.

Among the players Morris coached at Miami that have gone on to play in the Major Leagues are Peter O'Brien (Kansas City), Chris Hermann (Arizona), Yasmani Grandal (Los Angeles Dodgers), Jemile Weeks (Boston), Danny Valencia (Oakland), Jon Jay (Chicago), Yonder Alonso (Oakland), Ryan Braun (Milwaukee), Ryan Jackson (St. Louis), Pat Burrell (Philadelphia), Alex Cora (New York Mets), Bobby Hill (San Diego), Aubrey Huff (Detroit), Chris Perez (Cleveland), Cesar Carrillo (San Diego), Brian Barton (St. Louis), Gaby Sanchez (Florida), Charlton Jimerson (Houston), Jay Tessmer (New York Yankees), Danny Graves (Cincinnati) and Jason Michaels (Houston), among many others. From his days at Georgia Tech include Nomar Garciaparra (Los Angeles), Jay Payton (Oakland) and Jason Varitek (Boston).

FAMILY MAN

Coach Morris and his wife Nhan live in Miami with their six-year old son, James W. Morris IV (Will).







USA TODAY POLL (4/16)

North Carolina State

Florida*

Stanford

Arkansas

T-4) Texas Tech

T-4) Mississippi

WEEKEND NEWS & NOTES

MIAMI HOSTS PITT IN COASTAL DIVISION CLASH

• The University of Miami will continue its 25th and final season under the direction of head coach Jim Morris with a weekend ACC series against Pittsburgh from April 20-22 at Mark Light Field.

 The Hurricanes lead the all-time series with the Panthers by a commanding 17-1 margin, and have a perfect 12-0 record against Pitt at Mark Light Field. In last season's head-to-head series, Miami won two of three games at Charles L. Cost Field in Pittsburgh, Pa.

• The Panthers are coming off a series win over Georgia Tech last weekend (April 13-15), winning two of three games. Pitt is fifth in the ACC Coastal Division with an 8-10 record - one game behind UM.

• Senior lefthander Jeb Bargfeldt (2-3, 4.26 ERA) will oppose Pitt's RHP Dan Hammer (2-2, 9.67 ERA) in the series opener. First pitch is set for 7 p.m. on the ACC Network Extra.

MORRIS TO CAP LEGENDARY 25-YEAR CAREER

 Head coach Jim Morris - the fifth-winningest coach in the history of Division I baseball and second-winningest active coach - is in his 25th and final season at the helm in Coral Gables in 2018.

• The "Jim Morris Final Season" logo will be painted behind home plate for all home games at The Light, and a jersey patch with the logo will adorn every one of the Hurricanes' uniform combos.

HEATING UP: ZAMORA IMPRESSING IN 1ST YEAR

• Freshman shortstop Freddy Zamora has been impressive in his first season at Miami, and leads the Hurricanes with a .324 batting average; he is one of two players to start all 36 games this year.

Zamora batted a team-best .400 (6-for-15) against Clemson.

• The Miami native has 44 hits - most on the team - and also leads the Canes in doubles (8), triples (3) and RBI (20).

• Freshman Alex Toral came through with a big weekend against the Tigers, tying for the team lead in average at .400 (4-for-10).

MIDWEEK REWIND: MIAMI BEATS FGCU. 8-1

• The Miami Hurricanes captured a big midweek win over FGCU on Wednesday, April 18, topping the Eagles, 8-1, at Mark Light Field.

• Freshman Chris McMahon delivered the best performance of his career in only his second collegiate start. The Pennsylvania native struck out eight across a career-long eight innings, allowing just two hits with one earned run in a dominant effort.

• Miami struck for four runs in the game's first two innings to capture its third win in the last four games. Freshman Freddy Zamora (3-for-5) and Gabe Rivera (3-for-4) each had as many hits as FGCU did as a team (three).

YOUNGSTERS PRODUCING IN MIDSEASON

 Miami has started 10 different true freshman and one redshirt freshman early this year and the results have been impressive. The Hurricanes have also battled early injuries.

• Freshman Isaac Quinones is secodn on the Canes with a .323 average. Freshman Willy Escala has at least one hit in 24 of his past 27 games, while freshman **Daniel Federman** has one of the lowest ERAs on the team at 2.36. He has totaled 45.2 innings this year.

• Freshman 1B Alex Toral leads Miami with 19 walks this season, while SS Freddy Zamora is the team leader in steals, with 11.





MORRIS ERA: YEAR BY YE	A	ſ
------------------------	---	---

16-20

1)

2)

3)

6)

2018

2018		16-20	
2017		31-27	
2016	College World Series	50-14	
2015	College World Series	50-17	
2014	NCAA Regional	44-19	
2013	NCAA Regional	37-25	
2012	NCAA Regional	36-23	
2011	NCAA Regional	38-23	
2010	NCAA Super Regional	43-20	
2009	NCAA Regional	38-22	
2008	College World Series	53-11	
2007	NCAA Regional	37-24	
2006	College World Series	42-24	
2005	NCAA Super Regional	41-19-1	
2004	College World Series	50-13	
2003	College World Series	45-17-1	
2002	NCAA Super Regional	34-29	
2001	National Champions	53-12	
2000	NCAA Super Regional	41-19-1	
1999	National Champions	50-13	
1998	College World Series	51-12	
1997	College World Series	51-18	
1996	College World Series	40-14	
1995	College World Series	48-17	
1994	College World Series	49-14	

LAST 5 OPENING DAY STARTERS

- **2018** Jeb Bargfeldt vs. Rutgers (W)
- **2017** Jesse Lepore vs. Rutgers (W)
- 2016 Thomas Woodrey vs. Rutgers (W)
- 2015 Andrew Suarez vs. Rutgers (ND)
- **2014** Chris Diaz vs. Maine (W)

WINNINGEST ACTIVE COACHES (4/19)

- 1) Mike Martin (Florida State) 1,969
- 2) JIM MORRIS (Miami) 1,582
- 3) Mike Fox (North Carolina) 1,411
- 4) Paul Mainieri (LSU) 1,402

5) John Anderson (Minnesota) - 1,268

7) **Oregon State** 8) Clemson* 9) East Carolina 10) Florida State* 11) Kentuckv 12) Duke* 13) Indiana 14) UCLA 15) Southern Mississippi 16) Vanderbilt 17) Oklahoma 18) Georgia 19) Texas A&M 20) Wichita State 21) Coastal Carolina 22) North Carolina* 23) Auburn 24) Louisiana State

25) Missouri State

* indicates 2018 opponent

2018 ACC PRESEASON POLL

Atlantic Division 1) Florida State (13) - 95 2) Louisville - 78 3) Clemson - 70 4) NC State - 53 5) Wake Forest (1) - 52 6) Boston College - 25 7) Notre Dame - 19

Coastal Division

1) North Carolina (12) - 96 2) Virginia (2) - 83 3) Duke - 62 4) MIAMI - 60 5) Georgia Tech - 46 6) Virginia Tech - 27

7) Pittsburgh - 18

Overall Champion:

Florida State (10) North Carolina - 3 Wake Forest - 1



WEEKEND NEWS & NOTES

FEDERMAN DOING IT ALL IN FIRST SEASON

• Freshman **Daniel Federman** has been impressive in many roles.

including a midweek starter, despite picking up a loss in his last start. • Federman's 2.36 ERA is lowest among all starting pitchers and the third-lowest mark among any Miami pitchers on staff.

 On March 28 against FGCU, Federman was a hard-luck loser in a 1-0 loss vs. the Eagles (March 28). Federman allowed just four hits and had a career-high seven strikeouts against the Eagles. The one run he allowed was unearned, as Miami fell in a pitchers' duel.

• In his last appearance in relief on April 18, Federman tossed a scoreless ninth vs. FGCU. He has four starts and 15 apperances.

UM RECOVERING FROM MIDYEAR INJURY BUG

• Freshman Chris McMahon (meniscus), junior Danny Reyes (torn ligament in thumb) and redshirt freshman catcher Michael **Amditis** (bone bruise) were among the Canes battling early injuries.

 Amditis made his return with a start behind the plate on March 30 and McMahon returned the same day. McMahon has made four appearances this season, including Wednesday vs. FGCU (April 18).

• Reyes, who was hurt sliding on Feb. 25 against Florida, missed 25 games this season before returning in Game 1 at Clemson (April 13).

 The Hurricanes have already lost relievers Albert Maury. Jr., and Alex Ruiz to season-ending Tommy John surgeries.

CABEZAS ENJOYING MOVE TO THE ROTATION

• In the series finale against Duke on March 18, junior righthander Andrew Cabezas made his first start since a 2016 NCAA Super Regional game against Boston College which helped send Miami to Omaha and the College World Series in Game 3.

• The results were impressive - Cabezas tossed six shutout innings for Miami and struck out five batters. He walked one and scattered three hits in a dominant outing against the Blue Devils to pick up his first win of the year.

• He matched his outing with another six innings against No. 24 Virginia to finish off a sweep on March 25. In an April 1 start at Georgia Tech, Cabezas struck out a career-high 11 in a career-long 7.2 innings against the Jackets in Atlanta, despite picking up the loss.

• Cabezas struggled last time out at Clemson, allowing eight runs.

HIGH EXPECTATIONS

• The Hurricanes were ranked in the top 25 in three preseason polls: #9 by Perfect Game, #20 by Collegiate Baseball Newspaper and **#24** in the USA TODAY preseason coaches poll.

Mckendry Shining in Sophomore Season

 Sophomore RHP Evan McKendry was named ACC Co-Pitcher of the Week on March 26, earning his third honor of the season and fourth by a Hurricane this year. He tossed seven shutout innings, striking out a career high-tying 12 batters in a 1-0 win over Virginia.

• McKendry was also named ACC Pitcher of the Week Feb. 26 after helping Miami hand No. 1 Florida its first loss of the season on Feb. 25.

• Last time out, McKendry tossed the first complete game of his career in a dominant effort at #8 Clemson. McKendry struck out five and allowed one run to clinch the series win over the Tigers.

2017 RETURNING TEAM LEADERS

OFFENSE

Average: Amditis (.357) Games Played: Gonzalez (58) Games Started: Gonzalez (58) At Bats: Gonzalez (223) Runs: Gonzalez (37) Hits: Gonzalez (59) **Doubles**: Gonzalez (9) Triples: Burns (3) Home Runs: Gonzalez (11) Runs Batted In: Gonzalez (38) Total Bases: Gonzalez (103) Slugging: Gonzalez (.462) Walks: Gonzalez (27) **On-Base**: Amditis (.438) Steals: Gonzalez (13)

PITCHING

ERA: Cabezas (2.15) Wins: Bargfeldt (7) Losses: Mediavilla (5) Appearances: Cabezas (35) Starts: Bargfeldt (15) **Complete Games**: Bargfeldt (1) Saves: Bartow (12) Innings: Bargfeldt (87.0) Hits Allowed: Bargfeldt/Mediavilla (62) Runs Allowed: Mediavilla (45) Earned Runs Allowed: Mediavilla (37) Walks: Mediavilla (40) Strikeouts: Cabezas (80) **Wild Pitches**: Mediavilla (9) B/AVG: Veliz (.166)

THE LAST TIME A HURRICANE...

Led Off Game with HR....

Had Six Hits in a Game... Five Hits...

Two Hits in One Inning... Hit Three HR's in a Game... Two HR's... Hit Two HR's in One Inning... Hit Pinch Hit HR... Hit Inside the Park HR... Hit Grand Slam... Hit for the Cycle...

Recorded 10 RBI in One Game... Nine RBI... Eight RBI... Seven RBI... Six RBI...

Recorded Back-to-Back CG's... Recorded CG 1-Hit S/O.... Recorded a Perfect Game... Recorded a No-Hitter (non-PG)...

Struck Out 10 Batters... Recorded Three-Pitch Inning... Recorded Three Pickoffs in a Game...

Carl Chester (3/21/2015 vs. Wake Forest) Back-to-Back Games with Leadoff HR ... Charlton Jimerson (6/09/2001, 6/11/2001) Mark Sobolewski (3/18/2008 vs. Cornell) George Iskenderian (6/12/2015 vs. FAU) Zack Collins (3/6/2016 vs. Manhattan) David Thompson (5/15/2015 vs. Georgia Tech) Romy Gonzalez (5/5/2017 vs. Bethune-Cookman) Kevin Brown (3/16/1999 vs. Ohio State) Johnny Ruiz (4/8/2017 vs. Duke) Paco Figueroa (5/8/2005 vs. Jacksonville) Michael Burns (4/22/2017 vs. Florida State) Gaby Sanchez (5/2/2003 vs. Pace)

> Kevin Brown (5/27/2001 vs. Stetson) David Thompson (5/15/2015 vs. Georgia Tech) Danny Valencia (4/9/2005 vs. Virginia) Michael Burns (3/12/2017 vs. Georgia Tech) Jacob Heyward (5/16/2015 vs. Georgia Tech)

Threw Complete Game Shutout... Thomas Woodrey (5/14/2015 vs. Georgia Tech) David Gil (5/12/2000, 5/27/2000) Thomas Woodrey (5/14/2015 vs. Georgia Tech) Javi Salas (3/4/2014 vs. Villanova) Alex Fernandez (3/18/1989 vs. Maine)

> Evan McKendry (3/24/2017 vs. Virginia, 12) Chris Hernandez (6/2/2010 vs. Florida) Brian Walker (3/16/2001 vs. East Carolina)





WEEKEND NEWS & NOTES

'FAB-5' A BIG PART OF MIAMI INFIELD IN 2018

· Four true freshmen and one redshirt freshman comprised the University of Miami's starting infield during the opening weekend against Rutgers, marking the first time in Jim Morris' 25 years that such a young group started in the field. That group got even younger when an all-true freshman infield started in Miami's series at Duke.

• 1B Alex Toral, 2B Willy Escala, SS Freddy Zamora, 3B Raymond Gil and C Michael Amditis all started in each of the three games against Rutgers, C Isaac Quinones has joined in on the fun, starting 26 of 27 games since Amditis incurred a hand injury on Feb. 28.

• Toral crushed a three-run home run for his first collegiate hit on Feb. 17, while Escala, Zamora and Gil each recorded the first hits of their careers vs. Rutgers. Amditis batted .417 vs. the Scarlet Knights.

Junior Romy Gonzalez has started the last 16 games in the infield.

FRESHMEN PLAYING KEY ROLES IN FIRST HALF

 Miami has started 10 different true freshman and one redshirt freshman early this year. Miami's top three hitters - Isaac Quinones (.323), Freddy Zamora (.324) and Willy Escala (.310) are all true freshmen.

 Of Miami's 11 players who have started 12 or more games, seven of them are freshmen - the players listed above, as well as Dylan Cloonan (13), Tony Jenkins (18), Raymond Gil (20) and Alex Toral (24).

JEB! SOUTHPAW DELIVERING ON FRIDAYS

 Senior lefthander Jeb Bargfeldt, an All-ACC Second Team selection a season ago, picked up where he left off in his first start of the season, tossing five innings to pick up a win against Rutgers on Opening Day. His 57.0 innings are the eighth-most in the ACC.

• In 24 career starts, Bargfeldt has allowed two or fewer total runs in 16, including vs. Rutgers, Maine, Notre Dame and Virginia this year.

TORAL, RIVERA IN ELITE COMPANY WITH HRs

• Freshman 1B Alex Toral joined elite company when he swatted his first hit as a Hurricane over the fence for a three-run home run in a 7-5 win over Rutgers on Sat., Feb. 17.

• Toral became the first Hurricane to connect on a home run for his first collegiate hit since Chicago White Sox' first-round draft pick Zack Collins did so in 2014. The last player before Collins did it was Cleveland Indians' All-Star slugger Yonder Alonso in 2006.

• Freshman Gabe Rivera managed the same feat in a game against Georgia Tech on March 30, crushing a two-run homer in Atlanta. He made his first career start the next day, on April 1.

RETURNING ARMS APLENTY

• Head coach Jim Morris and pitching coach J.D. Arteaga are enjoying the return of Miami's top nine pitchers from 2017 ranked by ERA. One pitcher - Albert Maury, Jr. - had Tommy John surgery.

• Redshirt senior Cooper Hammond (0.00), redshirt junior Daniel **Epstein** (2.08), junior **Andrew Cabezas** (2.15), senior **Jeb Bargfeldt** (2.28), sophomore Greg Veliz (3.38), junior Frankie Bartow (3.60), sophomore Albert Maury, Jr. (3.62), sophomore Evan McKendry (4.10) and senior **Michael Mediavilla** (4.45) all returned for 2018.

Jim Morris Era (22-3) 2) 2018 Rutgers W, 7-1 2017 Rutgers W, 3-0 2016 Rutgers W, 4-1 2015 Rutgers W, 5-2 2014 Maine W, 6-3 2013 Rutgers W, 5-4 2011 Rutgers W, 6-3 2012 Rutgers W, 6-4 2013 Rutgers W, 6-4 2011 Rutgers W, 6-4 2012 Rutgers W, 6-1 2013 Rutgers W, 2-1 (11) 2010 Rutgers W, 2-1 (11) 2010 Rutgers W, 6-1 2009 Rutgers W, 6-1 2000 Rutgers W, 6-1 2007 Mercer L, 5-6 2005 FIU W, 7-0 2005 FIU W, 7-0 2000 Lynn W, 5-4 2001 FAU W, 9-3 2001 FAU W, 5-4 <th></th> <th></th> <th></th> <th></th>				
2018 Rutgers W, 7-1 5) 2017 Rutgers W, 3-0 6) 2016 Rutgers W, 4-1 7) 2015 Rutgers W, 5-2 8) 2014 Maine W, 6-3 9) 2013 Rutgers W, 5-4 10) 2012 Rutgers W, 6-2 12) 2011 Rutgers W, 6-2 12) 2011 Rutgers W, 6-1 13) 2010 Rutgers W, 12-1 14) 2009 Rutgers W, 6-1 15) 2008 Cincinnati W, 3-1 16) 2007 Mercer L, 5-6 17) 2006 FIU W, 17-3 19) 2005 FIU W, 7-0 20) 2004 Florida L, 0-3 21) 2003 FIU W, 12-7 22) 2001 FAU W, 5-4 23) 2000 Lynn W, 5-4 25) 1999 Barry W, 8-0 2		Jim Morris Er	ra (22-3)	3)
2017 Rutgers W, 3-0 6) 2016 Rutgers W, 4-1 7) 2015 Rutgers W, 5-2 8) 2014 Maine W, 6-3 9) 2013 Rutgers W, 5-4 10) 2012 Rutgers W, 5-4 10) 2012 Rutgers W, 6-2 12) 2011 Rutgers W, 6-1 13) 2010 Rutgers W, 2-1 (11) 13) 2010 Rutgers W, 12-1 14) 2009 Rutgers W, 6-1 15) 2008 Cincinnati W, 3-1 16) 2007 Mercer L, 5-6 17) 2006 FIU W, 17-3 19) 2005 FIU W, 7-0 20) 2002 Tennessee W, 5-4 23) 2001 FAU W, 9-3 24) 2000 Lynn W, 5-4 25) 1998 Barry W, 25-0 2 1995 FAU W, 5-2 1)	2018	Rutgers	W, 7-1	
2016 Rutgers W, 4-1 7) 2015 Rutgers W, 5-2 8) 2014 Maine W, 6-3 9) 2013 Rutgers W, 5-4 10) 2012 Rutgers W, 5-4 11) 2012 Rutgers W, 6-2 12) 2011 Rutgers W, 2-1 (11) 13) 2010 Rutgers W, 2-1 14) 2009 Rutgers W, 6-1 15) 2008 Cincinnati W, 3-1 16) 2007 Mercer L, 5-6 17) 2006 FIU W, 17-3 19) 2005 FIU W, 7-0 20) 2004 Florida L, 0-3 21) 2003 FIU W, 12-7 22) 2001 FAU W, 9-3 24) 2000 Lynn W, 5-4 25) 1999 Barry W, 8-3 25) 1997 Hawai'i L, 2-3 2 1995 FAU W, 5-2 1) <th>2017</th> <th>Rutgers</th> <th>W, 3-0</th> <th>6)</th>	2017	Rutgers	W, 3-0	6)
2014 Maine W, 6-3 9) 2013 Rutgers W, 5-4 10) 2012 Rutgers W, 6-2 12) 2011 Rutgers W, 2-1 (11) 13) 2010 Rutgers W, 2-1 (11) 13) 2010 Rutgers W, 2-1 (11) 13) 2010 Rutgers W, 6-1 15) 2009 Rutgers W, 6-1 15) 2008 Cincinnati W, 3-1 16) 2007 Mercer L, 5-6 17) 2005 FIU W, 17-3 19) 2005 FIU W, 7-0 20) 2004 Florida L, 0-3 21) 2002 Tennessee W, 5-4 23) 2000 Lynn W, 5-4 25) 1999 Barry W, 8-3 25) 1997 Hawai'i L, 2-3 2 1995 FAU W, 5-2 1) 1994 Barry W, 8-0 1) 2) 3) 3) 3)	2016	Rutgers	W, 4-1	
2014 Hunte H, 6 3 10 2013 Rutgers W, 5-4 11 2012 Rutgers W, 6-2 12 2011 Rutgers W, 2-1 (11) 13 2010 Rutgers W, 12-1 14 2009 Rutgers W, 6-1 15 2008 Cincinnati W, 3-1 16 2007 Mercer L, 5-6 17 2006 FIU W, 17-3 19 2005 FIU W, 7-0 20 2004 Florida L, 0-3 21 2003 FIU W, 12-7 22 2004 Florida L, 0-3 21 2001 FAU W, 9-3 24 2000 Lynn W, 5-4 25 1999 Barry W, 8-3 25 1997 Hawai'i L, 2-3 2 1995 FAU W, 5-2 1 1994 Barry W, 8-0 1 203 W, 8-0 1 2 30 <th>2015</th> <th>Rutgers</th> <th>W, 5-2</th> <th></th>	2015	Rutgers	W, 5-2	
2013 Rutgers W, 5-4 11) 2012 Rutgers W, 6-2 12) 2011 Rutgers W, 2-1 (11) 13) 2000 Rutgers W, 12-1 14) 2009 Rutgers W, 6-1 15) 2008 Cincinnati W, 3-1 16) 2007 Mercer L, 5-6 17) 2006 FIU W, 17-3 19) 2005 FIU W, 7-0 20) 2004 Florida L, 0-3 21) 2003 FIU W, 12-7 22) 2001 FAU W, 9-3 24) 2000 Lynn W, 5-4 25) 1999 Barry W, 8-3 25) 1997 Hawai'i L, 2-3 2 1997 Hawai'i L, 2-3 2 1995 FAU W, 5-2 1) 1994 Barry W, 8-0 1) 2) 3) 3)	2014	Maine		
2012 Rutgers W, 6-2 12) 2011 Rutgers W, 2-1 (11) 13) 2010 Rutgers W, 12-1 14) 2009 Rutgers W, 6-1 15) 2008 Cincinnati W, 3-1 16) 2007 Mercer L, 5-6 17) 2006 FIU W, 17-3 19) 2005 FIU W, 7-0 20) 2004 Florida L, 0-3 21) 2003 FIU W, 12-7 22) 2001 FAU W, 9-3 24) 2000 Lynn W, 5-4 23) 2000 Lynn W, 5-4 25) 1999 Barry W, 8-3 25) 1997 Hawai'i L, 2-3 2 1996 Barry W, 25-0 10 1994 Barry W, 8-0 1) 2) 3) 3)	2013	Rutgers	W, 5-4	
2011 Rutgers W, 2-1 (11) 13) 2010 Rutgers W, 12-1 14) 2009 Rutgers W, 6-1 15) 2008 Cincinnati W, 3-1 16) 2007 Mercer L, 5-6 17) 2006 FIU W, 17-3 19) 2005 FIU W, 7-0 20) 2004 Florida L, 0-3 21) 2003 FIU W, 12-7 22) 2002 Tennessee W, 5-4 23) 2000 Lynn W, 5-4 25) 1999 Barry W, 8-3 25) 1997 Hawai'i L, 2-3 2 1995 FAU W, 5-2 1) 1994 Barry W, 8-0 1) 2) 3) 3)		Rutgers		
2009 Rutgers W, 6-1 15) 2008 Cincinnati W, 3-1 16) 2007 Mercer L, 5-6 17) 2006 FIU W, 17-3 19) 2005 FIU W, 7-0 20) 2004 Florida L, 0-3 21) 2003 FIU W, 12-7 22) 2002 Tennessee W, 5-4 23) 2000 Lynn W, 5-4 25) 1999 Barry W, 8-3 25) 1996 Barry W, 25-0 2 1995 FAU W, 5-2 1) 1994 Barry W, 8-0 1) 2) 3) 3)		-		
2008 Cincinnati W, 3-1 16) 2007 Mercer L, 5-6 17) 2006 FIU W, 17-3 18) 2005 FIU W, 7-0 20) 2004 Florida L, 0-3 21) 2003 FIU W, 12-7 22) 2002 Tennessee W, 5-4 23) 2000 Lynn W, 5-4 24) 2000 Lynn W, 5-4 25) 1999 Barry W, 8-3 25) 1997 Hawai'i L, 2-3 2 1996 Barry W, 25-0 20 1995 FAU W, 5-2 1) 1994 Barry W, 8-0 1) 2) 3) 3)		-		
2007 Mercer L, 5-6 17) 2006 FIU W, 17-3 19) 2005 FIU W, 7-0 20) 2004 Florida L, 0-3 21) 2003 FIU W, 12-7 22) 2002 Tennessee W, 5-4 23) 2000 Lynn W, 5-4 25) 1999 Barry W, 8-3 25) 1997 Hawai'i L, 2-3 2 1995 FAU W, 5-2 1 1994 Barry W, 8-0 1) 2) 3) 3) 3)		-		
2007 Hercer L, 5-6 18 2006 FIU W, 17-3 19 2005 FIU W, 7-0 20 2004 Florida L, 0-3 21 2003 FIU W, 12-7 22 2002 Tennessee W, 5-4 23 2000 Lynn W, 5-4 25 1999 Barry W, 8-3 25 1997 Hawai'i L, 2-3 2 1995 FAU W, 5-2 1 1994 Barry W, 8-0 1 203 Y Y, 8-0 1 204 Y Y, 25-0 1 205 FAU W, 5-2 1 2094 Barry W, 8-0 1		Cincinnati		
2006 FI0 W, 17-3 19) 2005 FIU W, 7-0 20) 2004 Florida L, 0-3 21) 2003 FIU W, 12-7 22) 2002 Tennessee W, 5-4 23) 2000 Lynn W, 5-4 25) 1999 Barry W, 8-3 25) 1998 Barry W, 9-0 25) 1997 Hawai'i L, 2-3 2 1996 Barry W, 25-0 2 1995 FAU W, 5-2 1) 1994 Barry W, 8-0 1) 2) 3) 3)			•	
2005 FIU W, 7-0 20 2004 Florida L, 0-3 21 2003 FIU W, 12-7 22 2002 Tennessee W, 5-4 23 2001 FAU W, 9-3 24 2000 Lynn W, 5-4 25 1999 Barry W, 8-3 25 1997 Hawai'i L, 2-3 2 1996 Barry W, 25-0 2 1995 FAU W, 5-2 1 1994 Barry W, 8-0 1 2) 2) 3) 3)				
2003 FIU W, 12-7 22) 2002 Tennessee W, 5-4 23) 2001 FAU W, 9-3 24) 2000 Lynn W, 5-4 25) 1999 Barry W, 8-3 25) 1998 Barry W, 9-0 25) 1997 Hawai'i L, 2-3 2 1996 Barry W, 25-0 2 1995 FAU W, 5-2 1) 1994 Barry W, 8-0 1) 2) 3) 3)				
2002 Tennessee W, 5-4 23) 2001 FAU W, 9-3 24) 2000 Lynn W, 5-4 25) 1999 Barry W, 8-3 25) 1998 Barry W, 9-0 25) 1997 Hawai'i L, 2-3 2 1996 Barry W, 25-0 2000 1995 FAU W, 5-2 000 1994 Barry W, 8-0 1) 2) 3) 3)				
2001 FAU W, 9-3 24) 2000 Lynn W, 5-4 25) 1999 Barry W, 8-3 25) 1998 Barry W, 9-0 24) 1997 Hawai'i L, 2-3 2 1996 Barry W, 25-0 2 1995 FAU W, 5-2 2 1994 Barry W, 8-0 1) 2) 3) 3)				
2001 FAO w, 9-3 25) 2000 Lynn W, 5-4 25) 1999 Barry W, 8-3 25) 1998 Barry W, 9-0 2000 1997 Hawai'i L, 2-3 2000 1996 Barry W, 25-0 2000 1995 FAU W, 5-2 1000 1994 Barry W, 8-0 1) 2) 3) 3)			,	
2000 Lynn w, 5-4 y 1999 Barry W, 8-3 1998 Barry W, 9-0 1997 Hawai'i L, 2-3 1996 Barry W, 25-0 1995 FAU W, 5-2 1994 Barry W, 8-0 19 3)				
1998 Barry W, 9-0 1997 Hawai'i L, 2-3 1996 Barry W, 25-0 1995 FAU W, 5-2 1994 Barry W, 8-0 1) 2) 3)		•		23)
1997 Hawai'i L, 2-3 2 1996 Barry W, 25-0 2 1995 FAU W, 5-2 1) 1994 Barry W, 8-0 2) 3)				
1996 Barry W, 25-0 Z 1995 FAU W, 5-2 COL 1994 Barry W, 8-0 1) 2) 3) 3)		•		
1995 FAU W, 5-2 1994 Barry W, 8-0 2) 3)				2
1995 FAU W, 5-2 1994 Barry W, 8-0 1) 2) 3)	1	•		COL
2) 3)				
3)	1994	Barry	W, 8-0	
ACC YEAR-BY-YEAR RECORDS 4)				3)
	ACC	YEAR-BY-YE	AR RECORDS	4)

MORRIS ERA: OPENING DAY

2018	9-9	T-Third Place, Coastal
2017	16-13	Third Place, Coastal
2016	21-7	First Place, Coastal
2015	22-8	First Place, Coastal
2014	24-6	First Place, Coastal
2013	14-16	Fifth Place, Coastal
2012	16-14	Third Place, Coastal
2011	19-10	Fourth Place, Coastal
2010	20-10	Third Place, Coastal
2009	18-12	Third Place, Coastal
2008	23-5	First Place, Coastal
2007	17-13	Third Place, Coastal
2006	17-13	Fourth Place, Coastal
2005	19-10-1	Third Place, ACC*
* r	o Atlantic ,	/ Coastal division split

PI	ERFECT GAME POLL (4/16)
)	Florida*
	North Carolina State
)	Stanford
)	Texas Tech
)	Arkansas
)	Oregon State
)	Mississippi
)	Kentucky
))	Duke*
0)	Indiana
1)	Vanderbilt
2)	Clemson*
3) 4)	UCLA
4)	Southern Mississippi
5)	Oklahoma
6)	East Carolina
7)	Texas A&M
8)	Florida Atlantic*
9)	Florida State*
0)	North Carolina*
1)	Auburn
Z)	Louisiana State
(5)	Coastal Carolina
4)	Texas
5)	Georgia
	* indicates 2018 opponent
	LLEGIATE BASEBALL POLL (4/16)
) [)	Florida*
)	North Carolina State
)	Duke*

- UCI A
- Stanford 5)
- Arkansas 6)
- 7) Oregon State
- 8) North Carolina*
- 9) Vanderbilt
- 10) Mississippi
- 11) Michigan
- 12) Georgia
- 13) Clemson*
- 14) Oklahoma
- 15) Texas Tech
- Indiana 16)
- 17) Illinois
- 18) Louisiana State
- 19) Texas A&M 20) Louisville
- T-21) Tennessee Tech
- T-21) Texas
- 22) East Carolina
- 23) St. John's
- 24) Dallas Baptist
- Florida Atlantic* 25)



MIDWEEK NEWS & NOTES

SUAREZ CALLED UP BY SAN FRANCISCO

• Lefthander Andrew Suarez (2012-2015) became the 54th Hurricane to make it to MLB when he made his San Francisco debut in a start on April 11. He struck out seven in 5.1 innings vs. Arizona.

REYES ANOTHER IMPACT NEWCOMER

• Junior outfielder **Danny Reyes** was another key addition to the Hurricanes this offseason after transferring in from Broward College.

 A power bat from Mater Academy and a native of Miami Springs, Fla., Reves missed every game since Feb. 25 with a torn ligament in his thumb before returning for the opener at Clemson (April 13).

THE DESTINATION IS THE SAME: OMAHA

• Miami made its second straight trip to the **College World Series** in 2016, marking the program's 25th all-time trip to Omaha, Neb.

 Miami's 25 College World Series trips are the second-most of any program in the country. The Hurricanes have won 48 games in the College World Series, the fourth-most of any program; Miami's four national championships rank fifth-most.

 Since the NCAA began award national seeds prior to 1999, Miami has been among the top eight seven seasons: 1999 (#1), 2001 (#2), 2003 (#8), 2004 (#3), 2008 (#1), 2015 (#5) and 2016 (#3).

RECRUITING CLASS AMONG NATION'S ELITE

 Miami's class was ranked as the eighth-best group nationwide by both Baseball America and D1Baseball in their yearly rankings.

GIL, McMAHON PICK 'THE U' OVER 'THE SHOW'

• Freshmen Raymond Gil (37th round, Oakland) and Chris McMahon (33rd round, Atlanta) both spurned professional overtures for a career at Miami after being selected in the 2017 MLB Draft.

 McMahon was ranked No. 76 overall in Baseball America's list of the top 500 MLB Draft-eligible prospects. Fellow freshmen Alex Toral (No. 199), Gabe Rivera (No. 329) and Connor Allen (No. 440) also cracked Baseball America rankings.

MIAMI IS #MLBU

 No school in the ACC has had more players drafted than Miami. which has seen 282 players picked into the professional ranks including seven in 2016. Since 1990, UM has produced 181 draft picks - 18 more than the next-highest ACC total (163, Clemson).

"FROM THE CORNER OF PONCE & SAN AMARO"

• For the third consecutive season, every single one of the Miami Hurricanes' home baseball games at Mark Light Field will be broadcast and carried live on ACC Network Extra.

 790 The Ticket (WAXY-AM) will be carrying 15 regular season games as well as all postseason baseball, including the ACC Championship and NCAA tournament. Joe Zagacki, the Voice of the Hurricanes, will be carrying those games on 790 The Ticket.

 WVUM 90.5 FM, the student radio station at Miami, carries every Hurricanes Baseball game, home and away. They are live on local airwaves and also at WVUM.org.

	D1 Baseball Poll (4/16)		GAME-W	INNING	HI12/	KDI
1)	Florida*	DATE	OPP.	PLAYER	HIT/RBI	INNING
2)	Stanford	2/16	Rutgers	Amditis	FC RBI	B-2
3)	Arkansas	2/17		Burns	2-RBI 1B	
4)	North Carolina State	1 1 ' '	Florida	Burns	RBI 2B	B-5
5)	Texas Tech	3/3 3/4	Maine Maine	Toral Jenkins	RBI 1B 2-RBI 3B	
6)	Kentucky	3/4	ND	Tackett	2-RBI 3B	
7)	Oregon State	3/10		Escala	solo HR	B-3
8)	Indiana	3/14		Quinones		T-6
9)	Duke*	1 1'	at Duke	Perez	RBI 2B	T-1
10)	Vanderbilt		Virginia	Gil	RBI 1B	B-11
11)	Mississippi		Virginia Virginia	Gonzalez Quinones		
12)	East Carolina	3/23 4/8	UNC	Zamora	2-RBI 2B	
13)	UCLA					T-12
14)	Southern Mississippi	4/14	Clemson Clemson (1)	Gonzalez	2-RBI 2B	T-4
15)	Vanderbilt	4/18	FGCU	Gonzalez	RBI 5-3	B-1
16)	Texas A&M					
17) 10)	Clemson*					
· ·	Florida State*					
19)	Louisiana State					
20)	Coastal Carolina					
21)	Texas					
22)	Oklahoma					
23)	Georgia					
24)	Connecticut					
25)	Minnesota					
	* indicates 2018 opponent					
В	ASEBALL AMERICA POLL (4/16)					2)
			HOME R			
1)	Florida*	DATE	OPP.	PLAYER	RUNS	INNING
1) 2)	Florida* North Carolina State	2/16	OPP. Rutgers	PLAYER Reyes	RUNS 2-R	INNING B-3
1) 2) 3)	Florida* North Carolina State Stanford		OPP. Rutgers Rutgers	PLAYER	RUNS	INNING
1) 2) 3) 4)	Florida* North Carolina State Stanford Arkansas	2/16 2/17	E OPP. Rutgers Rutgers Florida	PLAYER Reyes Toral	RUNS 2-R 3-R	INNING B-3 B-3
1) 2) 3) 4) 5)	Florida* North Carolina State Stanford	2/16 2/17 2/23 2/28 3/2	OPP. Rutgers Rutgers Florida at FAU Maine	PLAYER Reyes Toral Perez Perez Gonzalez	RUNS 2-R 3-R 2-R 2-R solo	INNING B-3 B-3 B-1 T-3 B-6
1) 2) 3) 4) 5) 6)	Florida* North Carolina State Stanford Arkansas Texas Tech Vanderbilt	2/16 2/17 2/23 2/28 3/2 3/10	E OPP. Rutgers Rutgers Florida at FAU Maine ND (1)	PLAYER Reyes Toral Perez Perez Gonzalez Escala	RUNS 2-R 3-R 2-R 2-R solo solo	INNING B-3 B-3 B-1 T-3 B-6 B-3
1) 2) 3) 4) 5) 6) 7)	Florida* North Carolina State Stanford Arkansas Texas Tech Vanderbilt Mississippi	2/16 2/17 2/23 2/28 3/2 3/10 3/21	E OPP. Rutgers Rutgers Florida at FAU Maine ND (1) FAU	PLAYER Reyes Toral Perez Gonzalez Escala Gil	RUNS 2-R 3-R 2-R 2-R solo solo solo	INNING B-3 B-3 B-1 T-3 B-6 B-3 B-2
1) 2) 3) 4) 5) 6) 7) 8)	Florida* North Carolina State Stanford Arkansas Texas Tech Vanderbilt Mississippi Duke*	2/16 2/17 2/23 2/28 3/2 3/10 3/21 3/31	E OPP. Rutgers Rutgers Florida at FAU Maine ND (1) FAU at GT	PLAYER Reyes Toral Perez Perez Gonzalez Escala	RUNS 2-R 3-R 2-R 2-R solo solo	INNING B-3 B-3 B-1 T-3 B-6 B-3 B-2 T-7
1) 2) 3) 4) 5) 6) 7) 8) 9)	Florida* North Carolina State Stanford Arkansas Texas Tech Vanderbilt Mississippi Duke* Kentucky	2/16 2/17 2/23 2/28 3/2 3/10 3/21	E OPP. Rutgers Rutgers Florida at FAU Maine ND (1) FAU	PLAYER Reyes Toral Perez Gonzalez Escala Gil Rivera	RUNS 2-R 3-R 2-R 2-R solo solo solo 2-R	INNING B-3 B-3 B-1 T-3 B-6 B-3 B-2
1) 2) 3) 4) 5) 6) 7) 8) 9) 10)	Florida* North Carolina State Stanford Arkansas Texas Tech Vanderbilt Mississippi Duke* Kentucky Oregon State	2/16 2/17 2/23 2/28 3/2 3/10 3/21 3/31 4/1 4/7 4/7	E OPP. Rutgers Rutgers Florida at FAU Maine ND (1) FAU at GT at GT	PLAYER Reyes Toral Perez Perez Gonzalez Escala Gil Rivera Gonzalez Rivera Zamora	RUNS 2-R 3-R 2-R 2-R solo solo solo 2-R solo	INNING B-3 B-3 B-1 T-3 B-6 B-3 B-2 T-7 T-3 B-1 B-7
1) 2) 3) 4) 5) 6) 7) 8) 9) 10) 11)	Florida* North Carolina State Stanford Arkansas Texas Tech Vanderbilt Mississippi Duke* Kentucky Oregon State East Carolina	2/16 2/17 2/23 2/28 3/2 3/10 3/21 3/31 4/1 4/1	E OPP. Rutgers Rutgers Florida at FAU Maine ND (1) FAU at GT at GT UNC	PLAYER Reyes Toral Perez Perez Gonzalez Escala Gil Rivera Gonzalez Rivera Zamora	RUNS 2-R 3-R 2-R solo solo solo 2-R solo 3-R	INNING B-3 B-3 B-1 T-3 B-6 B-3 B-2 T-7 T-3 B-1
1) 2) 3) 4) 5) 6) 7) 8) 9) 10) 11) 12)	Florida* North Carolina State Stanford Arkansas Texas Tech Vanderbilt Mississippi Duke* Kentucky Oregon State East Carolina Indiana	2/16 2/17 2/23 2/28 3/2 3/10 3/21 3/31 4/1 4/7 4/7	E OPP. Rutgers Rutgers Florida at FAU Maine ND (1) FAU at GT at GT UNC UNC	PLAYER Reyes Toral Perez Perez Gonzalez Escala Gil Rivera Gonzalez Rivera Zamora	RUNS 2-R 3-R 2-R solo solo 2-R solo 3-R solo	INNING B-3 B-3 B-1 T-3 B-6 B-3 B-2 T-7 T-3 B-1 B-7
1) 2) 3) 4) 5) 6) 7) 8) 9) 10) 11) 12) 13)	Florida* North Carolina State Stanford Arkansas Texas Tech Vanderbilt Mississippi Duke* Kentucky Oregon State East Carolina Indiana Southern Mississippi	2/16 2/17 2/23 2/28 3/2 3/10 3/21 3/31 4/1 4/7 4/7	E OPP. Rutgers Rutgers Florida at FAU Maine ND (1) FAU at GT at GT UNC UNC	PLAYER Reyes Toral Perez Perez Gonzalez Escala Gil Rivera Gonzalez Rivera Zamora	RUNS 2-R 3-R 2-R solo solo solo 2-R solo 3-R solo	INNING B-3 B-3 B-1 T-3 B-6 B-3 B-2 T-7 T-3 B-1 B-7
1) 2) 3) 4) 5) 6) 7) 8) 9) 10) 11) 12) 13) 14)	Florida* North Carolina State Stanford Arkansas Texas Tech Vanderbilt Mississippi Duke* Kentucky Oregon State East Carolina Indiana Southern Mississippi Clemson*	2/16 2/17 2/23 2/28 3/2 3/10 3/21 3/31 4/1 4/7 4/7	E OPP. Rutgers Rutgers Florida at FAU Maine ND (1) FAU at GT at GT UNC UNC	PLAYER Reyes Toral Perez Perez Gonzalez Escala Gil Rivera Gonzalez Rivera Zamora	RUNS 2-R 3-R 2-R solo solo solo 2-R solo 3-R solo	INNING B-3 B-3 B-1 T-3 B-6 B-3 B-2 T-7 T-3 B-1 B-7
1) 2) 3) 4) 5) 6) 7) 8) 9) 10) 11) 12) 13) 14) 15)	Florida* North Carolina State Stanford Arkansas Texas Tech Vanderbilt Mississippi Duke* Kentucky Oregon State East Carolina Indiana Southern Mississippi Clemson* UCLA	2/16 2/17 2/23 2/28 3/2 3/10 3/21 3/31 4/1 4/7 4/7	E OPP. Rutgers Rutgers Florida at FAU Maine ND (1) FAU at GT at GT UNC UNC	PLAYER Reyes Toral Perez Perez Gonzalez Escala Gil Rivera Gonzalez Rivera Zamora	RUNS 2-R 3-R 2-R solo solo solo 2-R solo 3-R solo	INNING B-3 B-3 B-1 T-3 B-6 B-3 B-2 T-7 T-3 B-1 B-7
1) 2) 3) 4) 5) 6) 7) 8) 9) 10) 11) 12) 13) 14) 15) 16)	Florida* North Carolina State Stanford Arkansas Texas Tech Vanderbilt Mississippi Duke* Kentucky Oregon State East Carolina Indiana Southern Mississippi Clemson* UCLA Coastal Carolina	2/16 2/17 2/23 2/28 3/2 3/10 3/21 3/31 4/1 4/7 4/7	E OPP. Rutgers Rutgers Florida at FAU Maine ND (1) FAU at GT at GT UNC UNC	PLAYER Reyes Toral Perez Perez Gonzalez Escala Gil Rivera Gonzalez Rivera Zamora	RUNS 2-R 3-R 2-R solo solo solo 2-R solo 3-R solo	INNING B-3 B-3 B-1 T-3 B-6 B-3 B-2 T-7 T-3 B-1 B-7
1) 2) 3) 4) 5) 6) 7) 8) 9) 10) 11) 12) 13) 14) 15) 16) 17)	Florida* North Carolina State Stanford Arkansas Texas Tech Vanderbilt Mississippi Duke* Kentucky Oregon State East Carolina Indiana Southern Mississippi Clemson* UCLA Coastal Carolina Florida State*	2/16 2/17 2/23 2/28 3/2 3/10 3/21 3/31 4/1 4/7 4/7	E OPP. Rutgers Rutgers Florida at FAU Maine ND (1) FAU at GT at GT UNC UNC	PLAYER Reyes Toral Perez Perez Gonzalez Escala Gil Rivera Gonzalez Rivera Zamora	RUNS 2-R 3-R 2-R solo solo solo 2-R solo 3-R solo	INNING B-3 B-3 B-1 T-3 B-6 B-3 B-2 T-7 T-3 B-1 B-7
1) 2) 3) 4) 5) 6) 7) 8) 9) 10) 11) 12) 13) 14) 15) 16) 17) 18)	Florida* North Carolina State Stanford Arkansas Texas Tech Vanderbilt Mississippi Duke* Kentucky Oregon State East Carolina Indiana Southern Mississippi Clemson* UCLA Coastal Carolina Florida State* Louisiana State	2/16 2/17 2/23 2/28 3/2 3/10 3/21 3/31 4/1 4/7 4/7	E OPP. Rutgers Rutgers Florida at FAU Maine ND (1) FAU at GT at GT UNC UNC	PLAYER Reyes Toral Perez Perez Gonzalez Escala Gil Rivera Gonzalez Rivera Zamora	RUNS 2-R 3-R 2-R solo solo solo 2-R solo 3-R solo	INNING B-3 B-3 B-1 T-3 B-6 B-3 B-2 T-7 T-3 B-1 B-7
1) 2) 3) 4) 5) 6) 7) 8) 9) 10) 11) 12) 13) 14) 15) 16) 17) 18) 19)	Florida* North Carolina State Stanford Arkansas Texas Tech Vanderbilt Mississippi Duke* Kentucky Oregon State East Carolina Indiana Southern Mississippi Clemson* UCLA Coastal Carolina Florida State* Louisiana State North Carolina*	2/16 2/17 2/23 2/28 3/2 3/10 3/21 3/31 4/1 4/7 4/7	E OPP. Rutgers Rutgers Florida at FAU Maine ND (1) FAU at GT at GT UNC UNC	PLAYER Reyes Toral Perez Perez Gonzalez Escala Gil Rivera Gonzalez Rivera Zamora	RUNS 2-R 3-R 2-R solo solo solo 2-R solo 3-R solo	INNING B-3 B-3 B-1 T-3 B-6 B-3 B-2 T-7 T-3 B-1 B-7
1) 2) 3) 4) 5) 6) 7) 8) 9) 10) 11) 12) 13) 14) 15) 16) 17) 18) 19) 20)	Florida* North Carolina State Stanford Arkansas Texas Tech Vanderbilt Mississippi Duke* Kentucky Oregon State East Carolina Indiana Southern Mississippi Clemson* UCLA Coastal Carolina Florida State* Louisiana State North Carolina* Texas	2/16 2/17 2/23 2/28 3/2 3/10 3/21 3/31 4/1 4/7 4/7	E OPP. Rutgers Rutgers Florida at FAU Maine ND (1) FAU at GT at GT UNC UNC	PLAYER Reyes Toral Perez Perez Gonzalez Escala Gil Rivera Gonzalez Rivera Zamora	RUNS 2-R 3-R 2-R solo solo solo 2-R solo 3-R solo	INNING B-3 B-3 B-1 T-3 B-6 B-3 B-2 T-7 T-3 B-1 B-7
1) 2) 3) 4) 5) 6) 7) 8) 9) 10) 11) 12) 13) 14) 15) 16) 17) 18) 19) 20) 21)	Florida* North Carolina State Stanford Arkansas Texas Tech Vanderbilt Mississippi Duke* Kentucky Oregon State East Carolina Indiana Southern Mississippi Clemson* UCLA Coastal Carolina Florida State* Louisiana State North Carolina* Texas Oklahoma	2/16 2/17 2/23 2/28 3/2 3/10 3/21 3/31 4/1 4/7 4/7	E OPP. Rutgers Rutgers Florida at FAU Maine ND (1) FAU at GT at GT UNC UNC	PLAYER Reyes Toral Perez Perez Gonzalez Escala Gil Rivera Gonzalez Rivera Zamora	RUNS 2-R 3-R 2-R solo solo solo 2-R solo 3-R solo	INNING B-3 B-3 B-1 T-3 B-6 B-3 B-2 T-7 T-3 B-1 B-7
1) 2) 3) 4) 5) 6) 7) 8) 9) 10) 11) 12) 13) 14) 15) 16) 17) 18) 19) 20) 21) 22)	Florida* North Carolina State Stanford Arkansas Texas Tech Vanderbilt Mississippi Duke* Kentucky Oregon State East Carolina Indiana Southern Mississippi Clemson* UCLA Coastal Carolina Florida State* Louisiana State North Carolina* Texas Oklahoma Texas A&M	2/16 2/17 2/23 2/28 3/2 3/10 3/21 3/31 4/1 4/7 4/7	E OPP. Rutgers Rutgers Florida at FAU Maine ND (1) FAU at GT at GT UNC UNC	PLAYER Reyes Toral Perez Perez Gonzalez Escala Gil Rivera Gonzalez Rivera Zamora	RUNS 2-R 3-R 2-R solo solo solo 2-R solo 3-R solo	INNING B-3 B-3 B-1 T-3 B-6 B-3 B-2 T-7 T-3 B-1 B-7
1) 2) 3) 4) 5) 6) 7) 8) 9) 0) 11) 12) 13) 14) 15) 16) 17) 18) 19) 20) 21) 22) 223)	Florida* North Carolina State Stanford Arkansas Texas Tech Vanderbilt Mississippi Duke* Kentucky Oregon State East Carolina Indiana Southern Mississippi Clemson* UCLA Coastal Carolina Florida State* Louisiana State North Carolina* Texas Oklahoma Texas A&M Dallas Baptist	2/16 2/17 2/23 2/28 3/2 3/10 3/21 3/31 4/1 4/7 4/7	E OPP. Rutgers Rutgers Florida at FAU Maine ND (1) FAU at GT at GT UNC UNC	PLAYER Reyes Toral Perez Perez Gonzalez Escala Gil Rivera Gonzalez Rivera Zamora	RUNS 2-R 3-R 2-R solo solo solo 2-R solo 3-R solo	INNING B-3 B-3 B-1 T-3 B-6 B-3 B-2 T-7 T-3 B-1 B-7
1) 2) 3) 4) 5) 6) 7) 8) 9) 10) 11) 12) 13) 14) 15) 16) 17) 18) 19) 20) 21) 22) 23) 24)	Florida* North Carolina State Stanford Arkansas Texas Tech Vanderbilt Mississippi Duke* Kentucky Oregon State East Carolina Indiana Southern Mississippi Clemson* UCLA Coastal Carolina Florida State* Louisiana State North Carolina* Texas Oklahoma Texas A&M Dallas Baptist Georgia	2/16 2/17 2/23 2/28 3/2 3/10 3/21 3/31 4/1 4/7 4/7	E OPP. Rutgers Rutgers Florida at FAU Maine ND (1) FAU at GT at GT UNC UNC	PLAYER Reyes Toral Perez Perez Gonzalez Escala Gil Rivera Gonzalez Rivera Zamora	RUNS 2-R 3-R 2-R solo solo solo 2-R solo 3-R solo	INNING B-3 B-3 B-1 T-3 B-6 B-3 B-2 T-7 T-3 B-1 B-7
1) 2) 3) 4) 5) 6) 7) 8) 9) 10) 11) 12) 13) 14) 15) 16)	Florida* North Carolina State Stanford Arkansas Texas Tech Vanderbilt Mississippi Duke* Kentucky Oregon State East Carolina Indiana Southern Mississippi Clemson* UCLA Coastal Carolina Florida State* Louisiana State North Carolina* Texas Oklahoma Texas A&M Dallas Baptist	2/16 2/17 2/23 2/28 3/2 3/10 3/21 3/31 4/1 4/7 4/7	E OPP. Rutgers Rutgers Florida at FAU Maine ND (1) FAU at GT at GT UNC UNC	PLAYER Reyes Toral Perez Perez Gonzalez Escala Gil Rivera Gonzalez Rivera Zamora	RUNS 2-R 3-R 2-R solo solo solo 2-R solo 3-R solo	INNING B-3 B-3 B-1 T-3 B-6 B-3 B-2 T-7 T-3 B-1 B-7





19 JEB	BARGFELDT	SR	LHP	OWASSO, OKLA.	6-0, 175 LB.					
	The Bargfeldt Profile B/T: L/L High School: Owasso Junior College: Cisco (TX) Other College: Wichita State Career Record: 9-6		Favorite Pitch: Changet Favorite Sport (non-ba Favorite Movie: Lone St Favorite Actor: Matt Da Favorite Music Type: Co	up aseball): Football urvior amon	0-0, 173 EB.					
	Career ERA: 3.06		Favorite Baseball Playe Major: Criminology / M	er: Madison Bumgarner linors: Communications, History						

Senior (2018)...

Picked up where he left off in 2017 with another impressive performance on Opening Day, tossing five innings of one-run ball and picking up the win vs. Rutgers (Feb. 16)...Struggled vs. Florida (Feb. 23), allowing career-high nine hits and career high-tying five earned...Rebounded with 7.1 innings against Maine (March 2), allowing just one run with three strikeouts...Dominated in first ACC start, tossing 7.2 shutout innings in win over Notre Dame (March 9)...Surrendered four runs on four hits in 6.0 innings in ACC road opener at Duke (March 16)...Dominated vs. Virginia (March 23), allowing just two runs over season high-tying 7.2 innings with four strikeouts... Struggled vs. Georgia Tech (March 30), allowing 10 hits and five runs (four earned)...Was strong in start vs. North Carolina, tossing a quality outing with three earned runs allowed in 6.1 innings and four strikeouts...Allowed career-high six runs against Clemson (April 13)...Has allowed two or fewer runs in 16 of 24 starts since arriving at The U in 2017.

Junior (2017)...

Served as ace of pitching staff in first season, earning second-team All-ACC honors after dominant first campaign...Finished 7-3 with 2.28 ERA...Topped rotation in almost every statistical category, including wins (seven), starts (15), ERA (2.28), innings pitched (87.0) and fewest earned runs allowed (22)...Did not miss start in ACC play, finishing with 6-2 record and eye-popping 1.63 ERA across 10 ACC starts...Totaled 60.2 innings and allowed just 11 earned runs against conference competition... Held ACC opponents to .172 batting average...At conclusion of regular season, had second-lowest ERA of any pitcher in conference (2.20) and second-lowest in ACC play (1.63)...Allowed two earned runs or fewer in 13 of 15 starts...Went at least 5.0 innings in 14 of 16 starts...Picked up win in Miami debut, tossing 5.2 innings with five strikeouts in victory over Rutgers (Feb. 18)...Charged with loss despite allowing just two runs in 6.0 innings at Florida (Feb. 25)...Struck out six batters in 6.0 innings against Georgia Tech (March 11)...Struck out career-best 10 batters in 7.0 shutout innings in win over Wake Forest (April 1)...Did not allow any runs in stretch of three starts from April 1-14... Tossed 5.0 shutout innings in win over Duke (April 9) and 5.0 shutout in back end of doubleheader at Pittsburgh (April 14)... Went 8.0 shutout innings with six strikeouts to earn win over Boston College...Tossed first complete game by Hurricane hurler since 2015 with nine innings in Game 1 of doubleheader at Virginia (May 13)...Struck out six Cavaliers and allowed just three hits...Went 7.0 innings and allowed just one run in win over Virginia Tech (May 19)...Tossed 5.0 innings and allowed two earned runs but exited with no-decision in eventual win over Wake Forest at 2017 ACC Championship in Louisville. Kv.

Before Miami...

Helped lead Cisco College to Junior College World Series in 2016...Finished only season with Wranglers with 12-1 record...Pitched at Wichita State in 2015 and finished 3-4 in 12 starts...Recorded 4.45 ERA in 58.2 innings with Shockers.

Personal...

Parents are John and Barbara...Has one brother and one sister...Father played professional baseball in Chicago Cubs organization and is current head softball coach at Tulsa...Mother works for Oklahoma Heart Institute

BARGFELDT CAREER STATISTICS


YEAR	ERA	W-L	APP	IP	Н	R	ER	BB	SO	SV	B/AVG
2018	4.26	2-3	9	57.0	56	27	27	19	33	0	.259
2017	2.28	7-3	15	87.0	62	24	22	29	61	0	.198
CAREER	3.06	9-6	24	144.0	118	51	49	48	94	0	.223
BARGFE	ELDT C/	AREER	HIGH	<u>S</u>							
Innings	: 9.0, at	Virgin	ia, 5/1	3/2017	[1]						
Hits : 10,	at Geo	rgia Te	ch, 3/3	30/2018	3						
Runs : 5,	at Cler	nson, 4	1/13/2	018							
Earned	Runs: 6	5, at Cle	emson	, 4/13/2	2018						
Strikeou	uts : 10,	vs. Wa	ke For	est, 4/1	/201	7					
Walks: 5	5, twice	(last a	t Clem	nson, 4/	/13/2	018)					

		Ba	rgfe	ldt l	<u>n 20</u>	<u>)18</u>			
DATE	OPPON.	W/L	IP	н	R	ER	BB	к	NP
2/16	Rutgers	W	5.0	6	1	1	1	5	85
2/23	Florida	L	6.0	9	5	5	3	2	100
3/2	Maine	ND	7.1	6	1	1	1	3	96
3/9	Notre Dame	W	7.2	5	0	0	2	5	102
3/16	@Duke	L	6.0	4	4	4	2	4	85
3/23	Virginia	ND	7.2	6	2	2	2	4	114
3/30	@GT	L	5.0	10	5	4	1	3	72
4/6	UNC	ND	6.1	4	3	3	4	4	103
4/13	@Clemson	ND	5.0	6	6	6	5	2	107





DEMRDOKE DINES ELA CO ппυ 6 1 220 I D 14 **EVAN McKENDRY**



ENDRI SU	Л КПР	PEMDRUKE PINES, FLA.	0-4, 220 LD.
The McKendry Profile	Favorite Pitch: Slider		
B/T: R/R	Favorite Sport (non-bas	eball): Football	
High School: North Broward Prep	Favorite Movie: 22 Jump	Street	
Career Record: 9-6	Favorite Actor: Kevin Ha	rt	
Career ERA: 3.88	Favorite Band / Aritst: D	Drake	
	Favorite Athlete (non-ba	aseball): Mike White	
	Favorite Baseball Player	: Jose Fernandez	
	Major: Business / Minor:	Sports Administration	

Sophomore (2018)...

Has been Miami's best pitcher this season...Leads all players in the ACC with three 'ACC Pitcher of the Week' or 'Co-Pitcher of the Week' selctions... first weekend start of career vs. Rutgers (Feb. 18) and allowed four earned runs in 3.1 innings...Struck out eight batters against Scarlet Knights...Twirled six shutout innings against No. 1 Florida to hand Gators their first loss of season (Feb. 25)...Struck out eight and did not allow first hit vs. Florida until fifth inning...Earned ACC Pitcher of the Week hnors for dominant performance...Tossed six innings and allowed just one run with career high-tying 10 strikeouts vs. Maine (March 4)...Named ACC Pitcher of the Week for second time in three weeks with six shutout innings vs. Notre Dame in Game 1 of a doubleheader (March 10)...Struck out career-high 12 batters to pick up third straight win on weekend...Picked up first loss since opening weekend in seven innings at Duke (March 17)...Delivered best start of his career and was named ACC Co-Pitcher of the Week for seven shutout innings with 12 strikeouts against No. 24 Virginia (March 24)...Allowed career-high nine hits and six earned runs at Georgia Tech (March 31).. Struggled vs. North Carolina (April 7), allowing seven runs with four walks in 5.1 innings...Struck out seven vs. Tar Heels...Tossed first complete game of career in Game 1 of doubleheader at then-No. 8 Clemson (April 14), allowing just one run in dominant outing.

True Freshman (2017)...

Made 18 appearances with seven starts in first season... Posted 4-2 record and 4.10 ERA in 63.2 innings...Compiled 64 strikeouts and held opponents to .236 average in impressive rookie campaign...63.2 innings and 64 strikeouts were third-most on team...Made career debut with 1.2 innings of relief against Rutgers (Feb. 19)...Picked up first win of career with scoreless inning of relief at FAU (March 1)...Totaled 5.0 shutout innings with six strikeouts and no walks in first start of career at FIU (March 8)...Went 7.0 innings, struck out six batters, surrendered two runs and earned second win of career in start against Maine (March 14)...Fanned six batters in 4.1 innings of relief against Wake Forest (April 2)...Threw 6.0 innings and allowed two earned runs with six strikeouts in win over FAU (April 19)...Delivered efficient outing vs. UCF (May 10), striking out seven batters in 6.0 innings, but picked up loss...Compiled career-high 10 strikeouts over career-long-tying 7.0 shutout innings vs. FGCU (May 16) in final midweek start of season...Allowed just two hits and two walks against Eagles...Started ACC Championship opener vs. Georgia Tech (May 23) in Louisville, Ky., and surrendered five runs with four strikeouts in first start against ACC competition.

High School/Prep...

Four-year varsity letterwinner...Ranked No. 236 player in high school class by Perfect Game...Finished senior season at North Broward Prep with 1.50 ERA and 74 strikeouts in 56.0 innings...Named to 2016 All-Broward First Team by Miami Herald...Recognized with first-team All-Broward 6A-2A honors by South Florida Sun Sentinel... Recorded 1.85 ERA with 66 strikeouts in 56.2 innings during junior year...2015 All-Broward second-team selection by Herald after junior season...2015 Honorable Mention All-Broward pick by Sentinel...Earned all-district recognition for final three years of high school.

Personal...

Parents are Dan and Veronica McKendry...Has one brother, Brendan, who plays baseball at Flagler College...Intends to major in School of Business...Father Dan played collegiate soccer, mother Veronica member of college swimming & diving team.

McKENDRY CAREER STATISTICS

YEAR	ERA	W-L	APP	IP	Н	R	ER	BB	SO	SV	B/AVG
2018	3.62	5-4	9	54.2	46	26	22	21	71	0	.220
2017	4.10	4-2	18	63.2	57	37	29	27	64	0	B/AVG .220 .236
Career	3.88	9-6	27	118.1	103	63	51	48	135	0	.228

McKENDRY CAREER HIGHS

Innings: 9.0, at Clemson (1), 4/14/2018 Hits: 9. at Georgia Tech. 3/31/2018 **Runs**: 7. twice (last at Georgia Tech. 3/31/2018) Earned Runs: 7, vs. North Carolina, 4/7/2018 Strikeouts: 12, twice (last vs. Virginia, 3/24/2018) Walks: 4, twice (last vs. North Carolina, 4/7/2018)


		MC	Kend	ary I		<u>718</u>			
DATE	OPPON.	W/L	IP	н	R	ER	BB	К	NP
2/18	Rutgers	L	3.1	4	7	4	2	8	67
2/25	Florida	W	6.0	2	0	0	2	8	87
3/4	Maine	W	6.0	5	1	1	3	10	105
3/10	Notre Dame (1)	W	6.0	2	0	0	2	12	105
3/17	at Duke	L	7.0	7	3	3	0	5	92
3/24	Virginia	W	7.0	3	0	0	3	12	114
3/31	@GT	L	5.0	9	7	6	3	4	93
4/7	UNC	L	5.1	8	7	7	4	7	108
4/13	@Clemson (1)	W	9.0	6	1	1	2	5	121







35ANDREW CABEZASJRRHPMIAMI GARDENS, FLA.6-0, 180 LB.



LADELAJ	JK	КПР	FIIAFII GARDENS, FLA.	0-0, 100 LD.
The Cabezas Profile		Favorite Pitch: Slider		
B/T: R/R		Favorite Sport (non-base	ball): Football	
High School: Coral Gables Senior		Favorite Movie: Now You	See Me	
Career Record: 11-8		Favorite Actor: Adam San	dler	
Career ERA: 3.97		Favorite Music Type: EDM		
Career Strikeouts: 186		Favorite Baseball Player:	Marcus Stroman	
		Favorite Athlete (non-bas	seball): Dwyane Wade	

Junior (2018)...

Has impressed since moving from role as team's closer to rotation prior to series at Duke (March 16-18)...Started Sunday game at Duke and tossed six scoreless innings... Start vs. Blue Devils (March 18) was first since 2016 NCAA Coral Gables Super Regional Game 3, when he helped guide Miami to the College World Series...Did not start a game as a sophomore...Starting at Miami was always his dream...Added six innings vs. Virginia in series finale (March 25) to help finish off sweep of No. 24 Cavaliers... Delivered impressive start at Georgia Tech (April 1), despite picking up loss...Struck out career-high 11 batters in career-long outing (7.2 innings) in Atlanta...Earned win last time out vs. North Carolina (April 8), helping Miami salvage series...Struck out four in 5.0 innings and scattered six hits and five runs...Struggled against #8 Clemson (April 14) in Game 2 of doubleheader, allowing career-high eight runs in 5.2 innings...Struck out nine and walked three against Tigers.

Sophomore (2017)...

Delivered sparkling season in relief, finishing with bullpen-low 2.15 ERA in 35 appearances...Recorded 5-3 record and totaled three saves...Struck out 80 batters in 62.2 innings and surrendered just 15 earned runs...Held opponents to .221 average and walked just 23 batters...Finished with 2.48 ERA in ACC play, with 38 strikeouts compared to nine walks in 32.2 innings...Struck out multiple batters in 20 of 35 appearances...Tossed 2.0 scoreless innings in season debut against Rutgers (Feb. 17)...Struck out three batters in 2.0 shutout innings at Florida (Feb. 25)...Over span of four appearances, struck out 14 batters and walked three from March 8-14...Earned first save of career with 2.0 scoreless innings against Maine (March 14)...Did not allow any earned runs for stretch of six appearances spanning 8.2 innings from March 31-April 14...Struck out multiple batters in stretch of seven straight appearances from April 22-May 10, compiling 20 strikeouts compared to three walks over that stretch in 13.1 innings...Picked up second save of career with 2.0 innings in first game of doubleheader against Virginia Tech (May 19)...Delivered best performance of career in ACC Championship pool game vs. Georgia Tech (May 23), tossing 6.1 shutout innings of relief and throwing 90 pitches...Struck out career-best 10 batters and did not allow any hits in dominant outing vs. Yellow Jackets...Earned third save of career in final outing of season, tossing scoreless ninth inning against Wake Forest (May 26).

True Freshman (2016)...

Served as one of team's primary relievers in first season, totaling 55.0 innings in 28 appearances...Made starts during final two series of regular season...Struck out 54 batters and walked 24...Held opponents to .227 average...Struck out multiple batters in 17 of 28 appearances, including stretch of six straight appearances from March 5-March 20...Made career debut with one scoreless inning against Rutgers (Feb. 21)...Struck out five in 4.2 innings in start vs. Pittsburgh (May 13)...Made two appearances in Coral Gables Regional, both against Long Beach State...Earned win against Dirtbags (June 4), pitching final 1.2 innings in relief...Made two appearances in NCAA Super Regional against Boston College...Tossed 1.2 innings of relief vs. BC in Game 2 (June 11)...Started and threw 2.2 innings in Game 3 finale vs. Eagles (June 12)... Tossed two scoreless innings of relief in College World Series debut vs. Arizona (June 18)...Struck out two batters vs. Wildcats.

High School/Prep...

Drafted in 34th round of 2015 Major League Baseball Draft by Cleveland...Played final two seasons of high school career at Coral Gables Senior HS, earning Miami Herald first-team All-Dade honors in 2015...Was third-team All-Dade selection by Herald as junior in 2014...Honorable Mention selection sophomore season at Mater Academy... Finished senior season at Coral Gables with 6-3 record and 84 strikeouts...Recorded 0.39 ERA with just eight walks.

CABEZAS CAREER STATISTICS														
YEAR	ERA	W-L	APP	IP	Н	R	ER	BB	SO	SV	B/AVG			
2018	5.19	3-4	14	43.1	33	27	25	26	52	2	.209			
2017	2.15	5-3	35	62.2	52	24	15	23	80	3	.221			
2016	5.07	3-1	28	55.0	45	31	31	24	54	0	.227			
Career	3.97	11-8	77	161.0	130	82	71	73	186	5	.220			
CABEZA	S CAREE	R HIGH	IS											
nnings:	7.2, at G	eorgia ⁻	Tech, 4/	/1/2018										
Hits : 8, a	t Georgi	a Tech,	4/1/20	18										
Runs : 8,	at Clems	son (2),	4/14/2	018										
Earned F	Runs : 7, a	at Clem	son (2)	, 4/14/2	018									
Strikeou	ts : 11, at	Georgia	a Tech,	4/1/201	8									
Walks: 4	, vs. Nor	th Caro	lina, 4/	8/2018										

		<u>Ca</u>	abeza	as ii	1 20	18			
DATE	OPPON.	W/L	IP	H	R	ER	BB	к	NP
2/17	Rutgers	S	1.2	1	0	0	1	1	28
2/18	Rutgers	ND	1.1	0	0	0	1	1	26
2/23	Florida	ND	1.0	0	0	0	1	0	13
2/25	Florida	S	3.0	1	0	0	3	5	64
2/28	at FAU	ND	0.1	0	0	0	0	1	6
3/2	Maine	L	0.0	2	3	3	2	0	24
3/3	Maine	ND	1.0	1	2	2	2	2	28
3/10	Notre Dame	L	3.2	1	4	3	2	4	57
3/14	at UCF	ND	1.0	1	0	0	1	1	16
3/18	at Duke*	W	6.0	3	0	0	1	5	74
3/25	Virginia	W	6.0	3	1	1	2	8	90
4/1	@GT	L	7.2	8	4	4	3	11	105
4/8	UNC	W	5.0	6	5	5	4	4	74
4/14	@Clemson (2)	L	5.2	6	8	7	3	9	104
* indica	tes game started	; others	are relie	fappe	arance	5			









2018 Miami Hurricanes Baseball Game Results for Miami (FL) (as of Apr 18, 2018) (All games)



Date	Opponent		Score	Inns	Overall	ACC	Pitcher of record	Attend	Time
Feb 16, 2018	RUTGERS	W	7-1	9	1-0-0	0-0-0	Bargfeldt, J (W 1-0)	3001	3:14
Feb 17, 2018	RUTGERS	W	8-5	9	2-0-0	0-0-0	Hammond, C. (W 1-0)	2750	3:56
Feb 18, 2018	RUTGERS	L	5-7	9	2-1-0	0-0-0	McKendry, E. (L 0-1)	2257	3:22
Feb 21, 2018	MIZZOU	L	0-9	9	2-2-0	0-0-0	Mediavilla (L 0-1)	2202	3:20
Feb 23, 2018	#1 FLORIDA	L	3-7	9	2-3-0	0-0-0	Bargfeldt, J (L 1-1)	3596	2:43
Feb 24, 2018	#1 FLORIDA	L	2-8	9	2-4-0	0-0-0	Veliz, G. (L 0-1)	4156	2:56
Feb 25, 2018	#1 FLORIDA	W	2-0	9	3-4-0	0-0-0	McKendry, E. (W 1-1)	3388	2:48
Feb 28, 2018	at FAU	L	4-5	9	3-5-0	0-0-0	Mediavilla (L 0-2)	1844	3:23
Mar 02, 2018	MAINE	L	1-6	9	3-6-0	0-0-0	Cabezas, A. (L 0-1)	2290	3:05
Mar 03, 2018	MAINE	W	7-6	(15)	4-6-0	0-0-0	Epstein, D. (W 1-0)	2593	6:00
Mar 04, 2018	MAINE	W	7-1	9	5-6-0	0-0-0	McKendry, E. (W 2-1)	2368	3:03
Mar 07, 2018	at FIU	L	3-5	9	5-7-0	0-0-0	Federman, D. (L 0-1)	1715	3:05
* Mar 09, 2018	NOTRE DAME	W	3-0	9	6-7-0	1-0-0	Bargfeldt, J (W 2-1)	2650	2:58
* Mar 10, 2018	NOTRE DAME-1	W	9-0	9	7-7-0	2-0-0	McKendry, E. (W 3-1)	-	2:53
* Mar 10, 2018	NOTRE DAME-2	L	5-9	(10)	7-8-0	2-1-0	Cabezas, A. (L 0-2)	2573	3:31
Mar 14, 2018	at #19 UCF	W	4-3	9	8-8-0	2-1-0	Federman, D. (W 2-0)	2188	2:51
* Mar 16, 2018	at #21 Duke	L	3-4	9	8-9-0	2-2-0	Bargfeldt, J (L 2-2)	531	2:58
* Mar 17, 2018	at #21 Duke	L	1-4	9	8-10-0	2-3-0	McKendry, E. (L 3-2)	1006	2:23
* Mar 18, 2018	at #21 Duke	W	8-2	9	9-10-0	3-3-0	Cabezas, A. (W 1-2)	1126	3:04
Mar 21, 2018	FAU	L	9-11	9	9-11-0	3-3-0	Hammond, C. (L 1-1)	2831	3:20
* Mar 23, 2018	#24 VIRGINIA	W	3-2	(11)	10-11-0	4-3-0	Bartow, F. (W 1-0)	2347	3:41
* Mar 24, 2018	#24 VIRGINIA	W	1-0	9	11-11-0	5-3-0	McKendry, E. (W 4-2)	2962	3:00
* Mar 25, 2018	#24 VIRGINIA	W	8-1	9	12-11-0	6-3-0	Cabezas, A. (W 2-2)	2273	3:19
Mar 28, 2018	at Florida Gulf Coast	L	0-1	9	12-12-0	6-3-0	Federman, D. (L 1-2)	1982	2:21
* Mar 30, 2018	at Georgia Tech	L	1-6	9	12-13-0	6-4-0	Bargfeldt, J (L 2-3)	1191	2:45
* Mar 31, 2018	at Georgia Tech	L	4-13	9	12-14-0	6-5-0	McKendry, E. (L 4-3)	1648	3:00
* Apr 01, 2018	at Georgia Tech	L	1-4	9	12-15-0	6-6-0	Cabezas, A. (L 2-3)	1137	2:28
Apr 04, 2018	FAU	L	4-7	9	12-16-0	6-6-0	Federman, D. (L 1-3)	2253	3:10
* Apr 06, 2018	NORTH CAROLINA	L	4-8	(12)	12-17-0	6-7-0	Mediavilla (L 0-3)	2599	4:40
* Apr 07, 2018	NORTH CAROLINA	L	6-9	9	12-18-0	6-8-0	McKendry, E. (L 4-4)	3175	3:23
* Apr 08, 2018	NORTH CAROLINA	W	7-5	6	13-18-0	7-8-0	Cabezas, A. (W 3-3)	2346	2:53
Apr 11, 2018	UCF	L	0-4	9	13-19-0	7-8-0	Hammond, C. (L 1-2)	2366	3:22
* Apr 13, 2018	at #3 Clemson	W	12-11	(12)	14-19-0	8-8-0	Bartow, F. (W 2-0)	5350	4:35
* Apr 14, 2018	at #3 Clemson-1	W	6-1	9	15-19-0	9-8-0	McKendry, E. (W 5-4)	-	2:59
* Apr 14, 2018	at #3 Clemson-2	L	3-8	9	15-20-0	9-9-0	Cabezas, A. (L 3-4)	6513	2:50
Apr 18, 2018	FLORIDA GULF COAST	W	8-1	9	16-20-0	9-9-0	McMahon, C. (W 1-0)	2197	2:55

() extra inning game



2018 Miami Hurricanes Baseball Overall Statistics for Miami (FL) (as of Apr 18, 2018) (All games Sorted by Batting avg)



Record: 16-20 Home: 12-11 Away: 4-9 ACC: 9-9

Player	avg	gp-gs	ab	r	h	2b	3b	hr	rbi	tb	slg%	bb	hp	so g	gdp	ob%	sf	sh	sb-att	ро	а	е	fld%
Freddy Zamora	.324	36-36	136	20	44	8	3	1	20	61	.449	16	4	10	2	.408	1	4	11-14	48	82	10	.929
Isaac Quinones	.323	27-26	96	13	31	7	0	0	14	38	.396	10	5	30	4	.407	2	0	0-0	204	15	1	.995
Willy Escala	.310	35-35	126	18	39	4	0	1	8	46	.365	13	4	45	1	.392	0	2	6-9	71	103	4	.978
Hunter Tackett	.250	26-24	84	12	21	2	1	0	11	25	.298	10	3	29	1	.347	1	2	1-3	39	1	1	.976
Michael Amditis	.245	16-14	53	7	13	2	0	0	5	15	.283	2	1	11	1	.281	1	1	0-0	109	6	1	.991
Michael Burns	.232	36-36	138	18	32	7	2	0	17	43	.312	14	5	31	1	.325	0	0	6-8	70	3	1	.986
Dylan Cloonan	.228	21-13	57	5	13	5	0	0	5	18	.316	6	1	19	2	.313	0	1	0-2	23	1	2	.923
Romy Gonzalez	.227	34-34	128	19	29	2	2	3	18	44	.344	11	2	41	2	.296	1	2	9-11	40	30	2	.972
Michael Perez	.200	25-21	75	6	15	1	2	2	9	26	.347	11	2	24	3	.315	1	0	1-1	1	10	3	.786
Tony Jenkins	.194	23-18	72	8	14	2	1	0	6	18	.250	12	1	27	2	.318	0	0	2-7	33	0	1	.971
Raymond Gil	.187	30-20	75	9	14	4	0	1	8	21	.280	8	1	34	0	.271	1	2	3-4	85	22	6	.947
Alex Toral	.173	27-24	81	9	14	4	0	1	10	21	.259	19	3	36	0	.343	2	0	3-4	200	12	3	.986
			1																				
Danny Reyes	.344	9-9	32	5	11	5	0	1	5	19	.594	1	1	5	0	.371	1	0	0-0	2	0	0	1.000
Kam Lane	.333	13-0	3	2	1	0	0	0	0	1	.333	0	0	1	0	.333	0	0	1-1	1	0	0	1.000
Gabe Rivera	.325	14-9	40	6	13	2	1	2	9	23	.575	4	3	13	1	.417	1	0	0-1	16	2	3	.857
Tyler Paige	.091	12-4	11	2	1	0	0	0	1	1	.091	7	0	4	0	.444	0	1	0-1	11	12	1	.958
Connor Allen	.000	4-1	6	0	0	0	0	0	0	0	.000	0	1	5	0	.143	0	0	0-0	8	0	0	1.000
Joe Sparber	.000	4-0	1	0	0	0	0	0	0	0	.000	0	0	1	0	.000	0	0	0-0	2	1	0	1.000
Totals	.251	36	1214	159	305	55	12	12	146	420	.346	144	37	366	20	.345	12	15	43-66	978	362	49	.965
Opponents	.237	36	1230	174	291	50	7	19	152	412	.335	144	32	319	20	.329	14	11	24-34	972	330	34	.975

LOB - Team (291), Opp (279). DPs turned - Team (26), Opp (28).

(All games Sorted by Earned run avg)

Player	era	w-I	app g	js	cg	sho	sv	ip	h	r	er	bb	so	2b	3b	hr	b∕avg	wp	hp	bk s	sfa :	sha
Daniel Federman	2.36	1-3	16	4	1	0/0	0	45.2	34	19	12	16	41	4	1	2	.204	2	0	0	4	2
Evan McKendry	3.62	5-4	9	9	1	0/3	0	54.2	46	26	22	21	71	8	2	1	.220	7	6	0	1	1
Jeb Bargfeldt	4.26	2-3	9	9	0	0/1	0	57.0	56	27	27	19	33	11	1	5	.259	1	4	1	0	2
Andrew Cabezas	5.19	3-4	14	5	1	0/1	2	43.1	33	27	25	26	52	9	0	1	.209	5	8	1	2	2
Cooper Hammond	2.21	1-2	19	0	0	0/1	3	20.1	29	13	5	2	15	5	0	2	.341	0	1	0	2	1
Frankie Bartow	2.35	2-0	14	0	0	0/2	2	23.0	18	7	6	7	22	0	0	1	.209	3	1	0	0	0
Chris McMahon	3.00	1-0	4	2	0	0/0	0	18.0	12	6	6	5	14	4	1	1	.190	2	1	0	0	0
Jeremy Cook	3.00	0-0	16	0	0	0/0	0	15.0	13	5	5	14	13	1	0	1	.245	3	6	0	3	0
Greg Veliz	3.31	0-1	4	4	0	0/0	0	16.1	12	11	6	14	26	0	1	1	.197	4	3	1	1	1
Dylan Cloonan	6.23	0-0	4	0	0	0/0	0	4.1	6	7	3	5	2	1	0	0	.316	0	0	0	0	0
Michael Mediavilla	6.57	0-3	12	3	0	0/0	0	24.2	27	22	18	12	29	4	1	4	.276	4	1	0	1	2
Daniel Epstein	8.10	1-0	6	0	0	0/0	0	3.1	5	3	3	1	0	3	0	0	.357	1	0	0	0	0
Daniel Rivero	27.00	0-0	1	0	0	0/0	0	0.1	0	1	1	2	1	0	0	0	.000	0	1	0	0	0
Totals	3.84	16-20	36 3	36	3	4/4	7	326.0	291	174	139	144	319	50	7	19	.237	32	32	3	14	11
Opponents	3.75	20-16	36 3	36	0	3/3	10	324.0	305	159	135	144	366	55	12	12	.251	34	37	2	12	15

PB - Team (9), Amditis, M. 5, Quinones, I. 4, Opp (8). Pickoffs - Team (5), Bargfeldt, J 2, Hammond, C. 1, Veliz, G. 1, McKendry, E. 1, Opp (4).



2018 Miami Hurricanes Baseball Overall Statistics for Miami (FL) (as of Apr 18, 2018) (All games Sorted by Fielding pct)



Player	с	ро	а	е	fld%	dp	sba	csb	sba%	pb	ci
Cooper Hammond	12	2	10	0	1.000	0	4	2	.667	0	0
Andrew Cabezas	8	3	5	0	1.000	0	1	0	1.000	0	0
Connor Allen	8	8	0	0	1.000	2	0	0		0	0
Frankie Bartow	6	2	4	0	1.000	0	0	1	.000	0	0
Chris McMahon	6	2	4	0	1.000	0	1	0	1.000	0	0
Joe Sparber	3	2	1	0	1.000	0	0	0		0	0
Danny Reyes	2	2	0	0	1.000	0	0	0		0	0
Kam Lane	1	1	0	0	1.000	0	0	0		0	0
Isaac Quinones	220	204	15	1	.995	1	11	5	.688	4	0
Michael Amditis	116	109	6	1	.991	0	7	3	.700	5	0
Michael Burns	74	70	3	1	.986	0	0	0		0	0
Alex Toral	215	200	12	3	.986	13	0	0		0	0
Willy Escala	178	71	103	4	.978	21	0	0		0	0
Hunter Tackett	41	39	1	1	.976	1	0	0		0	0
Romy Gonzalez	72	40	30	2	.972	4	0	0		0	0
Tony Jenkins	34	33	0	1	.971	0	0	0		0	0
Tyler Paige	24	11	12	1	.958	1	0	0		0	0
Jeb Bargfeldt	19	2	16	1	.947	1	2	2	.500	0	0
Raymond Gil	113	85	22	6	.947	8	0	0		0	0
Freddy Zamora	140	48	82	10	.929	16	0	0		0	0
Dylan Cloonan	26	23	1	2	.923	0	0	0		0	0
Gabe Rivera	21	16	2	3	.857	0	0	0		0	0
Michael Mediavilla	5	1	3	1	.800	0	0	1	.000	0	0
Michael Perez	14	1	10	3	.786	0	0	0		0	0
Evan McKendry	8	0	6	2	.750	0	2	1	.667	0	0
Greg Veliz	4	0	3	1	.750	0	4	0	1.000	0	0
Jeremy Cook	4	1	2	1	.750	0	1	2	.333	0	0
Daniel Federman	15	2	9	4	.733	0	2	1	.667	0	0
Daniel Rivero	0	0	0	0	.000	0	0	0		0	0
Daniel Epstein	0	0	0	0	.000	0	1	0	1.000	0	0
Totals	1389	978	362	49	.965	26	24	10	.706	9	0
Opponents	1336	972	330	34	.975	28	43	23	.652	8	0

Hitting minimums - 15 Games 5 AB Pitching minimums - 1 Games 1.0 IP/Game



2018 Miami Hurricanes Baseball Conference statistics for Miami (FL) (as of Apr 14, 2018) (ACC games only Sorted by Batting avg)



Record: 9-9 Home: 6-3 Away: 3-6 ACC: 9-9

Player	avg	gp-gs	ab	r	h	2b	3b	hr	rbi	tb	slg%	bb	hp	SO	gdp	ob%	sf	sh	sb-att	ро	а	е	fld%
Isaac Quinones	.348	18-18	69	9	24	4	0	0	7	28	.406	4	3	22	4	.403	1	0	0-0	129	12	0	1.000
Willy Escala	.348	18-18	69	12	24	2	0	1	3	29	.420	6	3	20	1	.423	0	2	2-4	32	54	2	.977
Hunter Tackett	.322	17-17	59	10	19	2	1	0	11	23	.390	7	2	19	0	.406	1	1	1-3	26	1	0	1.000
Freddy Zamora	.310	18-18	71	8	22	3	1	1	12	30	.423	10	1	7	1	.402	0	1	6-9	26	40	3	.957
Dylan Cloonan	.276	11-6	29	3	8	4	0	0	4	12	.414	2	0	7	2	.323	0	0	0-1	8	0	0	1.000
Michael Burns	.257	18-18	74	10	19	3	2	0	10	26	.351	3	0	12	1	.286	0	0	4-4	36	2	1	.974
Romy Gonzalez	.242	17-17	62	11	15	2	2	2	9	27	.435	4	1	17	1	.294	1	1	2-3	16	24	2	.952
Alex Toral	.241	11-9	29	4	7	2	0	0	3	9	.310	9	1	12	0	.425	1	0	0-0	77	3	0	1.000
Raymond Gil	.171	14-9	35	5	6	3	0	0	5	9	.257	1	0	14	0	.194	0	2	2-2	58	9	2	.971
Michael Perez	.125	12-9	32	1	4	1	0	0	2	5	.156	5	0	13	2	.243	0	0	0-0	0	2	2	.500
Kam Lane	.333	8-0	3	1	1	0	0	0	0	1	.333	0	0	1	0	.333	0	0	1-1	0	0	0	.000
Gabe Rivera	.286	10-7	28	5	8	2	0	2	8	16	.571	4	2	9	1	.400	1	0	0-0	14	2	3	.842
Tyler Paige	.250	7-2	4	1	1	0	0	0	0	1	.250	4	0	1	0	.625	0	1	0-0	4	7	0	1.000
Michael Amditis	.235	6-4	17	2	4	1	0	0	1	5	.294	1	0	3	1	.278	0	0	0-0	22	1	0	1.000
Tony Jenkins	.161	10-8	31	3	5	1	0	0	3	6	.194	5	0	13	2	.278	0	0	1-2	16	0	1	.941
Connor Allen	.000	2-1	5	0	0	0	0	0	0	0	.000	0	0	4	0	.000	0	0	0-0	8	0	0	1.000
Danny Reyes	.000	1-1	3	0	0	0	0	0	0	0	.000	0	0	0	0	.000	0	0	0-0	0	0	0	.000
Joe Sparber	.000	3-0	1	0	0	0	0	0	0	0	.000	0	0	1	0	.000	0	0	0-0	2	1	0	1.000
Totals	.269	18	621	85	167	30	6	6	78	227	.366	65	13	175	16	.348	5	8	19-29	483	184	20	.971
Opponents	.241	18	607	87	146	29	3	10	77	211	.348	64	22	157	11	.332	5	5	11-16	486	182	19	.972

LOB - Team (141), Opp (133). DPs turned - Team (16), Opp (19).

(ACC games only Sorted by Earned run avg)

Player	era	w-I	app gs	cg	sho	sv	ip	h	r	er	bb	so	2b	3b	hr	b∕avg	wp	hp	bk s	sfa s	sha
Evan McKendry	3.89	3-3	66	1	0/2	0	39.1	35	18	17	14	45	6	1	1	.235	6	4	0	1	1
Jeb Bargfeldt	4.66	1-2	66	0	0/1	0	38.2	35	20	20	16	22	9	1	3	.241	1	4	1	0	2
Andrew Cabezas	5.29	3-3	65	1	0/0	0	34.0	27	22	20	15	41	8	0	1	.218	4	7	1	2	1
Daniel Epstein	0.00	0-0	3 0	0	0/0	0	1.1	2	0	0	0	0	1	0	0	.400	0	0	0	0	0
Dylan Cloonan	0.00	0-0	1 0	0	0/0	0	0.1	1	3	0	2	1	0	0	0	.500	0	0	0	0	0
Frankie Bartow	1.69	2-0	90	0	0/2	2	16.0	11	3	3	5	15	0	0	1	.193	3	1	0	0	0
Daniel Federman	2.57	0-0	3 0	0	0/0	0	7.0	7	2	2	3	6	2	0	0	.269	0	0	0	1	0
Cooper Hammond	3.60	0-0	60	0	0/1	2	5.0	6	3	2	1	4	1	0	1	.273	0	0	0	0	0
Jeremy Cook	3.68	0-0	8 0	0	0/0	0	7.1	9	3	3	4	7	1	0	1	.310	1	5	0	0	0
Greg Veliz	4.50	0-0	1 1	0	0/0	0	4.0	3	4	2	1	8	0	0	1	.200	0	1	0	1	0
Chris McMahon	7.71	0-0	1 0	0	0/0	0	2.1	1	2	2	1	2	0	0	0	.125	2	0	0	0	0
Michael Mediavilla	9.53	0-1	4 0	0	0/0	0	5.2	9	7	6	2	6	1	1	1	.360	1	0	0	0	1
Totals	4.30	9-9	18 18	2	3/3	4	161.0	146	87	77	64	157	29	3	10	.241	18	22	2	5	5
Opponents	3.83	9-9	18 18	0	0/0	3	162.0	167	85	69	65	175	30	6	6	.269	14	13	0	5	8

PB - Team (2), Amditis, M. 1, Quinones, I. 1, Opp (4). Pickoffs - Team (2), McKendry, E. 1, Bargfeldt, J 1, Opp (1).



2018 Miami Hurricanes Baseball Conference statistics for Miami (FL) (as of Apr 14, 2018) (ACC games only Sorted by Fielding pct)



Player	с	ро	а	е	fld%	dp	sba	csb	sba%	pb	ci
Isaac Quinones	141	129	12	0	1.000	1	8	4	.667	1	0
Alex Toral	80	77	3	0	1.000	6	0	0		0	0
Hunter Tackett	27	26	1	0	1.000	1	0	0		0	0
Michael Amditis	23	22	1	0	1.000	0	2	1	.667	1	0
Tyler Paige	11	4	7	0	1.000	1	0	0		0	0
Dylan Cloonan	8	8	0	0	1.000	0	0	0		0	0
Andrew Cabezas	8	3	5	0	1.000	0	1	0	1.000	0	0
Connor Allen	8	8	0	0	1.000	2	0	0		0	0
Frankie Bartow	4	1	3	0	1.000	0	0	1	.000	0	0
Cooper Hammond	3	1	2	0	1.000	0	3	0	1.000	0	0
Joe Sparber	3	2	1	0	1.000	0	0	0		0	0
Michael Mediavilla	1	1	0	0	1.000	0	0	1	.000	0	0
Willy Escala	88	32	54	2	.977	12	0	0		0	0
Michael Burns	39	36	2	1	.974	0	0	0		0	0
Raymond Gil	69	58	9	2	.971	6	0	0		0	0
Freddy Zamora	69	26	40	3	.957	9	0	0		0	0
Romy Gonzalez	42	16	24	2	.952	3	0	0		0	0
Tony Jenkins	17	16	0	1	.941	0	0	0		0	0
Jeb Bargfeldt	13	2	10	1	.923	0	2	1	.667	0	0
Gabe Rivera	19	14	2	3	.842	0	0	0		0	0
Daniel Federman	4	1	2	1	.750	0	0	0		0	0
Evan McKendry	6	0	4	2	.667	0	1	1	.500	0	0
Michael Perez	4	0	2	2	.500	0	0	0		0	0
Greg Veliz	0	0	0	0	.000	0	2	0	1.000	0	0
Chris McMahon	0	0	0	0	.000	0	1	0	1.000	0	0
Daniel Epstein	0	0	0	0	.000	0	0	0		0	0
Jeremy Cook	0	0	0	0	.000	0	0	1	.000	0	0
Kam Lane	0	0	0	0	.000	0	0	0		0	0
Danny Reyes	0	0	0	0	.000	0	0	0		0	0
Totals	687	483	184	20	.971	16	11	5	.688	2	0
Opponents	687	486	182	19	.972	19	19	10	.655	4	0

Hitting minimums - 11 Games 5 AB Pitching minimums - 1 Games 1.0 IP/Game







Score by innings Miami (FL) Opponents	1 2 18 21 26 19	3 2 25 26 10 23	5 17	6 7 8 11 15 8	17	9 EX 10 6 21 11	1	otal 159 174
Conf Non-Conf Home Away Neut Day Night vs Left	Overall erence games games ral site games games starter	16-20 9-9 7-11 12-11 4-9 0-0 7-5 9-15 6-5			After After	6 leadi traili ti 7 leadi traili ti 8 leadi traili ti	ng ed ng ng ed ng ng	13-4 1-15 1-1 13-2 1-15 1-3 13-1 1-17 1-2
2-Run 5+Run Extra i	games games games innings	10-15 5-3 2-3 7-6 3-2			1	iome ru home r iome ru	un	12-13 4-6 0-1
Scoring 0-		4-3 2-8			1	nome ru home r 2+ H	un	13-11 2-4 1-5
3- 6- 10	-9 runs	3-10 10-2 1-0				e 0 erro 1 err 2+ erro	or	4-3 8-9 4-8
Opponent 0- 3- 6- 10	-5 runs -9 runs	11-1 3-6 1-11 1-2		Ор		e 0 erro 1 err 2+ erro	or	6-11 5-2 5-7
Scored in 1st Opp. scored Scor Opp. scor	d in 1st es first	6-4 4-9 12-5 4-15			-hit by	oppone oppone ts are ti	ent	15-3 0-16 1-1
Record when team sco Runs 0 1 W-L 0-3 1-4 1	ores: 2 3 I-1 2-4	4 1-4	5 0-2	6 1-1	7 4-0	8 4-0	9 1-1	10+ 1-0
Record when opponer Runs 0 1 W-L 4-0 5-1 2	nt scores 2 3 2-0 1-0	4	5 2-2	6 1-2	7 0-3	8 0-3	9 0-3	10+ 1-2
	after: 3 4 3-3 11-	5 3 13-2	6 13-4	7 13-2	8 13-1			
Record when trailing a Inn. 1 2 W-L 3-8 6-10 4	after: 3 4 1-9 2-1	5 D 1-11	6 1-15	7 1-15	8 1-17			
Record when tied afte Inn. 1 2 W-L 9-8 4-6 4	er: 3 4 1-8 3-7		6 1-1	7 1-3	8 1-2			
Current winning streak: Longest winning streak: Longest losing streak: 7	3							
Home attendance : 591 Away attendance : 262 Total attendance: 8540	31 (12 c	lates avo	= 21	85)				





	2	2	4	-	Tatal
Multiple Hit Games	2	3	4	5+	Total
Freddy Zamora	10	2	2	-	14
Willy Escala	11	1	-	-	12
Isaac Quinones	7	2	-	-	9
Hunter Tackett	5	1	-	-	6
Michael Burns	5	-	-	-	5
Romy Gonzalez	2	1	1	-	4
Danny Reyes	2	2	-	-	4
Raymond Gil	3	1	-	-	4
Alex Toral	2	1	-	-	3
Michael Perez	2	1	-	-	3
Michael Amditis	3	-	-	-	3
Gabe Rivera	1	2	-	-	3
Tony Jenkins	2	-	-	-	2
Dylan Cloonan	1	1	-	-	2
TEAM	56	15	3	0	74

Hitting Streaks	Longest	Current
Isaac Quinones	14	1
Willy Escala	9	-
Michael Burns	7	-
Freddy Zamora	7	4
Romy Gonzalez	6	-
Michael Amditis	6	-
Tony Jenkins	5	-
Hunter Tackett	5	2
Dylan Cloonan	4	1
Michael Perez	3	-
Danny Reyes	3	1
Alex Toral	3	-
Gabe Rivera	3	1
Raymond Gil	2	-
Tyler Paige	1	-
Kam Lane	1	-

Multiple RBI Games	2	3	4	5+	Total
Michael Burns	3	1	-	-	4
Isaac Quinones	3	-	1	-	4
Romy Gonzalez	3	-	-	-	3
Freddy Zamora	2	1	-	-	3
Michael Perez	3	-	-	-	3
Willy Escala	3	-	-	-	3
Gabe Rivera	2	1	-	-	3
Hunter Tackett	2	-	-	-	2
Raymond Gil	2	-	-	-	2
Tony Jenkins	2	-	-	-	2
Dylan Cloonan	1	-	-	-	1
Alex Toral	-	1	-	-	1
Danny Reyes	-	1	-	-	1
TEAM	26	5	1	0	32

Reached Base Streaks	Longest	Current
Willy Escala	16	16
Isaac Quinones	15	6
Michael Perez	13	-
Michael Burns	12	10
Hunter Tackett	8	8
Tony Jenkins	8	-
Freddy Zamora	8	4
Romy Gonzalez	8	-
Gabe Rivera	7	1
Alex Toral	7	4
Michael Amditis	6	-
Danny Reyes	5	1
Dylan Cloonan	5	1
Tyler Paige	4	1
Raymond Gil	4	-
Connor Allen	1	-
Kam Lane	1	-





Starting Lineup By Position (Team W-L record when starter)

Starting Lineup By Lineup Spot
(Team W-L record when starter)

PITCHER:		
Evan McKendry	9	(5-4)
Jeb Bargfeldt	9	(̀4-5)́
Andrew Cabezas	5	
Daniel Federman	4	(1-3)
Greg Veliz	4 4 3 2	(2-2)
Michael Mediavilla	3	(0-3)
Chris McMahon	2	(1-1)
CATCHER:		
Isaac Quinones	23 13	(11-12)
Michael Amditis	13	(5-8)
FIRST BASE:		
Alex Toral		(10-14)
Raymond Gil	8	
Romy Gonzalez	3	(2-1) (1-0)
Connor Allen	1	(1-0)
SECOND BASE:		
Willy Escala		(15-19)
Tyler Paige	2	(1-1)
THIRD BASE:	10	
Romy Gonzalez	13	
Raymond Gil	12	
Michael Perez	9	
Tyler Paige	2	(2-0)
SHORTSTOP:	25	(1(10))
Freddy Zamora	35 1	(16-19) (0-1)
Willy Escala LEFT FIELD:	I	(0-1)
Michael Burns	14	(6-8)
Dylan Cloonan	9	(0-0) (4-5)
Hunter Tackett	8	(4-3) (4-4)
Tony Jenkins	3	(1-2)
Danny Reyes	2	(1-2) (1-1)
CENTER FIELD:	2	(1-1)
Michael Burns	22	(10-12)
Tony Jenkins	14	
RIGHT FIELD:	• •	(0 0)
Hunter Tackett	16	(8-8)
Gabe Rivera	9	
Romy Gonzalez	9	(3-6)
Dylan Cloonan	2	(1-1)
DESIGNATED HITTER:		
Michael Perez	12	(3-9)
Romy Gonzalez		(5-4)
Danny Reyes	7	(4-3)
Isaac Quinones	3	(1-2)
Dylan Cloonan	9 7 3 2 1	(1-2) (2-0)
Freddy Zamora		(0-1)
Tony Jenkins	1	(1-0)
Michael Amditis	1	(0-1)

LEADOFF:		(
Freddy Zamora	19	(8-11)
Tony Jenkins Michael Burns	10 7	(5-5) (3-4)
2ND SPOT:	/	(3-4)
Willy Escala	13	(5-8)
Dylan Cloonan	10	(6-4)
Michael Burns	8	(3-5)
Michael Perez	3 1	(1-2)
Tyler Paige		(1-0)
Tony Jenkins	1	(0-1)
3RD SPOT:	11	
Romy Gonzalez Hunter Tackett	11 10	(5-6) (5-5)
Gabe Rivera	6	(4-2)
Isaac Quinones	5	(0-5)
Freddy Zamora	5 3 1	(2-1)
Danny Reyes	1	(0-1)
CLEANÚP:		. ,
Michael Perez	14	(6-8)
Danny Reyes	6	(3-3)
Romy Gonzalez	5 4 3 3 1	(2-3)
Isaac Quinones	4	(2-2)
Hunter Tackett	く う	(1-2) (2-1)
Michael Burns Gabe Rivera	ン 1	(0-1)
5TH SPOT:	I	(0-1)
Michael Burns	12	(5-7)
Romy Gonzalez		(3-3)
Freddy Zamora	5	(2-3)
Hunter Tackett	3	(2-1)
Alex Toral	6533321	(0-3)
Isaac Quinones	3	(2-1)
Michael Amditis	2	(1-1)
Danny Reyes Raymond Gil	1	(1-0) (0-1)
6TH SPOT:	I	(0-1)
Isaac Quinones	7	(4-3)
Alex Toral	7 7	(3-4)
Romy Gonzalez	6	(2-4)
Michael Burns	6 3	(3-3)
Michael Amditis	3	(0-3)
Raymond Gil	2	(2-0)
Dylan Cloonan	1	(0-1)
Willy Escala Hunter Tackett	1 1	(0-1) (0-1)
Freddy Zamora	1	(1-0)
Michael Perez	1	(1-0)
7TH SPOT:	•	()
Willy Escala	10	(6-4)
Hunter Tackett	6	(3-3)
Tony Jenkins	5 3 3 2 2 1	(1-4)
Isaac Quinones	3	(2-1)
Romy Gonzalez	ა ა	(1-2)
Raymond Gil Michael Amditis	ン 2	(1-2) (0-2)
Alex Toral	2	(2-2)
Dylan Cloonan	1	(0-1)
Michael Perez	1	(0-1)
8TH SPOT:		. ,
Raymond Gil	7	(2-5)
Michael Amditis	6	(4-2)
Willy Escala	5 1	(2-3)
Freddy Zamora	/1	



2018 Miami Hurricanes Baseball Miscellaneous Stats for Miami (FL) (as of Apr 18, 2018) (All games)



STARTERS SUMMARY

		Position													Batting Order										
Player	GS	р	С	1b	2b	3b	SS	lf	cf	rf	of	dh	1st	2nd	3rd	4th	5th	6th	7th	8th	9th				
Freddy Zamora	36						35					1	19		3		5	1		4	4				
Michael Burns	36							14	22				7	8		3	12	6							
Willy Escala	35				34		1							13				1	10	5	6				
Romy Gonzalez	34			3		13				9		9			11	5	6	6	3	2	1				
Isaac Quinones	26		23									3			5	4	3	7	3	2	2				
Hunter Tackett	24							8		16					10	3	3	1	6	1					
Alex Toral	24			24													3	7	2	3	9				
Michael Perez	21					9						12		3		14		1	1	2					
Raymond Gil	20			8		12											1	2	3	7	7				
Tony Jenkins	18							3	14			1	10	1					5		2				
Michael Amditis	14		13									1					2	3	2	6	1				
Dylan Cloonan	13							9		2		2		10				1	1	1					
Evan McKendry	9	9																							
Danny Reyes	9							2				7			1	6	1			1					
Gabe Rivera	9									9					6	1				2					
Jeb Bargfeldt	9	9																							
Andrew Cabezas	5	5																							
Tyler Paige	4				2	2								1							3				
Greg Veliz	4	4																							
Daniel Federman	4	4																							
Michael Mediavilla	3	3																							
Chris McMahon	2	2																							
Connor Allen	1	•	•	1	•		•	•	•				.	•			•	•	•		1				

2018 Miami Hurricanes Baseball Team Game-by-Game for Miami (FL) (as of Apr 18, 2018) Batting (All games)

Date	Opponent	ab	r	h	rbi	2b	3b	hr	tb	bb	ibb	sb	CS	hbp	sac	sf	gdp	k	ро	а	е	lob	avg
Feb 16	RUTGERS	27	7	6	7	1	0	1	10	6	0	1	1	1	0	2	0	9	27	9	1	5	.222
Feb 17	RUTGERS	33	8	10	8	4	0	1	17	5	0	2	1	2	0	0	0	8	27	10	0	8	.267
Feb 18	RUTGERS	36	5	11	3	2	0	0	13	2	0	2	2	0	0	1	0	11	27	10	3	7	.281
Feb 21	MIZZOU	32	0	6	0	0	1	0	8	1	0	0	0	1	0	0	0	15	27	12	1	7	.258
Feb 23	FLORIDA	38	3	9	3	2	0	1	14	1	0	0	0	0	0	0	0	7	27	6	1	9	.253
Feb 24	FLORIDA	31	2	5	2	0	0	0	5	3	0	0	0	2	0	0	1	9	27	6	3	7	.239
Feb 25	FLORIDA	30	2	7	2	2	0	0	9	1	0	2	1	1	0	0	0	11	27	7	1	6	.238
Feb 28	at FAU	33	4	7	4	1	0	1	11	6	0	2	0	4	0	1	0	10	24	8	1	13	.235
Mar 02	MAINE	32	1	4	1	1	0	1	8	5	0	0	0	0	0	0	0	14	27	10	3	9	.223
Mar 03	MAINE	49	7	15	6	4	1	0	21	13	1	2	2	4	3	1	1	19	45	18	2	21	.235
Mar 04	MAINE	32	7	10	7	1	1	0	13	8	0	5	1	4	1	0	0	8	27	9	1	14	.241
Mar 07	at FIU	31	3	5	2	3	0	0	8	5	0	2	1	0	0	0	0	14	24	8	0	6	.235
*Mar 09	NOTRE DAME	30	3	6	2	3	0	0	9	7	0	1	0	3	0	0	0	11	27	12	1	13	.233
*Mar 10	NOTRE DAME	32	9	11	8	2	0	1	16	5	0	1	1	0	1	0	2	4	27	14	1	5	.240
*Mar 10	NOTRE DAME	34	5	6	5	1	0	0	7	7	0	4	0	1	1	1	1	12	30	11	3	9	.236
Mar 14	at UCF	32	4	7	4	1	1	0	10	4	0	1	1	0	0	0	1	10	27	11	2	5	.235
*Mar 16	at Duke	37	3	10	2	0	1	0	12	0	0	5	1	0	0	0	1	9	24	10	0	7	.237
*Mar 17	at Duke	30	1	6	1	0	0	0	6	3	0	0	1	0	0	0	2	10	24	9	2	5	.235
*Mar 18	at Duke	39	8	15	8	5	0	0	20	4	0	0	1	1	1	0	1	10	27	7	1	10	.245
Mar 21	FAU	34	9	10	9	1	0	1	14	4	0	0	1	0	1	1	0	10	27	12	5	4	.247
*Mar 23	VIRGINIA	39	3	14	3	1	0	0	15	3	0	0	1	0	2	0	3	10	33	9	1	11	.253
*Mar 24	VIRGINIA	30	1	10	1	1	1	0	13	1	0	1	1	0	0	0	0	11	27	9	1	6	.256
*Mar 25	VIRGINIA	33	8	9	7	2	2	0	15	4	0	0	1	2	1	0	0	5	27	12	0	8	.257
Mar 28	at Florida Gulf Coast	27	0	3	0	0	0	0	3	2	0	1	0	1	1	0	1	12	24	5	1	4	.252
*Mar 30	at Georgia Tech	33	1	7	1	0	0	0	7	1	0	0	0	1	0	0	1	12	24	12	0	7	.251
*Mar 31	at Georgia Tech	33	4	6	4	2	0	1	11	3	0	0	0	0	0	0	0	14	24	12	1	5	.248
*Apr 01	at Georgia Tech	31	1	6	1	0	0	1	9	2	0	0	0	0	1	0	1	9	24	6	2	6	.246
Apr 04	FAU	39	4	13	4	0	1	0	15	1	0	2	0	0	0	0	0	6	27	14	3	9	.250
*Apr 06	NORTH CAROLINA	43	4	9	3	2	1	0	13	5	1	2	2	1	1	0	0	17	36	13	1	10	.248
*Apr 07	NORTH CAROLINA	36	6	10	5	0	0	2	16	3	0	1	0	0	0	0	1	14	27	11	1	6	.249
*Apr 08	NORTH CAROLINA	21	7	7	6	3	1	0	12	5	0	1	0	2	0	1	1	5	15	8	0	7	.251
Apr 11	UCF	28	0	2	0	0	0	0	2	6	0	1	0	2	0	0	0	14	27	14	1	9	.246
*Apr 13	at Clemson	52	12	19	12	2	0	1	24	3	0	2	0	0	0	2	1	12	36	13	2	9	.252
*Apr 14	at Clemson	35	6	8	6	4	0	0	12	4	0	0	0	2	0	1	0	2	27	12	2	9	.251
*Apr 14	at Clemson	33	3	8	3	2	0	0	10	5	0	1	1	0	0	0	1	8	24	4	1	8	.251
Apr 18	FLORIDA GULF COAST	29	8	8	6	2	1	0	12	6	0	1	2	2	1	1	0	4	27	9	0	7	.251
Totals		1214	159	305	146	55	12	12	420	144	2	43	23	37	15	12	20	366	978	362	49	291	.251

2018 Miami Hurricanes Baseball Team Game-by-Game for Miami (FL) (as of Apr 18, 2018) Pitching (All games)

Date	Opponent	ip	h	r	er	bb	S0	2b	3b	hr	wp	bk	hbp	dp	ibb	score	w-l	SV	era
Feb 16	RUTGERS	9.0	6	1	1	4	9	0	0	0	0	0	0	1	0	7-1	1-0	0	1.00
Feb 17	RUTGERS	9.0	8	5	5	9	11	2	0	0	3	0	1	0	0	8-5	2-0	1	3.00
Feb 18	RUTGERS	9.0	6	7	4	5	11	1	1	0	1	0	0	0	0	5-7	2-1	1	3.33
Feb 21	MIZZOU	9.0	9	9	6	9	9	2	0	0	1	0	1	1	0	0-9	2-2	1	4.00
Feb 23	FLORIDA	9.0	11	7	6	3	4	2	0	2	0	0	0	1	0	3-7	2-3	1	4.40
Feb 24	FLORIDA	9.0	7	8	3	6	7	1	1	0	1	0	2	0	0	2-8	2-4	1	4.17
Feb 25	FLORIDA	9.0	3	0	0	5	13	1	0	0	1	0	0	0	0	2-0	3-4	2	3.57
Feb 28	at FAU	8.0	8	5	5	4	9	2	0	0	1	0	1	1	0	4-5	3-5	2	3.80
Mar 02	MAINE	9.0	9	6	4	4	4	0	0	0	0	0	1	1	0	1-6	3-6	2	3.83
Mar 03	MAINE	15.0	13	6	5	11	16	1	0	0	3	1	0	1	0	7-6	4-6	2	3.69
Mar 04	MAINE	9.0	8	1	1	4	12	1	1	0	0	0	2	0	0	7-1	5-6	2	3.46
Mar 07	at FIU	8.0	8	5	5	2	10	2	0	2	0	0	0	0	0	3-5	5-7	2	3.62
*Mar 09	NOTRE DAME	9.0	5	0	0	2	6	2	0	0	0	0	1	2	0	3-0	6-7	3	3.35
*Mar 10	NOTRE DAME	9.0	6	0	0	3	14	1	0	0	1	0	0	1	0	9-0	7-7	4	3.12
*Mar 10	NOTRE DAME	10.0	8	9	5	4	15	3	0	1	1	0	2	0	0	5-9	7-8	4	3.21
Mar 14	at UCF	9.0	5	3	1	3	10	0	0	1	0	0	0	0	1	4-3	8-8	5	3.08
*Mar 16	at Duke	8.0	6	4	4	2	6	3	0	0	0	0	1	0	0	3-4	8-9	5	3.15
*Mar 17	at Duke	8.0	8	4	4	1	7	1	0	2	0	0	0	0	0	1-4	8-10	5	3.22
*Mar 18	at Duke	9.0	7	2	2	2	8	1	0	1	0	0	0	1	0	8-2	9-10	5	3.16
Mar 21	FAU	9.0	13	11	4	2	8	1	0	2	1	0	1	1	0	9-11	9-11	5	3.20
*Mar 23	VIRGINIA	11.0	6	2	2	3	6	1	0	0	1	1	1	0	0	3-2	10-11	5	3.11
*Mar 24	VIRGINIA	9.0	3	0	0	3	13	0	0	0	1	0	2	0	0	1-0	11-11	6	2.97
*Mar 25	VIRGINIA	9.0	6	1	1	3	10	0	0	0	0	0	4	2	0	8-1	12-11	7	2.89
Mar 28	at Florida Gulf Coast	8.0	4	1	0	0	7	0	0	0	0	0	0	0	0	0-1	12-12	7	2.78
*Mar 30	at Georgia Tech	8.0	15	6	6	2	5	3	1	1	0	0	2	2	0	1-6	12-13	7	2.92
*Mar 31	at Georgia Tech	8.0	14	13	12	6	7	0	0	1	5	0	1	2	0	4-13	12-14	7	3.28
*Apr 01	at Georgia Tech	8.0	9	4	4	3	11	3	0	0	2	0	0	0	0	1-4	12-15	7	3.32
Apr 04	FAU	9.0	12	7	7	2	9	3	0	2	1	0	0	2	0	4-7	12-16	7	3.45
*Apr 06	NORTH CAROLINA	12.0	12	8	7	6	9	2	1	0	1	0	2	0	0	4-8	12-17	7	3.53
*Apr 07	NORTH CAROLINA	9.0	11	9	9	5	10	3	1	0	4	0	1	1	0	6-9	12-18	7	3.71
*Apr 08	NORTH CAROLINA	5.0	6	5	5	4	4	3	0	0	0	1	0	1	0	7-5	13-18	7	3.81
Apr 11	UCF	9.0	12	4	4	6	3	1	0	0	1	0	0	1	1	0-4	13-19	7	3.81
*Apr 13	at Clemson	12.0	10	11	8	9	10	0	0	3	1	0	1	1	0	12-11	14-19	7	3.90
*Apr 14	at Clemson	9.0	6	1	1	2	5	2	0	0	0	0	1	3	0	6-1	15-19	7	3.82
*Apr 14	at Clemson	8.0	8	8	7	4	11	1	0	1	1	0	3	0	0	3-8	15-20	7	3.92
Apr 18	FLORIDA GULF COAST	9.0	3	1	1	1	10	1	1	0	0	0	1	0	0	8-1	16-20	7	3.84
Totals		326.0	291	174	139	144	319	50	7	19	32	3	32	26	2	159-174	16-20	7	3.84