



NCAA NATIONAL CHAMPIONS 1982 | 1985 | 1999 | 2001

SUPER REGIONAL CHAMPIONS 2003 2004 2006 2008

NCAA Record:

39 consecutive regionalppearances

2011 MIAMI SCHEDULE/RESULTS

FEB	RUARY		
18	(Fri)	Rutgers	(11) W, 2-1
19	(Sat)	Rutgers	(10) L. 5-6
20	(Sun)	Rutgers	W, 2-1
<u>20</u> 23 24	(Wed)	at Florida Atlantic	L, 4-7
24	(Thu)	Appalachian State	W, 6-3
25	(Fri)	Appalachian State	L. 5-7
26	(Sat)	Appalachian State	W, 10-0

W, 9-8

(Sun) vs. Florida Marlins^ (Marlins Spring Training - Jupiter, Fla.)

MAI	RCH
1	(Tue)
	,

MAF	RCH		
1	(Tue)	at USF	L, 2-4
		(Florida Four - Tampa, Fla.)	
4	(Fri)	at #1 Florida	L, 3-8
5	(Sat)	at #1 Florida	L, 0-1
6	(Sun)	at #1 Florida	L, 3-5
8	(Tue)	Illinois State	(11) W, 5-4
9	(Wed)	Illinois State	L. 2-9
11	(Fri)	Virginia Tech*	W, 3-1
12	(Sat)	Virginia Tech*	W. 2-1
13	(Sun)	Virginia Tech*	W, 11-1
15	(Tue)	Florida Atlantic	W. 7-3
18	(Fri)	at Wake Forest*	W, 4-1
19	(Sat)	at Wake Forest*	W, 4-3
20	(Sun)	at Wake Forest*	W, 5-3
22	(Tue)	UCF	W, 4-1
23	(Wed)	Florida Gulf Coast	W, 5-2
25	(Fri)	#12 Georgia Tech*	L, 3-8
26	(Sat)	#12 Georgia Tech*	(10) L, 3-12
27	(Sun)	#12 Georgia Tech*	L, 1-3
29	(Tue)	Florida Gulf Coast	W. 13-2
APR			
3	(Sun)	at Boston College*	W, 19-4
	, ,	at Boston College*	(5) W, 7-6
6	(Wed)	at Florida Gulf Coast	W, 8-1
8	(Fri)	NC State*	W, 4-1
9	(Sat)	NC State*	(10) W. 14-13
10	(Sun)	NC State*	W, 3-0
<u>13</u>	(Wed)	Barry	W, 10-5
<u>15</u>	(Fri)	at Maryland*	W, 10-4
17	(Sun)	at Maryland*	L, 2-10
		at Maryland*	W, 5-2
<u>20</u>	(Wed)	Bethune-Cookman	W, 5-3
23	(Sat)	at #10 North Carolina*	W, 13-6
	. ,	at #10 North Carolina*	W, 5-3
24	(Sun)	at #10 North Carolina*	L, 1-8
27	(Wed)	USF	W, 14-5
29	(Fri)	#8 Florida State*	L. 5-6
30	(Sat)	#8 Florida State*	L, 0-2
MAY	/		
1	(Sun)	#8 Florida State*	W, 5-1

1	(Sun)	#8 Florida State*	W, 5-1
6	(Fri)	Hofstra	W. 16-4
7	(Sat)	Hofstra	W, 9-3
8	(Sun)	Hofstra	L, 0-5
13	(Fri)	at #1 Virginia*	W, 6-2
14	(Sat)	at #1 Virginia*	L, 2-3
15	(Sun)	at #1 Virginia*	L, 4-5
17	(Tue)	Florida Atlantic	L, 4-7
<u>19</u> 20	(Thu)	Duke*	W, 4-1
20	(Fri)	Duke*	L, 0-2
21	(Sat)	Duke*	W. 5-2
26	(Thu)	vs. #6 North Carolina!	W, 7-5
27	(Fri)	vs. #3 Virginia!	L, 4-6
28	(Sat)	vs. Wake Forest!	W, 4-2
JUN	IE		
3	(Fri)	vs. Jacksonville%	Noon
4	(Sat)	vs. TBD%	TBD
5	(Sun)	vs. TBD%	TBD

All times Eastern | All home games in **Bold** and played at Alex Rodriguez Park in Coral Gables, Fla. * ACC game [^ Exhibition game | ! ACC Tournament | % NCAA Gainesville [Fla.] Regional

Basebal

Media Relations Contact: Bryan J. Harvey

bharvey@miami.edu (email) | 305.301.9826 (cell) | 305.284.3249 (office) | 305.284.2807 (fax) Twitter: @CanesBaseball | @HurricaneSports | @Coach3morris | @SoBeeHarv Websites: TheUBaseball.com | HurricaneSports.com | Facebook.com/MiamiHurricanes



Gainesville [Fla.] Regional

#1 florida GATORS (45-16)

#2 miami HURRICANES (36-21)

#3 jacksonville DOLPHINS (36-22)

#4 manhattan JASPERS (24-17)

Friday-Monday, June 3-6, 2011 McKethan Stadium + Coral Gables, Fla.

Friday, June 3 – Noon Saturday, June 4 – TBD Sunday, June 5 – TBD Monday, June 6 - TBD (if necessary)

Radio (1): WVUM 90.5 FM Announcers: Justin Antweil | Mike Weisman

Radio (2): WQAM 560 AM Announcers: Joe Zagacki | Josh Darrow

Radio (3): ESPN Deportes 1450 AM Announcers: Jose Martinez | Nick Melendres

Live Stats: Game Tracker

Television: ESPNU Announcers: Clay Matvick | Kyle Peterson



Zeke DeVoss led several categories on his way to being named to the All-ACC Tournament Team.

MIAMI'S TOP STATISTICAL PICHERS



RHP Eric Whaley 6-3, 197 Pompano Beach, Fla. Cardinal Gibbons HS (7-5, 2.55 ERA)



LHP Steven Ewing 6-2, 223 Orlando, Fla. University HS (7-2, 2.77 ERA)



RHP E.J. Encinosa 6-5, 225 Miami, Fla. **Coral Park HS** (5-5, 2.90 ERA)

POSSIBLE MIAMI LINEUP

Pos.	#	Player	B/T	AVG.	AB	R	н	2B	3B	HR	RBI	SB-A
2B	7	Zeke DeVoss	S/R	.335	200	56	67	13	3	2	26	32-41
CF	10	Nathan Melendres	R/R	.322	177	36	57	13	2	2	23	23-26
LF	21	Rony Rodriguez	R/R	.308	185	41	57	15	1	12	39	4-7
1B	9	Harold Martinez	R/R	.303	198	29	60	8	1	3	38	7-8
DH	22	Chris Pelaez	L/L	.239	71	6	17	3	0	0	6	1-2
SS	4	Stephen Perez	S/R	.264	163	24	43	11	3	0	29	13-15
3B	27	Brad Fieger	R/R	.275	211	25	58	12	0	2	26	1-1
RF	36	Dale Carey	R/R	.275	142	27	39	7	0	1	22	5-7
С	24	Shane Rowland	L/R	.175	114	14	20	3	0	1	13	3-5
			ŀ	KEY F	RES	ERV	/ES					
OF	2	Chantz Mack	L/L	.235	132	 19	31	6	0	2	14	4-6
INF	8	Michael Broad	R/R	.248	125	20	31	8	2	3	21	1-2
INF	19	Cade Kreuter	R/R	.235	51	7	12	4	0	1	9	1-2
С	35	Corey Janson	R/R	.222	9	0	2	0	0	0	1	0-0



#16 miami HURRICANES (36-21) vs. jacksonville DOLPHINS (36-22)

> Friday, June 3, 2011 Noon McKethan Stadium Gainesville, Fla.

All-Time Series:....... Miami leads, 79-19 Last Time vs. JU: UM won, 4-0 May 31, 2009 (Gainesville, Fla.) 2009 Gainesville [Fla.] Regional ResultsMiami 9, Jacksonville 4Miami 4, Jacksonville 0 UM vs. JU in NCAA Tourney:.....UM leads, 2-0

UM vs. JU Series History

Series Record: 79-19 At Coral Gables: 51-8 At Jacksonville: 25-11 Neutral: 2-0 1-run: 13-5 2-run: 13-4 Shutouts: 12-2 Most Runs, UM: 22 (22-14 on 4/2/79) Margin, UM: 18 (19-1 on 3/1/75) Most Runs, JU: 23 (23-14 on 5/10/97) Margin, JU: 8 (23-14 on 5/10/97) Longest Win Streak, UM: 11 games twice, (last - 2/19/80-3/5/93) Longest Win Streak, JU: 2 games three times, (last - 5/10/03-5/11/03) Streak: UM won 8

Last 10 Meetings (8-2)

Date	Site	Result	Score
5/10/03	Jacksonville	L	8-11
5/11/03	Jacksonville	L	4-5
5/7/04	Coral Gables	W	6-4
5/8/04	Coral Gables	W	12-4
5/9/04	Coral Gables	W	7-4
5/6/05	Coral Gables	W	4-2
5/7/05	Coral Gables	W	15-2
5/8/05	Coral Gables	W	6-5
5/29/09	Gainesville	W	9-4
5/31/09	Gainesville	W	4-0





#16 miami HURRICANES (36-21) vs. #1 florida GATORS (45-16)

Gainesville [Fla.] Regional McKethan Stadium Gainesville, Fla.


All-Time Series: Miami leads, 123-102-1
Last Time vs. Florida: UF won, 5-3
March 6, 2011 (Gainesville, Fla.)
2011 Series ResultsFlorida 8, Miami 3
Florida 1, Miami 0
Florida 5, Miami 3
UM vs. UF in NCAA Tourney: UM leads, 11-5

UM vs. UF Series History

Series Record: 123-102-1 At Coral Gables: 76-38 At Gainesville: 45-64-1 Neutral: 2-0 1-run: 21-16 2-run: 12-11 Shutouts: 4-6 Most Runs, UM: 19 (19-5 on 2/15/04) Margin, UM: 16 (17-1 on 2/5/00) Most Runs, UF: 20 (20-11 on 2/13/00) Margin, UF: 14 (19-5 on 2/14/98) Longest Win Streak, UM: 7 games, (5/28/85-2/28/87) Longest Win Streak, UF: 7 games, (2/19/05-2/17/07) Streak: UF won 6

Last 10 Meetings (1-9)

Date	Site	Result	Score	
5/30/09	Gainesville	L	2-8	
5/31/09	Gainesville	L	5-16	
3/5/10	Coral Gables	L	1-7	
3/6/10	Coral Gables	W	9-6	
3/7/10	Coral Gables	L	2-4	
6/11/10	Gainesville	L	2-7	
6/12/10	Gainesville	L	3-4 (10)	
3/4/11	Gainesville	L	3-8	
3/5/11	Gainesville	L	0-1	
3/6/11	Gainesville	L	3-5	





#16 miami HURRICANES (34-20, 19-10 ACC) vs. manhattan JASPERS (24-17)

Gainesville [Fla.] Regional McKethan Stadium Gainesville, Fla.

All-Time Series:	Miami leads, 25-5
Last Time vs. Manhat	tan:UM won, 5-3
March 20, 2011	(Winston-Salem, N.C.)
2010 Series Results	Miami 7, Manhattan 3
	Miami 18, Manhattan 1
	Manhattan 12, Miami 7
UM vs. MC in NCAA 1	fourney: UM leads, 2-0

UM vs. MAN Series History

Series Record: 5-1 At Coral Gables: 3-1 At Manhattan: 0-0 Neutral: 2-0 1-run: 0-0 2-run: 0-0 Shutouts: 0-0 Most Runs, UM: 18 (18-1 on 2/27/10) Margin, UM: 17 (18-1 on 2/27/10) Most Runs, MAN: 12 (12-7 on 2/28/10) Margin, MAN: 5 (12-7 on 2/28/10) Longest Win Streak, UM: 5 games, 3/15/06-2/27/10 Longest Win Streak, MAN: 1 game, 2/28/10-pres. Streak: MAN won 1

Series History (5-1)

Date	Site	Result	Score
3/15/06	Coral Gables	W	12-2
6/3/06	Lincoln, Neb.	W	8-2
6/4/06	Lincoln, Neb.	W	10-4
2/26/10	Coral Gables	W	7-3
2/27/10	Coral Gables	W	18-1
2/28/10	Coral Gables	L	7-12



UNIVERSITY OF		QUI	CK FACTS
Location			Coral Gables, Florida
Founded			1925 15,629
Enrollment			15,629
Nickname			Hurricanes Sebastian The Ibis Orange, Green and White c Coast (Coastal Division) Nestern College for Women)
Mascot			Sebastian The Ibis
Colors		(Orange, Green and White
Conference	A	tlantio	Coast (Coastal Division)
President Dr. Dc	nna E. Sha	alala (V	Western College for Women)
Director of Athletics		Shaw	n Fichorst (UW-Whitewater)
Athletic Department Pho	ne	onan	305 284 3822
Ticket Office Phone			800 GO CANES
Head Coach		im Mo	000.00.00.00 (NEO
Record at Miami	0	812.	-320-3 (17 seasons 715)
Overall Division Reco	rd '	1 316.	-563-4 (20 seasons 600)
Overall Record	iu,	1 //7.	-604_4 (22 seasons 704)
College World Series A	nnoaranc	0°	11
Morris' National Cham	vionebine	es	Western College for Women) /n Eichorst (UW-Whitewater) 305.284.3822 800.GO.CANES prris (Elon, '73), 18th year ·320-3 (17 seasons, .715) ·563-4 (29 seasons, .699) ·604-4 (32 seasons, .704) 2001 and 1999 rteaga (Miami, '02), 9th year dante (Florida, '03), 7th year
Acet Hood Cooch/Ditching	Cooch		rtoaga (Miami, '02), Oth year
Hitting Coach/Catchors		J.D. A Morea	danta (Elorida, '02), 3th year
Outfielders/Hitting	JUE	r Tor	anie (Fionua, 03), 7in year
Home Field			z Dork of Mork Light Field
		ingue	
2010 Depart			
2010 Recold			dante (Florida, '03), 7th year nas (Miami, '07), 2nd year z Park at Mark Light Field
			20-9(./5/)
Away Record			12-9 (.571)
			20-10 (.007, SIU/COASIAI)
ACC Home Record			43-20 (.683) 28-9 (.757) 12-9 (.571) 3-2 (.600) 20-10 (.667, 3rd/Coastal) 12-3 8 7
ACC ROAD RECOID			8-7 4-5 (.444)
ACC Tournament	u		4-0 (.444)
NCAA Corol Cobles P	aional		1-2
	sylunai		1-2 3-1 0-2
2011	Offesnsi	ve Le	aders
Batting Average: Slugging Pct.: Runs Batted In: Runs:	OVER	ALL	
Batting Average:	.335	—	Zeke DeVoss
Slugging Pct.:	.595	_	Rony Rodriguez
Runs Batted In:	39	_	Rony Rodriguez
Runs:	55 67	_	Zeke DeVoss
I IIIS.	07	_	Zeke DeVoss
Home Runs:	12	_	Rony Rodriguez
Doubles:	15	_	Rony Rodriguez
Triples:	3	—	Stephen Perez
	15 3 3	—	Zeke DeVoss
Stolen Bases:	32	-	Zeke DeVoss
BIT			T 100
	CHING S	IAIIS	
Earned Run Average:	2.55	_	Eric Whaley
Appearances:	34	_	Sam Robinson
Victories:	9	_	Bryan Radziewski
Games Started:	15	_	Bryan Radziewski
Or markets Or markets	15	_	Eric Whaley
Complete Games:	N/A		
Innings Pitched:	88.1	_	Eric Whaley
Strikeouts:	85	-	Bryan Radziewski
ATLANT	C COAST	CON	IFERENCE
Batting Average:	.340	_	Zeke DeVoss
Slugging Pct.:	.525	_	Rony Rodriguez
Runs Batted In:	20	_	Rony Rodriguez

Slugging Pct.:	.525	—	Rony Rodriguez
Runs Batted In:	20	_	Rony Rodriguez
	20	_	Harold Martinez
Runs:	33	_	Zeke DeVoss
Hits:	35	—	Nathan Melendres
Home Runs:	5	_	Rony Rodriguez
Doubles:	10	_	Nathan Melendres
Triples:	1	—	Three players
Stolen Bases:	17	_	Zeke DeVoss
PIT		TATIS	TICS
PIT Earned Run Average:	CHING ST 2.31		TICS Eric Whaley
		TATIS 	
Earned Run Average:	2.31	TATIS 	Eric Whaley
Earned Run Average: Appearances:	2.31	ratis _ _ _ _	Eric Whaley Sam Robinson
Earned Run Average: Appearances: Victories:	2.31 17 7	ratis 	Eric Whaley Sam Robinson Bryan Radziewski
Earned Run Average: Appearances: Victories: Games Started: Complete Games:	2.31 17 7 10	ratis 	Eric Whaley Sam Robinson Bryan Radziewski Bryan Radziewski
Earned Run Average: Appearances: Victories: Games Started:	2.31 17 7 10 10	ratis 	Eric Whaley Sam Robinson Bryan Radziewski Bryan Radziewski

61

Strikeouts:

Eric Whaley

Miami Headed to NCAA-Record 39th Consecutive Regional...

The No. 18 University of Miami baseball team will travel to the Gainesville [Fla.] Regional for the NCAA Baseball Tournament, beginning Friday, June 3, at Noon. For UMiami, this is an NCAA-record 39 consecutive years reaching the Field of 64 for baseball.

For the third time in as many years, the road to Omaha leads through Gainesville for the Hurricanes (36-21).

Miami collected the No. 2 seed in the Gainesville [Fla.] Regional; joining top-seed and No. 2 overall seed host University of Florida Gators (45-16), as well as Manhattan (24-17) and first-day opponent Jacksonville (36-22). The Hurricanes will play JU on Friday at Noon at McKethan Stadium on the UF campus in a televised Regional on ESPNU.

UM leads the all-time series against the JU Dolphins, 79-19, including two wins over Jacksonville in the 2009 Gainesville [Fla.] Regional. Against Manhattan, Miami is 5-1 all-time, with a series victory over the Jaspers last year in Coral Gables. As for the host Gators, UM leads the series 123-102-1, but Florida has won the previous six contests - including a series sweep in Gainesville earlier this season when the Canes were without the presence of head coach Jim Morris who was hospitalized with surgery.

Last year, Miami traveled to the Gainesville [Fla.] Super Regional, falling in back-to-back games, while also being eliminated from the Gainesville Regional in 2009. The Gainesville Regional is matched up against the Atlanta [Ga.] Regional with the winners playing each other in a Super Regional.

Seven Atlantic Coast Conference teams - including three of the top five national seeds - will be among the 64-team field when the 2011 NCAA Division I Baseball Championship gets under way with Regional play on Friday.

The seven ACC teams selected to this year's NCAA field matches the SEC for the most from any conference. The Big 12 and Pac-10 each placed six teams in the field.

The ACC placed a league-record eight teams in the 2010 NCAA Championship and also saw seven teams make the field in the 2005, 2006, 2007 and 2009. This marks the 10th straight year that at least five ACC teams have been selected for NCAA postseason play.

Total NCAA postseason appearances (counting this season) for this year's ACC participating teams are as follows: Florida State 49, Miami 40, Clemson 36, Georgia Tech 27, North Carolina 26, NC State 24 and Virginia 10.

Miami in the NCAA Tournament...

 This will be Miami's 39th consecutive postseason appearance when taking the field against Jacksonville.

• The Hurricanes own an all-time Regional record of 114-37 (.755) in the tournament.

• On the road in the postseason, Miami enters the Gainesville [Fla.] Regional with an all-time record of 84-68 (.553) away from Alex Rodriguez Park at Mark Light Field.

• UMiami has an all-time postseason record of 175-85 (.673).

UM Against the Field in the Gainesville [Fla.] Regional...

• The Hurricanes hold a combined winning record of 207-122-1 against the three participating teams (Florida, Jacksonville and Manhattan) all-time.

· While a meeting with Manhattan would be the first ever against the Jaspers in the postseason, UM holds a 13-7 edge combined in the NCAA Tournament against Jacksonville and Florida, respectively.

Noting the Florida Gators...

 This season marks the 10th time that McKethan Stadium has hosted NCAA Regional action and the third-straight year for the first time in school history. The Gators have gone on to the College World Series from Gainesville on five previous occasions: 1991, 1996, 1998, 2005 and 2010.

• Florida is 30-9 (.769) on its own turf during NCAA play and swept the Regional and Super Regional rounds held in Gainesville last season. Head coach Kevin O'Sullivan is 8-2 (.800) in NCAA play at home, 6-0 (1.000) in Regionals and 2-2 (.500) in Super Regionals.

• The Gators are not only led by an all-star pitching staff, but also led offensively/defensively by Mike Zinuno (SEC Player of the Year), Brian Johnson (First Team All-SEC), Preston Tucker (First Team All-SEC) and Daniel Pigott (SEC Tournament MVP).

• The Gators are 29-6 (.829) at McKethan Stadium this season and Kevin O'Sullivan is 119-25 (.826) at home during his four-year tenure.

Miami Against Florida...

UMiami holds a record of 123-102-1 all-time against the Florida Gators.

UNIVERSITY OF MIAMI HEAD COACH JIM MORRIS - 18TH SEASON

2001, 1999, & 1994 National Coach of the Year • 2008 ACC COACH OF THE YEAR



In his 18th season at Miami, no other pro-gram, nor head coach, has qualified for the Col-lege World Series as much as Morris and his Hurricanes. Miami, which has qualified for the NCAA Tournament a NCAA-record 39 consecutive years, has made it to Omaha in 11 of Mor-ris' 17 seasons in Coral Gables. Morris set an NCAA record for guiding a program to the CWS in each of his first six years at UM. In addition, Morris won a record 13 consecutive NCAA Re-gionals from 1994-2006. His teams have qualified for NCAA Regionals for the last 28 years, 18 at Miami and nine at Georgia Tech.

Morris has directed the Hurricanes to a 812-

319-3 (.715) mark since arriving in 1994. Including his 12 seasons at Georin 29 years as a head coach. Overall, Morris has been the head coach at the collegiate level for 32 seasons, spending the first four at DeKalb (Ga.) C.C. (now Georgia Perimeter College) from 1976-79, and has recorded a 1,447-604-4 (.704) mark.

In addition to carrying on Miami's great baseball reputation in the last 18 years, Morris has personally led the charge in the construction of Alex Rodriguez Park, and has logged hundreds of hours raising funds for the new stadium project.

MORRIS IS A REGIONAL REGULAR

Jim Morris is earning his 27th consecutive NCAA regional bid in 2011 guiding the 'Canes to the NCAA Gainesville Regional. He has led Miami to a regional in each of his 18 seasons (1994-2011), winning 15 of his last 17 appearances. The 13 consecutive regional championships (94-06) was an NCAA record. He also went to nine straight regionals from 1985-93 with Georgia Tech. Additionally, Miami has advanced to nine Super Regionals under Morris.

Affectionately known as "3" by those surrounding the UM program, Morris has led the 2011 Hurricanes to their 39th-straight NCAA Tournament. Five players from the 2010 team were selected in last year's Major League Baseball Draft. In 2008, the 'Canes reached the College World Series after winning the Atlantic Coast Conference, widely considered one of the toughest - if not the toughest - collegiate baseball conference in the country.

MORRIS IN HIS 33RD SEASON AS A COLLEGE COACH

Morris currently has a 1,316-563-4 (.699) record at the Division I level. As a head coach overall, he has compiled a 1,447-604-4 (.704) record over 30-plus years.

Jim Morris notched his milestone 1,000th win against his former school Georgia Tech, with a 16-13 win on April 4, 2004. Thirteen days later he notched win No. 500 at Miami with a 7-3 win against Florida State on April 17. Morris' 1,000th win as a head coach, including four years at DeKalb Junior College, came in a 5-3 win over Northeastern on March 23, 2001.

Prior to his 17 seasons in Coral Gables, Morris went 504-244-1 a Georgia Tech from 1982-1993. In his first stint as a head coach, he guided DeKalb Junior College to a 131-41 mark from 1976-79.

JIM MORRIS MAKING HISTORY

 Guided the Miami Hurricanes to College World Series National Championship in 1999 and 2001.

The only coach in NCAA history to take a school to the College World Series in each of his first six years at a program. Morris has gone to Omaha with Miami in 11 of 17 seasons and led Miami to 13 straight NCAA Regional Championships, an NCAA record.

 Named National Coach of the Year five times while at Miami, by Baseball America in 1994 and by the ABCA and Collegiate Baseball in 1999 and 2001

JIM MORRIS MILESTONE WINS AT MIAMI:

				•• ·	JIN IVIN
Win	Opponent	Score	Date	Note	Win
1	Barry	8-0	2/2/94	1994 Season Opener	1
50	Florida Atlantic	5-2	2/1/95	1995 Season Opener	100
100	Coastal Carolina	8-3	2/9/96		200
150	at Hawaii	13-11	1/19/97		300
200	South Florida	8-5	1/30/98		400
250	Barry	8-3	1/26/99	1999 Season Opener	500
299	vs. Florida State	6-5	6/19/99	1st CWS title	503
300	Lynn	5-4	1/26/00	2000 Season Opener	504
350	FÍU	10-2	2/23/01		600
380	Florida Southern	16-3	5/12/01	500th game at Miami	700
393	vs. Stanford	12-1	6/16/01	2nd CWS title	800
400	Kansas State	11-4	2/23/02		803
430	Campbell	10-3	2/7/03	1,500th overall game	869
450	Georgia Tech	17-16	3/30/03	, 0	897
500	Florida State	7-3	4/17/04		900
550	North Carolina	17-7	4/15/05		934
553	Florida State	5-2	4/23/05		1,000
600	San Francisco	11-2	6/2/06		1,050
689	Virginia	8-4	5/25/08	1st ACC Tournament Title	1,057
700	Florida	2-1	2/28/09		1,193
750	FAU	12-5	3/31/10		1,200
800	Maryland	5-2	4/17/11		1,300
812	Wake Forest	4-2	5/28/11	Last Win	1,316

Sent 150 players to the Pro's, including Yonder Alonso (Reds), Pat Burrell (Giants), Ryan Braun (Brewers), Kevin Brown (Yankees), Alex Cora (Nationals), Danny Graves (Astros), Aubrey Huff (Giants), Nomar Garciap-arra (Red Sox), Jon Jay (Cardinals), Jason Michaels (Astros), Chris Perez (Indians), Gabby Sanchez (Marlins), Blake Tekotte (San Diego), Danny Va-lencia (Twins) and Jason Varitek (Red Sox).
 Has served three stints with the U.S. National Team: Assistant Coach for 1987 Paper American Campor (Silvor). Hoad Coach for 1980 Providential Curp.

(Silver) and Head Coach for 1989 Presidential Cup.

SHORTSTOPS AND JIM MORRIS

Morris, who played shortstop during college at Elon and then in the Boston Red Sox organization, has had great success developing the position while a head coach. Over the last decade Morris has taught prominent shortstops such as Nomar Garciaparra at Georgia Tech and Bobby Hill and Alex Cora at Miami.

Alex Cora at Miami. Morris worked with Javy Rodriguez, who entered 2002 as a preseason
All-American. Rodriguez led UM in just about every category as a junior in 2001, including a national-high 66 stolen bases. He currently works with sophomore Stephen Perez, a slick-fielding switch-hitter expected to bat near the upper-half of the order this year for the 'Canes. Morris coached Hill, who played for the San Diego Padres, from 1997-99. Before Hill, it was Cora and Mike Metcalfe. Both players went on to play at the Major League level with the Los Angeles Dodgers. Cora is currently with the Nationals. Garcianarra played under Morris during the coaches'

with the Nationals. Garciaparra played under Morris during the coaches' final two seasons in Atlanta and went on to become an All-Star with the Red Sox and played for the Oakland A's in 2009.

HONODS AND AWADDS

Georgia Tech Oral Roberts

Florida State

Wake Forest

Campbell

Virginia

Rutgers NC State

HONC	ORS AND AWARDS					
• 2008	Atlantic Coast Confe	rence Co	ach of the `	Year		
				izens Academy Graduate		
 2005 	Recipient of the Iron	Arrow - T	he highest	honor bestowed upon a		
	on by the University o			-		
	Elected to Orange B		<u>nittee Boar</u>	d		
2004 Golden Key Honor Society						
				letics Hall of Fame		
 2001 	College World Serie	s Champi	on			
 2001 	Collegiate Baseball	National C	Coach of the	e Year		
	ABCA National and I			ne Year		
	College World Serie					
	Collegiate Baseball					
	ABCA National and I					
				of Fame		
	ABCA Atlantic Regio					
	ABCA Atlantic Regio					
	-2001 NCAA Rules C					
	Baseball America Na					
	Atlantic Coast Confe					
	Atlantic Coast Confe			Year		
	ABCA District Coach					
				Year		
• <u>1985</u>	Elected to Georgia I	ech Omic	ron Delta K	Карра		
1984 Elon University Young Alumnus of the Year 1983 Atlantic Coast Conference Coach of the Year						
				rear		
• 1976	University of Georgia	a, Athens,	<u>Ga.</u>	rection		
	K towards Phd In Hea	ith and Pr	<u>iysical Edu</u>			
• <u>1974</u>	-75 Appalachian Stat	e Univers	ITY, BOONE,	Education		
	University, Elon, N.C		FILISICALE			
			by aloal Ed	ucation		
	ard Junior College, B			ucation		
Bon	L. Smith High School	Groopsh	oro NC			
• Dell		, Greensu	010, N.C.			
JIM N	IORRIS DIVISION I	MILESTO	NE WINS:			
Win	Opponent	Score	Date	Note		
1	Campbell	12-11	3/2/81	1st Division 1 Win		
100	Georgia State	12-3	4/29/84			
200	UNC-Wilmington	13-6	3/3/87			
300	Davidson	17-0	3/18/89			
400	at North Carolina	2-0	4/20/91			
500	Georgia Southern	9-2	5/11/93			
503 504	South Carolina	12-0 8-0	5/29/93 2/2/94	Final Win at Ga. Tech First Win at Miami		
600	Barry vs. USC	8-0 15-10	6/2/94	Game #1 at CWS		
700	Arizona State	6-5	6/2/95 5/25/97	Advanced to 1997CWS		
800	vs. Rice	8-4	6/11/99	Game #1 at CWS		
803	vs. Florida State	6-5	6/19/99	1st CWS title		
869	Northeastern	5-3	3/25/01	1,000th Career Victory		
897	vs. Stanford	12-1	6/16/01	2nd CWS title		
900	Minnesota	10-4	2/15/02			

6-5 5-3 12-1 10-4 10-3

16-13 17-6

5-2 8-4

6-1

14-13

2/15/02 2/7/03 1,500th overall game

4/4/04	-
4/1/05	
4/23/05	
5/25/08	1st ACC Tournament Title
2/20/09	1,200th win
4/9/10	1,300th win
5/28/11	Last Win

2011 Atlantic Coast Conference Standings (as of 5/31)

ATLANTIC DIVIS	ION]				
			ACC					Ov	verall						
	W	L	Т	Pct.	Hm	Rd	W	L	Т	Pct.	Hm	Rd	Nu	w/in Div.	Streak
Florida State	19	11	0	.633	10-5	9-6	42	17	0	.712	25-7	13-8	4-2	10-5	Lost 1
Clemson	17	13	0	.567	9-6	8-7	41	18	0	.695	26-7	11-8	4-3	10-5	Won 1
NC State	15	15	0	.500	10-5	5-10	34	25	0	.576	23-11	9-11	2-3	10-5	Lost 2
Wake Forest	15	15	0	.500	7-8	8-7	25	31	0	.446	13-14	11-13	1-4	9-6	Lost 3
Boston College	7	22	0	.241	3-11	4-11	17	33	0	.340	5-12	6-21	6-0	2-13	Lost 3
Maryland	5	25	0	.167	3-12	2-13	21	35	0	.375	15-16	6-19	0-0	4-11	Lost 3
COASTAL DIVIS	ION														
			ACC					Ov	verall						
	W	L	Т	Pct.	Hm	Rd	W	L	Т	Pct.	Hm	Rd	Nu	w/in Div.	Streak
Virginia	22	8	0	.733	12-3	10-5	49	9	0	.845	30-4	13-5	6-0	10-5	Won 4
Georgia Tech	22	8	0	.733	12-3	10-5	40	19	0	.678	24-8	15-8	1-3	10-5	Lost 1
North Carolina	20	10	0	.667	13-2	7-8	45	14	0	.763	31-3	11-9	3-2	11-4	Lost 1
Miami	19	10	0	.655	9-6	10-4	36	21	0	.632	23-12	11-8	2-1	8-7	Won 1
Virginia Tech	11	19	0	.367	3-12	8-7	30	25	0	.545	14-17	14-8	2-0	3-12	Lost 1
Duke	7	23	0	.233	6-9	1-14	26	30	0	.464	21-13	5-17	0-0	3-12	Lost 1

but since the arrival of Gators head coach Kevin O'Sullivan in 2009, the series has been all Gators.

• UM has dropped the last six consecutive in the series, while the Gators, in fact, have won nine of the last 10 against their in-state rivals from Coral Gables.

• Miami enters having lost its last four games in postseason play against the Gators, with the last win coming in a two-game sweep of UF in the 2004 Coral Gables Super Regional (June 12-13).

• The Gators swept the season series against the Canes earlier this year in Gainesville, with all of those games played without the presence of veteran UM head coach Jim Morris – who was in Coral Gables recovering from surgery in early March.

Noting the Jacksonville Dolphins...

• Jacksonville enters the tournament sporting a record of 35-22, with quality wins coming against No. 18 Stetson and No. 4 Florida.

• JU is making its 14th appearance in the NCAA Tournament and its 10th under head coach Terry Alexander, who is in his 21st season at the helm of the Dolphin program.

• JU is making its fourth NCAA postseason appearance in the last six years (2006, 2007, 2009) and received an at-large invitation to the tournament for the second time during that span (2006).

• Sophomore first baseman Adam Brett Walker was named Atlantic Sun Player of the Year and is a semifinalist for the Golden Spikes Award. Walker's impressive numbers include a .416 batting average, 96 hits, 65 runs scored, 13 home runs, 22 doubles, 72 RBIs, and a perfect 14-for-14 on the base paths.

• Dan Gulbransen, who was also named First Team All-Atlantic Sun, has contributed 80 hits, 61 runs, 18 doubles, six homers, 49 RBIs and a .360 batting average, while freshman second baseman Taylor Ratliff leads the Dolphins with 24 stolen bases.

• Jacksonville is hitting .313 as a team, and seven Dolphin starters have batting averages over .300.

Miami Against Jacksonville...

• The Hurricanes hold a commanding 79-19 advantage in the all-time series against the Dolphins, including winning the last eight meetings consecutively.

• The last time these two teams met was in the 2009 Gainesville [Fla.] Regional, with the Canes taking the opening round contest, 9-4, and then eliminating JU with a 4-0 shutout a day later.

• UMiami head coach Jim Morris holds a record of 29-8 lifetime against the Dolphins of JU at the helm in Coral Gables.

Noting the Manhattan Jaspers...

Manhattan College earned the Metro Atlantic Athletic Conference's automatic bid to the NCAA Baseball Championships.

• The Jaspers last trip to the NCAA Tournament was in 2006 when Manhattan was sent to the Lincoln Regional. Manhattan defeated tournament host #6 Nebraska and San Francisco to advance to the Regional Final, before it dropped the elimination contest to Miami.

During the 2011 regular-season, Manhattan held the longest active win streak in NCAA Division I winning 10 straight games from March 26 to April 10.
The Jaspers enter the NCAA Tournament one win shy of tying the single-season school record.

• Manhattan sixth year head coach Kevin Leighton won his milestone 200th career game in the Jaspers 5-1 MAAC Championship victory over Siena on May 28.

• Manhattan is led by what they call "The Big Four" group of players Mike McCann, Mark Onorati, Austin Sheffield and Chad Salem. The "Big Four" have combined for 994 hits over their careers at Manhattan and Onorati became the Jaspers' all-time hits leader (285) earlier this season.

Miami Against Manhattan...

• The Hurricanes of Miami hold a 5-1 lead in the series with the Manhattan Jaspers.

• The last time these two teams met was last season in a three-game slate in Coral Gables. UMiami took the opening two games of the series, before the Jaspers bounced back for the series finale victory.

• In the postseason, the Canes defeated the Jaspers in two games in consecutive days during the 2006 Lincoln [Neb.] Regional. Miami took the games on counts of 8-2 and 10-4, respectively.

Feels a Little Like "Home"...

• For the third consecutive season, the University of Miami will make a postseason appearance inside McKethan Stadium on the campus of the University of Florida.

• Other than Alex Rodriguez Park at Mark Light Field, the Hurricanes' will be playing their 16th postseason game at McKethan Stadium when taking on Jacksonville University on Friday, June 3.

• Other than Rosenblatt Stadium, UMiami has never played more postseason games away from Alex Rodriguez Park at Mark Light Field than they have taken part in at McKethan Stadium.

The Hurricanes in 2011

Overall	36-21
ACC Record	
Home	
Away	
Neutral	
Day	
Night	
vs. Left-hander	
vs. Right-hander	
-	
In February	
In March	
In April	
In May	
In June	
On Monday	
On Tuesday	
On Wednesday	
On Thursday	3-0
On Friday	7-6
On Saturday	9-5
On Sunday	8-6
1-Run games	6-5
2-Run games	7-7
3-Run games	9-2
4-Run games	3-0
5+ Run games	11-7
In Extra Innings	4-2
Shutouts	2-2
Game 1 of a series	
Game 2 of a series	6-8
Game 3 of a series	7-5
Scoring first	22-5
When opponent scores first	
UM starter goes 5+ innings	
UM starter goes >5 innings	
Leading after six innings	
Tied after six innings	
Trailing after six innings	
Leading after eight innings	
Tied after eight innings	
Last at-bats wins	
When hitting a home run	
When not hitting a home run	
When allowing a home run	
When not allowing a home run	
When wearing white "U" hats	
When wearing green script "M" hats _	
When wearing green "U" hats	14-11

Zeke DeVoss Selected to All-ACC Tournament Team...

• University of Miami sophomore **Zeke DeVoss** has been selected to the All-Atlantic Coast Conference Baseball Tournament Team, announced Sunday afternoon from Durham Bulls Athletic Ballpark. DeVoss was selected as an All-ACC Tournament performer at second base, reaching base safely in 12-of-14 plate appearances.

• After leading the conference for most of the season in stolen bases and walks, the Mims, Florida native [DeVoss] drew three walks in three games, and led off all three games for the Hurricanes reaching base as the leadoff hitter. He collected two hits and a hit by pitch in the three games against North Carolina, Virginia and Wake Forest.

• He would finish as the tournament's leading hitter with eight, and tying for fourth in total bases with nine. DeVoss also led the tournament field with three stolen bases in four attempts. His .800 batting average was also tops amongst the field.

 \bullet DeVoss carried a .900 slugging percentage on the weekend, with an on-base percentage of .857 – adding three RBI and scoring twice.

Miami is History in the NCAA Tournament...

• The University of Miami's four national titles in the NCAA Tournament is the most of any Division I team in the state of Florida.

• Making their 39th consecutive NCAA Regional, the Hurricanes are extending their NCAA record for consecutive postseason appearances.

Among the Elite...

• Three ACC schools rank among the nation's top six in total NCAA Division I Baseball postseason appearances: Florida State (second with 49), Miami (third with 40) and Clemson (sixth with 36).

Nathan Melendres Named to All-ACC Second Team...

• University of Miami junior outfielder Nathan Melendres has been named to the All-Atlantic Coast Conference Baseball Second Team, announced Monday by Commissioner John Swofford. For Melendres, the honor is his first recognition to the all-conference team.

• Melendres, a junior center fielder from Miami, finished the regular season leading the Hurricanes in batting average (.321) with 53 hits, 12 doubles and 23 RBI. He ended with a slugging percentage of .455, and second on the squad with 22 stolen bases in 25 attempts.

• Against league opponents, Melendres ended the regular season with a .330 average – leading the team in hits (35), doubles (10) and third in RBI (16). He played and started all 29 games for the Hurricanes, swiping 15-of-16 stolen base attempts on the base paths.

Now You See Them, Now You Don't...

• Sophomore **Zeke DeVoss** and junior **Nathan Melendres** not only flash brilliance at the plate, but they are bringing it on the base paths as well. DeVoss leads the Hurricanes and the league in stolen bases (28), while teammate Melendres is second on the squad and seventh in the ACC with 20.

The ACC Places Seven in Postseason Play...

• With seven ACC teams among this year's 64-team field for the 2011 NCAA Championship, the ACC has placed at least seven teams in postseason play for the third straight year and the sixth time in seven years.

DeVoss Is Scorching Hot...

• Sophomore second baseman Zeke DeVoss will enter the NCAA Tournament as one of the nation's hottest players. DeVoss reached base 12 consecutive times during one stretch of the ACC Baseball Championship.

• In three tournament games, DeVoss hit .800 (8-of-10) and reached base in 12 of his 14 official plate appearances (.857). The Mims, Fla., native leads all ACC players with 32 stolen bases.

Bringing the Orlando Magic...

• Sophomore pitcher **Steven Ewing** may have come to South Florida from Orlando, but he brought the O-Town Magic with him. This season, the midweek starter for the Hurricanes has gotten increasingly better each time he takes the mound. This season, Ewing has a team second-lowest ERA (2.77), sits third in strikeouts (75), leads in strikeout-to-walk ratio (3.7:1) and ties for second on the team in wins (7). After a loss in his first outing at Florida Atlantic and a no-decision at USF, Ewing rolled off seven consecutive wins until a loss against FAU on Tuesday, May 17.

Villasuso Out 4-to-6 Weeks with Broken Hand...

• Junior catcher **David Villasuso** is out of the lineup 4-to-6 weeks according to Hurricanes head coach **Jim Morris**. The Miami native allowed his frustrations to get the better of him during Sunday's (May 1) series finale against in-state rival Florida State during the bottom of the sixth inning.

Injuries Play the Part Less Expected...

• A total of eight players have missed games this season due to injury, including starting outfielder **Nathan Melendres**, starting shortstop **Stephen Perez** and senior outfielder **Chris Pelaez**.

• Three Hurricanes have suffered season-ending injuries – Joey Porro (fractured foot), Julian Santos (ACL) and Scott Wiebel (ACL/MCL). Catcher Corey Janson continues to rehab from the fall where he was sidelined for the entire campaign due to injury.

Canes in the Weekly Polls...

• The University of Miami moved to 16 in the Baseball America poll this week - jumping two spots in

BASEBALL AMERICA (May 30 - June 5)

#	School (Record)	Prev
1.	Florida (45-16)	3
2.	Virginia (49-9)	5
3.	Vanderbilt (47-10)	4
4.	South Carolina (45-14)	1
5.	Texas (43-15)	2
<u>6.</u>	Florida State (42-17)	7
7.	Texas A&M (42-18)	13
8.	Cal State Fullerton (40-15)	9
9.	Rice (41-19)	16
10.	Arizona State (39-16)	8
<u>11.</u>	TCU (42-17)	10
<u>12.</u>	Georgia Tech (40-17)	11
13.	North Carolina (45-14)	12
14.	Clemson (41-18)	14
15.	Oregon State (38-17)	6
16 .	Miami (36-21)	17
17.	UCLA (33-22)	23
18.	Connecticut (41-17)	15
19.	Arkansas (38-20)	20
20.	FIU (40-18)	22
21.	Troy (42-17)	21
22.	Oklahoma (41-17)	18
<u>23.</u>	East Carolina (39-19)	25
24.	Stanford (32-20)	NR
<u>25.</u>	Southern Miss (39-17)	19

* Bold indicates 2011 opponents

NATIONAL COLLEGIATE BASEBALL WRITERS (May 30 - June 5)

#	School (Record)	Prev
1.	Virginia (49-9)	4
<u>2.</u>	Vanderbilt (47-10)	2 5 1 3 7 9
3.	Florida (45-16)	5
<u>4.</u> 5.	South Carolina (45-14)	1
5.	Texas (43-15)	3
6.	TCU (42-17)	7
7.	Florida State (42-17)	9
8.	Texas A&M (42-18)	14
9.	Clemson (41-18)	10
<u>10.</u>	North Carolina (45-14)	8
<u>11.</u>	Cal State Fullerton (40-15)	11
<u>12.</u>	Arizona State (39-16)	6
<u>13.</u>		15
<u>14.</u>	Oklahoma (41-17)	12
<u>15.</u>	UC Irvine (39-16)	16
<u>16.</u>	Arkansas (38-20)	18
<u>17.</u>		19
<u>18.</u>	Oregon State (38-17)	13
<u>19.</u>	Georgia Tech (40-19)	17
<u>20.</u>	Stanford (32-20)	20
<u>21.</u>	Fresno State (40-14)	24
<u>22.</u>	<u>Miami (36-21)</u>	23
<u>23.</u>	Arizona (36-19)	26
<u>24.</u>	Southern Miss (39-17)	21
<u>25.</u>	Connecticut (41-17-1)	22
<u>26.</u>	Creighton (44-14)	27
<u>27.</u>	East Carolina (39-19)	25
<u>28.</u>	Charlotte (42-14)	28
<u>29.</u>	Coastal Carolina (41-18)	NR
<u>30.</u>	Kent State (43-15)	NR
* Bol	d indicates 2011 opponents	

that poll from 18 a week ago heading into the ACC Tournament, while slipping to 18 in the Collegiate Baseball Newspaper. The Canes are 22 in the NCBWA poll, and rank 23 in the USA Today/ESPN Coaches poll.

Sunshine State of Mind...

• Including hosting an NCAA Regional in Coral Gables, this year marks the 30th time Miami is enjoying the friendly confines of the Sunshine State for postseason play. Miami has also traveled to Oxford [Miss.], Lincoln [Neb.], Austin [Texas] and Baton Rouge [La.] for Regional action throughout the years.

• In the state, Miami has hosted in Coral Gables, as well as gone on the road to Tallahassee and Gainesville.

Last Time Out... Canes Finish ACC Tournament with Win Over Wake Forest (May 28, 2011)

The No. 5 seed University of Miami baseball team closed out its run at the 2011 Atlantic Coast Conference Championships with a 4-2 victory over No. 8 seed Wake Forest on Saturday evening at Durham Bulls Athletic Park.

The Hurricanes (36-21) were able to jump on the Demon Deacons (36-21) early and ride another strong outing from the bullpen to the victory.

Due to their loss last night against top-seeded Virginia, the Canes are mathematically out of contention to reach the ACC title game, and now head home to prepare for their expected NCAA record 39th consecutive regional appearance.

For the second straight game, Miami got an early lead thanks to a two-run single by Chris Pelaez, scoring Zeke DeVoss and Nathan Melendres in the opening frame.

Miami got to Wake Forest Starter Austin Sadler early and often, plating another run in the second when DeVoss singled to drive in Brad Fieger. The Canes increased the lead to 4-0 when Rony Rodriguez hit his second giant home run of the tournament with a shot that went over the famous Bull on top of the left field wall – aka The Blue Monster. The shot was reported as the longest homer of the tournament.

The home run was Rodriguez 12th of the year – second-most in the ACC. DeVoss also finished with a big day, going 3-for-4 with a RBI and a run scored. For the tournament, DeVoss finished 8-for-10 with a batting average of .800, and an on-base percentage of .857.

Stadler lasted just 3 2/3 innings for Wake Forest (25-31) as the Hurricanes were able to get on the board in each of the first three innings. The Demon Deacons' bullpen was able to fare a little better, not allowing a run in 4 1/3 innings of work.

That allowed Wake to start to close the gap, plating one run in the sixth – enough to send Miami starter E.J. Encinosa to the bench – and another in the seventh inning. However, thanks to solid outings by UMiami relievers Sam Robinson and a perfect ninth from Daniel Miranda, the Deacons never threatened to make it any closer.

Encinosa (5-5, 2.90 ERA) got the win, with Miranda picking up his team-leading 14th save for the Hurricanes who finish at 2-1 in Pool A, and now look towards NCAA Regionals next weekend.

Miami Finishes ACC Tournament with Win (May 28)...

· Sophomore Zeke DeVoss led off the game with a single, allowing him to reach safely to start the game for the Canes in five of the last six games...For the tournament, DeVoss reached base safely in 12-of-14 plate appearances...Miami executed two sacrifice bunts in the game, giving them 66 sac bunts on the year [tops in the ACC]...Virginia is second with 45 sacrifices on the year...Scoring two runs in the opening inning against Wake Forest, Miami moved to 22-5 on the year when scoring first - and improved its record to 17-2 when scoring in the opening frame...Freshman Corey Janson started his first game behind the dish catching the hard-throwing E.J. Encinosa...For the second consecutive game, junior Rony Rodriguez hit a home run over the infamous Blue Monster in left field ... On Saturday, Rodriguez not only collected his team-leading 12th homer, but he took the ball over the bull on top of the Blue Monster - making it officially the longest home run hit (as of now) over the left field wall in the tournament...For Rodriguez, he is now tied for second place in the ACC for home runs... Junior Sam Robinson made his team-leading 34th appearance of the season, pitching 1/3 of an inning...His 34 appearances are the second most in the Atlantic Coast Conference... Zeke DeVoss made every case he could for MVP honors in the ACC Tournament...DeVoss hit .800 through three games, reaching base in 12-of-14 appearances; slugging at .900; using an on-base percentage of .857; and stealing three-of-four bases...This came against North Carolina, Virginia and Wake Forest ... Junior closer Daniel Miranda has four saves in four games this year against the Demon Deacons of Wake Forest...Sophomore second baseman Zeke DeVoss leads the ACC with 32 stolen bases on the year.

Long Delay Hurts Miami in Loss to Cavaliers (May 27)...

• Zeke DeVoss led off the game with a hit by pitch, allowing him to reach safely to start the game for the Canes in four of the last five games...Second baseman Zeke "Da Boss" DeVoss reached base safely with a hit by pitch in the first inning, running his streak of consecutive plate appearances reaching base to 12 before a strike out in the second inning...DeVoss added a single in the eighth in an attempt to start a Canes rally, and also scored a run...Junior Sam Robinson made his 33rd appearance of the season, pitching 1/3 of an inning...His 33 appearances are the second most in the ACC...The Hurricanes had one run in the bottom of the sixth inning, their 57th run during the sixth inning this season – 15 more than in any other inning this season...Miami plated just four runs today, making the Canes just 9-18 (.333) in

Insi	de the	e Nur	nbers	\$	
Multiple-Hit Games		JITU			
Player	2	3	4	5+	Total
9-Harold Martinez	14 (45)	1 (7)	1 (2)	-	16 (54)
10-Nathan Melendres	10 (25)	3 (13)	. ,	1	14 (41)
7-Zeke DeVoss	13 (21)	4 (8)	2	-	19 (31)
4-Stephen Perez 22-Chris Pelaez	11 (23) 3 (17)	1 (5) (6)	1 (2) (2)	-	13 (30) 3 (25)
27-Brad Fieger	10	3	(<u></u> 2) 1	_	3 (23) 14
21-Rony Rodriguez	9	5	1	-	15
8-Michael Broad	7 (10)	1	-	-	8 (11)
36-Dale Carey	11	2	-	-	13
30-David Villasuso	2 (9)	(1)	-	-	2 (10)
2-Chantz Mack	6	-	-	-	6
19-Cade Kreuter 24-Shane Rowland	1 1	1 1	-	-	2 2
49-Joev Porro	1	-	-	-	2
Totals:	99	22	6	1	128
Career totals in parenth	leses				-
Multiple-RBI Games					
Player	2	3	4	5+	Total
9-Harold Martinez	6 (11)	2 (14)		-	9 (27)
10-Nathan Melendres	3 (12)	(3)	1	-	4 (16)
8-Michael Broad	3 (10)	1 (3)	1	1	6 (15)
4-Stephen Perez	5 (10)	2	(1)	1 (2)	8 (15)
22-ChrisPelaez	1 (6)	(3) 3	(5)	-	1 (14) 11 (13)
21-Rony Rodriguez 7-Zeke DeVoss	8 (10) 2 (6)	3 1 (2)	- 1 (2)	(1)	4 (11)
30-David Villasuso	2 (0) 2 (5)	(3)	-	-	2 (8)
36-Dale Carey	6	1	-	-	7
27-Brad Fieger	3	1	1	-	5
19-Cade Kreuter	2	-	1	-	3
2-Chantz Mack	2	1	-	-	3
24-Shane Rowland	2	1	-	-	3
49-Joey Porro Totals:	45	1 14	- 6	2	1 67
Career totals in parenth		14	0	2	07
Career Home Run Bre	akdown				
Plaver	40	00	AD	~~	Tatal
Player	1R 16	2R	3R	GS 1	Total
9-Harold Martinez	16	6	10	GS 1	33
9-Harold Martinez 21-Rony Rodriguez	16 9	6 3	10 1		33 13
9-Harold Martinez 21-Rony Rodriguez 10-Nathan Melendres	16 9 7	6 3 3	10 1 2	1 - -	33 13 12
9-Harold Martinez 21-Rony Rodriguez 10-Nathan Melendres 7-Zeke DeVoss	16 9 7 6 5 6	6 3 1 1 1	10 1 2 2	1 - 2 1 2	33 13 12 11
9-Harold Martinez 21-Rony Rodriguez 10-Nathan Melendres 7-Zeke DeVoss 22-Chris Pelaez 8-Michael Broad 4-Stephen Perez	16 9 7 6 5 6 4	6 3 1 1 1 2	10 1 2 2 4 1	1 - - 2 1	33 13 12 11 11 10 7
9-Harold Martinez 21-Rony Rodriguez 10-Nathan Melendres 7-Zeke DeVoss 22-Chris Pelaez 8-Michael Broad 4-Stephen Perez 30-David Villasuso	16 9 7 6 5 6 4 4	6 3 1 1 1 2 2	10 1 2 2 4	1 - 2 1 2	33 13 12 11 11 10 7 7
9-Harold Martinez 21-Rony Rodriguez 10-Nathan Melendres 7-Zeke DeVoss 22-Chris Pelaez 8-Michael Broad 4-Stephen Perez 30-David Villasuso 27-Brad Fieger	16 9 7 6 5 6 4 4 1	6 3 1 1 1 2 2 1	10 1 2 2 4 1	1 - 2 1 2	33 13 12 11 11 10 7 7 2
9-Harold Martinez 21-Rony Rodriguez 10-Nathan Melendres 7-Zeke DeVoss 22-Chris Pelaez 8-Michael Broad 4-Stephen Perez 30-David Villasuso 27-Brad Fieger 2-Chantz Mack	16 9 7 6 5 6 4 4	6 3 1 1 1 2 2 1 1	10 1 2 2 4 1	1 - 2 1 2	33 13 12 11 11 10 7 7 2 2
9-Harold Martinez 21-Rony Rodriguez 10-Nathan Melendres 7-Zeke DeVoss 22-Chris Pelaez 8-Michael Broad 4-Stephen Perez 30-David Villasuso 27-Brad Fieger 2-Chantz Mack 36-Dale Carey	16 9 7 6 5 6 4 4 1	6 3 1 1 1 2 2 1	10 1 2 2 4 1 - 1 -	1 - 2 1 2	33 13 12 11 11 10 7 7 2 2 1
9-Harold Martinez 21-Rony Rodriguez 10-Nathan Melendres 7-Zeke DeVoss 22-Chris Pelaez 8-Michael Broad 4-Stephen Perez 30-David Villasuso 27-Brad Fieger 2-Chantz Mack	16 9 7 6 5 6 4 4 1	6 3 1 1 1 2 2 1 1	10 1 2 2 4 1	1 - 2 1 2	33 13 12 11 11 10 7 7 2 2
9-Harold Martinez 21-Rony Rodriguez 10-Nathan Melendres 7-Zeke DeVoss 22-Chris Pelaez 8-Michael Broad 4-Stephen Perez 30-David Villasuso 27-Brad Fieger 2-Chantz Mack 36-Dale Carey 19-Cade Kreuter 24-Shane Rowland	16 9 7 6 5 6 4 1 1 - -	6 3 1 1 1 2 2 1 1	10 1 2 4 1 - 1 - 1	1 - 2 1 2	33 13 12 11 11 10 7 2 2 1 1
9-Harold Martinez 21-Rony Rodriguez 10-Nathan Melendres 7-Zeke DeVoss 22-Chris Pelaez 8-Michael Broad 4-Stephen Perez 30-David Villasuso 27-Brad Fieger 2-Chantz Mack 36-Dale Carey 19-Cade Kreuter 24-Shane Rowland Hurricane Hitting Stre	16 9 7 6 5 6 4 1 1 - - - - - aks	6 3 1 1 2 2 1 1 -	10 1 2 2 4 1 - 1 - 1 1	1 - 2 1 2 1 - - - -	33 13 12 11 11 7 7 2 2 1 1
9-Harold Martinez 21-Rony Rodriguez 10-Nathan Melendres 7-Zeke DeVoss 22-Chris Pelaez 8-Michael Broad 4-Stephen Perez 30-David Villasuso 27-Brad Fieger 2-Chantz Mack 36-Dale Carey 19-Cade Kreuter 24-Shane Rowland Hurricane Hitting Stre Player	16 9 7 6 5 6 4 1 1 - -	6 3 1 1 2 2 1 1 -	10 1 2 4 1 - 1 - 1	1 - 2 1 2	33 13 12 11 11 7 7 2 2 1 1
9-Harold Martinez 21-Rony Rodriguez 10-Nathan Melendres 7-Zeke DeVoss 22-Chris Pelaez 8-Michael Broad 4-Stephen Perez 30-David Villasuso 27-Brad Fieger 2-Chantz Mack 36-Dale Carey 19-Cade Kreuter 24-Shane Rowland Hurricane Hitting Stre	16 9 7 6 5 6 4 4 1 1 - - - - aks Seaso	6 3 1 1 2 2 1 1 -	10 1 2 2 4 1 - 1 - 1 1	1 - 2 1 2 1 - - - - - - - - - - - - - -	33 13 12 11 11 7 7 2 2 1 1
9-Harold Martinez 21-Rony Rodriguez 10-Nathan Melendres 7-Zeke DeVoss 22-Chris Pelaez 8-Michael Broad 4-Stephen Perez 30-David Villasuso 27-Brad Fieger 2-Chantz Mack 36-Dale Carey 19-Cade Kreuter 24-Shane Rowland Hurricane Hitting Stre Player 9-Harold Martinez	16 9 7 6 5 6 4 4 1 1 - - - - aks Seaso 12	6 3 1 1 2 2 1 1 -	10 1 2 4 1 - 1 1 1 urrent	1 - 2 1 2 1 - - - - - - - - - - - - - -	33 13 12 11 11 7 7 2 2 1 1
9-Harold Martinez 21-Rony Rodriguez 10-Nathan Melendres 7-Zeke DeVoss 22-Chris Pelaez 8-Michael Broad 4-Stephen Perez 30-David Villasuso 27-Brad Fieger 2-Chantz Mack 36-Dale Carey 19-Cade Kreuter 24-Shane Rowland Hurricane Hitting Stre Player 9-Harold Martinez 10-Nathan Melendres 7-Zeke DeVoss 8-Michael Broad	16 9 7 6 5 6 4 4 1 1 - - - aks 12 8 11 5	6 3 1 1 2 2 1 1 1 -	10 1 2 4 1 - 1 - 1 1 - 3 6 1	1 - 2 1 2 1 - - - - - - - - - - - - - -	33 13 12 11 11 7 7 2 2 1 1
9-Harold Martinez 21-Rony Rodriguez 10-Nathan Melendres 7-Zeke DeVoss 22-Chris Pelaez 8-Michael Broad 4-Stephen Perez 30-David Villasuso 27-Brad Fieger 2-Chantz Mack 36-Dale Carey 19-Cade Kreuter 24-Shane Rowland Hurricane Hitting Stre Player 9-Harold Martinez 10-Nathan Melendres 7-Zeke DeVoss 8-Michael Broad 4-Stephen Perez	16 9 7 6 5 6 4 4 1 1 - - - aks Seaso 12 8 11 5 4	6 3 1 1 2 2 1 1 1 -	10 1 2 4 1 - 1 - 1 1 - 3 6 1 4	1 - 2 1 2 1 - - - - - - - - - - - - - -	33 13 12 11 11 7 7 2 2 1 1
9-Harold Martinez 21-Rony Rodriguez 10-Nathan Melendres 7-Zeke DeVoss 22-Chris Pelaez 8-Michael Broad 4-Stephen Perez 30-David Villasuso 27-Brad Fieger 2-Chantz Mack 36-Dale Carey 19-Cade Kreuter 24-Shane Rowland Hurricane Hitting Stre Player 9-Harold Martinez 10-Nathan Melendres 7-Zeke DeVoss 8-Michael Broad 4-Stephen Perez 2-Chantz Mack	16 9 7 6 5 6 4 4 1 1 - - - aks Seaso 12 8 11 5 4 7	6 3 1 1 2 2 1 1 1 -	10 1 2 4 1 - - - 1 1 - - 3 6 1 4 1	1 - 2 1 2 1 - - - - - - - - - - - - - -	33 13 12 11 11 7 7 2 2 1 1
9-Harold Martinez 21-Rony Rodriguez 10-Nathan Melendres 7-Zeke DeVoss 22-Chris Pelaez 8-Michael Broad 4-Stephen Perez 30-David Villasuso 27-Brad Fieger 2-Chantz Mack 36-Dale Carey 19-Cade Kreuter 24-Shane Rowland Hurricane Hitting Stre Player 9-Harold Martinez 10-Nathan Melendres 7-Zeke DeVoss 8-Michael Broad 4-Stephen Perez 2-Chantz Mack 22-Chris Pelaez	16 9 7 6 5 6 4 1 1 - - - aks 8 11 5 4 7 6	6 3 1 1 2 2 1 1 1 -	10 1 2 4 1 - 1 - 1 1 - 3 6 1 4	1 - 2 1 2 1 - - - - - - - - - - - - - -	33 13 12 11 11 7 7 2 2 1 1
9-Harold Martinez 21-Rony Rodriguez 10-Nathan Melendres 7-Zeke DeVoss 22-Chris Pelaez 8-Michael Broad 4-Stephen Perez 30-David Villasuso 27-Brad Fieger 2-Chantz Mack 36-Dale Carey 19-Cade Kreuter 24-Shane Rowland Hurricane Hitting Stre Player 9-Harold Martinez 10-Nathan Melendres 7-Zeke DeVoss 8-Michael Broad 4-Stephen Perez 2-Chantz Mack 22-Chris Pelaez 30-David Villasuso	16 9 7 6 5 6 4 1 1 - - - seaso 12 8 11 5 4 7 6 7	6 3 1 1 2 2 1 1 1 -	10 1 2 4 1 - - - 1 1 - - 3 6 1 4 1	1 - 2 1 2 1 - - - - - - - - - - - - - -	33 13 12 11 11 7 7 2 2 1 1
9-Harold Martinez 21-Rony Rodriguez 10-Nathan Melendres 7-Zeke DeVoss 22-Chris Pelaez 8-Michael Broad 4-Stephen Perez 30-David Villasuso 27-Brad Fieger 2-Chantz Mack 36-Dale Carey 19-Cade Kreuter 24-Shane Rowland Hurricane Hitting Stre Player 9-Harold Martinez 10-Nathan Melendres 7-Zeke DeVoss 8-Michael Broad 4-Stephen Perez 2-Chantz Mack 22-Chris Pelaez 30-David Villasuso 27-Brad Fieger	16 9 7 6 5 6 4 1 1 - - - - - aks Seaso 12 8 11 5 4 7 6 7 6	6 3 1 1 2 2 1 1 1 -	10 1 2 4 1 - - 1 1 - - 1 1 - - - 1 1 - - - 1 1 - - - - 1 1 - - - - - - - - - - - - -	1 - 2 1 2 1 - - - - - - - - - - - - - -	33 13 12 11 11 10 7 2 2 1 1 1
9-Harold Martinez 21-Rony Rodriguez 10-Nathan Melendres 7-Zeke DeVoss 22-Chris Pelaez 8-Michael Broad 4-Stephen Perez 30-David Villasuso 27-Brad Fieger 2-Chantz Mack 36-Dale Carey 19-Cade Kreuter 24-Shane Rowland Hurricane Hitting Stre Player 9-Harold Martinez 10-Nathan Melendres 7-Zeke DeVoss 8-Michael Broad 4-Stephen Perez 2-Chantz Mack 22-Chris Pelaez 30-David Villasuso 27-Brad Fieger 22-Chris Pelaez	16 9 7 6 5 6 4 1 1 - - - - - - 2 aks 8 11 5 4 7 6 7 6 6	6 3 1 1 2 2 1 1 1 -	10 1 2 4 1 - - 1 1 - - 1 1 - - 1 1 - - 1 1 - - - 1 1 - - - 1 1 - - - 1 - - - - - - - 1 - - - - - - - - - - - - -	1 - 2 1 2 1 - - - - - - - - - - - - - -	33 13 12 11 11 7 7 2 2 1 1
9-Harold Martinez 21-Rony Rodriguez 10-Nathan Melendres 7-Zeke DeVoss 22-Chris Pelaez 8-Michael Broad 4-Stephen Perez 30-David Villasuso 27-Brad Fieger 2-Chantz Mack 36-Dale Carey 19-Cade Kreuter 24-Shane Rowland Hurricane Hitting Stre Player 9-Harold Martinez 10-Nathan Melendres 7-Zeke DeVoss 8-Michael Broad 4-Stephen Perez 2-Chantz Mack 22-Chris Pelaez 30-David Villasuso 27-Brad Fieger 22-Chris Pelaez 21-Rony Rodriguez	16 9 7 6 5 6 4 1 1 - - - - - seaso 12 8 11 5 4 7 6 7 6 6 6 6	6 3 1 1 2 2 1 1 1 -	10 1 2 4 1 - - 1 1 - - 1 1 - - - 1 1 - - - 1 1 - - - - 1 1 - - - - - - - - - - - - -	1 - 2 1 2 1 - - - - - - - - - - - - - -	33 13 12 11 11 7 7 2 2 1 1
9-Harold Martinez 21-Rony Rodriguez 10-Nathan Melendres 7-Zeke DeVoss 22-Chris Pelaez 8-Michael Broad 4-Stephen Perez 30-David Villasuso 27-Brad Fieger 2-Chantz Mack 36-Dale Carey 19-Cade Kreuter 24-Shane Rowland Hurricane Hitting Stre Player 9-Harold Martinez 10-Nathan Melendres 7-Zeke DeVoss 8-Michael Broad 4-Stephen Perez 2-Chantz Mack 22-Chris Pelaez 30-David Villasuso 27-Brad Fieger 22-Chris Pelaez 21-Rony Rodriguez 24-Shane Rowland	16 9 7 6 5 6 4 1 1 - - - - - - 2 aks 8 11 5 4 7 6 7 6 6	6 3 1 1 2 2 1 1 1 -	10 1 2 4 1 - - 1 1 - - 1 1 - - - 1 1 - - - 1 1 - - - - - - - 1 1 - - - - - - - - - - - - -	1 - 2 1 2 1 - - - - - - - - - - - - - -	33 13 12 11 11 7 7 2 2 1 1
9-Harold Martinez 21-Rony Rodriguez 10-Nathan Melendres 7-Zeke DeVoss 22-Chris Pelaez 8-Michael Broad 4-Stephen Perez 30-David Villasuso 27-Brad Fieger 2-Chantz Mack 36-Dale Carey 19-Cade Kreuter 24-Shane Rowland Hurricane Hitting Stre Player 9-Harold Martinez 10-Nathan Melendres 7-Zeke DeVoss 8-Michael Broad 4-Stephen Perez 2-Chantz Mack 22-Chris Pelaez 30-David Villasuso 27-Brad Fieger 22-Chris Pelaez 21-Rony Rodriguez	16 9 7 6 5 6 4 1 1 - - - Seaso 12 8 11 5 4 7 6 7 6 5 5	6 3 1 1 2 2 1 1 1 -	10 1 2 4 1 - - 1 1 - - 1 1 - - 1 1 - - 1 1 - - - 1 1 - - - 1 1 - - - - 1 - - - - - - - - - - - - -	1 - 2 1 2 1 - - - - - - - - - - - - - -	33 13 12 11 11 7 7 2 2 1 1
9-Harold Martinez 21-Rony Rodriguez 10-Nathan Melendres 7-Zeke DeVoss 22-Chris Pelaez 8-Michael Broad 4-Stephen Perez 30-David Villasuso 27-Brad Fieger 2-Chantz Mack 36-Dale Carey 19-Cade Kreuter 24-Shane Rowland Hurricane Hitting Stre Player 9-Harold Martinez 10-Nathan Melendres 7-Zeke DeVoss 8-Michael Broad 4-Stephen Perez 2-Chantz Mack 22-Chris Pelaez 30-David Villasuso 27-Brad Fieger 22-Chris Pelaez 21-Rony Rodriguez 24-Shane Rowland 36-Dale Carey	16 9 7 6 5 6 4 1 1 - - - - - seaso 12 8 11 5 4 7 6 7 6 6 5 4	6 3 1 1 2 2 1 1 1 -	10 1 2 4 1 - - 1 1 - - 1 1 - - 1 1 - - 1 1 - - - 1 1 - - - 1 1 - - - - 1 - - - - - - - - - - - - -	1 - 2 1 2 1 - - - - - - - - - - - - - -	33 13 12 11 11 7 7 2 2 1 1
9-Harold Martinez 21-Rony Rodriguez 10-Nathan Melendres 7-Zeke DeVoss 22-Chris Pelaez 8-Michael Broad 4-Stephen Perez 30-David Villasuso 27-Brad Fieger 2-Chantz Mack 36-Dale Carey 19-Cade Kreuter 24-Shane Rowland Hurricane Hitting Stre Player 9-Harold Martinez 10-Nathan Melendres 7-Zeke DeVoss 8-Michael Broad 4-Stephen Perez 2-Chantz Mack 22-Chris Pelaez 30-David Villasuso 27-Brad Fieger 22-Chris Pelaez 21-Rony Rodriguez 24-Shane Rowland 36-Dale Carey 19-Cade Kreuter 35-Corey Janson 49-Joey Porro	16 9 7 6 5 6 4 1 1 - - - Seaso 12 8 11 5 4 7 6 7 6 6 5 4 3 2 1	6 3 1 1 2 2 1 1 1 -	10 1 2 4 1 - - 1 1 - - 1 1 - - 1 1 - - 1 1 - - - 1 1 - - - 1 1 - - - - 1 - - - - - - - - - - - - -	1 - 2 1 2 1 - - - - - - - - - - - - - -	33 13 12 11 11 7 7 2 2 1 1
9-Harold Martinez 21-Rony Rodriguez 10-Nathan Melendres 7-Zeke DeVoss 22-Chris Pelaez 8-Michael Broad 4-Stephen Perez 30-David Villasuso 27-Brad Fieger 2-Chantz Mack 36-Dale Carey 19-Cade Kreuter 24-Shane Rowland Hurricane Hitting Stre Player 9-Harold Martinez 10-Nathan Melendres 7-Zeke DeVoss 8-Michael Broad 4-Stephen Perez 2-Chantz Mack 22-Chris Pelaez 30-David Villasuso 27-Brad Fieger 22-Chris Pelaez 21-Rony Rodriguez 24-Shane Rowland 36-Dale Carey 19-Cade Kreuter 35-Corey Janson	16 9 7 6 5 6 4 1 1 - - - - - seaso 12 8 11 5 4 7 6 6 6 6 5 4 3 2	6 3 1 1 2 2 1 1 1 -	10 1 2 4 1 - - 1 1 - - 1 1 - - 1 1 - - 1 1 - - - 1 1 - - - 1 1 - - - - 1 - - - - - - - - - - - - -	1 - 2 1 2 1 - - - - - - - - - - - - -	33 13 12 11 11 7 7 2 2 1 1

Game-Winning RBI (34)							
Date	Opponent	Player (No.)	GW RBI (Inn.)	Score	Final		
2/18	Rutgers	Perez (1)	sac fly (11th)	1-1	2-1		
2/20	Rutgers	Fieger (1)	two-run double (4th)	3-0	5-3		
2/24	Appalachian	DeVoss(1)	single (2nd)	3-2	6-3		
2/26	Appalachian	Rowland (1)	home run (4th)	0-0	10-0		
3/8	Illinois State	Rodriguez (1)	home run (11th)	4-4	5-4		
3/11	Virginia Tech	Rowland (2)	fielder's choice (2nd)	0-0	3-1		
3/12	Virginia Tech	Perez (2)	single (5th)	1-0	2-1		
3/13	Virginia Tech	Martinez (1)	two-run single (2nd)	0-0	11-1		
3/15	FAŬ	Melendres (1)	ground-out (1st)	0-0	7-3		
3/19	Wake Forest	Martinez (2)	single (9th)	3-3	4-3		
3/20	Wake Forest	Martinez (3)	single (5th)	3-2	5-3		
3/22	UCF	Broad (1)	grand slam (6th)	1-0	4-1		
3/23	FGCU	Rodriguez (2)	single (6th)	2-2	5-2		
3/29	FGCU	Martinez (4)	sac fly (1st)	0-0	13-2		
4/3	Boston College-1	Fieger (1)	double (3rd)	2-2	19-4		
4/3	Boston College-2	Martinez (5)	single (1st)	0-0	7-6		
4/6	FGCU	Fieger (2)	ground-out (2nd)	1-1	8-1		
4/8	NC State	Mack (1)	double (1st)	0-0	4-1		
4/9	NC State	Villasuso (1)	single (10th)	13-13	14-13		
4/10	NC State	Fieger (3)	single (4th)	0-0	3-0		
4/14	Barry	Melendres (2)	double (1st)	0-0	10-5		
4/16	Maryland	Carey (1)	walk (3rd)	1-1	10-4		
4/17	Maryland-2	Fieger (4)	two-run home run (7th)	2-2	5-2		
4/20	Bethune-Cook.	Fieger (5)	solo home run (2nd)	1-1	5-3		
4/23	UNC-1	Fieger (6)	single (10th)	5-5	13-6		
4/23	UNC-2	Rowland (2)	fielder's choice (4th)	2-2	5-3		
4/27	USF	Broad (2)	grand slam (6th)	2-2	14-5		
5/1	Florida State	Rodriguez (3)	single (1st)	0-0	5-1		
5/6	Hofstra	Rodriguez (4)	solo home run (2nd)	0-0	16-4		
5/7	Hofstra	Rodriguez (5)	fielder's choice (1st)	1-1	9-3		
5/19	Duke	Martinez (6)	single (1st)	1-1	4-1		
5/21	Duke	Rodriguez (6)	two-run home run (1st)	0-1	5-2		
5/26	UNC	Perez (3)	two-run single (7th)	4-5	7-5		
5/28	Wake Forest	Pelaez (1)	two-run single (1st)	0-0	4-2		

	rom Behind Victorie			-
Date	Opponent	Deficit(s)		<u>Score</u>
2/18	Rutgers	1-0	2-1	
2/24	Appalachian State	2-1	6-3	
3/8	Illinois State	4-0	5-4	
3/19	Wake Forest	3-0	4-3	
3/20	Wake Forest	3-1	5-3	
3/22	UCF	1-0	4-1	
3/23	FGCU	2-0	5-2	
4/6	FGCU	1-0	8-1	
4/9	NC State	2-0	14-13	
4/17	Maryland-2	2-1	5-2	
4/20	Bethune-Cookman	0-1	5-3	
4/23	North Carolina-1	0-2	13-6	
4/23	North Carolina-1	4-3	13-5	
4/07				
4/27	USF	0-1	14-5	
5/7	Hofstra	0-1	9-3	
5/19	Duke	1-0	4-1	
5/21	Duke	1-0	5-2	
5/26	North Carolina	5-0	7-5	
Innings	with Five or More R	Runs (8)		
Date			Runs	Batters
2/20	Rutgers	4th	5	9
3/13	Virginia Tech	6th	7	12
3/29	Florida Gulf Coast	4th	6	10
4/3	Boston College-2	1st	6 5	9
4/23	North Carolina-1	10th	8	12
4/27	USF	6th	9	13
5/6	Hofstra	5th	6	11
5/7	Hofstra	1st	5	9
5/13	Virginia	1st	5	8
5/15	virginia	131	5	0
	Bat Wins (4)	0		
Date	Opponent	Score (Inn.)	GW Pla	
2/18	Rutgers	1-1 (11th)	Perez s	
3/8	Illinois State	4-4 (11th)		ez home run
3/19	Wake Forest	2-3 (9th)	Martine	
4/9	NC State	13-13 (10th)	Villasus	o single
Walk-O	ff Wins (3)			
Date	Opponent	Score (Inn.)	GW Pla	V
2/18	Rutgers	1-1 (11th)	Perez s	
3/8	Illinois State	4-4 (11th)		iez home run
4/9	NC State	13-13 (10th)		o single
., 0			v maouo	e en gio

USA TODAY/ESPN (May 30 - June 5)

#	School (Record)	Prev
<u>#</u> 1.	Virginia (49-9)	3
2.	Vanderbilt (47-10)	2
3.	Florida (45-16)	<u>2</u> 5
	South Carolina (45-14)	
<u>4.</u> <u>5.</u> 6.	Texas (43-15)	1 4 8 6
6.	Florida State (42-17)	8
7.	North Carolina (45-14)	
8.	Texas A&M (42-18)	13
<u>9.</u>	Cal State Fullerton (40-15)	11
<u>10.</u>	TCU (42-17)	7
<u>11.</u>	Arizona State (39-16)	9
<u>12.</u>	Clemson (41-18)	14
<u>13.</u>	Rice (41-19)	17
<u>14.</u>	Georgia Tech (40-19)	15
<u>15.</u>	Oklahoma (41-17)	12
<u>16.</u>	Oregon State (38-17)	10
<u>17.</u>	UC Irvine (39-16)	16
<u>18.</u>	UCLA (33-22)	19
<u>19.</u>	Arkansas (38-20)	18
<u>20.</u>	Fresno State (40-14)	23
<u>21.</u>	Stanford (32-20)	24
<u>22.</u>	Southern Miss (39-17)	20
<u>23.</u>	<u> Miami (36-21)</u>	21
<u>24.</u>	Connecticut (41-17-1)	22
<u>25.</u>	Creighton (44-14)	25

Bold indicates 2011 opponents

COLLEGIATE BASEBALL NEWS (May 30 - June 5)

#	School (Record)	Prev
1.	Florida (45-16)	2
<u>2.</u>	Virginia (49-9)	5
3.	Vanderbilt (47-10)	5 3 1 4
4.	South Carolina (45-14)	1
5.	Texas (43-15)	4
6.	Texas A&M (42-18)	13
7.	TCU (42-17)	7
8.	Cal State Fullerton (40-15)	10
9.	Georgia Tech (40-19)	8
<u>10.</u>	North Carolina (45-14)	9
11.	Florida State (42-17)	12
12.	UCLA (33-22)	17
<u>13.</u>	Oregon State (38-17)	6
<u>14.</u>		11
<u>15.</u>	Oklahoma (41-17)	14
<u>16.</u>		15
<u>17.</u>	Rice (41-19)	20
<u>18.</u>		<u>16</u>
<u>19.</u>	<u>Clemson (41-18)</u>	18
<u>20.</u>		19
<u>21.</u>	Coastal Carolina (41-18)	24
<u>22.</u>	Arizona (36-19)	NR
<u>23.</u>	Stanford (32-20)	26
<u>24.</u>	Kent State (43-15)	25
<u>25.</u>	Creighton (44-14)	NR
<u>26.</u>	Arkansas (38-20)	22
<u>27.</u>	Fresno State (40-14)	27
<u>28.</u>	James Madison (40-17)	30
<u>29.</u>	Southern Miss (39-17)	21
<u>30.</u>	California (31-20)	23
* Bol	d indicates 2011 opponents	

2011 UNIVERSITY OF MIAMI BASEBALL

games in which they score less than five runs...On the other side, Miami is just 3-12 when allowing more than five runs to their opponent...Miami laid down two sacrifice bunts tonight, giving them 63 sac bunts on the year [tops in the ACC]...Virginia is second with 43 sacrifices on the year...**Rony Rodriguez** hit a monstrous shot over the famous Blue Monster in left field for his 11th home run of the year – tied for third-most in the ACC...Rodriguez has hit the last three home runs for the Hurricanes...The Canes entered the day 18-1 when hitting at least one home run, marking just the second loss of the season for UM when they have gone deep...Heavy downpours and lightning stopped the game in the bottom of the second inning. After seven hours and 24 minutes, the game finally resumed at 7:02 p.m. The delay began at 11:38 a.m.

UM Opens ACC Tournament with Win Over UNC (May 26)...

• Today's seven unanswered runs mark the largest comeback of the season for the Canes... The second largest comeback came against Illinois State when the Canes overcame a fourrun deficit to win...The Hurricanes grab just their fourth win of the year when trailing after six innings...Sophomore Zeke DeVoss led off the game with a single to left center, allowing him to reach safely to start the game for the Cane sin three of the last four games...Second baseman Zeke "Da Boss" DeVoss reached base safely in his first five plate appearances, including four hits and a walk...Overall, he has reached safely in his last 11 plate appearances... Freshman left-hander Bryan Radziewski struggled the last time against UNC in April, taking a no-decision in his start - allowing four earned runs on nine hits through seven innings...The Miami native allowed three runs in the opening inning Thursday - accounting for his secondworst inning of the year...Radziewski's worst outing came at top-ranked Florida (March 4) when he allowed four runs in the second inning against the Gators...Junior outfielder Nathan Melendres' double to center in the third inning was his 13th of the year - second-best on the UMiami squad...Zeke DeVoss was 3-for-3 with a walk and three RBI to start the game for the Canes, helping erase a 5-0 deficit to cut into the UNC lead, 5-4...He lined his second double of the day to right center in the sixth inning, scoring Cade Kreuter, Dale Carey and Chris Pelaez - but was called out at third as his slide to third was over the bag trying to stretch a double into a triple...Sophomore shortstop Stephen Perez laced a two-out single through the left side to score Brad Fieger and Harold Martinez (who represented the go-ahead run) and give Miami a 6-5 lead in the top of the seventh inning...The Hurricanes plated four runs in the sixth inning today, bringing their season total to 56 runs in the sixth inning of games, 16 more than they have plated in any other inning this season...After scoring seven runs in today's game, Miami now improves to 16-0 when scoring at least six runs...They also improve to 31-9 when holding their opponent to five or fewer runs...The Hurricanes also improved to 32-4 when outhitting their opponent...Interestingly, the Hurricanes are now 10-3 when their opponent scores in the first inning, despite giving up three runs to the Tar Heels today...Freshman catch Corey Janson, making just his sixth appearance of the year, got his second hit of the season, and it proved valuable, knocking in the seventh run of the game for the Canes...For the 26th time this season, the Miami bullpen did not allow a run, this time allowing just one hit and one walk in 3 1/3 innings of relief.

Canes Stumle Against Owls in Midweek Contest (May 17)...

• Tuesday finished the three-game season series between FAU and Miami...The Owls took the first game, 7-4, in Boca Raton on February 23, with the Canes winning 7-3 on March 15 in Coral Gables...This is the first time since 1984 that Miami has dropped the season series to FAU in a three-game season series...Sophomore Steven Ewing made his first start since beating USF on April 27, at Alex Rodriguez Park - lasting just four innings on the night...His seven-game winning streak ended on Tuesday, as his only other loss this season came at the hands of FAU on February 23 in Boca Raton, Florida...Freshman catcher Corey Janson recorded his first career hit with a single up the middle in the bottom of the eighth inning...Miami left 13 runners on base, including leaving the tying runs on in the bottom of the ninth inning, as well as the winning run at the plate in the form of Cade Kreuter...The Hurricanes moved up in all the national polls, except Baseball America where they stayed at No. 16. Collegiate Baseball ranked the Canes at No. 15, with Perfect Game USA slotting Miami at No. 20... Miami pitchers threw away three pick-off attempts at first base on Tuesday, accounting for all three team errors on the night ... The staff also hit two batters and walked four ... Miami, losers of four of the last five, will look to get back in the win column on Thursday night, welcoming in Duke to begin the last series of the regular season...Coach Morris will send freshman Bryan Radziweski (8-2, 3.10) to the hill to begin the series in a game slated to begin at 7 p.m.

Top-Ranked Virginia Holds Off Miami in Tough Series (May 13-15)...

• <u>Game One</u>: Miami used **Rony Rodriguez** in left field tonight, while sophomore **Cade Kreuter** made the start at the designated hitter position...Originally, to begin the game, UMiami head coach **Jim Morris** had Kreuter penciled in at left and Rodriguez as DH...Making his 13th start of the year – and his second against a top-ranked opponent, freshman left-hand pitcher **Bryan Radziewski** earned his eighth win of the year, and the first against a top five team...Radziewski pitched seven innings against the Cavaliers, allowing just two runs (one earned) on four hits scattered, one walk and striking out seven UVa batters...For Radziewski, the performance was his seventh quality start of the year, while the Hurricanes moved to 10-3 on the season when he toes the rubber...The key of the game plan by **Jim Morris** and his staff heading into the game against the league's best pitcher, Danny Hultzen, was to go right after him early and put runs on the board...That's exactly what the Cavae did, tacking on five runs in the opening frame – the third time on the year they've scored five runs in the opening frame...The other two times were against Boston College (April 3) in the second game of a doubleheader,

2011 ACC Preseason Polls

seball America	Perfect Game			
Clemson	1. Florida State			
Florida State	2. Clemson			
VC State	3. NC State			
Maryland	4. Boston College			
Boston College	5. Wake Forest			
6. Wake Forest 6. Maryland				
seball America	Perfect Game			
/irginia	1. Virginia			
MAMI	2. MIAMI			
Georgia Tech	3. North Carolina			
North Carolina	4. Georgia Tech			
/irginia Tech	5. Virginia Tech			
Duke	6. Duke			
	Florida State NC State Maryland Boston College			

and last weekend against Hofstra (May 7)...For Hultzen, the fiverun inning was the first time all season the left-handed future first round MLB Draft pick has allowed more than a single run in the first frame all season - and just the third time he's allowed more than a run in any inning on the campaign...The five-run first inning marked the eighth time this year Miami has scored five or more runs in an inning...It was also the third time in the last four games, as well as the fourth time against an ACC opponent ... Junior Rony Rodriguez blasted his ninth homer of the year in the eighth inning Friday night, taking a 2-2 Justin Thompson - on the rubber in relief of Hultzen - pitch to deep left field that left no doubt from the moment it left the bat ... Harold Martinez had a single in the first inning, allowing him to increase his hit streak to four games...Martinez has now hit safely in 16 of the last 17 games...With Friday's win, the Miami Hurricanes picked up their third consecutive win at Davenport Field...UMiami is 8-5 alltime in Charlottesville...The Canes bullpen had another quality evening in relief of Radziewski on Friday, using the combination of juniors Travis Miller and Sam Robinson to close out the contest...Miller tossed 1 2/3 innings - allowing just two hits and striking out one - and Robinson picked up his sixth save of the year with 0.1 innings thrown, collecting the final ground out of the game to second with runners on first and second...Stephen Perez drove in two runs with a double to the right field wall down the line in the first inning, giving the sophomore shortstop a multi-RBI game for the seventh time this year - second-most on the

2011 roster...Since last weekend in the Hofstra series, Perez has driven in nine runs in his last 14 at-bats...For the second time this year, UMiami faced a league's top pitcher - on the league's top team - also the top team in the country...Virginia's Danny Hultzen held the ACC's lowest ERA, while the top-ranked Virginia Cavaliers not only lead the ACC standings, but sit in first place in three of the four major college polls...The Canes also faced the Southeastern Conference's (SEC) top pitcher in the form of Hudson Randall on the top-ranked Florida Gators in the second game of a three-game set in Gainesville back on March 5...Virginia served as the fifth ranked team the Canes have faced in a three-game series this year...With the win, it was the first over a top-ranked team this year, moving UM's record to 4-9 on the year against ranked teams.

• <u>Game Two:</u> Rony Rodriguez started in left field for the second consecutive game, and senior Chris Pelaez suited up as the designated hitter for the Hurricanes...Miami committed three errors on the day – all three of them grounders along the infield. Two of the errors hit to Zeke DeVoss eventually led to eventual Virginia runs, as both would have resulted in outs with a throw to first base...Sophomore right-hander Eric Whaley took the loss for the Hurricanes, but he pitched well in the outing...The Pompano Beach, Florida native tossed six innings, allowing just two unearned runs on four hits scattered and striking out five batters...Eric Whaley's five strikeouts on the day brought his total for the year to 72. He is now tied atop the UMiami roster with sophomore Steven Ewing for the most strikeouts on the team...Harold Martinez's RBI single in the ninth inning pushed his hitting streak to a team-leading five games...He has now registered a hit in 17 of his last 18 games.

• Game Three: Miami switched shortstop Stephen Perez to second in the batting order for the series finale...E.J. Encinosa had a quality start on the

MIAMI IN THE NATIONAL POLLS

A week-by-week look at where the 'Canes rank in five national college baseball polls:

DATE	Record	NCBWA	Collegiate Baseball	USA Today/ESPN	Baseball America	Perfect Game USA
<u>Preseason</u>	0-0	20	18	18	24	20
<u>Feb. 21</u>	2-1	22	20	18	25	25
Feb. 28	4-3	26	24	NR	NR	28
March 7	4-7	NR	NR	NR	NR	NR
March 14	8-8	RV	NR	RV	NR	NR
March 21	12-8	RV	29	RV	NR	27
March 28	14-11	NR	NR	NR	NR	NR
April 4	17-11	NR	NR	NR	NR	NR
April 11	22-11	NR	19	RV	NR	NR
April 18	24-12	30	20	24	25	25
April 25	27-13	23	14	19	16	14
<u>May 2</u>	29-15	23	14	20	17	19
<u>May 9</u>	31-16	24	16	23	16	19
<u>May 16</u>	32-18	23	15	22	16	20
<u>May 23</u>	34-20	23	16	21	17	18
<u>May 30</u>	36-21	22	18	23	16	20
June 6						
<u>June 13</u>						
<u>Final</u>						

Charting the Hurricane Starters

Starters							
Opponent	W-L	IP	Н	R	ER	BB	SO
Rutgers	ND	6.0	3	1	1	1	8
Rutgers	ND	5.0	3	3	3	0	6
Rutgers	W	5.2	4	3	3	2	4
at Florida Atlantic	L	4.1	5	5	4	3	3
Appalachian St.	W	5.0	5	3	0	3	7
Appalachian St.	L	4.0	2	4	3	4	6
Appalachian St.	W	7.0	3	0	0	1	9
at USF	ND	6.1	7	2	2	1	5
at Florida	L	3.1	9	8	5	4	4
at Florida	L	7.0	5	1	1	2	3
at Florida	L	5.1	6	4	3	2	2
Illinois State	ND	3.0	1	1	0	2	3
Illinois State	ND	5.0 5.0	1	1	1	2	7
Virginia Tech	W	7.0	3	0	0	1	7
Virginia Tech	W	8.2	5	1	1	0	3
Virginia Tech	W	7.0	3	0	0	0	8
Florida Atlantic	W	6.0	2	3	0	2	8
at Wake Forest	W	6.1	3	1	0	2	10
at Wake Forest	ND	4.1	6	3	3	2	5
at Wake Forest	W	6.0	4	3	3	2	9
UCF	W	7.1	5	1	1	1	12
FGCU	ND	4.0	3	2	2	2	3
Georgia Tech	L	4.2	6	5	4	3	2
Georgia Tech	ND	5.1	4	3	3	4	5
Georgia Tech	ND	7.0	2	1	1	1	10
FGCU	W	5.2	3	2	2	3	5
at Boston College	W	4.0	7	3	3	3	1
at Boston College	W	4.0	5	4	4	1	2
at FGCU	W	7.0	3	1	1	0	8
NC State	W	5.2	3	1	0	0	8
NC State	ND	6.0	8	4	4	1	6
NC State	W	7.0	2	0	0	1	11
Barry	Ŵ	6.0	5	1	1	2	7
Maryland	Ŵ	6.2	8	4	2	2	6
Maryland	L	6.0	6	3	1	1	7
Maryland	Ŵ	7.0	6	2	0	1	5
Bethune-Cookman	Ŵ	7.0	5	2	2	0	10
North Carolina	ND	7.0	9	4	4	3	4
North Carolina	W	6.0	6	2	2	3	4
North Carolina	L	3.2	5	2 5	2 5	5	2
USF	W		7	3	3	2	4
		6.2					
Florida State	ND	4.0	5	5	3	2	3
Florida State	L	6.1	6	2	1	1	4
Florida State	W	6.0	3	0	0	3	9
Hofstra	W	6.0	5	1	1	2	4
Hofstra	W	6.0	5	3	3	3	3
Hofstra	L	6.1	4	3	2	3	3
Virginia	W	7.0	4	2	1	1	7
Virginia	L	6.0	4	2	0	2	5
Virginia	L	6.2	6	5	5	0	2
Florida Atlantic	L	4.0	6	3	3	3	5
Duke	W	7.0	4	1	1	1	8
Duke	L	8.0	5	2	1	0	7
Duke	ND	4.0	1	1	0	1	1
North Carolina	ND	5.0	8	5	5	6	5
Virginia	ND	2.0	3	0	0	0	0
Wake Forest	W	5.2	3	1	1	3	6
Totals:	28-14	326	260	136	104	107	311
							•••

mound until the seventh inning when five runs across to score for the Cavaliers off a two-out hit batter that eventually led to the five-run outburst...Miami once again had a chance to take the lead in the top of the ninth inning, as UVa closer Branden Kline walked a batter and allowed a hit by Perez before a failed pickoff...**Stephen Perez**, **Dale Carey** and **Harold Martinez** each staked two hits in the contest...Carey finished with a team-leading two RBI for the Canes.

Miami Collects Non-Conference Series Win from Hofstra Pride (May 6-8)...

• Game One: Shane Rowland started his 28th game of the season - and the 25th behind the plate - for the Hurricanes...Zeke DeVoss started at second, his 14th start of the season in the infield at second...DeVoss is the only Hurricanes player to start every game this season...This was the first-ever meeting between the Hofstra Pride and Miami Hurricanes...With an RBI single in the fifth inning, junior outfielder Nathan Melendres now has a six-game hitting streak, tying his season-long streak...Miami broke the game wide-open in the fifth, scoring six runs...It was the seventh time this season the Hurricanes have scored five or more runs in an inning...Chantz Mack hit a solo home run to right field in the sixth inning to make it 11-1 in favor of the Canes... That was the first home run hit to right field at home for UMiami this season...Michael Broad came in to pinch hit in the bottom of the sixth, and came out to play third the next half-inning...It was the first time this season he has played third...Sophomore shortstop Stephen Perez had a career night at the plate, registering a season-high four hits ... He drove in five runs and scored twice ... Freshman Corey Janson made his first appearance of the season, when he pinch hit for Shane Rowland and came in to catch in the top of the eighth inning...Senior relief pitcher Michael Rudman also got in the game, and pitched a scoreless eighth inning...It was his first appearance since April 17 against Maryland.

 <u>Game Two:</u> Shane Rowland started his 29th game of the season and 26th behind the plate for the Hurricanes...Zeke DeVoss started at second, his 15th start of the season there...DeVoss is the only Hurricanes player to start every game this season... The Hurricanes came out with a bang, scoring five runs in the first inning en route to the 9-3 victory...It marked the eighth time this season, and second game in a row, where Miami has scored five or more runs in an inning...For the first time as a Cane, freshman Dale Carey went yard on a two-run blast to left field in the fifth inning... He plated Harold Martinez who singled on the prior at-bat...In three innings pitched, the Canes' bullpen gave up no runs to Hofstra's offense...Pitching an inning a piece, junior Travis Miller, freshman Javi Salas and junior Sam Robinson rendered the Pride scoreless...Stephen Perez has recorded seven RBI in the series - including two in tonight's game ... Meanwhile, Nathan Melendres extended his hitting streak to seven games with two hits on the night...In six innings tossed, Miami sophomore pitcher Eric Whaley struck out three of the 25 batters he faced and allowed just five hits and three runs...His ERA of 2.99 is third-best on the team behind E.J. Encinosa (2.80) and Steven Ewing (2.49)...University of Miami head women's basketball coach Katie Meier threw out the ceremonial first pitch, impressing the crowd with a rather fast strike down the middle.

• <u>Game Three:</u> Miami used the same starting lineup in all three games of the series this weekend...With a ground ball single up the middle in the fourth inning, junior outfielder **Nathan Melendres** now has an eight-game hitting streak. ..After scoring 25 runs in the first two games of the season, the Canes were shutout on Sunday... It was the second time in as many weekends, but only the third time of the season that Miami has been held scoreless...Both **Brad Fieger** and **Harold Martinez** had two hits apiece, pushing both their season averages to above .300 – at .302 and .301, respectively.

Florida State Takes Series from Hurricanes (April 29 - May 1)...

• <u>Game 1:</u> Florida State came into the game on a seven-game winning streak, including an ACC home sweep of Duke last weekend...The Seminoles scored double-digit runs in five of those seven wins and sit in first place in the Atlantic Division...The Canes last met the Noles on May 26, 2010 at the ACC Championships in Greensboro, winning 9-3 at NewBridge Bank Park...All three games in the regular season were decided by one run in Tallahassee, with Florida State winning the series two games to one...Both managers sent lefties to the mound for the series opener...**Bryan Radziewski** went four innings giving up three earned runs, while counterpart Sean Gilmartin went seven complete also surrendering three earned runs...Radziewski recorded seven of his 12 outs via groundouts...The Hurricanes

reached a season-best ranking in the latest polls...Perfect Game USA and Collegiate Baseball had the Canes at 14, with Baseball America ranking Miami 16...The start of tonight's game was delayed an hour and five minutes due to the presence of lightning in the area...The game was originally scheduled to commence at 7:06 p.m. but did not start until 8:11 pm...There was also an 18-minute lightning delay in the bottom of the sixth inning that held up the game...These were the first weather delays of the season at Alex Rodriguez Park...The Canes were their own worst enemy on Friday night, committing a season-high seven errors in the loss...The staff also hit three batters and threw two wild pitches, including one that brought in the winning run...Two of the Seminoles' runs were unearned...The last time Miami made seven errors in a game was on June 12, 2010 when the team lost to Florida in the Super Regionals...First baseman **Harold Martinez** extended his hitting streak to a team-high 11 games with a single to start the bottom of the third inning...Of the 15 combined hits in the game, only two went for extra bases...**Zeke DeVoss** and Mike McGee doubled for the Hurricanes and Seminoles, respectively... The crowd of 4,291 set a new season-high for attendance at Alex Rodriguez Park...The previous best was 3,908 in an extra inning win against NC State on April 9 when the program honored the 2001 national championship team...Sophomore **Eric Whaley** (6-2, 3.00 ERA) will look to get the Hurricanes a win on Saturday night in game two of the series, going up against Hunter Scantling (3-0, 2.25 ERA). Game time is set for 7 pm...With two sacrifice bunts and

Charting the Hurricane Relievers

Relievers							
Opponent	W-L-S	IP	н	R	ER	BB	SO
Rutgers	W	5.0	2	0	0	1	6
Rutgers	L	5.0	5	3	3	1	4
Rutgers	S	3.1	1	0	0	1	4
at Florida Atlantic	ND	3.2	3	2	2	1	0
Appalachian St.	S	4.0	1	0	0	1	3
Appalachian St.	ND	5.0	4	3	2	4	5
Appalachian St.	ND	2.0	1	0	0	0	2
at USF	L	1.2	2	2	2	1	0
at Florida	ND	4.2	3	0	0	1	4
at Florida	ND	1.0	1	0	0	0	0
at Florida	ND	2.2	3	1	1	1	1
Illinois State	W	8.0	5	3	0	1	11
Illinois State	L	4.0	9	8	6	4	5
Virginia Tech	S	2.0	1	1	1	1	1
Virginia Tech	S	0.1	0	0	0	0	0
Virginia Tech	ND	2.0	3	1	1	1	2
Florida Atlantic	ND	3.0	0	0	0	0	5
at Wake Forest	S	2.2	1	0	0	1	2
at Wake Forest	W-S	4.2	3	0	0	2	6
at Wake Forest	S	3.0	0	0	0	2	3
UCF	S	1.2	0	0	0	0	3
FGCU	W-S	5.0	0	0	0	0	6
Georgia Tech	ND	4.1	8	3	3	2	3
Georgia Tech	L	4.2	9	9	9	4	3
Georgia Tech	L	2.0	3	2	2	2	0
FGCU	ND	3.1	4	0	0	1	3
at Boston College	ND	5.0	5	1	1	3	4
at Boston College	S	1.0	3 1	2	2	0	2
FGCU	ND S	2.0	1	0	0	1	0 5
NC State NC State	S W	3.1 4.0	2 5	0	0 9	1 4	5 7
NC State	vv S	4.0 2.0	5 1	9 0	9	4 0	2
Barry	S ND	2.0 3.0	3	4	4	1	2
Maryland	ND	3.0 2.1	3 1	4	4	2	4
Maryland	ND	2.1	6	7	7	4	4
Maryland	S	2.0	1	0	0	4	3
Bethune-Cookman	S	2.0	2	1	1	2	1
North Carolina	W	2.0 3.0	2	2	2	0	1
North Carolina	S	3.0	2	1	1	1	4
North Carolina	ND	4.1	3	3	3	0	0
USF	ND	2.1	3	2	2	1	3
Florida State	L	5.0	2	1	1	1	3
Florida State	ND	2.2	2	0	Ö	1	4
Florida State	S	3.0	4	1	1	0	5
Hofstra	ND	3.0	4	3	3	3	6
Hofstra	ND	3.0	1	0	0	0	2
Hofstra	ND	2.2	4	2	2	2	2
Virginia	S	2.0	2	0	0	0	1
Virginia	ND	2.0	2	1	1	1	0
Virginia	ND	1.1	2	0	0	0	0
Florida Atlantic	ND	5.0	5	4	2	1	4
Duke	ND	2.0	0	0	0	0	1
Duke	ND	1.0	0	0	0	0	1
Duke	W/S	5.0	2	1	1	2	4
North Carolina	W/S	1.2	1	0	0	1	4
Virginia	L	7.0	12	6	5	0	6
Wake Forest	S	3.1	3	1	1	0	3
Totals:	7-7-19	171.2	157	89	80	533	160
L							

a sac fly in the second inning, the Hurricanes posted the most amount of sacrifice hits in an inning since April 30, 2005, when they had three in the first inning against Maryland (one sac bunt, two sac fly).

• <u>Game Two:</u> Saturday night's announced attendance of 4,634 was a new seasonhigh for the Hurricanes inside Alex Rodriguez Park, as well as an Alex Rodriguez Park high in attendance...Junior **Rony Rodriguez** picked up his 10th multi-hit game of the season – his seventh game of the year with two hits...Sophomore right-hander **Eric Whaley** tossed 6 1/3 innings as a starter for the Hurricanes – the most innings pitched for the Pompano Beach native since facing Georgia Tech on March 27, 2011...With back-to-back steals for junior **Nathan Melendres** in the opening inning, he picked up his 15th and 16th stolen bases of the year...He is second on the team in that category behind leader **Zeke DeVoss**...The 2-0 loss for the Hurricanes was their first shutout at home of the year, and their first scoreless effort since a 1-0 pitchers' duel at top-ranked Florida on March 5, in Gainesville... This was also the first shutout loss to Florida State since April 27, 2003, when the Seminoles took down the Hurricanes by a count of 12-0...Junior first baseman **Harold Martinez** extended his hit streak to 12 games with his double in the eighth inning...That was the sixth double of the season for Martinez.

• Game Three: Junior Nathan Melendres extended his hitting streak to five games with a first-inning double and fifth inning single...The center fielder has recorded a hit in each game dating back to the April 23rd matchup at North Carolina. His batting average of .333 now leads the team...Sophomore pitcher E.J. Encinosa went six innings with no runs before being relieved by junior Travis Miller ... Encinosa gave up just three hits and walked three while striking out nine of the 25 batters he faced...His ERA now rests at a solid 2.80...Sophomore Zeke DeVoss, junior Rony Rodriguez, junior Nathan Melendres and freshman Dale Carey each had a double in Sunday's game ... Junior Travis Miller nearly earned his first save of the season when he relieved Encinosa in the sixth. He went 2.2 innings, allowing just four hits in 12 batters faced...Junior Sam Robinson replaced him in the ninth, however...Robinson has taken on a heavy load as of late...The righthander pitched for a combined 2.4 innings in all three games of the FSU series and allowed just one run this weekend...Two RBI hits were eventually called ground rule doubles as both a second-inning triple by Zeke DeVoss and an eighth-inning inside-the-park homerun by Rony Rodriguez were both reversed to ground rule doubles...For the first time the season at Alex Rodriguez Park, a visiting coach was ejected from the game ... FSU's third base coach Mike Martin, Jr. was tossed in the sixth inning by umpire Scott Cline for arguing.

Morris Gets No. 800...

• In the second game of the Sunday doubleheader at the University of Maryland, UMiami head coach **Jim Morris** recorded his 800th win as skipper for the Hurricanes. Now enjoying his 18th year at the helm of the Hurricanes program, Morris registered his 1,300th career victory earlier this season.

Canes Stop Bulls to Even Yealy Series (April 27)...

• In a game time decision, freshman **Cade Kreuter** was subbed for **Harold Martinez** who was not feeling well...Starting pitcher **Steven Ewing** picked up his team-leading seventh consecutive win in as many starts...In those seven starts, his has averaged 6.4 innings per game...**Brad Fieger** extended his season and career hitting streak to six games with his second-inning single...Fieger also hit his 11th double of the year in the sixth inning...The two-bagger ties him with **Nathan Melendres** for first on the team in doubles...**Michael Broad** hit his second grand slam and third homerun of the year with a sixth-inning, left-center bomb... The Hurricanes scored nine runs in the sixth inning which marked a season high for runs scored in an inning. Also, the 13 UM batters in the sixth inning broke a UM season record for batters in an inning (12, UNC 4/23 & VT 3/13)...Collegiate Baseball News ranked the Miami Hurricanes No. 14 coming into tonight's game... That's the Canes highest ranking of the 2011 season...**Cade Kreuter** subbed in for the ailing **Harold Martinez** tonight, going 2-for-4 with a run and two RBI on his birthday.

Canes Take Midweek Game from Wildcats (April 20)...

• Rony Rodriguez started in right field tonight in place of freshman Dale Carey, while Chris Pelaez got the start at the designated hitter position...In his first start

at home since the Georgia Tech series, sophomore **Stephen Perez** started at shortstop...Sophomore **Zeke DeVoss** continued two streaks tonight – his career-high nine-game hitting streak and his plate appearances without a strikeout...DeVoss has not struck out in 67 plate appearances dating back to his second at-bat of the second game against Georgia Tech (March 26)...**Harold Martinez** and **Brad Fieger** went back-to-back out of the park on Wednesday, the first time all year UMiami has registered consecutive home runs on the year...For Fieger, it was his second game in a row with a homer – and for Martinez, his second game at home with a long ball...For the second year in a row, Miami and Bethune-Cookman have met on April 20...**Harold Martinez** has homered in his last two games versus Bethune-Cookman...Martinez went solo en route to UM's 5-2 win in the teams' last meeting one year ago...For the second home game in a row, **Rong Rodriguez** went yard...His last homer came against Barry last Wednesday, April 13, with a first-inning blast.

Canes Shell Terps in Road Series Win (April 15-17)...

• Miami won the series 2-1. For Miami, it was their 5th ACC series win this season...With the Series win, Miami has now won consecutive series against the Terrapins, dating back to when Miami joined the ACC in 2004...With the win in game one, freshman **Bryan Radziewski** now leads the team in wins with

six...He sports a 2.96 ERA, and has 54 strikeouts so far this season... In the first game of the series, Miami scored 10 runs. Miami is 6-0 this season when scoring double-digit runs...Nathan Melendres and Rony Rodriguez went a combined 6 for 9 in Game 1, scoring five runs and driving in four more...With the 5-2 series win on Sunday, Jim Morris picked up his 800th career win as the Miami Hurricanes skipper...Brad Fieger hit the game-winning solo shot to straight-away center in the 7th inning in the third and final game of the series. For Fieger, it was his first career home run...Nathan Melendres led the way for the Canes this weekend offensively. He went 4-10 (3 extra-base hits), drew four walks, drove in two runs, scored four and stole a base batting in the third spot of the lineup for the entire series...With the save in the series finale, Daniel Miranda picked up his 10th save of the season. That put him second in the ACC...Stephen Perez made his return from his guad injury in the first game of the series, starting at shortstop for the first time since March 23...Perez started all three games of the series...Miami has now recorded 25+ hits in four of their six ACC series this season.

Miami Sinks Bucs for Eighth Straight Win (April 13)...

• With two home runs in the first two innings, the Canes recorded their third multiple home run game of the year...Rony Rodriguez connected on his teamleading fifth of the campaign, while Harold Martinez collected his second...Starting catcher David Villasuso also hit his first home run of the year with a shot over the scoreboard in left field in the fourth inning...Stephen Perez came into the game in the top of the fifth, his first appearance since March 23 against Florida Gulf Coast...Chantz Mack extended his hitting streak to seven games, the longest streak of his career...Chris Pelaez also continued his hitting streak with his second multi-hit game of the year, as the streak reached a career-high six games...Tonight's 16 hits are the second most this season by the Hurricanes...The Canes had 26 hits against Boston College en route to scoring 19 runs on April 3 in Chestnut Hill, Mass.

Miami Takes Two in Doubleheader Affair in Frigid Boston (April 3)...

• Harold Martinez had four hits in the first game of the series, his first game on the season with four base hits...The 'Canes pounded a season high 26 hits and 19 runs in the first game of the series...There previous high in hits was 14 against Illinois State...Every player who came to the plate against the Eagles recorded a hit for the Hurricanes, including nine different players with multiple hits...The 'Canes scored in every inning but the second in the first game of the doubleheader, including six innings where they scored more than one run...In the two game series, Rony Rodriguez was 4-5 with 5 runs scored and 4 RBIs...Dale Carey continued his hot hitting, going 4-8 in the series. In his last eight games, Carey has hit in seven of them, going 11-28 in the process, with three multi-hit games...Miami swept the doubleheader from Boston College...The last time the Hurricanes accomplished that feat was against Wake Forest on May 16, 2009...In the second game of the series, the 'Canes 3-4-5 hitters did the majority of the damage...Nathan Melendres, Harold Martinez and Rony Rodriguez went 5-8 with a double and a home run, five runs scored and four RBI's...Daniel Miranda picked up his seventh save of the season against Boston College in the second game...With the save, Miranda is now tied for 12th in the NCAA for saves, and is in sole possession of second in the ACC....With the sweep of Boston College, Miami improved to 5-0 on the road in the ACC...Cade Kreuter, the sophomore transfer from USC, finally showed his promised and erupted at the plate in the first game of the series...He went 3-3 with four RBI's, including a first-pitch towering homerun to straight away center field...Chantz Mack hit his first career homerun in the third inning of the first game of the series off BC pitcher Nate Bayuk.

Canes Storm Past FGCU for Second Time in as Many Weeks (March 29)...

• Harold Martinez makes his fourth consecutive start at shortstop for the injured Stephen Perez...David Villasuso is back behind the plate after a day off on Sunday...Chris Pelaez, coming off a shoulder injury, makes his second start of the year – as he was slotted as the DH and hit sixth...Zeke DeVoss hit a two-out grand slam in the bottom of the fourth inning to give the Hurricanes a 10-0 lead...It was the second grand slam of the season for the 'Canes, as Michael Broad hit one exactly a week ago against UCF...For DeVoss, it was his first home run of the season, and his first since May 29, 2010, against Virginia in the ACC Tournament...It was also DeVoss' second career grand slam, last clearing the bases against Boston College on May 27 of last year – also in the ACC Tournament...Freshman outfielder Dale Carey recorded his first and second extra-base hits of his career when he doubled in the second and third innings, respectively...Carey's double in the second inning drove home a run – his third RBI in as many games...With a double in the eighth inning, Brad Fieger reached base four times in one game for the first time this season...Sophomore Michael Broad hit a deep home run over the left field fence in the fifth inning, his second blast of the season. This was the first game this season where the Hurricanes had hit two home runs in one game... Cade Kreuter pinch-hit for Rony Rodriguez in the bottom of the fifth, and took over for him at first base in the top of the sixth inning...It was the first time all season Kreuter saw action in the field, defensively.

Morris Enters Elite Company with Win No. 1,300...

Over the weekend, Jim Morris earned his 1,300th career Division I victory with Miami's 14-13 victory in 10 innings over NC State on Saturday, April 9. The 18th-year UMiami skipper enters elite company with the win, joining just four other active Division I coaches to achieve the honor – Augie Garrido (Texas), Gene Stephenson (Wichita State), Mike Martin (Florida State) and Mark Marquess (Stanford).
Others close to the honor include Pete Dunn (Stetson) and Jim Gilligan (Lamar).

Athletics Gets a Changing of the Guard...

•On April 12, 2011, the University of Miami officially announced the hiring of Shawn Eichorst as the new Director of Athletics for the Hurricanes. He took over for Interim Director of Athletics, Tony Hernandez, who was serving in the position vacated by former AD Kirby Hocutt who left in March for a similar position at Texas Tech University. Eichorst comes to UMiami from the University of Wisconsin, having also served in the Department of Athletics at the University of South Carolina.

Former Cane Gets MLB Contract Extension...

• Former University of Miami outfielder and current Milwaukee Brewers left fielder Ryan Braun signed a \$105-million, five-year contract extension with the Brewers on Thursday, April 21. The deal includes a mutual option for one additional year worth up to \$20 million and is the longest commitment to a player in Brewers franchise history.

• Braun gets a \$10-million signing bonus and will make salaries of \$19 million a year in 2016-18, \$18 million in 2019, \$16 million in 2020. The mutual option is worth up to \$20 million with a \$4-million buyout.

Rony Rodriguez Picks Up Weekly ACC Award for Canes...

• After hitting .750 and producing his team-leading fourth home run in helping the University of Miami to a perfect 3-0 week, junior infielder Rony Rodriguez has been selected as the Atlantic Coast Conference Baseball Co-Player of the Week for the week of March 28 – April 3. He shares the award with Clemson

NCAA Baseball Active Winningest Coaches by Victory (Minimum 10 years as a Division I head coach; includes record at four-year colleges only.)

	monadoo rooora arroar you		,	•/	
	Coach, Team (Years)	Won	Lost	Tied	Pct.
1.	Augie Garrido, Texas (42)	1,811	821	9	.686
2.	Gene Stephenson, Wichita St. (33)	1,763	622	3	.738
3.	Mike Martin, Florida State (31)	1,669	575	4	.743
4.	Mark Marquess, Stanford (34)	1,419	739	7	.655
5.	Jim Morris, Miami [Fla.] (29)	1,316	563	4	.699
6.	Jim Gilligan, Lamar (34)	1,205	770	7	.609
7.	Jack Leggett, Clemson (31)	1,187	664	1	.641
8.	Pete Dunn, Stetson (31)	1,165	736	3	.612
9.	Mike Fox, North Carolina (27)	1,122	385	5	.742
10.	Steve Kittrell, South Alabama (28)	1,084	663	1	.620

PERFECT GAME (May 23 - 29)

#	School (Record)	Prev
1.	South Carolina (44-12)	2
<u>2.</u>	Virginia (45-9)	1
3.	Texas (40-13)	3
4.	Florida (41-15)	6
5	Vanderbilt (44-9)	7
<u>6.</u>	Georgia Tech (39-17)	3 6 7 8 4 5
7.	Oregon State (38-14)	4
8.	Florida State (40-15)	5
9.	TCU (40-15)	10
10.	North Carolina (44-12)	15
11.	Texas A&M (38-18)	9
12.	Cal State Fullerton (37-14)	11
13.	Arizona State (38-14)	13
<u>14.</u>	Clemson (39-17)	16
15.	Rice (38-18)	22
16.	Oklahoma (40-15)	13
17.	Connecticut (39-15-1)	19
<u>18.</u>	Miami (34-20)	20
19.	Troy (40-16)	21
<u>20.</u>	Southern Miss (38-15)	18
21.	Kent State (39-14)	23
<u>22</u> .	FIU (37-17)	24
23.	Arkansas (36-18)	25
<u>24.</u>	UCLA (31-20)	NR
25.	Fresno State (37-14)	14

Bold indicates 2011 opponents

COLLEGE BASEBALL LINEUP (May 30 - June 5)

#	School (Record)	Prev
1.	Florida (45-16)	3
2.	Virginia (49-9)	4
3.	Vanderbilt (47-10)	1
4.	South Carolina (45-14)	2
5.	Florida State (42-17)	5
6.	Texas (43-15)	6
7.	Cal State Fullerton (37-14)	11
8.	Texas A&M (42-18)	16
9.	Arizona State (39-16)	7
<u>10.</u>	TCU (42-18)	8
<u>11.</u>	Clemson (41-18)	14
<u>12.</u>	Arkansas (38-20)	12
13.	UC Irvine (39-16)	13
<u>14.</u>	North Carolina (45-14)	9
<u>15.</u>	Miami (36-21)	17
<u>16.</u>	Oregon State (38-17)	10
<u>17.</u>	Georgia Tech (40-19)	15
<u>18.</u>	Rice (41-19)	20
<u>19.</u>		21
<u>20.</u>	Fresno State (40-14)	23
<u>21.</u>	Stanford (32-20)	22
<u>22.</u>	Oklahoma (41-17)	19
<u>23.</u>	Connecticut (41-17-1)	18
<u>24.</u>	Coastal Carolina (41-18)	25
<u>25.</u>	Dallas Baptist (39-17)	26
<u>26.</u>	FIU (40-18-1)	27
<u>27.</u>	Troy (42-17)	28
<u>28.</u>	Southern Miss (39-17)	24
<u>29.</u>	Texas State (40-21)	NR
<u>30.</u>	Creighton (44-14)	NR

HOW THEY GOT HERE ...

Below is a breakdown of the newcomers on Miami's roster for the 2011 season:

Dade County (6)	High School	
Sam Abrams	Killian Senior	
Bryan Radziewski	Florida Christian School	
Javi Salas	Christopher Columbus	
AJ Salcines	Florida Christian School	
Julian Santos	Killian Senior	
Adam Sargent	Miami Palmetto Senior	
Broward County (1)	High School	
Corey Janson	Flanagan	
Collier County (2)	High School	
Brad Fieger	Naples	
Scott Wiebel	Barron Collier	
Hillsbourough County (1)	High School	
Shane Rowland	Tampa Catholic	
Newhall, Calif. (1)	High School/Transfer	
Cade Kreuter	Hart/Southern California	
Marietta, Ga. (1)	High School	
Dale Carey	Wheeler	
Randolph, N.J. (1)	High School	
Colin McMahon	Randolph	

ALEX RODRIGUEZ PARK INFORMATION

Renovations to Alex Rodriguez Park are thanks in large part to a \$3.9 million contribution by New York Yankees third baseman and 11-time MLB All-Star Alex Rodriguez. The gift the largest ever to the University of Miami baseball program - has assisted the program in continuing to develop first-class facilities. The official announcement of his gift was made on Oct. 10, 2002.

Alex Rodriguez Park has taken form in a three-phase process:

· Phase I called for seating modifications, new dugouts, new stadium lighting and utility infrastructure and new rest rooms.

 Phase II entailed renovating below the grand stand area in addition to adding new concession areas.

• The final phase included adding a new clubhouse, weight room, training room, meeting room, video room and academic area. In addition, a new press box - along with four VIP suites - have been built atop the grandstand. This past offseason, addition seating was added down both lines while a new scoreboard was constructed in left field.

MAJOR DONOR LIST

Alex Rodriguez Paul & Swanee DiMare and Family Huizenga Family Foundation Nelson and Tillie Lancione Judi and Robert Newman Thomas Adams James Klotz Frank Russo Lois Kerr Henry Burnett Mr. & Mrs. Gino DiMare The Herald Family Jeronimo Esteve

ROOM NAMING RIGHTS

Office Tillie and Nelson Lancione Press Box Judi and Robert Newman Computer/Aca- who died of muscular dystrophy. demic Room

Tommy Adams Baseball Coaches Locker Room FMS Bonds, Inc. UM Players Locker Room Frank M. Russo Weight Room Lois Kerr Home Team Dugout

ARCHITECT

Rizo, Carreno & Partners

CONSTRUCTION COMPANY

Overholt Construction Corporation

ESTIMATED TOTAL COST \$14 million

MARK LIGHT FIELD

In 1971, former Miami Coach Ron Fraser had a dream of The Huizenga Family Ticket Tower and Box building a state-of-the-art college baseball field and Hurricane supporter George Light came forward with the funding. The field, dedicated in 1977, is named for Light's son, Mark,

Bold indicates 2011 opponents

infielder Richie Shaffer for the week of April 4. On the week, Miami defeated Florida Gulf Coast and Boston College, respectively.

• Rodriguez, who started all three games last week for the Hurricanes at first base, led Miami in batting average with a .750 clip, producing six hits in eight official at-bats – including two walks and scoring seven runs. His 80.0 percent on-base percentage is the best for any Hurricanes performer in a week at this point on the campaign.

• The Sunset High alum and former Miami Dade College product, now in his second year as a UMiami student-athlete, helped keep the Hurricanes perfect on the road in ACC play at 5-0 – using a doubleheader sweep of Boston College on Sunday in 19-4 and 7-6 (5 innings) wins in Chestnut Hill, Mass. His slugging percentage for the week was 1.125, and he was perfect defensively with 14 putouts and an assist, all coming at the first base position.

• Against Boston College, Rodriguez was 2-for-2 with three runs scored and two walks in the doubleheader opener, only to follow with a 2-for-3 performance in the nightcap – registering a solo home run in the fifth, which proved to be the game-winning RBI for the 7-6 decision in the curfew rule enforced five inning affair.

Series Sweep Comes for Canes Against NC State Wolfpack (April 8-10)...

• <u>Game 1</u>: The Wolfpack trekked down to Miami winners of eight of their last 10 games...The Hurricanes took two out of three in Raleigh last season, with Miami sweeping the series at Alex Rodriguez Park in 2009...**Jim Morris** went with a familiar lineup on Friday night with the usual cast...Designated hitter **Chris Pelaez** continued to make strides off an injury, making his third straight start...Miami continued its hot hitting from Wednesday night against Florida Gulf Coast with five hits in the first inning to jump out to a 3-0 lead, including knocks from the first three batters...**Zeke DeVoss** led off with a single, followed by an RBI double from **Chantz Mack...Nathan Melendres** then bunt singled, setting up a first and third situation...Two batters later, **Rony Rodriguez** knocked in Mack with a sacrifice fly for the second run...With two outs, **Brad Fieger** punched in Melendres for the third run with a single...**Chris Pelaez** also singled to cap off the inning and give Miami a 3-0 early lead that it would not concede...The Canes only registered one hit after the first inning, with the pitching carrying the team the rest of the way...Starter **Bryan Radziewski** recorded eight strikeouts on the night over his 5 2/3 innings pitched...**The** freshman improved to 5-2 on the year...**Travis Miller** came in and overpowered the Wolfpack hitters in his 2 1/3 innings of relief work...**Daniel Miranda** closed it out with an inning of work to earn his eighth save of the season...**Nathan Melendres** and **Rony Rodriguez** each had key sacrifice flies to account for her runs on the night...**Chantz Mack** also put down his third sacrifice bunt of the season...**Zeke DeVoss** swiped 18th stolen base of the season when he took third base in the bottom of the eighth...DeVoss leads the Atlantic Coast Conference in that category...Freshman **Brad Fieger** led the Canes with two hits in four trips to the plate...In his last 10 games, Fieger is 14-36 (.389)...Head track and field coach **Amy Deem** threw out the first pitch on Friday night..

• <u>Game 2</u>: With the win, head coach **Jim Morris** earned his 1,300th Division I victory...At four hours and five minutes (4hr, 5 mins) – tonight's game was the longest for the Hurricanes this season...**David Villasuso's** game-winning double was his sixth of the season and his first game-winning hit of the year...Miami's 14-runs scored are the fifth double-digit outpour in winning-fashion on the year for the Hurricanes...UM has scored an amazing 65 runs in its last six games dating back to the conclusion of the Georgia Tech series...Starting pitcher **Eric Whaley** has gotten out every first batter he's faced this season. In addition, the first inning double by NC State's Pratt Maynard was just the second hit Whaley's allowed in an opening inning this season... Tonight's attendance of 3,908 was the highest of the 2011 season inside Alex Rodriguez Park...Miami's first four runs were all scored with two outs in the third inning...**Rony Rodriguez's** eighth inning double was his fourth on the season...**Cade Kreuter's** 10th inning double was his fourth of the year, as well...**Brad Fieger's** three singles mark his second multi-hit game in a row, and the eighth overall for the freshman from Naples...Scoring eight runs in the eighth inning, the Wolfpack shredded the Hurricanes' nine-run lead to one, bringing the score to 13-12...NC State's eight runs came within one of the

season record for the most runs given up in an inning by the Hurricanes (9 - vs. Georgia Tech, 3/26/11)...Tonight marked the eighth time this season that Miami hitters have gone three up, three down in the first inning at home.

• <u>Game 3</u>: Sophomore right-hander **E.J. Encinosa** struck out 11 Wolfpack batters today in 7 innings of work... Encinosa left after throwing 99 pitches – 67 of which were for strikes...Miami took the lead on a single by Brad Fieger with two outs in the fourth inning...Freshman third baseman **Brad Fieger** has now produced threestraight multi-hit games after going 2-for-3 today...The Hurricanes' batters put the ball in play plenty today, striking out just five times...After a disappointing on Saturday evening, the UMiami bullpen combined for two scoreless innings on just one hit allowed...After blowing last night's save, **Daniel Miranda** retired all three batters in the 9th for his team-leading ninth save of the year...The Hurricanes, who are now 11-3 in the ACC, have swept four out of five ACC series this year (Virginia Tech, Wake Forest, Boston College and NC State)... Miami did not draw a single walk on the day...Every plate appearance for the Hurricanes resulted in an official at-bat today...NC State only had five balls leave the infield against Miami starter **E.J. Encinosa** – including four fly outs and a double.

Jackets Weather the Storm in Coral Gables (March 25-27)...

• <u>Game 1</u>: Junior infielder and Louisville Slugger Preseason All-America selection **Harold Martinez** made his first career start at shortstop as a result of starter **Stephen Perez's** injured quadriceps and back-up **Joey Porro's** season-ending broken ankle...For the first time this season, **Chantz Mack** hit in the two-slot...UM's outfield traded places in the top of the seventh inning as **Zeke DeVoss** moved from left to center; Mack moved from right to left; and **Dale Carey** moved from center to right...Despite the loss, the 'Canes have won 10 out of the last 12 games since head coach **Jim Morris'** return from gall bladder surgery and an infection stemming from the surgery on March 8...Senior **Chris Pelaez** staked his first hit of the season on a single to the right side as a pinch hitter in the eighth inning...Both clubs came into tonight's contest on winning streaks – Miami having won its last nine, and Georgia Tech winning its last 13...After tonight's victory, GT remains the only program unbeaten in 2011 ACC play...Faces in the Crowd – Chicago Bears Tight End, and former 'Cane, Greg Olsen was in attendance...Former UM shortstop and recent University of Miami Sports Hall of Fame inductee **Bobby Hill** threw out the game's ceremonial first pitch...Miami head coach **Jim Morris** is familiar

NCAA RPI (5/25/2011)							
North Carolina	.643						
Virginia	.629						
Florida	.626						
Florida State	.625						
Georgia Tech	.608						
Clemson	.606						
UCF	.583						
Miami (Fla.)	.582						
NC State	.575						
Florida Atlantic	.562						
Wake Forest	.548						
Illinois State	.545						
	.540						
Maryland	.534						
	.526						
	.518						
Duke	.516						
Bethune-Cookman	.511						
Rutgers	.491						
Hofstra	.466						
C opponents in bold; all others							
indicate Miami opponents in 2011.							
	North Carolina Virginia Florida State Georgia Tech Clemson UCF Miami (Fla.)_ NC State Florida Atlantic Wake Forest Wake Forest Uinois State Virginia Tech Maryland USF Boston College Florida Gulf Coast Duke Bethune-Cookman Appalachian State Rutgers Hofstra C opponents in bold; all others						

with the Yellow Jackets, having coached Georgia Tech from 1982-93 winning 504 games...Since moving from third base on March 11 versus Virginia Tech, Harold Martinez has resurged as a hitter going on a nine-game hitting streak...Before March 11, he was batting just .167. Since the switch, he is hitting .441...Tonight's game marks the sixth time this season in which the 'Canes have committed at least four errors...It also marks the second game in a row with at least four errant plays...Tonight's six errors are the most by a UM team since the 'Canes committed seven at Florida in the 2010 Gainesville Super Regional...Junior pitcher **Sam Abrams**, in 6 2/3 innings, has yet to give up a run this season...The bullpen's streak of 22 consecutive innings without an earned run came to an end when freshman Javi Salas gave up three runs in the eighth.

• <u>Game 2</u>: With two RBI's on two hits, freshman **Dale Carey** recorded the first multi-hit game of his career...Carey is now on a three game hitting streak... Coming into the beginning of the week, Carey had only recorded one hit on the year...**Harold Martinez**, despite getting on base twice, was unable to get a hit to extend his hitting streak, which ended at nine games...Junior relief pitcher **Sam Robinson** gave up a double to lead off the eighth inning...This was the first extra-base hit given up by Robinson this season, after 16 previous innings without allowing an extra base hit...However, now with 17 innings pitched in 15 different appearances, Robinson has yet to allow a run...Junior closer **Daniel Miranda** also gave up the first home run of his season in the top

of the 10th inning...Since moving from third base on March 11 versus Virginia Tech, **Harold Martinez** has resurged as a hitter going on a nine-game hitting streak...Before March 11, he was batting just .167...Since the switch, he is hitting .395 with a .425 on base percentage...After committing a season-high six errors the night before, the Miami defense, with the same lineup, responded with an error-free performance...All nine Georgia Tech runs in the 10th inning came with two outs...The 12 runs by the Yellow Jackets are the most allowed by the Hurricanes this year.

• <u>Game 3</u>: Junior Harold Martinez Martinez started at shortstop every game of this series, and has started all 25 games this season...Freshman catcher Shane Rowland made his first start of the series behind the plate and batted eighth in the lineup...Starting pitcher Eric Whaley continues to pitch brilliantly, striking out a career-high 10 batters through seven innings...Whaley only gave up one run on two hits, but did not factor in the decision...For Whaley, it was his third consecutive start with eight-or-more strikeouts, and his fourth of the season...Collecting their 15th straight win, Sunday marked the first time the Yellow Jackets of Georgia Tech ever swept the Hurricanes in Coral Gables, and the first sweep overall by Georgia Tech since 1967...The last time the 'Canes were swept by anyone at home was Clemson in 2006...Reliever Sam Robinson gave up a run in the top of the ninth inning...For Robinson, it was his first earned run given up after 17 2/3 innings this season...Today's match-up was the 78th all-time meeting between the two schools in a series that dates back to 1958...After committing a combined 10 errors in games on Wednesday (Florida Gulf Coast) and Friday (Georgia Tech), the Miami defense responded with back-to-back error-free performances on Saturday and Sunday against the Rambling Wreck.

Canes Overwhelm Eagles in Battle of the Birds (March 23)...

• Zeke DeVoss started in center field tonight in place of Nathan Melendres – who served as designated hitter – and Chantz Mack suited up in left field with Rony Rodriguez over in right field...Late in the game, head coach Jim Morris made defensive substitutions with Martinez playing shortstop; Rodriguez moving to first base; Dale Carey going to center and Mack moving to right...DeVoss recorded his team-high tying fifth double of the night in the fourth inning, before swiping his team-leading 11th steal of the season – reaching safely at third...Junior pitcher Travis Miller saw action in his second game this year, picking up his first win since May 2, 2010...Miller toed the rubber in the fifth inning in relief of starter AJ Salcines...Miller's only other action came against Illinois State (March 8)...Daniel Miranda picked up his team-best sixth save of the year – sitting second-best in the ACC in that category...Miranda earned his fifth save in the last six games – and his fifth consecutive when toeing the rubber in relief...For the sixth consecutive game, the UMiami bullpen did not allow a single run, this time using the combination of Travis Miller – who earned the win, Adam Sargent, Sam Robinson and Daniel Miranda for the final five frames in relief of starter AJ Salcines who tossed the first four frames...Harold Martinez recorded a hit in his eighth straight game tonight, using a single to right in the sixth inning...Since making the move to first base in the series-opener against Virginia Tech on March 11, Martinez has a team-high .467 average at the plate – adding a team-leading 14 hits and a slugging percentage of .533 during that span.

Radziewski Honored by Perfect Game USA...

• Freshman left-hander **Bryan Radziewski's** victory at top-ranked Virginia on Friday, May 13, allowed him to be honored by Perfect Game USA... Virginia stud pitcher and top prospect Danny Hultzen was the headliner entering Friday's contest, but Miami freshman **Bryan Radziewski** outdueled him on the way to an impressive 6-2 triumph...Radziewski struck out seven and allowed just two runs on four hits in seven innings...Hultzen, meanwhile, was touched up for five runs the first two innings and finished the game striking out nine and allowing five run son six hits in seven innings.

201 ⁻	1 Miami Home Run	ns (30)									
No.	Player (#)	Gm #	Date	Opponent	Pitcher	On Base	Inn.	Outs	Location	Score	Final
1.	Martinez (1)	3	2/20	Rutgers	Roe (R)	1	4	1	Left	0-0	W, 5-3
2.	Rodriguez (1)	4	2/23	Florida Atlantic	Adams (R)	2	6	1	Left Center	0-5	L, 4-7
3.	Rowland (1)	7	2/26	Appalachian State	Grant (R)	2	4	2	Left	0-0	W, 10-0
4.	Rodriguez (2)	12	3/8	Illinois State	Long (L)	0	11	2	Left Center	4-4	W, 5-4
5.	Rodriguez (3)	20	3/20	Wake Forest	White (L)	0*	5	0	Left	1-3	W, 5-3
6.	Broad (1)	21	3/22	UCF	Adkins (L)	3	6	1	Left	0-1	W, 4-1
7.	DeVoss (1)	26	3/29	Florida Gulf Coast	Brown (L)	3	4	2	Left	6-0	W, 13-2
8.	Broad (2)	26	3/29	Florida Gulf Coast	Brown (L)	0	5	1	Left	10-2	W, 13-2
9.	DeVoss (2)	27	4/3	Boston College	Bayuk (L)	0*	1	0	Left	0-0	W, 19-4
10.	Mack (1)	27	4/3	Boston College	Bayuk (L)	1	3	1	Right	4-2	W, 19-4
11.	Melendres (1)	27	4/3	Boston College	Laufer (R)	0	5	2	Left	8-3	W, 19-4
12.	Kreuter (1)	27	4/3	Boston College	Clemens (R)	2	7	1	Center	12-3	W, 19-4
13.	Rodriguez (4)	28	4/3	Boston College	Leonard (R)	0	5	1	Left	6-3	W, 7-6
14.	Rodriguez (5)	33	4/13	Barry	Wellander (R)	0	1	2	Left	1-0	W, 10-5
15.	Villasuso (1)	33	4/13	Barry	Wellander (R)	1	2	1	Left	3-0	W, 10-5
16.	Martinez (2)	33	4/13	Barry	Hammaker (L)	2	4	2	Left	6-0	W, 10-5
17.	Fieger (1)	36	4/17	Maryland	Potter (L)	1	7	1	Center	2-2	W, 5-2
18.	Martinez (3)	37	4/20	Bethune-Cookman	Morales (R)	0*	2	0	Left	0-1	W, 5-3
19.	Fieger (2)	37	4/20	Bethune-Cookman	Morales (R)	0^	2	0	Left	1-1	W, 5-3
20.	Rodriguez (6)	37	4/20	Bethune-Cookman	Rivera (L)	0*	3	0	Left	3-1	W, 5-3
21.	Melendres (2)	38	4/23	North Carolina	Messer (R)	1	10	2	Left	11-5	W, 13-6
22.	Rodriguez (7)	39	4/23	North Carolina	Taylor (R)	0	1	2	Left	0-0	W, 5-3
23.	Broad (3)	41	4/27	USF	Moran (R)	3	6	0	Left Center	2-2	W, 14-5
24.	Rodriguez (8)	45	5/6	Hofstra	Kumbatovic (R)	0	2	0	Left	0-0	W, 16-4
25.	Mack (2)	45	5/6	Hofstra	Monaghan (R)	0	6	0	Right Center	10-1	W, 16-4
26.	Carey (1)	46	5/7	Hofstra	Rogers (R)	1	5	1	Left	5-3	W, 9-3
27.	Rodriguez (9)	48	5/13	Virginia	Thompson (R)	0	8	2	Left Center	5-2	W, 6-2
28.	Rodriguez (10)	54	5/21	Duke	Van Orden (R)	1	1	1	Left	0-1	W, 5-2
29.	Rodriguez (11)	56	5/27	Virginia	Roberts (R)	1	1	1	Left	0-0	L, 4-6
30.	Rodriguez (12)	57	5/28	Wake Forest	Stadler (L)	0*	3	0	Left	3-0	W, 4-2
* lea	doff home run. ^ ba	ack-to-bac									,

* leadoff home run, ^ back-to-back

Miami Home Run Summary

Solo (15): Rodriguez (9), Broad (1), DeVoss (1), Fieger (1), Mack (1), Martinez (1), Melendres (1) 2-Run (8): Rodriguez (2), Carey (1), Fieger (1), Mack (1), Martinez (1), Melendres (1), Villasuso (1) 3-Run (4): Kreuter (1), Martinez (1), Rodriguez (1), Rowland (1) Grand Slam (3): Broad (2), DeVoss (1) 2-HR Game (0)

Rodriguez Is Burnt Orange and Money Green...

• After a blistering fall campaign, leading the Hurricanes in batting average and hits, junior infielder/outfielder **Rony Rodriguez** has burst out of the gates quickly as a team leader in the spring as well. Rodriguez was selected as the ACC Co-Player of the Week (April 4-10), and is second on the Hurricanes team in batting average (.316) while leading the Canes in home runs (6) and slugging percentage (.579).

Position Change...

• In the second game of the series against Virginia Tech, Miami head coach **Jim Morris** elected to move All-American third baseman **Harold Martinez** to first, in a straight switch with freshman **Brad Fieger**. Since the move, Martinez has a .955 fielding percentage and leads the team in batting average with a .379 clip over the course of the past 23 games.

One Whale of a Game...

• Sophomore pitcher **Eric Whaley** picked up his team-best third win of the year in Miami's series finale win (and series sweep) of Virginia Tech on Sunday, March 13, going a season-long tying seven innings — allowing just three hits and striking out three with zero walks issued to the Hokies. The Pompano Beach native has earned wins in all three home series finales on the campaign.

The ACC and the RPI - Best of the Best...

• The RPI formula is based on a team's winning percentage, its opponents winning percentage, and its opponent's opponents winning percentage, which are weighted to determine their RPI score. Baseball weights its RPI as .25 for winning percentage, .50 for opponents' winning percentage, and .25 for the opponents' opponents' winning percentage. The weighted values of these three categories are then added together to obtain a raw RPI score. The teams are then rank ordered based on this score, a ranking that is imperfect in its current form.

• The Atlantic Coast Conference not only has several teams rated amongst the top 15 in the latest RPI ranking, but as a conference, the ACC is second in 2011, behind only the SEC.

Miami Too Much for Demon Deacons on the Road (March 18-20)...

• Miami claimed its the sixth consecutive conference win with a sweep of the Demon Deacons on the road. It's the first time Miami has started the Atlantic Coast Conference season 6-0 since 2006...The Canes advanced to the College World Series that same year...The Hurricanes claimed their first three road wins of the year, entering the weekend 0-5 in that capacity...**Bryan Radziewski** laid claim to his third win of season while striking out a season-high 10 batters in 6 1/3 tossed on friday night...**Eric Whaley** collected his team-leading fourth win of the season with six innings pitched, accounting for nine strikeouts and allowing three earned runs [a three-run homer]...**Zeke DeVoss** batted .500 for the weekend, scoring six runs and claiming five hits and walking a team-leading four times...**Harold Martinez** drove in the game-winning run in back-to-back games during the second and third game of the series, respectively...Junior **Rony Rodriguez** hit his third home run of the season in helping start a Canes come-from-behind win in Sunday's series finale.

Canes Sweep Hokies in Much-Anticipated Rematch (March 11-13)...

• The 'Canes opened up ACC play last Friday night with a win against the Virginia Tech Hokies. Miami has dominated Virginia Tech in Coral Gables, winning six of the seven match-ups on its home field. The 'Canes are now 5-3 all-time in ACC-opening games...Nathan Melendres returned to the lineup as well, playing center field after a four-game absence due to a hand injury...Playing Small Ball — Miami looked to manufacture runs against the Hokies, bunting six different times throughout the game – with four resulting in bunt singles and one in a sacrifice...UM also had three steal attempts on the night, with two successful tries by sophomore Stephen Perez...As a team, Miami improved to 17-22 with stolen bases on the season...Runners left on base plagued the Hurricanes once again in the opening game of the series, as they left 11 men on the base paths in tonight's game...The 'Canes left the bases loaded in three different innings, and two on in another, with each four of the innings ending in a strikeout...Freshman starting pitcher Bryan Radziewski tossed a gem in the series-opener, going seven shutouts innings to earn his second career victory...It was the longest start of his career; the second time he has gone 5-plus innings without giving up a run; and his third quality start of the season...Junior Sam Robinson pitched a perfect eighth, and has yet to give up a run on the season...Daniel Miranda came in and pitched a bumpy ninth, allowing his first run of the season, before closing the door on the Hokies...Freshman Dale Carey made a diving catch in the top of the ninth inning to rob shortstop Tim Smalling of a potential extra-base hit...The hit would have brought the

tying run to the plate with nobody out...Carey was inserted into the game in the bottom of the eighth as a pinch-runner and later on Stephen Perez's RBI double...He stayed in the game as the right fielder, where he proceeded to make his clutch play...Sophomore right-hander E.J. Encinosa threw 96 pitches in eight and two-thirds innings of work. Encinosa earned his first win of the season and now stands at 1-2...On Saturday, Harold Martinez and Brad Fieger swapped positions at the corners Friday night and were back at the positions tonight...It's Fieger's second career start at third and Martinez's second start of the season at first... Martinez played 10 games at first base during the 2009 season ... Harold Martinez recorded two singles in tonight for his second multi-hit game this season ... Southpaw hurler Sam Robinson earned his second save of the season, throwing only two pitches to seal Miami's 2-1 win over Virginia Tech...Sam Robinson made his 10 appearances to date, including a string of the last six of eight contests this month...Sunday's 11 runs scored was the highest runs production for the Hurricanes all season. The previous high was 10 against Appalachian State in the series finale on February 26...Sunday's Starters — Six of today's starters collected hits, while all nine starters reached base safely. Harold Martinez posted multiple hits for the second time in as many games (third time this year), knocking in a season-high four RBI...Nathan Melendres registered a season-high three hits, adding a RBI and scoring twice...Rony Rodriguez and Stephen Perez both tallied multiple RBI in the series finale...Sophomore right-hander Eric Whaley had another solid production in his

118 95 58	3rd 5th
	5th
EO	
00	5th
59	1st
49	5th
42	5th
48	5th
	49 42

fourth start of the year...Whaley went seven innings on the hill, spreading out three hits with no runs, no walks and striking out eight batters...Whaley has a team second-best 23 strikeouts on the year...Scoring 11 runs on nine hits meant Miami scored runs with guys on base, moving them over with bunts and driving them in with timely hits...Miami began the game with three consecutive bunt singles...UMiami has tallied five-plus hits in each of the last six games, including 14 against Illinois State (March 8)...The Canes showed great plate awareness on Sunday, drawing 10 walks from six Virginia Tech pitchers...The 10 walks taken was a season-high for UM.

The First Father/Son Duo...

• Freshman catcher **Shane Rowland** has stepped right into the UMiami starting lineup and taken charge. He belted his first home run over the weekend against Appalachian State. The Tampa native is the son of former UMiami second baseman and current international scout for the New York Yankees, Donny Rowland. They are the first father/son duo to ever play baseball at the "U".

Miami Predicted to Finish Third In Coastal Division...

• Miami baseball has been predicted to finish third in the Coastal Division of the Atlantic Coast Conference Coaches Preseason Poll. The poll is voted on by the league's 12 head coaches. Capturing a 20-10 league record in 2010, the Hurricanes finished the year third in the Coastal Division behind Virginia

and Georgia Tech, respectively. Miami posted a 43-20 overall record en route to claiming the NCAA Coral Gables Regional title, and advancing to the NCAA Gainesville Super Regional.

Top-Ranked Gators Bite Back in Tough Gainesville Series (March 4-6)...

• Sophomore **E.J. Encinosa** came into Gainesville and pitched the game of his life...Facing the number one team in the country on the road, Encinosa went 7+ innings, allowing just five hits and one run to go along with three K's...Encinosa was the tough luck loser, as the Canes were unable to push a run across...**Sam Abrams**, a walk-on, saw his first action of the season when he came in the game in the bottom of the fourth after relieving freshman **Bryan Radziewski**...Abrams went 3 2/3 innings without giving up a run, giving a Miami a chance to claw their way back into the game...**Dale Carey** was the only man to reach base for the Hurricanes in game two of the series, as reached twice with a hit and hit by pitch...He also stole his first base of he season, but no 'Cane was able to drive him home...Despite the 'Canes struggles offensively, **Shane Rowland** quietly had himself a nice series against the Gators... Although just batting at a .222 average, Rowland posted an impressive .400 on base percentage, and had one of the six RBI's for the Hurricanes...Yet again, **Sam Robinson** pitched brilliantly out of the 'pen...In 2 2/3 innings, Robinson did not yield a run, while giving up three hits...On the season, he has not allowed a run in 7.2 innings pitched, and those three hits are the only three hits he's allowed...As the rest of the Hurricanes struggle to find their groove at the plate, **Rony Rodriguez** has been the only Canes player to hit with consistency...Through the first eleven games, he leads the team in batting average with a .286 mark, slugging percentage with a .536 mark, and doubles with four.

Encinosa Has a Career Day in Gainesville...

• Sophomore starting pitcher **E.J. Encinosa** went a career-long seven innings against top-ranked Florida (March 5). In a 1-0 loss to the Gators, Encinosa allowed just the one run on five hits and struckout three in a pitchers' duel with UF's Hudson Randall. Though not giving up the game-winning hit, Encinosa walked the first batter he faced in the eighth frame before being relieved out of the bullpen.

The 40-40 Club in Miami...

• Once again, the Hurricanes achieved a 40-win season, finishing 43-20 and a spot in the NCAA Super Regional. All-time at UMiami, the 'Canes have achieved at least 40 wins 32 seasons – including 13 times under **Jim Morris**. In fact, UM has claimed 50-plus wins 19 times in school history, and 60-plus wins on three occasions. Miami posted at least 40 wins from 1973-1986, marking one of the longest streaks in NCAA history with a school collected 40 or more wins in consecutive years.

Miami Defeats Appalachian in Three-Game Home Affair (Feb. 24-26)...

• Brad Fieger had a career series against Appalachian State, going 6-13 for in the series, scoring three runs and doubling in the Canes series win... Sophomore Stephen Perez went 5-11, but slugged a robust .818 with nine total bases, as he doubled twice and tripled...In the rubber match of the three game set, Eric Whaley pitched seven innings of shutout ball with nine strikeouts to lead the Canes to a much needed 10-0 win...It was Whaley's second win of the season, and dropped is ERA to 2.13...Joey Porro, who was the student-manager for the Hurricanes last year, made his first career start on Sunday as he started at second base...He singled twice and drove in three runs for his first career hits and RBI...The Miami offense, which had struggled through the first part of the season, woke up on Sunday, when the Canes banged out a season-high 10 runs on 10 hits...They scored all their runs in three different innings, as they put up three in the fourth and eighth innings, and four in the sixth...The UMiami bullpen pitched brilliantly during the series, allowing just two earned runs over 8 2/3 innings during the series...Freshman catcher Shane Rowland, who had made his first career start against Rutgers on a Sunday, started all three games over the course of the weekend...Rowland took over for David Villasuso, who recorded one start at DH.

Canes Start the 2011 Campaign with Series Win Over Rutgers (Feb. 18-20)...

• The Canes trotted out **Brad Fieger** at first, **Michael Broad** at second, **Stephen Perez** at short, **Harold Martinez** at third and **David Villasuso** for the opening game...In the outfield, **Nathan Melendres** played center, while he was flanked by **Zeke DeVoss** in left and **Chantz Mack** in right...**Bryan Radziewski** started on the hill...Freshman infielder **Brad Fieger** started all three games at first base for the Canes in the season-opening series, the only freshman position player to start on Opening Day this season for Miami...Freshman hurler **Bryan Radziewski** became the first rookie starter in more than 18 years to pitch on Opening Night for the Miami Hurricanes...**Zeke DeVoss** started off the season hot, as he started in the leadoff slot for each of the opening series games against the Scarlet Knights...He posted a .533 on base percentage, a .727 slugging percentage, and scored two runs in the three game set...**Bryan Radziewski** became just the latest Hurricane starter to hurl a gem on opening night...With Radziewski's line of one run allowed in six innings while striking out eight, he became the fifth straight opening day starter to go at least five innings and give up just one run or less...Projected eighth and ninth inning men **Sam Robinson** and **Daniel Miranda** started the season off in style, as they both appeared in two games and gave up zero runs. Combined, they went 6 1/3 innings while striking out 9 and giving up just two hits and one walk...With the 'Canes 5-3 win on Sunday, Miami won their opening weekend series for the third consecutive season...They beat Rutgers two out of three last season, and swept Cincinnati in the 2008 campaign.

NCAA Tournament Recap...

• Miami made its 38th consecutive NCAA Tournament appearance last season, hosting two rounds of postseason action at Alex Rodriguez Park, where the club registered a 28-9 (.757) mark. The Hurricanes went 3-1 in the NCAA Coral Gables Regional, downing Dartmouth (12-8) and Texas A&M (14-1), before falling to the Texas A&M Aggies a day later (11-7). The Canes then overpowered the Aggies (10-3) to advance to the NCAA Super Regional. The Hurricanes fell to the Gators in consecutive games (7-2) and (4-3 - 10 innings) to end the season with a record of 43-20.

How About a Switch...

• Head coach **Jim Morris** is known for making the best changes possible for the team to win. Mid-season, the veteran skipper made the switch with **Brad Fieger** and **Harold Martinez** to opposite corners along the infield; switched sophomore **Zeke DeVoss** to more time at second base in place of **Michael Broad**; and has switched the pitching rotation with **Eric Whaley** and **E.J. Encinosa** – with Whaley now pitching in the second game of a weekend series.

Miami in the ACC...

• The 2011 season marks the seventh season the Canes have played in the Atlantic Coast Conference, and last year's 20-10 regular season mark in league play was the program's second-best behind the 2008 ACC championship squad that won 23 regular season league games.

New Era Behind the Plate...

• Three catchers will be battling for playing time behind the plate this year, including junior **David Villasuso**. A season ago, Villasuso batted .245 with 20 RBI and five home runs while serving as a backup to MLB First Round Draft selection and 2010 ACC Player of the Year, Yasmani Grandal.

• Others battling for playing time this season will be freshmen **Corey Janson** and **Shane Rowland**. After the fall season, Villasuso will probably make the start to begin the season, but don't be surprised if and when Rowland takes the spot behind the dish with improved confidence and skill.

Fresh Faces In the Dugout...

• This season, head coach **Jim Morris** has one of his youngest teams in recent memory. UMiami has 13 newcomers on this year's roster (12 freshman and one sophomore transfer). The 'Canes lost 2010 ACC Player of the Year, Yasmani Grandal, to the MLB Draft—Grandal was selected 12th overall in the Draft.

Canes In the Classroom...

• During the fall semester of 2010, the University of Miami baseball team recorded its highest team GPA ever. Freshman catcher **Corey Janson** collected a 4.0 GPA last semester, giving him one of the highest GPAs in the entire UMiami Athletic Department.

Rookie Gets the Ball...

• In starting the season-opener against Rutgers, freshman pitcher **Bryan Radziewski** became the first Hurricanes rookie hurler to start an opening night game in the 18-year tenure under head coach **Jim Morris**. Radziewski, a Florida Christian School alum, was named the Florida Class 1-4A Player of the Year in 2010 as a senior in high school.

Pelaez Earns His Degree...

• Though battling injury for most of the fall and seeing limited playing time in the spring recovering, senior **Chris Pelaez** has not been injured in the classroom. The Miami native earned his degree on Thursday, May 12, walking down the aisle of the BankUnited Center on the UMiami campus.

Rudman Gets His Masters...

• Relief pitcher Michael Rudman is completing his work towards a Master's Degree from the University of Miami, having already earned his Bachelor's Degree in Accounting.

You've Gotta Start Somewhere...

• Sophomore **Joey Porro** made his first collegiate start (second base) on Feb. 26 against Appalachian State; followed by another start against Illinois State (shortstop) on March 9. Porro was a student-manager for UM in 2010, only to earn two starts and post a .286 average with two hits, three runs driven in and one score thus far in 2011.

Join the Discussion...

• One of the new features to the UMiami baseball game day experience this season is a live chat through Cover It Live, where fans can interact with members of the Hurricanes' Sports Media Relations Office and other fans, getting an in-depth look at the action and analysis of the games. Join the discussion at HurricaneSports.com.

Hurricanes On the Net...

• University of Miami baseball games this season will be broadcast live on HurricaneSports.com with video webcasts for every home game, courtesy of Hurricanes All-Access. All road games will feature a live audio broadcast through WVUM—the student voice of all things UMiami.

Live Stats...

• Live stats for all home games and most road games will be available on HurricaneSports.com to both media and fans. Click the GameTracker logo on the website to see play-by-play, player/team stats and much more.

Follow the "U" on Twitter...

• Follow the Hurricanes all season long on the official Twitter feed of Miami Hurricanes baseball – www.Twitter.com/@CanesBaseball; in addition to Coach Morris' official twitter at www.Twitter.com/@Coach3morris.

TheUBaseball Blog...

• The University of Miami baseball team has its very own blog dedicated to giving fans the freshest and most up-to-date information, featuring behind-thescenes videos, press conferences and photo sets about the Hurricanes from an inside point of view. To view the website, simply visit TheUBaseball.com.

Jerseys On the Wall...

At UNC, they have jerseys in the rafters honoring the retired numbers/jerseys in basketball. For UMiami baseball, they have the numbers on the outfield wall. The names and numbers of retired jerseys are few, but they are known nationally around the collegiate baseball community and beyond.
One of the numbers on the outfield wall is that of assistant head coach/pitching coach J.D. Arteaga – still the all-time wins leader in UM history.

Up Next...

• The winners of the Gainesville and Atlanta Regionals will meet in a best-of-three Super Regional between June 10-13 for the right to reach the College World Series. Georgia Tech (40-19) is the top seed and is hosting No. 2 Southern Miss (39-17), No. 3 Mississippi State (34-23) and No. 4 Austin Peay (33-22).

• Miami met Georgia Tech for a three-game series in South Florida earlier this year, as the Yellow Jackets took all three contests at Alex Rodriguez Park.



Hurricanes Series-by-Series Breakdowns													
Hitting													
Opponent	W-L	<u>Avg.</u>	AB	R	Н	2B	3B	HR	RB		BB	SO	SB-A
Rutgers	2-1	.202	99	12	20	7	1	1	10		16	22	9-11
Florida Atlantic	1-2	.263	99	15	26	5	1	1	12		10	15	3-4
Appalachian	2-1	.292	96	21	28	7	2	1	16		16	24	3-3
USF	1-1	.317	63	16	20	4	0	1	14		10	8	2-3
Florida	0-3	.196	97	6	19	5	0	0	5		6	28	2-3
Illinois State	1-1	.270	74	7	20	1	0	1	6		7	17	1-2
Virginia Tech	3-0	.279	86	16	24	4	1	0	15		21	21	7-8
Wake Forest	3-0	.278	97	13	27	7	0	1	12		15	21	11-12
UCF	1-0	.222	27	4	6	0	0	1	4		4	6	0-0
Georgia Tech	0-3	.182	99	7	18	3	0	0	6		7	36	6-7
FGCU	3-0	.292	96	26	28	6	1	2	25		16	14	3-4
Boston College	2-0	.466	73	26	34	8	0	5	25		12	13	4-6
NC State	3-0	.300	100	21	30	6	0	0	17		8	24	7-9
Barry	1-0	.421	38	10	16	2	1	3	10		1	6	2-4
Maryland	2-1	.265	102	17	27	10	0	1	15		26	22	14-15
Bethune-Cook.	1-0	.250	32	5	8	1	0	3	4		3	7	2-2
North Carolina	2-1	.315	108	19	34	4	2	2	18		14	21	3-4
Florida State	1-2	.245	94	10	23	6	0	0	10		20	22	2-6
Hofstra	2-1	.337	98	25	33	5	2	3	21		13	11	4-4
Virginia	1-2	.163	92	12	15	5	0	1	10		7	29	3-4
Duke	2-1	.267	86	9	23	5	0	1	8		15	16	3-6
Totals:	34-20	.273	1,756	297	479	101	11	28	263		247	383	91-117
Pitching													
Opponent	W-L-S	ERA	IP	н	R	ER	BE	3 5	60	2B	3B	HR	B/Avg.
Rutgers	2-1-1	3.00	30.0	18	10	10	6	3	32	6	1	1	.180
FAU	1-2-0	3.81	26.0	21	17	11	10) 2	25	4	0	4	.228
Appalachian	2-1-1	1.67	27.0	16	10	5	13	3	32	0	0	1	.172
USF	1-1-0	4.76	17.0	19	9	9	5	1	2	2	0	2	.297
Florida	0-3-0	3.75	24.0	27	14	10	10) 1	4	8	0	2	.290
Illinois State	1-1-0	3.15	20.0	16	13	7	10) 2	26	4	0	1	.211
Virginia Tech	3-0-2	1.00	27.0	15	3	3	3	2	21	5	0	1	.161
Wake Forest	3-0-3	2.00	27.0	17	7	6	11	3	35	2	0	1	.177
UCF	1-0-1	1.00	9.0	5	1	1	1	1	5	0	0	1	.172
Georgia Tech	0-3-0	7.07	28.0	32	23	22	16	2	23	12	0	4	.296
FGCŬ	3-0-1	1.33	27.0	14	5	4	7	2	25	3	1	0	.149
Boston College	2-0-1	6.43	14.0	20	10	10	7	g)	4	0	1	.357
NC State	3-0-2	4.18	28.0	21	14	13	7	3	9	4	1	1	.202
Barry	1-0-0	5.00	9.0	8	5	5	3	8	3	2	0	1	.258
Maryland	2-1-1	3.46	26.0	28	16	10	10	2	26	8	0	0	.283
Bethune-Cook.	1-0-1	3.00	9.0	7	3	3	2	1	1	0	1	1	.206
North Carolina	2-1-1	5.67	27.0	28	17	17	12	: 1	8	9	0	0	.280
Florida State	1-2-1	2.00	27.0	22	9	6	8	2	28	4	0	1	.212
Hofstra	2-1-0	3.67	27.0	23	12	11	13	2	20	6	0	1	.242
Virginia	1-2-1	0 50	25.0	20	10	7	4	1	5	6	0	0	.213
	1-2-1	2.52	25.0	20	10	1	4		5	0	0	0	.215
Duke	2-1-1	2.52		12	5	3	4		22	4	0	1	.132

Home Run Breakdown	
	20
Total Home Runs at Alex Rodriguez Park	30
on the Road	
	14
vs. RHP	19
vs. LHP	11
with 0 outs	9
with 1 out	
with 2 outs	9
Solo	15
Two-Run	8
Three-Run	4
Grand Slam	3
Back-to-Back	
in 1st inning	
in 2nd inning	
in 3rd inning	
in 4th inning	4
in 5th inning	5
in 6th inning	5
in 7th inning	2
in 8th inning	1
in 9th inning	
in extra innings	
pinch hit	1

Starter Support

Pitcher	Starts	Runs	Runs/Start	UM Record	Quality Starts
44-Encinosa	14	32	2.3	7-7	8
55-Ewing	11	24	2.2	7-4	8
28-Radziewski	15	45	3.0	12-3	8
47-Salcines	2	16	8.0	2-0	2
52-Whaley	15	32	2.1	8-7	13

Current Hurricanes'	Last H	ome Run	
Player	G	Date	Opponent
4-Stephen Perez	51	6/5/10	Texas A&M (NCAA)
24-Shane Rowland	41	2/26/11	Appalachian State
22-Chris Pelaez	34	6/5/10	Texas A&M (NCAA)
7-Zeke DeVoss	30	4/3/11	Boston College-1
27-Brad Fieger	20	4/20/11	Bethune-Cookman
9-Harold Martinez	19	4/20/11	Bethune-Cookman
10-Nathan Melendres	19	4/23/11	North Carolina-1
19-Cade Kreuter	16	4/3/11	Boston College-1
36-Dale Carey	11	5/7/11	Hofstra
2-Chantz Mack	11	5/6/11	Hofstra
30-David Villasuso	8	4/13/11	Barry
8-Michael Broad	7	4/27/11	USF
21-Rony Rodriguez	-	5/28/11	Wake Forest

Weekend Rotation	ı		
Series	Friday	Saturday	Sunday
Rutgers	Radziewski	Encinosa	Whaley
Appalachian St.*	Radziewski	Encinosa	Whaley
Florida	Radziewski	Encinosa	Whaley
Virginia Tech	Radziewski	Encinosa	Whaley
Wake Forest	Radziewski	Encinosa	Whaley
Georgia Tech	Radziewski	Encinosa	Whaley
Boston College!	Whaley	Radziewski	
NC State	Radziewski	Whaley	Encinosa
Maryland [^]	Radziewski	Whaley	Encinosa
North Carolina%	Radziewski	Whaley	Encinosa
Florida State	Radziewski	Whaley	Encinosa
Hofstra	Radziewski	Whaley	Encinosa
Virginia	Radziewski	Whaley	Encinosa
Duke	Radziewski	Whaley	Encinosa
	* series wa	s Thursday, Frid	ay, Saturday
		Sunday only (do	
		and Sunday (do	
% serie	s was Saturday	and Sunday (do	ubleheader)





COACHING STAFF

2011 UNIVERSITY OF MIAMI BASEBALL ROSTER

NU	IMERICAL							Head Coach
<u>No.</u>	Name	Pos.	B/T	Ht.	Wt.	CI.	Hometown/HS/Transfer	3 Jim Morris
2	Chantz Mack	OF	L/L	5-11	205	Soph.	Homestead, Fla./Archbishop Carroll HS	
4	Stephen Perez	INF	S/R	5-11	184	Soph.	Miami, Fla./Gulliver Prep	(18th season, Elon '73)
6	Julian Santos	OF	L/R	6-1	180	Fr.	Miami, Fla./Killian Senior HS	
7	Zeke DeVoss	OF/INF	S/R	5-10	171	Soph.	Mims, Fla./Astronaut HS	Assistant Head Coach/Pitching
8	Michael Broad	INF	R/R	5-11	190	Soph.	Ft. Lauderdale, Fla./Nova HS	33 J.D. Arteaga
9	Harold Martinez	INF	R/R	6-3	212	Jr.	Miami, Fla./Braddock Senior HS	(9th season, Miami '02)
10	Nathan Melendres	OF	R/R	5-11	197	Jr.	Miami, Fla./Florida Christian School	
13	Sam Robinson	LHP	L/L	6-2	175	Jr.	Miami, Fla./Killian Senior HS	
16	Travis Miller	RHP	L/R	6-2	210	Jr.	Tequesta, Fla./Jupiter HS	Assistant Coach/Hitting/Catchers
<u>19</u>	Cade Kreuter	INF	R/R	6-5	205	Soph.	Newhall, Calif./Hart HS/Southern California	14 Joe Mercadante
21	Rony Rodriguez	INF	R/R	5-11	208	Jr.	Miami, Fla./Sunset/Miami Dade College	(7th season, Florida, '03)
22	Chris Pelaez	OF	L/L	6-1	205	Sr.	Miami, Fla./Gulliver Prep/Miami Dade College	(
<u>24</u>	Shane Rowland	С	L/R	5-10	180	Fr.	Tampa, Fla./Tampa Catholic HS	Assistant Caseb/Ilitting/Outfield
27	Brad Fieger	INF	R/R	6-1	175	Fr.	Naples, Fla./Naples HS	Assistant Coach/Hitting/Outfield
<u>28</u>	Bryan Radziewski	LHP	L/L	5-11	185	Fr.	Miami, Fla./Florida Christian School	0 Roger Tomas
30	David Villasuso	С	R/R	5-10	198	Jr.	Miami, Fla./Florida Christian School	(2nd season, Miami '07)
<u>31</u>	Sam Abrams	RHP	R/R	5-9	160	Fr.	Miami, Fla./Killian Senior HS	
32	Adam Sargent	RHP	R/R	5-11	180	Fr.	Miami, Fla./ Miami Palmetto Senior HS	SUPPORT STAFF
35	Corey Janson	С	R/R	6-3	195	Fr.	Weston, Fla./Flanagan HS	Director of Baseball Operations
36	Dale Carey	OF	R/R	6-2	180	Fr.	Marietta, Ga./Wheeler HS	
37	Daniel Miranda	LHP	L/L	6-0	217	Jr.	Miami, Fla./Killian Senior HS	Robert "G.M." McDaniel
<u>38</u>	Thomas Powers	INF	R/R	5-11	165	Jr.	Somers, Conn./Somers HS	(11th season, FIU '03)
<u>39</u>	Michael Rudman	RHP	R/R	5-9	170	Sr.	Miami, Fla./Killian Senior HS	
44	E.J. Encinosa	RHP	R/R	6-5	225	Soph.	Miami, Fla./Coral Park HS	Athletic Trainer
45	Colin McMahon	RHP	R/R	6-3	180	Fr.	Randolph, N.J./Randolph HS	Ron LeClair
46	Scott Wiebel	INF	R/R	6-2	205	Fr.	Naples, Fla./Barron Collier HS	
47	AJ Salcines	LHP	L/L	5-11	190	Fr.	Miami, Fla./Florida Christian School	(5th season, Northeastern '02)
48	Zach Robinson	RHP	R/R	6-2	193	Soph.	Miami, Fla./Killian Senior HS	
49	Joey Porro	INF	R/R	5-11	190	Soph.	Miami, Fla./Coral Gables HS	Strength and Conditioning
51	Javi Salas	RHP	R/R	6-4	210	Fr.	Coral Gables, Fla./Christopher Columbus HS	Jimmy Goins
52	Eric Whaley	RHP	R/R	6-3	197	Soph.	Pompano Beach, Fla./Cardinal Gibbons HS	(8th season, LSU '98)
55	Steven Ewing	LHP	L/L	6-2	223	Soph.	Orlando, Fla./University HS	(, , , , , , , , , , , , , , , , , , ,
_								Madia Delationa Contact
AL	PHABETICAL							Media Relations Contact

ALPHABETICAL

	I HADE HOAE	_						Bryan J. Harvey
<u>No.</u>	Name	Pos.	B/T	Ht.	Wt.	CI.	Hometown/HS/Transfer	
<u>31</u>	Sam Abrams	RHP	R/R	5-9	160	Fr.	Miami, Fla./Killian Senior HS	(1st season, N.C. Central '01)
8	Michael Broad	INF	R/R	5-11	190	Soph.	Ft. Lauderdale, Fla./Nova HS	
<u>36</u>	Dale Carey	OF	R/R	6-2	180	Fr.	Marietta, Ga./Wheeler HS	Student Manager
7	Zeke DeVoss	OF/INF	S/R	5-10	171	Soph.	Mims, Fla./Astronaut HS	Matt Murtha
44	E.J. Encinosa	RHP	R/R	6-5	225	Soph.	Miami, Fla./Coral Park HS	Matt Martha
55	Steven Ewing	LHP	L/L	6-2	223	Soph.	Orlando, Fla./University HS	
27	Brad Fieger	INF	R/R	6-1	175	Fr.	Naples, Fla./Naples HS	PRONUNCIATION GUIDE
<u>35</u>	Corey Janson	С	R/R	6-3	195	Fr.	Weston, Fla./Flanagan HS	E.J. Encinosa In-Sin-NO-suh
19	Cade Kreuter	INF	R/R	6-5	205	Soph.	Newhall, Calif./Hart HS/Southern California	Brad Fieger FEE-ger
2	Chantz Mack	OF	L/L	5-11	205	Soph.	Homestead, Fla./Archbishop Carroll HS	Cade Kreuter CREW-ter
9	Harold Martinez	INF	R/R	6-3	212	Jr.	Miami, Fla./Braddock Senior HS	
45	Colin McMahon	RHP	R/R	6-3	180	Fr.	Randolph, N.J./Randolph HS	Chantz Mack Chance
10	Nathan Melendres	OF	R/R	5-11	197	Jr.	Miami, Fla./Florida Christian School	Nathan Melendres Melendrez
16	Travis Miller	RHP	L/R	6-2	210	Jr.	Tequesta, Fla./Jupiter HS	Chris Pelaez Pa-LIE-ez
37	Daniel Miranda	LHP	L/L	6-0	217	Jr.	Miami, Fla./Killian Senior HS	Joey Porro Poor-OH
22	Chris Pelaez	OF	L/L	6-1	205	Sr.	Miami, Fla./Gulliver Prep/Miami Dade College	Bryan Radziewski Rad-ZOO-ski
4	Stephen Perez	INF	S/R	5-11	184	Soph.	Miami, Fla./Gulliver Prep	Javi Salas Hah-vee Sahl-less
49	Joey Porro	INF	R/R	5-11	190	Soph.	Miami, Fla./Coral Gables HS	
38	Thomas Powers	INF	R/R	5-11	165	Jr.	Somers, Conn./Somers HS	AJ Salcines Sal-SEE-ness
28	Bryan Radziewski	LHP	L/L	5-11	185	Fr.	Miami, Fla./Florida Christian School	Scott Wiebel WE-bull
13	Sam Robinson	LHP	L/L	6-2	175	Jr.	Miami, Fla./Killian Senior HS	David Villasuso VILL-a-Sue-so
48	Zach Robinson	RHP	R/R	6-2	193	Soph.	Miami, Fla./Killian Senior HS	
21	Rony Rodriguez	INF	R/R	5-11	208	Jr.	Miami, Fla./Sunset/Miami Dade College	
24	Shane Rowland	С	L/R	5-10	180	Fr.	Tampa, Fla./Tampa Catholic HS	
39	Michael Rudman	RHP	R/R	5-9	170	Sr.	Miami, Fla./Killian Senior HS	
51	Javi Salas	RHP	R/R	6-4	210	Fr.	Coral Gables, Fla./Christopher Columbus HS	
47	AJ Salcines	LHP	L/L	5-11	190	Fr.	Miami, Fla./Florida Christian School	
6	Julian Santos	OF	L/R	6-1	180	Fr.	Miami, Fla./Killian Senior HS	
32	Adam Sargent	RHP	R/R	5-11	180	Fr.	Miami, Fla./ Miami Palmetto Senior HS	
30	David Villasuso	С	R/R	5-10	198	Jr.	Miami, Fla./Florida Christian School	
52	Eric Whaley	RHP	R/R	6-3	197	Soph.	Pompano Beach, Fla./Cardinal Gibbons HS	(B)
<u>46</u>	Scott Wiebel	INF	R/R	6-2	205	Fr.	Naples, Fla./Barron Collier HS	

2011 STARTING DEFENSIVE LINEUPS

GAME-BY-GAME LOOK AT THE HURRICANES' STARTING DEFENSIVE LINEUP

Date	Opponent	Score	С	1B	2B	SS	3B	LF	CF	RF	DH
Feb 18	Rutgers	W, 2-1	Villasuso	Fieger	Broad	Perez	Martinez	DeVoss	Melendres	Mack	Kreuter
Feb 19	Rutgers	L, 5-6	Villasuso	Fieger	Broad	Perez	Martinez	DeVoss	Melendres	Rodriguez	Kreuter
Feb 20	Rutgers	W, 5-3	Rowland	Fieger	Broad	Perez	Martinez	DeVoss	Melendres	Mack	Kreuter
Feb 23	at Florida Atlantic	L, 4-7	Villasuso	Fieger	Broad	Perez	Martinez	DeVoss	Melendres	Mack	Rodriguez
Feb 24	Appalachian State	W, 6-3	Rowland	Fieger	Broad	Perez	Martinez	DeVoss	Melendres	Mack	Rodriguez
Feb 25	Appalachian State	L, 5-7	Rowland	Fieger	Broad	Perez	Martinez	DeVoss	Carey	Rodriguez	Wiebel
Feb 26	Appalachian State	W, 10-0	Villasuso	Fieger	Porro	Perez	Martinez	Mack	DeVoss	Rodriguez	Rowland
Feb 27	vs. Florida Marlins	W, 9-8	Rowland	Fieger	Porro	Perez	Martinez	Mack	DeVoss	Rodriguez	Villasuso
Mar 1	at USF	L, 2-4	Rowland	Fieger	Broad	Perez	Martinez	DeVoss	Melendres	Rodriguez	Villasuso
Mar 4	at Florida	L, 3-8	Villasuso	Fieger	Broad	Perez	Martinez	DeVoss	Melendres	Rodriguez	Rowland
Mar 5	at Florida	L, 0-1	Rowland	Fieger	Broad	Perez	Martinez	DeVoss	Carey	Rodriguez	Kreuter
Mar 6	at Florida	L, 3-5	Rowland	Fieger	Broad	Perez	Martinez	DeVoss	Carey	Mack	Rodriguez
Mar 8	Illinois State	W, 5-4	Rowland	Rodriguez	Broad	Perez	Martinez	DeVoss	Carey	Mack	Pelaez
Mar 9	Illinois State	L, 2-9	Rowland	Fieger	Broad	Porro	Martinez	DeVoss	Carey	Mack	Rodriguez
Mar 11	Virginia Tech*	W, 3-1	Rowland	Fieger	Broad	Perez	Martinez	DeVoss	Melendres	Mack	Rodriguez
Mar 12	Virginia Tech*	W, 2-1	Rowland	Martinez	Broad	Perez	Fieger	DeVoss	Melendres	Mack	Rodriguez
Mar 13	Virginia Tech*	W, 11-1	Rowland	Martinez	Broad	Perez	Fieger	DeVoss	Melendres	Mack	Rodriguez
Mar 15	Florida Atlantic	W, 11-1	Rowland	Martinez	Broad	Perez	Fieger	DeVoss	Melendres	Mack	Rodriguez
Mar 18	at Wake Forest*	W, 4-1	Rowland	Martinez	Broad	Perez	Fieger	DeVoss	Melendres	Mack	Rodriguez
Mar 19	at Wake Forest*	W, 4-3	Villasuso	Martinez	Broad	Perez	Fieger	DeVoss	Melendres	Mack	Rodriguez
Mar 20	at Wake Forest*	W, 5-3	Villasuso	Martinez	Broad	Perez	Fieger	DeVoss	Melendres	Mack	Rodriguez
Mar 22	UCF	W, 4-1	Villasuso	Martinez	Broad	Perez	Fieger	DeVoss	Carey	Rodriguez	Melendres
Mar 23	Florida Gulf Coast	W, 5-2	Rowland	Martinez	Broad	Perez	Fieger	Mack	DeVoss	Rodriguez	Melendres
Mar 25	Georgia Tech*	L, 3-8	Rowland	Rodriguez	Broad	Martinez	Fieger	DeVoss	Carey	Mack	Melendres
Mar 26	Georgia Tech*	L, 3-12	Villasuso	Rodriguez	Broad	Martinez	Fieger	Mack	DeVoss	Carey	Melendres
Mar 27	Georgia Tech*	L, 1-3	Rowland	Rodriguez	Broad	Martinez	Fieger	Mack	DeVoss	Carey	Melendres
Mar 29	Florida Gulf Coast	W, 13-2	Villasuso	Rodriguez	Broad	Martinez	Fieger	Mack	DeVoss	Carey	Pelaez
Apr 3	at Boston College*	W, 19-4	Villasuso	Rodriguez	Broad	Martinez	Fieger	Mack	DeVoss	Carey	Melendres
<u>//pr o</u>	at Boston College*	W, 7-6	Rowland	Rodriguez	DeVoss	Martinez	Fieger	Mack	Melendres	Carey	Pelaez
Apr 6	at Florida Gulf Coast	W, 8-1	Rowland	Rodriguez	DeVoss	Martinez	Fieger	Mack	Melendres	Carey	Pelaez
Apr 8	NC State*	W, 4-1	Rowland	Rodriguez	DeVoss	Martinez	Fieger	Mack	Melendres	Carey	Pelaez
Apr 9	NC State*	W, 14-13		Rodriguez	DeVoss	Martinez	Fieger	Mack	Melendres	Carey	Pelaez
Apr 10	NC State*	W, 3-0	Villasuso	Rodriguez	DeVoss	Martinez	Fieger	Mack	Melendres	Carey	Kreuter
<u>Apr 13</u>	Barry	W, 10-5	Villasuso	Rodriguez	DeVoss	Martinez	Fieger	Mack	Melendres	Carey	Pelaez
<u>Apr 15</u>	at Maryland*	W, 10-4	Villasuso	Martinez	DeVoss	Perez	Fieger	Mack	Melendres	Carey	Rodriguez
Apr 17	at Maryland*	L, 2-10	Villasuso	Martinez	DeVoss	Perez	Fieger	Mack	Melendres	Carey	Rodriguez
<u>лрі 11</u>	at Maryland*	W, 5-2	Rowland	Martinez	DeVoss	Perez	Fieger	Mack	Melendres	Carey	Rodriguez
Apr 20	Bethune-Cookman	W, 5-3	Rowland	Martinez		Perez	Fieger	Mack	Melendres		Pelaez
Apr 23	at North Carolina*	W, 13-6	Villasuso	Martinez	DeVoss	Perez	Fieger	Rodriguez	Melendres	Carey	Broad
<u>Api 20</u>	at North Carolina*	W, 5-3	Rowland	Martinez	DeVoss	Perez	Fieger	Rodriguez	Melendres	Carey	Broad
Apr 24	at North Carolina*	L, 1-8	Rowland	Martinez	Broad	Perez	Fieger	DeVoss	Melendres	Carey	Rodriguez
Apr 24	USF	W, 14-5	Villasuso	Kreuter	Broad	Perez	Fieger	DeVoss	Melendres	Carey	Rodriguez
Apr 29	Florida State*	L, 5-6	Villasuso	Martinez	Broad	Perez	Fieger	DeVoss	Melendres	Carey	Rodriguez
<u>Apr 29</u> Apr 30	Florida State*	L, 5-6 L, 0-2	Rowland	Martinez	Broad	Perez	Fieger	Devoss	Melendres	Carey	Rodriguez
<u>Apr 30</u> May 1	Florida State*	<u>L, 0-2</u> W, 5-1	Villasuso	Martinez	DeVoss	Perez	Fieger	Mack	Melendres	Carey	Rodriguez
					DeVoss					•	
May 6	Hofstra	<u>W, 16-4</u> W. 9-3	Rowland	Martinez Martinez		Perez	Fieger	Mack	Melendres Melendres	Carey	Rodriguez
May 7	Hofstra		Rowland	Martinez Martinez	DeVoss	Perez	Fieger	Mack	Melendres	Carey	Rodriguez Rodriguez
May 8	Hofstra	L, 0-5	Rowland	Martinez	DeVoss	Perez	Fieger	Mack	<u>Melendres</u>	Carey	Rodriguez
<u>May 13</u>	at Virginia*	W, 6-2	Rowland	Martinez	DeVoss	Perez	Fieger	Rodriguez	Melendres	Carey	Kreuter
<u>May 14</u>		L, 2-3	Rowland	Martinez	DeVoss	Perez	Fieger	Rodriguez	Melendres	Carey	Pelaez
May 15		L, 4-5	Rowland	Martinez	DeVoss	Perez	Fieger	Rodriguez	Melendres	Carey	Pelaez
<u>May 17</u>	Florida Atlantic	L, 4-7	Rowland	Martinez	DeVoss	Perez	Fieger	Rodriguez	Melendres	Carey	Pelaez
<u>May 19</u>		W, 4-1	Rowland	Martinez	DeVoss	Perez	Fieger	Rodriguez	Melendres	Carey	Pelaez
<u>May 20</u>	Duke*	L, 0-2	Rowland	Martinez	DeVoss	Perez	Fieger	Rodriguez	Melendres	Carey	Pelaez
<u>May 21</u>	Duke*	W, 5-2	Rowland	Martinez	DeVoss	Perez	Fieger	Rodriguez	Melendres	Carey	Pelaez
<u>May 26</u>	vs. North Carolina	W, 7-5	Rowland	Martinez	DeVoss	Perez	Fieger	Rodriguez	Melendres	Carey	Pelaez
			– – – –			-		D 1 '	Made a date of	~	
<u>May 27</u>	vs. Virginia vs. Wake Forest	<u>L, 4-6</u> W, 4-2	Rowland	Martinez Martinez	DeVoss DeVoss	Perez Perez	Fieger Fieger	Rodriguez	Melendres Melendres	Carey Carey	Pelaez

2011 STARTING BATTING ORDERS

GAME-BY-GAME LOOK AT THE HURRICANES' BATTING ORDER

Date	Opponent	Score	1	2	3	4	5	6	7	8	9
Feb 18	Rutgers	W, 2-1	DeVoss	Perez	Melendres	Broad	Martinez	Fieger	Kreuter	Villasuso	Mack
Feb 19	Rutgers	L, 5-6	DeVoss	Perez	Melendres	Broad	Martinez	Villasuso	Fieger	Kreuter	Rodriguez
Feb 20	Rutgers	W, 5-3	DeVoss	Perez	Broad	Martinez	Kreuter	Melendres	Rowland	Fieger	Mack
Feb 23	at Florida Atlantic	L, 4-7	DeVoss	Perez	Broad	Martinez	Fieger	Melendres	Villasuso	Rodriguez	Mack
Feb 24	Appalachian State	W, 6-3	DeVoss	Rowland	Broad	Martinez	Melendres	Fieger	Rodriguez	Mack	Perez
Feb 25	Appalachian State	L, 5-7	DeVoss	Rowland	Broad	Martinez	Fieger	Rodriguez	Wiebel	Carey	Perez
Feb 26	Appalachian State	W, 10-0	DeVoss	Perez	Fieger	Martinez	Rodriguez	Rowland	Villasuso	Porro	Mack
<u>Feb 27</u>	vs. Florida Marlins	W, 9-8	DeVoss	Perez	Fieger	Martinez	Rodriguez	Rowland	Villasuso	Porro	Mack
Mar 1	at USF	L, 2-4	DeVoss	Perez	Fieger	Martinez	Broad	Rodriguez	Villasuso	Rowland	Melendres
Mar 4	at Florida	L, 3-8	DeVoss	Perez	Fieger	Rodriguez	Martinez	Broad	Rowland	Villasuso	Melendres
Mar 5	at Florida	L, 0-1	DeVoss	Rowland	Fieger	Rodriguez	Kreuter	Broad	Martinez	Carey	Perez
Mar 6	at Florida	L, 3-5	DeVoss	Rowland	Broad	Rodriguez	Fieger	Mack	Martinez	Carey	Perez
Mar 8	Illinois State	W, 5-4	DeVoss	Rowland	Broad	Rodriguez	Martinez	Mack	Pelaez	Carey	Perez
Mar 9	Illinois State	L, 2-9	DeVoss	Rowland	Broad	Rodriguez	Mack	Martinez	Fieger	Carey	Porro
<u>Mar 11</u>	Virginia Tech*	W, 3-1	DeVoss	Rowland	Broad	Rodriguez	Fieger	Mack	Martinez	Perez	Melendres
<u>Mar 12</u>	Virginia Tech*	W, 2-1	DeVoss	Perez	Broad	Rodriguez	Mack	Fieger	Rowland	Martinez	Melendres
<u>Mar 13</u>	Virginia Tech*	W, 11-1	DeVoss	Perez	Rodriguez	Mack	Fieger	Broad	Martinez	Rowland	Melendres
<u>Mar 15</u>	Florida Atlantic	W, 7-3	DeVoss	Perez	Melendres		Mack	Martinez	Fieger	Rowland	Broad
<u>Mar 18</u>	at Wake Forest*	W, 4-1	DeVoss	Perez	Melendres	Rodriguez	Martinez	Mack	Fieger	Broad	Rowland
<u>Mar 19</u>	at Wake Forest*	W, 4-3	DeVoss	Perez	Melendres	Martinez	Broad	Fieger	Mack	Rodriguez	Villasuso
<u>Mar 20</u>	at Wake Forest*	W, 5-3	DeVoss	Perez	Melendres	Martinez	Broad	Fieger	Mack	Rodriguez	Villasuso
<u>Mar 22</u>	UCF	W, 4-1	DeVoss	Perez	Melendres	Martinez	Broad	Rodriguez	Fieger	Villasuso	Carey
Mar 23	Florida Gulf Coast	W, 5-2	DeVoss	Perez	Melendres	Martinez	Broad	Rodriguez	Mack	Fieger	Rowland
<u>Mar 25</u>	Georgia Tech*	L, 3-8	DeVoss	Mack	Melendres	Martinez	Broad	Rodriguez	Fieger	Rowland	Carey
<u>Mar 26</u>	Georgia Tech*	L, 3-12	DeVoss	Mack	Melendres	Martinez	Broad	Rodriguez	Fieger	Villasuso	Carey
<u>Mar 27</u>	Georgia Tech*	L, 1-3	DeVoss	Mack	Melendres	Martinez	Broad	Rodriguez	Fieger	Rowland	Carey
<u>Mar 29</u>	Florida Gulf Coast	W, 13-2	DeVoss	Mack	Martinez	Broad	Rodriguez	Pelaez	Fieger	Villasuso	Carey
Apr 3	at Boston College*	W, 19-4	DeVoss	Broad	Melendres	Martinez	Rodriguez	Fieger	Mack	Villasuso	Carey
	at Boston College*	W, 7-6	DeVoss	Mack	Melendres	Martinez	Rodriguez	Fieger	Pelaez	Rowland	Carey
Apr 6	at Florida Gulf Coast	W, 8-1	DeVoss	Mack	Melendres	Martinez	Rodriguez	Fieger	Pelaez	Carey	Rowland
Apr 8	NC State*	W, 4-1	DeVoss	Mack	Melendres	Martinez	Rodriguez	Fieger	Pelaez	Carey	Rowland
<u>Apr 9</u>	NC State*	W, 14-13	DeVoss	Mack	Melendres	Martinez	Rodriguez	Fieger	Pelaez	Carey	Rowland
<u>Apr 10</u>	NC State*	W, 3-0	DeVoss	Mack	Melendres	Rodriguez	Martinez	Fieger	Kreuter	Carey	Villasuso
<u>Apr 13</u>	Barry	W, 10-5	DeVoss	Mack	Melendres	Rodriguez	Martinez	Fieger	Pelaez	Carey	Villasuso
<u>Apr 15</u>	at Maryland*	W, 10-4	DeVoss	Mack	Melendres		Martinez	Fieger	Carey	Villasuso	Perez
<u>Apr 17</u>	at Maryland*	L, 2-10	DeVoss	Mack	Melendres	Rodriguez	Martinez	Fieger	Carey	Villasuso	Perez
	at Maryland*	W, 5-2	DeVoss	Mack	Melendres	Rodriguez	Martinez	Fieger	Carey	Perez	Rowland
<u>Apr 20</u>	Bethune-Cookman	W, 5-3	DeVoss	Mack	Melendres	Rodriguez	Martinez	Fieger	Pelaez	Perez	Rowland
<u>Apr 23</u>	at North Carolina*	W, 13-6	DeVoss	Melendres	Rodriguez	Martinez	Fieger	Broad	Carey	Perez	Villasuso
	at North Carolina*	W, 5-3	DeVoss	Melendres	Rodriguez	Martinez	Fieger	Broad	Carey	Perez	Rowland
<u>Apr 24</u>	at North Carolina*	L, 1-8	DeVoss	Melendres	Rodriguez	Martinez	Fieger	Broad	Carey	Perez	Rowland
<u>Apr 27</u>	USF	W, 14-5	DeVoss	Melendres	Rodriguez	Fieger	Broad	Carey	Villasuso	Perez	Kreuter
<u>Apr 29</u>	Florida State*	L, 5-6	DeVoss	Melendres	Rodriguez	Martinez	Fieger	Broad	Carey	Villasuso	Perez
<u>Apr 30</u>	Florida State*	L, 0-2	DeVoss	Perez	Melendres	Martinez	Rodriguez	Fieger	Broad	Carey	Rowland
May 1	Florida State*	W, 5-1	DeVoss	Mack	Melendres	Rodriguez	Martinez	Fieger	Carey	Perez	Villasuso
May 6	Hofstra	W, 16-4	DeVoss	Mack	Melendres	Rodriguez	Martinez	Fieger	Carey	Perez	Rowland
May 7	Hofstra	W, 9-3	DeVoss	Mack	Melendres	Rodriguez	Martinez	Fieger	Carey	Perez	Rowland
May 8	Hofstra	L, 0-5	DeVoss	Mack	Melendres	Rodriguez	Martinez	Fieger	Carey	Perez	Rowland
<u>May 13</u>	•	W, 6-2	DeVoss	Melendres	Rodriguez	Martinez	Fieger	Carey	Kreuter	Perez	Rowland
	at Virginia*	L, 2-3	DeVoss	Melendres	Rodriguez	Martinez	Fieger	Carey	Perez	Pelaez	Rowland
<u>May 15</u>	at Virginia*	L, 4-5	DeVoss	Perez	Melendres	Rodriguez	Martinez	Fieger	Carey	Pelaez	Rowland
<u>May 17</u>	Florida Atlantic	L, 4-7	DeVoss	Perez	Melendres	Rodriguez	Martinez	Fieger	Carey	Pelaez	Rowland
<u>May 19</u>	Duke*	W, 4-1	DeVoss	Perez	Melendres	Rodriguez	Martinez	Fieger	Carey	Pelaez	Rowland
<u>May 20</u>	Duke*	L, 0-2	DeVoss	Perez	Melendres	Rodriguez	Martinez	Fieger	Carey	Pelaez	Rowland
<u>May 21</u>	Duke*	W, 5-2	DeVoss	Melendres	Rodriguez	Martinez	Fieger	Pelaez	Perez	Carey	Rowland
May 26	vs. North Carolina	W, 7-5	DeVoss	Melendres	Rodriguez	Martinez	Fieger	Pelaez	Perez	Carey	Rowland
May 27	vs. Virginia	L, 4-6	DeVoss	Melendres	Rodriguez	Martinez	Pelaez	Fieger	Perez	Carey	Rowland

2011 UNIVERSITY OF MIAMI BASEBALL . Noting the Hurricanes

STARTING PITCHER NOTES...



#28 Bryan Radziewski Freshman, LHP Miami, Fla. Florida Christian School

• Failed to factor into the decision against North Carolina (May 26) in the ACC Tournament, allowing a season-high tying five earned runs – the second time against UNC – on eight hits with a season-

high matching six walks and striking out five batters...

• Registered his third consecutive win in three starts, throwing a complete seven innings against Duke (May 19), allowing just a single earned run on four hits and striking out eight Blue Devils batters...

• Tossed seven complete innings with two runs allowed (one earned) on four hits scattered with seven strikeouts in the win at top-ranked Virginia (May 13) in a battle with UVa top pitcher Danny Hultzen...

• Picked up his first win in his last three starts, tossing 6.0 innings against Hofstra (May 6)...

• Collected the win, allowing just a single earned run on five hits and striking out four Pride batters...

• Did not factor into the decision for his second consecutive start, pitching just four innings against Florida State (April 29), allowing five runs (three earned) on five hits and striking out three with two walks...

• Failed to factor into the decision after pitching seven innings at North Carolina (April 23), giving up four earned runs on nine hits and striking out four...

• Picked up his third win in three straight starts, going 6 2/3 innings at Maryland (April 15) – allowing four runs (two earned) on eight hits and striking out six batters with two walks issued...

 Collected back-to-back wins in 5 2/3 innings tossed against NC State (April 8), allowing an unearned run on three hits and striking out eight batters...

• Picked up a win against Boston College (April 3) on the road in a five-inning affair due to the ACC curfew rule, tossing four innings with four earned runs allowed on five hits and posting two strikeouts...

• Suffered his second loss of the year in going 4 2/3 innings against No. 12 Georgia Tech (March 25), allowing five runs (four earned) on six hits in the series-opener...

• Picked up his second consecutive win – the first on the road – with a run allowed (unearned) on three hits scattered and striking out a season-high 10 batters in 6 1/3 tossed at Wake Forest (March 18)...

2011 GAME-BY-GAME RESULTS

					-						
Date	Opponent	Dec.	IP	Н	R	ER	2B	3B	HR	BB	K
Feb 18	Rutgers	-	6.0	3	1	1	2	0	0	1	8
Feb. 24	Appalachian	W	5.0	3	0	0	0	0	0	3	7
March 4	at Florida	L	3.1	9	8	5	0	0	1	4	4
March 11	Virginia Tech	W	7.0	3	0	0	1	0	0	1	7
March 18	at Wake Forest	W	6.1	3	1	0	0	0	0	2	10
March 25	Georgia Tech	L	4.2	6	5	4	3	0	1	3	2
April 3	Boston College	W	4.0	5	4	4	1	0	0	1	2
April 8	NC State	W	5.2	3	1	0	0	0	0	0	8
April 15	at Maryland	W	6.2	8	4	2	3	0	0	2	6
April 23	at UNC	-	7.0	9	4	4	2	0	0	3	4
April 29	Florida State	-	4.0	5	5	3	1	0	0	2	3
May 6	Hofstra	W	6.0	5	1	1	3	0	0	2	4
May 13	at Virginia	W	7.0	4	2	1	2	0	0	1	7
May 19	Duke	W	7.0	4	1	1	1	0	0	1	8
May 26	UNC	-	5.0	8	5	5	1	0	0	6	5

radziewski CAREER HIGHS

Innings: 7.0, four times (last vs. Duke – May 19, 2011) Strikeouts: 10 at Wake Forest (March 18, 2011) Hits: 9, twice (last at North Carolina – April 23, 2011) Walks: 6 vs. North Carolina (May 26, 2011) Earned Runs: 5, twice (last vs. North Carolina – May 26, 2011)

radziewski SEASON HIGHS

Innings: 7.0, four times (last vs. Duke – May 19) Strikeouts: 10 at Wake Forest (March 18) Hits: 9, twice (last at North Carolina – April 23) Walks: 6 vs. North Carolina (May 26) Earned Runs: 5, twice (last vs. North Carolina – May 26)

• Claimed his second win of the campaign with seven innings tossed in his first ACC contest against Virginia Tech (March 11), striking out seven and allowing just three hits and no runs...

• Suffered his first loss at Florida (March 4), surrendering eight runs (three earned) with four strikeouts and four walks in 3 1/3 innings tossed...

• Earned his first collegiate win going five frames on the hill in the series-opener versus Appalachian State (Feb. 24)...

• Struckout seven batters while allowing just three hits and walking three batters in his second career start, helping UMiami to the series-opening win...

• Became the first freshman ever to start opening day in more than 18 years when he took the mound against Rutgers (Feb. 18)...

• Earned a no-decision in the start against Rutgers, going six complete innings, allowing just an earned run on three hits with one walk and striking out eight Scarlet Knights...

Radziewski's Career Statistics

Year	ERA	W	L	APP	GS	CG	SHO	CBO	SV	IP	Н	R	ER	BB	SO	2B	3B	HR	BF	B/Avg	WP	HBP	BK	SFA	SHA
2011	3.30	9	2	15	15	0	0	0	0	84.2	80	45	31	32	85	20	0	2	370	.248	10	13	0	0	3
TOTAL	3.30	9	2	15	15	0	0	0	0	84.2	80	45	31	32	85	20	0	2	370	.248	10	13	0	0	3

2011 UNIVERSITY OF MIAMI BASEBALL . Noting the Hurricanes

STARTING PITCHER NOTES...



#52 Eric Whaley Sophomore, RHP Pompano Beach, Fla. Cardinal Gibbons HS

• Failed to factor into the decision against Virginia (May 27) in the ACC Tournament after starting the game, not returning to the mound after a 7 1/2 hour rain delay...

• Allowed three hits – including a double – against the Cavaliers in the tournament in 2.0 innings pitched before the rain delay...

• Dropped his second straight contest with a career-high eight innings pitched against Duke (May 20), allowing two runs (one earned) on five hits, striking out seven and not issuing a walk in the game...

• Took the loss despite pitching well at top-ranked Virginia (May 14), being tagged for two unearned runs on four hits scattered across six innings with five strikeouts of Cavaliers batters...

• Picked up a win to help Miami to a series victory over Hofstra (May 7) with six innings pitched, allowing three earned runs on five hits and striking out three for his seventh victory of the campaign...

• Suffered a loss against Florida State (April 30), going 6 1/3 innings on the mound, allowing just two runs (one earned) on six hits and striking out four batters...

• Bounced back with an ACC win at No. 10 North Carolina (April 23) by going six complete frames, giving up just two runs on six hits - including a doubles - with three walks and four strikeouts...

• Suffered his first conference loss in the first game of a doubleheader at Maryland (April 17), pitching six innings and allowing three runs (one earned) on just six hits, a walk and striking out seven...

• Tossed six full innings against NC State (April 9) in the second game of the three-game series, allowing four runs (all earned) on eight hits and striking out six without earning a decision...

• Earned a win in just four innings of action on the hill, using a commanding lead after leaving the mound – allowing three earned runs on seven hits with three walks and one strikeouts in the first game of the doubleheader at Boston College (April 3)

• Failed to factor into the decision after tossing a strong seven frames on the mound, allowing just one earned run on two hits and striking out a career-high 10 batters against Georgia Tech (March 27)...

• Picked up his team-high third win in the series finale against Virginia Tech (March 13), striking out eight batters while allowing just three hits and no runs - with no walks - with a season-long matching 7.0 innings pitched...

2011 GAME-BY-GAME RESULTS

Date	Opponent	Dec.	IP	Н	R	ER	2B	3B	HR	BB	K
Feb 20	Rutgers	W	5.2	4	3	3	0	0	1	2	4
Feb 26	Appalachian	W	7.0	3	0	0	0	0	0	1	9
March 6	at Florida	L	5.1	6	4	3	4	0	1	2	2
March 13	Virginia Tech	W	7.0	3	0	0	1	0	0	0	8
March 20	at Wake Forest	W	6.0	4	3	3	1	0	1	2	9
March 27	Georgia Tech	-	7.0	2	1	1	1	0	0	1	10
April 3	Boston College	W	4.0	7	3	3	2	0	1	3	1
April 9	NC State	-	6.0	8	4	4	2	0	0	1	6
April 17	at Maryland	L	6.0	6	3	1	2	0	0	1	7
April 23	at UNC	W	6.0	6	2	2	1	0	0	3	4
April 30	Florida State	L	6.1	6	2	1	3	0	0	1	4
May 7	Hofstra	W	6.0	5	3	3	1	0	0	3	3
May 14	at Virginia	L	6.0	4	2	0	0	0	0	2	5
May 20	Duke	L	8.0	5	2	1	0	0	1	0	7
May 27	Virginia	-	2.0	3	0	0	1	0	0	0	0

whaley CAREER HIGHS

Innings: 8.0 vs. Duke (May 20, 2011) Strikeouts: 10 vs. Georgia Tech (March 27, 2011) Hits: 9 vs. St. Thomas (Apr. 27, 2010) Walks: 3, three times (last vs. Hofstra – May 7, 2011) Earned Runs: 4 vs. NC State (April 9, 2011)

whaley SEASON HIGHS

Innings: 8.0 vs. Duke (May 20) Strikeouts: 10 vs. Georgia Tech (March 27) Hits: 8 vs. NC State (April 9) Walks: 3, three times (last vs. Hofstra – May 7) Earned Runs: 4 vs. NC State (April 9)

• Threw 5 1/3 innings at top-ranked Florida (March 6), allowing four runs (three earned) on six hits and fanning two batters in his first loss of the year...

• Earned his second victory of the year with the start against Appalachian State (Feb. 26), registering nine strikeouts in a strong seven innings with no runs surrendered on just three hits...

• Took his first collegiate start in the rubber game against Rutgers (Feb. 20), earning a win in 5 2/3 innings, allowing just a single hit in the first five frames...

• Turned in four strikeouts, two walks and allowed three earned runs on four hits in his 2011 season debut against the Scarlet Knights...

Whaley's Career Statistics

Year	ERA	W	L	APP	GS	CG	SHO	CBO	SV	IP	Н	R	ER	BB	SO	2B	3B	HR	BF	B/Avg	WP	HBP	BK	SFA	SHA
2010	4.28	5	1	29	4	0	0	0	0	48.1	46	27	23	17	51	8	1	5	201	.258	1	3	0	1	2
2011	2.55	7	5	15	15	0	0	1	0	88.1	72	32	25	22	79	19	0	5	358	.221	0	3	0	2	5
TOTAL	3.16	12	6	44	19	0	0	1	0	136.2	118	59	48	39	130	27	1	10	559	.234	1	6	0	3	7

2011 UNIVERSITY OF MIAMI BASEBALL . Noting the Hurricanes

STARTING PITCHER NOTES...



#44 E.J. Encinosa Sophomore, RHP Miami, Fla. Coral Park HS

• Registered his first win in the last four starts, evening his record for the year at 5-5 with a victory over Wake Forest (May 28) in the ACC Tournament...

• Tossed 5 2/3 innings against the Demon Deacons, allowing one earned run on three hits with six strikeouts and walking three...

• Failed to factor into the decision against Duke (May 21), tossing just four innings while working on a pitch count, accounting for a run, a walk and a strike out...

• Suffered consecutive losses with 6 2/3 innings pitched at topranked Virginia (May 15), giving up five earned runs on six hits, striking out two and hitting two batters – all without allowing a walk...

• Took the loss in the series finale against visiting Hofstra (May 8), pitching 6.1 innings and allowing three runs (two earned) on four hits, three strike outs and three walks...

• Earned a win against Florida State (May 1) in pitching six complete frames, allowing just three hits and no runs with nine strikeouts on the afternoon...

• Suffered a loss at North Carolina (April 24) by going just 3 2/3 innings, giving up five earned runs on five hits and walking a career-high five batters and striking out two...

• Posted back-to-back wins in a seven-inning effort in the second game of the Sunday doubleheader at Maryland (April 17), spreading out six hits with two runs (unearned) a walk and five strikeouts...

• Picked up his first winning decision in four starts, tossing seven frames and allowing just two hits and no runs, while striking out a career-high 11 batters against NC State (April 10)...

• Tossed three innings in relief action for the first time year versus Boston College (April 3), using three strikeouts and two walks, while allowing no hits as starter Eric Whaley already accepted the win...

• Went 5 1/3 innings on the bump against Georgia Tech (March 26) without collecting a decision in his second consecutive contest, striking out five and allowing three earned runs on four hits...

• Failed to factor into the decision after giving up three earned runs on six hits and walking two – adding five strikeouts – in 4 1/3 innings on the hill at Wake Forest (March 19)...

• Collected his first win of the season with a career-long 8.2

Encinosa's Career Statistics

2011 GAME-BY-GAME RESUL	TS
-------------------------	----

Date	Opponent	Dec.	IP	Н	R	ER	2B	3B	HR	BB	K
Feb 19	Rutgers	-	5.0	3	3	3	1	1	0	0	6
Feb. 25	Appalachian	L	4.0	2	4	3	0	0	0	4	6
March 5	at Florida	L	7.0	5	1	1	2	0	0	2	3
March 12	Virginia Tech	W	8.2	5	1	1	1	0	1	0	3
March 19	at Wake Forest	-	4.1	6	3	3	1	0	0	2	5
March 26	Georgia Tech	-	5.1	4	3	3	1	0	1	4	5
April 3	Boston College	-	3.0	0	0	0	0	0	0	2	3
April 10	NC State	W	7.0	2	0	0	1	0	0	1	11
April 17	Maryland	W	7.0	6	2	0	1	0	0	1	5
April 24	at UNC	L	3.2	5	5	5	1	0	0	5	2
May 1	Florida State	W	6.0	3	0	0	0	0	0	3	9
May 8	Hofstra	L	6.1	4	3	2	2	0	0	3	3
<u>May 15</u>	at Virginia	L	6.2	6	5	5	2	0	0	0	2
May 21	Duke	-	4.0	1	1	0	1	0	0	1	1
<u>May 28</u>	Wake Forest	W	5.2	3	1	1	1	0	0	3	6

encinosa CAREER HIGHS

Innings: 8.2 vs. Virginia Tech (March 12, 2011) Strikeouts: 11 vs. NC State (April 10, 2011) Hits: 6, twice (last at Maryland – April 17, 2010) Walks: 5 at North Carolina (April 24, 2011) Earned Runs: 5 at North Carolina (April 24, 2011)

encinosa SEASON HIGHS

Innings: 8.2 vs. Virginia Tech (March 12) Strikeouts: 11 vs. NC State (April 10) Hits: 6, twice (last at Maryland – April 17) Walks: 5 at North Carolina (April 24) Earned Runs: 5 at North Carolina (April 24)

innings pitched, allowing just one earned run on five hits and three strikeouts against Virginia Tech (March 12)...

• Tossed seven innings at Florida (March 5), taking a 1-0 loss in a great performance against the top-ranked Gators...

• Encinosa allowed just one run on five hits, with four walks and three strikeouts in that contest...

• Posted his first decision of the 2011 campaign with a loss against Appalachian State (March 25), going four innings with four runs (three earned), six strikeouts and four walks...

• Took his second career start vs. Rutgers (Feb. 19) with a nodecision coming in five innings on the mound, allowing three earned runs on three hits and collecting six strikeouts...

Year	ERA	W	L	APP	GS	CG	SHO	CBO	SV	IP	н	R	ER	BB	SO	2B	3B	HR	BF	B/Avg	WP	HBP	BK	SFA	SHA
2010	2.20	1	1	29	1	0	0	2	0	49.0	32	16	12	23	61	4	0	1	204	.186	8	7	0	0	0
2011	2.90	5	5	15	14	0	0	1	0	83.2	55	32	27	31	70	15	1	2	345	.190	9	16	1	0	8
TOTAL	2.65	6	6	44	15	0	0	3	0	132.2	87	48	39	54	131	19	1	3	549	.188	17	23	1	0	8

2011 UNIVERSITY OF MIAMI BASEBALL • Noting the Hurricanes

STARTING PITCHER NOTES...



#55 Steven Ewing Sophomore, LHP Orlando, Fla. University HS

• Came on in relief action against the Virginia Cavaliers (May 27) in the ACC Tournament following a rain delay, relieving starter Eric Whaley...

• Did not factor into the decision against the Cavs, pitching a complete 3.0 innings, allowing a single earned run on two hits and fanning a batter...

• Suffered just his second loss of the season against FAU (May 17) - with both losses coming to the Owls - as he pitched 4.0 innings, allowing three earned runs on six hits and striking out five with three walks...

• Registered his seventh consecutive victory – his first against USF (April 27) after a no-decision in the season's first meeting – in his last seven starts, posting four strikeouts and allowing three runs on seven hits in 6 2/3 innings pitched...

• Picked up his team-leading sixth consecutive victory in sixstraight starts with seven innings worked against Bethune-Cookman (April 20), using two earned runs on five hits allowed and striking out 10 batters and not allowing a walk...

 Tallied seven strikeouts against Barry (April 13) with just two walks allowed and one earned run on five hits scattered through six complete innings – picking up his fifth straight win...

• Posted his fourth straight win on the bump (second consecutive against FGCU) on April 6 – allowing just a single run on three hits spread out in seven innings tossed with eight strikeouts, giving him 33 K's in his last four wins on the campaign...

• Earned his third consecutive win in three outings on the hill, tossing 5 2/3 innings against Florida Gulf Coast (March 29) – allowing two runs on three hits with five strikeouts...

 Registered his second win of the year in a career-long 7 1/3 innings pitched against UCF (March 22), striking out a career-high 12 batters – a team individual game-high – allowing just one run on five hits scattered...

• Picked up his first win of the year with after going six frames, allowing just two hits three runs - all unearned - and striking out eight in the rematch against FAU (March 15)...

• Collected a no-decision for the second consecutive start, working five innings with a run on one hit and striking out seven batters in the series finale against Illinois State (March 9)...

• Did not factor into the decision against USF (March 1), pitching 6 1/3 innings, allowing two runs on seven hits and recording five strikeouts...

2011 GAME-BY-GAME RESULTS

Date	Opponent	Dec.	IP	Н	R	ER	2B	3B	HR	BB	K
Feb 23	at FAU	L	4.1	5	5	4	1	0	1	3	3
Mar 1	vs. USF	-	6.1	7	2	2	1	0	0	1	5
March 9	Illinois State	-	5.0	1	1	1	0	0	1	3	7
March 15	FAU	W	6.0	2	3	0	1	0	0	2	8
March 22	UCF	W	7.1	5	1	1	0	0	1	1	12
March 29	FGCU	W	5.2	3	2	2	0	0	0	3	5
April 6	FGCU	W	7.0	3	1	1	1	1	0	0	8
April 13	Barry	W	6.0	5	1	1	1	0	0	2	7
April 20	Bethune-Cook.	W	7.0	5	2	2	0	1	1	0	10
April 27	USF	W	6.2	7	3	3	1	0	1	2	4
May 17	FAU	L	4.0	6	3	3	1	0	2	3	5
May 27	Virginia	-	3.0	2	1	1	0	0	0	0	1

ewing CAREER HIGHS

Innings: 7.1 vs. UCF (March 22, 2011) Strikeouts: 12 vs. UCF (March 22, 2011) Hits: 7, twice (last vs. USF - April 27, 2011) Walks: 3, six times (last vs. Florida Atlantic - May 17, 2011) Earned Runs: 4, twice (last at Florida Atlantic - Feb. 23, 2011)

ewing SEASON HIGHS

Innings: 7.1 vs. UCF (March 22) Strikeouts: 12 vs. UCF (March 22) Hits: 7, twice (last vs. USF - April 27) Walks: 3, four times (last vs. Florida Atlantic - May 17) Earned Runs: 4 at Florida Atlantic (Feb. 23)

• Collected his first start of the 2011 season at Florida Atlantic (Feb. 23)...

• Took the loss while going 4 1/3 innings on the mound, allowing five runs (four earned) on five hits to go along with three walks and three strikeouts...

Ewing's Career Statistics

Year	ERA	W	L	APP	GS	CG	SHO	CBO	SV	IP	Н	R	ER	BB	SO	2B	3B	HR	BF	B/Avg	WP	HBP	BK	SFA	SHA
2010	5.18	2	2	8	5	0	0	0	0	24.1	28	15	14	12	15	7	0	1	112	.289	4	1	0	0	2
2011	2.77	7	2	12	11	0	0	0	0	68.1	51	25	21	20	75	7	2	7	278	.213	4	8	0	4	7
TOTAL	3.40	9	4	20	16	0	0	0	0	92.2	79	40	35	32	90	14	2	8	390	.235	8	9	0	4	9






2011 UNIVERSITY OF MIAMI BASEBALL RECA	
Game 1 - Miami 2, Rutgers 1 (11 inn.) Feb. 18, 2011 - Coral Gables, Fla. (Alex Rodriguez Park)	1-0), Martinez (3-0-1-0), Melendres (4-1-1-0), Fieger (4-1-2-0), Rodriguez (3-1-1-1), Mack (1-1-0-0), Perez (3-1-2-1). TOTALS: 29-6-10-4
1 2 3 4 5 6 7 8 9 10 11 R H E RU 1 0 0 0 0 0 0 0 0 1 5 1	MIAMI PITCHING (IP-H-R-ER-BB-SO): Radziewski (5.0-5-3-0-3-7), Sargent (3.0-1- 0-0-1-2), S. Robinson (1.0-0-0-0-1). TOTALS: 9.0-6-3-0-4-10
UM 0 1 0 0 0 0 0 0 0 1 2 7 0 WP - S. Robinson (1-0); LP - Elsing (0-1); SV - None 2D: Dol(and (1)); CP - Elsing (0-1); SV - None	Game 6 - Appalachian State 7, Miami 5 Feb. 25, 2011 - Coral Gables, Fla. (Alex Rodriguez Park)
 2B: DeVoss (1), Fieger (1), Villasuso (1); 3B: DeVoss (1) UM Record: 1-0 MIAMI BATTING (AB-R-H-RBI): DeVoss (5-1-2-0), Perez (5-0-1-1), Melendres 	1 2 3 4 5 6 7 8 9 R H E ASU 0 0 0 3 3 0 0 1 7 6 2 UM 0 0 0 3 0 1 0 1 5 8 3
(4-0-1-0), Broad (5-0-0-0), Martinez (3-0-0-0), Fieger (4-0-1-0), Kreuter (4-0-0-0), Villasuso (5-1-1-0), Mack (1-0-0-0), Rodriguez (1-0-1-0), Carey (1-0-0-0). TOTALS: 38-2-7-1	WP - Pardo (1-0); LP - Encinosa (0-1); SV - Miller (1) 28: Broad (1), Rodriguez (2)
MIAMI PITCHING (IP-H-R-ER-BB-SO): Radziewski (6.0-3-1-1-1-8), Sargent (2.0-1- 0-0-1-2), Miranda (2.0-1-0-0-0-3), S. Robinson (1.0-0-0-0-0-1). TOTALS: 11.0-5-1- 1-2-14	UM Record: 3-3 MIAMI BATTING (AB-R-H-RBI): DeVoss (5-1-1-0), Rowland (2-2-0-0), Broad (2-1-1- 0), Martinez (3-1-0-1), Fieger (5-0-2-1), Rodriguez (3-0-1-0), Mack (2-0-1-0), Wiebel (4-0-1-0), Villasuso (1-0-0-0), Carey (3-0-0-0), Perez (4-0-1-0). TOTALS: 34-5-8-2
Game 2 - Rutgers 6, Miami 5 (10 inn.) Feb. 19, 2011 - Coral Gables, Fla. (Alex Rodriguez Park)	MIAMI PITCHING (IP-H-R-ER-BB-SO): Encinosa (4.0-2-4-3-4-6), Salcines (3.1-3-2- 2-1-4), Sargent (0.2-1-0-0-1-1), S. Robinson (1.0-0-1-0-2-0). TOTALS: 9.0-6-7-5-8-11
1 2 3 4 5 6 7 8 9 10 R H E RU 0 0 0 0 3 0 2 0 1 6 8 0 UM 1 0 0 2 2 0 0 0 5 6 1	Game 7 - Miami 10, Appalachian State 0 Feb. 26, 2011 - Coral Gables, Fla. (Alex Rodriguez Park)
WP - Corsi (1-0); LP - Sargent (0-1); SV - None 2B: DeVoss (2), Mack (1) UM Record: 1-1	ASU UM 1 2 3 4 5 6 7 8 9 R H E 0 0 0 0 0 0 0 0 0 0 0 0 4 0 0 0 0 3 0 4 0 3 X 10 10 0
MIAMI BATTING (AB-R-H-RBI): DeVoss (3-1-2-2), Perez (4-0-0-0), Melendres (4-1-0-0), Broad (5-0-2-3), Martinez (3-0-0-0), Villasuso (4-0-0-0), Fieger (4-0-0-0), Kreuter (2-1-1-0), Rodriguez (1-1-0-0), Mack (1-1-1-0). TOTALS: 31-5-6-5	WP - Whaley (2-0); LP - Grant (1-1); SV - None 2B: Perez (2), Villasuso (2); HR: Rowland (1) UM Record: 4-3
MIAMI PITCHING (IP-H-R-ER-BB-SO): Encinosa (5.0-3-3-3-0-6), S. Robinson (2.0- 0-0-0-1-2), Salas (1.0-3-2-2-0-1), Sargent (2.0-2-1-1-0-1). TOTALS: 10.0-8-6-6-1-10	MIAMI BATTING (AB-R-H-RBI): DeVoss (4-0-0-1), Perez (4-2-2-1), Fieger (4-2-2-0), Wiebel (1-0-0-0), Martinez (4-0-0-0), Rodriguez (4-1-1-1), Rowland (2-3-1-3), Vil- lasuso (3-1-1-1), Porro (4-1-2-3), Mack (3-0-1-0). TOTALS: 33-10-10-10
Game 3 - Miami 5, Rutgers 3 Feb. 20, 2011 - Coral Gables, Fla. (Alex Rodriguez Park)	MIAMI PITCHING (IP-H-R-ER-BB-SO): Whaley (7.0-3-0-0-1-9), Salas (1.0-1-0-0-0-0), Miranda (1.0-0-0-0-2). TOTALS: 9-4-0-0-1-11
1 2 3 4 5 6 7 8 9 R H E RU 0 0 0 0 3 0 0 3 5 1 UM 0 0 5 0 0 0 X 5 7 0	Game 8 - USF 4, Miami 2 March 1, 2011 - Tampa, Fla. (Steinbrenner Field)
WP - Whaley (1-0); LP - Roe (0-2); SV - Miranda (1) 2B: Broad (1), Fieger (2); HR: Martinez (1) UM Record: 2-1	Image: Normal system 1 2 3 4 5 6 7 8 9 R H E UM 0 0 0 0 0 1 1 0 2 5 0 USF 0 1 1 0 0 0 2 X 4 9 1
MIAMI BATTING (AB-R-H-RBI): DeVoss (3-0-0-0), Perez (5-0-1-0), Broad (2-1-1-0), Martinez (2-1-1-2), Kreuter (4-0-0-0), Melendres (3-1-0-0), Rowland (3-1-0-0), Fieger (4-1-3-2), Mack (3-0-1-0), Rodriguez (1-0-0-0). TOTALS: 30-5-7-4	WP - Moran (1-0); LP - Salas (0-1); SV - Quackenbush (1) 2B: Rodriguez (3) UM Record: 4-4
MIAMI PITCHING (IP-H-R-ER-BB-SO): Whaley (5.2-4-3-3-2-4), Salas (2.0-0-0-0-1-1), Miranda (1.1-1-0-0-0-3). TOTALS: 9.0-5-3-3-3-8	MIAMI BATTING (AB-R-H-RBI): DeVoss (2-0-0-0), Perez (3-0-0-0), Fieger (4-0-1-1), Martinez (3-0-1-0), Broad (3-1-0-0), Rodriguez (4-0-1-0), Villasuso (2-0-0-1), Row- land (3-0-0-0), Melendres (4-1-2-0). TOTALS: 28-2-5-2
Game 4 - Florida Atlantic 7, Miami 4 Feb. 23, 2011 - Boca Raton, Fla. (FAU Baseball Stadium)	MIAMI PITCHING (IP-H-R-ER-BB-SO): Ewing (6.1-7-2-2-1-5), Salas (1.1-1-2-2-0-0), S. Robinson (0.0-0-0-1-0), Miranda (0.1-1-0-0-0). TOTALS: 8.0-9-4-4-2-5
1 2 3 4 5 6 7 8 9 R H E UM 0 0 0 0 3 0 0 1 4 9 2 FAU 3 1 0 0 1 0 0 2 X 7 8 0	Game 9 - Florida 8, Miami 3 March 4, 2011 - Gainesville, Fla. (McKethan Stadium)
WP - Garton (1-0); LP - Ewing (0-1); SV - None 2B: Melendres (1); HR: Rodriguez (1) UM Record: 2-2	Image: Normal system Image: No
MIAMI BATTING (AB-R-H-RBI): DeVoss (4-1-2-0), Perez (4-0-0-0), Broad (5-0-1-0), Martinez (5-0-2-1), Fieger (4-0-0-0), Melendres (2-1-1-0), Villasuso (4-1-2-0), Rodri- guez (3-1-1-3), Mack (3-0-0-0). TOTALS: 34-4-9-4	 WP - Johnson (3-0); LP - Radziewski (1-1); SV - None 2B: Rodriguez (4), Kreuter (1), Villasuso (3) UM Record: 4-5
MIAMI PITCHING (IP-H-R-ER-BB-SO): Ewing (4.1-5-5-4-3-3), Rudman (1.2-0-0-0-1-0), Salas (2.0-3-2-2-0-0). TOTALS: 8.0-8-7-6-4-3	MIAMI BATTING (AB-R-H-RBI): DeVoss (5-0-1-0), Perez (4-0-0-0), Fieger (5-0-1-0), Rodriguez (3-0-2-0), Mack (2-0-0-0), Martinez (4-1-1-0), Pelaez (1-0-0-0), Broad (4- 1-2-0), Rowland (1-0-0-0), Kreuter (1-1-1-2), Villasuso (4-0-2-1), Melendres (1-0-0-0),
Game 5 - Miami 6, Appalachian State 3 Feb. 24, 2011 - Coral Gables, Fla. (Alex Rodriguez Park)	Carey (3-0-0). TOTALS: 38-3-10-3 MIAMI PITCHING (IP-H-R-ER-BB-SO): Radziewski (3.1-9-8-5-4-4), Abrams (3.2-2-
1 2 3 4 5 6 7 8 9 R H E ASU 0 2 0 1 0 0 0 0 3 6 1 UM 1 3 1 1 0 0 0 X 6 10 4	0-0-1-2), Salcines (1.0-1-0-0-2). TOTALS: 8.0-12-8-5-5-8 Game 10 - Florida 1, Miami 0 Marsh 5, 2011, Crinesville, Ele (Malfether, Stadium)
 WP - Radziewski (1-0); LP - Hyatt (1-1); SV - S. Robinson (1) 2B: Fieger (3), Rodriguez (1), Perez (1); 3B: Melendres (1), Perez (1) UM Record: 3-2 	March 5, 2011 - Gainesville, Fla. (McKethan Stadium) 1 2 3 4 5 6 7 8 9 R H E UM 0 0 0 0 0 0 0 0 1 0
MIAMI BATTING (AB-R-H-RBI): DeVoss (2-1-1-2), Rowland (5-0-1-0), Broad (4-0-	UF 0 0 0 0 0 0 0 1 X 1 6 0

WP - DeSclafani (2-0); LP - Encinosa (0-2); SV - None UM Record: 4-6

MIAMI BATTING (AB-R-H-RBI): DeVoss (4-0-0-0), Rowland (4-0-0-0), Fieger (3-0-0-0), Rodriguez (3-0-0-0), Kreuter (3-0-0-0), Broad (3-0-0-0), Martinez (3-0-0-0), Carey (2-0-1-0), Perez (2-0-0-0). TOTALS: 27-0-1-0

MIAMI PITCHING (IP-H-R-ER-BB-SO): Encinosa (7.0-5-1-1-2-3), S. Robinson (1.0-1-0-0-0). TOTALS: 8.0-6-1-1-2-3

Game 11 - Florida 5, Miami 3 March 6, 2011 - Gainesville, Fla. (McKethan Stadium)



WP - Toledo (1-1); LP - Whaley (2-1); SV - DeSclafani (1) 2B: DeVoss (3), Perez (3) UM Record: 4-7

MIAMI BATTING (AB-R-H-RBI): DeVoss (5-1-2-0), Rowland (3-0-2-1), Broad (4-0-1-0), Rodriguez (2-0-0-0), Pelaez (1-0-0-0), Fieger (3-1-0-0), Mack (3-0-1-0), Martinez (3-0-0-0), Carey (3-0-0-0), Villasuso (1-0-0-0), Perez (4-1-2-1). TOTALS: 32-3-8-2

MIAMI PITCHING (IP-H-R-ER-BB-SO): Whaley (5.1-6-4-3-2-2), Sargent (0.0-1-1-1-1-0). S. Robinson (1.2-2-0-0-0). Miranda (1.0-0-0-0-0-1). TOTALS: 8.0-9-5-4-3-3

Game 12 - Miami 5, Illinois State 4 (11 inn.)

March 8, 2011 - Coral Gables, Fla. (Alex Rodriguez Park)

	1	2	3	4	5	6	7	8	9	10	11	R	н	Е
ISU	1	0	0	2	1	0	0	0	0	0	0	4	6	5
UM	0	0	0	0	1	2	1	0	0	0	1	5	14	4

WP - Miranda (1-0); LP - Long (2-1); SV - None HR: Rodriguez (2) UM Record: 5-7

MIAMI BATTING (AB-R-H-RBI): DeVoss (6-0-0-0), Rowland (6-1-3-1), Broad (6-0-2-0), Rodriguez (6-1-4-1), Martinez (4-0-0-1), Mack (3-1-2-0), Fieger (1-0-1-0), Pelaez (3-0-0-0), Kreuter (2-0-0-0), Carey (2-1-0-0), Perez (3-1-2-1). TOTALS: 42-5-14-4

MIAMI PITCHING (IP-H-R-ER-BB-SO): Salcines (3.0-1-1-0-2-3), Miller (1.0-1-2-0-1-1), Abrams (2.0-2-1-0-0-1), S. Robinson (3.0-1-0-0-0-4), Miranda (2.0-1-0-0-0-5). TOTALS: 11.0-6-4-0-3-14

Game 13 - Illinois State 9, Miami 2

March 9, 2011 - Coral Gables, Fla. (Alex Rodriguez Park)

	1	2	3	4	5	6	7	8	9	R	Н	E
ISU	0	0	1	0	0	3	4	0	1	9	10	0
UM	0	0	0	2	0	0	0	0	0	2	6	4

WP - Savas (2-0); LP - Salas (0-2); SV - None 2B: Martinez (1) UM Record: 5-8

MIAMI BATTING (AB-R-H-RBI): DeVoss (3-0-2-0), Rowland (4-0-0-0), Broad (4-1-1-0), Rodriguez (2-1-0-0), Mack (3-0-2-0), Martinez (3-0-1-2), Perez (1-0-0-0), Fieger (4-0-0-0), Carey (2-0-0-0), Pelaez (1-0-0-0), Santos (1-0-0-0), Porro (3-0-0-0), Kreuter (1-0-0-0). TOTALS: 32-2-6-2

MIAMI PITCHING (IP-H-R-ER-BB-SO): Ewing (5.0-1-1-1-3-7), Salas (0.2-2-3-3-0-1), Sargent (0.2-3-3-2-1-0), Rudman (1.2-4-2-1-3-3), Z. Robinson (1.0-0-0-0-1). TOTALS: 9.0-10-9-7-7-12

Game 14 - Miami 3, Virginia Tech 1

March 11, 2011 - Coral Gables, Fla. (Alex Rodriguez Park)

	1	2	3	4	5	6	7	8	9	R	н	E
VT										1		
UM	0	2	0	0	0	0	0	1	Х	3	8	1

WP - Radziewski (3-1); LP - Mantiply (2-2); SV - Miranda (2) 2B: Perez (4) UM Record: 6-8, 1-0 ACC

MIAMI BATTING (AB-R-H-RBI): DeVoss (2-0-1-0), Rowland (5-0-1-1), Broad (4-0-0-0), Rodriguez (4-0-0-0), Fieger (3-0-1-0), Mack (3-0-1-0), Carey (0-1-0-0), Martinez (2-0-0-0), Perez (4-1-3-1), Melendres (4-1-1-0). TOTALS: 31-3-8-2

MIAMI PITCHING (IP-H-R-ER-BB-SO): Radziewski (7.0-3-0-0-1-7), S. Robinson (1.0-0-0-0-1), Miranda (1.0-1-1-1-0). TOTALS: 9.0-4-1-1-2-8

Game 15 - Miami 2, Virginia Tech 1 March 12, 2011 - Coral Gables, Fla. (Alex Rodriguez Park)

	1	2	3	4	5	6	7	8	9	R	н	E
VT	0	0	0	0	0	0	1	0	0	1	5	0
UM	0	0	0	0	2	0	0	0	Х	2	7	1

WP - Encinosa (1-2); LP - Zecchino (2-1); SV - S. Robinson (2) 2B: Melendres (2)

UM Record: 7-8, 2-0 ACC

MIAMI BATTING (AB-R-H-RBI): DeVoss (3-1-1-1), Perez (3-0-1-1), Broad (3-0-0-0), Rodriguez (3-0-0-0), Mack (2-0-0-0), Fieger (4-0-1-0), Rowland (3-0-1-0), Martinez (2-0-2-0), Melendres (3-1-1-0). TOTALS: 26-2-7-2

MIAMI PITCHING (IP-H-R-ER-BB-SO): Encinosa (8.2-5-1-1-0-3), S. Robinson (0.1-0-0-0-0). TOTALS: 9.0-5-1-1-0-3

Game 16 - Miami 11, Virginia Tech 1

March 13, 2011 - Coral Gables, Fla. (Alex Rodriguez Park)

	1	2	3	4	5	6	7	8	9	R	н	Е
VT										1		
UM	0	2	1	0	0	7	1	0	Х	11	9	0

WP - Whaley (3-1): LP - Parsons (3-1): SV - None 2B: Broad (3), Melendres (3); 3B: Melendres (2) UM Record: 8-8, 3-0 ACC

MIAMI BATTING (AB-R-H-RBI): DeVoss (3-2-1-0), Perez (3-1-0-2), Rodriguez (4-1-1-2), Pelaez (1-0-0-0), Mack (3-0-1-1), Carey (1-1-0-0), Fieger (3-1-0-1), Broad (3-2-1-0), Martinez (2-0-2-4), Rowland (1-1-0-0), Villasuso (1-0-0-0), Melendres (4-2-3-1). TOTALS: 29-11-9-11

MIAMI PITCHING (IP-H-R-ER-BB-SO): Whaley (7.0-3-0-0-8), Sargent (1.0-1-0-0-0-1), Salas (1.0-2-1-1-1). TOTALS: 9.0-6-1-1-10

Game 17 - Miami 7. Florida Atlantic 3

March 15, 2011 - Coral Gables, Fla. (Alex Rodriguez Park)

	1	2	3	4	5	6	7	8	9	R	н	E
FAU										1		
UM	0	2	1	0	0	7	1	0	Х	11	9	0

WP - Ewing (1-1); LP - Meiers (1-3); SV - None 2B: Martinez (2); 3B: Broad (1) UM Record: 9-8

MIAMI BATTING (AB-R-H-RBI): DeVoss (2-1-0-1), Perez (4-0-0-0), Melendres (4-0-1-1), Rodriguez (3-1-1-0), Pelaez (1-0-0-0), Mack (3-1-0-0), Martinez (4-2-2-0), Fieger (1-0-1-0), Rowland (2-1-0-0), Broad (3-1-1-2). TOTALS: 27-7-6-4

3), Miranda (1.0-0-0-0-2). TOTALS: 9.0-2-3-0-2-13

Game 18 - Miami 4, Wake Forest 1

March 18, 2011 - Winston-Salem, N.C. (Wake Forest Baseball Park)

	1	2	3	4	5	6	7	8	9	R	н	Е
UM	1	0	1	0	0	2	0	0	0	4	11	2
WFU	0	0	0	0	0	1	0	0	0	1	4	1

WP - Radziewski (3-1); LP - Stadler (0-4); SV - Miranda (3) 2B: Martinez (3), Broad (4) UM Record: 10-8, 4-0 ACC

MIAMI BATTING (AB-R-H-RBI): DeVoss (3-2-2-0), Perez (1-0-0-0), Melendres (4-0-2-1), Rodriguez (4-0-1-0), Martinez (4-0-1-0), Mack (4-1-1-0), Fieger (4-1-1-0), Broad (4-0-3-2), Rowland (4-0-0-0). TOTALS: 32-4-11-3

MIAMI PITCHING (IP-H-R-ER-BB-SO): Radziewski (6.1-3-1-0-2-10), Sargent (0.1-0-0-0-0-0), S. Robinson (1.1-0-0-0-1-1), Miranda (1.0-1-0-0-0-1). TOTALS: 9.0-4-1-0-3-12

Game 19 - Miami 4, Wake Forest 3

March 19, 2011 - Winston-Salem, N.C. (Wake Forest Baseball Park)

	1	2	3	4	5	6	7	8	9	R	н	E
UM	0	0	0	0	0	0	2	0	2	4	7	4
WFU	0	1	0	1	1	0	0	0	0	3	9	1

WP - Sargent (1-1); LP - McLeod (1-1); SV - Miranda (4) 2B: Melendres (4), Fieger (4) UM Record: 11-8, 5-0 ACC

MIAMI BATTING (AB-R-H-RBI): DeVoss (3-2-0-0), Perez (5-0-1-2), Melendres (5-1-

3-1), Martinez (4-0-2-1), Broad (2-0-0-0), Fieger (4-0-1-0), Mack (4-1-0-0), Rodriguez (2-0-0), Villasuso (3-0-0). TOTALS: 32-4-7-4

MIAMI PITCHING (IP-H-R-ER-BB-SO): Radziewski (6.1-3-1-0-2-10), Sargent (0.1-0-0-0-0-0), S. Robinson (1.1-0-0-0-1-1), Miranda (1.0-1-0-0-0-1). TOTALS: 9.0-9-3-3-4-11

Game 20 - Miami 5, Wake Forest 3

March 20, 2011 - Winston-Salem, N.C. (Wake Forest Baseball Park)

	1	2	3	4	5	6	7	8	9	R	н	E
UM	1	0	0	0	3	0	1	0	0	5	9	1
WFU	0	0	0	3	0	0	0	0	0	3	4	0

WP - Whaley (4-1); LP - White (0-2); SV - Miranda (5) 2B: DeVoss (4), Perez (5), Broad (5); HR: Rodriguez (3) UM Record: 12-8. 6-0 ACC

MIAMI BATTING (AB-R-H-RBI): DeVoss (4-2-3-0), Perez (3-2-1-0), Melendres (3-0-0-1), Martinez (4-0-2-2), Broad (5-0-2-1), Fieger (5-0-0-0), Mack (3-0-0-0), Rodriguez (2-1-1-1), Villasuso (3-0-0-0), Rowland (1-0-0-0). TOTALS: 33-5-9-5

MIAMI PITCHING (IP-H-R-ER-BB-SO): Whaley (6.0-4-3-3-2-9), S. Robinson (0.2-0-0-0-2-1), Sargent (1.0-0-0-0-0), Miranda (1.1-0-0-0-2). TOTALS: 9.0-4-3-3-4-12

Game 21 - Miami 4, UCF 1

March 22, 2011 - Coral Gables, Fla. (Alex Rodriguez Park)

	1	2	3	4	5	6	7	8	9	R	Н	E
UCF	0	0	1	0	0	0	0	0	0	1	5	0
UM	0	0	0	0	0	4	0	0	Х	4	6	0

WP - Ewing (2-1); LP - Adkins (3-1); SV - S. Robinson (3) HR: Broad (1) UM Record: 13-8

MIAMI BATTING (AB-R-H-RBI): DeVoss (4-0-0-0), Perez (3-1-1-0), Melendres (2-1-1-0), Martinez (4-1-2-0), Broad (3-1-1-4), Rodriguez (3-0-0-0), Mack (1-0-0-0), Fieger (3-0-1-0), Villasuso (1-0-0-0), Carey (3-0-0-0). TOTALS: 27-4-6-4

MIAMI PITCHING (IP-H-R-ER-BB-SO): Ewing (7.1-5-1-1-12), Sargent (0.2-0-0-0-0-1), S. Robinson (1.0-0-0-0-2). TOTALS: 9.0-5-1-1-1-15

Game 22 - Miami 5, Florida Gulf Coast 2

March 23, 2011 - Coral Gables, Fla. (Alex Rodriguez Park) 3 4 5 6 7 R

FGCU	0	0	2	0	0	0	0	0	0	2	3	
UM	0	0	0	1	0	2	0	2	Х	5	6	4

WP - Miller (1-0); LP - Gaines (2-1); SV - Miranda (6) 2B: DeVoss (5) UM Record: 14-8

MIAMI BATTING (AB-R-H-RBI): DeVoss (3-2-2-0), Perez (2-0-0-0), Carey (2-1-1-0), Melendres (1-1-0-0), Martinez (4-1-1-3), Broad (3-0-0-0), Rodriguez (3-0-2-2), Mack (4-0-0-0), Fieger (2-0-0-0), Rowland (3-0-0-0). TOTALS: 27-5-6-5

MIAMI PITCHING (IP-H-R-ER-BB-SO): Salcines (4.03-2-2-2-3), Miller (2.0-0-0-0-0-2), Sargent (1.0-0-0-0-2), S. Robinson (1.0-0-0-0-0), D. Miranda (1.0-0-0-0-2). TOTALS: 9.0-3-2-2-9

Game 23 - Georgia Tech 8, Miami 3

March 25, 2011 - Coral Gables, Fla. (Alex Rodriguez Park)

	1	2	3	4	5	6	7	8	9	R	н	E
GT	0	1	1	1	2	0	0	3	0	8	14	4
UM	0	0	2	0	1	0	0	0	0	3	9	6

WP - Pope (6-0); LP - Radziewski (3-2); SV - None 2B: Melendres (5) UM Record: 14-9, 6-1 ACC

MIAMI BATTING (AB-R-H-RBI): DeVoss (3-0-0-0), Mack (5-1-2-0), Melendres (3-1-1-1), Pelaez (1-0-1-0), Martinez (4-0-1-1), Broad (4-0-1-0), Rodriguez (4-0-1-0), Fieger (3-0-1-0), Villasuso (1-0-0-0), Rowland (3-0-0-0), Carey (4-1-1-0). TOTALS: 35-3-9-2

MIAMI PITCHING (IP-H-R-ER-BB-SO): Radziewski (4.2-6-5-4-3-2), Abrams (1.0-2-0-0-0-0), Salas (2.1-4-3-3-1-2), Rudman (1.0-2-0-0-1-1). TOTALS: 9.0-14-8-7-5-5)

Game 24 - Georgia Tech 12, Miami 3 (10 inn.) March 26, 2011 - Coral Gables, Fla. (Alex Rodriguez Park)

	1	2	3	4	5	6	7	8	9	10	R	н	Е
GT	0	0	0	2	0	1	0	0	0	9	12	13	4
UM	0	0	0	0	1	0	2	0	0	0	3	6	0

WP - Stanton (1-0); LP - Miranda (1-1); SV - None UM Record: 14-10, 6-2 ACC

4

MIAMI BATTING (AB-R-H-RBI): DeVoss (4-0-1-1), Mack (4-0-1-0), Melendres (4-0-0-0), Pelaez (1-0-0-0), Martinez (4-0-0-0), Broad (4-1-1-0), Kreuter (1-0-0-0) Rodriguez (3-1-0-0), Fieger (3-1-1-0), Villasuso (2-0-0-0), Carey (4-0-2-2). TOTALS: 34-3-6-3

MIAMI PITCHING (IP-H-R-ER-BB-SO): Encinosa (5.1-4-3-3-4-5), Sargent (1.1-1-0-0-2-0), S. Robinson (1.1-1-0-0-0-2), Miranda (1.2-4-4-0-1), Abrams (0.0-2-4-4-2-0), Z. Robinson (0.1-1-1-0-0). TOTALS: 10.0-13-12-12-8-8

Game 25 - Georgia Tech 3, Miami 1

March 27, 2011 - Coral Gables, Fla. (Alex Rodriguez Park)

	1	2	3	4	5	6	7	8	9	R	н	Е
GT	0	0	0	0	1	0	0	0	2	3	5	2
UM	0	0	1	0	0	0	0	0	0	1	3	0

WP - Farker (4-1); LP - Sargent (1-2); SV - Bard (3) 2B: Mack (2), Fieger (5) UM Record: 14-11, 6-3 ACC

MIAMI BATTING (AB-R-H-RBI): DeVoss (4-0-0-1), Mack (4-0-1-0), Melendres (4-0-0-0), Martinez (3-0-0-0), Broad (4-0-0-0), Rodriguez (3-0-0-0), Fieger (3-1-1-0), Rowlamd (3-0-1-0), Carey (2-0-0-0). TOTALS: 30-1-3-1

MIAMI PITCHING (IP-H-R-ER-BB-SO): Whaley (7.0-2-1-1-1-10), Sargent (1.0-1-1-1-1-0), S. Robinson (1.0-2-1-1-1-0). TOTALS: 9.0-5-3-3-3-10

Game 26 - Miami 13. Florida Gulf Coast 2

March 29, 2011 - Coral Gables, Fla. (Alex Rodriguez Park)

	1	2	3	4	5	6	7	8	9	R	Н	E
FGCU	0	0	0	0	2	0	0	0	0	2	7	0
UM	1	2	1	6	1	0	0	2	Х	13	11	0

WP - Ewing (3-1); LP - Bixler (0-3); SV - None 2B: Fieger (6), Carey 2 (2); HR: DeVoss (1), Broad (2) UM Record: 15-11

MIAMI BATTING (AB-R-H-RBI): DeVoss (3-2-1-4), Mack (3-0-0-0), Martinez (4-0-0-1), Broad (2-3-1-1), Rodriguez (3-2-2-0), Kreuter (2-0-0-0), Pelaez (3-1-0-0), Fieger (4-3-3-2), Villasuso (2-0-1-0), Rowland (2-1-1-2), Carey (4-1-2-2). TOTALS: 32-13-11-12

MIAMI PITCHING (IP-H-R-ER-BB-SO): Ewing (5.2-3-2-2-3-5), Salas (1.1-1-0-0-0-1), Salcines (1.0-2-0-0-1-2), Miller (1.0-1-0-0-0-0). TOTALS: 9.0-7-2-2-4-8

Game 27 - Miami 19, Boston College 4 (Game 1) April 3, 2011 - Chestnut Hill, Mass. (Shea Field)

	1	2	3	4	5	6	7	8	9	R	н	Е
UM	2	0	4	2	1	2	4	1	3	19	26	2
BC	1	1	0	1	0	0	0	1	0	4	12	1

WP - Whaley (5-1); LP - Bayuk (3-3); SV - None

2B: Broad (6), Martinez (4), Kreuter (2), Fieger 2 (8), Villasuso (4); HR: DeVoss (2), Melendres (1), Kreuter (1), Mack (1)

UM Record: 16-11, 7-3 ACC

MIAMI BATTING (AB-R-H-RBI): DeVoss (3-4-2-1), Broad (7-1-2-2), Melendres (4-1-1-1), Pelaez (3-1-2-1), Martinez (6-4-4-0), Rodriguez (2-3-2-0), Kreuter (3-1-3-4), Fieger (7-1-4-4), Mack (4-2-2-3), Villasuso (6-0-1-0), Carey (6-1-3-2). TOTALS: 51-19-26-18

MIAMI PITCHING (IP-H-R-ER-BB-SO): Whaley (4.0-7-3-3-3-1), Encinosa (3.0-0-0-0-2-3), Rudman (1.0-3-1-1-1), Z. Robinson (1.0-2-0-0-0). TOTALS: 9.0-12-4-4-6-5

Game 28 - Miami 7, Boston College 6 (Game 2 - 5 inn.) April 3, 2011 - Chestnut Hill, Mass. (Shea Field)

	1	2	3	4	5	R	н	Е
UM	5	1	0	0	1	7	8	0
BC	0	0	3	0	3	6	8	0

WP - Radziewski (4-2); LP - Leonard (3-3); SV - Miranda (7) 2B: Melendres (6), Pelaez (1); HR: Rodriguez (4) UM Record: 17-11, 8-3 ACC

2011 UNIVERSITY OF MIAMI BASEBALL RECAPS

MIAMI BATTING (AB-R-H-RBI): DeVoss (2-1-0-0), Mack (3-0-1-0), Melendres (2-2-1-0), Martinez (3-1-2-2), Rodriguez (3-2-2-2), Fieger (3-0-0-0), Pelaez (3-1-1-1), Rowland (1-0-0-0), Carey (2-0-1-2). TOTALS: 22-7-8-7

MIAMI PITCHING (IP-H-R-ER-BB-SO): Radziewski (4.0-5-4-4-1-2), S. Robinson (0.2-1-1-1-0-1), Miranda (0.1-2-1-1-0-1)

Game 29 - Miami 8, Florida Gulf Coast 1 April 6, 2011 - Fort Myers, Fla. (Hammond Stadium)

	1	2	3	4	5	6	7	8	9	R	н	<u> </u>
UM	0	2	3	3	0	0	0	0	0	8	11	0
FGCU	1	0	0	0	0	0	0	0	0	1	4	1

WP - Ewing (4-1); LP - Forjet (1-3); SV - None 2B: Rodriguez (5), Pelaez (2); 3B: Rodriguez (1) UM Record: 18-11

MIAMI BATTING (AB-R-H-RBI): DeVoss (3-2-1-0), Mack (5-1-2-1), Melendres (5-0-1-2), Martinez (4-2-2-1), Rodriguez (3-1-3-2), Kreuter (2-0-0-0), Fieger (4-0-0-2), Pelaez (4-0-1-0), Carey (4-1-1-0), Rowland (3-1-0-0). TOTALS: 37-8-11-8

MIAMI PITCHING (IP-H-R-ER-BB-SO): Ewing (7.0-3-1-1-0-8), S. Robinson (1.0-0-0-0-1-0), Sargent (1.0-1-0-0-0-0). TOTALS: 9.0-4-1-1-1-8

Game 30 - Miami 4, NC State 1

April 8, 2011 - Coral Gables, Fla. (Alex Rodriguez Park)

	1	2	3	4	5	6	7	8	9	R	Н	E
NCSU	0	0	0	0	1	0	0	0	0	1	5	1
UM	3	0	0	0	0	0	0	1	Х	4	6	2

WP - Radziewski (5-2); LP - Mazzoni (2-4); SV - Miranda (8) 2B: Mack (3) UM Record: 19-11, 9-3 ACC

MIAMI BATTING (AB-R-H-RBI): DeVoss (2-2-1-0), Mack (3-1-1-1), Melendres (3-1-1-1), Martinez (3-0-0-0), Rodriguez (2-0-0-1), Fieger (4-0-2-1), Pelaez (3-0-1-0), Carey (3-0-0-0), Rowland (3-0-0-0). TOTALS: 26-4-6-4

MIAMI PITCHING (IP-H-R-ER-BB-SO): Radziewski (5.2-3-1-0-0-8), Miller (2.1-0-0-0-1-3), Miranda (1.0-2-0-0-2). TOTALS: 9.0-5-1-0-1-13

. .

Game 31 - Miami 14, NC State 13 (10 inn.)

April 9, 2011 - Coral Gables, Fla. (Alex Rodriguez Park)

NCSU	0	0	2	0	0	2	0	8	1	0	13	13	4	
UM	0	0	4	3	2	0	4	0	0	1	14	16	1	

WP - Miranda (2-1); LP - Overman (5-1); SV - None UM Record: 20-11, 10-3 ACC

MIAMI BATTING (AB-R-H-RBI): DeVoss (6-2-3-1), Mack (4-3-1-1), Melendres (5-1-2-1), Martinez (5-1-2-2), Rodriguez (4-0-1-3), Fieger (6-1-2-1), Pelaez (3-1-1-0), Kreuter (3-1-1-0), Carey (4-2-2-0), Rowland (0-2-0-1), Villasuso (2-0-1-1). TOTALS: 42-14-16-11

MIAMI PITCHING (IP-H-R-ER-BB-SO): Whaley (6.0-8-4-4-1-6), S. Robinson (1.0-1-4-4-3-2), Sargent (0.2-1-3-3-1-0), Salas (0.0-1-1-1-0-0), Miranda (2.1-2-1-1-0-5). TOTALS: 10.0-13-13-13-5-13

Game 32 - Miami 3, NC State 0

April 10, 2011 - Coral Gables, Fla. (Alex Rodriguez Park)

	1	2	3	4	5	6	7	8	9	R	н	E
NCSU	0	0	0	0	0	0	0	0	0	0	3	2
UM	0	0	0	1	2	0	0	0	Х	3	8	1

WP - Encinosa (2-2); LP - Sasser (1-2); SV - Miranda (9)
 2B: Rodriguez (7)
 UM Record: 21-11, 11-3 ACC

MIAMI BATTING (AB-R-H-RBI): DeVoss (4-1-1-0), Mack (4-0-1-0), Melendres (4-0-0-1), Rodriguez (4-0-1-0), Martinez (4-1-1-0), Fieger (3-0-2-1), Kreuter (3-0-1-0), Carey (3-0-0-0), Villasuso (3-1-1-0). TOTALS: 32-3-8-2

MIAMI PITCHING (IP-H-R-ER-BB-SO): Encinosa (7.0-2-0-0-1-11), Miller (0.2-1-0-0-0-2), S. Robinson (0.1-0-0-0-0), Miranda (1.0-0-0-0-0). TOTALS: 9.0-3-0-0-1-13

Game 33 - Miami 10, Barry 5

April 13, 2011 - Coral Gables, Fla. (Alex Rodriguez Park)

1	2	3	4	5	6	7	8	9	R	н	E
0	0	0	0	1	0	0	0	4	5	8	2
2	4	0	3	0	0	0	1	Х	10	16	0

WP - Ewing (5-1); LP - Wellander (3-2); SV - None 2B: Melendres (7), Pelaez (3); 3B: DeVoss (2); HR: Rodriguez (5), Martinez (2), Villasuso (1)

UM Record: 22-11

ВU

UM

MIAMI BATTING (AB-R-H-RBI): DeVoss (5-3-3-0), Mack (5-1-2-1), Melendres (3-0-2-2), Broad (2-0-0-0), Rodriguez (4-2-1-1), Martinez (4-1-1-3), Fieger (4-0-1-0), Pelaez (2-1-2-0), Kreuter (2-0-1-0), Carey (2-1-2-1), Perez (1-0-0-0), Villasuso (3-1-1-2), Rowland (1-0-0-0). TOTALS: 38-10-16-10

MIAMI PITCHING (IP-H-R-ER-BB-SO): Ewing (6.0-5-1-1-2-7), Salas (1.0-1-0-0-0-0), Salcines (1.0-0-0-0-0-0), Sargent (0.1-2-4-4-1-0), Abrams (0.2-0-0-0-0-1). TOTALS: 9.0-8-5-5-3-8

Game 34 - Miami 10, Maryland 4

April 15, 2011 - College Park, Md. (Bob "Turtle" Smith Stadium)

	1	2	3	4	5	6	7	8	9	R	н	Е
UM										10		
MD	1	0	1	0	1	0	1	0	0	4	9	3

WP - Radziewski (6-2); LP - Carroll (5-3); SV - None 2B: Melendres 2 (9), Rodriguez 2 (9), Perez (6) UM Record: 23-11, 12-3 ACC

MIAMI BATTING (AB-R-H-RBI): DeVoss (4-2-1-0), Mack (4-1-0-0), Melendres (4-3-3-2), Rodriguez (5-2-3-2), Martinez (4-1-1-1), Fieger (4-1-1-0), Carey (3-0-1-2), Villasuso (4-0-1-2), Perez (5-0-2-0). TOTALS: 37-10-13-9

MIAMI PITCHING (IP-H-R-ER-BB-SO): Radziewski (6.2-8-4-2-2-6), Miller (1.1-0-0-0-1-3), Salas (1.0-1-0-0-1-1). TOTALS: 9.0-9-4-2-4-10

Game 35 - Maryland 10, Miami 2 (Game 1)

April 17, 2011 - College Park, Md. (Bob "Turtle" Smith Stadium)

	1	2	3	4	5	6	7	8	9	R	н	Е
UM	0	1	0	0	0	0	0	1	0	2	7	3
MD	2	0	1	0	0	0	3	4	Х	10	12	0

WP - Kirkpatrick (2-1); LP - Whaley (5-2); SV - None 2B: Melendres (10), Martinez (5), Villasuso (5) UM Record: 23-12, 12-4 ACC

MIAMI BATTING (AB-R-H-RBI): DeVoss (3-0-1-0), Mack (4-0-0-0), Kreuter (1-0-0-0), Melendres (4-1-1-0), Rodriguez (2-1-0-0), Martinez (4-0-3-1), Fieger (4-0-0-0), Carey (4-0-0-1), Villasuso (4-0-1-0), Perez (4-0-1-0). TOTALS: 34-2-7-2

MIAMI PITCHING (IP-H-R-ER-BB-SO): Whaley (6.0-6-3-1-1-7), Salcines (0.1-2-3-3-1-0), Abrams (0.2-1-0-0-1-0), Z. Robinson (0.2-2-4-4-2-1), Rudman (0.1-1-0-0-0-0). TOTALS: 8.0-12-10-8-5-8)

Game 36 - Miami 5, Maryland 2 (Game 2)

April 17, 2011 - College Park, Md. (Bob "Turtle" Smith Stadium)

	1	2	3	4	5	6	7	8	9	R	н	Е
UM	0	1	0	1	0	0	2	0	1	5	7	1
MD	0	0	2	0	0	0	0	0	0	2	7	1

WP - Encinosa (3-2); LP - Potter (3-5); SV - Miranda (10) 2B: DeVoss (6), Rodriguez (10); HR: Fieger (1) UM Record: 24-12, 13-4 ACC

MIAMI BATTING (AB-R-H-RBI): DeVoss (3-0-2-1), Mack (3-0-1-0), Broad (1-0-0-0), Melendres (2-0-0-0), Rodriguez (5-1-1-0), Martinez (3-1-1-0), Fieger (3-1-1-3), Carey (4-1-0-0), Perez (3-1-0-0), Rowland (4-0-1-0). TOTALS: 31-5-7-4

MIAMI PITCHING (IP-H-R-ER-BB-SO): Encinosa (7.0-6-2-0-1-5), Miller (1.0-0-0-0-2), Miranda (1.0-1-0-0-0-1). TOTALS: 9.0-7-2-0-1-8

Game 37 - Miami 5, Bethune-Cookman 3

April 20, 2011 - Coral Gables, Fla. (Alex Rodriguez Park)

	1	2	3	4	5	6	7	8	9	R	н	Е
B-CU	1	0	0	1	0	0	0	1	0	3	7	2
UM	0	3	1	0	0	0	1	0	Х	5	8	0

WP - Ewing (6-1); LP - Morales (1-1); SV - Miranda (11) 2B: Fieger (9); HR: Rodriguez (6), Martinez (3), Fieger (2) UM Record: 25-12

MIAMI BATTING (AB-R-H-RBI): DeVoss (3-0-2-1), Mack (2-0-0-0), Kreuter (1-0-0-0), Carey (1-0-0-0), Melendres (4-1-1-0), Rodriguez (3-1-1-1), Martinez (4-1-1-1), Fieger (4-1-2-1), Pelaez (3-0-0-0), Villasuso (1-0-0-0), Perez (3-1-0-0), Rowland (3-0-1-0). TOTALS: 32-5-8-4

MIAMI PITCHING (IP-H-R-ER-BB-SO): Ewing (7.0-5-2-2-0-10), Sargent (0.2-2-1-1-1-0), S. Robinson (0.1-0-0-0-0), Miranda (1.0-0-0-0-1-1). TOTALS: 9.0-7-3-3-2-11

Game 38 - Miami 13, North Carolina 6 (Game 1) April 23, 2011 - Chapel Hill, N.C. (Boshamer Stadium)

	1	2	3	4	5	6	7	8	9	10	R	Н	Е
UM	0	0	0	0	0	3	2	0	0	8	13	13	0
UNC	0	0	0	1	1	2	0	0	1	1	6	12	1

WP - Miranda (3-1); LP - Munnelly (3-3); SV - None

2B: DeVoss (7), Melendres (11); 3B: Perez (2); HR: Melendres (2) UM Record: 26-12, 14-4 ACC

MIAMI BATTING (AB-R-H-RBI): DeVoss (6-3-2-1), Melendres (6-3-5-4), Rodriguez (3-0-0-0), Martinez (4-1-1-2), Fieger (4-1-2-1), Broad (2-1-0-0), Carey (4-1-0-1), Perez (5-2-2-3), Villasuso (4-1-1-0). TOTALS: 38-13-13-12

MIAMI PITCHING (IP-H-R-ER-BB-SO): Radziewski (7.0-9-4-4-3-4), Miller (1.0-0-0-0-0-3), Miranda (2.0-3-2-2-0-1). TOTALS: 10.0-12-6-6-3-8

Game 39 - Miami 5, North Carolina 3 (Game 2) April 23, 2011 - Chapel Hill, N.C. (Boshamer Stadium)

	1	2	3	4	5	6	7	8	9	R	н	E
UM	1	1	0	1	0	2	0	0	0	5	12	1
UNC	0	1	1	0	0	0	0	1	0	3	8	0

WP - Whaley (6-2); LP - Taylor (2-3); SV - S. Robinson (4) 2B: Carey (4); 3B: Broad (2); HR: Rodriguez (7) UM Record: 27-12, 15-4 ACC

MIAMI BATTING (AB-R-H-RBI): DeVoss (5-1-1-0), Melendres (2-0-0-0), Mack (2-0-1-2), Rodriguez (4-1-2-1), Martinez (4-0-1-0), Fieger (5-1-1-0), Broad (4-1-2-0), Carey (3-0-3-1), Perez (4-0-0-0), Rowland (3-1-1-1). TOTALS: 36-5-12-5

MIAMI PITCHING (IP-H-R-ER-BB-SO): Whaley (6.0-6-2-2-3-4), Salcines (0.2-1-0-0-1-1), Salas (0.2-1-1-1-0-0), S. Robinson (1.2-0-0-0-3). TOTALS: 9.0-8-3-3-4-8

Game 40 - North Carolina 8, Miami 1

April 24, 2011 - Chapel Hill, N.C. (Boshamer Stadium)

	1	2	3	4	5	6	7	8	9	R	н	E
UM	0	0	0	0	0	1	0	0	0	1	9	1
UNC	3	2	0	0	1	2	0	0	Х	8	8	1

WP - Emmanuel (6-1); LP - Encinosa (3-3); SV - None 2B: Fieger (10) UM Record: 27-13, 15-5 ACC

MIAMI BATTING (AB-R-H-RBI): DeVoss (3-1-0-0), Melendres (4-0-1-0), Rodriguez (4-0-1-1), Martinez (4-0-1-0), Fieger (4-0-2-0), Broad (3-0-1-0), Carey (4-0-1-0), Perez (4-0-1-0), Rowland (3-0-1-0), Kreuter (1-0-0-0). TOTALS: 34-1-9-1

MIAMI PITCHING (IP-H-R-ER-BB-SO): Encinosa (3.2-5-5-5-2), Salcines (2.1-3-3-3-0-0), Salas (2.0-0-0-0-0). TOTALS: 8.0-8-8-8-5-2

Game 41 - Miami 14, USF 5

April 27, 2011 - Coral Gables, Fla. (Alex Rodriguez Park)

	1	2	3	4	5	6	7	8	9	R	н	E	
USF	0	1	0	0	0	1	1	0	2	5	10	4	
UM	0	0	0	0	2	9	0	3	Х	14	15	0	

WP - Ewing (7-1); LP - Moran (3-1); SV - None 2B: Fieger (11), Broad (7), Rowland (1); HR: Broad (3) UM Record: 28-13

MIAMI BATTING (AB-R-H-RBI): DeVoss (4-1-1-1), Melendres (3-2-1-1), Mack (0-1-0-0), Rodriguez (3-1-0-1), Pelaez (1-0-0-0), Fieger (4-2-3-0), Broad (5-2-2-5), Carey (4-1-2-0), Villasuso (1-1-1-0), Rowland (2-0-1-2), Perez (4-2-2-0), Kreuter (4-1-2-2). TOTALS: 35-14-15-12

MIAMI PITCHING (IP-H-R-ER-BB-SO): Ewing (6.2-7-3-3-2-4), Salas (1.1-1-0-0-0-1), Salcines (0.2-2-2-2-1-1), Sargent (0.1-0-0-0-0-1). TOTALS: 9.0-10-5-5-3-7

Game 42 - Florida State 6, Miami 5 April 29, 2011 - Coral Gables, Fla. (Alex Rodriguez Park)

	1	2	3	4	5	6	7	8	9	R	Н	E
FSU	0	0	2	3	0	0	0	0	1	6	7	1
UM	0	2	0	0	0	2	0	1	0	5	8	7

WP - Bennett (3-1); LP - S. Robinson (1-1); SV - None 2B: DeVoss (8)

UM Record: 28-14, 15-6 ACC

MIAMI BATTING (AB-R-H-RBI): DeVoss (2-0-1-1), Melendres (5-0-2-1), Rodriguez (5-0-0-0), Martinez (5-0-1-0), Fieger (3-0-0-0), Broad (3-1-0-0), Carey (4-3-2-0), Villasuso (1-1-0-0), Perez (4-0-2-3). TOTALS: 32-5-8-5

MIAMI PITCHING (IP-H-R-ER-BB-SO): Radziewski (4.0-5-5-3-2-3), Salas (3.0-0-0-0-1-1), S. Robinson (1.2-2-1-1-0-2), Miller (0.1-0-0-0-0-0). TOTALS: 9.0-7-6-4-3-6

Game 43 - Florida State 2. Miami 0

April 30, 2011 - Coral Gables, Fla. (Alex Rodriguez Park)

	1	2	3	4	5	6	7	8	9	R	Н	Е
FSU	0	0	0	0	1	0	1	0	0	2	8	0
UM	0	0	0	0	0	0	0	0	0	0	5	2

WP - Busch (3-1); LP - Whaley (6-3); SV - Bennett (7) 2B: Martinez (6) UM Record: 28-15, 15-7 ACC

MIAMI BATTING (AB-R-H-RBI): DeVoss (3-0-0-0), Perez (4-0-0-0), Melendres (3-0-1-0), Martinez (3-0-1-0), Rodriguez (3-0-2-0), Pelaez (1-0-1-0), Fieger (2-0-0-0), Mack (1-0-0-0), Broad (3-0-0-0), Carey (3-0-0-0), Rowland (2-0-0-0), Kreuter (1-0-0-0), Villasuso (1-0-0-0). TOTALS: 30-0-5-0

MIAMI PITCHING (IP-H-R-ER-BB-SO): Whaley (6.1-6-2-1-1-4), S. Robinson (1.1-1-0-0-1-2), Sargent (0.0-0-0-0-0), Salcines (1.1-1-0-0-0-2). TOTALS: 9.0-8-2-1-2-8

Game 44 - Miami 5. Florida State 1

May 1, 2011 - Coral Gables, Fla. (Alex Rodriguez Park)

	1	2	3	4	5	6	7	8	9	R	Н	E
FSU	0	0	0	0	0	0	0	1	0	1	7	1
UM	2	1	0	0	0	1	1	0	Х	5	10	0

WP - Encinosa (4-3); LP - McGee (1-2); SV - S. Robinson (5) 2B: DeVoss (9), Melendres (12), Rodriguez (11), Carey (5) UM Record: 29-15, 16-7 ACC

MIAMI BATTING (AB-R-H-RBI): DeVoss (3-1-1-1), Mack (3-0-0-0), Broad (1-0-0-1), Melendres (3-1-2-0), Rodriguez (5-1-3-2), Martinez (3-0-0-0), Fieger (4-0-1-0), Carey (4-1-2-1), Perez (2-1-0-0), Villasuso (2-0-0-0), Rowland (2-0-1-0). TOTALS: 32-5-10-5

MIAMI PITCHING (IP-H-R-ER-BB-SO): Encinosa (6.0-3-0-0-3-9), Miller (2.2-4-1-1-0-5), S. Robinson (0.1-0-0-0-0). TOTALS: 9.0-7-1-1-3-14

Game 45 - Miami 16, Hofstra 4

May 6, 2011 - Coral Gables, Fla. (Alex Rodriguez Park)

	1	2	3	4	5	6	7	8	9	R	н	E
HOF	0	0	1	0	0	0	3	0	0	4	9	3
UM	0	2	2	0	6	2	0	4	Х	16	16	1

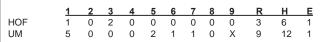
WP - Radziewski (7-2); LP - Kumbatovic (1-8); SV - None 2B: DeVoss (10), Kreuter (4), Perez 2 (8); HR: Mack (2), Rodriguez (8) UM Record: 30-15

MIAMI BATTING (AB-R-H-RBI): DeVoss (5-2-1-0), Mack (5-1-1-1), Melendres (4-3-2-1), Rodriguez (3-2-3-2), Pelaez (2-0-1-0), Martinez (3-1-1-0), Kreuter (1-1-1-1), Fieger (3-0-0-1), Broad (1-1-0-0), Carey (3-3-1-0), Perez (5-2-4-5), Rowland (3-0-1-1), Janson (2-0-0-0). TOTALS: 40-16-16-12

MIAMI PITCHING (IP-H-R-ER-BB-SO): Radziewski (6.0-5-1-1-2-4), Salcines (1.0-4-3-3-1-3), Rudman (1.0-0-0-0-3), Sargent (1.0-0-0-2-0). TOTALS: 9.0-9-4-4-5-10

Game 46 - Miami 9, Hofstra 3

May 7, 2011 - Coral Gables, Fla. (Alex Rodriguez Park)



WP - Whaley (7-3); LP - Rogers (0-4); SV - None 2B: Mack (5); 3B: DeVoss (3), Perez (3); HR: Carey (1) UM Record: 31-15

2011 UNIVERSITY OF MIAMI BASEBALL RECAPS

MIAMI BATTING (AB-R-H-RBI): DeVoss (3-1-2-0), Mack (2-1-1-2), Melendres (5-1-2-0), Rodriguez (2-1-0-1), Pelaez (1-0-1-0), Martinez (2-1-1-1), Kreuter (1-0-0-0), Fieger (3-1-1-0), Broad (1-0-0-0), Carey (4-3-2-3), Perez (3-0-2-2), Rowland (2-0-0-0). TOTALS: 29-9-12-9

MIAMI PITCHING (IP-H-R-ER-BB-SO): Whaley (6.0-5-3-3-3-3), Miller (1.0-0-0-0-0-0), Salas (1.0-0-0-0-1), S. Robinson (1.0-1-0-0-0-1). TOTALS: 9.0-6-3-3-3-5

Game 47 - Hofstra 5, Miami 0

May 8, 2011 - Coral Gables, Fla. (Alex Rodriguez Park)

	1	2	3	4	5	6	7	8	9	R	Н	Е
HOF	0	1	0	0	1	0	1	2	0	5	8	0
UM	0	0	0	0	0	0	0	0	0	0	5	1

WP - D'Errico (5-5); LP - Encinosa (4-4); SV - Guthridge (3) UM Record: 31-16

MIAMI BATTING (AB-R-H-RBI): DeVoss (3-0-0-0), Mack (4-0-0-0), Melendres (2-0-1-0), Rodriguez (4-0-0-0), Martinez (3-0-2-0), Fieger (4-0-2-0), Carey (3-0-0-0), Perez (3-0-0-0), Rowland (2-0-0-0), Pelaez (1-0-0-0). TOTALS: 29-0-5-0

MIAMI PITCHING (IP-H-R-ER-BB-SO): Encinosa (6.1-4-3-2-3-3), Miller (1.0-3-2-2-0-0), S. Robinson (1.2-1-0-0-2-2). TOTALS: 9.0-8-5-4-5-5

Game 48 - Miami 6, Virginia 2

May 13, 2011 - Charlottesville, Va. (Davenport Field)

	1	2	3	4	5	6	7	8	9	R	н	E
UM	5	0	0	0	0	0	0	1	0	6	7	1
UVA	0	0	0	2	0	0	0	0	0	2	6	2

WP - Radziewski (8-2); LP - Hultzen (9-2); SV - S. Robinson (6) UM Record: 32-16, 17-7 ACC

MIAMI BATTING (AB-R-H-RBI): DeVoss (4-1-1-0), Melendres (4-0-0-0), Rodriguez (3-2-1-1), Martinez (4-1-1-1), Fieger (4-1-1-0), Carey (4-1-0-1), Kreuter (4-1-0-1), Perez (3-0-1-2), Rowland (3-0-0-0). TOTALS: 33-6-7-5

MIAMI PITCHING (IP-H-R-ER-BB-SO): Radziewski (7.0-4-2-1-1-7), Miller (1.2-2-0-0-0-1), S. Robinson (0.1-0-0-0-0). TOTALS: 9.0-6-2-1-1-8

Game 49 - \	/irgin	ia 3,	Miar	ni 2								
May 14, 201	1 - Cł	narlot	ttesvi	lle, Va	a. (Da	aven	port l	Field)			
	1	2	3	4	5	6	7	8	٩	R	н	F

UM	0	0	0	0	0	0	0	0	2	2	2	3	
UVA	0	0	1	0	0	1	1	0	Х	3	6	0	

WP - Wilson (6-0); LP - Whaley (7-4); SV - Kline (14) UM Record: 32-17, 17-8 ACC

MIAMI BATTING (AB-R-H-RBI): DeVoss (3-1-0-0), Melendres (4-0-0-0), Rodriguez (3-1-0-0), Martinez (4-0-1-1), Fieger (3-0-0-1), Carey (4-0-0-0), Perez (2-0-0-0), Pelaez (2-0-0-0), Rowland (2-0-1-0), Mack (1-0-0-0). TOTALS: 28-2-2-2

MIAMI PITCHING (IP-H-R-ER-BB-SO): Whaley (6.0-4-2-0-2-5), Salas (1.0-1-1-1-1-0), Salcines (1.0-1-0-0-0). TOTALS: 8.0-6-3-1-3-5

Game 50 - Virginia 3, Miami 2

May 15, 2011 - Charlottesville, Va. (Davenport Field)


	1	2	3	4	5	6	7	8	9	R	н	E
UM	0	0	0	1	0	0	0	1	2	4	6	2
UVA	0	0	0	0	0	1	4	0	Х	5	8	3

WP - Roberts (10-0); LP - Encinosa (4-5); SV - Kline (15) UM Record: 32-18, 17-9 ACC

MIAMI BATTING (AB-R-H-RBI): DeVoss (2-0-0-1), Perez (4-1-1-0), Melendres (4-1-2-0), Rodriguez (4-1-0-0), Martinez (3-0-0-1), Fieger (4-0-1-1), Carey (3-1-1-0), Pelaez (2-0-0-0), Kreuter (2-0-0-0), Rowland (2-0-0-0), Broad (1-0-1-0). TOTALS: 31-4-6-3

MIAMI PITCHING (IP-H-R-ER-BB-SO): Encinosa (6.2-6-5-5-0-2), Miranda (1.1-2-0-0-0-0) TOTALS: 8.0-8-5-5-0-2

Game 51 - Florida Atlantic 7. Miami 4 May 17, 2011 - Coral Gables, Fla. (Alex Rodriguez Park)



WP - Meiers (4-5); LP - Ewing (7-2); SV - None UM Record: 32-19

MIAMI BATTING (AB-R-H-RBI): DeVoss (4-0-0-0), Perez (5-2-2-0), Melendres (4-0-1-0), Rodriguez (3-1-1-0), Martinez (4-1-2-1), Fieger (5-0-1-1), Carey (5-0-2-2), Pelaez (2-0-0-0), Kreuter (2-0-0-0), Rowland (3-0-1-0), Janson (1-0-1-0). TOTALS: 38-4-11-4

MIAMI PITCHING (IP-H-R-ER-BB-SO): Ewing (4.0-6-3-3-3-5), Salas (1.0-2-2-1-0-0), Sargent (2.0-0-0-1-2), Salcines (0.1-3-2-1-0-1), Abrams (1.2-0-0-0-0-1). TOTALS: 9.0-11-7-5-4-9

Game 52 - Miami 4, Duke 1

May 19, 2011 - Coral Gables, Fla. (Alex Rodriguez Park)

	1	2	3	4	5	6	7	8	9	R	н	Е
DU	1	0	0	0	0	0	0	0	0	1	4	1
UM	3	0	0	0	0	0	1	0	Х	4	8	0

WP - Radziewski (9-2); LP - Huber (4-1); SV - None UM Record: 33-19, 18-9 ACC

MIAMI BATTING (AB-R-H-RBI): DeVoss (2-2-2-0), Perez (2-0-0-1), Melendres (3-0-1-0), Rodriguez (4-1-1-1), Martinez (3-1-1-1), Fieger (3-0-1-1), Carey (4-0-1-0), Pelaez (4-0-1-0), Rowland (1-0-0-0). TOTALS: 26-4-8-4

MIAMI PITCHING (IP-H-R-ER-BB-SO): Radziewski (7.0-4-1-1-1-8), S. Robinson (1.1-0-0-0-0), Miranda (0.2-0-0-0-1). TOTALS: 9.0-4-1-1-1-9

Game 53 - Duke 2, Miami 0	
May 20, 2011 - Coral Gables, Fla. (Alex Rodriguez Park)	

	1	2	3	4	5	6	7	8	9	R	н	E
DU	0	0	0	1	0	0	1	0	0	2	5	1
UM	0	0	0	0	0	0	0	0	0	0	4	1

WP - O'Grady (6-3); LP - Whaley (7-5); SV - Stroman (4) UM Record: 33-20, 18-10 ACC

MIAMI BATTING (AB-R-H-RBI): DeVoss (4-0-1-0), Perez (3-0-0-0), Melendres (3-0-1-0), Rodriguez (2-0-0-0), Martinez (2-0-1-0), Fieger (4-0-1-0), Carey (2-0-0-0), Mack (2-0-0-0), Pelaez (4-0-0-0), Rowland (3-0-0-0). TOTALS: 29-0-4-0

MIAMI PITCHING (IP-H-R-ER-BB-SO): Whaley (8.0-5-2-1-0-7), S. Robinson (1.0-0-0-0-0-1). TOTALS: 9.0-5-1-2-0-8

Game 54 - Miami 5, Duke 2

May 21, 2011 - Coral Gables, Fla. (Alex Rodriguez Park)

	1	2	3	4	5	6	7	8	9	R	Н	Е
DU	1	0	0	0	0	0	0	1	0	2	3	2
UM	2	0	1	1	0	1	0	0	Х	5	11	1

WP - Miller (2-0); LP - Van Orden (3-6); SV - Miranda (12) UM Record: 34-20, 19-10 ACC

MIAMI BATTING (AB-R-H-RBI): DeVoss (4-2-4-0), Melendres (3-1-0-0), Rodriguez (3-2-3-3), Mack (2-0-0-0), Martinez (4-0-1-0), Fieger (3-0-0-0), Pelaez (4-0-2-1), Perez (3-0-1-0), Carey (2-0-0-0), Rowland (3-0-0-0). TOTALS: 31-5-11-4

MIAMI PITCHING (IP-H-R-ER-BB-SO): Encinosa (4.0-1-1-0-1-1), Miller (2.0-0-0-0-1-2), Sargent (1.0-0-0-0-1), Rudman (0.0-1-1-1-0-0), S. Robinson (1.0-0-0-0-0), Miranda (1.0-1-0-0-1-1). TOTALS: 9.0-3-2-1-3-5

Game 55 - Miami 7, North Carolina 5 May 26, 2011 - Durham, N.C. (Durham Bulls Athletic Park)

	1	2	3	4	5	6	7	8	9	R	н	Е
UM	0	0	0	0	0	4	2	0	1	7	14	1
UNC	3	0	0	0	2	0	0	0	0	5	9	2

WP - Salcines (1-0); LP - Smith (3-1); SV - Miranda (13) UM Record: 35-20

MIAMI BATTING (AB-R-H-RBI): DeVoss (4-0-4-3), Melendres (5-0-2-0), Rodriguez (5-0-0-0), Martinez (3-2-2-0), Fieger (4-1-0-0), Pelaez (4-1-1-0), Perez (5-1-2-2), Carey (5-1-2-1), Rowland (2-0-0-0), Kreuter (0-1-0-0), Janson (2-0-1-1). TOTALS: 39-7-14-7

MIAMI PITCHING (IP-H-R-ER-BB-SO): Radziewski (5.0-8-5-5-6-5), Salcines (1.0-0-0-0-1-2), S. Robinson (2.1-0-0-0-2), Miranda (0.2-1-0-0-0). TOTALS: 9.0-9-5-5-7-9

Game 56 - Virginia 6, Miami 4 May 27, 2011 - Durham, N.C. (Durham Bulls Athletic Park)

	1	2	3	4	5	6	7	8	9	R	н
UVA										6	
UM	2	0	0	0	0	1	0	1	0	4	9

WP - Thompson (3-1); LP - Miller (2-1); SV - Kline (16) UM Record: 35-21

MIAMI BATTING (AB-R-H-RBI): DeVoss (2-1-1-0), Melendres (4-0-1-0), Rodriguez (5-1-1-2), Martinez (4-1-2-0), Pelaez (5-0-0-1), Fieger (5-0-1-0), Perez (4-1-1-0), Carey (3-0-1-0), Rowland (1-0-0-0), Mack (1-0-1-1). TOTALS: 34-4-9-4

Е 23

MIAMI PITCHING (IP-H-R-ER-BB-SO): Whaley (2.0-3-0-0-0), Ewing (3.0-2-1-1-0-1), Miller (1.0-6-4-3-0-3), S. Robinson (0.1-1-1-0-1), Sargent (1.2-1-0-0-1), Salcines (0.1-2-0-0-0), Salas (0.2-0-0-0-0). **TOTALS: 9.0-15-6-5-0-6**

Game 57 - Miami 4, Wake Forest 2

May 28, 2011 - Durham, N.C. (Durham Bulls Athletic Park)

	1	2	3	4	5	6	7	8	9	R	н	E
WFU	0	0	0	0	0	1	1	0	0	2	6	0
UM	2	1	1	0	0	0	0	0	Х	4	10	0

WP - Encinosa (5-5); LP - Stadler (2-9); SV - Miranda (14) UM Record: 36-21

MIAMI BATTING (AB-R-H-RBI): DeVoss (4-1-3-1), Melendres (3-1-1-0), Rodriguez (3-1-2-1), Martinez (4-0-0-0), Pelaez (4-0-1-2), Perez (4-0-1-0), Fieger (3-1-0-0), Carey (2-0-2-0), Janson (4-0-0-0). TOTALS: 31-4-10-4

MIAMI PITCHING (IP-H-R-ER-BB-SO): Encinosa (5.2-3-1-1-3-6), Sargent (1.0-3-1-1-0-1), S. Robinson (1.1-0-0-0-02), Miranda (1.0-0-0-0-0). TOTALS: 9.0-6-2-2-3-9

2011 Miami Hurricanes Baseball Superlatives

Team Game Highs

Batting

Most At Bats: 51 at Boston College (4/3) Fewest At Bats: 22 at Boston College (4/3) Most Runs (Game): 19 at Boston College (4/3) Most Runs (Inning): 8 at North Carolina (4/23, 10th) Fewest Runs (Game): 0, 4x, last vs. Duke (5/20) Most Hits (Game): 26 at Boston College (4/3) Most Hits (Inning): 7 vs. USF (4/27, 6th) Fewest Hits (Game): 1 at Florida (3/5) Most RBI: 18 at Boston College (4/3) Most Doubles: 6 at Boston College (4/3) Most Triples: 2, 2x, last vs. Hofstra (5/7) Most Home Runs: 4 at Boston College (4/3) Most Total Bases: 44 at Boston College (4/3) Most Walks: 12 at Maryland (4/17) Fewest Walks: 0, 4x, last vs. Virginia (5/27) Most Strikeouts: 13, 3x, last vs. Georgia Tech (3/26) Most Sac Hits: 4, 2x, last vs. Hofstra (5/7) Most Sac Flies: 2, 2x, last at Virginia (5/15) Most Hit by Pitch: 3, 4x, last vs. Hofstra (5/6) Most Stolen Bases: 6, 2x, last at Maryland (4/17) Most Caught Stealing: 2, 3x, last vs. Florida State (5/1) Most Left on Base: 14, 2x, last at Maryland (4/15) Fewest Left on Base: 1 at Virginia (5/13) Hit into Double Play: 3 vs. Hofstra (5/8)

Pitching

Most Innings Pitched: 11.0, 2x, last vs. Illinois State (3/8) Most Runs Allowed: 13 vs. NC State (4/9) Most Runs Allowed (Inn.): 9 vs. Georgia Tech (3/26, 10th) Most Earned Runs: 13 vs. NC State (4/9) Fewest Runs Allowed: 0, 2x, last vs. NC State (4/10) Most Hits Allowed: 15 vs. Virginia (5/27) Fewest Hits Allowed: 2 vs. Florida Atlantic (3/15) Most HR Allowed: 3 vs. Georgia Tech (3/26) Most Strikeouts: 15 vs. UCF (3/22) Fewest Strikeouts: 2, 2x, last at Virginia (5/15) Most Walks Allowed: 8, 2x, last vs. Georgia Tech (3/26) Fewest Walks Allowed: 0, 4x, last vs. Virginia (5/27) Most Wild Pitches: 3, 2x, last vs. Illinois State (3/8) Most Hit Batters: 5 vs. Rutgers (2/19) Most Balks: 1, 2x, last at North Carolina (4/24)

Fielding

Most Putouts: 33, 2x, last vs. Illinois State (3/8) Most Assists: 20 vs. Rutgers (2/18) Most Errors: 7 vs. Florida State (4/29) Most Passed Balls: 2, 3x, last vs. Georgia Tech (3/26) Most Double Plays: 3, 3x, last vs. Barry (4/13)

Individual Game Highs

<u>Batting</u>

Most At Bats: 7, Michael Broad at Boston College (4/3) 7, Brad Fieger at Boston College (4/3) Most Runs: 4, Zeke DeVoss at Boston College (4/3) 4, Harold Martinez at Boston College (4/3) Most Hits: 5, Nathan Melendres at North Carolina (4/23) Most RBI: 5, 2x, last by Stephen Perez vs. Hofstra (5/6) Most Doubles: 2, 6x, last by Rony Rodriguez vs. Duke (5/21) Most Triples: 1, 12x, last by Harold Martinez vs. Virginia (5/27) Most Home Runs: 1, 30x, last by Rony Rodriguez vs. Wake Forest (5/28) Most Total Bases: 9, Nathan Melendres at North Carolina (4/23) Most Walks: 4, Zeke DeVoss at Boston College (4/3) Most Strikeouts: 4, 3x, last by Nathan Melendres at Virginia (5/13) Most Sac Hits: 2, 6x, last by Nathan Melendres vs. Duke (5/21) Most Sac Flies: 1, 20x, last by Stephen Perez vs. Duke (5/19) Most Hit by Pitch: 2, 2x, last by Dale Carey vs. Hofstra (5/6) Most Stolen Bases: 3, 3x, last by Zeke DeVoss vs. North Carolina (5/26)

Pitching

Most Innings Pitched: 8.2, E.J. Encinosa vs. Virginia Tech (3/12) Most Runs Allowed: 8, Bryan Radziewski at Florida (3/4) Most Earned Runs: 5, 4x, last by Bryan Radziewski vs. North Carolina (5/26) Most Hits Allowed: 9, 2x, last by Bryan Radziewski at North Carolina (4/23) Most HR Allowed: 2, Steven Ewing vs. Florida Atlantic (5/17) Most Strikeouts: 12, Steven Ewing vs. UCF (3/22) Most Walks Allowed: 6, Bryan Radziewski vs. North Carolina (5/26) Most Wild Pitches: 3, Bryan Radziewski at Florida (3/4) Most Hit Batters: 3, 3x, last by E.J. Encinosa vs. Hofstra (5/8) Most Balks: 1, 2x, last by AJ Salcines at North Carolina (4/24)

Fielding

Most Putouts: 16, 2x, last by Harold Martinez vs. Virginia Tech (3/12)
Most Assists: 8, Brad Fieger vs. Virginia Tech (3/12)
Most Errors: 3, Stephen Perez vs. Appalachian State (2/24)
Most Passed Balls: 2, 3x, last by David Villasuso vs. Georgia Tech (3/26)

Miscellaneous

Longest Win Streak: 9 games, 2x, last (3/29-4/15) Longest Losing Streak: 4 games (3/1-3/6) Longest Game (Inn.): 11, 2x, last vs. Illinois State (3/8) (5-4 win) Longest Game (Time): 4:05 vs. NC State (4/9) Shortest Game (Time): 1:37 at Boston College (4/3) Largest Victory Margin: 15 at Boston College (4/3) (19-4) Largest Defeat Margin: 9 vs. Georgia Tech (3/26) (12-3) Largest Home Att: 4,634 vs. Florida State (4/30) (stadium record) Smallest Home Att: 2,236 vs. Virginia Tech (3/11) Largest Road Att: 4,851 at Florida (3/5) Largest Neutral Site Att: 4,419 vs. Virginia (Durham, N.C.) Home Att. (Series): 12,432 vs. FSU (4/29-5/1) (stadium record) Road Att. (Series): 13,552 at Florida (3/4-6)







2011 University of Miami Baseball Game Results for Miami (as of May 31, 2011) (All games)



Date	Opponent		Score	Inns	Overall	ACC	Pitcher of record	Attend	Time
Feb 18, 2011	RUTGERS	W	2-1	(11)	1-0-0	0-0-0	Robinson, S (W 1-0)	3800	3:16
Feb 19, 2011	RUTGERS	L	5-6	(10)	1-1-0	0-0-0	Sargent, A (L 0-1)	3687	3:27
Feb 20, 2011	RUTGERS	W	5-3	9	2-1-0	0-0-0	Whaley, E (W 1-0)	2885	2:44
Feb 23, 2011	at Florida Atlantic	L	4-7	9	2-2-0	0-0-0	Ewing, S (L 0-1)	1062	3:08
Feb 24, 2011	APPALACHIAN STATE	W	6-3	9	3-2-0	0-0-0	Radziewski (W 1-0)	2527	2:49
Feb 25, 2011	APPALACHIAN STATE	L	5-7	9	3-3-0	0-0-0	Encinosa, EJ (L 0-1)	3121	3:15
Feb 26, 2011	APPALACHIAN STATE	W	10-0	9	4-3-0	0-0-0	Whaley, E (W 2-0)	2912	2:23
% Mar 01, 2011	at USF	L	2-4	9	4-4-0	0-0-0	Salas, J (L 0-1)	4157	2:20
Mar 04, 2011	at #1 Florida	L	3-8	9	4-5-0	0-0-0	Radziewski (L 1-1)	4587	2:57
Mar 05, 2011	at #1 Florida	L	0-1	9	4-6-0	0-0-0	Encinosa, EJ (L 0-2)	4851	2:10
Mar 06, 2011	at #1 Florida	L	3-5	9	4-7-0	0-0-0	Whaley, E (L 2-1)	4114	2:38
Mar 08, 2011	ILLINOIS STATE	w	5-4	(11)	5-7-0	0-0-0	Miranda, D (W 1-0)	2834	3:20
Mar 09, 2011	ILLINOIS STATE	L	2-9	9	5-8-0	0-0-0	Salas, J (L 0-2)	2626	2:50
* Mar 11, 2011	VIRGINIA TECH	w	3-1	9	6-8-0	1-0-0	Radziewski (W 3-1)	2236	2:33
* Mar 12, 2011	VIRGINIA TECH	W	2-1	9	7-8-0	2-0-0	Encinosa, EJ (W 1-2)	3032	2:22
* Mar 13, 2011	VIRGINIA TECH	w	11-1	9	8-8-0	3-0-0	Whaley, E (W 3-1)	3054	2:33
Mar 15, 2011	FLORIDA ATLANTIC	W	7-3	9	9-8-0	3-0-0	Ewing, S (W 1-1)	2641	2:11
* Mar 18, 2011	at Wake Forest	w	4-1	9	10-8-0	4-0-0	Radziewski (W 3-1)	927	2:48
* Mar 19, 2011	at Wake Forest	W	4-3	9	11-8-0	5-0-0	Sargent, A (W 1-1)	768	3:28
* Mar 20, 2011	at Wake Forest	w	5-3	9	12-8-0	6-0-0	Whaley, E (W 4-1)	407	3:03
Mar 22, 2011	UCF	w	4-1	9	13-8-0	6-0-0	Ewing, S (W 2-1)	2533	2:14
Mar 23, 2011	FLORIDA GULF COAST	w	5-2	9	14-8-0	6-0-0	Miller, T (W 1-0)	2516	2:32
* Mar 25, 2011	#12 GEORGIA TECH	L	3-8	9	14-9-0	6-1-0	Radziewski (L 3-2)	2423	3:12
* Mar 26, 2011	#12 GEORGIA TECH	L	3-12	(10)	14-10-0	6-2-0	Miranda, D (L 1-1)	2921	3:43
* Mar 27, 2011	#12 GEORGIA TECH	L	1-3	9	14-11-0	6-3-0	Sargent, A (L 1-2)	2713	2:30
Mar 29, 2011	FLORIDA GULF COAST	W	13-2	9	15-11-0	6-3-0	Ewing, S (W 3-1)	2387	2:56
* Apr 03, 2011	at Boston College-1	W	19-4	9	16-11-0	7-3-0	Whaley, E (W 5-1)	632	3:45
* Apr 03, 2011	at Boston College-2	W	7-6	5	17-11-0	8-3-0	Radziewski (W 4-2)	421	1:37
Apr 06, 2011	vs Florida Gulf Coast	W	8-1	9	18-11-0	8-3-0	Ewing, S (W 4-1)	2744	2:40
* Apr 08, 2011	NC STATE		4-1	9	19-11-0	8-3-0 9-3-0	Radziewski (W 5-2)	2744	2:40
* Apr 09, 2011	NC STATE	W	4-1 14-13	(10)	20-11-0	10-3-0	Miranda, D (W 2-1)	3908	4:05
* Apr 10, 2011	NC STATE	W	3-0	9	20-11-0	11-3-0		3908	2:34
Apr 13, 2011	BARRY	W	10-5	9	21-11-0	11-3-0	Encinosa, EJ (W 2-2) Ewing, S (W 5-1)	2507	2:34
* Apr 15, 2011		W	10-3	9	22-11-0	12-3-0	Radziewski (W 6-2)	768	3:20
	at Maryland	VV L	2-10	9	23-11-0	12-3-0	· · ·	- 100	3:00
* Apr 17, 2011	at Maryland-1					12-4-0	Whaley, E (L 5-2)		
* Apr 17, 2011 Apr 20, 2011	at Maryland-2 BETHUNE-COOKMAN	W	5-2	9 9	24-12-0		Encinosa, EJ (W 3-2)	718	2:47
		W	5-3		25-12-0	13-4-0 14-4-0	Ewing, S (W 6-1)	2479	2:44
* Apr 23, 2011	at #10 North Carolina-1	W	13-6	(10)	26-12-0		Miranda, D (W 3-1)	2960	3:37
* Apr 23, 2011	at #10 North Carolina-2	W	5-3	9	27-12-0	15-4-0	Whaley, E (W 6-2)	1011	2:59
* Apr 24, 2011	at #10 North Carolina	L	1-8	9	27-13-0	15-5-0	Encinosa, EJ (L 3-3)	1418	2:24
Apr 27, 2011	USF	W	14-5	9	28-13-0	15-5-0	Ewing, S (W 7-1)	2447	2:52
* Apr 29, 2011	#8 FLORIDA STATE	L	5-6	9	28-14-0	15-6-0	Robinson, S (L 1-1)	4291	3:29
* Apr 30, 2011	#8 FLORIDA STATE	L	0-2	9	28-15-0	15-7-0	Whaley, E (L 6-3)	4634	3:03
* May 01, 2011	#8 FLORIDA STATE	W	5-1	9	29-15-0	16-7-0	Encinosa, EJ (W 4-3)	3507	3:20
May 06, 2011	HOFSTRA	W	16-4	9	30-15-0	16-7-0	Radziewski (W 7-2)	2626	2:55
May 07, 2011	HOFSTRA	W	9-3	9	31-15-0	16-7-0	Whaley, E (W 7-3)	2575	2:28
May 08, 2011	HOFSTRA	L	0-5	9	31-16-0	16-7-0	Encinosa, EJ (L 4-4)	2280	2:34
* May 13, 2011	at #1 Virginia	W	6-2	9	32-16-0	17-7-0	Radziewski (W 8-2)	4058	2:43
* May 14, 2011	at #1 Virginia	L	2-3	9	32-17-0	17-8-0	Whaley, E (L 7-4)	3968	2:50
* May 15, 2011	at #1 Virginia	L	4-5	9	32-18-0	17-9-0	Encinosa, EJ (L 4-5)	4700	2:37
May 17, 2011	FLORIDA ATLANTIC	L	4-7	9	32-19-0	17-9-0	Ewing, S (L 7-2)	2326	3:00
* May 19, 2011	DUKE	W	4-1	9	33-19-0	18-9-0	Radziewski (W 9-2)	2382	2:50
* May 20, 2011	DUKE	L	0-2	9	33-20-0	18-10-0	Whaley, E (L 7-5)	3398	2:34
* May 21, 2011	DUKE	W	5-2	9	34-20-0	19-10-0	Miller, T (W 2-0)	2870	2:48
!May 26, 2011	vs #6 North Carolina	W	7-5	9	35-20-0	19-10-0	Salcines, AJ (W 1-0)	3259	3:34
!May 27, 2011	vs #3 Virginia	L	4-6	9	35-21-0	19-10-0	Miller, T (L 2-1)	4419	3:56
! May 28, 2011	vs Wake Forest		4-2	9	36-21-0	19-10-0	Encinosa, EJ (W 5-5)	2982	2:43

* = Atlantic Coast Conference game

% = Florida Four (Tampa, Fla.)

! = ACC Tournament (Durham, N.C.)

() extra inning game



2011 University of Miami Baseball Overall Statistics for Miami (as of May 31, 2011) (All games Sorted by Batting avg)



Record: 36-21 Home: 23-11 Away: 10-9 Neutral: 3-1 ACC: 19-10

Player	avg	gp-gs	ab	r	h	2b	3b	hr	rbi	tb	slg%	bb	hp	so	gdp	ob%	sf	sh	sb-att	ро	а	е	fld%
7 Zeke DeVoss	.335	57-57	200	55	67	13	3	2	26	92	.460	53	10	28	1	.487	4	4	32-41	100	75	5	.972
10 Nathan Melendres	.322	52-50	177	36	57	13	2	2	23	80	.452	22	4	25	3	.407	1	8	23-26	91	3	1	.989
21 Rony Rodriguez	.308	57-55	185	41	57	15	1	12	39	110	.595	25	8	50	5	.411	1	5	4-7	105	10	4	.966
9 Harold Martinez	.303	56-56	198	29	60	8	1	3	38	79	.399	27	5	40	2	.390	6	10	7-8	300	81	14	.965
27 Brad Fieger	.275	57-56	211	25	58	12	0	2	26	76	.360	15	1	23	5	.323	2	8	1-1	159	77	9	.963
4 Stephen Perez	.264	47-45	163	24	43	11	3	0	29	60	.368	24	1	48	1	.358	2	6	13-15	69	135	13	.940
49 Joey Porro	.286	2-2	7	1	2	0	0	0	3	2	.286	0	0	1	0	.286	0	0	0-0	2	4	1	.857
36 Dale Carey	.275	54-40	142	27	39	7	0	1	22	49	.345	16	6	41	4	.372	0	3	5-7	79	4	4	.954
8 Michael Broad	.248	39-32	125	20	31	8	2	3	21	52	.416	23	3	25	4	.377	0	1	1-2	49	75	4	.969
22 Chris Pelaez	.239	30-17	71	6	17	3	0	0	6	20	.282	1	1	15	1	.260	0	2	1-2	0	0	0	.000
19 Cade Kreuter	.235	27-7	51	7	12	4	0	1	9	19	.373	6	1	16	0	.328	0	0	1-2	24	2	0	1.000
2 Chantz Mack	.235	54-35	132	19	31	6	0	2	14	43	.326	23	3	29	0	.358	1	6	4-6	47	1	4	.923
35 Corey Janson	.222	8-1	9	0	2	0	0	0	1	2	.222	0	0	1	0	.222	0	0	0-0	21	2	0	1.000
30 David Villasuso	.217	27-20	69	8	15	5	0	1	8	23	.333	4	1	27	0	.263	2	7	0-0	165	24	2	.990
46 Scott Wiebel	.200	3-1	5	0	1	0	0	0	0	1	.200	1	0	4	0	.333	0	0	0-0	1	0	0	1.000
24 Shane Rowland	.175	45-39	114	14	20	3	0	1	13	26	.228	23	1	35	0	.317	1	5	3-5	279	36	3	.991
6 Julian Santos	.000	1-0	1	0	0	0	0	0	0	0	.000	0	0	0	0	.000	0	0	0-0	1	0	0	1.000
Totals	.275	57	1860	312	512	108	12	30	278	734	.395	263	45	408	26	.375	20	65	95-122	1524	636	83	.963
Opponents	.226	57	1852	226	419	99	4	25	188	601	.325	172	75	480	20	.315	14	38	48-75	1484	564	74	.965

LOB - Team (459), Opp (401). DPs turned - Team (38), Opp (44). CI - Team (0), Opp (2). IBB - Team (6), Martinez, H 4, DeVoss, Z 2, Opp (1). Picked off - Rodriguez, R 2, Carey, D 2, Perez, S 2, Villasuso, D 1, Martinez, H 1, Melendres, N 1, Mack, C 1, DeVoss, Z 1.

(All games Sorted by Earned run avg)

Player	era	w-l	app g	s c	g	sho	sv	ip	h	r	er	bb	so	2b	3b	hr	b/avg	wp	hp	bk	sfa	sha
52 Eric Whaley	2.55	7-5	15 1		0	0/1	0	88.1	72	32	25	22	79	19	0	5	.221	0	3	0	2	5
55 Steven Ewing	2.77	7-2	12 1	1	0	0/0	0	68.1	51	25	21	20	75	7	2	7	.213	4	8	0	4	7
44 E.J. Encinosa	2.90	5-5	15 14	1	0	0/1	0	83.2	55	32	27	31	70	15	1	2	.190	9	16	1	0	8
28 Bryan Radziewski	3.30	9-2	15 1	5	0	0/0	0	84.2	80	45	31	32	85	20	0	2	.248	10	13	0	0	3
13 Sam Robinson	1.95	1-1	34 ()	0	0/1	6	37.0	15	9	8	15	34	3	0	0	.130	1	8	0	3	5
16 Travis Miller	2.70	2-1	15 ()	0	0/1	0	20.0	18	9	6	4	27	0	0	2	.225	3	4	0	0	1
37 Daniel Miranda	2.79	3-1	25 ()	0	0/2	14	29.0	26	9	9	3	36	10	1	1	.239	1	4	0	1	2
31 Sam Abrams	3.72	0-0	7 ()	0	0/0	0	9.2	9	5	4	4	5	3	0	1	.243	0	0	0	2	0
39 Michael Rudman	4.05	0-0	7 ()	0	0/0	0	6.2	11	4	3	6	8	2	0	0	.367	0	0	0	0	1
32 Adam Sargent	4.50	1-2	26)	0	0/0	0	28.0	22	15	14	15	22	7	0	1	.220	3	11	0	0	1
47 AJ Salcines	5.92	1-0	17 2	2	0	0/0	0	24.1	30	18	16	12	26	6	0	2	.309	4	2	1	2	2
51 Javi Salas	6.04	0-2	20)	0	0/1	0	25.1	25	18	17	6	11	5	0	2	.263	2	5	0	0	3
48 Zach Robinson	15.00	0-0	4 ()	0	0/0	0	3.0	5	5	5	2	2	2	0	0	.417	0	1	0	0	0
Totals	3.28	36-21	57 5	7	0	2/2	20	508.0	419	226	185	172	480	99	4	25	.226	37	75	2	14	38
Opponents	4.62	21-36	57 5	7	2	4/4	10	494.2	512	312	254	263	408	108	12	30	.275	47	45	5	20	65

PB - Team (11), Rowland, S 9, Villasuso, D 2, Opp (9). Pickoffs - Team (25), Radziewski 9, Encinosa, EJ 4, Villasuso, D 3, Rowland, S 3, Whaley, E 2, Robinson, S 2, Ewing, S 1, Salcines, AJ 1, Opp (11). SBA/ATT - Rowland, S (24-36), Villasuso, D (22-28), Encinosa, EJ (13-18), Whaley, E (8-14), Ewing, S (9-10), Radziewski (3-10), Salcines, AJ (1-6), Salas, J (2-4), Robinson, S (2-3), Robinson, Z (3-3), Abrams, S (3-3), Miller, T (2-2), Janson, C (2-2), Sargent, A (2-2).



2011 University of Miami Baseball Overall Statistics for Miami (as of May 31, 2011) (All games Sorted by Fielding pct)



Player	c	ро	а	е	fld%	dp	sba	csb	sba%	pb	ci
19 Cade Kreuter	26	24	2	0	1.000	4	0	0		0	0
35 Corey Janson	23	21	2	0	1.000	0	2	0	1.000	0	0
13 Sam Robinson	18	4	14	0	1.000	0	2	1	.667	0	0
37 Daniel Miranda	6	0	6	0	1.000	0	0	0		0	0
16 Travis Miller	4	3	1	0	1.000	0	2	0	1.000	0	0
31 Sam Abrams	3	0	3	0	1.000	0	3	0	1.000	0	0
46 Scott Wiebel	1	1	0	0	1.000	0	0	0		0	0
6 Julian Santos	1	1	0	0	1.000	0	0	0		0	0
24 Shane Rowland	318	279	36	3	.991	1	24	12	.667	9	0
30 David Villasuso	191	165	24	2	.990	1	22	6	.786	2	0
10 Nathan Melendres	95	91	3	1	.989	0	0	0		0	0
7 Zeke DeVoss	180	100	75	5	.972	9	0	0		0	0
8 Michael Broad	128	49	75	4	.969	17	0	0		0	0
21 Rony Rodriguez	119	105	10	4	.966	7	0	0		0	0
9 Harold Martinez	395	300	81	14	.965	22	0	0		0	0
27 Brad Fieger	245	159	77	9	.963	14	0	0		0	0
36 Dale Carey	87	79	4	4	.954	0	0	0		0	0
4 Stephen Perez	217	69	135	13	.940	20	0	0		0	0
52 Eric Whaley	16	6	9	1	.938	1	8	6	.571	0	0
2 Chantz Mack	52	47	1	4	.923	1	0	0		0	0
28 Bryan Radziewski	38	4	30	4	.895	2	3	7	.300	0	0
51 Javi Salas	9	1	7	1	.889	0	2	2	.500	0	0
44 E.J. Encinosa	26	6	17	3	.885	0	13	5	.722	0	0
55 Steven Ewing	16	5	9	2	.875	0	9	1	.900	0	0
49 Joey Porro	7	2	4	1	.857	1	0	0		0	0
32 Adam Sargent	11	3	6	2	.818	1	2	0	1.000	0	0
47 AJ Salcines	9	0	5	4	.556	0	1	5	.167	0	0
39 Michael Rudman	2	0	0	2	.000	0	0	0		0	0
48 Zach Robinson	0	0	0	0	.000	0	3	0	1.000	0	0
22 Chris Pelaez	0	0	0	0	.000	0	0	0		0	0
Totals	2243	1524	636	83	.963	38	48	27	.640	11	0
Opponents	2122	1484	564	74	.965	44	95	27	.779	9	2

Hitting minimums - 2.5 AB/Game Pitching minimums - 5% of Games 0.7 IP/Game

2011 University of Miami Baseball Individual Season/Career Summary for Miami (as of May 31, 2011) (All games Sorted by Batting avg)



Record: 36-21 Home: 23-11 Away: 10-9 Neutral: 3-1 ACC: 19-10

		SEASON																	CAR	EER						
Player	Avg	G-GS	AB	R	Н	2B	3B	HR	RBI	BB H	lbp	SO	Sb-Att	Avg	G-GS	AB	R	Н	2B	3B	HR	RBI	BB H	lbp	S0	Sb-Att
7 Zeke DeVoss	.335	57-57	200	55	67	13	3	2	26	53	10	28	32-41	.292	119-117	411	104	120	22	6	11	59	80	22	78	56-69
10 Nathan Melendres	.322	52-50	177	36	57	13	2	2	23	22	4	25	23-26	.298	172-159	588	107	175	33	4	12	78	62	9	115	44-55
21 Rony Rodriguez	.308	57-55	185	41	57	15	1	12	39	25	8	50	4-7	.295	75-62	224	43	66	18	1	13	44	26	12	61	5-9
9 Harold Martinez	.303	56-56	198	29	60	8	1	3	38	27	5	40	7-8		178-178	672	112	194	29	1	33	154	74	8	148	16-24
27 Brad Fieger	.275	57-56	211	25	58	12	0	2	26	15	1	23	1-1	.275	57-56	211	25	58	12	0	2	26	15	1	23	1-1
4 Stephen Perez	.264	47-45	163	24	43	11	3	0	29	24	1	48	13-15	.259	110-108	402	74	104	25	4	8	67	63	6	120	37-43
49 Joey Porro	.286	2-2	7	1	2	0	0	0	3	0	0	1	0-0	.286	2-2	7	1	2	0	0	0	3	0	0	1	0-0
36 Dale Carey	.275	54-40	142	27	39	7	0	1	22	16	6	41	5-7	.275	54-40	142	27	39	7	0	1	22	16	6	41	5-7
8 Michael Broad	.248	39-32	125	20	31	8	2	3	21	23	3	25	1-2	.299	90-71	268	53	80	15	5	10	49	38	7	69	9-14
22 Chris Pelaez	.239	30-17	71	6	17	3	0	0	6	1	1	15	1-2	.296	92-78	307	52	91	12	3	11	59	13	10	44	4-5
19 Cade Kreuter	.235	27-7	51	7	12	4	0	1	9	6	1	16	1-2	.235	27-7	51	7	12	4	0	1	9	6	1	16	1-2
2 Chantz Mack	.235	54-35	132	19	31	6	0	2	14	23	3	29	4-6	.228	73-38	158	24	36	7	0	2	14	28	4	37	4-6
35 Corey Janson	.222	8-1	9	0	2	0	0	0	1	0	0	1	0-0	.222	8-1	9	0	2	0	0	0	1	0	0	1	0-0
30 David Villasuso	.217	27-20	69	8	15	5	0	1	8	4	1	27	0-0	.234	83-48	205	28	48	15	1	7	34	11	2	67	0-3
46 Scott Wiebel	.200	3-1	5	0	1	0	0	0	0	1	0	4	0-0	.200	3-1	5	0	1	0	0	0	0	1	0	4	0-0
24 Shane Rowland	.175	45-39	114	14	20	3	0	1	13	23	1	35	3-5	.175	45-39	114	14	20	3	0	1	13	23	1	35	3-5
6 Julian Santos	.000	1-0	1	0	0	0	0	0	0	0	0	0	0-0	.000	1-0	1	0	0	0	0	0	0	0	0	0	0-0
Totals	.275	57-57	1860	312	512	108	12	30	278	263	45		95-122													
Opponents	.226	57-57	1852	226	419	99	4	25	188	172	75	480	48-75													

		(All games Sorted by Earned run avg) SEASON																								
							SEAS		` J					<i>J</i> ,					(CAREI	ER					
Player	ERA	W-L	Арр	GS	CG	Sho	Sv	IP	Н	R	ER	BB	SO	ERA	W-L	Арр	GS	CG	Sho	Sv	IP	Н	R	ER	BB	SO
52 Eric Whaley	2.55	7-5	15	15	0	0	0	88.1	72	32	25	22	79	3.16	12-6	44	19	0	0	0	136.2	118	59	48	39	130
55 Steven Ewing	2.77	7-2	12	11	0	0	0	68.1	51	25	21	20	75	3.40	9-4	20	16	0	0	0	92.2	79	40	35	32	90
44 E.J. Encinosa	2.90	5-5	15	14	0	0	0	83.2	55	32	27	31	70	2.65	6-6	44	15	0	0	0	132.2	87	48	39	54	131
28 Bryan Radziewski	3.30	9-2	15	15	0	0	0	84.2	80	45	31	32	85	3.30	9-2	15	15	0	0	0	84.2	80	45	31	32	85
13 Sam Robinson	1.95	1-1	34	0	0	0	6	37.0	15	9	8	15	34	2.34	2-1	85	0	0	0	6	88.1	63	28	23	30	73
16 Travis Miller	2.70	2-1	15	0	0	0	0	20.0	18	9	6	4	27	3.52	5-2	46	3	0	0	1	71.2	60	38	28	25	59
37 Daniel Miranda	2.79	3-1	25	0	0	0	14	29.0	26	9	9	3	36	3.81	11-7	86	4	0	0	19	130.0	123	59	55	26	131
31 Sam Abrams	3.72	0-0	7	0	0	0	0	9.2	9	5	4	4	5	3.72	0-0	7	0	0	0	0	9.2	9	5	4	4	5
39 Michael Rudman	4.05	0-0	7	0	0	0	0	6.2	11	4	3	6	8	2.28	4-0	21	0	0	0	1	27.2	22	11	7	12	31
32 Adam Sargent	4.50	1-2	26	0	0	0	0	28.0	22	15	14	15	22	4.50	1-2	26	0	0	0	0	28.0	22	15	14	15	22
47 AJ Salcines	5.92	1-0	17	2	0	0	0	24.1	30	18	16	12	26	5.92	1-0	17	2	0	0	0	24.1	30	18	16	12	26
51 Javi Salas	6.04	0-2	20	0	0	0	0	25.1	25	18	17	6	11	6.04	0-2	20	0	0	0	0	25.1	25	18	17	6	11
48 Zach Robinson	15.00	0-0	4	0	0	0	0	3.0	5	5	5	2	2	15.00	0-0	4	0	0	0	0	3.0	5	5	5	2	2
Totals		36-21	57	57	0	2	20	508.0	419	226	185	172	480													
Opponents	4.62	21-36	57	57	2	4	10	494.2	512	312	254	263	408													



2011 University of Miami Baseball Individual Season/Career Summary for Miami (as of May 31, 2011) (All games Sorted by Fielding pct)



	1				SEASC	DN									CAREE	R				
Player	CH	PO	Α	E	Fld%	SBA	CSB	SBA%	PB	CI	Ch	PO	Α	E	Fld%	SBA	CSB	SBA%	PB	CI
19 Cade Kreuter	26	24	2	0	1.000	0	0		0	0	26	24	2	0	1.000	0	0		0	0
35 Corey Janson	23	21	2	0	1.000	2	0	1.000	0	0	23	21	2	0	1.000	2	0	1.000	0	0
13 Sam Robinson	18	4	14	0	1.000	2	1	.667	0	0	35	10	23	2	.943	4	3	.571	0	0
37 Daniel Miranda	6	0	6	0	1.000	0	0		0	0	32	4	27	1	.969	5	1	.833	0	0
16 Travis Miller	4	3	1	0	1.000	2	0	1.000	0	0	22	11	11	0	1.000	4	2	.667	0	0
31 Sam Abrams	3	0	3	0	1.000	3	0	1.000	0	0	3	0	3	0	1.000	3	0	1.000	0	0
6 Julian Santos	1	1	0	0	1.000	0	0		0	0	1	1	0	0	1.000	0	0		0	0
46 Scott Wiebel	1	1	0	0	1.000	0	0		0	0	1	1	0	0	1.000	0	0		0	0
24 Shane Rowland	318	279	36	3	.991	24	12	.667	9	0	318	279	36	3	.991	24	12	.667	9	0
30 David Villasuso	191	165	24	2	.990	22	6	.786	2	0	294	253	35	6	.980	32	9	.780	4	0
10 Nathan Melendres	95	91	3	1	.989	0	0		0	0	351	338	8	5	.986	0	0		0	0
7 Zeke DeVoss	180	100	75	5	.972	0	0		0	0	297	213	76	8	.973	0	0		0	0
8 Michael Broad	128	49	75	4	.969	0	0		0	0	148	59	83	6	.959	0	0		0	0
21 Rony Rodriguez	119	105	10	4	.966	0	0		0	0	171	150	16	5	.971	0	0		0	0
9 Harold Martinez	395	300	81	14	.965	0	0		0	0	824	478	292	54	.934	0	0		0	0
27 Brad Fieger	245	159	77	9	.963	0	0		0	0	245	159	77	9	.963	0	0		0	0
36 Dale Carey	87	79	4	4	.954	0	0		0	0	87	79	4	4	.954	0	0		0	0
4 Stephen Perez	217	69	135	13	.940	0	0		0	0	497	145	325	27	.946	0	0		0	0
52 Eric Whaley	16	6	9	1	.938	8	6	.571	0	0	28	8	19	1	.964	8	10	.444	0	0
2 Chantz Mack	52	47	1	4	.923	0	0		0	0	54	48	1	5	.907	0	0		0	0
28 Bryan Radziewski	38	4	30	4	.895	3	7	.300	0	0	38	4	30	4	.895	3	7	.300	0	0
51 Javi Salas	9	1	7	1	.889	2	2	.500	0	0	9	1	7	1	.889	2	2	.500	0	0
44 E.J. Encinosa	26	6	17	3	.885	13	5	.722	0	0	37	9	24	4	.892	23	5	.821	0	0
55 Steven Ewing	16	5	9	2	.875	9	1	.900	0	0	22	7	12	3	.864	10	2	.833	0	0
49 Joey Porro	7	2	4	1	.857	0	0		0	0	7	2	4	1	.857	0	0		0	0
32 Adam Sargent	11	3	6	2	.818	2	0	1.000	0	0	11	3	6	2	.818	2	0	1.000	0	0
47 AJ Salcines	9	0	5	4	.556	1	5	.167	0	0	9	0	5	4	.556	1	5	.167	0	0
39 Michael Rudman	2	0	0	2	.000	0	0		0	0	4	0	2	2	.500	1	0	1.000	0	0
22 Chris Pelaez	0	0	0	0	.000	0	0		0	0	77	68	5	4	.948	0	0		0	0
48 Zach Robinson	0	0	0	0	.000	3	0	1.000	0	0	0	0	0	0	.000	3	0	1.000	0	0
Totals	2243	1524	636	83	.963	48	27	.640	11	0										
Opponents	2122	1484	564	74	.965	95	27	.779	9	2										

2011 University of Miami Baseball Team Game-by-Game for Miami (as of May 31, 2011) Batting (All games)

Date	Opponent	ah	r	h	rhi	Эh	3b	hr	bb	ibb	sb		hhn	626	cf	ada	k	no	2	0	21/0
Feb 18	RUTGERS	<u>ab</u> 38	<u>r</u> 2	<u>h</u> 7	rbi 1	<u>2b</u> 3	<u> </u>	<u>hr</u>	5	0	<u>- 30</u> 3	<u>cs</u>	hbp 2	sac 1	<u>sf</u> 1	gdp 0	<u>к</u> 6	<u>po</u> 33	<u>a</u> 20	<u>e</u> 0	<u>avg</u> .184
Feb 19	RUTGERS	31	5	6	5	2	0	0	7	0	1	2	1	1	0	0	11	30	12	1	.188
Feb 20	RUTGERS	30	5	7	4	2	Ő	1	4	0	5	0	3	2	Ő	Ő	5	27	12	0	.202
Feb 23	at Florida Atlantic	34	4	9	4	1	Ő	1	5	Ő	Ő	Ő	2	0	Ő	Ő	7	24	7	2	.218
Feb 24	APPALACHIAN STATE	29	6	10	4	3	2	Ö	5	Ő	2	Ő	1	2	1	ŏ	8	27	18	4	.241
Feb 25	APPALACHIAN STATE	34	5	8	2	2	0	Ő	6	Ő	0	Ő	2	0	1	Ő	9	27	13	3	.240
Feb 26	APPALACHIAN STATE	33	10	10	10	2	Õ	1	5	Õ	1	Õ	1	Õ	1	Õ	7	27	9	Ő	.249
Mar 01	at USF	28	2	5	2	1	Ő	0 0	4	Ő	0	Ő	2	1	1	Ő	2	24	14	Ő	.241
Mar 04	at Florida	38	3	10	3	3	Õ	Ũ	3	Õ	1	Õ	0	0	0	1	13	24	9	2	.244
Mar 05	at Florida	27	0	1	Ō	0	0	Ō	0	Ō	1	Ō	1	1	0	0	7	24	14	0	.227
Mar 06	at Florida	32	3	8	2	2	0	Ō	3	Ō	0	1	0	2	Ō	Ō	8	24	11	1	.229
Mar 08	ILLINOIS STATE	42	5	14	4	0	0	1	5	0	0	0	1	0	1	0	10	33	9	4	.240
Mar 09	ILLINOIS STATE	32	2	6	2	1	0	0	2	0	1	1	2	0	0	0	7	27	12	4	.236
*Mar 11	VIRGINIA TECH	31	3	8	2	1	0	0	6	0	2	1	0	1	0	0	7	27	14	1	.237
*Mar 12	VIRGINIA TECH	26	2	7	2	1	0	0	5	0	3	0	0	2	0	0	7	27	16	1	.239
*Mar 13	VIRGINIA TECH	29	11	9	11	2	1	0	10	1	2	0	0	3	0	1	7	27	5	0	.243
Mar 15	FLORIDA ATLANTIC	27	7	6	4	1	1	0	3	0	1	1	0	2	1	0	6	27	7	2	.242
*Mar 18	at Wake Forest	32	4	11	3	2	0	0	2	0	5	1	0	2	0	0	7	27	15	2	.248
*Mar 19	at Wake Forest	32	4	7	4	2	0	0	8	0	3	0	1	2	0	0	9	27	13	4	.246
*Mar 20	at Wake Forest	33	5	9	5	3	0	1	5	0	3	0	0	4	0	0	5	27	8	1	.248
Mar 22	UCF	27	4	6	4	0	0	1	4	0	0	0	0	2	0	1	6	27	9	0	.247
Mar 23	FLORIDA GULF COAST	27	5	6	5	1	0	0	5	0	2	1	1	1	0	1	3	27	10	4	.246
*Mar 25	GEORGIA TECH	35	3	9	2	1	0	0	2	0	1	0	0	0	0	1	13	27	12	6	.246
*Mar 26	GEORGIA TECH	34	3	6	3	0	0	0	5	0	4	1	1	2	0	0	13	30	13	0	.243
*Mar 27	GEORGIA TECH	30	1	3	1	2	0	0	0	0	1	0	2	0	0	1	10	27	5	0	.238
Mar 29	FLORIDA GULF COAST	32	13	11	12	3	0	2	8	0	0	0	2	2	1	0	5	27	6	0	.242
*Apr 03	at Boston College	51	19	26	18	6	0	4	9	0	0	1	0	0	0	0	10	27	12	2	.257
*Apr 03	at Boston College	22	7	8	7	2	0	1	3	0	4	1	0	0	0	0	3	15	6	0	.260
Apr 06	vs Florida Gulf Coast	37	8	11	8	2	1	0	3	1	1	0	0	1	0	1	6	27	10	0	.262
*Apr 08	NC STATE	26	4	6	4	1	0	0	3	0	3	0	1	1	2	0	11	27	11	2	.261
*Apr 09	NC STATE	42	14	16	11	4	0	0	5	0	4	1	3	3	1	0	8	30 27	10	1	.266
*Apr 10	NC STATE BARRY	32 38	3 10	8 16	2 10	1	0	0	0	0 0	0	1	0	0 0	0	0	5	27	7 11	1	.265 .271
Apr 13 *Apr 15	at Maryland	30	10	13	9	2 5	0	0	10	0	2	2	3	1	0	1	6	27	17	0 2	.271
*Apr 17	at Maryland	34	2	7	2	3	0	0	4	0	6	0	0	0	0	0	9	27	6	2	.273
*Apr 17	at Maryland	31	5	7	4	2	0	1	12	0	6	0	0	1	1	2	10	27	13	1	.270
Apr 20	BETHUNE-COOKMAN	32	5	8	4	1	0	3	3	0	2	0	0	1	0	0	7	27	10	0	.270
*Apr 23	at North Carolina	38	13	13	12	2	1	1	8	1	1	0	0	3	0	2	11	30	13	0	.272
*Apr 23	at North Carolina	36	5	12	5	1	1	1	5	0	0	1	0	0	Ő	2	6	27	5	1	.274
*Apr 24	at North Carolina	34	1	9	1	1	Ó	0	1	Ő	2	Ó	1	0	Ő	2	4	24	10	1	.273
Apr 27	USF	35	14	15	12	3	Õ	1	6	Õ	2	1	1	2	Õ	0	6	27	12	0	.277
*Apr 29	FLORIDA STATE	32	5	8	5	1	Ő	0 0	4	Ő	0	1	0	3	1	Ő	10	27	13	7	.277
*Apr 30	FLORIDA STATE	30	0	5	Ō	1	0	Ō	8	Ō	2	1	Ō	Õ	0	Ō	3	27	9	2	.274
*May 01	FLORIDA STATE	32	5	10	5	4	0	0	8	1	0	2	1	0	0	0	9	27	5	0	.275
May 06	HOFSTRA	40	16	16	12	4	0	2	3	0	2	0	3	0	0	1	5	27	19	1	.279
May 07	HOFSTRA	29	9	12	9	1	2	1	6	1	2	0	2	4	2	1	1	27	11	1	.281
May 08	HOFSTRA	29	0	5	0	0	0	0	4	0	0	0	0	0	0	3	5	27	13	1	.279
*May 13	at Virginia	33	6	7	5	3	0	1	1	0	1	0	0	0	0	1	10	27	18	1	.278
*May 14	at Virginia	28	2	2	2	1	0	0	4	0	0	0	0	0	1	0	12	24	10	3	.274
*May 15	at Virginia	31	4	6	3	1	0	0	2	0	2	1	0	0	2	0	7	24	16	2	.273
May 17	FLORIDA ATLANTIC	38	4	11	4	3	0	0	2	0	2	0	1	2	1	0	2	27	9	3	.273
*May 19	DUKE	26	4	8	4	2	0	0	5	0	2	1	1	2	1	1	5	27	13	0	.274
*May 20	DUKE	29	0	4	0	0	0	0	4	0	1	1	1	1	0	0	7	27	9	1	.271
*May 21	DUKE	31	5	11	4	3	0	1	6	0	0	1	0	3	0	0	4	27	13	1	.273
May 26	vs North Carolina	39	7	14	7	3	0	0	8	1	4	1	0	0	0	1	8	27	10	1	.275
May 27	vs Virginia	34	4	9	4	3	1	1	5	0	0	0	1	2	0	1	12	27	12	3	.274
May 28	vs Wake Forest	31	4	10	4	100	0	1	3	0	0	0	0	2	0	0	5	27	10	0	.275
Totals		1860	312	512	278	108	12	30	263	6	95	27	45	65	20	26	408	1524	636	83	.275

2011 University of Miami Baseball Team Game-by-Game for Miami (as of May 31, 2011) Pitching (All games)

Date	Opponent	ip	h	r	er	bb	S 0	2b	3b	hr	wp	bk	hbp	dp	ibb	score	w-l	sv	era
Feb 18	RUTGERS	11.0	5	1	1	2	14	3	0	0	-1	0	2	0	0	2-1	1-0	0	0.82
Feb 19	RUTGERS	10.0	8	6	6	1	10	3	1	0	2	0	5	1	0	5-6	1-1	0	3.00
Feb 20	RUTGERS	9.0	5	3	3	3		Õ	0	1	0	Õ	Õ	2	Õ	5-3	2-1	1	3.00
Feb 23	at Florida Atlantic	8.0	8	7	6	4	3	1	Ő	2	1	Ő	1	0	Ő	4-7	2-2	1	3.79
Feb 24	APPALACHIAN STATE	9.0	6	3	0	4	10	0	Ő	0	2	0	0	2	Ő	6-3	3-2	2	3.06
Feb 25	APPALACHIAN STATE	9.0	6	7	5	8	11	0	0	1	1	0	1	0	0	5-7	3-3	2	3.38
						0					•								
Feb 26	APPALACHIAN STATE	9.0	4	0	0		11	0	0	0	0	0	0	1	0	10-0	4-3	2	2.91
Mar 01	at USF	8.0	9	4	4	2	5	1	0	0	0	0	3	2	0	2-4	4-4	2	3.08
Mar 04	at Florida	8.0	12	8	5	5	8	1	0	1	3	0	0	1	0	3-8	4-5	2	3.33
Mar 05	at Florida	8.0	6	1	1	2	3	2	0	0	0	1	1	3	0	0-1	4-6	2	3.13
Mar 06	at Florida	8.0	9	5	4	3	3	5	0	1	0	0	0	0	0	3-5	4-7	2	3.25
Mar 08	ILLINOIS STATE	11.0	6	4	0	3	14	2	0	0	3	0	2	0	0	5-4	5-7	2	2.92
Mar 09	ILLINOIS STATE	9.0	10	9	7	7	12	2	0	1	1	0	2	2	0	2-9	5-8	2	3.23
*Mar 11	VIRGINIA TECH	9.0	4	1	1	2	8	2	0	0	0	0	2	2	0	3-1	6-8	3	3.07
*Mar 12	VIRGINIA TECH	9.0	5	1	1	0	3	1	Ō	1	Ō	Ō	1	0	Ō	2-1	7-8	4	2.93
*Mar 13	VIRGINIA TECH	9.0	6	1	1	1	10	2	Ő	0	Ő	Ő	Ö	Ő	Ő	11-1	8-8	4	2.81
Mar 15	FLORIDA ATLANTIC	9.0	2	3	0	2	13	1	Ő	Ő	0	0	Ő	0	Ő	7-3	9-8	4	2.65
*Mar 18	at Wake Forest	9.0	4	1	0	3	12	0	0	0	2	0	2	1	0	4-1	10-8	5	2.50
				1															
*Mar 19	at Wake Forest	9.0	9	3	3	4	11	1	0	0	2	0	1	0	0	4-3	11-8	6	2.53
*Mar 20	at Wake Forest	9.0	4	3	3	4	12	1	0	1	0	0	0	0	0	5-3	12-8	7	2.55
Mar 22	UCF	9.0	5	I	1	1	15	0	0	1	0	0	2	1	0	4-1	13-8	8	2.48
Mar 23	FLORIDA GULF COAST	9.0	3	2	.1	2	9	1	0	0	1	0	2	2	0	5-2	14-8	9	2.41
*Mar 25	GEORGIA TECH	9.0	14	8	7	5	5	4	0	1	2	0	3	0	0	3-8	14-9	9	2.61
*Mar 26	GEORGIA TECH	10.0	13	12	12	8	8	5	0	3	0	0	1	2	0	3-12	14-10	9	2.99
*Mar 27	GEORGIA TECH	9.0	5	3	3	3	10	3	0	0	0	0	2	1	0	1-3	14-11	9	2.99
Mar 29	FLORIDA GULF COAST	9.0	7	2	2	4	8	1	0	0	0	0	0	0	0	13-2	15-11	9	2.95
*Apr 03	at Boston College	9.0	12	4	4	6	5	2	0	1	0	0	0	3	0	19-4	16-11	9	2.99
*Apr 03	at Boston College	5.0	8	6	6	1	4	2	Ő	0	Ő	Ő	Ő	1	Ő	7-6	17-11	10	3.14
Apr 06	vs Florida Gulf Coast	9.0	4	1	1	1	8	1	1	Õ	Õ	Õ	1	0	Õ	8-1	18-11	10	3.07
*Apr 08	NC STATE	9.0	5	1	0	1	13	0	0	0	0	0	0	0	0	4-1	19-11	11	2.97
*Apr 00	NC STATE	10.0	13	13	13	5	13	3	1	1	0	0	1	0	0	14-13	20-11	11	3.28
						1					1								
*Apr 10	NC STATE	9.0	3	0	0	-	13	1	0	0		0	2	0	0	3-0	21-11	12	3.18
Apr 13	BARRY	9.0	8	5	5	3	8	2	0	1	1	0	2	3	0	10-5	22-11	12	3.23
*Apr 15	at Maryland	9.0	9	4	2	4	10	3	0	0	1	0	2	0	0	10-4	23-11	12	3.20
*Apr 17	at Maryland	8.0	12	10	8	5	8	4	0	0	0	0	1	0	0	2-10	23-12	12	3.35
*Apr 17	at Maryland	9.0	7	2	0	1	8	1	0	0	0	0	2	1	0	5-2	24-12	13	3.25
Apr 20	BETHÜNE-COOKMAN	9.0	7	3	3	2	11	0	1	1	2	0	2	0	0	5-3	25-12	14	3.25
*Apr 23	at North Carolina	10.0	12	6	6	3	8	4	0	0	0	0	2	1	0	13-6	26-12	14	3.31
*Apr 23	at North Carolina	9.0	8	3	3	4	8	2	0	0	1	0	1	0	0	5-3	27-12	15	3.30
*Apr 24	at North Carolina	8.0	8	8	8	5	2	3	0	0	2	1	1	0	0	1-8	27-13	15	3.43
Apr 27	USF	9.0	10	5	5	3	7	1	0	2	1	0	0	1	0	14-5	28-13	15	3.47
*Apr 29	FLORIDA STATE	9.0	7	6	4	3	6	1	0	0	2	0	3	0	0	5-6	28-14	15	3.48
*Apr 30	FLORIDA STATE	9.0	8	2	1	2	8	3	Ō	0	0	Ō	1	Ō	1	0-2	28-15	15	3.42
*May 01	FLORIDA STATE	9.0	7	1	1	3	14	Ő	Ő	1	1	Ő	1	Ő	0	5-1	29-15	16	3.37
May 06	HOFSTRA	9.0	9	4	4	5	10	3	Ő	Ö	1	Ő	1	1	ŏ	16-4	30-15	16	3.38
	HOFSTRA	9.0	6	3	3	3	5	1	0	0	0	0	0	1	0	9-3	31-15	16	3.37
May 07	HOFSTRA		8	5	4		5			1					0	9-3 0-5		16	3.37
May 08		9.0			4	5		2	0		2	0	3	0			31-16		
*May 13	at Virginia	9.0	6	2	1	1	8	2	0	0	0	0	2	0	0	6-2	32-16	17	3.34
*May 14	at Virginia	8.0	6	3	1	3	5	1	0	0	0	0	1	0	0	2-3	32-17	17	3.30
*May 15	at Virginia	8.0	8	5	5	0	2	3	0	0	0	0	3	2	0	4-5	32-18	17	3.34
May 17	FLORIDA ATLANTIC	9.0	11	7	5	4	9	2	0	2	1	0	2	0	0	4-7	32-19	17	3.37
*May 19	DUKE	9.0	4	1	1	1	9	1	0	0	0	0	1	0	0	4-1	33-19	17	3.32
*May 20	DUKE	9.0	5	2	1	0	8	0	0	1	0	0	0	0	0	0-2	33-20	17	3.28
*May 21	DUKE	9.0	3	2	1	3	5	3	0	0	0	0	2	0	0	5-2	34-20	18	3.24
May 26	vs North Carolina	9.0	9	5	5	7	9	1	0	0	0	0	2	1	0	7-5	35-20	19	3.27
May 27	vs Virginia	9.0	15	6	5	0	6	3	Ő	Ő	Ũ	Ő	2	0	Ő	4-6	35-21	19	3.30
May 28	vs Wake Forest	9.0	6	2	2	3	9	2	Õ	Õ	Ũ	Ũ	1	Ũ	Õ	4-2	36-21	20	3.28
Totals		508.0	419	226	185	172	480	99	4	25	37	2	75	38	1	312-226	36-21	20	3.28
i otulo		000.0	,	220	100	.72	100	,,		20	0,	~	,0	00		512 220	0021	20	0.20

2011 University of Miami Baseball Opponent Game-by-Game for Miami (as of May 31, 2011) Batting (All games)

Date	Opponent	ab	r	h	rbi	2b	3b	hr	bb	ibb	sb	CS	hbp	sac	sf	gdp	k	ро	а	е	avg
Feb 18	RUTGERS	36	1	5	1	3	0	0	2	0	1	1	2	1	0	0	14	32	6	1	.139
Feb 19	RUTGERS	35	6	8	5	3	1	0	1	0	1	0	5	1	1	0	10	30	9	0	.183
Feb 20	RUTGERS	29	3	5	3	0	0	1	3	0	0	0	0	1	0	1	8	24	6	1	.180
Feb 23	at Florida Atlantic	30	7	8	6	1	0	2	4	0	1	0	1	2	0	0	3	27	10	0	.200
Feb 24	APPALACHIAN STATE	34	3	6	2	0	0	0	4	Ō	0	Ō	Ó	0	Ō	Ō	10	24	7	1	.195
Feb 25	APPALACHIAN STATE	30	7	6	3	Ő	Ő	1	8	Ő	2	3	1	1	Ő	Ő	11	27	8	2	.196
Feb 26	APPALACHIAN STATE	29	0	4	0	0	0	0	1	Ő	0	1	0	0	Ő	0	11	24	7	0	.188
Mar 01	at USF	29	4	9	4	1	0	0	2	0	1	0	3	2	0	0	5	24	17	1	
					•	1			2		1										.202
Mar 04	at Florida	36	8	12	7	1	0	1	5	0	0	0	0	0	0	1	8	27	5	2	.219
Mar 05	at Florida	25	ļ	6	1	2	0	0	2	0	0	0	I	2	0	3	3	27	14	0	.220
Mar 06	at Florida	32	5	9	4	5	0	1	3	0	1	1	0	0	0	0	3	27	12	0	.226
Mar 08	ILLINOIS STATE	41	4	6	2	2	0	0	3	0	0	1	2	0	0	0	14	32	11	5	.218
Mar 09	ILLINOIS STATE	35	9	10	8	2	0	1	7	0	1	0	2	2	0	0	12	27	14	0	.223
*Mar 11	VIRGINIA TECH	29	1	4	1	2	0	0	2	0	1	0	2	0	0	0	8	24	9	2	.218
*Mar 12	VIRGINIA TECH	32	1	5	1	1	0	1	0	0	1	0	1	0	0	0	3	24	16	0	.214
*Mar 13	VIRGINIA TECH	32	1	6	1	2	0	0	1	0	0	1	0	0	0	0	10	24	11	0	.212
Mar 15	FLORIDA ATLANTIC	28	3	2	1	1	Õ	Õ	2	Õ	Õ	0	Õ	2	1	Õ	13	24	7	2	.205
*Mar 18	at Wake Forest	30	1	4	0	0	Ő	Ő	3	Ő	Ő	1	2	0	Ó	Ő	12	27	17	1	.200
*Mar 19	at Wake Forest	34	3	9	2	1	0	0	4	0	3	1	2	0	0	0	11	27	11	1	.201
						1	-	1		-	1	0	0			-		27		0	
*Mar 20	at Wake Forest	32	3	4	3	I	0		4	0	1	0	0	0	0	0	12		9	0	.201
Mar 22	UCF	29	1	5	1	0	0	1	1	0	1	0	2	1	0	1	15	24	6	0	.199
Mar 23	FLORIDA GULF COAST	30	2	3	2		0	0	2	0	0	0	2		0	0	9	24	15	1	.195
*Mar 25	GEORGIA TECH	41	8	14	5	4	0	1	5	0	0	0	3	1	0	0	5	27	9	4	.203
*Mar 26	GEORGIA TECH	39	12	13	12	5	0	3	8	0	4	0	1	1	0	1	8	30	10	4	.210
*Mar 27	GEORGIA TECH	28	3	5	3	3	0	0	3	0	1	0	2	3	0	1	10	27	9	1	.209
Mar 29	FLORIDA GULF COAST	34	2	7	2	1	0	0	4	0	0	0	0	0	0	0	8	24	9	0	.209
*Apr 03	at Boston College	36	4	12	3	2	0	1	6	0	0	1	0	1	0	3	5	27	6	1	.214
*Apr 03	at Boston College	20	6	8	6	2	Ő	0	1	Ő	Ő	0	Ő	1	1	1	4	15	5	0	.218
Apr 06	vs Florida Gulf Coast	30	1	4	1	1	1	Õ	1	Õ	Õ	Õ	1	0	1	0	8	27	19	1	.215
*Apr 08	NC STATE	33	1	5	0	0	0	0	1	0	0	0	0	0	0	0	13	24	4	1	.213
*Apr 00	NC STATE	41	13	13	13	3	1	1	5	0	0	0	1	0	2	0	13	24	7	4	.213
	NC STATE	30				3 1		0	1	0	-	1	2	0	0	0	13	20	11	2	.217
*Apr 10			0	3	0	1	0	0	1		0	•	2								
Apr 13	BARRY	31	5	8	4	2	0	1	3	0	0	0	2	0	0	1	8	24	15	2	.215
*Apr 15	at Maryland	33	4	9	2	3	0	0	4	0	1	2	2	I	0	0	10	27	16	3	.217
*Apr 17	at Maryland	35	10	12	8	4	0	0	5	0	7		I	0	I	0	8	27	13	0	.221
*Apr 17	at Maryland	31	2	7	0	1	0	0	1	0	2	0	2	1	0	1	8	27	9	1	.221
Apr 20	BETHÜNE-COOKMAN	34	3	7	3	0	1	1	2	0	5	1	2	0	0	0	11	24	6	2	.220
*Apr 23	at North Carolina	37	6	12	5	4	0	0	3	0	0	0	2	2	1	1	8	30	13	1	.224
*Apr 23	at North Carolina	35	3	8	3	2	0	0	4	0	0	0	1	0	0	0	8	27	11	0	.224
*Apr 24	at North Carolina	28	8	8	6	3	0	0	5	0	0	0	1	2	2	0	2	27	9	1	.225
Apr 27	USF	35	5	10	5	1	0	2	3	0	0	0	0	1	0	0	7	24	9	4	.227
*Apr 29	FLORIDA STATE	36	6	7	4	1	0	0	3	0	2	2	3	0	0	0	6	27	11	1	.226
*Apr 30	FLORIDA STATE	35	2	8	1	3	0	0	2	1	0	Ō	1	1	0	Ō	8	27	15	0	.226
*May 01	FLORIDA STATE	33	1	7	1	Ő	Ő	1	3	Ö	Ő	Ő	1	1	Ő	Ő	14	24	8	1	.226
May 06	HOFSTRA	34	4	9	4	3	Õ	Ö	5	Ő	Ő	1	1	0	Ő	1	10	24	7	3	.226
May 07	HOFSTRA	31	3	6	3	1	0	0	3	0	0	1	0	1	0	1	5	24	10	1	.226
May 08	HOFSTRA	30	5	8	5	2	0	1	5	0	2	3	3	3	0	0	5	24	13	0	.220
			-		1		-	0	1			1	-	-		-	•	27	9	2	
*May 13	at Virginia	32	2	6	1	2	0	0	1	0	0	1	2	0	0	0	8		-		.226
*May 14	at Virginia	32	3	6	3	I	0	0	3	0	1	1	1	0	0	0	5	27	5	0	.225
^May 15	at Virginia	30	5	8	5	3	0	0	0	0	2	0	3	0	0	2	2	27	8	3	.226
May 17	FLORIDA ATLANTIC	34	7	11	6	2	0	2	4	0	0	0	2	1	2	0	9	27	10	3	.228
*May 19	DUKE	30	1	4	1	1	0	0	1	0	0	0	1	0	0	0	9	24	10	1	.226
*May 20	DUKE	32	2	5	2	0	0	1	0	0	2	0	0	0	0	0	8	27	4	1	.225
*May 21	DUKE	29	2	3	1	3	0	0	3	0	2	1	2	0	1	0	5	24	9	2	.223
May 26	vs North Carolina	33	5	9	4	1	0	0	7	0	0	1	2	0	0	1	9	27	11	2	.224
May 27	vs Virginia	41	6	15	6	3	Ő	Ő	0	Ő	1	0	2	1	1	0	6	27	5	2	.227
May 28	vs Wake Forest	32	2	6	2	2	Õ	Õ	3	Õ	1	Õ	1	0	0	Õ	9	24	12	0	.226
Totals		1852	226	419	188	99	4	25	172	1	48	27	75	38	14	20	480		564	74	.226
rotais		1002	220	117	100	,,	т	20	172		10	21	10	00		20	100	- 10-	TOOT	77	.220

2011 University of Miami Baseball Opponent Game-by-Game for Miami (as of May 31, 2011) Pitching (All games)

Date	Opponent	qi	h	r	er	bb	S0	2b	3b	hr	wp	bk	hbp	dp	ibb	score	w-l	sv	era
Feb 18	Rutgers	10.2	7	2	1	5	6	3	1	0	0	0	2	0	0	1-2	0-1	0	0.84
Feb 19	Rutgers	10.0	6	5	5	7	11	2	0	0	0	Ō	1	0	Ō	6-5	1-1	0	2.61
Feb 20	Rutgers	8.0	7	5	5	4	5	2	0	1	Ō	Ō	3	Ō	Ō	3-5	1-2	Õ	3.45
Feb 23	at Florida Atlantic	9.0	9	4	4	5	7	1	0	1	1	Ō	2	1	Ō	7-4	2-2	0	3.58
Feb 24	Appalachian State	8.0	10	6	5	5	8	3	2	0	3	Ō	1	1	Ō	3-6	2-3	Õ	3.94
Feb 25	Appalachian State	9.0	8	5	2	6	9	2	0	0	0	Ō	2	0	Ō	7-5	3-3	1	3.62
Feb 26	Appalachian State	8.0	10	10	10	5	7	2	0	1	1	Ō	1	Ō	Ō	0-10	3-4	1	4.60
Mar 01	at USF	9.0	5	2	2	4	2	1	0	0	2	Ō	2	2	Ō	4-2	4-4	2	4.27
Mar 04	at Florida	9.0	10	3	3	3	13	3	0	Ō	1	Ō	Ō	1	Ō	8-3	5-4	2	4.13
Mar 05	at Florida	9.0	1	Ũ	Ũ	Ő	7	Ő	Ő	Ő	Ó	Ő	1	0	Ő	1-0	6-4	2	3.71
Mar 06	at Florida	9.0	8	3	3	3	. 8	2	Õ	Õ	2	Õ	0 0	Õ	Õ	5-3	7-4	3	3.65
Mar 08	Illinois State	10.2	14	5	2	5	10	Ō	Ő	1	1	1	1	2	Ő	4-5	7-5	3	3.46
Mar 09	Illinois State	9.0	6	2	2	2	7	1	Õ	0	1	0	2	0	Õ	9-2	8-5	3	3.35
*Mar 11	Virginia Tech	8.0	8	3	2	6	7	1	Ő	Ő	Ó	Ő	Ō	Ő	Ő	1-3	8-6	3	3.28
*Mar 12	Virginia Tech	8.0	7	2	2	5	7	1	Õ	Ő	1	Õ	Õ	2	Õ	1-2	8-7	3	3.22
*Mar 13	Virginia Tech	8.0	9	11	11	10	7	2	1	Ő	2	Ő	Ő	1	1	1-11	8-8	3	3.73
Mar 15	Florida Atlantic	8.0	6	7	4	3	6	1	1	Ő	Ō	Õ	Õ	0	0	3-7	8-9	3	3.77
*Mar 18	at Wake Forest	9.0	11	4	4	2	7	2	Ó	Ő	1	Ő	Ő	2	Ő	1-4	8-10	3	3.78
*Mar 19	at Wake Forest	9.0	7	4	2	8	9	2	Ő	Ő	0	Ő	1	1	Ő	3-4	8-11	3	3.69
*Mar 20	at Wake Forest	9.0	9	5	5	5	5	3	Ő	1	Ő	0	0	0	Ő	3-5	8-12	3	3.76
Mar 22	UCF	8.0	6	4	4	4	6	Ő	Ő	1	1	1	Ő	1	Ő	1-4	8-13	3	3.79
Mar 23	Florida Gulf Coast	8.0	6	5	3	5	3	1	Ő	0	0	1	1	2	0	2-5	8-14	3	3.77
*Mar 25	Georgia Tech	9.0	9	3	2	2	13	1	Õ	Ő	2	0	0	2	Õ	8-3	9-14	3	3.69
*Mar 26	Georgia Tech	10.0	6	3	2	5	13	0	Ő	Ő	1	Ő	1	0	Ő	12-3	10-14	3	3.60
*Mar 27	Georgia Tech	9.0	3	1	0	Ő	10	2	Ő	Ő	0	Ő	2	1	Ő	3-1	11-14	4	3.46
Mar 29	Florida Gulf Coast	8.0	11	13	13	8	5	3	Ő	2	1	1	2	0	Ő	2-13	11-15	4	3.85
*Apr 03	at Boston College	9.0	26	19	18	9	10	6	Ő	4	3	0	0	Õ	Ő	4-19	11-16	4	4.38
*Apr 03	at Boston College	5.0	8	7	7	3	3	2	Ő	1	0	0	Ő	Ő	Ő	6-7	11-17	4	4.55
Apr 06	vs Florida Gulf Coast	9.0	11	8	7	3	6	2	1	Ö	2	Ő	Ő	1	1	1-8	11-18	4	4.64
*Apr 08	NC State	8.0	6	4	4	3	11	1	Ó	Ő	Ō	Ő	1	0	0	1-4	11-19	4	4.63
*Apr 09	NC State	9.1	16	14	10	5	8	4	Õ	Ő	Õ	Õ	3	Õ	Õ	13-14	11-20	4	4.81
*Apr 10	NC State	8.0	8	3	1	Ő	5	1	Ő	Ő	Ő	1	Ő	1	Ő	0-3	11-21	4	4.70
Apr 13	Barry	8.0	16	10	9	1	6	2	1	3	1	0	1	1	Õ	5-10	11-22	4	4.85
*Apr 15	at Maryland	9.0	13	10	10	10	3	5	0	Ő	1	Ő	3	1	Ő	4-10	11-23	4	5.01
*Apr 17	at Maryland	9.0	7	2	2	4	9	3	0	Ō	0	Ō	Ō	0	Ō	10-2	12-23	4	4.92
*Apr 17	at Maryland	9.0	7	5	5	12	10	2	0	1	2	Ō	Õ	2	Ō	2-5	12-24	4	4.92
Apr 20	Bethune-Cookman	8.0	8	5	4	3	7	1	0	3	2	Ō	Ō	0	Ō	3-5	12-25	4	4.91
*Apr 23	at North Carolina	10.0	13	13	10	8	11	2	1	1	0	Ō	Õ	2	1	6-13	12-26	4	5.04
*Apr 23	at North Carolina	9.0	12	5	5	5	6	1	1	1	1	Ō	Ō	2	0	3-5	12-27	4	5.03
*Apr 24	at North Carolina	9.0	9	1	1	1	4	1	0	0	Ó	Ő	1	2	Ő	8-1	13-27	4	4.93
Apr 27	USF	8.0	15	14	.8	6	6	3	Õ	1	2	Õ	1	2	Õ	5-14	13-28	4	5.02
*Apr 29	Florida State	9.0	8	5	3	4	10	1	0	0	1	Ō	0	0	Ō	6-5	14-28	4	4.97
*Apr 30	Florida State	9.0	5	Ō	Ō	8	3	1	0	Ō	0	Ō	Ō	Ō	Ō	2-0	15-28	5	4.85
*May 01	Florida State	8.0	10	5	5	8	9	4	0	0	0	0	1	1	1	1-5	15-29	5	4.87
May 06	Hofstra	8.0	16	16	9	3	5	4	Õ	2	3	Õ	3	1	0	4-16	15-30	5	4.98
May 07	Hofstra	8.0	12	.0	8	6	1	1	2	1	Ũ	Ő	2	1	1	3-9	15-31	5	5.06
May 08	Hofstra	9.0	5	Ó	Ũ	4	5	0	0	0	Õ	Õ	0	3	0	5-0	16-31	6	4.95
*May 13	at Virginia	9.0	7	6	4	1	10	3	0	1	2	Ō	Õ	1	Ō	2-6	16-32	6	4.92
*May 14	at Virginia	9.0	2	2	2	4	12	1	Ō	0	Ō	Ō	Ō	0	Ō	3-2	17-32	7	4.86
*May 15	at Virginia	9.0	6	4	1	2	7	1	Ő	Ő	1	Ő	Ő	Ő	Ũ	5-4	18-32	8	4.78
May 17	Florida Atlantic	9.0	11	4	2	2	2	3	0	0	0	0	1	0	0	7-4	19-32	8	4.73
*May 19	Duke	8.0	8	4	4	5	5	2	Ő	Ő	2	Ő	1	1	Ũ	1-4	19-33	8	4.72
*May 20	Duke	9.0	4	0	0	4	7	ō	Õ	Õ	0	Õ	1	1	Ũ	2-0	20-33	9	4.63
*May 21	Duke	8.0	11	5	4	6	4	3	Ő	1	2	Ő	Ó	0	Ũ	2-5	20-34	9	4.63
May 26	vs North Carolina	9.0	14	7	5	8	8	3	Õ	0	Ō	Õ	Õ	1	1	5-7	20-35	9	4.64
May 27	vs Virginia	9.0	9	4	4	5	12	3	1	1	1	Ő	1	1	0	6-4	21-35	10	4.62
May 28	vs Wake Forest	8.0	10	4	4	3	5	1	0 0	1	0	Ő	0	0	Õ	2-4	21-36	10	4.62
Totals		494.2	512	312	254	263	408	108	12	30	47	5	45	44	6	226-312	21-36	10	4.62



2011 University of Miami Baseball AB-R-H-RBI Breakdown for Miami (as of May 31, 2011) (All games)



Ormania	Dete	#8	#36	#7	#27	#35	#19	#2	#9	#10	#22	#4	#21	#24	#30
Opponent Dutgere	Date Fab 19	Broad,M	Carey,D	DeVoss,Z	Fieger,B	Janson,C	Kreuter,C	Mack,C	Martinez,H	Melendres,	Pelaez,C	Perez,S	Rodriguez,	Rowland,S	Villasuso,D
Rutgers	Feb 18	5-0-0-0	1-0-0-0 Dof	5-1-2-0	4-0-1-0		4-0-0-0	1-0-0-0	3-0-0-0	4-0-1-0		5-0-1-1	1-0-1-0		5-1-1-0
Rutgers	Feb 19 Feb 20	5-0-2-3 2-1-1-0	Def Def	3-1-2-2 3-0-0-0	4-0-0-0 4-1-3-2		2-1-1-0 4-0-0-0	1-1-1-0 3-0-1-0	3-0-0-0 2-1-1-2	4-1-0-0 3-1-0-0		4-0-0-0 5-0-1-0	1-1-0-0 1-0-0-0	3-1-0-0	4-0-0-0
Rutgers Florida Atlantic	Feb 20 Feb 23	5-0-1-0		4-1-2-0	4-1-3-2			3-0-1-0	5-0-2-1	2-1-1-0		4-0-0-0	3-1-1-3		4-1-2-0
Appalachian State	Feb 24	4-0-1-0	Def	2-1-1-2	4-0-0-0			1-1-0-0	3-0-2-1	4-1-1-0		3-1-2-1	3-1-1-3	 5-0-1-0	
Appalachian State	Feb 25	2-1-1-0	3-0-0-0	5-1-1-2	5-0-2-1			2-0-1-0	3-1-0-1	Def		4-0-1-0	3-0-1-0	2-2-0-0	1-0-0-0
Appalachian State	Feb 26		Def	4-0-0-1	4-2-2-0			3-0-1-0	4-0-0-0			4-2-2-1	4-1-1-1	2-2-0-0	3-1-1-1
USF	Mar 01	3-1-0-0		2-0-0-0	4-0-1-1			0-0-0-0	3-0-1-0	4-1-2-0		3-0-0-0	4-0-1-0	3-0-0-0	2-0-0-1
Florida	Mar 04	4-1-2-0	3-0-0-0	5-0-1-0	5-0-1-0		1-1-1-2	2-0-0-0	4-1-1-0	1-0-0-0	 1-0-0-0	4-0-0-0	3-0-2-0	1-0-0-0	4-0-2-1
Florida	Mar 05	3-0-0-0	2-0-1-0	4-0-0-0	3-0-0-0		3-0-0-0		3-0-0-0			2-0-0-0	3-0-0-0	4-0-0-0	
Florida	Mar 06	4-0-1-0	3-0-0-0	5-1-2-0	3-1-0-0		0-0-0-0	3-0-1-0	3-0-0-0		1-0-0-0	4-1-2-1	2-0-0-0	3-0-2-1	1-0-0-0
Illinois State	Mar 08	6-0-2-0	2-1-0-0	6-0-0-0	1-0-1-0		2-0-0-0	3-1-2-0	4-0-0-1	Def	3-0-0-0	3-1-2-1	6-1-4-1	6-1-3-1	
Illinois State	Mar 09	4-1-1-0	2-0-0-0	3-0-2-0	4-0-0-0		1-0-0-0	3-0-2-0	3-0-1-2		1-0-0-0	1-0-0-0	2-1-0-0	4-0-0-0	
Virginia Tech	Mar 11	4-0-0-0	0-1-0-0	2-0-1-0	3-0-1-0			3-0-1-0	2-0-0-0	4-1-1-0		4-1-3-1	4-0-0-0	5-0-1-1	
Virginia Tech	Mar 12	3-0-0-0	Def	3-1-1-1	4-0-1-0			2-0-0-0	2-0-2-0	3-1-1-0		3-0-1-1	3-0-0-0	3-0-1-0	
Virginia Tech	Mar 13	3-2-1-0	1-1-0-0	3-2-1-0	3-1-0-1			3-0-1-1	2-0-2-4	4-2-3-1	1-0-0-0	3-1-0-2	4-1-1-2	1-1-0-0	1-0-0-0
Florida Atlantic	Mar 15	3-1-1-2	Def	2-1-0-1	1-0-1-0			3-1-0-0	4-2-2-0	4-0-1-1	1-0-0-0	4-0-0-0	3-1-1-0	2-1-0-0	
Wake Forest	Mar 18	4-0-3-2	Def	3-2-2-0	4-1-1-0			4-1-1-0	4-0-1-0	4-0-2-1		1-0-0-0	4-0-1-0	4-0-0-0	
Wake Forest	Mar 19	2-0-0-0		3-2-0-0	4-0-1-0			4-1-0-0	4-0-2-1	5-1-3-1		5-0-1-2	2-0-0-0		3-0-0-0
Wake Forest	Mar 20	5-0-2-1	Def	4-2-3-0	5-0-0-0			3-0-0-0	4-0-2-2	3-0-0-1		3-2-1-0	2-1-1-1	1-0-0-0	3-0-0-0
UCF	Mar 22	3-1-1-4	3-0-0-0	4-0-0-0	3-0-1-0			1-0-0-0	4-1-2-0	2-1-1-0		3-1-1-0	3-0-0-0		1-0-0-0
Florida Gulf Coast	Mar 23	3-0-0-0	2-1-1-0	3-2-2-0	2-0-0-0			4-0-0-0	4-1-1-3	1-1-0-0		2-0-0-0	3-0-2-2	3-0-0-0	
Georgia Tech	Mar 25	4-0-1-0	4-1-1-0	3-0-0-0	3-0-1-0			5-1-2-0	4-0-1-1	3-1-1-1	1-0-1-0		4-0-1-0	3-0-0-0	1-0-0-0
Georgia Tech	Mar 26	4-1-1-0	4-0-2-2	4-0-1-1	3-1-1-0		1-0-0-0	4-0-1-0	4-0-0-0	4-0-0-0	1-0-0-0		3-1-0-0		2-0-0-0
Georgia Tech	Mar 27	4-0-0-0	2-0-0-0	4-0-0-1	3-1-1-0			4-0-1-0	3-0-0-0	4-0-0-0			3-0-0-0	3-0-1-0	
Florida Gulf Coast	Mar 29	2-3-1-1	4-1-2-2	3-2-1-4	4-3-3-2		2-0-0-0	3-0-0-0	4-0-0-1		3-1-0-0		3-2-2-0	2-1-1-2	2-0-1-0
Boston College	Apr 03	7-1-2-2	6-1-3-2	3-4-2-1	7-1-4-4		3-1-3-4	4-2-2-3	6-4-4-0	4-1-1-1	3-1-2-1		2-3-2-0	1000	6-0-1-0
Boston College	Apr 03		2-0-1-2	2-1-0-0	3-0-0-0		2000	3-0-1-0	3-1-2-2	2-2-1-0	3-1-1-1		3-2-2-2	1-0-0-0	
Florida Gulf Coast	Apr 06		4-1-1-0	3-2-1-0	4-0-0-2		2-0-0-0	5-1-2-1	4-2-2-1 3-0-0-0	5-0-1-2	4-0-1-0		3-1-3-2	3-1-0-0	
NC State NC State	Apr 08 Apr 09		3-0-0-0 4-2-2-0	2-2-1-0 6-2-3-1	4-0-2-1 6-1-2-1		3-1-1-0	3-1-1-1 4-3-1-1	3-0-0-0 5-1-2-2	3-1-1-1	3-0-1-0 3-1-1-0		2-0-0-1 4-0-1-3	3-0-0-0 0-2-0-1	2-0-1-1
	Apr 10		3-0-0-0	4-1-1-0	3-0-2-1		3-0-1-0	4-3-1-1	4-1-1-0	5-1-2-1 4-0-0-1			4-0-1-3		3-1-1-0
NC State Barry	Apr 13	2-0-0-0	2-1-2-1	5-3-3-0	4-0-1-0		2-0-1-0	5-1-2-1	4-1-1-0	3-0-2-2	2-1-2-0	1-0-0-0	4-0-1-0	 1-0-0-0	3-1-1-2
Maryland	Apr 15		3-0-1-2	4-2-1-0	4-0-1-0			4-1-0-0	4-1-1-3	4-3-3-2		5-0-2-0	5-2-3-2		4-0-1-2
Maryland	Apr 13 Apr 17		4-0-0-1	3-0-1-0	4-0-0-0		1-0-0-0	4-0-0-0	4-0-3-1	4-1-1-0		4-0-1-0	2-1-0-0		4-0-1-2
Maryland	Apr 17	1-0-0-0	4-1-0-0	3-0-2-1	3-1-1-3			3-0-1-0	3-1-1-0	2-0-0-0		3-1-0-0	5-1-1-0	4-0-1-0	4-0-1-0
Bethune-Cookman	Apr 20	1000	1-0-0-0	3-0-2-1	4-1-2-1		1-0-0-0	2-0-0-0	4-1-1-1	4-1-1-0	3-0-0-0	3-1-0-0	3-1-1-1	3-0-1-0	1-0-0-0
North Carolina	Apr 23	2-1-0-0	4-1-0-1	6-3-2-1	4-1-2-1			Def	4-1-1-2	6-3-5-4		5-2-2-3	3-0-0-0		4-1-1-0
North Carolina	Apr 23	4-1-2-0	3-0-3-1	5-1-1-0	5-1-1-0			2-0-1-2	4-0-1-0	2-0-0-0		4-0-0-0	4-1-2-1	3-1-1-1	
North Carolina	Apr 24	3-0-1-0	4-0-1-0	3-1-0-0	4-0-2-0		1-0-0-0		4-0-1-0	4-0-1-0		4-0-1-0	4-0-1-1	3-0-1-0	
USF	Apr 27	5-2-2-5	4-1-2-0	4-1-1-1	4-2-3-0		4-1-2-2	0-1-0-0		3-2-1-1	1-0-0-0	4-2-2-0	3-1-0-1	2-0-1-2	1-1-1-0
Florida State	Apr 29	3-1-0-0	4-3-2-0	2-0-1-1	3-0-0-0			0-0-0-0	5-0-1-0	5-0-2-1		4-0-2-3	5-0-0-0	Def	1-1-0-0
Florida State	Apr 30	3-0-0-0	3-0-0-0	3-0-0-0	2-0-0-0		1-0-0-0	1-0-0-0	3-0-1-0	3-0-1-0	1-0-1-0	4-0-0-0	3-0-2-0	2-0-0-0	1-0-0-0
Florida State	May 01	1-0-0-1	4-1-2-1	3-1-1-1	4-0-1-0			3-0-0-0	3-0-0-0	3-1-2-0		2-1-0-0	5-1-3-2	2-0-1-0	2-0-0-0
Hofstra	May 06	1-1-0-0	3-3-1-0	5-2-1-0	3-0-0-1	2-0-0-0	1-1-1-1	5-1-1-1	3-1-1-0	4-3-2-1	2-0-1-0	5-2-4-5	3-2-3-2	3-0-1-1	
Hofstra	May 07	1-0-0-0	4-3-2-3	3-1-2-0	3-1-1-0		1-0-0-0	2-1-1-2	2-1-1-1	5-1-2-0	1-0-1-0	3-0-2-2	2-1-0-1	2-0-0-0	
Hofstra	May 08		3-0-0-0	3-0-0-0	4-0-2-0	Def		4-0-0-0	3-0-2-0	2-0-1-0	1-0-0-0	3-0-0-0	4-0-0-0	2-0-0-0	
Virginia	May 13		4-1-0-1	4-1-1-0	4-1-1-0		4-0-1-0	Def	4-1-1-1	4-0-0-0		3-0-1-2	3-2-2-1	3-0-0-0	
Virginia	May 14	Def	4-0-0-0	3-1-0-0	3-0-0-1	Def	0-0-0-0	1-0-0-0	4-0-1-1	4-0-0-0	2-0-0-0	2-0-0-0	3-1-0-0	2-0-1-0	
Virginia	May 15	1-0-1-0	3-1-1-0	2-0-0-1	4-0-1-1	Def	2-0-0-0	0-0-0-0	3-0-0-1	4-1-2-0	2-0-0-0	4-1-1-0	4-1-0-0	2-0-0-0	
Florida Atlantic	May 17		5-0-2-2	4-0-0-0	5-0-1-1	1-0-1-0	2-0-0-0	 D.f	4-1-2-1	4-0-1-0	2-0-0-0	5-2-2-0	3-1-1-0	3-0-1-0	
Duke	May 19		4-0-1-0	2-2-2-0	3-0-1-1			Def	3-1-1-1	3-0-1-0	4-0-1-0	2-0-0-1	4-1-1-1	1-0-0-0	
Duke	May 20		2-0-0-0	4-0-1-0	4-0-1-0			2-0-0-0	2-0-1-0	3-0-1-0	4-0-0-0	3-0-0-0	2-0-0-0	3-0-0-0	
Duke	May 21		2-0-0-0	4-2-4-0	3-0-0-0	2011	0 1 0 0	2-0-0-0	4-0-1-0	3-1-0-0	4-0-2-1	3-0-1-0	3-2-3-3	3-0-0-0	
North Carolina	May 26		5-1-2-1	4-0-4-3	4-1-0-0	2-0-1-1	0-1-0-0	Def	3-2-2-0	5-0-2-0	4-1-1-0	5-1-2-2	5-0-0-0	2-0-0-0	
Virginia Wako Forost	May 27 May 28		3-0-1-0	2-1-1-0	5-0-1-0 3-1-0-0	Def 4-0-0-0		1-0-1-1 Dof	4-1-2-0 4-0-0-0	4-0-1-0	5-0-0-1 4-0-1-2	4-1-1-0 4-0-1-0	5-1-1-2	1-0-0-0	
Wake Forest	iviay zo		2-0-2-0	4-1-3-1	3-1-0-0	4-0-0-0		Def	4-0-0-0	3-1-1-0	4-0-1-2	4-0-1-0	3-1-2-1		

2011 University of Miami Baseball Games Summary for Miami (as of May 31, 2011) (All games)



Score b Miami Opponer		IS	1 44 20	2 29 20	3 27 29	4 40 24	5 31 25	6 57 26	7 28 25	8 28 31	9 17 15	EX 11 11	1	fotal 312 226
		C Non-C Hor Aw D D Niq vs I	d when Overa conference onference me game /ay game leutral si Day game ght game Left start	all ce ce es es te es es es er	36-2 19-1(17-1 23-1 10-5 3- 16-1 20-1(12-5) 1 9 1 1 7				Af	ter 7 ter 8	eading trailing eading trailing tieg eading trailing tieg		29-1 4-16 2-4 32-1 1-17 2-3 32-0 1-17 2-4
		1-R 2-R 5+R	ght start un game un game un game tra inning	es es es	24-14 6-{ 7-7 11-7 4-2	5 7 7					1 ho	ne run: me rui ne run:	n	17-19 14-2 5-0
		Scorin	Shutou g 0-2 rur 3-5 rur	its ns ns	2-4 2-1(17-17	4 ጋ 1			Оррс	······	1 ho 2	ne run me rui 2+ HR	n S	26-11 9-7 1-3
			6-9 rur . 10+ rur	าร	7-(10-()						error: 1 erro error:	r	15-4 12-5 9-12
			nt 0-2 rur 3-5 rur 6-9 rur . 10+ rur	าร าร	18-3 15-6 2-1(1-2	6)			0	•) error 1 erro - error	r	9-9 14-5 13-7
	S			st st	17-2 10-3 22-5 14-16	3			0	ut-hit	by op	ponen ponen are tied	t	33-4 1-16 2-1
Record Runs W-L	when te 0 0-4	eam sco 1 0-2	r es: 2 2-4	3 2-4	4 6-		5 9-3	6 2-		7 3-0		8 -0	9 1-0	10+ 10-0
Record Runs W-L	when o 0 2-0	pponent 1 10-1	2 6-2	: 3 8-2	4 4-		5 3-3	6 2-		7 0-3		8 -3	9 0-1	10+ 1-2
Record Inn. W-L	when le 1 16-2	ading at 2 21-3	f ter: 3 22-3	4 25-5	5 27		6 29-1	7 32	7 !-1	8 32-0				
Record Inn. W-L	when tr 1 5-3	ailing af 2 4-9	ter: 3 7-10	4 8-14	5 6-1		6 4-16		, 17	8 1-17				
Record Inn. W-L	when ti 1 15-16	ed after: 2 11-9	3 7-8	4 3-2	5 2-		6 2-4	7 2-	7 •3	8 2-4				
Current Longest Longest	winning	streak: 9												
Home at	tendanc	e: 9844		lates a	vg =	289	5)							

Home attendance : 98445 (34 dates avg = 2895) Away attendance : 54931 (22 dates avg = 2496) Total attendance : 153376 (56 dates avg = 2738)





2011 University of Miami Baseball Overall Statistics for Miami (as of Jun 01, 2011) (ACC Tournament Stats Sorted by Batting avg)



Record: 2-1 Home: 0-0 Away: 0-0 Neutral: 2-1 ACC: 0-0

Player	avg	gp-gs	ab	r	h	2b	3b	hr	rbi	tb	slg%	bb	hp	so	gdp	ob%	sf	sh	sb-att	ро	а	е	fld%
7 Zeke DeVoss	.800	3-3	10	2	8	1	0	0	4	9	.900	3	1	1	0	.857	0	1	3-4	10	8	1	.947
36 Dale Carey	.500	3-3	10	1	5	2	0	0	1	7	.700	2	0	5	0	.583	0	1	0-0	6	1	0	1.000
9 Harold Martinez	.364	3-3	11	3	4	1	1	0	0	7	.636	3	0	1	0	.500	0	0	0-0	23	2	0	1.000
10 Nathan Melendres	.333	3-3	12	1	4	1	0	0	0	5	.417	2	0	3	1	.429	0	1	1-1	10	0	0	1.000
4 Stephen Perez	.308	3-3	13	2	4	1	0	0	2	5	.385	0	0	2	0	.308	0	0	0-0	2	11	1	.929
21 Rony Rodriguez	.231	3-3	13	2	3	0	0	2	3	9	.692	0	0	5	0	.231	0	1	0-0	1	1	1	.667
22 Chris Pelaez	.154	3-3	13	1	2	0	0	0	3	2	.154	1	0	2	1	.214	0	0	0-0	0	0	0	.000
27 Brad Fieger	.083	3-3	12	2	1	0	0	0	0	1	.083	2	0	3	0	.214	0	0	0-0	2	4	0	1.000
2 Chantz Mack	1.000	3-0	1	0	1	1	0	0	1	2	2.000	0	0	0	0	1.000	0	0	0-0	0	0	0	.000
35 Corey Janson	.167	3-1	6	0	1	0	0	0	1	1	.167	0	0	1	0	.167	0	0	0-0	13	1	0	1.000
24 Shane Rowland	.000	2-2	3	0	0	0	0	0	0	0	.000	2	0	2	0	.400	0	0	0-0	12	2	1	.933
19 Cade Kreuter	.000	1-0	0	1	0	0	0	0	0	0	.000	1	0	0	0	1.000	0	0	0-0	0	0	0	.000
Totals	.317	3	104	15	33	7	1	2	15	48	.462	16	1	25	2	.413	0	4	4-5	81	32	4	.966
Opponents	.283	3	106	13	30	6	0	0	12	36	.340	10	5	24	1	.369	1	1	2-3	78	28	4	.964

LOB - Team (32), Opp (29). DPs turned - Team (1), Opp (2). IBB - Team (1), Martinez, H 1. Picked off - Carey, D 1.

(ACC Tournament Stats Sorted by Earned run avg)

Player	era	w-l	арр	gs	cg	sho	sv	ip	h	r	er	bb	so	2b	3b	hr	b/avg	wp	hp	bk s	sfa s	sha
44 E.J. Encinosa	1.59	1-0	1	1	0	0/0	0	5.2	3	1	1	3	6	1	0	0	.158	0	0	0	0	0
13 Sam Robinson	2.25	0-0	3	0	0	0/0	0	4.0	1	1	1	0	5	1	0	0	.077	0	2	0	0	1
55 Steven Ewing	3.00	0-0	1	0	0	0/0	0	3.0	2	1	1	0	1	0	0	0	.200	0	1	0	1	0
32 Adam Sargent	3.38	0-0	2	0	0	0/0	0	2.2	4	1	1	0	2	1	0	0	.364	0	1	0	0	0
28 Bryan Radziewski	9.00	0-0	1	1	0	0/0	0	5.0	8	5	5	6	5	1	0	0	.400	0	1	0	0	0
52 Eric Whaley	0.00	0-0	1	1	0	0/0	0	2.0	3	0	0	0	0	1	0	0	.333	0	0	0	0	0
37 Daniel Miranda	0.00	0-0	2	0	0	0/0	2	1.2	1	0	0	0	0	0	0	0	.167	0	0	0	0	0
47 AJ Salcines	0.00	1-0	2	0	0	0/0	0	1.1	2	0	0	1	2	1	0	0	.333	0	0	0	0	0
51 Javi Salas	0.00	0-0	1	0	0	0/0	0	0.2	0	0	0	0	0	0	0	0	.000	0	0	0	0	0
16 Travis Miller	27.00	0-1	1	0	0	0/0	0	1.0	6	4	3	0	3	0	0	0	.600	0	0	0	0	0
Totals	4.00	2-1	3	3	0	0/0	2	27.0	30	13	12	10	24	6	0	0	.283	0	5	0	1	1
Opponents	4.50	1-2	3	3	0	0/0	1	26.0	33	15	13	16	25	7	1	2	.317	1	1	0	0	4

Pickoffs - Team (2), Rowland, S 2, Opp (1). SBA/ATT - Rowland, S (1-2), Miller, T (1-1), Janson, C (1-1), Encinosa, EJ (1-1), Radziewski (0-1).



2011 University of Miami Baseball Game Results for Miami (as of May 31, 2011) (ACC games only)



Date	Opponent		Score	Inns	Overall	ACC	Pitcher of record	Attend	Time
* Mar 11, 2011	VIRGINIA TECH	W	3-1	9	1-0-0	1-0-0	Radziewski (W 3-1)	2236	2:33
* Mar 12, 2011	VIRGINIA TECH	W	2-1	9	2-0-0	2-0-0	Encinosa, EJ (W 1-2)	3032	2:22
* Mar 13, 2011	VIRGINIA TECH	W	11-1	9	3-0-0	3-0-0	Whaley, E (W 3-1)	3054	2:33
* Mar 18, 2011	at Wake Forest	W	4-1	9	4-0-0	4-0-0	Radziewski (W 3-1)	927	2:48
* Mar 19, 2011	at Wake Forest	W	4-3	9	5-0-0	5-0-0	Sargent, A (W 1-1)	768	3:28
* Mar 20, 2011	at Wake Forest	W	5-3	9	6-0-0	6-0-0	Whaley, E (W 4-1)	407	3:03
* Mar 25, 2011	#12 GEORGIA TECH	L	3-8	9	6-1-0	6-1-0	Radziewski (L 3-2)	2423	3:12
* Mar 26, 2011	#12 GEORGIA TECH	L	3-12	(10)	6-2-0	6-2-0	Miranda, D (L 1-1)	2921	3:43
* Mar 27, 2011	#12 GEORGIA TECH	L	1-3	9	6-3-0	6-3-0	Sargent, A (L 1-2)	2713	2:30
* Apr 03, 2011	at Boston College-1	W	19-4	9	7-3-0	7-3-0	Whaley, E (W 5-1)	632	3:45
* Apr 03, 2011	at Boston College-2	W	7-6	5	8-3-0	8-3-0	Radziewski (W 4-2)	421	1:37
* Apr 08, 2011	NC STATE	W	4-1	9	9-3-0	9-3-0	Radziewski (W 5-2)	2326	2:27
* Apr 09, 2011	NC STATE	W	14-13	(10)	10-3-0	10-3-0	Miranda, D (W 2-1)	3908	4:05
* Apr 10, 2011	NC STATE	W	3-0	9	11-3-0	11-3-0	Encinosa, EJ (W 2-2)	3041	2:34
* Apr 15, 2011	at Maryland	W	10-4	9	12-3-0	12-3-0	Radziewski (W 6-2)	768	3:20
* Apr 17, 2011	at Maryland-1	L	2-10	9	12-4-0	12-4-0	Whaley, E (L 5-2)	-	3:00
* Apr 17, 2011	at Maryland-2	W	5-2	9	13-4-0	13-4-0	Encinosa, EJ (W 3-2)	718	2:47
* Apr 23, 2011	at #10 North Carolina-1	W	13-6	(10)	14-4-0	14-4-0	Miranda, D (W 3-1)	2960	3:37
* Apr 23, 2011	at #10 North Carolina-2	W	5-3	9	15-4-0	15-4-0	Whaley, E (W 6-2)	1011	2:59
* Apr 24, 2011	at #10 North Carolina	L	1-8	9	15-5-0	15-5-0	Encinosa, EJ (L 3-3)	1418	2:24
* Apr 29, 2011	#8 FLORIDA STATE	L	5-6	9	15-6-0	15-6-0	Robinson, S (L 1-1)	4291	3:29
* Apr 30, 2011	#8 FLORIDA STATE	L	0-2	9	15-7-0	15-7-0	Whaley, E (L 6-3)	4634	3:03
* May 01, 2011	#8 FLORIDA STATE	W	5-1	9	16-7-0	16-7-0	Encinosa, EJ (W 4-3)	3507	3:20
* May 13, 2011	at #1 Virginia	W	6-2	9	17-7-0	17-7-0	Radziewski (W 8-2)	4058	2:43
* May 14, 2011	at #1 Virginia	L	2-3	9	17-8-0	17-8-0	Whaley, E (L 7-4)	3968	2:50
* May 15, 2011	at #1 Virginia	L	4-5	9	17-9-0	17-9-0	Encinosa, EJ (L 4-5)	4700	2:37
* May 19, 2011	DUKE	W	4-1	9	18-9-0	18-9-0	Radziewski (W 9-2)	2382	2:50
* May 20, 2011	DUKE	L	0-2	9	18-10-0	18-10-0	Whaley, E (L 7-5)	3398	2:34
* May 21, 2011	DUKE	W	5-2	9	19-10-0	19-10-0	Miller, T (W 2-0)	2870	2:48

* = Atlantic Coast Conference game

% = Florida Four (Tampa, Fla.)

! = ACC Tournament (Durham, N.C.)

() extra inning game

2011 University of Miami Baseball Conference statistics for Miami (as of May 31, 2011) (ACC games only Sorted by Batting avg)



Record: 19-10 Home: 9-6 Away: 10-4 ACC: 19-10

Player	avg	gp-gs	ab	r	h	2b	3b	hr	rbi	tb	slg%	bb	hp	so	gdp	ob%	sf	sh	sb-att	ро	а	е	fld%
7 Zeke DeVoss	.340	29-29	97	33	33	7	0	1	10	43	.443	33	4	14	1	.515	2	0	17-22	44	41	2	.977
10 Nathan Melendres	.330	29-29	106	21	35	10	1	2	16	53	.500	11	0	15	1	.390	1	5	15-16	53	2	1	.982
9 Harold Martinez	.327	29-29	104	12	34	5	0	0	20	39	.375	14	4	20	1	.423	1	8	6-7	201	36	8	.967
21 Rony Rodriguez	.283	29-29	99	21	28	9	0	5	20	52	.525	18	2	31	3	.400	1	3	3-4	70	6	1	.987
27 Brad Fieger	.266	29-29	109	11	29	6	0	1	15	38	.349	9	1	11	4	.322	2	3	0-0	25	51	6	.927
36 Dale Carey	.247	28-23	81	14	20	3	0	0	13	23	.284	9	1	25	1	.330	0	2	3-5	46	3	4	.925
19 Cade Kreuter	.316	10-2	19	2	6	2	0	1	4	11	.579	1	0	7	0	.350	0	0	0-1	3	0	0	1.000
22 Chris Pelaez	.313	13-8	32	3	10	1	0	0	3	11	.344	0	0	5	0	.313	0	0	1-2	0	0	0	.000
8 Michael Broad	.241	19-15	58	7	14	5	1	0	6	21	.362	14	0	16	3	.389	0	0	1-1	24	31	2	.965
4 Stephen Perez	.239	21-21	71	9	17	4	1	0	15	23	.324	13	0	24	0	.353	1	4	11-13	31	64	8	.922
2 Chantz Mack	.208	28-18	72	10	15	3	0	1	8	21	.292	12	2	21	0	.337	0	2	2-3	24	0	1	.960
30 David Villasuso	.162	14-10	37	3	6	2	0	0	3	8	.216	2	0	15	0	.205	0	5	0-0	94	14	2	.982
24 Shane Rowland	.154	22-19	52	4	8	1	0	0	3	9	.173	9	1	21	0	.286	1	2	1-3	137	16	1	.994
35 Corey Janson	.000	2-0	0	0	0	0	0	0	0	0	.000	0	0	0	0	.000	0	0	0-0	0	0	0	.000
Totals	.272	29	937	150	255	58	3	11	136	352	.376	145	15	225	14	.375	9	34	60-77	768	317	46	.959
Opponents	.228	29	945	114	215	58	1	10	93	305	.323	82	38	236	10	.312	8	15	30-43	754	284	38	.965

LOB - Team (238), Opp (206). DPs turned - Team (14), Opp (23). CI - Team (0), Opp (2). IBB - Team (3), Martinez, H 2, DeVoss, Z 1, Opp (1). Picked off - Perez, S 2, Rodriguez, R 1, DeVoss, Z 1, Melendres, N 1, Villasuso, D 1, Martinez, H 1.

(ACC ga	ames	only	Sorte	ed by	Earn	ed r	un av	vg)
		1						1

			(,4		s ya	ines	on	iy Son	eub	y Lai	neu i	una	vy)									
Player	era	w-l	app g	gs	cg	sho	sv	ір	h	r	er	bb	so	2b	3b	hr	b/avg	wp	hp	bk :	sfa	sha
52 Eric Whaley	2.31	4-4	10 1	0	0	0/0	0	62.1	51	22	16	14	61	13	0	3	.217	0	3	0	2	3
44 E.J. Encinosa	2.75	4-2	10	9	0	0/1	0	55.2	38	20	17	19	46	9	0	2	.193	5	11	0	0	4
28 Bryan Radziewski	2.88	7-1	10 1	0	0	0/0	0	59.1	50	27	19	16	57	14	0	1	.228	5	10	0	0	3
16 Travis Miller	0.69	1-0	9	0	0	0/1	0	13.0	7	1	1	3	21	0	0	1	.149	2	3	0	0	0
13 Sam Robinson	3.86	0-1	17	0	0	0/1	4	16.1	8	7	7	8	16	2	0	0	.154	1	5	0	2	2
32 Adam Sargent	4.50	1-1	9	0	0	0/0	0	8.0	4	4	4	5	5	1	0	0	.154	0	2	0	0	0
37 Daniel Miranda	4.86	2-1	14	0	0	0/1	9	16.2	21	9	9	2	17	9	1	1	.313	0	1	0	1	1
51 Javi Salas	5.73	0-0	8	0	0	0/0	0	11.0	10	7	7	5	5	4	0	1	.244	1	2	0	0	1
47 AJ Salcines	7.04	0-0	6	0	0	0/0	0	7.2	9	6	6	3	5	2	0	0	.333	0	0	1	2	1
39 Michael Rudman	7.71	0-0	4	0	0	0/0	0	2.1	7	2	2	2	2	2	0	0	.500	0	0	0	0	0
31 Sam Abrams	21.60	0-0	3	0	0	0/0	0	1.2	5	4	4	3	0	0	0	1	.500	0	0	0	1	0
48 Zach Robinson	22.50	0-0	3	0	0	0/0	0	2.0	5	5	5	2	1	2	0	0	.500	0	1	0	0	0
Totals	3.41	19-10	29 2	29	0	1/1	13	256.0	215	114	97	82	236	58	1	10	.228	14	38	1	8	15
Opponents	4.51	10-19	29 2	29	2	2/2	5	251.1	255	150	126	145	225	58	3	11	.272	22	15	1	9	34

PB - Team (6), Rowland, S 4, Villasuso, D 2, Opp (7). Pickoffs - Team (16), Radziewski 7, Encinosa, EJ 3, Villasuso, D 3, Whaley, E 2, Robinson, S 1, Opp (7). SBA/ATT - Villasuso, D (18-23), Rowland, S (12-15), Encinosa, EJ (11-13), Whaley, E (8-11), Radziewski (2-6), Salas, J (2-4), Abrams, S (3-3), Robinson, Z (3-3), Salcines, AJ (1-3).

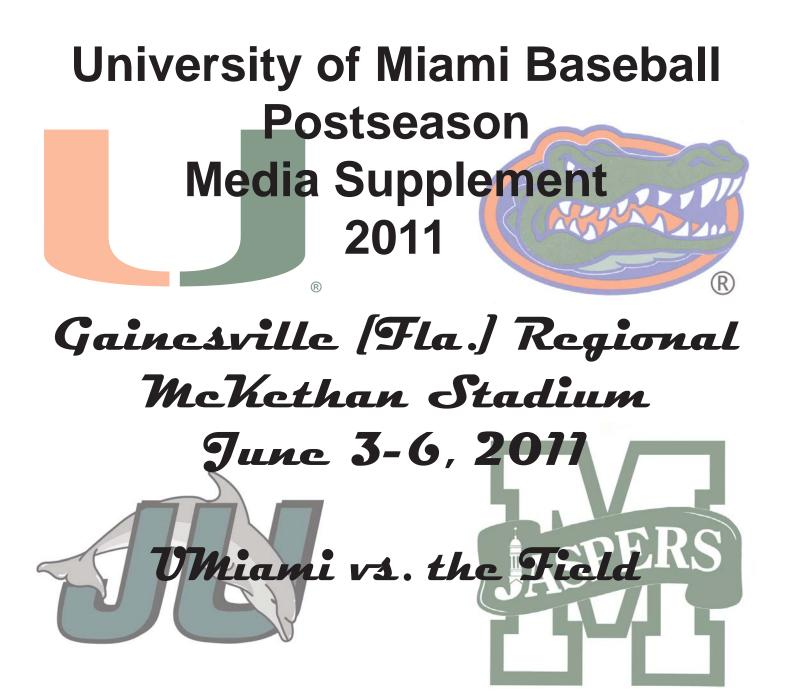


2011 University of Miami Baseball Conference statistics for Miami (as of May 31, 2011) (ACC games only Sorted by Fielding pct)



Player	с	ро	а	е	fld%	dp	sba	csb	sba%	pb	ci
13 Sam Robinson	11	3	8	0	1.000	0	0	0		0	0
37 Daniel Miranda	4	0	4	0	1.000	0	0	0		0	0
19 Cade Kreuter	3	3	0	0	1.000	2	0	0		0	0
16 Travis Miller	1	1	0	0	1.000	0	0	0		0	0
31 Sam Abrams	1	0	1	0	1.000	0	3	0	1.000	0	0
51 Javi Salas	1	0	1	0	1.000	0	2	2	.500	0	0
24 Shane Rowland	154	137	16	1	.994	0	12	3	.800	4	0
21 Rony Rodriguez	77	70	6	1	.987	4	0	0		0	0
10 Nathan Melendres	56	53	2	1	.982	0	0	0		0	0
30 David Villasuso	110	94	14	2	.982	0	18	5	.783	2	0
7 Zeke DeVoss	87	44	41	2	.977	4	0	0		0	0
9 Harold Martinez	245	201	36	8	.967	10	0	0		0	0
8 Michael Broad	57	24	31	2	.965	7	0	0		0	0
2 Chantz Mack	25	24	0	1	.960	0	0	0		0	0
52 Eric Whaley	14	5	8	1	.929	0	8	3	.727	0	0
27 Brad Fieger	82	25	51	6	.927	2	0	0		0	0
36 Dale Carey	53	46	3	4	.925	0	0	0		0	0
4 Stephen Perez	103	31	64	8	.922	6	0	0		0	0
28 Bryan Radziewski	22	1	18	3	.864	0	2	4	.333	0	0
44 E.J. Encinosa	16	4	9	3	.813	0	11	2	.846	0	0
32 Adam Sargent	5	2	2	1	.800	1	0	0		0	0
47 AJ Salcines	3	0	2	1	.667	0	1	2	.333	0	0
39 Michael Rudman	1	0	0	1	.000	0	0	0		0	0
22 Chris Pelaez	0	0	0	0	.000	0	0	0		0	0
48 Zach Robinson	0	0	0	0	.000	0	3	0	1.000	0	0
35 Corey Janson	0	0	0	0	.000	0	0	0		0	0
Totals	1131	768	317	46	.959	14	30	13	.698	6	0
Opponents	1076	754	284	38	.965	23	60	17	.779	7	2

Hitting minimums - 2.5 AB/Game Pitching minimums - 5% of Games 0.7 IP/Game







Individual Career History vs Jacksonville



Harold Martinez

Year	avg	gp-gs	ab	r	h	2b	3b	hr	rbi	tb	slg%	bb	hbp	S0	gdp	ob%	sf	sh	sb-att		ро	а	е	fld%
2009	.333	2-2	6	1	2	1	0	0	1	3	.500	1	1	0	0	.500	0	0	0-1		0	7	0 1	1.000
TOTAL	.333	2-2	6	1	2	1	0	0	1	3	.500	1	1	0	0	.500	0	0	0-1		0	7	0 1	000.1
								Nath	an M	leler	ndres													
Year	avg	gp-gs	ab	r	h	2b	3b	hr	rbi	tb	slg%	bb	hbp	S0	gdp	ob%	sf	sh	sb-att		ро	а	е	fld%
2009	.250	2-2	8	2	2	0	0	0	0	2	.250	0	0	3	0	.250	0	0	0-0		5	0	0 1	000.1
TOTAL	.250	2-2	8	2	2	0	0	0	0	2	.250	0	0	3	0	.250	0	0	0-0		5	0	0 1	000.1
								Ti	avis	Mill	er													
Year	avg	gp-gs	ab	r	h	2b	3b	hr	rbi	tb	slg%	bb	hbp	S 0	gdp	ob%	sf	sh	sb-att		ро	а	е	fld%
2009	.000	0-0	0	0	0	0	0	0	0	0	.000	0	0	0	0	.000	0	0	0-0		0	2	0 1	1.000
TOTAL	.000	0-0	0	0	0	0	0	0	0	0	.000	0	0	0	0	.000	0	0	0-0		0	2	0 1	1.000
Year	era	w-l	арр	gs	cg	sho	SV	i	p ł	h	r er	bb	S0	2b	3b	hr		bf	bavg	wp	hbp	bk	sfa	sha
2009	0.00	1-0	1	1	0	0/0	0	4.) 3	3	0 0	1	2	C	0	0		15	.231	0	0	0	0	0
TOTAL	0.00	1-0	1	1	0	0/0	0	4.) 3	3	0 0	1	2	C	0	0		15	.231	0	0	0	0	0
								Dai	niel N	lira	nda													
								Dai		viirai	lua													
Year	avg	ap-as	ab	r	h	2b	3b	hr	rbi	tb	slg%	bb	hbp	S0	qdp	ob%	sf	sh	sb-att		po	а	е	fld%
Year	era	w-l	арр	gs	cg	sho	sv	i	p ł	h	r er	bb	S0	2b	3b	hr		bf	bavg	wp	hbp	bk	sfa	sha
2009	0.00	0-0	1	0	0	0/0	0	1.	1 2	2	0 0	1	1	C	0	0		7	.333	2	0	0	0	0
TOTAL	0.00	0-0	1	0	0	0/0	0	1.	1 2	2	0 0	1	1	C	0	0		7	.333	2	0	0	0	0
														_										
								Mic	nael I	Rud	man													
Year	avq	ap-as	ab	r	h	2b	3b	hr	rbi	tb	sla%	bb	hbp	S0	adp	ob%	sf	sh	sb-att		po	а	е	fld%
Year	avg	gp-gs	ab	r	h	2b	3b	hr	rbi	tb	slg%	bb	hbp	<u>S0</u>	gdp	ob%	sf	sh	sb-att		ро	а	е	fld%
Year Year	avg era	gp-gs w-l	ab app	r gs		2b sho	3b sv	hr i		tb h	slg% r er			<u>so</u> 2t		ob% hr			sb-att bavg	wp	po hbp	a bk	e sfa	fld% sha
Year					cg				p ł	h			SO		3b									



2009 University of Miami Hurricanes Overall Statistics for Miami (as of May 31, 2011) (All Games vs. Jacksonville Sorted by Batting avg)



Record: 2-0 Home: 0-0 Away: 0-0 Neutral: 2-0 ACC: 0-0

Player	avg	gp-gs	ab	r	h	2b	3b	hr	rbi	tb	slg%	bb	hp	so	gdp	ob%	sf	sh	sb-att	ро	а	е	fld%
22 Jason Hagerty	.600	2-2	5	3	3	0	0	2	4	9	1.800	1	3	0	0	.778	0	0	0-1	20	0	0	1.000
7 Dave DiNatale	.500	2-2	6	2	3	3	0	0	0	6	1.000	2	0	3	0	.625	0	0	0-0	4	0	0	1.000
9 Harold Martinez	.333	2-2	6	1	2	1	0	0	1	3	.500	1	1	0	0	.500	0	0	0-1	0	7	0	1.000
24 Yasmani Grandal	.333	2-2	6	1	2	1	0	0	2	3	.500	2	0	2	0	.500	0	0	0-0	15	1	2	.889
10 Nathan Melendres	.250	2-2	8	2	2	0	0	0	0	2	.250	0	0	3	0	.250	0	0	0-0	5	0	0	1.000
8 Ryan Jackson	.200	2-2	10	1	2	0	0	0	0	2	.200	0	0	5	0	.200	0	0	0-0	2	5	0	1.000
31 Ted Blackman	.143	2-2	7	1	1	0	0	0	1	1	.143	0	0	1	1	.143	0	1	0-0	0	0	0	.000
4 Chris Herrmann	.125	2-2	8	1	1	0	0	1	2	4	.500	0	0	4	0	.125	0	0	1-1	1	0	0	1.000
2 Scott Lawson	.125	2-2	8	1	1	0	0	0	0	1	.125	0	0	2	0	.125	0	2	1-1	7	9	0	1.000
Totals	.266	2	64	13	17	5	0	3	10	31	.484	6	4	20	1	.365	0	3	2-4	54	25	2	.975
Opponents	.258	2	66	4	17	2	0	0	4	19	.288	4	2	14	3	.319	0	0	0-0	51	26	4	.951

LOB - Team (13), Opp (16). DPs turned - Team (4), Opp (1). CI - Team (2), Grandal, Y 2. IBB - Team (1), Grandal, Y 1.

(All Games vs. Jacksonville Sorted by Earned run avg)

Player	era	w-l	app	gs	cg	sho	sv	ip	h	r	er	bb	so	2b	3b	hr	b/avg	wp	hp	bk	sfa	sha
47 David Gutierrez	0.00	1-0	2	1	1	1/0	0	11.0	9	0	0	2	11	1	0	0	.231	0	2	0	0	0
16 Travis Miller	0.00	1-0	1	1	0	0/0	0	4.0	3	0	0	1	2	0	0	0	.231	0	0	0	0	0
37 Daniel Miranda	0.00	0-0	1	0	0	0/0	0	1.1	2	0	0	1	1	0	0	0	.333	2	0	0	0	0
46 Kyle Bellamy	0.00	0-0	1	0	0	0/0	0	1.0	0	0	0	0	0	0	0	0	.000	0	0	0	0	0
39 Michael Rudman	27.00	0-0	1	0	0	0/0	0	0.1	1	2	1	0	0	0	0	0	.500	0	0	0	0	0
21 Rene Guerra	54.00	0-0	1	0	0	0/0	0	0.1	2	2	2	0	0	1	0	0	.667	0	0	0	0	0
Totals	1.50	2-0	2	2	1	1/0	0	18.0	17	4	3	4	14	2	0	0	.258	2	2	0	0	0
Opponents	5.29	0-2	2	2	0	0/0	0	17.0	17	13	10	6	20	5	0	3	.266	7	4	0	0	3

Pickoffs - Team (1), Grandal, Y 1.



2009 University of Miami Hurricanes Overall Statistics for Jacksonville (as of May 31, 2011) (All Games vs. Miami Sorted by Batting avg)



Record: 0-2 Home: 0-0 Away: 0-0 Neutral: 0-2 ACC: 0-0

Player	avg	gp-gs	ab	r	h	2b	3b	hr	rbi	tb	slg%	bb	hp	so	gdp	ob%	sf	sh	sb-att	ро	а	е	fld%
FLEMING	.556	2-2	9	1	5	1	0	0	2	6	.667	0	0	0	0	.556	0	0	0-0	1	0	0	1.000
GILLAN	.444	2-2	9	1	4	1	0	0	1	5	.556	0	0	1	1	.444	0	0	0-0	19	4	1	.958
CONNELLY	.333	2-2	6	1	2	0	0	0	0	2	.333	0	1	0	1	.429	0	0	0-0	2	0	0	1.000
HAWKINS	.286	2-2	7	0	2	0	0	0	0	2	.286	1	0	1	0	.375	0	0	0-0	4	5	1	.900
MYERS	.222	2-2	9	0	2	0	0	0	0	2	.222	0	0	1	0	.222	0	0	0-0	1	0	0	1.000
MARTINEZ	.125	2-2	8	0	1	0	0	0	1	1	.125	0	0	5	0	.125	0	0	0-0	17	3	0	1.000
OPACHICH	.125	2-2	8	0	1	0	0	0	0	1	.125	1	0	1	1	.222	0	0	0-0	5	6	1	.917
JOHNSON	.000	2-2	4	1	0	0	0	0	0	0	.000	0	0	2	0	.000	0	0	0-0	1	4	1	.833
SIMMONS	.000	2-2	4	0	0	0	0	0	0	0	.000	2	1	2	0	.429	0	0	0-0	0	0	0	.000
LEHANE	.000	1-0	1	0	0	0	0	0	0	0	.000	0	0	1	0	.000	0	0	0-0	0	0	0	.000
MAIER	.000	1-0	1	0	0	0	0	0	0	0	.000	0	0	0	0	.000	0	0	0-0	0	0	0	.000
ABIS	.000	1-0	0	0	0	0	0	0	0	0	.000	0	0	0	0	.000	0	0	0-0	0	0	0	.000
Totals	.258	2	66	4	17	2	0	0	4	19	.288	4	2	14	3	.319	0	0	0-0	51	26	4	.951
Opponents	.266	2	64	13	17	5	0	3	10	31	.484	6	4	20	1	.365	0	3	2-4	54	25	2	.975

LOB - Team (16), Opp (13). DPs turned - Team (1), Opp (4). Cl - Team (0), Opp (2). IBB - Team (0), Opp (1). Picked off - JOHNSON 1.

(All Games vs. Miami Sorted by Earned run avg)

Player	era	w-l	app g	gs	cg	sho	sv	ip	h	r	er	bb	so	2b	3b	hr	b/avg	wp	hp	bk :	sfa	sha
GREEN	0.00	0-1	1	1	0	0/0	0	4.1	2	3	0	2	6	0	0	0	.125	4	1	0	0	1
SCHLEE	3.86	0-0	2	0	0	0/0	0	4.2	6	2	2	0	5	3	0	0	.333	1	0	0	0	1
KRIECH	6.75	0-0	2	0	0	0/0	0	2.2	3	2	2	1	1	0	0	1	.300	0	0	0	0	0
ANDREW	10.80	0-1	1	1	0	0/0	0	5.0	5	6	6	2	7	2	0	2	.278	0	3	0	0	1
TOMSHAW	0.00	0-0	1	0	0	0/0	0	0.1	1	0	0	1	1	0	0	0	.500	2	0	0	0	0
Totals	5.29	0-2	2	2	0	0/0	0	17.0	17	13	10	6	20	5	0	3	.266	7	4	0	0	3
Opponents	1.50	2-0	2	2	1	1/0	0	18.0	17	4	3	4	14	2	0	0	.258	2	2	0	0	0

Pickoffs - Team (0), Opp (1). SBA/ATT - GILLAN (2-4), SCHLEE (2-3), ANDREW (0-1).



2009 University of Miami Hurricanes Jacksonville vs #17 Miami May 29, 2009 at Gainesville, Fla. (McKethan Stadium)



Jacksonville 4 (36-21)

Miami	9	(37-20)
-------	---	---------

Player	a	ıb	r	h	rbi	bb	so	ро	a	ı lo	b	Ē	Player			ab	r	h	rbi	bb	so	ро	а	lob
OPACHICH 2b		5	0	0	0	0	0	3	3		2	S	Scott	Lawson	2b	4	0	1	0	0	2	3	5	0
FLEMING If		5	1	3	2	0	0	0	0) (0	F	Ryan	Jacksor	n ss	5	1	1	0	0	3	2	3	1
GILLAN c		5	1	3	1	0	0	8	3	,	1	J	Jason	Hagert	y 1b	2	3	2	3	0	0	12	0	0
MYERS rf		5	0	1	0	0	0	1	0) .	1	١	Yasma	ani Gra	ndal c	3	1	2	2	1	1	6	1	0
MARTINEZ 1b		4	0	1	1	0	2	8	2	2 (0	C	Chris	Herrma	nn lf	4	1	1	2	0	2	1	0	0
SIMMONS dh		2	0	0	0	1	2	0	0) :	2	ŀ	Harolo	d Martin	ez 3b	3	1	0	0	0	0	0	2	1
MAIER ph/dh		1	0	0	0	0	0	0	0) :	2	E	Dave	DiNatal	e rf	2	1	2	0	2	0	2	0	0
HAWKINS ss		3	0	1	0	1	1	3	1	(0	٦	Ted B	lackma	n dh	3	0	0	1	0	0	0	0	2
CONNELLY cf		3	1	1	0	0	0	0	0) .	1	١	Natha	n Meler	ndres cf	4	1	1	0	0	1	1	0	1
JOHNSON 3b		2	1	0	0	0	1	1	3	6 (0	٦	Travis	Miller p)	0	0	0	0	0	0	0	2	0
ANDREW p		0	0	0	0	0	0	0	2	2 (0		Davi	d Gutier	rez p	0	0	0	0	0	0	0	0	0
KRIECH p		0	0	0	0	0	0	0	0) (0		Mich	ael Ruc	lman p	0	0	0	0	0	0	0	0	0
SCHLEE p		0	0	0	0	0	0	0	1	(0		Rene	e Guerra	ар	0	0	0	0	0	0	0	1	0
Totals	З	85	4	10	4	2	6	24	15		9		Dani	el Mirar	nda p	0	0	0	0	0	0	0	0	0
												_	Kyle	Bellam	ур	0	0	0	0	0	0	0	0	0
												٦	Fotals	i		30	9	10	8	3	9	27	14	5
Score by Innings	4	2	2		4	E	6	7		•		R	н	Е										
Jacksonville	1 0	2 0	<u>3</u> 0				•)	4	<u>8</u> 0	9 0		<u> </u>	<u>п</u> 10	_ <u>_</u>										
Miami	1	1	0		-			4 2	1	X		4 9	-	2										
IVIIdIIII	I.	I	U		U	4	0	2	I	^		3	10	2										

E - OPACHICH(17); Grandal, Y 2(8). DP - JU 1; UM 1. LOB - JU 9; UM 5. 2B - FLEMING(8); GILLAN(20); Grandal, Y(11); DiNatale, D 2(14). HR - Hagerty, J 2(13); Herrmann, C(9). HBP - CONNELLY; Hagerty, J 2; Martinez, H. SH - Lawson, S(4); Blackman, T(4). SB - Lawson, S(10); Herrmann, C(7). CS - Hagerty, J(4). Reached on CI - JOHNSON 2.

Jacksonville	ір	h	r	er	bb	so	ab	bf
ANDREW	5.0	5	6	6	2	7	18	24
KRIECH	1.2	3	2	2	1	1	7	8
SCHLEE	1.1	2	1	1	0	1	5	6

Miami	ip	h	r	er	bb	so	ab	bf
Travis Miller	4.0	3	0	0	1	2	13	15
David Gutierrez	2.0	2	0	0	0	3	8	9
Michael Rudman	0.1	1	2	1	0	0	2	3
Rene Guerra	0.1	2	2	2	0	0	3	3
Daniel Miranda	1.1	2	0	0	1	1	6	7
Kyle Bellamy	1.0	0	0	0	0	0	3	3

Win - Miller, T (3-0). Loss - ANDREW (6-4). Save - None. WP - SCHLEE(3); Miranda, D 2(6). HBP - by ANDREW (Martinez, H); by ANDREW (Hagerty, J); by Gutierrez, D (CONNELLY); by ANDREW (Hagerty, J). CI - Grandal, Y 2.

Umpires - HP: Gus Rodriguez 1B: Ken Durham 2B: Mike Droll 3B: Tim Vessey Start: 1:06 pm Time: 2:51 Attendance: 1580 Weather: Partly Cloudy, 82, Wind: WSW10



2009 University of Miami Hurricanes #17 Miami vs Jacksonville May 31, 2009 at Gainesville, Fla. (McKethan Stadium)

Player

Jacksonville 0 (37-22)



ро

a lob

Miami 4 (38-21)

Player ab r h rbi bb so ро a lob Scott Lawson 2b Ryan Jackson ss Jason Hagerty 1b Yasmani Grandal c Chris Herrmann If Dave DiNatale rf Ted Blackman dh Harold Martinez 3b 4 1 4 0 Nathan Melendres cf David Gutierrez p Totals 3 11 27 11

OPACHICH 2b	3	0	1	0	1	1	2	3	0
FLEMING If	4	0	2	0	0	0	1	0	1
GILLAN c	4	0	1	0	0	1	11	1	0
MYERS rf	4	0	1	0	0	1	0	0	0
MARTINEZ 1b	4	0	0	0	0	3	9	1	2
SIMMONS dh	2	0	0	0	1	0	0	0	0
HAWKINS ss	4	0	1	0	0	0	1	4	3
CONNELLY cf	3	0	1	0	0	0	2	0	0
JOHNSON 3b	2	0	0	0	0	1	0	1	1
LEHANE ph	1	0	0	0	0	1	0	0	0
ABIS 3b	0	0	0	0	0	0	0	0	0
GREEN p	0	0	0	0	0	0	0	0	0
TOMSHAW p	0	0	0	0	0	0	0	0	0
SCHLEE p	0	0	0	0	0	0	1	1	0
KRIECH p	0	0	0	0	0	0	0	0	0
Totals	31	0	7	0	2	8	27	11	7

ab

hrbi bb so

Score by Innings	1	2	3	4	5	6	7	8	9	R	н	Е
Miami	0	1	0	0	2	0	0	1	0	4	7	0
Jacksonville	0	0	0	0	0	0	0	0	0	0	7	3

E - GILLAN(1); HAWKINS(15); JOHNSON(12). DP - UM 3. LOB - UM 8; JU 7. 2B - DiNatale, D(15); Martinez, H(11). HBP - Hagerty, J; SIMMONS. SH - Lawson, S(6). CS - Martinez, H(5).

Miami	ip	h	r	er	bb	so	ab	bf
David Gutierrez	9.0	7	0	0	2	8	31	34

Win - Gutierrez, D (4-6). Loss - GREEN (3-3). Save - None. WP - GREEN 4(9); TOMSHAW 2(7). HBP - by GREEN (Hagerty, J); by Gutierrez, D (SIMMONS).

Umpires - HP: Tim Vessey 1B: Gus Rodriguez 2B: John Ausmus 3B: Ken Durham Start: 1:05 pm Time: 2:42 Attendance: 1344 Weather: Mostly cloudy, 80; Wind: WSW 1



Individual Career History vs Manhattan



								Mi	chae	el Br	oad													
Year	avg	qp-qs	ab	r	h	2b	3b	hr	rbi	tb	slg%	bb	hbp	SO	gdp	ob%	sf	sh	sb-att		ро	а	е	fld%
2010	.444	3-3	9	6	4	1	1	0	2	7	.778	4	1	1	0	.643	0	0	1-1		2	1	0	1.000
TOTAL	.444	3-3	9	6	4	1	1	0	2	7	.778	4	1	1	0	.643	0	0	1-1		2	1	0	1.000
								Ze	eke D	DeVo	DSS													
Year	avg	gp-gs	ab	r	h	2b	3b	hr	rbi	tb	slg%	bb	hbp	S0	gdp	ob%	sf	sh	sb-att		ро	а	е	fld%
2010	.333	3-2	9	4	3	0	1	0	2	5	.556	1	0	0	0	.400	0	0	0-0		2	0	0	1.000
TOTAL	.333	3-2	9	4	3	0	1	0	2	5	.556	1	0	0	0	.400	0	0	0-0		2	0	0	1.000
								Ε.	J. Er	ncin	osa													
Year	avg	gp-gs	ab	r	h	2b	3b	hr	rbi	tb	slg%	bb	hbp	S0	gdp	ob%	sf	sh	sb-att		ро	а	е	fld%
2010	.000	2-0	0	0	0	0	0	0	0	0	.000	0	0	0	0	.000	0	0	0-0		0	0	1	.000
TOTAL	.000	2-0	0	0	0	0	0	0	0	0	.000	0	0	0	0	.000	0	0	0-0		0	0	1	.000
Year	era	w-l	арр	gs	cg	sho	sv	i	ip	h	r er	bb) SO	21	b 3b	hr		bf	bavg	wp	hbp	bk	sfa	sha
2010	0.00	0-0	2	0	0	0/0	0	2.	0	1	0 0	2	2 2		1 0	0		9	.143	0	0	0	0	0
TOTAL	0.00	0-0	2	0	0	0/0	0	2.	0	1	0 0	2	2 2	-	1 0	0		9	.143	0	0	0	0	0
								С	hant	z Ma	ack													
Year	avg	gp-gs	ab	r	h	2b	3b	hr	rbi	tb	slg%	bb	hbp	S0	gdp	ob%	sf	sh	sb-att		ро	а	е	fld%
2010	.000	1-0	1	1	0	0	0	0	0	0	.000	1	0	0	0	.500	0	0	0-0		0	0	0	.000
TOTAL	.000	1-0	1	1	0	0	0	0	0	0	.000	1	0	0	0	.500	0	0	0-0		0	0	0	.000
								Har	rold I	Mar	tinez													
Year	avg	gp-gs	ab	r	h	2b	3b	hr	rbi	tb	slg%	bb	hbp	S0	gdp	ob%	sf	sh	sb-att		ро	а	е	fld%
2010	.308	3-3	13	3	4	1	0	1	4	8	.615	1	0	0	0	.357	0	1	0-0		0	8		1.000
TOTAL	.308	3-3	13	3	4	1	0	1	4	8	.615	1	0	0	0	.357	0	1	0-0		0	8	0	1.000
								Nath	nan N	/lele	ndres													
Year	avg	qp-qs	ab	r	h	2b	3b	hr	rbi	tb	slg%	bb	hbp	S 0	gdp	ob%	sf	sh	sb-att		ро	а	е	fld%
2010	.333	<u>99 93</u> 2-2	3	1	1	0	1	0	1		1.000	4	0	0	<u>gup</u> 0	.714	0	1	0-1		3	0		1.000
TOTAL	.333	2-2	3	1	1	0	1	0	1		1.000	4	0	0	0	.714	0	1	0-1		3	0		1.000
								Da	niel	Mira	inda													
Year	avg	gp-gs	ab	r	h	2b	3b	hr	rbi	tb	slg%	bb	hbp	S 0	gdp	ob%	sf	sh	sb-att		ро	а	е	fld%
2010	.000	<u>92 93</u> 1-0	0	0	0	0	0	0	0	0	.000	0	0	0	<u> </u>	.000	0		0-0		0	0	0	.000
TOTAL	.000	1-0	0	0	0	0	0	0	0	0		0	0	0	0	.000	0		0-0		0	0	0	.000
Year	era	w-l	арр	gs	cg	sho	sv	i	ip	h	r er	bk) SO	21	b 3b	hr		bf	bavg	wp	hbp	bk	sfa	sha
2010	99.00	0-0	<u>- upp</u> 1	0		0/0	0	0.		2	3 3								1.000	0	0	0	0.0	0
TOTAL	99.00		1	0		0/0	0	0.		2	3 3					0			1.000	0	0	0	0	0
								С	hris	Pela	lez													
																								-
Year	avg	gp-gs	ab	<u>r</u>	<u>h</u>	2b	<u>3b</u>	hr	rbi	tb 7		bb		<u>so</u>	gdp	ob%		sh			ро	<u>a</u>	e	fld%
2010 TOTAL	.667	2-2 2-2	6	4	4	0	0	1	1		1.167	1	2	0	0	.778 877	0	1	0-0		2	0		1.000
TOTAL	.667	2-2	6	4	4	0	0	1	1	1	1.167	1	2	0	0	.778	0	1	0-0		2	0	U	1.000



Individual Career History vs Manhattan



Stephen Perez

Γ

Year	avg	gp-gs	ab	r	h	2b	3b	hr	rbi	tb	slg%	bb	hbp	S0	gdp	ob%	sf	sh	sb-att		ро	а	е	fld%
2010	.250	3-3	12	3	3	0	0	0	2	3	.250	2	0	0	0	.357	0	0	2-2		2	11	0	1.000
TOTAL	.250	3-3	12	3	3	0	0	0	2	3	.250	2	0	0	0	.357	0	0	2-2		2	11	0	1.000
								Sa	m R	obin	ison													
Year	avg	qp-qs	ab	r	h	2b	3b	hr	rbi	tb	slg%	bb	hbp	S0	qdp	ob%	sf	sh	sb-att		ро	а	е	fld%
2010	.000	1-0	0	0	0	0	0	0	0	0		0	0	0	0	.000	0	0	0-0		0	0	0	.000
TOTAL	.000	1-0	0	0	0	0	0	0	0	0		0	0	0	0	.000	0	0	0-0		0	0	0	.000
Year	era	w-l	app	gs	cg	sho	sv	i	ip	h	r e	r bk) SO	21	o 3b	hr		bf	bavg	wp	hbp	bk	sfa	sha
2010	0.00	0-0	1	0	0	0/0	0	0.	2	0	0 () 1	1	() 0	0		3	.000	0	0	0	0	0
TOTAL	0.00	0-0	1	0	0	0/0	0	0.	2	0	0 () 1	1	() 0	0		3	.000	0	0	0	0	0
								Za	ch R	obir	ison													
Year	avg	gp-gs	ab	r	h	2b	3b	hr	rbi	tb	slg%	bb	hbp	S0	gdp	ob%	sf	sh	sb-att		ро	а	е	fld%
2010	.000	1-0	1	0	0	0	0	0	1	0	.000	0	0	0	0	.000	1	0	0-0		0	0	0	.000
TOTAL	.000	1-0	1	0	0	0	0	0	1	0	.000	0	0	0	0	.000	1	0	0-0		0	0	0	.000
								Roi	וץ R	odri	guez													
Year	avg	gp-gs	ab	r	h	2b	3b	hr	rbi	tb	slg%	bb	hbp	S 0	gdp	ob%	sf	sh	sb-att		ро	а	е	fld%
2010	.250	2-2	8	1	2	1	0	1	4	6	.750	0	0	2	0	.250	0	1	0-0		19	3		1.000
TOTAL	.250	2-2	8	1	2	1	0	1	4	6	.750	0	0	2	0	.250	0	1	0-0		19	3		1.000
								Da	vid V	/illas	SUSO													
Veer	01/2	an ao	ah	-		26	26								ada	ah0/	of	ah	ah att					fl.d0/
<u>Year</u> 2010	avg .333	gp-gs 3-3	<u>ab</u> 12	<u>r</u> 3	<u>h</u> 4	<u>2b</u> 0	<u>3b</u> 1	<u>hr</u> 1	rbi 4	<u>tb</u> 9		<u>bb</u> 2	hbp 0	<u>so</u> 2	gdp 0	ob% .429	<u>sf</u> 0	<u>sh</u> 0	sb-att 0-1		<u>ро</u> 8	<u>а</u> 2	e 0	<u>fld%</u> 1.000
TOTAL	.333	3-3	12	3	4	0	1	1	4	9	.750	2	0	2	0	.429	0	0	0-1		8	2		1.000
						-							-											
								E	ric V	Vhal	еу													
Year	avg	gp-gs	ab	r	h	2b	3b	hr	rbi	tb	slg%	bb	hbp	SO	gdp	ob%	sf	sh	sb-att		ро	а	е	fld%
2010	.000	1-0	0	0	0	0	0	0	0	0		0	0	0	0	.000	0	0	0-0		0	1		1.000
TOTAL	.000	1-0	0	0	0	0	0	0	0	0	.000	0	0	0	0	.000	0	0	0-0		0	1	0	1.000
Year	era	w-l	арр	gs	cg	sho	sv	i	ip	h	r e	r bk) SO	21	o 3b	hr		bf	bavg	wp	hbp	bk	sfa	sha
2010	0.00	0-0	1	0	0	0/0	0	2.	2	1	0 () 1	3	() 0	0		10	.125	0	1	0	0	0
TOTAL	0.00	0-0	1	0	0	0/0	0	2.	2	1	0 () 1	3	() 0	0		10	.125	0	1	0	0	0



2010 University of Miami Hurricanes Overall Statistics for Miami (as of May 31, 2011) (All Games vs. Manhattan Sorted by Batting avg)



Record: 2-1 Home: 2-1 Away: 0-0 ACC: 0-0

Player	avg	gp-gs	ab	r	h	2b	3b	hr	rbi	tb	slg%	bb	hp	so	gdp	ob%	sf	sh	sb-att	ро	а	е	fld%
8 Michael Broad	.444	3-3	9	6	4	1	1	0	2	7	.778	4	1	1	0	.643	0	0	1-1	2	1	0	1.000
30 David Villasuso	.333	3-3	12	3	4	0	1	1	4	9	.750	2	0	2	0	.429	0	0	0-1	8	2	0	1.000
7 Zeke DeVoss	.333	3-2	9	4	3	0	1	0	2	5	.556	1	0	0	0	.400	0	0	0-0	2	0	0	1.000
9 Harold Martinez	.308	3-3	13	3	4	1	0	1	4	8	.615	1	0	0	0	.357	0	1	0-0	0	8	0	1.000
24 Yasmani Grandal	.267	3-3	15	1	4	0	0	0	5	4	.267	1	0	4	0	.313	0	0	0-0	23	1	0	1.000
4 Stephen Perez	.250	3-3	12	3	3	0	0	0	2	3	.250	2	0	0	0	.357	0	0	2-2	2	11	0	1.000
21 Rony Rodriguez	.250	2-2	8	1	2	1	0	1	4	6	.750	0	0	2	0	.250	0	1	0-0	19	3	0	1.000
22 Chris Pelaez	.667	2-2	6	4	4	0	0	1	1	7	1.167	1	2	0	0	.778	0	1	0-0	2	0	0	1.000
19 Frankie Ratcliff	.500	1-0	2	1	1	0	0	0	0	1	.500	0	0	0	0	.500	0	0	0-0	0	2	0	1.000
38 Thomas Powers	.500	1-0	2	1	1	0	0	0	1	1	.500	0	0	0	0	.500	0	0	0-0	0	1	0	1.000
10 Nathan Melendres	.333	2-2	3	1	1	0	1	0	1	3	1.000	4	0	0	0	.714	0	1	0-1	3	0	0	1.000
2 Scott Lawson	.286	3-3	7	3	2	1	0	1	3	6	.857	5	1	1	0	.615	0	1	0-0	10	5	1	.938
51 Ryan Perry	.000	1-1	4	0	0	0	0	0	0	0	.000	0	0	2	0	.000	0	1	0-0	9	1	0	1.000
41 Chantz Mack	.000	1-0	1	1	0	0	0	0	0	0	.000	1	0	0	0	.500	0	0	0-0	0	0	0	.000
48 Zach Robinson	.000	1-0	1	0	0	0	0	0	1	0	.000	0	0	0	0	.000	1	0	0-0	0	0	0	.000
32 Jerad Grundy	.000	1-0	0	0	0	0	0	0	0	0	.000	0	0	0	0	.000	0	0	0-0	1	0	0	1.000
13 Sam Robinson	.000	1-0	0	0	0	0	0	0	0	0	.000	0	0	0	0	.000	0	0	0-0	0	0	0	.000
40 Eric Whaley	.000	1-0	0	0	0	0	0	0	0	0	.000	0	0	0	0	.000	0	0	0-0	0	1	0	1.000
37 Daniel Miranda	.000	1-0	0	0	0	0	0	0	0	0	.000	0	0	0	0	.000	0	0	0-0	0	0	0	.000
36 Jason Santana	.000	1-1	0	0	0	0	0	0	0	0	.000	0	0	0	0	.000	0	0	0-0	0	0	0	.000
44 E.J. Encinosa	.000	2-0	0	0	0	0	0	0	0	0	.000	0	0	0	0	.000	0	0	0-0	0	0	1	.000
27 Chris Hernandez	.000	1-1	0	0	0	0	0	0	0	0	.000	0	0	0	0	.000	0	0	0-0	0	3	0	1.000
28 Iden Nazario	.000	2-0	0	0	0	0	0	0	0	0	.000	0	0	0	0	.000	0	0	0-0	0	0	0	.000
17 Eric Erickson	.000	1-1	0	0	0	0	0	0	0	0	.000	0	0	0	0	.000	0	0	0-0	0	1	0	1.000
47 David Gutierrez	.000	1-0	0	0	0	0	0	0	0	0	.000	0	0	0	0	.000	0	0	0-0	0	0	0	.000
Totals	.317	3	104	32	33	4	4	5	30	60	.577	22	4	12	0	.450	1	6	3-5	81	40	2	.984
Opponents	.262	3	103	16	27	8	0	2	15	41	.398	15	2	31	1	.367	0	1	2-6	75	25	9	.917

LOB - Team (31), Opp (24). DPs turned - Team (1). CI - Team (0), Opp (1).

(All Games vs. Manhattan Sorted by Earned run avg)

Player	era	w-l	app	gs	cg	sho	sv	ip	h	r	er	bb	so	2b	3b	hr	b/avg	wp	hp	bk	sfa	sha
40 Eric Whaley	0.00	0-0	1	0	0	0/0	0	2.2	1	0	0	1	3	0	0	0	.125	0	1	0	0	0
27 Chris Hernandez	1.29	1-0	1	1	0	0/0	0	7.0	3	1	1	3	9	0	0	0	.136	0	1	0	0	0
17 Eric Erickson	4.50	0-0	1	1	0	0/0	0	6.0	4	3	3	0	9	0	0	2	.190	1	0	0	0	1
36 Jason Santana	16.20	0-1	1	1	0	0/0	0	3.1	9	6	6	2	2	4	0	0	.474	0	0	0	0	0
32 Jerad Grundy	0.00	0-0	1	0	0	0/0	0	2.0	2	0	0	0	2	1	0	0	.250	0	0	0	0	0
44 E.J. Encinosa	0.00	0-0	2	0	0	0/0	0	2.0	1	0	0	2	2	1	0	0	.143	0	0	0	0	0
47 David Gutierrez	0.00	0-0	1	0	0	0/0	1	1.1	0	0	0	2	1	0	0	0	.000	0	0	0	0	0
13 Sam Robinson	0.00	0-0	1	0	0	0/0	0	0.2	0	0	0	1	1	0	0	0	.000	0	0	0	0	0
28 Iden Nazario	13.50	1-0	2	0	0	0/0	0	2.0	5	3	3	2	2	1	0	0	.500	0	0	0	0	0
37 Daniel Miranda	99.00	0-0	1	0	0	0/0	0	0.0	2	3	3	2	0	1	0	0	1.000	0	0	0	0	0
Totals	5.33	2-1	3	3	0	0/0	1	27.0	27	16	16	15	31	8	0	2	.262	1	2	0	0	1
Opponents	7.92	1-2	3	3	0	0/0	1	25.0	33	32	22	22	12	4	4	5	.317	2	4	0	1	6

PB - Team (1), Villasuso, D 1, Opp (1). Pickoffs - Team (2), Hernandez, C 2. SBA/ATT - Villasuso, D (1-3), Santana, J (1-2), Hernandez, C (0-2), Nazario, I (1-1), Grandal, Y (1-1), Whaley, E (0-1).



2010 University of Miami Hurricanes Overall Statistics for Manhattan (as of May 31, 2011) (All Games vs. Miami Sorted by Batting avg)



Record: 1-2 Home: 0-0 Away: 1-2 ACC: 0-0

Player	avg	gp-gs	ab	r	h	2b	3b	hr	rbi	tb	slg%	bb	hp	so	gdp	ob%	sf	sh	sb-att	ро	а	е	fld%
34 Sheffield, Austin	.500	3-3	12	2	6	3	0	0	4	9	.750	1	0	2	0	.538	0	0	0-0	26	2	0	1.000
22 Onorati, Mark	.500	2-2	8	2	4	3	0	0	1	7	.875	1	0	0	0	.556	0	0	0-0	2	0	0	1.000
7 Nieto, Kevin	.364	3-3	11	2	4	1	0	0	0	5	.455	0	1	2	0	.417	0	1	1-1	9	0	1	.900
29 McCann, Mike	.273	3-3	11	3	3	0	0	0	2	3	.273	2	0	2	1	.385	0	0	0-3	4	1	0	1.000
33 Ortega, Ramon	.250	3-3	12	0	3	0	0	0	1	3	.250	0	0	4	0	.250	0	0	0-0	16	2	2	.900
10 Murphy, Kyle	.250	3-3	8	1	2	0	0	1	1	5	.625	3	1	5	0	.500	0	0	1-1	6	4	2	.833
4 Camastro, Nick	.200	3-3	10	2	2	0	0	0	1	2	.200	1	0	3	0	.273	0	0	0-1	4	7	0	1.000
14 Salem, Chad	.182	3-3	11	3	2	1	0	1	4	6	.545	3	0	4	0	.357	0	0	0-0	2	6	1	.889
31 Armenio, Anthony	.091	3-3	11	1	1	0	0	0	1	1	.091	2	0	6	0	.231	0	0	0-0	0	0	0	.000
16 Vega, Anthony	.000	2-1	3	0	0	0	0	0	0	0	.000	2	0	1	0	.400	0	0	0-0	4	0	0	1.000
15 Rock, Joe	.000	2-0	2	0	0	0	0	0	0	0	.000	0	0	1	0	.000	0	0	0-0	1	0	0	1.000
8 DeRuve, Will	.000	2-0	2	0	0	0	0	0	0	0	.000	0	0	1	0	.000	0	0	0-0	0	0	0	.000
32 Mata, Alvin	.000	1-0	1	0	0	0	0	0	0	0	.000	0	0	0	0	.000	0	0	0-0	0	0	0	.000
6 Simmons, Brian	.000	1-0	1	0	0	0	0	0	0	0	.000	0	0	0	0	.000	0	0	0-0	0	0	0	.000
12 Soldinger, John	.000	1-0	0	0	0	0	0	0	0	0	.000	0	0	0	0	.000	0	0	0-0	0	0	0	.000
27 Gazzola, Mike	.000	1-1	0	0	0	0	0	0	0	0	.000	0	0	0	0	.000	0	0	0-0	0	1	0	1.000
3 Sewitt, Taylor	.000	1-0	0	0	0	0	0	0	0	0	.000	0	0	0	0	.000	0	0	0-0	0	0	0	.000
25 Goyer, Zac	.000	1-0	0	0	0	0	0	0	0	0	.000	0	0	0	0	.000	0	0	0-0	0	0	2	.000
11 Costigan, Tom	.000	1-1	0	0	0	0	0	0	0	0	.000	0	0	0	0	.000	0	0	0-0	1	1	1	.667
26 Ardino, Rob	.000	1-0	0	0	0	0	0	0	0	0	.000	0	0	0	0	.000	0	0	0-0	0	0	0	.000
5 Moran, Tom	.000	1-0	0	0	0	0	0	0	0	0	.000	0	0	0	0	.000	0	0	0-0	0	0	0	.000
21 Luksis, Eric	.000	1-0	0	0	0	0	0	0	0	0	.000	0	0	0	0	.000	0	0	0-0	0	0	0	.000
24 Giordano, Mike	.000	1-1	0	0	0	0	0	0	0	0	.000	0	0	0	0	.000	0	0	0-0	0	1	0	1.000
Totals	.262	3	103	16	27	8	0	2	15	41	.398	15	2	31	1	.367	0	1	2-6	75	25	9	.917
Opponents	.317	3	104	32	33	4	4	5	30	60	.577	22	4	12	0	.450	1	6	3-5	81	40	2	.984

LOB - Team (24), Opp (31). DPs turned - Team (0), Opp (1). CI - Team (1), Ortega 1. Picked off - McCann 2.

(All Games vs. Miami Sorted by Earned run avg)

Player	era	w-l	арр	gs	cg	sho	sv	ip	h	r	er	bb	so	2b	3b	hr	b/avg	wp	hp	bk :	sfa	sha
12 Soldinger, John	0.00	0-0	1	0	0	0/0	1	4.0	4	0	0	2	5	0	0	0	.267	1	0	0	0	0
21 Luksis, Eric	3.00	0-1	1	0	0	0/0	0	3.0	3	2	1	3	3	0	0	0	.250	0	2	0	0	1
24 Giordano, Mike	6.75	0-0	1	1	0	0/0	0	4.0	6	3	3	3	1	0	2	1	.353	0	0	0	0	1
11 Costigan, Tom	11.57	0-1	1	1	0	0/0	0	4.2	3	6	6	5	1	0	0	2	.200	0	1	0	0	1
27 Gazzola, Mike	12.60	1-0	1	1	0	0/0	0	5.0	8	7	7	2	1	2	0	2	.348	1	1	0	0	0
25 Goyer, Zac	0.00	0-0	1	0	0	0/0	0	1.1	2	6	0	3	1	0	1	0	.333	0	0	0	0	2
26 Ardino, Rob	0.00	0-0	1	0	0	0/0	0	0.1	0	0	0	0	0	0	0	0	.000	0	0	0	0	0
3 Sewitt, Taylor	13.50	0-0	1	0	0	0/0	0	2.0	5	6	3	2	0	1	0	0	.417	0	0	0	1	0
5 Moran, Tom	27.00	0-0	1	0	0	0/0	0	0.2	2	2	2	2	0	1	1	0	.667	0	0	0	0	1
Totals	7.92	1-2	3	3	0	0/0	1	25.0	33	32	22	22	12	4	4	5	.317	2	4	0	1	6
Opponents	5.33	2-1	3	3	0	0/0	1	27.0	27	16	16	15	31	8	0	2	.262	1	2	0	0	1

PB - Team (1), Ortega 1, Opp (1). Pickoffs - Team (0), Opp (2). SBA/ATT - Ortega (3-5), Gazzola (1-2), Soldinger (1-1), Luksis (1-1), Costigan (0-1).



2010 University of Miami Hurricanes Manhattan at #10 Miami Feb 26, 2010 at Coral Gables, Fla. (Alex Rodriguez Park)

Miami 7 (4-0)

<u>Е</u> 1 0



Manhattan 3 (0-1)

Player		ab	r	h	rbi	b	b	so	ро	а	lob		Play
Nieto, Kevin cf		3	0	1	0		0	1	3	0	0		Step
McCann, Mike rf		4	1	1	0		0	1	2	0	0		Sco
Sheffield, Austin 1b		4	0	2	1		0	0	9	0	0		Yas
Salem, Chad 3b		4	1	1	1		0	1	0	1	2		Dav
Armenio, Anthony dh		3	0	0	0		1	3	0	0	0		Chri
Ortega, Ramon c		4	0	0	0		0	3	5	0	0		Hard
Murphy, Kyle 2b		3	1	2	1		0	1	1	1	0		Rya
DeRuve, Will ph		1	0	0	0		0	0	0	0	0		Micł
Vega, Anthony If		2	0	0	0		2	1	3	0	0		Ze
Camastro, Nick ss		3	0	0	0		0	1	1	1	2		Nath
Rock, Joe ss		1	0	0	0		0	0	0	0	2		Eric
Giordano, Mike p		0	0	0	0		0	0	0	1	0		lde
Luksis, Eric p		0	0	0	0		0	0	0	0	0		Da
Moran, Tom p		0	0	0	0		0	0	0	0	0		Tota
Ardino, Rob p		0	0	0	0		0	0	0	0	0		
Totals		32	3	7	3		3	12	24	4	6		
Score by Innings	1	2	3		4	5	6	6	7	8	9	R	н
Manhattan	0	0	1		1	0	1		0	0	0	3	7
Miami	0	2	0		1	0	C)	2	2	Х	7	11

Player	ab	r	h	rbi	bb	so	ро	а	lob
Stephen Perez ss	5	0	0	1	1	0	1	4	3
Scott Lawson 2b	3	0	0	0	1	0	3	2	3
Yasmani Grandal c	5	0	2	0	0	1	12	0	3
David Villasuso dh	4	1	0	0	1	1	0	0	3
Chris Pelaez rf/lf	3	3	3	1	0	0	0	0	0
Harold Martinez 3b	3	2	2	1	1	0	0	4	0
Ryan Perry 1b	4	0	0	0	0	2	9	1	0
Michael Broad If	3	1	2	2	1	0	0	1	3
Zeke DeVoss cf	1	0	1	1	0	0	1	0	0
Nathan Melendres cf/rf	2	0	1	1	3	0	1	0	0
Eric Erickson p	0	0	0	0	0	0	0	1	0
Iden Nazario p	0	0	0	0	0	0	0	0	0
David Gutierrez p	0	0	0	0	0	0	0	0	0
Totals	33	7	11	7	8	4	27	13	15

E - Ortega. DP - UM 1. LOB - MAN 6; UM 15. 2B - Martinez, H(1). 3B - Broad, M(1); DeVoss, Z(1); Melendres, N(1). HR - Salem; Murphy; Pelaez, C(2). HBP - Lawson, S; Pelaez, C. SH - Nieto; Pelaez, C(1); Martinez, H(1); Perry, R(2). SB - Murphy; Perez, S(4).

Manhattan	ір	h	r	er	bb	so	ab	bf	np
Giordano, Mike	4.0	6	3	3	3	1	17	21	76
Luksis, Eric	3.0	3	2	1	3	3	12	18	66
Moran, Tom	0.2	2	2	2	2	0	3	6	25
Ardino, Rob	0.1	0	0	0	0	0	1	1	1

Miami	ip	h	r	er	bb	so	ab	bf	np
Eric Erickson	6.0	4	3	3	0	9	21	22	93
Iden Nazario	1.2	3	0	0	1	2	7	8	29
David Gutierrez	1.1	0	0	0	2	1	4	6	25

Win - Nazario, I (1-0). Loss - Luksis (0-1). Save - Gutierrez, D (2). WP - Erickson, E(1). HBP - by Luksis (Lawson, S); by Luksis (Pelaez, C). Pitches/strikes: Giordano 76/44; Luksis

66/35; Moran 25/13; Ardino 1/1; Erickson, E 93/65; Nazario, I 29/17; Gutierrez, D 25/14.

Umpires - HP: Hank Himmanen 1B: Randy Hoback 3B: Mike Trotter Start: 7:01 pm Time: 3:06 Attendance: 2930 Weather: 61 degrees, clear, W: S 8 mph Giordano faced 1 batter in the 5th.



2010 University of Miami Hurricanes Manhattan at #10 Miami Feb 27, 2010 at Coral Gables, Fla. (Alex Rodriguez Park)



а lob

Manhattan 1 (0-2)

Miami	18 ((5-0)
-------	------	-------

Player	al	o r	h	rbi	bb	so	ро	a	I	lob	Playe	r	ab	r	h	rbi	bb	so	ро	а
Nieto, Kevin cf	2	2 0	0	0	0	1	4	0		1	Step	hen Perez ss	3	2	0	0	1	0	1	3
Rock, Joe ph/cf		0	0	0	0	1	1	0		0	Tho	mas Powers ss	2	1	1	1	0	0	0	1
Onorati, Mark If		2 0	0	0	1	0	0	0		3	Scott	t Lawson 2b	0	2	0	1	3	0	4	1
DeRuve, Will ph/2b		0	0	0	0	1	0	0		0	Fra	nkie Ratcliff 2b	2	1	1	0	0	0	0	2
McCann, Mike rf		2 0	0	0	1	0	1	0		0	Yasn	nani Grandal c	5	1	2	5	1	1	11	1
Vega, Anthony rf		0	0	0	0	0	1	0		0	Davio	d Villasuso dh	4	1	2	3	0	0	0	0
Salem, Chad 3b	3	30	0	0	1	1	1	0		0	Zac	h Robinson ph/dh	1	0	0	1	0	0	0	0
Sheffield, Austin 1b	3	31	1	0	0	1	9	2		0	Haro	ld Martinez 3b	5	1	2	3	0	0	0	3
Mata, Alvin ph		0	0	0	0	0	0	0		0	Mich	ael Broad If	2	3	1	0	2	0	0	0
Murphy, Kyle 2b/lf	2	2 0	0	0	1	2	2	2		0	Rony	Rodriguez 1b	4	1	1	2	0	1	9	2
Simmons, Brian ph		0	0	0	0	0	0	0		1	Nath	an Melendres rf	1	1	0	0	1	0	2	0
Armenio, Anthony dh	3	30	0	0	0	2	0	0		0	Cha	antz Mack rf	1	1	0	0	1	0	0	0
Ortega, Ramon c	3	30	2	1	0	0	3	1		0	Zeke	DeVoss cf	3	3	0	0	1	0	0	0
Camastro, Nick ss	3	30	0	0	0	2	1	3		0	Chris	s Hernandez p	0	0	0	0	0	0	0	3
Costigan, Tom p	() ()	0	0	0	0	1	1		0	E.J.	. Encinosa p	0	0	0	0	0	0	0	0
Goyer, Zac p	(0 (0	0	0	0	0	0		0	Total	S	33	18	10	16	10	2	27	16
Sewitt, Taylor p	() ()	0	0	0	0	0	0		0										
Totals	28	31	3	1	4	11	24	9		5										
Score by Innings	1	23		4	5	6	7	8	9	R	н	E								
Manhattan	0 () ()		0	1 (0	0	0	0	1	3	6								
Miami	5 (0 (0	1 (6	3	3	Х	18	10	0								

E - Nieto(1); Murphy(1); Ortega(2); Costigan(1); Goyer 2(2). LOB - MAN 5; UM 7. 2B - Broad, M(1). 3B -Villasuso, D(1). HR - Martinez, H(3); Rodriguez, R(1). HBP - Nieto; Broad, M. SH - Lawson, S(2); Rodriguez, R(1); Melendres, N(2). SF - Robinson, Z(1). CS - McCann 2(2); Melendres, N(1). Reached on CI - DeVoss, Z.

Manhattan	ір	h	r	er	bb	so	ab	bf	np
Costigan, Tom	4.2	3	6	6	5	1	15	22	91
Goyer, Zac	1.1	2	6	0	3	1	6	12	38
Sewitt, Taylor	2.0	5	6	3	2	0	12	15	51

Miami	ip	h	r	er	bb	so	ab	bf	np
Chris Hernandez	7.0	3	1	1	3	9	22	26	87
E.J. Encinosa	2.0	0	0	0	1	2	6	7	26

Win - Hernandez, C (1-0). Loss - Costigan (0-1). Save - None.

HBP - by Costigan (Broad, M); by Hernandez, C (Nieto). PB - Ortega(1). CI - Ortega. Pitches/strikes: Costigan 91/48; Goyer 38/17; Sewitt 51/35; Hernandez, C 87/58; Encinosa, EJ 26/13.

Umpires - HP: Randy Hoback 1B: Mike Trotter 3B: Hank Himmanen Start: 7:05 pm Time: 2:38 Attendance: 2891



Miami

2010 University of Miami Hurricanes Manhattan at #10 Miami Feb 28, 2010 at Coral Gables, Fla. (Alex Rodriguez Park)



Manhattan 12 (1-2)

Player		ab	r	h	rbi	bb	so	ро	а	lot	2	Playe	r	ab	r	h	rbi	bb	so	ро	а	lob
Nieto, Kevin cf		6	2	3	0	0	0	2	0	()	Zeke	DeVoss cf	5	1	2	1	0	0	1	0	2
Onorati, Mark If		6	2	4	1	0	0	2	0	()	Scott	Lawson 2b	4	1	2	2	1	1	3	2	2
McCann, Mike rf		5	2	2	2	1	1	1	1	2	2	Yasm	ani Grandal dh	5	0	0	0	0	2	0	0	0
Salem, Chad 3b		4	2	1	3	2	2	1	5	2	2	David	l Villasuso c	4	1	2	1	1	1	8	2	0
Sheffield, Austin 1b		5	1	3	3	1	1	8	0	()	Harol	d Martinez 3b	5	0	0	0	0	0	0	1	2
Armenio, Anthony dh		5	1	1	1	1	1	0	0	()	Chris	Pelaez rf	3	1	1	0	1	0	2	0	0
Murphy, Kyle 2b		3	0	0	0	2	2	3	1	3	3	Micha	ael Broad If	4	2	1	0	1	1	2	0	3
Ortega, Ramon c		5	0	1	0	0	1	8	1	5	5	Rony	Rodriguez 1b	4	0	1	2	0	1	10	1	0
Camastro, Nick ss		4	2	2	1	1	0	2	3	()	Stepł	nen Perez ss	4	1	3	1	0	0	0	4	0
Gazzola, Mike p		0	0	0	0	0	0	0	1	()	Jasor	n Santana p	0	0	0	0	0	0	0	0	0
Soldinger, John p		0	0	0	0	0	0	0	0	()	Dan	iel Miranda p	0	0	0	0	0	0	0	0	0
Totals		43	12	17	11	8	8	27	12	13	3	Eric	Whaley p	0	0	0	0	0	0	0	1	0
												Ider	Nazario p	0	0	0	0	0	0	0	0	0
												E.J.	Encinosa p	0	0	0	0	0	0	0	0	0
												Sam	n Robinson p	0	0	0	0	0	0	0	0	0
												Jera	d Grundy p	0	0	0	0	0	0	1	0	0
												Total	3	38	7	12	7	4	6	27	11	9
Score by Innings	1	2	3		4	5	6	7	8	9	R	н	E									
Manhattan	2	0	0		7	0	0	3	0	0	12	17	2									

7 12

2

E - Salem(1); Murphy(2); Lawson, S(2); Encinosa, EJ(1). LOB - MAN 13; UM 9. 2B - Nieto(1); Onorati 3(3); Salem(1); Sheffield 3(3); Lawson, S(1); Rodriguez, R(1). HR - Lawson, S(1); Villasuso, D(3). HBP - Murphy; Pelaez, C. SB - Nieto(1); Broad, M(1); Perez, S(5). CS - McCann(3); Camastro(1); Villasuso, D(1).

0 0 0

0 3 2

Manhattan	ip	h	r	er	bb	so	ab	bf	np	Miami	ip	h	r	er	bb	so	ab	bf	np
Gazzola, Mike	5.0	8	7	7	2	1	23	26	103	Jason Santana	3.1	9	6	6	2	2	19	21	81
Soldinger, John	4.0	4	0	0	2	5	15	17	67	Daniel Miranda	0.0	2	3	3	2	0	2	4	17
										Eric Whaley	2.2	1	0	0	1	3	8	10	40
										Iden Nazario	0.1	2	3	3	1	0	3	4	19
										E.J. Encinosa	0.0	1	0	0	1	0	1	2	10
										Sam Robinson	0.2	0	0	0	1	1	2	3	14
										Jerad Grundy	2.0	2	0	0	0	2	8	8	22

Win - Gazzola (1-0). Loss - Santana, J (0-1). Save - Soldinger (1).

0 2 0

WP - Gazzola; Soldinger. HBP - by Whaley, E (Murphy); by Gazzola (Pelaez, C). PB - Villasuso, D(2).

Pitches/strikes: Gazzola 103/61; Soldinger 67/42; Santana, J 81/50; Miranda, D 17/7; Whaley, E 40/24; Nazario, I 19/9; Encinosa, EJ 10/5; Robinson, S 14/9; Grundy, J 22/15.

Umpires - HP: Mike Trotter 1B: Hank Himmanen 3B: Randy Hoback Start: 1:01 pm Time: 3:41 Attendance: 2954 Weather: 63 degrees, sunny, W: NW 14mph Miranda, D faced 4 batters in the 4th. Gazzola faced 3 batters in the 6th. Encinosa, EJ faced 2 batters in the 7th.

Miami 7 (5-1)





								Sa	am A	bra	ms													
Year	avg	gp-gs	ab	r	h	2b	3b	hr	rbi	tb	slg%	bb	hbp	S0	gdp	ob%	sf	sh	sb-att		ро	а	е	fld%
Year	era	w-l	арр	gs	cq	sho	sv	i	D	h	r er	bb	SO	2b) 3b	hr		bf	bavg	wp	hbp	bk	sfa	ı sha
2011	0.00	0-0	1	0	0	0/0	0	3.2		2	0 0			1		0		14	.154	0	0	0	0	
TOTAL	0.00	0-0	1	0	0	0/0	0	3.2		2	0 0			1		0		14	.154	0	0	0	0	
								Mic	chae	Bro	oad													
											1.0/					1.0/								G 10/
Year	avg	gp-gs	ab	r	<u>h</u>	2b	<u>3b</u>	hr	rbi	tb		bb	hbp	<u>S0</u>	gdp	ob%	sf		sb-att		po	a	e	fld%
2010	.000	4-4	11	0	0	0	0	0	0	0	.000	1	0	9	0	.083	0		0-0		1	1	2	.500
2011	.273	3-3 7-7	11 22	1 1	3	0 0	0 0	0 0	0 0	3 3	.273	0 1	0 0	1 10	0 0	.273	0 0	0	0-0 0-0		5 6	9 10		1.000
TOTAL	.136	1-1	22	I	3	0	U	0	0	3	.136	I	U	10	0	.174	0	0	0-0		0	10	2	.889
								D)ale (Care	ey													
Year	avg	gp-gs	ab	r	h	2b	3b	hr	rbi	tb	slg%	bb	hbp	S0	gdp	ob%	sf	sh	sb-att		ро	а	е	fld%
2011	.125	3-2	8	0	1	0	0	0	0	1	.125	0	1	2	0	.222	0	0	1-1		7	0	0	1.000
TOTAL	.125	3-2	8	0	1	0	0	0	0	1	.125	0	1	2	0	.222	0	0	1-1		7	0	0	1.000
								Ze	ke D	DeVo)SS													
Year	avg	gp-gs	ab	r	h	2b	3b	hr	rbi	tb	slg%	bb	hbp	S0	gdp	ob%	sf	sh	sb-att		ро	а	е	fld%
2010	.222	<u>9p-gs</u> 5-5	18	2	4	1	1	0	0	7	.389	1	0	2	<u>gup</u> 0	.263	0		<u>- 30-au</u> 1-2		8	1		1.000
2010	.222	3-3	10	2	4	1	0	0	0	4	.309	0	0	2	0	.203	0		1-2 1-1		о 3	0	1	.750
TOTAL	.219	8-8	32	3	7	2	1	0	0	11	.344	1	0	4	0	.242	0		2-3		11	1	1	.923
								Ε	J. En	icino	osa													
Year	avg	gp-gs	ab	r	<u>h</u>	2b	3b	hr	rbi	tb	slg%	bb	hbp	S0	gdp	ob%	sf		sb-att		ро	a	e	fld%
2010	.000	2-0	0	0	0	0	0	0	0	0	.000	0	0	0	0	.000	0		0-0		0	0	0	.000
2011 TOTAL	.000	0-0	0 0	0 0	0 0	0 0	0 0	0 0	0 0	0 0	.000 .000	0 0	0 0	0 0	0 0	.000 .000	0 0		0-0		0 0	1 1		1.000 1.000
TOTAL	.000	2-0	0	0	0	0	0	0	0	0	.000	0	0	0	0	.000	0	0	0-0		U	I	0	1.000
Year	era	w-I	арр	gs	cg	sho	SV	i	p	h	r er	bb	S0	2b) 3b	hr		bf	bavg	wp	hbp	bk	sfa	<u>sha</u>
2010	10.80	0-0	2	0	0	0/0	0	3.1	1	4	4 4	3	5	1	0	0		17	.286	0	0	0	0	0 (
2011	1.29	0-1	1	1	0	0/0	0	7.0		5	1 1			2		0		27	.217	0	1	1	0	
TOTAL	4.35	0-1	3	1	0	0/0	0	10.1	1	9	5 5	5	8	3	0	0		44	.243	0	1	1	0) 1
								В	rad I	Fieg	er													
Year	avg	gp-gs	ab	r	h	2b	3b	hr	rbi	tb	slg%	bb	hbp	S 0	gdp	ob%	sf	sh	sb-att		ро	а	е	fld%
2011	.091	3-3	11	1	1	0	0	0	0	1	.091	1	0	5	 1	.167	0		0-0		29	0		1.000
TOTAL	.091	3-3	11	1	1	0	0	0	0	1	.091	1	0	5	1	.167	0		0-0		29	0		1.000
								Ca	ide k	Kreu	iter													
Year	avg	gp-gs	ab	r	h	2b	3b	hr	rbi	tb	slg%	bb	hbp	S0	gdp	ob%	sf	sh	sb-att		ро	а	е	fld%
2011	.250	3-1	4	1	1	1	0	0	2	2	.500	1	0	2	0	.400	0		0-0		0	0	0	.000
TOTAL	.250	3-1	4	1	1	1	0	0	2	2	.500	1	0	2	0	.400	0	0	0-0		0	0	0	.000





Chantz Mack

<u>Year</u> 2011	<u>avg</u> .200	gp-gs 2-1	<u>ab</u> 5	<u>r</u> 0	<u>h</u> 1	<u>2b</u> 0	<u>3b</u> 0	hr 0	rbi 0	<u>tb</u> 1	<u>slg%</u> .200	<u>bb</u> 0	hbp 0	<u>so</u> 1	gdp 0	ob% .200	<u>sf</u> 0	<u>sh</u> 0	<u>sb-att</u> 0-0		<u>ро</u> 3	<u>а</u> 0	е 0	fld% 1.000
TOTAL	.200	2-1	5	0	1	0	0	0	0	1	.200	0	0	1	0	.200	0	0	0-0		3	0	0	1.000
								Har	old N	Mart	inez													
Year	avg	gp-gs	ab	r	h	2b	3b	hr	rbi	tb	slg%	bb	hbp	S0	gdp	ob%	sf	sh	sb-att		ро	а	е	fld%
2009	.211	5-5	19	2	4	0	0	1	2	7	.368	2	0	5	1	.286	0	1	1-1		35	5	1	.976
2010	.154	4-4	13	1	2	0	0	0	0	2	.154	1	0	4	0	.214	0	0	0-0		3	7	2	.833
2011	.100	3-3	10	1	1	0	0	0	0	1	.100	0	0	2	0	.100	0	1	0-0		4	13	2	.895
TOTAL	.167	12-12	42	4	7	0	0	1	2	10	.238	3	0	11	1	.222	0	2	1-1		42	25	5	.931
								Nath	an N	leler	ndres													
Year	avg	gp-gs	ab	r	h	2b	3b	hr	rbi	tb	slg%	bb	hbp	S 0	gdp	ob%	sf	sh	sb-att		ро	а	е	fld%
2009	.333	5-5	18	2	6	0	0	0	3	6	.333	2	1	3	0	.429	0	1	0-0		7	0	1	.875
2010	.182	4-3	11	3	2	0	0	2	6	8	.727	0	1	4	0	.250	0	1	0-0		8	0	0	1.000
2011	.000	1-1	1	0	0	0	0	0	0	0	.000	0	0	1	0	.000	0	0	0-0		0	1	0	1.000
TOTAL	.267	10-9	30	5	8	0	0	2	9	14	.467	2	2	8	0	.353	0	2	0-0		15	1	1	.941
								T	ravis	Mil	ler													
Year	avg	qp-qs	ab	r	h	2b	3b	hr	rbi	tb	slg%	bb	hbp	S0	gdp	ob%	sf	sh	sb-att		ро	а	е	fld%
																	-							
Year	era	w-l	арр	gs	cg	sho	SV	i		h	r e	r bl) SO	21	o 3b	hr		bf	bavg	wp	hbp	bk	sfa	sha
2009	0.00	0-0	1	0	0	0/0	0	3.		2) 1	(0		10	.250	0	1	0	1	0
TOTAL	0.00	0-0	1	0	0	0/0	0	3.	0	2	0	0 () 1	() 0	0		10	.250	0	1	0	1	0
								Da	niel N	Vira	nda													
Year	avg	gp-gs	ab	r	h	2b	3b	hr	rbi	tb	slg%	bb	hbp	S 0	gdp	ob%	sf	sh	sb-att		po	а	e	fld%
2009	.000	0-0	0	0	0	0	0	0	0	0	.000	0	0	0	0	.000	0	0	0-0		0	4	0	1.000
2010	.000	3-0	0	0	0	0	0	0	0	0	.000	0	0	0	0	.000	0	0	0-0		0	3		1.000
TOTAL	.000	3-0	0	0	0	0	0	0	0	0	.000	0	0	0	0	.000	0	0	0-0		0	7	0	1.000
Year	era	w-l	арр	gs	cg	sho	sv	i	р	h	r e	r bl	o so	21	o 3b	hr		bf	bavg	wp	hbp	bk	sfa	sha
2009	3.60	0-0	3	0	0	0/0	0	5.	0	3	2	2 .	1 1	1	0 1	1	:	21	.167	0	2	0	0	0
2010	0.00	0-1	3	0	0	0/0	0	5.	0	4	1	0 () 4	1	I 0	0	:	22	.200	0	0	0	1	1
2011	0.00	0-0	1	0	0	0/0	0	1.		0) 1	(0		3	.000	0	0	0	0	
TOTAL	1.64	0-1	7	0	0	0/0	0	11.	0	7	3	2	1 6	2	2 0	1		46	.171	0	2	0	1	1
								С	hris l	Pela	lez													
Year	avg	gp-gs	ab	r	h	2b	3b	hr	rbi	tb	slg%	bb	hbp	S0	gdp	ob%	sf	sh	sb-att		ро	а	е	fld%
2010	.389	5-5	18	3	7	1	0	1	3	11	.611	0	0	3	0	.389	0	0	1-1		10	1	1	.917
2011	.000	2-0	2	0	0	0	0	0	0	0	.000	0	0	1	0	.000	0	0	0-0		0	0	0	.000
TOTAL	.350	7-5	20	3	7	1	0	1	3	11	.550	0	0	4	0	.350	0	0	1-1		10	1	1	.917





Stephen Perez

Year	avg	gp-gs	ab	r	h	2b	3b	hr	rbi	tb	slg%	bb	hbp	S0	gdp	ob%	sf	sh	sb-att		ро	а	e	fld%
2010	.067	5-5	15	2	1	1	0	0	1	2	.133	2	0	7	2	.167	1	1	0-1		3	19	3	.880
2011	.200	3-3	10	1	2	1	0	0	1	3	.300	1	0	4	0	.273	0	1	0-0		5	5	0	1.000
TOTAL	.120	8-8	25	3	3	2	0	0	2	5	.200	3	0	11	2	.207	1	2	0-1		8	24	3	.914
								Brya	in Ra	adzie	ewski													
Year	avg	gp-gs	ab	r	h	2b	3b	hr	rbi	tb	slg%	bb	hbp	S0	gdp	ob%	sf	sh	sb-att		ро	а	e	fld%
2011	.000	0-0	0	0	0	0	0	0	0	0	.000	0	0	0	0	.000	0	0	0-0		0	1	0	1.000
TOTAL	.000	0-0	0	0	0	0	0	0	0	0	.000	0	0	0	0	.000	0	0	0-0		0	1	0	1.000
Year	era	w-I	app	gs	cg	sho	sv	i	р	h	r er	bb) SO	2b	3b	hr		bf	bavg	wp	hbp	bk	sfa	sha
2011	13.50	0-1	1	1	0	0/0	0	3.	1	9	8 5	4	4	0	0	1		23	.474	3	0	0	0	0
TOTAL	13.50	0-1	1	1	0	0/0	0	3.	1	9	8 5	4	4	0	0	1		23	.474	3	0	0	0	0
								Sa	m Ro	obin	son													
Year	avg	gp-gs	ab	r	h	2b	3b	hr	rbi	tb	slg%	bb	hbp	S0	gdp	ob%	sf	sh	sb-att		ро	а	е	fld%
2009	.000	0-0	0	0	0	0	0	0	0	0	.000	0	0	0	0	.000	0	0	0-0		0	2	0	1.000
2010	.000	1-0	0	0	0	0	0	0	0	0	.000	0	0	0	0	.000	0	0	0-0		0	0	0	.000
2011	.000	0-0	0	0	0	0	0	0	0	0	.000	0	0	0	0	.000	0	0	0-0		0	2	0	1.000
TOTAL	.000	1-0	0	0	0	0	0	0	0	0	.000	0	0	0	0	.000	0	0	0-0		0	4	0	1.000
Year	era	w-l	арр	gs	cg	sho	sv	i	р	h	r er	bb) SO	2b	3b	hr		bf	bavg	wp	hbp	bk	sfa	sha
2009	33.75	0-0	1	0	0	0/0	0	1.	1	7	5 5	C) 0	0	0	1		10	.778	0	0	0	0	1
2010	0.00	0-0	1	0	0	0/0	0	1.	0	1	0 0	1	2	0	0	0		6	.250	0	1	0	0	0
2011	0.00	0-0	2	0	0	0/0	0	2.	2	3	0 0	C) 0	0	0	0		10	.333	0	0	0	0	1
TOTAL	9.00	0-0	4	0	0	0/0	0	5.	0 1	1	5 5	1	2	0	0	1		26	.500	0	1	0	0	2
								Ror	iy Ro	odri	guez													
Year	avg	gp-gs	ab	r	h	2b	3b	hr	rbi	tb	slg%	bb	hbp	S0	gdp	ob%	sf	sh	sb-att		ро	а	е	fld%
2010	.000	2-2	7	0	0	0	0	0	0	0	.000	0	0	2	0	.000	0	0	0-0		6	1	0	1.000
2011	.250	3-3	8	0	2	1	0	0	0	3	.375	1	0	3	0	.333	0	0	0-1		2	0	0	1.000
TOTAL	.133	5-5	15	0	2	1	0	0	0	3	.200	1	0	5	0	.188	0	0	0-1		8	1	0	1.000
								Sha	ane F	Row	land													
Year	avg	gp-gs	ab	r	h	2b	3b	hr	rbi	tb	slg%	bb	hbp	S0	gdp	ob%	sf	sh	sb-att		ро	а	e	fld%
2011	.250	3-3	8	0	2	0	0	0	1	2	.250	2	0	2	0	.400	0	1	0-0		5	2	0	1.000
TOTAL	.250	3-3	8	0	2		0	0	1	2	.250	2	0	2	0	.400	0	1	0-0		5	2		1.000
								A	J Sa	lcin	es													
Year	avg	gp-gs	ab	r	h	2b	3b	hr	rbi	tb	slg%	bb	hbp	S0	gdp	ob%	sf	sh	sb-att		ро	а	е	fld%
Year	era	w-l	арр	gs	cg	sho	sv	i	р	h	r er	bb) SO	2b	3b	hr		bf	bavg	wp	hbp	bk	sfa	sha
2011	0.00		<u>- upp</u> 1	0	0	0/0	0	1.		1	0 0					0		4	.250	0	0	0	0	
TOTAL	0.00		1	0	0	0/0	0	1.		1	0 0					0		4	.250	0	0	0	0	
IUIAL	0.00	0-0	1	U	0	010	U	1.	0		5 0	, c	, Z	0	0	0		т	.200	U	U	U	U	0





Adam Sargent

Γ

Year	avg	gp-gs	ab	r	h	2b	3b	hr	rbi	tb	slg%	bb	hbp	S0	gdp	ob%	sf	sh	sb-att		ро	а	е	fld%
Year	era	w-l	арр	gs	cg	sho	SV	ij	p ł	<u>1</u>	r e	r bl	o so	2b	3b	hr		bf	bavg	wp	hbp	bk	sfa	sha
2011	99.00	0-0	1	0	0	0/0	0	0.0	0 1	1	1	· ۱	1 0	1	0	0		2	1.000	0	0	0	0	0
TOTAL	99.00	0-0	1	0	0	0/0	0	0.0	0 1	1	1	· ۱	1 0	1	0	0		2	1.000	0	0	0	0	0
								Dav	/id Vi	llas	US0													
Year	avg	gp-gs	ab	r	h	2b	3b	hr	rbi	tb	slg%	bb	hbp	S0	gdp	ob%	sf	sh	sb-att		ро	а	е	fld%
2009	.000	2-0	2	0	0	0	0	0	0	0	.000	0	0	1	0	.000	0	0	0-0		0	0	0	.000.
2010	.000	2-2	7	0	0	0	0	0	0	0	.000	0	0	6	0	.000	0	0	0-0		0	0	0	.000.
2011	.400	2-1	5	0	2	1	0	0	1	3	.600	0	0	2	0	.400	0	0	0-0		9	0	0	1.000
TOTAL	.143	6-3	14	0	2	1	0	0	1	3	.214	0	0	9	0	.143	0	0	0-0		9	0	0	1.000
								E	ric W	'hale	ev													
											- j													
Year	avg	gp-gs	ab	r	h	2b	3b	hr	rbi	tb	slg%	bb	hbp	S0	gdp	ob%	sf	sh	sb-att		ро	а	е	fld%
2010	.000	1-0	0	0	0	0	0	0	0	0	.000	0	0	0	0	.000	0	0	0-0		0	1	0	1.000
TOTAL	.000	1-0	0	0	0	0	0	0	0	0	.000	0	0	0	0	.000	0	0	0-0		0	1	0	1.000
Year	era	w-l	арр	gs	cg	sho	SV	i	p ł	1	r e	r bl) SO	2b	3b	hr		bf	bavg	wp	hbp	bk	sfa	sha
2010	13.50	1-0	1	0	0	0/0	0	2.0	0 4	1	3	3 () 2	1	0	1	1	0	.400	0	0	0	0	0
2011	5.06	0-1	1	1	0	0/0	0	5.	16	5	4	3 2	2 2	4	0	1		23	.286	0	0	0	0	0
TOTAL	7.36	1-1	2	1	0	0/0	0	7.1	1 10)	7 (5 2	2 4	5	0	2	3	13	.323	0	0	0	0	0



2011 University of Miami Baseball Overall Statistics for Miami (as of May 31, 2011) (All Games vs. Florida Sorted by Batting avg)



Record: 0-3 Home: 0-0 Away: 0-3 ACC: 0-0

Player	avg	gp-gs	ab	r	h	2b	3b	hr	rbi	tb	slg%	bb	hp	so	gdp	ob%	sf	sh	sb-att	ро	а	е	fld%
8 Michael Broad	.273	3-3	11	1	3	0	0	0	0	3	.273	0	0	1	0	.273	0	0	0-0	5	9	0	1.000
21 Rony Rodriguez	.250	3-3	8	0	2	1	0	0	0	3	.375	1	0	3	0	.333	0	0	0-1	2	0	0	1.000
24 Shane Rowland	.250	3-3	8	0	2	0	0	0	1	2	.250	2	0	2	0	.400	0	1	0-0	5	2	0	1.000
7 Zeke DeVoss	.214	3-3	14	1	3	1	0	0	0	4	.286	0	0	2	0	.214	0	0	1-1	3	0	1	.750
4 Stephen Perez	.200	3-3	10	1	2	1	0	0	1	3	.300	1	0	4	0	.273	0	1	0-0	5	5	0	1.000
36 Dale Carey	.125	3-2	8	0	1	0	0	0	0	1	.125	0	1	2	0	.222	0	0	1-1	7	0	0	1.000
9 Harold Martinez	.100	3-3	10	1	1	0	0	0	0	1	.100	0	0	2	0	.100	0	1	0-0	4	13	2	.895
27 Brad Fieger	.091	3-3	11	1	1	0	0	0	0	1	.091	1	0	5	1	.167	0	0	0-0	29	0	0	1.000
30 David Villasuso	.400	2-1	5	0	2	1	0	0	1	3	.600	0	0	2	0	.400	0	0	0-0	9	0	0	1.000
19 Cade Kreuter	.250	3-1	4	1	1	1	0	0	2	2	.500	1	0	2	0	.400	0	0	0-0	0	0	0	.000
2 Chantz Mack	.200	2-1	5	0	1	0	0	0	0	1	.200	0	0	1	0	.200	0	0	0-0	3	0	0	1.000
22 Chris Pelaez	.000	2-0	2	0	0	0	0	0	0	0	.000	0	0	1	0	.000	0	0	0-0	0	0	0	.000
10 Nathan Melendres	.000	1-1	1	0	0	0	0	0	0	0	.000	0	0	1	0	.000	0	0	0-0	0	1	0	1.000
Totals	.196	3	97	6	19	5	0	0	5	24	.247	6	1	28	1	.250	0	3	2-3	72	34	3	.972
Opponents	.290	3	93	14	27	8	0	2	12	41	.441	10	1	14	4	.365	0	2	1-2	81	31	2	.982

LOB - Team (20), Opp (20). DPs turned - Team (4), Opp (1).

(All Games vs. Florida Sorted by Earned run avg)

Player	era	w-l	арр	gs	cg	sho	sv	ip	h	r	er	bb	so	2b	3b	hr	b/avg	wp	hp	bk :	sfa	sha
31 Sam Abrams	0.00	0-0	1	0	0	0/0	0	3.2	2	0	0	1	2	1	0	0	.154	0	0	0	0	0
13 Sam Robinson	0.00	0-0	2	0	0	0/0	0	2.2	3	0	0	0	0	0	0	0	.333	0	0	0	0	1
44 E.J. Encinosa	1.29	0-1	1	1	0	0/0	0	7.0	5	1	1	2	3	2	0	0	.217	0	1	1	0	1
52 Eric Whaley	5.06	0-1	1	1	0	0/0	0	5.1	6	4	3	2	2	4	0	1	.286	0	0	0	0	0
28 Bryan Radziewski	13.50	0-1	1	1	0	0/0	0	3.1	9	8	5	4	4	0	0	1	.474	3	0	0	0	0
37 Daniel Miranda	0.00	0-0	1	0	0	0/0	0	1.0	0	0	0	0	1	0	0	0	.000	0	0	0	0	0
47 AJ Salcines	0.00	0-0	1	0	0	0/0	0	1.0	1	0	0	0	2	0	0	0	.250	0	0	0	0	0
32 Adam Sargent	99.00	0-0	1	0	0	0/0	0	0.0	1	1	1	1	0	1	0	0	1.000	0	0	0	0	0
Totals	3.75	0-3	3	3	0	0/0	0	24.0	27	14	10	10	14	8	0	2	.290	3	1	1	0	2
Opponents	2.00	3-0	3	3	0	1/1	1	27.0	19	6	6	6	28	5	0	0	.196	3	1	0	0	3

SBA/ATT - Rowland, S (1-2), Robinson, S (1-1), Whaley, E (0-1).



2011 University of Miami Baseball Overall Statistics for Florida (as of May 31, 2011) (All Games vs. Miami Sorted by Batting avg)



Record: 3-0 Home: 3-0 Away: 0-0 ACC: 0-0

Player	avg	gp-gs	ab	r	h	2b	3b	hr	rbi	tb	slg%	bb	hp	so	gdp	ob%	sf	sh	sb-att	ро	а	е	fld%
2 Josh Adams	.500	3-3	8	2	4	0	0	0	3	4	.500	1	0	0	1	.556	0	0	0-1	8	5	0	1.000
8 Daniel Pigott	.444	3-3	9	1	4	2	0	0	3	6	.667	1	0	0	0	.500	0	0	0-0	7	0	0	1.000
25 Preston Tucker	.385	3-3	13	1	5	2	0	1	2	10	.769	0	0	1	2	.385	0	0	0-0	4	0	0	1.000
35 Brian Johnson	.375	3-3	8	2	3	1	0	0	0	4	.500	2	0	1	0	.500	0	0	0-0	0	0	0	.000
10 Austin Maddox	.182	3-3	11	1	2	0	0	1	2	5	.455	0	1	1	0	.250	0	0	0-0	23	2	1	.962
3 Mike Zunino	.111	3-3	9	4	1	0	0	0	0	1	.111	2	0	3	0	.273	0	0	0-0	25	4	0	1.000
4 Nolan Fontana	.000	3-3	11	0	0	0	0	0	0	0	.000	1	0	4	0	.083	0	1	0-0	4	9	1	.929
5 Zack Powers	.500	2-2	6	1	3	3	0	0	1	6	1.000	0	0	1	1	.500	0	1	0-0	1	4	0	1.000
1 Bryson Smith	.400	2-1	5	1	2	0	0	0	1	2	.400	1	0	1	0	.500	0	0	0-0	0	0	0	.000
14 Kamm Washington	.333	2-2	6	0	2	0	0	0	0	2	.333	1	0	1	0	.429	0	0	1-1	2	0	0	1.000
15 Ben McMahan	.333	1-1	3	1	1	0	0	0	0	1	.333	0	0	0	0	.333	0	0	0-0	3	0	0	1.000
20 Cody Dent	.000	1-0	2	0	0	0	0	0	0	0	.000	0	0	1	0	.000	0	0	0-0	0	0	0	.000
30 Vickash Ramjit	.000	1-0	1	0	0	0	0	0	0	0	.000	0	0	0	0	.000	0	0	0-0	1	0	0	1.000
41 Jeff Moyer	.000	1-0	1	0	0	0	0	0	0	0	.000	0	0	0	0	.000	0	0	0-0	0	0	0	.000
18 Tyler Thompson	.000	2-0	0	0	0	0	0	0	0	0	.000	1	0	0	0	1.000	0	0	0-0	2	0	0	1.000
Totals	.290	3	93	14	27	8	0	2	12	41	.441	10	1	14	4	.365	0	2	1-2	81	31	2	.982
Opponents	.196	3	97	6	19	5	0	0	5	24	.247	6	1	28	1	.250	0	3	2-3	72	34	3	.972

LOB - Team (20), Opp (20). DPs turned - Team (1), Opp (4).

(All Games vs. Miami Sorted by Earned run avg)

Player	era	w-l	арр	gs	cg	sho	sv	ip	h	r	er	bb	so	2b	3b	hr	b/avg	wp	hp	bk :	sfa	sha
11 Hudson Randall	0.00	0-0	1	1	0	0/1	0	7.0	1	0	0	0	5	0	0	0	.048	0	1	0	0	1
35 Brian Johnson	0.00	1-0	1	1	0	0/0	0	5.0	3	0	0	1	9	2	0	0	.158	0	0	0	0	0
16 Anthony DeSclafani	0.00	1-0	2	0	0	0/1	1	3.0	1	0	0	0	3	0	0	0	.100	0	0	0	0	0
13 Tommy Toledo	0.00	1-0	1	0	0	0/0	0	2.2	0	0	0	0	2	0	0	0	.000	0	0	0	0	0
22 Karsten Whitson	3.60	0-0	1	1	0	0/0	0	5.0	7	2	2	1	4	2	0	0	.368	2	0	0	0	2
37 Greg Larson	0.00	0-0	1	0	0	0/0	0	2.0	0	0	0	0	2	0	0	0	.000	0	0	0	0	0
29 Matt Campbell	0.00	0-0	1	0	0	0/0	0	1.0	2	0	0	1	2	0	0	0	.400	0	0	0	0	0
23 Jonathon Crawford	0.00	0-0	1	0	0	0/0	0	1.0	1	0	0	1	0	0	0	0	.250	0	0	0	0	0
32 Steven Rodriguez	27.00	0-0	1	0	0	0/0	0	0.1	0	1	1	2	1	0	0	0	.000	0	0	0	0	0
6 Daniel Gibson	99.00	0-0	1	0	0	0/0	0	0.0	4	3	3	0	0	1	0	0	1.000	1	0	0	0	0
Totals	2.00	3-0	3	3	0	1/1	1	27.0	19	6	6	6	28	5	0	0	.196	3	1	0	0	3
Opponents	3.75	0-3	3	3	0	0/0	0	24.0	27	14	10	10	14	8	0	2	.290	3	1	1	0	2

SBA/ATT - Zunino (2-3), Whitson (0-1), Randall (1-1), Johnson (1-1).

U.

2011 University of Miami Baseball #24 Miami at #1 Florida Mar 04, 2011 at Gainesville, Fla. (McKethan Stadium)



Miami 3 (4-5)

Florida 8 (8-1)

Player	ab	r	h	rbi	bb	so	ро	а	lob	Player	ab	r	h	rbi	bb	so	ро	а	lob
Zeke DeVoss If	5	0	1	0	0	0	1	0	0	Nolan Fontana ss	4	0	0	0	1	2	3	2	3
Stephen Perez ss	4	0	0	0	1	2	2	1	2	Bryson Smith cf	4	1	1	0	1	1	0	0	1
Brad Fieger 1b	5	0	1	0	0	2	7	0	0	Preston Tucker rf	5	0	2	1	0	1	1	0	0
Rony Rodriguez rf	3	0	2	0	0	1	2	0	1	Austin Maddox 3b	5	1	2	2	0	1	0	1	0
Chantz Mack rf	2	0	0	0	0	1	2	0	2	Brian Johnson p/dh	2	1	1	0	1	0	0	0	0
Harold Martinez 3b	4	1	1	0	0	2	0	4	0	Cody Dent ph/dh	2	0	0	0	0	1	0	0	1
Chris Pelaez ph	1	0	0	0	0	0	0	0	0	Mike Zunino c	4	2	1	0	0	2	12	1	1
Michael Broad 2b	4	1	2	0	0	1	0	2	0	Ben McMahan 1b	3	1	1	0	0	0	3	0	1
Shane Rowland dh	1	0	0	0	2	1	0	0	1	Vickash Ramjit ph/1b	1	0	0	0	0	0	1	0	0
Cade Kreuter ph	1	1	1	2	0	0	0	0	0	Daniel Pigott If	2	1	1	1	1	0	2	0	0
David Villasuso c	4	0	2	1	0	1	9	0	3	Tyler Thompson ph/lf	0	0	0	0	1	0	2	0	0
Nathan Melendres cf	1	0	0	0	0	1	0	1	2	Josh Adams 2b	3	1	3	3	0	0	3	1	0
Dale Carey ph/cf	3	0	0	0	0	1	1	0	0	Jeff Moyer ph/2b	1	0	0	0	0	0	0	0	0
Bryan Radziewski p	0	0	0	0	0	0	0	1	0	Matt Campbell p	0	0	0	0	0	0	0	0	0
Sam Abrams p	0	0	0	0	0	0	0	0	0	Jonathon Crawford p	0	0	0	0	0	0	0	0	0
AJ Salcines p	0	0	0	0	0	0	0	0	0	Daniel Gibson p	0	0	0	0	0	0	0	0	0
Totals	38	3	10	3	3	13	24	9	11	Greg Larson p	0	0	0	0	0	0	0	0	0
										Totals	36	8	12	7	5	8	27	5	9
Score by Innings	12	3		4	5 (6	7	8	9	<u>R H E</u>									

Miami	0	0	0	0	0	0	0	3	0	3	10	2
Florida	0	4	2	2	0	0	0	0	Х	8	12	2

E - Martinez, H 2(3); Fontana(2); Maddox(2). DP - Hurricanes 1; Gators 1. LOB - Hurricanes 11; Gators 9. 2B - Rodriguez, R(4); Kreuter, C(1); Villasuso, D(3); P. Tucker(4). HR - Maddox(1). SB - DeVoss, Z(3).

Miami	ip	h	r	er	bb	so	ab	bf	np
Bryan Radziewski	3.1	9	8	5	4	4	19	23	90
Sam Abrams	3.2	2	0	0	1	2	13	14	49
AJ Salcines	1.0	1	0	0	0	2	4	4	20

Florida	ip	h	r	er	bb	so	ab	bf	np
Brian Johnson	5.0	3	0	0	1	9	19	20	75
Matt Campbell	1.0	2	0	0	1	2	5	6	25
Jonathon Crawford	1.0	1	0	0	1	0	4	5	22
Daniel Gibson	0.0	4	3	3	0	0	4	4	12
Greg Larson	2.0	0	0	0	0	2	6	6	23

Win - Johnson (3-0). Loss - Radziewski (1-1). Save - None.

WP - Radziewski 3(5); Gibson(1). Pitches/strikes: Radziewski 90/51; Abrams, S 49/32; Salcines, AJ 20/11; Johnson 75/54; Campbell 25/16; Crawford 22/11; Gibson 12/9; Larson 23/15.

Umpires - HP: David Savage 1B: Jacob Asher 3B: Scott Cline Start: 7:05 pm Time: 2:57 Attendance: 4587 Weather: Cloudy, 70 degrees; Wind E 13 Gibson faced 4 batters in the 8th.



2011 University of Miami Baseball #24 Miami at #1 Florida Mar 05, 2011 at Gainesville, Fla. (McKethan Stadium)



Miami 0 (4-6)

Florida 1 (9-1)

Player		ab	r	h	rbi	bb	so	ро	а	lol	b	Player			ab	r	h	rbi	bb	so	ро	а	lob
Zeke DeVoss If		4	0	0	0	0	1	0	0		1	Nolan	Fontana s	s	3	0	0	0	0	1	0	4	0
Shane Rowland c		4	0	0	0	0	1	3	0		1	Kamm	Washing	ton cf	2	0	1	0	1	0	2	0	0
Brad Fieger 1b		3	0	0	0	0	2	14	0	()	Brys	on Smith p	oh/cf	1	0	1	1	0	0	0	0	0
Rony Rodriguez rf		3	0	0	0	0	0	0	0	()	Presto	n Tucker	rf	4	0	0	0	0	0	1	0	2
Cade Kreuter dh		3	0	0	0	0	2	0	0	()	Tyler	Thompso	n lf	0	0	0	0	0	0	0	0	0
Michael Broad 2b		3	0	0	0	0	0	2	4	()	Austin	Maddox '	lb	2	0	0	0	0	0	14	0	0
Harold Martinez 3b		3	0	0	0	0	0	2	5	()	Brian	Johnson d	lh	3	0	1	0	0	1	0	0	2
Dale Carey cf		2	0	1	0	0	0	3	0	()	Mike Z	Lunino c		3	0	0	0	0	1	6	1	0
Stephen Perez ss		2	0	0	0	0	1	0	3	()	Danie	Pigott If/r	f	3	0	2	0	0	0	2	0	1
E.J. Encinosa p		0	0	0	0	0	0	0	1	()	Zack I	Powers 3b		2	0	1	0	0	0	0	3	0
Sam Robinson p		0	0	0	0	0	0	0	1	(<u>)</u>	Josh A	dams 2b		2	1	0	0	1	0	2	3	0
Totals		27	0	1	0	0	7	24	14	2	2	Hudso	n Randall	р	0	0	0	0	0	0	0	3	0
												Anth	ony DeScl	afani p	0	0	0	0	0	0	0	0	0
												Totals			25	1	6	1	2	3	27	14	5
Score by Innings	1	2	3		4	5	6	7	8	9	R	н	Е										
Miami	0	0	0		0	0 ()	0	0	0	0	1	0										
Florida	0	0	0		0	0 (D	0	1	х	1	6	0										

DP - Hurricanes 3. LOB - Hurricanes 2; Gators 5. 2B - D. Pigott(4); Powers(2). HBP - Carey, D; Maddox. SH - Perez, S(2); Fontana(1); Powers(1). SB - Carey, D(1).

Miami	ір	h	r	er	bb	so	ab	bf	n	np	Florida	ip	h	r	er	bb	so	ab	bf	np
E.J. Encinosa	7.0	5	1	1	2	3	23	27	10	02	Hudson Randall	7.0	1	0	0	0	5	21	23	86
Sam Robinson	1.0	1	0	0	0	0	2	3		9	Anthony DeSclafani	2.0	0	0	0	0	2	6	6	26

Win - DeSclafani (2-0). Loss - Encinosa, EJ (0-2). Save - None.

HBP - by Randall (Carey, D); by Encinosa, EJ (Maddox). BK - Encinosa, EJ(1). Pitches/strikes: Encinosa, EJ 102/65; Robinson, S 9/5; Randall 86/58; DeSclafani 26/16.

Umpires - HP: Jacob Asher 1B: Scott Cline 3B: David Savage Start: 3:08 pm Time: 2:10 Attendance: 4851 Weather: Sunny, 76 degrees; Wind: SE 8 Encinosa, EJ faced 1 batter in the 8th.



2011 University of Miami Baseball #24 Miami at #1 Florida Mar 06, 2011 at Gainesville, Fla. (McKethan Stadium)



Miami 3 (4-7)

Daniel Miranda

Florida 5 (10-1)

Η Ε 8 1

9 0

Player		ab	r	h	rbi	b	b	so	ро	а	lob	P
Zeke DeVoss If		5	1	2	0		0	1	2	0	2	N
Shane Rowland c		3	0	2	1		0	0	2	2	0	K
Michael Broad 2b		4	0	1	0		0	0	3	3	0	Р
Rony Rodriguez dh		2	0	0	0		1	2	0	0	0	A
Chris Pelaez ph		1	0	0	0		0	1	0	0	0	В
Brad Fieger 1b		3	1	0	0		1	1	8	0	4	Μ
Chantz Mack rf		3	0	1	0		0	0	1	0	0	D
Cade Kreuter ph		0	0	0	0		1	0	0	0	0	Z
Harold Martinez 3b		3	0	0	0		0	0	2	4	0	Jo
Dale Carey cf		3	0	0	0		0	1	3	0	0	K
David Villasuso ph		1	0	0	0		0	1	0	0	0	-
Stephen Perez ss		4	1	2	1		0	1	3	1	1	:
Eric Whaley p		0	0	0	0		0	0	0	0	0	
Adam Sargent p		0	0	0	0		0	0	0	0	0	Т
Sam Robinson p		0	0	0	0		0	0	0	1	0	
Daniel Miranda p		0	0	0	0		0	0	0	0	0	
Totals		32	3	8	2		3	8	24	11	7	
Score by Innings	1	2	3		4	5	6	5	7	8	9	R
Miami	0	0	1		0	1	0)	0	0	1	3
Florida	0	2	0		0	0	3	3	0	0	Х	5

Player	ab	r	h	rbi	bb	so	ро	а	lob
Nolan Fontana ss	4	0	0	0	0	1	1	3	0
Kamm Washington cf	4	0	1	0	0	1	0	0	1
Preston Tucker rf	4	1	3	1	0	0	2	0	0
Austin Maddox 1b	4	0	0	0	0	0	9	1	1
Brian Johnson dh	3	1	1	0	1	0	0	0	2
Mike Zunino c	2	2	0	0	2	0	7	2	0
Daniel Pigott If	4	0	1	2	0	0	3	0	1
Zack Powers 3b	4	1	2	1	0	1	1	1	0
Josh Adams 2b	3	0	1	0	0	0	3	1	1
Karsten Whitson p	0	0	0	0	0	0	1	4	0
Tommy Toledo p	0	0	0	0	0	0	0	0	0
Steven Rodriguez p	0	0	0	0	0	0	0	0	0
Anthony DeSclafani p	0	0	0	0	0	0	0	0	0
Totals	32	5	9	4	3	3	27	12	6

E - DeVoss, Z(1). LOB - Hurricanes 7; Gators 6. 2B - DeVoss, Z(3); Perez, S(3); P. Tucker(5); Johnson(4);
Pigott(5); Powers 2(4). HR - P. Tucker(3). SH - Rowland, S(1); Martinez, H(2). SB - Washington(1). CS -
Rodriguez, R(1); Adams(2).

0 1

Miami	ip	h	r	er	bb	so	ab	bf
Eric Whaley	5.1	6	4	3	2	2	21	23
Adam Sargent	0.0	1	1	1	1	0	1	2
Sam Robinson	1.2	2	0	0	0	0	7	7

1.0 0 0 0

Florida	ір	h	r	er	bb	so	ab	bf	np
Karsten Whitson	5.0	7	2	2	1	4	19	22	72
Tommy Toledo	2.2	0	0	0	0	2	8	8	28
Steven Rodriguez	0.1	0	1	1	2	1	1	3	17
Anthony DeSclafani	1.0	1	0	0	0	1	4	4	22

D.

Win - Toledo (1-1). Loss - Whaley, E (2-1). Save - DeSclafani (1). WP - Whitson 2(3). Pitches/strikes: Whaley, E 76/45; Sargent, A 7/2; Robinson, S 26/20; Miranda, D 13/9; Whitson 72/47; Toledo 28/21; Rodriguez 17/7; DeSclafani 22/14.

3 3 13

<u>np</u> 76 7

26

Umpires - HP: Scott Cline 1B: David Savage 3B: Jacob Asher Start: 12:38 pm Time: 2:38 Attendance: 4114 Weather: Cloudy, 68 degrees; Wind: W 15 Sargent, A faced 2 batters in the 6th. Rodriguez faced 2 batters in the 9th.



2010 University of Miami Hurricanes #11 Miami at #4 Florida Jun 11, 2010 at Gainesville, Fla. (McKethan Stadium)



Miami 2 (43-19)

Florida 7 (46-15)

Player	ab	r	h	rbi	bb	so	ро	а	lob		Player			ab	r	h	rbi	bb	so	ро	а	lob
Frankie Ratcliff 2b	4	0	1	0	0	2	1	5	0		Nolan	Fontana ss		3	1	1	0	1	0	0	4	0
Scott Lawson 1b	3	1	1	0	0	2	11	0	0		Matt o	len Dekker cf		5	0	1	1	0	0	1	0	1
Yasmani Grandal c	4	1	1	2	0	0	4	2	0		Preste	on Tucker 1b		2	1	0	0	3	0	10	1	0
Harold Martinez dh	3	0	0	0	0	2	0	0	1		Austir	n Maddox 3b		5	1	1	2	0	0	0	0	2
Chris Pelaez rf	3	0	0	0	0	1	3	0	0		Cod	y Dent 3b		0	0	0	0	0	0	0	0	0
Nathan Melendres cf	3	0	0	0	0	1	3	0	0		Brian	Johnson dh		4	0	2	1	0	1	0	0	2
Michael Broad 3b	2	0	0	0	1	2	0	0	0		Mike	Zunino c		4	0	1	2	0	1	11	1	2
Stephen Perez ss	3	0	0	0	0	2	0	1	0		Josh /	Adams 2b		4	0	0	0	0	2	1	4	2
Zeke DeVoss If	3	0	0	0	0	0	2	0	0		Tyler	Thompson If		3	2	1	1	1	1	0	0	0
David Gutierrez p	0	0	0	0	0	0	0	2	0		Jonat	han Pigott rf		4	2	2	0	0	1	3	0	0
Jason Santana p	0	0	0	0	0	0	0	0	0		Alex F	Panteliodis p		0	0	0	0	0	0	1	1	0
Totals	28	2	3	2	1	12	24	10	1		Totals	3	:	34	7	9	7	5	6	27	11	9
Score by Innings	1 2	3		4	5 (6	7	8	9	R	н	E										
Miami	0 0	0		2	0 0)	0	0	0	2	3	2										
Florida	0 0	3		3	1 ()	0	0	Х	7	9	0										

E - Ratcliff, F(7); Perez, S(12). DP - Gators 1. LOB - Hurricanes 1; Gators 9. 2B - Fontana(15). HR - Grandal, Y(15); Thompson(6). SH - Lawson, S(5); Fontana(7).

Miami	ір	h	r	er	bb	so	ab	bf	np	Florida	ір	h	r	er	bb	so	ab	bf	np
David Gutierrez	4.0	7	6	1	3	1	20	24	86	Alex Panteliodis	9.0	3	2	2	1	12	28	30	116
Jason Santana	4.0	2	1	1	2	5	14	16	74										

Win - Panteliodis (11-2). Loss - Gutierrez, D (5-3). Save - None. WP - Santana, J(7). PB - Grandal, Y(9). Pitches/strikes: Gutierrez, D 86/52; Santana, J 74/45; Panteliodis 116/85.

Umpires - HP: Joe Burleson 1B: Jim Schaly 2B: Darrin Sealey 3B: Phil Benson Start: 7:07 pm Time: 2:35 Attendance: 5429 Weather: Sunny, 94; Wind: SSW 5 mph Game notes: Game 1 of NCAA Gainesville Super Regional Game televised live on ESPN

U.

2010 University of Miami Hurricanes #4 Florida at #11 Miami Jun 12, 2010 at Gainesville, Fla. (McKethan Stadium)

Miami 3 (43-20)



Florida 4 (47-15)

Player		ab	r	h	rbi	b	b	so	ро	а	loi	D F
Nolan Fontana ss		5	1	0	0		0	1	4	2	1	 F
Daniel Pigott rf		4	0	0	0		0	0	1	0	() 5
Tyler Thompson If		0	0	0	0		0	0	0	0	() \
Preston Tucker 1b		5	1	1	0		0	0	8	2	() (
Austin Maddox 3b		5	0	1	1		0	0	0	1	()
Cody Dent pr/3b		0	0	0	0		0	0	0	0	(۱ (
Matt den Dekker cf		2	2	1	0		3	0	5	0	1	N
Mike Zunino c		3	0	0	0		0	0	8	1	() F
Brian Johnson dh		3	0	1	2		0	1	0	0	() 5
Josh Adams 2b		4	0	0	0		0	2	0	3	1	Z
Jonathan Pigott If/rf		4	0	0	0		0	2	3	0	4	+ (
Hudson Randall p		0	0	0	0		0	0	0	1	() _
Kevin Chapman p		0	0	0	0		0	0	0	0	(ר (
Jeff Barfield p		0	0	0	0		0	0	1	0	()
Steven Rodriguez p		0	0	0	0		0	0	0	1	()
Greg Larson p		0	0	0	0		0	0	0	0	()
Totals		35	4	4	3		3	6	30	11	7	7
Score by Innings	1	2	3		4	5	6	5	7	8	9	10
Florida	0	0	0		0	1	С)	1	0	1	1

Player	ab	r	h	rbi	bb	so	ро	а	lob
Frankie Ratcliff 2b	4	1	1	0	0	2	4	5	0
Scott Lawson 1b	4	0	2	0	0	0	15	2	0
Yasmani Grandal c	4	0	0	0	0	0	6	0	0
Chris Pelaez rf	4	1	2	0	0	0	0	0	0
Thomas Powers pr	0	0	0	0	0	0	0	0	0
Nathan Melendres cf	3	1	1	3	0	1	2	0	0
Michael Broad 3b	4	0	0	0	0	3	0	1	0
Rony Rodriguez dh	4	0	0	0	0	1	0	0	1
Stephen Perez ss	2	0	0	0	0	1	1	9	0
Zeke DeVoss If	3	0	0	0	0	0	2	0	0
Chris Hernandez p	0	0	0	0	0	0	0	2	0
Daniel Miranda p	0	0	0	0	0	0	0	1	0
Totals	32	3	6	3	0	8	30	20	1

Score by Innings	1	2	3	4	5	6	7	8	9	10	R	Н	E	
Florida	0	0	0	0	1	0	1	0	1	1	4	4	2	
Miami	0	0	0	0	0	0	3	0	0	0	3	6	7	

E - D. Pigott(1); Maddox(11); Ratcliff, F(8); Pelaez, C(4); Broad, M 2(2); Perez, S 2(14); Hernandez, C(3). DP - Gators 2. LOB - Gators 7; Hurricanes 1. 2B - Maddox(16). HR - Melendres, N(9). SH - D. Pigott(5); Zunino(4); Melendres, N(9); Perez, S(7). SF - Johnson(2). CS - den Dekker(7); Lawson, S(2).

Florida	ір	h	r	er	bb	so	ab	bf	np
Hudson Randall	6.2	3	2	2	0	5	21	22	74
Kevin Chapman	0.1	1	1	1	0	1	2	2	9
Jeff Barfield	1.1	0	0	0	0	1	4	4	12
Steven Rodriguez	1.0	2	0	0	0	0	3	4	11
Greg Larson	0.2	0	0	0	0	1	2	2	7

Miami	ip	h	r	er	bb	so	ab	bf	np	
Chris Hernandez	8.1	3	3	1	3	4	27	32	116	
Daniel Miranda	1.2	1	1	0	0	2	8	9	34	

Win - Rodriguez (2-0). Loss - Miranda, D (5-3). Save - Larson (3). Pitches/strikes: Randall 74/52; Chapman 9/5; Barfield 12/8; Rodriguez 11/10; Larson 7/5; Hernandez, C 116/71; Miranda, D 34/25.

Umpires - HP: Jim Schaly 1B: Darrin Sealey 2B: Phil Benson 3B: Joe Burleson Start: 7:06 pm Time: 3:05 Attendance: 5783 Weather: Sunny, 95; Wind: ENE 4 mph Game notes: Game 2 of NCAA Gainesville Super Regional Game carried live on ESPN2

2010 University of Miami Hurricanes #5 Florida at #10 Miami Mar 05, 2010 at Coral Gables, Fla. (Alex Rodriguez Park)



ро а lob

0 0

2 1

1 0

0 0

27 12

Florida 7 (6-1)

Miami 1 (6-2)

Player		ab	r	h	rbi	bb	so	ро	а	lob		Playe			;	ab	r	h	rbi	bb	so
Matt den Dekker cf		5	1	2	0	0	2	1	0	2		Zeke	DeVos	s cf		4	1	1	0	0	1
Kamm Washington rf		0	0	0	0	0	0	0	0	0		Steph	en Per	ez ss		2	0	0	1	1	2
Josh Adams 2b		4	1	1	2	1	2	0	2	0		Scott	Lawso	n 2b		4	0	0	0	0	2
Preston Tucker 1b		3	1	1	0	1	1	5	2	0		Yasm	ani Gra	andal c		2	0	1	0	2	1
Austin Maddox dh		4	0	2	2	0	1	0	0	0		David	Villasu	iso dh		4	0	0	0	0	4
Cody Dent pr/dh		0	1	0	0	0	0	0	0	0		Chris	Pelaez	rf		3	0	0	0	0	1
Ben McMahan ph		1	0	0	0	0	1	0	0	0		Harol	d Marti	nez 3b		2	0	0	0	1	0
Daniel Pigott rf		4	0	2	0	0	1	1	0	2		Micha	el Broa	ad If		3	0	0	0	0	3
Jonathan Pigott rf/cf		0	0	0	0	0	0	1	0	0		Rony	Rodrig	uez 1b		3	0	0	0	0	1
Tyler Thompson If		3	1	0	0	1	3	1	0	2		Chris	Hernar	ndez p		0	0	0	0	0	0
Bryson Smith 3b		3	0	0	0	0	1	0	1	0		E.J.	Encino	sa p		0	0	0	0	0	0
Jerico Weitzel 3b		1	0	0	0	0	1	0	0	0		Sam	Robin	son p		0	0	0	0	0	0
Nolan Fontana ss		3	1	1	1	0	1	1	1	0		Joe	Lovecc	hio p		0	0	0	0	0	0
Mike Zunino c		4	1	1	2	0	0	16	0	0		Totals	6		2	27	1	2	1	4	15
Alex Panteliodis p		0	0	0	0	0	0	1	1	0											
Nick Maronde p		0	0	0	0	0	0	0	0	0											
Totals		35	7	10	7	3	14	27	7	6											
Score by Innings	1	2	3		4	5	6	7	8	9	R	н	E								
Florida	0	0	4		0	0 ()	0	3	0	7	10	0								
Miami	0	0	0		0	0	1	0	0	0	1	2	1								

E - Martinez, H(2). LOB - UF 6; UM 4. 2B - D. Pigott(2). 3B - DeVoss, Z(2). HBP - P. Tucker; Fontana. SF -Perez, S(1). SB - den Dekker(3); Pelaez, C(2). CS - Adams(1); D. Pigott(1).

Florida	ip	h	r	er	bb	so	ab	bf	np
Alex Panteliodis	5.2	2	1	1	2	8	17	20	80
Nick Maronde	3.1	0	0	0	2	7	10	12	57

Miami	ір	h	r	er	bb	so	ab	bf	np
Chris Hernandez	6.0	8	4	3	0	8	25	26	97
E.J. Encinosa	1.1	1	3	3	2	3	5	7	31
Sam Robinson	1.0	1	0	0	1	2	4	6	20
Joe Lovecchio	0.2	0	0	0	0	1	1	1	8

Win - Panteliodis (3-0). Loss - Hernandez, C (1-1). Save - Maronde (1).

WP - Maronde(1). HBP - by Hernandez, C (P. Tucker); by Robinson, S (Fontana). Pitches/strikes: Panteliodis 80/58; Maronde 57/31; Hernandez, C 97/65; Encinosa, EJ 31/17; Robinson, S 20/12; Lovecchio, J 8/5.

Umpires - HP: Scott Kennedy 1B: Tony Maners 3B: Tony Walsh Start: 7:04 pm Time: 2:49 Attendance: 4274 Weather: 62 degrees, clear, W: NW 6 mph

IJ

2010 University of Miami Hurricanes #5 Florida at #10 Miami Mar 06, 2010 at Coral Gables, Fla. (Alex Rodriguez Park)



Florida 6 (6-2)

Miami 9 (7-2)

Player	al)	r	h	rbi	bb	so	ро	a	lo	b	Player		ab	r	h	rbi	bb	so	ро	а	lob
Matt den Dekker cf	Ę	5	1	2	1	0	1	1	0		1	Zeke	DeVoss cf	4	1	3	0	1	0	2	1	0
Josh Adams 2b	2	ŀ	1	0	0	1	1	0	5		1	Steph	en Perez ss	5	1	0	0	0	1	1	3	0
Preston Tucker 1b	3	3	1	2	0	2	1	11	0		0	Scott	Lawson 2b	4	1	2	3	0	0	4	1	1
Austin Maddox dh	2	ŀ	1	1	1	0	1	0	0) :	3	Yasm	ani Grandal c	4	0	0	0	0	1	12	0	0
Tyler Thompson If	5	5	0	1	1	0	4	1	0		0	David	Villasuso dh	3	0	0	0	0	2	0	0	3
Bryson Smith 3b	2	ŀ	1	2	3	0	1	2	2		2	Fran	kie Ratcliff ph	0	1	0	0	1	0	0	0	0
Kamm Washington rf	3	3	0	1	0	0	1	0	0		0	Chris	Pelaez rf/lf	4	2	3	2	0	1	2	0	0
Daniel Pigott ph/rf	1		0	0	0	0	0	0	0) (0	Harolo	d Martinez 3b	4	1	1	0	0	1	1	3	0
Mike Zunino c	2	ŀ	0	1	0	0	2	8	2		1	Micha	el Broad If	2	0	0	0	0	1	0	0	0
Nolan Fontana ss	2	ŀ	1	3	0	0	0	1	1		0	Nath	an Melendres rf	2	1	1	3	0	1	0	0	1
Brian Johnson p	()	0	0	0	0	0	0	1		0	Ryan	Perry 1b	4	1	1	0	0	1	5	0	0
Greg Larson p	()	0	0	0	0	0	0	0		0	Jason	Santana p	0	0	0	0	0	0	0	0	0
Justin Poovey p	()	0	0	0	0	0	0	0		0	Eric	Whaley p	0	0	0	0	0	0	0	1	0
Steven Rodriguez p	()	0	0	0	0	0	0	1		0	Dani	el Miranda p	0	0	0	0	0	0	0	0	0
Jeff Barfield p	()	0	0	0	0	0	0	0		0	Davi	d Gutierrez p	0	0	0	0	0	0	0	0	0
Totals	37	7	6	13	6	3	12	24	12		8	Totals		36	9	11	8	2	9	27	9	5
Score by Innings	1 :	2	3		4	5	6	7	8	9	F	RН	E									
Florida	0 ()	0		0	3	0	3	0	0		6 13	2									
Miami	0 ~		1		0	3	3	1	0	Х	9	9 11	0									

E - P. Tucker(1); Bry. Smith(2). DP - UF 1; UM 2. LOB - UF 8; UM 5. 2B - P. Tucker 2(2); DeVoss, Z(3); Pelaez, C(3). 3B - Fontana(1); Lawson, S(2). HR - Bry. Smith(1); Pelaez, C(3); Melendres, N(1). SF - Maddox(2). SB - Bry. Smith(1); DeVoss, Z(2); Lawson, S(2).

Florida	ip	h	r	er	bb	so	ab	bf	np
Brian Johnson	4.2	6	5	2	0	5	21	21	77
Greg Larson	0.1	3	3	3	0	1	5	5	24
Justin Poovey	1.0	0	0	0	1	1	3	4	20
Steven Rodriguez	0.1	1	1	1	1	0	2	3	12
Jeff Barfield	1.2	1	0	0	0	2	5	5	14

Miami	ір	h	r	er	bb	so	ab	bf	np
Jason Santana	4.2	7	3	3	3	6	19	23	90
Eric Whaley	2.0	4	3	3	0	2	10	10	30
Daniel Miranda	0.2	2	0	0	0	1	4	4	20
David Gutierrez	1.2	0	0	0	0	3	4	4	15

Win - Whaley, E (2-0). Loss - Johnson (1-1). Save - Gutierrez, D (3). Pitches/strikes: Johnson 77/52; Larson 24/17; Poovey 20/12; Rodriguez 12/6; Barfield 14/10; Santana, J 90/53; Whaley, E 30/22; Miranda, D 20/13; Gutierrez, D 15/10.

Umpires - HP: Tony Maners 1B: Tony Walsh 3B: Scott Kennedy Start: 7:01 pm Time: 3:12 Attendance: 4426 Weather: 62 degrees, cloudy, W: ENE 11 Larson faced 3 batters in the 6th.

IJ

2010 University of Miami Hurricanes #5 Florida at #10 Miami Mar 07, 2010 at Coral Gables, Fla. (Alex Rodriguez Park)



Florida 4 (7-2)

Miami 2 (7-3)

Player	а	b	r	h	rbi	bb	so	ро	ē	a I	ob		Player		ab	r	h	rbi	bb	so	ро	а	lob
Matt den Dekker cf	:	5	0	1	0	0	1	3	C)	2		Zeke	DeVoss cf	4	0	0	0	0	1	2	0	0
Josh Adams 2b	:	5	0	0	0	0	0	1	2	2	0		Steph	en Perez ss	3	1	1	0	1	1	0	3	1
Preston Tucker 1b		4	0	2	0	0	0	9	1		1		Scott	Lawson 2b	4	0	0	0	0	0	0	4	0
Austin Maddox dh		4	0	1	0	0	0	0	C)	0		Yasm	ani Grandal c	4	0	0	0	0	1	5	1	0
Daniel Pigott rf		4	1	0	0	0	0	1	C)	3		Chris	Pelaez lf	4	0	2	1	0	0	3	0	0
Nolan Fontana ss		4	2	3	0	0	0	4	3	3	0		Harolo	d Martinez 3b	4	0	1	0	0	1	1	2	0
Bryson Smith 3b		4	1	1	3	0	0	0	1		0		Natha	n Melendres rf	3	1	0	0	0	1	3	0	4
Jerico Weitzel 3b		0	0	0	0	0	0	1	C)	0		Frank	ie Ratcliff dh	2	0	0	0	0	0	0	0	0
Jonathan Pigott If	:	3	0	1	0	1	2	1	C)	1		Ryan	Perry 1b	3	0	0	0	0	1	13	0	0
Mike Zunino c	:	3	0	0	1	0	2	6	2	2	0		Eric E	rickson p	0	0	0	0	0	0	0	0	0
Tommy Toledo p		0	0	0	0	0	0	1	1		0		E.J.	Encinosa p	0	0	0	0	0	0	0	0	0
Kevin Chapman p		0	0	0	0	0	0	0	2	2	0		Dani	el Miranda p	0	0	0	0	0	0	0	2	0
Totals	3	6	4	9	4	1	5	27	12	2	7		Davi	d Gutierrez p	0	0	0	0	0	0	0	0	0
													Totals	;	31	2	4	1	1	6	27	12	5
Score by Innings	1	2	3		4	5	6	7	8	9		R	Н	E									
Florida	0	0	0		3	0	1	0	0	0		4	9	3									
Miami	0	0	1		0	0	1	0	0	0		2	4	1									

E - Adams(1); Bry. Smith 2(4); Martinez, H(3). LOB - UF 7; UM 5. 2B - Pigott(1); Perez, S(3). HR - Bry. Smith(2). HBP - Melendres, N. SH - Ratcliff, F(1). SF - Zunino(1). SB - den Dekker(4); P. Tucker(1); Fontana 2(2); Pigott(1). CS - DeVoss, Z(1); Perez, S(1).

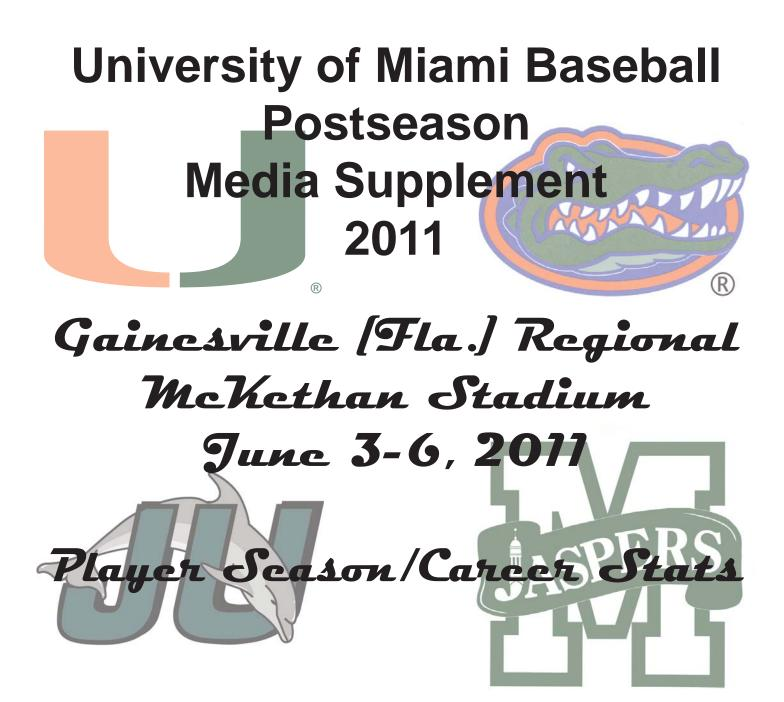
Florida	ip	h	r	er	bb	so	ab	bf	np
Tommy Toledo	5.0	3	2	1	1	4	17	20	73
Kevin Chapman	4.0	1	0	0	0	2	14	14	46


Miami	ip	h	r	er	bb	so	ab	bf	np
Eric Erickson	3.1	5	3	2	0	1	16	16	61
E.J. Encinosa	2.0	3	1	1	1	2	9	10	35
Daniel Miranda	2.2	1	0	0	0	1	8	9	25
David Gutierrez	1.0	0	0	0	0	1	3	3	10

Win - Toledo (2-0). Loss - Erickson, E (1-1). Save - Chapman (2).

HBP - by Toledo (Melendres, N). Pitches/strikes: Toledo 73/45; Chapman 46/34; Erickson, E 61/45; Encinosa, EJ 35/27; Miranda, D 25/19; Gutierrez, D 10/7.

Umpires - HP: Tony Walsh 1B: Scott Kennedy 3B: Tony Maners Start: 3:04 pm Time: 2:34 Attendance: 4610 Toledo faced 1 batter in the 6th.





#31 Sam Abrams - 2 games (All games)

Date Mar 08	Opponent ILLINOIS STATE	Pos D	AB 0	R 0	Н 0	rbi 0	2B 0	3B 0	HR 0	вв 0	SB 0	cs 0	HBP S	SAC 0	SF 0	GDP 0	к 0	РО 0	А 2	Е 0	Avg .000
Apr 17	at Maryland-1	p	0	0	0	0	0	0	0	0	0	0	0	0	0	0	0	0	1	0	.000
Totals		0ġs	0	0	0	0	0	0	0	0	0	0	0	0	0	0	0	0	3	0	.000

On base pct. .000 • Slugging pct. .000

#31 Sam Abrams - 7 appearances (All games)

Date	Opponent	GS	IP	Н	R	ER	BB	SO	2B	3B	HR	WP	BK	HBP	IBB	Score	W-L	Sv	ERA	NP
Mar 04	at Florida		3.2	2	0	0	1	2	1	0	0	0	0	0	0	3-8	0-0	0	0.00	49
Mar 08	ILLINOIS STATE		2.0	2	1	0	0	1	2	0	0	0	0	0	0	5-4	0-0	0	0.00	37
Mar 25	GEORGIA TECH		1.0	2	0	0	0	0	0	0	0	0	0	0	0	3-8	0-0	0	0.00	10
Mar 26	GEORGIA TECH		0.0	2	4	4	2	0	0	0	1	0	0	0	0	3-12	0-0	0	5.40	17
Apr 13	BARRY		0.2	0	0	0	0	1	0	0	0	0	0	0	0	10-5	0-0	0	4.91	9
Apr 17	at Maryland-1		0.2	1	0	0	1	0	0	0	0	0	0	0	0	2-10	0-0	0	4.50	17
May 17	FLORIDA ATLANTIC		1.2	0	0	0	0	1	0	0	0	0	0	0	0	4-7	0-0	0	3.72	16
Totals		0	9.2	9	5	4	4	5	3	0	1	0	0	0	0	30-54	0-0	0	3.72	-

#8 Michael Broad - 39 games (All games)

Date	Opponent RUTGERS	Pos	AB	R	Н	RBI	2B	3B	HR	BB	SB			AC		GDP	K	PO	A	E	Avg
Feb 18 Feb 19	RUTGERS	*2b *2b	5	0	0	0 3	0	0	0	0	0	0	0	0 0	0	0	0	0	4	0	.000
Feb 20	RUTGERS	*2b	2	1	1	0	1	0	0	1	0	0	1	1	0	0	0	1	3	0	.250
Feb 23	at Florida Atlantic	*2b	5	0	1	Ő	0	Ő	Ő	Ó	0	Ő	0	0	0	0	1	1	2	Ő	.235
Feb 24	APPALACHIAN STATE	*2b	1	ŏ	1	Ő	ŏ	Ő	ŏ	ŏ	ŏ	Ő	Ő	Ő	Ő	0	1	1	2	Ő	.233
Feb 25	APPALACHIAN STATE	*2b	2	1	1	ŏ	1	Ŏ	Ŏ	2	ŏ	Ŏ	1	Ő	Ŏ	Ő	Ó	3	1	1	.261
Mar 01	at USF	*2b	2	1	Ö	ŏ	ò	ŏ	ŏ	1	ŏ	ŏ	Ó	ŏ	ŏ	ŏ	ŏ	2	2	Ö	.231
Mar 04	at Florida	*2b	4	1	2	Ŏ	ŏ	ŏ	ŏ	Ó	ŏ	Ŏ	Ŏ	Ŏ	ŏ	Ŏ	Ĭ	Ō	2	Ŏ	.267
Mar 05	at Florida	*2Ď	3	Ò	ō	ŏ	ŏ	ŏ	ŏ	ŏ	ŏ	ŏ	ŏ	ŏ	ŏ	ŏ	Ó	ž	4	ŏ	.242
Mar 06	at Florida	*2Ď	4	Ŏ	1	Ŏ	Ŏ	Ŏ	Ŏ	Ő	Ŏ	Ŏ	Ŏ	Õ	Ŏ	Õ	Ŏ	3	3	Õ	.243
Mar 08	ILLINOIS STATE	*2Ď	6	Õ	2	Õ	Õ	Õ	Õ	Õ	Õ	Õ	Ŏ	Õ	Õ	Õ	Ŏ	2	3	Õ	.256
Mar 09	ILLINOIS STATE	*2b	4	1	1	Ō	Õ	Õ	Ō	Õ	Õ	Ō	Ō	Õ	Õ	Ō	2	2	3	Õ	.255
Mar 11	VIRGINIA TECH	*2b	4	0	0	Ó	Ó	0	Ő	Ó	Ó	Ó	0	0	0	0	0	2	1	0	.235
Mar 12	VIRGINIA TECH	*2b	3	0	0	0	0	0	0	1	0	0	0	0	0	0	0	0	2	0	.222
Mar 13	VIRGINIA TECH	*2b	3	2	1	0	1	0	0	2	0	0	0	0	0	0	2	1	0	0	.228
Mar 15	FLORIDA ATLANTIC	*2b	3	1	1	2	0	1	0	0	0	0	0	0	0	0	0	2	1	0	.233
Mar 18	at Wake Forest	*2b	4	0	3	2	1	0	0	0	0	0	0	0	0	0	0	1	3	0	.266
Mar 19	at Wake Forest	*2b	2	0	0	0	0	0	0	3	0	0	0	0	0	0	2	2	3	0	.258
Mar 20	at Wake Forest	*2b	5	0	2	1	1	0	0	0	0	0	0	0	0	0	0	4	1	0	.268
Mar 22	UCF	*2b	3	1	1	4	0	0	1	1	0	0	0	0	0	1	0	0	2	0	.270
Mar 23	FLORIDA GULF COAS	*2b	3	0	0	0	0	0	0	1	0	0	0	0	0	0	1	2	2	0	.260
Mar 25	GEORGIA TECH	*2b	4	0	1	0	0	0	0	0	0	0	0	0	0	1	0	0	3	0	.259
Mar 26	GEORGIA TECH	*2b	4	1	1	0	0	0	0	0	1	0	0	0	0	0	2	1	4	0	.259
Mar 27	GEORGIA TECH	*2b	4	0	0	0	0	0	0	0	0	0	0	0	0	1	1	2	1	0	.247
Mar 29	FLORIDA GULF COAS	*2b	2	3	1	1	0	0	1	3	0	0	0	0	0	0	0	1	1	0	.253
Apr 03	at Boston College-1	*2b	7	1	2	2	1	0	0	0	0	0	0	0	0	0	4	5	3 2	2	.255
Apr 13	BARRY	ph/2b	2	0	0	0	0	0	0	0	0	0	0	0	0	0	1	2	2	0	.250
Apr 17	at Maryland-2	ph/2b	1	0	0	0	0	0	0	1	0	0	0	0	0	0	1	0	1	0	.248
Apr 23	at North Carolina-1	*dh	2	1	0	0	0	0	0	3	0	0	0	0	0	1	1	0	0	0	.243
Apr 23	at North Carolina-2	*dh	4	1	2	0	0	1	0	0	0	0	0	0	0	0	2	0	0	0	.252
Apr 24	at North Carolina	*2b	3	0	1	0	0	0	0	1	0	0	0	0	0	0	0	0	1	0	.255
Apr 27	USF FLODIDA CTATE	*2b	5	2	2	5		0	I	0	0	0	0	0	0	0	1	0		0	.261
Apr 29	FLORIDA STATE	*2b	3	I	0	0	0	0	0		0	0	0	0	0	0	I	4		0	.254
Apr 30	FLORIDA STATE	*2b/3b	3	0	0	0	0	0	0	1	0	0	0	0	0	0	0	2	I	0	.248
May 01	FLORIDA STATE	ph/2b	1	0	0		0	0	0		0	0	0	0	0	0	0	0	0	0	.246
May 06	HOFSTRA	ph/3b	1	I	0	0	0	0	0	0	0	0	I	0	0	0	0	0	1	0	.244
May 07	HOFSTRA	ph/3b	1	0	0	0	0	0	0	0	0	0	0	0	0	0	0	0		0	.242
May 14 May 15	at Virginia	ph	1	0	1	0	0	0	0	0	0	0	0	0	0	0	0	0	0	0	.242 .248
<u>May 15</u> Totals	at Virginia	<u>ph</u> 32gs	125	20	31	21	8	$\frac{0}{2}$	0	23	0	0	0	0	0	- 0	25	<u>0</u> 49	<u>0</u> 75	<u>0</u> 4	.248
10(015		JZYS	120	20	31	21	0	2	3	25	1	1	3	1	0	4	20	47	75	4	.240

On base pct. .377 • Slugging pct. .416

#36 Dale Carey - 54 games (All games)

Date Feb 18	Opponent RUTGERS	Pos pr/of	АВ 1	R 0	н 0	RBI 0	2B 0	3B 0	HR 0	BB 0	SB 0	0	HBP S/	0	SF 0	0	к 1	РО 0	A 0	Е 0	Avg .000
Feb 19 Feb 20	RUTGERS RUTGERS	pr/of of	0	0	0	0 0	0 0	0	0	0	0 0	0	0 0	0	0 0	0 0	0	0 0	0 0	0 0	.000. 000.
Feb 20	APPALACHIAN STATE	of	0	0	0	0	0	0	0	0	0	0	0	0	0	0	0	0	0	0	.000
Feb 25	APPALACHIAN STATE	*of	3	Ő	Ő	Ő	ŏ	Ő	ŏ	Ő	Ő	Ő	1	ŏ	Ő	ŏ	1	2	Ő	Ő	.000
Feb 26	APPALACHIAN STATE	of	ŏ	Ő	ŏ	Ŏ	ŏ	ŏ	ŏ	Ŏ	Ŏ	Ŏ	Ó	ŏ	ŏ	Ŏ	Ó	Ō	Ŏ	Ŏ	.000
Mar 04	at Florida	ph/of	3	Ŏ	Õ	Õ	Ŏ	Ŏ	Ŏ	Õ	Ŏ	Ŏ	Ŏ	Ŏ	Õ	Ŏ	1	Ĩ	Õ	Õ	.000
Mar 05	at Florida	*of	2	0	1	0	0	0	0	0	1	0	1	0	0	0	0	3	0	0	.111
Mar 06	at Florida	*of	3	0	0	0	0	0	0	0	0	0	0	0	0	0	1	3	0	0	.083
Mar 08	ILLINOIS STATE	*of/of	2	1	0	0	0	0	0	2	0	0	1	0	0	0	0	3	0	0	.071
Mar 09	ILLINOIS STATE	*of	2	0	0	0	0	0	0	0	0	0	0	0	0	0	1	0	0	0	.062
Mar 11	VIRGINIA TECH	pr/of	0	1	0	0	0	0	0	0	0	0	0	0	0	0	0	1	0	0	.062
Mar 12	VIRGINIA TECH	0f pr/of	0	0	0	0	0	0	0	0	0	0	0	0	0	0	0		0	0	.062
Mar 13 Mar 15	VIRGINIA TECH FLORIDA ATLANTIC	pr/of	0	0	0	0 0	0 0	0 0	0 0	0	0	0 0	0 0	0 0	0 0	0	0	0 0	0 0	0 0	.059 .059
Mar 18	at Wake Forest	of Of	0	0	0	0	0	0	0	0	0	0	0	0	0	0	0	1	0	0	.059
Mar 20	at Wake Forest	pr/of	0	0	0	0	0	0	0	0	0	0	0	0	0	0	0	0	0	0	.059
Mar 22	UCF	*of	3	Ő	Ő	ŏ	ŏ	Ŏ	ŏ	Ő	ŏ	Ő	ŏ	ŏ	Ő	ŏ	2	ŏ	Ő	Ő	.050
Mar 23	FLORIDA GULF COAS	ph/of	2	Ĭ	Ĭ	ŏ	ŏ	ŏ	ŏ	ŏ	ŏ	ŏ	ŏ	ŏ	ŏ	ŏ	1	Ĭ	ŏ	ŏ	.091
Mar 25	GEORGIA TECH	*of/of	4	1	1	Ō	Õ	Õ	Ō	Ō	Ō	Õ	Õ	Õ	Õ	Ō	3	2	Ō	1	.115
Mar 26	GEORGIA TECH	*of	4	0	2	2	0	0	0	0	0	0	0	0	0	0	2	0	0	0	.167
Mar 27	GEORGIA TECH	*of	2	0	0	0	0	0	0	0	1	0	1	0	0	0	1	4	0	0	.156
Mar 29	FLORIDA GULF COAS	*of	4	1	2	2	2	0	0	1	0	0	0	0	0	0	1	4	0	0	.194
Apr 03	at Boston College-1	*0f	6	1	3	2	0	0	0	0	0	1	0	0	0	0	2	3	0	0	.238
Apr 03	at Boston College-2	*0f	2	0	1	2	0	0	0	0	0	0	0	0	0	0	0		0	0	.250
Apr 06	vs Florida Gulf Coast	*of *of	4	0	0	0 0	0 0	0	0	0	0 0	0	0 0	0 0	0	0	0	3	0 0	0 0	.250 .235
Apr 08 Apr 09	NC STATE NC STATE	*of	3	2	2	0	1	0	0	1	2	0	0	1	0	0	1	2	0	0	.255
Apr 09 Apr 10	NC STATE	*of	4	0	0	0	Ó	0	0	Ó	0	0	0	0	0	0	1	2	0	0	.235
Apr 13	BARRY	*of	2	1	2	1	Ő	Ő	Ő	Ő	ŏ	Ő	ŏ	Ŏ	Ő	Ő	Ó	Ō	Ő	Ő	.267
Apr 15	at Maryland	*of	3	Ö	1	2	ŏ	ŏ	ŏ	2	ŏ	ŏ	ŏ	ŏ	ŏ	ŏ	ŏ	Ĭ	ŏ	ŏ	.270
Apr 17	at Maryland-1	*of	4	Ō	Ó	1	Õ	Õ	Ō	0	Ō	Õ	Õ	Õ	Õ	Ō	1	3	Ō	Õ	.254
Apr 17	at Maryland-2	*of	4	1	0	0	0	0	0	1	0	0	0	0	0	0	0	1	1	0	.239
Apr 20	BETHÚNE-COOKMAN	Of	1	0	0	0	0	0	0	0	0	0	0	0	0	0	0	2	0	0	.236
Apr 23	at North Carolina-1	*of	4	1	0	1	0	0	0	1	0	0	0	0	0	1	1	3	1	0	.224
Apr 23	at North Carolina-2	*of/of	3	0	3	1	1	0	0	1	0	1	0	0	0	0	0	1	0	0	.253
Apr 24	at North Carolina	*of	4	0	1	0	0	0	0	0	0	0	0	0	0	0	2	5	0	1	.253
Apr 27 Apr 29	USF FLORIDA STATE	*of *of	4	3	2	0 0	0 0	0 0	0 0	0	0 0	0	0 0	0 0	0 0	0 0	1	0	0 0	0 0	.264 .275
Apr 29 Apr 30	FLORIDA STATE	*of	4	0	0	0	0	0	0	1	0	0	0	0	0	0	0	4	0	1	.275
May 01	FLORIDA STATE	*of	4	1	2	1	1	Ő	ŏ	Ö	ŏ	Ő	ŏ	ŏ	Ő	ŏ	1	2	Ő	0	.276
May 06	HOFSTRA	*of	3	3	1	Ó	Ó	ŏ	ŏ	Ŏ	Ŏ	ŏ	2	ŏ	Ŏ	Ŏ	1	Ō	Ŏ	ŏ	.277
May 07	HOFSTRA	*of	4	3	2	3	Õ	Õ	1	1	Ō	Õ	ō	Ō	Õ	1	Ó	1	Õ	Õ	.286
May 08	HOFSTRA	*of	3	0	0	0	0	0	0	0	0	0	0	0	0	2	0	3	0	0	.278
May 13	at Virginia	*of	4	1	0	1	0	0	0	0	0	0	0	0	0	0	1	1	0	0	.268
May 14	at Virginia	*of	4	0	0	0	0	0	0	0	0	0	0	0	0	0	2	3	0	0	.259
May 15	at Virginia	*of	3	1	1	0	0	0	0	1	0	0	0	0	0	0	0	1	1	1	.261
May 17		*0f *of	5	0	2	2	0	0	0	0	I	0	0	0	0	0	0	I	0	0	.266
May 19	DUKE	*of *of	4	0	0	0 0	0	0	0	0	0	0	0	0 0	0	0	2	0	0 0	0	.266
May 20 May 21	DUKE	*of	2	0	0	0	0	0	0	1	0	0	0	1	0	0	2	1	0	0	.262 .258
May 26	vs North Carolina	*of	5	1	2	1	1	0	0	Ó	0	0	0	0	0	0	3	1	0	0	.263
May 27	vs Virginia	*of	3	Ó	1	Ó	1	Ő	ŏ	1	ŏ	Ő	ŏ	ŏ	Ő	Ő	2	2	1	Ő	.264
May 28	vs Wake Forest	*of	2	Ŏ	2	Ŏ	Ó	Ŏ	Ŏ	1	Ŏ	Ŏ	Ŏ	1	Ŏ	Ŏ	Ō	3	Ö	Ŏ	.275
Totals		40gs	142	27	39	22	7	Õ	1	16	5	2	6	3	Ō	4	41	79	4	4	.275
		0																			

On base pct. .372 • Slugging pct. .345

#7 Zeke DeVoss - 57 games (All games)

Date	Opponent	Pos	AB	R	н	RBI	2B	3B	HR	BB	SB		HBP S	SAC	SF	GDP	к	PO	А	Е	Avg
Feb 18 Feb 19	RÜTGERS RUTGERS	*of *of	5 3	1	2	0 2	1	1	0	0	0	0	1	0	0	0	0	1	0	0	.400 .500
Feb 20	RUTGERS	*of	3	Ó	0	0	Ó	0	0	1	Ó	Ó	1	Ó	0	0	0	1	0	0	.364
Feb 23 Feb 24	at Florida Atlantic APPALACHIAN STATE	*of *of	4	1	2	0 2	0 0	0	0	0	02	0 0	0	0 0	0	0	0	4 0	0	0	.400 .412
Feb 25	APPALACHIAN STATE	*of	5	1	1	Ō	0	0	Õ	Ō	0	0	0	0	Ó	Ō	1	1	0	Õ	.364
Feb 26 Mar 01	APPALACHIAN STATE at USF	*of *of	4	0	0	1	0	0	0	1	0	0	0	0	0	0	0	2 0	0	0	.308 .286
Mar 04	at Florida	*of	5	0	1	Ő	Ő	0	0	Ő	1	Ő	Ó	0	0	Ő	0	1	0	0	.273
Mar 05 Mar 06	at Florida at Florida	*of *of	4 5	0	02	0 0	0	0 0	0	0	0 0	0 0	0 0	0 0	0 0	0	1	0 2	0 0	0	.243 .262
Mar 08	ILLINOIS STATE	*of	6	0	0	0	0	0	0	0	0	0	0	0	0	0	2	2	0	0	.202
Mar 09	ILLINOIS STATE	*of	3	0	2	0	0	0	0	0	1	1	1	0	0	0	0	1	0	1	.255
Mar 11 Mar 12	VIRGINIA TECH VIRGINIA TECH	*of *of	2	0	1	0 1	0 0	0	0	3	02	0 0	0	0 0	0 0	0	1	0	0	0 0	.264 .268
Mar 13	VIRGINIA TECH	*of	3	2	1	0	0	0	0	2	0	0	0	0	0	0	2	3	0	0	.271
Mar 15 Mar 18	FLORIDA ATLANTIC at Wake Forest	*of *of	2	2	0	0	0	0	0	1	1	0	0	0	0	0	2	2 0	0	0	.262 .281
Mar 19	at Wake Forest	*of	3	2	0	0	Ŏ	0	0	2	1	Ó	0	0	0	0	1	Õ	0	Õ	.269
Mar 20 Mar 22	at Wake Forest UCF	*of *of	4 4	2 0	3 0	0 0	0	0	0	0	0	0 0	0	0 0	0	0	0	2	0	0	.296 .280
Mar 23	FLORIDA GULF COAS	*of/of	3	2	2	Ō	1	0	0	1	1	0	0	0	Ő	Ō	Ó	3	0	Õ	.295
Mar 25 Mar 26	GEORGIA TECH GEORGIA TECH	*of/of *of	3	0	0	0	0 0	0	0	1	3	0	0	0	0	0	1	2 4	0	0	.284 .282
Mar 27	GEORGIA TECH	*of	4	0	Ó	1	0	0	Ŏ	Ö	0	Ö	Ó	0	0	0	Ó	2	0	0	.270
Mar 29 Apr 03	FLORIDA GULF COAS at Boston College-1	*of *of	3	2 4	1	4	0 0	0 0	1	2	0 0	0 0	0 0	0 0	0	0	0	4	0	0	.272 .284
Apr 03	at Boston College-2	*2b	2	1	Ō	Ó	0	Ő	Ó	1	1	0	Ő	0	Ő	Ő	0	1	3	Õ	.278
Apr 06 Apr 08	vs Florida Gulf Čoast NC STATE	*2b *2b	3	2 2	1	0	0	0	0	2	1	0	0	0	0	0	0	3	4 2	0	.280 .284
Apr 09	NC STATE	*2b	6	2	3	1	Ő	0	0	Ö	1	Ő	Ó	0	0	Ő	0	2	4	0	.296
Apr 10 Apr 13	NC STATE BARRY	*2b *2b/of	4 5	1 3	1	0 0	0 0	0	0	0	02	0 0	0 0	0 0	0	0	0	2	2 3	0	.295 .308
Apr 15	at Maryland	*2b/01	4	2	1	0	0	0	0	1	2	1	1	0	0	0	0	1	4	0	.306
Apr 17	at Maryland-1	*2b *2b/of	3	0	1	0	0	0	0	2	1	0	0	0	0	0	0	1	1	0	.306
Apr 17 Apr 20	at Maryland-2 BETHUNE-COOKMAN	*2b/01	3	0 0	2	1	0	0	0	2 1	0 1	0 0	0 0	0 0	0	0	0	4	03	0	.315 .323
Apr 23	at North Carolina-1	*2b	6	3	2	1	1	0	0	0	0	0	0	0	0	0	2	1	4	0	.324
Apr 23 Apr 24	at North Carolina-2 at North Carolina	*2b *of	5	1	0	0	0 0	0	0	0	0	0	0	0	0	0	0	0 2	0 0	0	.319 .312
Apr 27	USF	*of/of	4	1	1	1	0	0	0	1	0	1	0	0	0	0	1	1	0	0	.311
Apr 29 Apr 30	FLORIDA STATE FLORIDA STATE	*of *of/2b	2	0 0	0	0	0	0 0	0	2	0 0	0 1	0 0	0 0	0	0	0	2	0 0	0 0	.313 .307
May 01	FLORIDA STATE	*2b/of	3	1	1	1	1	0	0	1	0	0	1	0	0	0	1	0	2	0	.308
May 06 May 07	HOFSTRA HOFSTRA	*2b *2b	3	2	2	0	0	0	0	2	1	0	0	0 0	0	0	0	4	5 6	0	.304 .311
May 08	HOFSTRA	*2b	3	0	0	0	0	0	0	1	0	0	0	0	0	0	2	2	2	0	.305
May 13 May 14	at Virginia at Virginia	*2b *2b	4	1	0	0 0	0	0	0	0	0 0	0 0	0 0	0 0	0	0 0	0	2	3 2	0 2	.304 .299
May 15	at Virğinia	*2b	2	0	0	1	0	0	0	1	0	0	0	0	1	0	0	2 2	6	0	.295
May 17 May 19	FLORIDA ATLANTIC DUKE	*2b *2b	4 2	0 2	0	0	0	0	0	0	0	0	0	0	0	0	0	2	3	0 0	.289 .297
May 20	DUKE	*2b	4	0	1	0	Ó	0	0	Ō	Ó	1	0	0	0	0	1	2	1	0	.296
May 21 May 26	DUKE vs North Carolina	*2b *2b	4	2 0	4	0 3	0 1	0 0	0	2	0 3	0 1	0 0	0 0	0 0	0	0	3	3 4	0 0	.311 .325
May 27	vs Virginia	*2b	2	1	1	0	Ö	0	Õ	1	0	Ó	1	1	Ő	Ō	1	5	2	1	.327
<u>May 28</u> Totals	vs Wake Forest	*2b 57gs	4 200	55	<u>3</u> 67	26	<u>0</u> 13	<u>0</u> 3	0	<u>0</u> 53	<u>0</u> 32	0 9	<u>0</u> 10	<u>0</u> 4	4	<u>0</u> 1	<u>0</u> 28	100	75	<u>0</u> 5	. <u>335</u> .335
		5																			

On base pct. .487 • Slugging pct. .460

#44 E.J. Encinosa - 10 games (All games)

Date	Opponent	Pos	AB	R	H	RBI	2B	3B	HR	BB	SB	CS	HBP	SAC	SF	GDP	К	PO	Α	E	Avg
Feb 25	APPALACHIAN STATE	*р	0	0	0	0	0	0	0	0	0	0	0	0	0	0	0	0	3	0	.00Ō
Mar 05	at Florida	*p	0	0	0	0	0	0	0	0	0	0	0	0	0	0	0	0	1	0	.000
Mar 12	VIRGINIA TECH	*p	0	0	0	0	0	0	0	0	0	0	0	0	0	0	0	0	3	0	.000
Mar 19	at Wake Forest	*p	0	0	0	0	0	0	0	0	0	0	0	0	0	0	0	0	2	2	.000
Apr 03	at Boston College-1	þ	0	0	0	0	0	0	0	0	0	0	0	0	0	0	0	1	0	0	.000
Apr 10	NC STATE	*р	0	0	0	0	0	0	0	0	0	0	0	0	0	0	0	0	1	1	.000
Apr 17	at Maryland-2	*p	0	0	0	0	0	0	0	0	0	0	0	0	0	0	0	3	2	0	.000
May 08	HOFSTRA	*р	0	0	0	0	0	0	0	0	0	0	0	0	0	0	0	2	3	0	.000
May 21	DUKE	*p	0	0	0	0	0	0	0	0	0	0	0	0	0	0	0	0	1	0	.000
May 28	vs Wake Forest	*p	0	0	0	0	0	0	0	0	0	0	0	0	0	0	0	0	1	0	.000
Totals		9ġs	0	0	0	0	0	0	0	0	0	0	0	0	0	0	0	6	17	3	.000

On base pct. .000 • Slugging pct. .000

#44 E.J. Encinosa - 15 appearances (All games)

Date	Opponent	GS	IP	Н	R	ER	BB	SO	2B	3B	HR	WP	BK	HBP	IBB	Score	W-L	Sv	ERA	NP
Feb 19	RÜTGERS	*	5.0	3	3	3	0	6	1	1	0	1	0	1	0	5-6	0-0	0	5.40	74
Feb 25	APPALACHIAN STATE	*	4.0	2	4	3	4	6	0	0	0	1	0	0	0	5-7	0-1	0	6.00	89
Mar 05	at Florida	*	7.0	5	1	1	2	3	2	0	0	0	1	1	0	0-1	0-2	0	3.94	102
Mar 12	VIRGINIA TECH	*	8.2	5	1	1	0	3	1	0	1	0	0	1	0	2-1	1-2	0	2.92	96
Mar 19	at Wake Forest	*	4.1	6	3	3	2	5	1	0	0	2	0	0	0	4-3	1-2	0	3.41	85
Mar 26	GEORGIA TECH	*	5.1	4	3	3	4	5	1	0	1	0	0	0	0	3-12	1-2	0	3.67	105
Apr 03	at Boston College-1		3.0	0	0	0	2	3	0	0	0	0	0	0	0	19-4	1-2	0	3.38	46
Apr 10	NC STATE	*	7.0	2	0	0	1	11	1	0	0	0	0	2	0	3-0	2-2	0	2.84	97
Apr 17	at Maryland-2	*	7.0	6	2	0	1	5	1	0	0	0	0	2	0	5-2	3-2	0	2.45	95
Apr 24	at North Carolina	*	3.2	5	5	5	5	2	1	0	0	2	0	1	0	1-8	3-3	0	3.11	75
May 01	FLORIDA STATE	*	6.0	3	0	0	3	9	0	0	0	1	0	1	0	5-1	4-3	0	2.80	95
May 08	HOFSTRA	*	6.1	4	3	2	3	3	2	0	0	2	0	3	0	0-5	4-4	0	2.81	110
May 15	at Virginia	*	6.2	6	5	5	0	2	2	0	0	0	0	3	0	4-5	4-5	0	3.16	94
May 21	DUKĔ	*	4.0	1	1	0	1	1	1	0	0	0	0	1	0	5-2	4-5	0	3.00	68
May 28	vs Wake Forest	*	5.2	3	1	1	3	6	1	0	0	0	0	0	0	4-2	5-5	0	2.90	82
Totals		14	83.2	55	32	27	31	70	15	1	2	9	1	16	0	65-59	5-5	0	2.90	-

#55 Steven Ewing - 10 games (All games)

Date Feb 23	Opponent	Pos	AB	R	Н	RBI	2B	3B	HR	BB	SB	CS	HBP	SAC	SF	GDP	K	PO	A	E	Avg .000
Mar 01	at Florida Atlantic at USF	μ α*	0	0	0	0	0	0	0	0	0	0	0	0	0	0	0	1	1	0	.000
Mar 09	ILLINOIS STATE	*p	0	0	0	0	0	0	0	0	0	0	0	0	0	0	0	1	1	0	.000
Mar 15	FLORIDA ATLANTIC	*p	0	0	0	0	0	0	0	0	0	0	0	0	0	0	0	0	1	1	.000
Mar 22	UCF	*p	0	0	0	0	0	0	0	0	0	0	0	0	0	0	0	0	2	0	.000
Mar 29	FLORIDA GULF COAS	*р	0	0	0	0	0	0	0	0	0	0	0	0	0	0	0	0	1	0	.000
Apr 06	vs Florida Gulf Coast	*p	0	0	0	0	0	0	0	0	0	0	0	0	0	0	0	1	2	0	.000
Apr 13	BARRY	*p	0	0	0	0	0	0	0	0	0	0	0	0	0	0	0	1	0	0	.000
Apr 27	USF	*p	0	0	0	0	0	0	0	0	0	0	0	0	0	0	0	1	0	0	.000
<u>May 17</u>	FLORIDA ATLANTIC	*p	0	0	0	0	0	0	0	0	0	0	0	0	0	0	0	0	1	0	.000
Totals		10ġs	0	0	0	0	0	0	0	0	0	0	0	0	0	0	0	5	9	2	.000

On base pct. .000 • Slugging pct. .000

#55 Steven Ewing - 12 appearances (All games)

Date	Opponent	GS	IP	Н	R	ER	BB	SO	2B	3B	HR	WP	BK I	HBP	IBB	Score	W-L	Sv	ERA	NP
Feb 23	at Florida Atlantic	*	4.1	5	5	4	3	3	1	0	1	1	0	1	0	4-7	0-1	0	8.31	91
Mar 01	at USF	*	6.1	7	2	2	1	5	1	0	0	0	0	2	0	2-4	0-1	0	5.06	87
Mar 09	ILLINOIS STATE	*	5.0	1	1	1	3	7	0	0	1	1	0	0	0	2-9	0-1	0	4.02	83
Mar 15	FLORIDA ATLANTIC	*	6.0	2	3	0	2	8	1	0	0	0	0	0	0	7-3	1-1	0	2.91	93
Mar 22	UCF	*	7.1	5	1	1	1	12	0	0	1	0	0	1	0	4-1	2-1	0	2.48	101
Mar 29	FLORIDA GULF COAS	*	5.2	3	2	2	3	5	0	0	0	0	0	0	0	13-2	3-1	0	2.60	96
Apr 06	vs Florida Gulf Coast	*	7.0	3	1	1	0	8	1	1	0	0	0	1	0	8-1	4-1	0	2.38	88
Apr 13	BARRY	*	6.0	5	1	1	2	7	1	0	0	1	0	1	0	10-5	5-1	0	2.27	71
Apr 20	BETHUNE-COOKMAN	*	7.0	5	2	2	0	10	0	1	1	0	0	1	0	5-3	6-1	0	2.30	105
Apr 27	USF	*	6.2	7	3	3	2	4	1	0	1	0	0	0	0	14-5	7-1	0	2.49	97
May 17	FLORIDA ATLANTIC	*	4.0	6	3	3	3	5	1	0	2	1	0	0	0	4-7	7-2	0	2.76	84
May 27	vs Virginia		3.0	2	1	1	0	1	0	0	0	0	0	1	0	4-6	7-2	0	2.77	47
Totals		11	68.1	51	25	21	20	75	7	2	7	4	0	8	0	77-53	7-2	0	2.77	-

#27 Brad Fieger - 57 games (All games)

Date Feb 18	Opponent RUTGERS	Pos *1b	AB 4	R 0	H 1	rbi 0	2B 1	3B 0	HR 0	BB 0	SB 0	cs 0	HBP SA	AC 1	SF 0	GDP ()	к 0	РО 16	A 2	Е 0	Avg .250
Feb 19	RUTGERS	*1b	4	0	0	0	0	0	0	0	0	0	0	0	0	0	2	10	0	0	.125
Feb 20 Feb 23	RUTGERS	*1b *1b	4 4	1 0	3	2 0	1	0	0	0	1	0	0	0 0	0	0	0	12 8	0 0	0	.333
Feb 23 Feb 24	at Florida Atlantic APPALACHIAN STATE	*1b	4	1	0 2	0	0	0	0	0	0 0	0 0	0	0	0	0	0	0 14	0	0	.250 .300
Feb 25	APPALACHIAN STATE	*1b	5	0	2	1	0	0	0	0	0	0	0	0	0	0	0	8	1	1	.320
Feb 26 Mar 01	APPALACHIAN STATE at USF	*1b *1b	4	2 0	2 1	0	0 0	0	0	0	0	0	0	0 0	0	0	0	6 11	0 1	0	.345 .333
Mar 04	at Florida	*1b	5	Ő	1	Ó	Ő	Ő	Ő	Ő	Ő	Ő	0	0	Ő	1	2	7	Ó	0	.335
Mar 05	at Florida	*1b	3	0	0	0	0	0	0	0	0	0	0	0	0	0	2	14	0	0	.293
Mar 06 Mar 08	at Florida ILLINOIS STATE	*1b ph	3 1	0	0 1	0	0 0	0	0	0	0	0	0	0 0	0	0	0	8 0	0 0	0	.273 .289
Mar 09	ILLINOIS STATE	*1b	4	Ō	Ò	Ō	0	0	Ō	Ŏ	Ō	0	Ō	Ō	0	Ō	0	11	0	Õ	.265
Mar 11 Mar 12	VIRGINIA TECH VIRGINIA TECH	*3b *3b	3	0	1	0 0	0	0	0 0	1	0 0	0 0	0 0	0 0	0	0 0	0	2	3 8	0	.269 .268
Mar 13	VIRGINIA TECH	*3b	3	1	0	1	0	0	0	2	0	0	0	0	0	1	0	2	1	0	.200
Mar 15	FLORIDA ATLANTIC	*3b	1	0	1	0	0	0	0	0	0	0	0	2	0	0	0	0	3	1	.267
Mar 18 Mar 19	at Wake Forest at Wake Forest	*3b *3b	4	0	1	0	0	0	0 0	0	0 0	0	0 0	0 0	0	0 0	0	1	3 2	0	.266 .265
Mar 20	at Wake Forest	*3b	5	Ő	0	Ō	Ó	Õ	Ő	Ó	Õ	Ō	Ō	Ō	Ő	Ő	1	Ó	0	Õ	.247
Mar 22	UCF FLORIDA GULF COAS	*3b *3b	3	0	1	0 0	0	0	0	0	0 0	0	0	0 0	0	0	0	1	2	0	.250
Mar 23 Mar 25	GEORGIA TECH	*3b	2	0	0 1	0	0 0	0 0	0 0	0	0	0 0	0	0	0	0 0	02	0	2 2	1	.244 .247
Mar 26	GEORGIA TECH	*3b	3	1	1	Ő	Ő	Ő	Ő	1	Ő	Ő	Ő	Õ	Ő	Ő	1	2	0	0	.250
Mar 27 Mar 29	GEORGIA TECH FLORIDA GULF COAS	*3b *3b	3	3	3	0 2	1	0	0	0	0 0	0	0	0 0	0	0	0	0	0 0	0	.253 .275
Apr 03	at Boston College-1	*3b	7	1	4	4	2	ŏ	ŏ	Ó	ŏ	ŏ	Ő	ŏ	ŏ	Ő	1	1	2	Ő	.275
Apr 03	at Boston College-2	*3b	3	0	0 0	02	0	0	0	0	0 0	0 0	0 0	0 0	0	0 0	1	0 0	0 2	0	.287 .276
Apr 06 Apr 08	vs Florida Gulf Čoast NC STATE	*3b *3b	4	0	2	1	0	0	0	0	0	0	0	0	0	0	Ő	0	2	0	.270
Apr 09	NC STATE	*3b	6	1	2	1	0	0	0	Ő	0	0	Ő	Ó	Ő	0	0	2	2	0	.287
Apr 10 Apr 13	NC STATE BARRY	*3b *3b	3 4	0	2	0	0	0	0 0	0	0 0	0	0 0	0 0	0	0 0	0	0	0 0	0	.297 .295
Apr 15	at Maryland	*3b	4	1	1	Õ	Ō	ŏ	Ő	1	Õ	Ō	1	Ō	Ő	1	1	1	3	Ŏ	.294
Apr 17	at Maryland-1	*3b *2b	4	0	0	0	0	0	0	0	0	0	0	0	0	0	0	0	1	1	.285
Apr 17 Apr 20	at Maryland-2 BETHUNE-COOKMAN	*3b *3b	3 4	1	2	3	0 1	0	1	0	0 0	0 0	0 0	0 0	0	0 0	0	2	3 2	0	.286 .292
Apr 23	at North Carolina-1	*3b	4	1	2	1	Ó	Ő	Ó	Ő	Ő	0	Ő	1	Ő	Ő	Ő	1	0	Ő	.298
Apr 23 Apr 24	at North Carolina-2 at North Carolina	*3b *3b	5	1	1	0	0	0	0	0	0	0	0	0 0	0	2 0	0	1	0	0	.295 .300
Apr 27	USF	*3b	4	2	3	Ő	1	Ő	Ő	Ő	Ő	Ő	0	1	ŏ	Ő	ŏ	Ó	3	0	.300
Apr 29	FLORIDA STATE	*3b	3	0	0	0	0	0	0	0	0	0	0	1	0	0	1	2	1	2	.306
Apr 30 May 01	FLORIDA STATE FLORIDA STATE	*3b *3b	4	0	0 1	0	0 0	0	0	0	0	0	0	0 0	0	0	0	0 1	2 2	0	.302 .301
May 06	HOFSTRA	*3b	3	Õ	Ò	1	0	0	Ō	Ō	Ō	0	Õ	Ŏ	Ó	Ō	0	Ó	2	Õ	.295
May 07 May 08	HOFSTRA HOFSTRA	*3b *3b	3	1 0	1 2	0	0	0	0 0	0	0 0	0	0	1 0	0	0 0	0	1 0	0	0	.296 .301
May 13	at Virginia	*3b	4	1	1	0	1	0	0	0	0	0	0	0	0	0	0	2	2	0	.299
May 14	at Virğinia	*3b	3	0	0	1	0	0	0	0	0	0	0	0	1	0	1	1	1	1	.294
May 15 May 17	at Virginia FLORIDA ATLANTIC	*3b *3b	4 5	0 0	1	1	0 0	0 0	0 0	0	0 0	0 0	0 0	0 0	0	0 0	0	0 2	2	0 0	.293 .291
May 19	DUKE	*3b	3	0	1	1	0	0	Ő	Ō	0	0	0	1	0	Ő	0	0	1	0	.292
May 20	DUKE	*3b *3b	4	0 0	1	0 0	0 0	0	0	0	0 0	0	0 0	0 0	0	0	0	0	4	0	.291 .286
May 21 May 26	DUKE vs North Carolina	30 *3b	3 4	1	0 0	0	0	0 0	0	1	0	0	0	0	0	0	0	1	3 0	0 0	.280 .281
May 27	vs Virginia	*3b	5	0	1	Ō	0	Õ	Ő	0	Õ	Ō	0	Ō	Õ	Ő	1	0	4	0	.279
<u>May 28</u> Totals	vs Wake Forest	<u>*3b</u> 56gs	<u>3</u> 211	<u>1</u> 25	0 58	<u>0</u> 26	0	0	0	<u>1</u> 15	0	0	0	0 8	0	0	<u>2</u> 23	<u>1</u> 159	0	0 9	. <u>275</u> .275
i otaio		0095	211	_0	55	20	12	0	2	10		U		0	2	0	20			,	.270

On base pct. .323 • Slugging pct. .360

#35 Corey Janson - 8 games (All games)

Date May 06	Opponent HOFSTRA	Pos C	AB 2	R ()	H ()	RBI 0	2B 0	3B 0	HR 0	BB 0	SB 0	cs 0	HBP 0	SAC	SF 0	GDP 0	К 0	PO	A 1	E O	Avg .000
May 08	HOFSTRA	C	Ō	Ŏ	Ŏ	Ŏ	Ŏ	Ŏ	Ŏ	Ŏ	Ŏ	Ŏ	Ŏ	Ŏ	Ŏ	Ŏ	Ŏ	2	Ó	Ŏ	.000
May 14	at Virginia	ph/c	0	0	0	0	0	0	0	0	0	0	0	0	0	0	0	0	0	0	.000
May 15	at Virğinia	Ċ	0	0	0	0	0	0	0	0	0	0	0	0	0	0	0	0	0	0	.000
May 17	FLORIDA ATLANTIC	ph/c	1	0	1	0	0	0	0	0	0	0	0	0	0	0	0	1	0	0	.333
May 26	vs North Carolina	Ċ	2	0	1	1	0	0	0	0	0	0	0	0	0	0	0	4	0	0	.400
May 27	vs Virginia	С	0	0	0	0	0	0	0	0	0	0	0	0	0	0	0	0	0	0	.400
May 28	vs Wake Forest	*C	4	0	0	0	0	0	0	0	0	0	0	0	0	0	1	9	1	0	.222
Totals		1gs	9	0	2	1	0	0	0	0	0	0	0	0	0	0	1	21	2	0	.222

On base pct. .222 • Slugging pct. .222

#19 Cade Kreuter - 27 games (All games)

Date Feb 18 Feb 19 Feb 20 Mar 04 Mar 05 Mar 06 Mar 08 Mar 09 Mar 26 Mar 29 Apr 03 Apr 06 Apr 09 Apr 10 Apr 13 Apr 17 Apr 20 Apr 27 Apr 27 Apr 30	Opponent RUTGERS RUTGERS RUTGERS at Florida at Florida at Florida ILLINOIS STATE ILLINOIS STATE ILLINOIS STATE GEORGIA TECH FLORIDA GULF COAS at Boston College-1 vs Florida Gulf Coast NC STATE BARRY at Maryland-1 BETHUNE-COOKMAN at North Carolina USF FLORIDA STATE	Pos *dh *dh ph ph ph ph ph/1b ph/1b ph/1b ph/1b ph/1b ph/dh *dh ph ph ph ph ph ph	AB 4 1 3 0 2 1 1 2 3 2 3 2 1 1 4 1	R 0 1 0 0 0 0 0 0 0 0 0 0 0 0 0 0 0 0 0	H0101000000000000000000000000000000000	RBI 0 0 0 0 0 0 0 0 0 0 0 0 0 0 0 0 0 0 0	2B 0 0 1 0 0 0 0 0 0 0 0 0 0 0 0 0 0 0 0	3B 0 0 0 0 0 0 0 0 0 0 0 0 0 0 0 0 0 0 0	HR 0 0 0 0 0 0 0 0 0 0 0 0 0 0 0 0 0 0 0	BB 1 0 0 0 0 0 0 0 0 0 0 0 0 0 0 0 0 0 0	SB 0 0 0 0 0 0 0 0 0 0 0 0 0 0 0 0 0 0 0	CS 0 0 0 0 0 0 0 0 0 0 0 0 0 0 0 0 0 0 0	HBP 5 0 0 0 0 0 0 0 0 0 0 0 0 0 0 0 0 0 0 0	GAC 0 0 0 0 0 0 0 0 0 0 0 0 0 0 0 0 0 0 0	SF 0 0 0 0 0 0 0 0 0 0 0 0 0 0 0 0 0 0 0	GDP 0 0 0 0 0 0 0 0 0 0 0 0 0 0 0 0 0 0 0	K102020202011000111001100	PO 0 0 0 0 0 0 0 0 0 0 0 0 0 0 0 0 0 0 0	A 0 0 0 0 0 0 0 0 0 0 0 0 0 0 0 0 0 0 0	E 0 0 0 0 0 0 0 0 0 0 0 0 0 0 0 0 0 0 0	Avg .000 .167 .100 .182 .143 .125 .118 .111 .100 .217 .200 .214 .226 .229 .222 .250 .229 .222 .250
Apr 24		ph *1b	1 4	0	0	0	0	0	0	0	0	0	0		0	0	0	0 11	0	0	.222
Apr 30 May 06 May 07 May 13 May 14 May 15 May 17 May 26 Totals		ph ph/1b ph/1b *dh ph/dh ph/dh ph ph 7gs	1 1 4 0 2 2 0 51	0 1 0 0 0 0 0 1 7	0 1 0 1 0 0 0 0 12	0 1 0 0 0 0 0 0 0 9	0 1 0 0 0 0 0 0 0 4		0 0 0 0 0 0 0 0 0 0 1	0 1 0 0 1 0 0 1 0 1 6	0 0 0 0 0 0 0 0 0 0 0	0 0 0 0 0 0 0 0 0 0	0 0 0 0 0 0 0 0 0 0				0 0 1 0 2 0 0 0 16	0 3 1 0 0 0 0 0 24	0 0 0 0 0 0 0 0 0 0 2		

On base pct. .328 • Slugging pct. .373

#2 Chantz Mack - 54 games (All games)

Date Feb 18	Opponent RUTGERS	Pos *of	AB 1	R 0	н 0	RBI ()	2B 0	3B 0	HR 0	вв 2	SB 1	cs I 0	HBP SA		F GDF) (РО 1	A 0	Е 0	Avg .000
Feb 19	RUTGERS	ph/of	1	1	1	0	1	0	0	0	0	0	0 0				1	0	0	.500
Feb 20	RUTGERS	*of	3	0	1	0	0	0	0	0	1	0	0 () (2	1	0	.400
Feb 23	at Florida Atlantic	*0f *of	3	0	0	0	0	0	0	1	0	0) (2	0	0	.250
Feb 24 Feb 25	APPALACHIAN STATE APPALACHIAN STATE	*of ph/of	2	0	0	0	0	0	0	2	0	0 0	0) () (-	1	0	0	.222 .273
Feb 25	APPALACHIAN STATE	*of	3	Ő	1	Ő	0	0	0	0	0	Ő	1 0				1	0	0	.275
Mar 01	at USF	ph	Ŏ	Ŏ	Ó	Õ	Ŏ	Õ	Õ	1	Ŏ	Ŏ	0 0				Ó	Õ	Ŏ	.286
Mar 04	at Florida	of	2	0	0	0	0	0	0	0	0	0	0 () (2	0	0	.250
Mar 06	at Florida	*0f	3	0	1	0	0	0	0	0	0	0	0 () (1	0	0	.263
Mar 08 Mar 09	ILLINOIS STATE	*of *of	3	0	2	0 0	0 0	0 0	0	1	0 0	0 0	0 () () (0	0	0	.318 .360
Mar 11	VIRGINIA TECH	*of	3	0	1	0	0	0	0	1	0	0	0 0) (-	1	0	0	.357
Mar 12	VIRGINIA TECH	*of	2	Ŏ	Ó	Ŏ	Ŏ	Ŏ	Ŏ	2	Ŏ	Ŏ	Ŭ () Č	-	4	Ŏ	1	.333
Mar 13	VIRGINIA TECH	*of	3	0	1	1	0	0	0	1	0	0	0 (· ·) (0	0	0	.333
Mar 15	FLORIDA ATLANTIC	*0f	3	1	0	0	0	0	0	1	0	0	0 0) (1	0	0	.306
Mar 18 Mar 19	at Wake Forest at Wake Forest	*of *of	4	1	0	0 0	0 0	0	0	0	0	0 0	0 (· ·) () (0	0	0	.300 .273
Mar 20	at Wake Forest	*of	4	0	0	0	0	0	0	1	0	0	0 0				1	0	0	.275
Mar 22	UCF	of	1	Ő	ŏ	Ő	Ŏ	Ő	Ő	Ó	ŏ	Ő	0 0) C		Ó	ŏ	Ő	.250
Mar 23	FLORIDA GULF COAS	*of/of	4	Ō	Ō	Ō	Ō	Õ	Õ	Õ	Ō	Õ	Õ () Č	0	Ō	Õ	2	.231
Mar 25	GEORGIA TECH	*of/of	5	1	2	0	0	0	0	0	0	0	0 () (2	0	0	.246
Mar 26 Mar 27	GEORGIA TECH GEORGIA TECH	*of *of	4	0	1	0	0	0	0	1	0	0 0	0 (· ·) () (0	0	0	.246 .246
Mar 29	FLORIDA GULF COAS	*of	4	0	0	0	0	0	0	0	0	0	0) (2	0	0	.246
Apr 03	at Boston College-1	*of	4	2	2	3	Ő	0	1	2	Ő	Ő	Ŭ (1	0	0	.250
Apr 03	at Boston College-2	*of	3	ō	1	Õ	Ŏ	Õ	Ò	ō	1	Ŏ	Ŭ () Č		1	Õ	Ŏ	.253
Apr 06	vs Florida Gulf Coast	*of	5	1	2	1	0	0	0	0	0	0	0 (0	0	0	.262
Apr 08	NC STATE	*0f	3	1	1	1	1	0	0	0	0	0	0) (-	0	0	0	.265
Apr 09 Apr 10	NC STATE NC STATE	*of *of	4	3 0	1	0	0	0	0	0	0 0	0 0	2 () () (-	0	0	0	.264 .264
Apr 10 Apr 13	BARRY	*of	5	1	2	1	0	0	0	0	0	1	0 0) (-	2	0	0	.204
Apr 15	at Maryland	*of	4	1	ō	Ö	ŏ	ŏ	Ŏ	ž	ŏ	Ò	Ŏ			Ó	1	Ŏ	Ŏ	.260
Apr 17	at Maryland-1	*of	4	0	0	0	0	0	0	0	0	0	0 (4	0	0	.250
Apr 17	at Maryland-2	*of	3	0	1	0	0	0	0	0	0	0	0 () (0	0	0	.252
Apr 20 Apr 23	BETHUNE-COOKMAN at North Carolina-1	*of of	2	0	0	0 0	0	0	0	0	0 0	0 0	0 () () (0	0	0	.248 .248
Apr 23	at North Carolina-2	of	2	0	1	2	0	0	0	1	0	0	0 0) (-	1	0	0	.240
Apr 27	USF	of	ō	1 1	Ò	ō	ŏ	ŏ	Ŏ	1	ŏ	ŏ) Č		1	Ŏ	Ŏ	.252
Apr 29	FLORIDA STATE	ph	0	0	0	0	0	0	0	0	0	0	0) (-	0	0	0	.252
Apr 30	FLORIDA STATE	ph/of	1	0	0	0	0	0	0	0	0	0	0 (· ·) (-	0	0	0	.250
May 01	FLORIDA STATE HOFSTRA	*of *of	3	0	0	0	0 0	0 0	0	0	0 0	0	0 () () (0	0	0	.243 .242
May 06 May 07	HOFSTRA	*of	2	1	1	2	1	0	0	0	0	0	0 2			•	2	0	0	.242
May 08	HOFSTRA	*of	4	Ö	Ö	ō	Ö	ŏ	ŏ	ŏ	ŏ	ŏ	Ŭ Ū) č		Ō	ŏ	ŏ	.238
May 13	at Virginia	of	0	0	0	0	0	0	0	0	0	0	0 () (-	1	0	0	.238
May 14	at Virginia	ph	1	0	0	0	0	0	0	0	0	0	0 () (-	0	0	0	.236
May 15 May 19	at Virģinia DUKE	pr of	0	0	0	0	0	0	0	0	0 0	0	0 () () (-	0	0	0	.236 .236
May 19 May 20	DUKE	ph/of	2	0	0	0	0	0	0	0	0	0	0 0) (-	1	0	0	.230
May 20 May 21	DUKE	ph/of	2	ŏ	ŏ	ŏ	ŏ	Ő	Ő	Ő	Ő	ŏ	0 0				1	Ő	ŏ	.235
May 26	vs North Carolina	of	Ō	Õ	Õ	Õ	Õ	Õ	Õ	Õ	Ő	Õ	0 () (Ó	Ō	Õ	.229
May 27	vs Virginia	ph	1	0	1	1	1	0	0	0	0	0	0 0) (0	0	0	.235
May 28	vs Wake Forest	<u>of</u> 35gs	<u>0</u> 132	<u>0</u> 19	<u>0</u> 31	<u>0</u> 14	0	0	0	<u>0</u> 23	<u>0</u> 4	0	0 () ((-	<u>0</u> 47	0	<u>0</u> 4	<u>.235</u> .235
Totals		2092	132	17	51	14	0	U	Z	23	4	Z	3)	i U	29	47	I	4	.200

On base pct. .358 • Slugging pct. .326

#9 Harold Martinez - 56 games (All games)

Date	Opponent	Pos	AB	R	Н	RBI	2B	3B	HR	BB	SB		HBP SA	-	SF (K	PO	Α	E	Avg
Feb 18 Feb 19	RUTGERS RUTGERS	*3b *3b	3	0	0	0	0	0	0	2	0	0		0 0	0	0	1	0	2	0	000. 000.
Feb 20	RUTGERS	*3b	2	1	1	Ž	Ó	0	1	1	0	0	0	1	Ŏ	0	Ō	0	1	Ō	.125
Feb 23	at Florida Atlantic	*3b	5	0	2	1	0	0	0	0	0	0		0	0	0	1	0	3	0	.231
Feb 24 Feb 25	APPALACHIAN STATE APPALACHIAN STATE	*3b *3b	3	0	0	0	0	0	0	1	0	0		0 0	0	0	0	0	3 1	0	.250 .211
Feb 26	APPALACHIAN STATE	*3b	4	Ò	ŏ	Ö	ŏ	ŏ	ŏ	1	ŏ	ŏ		ŏ	Ö	ŏ	2	1 1	2	ŏ	.174
Mar 01	at USF	*3b	3	0	1	0	0	0	0	0	0	0		0	0	0	0	0	2	0	.192
Mar 04 Mar 05	at Florida at Florida	*3b *3b	4	0	0	0	0	0	0	0	0	0 0	-	0 0	0	0	2 0	0 2	4 5	2 0	.200 .182
Mar 06	at Florida	*3b	3	ŏ	ŏ	ŏ	ŏ	ŏ	ŏ	ŏ	Ŏ	ŏ	ŏ	1	Ŏ	ŏ	ŏ	2	4	ŏ	.167
Mar 08	ILLINOIS STATE	*3b	4	0	0	1	0	0	0	0	0	0	-	0	1	0	1	2	1	0	.150
Mar 09 Mar 11	ILLINOIS STATE VIRGINIA TECH	*3b *1b	3	0	0	2 0	1	0	0	0	0	0	0	0 1	0	0	1	0 11	2 0	2 0	.163 .156
Mar 12	VIRGINIA TECH	*1b	2	ŏ	2	Ő	Ő	0	Ő	Ó	Ő	Ő	Ő	1	0	0	Ó	16	0	0	.191
Mar 13	VIRGINIA TECH	*1b	2	0	2	4	0	0	0	0	0	0		2	0	0	0	6	1	0	.224
Mar 15 Mar 18	FLORIDA ATLANTIC at Wake Forest	*1b *1b	4	2 0	2	0	1	0	0	0	0	0		0 0	0	0	0	8 8	0	0 2	.245 .246
Mar 19	at Wake Forest	*1b	4	0	2	1	0	0	0	0	1	0	0	1	0	0	0	6	2	0	.240
Mar 20	at Wake Forest	*1b	4	Õ	2	2	Õ	Ő	Õ	Õ	1	Ő		1	Ō	Ō	Ő	5	0	Ō	.277
Mar 22 Mar 23	UCF FLORIDA GULF COAS	*1b *1b/ss	4	1	2	0 3	0	0	0	0	0	0		0 0	0	0	2 0	7	1	0	.290 .288
Mar 25	GEORGIA TECH	*SS	4	0	1	1	0	0	0	0	0	0		0	0	0	1	6 4	5	2	.286
Mar 26	GEORGIA TECH	*SS	4	Ő	Ó	Ó	Õ	Ő	Ŏ	Ő	Ō	Ő	1	Ō	Õ	Ō	1	4	4	0	.272
Mar 27 Mar 29	GEORGIA TECH	*SS *SS	3	0	0	0	0	0	0	0	0	0	-	0	0	0	1	2	1	0	.262
Apr 03	FLORIDA GULF COAS at Boston College-1	*SS *SS	4	0 4	0	0	0	0	0	0	0 0	0 0		0 0	0	0	0	0	2 4	0	.250 .277
Apr 03	at Boston College-2	*SS	3	1	2	Ž	Ó	Ő	Õ	Ó	Ĭ	Ő	Ō	Ō	Õ	Ō	0	Ő	2	Ō	.289
Apr 06	vs Florida Gulf Čoast	*SS	4	2	2	1	0	0	0	1	0	0	-	0	0	0	0	1	1	0	.297
Apr 08 Apr 09	NC STATE NC STATE	*SS *SS	3 5	0	0	0 2	0 0	0	0	1	1 0	0		0 0	0	0	3 2	0	4 0	1	.288 .294
Apr 10	NC STATE	*SS	4	1	1	0	Ő	Ŏ	Ŏ	Ó	Ŏ	Ó	-	Õ	Õ	Ŏ	Ō	2	1 1	Ó	.292
Apr 13	BARRY	*ss/1b	4	1	1	3	0	0	1	0	0	0	-	0	0	0	1	6	1	0	.291
Apr 15 Apr 17	at Maryland at Maryland-1	*1b *1b	4	0	3	1	0	0 0	0	0	0 0	0 0	-	0 0	0	0	0	9 5	2 0	1 0	.289 .304
Apr 17	at Maryland-2	*1b	3	1	1	Ó	Ó	Ő	Ŏ	1	2	Ő		1	Ő	Ő	2	9	2	Ő	.305
Apr 20	BETHÚNE-COOKMAN	*1b	4	1	1	1	0	0	1	0	1	0	-	0	0	0	0	6	0	0	.303
Apr 23 Apr 23	at North Carolina-1 at North Carolina-2	*1b *1b	4	0	1	2 0	0 0	0 0	0	2	0 0	0 0		0 0	0	0	2 0	11 7	1 0	0 0	.301 .300
Apr 24	at North Carolina	*1b	4	Ő	1	Ő	Ő	Ő	Ő	Ó	Ő	Ő		0	0	Ő	Ő	11	Ő	Ő	.299
Apr 29	FLORIDA STATE	*1b	5	0	1	0	0	0	0	0	0	0	-	0	0	0	1	6	1	1	.295
Apr 30 May 01	FLORIDA STATE FLORIDA STATE	*1b *1b	3 2	0	0	0 0	1 0	0 0	0	2	0 0	0 0	-	0 0	0	0	2	7	1 0	0 0	.296 .290
May 06	HOFSTRA	*1b	3	1	1	Ő	Ő	Ő	Ő	Ō	Ő	Ő	-	0	0	1	1	12	1	Ő	.291
May 07	HOFSTRA	*1b	2	1	1	1	0	0	0	1	0	0		0	1	0	0	7	0	0	.294
May 08 May 13	HOFSTRA at Virginia	*1b *1b	3 4	0	2	0	0 0	0 0	0	0	0 0	0 0		0 0	0	0	0	10 12	1	1	.301 .299
May 14	at Virginia	*1b	4	Ó	1	1	0	0	0	Ő	Ő	Ő		0	0	Ó	Ő	7	1	0	.298
May 15	at Virğinia	*1b	3	Ó	0	1	Ó	0	Ó	0	0	0		0	1	0	1	13	0	Ó	.293
May 17 May 19	FLORÍDA ATLANTIC DUKE	*1b *1b	4	1	2	1	0 0	0 0	0	0	0 0	0 0		0 0	1 0	0 0	1	6 11	1	0 0	.298 .298
May 20	DUKE	*1b	2	0	1	0	0	0	0	1	0	0	0	1	0	0	Ó	10	1	0	.290
May 21	DUKE	*1b	4	0	1	Ő	1	0	Ó	1	0	0	0	0	0	0	0	12	0	0	.299
May 26 May 27	vs North Carolina vs Virginia	*1b *1b	3 4	2	2	0 0	0	0	0	2	0 0	0 0		0 0	0	0	0 0	6 8	2 0	0 0	.305 .309
May 28	vs Wake Forest	*1b	4	0	0	0	0	0	0	0	0	0	0	0	0	0	1	9	0	0	.303
Totals		56gs	198	29	60	38	8	1	3	27	7	1		Ō	6	2	40	300	81	14	<u>.303</u> .303

On base pct. .390 • Slugging pct. .399

#10 Nathan Melendres - 52 games (All games)

Feb 19 RUTGERS "of 4 1 0 0 0 1 1 0 0 0 1 2 0 0 0 1 2 0 0 0 0 0 1 0	Date Feb 18	Opponent RUTGERS	Pos *0f	AB 4	R 0	H 1	RBI ()	2B 0	3B 0	HR ()	BB 0	SB 1	CS 0	HBP SA	AC 0	SF 0	GDP 0	К 1	РО 2	A 0	Е 0	Avg .250
Eb 23 a) Florida Allanlic. for f				4	1					•	1	1	-	Ó	-	-	-	1			•	
Feb 24 APPALACHIAN STATE 'of 4 1 1 0 </td <td></td> <td></td> <td></td> <td>3</td> <td>1</td> <td>0</td> <td>-</td> <td></td> <td>-</td> <td></td> <td>0</td> <td></td> <td>-</td> <td>1</td> <td>-</td> <td>-</td> <td>-</td> <td>-</td> <td>1</td> <td>-</td> <td>•</td> <td></td>				3	1	0	-		-		0		-	1	-	-	-	-	1	-	•	
Feb 25 APPALACHIAN STATE pr 0				2	1	1				-	1					-					•	
Mar 01 al USF `or 4 1 2 0 <				•	0	0				-												
Mar 08 ILLINOIS STATE pr/of 0 <td></td> <td></td> <td></td> <td>-</td> <td>ĭ</td> <td></td> <td></td> <td>-</td> <td></td> <td>-</td> <td>-</td> <td>-</td> <td></td> <td></td> <td>-</td> <td>-</td> <td>-</td> <td>-</td> <td></td> <td></td> <td>-</td> <td></td>				-	ĭ			-		-	-	-			-	-	-	-			-	
Mar 11 VIRGINA TECH 'of 4 1 1 0				1	-													1		1		
Mar 12 VIRGINIA TECH 'of 4 1 1 0 1 1 0				0	0	0	•	-	-	•	-				-	-		-		0	•	
Mar 13 VIRGINIA TECH 'of 4 2 3 1 1 0				4	1	1		0	-	-	-	-			-	-			2	0	-	
$ \begin{array}{llllllllllllllllllllllllllllllllllll$		· · · - · · · · · - · · · ·		4	2	3	1	1	1										2			
Mar 19 at Wake Forest 'of 5 1 3 1 1 0				4	_	1	1	Ò	Ò	-	-		1		-	-	-		1		-	.297
$ \begin{array}{cccccccccccccccccccccccccccccccccccc$				4	0	2	1	0											2			
Mar 22 UCF 'dh 2 1 1 0 0 0 1 0 0 0 1 0				5	1		1	1	-	•	0		-	-	0		-				•	
$ \begin{array}{llllllllllllllllllllllllllllllllllll$				3 2	0	0	0			•	1				1							.327
$ \begin{array}{llllllllllllllllllllllllllllllllllll$				1	1	Ó					2										•	.327
Mar 27 GEORGIA TECH 'dh 4 0		GEORGIA TECH		3	1	1	1	1	-	-		-		Ō	Ò		Õ		-	Ō	-	.327
Apr 03 at Boston College-1 'dh 4 1 1 1 0				4						-	-				-						-	
Apr 03 at Boston College-2 fof 2 2 1 0 1 1 0 0 0 0 1 1 0				4	0	0	0	-		0	<u> </u>	•	-	-	•		-		-	-		
Apr 06 vs Florida Gulf Coast 'of 5 0 1 2 0 0 0 0 0 0 1 0 0 0 0 0 1 0 <th< td=""><td>Apr 03</td><td>at Boston College-1</td><td></td><td>4</td><td>2</td><td>1</td><td>0</td><td>1</td><td></td><td>0</td><td>1</td><td></td><td></td><td></td><td></td><td></td><td></td><td></td><td></td><td></td><td></td><td></td></th<>	Apr 03	at Boston College-1		4	2	1	0	1		0	1											
Apr 09 NC STATE 'of 5 1 2 1 0				5	-	1		Ó	-	-	Ó		-		-		-	-		-	•	
Apr 10 NC STATE 'of 4 0 0 1 0				3	1	1	1			-	-	1		0		1			0			.286
Apr 13 BARRY * of 3 0 2 2 1 0 0 0 0 0 0 1 0 0 0 1 0 0 0 1 0 0 0 1 0 0 0 1 0 0 0 1 0 0 0 1 0 0 0 1 0 <				5	1		1	-		-	-					-						.293
Apr 15 at Maryland *of 4 3 3 2 2 0 0 1 3 0 0 1 0 0 0 1 0 0 0 1 0				4	<u> </u>		1	0	-		-	-	1	-	-		-	-	3 1	-	•	
Apr 17 at Marýland-1 * of 4 1 1 0 1 0 0 0 0 0 0 0 1 2 0 0 339 Apr 17 at Maryland-2 * of 2 0 <td< td=""><td>Apr 15 Apr 15</td><td></td><td></td><td>4</td><td></td><td>3</td><td>2</td><td>2</td><td></td><td></td><td>1</td><td></td><td>0</td><td></td><td></td><td>-</td><td></td><td></td><td>1</td><td></td><td></td><td></td></td<>	Apr 15 Apr 15			4		3	2	2			1		0			-			1			
Apr 20 BETHUNE-COOKMAN *of 4 1 1 0 <td>Apr 17</td> <td></td> <td></td> <td>4</td> <td>1</td> <td>1 1</td> <td>_</td> <td>1</td> <td>-</td> <td>•</td> <td>Ó</td> <td></td> <td>-</td> <td>-</td> <td>Ó</td> <td></td> <td>-</td> <td></td> <td>2</td> <td>-</td> <td>•</td> <td>.309</td>	Apr 17			4	1	1 1	_	1	-	•	Ó		-	-	Ó		-		2	-	•	.309
Apr 23 at North Carolina-1 *of 6 3 5 4 1 0 1 0				2	0	0	-			-		1				-			0		-	
Apr 23 at North Carolina -2 *of 2 0	Apr 20				1	1		0		0			-	-	-		-		1		-	
Apr 24 at North Carolina *of 4 0 1 0 </td <td>Apr 23 Apr 23</td> <td></td> <td></td> <td>0</td> <td></td> <td>-</td> <td>•</td> <td>0</td> <td>•</td> <td></td> <td>•</td> <td></td> <td>-</td> <td></td> <td>•</td> <td>•</td> <td></td> <td>•</td> <td>2 5</td> <td></td> <td>•</td> <td>.330</td>	Apr 23 Apr 23			0		-	•	0	•		•		-		•	•		•	2 5		•	.330
Apr 27 USF * of 3 2 1 1 0 0 1 0 <th< td=""><td></td><td></td><td></td><td>4</td><td></td><td>1</td><td></td><td></td><td></td><td></td><td></td><td></td><td></td><td></td><td></td><td></td><td></td><td></td><td>3</td><td></td><td></td><td>.324</td></th<>				4		1													3			.324
Apr 30 FLORIDA STATE * of 3 0 1 0 0 0 1 2 0 0 0 0 3 0 1 2 0	Apr 27	USF		3	2	1	1	Ō	-	Ŏ	1	-	Õ	Ō			-	Ő	3	-		.322
May 01 FLORIDA STATE *of 3 1 2 0 1 0 0 2 0 1 0 0 0 0 3 0 0 .333 May 06 HOFSTRA *of 4 3 2 1 0 0 0 1 0 0 0 1 0 0 0 1 0 0 0 1 0 0 0 1 0 0 0 1 0 0 0 1 0 0 0 0 1 0 0 0 0 0 0 1 0	Apr 29	FLORIDA STATE		5			1													1	•	.325
Maý 06 HOFSTRA *of 4 3 2 1 0 0 1 1 0 0 0 1 0 0 0 1 0 0 0 1 0 0 0 1 0 0 0 1 1 0 0 0 1 0 0 0 1 1 0 0 0 1 0 0 0 1 0	Apr 30 May 01			3	0				-				0		-				3		-	.325
Maý 07 HOFSTRA *of 5 1 2 0 0 0 1 0	May 01			4	3		1				1		0								•	.333
Maý 13 at Virginia *of 4 0				5	Ĭ		Ö				Ö	1										.341
Maý 14 at Virginia *of 4 0				2		1																
Maý 15 at Virginia *of 4 1 2 0 0 0 1 0 0 0 0 0 3 0 0 .329 May 17 FLORIDA ATLANTIC *of 4 0 1 0 <td< td=""><td>May 13</td><td></td><td></td><td>4</td><td></td><td></td><td></td><td></td><td></td><td></td><td></td><td></td><td></td><td></td><td></td><td></td><td></td><td></td><td></td><td></td><td>•</td><td>.333</td></td<>	May 13			4																	•	.333
Maý 17 FLORIDA ATLANTIC *of 4 0 1 0 0 0 1 0 1 0 0 0 327 May 19 DUKE *of 3 0 1 0 0 0 1 1 0 0 0 0 327 May 20 DUKE *of 3 0 1 0	May 14			4	0			-		-	-	1			-	-	-			-	-	
Maý 19 DUKE *of 3 0 1 0 <th< td=""><td></td><td></td><td></td><td>4</td><td>0</td><td>1</td><td>•</td><td>•</td><td>•</td><td>•</td><td>•</td><td>1</td><td></td><td>1</td><td>•</td><td>•</td><td></td><td>•</td><td></td><td></td><td>•</td><td>.327</td></th<>				4	0	1	•	•	•	•	•	1		1	•	•		•			•	.327
Maý 21 DUKE *of 3 1 0 <th< td=""><td>May 19</td><td></td><td></td><td>3</td><td></td><td>1</td><td>-</td><td>-</td><td></td><td>-</td><td>1</td><td>1</td><td>-</td><td>Ò</td><td>-</td><td></td><td></td><td></td><td>1</td><td></td><td>-</td><td>.327</td></th<>	May 19			3		1	-	-		-	1	1	-	Ò	-				1		-	.327
May 26 vs North Carolina *of 5 0 2 0 1 0 0 0 1 1 0 0 324 May 27 vs Virginia *of 4 0 1 0 0 0 0 0 1 0 0 324 May 27 vs Virginia *of 4 0 1 0 0 0 0 0 1 0 0 322 May 28 vs Wake Forest *of 3 1 1 0 <td></td> <td></td> <td></td> <td>3</td> <td>0</td> <td>1</td> <td></td> <td></td> <td></td> <td>-</td> <td>1</td> <td>1</td> <td></td> <td></td> <td></td> <td>-</td> <td></td> <td></td> <td></td> <td></td> <td></td> <td></td>				3	0	1				-	1	1				-						
Maý 27 vs Virginia *of 4 0 1 0 0 0 0 1 0 2 4 0 .322 May 28 vs Wake Forest *of 3 1 1 0				3	1	-	-	0	-		0	0	-	-	_		0	0		-	•	
Maý 28 vs Wake Forest *of 3 1 1 0 0 0 0 1 0 0 0 0 0 0 0 2 0 0 .322					•	1		0			0	0			-	-	0	2				.324 322
Totals 50 as 177 26 57 22 12 2 2 2 2 4 9 1 2 25 01 2 1 202			*of	3	1	1	-		-		1		0	-	Ö				2	0	-	.322
Totais Jugs 177 Ju J7 Z3 T3 Z Z Z2 Z3 J 4 U T J ZJ 7T J T JZZ	Totals		50gs	177	36	57	23	13	2	2	22	23	3	4	8	1	3	25	91	3	1	.322

On base pct. .407 • Slugging pct. .452

#16 Travis Miller - 4 games (All games)

Date	Opponent	Pos	AB	R	Н	RBI	2B	3B	HR	BB	SB	CS	HBP	SAC	SF	GDP	K	PO	A	E	Avg
Mar 08	ILLINOIS STATE NC STATE	p	0	0	0	0	0	0	0	0	0	0	0	0	0	0	0	1		0	.000
Apr 08 May 07	HOFSTRA	p	0	0	0	0	0	0	0	0	0	0	0	0	0	0	0	1	0	0	.000
May 08	HOFSTRA	р Q	Ő	Ő	0	Ő	Ő	Ő	0	Ő	0	0	Ő	Ő	0	Ő	Ő	1	0	Ő	.000
Totals		Oġs	0	0	0	0	0	0	0	0	0	0	0	0	0	0	0	3	1	0	.000

On base pct. .000 • Slugging pct. .000

#16 Travis Miller - 15 appearances (All games)

Date Mar 08	Opponent ILLINOIS STATE	GS	IР 1.0	Н 1	R 2	ER 0	BB 1	so 1	2B 0	3B 0	HR 0	WP 1	вк 0	HBP 1	IBB 0	Score 5-4	W-L 0-0	Sv 0	ERA 0.00	NP 20
Mar 23	FLORIDA GULF COAS		2.0	Ó	Ō	Õ	Ó	2	Õ	Õ	Ō	Ó	Õ	Ó	Õ	5-2	1-0	Ō	0.00	26
Mar 29	FLORIDA GULF COAS		1.0	1	0	0	0	0	0	0	0	0	0	0	0	13-2	1-0	0	0.00	14
Apr 08	NC STATE		2.1	0	0	0	1	3	0	0	0	0	0	0	0	4-1	1-0	0	0.00	27
Apr 10	NC STATE		0.2	1	0	0	0	2	0	0	0	1	0	0	0	3-0	1-0	0	0.00	12
Apr 15	at Maryland		1.1	0	0	0	1	3	0	0	0	0	0	0	0	10-4	1-0	0	0.00	23
Apr 17	at Maryland-2		1.0	0	0	0	0	2	0	0	0	0	0	0	0	5-2	1-0	0	0.00	20
Apr 23	at North Carolina-1		1.0	0	0	0	0	3	0	0	0	0	0	0	0	13-6	1-0	0	0.00	15
Apr 29	FLORIDA STATE		0.1	0	0	0	0	0	0	0	0	1	0	0	0	5-6	1-0	0	0.00	10
May 01	FLORIDA STATE		2.2	4	1	1	0	5	0	0	1	0	0	0	0	5-1	1-0	0	0.68	52
May 07	HOFSTRA		1.0	0	0	0	0	0	0	0	0	0	0	0	0	9-3	1-0	0	0.63	14
May 08	HOFSTRA		1.0	3	2	2	0	0	0	0	1	0	0	0	0	0-5	1-0	0	1.76	25
May 13	at Virginia		1.2	2	0	0	0	1	0	0	0	0	0	2	0	6-2	1-0	0	1.59	40
May 21	DUKË		2.0	0	0	0	1	2	0	0	0	0	0	1	0	5-2	2-0	0	1.42	33
May 27	vs Virginia		1.0	6	4	3	0	3	0	0	0	0	0	0	0	4-6	2-1	0	2.70	40
Totals		0	20.0	18	9	6	4	27	0	0	2	3	0	4	0	92-46	2-1	0	2.70	-

#37 Daniel Miranda - 5 games (All games)

Date	Opponent	Pos	AB	R	Н	RBI	2B	3B	HR	BB	SB	CS	HBP :	SAC	SF	GDP	К	PO	А	Е	Avg
Feb 18	RÜTGERS	р	0	0	0	0	0	0	0	0	0	0	0	0	0	0	0	0	2	0	.00Ŏ
Mar 11	VIRGINIA TECH	p	0	0	0	0	0	0	0	0	0	0	0	0	0	0	0	0	1	0	.000
Mar 19	at Wake Forest	p	0	0	0	0	0	0	0	0	0	0	0	0	0	0	0	0	1	0	.000
Mar 26	GEORGIA TECH	p	0	0	0	0	0	0	0	0	0	0	0	0	0	0	0	0	1	0	.000
Apr 10	NC STATE	p	0	0	0	0	0	0	0	0	0	0	0	0	0	0	0	0	1	0	.000
Totals		Oas	0	0	0	0	0	0	0	0	0	0	0	0	0	0	0	0	6	0	.000

On base pct. .000 • Slugging pct. .000

#37 Daniel Miranda - 25 appearances (All games)

Date	Opponent	GS	IP	H	R	ER	BB	SO	2B	3B	HR	WP	BK	HBP	IBB	Score	W-L	Sv	ERA	NP
Feb 18	RÜTGERS		2.0	1	0	0	0	3	1	0	0	0	0		0	2-1	0-0	0	0.00	31
Feb 20	RUTGERS		1.1		0	0	0	3	0	0	0	0	0	0	0	5-3	0-0	1	0.00	19
Feb 26	APPALACHIAN STATE		1.0	0	0	0	0	2	0	0	0	0	0	0	0	10-0	0-0	1	0.00	10
Mar 01	at USF		0.1		0	0	0	1	0	0	0	0	0	0	0	2-4	0-0	1	0.00	8
Mar 06	at Florida		1.0	0	0	0	0		0	0	0	0	0	0	0	3-5	0-0	1	0.00	13
Mar 08	ILLINOIS STATE		2.0	1	0	0	0	5	0	0	0	0	0	0	0	5-4	1-0	I	0.00	25
Mar 11	VIRGINIA TECH		1.0	ļ	I	I	I	0	I	0	0	0	0	0	0	3-1	1-0	2	1.04	19
Mar 15	FLORIDA ATLANTIC		1.0	0	0	0	0	2	0	0	0	0	0	0	0	7-3	1-0	2	0.93	14
Mar 18	at Wake Forest		1.0	1	0	0	0	1	0	0	0	0	0	0	0	4-1	1-0	3	0.84	14
Mar 19	at Wake Forest		1.0	2	0	0	0	1	0	0	0	0	0	0	0	4-3	1-0	4	0.77	20
Mar 20	at Wake Forest		1.1	0	0	0	0	2	0	0	0	0	0	0	0	5-3	1-0	5	0.69	12
Mar 23	FLORIDA GULF COAS		1.0	0	0	0	0	2	0	0	0	0	0	1	0	5-2	1-0	6	0.64	13
Mar 26	GEORGIA TECH		1.2	4	4	4	0	1	2	0	1	0	0	0	0	3-12	1-1	6	2.87	40
Apr 03	at Boston College-2		0.1	2	1	1	0	1	1	0	0	0	0	0	0	7-6	1-1	7	3.38	16
Apr 08	NC STATE		1.0	2	0	0	0	2	0	0	0	0	0	0	0	4-1	1-1	8	3.18	24
Apr 09	NC STATE		2.1	2	1	1	0	5	1	1	0	0	0	0	0	14-13	2-1	8	3.26	33
Apr 10	NC STATE		1.0	0	0	0	0	0	0	0	0	0	0	0	0	3-0	2-1	9	3.10	10
Apr 17	at Maryland-2		1.0	1	0	0	0	1	0	0	0	0	0	0	0	5-2	2-1	10	2.95	10
Apr 20	BETHÚNE-COOKMAN		1.0	0	0	0	1	1	0	0	0	1	0	1	0	5-3	2-1	11	2.82	25
Apr 23	at North Carolina-1		2.0	3	2	2	0	1	2	0	0	0	0	1	0	13-6	3-1	11	3.33	49
May 15	at Virginia		1.1	2	0	0	0	0	1	0	0	0	0	0	0	4-5	3-1	11	3.16	8
May 19	DUKË		0.2	0	0	0	0	1	0	0	0	0	0	0	0	4-1	3-1	11	3.08	9
May 21	DUKE		1.0	1	0	0	1	1	1	0	0	0	0	0	0	5-2	3-1	12	2.96	17
May 26	vs North Carolina		0.2	1	0	0	0	0	0	0	0	0	0	0	0	7-5	3-1	13	2.89	8
May 28	vs Wake Forest		1.0	0	0	0	0	0	0	0	0	0	0	0	0	4-2	3-1	14	2.79	12
Totals		0	29.0	26	9	9	3	36	10	1	1	1	0	4	0	133-88	3-1	14	2.79	-

#22 Chris Pelaez - 30 games (All games)

Date Mar 04 Mar 06 Mar 09 Mar 13 Mar 15 Mar 25 Mar 25 Mar 29 Apr 03 Apr 03 Apr 03 Apr 06 Apr 09 Apr 13 Apr 09 Apr 13 Apr 20 Apr 27 Apr 30 May 06 May 07 May 08 May 14 May 15 May 19 May 20 May 21	Opponent at Florida at Florida ILLINOIS STATE ILLINOIS STATE VIRGINIA TECH FLORIDA ATLANTIC GEORGIA TECH FLORIDA GULF COAS at Boston College-1 at Boston College-1 at Boston College-2 vs Florida Gulf Coast NC STATE BARRY BETHUNE-COOKMAN USF FLORIDA STATE HOFSTRA HOFSTRA HOFSTRA HOFSTRA HOFSTRA HOFSTRA at Virginia at Virginia FLORIDA ATLANTIC DUKE DUKE DUKE	Pos ph ph ph ph ph ph th th th th th th th th th th th th th	AB 1 1 1 1 1 1 1 3 3 4 3 3 2 3 1 1 2 1 1 2 2 4 4 4 4	R 0 0 0 0 0 0 0 0 0 0 0 0 0 0 0 0 0 0 0	H 0 0 0 0 0 0 0 0 0 0 0 0 1 1 1 1 2 0 0 0 1 1 1 0 0 0 0	RBI 0 0 0 0 0 0 0 0 0 0 0 0 0 0 0 0 0 0 0	2B 0 0 0 0 0 0 0 0 0 0 0 0 0 0 0 0 0 0 0	3B 0 0 0 0 0 0 0 0 0 0 0 0 0 0 0 0 0 0 0	HR 0 0 0 0 0 0 0 0 0 0 0 0 0 0 0 0 0 0 0	BB 0 0 0 0 0 0 0 0 0 0 0 0 0 0 0 0 0 0	SB 0 0 0 0 0 0 0 0 0 0 0 0 0 0 0 0 0 0 0		SAC 0 0 0 0 0 0 0 0 0 0 0 0 0 0 0 0 0 0 0		GDP 0 0 0 0 0 0 0 0 0 0 0 0 0 0 0 0 0 0 0	К0 11 00 00 00 21 11 22 10 00 11 00 00 10 00 01 00 00	PO 0 0 0 0 0 0 0 0 0 0 0 0 0 0 0 0 0 0 0	A 0 0 0 0 0 0 0 0 0 0 0 0 0 0 0 0 0 0 0	E 0 0 0 0 0 0 0 0 0 0 0 0 0 0 0 0 0 0 0	Avg .000 .000 .000 .000 .100 .077 .188 .211 .217 .231 .241 .240 .265 .257 .278 .289 .308 .300 .286 .289 .308 .300 .286 .273 .261 .260 .241 .259
May 20	DUKE	*dh	4 4 4 5 4 71		0 2 1 0 1 17	0 1 0 1 2 6	-	0 0 0 0 0		0 0 1 0 0 1		-	0	0 0 0 0 0	0 0 0 1 0	0 1 0 1 1 15	-			.241

On base pct. .260 • Slugging pct. .282

#4 Stephen Perez - 47 games (All games)

Date	Opponent	Pos	AB	R	Н	RBI	2B	3B	HR	BB	SB	CS	HBP 3	SAC	SF	GDP	к	PO	А	Е	Avg
Feb 18	RUTGERS	*SS	5	Ô	1	1	0	0	0	0	1	0	0	0	1	0	1	1	3	Ō	.200
Feb 19	RUTGERS	*SS	4	Ŏ	Ó	Ó	Ŏ	Õ	Ŏ	ľ	Ó	Ŏ	Õ	Ŏ	Ó	Õ	3	3	4	Ŏ	.111
Feb 20	RUTGERS	*SS	5	Ō	1	Ō	Õ	Õ	Õ	Ó	Õ	Ō	Ō	Õ	Õ	Õ	2	2	6	Õ	.143
Feb 23	at Florida Atlantic	*SS	4	0	0	0	0	0	0	1	0	0	0	0	0	0	3	1	1	0	.111
Feb 24	APPALACHIAN STATE	*SS	3	1	2	1	1	1	Ő	0	0	Ő	Ó	1	0	0	Ő	0	6	3	.190
Feb 25	APPALACHIAN STATE	*SS	4	Ó	1	Ó	Ó	Ó	Ō	Ō	Õ	Ō	Ō	Ó	Õ	Õ	1	2	1	Õ	.200
Feb 26	APPALACHIAN STATE	*SS	4	2	2	1	1	Õ	Õ	1	Õ	Ō	Ō	Õ	Õ	Õ	Ó	3	Ó	Õ	.241
Mar 01	at USF	*SS	3	0	0	0	0	0	0	1	0	0	0	0	0	0	1	3	5	0	.219
Mar 04	at Florida	*SS	4	0	0	0	0	0	0	1	0	0	0	0	0	0	2	2	1	0	.194
Mar 05	at Florida	*SS	2	0	0	0	0	0	0	0	0	0	0	1	0	0	1	0	3	0	.184
Mar 06	at Florida	*SS	4	1	2	1	1	0	0	0	0	0	0	0	0	0	1	3	1	0	.214
Mar 08	ILLINOIS STATE	*SS	3	1	2	1	0	0	0	2	0	0	0	0	0	0	1	3	0	0	.244
Mar 09	ILLINOIS STATE	SS	1	0	0	0	0	0	0	0	0	0	0	0	0	0	1	0	1	0	.239
Mar 11	VIRGINIA TECH	*SS	4	1	3	1	1	0	0	0	2	0	0	0	0	0	1	1	6	1	.280
Mar 12	VIRGINIA TECH	*SS	3	0	1	1	0	0	0	1	1	0	0	0	0	0	2	1	3	0	.283
Mar 13	VIRGINIA TECH	*SS	3	1	0	2	0	0	0	1	1	0	0	1	0	0	1	2	1	0	.268
Mar 15	FLORIDA ATLANTIC	*SS	4	0	0	0	0	0	0	0	0	0	0	0	0	0	2	1	1	0	.250
Mar 18	at Wake Forest	*SS	1	0	0	0	0	0	0	1	1	0	0	2	0	0	1	0	3 2	0	.246
Mar 19	at Wake Forest	*SS	5	0	1	2	0	0	0	0	0	0	0	0	0	0	3	4	2	1	.242
Mar 20	at Wake Forest	*SS	3	2	1	0	1	0	0	1	0	0	0	1	0	0	1	1	3	1	.246
Mar 22	UCF	*SS	3	1	1	0	0	0	0	1	0	0	0	0	0	0	0	2	1	0	.250
Mar 23	FLORIDA GULF COAS	*SS	2	0	0	0	0	0	0	0	0	0	0	0	0	1	0	0	1	0	.243
Apr 13	BARRY	SS	1	0	0	0	0	0	0	1	0	0	0	0	0	0	0	1	3	0	.240
Apr 15	at Maryland	*SS	5	0	2	0	1	0	0	0	0	0	0	0	0	0	1	3	1	1	.250
Apr 17	at Maryland-1	*SS	4	0	1	0	0	0	0	0	1	0	0	0	0	0	1	2	0	0	.250
Apr 17	at Maryland-2	*SS	3	1	0	0	0	0	0	2	2	0	0	0	0	0	3	2	2	0	.241
Apr 20	BETHÜNE-COOKMAN	*SS	3	1	0	0	0	0	0	1	0	0	0	0	0	0	0	1	4	0	.233
Apr 23	at North Carolina-1	[*] SS	5	2	2	3	0	1	0	0	0	0	0	0	0	0	1	3	4	0	.242
Apr 23	at North Carolina-2	*SS	4	0	0	0	0	0	0	0	0	0	0	0	0	0	2	1	5	0	.232
Apr 24	at North Carolina	*SS	4	0	1	0	0	0	0	0	1	0	0	0	0	0	1	0	2	0	.233
Apr 27	USF	[*] SS	4	2	2	0	0	0	0	1	1	0	0	0	0	0	1	3	4	0	.243
Apr 29	FLORIDA STATE	*ss	4	0	2	3	0	0	0	0	0	1	0	0	0	0	0	1	4	1	.252
Apr 30	FLORIDA STATE	*ss	4	0	0	0	0	0	0	1	0	0	0	0	0	0	0	1	2	1	.243
May 01	FLORIDA STATE	*ss	2	1	0	0	0	0	0	2	0	0	0	0	0	0	1	0	Ó	0	.239
May 06	HOFSTRA	*SS	5	2	4	5	2	0	0	0	0	0	0	0	0	0	0	0	6	0	.262
May 07	HOFSTRA	*SS	3	0	2	2	0	I	0	0	0	0	I	0	0	0		2	2	1	.272
May 08	HOFSTRA	*SS	3	0	0	0	0	0	0	0	0	0	0	0	0	0	I	2	4	0	.266
May 13	at Virginia	*SS	3	0	I	2		0	0	0	I	0	0	0	0	0	0	0	1	0	.267
May 14	at Virginia	*SS	2	0	0	0	0	0	0	I	0	0	0	0	0	0	2	3	3	0	.263
May 15	at Virginia	*SS	4			0	0	0	0	0		0	0	0	0	0	1	2	6	1	.263
May 17	FLORIDA ATLANTIC	*SS	5	2	2	0	1	0	0	0	0	0	0	0	0	0	0	1	2	0	.268
May 19	DUKE	*SS	2	0	0	I	0	0	0	1	0	0	0	0		0	1	I	4	0	.264
May 20	DUKE	*SS	3	0	0	0	0	0	0	1	0	0	0	0	0	0		0	ļ	0	.259
May 21	DUKE	*SS	3 F	0	1	0	0	0	0		0	I	0	0	0	0	0	3	5		.260
May 26	vs North Carolina	*SS	5	1	2	2	0	0	0	0	0	0	0	0	0	0	1		2	0	.265
May 27	vs Virginia	*SS	4	1	1	0	0	0	0	0	0	0	0	0	0	0		0	4		.264
<u>May 28</u> Totals	vs Wake Forest	* <u>SS</u>	<u>4</u> 163	<u>0</u> 24	43	29	11	0	0	24	13	0	0	0	0	0	<u>0</u> 48	69	<u>5</u> 135	0 13	.264 .264
10(015		45gs	105	24	43	29	11	3	0	24	13	2		0	Ζ	I	40	09	100	13	.204

On base pct. .358 • Slugging pct. .368

#28 Bryan Radziewski - 15 games (All games)

Date Feb 18	Opponent RUTGERS	Pos *n	AB 0	R ()	Н ()	RBI 0	2B ()	3B 0	HR 0	BB 0	SB 0	CS	HBP 0	SAC	SF 0	GDP 0	К ()	РО 1	А 4	Е 0	Avg .000
Feb 24	APPALACHIAN STATE	ď*	ŏ	Ŏ	Ŏ	Ŏ	Ŏ	Ŏ	Ŏ	Ŏ	Ŏ	Ŏ	Õ	Ŏ	Ŏ	Ŏ	Ŏ	Ó	5	Ŏ	.000
Mar 04	at Florida	*p	0	0	Ó	0	0	0	0	0	0	0	0	0	0	0	0	0	1	0	.000
Mar 11	VIRGINIA TECH	*p	0	0	0	0	0	0	0	0	0	0	0	0	0	0	0	0	1	0	.000
Mar 18	at Wake Forest	*р	0	0	0	0	0	0	0	0	0	0	0	0	0	0	0	1	2	0	.000
Mar 25	GEORGIA TECH	*р	0	0	0	0	0	0	0	0	0	0	0	0	0	0	0	0	1	1	.000
Apr 03	at Boston College-2	*p	0	0	0	0	0	0	0	0	0	0	0	0	0	0	0	0	1	0	.000
Apr 08	NC STATE	*p	0	0	0	0	0	0	0	0	0	0	0	0	0	0	0	0	1	0	.000
Apr 15	at Maryland	ĵр	0	0	0	0	0	0	0	0	0	0	0	0	0	0	0	0	5	0	.000
Apr 23	at North Carolina-1	_р	0	0	0	0	0	0	0	0	0	0	0	0	0	0	0	0	2	0	.000
Apr 29	FLORIDA STATE	_р	0	0	0	0	0	0	0	0	0	0	0	0	0	0	0	0	1	2	.000
May 06	HOFSTRA	ĵр	0	0	0	0	0	0	0	0	0	0	0	0	0	0	0	0	2	1	.000
May 13	at Virginia	ĵр	0	0	0	0	0	0	0	0	0	0	0	0	0	0	0	0	3	0	.000
May 19	DUKE	ĵр	0	0	0	0	0	0	0	0	0	0	0	0	0	0	0	0	Î	0	.000
<u>May 26</u>	vs North Carolina	<u>^p</u>	0	0	0	0	0	0	0	0	0	0	0	0	0	0	0	2		0	.000
Totals		15gs	0	0	0	0	0	0	0	0	0	0	0	0	0	0	0	4	30	4	.000

On base pct. .000 • Slugging pct. .000

#28 Bryan Radziewski - 15 appearances (All games)

Date	Opponent	GS	IP	Н	R	ER	BB	SO	2B	3B	HR	WP	BK	HBP	IBB	Score	W-L	Sv	ERA	NP
Feb 18	RÜTGERS	*	6.0	3	1	1	1	8	2	0	0	0	0	1	0	2-1	0-0	0	1.50	93
Feb 24	APPALACHIAN STATE	*	5.0	5	3	0	3	7	0	0	0	2	0	0	0	6-3	1-0	0	0.82	96
Mar 04	at Florida	*	3.1	9	8	5	4	4	0	0	1	3	0	0	0	3-8	1-1	0	3.77	90
Mar 11	VIRGINIA TECH	*	7.0	3	0	0	1	7	1	0	0	0	0	2	0	3-1	2-1	0	2.53	103
Mar 18	at Wake Forest	*	6.1	3	1	0	2	10	0	0	0	2	0	1	0	4-1	3-1	0	1.95	98
Mar 25	GEORGIA TECH	*	4.2	6	5	4	3	2	3	0	1	1	0	2	0	3-8	3-2	0	2.78	105
Apr 03	at Boston College-2	*	4.0	5	4	4	1	2	1	0	0	0	0	0	0	7-6	4-2	0	3.47	52
Apr 08	NC STATE	*	5.2	3	1	0	0	8	0	0	0	0	0	0	0	4-1	5-2	0	3.00	83
Apr 15	at Maryland	*	6.2	8	4	2	2	6	3	0	0	1	0	2	0	10-4	6-2	0	2.96	112
Apr 23	at North Carolina-1	*	7.0	9	4	4	3	4	2	0	0	0	0	1	0	13-6	6-2	0	3.23	107
Apr 29	FLORIDA STATE	*	4.0	5	5	3	2	3	1	0	0	1	0	1	0	5-6	6-2	0	3.47	93
May 06	HOFSTRA	*	6.0	5	1	1	2	4	3	0	0	0	0	1	0	16-4	7-2	0	3.29	77
May 13	at Virginia	*	7.0	4	2	1	1	7	2	0	0	0	0	0	0	6-2	8-2	0	3.10	100
May 19	DUKĔ	*	7.0	4	1	1	1	8	1	0	0	0	0	1	0	4-1	9-2	0	2.94	115
<u>May 26</u>	vs North Carolina	*	5.0	8	5	5	6	5	1	0	0	0	0	1	0	7-5	9-2	0	3.30	93
Totals		15	84.2	80	45	31	32	85	20	0	2	10	0	13	0	93-57	9-2	0	3.30	-

#13 Sam Robinson - 14 games (All games)

Date	Opponent	Pos	AB	R	Н	RBI	2B	3B	HR	BB	SB	CS	HBP	SAC	SF	GDP	К	PO	Α	Е	Avg
Feb 24	APPALACHIAN STATE	р	0	0	0	0	0	0	0	0	0	0	0	0	0	0	0	0	1	0	.00Ŏ
Feb 25	APPALACHIAN STATE	p	0	0	0	0	0	0	0	0	0	0	0	0	0	0	0	0	1	0	.000
Mar 05	at Florida	p	0	0	0	0	0	0	0	0	0	0	0	0	0	0	0	0	1	0	.000
Mar 06	at Florida	p	0	0	0	0	0	0	0	0	0	0	0	0	0	0	0	0	1	0	.000
Mar 08	ILLINOIS STATE	p	0	0	0	0	0	0	0	0	0	0	0	0	0	0	0	0	1	0	.000
Mar 20	at Wake Forest	p	0	0	0	0	0	0	0	0	0	0	0	0	0	0	0	0	1	0	.000
Mar 22	UCF	p	0	0	0	0	0	0	0	0	0	0	0	0	0	0	0	1	0	0	.000
Mar 26	GEORGIA TECH	p	0	0	0	0	0	0	0	0	0	0	0	0	0	0	0	0	1	0	.000
Mar 27	GEORGIA TECH	p	0	0	0	0	0	0	0	0	0	0	0	0	0	0	0	0	2	0	.000
Apr 09	NC STATE	p	0	0	0	0	0	0	0	0	0	0	0	0	0	0	0	1	0	0	.000
Apr 29	FLORIDA STATE	p	0	0	0	0	0	0	0	0	0	0	0	0	0	0	0	1	1	0	.000
Apr 30	FLORIDA STATE	p	0	0	0	0	0	0	0	0	0	0	0	0	0	0	0	0	2	0	.000
May 19	DUKE	p	0	0	0	0	0	0	0	0	0	0	0	0	0	0	0	1	1	0	.000
May 28	vs Wake Forest	p	0	0	0	0	0	0	0	0	0	0	0	0	0	0	0	0	1	0	.000
Totals		0ġs	0	0	0	0	0	0	0	0	0	0	0	0	0	0	0	4	14	0	.000

On base pct. .000 • Slugging pct. .000

#13 Sam Robinson - 34 appearances (All games)

Date Feb 18	Opponent RUTGERS	GS	IР 1.0	н 0	R 0	er 0	BB 0	so 1	2B 0	3B 0	hr 0	WP 0	вк I 0	HBP 0	IBB 0	Score 2-1	W-L 1-0	Sv 0	ERA 0.00	NP 22
Feb 19	RUTGERS		2.0	0	0	0	1	2	0	0	0	0	0	0	0	5-6	1-0	0	0.00	30
Feb 24	APPALACHIAN STATE		1.0	0	0	0	0	1	0	0	0	0	0	0	0	6-3	1-0	1	0.00	15
Feb 25	APPALACHIAN STATE		1.0	0	1	0	2	0	0	0	0	0	0	0	0	5-7	1-0	1	0.00	26 5
Mar 01	at USF		0.0	0	0	0		0	0	0	0	0	0	0	0	2-4	1-0	1	0.00	5
Mar 05	at Florida		1.0	1	0	0	0	0	0	0	0	0	0	0	0	0-1	1-0	1	0.00	9
Mar 06	at Florida		1.2	2 1	0	0	0	0	0	0	0	0	0	0	0	3-5	1-0	1	0.00	26 45
Mar 08 Mar 11	ILLINOIS STATE VIRGINIA TECH		3.0 1.0		0 0	0 0	0	4	0	0	0	0	0	0	0	5-4 3-1	1-0 1-0	1	$0.00 \\ 0.00$	45 15
Mar 12	VIRGINIA TECH		0.1	0	0	0	0		0	0	0	0	0	0	0	2-1	1-0	2	0.00	2
Mar 18	at Wake Forest		11	0	0	0	1	1	0	0	0	0	0	1	0	4-1	1-0	2	0.00	27
Mar 20	at Wake Forest		0.2	0	0	0	2	1	0	0	0	0	0	0	0	5-3	1-0	2	0.00	18
Mar 22	UCF		1.0	Ő	Ő	Ő	Ő	2	ŏ	Ő	Ő	Ő	Ő	Ő	0	4-1	1-0	3	0.00	13
Mar 23	FLORIDA GULF COAS		1.0	ŏ	ŏ	Ő	ŏ	Ō	ŏ	ŏ	Ŏ	Ŏ	ŏ	ĭ	Ő	5-2	1-0	3	0.00	8
Mar 26	GEORGIA TECH		1.1	1 1	ŏ	ŏ	ŏ	ž	ĭ	ŏ	ŏ	ŏ	ŏ	Ö	ŏ	3-12	1-0	3	0.00	17
Mar 27	GEORGIA TECH		1.0	2	1	1	1	Ō	1	Õ	Ō	Õ	Õ	1	Õ	1-3	1-0	3	0.49	26
Apr 03	at Boston College-2		0.2	1	1	1	0	1	0	0	0	0	Ó	0	0	7-6	1-0	3	0.95	9
Apr 06	vs Florida Gulf Čoast		1.0	0	0	0	1	0	0	0	0	0	0	0	0	8-1	1-0	3	0.90	13
Apr 09	NC STATE		1.0	1	4	4	3	2	0	0	0	0	0	0	0	14-13	1-0	3	2.57	35
Apr 10	NC STATE		0.1	0	0	0	0	0	0	0	0	0	0	0	0	3-0	1-0	3	2.53	5 5
Apr 20	BETHUNE-COOKMAN		0.1	0	0	0	0	0	0	0	0	0	0	0	0	5-3	1-0	3	2.49	
Apr 23	at North Carolina-2		1.2	0	0	0	0	3	0	0	0	1	0	1	0	5-3	1-0	4	2.31	23
Apr 29	FLORIDA STATE		1.2	2	1	1	0	2	0	0	0	0	0	1	0	5-6	1-1	4	2.52	22
Apr 30	FLORIDA STATE		1.1	1	0	0	1	2	0	0	0	0	0	1	1	0-2	1-1	4	2.39	31
May 01	FLORIDA STATE		0.1	0	0	0	0	0	0	0	0	0	0	0	0	5-1	1-1	5	2.36	2
May 07	HOFSTRA		1.0	1	0	0	0	1	0	0	0	0	0	0	0	9-3	1-1	5	2.28	21
May 08	HOFSTRA		1.2		0	0	2	2	0	0	0	0	0	0	0	0-5 6-2	1-1	5	2.15	30
May 13	at Virginia DUKE		0.1 1.1	0	0 0	0 0	0	0	0	0	0	0	0 0	0	0	0-2 4-1	1-1 1-1	6	2.12 2.03	2 10
May 19 May 20	DUKE		1.1	0	0	0	0	1	0	0	0	0	0	0	0	4-1 0-2	1-1	6	1.97	8
May 20	DUKE		1.0	0	0	0	0	0	0	0	0	0	0	0	0	0-2 5-2	1-1	6	1.97	5
May 26	vs North Carolina		2.1	Ő	Ő	0	0	2	Ő	Ő	Ő	0	Ő	1	0	7-5	1-1	6	1.78	37
May 27	vs Virginia		0.1	1	1	1	Ő	1	1	Ő	Ő	Ő	Ő	Ö	Ő	4-6	1-1	6	2.02	8
May 28	vs Wake Forest		1.1	Ó	Ó	Ó	ŏ	2	ò	ŏ	ŏ	Ő	ŏ	ĭ	Ő	4-2	1-1	6	1.95	26
Totals		0	37.0	15	9	8	15	34	3	Ő	Ő	1	Ő	8	1	146-118	1-1	6	1.95	-

#48 Zach Robinson - 4 appearances (All games)

Date	Opponent	GS	IP	Н	R	ER	BB	SO	2B	3B	HR	WP	BK	HBP	IBB	Score	W-L	Sv	ERA	NP
Mar 09	ILLINOIS STATE		1.0	0	0	0	0	1	0	0	0	0	0	0	0	2-9	0-0	0	0.00	7
Mar 26	GEORGIA TECH		0.1	1	1	1	0	0	1	0	0	0	0	1	0	3-12	0-0	0	6.75	7
Apr 03	at Boston College-1		1.0	2	0	0	0	0	0	0	0	0	0	0	0	19-4	0-0	0	3.86	6
Apr 17	at Maryland-1		0.2	2	4	4	2	1	1	0	0	0	0	0	0	2-10	0-0	0	15.00	32
Totals		0	3.0	5	5	5	2	2	2	0	0	0	0	1	0	26-35	0-0	0	15.00	-

#21 Rony Rodriguez - 57 games (All games)

Maý 13 at Virginia *of 3 2 2 1 0 0 1 1 0 0 0 1 2 0 0 .320 May 14 at Virginia *of 3 1 0 0 0 1 1 0 0 0 0 1 2 0 0 .320 May 14 at Virginia *of 4 1 0 <th< th=""><th>Date Feb 18 Feb 19 Feb 20 Feb 23 Feb 24 Feb 25 Feb 26 Mar 01 Mar 05 Mar 05 Mar 08 Mar 09 Mar 11 Mar 12 Mar 13 Mar 13 Mar 13 Mar 13 Mar 13 Mar 13 Mar 13 Mar 20 Mar 22 Mar 23 Mar 25 Mar 26 Mar 27 Mar 29 Apr 03 Apr 06 Apr 03 Apr 06 Apr 07 Apr 13 Apr 15 Apr 17 Apr 17 Apr 17 Apr 20 Apr 23 Apr 24 Apr 27 Apr 20 May 01 May 06 May 07 May 08</th><th>Opponent RUTGERSRUTGERSRUTGERSat Florida AtlanticAPPALACHIAN STATEAPPALACHIAN STATEAPPALACHIAN STATEat PALACHIAN STATEat SFat Floridaat FloridaILLINOIS STATEIURGINIA TECHVIRGINIA TECHVIRGINIA TECHFLORIDA ATLANTICat Wake Forestat Wake Forestat Wake Forestat Boston College-1at Boston College-1at Boston College-1at Marylandat Maryland-1at Maryland-1at Maryland-2BETHUNE-COOKMANat North Carolina-1at North Carolina-1</th><th>Pos ph *df *df *df *of *of *of *df *1b *dh *dh *dh *dh *dh *dh *dh *dh *1b *1b *1b *1b *1b *1b *1b *1b *1b *1b</th><th>AB 1 1 3 3 3 4 4 3 3 2 6 2 4 3 4 3 3 2 4 4 3 3 2 2 3 3 2 4 4 4 5 3 5 3 5 3 2 4 4 3 2 2 4 4 4 5 3 2 4 4 3 3 2 4 4 3 3 2 4 4 3 3 2 6 2 4 3 3 4 4 3 3 2 6 2 4 3 3 2 6 2 4 3 3 2 6 2 4 3 3 2 6 2 4 3 3 2 6 2 4 3 3 2 6 2 4 3 3 2 6 2 4 3 3 2 6 2 4 3 3 2 6 2 4 3 3 2 6 2 4 3 3 2 6 2 4 3 3 2 6 2 4 3 3 2 6 2 4 3 3 2 6 2 4 3 3 2 6 2 4 3 3 2 6 2 4 3 3 2 6 2 4 3 3 2 6 2 4 3 3 2 2 6 2 4 3 3 2 2 6 2 4 3 3 2 2 6 2 4 3 3 2 2 3 3 2 2 4 3 3 2 2 4 3 3 2 2 4 3 3 2 2 4 3 3 2 2 4 3 3 2 2 4 3 3 2 2 4 3 3 2 2 4 3 3 2 2 4 4 3 3 2 2 4 3 3 2 2 4 4 3 3 2 2 4 4 3 3 2 2 4 3 3 2 2 4 4 3 3 2 2 4 3 3 2 2 4 4 4 3 3 2 2 3 2 2 4 4 4 4</th><th>$\begin{array}{c} R \\ 0 \\ 1 \\ 0$</th><th>$\begin{array}{c} H \\ 1 \\ 0 \\ 0 \\ 1 \\ 1 \\ 1 \\ 1 \\ 2 \\ 0 \\ 0 \\ 0 \\ 1 \\ 1 \\ 1 \\ 0 \\ 2 \\ 2 \\ 2 \\ 2 \\ 3 \\ 0 \\ 1 \\ 1 \\ 1 \\ 3 \\ 0 \\ 1 \\ 1 \\ 0 \\ 2 \\ 1 \\ 0 \\ 0 \\ 2 \\ 3 \\ 3 \\ 0 \\ 0 \\ 0 \\ 0 \\ 0 \\ 0 \\ 0 \\ 0$</th><th>RBI 0 0 0 1 0 0 0 0 0 0 0 0 0 0 0 0 0 0 0</th><th>28 0 0 0 1 1 1 0 0 0 0 0 0 0 0 0 0 0 0 0</th><th>3B 0 0 0 0 0 0 0 0 0 0 0 0 0 0 0 0 0 0 0</th><th>HR 000000000000000000000000000000000000</th><th>BB 0 1 0 0 0 0 0 0 0 0 0 0 0 0 0 0 0 0 0</th><th>SB 0 0 0 0 0 0 0 0 0 0 0 0 0 0 0 0 0 0 0</th><th>$\begin{array}{c} CS \\ 0 \\ 0 \\ 0 \\ 0 \\ 0 \\ 0 \\ 0 \\ 0 \\ 0 \\$</th><th>HBP S4 0 0 0 1 0 0 0 0 0 0 0 0 0 0 0 0 0 0 0 0</th><th>$c_0 = 0 = 0 = 0 = 0 = 0 = 0 = 0 = 0 = 0 =$</th><th>SF 0 0 0 0 0 0 0 0 0 0 0 0 0 0 0 0 0 0 0</th><th>GDP 0 0 0 0 0 0 0 0 0 0 0 0 0 0 0 0 0 0 0</th><th>$\begin{array}{c} K \\ 0 \\ 0 \\ 1 \\ 1 \\ 1 \\ 0 \\ 0 \\ 0 \\ 1 \\ 1 \\ 0 \\$</th><th>$\begin{array}{c} PO \\ 0 \\ 1 \\ 0 \\ 0 \\ 0 \\ 0 \\ 0 \\ 0 \\ 0 \\ 0$</th><th>A 00 00 00 00 00 00 00 00 00 00 00 00 00</th><th></th><th>Avg 1.000 .500 .333 .333 .333 .333 .333 .312 .300 .348 .308 .286 .353 .333 .300 .279 .277 .280 .278 .268 .276 .262 .281 .279 .268 .276 .262 .273 .271 .305 .329 .322 .319 .316 .308 .311 .315 .316 .308 .314 .315 .316 .308 .314 .315 .316 .308 .314 .315 .316 .308 .314 .315 .316 .308 .314 .315 .316 .308 .314 .315 .316 .308 .314 .315 .316 .308 .314 .315 .316 .308 .314 .312 .305 .293 .301 .312 .326 .329 .312 .315 .316 .308 .314 .312 .305 .293 .301 .312 .326 .327 .311 .315 .316 .308 .314 .312 .305 .293 .301 .312 .326 .327 .315 .316 .308 .314 .312 .305 .293 .301 .312 .326 .327 .315 .316 .308 .314 .312 .326 .327 .315 .326 .313 .327 .321 .315 .316 .308 .314 .312 .326 .327 .321 .315 .326 .327 .321 .315 .326 .327 .321 .315 .326 .327 .321 .315 .326 .327 .321 .315 .326 .327 .321 .315 .326 .327 .321 .315 .326 .327 .321 .315 .326 .327 .321 .315 .326 .327 .321 .315 .326 .327 .321 .321 .326 .326 .327 .321 .321 .326 .327 .321 .321 .326 .327 .321 .327 .321 .326 .327 .321 .326 .326 .327 .321 .326 .326 .327 .321 .326 .326 .326 .327 .321</th></th<>	Date Feb 18 Feb 19 Feb 20 Feb 23 Feb 24 Feb 25 Feb 26 Mar 01 Mar 05 Mar 05 Mar 08 Mar 09 Mar 11 Mar 12 Mar 13 Mar 13 Mar 13 Mar 13 Mar 13 Mar 13 Mar 13 Mar 20 Mar 22 Mar 23 Mar 25 Mar 26 Mar 27 Mar 29 Apr 03 Apr 06 Apr 03 Apr 06 Apr 07 Apr 13 Apr 15 Apr 17 Apr 17 Apr 17 Apr 20 Apr 23 Apr 24 Apr 27 Apr 20 May 01 May 06 May 07 May 08	Opponent RUTGERSRUTGERSRUTGERSat Florida AtlanticAPPALACHIAN STATEAPPALACHIAN STATEAPPALACHIAN STATEat PALACHIAN STATEat SFat Floridaat FloridaILLINOIS STATEIURGINIA TECHVIRGINIA TECHVIRGINIA TECHFLORIDA ATLANTICat Wake Forestat Wake Forestat Wake Forestat Boston College-1at Boston College-1at Boston College-1at Marylandat Maryland-1at Maryland-1at Maryland-2BETHUNE-COOKMANat North Carolina-1at North Carolina-1	Pos ph *df *df *df *of *of *of *df *1b *dh *dh *dh *dh *dh *dh *dh *dh *1b *1b *1b *1b *1b *1b *1b *1b *1b *1b	AB 1 1 3 3 3 4 4 3 3 2 6 2 4 3 4 3 3 2 4 4 3 3 2 2 3 3 2 4 4 4 5 3 5 3 5 3 2 4 4 3 2 2 4 4 4 5 3 2 4 4 3 3 2 4 4 3 3 2 4 4 3 3 2 6 2 4 3 3 4 4 3 3 2 6 2 4 3 3 2 6 2 4 3 3 2 6 2 4 3 3 2 6 2 4 3 3 2 6 2 4 3 3 2 6 2 4 3 3 2 6 2 4 3 3 2 6 2 4 3 3 2 6 2 4 3 3 2 6 2 4 3 3 2 6 2 4 3 3 2 6 2 4 3 3 2 6 2 4 3 3 2 6 2 4 3 3 2 6 2 4 3 3 2 6 2 4 3 3 2 6 2 4 3 3 2 6 2 4 3 3 2 2 6 2 4 3 3 2 2 6 2 4 3 3 2 2 6 2 4 3 3 2 2 3 3 2 2 4 3 3 2 2 4 3 3 2 2 4 3 3 2 2 4 3 3 2 2 4 3 3 2 2 4 3 3 2 2 4 3 3 2 2 4 3 3 2 2 4 4 3 3 2 2 4 3 3 2 2 4 4 3 3 2 2 4 4 3 3 2 2 4 3 3 2 2 4 4 3 3 2 2 4 3 3 2 2 4 4 4 3 3 2 2 3 2 2 4 4 4 4	$\begin{array}{c} R \\ 0 \\ 1 \\ 0 $	$\begin{array}{c} H \\ 1 \\ 0 \\ 0 \\ 1 \\ 1 \\ 1 \\ 1 \\ 2 \\ 0 \\ 0 \\ 0 \\ 1 \\ 1 \\ 1 \\ 0 \\ 2 \\ 2 \\ 2 \\ 2 \\ 3 \\ 0 \\ 1 \\ 1 \\ 1 \\ 3 \\ 0 \\ 1 \\ 1 \\ 0 \\ 2 \\ 1 \\ 0 \\ 0 \\ 2 \\ 3 \\ 3 \\ 0 \\ 0 \\ 0 \\ 0 \\ 0 \\ 0 \\ 0 \\ 0$	RBI 0 0 0 1 0 0 0 0 0 0 0 0 0 0 0 0 0 0 0	28 0 0 0 1 1 1 0 0 0 0 0 0 0 0 0 0 0 0 0	3B 0 0 0 0 0 0 0 0 0 0 0 0 0 0 0 0 0 0 0	HR 000000000000000000000000000000000000	BB 0 1 0 0 0 0 0 0 0 0 0 0 0 0 0 0 0 0 0	SB 0 0 0 0 0 0 0 0 0 0 0 0 0 0 0 0 0 0 0	$\begin{array}{c} CS \\ 0 \\ 0 \\ 0 \\ 0 \\ 0 \\ 0 \\ 0 \\ 0 \\ 0 \\ $	HBP S4 0 0 0 1 0 0 0 0 0 0 0 0 0 0 0 0 0 0 0 0	$c_0 = 0 = 0 = 0 = 0 = 0 = 0 = 0 = 0 = 0 =$	SF 0 0 0 0 0 0 0 0 0 0 0 0 0 0 0 0 0 0 0	GDP 0 0 0 0 0 0 0 0 0 0 0 0 0 0 0 0 0 0 0	$\begin{array}{c} K \\ 0 \\ 0 \\ 1 \\ 1 \\ 1 \\ 0 \\ 0 \\ 0 \\ 1 \\ 1 \\ 0 \\ $	$\begin{array}{c} PO \\ 0 \\ 1 \\ 0 \\ 0 \\ 0 \\ 0 \\ 0 \\ 0 \\ 0 \\ 0$	A 00 00 00 00 00 00 00 00 00 00 00 00 00		Avg 1.000 .500 .333 .333 .333 .333 .333 .312 .300 .348 .308 .286 .353 .333 .300 .279 .277 .280 .278 .268 .276 .262 .281 .279 .268 .276 .262 .273 .271 .305 .329 .322 .319 .316 .308 .311 .315 .316 .308 .314 .315 .316 .308 .314 .315 .316 .308 .314 .315 .316 .308 .314 .315 .316 .308 .314 .315 .316 .308 .314 .315 .316 .308 .314 .315 .316 .308 .314 .315 .316 .308 .314 .312 .305 .293 .301 .312 .326 .329 .312 .315 .316 .308 .314 .312 .305 .293 .301 .312 .326 .327 .311 .315 .316 .308 .314 .312 .305 .293 .301 .312 .326 .327 .315 .316 .308 .314 .312 .305 .293 .301 .312 .326 .327 .315 .316 .308 .314 .312 .326 .327 .315 .326 .313 .327 .321 .315 .316 .308 .314 .312 .326 .327 .321 .315 .326 .327 .321 .315 .326 .327 .321 .315 .326 .327 .321 .315 .326 .327 .321 .315 .326 .327 .321 .315 .326 .327 .321 .315 .326 .327 .321 .315 .326 .327 .321 .315 .326 .327 .321 .315 .326 .327 .321 .321 .326 .326 .327 .321 .321 .326 .327 .321 .321 .326 .327 .321 .327 .321 .326 .327 .321 .326 .326 .327 .321 .326 .326 .327 .321 .326 .326 .326 .327 .321
Apr 30 FLORIDA STATE *dh 3 0 2 0	Apr 23 Apr 24 Apr 27	at North Carolina-2 at North Carolina USF	*of/of *dh *dh	4 4 3 5	1 0 1	2 1 0	1 1 1	0 0 0	0 0 0	1 0 0	1 0 0	0 0 0	0 0 0	0 0 1	0 0 0	0 0 0	0 1 0	1 0 0	3 0 0	0 0 0	0 0 0	.314 .312 .305
Maý 13 at Virginia *of 3 2 2 1 0 0 0 0 0 1 2 0 .320 May 14 at Virginia *of 3 1 0 0 0 1 0 0 0 0 0 0 0 0 3 2 0 .320 May 14 at Virginia *of 4 1 0 <th< td=""><td>Apr 30 May 01 May 06 May 07</td><td>FLORIDA STATE FLORIDA STATE HOFSTRA HOFSTRA</td><td>*dh *dh *dh</td><td>3 5 3 2 4</td><td>1 2 1</td><td>3 3 0</td><td>2 2 1</td><td>1 0 0</td><td>0 0 0</td><td>0 1 0</td><td>0 0 1</td><td>0 0 0</td><td>1 0 0</td><td>0 0 1</td><td>0 0 0</td><td>0 0 0</td><td>0</td><td>1 0 0</td><td>0 0 0</td><td>0 0 0</td><td>0 0 0</td><td>.301 .312 .326 .322</td></th<>	Apr 30 May 01 May 06 May 07	FLORIDA STATE FLORIDA STATE HOFSTRA HOFSTRA	*dh *dh *dh	3 5 3 2 4	1 2 1	3 3 0	2 2 1	1 0 0	0 0 0	0 1 0	0 0 1	0 0 0	1 0 0	0 0 1	0 0 0	0 0 0	0	1 0 0	0 0 0	0 0 0	0 0 0	.301 .312 .326 .322
	May 13 May 14 May 15 May 17	at Virginia at Virginia at Virginia FLORIDA ATLANTIC	*of *of *of *of	3 3 4 3		2 0	1 0 0	0 0	0 0 0 0	1 0 0	1 1 0 2	0 0 0 0	0 0 0 0	0 0 0 0	0 0 0 0	0 0 0 0	0 0	1 3 2 0	2	0 0 0 0	0 0 0 0	.320 .314 .306 .307

On base pct. .411 • Slugging pct. .595

#24 Shane Rowland - 45 games (All games)

Date	Opponent	Pos	AB	R	Н	RBI	2B	3B	HR	BB	SB	CS	HBP	SAC	SE	GDP	к	PO	А	Е	Δνα
Feb 20	RUTGERS	*C	3	1	0	0	0	0	0	1	1	0	0	0	0	0	Ô	8	ô	Ō	Avg .000
Feb 24	APPALACHIAN STATE	*C	5	Ó	Ĭ	Ŏ	ŏ	ŏ	ŏ	Ó	Ó	Ŏ	ŏ	ŏ	ŏ	Ŏ	Ĭ	11	Ĭ	Ŏ	.125
Feb 25	APPALACHIAN STATE	*C	ž	ž	Ö	ŏ	ŏ	ŏ	ŏ	3	ŏ	ŏ	ŏ	ŏ	ŏ	ŏ	1	10	4	Ĭ	.100
Feb 26	APPALACHIAN STATE	*ďh	2	3	1	3	Ŏ	Ŏ	1	2	1	Ŏ	Ŏ	Õ	Ő	Ŏ	1	Ő	Ó	Ó	.167
Mar 01	at USF	*C	3	Ō	Ó	Ō	Õ	Õ	Ó	1	Ó	Õ	Õ	Õ	Ō	Õ	Ó	5	Õ	Ō	.133
Mar 04	at Florida	*dh	1	Ō	Õ	Ō	Õ	Õ	Õ	2	Õ	Õ	Õ	Õ	Ō	Õ	1	Ō	Õ	Ō	.125
Mar 05	at Florida	*C	4	0	0	0	0	0	0	0	0	0	0	0	0	Ó	1	3	0	0	.100
Mar 06	at Florida	*C	3	0	2	1	0	0	0	0	0	0	0	1	0	0	0	2	2	0	.174
Mar 08	ILLINOIS STATE	*с	6	1	3	1	0	0	0	0	0	0	0	0	0	0	0	14	1	0	.241
Mar 09	ILLINOIS STATE	*C	4	0	0	0	0	0	0	0	0	0	0	0	0	0	1	10	3	0	.212
Mar 11	VIRGINIA TECH	*C	5	0	1	1	0	0	0	0	0	1	0	0	0	0	3	6	1	0	.211
Mar 12	VIRGINIA TECH	°C	3	0	1	0	0	0	0	0	0	0	0	0	0	0	1	3	0	0	.220
Mar 13	VIRGINIA TECH	*C	1	1	0	0	0	0	0	2	0	0	0	0	0	0	0	7	1	0	.214
Mar 15	FLORIDA ATLANTIC	*C	2	1	0	0	0	0	0	1	0	0	0	0	0	0	0	12	1	0	.205
Mar 18	at Wake Forest	*C	4	0	0	0	0	0	0	0	0	0	0	0	0	0	3	11	3	0	.188
Mar 20	at Wake Forest	_ph/c	1	0	0	0	0	0	0	0	0	0	0	0	0	0	0	2	1	0	.184
Mar 23	FLORIDA GULF COAS	*C	3	0	0	0	0	0	0	0	0	0	0	0	0	0	0	9	0	0	.173
Mar 25	GEORGIA TECH	*C	3	0	0	0	0	0	0		0	0	0	0	0	0	1	6	0	0	.164
Mar 27	GEORGIA TECH	*C	3	0	1	0	0	0	0	0	0	0	0	0	0	0		10		0	.172
Mar 29	FLORIDA GULF COAS at Boston College-2	_pr/c	2 1		0	2 0	0 0	0	0	0	0	0	0	0	0	0	0	5 4	0 0	0 0	.183 .180
Apr 03	vs Florida Gulf Coast	*C *C	1	0	0	0	0	0	0	0	0	0	0	1	0	0	2	8	0	0	.180
Apr 06 Apr 08	NC STATE	۲ ۲C	2	0	0	0	0	0	0	0	0	0	0	0	0	0	2	12	1	0	.172
Apr 08 Apr 09	NC STATE	*C	0	2	0	1	0	0	0	1	0	0	1	1	1	0	0	8	0	0	.164
Apr 13	BARRY	C	1	0	Ő	Ó	0	0	0	0	0	Ő	Ó	Ó	Ó	0	1	1	0	0	.162
Apr 13 Apr 17	at Maryland-2	*C	4	Ő	1	ŏ	Ő	Ő	Ő	1	1	ŏ	Ő	Ő	Ő	ŏ	2	7	2	Ő	.167
Apr 20	BETHUNE-COOKMAN	*C	3	ŏ	1	ŏ	ŏ	ŏ	ŏ	1	ò	ŏ	ŏ	ŏ	ŏ	ŏ	1	10	1	ŏ	.173
Apr 23	at North Carolina-2	*C	3	Ĭ	1	Ĭ	ŏ	ŏ	ŏ	1	ŏ	Ŏ	Ŏ	ŏ	ŏ	Ŏ	Ó	8	Ó	Ŏ	.179
Apr 24	at North Carolina	*C	3	Ò	1	Ö	ŏ	ŏ	ŏ	Ö	ŏ	ŏ	ŏ	ŏ	ŏ	ŏ	Ĭ	ž	ŏ	ŏ	.185
Apr 27	USF	ph/c	2	Ō	1	2	1	Õ	Õ	Õ	Õ	Õ	Õ	Õ	Õ	Õ	Ó	3	Õ	Ō	.193
Apr 29	FLORIDA STATE	C	ō	Ō	Ó	Ō	Ó	Õ	Ō	Õ	Õ	Õ	Õ	Õ	Õ	Õ	Ō	1	Õ	Ō	.193
Apr 30	FLORIDA STATE	*C	2	0	0	0	0	0	0	0	0	0	0	0	0	0	1	5	0	0	.188
May 01	FLORIDA STATE	С	2	0	1	0	0	0	0	0	0	0	0	0	0	0	1	8	0	0	.195
May 06	HOFSTRA	*C	3	0	1	1	0	0	0	0	0	0	0	0	0	0	0	3	1	0	.200
May 07	HOFSTRA	*C	2	0	0	0	0	0	0	1	0	0	0	1	0	0	0	5	2	0	.196
May 08	HOFSTRA	°C	2	0	0	0	0	0	0	0	0	0	0	0	0	0	1	3	2	0	.191
May 13	at Virginia	°C	3	0	0	0	0	0	0	0	0	0	0	0	0	0	3	7	2	1	.186
May 14	at Virginia	°C	2	0	1	0	1	0	0	0	0	0	0	0	0	0	0	4	1	0	.192
May 15	at Virginia	*C	2	0	0	0	0	0	0	0	0	0	0	0	0	0	0	3	1	0	.188
May 17	FLORIDA ATLANTIC	*C	3	0	1	0	1	0	0	0	0	0	0	0	0	0	1	8	0	0	.192
May 19	DUKE	*C	1	0	0	0	0	0	0	1	0	0	0	1	0	0	0	10	1	0	.190
May 20	DUKE	*C	3	0	0	0	0	0	0	0	0	0	0	0	0	0	0	9	0	0	.185
May 21	DUKE	*C	3	0	0	0	0	0	0	1	0	0	0	0	0	0	1	4	1	0	.180
May 26	vs North Carolina	*C	2	0	0	0	0	0	0	0	0	0	0	0	0	0	1	5	2	0	.177
<u>May 27</u> Totals	vs Virginia	* <u>C</u>	111	<u>0</u> 14	$\frac{0}{20}$	0	0	0	0	23	0	0	0	0	0	0	25	270	<u>0</u> 36	3	<u>.175</u> .175
Totals		39gs	114	14	20	13	3	U		23	3	2	I	Э	1	0	35	279	30	3	.175

On base pct. .317 • Slugging pct. .228

#39 Michael Rudman - 2 games (All games)

Date Feb 23	Opponent at Florida Atlantic	Pos D	AB	R ()	Н ()	RBI ()	2B ()	3B 0	HR 0	BB ()	SB 0	cs 0	HBP S	SAC	SF ()	GDP ()	К ()	РО ()	A 0	Е 1	Avg .000
Apr 17	at Maryland-1	p	Ŏ	Ŏ	Ŏ	Ŏ	Ŏ	Ŏ	Ŏ	Ŏ	Ŏ	Ŏ	Ŏ	Ŏ	Ŏ	Ŏ	Ŏ	Ŏ	Ŏ	1	.000
Totals		Oġs	0	0	0	0	0	0	0	0	0	0	0	0	0	0	0	0	0	2	.000

On base pct. .000 • Slugging pct. .000

#39 Michael Rudman - 7 appearances (All games)

Date Feb 23 Mar 09 Mar 25 Apr 03 Apr 17 May 06 <u>May 21</u> Totals	Opponent at Florida Atlantic ILLINOIS STATE GEORGIA TECH at Boston College-1 at Maryland-1 HOFSTRA DUKE	GS 0	IP H 1.2 0 1.2 4 1.0 2 1.0 3 0.1 1 1.0 0 0.1 1 1.0 0 0.1 1 1.0 1 0.0 1 6.2 11	0 2 2 0 3 1 0 0 0 1	ER 0 1 0 1 0 0 1 3	BB SO 1 0 3 3 1 1 1 1 0 0 0 3 0 0 6 8	2B 0 0 0 1 0 1 2	3B 0 0 0 0 0 0 0	HR 0 0 0 0 0 0 0	WP 0 0 0 0 0 0 0 0	BK F 0 0 0 0 0 0 0	HBP 0 0 0 0 0 0 0	IBB 0 0 0 0 0 0 0 0	Score 4-7 2-9 3-8 19-4 2-10 16-4 <u>5-2</u> 51-44	W-L 0-0 0-0 0-0 0-0 0-0 0-0 0-0 0	Sv 0 0 0 0 0 0 0	ERA 0.00 2.70 2.08 3.38 3.18 2.70 4.05 4.05	NP 21 49 18 33 8 14 3 -
Date Feb 23 Feb 26 Mar 01 Mar 25 Mar 29 May 17 Totals	Opponent at Florida Atlantic APPALACHIAN STATE at USF GEORGIA TECH FLORIDA GULF COAS FLORIDA ATLANTIC	Pos p p p p p Ogs	AB 0 0 0 0 0 0 0	R 0 0 0 0	Javi Sa H RBI 0 0 0 0 0 0 0 0 0 0 0 0	0 0 0		All ga BB 0 0 0 0 0 0	ames) SB 0 0 0 0 0 0 0		HBP 5 0 0 0 0 0 0	SAC 0 0 0 0 0 0	SF 0 0 0 0 0 0	GDP 0 0 0 0 0 0	K PO 0 0 0 0 0 0 0 0 0 0 0 1 0 0 0 1	A 1 3 1 1 0 7	E 0 0 0 0 1	Avg .000 .000 .000 .000 .000 .000 .000
	pct000 • Slugging pct.	-	#5	1 Javi		- 20 app		es (A	U	nes)	0	0	0	0	0 1	,	1	.000
Date Feb 19 Feb 20 Feb 23 Feb 26 Mar 01 Mar 09 Mar 13 Mar 25 Mar 29 Apr 09 Apr 13 Apr 15 Apr 23 Apr 24 Apr 27 Apr 29 May 07 May 14 May 17 <u>May 27</u> Totals	Opponent RUTGERS RUTGERS at Florida Atlantic APPALACHIAN STATE at USF ILLINOIS STATE VIRGINIA TECH GEORGIA TECH FLORIDA GULF COAS NC STATE BARRY at Maryland at North Carolina-2 at North Carolina USF FLORIDA STATE HOFSTRA at Virginia FLORIDA ATLANTIC vs Virginia	GS	IP H 1.0 3 2.0 3 1.0 1 1.1 1 0.2 2 1.0 2 1.0 2 1.0 2 1.0 2 1.0 1 0.0 1 1.0 1 0.0 1 1.0 1 0.2 1 3.0 0 1.1 1 3.0 0 1.0 2 1.0 2 1.0 2 1.0 2 1.0 2 1.0 2 1.0 2 0.2 0 25.1 25		ER 1 2 0 2 3 1 3 0 1 0 0 1 0 0 0 1 1 0 0 0 1 1 1 0 1 7	BB SO 0 1 1 1 0 0 0 0 0 0 0 1 1 2 0 1 1 2 0 1 0 0 0 0 1 1 0 0 0 1 1 1 0 0 0 0 0 0 0 0 0 0 0 0 0 0 0 0 0 0 0 0 0 0 0 0 0 0 0 0 0 0 0 0 0 0 0 0 0 0	2B 0 0 0 1 1 1 1 0 0 0 0 0 0 0 0 0 0 0 0	3B 0 0 0 0 0 0 0 0 0 0 0 0 0 0 0 0 0 0 0	HR 0 0 1 0 0 0 0 0 0 0 0 0 0 0 0 0 0 0 0	WP 0 0 0 0 0 0 0 0 0 0 0 0 0 0 0 0 0 0 0	BK 1 0 0 0 0 0 0 0 0 0 0 0 0 0 0 0 0 0 0 0	HBP 1 0 0 1 0 0 1 0 0 0 0 0 0 0 0 0 0 0 0	IBB 0 0 0 0 0 0 0 0 0 0 0 0 0 0 0 0 0 0	Score 5-6 5-3 4-7 10-0 2-4 2-9 11-1 3-8 13-2 14-13 10-5 10-4 5-3 1-8 14-5 5-6 9-3 2-3 4-7 4-6 133-103	W-L 0-0 0-0 0-1 0-2 0-2 0-2 0-2 0-2 0-2 0-2 0-2	Sv 0 0 0 0 0 0 0 0 0 0 0 0 0 0 0 0 0 0 0	ERA 18.00 6.00 7.20 6.00 7.36 10.12 10.00 10.32 9.24 9.95 9.22 8.59 8.80 7.79 7.23 6.23 5.96 6.08 6.00 6.04 6.04	NP 32 36 31 17 10 22 27 47 16 7 8 25 9 16 16 39 10 19 14 11
Date Feb 25 Mar 08 Mar 19 Mar 23 Apr 23 May 14 May 17 Totals	Opponent APPALACHIAN STATE ILLINOIS STATE at Wake Forest FLORIDA GULF COAS at North Carolina-2 at Virginia FLORIDA ATLANTIC	Pos p p p p p p 2gs	AB 0 0 0 0 0 0 0	R 0 0 0 0 0 0	H RBI 0 0 0 0 0 0 0 0 0 0 0 0 0 0 0 0 0 0 0	0 0 0 0 0 0	games B HR 0 0 0 0 0 0 0 0 0 0 0 0 0 0 0 0 0 0 0 0 0 0 0 0		James SB 0 0 0 0 0 0 0 0		HBP 5 0 0 0 0 0 0 0	SAC 0 0 0 0 0 0 0	SF 0 0 0 0 0 0 0	GDP 0 0 0 0 0 0 0 0	K PO 0 0 0 0 0 0 0 0 0 0 0 0 0 0 0 0 0 0 0 0 0 0 0 0	A 1 0 1 2 0 1 0 5	0 1 1	Avg .000 .000 .000 .000 .000 .000 .000

On base pct. .000 • Slugging pct. .000

#47 AJ Salcines - 17 appearances (All games)

Date Feb 25	Opponent APPALACHIAN STATE	GS	IР 3.1	Н 3	R 2	er 2	BB 1	so 4	2B 0	3В 0	hr 1	WP 0	вк 0	hbp 1	IBB 0	Score 5-7	W-L 0-0	Sv 0	ERA 5.40	NP 52
Mar 04	at Florida		1.0	1	0	0	0	2	0	0	0	0	0	0	0	3-8	0-0	0	4.15	20
Mar 08	ILLINOIS STATE	*	3.0	1	1	0	2	3	0	0	0	2	0	1	0	5-4	0-0	0	2.45	66
Mar 19	at Wake Forest		2.0	1	0	0	1	2	0	0	0	0	0	0	0	4-3	0-0	0	1.93	36
Mar 23	FLORIDA GULF COAS	*	4.0	3	2	2	2	3	1	0	0	1	0	0	0	5-2	0-0	0	2.70	77
Mar 29	FLORIDA GULF COAS		1.0	2	0	0	1	2	1	0	0	0	0	0	0	13-2	0-0	0	2.51	26
Apr 13	BARRY		1.0	0	0	0	0	0	0	0	0	0	0	0	0	10-5	0-0	0	2.35	13
Apr 17	at Maryland-1		0.1	2	3	3	1	0	0	0	0	0	0	0	0	2-10	0-0	0	4.02	20
Apr 23	at North Carolina-2		0.2	1	0	0	1	1	0	0	0	0	0	0	0	5-3	0-0	0	3.86	18
Apr 24	at North Carolina		2.1	3	3	3	0	0	2	0	0	0	1	0	0	1-8	0-0	0	4.82	39
Apr 27	USF		0.2	2	2	2	1	1	0	0	1	0	0	0	0	14-5	0-0	0	5.59	17
Apr 30	FLORIDA STATE		1.1	1	0	0	0	2	0	0	0	0	0	0	0	0-2	0-0	0	5.23	25
May 06	HOFSTRA		1.0	4	3	3	1	3	0	0	0	1	0	0	0	16-4	0-0	0	6.23	30
May 14	at Virginia		1.0	1	0	0	0	0	0	0	0	0	0	0	0	2-3	0-0	0	5.96	9
May 17	FLORIDA ATLANTIC		0.1	3	2	1	0	1	1	0	0	0	0	0	0	4-7	0-0	0	6.26	17
May 26	vs North Carolina		1.0	0	0	0	1	2	0	0	0	0	0	0	0	7-5	1-0	0	6.00	18
May 27	vs Virginia		0.1	2	0	0	0	0	1	0	0	0	0	0	0	4-6	1-0	0	5.92	13
Totals		2	24.1	30	18	16	12	26	6	0	2	4	1	2	0	100-84	1-0	0	5.92	-

#32 Adam Sargent - 8 games (All games)

Date	Opponent	Pos	AB	R	Н	RBI	2B	3B	HR	BB	SB	CS	HBP 3	SAC	SF	GDP	Κ	PO	Α	Е	Avg
Feb 18	RÜTGERS	р	0	0	0	0	0	0	0	0	0	0	0	0	0	0	0	0	1	0	.00Ŏ
Feb 19	RUTGERS	þ	0	0	0	0	0	0	0	0	0	0	0	0	0	0	0	0	1	0	.000
Mar 09	ILLINOIS STATE	þ	0	0	0	0	0	0	0	0	0	0	0	0	0	0	0	0	1	0	.000
Mar 13	VIRGINIA TECH	þ	0	0	0	0	0	0	0	0	0	0	0	0	0	0	0	0	1	0	.000
Mar 18	at Wake Forest	p	0	0	0	0	0	0	0	0	0	0	0	0	0	0	0	1	0	0	.000
Mar 19	at Wake Forest	p	0	0	0	0	0	0	0	0	0	0	0	0	0	0	0	0	0	1	.000
Mar 26	GEORGIA TECH	p	0	0	0	0	0	0	0	0	0	0	0	0	0	0	0	1	1	0	.000
May 17	FLORIDA ATLANTIC	p	0	0	0	0	0	0	0	0	0	0	0	0	0	0	0	1	1	1	.000
Totals		Ogs	0	0	0	0	0	0	0	0	0	0	0	0	0	0	0	3	6	2	.000

On base pct. .000 • Slugging pct. .000

#32 Adam Sargent - 26 appearances (All games)

Date Feb 18 Feb 24 Feb 25 Mar 06 Mar 09 Mar 13 Mar 15 Mar 18 Mar 19 Mar 20 Mar 20 Mar 22 Mar 23 Mar 26 Mar 27 Apr 06 Apr 09	Opponent RUTGERS RUTGERS APPALACHIAN STATE APPALACHIAN STATE at Florida ILLINOIS STATE VIRGINIA TECH FLORIDA ATLANTIC at Wake Forest at Wake Forest at Wake Forest at Wake Forest UCF FLORIDA GULF COAS GEORGIA TECH GEORGIA TECH vs Florida Gulf Coast NC STATE	GS	IP 2.0 2.0 3.0 0.2 1.0 2.0 0.1 1.2 1.0 0.2 1.0 1.1 1.0 1.0 0.2 1.0	H 1 2 1 1 3 1 0 0 0 0 0 1 1 1 1	R 0 1 0 0 1 3 0 0 0 0 0 0 0 0 0 0 0 0 0 0	ER 0 1 2 0 0 0 0 0 0 0 0 0 0 0 0 0 0 0 0 0	BB 1 1 1 1 0 0 0 0 1 0 0 0 2 1 0 0 1	SO 12 10 01 30 30 12 00 00 00	2B 0 0 1 1 0 0 0 0 0 0 0 0 0 0 0 0 0 0 0	3B 0 0 0 0 0 0 0 0 0 0 0 0 0 0 0 0 0 0 0	HR 0 0 0 0 0 0 0 0 0 0 0 0 0 0 0 0 0 0 0	WP 1 0 0 0 0 0 0 0 0 0 0 0 0 0 0 0 0 0 0		HBP 0 3 0 0 2 0 0 0 0 0 1 0 0 0 0 0 0 1	IBB 0 0 0 0 0 0 0 0 0 0 0 0 0 0 0 0 0 0	Score 2-1 5-6 6-3 5-7 3-5 2-9 11-1 7-3 4-1 4-3 5-3 4-1 5-2 3-12 1-3 8-1 14-13	W-L 0-0 0-1 0-1 0-1 0-1 0-1 0-1 0-1 1-1 1-1	Sv 0 0 0 0 0 0 0 0 0 0 0 0 0 0 0 0 0 0 0	ERA 0.00 2.25 1.29 1.17 2.35 4.32 3.86 3.18 3.09 2.70 2.51 2.40 2.25 2.08 2.45 2.33 3.60	NP 34 33 15 7 31 10 24 4 34 14 10 19 22 15 17
				1	1	1	2	0	1	0	0	0	0	0	0					
Apr 06	vs Florida Gulf Coast		1.0	1	0	0	0	0	0	Ő	0	0	Ő	0	Ő	8-1			2.33	17
Apr 09 Apr 13	BARRY		0.2	2	4	4	1	0	1	0	1	0	0	1	0	14-13	1-2	0	5.31	19
Apr 20	BETHUNE-COOKMAN		0.2	2	1	1	1	Ŏ	Ò	Ŏ	Ó	1	Õ	Ò	Ő	5-3	1-2	Ŏ	5.57	14
Apr 27 Apr 30	USF FLORIDA STATE		0.1 0.0	0	0	0	0	1	0	0	0	0	0	0	0	14-5 0-2	1-2 1-2	0	5.48 5.48	3
May 06	HOFSTRA		1.0	0	0	0	2	0	0	0	0	0	0	0	0	16-4	1-2	0	5.40	17
May 17	FLORIDA ATLANTIC		2.0	Ō	0	0	1	2	Õ	Ō	Ō	Ō	0	1	Ō	4-7	1-2	Ō	4.81	25
May 21			1.0	0	0	0	0	1	0	0	0	0	0	0	0	5-2	1-2	0	4.62	9
May 27 May 28	vs Virginia vs Wake Forest		1.2	2	1	1	0	1	1	0	0	0	0	0	0	4-6 4-2	1-2 1-2	0	4.33 4.50	16 19
Totals		0	28.0	22	15	14	15	22	7	Ö	1	3	0	11	0	151-110	1-2	0	4.50	-

#30 David Villasuso - 27 games (All games)

Date	Opponent	Pos	AB	R	Н	RBI	2B	3B	HR	BB	SB	CS	HBP 3	SAC	SF	GDP	к	PO	А	Е	Avg
Feb 18	RÜTGERS	*C	5	1	1	0	1	0	0	0	0	0	0	0	0	0	0	11	2	0	.20Ŭ
Feb 19	RUTGERS	*C	4	0	0	0	0	0	0	0	0	0	0	0	0	0	3	10	0	0	.111
Feb 23	at Florida Atlantic	*с	4	1	2	0	0	0	0	0	0	0	0	0	0	0	1	3	0	0	.231
Feb 25	APPALACHIAN STATE	ph *c	1	0	0	0	0	0	0	0	0	0	0	0	0	0	1	0	0	0	.214
Feb 26	APPALACHIAN STATE	°C	3	1	1	1	1	0	0	0	0	0	0	0	1	0	2	11	2	0	.235
Mar 01	at USF	*dh	2	0	0	1	0	0	0	0	0	0	0	0	1	0	0	0	0	0	.211
Mar 04	at Florida	*с	4	0	2	1	1	0	0	0	0	0	0	0	0	0	1	9	0	0	.261
Mar 06	at Florida	ph	1	0	0	0	0	0	0	0	0	0	0	0	0	0	1	0	0	0	.250
Mar 13	VIRGINIA TECH	ph/c	1	0	0	0	0	0	0	0	0	0	0	0	0	0	1	3	0	0	.240
Mar 19	at Wake Forest	Č	3	0	0	0	0	0	0	0	0	0	0	1	0	0	2	11	0	0	.214
Mar 20	at Wake Forest	*с	3	0	0	0	0	0	0	0	0	0	0	0	0	0	1	9	1	0	.194
Mar 22	UCF	*C	1	0	0	0	0	0	0	1	0	0	0	1	0	0	0	14	1	0	.188
Mar 25	GEORGIA TECH	ph	1	0	0	0	0	0	0	0	0	0	0	0	0	0	1	0	0	0	.182
Mar 26	GEORGIA TECH	Č	2	0	0	0	0	0	0	0	0	0	0	2	0	0	1	8	0	0	.171
Mar 29	FLORIDA GULF COAS	*C	2	0	1	0	0	0	0	0	0	0	1	0	0	0	1	2	0	0	.189
Apr 03	at Boston College-1	*с	6	0	1	0	1	0	0	0	0	0	0	0	0	0	1	6	1	0	.186
Apr 09	NC STATE	С	2	0	1	1	0	0	0	0	0	0	0	0	0	0	1	5	0	0	.200
Apr 10	NC STATE	*с	3	1	1	0	0	0	0	0	0	0	0	0	0	0	0	12	2	0	.208
Apr 13	BARRY	*с	3	1	1	2	0	0	1	0	0	0	0	0	0	0	1	7	2	0	.216
Apr 15	at Maryland	*с	4	0	1	2	0	0	0	1	0	0	0	0	0	0	0	10	2	0	.218
Apr 17	at Maryland-1	*с	4	0	1	0	1	0	0	0	0	0	0	0	0	0	2	7	3	1	.220
Apr 20	BETHÚNE-COOKMAN	ph	1	0	0	0	0	0	0	0	0	0	0	0	0	0	1	0	0	0	.217
Apr 23	at North Carolina-1	°C	4	1	1	0	0	0	0	0	0	0	0	1	0	0	3	7	1	0	.219
Apr 27	USF	*с	1	1	1	0	0	0	0	1	0	0	0	1	0	0	0	4	3	0	.231
Apr 29	FLORIDA STATE	*с	1	1	0	0	0	0	0	1	0	0	0	1	0	0	0	6	3	1	.227
Apr 30	FLORIDA STATE	С	1	0	0	0	0	0	0	0	0	0	0	0	0	0	0	3	0	0	.224
<u>May 01</u>	FLORIDA STATE	*C	2	0	0	0	0	0	0	0	0	0	0	0	0	0	2	7	1	0	.217
Totals		20gs	69	8	15	8	5	0	1	4	0	0	1	7	2	0	27	165	24	2	.217

On base pct. .263 • Slugging pct. .333

#52 Eric Whaley - 10 games (All games)

Date	Opponent	Pos	AB	R	Н	RBI	2B	3B	HR	BB	SB	CS	HBP	SAC	SF	GDP	К	PO	Α	Е	Avq
Feb 20	RÜTGERS	*р	0	0	0	0	0	0	0	0	0	0	0	0	0	0	0	0	1	0	.00Ŏ
Mar 13	VIRGINIA TECH	*p	0	0	0	0	0	0	0	0	0	0	0	0	0	0	0	1	0	0	.000
Mar 20	at Wake Forest	*p	0	0	0	0	0	0	0	0	0	0	0	0	0	0	0	0	1	0	.000
Mar 27	GEORGIA TECH	*p	0	0	0	0	0	0	0	0	0	0	0	0	0	0	0	1	0	0	.000
Apr 03	at Boston College-1	*p	0	0	0	0	0	0	0	0	0	0	0	0	0	0	0	0	1	0	.000
Apr 09	NC STATE	*p	0	0	0	0	0	0	0	0	0	0	0	0	0	0	0	0	2	0	.000
Apr 30	FLORIDA STATE	*p	0	0	0	0	0	0	0	0	0	0	0	0	0	0	0	1	1	0	.000
May 07	HOFSTRA	*p	0	0	0	0	0	0	0	0	0	0	0	0	0	0	0	1	0	0	.000
May 14	at Virginia	*p	0	0	0	0	0	0	0	0	0	0	0	0	0	0	0	0	1	0	.000
<u>May 20</u>	DUKĔ	*p	0	0	0	0	0	0	0	0	0	0	0	0	0	0	0	2	2	1	.000
Totals		10ġs	0	0	0	0	0	0	0	0	0	0	0	0	0	0	0	6	9	1	.000

On base pct. .000 • Slugging pct. .000

#52 Eric Whaley - 15 appearances (All games)

Date	Opponent	GS	IР 5.2	H	R	ER	BB	SO	2B	3B	HR	WP	BK	HBP	IBB	Score	W-L	Sv	ERA	NP
Feb 20	RÜTGERS	*	0.2	4	3	3	2	4	0	0		0	0	0	0	5-3	1-0	0	4.76	91
Feb 26	APPALACHIAN STATE		7.0	3	Ū	0		9	Ū	0	U	0	0	0	0	10-0	2-0	0	2.13	88
Mar 06	at Florida	*	5.1	6	4	- 3	2	2	4	0	1	0	0	0	0	3-5	2-1	0	3.00	76
Mar 13	VIRGINIA TECH	*	7.0	3	0	0	0	8	1	0	0	0	0	0	0	11-1	3-1	0	2.16	84
Mar 20	at Wake Forest	*	6.0	4	3	3	2	9	1	0	1	0	0	0	0	5-3	4-1	0	2.61	98
Mar 27	GEORGIA TECH	*	7.0	2	1	1	1	10	1	0	0	0	0	1	0	1-3	4-1	0	2.37	113
Apr 03	at Boston College-1	*	4.0	7	3	3	3	1	2	0	1	0	0	0	0	19-4	5-1	0	2.79	71
Apr 09	NC STATE	*	6.0	8	4	4	1	6	2	0	0	0	0	0	0	14-13	5-1	0	3.19	95
Apr 17	at Maryland-1	*	6.0	6	3	1	1	7	2	0	0	0	0	1	0	2-10	5-2	0	3.00	95
Apr 23	at North Carolina-2	*	6.0	6	2	2	3	4	1	0	0	0	0	0	0	5-3	6-2	0	3.00	106
Apr 30	FLORIDA STATE	*	6.1	6	2	1	1	4	3	0	0	0	0	0	0	0-2	6-3	0	2.85	91
May 07	HOFSTRA	*	6.0	5	3	3	3	3	1	0	0	0	0	0	0	9-3	7-3	0	2.99	71
May 14	at Virginia	*	6.0	4	2	0	2	5	0	0	0	0	0	1	0	2-3	7-4	0	2.76	96
May 20	DUKĔ	*	8.0	5	2	1	0	7	0	0	1	0	0	0	0	0-2	7-5	0	2.61	99
May 27	vs Virginia	*	2.0	3	0	0	0	0	1	0	0	0	0	0	0	4-6	7-5	0	2.55	29
Totals		15	88.1	72	32	25	22	79	19	0	5	0	0	3	0	90-61	7-5	0	2.55	-





								Sá	am A	bra	ms													
Year	avq	qp-qs	ab	r	h	2b	3b	hr	rbi	tb	slg%	bb	hbp	S0	qdp	ob%	sf	sh	sb-att		po	а	е	fld%
2011	.000	<u>99-93</u> 0-0	0	0	0	0	0	0	0	0	.000	0	0	0	<u>gup</u> 0	.000	0	0	<u> </u>		0	3	-	1.000
TOTAL	.000	0-0	0	0	0	0	0	0	0	0	.000	0	0	0	0	.000	0	0	0-0		0	3		1.000
Year	era	w-l	app	qs	cq	sho	sv	i	р	h	r er	bb	S 0	2k	o 3b	hr		bf	bavg	wp	hbp	bk	sfa	sha
2011	3.72	0-0	7	0	0	0/0	0	9.		9	5 4	4		3		1		43	.243	0	0	0	2	0
TOTAL	3.72	0-0	7	0	0	0/0	0	9.		9	5 4			3		1		43	.243	0	0	0	2	0
								Mi	chae	el Bro	oad													
Year	avg	gp-gs	ab	r	h	2b	3b	hr	rbi	tb	slg%	bb	hbp	S0	gdp	ob%	sf	sh	sb-att		ро	а	е	fld%
2010	.343	51-39	143	33	49	7	3	7	28	83	.580	15	4	44	1	.420	0	6	8-12		10	8	2	.900
2011	.248	39-32	125	20	31	8	2	3	21	52	.416	23	3	25	4	.377	0	1	1-2		49	75	4	.969
TOTAL	.299	90-71	268	53	80	15	5	10	49	135	.504	38	7	69	5	.399	0	7	9-14		59	83	6	.959
								0	Dale	Care	ey													
Veer	0.10	an a c	ah	-		26	3b	hr	rh:	th		hh	hhn		ada	ah0/	of	ah	ah att					fl.d0/
Year	275	gp-gs 54-40	140	<u>ו</u> רכ	<u>h</u> 39	<u>2b</u> 7	<u> </u>	<u>hr</u> 1	rbi	<u>tb</u> 49	slg%	<u>bb</u>	hbp 4	<u>\$0</u>	gdp	<u>ob%</u>	sf	sh 2	sb-att		<u>po</u>	<u>a</u>	e	fld%
2011 TOTAL	.275 .275	54-40 54-40	142 142	27 27	39 39	7	0	1	22 22	49 49	.345 .345	16 16	6 6	41 41	4 4	.372 .372	0 0	3 3	5-7 5-7		79 79	4 4	4 4	.954 .954
					_			7.						_										
								Ze	eke l	DeVo)SS													
Year	avg	gp-gs	ab	r	h	2b	3b	hr	rbi	tb	slg%	bb	hbp	S0	gdp	ob%		sh	sb-att		ро	а	е	fld%
2010	.251	62-60	211	49	53	9	3	9	33	95	.450	27	12	50	1	.364		11	24-28		113	1	3	.974
2011	.335	57-57	200	55	67	13	3	2	26	92	.460	53	10	28	1	.487	4	4	32-41		100	75	5	.972
TOTAL	.292	119-117	411	104	120	22	6	11	59	187	.455	80	22	78	2	.427	7	15	56-69		213	76	8	.973
								Ε.	J. Er	ncino	osa													
Year	avg	gp-gs	ab	r	h	2b	3b	hr	rbi	tb	slg%	bb	hbp	S 0	gdp	ob%	sf	sh	sb-att		ро	а	е	fld%
2010	.000	29-1	0	0	0	0	0	0	0	0	.000	0	0	0	0	.000	0	0	0-0		3	7	1	.909
2011	.000	0-0	0	0	0	0	0	0	0	0	.000	0	0	0	0	.000	0	0	0-0		6	17	3	.885
TOTAL	.000	29-1	0	0	0	0	0	0	0	0	.000	0	0	0	0	.000	0	0	0-0		9	24	4	.892
Year	era	w-l	арр	gs	cg	sho	sv	i	р	h	r er	bb	S 0	2t	o 3b	hr		bf	bavg	wp	hbp	bk	sfa	sha
2010	2.20	1-1	29	1	0	0/2	0	49.	0 3	32	16 12	23	61	4	l 0	1	20	04	.186	8	7	0	0	2
2011	2.90	5-5	15	14	0	0/1	0	83.	2 5	55	32 27	31	70	15	5 1	2	34	45	.190	9	16	1	0	8
TOTAL	2.65	6-6	44	15	0	0/3	0	132.	2 8	37	48 39	54	131	19) 1	3	54	49	.188	17	23	1	0	10
								St	ever	ı Ew	ing													
Year	avg	gp-gs	ab	r	h	2b	3b	hr	rbi	tb	slg%	bb	hbp	S0	gdp	ob%	sf	sh	sb-att		ро	а	е	fld%
2010	.000	8-5	0	0	0	0	0	0	0	0	.000	0	0	0	0	.000	0	0	0-0		2	3	1	.833
2011	.000	0-0	0	0	0	0	0	0	0	0	.000	0	0	0	0	.000	0	0	0-0		5	9	2	.875
TOTAL	.000	8-5	0	0	0	0	0	0	0	0	.000	0	0	0	0	.000	0	0	0-0		7	12	3	.864
Year	era	w-I	арр	gs	cg	sho	sv	i	р	h	r er	bb	S 0	2k	o 3b	hr		bf	bavg	wp	hbp	bk	sfa	sha
2010	5.18	2-2	8	5	0	0/0	0	24.			15 14			7		1		12	.289	4	1	0	0	2
2011	2.77	7-2	12	11	0	0/0	0	68.			25 21			7				78	.213	4	8	0	4	7
TOTAL	3.40		20	16	0	0/0	0	92.			40 35					8		90	.235	8	9	0	4	9





								E	Brad	Fieg	er												
Voor	01/2	an ac	ah	r	h	26	26	hr	rhi	th	cla%	hh	hhn	60	adn	oh%	cf	ch	ch att	n 0			fld0/
<u>Year</u> 2011	<u>avg</u> .275	<u>gp-gs</u> 57-56	<u>ab</u> 211	25	<u>h</u> 58	<u>2b</u> 12	<u>3b</u> 0	<u>hr</u> 2	<u>rbi</u> 26	<u>tb</u> 76	<u>slg%</u> .360	<u>bb</u> 15	hbp 1	<u>so</u> 23	gdp 5	ob% .323	<u>sf</u> 2	<u>sh</u> 8	<u>sb-att</u> 1-1	<u>po</u> 159	<u>a</u> 77	<u>e</u> 9	<u>fld%</u> .963
TOTAL	.275		211	25 25	58	12	0	2	20 26	76	.360	15	1	23	5	.323	2	8	1-1	159	77	9	.963
101112	1270	0,00	2	20	00		0	-	20		1000			20	Ū	1020	-	0	• •	,		,	
								Сс	orey	Jans	on												
Year	avg	gp-gs	ab	r	h	2b	3b	hr	rbi	tb	slg%	bb	hbp	S 0	gdp	ob%	sf	sh	sb-att	ро	а	е	fld%
2011	.222	8-1	9	0	2	0	0	0	1	2	.222	0	0	1	0	.222	0	0	0-0	21	2	0	1.000
TOTAL	.222		9	0	2	0	0	0	1	2	.222	0	0	1	0	.222	0	0	0-0	21	2		1.000
								0	ade l	Kreu	tor .												
								0	auci	licu													
Year	avg	gp-gs	ab	r	h	2b	3b	hr	rbi	tb	slg%	bb	hbp	S0	gdp	ob%	sf	sh	sb-att	ро	а	е	fld%
2011	.235	27-7	51	7	12	4	0	1	9	19	.373	6	1	16	0	.328	0	0	1-2	24	2	0	1.000
TOTAL	.235	27-7	51	7	12	4	0	1	9	19	.373	6	1	16	0	.328	0	0	1-2	24	2	0	1.000
								С	hant	z Ma	ck												
								0	nam														
Year	avg	gp-gs	ab	r	h	2b	3b	hr	rbi	tb	slg%	bb	hbp	S0	gdp	ob%	sf	sh	sb-att	ро	а	е	fld%
2010	.192	19-3	26	5	5	1	0	0	0	6	.231	5	1	8	1	.344	0	0	0-0	1	0	1	.500
2011	.235	54-35	132	19	31	6	0	2	14	43	.326	23	3	29	0	.358	1	6	4-6	47	1	4	.923
TOTAL	.228	73-38	158	24	36	7	0	2	14	49	.310	28	4	37	1	.356	1	6	4-6	48	1	5	.907
								На	rold	Marti	nez												
								-			-												
Year	avg	gp-gs	ab	r	h	2b	3b	hr	rbi	tb	slg%	bb	hbp	S0	gdp	ob%	sf	sh	sb-att	ро	а	е	fld%
2009	.270	60-60	233	35	63	11	0	9	47	101	.433	17	3	54	3	.323	4	3	4-9	143	97	19	.927
2010	.295		241	48	71	10	0	21	69	144	.598	30	0	54	6	.367	4	2	5-7	35	114	21	.876
2011	.303	56-56	198	29	60	8	1	3	38	79	.399	27	5	40	2	.390	6	10	7-8	300	81	14	.965
TOTAL	.289	178-178	672	112	194	29	1	33	154	324	.482	74	8	148	11	.359	14	15	16-24	478	292	54	.934
								Со	lin M	lcMa	hon												
Year	avg	gp-gs	ab	r	h	2b	3b	hr	rbi	tb	slg%	bb	hbp	S0	gdp	ob%	sf	sh	sb-att	ро	а	е	fld%
								Nath	nan N	/leler	ndres												
Year	avg	gp-gs	ab	r	h	2b	3b	hr	rbi	tb	slg%	bb	hbp	S0	gdp	ob%	sf	sh	sb-att	ро	a	e	fld%
2009	.272	59-51	195	29	53	9	1	1	20	67	.344	21	1	43	2	.341	3	4	7-10	115	2	2	.983
2010	.301	61-58	216	42	65	11	1	9	35	105	.486	19	4	47	3	.364	3	9	14-19	132	3	2	.985
2011	.322		177	36	57	13	2	2	23	80	.452	22	4	25	3	.407	1	8	23-26	91	3	1	.989
TOTAL	.298	172-159	588	107	175	33	4	12	78	252	.429	62	9	115	8	.369	7	21	44-55	338	8	5	.986





TI	ravis	Mil	ler

								Tr	avis	Mille	er													
Year	avg	gp-gs	ab	r	h	2b	3b	hr	rbi	tb	slg%	bb	hbp	S0	gdp	ob%	sf	sh	sb-att		ро	а	е	fld%
2009	.000	0-0	0	0	0	0	0	0	0	0	.000	0	0	0	0	.000	0	0	0-0		4	9	0	1.000
2010	.000	12-0	0	0	0	0	0	0	0	0	.000	0	0	0	0	.000	0	0	0-0		4	1	0	1.000
2011	.000	0-0	0	0	0	0	0	0	0	0	.000	0	0	0	0	.000	0	0	0-0		3	1	0	1.000
TOTAL	.000	12-0	0	0	0	0	0	0	0	0	.000	0	0	0	0	.000	0	0	0-0		11	11	0	1.000
Year	era	w-l	арр	gs	cg	sho	sv	ip	o h	1	r er	bb) SO	2b	3b	hr		bf	bavg	wp	hbp	bk	sfa	sha
2009	4.33	2-0	19	3	0	0/0	0	35.1	I 30	20	0 17	14	25	3	0	4	15	50	.240	5	3	0	4	3
2010	2.76	1-1	12	0	0	0/0	1	16.1	I 12		95	7	' 7	1	0	1	7	71	.200	1	3	0	0	1
2011	2.70	2-1	15	0	0	0/1	0	20.0) 18		96	4	27	0	0	2	8	39	.225	3	4	0	0	1
TOTAL	3.52	5-2	46	3	0	0/1	1	71.2	2 60	38	8 28	25	59	4	0	7	31	10	.226	9	10	0	4	5
								Dar	niel N	liran	da													
Year	avg	gp-gs	ab	r	h	2b	3b	hr	rbi	tb	slg%	bb	hbp	S0	gdp	ob%	sf	sh	sb-att		ро	а	е	fld%
2009	.000	0-0	0	0	0	0	0	0	0	0	.000	0	0	0	0	.000	0	0	0-0		4	11	0	1.000
2010	.000	34-0	0	0	0	0	0	0	0	0	.000	0	0	0	0	.000	0	0	0-0		0	10	1	.909
2011	.000	0-0	0	0	0	0	0	0	0	0	.000	0	0	0	0	.000	0	0	0-0		0	6	0	1.000
TOTAL	.000	34-0	0	0	0	0	0	0	0	0	.000	0	0	0	0	.000	0	0	0-0		4	27	1	.969
Year	era	w-l	app	qs	cq	sho	sv	ir	o h		r er	bb) SO	2b	3b	hr		bf	bavg	wp	hbp	bk	sfa	sha
2009	4.86	3-3	27	4	0	0/2	0	53.2	2 59	3	1 29	11	36	13	0	5	23	37	.282	6	9	0	3	5
2010	3.23	5-3	34	0	Ő	0/1	5	47.1				12		7	0	4	20		.215	2	6	0	3	5
2011	2.79	3-1	25	0	0	0/2	14	29.0			99			10		1	11		.239	1	4	0	1	2
TOTAL	3.81	11-7	86	4	0	0/5	19	130.0						30		10	55		.248	9	19	0	7	12
								Cł	nris P	elae	Z													
Year	avg	gp-gs	ab	r	h	2b	3b	hr	rbi	tb	slg%	bb	hbp	S 0	gdp	ob%	sf	sh	sb-att		ро	а	е	fld%
2010	.314	62-61	236	46	74	9	3	11	53	122	.517	12	9	29	6	.365	3	2	3-3		68	5	4	.948

2010	.314	62-61	236	46	74	9	3	11	53	122	.517	12	9	29	6	.365	3	2	3-3	68	5	4	.948
2011	.239	30-17	71	6	17	3	0	0	6	20	.282	1	1	15	1	.260	0	2	1-2	0	0	0	.000
TOTAL	.296	92-78	307	52	91	12	3	11	59	142	.463	13	10	44	7	.342	3	4	4-5	68	5	4	.948

|--|

Year	avg	gp-gs	ab	r	h	2b	3b	hr	rbi	tb	slg%	bb	hbp	S 0	gdp	ob%	sf	sh	sb-att	ро	а	е	fld%
2010	.255	63-63	239	50	61	14	1	8	38	101	.423	39	5	72	3	.367	3	7	24-28	76	190	14	.950
2011	.264	47-45	163	24	43	11	3	0	29	60	.368	24	1	48	1	.358	2	6	13-15	69	135	13	.940
TOTAL	.259	110-108	402	74	104	25	4	8	67	161	.400	63	6	120	4	.363	5	13	37-43	145	325	27	.946

	[J	loey	Porr	0					
ah	-	h	26	26	br	rhi		cla%	 	 ada	1.0/	cf	

Year	avg	gp-gs	ab	r	h	2b	3b	hr	rbi	tb	slg%	bb	hbp	S0	gdp	ob%	sf	sh	sb-att	ро	а	е	fld%
2011	.286	2-2	7	1	2	0	0	0	3	2	.286	0	0	1	0	.286	0	0	0-0	2	4	1	.857
TOTAL	.286	2-2	7	1	2	0	0	0	3	2	.286	0	0	1	0	.286	0	0	0-0	2	4	1	.857

Thomas Powers

Year	avg	gp-gs	ab	r	h	2b	3b	hr	rbi	tb	slg%	bb	hbp	S0	gdp	ob%	sf	sh	sb-att	ро	а	е	fld%
2009	.158	14-4	19	2	3	1	0	0	0	4	.211	1	0	7	1	.200	0	0	0-0	7	13	0	1.000
2010	.143	10-0	7	1	1	0	0	0	1	1	.143	1	0	2	0	.250	0	0	0-0	1	5	0	1.000
TOTAL	.154	24-4	26	3	4	1	0	0	1	5	.192	2	0	9	1	.214	0	0	0-0	8	18	0	1.000





Bryan Radziewski

Γ

2011 000 0.0 0<	Year	avg	gp-gs	ab	r	h	2b	3b	hr	rbi	tb	slg%	bb	hbp	S0	gdp	ob%	sf	sh	sb-att		ро	а	е	fld%								
Year era with app ys ip h r <	2011	.000	0-0	0	0	0	0	0	0	0	0	.000	0	0	0	0	.000	0	0	0-0		4	30	4	.895								
2011 TOTAL 3.30 9.2 15 15 0 0.00 0 84.2 80 45 31 32 85 20 0 2 370 248 10 13 0 0 3 Sam Robinson Year avg app as ab r h 2b 3b hr rbi b skyk bb hbp so ab rbi b skyk bb hbp so ab rbi rbi rbi skyk bb hbp so ab rbi rbi rbi skyk bb hbp so ab rbi rbi <t< td=""><td>TOTAL</td><td>.000</td><td>0-0</td><td>0</td><td>0</td><td>0</td><td>0</td><td>0</td><td>0</td><td>0</td><td>0</td><td>.000</td><td>0</td><td>0</td><td>0</td><td>0</td><td>.000</td><td>0</td><td>0</td><td>0-0</td><td></td><td>4</td><td>30</td><td>4</td><td>.895</td></t<>	TOTAL	.000	0-0	0	0	0	0	0	0	0	0	.000	0	0	0	0	.000	0	0	0-0		4	30	4	.895								
TOTAL 3.0 9.2 15 15 0 0.0 0 44.2 80 45 31 32 85 20 0 2 30 24.8 10 13 0 0 0 3 Ver avg gp-gs ab r h 2b 3b hr rbi tb sign% bb bp so gd ob 0 0.0 0 0.00 0 0.00 0 0.00 0 0.00 0 0.00	Year	era	w-I	арр	gs	cg	sho	sv	i	р	h	r er	bb	S0	2b	3b	hr		bf	bavg	wp	hbp	bk	sfa	sha								
Sam Robinson Year avg apgas ab r bi bi bi bi bi bi bi bi bit bi bit bit <td>2011</td> <td>3.30</td> <td>9-2</td> <td>15</td> <td>15</td> <td>0</td> <td>0/0</td> <td>0</td> <td>84.</td> <td>28</td> <td>0 4</td> <td>15 31</td> <td>32</td> <td>85</td> <td>20</td> <td>0</td> <td>2</td> <td>3</td> <td>70</td> <td>.248</td> <td>10</td> <td>13</td> <td>0</td> <td>0</td> <td>3</td>	2011	3.30	9-2	15	15	0	0/0	0	84.	28	0 4	15 31	32	85	20	0	2	3	70	.248	10	13	0	0	3								
Year avg ap-gs ab r h 2b 3b hr rbi bb slg% bb hbp so gdp ob 0<	TOTAL	3.30	9-2	15	15	0	0/0	0	84.	28	0 4	15 31	32	85	20	0	2	3	70	.248	10	13	0	0	3								
2009 .000 0.00 0.0 0 <t< td=""><td></td><td></td><td></td><td></td><td></td><td></td><td></td><td></td><td>Sa</td><td>m Ro</td><td>bins</td><td>son</td><td></td><td></td><td></td><td></td><td></td><td></td><td></td><td></td><td></td><td></td><td></td><td></td><td></td></t<>									Sa	m Ro	bins	son																					
2009 .000 0.00 0.0 0 <t< td=""><td>Year</td><td>avg</td><td>qp-qs</td><td>ab</td><td>r</td><td>h</td><td>2b</td><td>3b</td><td>hr</td><td>rbi</td><td>tb</td><td>slg%</td><td>bb</td><td>hbp</td><td>S0</td><td>qdp</td><td>ob%</td><td>sf</td><td>sh</td><td>sb-att</td><td></td><td>ро</td><td>а</td><td>е</td><td>fld%</td></t<>	Year	avg	qp-qs	ab	r	h	2b	3b	hr	rbi	tb	slg%	bb	hbp	S0	qdp	ob%	sf	sh	sb-att		ро	а	е	fld%								
2010 .000 29-0 0	2009	.000		0	0	0	0	0	0	0	0	.000	0	0	0	0	.000	0	0	0-0		2	5	1	.875								
TOTAL .000 29-0 0 <th< td=""><td></td><td></td><td></td><td></td><td></td><td></td><td></td><td></td><td></td><td></td><td></td><td></td><td></td><td></td><td></td><td></td><td></td><td></td><td></td><td></td><td></td><td></td><td></td><td></td><td></td></th<>																																	
Year era w-l app gs cg sho sv ip h r er bb so 2b 3b hr bf bavg wp hbp ks sta sta 2009 4.30 0.0 22 0 0 0/2 0 28.1 19 5 4 6.24 2 1 111 1.192 0 0 0 0 0 0 0 0 0 0 0 0 0 0 0 0 0 0	2011	.000	0-0	0	0	0	0	0	0	0	0	.000	0	0	0	0	.000	0	0	0-0		4	14	0	1.000								
2009 4.30 0.0 22 0 0 0/0 0 23.0 29 14 11 9 15 3 1 2 107 .309 1 2 0 0 2 2 2010 1.27 1.0 29 0 0 0/2 0 28.1 19 5 4 6 24 2 1 1 111 .192 0 2 0 2 2 2 2011 1.95 1.1 34 0 0 01 6 37.0 15 9 8 15 34 3 0 0 14 8 0 3 5 TOTAL 2.34 2.1 85 1 7 1 1 1 10 0.00 1 0 0.00 1 0 0.00 1 0 0.00 1 0 0.00 1 0 0.00 1 0 0.00 1 0 0.00 1 0 0.00 1 0 0.00 </td <td>TOTAL</td> <td>.000</td> <td>29-0</td> <td>0</td> <td>0</td> <td>0</td> <td>0</td> <td>0</td> <td>0</td> <td>0</td> <td>0</td> <td>.000</td> <td>0</td> <td>0</td> <td>0</td> <td>0</td> <td>.000</td> <td>0</td> <td>0</td> <td>0-0</td> <td></td> <td>10</td> <td>23</td> <td>2</td> <td>.943</td>	TOTAL	.000	29-0	0	0	0	0	0	0	0	0	.000	0	0	0	0	.000	0	0	0-0		10	23	2	.943								
2009 4.30 0.0 22 0 0 0/0 0 23.0 29 14 11 9 15 3 1 2 107 .309 1 2 0 0 2 2 2010 1.27 1.0 29 0 0 0/2 0 28.1 19 5 4 6 24 2 1 1 111 .192 0 2 0 2 2 2 2011 1.95 1.1 34 0 0 01 6 37.0 15 9 8 15 34 3 0 0 14 8 0 3 5 TOTAL 2.34 2.1 85 1 7 1 1 1 10 0.00 1 0 0.00 1 0 0.00 1 0 0.00 1 0 0.00 1 0 0.00 1 0 0.00 1 0 0.00 1 0 0.00 1 0 0.00 </td <td>Year</td> <td>era</td> <td>w-I</td> <td>app</td> <td>qs</td> <td>cq</td> <td>sho</td> <td>sv</td> <td>i</td> <td>p</td> <td>h</td> <td>r er</td> <td>bb</td> <td>S0</td> <td>2b</td> <td>3b</td> <td>hr</td> <td></td> <td>bf</td> <td>bavg</td> <td>wp</td> <td>hbp</td> <td>bk</td> <td>sfa</td> <td>sha</td>	Year	era	w-I	app	qs	cq	sho	sv	i	p	h	r er	bb	S0	2b	3b	hr		bf	bavg	wp	hbp	bk	sfa	sha								
2010 1.27 1-0 29 0 0 0/2 0 28.1 19 5 4 6 24 2 1 1 1 11 1.92 0 2 0 2 2 2011 1.95 1.1 34 0 0 0/1 6 37.0 15 9 8 15 34 3 0 0 146 130 1 8 0 3 5 TOTAL 2.34 2.1 85 0 0 6 88.1 63 28 23 30 73 8 2 3 364 205 2 12 0 5 5 5 Year avg gp-gs ab r h 2b 3b hr rbi tb slog% bb hbp so gdp bb slog gdp bb																		1															
2011 1.95 1.1 34 0 0 0/1 6 37.0 15 9 8 15 34 3 0 0 146 1.30 1 8 0 3 5 TOTAL 2.34 2.1 85 0 0/3 6 88.1 63 28 23 30 73 8 2 3 364 205 2 12 0 5 9 Vear avg gp-gs ab r h 2b 3b hr bit sigk bit bit bit 36 o a e fid% 2010 .000 3.0 0 0 0 0 1 0 0.00 1 0 0.00 1 0 0.00 1 0 0.00 1 0 0.00 1 0 0.00 1 0 0 0																																	
Year avg gp-gs ab r h 2b 3b hr rbi slg% bb hbp so gdp ob% sf sh sb-att po a e fid% 2010 .000 3-0 3 0 0 0 0 1 0 .000 0 </td <td></td> <td></td> <td>1-1</td> <td></td> <td>0</td> <td>1</td> <td>46</td> <td></td> <td></td> <td></td> <td></td> <td></td> <td></td>			1-1														0	1	46														
Year avg gp-gs ab r h 2b 3b hr rbi tb slg% bb hbp so gdp obs sf sh sb-att po a e fld% 2010 .000 3-0 3 0 0 0 0 1 0 .000 1 0 .000 1 0 .000 1 0 .000 1 0 .000 1 0 .000 1 0 .000 1 0 .000 1 0 .000 1 0 .000 1 0 .000 .0 .000	TOTAL	2.34	2-1	85	0	0	0/3	6	88.	1 6	3 2	28 23	30	73	8			3	64	.205	2	12	0	5	9								
Year avg gp-gs ab r h 2b 3b hr rbi tb slg% bb hbp so gdp obs sf sh sb-att po a e fld% 2010 .000 3-0 3 0 0 0 0 1 0 .000 1 0 .000 1 0 .000 1 0 .000 1 0 .000 1 0 .000 1 0 .000 1 0 .000 1 0 .000 1 0 .000 1 0 .000 .0 .000									7						_																		
2010 .000 3-0 3 0 0 0 0 1 0 .000 0 1 0 .000 0 0 0 0 0 0 0 0 0 0 0 0 0 0									Zac	CD RO	opin:	son																					
Year avg gp-gs ab r b sb sb bb sb sb sb sb sf sb-att po a e fd/k fd/k<									Zac	CN RO	<u>niac</u>	son																					
Year era w-l app gs cg sv ip h r er bb so 2b 3b hr bf bavg wp hbp bk sfa sha 2011 15.00 0-0 4 0 0 0/0 0 3.0 5 5 5 2 2 0 0 15 .417 0 1 0	Year	avg	gp-gs	ab	r	Lh	2b	3b					bb	hbp	SO	gdp	ob%	sf	sh	sb-att		ро	а	е	fld%								
2011 15.00 0.0 4 0 0 0.0 0 3.0 5 5 5 2 2 2 0 0 15 0	-								hr	rbi	tb	slg%																					
TOTAL 15.00 0.0 4 0 0 0/0 0 3.0 5 5 2 2 0 0 15 .417 0 1 0 0 0 0 0 Year avg gp-gs ab r h 2b 3b hr rbi tb slg% bb hbp so gdp obs as e fld% 2010 .231 18-7 39 2 9 3 0 1 5 15 .385 1 4 11 0 .318 0 1 1-2 45 6 1 .981 2010 .231 18-7 39 2 9 3 0 1 15 .385 1 4 11 0 .318 0 1 1-2 45 6 1 .981 2011 .308 57-55 185 41 57 15 1 12 39 10 .595 25 8 50 5	2010	.000	3-0	3	0	0	0	0	hr 0	rbi 1	tb 0	slg% .000	0	0	1	0	.000	1	0	0-0		0	0	0	.000								
Year avg gp-gs ab r h 2b 3b hr rbi tb slg% bb hbp so qdp ob% sf sh sb-att po a e fld% 2010 .231 18-7 39 2 9 3 0 1 5 15 .385 1 4 11 0 .318 0 1 1.22 45 6 1 .981 2011 .308 57-55 185 41 57 15 1 12 39 100 .595 25 8 50 5 .411 1 5 4-7 105 10 4 .966 TOTAL .295 75-62 224 43 66 18 1 13 44 125 .558 26 12 61 5 .97 150 16 5 .971 Year <th< td=""><td>2010 TOTAL</td><td>.000 .000</td><td>3-0 3-0</td><td>3 3</td><td>0 0</td><td>0 0</td><td>0 0</td><td>0 0</td><td>hr 0 0</td><td><u>rbi</u> 1 1</td><td>tb 0 0</td><td>slg% .000 .000</td><td>0 0</td><td>0 0</td><td>1 1</td><td>0 0</td><td>.000. .000</td><td>1</td><td>0 0</td><td>0-0 0-0</td><td>wp</td><td>0 0</td><td>0 0</td><td>0 0</td><td>.000 .000</td></th<>	2010 TOTAL	.000 .000	3-0 3-0	3 3	0 0	0 0	0 0	0 0	hr 0 0	<u>rbi</u> 1 1	tb 0 0	slg% .000 .000	0 0	0 0	1 1	0 0	.000. .000	1	0 0	0-0 0-0	wp	0 0	0 0	0 0	.000 .000								
Year avg gp-gs ab r h 2b 3b hr rbi tb slg% bb hbp so qdp ob% sf sh sb-att po a e fld% 2010 .231 18-7 39 2 9 3 0 1 5 15 .385 1 4 11 0 .318 0 1 1-2 45 6 1 .981 2011 .308 57-55 185 41 57 15 1 12 39 110 .595 25 8 50 5 .411 1 5 4-7 105 10 4 .966 TOTAL .295 75-62 224 43 66 18 1 13 44 125 .558 26 12 61 5 .97 150 16 5 .971 Year	2010 TOTAL Year	.000 .000 era	3-0 3-0 w-I	3 3 app	0 0 gs	0 0 cg	0 0 sho	0 0 sv	hr 0 0	<u>rbi</u> 1 1	<u>tb</u> 0 0 h	slg% .000 .000 r er	0 0 bb	0 0 50	1 1 2b	0 0 3b	.000 .000 hr	1 1	0 0 bf	0-0 0-0 bavg		0 0 hbp	0 0 bk	0 0 sfa	.000 .000 sha								
2010 .231 18-7 39 2 9 3 0 1 5 15 .385 1 4 11 0 .318 0 1 1-2 45 6 1 .981 2011 .308 57-55 185 41 57 15 1 12 39 110 .595 25 8 50 5 .411 1 5 4-7 105 10 4 .966 TOTAL .295 75-62 224 43 66 18 1 13 44 125 .558 26 12 61 5 .97 150 16 5 .971 Share Rowland Year avg gp-gs ab r r bit bit <th bit<="" colspan="5" td=""><td>2010 TOTAL <u>Year</u> 2011</td><td>.000 .000 <u>era</u> 15.00</td><td>3-0 3-0 w-I 0-0</td><td>3 3 app 4</td><td>0 0 gs 0</td><td>0 0 cg 0</td><td>0 0 sho 0/0</td><td>0 0 sv 0</td><td>hr 0 0 i 3.</td><td><u>rbi</u> 1 1 p</td><td>tb 0 0 h</td><td>slg% .000 .000 <u>r er</u> 5 5</td><td>0 0 bt 2</td><td>0 0 so</td><td>1 1 <u>2b</u> 2</td><td>0 0 <u>3b</u> 0</td><td>.000 .000 hr 0</td><td>1</td><td>0 0 <u>bf</u> 15</td><td>0-0 0-0 bavg .417</td><td>0</td><td>0 0 hbp</td><td>0 0 <u>bk</u></td><td>0 0 <u>sfa</u> 0</td><td>.000 .000 <u>sha</u> 0</td></th>	<td>2010 TOTAL <u>Year</u> 2011</td> <td>.000 .000 <u>era</u> 15.00</td> <td>3-0 3-0 w-I 0-0</td> <td>3 3 app 4</td> <td>0 0 gs 0</td> <td>0 0 cg 0</td> <td>0 0 sho 0/0</td> <td>0 0 sv 0</td> <td>hr 0 0 i 3.</td> <td><u>rbi</u> 1 1 p</td> <td>tb 0 0 h</td> <td>slg% .000 .000 <u>r er</u> 5 5</td> <td>0 0 bt 2</td> <td>0 0 so</td> <td>1 1 <u>2b</u> 2</td> <td>0 0 <u>3b</u> 0</td> <td>.000 .000 hr 0</td> <td>1</td> <td>0 0 <u>bf</u> 15</td> <td>0-0 0-0 bavg .417</td> <td>0</td> <td>0 0 hbp</td> <td>0 0 <u>bk</u></td> <td>0 0 <u>sfa</u> 0</td> <td>.000 .000 <u>sha</u> 0</td>					2010 TOTAL <u>Year</u> 2011	.000 .000 <u>era</u> 15.00	3-0 3-0 w-I 0-0	3 3 app 4	0 0 gs 0	0 0 cg 0	0 0 sho 0/0	0 0 sv 0	hr 0 0 i 3.	<u>rbi</u> 1 1 p	tb 0 0 h	slg% .000 .000 <u>r er</u> 5 5	0 0 bt 2	0 0 so	1 1 <u>2b</u> 2	0 0 <u>3b</u> 0	.000 .000 hr 0	1	0 0 <u>bf</u> 15	0-0 0-0 bavg .417	0	0 0 hbp	0 0 <u>bk</u>	0 0 <u>sfa</u> 0	.000 .000 <u>sha</u> 0			
2010 .231 18-7 39 2 9 3 0 1 5 15 .385 1 4 11 0 .318 0 1 1-2 45 6 1 .981 2011 .308 57-55 185 41 57 15 1 12 39 110 .595 25 8 50 5 .411 1 5 4-7 105 10 4 .966 TOTAL .295 75-62 224 43 66 18 1 13 44 125 .558 26 12 61 5 .971 16 5 .971 Share Rowland Year avg gp-gs ab r h 2b 3b hr rbit tb slig% bb hbp so slig% slig% bb hbp slig% <th colsp<="" td=""><td>2010 TOTAL <u>Year</u> 2011</td><td>.000 .000 <u>era</u> 15.00</td><td>3-0 3-0 w-I 0-0</td><td>3 3 app 4</td><td>0 0 gs 0</td><td>0 0 cg 0</td><td>0 0 sho 0/0</td><td>0 0 sv 0</td><td>hr 0 0 i 3. 3.</td><td><u>rbi</u> 1 1 0 0</td><td>tb 0 0 h 5 5</td><td>slg% .000 .000 <u>r er</u> 5 5 5 5</td><td>0 0 bt 2</td><td>0 0 so</td><td>1 1 <u>2b</u> 2</td><td>0 0 <u>3b</u> 0</td><td>.000 .000 hr 0</td><td>1</td><td>0 0 <u>bf</u> 15</td><td>0-0 0-0 bavg .417</td><td>0</td><td>0 0 hbp</td><td>0 0 <u>bk</u></td><td>0 0 <u>sfa</u> 0</td><td>.000 .000 <u>sha</u> 0</td></th>	<td>2010 TOTAL <u>Year</u> 2011</td> <td>.000 .000 <u>era</u> 15.00</td> <td>3-0 3-0 w-I 0-0</td> <td>3 3 app 4</td> <td>0 0 gs 0</td> <td>0 0 cg 0</td> <td>0 0 sho 0/0</td> <td>0 0 sv 0</td> <td>hr 0 0 i 3. 3.</td> <td><u>rbi</u> 1 1 0 0</td> <td>tb 0 0 h 5 5</td> <td>slg% .000 .000 <u>r er</u> 5 5 5 5</td> <td>0 0 bt 2</td> <td>0 0 so</td> <td>1 1 <u>2b</u> 2</td> <td>0 0 <u>3b</u> 0</td> <td>.000 .000 hr 0</td> <td>1</td> <td>0 0 <u>bf</u> 15</td> <td>0-0 0-0 bavg .417</td> <td>0</td> <td>0 0 hbp</td> <td>0 0 <u>bk</u></td> <td>0 0 <u>sfa</u> 0</td> <td>.000 .000 <u>sha</u> 0</td>	2010 TOTAL <u>Year</u> 2011	.000 .000 <u>era</u> 15.00	3-0 3-0 w-I 0-0	3 3 app 4	0 0 gs 0	0 0 cg 0	0 0 sho 0/0	0 0 sv 0	hr 0 0 i 3. 3.	<u>rbi</u> 1 1 0 0	tb 0 0 h 5 5	slg% .000 .000 <u>r er</u> 5 5 5 5	0 0 bt 2	0 0 so	1 1 <u>2b</u> 2	0 0 <u>3b</u> 0	.000 .000 hr 0	1	0 0 <u>bf</u> 15	0-0 0-0 bavg .417	0	0 0 hbp	0 0 <u>bk</u>	0 0 <u>sfa</u> 0	.000 .000 <u>sha</u> 0							
2011 .308 57-55 185 41 57 15 1 12 39 110 .595 25 8 50 5 .411 1 5 4-7 105 10 4 .966 TOTAL .295 75-62 224 43 66 18 1 13 44 125 .558 26 12 61 5 .411 1 5 4-7 105 10 4 .966 Share Rowland Sige bit https://sige bit htttps://sige bit https://sige bit https://sige bit httt	2010 TOTAL <u>Year</u> 2011 TOTAL	.000 .000 era 15.00 15.00	3-0 3-0 w-I 0-0 0-0	3 3 <u>app</u> 4 4	0 0 gs 0 0	0 0 0 0	0 0 sho 0/0 0/0	0 0 sv 0 0	hr 0 0 3. 3. 8	rbi 1 1 0 0 0	tb 0 0 5 5 5	slg% .000 .000 <u>r er</u> 5 5 5 5 5 5	0 0 2 2	0 0 50 2 2 2 2 2	1 1 2b 2 2	0 0 <u>3b</u> 0 0	.000 .000 hr 0 0	1	0 0 <u>bf</u> 15 15	0-0 0-0 .417 .417	0	0 0 hbp 1 1	0 0 bk 0	0 0 <u>sfa</u> 0 0	.000 .000 <u>sha</u> 0 0								
Year avg gp-gs ab r h 2b 3b hr rbi tb slg% bb hbp so gdp ob sb-att po a e fld% 2011 .175 45.39 114 14 20 3 0 1 13 26 .228 23 1 35 0 .395 1 6 5-9 150 16 5 .971	2010 TOTAL <u>Year</u> 2011 TOTAL <u>Year</u>	.000 .000 era 15.00 15.00	3-0 3-0 w-I 0-0 0-0 gp-gs	3 3 <u>app</u> 4 4 4	0 0 9 0 0 r	0 0 0 0	0 0 sho 0/0 0/0 2 b	0 0 sv 0 0 0 3b	hr 0 3. 3. Ror hr	<u>rbi</u> 1 1 0 0 1 y Rc	tb 0 0 5 5 5 0 drig tb	<u>slg%</u> .000 .000 <u>r er</u> 5 5 5 5 5 5 juez slg%	0 0 2 2 2	0 0 50 2 2 2 2 2 2 2 2 1 2	1 1 2b 2 2 2	0 0 3b 0 0 0	.000 .000 hr 0 0	1 1	0 0 15 15 sh	0-0 0-0 .417 .417 .417	0	0 0 hbp 1 1 2	0 0 0 0 a	0 0 sfa 0 0	.000 .000 <u>sha</u> 0 0 0								
Year avg gp-gs ab r h 2b 3b hr rbit rbit <th colspan="8" rbit<="" td=""><td>2010 TOTAL <u>Year</u> 2011 TOTAL <u>Year</u> 2010</td><td>.000 .000 era 15.00 15.00 avg .231</td><td>3-0 3-0 w-I 0-0 0-0 0-0 gp-gs 18-7</td><td>3 3 <u>app</u> 4 4 4 39</td><td>0 0 0 0 r 2</td><td>0 0 0 0 1 0 0</td><td>0 0 sho 0/0 0/0 2b 3</td><td>0 0 sv 0 0 0 3b 0</td><td>hr 0 3. 3. Ror hr</td><td>rbi 1 1 0 0 0 0 7 0 0 0 0 0 0 0 0 0 0 0 0 0</td><td>tb 0 5 5 5 0drig 15</td><td><u>slg%</u> .000 .000 <u>r er</u> 5 5 5 5 5 5 juez .385</td><td>0 0 2 2 2 0 bb</td><td>0 0 2 2 2 2 2 2 2 2 2 2 2 2 2 2 2 2 2 2</td><td>1 1 2b 2 2 2 2 </td><td>0 0 3b 0 0 0 gdp</td><td>.000 .000 hr 0 0 0 ob%</td><td>1 1 sf 0</td><td>0 0 bf 15 15 <u>sh</u></td><td>0-0 0-0 .417 .417 .417 <u>sb-att</u> 1-2</td><td>0</td><td>0 0 hbp 1 1 1 po 45</td><td>0 0 bk 0 0 0 a 6</td><td>0 0 sfa 0 0 0</td><td>.000 .000 sha 0 0 0 fld%</td></th>	<td>2010 TOTAL <u>Year</u> 2011 TOTAL <u>Year</u> 2010</td> <td>.000 .000 era 15.00 15.00 avg .231</td> <td>3-0 3-0 w-I 0-0 0-0 0-0 gp-gs 18-7</td> <td>3 3 <u>app</u> 4 4 4 39</td> <td>0 0 0 0 r 2</td> <td>0 0 0 0 1 0 0</td> <td>0 0 sho 0/0 0/0 2b 3</td> <td>0 0 sv 0 0 0 3b 0</td> <td>hr 0 3. 3. Ror hr</td> <td>rbi 1 1 0 0 0 0 7 0 0 0 0 0 0 0 0 0 0 0 0 0</td> <td>tb 0 5 5 5 0drig 15</td> <td><u>slg%</u> .000 .000 <u>r er</u> 5 5 5 5 5 5 juez .385</td> <td>0 0 2 2 2 0 bb</td> <td>0 0 2 2 2 2 2 2 2 2 2 2 2 2 2 2 2 2 2 2</td> <td>1 1 2b 2 2 2 2 </td> <td>0 0 3b 0 0 0 gdp</td> <td>.000 .000 hr 0 0 0 ob%</td> <td>1 1 sf 0</td> <td>0 0 bf 15 15 <u>sh</u></td> <td>0-0 0-0 .417 .417 .417 <u>sb-att</u> 1-2</td> <td>0</td> <td>0 0 hbp 1 1 1 po 45</td> <td>0 0 bk 0 0 0 a 6</td> <td>0 0 sfa 0 0 0</td> <td>.000 .000 sha 0 0 0 fld%</td>								2010 TOTAL <u>Year</u> 2011 TOTAL <u>Year</u> 2010	.000 .000 era 15.00 15.00 avg .231	3-0 3-0 w-I 0-0 0-0 0-0 gp-gs 18-7	3 3 <u>app</u> 4 4 4 39	0 0 0 0 r 2	0 0 0 0 1 0 0	0 0 sho 0/0 0/0 2b 3	0 0 sv 0 0 0 3b 0	hr 0 3. 3. Ror hr	rbi 1 1 0 0 0 0 7 0 0 0 0 0 0 0 0 0 0 0 0 0	tb 0 5 5 5 0drig 15	<u>slg%</u> .000 .000 <u>r er</u> 5 5 5 5 5 5 juez .385	0 0 2 2 2 0 bb	0 0 2 2 2 2 2 2 2 2 2 2 2 2 2 2 2 2 2 2	1 1 2b 2 2 2 2 	0 0 3b 0 0 0 gdp	.000 .000 hr 0 0 0 ob%	1 1 sf 0	0 0 bf 15 15 <u>sh</u>	0-0 0-0 .417 .417 .417 <u>sb-att</u> 1-2	0	0 0 hbp 1 1 1 po 45	0 0 bk 0 0 0 a 6	0 0 sfa 0 0 0	.000 .000 sha 0 0 0 fld%
Year avg gp-gs ab r h 2b 3b hr rbi tb slg% bb hbp so gdp obs slf sh sb-att po a e fld% 2011 .175 45-39 114 14 20 3 0 1 13 26 .228 23 1 35 0 .317 1 5 3-5 279 36 3 .991	2010 TOTAL <u>Year</u> 2011 TOTAL <u>Year</u> 2010 2011	.000 .000 era 15.00 15.00 avg .231 .308	3-0 3-0 w-I 0-0 0-0 0-0 gp-gs 18-7 57-55	3 3 <u>app</u> 4 4 4 4 39 39	0 0 0 0 r 2 41	0 0 0 0 1 0 0 0 0 0 0 0 0 0 0 0 0 0 0 0	0 0 sho 0/0 0/0 0/0 2b 3 15	0 0 sv 0 0 0 3b 0 1	hr 0 3. 3. 3. Ror hr 1 2	rbi 1 1 0 0 0 rbi 5 39	tb 0 5 5 0 0 0 0 0 0 0 0 0 0 0 0 0 0 0 0	<u>slg%</u> .000 .000 <u>r er</u> 5 5 5 5 5 5 5 5 5 5 5 5 5 5 5 5 5 5 5 5 5 5 5 5	0 0 2 2 2 5	0 0 2 2 2 2 2 2 2 2 2 2 2 2 2 2 2 2 2 2	1 1 2 2 2 2 50 11 50	0 0 3b 0 0 0 gdp 0 5	.000 .000 hr 0 0 0 0 0 0 0 0 0 0 0 0 0 0 0 0 0	1 1 <u>sf</u> 0 1	0 0 15 15 15 <u>sh</u> 5	0-0 0-0 .417 .417 .417 .417 .42 4-7	0	0 0 hbp 1 1 1 po 45 105	0 0 bk 0 0 0 a 6 10	0 0 sfa 0 0 0 e 1 4	.000 .000 sha 0 0 0 0 fld% .981 .966								
2011 .175 45-39 114 14 20 3 0 1 13 26 .228 23 1 35 0 .317 1 5 3-5 279 36 3 .991	2010 TOTAL <u>Year</u> 2011 TOTAL <u>Year</u> 2010 2011	.000 .000 era 15.00 15.00 avg .231 .308	3-0 3-0 w-I 0-0 0-0 0-0 gp-gs 18-7 57-55	3 3 <u>app</u> 4 4 4 4 39 39	0 0 0 0 r 2 41	0 0 0 0 1 0 0 0 0 0 0 0 0 0 0 0 0 0 0 0	0 0 sho 0/0 0/0 0/0 2b 3 15	0 0 sv 0 0 0 3b 0 1	hr 0 0 3. 3. 3. Ror 1 12 13	<u>rbi</u> 1 1 0 0 0 <u>rbi</u> 5 39 44	tb 0 0 5 5 0 drig 5 5 0 drig 15 110 125	slg% .000 .000 <u>r er</u> 5 5 5 5 5 5 5 5 5 5 5 5 5 5 5 5 5 5 8 .385 .595 .558	0 0 2 2 2 5	0 0 2 2 2 2 2 2 2 2 2 2 2 2 2 2 2 2 2 2	1 1 2 2 2 2 50 11 50	0 0 3b 0 0 0 gdp 0 5	.000 .000 hr 0 0 0 0 0 0 0 0 0 0 0 0 0 0 0 0 0	1 1 <u>sf</u> 0 1	0 0 15 15 15 <u>sh</u> 5	0-0 0-0 .417 .417 .417 .417 .42 4-7	0	0 0 hbp 1 1 1 po 45 105	0 0 bk 0 0 0 a 6 10	0 0 sfa 0 0 0 e 1 4	.000 .000 sha 0 0 0 0 fld% .981 .966								
2011 .175 45-39 114 14 20 3 0 1 13 26 .228 23 1 35 0 .317 1 5 3-5 279 36 3 .991	2010 TOTAL <u>Year</u> 2011 TOTAL <u>Year</u> 2010 2011	.000 .000 era 15.00 15.00 avg .231 .308	3-0 3-0 w-I 0-0 0-0 0-0 gp-gs 18-7 57-55	3 3 <u>app</u> 4 4 4 4 39 39	0 0 0 0 r 2 41	0 0 0 0 1 0 0 0 0 0 0 0 0 0 0 0 0 0 0 0	0 0 sho 0/0 0/0 0/0 2b 3 15	0 0 sv 0 0 0 3b 0 1	hr 0 0 3. 3. 3. Ror 1 12 13	<u>rbi</u> 1 1 0 0 0 <u>rbi</u> 5 39 44	tb 0 0 5 5 0 drig 5 5 0 drig 15 110 125	slg% .000 .000 <u>r er</u> 5 5 5 5 5 5 5 5 5 5 5 5 5 5 5 5 5 5 8 .385 .595 .558	0 0 2 2 2 5	0 0 2 2 2 2 2 2 2 2 2 2 2 2 2 2 2 2 2 2	1 1 2 2 2 2 50 11 50	0 0 3b 0 0 0 gdp 0 5	.000 .000 hr 0 0 0 0 0 0 0 0 0 0 0 0 0 0 0 0 0	1 1 <u>sf</u> 0 1	0 0 15 15 15 <u>sh</u> 5	0-0 0-0 .417 .417 .417 .417 .42 4-7	0	0 0 hbp 1 1 1 po 45 105	0 0 bk 0 0 0 a 6 10	0 0 sfa 0 0 0 e 1 4	.000 .000 sha 0 0 0 0 fld% .981 .966								
	2010 TOTAL <u>Year</u> 2011 TOTAL <u>Year</u> 2010 2011 TOTAL	.000 .000 <u>era</u> 15.00 15.00 <u>avg</u> .231 .308 .295	3-0 3-0 w-I 0-0 0-0 0-0 gp-qs 18-7 57-55 75-62	3 3 4 4 4 39 185 224	0 0 0 0 7 2 41 43	0 0 0 0 0 0 0 0 0 0 0 0 0 0 0 0 0 0 0	0 0 sho 0/0 0/0 2 b 3 15 18	0 0 sv 0 0 0 3 b 0 1 1	hr 0 3. 3. Ror 1 12 13 Sha	rbi 1 1 0 0 0 0 7 5 39 44 4 ane F	tb 0 5 5 0 0 0 0 0 0 0 0 0 0 0 0 0 0 0 0	slg% .000 .000 <u>r er</u> 5 5 5 5 5 5 5 5 5 5 5 5 5 5 5 5 5 5 5	0 0 2 2 2 2 2 0 0 0 0 0 0 0 0 2 2 0 0 0 0 0 0 0 0 0 0 0 0 0 0 0 0 2 2 2 0	0 0 2 2 2 2 2 2 2 2 2 2 2 2 2 2 2 2 2 2	1 1 2 2 2 2 2 3 0 11 50 61	0 0 3b 0 0 0 9 0 5 5	.000 .000 hr 0 0 0 .318 .411 .395	1 1 0 1 1	0 0 15 15 15 15 5 6	0-0 0-0 .417 .417 .417 .417 1-2 4-7 5-9	0	0 0 hbp 1 1 1 45 105 150	0 0 0 0 0 2 6 10 16	0 0 0 0 0 0 0 0	.000 .000 sha 0 0 0 fld% .981 .966 .971								
	2010 TOTAL <u>Year</u> 2011 TOTAL <u>Year</u> 2010 2011 TOTAL <u>Year</u>	.000 .000 <u>era</u> 15.00 15.00 2.231 .308 .295 .295	3-0 3-0 w-I 0-0 0-0 0-0 9p-qs 18-7 57-55 75-62 gp-qs	3 3 4 4 4 39 185 224 ab	0 0 0 0 7 2 41 43 r	0 0 0 0 0 0 0 0 0 0 0 0 0 0 0 0 0 0 0	0 0/0 0/0 0/0 2b 3 15 18 2b	0 0 sv 0 0 0 1 1 1 3b	hr 0 3. 3. 3. Ror 1 12 13 Sha hr	rbi 1 1 0 0 0 rbi 5 39 44 4 ane F rbi	tb 0 5 5 0 0 0 0 0 0 0 0 0 0 0 0 0 0 0 0	slg% .000 .000 <u>r er</u> 5 5 5 5 5 5 5 5 5 5 5 5 5 5 5 5 5 5 5	0 0 2 2 2 0 0 0 0 0 0 0 0 0 0 0 0 0 0 0	0 0 so 2 2 2 2 2 hbp 4 8 12 hbp	1 1 2 2 2 2 2 2 3 0 11 50 61 0 1 1 50 61 0 50	0 0 3b 0 0 0 5 5 5 9dp	.000 .000 hr 0 0 .318 .411 .395	1 1 0 1 1 sf	0 0 15 15 15 5 6 8 sh	0-0 0-0 .417 .417 .417 1-2 4-7 5-9 sb-att	0	0 0 hbp 1 1 1 45 105 150 po	0 0 bk 0 0 0 0 10 16 3 4	0 0 0 0 0 0 0 1 4 5	.000 .000 sha 0 0 0 fld% .981 .966 .971								



TOTAL

Individual Career History



								Mich	nael I	Rud	lman													
Year	avg	qp-qs	ab	r	h	2b	3b	hr	rbi	tb	slg%	bb	hbp	S0	qdp	ob%	sf	sh	sb-att		ро	а	е	fld%
2009	.000	<u>9993</u> 0-0	0	0	0	0	0	0	0	0		0	0	0	<u>gup</u> 0	.000	0	0	<u> </u>		0	2		1.000
2007	.000	0-0	0	0	0	0	0	0	0	0	.000	0	0	0	0	.000	0	0	0-0		0	0	2	.000
TOTAL	.000	0-0	0	0	0	0	0	0	0	0	.000	0	0	0	0	.000	0	0	0-0		0	2	2	.500
Year	era	w-l	app	gs	cg	sho	sv	iŗ	b I	h	r er	bb	S 0	2b	3b	hr	I	bf	bavg	wp	hbp	bk	sfa	sha
2009	1.71	4-0	14	0	0	0/1	1	21.0) 1'	1	7 4	6	23	0	0	2	8	34	.149	5	2	1	0	1
2011	4.05	0-0	7	0	0	0/0	0	6.2	2 1'	1	4 3	6	8	2	0	0	3	37	.367	0	0	0	0	1
TOTAL	2.28	4-0	21	0	0	0/1	1	27.2	2 22	2	11 7	12	31	2	0	2	12	21	.212	5	2	1	0	2
								J	avi S	Sala	IS													
Year	avg	gp-gs	ab	r	h	2b	3b	hr	rbi	tb	slg%	bb	hbp	S0	gdp	ob%	sf	sh	sb-att		ро	а	е	fld%
2011	.000	0-0	0	0	0	0	0	0	0	0	.000	0	0	0	0	.000	0	0	0-0		1	7	1	.889
TOTAL	.000	0-0	0	0	0	0	0	0	0	0	.000	0	0	0	0	.000	0	0	0-0		1	7	1	.889
Year	era	w-l	арр	gs	cg	sho	sv	iŗ	b I	h	r er	bb	S0	2b	3b	hr		bf	bavg	wp	hbp	bk	sfa	sha
2011	6.04	0-2	20	0	0	0/1	0	25.1	1 25	5	18 17	6	11	5	0	2	10)9	.263	2	5	0	0	3
TOTAL	6.04	0-2	20	0	0	0/1	0	25.1	1 25	5	18 17	6	11	5	0	2	10)9	.263	2	5	0	0	3
								A	J Sal	cin	es													
Year	avg	gp-gs	ab	r	h	2b	3b	hr	rbi	tb	slg%	bb	hbp	S 0	gdp	ob%	sf	sh	sb-att		ро	а	е	fld%
2011	.000	0-0	0	0	0	0	0	0	0	0	.000	0	0	0	0	.000	0	0	0-0		0	5	4	.556
TOTAL	.000	0-0	0	0	0	0	0	0	0	0	.000	0	0	0	0	.000	0	0	0-0		0	5	4	.556
Year	era	w-l	app	gs	cg	sho	sv	ip		h	r er	bb	S 0	2b	3b	hr		bf	bavg	wp	hbp	bk	sfa	sha
2011	5.92	1-0	17	2	0	0/0	0	24.1	30)	18 16	12	26	6	0	2	11	5	.309	4	2	1	2	2
TOTAL	5.92	1-0	17	2	0	0/0	0	24.1	30)	18 16	12	26	6	0	2	11	5	.309	4	2	1	2	2
								Ju	lian S	San	tos													
Year	avq	qp-qs	ab	r	h	2b	3b	hr	rbi	tb	slg%	bb	hbp	S 0	gdp	ob%	sf	sh	sb-att		ро	а	е	fld%
2011	.000	<u> </u>	1	0	0	0	0	0	0	0	.000	0	0	0	0	.000	0	0	0-0		1	0		1.000
TOTAL	.000	1-0	1	0	0	0	0	0	0	0	.000	0	0	0	0	.000	0	0	0-0		1	0		1.000
								Ad	am S	Sarg	jent													
Year	avg	qp-qs	ab	r	h	2b	3b	hr	rbi	tb	slg%	bb	hbp	S 0	qdp	ob%	sf	sh	sb-att		ро	а	е	fld%
2011	.000	<u>99993</u> 0-0	0	0	0		0	0	0	0		0	0	0	<u>gup</u> 0	.000	0	0	<u> </u>		3	6	2	.818
TOTAL	.000	0-0	0	0	0		0	0	0	0		0	0	0	0	.000	0	0	0-0		3	6		.818
Year	era	w-l	app	gs	cg	sho	sv	iŗ	5 I	h	r er	bb	SO	2b	3b	hr		bf	bavg	wp	hbp	bk	sfa	sha
2011	4.50	1-2	26	0	0	0/0	0	28.0			15 14	15	22	7			12		.220	3	11	0	0	1
TOTAL	4.50	1-2	26	0	0	0/0	0	28.0			15 14	15	22	7			12		.220	3	11	0	0	1
								Dav	rid Vi	illas	SUSO													
Voar		an ac	ah	-	h	25	26	br	rbi	th	clc ^{0/}	hh	hhn		ade	oh%	cf	ch	ch		nc	~	c	fld0/
<u>Year</u>	avg ววว	gp-gs	20	<u>r</u>	<u>h</u>		3b	hr 1	rbi 4	12			hbp	\$0	gdp 1	ob%			sb-att		24	a 1	e	fld%
2009 2010	.233 .245	20-2 36-26	30 106	3 17	7	3 7	0	1 5	6 20	13 50	.433 .472	0 7	0 1	12 28	1 2	.233 .298	0 0	0 3	0-0 0-3		26 62	1 10	0 4	1.000 .947
2010		30-20 27-20	69	8	26 15	7 5	1 0	5 1	20 8	50 23		7 4	1	28 27	2	.298 .263	2	3 7	0-3		oz 165	10 24		.947 .990
2011	.217	21-20	07	0	13	J	U	1	0	20		4		21	U	.∠UJ	2	'	0-0		100	27	2	. , ,0

.234 83-48 205 28 48 15 1 7 34 86 .420 11 2 67 3 .277 2 10 0-3 253 35 6 .980



1 8 /1

-

п



								Er	ic Wr	nale	ey 🛛													
Year	avg	gp-gs	ab	r	h	2b	3b	hr	rbi	tb	slg%	bb	hbp	S0	gdp	ob%	sf	sh	sb-att		ро	а	е	fld%
2010	.000	29-4	0	0	0	0	0	0	0	0	.000	0	0	0	0	.000	0	0	0-0		2	10	0	1.000
2011	.000	0-0	0	0	0	0	0	0	0	0	.000	0	0	0	0	.000	0	0	0-0		6	9	1	.938
TOTAL	.000	29-4	0	0	0	0	0	0	0	0	.000	0	0	0	0	.000	0	0	0-0		8	19	1	.964
Year	era	w-I	app	gs	cg	sho	sv	ip	h		r er	bb	S0	2b	3b	hr		bf	bavg	wp	hbp	bk	sfa	sha
2010	4.28	5-1	29	4	0	0/4	0	48.1	46	2	7 23	17	51	8	1	5	20	01	.258	1	3	0	1	2
2011	2.55	7-5	15	15	0	0/1	0	88.1	72	3	2 25	22	79	19	0	5	3	58	.221	0	3	0	2	5
TOTAL	3.16	12-6	44	19	0	0/5	0	136.2	118	5	9 48	39	130	27	1	10	5	59	.234	1	6	0	3	7
								Sc	ott W	/ieb	el													
Year	avg	gp-gs	ab	r	h	2b	3b	hr	rbi	tb	slg%	bb	hbp	S 0	gdp	ob%	sf	sh	sb-att		ро	а	е	fld%

Year	avg	gp-gs	ab	r	h	2b	3b	hr	rbi	tb	slg%	bb	hbp	S0	gdp	ob%	sf	sh	sb-att	ро	а	е	fld%
2011	.200	3-1	5	0	1	0	0	0	0	1	.200	1	0	4	0	.333	0	0	0-0	1	0	0	1.000
TOTAL	.200	3-1	5	0	1	0	0	0	0	1	.200	1	0	4	0	.333	0	0	0-0	1	0	0	1.000