

MIAMI BASEBALL GAME NOTES

Miami Athletic Communications • 5821 San Amaro Drive • Coral Gables, FL 33146 Web: TheUBaseball.com • Facebook: Facebook.com/TheUBaseball • Twitter: @CanesBaseball Home to four National Championships in the last 30 years (1982, 1985, 1991, 2001)

GAME INFORMATION

Date: April 17, 2013 Game Time: 6 p.m.

Site: Coral Gables, Fla. | Alex Rodriguez Park (4,999)

Radio: WVUM 90.5 FM | WVUM.org Video: Canes All-Access (\$)

Live Stats: HurricaneSports.com Twitter Updates: @CanesBaseball Postgame Recap: HurricaneSports.com

All-Time Series:

Miami leads Bethune-Cookman, 24-4 Last Meeting: Miami lost, 3-5 (Coral Gables, Fla.) * April 3, 2013

Streak: Bethune-Cookman, 1 win Last Ten: Miami leads, 7-3

MIAMI 24-15, 8-10 ACC

Last Game: April 14, 2013 (College Park, Md.)

•2-7 loss, Maryland

Head Coach: Jim Morris (Elon, 1973) D1 Career: 1,378-603-4 (32nd season) at UM: 874-336-3 (20th season)

Twitter: @CanesBaseball / @Coach3Morris

Facebook: /TheUBaseball Blog: TheUBaseball.com

Bethune-Cookman 23-18, 12-6 MEAC

Last Game: April 16, 2013 (Miami, Fla.)

• 4-3 win, Florida International

Head Coach: Jason Beverlin (Western Carolina, 1994)

57-45 (second season) Career: at B-CU: 57-45 (second season)

Twitter: @BCUAthletics / @CookmanBaseball

MIAMI COMMUNICATIONS

Camron Ghorbi **Assistant Comm. Director** D: 305-284-3230

C: 786-877-7329

e: c.ghorbi@miami.edu

t: @CamronGhorbi



GAME 40

CORAL GABLES, FL



Career Division I Record: 1,378-603-4 (32nd season) | at Miami: 874-336-3 (20th season)



BETHUNE-COOKMAN WILDCATS (23-18, 12-6 MEAC) Head Coach: Jason Beverlin (Western Carolina, 1994)

Career Division I Record: 57-45 (second season) | at B-CU: 57-45 (second season)

STORY LINES

- · After a successful trip to College Park, Md., where the Hurricanes took a key Atlantic Coast Conference series victory over the Terrapins by winning two of three games, Miami returns to Alex Rodriguez Park to open a five-game homestand.
- Miami boasts an 9-3 record (.750 winning percentage) in midweek games in 2013. 11 of those 12 games have been played inside the friendly confines of The Light, although one of the team's losses came against Bethune-Cookman on April 3 (5-3).
- Despite their 8-10 record in Atlantic Coast Conference play, the Hurricanes are ranked No. 14 in the newest WarrenNolan.com Rating Percentage Index (RPI), while the team's 2013 schedule is currently ranked the third-toughest in the nation.
- In addition to its own impressive RPI score, the Hurricanes have five wins against teams ranked in the top 20 RPI and nine wins against teams ranked in the top 50 RPI - important factors in postseason projections and consideration.
- Javi Salas will be looking to follow up one of the strongest outings of his career this coming Wednesday. Last time out, the Coral Gables, Fla., native threw the second complete game of the season, scattering seven hits in an 8-2 win over Stetson.
- . David Thompson (five hits, one homerun, two doubles, four RBI's) and Chantz Mack (five hits, two doubles, five walks) paced Miami to a 3-1 record last week. Miami's four starting pitchers allowed just seven earned runs combined over the week.

STARTING PITCHERS



RHP Javi Salas

2-3 4 19 FRA





LHP Ali Simpson 3-5, 6.14 ERA

Starting Pitcher Notes

• Salas will be making his fifth consecutive start in the midweek role after opening 2013 on the weekend.

- The Coral Gables, Fla., native delivered Miami's second complete game of the season last time out against Stetson, scattering seven hits in an 8-2 win.
- Salas ranks fourth on the team in strikeouts (29). second in innings pitched (50.1), tied for third in wins (three), and third among regular starters in ERA (3.58)

PO'	TEN	TIAL STARTERS									
Pos.	#	Player	AVG.	AB	R	Н	2B	3B	HR	RBI	SB
1B	17	Christopher Barr	.238	84	22	20	1	1	0	5	6-8
2B	7	Alex Hernandez	.269	134	28	36	8	0	1	19	3-10
SS	51	Brandon Lopez	.234	107	11	25	1	0	0	4	3-5
3B	19	David Thompson	.277	101	7	28	9	0	3	27	0-1
LF	8	Michael Broad	.250	96	12	24	4	0	1	15	2-4
CF	36	Dale Carey	.191	89	16	17	2	2	1	5	10-12
RF	2	Chantz Mack	.290	131	28	38	9	1	0	20	5-6
C	40	Garrett Kennedy	.250	64	7	16	1	0	1	7	0-1
DH	10	Alex San Juan	.293	123	12	36	4	1	1	14	2-3

MI	MIAMI RESERVES										
Pos.	#	Player	AVG.	AB	R	Н	2B	3B	HR	RBI	SB
0F	41	Ricky Eusebio	.224	76	10	17	3	0	0	6	6-7
0F	9	Tyler Palmer	.236	55	8	13	2	0	0	4	3-4
0F	24	Grant Heyman	.189	37	1	7	1	1	0	4	2-2
3B	27	Brad Fieger	.289	114	8	33	9	0	0	21	2-4
3B	14	Esteban Tresgallo	.000	6	1	0	0	0	0	1	0-0









2013 SCHEDULE (24-15, 8-10 ACC)

2010	SCHEDULE (24-15	
DATE	OPPONENT	TIME/RESULT
2/15	Rutgers	W, 5-4
2/16	Rutgers	W, 4-1 (7 inn.)
2/17	Rutgers	W, 7-0
2/20	at Florida Atlantic	W, 5-4 (11 inn.)
2/22	Milwaukee	W, 6-1
2/23	Milwaukee	W, 6-1
2/24	Milwaukee	W, 7-6
2/26	Saint Thomas	W, 5-4
2/27	Barry	W, 5-1
3/1	at Florida	W, 3-2
3/2	at Florida	L, 4-6
3/3	at Florida	L, 3-6
3/5	Maine	W, 6-2
3/6	Central Florida	W, 5-0
3/8	Duke*	L, 2-4
3/9	Duke*	L, 2-9
3/10	Duke* Illinois State	W, 5-3
3/12 3/13	Illinois State	<u>L, 17-6</u> W, 9-2
	at North Carolina*	
3/15		W, 4-1
3/16	at North Carolina*	L, 2-14
3/17	at North Carolina*	L, 1-4
3/19	Columbia	W, 9-6
3/20	Columbia	W, 6-4
3/22	Virginia Tech*	W, 11-9
3/23	Virginia Tech*	W, 2-0
3/24	Virginia Tech*	L, 5-8 (10 inn.)
3/27	Florida Atlantic	L, 1-6
3/29	at Virginia*	L, 4-15
3/30	at Virginia*	L, 1-8
3/31	at Virginia*	W, 4-3
4/3	Bethune-Cookman	L, 3-5
4/5	Florida State*	L, 2-4
4/6	Florida State*	W, 6-0
4/7	Florida State*	L, 1-5
4/10	Stetson	W, 8-2
4/12	at Maryland*	W, 1-0 (13 inn.)
4/13	at Maryland*	W, 5-3
4/14	at Maryland*	L, 2-7
4/17	Bethune-Cookman	6 p.m.
4/19	Clemson*	7 p.m.
4/20	Clemson*	7 p.m.
4/21	Clemson*	1 p.m.
4/24	Florida Atlantic	6 p.m.
4/26	at Boston College*	2:30 p.m.
4/27	at Boston College*	1:30 p.m.
4/28	at Boston College*	1 p.m.
5/3	St. John's	7 p.m.
5/4	St. John's	7 p.m.
5/5	St. John's	1 p.m.
5/10	at Wake Forest*	6 p.m.
5/11	at Wake Forest*	4 p.m.
5/12	at Wake Forest*	1 p.m.
5/16	Georgia Tech*	7 p.m.
5/17	Georgia Tech*	7 p.m.
5/18	Georgia Tech*	1 p.m.

All home games (${\bf in\,bold})$ played at Alex Rodriguez Park at Mark Light Field

2013 ROSTER

0	Name	Yr.	Pos.	B/T.
•	Roger Gonzalez	Fr.	C	S/R
	Miami, Fla. Florida Christian			
2	Chantz Mack	Sr.	0F	L/L
	Homestead, Fla. Archbishop Carroll			
1	Alexander Fernandez	Jr.	SS	R/R
	Southwest Ranches, Fla. Archbishop	McCarthy		
7	Alexander Hernandez	Jr.	SS	R/R
	West Palm Beach, Fla. Palm Beach C	entral		
3	Michael Broad	Sr.	0F	R/R
	Fort Lauderdale, Fla. Nova			
9	Tyler Palmer	Jr.	INF	R/R
	Pembroke Pines, Fla. University			
10	Alex San Juan	Sr.	C	R/R
	Miami, Fla. Christopher Columbus			
14	Esteban Tresgallo	Soph.	INF	R/R
	Guaynabo, Puerto Rico Colegio Mari:	sta		
16	AJ Salcines	Jr.	LHP	L/L
	Miami, Fla. Florida Christian			
17	Christopher Barr	Fr.	1B/0F	L/L
	Royal Palm Beach, Fla. Royal Palm B			
18	Chris Diaz	Soph.	LHP	L/L
_	Florida City, Fla. Gulliver Prep			_,_
19	David Thompson	Fr.	1B/0F	R/R
	Miami, Fla. Westminster Christian		15,01	
22	Javi Salas	Jr.	RHP	R/R
	Coral Gables, Fla. Christopher Colum		IIIII	II/ II
24	Grant Heyman	Fr.	OF	L/R
-	Pittsford, N.Y. Pittsford-Sutherland	11.	OI .	L/ IX
27	Brad Fieger	Jr.	INF	R/R
		л.	IINF	n/n
28	Naples, Fla. Naples Jace Herrera	R-Fr.	RHP	R/R
20		N-FI.	NIIF	n/n
	Apopka, Fla. Wekiva	D F.,	LUD	1./1
30	Andrew Suarez	R-Fr.	LHP	L/L
	Miami, Fla. Christopher Columbus	D. C l-	DIID	D/D
31	Sam Abrams	R-Soph.	RHP	R/R
	Miami, Fla. Killian	I.	DIID	D/D
32	Adam Sargent	Jr.	RHP	R/R
_	Miami, Fla. Palmetto Senior	D. F.	DUD	D /D
34	Ryan Otero	R-Fr.	RHP	R/R
	Coral Gables, Fla. Ransom Everglade		0.5	
	Dale Carey	Jr.	0F	0 10
36	•			R/R
	Marietta, Ga. Wheeler			
	Marietta, Ga. Wheeler Eric Nedeljkovic	Sr.	RHP	R/R R/R
37	Marietta, Ga. Wheeler Eric Nedeljkovic Folsom, Calif. Sierra College			R/R
37	Marietta, Ga. Wheeler Eric Nedeljkovic Folsom, Calif. Sierra College Garrett Kennedy	Sr.	RHP C	
37 40	Marietta, Ga. Wheeler Eric Nedeljkovic Folsom, Calif. Sierra College Garrett Kennedy Davie, Fla. Archbishop McCarthy	Soph.	C	R/R L/R
37 10	Marietta, Ga. Wheeler Eric Nedeljkovic Folsom, Calif. Sierra College Garrett Kennedy Davie, Fla. Archbishop McCarthy Ricky Eusebio			R/R
37 40 41	Marietta, Ga. Wheeler Eric Nedeljkovic Folsom, Calif. Sierra College Garrett Kennedy Davie, Fla. Archbishop McCarthy Ricky Eusebio Homestead, Fla. Gulliver Prep	Soph. Fr.	C OF	R/R L/R
37 10 11	Marietta, Ga. Wheeler Eric Nedeljkovic Folsom, Calif. Sierra College Garrett Kennedy Davie, Fla. Archbishop McCarthy Ricky Eusebio	Soph.	C	R/R L/R
37 10 11	Marietta, Ga. Wheeler Eric Nedeljkovic Folsom, Calif. Sierra College Garrett Kennedy Davie, Fla. Archbishop McCarthy Ricky Eusebio Homestead, Fla. Gulliver Prep	Soph. Fr.	C OF	R/R L/R R/R
37 10 11	Marietta, Ga. Wheeler Eric Nedeljkovic Folsom, Calif. Sierra College Garrett Kennedy Davie, Fla. Archbishop McCarthy Ricky Eusebio Homestead, Fla. Gulliver Prep Edgard Michelangeli	Soph. Fr.	C OF	R/R L/R R/R
37 10 11	Marietta, Ga. Wheeler Eric Nedeljkovic Folsom, Calif. Sierra College Garrett Kennedy Davie, Fla. Archbishop McCarthy Ricky Eusebio Homestead, Fla. Gulliver Prep Edgard Michelangeli Miami, Fla. Florida Christian	Soph. Fr. Fr. Fr.	C OF INF	R/R L/R R/R
37 10 11 12	Marietta, Ga. Wheeler Eric Nedeljkovic Folsom, Calif. Sierra College Garrett Kennedy Davie, Fla. Archbishop McCarthy Ricky Eusebio Homestead, Fla. Gulliver Prep Edgard Michelangeli Miami, Fla. Florida Christian Thomas Woodrey	Soph. Fr. Fr. Fr.	C OF INF	R/R L/R R/R
37 10 11 12	Marietta, Ga. Wheeler Eric Nedeljkovic Folsom, Calif. Sierra College Garrett Kennedy Davie, Fla. Archbishop McCarthy Ricky Eusebio Homestead, Fla. Gulliver Prep Edgard Michelangeli Miami, Fla. Florida Christian Thomas Woodrey Lighthouse Point, Fla. Cardinal Gibbo	Fr. Fr. Fr. pns	C OF INF LHP	R/R L/R R/R R/R
10 11 12 13	Marietta, Ga. Wheeler Eric Nedeljkovic Folsom, Calif. Sierra College Garrett Kennedy Davie, Fla. Archbishop McCarthy Ricky Eusebio Homestead, Fla. Gulliver Prep Edgard Michelangeli Miami, Fla. Florida Christian Thomas Woodrey Lighthouse Point, Fla. Cardinal Gibbo Vince Kossak Lake Worth, Fla. Trinity Christian	Fr. Fr. Fr. pns	C OF INF LHP	R/R L/R R/R R/R
10 11 12 13	Marietta, Ga. Wheeler Eric Nedeljkovic Folsom, Calif. Sierra College Garrett Kennedy Davie, Fla. Archbishop McCarthy Ricky Eusebio Homestead, Fla. Gulliver Prep Edgard Michelangeli Miami, Fla. Florida Christian Thomas Woodrey Lighthouse Point, Fla. Cardinal Gibbo Vince Kossak Lake Worth, Fla. Trinity Christian John Lawroski	Fr. Fr. Fr. Sr.	C OF INF LHP	R/R L/R R/R R/R L/L
37 10 11 12 13	Marietta, Ga. Wheeler Eric Nedeljkovic Folsom, Calif. Sierra College Garrett Kennedy Davie, Fla. Archbishop McCarthy Ricky Eusebio Homestead, Fla. Gulliver Prep Edgard Michelangeli Miami, Fla. Florida Christian Thomas Woodrey Lighthouse Point, Fla. Cardinal Gibbo Vince Kossak Lake Worth, Fla. Trinity Christian	Fr. Fr. Fr. Sr.	C OF INF LHP	R/R L/R R/R R/R L/L
37 10 11 12 13	Marietta, Ga. Wheeler Eric Nedeljkovic Folsom, Calif. Sierra College Garrett Kennedy Davie, Fla. Archbishop McCarthy Ricky Eusebio Homestead, Fla. Gulliver Prep Edgard Michelangeli Miami, Fla. Florida Christian Thomas Woodrey Lighthouse Point, Fla. Cardinal Gibbo Vince Kossak Lake Worth, Fla. Trinity Christian John Lawroski Ocala, Fla. Birmingham Southern Enrique Sosa	Fr. Fr. Fr. Sr. R-Soph. Fr.	C OF INF LHP RHP INF	R/R L/R R/R R/R R/R R/R R/R R/R
37 40 41 42 43 45 46	Marietta, Ga. Wheeler Eric Nedeljkovic Folsom, Calif. Sierra College Garrett Kennedy Davie, Fla. Archbishop McCarthy Ricky Eusebio Homestead, Fla. Gulliver Prep Edgard Michelangeli Miami, Fla. Florida Christian Thomas Woodrey Lighthouse Point, Fla. Cardinal Gibbo Vince Kossak Lake Worth, Fla. Trinity Christian John Lawroski Ocala, Fla. Birmingham Southern Enrique Sosa Panama City, Panama Academia Inter	Fr. Fr. Fr. ons Sr. R-Soph. Fr. eramerican	C OF INF LHP RHP INF RHP a de Panan	R/R L/R R/R R/R R/R R/R R/R R/R R/R
37 40 41 42 43 45 46	Marietta, Ga. Wheeler Eric Nedeljkovic Folsom, Calif. Sierra College Garrett Kennedy Davie, Fla. Archbishop McCarthy Ricky Eusebio Homestead, Fla. Gulliver Prep Edgard Michelangeli Miami, Fla. Florida Christian Thomas Woodrey Lindhouse Point, Fla. Cardinal Gibbo Vince Kossak Lake Worth, Fla. Trinity Christian John Lawroski Ocala, Fla. Birmingham Southern Enrique Sosa Panama City, Panama Academia Inte	Fr. Fr. Fr. Sr. R-Soph. Fr.	C OF INF LHP RHP INF	R/R L/R R/R R/R R/R R/R R/R R/R
37 40 41 42 43 45 46	Marietta, Ga. Wheeler Eric Nedeljkovic Folsom, Calif. Sierra College Garrett Kennedy Davie, Fla. Archbishop McCarthy Ricky Eusebio Homestead, Fla. Gulliver Prep Edgard Michelangeli Miami, Fla. Florida Christian Thomas Woodrey Lighthouse Point, Fla. Cardinal Gibbo Vince Kossak Lake Worth, Fla. Trinity Christian John Lawroski Ocala, Fla. Birmingham Southern Enrique Sosa Panama City, Panama Academia Intel Brandon Lopez Miramar, Fla. American Heritage	Soph. Fr. Fr. Fr. ons Sr. R-Soph. Fr. eramerican. Fr.	C OF INF LHP RHP INF RHP a de Panan	R/R L/R R/R R/R L/L R/R R/R R/R R/R R/R
37 40 41 42 43 45 46	Marietta, Ga. Wheeler Eric Nedeljkovic Folsom, Calif. Sierra College Garrett Kennedy Davie, Fla. Archbishop McCarthy Ricky Eusebio Homestead, Fla. Gulliver Prep Edgard Michelangeli Miami, Fla. Florida Christian Thomas Woodrey Lighthouse Point, Fla. Cardinal Gibbo Vince Kossak Lake Worth, Fla. Trinity Christian John Lawroski Ocala, Fla. Birmingham Southern Enrique Sosa Panama City, Panama Academia Intel Brandon Lopez Miramar, Fla. American Heritage Eric Whaley	Soph. Fr. Fr. Fr. ons Sr. R-Soph. Fr. eramerican. Fr. Sr.	C OF INF LHP RHP INF RHP a de Panan	R/R L/R R/R R/R R/R R/R R/R R/R R/R
37 40 41 42 43 45 46 47 51	Marietta, Ga. Wheeler Eric Nedeljkovic Folsom, Calif. Sierra College Garrett Kennedy Davie, Fla. Archbishop McCarthy Ricky Eusebio Homestead, Fla. Gulliver Prep Edgard Michelangeli Miami, Fla. Florida Christian Thomas Woodrey Lighthouse Point, Fla. Cardinal Gibbo Vince Kossak Lake Worth, Fla. Trinity Christian John Lawroski Ocala, Fla. Birmingham Southern Enrique Sosa Panama City, Panama Academia Intel Brandon Lopez Miramar, Fla. American Heritage Eric Whaley Pompano Beach, Fla. Cardinal Gibbo	Soph. Fr. Fr. Fr. ons Sr. R-Soph. Fr. eramerican. Fr. Sr. ns	C OF INF LHP RHP INF RHP a de Panan SS RHP	R/R L/R R/R R/R L/L R/R R/R R/R R/R R/R
37 40 41 42 43 45 46 47 51	Marietta, Ga. Wheeler Eric Nedeljkovic Folsom, Calif. Sierra College Garrett Kennedy Davie, Fla. Archbishop McCarthy Ricky Eusebio Homestead, Fla. Gulliver Prep Edgard Michelangeli Miami, Fla. Florida Christian Thomas Woodrey Lighthouse Point, Fla. Cardinal Gibbo Vince Kossak Lake Worth, Fla. Trinity Christian John Lawroski Ocala, Fla. Birmingham Southern Enrique Sosa Panama City, Panama Academia Intel Brandon Lopez Miramar, Fla. American Heritage Eric Whaley Pompano Beach, Fla. Cardinal Gibbo Frank Grandinette	Soph. Fr. Fr. Fr. ons Sr. R-Soph. Fr. eramerican. Fr. Sr.	C OF INF LHP RHP INF RHP a de Panan	R/R L/R R/R R/R L/L R/R R/R R/R R/R R/R
36 37 40 41 42 43 45 46 47 51 52	Marietta, Ga. Wheeler Eric Nedeljkovic Folsom, Calif. Sierra College Garrett Kennedy Davie, Fla. Archbishop McCarthy Ricky Eusebio Homestead, Fla. Gulliver Prep Edgard Michelangeli Miami, Fla. Florida Christian Thomas Woodrey Lighthouse Point, Fla. Cardinal Gibbo Vince Kossak Lake Worth, Fla. Trinity Christian John Lawroski Ocala, Fla. Birmingham Southern Enrique Sosa Panama City, Panama Academia Intel Brandon Lopez Miramar, Fla. American Heritage Eric Whaley Pompano Beach, Fla. Cardinal Gibbo	Soph. Fr. Fr. Fr. ons Sr. R-Soph. Fr. eramerican. Fr. Sr. ns	C OF INF LHP RHP INF RHP a de Panan SS RHP	R/R L/R R/R R/R L/L R/R R/R R/R R/R R/R

QUICK FACTS

THE UNIVERSITY

Name of Schoo	.l Huissauritus of Minusi
	,
City, State, Zip	Coral Gables, FL, 33146
Founded	1925
Enrollment	15,629
Nickname	Hurricanes
School Colors	Orange (1665), Green (3435) & White
Mascot	Sebastian the Ibis
Ballpark	Alex Rodriguez Park at Mark Light Field
Capacity	4,999
Affiliation	NCAA Division I
Conference	Atlantic Coast
President	Dr. Donna E. Shalala
Director of Ath	lletics Blake James
Ticket Office	(305) 284-2263
Athletics Webs	ite HurricaneSports.com

PROGRAM HISTORY First Year of Baseball

First Year of Baseball	1940
All-Time Record	2,385-969-18 (.709)
Years in College World Series/Last	23/2008
College World Series Record	47-38 (.553)
National Championships	4
*1982, 1985, 1999, 2001	
Years in NCAA Regional/Last	41/2012

Years in NCAA Regional/Last
NCAA Regional Record
Years in NCAA Super Regional/Last
NCAA Super Regional Record
Last Postseason Opponent
Missouri State/2012
Coral Gables Regional

Coral Gables Regional Lost, 12-2

Broward College, '03

TEAM INFORMATION

Result

IEAM INFORMATION	
2012 Overall Record	36-23
2012 Home Record	25-10
ACC Home Record	10-5
2012 Away Record	9-9
ACC Away Record	6-9
2012 Neutral Site Record	2-4
ACC Record/Finish	16-14/3rd (Coastal)
2012 Postseason Record	2-4
ACC Tournament	2-2
NCAA Coral Gables Regional	0-2

COACHING STAFF

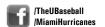
Alma Mater


Head Coach	Jim Morris
Alma Mater	Elon, '73
Overall Record (Yrs.)	1,378-603-4 (32)
Record at UM (Yrs.)	874-336-3 (20)
Assistant Coach/Hitting	Gino DiMare
Alma Mater	Miami, '98
Assistant Coach/Pitching	J.D. Arteaga
Alma Mater	Miami, '02
Volunteer Coach	Lou Palmisano

Director of Operations Associate Athletic TrainerRobert "G.M." McDaniel
Kenny Johnson

ATHLETIC COMMUNICATIONS

Assistant Director of Communications / Baseball
Camron Ghorbi c.ghorbi@miami.edu
Office (305) 284-3230
Cell 786) 877-7329









^{*} indicates Atlantic Coast Conference game

3 JIM MORRIS 2001, 1999 & 1994 COACH OF THE YEAR • 2008 ACC COACH OF THE YEAR



In his 20th season at Miami, no other program nor head coach, has qualified for the College World Series as much as Morris and his Hurricanes. which has qualified for Miami, NCAA Tournament an NCAA-record consecutive years, has made it to Omaha in 11 of Morris' 19 seasons in Coral Gables. Morris set an NCAA record for guiding a program to the CWS in each of his first six years at UM. In addition, Morris won a record 13 consecutive NCAA Regionals from 1994-2006.

- Morris has directed the Hurricanes to a 874-336-3 (.724) mark since arriving in 1994. Including his 12 seasons at Georgia Tech (1982-93), Morris has forged a 1,378-603-4 (.696) Division I record in 31+ years as a head coach. Overall, Morris has been the head coach at the collegiate level for 34 seasons, spending the first four at DeKalb (Ga.) C.C. (now Georgia Perimeter College) from 1976-79, and has recorded a 1,509-644-4 (.701) mark
- In addition to carrying on Miami's great baseball reputation in the last 19 years, Morris personally led the charge in the construction of Alex Rodriguez Park, and logged hundreds of hours raising funds for the stadium project.

MORRIS IS A REGIONAL REGULAR

- Jim Morris earned his 28th consecutive NCAA regional bid in 2012 when he guided the Canes to one of 16 host sites for the first round of the postseason. He has led Miami to a regional in each of his 19 seasons (1994-2012), winning 15 of his last 19 appearances. The 13 consecutive regional championships (94-06) was an NCAA record. He also went to nine straight regionals from 1985-93 with Georgia Tech. Additionally, Miami has advanced to nine Super Regionals under Morris.
- Affectionately known as "3" by those surrounding the UM program, Morris led the 2012 Hurricanes to their 40th-straight NCAA Tournament. Five players from the 2012 team were selected in last year's Major League Baseball Draft: E.J. Encinosa, Eric Erickson, Steven Ewing, Peter O'Brien and Stephen Perez.

MORRIS IN 35th SEASON AS A COLLEGE COACH

- Morris currently has a 1.378-603-4 (.696) record at the Division I level. As a head coach overall, he has compiled a 1,509-644-4 (.701) record over 30-plus years.
- Jim Morris notched his milestone 1,000th win against his former school, Georgia Tech, with a 16-13 win on April 4, 2004. Thirteen days later, he notched win No. 500 at Miami with a 7-3 win against Florida State on April 17. Morris' 1,000th win as a head coach, including four years at DeKalb Junior 2004 Golden Key Honor Society College, came in a 5-3 win over Northeastern on March 23, 2001.
- Morris entered 2013 as the fifth-winningest active coach in Division I baseball history with 1.354 wins. His impressive win total ranks him No. 12 all-time for any coach, regardless of division.
- Including his time at DeKalb C.C., Morris won his 1,500th game as a head coach in Miami's 4-1 upset of No. 1 North Carolina on March 15, 2013 in Chapel Hill, N.C.



JIM MORRIS MAKING HISTORY

- · The only coach in NCAA history to take a school to the College World Series in each of his first six years at a program. Morris has gone to Omaha with Miami in 11 of 19 seasons and led the Canes to straight NCAA Regional Championships, an NCAA record.
- Named National Coach of the Year five times while at Miami by Baseball America in 1994 and by the ABCA and Collegiate Baseball in 1999 and 2001.

HONORS AND AWARDS

8 Atlantic Coast Conference Coach of the Year

2006 Federal Bureau of Investigation (FBI) Citizens Academy

2005 Recipient of the Iron Arrow - The highest honor bestowed upon a

person by the University of Miami

2005 Elected to Orange Bowl Committee Board

2003 Inducted into the University of Miami Athletics Hall of Fame

2001 College World Series Champion 2001 Collegiate Baseball National Coach of the Year

2001 ABCA National and Regional Coach of the Year 1999 College World Series Champion

1999 Collegiate Baseball National Coach of the Year

1999 ABCA National and Regional Coach of the Year 1999 Inducted into Georgia Tech Athletics Hall of Fame

1998 ABCA Atlantic Region Coach of the Year 1997 ABCA Atlantic Region Coach of the Year

1996-2001 NCAA Rules Committee Member



TAKE A STAND...

- The Hurricanes will open up a five-game homestand Wednesday when the Wildcats of Bethune-Cookman arrive in Coral Gables for a 6 p.m. matchup.
- Miami has an impressive 18-8 (.692) mark at home this season, including an 8-3 (.727) record in midweek games at The Light.
- Though Miami has an all-time 24-4 series advantage, including a weekend sweep of Bethune-Cookman at home in 2012, the Hurricanes dropped their last matchup with B-CU (5-3) on April 3.

BUILDING MOMENTUM...

- In the latest Ratings Percentage Index rankings from both Boyd's World and WarrenNolan.com, Miami is ranked No. 15 in RPI. Additionally, Warren Nolan has Miami with the second-toughest schedule of any team nationwide.
- The Hurricanes have six wins against teams ranked in the Top 20 in Boyd's World RPI, and have nine wins against Boyd's World Top 50 RPI teams.
- Miami's last home weekend series with fifth-ranked Florida
 State marked the team's fourth straight weekend against a ranked foe. Clemson (ranked No. 20 by Baseball America) will return to The Light for a weekend series beginning this Fri., April 19.

STARTING OFF STRONG...

- Sophomore Chris Diaz has impressed as Friday night starter, delivering a team-best seven quality starts in nine chances this season. The Florida City, Fla., native ranks sixth in the ACC with an ERA of 1.78, and third in the conference with 60.2 innings pitched.
- Having surrendered just five runs all season, junior Bryan
 Radziewski boasts a team-best ERA of 1.11, good for third-best mark
 in the ACC. He has also recorded an eye-popping 55:10 strikeoutto-walk ratio through seven starts, while his 55 punchouts are the
 fifth-most in the conference. He has held opponents to a measley
 .158 batting average, the best mark of any pitcher in the ACC.
- Radziewski (1.29, No. 2), Diaz (2.38, No. 8) and sophomore
 Andrew Suarez (3.71, No. 17) all rank in the top 20 in ERA among
 ACC starters in conference competition this season.

CLOSING IT OUT...

- Senior Eric Nedeljkovic has been Miami's most reliable reliever out of the bullpen, and has allowed just two runs in 19.2 innings of work this season.
- Nedeljkovic recorded back-to-back saves in Miami's two wins against Maryland, setting the Terrapins offensive down in order to close out both games.
- The Folsom, Calif., native, who is tied for the most saves of any reliever in the conference (eight), has allowed only 12 hits in 18 appearances, and has a dominant 22:2 strikeout-to-walk ratio.

SCOUTING THE WILDCATS...

- Bethune-Cookman, who took down the Hurricanes on April 3, used the win to jumpstart a seven-game winning streak. The Wildcats have won eight of their last nine, and have a 23-19 overall record.
- Starting for the Wildcats will be senior lefthander Ali Simpson.
 He has a 3-5 record in nine starts this season, and a 6.14 ERA.
- Offensively, B-CU is powered by Anthony Stokes (.283 average, four homeruns, 23 RBI's), Eros Modena (.315, 28 RBI's) and Matt Noble (12 doubles, 25 RBI's).

WarrenNolan.com RPI Rankings April 11, 2013

	Strength of Schedule
1) Oregon State (28-6)	4
2) North Carolina (35-2)	46
3) Vanderbilt (33-5)	18
4) Louisiana State (34-3)	53
5) Florida State (31-6)	41
6) Oregon (28-8)	29
7) Virginia (31-6)	47
8) Cal State Fullerton (32-5)	73
9) Mississippi State (30-9)	20
10) Indiana (26-7)	68
11) Arizona State (22-11-1)	7
12) Florida (20-18)	1
13) South Alabama (27-11)	32
14) Virginia Tech (22-16)	3
15) Miami (22-15)	2
16) Georgia Tech (27-10)	35
17) Clemson (26-11)	17
18) Mercer (30-10)	60
19) North Carolina State (29	9-10) 44

The Hurricanes in 2013

45

20) South Carolina (28-10)

Overall	24-15
ACC Record	8-10
Home	18-8
Away	6-7
Neutral	0-0
Day	5-5
Night	19-10
vs. Left-hander	_ 9-5
vs. Right-hander	_ 15-10
In February	9-0
In March	11-11
In April	4-4
In May	0-0
In June	0-0
On Monday	0-0
On Tuesday	_ 3-1
On Wednesday	6-2
On Thursday	0-0
On Friday	_ 5-3
On Saturday	_ 6-4
On Sunday	_ 4-5
1-Run games	7-0
2-Run games	5-4
3-Run games	3-3
4-Run games	2-1
5 + Run games	7-7
In Extra Innings	2-1
Shutouts	_ 5-0
Game 1 of a series	6-3
Game 2 of a series	_ 5-4
Game 3 of a series	4-6
Scoring 0-2 runs	2-8
Scoring 3-5 runs	_ 11-5
Scoring 6-9 runs	_ 10-1
Scoring 10+ runs	1-0
Scores first	18-6
Opp. scores first	_ 6-9

ATLANTIC	Record	Conf	Winning %
Florida State	31-6-0	13-5	.838
Clemson	26-11-0	12-6	.703
NC State	29-10-0	11-7	.744
Maryland	19-17-0	5-13	.528
Wake Forest	20-20-0	4-14	.500
Boston College	6-30-0	0-17	.167
COASTAL	Record	Conf	Winning %
North Carolina	35-2-0	15-2	.946
Virginia	31-6-0	13-5	.838
	27-10-0	11-7	.730
Georgia Tech		8-10	.615
Georgia Lech Miami	24-15-0	0.10	
•	24-15-0 21-17-0	8-10	.553

CALL	TO 1		BULLI	PEN			
NAME	APP.	W-L	ERA	IP	R	ER	K
Nedeljkovic	18	2-1	0.92	19.2	2	2	22
Salcines	19	3-3	7.52	20.1	20	17	21
Gradinette	14	1-0	6.00	15.0	11	10	9
Whaley	11	1-1	6.75	22.2	18	17	20

MULII-	HII GAME	:5	
Player	Number	Season Hits	Last
Mack	13	38	4/14 (MD)
Thompson	10	28	4/13 (MD)
Fieger	8	33	3/15 (UNC)
Hernandez	8	36	4/6 (FSU)
San Juan	7	36	4/6 (FSU)
Lopez	6	25	3/27 (FAU)
Barr	5	20	3/31 (UVa)

LAST TEN QUALITY STARTS... Player Opponent Decision Chris Diaz North Carolina 3/15 Chris Diaz Virginia Tech 3122 W Bryan Radziewski Virginia Tech 3/23 W Andrew Suarez Virginia Tech ND 3/24 Bryan Radziewski Virginia 3/30 Florida State ND Chris Diaz 4/5 Brvan Radziewski Florida State 4/6 W Javi Salas Stetson 4/10 W Chris Diaz Maryland 4/12 ND Bryan Radziewski Maryland 4/13

GAN	IEWINNIN	IG HITS	/RBI		
Date	Opponent	Player	Hit	Inn.	Final
2/16	Rutgers	Kennedy	1B	B-9	5-4
2/16	Rutgers	Carey	3B	B-1	4-1
2/17	Rutgers	Mack	G/0	B-3	7-0
2/20	FAU	Fieger	1B	T-11	5-4
2/22	Milwaukee	Thompson	2B	B-1	6-1
2/23	Milwaukee	Thompson	2B	B-1	6-1
2/24	Milwaukee	Carey	HR	B-6	7-6
2/26	St. Thomas	Hernandez	1B	B-9	5-4
2/27	Barry	Kennedy	1B	B-2	5-1
3/1	Florida	Thompson	1B	T-9	3-2
3/5	Maine	Lopez	1B	B-2	6-2
3/6	UCF	Thompson	HR	B-1	5-0
3/10	Duke	Mack	1B	B-3	5-3
3/13	Illinois State	San Juan	1B	B-1	9-2
3/15	North Carolina	Hernandez	1B	T-5	4-1
3/19	Columbia	Mack	1B	B-1	9-6
3/20	Columbia	Lopez	G/0	B-8	6-4
3/22	Virginia Tech	Mack	3B	B-3	11-9
3/23	Virginia Tech	Barr	3B	B-5	2-0
3/30	Virginia	Fieger	1B	T-1	4-3
4/6	Florida State	Mack	1B	B-1	6-0
4/10	Stetson	Mack	1B	B-3	8-2
4/12	Maryland	Lopez	1B	T-13	1-0
4/13	Maryland	Thompson	HR	T-2	5-3

PITCHER PROFILES

31 • SAM ABRAMS

RHP

R/R • 5-9 • 160 • So. • Miami, Fla.

- Returned to the team in 2013 after a one-year hiatus
- · Provides a different look out of the pen with sidearm delivery
- · Local product, who carried a perfect 4.0 GPA at nearby Killian

CAREER STATISTICS

YEAR	ERA	W-L	APP	ΙP	Н	R	ER	BB	SO	B/AVG
2013	10.80	0-0	3	1.2	1	2	2	2	2	.200
2011	3.72	0-0	7	9.2	9	5	4	4	5	.200 .243
CVBEEB	A 76	0.0	10	111	10	7	e	e	7	

CAREER HIGHS

nings: 3.2 (March 4, 2011 vs. Florida) lits: 2, four times

Earned Runs: 4 (March 26, 2011 vs. Georgia Tech)

Strikeouts: 2. twice

4 • ALEX FERNANDEZ

R/R • 5-9 • 180 • So. • Southwest Ranches, Fla.

- · Makes the permanent move to the mound after serving as both a pitcher and infielder as a freshman in 2012
- Registered nine appearances on the hill in 2012, finishing with a 2-O record and a 2.84 FRA
- · Struck out four batters across 6.1 combined innings of relief, allowing two earned runs in 2012

CAREER STATISTICS

YEAR	ERA	W-L	APP	IP	Н	R	ER	BB	SO	B/AVG
2013	9.00	0.0	8	10.0	8	10	10	6	8	.222
2012	2.84	2-0	9	6.1	7	2	2	5	4	B/AVG .222 .318

CAREER 6.71 2-0 17 16.1 15 12 12 11

CAREER HIGHS

Inninas: 3.0. twice

Hits: 3 (March 12, 2013 vs. Illinois State) Earned Runs: 5 (March 16, 2013 vs. North Carolina) Strikeouts: 3 (Feb. 27, 2013 vs. Barry)

55● FRANK GRANDINETTE

RHP

RHP

- R/R 5-9 160 So. Miami, Fla.
- Three year letter winner at Boone High School (2010-12)
- His senior season he was 10-1 with 53 strikeouts, to go along with a 0.74 ERA

CAREER STATISTICS

YEAR	ERA	W-L	APP	IP	Н	R	ER	BB	SO	B/AVG
2013	6.00	1-0	14	15.0	18	11	10	7	9	B/AVG .321

CAREER HIGHS

Innings: 2.0, twice

Hits: 3 (March 20, 2013 vs. Columbia)

Earned Runs: 3 (March 22, 2013 vs. Virginia Tech)

Strikeouts: 2. three times

28 • JACE HERRERA

- R/R 6-4 210 R-Fr. Apopka, Fla.
- Five-year letterman at Wekiva High (2007-2011) Selected by the Red Sox in the 36th round of the 2011 Draft
- . Missed 2012 while recovering from Tommy John surgery

CAREER STATISTICS

	YEAR ERA W-L APP IP H R ER BB SO 2013 0.00 0-0 3 3.2 5 0 0 2 1											
YEAR	ERA	W-L	APP	IP	Н	R	ER	BB	SO	B/AVG		
2013	0.00	0.0	3	3.2	5	0	0	2	1	.333		

CAREER HIGHS

Innings: 2.0 (March 16, 2013 vs. North Carolina) Hits: 3 (March 16, 2013 vs. North Carolina)

Farned Runs: N/A

Strikeouts: 1 (March 12, 2013 vs. Illinois State)

45 • VINCE KOSSAK

• R/R • 6-0 • 186 • Sr. • Lake Worth, Fla.

- Transferred to Miami in 2012 from Palm Beach State College
- · Served as a primary long relievers in his first season at Miami
- Factors as one of the team's key right-handed relievers in 2013

VEAR-RY-VEAR STATISTICS

YEAR	ERA	W-L	APP	IP	Н	R	ER	BB	SO	B/AVG
2013	6.28	0-0	8	14.1	18	10	10	7	13	.310
2012	7.71	0-0	8	11.2	12	10	10	5	7	.255
CAREER	6.92	0-0	16	26.0	30	20	20	12	20	

CAREER HIGHS

Innings: 3.0. twice

Earned Runs: 5 (March 12, 2013 vs. Illinois State)

Strikeouts: 3. three times

37 • ERIC NEDELJKOVIC

RHP

RHP

R/R • 6-0 • 175 • Sr. • Folsom, Calif.

- Has allowed just two runs in 18 appearances this season
- Allowed only five runs in 2012, the fewest among bullpen regulars
- Registered the second-lowest ERA among relievers at 1.78 in '12
- Ranked second on the team with 29 appearances in 2012

YEAR-BY-YEAR STATISTICS

YEAR	ERA	W-L	APP	IP	Н	R	ER	BB	SO	B/AVG
2013	0.92	2-1	18	19.2	12	2	2	2	22	.171
2012	1.78	0-1	29	25.1	27	10	5	6	18	.284
CAREER	1.40	2-1	47	45.0	39	12	7	8	40	

CAREER HIGHS

Innings: 2.1 (Feb. 20, 2013 vs. FAU)

Hits: 3 twice

Earned Runs: 2 (April 5, 2013 vs. Florida State) Strikeouts: 4 (Feb. 24, 2013 vs. Milwaukee)

34 • RYAN OTERO

RHP

- R/R 6-3 185 R-Fr. Coral Gables, Fla.
- Attended Ransom Everglades School in nearby Coconut Grove
- . During his senior season, batted .426 with four HR's & 31 RBI

YEAR-BY-YEAR STATISTICS

YEAR	ERA	W-L	APP	IP	Н	R	ER	BB	SO	B/AVG
2013	13.50	0.0	4	3.1	4	7	5	5	2	.267

CAREER HIGHS

Innings: 1.0, three times Hits: 3 (March 29, 2013 vs. Virginia)

Earned Runs: 3 (March 12, 2013 vs. Illinois State)

Strikeouts: 1. twice

16 • AJ SALCINES

LHP

• L/L • 6-0 • 202 • Jr. • Miami, Fla

2013 Preseason All-America Third Team (NCBWA) 2013 NCBWA Stopper of the Year Watch List

- Named 2012 Team MVP after a dominant sophomore season
- Ranked second on the team with seven saves in 2012
- Tied for the Atlantic Coast Conference lead in appearances (39)
- Registered the lowest ERA on the entire pitching staff (1.40)

CAREER	AREER STATISTICS													
YEAR	ERA	W-L	APP	IP	Н	R	ER	BB	SO	B/AVG				
2013	7.52	3-3	19	20.1	27	20	17	8	21	.318				
2012	1.40	3-0	39	38.2	26	10	6	11	44	.193				
2011	5.27	1-0	18	27.1	33	18	16	13	27	.306				
CARFER	4 16	7.3	74	86 1	88	48	39	32	92					

CARFER HIGHS

Innings: 4.0 (March 23, 2011 vs. Florida Gulf Coast) Hits: 5 (March 30, 2013 vs. Virginia) Earned Runs: 4 (March 30, 2013 vs. Virginia)

47 • ENRIQUE SOSA

5-9 • 180 • Fr. • Panama City, Panama

- Enrolled as a freshman before the start of the spring semester
- Attended Academia Interamericana de Panama in his native Panama City

CAREER STATISTICS

YEAR	ERA	W-L	APP	IP	Н	R	ER	BB	SO	B/AVG
2013	6.43	0-0	5	7.0	8	5	5	6	3	.296

CAREER HIGHS

Innings: 2.2 (March 12, 2013 vs. Illinois State)

Hits: 3 (March 9, 2013 vs. Duke) Earned Runs: 2, twice

Strikeouts: 2 (March 12, 2013 vs. Illinois State)

52• ERIC WHALEY

RHP

RHP

6-3 • 190 • Sr. • Pompano Beach, Fla.

2012 All-ACC Championship Team

2012 Preseason All-America Third Team (Louisville Slugger)

- Served as a starter in the weekend rotation for the second consecutive season in 2012
- · Led all starters with a 2.68 ERA, the third-lowest figure of any member of the pitching staff
- · Delivered 12 quality starts on the year in 14 chances

CAREER STATISTICS

YEAR	ERA	W-L	GS	IP	Н	R	ER	BB	SO	B/AVG
2013	6.75	1-1	2	22.2	30	18	17	7	20	.313
2012	2.68	4-4	14	90.2	95	37	27	20	63	.270
2011	2.70	7-5	16	93.1	81	36	28	22	82	.233
2010	4.28	5-1	4	48.1	46	27	23	17	51	.258

CAREER 3.35 17-11 36 255.0 252 118 95 66 216

43 • THOMAS WOODREY LHP

6-3 • 190 • Fr. • Lighthouse Point, Fla.

- Will factor into the team's rotation in 2013 after an impressive fall campaign
- Four-year letterman at nearby Cardinal Gibbons
- Earned First-Team All-Broward recognition as a senior in 2012
- Totaled 22 wins over his four seasons of high school

CAREER STATISTICS

YEAR	ERA	W-L	APP	IP	Н	R	ER	BB	SO	B/AVG
2013	2.76	4-0	13	32.2	26	12	10	13	20	.220

CAREER HIGHS

Innings: 8.0 (March 5, 2013 vs Maine) Hits: 7 (Feb. 20, 2013 vs. FAU) Earned Runs: 3 (Feb. 20, 2013 vs. FAU) Strikeouts: 5 (Feb. 20, 2013 vs. FAU)



HITTER PROFILES

17 • CHRISTOPHER BARR 1B/0F

- L/L 6-1 180 Fr. Royal Palm Beach, Fla.
- Earned his first career start in the series finale against Duke (March 10) and has been a key factor ever since
- Hit .405 with 30 stolen bases his senior year of high school
- Well-known for his glove and defensive prowess, he earned First Team All-Area distinction from the Palm Beach Post in 2012

CAREER STATISTICS

YEAR	AVG	GP-GS	AB	Н	R	2B	3B	HR	RBI	
2013	.238	34-22	84	20	22	1	1	0	5	

INDIVIDUAL GAME HIGHS

At-bats: 5, three times Runs: 2. three times

Hits: 3 (March 13, 2013 vs. Illinois State) RBI: 2 (April 10, 2013 vs. Stetson)

8 • MICHAEL BROAD

0F

- R/R 5-10 196 Sr. Fort Lauderdale, Fla.
- Moved from the infield to the outfield for his senior season, where he figures to start in left field
- Belted four homeruns in 2012, including two grand slams, while adding 30 RBI's, good for fourth-most on the team

CAREER STATISTICS

YEAR	AVG	GP-GS	AB	Н	R	2B	3B	HR	RBI
2013	.250	31-28	96			4	0	1	15
2012	.243	54-48	173	42	28	10	1	4	30
	.248		125	31	20	8	2	3	21
2010	.343	51-39	143	49	33	7	3	7	28
CAREER	.272	175-147	537	146	93	29	6	15	94

INDIVIDUAL GAME HIGHS

At-bats: 7 (April 3, 2011 vs. Boston College)

Runs: 3, two times Hits: 3. five times RBI: 5, two times

36 • DALE CAREY

0F

0F

- R/R 6-2 184 Jr. Marietta, Ga.
- Saw action in every game but one in 2012, recording 58 starts during his sophomore season
- Recorded 214 at-bats and 58 hits as a sophomore, good for second-most on the team in both categories

CAREER STATISTICS

YEAR	AVG	GP-GS	AB	Н	R	2B	3B	HR	RBI	
2013	.191	36-30	89	17	16	2	2	1	5	
2012	.271	58-58	214	58	42	11	2	2	20	
2011	.271	GP-GS 36-30 58-58 58-44	155	42	30	8	0	1	24	
CAREER	.253	152-132	458	116	88	21	4	4	49	

INDIVIDU<u>al game highs</u>

At-bats: 6, twice Runs: 3. four times Hits: 3, five times

RBI: 3 (May 7, 2011 vs. Hofstra)

41 • RICKY EUSEBIO

- R/R 5-10 175 Fr. Homestead, Fla.
- · Recorded his first career hit in the series finale against Rutgers
- Earned Rawlings All-American Honorable Mention recognition as a senior in 2012
- . Hit .430 with 4 homeruns, 20 RBI, and 20 stolen bases his senior season

CAREER STATISTICS

YEAR		GP-GS	AB	Н	R	2B	3B	HR	RBI		
2013	.224	31-19	76	17	10	3	0	0	6		

INDIVIDUAL HIGHS

At-bats: 5, twice

Runs: 2 (March 5, 2013 vs. Maine)

Hits: 2. twice

RBI: 3 (March 22, 2013 vs. Virginia Tech)

27 • BRAD FIEGER

• R/R • 6-1 • 193 • Jr. • Naples, Fla.

- Finished as the only player to start every game of the season in 2012, ranking first on the team with 59 starts
- Hit .295 as a sonh., recording the second-highest average in 2012
- Led or tied for lead w/66 H, 224 ABs, 14 2B's and 92 total bases

CAREER STATISTICS

YEAR	AVG	GP-GS	AB	Н	R	2B	3B	HR	RBI	Т
2013	.289	34-33	114	33	8	9	0	0	21	
2012	.295	59-59	224	66	29	14	0	4	39	
2011	.280	61-60	225	63	28	14	0	2	29	
CADEED	200	15/ 150	EGO	102	CE.	27	0	c	00	

INDIVIDUAL GAME HIGHS

Runs: 3 (April 29, 2011 vs. Florida Gulf Coast)

Hits: 4. twice

RBI: 5 (March 13, 2013 vs. Illinois State)

0 • ROGER GONZALEZ

• S/R • 5-9 • 195 • Fr. • Miami, Fla.

- Three year letterman at Florida Christian, where he helped lead the team to three district titles
- First Team All-Dade selection as a senior, batting .457 with 5 homers and 31 RBI
- Batted .456 with 5 homeruns and 35 RBI as a junior

CARFER STATISTICS

YEAR	AVG	GP-GS	AB	Н	R	2B	3B	HR	RBI
2013	.357	14-0	14	5	1	1	0	0	1

INDIVIDUAL GAME HIGHS

At-bats: 3 (March 12, 2013 vs. Illinois State) Runs: 1 (March 12, 2013 vs. Illinois State) Hits: 2 (March 12, 2013 vs. Illinois State) RBI: 1 (March 9, 2013 vs. Duke)

7 • ALEXANDER HERNANDEZ 2B

- R/R 5-8 170 Jr. West Palm Beach, Fla.
- · Opened his Hurricane career on a nine-game hitting streak
- Transferred to Miami after two seasons at Palm Beach State
- Will factor as a potential starter at both shortstop and second base, having impressed both defensively and offensively this fal
- Four year letterman at Palm Beach Central, where the team was district champions in three of his four years there

CARFER STATISTICS

OALLE										
YEAR	AVG	GP-GS	AB	Н	R	2B	3B	HR	RBI	
2013	.269	39-39	134	36	28	8	0	1	19	

INDIVIDUAL GAME HIGHS

At-bats: 5, twice

Runs: 3 (March 13, 2013 vs. Illinois State) Hits: 3 (Feb. 24, 2013 vs. Milwaukee) RBI: 2 (March 19, 2013 vs. Columbia)

24 • GRANT HEYMAN

OF

- L/R 6-4 200 Fr. Pittsford, N.Y.
- · Recorded his first career hit and RBI in the team's 7-0 shutout over Rutgers in the series finale
- Selected in the 11th round of the 2012 Draft by Toronto
- · Four-year letterman in baseball, basketball and football
- · Rawlings National High School Gold Glove Award recipient

CAREER STATISTICS

YEAR	AVG	GP-GS	AB	Н	R	2B	3B	HR	RBI	
2013	.189	21-8	37	7	1	1	1	0	4	

INDIVIDUAL GAME HIGHS

At-bats: 4, three times Runs: 1 (Feb. 27, 2013 vs. Barry) Hits: 2 (March 9, 2013 vs. Duke)

40 • GARRETT KENNEDY

• L/R • 6-1 • 200 • So. • Davie, Fla.

- Recorded a two-run walk-off single on Opening Day in the bottom of the ninth inning, his first career walk-off hit
- · Saw increased action late in 2012 due to a midseason hand injury suffered by fellow backstop Peter O'Brien

CAREER STATISTICS

3B

YEAR	AVG	GP-GS	AB	Н	R	2B	3B	HR	RBI
2013	.250	25-19	64	16	7	1	0	1	7
2012	.165	40-31	85	14	6	0	0	0	4
CARFER	209	65.50	149	30	13	1	n	1	11

INDIVIDUAL GAME HIGHS

At-bats: 5 (March 28, 2012 vs. St. Thomas)

Runs: 1, seven times Hits: 2, four times

51 • BRANDON LOPEZ

• R/R • 6-1 • 170 • Fr. • Miramar, Fla.

- Drafted in the 34th round by Toronto in the 2012 MLB Draft after a standout career at nearby American Heritage
- Has started 26 of 27 games this season at shortstop, missing just one due to an injury suffered in pregame practice
- Was rated the nation's 12th-best freshman by Baseball America

CARFER STATISTICS

YEAR	AVG	GP-GS	AB	Н	R	2B	3B	HR	RBI	
2013	.234	36-35	107	25	11	1	0	0	4	

INDIVIDUAL GAME HIGHS

At-bats: 4, eight times

Runs: 2 (March 10, 2013 vs. Duke) Hits: 3 (March 1, 2013 vs. Florida) RBI: 2 (March 5, 2013 vs. Maine)

2 • CHANTZ MACK

0F

SS

C

• L/L • 6-0 • 205 • Sr. • Homestead, Fla.

2012 All-ACC Championship Team

- Saw his role dramatically increase as a junior in 2012
- Finished the year 3rd with a .289 AVG and 2nd with .399 OBP
- · Named ACC All-Championship after hitting .400 with five RBI's

CAREER STATISTICS

YEAR	AVG	GP-GS	AB	Н	R	2B	3B	HR	RBI
2013	.290	39-39	131	38	28	9	1	0	20
2012	.289	55-45	166	48	24	5	2	1	33
2011	.232	58-36	138	32	21	6	0	3	16
2010	.192	19-3	26	5	5	1	0	0	0
CAREER	.263	168-120	461	123	78	21	3	4	69

INDIVIDUAL GAME HIGHS

At-bats: 5, 11 times Runs: 3, three times Hits: 3, three times RBI: 3. six times

9 • TYLER PALMER

INF/OF

- R/R 5-11 189 Jr. Pembroke Pines, Fla.
- · Started at four different positions in his first season at Miami, including first base, third base, right field and designated hitter
- · Transferred to Miami after spending his freshmen season at the University of Florida

CAREER STATISTICS

CAREER	ISIMI	131163							
YEAR	AVG	GP-GS	AB	Н	R	2B	3B	HR	RBI
2013	.229	23-11	48	11	6	2	0	0	3
2012	.250	46-44	152	38	30	8	0	4	20
CAREER	.245	69-55	200	49	36	10	0	4	23

INDIVIDUAL GAME HIGHS

At-bats: 6 (April 7, 2012 vs. North Carolina) Runs: 3 (Feb. 26, 2012 vs. Albany) Hits: 3 (April 7, 2012 vs. North Carolina) RBI: 3 (Feb. 26, 2012 vs. Albany)









HITTER PROFILES

10 • ALEX SAN JUAN

C

- R/R 5-11• 200 Sr. Miami, Fla.
- Has served as one of the team's most important hitters in 2013
- Notched his first career RBI and multihit game vs. Rutgers (2/17)
- Cranked his first career homerun, a two-run no doubter, in Miami's 3-2 win over in-state rival Florida March 1
- Transferred to Miami after two seasons at Miami-Dade College

CAREER STATISTICS

YEAR	AVG	GP-GS	AB	Н	R	2B	3B	HR	RBI
2013	.293	36-36	123	36	12	4	1	1	14
YEAR 2013 2012	.167	9-6	24	4	1	1	0	0	0
CAREER	.276	45-42	157	40	13	5	1	1	14

INDIVIDUAL GAME HIGHS

At-bats: 5 (Feb. 20, 2013 vs. FAU) Runs: 2, twice

Runs: 2, twice Hits: 2, five times RBI: 2, twice

19 • DAVID THOMPSON

1B

- R/R 6-2 207 Fr. Miami, Fla.
- Led the team with five RBI's during opening weekend against Rutgers, starting all three games in the clean-up spot
- Entering Wednesday, leads the team in HR's (three) and RBI's (27)
- Four year letterman in baseball and football at nearby Westminster Christian - also a quarterback on the Hurricanes' football team

CAREER STATISTICS

YEAR	AVG	GP-GS	AB	Н	R	2B	3B	HR	RBI
2013	.277	GP-GS 29-28	101	28	7	9	0	3	27

INDIVIDUAL GAME HIGHS

At-bats: 5 (March 1, 2013 vs. Florida)

Runs: 1, five times
Hits: 2, eight times
RBI: 3, three times

14 • ESTEBAN TRESGALLO INF

- R/R 6-1 200 So. Guaynabo, Puerto Rico
- Opened his career with a 15-game hitting streak, a season-best stretch lasting from Feb. 17 - March 13, 2012
- Hit a walkoff homerun in the bottom of the 14th inning against North Carolina, a solo shot that cleared the leftfield fence
- Drafted by the Seattle Mariners in the 50th round of the 2011 MLB Draft

CARFER STATISTICS

YEAR	AVG	GP-GS	AB	Н	R	2B	3B	HR	RBI
2013	.000	6-0	6	0	1	0	0	0	1
YEAR 2013 2012	.243	49-42	140	34	22	8	1	3	8
CAREER	23/1	54.42	1/15	3/1	23	Ω	1	3	a

INDIVIDUAL GAME HIGHS

At-bats: 5, three times Runs: 4 (Feb. 24, 2012 vs. Albany)

Hits: 2, seven times
RBI: 2, three times



ALEX RODRIGUEZ PARK at MARK LIGHT FIELD

Renovations to Alex Rodriguez Park were thanks in large part to a \$3.9 million contribution by the New York Yankees' third baseman. The official announcement of his gift was made on Oct. 10, 2002.

Alex Rodriguez Park took form in a three-phase process:

- Phase I called for seating modifications, new dugouts, new stadium lighting and utility infrastructure and new rest rooms.
- Phase II entailed renovating below the grand stand area in addition to adding new concession areas.
- The final phase included adding a new clubhouse, weight room, training room, meeting room, video room and academic area. In addition, a new press box – along with four VIP suites – have been built atop the grandstand. This past offseason, addition seating was added down both lines while a new scoreboard was constructed in left field.

MAJOR DONOR LIST

Alex Rodriguez

Paul & Swanee DiMare and Family

Huizenga Family Foundation

Nelson and Tillie Lancione

Judi and Robert Newman

Thomas Adams

James Klotz

Frank Russo

Lois Kerr

Henry Burnett


Mr. & Mrs. Gino DiMare

The Herald Family

Jeronimo Esteve

ROOM NAMING RIGHTS

The Huizenga Family Ticket Tower and Box Office Tillie and Nelson Lancione Press Box Judi and Robert Newman Computer/Academic Room Tommy Adams Baseball Coaches Locker Room FMS Bonds, Inc. UM Players Locker Room Frank M. Russo Weight Room Lois Kerr Home Team Dugout











2013 University of Miami Baseball Game Results for Miami Hurricanes (as of Apr 17, 2013) (All games)



Date	Opponent		Score	Inns	Overall	ACC	Pitcher of record	Attend	Time
Feb 16, 2013	RUTGERS UNIVERSITY-1	W	5-4	9	1-0-0	0-0-0	A Salcines (W 1-0)	2787	2:52
Feb 16, 2013	RUTGERS UNIVERSITY-2	W	4-1	7	2-0-0	0-0-0	J Salas (W 1-0)	2981	2:07
Feb 17, 2013	RUTGERS UNIVERSITY	W	7-0	9	3-0-0	0-0-0	A Suarez (W 1-0)	2795	2:28
Feb 20, 2013	at Florida Atlantic	W	5-4	(11)	4-0-0	0-0-0	Nedeljkovic (W 1-0)	1074	3:53
Feb 22, 2013	MILWAUKEE PANTHERS	W	6-1	9	5-0-0	0-0-0	C Diaz (W 1-0)	2777	2:26
Feb 23, 2013	MILWAUKEE PANTHERS	W	6-1	9	6-0-0	0-0-0	J Salas (W 2-0)	2980	2:51
Feb 24, 2013	MILWAUKEE PANTHERS	W	7-6	9	7-0-0	0-0-0	Gradinette (W 1-0)	2507	2:49
Feb 26, 2013	ST. THOMAS BOBCATS	W	5-4	9	8-0-0	0-0-0	A Salcines (W 2-0)	2391	9:18
Feb 27, 2013	BARRY UNIVERSITY	W	5-1	9	9-0-0	0-0-0	T Woodrey (W 1-0)	2422	2:35
Mar 01, 2013	at Florida Gators	W	3-2	9	10-0-0	0-0-0	Nedeljkovic (W 2-0)	3412	3:08
Mar 02, 2013	at Florida Gators	L	4-6	9	10-1-0	0-0-0	A Salcines (L 2-1)	3899	3:16
Mar 03, 2013	at Florida Gators	L	3-6	9	10-2-0	0-0-0	A Suarez (L 1-1)	3786	3:01
Mar 05, 2013	MAINE BLACK BEARS	W	6-2	9	11-2-0	0-0-0	T Woodrey (W 2-0)	2294	2:45
Mar 06, 2013	UCF KNIGHTS	W	5-0	9	12-2-0	0-0-0	Radziewski (W 1-0)	2232	2:39
* Mar 08, 2013	DUKE BLUE DEVILS	L	2-4	9	12-3-0	0-1-0	C Diaz (L 1-1)	3026	3:05
* Mar 09, 2013	DUKE BLUE DEVILS	L	2-9	9	12-4-0	0-2-0	J Salas (L 2-1)	3030	3:23
* Mar 10, 2013	DUKE BLUE DEVILS	W	5-3	9	13-4-0	1-2-0	A Suarez (W 2-1)	3019	2:55
Mar 12, 2013	ILLINOIS STATE	L	6-17	9	13-5-0	1-2-0	E Whaley (L 0-1)	2242	3:48
Mar 13, 2013	ILLINOIS STATE	W	9-2	9	14-5-0	1-2-0	Radziewski (W 2-0)	2326	2:57
* Mar 15, 2013	at #1 North Carolina	W	4-1	9	15-5-0	2-2-0	C Diaz (W 2-1)	1435	2:46
* Mar 16, 2013	at #1 North Carolina	L	2-14	9	15-6-0	2-3-0	J Salas (L 2-2)	2405	3:17
* Mar 17, 2013	at #1 North Carolina	L	1-4	9	15-7-0	2-4-0	A Salcines (L 2-2)	1225	2:37
Mar 19, 2013	COLUMBIA LIONS	W	9-6	9	16-7-0	2-4-0	E Whaley (W 1-1)	2350	2:52
Mar 20, 2013	COLUMBIA LIONS	W	6-4	9	17-7-0	2-4-0	T Woodrey (W 3-0)	2300	3:05
* Mar 22, 2013	#24 VIRGINIA TECH HOKIES	W	11-9	9	18-7-0	3-4-0	C Diaz (W 3-1)	2428	2:59
* Mar 23, 2013	#24 VIRGINIA TECH HOKIES	W	2-0	9	19-7-0	4-4-0	Radziewski (W 3-0)	3315	2:24
* Mar 24, 2013	#24 VIRGINIA TECH HOKIES	L	5-8	(10)	19-8-0	4-5-0	A Salcines (L 2-3)	2576	3:26
Mar 27, 2013	FLORIDA ATLANTIC	L	1-6	9	19-9-0	4-5-0	J Salas (L 2-3)	2603	2:50
* Mar 29, 2013	at #5 Virginia Cavaliers	L	4-15	9	19-10-0	4-6-0	C Diaz (L 3-2)	3299	3:44
* Mar 30, 2013	at #5 Virginia Cavaliers	L	1-8	9	19-11-0	4-7-0	Radziewski (L 3-1)	4258	2:52
* Mar 31, 2013	at #5 Virginia Cavaliers	W	4-3	9	20-11-0	5-7-0	T Woodrey (W 4-0)	2760	3:17
Apr 03, 2013	BETHUNE-COOKMAN	L	3-5	9	20-12-0	5-7-0	J Salas (L 2-4)	2419	2:30
* Apr 05, 2013	#5 FLORIDA STATE	L	2-4	9	20-13-0	5-8-0	Nedeljkovic (L 2-1)	2739	3:08
* Apr 06, 2013	#5 FLORIDA STATE	W	6-0	9	21-13-0	6-8-0	Radziewski (W 4-1)	3642	2:55
* Apr 07, 2013	#5 FLORIDA STATE	L	1-5	9	21-14-0	6-9-0	A Suarez (L 2-2)	2567	2:32
Apr 10, 2013	STETSON HATTERS	W	8-2	9	22-14-0	6-9-0	J Salas (W 3-4)	2367	2:45
* Apr 12, 2013	at Maryland Terrapins	W	1-0	(13)	23-14-0	7-9-0	A Salcines (W 3-3)	2015	3:47
* Apr 13, 2013	at Maryland Terrapins	W	5-3	9	24-14-0	8-9-0	Radziewski (W 5-1)	705	3:16
* Apr 14, 2013	at Maryland Terrapins	L	2-7	9	24-15-0	8-10-0	A Suarez (L 2-3)	459	2:45

^{* =} Conference game









⁽⁾ extra inning game



2013 University of Miami Baseball Overall Statistics for Miami Hurricanes (as of Apr 14, 2013) (All games Sorted by Batting avg)



Record: 24-15 Home: 18-8 Away: 6-7 ACC: 8-10

Player	avg	gp-gs	ab	r	h	2b	3b	hr	rbi	tb	slg%	bb	hp	so :	gdp	ob%	sf	sh	sb-att	ро	а	е	fld%
10 Alex San Juan	.293	36-36	123	12	36	4	1	1	14	45	.366	13	2	26	3	.367	1	2	2-3	129	15	2	.986
2 Chantz Mack	.290	39-39	131	28	38	9	1	0	20	49	.374	20	7	25	0	.406	2	3	5-6	78	0	2	.975
27 Brad Fieger	.289	34-33	114	8	33	9	0	0	21	42	.368	5	2	19	2	.323	3	1	2-4	20	52	6	.923
19 David Thompson	.277	29-28	101	7	28	9	0	3	27	46	.455	9	2	20	2	.345	1	2	0-1	157	20	3	.983
7 Alex Hernandez	.269	39-39	134	28	36	8	0	1	19	47	.351	21	5	22	1	.385	1	5	3-10	69	119	6	.969
51 Brandon Lopez	.234	36-35	107	11	25	1	0	0	4	26	.243	13	1	25	3	.322	0	3	3-5	51	101	8	.950
0 Roger Gonzalez	.357	14-0	14	1	5	1	0	0	1	6	.429	2	0	4	0	.412	1	0	0-0	4	0	0	1.000
8 Michael Broad	.250	31-28	96	12	24	4	0	1	15	31	.323	10	5	18	1	.351	0	1	2-4	19	0	0	1.000
40 Garrett Kennedy	.250	25-19	64	7	16	1	0	1	7	20	.313	14	0	14	0	.385	0	0	0-1	141	18	0	1.000
17 Chris Barr	.238	34-22	84	22	20	1	1	0	5	23	.274	19	2	15	1	.390	0	2	6-8	201	16	3	.986
9 Tyler Palmer	.236	25-13	55	8	13	2	0	0	4	15	.273	5	2	11	2	.323	0	6	3-4	27	12	3	.929
41 Ricky Eusebio	.224	31-19	76	10	17	3	0	0	6	20	.263	11	1	17	1	.322	2	8	6-7	45	2	3	.940
36 Dale Carey	.191	36-30	89	16	17	2	2	1	5	26	.292	14	3	21	1	.318	1	6	10-12	69	3	2	.973
24 Grant Heyman	.189	21-8	37	1	7	1	1	0	4	10	.270	4	4	10	1	.333	0	0	2-2	9	0	0	1.000
46 John Lawroski	.000	9-2	9	1	0	0	0	0	0	0	.000	0	0	6	0	.000	0	1	0-0	6	9	0	1.000
14 Esteban Tresgallo	.000	8-0	6	1	0	0	0	0	2	0	.000	1	2	3	0	.300	1	1	0-0	0	3	1_	.750
Totals	.254	39	1240	173	315	55	6	8	154	406	.327	161	38	256	18	.354	13	41	44-67	1047	442	49	.968
Opponents	.267	39	1331	177	355	64	9	13	157	476	.358	112	31	275	31	.335	14	18	22-44	1013	424	48	.968

LOB - Team (308), Opp (282). DPs turned - Team (35), Opp (29). CI - Team (0), Opp (3). IBB - Team (3), D Thompson 1, B Fieger 1, A San Juan 1, Opp (4). Picked off - B Lopez 2, D Carey 1, A Hernandez 1, C Barr 1, C Mack 1, A San Juan 1.

(All games Sorted by Earned run avg)

Player	era	w-l	арр	gs	cg	sho	sv	ip	h	r	er	bb	so	2b	3b	hr	b/avg	wp	hp	bk s	sfa s	<u>sha</u>
77 Bryan Radziewski	1.11	5-1	8	7	1	1/2	0	40.2	22	9	5	10	55	4	0	0	.158	1	6	0	0	0
18 Chris Diaz	1.78	3-2	9	9	0	0/1	0	60.2	66	17	12	11	37	8	1	0	.281	3	2	0	0	2
43 Thomas Woodrey	2.76	4-0	13	3	0	0/0	1	32.2	26	12	10	13	20	5	1	1	.220	4	1	0	0	3
22 Javi Salas	3.58	3-4	9	9	1	0/0	0	50.1	54	27	20	13	29	9	1	2	.280	0	6	0	3	3
30 Andrew Suarez	3.86	2-3	9	9	0	0/1	0	46.2	56	27	20	12	33	12	3	2	.306	3	3	0	6	3
28 Jace Herrera	0.00	0-0	3	0	0	0/0	0	3.2	5	0	0	2	1	3	0	0	.333	0	0	0	0	0
32 Adam Sargent	0.00	0-0	1	0	0	0/0	0	0.1	0	0	0	1	0	0	0	0		2	0	0	0	1
37 Eric Nedeljkovic	0.92	2-1	18	0	0	0/2	8	19.2	12	2	2	2	22	3	0	0	.171	0	1	0	0	0
55 Frank Grandinette	6.00	1-0	14	0	0	0/1	0	15.0	18	11	10	7	9	2	0	0	.321	0	1	0	1	2
45 Vince Kossak	6.28	0-0	8	0	0	0/1	0	14.1	18	10	10	7	13	2	1	1	.310	1	1	0	2	0
47 Enrique Sosa	6.43	0-0	5	0	0	0/0	0	7.0	8	5	5	6	3	0	0	0	.296	3	0	0	0	0
52 Eric Whaley	6.75	1-1	11	2	0	0/3	0	22.2	30	18	17	7	20	6	2	3	.313	1	2	0	0	2
16 Aj Salcines	7.52	3-3	19	0	0	0/2	2	20.1	27	20	17	8	21	7	0	2	.318	0	4	0	1	0
4 Alexander Fernandez	9.00	0-0	8	0	0	0/1	0	10.0	8	10	10	6	8	1	0	1	.222	1	3	0	0	2
31 Sam Abrams	10.80	0-0	3	0	0	0/0	0	1.2	1	2	2	2	2	0	0	0	.200	1	1	0	1	0
34 Ryan Otero	13.50	0-0	4	0	0	0/0	0	3.1	4	7	5	5	2	2	0	1	.267	1	0	0	0	0
Totals	3.74	24-15	39	39	2	5/4	11	349.0	355	177	145	112	275	64	9	13	.267	21	31	0	14	18
Opponents	3.96	15-24	39	39	0	0/0	3	338.1	315	173	149	161	256	55	6	8	.254	33	38	4	13	41

PB - Team (7), G Kennedy 4, A San Juan 3, Opp (6). Pickoffs - Team (12), Radziewski 3, C Diaz 3, T Woodrey 2, A Fernandez 1, J Salas 1, Nedeljkovic 1, A Salcines 1, Opp (7). SBA/ATT - G Kennedy (12-19), A San Juan (8-16), J Salas (7-10), A Suarez (3-8), C Diaz (0-5), Radziewski (1-4), A Salcines (2-3), T Woodrey (1-3), E Whaley (1-3), A Fernandez (3-3), V Kossak (2-2), Nedeljkovic (1-1), Gradinette (0-1).



2013 University of Miami Baseball Games Summary for Miami Hurricanes (as of Apr 17, 2013) (All games)



Score by innings Miami Hurricanes Opponents	1 24 16	2 15 13	3 22 34	4 15 17	5 19 20	6 26 20	7 24 6	8 18 31	9 8 17	EX 2 3	To	otal 173 177
Confe Non-Confe Home o Away o Neutr Day o Night o vs Left s	overa erenc game game al sit game starte	II e s s e s s e r	24-1! 8-10 16-! 18-6 6- 0-0 19-9	5 5 8 7 0 6 9				After	t t t r 8 le t	eadin railin tie eadin railin tie eadin railin tie	g g g g g g	20-2 2-12 2-1 19-2 2-11 2-2 19-0 0-13 4-2
vs Right s 1-Run o 2-Run o 5+Run o Extra ir Sh	game game game	S S S S	15-10 7-0 5-4 7- 2- 5-0	7 1		Op		Hit 0 1 2+ ent 0	hon hom	ne ru e rur	n IS	18-13 6-2 0-0 21-8
Scoring 0-: 3-! 6-'	2 run 5 run 9 run	S S S	2-9 11-! 10-1	9 5 1		S P		1 Mad	hon 2 de 0 1	ne ru + HR error erro	n Is Is or	3-4 0-3 9-1 11-7
Opponent 0-: 3-! 6-' 10-	5 run 9 run	S S	14-0 7-! 3- 0-:	5 7				o. mad	de 0 1	erro	rs or	4-7 4-7 9-4 11-4
Scored in 1st Opp. scored Score Opp. score	in 1s es firs	st st	8-! 2-8 18-6	3 6		(ut-hit hit by Hi	opp		nt	16-1 8-12 0-2
	res: 2 -5	3 1-2	3-		5 7-1	<i>6</i> 5-		7 2-0		3 -0	9 2-0	10+ 1-0
	t sco 2 -0	res: 3 3-0	4-		5 0-2	6 2-		7 0-1		3 -2	9 1-1	10+ 0-3
	3	4 16-0	5 18		6 20-2		, -2	8 19-0				
	3	4 2-11	5 4-		6 2-12	7 2-		8 0-13				
	r: 3 -5	4 6-4	5 2-		6 2-1		, ·2	8 4-2				
Current losing streak: 1 Longest winning streak: Longest losing streak: 4	10											

Home attendance : 69115 (26 dates avg = 2658) Away attendance : 30732 (13 dates avg = 2364) Total attendance: 99847 (39 dates avg = 2560)



2013 University of Miami Baseball Individual Season/Career Summary for Miami Hurricanes (as of Apr 17, 2013) (All games Sorted by Batting avg)



Record: 24-15 Home: 18-8 Away: 6-7 ACC: 8-10

	_					SE							_						CARE	ER						
Player	Avg	G-GS		~	I	3B	38	一		BB H	HP S		_		G-GS	AB	~	I	2B 3B	38 H	H. R		3B Hbp			-Att
10 Alex San Juan	.293	36-36	ľ			4	-			13					45-42	147	13	40	2	-			13		ı	-5
2 Chantz Mack	.290	39-39	·	28		6	_								171-123	461	78	123	21	co	4					-26
27 Brad Fieger	.289	34-33	114		33	6	0	0	21	2	7	19 2	2-4	١.	154-152	563	9	162	37			86	40 4	4 79		6-9
19 David Thompson	.277	29-28	·			6	0								29-28	101	7	78	6							<u>_</u>
7 Alex Hernandez	.269	39-39	ľ	28		8	0						-		39-39	134	28	36	8		-					10
51 Brandon Lopez	.234	36-35				_	0							.234	36-35	107	=	22	_							-5
0 Roger Gonzalez	.357	14-0		_	2	_	0	0	_				_	.357	14-0	14	_	2	_	0						o-
8 Michael Broad	.250	31-28		12	24	4	0	-	15			18 2	Н	.272	175-147	537	93	146	59	,						-31
40 Garrett Kennedy	.250	25-19	64		16	_	0	-	7	14	0		0-1	.201	65-50	149	13	30	_		-	11	32 0	37		0-5
17 Chris Barr	.238	34-22				_	—	0	2		7	15 6	_	.238	34-22	84	22	70	-							φ
9 Tyler Palmer	.236	25-13		∞		2	0	0	4					.246	71-57	207	38	21	10	_						-17
41 Ricky Eusebio	.224	31-19				3	0	0	9				_	.224	31-19	9/	10	17	3							-1
36 Dale Carey	.191	36-30		16	17	2	7	—	2			•		.255	152-132	458	88	117	21	4						-33
24 Grant Heyman	.189	21-8		_	7	_	-	0	4					.189	21-8	37	-	7	-							-5
46 John Lawroski	000:	9-2	6	_	0	0	0	0	0					000	9-5	6	-	0	0	0						o O
14 Esteban Tresgallo	000.	8-0		_	0	0	0	0				3 0		.233	57-42	146	23	34	∞	-						-4
Totals	.254	39-39		173	315	22	9	8		191		1	4-67													
Opponents	.267	39-39	1331	177	355		6	13				•	2-44													

		S	168	27	70	8	34		-	49	40	6	70	3	216	65	12	7	7		
						37												9			
						55												9			
						75												7			
		_				0 133												1 10			
	絽	₾	158.	93.	32.	127.0	49.0		ς.	.96	45.	15.	26.0	<u>~</u>	255.0	59.0	16.	11.1	'n		
	CAREER	જ	0	0	-	0	0		0	0	12	0	0	0	0	6	0	0	0		
	Ŭ	ટ્ક	-	0	0	0	0		0	0	0	0	0	0	0	0	0	0	0		
		හු	-	0	0	_	0		0	0	0	0	0	0	0	0	0	0	0		
		SS	78	=======================================	c	14	10		0	0	0	0	0	0	36	0	0	0	0		
		App	29	32	13	49	12		3	27	47	14	16	2	71	28	17	10	4		
		⊣	16-3	2-3	4-0	6-6	2-3		0-0	2-4	2-2	1-0	0-0	0-0	7-11	6-3	2-0	0-0	0-0		
(b)	5	ER	2.73	2.61	2.76	3.90	4.59		_		_	_			i.			4.76	_		
(All games Sorted by Earned run avg)					_	29							_		_		_	7	_	75	 26
arned						13												7			
l by E	,																	7		ľ	•
Sortec						7 20														7 14	3 14
ames						27												2		17	17.
(All g						54												_		322	
	×	₾	40.2	60.2	32.2	50.1	46.2		3.2	0.1	19.2	15.0	14.1	7.0	22.2	20.1	10.0	1.2	3.1	349.0	338.1
	SEAS(જ	0	0	-	0	0		0	0	∞	0	0	0	0	7	0	0	0	7	~
	•	Sho	-	0	0	0	0		0	0	0	0	0	0	0	0	0	0	0	2	0
			<u>_</u>	0	0	-	0		0	0	0	0	0	0	0	0	0	0	0	7	0
		SS	_	6	c	6	6		0	0	0	0	0	0	7	0	0	0	0	39	39
		App GS CG	∞	6	13	6	6		c	-	9	14	∞	2	=	19	∞	c	4	39	39
		/ M-L	5-1	3-2	4-0	3-4	2-3		0-0	0-C	2-1	1-0	0-C	0-C	1-1	3-3	0-C	0-C	0-0	24-15	15-24
		ERA /	1.11			3.58								6.43		7.52	00.	0.80	3.50	3.74 2	3.96
	_	ш		_	7	~	m	_	_	<u> </u>	_	9	9	9	9	_	6	10	13	e 	<u>~</u>
		Player	77 Bryan Radziewski	18 Chris Diaz	43 Thomas Woodrey	22 Javi Salas	30 Andrew Suarez		28 Jace Herrera	32 Adam Sargent	37 Eric Nedeljkovic	55 Frank Grandinette	45 Vince Kossak	47 Enrique Sosa	52 Eric Whaley	16 Aj Salcines	4 Alexander Fernandez	31 Sam Abrams	34 Ryan Otero	Totals	Opponents



2013 University of Miami Baseball Miscellaneous Stats for Miami Hurricanes (as of Apr 17, 2013) (All games)



Multiple Hit Games	2	3	4	5+	Total
2 Chantz Mack	13	-	-	-	13
19 David Thompson	10	-	-	-	10
27 Brad Fieger	6	2	-	-	8
7 Alex Hernandez	7	1	-	-	8
10 Alex San Juan	7	-	-	-	7
51 Brandon Lopez	5	1	-	-	6
17 Chris Barr	4	1	-	-	5
8 Michael Broad	3	1	-	-	4
41 Ricky Eusebio	2	-	-	-	2
36 Dale Carey	2	-	-	-	2
24 Grant Heyman	1	-	-	-	1
40 Garrett Kennedy	1	-	-	-	1
0 Roger Gonzalez	1	-	-	-	1
9 Tyler Palmer	1	-	-	-	1
TEAM	63	6	0	0	69

Multiple RBI Games	2	3	4	5+	Total
19 David Thompson	6	3	-	-	9
8 Michael Broad	5	-	-	-	5
2 Chantz Mack	3	2	-	-	5
27 Brad Fieger	3	-	-	1	4
10 Alex San Juan	2	-	-	-	2
36 Dale Carey	1	-	-	-	1
51 Brandon Lopez	1	-	-	-	1
7 Alex Hernandez	1	-	-	-	1
17 Chris Barr	1	-	-	-	1
41 Ricky Eusebio	-	1	-	-	1
TEAM	23	6	0	1	30

Hitting Streaks	Longest	Current
27 Brad Fieger	14	-
10 Alex San Juan	9	3
7 Alex Hernandez	9	-
51 Brandon Lopez	7	1
8 Michael Broad	7	-
41 Ricky Eusebio	5	-
2 Chantz Mack	5	4
9 Tyler Palmer	5	-
19 David Thompson	4	-
40 Garrett Kennedy	4	-
17 Chris Barr	4	-
36 Dale Carey	3	-
24 Grant Heyman	2	1
0 Roger Gonzalez	2	-

Reached Base Streaks	Longest	Current
27 Brad Fieger	15	-
10 Alex San Juan	14	3
7 Alex Hernandez	13	-
2 Chantz Mack	13	4
17 Chris Barr	13	-
40 Garrett Kennedy	11	-
36 Dale Carey	10	-
41 Ricky Eusebio	10	-
51 Brandon Lopez	10	1
8 Michael Broad	8	1
19 David Thompson	7	5
9 Tyler Palmer	6	5
24 Grant Heyman	3	1
0 Roger Gonzalez	2	-