

Assoc. AD for Communications: Chris Freet (c.freet@miami.edu); LaTonya Sadler (l.sadler@miami.edu); Scott Zavitz (szavitz@miami.edu) Athletic Communications, University of Miami, 5821 San Amaro Drive, Coral Gables, Fla. 33146 (305) 284-3244, (305) 284-2807 FAX

	MIAMI HURRICANES (6	-6)
Date	Opponent (TV)	Time/Result
Sept. 5	at Maryland* (ESPN/ESPN3D)	L, 32-24
Sept. 17	17/16 OHIO STATE (ESPN)	W, 24-6
Sept. 24	KANSAS STATE (ESPNU)	L, 28-24
Oct. 1	BETHUNE-COOKMAN (ESPNU)	W, 45-14
Oct. 8	21/17 Virginia Tech* (ABC/ESPN)	L, 38-35
Oct. 15	at North Carolina* (ACC Net)	W, 30-24
Oct. 22	20/19 GEORGIA TECH* (ACC Net)	W, 24-7
Oct. 27	VIRGINIA* (ESPN/ESPN3D)	L, 28-21
Nov. 5	DUKE* (ACC Net)	W, 49-14
Nov. 12	at Florida State* (ABC/ESPN)	L, 23-19
Nov. 19	at USF (ESPNU)	W, 6-3
Nov. 25	BOSTON COLLEGE* (ABC)	L, 24-17

*ACC game; All times Eastern; Home games in bold

2011 STATISTICAL COMPARISON

OFFENSE	OPP	Miami
Scoring	241	318
Points per game	20.1	26.5
First Downs	236	220
Rush-pass-pen	109-118-9	85-118-17
Total offense	4319	4533
Average per play	5.5	6.2
Average per game	359.9	377.8
Rushing yards	1943	1748
Yards per rush	4.1	4.4
Yards per game	161.9	145.7
Passing yards	2376	2785
Pass compattint.	209-315-6	222-339-11
Yards per attempt	7.5	8.2
Yards per completion	11.4	12.5
Yards per game	198.0	232.1
Completion pct.	63.3	65.5
DEFENSE		
Total points allowed	26.5	241
Points per game	26.5	20.1
First downs allowed	220	236
Rush-pass-pen	85-118-17	109-118-9
Total offense allowed	4533	4319
Yards per game	377.8	359.9
Rushing yards allowed	1748	1943
Yards per carry	4.4	4.1
Yards per game	145.7	161.9
Pass yards allowed	2785	2376
Pass compattint.	222-339-11	209-315-6
Yards per attempt	8.2	7.5
Yards per completion	12.5	11.4
Yards per game	232.1	198.0

SEASON REVIEW				
	MIAMI HURRICANES			
Rankings NR (AP); NR (Coaches)	2011 Stat Leaders Rushing - Att. / Yds / TDs			
Last Game	L. Miller - 227 / 1272 / 9			
Boston College 24, Miami 17	Passing - C / A / I / Yards / TDs			
Head Coach	J. Harris - 195 / 300 / 9 / 2486 / 20			
Al Golden	Receiving - C / Yards / TDs			
Golden's Career Record:	T. Streeter - 46 / 811 / 8			
6-6 (One season at LIM)	Tackles - LIA / A / Total			

<u>33-40 (Sixth season overall)</u>

 I. Streeter - 46 / 811 / 8

 Tackles - UA / A / Total

 S. Spence - 54 / 52 / 106


MIAMI CLOSES OUT FIRST SEASON UNDER GOLDEN

The Miami Hurricanes football team entered its first campaign under Head Coach Al Golden with high expectations. Led by their quartet of senior captains (Jacory Harris, Tyler Horn, JoJo Nicolas and Sean Spence) and returning All-ACC selections on both offense and defense, the Hurricanes prepared all summer for a schedule featuring two teams ranked in the Preseason Top-25 and marquee ACC match-ups against Georgia Tech and Florida State, among others.

Amidst preseason controversy and without key players due to both suspensions and injury, the team battled its way to a final record of six wins and six losses. Impressively enough, the Hurricanes won their six games by a combined total of 110 points and lost the other six by a combined total of 33 points.

Facing adversity in the season's early going, the team was led by the experience and talent of its 25-member senior class. After suffering a 32-24 loss in the season opener at Maryland, the Hurricanes returned home for a dominant 24-6 win over then-No. 17 Ohio State. After a four-point loss to Kansas State, who finished the season 10-2 and ranked eighth in the country, the Hurricanes rebounded with a 45-14 win at home over Bethune-Cookman and a strong showing on the road in Blacksburg, Va. where they fell just short against then-No.21 Virginia Tech.

The team had dominant wins at home, including a 24-7 win over then-No. 22 Georgia Tech and a 49-14 blowout victory over Duke, but struggled to maintain consistency throughout the season. After a disappointing 23-19 road loss in its rivalry game against Florida State, Jake Wieclaw kicked the team into the postseason with a 6-3 win on a last-second field goal at South Florida. The team and university opted to decline the postseason bid, however, amidst a pending NCAA investigation.



Led by their senior quarterback Jacory Harris, who enjoyed resurgence under new offensive coordinator Jedd Fisch, the Hurricane offense saw the emergence of two new stars: junior wide receiver Tommy Streeter (811 yards, eight touchdowns) and second-team All-ACC running back Lamar Miller (1,272 yards, nine rushing touchdowns).

The Hurricanes defense, led by first-team All-ACC linebacker Sean Spence (106 tackles, 14.0 tackles for loss), was also anchored by two newcomers: freshman defensive end Anthony Chickillo (38 tackles, five sacks) and freshman linebacker Denzel Perryman (69 tackles, 6.5 tackles for loss).

Though the Hurricanes will lose some of its key contributors to graduation and the NFL Draft, the team will use the offseason to build on the strong showings from many of its up-and-coming stars heading into 2012.

HURRICANESPORTS.COM . TWITTER: @HURRICANESPORTS . FACEBOOK.COM/MIAMIHURRICANES . THEUFOOTBALL.COM

Miami OFFENSE

▶ Miami finished the season with one of the most efficient offenses in the country.

► Collegefootballoutsiders.com ranked Miami as the nation's third-most efficient team in the country. The ranking is based on the opponent-adjusted efficiency of the given team's offense.

▶ Miami was a strong second-half team, outscoring its opponents 156-102 during the second half.

• Miami had multiple options to generate offense for the season. Fifteen different players caught passes and eight players moved the ball on the ground.

Miami converted 34 of its 41 red zone attempts into points, that's a conversion rate of 83 percent. Twenty-

seven of those were touchdowns (66 percent). The Canes ranked fifth in the ACC in red zone offense. Miami faced three teams ranked among the top 25 nationally in total defense. In those three games, the

Canes averaged 26.0 points. • On the season, Miami running backs had 46 receptions for 385 yards.

The Hurricanes were explosive on offense this season. They had 16 scoring drives that lasted two minutes or less and have 38 plays of longer than 25 yards.

Miami produced a season-best 519 total yards of offense in a 38-35 loss to Virginia Tech. It was the bestproduction by a Canes offense since a 507-yard performance at Georgia Tech on Nov. 13, 2010.

 Jacory Harris or Lamar Miller had a hand in 29 of the 39 offensive touchdowns the Canes scored this season (74 percent).

• Quarterback Jacory Harris set two UM all-time career records and moved up the all-time list in several other statistical categories.

➤ Wide receiver Tommy Streeter had a break-out season, closing out the 2011 campaign as the Canes leading receiver. Streeter caught 46 passes for 811 yards and scored eight touchdowns.

• Running back Lamar Miller recorded seven games of 100 or more rushing yards enroute to 1,272 on the season on 227 carries.

Miami DEFENSE

• Miami finished the season starting eight underclassmen, including two true freshmen.

• Miami started four first-year players who did not take part in spring football.

• Miami finished ranked in the top 25 in several categories despite five projected starters missing 38 of 60 possible games.

• Miami held Ohio State, Georgia Tech, Florida State, and South Florida to a combined 22 points below scoring average.

▶ For the first seven games of the season, the UM defense gave up 121 total points for an average of 20.16 per game.

▶ In the last five games of the season, the Canes held opponents to 13.5 points per game (81 total points).

Miami's defense held opponents to only 8-of-19 conversions on short yardage for the last five games of the season, stopping them 57 percent of the time. During the first seven games, opponents converted on 18of-21 short-yardage opportunities.

Miami finished the season ranked 21st in the nation in scoring defense, holding opponents to 20.08 points per game.

The Hurricanes tied for ninth nationally in red zone defense, as opponents only scored at a 72 percent clip inside Miami's red zone.

Senior Linebacker Sean Spence was named a 2011 Butkus Award semifinalist. Spence was the Canes leader on defense all season.

➤ Sean Spence was named ACC Linebacker of the Week for three consecutive weeks after his performances against Virginia Tech, North Carolina and Georgia Tech.

Sean Spence was honored by the College Football Performance Awards three times during the season. Freshman linebacker Denzel Perryman was twice recognized during the season.

Golden FOOTBALL

➤ Since the Golden Era began, the Hurricanes have improved in several key statistical categories that speak to Coach Golden's brand of football--smart, tough and disciplined. Since a season ago, the Canes have improved 19-plus spots among the nation's FBS schools in turnover margin, fewest penalties per game and fewest yards penalized per game. The chart below is a breakdown of where the Canes stand.

Category	2010	2011	+/-
Turnover Margin	#104	#85	+19
Fewest Penalties Per Game	#117	#54	+63
Fewest Yards Penalties Per Game	#113	#28	+85

2011 Hurricanes Team Awards

Hard Hitter Award - Harland Gunn

The Mariutto Family Scholar-Athlete Award - Spencer Whipple

Community Service Man of the Year Award - Joel Figueroa

Strength Training Athlete of the Year - Mike James

Albert Bentley Most Valuable Walk-On Award - Chris Ivory

Nick Chickillo Most Improved Player Award - Tommy Streeter

Walt Kichefski Hurricane Award - Tyler Horn

U of Miami Sports Hall of Fame Unsung Hero Award - Erik Lichter

Training Room Comeback Player of the Year - Shayon Green

Hurricane Media "Good Guy" Award - LaRon Byrd

Captain's Awards - Jacory Harris, Tyler Horn, JoJo Nicolas, Sean Spence

Plumer Award for Leadership, Motivation and Spirit - John Calhoun

Melching Leadership Award - JoJo Nicolas

U Respect Award - Marcus Robinson

Scout Team Player of the Year - Offense - Ben Jones

Scout Team Player of the Year - Defense - Dallas Crawford

Newcomer of the Year Award - Denzel Perryman

Defensive Most Outstanding Player - Sean Spence

Offensive Most Outstanding Player - Jacory Harris

Special Teams MVP - Andrew Swasey, Jake Wieclaw

Jack Harding Team Most Outstanding Player -

Graduating Class of 25 Seniors

Blake Ayles | Travis Benjamin | Ben Bruneau | LaRon Byrd John Calhoun | Lee Chambers | Joel Figueroa | Chase Ford Jordan Futch | Nate Gholston | Sean Goldstein | Harland Gunn Jacory Harris | Tyler Horn | Chris Ivory | Miles Levine | Erik Lichter JoJo Nicolas | Micanor Regis | Marcus Robinson | Andrew Smith Sean Spence | David Thompson | Spencer Whipple | Mike Williams

COMING UP IN MIAMI FOOTBALL (Dates and times subject to change)

Wednesday	Thursday	Saturday	Friday	Saturday	Al Golden Football Camps
February 1	March 1	March 24	March 30	April 14	JUNE
National Letter of Intent SIGNING DAY	Spring Practice Begins	Spring Scrimmage #1	Spring Scrimmage #2	SPRING GAME	Sunday, June 3 Saturday, June 9 Thursday, June 21 Sunday, June 10 Saturday, June 23

HURRICANESPORTS.COM . TWITTER: @HURRICANESPORTS . FACEBOOK.COM/MIAMIHURRICANES . THEUFOOTBALL.COM

2012


Tracking LAMAR MILLER

Miller's	Ria	Plays	(25	vards	or	more

willer S Dig Flays (25 yarus of more)				
Play	Yds	Result	Opponent	Date
Run	59 yds	(TD, 3Q)	Kansas State	10/24/11
Run	54 yds	(1st Down, 1Q)	Ohio State	10/17/11
Run	47 yds	(1st Down, 3Q)	Virginia Tech	11/20/10
Run	43 yds	(TD, 3Q)	B-CU	10/1/11
Run	41 yds	(TD, 2Q)	Maryland	10/5/11
Run	37 yds	(1st Down, 4Q)	Virginia Tech	10/8/11
Run	30 yds	(TD, 4Q)	Virginia Tech	10/8/11
Run	28 yds	(1st Down, 3Q)	Virginia Tech	11/20/10
Catch	28 yds	(1st Down, 4Q)	Notre Dame	12/31/10
Run	27 yds	(1st Down, 3Q)	UNC	10/23/10
Run	25 yds	(1st Down, 3Q)	Ohio State	9/17/11
Run	25 yds	(1st Down, 2Q)	Boston College	11/25/11

Miller's All-Purpose Production

Game	Rush	Rec.	Ret.	Total
Maryland	119	3	100	222
Ohio State	184	1	20	205
Kansas State	106	11	22	139
Bethune-Cookman	102	-3	0	99
Virginia Tech	166	23	0	189
North Carolina	29	16	0	45
Georgia Tech	93	0	0	93
Virginia	70	7	0	77
Duke	147	0	0	147
Florida State	92	0	0	92
USF	50	19	20	89
Boston College	114	8	0	122
Season	1,272	85	162	1,519



Miller TIME

▶ Lamar Miller had nine career games of 100 or more rushing yards.

Date	Opponents	Yards
11/06/10	vs. Maryland	125
11/20/10	vs. Virginia Tech	163
09/05/11	at Maryland	119
09/17/11	vs. Ohio State	184
09/24/11	vs. Kansas State	106
10/01/11	vs. Bethune-Cookman	102
10/08/11	at Virginia Tech	166
11/05/11	vs. Duke	147
11/25/11	vs. Boston College	114

Miller finished second in the Atlantic Coast Conference with 106.0 rushing yards per game, ranking 19th nationally.
 Through the first four games of the season, Miller was the only back in America with a rush of 40-yards or more in every game. He did not extend that streak at Virginia Tech, but did have runs of 37 and 30 yards.

• Of his 12 career rushes/receptions of 25-yards or more, nine came after halftime.

• Miller recorded 166 rushing yards on 18 carries against Virginia Tech, posting his fifth-straight game with at least 100 yards rushing. Miller was the first Cane to open the season with five-straight 100-yard rushing games. Willis McGahee started the 2002 season with 100-plus in four of the first five games. The last time a Cane recorded five straight 100-yard rushing games was Clinton Portis in 2001.

• Miller had 12 plays of 25-yards or more this season: 11 rushes and one reception.

• Until the Ohio State game (184 yards), Miller's output against Virginia Tech was a career best. The Hokies' run defense came into the 2011 meeting ranked No. 4 nationally against the run, giving up only 58.20 yards on the ground.

• Miller surpassed former Cane Frank Gore (2001-04) with nine career 100-yard rushing games. Edgerrin James (1995-98) is the all-time leader with 15 games of 100 or more yards on the ground.

• Miller ranks third all-time in UM season history with 227 carries, only Willis McGahee (2002, 282) and Edgerrin James (1998, 242) had more in a single season.

When IT COUNTS

▶ You can only bottle up the electric Lamar Miller for so long. His career shows that the second half was clearly Miller Time. Not only do his biggest plays (especially runs) come in the second half, but more than half of his career yards came after intermission.

Here is the breakdown of his yardage output in the second half of games:

2010	
Opponent	2nd Half Yards
FAMU	66
Ohio State	8
Pitt	31
Clemson	12
North Carolina	43
Virginia	22
Maryland	47
Georgia Tech	21
Virginia Tech	126
USF	10
Notre Dame	0

2011	
Opponent	2nd Half Yards
Maryland	61
Ohio State	56
Kansas State	61
Bethune-Cookman	78
Virginia Tech	146
North Carolina	17
Georgia Tech	35
Virginia	55
Duke	71
Florida State	24
USF	10
Boston College	10

Totals: 386 (59.8%) of Miller's 646 rushing yards in 2010 came in the 2nd half

Totals: 614 (55.4%) of Miller's 1,804 rushing yards in 2011 came in the 2nd half

▶ Career Perspective: 1,010 (52.7%) of Miller's 1,918 career rushing yards have come in the second half.

More ON LAMAR

• Lamar Miller became the eighth player in program history to surpass the 1,000-yard mark in the Canes loss to Florida State on Nov. 12. Miller rushed for 92 yards on 22 carries against the Seminoles. The redshirt-sophomore ranks third in UM history with 1,272 rushing yards in a season as only Willis McGahee (2002, 1,753) and Edgerrin James (1998, 1,416) had more rushing yards during a season.

All-Time Season Rushing Leaders--Year, Yards, Carries

- 1. Willis McGahee--2002, 1,753, 282
- 2. Edgerrin James--1998, 1,416, 242
- 3. Lamar Miller--2011, 1,272, 215
- 4. Ottis Anderson--1978, 1,266, 224
- 5. Clinton Portis--2001, 1,200, 220

Miami BY THE NUMBERS

2—Consecutive years that Miami has had receivers surpass the 2,000-yard mark. Leonard Hankerson (2,160) eclipsed the mark in 2010 and Travis Benjamin (2,069) did so in 2011.

3—National rank of Miami's offensive efficiency according to footballoutsiders.com. The ranking is based on the opponent adjusted efficiency of the given team's offense.

6—Points scored by the Canes in the win over USF (11/19). It was the fewest points scored by a winning team on the road among all FBS programs since Auburn defeated Mississippi State, 3-2, in 2008.

9—Games out of the 12 on the schedule that were broadcast to a national audience during the 2011 season.

10—Number of Miami's opponents who have been ranked this season. Duke and Bethune-Cookman are the only UM foes who were not among the top 25 in 2011.

14—Tackles for loss by LB Sean Spence in 2011 to rank second in the ACC and 31st nationally at 1.27 per contest.

25—Seniors on the Hurricanes' squad that graduated.

41—Number of returning letterwinners for 2012.

70—Career touchdowns by QB Jacory Harris to rank tied for fourth place among all ACC signal callers.

149—Number of straight weeks that a proCane caught a TD pass, dating back to week 15 of the 2002 season.

150.61—Harris' pass efficiency rating for the season to rank 20th nationally and third in the ACC. Harris has connected on 195-of-300 passes with nine interceptions.

1,272—Total yards that RB Lamar Miller rushed for this season; good for third all-time in Miami history.

A Game of Firsts - BOSTON COLLEGE RECAP

➤ Senior wide receiver LaRon Byrd scored his first touchdown of the 2011 campaign on a 7-yard pass from Jacory Harris.

▶ Senior fullback John Calhoun made his first career start.

▶ Four different receivers finished the game with 40 or more yards. Tommy Streeter (47), Allen Hurns (42), Eduardo Clements (40) and Travis Benjamin (75). It was the first time this season for the feat.

▶ Freshman Denzel Perryman recorded 14 tackles, including nine solo for career highs in both categories. The 14 tackles tied for the game high (Sean Spence, 14).

Twenty-five SENIORS CLOSE OUT UM CAREER

➤ The 2011 senior class included the following student-athletes. Travis Benjamin (WR), Ben Bruneau (WR), LaRon Byrd (WR), John Calhoun (FB), Lee Chambers (DB), Joel Figueroa (OL), Chase Ford (TE), Jordan Futch (LB), Nate Gholston (DB), Sean Goldstein (LB), Harland Gunn (OL), Jacory Harris (QB), Tyler Horn (OL), Chris Ivory (LS), Miles Levine (LB), Erik Lichter (LB), JoJo Nicolas (DB), Micanor Regis (DL), Marcus Robinson (LB), Andrew Smith (DL), Sean Spence (LB), David Thompson (RB), Spencer Whipple (QB) and Mike Williams (DB). Those 24 seniors along with former tight end Blake Ayles, who retired from football prior to the 2011 season due to a career-ending injury, were recognized during a pregame ceremony prior to the season-finale contest against Boston College.

Gridiron REGULARS

▶ Four Canes added their names to the records book in career games played. Former Cane Brandon Meriweather holds the UM all-time record with 52 appearances from 2002-2006.

▶ Seniors LaRon Byrd (51), JoJo Nicolas (50), Travis Benjamin (49) and Chris Ivory (49) and have played in a combined 199 games since 2008.

▶ Byrd's 51 career games ties him for second-place all-time with Jon Peattie (2002-06). Nicolas joins three other Canes tied for third alltime with 50 games played. Benjamin and Ivory are among the nine Canes tied for sixth all-time with 49 appearances.

Twenty-seven CANES EARN FIRST PLAYING TIME

► Twenty-seven Hurricanes earned their first playing time in 2011. Playing for the first time: Thurston Armbrister*, Dalton Botts, Ben Bruneau, Malcolm Bunche, Anthony Chickillo*, Phillip Dorsett*, Chris Dunkel, Jon Feliciano, Nantambu Fentress*, Thomas Finnie*, Sean Goldstein, Jalen Grimble*, Sean Harvey, Miles Levine, Shane McDermott, Gionni Paul*, Keion Payne, David Perry, Denzel Perryman*, Olsen Pierre*, Rashawn Scott*, Darius Smith, Andrew Swasey, Clive Walford, Jake Wieclaw and Mike Williams. Of those 27, 10 are true freshman (as noted by *).

Sixteen EARN FIRST START

▶ Sixteen players made their first career starts this season as Miami Hurricanes: Malcolm Bunche, Anthony Chickillo, Phillip Dorsett, Dyron Dye, Jon Feliciano, James Gaines, Maurice Hagens, Allen Hurns, Brandon McGee, Denzel Perryman, Marcus Robinson, Andrew Smith, Darius Smith, Tommy Streeter, Clive Walford and Mike Williams.

Canes SCHEDULE AMONG THE TOUGHEST

► According to Phil Steele's College Football Preview, Miami faced the 10th-toughest schedule of any FBS school this season. Only Colorado, Iowa State, Baylor, Oregon State, LSU, Boston College, USC, Washington and Auburn faced a tougher road according to the publication.

▶ The Canes faced nine teams who played in bowl games in 2010.

▶ Ten of their 2011 opponents were ranked among the nation's top 25

at some point during the season.

▶ UM was only one of six FBS programs to play its first three games against BCS-conference opponents. The others were USC, FAU, Rice, Notre Dame and BYU.

2011 HURRICANES RADIO NETWORK

Miami football games can be heard throughout the state of Florida on the Hurricane Sports Network, anchored by WQAM (560 AM). WQAM.com will also stream the game online free of charge.

FLAGSHIP STATIONS

Miami/Fort Lauderdale	WQAM (560 AM)
University of Miami	WVUM (90.5 FM)

AFFILIATES

Miami/Ft. Lauderdale	WQAM (560)
Spanish	CIMA (106.3)
Belle Glade	WBGF (900)
	WSWN (93.5 FM)
Coco Beach	WIXC (1060)
Ft. Myers	ESPN (770)
Fort Pierce	WPSL (1590)
Jacksonville	XLAM (1010)
Jupiter	WSTU (1450)
Kissimmee	ESPN (1080)
Key West	WKWF (1600)
Marathon	WFFG (1300)
Melbourne	WIXC (1060)
Meritt Island	WIXC (1060)
Naples	ESPN (770)
Orlando	ESPN (1080)
Port St. Lucie	WPSL (1590)
St. Augustine	XLAM (1010)
St. Petersburg	WMGG (1470)
	WHBO ESPN (1040)
Stuart	WSTU (1450)
Tallahassee	ESPN (97.9 FM)
Tampa	WHBO ESPN (1040)
	WWBA (820)
	WMGG (1470)
Titusville	WIXC (1060)
West Palm Beach	ESPN (760)

MIAMI MEDIA POLICIES Releases Available Via E-Mail

Media members interested in receiving Miami football releases via e-mail should send requests to LaTonya Sadler (I.sadler@miami.edu) and Scott Zavitz (szavitz@miami.edu).

GAME DAY PRESS POLICIES

Only working press will be admitted to the Sun Life Stadium press box. Seats will be issued according to the following criteria:

1. State newspapers by circulation, wire services, national publications, newspapers from opponent's area, and student newspapers from UM and opponent's schools.

2. Other daily newspapers, with preference to those that regularly cover UM.

3. Radio and television personnel not broadcasting, but considered reporting.

4. Non-daily newspapers, with preference to those which regularly cover UM.

5. Scouts. Freelance and/or non-daily writers may be asked to produce copies of actual publications in which their work has appeared. In some cases, these materials will be required as verification of the writers' status.

► Below is a breakdown of Miami quarterback Jacory Harris' touchdown statistics:

YEAR	TDs	INTs
2008	12	7
2009	24	17
2010	14	15
2011	20	9
Total	70	48

Harris' 70 career touchdown passes rank second in school history and fourth all-time among ACC passers. His career TD-to-Int ratio is 1.57-to-1.

HALF	TDs	INTs
First	36	31
Second	34	17

The numbers above show that Harris is a slow starter as his TD-to-Int ratio in the opening half is just 1.19-to-1. However, in the second half, his numbers improve dramatically to 1.94-to-1.

Beyond that increase, Harris' red zone numbers are outstanding. When inside the opponent's 20-yard and facing a more condensed defense, the senior has:


	TDs	INTs
Red Zone	44	6

That equates to an impressive 7.33-to-1 TD-to-Int ratio.

When the game is on the line and points are necessary in the red zone, Harris has proven to come through in the clutch.

Jacory SOARING

▶ Under the tutelage of offensive coordinator and quarterbacks coach Jedd Fisch, Miami quarterback Jacory Harris recorded career highs in 2011 in several key statistical categories. Harris' QB rating (150.6), completion rate (65.0%), yards per attempt (8.3) and longest pass (77 yards) are all career highs.



J12 AMONG THE BEST

• With his 245-yard performance against Boston College on Nov. 25, Jacory Harris finished in second place in Miami's all-time records book with 8,826 career passing yards, surpassing Gino Torretta and trailing only Ken Dorsey (9,565).

▶ Harris was among the nation's best quarterbacks with a passing efficiency of 150.61 -- ranking 20th nationally. Harris connected on 195-of-300 passes with 20 touchdowns and nine interceptions.

▶ Harris entered the season ranked among Miami's top signal callers, appearing in six different career records categories.

▶ Harris ranks second all-time in passing yardage, pass completions, pass attempts, touchdowns thrown and total offense, while ranking third in completion percentage. Harris upended Ken Dorsey in pass attempts in his final game against Boston College.

▶ He moved into sole possession of second place all-time in career passing TDs on Oct. 23, 2010, when he threw touchdown passes to LaRon Byrd, Travis Benjamin and Leonard Hankerson against the Tar Heels.

• With his TD pass against Boston College, Harris moved into fourth-place surpassing Darian Durant (North Carolina, 2001-04) on the ACC's Career TD passes list with 70.

► Harris passed North Carolina's Darian Durant (2001-04; 8,755), with his 245-yard performance against Boston College, for 12th place on the ACC's career passing yardage stats, as he finished his tenure with 8,826 career passing yards.

TOP 5 CAREER PASS COMPLETIONS IN UM HISTORY

Rank	Player, Years (ATTEMPTS)	COMPLETIONS
	Jacory Harris, 2008-11 (1,170)	
3	Gino Torretta, 1989-92 (991)	
4	Kyle Wright, 2004-07 (807)	
	Bernie Kosar, 1983-84 (743)	

TOP 5 CAREER PASS COMPLETION PERCENTAGE IN UM HISTORY

Rank	Player, Years (Completions-Attempts)	Percentage
1	Bernie Kosar, 1983-84 (463-743)	
2	Vinny Testaverde, 1982-84-86 (413-674)	
	Jacory Harris, 2008-11 (703-1170)	
	Steve Walsh, 1986-88 (410-690)	
5	Ryan Clement, 1994-97 (443-747)	

TOP 5 CAREER PASS ATTEMPTS IN UM HISTORY

Rank	Player, Years, (Completions)	Attempts
	Jacory Harris, 2008-11 (703)	
	Ken Dorsey, 1999-2002 (668)	
3	Gino Torretta, 1989-92 (555)	
4	Kyle Wright, 2004-07 (478)	
5	Craig Erickson, 1987-90 (420)	

TOP 5 CAREER PASSING YARDAGE IN UM HISTORY

Rank		Yards
	Ken Dorsey, 1999-2002	
2	Jacory Harris, 2008-11	
	Gino Torretta, 1989-92	
4	Vinny Testaverde, 1982-84-86	
5	Craig Erickson, 1987-90	

TOP 5 CAREER TOUCHDOWNS IN UM HISTORY

Rank	Player/Years	TDs
2	Jacory Harris, 2008-11	
3	Vinny Testaverde, 1982-84-86	
	Steve Walsh, 1986-88	
5	Gino Torretta, 1989-92	

HURRICANESPORTS.COM . TWITTER: @HURRICANESPORTS . FACEBOOK.COM/MIAMIHURRICANES . THEUFOOTBALL.COM

Plav

M. James rush for 1 yard (TD)

L. Miller rush for 41 yards (TD)

S. Morris rush for 5 yards (TD)

J. Wieclaw 30-yard field goal (FG)

J. Wieclaw 25-yard field goal (FG)

J. Wieclaw 39-yard field goal (FG)

M. James rush for 1 yard (TD)

L. Miller rush for 59 yards (TD)

L. Miller rush for 3 yards (TD)

L. Miller rush for 43 yards (TD)

J. Wieclaw 30-yard field goal (FG)

A. Hurns 3-yard pass from J. Harris (TD)

A. Hurns 3-yard pass from J. Harris (TD)

T. Streeter 4-yard pass from J. Harris (TD)

T. Benjamin 34-yard pass from J. Harris (TD)

T. Streeter 56-yard pass from J. Harris (TD)

T. Streeter 27-yard pass from J. Harris (TD)

Kelvin Cain 59-yard interception return (TD)

T. Benjamin 77-yard pass from J. Harris (TD)

A. Hurns 15-yard pass from J. Harris (TD)

T. Streeter 4-yard pass from J. Harris (TD)

L. Miller 16-yard pass from P. Dorsett (TD)

M. James 4-yard pass from J. Harris (TD)

T. Streeter 27-yard pass from J. Harris (TD)

T. Benjamin 30-yard pass from J. Harris (TD)

L. Miller rush for 30 yards (TD)

J. Wieclaw 41-yard field goal (FG)

J. Wieclaw 43-yard field goal (FG)

J. Wieclaw 28-yard field goal (FG)

J. Nicholas 0-yard fumble recovery (TD)

T. Streeter 3-yard pass from J. Harris (TD)

A. Hurns 9-yard pass from J. Harris (TD)

C. Ford 1-yard pass from J. Harris (TD)

P. Dorsett 2-yard pass from J. Harris (TD)

T. Streeter 2-yard pass from J. Harris (TD)

C. Walford 2-yard pass from J. Harris (TD)

T. Streeter 51-yard pass from J. Harris (TD)

M. James rush for 1 yards (TD)

L. Miller rush for 14 yards (TD)

M. James rush for 1 yard (TD)

L. Miller rush for 3 yards (TD)

L. Miller rush for 22 yards (TD)

M. James rush for 6 yards (TD)

M. James rush for 1 yard (TD)

J. Wieclaw 26-yard field goal (FG)

J. Wieclaw 36-yard field goal (FG)

J. Wieclaw 49-yard field goal (FG)

L. Byrd 7-yard pass from J. Harris (TD)

M. James rush 1 yard (TD)

L. Miller 79-yard run (TD)

J. Wieclaw 39-yard field goal (FG)

Eduardo Clements rush for 1 yards (TD)

Scoring DRIVES FOR MIAMI IN 2011

▶ Here is a look at every scoring result for the Canes in 2011:

Орр

Maryland

Maryland

Maryland

Maryland

Ohio State

Ohio State

Ohio State

Ohio State

Kansas State

Kansas State

Kansas State

Kansas State

Bethune-Cookman

Bethune-Cookman

Bethune-Cookman

Bethune-Cookman

Bethune-Cookman

Bethune-Cookman

Bethune-Cookman

Virginia Tech

Virginia Tech

Virginia Tech

Virginia Tech

Virginia Tech

North Carolina

North Carolina

North Carolina

North Carolina

North Carolina

North Carolina

Georgia Tech

Georgia Tech

Georgia Tech

Georgia Tech

Virginia

Virginia

Virginia

Duke

Duke

Duke

Duke

Duke

Duke

Duke

USF

USF

Florida State

Florida State

Florida State

Boston College

Boston College

Boston College

Quick FACTS	
Location	Coral Gables, Fla.
Enrollment	15,629
Founded	1925
Nickname	Hurricanes
Colors	Orange, Green and White
President	Donna E. Shalala
Athletics Director	Shawn M. Eichorst
Conference	Atlantic Coast Conference (ACC)
Stadium/Capacity	Sun Life Stadium/74,916
Press Box Phone	305.943.8060
Ticket Office Phone	1.800.GO CANES (462.2637)

Coaching STAFF

Time

3:33

1:40

4:46

8:25

1:19

5:58

3:40 8:48

3:48

2:35

0:48

1:08

0:09

0:10

1:13

3:30

1:39

1:47

3:30

1:25

5:31

3:40

3:12

6:03

0:06

<u>3:59</u> 2:27

1:56

2:19

5:24

0:37

4:54

3:40

2:23

4:46

2:24

3:45

6:16

5:27

2:57

0:48

2:09

4:26

4:40

1:40

6:58

5:43

2:23

4:49

0:14

Head Coach	Al Golden
Miami Record/Years	6-6/First season
Overall Record/Years	33-40/Six seasons
Assistant Head Coach/DC	Mark D'Onofrio
Offensive Coordinator/Quarterbacks	Jedd Fisch
TEs/National Recruiting Coordinator	Brennan Carroll
Senior Defensive Assistant/DL	Jethro Franklin
Linebackers/Special Teams	Micheal Barrow
Offensive Line	Art Kehoe
Wide Receivers	George McDonald
RBs/Florida Recruiting Coordinator	Terry Richardson
Defensive Backs	Paul Williams
Head Strength & Conditioning Coach	Andreu Swasey

Team INFO

2011 Overall Record	6-6
2011 Home Record	4-3
2011 Road Record	2-3
2011 ACC Record/Finish	3-5/t3rd in Coastal Division
2011 ACC Home Record	2-2
2011 ACC Road Record	1-3
All-Time Record/seasons	574-326/.640, 85 seasons
Offensive Scheme	Pro-Style
Defensive Scheme	Multiple

Returning STARTERS

OFFENSE: Brandon Linder, OL; Jon Feliciano, OL; Maurice Hagens, FB.

11

DEFENSE: Anthony Chickillo, DL; Darius Smith, DL; Kelvin Cain, LB; Denzel Perryman, LB; Vaughn Telemaque, DB; Brandon McGee, DB.

SPECIAL TEAMS: Dalton Botts, P; Jake Wieclaw, K.

HURRICANESPORTS.COM . T	TWITTER: @HURRICANESPORTS	FACEBOOK.COM/MIAMIHURRICANES	THEUFOOTBALL.COM
-------------------------	---------------------------	------------------------------	------------------

COVERING THE HURRICANES

Interview requests for players and coaches after practice must be submitted by 12 p.m. the previous day. Media members wishing to write feature stories should submit feature story requests to LaTonya Sadler (I.sadler@miami.edu) Sundays by 5 p.m. Sadler and the Communications Staff will make every effort to schedule a separate time to accommodate those requests. Media members may only request two (2) student-athletes and/or assistant coaches for post-practice interviews.

ACC Teleconference Call - Tuesdays during the season

(Contact UM Media Relations for the phone number)				
10:30 a.m.	Frank Spaziani, Boston College			
10:40 a.m.	Dabo Swinney, Clemson			
10:50 a.m.	Frank Beamer, Virginia Tech			
11:00 a.m.	Jimbo Fisher, Florida State			
<u>11:10 a.m.</u>	Paul Johnson, Georgia Tech			
<u>11:20 a.m.</u>	Randy Edsall, Maryland			
11:30 a.m.	Jim Grobe, Wake Forest			
11:40 a.m.	Everett Withers, North Carolina			
<u>11:50 a.m.</u>	Tom O'Brien, NC State			
12:00 p.m.	Mike London, Virginia			
12:10 p.m.	David Cutcliffe, Duke			
12:20 p.m.	Al Golden, Miami			

MIAMI FOOTBALL MEDIA RELATIONS

Chris Freet	Associate AD/Communications		
LaTonya Sadler Assoc. Athletic Communications Di			
Scott Zavitz	Asst. Athletic Communications Dir.		
Phone	(305) 284-3244		
Fax	(305) 284-2807		

COACHES SHOW

UM's coaches show, "Hurricane Game Day with Al Golden" airs twice weekly on CSS, at 5:30 p.m. Thursdays and 10 a.m. Saturdays. The show is hosted by Joe Zagacki and Don Bailey Jr. and features Hurricanes players as coach Golden's guests.

HURRICANE HOTLINE

Hurricane Hotline is a weekly two-hour show hosted by Joe Zagacki and Don Bailey Jr. that airs from 7-9 p.m. Tuesday or Wednesday nights during the season from Monty's (2550 South Bayshore Drive Coconut Grove, Florida 33133). Hurricane Hotline features interviews with UM head football coach Al Golden, players, coaches and other UM personnel as well as other featured guests. Fans are encouraged to listen on 560 WQAM or view the show in-person at Monty's in Coconut Grove.

Honoring A LEGEND

UM honored Russell Maryland in an on-field ceremony during the Sept. 17 contest against Ohio State to commemorate the defensive tackle's upcoming induction into the College Football Hall of Fame in December.
 Maryland finished his college career with 279 tackles, 25 tackles for losses and 20.5 quarterback sacks. He was the Jack Harding Most Valuable Player Award winner in 1990 and led the Hurricanes to four consecutive bowl berths, two national championships and an overall record of 45-3 during his career.



Four TO ENTER UM HALL OF FAME • Ed Reed (1998-2001)

Consensus First-Team All-America and All-BIG EAST selection in 2000 and 2001... Set UM career records for interceptions (21) and interception return yards (389)... His nine interceptions in 2001 is the second-highest single-season total in UM history... Recorded eight interceptions in 2000 (third-best in UM history).

Bryant McKinnie (2000-01)

Outland Trophy winner as college football's outstanding interior lineman in 2001... Named a First-Team All-American by *The Football News* in 2000 and a consensus first-team All-American by every national service in 2001, including the Associated Press, Football Writers Association, *The Football News, The Sporting News* and the Walter Camp and the National Football Foundations... The 2001 National Player of the Year by CNNSI.com... The 2001 College Football Offensive Player of the Year by The Football News... Did not allow a quarterback sack during his entire UM career.

▶ Ray Bellamy (1967-70)

Miami's first African-American football player... Endured hardships and led the way for future African-American athletes... In 1968, had 37 receptions for 549 yards and two touchdowns... Had eight receptions for 121 yards vs. Auburn in 1968... In 1969, caught 45 passes for 712 yards... Near-fatal auto accident limited his career... Was voted Miami's first African-American student body president in 1971.

▶ Rich Mercier (1995-99)

First-Team All-America selection by *The Sporting News* in 1999... Two-time All-BIG EAST First Team selection (1998-99)... Team leader in pancake blocks in both his junior and senior seasons... Tied Mike Sullivan for the UM record in career starts (48)... Invited to play in the Senior Bowl, Hula Bowl, East-West Shrine Game and Florida Citrus All Star Gridiron Classic.

Situational **RECORDS**

▶ Below is a list of Miami's record in special game situations for the 2011 season:

UM vs. Top-25 opponents (AP or coaches) 2-1
UM vs. Top-10 opponents (AP or coaches) 0-0
UM scores first 5-2
Opponent scores first 1-4
UM leads after 1st quarter 5-1
Opponent leads after 1st quarter 1-5
UM leads at halftime5-1
Opponent leads at halftime 1-5
UM leads after 3rd quarter
Opponent leads after 3rd quarter 0-6

MIAMI OFFENSE

SCORING: 20 or more points	
SCORING: 30 or more points	
TOTAL OFFENSE: 400 or more yards 1-3	
TOTAL OFFENSE: 500 or more yards 0-1	
RUSHING: 200 or more yards	
RUSHING: 300 or more yards 0-0	
RUSHING ATT: 40 or more	
PASSING: 200 or more yards	
PASSING: 300 or more yards	
PASSING ATT: 25 or more	
1st DOWNS: at least 20	
3rd DOWNS: convert at least 40%	
TURNOVERS: two or less	
AVG. FIELD POSITION: 20 or better	
AVG. FIELD POSITION: 30 or better	

MIAMI DEFENSE

SCORING: allow 15 points or less5-0SCORING: allow 20 points or less3-0TOTAL OFFENSE: allow 300 yards or less3-1RUSHING: allow 150 yards or less4-1RUSHING: allow 100 yards or less0-1PASSING: allow 150 yards or less3-1PASSING: allow 100 yards or less2-01st DOWNS: allow 15 or less2-13rd DOWN: opponent convert 35% or less2-1TURNOVERS: opponent has two or more4-0AVG. FIELD POSITION: 30 or worse5-4AVG. FIELD POSITION: 20 or worse2-0

TEAM COMPARISONS

RUSHING YARDS: UM has more	2-3
PASSING YARDS: UM has more	5-4
TURNOVERS: UM has fewer	3-1
TIME OF POSSESSION: advantage	3-2
FIRST DOWNS: UM has more	2-1
AVG. FIELD POSITION: UM advantage	4-3
PENALTIES: UM has fewer	
SPECIAL TEAMS SCORES: UM scores	1-0

MIAMI INDIVIDUALS

RUSHING: 100-yard rusher
PASSING: 200-yard passer
RECEIVING: 100-yard receiver
RUSH/PASS: 100-yard rusher/200-yard passer 1-3

Big PLAY TRACKER

▶ Here is a look at every play that resulted in a gain of 25 yards or more for the Canes on offense in 2011:

Play	Орр	Yards
S. Morris to A. Hurns (1st down)	Maryland	37
L. Miller rush (TD)	Maryland	41
L. Miller rush (1st down)	Ohio State	54
J. Harris to T. Streeter (1st dowr	n) Ohio State	29
L. Miller rush (1st down)	Ohio State	25
J. Harris to A. Hurns (1st down)	Kansas State	29
J. Harris to P. Dorsett (1st down)	Kansas State	31
L. Miller rush (TD)	Kansas State	59
J. Harris to T. Benjamin (TD)	Kansas State	34
J. Harris to C. Ford (1st down) I	Kansas State	33
J. Harris to T. Streeter (TD) Bethu	ne-Cookman	56
L. Miller rush (TD) Bethu	ne-Cookman	43
J. Harris to T. Streeter (TD) Bethu	ne-Cookman	27
J. Harris to T. Streeter (1st down)	Virginia Tech	26
J. Harris to A. Hurns (1st down)	Virginia Tech	41
J. Harris to T. Benjamin (TD)	Virginia Tech	77
J. Harris to C. Walford (1st down)	Virginia Tech	25
L. Miller rush (1st down)	Virginia Tech	37
L. Miller rush (TD)	Virginia Tech	30
J. Harris to T. Streeter (TD) N	orth Carolina	27
J. Harris to T. Streeter (1st down) N	orth Carolina	25
J. Harris to T. Streeter (1st down) N	orth Carolina	28
J. Harris to T. Benjamin (TD) N	orth Carolina	30
J. Harris to T. Streeter (1st down)	Georgia Tech	48
J. Harris to T. Streeter (1st down)	Georgia Tech	32
J. Harris to T. Streeter (1st down)	Virginia	57
J. Harris to T. Streeter (1st down)	Virginia	26
J. Harris to T. Benjamin (TD)	Virginia	39
J. Harris to T. Streeter (TD)	Virginia	51
J. Harris to M. James (1st down)	Duke	36
M. James rush (1st down)	Duke	32
J. Harris to T. Streeter (1st down)	Duke	27
J. Harris rush (1st down)	Florida State	28
J. Harris to A. Hurns (1st down)	Florida State	25
J. Harris to L. Byrd (1st down)	USF	25
J. Harris to T. Benjamin (1st down) E	Boston College	60
L. Miller rush (TD) E	Boston College	79
L. Miller rush (1st down) E	Boston College	25

Three EARN ALL-ACC HONORS

▶ Sean Spence (first team), Tyler Horn (second team) and Lamar Miller (second team) were all honored by the Atlantic Coast Conference for their outstanding play in 2011.

> After his selection to the second team as a junior, Sean Spence earned First-Team All-ACC recognition for his spectacular 2011 season. The senior captain, who tied for fifth place in the Atlantic Coast Conference with 106 total tackles in 2011, ended the year second among all NCAA players with 47 career tackles for loss, including 14.0 in 2011. A semifinalist for the Butkus Award, Spence averaged 9.64 tackles per game (fourth in conference) and 1.27 tackles for loss per game (third in conference) in 2011. The Miami, Fla. native also finished the season with three sacks, one pass break-up and one forced fumble.

> Senior captain Tyler Horn earned Second-Team All-ACC recognition for his play at center for the Hurricanes. As the anchor of the offensive line, Horn, who played 750 snaps in 2011 and only allowed two sacks, led the Hurricane linemen with a grade of 90 percent for the season. A two-year starter for Miami at center, the Memphis, Tenn. native made only 22 mental errors on the season and recorded a finish grade of 96 percent.

Sophomore running back Lamar Miller, who completed one of the most prolific seasons in program history in 2011, also earned recognition on the All-ACC Second Team. Miller, whose 1,272 yards ranked third in program history for a single season, finished the year with nine rushing touchdowns and one receiving TD. The Miami, Fla. native finished second in the conference with 106 rushing yards per game, recording seven 100-yard games and averaging 5.6 yards per carry.

Canes EARN ACC WEEKLY HONORS

o 10/31/11 vs. Virginia - WR Tommy Streeter | Set career highs in receptions (7), yards (176) and two touchdowns o 10/10/11 at Virginia Tech - LB Sean Spence | Had team-best 13 tackles and recorded 2.0 tackles for loss o 10/17/11 at North Carolina - LB Sean Spence | Led all players with 14 tackles, including a crucial sack late game o 10/24/11 vs. Georgia Tech - LB Sean Spence | Held GT offense to only seven points; Six solo stops, 10 total, TFL o 11/7/11 vs. Duke - QB Jacory Harris | Completed 14-of-20 passes for 202 yards, three touchdowns o 11/7/11 vs. Duke - C Tyler Horn | Allowed no sacks; helped Canes to 265 yards on the ground and four rushing TDs

> No other player at a BCS institution has won defensive player of the week honors for their conference three times. Only Mike Taylor, a linebacker at Wisconsin, has won it twice.

2011 HONORS & AWARDS

Sean Spence

Yahoo! Sports Freshman All-American second team

Jacory Harris Jack Hardin Team Most Valuable Player Offensive Most Valuable Player Captain's Award ACC Offensive Back of the Week College Football Performance Award (10/16: 11/6)

Tyler Horn

Anthony Chickillo

All-ACC second team Phil Steele All-ACC second team Jack Hardin Team Most Valuable Player Captain's Award Walt Kichefski Hurricane Award ACC Offensive Lineman of the Week

Lamar Miller

All-ACC second team Phil Steele All-ACC first team College Football Performance Award (9/18; 10/9; 11/6)

JoJo Nicolas Jack Hardin Team Most Valuable Player Captain's Award Melching Leadership Award Intersport DefensivePerformance of the Year nominee

Denzel Perryman CBSSports.com Freshman All-American Yahoo! Sports Freshman All-American first team College Football Performance Award (10/22;11/27)

All-ACC first team Phil Steel All-American fourth team Phil Steele All-ACC first team Jack Hardin Team Most Valuable Player Defensive Most Valuable Player Captain's Award College Sports Madness All-American third team ACC Linebacker of the Week (10/10: 10/17: 10/24) College Football Performance Award (9/25;10/2; 10/9)

Tommy Streeter

Phil Steele All-ACC second team Nick Chickillo Most Improved Player Award ACC Receiver of the Week College Football Performance Award (10/27)

Clive Walford College Football Performance Award (10/9)

Brandon Washington Phil Steele All-ACC second team

Jake Wieclaw Lou Groza Semifinalist Special Teams Most Valuable Player College Football Performance Award (10/16; 10/22)

Benjamin AMONG ELITE

Senior wide receiver Travis Benjamin became just the sixth player in program history to reach 2,000 career receiving yards. The Belle Glade, Fla. native finished his career with 2,146 yards on 131 receptions, averaging 16.4 yards per catch.

Miami's All-Time Receiving Yards Leaders

Player	Total
1. Santana Moss (1997-00)	2,546
2. Reggie Wayne (1997-00)	2,510
3. Michael Irvin (1985-87)	2,423
4. Lamar Thomas (1989-92)	2,271
5. Leonard Hankerson (2007-10)	2,160
6. Travis Benjamin (2008-11)	2,146
7. Andre Johnson (2000-02)	1,831
8. Eddie Brown (1983-84)	1,754
9. Wesley Carroll (1989-90)	1,722
10. Larry Brodsky (1979-81)	1,696

Miami's All-Time Receptions Leaders

Player	Total
1. Reggie Wayne (1997-00)	173
2. Lamar Thomas (1989-92)	144
3. Michael Irvin (1985-87)	143
4. Santana Moss (1997-00)	143
5. Leonard Hankerson (2007-10)	134
6. Travis Benjamin (2008-11)	131
7. Kellen Winslow (2001-03)	119
8. Willie Smith (1984-86)	114
9. Wesley Carroll (1989-90)	114
10. Glenn Dennison (1981-83)	108

Benjamin PURPOSEFUL

Travis Benjamin finished his Hurricane career as the third-best all-time in all-purpose yards with 3,874.The 5-10 speedster served on punt and kickoff return in addition to his receiving duties.

Miami's All-Time All-Purpose Yards Leaders

Rank	Player/Years	Yards
1.	Santana Moss, 1997-00	4,394
2.	Ottis Anderson, 1975-78	4,265
3.	Travis Benjamin, 2008-11	3,876
4.	Graig Cooper, 2007-10	3,864
5.	Edgerrin James, 1996-98	3,590

Miami FOOTBALL RECOGNIZED FOR OUTSTANDING GSR

► The University of Miami was one of only 17 institutions recognized for an outstanding NCAA Graduation Success Rate (GSR) of over 90 percent for their football student-athletes in the latest six-year window, as announced by the American Football Coaches Association.

► The GSR is based on a six-year graduation window for student-athletes which is a change from the five-year window used by the CFA and AFCA. The GSR was developed by the NCAA as part of its academic reform initiative to more accurately assess the academic success of student-athletes. The GSR holds institutions accountable for transfer students, unlike the federal graduation rate. The GSR also accounts for midyear enrollees.

► Only sixteen other institutions -- Air Force, Army, Boise State, Boston College, Central Florida, Duke, Florida, Iowa, Miami (Ohio), Navy, Northern Illinois, Northwestern, Notre Dame, Penn State, Rice, Stanford -- achieved a rate of 90 percent or better.

Miami FOOTBALL RANKED EIGHTH NATIONALLY IN APR

▶ When the NCAA's Academic Progress Report (APR) was announced in May, the Canes' football program headlined an outstanding academic showing by the University of Miami for the 2010-11 year. The football team (along with baseball, men's basketball and men's tennis) improved upon its APR score for an impressive seventh straight season. In fact, the UM football program's APR score (978) ranked eighth among all FBS schools.

GSR SCORES SHOW CONTINUED SUCCESS OF MIAMI ATHLETICS

▶ In what has become an annual upward trend, student-athletes at the University of Miami continue to excel in the classroom at a record pace. According to the NCAA's Graduation Success Rates (GSR), Miami established a new athletics department-wide record with a GSR of 89 percent.

▶ Last year, the athletics department-wide GSR was at its then-record high of 86 percent.

> The athletics department has exceeded the NCAA average for GSR in each of the last seven years.

Miami Compared to the NCAA

	2005	2006	2007	2008	2009	2010	2011	
MIAMI	77%	78%	83%	81%	82%	86%	89%	
NCAA	76%	77%	77%	78%	79%	79%	82%	

UM LEADS STATE & NO. 38 IN U.S. NEWS & WORLD REPORT RANKINGS

In the 2012 edition of the U.S. News & World Report's annual "Best Colleges" issue, the University of Miami rose to number 38 -- up from 47 last year, a nine-point rise. UM remains the highest ranked school in the state of Florida.
 In an impressive ascent, UM moved up 29 slots in the last 10 years, making it one of the fastest rising institutions among national universities in recent times. UM is the only school currently in the top 50 to move up nine spots in one year and 29 spots in the past 10 years.

UM PASSES ON BOWL CONSIDERATION

➤ Hurricanes' director of athletics Shawn M. Eichorst announced following the USF game that UM had made the decision to withhold the football team from bowl consideration following the 2011 regular season in response to the ongoing NCAA inquiry and informed both the NCAA and the Atlantic Coast Conference of its decision. Miami became bowl-eligible with a 6-3 win over USF on Nov. 19.

Tracking THE OPPONENTS	Miami CAPTAINS		
	► Here is a game-by-game look at the Hurricanes' captains throughout the 2011 season:		
Maryland (2-10)	Maryland: Tyler Horn, Mike James, JoJo Nicolas and Kendal Thompkins		
Season Complete	Ohio State: Jacory Harris, Tyler Horn, JoJo Nicolas, Sean Spence and Eduardo Clements		
Ohio State (/ /)	Kansas State: Jacory Harris, Harland Gunn, Sean Spence and Jake Wieclaw		
Ohio State (6-6) Next: Gator Bowl vs. Florida (6-6)	Bethune-Cookman: Jacory Harris, Tyler Horn, JoJo Nicolas, Sean Spence and Ramon Buchanan		
	Virginia Tech: Jacory Harris, Travis Benjamin, JoJo Nicolas, Sean Spence and Denzel Perryman		
No. 11/10 Kansas State (9-2)	North Carolina: Jacory Harris, Tyler Horn, JoJo Nicolas, Sean Spence and Andrew Swasey		
Next: Cotton Bowl vs. No. 7/7 Arkansas (10-2)	Georgia Tech: Jacory Harris, Tyler Horn, JoJo Nicolas, Sean Spence		
	Virginia: Jacory Harris, Tyler Horn, JoJo Nicolas, Sean Spence, Travis Benjamin		
Bethune-Cookman (8-3)	Duke: Jacory Harris, Tyler Horn, JoJo Nicolas, Sean Spence		
Season Complete	Florida State: Jacory Harris, Tyler Horn, JoJo Nicolas, Sean Spence USF: Jacory Harris, Tyler Horn, JoJo Nicolas, Sean Spence		
	Boston College: Jacory Harris, Tyler Horn, JoJo Nicolas, Sean Spence		
No. 17/11 Virginia Tech (11-1)			
Next: Sugar Bowl vs. No. 13/12 Michigan (10-2)	Scout TEAM PLAYERS OF THE WEEK		
North Coroling (7 5)	Throughout the season, the Miami coaching staff selects their top scout team performers from the weekils practic		
North Carolina (7-5)	Below are each week's selections:		
Next: Independence Bowl vs. RV/RV Missouri (7-5)	Manuland: Pop Prupopul Soon Coldstain		
No. RV/RV Georgia Tech (8-4)	Maryland: Ben Bruneau, Sean Goldstein Ohio State: Eduardo Lopez, Dallas Crawford		
Next: Sun Bowl vs. Utah (7-5)	Kansas State: Spencer Whipple, Shayon Green		
	Bethune-Cookman: Jermaine Barton, Nantambu Fentress		
RV/RV Virginia (8-4)	Virginia Tech: Jeremy Lewis, Corey King		
Next: Chick-fil-A vs. Auburn (7-5)	North Carolina: Ben Bruneau, Miles Levine		
6	Georgia Tech: Dallas Crawford, Akil Craig		
Duke (3-9)	Virginia: Garrett Kidd, Thurston Armbrister		
Season Complete	Duke: Asante Cleveland, Andrew Swasey		
No. 25/25 Florido State (0.4)	Florida State: Garrett Kidd, Dallas Crawford, Sean Goldstein		
No. 25/25 Florida State (8-4) Next: Champs Sports Bowl vs. RV/RV Notre Dame (8-4)	USF: Dallas Crawford, Corey King Restan Callega: David Thempson, Ban Brunagu, Sean Caldetein, Miles Levine		
Next: Champs Spons Bowlivs. RV/RV Note Dame (8-4)	Boston College: David Thompson, Ben Bruneau, Sean Goldstein, Miles Levine		
USF (5-6)			
Season Complete	ASSOCIATED PRESS TOP 25 USA TODAY COACHES' TOP 25 HARRIS INTERACTIVE TOP 25		
	Dec. 4, 2011 Dec. 4, 2011 Dec. 4, 2011		
Boston College (4-8)	No Team Record Pts. No Team Record Pts. No Team Record Pts.		
Season Complete	1 LSU (60) 13-0 1500 1 LSU (59) 13-0 1475 1 LSU (115) 13-0 2875 2 Alabama 11-1 1418 2 Alabama 11-1 1399 2 Alabama 11-1 2723		
	2 Alabama 11-1 1418 2 Alabama 11-1 1399 2 Alabama 11-1 2723 3 Oklahoma State 11-1 1400 3 Oklahoma State 11-1 1367 3 Oklahoma State 11-1 2654		
	4 Stanford 11-1 1283 4 Stanford 11-1 1286 4 Stanford 11-1 2504		
	5 USC 10-2 1179 5 Oregon 11-2 1232 5 Oregon 11-2 2372		
	6 Oregon 11-2 1170 6 Boise State 11-1 1128 6 Boise State 11-1 2236		
	7 Arkansas 10-2 1148 7 Arkansas 10-2 1112 7 Arkansas 10-2 2163 8 Boise State 11-1 1107 8 Wisconsin 11-2 1085 8 Wisconsin 11-2 2060		
Vhere ARE THE COACHES	9 Wisconsin 11-2 1038 9 South Carolina 10-2 971 9 South Carolina 10-2 1833		
Here is where you will find the Miami coaches during ne game:	10 South Carolina 10-2 946 10 Kansas State 10-2 878 10 Kansas State 10-2 1733		
io game.	11 Kansas State 10-2 829 11 Virginia Tech 11-2 835 11 Virginia Tech 11-2 1498		
p in the Box:	12 Michigan State 10-3 733 12 Michigan 10-2 789 12 Michigan 10-2 1447		
	13 Michigan 10-2 707 13 Michigan State 10-3 735 13 Michigan State 10-3 14/2 14 Clomeon 10-3 663 14 Clomeon 10-3 735 14 Clomeon 10-3 1251		

up in the box.	
TE Brennan Carroll	
DB Paul Williams	
LB and Special Teams Micheal Barrow	
GA Defense Phil Eisenstein	
GA Offense Tony Sorrentino	

On	the	Side	lines:
----	-----	------	--------

Head Coach Al Golden		
Defensive Coordinator Mark D'Onofrio		
Offensive Coordinator Jedd Fisch		
DL Jethro Franklin		
- RB Terry Richardson		
OL Art Kehoe		
WR George McDonald		

ORV: Notre Dame 23, Cincinnati 22, Arkansas State 18, Brigham Young 12, Georgia Tech 7, Northern Illinois 7, Missouri 5, Virginia 5, Tulsa 2, Louisville 1

10-3

9-3

10-2

11-2

10-3

9-3

12-1

9-3

11-2

9-3

9-3

8-4

663

656

632

591

566

386

370

363

336

199

129

49

14 Clemson

15 TCU

14 Clemson

Virginia Tech

Oklahoma

22 Southern Miss

23 West Virginia

24 Penn State

25 Florida State

15 Baylor

18 Georgia

20 Houston

21 Nebraska

16 TCU

17

19

10	100	10 2	031		
16	Baylor	9-3	599	16	Baylor
17	Houston	12-1	542	17	Houston
18	Georgia	10-3	538	18	Georgia
19	Oklahoma	9-3	437	19	Oklahoma
20	Nebraska	9-3	402	20	Nebraska
21	Southern Miss	11-2	366	21	Southern Miss
22	West Virginia	9-3	278	22	West Virginia
23	Penn State	9-3	189	23	Penn State
24	Cincinnati	9-3	94	24	Cincinnati
25	Florida State	8-4	68	25	Florida State
ORV: Brigham Young 20, Northern Illinois 14, Missouri 11, <i>Georgia Tech</i> 10, Arkansas State 9, Notre Dame 9,				Dar	V: Brigham Youn ne 43, Georgia T ansas State 22,∣
	<i>pinia 5</i> , Louisiana exas 1	Tech 2,	Rutgers	· ·	Auburn 15, Virgi Louisiana Tech (

10-3 657

10-2 631

> V: Brigham Young 45, Notre ne 43, Georgia Tech 35, ansas State 22, Northern Illinois Auburn 15, Virginia 13, Missouri 12, Louisiana Tech 6, Louisville 6, Texas 6, Rutgers 4, Tulsa 1

14 Clemson TCU

15

10-3 1351

10-2 1245

9-3 1228

12-1 1132

10-3 1095

933

717

711

522

383

172

130

9-3

9-3

11-2

9-3

9-3

9-3

8-4

2011 Miami opponents in italics

HURRICANESPORTS.COM . TWITTER: @HURRICANESPORTS . FACEBOOK.COM/MIAMIHURRICANES . THEUFOOTBALL.COM

Miami TEAM LEADERS

► Here is list of Miami's statistical team leaders for the 2011 season.

Passing Yards	Jacory Harris	2,486
Rushing Yards	Lamar Miller	1,272
Receiving Yards	Tommy Streeter	811
Receptions	Tommy Streeter	46
Punt Return Yards	Travis Benjamin	121
Kick Return Yards	Travis Benjamin	592
Total Touchdowns	Lamar Miller	10
Scoring	Jake Wieclaw	72
All-Purpose Yards	Lamar Miller	1,519
Solo Tackles	Sean Spence	54
Total Tackles	Sean Spence	106
Tackles for a loss	Sean Spence	14.0
Sacks	Marcus Robinson	5.0
	Anthony Chickillo	5.0
Interceptions	JoJo Nicolas	2
Pass breakups	Micanor Regis	4
Fumbles recovered	Eight Tied	1
Fumbles forced	Denzel Perryman	2
	Marcus Robinson	2

Varcus Robinson

Canes IN THE NATIONAL RANKINGS

• Several Hurricanes finished the season ranked among the nation's elite statistically:

Player	Statistic	Avg.	Natl. Rank
L. Miller	Rushing	106.00	19
J. Harris	Pass Efficiency	150.61	19
J. Harris	Passing	226.00	46
J. Harris	Total Offense	232.10	49
T. Streeter	Receiving Yards	67.58	t-64
T. Benjamin	Kick Returns	23.68	54
J. Wieclaw	Field Goals	0.92	t-62
L. Miller	All-Purpose Yards	126.58	49
T. Benjamin	All-Purpose Yards	121.91	57
S. Spence	Tackles	9.64	26
S. Spence	Solo Tackles	4.91	50
S. Spence	Tackles for Loss	1.27	41
D. Botts	Punting	42.73	29

Hurricanes IN THE ACC IN 2011

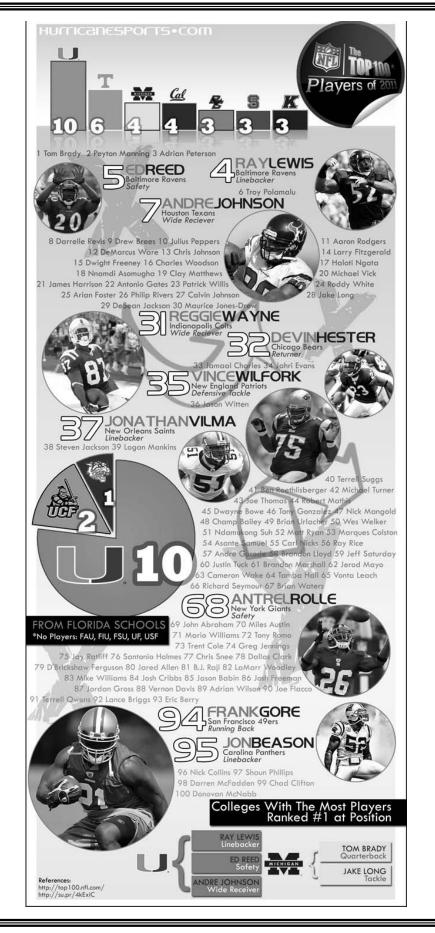
• The following is a list of where UM ranked as a team and individually in the Atlantic Coast Conference in 2011:

k
l)
3)
2)
))
2)
)
5)
)
<u>?)</u>
5)
)
)
3)
I)
3)
5)
3)
9)
)
)
)
5)
3)
)
9)
3)
2)
))
))
9)
7)

Player	Rank
Lamar Miller	
Rushing Yards	2nd (106.0)
Scoring (TDs)	t-6th (5.0)
All-Purpose Yards	5th (126.6)
Jacory Harris	
Passing Avg/Game	6th (226.0)
Pass Efficiency	3rd (150.6)
Total Offense	5th (234.0)
Tommy Streeter	
Receiving Yds./Game	5th (67.6)
Travis Benjamin	
Kick Return Avg.	3rd (23.7)
All-Purpose	6th (121.9)
Jake Wieclaw	
Scoring	10th (6.0)
Field Goals Per Game	7th (0.92)
FG %	5th (78.6)
PAT %	t-1st (100.0)
Dalton Botts	
Punting Avg.	2nd (42.7)
Sean Spence	
Tackles/Game	4th (9.6)
Tackles for Loss	3rd (1.27)
James Gaines	
Tackles/Game	41st (4.8)
JoJo Nicolas	
Tackles/Game	29th (5.5)
Vaughn Telemaque	
Tackles/Game	t-38th (4.9)
Denzel Perryman	
Tackles/Game	t-26th (5.8)
Marcus Robinson	
Sacks	t-12th (0.42)
Anthony Chickillo	
Sacks	t-12th (0.42)

MIAMI FOOTBALL NOTES

100 YARDS ON THE GROUND				
► Here is a list of the University of Miami's all-time 100-				
yard rushing performances:				
MOST 100-YARD RUSHING GAMES (SINCE 1975)				
<u>Player</u>	No	Years		
Edgerrin James	15	<u>1995-98</u>		
Clinton Portis	14	1999-01		
Ottis Anderson	13	1976-78		
James Jackson	11	1997-00		
Willis McGahee	10	2002		
Frank Gore	8	2001, 2003-04		
Lamar Miller	8	2010-11		
Tyrone Moss	7	2003-06		
Graig Cooper	6	2007-10		
Stephen McGuire	6	1989-91		
Damien Berry	5	2007-10		
Javarris James	5	2006-09		
Danyell Ferguson	5	1995-96		
Alonzo Highsmith	5	1984		
James Stewart	4	1993-94		
Leonard Conley	4	1987-90		
Jarrett Payton	3	2003		
Dyral McMillian	3	1996		
Warren Williams	3	1985-87		
Melvin Bratton	3	1984-87		
Derron Thomas	1	2005-08		
Donnell Bennett	1	1993		
Larry Jones	1	1993		
Alex Johnson	1	1989		
Albert Bentley	1	1983		
Speedy Neal	1	1982		
Lorenzo Roan	1	1980		
Ken McMillian	1	1978		
Taylor Timmons	1	1977		
Chris Hobbs	1	1977		



HURRICANESPORTS.COM . TWITTER: @HURRICANESPORTS . FACEBOOK.COM/MIAMIHURRICANES . THEUFOOTBALL.COM



Willis McGahee D.J. Williams

	DETROIT LIONS Jason Fox	OT
	GREEN BAY PACKERS Sam Shields	СВ
J	HOUSTON TEXANS Rashad Butler Brandon Harris Andre Johnson Chris Myers Darryl Sharpton	OT CB WR C LB
	Eric Winston	OT
UE nes	INDIANAPOLIS COLTS Reggie Wayne	WR
rt of a otal of	KANSAS CITY CHIEFS Allen Bailey	DE
a f the	MIAMI DOLPHINS Vernon Carey	OL
n Bay h NFL	NEW ENGLAND PATRIOTS Vince Wilfork	DL
	NEW ORLEANS SAINTS Jimmy Graham Jonathan Vilma	TE LB
DL	NEW YORK GIANTS	LD
LB K/P	Kenny Phillips Antrel Rolle	S DB
OL	OAKLAND RAIDERS Richard Gordon DeMarcus Van Dyke	TE CB
WR	PHILADELPHIA EAGLES Antonio Dixon	DT
LB OT S	SAN FRANCISCO 49ERS Frank Gore	RB
	Tavares Gooden	LB
LB TE TE	TAMPA BAY BUCCANEERS Kellen Winslow	TE
WR/PR	TENNESSEE TITANS Colin McCarthy	LB
S	WASHINGTON REDSKINS Phillip Buchanon Leonard Hankerson	CB WR
DB	Rocky McIntosh Santana Moss	LB WR
OT RB LB		

Canes IN THE PRO BOWL

➤ Ten former University of Miami football players were named to the 2010 NFL Pro Bowl, easily the highest representation for any school in the nation. The list included:

Antrel Rolle	New York Giants
Andre Johnson	Houston Texans
Reggie Wayne	Indianapolis Colts
Ray Lewis	Baltimore Ravens
Jon Beason	Carolina Panthers
Ed Reed	Baltimore Ravens
Devin Hester	Chicago Bears
Brandon Meriweather	New England Patriots
Vince Wilfork	New England Patriots
Jonathan Vilma	New Orleans Saints
	Andre Johnson Reggie Wayne Ray Lewis Jon Beason Ed Reed Devin Hester Brandon Meriweather Vince Wilfork

NFL TOUCHDOWN STREAK ENDS

➤ Dating back to Week 15 of the 2002 NFL season, a Miami Hurricane had scored a touchdown for 149 consecutive regular season weeks. The streak, which encompassed more than 600 touchdowns spread amongst more than 30 players, ended Week 11 of the 2011 NFL Season.

Eight CANES GO IN 2011 NFL DRAFT

> The University of Miami's success in the NFL Draft continued this past spring, as eight Canes were selected in 2011. Orlando Franklin (2nd round to Denver), Brandon Harris (2nd round to Houston), Leonard Hankerson (3rd round to Washington), DeMarcus Van Dyke (3rd round to Oakland), Allen Bailey (3rd round to Kansas City), Colin McCarthy (4th round to Tennessee), Richard Gordon (6th round to Oakland) and Matt Bosher (6th round to Atlanta) were all taken off the board in the Top 200 picks. Miami's eight draftees trailed only USC (9) and North Carolina (9) for the most in the country in 2011. ▶ Since 2000, only Ohio State (78) and USC (77) have had more players drafted than the Canes (75). • Miami continues to comfortably lead the nation in first round draft picks in recent years, as 26 Canes have been selected in the first round since 2000. Ohio State (17) remains a distant second. Five CANES ELECT TO FOREGO SENIOR SEASON ▶ Juniors Marcus Forston (DL), Lamar Miller (RB), Tommy Streeter (WR), Olivier Vernon (DL) and Brandon Washington (OL) have elected to forfeit their final season of eligibility to enter the 2012 NFL draft. ▶ Forston saw action in three games before a season-ending injury sidelined the 6-3, 300-pound defensive lineman. He finishes his career with 60 career tackles, seven sacks and 17 tackles for loss in 31 games. • Miller finished the season with UM's third-best single-season total in program history with 1,272 rushing yards. For his career, Miller tallied 1,918 rushing yards on 335 carries and 15 touchdowns in 23 games. ▶ Streeter had a breakout season for the Canes, leading the team in receptions (46) and receiving yards (811). He averaged 67.6 yards per game to finish fifth in the ACC. He closed out his career with 52 receptions, 967 yards and nine touchdowns in 31 games. ▶ Vernon played in six games in 2011, starting the final three of the season. He recorded a season-high five tackles, including a tackle for loss ,against Florida State. Vernon saw action in 30 career games and totaled 82 stops, 21 tackles for loss and nine sacks.

 Washington, a 2010 All-ACC first team selection, started all 12 games in 2011 and finished the season grading out at 86 percent. The 6-4, 320 lineman played in every game of his career, starting 27 of the 38 contests.

-

Kickoff Return For TD	Ry Hurricopo	Lamar Miller at Obio State 0/11/10 88 yards OSLI 36 34
KICKOII RELUITI FOI TD	By Hurricane:	Lamar Miller at Ohio State, 9/11/10, 88 yards, OSU 36-24
	By Opponent:	C.J. Spiller, Clemson, 10/24/09, 90 yards, CU 40-37 (OT)
Punt Return For TD	By Hurricane:	Travis Benjamin at Ohio State, 9/11/10, 79 yards, OSU 36-24
Blocked Punt Return For TD	By Opponent:	Greg Reid, Florida State, 11/12/11, 83 yards, FSU 23-19
	By Hurricane:	Quadtrine Hill vs. North Carolina, 10/29/05, recovered in end zone, blocked by Quadtrine Hill, UM 34-16
Interception Deturn For TD	By Opponent:	Bill Schautz, Virginia, 11/07/09, 20 yard return, blocked by Trey Womack, UM 52-17 Kelvin Cain vs. Bethune-Cookman, 10/1/11, 59 yards, UM 45-14
Interception Return For TD	By Hurricane:	
Fumble Return For TD	By Opponent:	Luke Kuechly, Boston College, 11/25/11, 45 yards, BC 24-17 JoJo Nicolas vs. Georgia Tech, 10/22/11, 0 yards, UM 24-7
	By Hurricane:	* * *
Safaty Decorded	By Opponent:	Joe Vellano, Maryland, 9/5/11, 30 yards, MD 32-24
Safety Recorded	By Hurricanes:	vs. Georgia Tech, 9/17/09, Bad snap, Chandler Anderson kicks ball out of end zone, UM 33-17
Shutout at Home	By Opponent: By Hurricanes:	at Florida, 9/6/08, Matt Bosher punt blocked out of the endzone, UF 26-3 vs. Florida A&M, 9/2/10, UM 45-0
	By Opponent:	vs. Virginia, 11/10/07, UVA 48-0
Shutout On Road	By Hurricanes:	at Syracuse, 11/18/00, UM 26-0
	By Opponent:	at Florida State, 10/4/97, FSU 47-0
Blocked Punt	By Hurricane:	Richard Gordon vs. UCF, 10/11/08, UM 20-14
DIOCKEUTUIN	By Opponent:	Trey Womack, Virginia, 11/08/09, UM 52-17
Blocked Field Goal	By Hurricane:	Ramon Buchanan vs. Kansas State, 9/24/11, KSU 28-24
blocked Field Goal	By Opponent:	Ryne Giddins, South Florida, blocked 41-yard attempt, 11/19/11, UM 6-3
Missed Extra Point	By Hurricanes:	Matt Bosher, vs. Maryland, blocked, 11/6/10, UM 26-20
	By Opponent:	Dustin Hopkins, FSU, 9/7/09, UM 38-34
100-Yard Rushing-Game	By Hurricane:	Lamar Miller, vs. Boston College, 114 yards, 11/25/11, BC 24-17
Too-Tard Rushing-Game	By Opponent:	Giovani Bernard, North Carolina, 114 yards, 10/15/11, UM 30-24
200-Yard Rushing-Game	By Hurricane:	Willis McGahee vs. Virginia Tech, 205 yards, 39 carries, 12/7/02, UM 56-45
	By Opponent:	Tashard Choice, Georgia Tech, 204 yards, 37 carries, 10/13/07, GT 17-14
300-Yard Passing-Game	By Hurricane:	Jacory Harris vs. Virginia, 311 yards, 10/27/11, 21 of 30, UVA 28-21
	By Opponent:	Logan Thomas, Virginia Tech, 10/8/11, 310 yards, 23 of 25, VT 38-35
400-Yard Passing-Game	By Hurricane:	Ken Dorsey at West Virginia, 10/26/02, 422 yards, 22 of 36, UM 40-23
	By Opponent:	Luke McCown, Louisiana Tech, 10/28/00, 418 yards, 42 of 72, UM 42-31
500-Yard Passing-Game	By Hurricane:	None
	By Opponent:	Cade McNown, UCLA, 12/5/98, 513 yards, 26 of 35, UM 49-45
100-199 Yard Receiving-Game	By Hurricane:	Tommy Streeter vs. Virginia, 176 yards, 10/27/11, UVA 28-21
	By Opponent:	Jarrett Boykin, Virginia Tech, 10/8/11, 120 yards, 7 receptions, VT 38-35
200+Yard Receiving-Game	By Hurricane:	Wesley Carroll vs. California, 9/15/90, 208 yards, 11 receptions, UM 52-24
	By Opponent:	Gerard Phelan, Boston College, 11/23/84, 226 yards, 11 receptions, BC 47-45
60-69 Yard Punt	By Hurricane:	Dalton Botts vs. Boston College, 62 yards, 11/25/11, BC 24-17
	By Opponent:	Shawn Powell, Florida State, 11/12/11, 66 yards, FSU 23-19
70+Yard Punt	By Hurricane:	Matt Bosher at Duke, 10/18/08, 76 yards, UM 49-31
	By Opponent:	Ben Arndt, Georgia Tech, 11/19/05, 78 yards, GT 14-10
50+Yard Field Goal	By Hurricane:	Matt Bosher at Ohio State, 9/11/10, 51 yards, OSU 36-24
	By Opponent:	David Ruffer, Notre Dame, 12/31/10, 50 yards, ND 33-17
Four Field Goals-Game	By Hurricane:	Jon Peattie vs. West Virginia, 10/2/03, (22, 32, 43, 30, 23), UM 22-20
	By Opponent:	Nick Ferrara, Maryland, 9/5/11 (24, 29, 28, 32), MD 32-24
Five Field Goals-Game	By Hurricane:	Jon Peattie vs. West Virginia, 10/2/03, (22, 32, 43, 30, 23), UM 22-20
	By Opponent:	Devin Barclay, Ohio State, 9/11/10 (24, 41, 21, 24, 24), OSU 36-24
Three TDs-Game	By Hurricane:	Leonard Hankerson at Clemson, 10/2/10 (22, 65, 7), UM 30-21
	By Opponent:	Logan Thomas, Virginia Tech, 10/8/11 (7, 40, 3, 60, 19), VT 38-35
Three Rushing TDs-Game	By Hurricane:	Tyrone Moss vs. North Carolina, 10/29/05 (1, 1, 4, 15), UM 34-16
	By Opponent:	Reggie Merriweather, Clemson, 11/6/04 (27, 1, 2), CU (24-17 (OT)
Four Rushing TDs-Game	By Hurricane:	Tyrone Moss vs. North Carolina, 10/29/05 (1, 1, 4, 15), UM 34-16
	By Opponent:	Antone Smith, Florida State, 10/4/08, (19, 2, 5, 20), FSU 41-39
Three Passing TDs-Game	By Hurricane:	Jacory Harris vs. Duke, 11/5/11 (1, 2, 2), UM 49-14
	By Opponent:	Logan Thomas, Virginia Tech, 10/8/11 (40, 3, 60), VT 38-35
Five Passing TDs-Game	By Hurricane:	(5) Kyle Wright at Wake Forest, 11/12/05, (64, 11, 15, 76, 10), UM 47-17
	By Opponent:	(5) Cade McNown, UCLA, 12/5/98, (77, 7, 14, 61, 59), UM 49-45 and (5)
	J - pp	Sam Bradford, Oklahoma, 9/8/07 (23, 24, 6, 30, 9), OU 51-13
Three Receiving TDs-Game	By Hurricane:	Leonard Hankerson at Clemson, 10/2/10 (22, 65, 7), UM 30-21
	By Opponent:	Malcolm Kelly, Oklahoma, 9/8/07 (23, 24, 30), OU 51-13
	2 11	

TIAM FOOTBALL (2010) (2011) NATIONAL CHAMPIONS . 1983 . 1987 . 1989 . 1991 . 2001

2011 NUMERICAL ROSTER

Lie, La Al-Annville Participation Sector	School/College	No.	Name	Pos.	Ht.	Wt.	Class	
Judiades Central 50 Junior Alexis DL 6-2 240 Fr. Los Angeles, Calf //Crensha Idge Community Erik Akre LB 6-2 240 R-So. Grante Bay, Calf //Grante Bay/Saddebac ang Beach Poly 51 Shayon Green DL 6-3 255 R-So. Titton, Ga/Titton Count ang Beach Poly 53 Sean Godstein B 6-0 217 Fr. Coral Gables, Fia //Caral Gable anyonthy 53 Sean Godstein B 6-0 217 Fr. Coral Gables, Fia //Caral Gable anyonthy 55 Ben Jones OL 6-53 305 Sr. Honkee, Fia //Pahoke fizamar/Memphis 56 Micanor Regis DL 6-2 Sr. Honkee, Fia //Pahoke fizamar/Markees 56 Micanor Regis DL 6-2 Sr. Honkee, Fia //Ea Anona fizamar/Markees 57 Fik Lichter LB 5-11 220 Sr. Cocanu Gables Anona Anona Ano		48	Andrew Smith	DL	6-3	250		Coconut Creek, Fla./Monarch
idge Community 51 Erik Akre LB 6-2 240 R-So. Granite Bay, Calif //Granite Bay/Saddlebac oring Beach Poly 1 Shayon Green DL 6-3 255 R-So. Titton, Ga/Titton Count oring Beach Poly 1 Sean Goldstein LB 6-0 212 Jr. Dresher, Pa/Chestinu Hill Academ oringan-Camden 54 Micanor Regis DL 6-1 255 Sr. Homestead, Flai/Paboke Ia/Northwestern 56 Marcus Robinson DL 6-1 255 Sr. Homestead, Flai/Andreska 3/Saint Andrews 57 Miles Levine LB 5-11 220 Gr. East Montpelier, VL/Union-23/Vermor 16 305 Sr. Homestead, Flai/Alelweine 16 6-3 220 So. Holywood, Flai/Chaminade Madonna Pre 17 James Gaines LB 6-3 220 So. Holywood, Flai/Chaminade Madonna Pre 16 Oci Figueroa OL 6-4 200 Sr. Cocala, Flai/Bellevie	lle, La./Hahnville	-	Dyron Dye	TE	6-5	275	R-So.	Sanford, Fla./Seminole
Hami, Fla/Killian Shayon Green DL 6-3 255 R-So. Titton, Ga/Titton Count. Landortwester 53 Sean Godtstein LB 6-0 217 Fr. Coral Gables, Fla/Zonstal Fla/Zonstal Gables, Fla/Zonstal Fla/Zonstal Fla/Zonstal Fla/Zonstal Fla/Zonstal Gables, Fla/Zonstal	./Glades Central	50	Junior Alexis	DL	6-2	240	Fr.	Los Angeles, Calif./Crenshaw
Song Beach Poly 52 Denzel Perryman LB 6-0 217 Fr. Coral Gables, Fla/Coral Gables, Ia/Coral Gables, Ia/Coral Gables, Ia/Coral Gables, Ia/Coral Gables, Ia/Northwester 16 Microar Regis DL 6-3 305 Sr. Pahokee, Fla/Pahoke Iranor Regis DL 6-3 310 Jr. Miami, Fla/Northwester 16 Mortinwestern 55 Ben Jones DL 6-1 255 Sr. Homestead, Fla/Homestead 16// Mortinwestern 57 Matambu Fentress B5 Pi Nanhumbu Fentress B5 Pi Nanhumbu Fentress B5 Pi Nanhumbu Fentress B5 Pi Coconut Grove, Fla/Colarinade Madonna Pre 16// Santande 16// Santanton Pi Santanton Cocial, Fla/Lebly	idge Community	51	Erik Akre	LB	6-2	240	R-So.	Granite Bay, Calif./Granite Bay/Saddleback
Ia./Northwestern 53 Sean Goldstein LB 6-0 232 Jr. Dresher, Pa./Chestnut Hill Academ orrigan-Camden 15 Ben Jones OL 6-3 305 Sr. Pahokee, Fla./Pahoke Ita./Northwestern 16. Marcus Robinson DL 6-1 255 Sr. Homestead, Fla./Homestead 16.//Morpark CC JSaint Andrews 57 Nantambu Fentress LB 5-11 225 Sr. Homestead, Fla./Homestead 17.// Missignor Pace 59 James Gaines LB 5-11 225 Sr. Ocal Getzville, NV:/Canisiu 18.// Optimizes Bay 60 Chris Nory LS 6-2 230 Sr. Ocal, Fla./RelWeid 19.// Opties Stava 60 Chris Nory LS 6-2 230 Sr. Ocal, Fla./North Miam, Fla./North Miam 18.// Chaminade 61 Joel Fligueroa OL 6-4 305 Sr. Morphis, Fla./North Miam, Fla./North Miam 18.// Chaminade 61 Joel Fligueroa OL 6-6 310	/liami, Fla./Killian	51	Shayon Green	DL	6-3	255	R-So.	Tifton, Ga./Tifton County
orrigan-Camden 54 Micanor Regis DL 6-3 305 Sr. Pahokee, Fla/Pahoke Itramar/Memphis 55 Ben Jones OL 6-1 310 Jr. Miami, Fla/Northwester Itramar/Memphis 56 Ben Jones OL 6-1 255 Sr. Homestead, Fla/Homestead Itramar/Markers 57 Miles Levine LB 5-11 220 Gr. East Montpeler, VL/Joinor.32Vermon Tomas Aquinas 57 Firk Lichter LB 5-11 225 Jr. Coconcut Grove, Fla/Culliver Pre Tomas Aquinas 57 Firk Lichter LB 5-3 235 Sr. Hollywood, Fla/Chamiade Madonna Pre 9 Janes Gaines LB 6-3 235 Sr. Hollywood, Fla/Chamiade Madonna Pre 11/2 Jorel Figueroa OL 6-4 305 Sr. Morth Miami, Fla/North Miam 21/2 Stan Morth Miami, Fla/North Wester 63 Tyler Horn OL 6-4 300 Fr. Canton, III/Canto <td>ong Beach Poly</td> <td>52</td> <td>Denzel Perryman</td> <td>LB</td> <td>6-0</td> <td>217</td> <td>Fr.</td> <td>Coral Gables, Fla./Coral Gables</td>	ong Beach Poly	52	Denzel Perryman	LB	6-0	217	Fr.	Coral Gables, Fla./Coral Gables
Iramar/Memphis 55 Ben Jones OL 6-5 310 Jr. Mlami, Fla/Northwester Ia/Northwestern C5 Marcus Robinson DL 6-1 255 Sr. Homestead, Fla/Homestead Ia/Northwestern S7 Miles Levine LB 5-9 185 Fr. Nashville, Tenn/Crawn Ia/Saint Andrews S7 Miles Levine LB 5-11 220 Gr. East Montpelier, VL/Union-23/Vermor Thomas Aquinas S Erik Lichter LB 6-3 220 So. Coconut Grove, Fla/Colline/ Fla/Colaminade Madonna Pre B/Roright Gaines LB 6-3 220 So. Cocanut Grove, Fla/Roright Ia/Cypress Bay O Chris Nory LS 6-2 230 Sr. Ocaanut Grove, Fla/Roright Ia/Contrainade Ia/Jer Horn OL 6-4 305 Sr. Memphis, Tenn/Memphisma Aquina A/Mamic Central G Corey King DL 6-6 310 Sr. Coanu, Fla/Westa Aquina <	la./Northwestern	53	Sean Goldstein	LB	6-0	232	Jr.	Dresher, Pa./Chestnut Hill Academy
ia/Northwestern 56 Marcus Robinson DL 6-1 255 Sr. Homestead, Fla/Homestea Marcus Robinson DL 6-1 255 Sr. Naharbul Fentress LB 5-9 186 Fr. Nahrbulle, Tenn/Enswort Asiant Andrews S7 Erik Lichter LB 5-11 220 Sr. Caconut Grove, Fla /Gulliver Pre Rohnand Ker S9 Jardan Futch LB 6-3 220 So. Getzville, N/VCanisiu Taylos, Fla /Laniade G Del Figueroa L 6-6 315 Gr. North Main, Fla /Banleach Centra Maples, Fla /Lely G Shan McDermott L 6-4 305 Sr. Memphis, Tenn /Memphis University Schoo Gull Assert G Tandon Linder L 6-6 310 So. Southwest Ranches, Fla /St. Tomas Aquina Gull Assert G Grandon Linder L 6-1 270 Fr. Baca Raton, Fla /Mestea Gull Assert G Grandon Linder L 6-4<	orrigan-Camden	54	Micanor Regis		6-3	305	Sr.	Pahokee, Fla./Pahokee
iif./Moorpark CC 57 Nantambu Fentress LB 5-9 185 Fr. Nashville, Tenn/Enswort a./Saint Andrews 57 Miles Levine LB 5-11 220 Gr. East Montpeller, VIUnion-23Vermore be Richland (Pa) 58 Jordan Futch LB 6-3 235 Sr. Hollywood, Fla./Chaminade Madonna Pre be Richland (Pa) 58 Jordan Futch LB 6-3 235 Sr. Ocala, Fla./Bellevie a.//Cypress Bay 60 Chris Ivory LS 6-2 230 Sr. Ocala, Fla./Bellevie a.///Chaminade 61 Joel Figueroa L 6-6 310 Sr. North Marri, Fla./North Marri, Fla	liramar/Memphis	55	Ben Jones	OL	6-5	310	Jr.	Miami, Fla./Northwestern
a./Saint Åndrews 57 Miles Levine LB 5-11 220 Gr. East Montpelier, VI./Union-23/Vermor Thomas Aquinas 57 Filk Lichter LB 6-3 225 Jr. Coconut Group, Fia /Culliver Pre Re Richland (Pa.) 59 James Gaines LB 6-3 220 So. Getzville, N.Y/Canisiu Calif./Chaminade 60 Chris Ivory LS 6-2 230 Sr. Ocala, Fia/Rellevie Alges, Fia /Lely 62 Shane McDermott 0L 6-4 315 Gr. North Miami, Fia./North Mian Janles Actional 64 Hunter Wells OL 6-6 310 So. Southwest Ranches, Fia //El Misma Aquina Southlake Carroll 66 Harland Gunn OL 6-2 310 Sr. Memphis, Tenn /Memphis University Schoo Guin Fort Myers 69 Eduardo Lopez OL 6-0 300 R-So. Mami, Fia./Southwest Man Guin Fort Myers 70 Jon Feliciano OL 6-5 320 R	la./Northwestern	56	Marcus Robinson	DL	6-1	255	Sr.	Homestead, Fla./Homestead
Thomas Aquinas 57 Erik Lichter LB 5-11 225 Jr. Coconut Grove, Fla/Gulliver Pre Renkland (Pa) 58 Jordan Futch LB 6-3 235 Sr. Hollywood, Fla/Chaminade Madonna Pre Monsignor Paes 59 James Gaines LB 6-3 220 Sr. Ocala, Fla/Bellevier Calif /Chaminade 61 Jeel Figueroa OL 6-4 305 Sr. Morth Miami, Fla/North Mian Naples, Fla/Lely 62 Shane McDermott OL 6-4 305 Sr. Memphis, Tean/Memphis University Schoot a./Mami Central 64 Hunter Wells OL 6-6 310 Sr. Conton, II/Canto 65 Brandon Linder OL 6-6 310 Sr. Conton, II/Canto 67 Corey King DL 6-1 270 Fr. Boca Raton, Fla/Mest Boca Raton 68 Jeremy Lewis OL 6-4 315 Jr. West Palm Beach, Fla/Jalm Beach Lake 70 Jon Feliciano OL 6-5 320 R-Fr. Davie, Fla/Mesten	lif./Moorpark CC	57	Nantambu Fentress	LB	5-9	185	Fr.	Nashville, Tenn./Ensworth
e. Richland (Pa.) 58 Jordan Futch LB 6-3 235 Sr. Hollywood, Fla/Chaminade Madonna Pre Monsigner Pace 59 James Gaines LB 6-3 220 So. Getzville, N.Y/Canislu Ja/Cypress Bay, 60 Chris hory LS 6-2 230 Sr. Ocala, Fla/Bellevice Calif /Chaminade 61 Joel Figueroa OL 6-6 315 Gr. North Miami, Fla/North Mian Naples, Fla/Lely 62 Shane McDermott OL 6-6 300 Fr. Lake Worth, Fla/Palm Beach Centra JMiani Central 64 Hunter Wells OL 6-6 310 So. Southwest Ranches, Fla/St. Thomas Aquina South Lake Carroll 65 Brandon Linder OL 6-2 310 Sr. Omaha, Neb/Centra 67 Corey King DL 6-1 270 Fr. Boca Raton, Fla/West Boca Raton 68 Jeremy Lewis OL 6-4 315 Jr. West Palm Beach, Fla/St. Thomas Aquina 71 Anthory ChickIllo DL 6-4 320 Rr. <	a./Saint Andrews	57	Miles Levine	LB	5-11	220	Gr.	East Montpelier, Vt./Union-23/Vermont
Monsignor Pace 59 James Gaines LB 6-3 220 So. Getzville, N.Y/Canisiu Ia./Cypress Bay 60 Chris Nory LS 6-2 230 Sr. Ocala, Fia./Bellevie Calif./Chaminade Joel Figueroa OL 6-6 315 Gr. North Miami, Fia./North Mian Naples, Fia./Leiy Gas Tyler Horn OL 6-4 305 Sr. Memphis, Tenn./Memphis University Schoot a./Miami Central 64 Hunter Wells OL 6-6 300 Fr. Cathomas Aguina outhlake Carroll 64 Harland Gunn OL 6-6 310 Sr. Omaha, Neb/Centri er T. Washington 67 Corey King DL 6-1 270 Fr. Boca Raton, Fia./Nest Boca	Thomas Aquinas	57	Erik Lichter	LB	5-11	225	Jr.	Coconut Grove, Fla./Gulliver Prep
Fla./Cypress Bay 60 Chris Ivory LS 6-2 230 Sr. Ocala, Fla./Bellevier 2alif./Chaminade 61 Joel Figueroa OL 6-6 315 Gr. North Miami, Fla./North Mian Naples, Fla./Lely 62 Shane McDermott OL 6-4 290 R-Fr. Lake Worth, Fla./Palm Beach Centra 63 Tyler Horn OL 6-6 300 Fr. Canton, III./Canto 64 Hunter Wells OL 6-6 300 Fr. Canton, III./Canto 65 Brandon Linder OL 6-6 310 So. Southwest Ranches, Fla./St. Thomas Aguina 64 Harland Gunn OL 6-6 310 So. Southwest Ranches, Fla./Netset Deca Rato 65 Brandon Linder OL 6-6 310 R.So. Miami, Fla./Nothwest Palm Beach, Fla./St. Thomas Aguina 70 Jon Feliciano OL 6-5 320 R-Fr. Davie, Fla./West Palm Beach, Tal./Nothwestern/Millord (N.Y) Academ 71 Anthony Chickillo DL 6-4 248 Fr. Tampa, Fla./Alons 72<	e Richland (Pa.)	58	Jordan Futch	LB	6-3	235	Sr.	Hollywood, Fla./Chaminade Madonna Prep
Calif./Chaminade 61 Joel Figueroa OL 6-6 315 Gr. North Miami, Fla./North Miami, Fla./North, Fla./Palm Beach Centra AMami Central 61 Joel Figueroa OL 6-4 305 Sr. Memphis, Tenn./Memphis University Schoo AMami Central 64 Hunter Wells OL 6-6 300 Fr. Canton, III/Canto Southlake Carroll 66 Harland Gunn OL 6-2 310 Sr. Omaha, Neb./Centri, er T. Washington 68 Jeremy Lewis OL 6-4 315 Jr. West Palm Beach, Fla./Palm Beach Lake South Fort Myers 69 Eduardo Lopez OL 6-4 315 Jr. West Palm Beach Centrix Thomas Aquinas 71 Anthony Chickillo DL 6-4 248 Fr. Tampa, Fla./Northwestern/Nillford (N.Y.) Academ Teas/Verb Beach 72 Brandon Washington OL 6-5 315 R-5. Holtywood, Fla./Manerican Heritage Anthony Chickillo DL 6-4 240 20	Monsignor Pace	59	James Gaines	LB	6-3	220	So.	Getzville, N.Y./Canisius
Naples, Fla/Lely 62 Shane McDermott OL 6.4 290 R-Fr. Lake Worth, Fla/Palm Beach Centra urroughs School a/Mami Central 63 Tyler Horn OL 6.4 305 Sr. Memphis, Tenn./Memphis University School n_Fla/Plantation 65 Brandon Linder OL 6.6 310 So. Southwest Ranches, Fla/St. Thomas Aquina Southlake Carroll 66 Harland Gunn OL 6.2 310 Sr. Omaha, Neb/Centra 61 Baradon Linder OL 6.4 315 Jr. West Palm Beach, Fla/Palm Beach Lake South Fort Myers 69 Eduardo Lopez OL 6.4 315 Jr. West Palm Beach, Fla/Palm Beach Lake South Fort Myers 70 Jon Feliciano OL 6.5 320 R-Fr. Tampa, Fla/Mons 71 Anthony Chickillo DL 6.4 248 Fr. Tampa, Fla/Mons 72 Brandon Washington OL 6.7 305 R-Fr. Fort Lauderdale, Fla/St. Thomas Aquina 73 Jermaine Barton OL 6.7 320 Jr. </td <td>la./Cypress Bay</td> <td>60</td> <td>Chris Ivory</td> <td>LS</td> <td>6-2</td> <td>230</td> <td>Sr.</td> <td>Ocala, Fla./Belleview</td>	la./Cypress Bay	60	Chris Ivory	LS	6-2	230	Sr.	Ocala, Fla./Belleview
urroughs School63Tyler HornOL6-4305Sr.Memphis, Tenn/Memphis, University Schoola./Mami Central64Hunter WellsOL6-6300Fr.Canton, III/Canto65Brandon LinderOL6-6310So.Southwest Ranches, Fla/St. Thomas Aquina67Corey KingDL6-1270Fr.Boca Raton, Fla/West Boca Rato68Jeremy LewisOL6-4315Jr.West Palm Beach, Ifa/Palm Beach Lake69Eduardo LopezOL6-0300R-So.Miami, Fla/Southwest Mian70Jon FelicianoOL6-4320Jr.Miami, Fla/Southwest Mian71Anthony ChickilioDL6-4248Fr.Tampa, Fla/Alons72Brandon WashingtonOL6-4320Jr.Miami, Fla/Northwestern/Milford (N.Y.) Academ73Jermaine BartonOL6-7320Jr.Bakersfield, Calif/Garces Memoria/Baker74Sean McNallyLS5-10220Jr.Bakersfield, Calif/Garces Memoria/Baker75Jared WheelerOL6-6320R-So.So.Stargo, Fla/Indian Rocks Christian/UC76Sean HarveyDL6-4248So.Stargo, Fla/Indian Rocks Christian/UC77Seanterl HendersonOL6-7320R-So.Fort Lauderdale, Fla/Indian Rocks Christian/UC78Jermaine JohnsonOL6-8320R-So.Stargo, Fla/Indian Rocks Chr	Calif./Chaminade	61	Joel Figueroa	OL	6-6	315	Gr.	North Miami, Fla./North Miami
a./Mami Central 64 Hunter Wells OL 6-6 300 Fr. Canton, III/Canto Southlake Carroll 65 Brandon Linder OL 6-6 310 Sr. Southwest Ranches, Fla./St. Thomas Aquina Southlake Carroll 66 Harland Gunn OL 6-2 310 Sr. Omaha, Neb./Centra 67 Corey King DL 6-1 270 Fr. Boca Raton, Fla./West Deca Rato 68 Jeremy Lewis OL 6-4 315 Jr. West Palm Beach, Fla./Palm Beach Lake South Fort Myers 69 Eduardo Lopez OL 6-4 300 R-Fr. Davie, Fla./West Beach 70 Jon Feliciano OL 6-4 320 R-Fr. Davie, Fla./West Beach 72 71 Anthony Chickillo DL 6-4 248 Fr. Tampa, Fla./Aons 72 Brandon Washington OL 6-7 305 R-Fr. Fort Lauderdale, Fla./St. Thomas Aquina 73 Jermaine Barton OL 6-7 305 R-Fr. Fort Lauderdale, Fla./Margave Miliary Acat <td< td=""><td>Naples, Fla./Lely</td><td>62</td><td>Shane McDermott</td><td>OL</td><td>6-4</td><td>290</td><td>R-Fr.</td><td>Lake Worth, Fla./Palm Beach Central</td></td<>	Naples, Fla./Lely	62	Shane McDermott	OL	6-4	290	R-Fr.	Lake Worth, Fla./Palm Beach Central
a./Mami Central 64 Hunter Wells OL 6-6 300 Fr. Canton, III/Canto Southlake Carroll 65 Brandon Linder OL 6-6 310 Sr. Southwest Ranches, Fla./St. Thomas Aquina Southlake Carroll 66 Harland Gunn OL 6-2 310 Sr. Omaha, Neb./Centra 67 Corey King DL 6-1 270 Fr. Boca Raton, Fla./West Deca Rato 68 Jeremy Lewis OL 6-4 315 Jr. West Palm Beach, Fla./Palm Beach Lake South Fort Myers 69 Eduardo Lopez OL 6-4 300 R-Fr. Davie, Fla./West Beach 70 Jon Feliciano OL 6-4 320 R-Fr. Davie, Fla./West Beach 72 71 Anthony Chickillo DL 6-4 248 Fr. Tampa, Fla./Aons Fla./Vero Beach 72 Brandon Washington OL 6-7 305 R-Fr. Fort Lauderdale, Fla./St. Thomas Aquina anmestead Senior 74 Sean Marvey DL 6-5 315 R-So. Hollywood, Fla./A	urroughs School	63	Tyler Horn	OL	6-4	305	Sr.	Memphis, Tenn./Memphis University School
Southlake Carroll 66 Harland Gunn OL 6-2 310 Sr. Omaha, Neb/Centra er T. Washington 67 Corey King DL 6-1 270 Fr. Boca Raton, Fla/West Boca Rato South Fort Myers 69 Eduardo Lopez OL 6-0 300 R-So. Miani, Fla/Poim Beach, Lake South Fort Myers 69 Eduardo Lopez OL 6-4 315 Jr. West Palm Beach, Fla/West Mass Miani, Fla/Southwest Mian A, Fla/Seminole 70 Jon Feliciano OL 6-5 320 R-Fr. Davier, Fla/Wester Tomas Aquinas 71 Anthony Chickillo DL 6-4 320 Jr. Miami, Fla/Northwestern/Milford (N.Y.) Academ Tarol City Senior 73 Jermaine Barton OL 6-5 315 R-So. Hollywood, Fla/Mester To Sean McNally LS 5-10 220 Jr. Bakersfield, Calif./Marican Heritag Texas/Hightower 75 Sared Wheeler OL 6-5 325 <td< td=""><td></td><td>64</td><td>Hunter Wells</td><td>OL</td><td>6-6</td><td>300</td><td>Fr.</td><td>Canton, III./Canton</td></td<>		64	Hunter Wells	OL	6-6	300	Fr.	Canton, III./Canton
er T. Washington 67 Corey King DL 6-1 270 Fr. Boca Raton, Fla./West Boca Rato osuth Fort Myers 68 Jeremy Lewis OL 6-4 315 Jr. West Palm Beach, Fla./Palm Beach Lake South Fort Myers 69 Eduardo Lopez OL 6-5 320 R-Fr. Davie, Fla./Post Miam Thomas Aquinas 71 Anthony Chickillo DL 6-4 248 Fr. Tampa, Fla./Alons Fla./Yero Beach 72 Brandon Washington OL 6-7 305 R-Fr. Fort Lauderdale, Fla./St. Thomas Aquina omestead Senior 74 Sean McNally LS 5-10 220 Jr. Bakersfield, Callf./Garces Memorial/Baker Texas/Hightower 75 Jared Wheeler OL 6-5 315 R-So. Hollywood, Fla./Indian Rocks Christian/UC Miss./Coffeeville 78 Sean Harvey DL 6-4 250 So. St. Paul, Minn/Cretin-Derham Ha Tampa Bay Tech 78 Jermaine Johnson OL 6-8 320 R-So. Fort Lauderdale, Fla./Havgrave Military Acade 1a/	n, Fla./Plantation	65	Brandon Linder	OL	6-6	310	So.	Southwest Ranches, Fla./St. Thomas Aquinas
er T. Washington 68 Jeremy Lewis OL 6-4 315 Jr. West Palm Beach, Fla./Palm Beach, Lake South Fort Myers 69 Eduardo Lopez OL 6-0 300 R-So. Miami, Fla./Southwest Mian A, Fla./Seminole 70 Jon Feliciano OL 6-5 320 R-Fr. Davie, Fla./Wester Thomas Aquinas 71 Anthony Chickillo DL 6-4 320 Jr. Miami, Fla./Northwestern/Milford (N.Y.) Academ Targo Seant City Senior 73 Jermaine Barton OL 6-7 305 R-Fr. Fort Lauderdale, Fla./St. Thomas Aquina Texas/Hightower 75 Jared Wheeler OL 6-5 315 R-So. Hollywood, Fla./American Heritag Ia./Northwestern 76 Sean Harvey DL 6-4 250 So. St. Paul, Minn./Cretin-Derham Ha Tampa Bay Tech 78 Jermaine Johnson OL 6-6 320 R-So. So. St. Paul, Minn./Cretin-Derham Ha Tampa Bay Tech 79 Malcolm Bunche OL 6-7 320 R-So. So. St. Paul, Minn./Cretin-Derham	Southlake Carroll	66	Harland Gunn	OL	6-2	310	Sr.	Omaha, Neb./Central
South Fort Myers69Eduardo LopezOL6-0300R-So.Miami, Fla /Southwest Miand, Fla./Seminole70Jon FelicianoOL6-5320R-Fr.Davie, Fla./WesterThomas Aquinas71Anthony ChickilloDL6-4248Fr.Tampa, Fla./AlonsFla./Vero Beach72Brandon WashingtonOL6-4320Jr.Miami, Fla./Northwestern/Milford (N.Y.) AcademCarol City Senior73Jermaine BartonOL6-7305R-Fr.Fort Lauderdale, Fla./St. Thomas Aquinamestead Senior74Sean McNallyLS5-10220Jr.Bakersfield, Calif./Garces Memorial/BakerTexas/Hightower75Jared WheelerOL6-5315R-So.Hollywood, Fla./American HeritagTampa Bay Tech76Sean HarveyDL6-4265So.Largo, Fla./Indian Rocks Christian/UCMiss./Coffeeville77Seantrel HendersonOL6-6320R-So.Fort Lauderdale, Fla./Hargrave Military AcaaTampa Bay Tech80Rashawn ScottWR6-2198Fr.Melbourne, Fla./Melbourne CentraA, Fla./Kathleen80Rashawn ScottWR6-2198Fr.Miami, Fla./Ionristian BrotherMich./Plymouth83Kendal ThompkinsWR5-10182Jr.Miami, Fla./Ionristian BrotherMethory ColumbusFla./Loral Reef84Cory WhiteTE6-5255So.Soararmento, Calif	er T. Washington	67	Corey King	DL	6-1	270	Fr.	Boca Raton, Fla./West Boca Raton
d, Fla/Seminole70Jon FelicianoOL6-5320R-Fr.Davie, Fla/WesterThomas Aquinas71Anthony ChickilloDL6-4248Fr.Tampa, Fla/AlonsFla/Vero Beach72Brandon WashingtonOL6-4248Fr.Tampa, Fla/AlonsCarol City Senior73Jermaine BartonOL6-7305R-Fr.Fort Lauderdale, Fla/St. Thomas Aquinaomestead Senior74Sean McNallyLS5-10220Jr.Bakersfield, Calif /Garces Memorial/Baker75Jared WheelerOL6-5315R-So.Hollywood, Fla/American Heritag1a/Northwestern76Sean HarveyDL6-4265So.Largo, Fla/Indian Rocks Christian/UCMiss./Coffeeville77Seantrel HendersonOL6-6320R-So.Fort Lauderdale, Fla/Hargrave Military Acac79Malcolm BuncheOL6-7320R-Fr.Newark, Del/Newar79Malcolm BuncheOL6-7320R-Fr.Newark, Del/Newar79Malcolm BuncheOL6-7320R-Fr.Melbourne, Fla/Melbourne Centra70Malcolm BuncheOL6-7320R-Fr.Melbourne, Calif./Christian Brother71Mitch/Plymouth83Kendal ThompkinsWR5-10182Jr.Milain, Fla/Northwester71Malcolm BunckeTE6-6275R-So.Orange Park, Fla/Fleming Islan/Hollywood HillsFla/Ko	er T. Washington	68	Jeremy Lewis	OL	6-4	315	Jr.	West Palm Beach, Fla./Palm Beach Lakes
Thomas Aquinas71Anthony ChickilloDL6-4248Fr.Tampa, Fla./AlonsFla./Vero Beach72Brandon WashingtonOL6-4320Jr.Miami, Fla./Northwestern/Milford (N.Y.) AcademCarol City Senior73Jermaine BartonOL6-7305R-Fr.Fort Lauderdale, Fla./St. Thomas Aquinaamestead Senior74Sean McNallyLS5-10220Jr.Bakersfield, Calif./Garces Memorial/Baker75Jared WheelerOL6-5315R-So.Hollywood, Fla./American Heritag76Sean HarveyDL6-4265So.Largo, Fla./Indian Rocks Christian/UC77Seantrel HendersonOL6-6320R-So.Fort Lauderdale, Fla./Hargrave Millary Acad78Jermaine JohnsonOL6-7320R-Fr.Newark, Del./Newar79Malcolm BuncheOL6-7320R-Fr.Newark, Del./Newar74Seant ClevelandTE6-5255So.Sacramento, Calif./Christian Brother75Mildry Mouth83Kendal ThompkinsWR5-10182Jr.Milami, Fla./Northwester76Gea/Stephenson84Cory WhiteTE6-6275R-So.Orange Calif./Crange Luthera76Wealth ThompkinsWR5-10182Jr.Milany Academ77JernameSeantartonWR5-2195Sr.Orange Calif./Christian Brother78Jername <td>South Fort Myers</td> <td>69</td> <td>Eduardo Lopez</td> <td>OL</td> <td>6-0</td> <td>300</td> <td>R-So.</td> <td>Miami, Fla./Southwest Miami</td>	South Fort Myers	69	Eduardo Lopez	OL	6-0	300	R-So.	Miami, Fla./Southwest Miami
Fla./Vero Beach72Brandon Washington OL6-4320Jr.Miami, Fla./Northwestern/Milford (N.Y.) AcademCarol City Senior73Jermaine BartonOL6-7305R-Fr.Fort Lauderdale, Fla./St. Thomas Aquinaamestead Senior74Sean McNallyLS5-10220Jr.Bakersfield, Calif./Garces Memorial/Baker75Jared WheelerOL6-5315R-So.Hollywood, Fla./American Heritag76Sean HarveyDL6-4265So.Largo, Fla./Indian Rocks Christian/UC77Seantrel HendersonOL6-6320R-Fr.Newark, Del/Newar78Jermaine JohnsonOL6-6320R-Fr.Newark, Del/Newar79Malcolm BuncheOL6-7320R-Fr.Newark, Del/Newar74Saante ClevelandTE6-5255So.Sacramento, Calif./Christian Brother79Malcolm BuncheOL6-7320R-Fr.Melbourne, Fla./Melbourne Centra70Rashawn ScottWR6-2198Fr.Melbourne, Fla./Melbourne Centra74Sa Asante ClevelandTE6-5255So.Sacramento, Calif./Christian Brother74Mitch./Plymouth83Kendal ThompkinsWR5-10182Jr.Melbourne, Fla./Melbourne Centra75Jared WheelerTE6-6275R-So.Orange Calif./Christian BrotherSo.Sacramento, Calif./Christian Brother74Sa	d, Fla./Seminole	70	Jon Feliciano	OL	6-5	320	R-Fr.	Davie, Fla./Western
Carol City Senior73Jermaine BartonOL6-7305R-Fr.Fort Lauderdale, Fla./St. Thomas AquinaDomestead Senior74Sean McNallyLS5-10220Jr.Bakersfield, Calif./Garces Memorial/BakerTexas/Hightower75Jared WheelerOL6-5315R-So.Hollywood, Fla./American HeritagIa./Northwestern76Sean HarveyDL6-4265So.Largo, Fla./Indian Rocks Christian/UC77Seantrel HendersonOL6-8345So.St. Paul, Minn./Cretin-Derham HaTampa Bay Tech79Malcolm BuncheOL6-7320R-Fr.Newark, Del./Newar10e, Fla./Makula79Malcolm BuncheOL6-7320R-Fr.Newark, Del./Newar10e, Fla./Kathleen80Rashawn ScottWR6-2198Fr.Melbourne, Fla./Idelbourne Centra11e, Fla./Kathleen82Asante ClevelandTE6-5255So.Sacramento, Calif./Christian Brother11e, Ha./Kathleen84Cory WhiteTE6-6275R-So.Orange Park, Fla./Ileiming Islan11e, Fla./Kathleen84Cory WhiteTE6-5265Sr.Orange, Calif./Orange Luthera11e, Kathleen84Cory WhiteTE6-5265Sr.Orange, Calif./Orange Luthera11e, Morthwester84Cory WhiteTE6-6275R-So.Photenix, Aiz./Brophy College Pre12a/Coral Reef86B	Thomas Aquinas	71	Anthony Chickillo	DL	6-4	248	Fr.	Tampa, Fla./Alonso
Carol City Senior73Jermaine BartonOL6-7305R-Fr.Fort Lauderdale, Fla./St. Thomas AquinaDomestead Senior74Sean McNallyLS5-10220Jr.Bakersfield, Calif./Garces Memorial/BakerTexas/Hightower75Jared WheelerOL6-5315R-So.Hollywood, Fla./American HeritagIa./Northwestern76Sean HarveyDL6-4265So.Largo, Fla./Indian Rocks Christian/UC77Seantrel HendersonOL6-8345So.St. Paul, Minn./Cretin-Derham HaTampa Bay Tech79Malcolm BuncheOL6-7320R-Fr.Newark, Del./Newar10e, Fla./Makula79Malcolm BuncheOL6-7320R-Fr.Newark, Del./Newar10e, Fla./Kathleen80Rashawn ScottWR6-2198Fr.Melbourne, Fla./Idelbourne Centra11e, Fla./Kathleen82Asante ClevelandTE6-5255So.Sacramento, Calif./Christian Brother11e, Ha./Kathleen84Cory WhiteTE6-6275R-So.Orange Park, Fla./Ileiming Islan11e, Fla./Kathleen84Cory WhiteTE6-5265Sr.Orange, Calif./Orange Luthera11e, Kathleen84Cory WhiteTE6-5265Sr.Orange, Calif./Orange Luthera11e, Morthwester84Cory WhiteTE6-6275R-So.Photenix, Aiz./Brophy College Pre12a/Coral Reef86B	Fla./Vero Beach	72	Brandon Washington	OL	6-4	320	Jr.	Miami, Fla./Northwestern/Milford (N.Y.) Academy
Texas/Hightower75Jared WheelerOL6-5315R-So.Hollywood, Fla /American Heritag1a/Northwestern76Sean HarveyDL6-4265So.Largo, Fla /Indian Rocks Christian/UCMiss./Coffeeville77Seantrel HendersonOL6-8345So.St. Paul, Minn./Cretin-Derham HaTampa Bay Tech78Jermaine JohnsonOL6-6320R-So.Fort Lauderdale, Fla /Hargrave Military Acad79Malcolm BuncheOL6-7320R-Fr.Newark, Del./Newar70Malcolm BuncheOL6-7320R-Fr.Newark, Del./Newar70Rashawn ScottWR6-2198Fr.Melbourne, Fla /Melbourne Centra70Rashawn ScottWR5-10182Jr.Miami, Fla /Northwester71Sean HarveyWR5-10182Jr.Miami, Fla /Northwester73Asante ClevelandTE6-6275R-So.Orange Park, Fla /Fleming Islan74Allywood Hills85Phillip DorsettWR5-9170Fr.Fort Lauderdale, Fla /Norsignor Pac74Jephenson88Billy SandersTE6-4245Sr.Opa-Locka, Fla /Homestead Senic75Ben BruneauWR6-2195Sr.Opa-Locka, Fla /Homestead SenicPair75Ben PirreDL6-3228Jr.Bethesda, Md/St. John's Colleg76Certris PonckelDL6-3 </td <td>Carol City Senior</td> <td>73</td> <td>Jermaine Barton</td> <td>OL</td> <td>6-7</td> <td>305</td> <td>R-Fr.</td> <td>Fort Lauderdale, Fla./St. Thomas Aquinas</td>	Carol City Senior	73	Jermaine Barton	OL	6-7	305	R-Fr.	Fort Lauderdale, Fla./St. Thomas Aquinas
Ia /Northwestern76Sean HarveyDL6-4265So.Largo, Fla /Indian Rocks Christian/UCMiss./Coffeeville77Seantrel HendersonOL6-8345So.St. Paul, Minn./Cretin-Derham HaTampa Bay Tech78Jermaine JohnsonOL6-6320R-So.Fort Lauderdale, Fla./Hargrave Military Acac79Malcolm BuncheOL6-7320R-Fr.Newark, Del/Newar70Rashawn ScottWR6-2198Fr.Melbourne, Fla./Melbourne Centra71Rashawn ScottWR6-2198Fr.Melbourne, Fla./Melbourne Centra72Asante ClevelandTE6-5255So.Sacramento, Calif./Christian Brother73Kendal ThompkinsWR5-10182Jr.Miami, Fla./Northwester74Fla./Kathleen84Cory WhiteTE6-6275R-So.Orange Park, Fla./Fleming Islan74Jel./Coral Reef86Blake AylesTE6-5265Sr.Orange, Calif./Orange Luthera75Ben BruneauWR6-2195Sr.Opa-Locka, Fla./Homsignor Pac76Ga./Stephenson88Billy SandersTE6-4245R-So.Phoenix, Ariz./Brophy College Pre76Olsen PierreDL6-3228Jr.Bethesda, Md./St. John's Colleg77Olsen PierreDL6-3245Fr.Laway, N.J./Fork Union (Va.)78Balwe GoronDL </td <td>omestead Senior</td> <td>74</td> <td>Sean McNally</td> <td>LS</td> <td>5-10</td> <td>220</td> <td>Jr.</td> <td>Bakersfield, Calif./Garces Memorial/Bakers</td>	omestead Senior	74	Sean McNally	LS	5-10	220	Jr.	Bakersfield, Calif./Garces Memorial/Bakers
Ia /Northwestern76Sean HarveyDL6-4265So.Largo, Fla /Indian Rocks Christian/UCMiss./Coffeeville77Seantrel HendersonOL6-8345So.St. Paul, Minn./Cretin-Derham HaTampa Bay Tech78Jermaine JohnsonOL6-6320R-So.Fort Lauderdale, Fla./Hargrave Military Acac79Malcolm BuncheOL6-7320R-Fr.Newark, Del/Newar70Rashawn ScottWR6-2198Fr.Melbourne, Fla./Melbourne Centra71Rashawn ScottWR6-2198Fr.Melbourne, Fla./Melbourne Centra72Asante ClevelandTE6-5255So.Sacramento, Calif./Christian Brother73Kendal ThompkinsWR5-10182Jr.Miami, Fla./Northwester74Fla./Kathleen84Cory WhiteTE6-6275R-So.Orange Park, Fla./Fleming Islan74Jel./Coral Reef86Blake AylesTE6-5265Sr.Orange, Calif./Orange Luthera75Ben BruneauWR6-2195Sr.Opa-Locka, Fla./Homsignor Pac76Ga./Stephenson88Billy SandersTE6-4245R-So.Phoenix, Ariz./Brophy College Pre76Olsen PierreDL6-3228Jr.Bethesda, Md./St. John's Colleg77Olsen PierreDL6-3245Fr.Laway, N.J./Fork Union (Va.)78Balwe GoronDL </td <td></td> <td>75</td> <td></td> <td>OL</td> <td>6-5</td> <td>315</td> <td>R-So.</td> <td>Hollywood, Fla./American Heritage</td>		75		OL	6-5	315	R-So.	Hollywood, Fla./American Heritage
Miss./Coffeeville77Seantrel HendersonOL6-8345So.St. Paul, Minn./Cretin-Derham HaTampa Bay Tech78Jermaine JohnsonOL6-6320R-So.Fort Lauderdale, Fla./Hargrave Military Acad79Malcolm BuncheOL6-7320R-Fr.Newark, Del./Newar79Malcolm BuncheOL6-7320R-Fr.Newark, Del./Newar79Malcolm BuncheOL6-7320R-Fr.Newark, Del./Newar70Rashawn ScottWR6-2198Fr.Melbourne, Fla./Melbourne Centra70Rashawn ScottWR5-10182Jr.Miami, Fla./Northwester70Opher Columbus84Kendal ThompkinsWR5-10182Jr.Miami, Fla./Northwester71Seante ClevelandTE6-6275R-So.Orange Park, Fla./Fleming Islan//Helming Islan71Hal./Coral Reef86Blake AylesTE6-5265Sr.Orange, Calif./Orange Luthera72Ben BruneauWR6-2195Sr.Opa-Locka, Fla./Homestead Senic73Ga./Stephenson88Billy SandersTE6-4245R-So.Phoenix, Ariz./Brophy College Pre74JohnsonDL6-3228Jr.Bethesda, Md./St. John's CollegPre75Jay/Wake Forest90Ricardo WilliamsDL6-5220Fr.Homestead, Fla./Homestead Senic75Jay/Wa		76		DL	6-4	265	So.	, , , , , , , , , , , , , , , , , , , ,
Tampa Bay Tech78Jermaine JohnsonOL6-6320R-So.Fort Lauderdale, Fla/Hargrave Military Acadfille, Fla./Wakulla79Malcolm BuncheOL6-7320R-Fr.Newark, Del./Newarni, Fla./Margrave Military Acad79Malcolm BuncheOL6-7320R-Fr.Newark, Del./Newarad, Fla./Kathleen80Rashawn ScottWR6-2198Fr.Melbourne, Fla./Melbourne Centra80Rashawn ScottWR6-2198Fr.Melbourne, Calif./Christian Brother81Kendal ThompkinsWR5-10182Jr.Miami, Fla./Northwester82Asante ClevelandTE6-6275R-So.Orange Park, Fla./Fleming Islan7/Hollywood Hills84Cory WhiteTE6-6275R-So.Orange Calif./Orange Luthera78Bake AylesTE6-5265Sr.Orange, Calif./Orange Luthera79Malcolm BunckelDL6-2195Sr.Opa-Locka, Fla./Homsignor Pac78Ben BruneauWR6-2195Sr.Opa-Locka, Fla./Homestead Senic79Ochris DunckelDL6-3228Jr.Bethesda, Md./St. John's Colleg79Picardo WilliamsDL6-3220Fr.Homestead, Fla./Homestead Senic79Olsen PierreDL6-4265Fr.Labredga, Nev/Bishop Gorma79Juther RobinsonDL6-3230So.Cloryis,	Miss./Coffeeville	77	Seantrel Henderson	OL	6-8	345	So.	St. Paul, Minn./Cretin-Derham Hall
iille, Fla./Wakulla 79 Malcolm Bunche OL 6-7 320 R-Fr. Newark, Del./Newar ni, Fla./Marican 80 Rashawn Scott WR 6-2 198 Fr. Melbourne, Fla./Melbourne Centra ad, Fla./Kathleen 82 Asante Cleveland TE 6-5 255 So. Sacramento, Calif./Christian Brother ad, Fla./Kathleen 83 Kendal Thompkins WR 5-10 182 Jr. Miami, Fla./Northwester appler Columbus 84 Cory White TE 6-6 275 R-So. Orange Park, Fla./Fleming Islan yHollywood Hills 85 Phillip Dorsett WR 5-9 170 Fr. Fort Lauderdale, Fla./St. Thomas Aquina a, Fla./Coral Reef 84 Barneau WR 6-2 195 Sr. Orange, Calif./Orange Luthera Westlake School 87 Ben Bruneau WR 6-2 195 Sr. Opa-Locka, Fla./Homsignor Pac Ga./Stephenson 88 Billy Sanders TE 6-4 245 R-So. Phoenix, Ariz./Brophy College Pre soln Way Central 90 </td <td>Tampa Bay Tech</td> <td>78</td> <td>Jermaine Johnson</td> <td>OL</td> <td>6-6</td> <td>320</td> <td>R-So.</td> <td>Fort Lauderdale, Fla./Hargrave Military Acad.</td>	Tampa Bay Tech	78	Jermaine Johnson	OL	6-6	320	R-So.	Fort Lauderdale, Fla./Hargrave Military Acad.
ni, Fla /American 80 Rashawn Scott WR 6-2 198 Fr. Melbourne, Fla /Melbourne Centra ad, Fla /Kathleen 82 Asante Cleveland TE 6-5 255 So. Sacramento, Calif./Christian Brother Mich./Plymouth 83 Kendal Thompkins WR 5-10 182 Jr. Miami, Fla./Northwester opher Columbus 84 Cory White TE 6-6 275 R-So. Orange Park, Fla./Fleming Islan Mollywood Hills 85 Phillip Dorsett WR 5-9 170 Fr. Fort Lauderdale, Fla./St. Thomas Aquina A, Fla./Coral Reef 86 Blake Ayles TE 6-5 265 Sr. Orange, Calif./Orange Luthera Westlake School 87 Ben Bruneau WR 6-2 195 Sr. Opa-Locka, Fla./Monsignor Pac Ga/Stephenson 88 Billy Sanders TE 6-4 245 R-So. Phoenix, Ariz./Brophy College Pre Sol May Central 90 Ricardo Williams DL 6-3 228 Jr. Bathesda, Md./St. John's Colleg Sylwake Forest <t< td=""><td></td><td>79</td><td>Malcolm Bunche</td><td>OL</td><td>6-7</td><td>320</td><td>R-Fr.</td><td>Newark, Del./Newark</td></t<>		79	Malcolm Bunche	OL	6-7	320	R-Fr.	Newark, Del./Newark
Mich/Plymouth opher Columbus83Kendal ThompkinsWR5-10182Jr.Miami, Fla./Inorthwesteropher Columbus84Cory WhiteTE6-6275R-So.Orange Park, Fla./Fleming Islan./Hollywood Hills85Phillip DorsettWR5-9170Fr.Fort Lauderdale, Fla./St. Thomas Aquina., Fla./Coral Reef86Blake AylesTE6-5265Sr.Orange, Calif./Orange LutheraWestlake School87Ben BruneauWR6-2195Sr.Opa-Locka, Fla./Monsignor PacGa./Stephenson88Billy SandersTE6-4245R-So.Phoenix, Ariz./Brophy College Pre90Chris DunckelDL6-3228Jr.Bethesda, Md./St. John's Colleg90Ricardo WilliamsDL6-5220Fr.Homestead, Fla./Homestead Senic91Olsen PierreDL6-4265Fr.Rahway, N.J./Fork Union (Va.) Military Academ92Jalen GrimbleDL6-2280Fr.Las Vegas, Nev./Bishop Gorma93Luther RobinsonDL6-3230So.Clovis, Calif./Buchana94Kelvin CainLB6-3230So.Clovis, Calif./Buchana95David PerryTE6-7260R-Fr.Pembroke Pines, Fla./JUniversity Schoor96Curtis PorterDL6-1300So.Charlotte, N.C./Victory Christia1/Glades Central97Adewale Ojomo		-					Fr.	Melbourne, Fla./Melbourne Central
Mich/Plymouth opher Columbus83Kendal ThompkinsWR5-10182Jr.Miami, Fla./Inorthwesteropher Columbus84Cory WhiteTE6-6275R-So.Orange Park, Fla./Fleming Islan./Hollywood Hills85Phillip DorsettWR5-9170Fr.Fort Lauderdale, Fla./St. Thomas Aquina., Fla./Coral Reef86Blake AylesTE6-5265Sr.Orange, Calif./Orange LutheraWestlake School87Ben BruneauWR6-2195Sr.Opa-Locka, Fla./Monsignor PacGa./Stephenson88Billy SandersTE6-4245R-So.Phoenix, Ariz./Brophy College Pre90Chris DunckelDL6-3228Jr.Bethesda, Md./St. John's Colleg90Ricardo WilliamsDL6-5220Fr.Homestead, Fla./Homestead Senic91Olsen PierreDL6-4265Fr.Rahway, N.J./Fork Union (Va.) Military Academ92Jalen GrimbleDL6-2280Fr.Las Vegas, Nev./Bishop Gorma93Luther RobinsonDL6-3230So.Clovis, Calif./Buchana94Kelvin CainLB6-3230So.Clovis, Calif./Buchana95David PerryTE6-7260R-Fr.Pembroke Pines, Fla./JUniversity Schoor96Curtis PorterDL6-1300So.Charlotte, N.C./Victory Christia1/Glades Central97Adewale Ojomo								Sacramento, Calif./Christian Brothers
opher Columbus84Cory WhiteTE6-6275R-So.Orange Park, Fla /Fleming Islan/Hollywood Hills85Phillip DorsettWR5-9170Fr.Fort Lauderdale, Fla /St. Thomas Aquinaa, Fla /Coral Reef86Blake AylesTE6-5265Sr.Orange, Calif /Orange LutheraWestlake School87Ben BruneauWR6-2195Sr.Opa-Locka, Fla /Monsignor PacGa /Stephenson88Billy SandersTE6-4245R-So.Phoenix, Ariz /Brophy College Pre201 Way Central90Chris DunckelDL6-3228Jr.Bethesda, Md /St. John's Colleg90Ricardo WilliamsDL6-5220Fr.Homestead, Fla /Homestead Senic91Olsen PierreDL6-4265Fr.Rahway, N.J./Fork Union (Va.) Military Academ92Jalen GrimbleDL6-2280Fr.Las Vegas, Nev./Bishop Gorma93Luther RobinsonDL6-3230So.Clovis, Calif./Buchana94Kelvin CainLB6-3230So.Clovis, Calif./Buchana95David PerryTE6-7260R-Fr.Pembroke Pines, Fla./JUniversity Schoor96Curtis PorterDL6-1300So.Charlotte, N.C./Victory Christia1/Glades Central97Adewale OjomoDL6-4270Jr.Hialeah, Fla./Hialea								Miami, Fla./Northwestern
//Hollywood Hills85Phillip DorsettWR5-9170Fr.Fort Lauderdale, Fla./St. Thomas Aquina, Fla./Coral Reef86Blake AylesTE6-5265Sr.Orange, Calif./Orange LutheraWestlake School87Ben BruneauWR6-2195Sr.Opa-Locka, Fla./Monsignor PacGa./Stephenson88Billy SandersTE6-4245R-So.Phoenix, Ariz./Brophy College Pre201Way Central90Chris DunckelDL6-3228Jr.Bethesda, Md./St. John's Colleg90Ricardo WilliamsDL6-5220Fr.Homestead, Fla./Homestead Senic91Olsen PierreDL6-4265Fr.Rahway, N.J./Fork Union (Va.) Military Academ92Jalen GrimbleDL6-3295R-So.Fort Pierce, Fla./Westwoo93Luther RobinsonDL6-3230So.Clovis, Calif./Buchana94Kelvin CainLB6-3230So.Clovis, Calif./Buchana95David PerryTE6-7260R-Fr.Pembroke Pines, Fla./University Schoor96Curtis PorterDL6-1300So.Charlotte, N.C./Victory Christia1/Glades Central97Adewale OjomoDL6-4270Jr.Hialeah, Fla./Hialea		-						
A Fla./Coral Reef86Blake AylesTE6-5265Sr.Orange, Calif./Orange LutheraWestlake School87Ben BruneauWR6-2195Sr.Opa-Locka, Fla./Monsignor PacGa./Stephenson88Billy SandersTE6-4245R-So.Phoenix, Ariz./Brophy College Presoln Way Central90Chris DunckelDL6-3228Jr.Bethesda, Md./St. John's Colleg90Ricardo WilliamsDL6-5220Fr.Homestead, Fla./Homestead Senic91Olsen PierreDL6-4265Fr.Homestead, Fla./Homestead Senic92Jalen GrimbleDL6-2280Fr.Las Vegas, Nev/Bishop Gorma93Luther RobinsonDL6-3295R-So.Fort Pierce, Fla./Westwoo3a,/North Atlanta95David PerryTE6-7260R-Fr.Pembroke Pines, Fla./University Schoor94Kelvin CainLB6-3230So.Clovis, Calif./Buchana95David PerryTE6-7260R-Fr.Pembroke Pines, Fla./University Schoor96Curtis PorterDL6-1300So.Charlotte, N.C./Victory Christia1/Glades Central97Adewale OjomoDL6-4270Jr.Hialeah, Fla./Hialea								Fort Lauderdale, Fla./St. Thomas Aquinas
Westlake School 87 Ben Bruneau WR 6-2 195 Sr. Opa-Locka, Fla /Monsignor Pac Ga./Stephenson 88 Billy Sanders TE 6-4 245 R-So. Phoenix, Ariz/Brophy College Pre coln Way Central 90 Chris Dunckel DL 6-3 228 Jr. Bethesda, Md./St. John's College gay/Wake Forest 90 Ricardo Williams DL 6-5 220 Fr. Homestead, Fla /Homestead Senic 91 Olsen Pierre DL 6-4 265 Fr. Homestead, Fla /Homestead Senic 92 Jalen Grimble DL 6-2 280 Fr. Las Vegas, Nev/Bishop Gorma 93 Luther Robinson DL 6-3 295 R-So. Fort Pierce, Fla /Westwoo 5a/North Atlanta 95 David Perry TE 6-7 260 R-Fr. Pembroke Pines, Fla /University Schoo 6_al, Alzing Means 95 David Perry TE 6-7 260 Charlotte, N.C./Victory Christia 1/Glades Central 97 Adewale Ojomo DL 6-4 270 Jr. <								Orange, Calif./Orange Lutheran
Ga./Stephenson 88 Billy Sanders TE 6-4 245 R-So. Phoenix, Ariz./Brophy College Pre coln Way Central 90 Chris Dunckel DL 6-3 228 Jr. Bethesda, Md./St. John's College grbert Henry Dow 90 Ricardo Williams DL 6-5 220 Fr. Homestead, Fla./Homestead Senic gay/Wake Forest 91 Olsen Pierre DL 6-4 265 Fr. Homestead, Fla./Homestead Senic y2 Jalen Grimble DL 6-2 280 Fr. Las Vegas, Nev/Bishop Gorma y3 Luther Robinson DL 6-3 295 R-So. Fort Pierce, Fla./Westwoo Ga./North Atlanta 94 Kelvin Cain LB 6-3 230 So. Clovis, Calif./Buchana y6 David Perry TE 6-7 260 R-Fr. Pembroke Pines, Fla./Westwoo y6 Curtis Porter DL 6-1 300 So. Charlotter, N.C./Victory Christia y7 Adewale Ojomo <								
visition 90 Chris Dunckel DL 6-3 228 Jr. Bethesda, Md./St. John's Colleg grbert Henry Dow 90 Ricardo Williams DL 6-5 220 Fr. Homestead, Fla./Homestead Senic 3ay/Wake Forest 91 Olsen Pierre DL 6-4 265 Fr. Homestead, Fla./Homestead Senic Ysebastian River 92 Jalen Grimble DL 6-2 280 Fr. Las Vegas, Nev/Bishop Gorma 93 Luther Robinson DL 6-3 295 R-So. Fort Pierce, Fla./Westwoo Ga./North Atlanta 94 Kelvin Cain LB 6-3 230 So. Clovis, Calif./Buchana e, Fla./Palm Bay 95 David Perry TE 6-7 260 R-Fr. Pembroke Pines, Fla./University Schoo 1./Glades Central 97 Adewale Ojomo DL 6-4 270 Jr. Hialeah, Fla./Hialea								· · · · ·
Protect								
Bay/Wake Forest 91 Olsen Pierre DL 6-4 265 Fr. Rahway, N.J./Fork Union (Va.) Military Academ /Sebastian River 92 Jalen Grimble DL 6-2 280 Fr. Las Vegas, Nev/Bishop Gorma 93 Luther Robinson DL 6-3 295 R-So. Fort Pierce, Fla/Westwoo 94 Kelvin Cain LB 6-3 230 So. Clovis, Calif/Buchana 95 David Perry TE 6-7 260 R-Fr. Pembroke Pines, Fla/University Schoot 96 Curtis Porter DL 6-1 300 So. Charlotte, N.C./Victory Christia 1/Glades Central 97 Adewale Ojomo DL 6-4 270 Jr. Hialeah, Fla./Hialea								
/Sebastian River 92 Jalen Grimble DL 6-2 280 Fr. Las Vegas, Nev/Bishop Gorma Fla./Vero Beach 93 Luther Robinson DL 6-3 295 R-So. Fort Pierce, Fla./Westwoo Ga./North Atlanta 94 Kelvin Cain LB 6-3 230 So. Clovis, Calif./Buchana e, Fla./Palm Bay 95 David Perry TE 6-7 260 R-Fr. Pembroke Pines, Fla./University Schoot Fla./Bishop Verot 96 Curtis Porter DL 6-1 300 So. Charlotte, N.C./Victory Christia J/Glades Central 97 Adewale Ojomo DL 6-4 270 Jr. Hialeah, Fla./Hialea								
Fla./Vero Beach 93 Luther Robinson DL 6-3 295 R-So. Fort Pierce, Fla./Westwoo Ga./North Atlanta 94 Kelvin Cain LB 6-3 230 So. Clovis, Calif./Buchana e, Fla./Palm Bay 95 David Perry TE 6-7 260 R-Fr. Pembroke Pines, Fla./University Schoot rla./Bishop Verot 96 Curtis Porter DL 6-1 300 So. Charlotte, N.C./Victory Christia i./Glades Central 97 Adewale Ojomo DL 6-4 270 Jr. Hialeah, Fla./Hialea								, , , , ,
Ga./North Atlanta 94 Kelvin Cain LB 6-3 230 So. Clovis, Calif./Buchana e, Fla./Palm Bay 95 David Perry TE 6-7 260 R-Fr. Pembroke Pines, Fla./University Schoot Fla./Bishop Verot 96 Curtis Porter DL 6-1 300 So. Charlotte, N.C./Victory Christia I/Glades Central 97 Adewale Ojomo DL 6-4 270 Jr. Hialeah, Fla./Hialea								
e, Fla./Palm Bay 95 David Perry TE 6-7 260 R-Fr. Pembroke Pines, Fla./University School Fla./Bishop Verot 96 Curtis Porter DL 6-1 300 So. Charlotte, N.C./Victory Christia I/Glades Central 97 Adewale Ojomo DL 6-4 270 Jr. Hialeah, Fla./Hialea								
Fla./Bishop Verot 96 Curtis Porter DL 6-1 300 So. Charlotte, N.C./Victory Christia I./Glades Central 97 Adewale Ojomo DL 6-4 270 Jr. Hialeah, Fla./Hialea								
./Glades Central 97 Adewale Ojomo DL 6-4 270 Jr. Hialeah, Fla./Hialea								,
la./Tampa Jesuit 98 Darius Smith DL 6-2 360 Jr. New Britain, Conn./New Britain/Lackawann		-	,					New Britain, Conn./New Britain/Lackawanna
								Miami, Fla./Northwestern

No.	Name	Pos.	Ht.	Wt.	Class	Hometown/High School/College
1	Allen Hurns	WR	6-3	185	So.	Miami, Fla./Carol City
2	LaRon Byrd	WR	6-4	220	Sr.	Hahnville, La./Hahnville
3	Travis Benjamin	WR	5-10	175	Sr.	Belle Glade, Fla./Glades Central
5	Mike James	RB	5-11	222	Jr.	Haines City, Fla./Ridge Community
6	Lamar Miller	RB	5-11	212	R-So.	Miami, Fla./Killian
7	Vaughn Telemague	DB	6-2	200	Jr.	Long Beach, Calif./Long Beach Poly
8	Tommy Streeter	WR	6-5	215	Jr.	Miami, Fla./Northwestern
9	Chase Ford	TE	6-6	245	Sr.	Corrigan, Texas/Corrigan-Camden
11	Ryan Williams	QB	6-6	220	So.	Pembroke Pines, Fla./Miramar/Memphis
12	Jacory Harris	QB	6-4	195	Sr.	Miami, Fla./Northwestern
13	Dalton Botts	Р	6-3	198	R-So.	Taft, Calif./Moorpark CC
15	Cameron Dean	P	6-3	225	Jr.	Gulf Stream, Fla./Saint Andrews
15	Ben Hopfinger	K	6-0	195	R-Fr.	Plantation, Fla./St. Thomas Aquinas
16	Spencer Whipple	QB	6-2	205	Sr.	Miami, Fla./Pine Richland (Pa.)
17	Stephen Morris	QB	6-2	210	So.	Miami, Fla./Monsignor Pace
18	Chad Barnes	WR	5-8	170	R-So.	Weston, Fla./Cypress Bay
18	Matt Goudis	K	6-0	160	Fr.	West Hills, Calif./Chaminade
19	Darion Hall	RB	5-11	195	R-Fr.	Naples, Fla./Lely
19	Robert Wright	DB	6-0	180	Fr.	St. Louis, Mo./John Burroughs School
20	Thomas Finnie	DB	5-10	170	Fr.	Miami, Fla./Miami Central
21	Brandon McGee	DB	6-0	190	Jr.	Plantation, Fla./Plantation
22	Kacy Rodgers	DB	6-2	200	So.	Southlake, Texas/Southlake Carroll
23	Eduardo Clements	RB	5-9	195	So.	Miami, Fla./Booker T. Washington
24	Davon Johnson	DB	6-0	185	Jr.	Miami, Fla./Booker T. Washington
25	Dallas Crawford	DB	5-10	193	Fr.	Fort Myers, Fla./South Fort Myers
26	Ray-Ray Armstrong	DB	6-4	215	Jr.	Sanford, Fla./Seminole
27	Keion Payne	DB	5-10	185	R-Fr.	Fort Lauderdale, Fla./St. Thomas Aquinas
28	Shawn O'Dare	WR	5-10	190	R-So.	Vero Beach, Fla./Vero Beach
28	Andrew Swasey	DB	5-10	195	Jr.	Miami, Fla./Miami Carol City Senior
29	JoJo Nicolas	DB	6-1	200	Sr.	Homestead, Fla./Homestead Senior
30	A.J. Highsmith	DB	6-0	195	R-So.	Missouri City, Texas/Hightower
31	Sean Spence	LB	6-0	224	Sr.	Miami, Fla./Northwestern
32	Lee Chambers	DB	5-10	185	Sr.	Coffeeville, Miss./Coffeeville
33	Maurice Hagens	RB	5-11	240	So.	Riverview, Fla./Tampa Bay Tech
34	C.J.Holton	RB	6-1	230	Jr.	Crawfordville, Fla./Wakulla
35	Olivier Vernon	DL	6-4	265	Jr.	Miami, Fla./American
36	Gionni Paul	LB	6-0	230	Fr.	Lakeland, Fla./Kathleen
37	Nathan Gholston	DB	5-7	185	Jr.	Westland, Mich./Plymouth
37	Alex Irastorza	K/P	6-3	190	So.	Miami, Fla./Christopher Columbus
38	Thurston Armbrister	DB	6-3	195	Fr.	Hollywood, Fla./Hollywood Hills
38	David Thompson	RB	5-10	240	Jr.	Miami, Fla./Coral Reef
38	Jordan Tolson	DB	6-1	195	R-Fr.	Inglewood, Calif./Harvard-Westlake School
39	Tyrone Cornileus	DB	6-2	195	So.	Stone Mountain, Ga./Stephenson
40	Jake Wieclaw	К	6-2	200	Jr.	New Lenox, III./Lincoln Way Central
41	Garrett Kidd	WR	6-2	170	Fr.	Midland, Mich./Herbert Henry Dow
41	Mike Williams	DB	6-1	170	Gr.	Melbourne, Fla./Palm Bay/Wake Forest
43	John Calhoun	TE	6-3	250	Jr.	Micco, Fla./Sebastian River
43	Ken Jackson	DB	5-10	170	Fr.	Vero Beach, Fla./Vero Beach
44	Eddie Johnson	LB	6-1	230	Fr.	Atlanta, Ga./North Atlanta
45	Ramon Buchanan	LB	6-1	222	Sr.	Melbourne, Fla./Palm Bay
46	Hugo Delapenha Jr.	DB	5-11	180	So.	Cape Coral, Fla./Bishop Verot
46	Clive Walford	TE	6-4	245	R-Fr.	Belle Glade, Fla./Glades Central
47	Akil Craig	LB	6-1	215	R-So.	Tampa, Fla./Tampa Jesuit
			U 1			

PRONUNCIATION GUIDE			
Erik Akre	Acre	Shayon Green	SHAY-on
Ramon Buchanan	rav-MUHN	Davon Johnson	duh-VON
LaRon Byrd	luh-RON	JoJo Nicolas	NICK-o-less
Asante Cleveland	AH-sahn-tay	Adewale Ojomo	ad-uh-WALL-ee o-JO-mo
Dyron Dye Jon Feliciano	DYE-ron	Keion Payne	KEY-ahn
Jón Feliciano	FAH-lee-see-ah-no	Micanor Regis	muh-connor REE-gis
Nantambu Fentress	nan-tam-BOO	Vaughn Telemaque	TELL-uh-mack
Joel Figueroa	Jo-el fi g-er-OH-uh	Olivier Vernon	OH-liv-ee-ay
Matt Goudis	GOO-dis	Jake Wieclaw	WHY-claw

HURRICANESPORTS.COM . TWITTER: @HURRICANESPORTS . FACEBOOK.COM/MIAMIHURRICANES . THEUFOOTBALL.COM

MIGUI FOOTBGI ۲ 10 NATIONAL CHAMPIONS . 1983 . 1987 . 1989 . 1991 . 2001

2011 ALPHABETICAL ROSTER

No.	Name	Pos.	Ht.	Wt.	Class	Hometown/High School/College	No.	Name	Pos.	Ht.	Wt.	Class	Hometown/High School/College
51	Erik Akre	LB	6-2	240	R-So	Granite Bay, Calif./Granite Bay/Saddleback	43	Ken Jackson	DB	5-10	170	Fr.	Vero Beach, Fla./Vero Beach
50	Junior Alexis	DL	6-2	240	Fr.	Los Angeles, Calif./Crenshaw	5	Mike James	RB	5-11	222	Jr.	Haines City, Fla./Ridge Community
<u>38</u>	Thurston Armbrister	DB	6-3	195	Fr.	Hollywood, Fla./Hollywood Hills	24	Davon Johnson	DB	6-0	185	Jr.	Miami, Fla./Booker T. Washington
26	Ray-Ray Armstrong	DB	6-4	215	Jr.	Sanford, Fla./Seminole	44	Eddie Johnson	LB	6-1	230	Fr.	Atlanta, Ga./North Atlanta
86	Blake Ayles	TE	6-5	265	Sr.	Orange, Calif./Orange Lutheran	78	Jermaine Johnson	OL	6-6	320	R-So.	Fort Lauderdale, Fla./Hargrave Military Acad.
18	Chad Barnes	WR	5-8	170	R-So	Weston, Fla./Cypress Bay	55	Ben Jones	OL	6-5	310	Jr.	Miami, Fla./Northwestern
73	Jermaine Barton	OL	6-7	305	R-Fr.	Fort Lauderdale, Fla./St. Thomas Aquinas	41	Garrett Kidd	WR	6-2	170	Fr.	Midland, Mich./Herbert Henry Dow
3	Travis Benjamin	WR	5-10	175	Sr.	Belle Glade, Fla./Glades Central	67	Corey King	DL	6-1	270	Fr.	Boca Raton, Fla./West Boca Raton
13	Dalton Botts	Ρ	6-3	198	R-So	Taft, Calif./Moorpark CC	57	Miles Levine	LB	5-11	220	Gr.	East Montpelier, Vt./Union-23/Vermont
87	Ben Bruneau	WR	6-2	195	Sr.	Opa-Locka, Fla./Monsignor Pace	68	Jeremy Lewis	OL	6-4	315	Jr.	West Palm Beach, Fla./Palm Beach Lakes
45	Ramon Buchanan	LB	6-1	222	Sr.	Melbourne, Fla./Palm Bay	57	Erik Lichter	LB	5-11	225	Jr.	Coconut Grove, Fla./Gulliver Prep
79	Malcolm Bunche	OL	6-7	320	R-Fr.	Newark, Del./Newark	65	Brandon Linder	OL	6-6	310	So.	Southwest Ranches, Fla./St. Thomas Aquinas
2	LaRon Byrd	WR	6-4	220	Sr.	Hahnville, La./Hahnville	69	Eduardo Lopez	OL	6-0	300	R-So.	Miami, Fla./Southwest Miami
94	Kelvin Cain	LB	6-3	230	So.	Clovis, Calif./Buchanan	62	Shane McDermott	OL	6-4	290	R-Fr.	Lake Worth, Fla./Palm Beach Central
43	John Calhoun	TE	6-3	250	Jr.	Micco, Fla./Sebastian River	21	Brandon McGee	DB	6-0	190	Jr.	Plantation, Fla./Plantation
32	Lee Chambers	DB	5-10	185	Sr.	Coffeeville, Miss./Coffeeville	74	Sean McNally	LS	5-10	220	Jr.	Bakersfield, Calif./Garces Memorial/Bakers
71	Anthony Chickillo	DL	6-4	248	Fr.	Tampa, Fla./Alonso	6	Lamar Miller	RB	5-11	212	R-So.	Miami, Fla./Killian
23	Eduardo Clements	RB	5-9	195	So.	Miami, Fla./Booker T. Washington	17	Stephen Morris	QB	6-2	210	So.	Miami, Fla./Monsignor Pace
82	Asante Cleveland	TE	6-5	255	So.	Sacramento, Calif./Christian Brothers	29	JoJo Nicolas	DB	6-1	200	Sr.	Homestead, Fla./Homestead Senior
39	Tyrone Cornileus	DB	6-2	195	So.	Stone Mountain, Ga./Stephenson	28	Shawn O'Dare	WR	5-10	190	R-So.	Vero Beach, Fla./Vero Beach
47	Akil Craig	LB	6-1	215	R-So	Tampa, Fla./Tampa Jesuit	97	Adewale Ojomo	DL	6-4	270	Jr.	Hialeah, Fla./Hialeah
25	Dallas Crawford	DB	5-10	193	Fr.	Fort Myers, Fla./South Fort Myers	36	Gionni Paul	LB	6-0	230	Fr.	Lakeland, Fla./Kathleen
15	Cameron Dean	Р	6-3	225	Jr.	Gulf Stream, Fla./Saint Andrews	27	Keion Payne	DB	5-10	185	R-Fr.	Fort Lauderdale, Fla./St. Thomas Aquinas
46	Hugo Delapenha Jr.	DB	5-11	180	So.	Cape Coral, Fla./Bishop Verot	95	David Perry	TE	6-7	260	R-Fr.	Pembroke Pines, Fla./University School
85	Phillip Dorsett	WR	5-9	170	Fr.	Fort Lauderdale, Fla./St. Thomas Aquinas	52	Denzel Perryman	LB	6-0	217	Fr.	Coral Gables, Fla./Coral Gables
90	Chris Dunckel	DL	6-3	228	Jr.	Bethesda, Md./St. John's College	91	Olsen Pierre	DL	6-4	265	Fr.	Rahway, N.J./Fork Union (Va.) Military Academy
49	Dyron Dye	TE	6-5	275	R-So	Sanford, Fla./Seminole	96	Curtis Porter	DL	6-1	300	So.	Charlotte, N.C./Victory Christian
70	Jon Feliciano	OL	6-5	320	R-Fr.	Davie, Fla./Western	54	Micanor Regis	DL	6-3	305	Sr.	Pahokee, Fla./Pahokee
57	Nantambu Fentress	LB	5-9	185	Fr.	Nashville, Tenn./Ensworth	93	Luther Robinson	DL	6-3	295	R-So.	Fort Pierce, Fla./Westwood
61	Joel Figueroa	OL	6-6	315	Gr.	North Miami, Fla./North Miami	56	Marcus Robinson	DL	6-1	255	Sr.	Homestead, Fla./Homestead
20	Thomas Finnie	DB	5-10	170	Fr.	Miami, Fla./Miami Central	22	Kacy Rodgers	DB	6-2	200	So.	Southlake, Texas/Southlake Carroll
9	Chase Ford	TE	6-6	245	Sr.	Corrigan, Texas/Corrigan-Camden	88	Billy Sanders	ΤE	6-4	245	R-So.	Phoenix, Ariz./Brophy College Prep
99	Marcus Forston	DL	6-3	300	Jr.	Miami, Fla./Northwestern	80	Rashawn Scott	WR	6-2	198	Fr.	Melbourne, Fla./Melbourne Central
58	Jordan Futch	LB	6-3	235	Sr.	Hollywood, Fla./Chaminade Madonna Prep	48	Andrew Smith	DL	6-3	250	Sr.	Coconut Creek, Fla./Monarch
59	James Gaines	LB	6-3	220	So.	Getzville, N.Y./Canisius	98	Darius Smith	DL	6-2	360	Jr.	New Britain, Conn./New Britain/Lackawanna
37	Nathan Gholston	DB	5-7	185	Jr.	Westland, Mich./Plymouth	31	Sean Spence	LB	6-0	224	Sr.	Miami, Fla./Northwestern
53	Sean Goldstein	LB	6-0	232	Jr.	Dresher, Pa./Chestnut Hill Academy	8	Tommy Streeter	WR	6-5	215	Jr.	Miami, Fla./Northwestern
18	Matt Goudis	К	6-0	160	Fr.	West Hills, Calif./Chaminade	28	Andrew Swasey	DB	5-10	195	Jr.	Miami, Fla./Miami Carol City Senior
51	Shayon Green	DL	6-3	255	R-So	Tifton, Ga./Tifton County	7	Vaughn Telemague	DB	6-2	200	Jr.	Long Beach, Calif./Long Beach Poly
92	Jalen Grimble	DL	6-2	280	Fr.	Las Vegas, Nev./Bishop Gorman	83	Kendal Thompkins	WR	5-10	182	Jr.	Miami, Fla./Northwestern
66	Harland Gunn	OL	6-2	310	Sr.	Omaha, Neb./Central	38	David Thompson	RB	5-10	240	Jr.	Miami, Fla./Coral Reef
33	Maurice Hagens	RB	5-11	240	So.	Riverview, Fla./Tampa Bay Tech	38	Jordan Tolson	DB	6-1	195	R-Fr.	Inglewood, Calif./Harvard-Westlake School
19	Darion Hall	RB	5-11	195	R-Fr.	Naples, Fla./Lely	35	Olivier Vernon	DL	6-4	265	Jr.	Miami, Fla./American
12	Jacory Harris	QB	6-4	195	Sr.	Miami, Fla./Northwestern	46	Clive Walford	TE	6-4	245	R-Fr.	Belle Glade, Fla./Glades Central
76	Sean Harvey	DL	6-4	265	So.	Largo, Fla./Indian Rocks Christian/UCF	72	Brandon Washington	n OL	6-4	320	Jr.	Miami, Fla./Northwestern/Milford (N.Y.) Academy
77	Seantrel Henderson	OL	6-8	345	So.	St. Paul, Minn./Cretin-Derham Hall	64	Hunter Wells	OL	6-6	300	Fr.	Canton, III./Canton
30	A.J. Highsmith	DB	6-0	195	R-So	Missouri City, Texas/Hightower	75	Jared Wheeler	OL	6-5	315	R-So.	Hollywood, Fla./American Heritage
34	C.J.Holton	RB	6-1	230	Jr.	Crawfordville, Fla./Wakulla	16	Spencer Whipple	QB	6-2	205	Sr.	Miami, Fla./Pine Richland (Pa.)
15	Ben Hopfinger	Κ	6-0	195		Plantation, Fla./St. Thomas Aquinas	84	Cory White	TE	6-6		R-So.	Orange Park, Fla./Fleming Island
63	Tyler Horn	OL	6-4	305	Sr.	Memphis, Tenn./Memphis University School	40	Jake Wieclaw	Κ	6-2	200	Jr.	New Lenox, III./Lincoln Way Central
47	Darris Hughes	RB	5-10		So.	Clewiston, Fla./Clewiston	41	Mike Williams	DB	6-1	170	Gr.	Melbourne, Fla./Palm Bay/Wake Forest
1	Allen Hurns	WR	6-3	185	So.	Miami, Fla./Carol City	90	Ricardo Williams	DL	6-5	220	Fr.	Homestead, Fla./Homestead Senior
37	Alex Irastorza	K/P	6-3	190	So.	Miami, Fla./Christopher Columbus	11	Ryan Williams	QB	6-6	220	So.	Pembroke Pines, Fla./Miramar/Memphis
60	Chris Ivory	LS	6-2	230	Sr.	Ocala, Fla./Belleview	19	Robert Wright	DB	6-0	180	Fr.	St. Louis, Mo./John Burroughs School
<u></u>	2	20	02	200	0	estala, ria, belleview			00				

07	Don Dranoua	****	02	170	01.	Opu Ebolita, Flat, Molisignor Face	00	301
45	Ramon Buchanan	LB	6-1	222	Sr.	Melbourne, Fla./Palm Bay	57	Erik
79	Malcolm Bunche	OL	6-7	320	R-Fr.	Newark, Del./Newark	65	Bra
2	LaRon Byrd	WR	6-4	220	Sr.	Hahnville, La./Hahnville	69	Edu
94	Kelvin Cain	LB	6-3	230	So.	Clovis, Calif./Buchanan	62	Sha
43	John Calhoun	ΤE	6-3	250	Jr.	Micco, Fla./Sebastian River	21	Bra
32	Lee Chambers	DB	5-10	185	Sr.	Coffeeville, Miss./Coffeeville	74	Sea
71	Anthony Chickillo	DL	6-4	248	Fr.	Tampa, Fla./Alonso	6	Lar
23	Eduardo Clements	RB	5-9	195	So.	Miami, Fla./Booker T. Washington	17	Ste
82	Asante Cleveland	TE	6-5	255	So.	Sacramento, Calif./Christian Brothers	29	JoJ
39	Tyrone Cornileus	DB	6-2	195	So.	Stone Mountain, Ga./Stephenson	28	Sha
47	Akil Craig	LB	6-1	215	R-So.	Tampa, Fla./Tampa Jesuit	97	Ade
25	Dallas Crawford	DB	5-10	193	Fr.	Fort Myers, Fla./South Fort Myers	36	Gio
<u>15</u>	Cameron Dean	Р	6-3	225	Jr.	Gulf Stream, Fla./Saint Andrews	27	Kei
46	Hugo Delapenha Jr.	DB	5-11	180	So.	Cape Coral, Fla./Bishop Verot	95	Dav
85	Phillip Dorsett	WR	5-9	170	Fr.	Fort Lauderdale, Fla./St. Thomas Aquinas	52	Der
90	Chris Dunckel	DL	6-3	228	Jr.	Bethesda, Md./St. John's College	91	Ols
49	Dyron Dye	TE	6-5	275	R-So.	Sanford, Fla./Seminole	96	Cur
70	Jon Feliciano	OL	6-5	320	R-Fr.	Davie, Fla./Western	54	Mic
57	Nantambu Fentress	LB	5-9	185	Fr.	Nashville, Tenn./Ensworth	93	Lut
61	Joel Figueroa	OL	6-6	315	Gr.	North Miami, Fla./North Miami	56	Ma
20	Thomas Finnie	DB	5-10	170	Fr.	Miami, Fla./Miami Central	22	Kad
9	Chase Ford	ΤE	6-6	245	Sr.	Corrigan, Texas/Corrigan-Camden	88	Bill
99	Marcus Forston	DL	6-3	300	Jr.	Miami, Fla./Northwestern	80	Ras
58	Jordan Futch	LB	6-3	235	Sr.	Hollywood, Fla./Chaminade Madonna Prep	48	And
59	James Gaines	LB	6-3	220	So.	Getzville, N.Y./Canisius	98	Dar
37	Nathan Gholston	DB	5-7	185	Jr.	Westland, Mich./Plymouth	31	Sea
53	Sean Goldstein	LB	6-0	232	Jr.	Dresher, Pa./Chestnut Hill Academy	8	Ton
18	Matt Goudis	Κ	6-0	160	Fr.	West Hills, Calif./Chaminade	28	And
51	Shayon Green	DL	6-3	255	R-So.	Tifton, Ga./Tifton County	7	Vau
92	Jalen Grimble	DL	6-2	280	Fr.	Las Vegas, Nev./Bishop Gorman	83	Ker
66	Harland Gunn	OL	6-2	310	Sr.	Omaha, Neb./Central	38	Dav
33	Maurice Hagens	RB	5-11	240	So.	Riverview, Fla./Tampa Bay Tech	38	Jor
19	Darion Hall	RB	5-11	195	R-Fr.	Naples, Fla./Lely	35	Oliv
12	Jacory Harris	QB	6-4	195	Sr.	Miami, Fla./Northwestern	46	Cliv
76	Sean Harvey	DL	6-4	265	So.	Largo, Fla./Indian Rocks Christian/UCF	72	Bra
77	Seantrel Henderson	OL	6-8	345	So.	St. Paul, Minn./Cretin-Derham Hall	64	Hur
30	A.J. Highsmith	DB	6-0	195	R-So.	Missouri City, Texas/Hightower	75	Jar
34	C.J.Holton	RB	6-1	230	Jr.	Crawfordville, Fla./Wakulla	16	Spe
15	Ben Hopfinger	Κ	6-0	195	R-Fr.	Plantation, Fla./St. Thomas Aquinas	84	Cor
63	Tyler Horn	OL	6-4	305	Sr.	Memphis, Tenn./Memphis University School	40	Jak
<u>47</u>	Darris Hughes	RB	5-10	195	So.	Clewiston, Fla./Clewiston	41	Mik
1	Allen Hurns	WR	6-3	185	So.	Miami, Fla./Carol City	90	Ric
37	Alex Irastorza	K/P	6-3	190	So.	Miami, Fla./Christopher Columbus	11	Rya
<u>60</u>	Chris Ivory	LS	6-2	230	Sr.	Ocala, Fla./Belleview	19	Rol

Canes DEPTH CHART

Ξ

• Below represents Miami's depth chart heading into the season finale against Boston College. Starters lost for 2012 listed in Bold.

WR	8	Tommy Streeter (6-5, 217, Jr.)
	2	LaRon Byrd (6-4, 222, Sr.)
	1	Allen Hurns (6-3, 190, So.)
LT	72	BRANDON WASHINGTON (6-4, 320, JR.)
	61	Joel Figueroa (6-6, 317, Gr.)
LG	66	HARLAND GUNN (6-2, 317, SR.)
	68	Jeremy Lewis (6-4, 315, Jr.)
С	63	TYLER HORN (6-4, 305, SR.)
	62	Shane McDermott (6-4, 295, R-Fr.)
RG	65	Brandon Linder (6-6, 310, So.)
	75	Jared Wheeler (6-5, 315, So.)
RT	70	Jon Feliciano (6-5, 320, R-Fr.)
or	79	Malcolm Bunche (6-7, 325, R-Fr.)
TE	49	Dyron Dye (6-5, 275, R-So.)
	46	Clive Walford (6-4, 245, R-Fr.)
	9	Chase Ford (6-6, 260, Sr.)
FB	33	Maurice Hagens (5-11, 240, So.)
	43	John Calhoun (6-3, 245, Jr.)
QB	12	JACORY HARRIS (6-4, 200, SR.)
	17	Stephen Morris (6-2, 210, So.)
	16	Spencer Whipple (6-2, 205, Sr.)
RB	6	Lamar Miller (5-11, 215, So.)
	5	Mike James (5-11, 222, Jr.)
or	23	Eduardo Clements (5-9, 195, So.)
WR	3	TRAVIS BENJAMIN (5-10, 171, SR.)
	85	Phillip Dorsett (5-9, 178, Fr.)
	83	Kendal Thompkins (5-10, 180, Jr.)

DEFE	NSE (4	4-3)
DE	71	Anthony Chickillo (6-4, 255, Fr.)
	51	Shayon Green (6-3, 255, So.)
DT	97	Adewale Ojomo (6-4, 268, Jr.)
	96	Curtis Porter (6-1, 300, So.)
DT	98	Darius Smith (6-2, 335, Jr.)
	54	MICANOR REGIS (6-3, 300, SR.)
DE	35	Olivier Vernon (6-4, 270, Jr.)
	48	Andrew Smith (6-3, 248, Sr.)
SLB	94	Kelvin Cain (6-3, 235, So.)
	56	Marcus Robinson (6-1, 250, Sr.)
or	58	Jordan Futch (6-3, 235, Sr.)
MLB	31	SEAN SPENCE (6-0, 225, SR.)
	59	Jimmy Gaines (6-3, 225, So.)
WLB	52	Denzel Perryman (6-0, 221, Fr.)
	36	Gionni Paul (6-1, 230, Fr.)
СВ	41	Mike Williams (6-1, 182, Gr.)
	22	Kacy Rodgers (6-2, 200, So.)
SS	7	VAUGHN TELEMAQUE (6-2, 202, JR.)
	29	Ray-Ray Armstrong (6-4, 215, Jr.)
FS	29	JOJO NICOLAS (6-1, 195, SR.)
	11	A.J. Highsmith (6-0, 195, R-So.)
СВ	21	Brandon McGee (6-0, 185, Jr.)
	20	Thomas Finnie (5-10, 180, Fr.)

SPECIAL TEAMS

PK	40	Jake Wieclaw (6-2, 195, Jr.)
	18	Matt Goudis (6-0, 160, Fr.)
ко	40	Jake Wieclaw (6-2, 195, Jr.)
	18	Matt Goudis (6-0, 160, Fr.)
Р	13	Dalton Botts (6-3, 207, R-So.)
	40	Jake Wieclaw (6-2, 195, Jr.)
Н	16	SPENCER WHIPPLE (6-2, 205, SR.)
	13	Dalton Botts (6-3 207, R-So.)

LS	60	CHRIS IVORY (6-2, 225, SR.)	
	64	Sean McNally (5-10, 220, Jr.)	
SS	60	CHRIS IVORY (6-2, 225, SR.)	
	64	Sean McNally (5-10, 220, Jr.)	
PR	3	TRAVIS BENJAMIN (5-10, 171, SR.)	
	85	Phillip Dorsett (5-9, 178, Fr.)	
KR	6	Lamar Miller (5-11, 215, R-So.)	
and	3	TRAVIS BENJAMIN (5-10, 171, SR.)	
		· · · · ·	

HURRICANESPORTS.COM . TWITTER: @HURRICANESPORTS . FACEBOOK.COM/MIAMIHURRICANES . THEUFOOTBALL.COM



2011 University of Miami Football Miami (Fla.) Overall Team Statistics (as of Nov 25, 2011) All games



SCORING 318 22 Points Per Game 26.5 22 FIRST DOWNS 220 22 Rushing 85 1 Passing 118 1 Penalty 17 17 RUSHING YARDAGE 1748 19 Yards gained rushing 2000 22 Yards lost rushing 252 22 Rushing Attempts 398 24 Average Per Rush 4.4 4 Average Per Game 145.7 16 TDs Rushing 18 22 PASSING YARDAGE 2785 23 Comp-Atti-Int 222-339-11 209-31 Average Per Pass 8.2 4 Average Per Catch 12.5 1 Average Per Game 232.1 19 TDs Passing 21 10 TOTAL OFFENSE 4533 43 Total Plays 737 73
FIRST DOWNS 220 22 Rushing 85 1 Passing 118 1 Penalty 17 17 RUSHING YARDAGE 1748 12 Yards gained rushing 2000 22 Yards lost rushing 252 22 Rushing Attempts 398 4 Average Per Rush 4.4 4 Average Per Game 145.7 16 TDs Rushing 18 22 PASSING YARDAGE 2785 23 Comp-Att-Int 222-339-11 209-31 Average Per Catch 12.5 1 Average Per Game 232.1 19 TDs Passing 21 17 TOTAL OFFENSE 4533 43 Total Plays 737 73
Rushing8511Passing11811Penalty17RUSHING YARDAGE174819Yards gained rushing200022Yards lost rushing25222Rushing Attempts3984Average Per Rush4.4Average Per Game145.716TDs Rushing18PASSING YARDAGE278523Comp-Att-Int222-339-11209-31Average Per Catch12.51Average Per Game232.119TDs Passing2110TOTAL OFFENSE453343Total Plays73777
Passing118118Penalty17RUSHING YARDAGE1748Yards gained rushing2000Yards lost rushing252Yards lost rushing252Rushing Attempts398Average Per Rush4.4Average Per Game145.7TDs Rushing18PASSING YARDAGE2785Comp-Att-Int222-339-11Average Per Catch12.5Average Per Game12.5Average Per Game232.119TDs Passing21TOTAL OFFENSE4533453Total Plays737
Penalty17RUSHING YARDAGE1748Yards gained rushing2000Yards lost rushing252Yards lost rushing252Rushing Attempts398Average Per Rush4.4Average Per Game145.7TDs Rushing18PASSING YARDAGE2785Comp-Att-Int222-339-11Average Per Catch12.5Average Per Game232.1TDs Passing21TOTAL OFFENSE4533Total Plays737
RUSHING YARDAGE174819Yards gained rushing200022Yards lost rushing25222Rushing Attempts3984Average Per Rush4.44Average Per Game145.716TDs Rushing1818PASSING YARDAGE278523Comp-Att-Int222-339-11209-31Average Per Pass8.21Average Per Game232.119TDs Passing211TOTAL OFFENSE453343Total Plays7377
Yards gained rushing200022Yards lost rushing25222Rushing Attempts39824Average Per Rush4.424Average Per Game145.716TDs Rushing182785PASSING YARDAGE278523Comp-Att-Int222-339-11209-31Average Per Pass8.223Average Per Catch12.51Average Per Game232.119TDs Passing2121TOTAL OFFENSE453343Total Plays73774
Yards lost rushing25222Rushing Attempts3984Average Per Rush4.4Average Per Game145.7TDs Rushing18PASSING YARDAGE2785Comp-Att-Int222-339-11Average Per Pass8.2Average Per Game12.5Average Per Game232.1TDs Passing21TOTAL OFFENSE4533Atom Series4533Total Plays737
Rushing Attempts3984Average Per Rush4.4Average Per Game145.7TDs Rushing18PASSING YARDAGE2785Comp-Att-Int222-339-11Average Per Pass8.2Average Per Catch12.5Average Per Game232.1TDs Passing21TOTAL OFFENSE4533Atom Series43Total Plays737
Average Per Rush4.4Average Per Game145.7TDs Rushing18PASSING YARDAGE2785Comp-Att-Int222-339-11Average Per Pass8.2Average Per Catch12.5Average Per Game232.1TDs Passing21TOTAL OFFENSE4533Aval737
Average Per Game145.716TDs Rushing18PASSING YARDAGE2785Comp-Att-Int222-339-11Average Per Pass8.2Average Per Catch12.5Average Per Game232.1TDs Passing21TOTAL OFFENSE4533Atom San
TDs Rushing18PASSING YARDAGE2785Comp-Att-Int222-339-11Average Per Pass8.2Average Per Catch12.5Average Per Game232.1TDs Passing21TOTAL OFFENSE4533Atom Series737
PASSING YARDAGE278523Comp-Att-Int222-339-11209-31Average Per Pass8.2Average Per Catch12.51Average Per Game232.119TDs Passing21TOTAL OFFENSE453343Total Plays7377
Comp-Att-Int222-339-11209-31Average Per Pass8.2Average Per Catch12.51Average Per Game232.119TDs Passing21TOTAL OFFENSE453343Total Plays7377
Average Per Pass8.2Average Per Catch12.51Average Per Game232.119TDs Passing211TOTAL OFFENSE453343Total Plays7377
Average Per Catch12.51Average Per Game232.119TDs Passing21TOTAL OFFENSE453343Total Plays73773
Average Per Game232.119TDs Passing21TOTAL OFFENSE453343Total Plays73773
TDs Passing21TOTAL OFFENSE453343Total Plays7377
Total Plays 737 7
Average Per Play 6.2
Average Per Game 377.8 35
KICK RETURNS: #-Yards 43-915 55-10
PUNT RETURNS: #-Yards 11-121 18-1
INT RETURNS: #-Yards 6-74 11-1
KICK RETURN AVERAGE 21.3 1
PUNT RETURN AVERAGE 11.0 1
INT RETURN AVERAGE 12.3 1
FUMBLES-LOST 17-8 2
PENALTIES-Yards 69-508 62-4
Average Per Game 42.3 4
PUNTS-Yards 48-2051 54-21 Average Per Punt 42.7 3
5
Net punt average37.43TIME OF POSSESSION/Game29:2430
3RD-DOWN Conversions 63/148 67/1
3rd-Down Pct 43% 4
4TH-DOWN Conversions 8/17 8
4th-Down Pct 47% 5
SACKS BY-Yards 24-127 19-1
MISC YARDS 0
TOUCHDOWNS SCORED 41
FIELD GOALS-ATTEMPTS 11-14 15
ON-SIDE KICKS 0-1
RED-ZONE SCORES (34-41) 83% (31-43) 7
RED-ZONE TOUCHDOWNS (27-41) 66% (17-43) 4
PAT-ATTEMPTS (39-39) 100% (26-26) 10
ATTENDANCE 340576 3190
Games/Avg Per Game 7/48654 5/638
Neutral Site Games
Score by Quarters 1st 2nd 3rd 4th OT Total
Miami (Fla.) 72 90 52 104 0 318
Opponents 45 94 40 62 0 241



2011 University of Miami Football Miami (Fla.) Overall Individual Statistics (as of Nov 25, 2011) All games



Rushing	gp-gs	att	gain	loss	net	avg	td	lg	avg/g
Lamar Miller	12-12	227	1335	63	1272	5.6	9	79	106.0
Mike James	12-2	72	286	11	275	3.8	7	32	22.9
Jacory Harris	11-11	53	224	136	88	1.7	0	28	8.0
Eduardo Clements	12-0	15	82	0	82	5.5	1	22	6.8
Maurice Hagens	12-4	7	21	0	21	3.0	0	5	1.8
Travis Benjamin	11-9	8	28	9	19	2.4	0	9	1.7
Stephen Morris	5-1	11	24	26	-2	-0.2	1	13	-0.4
Spencer Whipple	12-0	1	0	2	-2	-2.0	0	0	-0.2
TEAM	7-0	4	0	5	-5	-1.2	0	0	-0.7
Total	12	398	2000	252	1748	4.4	18	79	145.7
Opponents	12	473	2202	259	1943	4.1	8	47	161.9

Passing	gp-gs	effic	comp-att-int	pct	yds	td	lg	avg/g
Jacory Harris	11-11	150.61	195-300-9	65.0	2486	20	77	226.0
Stephen Morris	5-1	123.71	26-37-2	70.3	283	0	37	56.6
Phillip Dorsett	12-1	564.40	1-1-0	100.0	16	1	16	1.3
TEAM	7-0	0.00	0-1-0	0.0	0	0	0	0.0
Total	12	148.45	222-339-11	65.5	2785	21	77	232.1
Opponents	12	142.66	209-315-6	66.3	2376	16	78	198.0

Receiving	gp-gs	no.	yds	avg	td	lg	avg/g
Tommy Streeter	12-7	46	811	17.6	8	57	67.6
Travis Benjamin	11-9	41	609	14.9	3	77	55.4
Allen Hurns	12-7	31	415	13.4	4	41	34.6
Clive Walford	12-8	18	172	9.6	1	25	14.3
Lamar Miller	12-12	17	85	5.0	1	16	7.1
Eduardo Clements	12-0	14	163	11.6	0	24	13.6
Phillip Dorsett	12-1	14	147	10.5	1	31	12.2
LaRon Byrd	12-2	11	125	11.4	1	25	10.4
Chase Ford	12-6	9	88	9.8	1	33	7.3
Mike James	12-2	9	80	8.9	1	36	6.7
Maurice Hagens	12-4	6	57	9.5	0	18	4.8
Kendal Thompkins	12-0	3	21	7.0	0	14	1.8
Asante Cleveland	8-0	1	6	6.0	0	6	0.8
John Calhoun	12-0	1	4	4.0	0	4	0.3
Rashawn Scott	6-0	1	2	2.0	0	2	0.3
Total	12	222	2785	12.5	21	77	232.1
Opponents	12	209	2376	11.4	16	78	198.0

Punt Returns	no.	yds	avg	td	lg
Travis Benjamin	11	121	11.0	0	44
Total	11	121	11.0	0	44
Opponents	18	197	10.9	1	83
Interceptions	no.	yds	avg	td	lg
JoJo Nicolas	2	0	0.0	0	0
Ray-Ray Armstrong	1	0	0.0	0	0
Brandon McGee	1	15	15.0	0	15
Vaughn Telemaque	1	0	0.0	0	0
Kelvin Cain	1	59	59.0	1	59
Total	6	74	12.3	1	59
Opponents	11	144	13.1	2	54
Kick Returns	no.	yds	avg	td	lg
Travis Benjamin	25	592	23.7	0	54
Lamar Miller	7	162	23.1	0	34
Phillip Dorsett	4	82	20.5	0	22
Davon Johnson	2	45	22.5	0	24
TEAM	1	0	0.0	0	0
A.J. Highsmith	1	0	0.0	0	0
Denzel Perryman	1	0	0.0	0	0
Maurice Hagens	1	7	7.0	0	7
Brandon McGee	1	27	27.0	0	27
Total	43	915	21.3	0	54
Opponents	55	1022	18.6	0	39
Fumble Returns	no.	yds	avg	td	lg
Nathan Gholston	1	2	2.0	0	2
JoJo Nicolas	0	0	0.0	1	0
Total	1	2	2.0	1	2
Opponents	3	34	11.3	1	30



2011 University of Miami Football Miami (Fla.) Overall Individual Statistics (as of Nov 25, 2011) All games



			ı						
				PAT					
Scoring	td	fg	kick	rush	rcv	pass	dxp	saf	pts
Jake Wieclaw	-	11-14	39-39	-	-	-	-	-	72
Lamar Miller	10	-	-	-	-	-	-	-	60
Mike James	8	-	-	-	-	-	-	-	48
Tommy Streeter	8	-	-	-	-	-	-	-	48
Allen Hurns	4	-	-	-	-	-	-	-	24
Travis Benjamin	3	-	-	-	-	-	-	-	18
Chase Ford	1	-	-	-	-	-	-	-	6
Stephen Morris	1	-	-	-	-	-	-	-	6
Phillip Dorsett	1	-	-	-	-	-	-	-	6
JoJo Nicolas	1	-	-	-	-	-	-	-	6
Clive Walford	1	-	-	-	-	-	-	-	6
Eduardo Clements	1	-	-	-	-	-	-	-	6
LaRon Byrd	1	-	-	-	-	-	-	-	6
Kelvin Cain	1	-	-	-	-	-	-	-	6
Jacory Harris	-	-	-	-	-	0-1	-	-	0
TEAM	-	-	-	0-1	-	-	-	-	0
Total	41	11-14	39-39	0-1	-	0-1	-	-	318
Opponents	28	15-20	26-26	-	1	1-2	-	-	241

Total Offense	g	plays	rush	pass	total	avg/g
Jacory Harris	11	353	88	2486	2574	234.0
Lamar Miller	12	227	1272	0	1272	106.0
Stephen Morris	5	48	-2	283	281	56.2
Mike James	12	72	275	0	275	22.9
Eduardo Clements	12	15	82	0	82	6.8
Maurice Hagens	12	7	21	0	21	1.8
Travis Benjamin	11	8	19	0	19	1.7
Phillip Dorsett	12	1	0	16	16	1.3
Spencer Whipple	12	1	-2	0	-2	-0.2
TEAM	7	5	-5	0	-5	-0.7
Total	12	737	1748	2785	4533	377.8
Opponents	12	788	1943	2376	4319	359.9

Field Goals	fg pct. 01-1	19 20-29	30-39	40-49	50-99	lg blk
Jake Wieclaw	11-14 78.6 0-0) 3-3	5-5	3-6	0-0	49 1
FG Sequence	Miami (Fla.)		Орроі	nents		
Maryland	(30)		(24),(2	29),(28),23,(32	2)
Ohio State	(25)		(22),(2	24)		
Kansas State	(39)		46			
Bethune-Cookman	(30)		38			
Virginia Tech	-		(28)			
North Carolina	(41),(43),(28)		(20)			
Georgia Tech	47,(39)		-			
Virginia	40		(22),(2	24),32		
Duke	-		-	-		
Florida State	-		(37),3	7,(21),	(38)	
USF	(26),41,(36)		(42)	. ,		
Boston College	(49)		(30)			
			()			

Punting	no.	yds	avg	lg	tb	fc	i20	50+	blk
Dalton Botts	48	2051	42.7	62	3	19	11	11	0
Total	48	2051	42.7	62	3	19	11	11	0
Opponents	54	2147	39.8	66	4	18	18	8	0
Kickoffs	no.	yds	avg	tb	ob	reti	n n	et y	ydln
Kickoffs Jake Wieclaw		yds 3900		<u>tb</u> 4	<u>ob</u> 1	reti	ו n	iet y	ydIn
		3900				reti	<u>1</u>	iet y	<u>ydIn</u>
Jake Wieclaw	60 1	3900	65.0 21.0	4	1 1	reti 18.0			ydIn 23
Jake Wieclaw Dalton Botts	60 1 61	3900 21	65.0 21.0 64.3	4 0	1 1 2		5 46	.2	

Numbers in (parentheses) indicate field goal was made.



2011 University of Miami Football Miami (Fla.) Overall Individual Statistics (as of Nov 25, 2011) All games



All Purpose	g	rush	rcv	pr	kr	ir	total	avg/g
Lamar Miller	12	1272	85	0	162	0	1519	126.6
Travis Benjamin	11	19	609	121	592	0	1341	121.9
Tommy Streeter	12	0	811	0	0	0	811	67.6
Allen Hurns	12	0	415	0	0	0	415	34.6
Mike James	12	275	80	0	0	0	355	29.6
Eduardo Clemen	12	82	163	0	0	0	245	20.4
Phillip Dorsett	12	0	147	0	82	0	229	19.1
Clive Walford	12	0	172	0	0	0	172	14.3
LaRon Byrd	12	0	125	0	0	0	125	10.4
Chase Ford	12	0	88	0	0	0	88	7.3
Jacory Harris	11	88	0	0	0	0	88	8.0
Maurice Hagens	12	21	57	0	7	0	85	7.1
Kelvin Cain	9	0	0	0	0	59	59	6.6
Davon Johnson	10	0	0	0	45	0	45	4.5
Brandon McGee	12	0	0	0	27	15	42	3.5
Kendal Thompki	12	0	21	0	0	0	21	1.8
Asante Clevelan	8	0	6	0	0	0	6	0.8
John Calhoun	12	0	4	0	0	0	4	0.3
Rashawn Scott	6	0	2	0	0	0	2	0.3
Spencer Whippl	12	-2	0	0	0	0	-2	-0.2
Stephen Morris	5	-2	0	0	0	0	-2	-0.4
TEAM	7	-5	0	0	0	0	-5	-0.7
Total	12	1748	2785	121	915	74	5643	470.2
Opponents	12	1943	2376	197	1022	144	5682	473.5



2011 University of Miami Football Miami (Fla.) Overall Defensive Statistics (as of Nov 25, 2011) All games



				Та	ckles		Sacks	Pass de	efense		Fumbles		blkd	
##	Defensive Leaders	gp-gs	ua	а	tot	tfl/yds	no-yds	int-yds	brup	qbh	rcv-yds	ff	kick	saf
31	Sean Spence	11-11	54	52	106	14.0-39	3.0-23		1			1		
52	Denzel Perryman	12-5	47	22	69	6.5-13	1.0-3			1		2		
29	JoJo Nicolas	12-12	37	29	66	2.5-3		2-0	1		1-0	1		
7	Vaughn Telemaque	12-12	36	23	59	0.5-1		1-0	1		1-0			
59	James Gaines	12-8	24	34	58	3.0-7			1					
54	Micanor Regis	11-6	19	22	41	6.5-20	2.0-5		4	1				
71	Anthony Chickillo	12-9	15	23	38	6.5-25	5.0-20			1	1-0	1		
21	Brandon McGee	12-12	25	13	38	2.5-11	1.0-8	1-15	2					
56	Marcus Robinson	12-7	22	15	37	7.5-32	5.0-27		2	1		2		
26	Ray-Ray Armstrong	7-1	20	14	34	0.5-1		1-0	2		1-0			
41	Mike Williams	12-12	20	9	29	2.0-6			3		1-0			
48	Andrew Smith	12-4	15	9	24	2.0-3				1				
98	Darius Smith	12-7	14	7	21	3.0-12	1.0-3		1					
94	Kelvin Cain	9-2	15	5	20			1-59				1		
58	Jordan Futch	9-4	9	11	20	2.0-9	1.0-8		2	1	1-0			
97	Adewale Ojomo	11-10	9	10	19	3.5-14	1.5-10		1	1		1		
45	Ramon Buchanan	4-4	11	7	18	2.0-5							1	
35	Olivier Vernon	6-3	15	3	18	3.5-9	1.5-5				1-0	1		
32	Lee Chambers	9-0	11	4	15				1					
20	Thomas Finnie	11-0	10	4	14	1.0-4			1					
30	A.J. Highsmith	11-0	8	4	12									
28	Andrew Swasey	12-0	6	5	11				1					
96	Porter, C.	2-0	5	5	10	1.0-3								
83	Kendal Thompkins	12-0	8	1	9									
23	Eduardo Clements	12-0	7	2	9									
51	Shayon Green	4-0	4	3	7	0.5-1								
39	Tyrone Cornileus	9-0	4	3	7									
40		7-0	5	1	6									
99	Marcus Forston	3-3	3	2	5	1.0-6	1.0-6					1		
37	Nathan Gholston	8-0	2	2	4						1-2			
36	Gionni Paul	7-0	1	3	4									
91	Olsen Pierre	7-0	3	1	4	0.5-0								
24	Davon Johnson	10-0	2	1	3									
5	Mike James	12-2	2	1	3							1		
22	Kacy Rodgers	10-0	2	1	3	1.0-1								
70		10-8	2		2									
85	Phillip Dorsett	12-1		2	2									
40	Jake Wieclaw	12-0	2		2									
2	LaRon Byrd	12-2	2		2									
	Jordan Tolson	1-0	1		1									
90	Chris Dunckel	2-0	1		1									
87	Ben Bruneau	2-0	1		1									
76	Sean Harvey	1-0	1		1									
43		12-0	1		1									
62	Shane McDermott	10-0		1	1									
60	Chris Ivory	12-0		1	1									
1	Allen Hurns	12-7	1	•	1			•			•		•	
13	Dalton Botts	12-0		1	1		•		•			·	· ·	·
6	Lamar Miller	12-12	1		1						•	·	•	•
	TEAM	7-0		·					·		1-0		•	·
111	Total	12	503	. 356	859	73-225	. 24-127	6-74	. 24	7	9-2	12	. 1	•
	Opponents	12	449	246	695	59-223	19-128	11-144	37	11	7-34	9	1	i i
	oppononio	12	173	270	000	00 227	10 120		51		104	3		



2011 University of Miami Football Miami (Fla.) Combined Team Statistics (as of Nov 25, 2011) All games



* Sep 05, 2011 at M Sep 17, 2011 #17 Sep 24, 2011 KA Oct 01, 2011 BE * Oct 08, 2011 at M * Oct 15, 2011 at M * Oct 22, 2011 #20 * Oct 27, 2011 VIR * Nov 05, 2011 DU	Florida State JSF STON COLLEC	h CH		L 24 W 2 L 24 W 45 L 35 W 30 W 2 L 21 W 49 L 19 W 6	core 4-32 4-6 4-28 5-14 5-38 0-24 4-7 1-28 9-14 9-23 5-3 7-24	Att 5287 6627 4378 4038 6623 6000 4371 4040 6205 8232 5757 4395	5 9 6 7 3 0 6 6 3 3 3 2 2 2
Rushing Lamar Miller Mike James Jacory Harris Eduardo Clements Maurice Hagens Travis Benjamin Stephen Morris Spencer Whipple TEAM Total Opponents	5-1 1 ⁻ 12-0	7 1335 2 286 3 224 5 82 7 21 3 28 1 24 1 0 4 0 3 2000	11 136 0 9 26 2 5 252	1272 275 88 82 21 19 -2 -2 -5	5.6 3.8 1.7 5.5 3.0 2.4 -0.2 -2.0 -1.2	td lg 9 79 7 32 0 28 1 22 0 5 0 9 1 13 0 0 0 8 79 7	avg/g 106.0 22.9 8.0 6.8 1.8 1.7 -0.4 -0.2 -0.7 145.7 161.9
Passing Jacory Harris Stephen Morris Phillip Dorsett TEAM Total Opponents	11-11 150 5-1 123 12-1 564 7-0 (12 148	3.71 26 4.40).00 (3.45 222	5-300-9 5-37-2 1-1-0)-1-0	65.0 70.3 100.0 0.0 65.5) 248 3 28) 1) 5 278	36 20 33 0 16 1 0 0 35 21	lg avg/g 77 226.0 37 56.6 16 1.3 0 0.0 77 232.1 78 198.0
Receiving Tommy Streeter Travis Benjamin Allen Hurns Clive Walford Lamar Miller Eduardo Clements Phillip Dorsett LaRon Byrd Chase Ford Mike James Maurice Hagens Kendal Thompkins Asante Cleveland John Calhoun Rashawn Scott Total Opponents	12-2 12-4 12-0 8-0 12-0	$\begin{array}{cccccccccccccccccccccccccccccccccccc$	avg 17.6 14.9 13.4 9.6 5.0 11.6 10.5 11.4 9.8 8.9 9.5 7.0 6.0 4.0 2.0 12.5 11.4	td 8 3 4 1 1 0 1 1 1 0 0 0 0 21 16	57 77 41 25 16 24 31 25 33 36 18 14 6 4 2 77 2	avg/g 67.6 55.4 34.6 14.3 7.1 13.6 12.2 10.4 7.3 6.7 4.8 1.8 0.8 0.3 0.3 0.3 232.1 98.0	
Field Goals Jake Wieclaw	fg pct 11-14 78.0	. 01-19 6 0-0	20-29 3-3	30-39 5-5	40-49 3-6	50-99 0-0	lg blk 49 1
Scoring Jake Wieclaw Lamar Miller Mike James Tommy Streeter Allen Hurns Travis Benjamin Kelvin Cain Eduardo Clements Jo.Jo Nicolas Phillip Dorsett LaRon Byrd Clive Walford Stephen Morris Chase Ford TEAM Jacory Harris Total Opponents	td fg - 11-14 10 - 8 - 4 - 3 - 1 - 1 - 1 - 1 - 1 - 1 - 1 - 1 - 1 - 1 - 1 - 1 - 2 - 41 11-14 28 15-20	kick 39-39 - - - - - - - - - - - - - - - - -	PAT rush - - - - - - - - - - - - - - - - - - -	rcv p 	Pass (- - - - - - - - - - - - - - - - - - -	dxp saf 	pts 72 60 48 48 24 18 6 6 6 6 6 6 6 6 0 0 318 241

Record: All games Conference	Overall 6-6 3-5	4	me -3 -2	Away 2-3 1-3	Neutral 0-0 0-0
Non-Conference	3-1		-1	1-0	0-0
Non-Conference Team Statistics FIRST DOWNS Rushing Passing Penalty RUSHING YARDAGI Rushing Attempts Average Per Rush Average Per Game TDs Rushing PASSING YARDAGE Comp-Att-Int Average Per Pass Average Per Catch Average Per Game TDs Passing TOTAL OFFENSE Average Per Game KICK RETURNS: #-Y PUNT RETURNS: #-Y PUNT RETURNS: #-Y FUNBLES-LOST PENALTIES-Yards	- Zards Yards	2	222-3 4 1	1-0 UM 220 85 118 17 1748 398 4.4 145.7 18 2785 339-11 8.2 12.5 232.1 21 4533 6.2 377.8 13-915 1-121 6-74 17-8 .9-508	0-0 OPP 236 109 118 9 1943 473 4.1 161.9 8 2376 209-315-6 7.5 11.4 198.0 16 4319 5.5 3359.9 55-1022 18-197 11-144 22-9 62-484
PUNTS-AVG TIME OF POSSESSI 3RD-DOWN Convers	sions	è		8-42.7 29:24 53/148	54-39.8 30:36 67/162
4TH-DOWN Converse Interceptions JoJo Nicolas Kelvin Cain Vaughn Telemaque Ray-Ray Armstrong Brandon McGee	no. 2 1 1 1 1	yds 0 59 0 15	avg 0.0 59.0 0.0 0.0 15.0	8/17 td lg 0 0 1 59 0 0 0 0 0 0 0 15	8/16
Punting Dalton Botts	no . 48 2	,	vg Ig 2.7 62		i20 50+ blk 11 11 0
Punt Returns Travis Benjamin Total Opponents	no. 11 11 18	yds 121 121 197	avg 11.0 11.0 10.9	td lg 0 44 0 44 1 83	
Kick Returns Travis Benjamin Lamar Miller Phillip Dorsett Davon Johnson Maurice Hagens TEAM Brandon McGee A.J. Highsmith Denzel Perryman Total Opponents	no. 25 7 4 2 1 1 1 1 43 55	yds 592 162 82 45 7 0 27 0 915 1022	avg 23.7 23.1 20.5 22.5 7.0 0.0 27.0 0.0 27.0 0.0 21.3 18.6	td lg 0 54 0 34 0 22 0 24 0 7 0 0 0 27 0 0 0 54 0 39	
All PurposeopenationLamar Miller12Travis Benjamin13Tommy Streeter12Allen Hurns12Mike James12Total12Opponents12	2 1272 1 19 2 0 2 0 2 2 2 275 2 1748	811 415 80 2785	121 5 0 0 0	kr ir 162 0 592 0 0 0 0 0 0 0 015 74 022 144	total avg/g 1519 126.6 1341 121.9 811 67.6 415 34.6 355 29.6 5643 470.2 5682 473.5
Total Offense Jacory Harris Lamar Miller Stephen Morris Mike James Eduardo Clements Total	g 11 12 5 12 12 12	plays 353 227 48 72 15 737	rush 88 1272 -2 275 82 1748	2486 2 0 1 283 0 0	otal avg/g 574 234.0 272 106.0 281 56.2 275 22.9 82 6.8 533 377.8





Date	Opponent		Score	Overall	Conference	Time	Attend
* Sep 05, 2011	at Maryland	L	24-32	0-1	0-1	3:17	52875
Sep 17, 2011	#17 OHIO STATE	W	24-6	1-1	0-1	3:00	66279
Sep 24, 2011	KANSAS STATE	L	24-28	1-2	0-1	3:06	43786
Oct 01, 2011	BETHUNE-COOKMAN	W	45-14	2-2	0-1	3:23	40387
* Oct 08, 2011	at #21 Virginia Tech	L	35-38	2-3	0-2	3:21	66233
* Oct 15, 2011	at North Carolina	W	30-24	3-3	1-2	3:24	60000
* Oct 22, 2011	#20 GEORGIA TECH	W	24-7	4-3	2-2	3:01	43716
* Oct 27, 2011	VIRGINIA	L	21-28	4-4	2-3	3:07	40403
* Nov 05, 2011	DUKE	W	49-14	5-4	3-3	3:06	62053
* Nov 12, 2011	at Florida State	L	19-23	5-5	3-4	3:33	82322
Nov 19, 2011	at USF	W	6-3	6-5	3-4	3:00	57572
* Nov 25, 2011	BOSTON COLLEGE	L	17-24	6-6	3-5	3:12	43952

* = Atlantic Coast Conference game



2011 University of Miami Football Miami (Fla.) Team Game-by-Game (as of Nov 25, 2011) All games



TEAM STATISTICS

			I	Rushing			Receiving	g		Pas	ssing			Kick	Retu	rns		Punt	Retur	ns	tot
Date	Opponent		no.			g no.		td lo		p-att-int	yds					td				td Ig	off
Sep 05	at Maryland		40	172	34		195	0 3		19-28-2	195		37		70	0	34	0		0 0	367
Sep 17	OHIO STATE		42	240	15	4 16	123	2 20	9 -	16-23-2	123	2	29	2	37	0	20		24	0 24	363
Sep 24	KANSAS STATE		27	139	15		272	2 34		21-31-1	272		34		17	0	41	2	17	0 15	411
Oct 01	BETHUNE-COOKMAN		24	126	34	3 15	209	2 50	6 '	15-20-0	209	2	56	2	61	0	33	1	44	0 44	335
Oct 08	at Virginia Tech		38	236	13	7 14	283	4 7		14-22-0	283		77	3	39	0	29	1		0 7	519
Oct 15	at North Carolina		27	44	0 1	1 20	267	3 30	0 2	20-30-0	267	3	30	4	42	0	19	1	-7	0 0	311
Oct 22	GEORGIA TECH		41	122	2 1	8 8	140	0 48	8	8-23-1	140	0	48	1	48	0	48	1	-2	0 0	262
Oct 27	VIRGINIA		28	85	0 1	9 23	347	3 5	7 2	23-32-0	347	3	57	6 1	75	0	54	0	0	0 0	432
Nov 05	DUKE		39	265	4 3	2 14	202	3 30	6	14-21-0	202	3	36	2	33	0	22	1	3	0 3	467
Nov 12	at Florida State		36	140	2 2	8 22	243	1 2	5 2	22-34-1	243	1	25	4	75	0	25	2	17	0 17	383
Nov 19	at USF		40	57	0 1	5 27	259	0 2	5 2	27-35-0	259	0	25	1	20	0	20	0	0	0 0	316
Nov 25	BOSTON COLLEGE		16	122	1 7	9 23	245	1 60	0 2	23-40-4	245	1	60	5	98	0	20	1	18	0 18	367
Miami (F	la.)		398	1748	18 7	9 222	2785	21 7	7 222-	-339-11	2785	21	77	43 9	915	0	54	11 1	21	0 44	4533
			473	1943	8 4		2376	16 78	8 209	9-315-6	2376			55 10		0	39		97	1 83	4319
Games	played: 12																				
	rush: 4.4																				
• •	catch: 12.5																				
01	ficiency: 148.45																				
	avg: 21.3																				
	avg: 11.0																				
	ose avg/game: 470.2																				
	fense avg/gm: 377.8																				
rotar on			т	ackles		1	Sac	ks	Fumb	le	Pass	s Defe	ense	1	Blk	d	PAT	Attemp	ots		
Date	Opponent	ua	a	tota	d	tfl-yds	no-y			fr-yds	int-yds			brup	kic			rush		saf	pts
	at Maryland	49	34	8		5.0-13	0.0		0	0-0	<u>1-0</u>		0	2		0	3-3				24
	OHIO STATE	36	22	5		3.0-12	2.0-		1	1-0	1-0		1	1		0	3-3				24
	KANSAS STATE	35	36	7		8.0-28	4.0-	-	2	0-0	0-0		0	1		1	3-3				24
Oct 01	BETHUNE-COOKMAN	60	30	9(10.0-43	7.0-		2	1-0	1-59		0	4		0	6-6				45
	at Virginia Tech	30	46	70		6.0-15	0.0		1	1-0	0-0		0	0		0	5-5				35
	at North Carolina	51	40	9		8.0-32	4.0-		2	2-2	0-0		4	1		0	3-3				30
	GEORGIA TECH	50	12	6		6.0-14	2.0	-	2	2-0	1-0		0	3		0	3-3				24
	VIRGINIA	40	26	6		6.0-13	0.0		0	0-0	0-0		1	4		0	3-3		-	-	21
Nov 05		40	36	7		4.0-4	0.0		0	1-0	1-0		1	2		0	7-7				49
	at Florida State	35	16	5		8.0-23	3.0-		1	0-0	0-0		0	3		0	1-1	0			19
Nov 12		38	14	5		3.0-11	0.0		0	0-0	1-15		0	2		0	0-0				6
	BOSTON COLLEGE	39	44	8		6.0-17	2.0		1	1-0	0-0		0	1		0	2-2		-	-	17
Miami (F		503	356	85		3.0-225	23.0-1		12	9-2	6-74		7	24		1	39-39				318
ivitattii (t	ia.j	449	246	69		9.0-223			9	7-34	11-144		11	37		1					
		449	240	093	יכ כ	7.0-ZZ4	19.0-1	28	9	7-34	11-144		11	3/		II.	26-26	0	I	0	241
		I				D	ting				1		Tiold	Coole		1		V :	akaff	~	
Data	0						iting	41.	6.	50	:00			Goals					ckoff		
Date	Opponent of Manufand	no.	yd		vg	long	blkd	tb			i20	mo	d-att	U	blk	_	no.	yds	a\	0	
	at Maryland	2	7		8.5	41	0	0		0	0		1-1	30		0	5	322	64		
	OHIO STATE	4	19		1.8	58	0	0			0		1-1	25		0	4	233	58		
	KANSAS STATE	4	15		9.0	42	0	1	3		1		1-1	39		0	5	294	58		
	BETHUNE-COOKMAN	3	11		9.0	42	0	0			1		1-1	30		0	8	526	65		0 0
Oct 08	at Virginia Toch	2	8	11 צ	5	16	Ο	Ω	0	0			$\Omega_{-}\Omega$	0		ΛI	6	108	68	0 0	ר ו

OHIO STATE	4	191	47.8	58	0	0	2	1	0	1-1	25	0	4	233	58.2	0
KANSAS STATE	4	156	39.0	42	0	1	3	0	1	1-1	39	0	5	294	58.8	1
BETHUNE-COOKMAN	3	117	39.0	42	0	0	2	0	1	1-1	30	0	8	526	65.8	0
at Virginia Tech	2	83	41.5	46	0	0	0	0	0	0-0	0	0	6	408	68.0	0
at North Carolina	5	171	34.2	42	0	0	2	0	0	3-3	43	0	7	459	65.6	0
GEORGIA TECH	4	186	46.5	58	0	1	0	2	2	1-2	39	1	5	349	69.8	2
VIRGINIA	3	129	43.0	58	0	0	2	1	2	0-1	0	0	4	263	65.8	0
DUKE	2	89	44.5	46	0	1	0	0	1	0-0	0	0	8	536	67.0	0
at Florida State	5	226	45.2	55	0	0	1	2	0	0-0	0	0	3	197	65.7	0
at USF	8	347	43.4	56	0	0	2	3	3	2-3	36	0	2	124	62.0	0
BOSTON COLLEGE	6	279	46.5	62	0	0	4	2	1	1-1	49	0	4	210	52.5	1
Fla.)	48	2051	42.7	62	0	3	19	11	11	11-14	49	1	61	3921	64.3	4
	54	2147	39.8	66	0	4	18	8	18	15-20	42	1	53	3384	63.8	9
	KANSAS STATE BETHUNE-COOKMAN at Virginia Tech at North Carolina GEORGIA TECH VIRGINIA	KANSAS STATE4BETHUNE-COOKMAN3at Virginia Tech2at North Carolina5GEORGIA TECH4VIRGINIA3DUKE2at Florida State5at USF8BOSTON COLLEGE6Fla.)48	KANSAS STATE 4 156 BETHUNE-COOKMAN 3 117 at Virginia Tech 2 83 at North Carolina 5 171 GEORGIA TECH 4 186 VIRGINIA 3 129 DUKE 2 89 at Florida State 5 226 at USF 8 347 BOSTON COLLEGE 6 279 Fla.) 48 2051	KANSAS STATE 4 156 39.0 BETHUNE-COOKMAN 3 117 39.0 at Virginia Tech 2 83 41.5 at North Carolina 5 171 34.2 GEORGIA TECH 4 186 46.5 VIRGINIA 3 129 43.0 DUKE 2 89 44.5 at Florida State 5 226 45.2 at USF 8 347 43.4 BOSTON COLLEGE 6 279 46.5 Fla.) 48 2051 42.7	KANSAS STATE 4 156 39.0 42 BETHUNE-COOKMAN 3 117 39.0 42 at Virginia Tech 2 83 41.5 46 at North Carolina 5 171 34.2 42 GEORGIA TECH 4 186 46.5 58 VIRGINIA 3 129 43.0 58 DUKE 2 89 44.5 46 at Florida State 5 226 45.2 55 at USF 8 347 43.4 56 BOSTON COLLEGE 6 279 46.5 62 Fla.) 48 2051 42.7 62	KANSAS STATE 4 156 39.0 42 0 BETHUNE-COOKMAN 3 117 39.0 42 0 at Virginia Tech 2 83 41.5 46 0 at North Carolina 5 171 34.2 42 0 GEORGIA TECH 4 186 46.5 58 0 VIRGINIA 3 129 43.0 58 0 DUKE 2 89 44.5 46 0 at Florida State 5 226 45.2 55 0 at USF 8 347 43.4 56 0 BOSTON COLLEGE 6 279 46.5 62 0	KANSAS STATE 4 156 39.0 42 0 1 BETHUNE-COOKMAN 3 117 39.0 42 0 0 at Virginia Tech 2 83 41.5 46 0 0 at North Carolina 5 171 34.2 42 0 0 GEORGIA TECH 4 186 46.5 58 0 1 VIRGINIA 3 129 43.0 58 0 0 DUKE 2 89 44.5 46 0 1 at Florida State 5 226 45.2 55 0 0 at USF 8 347 43.4 56 0 0 BOSTON COLLEGE 6 279 46.5 62 0 0 Fla.) 48 2051 42.7 62 0 3	KANSAS STATE 4 156 39.0 42 0 1 3 BETHUNE-COOKMAN 3 117 39.0 42 0 0 2 at Virginia Tech 2 83 41.5 46 0 0 0 at North Carolina 5 171 34.2 42 0 0 2 GEORGIA TECH 4 186 46.5 58 0 1 0 VIRGINIA 3 129 43.0 58 0 0 2 DUKE 2 89 44.5 46 0 1 0 at Florida State 5 226 45.2 55 0 0 1 at USF 8 347 43.4 56 0 0 2 BOSTON COLLEGE 6 279 46.5 62 0 3 19	KANSAS STATE 4 156 39.0 42 0 1 3 0 BETHUNE-COOKMAN 3 117 39.0 42 0 0 2 0 at Virginia Tech 2 83 41.5 46 0 0 0 0 at North Carolina 5 171 34.2 42 0 0 2 0 GEORGIA TECH 4 186 46.5 58 0 1 0 2 VIRGINIA 3 129 43.0 58 0 2 1 DUKE 2 89 44.5 46 0 1 0 0 at Florida State 5 226 45.2 55 0 0 1 2 at USF 8 347 43.4 56 0 0 2 3 BOSTON COLLEGE 6 279 46.5 62 0 3 19 11	KANSAS STATE 4 156 39.0 42 0 1 3 0 1 BETHUNE-COOKMAN 3 117 39.0 42 0 0 2 0 1 at Virginia Tech 2 83 41.5 46 0 0 0 0 0 at North Carolina 5 171 34.2 42 0 0 2 0 0 GEORGIA TECH 4 186 46.5 58 0 1 0 2 2 VIRGINIA 3 129 43.0 58 0 0 2 1 2 DUKE 2 89 44.5 46 0 1 0 0 1 at Florida State 5 226 45.2 55 0 0 1 2 0 at USF 8 347 43.4 56 0 0 2 3 3 BOSTON COLLEGE 6 279 46.5 62 0 3 19 11	KANSAS STATE 4 156 39.0 42 0 1 3 0 1 1-1 BETHUNE-COOKMAN 3 117 39.0 42 0 0 2 0 1 1-1 at Virginia Tech 2 83 41.5 46 0 1 0 0 1 0 0 1 0 0 1 0 0 1 0 0 0 0 0 0 0 0 1	KANSAS STATE 4 156 39.0 42 0 1 3 0 1 1.1 39 BETHUNE-COOKMAN 3 117 39.0 42 0 0 2 0 1 1.1 39 at Virginia Tech 2 83 41.5 46 0	KANSAS STATE 4 156 39.0 42 0 1 3 0 1 1-1 39 0 BETHUNE-COOKMAN 3 117 39.0 42 0 0 2 0 1 1-1 39 0 at Virginia Tech 2 83 41.5 46 0	KANSAS STATE 4 156 39.0 42 0 1 3 0 1 1-1 39 0 5 BETHUNE-COOKMAN 3 117 39.0 42 0 0 2 0 1 1-1 30 0 8 at Virginia Tech 2 83 41.5 46 0 0 0 0 0 0 0 0 0 0 0 0 0 0 0 6 at North Carolina 5 171 34.2 42 0 0 2 0 0 3-3 43 0 7 GEORGIA TECH 4 186 46.5 58 0 1 0 2 2 1-2 39 1 5 VIRGINIA 3 129 43.0 58 0 0 2 1 2 0-1 0 0 4 0 0 4 0 0 4 0 0 1 0 0 1 0 0 0 3 <	KANSAS STATE 4 156 39.0 42 0 1 3 0 1 1.1 39 0 5 294 BETHUNE-COOKMAN 3 117 39.0 42 0 0 2 0 1 1.1 39 0 5 294 BETHUNE-COOKMAN 3 117 39.0 42 0 0 2 0 1 1.1 30 0 8 526 at Virginia Tech 2 83 41.5 46 0 0 0 0 0 0 0 6 408 at North Carolina 5 171 34.2 42 0 0 2 0 0 3.3 43 0 7 459 GEORGIA TECH 4 186 46.5 58 0 1 0 2 1.2 39 1 5 349 VIRGINIA 3 129 43.0 58 0 1 0 0 1 0.0 0 8 536 <tr< td=""><td>KANSAS STATE 4 156 39.0 42 0 1 3 0 1 1-1 39 0 5 294 58.8 BETHUNE-COOKMAN 3 117 39.0 42 0 0 2 0 1 1-1 30 0 8 526 65.8 at Virginia Tech 2 83 41.5 46 0</td></tr<>	KANSAS STATE 4 156 39.0 42 0 1 3 0 1 1-1 39 0 5 294 58.8 BETHUNE-COOKMAN 3 117 39.0 42 0 0 2 0 1 1-1 30 0 8 526 65.8 at Virginia Tech 2 83 41.5 46 0



Nov 05 DUKE

Nov 19 at USF

Opponents

Nov 12 at Florida State

Nov 25 BOSTON COLLEGE

36.7

54.8

33.8

40.0

39.8

42.7

0-0

3-4

1-1

1-1

15-20

11-14

0 0

38 0

2 137

61 3921

0 5 347

1 53 3384

68.5

68.3

70.0

69.4

63.8

64.3

0 0

0 0

9 2

4 2

2011 University of Miami Football Miami (Fla.) Opponent Game-by-Game (as of Nov 25, 2011) All games



OPPONENT STATISTICS

							hing Receiving					Passing				Kick Returns				Punt Returns			
Data	Oppopul				۰.	1.0			• .	10		σ.	td	10				19					tot
Date Sep 05	Opponent ot Mondond		<u>no.</u> 34	<u>yds</u> 151	<u>td</u> 0	lg 24	<u>no.</u> 31	<u>yds</u> 348		lg 52	<u>cmp-att-int</u> 31-44-1	<u>yds</u> 348	<u>td</u>	lg 52	<u>no.</u> 5	<u>yds</u> 78	<u>td</u>	lg 17	<u>no.</u> 1	yds 2	<u>td</u>	lg 2	<u>off</u> 499
	at Maryland		34															_				27	
Sep 17	OHIO STATE			174		17	4	35	0		4-18-1	35		12	4	71	0	26	2	32			209
Sep 24	KANSAS STATE		44	265	2		12	133		34	12-18-0	133	2	34	4	64	0	21	0	0	0	0	398
Oct 01	BETHUNE-COOKMAN		46	219	1		23	203		23	23-38-1	203	1		8	153	0		0	0	0	0	422
Oct 08	at Virginia Tech		38	172	2		23	310	3 (23-25-0	310			5	88	0	23	1	17		17	482
Oct 15	at North Carolina		42	141	1		29	288	2 3		29-38-0	288		39	7	174	0	39	3	13		18	429
Oct 22	GEORGIA TECH		48	134	1		7	77		17	7-14-1	77	0	17	3	45	0	23	1	-9	0	0	211
Oct 27	VIRGINIA		42	207	0		12	263	3 7		12-21-0	263		78	4	59	0	28	1	2	0	2	470
Nov 05	DUKE		33	148	1		22	194		30	22-32-1	194	1	30	8	154	0	21	1	0	0	0	342
Nov 12	at Florida State		29	63	0	18	17	196	1 3	33	17-23-0	196	1	33	3	66	0	34	3	106	1	83	259
Nov 19	at USF		30	116	0	16	16	133		15	16-27-1	133	0	15	2	32	0	19	3	12	0	11	249
Nov 25	BOSTON COLLEGE		50	153	0	14	13	196	2 3	32	13-17-0	196	2	32	2	38	0	20	2	22	0	14	349
Opponent	ts		473	1943	8	47	209	2376	16 7	78	209-315-6	2376	16	78	55	1022	0	39	18	197	1	83 4	4319
			398	1748	18	79	222	2785	21 7	77 2	222-339-11	2785	21	77	43	915	0	54	11	121	0	44 4	4533
										•													
Games p	layed: 12																						
Avg per r																							
	catch: 11.4																						
	ciency: 142.66																						
Kick ret a																							
Punt ret a																							
	se avg/game: 473.5																						
	ense avg/gm: 359.9																						
Total one	lise avg/gill. 557.7			Tackles			1	52	cks	Eu	imble	Dac		fense		BI	kd	DΛT	Atter	nnte	1		
Date C	Opponent	ua	2		, tal	tf	1-yds	no-		f		int-yd:		qbh	brup				k rus	•	cv :	saf	pts
	at Maryland	37	50		87		.0-22		-12	2		2-5		0	1		0	2-		0	0	0	32
	OHIO STATE	42	22		64		3.0-4		0-0	1		2-19	9	0	3	3	0	0-		0	0	0	6
	KANSAS STATE	37	18		55		1.0-2		0-0	C		1-1		0	3	3	0	4-		0	0	0	28
	BETHUNE-COOKMAN	32	6		38		.0-16		-12	1		0-0		1		3	0	2-		0	0	0	14
	at Virginia Tech	29	36		65		.0-24		-16	0		0-0		6	2	0	0	5-		0	0	0	38
	at North Carolina	39	16		55		.0-27		-15	(0-0		2	4	l	0	3-		0	0	0	24
	GEORGIA TECH	37	6		43		.0-12		0-0	C		1-!		0	E		1	1-		0	0	0	7
Oct 27 \		42	16		58		.0-31)-17	2		0-0		0	3		0	2-		0	1	0	28
Nov 05 E		37	22		50 59		1.0-1		0-0	2		0-0		0			0	2-		0	Ó	0	14
	at Florida State	39	22		61		.0-17		0-7	2		1-(2	2		0	2-		0	0	0	23
Nov 12 a		52	16		68		.0-57		0-7 1-49	1		0-0		2	2		0	2- 0-		0	0	0	23
											-				5	-	0				-		
	BOSTON COLLEGE	26 449	16		4 <u>2</u> 95		.0-11		0-0	<u>(</u>		4-52		0	5 37		1	3-		0	0	0	<u>24</u> 241
Opponent	15		246)-224	19.0-									_	26-2		0			
		503	356	8	59	/3.0)-225	23.0-	118	12	2 9-2	6-74	4	7	24	ł	1	39-3	9	0	0	0	318
	1						-					1					1				~		
							Pun								d Goa					Kicko			
	Opponent	no.			avg		ong	blkd	tk		fc 50+	i20	n	<u>nd-att</u>		ng bll		no.	yds		avg	tb	ob
	at Maryland	1			18.0		48	0	(-	0 0	1		4-5		32	0	8	468		58.5	0	0
	OHIO STATE	6	27		16.5		60	0	1		3 1	3		2-2	2	24	0	3	194		54.7	1	0
	KANSAS STATE	4	15		39.2		52	0	1		0 1	0		0-1		0	1	5	318		53.6	0	0
	BETHUNE-COOKMAN	6	2		36.3		42	0)	1 0	0		0-1		0	0	3	172		57.3	0	1
Oct 08 a	at Virginia Tech	2	8		12.0		52	0	0)	0 1	0		1-1		28	0	7	452		64.6	4	0
	at North Carolina	4	13	36 3	34.0		47	0	1	1	0 0	0		1-1	2	20	0	4	227	5	56.8	0	1
Oct 22 0	GEORGIA TECH	5	18	35 3	37.0		52	0	C)	3 1	0		0-0		0	0	2	134	6	57.0	1	0
Oct 27 \	VIRGINIA	3	11	12 3	37.3		39	0	()	1 0	1		2-3	2	24	0	6	385	i 6	54.2	0	0
		C	1.		7 10		20	0	0	2	1 0	0		0.0		0	0	2	107		ОГ	0	0



2011 University of Miami Football Miami (Fla.) Team Game-by-Game Comparison (as of Nov 25, 2011) **All games**



		First Downs				Rushing	Passing		Total Offense	Return	Turn-
Opponent	Score	Total	Rush	Pass	Pen	Number-Yards	Comp-Att-Int	Yards	Plays-Yards	Yards	Overs
Maryland	24 - 32	18 / 28	8/9	8 / 19	2/0	40-172 / 34-151	19-28-2 / 31-44-1	195 / 348	68-367 / 78-499	170 / 167	4 / 1
OHIO STATE	24 - 6	16 / 15	9 / 12	7/2	0 / 1	42-240 / 37-174	16-23-2 / 4-18-1	123 / 35	65-363 / 55-209	61 / 122	2/2
KANSAS STATE	24 - 28	18 / 16	6 / 11	11 / 5	1/0	27-139 / 44-265	21-31-1 / 12-18-0	272 / 133	58-411 / 62-398	134 / 75	1 / 0
BETHUNE-COOKMAN	45 - 14	15 / 24	6 / 11	7 / 13	2/0	24-126 / 46-219	15-20-0 / 23-38-1	209 / 203	44-335 / 84-422	164 / 153	1/2
Virginia Tech	35 - 38	21 / 26	11 / 11	9 / 14	1 / 1	38-236 / 38-172	14-22-0 / 23-25-0	283 / 310	60-519 / 63-482	46 / 105	0 / 1
North Carolina	30 - 24	15 / 25	2 / 11	12 / 14	1/0	27-44 / 42-141	20-30-0 / 29-38-0	267 / 288	57-311 / 80-429	37 / 187	1/2
GEORGIA TECH	24 - 7	14 / 14	8/9	6/5	0/0	41-122 / 48-134	8-23-1 / 7-14-1	140 / 77	64-262 / 62-211	46 / 41	1/3
VIRGINIA	21 - 28	20 / 21	6 / 10	13 / 9	1/2	28-85 / 42-207	23-32-0 / 12-21-0	347 / 263	60-432 / 63-470	175 / 61	1/0
DUKE	49 - 14	24 / 18	12 / 7	10 / 10	2 / 1	39-265 / 33-148	14-21-0 / 22-32-1	202 / 194	60-467 / 65-342	36 / 154	0/2
Florida State	19 - 23	24 / 13	8 / 4	12 / 8	4 / 1	36-140 / 29-63	22-34-1 / 17-23-0	243 / 196	70-383 / 52-259	92 / 176	3/0
USF	6 - 3	21 / 16	5 / 7	14 / 8	2 / 1	40-57 / 30-116	27-35-0 / 16-27-1	259 / 133	75-316 / 57-249	35 / 44	1 / 1
BOSTON COLLEGE	17 - 24	14 / 20	4 / 7	9 / 11	1/2	16-122 / 50-153	23-40-4 / 13-17-0	245 / 196	56-367 / 67-349	116 / 112	4 / 1
Totals	318 - 241	220 / 236	85 / 109	118 / 118	17 / 9	398-1748 / 473-1943	222-339-11 / 209-315-6	2785 / 2376	737-4533 / 788-4319	1112 / 1397	19 / 15

	3rd Down	4th Down	Time of	ТОР	Avg	Avg	Avg	Punting	Penalties	
Opponent	Conversions	Conversions	Possession	Margin	Yds/Rush	Yds/Pass	Yds/Play	Number-Avg	Number-Yards	Sacks
Maryland	6-13 / 6-14	1-3 / 2-2	33:07 / 26:53	6:14	4.3 / 4.4	7.0 / 7.9	5.4 / 6.4	2-38.5 / 1-48.0	10-65 / 4-35	0/2
OHIO STATE	9-15 / 4-12	1-2 / 0-0	34:30 / 25:30	9:00	5.7 / 4.7	5.3 / 1.9	5.6 / 3.8	4-47.8 / 6-46.5	5-31 / 4-25	2/0
KANSAS STATE	4-10 / 9-15	0-1 / 0-0	26:37 / 33:23	-6:46	5.1 / 6.0	8.8 / 7.4	7.1 / 6.4	4-39.0 / 4-39.2	4-30 / 6-51	4 / 0
BETHUNE-COOKMAN	3-9 / 7-18	0-1 / 2-3	21:01 / 38:59	-17:58	5.2 / 4.8	10.4 / 5.3	7.6 / 5.0	3-39.0 / 6-36.3	6-41 / 12-116	7 / 2
Virginia Tech	6-11 / 5-10	0-2 / 1-1	28:35 / 31:25	-2:50	6.2 / 4.5	12.9 / 12.4	8.6 / 7.7	2-41.5 / 2-42.0	9-84 / 5-35	0/3
North Carolina	5-14 / 6-14	1-1 / 0-2	26:28 / 33:32	-7:04	1.6 / 3.4	8.9 / 7.6	5.5 / 5.4	5-34.2 / 4-34.0	3-19 / 2-25	4/2
GEORGIA TECH	5-14 / 8-15	2-3 / 0-2	30:36 / 29:24	1:12	3.0 / 2.8	6.1 / 5.5	4.1 / 3.4	4-46.5 / 5-37.0	1-5 / 2-10	2/0
VIRGINIA	2-9 / 6-15	2-3 / 1-1	29:21 / 30:39	-1:18	3.0 / 4.9	10.8 / 12.5	7.2 / 7.5	3-43.0 / 3-37.3	5-51 / 3-18	0/3
DUKE	6-9 / 6-14	1-1 / 2-4	30:03 / 29:57	0:06	6.8 / 4.5	9.6 / 6.1	7.8 / 5.3	2-44.5 / 3-36.7	5-36 / 6-30	0/0
Florida State	6-14 / 4-11	0-0 / 0-0	32:44 / 27:16	5:28	3.9 / 2.2	7.1 / 8.5	5.5 / 5.0	5-45.2 / 5-54.8	9-55 / 10-76	3 / 1
USF	8-19 / 2-12	0-0 / 0-0	38:10 / 21:50	16:20	1.4 / 3.9	7.4 / 4.9	4.2 / 4.4	8-43.4 / 9-33.8	6-45 / 4-40	0/6
BOSTON COLLEGE	3-11 / 4-12	0-0 / 0-1	21:36 / 38:24	-16:48	7.6 / 3.1	6.1 / 11.5	6.6 / 5.2	6-46.5 / 6-40.0	6-46 / 4-23	2/0
Totals	63-148 / 67-162	8-17 / 8-16	352:48 / 367:12	-14:24	4.4 / 4.1	8.2 / 7.5	6.2 / 5.5	48-42.7 / 54-39.8	69-508 / 62-484	24 / 19

Note: Game totals are displayed in the format TEAM/OPPONENT for each category





INDIVIDUAL GAME HIGHS

Rushes	27	Lamar Miller vs Georgia Tech (Oct 22, 2011)
Yards Rushing	184	Lamar Miller vs Ohio State (Sep 17, 2011)
TD Rushes	2	Lamar Miller vs Bethune-Cookman (Oct 01, 2011)
	2	Mike James vs Duke (Nov 05, 2011)
	2	Lamar Miller vs Duke (Nov 05, 2011)
	2	Mike James at Florida State (Nov 12, 2011)
Long Rush	79	Lamar Miller vs Boston College (Nov 25, 2011)
Pass attempts	39	Jacory Harris vs Boston College (Nov 25, 2011)
Pass completions	27	Jacory Harris at USF (Nov 19, 2011)
Yards Passing	311	Jacory Harris vs Virginia (Oct 27, 2011)
TD Passes	3	Jacory Harris at Virginia Tech (Oct 08, 2011)
	3	Jacory Harris at North Carolina (Oct 15, 2011)
	3	Jacory Harris vs Virginia (Oct 27, 2011)
	3	Jacory Harris vs Duke (Nov 05, 2011)
Long Pass	77	Jacory Harris at Virginia Tech (Oct 08, 2011)
Receptions	8	Travis Benjamin at North Carolina (Oct 15, 2011)
Yards Receiving	176	Tommy Streeter vs Virginia (Oct 27, 2011)
TD Receptions	2	Allen Hurns vs Ohio State (Sep 17, 2011)
	2	Tommy Streeter vs Bethune-Cookman (Oct 01, 2011)
	2	Tommy Streeter vs Virginia (Oct 27, 2011)
Long Reception	77	Travis Benjamin at Virginia Tech (Oct 08, 2011)
Field Goals	3	Jake Wieclaw at North Carolina (Oct 15, 2011)
Long Field Goal	49	Jake Wieclaw vs Boston College (Nov 25, 2011)
Punts	8	Dalton Botts at USF (Nov 19, 2011)
Punting Avg	47.8	Dalton Botts vs Ohio State (Sep 17, 2011)
Long Punt	62	Dalton Botts vs Boston College (Nov 25, 2011)
Punts inside 20	3	Dalton Botts at USF (Nov 19, 2011)
Long Punt Return	44	Travis Benjamin vs Bethune-Cookman (Oct 01, 2011)
Long Kickoff Return	54	Travis Benjamin vs Virginia (Oct 27, 2011)
Tackles	14	Sean Spence vs Kansas State (Sep 24, 2011)
	14	Sean Spence at North Carolina (Oct 15, 2011)
	14	Sean Spence vs Boston College (Nov 25, 2011)
	14	Denzel Perryman vs Boston College (Nov 25, 2011)
Sacks	3.0	Marcus Robinson vs Bethune-Cookman (Oct 01, 2011)
Tackles For Loss	3.5	Marcus Robinson vs Bethune-Cookman (Oct 01, 2011)
Interceptions	1	Vaughn Telemaque at Maryland (Sep 05, 2011)
	1	JoJo Nicolas vs Ohio State (Sep 17, 2011)
	1	Kelvin Cain vs Bethune-Cookman (Oct 01, 2011)
	1	JoJo Nicolas vs Georgia Tech (Oct 22, 2011)
	1	Ray-Ray Armstrong vs Duke (Nov 05, 2011)
	1	Brandon McGee at USF (Nov 19, 2011)





TEAM GAME HIGHS

Rushes	42	vs Ohio State (Sep 17, 2011)
Yards Rushing	265	vs Duke (Nov 05, 2011)
Yards Per Rush	7.6	vs Boston College (Nov 25, 2011)
TD Rushes	4	vs Duke (Nov 05, 2011)
Pass attempts	40	vs Boston College (Nov 25, 2011)
Pass completions	27	at USF (Nov 19, 2011)
Yards Passing	347	vs Virginia (Oct 27, 2011)
Yards Per Pass	12.9	at Virginia Tech (Oct 08, 2011)
TD Passes	4	at Virginia Tech (Oct 08, 2011)
Total Plays	75	at USF (Nov 19, 2011)
Total Offense	519	at Virginia Tech (Oct 08, 2011)
Yards Per Play	8.6	at Virginia Tech (Oct 08, 2011)
Points	49	vs Duke (Nov 05, 2011)
Sacks By	7	vs Bethune-Cookman (Oct 01, 2011)
First Downs	24	vs Duke (Nov 05, 2011)
	24	at Florida State (Nov 12, 2011)
Penalties	10	at Maryland (Sep 05, 2011)
Penalty Yards	84	at Virginia Tech (Oct 08, 2011)
Turnovers	4	at Maryland (Sep 05, 2011)
	4	vs Boston College (Nov 25, 2011)
Interceptions By	1	at Maryland (Sep 05, 2011)
	1	vs Ohio State (Sep 17, 2011)
	1	vs Bethune-Cookman (Oct 01, 2011)
	1	vs Georgia Tech (Oct 22, 2011)
	1	vs Duke (Nov 05, 2011)
	1	at USF (Nov 19, 2011)
Punts	8	at USF (Nov 19, 2011)
Punting Avg	47.8	vs Ohio State (Sep 17, 2011)
Long Punt	62	vs Boston College (Nov 25, 2011)
Punts inside 20	3	at USF (Nov 19, 2011)
Long Punt Return	44	vs Bethune-Cookman (Oct 01, 2011)





OPPONENT INDIVIDUAL GAME HIGHS

Rushes	27	Bernard, G, at North Carolina (Oct 15, 2011)
Yards Rushing	166	Hubert, John, vs Kansas State (Sep 24, 2011)
TD Rushes	2	Thomas, L, at Virginia Tech (Oct 08, 2011)
Long Rush	47	Hubert, John, vs Kansas State (Sep 24, 2011)
Pass attempts	44	O'Brien, at Maryland (Sep 05, 2011)
Pass completions	31	O'Brien, at Maryland (Sep 05, 2011)
Yards Passing	348	O'Brien, at Maryland (Sep 05, 2011)
TD Passes	3	Thomas, L, at Virginia Tech (Oct 08, 2011)
Long Pass	78	Rocco,M, vs Virginia (Oct 27, 2011)
Receptions	9	Jones, D, at North Carolina (Oct 15, 2011)
	9	Bernard, G, at North Carolina (Oct 15, 2011)
Yards Receiving	124	Dorsey, at Maryland (Sep 05, 2011)
TD Receptions	2	Pantale,C, vs Boston College (Nov 25, 2011)
Long Reception	78	Jones,P, vs Virginia (Oct 27, 2011)
Field Goals	4	Ferrara, at Maryland (Sep 05, 2011)
Long Field Goal	42	BONANI, Maikon, at USF (Nov 19, 2011)
Punts	9	BROCKHAUS-KANN, at USF (Nov 19, 2011)
Punting Avg	54.8	POWELL,S., at Florida State (Nov 12, 2011)
Long Punt	66	POWELL,S., at Florida State (Nov 12, 2011)
Punts inside 20	6	BROCKHAUS-KANN, at USF (Nov 19, 2011)
Long Punt Return	83	REID,G., at Florida State (Nov 12, 2011)
Long Kickoff Return	39	Brown, C, at North Carolina (Oct 15, 2011)
Tackles	14	Drakeford, at Maryland (Sep 05, 2011)
Sacks	2.0	MCCASKILL, Keit, at USF (Nov 19, 2011)
Tackles For Loss	2.5	Coples, Q, at North Carolina (Oct 15, 2011)
	2.5	LATTIMORE, DeDe, at USF (Nov 19, 2011)
Interceptions	1	Tate, at Maryland (Sep 05, 2011)
	1	Chism, at Maryland (Sep 05, 2011)
	1	Barnett, C.J., vs Ohio State (Sep 17, 2011)
	1	Roby, Bradley, vs Ohio State (Sep 17, 2011)
	1	Malone, Nigel, vs Kansas State (Sep 24, 2011)
	1	Attaochu, J., vs Georgia Tech (Oct 22, 2011)
	1	JOYNER,L., at Florida State (Nov 12, 2011)
	1	Fletcher,D, vs Boston College (Nov 25, 2011)
	1	Duggan,S, vs Boston College (Nov 25, 2011)
	1	Hughes,H, vs Boston College (Nov 25, 2011)
	1	Kuechly,L, vs Boston College (Nov 25, 2011)





OPPONENT TEAM GAME HIGHS

Rushes	50	vs Boston College (Nov 25, 2011)
Yards Rushing	265	vs Kansas State (Sep 24, 2011)
Yards Per Rush	6.0	vs Kansas State (Sep 24, 2011)
TD Rushes	2	vs Kansas State (Sep 24, 2011)
	2	at Virginia Tech (Oct 08, 2011)
Pass attempts	44	at Maryland (Sep 05, 2011)
Pass completions	31	at Maryland (Sep 05, 2011)
Yards Passing	348	at Maryland (Sep 05, 2011)
Yards Per Pass	12.5	vs Virginia (Oct 27, 2011)
TD Passes	3	at Virginia Tech (Oct 08, 2011)
	3	vs Virginia (Oct 27, 2011)
Total Plays	84	vs Bethune-Cookman (Oct 01, 2011)
Total Offense	499	at Maryland (Sep 05, 2011)
Yards Per Play	7.7	at Virginia Tech (Oct 08, 2011)
Points	38	at Virginia Tech (Oct 08, 2011)
Sacks By	6	at USF (Nov 19, 2011)
First Downs	28	at Maryland (Sep 05, 2011)
Penalties	12	vs Bethune-Cookman (Oct 01, 2011)
Penalty Yards	116	vs Bethune-Cookman (Oct 01, 2011)
Turnovers	3	vs Georgia Tech (Oct 22, 2011)
Interceptions By	4	vs Boston College (Nov 25, 2011)
Punts	9	at USF (Nov 19, 2011)
Punting Avg	54.8	at Florida State (Nov 12, 2011)
Long Punt	66	at Florida State (Nov 12, 2011)
Punts inside 20	6	at USF (Nov 19, 2011)
Long Punt Return	83	at Florida State (Nov 12, 2011)



2011 University of Miami Football Miami (Fla.) Total Tackles Game-by-Game (as of Nov 25, 2011) All games



Total Tackles	UA-A	Total	MD	OSU	KS	BCU	VT	NC	GT	VA	DU	FS	USF	BC
Spence, S. LB	54-52	106	DNP	3-3	8-6	6-2	5-8	7-7	6-4	6-4	5-3	2-4	2-1	4-10
Perryman, D. LB	47-22	69	2-1	2-1	0-3	7-0	4-2	2-3	6-1	5-2	5-2	2-1	3-1	9-5
Nicolas, J. DB	37-29	66	5-3	1-1	4-4	1-5	3-2	6-4	2-0	2-2	4-1	5-0	3-2	1-5
Telemaque, V. DB	36-23	59	7-1	1-2	5-1	2-3	0-2	2-3	5-0	3-3	0-4	7-0	1-0	3-4
Gaines, J. LB	24-34	58	1-6	2-4	1-2	4-4	3-5	4-5	2-1	2-5	0-2	-	4-0	1-0
Regis, M. DL	19-22	41	3-1	3-1	2-4	3-2	2-1	1-2	DNP	1-1	0-3	2-2	1-1	1-4
Chickillo, A. DL	15-23	38	1-1	1-2	0-1	3-1	2-6	5-2	1-1	0-4	0-2	0-1	1-2	1-0
McGee, B. DB	25-13	38	5-3	-	4-0	0-1	2-2	5-1	1-0	0-1	2-1	1-0	3-2	2-2
Robinson, M. DL	22-15	37	1-2	2-1	3-2	4-1	1-1	1-3	3-0	4-1	0-1	1-2	1-0	1-1
Armstrong, R. DB	20-14	34	DNP	DNP	DNP	DNP	2-5	4-1	5-0	1-0	3-4	DNP	3-1	2-3
Williams, M. DB	20-9	29	7-1	1-0	0-1	3-1	0-1	2-3	-	1-0	1-1	1-1	3-0	1-0
Smith, A. DL	15-9	24	2-2	3-2	0-2	0-1	-	2-0	4-0	-	0-1	2-1	2-0	-
Smith, D. DL	14-7	21	2-1	1-1	0-2	2-0	0-1		3-1	2-1	2-0	2-0		-
Futch, J. LB	9-11	20	1-3	-	2-0	2-1	0-3	1-3	-	2-0	1-1	DNP	DNP	DNP
Cain, K. LB	15-5	20	DNP	DNP	DNP	2-0	0-1	1-0	1-0	0-1	-	5-0	3-0	3-3
Ojomo, A. DL	9-10	19	DNP	1-2	0-2	0-1	1-1	1-0	2-2	3-1	1-0	-	-	0-1
Vernon, O. DL	15-3	18	DNP	DNP	DNP	DNP	DNP	DNP	1-0	3-0	2-1	3-2	2-0	4-0
Buchanan, R. LB	11-7	18	4-4	4-1	1-1	2-1	DNP	DNP	DNP	DNP	DNP	DNP	DNP	DNP
Chambers, L. DB	11-4	15	2-1	3-0	1-0	2-1	2-1	DNP	-	-	1-1	-	DNP	DNP
Finnie, T. DB	10-4	14	2-1	1-0	0-1	2-0	DNP	1-1	1-0	-	3-0	-	0-1	-
Highsmith, A. DB	8-4	12	1-1	0-1	-	4-1	-	DNP	-	1-0	1-1	1-0	-	_
Swasey, A. DB	6-5	11	1-0	-	1-2	1-0	1-0	1-0	-	-	1-1	0-1	-	0-1
Porter, C.	5-5	10	DNP	DNP	DNP	DNP	DNP	DNP	DNP	DNP	DNP	DNP	2-1	3-4
Thompkins, K.	8-1	9	-	2-0	1-0	1-0	-	1-0	1-0	-	1-1	-	1-0	-
Clements, E.	7-2	9	2-0	1-0	-	-	1-0	1-0	-	1-0	0-2	1-0	-	_
Green, S. DL	4-3	7	DNP	DNP	DNP	1-2	-	DNP	DNP	DNP	DNP	DNP	2-0	1-1
Cornileus, T. DB	4-3	7	DNP	DNP	DNP	2-0	0-1	0-1	1-1	1-0	-	-	2-0	-
Fentress, N. LB	5-1	6	DNP	DNP	DNP	1-0	-	1-0	0-1	-	3-0	DNP	DNP	-
Forston, M. DL	3-2	5	DNP	2-0	1-1	0-1	DNP	DNP	DNP	DNP	DNP	DNP	DNP	DNP
Pierre, O. DL	3-2	4	0-1	-	DNP	1-0	-	-	2-0	DNP	-	DNP	DNP	DNP
Gholston, N. DB	2-2	4	DNP	DNP	DNP	-	0-1		2-0	DNP	1-0	0-1	1-0	-
Paul, G. LB	1-3	4	0-1	DNP	-	DNP	-	DNP	-	1-0	0-2	DNP	DNP	-
Rodgers, K. DB	2-1	3	DNP	DNP	-	1-1	-	DINF -	-	-	1-0	DINF -		-
Johnson, D. DB	2-1	3	-	-	-	-	-	1-1	1-0	-	-	-	DNP	DNP
James, M.	2-1	3	-	-	-	-	-	-	1-0	- 1-0	-	-	0-1	- DINF
Feliciano, J.	2-1	2	-	-	-	-	1-0	1-0	-	DNP	DNP	-	-	
Dorsett, P.	0-2	2	-		- 0-1	-	-1-0			DINF -	0-1	-		-
	2-0	2	-	-	- 0-1	1-0		-	-	-	- 0-1		-	1-0
Wieclaw, J.				-			-	-				-	-	
Byrd, L. MoDormott	2-0 0-1	2	-	1-0	-	1-0	- 0-1	-	-	-	-	- DNP	- DNP	-
McDermott, S.		-	-	-	-	-		-		-	-			-
Ivory, C.	0-1	1	- DNP		-	-	- DND	- DNP		-	- DNP	- DND	0-1	
Harvey, S. DL	1-0	1		DNP	DNP	1-0	DNP		DNP	DNP		DNP	DNP	DNP
Calhoun, J.	1-0	1	-	-	-	-	-	-	1-0	-	-	-	-	-
Dunckel, C. DL	1-0	1	DNP	DNP	DNP	-	DNP	DNP	DNP	DNP	1-0	DNP	DNP	DNP
Botts, D.	0-1	1	-	-	-	-	0-1	-	-	-	-	-	-	-
Bruneau, B.	1-0	1	DNP	DNP	DNP	DNP	DNP	DNP	DNP	DNP	1-0	DNP	DNP	-
Miller, L.	1-0	1	-	-	1-0	-	-	-	-	-	-	-	-	-

Total Tackles	UA-A	Total	MD	OSU	KS	BCU	VT	NC	GT	VA	DU	FS	USF	BC
Tolson, J. DB	1-0	1	DNP	1-0										
Hurns, A.	1-0	1	-	1-0	-	-	-	-	-	-	-	-	-	-





##	PLAYER	GP-GS	MD	OSU	KS	BCU	VT	NC	GT	VA	DU	FS	USF	BC
1E	Armbrister, T.	2/-	XXX	XXX										
26	Armstrong, R.	7/1					XXX	XXX	XXX	XXX	START		XXX	XXX
3	Benjamin, T.	11/9		START	XXX	START	XXX	START						
13	Botts, D.	12/-	XXX											
87	Bruneau, B.	2/-									XXX			XXX
45	Buchanan, R.	4/4	START	START	START	START								
79	Bunche, M.	8/1	XXX	XXX		XXX			XXX	START	XXX		XXX	XXX
2	Byrd, L.	12/2	START	XXX	START	XXX								
94	Cain, K.	9/2				XXX	START	START						
43	Calhoun, J.	12/-	XXX											
32	Chambers, L.	9/-	XXX	XXX	XXX	XXX	XXX		XXX	XXX	XXX	XXX		
71	Chickillo, A.	12/9	XXX	XXX	XXX	START								
23	Clements, E.	12/-	XXX											
82	Cleveland, A.	8/-	XXX		XXX									
39	Cornileus, T.	9/-				XXX								
4L	Craig, A.	1/-				XXX								
85	Dorsett, P.	12/1	XXX	START	XXX									
90	Dunckel, C.	2/-				XXX					XXX			
49	Dye, D.	6/2							XXX	XXX	START	XXX	XXX	START
70	Feliciano, J.	10/8	XXX	START	START	START	START	START	START			START	XXX	START
40	Fentress, N.	7/-				XXX	XXX	XXX	XXX	XXX	XXX			XXX
61	Figueroa, J.	7/1	START		XXX	XXX	XXX			XXX	XXX		XXX	
20	Finnie, T.	11/-	XXX	XXX	XXX	XXX		XXX						
9	Ford, C.	12/6	START	START	XXX	START	START	START	START	XXX	XXX	XXX	XXX	XXX
99	Forston, M.	3/3		START	START	START								
58	Futch, J.	9/4	START	XXX	XXX	XXX	START	START	XXX	START	XXX			
59	Gaines, J.	12/8	START	XXX	XXX	XXX	XXX							
37	Gholston, N.	8/-				XXX	XXX	XXX	XXX		XXX	XXX	XXX	XXX
53	Goldstein, S.	1/-				XXX								
51	Green, S.	4/-				XXX	XXX						XXX	XXX
92	Grimble, J.	7/-	XXX	XXX	XXX			XXX	XXX	XXX	XXX			
66	Gunn, H.	12/12	START											
33	Hagens, M.	12/4	XXX	XXX	XXX	XXX	START	XXX	START	XXX	START	XXX	XXX	START
19	Hall, D.	1/-				XXX								
12	Harris, J.	11/11		START										
76	Harvey, S.	1/-				XXX								
77	Henderson, S.	8/2				XXX	XXX	XXX	XXX	XXX	START	XXX	START	
30	Highsmith, A.	11/-	XXX	XXX	XXX	XXX	XXX		XXX	XXX	XXX	XXX	XXX	XXX
34	Holton, C	3/-	XXX			XXX					XXX			
63	Horn, T.	12/12	START											
1	Hurns, A.	12/7	START	START	START	START	XXX	XXX	START	START	XXX	START	XXX	XXX
60	Ivory, C.	12/-	XXX											
5	James, M.	12/2	XXX	XXX	XXX	XXX	XXX	START	XXX	START	XXX	XXX	XXX	XXX
24	Johnson, D.	10/-	XXX											
78	Johnson, J.	1/-		XXX										
5F	Levine, Miles	1/-									XXX			
68	Lewis, J.	1/-									XXX			





шш			МР	0011	VC	DOLL	VТ	NC	ст	1/4	DU	FC	нег	DC
##	PLAYER	GP-GS	MD	OSU	KS	BCU			GT			FS		BC
65	Linder, B.	12/12	START	START	START									
62	McDermott, S.	10/-	XXX	 CTADT		XXX								
21	McGee, B.	12/12	START	START	START									
6	Miller, L.	12/12	START	START	START									
17	Morris, S.	5/1	START			XXX				XXX	XXX	XXX		
29	Nicolas, J.	12/12	START	START	START									
97 07	Ojomo, A.	11/10		START	START	XXX	START	START	START	START	START	START	START	START
36	Paul, G.	7/-	XXX		XXX		XXX		XXX	XXX	XXX			XXX
27	Payne, K.	2/-				XXX					XXX			
95	Perry, D.	5/-			XXX				XXX	XXX	XXX			XXX
52	Perryman, D.	12/5	XXX	XXX	XXX	XXX	XXX	XXX	START	XXX	START	START	START	START
91	Pierre, O.	7/-	XXX	XXX		XXX	XXX	XXX	XXX		XXX			
96	Porter, C.	2/-											XXX	XXX
54	Regis, M.	11/6	START	START	START	START	START	START		XXX	XXX	XXX	XXX	XXX
56	Robinson, M.	12/7	START	XXX	XXX	XXX	START	START	START	START	START	START	XXX	XXX
22	Rodgers, K.	10/-			XXX	XXX	XXX							
80	Scott, R.	6/-	XXX	XXX	XXX	XXX	XXX	XXX						
48	Smith, A.	12/4	START	START	START	START	XXX	XXX	XXX	XXX	XXX	XXX	XXX	XXX
98	Smith, D.	12/7	START	XXX	XXX	XXX	XXX	XXX	START	START	START	START	START	START
31	Spence, S.	11/11		START	START	START								
8	Streeter, T.	12/7	XXX	XXX	START	XXX	START	XXX	XXX	START	START	START	START	START
28	Swasey, A.	12/-	XXX	XXX	XXX									
7	Telemaque, V.	12/12	START	START	START									
83	Thompkins, K.	12/-	XXX	XXX	XXX									
38	Thompson, D.	1/-			XXX									
3B	Tolson, J.	1/-												XXX
35	Vernon, O.	6/3							XXX	XXX	XXX	START	START	START
46	Walford, C.	12/8	START	START	START	START	XXX	START	XXX	XXX	START	START	START	XXX
72	Washington, B.	12/12	START	START	START									
75	Wheeler, J.	11/-	XXX		XXX									
16	Whipple, S.	12/-	XXX	XXX	XXX									
40	Wieclaw, J.	12/-	XXX	XXX	XXX									
41	Williams, M.	12/12	START	START	START									