

2019 MIAMI BASEBALL GAME NOTES

Contact: David Villavicencio • Miami Athletic Communications • 5821 San Amaro Drive • Coral Gables, FL 33146 Website: HurricaneSports.com • Facebook • Twitter • Instagram: @CanesBaseball Home to Four National Championships (1982, 1985, 1999, 2001) and 45 NCAA Postseason Appearances

SERIES INFORMATION

Date: Wednesday, March 6, 2019 Game Time (ET): 6:00 p.m. Site: Coral Gables, Fla. | Mark Light Field (4,999)

TV: ACC Network Extra (all home games)

Student Radio: WVUM 90.5 FM | WVUM.org (all games)

Twitter Updates: @CanesBaseball / @MiamiHurricanes Live Stats: HurricaneSports.com Postgame Recap: HurricaneSports.com

Series History: Miami leads, 3-1 Coral Gables: Miami leads, 2-1 Neutral Site: Miami leads, 1-0 First Meeting: May 27, 1973 - Miami won, 13-6 Last Meeting: Feb. 26, 2011 - Miami won, 10-0 Streak: Miami, one win

9-2. 0-0 ACC

MIAMI 2018: Last Game:

28-26, 16-13 ACC (third place, Coastal) May 24, 2018 (Durham, N.C.) 1-7 loss. Clemson

Head Coach: Gino DiMare (Miami, 1992) **DI Career:** 9-2 (first season) at Miami: 9-2 (first season) vs. App. State: 0-0

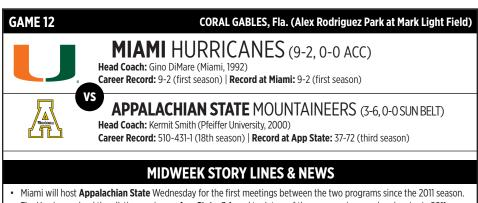
Proj. Starter: FR RHP Slade Cecconi (1-0, 3.27 ERA)

APPALACHIAN STATE 3-6, 0-0 Sun Belt

2018: Last Game:	18-36, 9-21 Sun Belt (6th, Sun Belt East) May 19, 2018 (Boone, N.C.) 11-7 win, vs. Coastal Carolina
Head Coach: Career: at App State:	Kermit Smith (Pfeiffer University, 2000) 510-431-1 (18th season) 37-72 (third season)
Twitter:	@AppBaseball


Proj. Starter: SO RHP Cameron Kepley (0-2, 5.00 ERA)






- The Hurricanes lead the all-time series vs. App State, 3-1, and took two of three games in a weekend series in 2011.
- Freshman right-handed pitcher Slade Cecconi will make his third start of the year, opposing RHP Cameron Kepley.
- Cecconi had a no-decision at FIU a week ago, allowing 2 runs on 5 hits while striking out 4 and walking 4 over 4 innings.
- . First baseman Alex Toral leads the ACC with seven home runs. Miami's 16 home runs are third-most in the ACC.
- Freshman Adrian Del Castillo is among the top rookie hitters in the country and has hit safely in all 11 games in 2019.
- Sophomore Freddy Zamora leads all returning hitters in average (.303), RBI (28), steals (20) and slugging % (.412).
- · Head coach Gino DiMare earned his first win and first sweep at the helm of the Canes on opening weekend vs. Rutgers.
- The Canes, who finished 28-26 a season ago, added a recruiting class ranked No. 10 nationwide by Baseball America and D1 Baseball to a group of 19 returning players from a 2018 team that finished 16-13 in ACC play.
- Miami returns eight hitters who made at least 21 starts a year ago, while nine returning hitters appeared in 20+ games.
- Miami has qualified for the College World Series 25 times the second-most of any program nationwide, trailing only . Texas (36). The Hurricanes' four national championships (1982, 1985, 1999, 2001) are tied for fifth-most all-time.

PROJECTED STARTERS



Miami: RHP Slade Cecconi 1-0, 3.27 ERA, 11.0 IP



App State: RHP Cameron Kepley 0-2, 5.00 ERA, 9.0 IP

Pos.	#	Player	AVG	AB	R	Н	2B	3B	HR	RBI	SB-SBA
С	24	Michael Amditis	.296	27	4	8	1	0	1	5	1-2
1B	30	Alex Toral	.359	39	12	14	1	0	7	16	0-0
2B	27	Anthony Vilar	.317	41	12	13	4	0	1	9	0-0
SS	16	Freddy Zamora	.386	44	12	17	6	0	2	14	1-2
3B	16	Raymond Gil	.457	35	5	16	2	0	4	8	0-0
LF	28	Jordan Lala	.303	33	13	10	2	0	0	3	6-6
CF	51	Tony Jenkins	.257	35	10	9	1	0	0	4	6-6
RF	38	Luis Tuero	.360	25	4	9	2	0	0	1	1-2
DH	44	Adrian Del Castillo	.333	48	12	16	6	0	1	14	0-0
С	31	Isaac Quiñones	.000	6	1	0	0	0	0	0	0-0
INF	9	Willy Escala	.385	13	4	5	1	1	0	3	1-1
OF	35	Chad Crosbie	.267	15	2	4	0	0	0	1	2-2

2019 SCHEDULE (9-2, 0-0 ACC)

ATE	Y (6-2) DAY	OPPONENT	TIME / RESULT
EB 9	Saturday	FanFest & Alumni Game	
EB. 15	Friday	RUTGERS%	W, 19-3
EB. 16	Saturday	RUTGERS%	W, 7-1
EB. 17	Sunday	RUTGERS^	W, 9-3
EB. 20	Wednesday	FAU	W, 11-4
eb. 22	Friday	at #4 Florida	W, 5-2
eb. 23	Saturday	at #4 Florida	L, 3-9
eb. 24	Sunday	at #4 Florida	L, 1-4
eb. 27	Wednesday	at FIU#	W. 10-8
CD. 27	weathestady	ut 10#	W, 10 0
IARCH (3		ODDONENT	
ATE		OPPONENT	TIME / RESULT
IAR. 1	Friday	UMBC%	W, 8-2
IAR. 2	Saturday	UMBC	W, 3-2
IAR. 3	Sunday	UMBC%	W, 20-1
IAR. 6	Wednesday	APPALACHIAN STATE	6 p.m.
IAR. 8	Friday	GEORGIA TECH*	7:30 p.m.
IAR. 9	Saturday	GEORGIA TECH*%	7 p.m.
IAR. 10	Sunday	GEORGIA TECH*^	1 p.m.
IAR. 12	Tuesday	JACKSON STATE	6 p.m.
IAR. 13	Wednesday	JACKSON STATE	6 p.m.
1ar. 15	Friday	at North Carolina*	6 p.m.
1ar. 16	Saturday	at North Carolina*	2 p.m.
1ar. 17	Sunday	at North Carolina*	1 p.m.
IAR. 19	Tuesday	COLUMBIA	6 p.m.
IAR. 20	Wednesday	COLUMBIA	6 p.m.
IAR. 22	Friday	NC STATE*	7 p.m.
IAR. 23	Saturday	NC STATE*	7 p.m.
IAR. 24	Sunday	NC STATE*%^	1 p.m.
1ar. 27	Wednesday	at FAU	6:30 p.m.
lar. 29	Friday	at Pittsburgh*	6 p.m.
	Saturday	at Pittsburgh*	3 p.m.
lar. 30	Saluludv		
	Saturday Sunday	at Pittsburgh*	1 p.m.
lar. 31	Sunday	5	
1ar. 30 1ar. 31 PRIL (0- DATE	Sunday 0) DAY	5	
1ar. 31 PRIL (0-	Sunday 0)	at Pittsburgh* OPPONENT FAU	1 p.m.
1ar. 31 IPRIL (O- DATE	Sunday 0) DAY	at Pittsburgh*	1 p.m. TIME / RESULT
1ar. 31 IPRIL (O- DATE IPR. 3	Sunday 0) DAY Wednesday	at Pittsburgh* OPPONENT FAU FLORIDA STATE* FLORIDA STATE*%^	1 p.m. <u>TIME / RESULT</u> 6 p.m.
1ar. 31 PRIL (O- DATE IPR. 3 IPR. 5	Sunday O) DAY Wednesday Friday	at Pittsburgh* OPPONENT FAU FLORIDA STATE*	1 p.m. <u>TIME / RESULT</u> 6 p.m. 7 p.m.
1ar. 31 PRIL (O- PR. 3 PR. 5 PR. 6	Sunday O) DAY Wednesday Friday Saturday	at Pittsburgh* OPPONENT FAU FLORIDA STATE* FLORIDA STATE*%^	1 p.m. <u>TIME / RESULT</u> 6 p.m. 7 p.m. 7 p.m.
1ar. 31 PRIL (O- PR. 3 PR. 3 PR. 5 PR. 6 PR. 7	Sunday O) DAY Wednesday Friday Saturday Sunday	at Pittsburgh* OPPONENT FAU FLORIDA STATE* FLORIDA STATE*%^ FLORIDA STATE*^	1 p.m. <u>TIME / RESULT</u> 6 p.m. 7 p.m. 7 p.m. 1 p.m.
lar. 31 PRIL (O- PATE PR. 3 PR. 5 PR. 6 PR. 7 PR. 9	Sunday O) DAY Wednesday Friday Saturday Saturday Sunday Tuesday	at Pittsburgh* OPPONENT FAU FLORIDA STATE* FLORIDA STATE*%^ FLORIDA STATE*^ FGCU	1 p.m. <u>TIME / RESULT</u> 6 p.m. 7 p.m. 7 p.m. 1 p.m. 6 p.m.
Nar. 31 PRIL (O- PATE PR. 3 PR. 5 PR. 6 PR. 6 PR. 7 PR. 9 PR. 9	Sunday O) DAY Wednesday Friday Saturday Sunday Tuesday Wednesday	at Pittsburgh* FAU FLORIDA STATE* FLORIDA STATE*%^ FLORIDA STATE*^ FGCU at. FGCU	1 p.m. TIME / RESULT 6 p.m. 7 p.m. 7 p.m. 1 p.m. 6 j.m. 6:30 p.m.
tar. 31 PRIL (O- PR. 3 PR. 5 PR. 6 PR. 7 PR. 9 . pr. 10 .pr. 12	Sunday O) DAY Wednesday Friday Saturday Sunday Tuesday Wednesday Friday	at Pittsburgh* FAU FLORIDA STATE* FLORIDA STATE*%^ FLORIDA STATE*^ FGCU at. FGCU at. Virginia*	1 p.m. TIME / RESULT 6 p.m. 7 p.m. 7 p.m. 1 p.m. 6 p.m. 6 p.m. 6 p.m.
Aar. 31 PRIL (O- ATE PR. 3 PR. 5 PR. 6 PR. 7 PR. 9 PR. 10 pr. 10 pr. 12 pr. 13 pr. 14	Sunday DAY Wednesday Friday Saturday Sunday Tuesday Wednesday Friday Saturday Sunday	at Pittsburgh* FAU FLORIDA STATE* FLORIDA STATE*%^ FLORIDA STATE*^ FGCU at. FGCU at. FGCU at Virginia* at Virginia*	1 p.m. TIME / RESULT 6 p.m. 7 p.m. 7 p.m. 1 p.m. 6 p.m. 6 p.m. 6 p.m. 4 p.m. 1 p.m.
Arr. 31 PRIL (O- ATE PR. 3 PR. 5 PR. 6 PR. 7 PR. 9 PR. 9 PR. 10 .pr. 12 .pr. 13	Sunday O) DAY Wednesday Friday Sunday Tuesday Wednesday Friday Saturday	at Pittsburgh* OPPONENT FAU FLORIDA STATE* FLORIDA STATE*%^ FLORIDA STATE*%^ FGCU at. FGCU at. Virginia* at Virginia* at Virginia*	1 p.m. 1 p.m. 6 p.m. 7 p.m. 7 p.m. 1 p.m. 6 p.m. 6 p.m. 6 p.m. 4 p.m. 1 p.m. 6 p.m. 6 p.m. 6 p.m.
Aar. 31 PRIL (O- ATE PR. 3 PR. 5 PR. 6 PR. 7 PR. 9 PR. 9 PR. 10 PR. 10 PR. 13 PR. 14 PR. 16 PR. 18	Sunday O) DAY Wednesday Friday Saturday Sunday Tuesday Wednesday Friday Saturday Saturday Sunday Tuesday Thursday	at Pittsburgh* OPPONENT FAU FLORIDA STATE* FLORIDA STATE* FLORIDA STATE* FLORIDA STATE* FGCU at. FGCU at Virginia* at Virginia* at Virginia* FGCU at Louisville*	1 p.m. 1 p.m. 6 p.m. 7 p.m. 7 p.m. 1 p.m. 6 p.m. 6 p.m. 4 p.m. 1 p.m. 6 p.m. 6 p.m. 6 p.m. 6 p.m. 6 p.m. 6 p.m.
Aar. 31 PRIL (O- ATE PR. 3 PR. 5 PR. 6 PR. 7 PR. 9 PR. 7 PR. 9 PR. 10 PR. 10 PR. 12 PR. 13 P. 14 P. 18 P. 19	Sunday DAY Wednesday Friday Saturday Sunday Tuesday Wednesday Friday Sunday Tuesday Sunday Tuesday Thursday Friday	at Pittsburgh* OPPONENT FAU FLORIDA STATE* FLORIDA STATE* FLORIDA STATE* FLORIDA STATE* FGCU at. FGCU at Virginia* at Virginia* FGCU at Louisville* at Louisville*	1 p.m. 1 p.m. 6 p.m. 7 p.m. 7 p.m. 1 p.m. 6 p.m. 6 p.m. 4 p.m. 1 p.m. 6 p.m. 7 p.m. 6 p.m. 6 p.m. 7 p.m. 6 p.m. 7 p.m.
Aar. 31 PRIL (O- ATE PR. 3 PR. 3 PR. 6 PR. 7 PR. 9 PR. 7 PR. 9 PR. 10 .pr. 10 .pr. 12 .pr. 13 .pr. 14 .pr. 16 .pr. 19 .pr. 20	Sunday O) DAY Wednesday Friday Saturday Sunday Tuesday Wednesday Friday Saturday Saturday Sunday Tuesday Thursday Friday Saturday	at Pittsburgh* OPPONENT FAU FLORIDA STATE* FLORIDA STATE* FLORIDA STATE* FLORIDA STATE* FGCU at. FGCU at Virginia* at Virginia* at Virginia* FGCU at Louisville* at Louisville*	1 p.m. TIME / RESULT 6 p.m. 7 p.m. 7 p.m. 1 p.m. 6 j.m. 6 j.m. 4 p.m. 1 p.m. 6 p.m. 6 p.m. 6 p.m. 6 p.m. 1 p.m. 1 p.m.
Aar. 31 PRIL (0- ATE PR. 3 PR. 5 PR. 6 PR. 7 PR. 9 PR. 9 PR. 9 PR. 10 PR. 12 PR. 13 PR. 14 PR. 16 PR. 19 PR. 19 PR. 20 PR. 24	Sunday DAY Wednesday Friday Saturday Sunday Tuesday Wednesday Friday Saturday Sunday Tuesday Thursday Friday Saturday Wednesday	at Pittsburgh* OPPONENT FAU FLORIDA STATE* FLORIDA STATE* FLORIDA STATE* FGCU at Virginia* at Virginia* at Virginia* At Virginia* at Virginia* At Louisville* at Louisville* At Louisville*	1 p.m. TIME / RESULT 6 p.m. 7 p.m. 7 p.m. 1 p.m. 6 p.m. 6 p.m. 4 p.m. 1 p.m. 6 p.m. 7 p.m.
Aar. 31 PRIL (0- ATE PR. 3 PR. 5 PR. 6 PR. 7 PR. 9 PR. 7 PR. 9 P. 12 P. 13 P. 14 P. 16 P. 18 P. 16 P. 18 P. 20 PR. 24 PR. 26	Sunday DAY Wednesday Friday Saturday Sunday Tuesday Wednesday Friday Sunday Tuesday Friday Sunday Tuesday Friday Sunday Tuesday Friday Sunday Friday Friday Saturday Friday Friday Saturday Friday	at Pittsburgh* OPPONENT FAU FLORIDA STATE* FLORIDA STATE*%^ FLORIDA STATE*%^ FGCU at. FGCU at. Virginia* at Virginia* at Virginia* at Virginia* at Louisville* at Louisville*	1 p.m. TIME / RESULT 6 p.m. 7 p.m. 7 p.m. 1 p.m. 6 p.m. 6 p.m. 4 p.m. 1 p.m. 6 p.m. 6 p.m. 1 p.m. 7 p.m. 7 p.m. 1 p.m. 7 p.m. 7 p.m. 1 p.m. 7 p.m. 6 p.m. 6 p.m. 6 p.m. 7 p.m. 6 p.m. 7 p.m. 6 p.m. 7 p.m. 7 p.m. 7 p.m. 7 p.m. 7 p.m. 6 p.m. 7 p.m. 7 p.m. 6 p.m. 7 p.m. 7 p.m. 7 p.m. 7 p.m. 6 p.m. 7 p.m.
Aar. 31 PRIL (0- ATE PR. 3 PR. 5 PR. 6 PR. 7 PR. 9 PR. 9 PR. 9 PR. 10 PR. 12 PR. 13 PR. 14 PR. 16 PR. 19 PR. 19 PR. 20 PR. 24	Sunday DAY Wednesday Friday Saturday Sunday Tuesday Wednesday Friday Saturday Sunday Tuesday Thursday Friday Sunday Wednesday	at Pittsburgh* OPPONENT FAU FLORIDA STATE* FLORIDA STATE* FLORIDA STATE* FGCU at Virginia* at Virginia* at Virginia* At Virginia* at Virginia* At Louisville* at Louisville* At Louisville*	1 p.m. TIME / RESULT 6 p.m. 7 p.m. 7 p.m. 1 p.m. 6 p.m. 6 p.m. 4 p.m. 1 p.m. 6 p.m. 7 p.m.
Aar. 31 PRIL (0- <u>ATE</u> PR. 3 PR. 5 PR. 6 PR. 7 PR. 9 PR. 7 PR. 9 PR. 10 pr. 10 pr. 12 pr. 12 pr. 12 pr. 13 pr. 14 pr. 18 pr. 19 pr. 20 PR. 20 PR. 26 PR. 27 PR. 28	Sunday DAY Wednesday Friday Sunday Tuesday Wednesday Friday Saturday Sunday Tuesday Thursday Friday Saturday	at Pittsburgh* OPPONENT FAU FLORIDA STATE* FLORIDA STATE* FLORIDA STATE* FGCU at. FGCU at. Virginia* at. Virginia* at. Virginia* FGCU at. Louisville* at. Louisville* at. Louisville* FIU#^ VIRGINIA TECH*% VIRGINIA TECH*%	1 p.m. 1 p.m. 6 p.m. 7 p.m. 7 p.m. 7 p.m. 6 p.m. 6 p.m. 6 p.m. 6 p.m. 6 p.m. 6 p.m. 6 p.m. 6 p.m. 7 p.m.
Aar. 31 PRIL (0- <u>ATE</u> PR. 3 PR. 5 PR. 7 PR. 9 PR. 7 PR. 9 PR. 7 PR. 9 PR. 7 PR. 9 PR. 7 PR. 10 PR. 10 PR. 10 PR. 10 PR. 10 PR. 10 PR. 20 PR. 20 PR. 28 IAY (0-0)	Sunday O) DAY Wednesday Friday Saturday Sunday Tuesday Wednesday Friday Sunday Tuesday Thursday Friday Saturday Saturday Wednesday Friday Saturday Saturday Saturday Saturday Saturday	at Pittsburgh* OPPONENT FAU FLORIDA STATE* FLORIDA STATE* FLORIDA STATE* FGCU at. FGCU at Virginia* at Virginia* FGCU at Louisville* at Louisville* at Louisville* FIU#^ VIRGINIA TECH*% VIRGINIA TECH*%	1 p.m. 1 p.m. 6 p.m. 7 p.m. 7 p.m. 1 p.m. 6 p.m. 6 p.m. 4 p.m. 6 p.m. 6 p.m. 6 p.m. 7 p.m. 7 p.m. 7 p.m. 7 p.m. 7 p.m. 1 p.m. 7 p.m.
Aar. 31 PRIL (0- ATE PR. 3 PR. 5 PR. 6 PR. 7 PR. 9 PR. 7 PR. 9 PR. 10 PR. 10 PR. 13 PR. 13 PR. 13 PR. 14 PR. 16 PR. 20 PR. 24 PR. 26 PR. 27 PR. 28 IAY (0-0 ATE	Sunday DAY Wednesday Friday Saturday Sunday Tuesday Wednesday Friday Sunday Tuesday Friday Sunday Tuesday Friday Sunday Tuesday Friday Saturday Saturday Wednesday Friday Saturday Saturday Saturday Saturday Mednesday	at Pittsburgh* OPPONENT FAU FLORIDA STATE* FLORIDA STATE* FLORIDA STATE* FGCU at Virginia* at Virginia* at Virginia* at Virginia* at Louisville* at Louisville* at Louisville* FIU#^ VIRGINIA TECH*% VIRGINIA TECH*% VIRGINIA TECH*%	1 p.m. TIME / RESULT 6 p.m. 7 p.m. 7 p.m. 1 p.m. 6 p.m. 6 p.m. 4 p.m. 1 p.m. 6 p.m. 6 p.m. 6 p.m. 7 p.m. 7 p.m. 7 p.m. 1 p.m. 7 p.m.
Aar. 31 PRIL (0- ATE PR. 3 PR. 5 PR. 6 PR. 7 PR. 9 PR. 7 PR. 9 PR. 10 PR. 12 PR. 13 PR. 13 PR. 13 PR. 14 PR. 16 PR. 13 PR. 16 PR. 20 PR. 20 PR. 24 PR. 26 PR. 27 PR. 28 IAY (0-0 ATE IAY 3	Sunday DAY Wednesday Friday Saturday Sunday Tuesday Wednesday Friday Sunday Tuesday Friday Sunday Tuesday Friday Saturday Wednesday Friday Saturday Saturday Saturday Saturday Mednesday Friday Saturday Saturday Saturday Mednesday Friday Saturday Friday Saturday Friday Saturday Friday Saturday Friday Friday Saturday Saturday Friday Saturday Saturday Saturday Saturday Saturday Sunday	at Pittsburgh* OPPONENT FAU FLORIDA STATE* FLORIDA STATE* FLORIDA STATE* FGCU at. FGCU at Virginia* at Virginia* at Virginia* at Virginia* t Louisville* at Louisville* at Louisville* At Louisville* FIU#^ VIRGINIA TECH*% VIRGINIA TECH*% VIRGINIA TECH*%^ VIRGINIA TECH*%	1 p.m. TIME / RESULT 6 p.m. 7 p.m. 7 p.m. 1 p.m. 6 p.m. 6 p.m. 4 p.m. 1 p.m. 6 p.m. 7 p.m.
Aar. 31 PRIL (0- ATE PR. 3 PR. 5 PR. 7 PR. 6 PR. 7 PR. 9 PR. 7 PR. 9 PR. 7 PR. 9 PR. 12 PR. 12 PR. 14 PR. 16 PR. 12 PR. 20 PR. 20 PR. 24 PR. 26 PR. 27 PR. 28 IAY (0-0) ATE IAY 3 IAY 4	Sunday Sunday DAY Wednesday Friday Sunday Tuesday Wednesday Friday Sunday Tuesday Tuesday Tuesday Thursday Tuesday Thursday Friday Saturday Saturday Saturday Saturday Mednesday Friday Saturday Sunday DAY Friday Saturday Sunday	at Pittsburgh* OPPONENT FAU FLORIDA STATE* FLORIDA STATE* FLORIDA STATE* FGCU at. FGCU at. Virginia* at Virginia* at Virginia* at Virginia* at Virginia* at Louisville* at Louisville* at Louisville* At Louisville* FIU#^ VIRGINIA TECH*% VIRGINIA TECH*% VIRGINIA TECH*% VIRGINIA TECH*% VIRGINIA TECH*%	1 p.m. TIME / RESULT 6 p.m. 7 p.m. 7 p.m. 6 p.m. 6 p.m. 6 p.m. 6 p.m. 6 p.m. 6 p.m. 7 p.m. 7 p.m. 7 p.m. 7 p.m. 7 p.m. 7 p.m.
Aar. 31 PRIL (0- <u>ATE</u> PR. 3 PR. 5 PR. 6 PR. 7 PR. 9 PR. 7 PR. 9 PR. 7 PR. 9 PR. 10 PR. 7 PR. 10 PR. 10 PR. 10 PR. 10 PR. 10 PR. 10 PR. 20 PR. 20 PR. 20 PR. 20 PR. 28 IAY (0-0 <u>ATE</u> IAY 3 IAY 4 IAY 5	Sunday Sunday DAY Vechnesday Friday Sunday Tuesday Wednesday Friday Saturday Sunday Tuesday Tuesday Friday Saturday Friday Saturday Saturday Saturday Saturday Saturday Saturday Saturday Sunday Friday Saturday Sunday DAY Friday Sunday Sunday	at Pittsburgh* PAU FLORIDA STATE* FLORIDA STATE* FLORIDA STATE* FLORIDA STATE* FGCU at. FGCU at. Virginia* at. Virginia* at. Virginia* at. Virginia* at. Virginia* FGCU at. Louisville* at. Louisvi	1 p.m. TIME / RESULT 6 p.m. 7 p.m. 7 p.m. 6 p.m. 6 p.m. 6 p.m. 6 p.m. 6 p.m. 6 p.m. 7 p.m. 7 p.m. 7 p.m. 7 p.m. 7 p.m. 1 p.m. 1 p.m.
Aar. 31 PRIL (0- <u>ATE</u> PR. 3 PR. 5 PR. 6 PR. 7 PR. 9 PR. 7 PR. 9 PR. 7 PR. 9 PR. 7 PR. 9 PR. 10 PR. 13 PR. 13 PR. 13 PR. 13 PR. 13 PR. 13 PR. 16 PR. 20 PR. 20	Sunday Sunday DAY Wednesday Friday Sunday Tuesday Wednesday Friday Sunday Tuesday Tuesday Tuesday Thursday Friday Saturday Wednesday Friday Saturday Sunday DAY Friday Sunday DAY Friday Sunday Sunday Sunday Mednesday Friday Sunday Sunday Mednesday Friday Sunday Friday Friday Sunday Friday Friday Sunday Friday	at Pittsburgh* OPPONENT FAU FLORIDA STATE* FLORIDA STATE* FLORIDA STATE* FLORIDA STATE* FGCU at. FGCU at. Virginia* at Virginia* at Virginia* at Virginia* FGCU at Louisville* at Louisville* at Louisville* At Louisville* FIU#^ VIRGINIA TECH*% VIRGINIA TECH*%	1 p.m. TIME / RESULT 6 p.m. 7 p.m. 7 p.m. 7 p.m. 6 p.m. 6 p.m. 6 p.m. 6 p.m. 6 p.m. 6 p.m. 6 p.m. 6 p.m. 6 p.m. 7 p.m. 7 p.m. 7 p.m. 7 p.m 7 p.m
Aar. 31 PRIL (0- ATE PR. 3 PR. 5 PR. 6 PR. 7 PR. 9 PR. 7 PR. 9 PR. 10 PR. 10 PR. 10 PR. 13 PR. 10 PR. 13 PR. 10 PR. 20 PR. 24 PR. 26 PR. 27 PR. 28 IAY (0-0 ATE IAY 3 IAY 4 IAY 5 Tay 10 IAY 8 Tay 10 IAY 10 IAY 8 Tay 10 IAY	Sunday O) DAY Wednesday Friday Saturday Sunday Tuesday Wednesday Friday Saturday Sunday Tuesday Friday Saturday Friday Friday Saturday Wednesday Friday Saturday DAY Friday Saturday Sunday Friday Saturday Sunday Piclay Saturday Sunday Friday Saturday Sunday Friday Sunday Wednesday Friday Sunday	at Pittsburgh* PPONENT FAU FLORIDA STATE* FLORIDA STATE* FLORIDA STATE* FGCU at Virginia* at Virginia* at Virginia* at Virginia* at Louisville* at Louisville* at Louisville* At Louisville* At Louisville* FIU#^ VIRGINIA TECH*% VIRGINIA TECH*% VIRGINIA TECH*% VIRGINIA TECH*% VIRGINIA TECH*% VIRGINIA TECH*% AT MUNE-COOKMAN BETHUNE-COOKMAN BETHUNE-COOKMAN CCF% at Wake Forest*	1 p.m. TIME / RESULT 6 p.m. 7 p.m. 7 p.m. 7 p.m. 6 p.m. 6 p.m. 6 p.m. 6 p.m. 6 p.m. 6 p.m. 6 p.m. 7 p.m.
Aar. 31 PRIL (0- <u>ATE</u> PR. 3 PR. 5 PR. 6 PR. 7 PR. 9 PR. 7 PR. 9 PR. 7 PR. 9 PR. 7 PR. 9 PR. 10 PR. 13 PR. 13 PR. 13 PR. 13 PR. 13 PR. 13 PR. 16 PR. 20 PR. 20	Sunday Sunday DAY Wednesday Friday Sunday Tuesday Wednesday Friday Sunday Tuesday Tuesday Tuesday Thursday Friday Saturday Wednesday Friday Saturday Sunday DAY Friday Sunday DAY Friday Sunday Sunday Sunday Mednesday Friday Sunday Sunday Mednesday Friday Sunday Friday Friday Sunday Friday Friday Sunday Friday	at Pittsburgh* OPPONENT FAU FLORIDA STATE* FLORIDA STATE* FLORIDA STATE* FGCU at. FGCU at Virginia* at Virginia* at Virginia* at Louisville* at Louisville* at Louisville* At Louisville* FIU#^ VIRGINIA TECH*% VIRGINIA TECH*% VIRGINIA TECH*% VIRGINIA TECH*% VIRGINIA TECH*% VIRGINIA TECH*% At Wake Forest* at Wake Forest* at Wake Forest*	1 p.m. TIME / RESULT 6 p.m. 7 p.m. 7 p.m. 6 p.m. 6 p.m. 6 p.m. 4 p.m. 1 p.m. 6 p.m. 7 p.m.
Aar. 31 PRIL (0- ATE PR. 3 PR. 5 PR. 6 PR. 7 PR. 9 PR. 7 PR. 9 PR. 10 PR. 10 PR. 10 PR. 13 PR. 10 PR. 13 PR. 10 PR. 20 PR. 24 PR. 26 PR. 27 PR. 28 IAY (0-0 ATE IAY 3 IAY 4 IAY 5 Tay 10 IAY 8 Tay 10 IAY 10 IAY 8 Tay 10 IAY	Sunday O) DAY Wednesday Friday Saturday Sunday Tuesday Wednesday Friday Saturday Sunday Tuesday Friday Saturday Friday Friday Saturday Wednesday Friday Saturday DAY Friday Saturday Sunday Friday Saturday Sunday Mednesday Friday Saturday Sunday Friday Saturday Sunday Wednesday Friday Sunday	at Pittsburgh* PPONENT FAU FLORIDA STATE* FLORIDA STATE* FLORIDA STATE* FGCU at Virginia* at Virginia* at Virginia* at Virginia* at Louisville* at Louisville* at Louisville* At Louisville* At Louisville* FIU#^ VIRGINIA TECH*% VIRGINIA TECH*% VIRGINIA TECH*% VIRGINIA TECH*% VIRGINIA TECH*% VIRGINIA TECH*% AT MUNE-COOKMAN BETHUNE-COOKMAN BETHUNE-COOKMAN CCF% at Wake Forest*	1 p.m. TIME / RESULT 6 p.m. 7 p.m. 7 p.m. 7 p.m. 6 p.m. 6 p.m. 6 p.m. 6 p.m. 6 p.m. 6 p.m. 6 p.m. 7 p.m.
Aar. 31 PRIL (0- ATE PR. 3 PR. 5 PR. 6 PR. 7 PR. 9 PR. 7 PR. 9 PR. 12 PR. 13 PR. 13 PR. 14 PR. 16 PR. 13 PR. 14 PR. 20 PR. 20 PR. 20 PR. 20 PR. 21 PR. 28 IAY (0-0, ATE IAY 3 IAY 4 IAY 8 IAY 10 Iay 11 IAY 11	Sunday Sunday DAY Wednesday Friday Saturday Sunday Tuesday Wednesday Friday Sunday Tuesday Friday Sunday Thursday Friday Saturday Wednesday Friday Saturday Sunday Friday Saturday Saturday Friday Saturday Saturday Saturday Friday Saturday Saturday Saturday Friday Saturday	at Pittsburgh* OPPONENT FAU FLORIDA STATE* FLORIDA STATE* FLORIDA STATE* FGCU at. FGCU at Virginia* at Virginia* at Virginia* at Louisville* at Louisville* at Louisville* At Louisville* FIU#^ VIRGINIA TECH*% VIRGINIA TECH*% VIRGINIA TECH*% VIRGINIA TECH*% VIRGINIA TECH*% VIRGINIA TECH*% At Wake Forest* at Wake Forest* at Wake Forest*	1 p.m. TIME / RESULT 6 p.m. 7 p.m. 7 p.m. 6 p.m. 6 p.m. 6 p.m. 4 p.m. 1 p.m. 6 p.m. 7 p.m.
Aar. 31 PRIL (0- ATE PR. 3 PR. 5 PR. 6 PR. 7 PR. 9 PR. 7 PR. 9 PR. 10 PR. 12 PR. 13 PR. 14 PR. 16 PR. 13 PR. 14 PR. 20 PR. 24 PR. 26 PR. 27 PR. 28 IAY (0-0) ATE IAY 3 IAY 4 IAY 5 IAY 4 IAY 13 IAY 13 IAY 13	Sunday Sunday DAY Wednesday Friday Sunday Tuesday Wednesday Friday Sunday Tuesday Tuesday Friday Sunday Tuesday Thursday Friday Saturday Wednesday Friday Saturday Sunday Friday Saturday Sunday Friday Saturday Sunday Friday Saturday Sunday Friday Saturday Mednesday Friday Saturday Sunday Friday Saturday Saturday Monday	at Pittsburgh* OPPONENT FAU FLORIDA STATE* FLORIDA STATE* FLORIDA STATE* FGCU at. FGCU at. Virginia* at Virginia* at Virginia* at Uriginia* at Louisville* at Louisville* at Louisville* at Louisville* At Louisville* FIU#^ VIRGINIA TECH*% VIRGINIA TECH*% VIRGINIA TECH*% VIRGINIA TECH*% VIRGINIA TECH*% VIRGINIA TECH*% VIRGINIA TECH*% VIRGINIA TECH*% At Wake Forest* at Wake Forest*	1 p.m. TIME / RESULT 6 p.m. 7 p.m. 7 p.m. 7 p.m. 6 p.m. 6 p.m. 6 p.m. 6 p.m. 6 p.m. 6 p.m. 7 p.m. 7 p.m. 7 p.m. 7 p.m. 7 p.m. 7 p.m. 6 p.m. 7 p.m.
Aar. 31 PRIL (0- ATE PR. 3 PR. 5 PR. 7 PR. 6 PR. 7 PR. 9 PR. 7 PR. 9 PR. 7 PR. 9 PR. 10 PR. 10 PR. 14 PR. 16 PR. 20 PR. 20	Sunday Sunday DAY Wednesday Friday Sunday Tuesday Wednesday Friday Sunday Tuesday Tuesday Tuesday Friday Sunday Tuesday Friday Saturday Saturday Saturday Saturday Friday Saturday Sunday Friday Saturday Sunday Friday Friday Sunday Friday Friday Sunday Friday Friday Sunday Friday Fri	at Pittsburgh* OPPONENT FAU FLORIDA STATE* FLORIDA STATE* FLORIDA STATE* FGCU at. FGCU at. Virginia* at Virginia* at Virginia* at Virginia* FGCU at Louisville* at Louisville*	1 p.m. TIME / RESULT 6 p.m. 7 p.m. 7 p.m. 6 p.m. 6 p.m. 6 p.m. 6 p.m. 6 p.m. 6 p.m. 6 p.m. 7 p.m.

Home games in CAPS, played at Mark Light Field in Coral Gables, Fla. * indicates Atlantic Coast Conference game

% indicates game will be carried on 790 The Ticket

@ indicates game will be televised on ESPN U

` indicates game will be carried on 990 ESPN Deportes

All games carried on WVUM 90.5 FM

All home games carried on ACC Network Extra

UNIVERSITY INFORMATION

Location	Coral Gables, Fla.
Enrollment	17,348
Founded	1925
Nickname	Hurricanes
Colors	Orange (PMS 1665), Green (PMS 3435) and White
President	Dr. Julio Frenk
Athletics Director	Blake James
Conference	Atlantic Coast Conference
Stadium / Capacity	Alex Rodriguez Park at Mark Light Field / 4,999
Ticket Office Phone	305-284-2263

BASEBALL COACHING / SUPPORT STAFF

Head Coach	Gino DiMare
Record at Miami	9-2 (first season)
Career Overall Record	9-2 (first season

Associate Head Coach / Pitching	J.D. Arteaga (Miami, 2002)
Assis. Coach / Recruiting / Catchers	Norberto Lopez (Nova Southeastern, 1999)
Assistant Coach / Infielders	Bo Durkac (Virginia Tech, 1995)
Strength & Conditioning Coach Athletic Trainer	Brian Gabriel (Incarnate Word, 1996) H.R. Powell (Montclair State, 2013)
Director of Baseball Operations / Cam	ps Robert "G.M." McDaniel (FIU, 2003)

PROGRAM HISTORY

1940
2,608-1,084-18 (.703)
25 / 2016
48-42 (.533)
45 / 2016
125-44 (.740)
12 / 2016
18-11 (.621)
UC Santa Barbara / 2016
College World Series (Omaha, Neb.)
Lost, 3-5

POSTSEASON HISTORY

National Championships: 4 (1982, 1985, 1999, 2001)

College World Series Appearances: 25 (1974, 1978, 1979, 1980, 1981, 1982, 1984, 1985, 1986, 1988, 1989, 1992, 1994, 1995, 1996, 1997, 1998, 1999, 2001, 2003, 2004, 2006, 2008, 2015, 2016)

Super Regional Appearances: 12 (1999, 2000, 2001, 2002, 2003, 2004, 2005, 2006, 2008, 2010, 2015, 2016)

Super Regional Titles: 8 (1999, 2001, 2003, 2004, 2006, 2008, 2015, 2016)

NCAA Regional Appearances: 45 (1971, 1973, 1974, 1975, 1976, 1977, 1978, 1979, 1980, 1981, 1982, 1983, 1984, 1985, 1986, 1987, 1988, 1989, 1990, 1991, 1992, 1993, 1994, 1995, 1996, 1997, 1998, 1999, 2000, 2001, 2002, 2003, 2004, 2005, 2006, 2007, 2008, 2009, 2010, 2011, 2012, 2013, 2014, 2015, 2016)

NCAA Regional Titles: 29 (1974, 1978, 1979, 1980, 1981, 1982, 1984, 1985, 1986, 1988, 1989, 1992, 1994, 1995, 1996, 1997, 1998, 1999, 2001, 2002, 2003, 2004, 2005, 2006, 2008, 2010, 2015, 2016)







3256B2

2019 UNIVERSITY OF MIAMI BASEBALL ROSTER

No.	Name	B/T	POS.	HT.	WT.	Year	Hometown / High School / Previous School
0	Gregory Veliz	RHP	L/R	6-2	200	Jr.	Key West, Fla. / North Broward Prep
2	Freddy Zamora	INF	R/R	6-1	190	So.	Miami, Fla. / Miami Killian
4	Dylan Cloonan	OF/ LHP	L/L	6-2	195	So.	Cutler Bay, Fla. / Westminster Christian
7	Christopher McMahon	RHP	RHP	6-2	205	So.	West Chester, Pa. / West Chester Bayard Rustin
9	Willy Escala	INF	R/R	5-10	185	So.	Miami, Fla. / South Dade
10	JP Gates	LHP/UT	L/L	6-1	210	Fr.	Brooksville, Fla. / Nature Coast
13	Tyler Paige	INF	R/R	5-8	180	So.	Miami, Fla. / Westminster Christian
14	Evan McKendry	RHP	R/R	6-3	200	Jr.	Pembroke Pines, Fla. / North Broward Prep
16	Raymond Gil	INF	R/R	6-0	220	So.	Miami, Fla. / Gulliver Prep
17	Joe Sparber	RHP	R/R	6-1	210	So.	Lincroft, N.J. / Christian Brothers Academy
19	Mark Mixon	RHP	R/R	6-2	180	Jr.	Ponte Vedra Fla. / South Georgia State / Ponte Vedra
21	Slade Cecconi	RHP	R/R	6-4	212	Fr.	Oviedo, Fla. / Trinity Prep
22	Albert Maury, Jr.	RHP	R/R	6-2	200	R-So.	Miami, Fla. / Belen Jesuit
24	Michael Amditis	С	R/R	5-10	190	R-So.	Boca Raton, Fla. / Boca Raton Community
27	Anthony Vilar	INF	L/R	5-10	190	Fr.	Miami, Fla. / Westminster Christian
28	Jordan Lala	OF	L/R	5-10	175	Fr.	Tampa, Fla. / Steinbrenner
30	Alejandro Toral	INF	L/L	6-1	220	So.	Davie, Fla. / Archbishop McCarthy
31	Isaac Quinones	С	R/R	5-9	195	So.	Pembroke Pines, Fla. / West Broward
32	Alex Ruiz	RHP	R/R	6-1	200	R-Fr.	Miami, Fla / Westminster Christian
34	Daniel Rivero	RHP	R/R	6-3	215	Jr.	Davie, Fla. / Pembroke Pines Charter
35	Chad Crosbie	OF	L/R	5-10	195	Jr.	Mission Viejo, Calif. / Saddleback J.C. / Trabuco Hills
36	Jeremy Cook	LHP	L/L	6-1	195	So.	Weston, Fla. / Flanagan
38	Luis Tuero	INF	L/R	5-11	180	Fr.	Hialeah, Fla. / Monsignor Pace
40	Austin Pollak	OF	R/R	5-9	185	Fr.	Miami, Fla. / Miami Country Day
41	Chet Moore	OF	R/R	5-8	180	Fr.	Hattiesburg, Miss. / Satellite Beach
43	Gabe Rivera	OF	R/R	5-11	215	So.	Miami, Fla. / Miami Killian
44	Adrian Del Castillo	С	L/R	5-11	205	Fr.	Miami, Fla. / Gulliver Prep
47	Tyler Keysor	RHP	R/R	6-5	225	Jr.	Windermere, Fla. / Eastern Florida State College / Olympia
51	Tony Jenkins	OF	R/R	6-0	190	So.	Rockledge, Fla. / Holy Trinity Episcopal
53	Brian Van Belle	RHP	R/R	6-2	180	R-Jr.	Pembroke Pines, Fla. / Broward College / Archbishop McCarthy
55	Bailey Mantilla	LHP	L/L	6-1	240	Fr.	Hialeah, Fla. / Plantation American Heritage
99	Daniel Federman	RHP	L/R	6-0	200	So.	Pembroke Pines, Fla. / Archbishop McCarthy

Head Coach: 6 Gino DiMare (1st season, 20th season at Miami, Miami '92) Associate Head Coach: 33 J.D. Arteaga (17th season, Miami '97) Assistant Coaches: 8 Norberto Lopez (4th season, Nova Southeastern '99) 49 Bo Durkac (1st season, Virginia Tech '95) Strength & Conditioning Coach: Brian Gabriel, Incarnate Word (1996), sixth season Director of Baseball Operations & Camps: Robert McDaniel, FIU (2003), 17th season Athletic Trainer: H.R. Powell, Montclair State (2013), fourth season **Communications:** David Villavicencio (1st season, Miami '09)

PRONUNCIATION GUIDE

Michael Amditis J.D. Arteaga Slade Cecconi Adrian Del Castillo Gino **DiMare** Bo Durkac Tyler Keysor Bailey Mantilla Albert Maury, Jr. Isaac Quinones Luis Tuero Gregory Veliz Anthony Vilar

am-DEE-tiss ar-tee-AH-gah sih-CO-nee Del Cas-TEE-yoh duh-MAWR-ee DURR-kack KY-zor man-TEE-yah MAOW-reee keen-YOH-nez loo-EESE too-EH-row vuh-LEEZ vee-LAR







6 GINO DIMARE

HEAD COACH

THE HURRICANES' SKIPPER

UM Associate Head Coach 2011-2018 UM Assistant Head Coach 2008 UM Assistant Coach 1998-2007 UM Outfielder 1989-92



Gino DiMare became the ninth head baseball coach in University of Miami history prior to the 2019 season.

DiMare previously served as associate head coach in charge of hitting, as well as the baseball program's recruiting coordinator. Overall, 2018 marked DiMare's 19th year as a member of the Hurricanes baseball staff. DiMare rejoined the University of Miami baseball program after three years away from the program in 2011. Prior to his exit in 2008, DiMare served as the Canes recruiting coordinator and hitting coach over his final nine seasons. He held the title of assistant head coach during the 2008 season - a year the Canes won the Atlantic Coast Conference championship before advancing to the College World Series.

The Hurricanes qualified for their second straight College World Series berth and 25th in program history in 2016. Under DiMare's guidance as hitting coach, five field players (Zack Collins - first round, Willie Abreu - sixth round, Brandon Lopez - 10th round, Jacob Heyward - 18th round, Johnny Ruiz - 28th round) were selected in the 2016 MLB First-Year Player Draft. Collins was named a first-team All-American by several publications, and became Miami's first first-round draft pick since Yasmani Grandal in 2010 when he was selected by the Chicago White Sox with the No. 10 overall pick.

In 2015, DiMare guided the Hurricanes to the No. 1 national ranking in offense. Miami scored 547 runs over the season, which ranked first nationally at an average of 8.16 runs per game. Miami's offense, which ranked No. 7 nationally in batting average (.307) and No. 2 in on-base percentage (.417), led the way to the team's 24th College World Series appearance in program history and second straight ACC Coastal Division title.

DiMare's impact on the program was felt immediately upon his return in 2012, as the first recruiting class under his watch was ranked among the top 10 by two national publications. Miami's incoming 2012 freshman class was ranked No. 10 by Baseball America, its first top-10 ranking from BA since 2006, and No. 9 by Collegiate Baseball. One of those newcomers, third baseman David Thompson, earned Freshman All-America honors from Perfect Game following the conclusion of the 2013 season.

Previously, DiMare helped recruit and coach players such as Yonder Alonso, Ryan Braun, Jon Jay, Gaby Sanchez, Danny Valencia and Jemile Weeks - all of whom have reached the big leagues in recent years. DiMare's accomplishments on the recruiting scene during his nine years in the capacity of recruiting coordinator are as impressive as the Hurricanes' annual postseason results. His 2001 class was rated among the top five nationally and his 2003 class was ranked among the top 15 nationally.

UM's 2008 recruiting class, which was targeted primarily by DiMare, was ranked second by Collegiate Baseball and fifth by Baseball America prior to the 2007 season. That includes Braun, the 2005 ACC Player of the Year and Cesar Carrillo, the ACC's Pitcher of the Year that same season. Braun and Carrillo were also Miami's two first-round draft picks in 2005. DiMare has also kept Florida's top talent home, including 2006 first-round pick Chris Perez (Holmes Beach) and second-round pick Jay (Miami).

DiMare's offensive teams also proved to be some of the best in the history of the Hurricanes program. UMiami's offense ranked among the top 10 in school history in eight of DiMare's nine seasons as the club's hitting instructor. The 2005 team hit .321, the seventh-best team batting average in school history and the 2004 squad finished the season with a .330 batting average, which ranks fourth in school history. UM's .310 average in 2006 was only bested by five teams that were not under the guidance of DiMare. dating back 62 years.



The 1999 Hurricanes posted the third-best batting average in school history with a .333 mark, while the 2000 team finished with a .323 batting average that ranks sixth all time. Miami batted .315 in 2003 and .314 in 2002 (10th). The 2008 team that advanced to the College World Series and spent much of the season atop the national collegiate baseball polls finished the year hitting at a school eighth-best .320 average, while also ranking tied for second in home runs (106), fourth in slugging percentage (.541), eighth in total bases (1,202) and RBI (517), tied for ninth in doubles (135) and 10th in hits (711).

DiMare has long been associated with the Miami baseball program. First, he was a fan as a kid growing up in South Florida. Then, DiMare was a player for the Hurricanes following a stellar career at Miami Westminster Christian. He was a standout outfielder for the Canes from 1989-92, with a career batting average of .290. He currently ranks among UM's leaders in career games played (243), career stolen bases (93) and total sacrifices (36). In 1991, DiMare led the Hurricanes with a .353 batting average.

Following his career in Coral Gables, he was signed as a free agent by the Boston Red Sox. He played the 1992-93 seasons in the Red Sox minor league system in Winter Haven and Ft. Lauderdale. Upon returning to Miami, DiMare spent the 1996 season as an assistant coach at Westminster - the 1996 High School National Champions. DiMare then returned to UM in 1997 and was a volunteer coach for three seasons, in charge of outfielders and base running.

DiMare currently resides in Miami with his wife Denise and four daughters: Nicolette, Gianna, Giselle and Gina.









MIDWEEK NEWS & NOTES

CANES HOST MOUNTAINEERS AT THE LIGHT

 The University of Miami will continue its first season under the direction of head coach Gino DiMare with a midweek matchup against visiting Appalachian State at Mark Light Field.

• The Hurricanes lead the all-time series, 3-1, beating App State in the 1973 Starkville Regional (13-6) and taking two games in a weekend series in Coral Gables in 2011.

• Appalachian State (3-6) won its only series of the season to date, took two of three from Manhattan from Feb 23-24 and split a pair of games against Gardner-Webb this past weekend.

• Freshman right-handed pitcher **Slade Cecconi** will oppose App State RHP Cameron Kepley. Cecconi will look to bounce back from a no-decision at FIU a week ago, when he allowed two runs on five hits while striking out four and walking four over four innings pitched.

HURRICANES FLEXING MUSCLE AT THE PLATE

 After a five-homer game against UMBC Sunday, the Canes have hit 16 home runs over 11 games in 2019.

 UM, who ranks third in the ACC with 16 homers, hit 23 home runs a year ago and did not hit its 16th homer until April 28.

• 1B Alex Toral leads the ACC with a team-best seven home runs, while 3B **Raymond Gil** is second on the team and tied for fourth in the conference with four homers after hitting three blasts last week.

The Hurricanes enter the week with an ACC-best .327 team

batting average, while Miami's 128 hits are the most in the ACC.

• Miami leads the ACC in doubles (28) and ranks second in runs (96), RBI (84), slugging (.532) and on-base percentage (.425).

PITCHERS POISED FOR PRODUCTIVE 2019

 Junior right-hander Evan McKendry leads a deep and talented group of starting pitchers that has a 1.87 ERA over 62.2 innings. The weekend rotation of McKendry, RHP Chris McMahon and RHP Brian Van Belle has combined for a 1.51 ERA over 53.2 innings.

• A third team All-ACC pick as a sophomore in 2018, McKendry is 3-0 with a 1.89 ERA and a team-best 25 strikeouts over 19.0 IP in 2019. In his last start, he held UMBC to a pair of unearned runs on three hits over six innings while striking out eight.

 McMahon looks for a big sophomore year after injury limited him to six appearances in 2018. The sophomore is 1-0 with a 1.53 ERA and 21 strikeouts over 17.2 IP. He took a no-decision in his most recent start, allowing one unearned over six innings and striking out a career-high 10 against UMBC.

• Van Belle has been strong for the Canes on Sundays, going 2-1 with a 1.06 ERA over 17 innings pitched. The redshirt junior allowed one unearned run over six innings against UMBC, while striking out a career-best nine Retrievers.

• Freshman Slade Cecconi is 1-0 with a 3.27 ERA after three appearances (two starts). The RHP has 11 strikeouts over 11 innings.

AMDITIS & MCKENDRY LEADING THE WAY

 The University of Miami players and coaches combined to select junior RHP Evan McKendry and redshirt sophomore C Michael Amditis as team captains for the 2019 season.

USA TODAY COACHES POLL - 3/4

- 1) Vanderbilt
- 2) Oregon State
- 3) North Carolina*
- 4) UCLA
- 5) Stanford
- 6) Florida*
- 7) Florida State*
- 8) Mississippi State
- 9) Louisiana State
- h0) Arkansas
- **h**1) Texas
- 12) Texas Tech
- 13) Mississippi
- 14) Louisville*
- 15) Georgia
- 16) Coastal Carolina
- 27) NC State*
- 18) Auburn
- 19) Michigan
- 20) Baylor
- 21) Tennessee
- 22) Texas A&M
- 23) Arizona State
- 24) South Carolina
- 25) East Carolina

* indicates 2019 opponent

SERIES HISTORY (Miami leads, 3-1)

5/27/73 Miami 13, App State 6 (Starkville, Miss.)+ 2/24/11 Miami 6, App State 3 (Coral Gables) 2/25/11 App State 7. Mlami 5 (Coral Gables) 2/26/11 Miami 10, App State 0 (Coral Gables)

2019 ACC PRESEASON POLL

Atlantic Division 1. Louisville (7) - 90 2. Florida State (6) - 86

- 3. Clemson (1) 71
- 4. NC State 53 5. Wake Forest - 49
- 6. Notre Dame 24
- 7. Boston College 19

Coastal Division 1. North Carolina (13) - 97

2. Virginia (1) - 64 Duke - 64 4. MIAMI - 61 5. Georgia Tech - 59

6. Pitt - 24 7. Virginia Tech – 23

Overall Champion:

Louisville

Tennessee

Texas A&M

25) Oklahoma

* indicates 2019 opponent



@CanesBaseball @GinoDiMare1



BASEBALL AMERICA TOP 25 - 3/4

- Vanderbilt 1)
- 2) 3) UCLA
- North Carolina* 4) Stanford

Oregon State

Mississippi State

Louisiana State

Texas Tech

Mississippi

Louisville*

Georgia

Arkansas

Michigan

Clemson

NC State*

UC Irvine

Florida State*

Oregon State

North Carolina*

Mississippi State

Louisiana State

Coastal Carolina

Texas Tech

Stanford

Louisville*

Florida*

Georgia

Arkansas

Arizona State

South Carolina

Mississippi

Clemson

Baylor

Duke*

Vanderbilt

NC State*

UCLA

Texas

Baylor

Duke*

Coastal Carolina

* indicates 2019 opponent

COLLEGIATE BASEBALL POLL - 3/4

South Carolina

Auburn

East Carolina

5) Florida*

7)

8)

9)

10)

11)

12)

13)

14)

15)

16)

17)

18)

19)

20)

21)

22)

23)

24)

25)

1)

2)

3)

4)

5)

6)

7)

8)

9)

10)

11)

12)

13)

14)

15)

16)

17)

18)

19)

20)

21)

22)

23)

24)

6) Florida State*

Texas

MIDWEEK NEWS & NOTES

HOT-HITTING INFIELD POWERING CANES

• Third baseman **Raymond Gil**'s two home runs led a five-homer effort by the UM starting infield on Sunday against UMBC. Anthony Vilar (3-R), Freddy Zamora (GS) and Alex Toral (3-R) each added home runs to go with Gil's solo homer and two-run shot.

• Zamora went 6-for-11 with three doubles, a grand slam, six runs scored and five RBI against UMBC, while Gil was 5-for-11 with two homers, three RBI and five runs scored.

LALA IN THE LEADOFF SPOT

• Freshman OF Jordan Lala began the season as a bottom of the order spark in the Miami lineup, but moved into the leadoff spot against FIU on Feb. 27 and has excelled.

• Since moving to the top of the order. Lala is 4-four-13 with a double, seven runs scored, five walks, three stolen bases and two RBI.

 Lala, who has started all 11 games in 2019, is 10-for-33 (.303) with 13 runs scored, two doubles, 11 walks and 6-for-6 on stolen base tries.

THREE FRESHMEN AMONG NATION'S BEST

 Baseball America rated three Miami freshmen among the Top 50 for the 2019 season: RHP Slade Cecconi was #12. LHP/UT JP Gates ranked #16 and C Adrian Del Castillo came in at #31.

 Cecconi, who was drafted by the Baltimore Orioles in the 38th round, will open the season as Miami's midweek starter.

 Gates is penciled in as the closer and will also get at-bats as a designated hitter and pinch hitter.

 Del Castillo, who was a 36th round pick of the White Sox, projects as a middle of the order bat that can play a variety of positions.

EXPERIENCED YOUTH

 Miami's roster features 25 underclassmen, tied for most in the ACC with Notre Dame.

The Canes have zero seniors and seven juniors on the 2019 roster.

• Nine sophomores on the 2019 roster appeared in 20+ games in 2018, with eight on the current roster starting at least 21 games a vear ago.

MIAMI BASEBALL ENTERS 75TH SEASON

• The 2019 season is the 75th in Miami Hurricanes baseball history.

• The Hurricanes enter the season with a new leader, as Gino DiMare embarks on his first season at the helm of the Canes after spending 20 years as a coach and four years as a player in Coral Gables.

• DiMare, who is the ninth head coach in program history, follows the footsteps of legendary head coaches Ron Fraser and Jim Morris.

• The Hurricanes have accomplished a lot in advance of their 75th season: national championships in 1982, 1985, 1999 and 2001, 25 trips to the College World Series, an NCAA record 44 consecutive NCAA Tournament appearances and an NCAA record 30 NCAA Regional titles.

• Miami's program has also produced 49 All-Americans, while 61 different Hurricanes have gone on to play Major League Baseball.

2018 RETURNING TEAM LEADERS

OFFENSE

Average: Zamora (.303) Games Plaved: Zamora (54) Games Started: Zamora (54) At Bats: Zamora (211) Runs: Zamora (32) Hits: Zamora (64) **Doubles**: Zamora (12) Triples: Zamora (4) Home Runs: Gil (3) Runs Batted In: Zamora (28) Total Bases: Zamora (87) Slugging: Zamora (.412) Walks: Zamora (24) On-Base: Paige (.448) Steals: Zamora (20)

PITCHING

ERA: Federman (2.25) Wins: McKendry (7) Losses: McKendry (6) **Appearances**: Federman (23) Starts: McKendry (14) **Complete Games**: Federman/McKendry (1) Saves: --- (0) Innings: McKendry (87.0) Hits Allowed: McKendry (79) Runs Allowed: McKendry (44) Earned Runs Allowed: McKendry (34) Walks: McKendry (33) Strikeouts: McKendry (114) Wild Pitches: McKendry (11) B/AVG: Veliz (.188)

THE LAST TIME A HURRICANE...

Led Off Game with HR.... Had Six Hits in a Game... Five Hits...

Two Hits in One Inning.... Hit Three HRs in a Game... Two HRs... Hit Two HRs in One Inning... Hit Pinch Hit HR... Hit Inside the Park HR... Hit Grand Slam.... Hit for the Cycle...

Recorded 10 RBI in One Game... Nine RBI... Eight RBI... Seven RBI... Six RBI...

Recorded Back-to-Back CG's... Recorded CG 1-Hit S/O... Recorded a Perfect Game... Recorded a No-Hitter (non-PG)...

Struck Out 10 Batters... Recorded Three-Pitch Inning... Recorded Three Pickoffs in a Game...

Carl Chester (3/21/2015 vs. Wake Forest) Back-to-Back Games with Leadoff HR ... Charlton Jimerson (6/09/2001, 6/11/2001) Mark Sobolewski (3/18/2008 vs. Cornell) George Iskenderian (6/12/2015 vs. FAU) Zack Collins (3/6/2016 vs. Manhattan) David Thompson (5/15/2015 vs. Georgia Tech) Raymond Gil (3/3/2019 vs. UMBC) Kevin Brown (3/16/1999 vs. Ohio State) Johnny Ruiz (4/8/2017 vs. Duke) Paco Figueroa (5/8/2005 vs. Jacksonville) Freddy Zamora (3/3/2019 vs. UMBC) Gaby Sanchez (5/2/2003 vs. Pace)

> Kevin Brown (5/27/2001 vs. Stetson) David Thompson (5/15/2015 vs. Georgia Tech) Danny Valencia (4/9/2005 vs. Virginia) Michael Burns (3/12/2017 vs. Georgia Tech) Jacob Heyward (5/16/2015 vs. Georgia Tech)

Threw Complete Game Shutout... Thomas Woodrev (5/14/2015 vs. Georgia Tech) David Gil (5/12/2000, 5/27/2000) Thomas Woodrey (5/14/2015 vs. Georgia Tech) Javi Salas (3/4/2014 vs. Villanova) Alex Fernandez (3/18/1989 vs. Maine)

> Chris McMahon (3/2/2019 vs. UMBC) Chris Hernandez (6/2/2010 vs. Florida) Brian Walker (3/16/2001 vs. East Carolina)







MIDWEEK NEWS & NOTES

NEW FACES IN NEW PLACES

 Miami has 13 newcomers on the 2019 roster, with 10 freshmen and three JUCO transfers joining the 18 letterwinners from a year ago.

Freshmen Slade Cecconi, JP Gates, Adrian Del Castillo, Jordan

Lala and Anthony Vilar have been key players early, along with JUCO

transfer OF Chad Crosbie and RHP Tvler Kevsor.

THE DESTINATION IS THE SAME: OMAHA

• Miami made its second straight trip to the **College World Series** in 2016, marking the program's 25th all-time trip to Omaha, Neb.

 Miami's 25 College World Series trips are the second-most of any program in the country. The Hurricanes have won 48 games in

the College World Series, the **fourth-most** of any program: Miami's four national championships rank fifth-most.

Since the NCAA began award national seeds prior to 1999, Miami

has been among the top eight seven seasons: 1999 (#1), 2001 (#2), 2003 (#8), 2004 (#3), 2008 (#1), 2015 (#5) and 2016 (#3).

RECRUITING CLASS AMONG NATION'S ELITE

The University of Miami's recruiting class was ranked among

- the nation's best by a number of publications heading into 2019.
- Miami's class was ranked as the No. 8 class by DI Baseball and the

10th-best group nationwide by Baseball America in their yearly rankings.

THREE CANES PICK 'THE U' OVER 'THE SHOW'

 Freshmen Adrian Del Castillo (36th round, White Sox), Anthony Vilar (37th round, Cubs) and Slade Cecconi (38th round, Orioles) all spurned professional overtures for a career at Miami after being selected in the 2018 MLB Draft.

• Cecconi (#2). Del Castillo (#8) and Vilar (#48) were among the Top 50 Impact Freshmen in the ACC according to D1Baseball.com. Freshman LHP/UT JP Gates was ranked 10th among ACC freshmen.

MIAMI IS #MLBU

 No school in the ACC has had more players drafted than Miami, which has seen 288 players picked into the professional ranks including six in 2018. Since 1991, UM has produced 185 draft picks - 22 more than the next-highest ACC total (163, Clemson).

"FROM THE CORNER OF PONCE & SAN AMARO"

• For the fourth consecutive season, every single Miami Hurricanes' home baseball game at Mark Light Field will be broadcast and carried live on ACC Network Extra.

• 790 The Ticket (WAXY-AM) will be carrying 15 regular season games as well as all postseason baseball, including the ACC Championship and NCAA tournament. Joe Zagacki, the Voice of the Hurricanes, will be carrying those games on 790 The Ticket.

• WVUM 90.5 FM, the student radio station at Miami, carries every Hurricanes Baseball game, home and away. They are live on local airwaves and also at WVUM.org.

990 AM ESPN Deportes will carry nine games in Spanish in 2019.

D1 BASEBALL TOP 25 - 2/25

- 1) Vanderbilt 2) UCI A
- 3) North Carolina*
- 4) Oregon State
- 5) Florida*
- 6) Stanford 7)
 - Mississippi State
- 8) Louisville*
- 9) Georgia
- 10) Mississippi 11)
 - Florida State*
- 12) Texas ISU
- 13) 14) Texas Tech
- 15) Arkansas
- 16) Michigan
- 17) Coastal Carolina
 - East Carolina
- 18) 19) Auburn
- 20) Texas A&M
- 21) Bavlor
- 22) NC State*
- 23) Texas Christian
- 24) South Carolina
- 25) Tennessee

* indicates 2019 opponent

ACC YEAR-BY-YEAR RECORDS

2018	16-13	Third Place, Coastal
2017	16-13	Third Place, Coastal
2016	21-7	First Place, Coastal
2015	22-8	First Place, Coastal
2014	24-6	First Place, Coastal
2013	14-16	Fifth Place, Coastal
2012	16-14	Third Place, Coastal
2011	19-10	Fourth Place, Coastal
2010	20-10	Third Place, Coastal
2009	18-12	Third Place, Coastal
2008	23-5	First Place, Coastal
2007	17-13	Third Place, Coastal
2006	17-13	Fourth Place, Coastal
2005	19-10-1	Third Place, ACC*

* no Atlantic / Coastal division split

	-		
GAME ATE OPP. 1/5 Rutgers 1/7 Rutgers 2/2 @Flu 1/1 UMBC 2/2 UMBC 3/3 UMBC	-WINNIN PLAYER Zamora Vilar Amditis Zamora Del Castillo Vilar Toral	G HITS/R HIT / RBI 2B / 1 RBI HR / 2 RBI 2B / 1 RBI HR / 1 RBI 1B / 1 RBI 1B / 1 RBI 1B / 1 RBI	B INNING B-1 B-3 B-3 B-7 T-3 B-1 B-8 B-1
HOME ATE OPP. /15 Rutgers /16 Rutgers /17 Rutgers /17 Rutgers /20 FAU /20 FAU /22 @Florida /23 @Florida /24 @Florida /27 @FIU /23 UMBC /3 UMBC /3 UMBC /3 UMBC /3 UMBC	PLAYER Zamora Toral Toral Toral Toral Toral Gil Del Castillo Toral Gil Vilar Gil Zamora Gil Toral	ACKER (10 RUNS 2 2 2 1 1 2 1 3 1 1 2 1 1 2 1 3 1 1 2 1 3 3 1 1 2 3 3 1 1 2 3 3 1 1 2 3 3 1 2 3 3 1 2 3 3 1 2 3 3 1 2 3 3 1 2 3 3 1 3 3 3 1 3 3 3 3 3 3 3 3 3 3 3 3 3	5) INNING B-2 B-6 B-4 B-6 B-8 T-2 T-7 T-6 T-4 T-7 T-7 T-7 B-2 B-3 B-4 B-4 B-5







2019 Miami Hurricanes Season Stats Game Results for Miami (FL) (as of Mar 04, 2019) (All games)



Date	Opponent		Score	Inns	Overall		Pitcher of record	Attend	Time
Feb 15, 2019	RUTGERS	W	19-3	9	1-0-0	0-0-0	McKendry, E. (W 1-0)	2785	3:30
Feb 16, 2019	RUTGERS	W	7-1	9	2-0-0	0-0-0	McMahon, C. (W 1-0)	2902	3:21
Feb 17, 2019	RUTGERS	W	9-3	9	3-0-0	0-0-0	Van Belle, B (W 1-0)	2211	3:21
Feb 20, 2019	FAU	W	11-4	9	4-0-0	0-0-0	Cecconi, S. (W 1-0)	2141	3:16
Feb 22, 2019	at #3 Florida	W	5-2	9	5-0-0	0-0-0	McKendry, E. (W 2-0)	4775	3:04
Feb 23, 2019	at #3 Florida	L	3-9	9	5-1-0	0-0-0	Gates, J. (L 0-1)	6206	3:09
Feb 24, 2019	at #3 Florida	L	1-4	9	5-2-0	0-0-0	Van Belle, B (L 1-1)	4398	2:39
Feb 27, 2019	at FIU	W	10-8	9	6-2-0	0-0-0	Keysor, T. (W 1-0)	1923	4:02
Mar 01, 2019	UMBC	W	8-2	9	7-2-0	0-0-0	McKendry, E. (W 3-0)	2353	2:31
Mar 02, 2019	UMBC	W	3-2	9	8-2-0	0-0-0	Veliz, G. (W 1-0)	2434	3:01
Mar 03, 2019	UMBC	W	20-1	9	9-2-0	0-0-0	Van Belle, B (W 2-1)	2101	3:01

() extra inning game







2019 Miami Hurricanes Season Stats Overall Statistics for Miami (FL) (as of Mar 04, 2019) (All games Sorted by Batting avg)



Record: 9-2 Home: 7-0 Away: 2-2 : 0-0

Player	avg	gp-gs	ab	r	h	2b	3Ь ∣	hr	rbi	tb	slg%	bb	hp	so g	jdp	ob%	sf	sh	sb-att	ро	а	e f	fld%
16 Raymond Gil	.457	10-9	35	5	16	2	0	4	8	30	.857	1	2	7	1	.500	0	0	0-0	11	16	2	.931
2 Freddy Zamora	.386	11-11	44	12	17	6	0	2	14	29	.659	4	1	6	0	.449	0	0	1-2	8	18	3	.897
38 Luis Tuero	.360	10-8	25	4	9	2	0	0	1	11	.440	3	0	3	1	.429	0	0	1-2	6	1	1	.875
30 Alex Toral	.359	11-11	39	12	14	1	0	7	16	36	.923	11	1	11	0	.510	0	0	0-0	73	4	1	.987
44 Adrian Del Castillo	.333	11-11	48	12	16	6	0	1	14	25	.521	1	4	1	0	.396	0	0	0-0	18	2	0	1.000
27 Anthony Vilar	.317	11-11	41	12	13	4	0	1	9	20	.488	7	1	14	0	.412	2	0	0-0	15	19	2	.944
28 Jordan Lala	.303	11-11	33	13	10	2	0	0	3	12	.364	11	1	10	2	.478	1	0	6-6	17	1	0	1.000
24 Michael Amditis	.296	11-9	27	4	8	1	0	1	5	12	.444	8	0	4	0	.457	0	1	1-2	79	9	0	1.000
35 Chad Crosbie	.267	9-2	15	2	4	0	0	0	1	4	.267	1	0	4	0	.313	0	0	2-2	6	0	0	1.000
51 Tony Jenkins	.257	10-10	35	10	9	1	0	0	4	10	.286	5	1	5	1	.357	1	1	6-6	22	1	2	.920
10 JP Gates	.667	1-0	3	0	2	1	0	0	1	3	1.000	0	0	1	0	.667	0	0	0-0	0	0	0	.000
43 Gabe Rivera	.667	3-0	3	1	2	0	1	0	4	4	1.333	1	0	1	0	.750	0	0	0-0	5	0	1	.833
9 Willy Escala	.385	7-2	13	4	5	1	1	0	3	8	.615	1	0	5	0	.429	0	0	1-1	1	6	2	.778
41 Chet Moore	.182	6-3	11	1	2	0	0	0	1	2	.182	1	1	3	0	.308	0	0	0-0	6	1	0	1.000
4 Dylan Cloonan	.143	4-0	7	1	1	1	0	0	0	2	.286	0	0	4	0	.143	0	0	0-0	5	0	0	1.000
31 Isaac Quinones	.000	5-1	6	1	0	0	0	0	0	0	.000	1	0	4	0	.143	0	0	0-0	15	0	0	1.000
13 Tyler Paige	.000	4-0	5	2	0	0	0	0	0	0	.000	1	0	2	0	.167	0	0	0-0	0	2	0	1.000
40 Austin Pollak	.000	1-0	1	0	0	0	0	0	0	0	.000	0	0	0	0	.000	0	0	0-0	0	0	0	.000
Totals	.327	11	391	96	128	28	2 :	16	84	208	.532	57	12	85	5	.425	4	2	18-21	291	86	16	.959
Opponents	.227	11	365	39	83	14	4	5	35	120	.329	33	4	109	1	.296	4	2	6-8	276	81	15	.960

LOB - Team (94), Opp (78). DPs turned - Team (3), Opp (7).

(All games Sorted by Earned run avg)

Player	era	w-l	app ge	; c	g sh	o sv	ір	h	r	er	bb	so	2b	3b	hr	b/avg	wp	hp	bk s	fa s	sha
53 Brian Van Belle	1.06	2-1	3 3	;	0 0/	0 0	17.0	14	4	2	4	16	0	0	1	.230	1	0	0	1	0
7 Chris McMahon	1.53	1-0	3 3	;	0 0/	0 0	17.2	11	4	3	6	21	3	1	0	.190	0	2	0	1	1
14 Evan McKendry	1.89	3-0	3 3	;	0 0/	0 0	19.0	11	7	4	4	25	4	1	0	.155	0	0	0	0	0
21 Slade Cecconi	3.27	1-0	32	-	0 0/	0 0	11.0	11	5	4	4	11	3	0	2	.256	1	2	0	1	1
22 Albert Maury, Jr.	0.00	0-0	2 ()	0 0/	0 0	2.0	1	0	0	0	3	0	0	0	.143	0	0	0	0	0
36 Jeremy Cook	0.00	0-0	1 ()	0 0/	0 0	1.0	0	0	0	0	0	0	0	0	.000	0	0	0	0	0
32 Alex Ruiz	0.00	0-0	1 ()	0 0/	0 0	1.0	1	0	0	0	0	0	0	0	.200	0	0	0	0	0
19 Mark Mixon	3.00	0-0	3 ()	0 0/	0 0	3.0	3	1	1	2	2	0	0	0	.250	1	0	0	0	0
0 Greg Veliz	3.48	1-0	5 ()	0 0/	0 1	10.1	10	4	4	6	13	2	0	2	.244	0	0	0	0	0
99 Daniel Federman	5.14	0-0	5 ()	0 0/	0 2	7.0	10	5	4	3	8	0	0	0	.345	0	0	0	1	0
47 Tyler Keysor	9.00	1-0	5 ()	0 0/	0 0	6.0	8	6	6	2	5	1	0	0	.308	0	0	0	0	0
10 JP Gates	13.50	0-1	3 (0 0/	0 0	2.0	3	3	3	2	5	1	2	0	.333	2	0	0	0	0
Totals	2.88	9-2	11 1		0 0	0 3	97.0	83	39	31	33	109	14	4	5	.227	5	4	0	4	2
Opponents	7.73	2-9	11 1		0 0	0 2	92.0	128	96	79	57	85	28	2	16	.327	14	12	3	4	2

PB - Team (1), Amditis, M. 1, Opp (1). Pickoffs - Team (1), Van Belle, B 1, Opp (1).









2019 Miami Hurricanes Season Stats Overall Statistics for Miami (FL) (as of Mar 04, 2019) (All games Sorted by Fielding pct)



	1				1				1		
Player	c	ро	а	е	fld%	dp	sba	csb	sba%	pb	ci
24 Michael Amditis	88	79	9	0	1.000	0	3	2	.600	1	0
44 Adrian Del Castillo	20	18	2	0	1.000	0	0	0		0	0
28 Jordan Lala	18	17	1	0	1.000	0	0	0		0	0
31 Isaac Quinones	15	15	0	0	1.000	0	0	0		0	0
41 Chet Moore	7	6	1	0	1.000	1	0	0		0	0
35 Chad Crosbie	6	6	0	0	1.000	0	0	0		0	0
4 Dylan Cloonan	5	5	0	0	1.000	0	0	0		0	0
7 Chris McMahon	4	1	3	0	1.000	0	1	1	.500	0	0
0 Greg Veliz	2	1	1	0	1.000	0	1	0	1.000	0	0
13 Tyler Paige	2	0	2	0	1.000	0	0	0		0	0
21 Slade Cecconi	1	1	0	0	1.000	0	0	0		0	0
14 Evan McKendry	1	0	1	0	1.000	0	0	0		0	0
19 Mark Mixon	1	1	0	0	1.000	0	0	0		0	0
30 Alex Toral	78	73	4	1	.987	2	0	0		0	0
27 Anthony Vilar	36	15	19	2	.944	1	0	0		0	0
16 Raymond Gil	29	11	16	2	.931	1	0	0		0	0
51 Tony Jenkins	25	22	1	2	.920	0	0	0		0	0
2 Freddy Zamora	29	8	18	3	.897	1	0	0		0	0
38 Luis Tuero	8	6	1	1	.875	0	0	0		0	0
43 Gabe Rivera	6	5	0	1	.833	0	0	0		0	0
9 Willy Escala	9	1	6	2	.778	0	0	0		0	0
53 Brian Van Belle	2	0	1	1	.500	0	1	0	1.000	0	0
99 Daniel Federman	1	0	0	1	.000	0	0	1	.000	0	0
40 Austin Pollak	0	0	0	0	.000	0	0	0		0	0
32 Alex Ruiz	0	0	0	0	.000	0	0	0		0	0
36 Jeremy Cook	0	0	0	0	.000	0	0	0		0	0
22 Albert Maury, Jr.	0	0	0	0	.000	0	0	0		0	0
47 Tyler Keysor	0	0	0	0	.000	0	0	0		0	0
10 JP Gates	0	0	0	0	.000	0	0	0		0	0
Totals	393	291	86	16	.959	3	6	2	.750	1	0
Opponents	372	276	81	15	.960	7	18	3	.857	1	0

Hitting minimums - 8 Games 3 AB Pitching minimums - 1 Games 1.0 IP/Game





2019 Miami Hurricanes Season Stats Team Game-by-Game for Miami (FL) (as of Mar 04, 2019) **Batting (All games)**

Date	Opponent	ab	r	h	rbi	2b	3b	hr	tb	bb	ibb	sb	cs	hbp	sac	sf	gdp	k	ро	а	е	lob	avg
Feb 15	RUTGERS	44	19	20	18	6	1	2	34	5	0	3	0	1	0	0	1	8	27	9	1	7	.455
Feb 16	RUTGERS	33	7	9	6	2	0	1	14	7	0	2	0	0	0	0	0	10	27	12	2	9	.377
Feb 17	RUTGERS	35	9	10	5	4	0	0	14	6	0	1	0	3	0	0	0	11	27	7	1	11	.348
Feb 20	FAU	33	11	12	10	2	0	2	20	5	0	2	1	2	0	2	1	7	27	6	1	7	.352
Feb 22	at Florida	39	5	13	5	1	0	2	20	3	0	0	0	0	1	0	0	7	27	12	1	11	.348
Feb 23	at Florida	30	3	6	3	1	0	1	10	4	1	2	0	3	1	0	2	6	24	4	0	8	.327
Feb 24	at Florida	33	1	8	1	0	0	1	11	2	0	0	1	0	0	0	1	10	24	8	1	7	.316
Feb 27	at FIU	33	10	11	9	1	0	2	18	7	0	2	1	1	0	2	0	9	27	4	2	6	.318
Mar 01	UMBC	32	8	10	7	3	0	0	13	6	0	2	0	0	0	0	0	3	27	10	4	6	.317
Mar 02	UMBC	34	3	10	1	3	0	0	13	6	1	3	0	1	0	0	0	7	27	6	1	14	.315
Mar 03	UMBC	45	20	19	19	5	1	5	41	6	0	1	0	1	0	0	0	7	27	8	2	8	.327
Totals		391	96	128	84	28	2	16	208	57	2	18	3	12	2	4	5	85	291	86	16	94	.327

2019 Miami Hurricanes Season Stats Team Game-by-Game for Miami (FL) (as of Mar 04, 2019) Pitching (All games)

Date	Opponent	ip	h	r	er	bb	so	2b	3b	hr	wp	bk	hbp	dp	ibb	score	w-l	sv	era
Feb 15	RUTGERS	9.0	5	3	2	4	11	2	0	0	0	0	0	0	0	19-3	1-0	1	2.00
Feb 16	RUTGERS	9.0	6	1	1	2	10	0	1	0	0	0	1	1	0	7-1	2-0	1	1.50
Feb 17	RUTGERS	9.0	11	3	2	2	8	0	0	0	0	0	0	1	0	9-3	3-0	1	1.67
Feb 20	FAU	9.0	8	4	3	2	8	4	0	0	0	0	1	0	0	11-4	4-0	1	2.00
Feb 22	at Florida	9.0	5	2	2	2	11	2	1	0	0	0	0	0	0	5-2	5-0	2	2.00
Feb 23	at Florida	8.0	11	9	9	6	9	3	2	0	3	0	1	0	0	3-9	5-1	2	3.23
Feb 24	at Florida	8.0	10	4	3	3	4	1	0	1	1	0	0	1	0	1-4	5-2	2	3.25
Feb 27	at FIU	9.0	13	8	8	6	9	1	0	3	1	0	1	0	0	10-8	6-2	2	3.86
Mar 01	UMBC	9.0	3	2	0	2	12	0	0	0	0	0	0	0	0	8-2	7-2	2	3.42
Mar 02	UMBC	9.0	6	2	1	3	16	1	0	1	0	0	0	0	0	3-2	8-2	3	3.17
Mar 03	UMBC	9.0	5	1	0	1	11	0	0	0	0	0	0	0	0	20-1	9-2	3	2.88
Totals		97.0	83	39	31	33	109	14	4	5	5	0	4	3	0	96-39	9-2	3	2.88







2019 Miami Hurricanes Season Stats Games Summary for Miami (FL) (as of Mar 04, 2019) (All games)



Score b Miami (f Opponer	FL)	ngs	1 8 3	2 11 3	3 17 1	4 14 6	5 12 3	6 8 3	7 15 10	8 11 8	9 0 2	Total 96 39	
		Non-Cor Home Awa Neu Da Nigh vs Lef	Overa nference game y game utral sit y game t game t starte	ll e e s s e s s e s s e s s e	9-2 0-(9-2 7-(2-2 7-(2-2 7-2) 2 2 2 2 1 1 1				After	6 lea tra 7 lea tra 8 lea tra	iling tied ding iling tied ding iling	7-1 0-1 2-0 9-0 0-2 0-0 9-0 0-2 0-2 0-0
		2-Rui 5+Rui Extra	n game n game n game i inning	S S S	6-2 1-0 1-0 6-2)) 1)				1 . 2+ l	nome home nome	run runs	3-0 1-2 5-0
	S	Scoring (Shutout 0-2 run 3-5 run	s	0-(0-: 2-:	1		Ор		1	home home 2+	run	7-1 1-1 1-0
		(6-9 run 0+ run	S	2- 3-(4-()					le 0 er 1 e 2+ er	error	0-1 5-1 4-0
	Орј	ponent ((1	3-5 run 6-9 run	S S	5-0 3-1 1-1 0-0	1 1					le 0 er 1 e 2+ er	error	0-1 5-1 4-0
	Op	ed in 1s p. score Sco Opp. sco	ed in 1s ores firs	st st	4-0 2-1 6-1 3-1	1 1		(O Out-	hit by	oppoi oppoi ts are	nent	7-0 2-2 0-0
Record Runs W-L	when 0 0-0	team s 1 0-1	cores: 2 0-0	3 1-1	4 0-		5 1-0	6 0-		7 1-0	8 1-0	9 1-0	10+ 4-0
Record Runs W-L	0	1	ent sco 2 3-0	3	4 1-		5 0-0	6 0-		7 0-0	8 1-0	9 0-1	10+ 0-0
Record Inn. W-L	when 1 4-0	leading 2 4-0	J after: 3 7-0	4	5 8-	0	6 7-1	7 9-	, 0	8 9-0			
Record Inn. W-L	when 1 0-1	trailing 2 1-1	3	4 0-1	5 0-	1	6 0-1	7 0-		8 0-2			
Record Inn. W-L	when 1 5-1	tied aft 2 4-1	:er: 3 1-1	4 1-1	5 1-	; 1	6 2-0	7 0-	, 0	8 0-0			
Current	winning	a straak	• 1										

Current winning streak: 4 Longest winning streak: 5 Longest losing streak: 2





@CANESBASEBALL



2019 Miami Hurricanes Season Stats Miscellaneous Stats for Miami (FL) (as of Mar 04, 2019) (All games)



Multiple Hit Games	2	3	4	5+	Total
2 Freddy Zamora	4	2	-	-	6
16 Raymond Gil	3	1	1	-	5
27 Anthony Vilar	3	-	1	-	4
30 Alex Toral	2	2	-	-	4
44 Adrian Del Castillo	3	1	-	-	4
28 Jordan Lala	2	-	-	-	2
9 Willy Escala	2	-	-	-	2
51 Tony Jenkins	1	1	-	-	2
38 Luis Tuero	2	-	-	-	2
24 Michael Amditis	2	-	-	-	2
10 JP Gates	1	-	-	-	1
43 Gabe Rivera	1	-	-	-	1
TEAM	26	7	2	0	35

Multiple RBI Games	2	3	4	5+	Total
30 Alex Toral	4	1	1	-	6
2 Freddy Zamora	2	-	2	-	4
44 Adrian Del Castillo	1	2	-	-	3
27 Anthony Vilar	2	1	-	-	3
16 Raymond Gil	-	2	-	-	2
9 Willy Escala	-	1	-	-	1
43 Gabe Rivera	-	-	1	-	1
24 Michael Amditis	1	-	-	-	1
TEAM	10	7	4	0	21

Hitting Streaks	Longest	Current
44 Adrian Del Castillo	11	11
16 Raymond Gil	6	1
51 Tony Jenkins	5	-
2 Freddy Zamora	5	5
28 Jordan Lala	4	-
27 Anthony Vilar	3	3
30 Alex Toral	3	1
38 Luis Tuero	3	3
24 Michael Amditis	3	2
9 Willy Escala	2	1
35 Chad Crosbie	2	-
4 Dylan Cloonan	1	1
43 Gabe Rivera	1	1
41 Chet Moore	1	-
10 JP Gates	1	1

Reached Base Streaks	Longest	Current
44 Adrian Del Castillo	11	11
2 Freddy Zamora	11	11
28 Jordan Lala	11	11
16 Raymond Gil	8	8
24 Michael Amditis	8	8
30 Alex Toral	6	4
27 Anthony Vilar	6	4
51 Tony Jenkins	6	-
38 Luis Tuero	3	3
9 Willy Escala	3	1
41 Chet Moore	3	-
35 Chad Crosbie	3	3
43 Gabe Rivera	2	2
13 Tyler Paige	1	-
10 JP Gates	1	1
31 Isaac Quinones	1	-
4 Dylan Cloonan	1	1







2019 Miami Hurricanes Season Stats Miscellaneous Stats for Miami (FL) (as of Mar 04, 2019) (All games)



Starting Lineup By Position (Team W-L record when starter)

PITCHER: 14 Evan McKendry 53 Brian Van Belle 7 Chris McMahon 21 Slade Cecconi CATCHER:	3 3 3 2	(3-0) (2-1) (2-1) (2-0)
24 Michael Amditis 44 Adrian Del Castillo 31 Isaac Quinones FIRST BASE:	9 1 1	(7-2) (1-0) (1-0)
30 Alex Toral SECOND BASE:	11	(9-2)
27 Anthony Vilar THIRD BASE:	11	(9-2)
16 Raymond Gil 9 Willy Escala SHORTSTOP:	9 2	(7-2) (2-0)
2 Freddy Zamora	11	(9-2)
28 Jordan Lala 35 Chad Crosbie CENTER FIELD:	10 1	(8-2) (1-0)
51 Tony Jenkins 28 Jordan Lala RIGHT FIELD:	10 1	(8-2) (1-0)
38 Luis Tuero 41 Chet Moore 35 Chad Crosbie 44 Adrian Del Castillo DESIGNATED HITTER:	6 3 1 1	(4-2) (3-0) (1-0) (1-0)
44 Adrian Del Castillo 38 Luis Tuero	9 2	(7-2) (2-0)

Starting Lineup By Lineup Spot (Team W-L record when starter)

LEADOFF: 51 Tony Jenkins 28 Jordan Lala 2ND SPOT:	7 4	(5-2) (4-0)
27 Anthony Vilar	11	(9-2)
3RD SPOT: 2 Freddy Zamora	11	(9-2)
CLEANUP: 44 Adrian Del Castillo	11	(9-2)
5TH SPOT: 30 Alex Toral	11	(9-2)
6TH SPOT: 16 Raymond Gil 24 Michael Amditis	9 2	(7-2) (2-0)
7TH SPOT: 38 Luis Tuero 28 Jordan Lala 8TH SPOT:	8 3	(6-2) (3-0)
24 Michael Amditis 41 Chet Moore 31 Isaac Quinones 35 Chad Crosbie 9TH SPOT:	7 2 1 1	(5-2) (2-0) (1-0) (1-0)
28 Jordan Lala 51 Tony Jenkins 9 Willy Escala 35 Chad Crosbie 41 Chet Moore	4 3 2 1 1	(2-2) (3-0) (2-0) (1-0) (1-0)







2019 Miami Hurricanes Season Stats Miscellaneous Stats for Miami (FL) (as of Mar 04, 2019) (All games)



STARTERS SUMMARY

	1					_							1			_	_	_			
						Ро	sitio	n								Batti	ng O	rder			
Player	GS	р	С	1b	2b	3b	SS	lf	cf	rf	of	dh	1st	2nd	3rd	4th	5th	6th	7th	8th	<u>9th</u>
28 Jordan Lala	11					•		10	1		•		4						3		4
27 Anthony Vilar	11				11									11							
2 Freddy Zamora	11						11								11						
30 Alex Toral	11			11									.				11				
44 Adrian Del Cas	11		1							1		9	.			11					
51 Tony Jenkins	10								10				7								3
16 Raymond Gil	9					9							.					9			
24 Michael Amditi	9		9										.					2		7	
38 Luis Tuero	8									6		2	.						8		
53 Brian Van Belle	3	3											.								
7 Chris McMahon	3	3																			
14 Evan McKendry	3	3																			
41 Chet Moore	3									3										2	1
21 Slade Cecconi	2	2																			
9 Willy Escala	2					2															2
35 Chad Crosbie	2							1		1										1	1
31 Isaac Quinones	1		1																	1	



