# **Пап**Іваѕкєтвац.

2016 & 2013 NCAA SWEET 16 | 2013 ACC REGULAR SEASON AND TOURNAMENT CHAMPIONS

@CANESHOOPS | HURRICANESPORTS.COM

#### **MIAMI BASKETBALL QUICK HITS**

- **9** Miami has just **9** scholarship student-athletes on the roster, led by seniors Davon Reed and Kamari Murphy, and junior Ja'Quan Newton.
- The Hurricanes have **4** new players wearing Miami uniforms this season, all of whom are true freshmen.
- Among active coaches, Coach L is the 11th-winningest coach in the country with 594 victories, and ranks No. 42 on the list of all-time winningest coaches.
- Miami's facilities are undergoing \$1.7 million in renovations with graphics and new features in the office areas and locker rooms of the Watsco Center.
- This season Jim Larrañaga and associate head coach Chris Caputo are in their **15**th season on the sidelines together, dating back to their time at George Mason.

| 2016-1   | 7 SCHEDULE              |              |              |
|----------|-------------------------|--------------|--------------|
| Nov. 2   | Barry (Ex.)             | ACCN E       | W, 73-62     |
| Nov. 11  | Western Carolina        | ACCN E       | W, 92-43     |
| Nov. 16  | at North Florida        | ESPN3        | W, 94-56     |
| Nov. 19  | Penn                    | ACCN E       | W, 74-62     |
| AdvoCa   | re Invitational, HP Fie | eld House, C | rlando, Fla. |
| Nov. 24  | Stanford                | ESPN2        | W, 67-53     |
| Nov. 25  | #21/22 Iowa State       | ESPN2        | L, 56-73     |
| Nov. 27  | RV Florida              | ESPN2        | L, 56-65     |
| ACC/Big  | g Ten Challenge         |              |              |
| Nov. 30  | Rutgers                 | ESPNU        | W, 73-61     |
| Hoopha   | Il Miami Invitationa    | I, AAA, Mia  | mi           |
| Dec. 3   | Wofford                 | ESPN3        | W, 74-57     |
| Dec. 6   | South Carolina State    | ACCN E       | W, 82-46     |
| Dec. 16  | Florida Atlantic        | ACCN Extr    | a 7 p.m.     |
| Dec. 22  | George Washington       | ACCN Extr    | a 7 p.m.     |
| Dec. 28  | Columbia                | ACCN Extr    | a 7 p.m.     |
| Atlantic | Coast Conference        | Chadula      |              |

| Columbia                                  | ACCIN LAU  | u / p.111.   |  |  |
|---|--|--|--|--|
| Atlantic Coast Conference Schedule        |  |  |  |  |
| NC State                                  | RSN  | 4:30 p.m.  |  |  |
| at Syracuse                               | RSN  | 7 p.m.   |  |  |
| Notre Dame                                | ESPN/2   | 7 p.m.   |  |  |
| at Pittsburgh                             | RSN  | 12 p.m.  |  |  |
| at Wake Forest                            | ACCN   | 8 p.m.   |  |  |
| at Duke                                   | ESPN/2   | TBA  |  |  |
| Boston College                            | RSN  | 9 p.m.   |  |  |
| North Carolina                            | CBS  | 1 p.m.   |  |  |
| Florida State                             | ACCN   | 8 p.m.   |  |  |
| at NC State                               | ACCN   | 3 p.m.   |  |  |
| Virginia Tech                             | RSN  | 9 p.m.   |  |  |
| at Louisville                             | ESPN/2   | TBA  |  |  |
| Georgia Tech                              | ACCN   | 8 p.m.   |  |  |
| Clemson                                   | RSN  | 12 p.m.  |  |  |
| at Virginia                               | ESPN   | 7 p.m.   |  |  |
| Duke                                      | CBS  | 4 p.m.   |  |  |
| at Virginia Tech                          | ESPN2  | 9 p.m.   |  |  |
| at Florida State                          | ACCN   | 4 p.m.   |  |  |
| March 7-11 ACC Tournament, Brooklyn, N.Y. |  |  |  |  |
|   | NC State at Syracuse Notre Dame at Pittsburgh at Wake Forest at Duke Boston College North Carolina Florida State at NC State Virginia Tech at Louisville Georgia Tech Clemson at Virginia Duke at Virginia Tech at Florida State | Coast Conference Schedule  NC State RSN at Syracuse RSN Notre Dame ESPN/2 at Pittsburgh RSN at Wake Forest ACCN at Duke ESPN/2 Boston College RSN North Carolina CBS Florida State ACCN at NC State ACCN Virginia Tech RSN at Louisville ESPN/2 Georgia Tech ACCN Clemson RSN at Virginia ESPN Duke CBS at Virginia Tech ESPN2 at Florida State ACCN |  |  |

#### **MIAMI COMMUNICATIONS**

Amy LaBrie, Associate Director of Communications 0: (305) 284-3241 | C: (813) 410-1194 LaBrie@miami.edu | @CanesHoops

Kevin Ivany, Communications Assistant

#### **GAME 10**



### **MIAMI** HURRICANES (7-2)

**Head Coach:** Jim Larrañaga **Record at Miami:** 125-59, sixth season **Career Record:** 595-393, 33rd season 2013 & 2016 ACC Coach of the Year ACC Record at Miami: 54-34 Alma Mater: Providence, 1971



#### FLORIDA ATLANTIC OWLS (3-5)

**Head Coach:** Michael Curry **Record at FAU:** 12-25, second season

**Alma Mater:** Georgia Southern, 1990 **Career Record:** 12-25, second season

#### **SETTING THE SCENE**

**DATE** Friday, Dec. 16, 2016

**TIME** 7 p.m.

**LOCATION** Watsco Center | Coral Gables, Fla.

BROADCASTS Television: ACC Network Extra - Kyle Sielaff, Mike Jarvis II

Radio: 940 AM WINZ- Joe Zagacki

Online: ACC Network Extra - http://es.pn/2fz2zde

SERIES All-time: Miami leads 21-1 Since rebirth in 1985-86: 21-1 Home: 13-0 Away: 5-1 Neutral: 3-0

Last matchup: Dec. 17, 2011. Miami W, 93-90 in 20T at the Orange Bowl Classic.

Under Coach Larrañaga: 1-0 Coach Lall-time vs. FAU: 2-0

POLLS Miami AP: RV USA Today: RV KenPom: 26

FAU AP: NR USA Today: NR KenPom: 220
WEATHER Coral Gables: High 81 / Low 73 Boca Raton, Fla.: High 82 / Low 74

#### **THE 2016-17 HURRICANES**

Miami has nine scholarship players, led by a trio of captains in seniors Davon Reed and Kamari Murphy, along with junior Ja'Quan Newton. Sophomores Anthony Lawrence and Ebuka Izundu also returned for the Hurricanes.

This season, a group of four newcomers comprising Miami's top recruiting class in program history donned a UM jersey for the first time. The Canes' coaching staff reeled in four freshmen in McDonald's All-American Dewan Huell, Jordan Brand Classic All-American Bruce Brown, Australian standout Dejan "DJ" Vasiljevic and Rodney Miller from national powerhouse Oak Hill Academy (Va.). The four-man group was named one of the top 2016 classes in the country, with a No. 9 ranking from 247Sports, No. 10 from Scout, No. 13 from ESPN and No. 13 from Rivals.

#### **CANES SIGN A TRIO OF TOP-100 PLAYERS**

Jim Larrañaga has signed three ESPN Top 100 players for the 2017 class in guard Lonnie Walker (No. 19), guard Chris Lykes (52) and forward Deng Gak (93).

This marks the second straight Miami recruiting class with at least two ESPN Top 100 players, following last year's signing of Bruce Brown (26) and Dewan Huell (28).

Walker is a 6-foot-5-inch shooting guard from Reading, Pa., with great ball handling skills and is Miami's highest-ranked recruit in program history. Lykes is a 5-foot-6-inch explosive do-it-all point guard from Bowie, Md., who plays at Gonzaga College (D.C.) High School. Gak is a 6-foot-11-inch forward playing his prep ball at Blair Academy in New Jersey.

#### **HEAD COACH JIM LARRAÑAGA**

Coach Jim Larrañaga has led the Hurricanes to a pair of NCAA Sweet 16 appearances and won the 2013 ACC regular season and ACC Tournament titles. He has been named the AP, Naismith, USBWA and Henry Iba National Coach of the Year, twice was both the ACC and USBWA District Coach of the Year (2013, 2016), and was the 2013 NABC District Coach of the Year.



NAME YR. POS. HT. WT. HOMETOWN | PREVIOUS SCHOOL (S)

O Ja'Quan Newton Jr. G 6-2 187 Philadelphia, Pa. / Neumann-Goretti HS

Captain. Starting PG after being touted as Sixth Man of the Year a season ago. Soph. stats: 10.5 ppg, 1.4 apg, 2.3 rpg.

2 Mike Robinson So. G 5-10 170 New Britain, Conn. / New Britain HS

Team manager turned walk-on. Played basketball, football and was on track team in high school.

3 Anthony Lawrence, Jr. So. G/F 6-7 210 St. Petersburg, Fla. / Lakewood Senior HS

PG in high school, small forward at Miami. Son of a high school coach. Freshman stats: 4.1 ppg, 42.9% 3FG, 51.1% FG.

**4 Dejan "DJ" Vasiljevic** Fr. G 6-3 198 Melbourne, Australia / Australian Institute of Sport Goes by DJ. Combo guard with international experience with FIBA and Australian national team.

5 Davon Reed Sr. G 6-6 220 Ewing, N.J. / Princeton Day School

Three-year captain. Workman mentality. 2016 NABC Honors Court. Junior stats: 11.1 ppg, 4.1 rpg, 81.6% FT.

11 Bruce Brown Fr. G 6-5 190 Boston, Mass. / Vermont Academy

2016 Jordan Brand Classic All-American. Boasts 6-9 wingspan. Multi-sport athlete in high school, also playing football.

14 Rodney Miller, Jr. Fr. C 7-0 258 Laurelton, N.Y. / Oak Hill Academy

Ranked No. 15 center by ESPN and No. 17 by Scout. 7-1 wingspan. Ranked No. 90 overall by Scout and No. 96 by 247.com.

15 Ebuka Izundu So. C 6-10 231 Charlotte, N.C. / Victory Christian Center / Nigeria

Born in Lagos, Nigeria, and moved to the United States in 2013. Freshman stats: 2.1 ppg, 1.3 rpg, 15 GP.

20 Dewan Huell Fr. F 6-11 220 Miami, Fla. / Miami Norland HS

2016 McDonald's All-American. Ranked No. 21 by ESPN, No. 23 by Rivals and No. 25 by Scout.

21 Kamari Murphy RSr. F 6-8 220 Brooklyn, N.Y. / Oklahoma State / IMG / Lincoln HS

Captain. Graduated in May with B.A. in sociology. Transfer from Oklahoma State. Junior stats: 6.0 rpg, 5.6 ppg.

35 Chris Stowell Jr. F 6-6 208 Exeter, N.H. / Tilton School / Exeter HS

Walk on with good athleticism. Speaks English, Spanish, some Italian, Russian, Chinese and Hebrew.

RS Michael Gilmore Jr. F 6-8 208 Jacksonville, Fla. / VCU / Rickards HS

Will reshirt 2016-17 campaign after transferring from Virginia Commonwealth in the summer of 2016.

#### LARRAÑAGA BY THE NUMBERS

- 5 Coach Jim Larrañaga is one of five ACC coaches with a Final Four appearance to his credit. In 2006, Larrañaga became the first coach at a mid-major school to take his team to the NCAA Final Four in 27 years.
- 7 In 33 years of coaching, Jim Larrañaga has a winning record in the NCAA Tournament, a 9-7 mark in seven appearances.
- 7 Larrañaga is no stranger to the ACC. In his seven seasons as an assistant coach at Virginia, the Cavaliers participated in the NCAA Final Four in 1981 and 1984, won three ACC Championships and finished in the top five of the rankings.
- 16 Larrañaga has made 16 postseason appearances in the past 27 years, including reaching seven NCAA Tournaments.
- 33 Larrañaga is in his 33rd year as a head coach and has successfully transitioned three institutions into winning programs: Miami, Bowling Green and George Mason.
- 500 Coach L is one of five ACC coaches with 500 or more wins.

#### LARRAÑAGA - WHY MIAMI?

Along with returning to the best basketball conference in the country, Coach L had a few personal reasons for accepting the head coaching job at Miami. Coach's grandfather was from Cuba, where he produced the Larrañaga [lare-en-YAH-ga] cigar. Coach's father was raised in Key West, Fla., before moving to The Bronx, N.Y., getting married and raising six children. Coach L was raised in The Bronx, but vacationed to Florida as a boy. He also owns a house in Sarasota, Fla., and three of his siblings have retired to Florida.

| WHAT'S BACK      |         |      |      |
|------------------|---------|------|------|
| Category         | Total   | P/G  | Pct. |
| Games Started    | 64      | 1.8  | .366 |
| Minutes Played   | 2983    | 17.0 | .425 |
| Points           | 1060    | 30.3 | .405 |
| Field Goals Made | 369     | 10.5 | .409 |
| Field Goal Pct.  | 369-764 |      | .483 |
| 3-Point FG Made  | 73      | 2.1  | .308 |
| 3-Point FG Pct.  | 73-195  |      | .374 |
| Free Throws Made | 249     | 7.1  | .430 |
| Free Throw Pct.  | 249-348 |      | .716 |
| Rebounds         | 487     | 13.9 | .408 |
| Assists          | 164     | 4.7  | .374 |
| Steals           | 86      | 2.5  | .400 |
| Blocks           | 64      | 1.8  | .504 |
|                  |         |      |      |

#### Returning Leaders

| Points/Game       | Davon Reed            | 11.1 |
|-------------------|-----------------------|------|
| FG Made           | Davon Reed            | 129  |
| FG Pct. (Guard)   | Anthony Lawrence, Jr. | .511 |
| FG Pct. (Forward) | Ebuka Izundu          | .625 |
| 3-Point FG Made   | Davon Reed            | 46   |
| 3-Point Pct.      | Anthony Lawrence, Jr. | .429 |
| Free Throws Made  | Ja'Quan Newton        | 105  |
| Free Throw Pct.   | Davon Reed            | .816 |
| Rebounds/Game     | Kamari Murphy         | 6.0  |
| Assists/Game      | Ja'Quan Newton        | 2.2  |
| Steals/Game       | Ja'Quan Newton        | 0.9  |
| Blocks/Game       | Kamari Murphy         | 0.9  |
|                   |                       |      |

| PR  | ONUNCIATIONS     |                   |
|-----|------------------|-------------------|
|     | yers             |                   |
| 0   | Ja'Quan Newton   | Juh-quan          |
| 4   | Dejan Vasiljevic | Day-on            |
|     |                  | Vass-EEI-uh-vitch |
| 5   | Davon Reed       | Dave-on           |
| 15  | Ebuka Izundu     | E-boo-kuh         |
|     |                  | E-zoon-du         |
| 20  | Dewan Huell      | Duh-wan           |
|     |                  | Hue-ull           |
| 21  | Kamari Murphy    | Kuh-mar-EE        |
| 35  | Chris Stowell    | Stole             |
| Coa | aches            |                   |

### CLASS BREAKDOWN

Jim Larrañaga

Chris Caputo

Seniors (2)

Kamari Murphy, Davon Reed

lare-uh-nay-guh

DJ Vasiljevic

ca-poo-toe

Juniors (3)

Ja'Quan Newton, Michael Gilmore\*, Chris\_Stowell#

Sophomores (3)

Ebuka Izundu, Anthony Lawrence Jr., Mike Robinson#

Freshmen (4)

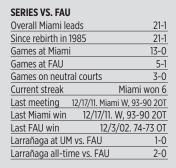
Bruce Brown, Dewan Huell, Rodney Miller Jr., Dejan "DJ" Vasiljevic Out due to transfer rules.

#### **BY LOCATION**

**Australia** 

| , | 20 1001110            |
|---|-----------------------|
| Nigeria                                 | Ebuka Izundu          |
|   |                       |
| Connecticut                             | Mike Robinson         |
| Florida                                 | Michael Gilmore       |
|   | Dewan Huell           |
|   | Anthony Lawrence, Jr. |
| Massachusetts                           | Bruce Brown           |
| <b>New Hampshire</b>                    | Chris Stowell         |
| New Jersey                              | Davon Reed            |
| New York                                | Kamari Murphy         |
|   | Rodney Miller         |
| Pennsylvania                            | Ja'Quan Newton        |

| PRESEASON POLL    | FINAL RANKING     |
|-------------------|-------------------|
| October 2016      | March 2016        |
| 1. Duke           | 1. North Carolina |
| 2. North Carolina | 2. Virginia       |
| 3. Virginia       | 3. Miami          |
| 4. Louisville     | 4. Louisville     |
| 5. Syracuse       | 5. Duke           |
| 6. NC State       | 6. Notre Dame     |
| 7. Notre Dame     | 7. Virginia Tech  |
| 8. Florida State  | 8. Clemson        |
| 9. Miami          | 9. Syracuse       |
| 10. Virginia Tech | 10. Pittsburgh    |
| 11. Clemson       | 11. Florida State |
| 12. Pitt          | 12. Georgia Tech  |
| 13. Wake Forest   | 13. NC State      |
| 14. Georgia Tech  | 14. Wake Forest   |
| 15 Roston College | 15 Boston College |



#### DID YOU KNOW ...

Coach L became the first Miami coach to win 20+ games in his first two seasons at UM and only the third of 12 UM coaches to post at least three 20-win seasons.

Former Cane Rick Barry was named one of the Greatest Players in NBA History.

Miami native and former Cane standout James Jones won the 2010-2011 NBA All-Star Weekend 3-Point Contest and the NBA Championship in the 2011-2012 and 2012-13 seasons.

Six-time NBA All Star Amar'e Stoudemire enrolled at UM in 2013 and took classes to earn his bachelor's degree. UM is in its 13th season in the ACC.

Coach L led the George Mason Patriots to the 2006 Final Four with big wins over some of basketball's elite teams such as Michigan State, North Carolina and UConn. He was the first coach to take a mid-major to a Final Four in 27 years (Penn '79) when his team advanced in 2006.

In 14 years at George Mason, Larrañaga led the Patriots to five NCAA Tournament appearances (2011, 2008, 2006, 2001, 1999), including the 2006 Final Four.

Miami basketball received APR (Academic Progress Rate) Public Recognition Awards for being among the top 10 percent in APR in its sport. Miami ranks in the top 10 percent of NCAA men's basketball with a 990 APR.

The Miami Department of Athletics recorded a Graduation Success Rate (GSR) of 89 percent. Miami's department-wide GSR is 16th overall among FBS programs. UM has exceeded the NCAA average GSR in each of the last 10 years.

The Canes have averaged 20.0 wins over the last 11 seasons.

The Hurricanes have made at least one trey in 947 of 955 games since the NCAA adopted the 3-point shot in 1986. The last time Miami was held without a 3-pointer was Feb. 26, 2014 at Virginia.

Miami has held 806 of its last 807 opponents to less than 100 points. North Carolina was the last team to score 100+, defeating UM, 105-64, on Jan. 31, 2007.

#### **CANES IN THE POLLS IN 2016-17**

|           | AP US   | <u>A IUDAY</u> | Kenrom |
|-----------|---------|----------------|--------|
| Preseason | RV (48) | RV (11)        |        |
| Nov. 14   | RV (38) | RV (29)        |        |
| Nov. 21   | RV (44) | RV (37)        |        |
| Nov. 28   | NR      | RV (4)         | 28     |
| Dec. 5    | NR      | NR             | 29     |
| Dec. 12   | RV (6)  | RV (13)        | 26     |
|           |         |                |        |

#### **BROWN RECORDS PROGRAM'S SECOND TRIPLE-DOUBLE**

Freshman guard Bruce Brown recorded a triple-double with 11 points, 11 rebounds and 10 assists against South Carolina State on Dec. 6. It was the second triple-double in program history at Miami, the 11th in the NCAA this season, fourth by a Power 6 player, second by a freshman (De'Aaron Fox, Kentucky) and the 23rd in ACC history.

In 2004, Miami's Anthony King recorded the school's first triple-double with 11 points, a school-record 13 blocks and 10 rebounds against FAU.

#### **GETTING EVERYONE INVOLVED**

Miami tallied 24 assists and 31 made field goals against South Carolina State, as three players had five-or-more handouts. Bruce Brown led the sharing with 10, followed by six from Davon Reed and five from Ja'Quan Netwon. Prior to SC State, Miami had just two outings with 15-plus assists as a team, and in four games tallied less than 10 handouts.

On six occurrences this season, an individual has posted at least five assists, led by Brown's 10 (SC State) and five (Western Carolina), Newton's nine (Wofford), seven (UNF) and five (SC State), and six from Reed (SC State).

#### MIAMI GUARDS SHARING THE BALL

First-year starting point guard Ja'Quan Newton dished out a career-high nine assists in Miami's win over Wofford in the Hoophall Miami Invitational and freshman guard Bruce Brown handed out 10 in the win against SC State. Newton's nine handouts matched Angel Rodriguez' nine vs. Virginia Tech in the 2016 ACC Tournament, the most last season by a Cane. Rodriguez' 11 assists at Duke on Jan. 25, 2016 are the most by a Cane in six seasons under Coach L, followed by the 10 from Brown, nine twice from Shane Larkin, and once from Rodriguez, Rion Brown and Newton.

#### FRESHMAN GUARD BROWN SECOND IN REBOUNDS

Freshman guard Bruce Brown is second on the team with 6.8 rebounds per game, trailing senior forward Kamari Murphy's 8.2 rpg. Brown has grabbed four-plus boards in every game, including seven-plus four times.

#### **BROWN TABBED ACC FRESHMAN OF THE WEEK**

Guard Bruce Brown was recognized as the ACC Freshman of the Week Dec. 5. Brown, a 6-foot-5 guard from Boston, averaged 11.5 points, 7.0 rebounds, 1.5 steals and 1.5 assists per game in a pair of wins over Rutgers and Wofford that week. He hit 70 percent (7-10) of his shots from the field, 50 percent (2-4) from long range and connected on all seven of his attempts from the foul line.

Brown went 4-of-6 from the field and 3-of-3 from the line for 11 points in the ACC/Big Ten Challenge win over Rutgers. He also grabbed nine rebounds and had a pair of assists in 28 minutes. Against Wofford at AmericanAirlines Arena, he scored 12 points on 3-of-4 shooting from the field. He went 2-of-3 from 3-point range and 4-of-4 at the line in the victory. Brown added five rebounds and three steals with one assist while playing 37 minutes against the Terriers.

#### MURPHY JUST ONE SWAT FROM 100

Senior forward Kamari Murphy has recorded 99 career blocks in 107 games played. He has 38 swats in his 41 games at Miami, after recording 61 blocks in 66 games at Oklahoma State from 2012-14.

#### 2016-17 HURRICANES

| 2010-17 HURRICANES                |                  |        |             |            |            |              |              |
|-----------------------------------|------------------|--------|-------------|------------|------------|--------------|--------------|
| Returners (5)                     |                  |        |             |            |            |              |              |
| Name                              | Year             | Pos.   | PPG         | RPG        | APG        | FG%          | FT%          |
| Ebuka Izundu                      | So.              | C      | 2.1         | 1.3        | 0.2        | 62.5         | 63.2         |
| Anthony Lawrence                  | So.              | G      | 4.1         | 1.9        | 0.8        | 51.1         | 60.0         |
| Kamari Murphy                     | RSr.             | F      | 5.6         | 6.0        | 0.5        | 51.0         | 55.8         |
| Ja'Quan Newton                    | Jr.              | G      | 10.5        | 2.3        | 2.5        | 46.1         | 73.4         |
| Davon Reed                        | Sr.              | G      | 11.1        | 4.1        | 1.2        | 46.9         | 81.6         |
| Lettermen Lost (5)                |                  |        |             |            |            |              |              |
| Name                              |                  | Pos.   | PPG         | RPG        | APG        | FG%          | FT%          |
| Ivan Cruz Uceda                   | Grad             | F      | 5.4         | 2.6        | 0.2        | 49.2         | 1.000        |
| Tonye Jekiri                      | Grad             | С      | 7.6         | 8.6        | 0.8        | 52.5         | 57.6         |
|                                   |                  |        |             |            |            |              |              |
| Sheldon McClellan                 | Grad             | G      | 16.3        | 3.2        | 1.6        | 50.4         | 83.8         |
| Sheldon McClellan<br>James Palmer | Grad<br>Transfer | G<br>G | 16.3<br>3.4 | 3.2<br>1.1 | 1.6<br>0.7 | 50.4<br>36.4 | 83.8<br>67.6 |

#### WINNINGEST ACTIVE COACHES AT MAJOR SCHOOLS

\*Totals listed are prior to the 2016-17 season

List compiled from "wins vs. major schools" on sports-reference.com

| Rank | Coach                         | Wins* |
|------|-------------------------------|-------|
| 1.   | Mike Krzyzewski, Duke         | 1,043 |
| 2.   | Jim Boeheim, Syracuse         | 884   |
| 3.   | Roy Williams, North Carolina  | 783   |
| 4.   | Rick Pitino, Louisville       | 743   |
| 5.   | Bob Huggins, West Virginia    | 719   |
| 6.   | Cliff Ellis, Coastal Carolina | 715   |
| 7.   | John Calipari, Kentucky       | 662   |
| 8.   | Rick Barnes, Tennessee        | 619   |
| 9.   | Bill Self, Kansas             | 592   |
| 10.  | Dana Altman, Oregon           | 564   |
| 11.  | Jim Larrañaga, Miami          | 560   |
| 12.  | Tubby Smith, Memphis          | 557   |
| 13.  | Steve Fisher, San Diego State | 552   |
| 14.  | Fran Dunphy, Temple           | 524   |
| 15.  | Tom Izzo, Michigan State      | 524   |

#### **UM SINCE JOINING THE ACC IN 2004-05**

|         |         | ACC  | ACC     | ACCT | Post     |
|---------|---------|------|---------|------|----------|
| Season  | Overall | W-L  | Rank/S  | eed  | Season   |
| 2004-05 | 16-13   | 7-9  | t6/6    | 0-1  | NIT 0-1  |
| 2005-06 | 18-16   | 7-9  | t7/8    | 1-1  | NIT 2-1  |
| 2006-07 | 12-20   | 4-12 | 12 / 12 | 1-1  |          |
| 2007-08 | 23-11   | 8-8  | t5/5    | 1-1  | NCAA 1-1 |
| 2008-09 | 19-13   | 7-9  | t7/9    | 0-1  | NIT 1-1  |
| 2009-10 | 20-13   | 4-12 | 12 / 12 | 2-1  |          |
| 2010-11 | 21-15   | 6-10 | 9/9     | 1-1  | NIT 2-1  |
| 2011-12 | 20-13   | 9-7  | t4/6    | 1-1  | NIT 1-1  |
| 2012-13 | 29-7    | 15-3 | 1/1     | 3-0  | NCAA 2-1 |
| 2013-14 | 17-16   | 7-11 | 10/10   | 1-1  |          |
| 2014-15 | 25-13   | 10-8 | 6/6     | 1-1  | NIT 4-1  |
| 2015-16 | 27-8    | 13-5 | 2/3     | 1-1  | NCAA 2-1 |
| 2016-17 | 7-2     |      |         |      |          |
|         |         |      |         |      |          |

#### 2016-17 HURRICANES

**Starters Returning:** 2

Kamari Murphy, Davon Reed

#### Starters Lost: 3

Tonye Jekiri, Sheldon McClellan, Angel Rodriguez Incoming Freshmen: 4

Bruce Brown, Dewan Huell, Rodney Miller, Jr., DJ Vasiljevic Incoming Transfers: 1

Michael Gilmore (out for 2016-17 season)

#### By Class:

2 seniors, 3 juniors, 3 sophomores, 4 freshmen

#### By Location:

3 - Florida, 2 - New York, 1 - Australia, Nigeria, Connecticut, Massachusetts, New Jersey, New Hampshire, Pennsylvania

| Top Returning Scorer:    | Davon Reed - 11.1 ppg |
|--------------------------|-----------------------|
| Top Returning Rebounder: | Kamari Murphy - 6.0   |
| Top Returner in Assists: | Ja'Quan Newton - 2.2  |
| Top Returner in Steals:  | Ja'Quan Newton - 0.9  |
| Top Returner in Blocks:  | Kamari Murphy - 0.9   |

#### **UM COMMUNICATIONS**

MBB ContactAmy (Woodruff) LaBrieAssociate Director of CommunicationsWork/Cell(305) 284-3241 / (813) 410-1194E-mailLaBrie@miami.eduCommunications AssistantKevin IvanyWebsitewww.HurricaneSports.com

#### 2016-17 UM QUICK FACTS

| Location                     | Coral Gables, Fla.     |
|------------------------------|------------------------|
| Stadium                      | Watsco Center (7,972)  |
| Press Row                    | 305-284-2111           |
| Enrollment                   | 16,188                 |
| Founded                      | 1925                   |
| Colors                       | Orange, Green, White   |
| Nickname                     | Hurricanes             |
| Mascot                       | Sebastian the Ibis     |
| Conference                   | Atlantic Coast         |
| President                    | Dr. Julio Frenk        |
| <b>Director of Athletics</b> | Blake James            |
| Address                      | 5821 San Amaro Drive   |
|                              | Coral Gables, FL 33146 |
| <b>Ticket Office Phone</b>   | 1-800-GoCanes          |
| Website                      | HurricaneSports.com    |

#### 2015-16 in Review

| Overall Record            | 27-8             |
|---------------------------|------------------|
| Home/Away/Neutral         | 15-1 / 6-5 / 6-2 |
| ACC Record / Finish       | 13-5 / t-2nd     |
| Letterwinners Returning / | <b>Lost</b> 5/5  |
| Starters Returning / Lost | 2/3              |
| Newcomers                 | 5                |

| Head Coach     | Jim Larrañaga         |
|----------------|-----------------------|
| Alma Mater     | Providence, 1971      |
| Record at UM   | 125-59 / 6th season   |
| Overall Record | 595-393 / 33rd season |
| ACC Record     | 54-34 (6th)           |
| Accietante     |                       |

| Maaiataiita  |                              |
|--------------|------------------------------|
| Chris Caputo | Westfield (Mass.) State, '02 |
| Jamal Brunt  | Randolph-Macon, '03          |
| Adam Fisher  | Penn State, '06, '09         |

#### **HISTORY**

| First Season of Basketball       | 1926             |
|----------------------------------|------------------|
| Overall All-Time Record          | 997-729          |
| Year UM Joined ACC               | 2004-05          |
| All-Time ACC Record              | 97-103 (12)      |
| NCAA Appearances                 | Eight (8-8)      |
| 1960, 1998, 1999, 2000, 2002, 2  | 2008, 2013, 2016 |
| Last NCAA Appearance             | Sweet 16, 2016   |
|                                  | vs. Villanova    |
| NIT Appearances                  | 12 (11-12)       |
| 1961, 1963, 19                   | 964, 1995, 1997, |
| 2001, 2005, 2006, 2              | 009, 2011, 2015  |
| Last NIT Appearance Cham         | pionship Game    |
| L, 66-64 (ot), vs.               | Stanford, 2015   |
| <b>ACC Regular Season Champs</b> | 1 / 2013         |
| <b>ACC Tournament Champions</b>  | hip 1/2013       |

#### **COMMUNICATIONS POLICIES**

All interview requests for assistant coaches or athletics department staff members must be approved and cleared by Amy (Woodruff) LaBrie in the UM Communications office. Credential requests are taken via e-mail to LaBrie (LaBrie@ miami.edu). Any misuse of credentials will result in removal from the Watsco Center and the permanent voiding of the credential. The UM locker room is closed at all times. For home games, Coach L and at least one Hurricane player will report to the media room for interviews following the opposing team's press conference.

#### THE MATCHUP BETWEEN MIAMI AND FAU

Miami is 21-1 all-time against FAU and has never lost to the Owls in Coral Gables

In 2004, Miami's Anthony King recorded the school's first triple-double with 11 points, 13 blocks and 10 rebounds. He set a school record with the 13 blocks in one game. That is only three blocks behind the NCAA Division I record of 16, which is held by Mickell Gladness, formerly of Alabama A&M.

In that same game in 2004, Robert Hite scored 38 points on 11 made field goals in the second half of the Hurricanes' 84-68 victory. The 11 made field goals in one half is the most by a Miami player since 2004-05.

In the 22 meetings with FAU, Miami has scored at least 80 points in 12 of those games.

Coach L is 2-0 against FAU in his head coaching career, but this will be his first head-to-head matchup with Owls head coach Michael Curry.

#### FROM THE ARCHIVES: FAU VS. MIAMI, DEC. 17, 2011

Center Reggie Johnson made his season debut to give the Miami Hurricanes a lift, and they overcame the heroics of freshman Omari Grier to beat Florida Atlantic in double overtime, 93-90. Johnson, back after undergoing right knee surgery in June, came off the bench and had 15 points, nine rebounds, five blocks and five assists. Grier, making his first start, scored a season-high 27 points. He sank a 3-pointer for the final points in regulation, and another three to force the second overtime. Miami (6-4) shot 62 percent, including 14-for-20 from 3-point range. Florida Atlantic (4-7) went 15-for-29 on 3-pointers. The Hurricanes' Kenny Kadji scored 21 points and was chosen as the most valuable player in the Orange Bowl Classic game. He went 4-of-5 from 3-point range. Durand Scott added 18 points, and reserve Rion Brown scored 15 in 27 minutes. Raymond Taylor had 20 points and nine assists for Florida Atlantic. FAU's leading scorer Greg Gantt sat out because of a sprained left ankle. Malcolm Grant's 3-pointer with 3:20 left in the game put the Hurricanes ahead to stay, 87-84. Grant then fed Scott for a layup, and Kadii and Scott each made two free throws in the final 68 seconds. Even so, the Owls had a chance to send the game to a third OT, but Taylor missed a 25-footer with one second left. Florida Atlantic trailed 71-65 before sinking three baskets in the final 40 seconds of the second half to force overtime. Grier's 3-pointer with less than 2 seconds left made it 72-all. Grier sank another 3-pointer to tie the game again at 82 with 33 seconds left in the first overtime. He finished 7-of-12 from behind the arc. Scott made a pair of 3-pointers to help the Hurricanes take a 10-2 lead, and their biggest margin was 25-15. Grier hit consecutive 3-pointers and Taylor hit a driving layup during an 8-0 run that gave the Owls their largest lead at 48-43.

#### **RECAPPING SC STATE VS. MIAMI, DEC. 6, 2016**

Starters: G Ja'Quan Newton, G Bruce Brown, G Davon Reed, F Kamari Murphy, F Dewan Huell ... A day after being recognized as the Atlantic Coast Conference Freshman of the Week, Bruce Brown recorded only the second triple-double in Miami Hurricanes history and first by a freshman. Setting a career-high in both rebounds (11) and assists (10), Brown also recorded 11 points ... Hitting a career-high five shots from deep, freshman guard DJ Vasiljevic finished the game with both a game-and-career high 17 points ... Senior guard Davon Reed scored 15 points, shooting an efficient 75.0 percent (6-8) from the field and 60.0 percent (3-5) from long range, while pulling down six boards and dishing out six assists ... The Hurricanes dished out a season-high 24 assists on 31 made field goals and outrebounded the Bulldogs, 45 to 31  $\dots$  Miami has now made at least seven shots from long range in 108 of Larrañaga's 184 games at UM. The Canes are 85-23 (.787) when making at least seven from 3-point range. With 10 makes from beyond the arc, Miami improved to 3-0 on the season ... Junior Ja'Quan Newton finished the afternoon with five assists and 11 points, continuing his streak of scoring 11+ points in every game this year. For the second time in three games, sophomore Ebuka Izundu blocked three shots, while also recording his second consecutive ninepoint game ... Every Cane to play at least 10 minutes scored five-plus points, with four reaching double digits ... The Hurricanes opened the game scoring 18 consecutive points and taking their largest lead of the half, 28 points, 34-6 ... Miami held SC State to only 14 first half points, the lowest point total allowed in a half since it held Maryland to 14 first half points on Jan. 13, 2013.

#### FIRSTS UNDER JIM LARRAÑAGA AT MIAMI

First game: Nov. 11, 2011 vs. Tennessee Tech. W, 69-58. First starting lineup: Malcolm Grant, Durand Scott, Garrius Adams, Erik Swoope, Kenny Kadji.
First opening tip: Miami – Kenny Kadji.
First UM FG: 18:38, Jurand Scott, 3-pointer.
First lead: 18:38, 3-0.
First lead: 18:38, 3-0.
First win: Nov. 11, 2011. Miami 69, Tennessee Tech 58.
Attendance at first game: 3,600.
First loss: Nov. 25, 2011 at Ole Miss, 64-61 (OT).
First road win: Dec. 22, 2011 at Charlotte, 76-61.
First ACC game: Jan. 7, 2012 at Virginia, L, 52-51.
First ACC regular season title: 2012-13.
First NIT championship game appearance: April 2, 2015.

#### JIM LARRAÑAGA = PROGRAM CHANGER In Coach L's Five Seasons at Miami ...

- ACC regular season and tournament championships
- .674 winning percentage
- Four 20-win seasons in five years
- Four postseason appearances with nine victories
- 15 ACC wins in 2013
- One All-American

#### Seven Seasons before Coach L at UM ...

- .561 winning percentage
- Best conference finish was fifth place
- One NCAA Tournament appearance
- · Most ACC wins in a season was eight

#### In Coach L's 14 Seasons at George Mason ...

- .626 winning percentage
- 13 straight winning seasons
- A Final Four appearance
- Five trips to the NCAA Tournament
- Nine postseason appearances
- First national ranking
- First appearance in top 10
- First wins over top 10 teams
- · Winningest coach in league history

#### Seven Seasons before Coach L at GMU...

- .340 winning percentage
- Seven straight losing seasons
- Zero postseason appearances
- Worst team in the CAA

#### PRO CANES

| James Jones         | Cleveland Cavallers                     |
|---------------------|---|
| Sheldon McClella    | n Washington Wizards                    |
| Jimmy Graham        | Seattle Seahawks                        |
| Erik Swoope         | Indianapolis Colts                      |
| Trey McKinney Jo    | nes Fort Wayne Mad Ants (D-League)      |
| Garrius Adams       | Le Havre (France)                       |
| Ivan Cruz Uceda     | Cafes Candelas Breogan Lugo (Spain)     |
| Guillermo Diaz      | San Lorenzo de Almagra (Argentina)      |
| Julian Gamble       | Telekom Baskets Bonn (Germany)          |
| Malcolm Grant       | KK Tajfun Sentjur (Slovenia)            |
| Tonye Jekiri        | Bandirma Kirmizi (Turkey)               |
| Reggie Johnson      | Mono Vampire Bangkok (Thailand)         |
| DeQuan Jones        | Lille Metropole Basket (France)         |
| Kenny Kadji Tral    | zonspor Medical Park Basketbol (Turkey) |
| Donnavan Kirk       | Fukuoka Rizing (Japan)                  |
| Shane Larkin        | Saski Baskonia Vitoria (Spain)          |
| Angel Rodriguez     | Cholet (France)                         |
| <u>Durand Scott</u> | Enel Basket Brindisi (Italy)            |
|                     |   |



#### **MILESTONES FOR THE CANES**

600 Victories - Coach Larrañaga is just five wins shy of 600 career victories. With 600 wins, he will be one of five ACC coaches with 600 victories, and the other four men are in the Basketball Hall of Fame.

1,000 Games - Coach Larrañaga opened the 2016-17 season just 21 shy of 1,000 career games coached. Miami's 21st game of the season is vs. Florida State on Feb. 1. He has coached 53 games at American International, 314 at Bowling Green, 437 at Geoge Mason and now 183 at Miami.

1,000 Program Wins - The University of Miami men's basketball program has won 997 of its 1,726 games.

100 Blocks - Redshirt senior Kamari Murphy has recorded 99 career blocks, with 61 at Oklahoma State and 38 at Miami.

**1,000 Points** - Senior Davon Reed has scored 966 points in 107 career games at The U.

100 Games - Seniors Kamari Murphy and Davon Reed each played in their 100th career game at North Florida on Nov. 16, 2016. Murphy, a redshirt senior, played in 66 games at Oklahoma State before coming to Miami as a junior. All of Reed's games played are at UM.

#### **HOME SWEET HOME**

In six seasons under Coach L, Miami is 67-20 (.770) overall at home and 36-7 (.837) in non-conference play at home. In both 2012-13 and 2015-16, the Canes had just one loss at the Watsco Center.

| Year    | Overall | Non-Conf. | Year    | OverallNon-Conf. |     |
|---------|---------|-----------|---------|------------------|-----|
| 2016-17 | 4-0     | 3-0       | 2013-14 | 8-8              | 5-2 |
| 2015-16 | 15-1    | 6-1       | 2012-13 | 14-1             | 6-0 |
| 2014-15 | 12-6    | 7-2       | 2011-12 | 14-4             | 8-2 |
| Total   | 67-20   | 36-7      |         |                  |     |

#### **CANES CRASHING THE BOARDS**

Miami has outrebounded eight of its nine opponents this season, including a +14 margin versus Rutgers, one of the top rebounding teams in the country. Against Rutgers, the best offensive rebounding team in the nation, Miami outrebounded the Scarlet Knights 44-30 overall. UM grabbed 29 defensive rebounds while allowing RU only 13 offensive boards. In the last two games combined, five players are averaging at least 4.0 rebounds per game, led by 8.0 rpg from Bruce Brown and Kamari Murphy. Through nine games, a player has had at least five rebounds 35 times, led by eight occurrences from Murphy

| Home: 13-0       | Away: 5-1      |       |       |
|------------------|----------------|-------|-------|
| Neutral: 3-0     | Under Coach L: | 1-0   |       |
| Since rebirth in | 1985: 21-1     |       |       |
| 2/14/89          | W              | 79-74 | N     |
| 11/25/91         | W              | 83-53 | Н     |
| 12/19/92         | W              | 84-61 | Н     |
| 11/26/93         | W              | 85-53 | Н     |
| 1/4/94           | W              | 79-62 | Α     |
| 11/28/94         | W              | 76-59 | Н     |
| 3/2/95           | W              | 80-70 | Α     |
| 11/27/95         | W              | 76-56 | Α     |
| 12/20/95         | W              | 61-51 | Н     |
| 11/24/96         | W              | 83-74 | Н     |
| 11/16/97         | W              | 69-47 | Н     |
| 11/13/98         | W              | 97-73 | Α     |
| 12/27/99         | W              | 89-52 | Н     |
| 11/18/00         | W              | 76-59 | Α     |
| 11/26/01         | W              | 74-48 | Н     |
| 12/3/02          | L              | 74-73 | OT A  |
| 12/27/03         | W              | 76-51 | Н     |
| 11/29/04         | W              | 84-68 | Н     |
| 1/5/09           | W              | 85-69 | Н     |
| 12/19/09         | W              | 87-69 | N     |
| 3/16/11          | W              | 85-62 | Н     |
| 12/17/11         | W              | 93-90 | 20T N |

and Brown, a guard. Dewan Huell and Davon Reed have each grabbed at least five boards six times.

#### JA'QUAN NEWTON'S THREE-YEAR PROGRESSION

Junior Ja'Quan Newton has improved his stats significantly each season with the Hurricanes.

| Season  | GP-S | MPG  | FG%  | FT%  | RPG | APG | SPG | PPG  |
|---------|------|------|------|------|-----|-----|-----|------|
| 2014-15 | 34-3 | 13.5 | .405 | .641 | 1.3 | 1.3 | 0.2 | 4.0  |
| 2015-16 | 31-1 | 22.7 | .461 | .734 | 2.3 | 2.5 | 0.9 | 10.5 |
| 2016-17 | 9-9  | 32.7 | .500 | .767 | 3.0 | 3.9 | 1.4 | 15.6 |

#### MURPHY NAMED MVP OF HOOPHALL INVITATIONAL GAME

Senior forward Kamari Murphy notched his third-career double-double with a career-high 14 points and 10 rebounds

against Wofford, earning him MVP honors for the game. Murphy was 5-10 from the field and 4-4 at the free throw line. He also tallied one block for the Canes.

#### **LUCKY SEVENS FROM LONG RANGE**

Miami has made at least seven shots from long range In 108 of Larrañaga's 184 games at UM. The Canes are 85-23 (.787) when making at least seven from 3-point range. This season, Miami is 3-0 when hitting seven from deep. 2015-16: 17-3; 2014-15: 18-5; 2013-14: 9-6; 2012-13: 19-3; 2011-12: 19-6.

#### **SELLING OUT THE WATSCO CENTER**

In just his fifth season in Coral Gables, Jim Larrañaga and Miami SOLD OUT the season ticket allotment for all home games last year at the Watsco Center. It was the first time in Miami athletics history a team sold out their season. And now, the arena is sold out in back-to-back seasons.

For two straight years, fans have bought over 5,500 season tickets, more than doubling the total number of season tickets sold in Larrañaga's first season in Coral Gables. When Coach L began his reign in Miami, fans bought 2,251 season tickets for the 2011-12 campaign. After a record-breaking season on the court in 2012-13, season tickets peaked at 3,674 for 2013-14, prior to this year's 5,750 mark

18 Butler

19 Arizona

22 Oregon

24 USC

20 Saint Mary's

21 Notre Dame

23 Florida State

25 Cincinnati

#### Season Tickets per Year

| 2016-17: 5,750 | 2015-16: 5,500 |
|----------------|----------------|
| 2014-15: 3,427 | 2013-14: 3,674 |
| 2012-13: 2.372 | 2011-12: 2.251 |

#### **CAREER TRIPLE-DOUBLES**

**Bruce Brown** 

11n 11r vs. SC State, 12-6-16

#### **CAREER 20-POINT GAMES**

Ja'Quan Newton

21 vs. #21/22 Iowa State, 11-25-16

20 vs. Stanford, 11-24-16

20 vs. Charleston, 12-19-15

Davon Reed

21 vs. Virginia, 2-22-16 ACC

#### **CAREER DOUBLE-DOUBLES**

Kamari Murphy

14p 10r vs. Wofford, 12-3-16 11p 13r vs. Buffalo, 3-17-16 NCAA T 10p 10r at Texas (at OSU)

**Davon Reed** 

10p 12r vs. Buffalo. 3-17-16 NCAA T 10p 12r at Richmond, 3-24-15

#### MIAMI'S LARGEST IN 2016-17

| Lead                | 57, vs. Western Carolina, 11/11  |
|---------------------|----------------------------------|
| Deficit             | 21, vs. #21/22 Iowa State, 11/25 |
| Margin of Victory   | 49, vs. Western Carolina, 11/11  |
| Margin of Defeat    | 17, vs. #21/22 Iowa State, 11/25 |
| Halftime Lead       | 28 (2x) last vs. SC State, 12/6  |
| Halftime Deficit    | 6, vs. #21/22 Iowa State, 11/25  |
| Deficit in Win      | 4, vs. Penn, 11/19               |
| Halftime Deficit in | Win                              |
| Lead in Loss        | 8, vs. Florida, 11/27            |
| Halftime Lead in Le | OSS                              |
|                     |                                  |

#### 2016-17 LED (TIED) THE TEAM IN ...

| Points | Rebounds | Assists                                 | Steals                                      | Blocks  |
|--------|----------|---|---|---|
| (1)    | 2 (1)    | 2 (1)                                   | 1 (1)                                       | 1   |
|        |          |   | (1)   | (3)   |
| 1      |          |   |   | 1(3)  |
| ē      |          | (1)                                     | 3 (1)                                       | 1 (1)   |
|        |          |   |   |   |
|        | 6 (1)    |   |   | 1(3)  |
| 4 (1)  |          | 4 (2)                                   | 2   |   |
| 2      |          | (2)                                     | 1 (1)                                       |   |
| vic 1  |          |   |   |   |
|        | (1)<br>1 | (1) 2 (1)<br>1 e<br>6 (1)<br>4 (1)<br>2 | (1) 2 (1) 2 (1)  1 e (1)  4 (1) 4 (2) 2 (2) | (1) 2 (1) 2 (1) 1 (1)<br>1 (1) (1) (1) (1) (1) (1) (1) (1) (1) (1 |

| Player               | 10+<br>pts | 20+<br>pts | 7+<br>rebs | 2+<br>blks | 4+<br>asts | 3+<br>stls |
|----------------------|------------|------------|------------|------------|------------|------------|
| Bruce Brown          | 6          |            | 4          | 1          | 2          | 2          |
| Dewan Huell          | 5          |            | 3          |            |            |            |
| Ebuka Izundu         | 1          |            |            | 2          |            |            |
| Anthony Lawrence     | 2          |            | 1          | 1          |            | 3          |
| Rodney Miller        |            |            |            |            |            |            |
| Kamari Murphy        | 2          |            | 7          | 2          |            |            |
| Ja'Quan Newton       | 9          | 2          |            |            | 3          | 3          |
| Davon Reed           | 7          |            | 1          |            | 2          | 2          |
| Dejan "DJ" Vasiljevi | c 4        |            |            |            |            |            |

#### HES POLL

10-0 796

10-0 750

| AP | TOP 25         | US   | A TODAY COAC |    |                |
|----|----------------|------|--------------|----|----------------|
| De | c. 13, 2016    |      |              | De | c. 13, 2016    |
| 1  | Villanova (56) | 10-0 | 1,613        | 1  | Villanova (28) |
| 2  | UCLA (3)       | 10-0 | 1,505        | 2  | UCLA (2)       |
| 3  | Kansas         | 9-1  | 1,455        | 3  | Kansas (1)     |
| 4  | Baylor (6)     | 8-0  | 1,439        | 4  | Duke (1)       |
| 5  | Duke           | 10-1 | 1,391        | 5  | Baylor         |
| 6  | Kentucky       | 9-1  | 1,277        | 6  | North Carolina |
| 7  | North Carolina | 10-1 | 1,222        | 7  | Kentucky       |
| 8  | Gonzaga        | 10-0 | 1,195        | 8  | Gonzaga        |
| 9  | Indiana        | 8-1  | 1,124        | 9  | Indiana        |
| 10 | Creighton      | 10-0 | 1,043        | 10 | Creighton      |
| 11 | Louisville     | 9-1  | 981          | 11 | Louisville     |
| 12 | West Virginia  | 8-1  | 864          | 12 | Virginia       |
| 13 | Virginia       | 8-1  | 848          | 13 | West Virginia  |
| 14 | Wisconsin      | 9-2  | 779          | 14 | Wisconsin      |
| 15 | Purdue         | 8-2  | 652          | 15 | South Carolina |
| 16 | South Carolina | 8-0  | 598          | 16 | Purdue         |
| 17 | Xavier         | 8-2  | 526          | 17 | Xavier         |
|    |                |      |              |    |                |

492

436

391

310

251

227

158

155

9-1

8-2

7-1

9-1

8-2

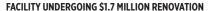
10-1

9-0

7-2

9-1 712 10-1 690 8-0 657 10-1 634 9-1 628 10-0 602 8-1 534 10-0 526 9-1 449 8-1 432 8-1 423 9-2 346 8-0 320 8-2 305 8-2 258 18 Butler 9-1 257 19 Arizona 8-2 220 20 Saint Mary's 7-1 192 21 Notre Dame 9-1 180 22 Oregon 8-2 122 23 Florida State 10-1 61 23 Cincinnati 7-2 61 25 USC 9-0 51

GAME 10 | FAU VS. MIAMI



In addition to the arena being renamed the Watso Center, the University of Miami basketball facility is undergoing a \$1.7 million renovation. The project, which includes work on areas used by both the men's and women's programs, will feature upgrades to the locker rooms, student-athlete lounges, office spaces, weight room and practice facility hallways. The project is being split into two phases, with the second set to begin following the 2016-17 season.

The coaches' offices and hallways of the facility will feature highlights from great moments in Miami basketball history, as well as photos of select stars from both the men's and women's teams. Also on display will be large-scale images of UM's ProCanes, as well as the newest Miami adidas gear. The players' lounge will feature a gaming center complete with couches and televisions. The walls of the practice facility will showcase photos of celebrity Canes fans throwing up the U. Student-athletes will have custom lockers and the sound system in the locker room, lounges and coaches' offices will be upgraded, too.

#### LARRAÑAGA COACHING ONE OF HIS YOUNGEST TEAMS

Prior to the season, the Canes returned just three upperclassmen with 64 starts (all at Miami), and have four newcomers on this season's squad, all of which are freshmen. The only other season with fewer D-I starts was in 2014-15, when the Canes returned just 16 starts at UM, but Angel Rodriguez, Sheldon McClellan and Joe Thomas combined for 58 starts at previous schools.

| Returning Classes |     |     |     |     | Players/Career Starts |                 |  |
|-------------------|-----|-----|-----|-----|-----------------------|-----------------|--|
| Year              | Fr. | So. | Jr. | Sr. | Underclassmen         | *Upperclassmen* |  |
| 2011-12           | 2   | 3   | 5   | 2   | 5 / 14                | 7 / 250         |  |
| 2012-13           | 1   | 1   | 3   | 5   | 2 / 19                | 8 / 286         |  |
| 2013-14           | 2   | 1   | 1   | 5   | 3/0                   | 6 / 102         |  |
| 2014-15           | 4   | 2   | 4   | 1   | 6 / 27                | 5 / 74          |  |
| 2015-16           | 2   | 2   | 2   | 4   | 4/8                   | 6 / 257         |  |
| 2016-17           | 4   | 2   | 1   | 2   | 6/0                   | 3 / 134         |  |

\*Career starts per player, at Division-I schools. No JuCo starts listed.

#### WHAT'S TRENDING, AS A TEAM

Miami opened the season hitting better than 45.0 percent from the field in four straight games, and has done so in seven of nine outings.

After starting the season with a pair of 90-plus point outings, the Canes have averaged 68.8 ppg in their last seven games.

The Canes have at least seven steals in all but two outings. Miami has tallied double-digit turnovers in every game.

#### WHAT'S TRENDING, INDIVIDUALLY

Freshman guard Bruce Brown has grabbed at least four rebounds in each of the first nine games, and has six-or-more in seven outings. He has at least two assists in six contests, and has a steal in seven of the last eight games.

Freshman forward Dewan Huell has scored double-digit points in five of nine games. He has attempted at least one free throw in every game but one, and is hitting them at an 82.4 percent (14-17) clip.

Sophomore guard Anthony Lawrence, Jr., has swiped at least one steal each game but two, and had three-or-more in a trio of outings.

Redshirt senior forward Kamari Murphy has pulled down seven-plus rebounds in every game but two, and grabbed double-digit boards in three outings.

Junior point guard Ja'Quan Newton has scored 11-plus points in every game. He has three steals in a trio of games and has dished three-or-more assists in six outings.

Senior guard Davon Reed has scored in double digits seven times and grabbed five-plus rebounds in six outings. He has hit at least one shot from long range in every game, with multiple threes in five contests.

Freshman DJ Vasiljevic has drained three-or-more from 3-point range in four outings.

#### **REED NOMINATED FOR GOOD WORKS TEAM**

Senior Davon Reed has been nominated for the Allstate NABC Good Works Team, the National Association of Basketball Coaches and Allstate Insurance Company announced Nov. 30. Reed serves as a leader on the basketball court and also in the Coral Gables community. For three years he has served as an elementary school pen pal, writing letters to local students, promoting the importance of academics while striving for professional dreams, in any field of work. Reed has also volunteered in the community at the Miami Rescue Mission Homeless Shelter. In the summer, Reed gives back to local youth by working as a counselor at the Jim Larrañaga Basketball Camp, providing leadership to campers through recreational endeavors.

#### **NEWTON SCORES 11-PLUS IN NINE GAMES**

Junior point guard Ja'Quan Newton has scored 11-plus points in nine straight games to start the 2016-17 campaign. The last such streak was held by Sheldon McClellan, when he scored 11-or-more in his final nine games as a Hurricane, from Feb. 22 to March 24, 2016. WHO HAD 10?!?

#### CANES PRODUCING BALANCED SCORING ATTACK

Miami has seven players scoring at least 6.7 points per game, and four guys with at least 8.7 ppg. Ja'Quan Newton leads the way with 15.6 ppg, followed by 12.7 from Davon Reed and 10.0 from Bruce Brown.

Eight of nine scholarship players have scored in double digits at least once, with Rodney Miller's five points vs. WCU being his season high. Six guys have scored at least 15 points: Newton, Anthony Lawrence, Reed, Bruce Brown, DJ Vasiljevic and Huell.

#### **GRADUATION SUCCESS RATE ABOVE NATIONAL AVERAGE**

University of Miami student-athletes posted a Graduation Success Rate (GSR) of 90 percent, the NCAA announced in November. The figures released by the NCAA show that the Hurricanes are above the national average of 84 percent. Miami's GSR rate is tied for 15th among Football Bowl Subdivision (FBS) institutions. The men's basketball team posted a GSR score of 91 percent, which is above the national average, and is tied for 18th among FBS schools.

#### **MIAMI IN 2017 DIAMOND HEAD CLASSIC**

Miami will join Akron, Davidson, Middle Tennessee, New Mexico State, USC, Utah State and Hawai'i in the 2017 Hawaiian Airlines Diamond Head Classic, which will be played Dec. 22, 23 and 25, 2017 at the Stan Sheriff Center in Honolulu. The Hurricanes last played in the Diamond Head Classic in 2012-13, when Miami went 1-2 in the event, but then went on to play in the NCAA Sweet 16 at the end of the year. In 2012,

the Canes downed Hawai'i, 73-58, but then lost to No. 4/5 Arizona, 69-50, and Indiana State, 57-55, in overtime.

#### LARRAÑAGA TAPPED INTO IRON ARROW

Coach Jim Larrañaga has been tapped into the Iron Arrow Honor Society, the highest honor one can attain at UM. Women's head coach Katie Meier and Golden Cane Sandy Nusbaum tapped Larrañaga and Deputy AD Tony Hernandez presented Coach L with his Iron Arrow jacket.

#### **CANES ARE YOUNG, BUT LED BY EXPERIENCED SENIORS**

Miami is No. 297 out of 351 teams in experience in the nation, according to KenPom.com. The Canes are led by a pair of seniors who have each played in 107 games, but Miami also has six players who have appeared in less than 50 games in their careers. Four freshmen have played in just nine games apiece, while center Ebuka Izundu has played in 23 games and guard Anthony Lawrence has played just 42 games.

#### **ROOKIE McCLELLAN MAKES FIRST NBA START**

Former Cane and current Washington Wizards rookie Sheldon McClellan made his first NBA start on Nov. 12 vs. Chicago, in just his fifth professional game played. Against the Bulls, he scored 15 points in 35 minutes played. Mac is averaging 4.6 points per game and hitting 44.4 percent from the field in his 11.1 minutes per game. McClellan signed a partially guaranteed contract with the Washington Wizards, and on the NBA's opening day, McClellan played in his first professional game. Against Atlanta that night, he scored seven points and had a steal in four minutes. Recently, he has played a handful of games for the Delaware 87ers D-League team, averaging 9.8 ppg, 3.8 rpg and 1.8 apg in 24.3 mpg.

#### **SEBASTIAN THE IBIS**



In 1926, the University of Miami adopted the Ibis as the official mascot for the University's athletic teams. Representing the leadership, courage, knowledge, strength

and speed characteristics that our studentathletes portray. As the clouds become dark and a hurricane approaches, folklore maintains that other birds look to the lbis for leadership. The lbis uses its instinct to detect danger. It is the last sign of wildlife to take shelter before a hurricane hits, giving warning that danger is imminent. As the storm passes the lbis is the first to reappear, a sign that clear skies are approaching.

#### MIAMI ANNOUNCES THE WATSCO CENTER

In October, the University of Miami announced the naming of its multi-purpose entertainment facility as the Watsco Center. Watsco, Inc., based in Miami, is traded on the New York Stock Exchange and is the largest distributor of air conditioning, heating and refrigeration products with annual sales of more than \$4 billion, 5,000 employees and 563 locations throughout North America. Watsco has provided funding to the University since the 1990s through its "Watsco's Kids" program, providing children in the community free access to performance arts, sports and other events at the University.

The Watsco Center, located in the heart of the Coral Gables campus, and formerly known as the BankUnited Center, is the largest multi-purpose entertainment facility of its kind south of downtown Miami, with more than 200,000 square feet, 8,000 seats and 25 executive suites. The venue has played host to numerous nationally televised University of Miami men's and women's college basketball games, world-class musicians and performers, community events, and several presidential debates. forums and rallies.

The Canes opened the arena Jan. 4, 2003 with an overtime win over North Carolina. Since then, Miami has won the ACC regular season championship in the building and hosted postseason NIT games. Since its opening, the arena has hosted a number of memorable events and sold-out shows, including Green Day, Coldplay, John Mayer, Drake, The Fray, and Barry Manilow, as well as being the setting for televised events and award shows such as the 2004 Presidential Debates, Unplugged featuring Ricky Martin and Thalia, Premio Lo Nuestro, Premios Juventud, Billboard's Latin Music Awards, and most recently The X Factor. The venue has also welcomed world-renowned figures and politicians, including His Holiness the Dalai Lama, former President Bill Clinton, current President Barack Obama, former Secretary of State Hillary Clinton and Senator John McCain.



| MIAMI HIGHS      |                                      |
|------------------|--------------------------------------|
| Points           | 94, at North Florida, 11/16          |
| Points/Half 5    | 1 (2nd), vs. Western Carolina, 11/11 |
| Field Goals Made | 37, at North Florida, 11/16          |
| Field Goal Att.  | 68, at North Florida, 11/16          |
| Field Goal Pct.  | 54.4, at North Florida, 11/16        |
| 3-Point FG Made  | 10, vs. South Carolina State, 12/6   |
| 3-Point FG Att.  | 25, vs. South Carolina State, 12/6   |
| Free Throws Made |                                      |
| Free Throw Att.  | 36, vs. Western Carolina, 11/11      |
| Rebounds         | 52, vs. Western Carolina, 11/11      |
| Assists          | 24, vs. South Carolina State, 12/6   |
| Steals           | 11, vs. Penn, 11/19                  |
| Blocks           | 8 (2x), last vs. Rutgers, 11/30      |
| Turnovers        | 19 (2x), last vs. Rutgers, 11/30     |
| Bench Points     | 39, at North Florida, 11/16          |
| Victory Margin   | 49, vs. Western Carolina, 11/11      |

| OPPONENT HIGHS   |                                    |
|------------------|------------------------------------|
| Points           | 73, vs. Iowa State, 11/25          |
| Points/Half      | 39 (2nd), Penn, 11/19              |
| Field Goals Made | 25, vs. Iowa State, 11/25          |
| Field Goal Att.  | 67, vs. Western Carolina, 11/11    |
| Field Goal Pct.  | 46.2, vs. Florida, 11/27           |
| 3-Point FG Made  | 9, Penn, 11/19                     |
| 3-Point FG Att.  | 33, vs. Western Carolina, 11/11    |
| Free Throws Made | 15, vs. Iowa State, 11/25          |
| Free Throw Att.  | 20, vs. Florida, 11/27             |
| Rebounds         | 36 (2x) last vs. Iowa State, 11/25 |
| Assists          | 12, Penn, 11/19                    |
| Steals           | 10, vs. Iowa State, 11/25          |
| Blocks           | 11, vs. Florida, 11/27             |
| Turnovers        | 21, Penn, 11/19                    |
| Bench Points     | 35, at North Florida, 11/16        |
| Victory Margin   | 17, vs. Iowa State, 11/25          |
|                  |                                    |

OPPONENT INDIVIDUAL HIGHS

| MIAMI LOWS       |                                      |
|------------------|--------------------------------------|
| Points           | 56, (2x) last vs. Florida, 11/27     |
| Points/Half      | 23 (1st half) vs. Stanford, 11/24    |
| Field Goals Made | 18, vs. Iowa State, 11/25            |
| Field Goal Att.  | 48, vs. Wofford, 12/3                |
| Field Goal Pct.  | 36.0, vs. Iowa State, 11/25          |
| 3-Point FG Made  | 2, vs. Iowa State, 11/25             |
| 3-Point FG Att.  | 12, vs. Rutgers, 11/24               |
| Free Throws Made | 6, vs. Florida, 11/27                |
| Free Throw Att.  | 9, vs. Florida, 11/27                |
| Rebounds         | 30, vs. Stanford, 11/24              |
| Assists          | 6, vs. Iowa State, 11/25             |
| Steals           | 4, vs. Florida, 11/27                |
| Blocks           | 2 (4x), last vs. Wofford, 12/3       |
| Turnovers        | 10 (2x) last at North Florida, 11/16 |
| Bench Points     | 10, vs. Florida, 11/27               |
| Victory Margin   | 12 (2x), vs. Rutgers, 11/30          |

| OPPONENT LOWS      |                                     |
|--------------------|-------------------------------------|
| Points             | 43, vs. Western Carolina, 11/11     |
| Points/Half 14 (1s | st), vs. South Carolina State, 12/6 |
| Field Goals Made   | 17, vs. Western Carolina, 11/11     |
| Field Goal Att.    | 51, vs. Stanford, 11/24             |
| Field Goal Pct.    | 25.4, vs. Western Carolina, 11/11   |
| 3-Point FG Made    | 3 (3x), last vs. Rutgers, 11/30     |
| 3-Point FG Att.    | 9, vs. Florida, 11/27               |
| Free Throws Made   | 2, vs. Western Carolina, 11/11      |
| Free Throw Att.    | 3, vs. Western Carolina, 11/11      |
| Rebounds           | 29, vs Wofford, 12/3                |
| Assists            | 6, vs. South Carolina State, 12/6   |
| Steals             | 2, at North Florida, 11/16          |
| Blocks             | 1, vs. Iowa State, 11/25            |
| Turnovers          | 9, vs. Florida, 11/27               |
| Bench Points       | 9, vs. South Carolina State, 12/6   |
| Victory Margin     | 11, vs. Florida, 11/27              |

| MIAMI INDIVIDUAL H  | IGHS  |
|---------------------|---|
| Points              | 21, JaQuan Newton, vs. Iowa State, 11/25          |
| Field Goals Made    | 9, Ja'Quan Newton, vs. Iowa State, 11/25          |
| Field Goal Attempts | 16, Ja'Quan Newton, vs. Penn, 11/19               |
| 3-Point FG Made     | 5, DJ Vasiljevic, vs. South Carolina State, 12/6  |
| 3-Point FG Attempts | 11, DJ Vasiljevic, vs. South Carolina State, 12/6 |
| Free Throws Made    | 8, Davon Reed, vs. Iowa State, 11/25              |
| Free Throw Attempts | 10 (2x) last Ja'Quan Newton, vs. Stanford, 11/24  |
| Rebounds            | 12, Kamari Murphy, vs. Iowa State, 11/25          |
| Assists             | 10, Bruce Brown, vs. South Carolina State, 12/6   |
| Blocks 3 (          | 5x), Ebuka Izundu, vs. South Carolina State, 12/6 |
| 1                   |   |

| OTT OTTENT INDIVIDUAL   | Linons  |
|-------------------------|---|
| Points                  | 21, Deonte Burton, vs. Iowa State, 11/25        |
| Field Goals Made        | 8, Deonte Burton, vs. Iowa State, 11/25         |
| Field Goal Attempts     | 16 (2x), Corey Sanders, vs. Rutgers, 11/30      |
| 3-Point FG Made         | 3 (3x), last Mike Williams, vs. Rutgers, 11/30  |
| 3-Point FG Attempts 9 ( | 3x) last Naz Mitrou-Long, vs. Iowa State, 11/25 |
| Free Throws Made        | 8, Kasey Hill, vs. Florida, 11/27               |
| Free Throw Attempts     | 10, Kasey Hill, vs. Florida, 11/27              |
| Rebounds                | 10, Reid Travis, vs. Stanford, 11/24            |
| Assists                 | 5 (2x), last Chris Chiozza, vs. Florida, 11/27  |
| Blocks                  | 4, John Egbunu, vs. Florida, 11/27              |
|                         |   |

#### **CANES' ROSTER WILL HAVE SIX TOP-100 RECRUITS**

Miami has signed three ESPN Top 100 recruits for the class of 2017, including No. 19 Lonnie Walker from Reading, Pa., No. 52 Chris Lykes from Bowie, Md., and No. 93 Deng Gak from Blairstown, N.J.

The 2017 trio will join current ESPN Top 100 Hurricanes Bruce Brown (No. 26 in 2016), Dewan Huell (No. 28 in 2016) and Ja'Quan Newton (No. 58 in 2014) in the fall of 2017. In just six seasons at The U, Larrañaga has recruited six of Miami's 11 ESPN Top 100 players since 2007.

#### ESPN Top 100 Players on 2017-18 Roster

19 Lonnie Walker - 2017 52 Chris Lykes - 2017 93 Deng Gak -2017 26 Bruce Brown - 2016

28 Dewan Huell - 2016

58 Ja'Quan Newton - 2014

#### Miami's ESPN Top 100 Players, Since 2007

74 All 19 Lonnie Walker - 2017
26 Bruce Brown - 2016
28 Dewan Huell - 2016
28 DeQuan Jones - 2008
43 Durand Scott - 2009
52 Chris Lykes - 2017
53 Edwin Rios - 2007
58 Ja'Quan Newton - 2014

83 Garrius Adams – 2009

88 Donnavan Kirk – 2009

38 Donnavan Kirk – 20

93 Deng Gak -2017

- Recruits under Coach L are in italics

#### **MURPHY AND REED PLAY 100TH GAME**

At North Florida, seniors Kamari Murphy and Davon Reed each suited up for their 100th career game. Murphy played in 66 games at Oklahoma State before playing at Miami. All of Reed's games played are at UM.

#### LARRAÑAGA GRADUATES CANES

All four Hurricane seniors graduated from Miami following the 2015-16 campaign. In May 2015 Sheldon McClellan earned his bachelor of liberal arts degree and in December Angel Rodriguez earned his bachelor's of education degree with a major in sports administration and a minor in sociology, the same degree Ivan Cruz Uceda and Tonye Jekiri both completed in May.

Now all four men are playing professional basketball, with McClellan in the NBA (Wizards) and Rodriguez (France), Jekiri (Turkey) and Cruz Uceda (Spain) all overseas.

#### LARRAÑAGA ONE OF THE BEST

All stats below are prior to the 2016-17 season.

Among active coaches, Jim Larrañaga is the 11th-winningest coach in the country at major schools with 588 victories, and is ranked No. 42 on the list of all-time winningest coaches at major schools. Among the seven ACC coaches with five-plus years in the league, in their first five years at their current school, Coach L is second in overall wins (118), overall winning percentage (.674), ACC victories (54), winning percentage in ACC games only (.614). Among all-time ACC coaches (includes only seasons coaching at ACC schools during years as ACC member), Coach L is ranked No. 25 all-time in ACC wins and No. 29 all-time in overall wins, in just five years in the league. He is ninth all-time in winning percentage in ACC games only (.614).

| UM RECORDS           | GAME   | ACC GAME   |
|----------------------|--|--|
| POINTS SCORED        | 59 - Rick Barry vs. Rollins, 1965                    | 35 - Jack McClinton vs. North Carolina 02/15/09        |
| FIELD GOAL %         | 1.000 (7-7) - Raymond Hicks vs. NC A&T, 2008         | .900 (9-10) - Reggie Johnson at Duke 01/02/11          |
| 3-POINT FG           | 9 - Johnny Hemsley vs. Lafayette, 1999               | 7 (3x) last - Jack McClinton vs. UNC 02/15/09          |
| 3-POINT FG%          | 1.000 (5-5) (6x) last - James Palmer at Virginia     | Tech, 3/7/15   |
| FT MADE              | 22 (2x) last - Rick Barry vs. Florida Southern, 1965 | 16 - Jack McClinton vs. NC State 03/07/09              |
| FT %                 | 1.000 (16-16) - Jack McClinton vs. NC State, 2009    | 91.000 (16-16) - Jack McClinton vs. NC State 03/07/09  |
| REBOUNDS             | 29 - Rick Barry vs. Oklahoma City, 1965              | 17 - Tonye Jekiri vs. Clemson 02/08/15                 |
| ASSISTS              | 14 - Michael Gardner vs. Pittsburgh, 1993            | 9 (3x) last - Shane Larkin vs. North Carolina 02/09/13 |
| STEALS               | 9 - Jerome Scott vs. FIU, 1991                       | 6 - Shane Larkin at North Carolina 01/10/12            |
| <b>BLOCKED SHOTS</b> | 13 - Anthony King vs. Florida Atlantic, 2004         | 6 - Anthony King vs. Florida State 01/15/05            |

#### 2016-17 STARTERS BY GAME

| WCU      | Newton | Lawrence | Reed | Izundu   | Murphy |
|----------|--------|----------|------|----------|--------|
| UNF      | Newton | Lawrence | Reed | Izundu   | Murphy |
| Penn     | Newton | Brown    | Reed | Lawrence | Murphy |
| Stanford | Newton | Lawrence | Reed | Izundu   | Murphy |
| Iowa St. | Newton | Lawrence | Reed | Izundu   | Murphy |
| Florida  | Newton | Brown    | Reed | Lawrence | Murphy |
| Rutgers  | Newton | Brown    | Reed | Huell    | Murphy |
| Wofford  | Newton | Brown    | Reed | Huell    | Murphy |
| SC State | Newton | Brown    | Reed | Huell    | Murphy |

#### **RECORD BY STARTING LINEUP**

| Newton, Reed, Lawrence, Murphy, Izundu 3- | l |
|---|---|
| Newton, Brown, Reed, Lawrence, Murphy1-   | l |
| Newton, Brown, Reed, Huell, Murphy3-0     | ) |

#### MIAMI PICKED NINTH IN ACC PRESEASON POLL

Miami was predicted to finish ninth out of 15 teams in the Atlantic Coast Conference this season, as announced by the league at the 55th annual Operation Basketball. Duke was picked to win the ACC, followed by North Carolina, Virginia and Louisville. Miami's all-time preseason poll breakdowns and finishes are as follows:

| 2015-16 - 5th - t-2nd  | 2009-10 - 10th - 12th  |
|------------------------|------------------------|
| 2014-15 - 10th - t-6th | 2008-09 - 4th - t-7th  |
| 2013-14 - 12th - 10th  | 2007-08 - 12th - t-5th |
| 2012-13 - 5th - 1st    | 2006-07 - 11th - 12th  |
| 2011-12 - 5th - t-4th  | 2005-06 - 7th - t-7th  |
| 2010-11 - 8th - 9th    | 2004-05 - 11th - t-6th |

#### **RETURNING NUMBERS FOR THE CANES**

To open the 2016-17 season, Miami returned no more than 51 percent of its scoring, rebounds, assists, steals or blocks from the 2015-16 team.

| Returning | Scoring | Rebs  | Assists | Steals | Blocks |
|-----------|---------|-------|---------|--------|--------|
| 2016-17   | 40.3%   | 40.6% | 37.4%   | 40.0%  | 50.4%  |
| 2015-16   | 72.6%   | 78.1% | 77.0%   | 77.5%  | 77.8%  |
| 2014-15   | 22.2%   | 24.0% | 28.6%   | 26.1%  | 24.2%  |
| 2013-14   | 13.4%   | 15.5% | 0.98%   | 13.0%  | 11.3%  |
| 2012-13   | 79.8%   | 85.6% | 82.1 %  | 83.3%  | 90.7%  |

#### DAVON REED TABBED TO NABC HONORS COURT

Senior Davon Reed was tabbed to the National Association of Basketball Coaches (NABC) 2015-16 NABC Honors Court, recognizing those student-athletes who excelled in academics during the past season.

Reed, from Ewing, N.J., is majoring in sport administration with a minor in marketing and communications at Miami. He is expected to graduate from The U in May of 2017, after a four-year basketball career with the Hurricanes.

#### **NAVY SEALS TRAINING**

The Miami basketball team went through a two-day training session with the Navy Seals on the UM campus in late August. The team worked out on both the land and in the swimming pool. Check out the highlight video here: https://youtu.be/VCZ 9t2FVRO.



#### **EXCEEDING EXPECTATIONS**

In the past five years, Coach Jim Larrañaga's Canes have exceeded preseason expectations every campaign. Larrañaga is the only coach in the ACC to finish above the preseason poll predictions every season, and has the largest margin of surpassing those expectations.

| TOTAL            | 2015-16    | 14-1    | 5 13-14    | 12-13      | AVG    |
|------------------|------------|---------|------------|------------|--------|
| Miami            | 2          | 4       | 2          | 4          | 3.0    |
| Clemson          | 4          | 2       | 8          | -3         | 2.75   |
| Virginia         | 0          | 3       | 3          | 3          | 2.25   |
| Virginia Tech    | 7          | 0       | 0          | -2         | 1.25   |
| Louisville       | 3          | -1      | N/A        | N/A        | 0.5    |
| Georgia Tech     | 1          | -1      | 0          | 0          | 0.0    |
| Wake Forest      | -3         | 0       | 1          | 1          | -0.25  |
| Boston College   | 9 0        | 1       | -6         | 4          | -0.25  |
| Syracuse         | 0          | -3      | 0          | N/A        | -0.75  |
| Pittsburgh       | 0          | -5      | 1          | N/A        | -1.00  |
| North Carolina   | 0          | -3      | -1         | 0          | -1.00  |
| NC State         | -5         | 2       | 3          | -4         | -1.00  |
| Duke             | -2         | -1      | -2         | 0          | -1.25  |
| Notre Dame       | -2         | 4       | -8         | N/A        | -1.5   |
| Florida State    | -5         | -2      | 0          | -2         | -2.25  |
| Key: A fifth-pla | ace predic | tion an | d second-p | lace finis | h = +3 |

#### **LARRAÑAGA AND CAPUTO TOGETHER 15 YEARS**

This season head coach Jim Larrañaga and associate head coach Chris Caputo begin their 15th season on sidelines together, dating back to their time at George Mason University. Caputo started on Coach L's staff as the video coordinator for the 2002-03 season, and along the way, the native of Elmhurst, N.Y., was an assistant coach and is now the associate head coach for the Hurricanes. Caputo helped the 2006 GMU team to the NCAA Final Four and has made five total NCAA Tournament appearances with Larrañaga. Both Caputo and Larrañaga attended Archbishop Molloy High School (N.Y.) and played for legendary head coach Jack Curran.

#### CANES IN NATIONAL STATS (as of Dec. 13) Nat'l Leader Actual Category Rank Actual Scoring Defense 47.6 57.3 Virginia FG Percentage Defense 36.2 UCF 30.5 Personal Fouls Per Game 15 15.7 LICE 14 3 Ark.-Pine Bluff Three Pt FG Defense 25 28.3 24.8 Rebound Margin 25 8.0 North Carolina 14.8 Scoring Margin 26 16.9 West Virginia 33.3 141.0 UC Riverside 71.0 Fewest Fouls 26 Free-Throw Percentage 30 76.0 Notre Dame 86.4 Total Rebs Per Game 33 40.67 BYU 46.5 Def Rebounds per Game 28.33 UCF 35.75 100.0 Won-Lost Percentage 53 77.8 7 teams West Virginia Steals Per Game 72 7.6 13.7 Blocked Shots Per Game 4.4 Oregon 8.8 Field-Goal Percentage 79 47.0 UCLA 56.2 Total Blocks (355 ranked) 94 88.0 40.0 Oregon Off Rebounds Per Game 96 12.33 West Virginia 16.56 Total Steals 103 68.0 Fordham 124.0 North Carolina Total Rebounds 120 366.0 501.0 **Fewest Turnovers** 157 126.0 **UC** Riverside 45.0 Scoring Offense 170 74.2 The Citadel 105.4 Free Throws Made 173 136.0 The Citadel 257.0 Turnovers Per Game 202 14.0 Notre Dame 8.2 **Turnovers Forced** 207 13.56 West Virginia 26.0 Turnover Margin -0.4 West Virginia 14.9 208 3-Point FG Percentage 217 33.8 UCLA 47.1 330.0 Free Throw Attempts 179.0 Lipscomb 231 Assist Turnover Ratio 275 0.86 Notre Dame 2.28 Assists Per Game 277 12.0 **UCLA** 23.9 **Total Assists** 280 108.0 UCLA 239.0 Three-Point FG Per Game 307 5.6 Savannah St. 15.5 50.0 170.0 Total 3-point FGM Savannah St. 308 3-pt Field Goal Attempts 315 148.0 Savannah St. 449.0

#### **CANES RECRUIT TOP-15 CLASS FOR 2016-17**

In the fall of 2015, Miami signed one of the top 15 recruiting classes in the country, with 247Sports ranking the class No. 9, Scout at No. 10, ESPN at No. 13 and Rivals at No. 13. The 2016 class rankings topped Miami's best mark from 2005, when the Canes signed four four-star recruits – Jimmy Graham, Brian Asbury, Adrian Thomas and Denis Clemente – in a class that was ranked No. 12 in the nation by Scout. In 2009, Miami's signing class was nationally ranked No. 19 by Scout and No. 24 by ESPN. That Hurricanes' heralded 2009 class was comprised of ESPNU 100 picks Durand Scott, Garrius Adams and Donnavan Kirk, in addition to May signee Antoine Allen.

Since 2002, Miami has signed 16 Scout top-100 players, including three five-star, top-25 players in DeQuan Jones (22, 2008), Dewan Huell (25, 2016) and Durand Scott (25, 2009). Since Larrañaga's arrival, his staff has signed five top-100 players in Huell (25), Bruce Brown (44), Ja'Quan Newton (52, 2014), Rodney Miller (90) and James Palmer (98, 2014). Huell and Brown are the most lauded signees for Miami since Scott in 2009, Jones in 2008, No. 32 Guillermo Diaz in 2003 and McDonald's All-American Darius Rice in 2000.

#### **RECRUITING THE STATE OF MIAMI**

Coach Jim Larrañaga has put great emphasis on recruiting the "state of Miami." UM's recruits from Florida in the past five years include Shane Larkin (Orlando), Tonye Jekiri (Hialeah), Angel Rodriguez (Miami), Joe Thomas (Miami), Anthony Lawrence (St. Petersburg), Dewan Huell (Miami) and Michael Gilmore (Jacksonville).

#### LARRAÑAGA CONTRACT EXTENDED THROUGH 2022

The University of Miami extended Coach Jim Larrañaga's contract through May 31, 2022, Director of Athletics Blake James announced in September 2014. Larrañaga first signed a five-year contract in April 2011, then was granted a three-year extension in 2012.

#### **HURRICANES MAKE DIVISION I ATHLETICS HISTORY**

Miami was the only school in NCAA Division I athletics to have its football team play in a bowl game, men's and

women's basketball teams reach the NCAA tournament and baseball team advance to the College World Series during the 2015-16 academic year.

The 2015-16 Hurricanes men's basketball team played its way into the NCAA Tournament's Sweet 16 for the second time in four seasons and just the third time in school history. Miami ended the season ranked No. 10 by the Associated Press and No. 8 in the USA Today Coaches Poll. The Canes were ranked in the polls a school record 18 straight weeks and ranked top-15 for a school record 14 weeks. Miami's 27 wins were the secondmost victories in school history, behind 29 in the 2012-13 season. The Hurricanes finished 13-5 in ACC action, tied for second place in the league and posted a perfect 9-0 mark at home in conference play and defeated five ranked teams.

#### CANES TOP 100 NATIONALLY

(as of Dec. 13)

| Bruce Brown       | Rank | Actual        |
|-------------------|------|---------------|
| Triple Doubles    | 1    | 1.0           |
| ,                 |      |               |
| Kamari Murphy     | Rank | <u>Actual</u> |
| Rebounds Per Game | 86   | 8.2           |

#### **COACHING COORDINATORS FOR MIAMI**

Miami's assistant coaching staff is set up in a coordinator system, with Jamal Brunt as the offensive coordinator, Chris Caputo manning the defense and Adam Fisher handling the scout for every opponent. James Johnson is the dean of discipline.

#### STEVE EDWARDS TO BE INDUCTED INTO UMSHOF

University of Miami Sports Hall of Fame has announced its class of 2017 inductees, which includes Steve Edwards, who played basketball at Miami from 1992-96. One of the most prolific long-range shooters in Miami history, Edwards still ranks second in the record books with 265 career 3-point field goals, a mark that is still the BIG EAST Conference record. Edwards, a two-time honoree as "Mr. Basketball" in the state of Florida, was named to the conference all-freshman team in his first year for UMSHoF member Coach Leonard Hamilton. Plagued by injuries his whole career, he still led Miami in scoring in three of his four seasons and ranks 13th all-time with 1,393 points and is 10th in career steals. "Stevie" led the Canes to their first post-season appearance (1994-1995) since the rebirth of the basketball program and back-to-back-winning seasons.

#### **ACC TELECONFERENCE**

Miami head coach Jim Larrañaga and the league's 14 other coaches will be featured on a weekly teleconference each Monday during the 2016-17 basketball season from 10:30 a.m. to 1 p.m. Each coach will have 10 minutes to make an opening statement and answer questions. There will be an audio file available of each teleconference on the Conference's official website (theACC.com) each Monday afternoon as well as a written transcript of the call. Media representatives wishing to participate in the teleconference should contact the ACC Communications Office or Amy LaBrie at Miami for the call-in number.

Coach Larrañaga will be on the call at the following times each week:

| Monday, Jan. 9  | 12:20 p.m.      |
|-----------------|-----------------|
| Monday, Jan. 16 | 12:20 p.m.      |
| Monday, Jan. 23 | Noon            |
| Monday, Jan. 30 | Noon            |
| Monday, Feb. 6  | 12:10 p.m.      |
| Monday, Feb. 13 | 12:10 p.m.      |
| Monday, Feb. 20 | Not on the call |
| Monday, Feb. 27 | Not on the call |

#### **MIAMI BASKETBALL - THE EARLY YEARS**

The University of Miami basketball program was dormant for 14 years from 1971-1985. In 1983 Director of Athletics Sam Jankovich announced the resurrection of men's basketball at Miami, with the reinstatement vote by the UM Board of Trustees on Oct. 12, 1983. Head coach Bill Foster was hired March 21, 1984, adding assistants Clint Bryant, Seth Greenberg and Cesar Odio by July 1. On Oct. 15, 1984 the first men's basketball practice in 12 years was held on the patio in the center of campus, viewed by more than 200 students. Miami defeated The Citadel, 85-77, on Nov. 22, 1985, in the first game of the new era of UM basketball. Tim Harvey was the staff's first recruit, a 6-10, 240-pound center from Plainfield, N.J., who transferred from Georgia Tech.

#### **2015-16 IN REVIEW**

#### 2015-16 TEAM HIGHLIGHTS

- First team in Miami history to sell out its home arena for the entire season.
- Third squad in Miami history to play in the Sweet 16.
- 24 regular season wins tied with the 2012-13 season for the most in Miami history.
- 13 wins in ACC play were the second-most in school history, behind 15 in 2012-13.
- Perfect 9-0 at home in ACC play, 15-1 at home overall.
- Defeated five ranked teams: No. 3 Virginia, No. 11 Louisville, No. 16 Utah, No. 22/20 Butler and No. 24/20 Duke, with back-to-back wins over Virginia and Louisville.
- Ranked in the polls a school record 17 straight weeks. Ranked top-15 for a school record 14 weeks.
- Won the Puerto Rico Tip Off, defeating No. 16 Utah, No. 22/20 Butler and Mississippi State by 20.0 points per game. Puerto Rico native Angel Rodriguez was named MVP.
- Won ACC/Big Ten Challenge game at Nebraska, 77-72, in overtime.
- Defeated in-state rival Florida, which was receiving votes at the time.
- Posted 11-1 non-conference regular season record with only loss on a buzzer-beater vs. Northeastern. The Canes were 6-1 at home, 2-0 on the road and 3-0 at neutral sites.
- Coach L named ACC Coach of the Year for second time in four seasons.
- Sheldon McClellan named to the USBWA All-District Team and Coach Larrañaga recognized as District IV Coach of the Year.
- Three players Sheldon McClellan, Tonye Jekiri and Angel Rodriguez - named All-ACC, while Jekiri was on the ACC Defensive Team. Davon Reed was on the All-ACC Academic Team.
- Sheldon McClellan named to the 2016 ACC All-Tournament Second Team.

#### **MIAMI POSTS THIRD 25-WIN SEASON**

Coach Jim Larrañaga posted his third 25-win season and fourth 20-win season in five years at The U. This was also his fifth-career 25-win season and 10th-career 20-win campaign. Larrañaga is just the second coach in Miami history with four 20-win seasons, joining Bruce Hale (1954-67), and is the only Miami coach with a 25-win year.

This was Miami's third 25-win campaign (all under Coach L) and seventh 20-win season since joining the ACC for the 2004-05 campaign.

#### 13+ ACC WINS FOR THE SECOND TIME UNDER COACH L

Miami won 13 games in ACC play for just the second time in school history, along with 15 wins in 2012-13. In five seasons under Larrañaga, the Canes have won seven-or-more ACC games each season. Prior to the arrival of Coach L, Miami had never won 10 ACC games in a season.

#### **TIED FOR MOST REGULAR-SEASON WINS**

Miami was 24-5 in the regular season, tied with the 24-6 record in 2012-13 for the most regular-season wins in Hurricanes history. In Larrañaga's five seasons, the Canes have the following records in the regular season: 2015-16: 24-5; 2014-15: 20-11; 2013-14: 16-15; 2012-13: 24-6; 2011-12: 18-11.

#### **BEST FG SHOOTING PERCENTAGE IN 27 YEARS**

The Canes made 47.9 percent (907-1895) from the field, the best in Miami's history since the 1988-89 season when UM hit 49.2 percent (1024-2083) of its shots.

Miami's 74.9 percent clip (578-772) at the line was the best since 77.1 percent (523-678) in 2001-02.

#### THE HURRICANES IN THE NCAA TOURNAMENT

The Canes were a No. 3 seed for the first time in UM history. Miami's highest seed was No. 2, in 2013 and 1999.

The Canes played in the NCAA Tournament for the eighth time.

Miami is 8-8 in NCAA Tournament play.

Miami played in its third Sweet 16, has played in the second round five times and played just one game three times.

Under head coach Jim Larrañaga, Miami is 4-2 in the NCAA Tournament in just four seasons. The Hurricanes were 4-6 in their first six appearances.

UM has won at least one game in the NCAA Tournament in five of eight appearances, including three straight and in five of the last six.

UM has won five of its last eight games in the NCAA Tournament after going 2-1 in 2013 and 1-1 in 2008.

Five different coaches have led Miami to its eight NCAA appearances. Leonard Hamilton (3: 1998-00) and Jim Larrañaga (2: 2013, 2016) are the only coaches to lead the Canes to multiple NCAA berths.

Miami and Texas A&M were the only two schools among top-three seeds who did not play in the NCAA Tournament in 2014-15.

#### **MIAMI CONTINUES TO EXCEED EXPECTATIONS**

Miami was a 3-seed in the 2016 NCAA Tournament, one of five teams among the 12 top three-seeds that was not ranked in the AP preseason poll.

#### **ALL-ACC AWARDS FOR THE HURRICANES**

Coach Jim Larrañaga was named the ACC Coach of the Year for the second time in four seasons, while three players earned postseason honors. Coach Jim Larrañaga - Coach of the Year (ACSMA/Coaches); Tonye Jekiri - All-Defensive Team (ACSMA/Coaches); Sheldon McClellan - Second Team All-ACC (ACSMA/Coaches); Angel Rodriguez - Third Team All-ACC (ACSMA); Tonye Jekiri - Honorable Mention (ACSMA/Coaches). Since joining the league in 2004-05, Miami has had 34 honorees on ACC postseason award lists, 21 of whom have come under Coach L's watch, including five of Miami's six All-Defensive Team players. Jekiri is the only Hurricane to be named to that team twice.

#### **JEKIRI EARNS MOST WINS IN PROGRAM HISTORY**

In four seasons at Miami, Tonye Jekiri won 96 games, the most of any Hurricane in school history. Jekiri was the only remaining player from the 2012-13 ACC Championship and NCAA Sweet 16 team. That season, Jekiri did not play in a pair of games, playing in just 27 wins individually. He played in every victory since, with 17 as a sophomore, 25 as a junior and 27 as a senior.

### McClellan 11TH-Most efficient player in the Nation, 180 player

Sheldon McClellan was the 11th-most efficient offensive player in the nation among players with 20 percent-or-more possessions used, according to KenPom.com. He was also the third most efficient player in the ACC overall, and No. 30 in the nation. McClellan was 17th in the ACC (league games only) in 2-point field goal percentage (54.6), ninth in true shooting percentage (60.7) and 10th in free throw percentage (83.5). He was fourth in the ACC in turnover rate (9.6).

McClellan also hit 56.7 percent from two, 38.9 percent from three and 83.8 percent at the line, adding up to 179.4, nearly the mark of an 180 player.

#### **NEWTON BEST SIXTH MAN IN THE COUNTRY**

Dick Vitale lauded Miami sophomore Ja'Quan Newton as the "best sixth man in the country." Newton immensely improved his stats from his freshman year, and scored in double digits 21 times last season.

In the 10 ACC victories Newton played in (not vs. VT twice, Louisville and Notre Dame), he averaged 11.4 points and 2.3 assists per game, hitting 50.6 percent from the field. In the Canes' four losses he played in, he put up 6.8 points and 1.3 assists per outing, knocking down 26.5 percent of his shots.

#### **REED NAMED TO ALL-ACC ACADEMIC TEAM**

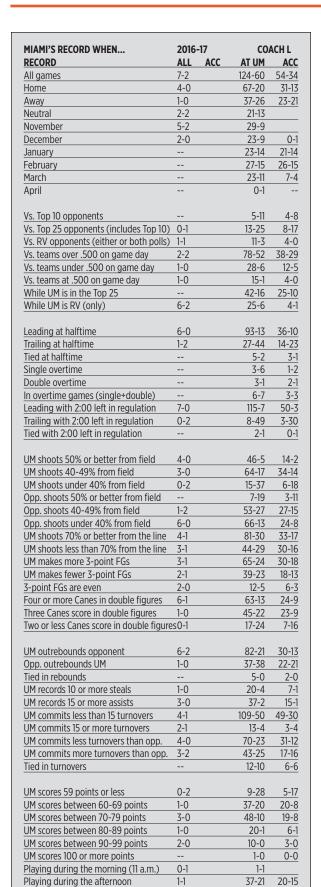
Davon Reed was named to the 2015-16 All-Atlantic Coast Conference Academic Men's Basketball team. The junior from Ewing, N.J., is majoring in sports administration.

#### HOOPS TEAMS COMBINE FOR HISTORIC SEASON

The 2015-16 season was the top combined year ever between Miami's men's and women's basketball programs. Together, they went 51-17, setting a school record for combined victories and winning percentage (.750). Additionally, it was the third time, joining 1997-98 and 2012-13, both teams reached the NCAA Tournament in the same season. Miami was one of 10 schools in the nation to have its men's team and women's team conclude the 2015-16 season ranked in the *USA TODAY* Coaches Poll, as they checked in at No. 8 and No. 24, respectively.

#### A YEAR TO REMEMBER

The 2015-16 season was the top combined season ever between Miami's men's and women's basketball programs. Together, they went 51-17, setting a school record for combined victories and winning percentage (.750). Additionally, it was the third time, joining 1997-98 and 2012-13, both teams reached the NCAA Tournament in the same year. Miami was one of 10 schools to have its men's team and women's team conclude 2015-16 ranked in the USA TODAY Coaches Poll, checking in at No. 8 and No. 24, respectively. The men had the second-most wins in a season in program history, while the women tied for the fifth-most.



#### SINCE THE ARRIVAL OF COACH JIM LARRAÑAGA AT MIAMI IN 2011-12 ...

(only includes teams while in the ACC, not with previous conference affiliations)

- Miami won ACC Regular Season and ACC Tournament Championships in 2013.
- Miami has played in a pair of NCAA Sweet 16 games, in 2013 and 2016.
- Miami has 35 overall road wins, the most in the conference, leading 34 from North Carolina, 33 by Virginia and 31 from Duke.
- Miami has posted an 8-6 combined record against Duke (4-2) and North Carolina (4-4).
- Miami has the fourth-most ACC wins (54) in league play, behind Duke (66), Virginia (65) and North Carolina (64).
- Miami has the fourth-most ACC road wins (23) in league play, behind Duke (29), North Carolina (29) and Virginia (25).
- Miami has the fourth-most ACC home wins (31), behind Virginia (40), Duke (37) and North Carolina (35).
- Miami is one of four schools with seven-or-more wins in the ACC Tournament: North Carolina 10, NC State 8, Miami 7 and Florida State 7.
- Miami is one of six ACC schools with a winning record in the NCAA Tournament: Duke, Louisville, Miami, North Carolina, NC State and Notre Dame.
- Miami's seeds in the ACC Tournament have been No. 1, No. 3, No. 6 (2x) and No. 10.
- Miami is one of 10 ACC teams to make an NCAA tournament appearance.
- Miami played in the championship game of the NIT in 2015.
- ACC Selections: Two ACC Coach of the Year, one ACC Player of the Year, ACC Defensive Player of the Year, one ACC Tournament MVP, four ACC All-Tournament, one first-team All-ACC, two second-team All-ACC, four third-team All-ACC, six honorable mention All-ACC, one ACC All-Rookie Team and five ACC All-Defensive Team.
- Miami has the most lopsided win over Duke (27 points) and second-most lopsided wins over North Carolina (26 points) and Florida State (24 points) of any ACC team.
- Miami has won eight ACC games by 20-or-more points: Boston College (27, 22, 22 and 21), Duke (27), North Carolina (26), Florida State (24) and Virginia Tech (24).
- Won at Cameron Indoor Stadium twice. Dealt Duke two of its five overall, and three ACC, losses by 16-plus points. Scored 90 points against Duke twice. Dealt Duke its last two regular-season losses by 16-or-more points: 27 (90-63) on Jan. 23, 2013 at Miami, and 16 (90-74) on Jan. 13, 2015 at Duke.
- All 20 seniors have earned academic degrees from UM: Garrius Adams, Raphael Akpejiori, Rion Brown, Ivan Cruz Uceda, Julian Gamble, Malcolm Grant, Justin Heller, Tonye Jekiri, Reggie Johnson, DeQuan Jones, Kenny Kadji, Donnavan Kirk, Sheldon McClellan, Kamari Murphy, Trey McKinney Jones, Ryan Quigtar, Angel Rodriguez, Durand Scott, Erik Swoope and Joe Thomas.

#### In the five years prior to the arrival of Coach L (2006-11) ...

- Miami tied for the 10th-most ACC wins (29) in the league, tied with Georgia Tech (29), and ahead of NC State (25).
- Miami recorded 95 overall wins, seventh-most in the ACC.
- Miami's seeds in the ACC Tournament were No. 5, No. 8, No. 9 (2x) and No. 12.
- Miami was 1-14 combined vs. Duke and UNC.

34-19

8-9

18-15

18-6

10-4

86-36

15-13

36-22

45-18

29-6

 Miami had one first-team All-ACC, one second-team All-ACC, two third-team All-ACC, one honorable mention All-ACC, one ACC All-Rookie Team and one ACC All-Tournament Team selection.

| Victory | Date     | Opponent                        | Score | School               |
|---------|----------|---------------------------------|-------|----------------------|
| 50      | 02/10/88 | Miami (Ohio)                    | 65-59 | Bowling Green        |
| 100     | 02/23/91 | Kent State                      | 84-57 | <b>Bowling Green</b> |
| 150     | 12/22/94 | at Ohio State                   | 59-50 | <b>Bowling Green</b> |
| 200     | 12/27/97 | Northeastern                    | 66-60 | George Mason         |
| 250     | 12/20/00 | Coastal Carolina                | 81-65 | George Mason         |
| 300     | 12/02/03 | East Carolina                   | 76-65 | George Mason         |
| 350     | 01/26/06 | William & Mary                  | 81-58 | George Mason         |
| 400     | 02/27/08 | William & Mary                  | 68-59 | George Mason         |
| 450     | 12/08/10 | Loyola (Md.)                    | 66-52 | George Mason         |
| 500     | 01/05/12 | at Georgia Tech                 | 62-49 | Miami                |
| 550     | 01/24/15 | at Syracuse                     | 66-62 | Miami                |
|         | 01/24/15 | at Syracuse  Co. of Charleston. |       |                      |

6-0

4-2

Playing in the evening (5 p.m. or later)

Games decided by three points or less

Games decided by more than 20 points 3-0

Games decided by four to 10 points

Games decided by 11-19 points

10



#### THE LAST TIME ...

#### **Player Scored 30 Points**

Miami Sheldon McClellan (31), at Charlotte, 11/25/14 Opponent Seth Allen (31), vs. Virginia Tech, 3/10/16

#### **Player Scored 35 Points**

Miami Jack McClinton (35) vs. North Carolina, 3/15/09 Opponent Xavier Rathan-Mayes (35) Florida State, 2/25/15

#### **Player Scored 40 Points**

Miami Darius Rice (43) vs. Connecticut, 1/20/03 Opponent Sean Singletary (41), Virginia, 3/1/08

#### **Two Players Scored 20 Points**

Miami Angel Rodriguez (27), Sheldon McClellan (20) vs. Buffalo, 3/17/16 Opponent Kris Jenkins (21), Ryan Arcidiacono (21), Villanova, 3/24/16

#### **Three Players Scored 20 Points**

Miami Dwayne Colins (23), Brian Asbury (21), Jack McClinton (20) vs. Virginia Tech, 1/25/09 Travis Mays (40), Alvin Heggs (22), Lance Blanks (21), Texas, 2/22/89

#### Five (not 5+) Players Scored in Double Figures

Miami Ja'Quan Newton (18), Bruce Brown (15), Dewan Huell (11), DJ Vasiljevic (11), Davon Reed (11) vs Penn, 11/19/16

Opponent Shawn Long (21), Jay Wright (13), Kasey Shepherd (12),

Bryce Washington (11), Devonta Walker (11) vs. Louisiana 11/16/15

#### Six (not 6+) Players Scored in Double Figures

Miami Davon Reed (19), Angel Rodriguez (18), Sheldon McClellan (16), Ivan Cruz Uceda (13), Anthony Lawrence (12), Ja'Quan Newton (11)

vs. Louisiana 11/16/15

#### Seven+ Players Scored in Double Figures

Miami Sheldon McClellan (18), Ja'Quan Newton (15), James Palmer (14), Ebuka Izundu (11) Angel Rodriguez (11), Ivan Cruz Uceda (10), Anthony Lawrence Jr. (10)

vs. Mississippi State 11/19/15

#### **Player Grabbed 15 Rebounds**

Miami Tonye Jekiri (17) at Boston College, 1/20/16
Deponent Brice Johnson (15) vs. North Carolina, 2/20/16

#### **Two Players Grabbed 10 Rebounds**

Miami Kamari Murphy (13), Davon Reed (12), vs. Buffalo, 3/17/16 Opponent Tyler Roberson (11), Tyler Lydon (10), Syracuse, 1/2/16

#### **Three Players Grabbed 10 Rebounds**

Miami Mark Richardson (11), Eric Brown (10), Joe Wylie (10) vs. FIU, 3/6/89

Opponent Matt Harpring (12), Dion Glover (10), Michael Maddox (10), Georgia Tech, 12/2/7/97

#### Player Had 10 Assists

Miami Bruce Brown (10), vs. South Carolina State, 12/6/16

Opponent Kris Dunn (13), Providence, 12/22/14

#### **Player Had 10 Blocks**

Miami Anthony King (10) vs. Florida Atlantic, 11/29/04 Opponent Jarvis Varnado (10), Mississippi State, 12/13/07

#### Player Had a Double-Double

Miami Bruce Brown (11 pts, 11 reb, 10 ast), vs. South Carolina State, 12/6/16

Opponent Reid Travis (11 pts, 10 reb) Stanford, 11/24/16

#### Player Had a Triple-Double

Miami Bruce Brown (11 pts, 11 reb, 10 ast), vs. South Carolina State, 12/6/16 Opponent Brendan Haywood (18 pts, 14 reb, 10 blks), North Carolina, 12/4/00

#### Two Players Had Double-Doubles

Miami Kamari Murphy (11 pts, 13 reb) and Davon Reed (10 pts, 12 reb) vs. Buffalo, 3/17/16 Opponent Brice Johnson (22 pts, 11 rebs) & J.P. Tokoto (10 pts, 10 rebs), North Carolina, 2/28/15

#### **Team Scored 100 Points**

Miami 105 vs. Mississippi State, 11/19/15 Opponent 105, North Carolina, 1/31/07

#### Team Scored 90-99 Points

Miami 94, at North Florida, 11/16/16 Opponent 92, Villanova, 3/24/16

#### Team Scored 50 Points in a Half

Miami 51 (2nd half) vs. Western Carolina, 11/11/16 Opponent 54 (2nd half) at North Carolina, 2/20/16

#### **Team Shot 50 Percent in Both Halves**

Miami .567 (17-30) / .500 (14-28), vs. South Carolina State, 12/6/16

Opponent .64.0 (16-25) / .615 (16-26) vs. Villanova, 3/24/16

#### Team Shot 60 Percent in a Half

Miami .62.5 (15-24), seond half, vs.Stanford, 11/24/16 Opponent .615 (16-26), second half, vs. Villanova, 3/24/16

#### Team Shot 70 Percent in a Half

Miami .739 (17-23), first half, at Florida State, 2/13/13

#### Team Shot 60 Percent in a Game

Miami .638 (30-47), at Florida State, 2/13/13 Opponent .627 (32-51), Villanova, 3/24/16

#### Team Shot Less Than 30 Percent in a Game

Miami .293 (12-41), vs. Eastern Kentucky, 12/19/14 Opponent .290 (18-62), vs. South Carolina State, 12/6/16

#### Team Won by 50+ Points

Miami 50, vs. Nova Southeastern, 11/16/09 Opponent 53, by Notre Dame, 2/22/86

#### Team won by 40-49 Points

Miami 49, vs. Western Carolina, 11/11/16 Opponent 41, at North Carolina, 1/31/07

#### Team Won by 30-39 Points

Miami 36, vs. South Carolina State, 12/6/16 Opponent 32, at Charlotte (11/28/00)

#### Overtime

Miami won in overtime 77-72 (OT) at Nebraska, 12/01/15

Miami lost in overtime 66-64 (OT) vs. Stanford, 4/2/15, NIT Championship

#### Rankings

Miami defeated a ranked opponent
Miami lost to a ranked opponent
Miami defeated a top 5 opponent
Miami lost to a top 5 opponent

#### THE LAST TIME A MIAMI FRESHMAN ...

| ı | Scored 26+ Points:           | Durand Scott, 29, vs. North Carolina, 3/02/10                           |
|---|------------------------------|---|
|   | Scored 20-25 Points:         | Deandre Burnett, 21, vs. Green Bay, 12/6/14                             |
|   | Perfect from Field (5+ att): | Reggie Johnson (RS), 8-of-8, vs. Wake Forest, 3/11/10                   |
|   | Perfect from 3-Pt (3+ att):  | Anthony Lawrence, 4-of-4, vs. Notre Dame, 2/3/16                        |
|   | 10+ Rebounds:                | Bruce Brown, 11, vs. South Carolina State, 12/6/16                      |
|   | 10+ Assists:                 | Bruce Brown, 10, vs. South Carolina State, 12/6/16                      |
|   | 5-9 Assists:                 | Bruce Brown, 5, vs. Western Carolina, 11/11/16                          |
|   | 5+ Steals:                   | Shane Larkin, 6, vs. North Carolina, 01/10/12                           |
|   | 4+ Blocks:                   | Raphael Akpejiori, 4, McNeese State, 11/24/10                           |
|   | Double-Double:               | Bruce Brown (11 pts, 11 reb, 10 ast), vs. South Carolina State, 12/6/16 |
|   | Triple-Double:               | Bruce Brown (11 pts, 11 reb, 10 ast), vs. South Carolina State, 12/6/16 |



### JIM LARRAÑAGA

Head Coach, Sixth Season Providence, 1971

In his five seasons at The U, Coach Jim Larrañaga has led the Hurricanes to a pair of NCAA Sweet 16 appearances and won the 2013 ACC regular season and ACC Tournament titles. He has been named the AP, Naismith, USBWA and Henry Iba National Coach of the Year, twice was both the ACC and USBWA District Coach of the Year and was the 2013 NABC District Coach of the Year.

Larrañaga has posted three 25-win seasons at UM – the only Miami coach to do so – and five in his career. He also has recorded four 20-win campaigns at The U and 10 in his career. In conference action, the Canes have won nine-or-more league games in four-of-five seasons, while prior to the arrival of Coach L, Miami had never won more than eight ACC games in a season. Larrañaga has helped the Canes to 16 postseason victories, including four in the NCAA Tournament (two appearances), seven in the ACC Tournament (five) and five in the NIT (two).

Miami's 35 road wins in the past five seasons are the most among league teams, and in that time, the Canes are fourth in the conference in wins (54), and in both ACC home (31) and road (23) victories. In the five years prior to Coach L's arrival, when the ACC had only 12 teams, Miami was tied for 10th in ACC victories (29), and won just seven ACC road games.

In 2012-13, the Bronx, N.Y., native helped Miami to a No. 2 national ranking by both the AP and USA TODAY, and a No. 2 seed in the NCAA Tournament. He is the 10th coach in the last 10 years to lead two top-10 programs, as Miami was No. 2 on Feb. 18, 2013, and George Mason was No. 8 in the final top 25 poll in 2006.

Larrañaga came to Miami after serving as the head coach at George Mason for 14 seasons. He guided that program to five NCAA Tournament appearances (2011, 2008, 2006, 2001, 1999) - including an unprecedented run to the 2006 Final Four that captured the nation's attention, defeating Michigan State, North Carolina, Wichita State and UConn along the way. Following that run, he was selected the 2006 Clair Bee National Coach of the Year.

Larrañaga built the GMU Patriots' program into a perennial contender in the highly-regarded Colonial Athletic Association, winning more games than any other coach in program and conference history (273) en route to three conference titles (2008, 2001, 1999).

In 2006, Larrañaga became the first coach at a mid-major school to take his team to the Final Four in 27 years and earned an at-large berth for a CAA team for the first time in 20 years. Along the way, he led Mason to a school record in wins, the school's first-ever national ranking, George Mason's first-ever appearance in the top 10 and the school's first wins over top 10 teams.

Larrañaga previously served as the head coach at Bowling Green for 11 seasons (1986-1997) and at Division II American International for two seasons (1977-79). His first coaching opportunity came at Davidson College, where he served as an assistant coach to Terry Holland, then reunited with Holland as an assistant at Virginia from 1979-86. In 1976, he spent one season as player-coach for the Geronemo Basketball Club in Belgium.

A 1971 graduate of Providence College with a degree in economics, Larrañaga was a four-year letterman for the Friars. He graduated as the school's fifth all-time leading scorer with 1,258 points and was selected in the sixth round of the NBA Draft by the Detroit Pistons. He was inducted into the Providence College Hall of Fame in 1991.

Larrañaga, 67, and his wife, Liz, have two sons, Jay and John, and four grandchildren, Tia, James, Jon Temple and Henry. Jay played for his father at Bowling Green, was the head coach of the NBDL's Erie Bayhawks and his now an assistant coach with the Boston Celtics. Jon was a member of his father's George Mason teams from 1999-2003, earning First Team Academic All-American honors for NCAA Division I-AAA schools.

### LARRAÑAGA FILE

#### **HEAD COACH**

2011-pres. Miami

1997-2011 George Mason 1986-97 Bowling Green

1977-79 American International

Assistant Coach 1979-86 Virginia 1971-76 Davidson Player / Coach

1977 Geronemo Basketball Club (Belgium)

# NCAA APPEARANCESNIT APPEARANCES1999 - George Mason1990 - Bowling Green2001 - George Mason1991 - Bowling Green2006 - George Mason (Final Four)1997 - Bowling Green2008 - George Mason2002 - George Mason2011 - George Mason2004 - George Mason2013 - Miami (Sweet 16)2009 - George Mason

2016 - Miami (Sweet 16) 2012 - Miami

2015 - Miami (Championship game)

#### **PLAYING CAREER**

Geronemo Basketball Club (Belgium) 1976-77

Providence College, 1967-71 Archbishop Molloy, 1963-67

#### **COACHING HONORS**

AP, Naismith, Iba, Rupp Coach of the Year, 2013

NABC All-District II, 2013

USBWA District IV Coach of the Year, 2013, 2016

Clair Bee National Coach of the Year, 2006

ACC Coach of the Year, 2013, 2016

CAA Coach of the Year, 2011, 1999

MAC Coach of the Year. 1997

Seven NCAA tournament appearances

2016, 2013, 2011, 2008, 2006, 2001, 1999

Eight postseason NIT appearances

2015, 2012, 2009, 2004, 2002, 1997, 1991, 1990

Ten 20-win seasons

#### **PERSONAL**

Hometown Bronx, N.Y. Born Oct. 2, 1949 Family Wife: Liz

Sons: Jay and Jon

Grandchildren: Tia, James, Jon Temple and Henry

Education Providence College, 1971, B.A. Economics

Archbishop Molloy High School, 1967



#### IN COACH JIM LARRAÑAGA'S FIRST FIVE SEASONS IN THE ACC

(Includes only seasons coaching at ACC schools during years as ACC member)

### Among the 29 all-time ACC coaches with 100+ overall wins and 50+ ACC wins,

#### In just five years in the league, Coach L is ...

- No. 8 all-time in winning percentage in ACC Tournament games (.636)
- No. 9 all-time in winning percentage in ACC games only (.614)
- No. 25 all-time in ACC wins (54)
- No. 27 all-time in overall wins (118)
- one of 18 coaches to win multiple ACC Coach of the Year honors

### Among the 29 all-time ACC coaches with 100+ overall and 50+ ACC victories,

#### in their first five years in the ACC,

#### Coach L is ...

- No. 2 in overall victories (118)
- No. 3 in ACC victories (54)
- tied for No. 4 in ACC Tournament victories (7)
- No. 5 in ACC Tournament winning percentage (.636)
- tied for No. 7 in ACC winning percentage (.614)
- No. 9 overall winning percentage (.674)

#### Coach L is one of five coaches who ...

- posted at least four 20-win seasons
- won at least seven ACC Tournament games

#### Coach L is one of seven coaches who ...

- won two-or-more ACC Coach of the Year honors

#### Coach L is one of eight coaches who had ...

- an overall winning season each year
- at least four ACC winning seasons

### Among the seven current ACC coaches with five-plus years of experience,

#### in their first five seasons in the league,

#### Coach L is ...

- the only coach to win two ACC Coach of the Year honors
- No. 2 in overall wins (118), overall winning percentage (.674), ACC victories (54), winning percentage in ACC games only (.614)
- tied for No. 2 in ACC Championships (1)
- No. 3 in wins in the ACC Tournament (7)

#### Coach L is one of two coaches who had ...

- an overall winning season each year
- at least four ACC winning seasons

#### Coach L is one of three coaches who ...

- had at least four NCAA Tournament victories
- won an ACC Championship
- posted at least four 20-win seasons
- won at least seven ACC Tournament games

#### **NOTABLE COLLEGE PLAYERS COACHED**

**Sheldon McClellan** (Miami) - All-ACC Second Team, ACC Tournament Second Team

**Shane Larkin** (Miami) - NBA first round draft pick (18th overall), ACC Player of the Year, ACC Tournament MVP, finalist for Cousy, Naismith & Wooden awards, All-ACC First Team and All-ACC Defensive Team, Lute Olson National Player of the Year, AP and NABC All-American (Second team), Sporting News All-American (Third), ESPN, Wooden, Olson and Driesell Defensive All-American, USBWA All-District, Basketball Times All-District

**Durand Scott** (Miami) - ACC Defensive Player of the Year, ACC Tournament First Team, All-ACC Third Team

**George Evans** (George Mason) - Three-time CAA Player of the Year, CAA Rookie of the Year, three-time CAA Defensive Player of the Year, three-time CAA All-Defensive Team

 $\mbox{\it Antonio Daniels}~(\mbox{\it Bowling Green})$  - MAC Player of the Year, MAC Freshman of the Year

#### WINNINGEST ACTIVE COACHES AT MAJOR SCHOOLS

\*Totals listed are prior to the 2016-17 season

List compiled from "wins vs. major schools" on sports-reference.com

| Rank | Coach                         | *Wins |
|------|-------------------------------|-------|
| 1.   | Mike Krzyzewski, Duke         | 1,043 |
| 2.   | Jim Boeheim, Syracuse         | 884   |
| 3.   | Roy Williams, North Carolina  | 783   |
| 4.   | Rick Pitino, Louisville       | 743   |
| 5.   | Bob Huggins, West Virginia    | 719   |
| 6.   | Cliff Ellis, Coastal Carolina | 715   |
| 7.   | John Calipari, Kentucky       | 662   |
| 8.   | Rick Barnes, Tennessee        | 619   |
| 9.   | Bill Self, Kansas             | 592   |
| 10.  | Dana Altman, Oregon           | 564   |
| 11.  | Jim Larrañaga, Miami          | 560   |
| 12.  | Tubby Smith, Memphis          | 557   |
| 13.  | Steve Fisher, San Diego State | 552   |
| 14.  | Fran Dunphy, Temple           | 524   |
| 15.  | Tom Izzo, Michigan State      | 524   |
|      |                               |       |

#### LARRAÑAGA YEAR-BY-YEAR

|         |                        | Overall | Conferen | ce     | Post     |
|---------|------------------------|---------|----------|--------|----------|
| Year    | School                 | W-L     | W-L      | Finish | Season   |
| 1977-78 | American International | 14-13   |          |        |          |
| 1978-79 | American International | 13-13   |          |        |          |
| 1986-87 | Bowling Green          | 15-14   | 10-6     | 3      |          |
| 1987-88 | Bowling Green          | 12-16   | 7-9      | t-5    |          |
| 1988-89 | Bowling Green          | 13-15   | 6-10     | t-6    |          |
| 1989-90 | Bowling Green          | 18-11   | 9-7      | t-3    | NIT 0-1  |
| 1990-91 | Bowling Green          | 17-13   | 9-7      | t-4    | NIT 0-1  |
| 1991-92 | Bowling Green          | 14-15   | 8-8      | 5      |          |
| 1992-93 | Bowling Green          | 11-16   | 8-10     | t-6    |          |
| 1993-94 | Bowling Green          | 18-10   | 12-6     | t-2    |          |
| 1994-95 | Bowling Green          | 16-11   | 10-8     | t-5    |          |
| 1995-96 | Bowling Green          | 14-13   | 9-9      | t-6    |          |
| 1996-97 | Bowling Green          | 22-10   | 13-5     | t-1    | NIT 0-1  |
| 1997-98 | George Mason           | 9-18    | 6-10     | 6      |          |
| 1998-99 | George Mason           | 19-11   | 13-3     | 1      | NCAA 0-1 |
| 1999-00 | George Mason           | 19-11   | 12-4     | t-1    |          |
| 2000-01 | George Mason           | 18-12   | 11-5     | 3      | NCAA 0-1 |
| 2001-02 | George Mason           | 19-10   | 13-5     | 2      | NIT 0-1  |
| 2002-03 | George Mason           | 16-12   | 11-7     | 4      |          |
| 2003-04 | George Mason           | 23-10   | 12-6     | 3      | NIT 2-1  |
| 2004-05 | George Mason           | 16-13   | 10-8     | 6      |          |
| 2005-06 | George Mason           | 27-8    | 15-3     | t-1    | NCAA 4-1 |
| 2006-07 | George Mason           | 18-15   | 9-9      | 5      |          |
| 2007-08 | George Mason           | 23-11   | 12-6     | 2      | NCAA 0-1 |
| 2008-09 | George Mason           | 22-11   | 13-5     | 2      | NIT 0-1  |
| 2009-10 | George Mason           | 17-15   | 12-6     | 4      | CIT 0-1  |
| 2010-11 | George Mason           | 27-7    | 16-2     | 1      | NCAA 1-1 |
| 2011-12 | Miami                  | 20-13   | 9-7      | t-4    | NIT 1-1  |
| 2012-13 | Miami                  | 29-7    | 15-3     | 1      | NCAA 2-1 |
| 2013-14 | Miami                  | 17-16   | 7-11     | 10     |          |
| 2014-15 | Miami                  | 25-13   | 10-8     | 6      | NIT 4-1  |
| 2015-16 | Miami                  | 27-8    | 13-5     | t-2    | NCAA 2-1 |
| 2016-17 | Miami                  | 7-2     |          |        |          |
|         | Overall                | 595-393 | 320-198  | 16-16  |          |

NCAA 9-7 NIT 7-8 CIT 0-1

| Years     | Team                   | Record  | W/L Pct. |
|-----------|------------------------|---------|----------|
| 2 years   | American International | 27-26   | .509     |
| 11 years  | Bowling Green          | 170-144 | .541     |
| 14 years  | George Mason           | 273-164 | .625     |
| 6th year  | Miami                  | 125-59  | .680     |
| 33rd year |                        | 595-393 | .601     |

### WINNINGEST COACHES AT MAJOR SCHOOLS

\*Totals listed are prior to the 2016-17 season

| rotaio note | Name *Total            | Wins       |
|-------------|------------------------|------------|
| 1.          | Mike Krzyzewski        | 1,043      |
| 2.          | Jim Boeheim            | 884        |
| 3.          | Bob Knight             | 899        |
| 4.          | Dean Smith             | 879        |
| 5.          | Jim Calhoun            | 877        |
| 6.          | Adolph Rupp            | 876        |
| 7.          | Eddie Sutton           | 806        |
| 8.          | Lefty Driesell         | 786        |
| 9.          | Roy Williams           | 783        |
| 10.         | Lute Olson             | 776        |
| 11.         | Lou Henson             | 775        |
| 12.         | Jerry Tarkanian        | 761        |
| 13.         | E.A. Diddle            | 759        |
| 14.         | Hank Iba               | 752        |
| 15.         | Rick Pitino            | 743        |
| 16.         | Ray Meyer              | 724        |
| 17.         | Phog Allen             | 719        |
|             | Don Haskins            | 719        |
|             | Bob Huggins            | 719        |
| 20.         | Cliff Ellis            | 715        |
| 21.         | Mike Montgomery        |            |
| 22.         | Denny Crum             | 675        |
| 23.         | Ralph Miller           | 674        |
| 24.         | Gary Williams          | 668        |
| 25.         | John Wooden            | 664        |
| 26.         | John Calipari          | 662        |
| 27.         | Hugh Durham            | 634        |
| 20          | Norm Stewart           | 634        |
| 29.         | Stew Morrill           | 620        |
| 30.         | Rick Barnes            | 619        |
| 31.         | Billy Tubbs            | 609        |
| 32.         | Slats Gill             | 599        |
| 33.         | Tom Davis              | 597        |
| 34.         | John Thompson          | 596        |
| 35.<br>36.  | Thomas Penders         | 594        |
| 30.         | Guy Lewis<br>Bill Self | 592<br>592 |
| 38.         | Lon Kruger             | 590        |
| 39.         | Bobby Cremins          | 586        |
| 40.         | Gale Catlett           | 565        |
| 41.         | Dana Altman            | 564        |
| 42.         | Jim Larrañaga          | 560        |
| 43.         | Tony Hinkle            | 558        |
| 43.         | Norm Sloan             | 558        |
| 45.         | Tubby Smith            | 557        |
| 46.         | Steve Fisher           | 552        |
| 47.         | Gene Keady             | 550        |
| 48.         | Frank McGuire          | 549        |
| 49.         | Dave Bliss             | 526        |
|             | Lou Carnesecca         | 526        |
|             |                        |            |



#### Official Basketball Box Score -- Game Totals -- Final Statistics Western Carolina vs Miami 11-11-16 7:04 pm at Watsco Center | Coral Gables, Fla. ial Basketball Box Score -- Game Totals -- Final Statistics Official Basketball Box Score -- Game Totals -- Final Statistics Barry vs Miami 11-02-16 7:05 PM at Watsco Center | Coral Gables, Fla. Miami vs North Florida 11-16-16 7:00 PM at UNF Arena | Jacksonville, Fla. Barry 62 Miami 94 • 2-0 Total 3-Ptr Rebounds | No. | N ## Player 1 Elijah Pughsley 5 Devin Peterson 12 Marc Gosselin 13 Dericee Porson 41 Charlendez Brooks 41 Charlendez Brooks 42 Maurice Smith 43 Jason McMillan 43 Jason McMillan 44 Adam Sledd Team ## Player 02 Arie WILLIAMS 10 Elvar FRIDRIKSSON 12 Daniel MORTENSEN 12 Daniel MORTENSEN 13 Arien SORZALEZ 13 Josh IRZONIIC 14 Kopper GLICK 15 Sawyer GLICK 16 Kopper GLICK 17 Marko TOMIC 18 Marko TOMIC 19 Daniel MORTEN 19 Marko TOMIC 19 David MOYA 18 Bryce ANDREWS 19 Daniel MORTEN 19 David MOYA 21 Bryce ANDREWS 10 Jonathan NUNEZ Team ## Player 21 Kamari Murphy 15 Ebuka Izundu 10 Ja'Quan Newton 3 Anthony Lawrence 10 Davon Reed 20 Mike Robinson 10 DJ Vasiljevic 11 Bruce Brown 14 Rodney Miller 20 Dewan Huell 15 Chris Stowell Team Total 3-Ptr Rebounds | Rebounds | Rebounds | Total 2 | Rebounds | Rebounds | Ref-GAG | PF TP 4 4 4 17 2 0 1 1 1 11 0 0 1 3 2 18 3 2 1 8 3 3 3 0 1 3 0 0 0 0 FG-FGA FG-FGA 1-9 0-6 6-10 5-8 0-7 0-5 0-5 0-3 4-11 0-0 0-1 0-0 0-1 0-0 6-12 6-10 1-2 1-2 1-2 0-0 1-1 1-1 1-0 0-0 0-0 1-1 1-1 1-1 1-0 0-0 1-0 0-0 1-1 1-1 1-1 0-0 1-1 1-1 1-1 0-0 1-2 1-2 1-2 1-2 1-2 1-2 1-2 1-2 1-3 1-2 1-3 1-2 1-3 1-2 1-3 1-2 1-3 1-2 1-3 1-2 1-3 1-2 1-3 1-2 1-3 1-2 1-4 1-2 1-5 1-2 1-7 1-2 1-Off Def Tot PF 2 1 3 4 2 2 3 5 4 2 2 2 4 2 1 1 2 3 1 1 2 3 1 1 2 3 1 1 2 3 1 1 2 3 1 1 2 3 1 1 2 3 1 1 2 3 1 1 2 3 1 1 2 3 1 1 3 3 3 3 3 0 1 1 1 0 0 0 0 0 0 0 0 3 2 5 Team Totals FG % 1st Half: 19-37 51.4% 2nd half: 18-31 58.1% Game: 37-68 54.4% 3FG % 1st Half: 6-11 54.5% 2nd half: 1-9 11.1% Game: 7-20 35.0% FT% 1st Half: 4-7 57.1% 2nd half: 9-9 10.0.0 Game: 13-16 81.3% Team 20-60 13-35 9-12 10 200 FG % 1st Half: 8-35 22.9% 2nd half: 9-32 28.1% Game: 17-67 25.4% 3FG % 1st Half: 2-15 13.3% 2nd half: 5-18 27.8% Game: 7-33 21.2% FT % 1st Half: 0-1 0.0% 2nd half: 2-2 10.0.0 Game 2-3 66.7% FG % 1st Half: 10-32 31.3% 2nd half: 10-28 35.7% Game: 20-60 33.3% 35.7% If % 1st Half: 5-14 35.7% 2nd half: 8-21 38.1% Game: 13-35 37.1% FT % 1st Half: 6-8 75.0% 2nd half: 3-4 75.0% Game: 9-12 75.0% North Florida 56 • 1-2 Miami 92 • 1-0 | Total | 3-Ptr | Rebounds | Total | 3-Ptr | Be Player 35 DAVENPORT, Chris 33 BANKS, Romelo 12 BODAGER, Aaron 14 MOORE, Dallas 23 MALONGA, Nick 10 ODUM, Karlos 12 AMINU, Wajid 15 FISHER, CJ 16 BLOUNT, Osborn 11 SAMS, Garrett 14 HORNE, Aaron Team ## Player O Ja Quan Newton Ja Arthony Lawrence Davon Reed S Ebuska Ezundu His Ebuska Ezundu His Robinson O Vasijevic Bruce Brown Ha Rodney Miller Dewan Huell Eam Totals T-F1A Off Def Tot PF TOT 19 TO A TO Blk Stl Min 2 2 2 0 1 25 3 1 3 3 23 1 0 1 1 124 1 3 1 1 13 0 2 1 1 1 24 0 0 0 0 1 5 2 0 0 0 1 23 5 1 1 0 25 0 0 0 0 0 3 Miami 73 Player Ja'Quan Newton Anthony Lawrence Davon Reed Ebuka Izundu Kamari Murphy Rashad Muhammad Rebounds Off Def Tot 0 3 3 3 2 5 7 0 4 4 4 1 5 6 0 7 7 7 0 1 1 1 0 1 1 5 6 0 0 0 0 0 0 2 2 4 3-8 3-5 3-6 5-5 5-9 0-0 4-8 2-8 1-4 5-9 0-0 0-1 0-0 5-6 0-0 0-0 0-0 0-2 2-3 0-0 0-0 8-9 2-6 0-0 2-4 0-0 0-0 0-0 2-6 0-0 2-2 1 2 1 0 0 0 0 0 Rashad Muha DJ Vasiljevic Bruce Brown Rodney Miller Dewan Huell 10 26 2 13 Team Totals 25-48 7-12 16-27 7 32 4 200 31-62 6-13 24-36 15 37 52 15 92 15 10 8 9 200 FG % 1st Half: 14-25 56.0% 2nd half: 11-23 47.8% Game: 25-48 52.1% 3FG % 1st Half: 4-7 57.1% 2nd half: 3-5 60.0% Game: 7-12 58.3% FT % 1st Half: 6-12 50.0% 2nd half: 10-15 66.7% Game: 16-27 59.3% FG % 1st Half: 8-27 29.6% 2nd half: 13-34 38.2% Game: 21-61 34.4% 3FG % 1st Half: 1-10 10.0% 2nd half: 6-14 42.9% Game: 7-24 29.2% FT % 1st Half: 3-5 60.0% 2nd half: 4-8 50.0% Game: 7-13 53.8% FG % 1st Half: 14-33 42.4% 2nd half: 17-29 58.6% Game: 31-62 50.0% 3FG % 1st Half: 4-9 44.4% 2nd half: 2-4 50.0% Game: 6-13 46.2% FT % 1st Half: 9-15 60.0% 2nd half: 15-21 71.4% Game: 24-36 66.7% Officials: Jeffery Anderson, John Higgins, Alford Smith Technical fouls: Miami-Davon Reed. North Florida-DAVENPORT, Chris Attendance: 3148 Officials: Louie Andrakakos, Jeff Nichols, Trey Styons Technical fouls: Barry-None. Miami-None. Attendance: 6542 Officials: Bill Covington Jr., Sean Hull, Bill McCarthy Technical fouls: Western Carolina-None. Miami-None. Attendance: 7142 Score by periods 1st 2nd Total Miami 48 46 94 North Florida 20 36 56 Score by periods 1st 2nd Total Barry 31 31 62 Miami 38 35 73 | In Off 2nd Fast | Points | Paint | T/O | Chance | Break | Bench | BARRY- | 10 | 12 | 8 | 5 | 29 | 29 | UM | 28 | 10 | 9 | 11 | 12 | | In Off 2nd Fast | Points | Paint T/O Chance Break | Bench UM | 52 | 16 | 19 | 8 | 39 | UNF | 27 | 8 | 13 | 3 | 35 | | In Off 2nd Fast | Points | Paint 1/0 | Chance Break | Bench | WCU | 16 | 6 | 8 | 0 | 25 | UM | 46 | 19 | 21 | 20 | 36 | Score tied - 0 times. Lead changed - 0 times. Last FG - UM 2nd-00:15, UNF 2nd-00:00. Largest lead - UM by 48 2nd-05:19, UNF None. UM led for 39:36. UNF led for 00:00. Game was tied for 00:24. Last FG - BARRY-MB 2nd-01:06, UM 2nd-02:01. Largest lead - BARRY-MB None, UM by 15 1st-07:00. BARRY-MB led for 00:00. UM led for 39:19. Game was tied for 00:24. Score tied - 0 times. Lead changed - 0 times. Score tied - 0 times. Lead changed - 0 times. Official Basketball Box Score -- Game Totals -- Final Statistics Penn vs Miami 11-19-16 4:02 pm at Watsco Center | Coral Gables, Fla. Official Basketball Box Score -- Game Totals -- Final Statistics STANFORD vs Miami 11/24/16 12 p.m. ET at Lake Buena Vista, Fla. (HP FIeld House) Penn 62 • 1-1 STANFORD 53 • 4-1 ## Player 5 Donahue, Jackson 9 Wood, Caleb 10 Wood, Caleb 10 MacDonald, Matt 12 Brodeur, Al 10 Rottschild, Max 11 Silpe, Jake 11 Hamilton, Tyler 12 Goodman, Devon 14 Jones, Sam Team Total 3-Ptr Rebounds (PGF40 | PT-PTa | Off Def Total | PT-PTA | Off Def | Rebounds | A | Off Def Total PF | FP | A TO Bik Sti Min | Off Def Total PF | Total PF | Off Def Total Pf | 98 Player 10 Humphrey, Michael 20 Travis, Reid 21 Sanders, Christian 11 Pickens, Dorian 12 Pickens, Dorian 13 Allen, Marcus 20 Cartwright, Robert 14 Sheffield, Marcus 20 Sharma, Josh 21 Walker, Cameron 20 Verhoeven, Grant Team Totals player Morris, Monte Mitrou-Long, Naz Thomas, Matt Weiler-Babb, Nick Jackson, Donovan Bowie, Darrell Team Team 21-51 3-12 8-11 9 25 34 25 53 10 18 2 5 200 Team Totals 2 3 5 1 22-56 9-23 9-13 12 22 34 14 62 12 21 4 FG % 1st Half: 12-30 40.0% 2nd half: 13-31 41.9% Game: 25-61 41.0% 3FG % 1st Half: 6-8 75.0% 2nd half: 2-11 18.2% Game: 8-19 42.1% FT % 1st Half: 5-7 71.4% 2nd half: 10-11 90.9% Game: 15-18 83.3% 9 200 FG % 1st Half: 11-27 40.7% 2nd half: 10-24 41.7% Game: 21-51 41.2% 3FG % 1st Half: 3-7 42.9% 2nd half: 0-5 0.0% Game: 3-12 25.0% FT % 1st Half: 2-2 100.0 2nd half: 6-9 66.7% Game: 8-11 72.7% FG % 1st Half: 9-28 32.1% 2nd half: 13-28 46.4% Game: 22-56 39.3% 3FG % 1st Half: 3-13 23.1% 2nd half: 6-10 60.0% Game: 9-23 39.1% FT % 1st Half: 2-2 100.0 2nd half: 7-11 63.6% Game: 9-13 69.2% Miami 56 • 4-1 | Total | 3-Ptr | Rebounds | FG-FGA | FT-FTA | Rebounds Miami 67 • 4-0 22 Player 21 Kamari Murphy 15 Ebuka Izundu 0 Ja'Quan Newton 03 Anthony Lawrence 05 Davon Reed 04 DJ Vasiljevic 18 ruce Brown 20 Dewan Huell Team Miami 74 • 3-0 Total 3-Ptr Rebounds FG-FGA FG-FGA FT-FTA Off Def Tot PF TP A TO BIK Stl f 3-5 0-0 0-1 2 5 7 3 6 1 3 2 0 0-2 0-0 0-0 2 1 3 2 0 0 1 1 0 0 7-14 0-0 6-10 0 2 2 2 2 00 2 1 0 1 0 7-14 0-0 6-10 0 2 2 2 2 00 2 1 0 1 0 2 9 3-3 3 3 3 3 18 12 0 4 2 0 4 0 2-9 1-3 2-2 0 3 3 1 2 7 0 3 0 1 0 1-8 1-2 0 4-6 2 4 6 1 3 1 0 2 0 0 1 1-1 0 0-1 1-2 0 2 2 3 2 3 0 0 0 0 1 ss Player 21 Kamari Murphy 15 Ebuka Izundu 0 Ja'Quan Newton 03 Anthony Lawrence 05 Davon Reed 10 J Vasiljevic 11 Bruce Brown 20 Dewan Huell Team g Player Newton, Ja'Quan Lawrence, Anthony Lawrence, Anthony Reed, Davon IB Brown, Bruce Mysilyevic, DJ Miller, Rodney Huell, Dewan Team Total 3-Ptr FG-FGA FG-FGA FT-FTA 6-16 1-3 5-6 0-3 0-1 0-0 3-12 1-7 4-4 6-10 1-3 2-2 3-7 0-1 0-0 4-7 3-5 0-0 1-1 0-0 0-0 5-6 0-0 1-1 Rebounds Off Def Tot PF TP 0 4 4 0 18 0 3 3 3 3 0 0 7 7 1 11 2 3 5 2 15 4 4 8 4 6 0 0 0 1 11 0 0 0 0 1 2 5 0 5 2 11 1 4 5 A TO Blk Stl Min 3 5 0 3 3 44 2 3 1 4 33 1 2 1 0 34 1 1 3 3 27 2 1 0 1 26 1 2 0 0 18 0 0 0 0 0 4 0 2 0 0 24 Min 32 11 37 24 33 22 22 19 Team Totals Team Totals 23-50 5-13 16-24 7 23 30 18 67 7 11 4 8 200 28-62 6-20 12-13 12 25 37 14 74 10 16 5 11 200 FG % 1st Half: 8-26 30.8% 2nd half: 15-24 62.5% Game: 23-50 46.0% 3FG % 1st Half: 1-4 25.0% 2nd half: 4-9 44.4% Game: 5-13 38.5% FT % 1st Half: 6-10 60.0% 2nd half: 10-14 71.4% Game: 16-24 66.7% FG % 1st Half: 12-36 33.3% 2nd half: 16-26 61.5% Game: 28-62 45.2% 3FG % 1st Half: 1-8 12.5% 2nd half: 5-12 41.7% Game: 6-20 30.0% FT % 1st Half: 3-3 100.0 2nd half: 9-10 90.0% Game: 12-13 92.3% Officials: James Breeding, Tim Nestor, Brent Hampton Technical fouls: Iowa State-Thomas, Matt. Miami-None. Attendance: Advocare Invitational Game Five cials: Karl Hess, Terry Wymer, Ron Tyburski hnical fouls: STANFORD-None. Miami-None. endance: 2436 locare Inviational Game Two Officials: Ted Valentine, Patrick Adams, Bert Smith Technical fouls: Penn-None. Miami-None. Attendance: 6753 Score by periods 1st 2nd Total Iowa State 35 38 73 Miami 29 27 56 | In Off 2nd Fast | Points | Paint | T/O | Chance Break | Bench | ISU | 18 | 22 | 14 | 6 | 18 | UM | 24 | 16 | 11 | 4 | 12 | Score by periods 1st 2nd Total STANFORD 27 26 53 Miami 23 44 67 Score by periods 1st 2nd Total Penn 23 39 62 Miami 28 46 74 | In Off 2nd Fast | Points | Paint T/O Chance Break Bench | PENN 24 14 14 5 24 | UM 36 25 19 17 24 | | In Off 2nd Fast | Points | Paint | T/O | Chance Break | Bench | STANFO | 24 | 4 | 9 | 2 | 16 | UM | 32 | 20 | 8 | 8 | 16 | Last FG - ISU 2nd-01:20, UM 2nd-00:32. Largest lead - ISU by 21 2nd-01:20, UM by 5 1st-10:48. ISU led for 31:15. UM led for 05:57. Game was tied for 02:48. Last FG - PENN 2nd-00:48, UM 2nd-04:15. Largest lead - PENN by 4 1st-16:13, UM by 23 2nd-08:38. PENN led for 03:12. UM led for 33:49. Game was tied for 02:59. Score tied - 3 times. Lead changed - 2 times. Last FG - STANFORD 2nd-06:15, UM 2nd-00:23. Largest lead - STANFORD by 9 1st-06:59, UM by 14 2nd-00:23. STANFORD led for 20:32. UM led for 12:32. Game was tied for 06:56. Official Basketball Box Score -- Game Totals -- Final Statistics Wofford vs Miami 12-03-16 5:30 pm at AmericanAirlines Arena (Miami, Fla.) Wofford 57 • 2-6 Miami 56 • 4-2 Rutgers 61 • 6-1 ## Player 21 Kamari Murphy 22 Kamari Murphy 23 Ay'Quan Newton 33 Anthony Lawrence 25 Davon Reed 15 Bruce Brown 40 DJ Vasiljevic 14 Rodney Miller 15 Ebuka Izundu 20 Dewan Huell Team Totals Total 3-Ptr Rebounds | G-FCAB | FFCAB Total 3-Ptr Rebounds | ## Player 4 Laurent, Jonathan 3 Freeman, Desham 3 Freeman, Desham 5 Thiam, Issa 4 Gettys, C.J. 5 Sanders, Corey 5 Johnson, Nigel 5 Williams, Mike 10 Omoruyh, Eugene 21 Batie, Khalil Team Totals 4 200 | 4 2 6 2 | 23-63 | 3-16 | 12-16 | 13 17 30 18 61 9 11 FG % 1st Half: 11-29 37.9% 2nd half: 12-32 37.5% Game: 23-61 37.7% 3FG % 1st Half: 2-7 28.6% 2nd half: 2-7 28.6% Game: 4-14 28.6% FT % 1st Half: 6-9 66.7% 2nd half: 0-0 0.0% Game: 6-9 66.7% 2 12 200 FG % 1st Half: 10-32 31.3% 2nd half: 13-31 41.9% Game: 23-63 36.5% 3FG % 1st Half: 0-6 0.0% 2nd half: 3-10 30.0% Game: 3-16 18.8% FT % 1st Half: 8-10 80.0% 2nd half: 4-6 66.7% Game: 12-16 75.0% 3FG % 1st Half: 2-13 15.4% 2nd half: 3-10 30.0% Game: 5-23 21.7% FT % 1st Half: 2-2 100.0 2nd half: 8-13 61.5% Game: 10-15 66.7% Total 3-Ptr Rebounds | Rebounds | Resource | ## Player On Hill, Kasey I Robinson, Devin L Robinson, Devin L L Robinson, Devin L L Robinson, Devin L Miami 73 • 5-2 ss Player Dewan Huell Dewan Huell Lamari Murphy Ja'Quan Newton Davon Reed Fuce Brown Anthony Lawrence Di Vasiljevic Rodow Miller Sebuka Izundu Team Totals

Score by periods Last FG - UM 2nd-00:40, UF 2nd-01:28. Largest lead - UM by 8 1st-14:50, UF by 10 2nd-00:47. UM led for 17:52. UF led for 18:31. Game was tied for 03:17.

FG % 1st Half: 13-28 46.4% 2nd half: 11-24 45.8% Game: 24-52 46.2% 3FG % 1st Half: 3-7 42.9% 2nd half: 0-2 0.0% Game: 3-9 33.3% FT % 1st Half: 5-8 62.5% 2nd half: 9-12 75.0% Game: 14-20 70.0%

Officials: Zelton Steed, Brent Hampton, Chris Beaver Technical fouls: Miami-None. Florida-None.

Technical fouls: miami-none, monus and Attendance: Advocare Invitational Third Place Game

Score by periods Rutgers Miami

FG % 1st Half: 10-22 45.5% 2nd half: 16-32 50.0% Game: 26-54 48.1% 3FG % 1st Half: 3-8 37.5% 2nd half: 0-4 0.0% Game: 3-12 25.0% FT % 1st Half: 11-13 84.6% 2nd half: 7-7.8% Game: 18-22 81.8%

Officials: Tim Clougherty, Tim Nestor, Ted Valentine Technical fouls: Rutgers-None. Miami-None. Attendance: 7064

| In Off 2nd Fast | Points | Paint | T/O | Chance | Break | Bench | RUTGER | 34 | 21 | 18 | 14 | 30 | UM | 44 | 12 | 15 | 7 | 15 |

|    |   |   | Total  | 3-Ptr  |        | Rel | ooun | ıds |    |    |    |    |     |     |     |
|----|---|---|--------|--------|--------|-----|------|-----|----|----|----|----|-----|-----|-----|
|    | Player  |   | FG-FGA | FG-FGA | FT-FTA | Off | Def  | Tot | PF | TP | Α  | TO | Blk | Stl | Min |
| 35 | Ryan Sawvell  | f | 2-7    | 0-2    | 1-2    | 5   | 0    | 5   | 3  | 5  | 1  | 2  | 0   | 1   | 30  |
| 50 | Matthew Pegram  | с | 1-1    | 0-0    | 1-2    | 2   | 1    | 3   | 4  | 3  | 1  | 0  | 0   | 1   | 15  |
| 03 | Fletcher Magee  | g | 4-11   | 1-7    | 2-2    | 0   | 3    | 3   | 1  | 11 | 1  | 2  | 0   | 1   | 31  |
| 05 | Eric Garcia   | q | 2-9    | 1-5    | 0-0    | 0   | 2    | 2   | 0  | 5  | 3  | 1  | 1   | 0   | 28  |
| 20 | Jaylen Allen  | q | 2-5    | 1-3    | 1-2    | 0   | 1    | 1   | 1  | 6  | 0  | 2  | 0   | 0   | 16  |
| 00 | Dishon Lowery   |   | 1-3    | 0-0    | 0-0    | 1   | 2    | 3   | 1  | 2  | 1  | 0  | 1   | 0   | 10  |
| 01 | Derrick Brooks  |   | 0-2    | 0-0    | 1-2    | 0   | 1    | 1   | 1  | 1  | 0  | 1  | 0   | 0   | 9   |
| 04 | Donovan Theme-Love  |   | 1-2    | 1-1    | 0-0    | 0   | 1    | 1   | 3  | 3  | 1  | 0  | 0   | 1   | 12  |
| 10 | Nathan Hoover   |   | 2-6    | 1-5    | 0-0    | 0   | 3    | 3   | 0  | 5  | 1  | 3  | 0   | 0   | 21  |
| 23 | Justin Tucker   |   | 0-1    | 0-0    | 0-0    | 1   | 0    | 1   | 0  | 0  | 1  | 0  | 0   | 0   | 10  |
| 24 | Kevon Tucker  |   | 0-0    | 0-0    | 0-0    | 0   | 1    | 1   | 0  | 0  | 0  | 0  | 0   | 0   | 3   |
| 33 | Cameron Jackson   |   | 6-11   | 0-0    | 4-5    | 0   | 0    | 0   | 3  | 16 | 0  | 1  | 1   | 4   | 15  |
|    | Team  |   |        |        |        | 4   | 1    | 5   |    |    |    | 1  |     |     |     |
|    | Totals  |   | 21-58  | 5-23   | 10-15  | 13  | 16   | 29  | 17 | 57 | 10 | 13 | 3   | 8   | 200 |
| FC | FG % 1st Half: 10-31 32.3% 2nd half: 11-27 40.7% Game: 21-58 36.2% Deadball |   |        |        |        |     |      |     |    |    |    |    |     |     |     |

| lai l | ami /4 • 0-2   |     |        |                      |        |       |      |     |              |    |    |    |     |     |                           |
|-------|--|-----|--------|----------------------|--------|-------|------|-----|--------------|----|----|----|-----|-----|---------------------------|
|       |  |     | Total  | 3-Ptr                |        | Reb   | oun  | ıds |              |    |    |    |     |     |                           |
|       | Player   |     | FG-FGA | FG-FGA               | FT-FTA | Off   | Def  | Tot | PF           | TP | Α  | TO | Blk | Stl | Min                       |
| 20    | Dewan Huell  | f   | 1-3    | 0-0                  | 0-0    | 0     | 1    | 1   | 3            | 2  | 0  | 3  | 0   | 0   | 13                        |
| 21    | Kamari Murphy  | f   | 5-10   | 0-0                  | 4-4    | 3     | 7    | 10  | 2            | 14 | 0  | 1  | 1   | 0   | 28                        |
| 00    | Ja'Quan Newton                                       | 9   | 5-8    | 1-2                  | 4-5    | 1     | 1    | 2   | 1            | 15 | 9  | 4  | 0   | 0   | 37                        |
| 05    | Davon Reed   | g   | 4-10   | 1-4                  | 4-4    | 1     | 4    | 5   | 0            | 13 | 4  | 1  | 0   | 3   | 33                        |
| 11    | Bruce Brown  | q   | 3-4    | 2-3                  | 4-4    | 2     | 3    | 5   | 1            | 12 | 1  | 2  | 0   | 3   | 37                        |
| 03    | Anthony Lawrence                                     |     | 1-2    | 1-2                  | 0-0    | 0     | 5    | 5   | 1            | 3  | 1  | 2  | 0   | 0   | 17                        |
| 04    | DJ Vasiljevic  |     | 2-6    | 2-4                  | 0-0    | 0     | 2    | 2   | 1            | 6  | 0  | 0  | 0   | 0   | 20                        |
| 15    | Ebuka Izundu   |     | 3-5    | 0-0                  | 3-4    | 3     | 2    | 5   | 3            | 9  | 0  | 3  | 1   | 1   | 15                        |
|       | Team   |     |        |                      |        | 0     | 3    | 3   |              |    |    |    |     |     |                           |
|       | Totals   |     | 24-48  | 7-15                 | 19-21  | 10    | 28   | 38  | 12           | 74 | 15 | 16 | 2   | 7   | 200                       |
| 3FC   | 6 % 1st Half: 15-26 57.7%<br>6 % 1st Half: 3-6 50.0% | 2nc |        | -22 40.9<br> -9 44.4 | 1% Gan | ne: 2 | 7-15 | 46  | 0.0%<br>5.7% |    |    |    |     |     | Deadball<br>Sebound:<br>0 |

FG % 1st Half: 15-26 57.7% 2nd half: 9-22 40.9% Game: 24-48 50.0% 3FG % 1st Half: 3-6 50.0% 2nd half: 4-9 44.4% Game: 7-15 46.7% FT % 1st Half: 3-5 60.0% 2nd half: 16-16 100.0 Game: 19-21 90.5%

Officials: Bill McCarthy, Louie Andrakakos, Justin Porterfield Technical fouls: Wolford-None. Miami-None. Attendance: 4885 HoopHall Invitational Miami 2016 - Game 2

Score by periods

| Official Basketball Box Score Game Totals Final Statistics<br>South Carolina State vs Miami  |  |
|--|--|
| 12-06-16 7:02 PM at Watsco Center   Coral Gables, Fla.  South Carolina State 46 * 2-6  Total 3-Ptr Rebounds  |  |
| Total   Apr  |  |
| F6% 11 Helf: 6-27 22.2% 2nd half: 12-35 34.3% Game: 18-62 29.0% Rebounds 13F6% 14 Helf: 6-27 22.2% 2nd half: 12-35 34.3% Game: 18-62 29.0% Rebounds 17F6 12 Helf: 0-25 40.0% 2nd half: 6-25 22.2% Game: 4-14 28.6% Rebounds 17F6 12 Helf: 0-6 0.0% 2nd half: 6-8 73.0% Game: 6-8 73.0% 11 Helf: 6-8 73.0% Game: 6-8 73.0% Game |  |
| Ref    |  |
|  |  |
| Maint    42   40   82  |  |
|  |  |
|  |  |
|  |  |
|  |  |

### 2016-17 MIAMI HURRICANES



**O**JA'QUAN NEWTON

Jr. | G | 6-2 | 187

Philadelphia, Pa.

Neumann-Goretti HS



MIKE ROBINSON So. | G | 5-10 | 170 New Britain, Conn. New Britain HS



ANTHONY LAWRENCE, JR.
So. | G | 6-7 | 210
St. Petersburg, Fla.
Lakewood Senior HS



DEJAN "DJ" VASILJEVIC
Fr. | G | 6-3 | 198
Melbourne, Australia
Australian Institute of Sport



**5 DAVON REED**Sr. | G | 6-6 | 220
Ewing, N.J.
Princeton Day School



BRUCE BROWN
Fr. | G | 6-5 | 190
Boston, Mass.
Vermont Academy



**12 MICHAEL GILMORE**Jr. | F | 6-8 | 208

Jacksonville, Fla.

VCU | Rickards HS



**14 RODNEY MILLER, JR.**Fr. | C | 7-0 | 258
Laurelton, N.Y.
Oak Hill Academy



15 EBUKA IZUNDU So. | C | 6-10 | 231 Charlotte, N.C. | Nigeria Victory Christian Center



**20 DEWAN HUELL**Fr. | F | 6-11 | 220
Miami, Fla.
Miami Norland HS



**21**KAMARI MURPHY

RSr. | F | 6-8 | 220

Brooklyn, N.Y.

Oklahoma State | IMG | Lincoln HS



35 CHRIS STOWELL Jr. | F | 6-6 | 208 Exeter, N.H. Tilton School | Exeter



JIM LARRAÑAGA Head Coach



**CHRIS CAPUTO**Associate Head Coach



JAMAL BRUNT Assistant Coach



**ADAM FISHER**Assistant Coach



**JAMES JOHNSON**Director of Operations





# 11 BRUCE BROWN

Fr. | 6-5 | 190 | Guard Boston, Mass. | Vermont Academy

As a freshman, recorded Miami's second triple double in program history with 11 points, 11 rebounds and 10 assists against SC State on Dec. 6, 2016.

2016 Jordan Brand Classic All-American

- Playing both point guard and two guard at Miami.
- Feisty defender. Competitive mentality. Active rebounder from the guard position.
- Offensively can get past defenders and finish at the rim.
- Boasts a 6-8 wingspan.

vs Stanford

vs Florida

**RUTGERS** 

vs Wofford

SC STATE

vs Iowa State

11-24-16

11-25-16

11-27-16

11-30-16

12-03-16

12-06-16

21

35 6 13

28

37

30

- Bench: 275 lbs. Added 50 lbs on bench since arrival at UM in July 2016.
- Increased 185 bench from eight reps to 16 from July to October 2016.
- Vertical: 42-inches, on 3-step approach.
- Five-star shooting guard at Vermont Academy in Saxton's River, Vt. Played at Vermont Academy two seasons.
- Ranked No. 30 by ESPN, No. 44 per Scout and No. 49 by Rivals.
- Won 2016 New England Prep School Basketball Class AA State Tournament.
- Named 2016 NEPSAC Tournament MVP ... First Team All-NEPSAC.
- Nike Basketball Academy, the NBPA Top 100 Camp and Nike Elite 100.
- Second Team All-EYBL performer playing for Boston Amateur Basketball Club ... With BABC at the Peach Jam in 2015, averaged 15.6 points, 5.6 rebounds, 2.0 steals, 1.8 assists and 1.4 blocks per game.
- Multi-sport athlete at Wakefield High School two years ... Played wide receiver and strong safety on the football team ... Also played baseball and JV soccer.
- Born Aug. 15, 1996 in Boston. Son of Roberta Brown and Bruce Brown. Brother to 10 siblings. Cousin of Jalen Adams (UConn).
- Started playing basketball at age six, first dunk was in eighth grade.
- Recorded Miami's second triple double in program history with 11 points, 11 rebounds and 10 assists against SC State on Dec. 6, 2016, the same day his uncle passed away and the team played the game "for Bruce's uncle".
- Favorites: Athlete: Russell Westbrook. Athlete in another sport: Neymar. Pro sports team: Patriots. Meal: Fried chicken / mac & cheese. Midnight snack: Zebra cakes. Video game: FIFA. Ice Cream: Vanilla. Cereal: Frosted Cheerios. Movie: Friday. TV Show: SportsCenter.
- When I played ball as a kid, I pretended I was: Rajon Rondo. When I was little, I wanted to be a: Police officer.

.200 0

462

.667

.750

.455

11

**BROWN HIGHS** 

**Points** 

Season: 15 (2x) last vs. Florida, 11/27/16

ACC:

Rebounds

Season: 11, vs. SC State, 12/6/16

ACC:

Assists

Season: 10, vs. SC State, 12/6/16

ACC: Steals

Season: 3 (2x) last vs. Wofford, 12/3/16

ACC:

**Blocked Shots** 

Season: 3, vs. Penn, 11/19/16

ACC: Field Goals

Season: 6 (2x) last vs. Florida, 11/27/16

ACC:

Field Goal Attempts

Season: 13, vs. Florida, 11/27/16

ACC:

**Free Throws** 

Season: 4 (2x) last vs. Wofford, 12/3/16

ACC:

**Free Throw Attempts** 

Season: 6 (2x) last vs. Stanford, 11/24/16

ACC:

**3-Point Field Goals** 

Season: 2 (2x) last vs. Wofford, 12/3/16

ACC

**3-Point Field Goal Attempts** 

Season: 4, vs. Florida, 11/27/16

ACC:

Minutes

Season: 37, vs. Wofford, 12/3/16

0

0

0

0

0

ACC:

0

0

0 10

6.4

6.0

6.4

6.3

6.8

| BROWN CA               | AREE              | ER ST        | ATIS | STIC        | S        |                      |                 | 3-Po        | int      |                 | Fre       | e Thro | ows        |      | Ret            | ounds       |                |               |              |               |                |               |            | Sco          | oring          |
|------------------------|-------------------|--------------|------|-------------|----------|----------------------|-----------------|-------------|----------|-----------------|-----------|--------|------------|------|----------------|-------------|----------------|---------------|--------------|---------------|----------------|---------------|------------|--------------|----------------|
| Season GP              | GS                | Min.         | Αv   | <b>g.</b>   | FG       | FGA                  | Pct.            | FG          | FGA      | Pct.            | FT        | FT/    | A Pct.     | Off  | . Def          | Tot.        | Avg.           | PF            | FO           | Ast.          | TO             | Blk           | Stl        | Pts.         | Avg.           |
| 2016-17 9              | 5                 | 250          | 27.  | .8          | 33       | 72                   | .458            | 5           | 21       | .238            | 19        | 27     | .704       | 19   | 42             | 61          | 6.8            | 21            | 1            | 26            | 17             | 4             | 14         | 90           | 10.0           |
|                        |                   |              |      |             |          |                      |                 |             |          |                 |           |        |            |      |                |             |                |               |              |               |                |               |            |              |                |
| <b>BROWN 2016</b>      | -17               |              |      | TOTA        | ۸L       |                      |                 | 3-PT        | S        |                 | FRE       | E THRO | OWS        | REBO | UNDS           |             |                |               |              |               |                |               |            |              |                |
| BROWN 2016<br>Opponent | i-17<br>Da        | ite          | GS   | TOT/<br>Min | AL<br>FG | FGA                  | Pct             | 3-PT<br>3FG | S<br>FGA | Pct             | FRE<br>FT |        | OWS<br>Pct |      | UNDS<br>Oef To | t Av        | ı PF           | F0            | A            | TO            | Blk            | St            | tl         | Pts          | Avg            |
|                        | Da                | nte<br>11-16 | GS   |             |          | <b>FGA</b>           | <b>Pct</b> .250 |             | -        | <b>Pct</b> .000 |           |        |            |      |                | t <b>Av</b> | <b>PF</b>      | <b>FO</b>     | <b>A</b>     | <b>TO</b>     | <b>Blk</b>     | <b>St</b>     | t <b>l</b> | <b>Pts</b> 7 | <b>Avg</b> 7.0 |
| Opponent               | <b>Da</b><br>11-1 | 11-16        | GS   | Min         |          | <b>FGA</b><br>8<br>7 |                 |             | -        |                 |           |        | Pct        |      | ef To          |             | ) PF<br>0<br>1 | <b>FO</b> 0 0 | <b>A</b> 5 2 | <b>TO</b> 1 0 | <b>Blk</b> 1 0 | <b>St</b> 0 2 | tl         | <b>Pts</b> 7 |                |

0

.000

500

.000

.667

.000

.000

.500

1.000

1.000

.500

9.8

8.2

9.3

9.6

9.9

10.0





# **20 DEWAN HUELL**

Fr. | 6-11 | 220 | Forward Miami, Fla. | Miami Norland HS

#### 2016 McDonald's All-American

- Name is pronounced Duh-wan Hue-ull
- Five-star, top-25 power forward from local Norland High in Miami, Fla.
- Explosive player with ability to dunk in traffic.
- Good touch around the rim, developing baby hook shot.
- Elevates above the defense to score.
- Weighed 214 lbs in July 2016, up to 227 lbs by October.
- · Never lifted weights before coming to UM.
- Ranked the No. 21 player by ESPN, No. 23 by Rivals and No. 25 by Scout.
- Named top player in the state of Florida by Scout. Second in the state by ESPN and Rivals.
- Nike Elite 100, LeBron James Skills Academy, adidas Nations Atlanta, adidas Nations California, Elite 24 all-star game, UA All-America Camp and the NBPA Top 100 Camp. adidas US select U-18 team at adidas Eurocamp in Treviso, Italy.
- Played AAU ball for Team Breakdown.
- Led the Norland Vikings to three state championships.
- Miami Herald Class 9A-6A Male Athlete of the Year. Two-time Miami Herald Class 8A-6A Boy's Basketball Player of the Year.
- Averaged 16.5 points, 8.7 rebounds and 1.8 blocks per game as a senior. Posted 19.2 points and 9.1 rebounds as a junior, 10.9 ppg, 7.9 rpg as a sophomore and 4.8 ppg and 3.7 rpg as a freshman at Norland.
- Also was on the track team where he participated in the 800 meter run and the high jump.
- Chose hometown Miami over offers from Kansas, North Carolina, Florida State, Florida and Louisville.
- Nickname is Stretch.
- Born Dec. 9, 1996 in Miami. Son of Christina Fernandez. Brother to six siblings: Three brothers Dewell, Dewanis and Dylan (deceased); Three sisters Deanna, Charese and Brittany. Cousin to former Canes football player Duke Johnson.
- Majoring in sports management.
- Favorites: Athlete: LeBron James. Athlete in another sport: Floyd Mayweather. Song right now: Pray for 'em Meek Mills. Pro sports team: Heat. Meal: Mom's lasagna. Midnight snack: Gushers. Ice Cream: Cookies and cream. Cereal: Fruit Loops. Movie: The Purge 3. TV Shows: Ballers, Power, Survivor's Remorse. Musical Artist: G Herbo.
- When I played ball as a kid, I pretended I was: LeBron. When I was little, I wanted to be: The President or an astronaut. Now my dream job is: Coach.

| U | Е | L | L | H | II | G | Н | ! |
|---|---|---|---|---|----|---|---|---|
|   |   |   |   |   |    |   |   |   |

**Points** 

Season: 15, at North Florida, 11/16/16

ACC:

Rebounds

Season: 8, at North Florida, 11/16/16

ACC:

Assists

Season: 1 (2x) last vs. Florida, 11/27/16

ACC:

Steals

Season: 2, vs. Rutgers, 11/30/16

ACC:

**Blocked Shots** 

Season: 2, vs. SC State, 12/6/16

ACC:

**Field Goals** 

Season: 6 (2x) last vs. Rutgers, 11/30/16

ACC:

Field Goal Attempts

Season: 14, vs. Rutgers, 11/30/16

ACC:

**Free Throws** 

Season: 3 (2x) last at North Florida, 11/16/16

ACC:

**Free Throw Attempts** 

Season: 3 (2x) last at North Florida, 11/16/16

ACC:

**3-Point Field Goals** 

Season: --ACC:

**3-Point Field Goal Attempts** 

Season: --ACC:

**Minutes** 

Season: 25 (2x) last vs. Rutgers, 11/30/16

ACC:

| HUELL      | CAR    | EER  | STA   | TIST | ICS  |    |     |      | 3-Pc | int |      | Fre | e Thr | ows   |     |      | Rebo  | unds |      |    |    |      |     |     |     | Sco  | ring |
|------------|--------|------|-------|------|------|----|-----|------|------|-----|------|-----|-------|-------|-----|------|-------|------|------|----|----|------|-----|-----|-----|------|------|
| Season     | GP     | GS   | Min.  | Αv   | g. I | FG | FGA | Pct. | FG   | FGA | Pct. | FT  | FT    | A Pc  | t.  | Off. | Def.  | Tot. | Avg. | PF | FO | Ast. | TO  | Blk | Stl | Pts. | Avg. |
| 2016-17    | 9      | 3    | 189   | 21.  | 0 :  | 32 | 58  | .552 | 0    | 0   | .000 | 14  | 17    | .82   | 24  | 21   | 25    | 46   | 5.1  | 22 | 0  | 2    | 11  | 7   | 4   | 78   | 8.7  |
| HUELL 20   | 016-17 | 7    |       |      | TOT  | AL |     |      | 3-P1 | S   |      | FRE | E THR | ows   | RI  | BOUI | NDS   |      |      |    |    |      |     |     |     |      |      |
| Opponer    | nt     | Da   | te    | GS   | Min  | FG | FGA | Pct  | 3FG  | FGA | Pct  | FT  | FTA   | Pct   | Off | De   | f Tot | Avg  | PF   | F0 | A  | TO   | Blk | St  |     | Pts  | Avg  |
| M/ Caualia |        | 11 1 | 11 10 |      | ЭE   | _  | 0   | FFC  | ^    | ^   | 000  | 7   | 7     | 1 000 | 2   |      | 7     | 7.0  | 2    | ^  | 1  | 1    | 1   | ^   |     | 17   | 17.0 |

| 110222 2010 17   |          |    |     |    |     |       | •   | _   |      |    |     |       |     |     |     |     |    |    |   |    |     |     |     |      |
|------------------|----------|----|-----|----|-----|-------|-----|-----|------|----|-----|-------|-----|-----|-----|-----|----|----|---|----|-----|-----|-----|------|
| Opponent         | Date     | GS | Min | FG | FGA | Pct   | 3FG | FGA | Pct  | FT | FTA | Pct   | Off | Def | Tot | Avg | PF | F0 | Α | TO | Blk | Stl | Pts | Avg  |
| W Carolina       | 11-11-16 |    | 25  | 5  | 9   | .556  | 0   | 0   | .000 | 3  | 3   | 1.000 | 2   | 5   | 7   | 7.0 | 2  | 0  | 1 | 1  | 1   | 0   | 13  | 13.0 |
| at North Florida | 11-16-16 |    | 19  | 6  | 9   | .667  | 0   | 0   | .000 | 3  | 3   | 1.000 | 3   | 5   | 8   | 7.5 | 4  | 0  | 0 | 0  | 1   | 0   | 15  | 14.0 |
| Penn             | 11-19-16 |    | 24  | 5  | 6   | .833  | 0   | 0   | .000 | 1  | 1   | 1.000 | 5   | 0   | 5   | 6.7 | 2  | 0  | 0 | 2  | 0   | 0   | 11  | 13.0 |
| vs Stanford      | 11-24-16 |    | 19  | 1  | 1   | 1.000 | 0   | 0   | .000 | 1  | 2   | .500  | 1   | 2   | 3   | 5.8 | 2  | 0  | 0 | 0  | 0   | 1   | 3   | 10.5 |
| vs Iowa State    | 11-25-16 |    | 24  | 2  | 5   | .400  | 0   | 0   | .000 | 1  | 2   | .500  | 2   | 4   | 6   | 5.8 | 4  | 0  | 0 | 1  | 1   | 0   | 5   | 9.4  |
| vs Florida       | 11-27-16 |    | 22  | 4  | 9   | .444  | 0   | 0   | .000 | 2  | 2   | 1.000 | 3   | 3   | 6   | 5.8 | 2  | 0  | 1 | 2  | 1   | 0   | 10  | 9.5  |
| RUTGERS          | 11-30-16 | *  | 25  | 6  | 14  | .429  | 0   | 0   | .000 | 2  | 2   | 1.000 | 5   | 2   | 7   | 6.0 | 0  | 0  | 0 | 0  | 1   | 2   | 14  | 10.1 |
| vs Wofford       | 12-03-16 | *  | 13  | 1  | 3   | .333  | 0   | 0   | .000 | 0  | 0   | .000  | 0   | 1   | 1   | 5.4 | 3  | 0  | 0 | 3  | 0   | 0   | 2   | 9.1  |
| SC STATE         | 12-06-16 | *  | 18  | 2  | 2   | 1.000 | 0   | 0   | .000 | 1  | 2   | .500  | 0   | 3   | 3   | 5.1 | 3  | 0  | 0 | 2  | 2   | 1   | 5   | 8.7  |





# 15 EBUKA IZUNDU

So. | 6-10 | 231 | Center Charlotte, N.C. | Lagos, Nigeria | Victory Christian Center

- First name Ebuka is pronounced E-boo-kuh. Last name is E-zoon-du.
- Born in Lagos, Nigeria. Speaks African language of Igbo.
- Moved to the United States in 2013, at age 17.
- Grew up playing soccer, then started playing basketball in 2011.
- Long and athletic body.
- Lefty with great touch around the basket.
- Potential to develop into a great ACC post scorer.
- 7-foot, 1-inch wingspan. Weighed 201 lbs as a freshman, weighed 231 in Oct. 2016.
- Benched 185 lbs upon arrival in Sept. 2015, up to 300 lbs in Oct. 2016.
- Increased 185 bench from one rep to 13 reps in one year.
- Six reps of 315 squat in Oct. 2016.
- As a freshman (2015-16) scored in double digits once with 11 points against Mississippi State in the Puerto Rico Classic.
- Signed with Charlotte, then was released from commitment after 49ers coach was let go.
- No. 134 player and No. 19 center in 2015 class by Rivals.com ... No. 70 player, No. 20 power forward and No. 5 player in North Carolina in 2015 class by 247Sports. First-team All-Charlotte Observer.
- Averaged 21.0 points, 15.0 rebounds and 6.0 blocks for Victory Christian Center School as a senior. Averaged 18.0 points, 12.0 rebounds and 6.0 blocks in junior season.
- Played AAU for Charlotte ACES
- In high school also played soccer and ran the 100 and 200 meters in track.
- Born June 28, 1996. Son of Emma and Ifeoma Izundu. One brother: Okwy: Four sisters: Chioma Ojo, Vivian, Chingo and Ifunaya.
- Majoring in sports administration.
- Favorites: Athlete: Kevin Durant. Athlete in another sport: Cristiano Ronaldo. Pro sports team: OKC Thunder. Meal: Rice, Chicken, Sweet plantains. Midnight snack: Chicken wings. Video game: Grand Theft Auto. Class at UM: Dance. Ice Cream: Strawberry. Cereal: Lucky Charms. Movie: Fast & Furious 6. TV Show: Game of Thrones. Musical Artist: Future.
- When I played ball as a kid, I pretended I was: Hakeem Olajuwon. When I was little, I wanted to be a: Soccer player. Now my dream job is: Own my own business.

| 2015-                     | 16 |     |   |
|---------------------------|----|-----|---|
| Opposition                | P  | R   | Α |
| UTRGV                     | 0  | 0   | 0 |
| Louisiana                 | 0  | 0   | 0 |
| vs. Miss. St.             | 11 | 7   | 0 |
| vs. Utah                  | 4  | 3   | 1 |
| vs. Butler                |    | DNP |   |
| Northeastern              |    | DNP |   |
| at Nebraska               | _  | DNP |   |
| Charlotte                 | 0  | 0   | 1 |
| Florida                   | 0  | 1   | 0 |
| Charleston                | 1  | 0   | 0 |
| at La Salle               | 6  | 4   | 0 |
| Princeton                 |    | DNP |   |
| Syracuse<br>Florida State |    | DNP |   |
| at Virginia               |    | DNP |   |
| at Clemson                | 0  | 0   | 0 |
| at Boston College         | U  | DNP |   |
| Wake Forest               |    | DNP |   |
| DUKE                      |    | DNP |   |
| at NC State               |    | DNP |   |
| Notre Dame                |    | DNP |   |
| at Georgia Tech           |    | DNP |   |
| Pittsburgh                | 2  | 0   | 0 |
| at Florida State          | 2  | 0   | 0 |
| Virginia Tech             | 0  | 0   | 0 |
| at North Carolina         | 6  | 2   | 1 |
| Virginia                  |    | DNP |   |
| Louisville                |    | DNP |   |
| at Notre Dame             |    | DNP |   |
| at Virginia Tech          | 2  | 0   | 0 |
| vs. Virginia Tech         |    | DNP |   |
| vs. Virginia              |    | DNP |   |
| vs. Buffalo               |    | DNP |   |
| vs. Wichita State         |    | DNP |   |
| vs. Villanova             | 0  | 2   | 0 |
|                           |    |     |   |

#### **IZUNDU HIGHS**

#### **Points**

Season: 14, vs. Western Carolina, 11/11/16 Career: 14, vs. Western Carolina, 11/11/16 6, at North Carolina, 2/20/16 ACC:

#### Rebounds

Season: 5 (2x) last vs. Wofford, 12/3/16 Career: 7, vs. Mississippi State, 11/19 2, at North Carolina, 2/20/16

#### **Assists**

Season: 1, vs. Western Carolina, 11/11/16 Career: 1 (4x) last vs. W. Carolina, 11/11/16 ACC: 1, at North Carolina, 2/20/16

#### Steals

Season: 1(2x) last vs. Wofford, 12/3/16 Career: 1 (5x), vs. Wofford, 12/3/16 1 (2x) last at North Carolina, 2/20/16 ACC:

#### **Blocked Shots**

Season: 3 (2x) last vs. SC State, 12/6/16 Career: 3 (2x) last vs. SC State, 12/6/16 1 (2x) last at North Carolina, 2/20/16

#### **Field Goals**

Season: 5, vs. Western Carolina, 11/11/16 Career: 5, vs. Western Carolina, 11/11/16 1 (2x) last at North Carolina, 2/20/16

#### **Field Goal Attempts**

Season: 7, vs. SC State, 12/6/16 Career: 7, vs. SC State, 12/6/16

1 (2x) last at North Carolina, 2/20/16 ACC:

#### **Free Throws**

Season: 4, vs. Western Carolina, 11/11/16 Career: 5, vs. Mississippi State, 11/19 4, at North Carolina, 2/20/16 ACC:

#### **Free Throw Attempts**

Season: 4 (2x), last vs. Wofford, 12/3/16 Career: 7, vs. Mississippi State, 11/19 6, at North Carolina, 2/20/16

#### **3-Point Field Goal Attempts**

Career: --**Minutes** 

Season: 17. vs. SC State. 12/6/16 Career: 17, vs. SC State, 12/6/16 14, at North Carolina, 2/20/16

| IZUNDI  | J CA | REE | R ST/ | ATISTI | CS |     |      | 3-Pc | oint |      | Free | Throw | s    |      | Rebo | ounds |      |    |    |      |    |     |     | Sco  | ring |
|---------|------|-----|-------|--------|----|-----|------|------|------|------|------|-------|------|------|------|-------|------|----|----|------|----|-----|-----|------|------|
| Season  | GP   | GS  | Min.  | Avg.   | FG | FGA | Pct. | FG   | FGA  | Pct. | FT   | FTA   | Pct. | Off. | Def. | Tot.  | Avg. | PF | FO | Ast. | TO | Blk | Stl | Pts. | Avg. |
| 2015-16 | 15   | 0   | 79    | 5.3    | 10 | 16  | .625 | 0    | 0    | .000 | 12   | 19    | .632 | 13   | 6    | 19    | 1.3  | 17 | 0  | 3    | 5  | 3   | 2   | 32   | 2.1  |
| 2016-17 | 8    | 4   | 83    | 10.4   | 16 | 23  | .696 | 0    | 0    | .000 | 8    | 10    | .800 | 13   | 12   | 25    | 3.1  | 16 | 0  | 1    | 11 | 10  | 2   | 40   | 5.0  |
| TOTAL   | 23   | 4   | 162   | 7.0    | 26 | 39  | .667 | 0    | 0    | .000 | 20   | 29    | .690 | 26   | 18   | 44    | 1.9  | 33 | 0  | 4    | 16 | 13  | 4   | 72   | 3.1  |

| IZUNDU 2016-17   | 7        |    | TOTA | AL     |           |         | 3-PT   | S   |      | FRI | E THR | ROWS  | RE  | BOUNI | OS  |     |    |    |   |    |     |     |     |      |
|------------------|----------|----|------|--------|-----------|---------|--------|-----|------|-----|-------|-------|-----|-------|-----|-----|----|----|---|----|-----|-----|-----|------|
| Opponent         | Date     | GS | Min  | FG     | FGA       | Pct     | 3FG    | FGA | Pct  | FT  | FTA   | Pct   | Off | Def   | Tot | Avg | PF | FO | Α | TO | Blk | Stl | Pts | Avg  |
| W Carolina       | 11-11-16 | *  | 13   | 5      | 5         | 1.000   | 0      | 0   | .000 | 4   | 4     | 1.000 | 2   | 3     | 5   | 5.0 | 3  | 0  | 1 | 3  | 1   | 1   | 14  | 14.0 |
| at North Florida | 11-16-16 | *  | 4    | 2      | 2         | 1.000   | 0      | 0   | .000 | 0   | 0     | .000  | 3   | 1     | 4   | 4.5 | 1  | 0  | 0 | 0  | 0   | 0   | 4   | 9.0  |
| Penn             | 11-19-16 |    | DNP  | - lowe | r left ex | tremity | injury |     |      |     |       |       |     |       |     |     |    |    |   |    |     |     |     |      |
| vs Stanford      | 11-24-16 | *  | 11   | 0      | 2         | .000    | 0      | 0   | .000 | 0   | 0     | .000  | 2   | 1     | 3   | 4.0 | 2  | 0  | 0 | 1  | 1   | 0   | 0   | 6.0  |
| vs Iowa State    | 11-25-16 | *  | 9    | 0      | 0         | .000    | 0      | 0   | .000 | 0   | 0     | .000  | 1   | 2     | 3   | 3.8 | 1  | 0  | 0 | 1  | 1   | 0   | 0   | 4.5  |
| vs Florida       | 11-27-16 |    | 2    | 0      | 0         | .000    | 0      | 0   | .000 | 0   | 0     | .000  | 0   | 0     | 0   | 3.0 | 2  | 0  | 0 | 0  | 0   | 0   | 0   | 3.6  |
| RUTGERS          | 11-30-16 |    | 12   | 2      | 2         | 1.000   | 0      | 0   | .000 | 0   | 0     | .000  | 0   | 2     | 2   | 2.8 | 4  | 0  | 0 | 2  | 3   | 0   | 4   | 3.7  |
| vs Wofford       | 12-03-16 |    | 15   | 3      | 5         | .600    | 0      | 0   | .000 | 3   | 4     | .750  | 3   | 2     | 5   | 3.1 | 3  | 0  | 0 | 3  | 1   | 1   | 9   | 4.4  |
| SC STATE         | 12-06-16 |    | 17   | 4      | 7         | .571    | 0      | 0   | .000 | 1   | 2     | .500  | 2   | 1     | 3   | 3.1 | 0  | 0  | 0 | 1  | 3   | 0   | 9   | 5.0  |
|                  |          |    |      |        |           |         |        |     |      |     |       |       |     |       |     |     |    |    |   |    |     |     |     |      |

@CANESHOOPS | HURRICANESPORTS.COM

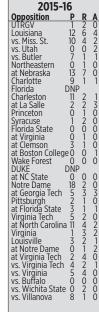




### **3 ANTHONY LAWRENCE**

So. | 6-7 | 210 | Guard St. Petersburg, Fla. | Lakewood Senior HS

- Nickname is Amp.
- Can play multiple positions. Was point guard in high school and plays small forward at Miami.
- Athletic and can attack the basket with authority.
- Son of a high school coach.
- Increased 185 bench to 18 reps as a sophomore, from 12 as a freshman.
- Benched personal best 320 lbs in Oct. 2016. Has added 15 lbs on bench since March 2016.
- Led Lakewood Senior High School team to the Class 5A state championship game as a junior. Scored 18 points in the championship game and totaled 25 rebounds in two state tournament games.
- Averaged 20 points and 13 rebounds as a junior at Lakewood. In sophomore campaign, averaged 21 points, eight rebounds and four steals.
- · Listed as a three-star recruit by ESPN.
- Played AAU ball for Each 1 Teach 1 Elite.
- Also was on the track team in high school, participating in the high jump.
- Born Sept. 6, 1996 in St. Petersburg, Fla. Son of Anthony Sr. and Zelia One sister, Taylor.
- Father, Anthony Lawrence Sr., was a two-year letterman at Miami from 1991-93 and after college, played overseas in Portugal, Mexico and the Dominican Republic. Uncle, Patrick, also played at Miami from 1991-94.
- Majoring in sports administration.
- Played in first basketball game at age four.
- Favorites: Athlete: LeBron. Athlete in another sport: Lionel Messi. Pro sports team: Warriors. Meal: Crabs. Midnight snack: Gushers. Class at UM: Dance. Book: More than a Game LeBron James. Ice Cream: Vanilla. Cereal: Captain Crunch with Crunch Berries. Movie: Friday. TV Show: Martin. Musical Artist: Young Thug.
- When I played ball as a kid, I pretended I was: LeBron. My first job was: Swept floors at a barber shop. When I was little, I wanted to be a: Rapper or NBA player. Now my dream job is: Rapper.



#### **LAWRENCE, JR. HIGHS**

Points

Season: 18 , vs. Stanford, 11/24/16 Career: 18 (2x) last vs. Stanford, 11/24/16 6

ACC: 18, vs. Notre Dame, 2/3/16 **Rebounds** 

Season: 7. vs. SC State. 12/6/16

Career: 7 (2x) last vs. SC State, 12/6/16 ACC: 4 (2x) last at Virginia Tech, 3/5/16

**Assists** 

Season: 3, vs. Western Carolina, 11/11/16 Career: 4, vs. Louisiana, 11/16/15 ACC: 3, at Georgia Tech, 2/7/16

Steals

Season: 4 (2x) last vs. Stanford, 11/24/16 Career: 4 (2x) last vs. Stanford, 11/24/16 ACC: 1 (6x) last at Notre Dame, 3/2/16

**Blocked Shots** 

Season: 3, vs. Western Carolina, 11/11/16 Career: 3, vs. Western Carolina, 11/11/16 ACC: 2 (2x) last vs. Virginia Tech, 2/17/16

**Field Goals** 

Season: 6, vs. Stanford, 11/24/16 Career: 6, vs. Stanford, 11/24/16 ACC: 5, vs. Notre Dame, 2/3/16

**Field Goal Attempts** 

Season: 9, vs. Stanford, 11/24/16 Career: 9, vs. Stanford, 11/24/16 ACC: 6, vs. Notre Dame, 2/3/16

**Free Throws** 

Season: 4, vs. Iowa State, 11/25/16 Career: 5, vs. Louisiana, 11/16/15 ACC: 4, vs. Notre Dame, 2/3/16

Free Throw Attempts

Season: 5, vs. Iowa State, 11/25/16 Career: 6 (2x) last vs. Mississippi State, 11/19/15 ACC: 5, vs. Notre Dame, 2/3/16

3-Point Field Goals

Season: 3, vs. Stanford, 11/24/16 Career: 4, vs. Notre Dame, 2/3/16 ACC: 4, vs. Notre Dame, 2/3/16

3-Point Field Goal Attempts

Season: 6, vs. Stanford, 11/24/16 Career: 6, vs. Stanford, 11/24/16 ACC: 4, vs. Notre Dame, 2/3/16

Minutes

Season: 33, vs. Penn, 11/19/16 Career: 31, at North Florida, 11/16/16 ACC: 23, at North Carolina, 2/20/16

| LAWRE   | NCE | CA | REER | STAT | ISTIC | :S  |      | 3-P | oint |      | Free | Throw | s    |      | Rebo | ounds |      |    |    |      |    |     |     | Scoring   |  |
|---------|-----|----|------|------|-------|-----|------|-----|------|------|------|-------|------|------|------|-------|------|----|----|------|----|-----|-----|-----------|--|
| Season  | GP  | GS | Min. | Avg. | FG    | FGA | Pct. | FG  | FGA  | Pct. | FT   | FTA   | Pct. | Off. | Def. | Tot.  | Avg. | PF | FO | Ast. | TO | Blk | Stl | Pts. Avg. |  |
| 2015-16 | 33  | 0  | 397  | 12.0 | 47    | 92  | .511 | 18  | 42   | .429 | 24   | 40    | .600 | 29   | 34   | 63    | 1.9  | 39 | 0  | 27   | 13 | 11  | 17  | 136 4.1   |  |
| 2016-17 | 9   | 6  | 220  | 24.4 | 19    | 47  | .404 | 8   | 25   | .320 | 14   | 17    | .824 | 3    | 35   | 38    | 4.2  | 21 | 1  | 12   | 16 | 6   | 16  | 60 6.7    |  |
| TOTAL   | 42  | 6  | 617  | 14.7 | 66    | 139 | .475 | 26  | 67   | .388 | 38   | 57    | .667 | 32   | 69   | 101   | 2.4  | 60 | 1  | 39   | 29 | 17  | 33  | 196 4.7   |  |

| LAWRENCE 201     | 6-17     |    |     | TOT/ | ۱L  |      | 3-PT | S   |       | FRI | E THR | OWS   | RE  | BOUNE | OS  |     |    |    |   |    |     |     |     |     |
|------------------|----------|----|-----|------|-----|------|------|-----|-------|-----|-------|-------|-----|-------|-----|-----|----|----|---|----|-----|-----|-----|-----|
| Opponent         | Date     | GS | Min | FG   | FGA | Pct  | 3FG  | FGA | Pct   | FT  | FTA   | Pct   | Off | Def   | Tot | Avg | PF | F0 | Α | TO | Blk | Stl | Pts | Avg |
| W Carolina       | 11-11-16 | *  | 23  | 3    | 5   | .600 | 1    | 1   | 1.000 | 1   | 1     | 1.000 | 1   | 5     | 6   | 6.0 | 2  | 0  | 3 | 1  | 3   | 3   | 8   | 8.0 |
| at North Florida | 11-16-16 | *  | 31  | 4    | 8   | .500 | 1    | 3   | .333  | 1   | 2     | .500  | 1   | 4     | 5   | 5.5 | 1  | 0  | 2 | 4  | 1   | 1   | 10  | 9.0 |
| Penn             | 11-19-16 | *  | 33  | 0    | 3   | .000 | 0    | 1   | .000  | 0   | 0     | .000  | 0   | 3     | 3   | 4.7 | 3  | 0  | 2 | 3  | 1   | 4   | 0   | 6.0 |
| vs Stanford      | 11-24-16 | *  | 24  | 6    | 9   | .667 | 3    | 6   | .500  | 3   | 3     | 1.000 | 0   | 3     | 3   | 4.3 | 3  | 0  | 1 | 2  | 0   | 4   | 18  | 9.0 |
| vs Iowa State    | 11-25-16 | *  | 24  | 1    | 6   | .167 | 0    | 2   | .000  | 4   | 5     | .800  | 0   | 2     | 2   | 3.8 | 4  | 0  | 0 | 2  | 0   | 1   | 6   | 8.4 |
| vs Florida       | 11-27-16 | *  | 20  | 1    | 4   | .250 | 0    | 3   | .000  | 0   | 0     | .000  | 0   | 3     | 3   | 3.7 | 5  | 1  | 2 | 1  | 0   | 1   | 2   | 7.3 |
| RUTGERS          | 11-30-16 |    | 25  | 2    | 6   | .333 | 1    | 4   | .250  | 3   | 4     | .750  | 0   | 4     | 4   | 3.7 | 0  | 0  | 0 | 1  | 0   | 2   | 8   | 7.4 |
| vs Wofford       | 12-03-16 |    | 17  | 1    | 2   | .500 | 1    | 2   | .500  | 0   | 0     | .000  | 0   | 5     | 5   | 3.9 | 1  | 0  | 1 | 2  | 0   | 0   | 3   | 6.9 |
| SC STATE         | 12-06-16 |    | 23  | 1    | 4   | .250 | 1    | 3   | .333  | 2   | 2     | 1.000 | 1   | 6     | 7   | 4.2 | 2  | 0  | 1 | 0  | 1   | 0   | 5   | 6.7 |





# 14 RODNEY MILLER

Fr. | 7-0 | 258 | Center Laurelton, N.Y. | Oak Hill Academy (Va.)

- Soft touch around the rim.
- Never lifted weights in high school. Increased 185 bench from one rep to four reps in three months.
- Consensus four-star recruit, ranked No. 90 overall by Scout.com and No. 96 by 247.com. As a center, was ranked No. 15 by ESPN and No. 17 by Scout.com.
- Has a 7-foot-1-inch wingspan.
- Played AAU ball for the NY Lightning.
- In 2014 participated in the Nike Elite 100.
- On Oak Hill's Honor Court, a leadership committee where student members are chosen by the administration for their citizenship and sound ethical and moral judgment.
- Also played baseball and water polo in school.
- Played freshman season at St. Benedict's (N.J.).
- Born Dec. 29, 1996. Son of Maria and Rodney Miller, Sr. Brother to Sasha.
- Majoring in business and finance.
- Started playing basketball at age 11 and first dunk was at age 12, in the Rucker League.
- Favorites: Athlete: Bill Russell. Athlete in another sport: Cristiano Ronaldo. Pro sports team: NY Knicks. Meal: Mom's meatloaf / mashed potatoes. Midnight snack: Honey Bun. Class at UM: Public Speaking. Ice Cream: Rocky Road. Cereal: Cinnamon Toast Crunch. Movie: Space Jam. TV Show: The Flash.
- No one can believe I watch: Naruto (anime). My dream job is: Businessman in NBA.

| Points Season: 5, vs. Western Carolina, 11/11/16 ACC: Rebounds Season: 3, at North Florida, 11/16/16 ACC: Assists Season: ACC: Steals Season: ACC: Blocked Shots Season: ACC: Field Goals Season: 2, at North Florida, 11/16/16 ACC: Field Goal Attempts Season: 4, vs. Western Carolina, 11/11/16 ACC: Free Throws Season: 3, vs. Western Carolina, 11/11/16 ACC: Free Throw Attempts Season: 6, vs. Western Carolina, 11/11/16 ACC: Free Throw Attempts Season: 6, vs. Western Carolina, 11/11/16 | MILLER          | HIGHS                             |
|---|-----------------|-----------------------------------|
| ACC: Rebounds Season: 3, at North Florida, 11/16/16 ACC: Assists Season: ACC: Steals Season: ACC: Blocked Shots Season: ACC: Field Goals Season: 2, at North Florida, 11/16/16 ACC: Field Goal Attempts Season: 4, vs. Western Carolina, 11/11/16 ACC: Free Throws Season: 3, vs. Western Carolina, 11/11/16 ACC: Free Throw Attempts Season: 6, vs. Western Carolina, 11/11/16   | Points          |                                   |
| Rebounds Season: 3, at North Florida, 11/16/16 ACC: Assists Season: ACC: Steals Season: ACC: Blocked Shots Season: ACC: Field Goals Season: 2, at North Florida, 11/16/16 ACC: Field Goal Attempts Season: 4, vs. Western Carolina, 11/11/16 ACC: Free Throws Season: 3, vs. Western Carolina, 11/11/16 ACC: Free Throw Attempts Season: 6, vs. Western Carolina, 11/11/16  | Season:         | 5, vs. Western Carolina, 11/11/16 |
| Season: 3, at North Florida, 11/16/16 ACC: Assists Season: ACC: Steals Season: ACC: Blocked Shots Season: ACC: Field Goals Season: 2, at North Florida, 11/16/16 ACC: Field Goal Attempts Season: 4, vs. Western Carolina, 11/11/16 ACC: Free Throws Season: 3, vs. Western Carolina, 11/11/16 ACC: Free Throw Attempts Season: 6, vs. Western Carolina, 11/11/16   | ACC:            |                                   |
| ACC: Assists Season: ACC: Steals Season: ACC: Blocked Shots Season: ACC: Field Goals Season: 2, at North Florida, 11/16/16 ACC: Field Goal Attempts Season: 4, vs. Western Carolina, 11/11/16 ACC: Free Throws Season: 3, vs. Western Carolina, 11/11/16 ACC: Free Throw Attempts Season: 6, vs. Western Carolina, 11/11/16   | Reboun          | ds                                |
| Assists Season: ACC: Steals Season: ACC: Blocked Shots Season: ACC: Field Goals Season: 2, at North Florida, 11/16/16 ACC: Field Goal Attempts Season: 4, vs. Western Carolina, 11/11/16 ACC: Free Throws Season: 3, vs. Western Carolina, 11/11/16 ACC: Free Throw Attempts Season: 6, vs. Western Carolina, 11/11/16  |                 | 3, at North Florida, 11/16/16     |
| ACC: Steals Season: ACC: Blocked Shots Season: ACC: Field Goals Season: 2, at North Florida, 11/16/16 ACC: Field Goal Attempts Season: 4, vs. Western Carolina, 11/11/16 ACC: Free Throws Season: 3, vs. Western Carolina, 11/11/16 ACC: Free Throw Attempts Season: 6, vs. Western Carolina, 11/11/16  |                 |                                   |
| Steals Season: ACC: Blocked Shots Season: ACC: Field Goals Season: 2, at North Florida, 11/16/16 ACC: Field Goal Attempts Season: 4, vs. Western Carolina, 11/11/16 ACC: Free Throws Season: 3, vs. Western Carolina, 11/11/16 ACC: Free Throw Attempts Season: 6, vs. Western Carolina, 11/11/16   | Season:         |                                   |
| Season: ACC: Blocked Shots Season: ACC: Field Goals Season: 2, at North Florida, 11/16/16 ACC: Field Goal Attempts Season: 4, vs. Western Carolina, 11/11/16 ACC: Free Throws Season: 3, vs. Western Carolina, 11/11/16 ACC: Free Throw Attempts Season: 6, vs. Western Carolina, 11/11/16  | ACC:            |                                   |
| ACC: Blocked Shots Season: ACC: Field Goals Season: 2, at North Florida, 11/16/16 ACC: Field Goal Attempts Season: 4, vs. Western Carolina, 11/11/16 ACC: Free Throws Season: 3, vs. Western Carolina, 11/11/16 ACC: Free Throw Attempts Season: 6, vs. Western Carolina, 11/11/16  | Steals          |                                   |
| Blocked Shots Season: ACC: Field Goals Season: 2, at North Florida, 11/16/16 ACC: Field Goal Attempts Season: 4, vs. Western Carolina, 11/11/16 ACC: Free Throws Season: 3, vs. Western Carolina, 11/11/16 ACC: Free Throw Attempts Season: 6, vs. Western Carolina, 11/11/16   | Season:         |                                   |
| Season: ACC: Field Goals Season: 2, at North Florida, 11/16/16 ACC: Field Goal Attempts Season: 4, vs. Western Carolina, 11/11/16 ACC: Free Throws Season: 3, vs. Western Carolina, 11/11/16 ACC: Free Throw Attempts Season: 6, vs. Western Carolina, 11/11/16   | ACC:            |                                   |
| ACC: Field Goals Season: 2, at North Florida, 11/16/16 ACC: Field Goal Attempts Season: 4, vs. Western Carolina, 11/11/16 ACC: Free Throws Season: 3, vs. Western Carolina, 11/11/16 ACC: Free Throw Attempts Season: 6, vs. Western Carolina, 11/11/16   | Blocked         | Shots                             |
| Field Goals Season: 2, at North Florida, 11/16/16 ACC: Field Goal Attempts Season: 4, vs. Western Carolina, 11/11/16 ACC: Free Throws Season: 3, vs. Western Carolina, 11/11/16 ACC: Free Throw Attempts Season: 6, vs. Western Carolina, 11/11/16  | Season:         |                                   |
| Season: 2, at North Florida, 11/16/16 ACC: Field Goal Attempts Season: 4, vs. Western Carolina, 11/11/16 ACC: Free Throws Season: 3, vs. Western Carolina, 11/11/16 ACC: Free Throw Attempts Season: 6, vs. Western Carolina, 11/11/16  | ACC:            |                                   |
| ACC: Field Goal Attempts Season: 4, vs. Western Carolina, 11/11/16 ACC: Free Throws Season: 3, vs. Western Carolina, 11/11/16 ACC: Free Throw Attempts Season: 6, vs. Western Carolina, 11/11/16  | Field Go        | als                               |
| Season: 4, vs. Western Carolina, 11/11/16<br>ACC:<br>Free Throws<br>Season: 3, vs. Western Carolina, 11/11/16<br>ACC:<br>Free Throw Attempts<br>Season: 6, vs. Western Carolina, 11/11/16   |                 | 2, at North Florida, 11/16/16     |
| ACC: Free Throws Season: 3, vs. Western Carolina, 11/11/16 ACC: Free Throw Attempts Season: 6, vs. Western Carolina, 11/11/16   | Field Go        | al Attempts                       |
| Free Throws Season: 3, vs. Western Carolina, 11/11/16 ACC: Free Throw Attempts Season: 6, vs. Western Carolina, 11/11/16  | Season:         | 4, vs. Western Carolina, 11/11/16 |
| Season: 3, vs. Western Carolina, 11/11/16<br>ACC:<br>Free Throw Attempts<br>Season: 6, vs. Western Carolina, 11/11/16   | ACC:            |                                   |
| ACC:<br>Free Throw Attempts<br>Season: 6, vs. Western Carolina, 11/11/16  | Free Thi        | ows                               |
| Season: 6, vs. Western Carolina, 11/11/16   |                 | 3, vs. Western Carolina, 11/11/16 |
|   | Free Thi        | ow Attempts                       |
|   | Season:<br>ACC: | 6, vs. Western Carolina, 11/11/16 |

#### **3-Point Field Goals**

Season: --ACC:

#### **3-Point Field Goal Attempts**

Season: --ACC:

#### Minutes

Season: 11, at North Florida, 11/16/16

ACC:

| MILLER CAR       | EER S    | TATIS | TICS  | 5  |     |       | 3-Po | int |      | Fre | ee Thr | ows    |     |      | Rebo | unds |      |    |    |      |     |     |     | Sco  | ring |
|------------------|----------|-------|-------|----|-----|-------|------|-----|------|-----|--------|--------|-----|------|------|------|------|----|----|------|-----|-----|-----|------|------|
| Season GP        | GS Mi    | 1. A\ | /g. 🗆 | FG | FGA | Pct.  | FG   | FGA | Pct. | FT  | FI     | TA Pct | . ( | Off. | Def. | Tot. | Avg. | PF | F0 | Ast. | TO  | Blk | Stl | Pts. | Avg. |
| 2016-17 6        | 0 35     | 5.8   | 8 .   | 4  | 7   | .571  | 0    | 0   | .000 | 3   | 7      | .42    | 9 3 | 3    | 4    | 7    | 1.2  | 5  | 0  | 0    | 1   | 0   | 0   | 11   | 1.8  |
| MILLER 2016-17   | ,        |       | TOT   | AL |     |       | 3-PT | S   |      | FRE | E THR  | ows    | REI | BOUN | DS   |      |      |    |    |      |     |     |     |      |      |
| Opponent         | Date     | GS    | Min   | FG | FGA | Pct   | 3FG  | FGA | Pct  | FT  | FTA    | Pct    | Off | Def  | Tot  | Avg  | PF   | F0 | Α  | TO   | Blk | St  | :1  | Pts  | Avg  |
| W Carolina       | 11-11-16 |       | 10    | 1  | 4   | .250  | 0    | 0   | .000 | 3   | 6      | .500   | 2   | 0    | 2    | 2.0  | 1    | 0  | 0  | 0    | 0   | 0   |     | 5    | 5.0  |
| at North Florida | 11-16-16 |       | 11    | 2  | 2   | 1.000 | 0    | 0   | .000 | 0   | 0      | .000   | 1   | 2    | 3    | 2.5  | 2    | 0  | 0  | 0    | 0   | 0   |     | 4    | 4.5  |
| Penn             | 11-19-16 |       | 4     | 1  | 1   | 1.000 | 0    | 0   | .000 | 0   | 0      | .000   | 0   | 0    | 0    | 1.7  | 1    | 0  | 0  | 0    | 0   | 0   |     | 2    | 3.7  |
| vs Stanford      | 11-24-16 | )     | DNP   | 1  |     |       |      |     |      |     |        |        |     |      |      |      |      |    |    |      |     |     |     |      |      |
| vs Iowa State    | 11-25-16 | ,     | DNP   | 1  |     |       |      |     |      |     |        |        |     |      |      |      |      |    |    |      |     |     |     |      |      |
| vs Florida       | 11-27-16 |       | 1     | 0  | 0   | .000  | 0    | 0   | .000 | 0   | 0      | .000   | 0   | 0    | 0    | 1.3  | 0    | 0  | 0  | 0    | 0   | 0   |     | 0    | 2.8  |
| RUTGERS          | 11-30-16 | )     | 2     | 0  | 0   | .000  | 0    | 0   | .000 | 0   | 1      | .000   | 0   | 0    | 0    | 1.0  | 1    | 0  | 0  | 0    | 0   | 0   |     | 0    | 2.2  |
| vs Wofford       | 12-03-1  | 5     | DNP   | 1  |     |       |      |     |      |     |        |        |     |      |      |      |      |    |    |      |     |     |     |      |      |
| SC STATE         | 12-06-1  | 6     | 7     | 0  | 0   | .000  | 0    | 0   | .000 | 0   | 0      | .000   | 0   | 2    | 2    | 1.2  | 0    | 0  | 0  | 1    | 0   | 0   |     | 0    | 1.8  |





### KAMARI MURPHY

RSr. | 6-8 | 220 | Forward Brooklyn, N.Y. | Oklahoma State | IMG | Lincoln HS

#### Miami Hoophall Invitational MVP, 2016

- First name pronounced Kuh-mar-EE.
- Explosive athlete with pogo-stick type hops.
- Versatile defender who can guard positions 1-5.
- Excellent rebounder at both ends of the court.
- Great straight-line driver.
- Focused on increasing skill level to become a consistent perimeter shooter and to gain a proficient inside-outside game.
- 43-inch three-step vertical jump.
- Three-rep squat max is 385 lbs.
- 20 reps in 185 lb bench press. Max bench is 305.
- Transferred from Oklahoma State in fall of 2014. Sat out 2014-15 season at Miami due to NCAA transfer rules.
- · Led Cowboys in total rebounds and total blocks as a sophomore.
- Graduated from Lincoln High School in Brooklyn, N.Y., same school that produced Stephon Marbury, Sebastian Telfair and Lance Stephenson. Averaged 17 points and more than 10 rebounds per game as senior. Helped lead Railsplitters to PSAL Class-AA title game as senior and Brooklyn regular-season crown and borough title. Also played football for two seasons in high school. Ranked as No. 6 player in state of New York in 2011 according to HoopScoop.com.
- · Spent post-graduate year at IMG Academy in Bradenton, Fla., and was starting forward. Averaged 20.0 points, 10.0 rebounds and 3.0 assists for team that finished 28-2 against prep schools and was ranked

among the top-five nationally. Ranked No. 10 on HoopScoop.com's list of top fifth-year players in 2012.

 Born on Dec. 14, 1993. Son of Michael Murphy and Kemel and Kaheem Draper. Second oldest of six boys: Jacori, Kusamae, Maalik, Mikwan and Kieron.

vs Baylor

Oregon

vs Kansas State

0

- Graduated in May 2016 with B.A. in sociology and minor in communications, now pursuing second degree.
- · Started playing basketball at age four.
- Favorites: Athlete: LeBron James. Athlete in another sport: Tom Brady. Pro sports team: Cavs. Meal: Soul food. Midnight snack: Peanut butter & jelly. Video game: 2K FIFA. Ice Cream: Strawberry. Cereal: Frosted Flakes. Movie: Gone in 60 Seconds. TV Show: Power. Musical Artist: Young Thug / Drake. Life is not a sprint, it is a marathon.
- No one can believe I watch: Animal Planet. When I played ball as a kid, I pretended I was: Kevin Garnett. Why UM: Coach L. Started playing basketball: Age 10.

| 2012-13    | (OC  | ш       |   | 2013-14 (   | nc. | ш       |   | 2015-16 | /IIM |
|------------|------|---------|---|-------------|-----|---------|---|---------|------|
| Opposition | (USI | U)<br>R | Α | Opposition  | P   | U)<br>R | Α |         | P    |
| UC Davis   | 7    | 6       | 0 | Utah Valley | 2   | 6       | 1 | LITRGV  |      |

| vs Akron                | 1      | 6           | 0 | ı | Arkansas-PB       | 7  | 6                          | 0  |   | Louisiana               |      |
|-------------------------|--------|-------------|---|---|-------------------|----|----------------------------|----|---|-------------------------|------|
| vs Tennessee            | 4      | 7           | 1 |   | Memphis           | 5  | 7                          | 1  |   | vs. Miss. St.           |      |
| vs NC State             | 4      | 10          | 1 |   | at USF            | 0  |                            | 2  |   | vs. Utah                | 2    |
| Portland State          | 9      | 5           | 0 |   | vs Purdue         | 6  | 5                          | 0  |   | vs. Otali<br>vs. Butler | 5    |
|                         | 13     | 5           | 1 |   | vs Butler         | 10 | 8                          | 2  |   | Northeastern            | 2    |
| at Virginia Tech<br>USF | 8      | 7           |   |   | vs Memphis        | 6  |                            | 0  |   | at Nebraska             | 10   |
| Missouri State          | ŏ<br>4 | 9           | 2 |   | South Carolina    | 8  | 6<br>7                     | 0  |   | Charlotte               | 11   |
| Central Arkansas        | 9      | 7           | 1 |   | vs Louisiana Tech | 10 | 3                          | 1  |   | Florida                 | 8    |
|                         | 2      | 1           | 0 |   |                   | 5  | 7                          | 1  |   |                         |      |
| UT Arlington            |        | 5           |   |   | Delaware State    | 4  |                            | 1  |   | Charleston              | 4    |
| Tennessee Tech          | 12     | 5           | 2 |   | vs Colorado       |    | 5<br>8<br>3<br>5<br>5<br>8 | 0  |   | at La Salle             | 6    |
| Gonzaga                 | 0      | !           |   |   | Robert Morris     | 10 | 8                          | 5  |   | Princeton               | 10   |
| at Kansas State         | 6      | ı           | 0 |   | at Kansas State   | 2  | 5                          |    |   | Syracuse                | 8    |
| TCU                     | 4      | 6           | 3 |   | Texas             | 4  | 5                          | -1 |   | Florida State           | 5    |
| at Oklahoma             | 0      | 6<br>3<br>5 | 0 |   | at West Virginia  | 7  | 5                          | 0  |   | at Virginia             | C    |
| Texas Tech              | 5      |             | 2 |   | TCU               | 8  |                            | 0  |   | at Clemson              | /    |
| at Baylor               | 0      | 0           | 0 |   | at Kansas         | 12 | 1                          | -1 |   | at Boston College       | 6    |
| West Virginia           | 0      | 0           | 0 |   | West Virginia     | 0  | 2                          | 0  |   | Wake Forest             | 4    |
| Iowa State              | 0      | 1           | 0 |   | at Oklahoma       | 4  | 9                          | 2  |   | DUKE                    | 4    |
| at Kansas               | 4      | 5           | 1 |   | Baylor            | 9  | 5                          | 0  |   | at NC State             | 4    |
| Baylor                  | 8<br>5 | 4<br>6<br>4 | 1 |   | Iowa State        | 7  | 6                          | 0  |   | Notre Dame              | - 11 |
| at Texas                |        | 6           | 1 |   | at Texas Tech     | 4  | 6                          | 1  |   | at Georgia Tech         | 10   |
| at Texas Tech           | 4      |             | 0 |   | at Texas          | 10 | 10                         | 0  |   | Pittsburgh              | 4    |
| Oklahoma                | 2      | 4           | 0 |   | Oklahoma          | 7  | 13                         | 1  |   | at Florida State        | 4    |
| Kansas                  | 0      | 0<br>2<br>1 | 0 |   | at Baylor         | 3  | 9                          | 2  |   | Virginia Tech           | 6    |
| at West Virginia        | 2      | 2           | 1 |   | Texas Tech        | 10 | 6                          | 2  |   | at North Carolina       | 2    |
| at TCU                  | 2      |             | 0 |   | at TCU            | 6  | 11                         | 1  |   | Virginia                | 4    |
| Texas                   | - 1    | 4           | 0 |   | Kansas            | 8  | 4                          | 0  |   | Louisville              | 0    |
| at Iowa State           | 2      | 2           | 1 |   | Kansas State      | 4  | 6                          | 0  |   | at Notre Dame           | 2    |
| Kansas State            | 0      | 1           | 0 |   | at Iowa State     | 6  | 9                          | 0  | П | at Virginia Tech        | 9    |
| ve Raylor               | 2      | Λ           | 1 |   | vs Texas Tech     | 2  | 1                          | Λ  | П | vs Virginia Toch        | Δ    |

M) RA DNP 7 6 0 Utah Valley 2 6 1 UTRGV DNP DNP 6 6 10 5 5 11 3 Louisville at Notre Dame at Virginia Tech Kansas State at Iowa State 6 9 1 6 8 0 0 0 vs Texas Tech vs Kansas vs. Gonzaga 0 0

vs. Virginia Tech vs. Virginia vs. Buffalo vs. Wichita State vs. Villanova

13 7 3

Season: 1 (2x) last vs. Central Ark., 12/16/12 Career:

1, vs. Penn, 11/19/16 Season:

36, vs. Florida, 11/27/16 Season: 41, at Iowa State, 3/8/14

| MURPH    | łY C | ARE | <b>ER ST</b> | ATIST | ICS |     |      | 3-P | oint |      | Free | <b>Throw</b> | S    | Reb  | ounds |      |      |     |    |      |    |     |     | Scor | ring |
|----------|------|-----|--------------|-------|-----|-----|------|-----|------|------|------|--------------|------|------|-------|------|------|-----|----|------|----|-----|-----|------|------|
| OK State | GP : | GS  | Min.         | Avg.  | FG  | FGA | Pct. | FG  | FGA  | Pct. | FT   | FTA          | Pct. | Off. | Def.  | Tot. | Avg. | PF  | F0 | Ast. | TO | Blk | Stl | Pts. | Avg. |
| 2012-13  | 33   | 15  | 596          | 18.1  | 53  | 115 | .461 | 2   | 4    | .500 | 18   | 35           | .514 | 52   | 78    | 130  | 3.9  | 73  | 2  | 21   | 35 | 20  | 8   | 126  | 3.8  |
| 2013-14  | 33   | 21  | 855          | 25.9  | 82  | 153 | .536 | 0   | 0    | .000 | 36   | 63           | .571 | 63   | 144   | 207  | 6.3  | 113 | 10 | 23   | 38 | 41  | 17  | 200  | 6.1  |
| Totals   | 66   | 36  | 1451         | 22.0  | 135 | 268 | .504 | 2   | 4    | .500 | 54   | 98           | .551 | 115  | 222   | 337  | 5.1  | 186 | 12 | 44   | 73 | 61  | 25  | 326  | 4.9  |
| Miami    |      |     |              |       |     |     |      |     |      |      |      |              |      |      |       |      |      |     |    |      |    |     |     |      |      |
| 2015-16  | 32   | 28  | 797          | 24.9  | 78  | 153 | .510 | 0   | 7    | .000 | 24   | 43           | .558 | 47   | 144   | 191  | 6.0  | 68  | 2  | 16   | 26 | 30  | 13  | 180  | 5.6  |
| 2016-17  | 9    | 9   | 255          | 28.3  | 26  | 53  | .491 | 0   | 1    | .000 | 13   | 18           | .722 | 24   | 50    | 74   | 8.2  | 21  | 1  | 5    | 20 | 8   | 3   | 65   | 7.2  |
| TOTAL    | 41   | 37  | 1052         | 25.7  | 104 | 206 | .505 | 0   | 8    | .000 | 37   | 61           | .607 | 71   | 194   | 265  | 6.5  | 89  | 3  | 21   | 46 | 38  | 16  | 245  | 6.0  |

| MURPHY 2016-     |          |    |     | TOTA | ۱L  |       | 3-PT | S   |      | FR | EE THR | ROWS  | RE  | BOUND | OS  |     |    |    |   |    |     |     |     |      |
|------------------|----------|----|-----|------|-----|-------|------|-----|------|----|--------|-------|-----|-------|-----|-----|----|----|---|----|-----|-----|-----|------|
| Opponent         | Date     | GS | Min | FG   | FGA | Pct   | 3FG  | FGA | Pct  | FT | FTA    | Pct   | Off | Def   | Tot | Avg | PF | FO | Α | TO | Blk | Stl | Pts | Avg  |
| W Carolina       | 11-11-16 | *  | 24  | 5    | 9   | .556  | 0    | 0   | .000 | 3  | 4      | .750  | 3   | 5     | 8   | 8.0 | 1  | 0  | 0 | 2  | 1   | 1   | 13  | 13.0 |
| at North Florida | 11-16-16 | *  | 27  | 3    | 6   | .500  | 0    | 0   | .000 | 2  | 2      | 1.000 | 3   | 6     | 9   | 8.5 | 2  | 0  | 1 | 3  | 0   | 0   | 8   | 10.5 |
| Penn             | 11-19-16 | *  | 26  | 3    | 7   | .429  | 0    | 1   | .000 | 0  | 0      | .000  | 4   | 4     | 8   | 8.3 | 4  | 0  | 2 | 1  | 0   | _1  | 6   | 9.0  |
| vs Stanford      | 11-24-16 | *  | 32  | 3    | 5   | .600  | 0    | 0   | .000 | 0  | 1      | .000  | 2   | 5     | 7   | 8.0 | 3  | 0  | 1 | 3  | 2   | 0   | 6   | 8.3  |
| vs Iowa State    | 11-25-16 | *  | 32  | 1    | 5   | .200  | 0    | 0   | .000 | 2  | 2      | 1.000 | 2   | 10    | 12  | 8.8 | 3  | 0  | 0 | 4  | 0   | 0   | 4   | 7.4  |
| vs Florida       | 11-27-16 | *  | 36  | 1    | 5   | .200  | 0    | 0   | .000 | 0  | 0      | .000  | 2   | 8     | 10  | 9.0 | 1  | 0  | 1 | 2  | 1   | 0   | 2   | 6.5  |
| RUTGERS          | 11-30-16 | *  | 30  | 1    | 2   | .500  | 0    | 0   | .000 | 2  | 3      | .667  | 2   | 2     | 4   | 8.3 | 5  | 1  | 0 | 3  | 3   | 1   | 4   | 6.1  |
| vs Wofford       | 12-03-16 | *  | 28  | 5    | 10  | .500  | 0    | 0   | .000 | 4  | 4      | 1.000 | 3   | 7     | 10  | 8.5 | 2  | 0  | 0 | 1  | 1   | 0   | 14  | 7.1  |
| SC STATE         | 12-06-16 | *  | 20  | 4    | 4   | 1.000 | 0    | 0   | .000 | 0  | 2      | .000  | 3   | 3     | 6   | 8.2 | 0  | 0  | 0 | 1  | 0   | 0   | 8   | 7.2  |

Season: 14, vs. Wofford, 12/3/16 14, vs. Wofford, 12/3/16 Career: 11, vs. Notre Dame, 2/3/16 ACC

Rebounds

Season: 12, vs. Iowa State, 11/25/16 13 vs. Oklahoma, 2/15/14 Career: 11, vs. Virginia, 2/22/16

Assists

Season: 2. vs. Penn. 11/19/16 3 (2x) last vs. Robert Morris, 12/30/13 Career:

ACC: 2, vs. Wake Forest, 1/23/16

Steals

1 (3x) last vs. Rutgers, 11/30/16 Season:

Career: 3, vs. Texas, 1/8/14

ACC: 1 (8x) last at Virginia Tech, 3/5/16

**Blocked Shots** 

Season: 2, vs. Stanford, 11/24/16 Career: 4 (3x) last vs. Texas, 1/8/14 ACC: 2 (3x) last at Virginia Tech, 3/5/16

**Field Goals** 

Season: 5 (2x) last vs. Wofford, 12/3/16 6, at Virginia Tech, 12/1/12 Career: ACC: 4 (3x) last at Virginia Tech, 3/5/16

**Field Goal Attempts** 

10, vs. Wofford, 12/3/16 Season: 11, vs. Gonzaga, 3/21/14 Career: 9, vs. Wake Forest, 1/23/16 ACC:

Free Throws Season: 4, vs. Wofford, 12/3/16 5, vs. Notre Dame, 2/3/16 Career:

5, vs. Notre Dame, 2/3/16 Free Throw Attempts Season: 4 (2x) last vs. Wofford, 12/3/16

6 vs. Texas Tech, 1/19/13 Career: 5, vs. Notre Dame, 2/3/16 3-Point Field Goals

1 (2x) last vs. Central Ark., 12/16/12 3-Point Field Goal Attempts

Career: 1 (12x) last, vs. Penn, 11/19/16 1 (4x) last at North Carolina, 2/20/16 ACC:

Minutes

Career: 33, vs. Virginia, 2/22/16



# **JA'QUAN NEWTON**

Jr. | 6-2 | 187 | Guard Philadelphia, Pa. | Neumann-Goretti HS

- · First name pronounced Juh-Quan.
- Two-guard turned starting point guard.
- Touted as one of the best sixth men in the country in 2015-16.
- Competitor with a real feel for the game. Fearless and relentless.
- Knack for getting in the lane off the dribble, then makes good decisions in the lane: floater, pass, attack.
- Improved defensively and can play multiple positions, on and off of the ball.
- 185 bench improved from one rep to nine in two seasons.
- · Tremendous ability to finish eight feet and in. Working to become a better 3-point shooter.
- As a sophomore was touted by Dick Vitale as the country's best sixth man.
- Increased scoring from 4.0 ppg as a rookie to 10.5 ppg as a sophomore, the fifth-best improvement (+6.5) among ACC players. Max bench is 265 lbs.
   Ranked No. 58 in ESPN's Top 100. Ranked No. 1 in the state and 12th-best PG in
- the country by ESPN.
   Scored 1,972 career points in high school. Averaged 21.7 ppg as a senior, 18.0 as a junior.
- Leading scorer in both the history of the Catholic School League in Philadelphia
- and in Neumann-Goretti history.

  Owns three PIAA state titles. Scored 33 points and go-ahead bucket in overtime to win PIAA Class AAA Championship in 2014.
- · Catholic League MVP.
- NBPA Top 100 Camp and LeBron James Skills Academy.
- Played AAU ball for Team Final, the same squad as Miami teammate Davon Reed.
- Born Ja'Quan Naasir Newton on Aug. 23, 1995 in Philadelphia. Son of the late Lisa Brown, and Joe Newton. Brother to Cary Rudd and Miing Newton.
- Mother passed away March 2014 after three-year battle with breast cancer, one day prior to state championship game in which Newton scored 33 points.
- Father was the 1998 NABC Division II national player of the year out of the University of Central Oklahoma.
- Started playing basketball at age six and first dunk was in eighth grade in an AAU game.
- Played on Cherashore Playground basketball court at 10th and Olney in Philadelphia.
- · Played in the Chosen League.
- Also boxed in high school
- · Majoring in sociology at Miami.
- Favorites: Food: Fried chicken. Movie: Friday. Pro athlete: LeBron James. Subject in school: Math. Ice cream flavor: Cookies and Cream. Cartoon: Tom and Jerry. Player when I was a kid: Allen Iverson. Athlete in another sport: Cristiano Ronaldo. Pro sports team: Cavs. Midnight snack: Honey Bun. Book: Cat in the Hat. Cereal: Cinnamon Toast Crunch. TV Show: Martin. Hate to admit it, but I love: Roller skating. When I was little, I wanted to be: NBA player. Now my dream job is: Sports commentator.

|   | 2014-1   | 5<br>P           | R                                  | Α                                       |
|---|--|------------------|------------------------------------|---|
| ! | Howard<br>at Florida<br>vs Drexel<br>vs Akron  | 8<br>5<br>7<br>4 | 0 1 1 0                            | 0 3 3 1                                 |
|   | vs Charlotte<br>at Charlotte<br>South Alabama<br>Illinois  | 30500            | 3<br>0<br>1<br>2<br>0              | 3<br>0<br>0<br>1                        |
|   | Opposition Howard at Florida vs Drexel vs Akron vs Charlotte at Charlotte of Charlotte at Charlotte at Charlotte at Charlotte defense Green Bay Savannah State Eastern Kentucky vs Providence Charleston Virginia at Duke at Notre Dame NC State at Syracuse Georgia Tech at Florida State Louisville Clemson at Wake Forest at Boston College Virginia Tech North Carolina at Pittsburgh at Virginia Tech vs Notre Dame Alabama at Richmond vs Temple vs Stanford | 2 2 3 6          | 0110301200200122000011000134301545 | A<br>0331300100310135100111201413002222 |
| ı | Virginia<br>at Duke<br>at Notre Dame   | 0<br>4<br>16     | 2 2                                | 1<br>3<br>5                             |
|   | NC State<br>at Syracuse<br>Georgia Tech  | 0 3 3            | 000                                | 1 0                                     |
| 1 | at Florida State<br>Louisville   | 2 3              | 0                                  | 1 1                                     |
| ! | at Wake Forest<br>at Boston College  | 5                | 0                                  | 2                                       |
|   | North Carolina<br>at Pittsburgh  | 10               | 1 3                                | 1                                       |
| ! | vs Virginia Tech<br>vs Virginia Tech<br>vs Notre Dame  | 0                | 3                                  | 0                                       |
| ! | Alabama<br>at Richmond<br>vs Temple  | 11 9             | 5 4                                | 2 2 2                                   |
|   | vs Stanford  | 10               | 5                                  | 2                                       |

| -   |   |                                    | 2013-1   | U  |  |                                    |
|---|---|------------------------------------|--|--|--|------------------------------------|
| P   | R                                       | Α                                  | Opposition   | P  | R  | Α                                  |
| P8557433050022236046033323150004880011190 | R<br>0110301200200122000011000134301545 | 0331300100310135100111201413002222 | Opposition UTRGV Louisiana vs. Miss. St. vs. Utah vs. Butler Northeastern at Nebraska Charlotte Florida Charleston at La Salle Princeton Syracuse Florida State at Virginia at Clemson at La Solle Wake Forest DUKE at NC State Notre Dame at Georgia Tech Pittsburgh at Florida State virginia Tech at North Carolina Virginia Tech at North Carolina Virginia Tech at North Carolina Virginia Tech st. Virginia Tech vs. Virginia Tech | 1111551713101432011314136812181510121437 36 10191020 | 202112244172441521414DDDNPDNPDNPDNP21200 | A-55131263234241121522212 12 43212 |

2015-16

| NEWTO   | N HIGHS    |
|---------|------------|
| Points  |            |
| Season: | 21, vs. lo |
| Carnor  | 21 vc l    |

Se owa State, 11/25/16 21, vs. Iowa State, 11/25/16 18, vs. Wake Forest, 1/23/16

Rebounds

Season: 6, vs. Rutgers, 11/30/16 Career: 7, vs. Charleston, 12/19/15 ACC 5 (2x) last vs. Duke, 1/25/16

**Assists** 

Season: 9, vs. Wofford, 12/3/16 Career: 9, vs. Wofford, 12/3/16 5 (2x) last vs. Duke, 1/25/16 ACC:

Steals

Season: 3 (3x) last vs. lowa State, 11/25/16 Career: 4 (2x) last at NC State, 1/30/16 Career: 4, at NC State, 1/30/16 ACC:

**Blocked Shots** 

Season: 1, vs. Rutgers, 11/30/16 Career: 1 (9x) last vs. Virginia Tech, 3/10/16 1 (3x) last vs. Virginia, 2/22/16

Field Goals

Season: 9, vs. Iowa State, 11/25/16 Career: 9, vs. Iowa State, 11/25/16 6 (4x) last vs. Notre Dame, 2/3/16

Field Goal Attempts

Season: 16, vs. Penn, 11/19/16 Career: 16, vs. Penn, 11/19/16 13, at NC State, 1/30/16

**Free Throws** 

Season: 7, vs. Western Carolina, 11/11/16 Career: 9 (2x) last vs. Virginia, 3/11/16 7, vs. Wake Forest, 1/23/16

**Free Throw Attempts** 

Season: 10 (2x) last vs. Stanford, 11/24/16 Career: 11, vs. Virginia, 3/11/16

10, vs. Syracuse, 1/2/16

**3-Point Field Goals** 

Season: 1(3x) last vs. SC State, 12/6/16 Career: 2 (2x) last vs. Syracuse, 1/2/16 2, vs. Syracuse, 1/2/16

**3-Point Field Goal Attempts** Season: 3, vs. Penn, 11/19/16 Career: 3, vs. Penn, 11/19/16

2 (5x) last at NC State, 1/30/16

Minutes

Season: 38 (2x) last vs. Florida, 11/27/16 Career: 38, vs. Iowa State, 11/25/16 33, at Pittsburgh, 3/4/15

| NE   | WTO  | N C | ARE | ER ST | TATIST | <b>ICS</b> |     |      | 3-Pc | oint |      | Free | Throw | S    |      | Rebo | ounds |      |    |    |      |     |     |     | Scoring   |
|------|------|-----|-----|-------|--------|------------|-----|------|------|------|------|------|-------|------|------|------|-------|------|----|----|------|-----|-----|-----|-----------|
| Seas | son  | GP  | GS  | Min.  | Avg.   | FG         | FGA | Pct. | FG   | FGA  | Pct. | FT   | FTA   | Pct. | Off. | Def. | Tot.  | Avg. | PF | FO | Ast. | TO  | Blk | Stl | Pts. Avg. |
| 2014 | 1-15 | 34  | 3   | 459   | 13.5   | 45         | 111 | .405 | 4    | 10   | .400 | 41   | 64    | .641 | 8    | 35   | 43    | 1.3  | 34 | 0  | 47   | 39  | 4   | 8   | 135 4.0   |
| 2015 | 5-16 | 31  | 1   | 703   | 22.7   | 105        | 228 | .461 | 9    | 26   | .346 | 105  | 143   | .734 | 16   | 55   | 71    | 2.3  | 48 | 0  | 76   | 66  | 5   | 27  | 324 10.5  |
| 2016 | 5-17 | 9   | 9   | 294   | 32.7   | 52         | 104 | .500 | 3    | 11   | .273 | 33   | 43    | .767 | 5    | 22   | 27    | 3.0  | 9  | 0  | 35   | 26  | 1   | 13  | 140 15.6  |
| TOT  | AL   | 74  | 13  | 1456  | 19.7   | 202        | 443 | .456 | 16   | 47   | .340 | 179  | 250   | .716 | 29   | 112  | 141   | 1.9  | 91 | 0  | 158  | 131 | 10  | 48  | 599 8.1   |

| <b>NEWTON 2016-</b> |          |    |     | TOT/ | ۱L  |      | 3-PT | S   |      | FR | EE THR | ROWS  | RE  | BOUNI | OS  |     |    |    |   |    |     |     |     |      |
|---------------------|----------|----|-----|------|-----|------|------|-----|------|----|--------|-------|-----|-------|-----|-----|----|----|---|----|-----|-----|-----|------|
| Opponent            | Date     | GS | Min | FG   | FGA | Pct  | 3FG  | FGA | Pct  | FT | FTA    | Pct   | Off | Def   | Tot | Avg | PF | FO | Α | TO | Blk | Stl | Pts | Avg  |
| W Carolina          | 11-11-16 | *  | 25  | 3    | 8   | .375 | 0    | 0   | .000 | 7  | 10     | .700  | 0   | 4     | 4   | 4.0 | 2  | 0  | 2 | 2  | 0   | 1   | 13  | 13.0 |
| at North Florida    | 11-16-16 | *  | 27  | 7    | 10  | .700 | 0    | 1   | .000 | 2  | 2      | 1.000 | 0   | 3     | 3   | 3.5 | 3  | 0  | 7 | 0  | 0   | 3   | 16  | 14.5 |
| Penn                | 11-19-16 | *  | 34  | 6    | 16  | .375 | 1    | 3   | .333 | 5  | 6      | .833  | 0   | 4     | 4   | 3.7 | 0  | 0  | 3 | 5  | 0   | 3   | 18  | 15.7 |
| vs Stanford         | 11-24-16 | *  | 37  | 7    | 14  | .500 | 0    | 0   | .000 | 6  | 10     | .600  | 0   | 2     | 2   | 3.3 | 2  | 0  | 2 | 1  | 0   | 1   | 20  | 16.8 |
| vs Iowa State       | 11-25-16 | *  | 38  | 9    | 13  | .692 | 0    | 0   | .000 | 3  | 4      | .750  | 0   | 2     | 2   | 3.0 | 0  | 0  | 3 | 3  | 0   | 3   | 21  | 17.6 |
| vs Florida          | 11-27-16 | *  | 38  | 6    | 15  | .400 | 0    | 1   | .000 | 3  | 3      | 1.000 | 2   | 1     | 3   | 3.0 | 0  | 0  | 1 | 4  | 0   | 1   | 15  | 17.2 |
| RUTGERS             | 11-30-16 | *  | 34  | 5    | 13  | .385 | 0    | 2   | .000 | 1  | 1      | 1.000 | 2   | 4     | 6   | 3.4 | 0  | 0  | 3 | 6  | 1   | 1   | 11  | 16.3 |
| vs Wofford          | 12-03-16 | *  | 37  | 5    | 8   | .625 | 1    | 2   | .500 | 4  | 5      | .800  | 1   | 1     | 2   | 3.3 | 1  | 0  | 9 | 4  | 0   | 0   | 15  | 16.1 |
| SC STATE            | 12-06-16 | *  | 24  | 4    | 7   | .571 | 1    | 2   | .500 | 2  | 2      | 1.000 | 0   | 1     | 1   | 3.0 | 1  | 0  | 5 | 1  | 0   | 0   | 11  | 15.6 |



# DAVON REED

Sr. | 6-6 | 220 | Guard Ewing, N.J. | Princeton Day School (N.J.)

NABC Honors Court, 2016 All-ACC Academic Basketball Team, 2015, 2016 All-ACC Honor Roll - 2013-14, '14-15, '15-16 NIT All-Tournament Team, 2015 Dean's List (3.5+ GPA) 2x Athletic Director's Honor Roll (3.2+ GPA) 5x Book Buster Honor Roll (3.0+ GPA) 5x

- · Name is pronounced Day-yon.
- Focused. Structured. Determined. Competitive. Student of the game. Will do whatever it takes to win.
- A 3 guard who played out of position at the point his freshman season for Miami.
- Can guard multiple positions, has long arms and a fierce tenacity.
  • Mostly a catch-and-shoot guy. Working on game off
- the bounce.
- Improved both his ability to attack the basket and his layup-making skills.

  • Good student. Professional approach to life and
- everything he does. Mature for his age.
   Improved bench 175 to 250 pounds in four months as a freshman, now max is 300 lbs. Increased 185 bench from 13 to 19 reps. Has added 15 lbs of muscle.
- Four-star swingman listed as a Top 100 player (No 97) by Rivals.com and No. 78 in Class of 2013 by ESPN
- Third-best talent in New Jersey and 18th best nationally at shooting guard, according to ESPN.com.
- · Kevin Durant Skills Academy. McDonald's All-American candidate.
- 2,000 point scorer. Averaged 24 points and 10 rebounds as a senior, 27 ppg and 9 rpg as a junior. Prep B Player of the Year in New Jersey. · Youth Role Model Award from Join-Effort Princeton for both dedication to his community and excellence in his personal life.
- · Also played football his freshman year of high school.
- Played AAU ball for Team Final, the same squad as Miami teammate Ja'Quan Newton.
- Born Davon Malcolm Reed on June 11, 1995. Son of David Reed and Rose Reed. Brother to Miles.
- · Majoring in sports administration with a minor in marketing and communications. Student-Athlete Advisory Committee representative at UM. Miami Rescue Mission Homeless Shelter volunteer. Elementary school pen pal.
- First played organized basketball at age five, and first dunk was before his freshman year of high school, in a summer league game.

• Favorites: Athlete: LeBron. Athlete in another sport: Antonio Brown. Pro sports team: Steelers. Meal: Italian food. Quote: Dreams don't work unless you do. Subject in school: Science. Midnight snack: Chocolate chip cookies. Book: The Great Gatsby, Ice Cream: Chocolate chip cookie dough. Cereal: Captain Crunch with Crunchberries, Movie: Brown Sugar, Best Man, Love & Basketball, TV Show: Game of Thrones. Musical Artist: J Cole. Cuban Food: Vaca frita de pollo. My first pet was: Siamese fighting fish.

• When I played ball as a kid, I pretended I was: Allen Iverson. My first job was: Summer camp counselor. When I was little, I wanted to be an: NBA player. Now my dream job is: Marketing or real estate. Best advice received: Do what makes you happy. Why UM: ACC basketball. Coach L and sunny south Florida. Started playing basketball: Age 5.

| 2013-1   | 4   | _                                      |  | l |
|--|---|--|--|---|
| Opposition St. Francis (NY) Ga. Southern Texas Southern at C of Charlestor UCF vs Geo. Wash. at CS Fullerton vs Arizona State at Nebraska Virginia Tech at Savenanah State La Salle Loyola at Syracuse at North Carolina Florida State at Georgia Tech Duke Syracuse at Maryland Norfolk State Pittsburgh NC State at Florida State at Virginia Tech Notre Dame Boston College at Virginia at NC State vs Virginia Tech vs Virginia Tech vs NC State | <b>1</b> 3711317691951088850032166443751202533149 | R<br>113252312510202102214312230101110 | <b>A</b> 023312222014710000011112000000101 |   |

| ı | 2014-15  |                                 |                                | П | 2015-1   | b   |                                     |   |
|---|--|---------------------------------|--------------------------------|---|--|---|-------------------------------------|---|
| ı | Opposition P   | R                               | Α                              |   | Opposition<br>UTRGV  | P   | R                                   | A   |
|   | Green Bay O Savannah State I O Savannah Savannah State I O Savann | 0142512341246524632833546381275 | 010240024210210035112321163244 |   | UTRGV Louisiana vs. Miss. St. vs. Utah vs. Butler Northeastern at Nebraska Charlotte Florida Charleston at La Salle Princeton Syracuse Florida State at Virginia at Clemson at Boston Colleg Wake Forest DUKE at NC State Notre Dame at Georgia Tech Pittsburgh at Florida State virginia Tech virginia Tech vs. Virginia at Notre Dame at Virginia Tech vs. Virgi | 4<br>12<br>8<br>15<br>12<br>14<br>12<br>17<br>10<br>19<br>17<br>3 | 34345745406954524544244452346211242 | 0 1 1 1 3 4 4 0 0 2 2 1 1 1 1 1 1 2 2 3 3 2 2 2 1 1 0 1 1 1 1 1 1 1 1 1 1 1 1 1 1 |

2014 15

|                                  |                                | 4  | סו-כוטי   |                                     |  |
|----------------------------------|--------------------------------|--|---|-------------------------------------|--|
| R                                | Α                              | Oppositi   | on P  | R                                   | Α  |
| 01425123412465246328335546381275 | 010240024210210035112321163244 | Louisians, vs. Utah vs. Miss. vs. Utah vs. Butlen Northeas at Nebrar Charlotte Florida Charlotte at La Sall Princetor Syracuse Florida S at Virgini at Clems at Notre Da at Rostor Wake Fo DUKE at Notre Da at Georg Pittsburg at Georg Pittsburg at Georg Pittsburg at Virginia at Norte at Virginia at Notre at Virginia vs. Virgini vs. Virgini vs. Virgini vs. Virgini vs. Virgini vs. Virgini vs. Surgini vs. Buffa vs. Witchi vs. Villan | on P 14 1 19 15t. 8 17 15t. 8 17 16trn 19 18ka 8 18 12 19 19 18 10 13 11 11 11 11 11 11 11 11 11 11 11 11 1 | 34345745406954524544244452346211242 | <b>A</b> 01113402012012021111123221012101011 |

21, vs. Virginia, 2/22/16 Career: 21, vs. Virginia, 2/22/16 Rebounds 7, vs. Penn, 11/19/16 Season: Career: 12 (2x) last vs. Buffalo, 3/17/16 ACC 8, vs. Florida State, 2/25/15 Assists Season: 6, vs. SC State, 12/6/16 7. vs. Lovola, 12/30/13 Career: 5, vs. Virginia Tech, 2/18/15 ACC: Steals 3 (2x) last vs. SC State, 12/6/16 Season: 5, at Wake Forest, 2/11/15 Career: 5, at Wake Forest, 2/11/15 ACC **Blocked Shots** 1 (3x) last vs. SC State, 12/6/16 3, vs. Temple, 3/31/15 Season: Career: 2 (2x) last vs. Virginia Tech, 2/17/16 **Field Goals** 6 (3x) last vs. SC State, 12/6/16 Season: Career: 8, at Virginia Tech, 3/5/16 ACC: 8, at Virgini Field Goal Attempts 8, at Virginia Tech, 3/5/16 Season: 14, vs. Florida, 11/27/16 14 (2x) last vs. Florida, 11/27/16 Career: 14, at Florida State, 2/14/16 **Free Throws** 8, vs. Iowa State, 11/25/16 Season: Career: 9, vs. Alabama, 3/21/15 6, vs. Florida State, 2/25/15 **Free Throw Attempts** Season: 9, vs. Iowa State, 11/25/16 14, vs. Alabama, 3/21/15 Career: 6 (3x) last vs. Virginia Tech, 2/17/16 3-Point Field Goals Season: 3 (2x) last, vs. SC State, 12/6/16 Career: 5 (3x) last vs. Virginia, 2/22/16 5 (2x) last vs. Virginia, 2/22/16 **3-Point Field Goal Attempts** Season: 7 (2x) last vs. Iowa State, 11/25/16

8, vs. Arizona State, 12/1/13

8, at Wake Forest, 2/11/15

45, at Boston College, 2/16/15

45, at Boston College, 2/16/15

Season: 37. vs. Florida. 11/27/16

Career:

Career:

ACC: Minutes

REED HIGHS **Points** 

Season:

18, vs. Rutgers, 11/30/16

| REED CAR | EER S | TATE | STICS |      |     |     |      | 3-Po | int |      | Free | Throws |      |      | Rebo | unds |      |     |    |      |     |     |     | Sco  | ring |
|----------|-------|------|-------|------|-----|-----|------|------|-----|------|------|--------|------|------|------|------|------|-----|----|------|-----|-----|-----|------|------|
| Season   | GP    | GS   | Min.  | Avg. | FG  | FGA | Pct. | FG   | FGA | Pct. | FT   | FTA    | Pct. | Off. | Def. | Tot. | Avg. | PF  | F0 | Ast. | TO  | Blk | Stl | Pts. | Avg. |
| 2013-14  | 33    | 10   | 683   | 20.7 | 71  | 207 | .343 | 40   | 112 | .357 | 35   | 53     | .660 | 12   | 43   | 55   | 1.7  | 55  | 0  | 38   | 44  | 4   | 16  | 217  | 6.6  |
| 2014-15  | 30    | 21   | 824   | 27.5 | 77  | 164 | .470 | 37   | 81  | .457 | 56   | 77     | .727 | 25   | 96   | 121  | 4.0  | 68  | 1  | 57   | 32  | 13  | 27  | 247  | 8.2  |
| 2015-16  | 35    | 35   | 1007  | 28.8 | 129 | 275 | .469 | 46   | 120 | .383 | 84   | 103    | .816 | 21   | 122  | 143  | 4.1  | 72  | 0  | 42   | 44  | 15  | 27  | 388  | 11.1 |
| 2016-17  | 9     | 9    | 289   | 32.1 | 37  | 89  | .416 | 16   | 44  | .364 | 24   | 31     | .774 | 6    | 37   | 43   | 4.8  | 10  | 0  | 20   | 19  | 3   | 12  | 114  | 12.7 |
| TOTAL    | 107   | 75   | 2803  | 26.2 | 314 | 735 | .427 | 139  | 357 | .389 | 199  | 264    | .754 | 64   | 298  | 362  | 3.4  | 205 | 1  | 157  | 139 | 35  | 82  | 966  | 9.0  |

| REED 2016-17     |          |    | TOTA | ۱L |     |      | 3-PT | S   |      | FRI | EE THR | ROWS  | RE  | BOUND | OS  |     |    |    |   |    |     |     |     |      |
|------------------|----------|----|------|----|-----|------|------|-----|------|-----|--------|-------|-----|-------|-----|-----|----|----|---|----|-----|-----|-----|------|
| Opponent         | Date     | GS | Min  | FG | FGA | Pct  | 3FG  | FGA | Pct  | FT  | FTA    | Pct   | Off | Def   | Tot | Avg | PF | F0 | Α | TO | Blk | Stl | Pts | Avg  |
| W Carolina       | 11-11-16 | *  | 24   | 3  | 6   | .500 | 2    | 3   | .667 | 0   | 2      | .000  | 1   | 4     | 5   | 5.0 | 0  | 0  | 1 | 0  | 1   | 1   | 8   | 8.0  |
| at North Florida | 11-16-16 | *  | 29   | 6  | 11  | .545 | 3    | 6   | .500 | 2   | 3      | .667  | 0   | 3     | 3   | 4.0 | 2  | 0  | 2 | 3  | 0   | 2   | 17  | 12.5 |
| Penn             | 11-19-16 | *  | 34   | 3  | 12  | .250 | 1    | 7   | .143 | 4   | 4      | 1.000 | 0   | 7     | 7   | 5.0 | 1  | 0  | 1 | 2  | 1   | 0   | 11  | 12.0 |
| vs Stanford      | 11-24-16 | *  | 33   | 2  | 9   | .222 | 1    | 3   | .333 | 2   | 2      | 1.000 | 0   | 3     | 3   | 4.5 | 2  | 0  | 0 | 3  | 0   | 1   | 7   | 10.8 |
| vs Iowa State    | 11-25-16 | *  | 36   | 2  | 9   | .222 | 1    | 7   | .143 | 8   | 9      | .889  | 1   | 2     | 3   | 4.2 | 0  | 0  | 1 | 3  | 0   | 1   | 13  | 11.2 |
| vs Florida       | 11-27-16 | *  | 37   | 5  | 14  | .357 | 2    | 5   | .400 | 0   | 2      | .000  | 2   | 3     | 5   | 4.3 | 2  | 0  | 2 | 2  | 0   | 0   | 12  | 11.3 |
| RUTGERS          | 11-30-16 | *  | 33   | 6  | 10  | .600 | 2    | 4   | .500 | 4   | 5      | .800  | 0   | 6     | 6   | 4.6 | 3  | 0  | 3 | 2  | 0   | 1   | 18  | 12.3 |
| vs Wofford       | 12-03-16 | *  | 33   | 4  | 10  | .400 | 1    | 4   | .250 | 4   | 4      | 1.000 | 1   | 4     | 5   | 4.6 | 0  | 0  | 4 | 1  | 0   | 3   | 13  | 12.4 |
| SC STATE         | 12-06-16 | *  | 30   | 6  | 8   | .750 | 3    | 5   | .600 | 0   | 0      | .000  | 1   | 5     | 6   | 4.8 | 0  | 0  | 6 | 3  | 1   | 3   | 15  | 12.7 |





# 4 DJ VASILJEVIC

Fr. | 6-3 | 198 | Guard Melbourne, Australia | Australian Institute of Sport

- Full name is Dejan Vasiljevic, but goes by DJ. Pronounced Day-on Vass-EEI-uh-vitch.
- Sharpshooter from long range.
- Good at getting to the basket and manipulating shot to go around taller players.
- Gained 50 lbs on his bench press since June 2016, now up to 275 lbs.
- Improving quickness due to dropping body fat percentage from 13 percent to 10 percent since his arrival in June 2016.
- In U-20 National Championships in Ipswich, averaged 16.3 ppg, 3.9 rpg and 1.9 apg. Notched 20-plus points in three games, with a high of 25 in his first outing.
- At 2015 FIBA U-19 World Championships in Greece, averaged 13.3 ppg, 3.1 rpg and 1.0 apg.
- At 2014 FIBA U-18 Oceania Championships, averaged of 12.6 ppg, 4.6 rpg and 4.2 apg.
- All-tournament team at the 2014 FIBA U-17s. Averaged 17.4 ppg, 6.6 rpg and 1.3 apg. Led team to silver medal.
- Captain of the U-17 Australian team.
- Leading scorer at the 2013 FIBA Oceania U-16 Championships, putting up 19.3 ppg, 3.7 rpg and 1.0 apg.
- Won national title with Victorian U-18 team.

11-25-16

11-27-16

11-30-16

12-03-16

12-06-16

16

11 0

20

25

0

13

vs Iowa State

vs Florida

**RUTGERS** 

vs Wofford

SC STATE

- 2015 Basketball Without Borders Camp. adidas Nations Tournament in Los Angeles.
- Also played soccer and rugby.
- Born April 26, 1997 in Calgary, Alberta, Canada, but moved to Melbourne, Australia, at age six.
- Of Serbian descent. Speaks English and Serbian languages.
- Son of Todor and Danijela Vasiljevic. Both parents played semi-pro handball. Brother to Ivana.
- Started playing basketball at age 12, with influence from his sister.
- Shaping his game into the mold of Croatian scoring legend, Drazen Petrovic.
- Favorites: Athlete: Kobe. Athlete in another sport: Cristiano Ronaldo. Pro sports team: Lakers. Meal: Chicken schnitzel. Midnight snack: Nutella. Video game: Call of Duty. Ice Cream: Chocolate. Cereal: Nutri grain. Movie: Rush Hour. TV Show: Fresh Prince of Bel Air. Musical Artist: Drake. Former UM athlete: Shane Larkin. Non-basketball sport to watch: Tennis (Novak Djokovic).
- When I played ball as a kid, I pretended I was: Kobe. When I was little, I wanted to be a: Police Officer. Now my dream job is: Accountant.

.286

.000

.000

.333

.385

| <b>VASILJEVI</b> | <b>CHIGHS</b> |
|------------------|---------------|
|------------------|---------------|

**Points** 

Season: 17, vs. SC State, 12/6/16

ACC:

Rebounds

Season: 2 (3x) last vs. SC State, 12/6/16

ACC:

Assists

Season: 2 (2x) last vs. SC State, 12/6/16

ACC:

Steals

Season: 1 (3x) last vs. Iowa State, 11/25/16

ACC:

**Blocked Shots** 

Season: 1, vs. Stanford, 11/24/16

ACC:

**Field Goals** 

Season: 5, vs. SC State, 12/6/16

ACC:

Field Goal Attempts

Season: 13, vs. SC State, 12/6/16

ACC:

**Free Throws** 

Season: 3, vs. Rutgers, 11/30/16

ACC:

**Free Throw Attempts** 

Season: 3, vs. Rutgers, 11/30/16

ACC:

**3-Point Field Goals** 

Season: 5, vs. SC State, 12/6/16

ACC:

**3-Point Field Goal Attempts** 

Season: 11, vs. SC State, 12/6/16

ACC:

Minutes

Season: 25, vs. SC State, 12/6/16

0

0 0

0

0

ACC:

0 0

0

0

0 0 0

0.8

0.7

0.7

0.9

1.0

| <b>VASILJEVIC</b> | CA    | REER  | STA  | ATIS | STIC: | S   |      | 3-Pc | int |      | Fre | ee Thi | rows   |     |      | Rebo | unds |      |    |    |      |     |     |     | Sco  | oring |
|-------------------|-------|-------|------|------|-------|-----|------|------|-----|------|-----|--------|--------|-----|------|------|------|------|----|----|------|-----|-----|-----|------|-------|
| Season GP         | GS    | Min.  | Av   | g.   | FG    | FGA | Pct. | FG   | FGA | Pct. | FT  | F1     | TA Pct |     | Off. | Def. | Tot. | Avg. | PF | FO | Ast. | TO  | Blk | Stl | Pts. | Avg.  |
| 2016-17 9         | 0     | 165   | 18.3 | 3    | 22    | 55  | .400 | 18   | 42  | .429 | 7   | 7      | 1.00   | 00  | 2    | 7    | 9    | 1.0  | 15 | 0  | 7    | 4   | 1   | 3   | 69   | 7.7   |
| VASILJEVIC 20     | 16-17 |       |      |      | T01   | ΓAL |      | 3-P1 | ſS  |      | FRE | E THR  | ows    | RE  | BOUN | IDS  |      |      |    |    |      |     |     |     |      |       |
| Opponent          | Dat   | te    | GS   | Min  | FG    | FGA | Pct  | 3FG  | FGA | Pct  | FT  | FTA    | Pct    | Off | Def  | Tot  | Avg  | PF   | F0 | Α  | TO   | Blk | St  | :I  | Pts  | Avg   |
| W Carolina        | 11-1  | 1-16  |      | 23   | 4     | 8   | .500 | 3    | 7   | .429 | 0   | 0      | .000   | 1   | 1    | 2    | 2.0  | 4    | 0  | 2  | 0    | 0   | 1   |     | 11   | 11.0  |
| at North Florida  | 11-1  | 6-16  |      | 21   | 4     | 10  | .400 | 3    | 6   | .500 | 2   | 2      | 1.000  | 0   | 1    | 1    | 1.5  | 3    | 0  | 0  | 0    | 0   | 1   |     | 13   | 12.0  |
| Penn              | 11-1  | 9-16  |      | 18   | 4     | 7   | .571 | 3    | 5   | .600 | 0   | 0      | .000   | 0   | 0    | 0    | 1.0  | 1    | 0  | 1  | 2    | 0   | 0   |     | 11   | 11.7  |
| vs Stanford       | 11-2  | 24-16 |      | 22   | 1     | 2   | .500 | 1    | 2   | .500 | 0   | 0      | .000   | 0   | 1    | 1    | 1.0  | 1    | 0  | 1  | 1    | 1   | 0   |     | 3    | 9.5   |

.200 0

.000 0 000.

.000

500

.455

.000

.000

1.000

.000

1.000

0

8.6

7.2

6.6

6.5

7.7





# **MIKE ROBINSON**

So. | 5-10 | 170 | Guard New Britain, Conn. | New Britain HS

Book Buster Honor Roll (3.0+ GPA): Fall 2015, Spring 2016

- Team manager turned walk on.
- · Nicknames are Mike Rob and Springs.
- As a freshman (2015-16) scored six points, all from long range, in one minute against Utah in the Puerto Rico Tip Off.
- Good athlete who played basketball, football and was on track team, participating in the high jump, long jump, triple jump and 4x100 relay team, in high school.
- Two-year varsity basketball captain. One-year football and track captain.
- William F. Burns Memorial Award and Scholarship. Harry L. Stromguist Memorial Scholarship.
- 2014 Connecticut Association of Schools Scholar-Athlete. Academic all-conference in basketball four seasons.
- Born Michael Andre Robinson May 2, 1996 in New Britain, Conn. Son of Eugene and Veronica Robinson. Brother to Eugene.
- · Maioring in finance.
- Favorites: Athlete: Kobe Bryant. Pro Team: Lakers. Athlete in another sport: Cam Newton. Meal: Fried Chicken, Macaroni & Cheese, Corn Bread, Candied yams. Midnight snack: Cinnamon Toast Crunch. Ice Cream: Strawberry. Movie: Love & Basketball. TV Show: Power.
- My first job was: At Target. My dream job is: Financial advisor or manager.



# **CHRIS STOWELL**

Jr. | 6-6 | 208 | Forward Exeter, N.H. | Tilton School | Exeter HS

All-ACC Academic Honor Roll - 2014-15

President's List (4.0 GPA): Spring 2016, Fall 2015, Spring 2015

Provost Honor Roll (3.75+ GPA): Spring 2016, Fall 2015, Spring 2015, Fall 2014

Dean's List (3.5+ GPA): Spring 2016, Fall 2015, Spring 2015, Fall 2014

Athletic Director's Honor Roll (3.2+ GPA): Spring 2016, Fall 2015, Spring 2015, Fall 2014 Book Buster Honor Roll (3.0+ GPA): Spring 2016, Fall 2015, Spring 2015, Fall 2014

- Last name is pronounced stole.
- · Good athleticism and is improving his strength.
- Looking to expand his offensive game to shoot 3-pointers.
- · Walk on from New Hampshire who played postgraduate year at Tilton School. Earned postseason coaches award.
- At Exeter High School helped Blue Hawks to state playoffs in both the 2011-12 and 2012-13 seasons. Reached quarterfinals senior year.
- In 2012-13 assisted team to championship game of the 50th Annual Queen City Invitational by scoring 10 points and going 6-for-6 from line in semifinal game.
- Twice earned scholar-athlete award. Honor roll.
- Foote Fellow at UM a program that is offered to a select number of incoming freshmen who have a record of curricular and co-curricular distinction in high school and exhibit an interest in and capacity for independent and self-motivated learning.
- Born Christopher Michael Stowell on Dec. 29, 1994 in Exeter, N.H.
- Son of Bill and Maria. Brother to Bill, Jr., who played basketball at Plymouth State University.
- Student-Athlete Advisory Committee representative at UM.
- Majoring in entrepreneurship and business technology with minors in international business and sports administration.
- Speaks English, Spanish, some Italian, a little Russian, and is learning Chinese and Hebrew.
- Started playing basketball at age five.
- Favorites: Athlete: Matt Bonner. Athlete in another sport: Alex Rodriguez. Song right now: Hype by Drake. Pro sports team: New York Yankees. Meal: Sloppy Joes. Midnight snack: Ice Cream. Video game: Star Wars Battlefront. Class at UM: Accounting, Book: Harry Potter. Ice Cream: Peanut Butter. Cereal: Cinnamon Toast Crunch. Movie: The Town. TV Show: Game of Thrones. Musical Artist: Drake. Cuban Food: Pastelitos.
- When I played ball as a kid, I pretended I was: Kobe Bryant. My first job was: Golf course cart boy. When I was little, I wanted to be a: Golfer. Now my dream job is: Entrepreneur.

| 2016-1            |   |   |   |
|-------------------|---|---|---|
| Opposition        | P | R | Α |
| W. Carolina       | 0 | 0 | 0 |
| at North Florida  | 0 | 0 | 0 |
| SC State          | 1 | 1 | 0 |
| 2015-1            | 6 |   |   |
| Opposition        | P | R | Α |
| UT RGV            | 3 | 1 | 0 |
| Mississippi State | 0 | 0 | 0 |
| Utah              | 6 | 0 | 0 |
| Charlotte         | 0 | Ō | Ō |
| Co. of Charleston | 0 | 0 | 0 |
| La Salle          | 3 | 0 | 0 |
| North Carolina    | 0 | 0 | Õ |
| Virginia Tech     | 0 | 0 | Õ |
| vs. Villanova     | Ô | ñ | Ô |
| 13. Vilialiova    | 9 | J | J |
|                   |   |   |   |
|                   |   |   |   |
|                   |   |   |   |

2016-17

2015-16

Mississippi State Utah

Co. of Charleston 0

at North Carolina 0

at Virginia Tech 0 vs. Villanova 0

at Virginia Tech 0

Charleston

2014-15

Ö

0 0 0

0





### 12 MICHAEL GILMORE

Jr. | 6-8 | 208 | Forward Jacksonville, Fla. | VCU | Rickards HS

- As a Junior at Miami (2016-17) will sit out the season due to NCAA transfer rules.
- Averaged 2.7 points and 2.2 rebounds in 55 total games at VCU. Hit 47.9 percent (58-121) of his shots from the field and knocked down 35.3 percent (18-51) from three.
- As a Sophomore at VCU (2015-16) put up career-best numbers in his last game for the Rams, with 12 points and eight rebounds in 20 minutes against Oklahoma in the 2016 NCAA Tournament. In that game, was 4-of-4 from the field, hitting 2-of-2 attempts from long range. Was also perfect at the line, making both attempts.
- Four-star recruit. Ranked as the 76th-best player in the country and fifth-best in the state of Florida by ESPN.com.
- Played AAU ball for Each 1 Teach 1. Averaged more than six points and nearly five rebounds per game for E1T1. Won the 2014 Peach Jam title.
- Born Jan. 11, 1995 in Jacksonville, Fla. Son of Sabirah Ahmad and the late Earl Gilmore. Nephew of Naismith Basketball Hall of Famer Artis Gilmore. Two sisters Eliane and Amerah.
- · Majoring in criminology.
- Started playing basketball at age seven and first dunk was in eighth grade.
- Favorites: Athlete: LeBron James. Athlete in another sport: Derek Jeter. Song right now: Still Here Drake. Pro sports team: Cavs. Meal: Wings. Midnight snack: Gummy worms. Video game: Call of Duty. Book: The Lightning Thief by Rick Riordan. Ice Cream: Chocolate Chip Cookie Dough. Cereal: Cinnamon Toast Crunch. Movie: More than a Game. TV Show: Family Guy. Musical Artist: Drake.
- When I played ball as a kid, I pretended I was: Michael Jordan. My dream job is: Music producer.

#### **GILMORE HIGHS**

**Points** 

Career: 12 (2x), last vs. Oklahoma, 3/20/16

Rebounds

Career: 8 (2x), last vs. Oklahoma, 3/20/16

**Assists** 

Career: 3, vs. Buffalo, 12/22/15

Steals

Career: 2 (3x), last vs. Fordham, 1/13/16

**Blocked Shots** 

Career: 2 (4x), last at La Salle, 2/3/16

**Field Goals** 

Career: 4 (4x), last vs. Oklahoma, 3/20/16

Field Goal Attempts

Career: 7, vs. Belmont, 12/16/14

**Free Throws** 

Career: 2 (4x), last vs. Oklahoma, 3/20/16

**Free Throw Attempts** 

Career: 4 (3x) last vs. Cincinnati, 12/19/15

**3-Point Field Goals** 

Career: 2 (7x), last vs. Oklahoma, 3/20/16

**3-Point Field Goal Attempts** 

Career: 3 (8x) last vs. Fordham, 1/13/16

**Minutes** 

Career: 27, vs. American, 11/25/15

| GILMO   | RE C | ARE | ER S | <b>TATIS</b> | <b>TICS</b> |     |      | 3-Pc | oint |      | Free | Throw | s    |      | Rebo | unds |      |    |    |      |    |     |     | Sco  | oring |
|---------|------|-----|------|--------------|-------------|-----|------|------|------|------|------|-------|------|------|------|------|------|----|----|------|----|-----|-----|------|-------|
| at VCU  | GP   | GS  | Min. | Avg.         | FG          | FGA | Pct. | FG   | FGA  | Pct. | FT   | FTA   | Pct. | Off. | Def. | Tot. | Avg. | PF | F0 | Ast. | TO | Blk | Stl | Pts. | Avg.  |
| 2014-15 | 25   | 0   | 157  | 6.3          | 21          | 43  | .488 | 5    | 17   | .294 | 4    | 16    | .250 | 11   | 28   | 39   | 1.6  | 31 | 1  | 4    | 4  | 6   | 5   | 51   | 2.0   |
| 2015-16 | 30   | 18  | 346  | 11.5         | 37          | 78  | .474 | 13   | 34   | .382 | 9    | 17    | .529 | 20   | 64   | 84   | 2.8  | 52 | 1  | 12   | 21 | 7   | 12  | 96   | 3.2   |
| Total   | 55   | 18  | 503  | 9.1          | 58          | 121 | .479 | 18   | 51   | .353 | 13   | 33    | .394 | 31   | 92   | 123  | 2.2  | 83 | 2  | 16   | 25 | 13  | 17  | 147  | 2.7   |

#### THE STAT CREW SYSTEM Miami Combined Team Statistics (as of Dec 06, 2016) All games

| RECORD:        | OVERALL | HOME | AWAY | NEUTRAL |
|----------------|---------|------|------|---------|
| ALL GAMES      | 7-2     | 4-0  | 1-0  | 2-2     |
| CONFERENCE     | 0-0     | 0-0  | 0-0  | 0-0     |
| NON-CONFERENCE | 7-2     | 4-0  | 1-0  | 2-2     |

|    |                  |       |      |      | Total   |      | 3-Poir  | nt   | F-Thro  | W     |     | Rebou | nds |      |     |    |     |     |     |     |     |      |
|----|------------------|-------|------|------|---------|------|---------|------|---------|-------|-----|-------|-----|------|-----|----|-----|-----|-----|-----|-----|------|
| ## | Player           | gp-gs | min  | avg  | fg-fga  | fg%  | 3fg-fga | 3fg% | ft-fta  | ft%   | off | def   | tot | avg  | pf  | dq | а   | to  | blk | stl | pts | avg  |
| 00 | Ja'Quan Newton   | 9-9   | 294  | 32.7 | 52-104  | .500 | 3-11    | .273 | 33-43   | .767  | 5   | 22    | 27  | 3.0  | 9   | 0  | 35  | 26  | 1   | 13  | 140 | 15.6 |
| 05 | Davon Reed       | 9-9   | 289  | 32.1 | 37-89   | .416 | 16-44   | .364 | 24-31   | .774  | 6   | 37    | 43  | 4.8  | 10  | 0  | 20  | 19  | 3   | 12  | 114 | 12.7 |
| 11 | Bruce Brown      | 9-5   | 250  | 27.8 | 33-72   | .458 | 5-21    | .238 | 19-27   | .704  | 19  | 42    | 61  | 6.8  | 21  | 1  | 26  | 17  | 4   | 14  | 90  | 10.0 |
| 20 | Dewan Huell      | 9-3   | 189  | 21.0 | 32-58   | .552 | 0-0     | .000 | 14-17   | .824  | 21  | 25    | 46  | 5.1  | 22  | 0  | 2   | 11  | 7   | 4   | 78  | 8.7  |
| 04 | DJ Vasiljevic    | 9-0   | 165  | 18.3 | 22-55   | .400 | 18-42   | .429 | 7-7     | 1.000 | 2   | 7     | 9   | 1.0  | 15  | 0  | 7   | 4   | 1   | 3   | 69  | 7.7  |
| 21 | Kamari Murphy    | 9-9   | 255  | 28.3 | 26-53   | .491 | 0-1     | .000 | 13-18   | .722  | 24  | 50    | 74  | 8.2  | 21  | 1  | 5   | 20  | 8   | 3   | 65  | 7.2  |
| 03 | Anthony Lawrence | 9-6   | 220  | 24.4 | 19-47   | .404 | 8-25    | .320 | 14-17   | .824  | 3   | 35    | 38  | 4.2  | 21  | 1  | 12  | 16  | 6   | 16  | 60  | 6.7  |
| 15 | Ebuka Izundu     | 8-4   | 83   | 10.4 | 16-23   | .696 | 0-0     | .000 | 8-10    | .800  | 13  | 12    | 25  | 3.1  | 16  | 0  | 1   | 11  | 10  | 2   | 40  | 5.0  |
| 14 | Rodney Miller    | 6-0   | 35   | 5.8  | 4-7     | .571 | 0-0     | .000 | 3-7     | .429  | 3   | 4     | 7   | 1.2  | 5   | 0  | 0   | 1   | 0   | 0   | 11  | 1.8  |
| 02 | Mike Robinson    | 3-0   | 11   | 3.7  | 0-4     | .000 | 0-3     | .000 | 1-2     | .500  | 1   | 0     | 1   | 0.3  | 1   | 0  | 0   | 1   | 0   | 1   | 1   | 0.3  |
| 35 | Chris Stowell    | 3-0   | 9    | 3.0  | 0-1     | .000 | 0-1     | .000 | 0-0     | .000  | 0   | 2     | 2   | 0.7  | 0   | 0  | 0   | 0   | 0   | 0   | 0   | 0.0  |
|    | Team             |       |      |      |         |      |         |      |         |       | 14  | 19    | 33  |      |     |    |     |     |     |     |     |      |
|    | Total            | 9     | 1800 |      | 241-513 | .470 | 50-148  | .338 | 136-179 | .760  | 111 | 255   | 366 | 40.7 | 141 | 3  | 108 | 126 | 40  | 68  | 668 | 74.2 |
|    | Opponents        | 9     | 1800 |      | 192-531 | .362 | 49-173  | .283 | 83-117  | .709  | 105 | 189   | 294 | 32.7 | 170 | 2  | 87  | 122 | 33  | 63  | 516 | 57.3 |

| TEAM STATISTICS        | UM      | OPP     |
|------------------------|---------|---------|
| SCORING                | 668     | 516     |
| Points per game        | 74.2    | 57.3    |
| Scoring margin         | +16.9   | -       |
| FIELD GOALS-ATT        | 241-513 | 192-531 |
| Field goal pct         | .470    | .362    |
| 3 POINT FG-ATT         | 50-148  | 49-173  |
| 3-point FG pct         | .338    | .283    |
| 3-pt FG made per game  | 5.6     | 5.4     |
| FREE THROWS-ATT        | 136-179 | 83-117  |
| Free throw pct         | .760    | .709    |
| F-Throws made per game | 15.1    | 9.2     |
| REBOUNDS               | 366     | 294     |
| Rebounds per game      | 40.7    | 32.7    |
| Rebounding margin      | +8.0    | -       |
| ASSISTS                | 108     | 87      |
| Assists per game       | 12.0    | 9.7     |
| TURNOVERS              | 126     | 122     |
| Turnovers per game     | 14.0    | 13.6    |
| Turnover margin        | -0.4    | -       |
| Assist/turnover ratio  | 0.9     | 0.7     |
| STEALS                 | 68      | 63      |
| Steals per game        | 7.6     | 7.0     |
| BLOCKS                 | 40      | 33      |
| Blocks per game        | 4.4     | 3.7     |
| ATTENDANCE             | 27448   | 13561   |
| Home games-Avg/Game    | 4-6862  | 1-3148  |
| Neutral site-Avg/Game  | -       | 4-2603  |

| Score by Periods | 1st | 2nd | Totals |
|------------------|-----|-----|--------|
| Miami            | 311 | 357 | 668    |
| Opponents        | 223 | 293 | 516    |

|   | Date     | Opponent             |   | Score | Att. |
|---|----------|----------------------|---|-------|------|
|   | 11-11-16 | WESTERN CAROLINA     | W | 92-43 | 7142 |
|   | 11-16-16 | at North Florida     | W | 94-56 | 3148 |
|   | 11-19-16 | PENN                 | W | 74-62 | 6753 |
| ٨ | 11-24-16 | vs Stanford          | W | 67-53 | 2436 |
| ٨ | 11-25-16 | vs Iowa State        | L | 56-73 | 1876 |
| ٨ | 11-27-16 | vs Florida           | L | 56-65 | 1216 |
| @ | 11-30-16 | RUTGERS              | W | 73-61 | 7064 |
| % | 12-03-16 | vs Wofford           | W | 74-57 | 4885 |
|   | 12-06-16 | SOUTH CAROLINA STATE | W | 82-46 | 6489 |

<sup>^ =</sup> AdvoCare Invitational, Orlando, Fla. @ = ACC/Big Ten Challenge % = Hoophall Miami Invitational \* = Conference game