

2018-19 @CANESWBB GAME NOTES

Miami Athletics Communications • 5821 San Amaro Drive • Coral Gables, FL 33146 • HurricaneSports.com Associate Director of Communications: Alex Schwartz • Email: alexschwartz@miami.edu • Phone: 609-802-3674/305-284-3249 Twitter: @CanesWBB | Instagram: @CanesWBB | Facebook: /CanesWBB

POSTSEASON PATHS CROSS AGAIN

FGCU is set to become the first opponent Miami has faced three (3) times in postseason competition in program history.

ONE OF A KIND (MORE INFO ON PAGE 6)

The Hurricanes are the lone team to defeat two different top-six (6) RPI teams; both were in the top three, with one on the road. 6

DOUBLE-DIGIT W'S

Miami, Florida State and Duke are the only ACC teams with 10 **10**-plus league victories in seven of the past nine years.

The Hurricanes have recorded 20-plus wins in nine of the 20 past 10 seasons after doing so once in the prior 16 years.

QUITE THE CAMPAIGN

With one more victory, Miami would reach **25** wins in a year for the fifth time, including the first since going 26-6 in 2011-12.

SPREADING THE WEALTH

Five different Hurricanes have combined for a total of 28 20-point performances across 25 of Miami's 32 outings so far.

DYNAMIC DUO

Emese Hof and Beatrice Mompremier are second in the NCAA with 33 double-doubles, coming across 28 of Miami's 32 games.

DOMINANT DOWN LOW

In the paint, the Hurricanes have outscored their opponents by 359 points this season (1,091 to 732), good for an average of 11.2 points per game.

CONSISTENT CANES

With a 204-87 record since the start of the 2010-11 season, .701 Miami's .701 winning percentage is the third-best of any team that has been in the ACC for that entire stretch.

2018-19 SCHEDULE

DATE	OPPONENT	TIME/SCORE (TV)
OCT. 29	NOVA SOUTHEASTERN (EXH.)	W, 91-67 (ACCNÉ)
Nov. 6	[25/24] at FIU	W, 94-43 (ESPN+)
NOV. 9	[25/24] STEPHEN F. AUSTIN&	W, 81-60 (ACCNE)
NOV. 11	[25/24] HARTFORD&	W, 75-62 (ACCNE)
NOV. 15	[24/24] 19/19 MARQUETTE&	W, 63-55 (ACCNE)
Nov. 18	[24/24] at Iowa State\$	L, 75-52 (CBSSN)
NOV. 23	[24/22] NEBRASKA#	W, 82-68 (ACCNE)
NOV. 25	[24/22] TEMPLE#	W, 73-61 (ACCNE)
Nov. 29	[21/20] at Purdue+	L, 74-63 (BTN Plus)
DEC. 2	[21/20] COLORADO	W, 73-58 (ACCNE)
DEC. 9	[25/23] NEW ORLEANS	W, 78-38 (ACCNE)
DEC. 16	[24/22] MD EASTERN SHORE	W, 71-53 (ACCNE)
Dec. 20	[24/23] vs. Vanderbilt@	W, 90-65 (FloSports)
Dec. 21	[24/23] vs. Alabama@	W, 101-74 (FloSports)
DEC. 28	[24/23] FLORIDA A&M%	W, 103-54 (ACCNE)
DEC. 30	[24/23] CENTRAL MICHIGAN%	L, 90-80 (ACCNE)
JAN. 3	[RV/RV] RV/25 VIRGINIA TECH*	W, 68-61 (ACCNE)
Jan. 6	[RV/RV] at Wake Forest*	W, 72-57 (ACCNE)
JAN. 10	[RV/23] CLEMSON*	L, 76-67 (ACCNE)
Jan. 17	[/RV] at Duke*	W, 58-50 (ACCNE)
JAN. 20	[/RV] NORTH CAROLINA*	W, 76-68 (RSN)
Jan. 23	[RV/23] at 13/14 Syracuse*	W, 84-71 (ACCNE)
JAN. 27	[RV/23] BOSTON COLLEGE*	W, 76-73 (ACCNE)
Jan. 31	[RV/23] at 24/21 Florida State*	L, 62-58 (ACCNE)
FEB. 3	[RV/23] VIRGINIA*	W, 72-59 (ACCNE)
FEB. 7	[25/25] 4/4 NOTRE DAME*	W, 72-65 (ACCNE)
Feb. 10	[25/25] at Pittsburgh*	W, 65-51 (ACCNE)
Feb. 17	[20/20] at 2/2 Louisville*	W, 79-73 (ESPN2)
Feb. 21	[14/14] at Virginia Tech*	L, 73-65 (ACCNE)
FEB. 24	[14/14] 22/20 FLORIDA STATE*	W, 64-54 (ESPN2)
FEB. 28	[15/15] GEORGIA TECH*	W, 69-56 (RSN)
March 3	[15/15] at 10/10 NC State*	L, 70-68 (RSN)
March 8	[16/15] vs. 18/16 Syracuse [^]	L, 92-85 (RSN)
MARCH 22	[19/15] RV/RV FGCU!	9 p.m. (ESPN2)

BOLD CAPS - home game, played at the Watsco Center in Coral Gables, Fla. [##] - Miami's Associated Press Poll/USA TODAY Coaches Poll rankings

- & Preseason WNIT (Coral Gables, Fla.)
- Preseason WNIT Championship (Ames, Iowa)
- # Miami Thanksgiving Classic (Coral Gables, Fla.) + ACC/Big Ten Challenge (Coral Gables, Fla.)
- @ Florida Sunshine Classic (Winter Park, Fla.) Miami Holiday Classic (Coral Gables, Fla.)
- ACC Tournament (Greensboro, N.C.)
 NCAA Tournament (Coral Gables, Fla.)

GAME 33 | MARCH 22, 2019 • 9 P.M. ET • CORAL GABLES, FLA



19/15 [4] MIAMI HURRICANES (24-8, 12-4 ACC)

Head Coach: Katie Meier (Duke, 1989 [B.A.], 1990 [M.A.])
Record at UM: 276-171 (14th season), Career Record: 352-216 (18th season)



RV/RV [13] FGCU EAGLES (28-4, 16-0 ASUN) Head Coach: Karl Smesko (Kent State, 1993)

Record at FGCU: 463-91 (17th season), Career Record: 524-118 (20th season)

Miami is 2-0 all-time against FGCU, with both wins coming in Coral Gables during postseason play. Most recently, the Hurricanes logged a 62-60 home triumph on March 18, 2017 in the opening round of the NCAA Tournament.

BROADCAST INFORMATION

ESPN2 • Play-by-Play: Clay Matvick • Color: Julianne Viani | https://es.pn/2FrsoHh WVUM 90.5 FM • Brendan Reilly | Josh White | WVUM.org WKIS 99.9 FM HD-2 • Joe Zagacki | WKIS.Radio.com

NEWS & NOTES

DANCING IN CORAL GABLES (MORE INFO ON PAGE 10)

The Hurricanes are making their 14th NCAA Tournament appearance, including their fifth in a row, fifth as a topfour seed and fourth at home. Miami is hosting for the second time in three years after last doing so in 1993. The Hurricanes are 3-1 at home in NCAA action and 4-1 in the WNIT, good for an overall postseason home tally of 7-2.

ACC ACCOLADES

Emese Hof and Beatrice Mompremier became the first Miami pair to earn First Team All-ACC recognition in the same season since Morgan Stroman and Stefanie Yderstrom did so in 2012-13. Miami and Notre Dame were the only schools with two first-team players. Hof also garnered ACC All-Defensive Team distinction, becoming the fourth Hurricane-sixth occurrence-to do so and the first since Stroman in 2012-13. In addition, Hof was the inaugural winner of ACC Most Improved Player, following two Hurricanes who won the award in the BIG EAST.

Emese Hof tied Miami's single-game free throw percentage record with an 11-of-11 outing in the win at No. 13/14 Syracuse. She is the third Hurricane to hit that mark-fourth time-and the first since Tamara James on 12/2/05.

Sarah Mortensen tied the school record with eight made 3-pointers at FIU. She is the second Hurricane to hit eight shots from long range in a game, joining Riquna Williams, an eventual WNBA All-Star, who did so twice. Williams needed 14 attempts both times, while Mortensen, who had a career-high 24 points, made eight of her nine tries.

Beatrice Mompremier tallied then-career highs in points (24), rebounds (21) and field goals (10) versus Marquette. She became the sixth Hurricane—ninth time—with 20 boards in a game and tied for fourth on Miami's single-game list. Mompremier set the Preseason WNIT rebounding mark and had the most boards by an ACC player since NC State's Chelsea Nelson on 3/2/18. It was the first 20-20 game by a Hurricane since Tamara James on 11/22/02.

POSTSEASON PLAY

Miami has reached the postseason 10 straight seasons, over tripling the previous program record (2002-04), and has made the NCAA Tournament eight times in the last nine years after making three trips in the prior 17 seasons.

The Eagles, 28-4 (16-0 ASUN) with 19 straight wins, are led by junior guard/forward Nasrin Ulel's 14.9 points per game. FGCU is making its fifth NCAA Tournament appearance in the last six years, including the third in a row.

ED STARTERS PROJECT

LAURA CORNELIUS 5-8 | G | RJr. Groningen, Netherlands



CAREER HIGHS Points: 26 Rebounds: 10 Assists: 10

Steals: 6 Blocks: 2 Minutes: 38

ENDIA BANKS 5-9 | G | So. Duluth, Ga.

CAREER HIGHS Points: 15 Rebounds: 10

CAREER HIGHS

Steals: 3 Blocks: 1 Assists: 8 Minutes: 36

MYKEA GRAY 5-4 | G | So. Upper Marlboro, Md.

Points: 27 Rebounds: 7 Assists: 6

Steals: 4 Blocks: 0 Minutes: 37

EMESE HOF 6-3 | F/C | Sr. Utrecht, Netherlands

Points: 26 Rebounds: 15 Assists: 6

CAREER HIGHS

Steals: 4 Blocks: 5 Minutes: 37

BEATRICE MOMPREMIER 6-4 | F | RJr. Miami, Fla.



CAREER HIGHS Points: 27 Rebounds: 21 Assists: 4

Steals: 5 Blocks: 5 Minutes: 38

ROSTER BREAKDOWN

NUMERICAL ROSTER								
NO.	NAME	POS	HT	CL	HOMETOWN / LAST SCHOOL			
1	Laura Cornelius	G	5-8	RJr.	Groningen, Netherlands / Caland Lyceum			
3	Endia Banks	G	5-9	So.	Duluth, Ga. / Duluth			
4	Jacaira Allen*	G	5-10	RSo.	Pompano Beach, Fla. / Mississippi State / Dillard			
5	Mykea Gray	G	5-4	So.	Upper Marlboro, Md. / National Christian Academy			
12	Sarah Mortensen	G/F	6-1	Jr.	Copenhagen, Denmark / Long Island Luthern (N.Y.)			
13	Taylor Mason	G	5-9	So.	Decatur, Ga. / Norcross			
15	Jamir Huston	F	6-0	Fr.	Cleveland, Ohio / John Hay			
20	Kelsey Marshall	G	5-9	So.	Davie, Fla. / Miami Country Day School			
21	Emese Hof	F/C	6-3	Sr.	Utrecht, Netherlands / Caland Lyceum			
23	Rebecca Ripley	G/F	6-0	RFr.	Stratham, N.H. / New Hampton School			
25	Khaila Prather	F	6-1	RSr.	Upper Marlboro, Md. / Riverdale Baptist			
32	Beatrice Mompremier	F	6-4	RJr.	Miami, Fla. / Baylor / Miami Senior			
33	Destiny Harden*	F	6-0	So.	Chicago, III. / West Virginia / Morgan Park			

ALPHAE	ALPHABETICAL ROSTER							
NO.	NAME	POS	HT	CL	HOMETOWN / LAST SCHOOL			
4	Jacaira Allen*	G	5-10	RSo.	Pompano Beach, Fla. / Mississippi State / Dillard			
3	Endia Banks	G	5-9	So.	Duluth, Ga. / Duluth			
1	Laura Cornelius	G	5-8	RJr.	Groningen, Netherlands / Caland Lycecum			
5	Mykea Gray	G	5-4	So.	Upper Marlboro, Md. / National Christian Academy			
33	Destiny Harden*	F	6-0	So.	Chicago, III. / West Virginia / Morgan Park			
21	Emese Hof	F/C	6-3	Sr.	Utrecht, Netherlands / Caland Lyceum			
15	Jamir Huston	F	6-0	Fr.	Cleveland, Ohio / John Hay			
20	Kelsey Marshall	G	5-9	So.	Davie, Fla. / Miami Country Day School			
13	Taylor Mason	G	5-9	So.	Decatur, Ga. / Norcross			
32	Beatrice Mompremier	F	6-4	RJr.	Miami, Fla. / Baylor / Miami Senior			
12	Sarah Mortensen	G/F	6-1	Jr.	Copenhagen, Denmark / Long Island Luthern (N.Y.)			

Upper Marlboro, Md. / Riverdale Baptist

Stratham, N.H. / New Hampton School

COACHES & STAFF

12 25

23

Head Coach: Katie Meier (Duke '89 [B.A] & '90 [M.A.], 14th season) Assistant Coach: Octavia Blue (Miami '98, seventh season) Assistant Coach: Tia Jackson (Iowa '95, fourth season)

Assistant Coach: Fitzroy Anthony (Palm Beach Atlantic '08, fourth season))

Director of Basketball Operations & Special Projects: Margie Gill (Florida '03, fifth season)

Director of Basketball Operations / Coordinator of Recruiting: Lonnette Hall (Cal State Northridge '94, 12th season)
Associate Director of Video Coaching Operations & Creative Content: Michael Whalen (Ohio State '16, third season)

6-1

6-0

Assistant Video Coordinator / Analytics: Jay Carroll (North Carolina '16, second season)

Coordinator of Program & Player Development: Sakellie Daniels (Charlotte '06, second season)

Athletic Trainer: Natalie Fontela (Miami '13, fourth season)

Strength & Conditioning Coach: Brandi Walker (Towson '08, first season)

RETURNEES (10)

Khaila Prather

Rebecca Ripley

No. 1 Laura Cornelius No. 3 Endia Banks No. 5 Mykea Gray No. 12 Sarah Mortensen No. 13 Taylor Mason No. 20 Kelsey Marshall No. 21 Emese Hof

No. 23 Rebecca Ripley No. 25 Khaila Prather

No. 32 **Beatrice Mompremier**

FRESHMEN (2)

No. 15 Jamir Huston

RSr.

RFr

Rebecca Ripley (redshirt) No. 23

SOPHOMORES (6)

No. 3 Endia Banks No. 5 Mykea Gray

No. 4 Jacaira Allen (redshirt & redshirting as transfer)

Taylor Mason No. 13 Kelsey Marshall

Destiny Harden (redshirting as a transfer)

JUNIORS (3)

Laura Cornelius (redshirt) No. 1 No. 12 Sarah Mortensen

Beatrice Mompremier (redshirt) No. 32

SENIORS (2)

No. 21 Fmese Hof Khaila Prather (redshirt)

GEOGRAPHIC **BREAKDOWN**

FLORIDA (3)

No. 4 Jacaira Allen No. 20 Kelsey Marshall No. 32 Beatrice Mompremier

GEORGIA (2)

No. 3 Endia Banks No. 13 Taylor Mason

MARYLAND (2)

Mykea Gray No. 25 Khaila Prather

NETHERLANDS (2)

Laura Cornelius No. 21 Emese Hof

DENMARK (1)

No. 12 Sarah Mortensen

ILLINOIS (1)

No. 33 Destiny Harden

NEW HAMPSHIRE (1)

No. 23 Rebecca Ripley

OHIO (1)

No. 15 Jamir Huston

NEWCOMERS (3)

Jacaira Allen (redshirt & redshirting as transfer) No. 4

Destiny Harden (redshirting as a transfer)

Jamir Huston

HC Katie **Meier**: MY-Urr

No. 3 Endia Banks: IN-Dee-Uh (like the country)

No. 4 Jacaira Allen: Juh-KYE-Ruh

Mykea Gray: My-KEY-Uh

PRONUNCIATION GUIDE

No. 15 **Jamir Huston**: Juh-MEER HUE-Stin (last name like the city)

No. 21 Emese Hof: Uh-MASE-Uh HOFF

Khaila Prather: KAY-Luh PRAY-Thur No. 25

No. 32 **Beatrice Mompremier:** BEE-Uh-Triss MOM-Prih-Meer

No. 15

No. 33

^{*} Sitting out the 2018-19 season in accordance with NCAA transfer rules

PLAYER SPOTLIGHTS



#1 LAURA CORNELIUS RJr. • G • 5-8 Groningen, Netherlands

	GP-GS	PPG	RPG	APG	MPG
2018-19	32-32	10.0	3.4	4.2	30.8
CAREER	96-38	7.9	2.9	3.2	26.3



#3 ENDIA BANKS So. • G • 5-9 Duluth, Ga.

	GP-GS	PPG	RPG	APG	MPG
2018-19	32-12	3.4	3.4	2.2	20.9
CAREER	64-44	5.5	3.9	2.4	23.6



#4 JACAIRA ALLEN RSo. • G • 5-10 Pompano Beach, Fla.

	GP-GS	PPG	RPG	APG	MPG
2018-19	-	-	-	-	-
CAREER	20-0	2.7	0.9	0.5	5.6



#5 MYKEA GRAY So. • G • 5-4 Upper Marlboro, Md.

	GP-GS	PPG	RPG	APG	MPG
2018-19	32-32	12.7	2.0	2.3	27.6
CAREER	64-64	12.2	1.8	2.3	26.8



#12 SARAH MORTENSEN

Jr. • G/F • 6-1

Copenhagen, Denmark

	GP-GS	PPG	RPG	APG	MPG
2018-19	32-1	3.1	1.3	0.5	10.6
CAREER	88-6	3.0	1.7	0.4	10.3



#13 TAYLOR MASON So. • G • 5-9 Decatur, Ga.

	GP-GS	PPG	RPG	APG	MPG
2018-19	32-0	3.1	2.0	1.3	16.5
CAREER	64-0	2.8	1.7	1.0	14.5



#15 JAMIR HUSTON
Fr. • F • 6-0
Cleveland, Ohio

	GP-GS	PPG	RPG	APG	MPG
2018-19	23-0	1.8	2.0	0.4	7.7
CAREER	23-0	1.8	2.0	0.4	7.7



#20 KELSEY MARSHALL So. • G • 5-9 Davie, Fla.

	GP-GS	PPG	RPG	APG	MPG
2018-19	32-20	8.2	2.3	1.8	23.9
CAREER	63-20	8.1	2.3	1.5	21.6



#21 EMESE HOF Sr. • F/C • 6-3 Utrecht, Netherlands

	GP-GS	PPG	RPG	APG	MPG
2018-19	32-32	14.6	8.3	1.9	28.4
CAREER	125-72	9.7	5.8	1.1	21.6



#23 REBECCA RIPLEY

RFr. • G/F • 6-0

Stratham, N.H.

	GP-GS	PPG	RPG	APG	MPG
2018-19	15-0	1.0	0.4	0.1	3.3
CAREER	15-0	1.0	0.4	0.1	3.3



#25 KHAILA PRATHER

RSr. • F • 6-1

Upper Marlboro, Md.

	GP-GS	PPG	RPG	APG	MPG
2018-19	19-1	1.8	2.2	0.3	10.1
CAREER	112-3	1.7	2.7	0.2	10.3



#32 BEATRICE MOMPREMIER
RJr. • F • 6-4
Miami, Fla.

	GP-GS	PPG	RPG	APG	MPG
2018-19	31-30	16.9	11.9	0.9	29.3
CAREER	101-66	10.5	8.0	0.7	19.2



#33 DESTINY HARDEN
So. • F • 6-0
Chicago, III.

	GP-GS	PPG	RPG	APG	MPG
2018-19	-	-	-	-	-
CAREER	35-0	2.5	1.5	0.3	8.2



HAS MADE THE POSTSEASON LO YEARS IN A RON

THE HURRICANES
HAVE REACHED THE
NCAA TOURNAMENT
EIGHT TIMES IN THE LAST NINE YEARS

MIAMI

HAS RECORDED

20-PLUS VICTORIES

THE HURRICANES

131-27 HOME RECORD (.829) SINCE THE START OF THE 2010-11 SEASON

HAD AN ALUM IN THE

2015 WNBA ALL-STAR GAME (RIQUNA WILLIAMS), 2015 WNBA FINALS (SHENISE JOHNSON) AND THE 2017 WNBA FINALS (RIDUNA WILLIAMS)

WON 2013 USA BASKETBALL NATIONAL

COACH OF THE YEAR,

2010-11 AP NATIONAL COACH OF THE YEAR 2010-11 ACC COACH OF THE YEAR



UPCOMING CAREER MILESTONES

Endia Banks is two made free throws away from 50 . . . Laura Cornelius is three steals away from 100 . . . Mykea Gray is four assists away from 150 . . . Kelsey Marshall is two made free throws away from 50 and three assists from 100 . . . Beatrice Mompremier is two made free throws away from 200 . . . Sarah Mortensen is one rebound away from 150 ... Khaila Prather is one made free throw away from 50.

STARTING LINEUPS

The Hurricanes have used four starting fives thus far in 2018-19.

- ~ Cornelius/Gray/Hof/Marshall/Mompremier: 15-3 (most recent: 1/20/19)
- ~ Cornelius/Gray/Hof/Marshall/Mortensen: 1-0 (most recent: 12/16/18)
- ~ Cornelius/Gray/Hof/Marshall/Prather: 0-1 (most recent: 1/10/19)
- ~ Cornelius/Banks/Gray/Hof/Mompremier: 8-4 (most recent: 3/3/19)

JUST KEEP DANCING

The Hurricanes are one of just 17 teams in the nation to reach the NCAA Tournament each of the last five years. Prior to last season, no Miami basketball team, male or female, had made the field even four years in a row. Redshirt senior Khaila Prather is now the first Hurricane, male or female, to be part of five NCAA Tournament rosters.

ALL IN THE FAMILY

Four Hurricanes have older brothers who play(ed) college basketball. Kelsey Marshall's brother, Khyle, was a three-year starter at Butler and made the 2011 NCAA title game. Taylor Mason's brother, Nate, was a First Team All-Big Ten pick at Minnesota in 2016-17. Beatrice Mompremier's brother, Wadly, played at Ohio for three years and at Arkansas-Little Rock for one. Sarah Mortensen's brother, Daniel, was a CoSIDA Academic All-District pick as a junior at Barry last season and played his freshman year at Wright State. Both of Mortensen's parents also played basketball growing up. In addition, four other Miami players have direct relatives who play(ed) basketball. Jacaira Allen's sister, Alicia Mardis, is on the team at Arkansas Tech after spending two years at Kilgore College. Emese Hof's parents both played and her sister, Roos, is a professional player in the Netherlands. Khaila Prather's father, Craig, was a teammate of David Robinson at Navy and was on the 1986-87 team that went 30-5. Rebecca Ripley's mother, Jen, played at UMass Dartmouth. Eight of Miami's 13 players have a sibling and/or parent who play(ed) in college and/or professionally.

"BEA" AWARE

Beatrice Mompremier was one of four players—the lone transfer—named to both the ACC Coaches' and Blue Ribbon Panel's ACC Newcomer Watch List in October. Since the honor started in 2010-11, Mompremier is the first Hurricane to garner the recognition. The redshirt junior was also one of 11 ACC players picked to the Citizen Naismtih Trophy Watch List.

FAMILIAR WITH FIBA

Four Hurricanes—Laura Cornelius, Emese Hof, Beatrice Mompremier and Sarah Mortensen—have represented their home nations at the youth level in FIBA continental and/or world championships. Cornelius and Hof have also played for the Netherlands' senior national team. Additionally, Katie Meier has served as a head coach for the United States at the youth level, guiding the U19 team to the 2013 FIBA world title in Lithuania.

MAYOR JAMES

Miami's all-time leading scorer, Tamara James, was elected as the mayor of Dania Beach, Fla., on Nov. 6, 2016. A three-time conference scoring champion and four-time all-conference pick, James scored 2,406 points from 2002-06. The UMSHoF member and ACC Legend was a 2006 WBNS Second Team All-American and went eighth in the 2006 WNBA Draft.

RECORDS VS. 2018-19 OPPONENTS

OPPONENT	REC.	STREAK	LAST MEETING
FIU	36-22	W4	11/10/17, W, 77-69, home
Stephen F. Austin	0-1	L1	1/5/90, L, 69-62, neutral
Hartford	1-1	W1	12/10/05, W, 82-62, home
Marquette	n/a		
Iowa State	n/a		
Nebraska	0-3	L3	11/17/10, L, 99-85, away
Temple	3-1	W3	1/2/00, W, 64-44, home
Purdue	2-3	W1	12/19/91, W, 65-63, home
Colorado	0-1	L1	11/18/17, L, 67-61, away
New Orleans	1-0	W1	11/26/84, W, 77-57, neutral
MD Eastern Shore	2-0	W2	11/27/04, W, 88-64, neutral
Vanderbilt	1-1	W1	12/29/03, W, 79-57, home
Alabama	0-2	L2	12/29/96, L, 73-43, home
Florida A&M	12-9	W4	12/29/14, W, 83-47, home
Central Michigan	n/a		
Virginia Tech	20-6	W14	2/25/18, W, 76-46, home
Wake Forest	11-9	W1	3/1/18, W, 68-60, neutral (ACCT)
Clemson	11-6	W4	1/14/18, W, 72-60, away
Duke	3-14	W1	12/31/17, W, 51-48, home
North Carolina	9-13	W3	2/4/18, W, 92-72, away
Syracuse	19-9	W1	1/18/18, W, 72-60, home
Boston College	27-17	W4	1/21/18, W, 65-43, away
Florida State	14-44	L3	3/2/18, L, 73-69, neutral (ACCT)
Virginia	9-9	W2	2/18/18, W, 77-62, away
Notre Dame	4-19	L5	1/4/18, L, 83-76, away
Pittsburgh	21-9	W4	2/15/18, W, 82-58, home
Louisville	1-4	L4	1/25/18, L, 84-74, home
Georgia Tech	15-14	L1	2/22/18, L, 70-51, away
NC State	11-10	W3	2/8/18, W, 52-48, home
FGCU	2-0	W2	3/18/17, W, 62-60, home (NCAAT)
All information is as	of the start of	the 2018-19 se	eason

All information is as of the start of the 2018-19 season

MEIER AT MIAMI

One of two coaches with over 250 wins at Miami, Katie Meier has led the team to a 226-101 (.691) mark since 2009-10, including 204-87 (.701) since 2010-11. Her 10 postseason appearances in 13 full seasons with the Hurricanes are just one fewer than the program's six other coaches combined for in 33 years.

HOME IN THE HALL

Katie Meier was a part of the University of Miami Sports Hall of Fame's Class of 2017. The fourth Miami basketball coach, male or female, to be in inducted, Meier was joined by Ryan Braun, Jeremy Shockey and six others in the class. She is one of five female coaches in the UMSHoF, three of whom are still at Miami. Most recently, Chanivia Broussard (2000-04) became the 10th ex-Miami women's basketball player to make the UMSHoF, as one of nine Class of 2018 honorees, alongside Frank Gore, Devin Hester, John Salmons and five others.

MEIER'S PROCANES

Twenty-two of Katie Meier's players at Miami have played professionally: Diane Barnes, Maria Brown, Charmaine Clark, LaToya Drake, Serena-Lynn Geldof, Keyona Hayes, Tamara James, Shenise Johnson, Suriya McGuire, Adrienne Motley, Laura Quevedo, Maurita Reid, Hannah Shaw, Necole Sterling, Morgan Stroman, Renee Taylor, Jessica Thomas, Carla Williams, Jassany Williams, Riquna Williams, Shawnice Wilson and Stefanie Yderstrom. Three have played in official WNBA games, while a fourth was drafted and three others signed WNBA contracts.

ONE OF THREE

Miami, Notre Dame and Louisville are the lone teams in the ACC picked in the top five of the conference's preseason poll by the Blue Ribbon Panel and/or ACC Coaches in each of the past three years (2016-17 through 2018-19).

GREAT EXPECTATIONS

Miami earned preseason top-25 rankings from four major outlets, checking in at No. 22 according to Athlon, No. 24 in the USA TODAY Coaches Poll, No. 25 in the Associated Press Poll and No. 25 per Lindy's.

THREE YEARS TO REMEMBER

During the 2015-16, 2016-17 and 2017-18 seasons, the Miami men's and women's basketball teams combined to go 139-59, good for a .702 winning percentage. The only better three-year span from a wins perspective between the two programs was 2010-13, when they combined to go 145-57 (.718). The stretch from 2015-18, which included a combined program record of 51 wins in 2015-16, also marked the first time in school history both teams made the NCAA Tournament in three consecutive years.

SWEDISH SUCCESS

In 2017-18, their first season as professionals, former Miami standout guards Adrienne Motley and Jessica Thomas teamed up to win a title with Luleå Basket in Sweden's top division, Basketligan dam. Motley and Thomas, who graduated together in 2018, combined for 3,125 collegiate points across their four overlapping seasons. Motley, a three-time All-ACC honoree, is now with RC Celta de Vigo in Spain, while Thomas, an All-ACC pick as a senior, now plays for Olympiacos BC in Greece.

WATSCO CENTER

After 13-plus years as the BankUnited Center, Miami's on-campus arena was renamed the Watsco Center prior to the 2016-17 season. Watsco. Inc., based in Miami, is traded on the NYSE and is the largest distributor of air conditioning, heating and refrigeration products with annual sales of over \$4 billion, 5,000 employees and nearly 600 locations in North America. Watsco has provided funding to Miami since the 1990s through its "Watsco's Kids" program, giving children in the community free access to performance arts, sports and other events at UM.

FACILITY UPGRADES

The Miami basketball facility has undergone a multimillion-dollar renovation over the past two-plus years. The project featured upgrades to the locker rooms, student-athlete lounges, office spaces, weight room, practice facility hallways and concourse. The coaches' offices and hallways of the facility now showcase highlights from great moments in program history, plus photos of select stars from both teams. Also on display are large-scale images of UM's ProCanes, as well as the newest Miami adidas gear. The players' lounge has a gaming center with couches and televisions. The walls of the practice facility show photos of celebrity Canes fans throwing up the U. Student-athletes have custom lockers and the sound system in the locker room, film room, lounges and coaches' offices were upgraded, too. The concourse features a variety of changes and new displays.

HERE TO STAY

On April 10, 2017, Miami Director of Athletics Blake James announced a three-year contract extension for Katie Meier through the 2023-24 season. In conjunction with her prior contract extension—released on Oct. 13, 2014—Meier announced plans to donate \$75,000 back to the school to go toward women's athletics, as well as challenged others to also donate.

TOP-FOUR TRIUMPHS

On 2/7/19, Miami earned its first win over a reigning NCAA champion by defeating fourth-ranked Notre Dame, 72-65. Miami became the first team to defeat the Fighting Irish twice in ACC play, joining a 78-63 decision on 1/8/15 that was Notre Dame's first in league action. The Hurricanes also joined UConn, Louisville and Stanford as the lone teams to beat Notre Dame multiple times since the start of the 2012-13 season. Miami held the Fighting Irish to their lowest point total of the season, including their lowest in a loss since 12/29/16, and the lowest field goal percentage (37.3) since 11/17/16. It was then the second top-four win in program history, along with the prior triumph over Notre Dame. The Hurricanes led for over 32 minutes of action, posting a 13-2 edge in bench scoring and a 46-37 advantage in points in the paint. They held Arike Ogunbowale to 13 points on 4-of-15 shooting. Emese Hof led all scorers with 21 points in the win and added 13 rebounds. Beatrice Mompremier tallied 18 points and 12 rebounds, making Miami the first team with two double-doubles against the Fighting Irish since 3/16/18. Taylor Mason scored a career-high 13 points and Mykea Gray added 10 in the victory.

Ten days after beating Notre Dame, on 2/17/19, Miami logged the first top-three win in program history with a 79-73 road decision at second-ranked Louisville. The Hurricanes rallied back from a seasonhigh 14-point deficit in front of 12,193 fans to earn the victory, outscoring the Cardinals by 20 points over the final 28 minutes. Miami logged 32 points in the fourth period, one shy of the program

Miami tied for third in the ACC. It is the ninth straight year the Hurricanes finished top-eight and went at least .500 in ACC play. It is also the seventh time in the last nine seasons Miami had 10-plus ACC wins. The 12 victories tied for Miami's third-most in ACC play.

ACC STANDINGS

เเษนาเก	IVIIaitii 5 tiiliu-iii05t iii F	100 pia
1.	Notre Dame	14-2
2.	Louisville	14-2
3.	NC State	12-4
4.	Miami	12-4
5.	Syracuse	11-5
6.	Florida State	10-6
7.	Clemson	9-7
8.	North Carolina	8-8
9.	Georgia Tech	7-9
10.	Virginia Tech	6-10
11.	Duke	6-10
12.	Virginia	5-11
13.	Boston College	3-13
14.	Pittsburgh	2-14
15.	Wake Forest	1-15

TWO OF A KIND

A pair of ACC schools, Miami and Notre Dame, are the only programs to defeat each of the two top scorers in women's college basketball history, Kelsey Plum (Washington, 2013-17) and Kelsey Mitchell (Ohio State, 2014-18). The Hurricanes upset Plum's Washington team, 86-80, on March 20, 2015, in the first round of the NCAA Tournament in Iowa City, Iowa, Two seasons later, Miami defeated Mitchell's Ohio State team, 94-89, in overtime on Dec. 1, 2016 in the ACC/Big Ten Challenge in Columbus, Ohio.

record and the most Louisville has allowed in a frame since 11/29/15. The Hurricanes held Asia Durr to 16 points on 5-of-17 shooting, including a 1-of-10 mark from 3-point range. Hof paced all scorers with an ACC-high-tying 25 points on 10-of-16 shooting, notching 18 in the second half, including 12 in the final quarter. Laura Cornelius recorded 16 points and a game-high six assists in the win, while Gray chipped in with 10 points. Miami shot 55.1 percent (27-of-49) from the floor. including 75.0 percent (6-of-8) from beyond the arc. The Cardinals entered the game 33-1 in their last 34 home games and had not lost at the KFC Yum! Center since 1/21/18, which was also the last time they lost when leading by at least 14 points. The six-point margin was Louisville's largest loss at home since 12/1/16 and its top home defeat in ACC play. The Cardinals also went into the game 14-0 when making at least seven 3-pointers, 23-0 when scoring 70-plus points and 23-0 when leading in the final five minutes. With the win, Miami joined UConn as the lone teams with a top-three RPI road victory.

MIAMI CAREER SHOOTING PERCENTAGE LISTS

- 1. Emese Hof (2015-pres.), 501-of-907, 55.2%
- 2. Cordelia Fulmore (1983-85), 486-of-895, 54.3%
- 3. Erykah Davenport (2014-18), 380-of-721, 52.7%
- 4. Kym Hope (1995-99), 362-of-691, 52.6%
- 5. Frances Savage (1988-92), 830-of-1,590, 52.1%

FIELD GOAL PERCENTAGE (min. 500 FGA) 3-POINT PERCENTAGE (min. 100 3PA)

- 1. Laura Cornelius (2015-pres.), 142-of-360, 39.4%
- 2. Elaine Harlow (1987-90), 92-of-243, 37.9%
- 3. Frances Savage (1988-92), 43-of-114, 37.7%
- 4. Maria Rivera (1984-88), 66-of-177, 37.3%
- 5. Sarah Mortensen (2016-pres.), 60-of-162, 37.0%

MIAMI CAREER BLOCKS LIST

- 1. Sylvia Wilson (1979-82), 198
- 2. Emese Hof (2015-pres.), 181
- 3. Kym Hope (1995-99), 164
- 4. Jassany Williams (2013-15), 133
- 5. Chanivia Broussard (2000-04), 132
- 6. Sylvia Bullock (2008-12), 120

QUICK FACTS

UNIVERSITY INFORMATION	
Location	Coral Gables, Fla.
Enrollment	17,348
Founded	1925
Nickname	Hurricanes
Colors	Orange (PMS 1665), Green (PMS 3435) and White
President	Dr. Julio Frenk
Director of Athletics	Blake James
Faculty Athletics Representative	Dr. Marvin Dawkins
Conference	Atlantic Coast Conference
Arena / Capacity	Watsco Center / 7,972
Ticket Office Phone	1-800-GO-CANES
Press Row Phone	305 - 284-2111
Website	HurricaneSports.com
Mailing Address	5821 San Amaro Drive, Coral Gables, FL 33146
COACHING STAFF	
Head Coach	Katie Meier (Duke, 1989 [B.A.], 1990 [M.A.])
Record at Miami	276-170 (14th season)
Career Record	352-215 (18th season)
Assistant Coach	Octavia Blue (Miami '98, seventh season)

Assistant Coach

Fitzroy Anthony (Palm Beach Atlantic '08, fourth season)

Director of Ops / Coord. of Recruiting Lonnette Hall (Cal State Northridge '94, 12th season)

Director of Ops & Special Projects

Assoc. Director of Video Coaching Ops & Creative Content Michael Whalen (Ohio State '16, strind season)

Assistant Video Coordinator / Analytics

Jay Carroll (North Carolina '16, second season)

Coord. of Program & Player Development

Sakellie Daniels (Charlotte '06, second season)

Athletic Trainer

Natalie Fontela (Miami '13, fourth season)

Strength & Conditioning Coach

Assistant Coach

PROGRAM INFORMATION

First Year of Basketball All-Time Record All-Time ACC Record NCAA Tournament Apps. Last NCAA Tournament Op WNIT Appearances Last WNIT Opponent		92, '93, '98, 2003 Q	uinnipiac, 2018 Six (1990	115-1	t Round) , '10, '14)
2017-18 Overall Record Home / Away / Neutral ACC Record / Finish Letter Winners Returning / Starters Returning / Lost Newcomers	Lost		2		21-11 / 5-4 / 3-2 0-6 / T-6th 8 / 5 3 / 2 e transfer)
RETURNING STARTERS	CL	POS	PPG	RPG	APG
Endia Banks Mykea Gray Emese Hof	So. So. Sr.	G G F/C	7.7 11.7 9.0	4.4 1.6 5.4	2.7 2.3 1.0
KEY LOSSES (5.0+ PPG)		POS	PPG	RPG	APG
Shaneese Bailey (graduation) Erykah Davenport (graduation) Keyanna Harris (graduation)		G/F F/C F	7.4 12.5 6.9	3.5 8.6 4.5	1.0 1.0 2.5
RETURNING NUMBERS		AVG/NU	М	PCT	
Points Rebounds (includes team reboun Assists Blocks Steals Starts	ds)	40.7 20.4 8.2 1.5 4.7 94 of 160		.572 .518 .592 .445 .484 .588	
NEWCOMERS		POS	HT	CL	
Destiny Harden (redshirting as a t Jamir Huston	ransfer)	F F	6-0 6-0	So. Fr.	

TEN STRAIGHT POSTSEASON BERTHS

6-4

Miami has now made the postseason in each of the last 10 years, greater than tripling the program's prior top streak of three, which was set from 2002 to 2004.

2009-10: WNIT Finals (22-14 4-10 ACC)

Beatrice Mompremier (redshirted last year)

2010-11: NCAA Tournament Second Round (28-5, 12-2 ACC)

2011-12: NCAA Tournament Second Round (26-6, 14-2 ACC)

2012-13: NCAA Tournament First Round (21-11, 11-7 ACC)

2013-14: WNIT First Round (16-15, 8-8 ACC)

2014-15: NCAA Tournament Second Round (20-13, 8-8 ACC)

2015-16: NCAA Tournament First Round (24-9, 10-6 ACC)

2016-17: NCAA Tournament Second Round (24-9, 10-6 ACC) **2017-18:** NCAA Tournament First Round (21-11, 10-6 ACC)

2018-19: NCAA Tournament (24-8, 12-4 ACC)

THE LAST TIME IT HAPPENED...

TEAM SCORING

 Miami scored 100+ points
 103 vs. Florida A&M (12/28/18)

 An opponent scored 100+ points
 105 by [13/12] Florida State (1/11/18)

 Miami scored 90-99 points
 90 vs. Vanderbilt (12/20/18)

 An opponent scored 90-99 points
 92 by [18/16] Syracuse (3/8/19)

 Miami scored 80-89 points
 84 at [13/14] Syracuse (1/23/19)

 An opponent scored 80-89 points
 84 by [4/4] Louisville (1/25/18)

MARGIN OF VICTORY

 Miami won by 50+ points
 51 at FIU (11/6/18)

 An opponent won by 50+ points
 58 by [1/1] Maryland (1/10/07)

 Miami won by 40-49 points
 49 vs. Florida A&M (12/28/18)

 An opponent won by 40-49 points
 40 by [5/5] Maryland (1/31/08)

 Miami won by 30-39 points
 30 vs. Virginia Tech (2/25/18)

 An opponent won by 30-39 points
 38 by [13/12] Florida State (1/11/18)

OVERTIME

Tia Jackson (Iowa '95, fourth season)

Brandi Walker (Towson '08, first season)

Miami won in overtime 94-89 (OT) at [9/10] Ohio State (12/1/16) Miami lost in overtime 72-67 (OT) vs. Florida State (3/6/14)

RANKINGS

64-54 vs. [20/22] Florida State (2/24/19) Miami defeated a ranked opponent 92-85 vs. [18/16] Syracuse (3/8/19) Miami lost to a ranked opponent 84-71 at [13/14] Syracuse (1/23/19) Miami defeated a top 11-15 opponent Miami lost to a top 11-15 opponent 73-69 vs. [11/11] Florida State (3/2/18) Miami defeated a top 6-10 opponent 56-54 vs. [8/12] Florida State (3/3/17) Miami lost to a top 6-10 opponent 70-68 at [10/10] NC State (3/3/19) 79-73 at [2/2] Louisville (2/17/19) Miami defeated a top 5 opponent Miami lost to a top 5 opponent 84-74 vs. [4/4] Louisville (1/25/18)

POINTS

A UM player scored 40+ points
An opponent scored 40+ points
A UM player scored 30-39 points
A UM player scored 30-39 points
An opponent scored 30-39 points
42 by Renee Taylor at Houston (12/19/05)
43 by Monique Currie of Duke (2/19/06)
43 by Adrienne Motley vs. Washington (3/20/15)
43 by Paris Kea of North Carolina (2/4/18)

REBOUNDS

A UM player had 20+ rebounds 21 by Beatrice Mompremier vs. Marquette (11/15/18) An opponent had 20+ rebounds 22 by Crystal Langhorne of Maryland (2/17/05) A UM player had 15-19 rebounds 15 by Beatrice Mompremier at NC State (3/3/19) An opponent 15-19 rebounds 15 by Kiah Gillespie of Florida State (2/24/19)

Assists

A UM player had 10+ assists 10 by Laura Cornelius at [13/14] Syracuse (1/23/19)
An opponent had 10+ assists 13 by Tiana Mangakahia of Syracuse (3/8/19)

STEALS

A UM player had 5+ steals 6 by Laura Cornelius vs. Nebraska (11/23/18) An opponent had 5+ steals 7 by Kierra Fletcher of Georgia Tech (2/22/18)

BLOCKED SHOTS

A UM player had 5+ blocks 5 by Emese Hof vs. Clemson (1/10/19) An opponent had 5+ blocks 5 by Brianna Turner of Notre Dame (2/7/19)

ATHLETICS COMMUNICATIONS

Associate Director of Communications (WBB Primary)

Phone
C: 609-802-3674 / O: 305-284-3249
Email
Twitter
@Alexschwartz@miami.edu
Twitter
@AlexsJSchwartz
Communications Assistant (WBB Co-Secondary)
Ashleigh Young

Phone / Email C: 786-423-1
Communications Assistant (WBB Co-Secondary)
Phone / Email C

Phone / Email
Twitter
Instagram
Facebook
Coach Meier & Blake James Twitter

C: 786-423-1320 / ashleigh.young@miami.edu ndary) Kevin Ivany C: 305-389-6612 / ksi9@miami.edu @CanesWBB | @MiamiHurricanes @CanesWBB | MiamiHurricanes /CanesWBB | /MiamiHurricanes @CoachKatieMeier | @CanesAllAccess

MIAMI ACC RANKS

Scoring Offense: No. 5 (74.3) Scoring Defense: No. 7 (63.8) Scoring Margin: No. 4 (+10.5) Free Throw Pct: No. 12 (.676) Free Throws Made: No. 2 (426) Free Throw Attempts: No. 2 (630) Field Goal Pct: No. 3 (.451) Field Goal Pct Defense: No. 2 (.363) 3-Point FG Pct: No. 4 (.362) 3-Point FG Pct Defense: No. 7 (.306) Rebounding Offense: No. 3 (42.3) Rebounding Defense: No. 7 (35.2) Rebounding Margin: No. 3 (+7.1) Blocked Shots: No. 8 (3.9) Assists: No. 6 (15.4) Steals: No. 11 (6.7) Turnover Margin: No. 12 (-2.0) Assist/Turnover Ratio: No. 6 (0.98:1) Offensive Rebounds: No. 7 (13.6) Defensive Rebounds: No. 4 (28.7) Defensive Rebound Pct: No. 4 (.684) Offensive Rebound Pct: No. 3 (.382) 3-Point FG Made: No. 7 (7.1) Won-Lost Pct: T-No. 4 (.750)

All ACC statistical rankings are through 3/19

MIAMI NCAA RANKS

Scoring Offense: No. 41 (74.3)
Scoring Margin: No. 41 (+10.5)
Free Throws Made: No. 56 (426)
Free Throw Attempts: No. 37 (630)
Field Goal Pct: No. 24 (.451)
Field Goal Pct Defense: No. 25 (.363)
3-Point FG Pct: No. 33 (.362)
Rebounding Offense: No. 23 (42.3)
Rebounding Margin: No. 25 (+7.1)
Blocked Shots: No. 87 (3.9)
Assists: No. 62 (15.4)
Assist/Turnover Ratio: No. 90 (0.98:1)
Defensive Rebounds: No. 25 (28.7)

All NCAA statistical rankings are through 3/19 and only areas in which Miami is ranked top-100 are included

Won-Lost Pct: No. 46 (.750)

ACC STAT RANKS

Scoring

6. Beatrice Mompremier, 16.9 17. Emese Hof, 14.6 28. Mykea Gray, 12.7

Rebounding

2. Beatrice Mompremier, 11.9 6. Emese Hof. 8.3

Field Goal Percentage

3. Emese Hof, .597

11. Beatrice Mompremier, .537

Assists

7. Laura Cornelius, 4.2

Free Throw Percentage

2. Laura Cornelius, .867

3-Point Field Goal Percentage

9. Laura Cornelius, .389 13. Kelsey Marshall, .379

3-Point Field Goals Made

14. Kelsey Marshall, 2.1

Blocked Shots

2. Emese Hof, 2.1

Assist/Turnover Ratio

11. Laura Cornelius, 1.66:1

Offensive Rebounding

1. Beatrice Mompremier, 3.9

4. Emese Hof, 3.3

Defensive Rebounding

2. Beatrice Mompremier, 8.0 11. Emese Hof, 5.0

Minutes Played

28. Laura Cornelius, 30.8

All ACC statistical rankings are through 3/19

CAREER NCAA TOURNAMENT STATS

NAME	GP	GS	FG	3P	FT	MPG	PPG	RPG	APG
Endia Banks	1	1	7-10	1-2	0-0	33.0	15.0	10.0	2.0
Laura Cornelius	3	0	11-23	5-12	0-0	27.0	9.0	3.0	2.0
Mykea Gray	1	1	2-10	1-3	5-8	28.0	10.0	2.0	2.0
Emese Hof	4	1	20-38	0-1	13-19	23.5	13.3	5.8	1.0
Jamir Huston									
Kelsey Marshall	1	0	0-3	0-2	0-0	13.0	0.0	1.0	0.0
Taylor Mason	1	0	0-3	0-0	0-0	14.0	0.0	2.0	0.0
Sarah Mortensen	2	0	0-0	0-0	0-0	1.0	0.0	0.0	0.0
Beatrice Mompremier	* 8	4	25-44	0-0	11-22	13.6	7.6	5.6	0.6
Khaila Prather	3	0	1-3	0-0	1-4	5.7	1.0	1.3	0.0
Rebecca Ripley									


^{*} Numbers are from Mompremier's two seasons at Baylor University

TEAM NCAA TOURNAMENT RECORDS

TEAM NCAA 1	COURN	AMENT RECOR	DS
MARGIN OF VICTORY			
Category	Points	Opponent	Date
Largest Margin of Victory Largest Margin of Defeat	29 24	vs. Idaho State (UM, 70-41) at Oklahoma State (OSU, 93-69)	3/17/12 3/15/89
Largest Margin of Defeat	24	at Oklahoma State (050, 55-05)	3/13/03
POINTS	Delete	0	D-4-
Category Most Points	Points 86	Opponent vs. Washington	Date 3/20/15
		North Carolina	3/21/92
Fewest Points	49 93	vs. Clemson	3/14/98
Most Points Allowed Fewest Points Allowed	93 41	at Oklahoma State vs. Idaho State	3/15/89 3/17/12
Most Points in a Loss	85	vs. Maryland	3/21/04
Most Points Combined	85 176	at New Mexico (OT) at New Mexico (UNM, 91-85, OT)	3/22/03 3/22/03
WOSET OFFICE COMMINED	170	at New Mexico (ONN), 51-00, 01)	3/22/03
POINTS IN A QUARTER	Points	Opponent	Doto
Category Most Points in a Quarter	Points 23	Opponent Quinnipiac (4th)	Date 3/20/17
		vs. South Dakota State (4th)	3/19/16
Fewest Points in a Quarter Most Points Allowed in a Quarter	9 33	vs. South Dakota State (3rd) vs. Quinnipiac (4th)	3/19/16 3/17/18
Fewest Points Allowed in a Quarter	9	FGCU (2nd)	3/18/17
Most Points Combined in a Quarter	51	vs. Quinnipiac (QU, 33-18, 4th)	3/17/18
Fewest Points Combined in a Quarter Largest Positive Margin in a Quarter	23 +5	FGCU (UM, 14-9, 2nd) FGCU (UM, 14-9, 2nd)	3/18/17 3/18/17
Largest Negative Margin in a Quarter	-15	vs. Quinnipiac (QU, 33-18, 4th)	3/17/18
FIELD GOALS			
Category	FG	Opponent	Date
Most Field Goal Attempts	81	at New Mexico (OT)	3/22/03
Fewest Field Goal Attempts Most Field Goals Made	43 34	North Carolina at New Mexico (OT)	3/21/92 3/22/03
Fewest Field Goals Made	13	vs. Clemson	3/14/98
Highest Field Goal Percentage	.651 (28-43)	North Carolina	3/21/92
Lowest Field Goal Percentage	.260 (13-50)	vs. Clemson	3/14/98
3-POINT FIELD GOALS			
Category Most 3-Point Attempts	3FG 23	Opponent vs. Oklahoma	Date 3/22/11
Fewest 3-Point Attempts	1	North Carolina	3/21/92
Most 3-Pointers Made	8	at New Mexico (OT)	3/22/03
Fewest 3-Pointers Made	0	vs. Oklahoma St. Peter's	3/22/11 3/17/93
		North Carolina	3/21/92
Highest 3-Point Percentage Lowest 3-Point Percentage	.583 (7-12) .000 (0-2)	vs. Washington St. Peter's	3/20/15 3/17/93
	(* =/		
FREE THROWS Category	FT	Opponent	Date
Most Free Throw Attempts	40	vs. Washington	3/20/15
Fewest Free Throw Attempts	10	at Gonzaga at New Mexico (OT)	3/19/12 3/22/03
Most Free Throws Made	30	North Carolina	3/21/92
Fewest Free Throws Made	7	at lowa	3/22/15
Highest Free Throw Percentage	.900 (9-10)	at Gonzaga at New Mexico (OT)	3/19/12 3/22/03
Lowest Free Throw Percentage	.538 (14-26)	at lowa	3/24/13
REBOUNDS			
Category	Reb	Opponent	Date
Most Rebounds Fewest Rebounds	53 26	at Iowa North Carolina	3/24/13 3/21/92
Most Offensive Rebounds	25	at lowa	3/24/13
Fewest Offensive Rebounds	6	North Carolina	3/21/92
Most Defensive Rebounds Fewest Defensive Rebounds	34 18	vs. Washington at Western Kentucky	3/20/15 3/20/93
		St. Peter's	3/17/93
ASSISTS Category	Points	Opponent	Date
Most Assists	24	at New Mexico (OT)	3/22/03
Fewest Assists	7	at Gonzaga	3/19/12
BLOCKED SHOTS			
Category Most Blocked Shots	Blk 8	Opponent vs. Gardner-Webb	Date 3/20/11
Fewest Blocked Shots	0	at Western Kentucky	3/20/93
STEALS			
Category	Stl	Opponent	Date
Most Steals	14	vs. South Dakota State	3/19/16
Fewest Steals	4	vs. Washington	3/20/15
TURNOVERS			
Category Most Turnovers	TO 27	Opponent at Oklahoma State	Date 3/15/89
Fewest Turnovers	4	vs. Washington	3/20/15
TURNOVERS			
Category	PF	Opponent	Date
Most Personal Fouls Fewest Personal Fouls	25 12	vs. Quinnipiac vs. Gardner-Webb	3/17/18
rewest reisonal rouls	12	vs. Garuner-Webb	3/20/11



2019 NCAA Division I Women's BASKETBALL CHAMPIONSHIP



© 2019 National Collegiate Athletic Association. No commercial use without the NCAA's written permission.

The NCAA opposes all sports wagering. This bracket should not be used for sweepstakes, contests, office pools or other gambling activities

INDIVIDUAL NCAA TOURNAMENT RECORDS

SCORING			3. Riquna Williams vs. Gardner-Webb (3/20/11) 8 3. Frances Savage vs. Vanderbilt (3/26/92) 3. Yalonda McCormick vs. Maryland (3/21/04) 8	16
Name	Opponent (date)	Pts	OFFENSIVE REBOUNDS	
1. Adrienne Motley	vs. Washington (3/20/15)	30	3-POINT FIELD GOAL PERCENTAGE (2 3PM minimum) Name Opponent (date)	Reb
2. Riquna Williams	vs. Gardner-Webb (3/20/11)	28	Name 3P 3PA Pct Opponent (date) 1. Vicki Plowden vs. Vanderbilt (3/26/92)	9
Vicki Plowden	vs. Vanderbilt (3/26/92)	28	1. Tamara James 3 3 1.000 at New Mexico (3/22/03) 1. Shenise Johnson vs. Gardner-Webb (3/20/11)	9
FIELD GOALS	3		2. Keyanna Harris 2 2 1.000 Quinnipiac (3/20/17) 3. Three tied with	7
FIELD GOALS MADE			2. Adrienne Motley 2 2 1.000 vs. Washington (3/20/15) 3. Negele Stedies 2 2 1.000 vs. Washington (3/20/15) DEFENSIVE REBOUNDS	
Name	Opponent (date)	FGM	2. Necole Sterling 2 2 1.000 vs. Washington (3/20/15) Name Opponent (date)	Reb
Vicki Plowden	vs. Vanderbilt (3/26/92)	12	FREE THROWS 1. Shawnice Wilson at lowa (3/24/13)	11
2. Six tied with		10	FREE THROWS MADE 1. Kym Hope vs. Clemson (3/14/98)	11
2. Ola dod with		10	Name Opponent (date) FTM 3. Three tied with	9
FIELD GOAL ATTEM	PTS			
Name	Opponent (date)	FGA	1. Riquna Williams 2. Adrienne Motley vs. Washington (3/20/15) vs. Washington (3/20/15) ASSISTS	
1. Frances Savage	at Oklahoma State (3/15/89)	24	2. Chaniyia Broussard vs. Maryland (3/21/04) 8 Name Opponent (date)	Ast
Shenise Johnson	at Gonzaga (3/19/12)	23	2 Jeannie Hebert North Carolina (3/21/92) 8 1. Jeannie Hebert vs. Vanderbilt (3/26/92)	8
Vicki Plowden	vs. Vanderbilt (3/26/92)	23	2. Meghan Saake at New Mexico (3/22/03)	7
EIEI D CONI DEDCE	NTAGE (10 FGA minimum)		FREE THROW ATTEMPTS 3. Seven tied with	6
	FG FGA Pct Opponent (da	to)	Name Opponent (date) FTA STEALS	
1. Erykah Davenport 8			1. Chanivia Broussard vs. Maryland (3/21/04) 14 Name Opponent (data)	Stl
Shaquana Wilkins			2. Wilchelle Woods Vs. Washington (3/20/15)	5
	0 14 .714 North Carolina (3)		2. Worgan Stroman VS. Gardner-vvebb (3/20/11) 11	5
	,	21/02/	2. Riquna Williams vs. Gardner-Webb (3/20/11) 11 1. Carla Harris 5t. Peter's (3/17/93) 1. Jeannie Hebert at Oklahoma State (3/15/89)	5
3-POINT FIEL			FREE THROW PERCENTAGE (5 FTA minimum)	
3-POINT FIELD GOA	LS MADE		Name FT FTA Pct Onnonent (date)	
Name	Opponent (date)	3PM	1. Jeannie Hebert 8 8 1 000 vs Maryland (3/21/04) Name Opponent (date)	Blk
1. Laura Cornelius	vs. South Dakota St. (3/19/	16) 4	2 Della Wilson 7 7 1 000 St Peter's (3/17/93) 1. Emese Hof vs. South Dakota St. (3/19/16	6) 4
1. Yalonda McCormick	vs. Maryland (3/21/04)	4	3. Carla Harris 6 6 1.000 North Carolina (3/21/92) 1. Sylvia Bullock vs. Gardner-Webb (3/20/11)	4
1. Stefanie Yderstrom	vs. Oklahoma (3/22/11)	4	REBOUNDS 3. Kym Hope vs. Clemson (3/14/98) 3. Ronnie McGarry North Carolina (3/21/92)	3
NOAA OINOLE CANE	O DOINT TO ATTEMPTO			3
	E 3-POINT FG ATTEMPTS	0.04	TOTAL REBOUNDS	
Name	Opponent (date)	3PA	Name Opponent (date) Reb	
Jessica Thomas	at Iowa (3/22/15)	11	1. Shawnice Wilson at Iowa (3/24/13) 18	

vs. Gardner-Webb (3/20/11)

1. Shenise Johnson

2. Stefanie Yderstrom

vs. Oklahoma (3/22/11)

POSTSEASON HISTORY

NCAA Tournament Results (6-13)

1988-89 (No.	8 seed — Midwest Region)			
3/15/89	at No. 9 Oklahoma State	L	93-69	Stillwater, Okla.
1991-92 (No.	2 seed — East Region)			
3/21/92	No. 7 North Carolina	W	86-72	Coral Gables, Fla.
3/26/92	vs. No. 3 Vanderbilt	L	77-67	Charlottesville, Va.
1992-93 (No.	5 seed — East Region)			
3/17/93	No. 12 St. Peter's	W	61-44	Coral Gables, Fla.
3/20/93	at No. 4 Western Kentucky	L	73-63	Bowling Green, Ky.
1997-98 (No.	11 seed — Midwest Region)		
3/14/98	vs. No. 6 Clemson	L	60-49	Ruston, La.
2002-03 (No.	11 seed — Midwest Region)			
3/22/03	at No. 6 New Mexico	L	91-85 (OT)	Albuquerque, N.M.
2003-04 (No.	5 seed — West Region)			
3/21/04	vs. No. 12 Maryland	L	86-85	Baton Rouge, La.
*2010-11 (No.	. 3 seed — Dayton Region)			
3/20/11	vs. No. 14 Gardner-Webb	W	80-62	Charlottesville, Va.
3/22/11	vs. No. 6 Oklahoma	L	88-83	Charlottesville, Va.
*2011-12 (No.	3 seed — Kingston Region))		
3/17/12	vs. No. 14 Idaho State	W	70-41	Spokane, Wash.
3/19/12	at No. 11 Gonzaga	L	65-54	Spokane, Wash.
*2012-13 (No.	. 8 seed — Norfolk Region)			
3/24/13	at No. 9 Iowa	L	69-53	lowa City, Iowa
	. 11 seed — Oklahoma City	Region)		
3/22/15	vs. No. 6 Washington	W	86-80	Iowa City, Iowa
3/24/15	at No. 3 Iowa	L	88-70	Iowa City, Iowa
	. 5 seed — Lexington Region			
3/19/16	vs. No. 12 South Dakota St.	L	74-71	Stanford, Calif.
	. 4 seed — Stockton Region)			
3/18/17	vs. No. 13 FGCU	W	62-60	Coral Gables, Fla.
3/20/17	vs. No. 12 Quinnipiac	L	85-78	Coral Gables, Fla.
	. 8 seed — Albany Region)			
3/17/18	vs. No. 9 Quinnipiac	L	82-76	Storrs, Conn.

^{*} Indicates team was coached by Katie Meier

NCAA Tournament

NCAA Appearances Overall Record Sweet 16 Appearances	13 6-13 1
Under Katie Meier Home Away Neutral As the No. 4 seed Vs. lower seeds Vs. higher seeds Vs. double-digit seeds Vs. single-digit seeds	4-7 3-1 0-6 3-6 0-0 5-9 1-4 4-4 2-9
1988-89 1991-92 1992-93 1997-98 2002-03 2003-04 2010-11 2011-12 2012-13 2014-15 2015-16 2016-17 2017-18	First Round Sweet Sixteen Second Round First Round First Round First Round Second Round First Round Second Round First Round Second Round First Round Second Round First Round

WNIT Results (8-7)

^1989-90				
3/22/90	vs. Illinois State	W	85-83	Amarillo, Texas
3/23/90	vs. Kentucky	L	80-68	Amarillo, Texas
3/24/90	vs. Charlotte	L	82-80	Amarillo, Texas
4000 00				
1998-99				
3/12/99	at Rice	L	65-58	Houston, Texas
2001-02				
3/13/02	at Georgia Tech	W	73-64	Atlanta, Ga.
3/16/02	at Houston	Ľ	83-76	Houston, Texas
*2005-06				
3/18/06	FIU	W	95-83	Coral Gables, Fla.
3/22/06	at Virginia	L	82-73	Charlottesville, Va.
<u>*2009-10</u>				
3/18/10	FGCU	W	70-57	Coral Gables, Fla.
3/21/10	Florida	W	77-64	Coral Gables, Fla.
3/25/10	North Carolina A&T	W	84-77	Coral Gables, Fla.
3/28/10	at Providence	W	73-65	Providence, R.I.
3/31/10	at Michigan	W	76-59	Ann Arbor, Mich.
4/3/10	at California	L	73-61	Berkeley, Calif.
<u>*2013-14</u>				
3/20/14	Stetson	L	70-63	Coral Gables, Fla.

[^] Then called the National Women's Invitational Tournament

WNIT

WNIT Appearances Overall Record	6 8-7
Championship Apperances	1
Under Katie Meier	6-3
Home	4-1
Away	3-4
Neutral	1-2
1989-90	Second Round
1998-99	First Round
2001-02	Second Round
2005-06	Second Round
2009-10	Final
2013-14	First Round

AIAW Results (0-2)

1980-81				
3/5/81	at Southern Miss	L	80-75	Hattiesburg, Miss.
				•
1981-82				
3/7/82	vs. Delta State	L	81-66	Tallahassee, Fla.

AIAW

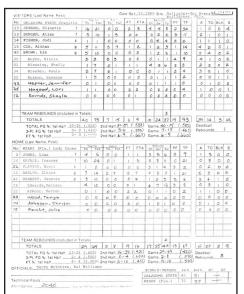
AIAW Appearances 2 Overall Record 0-2

^{*} Indicates team was coached by Katie Meier

PAST NCAA TOURNAMENT TEAMS

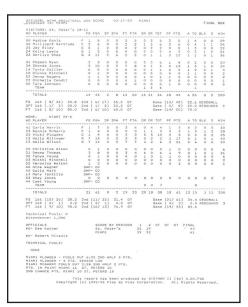
1988-89 Record: 21-8 (11-1 H, 7-7 A, 3-0 N)	12 Krystal Saunders G 5-8 FR West Park, Fla. (South Broward)
Head Coach: Ferne Labati ACs: Robin Harmony, Carlos Aldave	21 Stephanie Gardner G 5-7 FR Glassboro, N.J. (Glassboro)
3 Lisa Jones F 5-9 JR Miami, Fla. (Florida JC)	23 Shanel Williams G 5-8 SO Chesapeake, Va. (Indian River)
12 Elaine Harlow G 5-5 JR Cocoa Beach, Fla. (Cocoa Beach)	32 Morgan Stroman F 6-1 SO Hopkins, S.C. (Lower Richland) 34 Sylvia Bullock F 6-2 JR Anchorage, Alaska (South Anchorage)
15 Julie Feicht G 5-7 FR East Liverpool, Ohio (Wellsville) 22 Merren Armour G 5-9 FR Annville, Pa. (Annville)	34 Sylvia Bullock F 6-2 JR Anchorage, Alaska (South Anchorage) 42 Shenise Johnson G 5-11 JR Henrietta, N.Y. (Rush-Henrietta)
23 Tanya Wood F 5-9 SO Jersey City N.J. (St. Peter's College)	50 Maria Brown F 6-1 FR Monroe, La. (Ouchita Parish)
24 Frances Savage F 5-9 SO Ft. Lauderdale, Fla. (Piper)	54 Selina Archer C 6-4 FR Clermont, Fla. (East Ridge)
25 Melissa Edwards C 6-0 JR Morrow, Ga. (Morrow)	0044 40 D
33 Vicki Bowers F 5-10 FR Nevada, Ohio (Upper Sandusky) 34 Chountelle Bullock F 5-10 JR Bradenton, Fla. (USF)	2011-12 Record: 26-6 (14-2 ACC, 16-0 H, 9-5 A, 1-1 N) HC: Katie Meier ACs: Darrick Gibbs, Carolyn Kieger, Vernette Skeete
41 Sherri Eyer F 5-10 FR Hershey, Penn. (Hershey)	1 Riguna Williams G 5-6 SR Pahokee, Fla. (Pahokee)
42 Jeannie Hebert G 5-8 FR North Pole, Alaska (Monroe Catholic)	3 Stefanie Yderstrom G 5-8 JR Ostertalje, Sweden (Igelstaviken)
43 Nanci Clayton C 6-0 JR Los Angeles, Calif. (Locke)	10 Michelle Woods G 5-8 FR Naples, Fla. (Community)
1991-92 Record: 30-2 (18-0 BIG EAST, 17-0 H, 11-1 A, 2-1 N)	12 Krystal Saunders G 5-8 SO West Park, Fla. (South Broward) 15 Tyler Hobgood F 6-1 FR Oxford, N.C. (J.F. Webb)
BIG EAST Regular Season & Tournament Champions	23 Shanel Williams G 5-8 JR Chesapeake, Va. (Indian River)
HC: Ferne Labati ACs: Robin Harmony, Dan Olson, Toni Smiley	24 Jessica Capers F 6-2 JR Gastonia, N.C. (Indian River CC)
14 Mary Tantillo G 5-5 SO North Beach, N.J. (Southern Regional)	32 Morgan Stroman F 6-1 JR Hopkins, S.C. (Lower Richland)
15 Dellareese Wilson G 5-9 JR Miami, Fla. (Norland) 20 Tanya Young F 5-11 FR Miami, Fla. (South Miami)	33 Suriya McGuire G 5-11 FR Minneapolis, Minn. (Roosevelt) 34 Sylvia Bullock F 6-2 SR Anchorage, Alaska (South Anchorage)
22 Merren Armour G 5-9 SR Canberra, Australia (Annville, PA)	40 Shawnice Wilson C 6-6 JR Pittsburgh, Pa. (Pittsburgh)
23 Ronnie McGarry F 5-11 SO W. Swanzey, N.H. (Monadnock Regional)	42 Shenise Johnson G 5-11 SR Henrietta, N.Y. (Rush-Henrietta)
24 Frances Savage F 5-9 SR Ft. Lauderdale, Fla. (Piper)	50 Maria Brown F 6-1 SO Monroe, La. (Ouchita Parish)
25 Vicki Plowden C 6-0 JR Miami, Fla. (South Miami) 33 Vicki Bowers F 5-10 SR Nevada, Ohio (Upper Sandusky)	54 Selina Archer C 6-4 SO Clermont, Fla. (East Ridge)
40 Carla Harris G 5-9 JR Miami, Fla. (Norland)	2012-13 Record: 21-11 (11-7 ACC, 15-3 H, 5-7 A, 1-1 N)
41 Sherri Eyer F 5-10 SR Hershey, Pa. (Hershey)	HC: Katie Meier ACs: Darrick Gibbs, Carolyn Kieger, Octavia Blue
	1 Caprice Dennis G 5-9 FR Detroit, Mich. (Pershing)
43 Galia Maik F 6-0 SO Petah-Tikva, Israel (Tel-Aviv University) 44 Cami Young F 6-0 JR Orlando, Fla. (Valencia CC)	3 Stefanie Yderstrom G 5-8 SR Ostertalje, Sweden (Igelstaviken) 10 Michelle Woods G 5-8 SO Naples, Fla. (Community)
44 Callii Tourig F 0-0 JK Offaniuo, Fla. (Valencia CC)	12 Krystal Saunders G 5-8 SO West Park, Fla. (South Broward)
1992-93 Record: 24-7 (15-3 BIG EAST, 13-3 H, 8-4 A, 2-0 N)	32 Morgan Stroman F 6-1 SR Hopkins, S.C. (Lower Richland)
BIG EAST Regular Season & Tournament Champions	33 Suriya McGuire G 5-11 SO Minneapolis, Minn. (Roosevelt)
HC: Ferne Labati ACs: Robin Harmony, Toni Śmiley, Jeannie Hebert (GA) 3 Nickki Mitchell G 5-6 JR St. Petersburg, Fla. (Miami-Dade CC South)	40 Shawnice Wilson C 6-6 SR Pittsburgh, Pa. (Pittsburgh) 50 Maria Brown F 6-1 JR Monroe, La. (Ouchita Parish)
3 Nickki Mitchell G 5-6 JR St. Petersburg, Fla. (Miami-Dade CC South) 12 Holly Rilinger G 5-4 FR Waynesboro, Va. (Waynesboro)	30 Maria Biowii F 0-1 3K Molifoe, La. (Oudfilla Palisti)
14 Mary Tantillo G 5-6 SR North Beach N. J. (Southern Regional)	2014-15 Record: 20-13 (8-8 ACC, 15-3 H, 2-9 A, 3-1 N)
15 Dellareese Wilson G 5-9 SR Miami, Fla. (Norland)	HC: Katie Meier ACs: Darrick Gibbs, Octavia Blue, Zach Kancher
20 Tanya Young F 5-11 SO Miami, Fla. (South Miami)	0 Keyanna Harris F 6-0 FR Riveria Beach, Fla. (William T. Dwyer) 3 Jessica Thomas G 5-6 SO Gainesville, Fla. (Buchholz)
21 Desma Thomas F 5-11 FR Miami, Fla. (American) 22 Christine Olson C 6-4 FR Seminole, Fla. (Seminole)	3 Jessica Thomas G 5-6 SO Gainesville, Fla. (Buchholz) 5 Nigia Greene G 5-10 SO Atlanta, Ga. (St. Francis)
23 Ronnie McGarry F 5-11 JR W. Swanzey, N.H. (Monadnock Regional)	10 Michelle Woods G 5-8 RJR Naples, Fla. (Community)
25 Vicki Plowden C 6-0 SR Miami, Fla. (South Miami)	14 Aisha Edwards G 5-8 FR Boca Raton, Fla. (West Boca Raton)
30 Nina Wagner G 5-5 SO Horsham, Pa. (Archbishop Wood)	15 Necole Sterling F 5-10 SR Los Angeles, Calif. (Gulf Coast State College) 20 Kevona Haves F 6-1 JR Marietta. Ga. (St. Francis)
32 Veronica Watson C 6-3 FR Pigeon Forge, Tenn. (Sevier County) 33 Mionsha Jones F 5-11 FR Miami, Fla. (American)	20 Keyona Hayes F 6-1 JR Mariettä, Ga. (St. Francis) 21 Jassany Williams F 6-2 RSR Davie, Fla. (Auburn)
41 Carla Harris G 5-9 SR Miami, Fla. (Norland)	23 Adrienne Motley G 5-9 SO Newport News, Va. (Woodside)
43 Galia Maik F 6-0 JR Petah-Tikva, Israel (Tel-Aviv University)	25 Khaila Prather F 6-1 FR Upper Marlboro, Md. (Riverdale Baptist)
44 Cami Young F 6-0 JR Orlando, Fla. (Valencia CC)	30 Erykah Davenport F 6-2 FR Decatur, Ga. (Tucker)
1997-98 Record: 19-10 (13-5 BIG EAST, 12-1 H, 5-8 A, 2-1 N)	33 Suriya McGuire G 5-11 SR Minneapolis, Minn (Roosevelt)
100 Formal a habit. A Car Dabin Harmanna (AHC) Tani Carilara Mina Mannan	2017 12 7 1 2 1 2 1 2 1 2 2 2 2 2 2 2 2 2
HC: Ferne Labati ACS: Robin Harmony (AHC), Toni Smiley, Nina Wagner	2015-16 Record: 24-9 (10-6 ACC, 14-3 H, 8-3 A, 3-3 N)
HC: Ferne Labati ACs: Robin Harmony (AHC), Toni Smiley, Nina Wagner 3 MeChelle Murray G 5-11 SR Hollywood, Fla. (Norland)	HC: Katie Meier ACs: Fitzroy Anthony, Octavia Blue, Tia Jackson
3 MeChelle Murray G 5-11 SR Hollywood, Fla. (Norland) 10 Octavia Blue F 6-1 SR Deerfield Beach, Fla. (Davie Nova)	HC: Katie Meier ACs: Fitzroy Anthony, Octavia Blue, Tia Jackson 0 Keyanna Harris F 6-0 SO Riveria Beach, Fla. (William T. Dwyer)
3 MeChelle Murray G 5-11 SR Hollywood, Fla. (Norland) 10 Octavia Blue F 6-1 SR Deerfield Beach, Fla. (Davie Nova) 13 Gina Graziani G 5-8 SO Pembroke Pines, Fla. (Cooper City)	HC: Katie Meier ACS: Fitzroy Anthony, Octavia Blue, Tia Jackson 0 Keyanna Harris F 6-0 SO Riveria Beach, Fla. (William T. Dwyer) 1 Laura Cornelius G 5-8 FR Groningen, Netherlands (Caland Lyceum)
3 MeChelle Murray G 5-11 SR Hollywood, Fla. (Norland) 10 Octavia Blue F 6-1 SR Deerfield Beach, Fla. (Davie Nova) 13 Gina Graziani G 5-8 SO Pembroke Pines, Fla. (Cooper City) 14 Tessa Iacoboni G 5-5 SR Hollidaysburg, Pa. (Hollidaysburg Sr.) 20 Shannon Drury G 5-8 SO Virginia Beach, Va. (Frank W. Cox)	HC: Katie Meier ACs: Fitzroy Anthony, Octavia Blue, Tia Jackson 0 Keyanna Harris F 6-0 SO Riveria Beach, Fla. (William T. Dwyer) 1 Laura Cornelius G 5-8 FR Groningen, Netherlands (Caland Lyceum) 3 Jessica Thomas G 5-6 JR Gainesville, Fla. (Buchholz) 5 Nigia Greene G 5-10 JR Atlanta, Ga. (St. Francis)
3 MeChelle Murray G 5-11 SR Hollywood, Fla. (Norland) 10 Octavia Blue F 6-1 SR Deerfield Beach, Fla. (Davie Nova) 13 Gina Graziani G 5-8 SO Pembroke Pines, Fla. (Cooper City) 14 Tessa Iacoboni G 5-5 SR Hollidaysburg, Pa. (Hollidaysburg Sr.) 20 Shannon Drury G 5-8 SO Virginia Beach, Va. (Frank W. Cox) 23 Kym Hope F/C 6-2 JR Hollywood, Fla. (McArthur)	HC: Katie Meier ACs: Fitzroy Anthony, Octavia Blue, Tia Jackson 0 Keyanna Harris F 6-0 SO Riveria Beach, Fla. (William T. Dwyer) 1 Laura Cornelius G 5-8 FR Groningen, Netherlands (Caland Lyceum) 3 Jessica Thomas G 5-6 JR Gainesville, Fla. (Buchholz) 5 Nigia Greene G 5-10 JR Atlanta, Ga. (St. Francis) 10 Michelle Woods G 5-8 RSR Naples, Fla. (Community)
3 MeChelle Murray G 5-11 SR Hollywood, Fla. (Norland) 10 Octavia Blue F 6-1 SR Deerfield Beach, Fla. (Davie Nova) 13 Gina Graziani G 5-8 SO Pembroke Pines, Fla. (Cooper City) 14 Tessa lacoboni G 5-5 SR Hollidaysburg, Pa. (Hollidaysburg Sr.) 20 Shannon Drury G 5-8 SO Virginia Beach, Va. (Frank W. Cox) 23 Kym Hope F/C 6-2 JR Hollywood, Fla. (McArthur) 24 Dona Nando G 5-6 FR Flushing, N.Y. (Cardozo)	HC: Katie Meier ACs: Fitzroy Anthony, Octavia Blue, Tia Jackson 0 Keyanna Harris F 6-0 SO Riveria Beach, Fla. (William T. Dwyer) 1 Laura Cornelius G 5-8 FR Groningen, Netherlands (Caland Lyceum) 3 Jessica Thomas G 5-6 JR Gainesville, Fla. (Buchholz) 5 Nigia Greene G 5-10 JR Atlanta, Ga. (St. Francis) 10 Michelle Woods G 5-8 RS Naples, Fla. (Community) 20 Keyona Hayes F 6-1 RJR Manietta, Ga. (St. Francis)
3 MeChelle Murray G 5-11 SR Hollywood, Fla. (Norland) 10 Octavia Blue F 6-1 SR Deerfield Beach, Fla. (Davie Nova) 13 Gina Graziani G 5-8 SO Pembroke Pines, Fla. (Cooper City) 14 Tessa Iacoboni G 5-5 SR Hollidaysburg, Pa. (Hollidaysburg Sr.) 20 Shannon Drury G 5-8 SO Virginia Beach, Va. (Frank W. Cox) 23 Kym Hope F/C 6-2 JR Hollywood, Fla. (McArthur) 24 Dona Nando G 5-6 FR Flushing, N.Y. (Cardozo) 31 Cassaundra Wimes G 5-10 JR Miami, Fla. (Central)	HC: Katie Meier ACs: Fitzroy Anthony, Octavia Blue, Tia Jackson 0 Keyanna Harris F 6-0 SO Riveria Beach, Fla. (William T. Dwyer) 1 Laura Cornelius G 5-8 FR Groningen, Netherlands (Caland Lyceum) 3 Jessica Thomas G 5-6 JR Gainesville, Fla. (Buchholz) 5 Nigia Greene G 5-10 JR Atlanta, Ga. (St. Francis) 10 Michelle Woods G 5-8 RSR Naples, Fla. (Community) 20 Keyona Hayes F 6-1 RJR Marietta, Ga. (St. Francis) 21 Emese Hof F/C 6-3 FR Utrecht , Netherlands (Caland Lyceum)
3 MeChelle Murray G 5-11 SR Hollywood, Fla. (Norland) 10 Octavia Blue F 6-1 SR Deerfield Beach, Fla. (Davie Nova) 13 Gina Graziani G 5-8 SO Pembroke Pines, Fla. (Cooper City) 14 Tessa lacoboni G 5-5 SR Hollidaysburg, Pa. (Hollidaysburg Sr.) 20 Shannon Drury G 5-8 SO Virginia Beach, Va. (Frank W. Cox) 23 Kym Hope F/C 6-2 JR Hollywood, Fla. (McArthur) 24 Dona Nando G 5-6 FR Flushing, N.Y. (Cardozo)	HC: Katie Meier ACs: Fitzroy Anthony, Octavia Blue, Tia Jackson
3 MeChelle Murray G 5-11 SR Hollywood, Fla. (Norland) 10 Octavia Blue F 6-1 SR Deerfield Beach, Fla. (Davie Nova) 13 Gina Graziani G 5-8 SO Pembroke Pines, Fla. (Cooper City) 14 Tessa lacoboni G 5-5 SR Hollidaysburg, Pa. (Hollidaysburg Sr.) 20 Shannon Drury G 5-8 SO Virginia Beach, Va. (Frank W. Cox) 23 Kym Hope F/C 6-2 JR Hollywood, Fla. (McArthur) 24 Dona Nando G 5-6 FR Flushing, N.Y. (Cardozo) 31 Cassaundra Wimes G 5-10 JR Miami, Fla. (Central) 34 Beth Barnhart G 5-9 JR Hodgen, Okla. (Moss School) 41 Camilla Östh F/C 6-2 FR Sodertalje, Sweden (Sodertalje BBK) 42 Jennifer Jordan C 6-0 JR Miami, Fla. (Norland)	HC: Katie Meier ACs: Fitzroy Anthony, Octavia Blue, Tia Jackson
3 MeChelle Murray G 5-11 SR Hollywood, Fla. (Norland) 10 Octavia Blue F 6-1 SR Deerfield Beach, Fla. (Davie Nova) 13 Gina Graziani G 5-8 SO Pembroke Pines, Fla. (Cooper City) 14 Tessa lacoboni G 5-5 SR Hollidaysburg, Pa. (Hollidaysburg Sr.) 20 Shannon Drury G 5-8 SO Virginia Beach, Va. (Frank W. Cox) 23 Kym Hope F/C 6-2 JR Holliwood, Fla. (McArthur) 24 Dona Nando G 5-6 FR Flushing, N.Y. (Cardozo) 31 Cassaundra Wimes G 5-10 JR Miami, Fla. (Central) 34 Beth Barnhart G 5-9 JR Hodgen, Okla. (Moss School) 41 Camilla Östh F/C 6-2 FR Sodertalje, Sweden (Sodertalje BBK)	HC: Katie Meier ACs: Fitzroy Anthony, Octavia Blue, Tia Jackson
3 MeChelle Murray G 5-11 SR Hollywood, Fla. (Norland) 10 Octavia Blue F 6-1 SR Deerfield Beach, Fla. (Doyie Nova) 13 Gina Graziani G 5-8 SO Pembroke Pines, Fla. (Cooper City) 14 Tessa lacoboni G 5-5 SR Hollidaysburg, Pa. (Hollidaysburg Sr.) 20 Shannon Drury G 5-8 SO Virginia Beach, Va. (Frank W. Cox) 23 Kym Hope F/C 6-2 JR Holliwood, Fla. (McArthur) 24 Dona Nando G 5-6 FR Flushing, N.Y. (Cardozo) 31 Cassaundra Wimes G 5-10 JR Miamin, Fla. (Central) 34 Beth Barnhart G 5-9 JR Hodgen, Okla. (Moss School) 41 Camilla Östh F/C 6-2 FR Sodertalje, Sweden (Sodertalje BBK) 42 Jennifer Jordan C 6-0 JR Miami, Fla. (Norland) 53 Saritta Hines F 5-11 FR Detroit, Mich. (Martin Luther King)	HC: Katie Meier ACS: Fitzroy Anthony, Octavia Blue, Tia Jackson Neyanna Harris F 6-0 SO Riveria Beach, Fla. (William T. Dwyer) Laura Cornelius G 5-8 FR Groningen, Netherlands (Caland Lyceum) Jessica Thomas G 5-6 JR Gainesville, Fla. (Buchholz) Nigia Greene G 5-10 JR Atlanta, Ga. (St. Francis) Michelle Woods G 5-8 RSR Naples, Fla. (Community) Keyona Hayes F 6-1 RJR Marietta, Ga. (St. Francis) Keyona Hayes F 6-1 RJR Marietta, Ga. (St. Francis) Li Emese Hof F/C 6-3 FR Utrecht, Netherlands (Caland Lyceum) Zada Williams F/C 6-2 FR Babson Park, Fla. (Lake Wales) Adrienne Motley G 5-9 JR Newport News, Va. (Woodside) Khaila Prather F 6-1 SO Upper Mariboro, Md. (Riverdale Baptist) Erykah Davenport F/C 6-2 SO Decatur, Ga. (Tucker)
3 MeChelle Murray G 5-11 SR Hollywood, Fla. (Norfand) 10 Octavia Blue F 6-1 SR Deerfield Beach, Fla. (Davie Nova) 13 Gina Graziani G 5-8 SO Deerfield Beach, Fla. (Cooper City) 14 Tessa lacoboni G 5-5 SR Hollidaysburg, Pa. (Hollidaysburg Sr.) 20 Shannon Drury G 5-8 SO Virginia Beach, Va. (Frank W. Cox) 23 Kym Hope F/C 6-2 JR Hollywood, Fla. (McArthur) 24 Dona Nando G 5-6 FR Flushing, N.Y. (Cardozo) 31 Cassaudra Wimes G 5-10 JR Miamir, Fla. (Central) 34 Beth Barnhart G 5-9 JR Hodgen, Okla. (Moss School) 41 Camilla Östh F/C 6-2 FR Sodertalje, Sweden (Sodertalje BBK) 42 Jennifer Jordan C 6-0 JR Miamir, Fla. (Norland) 53 Saritta Hines F 5	HC: Katie Meier ACs: Fitzroy Anthony, Octavia Blue, Tia Jackson 0 Keyanna Harris F 6-0 SO Riveria Beach, Fla. (William T. Dwyer) 1 Laura Cornelius G 5-8 FR Groningen, Netherlands (Caland Lyceum) 3 Jessica Thomas G 5-6 JR Gainesville, Fla. (Buchholz) 5 Nigia Greene G 5-10 JR Atlanta, Ga. (St. Francis) 10 Michelle Woods G 5-8 RSR Naples, Fla. (Community) 20 Keyona Hayes F 6-1 RJR Marietta, Ga. (St. Francis) 21 Emese Hof F/C 6-3 FR Utrecht, Netherlands (Caland Lyceum) 22 Zada Williams F/C 6-2 FR Babson Park, Fla. (Lake Wales) 23 Adrienne Motley G 5-9 JR Newport News, Va. (Woodside) 25 Khaila Prather F 6-1 SO Upper Marlboro, Md. (Riverdale Baptist) 30 Erykah Davenport F/C 6-2 SO Decatur, Ga. (Tucker) 2016-17 Record: 24-9 (10-6 ACC, 14-2 H, 7-5 A, 3-2 N) HC: Katie Meier ACs: Fitzroy Anthony, Octavia Blue, Tia Jackson
3	HC: Katie Meier ACs: Fitzroy Anthony, Octavia Blue, Tia Jackson 0 Keyanna Harris F 6-0 SO Riveria Beach, Fla. (William T. Dwyer) 1 Laura Cornelius G 5-8 FR Groningen, Netherlands (Caland Lyceum) 3 Jessica Thomas G 5-6 JR Gainesville, Fla. (Buchholz) 5 Nigia Greene G 5-10 JR Atlanta, Ga. (St. Francis) 10 Michelle Woods G 5-8 RSR Naples, Fla. (Community) 20 Keyona Hayes F 6-1 RJR Marietta, Ga. (St. Francis) 21 Emese Hof F/C 6-3 FR Utrecht, Netherlands (Caland Lyceum) 22 Zada Williams F/C 6-2 FR Babson Park, Fla. (Lake Wales) 23 Adrienne Motley G 5-9 JR Newport News, Va. (Woodside) 25 Khaila Prather F 6-1 SO Upper Mariboro, Md. (Riverdale Baptist) 30 Erykah Davenport F/C 6-2 SO Decatur, Ga. (Tucker) 2016-17 Record: 24-9 (10-6 ACC, 14-2 H, 7-5 A, 3-2 N) HC: Katie Meier ACs: Fitzroy Anthony, Octavia Blue, Tia Jackson 0 Keyanna Harris F 6-0 JR Riveria Beach, Fla. (William T. Dwyer)
3	HC: Katie Meier ACs: Fitzroy Anthony, Octavia Blue, Tia Jackson Neyanna Harris F 6-0 SO Riveria Beach, Fla. (William T. Dwyer) Laura Cornelius G 5-8 FR Groningen, Netherlands (Caland Lyceum) Jessica Thomas G 5-6 JR Gainesville, Fla. (Buchholz) Nichelle Woods G 5-8 RSR Naples, Fla. (Community) Keyona Hayes F 6-1 RJR Marietta, Ga. (St. Francis) Lemese Hof F/C 6-3 FR Warietta, Ga. (St. Francis) Lemese Hof F/C 6-2 FR Babson Park, Fla. (Lake Wales) Adrienne Motley G 5-9 JR Newport News, Va. (Woodside) Khaila Prather F 6-1 SO Upper Marlboro, Md. (Riverdale Baptist) Erykah Davenport F/C 6-2 SO Decatur, Ga. (Tucker) 2016-17 Record: 24-9 (10-6 ACC, 14-2 H, 7-5 A, 3-2 N) HC: Katie Meier ACs: Fitzroy Anthony, Octavia Blue, Tia Jackson Neyanna Harris F 6-0 JR Riveria Beach, Fla. (William T. Dwyer) Laura Cornelius G 5-8 SO Groningen, Netherlands (Caland Lyceum)
3	HC: Katie Meier ACs: Fitzroy Anthony, Octavia Blue, Tia Jackson Neyanna Harris F 6-0 SO Riveria Beach, Fla. (William T. Dwyer) Laura Cornelius G 5-8 FR Groningen, Netherlands (Caland Lyceum) Jessica Thomas G 5-6 JR Gainesville, Fla. (Buchholz) Michelle Woods G 5-8 RSR Naples, Fla. (Community) Keyona Hayes F 6-1 RJR Marietta, Ga. (St. Francis) Keyona Hayes F 6-1 RJR Marietta, Ga. (St. Francis) Laura Carnelius F 6-1 RJR Marietta, Ga. (St. Francis) Adrienne Motley G 6-2 FR Babson Park, Fla. (Lake Wales) Khaila Prather F 6-1 SO Upper Mariboro, Md. (Riverdale Baptist) Erykah Davenport F/C 6-2 SO Decatur, Ga. (Tucker) 2016-17 Record: 24-9 (10-6 ACC, 14-2 H, 7-5 A, 3-2 N) HC: Katie Meier ACs: Fitzroy Anthony, Octavia Blue, Tia Jackson Keyanna Harris F 6-0 JR Riveria Beach, Fla. (William T. Dwyer) Jessica Thomas G 5-6 SR Gainesville, Fla. (Buchholz)
3	HC: Katie Meier ACs: Fitzroy Anthony, Octavia Blue, Tia Jackson Neyanna Harris F 6-0 SO Riveria Beach, Fla. (William T. Dwyer) Laura Cornelius G 5-8 FR Groningen, Netherlands (Caland Lyceum) Jessica Thomas G 5-6 JR Gainesville, Fla. (Buchholz) Nigia Greene G 5-10 JR Atlanta, Ga. (St. Francis) Michelle Woods G 5-8 RSR Naples, Fla. (Community) Keyona Hayes F 6-1 RJR Marietta, Ga. (St. Francis) Lemes Hof F/C 6-3 FR Utrecht , Netherlands (Caland Lyceum) Zada Williams F/C 6-2 FR Babson Park, Fla. (Lake Wales) Adrienne Motley G 5-9 JR Newport News, Va. (Woodside) Khaila Prather F 6-1 SO Upper Marlboro, Md. (Riverdale Baptist) Erykah Davenport F/C 6-2 SO Decatur, Ga. (Tucker) Weynort Record: 24-9 (10-6 ACC, 14-2 H, 7-5 A, 3-2 N) HC: Katie Meier ACs: Fitzroy Anthony, Octavia Blue, Tia Jackson Keyanna Harris F 6-0 JR Riveria Beach, Fla. (William T. Dwyer) Keyanna Harris F 6-0 JR Riveria Beach, Fla. (William T. Dwyer) Laura Cornelius G 5-8 SO Gainesville, Fla. (Buchholz) Jessica Thomas G 5-6 SR Gainesville, Fla. (Buchholz) Nicia Greene G 5-10 SR Aldanta, Fla. (Florida Atlantic) Keyanna Francis F 6-10 SR Aldanta, Fla. (Florida Atlantic) Keyanna Harris F 6-10 SR Aldanta, Fla. (Florida Atlantic)
3 MeChelle Murray G 5-11 SR Hollywood, Fla. (Norland) 10 Octavia Blue F 6-1 SR Deerfield Beach, Fla. (Davie Nova) 13 Gina Graziani G 5-8 SO Pembroke Pines, Fla. (Cooper City) 14 Tessa lacoboni G 5-5 SR Hollidaysburg, Pa. (Hollidaysburg Sr.) 20 Shannon Drury G 5-8 SO Virginia Beach, Va. (Frank W. Cox) 21 Kym Hope F/C 6-2 JR Hollywood, Fla. (McArthur) 22 Dona Nando G 5-6 FR Flushing, N.Y. (Cardozo) 23 Kym Hope F/C 6-2 JR Hollywood, Fla. (McArthur) 24 Dona Nando G 5-6 FR Flushing, N.Y. (Cardozo) 25 Beth Barnhart G 5-9 JR Hodgen, Okla. (Moss School) 26 Jamilla Östh F/C 6-2 FR Sodertalje, Sweden (Sodertalje BBK) 27 Jennifer Jordan C 6-0 JR Miami, Fla. (Norland) 28 Saritta Hines F 5-11 FR Detroit, Mich. (Martin Luther King) 28 Z002-03 Record: 18-11 (8-8 BIG EAST, 11-4 H, 5-7 A, 2-2 N) 29 HC: Ferne Labati ACs: Robin Harmony (AHC), Geneva Morgan, Nina Wagner 29 Tamara James G/F 5-2 FR Mississauga, Ontario (T.L. Kennedy) 20 Melissa Knight F 5-11 SO Miami, Fla. (South Broward) 20 Melissa Knight F 5-11 SO Miami, Fla. (Monsignor Pace) 21 Tardara James G/F 5-9 SO Miami, Fla. (Monsignor Pace) 22 Fallon Phanord G 5-9 SO Miami, Fla. (Dr. Michael M. Krop)	HC: Katie Meier ACs: Fitzroy Anthony, Octavia Blue, Tia Jackson 0 Keyanna Harris F 6-0 SO Riveria Beach, Fla. (William T. Dwyer) 1 Laura Cornelius G 5-8 FR Groningen, Netherlands (Caland Lyceum) 3 Jessica Thomas G 5-6 JR Gainesville, Fla. (Buchholz) 5 Nigia Greene G 5-10 JR Atlanta, Ga. (St. Francis) 10 Michelle Woods G 5-8 RSR Naples, Fla. (Community) 20 Keyona Hayes F 6-1 RJR Marietta, Ga. (St. Francis) 21 Emese Hof F/C 6-3 FR Utrecht, Netherlands (Caland Lyceum) 22 Zada Williams F/C 6-2 FR Babson Park, Fla. (Lake Wales) 23 Adrienne Motley G 5-9 JR Newport News, Va. (Woodside) 25 Khaila Prather F 6-1 SO Upper Marlboro, Md. (Riverdale Baptist) 30 Erykah Davenport F/C 6-2 SO Decatur, Ga. (Tucker) 2016-17 Record: 24-9 (10-6 ACC, 14-2 H, 7-5 A, 3-2 N) HC: Katie Meier ACs: Fitzroy Anthony, Octavia Blue, Tia Jackson 0 Keyanna Harris F 6-0 JR Riveria Beach, Fla. (William T. Dwyer) 1 Laura Cornelius G 5-8 SO Groningen, Netherlands (Caland Lyceum) 3 Jessica Thomas G 5-6 SR Gainesville, Fla. (Buchholz) 4 Shaneese Bailey G/F 5-9 RJR Callahan, Fla. (Florida Atlantic) 5 Nigia Greene G 5-10 SR Atlanta, Ga. (St. Francis) 12 Sarah Mortensen G/F 6-1 FR Copenhagen, Denmark (Long Island Lutheran [N.Y.])
3	HC: Katie Meier ACs: Fitzroy Anthony, Octavia Blue, Tia Jackson Neyanna Harris F 6-0 SC Riveria Beach, Fla. (William T. Dwyer) Laura Cornelius G 5-8 FR Groningen, Netherlands (Caland Lyceum) Jessica Thomas G 5-6 JR Gainesville, Fla. (Buchholz) Nigia Greene G 5-10 JR Atlanta, Ga. (St. Francis) Michalle Woods G 5-8 RSR Naples, Fla. (Community) Keyona Hayes F 6-1 RJR Manietta, Ga. (St. Francis) Keyona Hayes F 6-1 RJR Manietta, Ga. (St. Francis) Laura Cornelius G 5-9 JR Newport News, Va. (Woodside) Z2 Zada Williams F/C 6-2 FR Babson Park, Fla. (Lake Wales) Adrienne Motley G 5-9 JR Newport News, Va. (Woodside) Erykah Davenport F/C 6-2 SO Decatur, Ga. (Tucker) Z016-17 Record: 24-9 (10-6 ACC, 14-2 H, 7-5 A, 3-2 N) HC: Katie Meier ACs: Fitzroy Anthony, Octavia Blue, Tia Jackson Neyanna Harris F 6-0 JR Riveria Beach, Fla. (William T. Dwyer) Laura Cornelius G 5-8 SO Groningen, Netherlands (Caland Lyceum) Jessica Thomas G 5-6 SR Gainesville, Fla. (William T. Dwyer) Neyaig Greene G 5-10 SR Atlanta, Ga. (St. Francis) Zarah Mortensen G/F 6-1 FR Copenhagen, Denmark (Long Island Lutheran [N.Y.]) Neydja Petithomme G 5-8 JR Boca Raton, Fla. (Auburm)
3	HC: Katie Meier ACs: Fitzroy Anthony, Octavia Blue, Tia Jackson
3	HC: Katie Meier ACs: Fitzroy Anthony, Octavia Blue, Tia Jackson
3	HC: Katie Meier ACs: Fitzroy Anthony, Octavia Blue, Tia Jackson Neyanna Harris F 6-0 SO Riveria Beach, Fla. (William T. Dwyer) Laura Cornelius G 5-8 FR Groningen, Netherlands (Caland Lyceum) Jessica Thomas G 5-6 JR Gainesville, Fla. (Buchholz) Nigia Greene G 5-10 JR Atlanta, Ga. (St. Francis) Michelle Woods G 5-8 RSR Naples, Fla. (Community) Keyona Hayes F 6-1 RJR Marietta, Ga. (St. Francis) Lemes Hof F/C 6-3 FR Utrecht , Netherlands (Caland Lyceum) Zada Williams F/C 6-2 FR Babson Park, Fla. (Lake Wales) Adrienne Motley G 5-9 JR Newport News, Va. (Woodside) Enykah Davenport F/C 6-2 SO Upper Mariboro, Md. (Riverdale Baptist) Enykah Davenport F/C 6-2 SO Upper Mariboro, Md. (Riverdale Baptist) Weynon Harris F 6-0 JR Riveria Beach, Fla. (William T. Dwyer) Keyanna Harris F 6-0 JR Riveria Beach, Fla. (William T. Dwyer) Keyanna Harris F 6-0 JR Riveria Beach, Fla. (William T. Dwyer) Seroningen, Netherlands (Caland Lyceum) Jessica Thomas G 5-6 SR Gainesville, Fla. (Buchholz) Shaneese Bailey G/F 5-9 RJR Callahan, Fla. (Florida Atlantic) Laura Cornelius G 5-8 JR Gainesville, Fla. (Buchholz) Sarah Mortensen G/F 6-1 SR Gainesville, Fla. (Buchholz) Keyona Hayes F 6-1 RJR Groningen, Netherlands (Caland Lyceum) Sarah Mortensen G/F 6-1 SR Copenhagen, Denmark (Long Island Lutheran [N.Y.]) Keyona Hayes F 6-1 RJR RSR Marietta, Ga. (St. Francis) Laura Cornelius G 5-8 JR Boca Raton, Fla. (Auburm) Marietta, Ga. (St. Francis) Laura Cornelius G 5-8 JR Boca Raton, Fla. (Lake Wales) Keyona Hayes F 6-1 RJR RSR Marietta, Ga. (St. Francis) Laura Cornelius G 5-8 JR Boca Raton, Fla. (Lake Wales) Marietta, Ga. (St. Francis) Weynort News, Va. (Woodside)
3	HC: Katie Meier ACS: Fitzroy Anthony, Octavia Blue, Tia Jackson Neyanna Harris F 6-0 S Ro Riveria Beach, Fla. (William T. Dwyer) Laura Cornelius G 5-8 FR Groningen, Netherlands (Caland Lyceum) Jessica Thomas G 5-6 JR Gainesville, Fla. (Buchholz) Nigia Greene G 5-10 JR Atlanta, Ga. (St. Francis) Michelle Woods G 5-8 RSR Naples, Fla. (Community) Lemese Hof F/C 6-3 FR Utrecht, Netherlands (Caland Lyceum) Zada Williams F/C 6-2 FR Babson Park, Fla. (Lake Wales) Khaila Prather F 6-1 JR Newport News, Va. (Woodside) Erykah Davenport F/C 6-2 SO Decatur, Ga. (Tucker) Z016-17 Record: 24-9 (10-6 ACC, 14-2 H, 7-5 A, 3-2 N) HC: Katie Meier ACs: Fitzroy Anthony, Octavia Blue, Tia Jackson Keyanna Harris F 6-0 JR Riveria Beach, Fla. (William T. Dwyer) Laura Cornelius G 5-8 SO Groningen, Netherlands (Caland Lyceum) Jessica Thomas G 5-6 SR Gainesville, Fla. (Buchholz) Nigia Greene G 5-10 SR Atlanta, Fla. (Florida Atlantic) Nigia Greene G 5-10 SR Atlanta, Fla. (Florida Atlantic) Neydja Petithomme G 5-8 RS Marleta, Ga. (St. Francis) Lemese Hof F/C 6-3 SO Utrecht, New, Va. (Woodside) Neydja Petithomme G 5-8 RS Marleta, Fla. (Alew Wales) Lemese Hof F/C 6-3 SO Utrecht, New, Va. (Woodside) Lemese Hof F/C 6-3 SO Utrecht, New, Va. (Woodside) Lemese Hof F/C 6-3 SO Utrecht, New, Va. (Woodside) Lemese Hof F/C 6-3 SO Harleta, Ga. (St. Francis) Lemese Hof F/C 6-3 SO Harleta, Ga. (St. Francis) Lemese Hof F/C 6-3 SO Harleta, Ga. (St. Francis) Lemese Hof F/C 6-3 SO Harleta, Ga. (St. Francis) Lemese Hof F/C 6-3 SO Harleta, Ga. (St. Francis) Lemese Hof F/C 6-3 SO Harleta, Ga. (St. Francis) Lemese Hof F/C 6-3 SO Harleta, Ga. (St. Francis) Lemese Hof F/C 6-3 SO Harleta, Ga. (St. Francis) Lemese Hof F/C 6-3 SO Harleta, Ga. (St. Francis) Lemese Hof F/C 6-3 SO Harleta, Ga. (St. Francis) Lemese Hof F/C 6-3 SO Harleta, Ga. (St. Francis) Lemese Hof F/C 6-3 SO Harleta, Ga. (St. Francis) Lemese Hof F/C 6-3 SO Harleta, Ga. (St. Francis) Lemese Hof F/C 6-3 SO Harleta, Ga. (St. Francis) Lemese Hof F/C 6-3 SO Harleta
Mechelle Murray G S-11 SR Hollywood, Fla. (Norland)	HC: Katie Meier ACs: Fitzroy Anthony, Octavia Blue, Tia Jackson Neyanna Harris F 6-0 SO Riveria Beach, Fla. (William T. Dwyer) Laura Cornelius G 5-8 FR Groningen, Netherlands (Caland Lyceum) Jessica Thomas G 5-6 JR Gainesville, Fla. (Buchholz) Nigia Greene G 5-10 JR Atlanta, Ga. (St. Francis) Michelle Woods G 5-8 RSR Naples, Fla. (Community) Keyona Hayes F 6-1 RJR Marietta, Ga. (St. Francis) Lemes Hof F/C 6-3 FR Utrecht , Netherlands (Caland Lyceum) Zada Williams F/C 6-2 FR Babson Park, Fla. (Lake Wales) Adrienne Motley G 5-9 JR Newport News, Va. (Woodside) Erykah Davenport F/C 6-2 SO Upper Mariboro, Md. (Riverdale Baptist) Erykah Davenport F/C 6-2 SO Upper Mariboro, Md. (Riverdale Baptist) Weynort News, Va. (Woodside) Laura Cornelius G 5-8 SG Gainesville, Fla. (William T. Dwyer) Keyanna Harris F 6-0 JR Riveria Beach, Fla. (William T. Dwyer) Keyanna Harris F 6-0 JR Riveria Beach, Fla. (William T. Dwyer) Laura Cornelius G 5-8 SG Gainesville, Fla. (Buchholz) Sarah Mortensen G/F 5-9 RN Callahan, Fla. (Florida Atlantic) Sarah Mortensen G/F 6-1 FR Copenhagen, Denmark (Long Island Lutheran [N.Y.]) Keyona Hayes F 6-1 RJR Roca Ration, Fla. (Lake Wales) Keyona Hayes F 6-1 RJR Roca Ration, Fla. (Lake Wales) Keyona Hayes F 6-1 RJR Roca Ration, Fla. (Lake Wales) Keyona Hayes F 6-1 RJR Roca Ration, Fla. (Lake Wales) Keyona Hayes F 6-1 RJR Roca Ration, Fla. (Lake Wales) Keyona Hayes F 6-1 RJR Roca Ration, Fla. (Lake Wales) Keyona Hayes F 6-1 RJR Roca Ration, Fla. (Lake Wales) Keyona Hayes F 6-1 RJR Roca Ration, Fla. (Lake Wales) Keyona Hayes F 6-1 RJR Roca Ration, Fla. (Lake Wales) Love Roca Williams F/C 6-2 SO Babson Park, Fla. (Lake Wales) Keyona Hayes F 6-1 RJR Roca Ration, Fla. (Lake Wales) Keyona Hayes F 6-1 RJR Roca Ration, Fla. (Lake Wales) Keyona Hayes F 6-1 RJR Roca Ration, Fla. (Lake Wales) Keyona Hayes F 6-1 RJR Roca Ration, Fla. (Lake Wales) Keyona Hayes F 6-1 RJR Roca Ration, Fla. (Lake Wales) Keyona Hayes F 6-1 RJR Roca Ration, Fla. (Lake Wales) Keyona Hayes F 6-1 RJR Roca
3 MeChelle Murray G 5-11 SR Hollywood, Fla. (Norland) 10 Octavia Blue F 6-1 SR Deerfield Beach, Fla. (Davie Nova) 13 Gina Graziani G 5-8 SO Pembroke Pines, Fla. (Cooper City) 14 Tessa lacoboni G 5-5 SR Hollidaysburg, Pa. (Hollidaysburg Sr.) 20 Shannon Drury G 5-8 SO Virginia Beach, Va. (Frank W. Cox) 21 Kym Hope F/C 6-2 JR Hollywood, Fla. (McArthur) 22 Dona Nando G 5-6 FR Flushing, N.Y. (Cardozo) 23 Kym Hope F/C 6-2 JR Hollywood, Fla. (McArthur) 24 Dona Nando G 5-6 FR Flushing, N.Y. (Cardozo) 25 Beth Barnhart G 5-9 JR Hodgen, Okla. (Moss School) 26 Jennifer Jordan C 6-0 JR Miami, Fla. (Norland) 27 Jennifer Jordan C 6-0 JR Miami, Fla. (Norland) 28 Saritta Hines F 5-11 FR Detroit, Mich. (Martin Luther King) 2902-03 Record: 18-11 (8-8 BIG EAST, 11-4 H, 5-7 A, 2-2 N) 2002-03 Record: 18-11 (8-8 BIG EAST, 11-4 H, 5-7 A, 2-2 N) 2002-04 Record: 18-11 (8-8 BIG EAST, 11-5 PR Detroit, Mich. (Martin Luther King) 2002-05 Record: 18-11 (8-8 BIG EAST, 11-5 PR Detroit, Mich. (Martin Luther King) 2002-07 Record: 18-11 (8-8 BIG EAST, 11-4 H, 5-7 A, 2-2 N) 2002-08 Record: 18-11 (8-8 BIG EAST, 11-5 PR Detroit, Mich. (Martin Luther King) 2002-09 Record: 18-11 (8-8 BIG EAST, 11-4 H, 5-7 A, 2-2 N) 2002-09 Record: 18-11 (8-8 BIG EAST, 11-4 H, 5-7 A, 2-2 N) 2002-09 Record: 18-11 (8-8 BIG EAST, 11-4 H, 5-7 A, 2-2 N) 2002-09 Record: 18-11 (8-8 BIG EAST, 11-4 H, 5-7 A, 2-2 N) 2002-09 Record: 18-11 (8-8 BIG EAST, 11-4 H, 5-7 A, 2-2 N) 2002-09 Record: 18-11 (8-8 BIG EAST, 11-4 H, 5-7 A, 2-2 N) 2003-09 Record: 18-11 (8-8 BIG EAST, 11-4 H, 5-7 A, 2-2 N) 2004-09 Record: 18-11 (8-8 BIG EAST, 11-4 H, 5-7 A, 2-2 N) 2005-09 Record: 18-11 (8-8 BIG EAST, 11-4 H, 5-7 A, 2-2 N) 2006-09 Record: 18-11 (8-8 BIG EAST, 11-4 H, 5-7 A, 2-2 N) 2007-09 Record: 18-11 (8-8 BIG EAST, 11-4 H, 5-7 A, 2-2 N) 2008-09 Record: 18-11 (8-8 BIG EAST, 11-4 H, 5-7 A, 2-2 N) 2008-09 Record: 18-11 (8-8 BIG EAST, 11-4 H, 5-7 A, 2-2 N) 2008-09 Record: 18-11 (8-8 BIG EAST, 11-4 H, 5-7 A, 2-2 N) 2008-09 Record: 18-11 (8-8 BIG EAST, 11-4 H, 5-7 A, 2-2 N) 2008-09 Record: 18-11 (8-	HC: Katie Meier ACs: Fitzroy Anthony, Octavia Blue, Tia Jackson 0 Keyanna Harris F 6-0 SO Riveria Beach, Fla. (William T. Dwyer) 1 Laura Cornelius G 5-8 FR Groningen, Netherlands (Caland Lyceum) 3 Jessica Thomas G 5-6 JR Gainesville, Fla. (Buchholz) 5 Nigia Greene G 5-10 JR Atlanta, Ga. (St. Francis) 10 Michelle Woods G 5-8 RSR Naples, Fla. (Community) 20 Keyona Hayes F 6-1 RJR Marietta, Ga. (St. Francis) 21 Emese Hof F/C 6-3 FR Utrecht, Netherlands (Caland Lyceum) 22 Zada Williams F/C 6-2 FR Babson Park, Fla. (Lake Wales) 23 Adrienne Motley G 5-9 JR Newport News, Va. (Woodside) 25 Khaila Prather F 6-1 SO Upper Marlboro, Md. (Riverdale Baptist) 30 Erykah Davenport F/C 6-2 SO Decatur, Ga. (Tucker) 2016-17 Record: 24-9 (10-6 ACC, 14-2 H, 7-5 A, 3-2 N) HC: Katie Meier ACs: Fitzroy Anthony, Octavia Blue, Tia Jackson 0 Keyanna Harris F 6-0 JR Riveria Beach, Fla. (William T. Dwyer) 1 Laura Cornelius G 5-8 SO Groningen, Netherlands (Caland Lyceum) 3 Jessica Thomas G 5-6 SR Gainesville, Fla. (Buchholz) 5 Nigia Greene G 5-10 SR Atlanta, Fla. (Florida Atlantic) 5 Nigia Greene G 5-10 SR Atlanta, Ga. (St. Francis) 12 Sarah Mortensen G/F 6-1 FR Copenhagen, Denmark (Long Island Lutheran [N.Y.]) 15 Neydja Petithomme G 5-8 JR So Utrecht, Netherlands (Caland Lyceum) 26 Keyona Hayes F 6-1 RSR Marietta, Ga. (St. Francis) 27 Emese Hof F/C 6-2 SO Babson Park, Fla. (Lake Wales) 28 Adrienne Motley G 5-9 SR Newport News, Va. (Woodside) 29 Khaila Prather F 6-1 JR Upper Mariboro, Md. (Riverdale Baptist) 20 Erykah Davenport F/C 6-2 JR Decatur, Ga. (Tucker)
MeChelle Murray G S-11 SR Hollywood, Fla. (Norland)	HC: Katie Meier ACs: Fitzroy Anthony, Octavia Blue, Tia Jackson 0 Keyanna Harris F 6-0 SO Riveria Beach, Fla. (William T. Dwyer) 1 Laura Cornelius G 5-8 FR Groningen, Netherlands (Caland Lyceum) 3 Jessica Thomas G 5-6 JR Gainesville, Fla. (Buchholz) 5 Nigia Greene G 5-10 JR Atlanta, Ga. (St. Francis) 10 Michelle Woods G 5-8 RSR Naples, Fla. (Community) 20 Keyona Hayes F 6-1 RJR Marietta, Ga. (St. Francis) 21 Emese Hof F/C 6-3 FR Urrecht, Netherlands (Caland Lyceum) 22 Zada Williams F/C 6-2 FR Babson Park, Fla. (Lake Wales) 23 Adrienne Motley G 5-9 JR Newport News, Va. (Woodside) 25 Khaila Prather F 6-1 SO Upper Mariboro, Md. (Riverdale Baptist) 30 Erykah Davenport F/C 6-2 SO Decatur, Ga. (Tucker) 2016-17 Record: 24-9 (10-6 ACC, 14-2 H, 7-5 A, 3-2 N) HC: Katie Meier ACs: Fitzroy Anthony, Octavia Blue, Tia Jackson 0 Keyanna Harris F 6-0 JR Riveria Beach, Fla. (William T. Dwyer) 1 Laura Cornelius G 5-8 SO Groningen, Netherlands (Caland Lyceum) 3 Jessica Thomas G 5-6 SR Gainesville, Fla. (Buchholz) 4 Shaneese Bailey G/F 5-9 RJR Callahan, Fla. (Florida Atlantic) 5 Nigia Greene G 5-10 SR Atlanta, Ga. (St. Francis) 15 Neydja Petithomme G 5-8 JR Bosca Raton, Fla. (Auburn) 20 Keyona Hayes F 6-1 RSR Marietta, Ga. (St. Francis) 21 Emese Hof F/C 6-3 SO Utrecht, Netherlands (Caland Lyceum) 22 Zada Williams F/C 6-2 SO Babson Park, Fla. (Lake Wales) 23 Adrienne Motley G 5-9 SR Newport News, Va. (Woodside) 24 Shaneese Balley G/F 6-1 FR Copenhagen, Denmark (Long Island Lutheran [N.Y.]) 25 Keyona Hayes F 6-1 RSR Marietta, Ga. (St. Francis) 26 Keyona Hayes F 6-1 RSR Marietta, Ga. (St. Francis) 27 Zada Williams F/C 6-2 SO Babson Park, Fla. (Lake Wales) 28 Adrienne Motley G 5-9 SR Newport News, Va. (Woodside) 29 Khaila Prather F 6-1 JR Upper Marlboro, Md. (Riverdale Baptist) 30 Erykah Davenport F/C 6-2 JR Decatur, Ga. (Tucker)
McChelle Murray G 5-11 SR Hollywood, Fla. (Norland)	HC: Katie Meier ACs: Fitzroy Anthony, Octavia Blue, Tia Jackson Neyanna Harris F 6-0 SO Riveria Beach, Fla. (William T. Dwyer) Laura Cornelius G 5-8 FR Groningen, Netherlands (Caland Lyceum) Jessica Thomas G 5-6 JR Gainesville, Fla. (Buchholz) Nigia Greene G 5-10 JR Atlanta, Ga. (St. Francis) Michelle Woods G 5-8 RSR Naples, Fla. (Community) Neyona Hayes F 6-1 RJR Marietta, Ga. (St. Francis) Lemes Hof F/C 6-3 FR Utrecht , Netherlands (Caland Lyceum) Zada Williams F/C 6-2 FR Babson Park, Fla. (Lake Wales) Adrienne Motley G 5-9 JR Newport News, Va. (Woodside) Keyanna Harris F 6-1 SO Upper Marlboro, Md. (Riverdale Baptist) Erykah Davenport F/C 6-2 SO Decatur, Ga. (Tucker) Z016-17 Record: 24-9 (10-6 ACC, 14-2 H, 7-5 A, 3-2 N) HC: Katie Meier ACs: Fitzroy Anthony, Octavia Blue, Tia Jackson Keyanna Harris F 6-0 JR Riveria Beach, Fla. (William T. Dwyer) Serene G 5-10 SR Riveria Beach, Fla. (William T. Dwyer) Jessica Thomas G 5-6 SR Gainesville, Fla. (Buchholz) Sarah Mortensen G/F 5-9 RN Callahan, Fla. (Florida Atlantic) Keyona Hayes F 6-1 FR Copenhagen, Denmark (Long Island Lutheran [N.Y.]) Neydja Petithomme G 5-8 JR Boca Raton, Fla. (Auburn) Keyona Hayes F 6-1 RJR Rore Raton, Fla. (Auburn) Keyona Hayes F 6-1 RJR Rore Raton, Fla. (Auburn) Keyona Hayes F 6-1 RJR Rore Raton, Fla. (Auburn) Keyona Hayes F 6-1 RJR Rore Raton, Fla. (Auburn) Marietta, Ga. (St. Francis) Later Cornelius G 5-8 RJR Commank (Long Island Lutheran [N.Y.]) Keyona Hayes F 6-1 RJR Raton, Fla. (Auburn) Adrienne Motley G 5-9 SR Newport News, Va. (Woodside) Later Cornelius G 5-8 RJR Cornelius Gealand Lyceum) Erykah Davenport F/C 6-2 SO Babson Park, Fla. (Lake Wales) Serena-Lynn Geldof C 6-6 FR Ostend, Belgium (KA Redingenhof Leuven)
McChelle Murray G 5-11 SR Hollywood, Fla. (Norland)	HC: Katie Meier ACs: Fitzroy Anthony, Octavia Blue, Tia Jackson Neyanna Harris F 6-0 SO Riveria Beach, Fla. (William T. Dwyer) Laura Cornelius G 5-8 FR Groningen, Netherlands (Caland Lyceum) Jessica Thomas G 5-6 JR Gainesville, Fla. (Buchholz) Nijai Greene G 5-10 JR Atlanta, Ga. (St. Francis) Michelle Woods G 5-8 RSR Naples, Fla. (Community) Keyona Hayes F 6-1 RJR Marietta, Ga. (St. Francis) Lenese Hof F/C 6-3 FR Utrecht, Netherlands (Caland Lyceum) Zada Williams F/C 6-2 FR Babson Park, Fla. (Lake Wales) Adrienne Motley G 5-9 JR Newport News, Va. (Woodside) Frykah Davenport F/C 6-2 SO Decatur, Ga. (Tucker) Zote Hornell Solution (Caland Lyceum) Laura Cornelius G 5-8 SO Groningen, Netherlands (Caland Lyceum) Keyanna Harris F 6-0 JR Riveria Beach, Fla. (William T. Dwyer) Keyanna Harris F 6-0 JR Riveria Beach, Fla. (William T. Dwyer) Keyanna Harris F 6-0 JR Riveria Beach, Fla. (Buchholz) Shaneese Bailey G/F 5-9 RJR Callahan, Fla. (Florida Atlantic) Shaneese Bailey G/F 6-1 FR Copenhagen, Denmark (Long Island Lutheran [N.Y.]) Neydja Petithomme G 5-8 JR Boca Raton, Fla. (Auburn) Keyona Hayes F 6-1 RR Nar Atlanta, Ga. (St. Francis) Keyona Hayes F 6-1 RR Copenhagen, Denmark (Long Island Lutheran [N.Y.]) Shaneese Bailey G/F 6-2 SO Babson Park, Fla. (Lake Wales) Keyona Hayes F 6-1 RR Copenhagen, Denmark (Long Island Lutheran [N.Y.]) Keyona Hayes F 6-1 RR Nar Marietta, Ga. (St. Francis) Lemese Hof F/C 6-3 SO Utrecht, Netherlands (Caland Lyceum) Erykah Davenport F/C 6-2 SO Babson Park, Fla. (Lake Wales) Adrienne Motley G 5-9 SR Newport News, Va. (Woodside) Lemese Hof F/C 6-3 SO Utrecht, Netherlands (Caland Lyceum) Erykah Davenport F/C 6-2 SO Babson Park, Fla. (Lake Wales) Erykah Davenport F/C 6-2 SO Babson Park, Fla. (Lake Wales) Erykah Davenport F/C 6-3 SO Utrecht, Netherlands (Caland Lyceum) Erykah Davenport F/C 6-3 SO Utrecht, Netherlands (Caland Lyceum) Erykah Carrier F 6-1 SR Newport News, Va. (Woodside) Lemese Hof F/C 6-3 SO Utrecht, Netherlands (Caland Lyceum) Erykah Davenport F/
McChelle Murray G S-11 SR Hollywood, Fla. (Norland)	HC: Katie Meier ACs: Fitzroy Anthony, Octavia Blue, Tia Jackson Neyanna Harris F 6-0 SO Riveria Beach, Fla. (William T. Dwyer) Laura Cornelius G 5-8 FR Groningen, Netherlands (Caland Lyceum) Jessica Thomas G 5-6 JR Gainesville, Fla. (Buchholz) Nigia Greene G 5-10 JR Atlanta, Ga. (St. Francis) Michelle Woods G 5-8 RSR Naples, Fla. (Community) Neyona Hayes F 6-1 RJR Marietta, Ga. (St. Francis) Lemese Hof F/C 6-3 FR Utrecht , Netherlands (Caland Lyceum) Zada Williams F/C 6-2 FR Babson Park, Fla. (Lake Wales) Adrienne Motley G 5-9 JR Newport News, Va. (Woodside) Erykah Davenport F/C 6-2 SO Decatur, Ga. (Tucker) Z016-17 Record: 24-9 (10-6 ACC, 14-2 H, 7-5 A, 3-2 N) HC: Katie Meier ACs: Fitzroy Anthony, Octavia Blue, Tia Jackson Keyanna Harris F 6-0 JR Riveria Beach, Fla. (William T. Dwyer) Sarah Mortensen G/F 6-1 FR Copenhagen, Denmark (Long Island Lutheran [N.Y.]) Sarah Mortensen G/F 6-1 FR Copenhagen, Denmark (Long Island Lutheran [N.Y.]) Sarah Mortensen G/F 6-1 JR Rocard Adlantic) Lemese Hof F/C 6-2 JR Bosoa Park, Fla. (Lake Wales) Neydja Petithomme G 5-8 JR Gainesville, Fla. (Allanta, Ga. (St. Francis) Lemese Hof F/C 6-3 SO Utrecht , Netherlands (Caland Lyceum) Keyona Hayes F 6-1 RJR Copenhagen, Denmark (Long Island Lutheran [N.Y.]) Emese Hof F/C 6-3 SO Utrecht , Netherlands (Caland Lyceum) Keyona Hayes F 6-1 RJR Rocard Raiter, Sarah Mortensen F/C 6-2 JR Bosoa Park, Fla. (Lake Wales) Adrienne Mottey G 5-9 SR Newport News, Va. (Woodside) Lemese Hof F/C 6-3 SO Utrecht , Netherlands (Caland Lyceum) Adrienne Mottey G 5-9 SR Newport News, Va. (Woodside) Lemese Hof F/C 6-2 JR Decatur, Ga. (Tucker) Serena-Lynn Geldof C 6-6 FR Ostend, Belgium (KA Redingenhof Leuven) Lemese Hof F/C 6-2 JR Decatur, Ga. (Tucker) Serena-Lynn Geldof C 6-6 FR Ostend, Belgium (KA Redingenhof Leuven) Letter Haura Cornelius G 5-8 JR Rocard Raiter, Ga. (Milliam T. Dwyer) Letter Haura Cornelius G 5-8 JR Rocard Raiter, Ga. (Milliam T. Dwyer) Letter Haura Cornelius G 5-8 JR Rocard Raiter, Fla. (Lake Wales) Le
3 MeChelle Murray G 5-11 SR Hollywood, Fla. (Norland) 10 Octavia Blue F 6-1 SR Deerfield Beach, Fla. (Davie Nova) 13 Gina Graziani G 5-8 SO Pembroke Pines, Fla. (Cooper City) 14 Tessa lacoboni G 5-5 SR Hollidaysburg, Pa. (Hollidaysburg Sr.) 20 Shannon Drury G 5-8 SO Virginia Beach, Va. (Frank W. Cox) 21 Kym Hope F/C 6-2 JR Hollywood, Fla. (McArthur) 22 Dona Nando G 5-6 FR Flushing, N.Y. (Cardozo) 31 Cassaundra Wimes G 5-10 JR Miami, Fla. (Central) 34 Beth Barnhart G 5-9 JR Hodgen, Okla. (Moss School) 41 Camilla Östh F/C 6-2 FR Sodertalje, Sweden (Sodertalje BBK) 42 Jennifer Jordan C 6-0 JR Miami, Fla. (Norland) 53 Sarita Hines F 5-11 FR Detroit, Mich. (Martin Luther King) 2002-03 Record: 18-11 (8-8 BIG EAST, 11-4 H, 5-7 A, 2-2 N) HC: Ferne Labati ACs: Robin Harmony (AHC), Geneva Morgan, Nina Wagner 1 Tatjana Marincic G/F 6-2 FR Mississauga, Ontario (T.L. Kennedy) 2 Tamara James G/F 5-9 FR Dania, Fla. (South Broward) 3 Melissa Knight F 5-11 SO Miami, Fla. (Monsignor Pace) 15 Vera Arsova F 6-1 JR STIP, Macedonia (Slavco Stojmenski) 25 Meghan Saake G 5-10 SR Wellington, Fla. (Winter Park) 26 Meghan Saake G 5-10 SR Wellington, Fla. (Winter Park) 27 Melishi Wilson G 5-6 JR Niami, Fla. (Winter Park) 28 Mejana Saake G 5-10 SR Schaefferstown, Pa. (Elco) 40 Kate Hayek G 5-9 FR Lancaster, Pa. (Lancaster Catholic) 41 Tatjana Marincic G/F 6-2 SR Schaefferstown, Pa. (Elco) 42 Matjana Marincic G/F 6-2 SR Schaefferstown, Pa. (Elco) 43 Melissa Knight F 6-0 JR Miami, Fla. (Northwestern) 44 Northwestern) 45 Meghan Saake G 5-10 SR Miami, Fla. (Northwestern) 46 Matjana Marincic G/F 6-2 SR Schaefferstown, Pa. (Elco) 47 Marinara James G/F 6-9 SO Dania, Fla. (South Broward) 48 Melissa Knight F 5-11 JR Philadelphia, Pa. (William Penn Charter) 49 Melissa Knight F 5-11 JR Philadelphia, Pa. (William Penn Charter) 50 Melissa Knight F 5-11 JR Philadelphia, Pa. (William Penn Charter) 51 Melisa Knight F 5-11 JR Philadelphia, Pa. (William Penn Charter) 52 Melisa Knight F 5-11 Melington Melisa Knight Pi 5-11 Melington Melisa Knight Pi 5-	HC: Katie Meier ACs: Fitzroy Anthony, Octavia Blue, Tia Jackson Neyanna Harris F 6-0 SC Riveria Beach, Fla. (William T. Dwyer) Laura Cornelius G 5-8 FR Groningen, Netherlands (Caland Lyceum) Jessica Thomas G 5-6 JR Gainesville, Fla. (Buchholz) Nijaja Greene G 5-10 JR Atlanta, Ga. (St. Francis) Michelle Woods G 5-8 RSR Naples, Fla. (Community) Leyona Hayes F 6-1 RJR Marietta, Ga. (St. Francis) Lemese Hof F/C 6-3 FR Utrecht, Netherlands (Caland Lyceum) Zada Williams F/C 6-2 FR Babson Park, Fla. (Lake Wales) Adrienne Motley G 5-9 JR Newport News, Va. (Woodside) Erykah Davenport F/C 6-2 SO Decatur, Ga. (Tucker) Z016-17 Record: 24-9 (10-6 ACC, 14-2 H, 7-5 A, 3-2 N) HC: Katie Meier ACs: Fitzroy Anthony, Octavia Blue, Tia Jackson Keyanna Harris F 6-0 JR Riveria Beach, Fla. (William T. Dwyer) Laura Cornelius G 5-8 SG Groningen, Netherlands (Caland Lyceum) Jessica Thomas G 5-6 SR Gainesville, Fla. (Buchholz) Albaneese Bailey G/F 5-9 RJR Callahan, Fla. (Florida Atlantic) Keyona Hayes F 6-1 FR Copenhagen, Demmark (Long Island Lutheran [N.Y.]) Sarah Mortensen G/F 6-1 FR Copenhagen, Demmark (Long Island Lutheran [N.Y.]) Keyona Hayes F 6-1 RSR Marietta, Ga. (St. Francis) Lemese Hof F/C 6-2 SO Babson Park, Fla. (Lake Wales) Adrienne Motley G 5-9 SR Newport News, Va. (Woodside) Lemese Hof F/C 6-2 SO Babson Park, Fla. (Lake Wales) Adrienne Motley G 5-9 SR Newport News, Va. (Woodside) Lemese Hof F/C 6-2 JR Decatur, Ga. (Tucker) Lemese Hof F/C 6-3 SR Riveria Beach, Fla. (William T. Dwyer) Lemese Hof F/C 6-3 SR Riveria Beach, Fla. (William T. Dwyer) Lemese Hof F/C 6-3 SR Groningen, Netherlands (Caland Lyceum) Riveria Beach, Fla. (Wardela Baptist) Lemese Hof F/C 6-3 SR Groningen, Netherlands (Caland Lyceum) Riveria Beach, Fla. (Florida Atlantic)
McChelle Murray G 5-11 SR Hollywood, Fla. (Norland)	HC: Katie Meier ACs: Fitzroy Anthony, Octavia Blue, Tia Jackson Neyanna Harris F 6-0 SO Riveria Beach, Fla. (William T. Dwyer) Laura Cornelius G 5-8 FR Groningen, Netherlands (Caland Lyceum) Jessica Thomas G 5-6 JR Gainesville, Fla. (Buchholz) Nijcia Greene G 5-10 JR Atlanta, Ga. (St. Francis) Michelle Woods G 5-8 RSR Naples, Fla. (Community) Keyona Hayes F 6-1 RJR Marietta, Ga. (St. Francis) Lenese Hof F/C 6-3 FR Utrecht, Netherlands (Caland Lyceum) Zada Williams F/C 6-2 FR Babson Park, Fla. (Lake Wales) Adrienne Motley G 5-9 JR Newport News, Va. (Woodside) Erykah Davenport F/C 6-2 SO Decatur, Ga. (Tucker) Zoti-17 Record: 24-9 (10-6 ACC, 14-2 H, 7-5 A, 3-2 N) HC: Katie Meier ACs: Fitzroy Anthony, Octavia Blue, Tia Jackson Keyanna Harris F 6-0 JR Riveria Beach, Fla. (William T. Dwyer) Keyanna Harris F 6-0 JR Riveria Beach, Fla. (William T. Dwyer) Keyanna Harris F 6-0 JR Riveria Beach, Fla. (Buchholz) Jessica Thomas G 5-6 SR Gainesville, Fla. (Buchholz) Ashaneese Bailey G/F 5-9 RJR Callahan, Fla. (Florida Atlantic) Neydja Petithomme G 5-8 JR Boca Ration, Fla. (Auburm) Keyona Hayes F 6-1 RR Copenhagen, Denmark (Long Island Lutheran [N.Y.]) Neydja Petithomme G 5-8 JR Boca Ration, Fla. (Lake Wales) Adrienne Motley G 5-9 SR Newport News, Va. (Woodside) Zada Williams F/C 6-2 SO Babson Park, Fla. (Lake Wales) Adrienne Motley G 5-9 SR Newport News, Va. (Woodside) Erykah Davenport F/C 6-2 JR Decatur, Ga. (Tucker)
McChelle Murray G S-11 SR Hollywood, Fla. (Norland)	HC: Katie Meier ACs: Fitzroy Anthony, Octavia Blue, Tia Jackson Neyanna Harris F 6-0 SO Riveria Beach, Fla. (William T. Dwyer) Laura Cornelius G 5-8 FR Groningen, Netherlands (Caland Lyceum) Jessica Thomas G 5-6 JR Gainesville, Fla. (Buchholz) Nijaja Greene G 5-10 JR Atlanta, Ga. (St. Francis) Michelle Woods G 5-8 RSR Naples, Fla. (Community) Lemese Hof F/C 6-3 FR Utrecht, Netherlands (Caland Lyceum) Zada Williams F/C 6-2 FR Babson Park, Fla. (Lake Wales) Adrienne Motley G 5-9 JR Newport News, Va. (Woodside) Erykah Davenport F/C 6-2 SO Decatur, Ga. (Tucker) Z016-17 Record: 24-9 (10-6 ACC, 14-2 H, 7-5 A, 3-2 N) HC: Katie Meier ACs: Fitzroy Anthony, Octavia Blue, Tia Jackson Keyanna Harris F 6-0 JR Riveria Beach, Fla. (William T. Dwyer) Laura Cornelius G 5-8 SO Groningen, Netherlands (Caland Lyceum) Jessica Thomas G 5-6 SR Gainesville, Fla. (Buchholz) Alanneese Bailey G/F 5-9 RJR Callahan, Fla. (Florida Atlantic) Nigja Greene G 5-10 SR Atlanta, Fla. (Florida Atlantic) Sarah Mortensen G/F 6-1 FR Copenhagen, Denmark (Long Island Lutheran [N.Y.]) Sarah Mortensen F 6-1 JR Namietta, Ga. (St. Francis) Lemese Hof F/C 6-2 SO Babson Park, Fla. (Lake Wales) Adrienne Motley G 5-9 SR Newport News, Va. (Woodside) Lemese Hof F/C 6-3 SO Utrecht, Netherlands (Caland Lyceum) Adrienne Motley G 5-8 JR Namietta, Ga. (St. Francis) Lemese Hof F/C 6-3 SO Utrecht, Netherlands (Caland Lyceum) Embedding Greene G 5-10 SR Namietta, Ga. (St. Francis) Lemese Hof F/C 6-2 SO Babson Park, Fla. (Lake Wales) Adrienne Motley G 5-9 SR Newport News, Va. (Woodside) Lemese Hof F/C 6-2 SO Babson Park, Fla. (Lake Wales) Adrienne Motley G 5-9 SR Newport News, Va. (Woodside) Laura Cornelius G 5-8 JR Oceatur, Ga. (Tucker) Embedding Greene G 5-8 JR Newport News, Va. (Woodside) Laura Cornelius G 5-8 JR Oceatur, Ga. (Duluth) Reverale Baptist) Embedding Greene G 5-8 JR Newport News, Va. (Woodside) Laura Cornelius G 5-9 FR Duluth, Ga. (Duluth) A Shaneese Bailey G/F 5-9 RSR Callahan, Fla. (Florida Atlantic) Serena-Lynn
McChelle Murray G 5-11 SR Hollywood, Fla. (Norland)	HC: Katie Meier ACs: Fitzroy Anthony, Octavia Blue, Tia Jackson Neyanna Harris F 6-0 SO Riveria Beach, Fla. (William T. Dwyer) Laura Cornelius G 5-8 FR Groningen, Netherlands (Caland Lyceum) Jessica Thomas G 5-6 JR Gainesville, Fla. (Buchholz) Nijaia Greene G 5-10 JR Atlanta, Ga. (St. Francis) Michelle Woods G 5-8 RSR Naples, Fla. (Community) Keyona Hayes F 6-1 RJR Marietta, Ga. (St. Francis) Lemese Hof F/C 6-3 FR Utrecht , Netherlands (Caland Lyceum) Zada Williams F/C 6-2 FR Babson Park, Fla. (Lake Wales) Adrienne Motley G 5-9 JR Newport News, Va. (Woodside) St. Khaila Prather F 6-1 SO Upper Marlboro, Md. (Riverdale Baptist) Erykah Davenport F/C 6-2 SO Decatur, Ga. (Tucker) Weynon Harris F 6-0 JR Riveria Beach, Fla. (William T. Dwyer) Keyanna Harris F 6-0 JR Riveria Beach, Fla. (William T. Dwyer) Keyanna Harris F 6-0 JR Riveria Beach, Fla. (William T. Dwyer) Keyanna Harris F 6-0 JR Riveria Beach, Fla. (William T. Dwyer) Sorinigen, Netherlands (Caland Lyceum) Jessica Thomas G 5-6 SR Gainesville, Fla. (Buchholz) Sarah Mortensen G/F 5-9 RJ Callahan, Fla. (Florida Atlantic) Keyona Hayes F 6-1 FR Copenhagen, Denmark (Long Island Lutheran [N.Y.]) Keyona Hayes F 6-1 RJR Marietta, Ga. (St. Francis) Keyona Hayes F 6-1 RJR Marietta, Ga. (St. Francis) Keyona Hayes F 6-1 RJR Marietta, Ga. (St. Francis) Keyona Hayes F 6-1 RJR Marietta, Ga. (St. Francis) Keyona Hayes F 6-1 RJR Marietta, Ga. (St. Francis) Erykah Davenport F/C 6-2 SO Babson Park, Fla. (Lake Wales) Adrienne Motley G 5-9 SR Newport News, Va. (Woodside) Keyona Hayes F 6-1 RJR Marietta, Ga. (St. Francis) Erykah Davenport F/C 6-2 RJR Goroningen, Netherlands (Caland Lyceum) Erykah Davenport F/C 6-2 RJR Goroningen, Netherlands (Caland Lyceum) Erykah Davenport F/C 6-2 RJR Goroningen, Netherlands (Caland Lyceum) Erykah Davenport F/C 6-3 RJR Groningen, Netherlands (Caland Lyceum) Erykah Davenport F/C 6-3 RJR Groningen, Netherlands (Caland Lyceum) Erykah Davenport F/C 6-3 RJR Groningen, Netherlands (Caland Lyceum) Erykah Davenport F
McChelle Murray G 5-11 SR Hollywood, Fla. (Norland)	HC: Katie Meier ACs: Fitzroy Anthony, Octavia Blue, Tia Jackson Neyanna Harris F 6-0 SO Riveria Beach, Fla. (William T. Dwyer) Laura Cornelius G 5-8 FR Groningen, Netherlands (Caland Lyceum) Jessica Thomas G 5-6 JR Gainesville, Fla. (Buchholz) Nichelle Woods G 5-8 RSR Naples, Fla. (Community) Keyona Hayes F 6-1 RJR Manetta, Ga. (St. Francis) Lemese Hof F/C 6-3 FR Urrecht, Netherlands (Caland Lyceum) Zada Williams F/C 6-2 FR Babson Park, Fla. (Lake Wales) Adrienne Motley G 5-9 JR Newport News, Va. (Woodside) Fykah Davenport F/C 6-2 SO Decatur, Ga. (Tucker) Zote Katie Meier ACs: Fitzroy Anthony, Octavia Blue, Tia Jackson Keyanna Harris F 6-0 JR Riveria Beach, Fla. (William T. Dwyer) Laura Cornelius G 5-8 SO Groningen, Netherlands (Caland Lyceum) Jessica Thomas G 5-6 SR Gainesville, Fla. (Buchholz) A shaneese Bailey G/F 5-9 RJR Callahan, Fla. (Florida Atlantic) Neydja Petithomme G 5-8 JR Boca Raton, Fla. (Auburn) Keyona Hayes F 6-1 SR Manetta, Ga. (St. Francis) Lemes Hof F/C 6-2 SO Babson Park, Fla. (Lake Wales) Sarah Mortensen G/F 6-1 FR Copenhagen, Denmark (Long Island Lutheran [N.Y.]) Neydja Petithomme G 5-8 SR Manetta, Ga. (St. Francis) Lemes Hof F/C 6-2 SO Babson Park, Fla. (Auburn) Keyona Hayes F 6-1 RSR Manetta, Ga. (St. Francis) Lemes Hof F/C 6-2 SO Babson Park, Fla. (Auburn) Keyanna Harris F 6-1 RSR Manetta, Ga. (St. Francis) Lemes Hof F/C 6-2 SO Babson Park, Fla. (Lake Wales) Adrienne Motley G 5-9 SR Newport News, Va. (Woodside) Leykah Davenport F/C 6-2 SO Babson Park, Fla. (Lake Wales) Adrienne Motley G 5-9 SR Newport News, Va. (Woodside) Laura Cornelius G 5-8 JR Gorningen, Netherlands (Caland Lyceum) Embed Manetta, Ga. (St. Francis) Laura Cornelius G 5-8 SR Meyport News, Va. (Woodside) Laura Cornelius G 5-9 SR Newport News, Va. (Woodside) Serena-Lynn Geldof C 6-6 FR Ostend, Belgium (KA Redingenhof Leuven) Laura Cornelius G 5-8 JR Gorningen, Netherlands (Caland Lyceum) Laura Cornelius G 5-8 JR Gorningen, Netherlands (Caland Lyceum) Laura Cornelius G 5-8 JR Gorn
3 MeChelle Murray G 5-11 SR Hollywood, Fla. (Norfand) 10 Octavia Blue F 6-1 SR Deerfield Beach, Fla. (Davie Nova) 13 Gina Graziani G 5-8 SO Pembroke Pines, Fla. (Cooper City) 14 Tessa lacoboni G 5-5 SR Hollidaysburg, Pa. (Hollidaysburg Sr.) 20 Shannon Drury G 5-8 SO Virginia Beach, Va. (Frank W. Cox) 21 Kym Hope F/C 6-2 JR Hollywood, Fla. (McArthur) 22 Dona Nando G 5-6 FR Flushing, N.Y. (Cardozo) 23 Kym Hope F/C 6-2 JR Hollywood, Fla. (McArthur) 24 Dona Nando G 5-6 FR Flushing, N.Y. (Cardozo) 25 Cassaundra Wimes G 5-10 JR Miami, Fla. (Central) 26 Beth Barnhart G 5-9 JR Hodgen, Okla. (Moss School) 27 Sarritta Hines F 5-11 FR Detroit, Mich. (Moss School) 28 Sarritta Hines F 5-11 FR Detroit, Mich. (Martin Luther King) 29 Covera Record: 18-11 (8-8 BIG EAST, 11-4 H, 5-7 A, 2-2 N) 20 Covera Record: 18-11 (8-8 BIG EAST, 11-4 H, 5-7 A, 2-2 N) 20 Covera Record: 18-11 (8-8 BIG EAST, 11-4 H, 5-7 A, 2-2 N) 20 Covera Record: 18-11 (8-8 BIG EAST, 11-4 H, 5-7 A, 2-2 N) 21 Tamara James G/F 5-9 FR Mississauga, Ontario (T.L. Kennedy) 22 Tamara James G/F 5-9 FR Dania, Fla. (South Broward) 3 Melissa Knight F 5-11 SO Philadelphia, Pa. (William Penn Charter) 3 Melissa Knight F 5-11 SO Philadelphia, Pa. (William Penn Charter) 4 Valonda McCormick G 5-8 SO Miami, Fla. (Monsignor Pace) 5 Vera Arsova F 6-1 JR STIP, Macedonia (Slavco Stojmenski) 6 Septembro Record: 22-7 (11-5 BIG EAST, 12-2 H, 7-3 A, 3-2 N) 21 Hutashi Wilson G 5-6 JR Toronto, Canada (Michael Power) 22 Tamara James G/F 5-9 SO Miami, Fla. (Northwestern) 23 Melissa Knight F 5-11 JR Plymouth, Fla. (Winter Park) 24 Michael Hardub F 6-2 SO Mississauga, Ontario (T.L. Kennedy) 25 Meghan Saake G 5-10 SR Wellington, Fla. (Wellington) 30 Hutashi Wilson G 5-6 FR Niagara Falls, Ontario (A.N. Myer) 31 Tatjana Marincic G/F 6-2 SO Mississauga, Ontario (T.L. Kennedy) 32 Tamara James G/F 5-9 SO Dania, Fla. (South Broward) 33 Melissa Knight F 5-11 JR Plymouth, Fla. (Winter Park) 34 Michael Power) 35 Melisa Knight F 5-11 JR Plymouth, Fla. (Winter Park) 36 Melisa Knight F 5-11 JR Plymouth, Fl	HC: Katie Meier ACs: Fitzroy Anthony, Octavia Blue, Tia Jackson 0 Keyanna Harris F 6-0 SO Riveria Beach, Fla. (William T. Dwyer) 1 Laura Cornelius G 5-8 FR Groningen, Netherlands (Caland Lyceum) 3 Jessica Thomas G 5-6 JR Gainesville, Fla. (Buchholz) 5 Nigia Greene G 5-10 JR Atlanta, Ga. (St. Francis) 10 Michelle Woods G 5-8 RSR Naples, Fla. (Community) 20 Keyona Hayes F 6-1 RJR Marietta, Ga. (St. Francis) 21 Emese Hof F/C 6-2 FR Babson Park, Fla. (Lake Wales) 22 Zada Williams F/C 6-2 FR Babson Park, Fla. (Lake Wales) 23 Adrienne Motley G 5-9 JR Newport News, Va. (Woodside) 25 Khaila Prather F 6-1 SO Upper Marlboro, Md. (Riverdale Baptist) 30 Erykah Davenport F/C 6-2 SO Decatur, Ga. (Tucker) 2016-17 Record: 24-9 (10-6 ACC, 14-2 H, 7-5 A, 3-2 N) HC: Katie Meier ACs: Fitzroy Anthony, Octavia Blue, Tia Jackson 0 Keyanna Harris F 6-0 JR Riveria Beach, Fla. (William T. Dwyer) 1 Laura Cornelius G 5-8 SO Groningen, Netherlands (Caland Lyceum) 3 Jessica Thomas G 5-6 SR Gainesville, Fla. (Buchholz) 4 Shaneese Bailey G/F 5-9 RJR Callahan, Fla. (Florida Atlantic) 5 Nigia Greene G 5-10 SR Atlanta, Ga. (St. Francis) 12 Sarah Mortensen G/F 6-1 FR Copenhagen, Denmark (Long Island Lutheran [N.Y.]) 5 Neydja Petithomme G 5-8 JR Ganesville, Ria. (Ruburn) 20 Keyona Hayes F 6-1 RSR Marietta, Ga. (St. Francis) 21 Emese Hof F/C 6-3 SO Urecht, Netherlands (Caland Lyceum) 22 Zada Williams F/C 6-2 SO Babson Park, Fla. (Lake Wales) 3 Adrienne Motley G 5-9 SR Newport News, Va. (Woodside) 24 Shaneese Bailey G/F 5-9 SR Newport News, Va. (Woodside) 25 Khaila Prather F 6-1 RSR Newport News, Va. (Woodside) 26 Keyana Harris F 6-1 RSR Newport News, Va. (Woodside) 27 Serena-Lynn Geldof C 6-6 FR Ostend, Belgium (KA Redingenhof Leuven) 28 Ceyana Harris F 6-1 RSR Newport News, Va. (Woodside) 29 Serena-Lynn Geldof C 6-6 FR Ostend, Belgium (KA Redingenhof Leuven) 20 Keyanna Harris F 6-1 SO Ocephagen, Denmark (Long Island Lutheran [N.Y.]) 20 Keyanna Harris F 6-1 SO Ocephagen, Denmark (Long Island Lutheran [N.Y.])
MeChelle Murray G 5-11 SR Hollywood, Fla. (Norfand) Octavia Blue F 6-1 SR Deerfield Beach, Fla. (Davie Nova) Gostavia Blue F 6-1 SR Deerfield Beach, Fla. (Davie Nova) Gostavia Blue F 6-1 SR Deerfield Beach, Fla. (Davie Nova) Hollidaysburg, Pa. (Hollidaysburg Sr.) Frank W. Cox) Shannon Drury G 5-8 SO Pembroke Pines, Fla. (Cooper City) Virginia Beach, Va. (Frank W. Cox) Wirginia Beach, Va. (Montant) Wirginia Broush, Va. (Wirginia Beach, Va. (Montant) Wirginia Broush W. (Contant) Wirginia Broush, Va. (Wirginia Broush) Wirginia Broush, Va. (Wirginia Broush, Va	HC: Katie Meier ACs: Fitzroy Anthony, Octavia Blue, Tia Jackson Neyanna Harris Responsibility HC: Katie Meier ACs: Fitzroy Anthony, Octavia Blue, Tia Jackson Neyanna Harris Responsibility HC: Katie Meier ACs: Fitzroy Anthony, Octavia Blue, Tia Jackson Neyanna Harris Responsibility HC: Katie Meier ACs: Fitzroy Anthony, Octavia Blue, Tia Jackson Neydia Greene Responsibility HC: Katie Meier ACs: Fitzroy Anthony, Octavia Blue, Tia Jackson Neydia Greene Responsibility Neydia Greene Responsibility Neydia Greene Responsibility Neydia Petithormme Responsibility Responsibility Responsibility Responsibility Neydia Petithormme Responsibility R
MeChelle Murray G 5-11 SR	HC: Katie Meier ACs: Fitzroy Anthony, Octavia Blue, Tia Jackson 0 Keyanna Harris F 6-0 SO Riveria Beach, Fla. (William T. Dwyer) 1 Laura Cornelius G 5-8 FR Groningen, Netherlands (Caland Lyceum) 3 Jessica Thomas G 5-6 JR Gainesville, Fla. (Buchholz) 10 Michelle Woods G 5-8 RSR Naples, Fla. (Community) 20 Keyona Hayes F 6-1 RJR Marietta, Ga. (St. Francis) 21 Emese Hof F/C 6-3 FR Utrecht, Netherlands (Caland Lyceum) 22 Zada Williams F/C 6-2 FR Babson Park, Fla. (Lake Wales) 33 Adrienne Motley G 5-9 JR Newport News, Va. (Woodside) 25 Khaila Prather F 6-1 SO Upper Marlboro, Md. (Riverdale Baptist) 2016-17 Record: 24-9 (10-6 ACC, 14-2 H, 7-5 A, 3-2 N) HC: Katie Meier ACs: Fitzroy Anthony, Octavia Blue, Tia Jackson O Keyanna Harris Laura Cornelius G 5-8 SR Gainesville, Fla. (Lake Wales) A Shaneese Bailey G 5-9 RJR Gainesville, Fla. (Buchholz) A Shaneese Bailey G 5-9 RJR Copenhagen, Denmark (Long Island Lutheran [N.Y.]) Serah Mortensen G 5-8 SO SC Soningen, Netherlands (Caland Lyceum) A Shaneese Bailey G 5-9 RJR Copenhagen, Denmark (Long Island Lutheran [N.Y.]) Emse Hof F 6-1 RSR Marietta, Ga. (St. Francis) 15 Neydja Petithomme G 5-8 JR SGainesville, Fla. (Rukiliam T. Dwyer) TS Neydja Petithomme G 5-8 JR SGainesville, Fla. (Lake Wales) Adrienne Motley G 5-9 SR Newport News, Va. (Woodside) Weynan Harris F 6-0 JR Riveria Beach, Fla. (William T. Dwyer) TS Neydja Petithomme G 5-8 JR SGainesville, Fla. (Rukiliam T. Dwyer) TS Neydja Petithomme G 5-8 JR SGainesville, Fla. (Rukiliam T. Dwyer) TS Neydja Petithomme G 5-8 JR SGainesville, Fla. (Rukiliam T. Dwyer) TS Neydja Petithomme G 5-8 JR SGainesville, Fla. (Rukiliam T. Dwyer) TS Neydja Petithomme G 5-8 JR SGR Riveria Beach, Fla. (William T. Dwyer) TS Neydja Petithomme G 5-8 JR SGainesville, Fla. (Rukiliam T. Dwyer) TS Neydja Petithomme G 5-8 JR SGainesville, Fla. (Rukiliam T. Dwyer) TS Neydja Petithomme G 5-8 JR SGainesville, Fla. (Rukiliam T. Dwyer) TS Neydja Petithomme G 5-8 JR SGainesville, Fla. (Rukiliam
Mechelle Murray G 5-11 SR Hollywood, Fla. (Norland) Octavia Blue F 6-1 SR Deerfield Beach, Fla. (Davie Nova) Gina Graziani G 5-8 SO Pembroke Pines, Fla. (Cooper City) Tessa lacoboni G 5-5 SR Hollidaysburg, Pa. (Hollidaysburg Sr.) Shannon Drury G 5-8 SO Virginia Beach, Va. (Frank W. Cox) Shannon Drury G 5-8 SO Virginia Beach, Va. (Frank W. Cox) Shannon Drury G 5-8 SO Virginia Beach, Va. (Frank W. Cox) Shannon Drury G 5-8 SO Virginia Beach, Va. (Frank W. Cox) Shannon Drury G 5-8 SO Virginia Beach, Va. (Frank W. Cox) Shannon Drury G 5-8 SO Virginia Beach, Va. (Frank W. Cox) Shannon Drury G 5-8 SO Virginia Beach, Va. (Frank W. Cox) Shannon Drury G 5-8 SO Virginia Beach, Va. (Frank W. Cox) Shannon Drury G 5-8 SO JR Hollywood, Fla. (MoArthur) Shannon Drury G 5-6 FR Flushing, N.Y. (Cardozo) Shannon Drury G 5-6 FR Flushing, N.Y. (Cardozo) Shannon Drury G 5-9 JR Hodgen, Okla. (Moss School) Shanila Dish F/C 6-2 FR Sodertalig, Sweden (Sodertalig) BBK) Saritta Hines F 5-11 FR Detroit, Mich. (Martin Luther King) 2002-03 Record: 18-11 (8-8 BIG EAST, 11-4 H, 5-7 A, 2-2 N) HC: Ferne Labati ACs: Robin Harmony (AHC), Geneva Morgan, Nina Wagner Tatjana Marincic G/F 6-2 FR Mississauga, Ontario (T.L. Kennedy) Tatjana Marincic G/F 5-9 FR Dania, Fla. (South Broward) Shaquana Wilkins F 5-11 SO Philadelphia, Pa. (William Penn Charter) Vara Arsova F 6-1 JR STIP, Macedonia (Slavco Stojmenski) Shaquana Wilkins F 6-2 JR Plymouth, Fla. (Winter Park) Shaquana Wilkins F 6-2 JR Plymouth, Fla. (Winter Park) Melipsia Knight F 6-2 JR Wellington, Fla. (Wellington) Hutashi Wilson G 5-6 JR Toronto, Canada (Michael Power) Alicia Hartlaub F 6-2 SR Schaefferstown, Pa. (Elco) Alicia Hartlaub F 6-2 SR Schaefferstown, Pa. (Elco) Alicia Hartlaub F 6-2 SR Nighouth, Fla. (Worthwestern) 2003-04 Record: 22-7 (11-5 BIG EAST, 12-2 H, 7-3 A, 3-2 N) HC: Ferne Labati ACs: Robin Harmony (AHC), Meghan Burke, Jackie Moore Arry Audibert F/C 6-3 FR Niagara Falls, Ontario (A.N. Myer) Shaquana Wilkins F 6-1 SR SII, Macedonia (Slavco Stojmenski) Shaquana Wilkins	HC: Katie Meier ACs: Fitzroy Anthony, Octavia Blue, Tia Jackson Neyanna Harris Responsibility HC: Katie Meier ACs: Fitzroy Anthony, Octavia Blue, Tia Jackson Neyanna Harris Responsibility HC: Katie Meier ACs: Fitzroy Anthony, Octavia Blue, Tia Jackson Neyanna Harris Responsibility HC: Katie Meier ACs: Fitzroy Anthony, Octavia Blue, Tia Jackson Neydia Greene Responsibility HC: Katie Meier ACs: Fitzroy Anthony, Octavia Blue, Tia Jackson Neydia Greene Responsibility Neydia Greene Responsibility Neydia Greene Responsibility Neydia Petithormme Responsibility Responsibility Responsibility Responsibility Neydia Petithormme Responsibility R
Mechelle Murray G 5-11 SR Hollywood, Fla. (Norland) Octavia Blue F 6-1 SR Deerfield Beach, Fla. (Davie Nova) Graziani G 5-8 SO Pembroke Pines, Fla. (Cooper City) Tessa lacoboni G 5-5 SR Hollidaysburg, Pa. (Hollidaysburg Sr.) Shannon Drury G 5-8 SO Virginia Beach, Va. (Frank W. Cox) Shannon Drury G 5-8 SO Virginia Beach, Va. (Frank W. Cox) Wirginia Beach, Va. (Frank W. Cox) Wirginia Beach, Va. (Frank W. Cox) Wirginia Beach, Va. (Frank W. Cox) Miami, Fla. (Central) Jennifer Jordan G 5-6 FR Flushing, N.Y. (Cardozo) Miami, Fla. (Central) Jennifer Jordan C 6-0 JR Miami, Fla. (Norland) Saritta Hines F 5-11 FR Sodertalje, Sweden (Sodertalje BBK) Jennifer Jordan C 6-0 JR Miami, Fla. (Norland) Saritta Hines F 5-11 FR Detroit, Mich. (Martin Luther King) 2002-03 Record: 18-11 (8-8 BIG EAST, 11-4 H, 5-7 A, 2-2 N) HC: Ferne Labati ACs: Robin Harmony (AHC), Geneva Morgan, Nina Wagner Tatjana Marincic G/F 6-2 FR Mississauga, Ontario (T.L. Kennedy) Melissa Knight F 5-11 SO Philadelphia, Pa. (William Penn Charter) Melissa Knight F 5-11 SO Philadelphia, Pa. (William Penn Charter) Melissa Knight F 5-11 SO Philadelphia, Pa. (William Penn Charter) Valonda McCormick G 5-8 SO Miami, Fla. (Monsignor Pace) Shaquana Wilkins F 6-2 JR Plymouth, Fla. (Winter Park) Melshah Wilson G 5-6 JR Vellington, Pla. (Wellington) Mutashi Wilson G 5-6 JR Vellington, Pla. (Wellington) Mutashi Wilson G 5-6 JR Vellington, Pla. (Wellington) Mutashi Wilson G 5-6 JR Niagara Falls, Ontario (A.N. Myer) Tatjana Marincic G/F 6-2 SR Schaefferstown, Pa. (Elco) Amy Audibert F/C 6-3 FR Niagara Falls, Ontario (A.N. Myer) Tatjana Marincic G/F 6-2 SR Schaefferstown, Pa. (Elco) Amy Audibert F/C 6-3 FR Niagara Falls, Ontario (A.N. Myer) Tatjana Marincic G/F 6-2 SR Schaefferstown, Pa. (Elco) Amy Audibert F/C 6-1 FR Vallejo, Calif. (Salesian) Miami, Fla. (Worthwestern) 2003-04 Record: 22-7 (11-5 BIG EAST, 12-2 H, 7-3 A, 3-2 N) HC: Ferne Labati ACs: Robin Harmony (AHC), Meghan Burke, Jackie Moore Miami Alla Marincic G/F 6-2 SR Schaefferstown, Pa. (Elco) Tamara Jame	HC: Katie Meier ACs: Fitzroy Anthony, Octavia Blue, Tia Jackson 0 Keyanna Harris F 6-0 SO Riveria Beach, Fla. (William T. Dwyer) 1 Laura Cornelius G 5-8 FR Groningen, Netherlands (Caland Lyceum) 3 Jessica Thomas G 5-6 JR Gainesville, Fla. (Buchholz) 10 Michelle Woods G 5-8 RSR Naples, Fla. (Community) 20 Keyona Hayes F 6-1 RJR Marietta, Ga. (St. Francis) 21 Emese Hof F/C 6-3 FR Utrecht, Netherlands (Caland Lyceum) 22 Zada Williams F/C 6-2 FR Babson Park, Fla. (Lake Wales) 33 Adrienne Motley G 5-9 JR Newport News, Va. (Woodside) 25 Khaila Prather F 6-1 SO Upper Marlboro, Md. (Riverdale Baptist) 2016-17 Record: 24-9 (10-6 ACC, 14-2 H, 7-5 A, 3-2 N) HC: Katie Meier ACs: Fitzroy Anthony, Octavia Blue, Tia Jackson O Keyanna Harris Laura Cornelius G 5-8 SR Gainesville, Fla. (Lake Wales) A Shaneese Bailey G 5-9 RJR Gainesville, Fla. (Buchholz) A Shaneese Bailey G 5-9 RJR Copenhagen, Denmark (Long Island Lutheran [N.Y.]) Serah Mortensen G 5-8 SO SC Soningen, Netherlands (Caland Lyceum) A Shaneese Bailey G 5-9 RJR Copenhagen, Denmark (Long Island Lutheran [N.Y.]) Emse Hof F 6-1 RSR Marietta, Ga. (St. Francis) 15 Neydja Petithomme G 5-8 JR SGainesville, Fla. (Rukiliam T. Dwyer) TS Neydja Petithomme G 5-8 JR SGainesville, Fla. (Lake Wales) Adrienne Motley G 5-9 SR Newport News, Va. (Woodside) Weynan Harris F 6-0 JR Riveria Beach, Fla. (William T. Dwyer) TS Neydja Petithomme G 5-8 JR SGainesville, Fla. (Rukiliam T. Dwyer) TS Neydja Petithomme G 5-8 JR SGainesville, Fla. (Rukiliam T. Dwyer) TS Neydja Petithomme G 5-8 JR SGainesville, Fla. (Rukiliam T. Dwyer) TS Neydja Petithomme G 5-8 JR SGainesville, Fla. (Rukiliam T. Dwyer) TS Neydja Petithomme G 5-8 JR SGR Riveria Beach, Fla. (William T. Dwyer) TS Neydja Petithomme G 5-8 JR SGainesville, Fla. (Rukiliam T. Dwyer) TS Neydja Petithomme G 5-8 JR SGainesville, Fla. (Rukiliam T. Dwyer) TS Neydja Petithomme G 5-8 JR SGainesville, Fla. (Rukiliam T. Dwyer) TS Neydja Petithomme G 5-8 JR SGainesville, Fla. (Rukiliam

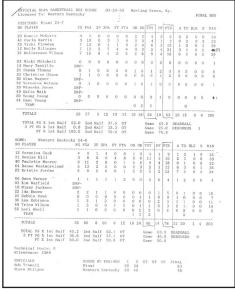
PAST NCAA TOURNAMENT BOX SCORES



No	SITORS: No. C PLAYER	FG	FGA	3.9	3PA	FT	FTA	90	DR	тот	PF	PTS	А	то			
24	Kennedy	1			0	0			0		2			4			
	Smith	6		()		0.0	6			9	4.			8		0	
0.0	Grawley	3	7	0	.0	0	(1		1	3	Q	6			10	.0	
04	Johnson	9	7	4	6	0	0	1	1		0	14		2	9 0	5	3
34	Sampson	3	1.1	1	6	1	2		2	6	4	8	3	4	. 0	1	2
	Lawrence				7		D			4				0		0	
13	McKee	1	3	0	0	0	0	1	0	1	0	2	0	0	. 0	0	
	Bradley	2	3	0	0	0	0	2	0	2	3	4	0	0	. 0	. 0	
33	Gillingham	2	2	0	0	0	0	2	2	Es.	1	4	0	1	. 0	. 0	
10	Suddreth	1	2	1	2	0	0	0	1	1	1	3	3		. 0	1	
41	McKee Bradley Gillingham Suddreth Lamb Montgomery Turner	0	4	0	3	1	2		0	1	1	1		0	0	. 0	
20	Montgomery	1	3	1	2	3	4	0	0	0	2	6	1	0	1		1
21	Montgomery Turner TEAH	DNP-	000	ch's	dec	ision	1			6							
	TOTALS	2.7	6.5	9.	27	9	16	22	17	3.9	30	72	1.7	21	1	8	20
	TOTAL FG % 1	st Hal	1 4	2.3	2nd	Half	1	41.0	G-1	ane	41.5	DF	EADB	ALL			
	3 PT FG % 1	st Hal	f 3	3.3	2nd	Half	1 1	33.3	G7	ene	33.3	RI	EBOUR	NDS	. 3		
	FT % 1	st Hal:	f 21	5.0	2nd	Half		36.7	Ga	ATTIC	56.3						
NO.	(E: Wiami PLAYER	FG F															
24	Savage	10	1/4	0	2	5	8	3	5	3	2	25	6		0	2	
23	McGarry		3	0	0	2	5	1	La	5	4 2 0	4	2	2	3	3	3
25	Plowden	5	- 61	0	0	3	6	0	1	- 1	4	15	0			0	
42	Hebert Wilson	8	1.0	0	0	8	8	0	3	3	2	26	6	6	0	la.	3
		2	2	0	0	3	5	0	2	2	0	7	4	5	0	2	3
41	Eyer Harris Haik Bowers Helendez	0	1	0	0	0	1	0	0	0	. 1	0	0	1	0	- 1	
40	Harris	1	1	0	0	6	6	0	2	2	1	0	0	0	0	0	
43	Maik	DNP-	003	ch's	dec	ision	5										
23	Bowers	DNP=	coar	ah's	dec	ision	i										
3.4	Melendez	DNP-	008	ch's	dec	ision	h.										
14	Tantillo Wagner	0	0	0	0	0	0	0	0	0	0	0	0	0	0	0	
21	Wagner	0	0	0	0	0	0	0	0	0	0	0	0	0	0	0	
20		0	0	. 0	0	0	0	0	0	0	1	0	0			0	
	TEAM							2	3	5							
	TOTALS		43	0	1	3.0	39	6	20	26	16		18				
	TOTAL FG % 1:	st Hal	f 6	6.7	2nd	Half	1	83.2	Gr	ame	65.1	01	EADE:	ALL			
	3 PT FG % 1s FT % 1s	st Half	f C	0.0	2nd	Half		0.0	Ga	sme	0.0	RE	BOU	4DS	1		
_	hnical Fouler		. 01	3.0	2nd	Hair		12.0	68	me	76.8						
	endance: 1343																
DFF	ICIALS:				scor	RE BY	PE	RICE	15	1	2 01 4.6	r d	iT c	ST.			FIN
Kei Bil	th Fisher 1 Harris				No. Miar	Caro	lin	18	3	26 4	-6						
					UNC	Craw	ley	fou	uls :	out	second 4:08 2:11	590	ond	hal	14		

	TORS (Last name, first) (In			nas Eric														
No.	VANDERBILT (22-	8)		FGA	ra	FGA	FT	FTA	Off	Def.	Tot.	PF	TP	Α	TO	BLK	S	Т
14		*	4	7	Ь.	_	1	3	5	9	14		9	2	3	1	1	1
21	JARRARD, Shelly	*	19	17	4	8	4	4	12	2	4	3	26	1	1	T	3	Ī
34		*	17	12	_		1	2	3	5	8	14	15	1	1	4	1	7
4		*	13	52	_	_	1	4	ľ	1	1	2	7	7			3	7
32	POWELL, Julie	*	0		0	2						2			7	П	2	Ţ.
55	HARRIS, Donna		5	10	13	7	13	4	1	5	6		16	4	1			7
31	KING, Lisa		2	4	L	_	_		2	1	3	1	4	2	1			T
11	BLADES, Rhonda		0		0	1	_			1	1							T
24	DUNN, Christine		C	1	0	/		F	F			E	Н		L			1
			F		F						H		H	E	E			1
			-				-	-	12	24	27	-	Н	\vdash	-	-	\vdash	+
	TEAM REBOUNDS (includ	ed in To	to(s)	_	_	_	_	_	1		3	-			_	_	-	1
\neg	TOTALS			59	7	19	10	17	1,1			/2	77	17	11/	E	70	Ŧ
HOM	L FG%: 1st helf 433 (1 FG%: 1st helf 200 (2- 1st helf 500 (1-2)	10)	ters w		aster	360 360 3k)	(17 (9.	29) 15)	Gam Gam Gam	10 10	5%	98 (98 (30-5 7-19 10-1	9) ∾ 7)™	edball	-		_
HOM No.	FG%: 1st half 200 (2- 1st half 500 (1-2) E (Last name, first) (Indicated MIAMI (30-2)	TU)	ters w	ith an	aster	SK)	CO.	.29) (2) [∏∧	Gam Gam Gam	0 _ 0 _ 0 _ 0 _ 0 _ 0 _ 0 _ 0 _ 0 _ 0 _	5385	28/ 88/ 88/	30-5 7-19 10-1	9):« 7) [™]	TO	BLK	/ s	T
HOM No.	E (Last name, first) (Indicing MIAMI (30-2) MCGARRY, Ronnie (22)	TU)	for FG	ith an	aster	isk)	FT 1	29) (5) 12	Gam Gam Gam	Det 2	5365	28 (28 (28 (30-5 7-19 10-1	9) ∾ 7)™	TO /	-	 s T	T
10M No. 23	FG%: 1st half 200 (2- 1st half 500 (1-2) E (Last name, first) (Indicated MIAMI (30-2)	TU)	100 100 100 3	#FGA 4 22 23	3-e FG	isk)	гт 1 4	29) (2) 12 4	Gam Gam Gam	2 9	5365	98 (98 (98 (98 (98 (98 (30-5 7-19 10-1	9) ∾ 7)™	edball	-	 1 3	-
HOM No. 23 24 25	CGW: 1st har 200 (2- 1st her 500 (1-2) E (Last name, first) (indice MIANI (30-2) MCGARRY, Ronnie (2 SAYAGE, Frances PLOWDEN, V1ck1	ite start	5 /2 /4	#FGA 4 22 23	3-e FG	isk)	FT 1	29) (5) 12	Gam Gam Gam Off	2943	385	98 (98 (98 (98 (98 (98 (30-5 7-19 10-1 7 16 28	9)0 7)™ ^ 1	TO /	-	 s T	-
HOM No. 23 24 25	FGW: 1st half 200 (2- 1st half 500 (1-2) E (Last name, first) (Indice MIAMI (30-2) MCGARRY, Ronnie (2 SAVAGE, Frances	inte start	100 100 100 3	FGA 4 22	3 p FG Z	rsk) FGA	гт 1 4	29,95) 12,45	Gam Gam Gam	294	535	28 88 88 8 8 8 8 8 8 8 8 8 8 8 8 8 8 8	30-5 7-19 10-1	9)0 7)™ ^ 1	TO /	-	 1 3	-
HOM No. 23 24 25 15 42	GW. ist hay 200 (2- ist har 500 (1-2) lie (Last name, first) (Indice MIANI (20-2) McGARRY, Ronnie (2 SAVAGE, Frances PLONDEN, Vicki	inte start	5 /2 /4	## 22 23 9	3 p FG Z	rsk) FGA	гт 1 4	29,95) 12,45	Gam Gam Gam	294	385	98 (98 (98 (98 (98 (98 (30.5 7.19 10.1 7 16 28 10 4	9) ∾ 7)™	TO /	-	 3 4	-
HOM No. 23 24 25 15 42 22	CGW: ist has 200 (2- GW: ist has 500 (1-2) tst has 500 (1-2) E (Last name, first) (Indici MIANI (30-2) MCGARRY, Ronnie (2 SAVAGE, Frances PLOWDEN, Vict. WILSON, Dellareese HEBERT, Jeannie (2)	inte start	5 /2 /4	#FGA 4 22 23	3 p FG Z	rsk) FGA	гт 1 4	29,95) 12,45	Gam Gam Gam Gam	294	385	98 (98 (98 (98 (98 (98 (30.5 7.19 10.1 7 16 28 10	9)0 7)™ ^ 1	TO /	-	 3 4	-
HOM No. 23 24 25 15 42 22 40	GOK ist has 200 (2- St heir B00 (1-2) Ist heir B00 (1-2) Ist heir B00 (1-2) MCGARRY, Ronnie 2 SAYAGE, Frances PLONDEN, Vicki MILSON, Dellareese HEBERT, Jeannie 2 ARMOUR, Merren	inte start	5 /2 /4	## 22 23 9	3 p FG Z	rsk) FGA	гт 1 4	29,95) 12,45	Gam Gam Gam Ort.	294	363	98 (98 (98 (98 (98 (98 (30.5 7.19 10.1 7 16 28 10 4	9)0 7)™ ^ 1	TO /	-	 3 4	-
HOM No. 23 24 25 15 42 22 40	Tokk is har 200 (2- te hat 500 (1-2) te	inte start	5 /2 /4	## 22 23 9	3 p FG Z	rsk) FGA	гт 1 4	29,95) 12,45	Gam Gam Gam Ort.	294	363	98 (98 (98 (98 (98 (98 (30.5 7.19 10.1 7 16 28 10 4	9)0 7)™ ^ 1	TO /	-	 3 4	-
HOM No. 23 24 25 15 42 22 40	Tokk is har 200 (2- te hat 500 (1-2) te	inte start	5 /2 /4	## 22 23 9	3 p FG Z	rsk) FGA	гт 1 4	29,95) 12,45	Gam Gam Gam Ort.	294	363	98 (98 (98 (98 (98 (98 (30.5 7.19 10.1 7 16 28 10 4	9)0 7)™ ^ 1	TO /	-	 3 4	-
HOM No. 23 24 25 15 42 22 40	Tokk is har 200 (2- te hat 500 (1-2) te	inte start	5 /2 /4	## 22 23 9	3 p FG Z	rsk) FGA	гт 1 4	29,95) 12,45	Gam Gam Gam Ort.	294	363	98 (98 (98 (98 (98 (98 (30.5 7.19 10.1 7 16 28 10 4	9)0 7)™ ^ 1	TO /	-	 3 4	- CANTAIN
HOM No. 23 24 25 15 42 22 40	Tokk is har 200 (2- te hat 500 (1-2) te	inte start	5 /2 /4	## 22 23 9	3 p FG Z	rsk) FGA	гт 1 4	29,95) 12,45	Gam Gam Gam Ort.	294	363	98 (98 (98 (98 (98 (98 (30.5 7.19 10.1 7 16 28 10 4	9)0 7)™ ^ 1	TO /	-	 3 4	-
HOM No. 23 24 25 15 42 22 40	Tokk is har 200 (2- te hat 500 (1-2) te	inte start	5 /2 /4	## 22 23 9	3 p FG Z	rsk) FGA	гт 1 4	2452	Gam Gam Gam Gam	2 9 4 3 1	389	98 (98 (98 (98 (98 (98 (30.5 7.19 10.1 7 16 28 10 4	9)0 7)™ ^ 1	TO /	-	 3 4	- 111
HOM No. 23 24 25 15 42 22 40 41	The state of the s	inte start	3 5 12 4 2	## 22 23 9	3 p FG Z	rsk) FGA	гт 1 4	2452	Gam Gam Gam J 7 9	29,43,1	3161331	98 (98 (98 (98 (98 (98 (30.5 7.19 10.1 7 16 28 10 4	9)0 7)™ ^ 1	TO /	-	 3 4	- 111
HOM No. 23 24 25 15 42 22 40 41	TEAM RESOUNDS (Included RESOUNDS) (Included RE	* * * dd in Total	5 /2 /4 2	ith an ario (1975) (1975) (1975) (1975) (1975) (1975) (1975) (1975) (1975) (1975) (1975) (1975) (1975) (1975) (1975) (1975) (1975) (1975) (1975) (1975) (1975) (1975) (1975) (1975) (1975) (1975) (1975) (1975) (1975) (1975) (1975) (1975) (1975) (1975) (1975) (1975) (1975) (1975) (1975) (1975) (1975) (1975) (1975) (1975) (1975) (1975) (1975) (1975) (1975) (1975) (1975) (1975) (1975) (1975) (1975) (1975) (1975) (1975) (1975) (1975) (1975) (1975) (1975) (1975) (1975) (1975) (1975) (1975) (1975) (1975) (1975) (1975) (1975) (1975) (1975) (1975) (1975) (1975) (1975) (1975) (1975) (1975) (1975) (1975) (1975) (1975) (1975) (1975) (1975) (1975) (1975) (1975) (1975) (1975) (1975) (1975) (1975) (1975) (1975) (1975) (1975) (1975) (1975) (1975) (1975) (1975) (1975) (1975) (1975) (1975) (1975) (1975) (1975) (1975) (1975) (1975) (1975) (1975) (1975) (1975) (1975) (1975) (1975) (1975) (1975) (1975) (1975) (1975) (1975) (1975) (1975) (1975) (1975) (1975) (1975) (1975) (1975) (1975) (1975) (1975) (1975) (1975) (1975) (1975) (1975) (1975) (1975) (1975) (1975) (1975) (1975) (1975) (1975) (1975) (1975) (1975) (1975) (1975) (1975) (1975) (1975) (1975) (1975) (1975) (1975) (1975) (1975) (1975) (1975) (1975) (1975) (1975) (1975) (1975) (1975) (1975) (1975) (1975) (1975) (1975) (1975) (1975) (1975) (1975) (1975) (1975) (1975) (1975) (1975) (1975) (1975) (1975) (1975) (1975) (1975) (1975) (1975) (1975) (1975) (1975) (1975) (1975) (1975) (1975) (1975) (1975) (1975) (1975) (1975) (1975) (1975) (1975) (1975) (1975) (1975) (1975) (1975) (1975) (1975) (1975) (1975) (1975) (1975) (1975) (1975) (1975) (1975) (1975) (1975) (1975) (1975) (1975) (1975) (1975) (1975) (1975) (1975) (1975) (1975) (1975) (1975) (1975) (1975) (1975) (1975) (1975) (1975) (1975) (1975) (1975) (1975) (1975) (1975) (1975) (1975) (1975) (1975) (1975) (1975) (1975) (1975) (1975) (1975) (1975) (1975) (1975) (1975) (1975) (1975) (1975) (1975) (1975) (1975) (1975) (1975) (1975) (1975) (1975) (1975) (1975) (1975) (1975) (1975) (1975) (1975) (1975) (1975) (1975) (1975) (1975) (197	2 /	isk) one FGA	1431	29) 15) 172 145 152	Gam Gam Gam J 7 9	29431	535	28 (28 (28 (37 2 2 (5)	30.57 7.19 10.10 7 10 28 10 4) in ()	TO 1 3 2 2 3	BLK	 34 2	
HOM No. 23 24 25 15 42 22 40 41	TEAM REBOUNDS (Included) TOTALS	to the start of th	5 /2 4 2	ith an array	2 /	isk) over FGA 6 1 3	9	29,95) FA 2 4 5 2	Gam Gam Gam 7 7 9	2 9 4 3 1	5359 13161331 1	28 (28) 28 (38) 32 (25)	30.57 7.19.10 17 7 16 28 10 4 2	9)00 7) A 1 2 2 8	TO 1 3 2 2 3	BLK	 3 4	
HOM No. 23 24 25 15 42 22 40 41	TEAM REBOUNDS (Included) TOTALS	to the start of th	5 /2 4 2	ith an array	2 /	isk) over FGA 6 1 3	9	29,95) FA 2 4 5 2	Gam Gam Gam 7 7 9	2 9 4 3 1	5359 13161331 1	28 (28) 28 (38) 32 (25)	30.57 7.19.10 17 7 16 28 10 4 2	9)00 7) A 1 2 2 8	TO 1 3 2 2 3 3	BLK	 34 2	The state of the s
HOM No. 23 24 25 15 42 22 40 41	TEAM REDOUNDS Included	to the start of th	5 /2 /4 2 /	70 220 days	2 /	(SK) OPT FSA 1 3 10 33331	9 (13:2)	29,95) FA 2 4 5 2	Gam Gam Gam 7 7 9	29431	31613311	28/2 88 (17) 17 17 17 17 17 17 17 17 17 17 17 17 17	30.5 7.19 7.10 10 10 10 10 4 28 10 4 2	9)00 7) A 1 2 2 8	TO 1 3 2 2 3	BLK	 34 2	The state of the s
HOM No. 23 24 25 15 42 22 40 41	TEAM REDOUNDS (Included REDOUNDS	to the start of th	5 /2 /4 2 /	ith an array	2 /	(SK) OPT FSA 1 3 10 33331	9 (13.3)	29,95) FA 2 4 5 2	Gam Gam Gam J J J J J J J J J J J J J J J J J J J	29431	3729	28 (28) 28 (38) 32 (25)	30.5 7.19.10 10.1 7 7 16 20 17 10 10 10 10 10 10 10 10 10 10 10 10 10	7) net 7)	TO 1 3 2 2 3 3	BLK	 34 2	The state of the s
HOM No. 23 24 25 15 42 22 40 41	TEAM REBOUNDS (Incl.)	* * * * * * * * * * * * * * * * * * *	5 /2 /4 2 /	70 220 days	2 /	(SK) OPT FSA 1 3 10 33331	9 (13.2	29,950 E 21 4 15 22 23 23 23 23 23 23 23 23 23 23 23 23	Gam Gam Gam Gam J J J J J J J J J J J J J J J J J J J	29431	3729	28 (2 (2 (2 (2 (2 (2 (2 (2 (2 (2 (2 (2 (2	30.5 7.19 7.10 10 10 10 10 4 28 10 4 2	7) A 1 5 2 8 1 1 1 1 1 1 1 1 1 1 1 1 1 1 1 1 1 1	TO 1 3 2 2 3 3	BLK	 34 2	The state of the s





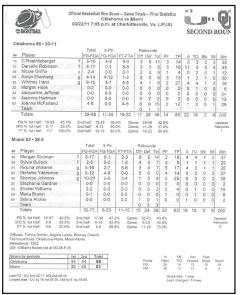
OFFICIAL BASKETBALL BOX SCORE G A M E T O T A L S Miami (Fl.) vm Clemson 3/14 6 p.m. at Midwest Regional First Round-Ruston, La.
VISITORS: Miami (Fl.) #11 seed
NO. H. M. H. E TO TO-FG 3-PT REBOUNDS TO THE ATT OF THE TO
TOTAL FG% 1st Half: 5-24 .208 2nd Half: 8-26 .308 Game: .260 DEADBALL
TOTAL F08 ist Half: 5-24 .208 2nd Half: 8-26 .308 Game: .260 DEADBALL P08 ist Half: 2-5 .400 2nd Half: 4-9 .444 Game: .429 REBOUNDS F Throw & 1st Half: 9-12 .730 2nd Half: 8-11 .277 Game: .273 2
TOT-FG 3-PT REBOUNDS
NOME TEACH Clemen # 6 seed_ No. P. RESUMENTS No. N. N. F. P. P. P. P. P. P. P
CTAL FG% lat Half: 9-36 .250 2nd Half: 14-35 .400 Game: .324 DEADBALL i=Pt. FG% lat Half: 2-9 .222 2nd Half: 0-3 .000 Game: .167 REBOUNDS Throw % lat Half: 3-3 1.000 2nd Half: 9-12 .750 Game: .800 1
FFICIALS: Ray Bomeli, Randy Campbell, Connie Pardue

```
POT-FG 1stH: 15-33 45.5% 2ndH: 15-34 44.1% CT: 4-14 28.6% Game: 42.0% Deadbl
3pt-FG 1stH: 5-7 71.4% 2ndH: 3-8 37.5% CT: 0-4 00.0% Game: 42.1% Robs
Fiftrow 1stH: 5-5 100.% 2ndH: 4-5 80.0% CT: 0-0 00.0% Game: 90.0% 0
TOT-FG 1stH: 12-30 40.0% 2ndH: 19-28 67.9% OT: 3-4 75.0% Game: 54.8% Deadbl
3pt-FG 1stH: 2-11 18.2% 2ndH: 5-7 71.4% OT: 1-1 100.% Game: 42.1% Rebs
FThrow 1stH: 3-7 42.9% 2ndH: 5-10 50.0% OT: 7-12 58.3% Game: 51.7% 6
  OFFICIALS: Lawson Newton (R) Jennifer Rezac, Carolyn Jones University of Miami none ATTENDANCE 15.151 none ATTENDANCE 15.151 none ATTENDANCE 15.151 laws 15.151 la
                                                                                                                                                      1st 2nd OT1 OT2 OT3 OT4 TOTAL
40 37 8 85
29 48 14 91
```

```
TOTAL FG% 1st Half: 15-28 53.6% 2nd Half: 17-27 63.0% Game: 58.2% DEADB 3-P%. FG% 1st Half: 3-7 42.9% 2nd Half: 1-3 33.3% Game: 40.0% REBS F Throw % 1st Half: 5-9 55.6% 2nd Half: 13-20 65.0% Game: 62.1% 7
| ROME TEAM: Kissi [Fla.] 22-7 | REBOUNDS | Repression | Repress repression | Repre
        Officials: R - G. Small; Ul - R. Gulbeyan; U2 - R. Ensminger
Technical fouls: Maryland-None, Miami (Fla.)-None,
    Technical fouls: Maryland-None, Miami (Pla.)-None,
Attendance:
Att
```

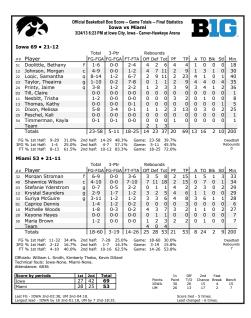
								_						
Official Basketball Box S Gardner-Webb vs Miami	cor	e Gar	ne Tota	als Fi	nal s	Stat	isti	cs						
03/20/11 12 p.m. at Cha	ırlo	ttesvill	e. Va. (IPIA)										
,,			-, (,										
Gardner-Webb 62 • 23-1	1													
		Total	3-Ptr			ooun								.
## Player				FT-FTA		Def		PF	TP	_A		Blk	Stl	
23 Latroya Pope	f	2-6	1-2	0-1	3	4	7	4	5	3	1	0	1	33
11 Sandra Vaitkute	С	2-5	0-0	2-2	0	2	2	3	6	0	1	1	1	26
os Brianna Dillard	9	0-5	0-1	2-2	0	1	1			0	1	0	0	21
12 Dominique Hudson	9	8-15	1-3	1-1	1	6	7	4	18	5	4	0	3	40
15 Monique Hudson	g	7-23	3-7 0-0	0-0	0	0	0	0	17	1	8	0	2	38
14 Cierra Harris				0-0	0	0		0	0	0	0		0	2
21 Kim Mckenney		1-2	1-2	0-0	0	0	0	0	3	0	1	0	0	1
25 Tabby Koerner			0-0		0						0			
31 Catrina Green 33 Jasmine Dale		1-1	0-0 2-7	0-0	2	1 4	1	2	3 6	0	2	0	0	6
		2-11			1	0		1					0	24
43 Breynna Winkler 44 Erin Boggan		1-1 0-0	0-0	0-0	0	0	1	0	2	0	0	0	0	0+
Team		0-0	0-0	0-0	5	3	8	U	U	U	2	U	U	0+
Totals		24-70	8-22	6-7	16	24	40	23	62	10	21	1	8	200
						-			02	10	21	-		
FG % 1st Half: 10-30 33.3%		half: 14			ne: 2			1.3%						Deadball
3FG % 1st Half: 5-9 55.6% FT % 1st Half: 3-3 100.0			-13 23.: -4 75.0		ne:	6-7		7%					P	ebounds 0.1
F1 % 1st Hair: 3-3 100.0	Zni	nair: 3	-4 /5.0	Me Gar	ne:	6-7	81	1.7%						0,1
Miami 80 • 28-4														
		Total	3-Ptr		Rel	oun	ds							
## Player		FG-FGA	FG-FGA	FT-FTA	Off	Def	Tot	PF	TP	Α	то	Blk	Stl	Min
32 Morgan Stroman	f	5-14	0-0	7-11	5	7	12	2	17	3	3	1	4	32
34 Sylvia Bullock	f	2-5	0-0	2-2	0	1	1	0	6	0	2	4	0	31
01 Riguna Williams	q	8-19	2-8	10-11	2	7	9	0	28	3	2	1	4	36
03 Stefanie Yderstrom	q	3-7	3-7	2-2	0	4	4	4	11	2	5	1	1	30
42 Shenise Johnson	q	5-15	1-5	0-3	9	9	18	4	11	6	2	0	2	32
21 Stephanie Gardner		0-0	0-0	0-0	0	0	0	0	0	0	0	0	0	3
23 Shanel Williams		0-1	0-0	2-2	0	2	2	1	2	1	0	1	1	24
50 Maria Brown		0-0	0-0	0-0	0	0	0	0	0	0	0	0	0	2
54 Selina Archer		2-5	0-0	1-2	1	1	2	1	5	0	0	0	0	10
Team														
					2	0	2							
Totals		25-66	6-20	24-33	2 19	31	50	12	80	15	14	8	12	200
	2				19	31	50		80	15	14	8		
FG % 1st Half: 16-43 37.2%		half: 9	23 39.:	1% Gar	19 ne: 2	31	50	.9%	80	15	14	8		200 Deadball
	2ni	half: 9	23 39.: -7 42.9	1% Gar 3% Gar	19	31 5-66 6-20	50 37 30	1.9%	80	15	14	8		Deadball
FG % 1st Half: 16-43 37.2% 3FG % 1st Half: 3-13 23.1% FT % 1st Half: 10-13 76.9%	2nd 2nd	half: 9- half: 3 half: 14	-23 39.: -7 42.9 -20 70.0	1% Gar 3% Gar	19 ne: 2	31 5-66 6-20	50 37 30	1.9%	80	15	14	8		Deadball sebounds
FG % 1st Half: 16-43 37.2% 3FG % 1st Half: 3-13 23.1% FT % 1st Half: 10-13 76.9% Officials: Angela Lewis, Rodney Ci	2ni 2ni	half: 9- half: 3 half: 14	-23 39.: -7 42.9 -20 70.0	1% Gar 3% Gar	19 ne: 2	31 5-66 6-20	50 37 30	1.9%	80	15	14	8		Deadball sebounds
FG % 1st Half: 16-43 37.2% 3FG % 1st Half: 3-13 23.1% FT % 1st Half: 10-13 76.9%	2ni 2ni	half: 9- half: 3 half: 14	-23 39.: -7 42.9 -20 70.0	1% Gar 3% Gar	19 ne: 2	31 5-66 6-20	50 37 30	1.9%	80	15	14	8		Deadball sebounds
FG % 1st Half: 16-43 37.2% 3FG % 1st Half: 3-13 23.1% FT % 1st Half: 10-13 76.9% Officials: Angela Lewis, Rodney Ct Technical fouls: Gardner-Webb-N	2ni 2ni eec	I half: 9- I half: 3 I half: 14 h, Tim Bry Miami-No	-23 39.: -7 42.9 -20 70.0	1% Gar 3% Gar	19 ne: 2	31 5-66 6-20	50 37 30	1.9%	80	15	14	8		Deadball sebounds
FG % 1st Half: 16-43 37.2% 3FG % 1st Half: 3-13 23.1% FT % 1st Half: 10-13 76.9% Officials: Angela Lewis, Rodney Cr Technical fouls: Gardner-Webb-Nattendance: GWU: Hudson, M. fouls out at 1:3	2nd 2nd reec one.	I half: 9- I half: 3 I half: 14 h, Tim Bry Miami-No	-23 39.: -7 42.9 -20 70.0 rant ine.	1% Gar 3% Gar	19 ne: 2	31 5-66 6-20	50 37 30	1.9% 1.0% 1.7%					R	Deadball sebounds
FG % 1st Half: 16-43 37.2% 3FG % 1st Half: 3-13 23.1% FT % 1st Half: 10-13 76.9% Officials: Angela Lewis, Rodney C Technical fouls: Gardner-Webb-N Attendance: GWU: Hudson, M. fouls out at 1:3	2nd 2nd reecone. 36 (I	I half: 9- I half: 3 I half: 14 h, Tim Bry Miami-No	-23 39.: -7 42.9 -20 70.0 vant ine.	1% Gar 3% Gar	19 ne: 2	31 5-66 6-20	50 30 72	1.9%	0	rr	2nd	R	I R	Deadball sebounds
FG % 1st Half: 16-43 37.2% 3FG % 1st Half: 3-13 23.1% FT % 1st Half: 3-13 73.2% Officials: Angela Lewis, Rodney Cr Technical fouls: Gardner-Webb-Nattendance: GWU: Hudson, M. fouls out at 1:3 Score by periods	2nd 2nd reecone. 16 (I	I half: 9- I half: 3 I half: 14 h, Tim Bry Miami-No	23 39.: -7 42.9 -20 70.0 vant ine.	1% Gar 3% Gar	19 ne: 2	31 5-66 6-20 4-33 Point GWL	50 30 72	1.9% 1.0% 1.7% In Paint 28	O T/	m 0 0	2nd hance 12	Fa Bri	I R	Deadball ebounds 6
FG % 1st Half: 16-43 37.2% 3FG % 1st Half: 3-13 23.1% FT % 1st Half: 3-13 73.2% Officials: Angela Lewis, Rodney Cr Technical fouls: Gardner-Webb-Nattendance: GWU: Hudson, M. fouls out at 1:3 Score by periods	2nd 2nd reecone. 36 (I	I half: 9- I half: 3 I half: 14 h, Tim Bry Miami-No	-23 39.: -7 42.9 -20 70.0 vant ine.	1% Gar 3% Gar	19 ne: 2	31 25-66 6-20 4-33	50 30 72	1.9% 1.0% 1.7% In Paint	0 1/	m 0 0	2nd hance	Fa Bri	I R ist	Deadball ebounds 6
FG % 1st Half: 16-43 37.2% 3FG % 1st Half: 3-13 23.1% FT % 1st Half: 3-13 73.2% Officials: Angela Lewis, Rodney Cr Technical fouls: Gardner-Webb-Nattendance: GWU: Hudson, M. fouls out at 1:3 Score by periods	2nd 2nd reecone. 16 (I	half: 9- half: 3 half: 14 h, Tim Bry Miami-No 2nd Te 34 € 35 €	23 39.: -7 42.9 -20 70.0 vant ine.	1% Gar 3% Gar	19 ne: 2	31 5-66 6-20 4-33 Point GWL	50 30 72	1.9% 1.0% 1.7% In Paint 28 32	O T/	T 0 0	2nd hance 12 20	Fa Bri	I R	Deadball ebounds 6

PAST NCAA TOURNAMENT BOX SCORES



ID.	AHO STATE 41 • 24-8														
			Total	3-Ptr			oound:								
22	Player			FG-FGA			Def T		PF	TP		TO		Stl	
22	VELLA, Ashleigh	f	3-10	1-4	5-7	2	5	7	2	12	0	1	2	3	35
24	HORTON, Cydney	f	1-6	0-0	1-2	2	1	3	4	3	0	1	3	0	22
04	OAKES, Kaela	q	1-10	0-6	1-2	0	1	1	1	3	1	4	0	0	35
14	PICKERING, Chelsea	q	3-10	1-4	2-2	3	2	5	1	9	1	3	0	2	29
30	REED, Lindsey	g	2-11	0-5	2-2	3	0	3	5	6	3	6	0	1	34
05	BRADY, Blaire		0-0	0-0	0-0	1	0	1	0	0	0	1	0	0	4
10	JENSEN, Jessica		0-0	0-0	0-0	0	1	1	2	0	0	1	0	0	5
11	JEPPESEN, Jessa		1-2	0-0	0-0	1	1	2	0	2	0	1	0	0	12
15	JENKINS, Kara		1-2	1-1	0-0	1	1	2	2	3	0	1	1	2	17
20	SCHRIMPSHER, Rebecc		0-0	0-0	0-0	0	0	0	1	0	0	0	0	0	2
23	BITTER, Sheryl		0-0	0-0	0-0	0	0	0	0	0	0	0	0	1	1
33	FLOYD, Taylor		0-0	0-0	0-0	0	2	2	0	0	1	1	0	0	3
44	MARACIGAN, Abyee		1-1	0-0	1-2	0	0	0	0	3	0	0	0	0	1
	Team					0	1	1							
	Totals		13-52	3-20	12-17	13	15 2	8	18	41	6	20	6	9	200
3FG FT	% 1st Half: 1-9 11.1%	2nc	I half: 7- I half: 2- I half: 9-	11 18.2	% Gan	ne:		15.							Deadbal tebound 4
SFG FT MI	% 1st Half: 1-9 11.1%: % 1st Half: 3-6 50.0%: AMI 70 • 26-5	2nc	half: 2- half: 9-	-11 18.2 -11 81.6	9% Gan 8% Gan	ne: 1	3-20 12-17 Dound:	15. 70.	0% 6%	ты		TO	RIL	F	tebound 4
3FG FT	% 1st Half: 1-9 11.1% % 1st Half: 3-6 50.0% AMI 70 • 26-5 Player	2nc 2nc	half: 2- half: 9- Total FG-FGA	3-Ptr	9% Gan 9% Gan	Rel	3-20 12-17 bound: Def T	15. 70. s	0% 6% PF	TP	A	TO		Stl	4 Min
SFG FT MI	% 1st Half: 1-9 11.1%: % 1st Half: 3-6 50.0%: AMI 70 • 26-5	2nc 2nc	half: 2- half: 9-	-11 18.2 -11 81.6	9% Gan 8% Gan	Rel	3-20 12-17 bound: Def T	15. 70.	0% 6%	TP 11 9	A 0 1	TO 0 4	Blk 0 2	F	tebound 4
3FG FT MI ##	% 1st Half: 1-9 11.1% % 1st Half: 3-6 50.0% AMI 70 • 26-5 Player Sylvia Bullock	f C	Total FG-FGA	3-Ptr FG-FGA	% Gan % Gan FT-FTA 1-2	Rel	3-20 12-17 bound: Def T	15. 70. s ot	0% 6% PF	11	0	0	0	Sti 1	Min 29
3F0 F1 MI ## 34 40	% 1st Half: 1-9 11.1% % 1st Half: 3-6 50.0% AMI 70 • 26-5 Player Sylvia Bullock Shawnice Wilson	f c g	Total FG-FGA 5-9	3-Ptr FG-FGA 0-0 0-0	FT-FTA 1-2 3-4	Rel Off	3-20 12-17 bound: Def T 3 9 1	15. 70. s ot 4	0% 6% PF 1	11	0	0	0	Stl 1 2	Min 29 27
3FG FT MI ## 34 40 03	% 1st Half: 1-9 11.1% % 1st Half: 3-6 50.0% AMI 70 • 26-5 Player Sylvia Bullock Shawnice Wilson Stefanie Yderstrom	f C	Total FG-FGA 5-9 3-3 2-9	3-Ptr FG-FGA 0-0 0-5	FT-FTA 1-2 3-4 0-0	Rei Off 1 5 0	3-20 12-17 bound: Def T 3 9 1 2	15. 70. s ot 4 4	0% 6% PF 1 1	11 9 4	0 1 3	0 4 3	0 2 0	Sti 1 2 0	Min 29 27 20
3FG FT MI 34 40 03 12	% izt Half: 1-9 11.1% % 1zt Half: 3-6 50.0% AMI 70 • 26-5 Player Sylvia Bullock Shawnice Wilson Stefanle Yderstrom Krystal Saunders	f c g	Total FG-FGA 5-9 3-3 2-9 1-4	3-Ptr FG-FGA 0-0 0-5 1-2	FT-FTA 1-2 3-4 0-0 0-0	Rel Off 1 5 0	3-20 12-17 bound: Def T 3 9 1 2	15. 70. s ot 4 4 2 2 6	0% 6% PF 1 1 4	11 9 4 3	0 1 3 0	0 4 3 0	0 2 0 0	Stl 1 2 0 0	Min 29 27 20
3FG FT MI 34 40 03 12 42	** is Half: 1-9 11.1% ** of 1st Half: 3-6 50.0% **AMI 70 • 26-5 **Player Sylvia Bullock Shawnice Wilson Stefanle Yderstrom Krystal Saunders Shenise Johnson	f c g	Total FG-FGA 5-9 3-3 2-9 1-4 8-15	3-Ptr FG-FGA 0-0 0-5 1-2 1-4	FT-FTA 1-2 3-4 0-0 0-0 3-3	Rel Off 1 5 0 2 2	3-20 12-17 bound: Def T 3 9 1 2 0 4	15. 70. s ot 4 .4 .2 2 6 1	0% 6% PF 1 1 4 2	11 9 4 3 20	0 1 3 0 4	0 4 3 0 2	0 2 0 0	Sti 1 2 0 0 4	Min 29 27 20 15 28
3FG FT MI 34 40 03 12 42 10 15	1% 1st Half: 1-9 11.1% % 1st Half: 3-6 50.0% AMI 70 • 26-5 Player Sylvia Bullock Shawnice Wilson Stefanie Yderstrom Krystal Saunders Shenise Johnson Michelle Woods	f c g	Total FG-FGA 5-9 3-3 2-9 1-4 8-15 1-4	3-Ptr FG-FGA 0-0 0-5 1-2 1-4 0-1	FT-FTA 1-2 3-4 0-0 0-0 3-3 5-6	Rei Off 1 5 0 2 2	3-20 12-17 bound: Def T 3 9 1 2 0 4	15. 70. s ot 4. 4. 2. 2. 6. 1. 2. 2.	PF 1 1 4 2 1 1 1	11 9 4 3 20 7 1	0 1 3 0 4 0	0 4 3 0 2 2	0 2 0 0 1	Sti 1 2 0 0 4 2	Min 29 27 20 15 28 22
3FG FT MI 34 40 03 12 42 10 15	s% iat Half: 1-9 11.1% so is 14 Half: 3-6 50.0% : AMI 70 • 26-5 Player Sylvia Bullock Shawnice Wilson Stefanie Yderstrom Krystal Saunders Shenise Johnson Michelle Woods Tyler Hobgood	f c g	Total FG-FGA 5-9 3-3 2-9 1-4 8-15 1-4 0-0	3-Ptr FG-FGA 0-0 0-5 1-2 1-4 0-1 0-0	FT-FTA 1-2 3-4 0-0 0-0 3-3 5-6 1-2	Rel Off 1 5 0 2 2 0 2	3-20 12-17 boound: Def T 3 9 1 2 0 4 1	15. 70. s ot 4 .4 .2 2 6 1	PF 1 1 4 2 1 1 1 1	11 9 4 3 20 7	0 1 3 0 4 0 0	0 4 3 0 2 2	0 2 0 0 1 0	Sti 1 2 0 0 4 2 0 0 0 0	Min 29 27 20 15 28 22 3
## 34 40 03 12 42 10 15 23 24	% izt Hali: 1-9 11.1% % izt Hali: 3-6 50.0% AMI 70 • 26-5 Player Sylvia Bullock Shawnice Wilson Stefanie Yderstrom Krystal Saunders Shenise Johnson Michelle Woods Tyler Hobqood Shanel Williams	f c g	Total FG-FGA 5-9 3-3 2-9 1-4 8-15 1-4 0-0 1-1 2-3	3-Ptr FG-FGA 0-0 0-5 1-2 1-4 0-1 0-0 0-0 1-1	FT-FTA 1-2 3-4 0-0 0-0 3-3 5-6 1-2 2-6	Rei Off 1 5 0 2 2 0 2 1 0	3-20 12-17 boound: Def T 3 9 1 2 0 4 1 0	15. 70. s ot 4. 4. 2. 2. 6. 1. 2. 2. 3. 1.	PF 1 1 4 2 1 1 1 2 0 0 0	11 9 4 3 20 7 1 4 2	0 1 3 0 4 0 0 2	0 4 3 0 2 2 1 3	0 2 0 0 1 0 0 0 1	Stl 1 2 0 0 4 2 0 0 0 0 3	Min 29 27 20 15 28 22 3 23 8 17
## 34 40 03 12 42 10 15 23 24	% ize Hash: 1-9 11.1.1% No ize Hash: 3-6 50.0% AMI 70 • 26-5 Player Syvina Bullock Shawnice Wilson Shawnice Wilson Krystal Saunders Shenise Johnson Michelle Woods Tyler Hobood Shanel William Sessica Capers Suriya McGuire Maria Brown	f c g	Total FG-FGA 5-9 3-3 2-9 1-4 8-15 1-4 0-0 1-1 1-1	3-Ptr FG-FGA 0-0 0-5 1-2 1-4 0-1 0-0 0-0 0-0	FT-FTA 1-2 3-4 0-0 0-0 3-3 5-6 1-2 2-6 0-0	Rel Off 1 5 0 2 2 0 2 1 0	3-20 2-17 bound: Def T 3 9 1 2 0 4 1 0 1 3	15. 70. s ot 4.4 2 2 6 1 2 2 3 1	PF 1 1 4 2 1 1 1 2 0	11 9 4 3 20 7 1 4 2	0 1 3 0 4 0 0 2	0 4 3 0 2 2 1 3 1 2	0 2 0 0 1 0 0 0	Sti 1 2 0 0 4 2 0 0 0 0	Min 29 27 20 15 28 22 3 23 8
## 34 40 03 12 42 10 15 23 24 33	% izt hali: 1-9 11.1% % izt hali: 3-6 50.0% AMI 70 • 26-5 Player Sylvia Bullock Shawnice Wilson Stefanie Yderstrom Krystal Saunders Shenise Johnson Michelle Woods Tyler Hobqood Shanel Williams Jessica Capers Suriya McGuire	f c g	Total FG-FGA 5-9 3-3 2-9 1-4 8-15 1-4 0-0 1-1 2-3	3-Ptr FG-FGA 0-0 0-5 1-2 1-4 0-1 0-0 0-0 1-1	FT-FTA 1-2 3-4 0-0 0-0 3-3 5-6 1-2 2-6 0-0 4-4	Rei Off 1 5 0 2 2 0 2 1 0	3-20 2-17 bound: Def T 3 9 1 2 0 4 1 0 1 3 0 1	15. 70. s ot 4. 4. 2. 2. 6. 1. 2. 2. 3. 1. 2. 6.	PF 1 1 4 2 1 1 1 2 0 0 0	11 9 4 3 20 7 1 4 2	0 1 3 0 4 0 0 2 0	0 4 3 0 2 2 1 3 1	0 2 0 0 1 0 0 0 1	Stl 1 2 0 0 4 2 0 0 0 0 3	Min 29 27 20 15 28 22 3 23 8 17
## 34 40 03 12 42 10 15 23 24 33	% ize Hash: 1-9 11.1.1% No ize Hash: 3-6 50.0% AMI 70 • 26-5 Player Syvina Bullock Shawnice Wilson Shawnice Wilson Krystal Saunders Shenise Johnson Michelle Woods Tyler Hobood Shanel William Sessica Capers Suriya McGuire Maria Brown	f c g	Total FG-FGA 5-9 3-3 2-9 1-4 8-15 1-4 0-0 1-1 2-3	3-Ptr FG-FGA 0-0 0-5 1-2 1-4 0-0 0-0 0-0 0-0 0-0 0-0	FT-FTA 1-2 3-4 0-0 0-0 3-3 5-6 1-2 2-6 0-0 4-4	Rel Off 1 5 0 2 2 2 0 1 1 1 3	3-20 2-17 bound: Def T 3 9 1 2 0 4 1 0 1 3 0 1	15. 70. s ot 4 4 2 2 6 1 2 2 3 1 2 6	PF 1 1 4 2 1 1 1 2 0 0 0	11 9 4 3 20 7 1 4 2 9	0 1 3 0 4 0 0 2 0	0 4 3 0 2 2 1 3 1 2	0 2 0 0 1 0 0 0 1	Stl 1 2 0 0 4 2 0 0 0 0 3	Min 29 27 20 15 28 22 3 23 8 17 8
3FG FI MI 34 40 03 12 42 10 15 23 24 33 50 FI	% ize harf: 1-9 11.1% AMI 70 • 26-5 Player Sylvia Bullock Shawnice Wilson Krystal Saunders	f c g g g g 2nc	Total FG-FGA 5-9 3-3 2-9 1-4 8-15 1-1 1-1 2-3 0-3 24-52 half: 11 half: 2 half: 13	3-Ptr FG-FGA 0-0 0-5 1-2 1-4 0-1 0-0 0-0 1-1 0-0 3-13	FT-FTA 1-2 3-4 0-0 3-3 5-6 1-2 2-6 0-0 4-4 0-1 19-28	Red Off 1 5 0 2 2 2 1 0 1 1 1 3 18 ne:	3-20 12-17 Def T 3 9 1 2 0 4 1 0 1 3 0 1 3 27 4	ot 4 4 4 2 2 6 1 1 2 3 1 2 6 4 4.2 2 3 1 2 6 1 2 7 8 8 8 8 8 8 8 8 8 8 8 8 8 8 8 8 8 8	PF 1 1 4 2 1 1 1 2 0 0 3 3 16 2% 1%	11 9 4 3 20 7 1 4 2 9	0 1 3 0 4 0 0 2 0 0	0 4 3 0 2 2 1 3 1 2	0 2 0 0 1 0 0 0 1 0	Stil 1 2 0 0 4 2 0 0 0 0 3 0 0 12	Min 29 27 20 15 28 22 3 23 8 17 8
## 34 40 03 12 42 10 15 23 24 33 50 FI Office Tech	w 124 hard 1-9 11.1% AMI 70 - 26-5 MAI 70 - 26-5 Shawnice Wilson Stefanie Yderstrom Krytali Saunders Michaele Woods Michaele Woods Michaele Woods Michaele Woods Michaele Woods Suriya McGuire Maria Brown Tyels Suriya McGuire Maria Brown Tyels We 124 hard 1-25 52.0% We 124 hard 1-26 16.7% We 124 hard 1-26 16.7% We 124 hard 1-26 16.7% Me 124 h	f c g g g g Alde e. I	Total FG-FGA 5-9 3-3 2-9 1-4 8-15 1-1 1-1 1-1 1-1 1-1 1-1 1-1 1-1 1-1	3-Ptr FG-FGA 0-0 0-0 0-5 1-2 1-4 0-1 0-0 0-0 0-0 1-1 0-0 3-13 1-27 40.7 1-22 59.1 1-22 59.1 1-22 59.1	FT-FTA 1-2 3-4 0-0 3-3 5-6 1-2 2-6 0-0 4-4 0-1 19-28	Red Off 1 5 0 2 2 2 1 0 1 1 1 3 18 ne:	3-20 3-217 boound: Def T 3 9 1 2 0 4 1 0 1 3 0 1 3 2 4 1 0 1 3 2 4 1 3 9 1	ot 4 4 4 2 2 6 1 1 2 3 1 2 6 4 4.2 2 3 1 2 6 1 2 7 8 8 8 8 8 8 8 8 8 8 8 8 8 8 8 8 8 8	PF 1 1 4 2 1 1 1 2 0 0 3 3 16 2% 9%	11 9 4 3 20 7 1 4 4 2 9 0	0 1 3 0 4 0 0 0 2 0 0 0	0 4 3 0 2 2 1 3 1 2 1 1 20	0 2 0 0 1 0 0 0 0 1 0 0 4	Stil 1 2 0 0 4 4 2 0 0 0 3 0 0 12	Min 29 27 20 15 28 22 3 8 17 8 200 Deadball sebound
3FG FI MI 34 40 03 12 42 10 15 23 24 33 50 FI Office Tech Attee	% ist kelf 1-9 11.1% AMI 70 • 26-5 Player Syvia Bullock, Stefanle Yderstrom Krystal Saunders Shenise Johnson Hichelle Woods Shanel Williams Jessica Capers Suriya McGuire Maria Brown Totals Totals We 1st helf: 10-25 52.0% % 1st helf: 10-5 16.7% % 1st helf: 10-10 1374E-kon sizals: Charles Gonzalez, Jannes Sauthy Mortine Gonzalez, Jannes	f c g g g g Alde e. I	Total FG-FGA 5-9 3-3 2-9 1-4 8-15 1-1 1-1 2-3 0-3 24-52 half: 11 1half: 22 half: 13 1rich, Marmiami 1 1 1 1 1 1 1 1 1 1 1 1 1 1 1 1 1 1 1	3-Ptr FG-FGA 0-0 0-0 0-5 1-2 1-4 0-1 0-0 0-0 1-1 0-0 3-13	FT-FTA 1-2 3-4 0-0 3-3 5-6 1-2 2-6 0-0 4-4 0-1 19-28	Red Off 1 5 0 2 2 2 1 0 1 1 1 3 18 ne:	3-20 3-217 boound: Def T 3 9 1 2 0 4 1 0 1 3 0 1 3 2 4 1 0 1 3 2 4 1 3 9 1	ot 4 4 4 2 2 6 1 1 2 3 1 2 6 4 4.2 2 3 1 2 6 1 2 7 8 8 8 8 8 8 8 8 8 8 8 8 8 8 8 8 8 8	PF 1 1 4 2 1 1 1 2 0 0 3 3 16 2% 1%	11 9 4 3 20 7 1 4 2 9	0 1 3 0 4 0 0 0 2 0 0 0	0 4 3 0 2 2 1 3 1 2	0 2 0 0 1 0 0 0 1 0 0 4	Stil 1 2 0 0 4 2 0 0 0 0 3 0 0 12	Min 29 27 20 15 28 22 3 8 17 8 200 Deadball sebound

	NZAGA 65 • 28-5													
GC	NZAGA 65 4 26-5	Total	3-Ptr		Pol	opun	de							
00	Player		FG-FGA	ET-ETA		Def		PF	TP	Α	TO	DIL	CH	м
32	STANDISH, Kavla		0-0	3-5	2	6	8	2	19	3	2	2	0	3
44	BOWEN, Kelly		1-4	0-0	1	4	5	2	3	1	2	0	1	2
03	PALMER, Halden		2-6	3-4	4	4	8	1	15	2	3	2	0	3
12	KARR, Taelor		1-4	1-4	0	4	4	1	4	5	1	1	0	3
23	REDMON, Katelan		0-0	4-4	1	7	8	1	16	1	2	1	0	
10	WALTER, Danielle	0-1	0-0	0-0	î	ó	1	Ô	0	1	0	0	0	
14	GREINACHER, Sunny	0-0	0-0	0-0	ô	n	ô	0	0	0	0	0		0
31	READER, Shannon	1-1	0-0	0-0	1	0	1	1	2	1	0	0		0
34	REDMON, Jazmine	3-6	0-3	0-0	ô	1	1	2	6	3	0	0	1	2
	Team	0.0	0.5	0.0	1	3	4	-	9	3	1	U	- 1	1 4
_	Totals	25-58	4-17	11-17		29	40	10	65	17	11	6	2	20
MI	AMI 54 * 26-6	Total	3-Ptr		Ret	oun	ds							
**	Player	FG-FGA	FG-FGA	FT-FTA	Off	Def	Tot	PF	TP	Α	то	Blk	Sti	М
34	BULLOCK, Svivia	0-2	0-0	1-2	1	2	3	1	1	1	2	1	1	2
40	WILSON, Shawnice	5-11	0-0	2-2	4	5	9	4	12	0	1	2	ō	1 2
03	YDERSTROM, Stefanle	1-9	0-2	4-4	1	0	1	5	- 6	2	2	0	2	3
12	SAUNDERS, Krystal		1-5	0-0	0	. 1	1	2	3	1	0	0	Ô	- 2
	JOHNSON, Shenise	10-23	0-4	0-0	5	8	13	2	3	1			0	
12 42 10	JOHNSON, Shenise WOODS, Michelle	10-23 1-3	0-4	0-0	5	8	13	2 2	3 20 2	1 0	3	0	0	3
12 42 10 23	JOHNSON, Shenise WOODS, Michelle WILLIAMS, Shanel	10-23 1-3 1-2	0-4 0-0 0-1	0-0 0-0 0-0	5 1 0	0	13 1 0	2 1 1	3 20 2 2	1 0 1	0 3 1 0	0 0	0 1 0 0	23 14
12 42 10 23 24	JOHNSON, Shenise WOODS, Michelle WILLIAMS, Shanel CAPERS, Jessica	10-23 1-3 1-2 1-2	0-4 0-0 0-1 0-0	0-0 0-0 0-0 0-0	5 1 0 1	0 0	13 1 0 1	2 1 1 2	20 2 2 2	1 0 1 0	0 3 1 0 1	0 0 0	0 0 0	3
12 42 10 23 24 33	JOHNSON, Shenise WOODS, Michelle WILLIAMS, Shanel CAPERS, Jessica McGUIRE, Suriya	10-23 1-3 1-2 1-2 2-6	0-4 0-0 0-1 0-0 0-0	0-0 0-0 0-0 0-0 2-2	5 1 0 1	0 0 0 1	13 1 0 1 2	2 1 1 2 0	20 2 2 2 2 6	1 0 1 0 1	0 3 1 0 1	0 0 0 0	0 0 0 0	3
12 42 10 23 24	JOHNSON, Shenise WOODS, Michelle WILLIAMS, Shanel CAPERS, Jessica McGUIRE, Suriya BROWN, Maria	10-23 1-3 1-2 1-2	0-4 0-0 0-1 0-0	0-0 0-0 0-0 0-0	5 1 0 1 1	0 0 1 4	13 0 1 2 4	2 1 1 2	20 2 2 2	1 0 1 0	0 3 1 0 1 1	0 0 0	0 0 0	3
12 42 10 23 24 33	JOHNSON, Shenise WOODS, Michelle WILLIAMS, Shanel CAPERS, Jessica McGUIRE, Suriya BROWN, Maria Team	10-23 1-3 1-2 1-2 2-6 0-2	0-4 0-0 0-1 0-0 0-0 0-0	0-0 0-0 0-0 0-0 2-2 0-0	5 1 0 1 1 0 3	8 0 0 1 4 5	13 1 0 1 2 4 8	2 2 1 1 2 0	3 20 2 2 2 6 0	1 0 1 0 1 0	0 3 1 0 1 1 0	0 0 0 0 0 1	0 0 0 0 1	1 1 1
12 42 10 23 24 33 50 FC 3FC	JOHNSON, Shenise WOODS, Michelle WILLIAMS, Shanel CAPERS, Jessica McGUIRE, Surhya BROWN, Maria Team Totals % 1st Half: 10-29 34.5% 2 % 1st Half: 14 25.0% 2 % 1st Half: 16-6 100.0 2 /	10-23 1-3 1-2 1-2 2-6 0-2 22-67 id half: 12 id half: 0	0-4 0-0 0-1 0-0 0-0 0-0 0-0 1-12 2-38 31.6 9-8 0.6 8-4 75.6	0-0 0-0 0-0 0-0 2-2 0-0 9-10 % Gar	5 1 0 1 1	8 0 0 1 4 5 26	13 0 1 2 4 8 43	2 1 1 2 0	20 2 2 2 2 6	1 0 1 0 1	0 3 1 0 1 1	0 0 0 0	0 0 0 0 1	1
12 42 10 23 24 33 50 FO Office Atte Seo	JOHNSON, Shenise WOODS, Michelle WILLIAMS, Shanel CAPERS, Jessica McGUIRE, Surfya BROWN, Maria Team Totals 5 % 151 Half: 10-29 34.5% 2: % 151 Half: 14 25.0% 2: % 151 Half: 16 100.0 2: Liak: Usa Jones, Charles Gonzalmoisel fouls: GOMZAGE-Mone. Mindines: 5524	10-23 1-3 1-2 1-2 2-6 0-2 22-67 ad half: 13 d half: 13 d half: 2z, KathleeaAMI-None.	0-4 0-0 0-1 0-0 0-0 0-0 1-12 2-38 31.6 3-4 75.0 n Lynch	0-0 0-0 0-0 0-0 2-2 0-0 9-10 % Gar	5 1 0 1 1 0 3 17	8 0 0 1 4 5 26	13 0 1 2 4 8 43	2 2 1 1 2 0 0 18 .8% .3%	3 20 2 2 2 6 0	1 0 1 0 1 0	0 3 1 0 1 1 0 1 12	0 0 0 0 0 0 1 4	0 1 0 0 0 0 1 E	1 1 20 Dead rebou
12 42 10 23 24 33 50 FC 3FC FC Tech Atte Sec	JOHNSON, Shenise WOODS, Michelle WILLIAMS, Shanel CAPERS, Jossica McGUIRE, Surfya BROWN, Maria Team Totals Was st Half: 10-29 34.5% 22 Was st Half: 10-20 34.5% 26 Was st	10-23 1-3 1-2 1-2 2-6 0-2 22-67 Id half: 10 Id half: 10 Id half: 12 IZ, Kathlee AMI-None.	0-4 0-0 0-1 0-0 0-0 0-0 1-12 2-38 31.6 9-8 0.0 8-4 75.0 n Lynch	0-0 0-0 0-0 0-0 2-2 0-0 9-10 % Gar	5 1 0 1 1 0 3 17	8 0 0 1 4 5 26	13 1 0 1 2 4 8 8 43 90	2 2 1 1 2 0 0 18 .8% .3%	3 20 2 2 2 2 2 6 0	1 1 0 1 0 1 0 7	0 3 1 0 1 1 0 1 1 1 2 2 2 2 2 2 2 2	0 0 0 0 0 0 0 1	0 1 0 0 0 0 1 5 F R	200 Dead ebou 0
12 42 10 23 24 33 50 FC 3FC FC Tech Atte Sec	JOHNSON, Shenise WOODS, Michelle WILLIAMS, Shanel CAPPRS, Jossica McGUIRS, Surfya BROWN, Haria Totals Stown of the State o	10-23 1-3 1-2 1-2 1-2 2-6 0-2 22-67 d half: 12 do half: 13 cz, Kathlee	0-4 0-0 0-1 0-0 0-0 0-0 1-12 2-38 31.6 3-4 75.0 n Lynch	0-0 0-0 0-0 0-0 2-2 0-0 9-10 % Gar	5 1 0 1 1 0 3 17	8 0 0 0 1 4 5 26 22-67 1-12 9-10	13 1 0 1 2 4 8 43 43 90	2 2 1 1 2 0 0 18 .8% .3%	3 20 2 2 2 6 0	1 0 1 0 1 0 7	0 3 1 0 1 1 0 1 12	0 0 0 0 0 0 0 1	0 1 0 0 0 0 1 5 1 R	1 1 20 Dead rebou



	/20/15 11:15 am at C		er-naw	keye A	rena -	towa	a CI	ty,	IOW	•					
MI	AMI 86 • 20-12, 8-8	ACC	Total	3-Ptr		D - L	nun								
	Plaver			FG-FGA					PF	TP	А	TO	DII.	Stil	Min
21	Jassanv Williams	f	0-3	0-0	0-0	3	2	5	0	0	0	0	2 2	0	15
03	Jessica Thomas		6-12	1-2	6-10	0	6	6	3	19	1	1	0	1	32
10	Michelle Woods	g	4-11	2-4	7-11	1	3	4	3	17	2	0	0	1	34
23	Adrienne Motley	g	10-18	2-4	8-10	0	4	4	3	30	1	1	0	2	36
23	Suriva McGuire	g	1-3	0-0	0-0	0	5	5	2	20	U	1	0	0	21
05	Nigia Greene	g	0-3	0-0	0-0	0	0	0	3	0	1	0	0	0	21
15	Necole Sterling		4-5	2-2	1-2	0	4	4	0	11	3	0	0	0	27
25			0-1	0-0	1-4	1	0	1	1	1	0	0	0	0	- 6
30	Erykah Davenport		2-5	0-0	2-3	5	8		4	6	1	1	1	0	21
<i>-</i>	Team		2.5	5.0	2.5	2	2	4		٦	1	-	-	٥	21
_	Totals		27-61	7-12	25-40			46	19	86	9	4	3	4	200
Wa	shington 80 • 23-10.	11	-7 P12												
		11	Total	3-Ptr	FT-FTA		oun		DE	трІ		TO I	RIL	SHI.	Min
	Player		Total FG-FGA	FG-FGA		Off	Def	Tot		TP 17		то		Stl	
##	Player Walton, Talia	11 f	Total FG-FGA 6-14		FT-FTA 3-4 3-5				PF 4 5	TP 17 13	A 1	TO 0	Blk 0	Stl 0	31
## 03 23	Player Walton, Talia Williams, Aminah	f	Total FG-FGA	FG-FGA 2-5	3-4	Off 0	Def 4	Tot 4	4	17	1	0	0	0	31
## 03 23	Player Walton, Talia	f f q	Total FG-FGA 6-14 5-12	FG-FGA 2-5 0-1	3-4 3-5	Off 0 5	Def 4 5	Tot 4 10	4 5	17 13	1	0	0	0	31 38 40-
## 03 23 10 21	Player Walton, Talia Williams, Aminah Plum, Kelsey	f f q	Total FG-FGA 6-14 5-12 5-14	FG-FGA 2-5 0-1 3-7	3-4 3-5 4-4	Off 0 5	Def 4 5 3	Tot 4 10 4	4 5 4	17 13 17	1 1 3	0 1 1	0	0 0 1	31 38 40- 19
## 03 23 10 21 32	Player Walton, Talia Williams, Aminah Plum, Kelsey Ruiz, Brianna	f f q	Total FG-FGA 6-14 5-12 5-14 1-3	FG-FGA 2-5 0-1 3-7 0-2	3-4 3-5 4-4 0-0	Off 0 5 1	Def 4 5 3	Tot 4 10 4 2	4 5 4 2	17 13 17 2	1 1 3 0	0 1 1	0 0 0	0 0 1 0	31 38 40- 19 40
## 03 23 10 21 32 00	Player Walton, Talia Williams, Aminah Plum, Kelsey Ruiz, Brianna Davis, Jazmine Oshahor, Chantel	f f q	Total FG-FGA 6-14 5-12 5-14 1-3 5-16	FG-FGA 2-5 0-1 3-7 0-2 2-9	3-4 3-5 4-4 0-0 4-6	Off 0 5 1 0	Def 4 5 3 2 3	Tot 4 10 4 2 4	4 5 4 2 4	17 13 17 2 16	1 3 0 8	0 1 1 1 2	0 0 0 0	0 0 1 0	31 38 40- 19 40 26
## 03 23 10 21 32 00 13	Player Walton, Talia Williams, Aminah Plum, Kelsey Ruiz, Brianna Davis, Jazmine Oshahor, Chantel Collier, Katie	f f q	Total FG-FGA 6-14 5-12 5-14 1-3 5-16 5-9	FG-FGA 2-5 0-1 3-7 0-2 2-9 3-5	3-4 3-5 4-4 0-0 4-6 0-0	Off 0 5 1 0 1	Def 4 5 3 2 3 4	Tot 4 10 4 2 4 5	4 5 4 2 4 1	17 13 17 2 16 13	1 3 0 8 4	0 1 1 1 2	0 0 0 0 0	0 0 1 0 0	31 38 40- 19 40 26 6
## 03 23 10 21 32 00 13 15	Player Walton, Talia Williams, Aminah Plum, Kelsey Ruiz, Brianna Davis, Jazmine Oshahor, Chantel Collier, Katie	f f q	Total FG-FGA 6-14 5-12 5-14 1-3 5-16 5-9 1-1	FG-FGA 2-5 0-1 3-7 0-2 2-9 3-5 0-0	3-4 3-5 4-4 0-0 4-6 0-0 0-0	Off 0 5 1 0 1 1	Def 4 5 3 2 3 4 2	Tot 4 10 4 2 4 5 3	4 5 4 2 4 1 2	17 13 17 2 16 13 2	1 1 3 0 8 4 0	0 1 1 1 2 1 0	0 0 0 0 0 0	0 0 1 0 0 1	31 38 40- 19 40 26 6
## 03 23 10 21 32 00 13 15	Player Walton, Talia Williams, Aminah Plum, Kelsey Ruiz, Brianna Davis, Jazmine Oshahor, Chantel Collier, Katie Lark, Khalia Atchley, Alexus Team	f f q	Total FG-FGA 6-14 5-12 5-14 1-3 5-16 5-9 1-1 0-0 0-0	FG-FGA 2-5 0-1 3-7 0-2 2-9 3-5 0-0 0-0	3-4 3-5 4-4 0-0 4-6 0-0 0-0 0-0	Off 0 5 1 0 1 1 1 0 0 1	Def 4 5 3 2 3 4 2 0 0	Tot 4 10 4 2 4 5 3 0 0 8	4 5 4 2 4 1 2 1	17 13 17 2 16 13 2 0	1 3 0 8 4 0 0	0 1 1 1 2 1 0 0	0 0 0 0 0 1 0	0 0 1 0 0 1 0 0	31 38 40- 19 40 26 6 0+ 0+
## 03 23 10 21 32 00 13 15 22	Player Walton, Talia Williams, Aminah Plum, Kelsey Ruiz, Brianna Davis, Jazmine Oshahor, Chantel Collier, Katie Lark, Khalia Atchley, Alexus Team Totals	f q g	Total FG-FGA 6-14 5-12 5-14 1-3 5-16 5-9 1-1 0-0 0-0 28-69	FG-FGA 2-5 0-1 3-7 0-2 2-9 3-5 0-0 0-0 0-0	3-4 3-5 4-4 0-0 4-6 0-0 0-0 0-0 14-19	Off 0 5 1 0 1 1 1 0 0 1	Def 4 5 3 2 3 4 2 0 0 7	Tot 4 10 4 2 4 5 3 0 0 8	4 5 4 2 4 1 2 1 0	17 13 17 2 16 13 2	1 3 0 8 4 0 0	0 1 1 1 2 1 0 0	0 0 0 0 0 1 0	0 0 1 0 0 1 0 0	31 38 40- 19 40 26 6 0+ 0+
## 03 23 10 21 32 00 13 15 22 FG FT Office Foul	Player Walton, Talia Williams, Aminah Plum, Kelsey Ruiz, Brianna Oshahor, Chantel Collier, Katie Lark, Khalia Atchley, Alexus Team Totals % 1st Haff: 13-39 33.3% % 1st Haff: 5-18 27.8%	f f g g g g	Total FG-FGA 6-14 5-12 5-14 1-3 5-16 5-9 1-1 0-0 0-0 28-69 I half: 15 half: 5- half: 12	FG-FGA 2-5 0-1 3-7 0-2 2-9 3-5 0-0 0-0 10-29 -30 50.0 11 45.5 -17 70.6 Idine Smil	3-4 3-5 4-4 0-0 4-6 0-0 0-0 0-0 0-0 14-19 % Gar % Gar	Off 0 5 1 0 1 1 1 0 0 1	Def 4 5 3 2 3 4 2 0 0 7 30 8-69 0-29	Tot 4 10 4 2 4 5 3 0 0 8 40 34	4 5 4 2 4 1 2 1 0	17 13 17 2 16 13 2 0	1 3 0 8 4 0 0	0 1 1 1 2 1 0 0	0 0 0 0 0 1 0 0	0 0 1 0 0 0 1 0 0	31 38 40- 19 40 26 6 0+ 0+
## 03 23 10 21 32 00 13 15 22 FG 3FG FT Office Foul NCA	Player Walton, Talia Williams, Aminah Plum, Kelsey Ruiz, Brianna Davis, Jazmine Davis, Jazmine Davis, Jazmine Davis, Jazmine Lark, Khalia Atchley, Alexus Team Totals Wast Hari: 13-39 33-3% % 1st Hari: 13-39 33-3% % 1st Hari: 13-39 33-3% A 1st Hari: 13-30 A 1st Har	f f g g g g 2nd	Total FG-FGA 6-14 5-12 5-14 1-3 5-16 5-9 1-1 0-0 0-0 28-69 half: 15 half: 5- half: 12 alez, Gera gton-None	FG-FGA 2-5 0-1 3-7 0-2 2-9 3-5 0-0 0-0 0-0 10-29 -30 50.0 11 45.5 -17 70.6 Idine Smi	3-4 3-5 4-4 0-0 4-6 0-0 0-0 0-0 0-0 14-19 % Gar % Gar	Off 0 5 1 0 1 1 1 0 0 1 10 ne: 2	Def 4 5 3 2 3 4 2 0 0 7 30 8-69 0-29	Tot 4 10 4 2 4 5 3 0 0 8 40 3 34 7 3	4 5 4 2 4 1 2 1 0	17 13 17 2 16 13 2 0	1 1 3 0 8 4 0 0 0	0 1 1 1 2 1 0 0	0 0 0 0 0 0 0 0 0	0 0 1 0 0 0 0 0	200 Deadba
## 03 23 10 21 32 00 13 15 22 FG 3FG FT Office Foul	Player Walton, Talia Williams, Aminah Plum, Kelsey Walton, Saminah Plum, Kelsey Walton, Jazimine Oshahor, Chantel Lark, Khalia Atchiey, Alexus Telam T	f f g g g g	Total FG-FGA 6-14 5-12 5-14 1-3 5-16 5-9 1-1 0-0 0-0 28-69 half: 15 half: 55 half: 12 slez, Geratton-None 45 8 45 8	FG-FGA 2-5 0-1 3-7 0-2 2-9 3-5 0-0 0-0 10-29 -30 50.0 11 45.5 -17 70.6	3-4 3-5 4-4 0-0 4-6 0-0 0-0 0-0 0-0 14-19 % Gar % Gar	Off 0 5 1 0 1 1 1 1 0 0 1 1 1 1 1 1 1 1 1 1	Def 4 5 3 2 3 4 2 0 0 7 30 8-69 0-29 4-19	Tot 4 10 4 2 4 5 3 0 0 8 40 0 344 73	4 5 4 2 4 1 2 1 0 2 3 6% .5% .7%	17 13 17 2 16 13 2 0 0	1 1 3 0 8 4 0 0 0	0 1 1 1 1 2 1 0 0 0	0 0 0 0 0 0 0 0 0	0 0 1 0 0 0 0 0 0 2 E	31 38 40- 19 40 26 6 6 0+ 0+ 200 eadb: ebound 2

IIAMI vs #18/15 Iowa 3/22/15 11:10 AM at	9	e Gai												
3/22/15 11:10 AM at 11AMI 70 • 20-13, 8-8			rkeye A	irena, 1	owa	CIL	у, 1	^						
11AM1 70 • 20-13, 8-8	ACC		3-Ptr											
		Total				boun								
# Player	_			FT-FTA					TP		TO			
Necole Sterling	f	6-11	1-1	2-3	2	5	7	3	15	3	2	0	2	31
Jassany Williams	f	2-4	0-0	2-2	1	4	5	4	6	0	3	2	0	19
Jessica Thomas	g	8-22	3-11	1-1	0	1	1	2	20	3	1	0	1	37
Michelle Woods	g	3-10	0-2	0-0	1	1	2	5	6	3	1	0	3	34
Adrienne Motley	g	8-16	0-2	2-3	1	1	2	4	18	1	3	0	2	32
Nigia Greene		1-3	1-3	0-0	0	2	2	0	3	0	1	0	0	11
Khaila Prather		1-2	0-0	0-0	2	1	3	1	2	0	0	0	0	8
Erykah Davenport		0-2	0-0	0-0	1	2	3	3	0	0	2	1	0	13
Suriya McGuire		0-3	0-2	0-2	1	1	2	2	0	0	0	0	0	15
Team					5	3	8		_		1			
Totals		29-73	5-21	7-11	14	21	35	24	70	10	14	3	8	200
FT % 1st Half: 1-2 50.09 18/15 Iowa 88 • 26-			i-9 66.7	1% Gar	ne:	/-11	03	.6%						2
		Total	3-Ptr		Reb	boun	ds							
# Plaver		FG-FGA	FG-FGA	FT-FTA	Off	Def	Tot	PF	TP	Α	TO	Blk	Stl	Min
Doolittle, Bethany	С	8-16	0-0	6-6	6	5	11	3	22	1	1	3	2	34
Disterhoft, Ally	a	4-7	1-1	6-10	1	3	4	0	15	2	2	0	2	36
	g	4-7	1-1 0-1	6-10										
Jennings, Whitney	g				1	3	4	0	15	2	2	0	2	36
Jennings, Whitney Dixon, Melissa	g	4-9	0-1	3-3	1	3	4	0	15 11	2	2	0	2	36 34
Jennings, Whitney Dixon, Melissa Logic, Samantha	g	4-9 3-5	0-1 2-3	3-3 4-4	1 1 0	3 1 5	4 2 5	0 3 4	15 11 12	3	2 2	0	2 0 0	36 34 31
Jennings, Whitney Dixon, Melissa Logic, Samantha Kastanek, Alexa	g	4-9 3-5 4-11	0-1 2-3 0-2	3-3 4-4 4-9	1 1 0 0	3 1 5 5	4 2 5 5	0 3 4 0	15 11 12 12	2 3 1 7	2 0 7	0 0 0	0 0 1	36 34 31 38
Jennings, Whitney Dixon, Melissa Logic, Samantha Kastanek, Alexa Coley, Chase	g	4-9 3-5 4-11 1-2	0-1 2-3 0-2 0-0	3-3 4-4 4-9 0-0	1 1 0 0	3 1 5 5 4	4 2 5 5 4	0 3 4 0	15 11 12 12 2	2 3 1 7 2	2 0 7	0 0 0 0	0 0 1	36 34 31 38 8
Jennings, Whitney Dixon, Melissa Logic, Samantha Kastanek, Alexa Coley, Chase	g	4-9 3-5 4-11 1-2 3-4	0-1 2-3 0-2 0-0 0-0	3-3 4-4 4-9 0-0 0-0	1 1 0 0 0	3 1 5 5 4 1	4 2 5 5 4 1	0 3 4 0 1	15 11 12 12 2 6	2 3 1 7 2	2 2 0 7 0	0 0 0 0 0 0	0 0 1 1 0	36 34 31 38 8 5
Jennings, Whitney Dixon, Melissa Logic, Samantha Kastanek, Alexa Coley, Chase Peschel, Kali	g	4-9 3-5 4-11 1-2 3-4	0-1 2-3 0-2 0-0 0-0	3-3 4-4 4-9 0-0 0-0	1 1 0 0 0 0	3 1 5 5 4 1 3	4 2 5 5 4 1 5	0 3 4 0 1	15 11 12 12 2 6	2 3 1 7 2 1 0	2 2 0 7 0 0 1	0 0 0 0 0 0	0 0 1 1 0	36 34 31 38 8 5
3 Jennings, Whitney Dixon, Melissa Logic, Samantha Kastanek, Alexa Coley, Chase Peschel, Kali Team Totals FG % 1st Half: 12-33 36.49 FG % 1st Half: 2-4 50.09 FT % 1st Half: 12-12 100.	9 9 9 9 0 2ne 6 2ne 0 2ne	4-9 3-5 4-11 1-2 3-4 3-3 30-57 1 half: 18 1 half: 3	0-1 2-3 0-2 0-0 0-0 2-2 5-9 5-24 75.0 5-5 60.0 21 52.4	3-3 4-4 4-9 0-0 0-0 0-1 23-33	1 1 0 0 0 0 2 2 12	3 1 5 5 4 1 3 5 32 30-57 5-9	4 2 5 5 4 1 5 7 44	0 3 4 0 1 0 3 14 .6%	15 11 12 12 2 6 8	2 3 1 7 2 1 0	2 0 7 0 0 1 1	0 0 0 0 0 0	2 0 0 1 1 0 0	36 34 31 38 8 5 14
5 Jennings, Whitney 1 Dixon, Melissa 2 Logic, Samantha 1 Kastanek, Alexa 4 Coley, Chase 5 Peschel, Kali Team Totals FG % 1st Half: 12-33 36.49 FG % 1st Half: 2-4 50.09	9 9 9 9 6 2nd 6 2nd 0 2nd a Cross	4-9 3-5 4-11 1-2 3-4 3-3 30-57 4 half: 18 6 half: 3 1 half: 11 s, Luis Go Iowa-Nor	0-1 2-3 0-2 0-0 0-0 2-2 5-9 5-9 6-24 75.0 1-25 60.0 1-21 52.4	3-3 4-4 4-9 0-0 0-0 0-1 23-33	1 1 0 0 0 0 2 2 12	3 1 5 5 4 1 3 5 32 30-57 5-9	4 2 5 5 4 1 5 7 44	0 3 4 0 1 0 3 14 .6%	15 11 12 12 2 6 8	2 3 1 7 2 1 0	2 0 7 0 0 1 1	0 0 0 0 0 0	2 0 0 1 1 0 0	36 34 31 38 8 5 14 200 Deadball ebounds
s Jennings, Whitney Dixon, Melissa Logic, Samantha A Kastanek, Alexa 4 Coley, Chase 7 Peschel, Kali Team Totals F6 % 1st Half: 12-3 36-49 F7 % 1st Half: 12-12 100. F7 % 1st Half: 12-12 100. F8 % 1st H	9 9 9 9 6 2nd 6 2nd 0 2nd a Cross	4-9 3-5 4-11 1-2 3-4 3-3 30-57 5 half: 18 5 half: 3 5 half: 11 5, Luis Go Iowa-Nor	0-1 2-3 0-2 0-0 0-0 2-2 5-9 5-9 6-24 75.0 1-25 60.0 1-21 52.4	3-3 4-4 4-9 0-0 0-0 0-1 23-33	1 1 0 0 0 0 2 2 12	3 1 5 5 4 1 3 5 32 30-57 5-9	4 2 5 5 4 1 5 7 44	0 3 4 0 1 0 3 14 .6%	15 11 12 12 2 6 8	2 3 1 7 2 1 0	2 0 7 0 0 1 1	0 0 0 0 0 0	2 0 0 1 1 0 0	36 34 31 38 8 5 14 200 Deadball ebounds
s Jennings, Whitney Dixon, Mellesa Logic, Samantha Kastanek, Alexa Coley, Chase Coley, Chase Coley, Chase Peschel, Kali Team Totals Row 1st Half: 12-33 36-49 FG % 1st Half: 12-12 100. Fficials: Charles Gonzalez, Gin Archical Rouls: MAIM-None. a tendance: 7220	9 9 9 9 6 2nd 6 2nd 0 2nd a Cross 118/15	4-9 3-5 4-11 1-2 3-4 3-3 30-57 d half: 18 d half: 3 d half: 11 s, Luis Go Iowa-Nor	0-1 2-3 0-2 0-0 0-0 2-2 5-9 3-24 75.0 1-5 60.0 1-21 52.4 nnzalez ne.	3-3 4-4 4-9 0-0 0-0 0-1 23-33	1 1 0 0 0 0 2 2 12	3 1 5 5 4 1 3 5 32 32 80-57 5-9 23-33	4 2 5 5 4 1 5 7 44 5 5 7 69	0 3 4 0 1 0 3 14 .6% .6%	15 11 12 12 2 6 8 8 88	2 3 1 7 2 1 0	2 2 0 7 0 0 1 1 14	0 0 0 0 0 0 0 0 0	2 0 0 1 1 0 0 6	36 34 31 38 8 5 14 200 Deadball ebounds 4
is Jennings, Whitney Dixon, Melissa Logic, Samantha Logic, Samantha Kastanek, Alexa Coley, Chase Peschel, Kali Team Totals F6 % 1st Half: 12-33 36-49 F6 % 1st Half: 12-43 50,00 Ficials: Charles Gonzalez, cin Kicials: Charles Gonzalez, cin Guedo Out: #10.01 M 1:52 2nd AA Tournament Second Rour core by periods	9 9 9 9 6 2nd 6 2nd 0 2nd a Cross 18/15	4-9 3-5 4-11 1-2 3-4 3-3 30-57 4 half: 18 4 half: 3 4 half: 3 4 half: 3 1 half: 11 s, Luis Go Iowa-Nor	0-1 2-3 0-2 0-0 0-0 2-2 5-9 8-24 75.0 8-5 60.0 8-21 52.4 9 mozalez	3-3 4-4 4-9 0-0 0-0 0-1 23-33	1 1 0 0 0 0 2 2 12	3 1 5 5 4 1 3 5 32 80-57 5-9 23-33	4 2 5 5 4 1 5 7 44 5 5 5 69	0 3 4 0 1 0 3 14 .6% .6%	15 11 12 12 2 6 8	2 3 1 7 2 1 0	2 2 0 7 0 0 1 1 14	0 0 0 0 0 0 0 0 0	2 0 0 1 1 0 0	36 34 31 38 8 5 14 200 Deadball ebounds 4

South Dakota State 74	27	-6, 13-	3 SL											
		Total	3-Ptr			oun								
** Player		FG-FGA	FG-FGA	FT-FTA	Off	Def '	Tot	PF	TP	Α	TO	Blk	Stl	Min
10 Kerri Young	f	2-7	1-3	0-0	1	6	7	1	5	1	2	0	0	32
45 Ellie Thompson	f	4-8	1-1	5-6	1	4	5	3	14	0	2	0	1	23
21 Clarissa Ober	с	4-12	0-2	1-2	1	8	9	4	9	1	2	3	0	28
11 Madison Guebert	9	6-11	5-7	2-4	0	1	1	2	19	0	2	0	2	34
12 Macy Miller	9	6-11	0-2	6-7	2	5	7	1	18	4	11	0	1	31
01 Alexis Alexander		2-4	1-2	0-0	1	0	1	2	5	1	1	0	2	15
04 Gabrielle Boever		0-3	0-1	2-8	3	5	8	3	2	5	1	0	1	22
22 Chloe Cornemann		1-1	0-0	0-0	0	1	1	1	2	0	1	0	0	9
35 Tiffaney Flaata		0-1	0-0	0-0	0	1	1	0	0	0	0	0	0	6
Team					5		10						_	
Totals		25-58	8-18	16-27	14	36	50	17	74	12	22	3	7	200
#19/19 Miami 71 • 24-	9, 1	0-6 AC												
		Total	3-Ptr		Reb		1s							
** Player				FT-FTA				PF	TP	А	то	Blk	StI	Min
	f			FT-FTA				PF 2	TP 2	Α 0	TO 0	Blk 0	Sti 1	Min 14
20 Keyona Hayes	f	FG-FGA	FG-FGA		Off	Def	Tot							
20 Keyona Hayes 30 Erykah Davenport 03 Jessica Thomas		1-4 0-3 3-15	FG-FGA 0-0 0-0 1-6	0-1 0-0 0-0	Off 2 1 0	Def 1 1 5	Tot 3 2 5	2 1 4	2 0 7	0	0 0 2	0 1 0	1 1 3	14 17 37
20 Keyona Hayes 30 Erykah Davenport 03 Jessica Thomas 10 Michelle Woods	f	1-4 0-3 3-15 1-8	0-0 0-0 1-6 0-3	0-1 0-0 0-0 0-2	Off 2 1 0 3	Def 1 1 5 2	3 2 5	2 1 4 5	2 0 7 2	0 0 1 5	0 0 2 3	0 1 0	1 1 3 1	14 17 37 26
20 Keyona Hayes 30 Erykah Davenport 03 Jessica Thomas 10 Michelle Woods 23 Adrienne Motley	f g	1-4 0-3 3-15 1-8 7-17	FG-FGA 0-0 0-0 1-6 0-3 1-5	0-1 0-0 0-0 0-2 4-6	Off 2 1 0 3 3	Def 1 1 5 2 2	3 2 5 5	2 1 4 5	2 0 7 2 19	0 0 1 5 4	0 0 2 3	0 1 0 1	1 1 3 1 2	14 17 37 26 36
20 Keyona Hayes 30 Erykah Davenport 30 Jessica Thomas Michelle Woods 22 Adrienne Motley 30 Keyanna Harris	f 9	1-4 0-3 3-15 1-8 7-17 2-4	FG-FGA 0-0 0-0 1-6 0-3 1-5 0-0	0-1 0-0 0-0 0-2 4-6 2-2	Off 2 1 0 3 3 2	Def 1 1 5 2 2 2 1	Tot 2 5 5 5	2 1 4 5 1	2 7 2 19 6	0 0 1 5 4	0 0 2 3 1	0 1 0 1 0 0	1 1 3 1 2 1	14 17 37 26 36 15
20 Keyona Hayes 30 Erykah Davenport 3 Jessica Thomas 10 Michelle Woods 23 Adrienne Motley 04 Keyanna Harris 05 Laura Cornelius	f 9	FG-FGA 1-4 0-3 3-15 1-8 7-17 2-4 7-11	FG-FGA 0-0 0-0 1-6 0-3 1-5 0-0 4-6	0-1 0-0 0-0 0-2 4-6 2-2 0-0	Off 2 1 0 3 3 3 2 0	Def 1 1 5 2 2 1 0	Tot 3 2 5 5 5	2 1 4 5 1 0 5	2 7 2 19 6 18	0 0 1 5 4 1	0 0 2 3 1 0	0 1 0 1 0 0 0	1 1 3 1 2 1 1	14 17 37 26 36 15 24
20 Keyona Hayes 30 Erykah Davenport 31 Jessica Thomas 40 Michelle Woods 42 Adrienne Motley 40 Keyanna Harris 51 Laura Cornelius 50 Nigia Greene	f 9	FG-FGA 1-4 0-3 3-15 1-8 7-17 2-4 7-11 0-0	FG-FGA 0-0 0-0 1-6 0-3 1-5 0-0 4-6 0-0	0-1 0-0 0-0 0-2 4-6 2-2 0-0	0ff 2 1 0 3 3 2 0	Def 1 1 5 2 2 2 1 0 0	Tot 3 2 5 5 5 0 0	2 1 4 5 1 0 5	2 0 7 2 19 6 18	0 0 1 5 4 1 1	0 0 2 3 1 0 2	0 1 0 1 0 0 0	1 1 3 1 2 1 1 0	14 17 37 26 36 15 24 2
Xeyona Hayes Erykah Davenport Sessica Thomas Michelle Woods Adrienne Motley Keyanna Harris Laura Cornelius Sigia Greene Erese Hof	f 9	FG-FGA 1-4 0-3 3-15 1-8 7-17 2-4 7-11 0-0 7-14	FG-FGA 0-0 1-6 0-3 1-5 0-0 4-6 0-0 0-1	0-1 0-0 0-0 0-2 4-6 2-2 0-0 0-0 3-5	Off 2 1 0 3 3 2 0 0 2	Def 1 1 5 2 2 2 1 0 0 7	Tot 3 2 5 5 5 3 0 0	2 1 4 5 1 0 5 0 3	2 0 7 2 19 6 18 0	0 0 1 5 4 1 1 0	0 0 2 3 1 0 2 0 2	0 1 0 1 0 0 0 0 0	1 1 3 1 2 1 1 0 2	14 17 37 26 36 15 24 2
20 Keyona Hayes 30 Erykah Davenport 31 Jessica Thomas 40 Michelle Woods 40 Adrienne Motley 60 Keyanna Harris 61 Laura Cornelius 61 Jiana Greene 62 Khaila Prather	f 9	FG-FGA 1-4 0-3 3-15 1-8 7-17 2-4 7-11 0-0	FG-FGA 0-0 0-0 1-6 0-3 1-5 0-0 4-6 0-0	0-1 0-0 0-0 0-2 4-6 2-2 0-0	Off 2 1 0 3 3 2 0 0 0 2	Def 1 1 5 2 2 1 0 0 7 0	Tot 3 2 5 5 5 3 0 9	2 1 4 5 1 0 5	2 0 7 2 19 6 18	0 0 1 5 4 1 1	0 0 2 3 1 0 2	0 1 0 1 0 0 0	1 1 3 1 2 1 1 0	14 17 37 26 36 15 24 2
Xeyona Hayes Erykah Davenport Sessica Thomas Michelle Woods Adrienne Motley Keyanna Harris Laura Cornelius Sigia Greene Erese Hof	f 9	FG-FGA 1-4 0-3 3-15 1-8 7-17 2-4 7-11 0-0 7-14	FG-FGA 0-0 0-0 1-6 0-3 1-5 0-0 4-6 0-0 0-1 0-0	0-1 0-0 0-0 0-2 4-6 2-2 0-0 0-0 3-5	Off 2 1 0 3 3 2 0 0 2	Def 1 1 5 2 2 1 0 0 7 0 3	Tot 3 2 5 5 5 5 0 0 9	2 1 4 5 1 0 5 0 3	2 0 7 2 19 6 18 0 17	0 0 1 5 4 1 1 0	0 0 2 3 1 0 2 0 2	0 1 0 1 0 0 0 0 0	1 1 3 1 2 1 1 0 2 2	14 17 37 26 36 15 24 2
20 Keyona Hayes 20 Keyona Hayes 20 Jessica Thomas 20 Jessica Thomas 21 Active Moods 22 Adrienne Motley 22 Adrienne Motley 23 Adrienne Motley 26 Keyanna Harris 26 Laura Cornelius 27 Niglia Greene 21 Emese Hof 28 Khalia Prather Team 7 Totals 27 Khalia Prather 16 % 1st Heft 17-38 44.7% 26 17 Heft 18-12 23.1% 27 Heft 18-13 23.1% 28 Heft 18-13 23.1% 28 Heft 18-13 23.1% 29 Heft 18-13 23.1% 20 Heft 18-13 23.1% 20 Heft 18-13 23.1%	f g g g g	FG-FGA 1-4 0-3 3-15 1-8 7-17 2-4 7-11 0-0 7-14 0-0 28-76 d half: 11 d half: 3 d half: 7	FG-FGA 0-0 0-0 1-6 0-3 1-5 0-0 4-6 0-0 0-1 0-0 6-21 -38 28.9 -8 37.9 -10 70.0 anich	0-1 0-0 0-0 0-2 4-6 2-2 0-0 0-0 3-5 0-0 9-16	Off 2 1 0 3 3 2 0 0 2 1 17 ne: 2	Def 1 1 5 2 2 1 0 0 7 0 3 22 8-76 5-21 9-16	Tot 3 2 5 5 5 5 3 0 0 9 0 7 39	2 1 4 5 1 0 5 0 3 1	2 0 7 2 19 6 18 0 17	0 0 1 5 4 1 1 0 1	0 0 2 3 1 0 2 0 2	0 1 0 1 0 0 0 0 4 0	1 3 1 2 1 1 0 2 2 2	14 17 37 26 36 15 24 2 26 3
20 Keyona Hayes 20 Keyona Hayes 20 Jessica Thomas 21 Sesica Thomas 22 Adrienne Motley 23 Adrienne Motley 23 Adrienne Motley 26 Keyama Harris 26 Keyama Harris 26 Keyama Harris 27 Keyama Harris 28 Keyama 28 Keyam	g g g g g g g g	FG-FGA 1-4 0-3 3-15 1-8 7-17 2-4 7-11 0-0 7-14 0-0 28-76 d half: 11 d half: 3 d half: 17 Katie Luk kone. #19	FG-FGA 0-0 0-0 1-6 0-3 1-5 0-0 4-6 0-0 0-1 0-0 6-21 -38 28.9 -8 37.9 -10 70.0 anich /19 Miam	0-1 0-0 0-0 0-2 4-6 2-2 0-0 0-0 3-5 0-0 9-16 9-16 Gar 5% Gar 5% Gar	Off 2 1 0 3 3 3 2 0 0 2 0 4 17 ne: 2 ne: 4 ne: 5 ornelis	Def 1 1 5 2 2 1 0 0 7 0 3 22 8-76 5-21 9-16	Tot 3 2 5 5 5 5 3 0 0 9 0 7 39	2 1 4 5 1 0 5 0 3 1 22 .8% .6% .3%	2 0 7 2 19 6 18 0 17 0	0 0 1 5 4 1 1 0 1 0	0 0 2 3 1 0 2 0 2 0	0 1 0 1 0 0 0 0 0 4 0	1 1 3 1 2 1 1 0 2 2 2	14 17 37 26 36 15 24 2 26 3
20 Keyona Hayes 20 Keyona Hayes 20 Eryikah Davenport 20 Jessica Thomas 20 Michelle Woods 21 Michelle Woods 22 Keyona 23 Keyona Harris 20 Keyonna Harris 20 K	g g g g g g g g	FG-FGA 1-4 0-3 3-15 1-8 7-17 2-4 7-11 0-0 7-14 0-0 28-76 d half: 11 d half: 3 d half: 7 Katie Luk lone. #19	FG-FGA 0-0 0-0 1-6 0-3 1-5 0-0 4-6 0-0 0-1 0-0 6-21 -38 28.9 -8 37.9 -10 70.6 anich //19 Miam	0-1 0-0 0-0 0-2 4-6 2-2 0-0 0-0 3-5 0-0 9-16 996 Gar 996 Gar	Off 2 1 0 3 3 3 2 0 0 2 0 4 17 ne: 2 ne: 4 ne: 5 ornelis	Def 1 1 5 2 2 1 0 0 7 0 3 22 8-76 5-21 9-16	Tot 3 2 5 5 5 5 3 0 0 9 0 7 39 36 28 56	2 1 4 5 1 0 5 0 3 1 22	2 0 7 2 19 6 18 0 17 0	0 0 1 5 4 1 1 0 1 0	0 0 2 3 1 0 2 0 2	0 1 0 1 0 0 0 0 4 0	1 1 3 1 2 1 1 1 0 0 2 2 2 1 1 4 ER	14 17 37 26 36 15 24 2 26 3

FGCU vs #16/16 Miami 03/18/17 4:00 p.m. at W								cs						
FGCU 60 • 26-9, 12-2 AS	UN	ı												
		Total	3-Ptr		Rak	noun	de							
## Plaver			FG-FGA	FT-FTA				PF	TP	Α	то	BJν	SH	Min
32 Rosemarie Julien	,	4-7	2-5	0-0	1	4	5	5	10	- 2	1	0	0	28
42 Tytionia Adderly	f	2-3	0-0	0-0	2	3	5	3	4	0	2	0	1	16
11 Erica Nelson	g	1-6	0-4	0-0	1	ő	1	2	2	0	õ	0	ô	18
13 Tordin Alexander	a	5-12	0-1	1-2	1	4	5	4	11	5	4	0	1	36
24 Taylor Gradinian	9	3-12	3-11	0-0	0	3	3	3	9	1	2	0	1	37
01 Jessica Cattani	1	2-4	1-2	0-0	0	0	0	2	5	2	0	0	2	17
20 Haley Laughter		3-6	3-6	0-0	0	ō	0	õ	9	1	ő	1	õ	20
21 Mikala McGhee		0-0	0-0	0-0	0	0	0	0	O	0	0	0	0	3
22 China Dow	7	4-14	0-5	2-4	1	3	4	2	10	3	2	0	1	25
Team		121			3	0	3			Ť	1	Ĭ		
Totals		24-64	9-34	3-6		17	26	21	60	14	12	1	6	200
3FG % 1st Half: 2-18 11.1%	2nd	half: 14 half: 7- half: 3	16 43.8	% Gan	ne: 2	4-64	37 26							eadbal ebound 4,2
#16/16 Miami 62 • 24-8	. 1	Total	3-Ptr FG-FGA	FT-FTA		ouni Def		PF	тр	А	то	Blk	Sti	Min
00 Kevanna Harris	f	1-5	0-3	2-2	0	3	3	1	4	1	3	2	2	29
20 Keyona Haves	ť	7-11	0-2	2-2	3	7	10	3	16	0	2	1	0	34
30 Erykah Davenport	ř	1-1	0-0	2-2	2	6	8	2	4	0	2	Ô	2	19
03 Jessica Thomas	g	3-11	0-2	3-4	0	2	2	ō	9	2	3	0	0	37
23 Adrienne Motley	g	1-6	0-2	2-2	ō	2	2	5	4	1	1	0	0	23
01 Laura Cornelius	Ú	3-8	1-5	0-0	1	6	7	1	7	2	4	0	2	28
04 Shaneese Bailey		1-2	0-0	2-2	0	1	1	1	4	1	1	0	0	8
12 Sarah Mortensen		0-0	0-0	0-0	0	0	0	0	0	0	0	0	0	2
21 Emese Hof		5-8	0-0	4-6	4	1	5	3	14	1	2	0	0	20
Team					1	2	3				2			
Totals		22-52	1-14	17-20	11	30	41	16	62	8	20	3	6	200
3FG % 1st Half: 1-9 11.1% FT % 1st Half: 5-7 71.4%	2nd 2nd	half: 12	-5 0.0 -13 92.3	% Gan	ne: 2 ne: 1 ne: 1	1-14	7	.1%						eadbal ebound 3
Officials: Eric Brewton, Angelica St Technical fouls: FGCU-None. #16/ Attendance: 2232 NCAA Tournament First Round Miami seeded No. 4 and FGCU see	16 I	Miami-Nor	ne.											
		2nd 3rd		Total		Point		In Paint	Of		2nd hann	Fa		Rench
FGCU 1		9 17	21	60		FGCL		Paint 26	T/0	, ,	hano 2	e Bre		Bench 24
#16/16 Miami 1	4	14 15	19	62		UM		28	12		12	i		25
Last FG - FGCU 4th-00:10, UM 4th-00: Largest lead - FGCU by 3 1st-04:39, U FGCU led for 03:43. UM led for 31:34.	M b			,					core tie					

Official Basketball Box Score -- Game Totals -- Final Statistics

## Player First Half: 6-9 66.7% 2nd half: 8-11 72.7% Game: 14-20 70.0% ## Player First Half: 6-9 66.7% 2nd half: 8-11 72.7% Game: 14-20 70.0% ## Player First Half: 8-24-9, 10-6 ACC ## Player First Half: 8-24-9, 10-10 1-10 1-10 1-10 ## Player First Half: 8-24-9, 10-10 1-10 1-10 1-10 ## Player First Half: 8-24-9, 10-10 1-10 1-10 1-10 ## Player First Half: 8-24-9, 10-10 1-10 1-10 1-10 ## Player First Half: 8-24-9, 10-10 1-10 1-10 1-10 ## Player First Half: 8-24-9, 10-10 1-10 1-10 ## Player First Half: 8-24-9, 10-10 1-10 1-10 1-10 ## Player First Half: 8-24-9, 10-10 ## Player Fi														
## Player Fig. Fig.	Qui	nnipiac vs #16/16 Miar	ni					isti	cs					
A Player	Qui	nnipiac 85 • 29-6, 17-3	маас											
Section Part Section Part Section Part Section Part Pa			Total	3-Ptr		Rel	ooun	ds .						
22 April McClare		Player	FG-FG/	A FG-FGA	FT-FTA	Off	Def	Tot	PF	TP	A	TO I	Blk S	tl Min
22 Jen Fay r 3-8 1-3 2-4 0 3 3 4 9 1 0 0 2 1 25 25 Aryn McClure r 5-8 0 -0 5-6 1 3 4 4 15 3 5 1 0 2 5 7 20 Add Martucci r 5-8 0 -0 5-6 1 3 4 4 1 5 3 5 1 0 2 5 7 20 Add Martucci r 5-8 0 -0 5-6 1 3 4 4 1 5 3 5 1 0 2 5 7 20 Add Martucci r 5-8 0 -0 5-6 1 0 0 1 1 4 9 2 2 0 0 3 3 0 0 1 14 1 0 1 1 1 1 1 1 1 1 1 1 1 1 1	04	Paula Strautmane	4-8	1-2	2-2	2	9	11	3	11	7	3	1	2 35
23 Afryn McClure r 5-8 0-0 5-6 1 3 4 4 15 3 5 1 0 27 23 Afryn McClure r 5-8 0-0 5-6 1 3 4 4 15 3 5 1 0 27 24 Afryn McClure r 3-8 3-4 0-0 0 1 1 4 9 2 2 0 0 25 Afryn McTucc r 3-8 3-4 0-0 0 1 1 4 9 2 2 0 0 26 Afryn McTucc r 3-8 3-4 0-0 0 0 0 0 0 0 0 0	21	len Fav	3-8	1-3	2-4	0	3	3	4	9	1	0		
32 Adily Martucci 3 - 38 3 - 4 0 - 0 0 1 4 9 2 2 0 0 0	25			0.0	5.6	1	3		4		3	5		
11 Edef Thornton 0														
at Vancesa Udoji 0-0 0-1 0-0 0-1 0-0 0-1 0-0 0-1 0-0 0-1 0-0 0-1 0-0 0-1 0-0 0-1 0-0 0-0 0-0 0-0 0-0 0-0 0-0 0-0 0-0 0-0 0-0 0-0 0-0 0-0 0-0 0-0 0-0 0-0 0-0 0-0 0-0 0-0 0-0 0-0 0-0 0-0 0-0 0-0 0-0 0-0 0-0 0-0 0-0 0-0 0-0 0-0 0-0 0-0 0-0 0-0 0-0 0-0 0-0 0-0 0-0 0-0 0-0 0-0 0-0 0-0 0-0 0-0 0-0 0-0 0-0 0-0 0-0 0-0 0-0 0-0 0-0 0-0 0-0 0-0 0-0 0-0 0-0 0-0 0-0 0-0 0-0 0-0 0-0 0-0 0-0 0-0 0-0 0-0 0-0														
30 Carly Fabbri 3-8 2-2 0-0 0 0 0 3 8 4 0 0 0 3 31 Sarah Shewan 3-9 2-6 3-4 3 6 3 0 0 0 3 35 Moran Manz 7-9 6-8 2-4 1 4 5 2 22 3 1 1 3 36 Moran Manz 7-9 6-8 2-4 1 4 5 2 22 3 1 1 3 Totals 7-9 6-8 2-4 1 4 5 2 22 3 1 1 3 Totals 7-9 7-9 7-9 7-9 7-9 7-9 7-9 14 Half: 14-34 41.7% 14 14 15 3 5 2 2 7-9 14 Half: 14-34 41.7% 14 14 15 3 5 2 7-9 14 Half: 14-34 41.7% 14 14 15 3 5 2 7-9 14 Half: 14-34 14 14 14 14 7-9 14 Half: 14-34 14 14 14 14 7-9 14 Half: 14-34 14 7-9 14 14 7-9 14 Half: 14-34 14 7-9 14														
13 Sarria Shewan 3-9 2-6 3-4 3 3 6 5 11 1 0 2 0 18 3 Morran Manz 7-9 6-8 2-4 1 4 5 2 2 3 1 1 1 3 0 2 0 Team 28-60 15-26 14-20 9 25 34 23 85 24 3 5 6 20 0 7 Okatis Hall 14-26 13-26 14-20 9 25 34 23 85 24 13 5 6 20 0 7 Okatis Hall 14-26 13-26 14-20 9 25 34 23 85 24 13 5 6 20 0 8 Okatis Hall 14-26 13-26 14-20 9 25 34 23 85 24 13 5 6 20 0 9 Okatis Hall 14-26 13-26 13-26 13-26 13-26 17 Okatis Hall 14-26 13-26 13-26 13-26 17 Okatis Hall 14-26 13-26 13-26 13-26 17 Okatis Hall 14-26 13-26 13-26 17 Okatis Hall 14-26 13-26 13-26 17 Okatis Hall 14-26 13-26 18 Okatis Hall 14-26														
35 Morran Manz														
Team														
Totals 28-60 15-26 14-20 9-25-34 23 85 24 13 5 6 200 75 4 14 15 14 14 14 14 14 14 14 14 14 14 14 14 14	35		7-9	6-8	2-4					22	- 3	1	1	1 30
Ti 6 a 1st Mer. 14-34 4.12% 2 and belf. 14-326 5.12% Gener. 28-64 64.7% Deachs 70% 48 1486; 9-50 5.00% 2 nd belf. 6-11 54.5% Gener. 15-66 5.7% Bellow 15-66			20.00	45.36	44.20				22	0.5	-	4.2	-	c 200
A		iotais	1 28-60	1 15-26	14-20	1 9	25	34	23	85	24	13	5	6J 200
24 Player	3FG FT	% 1st Half: 9-15 60.0% 20 % 1st Half: 6-9 66.7% 20	d half: (5-11 54. 3-11 72.	5% Gar	ne: 1	5-26	57	.7%					Rebounds
90 Keyanan Harris 1 4-5 2-2 0-1 1 4 5 5 1.0 0 1 1 2 22 20 Keyona Hayes r 8-12 0-1 5 4 4 8 2 1 4 0 1 4 2 2 4 2 1 1 0 1 2 2 2 1 1 0 1 2 2 0 1 1 2 2 0 1 1 2 2 1 1 0 1 2 2 1 1 0 1 3 2 2 2 2 2 0 2 2 0 2 2 0 0 0 0 0 0 0 0 0 0 0 0 0 0 0 0 0 0 0 0 0 0 0 0 0 0 0			Total	3-Ptr		Rel	noun	ds						
90 Keyanan Harris 1 4-5 2-2 0-1 1 4 5 5 1.0 0 1 1 2 22 20 Keyona Hayes r 8-12 0-1 5 4 4 8 2 1 4 0 1 4 2 2 4 2 1 1 0 1 2 2 2 1 1 0 1 2 2 0 1 1 2 2 0 1 1 2 2 1 1 0 1 2 2 1 1 0 1 3 2 2 2 2 2 0 2 2 0 2 2 0 0 0 0 0 0 0 0 0 0 0 0 0 0 0 0 0 0 0 0 0 0 0 0 0 0 0		Diagon	lec ec	JEC ECA	LET ETA	Off	Dof	Tot	DE	TD	١.	TO I	oll C	ed Min
20														
30 Erykah Davemport 2-6														
03 Jessica Thomas 9 8-18 3-44 6-8 0 1 1 2 2.5 4 1 0 2 39 23 Adrienne Mottel 9 2-10 0-3 5-8 1 3 4 1 9 3 1 2 2 3 4 1 0 2 39 23 Adrienne Mottel 9 2 1-10 0-3 5-8 1 3 4 1 9 3 1 2 2 3 2 3 1 2 3 2 0 1 0 1 2 2 3 2 3 2 3 2 3 2 3 2 3 2 3 2 3 2 3														
22 Adrience Noticy 2-10 0-3 5-8 1 3 4 1 9 3 1 2 2 34														
01 Laura Cornelius														
os Shaneses Balley 0-4 0-0 0-0 1 1 2 0 0 0 0 0 1 1 0 2 Emese Hol P 2-5 0-0 0-2 0 1 0 0 0 0 0 1 1 0 2 2 Emese Hol P 2-5 0-0 0-2 0 2 0 2 4 6 0 3 1 0 1 10 2 2 2 2 2 da Williams 0-0 0-0 0-0 0-0 0 0 0 0 0 0 0 0 0 0 0														
22 Emisse Hoff 2.5 0-0 2-2 0 2 2 4 6 0 3 1 0 15 2 2 2 2 2 4 4 6 0 3 1 0 15 2 2 2 2 2 2 3 4 3 1 0 15 2 2 2 3 4 3 4 1 1 2 3 2 3 4 3 1 0 15 2 3 4 3 4 7 1 2 4 3 4 3 4 3 4 3 4 3 4 3 4 3 4 3 4 3 4														
22 Zada Williams 0-0 0-0 0-0 0-0 0 0 0 0 0 0 0 0 0 0 0 0 0 0 0 0 0 0 0 0 0 0 0 0 0 0 0 0 0 0 0 0 0 0 0 0 0 0 0 0 0 0 0 0 0 0 0 0 0 0 0 0 0 0 0 0 0 0 0 0 0 0 0 0 0 0 0 0 0 0 0 0 0 0 0 0 0 0 0 0 0 0 0 0 0 0 0 0 0 0 0 0 0 0 0 0 0 0 0 0 0 0 0 0 0 0 0 0 0 0 0 0 0 0 0 0 0 0 0 0 0 0 0 0 0 0 0 0 0														
Team 3 4 7 Totals 27-64 5-11 19-27 13 2 6 39 20 78 14 11 5 8 200 76 % 14 11 5 8 200 76 % 14 11 5 8 200 76 % 14 11 5 12 76 % 14 14 7 5 8 200 76 % 14 14 7 5 8 200 76 % 14 14 7 5 7 7.4% 2nd half: 16-35 6.7% Game: 27-64 2.2% 6 8 20 20 8 14 11 5 8 20 20 8 14 11 5 8 20 20 8 14 11 5 8 20 20 8 14 11 5 8 20 20 8 14 11 5 8 20 20 8 14 11 5 8 20 20 8 14 11 5 8 20 20 8 14 11 5 8 20 20 8 14 11 5 8 20 20 8 14 11 5 8 20 20 8 14 11 5 8 20 20 8 14 11 5 8 20 20 8 14 11 5 8 20 20 8 14 11 5 8 20 20 8 14 11 5 8 20 20 8 14 11 5 8 20 20 8 14 11 5 8 20 20 8 14 11 5 8 20 20 8 14 11 5 8 20 20 8 14 11 5 8 20 20 8 14 11 5 8 20 20 8 14 11 5 8 20 20 8 14 11 5 8 20 20 8 14 11 5 8 20 20 8 14 11 5 8 20 20 8 14 11 5 8 20 20 8 14 11 5 8 20 20 8 14 11 5 8 20 20 8 14 11 5 8 20 20 8 14 11 5 8 20 20 8 14 11 5 8 20 20 8 14 11 5 8 20 20 8 14 11 5 8 20 20 8 14 11 5 8 20 20 8 14 11 5 8 20 20 8 14 11 5 8 20 20 8 14 11 5 8 20 20 8 14 11 5 8 20 20 8 14 11 5 8 20 20 8 14 11 5 8 20 20 8 14 11 5 8 20 20 8 14 11 5 8 20 20 8 14 11 5 8 20 20 8 14 11 5 8 20 20 8 14 11 5 8 20 20 8 14 11 5 8 20 20 8 14 11 5 8 20 20 8 14 11 5 8 20 20 8 14 11 5 8 20 20 8 14 11 5 8 20 20 8 14 11 5 8 20 20 8 14 11 5 8 20 20 8 14 11 5 8 20 20 8 14 11 5 8 20 20 8 14 11 5 8 20 20 8 14 11 5 8 20 20 8 14 11 5 8 20 20 8 14 11 5 8 20 20 8 14 11 5 8 20 20 8 14 11 5 8 20 20 8 14 11 5 8 20 20 8 14 11 5 8 20 20 8 14 11 5 8 20 20 8 14 11 5 8 20 20 8 14 11 5 8 20 20 8 14 11 5 8 20 20 8 14 11 5 8 20 20 8 14 11 5 8 20 20 8 14 11 5 8 20 20 8 14 11 5 8 20 20 8 14 11 5 8 20 20 8 14 11 5 8 20 20 8 14 11 5 8 20 20 8 14 11 5 8 20 20 8 14 11 5 8 20 20 8 14 11 5 8 20 20 8 14 11 5 8 20 20 8 14 11 5 8 20 20 8 14 11 5 8 20 20 8 14 11 5 8 20 20 8 14 11 5 8 20 20 8 14 11 5 8 20 20 8 14 11 5 8 20 20 8 14 11 5 8 20 20 8 14 11 5 8 20 20 8 14 11 5 8 20 20 8 14 11 5 8 20 20 8 14 11 5 8 20 20 8 14 11 5 8 20 20 8 14 11 5 8 20 20 8 14 11 5 8 20 20 8 14 11 5 8 20 20 8 14 11 5 8 20 20 8 14 11 11 11 11 11 11 11 11 11 11 11 11														
Totals 27-64 5-11 19-27 13 26 39 20 78 14 11 5 8 200 15 4 11 4 15 8 200 15 4 11 4 11 5 8 200 15 4 11 4 11 5 8 200 15 4 11 4 11 5 8 200 15 4 11 4 11 4 11 4 11 4 11 4 11 4 11 4 11 4 11 4 11 4 11 4 11 4 11 4 11 4 11 4 11 4 11 4 11 4 11 4 11 4 11 4 11 4 11 4 11 4 11 4 11 4 11 4 11 4 11 4 11 4 11 4 11 4 11 4 11 4 11 4 11 4 11 4 11 4 11 4 11 4 11 4 11 4 11 4 11 4 11 4 11 4 11 4 11 4 11 4 11 4 11 4 11 4 11 4 11 4 11 4 11 4 11 4 11 4 11 4 11 4 11 4 11 4 11 4 11 4 11 4 11 4 11 4 11 4 11 4 11 4 11 4 11 4 11 4 11 4 11 4 11 4 11 4 11 4 11 4 11 4 11 4 11 4 11 4 11 4 11 4 11 4 11 4 11 4 11 4 11 4 11 4 11 4 11 4 11 4 11 4 11 4 11 4 11 4 11 4 11 4 11 4 11 4 11 4 11 4 11 4 11 4 11 4 11 4 11 4 11 4 11 4 11 4 11 4 11 4 11 4 11 4 11 4 11 4 11 4 11 4 11 4 11 4 11 4 11 4 11 4 11 4 11 4 11 4 11 4 11 4 11 4 11 4 11 4 11 4 11 4 11 4 11 4 11 4 11 4 11 4 11 4 11 4 11 4 11 4 11 4 11 4 11 4 11 4 11 4 11 4 11 4 11 4 11 4 11 4 11 4 11 4 11 4 11 4 11 4 11 4 11 4 11 4 11 4 11 4 11 4 11 4 11 4 11 4 11 4 11 4 11 4 11 4 11 4 11 4 11 4 11 4 11 4 11 4 11 4 11 4 11 4 11 4 11 4 11 4 11 4 11 4 11 4 11 4 11 4 11 4 11 4 11 4 11 4 11 4 11 4 11 4 11 4 11 4 11 4 11 4 11 4 11 4 11 4 11 4 11 4 11 4 11 4 11 4 11 4 11 4 11 4 11 4 11 4 11 4 11 4 11 4 11 4 11 4 11 4 11 4 11 4 11 4 11 4 11 4 11 4 11 4 11 4 11 4 11 4 11 4 11 4 11 4 11 4 11 4 11 4 11 4 11 4 11 4 11 4 11 4 11 4 11 4 11 4 11 4 11 4 11 4 11 4 11 4 11 4 11 4 11 4 11 4 11 4 11 4 11 4 11 4 11 4 11 4 11 4 11 4 11 4 11 4 11 4 11 4 11 4 1	22		0-0	0-0	0-0				0	0	0	0	0	0 0+
F6 % 1st Half: 11:29 37:6%, 2nd half: 16-35 45.7%, Game: 27-64 42.2%, Enadout 376 % 1st Half: 5.7 27.4%, 2nd half: 6.4 0.4%, Game: 51-14 45.5%, Endeaud 776 % 1st Half: 5.7 27.4%, 2nd half: 6.4 0.4%, Game: 51-92.7 70.4%, 72-00 fields: fire Eventon, Tiffany Brad, Tom Damaher Exchanged Code (Septiment Code), Gamelings-Nove: £1616 Marm-Hone. VEAAT Tommanett Second Round VEAAT Tommanett Second Round VEAAT Tommanett Second Round														
376 % 1st Half: 5-7 7.1.4%, 2nd half: 0-4 0.0% Game: 5-11 45.5% Rebound FT % 1st Half: 5-11 18.5% and half: 10-16 62.5% Game: 19-27 70.4% 7.2 Officials: Enc Develon, Tiffany Bud, Tem Danaher Fernical Folia: Quantipa-None: 4.15ft Marmi-None. Half Marmi-None. Hal		Totals	27-64	5-11	19-27	13	26	39	20	78	14	11	5	8 200
Technical fouts: Quinnipiac-None. #16/16 Miami-None. Attendance: 1972 NCAA Tournament: Second Round Miamis seeded No. 4 and Quinnipiac seeded No. 12	3FG FT	% 1st Half: 5-7 71.4% 20 % 1st Half: 9-11 81.8% 20	d half: d half: 1	0-4 0. 0-16 62.	0% Gar	ne:	5-11	45	.5%					Deadball Rebounds 7,2
Program record for student attendance (515)	Tech Atter NCA Mian	nical fouls: Quinnipiac-None. #: idance: 1972 I Tournament Second Round ii seeded No. 4 and Quinnipiac:	6/16 Mia eeded No	mi-None.										
	Prog	am record for student attendar	ce (515)											
Score by periods 1st 2nd 3rd 4th Total In Off 2nd Fast	Sec	a by pariode	2nd 2	d Ath	Total				In		**	2nd	Eart	
Outputing 25 19 17 25 9E Points Paint T/O Chance Break Bench							Point	is.				hance		Bench
Quiniplat 25 10 17 25 65 OUW 16 7 10 0 41								1		- 3	7			
#1.56/16 Milami	Last I	G - QUW 4th-00:59, UM 4th-00:08 st lead - QUW by 13 2nd-01:48, U	by 4 1st-	04:05.			UM		s	core t	ied -	2 times		8

PAST NCAA TOURNAMENT BOX SCORES

Official Basketball Box Score -- Game Totals -- Final Statistics Quinnipiac vs Miami

03/17/18 1:17 p.m. at Gampel Pavilion (Storrs, Conn.)

Quinnipiac 86 ● 28-5, 18-0 MAAC

			Total	3-Ptr		Rel	ooun	ds .							
##	Player		FG-FGA	FG-FGA	FT-FTA	Off	Def	Tot	PF	TP	Α	TO	Blk	Stl	Min
04	Paula Strautmane	f	6-11	1-3	2-3	2	4	6	4	15	2	2	1	1	35
21	Jen Fay	f	6-15	3-11	4-6	4	2	6	4	19	2	4	0	1	35
05	Carly Fabbri	g	4-6	4-6	2-2	0	2	2	3	14	2	1	0	2	36
11	Edel Thornton	g	6-15	1-9	1-2	0	1	1	2	14	0	0	0	0	27
25	Aryn McClure	g	3-9	0-0	7-8	3	6	9	3	13	9	3	3	3	36
10	Jaden Ward		0-0	0-0	0-0	0	0	0	1	0	0	0	0	0	1
20	Paige Warfel		0-1	0-0	0-0	0	1	1	2	0	1	0	0	0	13
23	Brittany Martin		3-4	1-2	4-4	2	2	4	3	11	0	1	0	1	17
	Team					1	2	3				3			
	Totals		28-61	10-31	20-25	12	20	32	22	86	16	14	4	8	200

1st - FG %: 6-14 3rd: 7-17 2nd: 7-14 50.0% Deadhall 42.9% 41.2% 4th: 8-16 50.0% Game: 28-61 45.9% 3FG %: 1-7 FT %: 1-2 14.3% 3-9 33.3% 3-8 37.5% 3-7 42.9% 10-31 32.3% Rebounds 50.0% 1-2 50.0% 4-5 80.0% 14-16 87.5% 20-25 80.0% 3

Miami 72 • 21-11, 10-6 ACC

			Total	3-Ptr		Reb	ooun	ıds _.							
##	Player		FG-FGA	FG-FGA	FT-FTA	Off	Def	Tot	PF	TP	Α	TO	Blk	Stl	Min
00	Keyanna Harris	f	3-8	0-0	2-6	3	5	8	5	8	6	0	0	2	36
30	Erykah Davenport	f	8-10	0-0	5-8	7	2	9	3	21	0	2	1	0	31
21	Emese Hof	С	6-11	0-0	4-6	3	4	7	4	16	2	4	1	3	33
03	Endia Banks	g	7-10	1-2	0-0	1	9	10	4	15	0	2	1	0	33
05	Mykea Gray	g	2-10	1-3	5-8	0	2	2	4	10	2	4	0	1	28
04	Shaneese Bailey		1-5	0-0	0-0	0	0	0	3	2	1	1	0	1	12
12	Sarah Mortensen		0-0	0-0	0-0	0	0	0	0	0	0	0	0	0	0+
13	Taylor Mason		0-3	0-0	0-0	1	1	2	2	0	0	0	0	0	14
20	Kelsey Marshall		0-3	0-2	0-0	1	0	1	0	0	0	3	0	0	13
51	Serena-Lynn Geldof		0-0	0-0	0-0	0	0	0	0	0	0	0	0	0	0+
	Team					1	0	1				1			
	Totals		27-60	2-7	16-28	17	23	40	25	72	11	17	3	7	200

1st - FG %: 7-16 43.8% 2nd: 7-13 53.8% 3rd: 5-16 Game: 27-60 45.0% Deadball 31.3% 4th: 8-15 53.3% 3FG %: 1-1 100.0% 0-3 0.0% 0-0 0.0% 1-3 33.3% 2-7 28.6% Rebounds FT %: 2-4 50.0% 4-6 66.7% 16.7% 16-28 57.1% 8

Officials: Luis Gonzalez, Cathi Cornell, Nykesha Thompson

Technical fouls: Quinnipiac-None. Miami-None.

Attendance: 6154

NCAA Tournament First Round

Miami seeded No. 8 and Quinnipiac seeded No. 9

Score by periods	1st	2nd	3rd	4th	Total
Quinnipiac	14	18	21	33	86
Miami	17	18	19	18	72

Points Paint T/O Chance Break Bench QUI 22 23 14 0 11 36 14 21 2

Off

In

Last FG - QUI 4th-01:48, UM 4th-00:27. Largest lead - QUI by 15 4th-01:48, UM by 7 3rd-06:55. QUI led for 12:14. UM led for 25:53. Game was tied for 01:53.

Score tied - 5 times. Lead changed - 18 times.

2nd

Fast



HEAD COACH KATIE MEIER

14TH SEASON | DUKE, 1989 (B.A.) | DUKE, 1990 (M.A.)

Hometown: Wheaton, III. | Head Coach: Charlotte, 2001-05 | Miami, 2005-pres.

MEIER'S CAREER

Assistant Coach

1993-94 **UNC** Asheville 1994-99 Tulane

Associate Head Coach 1999-2001 Tulane

Head Coach

2001-05 Charlotte 2005-pres. Miami

EDUCATION

Wheaton Central High School, 1985 Duke University, 1989 B.A. English (Literature) Duke University, 1990

M.A. English (Teaching English)

NCAA APPEARANCES

2003 - Charlotte - First Round

2011 - Miami - Second Round

2012 - Miami - Second Round

2013 - Miami - First Round

2015 - Miami - Second Round

2016 - Miami - First Round

2017 - Miami - Second Round

2018 - Miami - First Round

2019 - Miami

WNIT APPEARANCES

2004 - Charlotte - Second Round 2005 - Charlotte - First Round

2006 - Miami - Second Round

2010 - Miami - Finals

2014 - Miami - First Round

PLAYING CAREER

Wheaton Central High School, 1981-85 Duke University, 1985-90 BBC Mini-Flat Waregem (Belgium), 1990-93

MISCELLANEOUS

ACC Rookie of the Year, 1986 GTE Academic All-American, 1988 First Team All-ACC, 1990 Kodak/WBCA District All-American, 1990 Duke Hall of Honor Inductee, 2002 ACC 50th Anniversary Team, 2002 C-USA Coach of the Year, 2003 WBCA Region 4 Coach of the Year, 2003 ACC Legend, 2006 Wheaton Central HS HOF Inductee, 2009 ACC Coach of the Year, 2011 WBCA Region 2 Coach of the Year, 2011 AP National Coach of the Year, 2011 USA Basketball Coach of the Year, 2013 UM Sports HOF Inductee, 2017

Katie Meier completed her 13th season at the helm of the Hurricanes' women's basketball program in 2017-18. A well-known and respected figure in women's basketball with 17 years of head coaching experience, Meier has worked tirelessly to put her mark on Miami's program and to build a winning tradition.

In 2017-18, Meier guided her team to a ninth consecutive postseason, including a seventh trip to the NCAA Tournament in the last eight years and fourth straight trip to the NCAA Tournament for the first time ever. Miami also reached 20-plus wins for the eighth time in nine years and double-digit ACC victories for the sixth time in eight seasons, both program firsts.

Following the 2016-17 season, Meier was inducted into the University of Miami Sports Hall of Fame, becoming the fourth basketball coach, male or female, to garner the prestigious honor.

In January 2014, Meier was named a co-recipient of the 2013 USA Basketball National Coach of the Year award after

leading the USA U19 team to a gold medal and perfect 9-0 record at the 2013 FIBA U19 World Championship.

All of her hard work was rewarded after the 2010-11 season when she was named the Associated Press National Coach of the Year - sharing the award with Connecticut's Geno Auriemma and Stanford's Tara VanDerveer.

That season, Meier led the Hurricanes into the NCAA tournament for the first time since 2004 and their win over Gardner-Webb in the first round was the first tournament win for Miami since 1993. The Canes entered the 2010-11 season with high internal expectations, but were picked eighth in the Preseason ACC Poll after a season in which they were the No. 12 seed in the Atlantic Coast Conference Tournament.

However, the Hurricanes exceeded all of the outside expectations and, at one point, won 17 straight games. They were a perfect 20-0 inside the BankUnited Center and finished 12-2 in ACC play - earning their first regular season conference title since joining the league in 2004. As a reward, Meier was named the ACC Coach of the Year and later would be selected as the WBCA/RUSSELL ATHLETIC Region 2 Coach of the Year, as voted on by her peers.

Meier continued that success into the 2011-12 season, a year in which the Canes accomplished many firsts for the program.

Miami defeated Maryland - the eventual ACC Tournament champ - twice during the regular season, the first when the Terrapins were ranked fifth in the nation. It was the first time in program history that the Hurricanes had defeated a top-five

team. Later in the year, UM ascended to its highest ranking ever, also at No. 5.

The Hurricanes have proved to be formidable on the court in the BankUnited Center, as the 2011-12 season saw Miami go undefeated at home for the second consecutive season. Their 16-0 mark on the year pushed the Canes record home win streak to 40 straight games. Only Stanford ended the season with a longer active streak.

For her dedication to the University of Miami and the athletic department, Meier was signed to a two-year contract extension, securing the Wheaton, Ill., native through the 2017-18 season. Prior to the 2014-15 season, Meier received another extension, through the 2020-21 campaign, and donated \$75,000 back to the school to go towards women's athletics as well as challenged to community to contribute as well.

Meier earned another well-deserved extension after a 2016-17 season that included the Hurricanes hosting NCAA Tournament play for the first time since 1993. The new deal added three years to her contract, which now runs through the 2023-24 season.

Five people who have been assistants for Meier during her head coaching career have gone on to earn Division I head coaching positions: Lynn Bria (Stetson), Amanda Butler (Florida and Clemson), Darrick Gibbs (North Florida), Carolyn Kieger (Marquette) and Stephanie McCormick (Western Carolina). Additionally, 22 of Meier's players at Miami have gone on to play

professionally after their college careers.

Through the 2017-18 campaign, Meier has a career record of 321-208, including a 252-163 mark at Miami.

Hired April 19, 2005, Meier was appointed by then-Miami AD Paul Dee in front of national and local media, fans, alumni and support staff, signifying the beginning of a new era.

Following an unprecedented career as one of the greatest athletes to ever play in the Atlantic Coast Conference, Meier quickly established herself in the

MEIER'S	CAREER	RECO	RDS
School	Years	Overall	Conf.
Charlotte	2001-05	76-45	36-20
Miami	2005-pres.	276-171	110-103
Overall	18	352-216	146-123

coaching ranks. Following an impressive four-year tenure as the head coach at Charlotte where she helped bring the 49er program into national prominence, Meier made it clear that her goal was to make Miami one of the premier women's basketball programs in the country.

Creating a Winning Program
In her first season, Meier wasted little time in making the first steps towards those goals. After receiving little attention in the ACC preseason polls, the Hurricanes posted an impressive overall record of 17-13. They fought through a conference that would send nine teams to the postseason, including three to the NCAA Final Four. Miami finished with a sixth-place, 6-8 record in ACC play en route to earning a berth into the second round of the 2006 Women's National Invitation Tournament.

During the season, Miami posted wins over ranked teams such as No. 25 Mississippi, No. 21 Boston College and No. 25 Virginia Tech, and nearly knocked off then-No. 1 Duke in double overtime. The Hurricanes also recorded wins over two eventual conference champions in Hartford (America East) and Oakland (Mid-Continent). Under Meier's direction, in 2005leading scorer. James was selected with the eighth overall pick in the 2006 WNBA Draft by the Washington Mystics.

In Meier's second season in 2006-07, the Hurricanes got off to a strong start, winning seven of their first eight games—including a 79-70 win over Indiana to claim the UM Thanksgiving Tournament title. On Dec. 1, Meier picked up her 100th career

victory as the Hurricanes defeated Jackson State, 77-50.

Renee Taylor emerged as the ACC's leading scorer, upholding Miami's streak of producing the league's leading scorer in all three years it had been a member. The All-ACC Second Team selection a set school records in single-game scoring with 42 points at Houston. In addition, transfer Maurita Reid emerged as a defensive threat, tying the school record with 10 steals

versus Wake Forest and finishing among the ACC's leaders and NCAA's top 10 in steals per game.

The 2007-08 season, Meier's third with the Hurricanes, saw Maurita Reid continue her rise among the ACC elite. The senior was nothing short of impressive shooting beyond the arc and picking opponent's pockets. She hit four or more 3-pointers on 10 different occasions and finished the season with 110 steals, good for second in the conference and fifth in the NCAA. The Queens, N.Y. native led the team in points (15.3 ppg) and rebounding (5.6 rpg) and was named to the



With the No. 21-ranked incoming recruiting class, Meier and the Hurricanes saw significant improvement during the 2008-09 season. The freshman class was highlighted by McDonald's All-American Shenise Johnson of Henrietta, N.Y., and Riquna Williams from nearby Pahokee, Fla.

Johnson lived up to the hype, as she was the team leader on the season in points, rebounds, assists and steals. Under Meier's guidance, Johnson was named the ACC Rookie of the Week on three occasions and was named to the ACC All-Freshmen team as well as ACC Honorable Mention. The versatile guard/forward also led the U19 USA team to a gold medal finish in the 2009 World Championships in Bangkok, Thailand.

The 2009-10 season was one of the most successful in program history. Under Meier's vision, the Hurricanes advanced to the WNIT Championship game. Miami posted a 22-14 overall record the first 20-win campaign since the 2002-03 season and just the eighth all-time in history.

In her sophomore season, Johnson was joined by a healthy Riquna Williams and the duo racked up accolades throughout the season. Johnson was named first team All-ACC, while Williams garnered second-team honors. The tandem led Miami to a 5-1 WNIT record - the deepest postseason run in team history, with both earning all-tournament honors along the way. Following the 2009-10 campaign, then-Miami AD Kirby Hocutt announced that Meier signed a

contract extension through 2015.

Miami's success proved to be immediate, as it earned a conference regular season title in 2010-11 and returned to the NCAA Tournament for the first time in seven seasons.

Johnson and Williams turned out to be the All-America candidates that they were expected to become. In fact, Johnson was named to four different All-America squads and became the second player in program history to be named the conference player of the year (Frances Savage - BIG EAST - 1992). Johnson also garnered All-ACC Defensive Team honors for the second straight season and was named to the ACC All-Tournament Team. Williams, along with Johnson, was named First Team All-ACC and was the conference scoring leader, posting 21.7 points per game.

The duo combined for seven ACC Player of the Week accolades on the season as Williams took home the award on four occasions. No other team in the league was recognized more than twice for the weekly honor.

Miami's success continued into the 2011-12 season. The Canes finished second in the

conference standings with a record of 14-2 and were 26-6 overall. UM also defeated the eventual	
conference tournament champion, Maryland, both times they played in the regular season.	
Seniors Shenise Johnson and Riguna Williams continued to live up to the hyper of being the nation's top backcourt due as they were second and third in the le	ague in scoring and
each were again named First Team All-ACC. The accolade was the third straight honor for Johnson and the second for Williams. Johnson was also named to the	All-ACC Defensive
Team for the third consecutive season. Johnson earned a place on five different All-America teams, including the WBCA squad for the second straight year. Wil	iams eanred AP All-
America third team recognition in her final collegiate campaign as well	

Unfortunately, junior forward Morgan Stroman, a former McDonald's All-American who was a Third Team All-ACC pick in 2010-11 after posting a team-best 11 double-doubles. suffered a season-ending injury midway through the conference schedule. However, junior guard Stefanie Yderstrom stepped up and ended the season with more 3-pointers than any other player in the league and was rewarded with a Third Team All-ACC nod.

Miami once again advanced to the NCAA Tournament as a No. 3 seed. The Canes traveled to Spokane, Wash., and defeated the No. 14 seed, Idaho State in the first round, but fell to host Gonzaga in the second.

The Hurricanes went to a school record third straight NCAA Tournament in 2012-13, earning a No. 8 seed. Miami dropped its first round contest to ninth-seeded lowa, the host school, but picked up two top-10 wins during the season. Meier's Hurricanes defeated No. 6/7 Penn State and knocked off No. 5/4 Duke on senior day, marking the first win over a team in the top four of either poll in program history and the school's first win over the Blue Devils, who went 20-1 against ACC opponents that season, including winning the ACC Tournament. Stroman averaged 12.9 points and 8.8 rebounds, while Yderstrom posted 11.7 points per game, and both received First Team All-ACC honors.

After reaching the WNIT in 2014, Meier guided the Hurricanes back to the NCAA Tournament in 2015 and the 11th-seeded Hurricanes defeated No. 6 seed Washington in the first

round, before dropping their second round matchup against third-seeded lowa, the host school. The victory over the Huskies made Meier the first coach in program history to win an NCAA Tournament game in three different years.

Earlier in the 2014-15 season, Meier also led the Hurricanes to the program's first win over a team in the top four of the AP Poll. They defeated No. 4/4 Notre Dame, 78-63, the Fighting Irish's only loss in their first two years in the ACC. Sophomore guard Adrienne Motley went on to be named a consensus First Team All-ACC pick after averaging 16.9 points

on 49.2 percent shooting. Meier also earned her 250th career win during the season.

In 2015-16, Meier led Miami to a 24-9 record to tie for the fifth-most wins in a season in program history. The Hurricanes defeated No. 14/10 Florida State, 74-56, to reach the ACC Tournament semifinals for the second time. Miami received a No. 5 seed the NCAA Tournament and made its fifth appearance in the field in the past six years.

The 2015-16 campaign also saw the Hurricanes beat both Duke and North Carolina in the same year for the first time. The victory at North Carolina was good for the 200th of Meier's tenure at Miami. Adrienne Motley was also tabbed as a consensus First Team All-ACC honoree for the second straight year, in addition to garnering WBCA All-America Team Honorable Mention recognition.

In 2016-17, Meier guided the Hurricanes to a second straight 24-9 record. In the quarterfinals of the ACC Tournament, Miami again defeated a Florida State team ranked in the top 10, downing the No. 8/12 Seminoles, 56-54, to earn back-to-back semifinal appearances for the first time. The Hurricanes beat four top-25 teams, defeating three ranked teams – two of which were in the top 10 - away from home for the first time in the ACC era. Miami earned a No. 4 seed in the NCAA Tournament, hosting the first two rounds of play, and reached the second round for the fourth time in seven years

Adrienne Motley and Jessica Thomas were both Second Team All-ACC picks in 2016-17, with Motley becoming Miami's fifth WNBA Draft pick. In addition, Motley, Thomas and Keyona Hayes formed the second Miami teammate trio to all reach 1,000 points and each signed a WNBA contract, the first time three Hurricanes in the same class did so.

Despite losing so many talented players to graduation and others to injury, Meier led the Hurricanes to a 21-11 finish in 2017-18 and surpassed 250 wins in her tenure with the program. Erykah Davenport, a Second Team All-ACC honoree, and Keyanna Harris became the first Miami seniors to make four straight NCAA Tournaments. Miami had two freshman all-league honorees for the first time since 1992-93 in the BIG EAST, as Mykea Gray and Kelsey Marshall both made the cut. The Hurricanes upended three top-25 foes, including a pair that reached the Sweet 16 in No. 14/15 Duke and No. 23/23 NC State.

Establishing Her Legacy as a Player

Meier's success as a coach is a direct reflection of her playing career as a standout at Duke University. A four-year letter winner for the Blue Devils under head coach Debbie Leonard from 1986-90, Meier's name is scattered throughout the Duke record books.

She currently ranks among the school's all-time career leaders in scoring average (16.2 points per game), steals (232), free throws made (447) and free throws attempted (624). She is also listed among Duke's leaders in career points (1,761), field goals made (653), field goals attempted (1,283), assists (409) and rebounding average (6.1 rebounds per game).

Meier wasted no time making her mark at Duke, earning ACC Rookie of the Year and Basketball Yearbook Freshman All-America honors in 1986. Meier injured her knee in 1988 during her junior season and ultimately missed the entire 1988-89 campaign while recovering.

Meier returned to Duke for her senior season in 1990 without missing a beat, earning Kodak/WBCA District 2 All-America and All-ACC first team accolades while being named the Blue Devils' most valuable player.

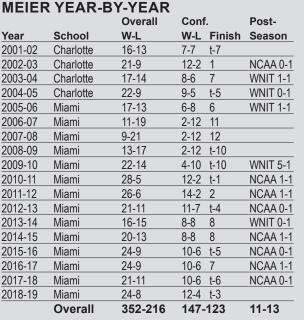
In 2002, Meier was honored by Duke for her efforts as a player when she was named to the inaugural induction class in the Blue Devils' Hall of Honor. That same year, Meier was named to the ACC's 50th Anniversary Team. In 2006, she was once again honored by the conference when she was named an ACC Legend at the 2006 ACC Women's Basketball Tournament.

Meier's success on the court was only outdone by her accomplishments in the classroom. She was named to the Dean's List from 1986-88. In 1988 she also earned GTE Academic All-America Second Team honors.

After receiving a bachelor's degree in English literature with cum laude honors in 1989, Meier went on to earn a master's degree in teaching English from Duke in 1990.

Following her career at Duke, Meier moved overseas to play three seasons with BBC Mini-Flat Waregem in Belgium from 1990-93. There, she helped lead her team to three First Division regular season titles and one Belgian Cup Championship. While in Belgium, Meier also spent time teaching classes of conversational English while coaching teams of 15- to 17-year-olds.

A native of Wheaton, Ill., Meier graduated from Wheaton Central High School in 1985 and in October 2009 was inducted into her high school's athletic hall of fame.







JACAIRA ALLEN

#4

REDSHIRT SOPHOMORE | GUARD | 5-10

Pompano Beach, Fla. | Mississippi State | Dillard

- Joined the Hurricanes in January as a midyear transfer and will be eligible to begin competing after the 2019 fall semester
- Mississippi State posted a 71-7 record during her two seasons on the team and reached the NCAA championship game both years
- One of three South Florida natives on the Hurricanes' roster, along with Kelsey Marshall (Davie) and Beatrice Mompremier (Miami)

As a Sophomore at Mississippi State (2017-18): Redshirted due to injury suffered in preseason practice.

As a Freshman at Mississippi State (2016-17): Played in 20 games and helped the Bulldogs reach the NCAA finals ... Averaged 2.7 points in 5.6 minutes per game, shooting 47.8 percent from the field ... Scored in double figures twice ... Opened her collegiate career with 10 points and a season-high six rebounds against Villanova (11/11), connecting on both her free throws ... Scored a season-best 14 points on 7-of-9 shooting, adding two assists in a season-high 15 minutes, versus San Jose State (11/26) ... Tallied four points and two rebounds at Southern Miss (12/9) ... Notched five points, three rebounds, a season-best three steals and one assist against Northwestern State (12/28), finishing 3-of-4 at the line ... Scored one point versus LSU (1/1) in her first SEC action ... Posted two points in the NCAA Tournament opener against Troy (3/17) ... Appeared in the national championship game versus South Carolina (4/2), logging one point.

Opposition	sıppı	Sta	ite
Opposition vs. Villanova	10	6	<u>A</u>
	2	-	0
at Maine	0	1	-
vs. Tulane	U	U	0
Texas	2	-	ī
vs. Oregon		0	1
vs. San Jose State	14	2	2
at Hawaii	2	0	0
at Iowa State	0	0	1
at Southern Miss	4	2	0
at Arkansas-Little Rock	0	1	1
vs. SMU	4	1	1
vs. USC	0	0	0
Alabama State	4	0	0
Northwestern State	5	3	3
LSU	1	0	0
at Arkansas	-	-	-
at Tennessee	-	-	-
Florida	-	-	-
Ole Miss	-	-	-
at Alabama	-	-	-
at South Carolina	-	-	-
Texas A&M	-	-	-
at Auburn	-	-	-
Missouri	-	-	-
Vanderbilt	2	1	0
at Ole Miss	0	0	0
Georgia	-	-	-
at Texas A&M	-	-	-
at Kentucky	-	-	-
Tennessee	-		-
vs. LSU	-		-
vs. Texas A&M	0	0	0
vs. South Carolina	-		-
Troy	2	0	0
DePaul	0	0	0
vs. Washington		-	-
vs. Baylor			
vs. UConn			
vs. South Carolina	1	0	0
43. Godu i Galoiilia		U	U

Allen Career Highs
(Recorded at Mississippi State University)
Points
Career: 14, vs. San Jose State, 11/26/16
Rebounds
Career: 6, vs. Villanova, 11/11/16
Assists
Career: 3, vs. Northwestern State, 12/28/16
Steals
Career: 3, vs. Northwestern State, 12/28/16
Blocked Shots
Career: N/A
Field Goals Made
Career: 7, vs. San Jose State, 11/26/16
Field Goal Attempts
Career: 9, vs. San Jose State, 11/26/16 Free Throws Made
Career: 3, vs. Northwestern State, 12/28/16
Free Throw Attempts
Career: 4, vs. Northwestern State, 12/28/16
3-Point Field Goals Made
Career N/A
3-Point Field Goal Attempts
Career: 1, at Hawaii, 11/27/16
Minutes
Career: 15, vs. San Jose State, 11/26/16
,
* Recorded more than once with most recent listed

High School: Graduated from Dillard High School ... Ranked by ProspectsNation.com as a four-star recruit, as well as the No. 43 overall player in the class, including the ninth-best guard and fourth-best Floridian ... Tabbed by espnW HoopGurlz as a three-star prospect ... McDonald's All-American Game nominee ... Finished as a Florida Dairy Farmers 6A Player of the Year finalist as a senior ... Averaged 15.1 points, 12.4 rebounds and 3.2 assists as a junior ... Aided her team to a 31-2 record, a 5A state title and an appearance in the Dick's Sporting Goods High School Nationals title game at Madison Square Garden ... Earned both Florida Dairy Farmers 5A Player of the Year and Sun Sentinel 5A-2A Broward County Player of the Year ... Garnered BCAA Big 8 Tournament MVP FABC/SourceHoops 5A First Team All-State honors.

Personal: Nickname is Iggy ... Born May 31, 1998 ... Mother is Susan Anthony ... Has a sister, Alicia Mardis, who plays basketball at Arkansas Tech.

CARE	ER	R ST	ATI	STIC	S		Total			3-Po	int		Free	Throw	/S		Reb	ounds	;						Sco	ring
Year		GP	GS	Min	Avg	FG	FGA	Pct	FG	FGA	Pct	FT	FTA	Pct	Off	Def	Tot	Avg	PF	FO	Ast	то	Blk	Stl	Pts	Avg
2016-1	7* :	20	0	111	5.6	22	46	.478	0	1	.000	9	14	.643	8	9	17	0.9	13	0	9	16	0	8	53	2.7
2017-1	8*	DNP																								
2018-1	9.	-	-	-	-	-	-	-	-	-	-	-	-	-	-	-	-	-	-	-	-	-	-	-	-	-
TOTAL		20	0	111	5.6	22	46	.478	0	1	.000	9	14	.643	8	9	17	0.9	13	0	9	16	0	8	53	2.7
* - at N	lissi	ssipp	oi Sta	ate Uni	versity																					



ENDIA BANKS

SOPHOMORE | GUARD | 5-9

Duluth, Ga. | Duluth

- Joined teammate Kelsey Marshall and Syracuse's Digna Strautmane as the lone freshmen on the 2017-18 All-ACC Academic Team
- In the ninth game of her career, against No. 20/23 Kentucky (12/10/17), became the first Hurricane in over a year to record eight assists in an outing
- After starting every game as a freshman, earned her first start of 2018-19 in the Hurricanes' victory at No. 13/14 Syracuse (1/23/19)
- Possesses a high basketball IQ, has great command on the court and knows where everyone should be
- Made a very smooth transition to the college game, can be a go-to scorer when needed and made a lot of big shots as a freshman

As a Freshman (2017-18): All-ACC Academic Team

One of four Hurricanes to play in all 32 games and one of two to start each of them ... Posted one double-double ... Registered double-digit points on 10 occasions, including eight times in 16 non-conference games and four in a row, logging 15 twice to bookend the season ... Grabbed five-plus rebounds on 11 occasions, with eight-plus four times and 10 twice ... Tallied five-plus assists a team-high nine times, with six-plus in four outings ... Paced the Hurricanes in assists (2.7) and minutes (26.4) ... Finished third on the team in rebounding (4.4) and field goal percentage (min. 2 FGM per game, 44.6) ... Placed fourth in made field goals (99) and steals (1.1), as well as fifth in scoring (7.7) and offensive rebounding (1.1) ... Led or co-led the Hurricanes in assists 11 times, scoring five times, steals five times and rebounding three times ... Tied for the team lead in most assists (eight) and minutes (36) in a single game ... One of two Hurricanes to make six free throws in a game without a miss and one of three to connect on multiple 3-pointers in an outing without a miss ... Posted the fourth-best field goal percentage (70.0, 7-of-10) in an NCAA Tournament game in program history ... Ranked third among ACC freshmen in assists, fourth in field goal percentage (min. 2 FGM per game) and fifth in steals (min. 15 GP), as well as seventh in scoring (min. 15 GP) and eighth in rebounding ... In ACC-only action, placed

at FIU	6	4	5	FIU	15	8	4
Stephen F. Austin	3	1	2	Vermont	3	4	5
Hartford	11	7	5	at Colorado	11	4	5
Marquette	3	5	3	New Orleans	2	3	2
at Iowa State	6	3	2	Maine	4	3	2
Nebraska	6	2	4	Maryland	10	3	1
Temple	5	3	1	Michigan State	10	2	1
at Purdue	0	0	1	St. John's	10	6	0
Colorado	8	4	1	Kentucky	13	2	8
New Orleans	0	3	3	Alabama State	7	6	3
MD Eastern Shore	7	2	3	vs. Sacramento State	6	10	5
vs. Vanderbilt	2	2	5	vs. Southern Illinois	14	6	5
vs. Alabama	3	3	3	Bethune-Cookman	4	3	1
Florida A&M	1	5	2	Duke	6	3	4
Central Michigan	2	2	1	at Notre Dame	8	6	6
Virginia Tech	0	2	0	Wake Forest	8	4	1
at Wake Forest	0	2	0	at Florida State	14	6	1
Clemson	4	4	2	at Clemson	8	4	0
at Duke	4	5	1	Syracuse	5	4	3
North Carolina	2	6	2	at Boston College	6	5	2
at Syracuse	5	3	2	Louisville	9	2	0
Boston College	5	8	3	at Virginia Tech	4	5	2
at Florida State	2	3	2	at North Carolina	9	8	6
Virginia	2	2	2	NC State	0	1	1
Notre Dame	2	3	2	Florida State	6	2	2
at Pittsburgh	2	8	4	Pittsburgh	5	7	4
at Louisville	7	2	1	at Virginia	6	5	1
at Virginia Tech	0	4	1	at Georgia Tech	2	4	6
Florida State	0	1	0	Virginia Tech	12	0	1
Georgia Tech	8	7	1	vs. Wake Forest	8	3	0
at NC State	0	3	4	vs. Florida State	7	2	5
vs. Syracuse	2	1	1	vs. Quinnipiac	15	10	0
FGCU	-	-	-				

2018-19 2017-18 Opposition Opposition 1

Banks Season / Career Highs

Points Season: 11, vs. Hartford, 11/11/18 Career: 15+*, vs. Quinnipiac, 3/17/18 ACC: 14, at Florida State, 1/11/18

Rebounds

Season: 8*, at Pittsburgh, 2/10/19 Career: 10+*, vs. Quinnipiac, 3/17/18 8*, at Pittsburgh, 2/10/19

Assists

Season: 5*, vs. Vanderbilt, 12/20/18 Career: 8, vs. Kentucky, 12/10/17 ACC: 6*, at Georgia Tech, 2/22/18

Steals

Season: 3, vs. Colorado, 12/2/18 Career: 3*, vs. Colorado, 12/2/18 ACC: 3*, vs. Virginia Tech, 2/25/18

Blocked Shots

Season: 1*, vs. Florida A&M, 12/28/18 Career: 1*, vs. Florida A&M, 12/28/18 ACC: 1*, vs. Florida A&M, 12/28/18

Field Goals Made

Season: 4, vs. Hartford, 11/11/18 Career: 7+*, vs. Quinnipiac, 3/17/18 ACC: 6, at Florida State, 1/11/18

Field Goal Attempts
Season: 7*, at Florida State, 1/31/19
Career: 13, vs. FIU, 11/10/17 10, at Florida State, 1/11/18 ACC:

Free Throws Made

Season: 3, vs. Hartford, 11/11/18 Career: 6, vs. Michigan State, 11/30/17 ACC: 2*, at Pittsburgh, 2/10/19

Free Throw Attempts

Season: 4, vs. Hartford, 11/11/18 Career: 8, vs. Southern Illinois, 12/20/17 ACC: 2*, at Pittsburgh, 2/10/19

3-Point Field Goals Made

Season: 2*, vs. Georgia Tech, 2/28/19 Career: 2*, vs. Georgia Tech, 2/28/19 ACC: 2*, vs. Georgia Tech, 2/28/19
3-Point Field Goal Attempts

Season: 4, vs. Georgia Tech, 2/28/19 Career: 4, vs. Georgia Tech, 2/28/19 4, vs. Georgia Tech, 2/28/19

Minutes

Season: 29, at NC State, 3/3/19 36, vs. Southern Illinois, 12/20/17 Career: 32, at North Carolina, 2/4/18

Recorded more than once with most recent listed + NCAA Tournament game

second among league freshmen in assists (2.5) and fourth in field goal percentage (min. 2 FGM per game, 44.4), plus sixth in rebounding (4.1) and ninth in scoring (6.8) ... Joined classmate Mykea Gray as the first Miami freshmen to start every game since Shenise Johnson in 2008-09 ... One of three freshmen to earn All-ACC Academic Team recognition ... In her first collegiate game, totaled a season-high 15 points on 7-of-13 shooting, the former a season best in makes, to go along with eight rebounds and four assists in 34 minutes versus FIU (11/10) ... Notched a game-high five assists against Vermont (11/12) ... Led Miami in points (11) and assists (five) at Colorado (11/18) ... Scored 10 points on 5-of-8 shooting while notching a season- and co-game-high three steals against No. 15/15 Maryland (11/26) ... Totaled 10 points in the triumph over Michigan State (11/30), connecting on all six of her free throws to set a season high in makes ... Had a team-high 10 points along with six rebounds and her first made 3-pointer versus St. John's (12/3) ... Compiled a team-high 13 points with a season- and game-high eight assists in the win over No. 20/23 Kentucky (12/10) ... Co-led Miami with three steals, tying a season high, against Alabama State (12/15), adding six boards ... Pulled down a season- and co-game-high 10 boards and added five assists versus Sacramento State (12/18) ... Recorded a co-game-high 14 points, co-team-high six rebounds and game-high five assists in a season- and game-high 36 minutes, adding a season-high-tying three steals and season-best eight free-throw attempts, against Southern Illinois (12/20) ... Notched a gamehigh four assists and season-high-tying three steals in the victory over No. 14/15 Duke (12/31) ... At second-ranked Notre Dame (1/4), totaled eight points, six rebounds and a team-high six assists ... Scored a team-high 14 points, her most in ACC play, on 6-of-10 shooting and dished out a team-best six assists at No. 13/12 Florida State (1/11) ... Stuffed the stat sheet at North Carolina (2/4), compiling nine points, eight rebounds and a game-high six assists in a team-best 32 minutes ... Had four assists and seven boards versus Pittsburgh (2/15) ... Tallied a game-leading six assists in her homecoming outing at Georgia Tech (2/22) ... Posted 12 points on 5-of-7 shooting, including making both her 3-pointers, and added a co-game-high three steals in the home finale against Virginia Tech (2/25) ... Led all players with five assists in 34 minutes versus No. 11/11 Florida State in the ACC Tournament quarterfinals (3/2) ... Earned her first double-double by tying her season highs in points (15) and rebounds (game-high 10) in the first round of NCAA Tournament against Quinnipiac (3/17), playing 33 minutes and finishing 7-of-10 from the floor to tie her top mark in makes.

High School: Graduated from Duluth High School ... Listed by ProspectsNation.com as a four-star recruit and the No. 53 player in the country, including the No. 13 guard and the eighth-best player in Georgia ... McDonald's All-American Game nominee ... As a senior, named the Region 6-7A Player of the Year by the league's coaches and a Gwinnett Daily Post Super Six selection ... Helped lead her team to the state Sweet 16 while serving as a captain ... Tabbed as a Second Team All-Region 7-6A pick following a junior year in which she averaged 13.6 points, 7.0 rebounds, 3.9 assists, 2.4 steals and 1.3 blocks per game ... Also chosen as a Second Team All-Region 6-7A pick as a sophomore ... George Rogers, the 1980 Heisman Trophy winner and first pick in the 1981 NFL Draft, also attended Duluth, as did Brian McCann of the Atlanta Braves and former MLB player Nick Green.

Personal: Full name is Endia Nakyra Banks ... First name is pronounced IN-Dee-Uh, like the country ... Born Feb. 9, 1999 in Starkville, Miss. ... Parents are Dewitt Banks and Yalunda Winters ... Has two younger sisters, Olivia and London ... Intends to major in physical therapy ... Enjoys playing the piano and drawing ... Favorite athlete is LeBron James because he is a champion and it is so rare to find a player with his size and athleticism ... Best sports memory is defeating her top rival, Norcross High School, as a freshman ... Chose Miami because of the way the coaches treated her and the family-oriented nature of the program ... Committed to Miami over Auburn, Cincinnati and Georgia Tech.

CAREE	R S	ΤΑΤ	ISTIC	s		Total			3-Poi	int		Free	Throw	/S		Reb	ounds	;						Scoring
Year	GP	GS	Min	Avg	FG	FGA	Pct	FG	FGA	Pct	FT	FTA	Pct	Off	Def	Tot	Avg	PF	FO	Ast	TO	Blk	Stl	Pts Avg
2017-18	32	32	845	26.4	99	222	.446	12	48	.250	37	55	.673	36	105	141	4.4	55	0	87	90	3	34	247 7.7
2018-19	32	12	668	20.9	43	130	.331	11	39	.282	11	19	.579	26	84	110	3.4	41	0	69	42	3	17	108 3.4
TOTAL	64	44	1513	23.6	142	352	.403	23	87	.264	48	74	.649	62	189	251	3.9	96	0	156	132	6	51	355 5.5





LAURA CORNELIUS

REDSHIRT JUNIOR | GUARD | 5-8

Groningen, Netherlands | Caland Lyceum

Owns four of the 20 occurrences in program history of a player making at least six 3-pointers

Has twice shot 6-of-6 from 3-point range, something no other Hurricane has accomplished once, doing so against NC State (12/30/15) in her first-career ACC game and at Pittsburgh (1/2/17)

One of five multiple-time All-ACC Academic Team honorees in program history

- Made 23 consecutive free throws from 11/15/18 through 12/28/18

- In Miami's win at No. 13/14 Syracuse (1/23/19), logged the first double-double of her career and notched a career-high 10 assists, becoming the first Hurricane to log double-digit assists since Riquna Williams on 12/21/09 at Cornell

- Moved into the top 10 on Miami's all-time made 3-pointers list in the victory over No. 22/20 Florida State (2/24/19)

- Garnered Miami Thanksgiving Classic All-Tournament Team distinction after averaging 15.5 points, 5.5 rebounds, 6.0 assists and 3.0 steals

- Posted a then-career-high eight assists against Stephen F. Austin (11/9/18) to become the first Hurricane to reach that mark since Endia Banks against No. 20/23 Kentucky on 12/10/17

- Tallied 23 points, seven rebounds, a game-high seven assists and a career-high six steals against Nebraska (11/23/18), doubling her career high in steals and becoming the first Hurricane with six since Erykah Davenport versus fourth-ranked Louisville on 1/25/18

 Recorded career highs in points (26) and matched her top mark in made field goals (eight) against Colorado (12/2/18), while setting or tying then-career highs in free throws made (six) and attempted (six)

- Set career highs in free throws made (nine) and attempted (10) versus Boston College (1/27/19), connecting on her first nine tries of the game, while playing a career-high 37 minutes

- Notched 16 points and a game-high six assists in the victory at second-ranked Louisville (2/17/19), finishing 4-of-6 from the floor, 2-of-2 on 3-pointers and 5-of-6 at the line

- Missed Miami's game at St. John's as a sophomore due her to participation in the 2017 FIBA EuroBasket Qualifiers with the Dutch National Team and then did not play in the next game versus Grambling State as a coach's decision

- Verbally committed to Gonzaga as a class of 2014 prospect, but reopened her recruitment after a right

- While injured last season, served phenomenally on the sidelines helping the coaches, as well as taking the other guards under her wing and aiding in the film room

- Second-year team captain is true court leader who excels in the pick-and-roll game and possesses both a world-class basketball mind and

court vision

As a Redshirt Junior (2018-19): All-ACC Academic Team ... Florida Sunshine Classic All-Tournament Team ... Miami Thanksgiving Classic All-Tournament Team

As a Junior (2017-18): Team co-captain redshirted due to left leg injury.

As a Sophomore (2016-17): All-ACC Academic Team ... Miami Thanksgiving Tournament All-Tournament Team Played in 31 of 33 games and earned six starts ... Scored in double figures 10 times, including posting 20-plus twice ... Led Miami in 3-point percentage (min. 1 3PM per game, 37.3) and placed second in assists (2.8) ... Ranked third on the team in minutes (25.8) and 3-pointers made (44) ... Finished fourth among Hurricanes in scoring (8.0), steals (1.2) and defensive rebounding (2.5), as well as tied for fifth in field goals made (87) ... Recorded the most 3-pointers made (six), 3-pointers made without a miss (six) and field goals made without a miss (eight) by a Hurricane all season ... Led or co-led Miami in scoring four times, in rebounding twice and in assists eight times ... Posted a top-10 single-season 3-point percentage for the second year in a row, tying for No. 10 in the Miami record book ... Connected on six 3-pointers in a game without a miss for the second straight season, something no other Hurricane has done even once ... Logged the 17th and 18th occurences in program history

0040.4											
2018-19 Opposition	y P	R	Α	2016-17 Opposition	Р	R	Α	2015-16 Opposition	P	R	Α
at FIU	5	4	1	at Kentucky	5	5	7	Wright State	6	4	4
Stephen F. Austin	9	1	8	vs. Albany	12	4	2	Bethune-Cookman	6	1	2
Hartford	6	3	6	Charlotte	6	4	4	at Old Dominion	8	4	5
Marquette	10	0	2	at St. John's	-	7	7	at Loyola Chicago	5	0	4
at Iowa State	2	0	3	Grambling State				at Charlotte	2	1	2
Nebraska	23	7	7	Texas Tech	22	1	Ω	Milwaukee	10	3	2
Temple	8	4	5	at Ohio State	11	5	3	La Salle	2	1	3
at Purdue	9	1	2	Old Dominion	3	0	0	Illinois	0	2	2
Colorado	26	2	3	Loyola Chicago	13	0	2	Coppin State	3	2	3
New Orleans	5	3	6	at FIU	4	6	1	UMass Lowell	3	4	5
MD Eastern Shore	9	1	4	Coppin State	5	4	3	vs. Baylor	7	1	2
vs. Vanderbilt	11	2	6	Maine	6	2	2	vs. Indiana	12	1	3
vs. Alabama	20	6	5	Florida State	2	5	2	FIU	6	1	1
Florida A&M	11	0	4	at Pittsburgh	24	2	3	NC State	20	1	0
Central Michigan	9	9	3	at NC State	9	4	5	at Virginia	7	4	2
Virginia Tech	5	5	2	Notre Dame	2	3	6	Pittsburgh	4	2	5
at Wake Forest	11	2	2	Virginia Tech	13	6	2	at Clemson	17	1	2
Clemson	15	2	3	at Louisville	8	3	1	Wake Forest	0	3	5
at Duke	6	3	4	at Syracuse	0	0	2	at North Carolina	13	8	7
North Carolina	9	10	2	North Carolina	19	6	4	Florida State	0	2	1
at Syracuse	13	6	10	Boston College	15	3	1	at Virginia Tech	3	2	2
Boston College	16	3	4	at Wake Forest	8	4	5	Syracuse	8	2	2
at Florida State	5	1	4	at Florida State	0	3	2	at Boston College	6	0	1
Virginia	2	4	5	Virginia	0	2	2	Duke	3	5	3
Notre Dame	8	3	6	Clemson	14	4	3	at Georgia Tech	3	1	2
at Pittsburgh	5	4	3	at Duke	10	4	5	at Notre Dame	0	2	0
at Louisville	16	4	6	at Virginia Tech	6	6	2	Virginia Tech	3	2	1
at Virginia Tech	11	6	3	Georgia Tech	0	0	4	Louisville	3	1	5
Florida State	10	6	0	vs. Georgia Tech	8	5	3	at Florida State	3	1	2
Georgia Tech	4	2	8	vs. Florida State	9	1	4	vs. Pittsburgh	4	2	3
at NC State	13	1 5	2	vs. Duke	6	1	3	vs. Florida State	0	2	1
vs. Syracuse FGCU	9	5	4	FGCU	7	7	2	vs. Notre Dame	2	1	1
FGCU	-	-	-	Quinnipiac	2	2	3	vs. South Dakota State	18	0	1

Cornelius Season / Career Highs
Points
Season: 26, vs. Colorado, 12/2/18
Career: 26, vs. Colorado, 12/2/18
ACC: 24, at Pittsburgh, 1/2/17
Rebounds
Season: 10, vs. North Carolina, 1/20/19
Career: 10, vs. North Carolina, 1/20/19
ACC: 10, vs. North Carolina, 1/20/19
Assists
Season: 10, at Syracuse, 1/23/19
Career: 10, at Syracuse, 1/23/19
ACC: 10, at Syracuse, 1/23/19
Steals
Season: 6, vs. Nebraska, 11/23/18 Career: 6, vs. Nebraska, 11/23/18
ACC: 4, vs. Georgia Tech, 2/28/19
Blocked Shots
Season: 2, at Syracuse, 1/23/19
Career: 2, at Syracuse, 1/23/19
ACC: 2, at Syracuse, 1/23/19 Field Goals Made
Season: 8, vs. Colorado, 12/2/18
Career: 8*, vs. Colorado, 12/2/18
ACC: 8, at Pittsburgh, 1/2/17
Field Goal Attempts
Season: 15, vs. Nebraska, 11/23/18
Career: 15, vs. Nebraska, 11/23/18
ACC: 14, vs. North Carolina, 1/26/17
Free Throws Made
Season: 9, vs. Boston College, 1/27/19
Career: 9. vs. Boston College, 1/27/19
ACC: 9, vs. Boston College, 1/27/19
Free Throw Attempts
Season: 10, vs. Boston College, 1/27/19
Career: 10, vs. Boston College, 1/27/19
Career: 10, vs. Boston College, 1/27/19 ACC: 10, vs. Boston College, 1/27/19
3-Point Field Goals Made
Season: 6, vs. Alabama, 12/21/18
Career: 6*, vs. Alabama, 12/21/18 ACC: 6*, at Pittsburgh, 1/2/17
ACC: 6*, at Pittsburgh, 1/2/17
3-Point Field Goal Attempts
Season: 9, vs. Nebraska, 11/23/18
Career: 10, vs. Texas Tech, 11/27/16
ACC: 8*, vs. North Carolina, 1/26/17
Minutes
Season: 38^, vs. Syracuse, 3/8/19
Career: 38 [^] , vs. Syracuse, 3/8/19
ACC: 38 [^] , vs. Syracuse, 3/8/19
7.00. 30 , vo. cyrududo, 0/0/10
* Recorded more than once with most recent listed

^ACC Tournament game

LAURA CORNELIUS

of a Miami player making at least six 3-pointers in a game ... Lone player in the ACC all season to make eight field goals in a game without a miss and to make six 3-pointers without a miss ... Ranked No. 14 in the conference in 3-point percentage and placed No. 10 in ACC-only play (39.1) ... In conference action only, also finished No. 11 in assist/turnover ratio (1.26:1) and No. 13 in assists (3.1) ... Making her first start as a collegian, logged a career-high-tying seven assists, good for a game best, at No. 19/19 Kentucky (11/11) in the season opener ... Had a teambest 12 points on 5-of-7 shooting, plus a co-season-high three steals, tying for the game lead, in a team-high 27 minutes versus Albany (11/13) ... Missed Miami's game at St. John's (11/20) due to her participation in the 2017 FIBA EuroBasket Qualifiers with the Dutch National Team and then did not play in the following game versus Grambling State (11/25) due to a coach's decision ... Upon returning to the court, scored a gamehigh 22 points, then a career best, against Texas Tech (11/27), shooting 8-of-13 from the field, including 6-of-10 from long range, with both marks co-career-highs in makes ... Logged 11 points and three assists in the overtime triumph at No. 9/10 Ohio State (12/1) ... Scored 13 points versus Loyola Chicago (12/6) ... Pulled down a team-best six boards at FIU (12/16) ... Tallied a season- and game-high 24 points in just 21 minutes at Pittsburgh (1/2), hitting all eight of her field goal attempts, including finishing 6-of-6 from beyond the arc ... Scored nine points and dished out a co-game-high five assists, with just one turnover, in 34 minutes in the win at RV/No. 23 NC State (1/5) ... Posted eight points at No. 9/8 Louisville (1/15) ... Recorded a team-best six assists versus No. 7/6 Notre Dame (2/8) ... Finished with 13 points and six rebounds against No. 15/16 Virginia Tech (1/11) ... Playing a career- and game-high 36 minutes, registered 19 points, shooting 5-of-8 from 3-point range, and grabbed six boards versus North Carolina (1/26) ... Notched 15 points, tying for the team lead, against Boston College (1/29), shooting 5-of-6 from the floor, including 3-of-4 from beyond the arc ... At Wake Forest (2/2), logged eight points, a co-team-best five assists and a season-high-tying three steals ... Scored 14 points against Clemson (2/12) ... Had 10 points and a game-leading five assists at No. 13/14 Duke ... Tallied six boards at Virginia Tech (2/23) ... Scored eight points, grabbed a co-game-best five boards and tied her career high in free throws made by finishing 4-of-4 at the line versus Georgia Tech (3/2) in the ACC Tournament opener ... Logged nine points and a team-high four assists in the ACC Tournament quarterfinal win over No. 8/12 Florida State (3/3) ... Pulled down a season-best seven rebounds against FGCU (3/18) in the first round of the NCAA Tournament.

As a Freshman (2015-16): Played in all 33 games, logging double-digit points in six of them ... Led the team in 3-point percentage (42.3) and finished third in 3-pointers made (47) ... Also tied for third on the team in assists (2.5) and ranked fifth in minutes (22.4) ... Posted the third-best 3-point percentage in a single season in program history ... Tied the school record with four 3-pointers made in an NCAA Tournament game ... Became the first Hurricane to make six 3-pointers in a game without a miss and was the eighth (16th occurrence) with at least a half-dozen 3-pointers in a contest ... Finished third in the ACC in 3-point percentage and also ranked third in conference-only games with a 43.6 percent clip ... Ranked fourth among ACC freshmen in assists ... One of two ACC players to make six 3-pointers in game without a miss and the only one to do so in an ACC contest ... Made her Hurricane debut against Wright State (11/13), finishing with six points and four assists in 24 minutes ... Scored eight points and dished out a game-high five assists at Old Dominion (11/17) ... Logged her first double-digit scoring game with 10 points against Milwaukee (11/27), shooting 4-of-4 from the floor and 2-of-2 at the stripe ... Tallied a co-game-high five assists to go along with two assists, her first-career multi-steal game, versus UMass Lowell (12/6) ... Scored 12 points in the win over Indiana (12/20) ... In the first ACC game of her career, shot 6-of-6 from 3-point range and 2-of-2 at the line to tally a season-high 20 points in the victory against NC State (12/30) ... Posted five assists and a season-high three steals versus Pittsburgh (1/7) ... Poured in 17 points and shot 5-of-8 from 3-point range at Clemson (1/10) ... Filled the stat sheet in Miami's win at North Carolina (1/17), tallying 13 points, a team-best eight rebounds and a season- and game-high seven assists in a season-high 34 minutes ... Registered co-game-high five assists versus No. 10/10 Louisville (2/25) ... Scored 18 points on 7-of-11 shooting

High School/Prior to Miami: Graduated from Caland Lyceum ... Played for CTO Amsterdam in Women's First Division in the Netherlands ... Averaged 15.8 points, 6.1 rebounds, 3.3 assists and 2.7 steals per game in 2013-14 ... Listed by ProspectsNation.com as a five-star prospect and the third-best international prospect in her class, including the top point guard ... Named to the Women's First Division All-Star Team in 2014 and helped her team reach the playoff semifinals ... Set the CTO Amsterdam career records for points, assists and steals, as well as ranked third in rebounds ... Named the Rookie of the Year in the Dutch Eredivisie in 2012-13 after posting 12.0 points, 4.3 rebounds, 4.0 assists and 1.6 steals per game ... Helped her team advance to the playoff semifinals that season ... Recorded 6.7 points, 3.3 rebounds, 2.8 assists and 1.0 steal per game in 2011-12 ... In July 2015, led the FIBA U19 World Championship in assists (6.7) and ranked fifth in average efficiency rating (18.1) ... Part of the first Dutch team regardless of age or gender to win a top-flight medal at a European Championship, earning bronze at the FIBA U20 European Championship in July 2015 ... Ranked eighth in the tournament in 3-point percentage (42.9) and ninth in assists (2.9) ... Averaged 11.4 points per game at the FIBA U19 World Championship in July 2013 ... Selected to the All-Star Five at the FIBA U18 European Championship Division A in July 2013 after finishing first in free throw percentage (85.2), seventh in 3-point percentage (40.0), eighth in field goal percentage (42.7) and ninth in assists (3.0) ... Also played in four other FIBA competitions from 2010-15, for a total of eight.

Personal: Full name is Laura Cornelius ... Born Feb. 8, 1996 ... Parents are Ernst-Jan Cornelius and Marie-Louise Cornelius-DeJonge ... Father is an agriculture official and mother works at a law firm ... Has a younger brother, Stefan ... Majoring in public health ... Favorite athletes are Stephen Curry because of his shooting ability and great skills, and LeBron James because of his strong mentality and athleticism ... Best sports memory is winning the bronze medal at the 2015 U20 FIBA European Championship Division A ... Chose Miami because of its basketball program and high-level academics ... Committed to Miami over Duke, Gonzaga, lowa State and Kansas State.

CAREE	R S	TAT	ISTIC	S		Total			3-Po	int		Free	Throv	vs		Reb	ounds	;						Scori	ing
Year	GP	GS	Min	Avg	FG	FGA	Pct	FG	FGA	Pct	FT	FTA	Pct	Off	Def	Tot	Avg	PF	FO	Ast	TO	Blk	Stl	Pts /	Avg
2015-16	33	0	738	22.4	66	167	.395	47	111	.423	8	10	.800	14	53	67	2.0	55	1	84	56	1	23	187 5	5.7
2016-17	31	6	799	25.8	87	215	.405	44	118	.373	31	41	.756	25	77	102	3.3	59	1	88	77	0	38	249 8	3.0
2017-18	DN	>																							
2018-19	32	32	985	30.8	99	239	.414	51	131	.389	72	83	.867	15	95	110	3.4	66	0	133	80	3	36	321 1	10.0
TOTAL	96	38	2522	26.3	252	621	.406	142	360	.394	111	134	.828	54	225	279	2.9	180	2	305	213	4	97	757 7	7.9



MYKEA GRAY

SOPHOMORE | GUARD | 5-4

Upper Marlboro, Md. | National Christian Academy

- One of Miami's four ACC All-Freshman Team honorees, along with Kelsey Marshall (2017-18), Adrienne Motley (2013-14) and Shenise Johnson (2008-09)

- One of two players in program history to win multiple ACC Rookie of the Week honors, along with Shenise Johnson (three in 2008-09)

- Tallied double-digit points 37 times as a Hurricane, logging 20-plus in 10 outings

- Scored double-digit points in each of her first six collegiate games, posting over 20 in

In the victory at Wake Forest (1/6/19), set then-ACC highs in points (20), minutes (37), field-goal attempts (18), made free throws (eight), free-throw attempts (11) and steals (four), tying or setting overall career highs in all of those categories but points - Against Clemson (1/10/19), set ACC highs in points (24) and made free throws (10),

tying her top marks in steals (four), free-throw attempts (11) and 3-point attempts (seven), tying or setting overall career highs in all but points and 3-point attempts

-Logged her fifth 20-point game of the season in the win over Boston College (1/27/19)

and tied career bests in free throws made (10) and attempted (11)

- Notched her sixth 20-point outing in the game at Virginia Tech (2/21/19) and set a career high with six made 3-pointers, with four in the third quarter and two in the fourth period

- Meier's second recruit at Miami from Maryland, following teammate Khaila Prather, who is also from Upper Marlboro

- Fourth player 5-foot-4 or shorter whom Katie Meier has coached at Miami, along with 5-foot-2-inch Renee Taylor (2005-07), 5-foot-3-inch Lee Anna Osei (2009-10) and 5-foot-4-inch Tara Schwitter (2013-14)

Electrifying, attacking point guard who reminds Katie Meier of Renee Taylor, a 2006-07 First Team All-ACC selection at Miami

- Plays downhill all the time offensively and is also a deceptively good, smart defender

As a Sophomore (2018-19): Florida Sunshine Classic All-Tournament Team

As a Freshman (2017-18): Blue Ribbon Panel ACC All-Freshman Team & ACC Coaches ACC All-Freshman Team ... Two-time ACC Rookie of the Week (11/13, 11/27) ... Miami Thanksgiving Tournament All-Tournament Team

Rookie of the Week (11/13, 11/27) ... Miami Thanksgiving Tournament All-Tournament Team

One of four Hurricanes to play in all 32 games and one of two to start all of them ... Scored in double figures 18 times, including each of her first six outings, with 15-plus 10 times and 20-plus four times, including three of her first six and each of her first two appearances ... Dished out five assists on four occasions ... Paced Miami in free throw percentage (min. 1 FTM per game, 74.8) ... Ranked second on the team in scoring (11.7), made field goals (121), made 3-pointers (48), 3-point percentage (min. 1 3PM per game, 31.6), made free throws (83), free-throw attempts (111), steals (1.4) and minutes (25.9) ... Also finished third in assists (2.3) ... Led or co-led the Hurricanes in assists eight times, steals eight times and scoring six times ... Had the highest single-game scoring total (27) by a Hurricane ... Logged four of the six occurrences of a Miami player making four 3-pointers in a contest ... Placed No. 26 in the ACC in scoring ... Tied for No. 13 in ACC-only free throw percentage (78.6) ... Among ACC freshmen, tied for first in made field goals and 3-pointers, plus fifth in assists ... In ACC-only and among league freshmen in free throw percentage (min. 1 FTM per game) and free-throw attempts, as well as third in scoring, fourth in made field goals and 3-pointers, plus fifth in assists ... In ACC-only accounts a first Miami freshmen to start every game since Shenise Johnson in 2008-09 ... Second player in program history to earn multiple ACC Freshman of the Week awards, along with Johnson ... Joined classmate Endia Banks as the first Miami freshmen to start every game since Shenise Johnson in 2008-09 ... Second player in program history to earn multiple ACC Freshman frem honorees in program history ... Facing Fill (11/10) in her first-career outing, tallied season highs in points (game-high 42), assists (co-game-high five), made field goals (eight). made free FIU (11/10) in her first-career outing, tallied season highs in points (game-high 27), assists (co-game-high five), made field goals (eight), made free FIO (1710) in ner first-career outing, failled season nigns in points (game-nign 27), assists (co-game-nign five), made field goals (eight), free-throw (eight), free-throw attempts (11) and minutes (team-high 35), adding a co-game-high three steals ... Scored a game-best 21 points and shot 4-of-8 from 3-point range against Vermont (11/12) ... Had 10 points and went 5-of-5 at the line at Colorado (11/18) ... Notched 13 points and four assists versus New Orleans (11/21) ... Posted 16 points, shooting 6-of-11 from the floor and 3-of-6 beyond the arc, to go along with a team-leading four assists against Maine (11/24) ... Registered a team-high 21 points, shooting 8-of-15 from the field and 3-of-4 from deep, versus No. 15/15 Maryland (11/26) to cap her double-digit scoring streak ... Notched 12 points and shot 6-of-8 from the stripe in the win over No. 20/23 Kentucky (12/10) ... Scored a game-best 18 points on 8-of-13 shooting and had a co-game-high five assists, tying her top mark, against Alabama State (12/15) ... Tallied 10 points, four assists and a season- and team-high four steals versus Sacramento State (12/18) ... Amassed 24 points, a then-

(12/15) ... I allied 10 points, four assists and a season- and team-high four steals versus Sacramento State (12/18) ... Amassed 24 points, a then-season-high four rebounds, co-team-high three assists and three steals against Bethune-Cookman (12/25), shooting 8-of-12 from the floor, 4-of-6 beyond the arc and 4-of-4 at the line ... Had 11 points and went 6-of-7 at the line at No. 13/12 Florida State (1/11) ... Turned in a 14-point performance at Clemson (1/14) ... Posted a game-high three steals at Boston College (1/21) ... Totaled 13 points and a team-leading four assists in a game-high 34 minutes against fourth-ranked Louisville (1/25) ... Logged 14 points at North Carolina (2/4) ... Tied for the team lead with a season-high-sying season-high-set 30 minutes, adding a trio of steals, against No. 12/12 Florida State (2/11) ... Compiled 17 points on 6-of-10 shooting, including a 4-of-6 mark from 3-point range, and dished out a season-high-tying five assists versus Pittsburgh (2/15) ... At Georgia Tech (2/22), notched team highs in points (18), steals (three) and minutes (33), connecting on 4-of-7 3-pointers ... Recorded 15 points in a team-best and season-high-tying 35 minutes against No. 11/11 Florida State (3/2) in the ACC Tournament quarterfinals ... In the season finale, scored 10 points versus Quinnipiac (3/17) in the NCAA Tournament opening round. High School: Graduated from SHABACH! Christian Academy Homeschool and played basketball for National Christian Academy ... Listed by ProspectsNation.com as a four-star recruit, the No. 60 overall player and the No. 16 point guard ... Ranked as a four-star prospect and the No. 69 prospect in the country by espnW HoopGurtz, as well as the No. 14 point guard and third-best player in

Maryland ... Two-time Washington Post First Team All-Met selection and a McDonald's All-American Game nominee ... Averaged 18.9 points per game as a senior, helping her team to a 25-7 record and a No. 3 finish in the Washington Post's area rankings ... Tabbed as the Maryland Gatorade Player of the Year and a USA TODAY First Team All-State pick as a junior ... Logged 18.1 points, 4.2 assists and 2.9 assists, as her team finished a perfect 30-0 ... Attended Capital Christian Academy as a freshman ... Member of the honor society ... Played on the AAU circuit with the Fairfax Stars and won the Nike EYBL championship in 2015 ... Dante Taylor, a 2013 McDonald's All-American, also played for National Christian Academy, as did Kevin Durant for his first two years of high school. Personal: Full name is Mykea Denise Gray ... First name is pronounced My-KEY-Uh ... Nickname is Kea ... Born May 19, 1998 ... Parents are Michael II and Nakia Gray ... Father is a realtor and mother is a lawyer ... Has a younger brother, Michael III ... Intends to major in criminal justice ... Career goal is to be an FBI agent ... Enjoys dancing and listening to music ... Favorite athlete is Kyrie Irving because of how difficult he is to guard ... Best sports memory is hitting a gamé-winning shot at the buzzer while playing up in age as a seventh grader and hugging her dad afterwards

... Chose Miami because it was the best school she visited in terms of the combination of academics and basketball ... Committed to Miami over DePaul, George Washington, Georgia, Penn State, Rhode Island, Seton Hall, USF and Temple.

CAREER STATISTICS 3-Point Total Free Throws Rebounds Scoring **GP GS Min** Avg **FGA** Pct **FGA** Pct FTA Pct Off Def Tot Avg FO Ast TO Pts Avg 830 335 48 152 83 .748 44 74 72 373 25.9 121 .361 .316 52 1.6 11.7 58 32 32 130 322 58 166 88 65 67 92 39 406 2018-19 884 27.6 404 349 115 .765 2.0 127 TOTAL 64 64 1714 26.8 251 657 .382 318 .333 226 .757 102 117 0 146 178 779 12.2

2018-1	9			2017-18		
Opposition	P	R	_A	Opposition P	R	A
at FIU	15	0	4	FIU 27	3	5
Stephen F. Austin	25	3	3	Vermont 21	1	0
Hartford	0	0	4	at Colorado 10	2	3
Marquette	5	0	2	New Orleans 13	2	4
at Iowa State	5	3	1	Maine 16	1	4
Nebraska	4	0	0	Maryland 21	0	0
Temple	5	3	3	Michigan State 4	3	2
at Purdue	8	0	1	St. John's 5	0	2
Colorado	8	1	2	Kentucky 12	1	1
New Orleans	9	2	4	Alabama State 18	3	5
MD Eastern Shore	12	3	1	vs. Sacramento State 10	3	4
vs. Vanderbilt	18	2	4	vs. Southern Illinois 9	1	3
vs. Alabama	21	6	1	Bethune-Cookman 24	4	3
Florida A&M	7	0	6	Duke 7	1	0
Central Michigan	17	2	2	at Notre Dame 7	1	2
Virginia Tech	13	4	4	Wake Forest 2	3	0
at Wake Forest	20	3	5	at Florida State 11	1	1
Clemson	24	5	2	at Clemson 14	0	0
at Duke	12	2	2	Syracuse 9	2	2
North Carolina	17	4	6	at Boston College 7	1	0
at Syracuse	17	3	2	Louisville 13	0	4
Boston College	21	2	0	at Virginia Tech 5	0	3
at Florida State	14	2	2	at North Carolina 14	1	3
Virginia	7	0	2	NC State 4	7	2
Notre Dame	10	0	1	Florida State 8	1	5
at Pittsburgh	8	0	1	Pittsburgh 17	1	5
at Louisville	10	5	0	at Virginia 8	2	2
at Virginia Tech	20	1	1	at Georgia Tech 18	1	0
Florida State	19	2	4	Virginia Tech 5	2	2
Georgia Tech	18	3	0	vs. Wake Forest 9	2	2
at NC State	4	1	0	vs. Florida State 15	0	3
vs. Syracuse	13	3	2	vs. Quinnipiac 10	2	2
FGCU	-	-	-			

	2017-18				
_A	Opposition	P		Α	
4	FIU	27	3	5	
3	Vermont	21	1	0	
4	at Colorado	10	2	3	
2	New Orleans	13	2	4	
1	Maine	16	1	4	
0	Maryland	21	0	0	
3	Michigan State	4	3	2	
1	St. John's	5	0	2	
2	Kentucky	12	1	1	
4	Alabama State	18	3	5	
1	vs. Sacramento State	10	3	4	
4	vs. Southern Illinois	9	1	3	
1	Bethune-Cookman	24	4	3	
6	Duke	7	1	0	
2	at Notre Dame	7	1	2	
4	Wake Forest	2	3	0	
4 5 2 2 6	at Florida State	11	1	1	
2	at Clemson	14	0	0	
2	Syracuse	9	2	2	
	at Boston College	7	1	0	
2	Louisville	13	0	4	
2 0 2 2	at Virginia Tech	5	0	3	
2	at North Carolina	14	1	3	
2	NC State	4	7	2	
1	Florida State	8	1	5	
1	Pittsburgh	17	1	5	
0	at Virginia	8	2	2	
1	at Georgia Tech	18	1	0	
4	Virginia Tech	5	2	2	
0	vs. Wake Forest	9	2	2	
Λ	ve Elorida Stato	15	Λ	3	

Gray Season / Career Highs Points

Season: 25, vs. Stephen F. Austin, 11/9/18 Career: 27, vs. FIU, 11/10/17 ACC: 24, vs. Clemson, 11/10/19

Rebounds

Season: 6, vs. Alabama, 12/21/18 Career: 7, vs. NC State, 2/8/18
ACC: 7, vs. NC State, 2/8/18

Assists

Season: 6*, vs. North Carolina, 1/20/19 Career: 6*, vs. North Carolina, 1/20/19 ACC: 6, vs. North Carolina, 1/20/19

Steals

Season: 4*, vs. Florida State, 2/24/19 Career: 4*, vs. Florida State, 2/24/19 ACC: 4*, vs. Florida State, 2/24/19

Blocks

Field Goals Made

Season: 9, vs. Stephen F. Austin, 11/9/18 Career: 9, vs. Stephen F. Austin, 11/9/18 ACC: 7*, vs. Georgia Tech, 2/28/19

Field Goal Attempts

Season: 18*, at Florida State, 1/31/19 Career: 18*, at Florida State, 1/31/19 18*, at Florida State, 1/31/19

Free Throws Made

Season: 10*, vs. Boston College, 1/27/19 Career: 10*, vs. Boston College, 1/27/19 10*, vs. Boston College, 1/27/19

Free Throw Attempts

Season: 11*, vs. Boston College, 1/27/19 Career: 11*, vs. Boston College, 1/27/19 ACC: 11*, vs. Boston College, 1/27/19

3-Point Field Goals Made Season: 6, at Virginia Tech, 2/21/19

Career: 6, at Virginia Tech, 2/21/19 ACC: 6, at Virginia Tech, 2/21/19 3-Point Field Goal Attempts

Season: 10, at Virginia Tech, 2/21/19 Career: 10, at Virginia Tech, 2/21/19 10, at Virginia Tech, 2/21/19

Minutes Season: 37*, at Florida State, 1/31/19 Career: 37*, at Florida State, 1/31/19 ACC: 37*, at Florida State, 1/31/19

* Recorded more than once with most recent listed





DESTINY HARDEN

#33

SOPHOMORE | FORWARD | 6-0

Chicago, III. | West Virginia | Morgan Park

- Sitting out the 2018-19 season in accordance with NCAA transfer rules after joining the Hurricanes following one season at West Virginia University
- Shot 50 percent over five 2018 WNIT games, helping the Mountaineers reach the tournament semifinals
- The first player Katie Meier has signed at Miami who hails from her home state of Illinois
- Versatile, threatening player who will almost always mimic the opponent's best player as Miami prepares for games
- One of the Hurricanes' best one-one-one players and isolation scorers

As a Freshman at West Virginia (2017-18): Played in 35 of 37 games ... Averaged 2.5 points and 1.5 rebounds in 8.2 minutes per game, shooting 44.3 percent from the floor ... Made her collegiate debut against Central Connecticut State (11/10), notching seven points and a season-high four steals in 18 minutes ... Tallied co-season-highs in points (eight), rebounds (six), blocks (two) and free throws made (four) in 18 minutes of action versus Sacramento State (11/14) ... Totaled six points on 3-of-3 shooting against North Florida (11/19), adding two steals and tying her season highs in rebounds (six) and blocks (two) ... Logged six points and two steals in a season-high 20 minutes versus Coppin State (12/10) ... Posted a season-high-tying eight points against Radford (12/16), finishing 4-of-4 at the line and notching two assists in 18 minutes ... Tallied a season-best three

2017-18 (at West Virginia) Opposition
Central Connecticut State
Sacramento State North Florida vs. Butler vs. Drexel vs. Virginia Tech at Texas A&M Pittsburgh Coppin State vs. Radford Morgan State Morehead State at TCU at Texas Kansas State Iowa State at Kansas TCU at Oklahoma State at Iowa State Texas Tech Baylor at Oklahoma Texas at Texas Tech at Kansas State Oklahoma State vs. Texas Bucknell St. Joseph's James Madison

Harden Career Highs (Recorded at West Virginia University)
Points Career: 8#*, vs. St. Joseph's, 3/18/18 Rebounds Career: 6*, vs. North Florida, 11/19/17 Career: 3, vs. Morgan State, 12/18/17 Career: 4#*, vs. Bucknell, 3/15/18 **Blocked Shots** Career: 2*, vs. Morehead State, 12/21/17 **Field Goals Made** Career: 4#*, vs. St. Joseph's, 3/18/18 **Field Goal Attempts** Career: 7#*, vs. Bucknell, 3/15/18
Free Throws Made Career: 4*, vs. Kansas, 2/14/18 Free Throw Attempts Career: 9, vs. Kansas, 2/14/18

3-Point Field Goals Made Career: N/A 3-Point Field Goal Attempts Career: N/A Minutes Career: 20, vs. Coppin State, 12/10/17 Recorded more than once with most recent listed

steals in 18 minutes of action versus Morgan State (12/18) ... Recorded two assists and a co-season-high two blocks against Morehead State (12/21) ... Scored six points on 3-of-3 shooting and added two steals at eighth-ranked Texas (12/31) ... Scored five points at Oklahoma (2/3) ... At Kansas (2/14), scored six points and shot 4-of-9 at the stripe, tying her season high in makes and setting a top mark in attempts ... In the WNIT Round of 64 against Bucknell, equaled her season bests in points (eight), made field goals (four) and steals (four) ... Again scored eight points and made four field goals, this time on five attempts, in the WNIT Round of 32 versus St. Joseph's (3/18) ... Made her final appearance for the Mountaineers against Virginia Tech (3/28) in the WNIT semifinals.

High School: Graduated from Morgan Park High School ... Listed by ProspectsNation.com as a four-star recruit ... Ranked by espnW HoopGurlz as a three-star prospect and the No. 19 wing player in the class ... McDonald's All-American Game nominee ... Averaged 18.0 points, 8.0 rebounds and 4.0 assists as a senior, leading her team to a regional title ... Finished No. 11 in Illinois Ms. Basketball voting ... Earned Champaign-Urbana News-Gazette First Team All-State, Chicago Tribune Second Team All-State and USA TODAY All-USA Illinois Second Team honors ... Also garnered IBCA 3A/4A Third Team All-State and Daily Southtown First Team All-Area distinction ... As a junior, averaged 13.2 points and 11.4 rebounds per game ... Received Champaign-Urbana News-Gazette Second Team All-State, IBCA 3A/4A Second Team All-State and USA TODAY All-USA Illinois Second Team accolades... Also logged Chicago Tribune All-State Special Mention and Daily Southtown Second Team All-Area honors ... Played varsity all four years of high school, including at Christ the King Jesuit College Prep as a freshman ... Played on the Nike EYBL circuit with the Mac Irvin Fire ... Multiple NFL and MLB players also attended Morgan Park, as did Mae Jemison, the first African-American woman to go to space, and musician Jermih.

Personal: Full name is Lorraine Harden ... Nickname is Des ... Born Sept. 24, 1998 ... Parents are Lamar Harden and Tyesa Chambers ... Has an older sister (Daija), an older brother (Daijon), two younger sisters (Dovion and Demaria) and a younger brother (Darius) ... Favorite athlete is Dwyane Wade ... Best sports memory is scoring a game-winning basket in overtime of an AAU game in North Carolina in 2016 with Katie Meier watching ... Chose Miami because the coaches made her feel comfortable and she felt it would help her go far as a basketball player ... Committed to Miami over Marquette, among many others.

I	CAREE	R S	TAT	STIC	s		Total			3-Poi	nt		Free	Throw	s		Reb	ounds	;						Sco	oring
	Year	GP	GS	Min	Avg	FG	FGA	Pct	FG	FGA	Pct	FT	FTA	Pct	Off	Def	Tot	Avg	PF	FO	Ast	то	Blk	Stl	Pts	Avg
ı	2017-18*	35	0	286	8.2	35	79	.443	0	0	.000	18	41	.439	25	26	51	1.5	34	0	12	23	10	19	88	2.5
	2018-19	-	-	-	-	-	-	-	-	-	-	-	-	-	-	-	-	-	-	-	-	-	-	-	-	-
	TOTAL	35	0	286	8.2	35	79	.443	0	0	.000	18	41	.439	25	26	51	1.5	34	0	12	23	10	19	88	2.5
	* - at Wes	st Virg	ginia	Univers	sity																					



Opposition

at Kentucky

vs. Albany Charlotte

at St. John's

at Ohio State

Old Dominion

Loyola Chicago at FIU

Coppin State

Maine Florida State at Pittsburgh

at NC State

Notre Dame Virginia Tech

at Louisville

at Syracuse

North Carolina Boston College

at Wake Forest

at Florida State

at Virginia Tech Georgia Tech vs. Georgia Tech

vs. Florida State

Virginia Clemson

at Duke

vs. Duke FGCU

Quinnipiac

12

Grambling State Texas Tech

0

20

13 21 16

Opposition

Wright State Bethune-Cookmar

at Old Dominion

at Loyola Chicago at Charlotte Milwaukee

Illinois Coppin State UMass Lowell

vs. Baylor vs. Indiana FIU

NC State

at Virginia Pittsburgh at Clemson

Wake Forest

at North Carolina Florida State

at Virginia Tech

Syracuse at Boston College Duke

at Georgia Tech

at Notre Dame Virginia Tech

at Florida State

vs. South Dakota State 17

Louisville

La Salle



EMESE HOF

SENIOR | FORWARD/CENTER | 6-3

#21

Utrecht, Netherlands | Caland Lyceum

2017-18

<u>Opposition</u> FIU

at Colorado

New Orleans Maine

Michigan State St. John's

Kentucky Alabama State

at Notre Dame

Wake Forest at Florida State

Syracuse at Boston College

at Clemson

Louisville at Virginia Tech at North Carolina NC State

Florida State

Pittsburgh at Virginia at Georgia Tech

Virginia Tech vs. Wake Forest vs. Florida State

vs. Quinnipiac

vs. Sacramento State vs. Southern Illinois Bethune-Cookman

Maryland

10

25 7 10

10

23 3 11

Won the inaugural ACC Most Improved Player award, becoming the third player in program history to earn the honor in any conference

One of eight Miami players-13 total plaudits-to receive First Team All-ACC distinction

- Earned the sixth ACC All-Defensive Team accolade at Miami, including the first since Morgan Stroman in 2012-13, and is the fourth Hurricane to receive the recognition

Lone four-time All-ACC Academic Team honoree in program history

- Has registered 14 20-point outings, 14 double-doubles 16 and double-diait rebounding games in her career

- This season alone, has totaled 10 20-point showings, nine double-doubles and 10 double-digit rebounding

- In Miami's victory at No. 13/14 Syracuse (1/23/19), tied the school record with

Opposition

at FIU

Hartford

Marquette

Temple

at Purdue

Colorado New Orleans

vs. Vanderbilt vs. Alabama Florida A&M

Central Michigan

Virginia Tech at Wake Forest

North Carolina at Syracuse

Boston College

at Florida State

at Pittsburgh at Louisville at Virginia Tech

Florida State

Georgia Tech at NC State

s. Syracuse

FGCU

Virginia Notre Dame

at Duke

MD Eastern Shore

at Iowa State Nebraska

an 11-of-11 ledger at the free throw line, becoming the third Hurricane-fourth occurrence-to reach that mark and the first since Tamara James on 12/2/05

- Set ACC career highs in points (25), made field goals (10) and assists (five), while tying her top mark in steals (three) in the Hurricanes' victory at second-ranked Louisville (2/17/19)

- Earned espnW National Player of the Week, College Sport Madness National Player of the Week and ACC Player of the Week on 2/18/19 for her performance against the Cardinals, which also featured a co-team-high seven rebounds, zero turnovers and 12 fourthquarter points

- Named to the six-player Preseason WNIT All-Tournament Team after shooting 62.9 percent and averaging 12.8 points, 8.3 rebounds and 3.3 blocks over four games

- Lone Hurricane to shoot over 81 percent in a game on 10-plus attempts four times and only one to shoot greater than 83 percent on 10-plus attempts three times

- After becoming the 27th Hurricane to eclipse 1,000 career points in Miami's victory at Duke (1/17/19), currently sits No. 17 on the

- Currently sits in second place on Miami's career blocks leaderboard and is one of eight Hurricanes to reach triple digits

- In the triumph at second-ranked Louisville (2/17/19) moved into the top five on the Hurricanes' single-season blocks list and now ranks

- Along with tallying 24 points on 12-of-15 shooting, setting a career high in makes, in the game at No. 10 NC State (3/3/19), entered the

-Along with failying 24 points on 1220-13 shooting, setting a career report of the Hurricanes' career rebounding list
- Posted a season-high-tying 25 points on 10-of-15 shooting to go along with three blocks in a career-best 37 minutes against No. 18/16
Syracuse (3/8/19), finishing tied for the second-most made field goals, second-most blocks and third-most points, as well as posting the fourth-best field goal percentage (min. 10 FGA), by a Hurricane in an ACC Tournament game.

- Registered a career-high five blocked shots against Stephen F. Austin (11/9/18) to become the first Hurricane with five in a game since Erykah Davenport at Loyola Chicago on 11/21/15, then repeated the feat nine days later at Iowa State (11/18/18)

- At Purdue (11/29/18), posted career highs in field goals made (11) and attempted (17), as well as minutes (36), while finishing one shy of her top total in points and rebounds, with 25 and 14, respectively

- Tallied a game-best 21 points on 9-of-15 shooting to go along with 13 rebounds and four blocks in a then-career-high-tying 36 minutes to help Miami defeat fourth-ranked Notre Dame

- Tied for fifth in field goal percentage (60.0 percent, 15-of-25) and ninth in scoring (17.0) at the 2018 ACC Tournament - Tied for third in field goal percentage (71.4 percent, 15-of-21) at the 2016 ACC Tournament

- Logged 15 rebounds in the fifth game of her career, the most by a Miami freshman in a game away from home during the Katie Meier era - Although she played with fellow Hurricane freshman Laura Cornelius in the Netherlands, the two made independent decisions to attend Miami

- Played through a significant ankle injury in 2016-17 and then served as a point forward in 2017-18 due to the team's youth at the point guard position

Has tremendous touch for a post player, shares the ball as well as any Hurricane and plays with great flow to her game
 Experienced player has extended her offensive game to 15 feet and is a high-level defender

As a Senior (2018-19): ACC Most Improved Player ... Blue Ribbon Panel First Team All-ACC & ACC Coaches First Team All-ACC ... ACC All-Defensive Team ... All-ACC Academic Team ... espnW National Player of the Week (2/18) ... College Sports Madness National Player of the Week (2/18) ... ACC Player of the Week (2/18) ... Preseason WNIT All-Tournament Team ... Florida Sunshine Classic All-Tournament Team ... NCAA. com Starting Five (2/20)

As a Junior (2017-18): All-ACC Academic Team

Team co-captain played in 29 of 32 games, missing two due to injury and one with a fever ... Started 25 contests, including each of the final 11 ... Tallied three double-doubles, secondmost on the team ... Recorded double-digit points 11 times, with 16-plus four times and 20-plus three times ... Logged seven-plus rebounds on nine occasions, reaching double figures in four outings ... Notched multiple blocks 10 times, with three-plus in five contests ... Led Miami in blocks (1.4) and ranked second in rebounding (5.4), offensive rebounding (2.1) and field goal percentage (52.5) ... Placed third on the team in scoring (9.0) and made field goals (106), as well as fourth in both free throws made (49) and attempted (72) ... Led or co-led

Hof Season /	Career	Highs
Dointo		

Season: 25^{^*}, vs. Syracuse, 3/8/19 26, vs. Indiana, 12/20/15 Career: 25, at Louisville, 2/17/19 ACC:

Rebounds

Season: 14, at Purdue, 11/29/18 15, at Charlotte, 11/23/15 13*, vs. Notre Dame, 2/7/19

Assists

Season: 6, vs. Central Michigan, 12/30/18 Career: 6, vs. Central Michigan, 12/30/18 5, at Louisville, 2/17/19

Steals

Season: 3*, at Louisville, 2/17/19 Career: 4, vs. La Salle, 11/29/15 ACC: 3*, at Louisville, 2/17/19

Blocked Shots

Season: 5*, vs. Clemson, 11/10/19 Career: 5*, vs. Clemson, 11/10/19 5, vs. Clemson, 11/10/19

Field Goals Made

Season: 12, at NC State, 3/3/19 Career: 12, at NC State, 3/3/19 ACC: 12, at NC State, 3/3/19

Field Goal Attempts Season: 17, at Purdue, 11/29/18

Career: 17, at Purdue, 11/29/18 16, at Louisville, 2/17/19 ACC: Free Throws Made

Season: 11, at Syracuse, 1/23/19 Career: 11, at Syracuse, 1/23/19 ACC: 11, at Syracuse, 1/23/19 Free Throw Attempts

Season: 11, at Syracuse, 1/23/19 Career: 11*, at Syracuse, 1/23/19 ACC: 11*, at Syracuse, 1/23/19 3-Point Field Goals Made

Career: N/A

3-Point Field Goals Attempts Season: N/A

Career: 1^{^*}, vs. Florida State, 3/2/18

N/A

Minutes

Season: 37[^], vs. Syracuse, 3/8/19 Career: 37[^], vs. Syracuse, 3/8/19 37[^], vs. Syracuse, 3/8/19

* Recorded more than once with most recent listed

^ ACC Tournament game

EMESE HOF

the team in blocks 15 times, rebounding eight times and scoring four times ... Tied for the best single-game field goal percentage among Hurricanes at 83.3 (10-of-12) and was one of two Miami players to make six free throws in a game without a miss ... Recorded two of the three four-block games by a Hurricane ... Tied for the third-most made field goals (nine) in ACC Tournament game in program history ... Ranked eighth in the ACC in field goal percentage and ninth in blocked shots ... Placed sixth in the league in ACC-only blocks (1.5) and tied for eighth in ACC-only field goal percentage (50.0) ... Ranked fifth in field goal percentage (60.0, 15-of-25) and ninth in scoring (17.0) at the ACC Tournament ... Became the eighth Hurricane with over 100 career blocks and ended the season in sixth place with 113 ... Became the second three-time All-ACC Academic Team honoree in program history ... Missed two of the first four games with an injury ... Pulled down a game-high nine rebounds in the victory over Michigan State (11/30) ... Notched a double-double with 13 points and a co-game-high 10 rebounds against Alabama State (12/15), also setting season highs in assists (three) and free-throw attempts (eight) ... Registered her second consecutive double-double with a gamehigh 21 points and co-game-high 10 rebounds versus Sacramento State (12/18), adding a season- and game-high four blocks while shooting 10-of-12, setting a career high in makes ... Finished with nine points, a co-team-leading six boards and a game-high two blocks against Southern Illinois (12/20) ... Tied for the team lead with a season-best three steals in the triumph over No. 14/15 Duke (12/31) ... In a career-high 33 minutes at second-ranked Notre Dame (1/4), totaled 14 points, a game- and season-high-tying three steals and a team-best two blocks ... Scored a team-best 14 points on 7-of-9 shooting, adding a co-team-high five boards and game-leading four blocked shots in a team-high 28 minutes versus Wake Forest (1/7) ... Grabbed a co-game-high 11 rebounds in a team-leading 31 minutes at Clemson (1/14) ... Co-led the team with a season-high-tying three assists in the victory over Syracuse (1/18) ... Did not play at Boston College (1/21) due to a fever ... Returned to the court with a team-high 20 points against fourth-ranked Louisville (1/25), shooting 7-of-9 from the floor and 6-of-6 at the line, setting a season high in made free throws ... Matched her season high with three assists at North Carolina (2/4) ... In a career-high-tying and team-leading 33 minutes in the triumph over No. 23/23 NC State (2/8), scored 13 points and led all players with three blocks ... Registered 11 points and a game-best eight boards to go along with a co-game-high three blocks at Georgia Tech (2/25) ... Recorded a double-double with 13 points and a season-best 12 rebounds at Virginia (2/18), adding a game-high three blocks ... Tied for the game lead with three blocks at Georgia Tech (2/22) ... Pulled down a co-team-high eight boards in the home finale against Virginia Tech (2/25) ... Scored 13 points and shot 6-of-9 in 30 minutes of action in the win o rebounds against Alabamá State (12/15), also setting season highs in assists (three) and free-throw attempts (eight) ... Registered her second consecutive double-double with a game-

As a Sophomore (2016-17): All-ACC Academic Team

Played in 31 of 33 games, making three starts ... Registered double-digit points eight times ... Led Miami in blocked shots (31) ... Placed third in field goal percentage (min. 1 FGM per Played in 31 of 33 games, making three starts ... Registered double-digit points eight times ... Led Miami in blocked shots (31) ... Placed third in field goal percentage (min. 1 FGM per game, 51.5), rebounding (4.1) and defensive rebounding (2.8) ... Also ranked fifth on the team in offensive rebounding (1.4) and free throws attempted (45), plus tied for fifth in field goals made (87) ... Topped Miami in scoring once, led or co-led the Hurricanes in rebounding seven times and tied for the lead in assists once ... Tied for No. 13 in the ACC in blocks per game (1.0) ... In ACC play only, shot 53.8 percent, good for the seventh-best mark in the conference ... Also tied for No. 13 in ACC-only acion with 1.1 blocks per outing ... Logged eight points and five rebounds in the home opener against Charlotte (11/16) ... Missed Miami's game at St. John's (11/20) due to her participation in the 2017 FIBA EuroBasket Qualifiers with the Dutch National Team and then did not play in the following game versus Grambling State (11/25) due to injury ... Recorded a co-season-high three blocked shots, good for the game lead, against Loyola Chicago (12/6) ... Had eight points and six rebounds versus Coppin State (12/19) ... Registered 12 points on 5-of-7 shooting to go along with six rebounds and a game-best two blocks against seventh-ranked Florida State (12/29) ... Notched eight points and a career-high-tying four assists, matching the team high, at Pittsburgh (1/2) ... Posted 11 points and a team-leading six rebounds in a co-season-best 26 minutes versus No. 7/6 Notre Dame (1/8) ... Logged a co-season-best 14 points to go along with a team- and season-high seven rebounds against No. 15/16 Virginia Tech (1/11), connecing on a season-high seven field goals ... Totaled 10 points on 5-of-7 shooting, plus five rebounds, in a season-high seven field goals ... Totaled 10 points on 5-of-7 shooting, plus five rebounds, in a season-high seven field goals ... Totaled 10 points on 5-of-7 shooting, plus five rebounds, in a season-high seven f year ... Started against North Carolina (1/26) and finished with eight points, five rebounds and a game-high two blocked shots ... Pulled down a season-best nine rebounds at Wake Forest (2/2) to lead all Hurricanes ... Tied for the team lead with five boards at fifth-ranked Florida State (2/6) ... Posted a team-high five rebounds and season-best three steals, tied for the game lead, at No. 13/14 Duke (2/19) ... Recorded 12 points, six rebounds and a co-game-high two blocks at Virginia Tech (2/23) ... Blocked a co-season-high three shots, good for the game lead, and grabbed six boards against Georgia Tech (2/26) ... Shot 7-of-11 in the ACC Tournament opener versus Georgia Tech (3/2), tying season bests in field goals made, points (14) and blocked shots (three), leading all players in blocks ... Tallied a season-high-tying 14 points against FGCU (3/18) in the opening round of the NCAA Tournament.

As a Freshman (2015-16): All-ACC Academic Team

As a Freshman (2015-16): All-ACC Academic Team
Played in all 33 games, starting 12 of them ... Scored in double figures 12 times and tallied a pair of double-doubles ... Led the Hurricanes in field goal percentage (54.2), offensive rebounding (2.2) blocked shots (42) ... Ranked second on the team in rebounding (5.5), free throws made (50) and free throws attempted (81) ... Fourth on Miami in scoring (8.6) and field goals made (117) ... Scored the most points (26) and tied for the most rebounds (15) by a Hurricane all season ... Recorded the fourth-best single-season field goal percentage in program history, as well as the No. 10 single-season blocks total ... Tied the program record with four blocked shots in an NCAA Tournament game ... Became the first Hurricane in the Katie Meier era to log 15 rebounds in a game away from home ... Ranked fifth in the ACC in field goal percentage ... Also finished No. 11 in the ACC in blocked shots (1.3) and tied for No. 12 in conference-only games (1.1) ... Ranked second among ACC freshmen in both field goal percentage and blocked shots ... Also finished sixth among ACC freshmen in rebounding and No. 12 (min. 10 games played) in scoring ... Tied for the third-best field goal percentage at the 2016 ACC Tournament (71.4, 15-of-21) ... Made her Miami debut with six points and eight rebounds versus Wright State (11/13) ... Recorded eight points, the first three steals of her career and her first multi-block game at Old Dominion (11/17) ... Tallied her first double-double with 11 points and a season- and game-high 15 rebounds at Charlotte (11/23) ... Against La Salle (11/29), scored 12 points, shot 4-of-4 at the stripe and set season highs in assists (four) and steals (four) ... Logged 13 points on 6-of-10 shooting in the win over Illinois (12/2) ... Posted 11 points versus UMass Lowell (12/6) ... In the first start of her career, against Indiana (12/20), poured in a team-high 26 points and a game-high 14 rebounds for her second-career double-double, while shooting 10-of-13 from t points, eight rebounds and a game-high four steals against Pittsburgh (1/7) ... Shot 5-of-5 in the victory at North Carolina (1/17) to finish with 10 points ... Tallied 12 points at third-ranked Notice Dame (2/14) ... Scored 15 points, pulled down a co-team-high seven boards and set season bests in free throws made (nine) and attempted (11) ... Registered 11 points in the ACC Tournament against Pittsburgh (3/3) ... Scored 15 points on 7-of-10 shooting in a season-best 32 minutes played in the ACC Tournament quarterfinal win versus No. 14/10 Florida State (3/4) ... Scored 17 points and tied her season high with four blocks in the NCAA Tournament against South Dakota State (3/19).

High School/Prior to Miami: Graduated from Caland Lyceum ... Played for CTO Amsterdam in the Women's First Division in the Netherlands ... Listed by ProspectsNation.com as a four-star recruit and the No. 14 international prospect in her class, including fifth among post players ... Named to the Women's First Division All-Star Team in 2015 and helped lead the team to the playoff semifinals ... Set the CTO Amsterdam career records for rebound and blocks, while ranking second in points and steals, as well as fourth in assists ... At the FIBA U19 World Championship in July 2015, ranked in the top five of the tournament in six different categories, finishing second in average efficiency rating (24.4) and free throw percentage (83.3), third in field goal percentage (51.8), fourth in both scoring (16.9) and rebounding (10.0) and fifth in blocks (2.1) ... Selected to the All-Star Five at the FIBA U20 European Championship Division A in July 2015 after helping the Netherlands win the bronze medal, the nation's first top-flight medal at the European Championship, regardless of age or gender ... Led all players Finished fifth in blocks (1.1) and sixth in rebounding (7.9) and blocks (1.4) ... Finished fifth in blocks (1.1) and sixth in rebounding (7.9) at the FIBA U18 European Championship Division A in July 2013 ... Averaged a double-double with 13.7 points and 11.7 rebounds in the FIBA U16 European Championship Division A in July 2013 ... Averaged a double-double with 13.7 points and 11.7 rebounds in the FIBA U16 European Championship in July 2012 ... Also participated in four other FIBA competitions from 2011-15, for a total of nine.

Personal: Full name is Emese Eva Hof ... Name is pronounced Uh-MASE-Uh HOFF ... Nickname is Mese ... Born May 29, 1996 ... Parents are Ed Hof and Lia Mourits ... Father is an ICT system analyst and mother runs a physiotherapy practice ... Has an older sister, Roos, and a younger brother, Rik ... Parents both played basketball and sister plays professionally in the Netherlands ... Major is undecided ... Favorite athlete is Elena Delle Donne of the Chicago Sky ... Best sports memory is winning the bronze medal at the 2015 U20 FIBA European Championship Division A ... Chose Miami because she felt it would help her grow on and off the court, as well as its academic quality and scenic campus ... Committed to Miami over Syracuse and Vanderbilt.

CAREE	R S	ΙΤΑΤΙ	STIC	s		Total			3-Po	int		Free	Throv	vs		Reb	ounds	;						Sco	ring
Year	GP	GS	Min	Avg	FG	FGA	Pct	FG	FGA	Pct	FT	FTA	Pct	Off	Def	Tot	Avg	PF	FO	Ast	TO	Blk	StI	Pts	Avg
2015-16	33	12	631	19.1	117	216	.542	0	1	.000	50	81	.617	73	107	180	5.5	88	1	24	57	42	25	284	8.6
2016-17	31	3	510	16.5	87	169	.515	0	1	.000	27	45	.600	42	86	128	4.1	84	4	26	41	31	15	201	6.5
2017-18	29	25	649	22.4	106	202	.525	0	1	.000	49	72	.681	52	106	158	5.4	80	1	30	49	40	23	261	9.0
2018-19	32	32	908	28.4	191	320	.597	0	0	.000	85	125	.680	105	160	265	8.3	83	0	60	72	68	24	467	14.6
TOTAL	125	72	2698	21.6	501	907	.552	0	3	.000	211	323	.653	272	459	731	5.8	335	6	140	219	181	87	1213	9.7





JAMIR HUSTON

Freshman | Forward | 6-0

Cleveland, Ohio | John Hay

- Pulled down nine rebounds in 17 minutes at FIU (11/6/18) in the first game of her collegiate career
- Scored double-digit points for the first time in the Hurricanes' victory over Florida A&M (12/28/18)
- The first player from Ohio whom Katie Meier has signed at Miami and the second she has coached, joining Selena Eskinazi-Budge, a member of her first team in 2005-06
- The lone true freshman on Miami's roster and one of two newcomers, along with transfer Destiny Harden
- A versatile player and tremendous offensive rebounder with a strong lower body who brings similar energy to Morgan Stroman, a two-time All-ACC honoree at Miami
- Possesses the ability to fit at multiple spots in Miami's press defensively and can play in the team's up-tempo system

High School: Graduated from John Hay High School ... Tabbed as a three-star recruit and the No. 14 wing prospect in the nation by espnW HoopGurlz ... One of just 11 McDonald's All-American Game nominees from Ohio ... Averaged 20.4 points, 11.5 rebounds, 2.2 assists and 4.1 steals as a senior ... Won league MVP, as well as earned Cleveland.com

First Team All-Star, OPSWA DI First Team All-District and OPSWA Second Team All-Ohio accolades ... Aided her team to an 18-3 record and a conference championship, district semifinal berth and its first city title ... Attended Shaker Heights High School her first three years at the prep level ... Averaged 13.8 points and 12.7 rebounds as a junior, serving as team captain and garnering team MVP distinction ... Tallied 14.9 points per game as a sophomore, receiving OPSWA DI Third Team All-District honors ... Amassed 10.0 points and 9.0 rebounds per game as a freshman ... Helped lead her AAU team, Sports City U, to the championship game of the U.S. Junior Nationals U17 National Championship in National Harbor, Md., in July 2018 ... Served as the NAACP treasurer at Shaker Heights, where she was also a MAC Sister Scholar and mentored local youth through the Student Group on Race Relations ... Four-year honor roll student ... Charles Oakley and Ruben Patterson also attended John Hay, as did multiple ex-NFL players, including Wesley Carroll, a two-time national champion at Miami, and College Football Hall of Famer, John Hicks.

2018-19	Р	R	
Opposition at FIU	2	9	_ <u>A</u>
Stephen F. Austin	3	0	1
Hartford	1	2	0
Marquette	0	0	0
at Iowa State	3	3	0
Nebraska	0	3	0
Temple	0	1	0
at Purdue	0	0	0
Colorado	0	1	0
New Orleans	7	6	0
MD Fastern Shore	0	5	2
vs. Vanderbilt	6	1	0
vs. Alabama	8	2	4
Florida A&M	10	4	0
Central Michigan	-	-	-
Virginia Tech	0	1	0
at Wake Forest	0	4	1
Clemson	n	'n	'n
at Duke	-	-	-
North Carolina	0	0	0
at Syracuse	-	-	-
Boston College	0	1	0
at Florida State	-	Ė	-
Virginia	0	1	0
Notre Dame	_	-	-
at Pittsburgh	2	2	0
at Louisville	_	-	-
at Virginia Tech	-	-	-
Florida State	-	-	-
Georgia Tech	0	0	0
at NC State	0	0	0
vs. Syracuse	-	-	-
FGCÚ	-	-	-

Huston Season / Career Highs Points Season: 10, vs. Florida A&M, 12/28/18

Career: 10, vs. Florida A&M, 12/28/18 2, at Pittsburgh, 2/10/19

Rebounds Season: 9, at FIU, 11/6/18

Career: 9, at FIU, 11/6/18 4, at Wake Forest, 1/6/19

Assists

Season: 4, vs. Alabama, 12/21/18 Career: 4, vs. Alabama, 12/21/18 1, at Wake Forest, 1/6/19

Steals

Season: 3, vs. Florida A&M, 12/28/18 Career: 3, vs. Florida A&M, 12/28/18 N/A

Blocked Shots

Season: 3, vs. MD Eastern Shore, 12/16/18 Career: 3, vs. MD Eastern Shore, 12/16/18

N/A Field Goals Made

Season: 4, vs. Alabama, 12/21/18 Career: 4, vs. Alabama, 12/21/18

ACC: N/A

Field Goal Attempts Season: 6, at FIU, 11/6/18 Career: 6, at FIU, 11/6/18 ACC: 2, at Wake Forest, 1/6/19

Free Throws Made

Season: 4, vs. Florida A&M, 12/28/18 Career: 4, vs. Florida A&M, 12/28/18 2, at Pittsburgh, 2/10/19

Free Throw Attempts

Season: 6*, vs. Florida A&M, 12/28/18 Career: 6*, vs. Florida A&M, 12/28/18 ACC: 2*, at Pittsburgh, 2/10/19

3-Point Field Goals Made

3-Point Field Goals Attempts Career: N/A

Minutes

Season: 19*, vs. Alabama, 12/21/18 Career: 19*, vs. Alabama, 12/21/18 9, at Wake Forest, 1/6/19

* Recorded more than once with most recent listed

Personal: Full name is Jamir Carolyn Huston ... First name is pronounced Juh-MEER and last name is pronounced HUE-Stin, like the city ... Born Feb. 16, 2000 ... Parents are Monté Driscal and Jacquelyn Huston ... Father is a correctional officer and mother is self-employed ... Has two older brothers, Jacqueri and Jalen, as well as a younger brother, Mason ... Intends to major in business ... Cousin, Denzel Ward, plays for the Cleveland Browns and was the fourth pick in the 2018 NFL Draft ... Has two cousins who are current college athletes; Mike Davis plays basketball at Alderson Broaddus and Asim Rose plays football at Kentucky ... Favorite athlete and role model is LeBron James ... Best sports memory is making a game-winning shot in the district playoffs as a senior ... Committed to Miami over Florida State, Michigan, Michigan State and Purdue.

CARE	ER S	TAT	ISTIC	s		Total			3-Poi	int		Free	Throw	s		Reb	ounds	;						Sco	ring
Year	GP	GS	Min	Avg	FG	FGA	Pct	FG	FGA	Pct	FT	FTA	Pct	Off	Def	Tot	Avg	PF	FO	Ast	то	Blk	Stl	Pts	Avg
2018-19	23	0	176	7.7	15	37	.405	0	0	.000	12	25	.480	20	25	45	2.0	30	0	9	15	7	13	42	1.8
TOTAL	23	0	176	7.7	15	37	.405	0	0	.000	12	25	.480	20	25	45	2.0	30	0	9	15	7	13	42	1.8



KELSEY MARSHALL #2

SOPHOMORE | GUARD | 5-9

Davie, Fla. | Miami Country Day School

- One of four ACC All-Freshman Team honorees in program history, along with Mykea Gray (2017-18), Adrienne Motley (2013-14) and Shenise Johnson (2008-
- Joined teammate Endia Banks and Syracuse's Digna Strautmane as the lone
- freshmen on the 2017-18 All-ACC Academic Team
 Shot 5-of-5 from deep against Virginia, setting a career high in makes and tying for the third-best single-game mark in program history, becoming the third
- Hurricane-fourth occurrence-to make five 3-pointers without a miss First player in the ACC in 2018-19 to connect on five 3-pointers in a game
- Has connected on at least four 3-pointers in six outings so far this season
- Set career highs field-goal attempts (14) and minutes played (31) against Nebraska (11/23/18), as well as tied her career best in in made field goals (six)
- and made 3-pointers (four), finishing with a then-season-high 16 points

 After starting the first 20 games of her sophomore season, came off the bench in Miami's victory at No. 13/14 Syracuse (1/23/19)
- Season highs as a freshman in points (19), rebounds (eight), assists (six), field goals made (six), free throws made (five), free throw attempts (six), 3-point field goals made (four) and minutes (28) all came either at Clemson (1/14/18) or against Virginia Tech (1/28/18)
- Did not play in the 2017-18 season opener due to a family matter
 Miami's first player from Broward County since fellow Davie native Jassany Williams (2013-15)
- Has a winning pédigree, a scorer's mentality and great shooting range, as well as a very high basketball IQ that translates into her ability to find shots
- A confident player who believes she is ready for any challenge and is adaptive to whatever is needed on the floor

2018-19		_		2017-18	
Opposition	P	R	_ <u>A</u>	Opposition P R	<u>A</u>
at FIU	13	3	2	FIU	-
Stephen F. Austin	8	4	3	Vermont 5 2	3
Hartford	3	2	2	at Colorado 3 2	2
Marquette	8	8	3	New Orleans 7 0	1
at Iowa State	6	4	0	Maine 5 1	0
Nebraska	16	1	1	Maryland 11 2	0
Temple	17	1	3	Michigan State 11 2	0
at Purdue	6	2	4	St. John's 8 1	2
Colorado	9	4	2	Kentucky 9 4	1
New Orleans	14	2	4	Alabama State 5 2	0
MD Eastern Shore	3	1	4	vs. Sacramento State 8 2	0
vs. Vanderbilt	7	1	2	vs. Southern Illinois 10 5	1
vs. Alabama	13	3	5	Bethune-Cookman 14 1	3
Florida A&M	17	2	0	Duke 0 2	0
Central Michigan	12	4	1	at Notre Dame 2 3	2
Virginia Tech	7	3	3	Wake Forest 5 3	2
at Wake Forest	6	0	0	at Florida State 11 1	0
Clemson	9	5	2	at Clemson 19 3	4
at Duke	0	1	2	Syracuse 3 1	0
North Carolina	6	2	2	at Boston College 7 1	2
at Syracuse	9	2	0	Louisville 11 2	0
Boston College	3	3	0	at Virginia Tech 14 3	1
at Florida State	6	2	2	at North Carolina 10 4	2
Virginia	17	1	2	NC State 14 2	0
Notre Dame	0	1	0	Florida State 10 1	2
at Pittsburgh	8	0	1	Pittsburgh 6 3	3
at Louisville	8	5	0	at Virginia 12 1	0
at Virginia Tech	3	0	0	at Georgia Tech 2 3	0
Florida State	3	1	3	Virginia Tech 17 8	6
Georgia Tech	9	1	0	vs. Wake Forest 3 1	0
at NC State	9	3	2	vs. Florida State 6 1	2
NE SYLACTICO	6	3	2	vs Ouinniniae 0 1	Λ

Marshall Season / Career Highs **Points**

Season: 17*, vs. Virginia, 2/3/19 Career: 19, at Clemson, 1/14/18 19, at Clemson, 1/14/18

Rebounds

Season: 8, vs. Marquette, 11/15/18 Career: 8*, vs. Marquette, 11/15/18 8, vs. Virginia Tech, 2/25/18

Season: 5*, at Louisville, 2/17/19 Career: 6, vs. Virginia Tech, 2/25/18 6, vs. Virginia Tech, 2/25/18

Steals

Season: 4, at Wake Forest, 1/6/19 Career: 4*, at Wake Forest, 1/6/19 4, at Wake Forest, 1/6/19

Blocked Shots

Season: 2, vs. Virginia Tech, 1/3/19 Career: 2, vs. Virginia Tech, 1/3/19 ACC: 2, vs. Virginia Tech, 1/3/19

Field Goals Made

Season: 6*, vs. Florida A&M, 12/28/18
Career: 6*, vs. Florida A&M, 12/28/18
ACC: 6, vs. Virginia Tech, 2/25/18
Field Goal Attempts

Season: 14, vs. Nebraska, 11/23/18 Career: 14, vs. Nebraska, 11/23/18

ACC: 10*, vs. Virginia Tech, 2/25/18
Free Throws Made
Season: 2*, vs. Virginia, 2/3/19 Career: 5, at Clemson, 1/14/18 5, at Clemson, 1/14/18

Free Throw Attempts
Season: 2*, vs. Virginia, 2/3/19
Career: 6*, at Clemson, 1/14/18

6, at Clemson, 1/14/18 3-Point Field Goals Made Season: 5, vs. Virginia, 2/3/19 Career: 5, vs. Virginia, 2/3/19

ACC: 5, vs. Virginia, 2/3/19
3-Point Field Goal Attempts Season: 10, vs. Nebraska, 11/23/18 Career: 10, vs. Nebraska, 11/23/18

7*, at Florida State, 1/31/19 Minutes

Season: 34, vs. Virginia Tech, 1/3/19 34, vs. Virginia Tech, 1/3/19 34, vs. Virginia Tech, 1/3/19 Career:

As a Freshman (2017-18): Blue Ribbon Panel ACC All-Freshman Team ... All-ACC Academic Team
Played in 31 of 32 games, missing only the opener due to a family matter ... Scored double-digit points 10 times, with nine in a span of
13 ACC games and five coming consecutively, reaching 14 in five outings and 17-plus twice ... Paced Miami in made 3-pointers (51)
and 3-point percentage (min. 1 3PM per game, 32.9) ... Finished third among Hurricanes in free throw percentage (min. 1 FTM per
game, 74.0), as well as fourth in scoring (8.0) and fifth in assists (1.3) ... Led or co-led the team in assists three and in scoring twice
... Logged two of the six occurrences of a Hurricane making four 3-pointers in a game and had the most 3-point attempts (nine) in a game on the season ... Placed seventh in ACC-only action with a 39.4 percent clip from 3-point range ... Finished second among ACC freshmen in made 3-pointers, third in free throw percentage (min. 1 FTM per game) and fifth in 3-point percentage (min. 1 3PM per game), plus sixth in scoring ... In ACC-only action, ranked first among conference freshmen in free throw percentage (min. 1 3PM per game, 82.1), second in 3-point percentage (min. 1 3PM per game, 39.4), third in made 3-pointers (28), fourth in made free throws (23) and fifth in both scoring (8.9) and field goal percentage (min. 2 FGM per game, 41.4) ... Joined classmate Mykea Gray as the third and fourth ACC All-Freshman Team honorees in program history ... One of three freshmen to earn All-ACC Academic Team recognition ... Posted five points, three assists and a season-high four steals in her collegiate debut against Vermont (11/12) ... Logged three steals and shot 4-of-6 at the line, setting a season high in attempts, versus New Orleans (11/21) ... Recorded her first double-digit scoring output against No. 15/15 Maryland (11/26), finishing with 11 points ... Tallied 11 points and shot 3-of-5 from deep, adding two steals, in the win over Michigan State (11/30) ... Registered nine points in the triumph over No. 20/23 Kentucky (12/10) ... Logged 10 points and five boards against Southern Illinois (12/20) ... Totaled 14 points, shot 4-of-8 from 3-point range and added a co-team-high three assists versus Bethune-Cookman (12/28) ... Turned in an 11-point performance at No. 13/12 Florida State (1/11) ... Notched a season and some back 10 suits closured to the company of the state of the season of the season of the state of the season of th and game-best 19 points along with a co-game-high four assists, then a season high, in 25 minutes at Clemson (1/14), shooting 5-of-7 from the floor, 4-of-5 beyond the arc and 5-of-6 at the line, setting highs in free throws made and attempted ... Scored 11 points against fourth-ranked Louisville (1/25) ... Posted 14 points and a team-high two steals in a season-best 28 minutes of action at Virginia Tech (1/28) ... Posted 14 points and a team-high two steals in a season-best 28 minutes of action at Virginia Tech (1/28) ... Posted 14 points and a team-high two steals in a season-best 28 minutes, chipping in two steals, in the victory over No. 23/23 NC State (2/4) ... Registered 14 points on 5-of-9 shooting in 25 minutes, chipping in two steals, in the victory over No. 23/23 NC State (2/8) ... Capped her five-game streak of scoring in double figures with 10-point showing against No. 12/12 Florida State (2/11) ... Had three assists versus Pittsburgh (2/15) ... Compiled 12 points and shot 3-of-6 from 3-point range at Virginia (2/18) ... In the home finale against Virginia Tech (2/25), logged a game-high 17 points and set season highs in rebounds (team-high eight), assists (game-high six) and made field goals (six), adding a pair of steals in 25 minutes.

High School: Graduated from Miami Country Day School ... Listed by espnW HoopGurlz as a five-star prospect and the No. 44 player in the nation, including the No. 13 guard and third-best Floridian ... Considered a four-star recruit by ProspectsNation.com, which ranked her No. 90 overall, No. 20 among guards and eighth in the state ... Four-year starter, threetime Miami Herald First Team All-Dade selection and a McDonald's All-American Game nominee ... Aided her team to four state titles and the DICK's Nationals crown as both a senior and sophomore ... Served as a captain as a senior and averaged 18.5 points, 7.5 rebounds and 4.5 assists ... Led her team to a 29-1 and No. 1 national ranking in the USA TODAY Super 25 Expert Rankings in 2016-17 ... Posted 17.5 points, 6.2 rebounds and 4.7 assists per outing during a 21-6 junior campaign ... Attended The Sagemont School as a freshman ... Member of the honor roll her senior year ... Miami head football coach Manny Diaz also attended MCDS, as did singer Emily Estefan and actresses Zoë Kravitz and Navi Rawat.

Personal: Full name is Kelsey Allysandra Marshall ... Nickname is Kels ... Born Feb. 26, 1999 ... Parents are Joseph and Myrline Marshall ... Father is a culinary arts teacher and mother is the head manager of a hospital ... Has two older brothers, Khyle and Brandon ... Khyle, a former professional basketball player, was a three-year starter at Butler and played in the 2011 national title game ... Major is undecided ... Enjoys listening to music ... Favorité athlete is LeBron James because he is so versatile and is a hard worker ... Best sports memory is winning the DICK's Nationals title at Madison Square Garden in 2015 ... Chose Miami because of how much she liked the coaches and players when she visited ... Committed to Miami over Illinois and USF.

CAREE	R S	TAT	ISTIC	S		Tota			3-Po	int		Free	Throv	vs		Reb	ounds	3						Sco	ring
Year	GP	GS	Min	Avg	FG	FGA	Pct	FG	FGA	Pct	FT	FTA	Pct	Off	Def	Tot	Avg	PF	FO	Ast	то	Blk	Stl	Pts	Avg
2017-18	31	0	599	19.3	80	221	.362	51	155	.329	37	50	.740	11	57	68	2.2	49	0	39	49	1	25	248	8.0
2018-19	32	20	764	23.9	92	242	.380	66	174	.379	11	18	.611	7	68	75	2.3	64	1	58	47	5	26	261	8.2
TOTAL	63	20	1363	21.6	172	463	.371	117	329	.356	48	68	.706	18	125	143	2.3	113	1	97	96	6	51	509	8.1





TAYLOR MASON

13

SOPHOMORE | GUARD | 5-9

Decatur, Ga. | Norcross

- Set a career-high 13 points, all in the second half, in the Hurricanes' win over fourth-ranked Notre Dame (2/7/19) after logging five total points in the prior seven contests
- Also set career highs in made field goals (four) and made 3-pointers (two) in the victory against the Fighting Irish
- Reached double-digit points for the first time as a collegian in Miami's ACC road opener at Wake Forest (1/6/19), finishing with 10 points, including eight in the first 12 minutes
- Tallied two more assists (five) in the season opener at FIU (11/6/18) than she did in any game as a freshman in 2017-18
- The lone Miami player without a start to participate in every game last season
- Attended the rival high school of fellow Miami sophomore Endia
- Coached at Norcross by Angie Hembree, who was an assistant under Katie Meier at Miami from 2005-07 and coached Maya Moore in high
- Defensive stopper is fearless competitor who plays with both speed and poise
- A gritty, gutsy and tough player who has added to her offensive game at all three levels and is expected to have more of an impact in 2018-19

As a Freshman (2017-18): One of four Hurricanes to play in all 32 games ... Averaged 2.4 points and 1.4 rebounds in 12.4 minutes per outing ... Made her collegiate debut with one assist in 13 minutes

Posted six points and four rebounds against Vermont (11/12), as well as set a season high in free-throw attempts, finishing 4-of-6 ... Logged a season-best nine points and three made field goals against New Orleans (11/21), shooting 3-of-3 from the floor and 3-of-4 at the stripe ... Notched multiple steals for the first time versus Maine (11/24) ... Made her first-career 3-pointer in the win over Michigan State (11/30) ... Hit both of her free throws versus St. John's (12/3), marking the fifth time in her first eight games she made multiple shots at the line ... Logged four rebounds and two steals against Alabama State (12/15) ... Tied her season high with two steals versus Southern Illinois (12/20) ... Posted a season- and co-game-high three assists in a then-season-high 18 minutes against Bethune-Cookman (12/28) ... Made a 3-pointer in ACC play for the first time at Virginia Tech (1/28) ... Totaled six points and two assists versus No. 12/12 Florida State (2/11), connecting on her lone 3-point attempt ... Pulled down five boards in a thenseason-high-tying 18 minutes in the victory over Pittsburgh (2/15) ... At Virginia (2/18), scored seven points, set a season high in free throws made (five) and tied her top mark in attempts (six) ... Playing a season-best 25 minutes in her homecoming at Georgia Tech (2/22), scored seven points, tied for the game lead with a season-high seven rebounds and shot 3-of-5 from the floor to tie her best mark in makes ... Totaled three assists and made a 3-pointer in the home finale versus Virginia Tech (2/25).

High School: Graduated from Norcross High School ... Tabbed by espnW HoopGurlz as a four-star prospect and the nation's No. 66 recruit, including No. 21 among guards and sixth in Georgia ... Ranked as a four-star player by ProspectsNation.com, which ranks her No. 82 overall, No. 18 at the guard position and No. 13 among Georgians ... McDonald's All-American Game nominee ... Aided her team to the region title every year and earned all-county

2018-19 Opposition at FIU Stephen F. Austi Hartford Marquette Iowa State Nebraska Temple at Purdue Colorado New Orleans MD Eastern Shore vs. Vanderbilt vs. Alabama Florida A&M Central Michigan Virginia Tech at Wake Forest Clemson at Duke North Carolina at Syracuse Boston College at Florida State Virginia Notre Dame 13 at Pittsburgh at Louisville at Virginia Tech Florida State Georgia Tech at NC State vs. Syracuse FGCU

versus FIU (11/10) ..

Α		Opposition	Ρ	R	A	
5 2 0		FIU	0	1	1	
2		Vermont	6	4	1	
0			0	2	1	
1		New Orleans	9	1	0	
1 1 0		Maine	4	1	1	
		Maryland	4	1	1	
1 0 2 2 0 1 3 5 1 2		Michigan State	3	2	1	
0		St. John's	2	1	1	
2		Kentucky	0	1	0	
2		Alabama State	0	4	2	
0		vs. Sacramento State	4	0	0	
1		vs. Southern Illinois	2	2	0	
3		Bethune-Cookman	4	3	3	
5		Duke	0	0	0	
1		at Notre Dame	0	1	0	
2		Wake Forest	0	0	1	
1		at Florida State	2	1	1	
0		at Clemson	4	0	0	
0		Syracuse	0	1	1	
1 2		at Boston College	2	0	0	
2		Louisville	0	0	0	
0 0 3		at Virginia Tech	3	2	0	
0		at North Carolina	4	1	1	
3		NC State	0	1	0	
0		Florida State	6	0	2	
1		Pittsburgh	2	5	0	
0		at Virginia	7	1	1	
3		at Georgia Tech	7	7	1	
1		Virginia Tech	3	0	3	
1		vs. Wake Forest	0	1	0	
1		vs. Florida State	0	0	0	
1	1	ve Quinniniae	Λ	2	Λ	

Mason Season / Career Highs Season: 13, vs. Notre Dame, 2/7/19 Career: 13, vs. Notre Dame, 2/7/19 Assists Steals

13, vs. Notre Dame, 2/7/19 Rebounds Season: 5*, vs. Nebraska, 11/23/18 Career: 7, at Georgia Tech, 2/22/18 7, at Georgia Tech, 2/22/18 Season: 5*, vs. Florida A&M, 12/28/18 Career: 5*, vs. Florida A&M, 12/28/18 3*, at Virginia Tech, 2/21/19 Season: 2*, vs. Stephen F. Austin, 11/9/18 Career: 2*, vs. Stephen F. Austin, 11/9/18 ACC: 1*, at Syracuse, 1/23/19 Blocked Shots Career: N/A Field Goals Made Season: 4, vs. Notre Dame, 2/7/19 Career: 4, vs. Notre Dame, 2/7/19 4, vs. Notre Dame, 2/7/19 Field Goal Attempts Season: 10, at Iowa State, 11/18/18 Career: 10, at Iowa State, 11/18/18 6, vs. Notre Dame, 2/7/19 Free Throws Made Season: 4, at Purdue, 11/29/18 Career: 5, at Virginia, 2/18/18 5, at Virginia, 2/18/18 Free Throw Attempts Season: 5*, at Wake Forest, 1/6/19 Career: 6*, at Virginia, 2/18/18 ACC: 6, at Virginia, 2/18/18
3-Point Field Goals Made Season: 2, vs. Notre Dame, 2/7/19 Career: 2, vs. Notre Dame, 2/7/19 ACC: 2, vs. Notre Dame, 2/7/19
3-Point Field Goal Attempts

Season: 4, at Iowa State, 11/18/18 Career: 4, at Iowa State, 11/18/18 3, vs. Notre Dame, 2/7/19

Minutes

Season: 28, vs. Stephen F. Austin, 11/9/18 Career: 28, vs. Stephen F. Austin, 11/9/18 25, at Georgia Tech, 2/22/18

* Recorded more than once with most recent listed

honors three times ... As a senior, selected as a 7A North All-State pick and First Team All-Region 7-7A choice by the coaches ... Also tabbed as a Gwinnett Daily Post First Team All-County and Super Six honoree ... Served as a captain and helped her team to the 7A state championship game, while finishing 29-3 ... Posted 17 points and eight rebounds in the state final ... As a junior, chosen as a Gwinnett Daily Post Second Team All-County pick, as well as a The Atlanta Journal Constitution Class 6A all-state honorable mention ... Team captain as a junior and led her team to a 25-5 record ... Averaged 10.8 points, 6.4 rebounds and 2.4 assists per outing ... Gwinnett Daily Post Third Team All-County choice as a sophomore ... Reached the 6A state championship game ... Teammate of Diamond DeShields as a freshman ... Won the 2016 Nike EYBL title with Team Elite ... NBA players Al-Farouq Aminu, Jeremy Lamb, Gani Lawal and Jodie Meeks also attended Norcross, as did NFL players Jeff Backus, Brice Butler, Geremy Davis, Max Garcia, Larry Grant and Alvin Kamara.

Personal: Full name is Taylor Symone Mason ... Nickname is Taymay ... Born Sept. 8, 1998 in Baltimore ... Parents are Nate and LaTonya Mason ... Father is a car dealer and mother is a letter carrier ... Has an older brother, Nate, who plays basketball at Minnesota and was a First Team All-Big Ten pick in 2016-17 ... Intends to major in human development ... Career goal is play basketball and be an entrepreneur ... Enjoys running, writing poetry, meditating and listening to music ... Favorite athlete is Maya Moore because she is an all-around player who never quits or shows weakness ... Chose Miami because of the coaching staff, the genuine love the school is filled with and the family feeling of the basketball program ... Committed to Miami over Auburn, Georgia, Ole Miss and Virginia.

CAREE	R S	TATI	STIC	s		Total			3-Poi	nt		Free	Throw	/S		Reb	ounds	;						Sco	ring
Year	GP	GS	Min	Avg	FG	FGA	Pct	FG	FGA	Pct	FT	FTA	Pct	Off	Def	Tot	Avg	PF	FC	Ast	то	Blk	StI	Pts	Avg
2017-18	32	0	398	12.4	26	79	.329	4	15	.267	22	37	.595	16	30	46	1.4	34	0	23	26	0	13	78	2.4
2018-19	32	0	528	16.5	29	95	.305	7	33	.212	34	45	.756	22	43	65	2.0	44	0	41	31	1	11	99	3.1
TOTAL	64	0	926	14.5	55	174	.316	11	48	.229	56	82	.683	38	73	111	1.7	78	0	64	57	1	24	177	2.8



BEATRICE MOMPREMIER # 32

2016-17 (at Baylor)

17 8 10

11 8

13 4

13

USF

DePaul vs. Cincinnati vs. Michigan State Rice

Northwestern State Grambling State

vs. Miami vs. James Madison

at Oklahoma State

McNeese State

Oral Roberts

Oklahoma at Kansas TCU

West Virginia at Texas at Iowa State

Texas Tech

at TCU

at West Virginia Kansas State

at Texas Tech Oklahoma State

Iowa State

Texas vs. Texas Tech

Auburn

at Oklahoma

at Kansas State

vs. Oklahoma vs. Texas Idaho

vs. Florida State vs. Oregon State

8 13

0

0

14 10

Oppositi Houston Baptist UCLA

at Connecticut

vs. DePaul vs. Ohio State Abilene Christian at Tennessee

Texas State

Winthrop Kansas State

at West Virginia at Oklahoma State TCU

Kansas

at Kansas

Iowa State West Virginia

Oklahoma at Iowa State at Texas Tech

Oklahoma State at Texas

Texas Tech at Oklahoma vs. Texas Tech

vs. Kansas State

vs. West Virginia Texas Southern California

vs. Louisville vs. Mississippi State

Texas

at TCU

at Kansas State

Mississippi Valley State 11 Southeastern Louisiana 18 vs. Kent State 13

REDSHIRT JUNIOR | FORWARD | 6-4

Miami, Fla. | Baylor | Miami Senior

Opposition at FIU

Marquette at Iowa State Nebraska

Temple at Purdue Colorado

New Orleans MD Eastern Shore vs. Vanderbilt vs. Alabama Florida A&M

Central Michigan Virginia Tech at Wake Forest

at Duke North Carolina

at Syracuse

Boston College at Florida State Virginia Notre Dame

at Pittsburgh at Louisville at Virginia Tech

Florida State

Georgia Tech at NC State

vs. Syracuse FGCU

Stephen F. Austin

2018-19

10

- One of eight Hurricanes-13 total accolades-to receive First Team All-ACC distinction, joining Emese Hof as the first to do so since Adrienne Motley in 2015-16

- Tallied career highs in points (24) and rebounds (21) in the win over No. 19 Marquette (11/15/18), setting the Preseason WNIT rebounding record

- Notched the first 20-20 game by a Hurricane since Tamara James on 11/22/02 against USFalso Miami's last 20-rebound game-and the first by an ACC player since Wake Forest's Dearica Hamby on 2/12/15 versus Boston College

One of six players to account for the nine 20-rebound games in Miami program history and tied for the fourth-most in a single game with 21

- Has amassed 33 double-doubles in her career, including 23 as a Hurricane, the first of which came in her opening game with the team, on the road in her hometown at FIU (11/6/18)

 Posted 20-plus points in six of her first 29 games at Miami, including two of her first six, after doing so once in two seasons at Baylor

- Registered 18-plus points in 14 of her first 29 outings as a Hurricane, including four of her first seven, after doing so four times in two years with the Lady Bears

 Grabbed 15-plus rebounds in six of her first 30 games with Miami after doing so four times in two seasons at Baylor

- In her first 17 games at Miami, tallied 275 points to eclipse her totals from

both her freshman (273) and sophomore (267) seasons at Baylor

- Entered the top five on Miami's single-season rebounding list in the victory over No. 22/20 Florida State (2/24/19) First Hurricane to earn ACC Newcomer Watch List distinction since the honor started in 2009-10

- One of eight ACC players on the Citizen Naismith Trophy Midseason Team, the most of any conference

- One of six players in the nation added to the Wade Watch List in the midseason update

- Lone player not on the preseason 20-member watch list to be a Lisa Leslie Center of the Year Award Top 10 Candidate and eventually selected as one of five finalists for the accolade

- Tabbed as the ACC Co-Player of the Week on 1/7/19 after averaging 18.5 points and 14.0 rebounds in victories over RV/No. 25 Virginia Tech (1/3/19) and at Wake Forest (1/6/19), becoming the first Miami player to receive the award since Adrienne Motley on 1/12/15

- Voted the ACC Player of the Week on 1/21/19 after averaging 17.0 points and 13.5 rebounds in wins at Duke (1/17/19) and against North Carolina (1/20/19), becoming the fourth Hurricane to earn the honor multiple times

- Received ACC Player of the Week honors for the third time on 2/11/19 after averaging 20.5 points and 12.5 rebounds in triumphs over fourth-ranked Notre Dame (2/7/19) and Pittsburgh (2/10/19)

- Won College Sports Madness National Player of the Week on 2/11/19, becoming the first Hurricane to earn a national weekly accolade since Adrienne Motley did so from espnW on 1/12/15, also after a win over Notre Dame

- Amassed 27 points on 11-of-16 shooting against Syracuse (3/8/19), setting the progam record for makes in an ACC Tournament game, as well as notching the second-most points, third-best field goal percentage (min. 10 FGA) and co-fourthmost defensive rebounds (nine)

- Named to the six-player Preseason WNIT All-Tournament Team after averaging 15.5 points and 12.3 rebounds over four games, while registering two double-doubles

- Earned Miami Thanksgiving Classic MVP honors after averaging 19.0 points and 12.5 rebounds, while shooting 62.5 percent and logging a double-double in both games

- Garnered Florida Sunhine Classic MVP distinction after averaging 16.5 points and 12.5 rebounds, while shooting 60.0 percent and notching a double-double in both

- Selected to the Miami Holiday Classic All-Tournament Team after averaging 19.5 points and 10.0 rebounds, while shooting 71.4 percent and tallying one double-double

- Did not play in the Hurricanes' game against Clemson (1/10/19) due to a family matter

- Set a career high with 14 free-throw attempts versus Boston College (1/27/19), tied for the most by an ACC player at that point in the season

- Scored a career-high-tying 24 points on 11-of-16 shooting against Virginia (2/3/19), setting a new career best in made field goals

- Former consensus top-20 prospect is one of the most highly-recruited players to ever attend Miami

- In her 12th game as a freshman at Baylor, earned her third collegiate start versus the Hurricanes, finishing with five points and seven rebounds in 12 minutes of action in a neutral-site contest in Winter Park, Fla.

- Great help in Miami practices last year, making her fellow post players better

- Relentlessly pursues the ball and has the ability to play at Miami's pace and still find shots

2015-16 (at Baylor) Mompremier Season / Career Highs Opposition
UT Arlington
Southern Miss Points

Season: 27^, vs. Syracuse, 3/8/19 Career: 27^, vs. Syracuse, 3/8/19 ACC: 24, vs. Virginia, 2/3/19

Rebounds

Season: 21, vs. Marquette, 11/15/18 Career: 21, vs. Marquette, 11/15/18 17*, at NC State, 3/3/19

Assists

Season: 4, vs. Temple, 11/25/18 Career: 4*, vs. Temple, 11/25/18 2, at Duke, 1/17/19

Steals

Season: 5, at Purdue, 11/29/18 Career: 5, at Purdue, 11/29/18 ACC: 2*, at Virginia Tech, 2/21/19

Blocked Shots

Season: 3, vs. MD Eastern Shore, 12/16/18 Career: 5, vs. Oklahoma State, 2/17/16 ACC: 1*, at Duke, 1/17/19

Field Goals Made

Season: 11*A, vs. Syracuse, 3/8/19 Career: 11*A, vs. Syracuse, 3/8/19 ACC: 11, vs. Virginia, 2/3/19 Field Goal Attempts

Season: 21, vs. Virginia Tech, 1/3/19 Career: 21, vs. Virginia Tech, 1/3/19 ACC: 21, vs. Virginia Tech, 1/3/19
Free Throws Made

Season: 8, vs. Boston College, 1/27/19 Career: 9, vs. Kansas, 1/1/17 8, vs. Boston College, 1/27/19

Free Throw Attempts

Season: 14, vs. Boston College, 1/27/19 Career: 14, vs. Boston College, 1/27/19 14, vs. Boston College, 1/27/19

3-Point Field Goals Made

Season: 1, vs. Temple, 11/25/18 Career: 1, vs. Temple, 11/25/18

3-Point Field Goal Attempts

Season: 1*, vs. North Carolina, 11/20/19 Career: 1*, vs. North Carolina, 11/20/19 1, vs. North Carolina, 11/20/19

Minutes

Season: 38, at Purdue, 11/29/18 Career: 38, at Purdue, 11/29/18 36, vs. Florida State, 2/24/19

* Recorded more than once with most recent listed

^ ACC Tournament game

- Intense competitor who has added a pinch-post game is mobile, rangy and makes it difficult to get shots off against her

As a Redshirt Junior (2018-19): Blue Ribbon Panel First Team All-ACC & ACC Coaches First Team All-ACC ... Wade Trophy Midseason Watch List ... Citizén Naismith Trophy Midseason Team ... Lisa Leslie Center of the Year Award Finalist ... Citizén

@CANESWBB GAME 33 -28

BEATRICE MOMPREMIER



Naismith Trophy Watch List ... Blue Ribbon Panel ACC Newcomer Watch List & ACC Coaches ACC Newcomer Watch List ... College Sports Madness National Player of the Week (2/11) ... Three-time ACC Player of the Week (1/7, 1/21, 2/11) ... Florida Sunshine Classic MVP ... Miami Thanksgiving Classic MVP ... Preseason WNIT All-Tournament Team ... Miami Holiday Classic All-Tournament Team ... NCAA.com Starting Five (11/28)

As a Junior (2017-18): Transferred from Baylor University ... Sat out season due to NCAA transfer rules.

As a Sophomore at Baylor (2016-17): Played in 32 of 37 games and started 10, all consecutively to open the season ... Scored double-digit points 13 times, doing so in 10 of the first 16 games and tallying 15-plus three times ... Finished with double figures in the rebounding column eight times, including 15-plus twice ... Recorded six double-doubles ... Ranked second on the team in rebounds per game (6.5), as well as third in both offensive (2.2) and defensive (4.3) board per game ... Also ranked third in blocks (47) and free throw attempts (102) ... Placed fourth in field goal percentage (55.0) and free throws made (59), plus fifth in points per game (8.3) and field goals made (104) ... Opened the year with 14 points on 7-of-11 shooting and seven rebounds against Houston Baptist (11/11) ... Pulled down 10 boards at top-ranked Connecticut (11/17) ... Notched 11 points and 15 rebounds against Mississippi Valley State (11/20), shooting 7-of-10 at the line and blocking three shots ... Scored 18 points on 8-of-9 shooting against Southeastern Louisiana (11/22) ... Registered 14 points on 6-of-9 shooting in a season-high 26 minutes versus No. 18/17 DePaul (11/26) ... Posted 13 points, 14 rebounds and a co-season-best four blocks in a win over eighth-ranked Ohio State (11/27) ... Scored 12 points against Texas State (12/6) ... Tallied nine points, a season-best 17 boards and a season-high-tying four blocks versus Winthrop (12/15) ... Had 15 points, 10 rebounds and a co-season-high four blocked shots against Kansas (1/1) and went 9-of-12 at the line, both career bests ... Recorded 12 points and eight rebounds in the victory at No. 17/16 West Virginia (1/4) ... Scored 12 points at Oklahoma State (1/7) ... Logged 11 points and 11 rebounds versus Texas Tech (2/25) ... Registered nine points and eight boards in the win at No. 19/16 Oklahoma (2/27) ... Tallied a career-high 22 points on 10-of-14 shooting, both season bests, and added 11 rebounds, a season-high four assists and three blocks in just 21 minutes versus Texas Southern (3/18) in the opening round of the NCAA Tournament ... Posted 14 points and 13 rebounds in the victory over No. 13/12 Louisville (3/24) in the Sweet 16.

As a Freshman at Baylor (2015-16): Big 12 All-Freshman Team (unanimous) ... Two-time Big 12 Freshman of the Week (12/28/15, 3/3/16)

One of five Lady Bears to play in all 38 games ... Earned 26 starts, including each of the final 22 ... Scored in double figures nine times, including 15-plus on five occasions ... Grabbed double-digit rebounds in five outings, recording 15-plus twice ... Tallied four double-doubles ... Notched three-plus blocks 10 times ... Co-led the team in rebounds (6.1) and offensive rebounds per game (2.3), as well as placed second in defensive rebounds per game (3.9) ... Also paced Baylor in blocked shots (60) ... Ranked fourth in fiéld goal percentage (53.5), field goals made (116) and free throws attempted (101), as well as fifth in points per game (7.2) and steals (25) ... Postéd eight points and six rebounds in 14 minutes in her college debut against UT Arlington (11/13) ... Notched nine points, seven boards and her first two collegiate blocks and steals versus Southern Miss (11/16) ... Tallied a co-season-best four assists versus Cincinnati (11/26) ... Registered 12 points of 6-of-7 shooting to go along with seven rebounds against Northwestern State (12/4) ... Posted co-season-highs in points and field goals made against Grambling State (12/6), finishing with 18 points on 8-of-11 shooting and adding eight rebounds. Recorded her first double with 15 points and 13 boards in her opening start against McNeese State (12/13), going 7-of-9 from the floor and posting a trio of both assists and blocks ... Playing against No. 23/21 Miami (12/19), had five points and seven rebounds ... In a co-season-high 26 minutes versus James Madison (12/21), tallied 14 points and a season-best 17 rebounds ... Logged 10 points and seven boards at Oklahoma State (12/30) in her first conference game ... Scored a season-high-tying 18 points on a co-season-best eight made field goals against TCU (1/9) and set a season high with 13 free throw attempts ... Registered 16 points and 15 rebounds at No. 24/RV West Virginia (1/30) and set or tied season highs in minutes (26), field goals made (eight) and field goal attempts (15) ... Notched 14 points and 12 rebounds against Kansas (2/6) and made a season-best four free throws on five attempts ... Set a season high with five blocks in the win over No. 17/24 Oklahoma State (2/17) ... Finished with nine points and nine rebounds at No. 20/21 Oklahoma (2/22) ... Against No. 6/8 Texas (2/29), notched nine points, 10 rebounds and three blocked shots ... Tied a season high with four assists in the Big 12 Tournament quarterfinals versus Texas Tech (3/5) ... Blocked four shots in the semifinals in a win over No. 24/22 Oklahoma (3/6) ... Tallied 15 points on 6-of-10 shooting and added nine boards versus seventh-ranked Texas (3/7) to help the Lady Bears win the conference title ... Started all four of Baylor's NCAA Tournament games.

High School: Graduated from Miami Senior High School ... Started in the McDonald's All-American Game and also made the Jordan Brand Classic ... Ranked as a four-star prospect and the No. 11 player in the country, including third-best post recruit and top Floridian, by ProspectsNation.com ... Tabbed by espnW HoopGurlz as a five-star recruit, the No. 20 overall prospect, third-ranked post player and second-best Floridian ... Helped the USA to a FIBA U18 Americas Championship gold medal in 2014 ... Played in all five games in the tournament, averaging 9.0 points and 5.4 rebounds, shooting 58.1 percent from the field, fourth-best among all players ... Two-time Florida Gatorade Player of the Year, three-time first team all-state pick and the 2015 Miss Florida Basketball honoree ... Two-time South Florida player of the year and three-time Miami Herald First Team All-Dade selection ... Named the Miami Herald All-Dade 8A-6A Girls' Athlete of the Year as a senior, becoming the first Miami High athlete to win the award in any classification ... Also tabbed as the 8A-6A Player of the Year as a senior ... Garnered 8A state tournament MVP honors and USA TODAY Florida Player of the Year recognition as a junior ... Won back-to-back 8A state titles to conclude her career after finishing as the runner-up her sophomore season ... Averaged a double-double all four years ... Posted 25.2 points, 15.2 rebounds, 5.0 blocks, 3.5 steals and 2.6 assists per game as a senior, shooting 63.2 percent and helping the team finish 29-3 ... As a junior, logged 14.2 points and 13.6 rebounds per outing, as the team went 31-1 ... Averaged 11.9 points and 14.5 rebounds per game in a 25-7 campaign as a sophomore ... Tallied 10.5 points and 13.5 rebounds per game her freshman year ... Also competed in volleyball and cross country ... Volunteered as a youth basketball instructor and scorekeeper with the school's special education program, as well as with Key Club International and Kiwanis International ... Among the many notable Miami High alumni are former University of Miami stars Eddie Brown, Doug Edwards, Andre Johnson, Gardnar Mulloy and Roscoe Parrish, basketball coaches Anthony Grant and Frank Martin, Udonis Haslem of the Miami HEAT, former Atlanta Falcons defensive coordinator Marquand Manuel, 1953 American League MVP Al Rosen, Pulitzer Prize-winning poet Donald Justice and 18-year U.S. Senator George Smathers.

Personal: Full name is Beatrice Mompremier ... Name is pronounced BEE-Uh-Triss MOM-Prih-Meer ... Nickname is "B" ... Born Aug. 8, 1996 ... Parents are Madilien Mompremier and Marie Claude Edouard ... Has three older brothers, Clifford, Wadly and Claudy, a younger brother, Rodney, and a younger sister, Marilyn Wadly plays basketball at Arkansas-Little Rock ... Intends to major within the business school ... Enjoys singing, reading comic books and doing yoga ... Speaks Creole ... Favorite athlete is Chris Bosh because he is a great athlete and she would like to expand her game like his ... Best sports memories are winning two state titles in high school ... Chose Miami because of the environment, the proximity to home and the quality of business school ... Committed to Miami over Florida State.

CAREE	R S	ΓΑΤΙ	STIC	S		Total			3-Poi	int		Free	Throv	/S		Reb	ounds	;						Sco	ring
Year	GP	GS	Min	Avg	FG	FGA	Pct	FG	FGA	Pct	FT	FTA	Pct	Off	Def	Tot	Avg	PF	FO	Ast	TO	Blk	StI	Pts	Avg
2015-16*	38	26	568	14.9	116	217	.535	0	0	.000	41	101	.406	86	147	233	6.1	66	0	25	69	60	25	273	7.2
2016-17*	32	10	464	14.5	104	189	.550	0	0	.000	59	102	.578	69	139	208	6.5	52	1	17	55	47	3	267	8.3
2017-18	DNF)																							
2018-19	31	30	908	29.3	212	395	.537	1	3	.333	98	170	.576	120	249	369	11.9	71	0	30	83	29	29	523	16.9
TOTAL	101	66	1940	19.2	432	801	.539	1	3	.333	198	373	.531	275	535	810	8.0	189	1	72	207	136	57	1063	10.5
* - at Bay	lor Ur	nivers	sity																						



SARAH MORTENSEN # 12

JUNIOR | GUARD/FORWARD | 6-1

Opposition at FIU

Marquette at Iowa State Nebraska

Temple at Purdue

Colorado

New Orleans MD Eastern Shore

vs. Vanderbilt vs. Alabama

Florida A&M

Clemson

Central Michigan Virginia Tech at Wake Forest

at Duke North Carolina

Boston College at Florida State Virginia

Hartford

Copenhagen, Denmark | Long Island Lutheran (N.Y.)

vs. Quinnipiac

Shot 8-of-9 from 3-point range at FIU (11/6/18), tying Riquna Williams' program record for made threes in a game and doing so on five fewer attempts than Williams did both times she connected on eight

- In that season-opening victory at FIU, finished with 24 points to eclipse her prior career high by 11, plus set new top marks in made 3-pointers and made field goals (eight each) Made all three of her field goals in her first ACC Tournament

appearance, a win over Georgia Tech (3/2/17)
- Earned the first start of her career in Miami's 2017-18 season opener against FIU (11/10/17), beginning a stretch of five consecutive starting nods

The Denmark native represents the ninth nation Katie Meier has had a player from at Miami (Belgium, Canada, Denmark, England, Jamaica, Lithuania, the Netherlands, Sweden and the U.S.)

- Swing player with deep 3-point range who is also a deceptive offensive rebounder and a quality back-side rebounder on the defensive end

Highly coachable, has strong fundamentals, does things the right way on the court and has a great nose for the ball

As a Sophomore (2017-18): Played in 26 of 32

Notre Dame at Pittsburgh at Louisville at Virginia Tech games, missing five with a right hand injury ... Started the season's first five contests ... Twice registered double-digit points ... Tied for third on the team in made 3-pointers Florida State ... Lone Hurricane to make three 3-pointers in a game without a miss ... Earned her first-career start in the opener versus FIU (11/10) and played 20 minutes ... In a start against Vermont (11/12), logged a season-high four rebounds and set career highs in free-throws made (three) vs. Syracuse FGCÚ

and attempted (four) while playing 20 minutes ... Scored nine points and shot 4-of-6 from the floor in her start at Colorado (11/18) ... Tallied six points on a pair of 3-pointers while playing a career-high 23 minutes in her start against New Orleans (11/21) ... Grabbed four rebounds in her final start, a win over Maine (11/24) ... Had five points and a season-high-tying four boards versus No. 15/15 Maryland (11/26) ... In the win over Michigan State (11/30), tied her season high with four rebounds for the third game in a row ... Scored six points versus St. John's (12/3) ... Missed the final five games of non-conference play due to injury ... Totaled seven points and a career-best two steals, as well as made both her free throws at No. 13/12 Florida State (1/11) ... Posted seven points in the victory over Syracuse (1/18) ... Logged 11 points on 4-of-7 shooting from the floor, including a 3-of-5 clip from long range to set a career high in makes, while playing an ACC-high 21 minutes at Boston College (1/21) ... Tallied eight points and shot 2-of-3 from 3-point range at Virginia Tech (1/28) ... Scored a career-high 13 points at North Carolina (2/4), finishing with career bests in field goals made (five) and attempted (nine), as well as a co-season-high four boards and season-best two assists to go along with a 3-of-3 mark from deep to tie her top career number in makes ... Scored five points and made both her free throws at Virginia (2/18).

As a Freshman (2016-17): Played in 30 of 33 games ... Averaged 2.4 points and 1.7 rebounds per outing ... Twice scored in double figures ... Shot 40.0 percent from 3-point range, the best mark on the team (no min.) ... Ranked fifth on Miami in 3-pointers made (16) ... Led the Hurricanes in rebounding on one occasion and tied for the lead in assists once ... Made her collegiate debut with one assist in five minutes of play at No. 19/19 Kentucky (11/11) ... Pulled down the first four rebounds of her career versus Albany (11/13) ... Got in the scoring column for the first time by posting two points in the home opener against Charlotte (11/16) ... Recorded six points, four rebounds and the first steal of her career in a season-high 20 minutes versus Grambling State (11/25) ... Posted six points, six rebounds and a co-season-best three assists against Loyola Chicago (12/6) ... Scored a season-high 12 points in 12 minutes at FIU (12/16), shooting 4-of-5 from the field, including 3-of-3 from beyond the arc ... Notched six points and a season-best seven rebounds, good for a game high, versus Coppin State (12/19) ... Tied her season high with a co-team-leading three assists against seventh-ranked Florida State (12/29) ... Registered 10 points in 15 minutes against No. 15/16 Virginia Tech (1/11), tying a season high with four made field goals and recording her first blocked shot ... Grabbed four rebounds at RV/No. 24 Syracuse (1/22) ... Totaled six points at fifth-ranked Florida State (2/6), making both of her shots from 3-point range ... Scored six points, connecting on both of her long range attempts, at No. 13/14 Duke (2/19) ... Logged seven points in the ACC Tournament opener against Georgia Tech (3/2), hitting all three of her shots from the floor.

2018-19 Opposition at Kentucky vs. Albany Opposition FIU Vermont at Colorado Charlotte at St. John's Grambling State Texas Tech New Orleans Maine Maryland Michigan State St. John's Kentucky at Ohio State Loyola Chicago at FIU Old Don Alabama State vs. Sacramento State vs. Southern Illinois Bethune-Cookman Coppin State Maine Florida State at Pittsburgh at Notre Dame at NC State Wake Forest at Florida State Notre Dame Virginia Tech at Louisville at Clemson Syracuse at Boston College at Syracuse North Carolina Boston College at Virginia Tech at North Carolina NC State at Wake Forest at Florida State Virginia Florida State Clemson Pittsburgh at Virginia at Duke at Virginia Tech Georgia Tech Virginia Tech vs. Wake Forest vs. Florida State vs. Georgia Tech vs. Florida State vs. Duke FGCU 0

Quinnipiac

Points Season: 24, at FIU, 11/6/18 Career: 24, at FIU, 11/6/18 13, at North Carolina, 2/4/18 Rebounds Assists

Season: 8, vs. New Orleans, 12/9/18 Career: 8, vs. New Orleans, 12/9/18 4*, at North Carolina, 2/4/18

Mortensen Season / Career Highs

Season: 3*, vs. Vanderbilt, 12/20/18 Career: 3*, vs. Vanderbilt, 12/20/18 3, vs. Florida State, 12/29/16

Steals

Season: 2, vs. MD Eastern Shore, 12/16/18 Career: 2*, vs. MD Eastern Shore, 12/16/18 ACC: 2, at Florida State, 1/11/18

Blocked Shots

Season: 1*, at Wake Forest, 1/6/19 Career: 1*, at Wake Forest, 1/6/19 ACC: 1*, at Wake Forest, 1/6/19

Field Goals Made Season: 8, at FIU, 11/6/18 Career: 8, at FIU, 11/6/18 5, at North Carolina, 2/4/18

Field Goal Attempts Season: 10, at FIU, 11/6/18 Career: 10, at FIU, 11/6/18

ACC: 9, at North Carolina, 2/4/18 Free Throws Made Season: 1*, at Syracuse, 1/23/19

Career: 3, vs. Vermont, 11/12/17 2*, at Virginia, 2/18/18

Free Throw Attempts Season: 2*, at Syracuse, 1/23/19 Career: 4*, vs. St. John's, 12/3/17 ACC: 2*, at Virginia, 2/18/18

3-Point Field Goals Made Season: 8, at FIU, 11/6/18 Career: 8, at FIU, 11/6/18

3*, at North Carolina, 2/4/18 3-Point Field Goal Attempts

Season: 9, at FIU, 11/6/18 Career: 9, at FIU, 11/6/18

5, at Boston College, 1/21/18

Minutes

Season: 26, vs. MD Eastern Shore, 12/16/18 Career: 26, vs. MD Eastern Shore, 12/16/18 21, at Boston College, 1/21/18

* Recorded more than once with most recent listed

High School: Attended Long Island Lutheran (N.Y.) High School as a senior ... Went to Falkonergården in Denmark prior to coming to the United Figs School: Attended Long Island Lutheran (N.Y.) High School as a senior ... Went to Palkonergarden in Denmark prior to coming to the United States ... Ranked by ProspectsNation.com as a four-star recruit and the No. 15 inventrational player in her class, including third among wings ... Led Long Island Lutheran to the AA state title game as a senior in 2015-16, as the team finished 19-5 and ranked third in the MSG Varsity tri-state (CT/NJ/NY) rankings ... Named by MSG Varsity as the Long Island Player of the Year and an All-Metro First Team pick as a senior ... Also selected as the team MVP after averaging 22.5 points, 9.5 rebounds and 3.0 assists, while shooting 57.0 percent from the field ... Averaged 14.0 points, 8.4 rebounds and 2.6 assists at the FIBA U18 European Championship Division B in July 2015 ... Recorded two double-doubles in the tournament, including posting 26 points and 13 rebounds against the host nation of Romania ... Led all players in the tournament in free throw percentage (85.7), while ranking fourth in free throws made per game (3.6), eighth in scoring and ninth in rebounding ... Tallied 14.3 points and 8.9 rebounds per game at the FIBA U16 European Championship Division B in July 2013 ... Averaged 13.7 points and 11.1 rebounds at the FIBA U16 European Championship Division B in July 2012 ... Led Denmark to the U18 Nordic Championship In May 2015 and was selected as the tournament MVP ... Played club basketball with BMS at both the senior and U19 level in 2014-15 ... Named tournament MVP after the U19 team won the Nordic Championship ... In the senior age group, averaged 18.1 points, 9.3 rebounds, 2.3 assists and shot 45.8 percent from the field, en route to earning the Talent of the Year award, given to the top young player ... Played in the Eastern European Basketball League with BMS at the U18 level in 2013-14 and the U17 level in 2012-13 ... Selected as an all-star both years after leading the league in scoring ... Named to the honor roll her senior year ... Three-time NBA champion Bill Wennington also attended Long Island Lutheran.

Personal: Full name is Sarah Sofie Mortensen ... Nickname is Sosa ... Born May 5, 1997 ... Parents are René and Pia Mortensen ... Father is an appraiser and mother is a secretary ... Both parents played basketball growing up ... Has an older brother, Daniel, and a younger sister, Josefine ... Brother plays basketball at Barry ... Intends to major within the arts and sciences department ... Enjoys cooking and baking ... Favorite athlete is Maya Moore because of how she plays the game and how humble and likeable she is ... Best sports memories are winning Nordic Championships with both her club team and national team ... Chose Miami because of the coaching staff, family atmosphere and the hard competition in the ACC ... Committed to Miami over Boston College, George Washington and Virginia Tech.

CARE	ER S	TAT	ISTIC	s		Total			3-Po	int		Free	Throv	vs		Reb	ounds	;						Sco	ring
Year	GF	GS	Min	Avg	FG	FGA	Pct	FG	FGA	Pct	FT	FTA	Pct	Off	Def	Tot	Avg	PF	FO	Ast	то	Blk	Stl	Pts	Avg
2016-17	30	0	217	7.2	26	69	.377	16	40	.400	4	9	.444	18	32	50	1.7	28	0	13	13	2	4	72	2.4
2017-18	26	5	346	13.3	34	90	.378	15	51	.294	11	17	.647	22	34	56	2.2	29	0	8	11	5	9	94	3.6
2018-19	32	1	339	10.6	34	87	.391	29	71	.408	3	8	.375	11	32	43	1.3	51	1	15	11	3	11	100	3.1
TOTAL	88	6	902	10.3	94	246	.382	60	162	.370	18	34	.529	51	98	149	1.7	108	1	36	35	10	24	266	3.0



KHAILA PRATHER

25

REDSHIRT SENIOR | FORWARD | 6-1

Upper Marlboro, Md. | Riverdale Baptist

- After missing 50 consecutive games over parts of three seasons, returned to the court for the first time in 670 days with career highs in points (14) and made field goals (four) in 14 minutes of action against Florida A&M (12/28/18)

- In Miami's game versus Clemson (1/10/19), earned her first start since 2/25/16

for a lower extremity injury, missing the first 13 games of this season

- Missed the entire 2017-18 campaign, as well as the 2017 ACC and NCAA Tournaments, due to a left leg injury

be part of two wins over Notre Dame in ACC action (1/8/15 and 2/7/19)

- Katie Meier's first recruit at Miami from Maryland

Served on Miami's Student-Athlete Advisory Committee (SAAC) Executive Board in

- Team co-captain possesses both the length and energy typically seen on successful

at FIU Stephen F. Austin Hartford Marquette at Iowa State Nehraska Temple at Purdue Colorado New Orleans vs. Vanderbilt vs. Alabama Florida A&M Central Michigan Virginia Tech at Wake Forest Clemson at Duke North Carolina at Syracuse Boston College at Florida State Virginia Notre Dame at Pittsburgh at Louisville at Virginia Tech Florida State Georgia Tech at NC State

As a Senior (2017-18): Redshirted after offseason surgery for a left leg injury As a Junior (2016-17): Allstate WBCA Good Works Team Nominee

Wright State Bethune-Cookman at Old Dominion at Loyola Chicago at Charlotte La Salle Coppin State UMass Lowell vs. Indiana FIU NC State at Virginia Pittsburgh at Clemson Wake Forest at North Carolina Florida State at Virginia Tech Syracuse at Boston College at Georgia Tech at Notre Dame Virginia Tech at Florida State vs. Pittsburgh vs. Florida State

at Middle Tennessee North Florida Arizona State Illinois State Tulsa Wisconsin Jacksonville Coppin State vs LICLA at Tulane Florida A&M LSU Boston College at Virginia Tech at Duke Virginia at Louisville at Pittsburgh Virginia Tech at Florida State at Syracuse 3 North Carolina at Wake Forest Florida State vs. Virginia vs. Notre Dame vs. Washington

<u>Opposition</u>

Prather Season / Career Highs Points

Season: 8, vs. Florida A&M, 12/28/18 Career: 8, vs. Florida A&M, 12/28/18 6, at Notre Dame, 2/14/16

Rebounds

Season: 5*, vs. North Carolina, 1/20/19 Career: 10. at Florida State. 2/8/15 ACC: 10, at Florida State, 2/8/15

Assists

Season: 1*, vs. Virginia, 2/3/19 Career: 2, vs. Virginia Tech, 2/5/15 2, vs. Virginia Tech, 2/5/15 ACC:

Steals

Season: 1*, at Syracuse, 1/23/19 Career: 3, at Notre Dame, 2/14/16 ACC: 3, at Notre Dame, 2/14/16

Blocked Shots

Season: 2, vs. Florida A&M, 12/28/18 Career: 3, at Notre Dame, 2/14/16 3, at Notre Dame, 2/14/16

Field Goals Made

Season: 4, vs. Florida A&M, 12/28/18 Career: 4, vs. Florida A&M, 12/28/18 3, at Notre Dame, 2/14/16

Field Goal Attempts

Season: 6, vs. Florida A&M, 12/28/18 Career: 7, at Old Dominion, 11/17/15 5, at North Carolina, 1/17/16

Free Throws Made

Season: 2*, at Florida State, 1/31/19 Career: 3*, vs. Grambling State, 11/25/16 ACC: 3, vs. NC State, 12/30/15

Free Throw Attempts

Season: 2*, at Florida State, 1/31/19 Career: 6, vs. Loyola Chicago, 12/6/16 ACC: 4*, at Virginia Tech, 2/23/17 **3-Point Field Goals Made**

Career: N/A

3-Point Field Goal Attempts Career: N/A

Minutes

Season: 19, at Wake Forest, 1/3/19 Career: 27, at Florida State, 2/18/15 27. at Florida State, 2/18/15

* Recorded more than once with most recent listed

Had surgery on Oct. 30, 2018 - Lone player on any team to

at Kentucky vs. Albany Charlotte Grambling State Texas Tech at Ohio State Old Dominion Loyola Chicago at FILL Coppin State Maine Florida State Notre Dame Virginia Tech at Louisville at Syracuse North Carolina Boston College at Wake Forest at Florida State Virginia Clemson at Duke at Virginia Tech Georgia Tech vs. Georgia Tech vs. Florida State vs. Duke FGCU

vs. South Dakota State 0 - A tremendous leader who is incredibly intelligent, plays with high mental energy, can defend anywhere on the floor and is relentless on the glass

Played in 27 games ... Missed the final five games of the season with a left leg injury ... Averaged 1.2 points and 2.5 rebounds ... Ranked third among Hurricanes in offensive rebounding (1.5) ... Co-led the team in rebounding one time ... Registered a co-season-high five points to go along with four rebounds runnicaries in one-issive repounding (1.3)... Co-led the team in repounding one time... Registered a co-season-high five points to go along with four rebounds against Charlotte (11/16)... Posted a season-high-tying five points versus Grambling State (11/25), also pulling down five rebounds a... Notched two points and five rebounds against Loyola Chicago (12/6)... Blocked a season-best two shots, good for a game high, and had two rebounds at FIU (12/16)... Posted two points and four rebounds against No. 15/16 Virginia Tech (11/11)... Tallied a season-high six rebounds, fied for the most on the team, at No. 9/8 Louisville (1/15)... Registered two points and five boards at Wake Forest (2/2)... Finished with four points, two rebounds and a season-high two steals, tied for the game lead, at fifth-ranked Florida State (2/6)... Recorded four points and four rebounds in a season-high 17 minutes at No. 13/14 Duke (2/19)... Suffered a season-ending injury in Miami's regular season finale versus Georgia Tech (2/26).

As a Sophomore (2015-16): Played in all 33 games and earned a pair of starts ... Averaged 1.9 points and 2.7 rebounds ... Finished fifth on the team in both blocked shots (nine) and offensive rebounds (38) ... Scored four points and grabbed six rebounds in 20 minutes against Bethune-Cookman (11/15) ... Tallied six points and made both of her free throw attempts versus Milwaukee (11/27) ... Led all players with eight rebounds in Miami's win over UMass Lowell (12/6) ... Recorded six boards and attempted a career-high six free throws against FIU (12/22) ... Pulled down seven rebounds in a co-season-high 21 minutes in the Hurricanes' victory at North Carolina (1/17) ... Blocked two shots at Boston College (2/4) ... Logged six points on 3-of-4 shooting to go along with a team-best six rebounds, a game- and career-high three blocked shots and a co-game-high, career-high-tying three steals at third-ranked Notre Dame (3/5) ... Made the first start of her career in an overtime win versus Virginia Tech (2/21) ... Also received the starting nod against No. 10/10 Louisville (2/25).

As a Freshman (2014-15): Played in all 33 games and ranked third on the team with 15 blocked shots ... Grabbed 105 rebounds on the season Made her Miami debut against Óakland (11/14), scoring four points in the game ... Had a then-career-best six rebounds in 13 minutes in the win over North Florida (11/21) to tie for the game high Made first midfill debut against Oakland (1714), sconing four points in the gaine ... Had a trief-career-best six rebounds in 11 minutes in the will over North Florida (1721) to tell of the gainer lights... Satisfies the gainer in the will over North Florida (1721) to tell of the gainer lights... Set career highs with six points and three made field goals and this into the gainer lights with six points, a team-high six rebounds, three made field goals and two steals in the Minmi Holiday Tournament championship game against LSU (12/29) ... Blocked multiple shots for the first time in her career in the win over Boston College (1/4) ... Matched a then-career high with six rebounds in 20 minutes of action at Virginia Tech (1/11) ... Set a then-career high with 23 minutes played against Virginia (1/21) and also equaled her then-career best with six rebounds... Blocked two shots at fourth-ranked Lovely, tying her season best ... Recorded multiple assists for the first time in her career against Virginia Tech (2/5) and also equaled her season high with two blocks ... Grabbed a team-leading, career-high 10 rebounds at No. 9/8 Florida State (2/8) and also played a career-high 27 minutes in the game.

High School: Graduated from Riverdale Baptist School ... Averaged 12 points, 12 rebounds and 2.5 blocks as a senior, and her team was ranked No. 10 by ESPN ... Won the Dick's Sporting Goods High School National Tournament at Madison Square Garden as a senior and the National Association of Christian Athletes championship ... McDonald's All-American Game nominee and MVP of the 2014 Roundball Classic ... Selected to the All-Gazette Second Team as a senior ... As a junior at North Point High School, helped the team to a 4A state title and the first undefeated season in school history at 27-0, finishing No. 25 in the ESPN rankings ... Started every game of her high school basketball career ... Received two varsity letters in cross country and two in track and field ... Won the Minds in Motion Scholar Award and the Scholar Athlete Award at North Point ... Riverdale Baptist Distinguished Honor Roll as a senior, North Point Highest Honors and Honor Roll the prior three years ... Member of the National Honor Society ... Three-year WNBA veteran Tianna Hawkins also attended Riverdale Baptist.

Personal: Full name is Khaila Alese Prather ... Name is pronounced KAY-Luh PRAY-Thur ... Nicknames are "KP" and "KK" ... Born June 21, 1996 ... Parents are Craig and Susan Prather ... Has an older brother, Craig, Jr. ... Father is a captain in the U.S. Navy and played basketball at the U.S. Naval Academy, where he was a teammate of eventual NBA Hall of Famer David Robinson on the 1986-87 team that went 30-5 ... Career goal is to be a pediatrician ... Enjoys writing poetry and reading ... Athletic role models are Elena Delle Donne of the Washington Mystics and Candace Parker of the Los Angeles Sparks.

CAREE	ER ST	ΓΑΤΙ	STIC	s		Total			3-Poi	nt		Free	Throw	s		Reb	ounds	;						Sco	ring
Year	GP	GS	Min	Avg	FG	FGA	Pct	FG	FGA	Pct	FT	FTA	Pct	Off	Def	Tot	Avg	PF	FO	Ast	TO	Blk	StI	Pts	Avg
2014-15	33	0	393	11.9	22	69	.319	0	0	.000	17	36	.472	41	64	105	3.2	61	0	7	30	15	11	61	1.8
2015-16	33	2	351	10.6	24	67	.358	0	0	.000	14	35	.400	38	50	88	2.7	48	0	5	40	9	16	62	1.9
2016-17	27	0	220	8.1	12	43	.279	0	0	.000	9	26	.346	41	26	67	2.5	36	1	1	19	6	11	33	1.2
2017-18	DNF)																							
2018-19	19	1	191	10.1	13	29	.448	0	0	.000	9	18	.500	17	24	41	2.2	29	0	5	9	5	6	35	1.8
TOTAL	112	3	1155	10.3	71	208	.341	0	0	.000	49	115	.426	137	164	301	2.7	174	1	18	98	35	44	191	1.7





REBECCA RIPLEY

#23

Redshirt Freshman | Guard/Forward | 6-0

Stratham, N.H. | New Hampton School

- Missed last season after having surgery on Nov. 22, 2017 for a lower extremity injury
- The first player from New England whom Meier has signed in her tenure at Miami
- Can stretch the floor with her shooting range and brings physicality to the guard/forward spot
- Relentless competitor on the glass who rebounds well

As a Freshman (2017-18): Redshirted due to lower extremity injury.

High School: Graduated from New Hampton School ... Ranked by ProspectsNation.com as a four-star recruit and the No. 125 player in the nation, including No. 21 among wings ... Four-year high school starter competed in the 2017 Rose Classic and was a McDonald's All-American Game nominee ... Averaged 20.0 points, 10.0 rebounds and 2.0 assists per game as a senior ... Garnered MVP honors and All-NEPSAC distinction for the second year in a row ... Aided her team to a 20-7 record and a berth in the NEPSAC AA championship game ... Named the New Hampshire Gatorade Player of the Year as a junior ... Posted 15.2 points, 10.5 points, 1.9 assists and 1.3 blocks per game ... Helped her team to

a 21-7 mark and a NEPSAC AA semifinals appearance ... Averaged 15.0 points and 9.0 rebounds per game as a sophomore ... Logged 13.0 points and 8.0 rebounds an outing during her freshman season ... Member of the high honor roll her final three years of high school ... For her AAU basketball, played with the New York Gauchos on the Nike EYBL circuit ... Current NBA players Tyler Lydon and Noah Vonleh also attended New Hampton, as did former NBA players Rashad McCants and Darius Songaila, two-time MLB All-Star Roberto Hernandez, former U.S. Supreme Court justice Nathan Clifford and three ex-governors.

Personal: Full name is Rebecca Rae Ripley ... Goes by Becca ... Born Nov. 11, 1998 ... Parents are Jen and Bill Ripley ... Mother, a teacher, played Division III basketball at UMass Dartmouth ... Has an older brother, Neil ... Intends to major in marketing ... Career goal is to own a business or work at a large corporation ... Enjoys surfing, swimming and doing community service ... Favorite athlete is LeBron James because of his relentlessness, effort

Opposition at FIU Stephen F. Austin . Hartford Nebraska Temple at Purdue Colorado New Orleans MD Eastern Shor vs. Vanderbilt vs. Alabama 0 0 2 Florida A&M Central Michigan Virginia Tech at Wake Forest Clemson at Duke North Carolina 0 at Syracuse Boston College at Florida State Virginia Notre Dame at Pittsburgh at Louisville 0 0 Florida State 0 0 vs. Syracuse FGCU

Ripley Season / Career Highs

Season: 3*, vs. Florida A&M, 12/28/18 Career: 3*, vs. Florida A&M, 12/28/18 ACC: 1, vs. North Carolina, 1/20/19

Rebounds

Season: 2*, vs. Clemson, 11/10/19 Career: 2*, vs. Clemson, 11/10/19 ACC: 2, vs. Clemson, 11/10/19

Assists

Season: 1, at FIU, 11/6/18 Career: 1, at FIU, 11/6/18

Steals
Career: N/A
Blocked Shots

Career: N/A
Field Goals Made

Season: 1*, vs. Florida A&M, 12/28/18 Career: 1*, vs. Florida A&M, 12/28/18

CC: N/A

Field Goal Attempts

Season: 4, at FIU, 11/6/18 Career: 4, at FIU, 11/6/18 ACC: 3, at Pittsburgh, 2/10/19

Free Throws Made

Season: 2, vs. Nebraska, 11/23/18 Career: 2, vs. Nebraska, 11/23/18 ACC: 1, vs. North Carolina, 1/20/19

Free Throw Attempts

Season: 2*, vs. North Carolina, 1/20/19
Career: 2*, vs. North Carolina, 1/20/19
ACC: 2 vs. North Carolina, 1/20/19

ACC: 2, vs. North Carolina, 1/20/19
3-Point Field Goals Made

Season: 1*, vs. Florida A&M, 12/28/18 Career: 1*, vs. Florida A&M, 12/28/18

CC: N/A

3-Point Field Goals Attempts

Season: 3, at FIU, 11/6/18 Career: 3, at FIU, 11/6/18 ACC: 2, at Pittsburgh, 2/10/19

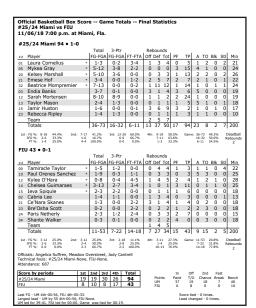
Minutes

Season: 10, at FIU, 11/6/18 Career: 10, at FIU, 11/6/18 ACC: 3, at Pittsburgh, 2/10/19

* Recorded more than once with most recent listed

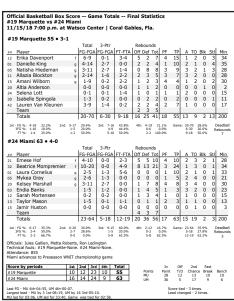
and ability ... Best sports memory is defeating the top team her league, Worcester Academy, to reach the championship game as a senior ... Chose Miami because of its location, the quality of the ACC and the coaching staff, with whom she formed a great bond ... Committed to Miami over Ohio State, St. John's and Syracuse.

CAREE	R S	ΤΑΤ	ISTIC	s		Total			3-Poi	int		Free	Throw	s		Reb	ounds	;						Sco	ring
Year	GP	GS	Min	Avg	FG	FGA	Pct	FG	FGA	Pct	FT	FTA	Pct	Off	Def	Tot	Avg	PF	FO	Ast	то	Blk	Stl	Pts	Avg
2017-18	DNI	<u> </u>																							
2018-19	15	0	49	3.3	4	14	.286	4	10	.400	3	4	.750	1	5	6	0.4	7	0	1	7	0	1	15	1.0
TOTAL	15	0	49	3.3	4	14	.286	4	10	.400	3	4	.750	1	5	6	0.4	7	0	1	7	0	1	15	1.0



Official Basketball Box Stephen F. Austin vs #2 1/09/18 11:00 a.m. a	25/2	4 Miam	i					cs						
Stephen F. Austin 60 •	0-1													
•		Total	3-Ptr		Ret	ound	is							
# Player		FG-FGA	FG-FGA	FT-FTA	Off	Def :	Tot	PF	TP	Α	то	Blk	StI	Min
2 Imani Johnson	- 1	3-7	1-2	0-0	0	1	1	3	7	2	2	0	0	15
3 Chanell Haves	a	6-10	6-8	1-1	2	2	4	1	19	2	2	0	0	29
3 Stephanie Visscher	9	1-1	0-0	0-0	0	3	3	1	2	1	4	0	2	17
4 Marissa Banfield	9	0-3	0-2	0-0	0	1	1	1	0	1	0	0	0	21
3 Riley Harvey	9	0-9	0-2	2-2	2	3	5	3	2	4	2	0	5	30
Brioenne Burns		2-4	2-3	0-0	1	0	1	1	6	3	0	0	1	15
2 Alyssa Mayfield		0-0	0-0	0-0	0	0	0	0	0	0	1	0	0	3
o BriAnna Mitchell		1-5	0-1	0-1	1	1	2	2	2	3	2	0	1	17
Heaven Hamling		4-9	3-7	4-4	3	0	3	4	15	1	4	0	0	21
2 Kia Fisker		0-0	0-0	0-0	0	0	0	1	0	0	0	0	0	2
Aiyana Johnson		1-3	0-0	0-0	1	1	2	0	2	0	2	0	0	13
3 Aaliyah Johnson		2-4	0-1	1-1	1	4	5	3	5	0	1	0	0	17
Team					0	1	1		_				_	
Totals		20-55	12-26	8-9	11	17	28	20	60	17	20	0	9	200
FT%: 0-0 0.0% \$25/24 Miami 81 • 2-0	0-0	0.0% Total	2-2 3-Ptr	100.0%	Reh	6-7		5.7%		8-	,	8.9%		0
# Player		FG-FGA	FG-FGA	FT-FTA	Off	Def :	Tot	PF	TP	Α	то	Blk	Sti	Min
1 Emese Hof	- 1	3-4	0-0	0-2	2	5	7	2	6	2	2	- 5	1	26
2 Beatrice Mompremier	- 1	6-10	0-0	2-4	1	6	7	3	14	0	3	1	2	21
Laura Cornelius	g	3-7	3-6	0-0	1	0	1	2	9	8	2	0	1	27
s Mykea Gray	9	9-15	5-8	2-2	0	3	3	1	25	3	1	0	0	29
o Kelsey Marshall	9	3-6	2-4	0-0	1	3	4	0	8	3	2	0	2	27
3 Endia Banks		1-1	1-1	0-0	0	1	1	1	3	2	0	0	0	12
2 Sarah Mortensen		2-2	1-1	1-2	0	3	3	4	6	1	0	0	1	16
3 Taylor Mason		2-4	0-1	3-5	2	3	5	3	7	2	4	0	2	28
s Jamir Huston		1-2	0-0	1-2	0	0	0	3	3	1	2	0	2	8
3 Rebecca Ripley		0-2	0-1	0-0	0	0	0	1	0	0	0	0	0	6
Team					3	1	4				1	_		
Totals		30-53	12-22	9-17	10	25	35	20	81	22	17	6	11	200
1st - FG %: 8-10 80.0% 2nd: 3FG %: 4-5 80.0% FT %: 2-5 40.0%	8-18 5-11 0-0	44.4% 45.5% 0.0%	3rd: 7-12 3-4 2-2	58.3% 75.0% 100.0%	4th:	7-13 0-2 5-10	- 0	3.8% 3.0% 3.0%	Game	12- 9-1	22 5	6.6% 4.5% 2.9%		Deadba eboun 4
fficials: Mark Hardcastle, Timo echnical fouls: Stephen F. Aust ttendance: 3079	thy Br	yant, Line ne. #25/2	la Miles 4 Miami-l	None.										
core by periods		2nd 3rd		Total				In	0		2nd	Fa		
tephen F. Austin	16	14 10		60		Point: SFA	s	Paint 14	T/		hance 8	Bre		Bench 30
125/24 Miami	22	21 19	19	81		UM		30	1		9	1		19
st FG - SFA 4th-01:00. UM 4th-00	1-44							Si	ore ti	ed - 2	time	s.		

	/11/18 1:00 p.m. at	••••	JCO CC.		o.u. ou	Dies	, ги								
Ha	rtford 62 • 1-2														
			Total	3-Ptr			oun								
22	Player			FG-FGA			Def			TP		TO			
10	Ella Awobajo	f	0-8	0-2	0-0	1	2	3	5	0	1	2	0	1	27
02	Sierra DaCosta	9	9-12	4-5	2-4	2	2	4	1	24	0	3	0	2	33
04	Jade Young	9	2-9	0-3	0-0	2	2	4	3	4	2	2	0	4	28
05	Lindsey Abed	9	6-10	4-6	2-4	1	1	2	2	18		2	0	2	38
13	Kelly Douglass	9	2-8	1-5	2-2	0	2	2	1	7	1	2	0	1	35
01	Jordan McLemore		0-3	0-2	0-0	0	0	0	1	0	1	2	1	1	13
			0-0	0-0	0-0	0	1	1	0	0	0	0	2	0	3
12	Jabria Ingram		3-6	1-2	0-0	0	0	0	2	7	1	0	0	0	16
	Sierra Smith		1-3	0-0	0-0	0	0	0	2	2	U	0	0	0	6
40	Team		1.3	0,0	070	3	3	6		- 4	0	2	U	U	- 6
	Totals		23-59	10-25	6-10	9	15	24	18	62	10	15	3	11	200
1st	- FG %: 5-16 31.3% 2nd: 3FG %: 1-3 33.3% FT %: 0-0 0.0%	6-16 3-7 0-0	37.5% 42.9% 0.0%	3rd: 7-15 5-10	46.7% 50.0% 50.0%	4th:	5-12 1-5 5-8	2	1.7% 0.0% 2.5%	Gam	10- 10-	25 4	9.0%		Deadba Sebound
	Player		Total FG-FGA	3-Ptr FG-FGA	FT-FTA		oun		PF	TP	Α	то		Stl	Min
21	Emese Hof	f	10-12	0-0	1-2	3	4	7	2	21	1	5	1	1	30
21 32	Beatrice Mompremier	f	8-15	0-0	1-2 3-6	3 4	4	7 13	2	21 19	1	5	1	1	26
21 32 01	Beatrice Mompremier Laura Cornelius	f g	8-15 2-5	0-0 2-5	1-2 3-6 0-2	3 4 1	4 9 2	7 13 3	2 1 4	21 19 6	1 3 6	5 3 3	1 1 0	1 1	26 34
21 32 01 05	Beatrice Mompremier Laura Cornelius Mykea Gray	f g	8-15 2-5 0-4	0-0 2-5 0-2	1-2 3-6 0-2 0-0	3 4 1 0	4 9 2 0	7 13 3 0	2 1 4 2	21 19 6 0	1 3 6 4	5 3 3	1 0 0	1 1 1	26 34 20
21 32 01 05 20	Beatrice Mompremier Laura Cornelius	f g	8-15 2-5	0-0 2-5	1-2 3-6 0-2	3 4 1	4 9 2	7 13 3	2 1 4	21 19 6	1 3 6	5 3 3	1 1 0	1 1	26 34
21 32 01 05	Beatrice Mompremier Laura Cornelius Mykea Gray Kelsey Marshall	f g	8-15 2-5 0-4 1-6	0-0 2-5 0-2 1-5	1-2 3-6 0-2 0-0 0-0	3 4 1 0	4 9 2 0 2	7 13 3 0 2	2 1 4 2 1	21 19 6 0 3	1 3 6 4 2	5 3 3 0	1 0 0 0	1 1 1 1 0	26 34 20 26
21 32 01 05 20	Beatrice Mompremier Laura Cornelius Mykea Gray Kelsey Marshall Endia Banks	f g	8-15 2-5 0-4 1-6 4-5	0-0 2-5 0-2 1-5 0-0	1-2 3-6 0-2 0-0 0-0 3-4	3 4 1 0 0	4 9 2 0 2 6	7 13 3 0 2 7	2 1 4 2 1	21 19 6 0 3	1 3 6 4 2 5	5 3 3 3 0 1	1 0 0 0	1 1 1 1 0 1	26 34 20 26 20
21 32 01 05 20 03	Beatrice Mompremier Laura Cornelius Mykea Gray Kelsey Marshall Endia Banks Sarah Mortensen Taylor Mason Jamir Huston	f g	8-15 2-5 0-4 1-6 4-5 2-3	0-0 2-5 0-2 1-5 0-0 2-3	1-2 3-6 0-2 0-0 0-0 3-4 0-0	3 4 1 0 0 1 0 1 2	4 9 2 0 2 6 1 2	7 13 3 0 2 7 1 3 2	2 1 4 2 1 0	21 19 6 0 3 11 6	1 3 6 4 2 5	5 3 3 3 0 1	1 0 0 0 0	1 1 1 1 0 1	26 34 20 26 20 19
21 32 01 05 20 03 12	Beatrice Mompremier Laura Cornelius Mykea Gray Kelsey Marshall Endia Banks Sarah Mortensen Taylor Mason Jamir Huston Team	f g	8-15 2-5 0-4 1-6 4-5 2-3 3-5 0-1	0-0 2-5 0-2 1-5 0-0 2-3 0-0 0-0	1-2 3-6 0-2 0-0 0-0 3-4 0-0 2-2 1-2	3 4 1 0 0 1 0 1 2 2	4 9 2 0 2 6 1 2 0 3	7 13 3 0 2 7 1 3 2 5	2 1 4 2 1 0 1 0	21 19 6 0 3 11 6 8	1 3 6 4 2 5 1 0	5 3 3 0 1 1 2 0	1 0 0 0 0 0 0	1 1 1 0 1 1 1 0	26 34 20 26 20 19 23 2
21 32 01 05 20 03 12 13 15	Beatrice Mompremier Laura Cornelius Mykea Gray Kelsey Marshall Endia Banks Sarah Mortensen Taylor Mason Jamir Huston Team Totals	f 9 9	8-15 2-5 0-4 1-6 4-5 2-3 3-5 0-1	0-0 2-5 0-2 1-5 0-0 2-3 0-0 0-0	1-2 3-6 0-2 0-0 0-0 3-4 0-0 2-2 1-2	3 4 1 0 0 1 0 1 2 2	4 9 2 0 2 6 1 2 0 3	7 13 3 0 2 7 1 3 2 5	2 1 4 2 1 0 1 0 0	21 19 6 0 3 11 6 8 1	1 3 6 4 2 5 1 0 0	5 3 3 0 1 1 2 0	1 0 0 0 0 0 0	1 1 1 0 1 1 1 0	26 34 20 26 20 19 23 2
21 32 01 05 20 03 12 13 15	Beatrice Mompremier Laura Cornelius Mykea Gray Kelsey Marshall Endia Banks Sarah Mortensen Taylor Mason Jamir Huston Team Totals	f g	8-15 2-5 0-4 1-6 4-5 2-3 3-5 0-1	0-0 2-5 0-2 1-5 0-0 2-3 0-0 0-0	1-2 3-6 0-2 0-0 0-0 3-4 0-0 2-2 1-2	3 4 1 0 0 1 0 1 2 2	4 9 2 0 2 6 1 2 0 3	7 13 3 0 2 7 1 3 2 5	2 1 4 2 1 0 1 0	21 19 6 0 3 11 6 8 1	1 3 6 4 2 5 1 0	5 3 3 0 1 1 2 0	1 0 0 0 0 0 0	1 1 1 0 1 1 1 0	26 34 20 26 20 19 23 2
21 32 01 05 20 03 12 13 15	Beatrice Mompremier Laura Cornelius Mykea Gray Mykea Gray Kelsey Marshall Endia Banks Sarah Mortensen Taylor Mason Jamir Huston Team Totals Totals Team Totals Totals Team Totals Totals Totals Team Totals Totals Totals Totals Totals	6-12 1-3 3-4 Merri	8-15 2-5 0-4 1-6 4-5 2-3 3-5 0-1 30-56 50.0% 33.3% 75.0%	0+0 2-5 0-2 1-5 0-0 2-3 0+0 0-0 5-15 3rd: 11-15 2-2 3-6 a Jackson	1-2 3-6 0-2 0-0 0-0 3-4 0-0 2-2 1-2	3 4 1 0 0 1 0 1 2 2	4 9 2 0 2 6 1 2 0 3 29	7 13 3 0 2 7 1 3 2 5	2 1 4 2 1 0 1 0 0 1	21 19 6 0 3 11 6 8 1	1 3 6 4 2 5 1 0 0	5 3 3 0 1 1 2 0	1 1 0 0 0 0 0 0 0 0	1 1 1 0 1 1 1 0	26 34 20 26 20 19 23 2
21 32 01 05 20 03 12 13 15	Beatrice Mompremier Laura Cornelius Mykea Gray Kelsey Marshall Endia Banks Sarah Mortensen Taylor Mason Jamir Huston Team Totals 15 200% 2016; 75% 25 200%	6-12 1-3 3-4 Merri	8-15 2-5 0-4 1-6 4-5 2-3 3-5 0-1 30-56 50.0% 33.3% 75.0%	0+0 2-5 0-2 1-5 0-0 2-3 0+0 0-0 5-15 3rd: 11-15 2-2 3-6 a Jackson	1-2 3-6 0-2 0-0 0-0 3-4 0-0 2-2 1-2	3 4 1 0 0 1 0 1 2 2	4 9 2 0 2 6 1 2 0 3 29	7 13 3 0 2 7 1 3 2 5	2 1 4 2 1 0 1 0 0 1	21 19 6 0 3 11 6 8 1	1 3 6 4 2 5 1 0 0	5 3 3 0 1 1 2 0	1 1 0 0 0 0 0 0 0 0	1 1 1 0 1 1 1 0	26 34 20 26 20 19 23 2
21 32 01 05 20 03 12 13 15	Beatrice Mompremier Laura Cornellius Mykea Gray Kelsey Marshall Endia Banks Sarah Mortensen Taylor Mason Jamir Huston Team Totals 160 %: 515 33.3% 2nd. 2nd. 157 32.0% 2nd. 176 %: 515 30.0% 2nd.	6-12 9 9 9 9 Merri #25/3	8-15 2-5 0-4 1-6 4-5 2-3 3-5 0-1 30-56 50.0% 33.3% 75.0% 24 Miami-l	0-0 2-5 0-2 1-5 0-0 2-3 0-0 0-0 5-15 3rd: 11-15 2-4 3-6 a Jackson None.	1-2 3-6 0-2 0-0 0-0 3-4 0-0 2-2 1-2 10-18 50.0%	3 4 1 0 0 1 0 1 2 2	4 9 2 0 2 6 1 2 0 3 29	7 13 3 0 2 7 1 3 2 5 43	2 1 4 2 1 0 1 0 0 0 1 1 1 1 1 1 1 1 1 1 1 1 1	21 19 6 0 3 11 6 8 1	1 3 6 4 2 5 1 0 0	5 3 3 3 0 1 1 1 2 0	1 1 0 0 0 0 0 0 0 0 0 0 2 3.6% 3.3% 5.6%	1 1 1 1 1 0 1 1 1 1 0 7	26 34 20 26 20 19 23 2 200 Deadba
21 32 01 05 20 03 12 13 15 1st	Beatrice Mompremier Laura Cornelius Mykea Gray Marshall Endia Banis Sarah Mortensen Taylor Mason Jamir Huston Team Totals 14 0.00 Marshall	6-12 9 9 9 9 9 13-3 3-4 Merri #25/2	8-15 2-5 0-4 1-6 4-5 2-3 3-5 0-1 30-56 33.3% 75.0% tt, Deanni-24 Miami-1	0-0 2-5 0-2 1-5 0-0 2-3 0-0 0-0 5-15 3rd: 11-15 2-4 3-6 a Jackson None.	1-2 3-6 0-2 0-0 0-0 3-4 0-0 2-2 1-2 10-18 50.0%	3 4 1 0 0 1 0 1 2 2	4 9 2 0 2 6 1 2 0 3 29 8-14 1-3 2-4	7 13 3 0 2 7 1 3 2 5 43	2 1 4 2 1 0 1 0 0 0 1 1 1 1 1 1 1 1 1 1 1 1 1	21 19 6 0 3 11 6 8 1	1 3 6 4 2 5 1 0 0	5 3 3 3 0 1 1 1 2 0 18 18 2 2nd hance	1 1 0 0 0 0 0 0 0 0 0 0 0 0 0 0 0 0 0 0	1 1 1 1 1 1 1 1 1 0 7	26 34 20 26 20 19 23 2 200 Deadbasebound 5
21 32 01 05 20 03 12 13 15 1st Offic Fedh	Beatrice Mompremier Laura Cornellos Mykea Gray Kelsey Marshall Endia Banks Sarah Mortensen Taylor Mason Jamir Huston Team Totals Totals Totals Jamir Huston Jamir	6-12 9 9 9 9 Merri #25/3	8-15 2-5 0-4 1-6 4-5 2-3 3-5 0-1 30-56 50.0% 33.3% 75.0% 24 Miami-l	0-0 2-5 0-2 1-5 0-0 2-3 0-0 0-0 5-15 3rd: 11-15 2-4 3-6 a Jackson None.	1-2 3-6 0-2 0-0 0-0 3-4 0-0 2-2 1-2 10-18 50.0%	3 4 1 0 0 1 0 1 2 2	4 9 2 0 2 6 1 2 0 3 29	7 13 3 0 2 7 1 3 2 5 43	2 1 4 2 1 0 1 0 0 0 1 1 1 1 1 1 1 1 1 1 1 1 1	21 19 6 0 3 11 6 8 1	1 3 6 4 2 5 1 0 0 0	5 3 3 3 0 1 1 1 2 0	1 1 0 0 0 0 0 0 0 0 0 0 0 0 0 0 0 0 0 0	1 1 1 1 1 1 1 1 1 0 7	26 34 20 26 20 19 23 2 200 Deadba



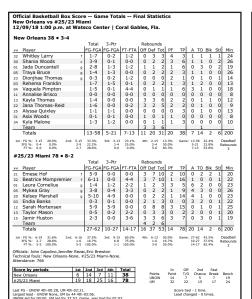
			Total	3-Ptr			ounds						
	Player			FG-FGA	FT-FTA	Off			TP		то в		
01	Laura Cornelius	*	1-5	0-2	0-0	0		0 4	2	3		0 0	29
05	Mykea Gray	×	2-7	1-5	0-0	2		3 1	5	1		0 0	
20	Kelsey Marshall	*	2-10	0-4	2-2	0		4 1	6	0		0 0	27
21	Emese Hof	×	5-9	0-0	4-5	5		9 3	14	1		5 0	
32	Beatrice Mompremier	*	2-6	0-0	1-1	0		8 4	5	0		0 0	17
03	Endia Banks		3-7	0-3	0-2	0		3 1	6	2		0 1	
12	Sarah Mortensen		1-5	0-1	0-0	1	2	3 4	2	0		1 1	13
13	Taylor Mason		3-10	1-4	2-2	0		2 0	9	1		0 1	26
15	Jamir Huston		1-4	0-0	1-4	2	1	3 4	3	0		1 2	15
23	Rebecca Ripley		0-1	0-1	0-0	1	0	1 0	0	0		0 0	4
	Team					3	4	7	_		1		_
	Totals		20-64	2-20	10-16	14	29 4	3 22	52	8	20	7 5	200
	3FG %: 1-6 16.7% PT %: 3-3 100.0%	4-15 1-5 0-2	26.7% 20.0% 0.0%	3rd: 5-16 0-4 2-2	31.3% 0.0% 100.0%	4th:	4-16 0-5 5-9	25.0% 0.0% 55.6%	Game	20-6 2-2 10-1		2% 1	Deadball Rebounds 4
Io	wa State 75 • 4-0		Total	3-Ptr		Ret	ounds						
••	Player		FG-FGA	FG-FGA	FT-FTA	Off	Def To	t PF	TP	Α.	то в	lk Sti	Min
01	Madison Wise	×	4-10	1-5	0-0	1	5	6 0	9	3	2	0 1	35
21	Bridget Carleton	×	5-14	1-6	4-7	1	6	7 3	15	3	2	3 3	36
24	Ashley Joens		3-9	1-5	2-5	0	4	4 1	9	0	0	1 0	30
32	Meredith Burkhall	×	0-2	0-0	0-0	1	1	2 0	0	0	0	0 0	6
33	Alexa Middleton	×	4-9	1-3	0-0	0	2	2 4	9	2	4	0 1	21
04	Rae Johnson		1-1	1-1	1-2	0	3	3 1	4	3	1	0 2	19
10	Nia Washington		0-0	0-0	0-0	0		0 1	0	1	1	0 0	2
11	Jade Thurmon		0-1	0-0	0-0	0	0	0 0	0	0	0	0 0	
13	Adriana Camber		1-2	1-2	0-0	1		1 0	3	0		0 0	13
14	Lauren Mills		0-1	0-0	0-0	0		0 0	0	0	0	0 0	
15	Ines Nezerwa		6-9	0-0	3-3	3		6 3	15	0		0 1	12
25	Kristin Scott		4-7	1-3	2-2	2		8 3	11	0		1 0	22
	Team					2	1	3			2		
	Totals		28-65	7-25	12-19	11	31 4	2 16	75	12	14	5 8	200
lst	- FG %: 9-19 47.4% 2nd 3FG %: 4-8 50.0% FT %: 2-5 40.0%	5-15 1-6 2-2	33.3% 16.7% 100.0%	3rd: 7-16 0-7 3-5	43.8% 0.0% 60.0%	4th:	7-15 2-4 5-7	46.7% 50.0% 71.4%	Game	7-2 12-1		2% 1	Deadball Rebounds 4,1
Tech Atte	dals: Gina Cross, Kevin Pet inical fouls: #24 Miami-Non indance: 10064 a State wins the Preseason fournament Team: J. McKa	wnit	a State-N	lone. ship	(O). B. Mc	mpre	mier (JM).					
	of (UM), M. Wise (ISU), B.												
	re by periods		2nd 3rd		Total		Points	In Paint	Of T/4		2nd	Fast Break	Bench
#24	Miami a State	18 24	9 12		52		UM	22	9		5	2	20
					75		ISH	38	22		12	5	33

Nel	icial Basketball Box : braska vs #24/22 Mi /23/18 3:15 p.m. at	iami												
Ne	braska 68 • 1-3													
			Total	3-Ptr			ound						- 4	
**	Player				FT-FTA		Def T		TP		TO		Stl	Min
24	Maddie Simon	f	1-2	0-1	0-0	2	3	3 2	2	1	2	0	0	14 27
31	Kate Cain	c					1		8				1	
03	Hannah Whitish	q	4-7	4-6	1-2	0	4	1 2	13	2	4	0	1 2	23
05	Nicea Eliely	9	3-3 2-5	1-1 2-4	0-0	1	2	5 1	10	3	3	0	0	22
33	Taylor Kissinger	q	6-12	0-3	2-2	0	5	5 0	14	2	1	0	2	23
04	Sam Haiby Kristian Hudson		1-5	0-3	1-2	1	2	3 0	14	1	2	0	0	18
11	Ashtvn Veerbeek		2-6	0-1	0-0	1	1	2 3	4	1	2	0	0	13
13									0					7
14	Grace Mitchell Leigha Brown		0-3 2-6	0-1 2-5	0-0 2-2	0	0	0 0	8	1	0	0	0	16
32	Kavla Mershon		0-1	0-1	0-0	0	0	0 1	0	2	1	0	0	15
44	Kayla Mershon Team		0-1	0-1	0-0	3	6	9 1	U	- 2	1	U	U	15
_	Totals		25-59	9-25	9-13	9		5 15	60	16	19	2	6	200
	TOLDIS		25-59	9-23	9-13	1 9	20 3	20112	00	10	19	-	o	200
		4-14	28.6%	3rd: 9-13	69.2%	4th:		35.3%	Gam	e: 25-		2.4%		Deadball
	3FG %: 1-4 25.0% FT %: 2-2 100.0%	2-7	28.6%	4-7 2-3	57.1% 66.7%		2-7 5-8	28.6%		9-2	5 36	5.0%	R	ebounds 2
			0.0 %	2-3	00.7 10		3-0	02		,,,,				- 2
#2	4/22 Miami 82 • 5-1	L												
			Total											
				3-Ptr			ound							
**	Player				FT-FTA		ound Def T		TP	А	то	Blk	Stl	Min
21	Player Emese Hof	f			FT-FTA 0-1				TP 6	A 1	TO	Blk_	Stl 3	Min 26
_		f	FG-FGA	FG-FGA		Off	Def T	ot PF						
21	Emese Hof		FG-FGA 3-7	FG-FGA 0-0	0-1	Off 3 6 2	Def T 6 7 1 5	ot PF 9 3 13 2 7 3	20 23	1 0 7	2 2 3	2 0	3 1 6	26 29 33
21 32	Emese Hof Beatrice Mompremier	f	FG-FGA 3-7 8-11	0-0 0-0	0-1 4-7	Off 3 6 2 0	Def T 6 7 1 5 0	ot PF 9 3 13 2 7 3 0 3	20 23 4	1	2 2 3 3	1 2 0	1 6 3	26 29 33 19
21 32 01	Emese Hof Beatrice Mompremier Laura Cornelius	f g	FG-FGA 3-7 8-11 7-15	FG-FGA 0-0 0-0 4-9	0-1 4-7 5-5	Off 3 6 2	Def T 6 7 1 5	ot PF 9 3 13 2 7 3 0 3 1 0	20 23	1 0 7	2 2 3	2 0	3 6 3	26 29 33
21 32 01 05	Emese Hof Beatrice Mompremier Laura Cornelius Mykea Gray	f 9	3-7 8-11 7-15 2-7	0-0 0-0 4-9 0-3	0-1 4-7 5-5 0-0	Off 3 6 2 0	Def T 6 7 1 5 0	ot PF 9 3 13 2 7 3 0 3	20 23 4	1 0 7 0	2 2 3 3	1 2 0	1 6 3	26 29 33 19
21 32 01 05 20	Emese Hof Beatrice Mompremier Laura Cornelius Mykea Gray Kelsey Marshall	f 9	3-7 8-11 7-15 2-7 6-14	0-0 0-0 4-9 0-3 4-10	0-1 4-7 5-5 0-0 0-0	Off 3 6 2 0	Def T 6 7 1 5 0	ot PF 9 3 13 2 7 3 0 3 1 0 2 0 1 2	6 20 23 4 16 6	1 0 7 0 1	2 2 3 3	1 2 0 0	3 6 3	26 29 33 19 30
21 32 01 05 20	Emese Hof Beatrice Mompremier Laura Cornelius Mykea Gray Kelsey Marshall Endia Banks	f 9	7-15 2-7 6-14 3-7	FG-FGA 0-0 0-0 4-9 0-3 4-10 0-2	0-1 4-7 5-5 0-0 0-0	Off 3 6 2 0 0	Def T 6 7 1 5 0 1	ot PF 9 3 13 2 7 3 0 3 1 0 2 0	6 20 23 4 16 6	1 0 7 0 1 4	2 2 3 3 1	1 2 0 0 0 0	3 1 6 3 1	26 29 33 19 30 22
21 32 01 05 20 03 12	Emese Hof Beatrice Mompremier Laura Cornelius Mykea Gray Kelsey Marshall Endia Banks Sarah Mortensen	f 9	FG-FGA 3-7 8-11 7-15 2-7 6-14 3-7 0-5	FG-FGA 0-0 0-0 4-9 0-3 4-10 0-2 0-4	0-1 4-7 5-5 0-0 0-0 0-0	0ff 3 6 2 0 0 2	Def T 6 7 1 5 0 1 0	ot PF 9 3 13 2 7 3 0 3 1 0 2 0 1 2	6 20 23 4 16 6	1 0 7 0 1 4	2 2 3 3 1 0 0	1 2 0 0 0 0	3 6 3 1 0	26 29 33 19 30 22 15
21 32 01 05 20 03 12	Emese Hof Beatrice Mompremier Laura Cornelius Mykea Gray Kelsey Marshall Endia Banks Sarah Mortensen Taylor Mason	f 9	FG-FGA 3-7 8-11 7-15 2-7 6-14 3-7 0-5 2-5	FG-FGA 0-0 0-0 4-9 0-3 4-10 0-2 0-4 1-3	0-1 4-7 5-5 0-0 0-0 0-0 0-0	Off 3 6 2 0 0 2 0 2 0 2	Def T 6 7 1 5 0 1 0 1 3 2	9 3 3 2 7 3 0 3 1 0 2 0 1 2 5 0 3 0 3 0	6 20 23 4 16 6 0 5	1 0 7 0 1 4 0	2 2 3 3 1 0 0 2	1 2 0 0 0 0 0	3 6 3 1 0 0	26 29 33 19 30 22 15
21 32 01 05 20 03 12 13	Emese Hof Beatrice Mompremier Laura Cornelius Mykea Gray Kelsey Marshall Endia Banks Sarah Mortensen Taylor Mason Jamir Huston	f 9	FG-FGA 3-7 8-11 7-15 2-7 6-14 3-7 0-5 2-5 0-0	FG-FGA 0-0 0-0 4-9 0-3 4-10 0-2 0-4 1-3 0-0	0-1 4-7 5-5 0-0 0-0 0-0 0-0 0-0	Off 3 6 2 0 0 2 0 2 1	Def T 6 7 1 5 0 1 0 1 3	ot PF 9 3 13 2 7 3 0 3 1 0 2 0 1 2 5 0 3 0	6 20 23 4 16 6 0 5	1 0 7 0 1 4 0 0	2 2 3 3 1 0 0 2	1 2 0 0 0 0 0 0	3 1 6 3 1 0 0 0	26 29 33 19 30 22 15 19 5
21 32 01 05 20 03 12 13	Emese Hof Beatrice Mompremier Laura Cornelius Mykea Gray Kelsey Marshall Endia Banks Sarah Mortensen Taylor Mason Jamir Huston Rebecca Ripley	f 9	FG-FGA 3-7 8-11 7-15 2-7 6-14 3-7 0-5 2-5 0-0	FG-FGA 0-0 0-0 4-9 0-3 4-10 0-2 0-4 1-3 0-0	0-1 4-7 5-5 0-0 0-0 0-0 0-0 0-0	Off 3 6 2 0 0 2 0 2 1 0	Def T 6 7 1 5 0 1 0 1 3 2 0 2	9 3 3 2 7 3 0 3 1 0 2 0 1 2 5 0 3 0 3 0	6 20 23 4 16 6 0 5 0 2	1 0 7 0 1 4 0 0 0	2 2 3 3 1 0 0 2	1 2 0 0 0 0 0 0	3 1 6 3 1 0 0 0	26 29 33 19 30 22 15 19 5
21 32 01 05 20 03 12 13 15 23	Emese Hof Beatrice Mompremier Laura Cornelius Mykea Gray Kelsey Marshall Endia Banks Sarah Mortensen Taylor Mason Jamir Huston Rebecca Ripley Team Totals	f 9 9	FG-FGA 3-7 8-11 7-15 2-7 6-14 3-7 0-5 2-5 0-0 0-0	FG-FGA 0-0 0-0 4-9 0-3 4-10 0-2 0-4 1*3 0-0 0-0	0-1 4-7 5-5 0-0 0-0 0-0 0-0 0-0 0-0 2-2	Off 3 6 2 0 0 2 0 2 1 0 1	Def T 6 7 1 5 0 1 0 1 3 2 0 2	ot PF 9 3 13 2 7 3 0 3 1 0 2 0 1 2 0 3 0 3 3 0 3 3	6 20 23 4 16 6 0 5 0 2	1 0 7 0 1 4 0 0 0	2 2 3 3 1 0 0 2 0 0	1 2 0 0 0 0 0 0 0 0	3 1 6 3 1 0 0 0 0 0	26 29 33 19 30 22 15 19 5 2
21 32 01 05 20 03 12 13 15 23	Emese Hof Beatrice Mompremier Laura Cornelius Mykea Gray Kelsey Marshall Endia Banks Sarah Mortensen Taylor Mason Jamir Huston Rebecca Ripley Team Totals	f 9	FG-FGA 3-7 8-11 7-15 2-7 6-14 3-7 0-5 2-5 0-0 0-0	FG-FGA 0-0 0-0 4-9 0-3 4-10 0-2 0-4 1-3 0-0 0-0	0-1 4-7 5-5 0-0 0-0 0-0 0-0 0-0 0-0 2-2	Off 3 6 2 0 0 2 0 2 1 0	Def T 6 7 1 5 0 1 0 1 3 2 0 2	ot PF 9 3 13 2 7 3 0 3 1 0 2 0 1 2 5 0 3 0 3 3 0 3 1 0 2 0 1 2 3 0 3 3 3 1 4 0 5 0 6 0 7 0 8 0 8 0 8 0 8 0 8 0 8 0 8 0 8	6 20 23 4 16 6 0 5 0 2	1 0 7 0 1 4 0 0 0	2 2 3 3 1 0 0 2 0 0	1 2 0 0 0 0 0 0 0	3 1 6 3 1 0 0 0 0 0	26 29 33 19 30 22 15 19 5
21 32 01 05 20 03 12 13 15 23	Emese Hof Beatrice Mompremier Laura Cornelius Mykea Gray Kelsey Marshall Endia Banks Sarah Mortensen Taylor Mason Jamir Huston Rebecca Ripley Team	8-18 3-9 3-3	FG-FGA 3-7 8-11 7-15 2-7 6-14 3-7 0-5 2-5 0-0 0-0 31-71 44.4% 33.3% sr,Maj Fors	FG-FGA 0-0 0-0 4-9 0-3 4-10 0-2 0-4 1-3 0-0 0-0 9-31 3rd: 8-19 2-7 0-0 0-berg	0-1 4-7 5-5 0-0 0-0 0-0 0-0 0-0 2-2 11-15	Off 3 6 2 0 0 2 0 2 1 0 1	Def T 6 7 1 5 0 1 0 1 3 2 0 2 2 27 4	ot PF 9 3 3 2 7 3 0 3 1 0 2 0 1 2 5 0 3 0 3 3 44 16	6 20 23 4 16 6 0 5 0 2	1 0 7 0 1 4 0 0 0 0 0	2 2 3 3 1 0 0 2 0 0	1 2 0 0 0 0 0 0 0 0 0	3 1 6 3 1 0 0 0 0 0	26 29 33 19 30 22 15 19 5 2
21 32 01 05 20 03 12 13 15 23	Emese Hof Beatrice Mompremier Laura Cornelius Mykea Gray Mykea Gray Kelsey Marshall Endia Banks Sarah Mortensen Taylor Mason Jamir Huston Rebecca Ripley Team Totals 4.5% 2.05 1.04 1.04 1.05 1.05 1.05 1.05 1.05 1.05 1.05 1.05	8-18 3-9 3-3	FG-FGA 3-7 8-11 7-15 2-7 6-14 3-7 0-5 2-5 0-0 0-0 31-71 44.4% 33.3% sr,Maj Fors	FG-FGA 0-0 0-0 4-9 0-3 4-10 0-2 0-4 1-3 0-0 0-0 9-31 3rd: 8-19 2-7 0-0 0-berg	0-1 4-7 5-5 0-0 0-0 0-0 0-0 0-0 2-2 11-15	Off 3 6 2 0 0 2 0 2 1 0 1	Def T 6 7 1 5 0 1 0 1 3 2 0 2 2 27 4	ot PF 9 3 3 2 7 3 0 3 1 0 2 0 1 2 5 0 3 0 3 3 44 16	6 20 23 4 16 6 0 5 0 2	1 0 7 0 1 4 0 0 0 0 0	2 2 3 3 1 0 0 2 0 0	1 2 0 0 0 0 0 0 0 0 0	3 1 6 3 1 0 0 0 0 0	26 29 33 19 30 22 15 19 5 2
21 32 01 05 20 03 12 13 15 23	Emese Hof Beatrice Mompremier Laura Cornelius Mykea Gray Mykea Gray Kelsey Marshall Endia Banks Sarah Mortensen Taylor Mason Jamir Huston Rebecca Ripley Team Totals 19 12 14 14 14 14 14 14 14 14 14 14 14 14 14	8-18 3-9 3-3 3-3	FG-FGA 3-7 8-11 7-15 2-7 6-14 3-7 0-5 2-5 0-0 0-0 31-71 44.4% 33.3% 13.3% 17.22 Miamir	FG-FGA 0-0 0-0 4-9 0-3 4-10 0-2 0-4 1-3 0-0 0-0 9-31 3rd: 8-19 2-7 0-0 0-berg	0-1 4-7 5-5 0-0 0-0 0-0 0-0 0-0 0-0 2-2 11-15 42.1% 28.6% 0.0%	Off 3 6 2 0 0 2 0 2 1 0 1	Def T 6 7 1 5 0 1 0 1 3 2 0 2 2 27 4	ot PF 9 3 13 2 7 3 0 3 1 0 2 0 1 2 5 0 3 3 0 3 3 14 16	6 20 23 4 16 6 0 5 0 2 82 Gam	1 0 7 0 1 4 0 0 0 0 0	2 2 3 3 1 0 0 2 0 0 0 13	1 2 0 0 0 0 0 0 0 0 0 0 0 3 3.7%	3 1 6 3 1 0 0 0 0 0	26 29 33 19 30 22 15 19 5 2
21 32 01 05 20 03 12 13 15 23 Offic Tech	Emese Hof Beatrice Mompremier Laura Cornelius Mykea Gray Mykea Gray Kelsey Marshall Endia Banks Sarah Mortensen Jamir Huston Rebecca Ripley Totals 100 Med 100	f g g g g g 8-18 3-9 3-3 3-3 ananahee . #24/	FG-FGA 3-7 8-11 7-15 2-7 6-14 3-7 0-5 2-5 0-0 0-0 31-71 44.4% 33.3% 100.0% rr,Maj Forr 22 Miamii	FG-FGA 0-0 0-0 4-9 0-3 4-10 0-2 0-4 1-3 0-0 0-0 9-31 3rd: 8-19 2-7 0-0 sberg None.	0-1 4-7 5-5 0-0 0-0 0-0 0-0 0-0 2-2 11-15 42.1% 28.6% 0.0%	Off 3 6 2 0 0 2 1 0 1 17	Def T 6 7 1 5 0 1 0 1 3 2 0 2 2 7 15 7 15 7 15 8 2 8 3 8 3 8 3 8 3 5	ot PF 9 3 13 2 7 3 0 3 1 1 0 2 0 1 2 5 0 3 0 3 3 144 16 46.7% 37.5% 60.0%	6 20 23 4 16 6 0 5 0 2 2 82 Gam	1 0 7 0 1 4 0 0 0 0 0 1 3 1 9 3 11	2 2 3 3 1 0 0 0 2 0 0 0 13	1 2 0 0 0 0 0 0 0 0 0 0 0 0 0 0 0 0 0 0	3 1 6 3 1 0 0 0 0 0 1 1 1 1 1 1 1 1 1 1 1 1 1	26 29 33 19 30 22 15 19 5 2 2 200 Deadball ebounds
21 32 01 05 20 03 12 13 15 23 Offic Tech Atte	Emese Hof Beatrice Mompremier Laura Cornelius Mykea Gray Kelsey Marshall Endia Banks Senda	8-18 3-9 3-3 3-3 3-3 anahee . #24/	FG-FGA 3-7 8-11 7-15 2-7 6-14 3-7 0-5 2-5 0-0 0-0 31-71 44.4% 33.3% 100.0% sr,Maj Fors 22 Miami	FG-FGA 0-0 0-0 4-9 0-3 4-10 0-2 0-4 1-3 0-0 0-0 9-31 3rd: 8-19 2-7 0-0 sberg None.	0-1 4-7 5-5 0-0 0-0 0-0 0-0 2-2 11-15 42.1% 0.0%	Off 3 6 2 0 0 2 0 2 1 0 1 17 4th:	Def T 6 7 1 5 0 1 0 1 3 2 0 2 27 4 7.15 3.8 3.5	ot PF 9 3 3 2 7 3 0 3 1 0 2 0 1 2 5 0 3 0 3 3 44 46.7% 60.0%	6 20 23 4 16 6 0 5 0 2 82 Gam	1 0 7 0 1 4 0 0 0 0 0 13 11 11 11 11 11 11 11 11 11 11 11 11	2 2 3 3 1 1 0 0 2 0 0 0 13 71 42 115 73	1 2 0 0 0 0 0 0 0 0 0 0 0 0 0 0 0 0 0 0	3 1 6 3 1 0 0 0 0 0 0 14 R	26 29 33 19 30 22 15 19 5 2 2 200 Deadball abounds 1
21 32 01 05 20 03 12 13 15 23 Offic Tech Atte	Emese Hof Beatrice Mompremier Laura Cornelius Mykea Gray Mykea Gray Kelsey Marshall Endia Banks Sarah Mortensen Jamir Huston Rebecca Ripley Totals 100 Med 100	f g g g g g 8-18 3-9 3-3 3-3 ananahee . #24/	FG-FGA 3-7 8-11 7-15 2-7 6-14 3-7 0-5 2-5 0-0 0-0 31-71 44.4% 33.3% 100.0% rr,Maj Forr 22 Miamii	FG-FGA 0-0 0-0 4-9 0-3 4-10 0-2 0-4 1-3 0-0 0-0 9-31 3rd: 8-19 2-7 0-0 sberg None.	0-1 4-7 5-5 0-0 0-0 0-0 0-0 0-0 2-2 11-15 42.1% 28.6% 0.0%	Off 3 6 2 0 0 2 0 2 1 0 1 17 4th:	Def T 6 7 1 5 0 1 1 0 1 3 2 0 2 27 4 7-15 3-8 3-5	ot PF 9 3 3 2 7 3 0 3 1 0 2 0 1 2 5 0 3 3 0 3 3 4 46.7% 60.0%	6 20 23 4 16 6 0 5 0 2 2 82 Gam	1 0 7 0 1 4 0 0 0 0 0 13 11 11 11 11 11 11 11 11 11 11 11 11	2 2 3 3 1 0 0 0 2 0 0 0 13 71 4 11 21 15 7:	1 2 0 0 0 0 0 0 0 0 0 0 0 0 0 0 0 0 0 0	3 1 6 3 1 0 0 0 0 0 0 14 R	26 29 33 19 30 22 15 19 5 2 2 200 Deadball ebounds
21 32 01 05 20 03 12 13 15 23 Office Atte	Emese Hof Beatrice Mompremier Laura Cornelius Mykea Gray Kelsey Marshall Endia Banks Senda	8-18 8-39 9 9 9 1 1 1 1 1 1 1 1 1 1 1 1 1 1 1 1	FG-FGA 3-7 8-11 7-15 2-7 6-14 3-7 0-5 2-5 0-0 0-0 31-71 44.4% 33.3% 100.0% 27 Maj For: 22 Miami 22 Miami 22 3rd-09: 22 3rd-09:	FG-FGA 0-0 0-0 4-9 0-3 4-10 0-2 0-4 1-3 0-0 0-0 9-31 3rd: 8-19 0-0 0-0 bberg None.	0-1 4-7 5-5 0-0 0-0 0-0 0-0 2-2 11-15 42.1% 0.0%	Off 3 6 2 0 0 2 0 2 1 0 1 17 4th:	Def T 6 7 1 5 0 1 0 1 3 2 0 2 27 4 7.15 3.8 3.5	ot PF 9 3 3.3 2 7 3 1 0 2 0 1 1 2 5 0 3 0 3 3 4 16 46.7% 37.5% 60.0%	6 20 23 4 16 6 0 0 5 0 2 82 Gam	1 0 7 0 1 4 0 0 0 0 0 0 13 31 31 5 11 5 11 5 11 5 1	2 2 3 3 1 1 0 0 2 0 0 0 13 71 42 115 73	1 2 0 0 0 0 0 0 0 0 0 0 0 0 0 0 0 0 0 0	3 1 6 3 1 0 0 0 0 0 0 14 ER	26 29 33 19 30 22 15 19 5 2 2 200 Deadball abounds 1

	mple vs #24/22 Miar /25/18 2:00 p.m. at		sco Cen	iter Co	oral Ga	bles	, Fla								
Te	mple 61 • 2-4														
			Total	3-Ptr			oun								
22	Player			FG-FGA						TP		TO			
25	Mia Davis	f	7-17	3-5	2-4	6	5	11	3	19	0	4	1	0	38
11	Shannen Atkinson	c	1-3	0-0	0-0	1	2	3	4	2	0	1	0	1	18
00	Alliya Butts	9	8-19	2-9	0-0	3	2	5	0	18	5	3	0	3	38
05	Marissa Mackins	9	1-7	1-5	0-0	1	1	2	3	3	2	2	0	0	
12	Emani Mayo	9	2-7	0-4	1-2	1	1	2	2	5	1	0	0	3	35
01	Lena Niang		2-6	2-6	0-0	0	2	2	4	6	1	1	0	0	
	Desiree Oliver		3-7	0-2	0-0	0	1	1	0	6	2	1	0	0	15
20			0-1	0-0	0-0	1	1	2	0	0	0	0	0	0	5
24	Shantay Taylor		0-1	0-0	2-2	4	4	8	4	2	0	3	0	1	18
	Team Totals		24-68	8-31	5-8	20	21	5 41	20	61	11		1	8	200
100	- FG %: 5-17 29.4% 2nd:	5-19	26.3%	3rd: 7-15	46.7%	4th	7-17	4:	1.2%	Game	: 24-	68 3	5 3%		Deadbal
	3FG %: 2-8 25.0% FT %: 2-2 100.0%	1-8 2-3	12.5% 66.7%	4-9 0-1	0.0%		1-6 1-2		5.7% 0.0%		8-3 5-	11 2	5.8% 2.5%		ebound 1,1
	3FG %: 2-8 25.0%	2-3						50				11 2			
#2	3FG %: 2-8 25.0% FT %: 2-2 100.0% 24/22 Miami 73 • 6-1	2-3	66.7% Total	0-1	0.0%	Ret	1-2 ooun	ds .	0.0%	ТР	5-	11 2	2.5%	R	
#2	3FG %: 2-8 25.0% FT %: 2-2 100.0% 24/22 Miami 73 ● 6-1 Player Emese Hof	2-3	Total FG-FGA 5-9	3-Ptr FG-FGA 0-0	0.0% FT-FTA 3-4	Ret Off	oun Def	ds Tot	PF 4	13	A 1	TO 4	2.5% Blk 1	Stl 0	1,1 Min 31
#2	369 %: 2-8 25.0% FT %: 2-2 100.0% 24/22 Miami 73 • 6-1 Player Emese Hof Beatrice Mompremier	2-3	Total FG-FGA 5-9 7-12	3-Ptr FG-FGA 0-0 1-1	0.0% FT-FTA 3-4 3-4	Ret Off 4 4	noun Def 4 8	ds Tot 8	PF 4 2	13 18	A 1 4	TO 4	2.5% Blk 1 2	Sti 0 2	1,1 Min 31 33
#2 #2 21 32 01	376 %: 2-8 25.0% FT %: 2-2 100.0% 24/22 Miami 73 ● 6-1 Player Emese Hof Beatrice Mompremier Laura Cornelius	2-3	Total FG-FGA 5-9 7-12 3-7	3-Ptr FG-FGA 0-0 1-1 2-4	0.0% FT-FTA 3-4 3-4 0-0	Ret Off 4 4	Def 4 8 4	ds Tot 8 12	PF 4 2 1	13 18 8	A 1 4 5	TO 4 1 3	Blk 1 2	Stl 0 2 0	1,1 Min 31 33 34
#2 21 32 01 05	37G %: 2-8 25.0% FT %: 2-2 100.0% 14/22 Miami 73 ● 6-1 Player Emese Hof Beatrice Mompremier Laura Cornelius Mykea Gray	2-3 f	Total FG-FGA 5-9 7-12 3-7 1-7	3-Ptr FG-FGA 0-0 1-1 2-4 1-4	0.0% FT-FTA 3-4 3-4 0-0 2-2	Ret Off 4 4 0	Def 4 8 4 2	ds Tot 8 12 4	PF 4 2 1 2	13 18 8 5	A 1 4 5 3	TO 4 1 3 3 3	2.5% Blk 1 2 0	Stl 0 2 0 0	1,1 Min 31 33 34 29
#2 21 32 01 05	3rG %: 2-8 25.0% FT %: 2-2 10.00% 24/22 Miami 73 ● 6-1 Player Emese Hof Beatrice Mompremier Laura Cornelius Mykea Gray Kelsey Marshall	2-3 f f	Total FG-FGA 5-9 7-12 3-7 1-7 6-9	3-Ptr FG-FGA 0-0 1-1 2-4 1-4 4-6	0.0% FT-FTA 3-4 3-4 0-0 2-2 1-2	Ret Off 4 4 0 1	1-2 Def 4 8 4 2	ds Tot 8 12 4 3	PF 4 2 1 2 0	13 18 8 5 17	A 1 4 5 3 3	TO 4 1 3 3 1	2.5% Blk 1 2 0 0	Sti 0 2 0 0 1	1,1 Min 31 33 34 29 31
#2 21 32 01 05 20 03	arG %: 2-8 25.0% FT %: 2-2 10.0% 24/22 Miami 73 ● 6-1 Player Emese Hof Beatrice Mompremier Laura Cornelius Mykea Gray Kelsey Marshall Endia Banks	2-3 f f g	Total FG-FGA 5-9 7-12 3-7 1-7 6-9 2-6	3-Ptr FG-FGA 0-0 1-1 2-4 1-4 4-6 1-3	0.0% FT-FTA 3-4 3-4 0-0 2-2 1-2 0-3	Ret Off 4 4 0 1 1	1-2 00un Def 4 8 4 2 0 3	ds Tot 8 12 4 3 1	PF 4 2 1 2 0 0	13 18 8 5 17 5	A 1 4 5 3 3 1	TO 4 1 3 3 1 0	2.5% Blk 1 2 0 0 0	Stl 0 2 0 0 1 2	Min 31 33 34 29 31 14
#2 #2 21 32 01 05 20 03 12	3rG %: 2-8 25.0% FT %: 2-2 10.0.% 24/22 Miami 73 ◆ 6-1 Player Emese Hof Beatrice Mompremier Laura Cornelius Mykeā Gray Kelsey Marshall Endia Banks Sarah Mortensen	2-3 f f g	Total FG-FGA 5-9 7-12 3-7 1-7 6-9 2-6 0-1	3-Ptr FG-FGA 0-0 1-1 2-4 1-4 4-6 1-3 0-1	0.0% FT-FTA 3-4 3-4 0-0 2-2 1-2 0-3 0-0	Ret Off 4 4 0 1 1 0	Def 4 8 4 2 0 3	ds Tot 8 12 4 3 1 3	PF 4 2 1 2 0 0 2	13 18 8 5 17 5 0	A 1 4 5 3 3 1 1	TO 4 1 3 3 1 0 0	2.5% Blk 1 2 0 0 0 0	Stl 0 2 0 0 1 2 0	Min 31 33 34 29 31 14 8
#2 21 32 01 05 20 03 12 13	376 %: 2-8 25.0% 17%: 2-2 100.0% 14/22 Miami 73 • 6-1 Player Emese Hof Beatrice Mompremier Laura Cornelius Mykea Gray Kelsey Marshall Endia Banks Sarah Mortensen Taylor Mason	2-3 f f g	Total FG-FGA 5-9 7-12 3-7 1-7 6-9 2-6 0-1 2-3	3-Ptr FG-FGA 0-0 1-1 2-4 1-4 4-6 1-3 0-1 0-0	0.0% FT-FTA 3-4 3-4 0-0 2-2 1-2 0-3 0-0 3-4	Ret Off 4 4 0 1 1 0 1	1-2 Def 4 8 4 2 0 3 1	ds Tot 8 12 4 3 1 3 2 3	PF 4 2 1 2 0 0 2 2 2	13 18 8 5 17 5 0 7	A 1 4 5 3 3 1 1 1	TO 4 1 3 3 1 0 0 1	2.5% Blk 1 2 0 0 0 0 0	Stl 0 2 0 0 1 2 0 0 0	Min 31 33 34 29 31 14 8
#2 21 32 01 05 20 03 12 13	376 %: 2-8 25.0% 17%: 22 100.0% 14/22 Miami 73 • 6-1 Player Emese Hof Beatrice Mompremier Laura Cornelius Mykea Gray Kelsey Marshall Endia Banks Sarah Mortensen Taylor Mason Jamir Huston	2-3 f f g	Total FG-FGA 5-9 7-12 3-7 1-7 6-9 2-6 0-1 2-3 0-1	3-Ptr FG-FGA 0-0 1-1 2-4 1-4 4-6 1-3 0-1 0-0 0-0	0.0% FT-FTA 3-4 3-4 0-0 2-2 1-2 0-3 0-0 3-4 0-0	Ret Off 4 4 0 1 1 0 1 1 0	00un Def 4 8 4 2 0 3 1 2	ds Tot 8 12 4 3 1 3 2 3	PF 4 2 1 2 0 0 2 2 1	13 18 8 5 17 5 0 7	A 1 4 5 3 1 1 1	TO 4 1 3 3 1 0 0 0 1 1 1	Blk 1 2 0 0 0 0 0 0 0 0 0	Sti 0 2 0 0 1 2 0 0 1 1	1,1 Min 31 33 34 29 31 14 8 12 8
#2 21 32 01 05 20 03 12 13	376 %: 24 ≈ 25.04 17%: 22 10.00% 14/22 Miami 73 • 6-1 Player Emese Hof Beatrice Mompremier Laura Cornellus Mykea Gray Kelsey Marshall Endia Banks Sarah Mortensen Taylor Mason Jamir Huston Rebecca Ripley	2-3 f f g	Total FG-FGA 5-9 7-12 3-7 1-7 6-9 2-6 0-1 2-3	3-Ptr FG-FGA 0-0 1-1 2-4 1-4 4-6 1-3 0-1 0-0	0.0% FT-FTA 3-4 3-4 0-0 2-2 1-2 0-3 0-0 3-4	Ret Off 4 4 0 1 1 0 1 1 0 0	1-2 00un Def 4 8 4 2 0 3 1 2	ds Tot 8 12 4 3 1 3 2 3 1 0	PF 4 2 1 2 0 0 2 2 2	13 18 8 5 17 5 0 7	A 1 4 5 3 3 1 1 1	TO 4 1 3 3 1 0 0 1	2.5% Blk 1 2 0 0 0 0 0	Stl 0 2 0 0 1 2 0 0 0	Min 31 33 34 29 31 14 8
#2 21 32 01 05 20 03 12 13	376 %: 2-8 25.9% 17%: 22 100.0% 14/22 Miami 73 • 6-1 Player Emese Hof Beatrice Mompremier Laura Cornelius Mykea Gray Kelsey Marshall Endia Banks Sarah Mortensen Taylor Mason Jamir Huston Rebecca Ripley Team	2-3 f f g	Total FG-FGA 5-9 7-12 3-7 1-7 6-9 2-6 0-1 2-3 0-1 0-0	3-Ptr FG-FGA 0-0 1-1 2-4 1-4 4-6 1-3 0-1 0-0 0-0	0.0% FT-FTA 3-4 0-0 2-2 1-2 0-3 0-0 3-4 0-0 0-0	Ret 0ff 4 4 0 1 1 0 1 1 0 0 0 0	1-2 00un Def 4 8 4 2 0 3 1 2 1 0 1	ds Tot 8 12 4 3 1 3 2 3 1 0 1	PF 4 2 1 2 0 0 2 2 1 0	13 18 8 5 17 5 0 7 0	A 1 4 5 3 3 1 1 1 0 0	TO 4 1 3 3 3 1 0 0 1 1 0 0	Blk 1 2 0 0 0 0 0 0 0	Stl 0 2 0 0 1 2 0 0 1 0 0	1,1 31 33 34 29 31 14 8 12 8 0+
#2 21 32 01 05 20 03 12 13	376 %: 24 ≈ 25.04 17%: 22 10.00% 14/22 Miami 73 • 6-1 Player Emese Hof Beatrice Mompremier Laura Cornellus Mykea Gray Kelsey Marshall Endia Banks Sarah Mortensen Taylor Mason Jamir Huston Rebecca Ripley	2-3 f f g	Total FG-FGA 5-9 7-12 3-7 1-7 6-9 2-6 0-1 2-3 0-1	3-Ptr FG-FGA 0-0 1-1 2-4 1-4 4-6 1-3 0-1 0-0 0-0	0.0% FT-FTA 3-4 3-4 0-0 2-2 1-2 0-3 0-0 3-4 0-0	Ret Off 4 4 0 1 1 0 1 1 0 0	1-2 00un Def 4 8 4 2 0 3 1 2	ds Tot 8 12 4 3 1 3 2 3 1 0	PF 4 2 1 2 0 0 2 2 1	13 18 8 5 17 5 0 7	A 1 4 5 3 3 1 1 1 0 0	TO 4 1 3 3 1 0 0 0 1 1 1	Blk 1 2 0 0 0 0 0 0 0 0 0	Sti 0 2 0 0 1 2 0 0 1 1	1,1 31 33 34 29 31 14 8 12 8 0+
#2 21 32 01 05 20 03 12 13 15 23	370 %: 24 ≈ 25.0% 17%: 22 100.0% 14/22 Miami 73 • 6-1 Player Emese Hof Beatrice Mompremier Laura Cornelius Mykea Gray Kelsey Marshall Endia Banks Sarah Mortensen Taylor Mason Jamir Huston Rebecca Ripley Team Totals	2-3 f f f g g	Total FG-FGA 5-9 7-12 3-7 1-7 6-9 2-6 0-1 2-3 0-1 0-0	3-Ptr FG-FGA 0-0 1-1 2-4 1-4 4-6 1-3 0-1 0-0 0-0	0.0% FT-FTA 3-4 3-4 0-0 2-2 1-2 0-3 0-0 3-4 0-0 0-0	Ret Off 4 4 0 1 1 1 0 0 1 1 1 0 0 0 0	1-2 00un Def 4 8 4 2 0 3 1 2 1 0 1	ds Tot 8 12 4 3 1 3 2 3 1 0 1 38	PF 4 2 1 2 0 0 2 2 1 0	13 18 8 5 17 5 0 7 0 0	A 1 4 5 3 3 1 1 1 0 0	TO 4 1 3 3 1 1 0 0 1 1 1 0 0 1 1 4 9 9 4 4 9 9 4 4	Blk 1 2 0 0 0 0 0 0 0	Stl 0 2 0 0 1 2 0 0 1 0 6	1,1 31 33 34 29 31 14 8 12 8 0+
#2 21 32 01 05 20 03 12 13 15 23	370 %: 24 350% 24/22 Miami 73 * 6-1 Player Emese Hof Beatrice Mompremier Laura Cornelius Mykea Gray Kelsey Marshall Endia Banks Sarah Mortensen Taylor Mason Taylor Mason Taylor Mason Taylor Mason Test Sarah Mortensen Taylor Sarah Sarah Mortensen Taylor Sarah Sarah Mortensen Taylor Sarah Sarah Mortensen Taylor Sarah S	f f f g g g g	Total FG-FGA 5-9 7-12 3-7 1-7 6-9 2-6 0-1 2-3 0-1 0-0 26-55 61.5% 100.0% Bryan Bru	0-1 3-Ptr FG-FGA 0-0 1-1 2-4 1-4 4-6 1-3 0-1 0-0 0-0 9-19 3rd: 7-13 3-4 2-5 mette	0.0% FT-FTA 3-4 3-4 0-0 2-2 1-2 0-3 0-0 3-4 0-0 0-0	Ret Off 4 4 0 1 1 1 0 0 1 1 1 0 0 0 0	1-2 00un Def 4 8 4 2 0 3 1 2 1 0 1 26	ds Tot 8 12 4 3 1 3 2 3 1 0 1 38	PF 4 2 1 2 0 0 2 2 1 0 0 14 1.5%	13 18 8 5 17 5 0 7 0 0	A 1 4 5 3 3 1 1 1 0 0 0 19	TO 4 1 3 3 1 1 0 0 1 1 1 0 0 1 1 4 9 9 4 4 9 9 4 4	2.5% Blk 1 2 0 0 0 0 0 0 0 0 0 7.3%	Stl 0 2 0 0 1 2 0 0 1 0 6	1,1 Min 31 33 34 29 31 14 8 12 8 0+ 200 Deadbal
#2 21 32 01 05 20 03 12 13 15 23	Jacks 1-28 258h This 23 10078 4 6-1 Player Emese Hof Beathica Momprahile Lauric Correllius Kelsey Marshall Endid Banks Sarah Mortensen Jamir Huston Rebecca Ripley Team Taylor Mason Jamir Huston Rebecca Ripley Team Team Team Team Team Team Team Team	f f f g g g g 8-13 3-3 0-0 castle, p 24/2.	FG-FGA 5-9 7-12 3-7 1-7 6-9 2-6 0-1 2-3 0-1 0-0 26-55 61.5% 100.0% 0.0% 8 Bryan Brya	3-Ptr FG-FGA 0-0 1-1 2-4 1-4 4-6 1-3 0-1 0-0 0-0 9-19 3rd: 7-13 3-4 2-5 innette	0.0% FT-FTA 3-4 3-4 0-0 2-2 1-2 0-3 0-0 3-4 0-0 0-0	Ret Off 4 4 0 1 1 1 0 0 1 1 1 0 0 0 0	1-2 00un Def 4 8 4 2 0 3 1 2 1 0 1 26	ds Tot 8 12 4 3 1 3 2 3 1 0 1 38	PF 4 2 1 2 0 0 2 2 1 0 0 14 1.5%	13 18 8 5 17 5 0 7 0 0	A 1 4 5 3 3 1 1 1 0 0	TO 4 1 3 3 1 1 0 0 1 1 1 0 0 1 1 4 9 9 4 4 9 9 4 4	2.5% Blk 1 2 0 0 0 0 0 0 0 0 0 7.3%	Stl 0 2 0 0 1 2 0 0 1 0 6	1,1 Min 31 33 34 29 31 14 8 12 8 0+ 200 Deadbal
#2 21 32 01 05 20 03 12 13 15 23 1st Offfic Atte	Jeffe 2d 252h, Peric 2d 102h, 2d 152h, Peric 2d 102h, 2d 152h, Peric 2d 102h, 2d 152h, 2d 152	f f f g g g g 8-13 3-3 0-0 castle, p 24/2.	FG-FGA 5-9 7-12 3-7 1-7 6-9 2-6 0-1 2-3 0-1 0-0 26-55 61.5% 100.0% 0.0% 8 Bryan Brya	3-Ptr FG-FGA 0-0 1-1 2-4 4-6 1-3 0-1 0-0 0-0 9-19 3rd: 7-13 3-4 2-5 inette lone.	0.0% FT-FTA 3-4 0-0 2-2 1-2 0-3 0-0 3-4 0-0 0-0 12-19 53.8% 40.0%	Ret Off 4 4 0 1 1 1 0 0 1 1 1 0 0 0 0	1-2 00un Def 4 8 4 2 0 3 1 2 1 0 1 26	ds Tot 8 12 4 3 1 3 2 3 1 0 1 3 8 1 7	PF 4 2 1 2 0 0 2 2 1 0 0 14 8.5% 0.0%	13 18 8 5 17 5 0 7 0 0	A 1 4 5 3 3 3 1 1 1 0 0 0 19 12-	TO 4 1 3 3 3 1 0 0 0 1 1 1 0 6 6 6 6	2.5% Blk 1 2 0 0 0 0 0 0 0 0 0 0 0 7.3% 7.4% 3.2%	Stil 0 2 0 0 1 2 0 0 1 0 6	1,1 Min 31 33 34 29 31 14 8 12 8 0+ 200 Deadbal

Official Basketball Box Se #21/20 Miami vs Purdue 11/29/18 7:00 p.m. at M	•							s						
#21/20 Miami 63 • 6-2														
		Total	3-Ptr		Re	bound	ls							
## Player		FG-FGA	FG-FGA	FT-FTA	Off	Def T	Tot	PF	TP	Α	TO	Blk	Sti	Min
21 Emese Hof	- 1	11-17	0-0	3-4	7	7	14	1	25	1	3	3	1	36
32 Beatrice Mompremier	f	4-12	0-0	0-1	2	4	6	2	8	2	1	0	5	38
01 Laura Cornelius	q	3-9	1-5	2-2	1	0	1	2	9	2	3	0	0	36
05 Mykea Gray	g	3-5	2-3	0-0	0	0	0	4	8	1	1	0	0	11
20 Kelsey Marshall	g	3-9	0-6	0-0	0	2	2	3	6	4	1	0	1	29
03 Endia Banks		0-0	0-0	0-0	0	0	0	4	0	1	2	0	1	16
12 Sarah Mortensen		0-1	0-1	0-0	0	0	0	1	0	0	0	0	0	4
13 Taylor Mason		0-3	0-0	4-4	2	3	5	3	4	0	2	0	0	26
15 Jamir Huston		0-0	0-0	0-0	0	0	0	1	0	0	0	0	0	3
23 Rebecca Ripley		1-1	1-1	0-0	0	0	0	0	3	0	0	0	0	1
Team					2	2	4							
Totals		25-57	4-16	9-11	14	18	32	21	63	11	13	3	8	200
	7-10 0-1 6-6	70.0% 0.0% 100.0%	3rd: 5-1- 1-4 0-1			7-16 1-4 2-2	25. 100.	.8% .0% .0%	Game	8: 25-1 4-1 9-1	6 2	3.9% 5.0% 1.8%		Deadball ebounds 1
		Total	3-Ptr	I		bound			1					
## Player	_			FT-FTA		Def T		PF	TP		TO		Stl	Min
32 Ae'Rianna Harris	f	4-8	0-0	3-4	3	4	7	3	11	1	2	4	0	25
45 Fatou Diagne 01 Karissa McLaughlin	С	0-5 5-10	0-0 5-5	0-0 3-4	1 0	2	3	4	18	7	2	1	0	19 40
	9	8-14	6-10	5-5	2	2	4	2	27	0	0	0	3	38
11 Dominique Oden	9	2-6	0-10	0-0	3	4	7	1	4			1	0	38
25 Tamara Farquhar 03 Lyndsey Whilby	9	0-1	0-0	0-0	0	1	1	0	0	3	2	0	1	7
os Cassidy Hardin		0-0	0-0	0-0	0	0	0	0	0	0	0	0	0	2
23 Kavana Travlor		3-5	1-3	1-1	0	1	1	1	8	4	1	0	0	25
30 Nyagoa Gony		1-1	0-0	4-6	0	1	1	2	6	0	1	0	0	13
Team		1-1	0-0	4-0	2	1	3	2		U	2	U	U	13
Totals		23-50	12-18	16-20	11			16	74	15	13	6	5	200
	5-11 4-5 2-4	45.5% 80.0% 50.0%	3rd: 3-11 0-0 3-4	0.0%	4th	7-11 3-4 8-8		.6% .0% .0%	Game	12- 16-	18 6	6.0% 6.7% 0.0%		Deadball ebounds 2
Officials: Roy Gulbeyan,Tiara Cru: Technical fouls: #21/20 Miami-No Attendance: 5831	one.	Purdue-N												
		2nd 3rd		Total				In	Of		2nd	Fa		
	15	20 11	17	63		Points UM		Paint 36	T/\ 21		hance 14	Bre		Bench 7
Purdue	24	16 9	25	74		PUR		14	5		14	7		14
Last FG - UM 4th-00:26, PUR 4th-02: Largest lead - UM by 2 1st-09:42, PUI UM led for 00:29. PUR led for 37:55.	R by									ied - 3 langed				

fficial Basketball Box S olorado vs #21/20 Mia		e Gar	ne Tota	ıls Fi	nal :	Stat	isti	cs						
2/02/18 1:00 p.m. at	Wat	sco Cen	ter C	oral Ga	bles	, Fla								
colorado 58 • 6-1														
		Total	3-Ptr		Ret	oun	ds							
# Player		FG-FGA	FG-FGA	FT-FTA	Off	Def	Tot	PF	TP	Α	TO	Blk	Stl	Min
3 Peanut Tuitele	f	5-11	1-3	4-4	2	2	4	3	15	0	3	2	2	32
Quinessa Caylao-Do	9	2-11	1-3	1-2	0	1	1	3	6	0	1	0	2	31
2 Alexis Robinson	9	6-16	1-8	0-0	1	2	3	4	13	2	1	0	0	28
Kennedy Leonard	9	2-9	0-4	2-4	0	4	4	4	6	13	8	0	3	40
Mya Hollingshed	9	5-11	2-6	0-0	1	6	7	4	12	1	0	1	2	27
3 Emma Clarke		1-2	0-1	0-0	0	0	0	1	2	0	2	0	0	6
Lesila Finau		0-2	0-2	0-0	0	1	1	1	0	0	0	0	0	7
Mathilde Diop		0-0	0-0	0-0	2	1	3	2	0	1	1	1	0	13
Annika Jank		2-4	0-1	0-0	2	1	3	0	4	0	3	1	1	16
Team					6	1	7							
Totals		23-66	5-28	7-10	14	19	33	22	58	17	19	5	10	200
	5-15	33.3%	3rd: 4-12		4th:	7-21		3.3%	Game			34.8%		Deadball
3FG %: 1-6 16.7% FT %: 0-0 0.0%	1-6	16.7% 75.0%	1-4	25.0%		2-12		5.7%		5-2		17.9% 20.0%	R	ebounds 1
	-	75.0%	410	00.776		0.0		1.076		-		פרט.טיי		1
21/20 Miami 73 • 7-2														
		Total	3-Ptr			oun								
# Player		FG-FGA	FG-FGA	FT-FTA	Off	Def '	Tot	PF	TP	Α	TO	Blk	Stl	Min
Emese Hof	f	2-4	0-0	3-4	3	7	10	2	7	3	2	1	1	35
2 Beatrice Mompremier	f	7-14	0-0	1-4	0	8	8	2	15	0	7	2	0	27
Laura Cornelius	q	8-11	4-6	6-6	0	2	2	2	26	3	1	0	2	34
s Mykea Gray	9	3-5	1-2	1-2	0	1	1	1	8	2	4	0	2	32
Kelsey Marshall	9	4-8	1-4	0-2	0	4	4	3	9	2	4	0	1	24
3 Endia Banks		2-5	2-3	2-2	0	4	4	2	8	1	2	1	3	25
2 Sarah Mortensen		0-0	0-0	0-0	0	0	0	0	0	0	0	0	0	3
		0-1	0-1	0-0	0	0	0	2	0	2	1	0	0	15
3 Taylor Mason		0-1	0-0	0-0	1 0	1	- 1	0	0	0	2	0	0	5
s Jamir Huston		0-1	0-0	0.0										
Jamir Huston Team					4	4	8		72	12	22	_	_	200
s Jamir Huston		26-49	8-16	13-20			8 38	14	73	13	23	4	9	200
S Jamir Huston Team Totals Ist - FG %: 8-14 57.1% 2nd:	4-8	26-49	8-16 3rd: 8-15	13-20	7	31	38	0.0%		: 26-	49 5	53.1%	-	Deadball
Jamir Huston Team Totals	4-8 0-0 4-6	26-49	8-16	13-20	7	31	38			: 26-	49 5		-	
S Jamir Huston Team Totals 1st = FG %: 8-14 57.1% 2nd: 3FG %: 3-5 60.0% FT %: 0-0 0.0%	0-0 4-6	26-49 50.0% 0.0% 66.7%	8-16 3rd: 8-15 4-5 0-2	13-20 53.3% 80.0% 0.0%	7	31 6-12 1-6	38	0.0% 5.7%		: 26-	49 5	53.1% 50.0%	-	Deadball ebounds
S Jamir Huston Team Totals Lst -FG %: 8-14 57.1% 2nd: 3FG %: 3-5 60.0% FT %: 0-0 0.0% (fficials: Brandon Enterline,Ang	0-0 4-6 elica 5	26-49 50.0% 66.7% Suffren,Jo	8-16 3rd: 8-15 4-5 0-2 seph Vasi	13-20 53.3% 80.0% 0.0%	7	31 6-12 1-6	38	0.0% 5.7%		: 26-	49 5	53.1% 50.0%	-	Deadball ebounds
S Jamir Huston Team Totals 1st = FG %: 8-14 57.1% 2nd: 3FG %: 3-5 60.0% FT %: 0-0 0.0%	0-0 4-6 elica 5	26-49 50.0% 66.7% Suffren,Jo	8-16 3rd: 8-15 4-5 0-2 seph Vasi	13-20 53.3% 80.0% 0.0%	7	31 6-12 1-6	38	0.0% 5.7%		: 26-	49 5	53.1% 50.0%	-	Deadball ebounds
S Jamir Huston Team Totals	0-0 4-6 elica 5	26-49 50.0% 66.7% Suffren,Jo	8-16 3rd: 8-15 4-5 0-2 seph Vass None.	13-20 53.3% 80.0% 0.0%	7	31 6-12 1-6	38	0.0% 5.7% 5.0%	Game	: 26- 8-: 13-	49 5	53.1% 50.0%	E R	Deadball ebounds
S Jamir Huston Team Totals 18 FG %: 8-14 57.1% 2nd: 18 FG %: 3-5 60.0% FF %: 0-0 0.0% FF %: 0-0 0.0% Chinical Fouls: Colorado-None. tendance: 896	0-0 4-6 elica s #21/	26-49 50.0% 0.0% 66.7% Suffren,Jo. 20 Miami-	8-16 3rd: 8-15 4-5 0-2 seph Vas: None.	13-20 53.3% 80.0% 0.0% sily	7	4 31 6-12 1-6 9-12	38	0.0% 5.7% 5.0% In Paint	Game Of T/I	: 26- 8- 13-	49 5 16 5 20 6	53.1% 50.0% 55.0%	R sst	Deadball ebounds 4
S Jamir Huston Team Totals 1st - FG %: 8-14 57.1% 2nd: 3FG %: 3-5 60.0% Ff %: 0-0.0% fficials: Brandon Enterline,Ang chinical fouls: Colorado-None. tendance: 836 core by periods	0-0 4-6 elica 9 #21/	26-49 50.0% 0.0% 66.7% Suffren,Jo. 20 Miami-	8-16 3rd: 8-15 4-5 0-2 seph Vass None.	13-20 53.3% 80.0% 0.0% sily	7	4 31 6-12 1-6 9-12	38	0.0% 5.7% 5.0%	Game	: 26- 8-: 13-	49 5 16 5 20 6	53.1% 50.0% 55.0%	R R sst sak 0	Deadball ebounds 4
S Jamir Huston Team Totals Totals 12: FG 92: 8-14 57.1% 2nd: 976 %: 36.60.9% FT %: 0-0 0.0% ff %: 0-0 0.0% ff %: 0-0 0.0% chinical fouls: Colorado-None. tendance: 896 core by periods olorado	0-0 4-6 elica 9 #21/ 1st 15 19	26-49 50.0% 0.0% 66.7% Suffren,Jo. 20 Miami-	8-16 3rd: 8-15 4-5 0-2 seph Vass None.	13-20 53.3% 80.0% 0.0% sily	7	4 31 6-12 1-6 9-12 Point COLO	38	1.0% 5.7% 5.0% In Paint 28 28	Game	: 26- 8-: 13-	2nd hance 10 2	53.1% 50.0% 55.0% Fa e Bro	R R sst sak 0	Deadball ebounds 4 Bench 6



				_							
Official Basketball Box Score Maryland Eastern Shore vs				nal S	Statis	tics					
12/16/18 1:00 p.m. at Wats				hloc	Fla						
Maryland Eastern Shore 53			J. G. G.	0.03,							
That yiana Eastern onore 55	Total	3-Ptr		Dah	ounds						
## Plaver		FG-FGA	FT-FTA				TP	Δ.	то ві	V SH	Min
00 Chioma Nkpuechina f	0-0	0-0	0-0	0		1 5	0	0		0 0	14
04 Blairesha Gills-Mile f	3-10	0-0	0-0	5	7 1		6	3		0 1	32
02 Ciani Byrom g	5-15	2-9	2-4	0	2	2 0	14	3	4	0 2	36
21 Ra'Jean Martin o	1-8	1-5	0-0	2		3 3	3	1	3 1	0 1	25
32 Kevera Eaton o	6-18	3-7	0-2	2	2 .	4 2	15	2	2 1	0 2	33
03 Brooklyn Bailey	0-3	0-1	0-0	0	1	1 1	0	1	2 1	0 0	8
11 Adrienne Jones	1-2	1-2	0-0	0		1 1	3	2	1 (0 0	11
12 Rose Smith	1-4	0-0	0-0	0	1	1 2	2	0	0 1	0 0	9
15 Angelique Taylor	0-0	0-0	0-0	0		0 0	0	0		0 0	1
20 Taylor Clayborne	0-0	0-0	0-0	0	0	0 0	0	0	0 1	0 0	1
23 Dominique Walker	3-9	0-0	1-2	4		9 5	7	1	0 (0 1	24
33 Amanda Carney	1-3	1-3	0-0	1	0	1 2	3	0	0 1	0 0	6
Team				8	5 1				1		
Totals	21-72	8-27	3-8	22	26 4	8 24	53	13	16	0 7	200
1st - FG %: 3-18 16.7% 2nd: 6-17	35.3%	3rd: 5-16	31.3%	4th:	7-21	33.3%	Game	: 21-7	2 29.2	56	Deadball
3FG %: 0-5 0.0% 4-11 FT %: 1-2 50.0% 0-0	36.4%	1-7 2-4	14.3% 50.0%		3-4 0-2	75.0%		8-2			Rebounds
FT%: 1-2 50.0% 0-0	0.0%	2-4	50.0%		0-2	0.0%		3-8	37.5	76	3
#24/22 Miami 71 • 9-2											
	Total	3-Ptr			ounds						
## Player	FG-FGA	FG-FGA	FT-FTA	Off	Def To		TP		то ві		Min
12 Sarah Mortensen f	2-5	0-3	1-4	2		3 1	5	3		1 2	26
21 Emese Hof f	9-11	0-0	2-3	2		8 1	20	1		1 0	24
01 Laura Cornelius g	3-6	3-5	0-0	0		1 1	9	4		0 2	27
os Mykea Gray g	5-12	1-8	1-4	0		3 2	12	1		0 0	31
20 Kelsey Marshall g	1-5	1-5	0-0	0		1 0	3	4		0 0	17
03 Endia Banks	3-7	1-2	0-1	0		2 1	7	3		1 2	24
13 Taylor Mason	0-3	0-3									16
			2-2	1		1 2	2	0		0 0	
15 Jamir Huston	0-1	0-0	0-0	1	4	5 3	0	2	3	3 2	13
32 Beatrice Mompremier				1 6	8 1	5 3			3		
32 Beatrice Mompremier Team	0-1 5-14	0-0 0-0	0-0 3-5	1 6 4	8 1 5	5 3 4 3 9	0 13	1	6	3 2	13 22
32 Beatrice Mompremier	0-1	0-0	0-0	1 6	8 1	5 3 4 3 9	0	1	6	3 2	13 22
32 Beatrice Mompremier Team Totals 1st - FG %: 8-18 44.4% 2nd: 6-13	0-1 5-14 28-64	0-0 0-0 6-26	0-0 3-5 9-19	1 6 4	8 1 5 31 4	5 3 4 3 9 7 14	0 13 71	19	3 6 17	9 9	13 22 200 Deadball
32 Beatrice Mompremier Team Totals	0-1 5-14 28-64	0-0 0-0 6-26	0-0 3-5 9-19	1 6 4	8 1 5 31 4	5 3 4 3 9 7 14	0 13 71	19	3 : 6 : 17 : 4 43.8 5 23.1	3 2 3 1 9 9	13 22 200 Deadball Rebounds
32 Beatrice Mompremier Team Totals 1st - FG %: 8-18 44.4% 2nd: 6-13 3FG %: 2-8 25.0% 2-6 FT %: 2-2 100.0% 3-5	0-1 5-14 28-64 46.2% 33.3% 60.0%	0=0 0=0 6=26 3rd: 9-18 2-7 0-3	0-0 3-5 9-19 50.0% 0.0%	1 6 4	8 1 5 31 4	5 3 4 3 9 7 14 33.3%	0 13 71	1 19 : 28-6 6-2	3 : 6 : 17 : 4 43.8 5 23.1	3 2 3 1 9 9	13 22 200 Deadball
32 Beatrice Mompremier Team Totals 1st. FG %s: 8-18 44.4% 2nd: 6-13 3FG %s: 2-8 25.0% 2-6 7F %s: 2-2 100.0% 3-5 Officials: Ray Bullock, Jr., Kathleen Ly.	0-1 5-14 28-64 46.2% 33.3% 60.0% nch,Edwar	0-0 0-0 6-26 3rd: 9-18 2-7 0-3	0-0 3-5 9-19 50.0% 28.6% 0.0%	1 6 4 16	8 1 5 31 4	5 3 4 3 9 7 14 33.3%	0 13 71	1 19 : 28-6 6-2	3 : 6 : 17 : 4 43.8 5 23.1	3 2 3 1 9 9	13 22 200 Deadball Rebounds
32 Beatrice Mompremier Team Totals 1st - FG %: 8-18 44.4% 2nd: 6-13 3FG %: 2-8 25.0% 2-6 FT %: 2-2 100.0% 3-5	0-1 5-14 28-64 46.2% 33.3% 60.0% nch,Edwar	0-0 0-0 6-26 3rd: 9-18 2-7 0-3	0-0 3-5 9-19 50.0% 28.6% 0.0%	1 6 4 16	8 1 5 31 4	5 3 4 3 9 7 14 33.3%	0 13 71	1 19 : 28-6 6-2	3 : 6 : 17 : 4 43.8 5 23.1	3 2 3 1 9 9	13 22 200 Deadball Rebounds
32 Beatrice Mompremier Team Totals 1st - FG %: 8-18 44.4% 2nd: 6-13 3FG %: 2-8 25.0% 2-6 07ff cisis: Ray Bullock, Jr., Kathleen Lyr Technical Fouls: Maryland Eastern Shc Attendance: 1069	0-1 5-14 28-64 46.2% 33.3% 60.0% nch,Edwarre-None.	0=0 0=0 6=26 3rd: 9-18 2-7 0-3 rd Sidlask #24/22 N	0-0 3-5 9-19 50.0% 28.6% 0.0% y tiami-Non	1 6 4 16	8 1 5 31 4	5 3 4 3 9 7 14 33.3% 0.0% 44.4%	0 13 71 Game	2 1 19 : 28-6 6-2: 9-1	3 6 17 4 43.8 5 23.1 0 47.4	3 2 3 1 9 9	13 22 200 Deadball Rebounds
32 Beatrice Mompremier Team Totals 1st - 16 %: 8-18 44.4% 2 cdc 6-13 376 %: 2-8 25.56% 2-6 376 %: 2-8 25.6% 3-6 Officials: Ray Bullock, Jr., Kathleen Technical fouls: Maryland Eastern Shc Aktendance: 100.8 Score by periods 1st	0-1 5-14 28-64 46.2% 33.3% 60.0% nch,Edwar re-None.	0-0 0-0 6-26 3rd: 9-18 2-7 0-3 rd Sidlask #24/22 N	0-0 3-5 9-19 50.0% 28.6% 0.0% y fiami-Non	1 6 4 16	8 1 5 31 4 5-15 0-5 4-9	5 3 4 3 9 7 14 33.3% 6.0% 44.4%	0 13 71 Game	2 1 19 28-6 6-2 9-1	3 6 17 9 4 43.8 5 23.1 0 47.4	3 2 3 1 9 9	200 Deadball Rebounds
32 Beatrice Mompremier Team Totals 1st - f0 %: 8-18 44.4% 2nd: 6-13 1nd %: 8-18 54.4% 2nd: 6-13 1nd %: 8-18 54.4% 2nd: 6-13 1nd %: 8-18 54.4% 2nd: 6-14 1nd %: 8-18 54.4%	0-1 5-14 28-64 46.2% 33.3% 60.0% ch,Edware-None. 2nd 3rc 16 13	0-0 0-0 6-26 3rd: 9-18 2-7 0-3 rd Sidlask #24/22 N	0-0 3-5 9-19 50.0% 28.6% 0.0% y tiami-Non	1 6 4 16	4 8 1 5 1 5 1 5 0 5 4 9 Points	5 3 4 3 9 7 14 33.3% 0.0% 44.4%	0 13 71 Game	2 1 19 28-6 6-21 9-1	3 6 17 9 44 43.8 5 23.1 0 47.4 2nd sance 15	3 2 3 1 9 9	22 200 Deadball tebounds 4
32 Beatrice Mompremier Team Totals 1st - 16 %: 8-18 44.4% 2 cdc 6-13 376 %: 2-8 25.56% 2-6 376 %: 2-8 25.6% 3-6 Officials: Ray Bullock, Jr., Kathleen Technical fouls: Maryland Eastern Shc Aktendance: 100.8 Score by periods 1st	0-1 5-14 28-64 46.2% 33.3% 60.0% nch,Edwar re-None.	0-0 0-0 6-26 3rd: 9-18 2-7 0-3 rd Sidlask #24/22 N	0-0 3-5 9-19 50.0% 28.6% 0.0% y fiami-Non	1 6 4 16	4 8 1 5 1 31 4 5 1 5 0 5 4 9 Points	5 3 4 3 9 7 14 33.3% 0.0% 44.4%	0 13 71 Game	2 1 19 28-6 6-21 9-1	3 : 6 : 17 : 17 : 17 : 17 : 17 : 17 : 17	3 2 3 1 9 9	200 Deadball Rebounds 4
22 Beatrice Mompremier Team Totals 1st 10s; 8-18 44-4% 2nd; 6-13 1st 10s; 8-18 22 1000/% 3-5 17 %; 2-2 1000/% 3-5 Officials: Ray Bullock, Jr.,Kathleen Lyr Technical flosis: Maryland Eastern Shc Attendance: 1069 Score by periods 17 2-24/02 Mamin 20 12-24/02 Mamin 20 13-24/02 Mamin 20 14-24/02 Mamin 20 20 21-24/02 Mamin 21-2	0-1 5-14 28-64 46.2% 33.3% 60.0% och,Edware-None. 2nd 3rc 16 13 17 20 3.	0-0 0-0 6-26 3rd: 9-18 2-7 0-3 rd Sidlask #24/22 N	0-0 3-5 9-19 50.0% 28.6% 0.0% y tiami-Non	1 6 4 16	4 8 1 5 1 5 1 5 0 5 4 9 Points	5 3 4 3 9 7 14 33.3% 0.0% 44.4% In Paint / 14 44	Of T// 9 16 core ti	2 1 19 28-6 6-2 9-1	3 6 17 17 14 43.8 6 23.1 0 47.4 27.4 27.4 times.	3 2 3 1 9 9 % F	22 200 Deadball tebounds 4
32 Beatrice Mompremier Team Totals 1st - FG %: 6-18 64.4% 2nd: 6-13 38'G %: 2-8 23.09% 2-6 38'G %: 2-8 23.09% 2-6 Officials: Rap Bullock, Jr., Kathleen Lyr Technical fouls: Maryland Eastern She Attendance: Jr. Score by periods 1st Maryland Eastern Shore 7 824/22 Mismi 20	0+1 5-14 28-64 46.2% 33.3% 60.0% 60.0% coth,Edwarre-None. 2nd 3rs 16 13 17 20 3.	0+0 0-0 6-26 3rd: 9-18 2-7 0-3 rd Sidlask #24/22 h	0-0 3-5 9-19 50.0% 28.6% 0.0% y tiami-Non	1 6 4 16	4 8 1 5 1 5 1 5 0 5 4 9 Points	5 3 4 3 9 7 14 33.3% 0.0% 44.4% In Paint / 14 44	Of T// 9 16 core ti	2 1 19 28-6 6-2 9-1	3 6 17 17 18 4 43.8 5 23.1 9 47.4 2nd sance 1 5 1 4	3 2 3 1 9 9 % F	22 200 Deadball tebounds 4

yer starice Momprem lese Hof ura Cornelius kea Gray lisey Marshall dia Banks rah Mortensen plor Mason mir Huston becca Ripley am tals si 13-17 78-5% si 13-6 40.0% be 13-6 40.0% rblit 65 • 4-7 yer riella Fasqula		8-13 11-15 4-5 7-9 3-6 1-4 1-4 1-2 3-4 0-1 39-63 50.0% 50.0%	3-Ptr FG-FGA 0-0 0-0 3-4 2-4 1-3 0-2 1-3 0-1 0-0 0-0 7-17 3rd: 9-14 1-2 2-2	0-2 3-5 0-0 2-2 0-0 0-0 0-1 0-0 0-0 5-10	Off 3 6 0 0 0 0 0 0 1 0 2	5 : 2 2 1 2 3 0 0 0 2 27 3 7-12 2-6		TP 16 25 11 18 7 2 3 2 6 0 0 Game	1 2 6 4 2 5 3 1 0	3 2 1 0 2 0 1 0 2 0 1 0 2 0	Blk 0 0 0 0 0 0 0 0 0 0 0 0 0	2 0 0 3 0 0 1 1 1 1 0	Min 26 22 24 22 20 25 16 25 13 7 200 Deadbal ebound 2
atrice Momprem lese Hof rar Cornellius kea Gray Issey Marshall dia Banks rah Mortensen lylor Mason mir Huston becca Ripley am tals 15-12 76.5% %: 15-17 76.5% %: 15-20.0% rrbilt 65 • 4-7 yer	c 9 9 9 9 2nd: 10-20 2-4	FG-FGA 8-13 11-15 4-5 7-9 3-6 1-4 1-4 1-2 3-4 0-1 39-63	FG-FGA 0-0 0-0 3-4 2-4 1-3 0-2 1-3 0-1 0-0 7-17 3rd: 9-14 1-2 2-2 3-Ptr	0-2 3-5 0-0 2-2 0-0 0-0 0-1 0-0 0-0 5-10	Off 3 6 0 0 0 0 0 0 0 1 0 2 12 4th:	Def T 10: 5: 2 2 1 2 3 0 0 0 2 27: 27:12 2-6	Tot PF 13 1 11 2 2 1 2 0 1 3 2 2 2 3 5 0 0 0 1 1 0 0 4 39 15 58.3% 33.3%	16 25 11 18 7 2 3 2 6 0	1 2 6 4 2 5 3 1 0 0	3 2 1 0 2 0 1 0 2 0 1 0 2 0	0 0 0 0 0 0 0 0 0	2 0 0 3 0 0 1 1 1 1 0	26 22 24 22 20 25 16 25 13 7
atrice Momprem lese Hof rar Cornellius kea Gray Issey Marshall dia Banks rah Mortensen lylor Mason mir Huston becca Ripley am tals 15-12 76.5% %: 15-17 76.5% %: 15-20.0% rrbilt 65 • 4-7 yer	c 9 9 9 9 2nd: 10-20 2-4	8-13 11-15 4-5 7-9 3-6 1-4 1-4 1-2 3-4 0-1 39-63 50.0% 50.0%	0-0 0-0 3-4 2-4 1-3 0-2 1-3 0-1 0-0 0-0 7-17 3rd: 9-14 1-2 2-2	0-2 3-5 0-0 2-2 0-0 0-0 0-1 0-0 0-0 5-10	3 6 0 0 0 0 0 0 1 0 2 12	10 : 5 : 2 : 2 : 1 : 2 : 3 : 0 : 0 : 0 : 2 : 2 : 2 : 3 : 7 : 12 : 2 : 2 :	13 1 11 2 2 1 2 0 1 3 2 2 3 5 0 0 1 1 0 0 4 39 15	16 25 11 18 7 2 3 2 6 0	1 2 6 4 2 5 3 1 0 0	3 2 1 0 2 0 1 0 2 0 1 0 2 0	0 0 0 0 0 0 0 0 0	2 0 0 3 0 0 1 1 1 1 0	26 22 24 22 20 25 16 25 13 7
nese Hof ura Cornelius kea Gray Isey Marshall dia Banks rah Mortensen ylor Mason mir Huston becca Ripley am tals is: 15.7 76.5% is: 15.7 40.0% is: 15.20.0% rrbilt 65 • 4-7 yer	c 9 9 9 9 2nd: 10-20 2-4	11-15 4-5 7-9 3-6 1-4 1-4 1-2 3-4 0-1 39-63 50.0% 50.0%	0-0 3-4 2-4 1-3 0-2 1-3 0-1 0-0 0-0 7-17 3rd: 9-14 1-2 2-2	3-5 0-0 2-2 0-0 0-0 0-1 0-0 0-0 5-10	6 0 0 0 0 0 0 1 0 2 12	5 : 2 2 1 2 3 0 0 0 2 27 3 7-12 2-6	11 2 2 1 2 0 1 3 2 2 3 5 0 0 1 1 0 0 4 39 15	25 11 18 7 2 3 2 6 0	2 6 4 2 5 3 1 0 0	2 1 0 2 0 1 0 2 0	0 0 0 0 0 0 0 0 0	0 0 3 0 0 1 1 1 1 0	22 24 22 20 25 16 25 13 7
ura Cornelius kea Gray issey Marshall dia Banks ranh Mortensen ylor Mason nihet Mason nihet Carlor Mason nihet Carlor Mason mis 13-17 76.5% %: 15-17 76.5% %: 15-10.0% Visit 15-20.0% visit 15-20.0%	9 9 9 9 2nd: 10-20 2-4	4-5 7-9 3-6 1-4 1-4 1-2 3-4 0-1 39-63 50.0% 0.0%	3-4 2-4 1-3 0-2 1-3 0-1 0-0 0-0 7-17 3rd: 9-14 1-2 2-2	0-0 2-2 0-0 0-0 0-0 0-1 0-0 0-0 5-10	0 0 0 0 0 0 1 0 2 12	2 2 1 2 3 0 0 0 2 27 27 7-12 2-6	2 1 2 0 1 3 2 2 3 5 0 0 1 1 0 0 4 39 15	11 18 7 2 3 2 6 0	6 4 2 5 3 1 0 0	1 0 2 0 1 0 2 0	0 0 0 0 0 0 0 0	0 3 0 0 1 1 1 0	24 22 20 25 16 25 13 7 200 2eadba
kea Gray isey Marshall dia Banks rah Mortensen ylor Mason mir Huston becca Ripley am tals is: 13-17 76.5% is: 13-17 76.5% is: 15-1 40.0% is: 15-1 20.0% rrbilt 65 • 4-7 yer	9 9 2nd: 10-20 2-4	7-9 3-6 1-4 1-4 1-2 3-4 0-1 39-63 50.0% 0.0%	2-4 1-3 0-2 1-3 0-1 0-0 0-0 7-17 3rd: 9-14 1-2 2-2	2-2 0-0 0-0 0-0 0-1 0-0 0-0 5-10	0 0 0 0 0 1 0 2 12	2 1 2 3 0 0 0 2 27 7-12 2-6	2 0 1 3 2 2 2 3 5 0 0 1 1 0 0 4 39 15	18 7 2 3 2 6 0	4 2 5 3 1 0 0 0	0 2 0 1 0 2 0	0 0 0 0 0 0 0	3 0 0 1 1 1 0	22 20 25 16 25 13 7 200 2eadba
Isey Marshall dia Banks ranh Mortensen ylor Mason mir Huston becca Ripley am tals tals 13-17 76.5% %: 13-17 76.5% %: 1-5 20.0% erbilt 65 • 4-7 yer	9 2nd: 10-20 2-4	3-6 1-4 1-4 1-2 3-4 0-1 39-63 50.0% 0.0%	1-3 0-2 1-3 0-1 0-0 0-0 7-17 3rd: 9-14 1-2 2-2	0-0 0-0 0-0 0-1 0-0 0-0 5-10	0 0 0 0 1 0 2 12	1 2 3 0 0 0 2 27 7-12 2-6	1 3 2 2 3 5 0 0 0 1 1 0 0 4 39 15	7 2 3 2 6 0	2 5 3 1 0 0 24	2 0 1 0 2 0	0 0 0 0 0 0 0	0 0 1 1 1 0	20 25 16 25 13 7 200 Seadbal
dia Banks rah Mortensen ylor Mason mir Huston becca Ripley am tals %: 13-17 76.5% %: 2-5 40.0% %: 1-5 20.0% erbilt 65 • 4-7 yer	2nd: 10-20	1-4 1-4 1-2 3-4 0-1 39-63 50.0% 50.0% 0.0%	0-2 1-3 0-1 0-0 0-0 7-17 3rd: 9-14 1-2 2-2	0-0 0-0 0-1 0-0 0-0 5-10	0 0 0 1 0 2 12	2 3 0 0 0 2 27 7-12 2-6	2 2 3 5 0 0 1 1 0 0 4 39 15 58.3% 33.3%	2 3 2 6 0	5 3 1 0 0 0	0 1 0 2 0	0 0 0 0 0 0	0 1 1 1 0 8	25 16 25 13 7 200 Deadbal ebounce
rah Mortensen ylor Mason mir Huston becca Ripley am tals %: 2-5 40.0% %: 1-5 20.0% erbilt 65 • 4-7	2-4	1-4 1-2 3-4 0-1 39-63 50.0% 50.0% 0.0%	1-3 0-1 0-0 0-0 7-17 3rd: 9-14 1-2 2-2	0-0 0-1 0-0 0-0 5-10	0 0 1 0 2 12	3 0 0 0 2 27 3	3 5 0 0 1 1 0 0 4 39 15 58.3% 33.3%	3 6 0	3 1 0 0 24 : 39-6	1 0 2 0	0 0 0 0 0	1 1 1 0	16 25 13 7 200 Seadba
ylor Mason mir Huston becca Ripley am tals %: 13-17 76.5% %: 2-5 40.0% %: 1-5 20.0% erbilt 65 • 4-7	2-4	1-2 3-4 0-1 39-63 50.0% 50.0% Total	0-1 0-0 0-0 7-17 3rd: 9-14 1-2 2-2	0-1 0-0 0-0 5-10 64.3% 50.0%	0 1 0 2 12 4th:	0 0 0 2 27 7-12 2-6	0 0 1 1 0 0 4 39 15 58.3% 33.3%	2 6 0	1 0 0 24 : 39-6 7-1	0 2 0	0 0 0 0	1 1 0	25 13 7 200 Deadba ebound
mir Huston becca Ripley amatals %: 13-17 76.5% %: 2:5 44.0% %: 1-5 20.0% wrbilt 65 • 4-7	2-4	3-4 0-1 39-63 50.0% 50.0% Total	0-0 0-0 7-17 3rd: 9-14 1-2 2-2	0-0 0-0 5-10 64.3% 50.0%	1 0 2 12 4th:	0 0 2 27 7-12 2-6	1 1 0 0 4 39 15 58.3% 33.3%	6 0 90	0 0 24 : 39-6 7-1	2 0 11	0 0	0 8	13 7 200 Seadba ebound
becca Ripley am tals %: 13-17 76.5% %: 2-5 40.0% 8: 1-5 20.0% erbilt 65 • 4-7	2-4	0-1 39-63 50.0% 50.0% 0.0%	0-0 7-17 3rd: 9-14 1-2 2-2 3-Ptr	0-0 5-10 64.3% 50.0%	0 2 12 4th:	0 2 27 3 7-12 2-6	0 0 4 39 15 58.3% 33.3%	90	24	11	0	8	7 200 Deadba
am tals %: 13-17 76.5% %: 2-5 40.0% %: 1-5 20.0% erbilt 65 • 4-7	2-4	39-63 50.0% 50.0% 0.0%	7-17 3rd: 9-14 1-2 2-2 3-Ptr	5-10 64.3% 50.0%	2 12 4th:	2 27 3 7-12 2-6	4 39 15 58.3% 33.3%	90	24	11 3 6	0	8	200 Deadbai
tals %: 13-17 76.5% %: 2-5 40.0% %: 1-5 20.0% erbilt 65 • 4-7	2-4	50.0% 50.0% 0.0%	3rd: 9-14 1-2 2-2 3-Ptr	64.3% 50.0%	12 4th:	27 : 7-12 2-6	39 15 58.3% 33.3%		: 39-6 7-1	3 6 7 4	1.9%	-1	Deadbai
%: 13-17 76.5% %: 2-5 40.0% %: 1-5 20.0% erbilt 65 • 4-7	2-4	50.0% 50.0% 0.0%	3rd: 9-14 1-2 2-2 3-Ptr	64.3% 50.0%	4th:	7-12 2-6	58.3% 33.3%		: 39-6 7-1	3 6 7 4	1.9%	-1	Deadbai
%: 2-5 40.0% %: 1-5 20.0% erbilt 65 • 4-7	2-4	50.0% 0.0%	3-Ptr	50.0%		2-6	33.3%	Game	7-1	7 4	1.2%		ebound
%: 1-5 20.0% erbilt 65 • 4-7		0.0% Total	2-2 3-Ptr									R	
erbilt 65 • 4-7		Total	3-Ptr	100.0%		2.2	100.0%		5.1	0 3	0.010		2
	f		FG-FGA 0-0	FT-FTA 1-2	Off 2	Def T	ot PF 4 2	TP 21	A 1	TO 2	Blk 0	StI	Min 28
e Horrocks	t	1	0-0	0-0	0	3	3 2	6	0	2	0	1	28
erra Walker	0		3-5	0-0	0	1	1 1	11	2	1	0	1	38
					3	4	7 3	12	3	2		1	37
													37
	cii y												12
		1-5	0-3	2-3	0	2	2 1	4	3	3	0	î	17
kie Welch		0-0	0-0	0-0	0	0	0 0	0	0	0	1	0	4
am					1	0	1	- 1	-	-		- 1	
tals		28-61	4-16	5-8	8	15 2	23 12	65	16	11	1	5	200
%: 5-15 33.3%	2nd: 7-17	41.2%	3rd: 9-16	56.3%	4th:	7-13	53.8%	Game	: 28-6	1 4			Deadba
%: 2:7 28.6% %: 2:2 100.0%		25.0%	0-2 2-4	90.0%		0.0	33.3%					R	ebound 1
Busines Countries 1													•
				reet									
ice: 397													
v neriods	1st	2nd 3rd	1 4th	Total			In	O	ř.	2nd	Far	et	
Miami	29			90		Points	Pair	t T/	0 0	ance	Bre	ak	Bench
ilt	14	16 20	15	65									13 13
	,	1	1-0			AWMD	1 32	11	,	2	4		13
	elsie Hall dyn Cambridge kie Welch am cals %: 5-15 33.3% %: 5-17 28.6% %: 2-2 100.0% Pualani Spurlock, .i fouls: #24/23 Mia ce: 397 y periods Miami	lei Clemons-Green gleisei Hall dyn Cambridge kie Welich am cals is: 2-3 13.3% 2nd: 7-17 als is: 2-7 28.6% 1-2 puslani Spurlock, Jody Canton (rouse: 2-42/23 Mismi-None. ce: 397 y periods 1st Mismi 29	1-9	el Clemons-Green 1-9 0-5 sible Hall 3-6 1-5 3-6 1-5 0-3 dyn Cambridge 1-5 0-3 dyn Cambridge 1-5 0-3 en 1-5 en 1-5 0-3 en 1-5 e	el Clemons-Green 1-99 0-5 0-0	el Clemons-Green 1-9 0-5 0-0 2 Issie Hall 3-6 1-9 0-5 0-0 2 Idyn Cambridge 1-5 0-3 2-3 0 Idyn Cambridge 1-5 0-3 0-3 0-3 Idyn Cambridge 1-5 0-3 0-3 0-3 Idyn Cambridge 1-5 Idyn Cambridg	el Clemons-Green 1-9 0-5 0-0 2 3 0 0 0 0 0 0 0 0 0	el Clemons-Green 1-9	el Clemons-Green 1-9 0-5 0-0 2 3 5 2 2 2 2 2 2 3 5 2 2 2 3 5 2 2 3 3 3 2 3 3 3 3	eli Clemons-Green 9 1-9 0-5 0-0 2 3 5 2 2 6 6 6 6 6 6 6 6	el Clemons-Green 9 1-99 0-5 0-0 0 2 3 5 2 2 6 6 1 1 1 1 1 1 1 1 1 1 1 1 1 1 1 1	El Clemons-Green 1-9	el Clemons-Green 9 1-9 0-5 0-0 2 3 5 2 2 6 6 1 0 0 0 1 dyn Cambridge 1-5 0-3 2-3 0 2 2 1 4 3 3 0 1 1 dyn Cambridge 1-5 0-3 2-3 0 2 2 1 4 3 3 0 1 1 dyn Cambridge 1-5 0-3 2-3 0 2 2 1 4 3 3 0 0 1 dyn Cambridge 1-5 0-3 2-3 0 2 2 1 4 3 3 0 0 1 dyn Cambridge 1-5 0-3 2-3 0 2 2 1 4 3 3 0 0 1 dyn Cambridge 1-5 0-3 2-3 0 2 2 1 4 3 3 0 0 1 dyn Cambridge 1-5 0-3 2-3 0 2 2 1 4 3 3 0 0 1 dyn Cambridge 1-5 0-3 0-5 0 0 0 0 0 0 0 0 0 0 0 0 0 0 0 0 0 0

Official Basketball Box S Alabama vs #24/23 Mia		e Gar	ne Tota	ıls Fi	nal S	Stati	stic	cs						
2/21/18 6:15 p.m. at \		er Park	, Fla	Warde	n Ar	ena								
Alabama 74 • 8-5														
Alabama 74 - 0 5		Total	3-Ptr		Dah	nunn	1c							
# Plaver			FG-FGA	FT-FTA		Def 1		PF	TP	Δ.	то	RII	stil	Min
22 Arivah Copeland	f	3-4	0-0	0-0	011	1	1	2	6	0	0	1	0	19
Jasmine Walker	f	5-11	2-8	2-3	3	2	5	2	14	2	3	Ô	1	34
1 Megan Abrams	9	1-2	1-2	0-0	0	ñ	ő	2	3	4	0	0	ô	14
3 Jordan Lewis	9	5-11	1-4	2-5	0	2	2	2	13	5	3	0	1	34
4 De'Sha Benjamin	9	1-9	1-4	0-0	1	0	1	1	3	0	0	0	ō	16
4 Cierra Johnson	,	9-16	3-8	6-7	0	6	6	0	27	3	1	1	2	32
s Hannah Barber		0-0	0-0	0-0	0	0	0	0	0	0	2	0	0	5
o Taylor Berry		0-0	0-0	0-0	0	0	0	0	0	0	0	0	0	1
2 Allie Craig Cruce		0-2	0-2	0-0	0	1	1	1	0	0	0	0	0	9
3 Shaquera Wade		2-9	1-3	1-2	2	2	4	1	6	0	0	0	1	19
s Ashley Knight		1-3	0-0	0-1	1	0	1	1	2	0	0	0	0	17
Team					2	1	3							
Totals		27-67	9-31	11-18	9	15	24	12	74	14	9	2	5	200
3FG %: 2-10 20.0% FT %: 1-2 50.0% #24/23 Miami 101 • 11	3-6 2-5 L -2	50.0% 40.0%	2-9 3-3	22.2% 100.0%	_	2-6 5-8	62	.3% .5%		9-3	11 25 18 6	0.0% 1.1%	R	ebounds 3
		Total	3-Ptr			ound								
# Player			FG-FGA					PF	TP		TO		Stl	Min
2 Beatrice Mompremier	f	7-12	0-0	3-4	5		12	2	17	3	2	0	0	28
Emese Hof Laura Cornelius	с	7-9	0-0 6-7	2-2 0-0	0	6	7	2	20	5	2	2	0	23
is Mykea Gray	9	7-14	5-7	2-2	0	6	6	2	21	1	3	0	0	25
Kelsev Marshall	9	5-11	3-7	0-0	1	2	3	2	13	5	0	1	1	23
3 Endia Banks	q	1-1	1-1	0-0	0	3	3	3	3	3	3	0	1	21
2 Sarah Mortensen		0-0	0-0	0-0	0	2	2	4	0	1	1	0	ô	10
3 Taylor Mason		2-5	0-1	0-0	2	2	4	2	4	3	1	0	0	20
s Jamir Huston		4-5	0-0	0-0	ñ	ĩ	1	2	8	4	ô	0	1	19
3 Rebecca Ripley		1-1	1-1	0-0	Ö	0	0	0	3	0	0	0	0	4
Team					3	0	3		-				-	
Totals	_	39-67	16-22	7-8	12	35	47	22	101	26	13	3	3	200
tst - FG %: 8-20 40.0% 2nd: 3FG %: 3-6 50.0% FT %: 3-3 100.0%	12-17 7-7 2-2	70.6% 100.0% 100.0%	3rd: 9-16 2-4 2-3	56.3% 50.0% 66.7%	4th:	10-14 4-5 0-0	80	.4% .0% .0%	Game	16- 7-	22 7	3.2% 2.7% 7.5%		Deadball ebounds 2
Officials: Carla Fountain, Dawn N	Marsh	, Talisa Gr	reen											
echnical fouls: Alabama-None. ttendance: 472	#24/	23 Miami-	None.											
Score by periods	1st	2nd 3rd	4th	Total				In	Of		2nd	Fas		
Alabama	9	25 21	19	74		Points		Paint	T/	0 0	hance	Bre	ak	Bench
#24/23 Miami	22	33 22		101		UA UM		28 32	12		11	8		35 18
ast FG - UA 4th-01:47, UM 4th-00:						U1-1			core ti					10

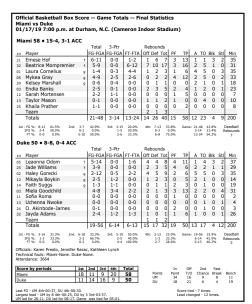
Florida A&M vs #24/23 12/28/18 7:00 p.m. at	Mia						١.							
Florida A&M 54 • 2-9														
		Total	3-Ptr		Reb	oun	ds							
* Player		FG-FGA	FG-FGA	FT-FTA	Off	Def	Tot	PF	TP	Α	TO	Blk	Stl	Mir
13 Dy`Manee Royal	f	1-6	0-0	3-4	4	5	9	4	5	0	2	0	0	21
30 Jasmine Ballew	f	0-1	0-1	0-0	1	3	4	0	0	1	1	0	0	18
1 Mya Moye	9	6-15	3-7	3-4	1	1	2	4	18	1	5	0	0	30
3 Candice Williams	9	6-16	0-2	1-3	0	2	2	1	13	3	3	0	1	32
3 Taylor Darks	9	0-1	0-0	0-0	1	0	1	1	0	0	2	0	1	1 7
2 Autumn Goram		1-2	0-1	0-0	0	1	1	1	2	1	1	0	0	
4 Deja Antoine		3-3	1-1	0-0	1	2	3	4	7	1	0	0	0	26
Morgan Mitchell		0-1	0-0	0-0	0	0	0	1	0	0	1	0	0	
2 Jhakya Dilworth		1-2	0-0	0-0	0	0	0	0	2	0	0	0	0	8
o Chiqueria Cook		1-6	0-0	3-6	2	2	4	3	5	1	3	0	2	
1 Keziah Dilworth		0-5	0-2	0-0	2	0	2	2	0	0	1	0	0	19
4 Auryel Perkins		1-1	0-0	0-0	0	0	0	1	2	0	1	0	0	:
Team Totals		20-59	4-14	10-17	14	20	6 34	22	54	8	20	0	4	20
												-		
1st - FG %: 8-17 47.1% 2nd: 3FG %: 2-5 40.0%	4-16	25.0%	3rd: 7-13	53.8%	4th:	0.2		7.7%	Game	20-		3.9%		Deadb
FT %: 0-0 0.0%	5-8	62.5%	2-5	40.0%		3-4		5.0%						
	2-2	Total	3-Ptr			oun						58.8%		3
Player		FG-FGA	FG-FGA	FT-FTA	Off	Def	Tot	PF	TP 22	A	то	Blk		3 Mir
Player Emese Hof	f			FT-FTA 2-3 5-9		Def 2	Tot 10	PF 2	22				0	Min 22
Player Emese Hof Beatrice Mompremier	f	FG-FGA 10-12	FG-FGA 0-0	2-3	Off 8	Def	Tot	PF		A 2	TO 2	Blk 3		Min 22 20
1 Emese Hof	f f	FG-FGA 10-12 6-6	0-0 0-0	2-3 5-9	Off 8 2	Def 2 7	Tot 10 9	PF 2 2	22 17	A 2 1	TO 2	Blk 3	0	Min 22 20 19
Player Emese Hof Beatrice Mompremier Laura Cornelius Mykea Gray	f	FG-FGA 10-12 6-6 2-6	0-0 0-0 2-4	2-3 5-9 5-6	0ff 8 2 0	2 7 0	Tot 10 9 0	PF 2 2 0	22 17 11	A 2 1 4	TO 2 1 0	Blk 3 1	0 1 4	Min 22 20 19 21
Player Emese Hof Beatrice Mompremier Laura Cornelius Mykea Gray	f q q	FG-FGA 10-12 6-6 2-6 2-8	0-0 0-0 2-4 0-3	2-3 5-9 5-6 3-3	8 2 0 0	2 7 0 0	Tot 10 9 0	PF 2 2 0 2	22 17 11 7	A 2 1 4 6	TO 2 1 0 3	Blk 3 1 1	0 1 4 3	Min 22 20 19 21 22 22 22 22 22 22 22 22 22 22 22 22
Player Emese Hof Beatrice Mompremier Laura Cornelius Mykea Gray Kelsey Marshall Endla Banks	f q q	FG-FGA 10-12 6-6 2-6 2-8 6-11	0-0 0-0 2-4 0-3 4-8	2-3 5-9 5-6 3-3 1-1	0ff 8 2 0 0	2 7 0 0 2	Tot 10 9 0 0 2 5	PF 2 2 0 2 4 1 3	22 17 11 7 17	A 2 1 4 6 0	TO 2 1 0 3 0	Blk 3 1 1 0 0	0 1 4 3	Min 22 20 19 21 22 21 21
Player Emese Hof Beatrice Mompremier Laura Cornelius Mykea Gray Kelsey Marshall Endia Banks Sarah Mortensen	f q q	FG-FGA 10-12 6-6 2-6 2-8 6-11 0-2	FG-FGA 0-0 0-0 2-4 0-3 4-8 0-1	2-3 5-9 5-6 3-3 1-1 1-2	0ff 8 2 0 0 0 0 2 1	Def 2 7 0 0 2 5 3	Tot 10 9 0 0 2 5 5	PF 2 2 0 2 4 1 3 2	22 17 11 7 17 17 1 6	A 2 1 4 6 0 2 0 5	TO 2 1 0 3 0 3 3	Blk 3 1 1 0 0 1 0	0 1 4 3 3 0 0	Min 22 20 19 21 22 21 14
Player Emese Hof Beatrice Mompremier Laura Cornelius Mykea Gray Kelsey Marshall Endia Banks Sarah Mortensen	f q q	FG-FGA 10-12 6-6 2-6 2-8 6-11 0-2 2-6	FG-FGA 0-0 0-0 2-4 0-3 4-8 0-1 2-5	2-3 5-9 5-6 3-3 1-1 1-2 0-0	0 0 0 0 2	Def 2 7 0 0 2 5 3 1 2	Tot 10 9 0 0 2 5 5 2	PF 2 2 0 2 4 1 3	22 17 11 7 17 17	A 2 1 4 6 0 2	TO 2 1 0 3 0 3 2	Blk 3 1 1 0 0 1	0 1 4 3 3 0 0	Min 22 20 19 21 22 21 14
Player Emese Hof Emese Hof Beatrice Mompremier Laura Cornelius Mykea Gray Kelsey Marshall Child Banks Sarah Mortensen Taylor Mason Jamir Huston Rebecca Ripley	f q q	FG-FGA 10-12 6-6 2-6 2-8 6-11 0-2 2-6 0-5	FG-FGA 0-0 0-0 2-4 0-3 4-8 0-1 2-5 0-2	2-3 5-9 5-6 3-3 1-1 1-2 0-0 1-2	0 0 0 0 0 2 1 2 0 0	Def 2 7 0 0 2 5 3 1 2 2	Tot 10 9 0 0 2 5 5 2 4 2	PF 2 2 0 2 4 1 3 2 3 1	22 17 11 7 17 1 1 6 1 10 3	A 2 1 4 6 0 2 0 5	TO 2 1 0 3 0 3 2 1	Blk 3 1 0 0 1 0 0 2	0 1 4 3 3 0 0 1 3	3 Min 22 20 19 21 22 21 14 24
Player Emese Hof Emese Hof Emese Hof Beatrice Mompremier Laura Cornelius Mykea Gray Keisey Marshall General Banks Santa Mortensen Taylor Mason Jarylor Mason Beateca Ripley Khalla Prather	f q q	FG-FGA 10-12 6-6 2-6 2-8 6-11 0-2 2-6 0-5 3-4	FG-FGA 0-0 0-0 2-4 0-3 4-8 0-1 2-5 0-2 0-0	2-3 5-9 5-6 3-3 1-1 1-2 0-0 1-2 4-6	Off 8 2 0 0 0 0 2 1 2 0	Def 2 7 0 0 2 5 3 1 2 2	Tot 10 9 0 0 2 5 5 2 4 2	PF 2 2 0 2 4 1 3 2 3	22 17 11 7 17 1 1 6 1	A 2 1 4 6 0 2 0 5	TO 2 1 0 3 0 3 2 1 0	Blk 3 1 1 0 0 1 0 2	0 1 4 3 3 0 0 1 3	22 20 21 21 22 21 24 24
Player Emese Hof Beatrice Mompremier Laura Cornelius Mykea Gray Kelsey Marshall Endia Banks Sarah Mortensen Taylor Mason Jamir Huston Rebecca Ripley Khalla Prather Team	f q q	FG-FGA 10-12 6-6 2-8 6-11 0-2 2-6 0-5 3-4 1-1 4-6	FG-FGA 0-0 0-0 2-4 0-3 4-8 0-1 2-5 0-2 0-0 1-1 0-0	2-3 5-9 5-6 3-3 1-1 1-2 0-0 1-2 4-6 0-0 0-0	Off 8 2 0 0 0 2 1 2 0 1 2	Def 2 7 0 0 2 5 3 1 2 2 1 4	Tot 10 9 0 2 5 5 2 4 2 6	PF 2 2 0 2 4 1 3 2 3 1 0	22 17 11 7 17 1 6 1 10 3 8	A 2 1 4 6 0 2 0 5 0 0 1	TO 2 1 0 3 0 3 2 1 0 1 1	Blk 3 1 1 0 0 1 0 0 2 0 2	0 1 4 3 0 0 1 3 1	3 21 21 21 22 22 22 14 24
Player Emese Hof Emese Hof Emese Hof Beatrice Mompremier Laura Cornelius Mykea Gray Keisey Marshall General Banks Santa Mortensen Taylor Mason Jarylor Mason Beateca Ripley Khalla Prather	f q q	FG-FGA 10-12 6-6 2-6 2-8 6-11 0-2 2-6 0-5 3-4 1-1	FG-FGA 0-0 0-0 2-4 0-3 4-8 0-1 2-5 0-2 0-0 1-1	2-3 5-9 5-6 3-3 1-1 1-2 0-0 1-2 4-6 0-0	Off 8 2 0 0 0 2 1 2 0 1 2	Def 2 7 0 0 2 5 3 1 2 2	Tot 10 9 0 0 2 5 5 2 4 2	PF 2 2 0 2 4 1 3 2 3 1 0	22 17 11 7 17 1 1 6 1 10 3	A 2 1 4 6 0 2 0 5 0 0 1	TO 2 1 0 3 0 3 2 1 0 1 1	Blk 3 1 1 0 0 1 0 0 2 0 2	0 1 4 3 0 0 1 3 1	Min 22 20 19 22 21 14 24 14 14
Player II Emese Hof II Emese Hof II Emese Hof II Laura Cornelius II Laura Cornelius II Mykea Gray II Kelsey Marshall II Endla Banks I	f f g g	FG-FGA 10-12 6-6 2-6 2-8 6-11 0-2 2-6 0-5 3-4 1-1 4-6	FG-FGA 0-0 0-0 2-4 0-3 4-8 0-1 2-5 0-2 0-0 1-1 0-0	2-3 5-9 5-6 3-3 1-1 1-2 0-0 1-2 4-6 0-0 0-0	Off 8 2 0 0 0 2 1 2 0 1 2	Def 2 7 0 0 2 5 3 1 2 2 1 4 29	Tot 10 9 0 0 2 5 5 2 4 2 2 6 47	PF 2 2 0 2 4 1 3 2 3 1 0 20 20	22 17 11 7 17 1 6 1 10 3 8	A 2 1 4 6 0 2 0 5 0 0 1 1 21	TO 2 1 0 3 0 3 2 1 0 1 1 1 1 4 67	Blk 3 1 1 1 0 0 0 1 0 0 0 2 0 2 1 0 533.7%	0 1 4 3 3 0 0 1 3 1 0	3 Min 22 20 19 22 22 22 14 24 14 14 200 Deadb
Player II Emese Hof II Emese Hof II Emese Hof II Laura Cornelius II Laura Cornelius II Mykea Gray II Kelsey Marshall II Endla Banks I	f f q g g	FG-FGA 10-12 6-6 2-6 2-8 6-11 0-2 2-6 0-5 3-4 1-1 4-6	FG-FGA 0-0 0-0 2-4 0-3 4-8 0-1 2-5 0-2 0-0 1-1 0-0	2-3 5-9 5-6 3-3 1-1 1-2 0-0 1-2 4-6 0-0 0-0	Off 8 2 0 0 0 2 1 2 0 1 2	Def 2 7 0 0 0 2 5 3 1 2 2 1 4 29 11-1	Tot 10 9 0 0 2 5 5 2 4 2 2 6 47	PF 2 2 0 2 2 4 1 3 2 3 1 0 20	22 17 11 7 17 1 6 1 10 3 8	A 2 1 4 6 0 2 0 5 0 0 1	TO 2 1 0 3 0 3 2 1 0 1 1 1 1 4 67	Blk 3 1 1 0 0 0 1 0 0 2 0 2	0 1 4 3 3 0 0 1 3 1 0	3 Mill 2: 2: 2: 1: 2: 2: 1: 1: 2: 1: 1: 1: 2: 1: 1: 1: 2: 1: 1: 2: 1: 1: 2: 1: 1: 2: 1: 1: 2: 1: 2: 1: 2: 1: 1: 2: 1: 2: 1: 2: 1: 2: 1: 2: 1: 2: 1: 2: 1: 2: 1: 2: 1: 2: 1: 2: 1: 2: 1: 2: 1: 2: 1: 2: 1: 2: 1: 2: 1: 2: 1: 2: 1: 2: 1: 2: 1: 2: 1: 2: 1: 2: 1: 2: 1: 2: 1: 2: 1: 2: 1: 2: 1: 2: 1: 2: 1: 2: 1: 2: 1: 2: 1: 2: 1: 2: 1: 2: 1: 2: 1: 2: 1: 2: 1: 2: 1: 2: 1: 2: 1: 2: 1: 2: 1: 2: 1: 2: 1: 2: 1: 2: 1: 2: 1: 2: 1: 2: 1: 2: 1: 2: 1: 2: 1: 2: 1: 2: 1: 2: 1: 2: 1: 2: 1: 2: 1: 2: 1: 2: 1: 2: 1: 2: 1: 2: 1: 2: 1: 2: 1: 2: 1: 2: 1: 2: 1: 2: 1: 2: 1: 2: 1: 2: 1: 2: 1: 2: 1: 2: 1: 2: 1: 2: 1: 2: 1: 2: 1: 2: 1: 2: 1: 2: 1: 2: 1: 2: 1: 2: 1: 2: 1: 2: 1: 2: 1: 2: 1: 2: 1: 2: 1: 2: 1: 2: 1: 2: 1: 2: 1: 2: 1: 2: 1: 2: 1: 2: 1: 2: 1: 2: 1: 2: 1: 2: 1: 2: 1: 2: 1: 2: 1: 2: 1: 2: 1: 2: 1: 2: 1: 2: 1: 2: 1: 2: 1: 2: 1: 2: 1: 2: 1: 2: 1: 2: 1: 2: 1: 2: 1: 2: 1: 2: 1: 2: 1: 2: 1: 2: 1: 2: 1: 2: 1: 2: 1: 2: 1: 2: 1: 2: 1: 2: 1: 2: 1: 2: 1: 2: 1: 2: 1: 2: 1: 2: 1: 2: 1: 2: 1: 2: 1: 2: 1: 2: 1: 2: 1: 2: 1: 2: 1: 2: 1: 2: 1: 2: 1: 2: 1: 2: 1: 2: 1: 2: 1: 2: 1: 2: 1: 2: 1: 2: 1: 2: 1: 2: 1: 2: 1: 2: 1: 2: 1: 2: 1: 2: 1: 2: 1: 2: 1: 2: 1: 2: 1: 2: 1: 2: 1: 2: 1: 2: 1: 2: 1: 2: 1: 2: 1: 2: 1: 2: 1: 2: 1: 2: 1: 2: 1: 2: 1: 2: 1: 2: 1: 2: 1: 2: 1: 2: 1: 2: 1: 2: 1: 2: 1: 2: 1: 2: 1: 2: 1: 2: 1: 2: 1: 2: 1: 2: 1: 2: 1: 2: 1: 2: 1: 2: 1: 2: 1: 2: 1: 2: 1: 2: 1: 2: 1: 2: 1: 2: 1: 2: 1: 2: 1: 2: 1: 2: 1: 2: 1: 2: 1: 2: 1: 2: 1: 2: 1: 2: 1: 2: 1: 2: 1: 2: 1: 2: 1: 2: 1: 2: 1: 2: 1: 2: 1: 2: 1: 2: 1: 2: 1: 2: 1: 2: 1: 2: 1: 2: 1: 2: 1: 2: 1: 2: 1: 2: 1: 2: 1: 2: 1: 2: 1: 2: 1: 2: 1: 2: 1: 2: 1: 2: 1: 2: 1: 2: 1: 2: 1: 2: 1: 2: 1: 2: 1: 2: 1: 2: 1: 2: 1: 2: 1: 2: 1: 2: 1: 2: 1: 2: 1: 2: 1: 2: 1: 2: 1: 2: 1: 2: 1: 2: 1: 2: 1: 2: 1: 1: 2: 1: 2: 1: 2: 1: 2: 1: 2: 1: 2: 1: 2: 1: 2: 1: 2: 1: 2: 1: 1: 2: 1: 1: 2: 1: 1: 1: 1: 1: 1: 1: 1: 1: 1: 1: 1: 1:
Player In Emese Hof In Emese Hof In Emese Hof In Emese Hof In Laura Cornelius In Mykea Gray In Keyes Marshall In Emese Marshall In Emese Marshall In Emese Marshall In Emese Marshall In Table In Huston In H	f f g g g	FG-FGA 10-12 6-6 2-6 2-8 6-11 0-2 2-6 0-5 3-4 1-1 4-6 36-67	FG-FGA 0-0 0-0 2-4 0-3 4-8 0-1 2-5 0-2 0-0 1-1 0-0 9-24 3rd: 7-14 10-11 Smith	2-3 5-9 5-6 3-3 1-1 1-2 0-0 1-2 4-6 0-0 0-0	Off 8 2 0 0 0 2 1 2 0 1 2	Def 2 7 0 0 2 5 3 1 2 2 1 4 29	Tot 10 9 0 0 2 5 5 2 4 2 2 6 47	PF 2 2 0 2 4 1 3 2 3 1 0 20 20	22 17 11 7 17 1 6 1 10 3 8	A 2 1 4 6 0 2 0 5 0 0 1 1 21	TO 2 1 0 3 0 3 2 1 0 1 1 1 1 4 67	Blk 3 1 1 1 0 0 0 1 0 0 0 2 0 2 1 0 533.7%	0 1 4 3 3 0 0 1 3 1 0	3 Min 22 20 19 22 22 24 4 6 14 200 Deadth Rebour
Jay Player 11 Emese Hof 12 Beatrice Mompremier 11 Laura Cornelius 15 Mykea Gray 16 Kelsey Marshall 25 Grah Mortensen 25 Grah Mortensen 25 Jamir Huston 26 Rebecca Ripley 26 Khalla Prather Team Totals 18 1-76 % 1217 518.79 18 1-76 % 124 7 518.79 18 1-76 % 127 518.79 18 1-76 % 127 518.79 18 1-76 % 127 518.79 18 1-76 % 127 518.79 18 1-76 % 127 518.79 18 1-76 % 127 518.79 18 1-76 % 127 518.79 18 1-76 % 127 518.79 18 1-76 % 127 518.79 18 1-76 % 127 518.79 18 1-76 % 127 518.79 18 1-76 % 127 518.79 18 1-76 % 127 518.79 18 1-76 % 127 518.79 18 1-76 % 127 518.79 18 1-76 % 127 518.79 18 1-76 % 127 518.79 18 1-76 % 127 518.79 18 1-76 % 127 518.79 18 1-76 % 127 518.79 18 1-76 % 127 518.79 18 1-76 % 127 518.79 18 1-76 % 127 518.79 18 1-76 % 127 518.79 18 1-76 % 127 518.79 18 1-76 % 127 518.79 18 1-76 % 127 518.79 18 1-76 % 127 518.79 18 1-76 % 127 518.79 18 1-76 % 127 518.79 18 1-76 % 127 518.79 18 1-76 % 127 518.79 18 1-76 % 127 518.79 18 1-76 % 127 518.79 18 1-76 % 127 518.79 18 1-76 % 127 518.79 18 1-76 % 127 518.79 18 1-76 % 127 518.79 18 1-76 % 127 518.79 18 1-76 % 127 518.79 18 1-76 % 127 518.79 18 1-76 % 127 518.79 18 1-76 % 127 518.79 18 1-76 % 127 518.79 18 1-76 % 127 518.79 18 1-76 % 127 518.79 18 1-76 % 127 518.79 18 1-76 % 127 518.79 18 1-76 % 127 518.79 18 1-76 % 127 518.79 18 1-76 % 127 518.79 18 1-76 % 127 518.79 18 1-76 % 127 518.79 18 1-76 % 127 518.79 18 1-76 % 127 518.79 18 1-76 % 127 518.79 18 1-76 % 127 518.79 18 1-76 % 127 518.79 18 1-76 % 127 518.79 18 1-76 % 127 518.79 18 1-76 % 127 518.79 18 1-76 % 127 518.79 18 1-76 % 127 518.79 18 1-76 % 127 518.79 18 1-76 % 127 518.79 18 1-76 % 127 518.79 18 1-76 % 127 518.79 18 1-76 % 127 518.79 18 1-76 % 127 518.79 18 1-76 % 127 518.79 18 1-76 % 127 518.79 18 1-76 % 127 518.79 18 1-76 % 127 518.79 18 1-76 % 127 518.79 18 1-76 % 127 518.79 18 1-76 % 127 518.79 18 1-76 % 127 518.79 18 1-76 % 127 518.79 18 1-76 % 127 518.79 18 1-76 % 127 518.79 18 1-76 % 127 518.79 18 1-	f f g g g	FG-FGA 10-12 6-6 2-6 2-8 6-11 0-2 2-6 0-5 3-4 1-1 4-6 36-67	FG-FGA 0-0 0-0 2-4 0-3 4-8 0-1 2-5 0-2 0-0 1-1 0-0 9-24 3rd: 7-14 10-11 Smith	2-3 5-9 5-6 3-3 1-1 1-2 0-0 1-2 4-6 0-0 0-0	Off 8 2 0 0 0 2 1 2 0 1 2	Def 2 7 0 0 2 5 3 1 2 2 1 4 29	Tot 10 9 0 0 2 5 5 2 4 2 2 6 47	PF 2 2 0 2 4 1 3 2 3 1 0 20 20	22 17 11 7 17 1 6 1 10 3 8	A 2 1 4 6 0 2 0 5 0 0 1 1 21	TO 2 1 0 3 0 3 2 1 0 1 1 1 1 4 67	Blk 3 1 1 1 0 0 0 1 0 0 0 2 0 2 1 0 533.7%	0 1 4 3 3 0 0 1 3 1 0	3 Min 22 20 19 22 22 24 4 6 14 200 Deadth Rebour
Jayer Player Jayer Searce Morpremier Beatrice Monpremier Beatrice Monpremier Myles Gray Myles Gray Myles Gray Mortensen Jamir Huston	f f g g g g g s 8-17 3-9 2-2 Overst inc. #2	FG-FGA 10-12 6-6 2-8 6-11 0-2 2-6 0-5 3-4 1-1 4-6 36-67 47.1% 100.0% reet,Billy 24/23 Mia	FG-FGA 0-0 0-0 2-4 0-3 4-8 0-1 2-5 0-2 0-0 1-1 0-0 9-24 3rd: 7-14 10-11 Smith mi-None.	2-3 5-9 5-6 3-3 1-1 1-2 0-0 1-2 4-6 0-0 0-0 22-32 50.0% 62.5%	Off 8 2 0 0 0 2 1 2 0 1 2	Def 2 7 0 0 0 2 5 3 1 2 2 2 1 4 29 11-11 2-7 3-3	Tot 10 9 0 0 2 5 5 2 4 2 2 6 47	PF 2 2 0 2 4 1 3 2 3 1 0 0 20 7.9% In	22 17 11 7 17 17 16 1 10 3 8	A 2 1 4 6 0 0 2 0 5 0 0 1 1 21 21 22 -	TO 2 1 0 3 0 3 2 1 0 1 1 1 1 4 667 1 2 1 4 2 1 1 2 1 1 4 2 1 1 4 2 1 1 4 2 1 1 4 2 1 1 4 2 1 1 4 2 1 1 4 2 1 1 4 2 1 1 4 2 1 1 4 2 1 1 4 2 1 1 4 2 1 1 4 2 1 1 4 2 1 1 4 2 1 1 4 2 1 1 4 2 1 1 4 2 1 1 4 2 1 1 4 2 1 1 4 2 1 1 4 2 1 1 4 2 1 1 4 2 1 1 4 2 1 1 4 2 1 1 4 2 1 1 4 2 1 1 4 2 1 1 4 2 1 1 4 2 1 1 4 2 1 1 4 2 1 1 4 2 1 1 4 2 1 1 4 2 1 1 4 2 1 1 4 2 1 1 4 2 1 1 4 2 1 1 4 2 1 1 4 2 1 1 4 2 1 1 4 2 1 1 4 2 1 1 4 2 1 1 4 2 1 1 4 2 1 1 4 2 1 1 4 2 1 1 4 2 1 1 4 2 1 1 4 2 1 1 4 2 1 1 4 2 1 1 4 2 1 1 4 2 1 1 4 2 1 1 4 2 1 1 4 2 1 1 4 2 1 1 4 2 1 1 4 2 1 1 4 2 1 1 4 2 1 1 4 2 1 1 4 2 1 1 4 2 1 1 4 2 1 1 4 2 1 1 4 2 1 1 4 2 1 1 4 2 1 1 4 2 1 1 4 2 1 1 4 2 1 1 4 2 1 1 4 2 1 1 4 2 1 1 4 2 1 1 4 2 1 1 4 2 1 1 4 2 1 1 4 2 1 1 4 2 1 1 4 2 1 1 4 2 1 1 4 2 1 1 4 2 1 1 4 2 1 1 4 2 1 1 4 2 1 1 4 2 1 1 4 2 1 1 4 2 1 1 4 2 1 1 4 2 1 1 4 2 1 1 4 2 1 1 4 2 1 1 4 2 1 1 4 2 1 1 4 2 1 1 4 2 1 1 4 2 1 1 4 2 1 1 4 2 1 1 4 2 1 1 4 2 1 1 4 2 1 1 4 2 1 1 4 2 1 1 4 2 1 1 4 2 1 1 4 2 1 1 4 2 1 1 4 2 1 1 4 2 1 1 4 2 1 1 4 2 1 1 4 2 1 1 4 2 1 1 4 2 1 1 4 2 1 1 4 2 1 1 4 2 1 1 4 2 1 1 4 2 1 1 4 2 1 1 4 2 1 1 4 2 1 1 4 2 1 1 4 2 1 1 4 2 1 1 4 2 1 1 4 2 1 1 4 2 1 1 4 2 1 1 4 2 1 1 4 2 1 1 4 2 1 1 4 2 1 1 4 2 1 1 4 2 1 1 4 2 1 1 4 2 1 1 4 2 1 1 4 2 1 1 4 2 1 1 4 2 1 1 4 2 1 1 4 2 1 1 4 2 1 1 4 2 1 1 4 2 1 1 4 2 1 1 4 2 1 1 4 2 1 1 4 2 1 1 4 2 1 1 4 2 1 1 4 2 1 1 4 2 1 1 4 2 1 1 4 2 1 1 4 2 1 1 4 2 1 1 4 2 1 1 4 2 1 1 4 2 1 1 4 2 1 1 4 2 1 1 4 2 1 1 4 2 1 1 4 2 1 1 4 2 1 1 4 2 1 1 4 1 4	Blk 3 1 1 0 0 0 1 0 0 2 0 2 1 0 2 1 1 0 5 1 1 1 1 1 1 1 1 1 1 1 1 1 1 1 1	0 1 4 3 3 0 0 1 1 3 1 0	3 Min 22 20 22 22 22 24 24 24 24 24 25 20 20 20 20 20 20 20 20 20 20 20 20 20
Player II Emes Hof II Emes Hof II Enres Hof II Laura Cornellus Mykeen Ogn Mykeen Ogn Mykeen Ogn Service Horsen Service Horsen Service Horsen Totals II Horsen Totals II Horsen Totals II Horsen Totals II Horsen Totals To	f f g g g g g s 8-17 3-9 g 2-2 Overst 1st 18	FG-FGA 10-12 6-6 2-6 2-8 6-11 0-2 2-6 0-5 3-4 1-1 4-6 36-67 47.1% 33.3% 100.0% reet,Billy 24/23 Mia	FG-FGA 0-0 0-0 2-4 0-3 4-8 0-1 2-5 0-2 0-0 1-1 0-0 9-24 3rd: 7-14 10-10 Smith mi-None.	2-3 5-9 5-6 3-3 1-1 1-2 0-0 1-2 4-6 0-0 0-0 22-32 50.0% 62.5%	Off 8 2 0 0 0 2 1 2 0 1 2	Def 2 7 0 0 0 2 5 3 1 2 2 2 1 4 4 29 Point	Tot 10 9 0 0 2 5 5 2 4 2 2 6 47	PF 2 2 0 2 4 1 3 2 2 3 1 0 0 20 7.9% 3.6% 1.0%	22 17 11 7 17 17 1 6 6 1 10 3 8	A 2 1 4 6 6 0 2 0 5 0 0 1 1 21 21 22 22 22 22 22 22 22 22 22 22	TO 2 1 0 3 3 0 3 2 1 1 0 1 1 1 1 4 67 1 1 1 1 4 1 1 1 1 1 1 1 1 1 1 1 1 1 1	Blk 3 1 1 1 0 0 0 1 0 0 0 2 0 2 1 0 533.7% S8.8%	0 1 4 3 3 0 0 1 1 3 1 0	3 Min 22 20 19 22 22 24 14 24 14 20 Deadbur 3
Player II Emese Hof II Emese Hof II Emese Hof II Laura Cornelius II Laura Cornelius II Mykea Gray II Kelsey Marshall II Endla Banks I	f f g g g g g s 8-17 3-9 2-2 Overst inc. #2	FG-FGA 10-12 6-6 2-6 2-8 6-11 0-2 2-6 0-5 3-4 1-1 4-6 36-67 47.1% 33.3% 100.0% reet,Billy 24/23 Mia	FG-FGA 0-0 0-0 2-4 0-3 4-8 0-1 2-5 0-2 0-0 1-1 0-0 9-24 3rd: 7-14 10-11 Smith mi-None.	2-3 5-9 5-6 3-3 1-1 1-2 0-0 1-2 4-6 0-0 0-0 22-32 50.0% 62.5%	Off 8 2 0 0 0 2 1 2 0 1 2	Def 2 7 0 0 0 2 5 3 1 2 2 2 1 4 29 11-11 2-7 3-3	Tot 10 9 0 0 2 5 5 2 4 2 2 6 47	PF 2 2 0 2 4 1 3 2 3 1 0 0 20 7.9% In	22 17 11 7 17 17 16 1 10 3 8	A 2 1 4 6 6 0 2 0 5 0 0 1 1 21 22 22 22 22 22 22 22 22 22 22 22	TO 2 1 0 3 0 3 2 1 0 1 1 1 1 4 667 1 2 1 4 2 1 1 2 1 1 4 2 1 1 4 2 1 1 4 2 1 1 4 2 1 1 4 2 1 1 4 2 1 1 4 2 1 1 4 2 1 1 4 2 1 1 4 2 1 1 4 2 1 1 4 2 1 1 4 2 1 1 4 2 1 1 4 2 1 1 4 2 1 1 4 2 1 1 4 2 1 1 4 2 1 1 4 2 1 1 4 2 1 1 4 2 1 1 4 2 1 1 4 2 1 1 4 2 1 1 4 2 1 1 4 2 1 1 4 2 1 1 4 2 1 1 4 2 1 1 4 2 1 1 4 2 1 1 4 2 1 1 4 2 1 1 4 2 1 1 4 2 1 1 4 2 1 1 4 2 1 1 4 2 1 1 4 2 1 1 4 2 1 1 4 2 1 1 4 2 1 1 4 2 1 1 4 2 1 1 4 2 1 1 4 2 1 1 4 2 1 1 4 2 1 1 4 2 1 1 4 2 1 1 4 2 1 1 4 2 1 1 4 2 1 1 4 2 1 1 4 2 1 1 4 2 1 1 4 2 1 1 4 2 1 1 4 2 1 1 4 2 1 1 4 2 1 1 4 2 1 1 4 2 1 1 4 2 1 1 4 2 1 1 4 2 1 1 4 2 1 1 4 2 1 1 4 2 1 1 4 2 1 1 4 2 1 1 4 2 1 1 4 2 1 1 4 2 1 1 4 2 1 1 4 2 1 1 4 2 1 1 4 2 1 1 4 2 1 1 4 2 1 1 4 2 1 1 4 2 1 1 4 2 1 1 4 2 1 1 4 2 1 1 4 2 1 1 4 2 1 1 4 2 1 1 4 2 1 1 4 2 1 1 4 2 1 1 4 2 1 1 4 2 1 1 4 2 1 1 4 2 1 1 4 2 1 1 4 2 1 1 4 2 1 1 4 2 1 1 4 2 1 1 4 2 1 1 4 2 1 1 4 2 1 1 4 2 1 1 4 2 1 1 4 2 1 1 4 2 1 1 4 2 1 1 4 2 1 1 4 2 1 1 4 2 1 1 4 2 1 1 4 2 1 1 4 2 1 1 4 2 1 1 4 2 1 1 4 2 1 1 4 2 1 1 4 2 1 1 4 2 1 1 4 2 1 1 4 2 1 1 4 2 1 1 4 2 1 1 4 2 1 1 4 2 1 1 4 2 1 1 4 2 1 1 4 2 1 1 4 2 1 1 4 2 1 1 4 2 1 1 4 2 1 1 4 2 1 1 4 2 1 1 4 2 1 1 4 2 1 1 4 2 1 1 4 2 1 1 4 2 1 1 4 2 1 1 4 2 1 1 4 2 1 1 4 2 1 1 4 2 1 1 4 2 1 1 4 2 1 1 4 2 1 1 4 2 1 1 4 2 1 1 4 2 1 1 4 2 1 1 4 2 1 1 4 2 1 1 4 2 1 1 4 2 1 1 4 2 1 1 4 2 1 1 4 2 1 1 4 2 1 1 4 2 1 1 4 2 1 1 4 2 1 1 4 2 1 1 4 2 1 1 4 2 1 1 4 2 1 1 4 2 1 1 4 2 1 1 4 2 1 1 4 2 1 1 4 2 1 1 4 2 1 1 4 2 1 1 4 2 1 1 4 2 1 1 4 1 4	Blk 3 1 1 0 0 0 1 0 0 2 0 2 1 0 2 1 1 0 5 1 1 1 1 1 1 1 1 1 1 1 1 1 1 1 1	0 1 4 3 3 0 0 1 1 3 1 0	3 Min 22 20 19 22 22 24 4 6 14 200 Deadth Rebour
Player II Emes Hof II Emes Hof II Enres Hof II Laura Cornellus Mykeen Ogn Mykeen Ogn Mykeen Ogn Service Horsen Service Horsen Service Horsen Totals II Horsen Totals II Horsen Totals II Horsen Totals II Horsen Totals To	f f f g g g g g g g g g g g g g g g g g	FG-FGA 10-12 6-6 2-6 2-6 2-8 6-11 0-2 2-6 0-5 3-4 1-1 4-6 36-67 42.1% 33.3% 100.0% 100.0% 100.0% 100.0% 100.0% 100.0% 100.0% 100.0% 100.0% 100.0% 100.0% 100.0% 100.0% 100.0% 100.0% 100.0% 100.0% 100.0% 100.0% 100.0% 100.0% 100.0% 100.0% 100.0% 100.0% 100.0% 100.0% 100.0% 100.0% 100.0% 100.0% 100.0% 100.0% 100.0% 100.0% 100.0% 100.0% 100.0% 100.0% 100.0% 100.0% 100.0% 100.0% 100.0% 100.0% 100.0% 100.0% 100.0% 100.0% 100.0% 100.0% 100.0% 100.0% 100.0% 100.0% 100.0% 100.0% 100.0% 100.0% 100.0% 100.0% 100.0% 100.0% 100.0% 100.0% 100.0% 100.0% 100.0% 100.0% 100.0% 100.0% 100.0% 100.0% 100.0% 100.0% 100.0% 100.0% 100.0% 100.0% 100.0% 100.0% 100.0% 100.0% 100.0% 100.0% 100.0% 100.0% 100.0% 100.0% 100.0% 100.0% 100.0% 100.0% 100.0% 100.0% 100.0% 100.0% 100.0% 100.0% 100.0% 100.0% 100.0% 100.0% 100.0% 100.0% 100.0% 100.0% 100.0% 100.0% 100.0% 100.0% 100.0% 100.0% 100.0% 100.0% 100.0% 100.0% 100.0% 100.0% 100.0% 100.0% 100.0% 100.0% 100.0% 100.0% 100.0% 100.0% 100.0% 100.0% 100.0% 100.0% 100.0% 100.0% 100.0% 100.0% 100.0% 100.0% 100.0% 100.0% 100.0% 100.0% 100.0% 100.0% 100.0% 100.0% 100.0% 100.0% 100.0% 100.0% 100.0% 100.0% 100.0% 100.0% 100.0% 100.0% 100.0% 100.0% 100.0% 100.0% 100.0% 100.0% 100.0% 100.0% 100.0% 100.0% 100.0% 100.0% 100.0% 100.0% 100.0% 100.0% 100.0% 100.0% 100.0% 100.0% 100.0% 100.0% 100.0% 100.0% 100.0% 100.0% 100.0% 100.0% 100.0% 100.0% 100.0% 100.0% 100.0% 100.0% 100.0% 100.0% 100.0% 100.0% 100.0% 100.0% 100.0% 100.0% 100.0% 100.0% 100.0% 100.0% 100.0% 100.0% 100.0% 100.0% 100.0% 100.0% 100.0% 100.0% 100.0% 100.0% 100.0% 100.0% 100.0% 100.0% 100.0% 100.0% 100.0% 100.0% 100.0% 100.0% 100.0% 100.0% 100.0% 100.0% 100.0% 100.0% 100.0% 100.0% 100.0% 100.0% 100.0% 100.0% 100.0% 100.0% 100.0% 100.0% 100.0% 100.0% 100.0% 100.0% 100.0% 100.0% 100.0% 100.0% 100.0% 100.0% 100.0% 100.0% 100.0% 100.0% 100.0% 100.0% 100.0% 100.0% 100.0% 100.0% 100.0% 100.0% 100.0% 100.0% 100.0% 100.0% 100.0% 100.0% 100.0% 100.0% 100.0% 100.0% 100.0% 100.0% 100.0% 100.0% 100.0% 100.0% 100.0% 100.0% 100.0% 100.0% 100.0% 100.0% 100	FG-FGA 0-0 0-0 2-4 0-3 4-8 0-1 2-5 0-2 0-0 1-1 0-0 9-24 3rd: 7-14 10-10 Smith mi-None.	2-3 5-9 5-6 3-3 1-1 1-2 0-0 1-2 4-6 0-0 0-0 22-32 50.0% 62.5%	Off 8 2 0 0 0 2 1 2 0 1 2	Def 2 7 0 0 0 2 5 3 1 1 2 2 1 4 4 29 Point FAMI	Tot 10 9 0 0 2 5 5 2 4 2 2 6 47	PF 2 2 2 0 2 2 4 1 3 3 2 3 1 0 0 20 20 In Pain 20 50	22 17 11 7 17 16 1 10 3 8	A 2 1 4 6 6 0 2 0 5 0 0 1 1 21 21 22 22 22 22 22 22 22 22 22 22	TO 2 1 0 3 3 0 3 2 1 0 0 1 1 1 1 4 667 1 1 1 1 1 1 1 1 1 1 1 1 1 1 1 1 1 1	Blk 3 1 1 1 0 0 0 1 1 0 0 0 2 2 0 0 2 2 1 0 533.7% 8 8 8 6 8 6 8 77.5% 8 8 8 6 8 6 8 6 8 6 8 6 8 6 8 6 8 6 8	0 1 4 3 3 0 0 1 1 0 16	3 Min 22 20 22 22 24 44 9 14 200 Deadul 3 3 Bend 18

Cent	ial Basketball Box : ral Michigan vs #2 0/18 4:00 p.m. at	4/23	Miami						s						
Cent	ral Michigan 90 • 9	9-3													
			Total	3-Ptr			ounc								
	layer			FG-FGA			Def 1		PF	TP		TO			
	leyna Frost	f	9-19	4-5	3-4	2		10	4	25	3	1	0	2	37
	ahari Smith	с	0-0	0-0	0-2	2	0	2	1	0	2	1	0	0	17
	1icaela Kelly	9	7-14	4-7	0-0	3	3	6	4	18	3	3	0	0	39
	resley Hudson	9	7-17	2-9	7-8	2	4	6	1	23	4	2	0	2	40
	1addy Watters	9	4-8	4-7	2-4	0	2	2	1	14	1	0	0	2	38
	Sabrielle Bird		1-1	0-0	0-0	0	0	0	0	2	0	1	0	0	3
	yra Bussell		2-4	2-2	2-2	0	5	5	4	8	1	0	0	1	26
	eam		20.62	46.00	44.00	3	3	6		00		_	_	_	200
	otals		30-63	16-30	14-20	12	25	37	15	90	14	8	0	7	200
3F	G %: 10-17 58.8% 2nd: G %: 6-8 75.0% T %: 0-2 0.0%	9-21 4-9 2-2	42.9% 44.4% 100.0%	3rd: 5-15 2-7 0-0	33.3% 28.6% 0.0%	4th:	6-10 4-6 12-16		.7%	Game	16- 14-	30 5	7.6% 3.3% 0.0%		Deadball ebounds 4
#24	/23 Miami 80 • 12-	-3													
		-	Total	3-Ptr		Pol	ounc	le.							
## P	laver			FG-FGA	LET-ETA		Def 1		PF	TP		то	DIL	c+i	Min
	mese Hof	f	4-9	0-0	2-4	3	3	6	2	10	6	3	4	0	30
	Seatrice Mompremier	f	9-15	0-0	4-10	8		11	1	22	1	4	1	1	33
	aura Cornelius	q	3-10	0-4	3-3	2	7	9	3	9	3	3	0	Ô	34
	Ivkea Grav	q	6-14	3-6	2-3	0	2	2	4	17	2	1	0	2	33
	elsev Marshall	9	4-9	4-8	0-0	0	4	4	5	12	ĩ	1	0	1	26
	ndia Banks	9	1-2	0-1	0-0	0	2	2	0	2	1	0	0	0	17
	arah Mortensen		2-2	2-2	0-0	1	õ	1	0	6	Ô	0	0	0	6
	avlor Mason		0-0	0-0	0-0	0	2	2	0	0	1	0	0	1	9
	haila Prather		1-3	0-0	0-2	1	0	1	2	2	Ô	0	0	1	12
	eam		1.5	0.0	0.2	1	0	1	-	- [Ü			1	
Ť	otals		30-64	9-21	11-22	16	23	39	17	80	15	12	5	6	200
3F	G %: 9-17 52.9% 2nd: G %: 2-8 25.0% T %: 1-4 25.0%	8-16 4-5 1-4	50.0% 80.0% 25.0%	3rd: 7-17 2-4 0-0	41.2% 50.0% 0.0%	4th:	6-14 1-4 9-14	42 25 64	.0%	Game	9-7 11-	1 4	6.9% 2.9% 0.0%		Deadball ebounds 4
Techni	ls: Jeffrey Smith,Bruce Mi cal fouls: Central Michiga lance: 727				EAM.										
Score	by periods	1st	2nd 3rd		Total				In	0		2nd	Fa		
Centra	al Michigan	26	24 12		90		Points		Paint 16	T/		hance 15	Bre		Bench 10
#24/2	3 Miami	21	21 16	22	80		UM		36	8		21	Š		10
Largest	- CMU 4th-03:35, UM 4th-0 lead - CMU by 11 2nd-06:3 d for 32:24. UM led for 06:28	7, UM 8								core ti					

Official Basketball Box S	Scor	e Gar	ne Tota	ıls Fi	nal S	tatisti	cs		_	_	_		
RV/#25 Virginia Tech v 01/03/19 2:00 p.m. at 1	s Mi	ami					_						
RV/#25 Virginia Tech 6	1 •	13-1. 0	-1 ACC										
,		Total	3-Ptr		Rebo	ounds							
## Plaver		FG-FGA	FG-FGA	FT-FTA	Off D	ef Tot	PF	TP	Α.	то в	Blk 9	stıl	Min
11 Regan Magarity	f	5-12	0-3	0-0	2	5 7	4	10	3	2	1	0	34
01 Taylor Emery	g	8-19	0-7	4-4	4	6 10	3	20	1	1	1	1	35
04 Dara Mabrey	9	5-9	5-6	0-0	0	2 2	1	15	1	5	1	0	33
10 Kendyl Brooks	9	0-4	0-4	0-0	0	2 2	2	0	1	1	0	2	22
23 Rachel Camp	9	2-4	0-1	0-0	0	1 1	1	4	3	2	0	0	28
oo Trinity Baptiste		2-6	1-2	0-0	1	5 6	4	5	0	1	1	1	25
2 Aisha Sheppard		2-8	1-5	2-2	0	2 2	5	7	0	0	0	1	21
34 Erinn Brooks		0-0	0-0	0-0	0	0 0	1	0	0	0	0	0	2
Team					1	2 3						_	
Totals		24-62	7-28	6-6	8 2	25 33	21	61	9	12	4	5	200
1st - FG %: 5-14 35.7% 2nd: 3FG %: 3-9 33.3% FT %: 2-2 100.0%	8-18 3-9 0-0	44.4% 33.3% 0.0%	3rd: 6-17 1-6 0-0	35.3% 16.7% 0.0%	4th:	0-4	8.5% 0.0% 0.0%	Game	7-28 6-6	2 38 3 29 100	1.7% i.0% i.0%		eadball bounds 0
Miami 68 • 13-3, 1-0 A	CC												
		Total	3-Ptr		Rebo	ounds							
## Player		FG-FGA	FG-FGA	FT-FTA	Off D	ef Tot	PF	TP	Α.	TO I	3lk S	Stl	Min
21 Emese Hof	f	9-14	0-0	5-8	4	3 7	2	23	2	1	4	1	31
32 Beatrice Mompremier	f	9-21	0-0	0-2	7	6 13	3	18	1	2	1	1	32
01 Laura Cornelius	g	2-6	0-2	1-2	0	5 5	3	5	2	0	0	1	27
os Mykea Gray	9	2-10	2-6	7-9	0	4 4	0	13	4	2	0	1	32
20 Kelsey Marshall	9	2-5	2-4	1-2	1	2 3	1	7	3	2	0	1	34
ns Endia Banks		0-3	0-1	0-0									17
					1	1 2	2						-
12 Sarah Mortensen		0-0	0-0	0-0	0	0 0	0	0	0	0	0	0	5
12 Sarah Mortensen 13 Taylor Mason		0-1	0-1	0-0	0	0 0 1 2	0	0	0	0	0	0	10
12 Sarah Mortensen 13 Taylor Mason 15 Jamir Huston		0-1	0-1 0-0	0-0 0-0 0-0	0 1 0	0 0 1 2 1 1	0	0	0 2 0	0 2 0	0	0 0	10
12 Sarah Mortensen 13 Taylor Mason 15 Jamir Huston 25 Khaila Prather		0-1	0-1	0-0	0 1 0	0 0 1 2 1 1 0 0	0	0	0	0 2 0 0	0	0	10
12 Sarah Mortensen 13 Taylor Mason 15 Jamir Huston 25 Khaila Prather Team		0-1 0-0 1-3	0-1 0-0 0-0	0-0 0-0 0-0 0-0	0 1 0 0	0 0 1 2 1 1 0 0 7 8	0 0 0 2	0 0 0 2	0 2 0 0	0 2 0 0	0 0 0	0 0 0	10 3 9
12 Sarah Mortensen 13 Taylor Mason 15 Jamir Huston 25 Khaila Prather Team Totals		0-1 0-0 1-3	0-1 0-0 0-0 4-14	0-0 0-0 0-0 0-0 0-0	0 1 0 0 1	0 0 1 2 1 1 0 0 7 8	0 0 0 2	0 0 0 2	0 2 0 0	0 2 0 0 1	0 0 0 0 0	0 0 0	10 3 9
Sarah Mortensen Taylor Mason Jamir Huston Khaila Prather Team Totals	5-13 1-4 4-6	0-1 0-0 1-3	0-1 0-0 0-0	0-0 0-0 0-0 0-0	0 1 0 0	0 0 1 2 1 1 0 0 7 8 30 45	0 0 0 2	0 0 0 2	0 2 0 0 0	0 2 0 0 1 11	0 0 0 0 0	0 0 0 0	10 3 9
12 Sarah Mortensen 13 Taylor Mason 13 Taylor Mason 15 Jamir Huston 25 Khalla Prather Team Totals 1s: FG %: 8-19 42.1% 2nd: 376 %: 2-4 50.0% FT %: 1-2 50.0% 0fficials: Mark Resch, Pualani Sp	1-4 4-6 urlock	0-1 0-0 1-3 25-63 38.5% 25.0% 66.7%	0-1 0-0 0-0 4-14 3rd: 6-14 0-2 6-9	0-0 0-0 0-0 0-0 0-0 14-23 42.9% 0.0% 66.7%	0 1 0 0 1	0 0 1 2 1 1 0 0 7 8 30 45	0 0 0 0 2 13	0 0 0 2	0 2 0 0 0	0 2 0 0 1 11	0 0 0 0 0	0 0 0 0	10 3 9 200 eadball
22 Sarah Mortensen 33 Taylor Mason 53 Jamir Huston 25 Khaila Prather Team Totals 1st : F6: 8-19 82.1% 2nd: 876 % 2.4 50.0% F7 %: 1-2 50.0% F7 %: 1-2 50.0% Frechical fouls: Mark Resch, Pualani Specifical fouls: Rark Rark Rark Rark Rark Rark Rark Rark	1-4 4-6 urlock	0-1 0-0 1-3 25-63 38.5% 25.0% 66.7%	0-1 0-0 0-0 4-14 3rd: 6-14 0-2 6-9	0-0 0-0 0-0 0-0 0-0 14-23 42.9% 0.0% 66.7%	0 1 0 0 1	0 0 1 2 1 1 0 0 7 8 30 45	0 0 0 0 2 13	0 0 0 2	0 2 0 0 0	0 2 0 0 1 11	0 0 0 0 0	0 0 0 0	10 3 9 200 eadball
Sarah Mortensen	1-4 4-6 urlock Tech	0-1 0-0 1-3 25-63 38.5% 25.0% 66.7% x,Luis Gon-None. Mi	0-1 0-0 0-0 4-14 3rd: 6-14 0-2 6-9 zalez ami-None	0-0 0-0 0-0 0-0 14-23 42.9% 0.0% 66.7%	0 1 0 0 1	0 0 1 2 1 1 0 0 7 8 30 45	0 0 0 2 13 5.3% 5.0% 0.0%	0 0 0 2 68 Game	0 2 0 0 14 : 25-6 4-14 14-2	0 2 0 0 1 11	0 0 0 0 7 7 1.7%	0 0 0 0 0	10 3 9 200 eadball
22 Sarah Mortensen 23 Taylor Mason 25 Jamir Huston 25 Khaila Prather Team Totals 114 **F6** 8**19 42.1** 2nd: 376 %: 2.4 50.0** 77%: 12 50.0** 77%: 12 50.0** 77%: 12 50.0** 77%: 12 50.0** 77%: 12 50.0** 77%: 12 50.0** 77%: 12 50.0** 77%: 12 50.0** 77%: 12 50.0** 77%: 12 50.0** 77%: 12 50.0** 77%: 12 50.0** 77%: 12 50.0** 77%: 12 50.0** 77%: 12 50.0** 77%: 12 50.0** 77%: 12 50.0** 77%: 12 50.0** 77%: 12 50.0** 77%: 12 50.0** 77%: 12 50.0** 77%: 12 50.0** 77%: 12 50.0** 77%: 12 50.0** 77%: 12 50.0** 77%: 12 50.0** 77%: 12 50.0** 77%: 12 50.0** 77%: 12 50.0** 77%: 12 50.0** 77%: 12 50.0** 77%: 12 50.0** 77%: 12 50.0** 77%: 12 50.0** 77%: 12 50.0** 77%: 12 50.0** 77%: 12 50.0** 77%: 12 50.0** 77%: 12 50.0** 77%: 12 50.0** 77%: 12 50.0** 77%: 12 50.0** 77%: 12 50.0** 77%: 12 50.0** 77%: 12 50.0** 77%: 12 50.0** 77%: 12 50.0** 77%: 12 50.0** 77%: 12 50.0** 77%: 12 50.0** 77%: 12 50.0** 77%: 12 50.0** 77%: 12 50.0** 77%: 12 50.0** 77%: 12 50.0** 77%: 12 50.0** 77%: 12 50.0** 77%: 12 50.0** 77%: 12 50.0** 77%: 12 50.0** 77%: 12 50.0** 77%: 12 50.0** 77%: 12 50.0** 77%: 12 50.0** 77%: 12 50.0** 77%: 12 50.0** 77%: 12 50.0** 77%: 12 50.0** 77%: 12 50.0** 77%: 12 50.0** 77%: 12 50.0** 77%: 12 50.0** 77%: 12 50.0** 77%: 12 50.0** 77%: 12 50.0** 77%: 12 50.0** 77%: 12 50.0** 77%: 12 50.0** 77%: 12 50.0** 77%: 12 50.0** 77%: 12 50.0** 77%: 12 50.0** 77%: 12 50.0** 77%: 12 50.0** 77%: 12 50.0** 77%: 12 50.0** 77%: 12 50.0** 77%: 12 50.0** 77%: 12 50.0** 77%: 12 50.0** 77%: 12 50.0** 77%: 12 50.0** 77%: 12 50.0** 77%: 12 50.0** 77%: 12 50.0** 77%: 12 50.0** 77%: 12 50.0** 77%: 12 50.0** 77%: 12 50.0** 77%: 12 50.0** 77%: 12 50.0** 77%: 12 50.0** 77%: 12 50.0** 77%: 12 50.0** 77%: 12 50.0** 77%: 12 50.0** 77%: 12 50.0** 77%: 12 50.0** 77%: 12 50.0** 77%: 12 50.0** 77%: 12 50.0** 77%: 12 50.0** 77%: 12 50.0** 77%: 12 50.0** 77%: 12 50.0** 77%: 12 50.0** 77%: 12 50.0** 77%: 12 50.0** 77%: 12 50.0** 77%: 12 50.0** 77%: 12 50.0** 77%: 12 50.0** 77%: 12 50.0** 77%: 12 50.0** 77%: 12 50.0** 77%: 12 50.0** 77%: 12 50.0** 77%: 12 50.0*	1-4 4-6 urlock Tech	0-1 0-0 1-3 25-63 38.5% 25.0% 66.7% c, Luis Gon -None. Mi	0-1 0-0 0-0 4-14 3rd: 6-14 0-2 6-9 zalez ami-None	0-0 0-0 0-0 0-0 0-0 14-23 42.9% 66.7%	0 1 0 0 1 15	0 0 1 2 1 1 0 0 7 8 30 45	0 0 0 0 2 13	0 0 0 2 68 Game	0 2 0 0 14 : 25-6 4-14-2	0 2 0 0 1 11	0 0 0 0 7 7 1.7% 1.6%	0 0 0 0 0	10 3 9 200 eadball
12 Sarah Mortensen 13 Taylor Mason 15 Jamir Huston 25 Khaila Prather Team Totals 1st : FG %: 8-19 42.1% 2nd: 3FG %: 2-4 50.0%	1-4 4-6 urlock Tech	0-1 0-0 1-3 25-63 38.5% 25.0% 66.7% x,Luis Gon-None. Mi	0-1 0-0 0-0 4-14 3rd: 6-14 0-2 6-9 zalez ami-None	0-0 0-0 0-0 0-0 14-23 42.9% 0.0% 66.7%	0 1 0 0 1 15 4th:	0 0 1 2 1 1 0 0 7 8 30 45	0 0 0 2 13 5.3% 5.0% 0.0%	0 0 0 2 68 Game	0 2 0 0 14 : 25-6 4-11 14-2	0 2 0 0 1 111 111	0 0 0 0 7 7 1.7% 1.6%	0 0 0 0 0	10 3 9 200 eadball bounds 7

Official Basketball Box S Miami vs Wake Forest 01/06/19 1:00 p.m. at											
Miami 72 • 14-3, 2-0 A	cc										
		Total	3-Ptr			ounds					
## Player		FG-FGA	FG-FGA	FT-FTA	Off	Def To	PF	TP	A TO	Blk St	l Min
21 Emese Hof	f	1-3	0-0	1-2	1	1 2		3	1 1	1 (
32 Beatrice Mompremier	f	9-13	0-0	1-1	6	9 15		19	0 3	1 (
01 Laura Cornelius	q	4-9	1-3	2-2	0	2 2		11	2 3	0 1	
os Mykea Gray	9	6-18	0-5	8-11	0	3 3		20	5 3	0 4	
20 Kelsey Marshall	9	1-6	1-4	3-4	0	0 0		6	0 3	0 4	
03 Endia Banks		0-2	0-0	0-0	1	1 2		0	0 0	0 0	
12 Sarah Mortensen 13 Taylor Mason		3-5	1-1	3-5	1	2 3		10	1 2	0 0	
13 Taylor Mason 15 Jamir Huston		0-2	0-0	0-0	2	2 4		10	1 0	0 0	
23 Rebecca Ripley		0-0	0-0	0-0	0	0 0		0	0 0	0 0	
25 Khaila Prather		1-1	0-0	1-2	3	2 1		3	1 1	0 1	
Team					3	1 4		-	2		
Totals		25-62	3-14	19-27	18	23 41	22	72	11 19	3 11	200
3FG %: 1-5 20.0% FT %: 2-2 100.0%	6-18 1-4 1-2	33.3% 25.0% 50.0%	3rd: 8-14 1-3 5-6	57.1% 33.3% 83.3%	4th:	0-2	46.2% 0.0% 64.7%	Game			Deadball Rebounds 5
Wake Forest 57 • 9-5, 0)-1										
		Total	3-Ptr			ounds					
## Player			FG-FGA			Def To		TP		Blk St	
11 Ivana Raca	f	3-6	1-2	6-6	6	4 10		13	1 8	1 (
41 Elisa Penna	f	1-11 4-8	0-7	2-3	0	6 6		4	3 3	0 1	
44 Ona Udoh 05 Gina Conti	f	2-15	1-5	1-2	5	1 1		9	2 4	3 0	
os Gina Conti 14 Alex Sharp	9	5-12	1-5	4-4	2	4 6		15	3 2	0 0	
00 Mava Banks	9	1-2	0-0	0-0	1	0 1		2	0 1	0 0	
10 Ellen Hahne		0-0	0-0	0-0	Ô	0 0		0	0 0	0 0	
12 Kaylen Dickson		2-3	0-1	1-1	2	1 3		5	0 2	1 1	
21 Raegyn Branch		0-1	0-1	0-2	1	0 1	. 0	0	0 0	0 0	1
Team					3	2 5			1		
Totals		18-58	3-20	18-24	20	22 42	21	57	13 27	5 8	200
1st - FG %: 7-19 36.8% 2nd: 3FG %: 0-3 0.0% FT %: 3-3 100.0%	3-11 1-3 7-9	27.3% 33.3% 77.8%	3rd: 5-14 1-7 6-6	35.7% 14.3% 100.0%	4th:	1-7	21.4% 14.3% 33.3%	Game		81.0% 15.0% P5.0%	Deadball Rebounds 3
Officials: Maggie Tieman,Angela Technical fouls: Miami-None. Wa Attendance: 704											
Score by periods	1st	2nd 3rd		Total		Points	In Paint	Of		Fast e Break	Bench
Miami	13	14 22		72		Points UM	Paint 42	T/0		e Break 16	Bench 13
Wake Forest	17	14 17	9	57		WF	18	15		9	7
Last FG - UM 4th-02:40. WF 4th-00:	47						9	core ti	ed - 6 time	16	

Official Basketball Box	Scor	e Gai	ne Tota	als Fi	nal s	Stati	isti	cs	_	_	_		_	
Clemson vs RV/#23 Mia														
01/10/19 11:00 a.m. a			nter (Coral G	able	s, Fi	a.							
Clemson 76 • 11-5, 2-1	. ACC													
		Total	3-Ptr	1		ound							- 4	
## Player			FG-FGA		Off			PF	TP	A	TO		Stl	Min
44 Kobi Thornton	f	7-15	0-0	6-7	5	5	9	4	20	3	0	0	3	36 24
55 Tylar Bennett	с	1-3	0-0	1-2 3-4	1	4	6	1	1	1	0	0	1	28
Destiny Thomas Danielle Edwards	9	3-10	1-5	2-4	3	0	3	4	9	2	0	0	2	28
os Danielle Edwards	9	9-17	3-4	2-4	1	4	5	2	23	3	4	0	3	35
10 Camree Clegg	q	0-0	0-0	0-0	0	0	0	0	0	0	0	0	0	33
11 Taylor Hosendove		1-10	0-0	2-4	2	0	2	2	4	0	2	1	o	16
12 Alivah Collier		1-6	1-3	0-0	1	3	4	0	3	0	3	1	0	9
21 Skylar Blackstock		0-0	0-0	0-0	Ô	0	0	0	0	0	1	Ô	1	1
22 Keniece Purvis		1-2	0-0	5-6	2	0	2	1	7	0	1	0	1	11
32 Chyna Cotton		2-3	0-0	0-0	0	2	5	1	4	ň	2	0	ô	8
Team					1	5	6	-	- 1	Ŭ	-		ĭ	
Totals	_	25-68	5-13	21-33	20	24		18	76	12	13	3	12	200
1st - FG %: 5-14 35.7% 2nd:	6-18	33.3%	3rd: 4-21	19.0%	4th:	10-15	5 66	.7%	Gam	e: 25	68 3	16.8%		eadball
3FG %: 1-4 25.0% FT %: 2-5 40.0%		100.0% 66.7%	4-6	0.0% 66.7%		3-5 7-10		1.0%		21	33 6		R	ebounds 5
RV/#23 Miami 67 • 14	-4, 2	-1 ACC												
		Total	3-Ptr		Ret	ound	ds .							
# Player		FG-FGA	FG-FGA	FT-FTA	Off	Def '	Tot	PF	TP	A	TO	Blk	Stl	Min
21 Emese Hof	f	3-9	0-0	5-5	5	6	11	4	11	1	4	5	1	27
25 Khaila Prather	f	1-2	0-0	2-2	2	3	5	3	4	1	1	0	0	17
1 Laura Cornelius	q	5-12	1-2	4-5	1	1	2	3	15	3	2	0	1	31
os Mykea Gray	9	6-14	2-7	10-11	1	4	5	3	24	2	3	0	4	35
20 Kelsey Marshall	9	3-7	3-5	0-0	0	5	5	3	9	2	4	0	1	31
3 Endia Banks		2-6	0-1	0-0	1	3	4	1	4	2	3	0	1	25
12 Sarah Mortensen		0-3	0-2	0-0	0	0	0	3	0	0	1	0	0	14
13 Taylor Mason		0-1	0-0	0-0	0	1	1	2	0	0	3	0	0	13
15 Jamir Huston		0-1	0-0	0-0	0	0	0	2	0	0	0	0	0	5
23 Rebecca Ripley		0-0	0-0	0-0	2	2	2	0	0	0	2	0	0	2
Team Totals	_	20-55	6-17	21-23	12		42	24	67	11	24	5	8	200
1st - FG %: 3-16 18.8% 2nd:	3-13	23.1%	3rd: 7-11	63.6%		7-15		.7%			55 3			eadball
3FG %: 1-5 20.0%	0-3 5-6	0.0%	2-3 5-6	66.7% 83.3%	401.	3-6	50	1.0%	Gam	6-	23 S	15.3%		ebounds 1
FT %: 10-10 100.0%		Ilian Edw	ard Sidlas	kv										
	les Gr													
FT %: 10-10 100.0% Officials: Nykesha Thompson,Ju echnical fouls: Clemson-None. Ittendance: 2490			Laura Co	nelius.										
Officials: Nykesha Thompson, Ju Technical fouls: Clemson-None. httendance: 2490	RV/#			Total				In	0	rr	2nd	Fr	et	
Officials: Nykesha Thompson, Ju echnical fouls: Clemson-None.		23 Miami-	1 4th			Point	s	Paint	T/	0 0	hano	e Bri	aak	Bench
Officials: Nykesha Thompson,Ju Technical fouls: Clemson-None. httendance: 2490 Score by periods	RV/#	23 Miami-	1 4th	Total		Point: CU UM	s			0 0			ak 4	Bench 18 4



	icial Basketball Box ! rth Carolina vs Miam		e Gar	ne Tota	ıls Fi	nal s	Stat	isti	cs						
	/20/19 2:30 p.m. at		sco Cen	ter Co	oral Gal	bles,	Fla	١.							
No	rth Carolina 68 • 10-	.0 1	-4 ACC												
140	itii Carollila 00 • 10	0, 1	Total	3-Ptr		Dok	noun	de							
	Player			FG-FGA	CT. CTA				PF	TP	Α	то	DIL	Stil	Min
30	Taelynn Murray	- 1	1-4	0-1	0-0	011	0	0	1	2	0	0	U	0	11
01	Taylor Koenen	9	2-11	0-1	2-2	0	3	3	1	6	2	3	0	3	29
04	Jocelyn Jones	-	3-6	1-2	0-0	0	5	5	4	7	0	1	0	1	23
05	Stephanie Watts	q	9-21	3-11	1-1	6	8	14	5	22	5	2	1	3	37
22	Paris Kea	g	3-11	2-5	2-2	0	3	3	2	10	4	4	Ô	2	38
00	Shavla Bennett	9	2-9	1-6	0-0	2	3	5	4	5	1	1	0	2	28
20	Leah Church		2-4	1-3	2-3	ő	0	0	1	7	0	0	0	0	5
34	Naomi Van Nes		0-0	0-0	0-0	0	0	0	2	ó	0	1	0	0	9
44	Janelle Bailey		3-7	1-1	2-2	4	1	5	2	9	1	0	0	0	20
.,	Team		- 1	1.		2	Ô	2	-		•		Ŭ	-	
	Totals		25-73	9-31	9-10	14	23	37	22	68	13	12	1	11	200
1st	3FG %: 1-6 16.7%	5-14 2-8	35.7% 25.0%	3rd: 7-20 0-5	35.0% 0.0%	4th:	10-2 6-12	2 50	3.5%	Game	9-	31 2	34.2% 19.0%		Deadba eboun
	FT %: 1-1 100.0%	2-2	100.0%	4-4	100.0%		2-3	68	5.7%		9-	10 1	00.0%		2,1
## 21	Player Emese Hof	f	FG-FGA 5-9	FG-FGA 0-0	FT-FTA 1-2	Off 2	Def 4	Tot 6	PF 2	TP 11	A 1	TO 1	Blk 0	Stl 1	Min 28
32	Beatrice Mompremier	f	6-14	0-1	6-8	4	6	10	2	18	1	1	0	0	30
01	Laura Cornelius	q	3-9	1-6	2-2	1	9	10	2	9	2	3	0	0	32
05	Mykea Gray	9	5-11	3-7	4-4	0	4	4	3	17	6	4	0	2	35
20	Kelsey Marshall	9	2-5	2-5	0-0	0	2	2	1	6	2	5	0	0	23
03	Endia Banks		1-5	0-1	0-0	3	3	6	1	2	2	3	0	0	18
	Sarah Mortensen		2-6	2-6	0-0			0	1	6		0	Ω	O.	10
	Taylor Mason		0-1			0	0				0				
12 13				0-0	2-2	1	0	1	1	2	1	0	0	0	
13 15	Jamir Huston		0-0	0-0	0-0	1 0	0	1	1	2	1	0	0	0	1
13 15 23	Jamir Huston Rebecca Ripley		0-0	0-0	0-0 1-2	1 0 0	0	0 0	0 0	0	0 0	0	0	0	0+
13 15 23	Jamir Huston Rebecca Ripley Khaila Prather		0-0	0-0	0-0	1 0 0 3	0 0 0 2	0 0 5	1	2	1	0	0	0	1
13 15 23	Jamir Huston Rebecca Ripley		0-0	0-0	0-0 1-2 2-2	1 0 0 3 2	0 0 0 2 3	0 0 5 5	1 0 0 2	2 0 1 4	0 0 0	0	0	0 0	0+ 9
13 15 23 25	Jamir Huston Rebecca Ripley Khaila Prather Team Totals	-	0-0 0-0 1-2 25-62	0-0 0-0 0-0 8-26	0-0 1-2 2-2	1 0 0 3 2	0 0 0 2 3	1 0 0 5 5	1 0 0 2	2 0 1 4	1 0 0 0	0 0 0 1	0 0 0 1	0 0 0	0+ 9
13 15 23 25	Jamir Huston Rebecca Ripley Khaila Prather Team Totals	4-19 3-11 4-6	0-0 0-0 1-2	0=0 0=0 0=0 0=0 8=26 3rd: 7-14	0-0 1-2 2-2	1 0 0 3 2	0 0 0 2 3	1 0 0 5 5 49	1 0 0 2	2 0 1 4	1 0 0 0	0 0 0 1 18	0 0 0 1	0 0 0	1 0+ 9 200
13 15 23 25	Jamir Huston Rebecca Ripley Khaila Prather Team Totals	3-11 4-6	0-0 0-0 1-2 25-62 21.1% 27.3% 66.7%	0=0 0=0 0=0 0=0 8=26 3rd: 7-14	0-0 1-2 2-2 18-22 50.0% 25.0%	1 0 0 3 2	0 0 0 2 3 33	1 0 0 5 5 49	1 0 0 2 15	2 0 1 4	1 0 0 0	0 0 0 1 18	0 0 0 1 1	0 0 0	0+ 9 200 eadba
13 15 23 25 1st	Jamir Huston Rebecca Ripley Khaila Prather Team Totals - FG %: 11:20 55.0% 2nd: 375.9% FF %: 2-2 100.0% Fistals: Tiara Cruse, Billy Smithnical fouls: North Carolina-	3-11 4-6 I,Maj F	0-0 0-0 1-2 25-62 21.1% 27.3% 66.7%	0-0 0-0 0-0 8-26 3rd: 7-14 1-4 4-4	0-0 1-2 2-2 18-22 50.0% 25.0%	1 0 0 3 2	0 0 0 2 3 33	1 0 0 5 5 49	1 0 0 2 15	2 0 1 4	1 0 0 0	0 0 0 1 18	0 0 0 1 1	0 0 0	1 0+ 9 200 Deadba
13 15 23 25 1st Offic Tecl	Jamir Huston Rebecca Ripley Khaila Prather Team Totals -FG %: 11-20 55.0% 2nd: 3FG %: 3-8 37.5% 2nd: FT %: 2-2 100.0% North Carolina-indiance: 1560	3-11 4-6 I,Maj F None.	0-0 0-0 1-2 25-62 27.3% 66.7% Forsberg Miami-No	0=0 0=0 0=0 0=0 8=26 3rd: 7-14 1-4 4-4	0-0 1-2 2-2 18-22 50.0% 25.0% 100.0%	1 0 0 3 2	0 0 0 2 3 33	1 0 0 5 5 49	1 0 0 2 15 3.3% 3.3%	2 0 1 4 76	1 0 0 0 15	0 0 0 1 18	0 0 0 1 1 1 80.3% 80.8%	0 0 0 0	1 0+ 9 200 Deadba
13 15 23 25 1st Office Atte	Jamir Huston Rebecca Ripley Khaila Prather Team Totals Totals 16 %: 11-20 \$5.0% 2nd: 376 %: 3-8 37.5% 2nd: 376 %: 3-8 37.5% 2nd: are cluster of the control	3-11 4-6 I,Maj F None.	0+0 0+0 1-2 25-62 21.1% 27.3% 66.7% Forsberg Miami-No	0-0 0-0 0-0 0-0 8-26 3rd: 7-14 1-4 4-4	0-0 1-2 2-2 18-22 50.0% 25.0% 100.0%	1 0 0 3 2	0 0 0 2 3 33	1 0 0 5 5 5 49	1 0 0 2 15	2 0 1 4	1 0 0 0 15 25-8-18	0 0 0 1 18	0 0 0 1 1 1 00.3% 80.8% 81.8%	0 0 0 0 0	1 0+ 9 200 Deadba
13 15 23 25 1st Office Atte	Jamir Huston Rebecca Ripley Khaila Prather Team Totals -FG %: 11-20 55.0% 2nd: 336 %: 33-36 % -Ff %: 22 13.0% Ff %: 22 13.0% Ff %: 22 10.0% Dott Carolina-indical fouls: North Carolina-indical fouls: North Carolina-indica	3-11 4-6 I,Maj F None.	0-0 0-0 1-2 25-62 27.3% 66.7% Forsberg Miami-No	0+0 0+0 0+0 8-26 3rd: 7-14 1-4 4-4	0-0 1-2 2-2 18-22 50.0% 25.0% 100.0%	1 0 0 3 2	0 0 2 3 33 33 3-9 1-3 8-10	1 0 0 5 5 5 49	1 0 0 2 15 3.3% 3.3% 1.0%	2 0 1 4 76 Game	1 0 0 0 15 25-8-8-18-	0 0 0 1 18 62 26 26 22 8	0 0 0 1 1 1 00.3% 80.8% 81.8%	0 0 0 0 0 0 0 R	1 0+ 9 200 Deadbareboun

	/#23 Miami vs #13/ /23/19 7:00 p.m. at					rrier De	ome)								
RV	/#23 Miami 84 • 17	-4, 5														
			Tot		3-Ptr			ooun								
::	Player		FG-F	GA	FG-FGA	FT-FTA	Off	Def	Tot	PF	TP	Α	TO	Blk	Stl	Min
21	Emese Hof	f	5-	9	0-0	11-11	3	2	5	4	21	1	2	0	1	27
32	Beatrice Mompremier	- f	4-	9	0-0	4-6	0	10	10	4	12	0	5	0	1	32
01	Laura Cornelius	g	4-	8	1-2	4-4	0	6	6	3	13	10	2	2	0	34
03	Endia Banks	9	1-	1	1-1	2-2	0	3	3	3	5	2	1	0	0	16
05	Mykea Gray	9	6-3	12	2-5	3-4	0	3	3	2	17	2	6	0	2	34
12	Sarah Mortensen		2-	3	2-2	1-2	0	1	1	0	7	0	0	0	1	15
13	Taylor Mason		0-	0	0-0	0-0	0	2	2	2	0	2	2	0	1	11
20	Kelsey Marshall		3-	7	3-5	0-0	0	2	2	2	9	0	1	0	0	24
25	Khaila Prather		0-	2	0-0	0-0	0	1	1	0	0	1	0	1	1	7
	Team						4	1	5				1			
	Totals		25-	51	9-15	25-29	7	31	38	20	84	18	20	3	7	200
	- FG %: 7-11 63.6% 2nd	10-19	52.6		3rd: 5-12	41.7%	4th:			3.3%	Game			9.0%		eadba
	3FG %: 2-3 66.7% FT %: 6-9 66.7%	3-4	75.0		3-4 6-6	75.0% 100.0%		1-4	4 92	5.0%		9-1	15 6 29 8	0.0%	Ri	eboun:
						200.00							2,5 0	D.2.79		2
#1	3/14 Syracuse 71 •	15-4														
			Tot		3-Ptr			ooun								
22	Player					FT-FTA		Def		PF	TP		TO		Stl	Min
22	Amaya Finklea-Guity	f	2-		0-0	0-0	0	1	1	3	4	0	0	0	0	12
30	Kadiatou Sissoko	f	1-		0-1	1-2	4	1	5	1	3	1	2	0	1	15
45	Digna Strautmane	f	2-		1-3	2-2	1	0	1	4	7	0	0	0	0	15
04	Tiana Mangakahia	9	4-:	12	0-4	4-4	2	3	5	3	12	8	5	0	1	32
11	Gabrielle Cooper	9	2-:	10	2-8	0-0	2	3	5	1	6	2	1	0	2	34
01	Raven Fox		0-		0-0	0-0	1	0	1	0	0	0	0	0	0	3
03	Maeva Djaldi-Tabdi		4-		0-0	0-0	0	3	3	4	8	1	3	0	0	26
10	Marie-Paule Foppossi		2-		0-1	1-2	3	2	5	4	5	0	1	0	0	12
12	Kiara Lewis		7-:		0-4	2-2	2	2	4	3	16	2	2	0	1	24
21	Emily Engstler		2-		0-4	0-0	1	4	5	1	4	1	1	3	1	13
23	Isis Young		2-	8	2-7	0-0	0	1	1	1	6	1	0	0	1	14
	Team						3	1	4							
	Totals		28-	77	5-32	10-12	19	21	40	25	71	16	15	3	7	200
1st	FG %: 11-24 45.8% 2nd 3FG %: 2-8 25.0% FT %: 1-2 50.0%	6-18 0-8 0-0	33.3 0.0 0.0	%	3rd: 7-19 2-10 3-4	36.8% 20.0% 75.0%	4th:	4-16 1-6 6-6	16	5.0% 5.7% 0.0%	Game	5-3	77 3 32 1 12 8	6.4% 5.6% 3.3%		eboun
Tech Atte	ials: Carla Fountain, Angel inical fouls: RV/#23 Miami ndance: 1332	None.	#13/	14 S	yracuse-f											
	re by periods	1st	2nd	3rd		Total		Point		In Paint	Of T/I		2nd hanne	Far		Rench
	#23 Miami	22	23	19	20	84		UM		Paint 30	13		nance 8	1 Bre		Bench 16
#13	/14 Syracuse	25	12	19	15	71		SU		38	22	2	16	10)	39
	FG - UM 4th-01:57, SU 4th-03 est lead - UM by 15 4th-00:29										one ti					

Во	ston College 73 • 13	-7, 2	-5 ACC												
	-		Total	3-Ptr		Reb	ound	ds							
	Plaver		FG-FGA	FG-FGA	FT-FTA	Off	ef 1	Tot	PF	TP	Α	TO	Blk	Sti	Min
ns.	Georgia Pineau	f	3-9	0-0	4-6	2	7	9	- 5	10	1	1	0	1	26
11	Emma Guv	f	5-10	0-0	0-0	0	2	2	4	10	1	0	0	1	22
04	Taylor Ortlepp	9	6-12	3-8	2-2	0	2	2	1	17	3	3	0	î	39
10	Makavla Dickens	9	5-11	0-5	2-2	2	5	7	5	12	6	4	0	0	26
14	Marnelle Garraud	9	0-2	0-2	0-0	0	1	1	4	0	1	2	0	3	18
13	Taylor Soule	q	4-7	0-0	5-5	0	2	2	5	13	2	1	0	3	26
22	Lana Hollingsworth		0-0	0-0	0-0	0	0	0	0	0	0	0	0	0	0+
23	Milan Bolden-Morris		0-0	0-1	0-0	0	0	0	1	0	0	1	0	1	12
31	Sydney Lowery		4-6	0-1	3-3	0	2	2	5	11	2	2	0	0	29
	Clara Ford		0-1	0-0	0-0	0	0	0	0	0	0	0	0	0	23
32	Team		0-1	0-0	0-0	0	2	2	J	ا	J	U	U	U	- 2
	Totals		27-60	3-18	16-18	4		27	30	73	16	14	0	10	200
	t - FG %: 8-14 57.1% 2nd 3FG %: 0-2 0.0% FT %: 6-6 100.0%	8-17 2-7 4-5	28.6% 80.0%	3rd: 5-13 1-4 4-4	25.0% 100.0%	-	0-5 2-3		0.0% 5.7%		3-1 16-1		6.7% 8.9%	R	eboun 2,1
R۷	//#23 Miami 76 • 18	-4, 6	-1 ACC												
R۷	//#23 Miami 76 • 18	-4, 6	Total	3-Ptr			ound								
	//#23 Miami 76 • 18	-4, 6	Total		FT-FTA				PF	TP	А	то	Blk	StI	Min
		-4, 6	Total	3-Ptr	FT-FTA 4-8				PF 3	TP 14	A 2	<u>TO</u>	Blk 0	Stl 1	Min 25
## 21 32	Player	f	Total FG-FG/	3-Ptr FG-FGA	4-8 8-14	Off 5 2	0ef 1 4 10	Tot 9 12	3	14 16	2	3	0	1	25 35
## 21 32	Player Emese Hof	f	Total FG-FG/ 5-7	3-Ptr FG-FGA 0-0	4-8	Off	0ef 1 4 10 3	Tot 9	3	14	2	3	0	1	25
## 21 32 01	Player Emese Hof Beatrice Mompremier	f f	FG-FG/ 5-7 4-6	3-Ptr FG-FGA 0-0 0-0	4-8 8-14	Off 5 2	0ef 1 4 10	Tot 9 12	3	14 16	2	3	0	1	25 35
## 21	Player Emese Hof Beatrice Mompremier Laura Cornelius	f f	Total FG-FG/ 5-7 4-6 3-11	3-Ptr FG-FGA 0-0 0-0 1-6	4-8 8-14 9-10	Off 5 2 0	0ef 1 4 10 3	Fot 9 12 3	3 1 2	14 16 16	2 0 4	3 2	0	1 2	25 35 37
## 21 32 01 03	Player Emese Hof Beatrice Mompremier Laura Cornelius Endia Banks	f f g	Total FG-FG/ 5-7 4-6 3-11 2-7	3-Ptr FG-FGA 0-0 0-0 1-6 0-0	4-8 8-14 9-10 1-1	Off 5 2 0 3	0ef 1 4 10 3 5	9 12 3 8	3 1 2	14 16 16 5	2 0 4 3	3 2 2	0 0 0	1 2 1	25 35 37 24
## 21 32 01 03 05	Player Emese Hof Beatrice Mompremier Laura Cornelius Endia Banks Mykea Gray	f f g	Total FG-FG/ 5-7 4-6 3-11 2-7 4-10	3-Ptr FG-FGA 0-0 0-0 1-6 0-0 3-6	4-8 8-14 9-10 1-1 10-11	Off 5 2 0 3 1 0 1	0ef 1 4 10 3 5	7ot 9 12 3 8 2 0	3 1 2 1 4 2 3	14 16 16 5 21 0	2 0 4 3 0	3 2 2 3	0 0 0	1 2 1 2 0 0	25 35 37 24 29 5
## 21 32 01 03 05	Player Emese Hof Beatrice Mompremier Laura Cornelius Endia Banks Mykea Gray Sarah Mortensen Taylor Mason Jamir Huston	f f g	Total FG-FG/ 5-7 4-6 3-11 2-7 4-10 0-1 0-1 0-1	3-Ptr FG-FGA 0-0 0-0 1-6 0-0 3-6 0-1 0-0 0-0	4-8 8-14 9-10 1-1 10-11 0-0 1-2 0-0	5 2 0 3 1 0 1	0 ef 1 1 0 3 5 1 0 0 0 0	Tot 9 12 3 8 2 0 1	3 1 2 1 4 2 3 0	14 16 16 5 21 0 1	2 0 4 3 0 0 0	3 2 2 2 3 0 2 0	0 0 0 0 0 0	1 2 1 2 0 0	25 35 37 24 29 5 11
## 21 32 01 03 05 12	Player Emese Hof Beatrice Mompremier Laura Cornelius Endia Banks Mykea Gray Sarah Mortensen Taylor Mason Jamir Huston Kelsey Marshall	f f g	Total FG-FG/ 5-7 4-6 3-11 2-7 4-10 0-1 0-1 0-1 1-7	3-Ptr FG-FGA 0-0 0-0 1-6 0-0 3-6 0-1 0-0 0-0 0-0	4-8 8-14 9-10 1-1 10-11 0-0 1-2 0-0 1-1	0 5 2 0 3 1 0 1 1 0 0	0ef 10 3 5 1 0 0 0	70t 9 12 3 8 2 0 1 1 3	3 1 2 1 4 2 3 0 4	14 16 16 5 21 0 1 0	2 0 4 3 0 0 0 0	3 2 2 2 3 0 2 0 2	0 0 0 0 0 0	1 2 1 2 0 0 0	25 35 37 24 29 5 11 4
## 21 32 01 03 05 12 13 15 20	Player Emese Hof Beatrice Mompremier Laura Cornelius Endia Banks Mykea Gray Sarah Mortensen Taylor Mason Jamir Huston	f f g	Total FG-FG/ 5-7 4-6 3-11 2-7 4-10 0-1 0-1 0-1	3-Ptr FG-FGA 0-0 0-0 1-6 0-0 3-6 0-1 0-0 0-0	4-8 8-14 9-10 1-1 10-11 0-0 1-2 0-0	Off 5 2 0 3 1 0 1 1 0	0ef 10 3 5 1 0 0 0 3 2	70t 9 12 3 8 2 0 1 1 3	3 1 2 1 4 2 3 0	14 16 16 5 21 0 1	2 0 4 3 0 0 0	3 2 2 2 3 0 2 0	0 0 0 0 0 0	1 2 1 2 0 0	25 35 37 24 29 5 11
## 21 32 01 03 05 12 13 15 20	Player Emese Hof Beatrice Mompremier Laura Cornelius Endia Banks Mykea Gray Sarah Mortensen Taylor Mason Jamir Huston Kelsey Marshall	f f g	Total FG-FG/ 5-7 4-6 3-11 2-7 4-10 0-1 0-1 0-1 1-7 0-0	3-Ptr FG-FGA 0-0 0-0 1-6 0-0 3-6 0-1 0-0 0-0 0-5 0-0	4-8 8-14 9-10 1-1 10-11 0-0 1-2 0-0 1-1 0-2	Off 5 2 0 3 1 0 1 1 0 0	0 o o o o o o o o o o o o o o o o o o o	Tot 9 12 3 8 2 0 1 1 3 2	3 1 2 1 4 2 3 0 4 1	14 16 16 5 21 0 1 0 3 0	2 0 4 3 0 0 0 0 0	3 2 2 3 0 2 0 2 0	0 0 0 0 0 0 0 0	1 2 1 2 0 0 0	25 35 37 24 29 5 11 4 19
## 21 32 01 03 05 12 13 15 20	Player Emese Hof Beatrice Mompremier Laura Cornelius Endia Banks Mykea Gray Sarah Mortensen Taylor Mason Jamir Hustonl Kelsey Marshall Khaila Prather	f f g	Total FG-FG/ 5-7 4-6 3-11 2-7 4-10 0-1 0-1 0-1 1-7	3-Ptr FG-FGA 0-0 0-0 1-6 0-0 3-6 0-1 0-0 0-0 0-0	4-8 8-14 9-10 1-1 10-11 0-0 1-2 0-0 1-1	Off 5 2 0 3 1 0 1 1 0	0 o o o o o o o o o o o o o o o o o o o	70t 9 12 3 8 2 0 1 1 3	3 1 2 1 4 2 3 0 4 1	14 16 16 5 21 0 1 0	2 0 4 3 0 0 0 0 0	3 2 2 2 3 0 2 0 2	0 0 0 0 0 0	1 2 1 2 0 0 0	25 35 37 24 29 5 11 4 19
## 21 32 01 03 05 12 13 15 20 25	Player Emese Hof Beatrice Mompremier Laura Cornelius Endia Banks Mykea Gray Sarah Mortensen Taylor Mason Jamir Huston Kelsey Marshall Khaila Prather Team Totals	f f 9 9	Total FG-FG/F 4-6 3-11 2-7 4-10 0-1 0-1 1-7 0-0	3-Ptr FG-FGA 0-0 0-0 1-6 0-0 3-6 0-1 0-0 0-0 0-5 0-0	4-8 8-14 9-10 1-1 10-11 0-0 1-2 0-0 1-1 0-2	Off 5 2 0 3 1 0 1 1 0 0 0	0 0 0 3 2 1 29	Tot 9 12 3 8 2 0 1 1 3 2 1 42	3 1 2 1 4 2 3 0 4 1	14 16 16 5 21 0 1 0 3 0	2 0 4 3 0 0 0 0 0	3 3 2 2 3 0 2 0 2 0	0 0 0 0 0 0 0 0	1 1 2 1 2 0 0 0 0	25 35 37 24 29 5 11 4 19 11
## 21 32 01 03 05 12 13 15 20 25	Player Emese Hof Beatrice Mompremier Laura Cornelius Endia Banks Mykea Gray Sarah Mortensen Taylor Mason Jamir Huston Kelsey Marshall Khaila Prather Team	f f g g g g g	Total FG-FG/ 4-6 3-11 2-7 4-10 0-1 0-1 1-7 0-0 19-51	3-Ptr FG-FGA 0-0 0-0 1-6 0-0 3-6 0-1 0-0 0-5 0-0 4-18 3-43 3-43 0-4	4-8 8-14 9-10 1-1 10-11 0-0 1-2 0-0 1-1 0-2 34-49	Off 5 2 0 3 1 0 1 1 0 0 0	Def 1 4 10 3 5 1 0 0 0 3 2 1 29	Tot 9 12 3 8 2 0 1 1 3 2 1 42 66 5	3 1 2 1 4 2 3 0 4 1	14 16 16 5 21 0 1 0 3 0	2 0 4 3 0 0 0 0 0 0 0	3 3 2 2 3 0 2 0 2 0	0 0 0 0 0 0 0 0 0 0	1 1 2 1 2 0 0 0 0 0	25 35 37 24 29 5 11 4 19 11
21 32 01 03 05 12 13 15 20 25	Player Emese Hof Beatrice Mompremier Laura Cornelius Endia Banks Mykea Grae Mykea Grae Sarah Mortensen Taylor Mason Jamir Huston Kelsey Marshall Khaila Prather Team Totals 1-6 % 6-15 40.0% 2nd 376 % 2-4 50.0% 717 8-811 22%	f f g g g g g g s 4-13 0-6 12-13	Total FG-FG/FG/FG-FG-FG-FG-FG-FG-FG-FG-FG-FG-FG-FG-FG-F	3-Ptr FG-FGA 0-0 0-0 1-6 0-0 3-6 0-1 0-0 0-5 0-0 4-18 3ed: 3-13 0-4 7-16	4-8 8-14 9-10 1-1 10-11 0-0 1-2 0-0 1-1 0-2 34-49	Off 5 2 0 3 1 0 1 1 0 0 0	0ef 1 4 10 3 5 1 0 0 0 3 2 1 29	Tot 9 12 3 8 2 0 1 1 3 2 1 42 66 5	3 1 2 1 4 2 3 0 4 1	14 16 16 5 21 0 1 0 3 0	2 0 4 3 0 0 0 0 0	3 3 2 2 3 0 2 0 2 0	0 0 0 0 0 0 0 0 0	1 1 2 1 2 0 0 0 0 0	25 35 37 24 29 5 11 4 19 11
21 32 01 03 05 12 13 15 20 25	Player Emese Hof Beatrice Mompremier Laura Cornelius Endia Banks Mykea Gray Sarah Mortensen Taylor Mason Jamir Huston Kelsey Marshall Khaila Prather Team	f f g g g g g g g g g g g g g g g g g g	Total FG-FG/FG/FG/FG/FG/FG/FG/FG/FG/FG/FG/FG/FG/F	3-Ptr FG-FGA 0-0 0-0 1-6 0-0 3-6 0-1 0-0 0-5 0-0 4-18 3ed: 3-13 7-16 a,Robert 8	4-8 8-14 9-10 1-1 10-11 0-0 1-2 0-0 1-1 0-2 34-49 23.1% 43.8%	Off 5 2 0 3 1 0 1 1 1 0 0 0 0 13 4th:	Def 1 4 10 3 5 1 0 0 3 2 1 29 6-10 6-2-4	Tot 9 12 3 8 2 0 1 1 3 2 1 42 66 5	3 1 2 1 4 2 3 0 4 1	14 16 16 5 21 0 1 0 3 0	2 0 4 3 0 0 0 0 0 0 0	3 3 2 2 3 0 2 0 2 0	0 0 0 0 0 0 0 0 0 0	1 1 2 1 2 0 0 0 0 0	25 35 37 24 29 5 11 4 19 11
21 32 01 03 05 12 13 15 20 25	Player Emese Hof Beatrice Mompremier Laura Cornelius Endia Banks Mykea Gray Sarah Mortensen Taylor Mason Jamir Huston Kelsey Marshall Khaila Prather Team Totals 1-70 % 6-15 6-0,0% 2 and 1-70 % 6-15 2 5 5 5 5 5 5 5 5 5 5 5 5 5 5 5 5 5 5	f f g g g g g g g g g g g g g g g g g g	Total FG-FG/FG/FG/FG/FG/FG/FG/FG/FG/FG/FG/FG/FG/F	3-Ptr FG-FGA 0-0 0-0 1-6 0-0 3-6 0-1 0-0 0-5 0-0 4-18 3ed: 3-13 0-4 7-16 a,Robert E	4-8 8-14 9-10 1-1 10-11 0-0 1-2 0-0 1-1 0-2 34-49 23.1% 43.8%	Off 5 2 0 3 1 0 1 1 1 0 0 0 0 13 4th:	Def 1 4 10 3 5 1 0 0 3 2 1 29 6-10 6-2-4	Tot 9 12 3 8 2 0 1 1 3 2 1 42 66 5	3 1 2 1 4 2 3 0 4 1	14 16 16 5 21 0 1 0 3 0	2 0 4 3 0 0 0 0 0 0 0 0 0 9 : 19-5 4-11 34-4	3 3 2 2 3 0 2 0 2 0	0 0 0 0 0 0 0 0 0 0	1 1 2 1 2 0 0 0 0 0	25 35 37 24 29 5 11 4 19 11
21 32 01 03 05 12 13 15 20 25 Offi Tec Atte	Player Emese Hof Emese Hof Beatrice Monpremier Laura Cornelius Endia Banks Mykea Gray Sarah Mortensen Taylor Mason Jamir Huston Kelsey Marshall Khalia Prather Team Totals 17 to 24 50 50 17 17 27% 17 to 24 1 27% 17 to 24 1 27% 18 to 25 50 50 50 50 50 50 50 50 50 50 50 50 50	f f g g g g g g g g s 4-13 0-6 12-13 rriman - Georg	Total FG-FG/FG/FG/FG/FG/FG/FG/FG/FG/FG/FG/FG/FG/F	3-Ptr FG-FGA 0-0 0-0 1-6 0-0 3-6 0-1 0-0 0-0 0-0 0-0 0-0 0-0 0-1 0-0 0-0	4-8 8-14 9-10 1-1 10-11 0-0 1-2 0-0 1-1 0-2 34-49	Off 5 2 0 3 1 0 1 1 1 0 0 0 0 13 4th:	Def 1 4 10 3 5 1 0 0 3 2 1 29 6-10 6-2-4	Tot 9 12 3 8 2 0 1 1 3 2 1 42	3 1 2 1 4 4 2 3 0 0 4 1 1 21 2.0%	14 16 16 5 21 0 1 0 3 0	2 0 4 3 0 0 0 0 0 0 0 0 0 0 0 0	3 3 2 2 3 0 2 0 2 0 2 0 17	0 0 0 0 0 0 0 0 0 0 0 0 0 0 0 0 0 0 0	1 1 2 1 2 0 0 0 0 0 7	25 35 37 24 29 5 11 4 19 11

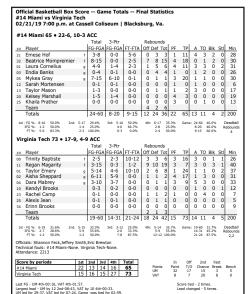
01/31/19 7:00 p.m. at th		orida S ucker		- Tallal	nass	ee, Flo	rida						
RV/#23 Miami 58 • 18-5	5, 6	-2 ACC											
		Total	3-Ptr		Ret	ounds							
## Player		FG-FGA	FG-FGA	FT-FTA	Off	Def Tot	PF	TP	Α	TO	Blk	Stl	Mi
21 Emese Hof	f	4-7	0-0	0-0	4	5 9	4	8	0	5	3	0	3:
32 Beatrice Mompremier	f	6-10	0-0	1-2	4	10 14	1	13	0	5	0	0	3
01 Laura Cornelius	9	2-4	1-3	0-0	0	1 1	4	5	4	3	0	1	2
03 Endia Banks	9	1-7	0-1	0-0	2	1 3	0	2	2	2	0	0	2
os Mykea Grav	0	5-18	4-11	0-0	0	2 2	1	14	2	5	0	1	3
12 Sarah Mortensen		2-3	2-3	0-0	1	1 2	0	6	0	0	0	1	1
13 Taylor Mason		0-1	0-0	2-2	0	3 3	2	2	0	0	0	0	1
20 Kelsev Marshall		2-9	2-7	0-0	0	2 2	2	6	2	2	0	2	2
25 Khaila Prather		0-1	0-0	2-2	1	1 2	1	2	0	1	0	0	
Team					2	2 4							
Totals		22-60	9-25	5-6	14	28 42	15	58	10	23	3	5	20
1st - FG %: 6-14 42.9% 2nd: 2 3FG %: 4-7 57.1% FT %: 0-0 0.0%	2-13 1-5 1-2	15.4% 20.0% 50.0%	3rd: 3-11 0-1 2-2	27.3% 0.0% 100.0%	4th:		0.0% 3.3% 0.0%	Gam	e: 22- 9-2 5-	25 7	6.7% 6.0% 33.3%		Dead lebou
## Player			3-Ptr FG-FGA		Off			TP			Blk		
15 Kiah Gillespie	f	8-17	3-5	1-1	1	5 6	3	20	2	2	2	2	3
14.1 1.44													
32 Valencia Myers	f	3-11	0-1	2-2	2	3 5	4	8	2	2	3	1	
10 Kourtney Weber	g	0-3	0-2	0-0	1	2 3	0	0	1	1	0	0	1
10 Kourtney Weber 12 Nicki Ekhomu	9	0-3 4-9	0-2	0-0	1	2 3	0	0	1	1	0	0	1 3
10 Kourtney Weber 12 Nicki Ekhomu 13 Nausia Woolfolk	g	0-3 4-9 4-13	0-2 0-2 0-3	0-0 0-0 1-2	1 0 1	2 3 1 1 3 4	0 1 0	8	4 2	2 4	0	0 1 2	3
10 Kourtney Weber 12 Nicki Ekhomu 13 Nausia Woolfolk 03 Sayawni Lassiter	9	0-3 4-9 4-13 1-4	0-2 0-2 0-3 1-3	0-0 0-0 1-2 8-8	1 0 1	2 3 1 1 3 4 3 4	0 1 0 3	0 8 9	1 4 2 3	1 2 4 2	0 0 0	0 1 2 0	3 3 2
10 Kourtney Weber 12 Nicki Ekhomu 13 Nausia Woolfolk 03 Sayawni Lassiter 24 Mo. Jones	9	0-3 4-9 4-13 1-4 1-2	0-2 0-2 0-3 1-3 0-0	0-0 0-0 1-2 8-8 0-0	1 0 1 1	2 3 1 1 3 4 3 4 3 4	0 1 0 3 1	0 8 9 11 2	1 4 2 3 0	1 2 4 2	0 0 0	0 1 2 0 0	1 3 3 2
10 Kourtney Weber 12 Nicki Ekhomu 13 Nausia Woolfolk 03 Sayawni Lassiter 24 Mo. Jones 31 Savannah Wilkinson	9	0-3 4-9 4-13 1-4	0-2 0-2 0-3 1-3	0-0 0-0 1-2 8-8	1 0 1 1 1 3	2 3 1 1 3 4 3 4 3 4 1 4	0 1 0 3	0 8 9	1 4 2 3	1 2 4 2	0 0 0	0 1 2 0	1 3 3 2
Kourtney Weber Nicki Ekhomu Nausia Woolfolk Sayawni Lassiter Mo. Jones Savannah Wilkinson Team	9	0-3 4-9 4-13 1-4 1-2 2-5	0-2 0-2 0-3 1-3 0-0 0-0	0-0 0-0 1-2 8-8 0-0 0-0	1 0 1 1 1 3 4	2 3 1 1 3 4 3 4 3 4 1 4 3 7	0 1 0 3 1	0 8 9 11 2 4	1 4 2 3 0	1 2 4 2 1 0	0 0 0 0 0	0 1 2 0 0	1 3 3 2 1 2
Kourtney Weber Kicki Ekhomu Nausia Woolfolk Sayawni Lassiter Mo. Jones Sayannah Wilkinson Team Totals	9 9	0-3 4-9 4-13 1-4 1-2 2-5	0-2 0-2 0-3 1-3 0-0 0-0	0-0 0-0 1-2 8-8 0-0 0-0	1 0 1 1 1 3 4	2 3 1 1 3 4 3 4 3 4 1 4 3 7 24 38	0 1 0 3 1 1	0 8 9 11 2 4	1 4 2 3 0 0	1 2 4 2 1 0	0 0 0 0 0	0 1 2 0 0 0	1 3 3 2 1 2
10 Kourtney Weber 12 Nicki Ekhomu 13 Nausia Woolfolk 13 Sayawni Lassiter 24 Mo. Jones 13 Savannah Wilkinson Team 14t + F6 %: 5+17 2044% 206: 4 10 %: 546 %: 0+0 0.0%	g g g	0-3 4-9 4-13 1-4 1-2 2-5	0-2 0-2 0-3 1-3 0-0 0-0	0-0 0-0 1-2 8-8 0-0 0-0	1 0 1 1 1 3 4	2 3 1 1 3 4 3 4 3 4 1 4 3 7 24 38	0 1 0 3 1	0 8 9 11 2 4	1 4 2 3 0 0	1 2 4 2 1 0	0 0 0 0 0	0 1 2 0 0 0	1 3 3 2 1 2
10 Kourtney Weber 12 Nicki Ekhomu 13 Nausia Woolfolk 14 Nausia Woolfolk 15 Agawani Lassiter 16 Mo. Jones 18 Savannah Wilkinson Team Totals 18 F5 % 5 5 7 32 44% 200 5 6 7 8 8 9 9 9 9 9 9 9 9 9 9 9 9 9 9 9 9 9	g g g g	0-3 4-9 4-13 1-4 1-2 2-5 23-64 25.0% 0.0% 100.0% Jules Gall #24/21 F	0-2 0-2 0-3 1-3 0-0 0-0 4-16 3rd: 8-19 1-4 2-3 ien lorida Sta	0-0 0-0 1-2 8-8 0-0 0-0 12-13 42.1% 25.0% 66.7%	1 0 1 1 1 3 4	2 3 1 1 3 4 3 4 3 4 1 4 3 7 24 38	0 1 0 3 1 1 1	0 8 9 11 2 4 62 Gam	1 4 2 3 0 0 14 12 4:12	1 2 4 2 1 0 14 64 3 16 2 13 5	0 0 0 0 0 0 0 0 5 55.9%	0 1 2 0 0 0 0	Deadl
10 Kourtney Weber 12 Nickle Ekhomu 13 Nausia Woolfolk 05 Sayawni Lassiter 24 Mo. Jones 31 Savannah Wilkinson Team 13 Savannah Wilkinson Team 15 Savannah Wilkinson Team 15 Savannah Wilkinson Team 15 Savannah Wilkinson Team 15 Savannah Wilkinson 15 Savannah Wilk	9 9 9 9 4-16 0-5 2-2 nith, one.	0-3 4-9 4-13 1-4 1-2 2-5 23-64 25.0% 100.0% 100.0% Jules Gall #24/21 F	0-2 0-2 0-3 1-3 0-0 0-0 4-16 3rd: 8-19 1-4 2-3 ien lorida Sta	0-0 0-0 1-2 8-8 0-0 0-0 12-13 42.1% 25.0% 66.7% te-None.	1 0 1 1 1 3 4	2 3 1 1 3 4 3 4 3 4 1 4 3 7 24 38	0 1 0 3 1 1 1	0 8 9 11 2 4	1 4 2 3 0 0 14 8: 23-4:12-	1 2 4 2 1 0 14	0 0 0 0 0 0 5	0 1 2 0 0 0 0	1 3 3 2 1 2 2 2 2 2 2 2 2
10 Kourtney Weber 22 Nickle Khomu 13 Nausia Wooffolk 25 Sayawn Lassiter 24 Mo. Jones 24 Mo. Jones 26 Sayawn Lassiter 26 Mo. Sayawn Lassiter 27 Totals 27 Tot	g g g g	0-3 4-9 4-13 1-4 1-2 2-5 23-64 25.0% 0.0% 100.0% Jules Gall #24/21 F	0-2 0-2 0-3 1-3 0-0 0-0 4-16 3rd: 8-19 1-4 2-3 ien lorida Sta	0-0 0-0 1-2 8-8 0-0 0-0 12-13 42.1% 25.0% 66.7%	1 0 1 1 1 3 4	2 3 1 1 3 4 3 4 3 4 4 3 7 24 38 66-12 5 3-3 10 8-8 10	0 1 0 3 1 1 1 13 0.0% 0.0% 0.0%	0 8 9 11 2 4 62 Gam	1 4 2 3 0 0 14 12:	1 2 4 2 1 0 14 64 3 16 2 2 13 5	0 0 0 0 0 0 0 0 5 55.9% 622.3%	0 1 2 0 0 0 0	1 3 3 2 1 2 2 2 2 0 0 8 8 8 9 9 9 9 9 9 9 9 9 9 9 9 9 9 9
10 Kourtney Weber 12 Nickl Ekhomu 13 Nausia Wooffolk 20 Sayawni Lasifer 24 Mo. Jones 13 Savannah Wilkinson Team 7 Totals 111 111 111 111 111 111 111 111 111 1	9 9 9 9 4-16 10-5 i.	0-3 4-9 4-13 1-4 1-2 2-5 23-64 25.0% 0.0% 100.0% 3ules Gall #24/21 F	0-2 0-2 0-3 1-3 0-0 0-0 4-16 3rd: 8-19 1-4 2-3 ien lorida Sta	0-0 0-0 1-2 8-8 0-0 0-0 12-13 42.1% 25.0% te-None.	1 0 1 1 1 3 4	2 3 1 1 3 4 3 4 3 4 4 3 7 24 38 6-12 5 3-3 10 8-8 10	0 1 0 3 1 1 1 13 13 0.0% 0.0%	0 8 9 11 2 4 62 Gam	1 4 2 3 0 0 0 14 8: 23-4-1 12-1	1 2 4 2 1 0 14 64 3 16 2 10 12 10 15 time	0 0 0 0 0 0 0 0 5 5 5,9% 6 82,3%	0 1 2 0 0 0 0 6	1 3 3 2 1 2 2 20 0 0 Beni

Vir	icial Basketball Box : ginia vs RV/#23 Mia /03/19 1:00 p.m. at	mi							cs						
Vir	ginia 59 • 8-14, 2-7	ACC													
			Total	3-Ptr			oounc								
22	Player			FG-FGA			Def 1		PF	TP	Α	TO		Stl	Min
32	Mone Jones	f	1-9	0-0	2-2	1	3	4	3	4	2	0	0	2	37
01	Brianna Tinsley	9	3-8	2-6	0-0	1	1	2	2	8	3	4	0	0	28
04	Dominique Toussaint	9	4-15	0-3	1-2	0	4	4	1	9	7	2	0	2	31
13	Jocelyn Willoughby	9	6-16	1-3	3-4	2	2	4	2	16	2	2	1	0	36
14	Lisa Jablonowski	q	4-9	0-2	1-2	4	3	7	3	9	0	0	0	0	36
05	Khyasia Caldwell		2-4	1-1	2-2	3	2	5	2	7	1	2	0	0	20
20	Erica Martinsen		2-3	1-2	0-0	0	0	0	0	5	0	0	1	0	6
35	Shakyna Payne		0-0	0-0	1-2	0	0	0	1	1	0	0	0	0	6
	Team					4	3	7				1			
	Totals		22-64	5-17	10-14	15	18	33	14	59	15	11	2	4	200
1st	FG %: 4-15 26.7% 2nd: 3FG %: 0-4 0.0% FT %: 2-4 50.0%	4-15 1-5 1-2	26.7% 20.0% 50.0%	3rd: 7-19 1-4 2-2	36.8% 25.0% 100.0%	4th:	7-15 3-4 5-6	7.	6.7% 5.0% 3.3%	Game	22: 5: 10:	17 2	4.4% 9.4% 1.4%		Deadball ebounds 2
RV	/#23 Miami 72 • 19	-5, 7	-2 ACC												
			Total	3-Ptr		Rel	oounc	ds							
	Player		FG-FGA	FG-FGA	FT-FTA	Off	Def 1	Tot	PF	TP	Α	то	RIL	StI	Min
21	Emese Hof	f	7-11	0-0	4-4	2		13	2	18	1	4	1	1	30
32	Beatrice Mompremier	f	11-16	0-0	2-5	2	7	9	3	24	1	4	0	2	29
01	Laura Cornelius	9	0-5	0-4	2-2	0	4	4	1	2	5	4	0	1	28
03	Endia Banks	9	1-4	0-0	0-0	0	2	2	2	2	2	0	0	0	28
05	Mykea Grav	9	2-7	0-4	3-3	0	0	0	3	7	2	2	0	0	25
12	Sarah Mortensen	9	0-1	0-1	0-0	0	1	1	1	ó	0	0	0	0	12
13	Taylor Mason		0-0	0-1	0-0	0	0	0	1	0	3	0	0	0	10
15	lamir Huston		0-0	0-0	0-0	0	1	1	0	0	0	0	0	0	2
20	Kelsev Marshall		5-5	5-5	2-2	0	1	1	2	17	2	2	1	0	26
	Rebecca Ripley		0-0	0-0	0-0	0	0	0	0	0	0	0	0	0	1
23	Khaila Prather		1-1	0-0	0-0	0	1	1	2	2	1	0	0	1	9
25	Team		1-1	0-0	0-2	4	1	5	- 2	- 4	1	1	U	- 1	9
_	Totals		27-50	5-14	13-20	8		37	17	72	17	17	2	5	200
	- FG %: 6-11 54.5% 2nd:	4-11	36.4%	3rd: 8:14	57.1%	4th	9-14	. ,	4.3%		: 27-	ra r	4.0%	- '	Deadhall
150	3FG %: 1-3 33.3% FT %: 9-9 100.0%	2-4	50.0%	3ru: 6-14 4-4	25.0%	401	1-3	3.	4.3% 3.3% 0.0%	Game	5-:	14 3	5.7% 5.0%		ebounds
					100.070		313				13	0	J.J79		4
Offic	ials: Kevin Dillard, Jennifer I Inical fouls: Virginia-None, I	Rezac,	Denise Br	rooks											
	ndance: 1059	\v/#Z	o midifilm	worre.											
Sco	re by periods	1st	2nd 3rd	4th	Total				In	01		2nd	Fa		
Virg	inia	10	10 17	22	59		Points	5	Paint	T/	0 0	hance			Bench
RV/	#23 Miami	22	10 21	19	72		VA UM		16 42	7		11 6	4		13 19
Large	FG - VA 4th-00:07, UM 4th-01: est lead - VA None, UM by 22 4 d for 00:00. UM led for 39:56.	th-06:		00-04						core ti					
vA R	to for 00:00, 0rd led for 39:56.	oame	was Ded I	ur ou:04.				-							

-	/07/19 7:00 p.m. at														
#4	Notre Dame 65 • 2	1-3, 8													
			Total	3-Ptr			oun								
##					FT-FTA					TP		TO			
11	Brianna Turner	f	2-6	0-0	1-2	1	3	4	4	5	2	1	5	2	37
32	Jessica Shepard	f	6-12 5-13	0-0 2-7	5-6 2-3	8	9	17	4	17	2	4	1	0	37 37
	Marina Mabrey	9					5		3	14					
05	Jackie Young	9	4-10	0-1 1-6	6-6 4-7	2	3	7	4	14	3	2	1	1	37
00	Arike Ogunbowale Jordan Nixon	9	0-0	0-0	0-0	0	0	0	0	13	0	0	0	0	59
12			0-0	0-0	0-0	0	0	0	1	0	0	0	0	1	1
	Mikayla Vaughn		1-3	0-0	0-0	0	0	0	2	2	0	1	0	0	6
30	Team		1-3	0-0	0-0	3	3	6	2	- 4	U	1	U	U	
	Totals	_	22-59	3-14	18-24			37	22	65	11	12	7	6	200
150	t - FG %: 9-19 47.4% 2nd 3FG %: 2-5 40.0%	0-2	28.6%	3rd: 6-13		4th:	3-13		1.1%	Game	: 22-				Deadba
#2	FT%: 2-3 66.7% 25 Miami 72 • 20-5,		Total	6-8 3-Ptr	75.0%		6-9 IOUNI	ds .	.7%		18-	24 7			3
	25 Miami 72 • 20-5,	8-2 A	Total	3-Ptr FG-FGA	FT-FTA	Off I	6-9 louni Def	ds Tot	.7% PF	TP	18-	7 TO	5.0% Blk	Stl	3 Min
## 21	25 Miami 72 • 20-5,	8-2 A	Total FG-FGA 9-15	3-Ptr FG-FGA 0-0	FT-FTA 3-5	Off I	6-9 louni Def	ds Tot	PF 1	21	18- A	TO 0	5.0% Blk 4	Sti 0	Min 36
## 21 32	25 Miami 72 • 20-5, and Player Emese Hof Beatrice Mompremier	8-2 A	Total FG-FGA 9-15 6-13	3-Ptr FG-FGA 0-0 0-0	FT-FTA 3-5 6-10	Off I	ouni Def 10	ds Tot 13	PF 1 4	21 18	A 1 1	TO 0 1	Blk 4	Stl 0 2	3 Min 36 34
## 21 32 01	Player Emese Hof Beatrice Mompremier Laura Cornelius	8-2 A	Total FG-FGA 9-15 6-13 3-13	3-Ptr FG-FGA 0-0 0-0 0-3	FT-FTA 3-5 6-10 2-2	Off I 3 6 0	00000000000000000000000000000000000000	ds Tot 13 12	PF 1 4 2	21 18 8	A 1 1 6	TO 0 1 3	Blk 4 1 0	Stl 0 2 1	3 Min 36 34 37
## 21 32 01 03	Player Emese Hof Beatrice Mompremier Laura Cornelius Endia Banks	8-2 A	Total FG-FGA 9-15 6-13 3-13 1-3	3-Ptr FG-FGA 0-0 0-0 0-3 0-2	FT-FTA 3-5 6-10 2-2 0-0	Off I 3 6 0 2	6-9 10 10 6 3	ds Tot 13 12 3	PF 1 4 2 4	21 18 8 2	A 1 1 6 2	TO 0 1 3 1	Blk 4 1 0	Stl 0 2 1 0	36 34 37 24
21 32 01 03 05	Player Emese Hof Beatrice Mompremier Laura Cornelius Endia Banks Mykea Gray	8-2 A	Total FG-FGA 9-15 6-13 3-13 1-3 2-8	3-Ptr FG-FGA 0-0 0-0 0-3 0-2 1-5	57-FTA 3-5 6-10 2-2 0-0 5-6	Off I 3 6 0 2	00000000000000000000000000000000000000	ds Tot 13 12 3 0	PF 1 4 2 4 3	21 18 8 2 10	A 1 1 6 2 1	TO 0 1 3 1 4	Blk 4 1 0 0	Sti 0 2 1 0	36 34 37 24 25
## 21 32 01 03 05 12	Player Emese Hof Beatrice Mompremier Laura Cornelius Endia Banks Mykea Gray Sarah Mortensen	8-2 A	Total FG-FGA 9-15 6-13 3-13 1-3 2-8 0-2	3-Ptr FG-FGA 0-0 0-0 0-3 0-2 1-5 0-2	57-FTA 3-5 6-10 2-2 0-0 5-6 0-0	Off I 3 6 0 2 0	00000000000000000000000000000000000000	ds Tot 13 12 3 0 0	PF 1 4 2 4 3 1	21 18 8 2 10 0	A 1 1 6 2 1 0	TO 0 1 3 1 4 0	Blk 4 1 0 0	Stl 0 2 1 0 0	36 34 37 24 25 6
21 32 01 03 05 12	Player Emese Hof Beatrice Mompremier Laura Cornelius Endia Banks Mykea Gray Sarah Mortensen Taylor Mason	8-2 A	Total FG-FGA 9-15 6-13 3-13 1-3 2-8 0-2 4-6	3-Ptr FG-FGA 0-0 0-0 0-3 0-2 1-5 0-2 2-3	57-FTA 3-5 6-10 2-2 0-0 5-6 0-0 3-4	3 6 0 2 0 0	0 0 1	ds Tot 13 12 3 0 0	PF 1 4 2 4 3 1 2	21 18 8 2 10 0 13	A 1 1 6 2 1 0 0	TO 0 1 3 1 4 0 0 0	Blk 4 1 0 0 0 0	Sti 0 2 1 0 0 0	36 34 37 24 25 6 20
## 21 32 01 03 05 12 13 20	Player Emese Hof Beatrice Mompremier Laura Cornelius Endia Banks Mykea Gray Sarah Mortensen Taylor Mason Kelsey Marshall	8-2 A	Total FG-FGA 9-15 6-13 3-13 1-3 2-8 0-2 4-6 0-2	3-Ptr FG-FGA 0-0 0-0 0-3 0-2 1-5 0-2 2-3 0-1	5-5 6-10 2-2 0-0 5-6 0-0 3-4 0-2	0 0 0 0 0 0 1 0 0 0 0 0 0 0 0 0 0 0 0 0	Def 10 6 3 1 0 0 1 1 1	ds Tot 13 3 3 0 0 2 1	PF 1 4 2 4 3 1 2 1	21 18 8 2 10 0 13 0	A 1 1 6 2 1 0 0 1	TO 0 1 3 1 4 0 0 1	Blk 4 1 0 0 0 0 0 0 0 0	Sti 0 2 1 0 0 0 0 0 0 0	Min 36 34 37 24 25 6 20 13
## 21 32 01 03 05 12 13 20	Player Emese Hof Beatrice Mompremier Laura Cornelius Endia Banks Mykea Gray Sarah Mortensen Taylor Mason Kelsey Marshall Khaila Prather	8-2 A	Total FG-FGA 9-15 6-13 3-13 1-3 2-8 0-2 4-6	3-Ptr FG-FGA 0-0 0-0 0-3 0-2 1-5 0-2 2-3	57-FTA 3-5 6-10 2-2 0-0 5-6 0-0 3-4	0 0 0 0 1 0 3	0 0 1 1 0 0 0 1 0 0 0 0 0 0 0 0 0 0 0 0	ds Tot 13 12 3 0 0 2 1 3	PF 1 4 2 4 3 1 2	21 18 8 2 10 0 13	A 1 1 6 2 1 0 0	TO 0 1 3 1 4 0 0 1 0 0	Blk 4 1 0 0 0 0	Sti 0 2 1 0 0 0	36 34 37 24 25 6 20
## 21 32 01 03 05 12 13 20	Player Emese Hof Beatrice Mompremier Laura Cornelius Endia Banks Mykea Gray Sarah Mortensen Taylor Mason Kelsey Marshall Khaila Prather Team	8-2 A	Total FG-FGA 9-15 6-13 3-13 1-3 2-8 0-2 4-6 0-2 0-2	3-Ptr FG-FGA 0-0 0-0 0-3 0-2 1-5 0-2 2-3 0-1 0-0	5-6 6-10 2-2 0-0 5-6 0-0 3-4 0-2 0-0	Off I 3 6 0 2 0 0 1 0 3 6	0 0 1 1 0 0 3	ds Tot 13 12 3 0 0 2 1 3 9	PF 1 4 2 4 3 1 2 1 0	21 18 8 2 10 0 13 0	A 1 1 6 2 1 0 0 0	TO 0 1 3 1 4 0 0 1 0 1	Blk 4 1 0 0 0 0 0 0 0 0	Stl 0 2 1 0 0 0 0 0 0 0 0	36 34 37 24 25 6 20 13 5
21 32 01 03 05 12 13 20 25	Player Emese Hof Beatrice Mompremier Laura Cornelius Endia Banks Mykea Gray Sarah Mortensen Taylor Mason Kelsey Marshall Khaila Prather Team Totals	8-2 A	Total FG-FGA 9-15 6-13 3-13 1-3 2-8 0-2 4-6 0-2 0-2	3-Ptr FG-FGA 0-0 0-0 0-3 0-2 1-5 0-2 2-3 0-1 0-0	FT-FTA 3-5 6-10 2-2 0-0 5-6 0-0 3-4 0-2 0-0	Off I 3 6 0 2 0 0 1 0 3 6	00 0 0 0 0 0 0 0 0 0 0 0 0 0 0 0 0 0 0	ds Tot 13 12 3 3 0 0 2 1 3 9	PF 1 4 2 4 3 1 2 1 0 0 18	21 18 8 2 10 0 13 0 72	A 1 1 6 2 1 0 0 1 0	TO 0 1 3 1 4 0 0 1 1 1 1 1 1 1 1 1	Blk 4 1 0 0 0 0 0 0 0 0 5	Sti 0 2 1 0 0 0 0 0 0 0 3	36 34 37 24 25 6 20 13 5
21 32 01 03 05 12 13 20 25	Player Emese Hof Beatrice Mompremier Laura Cornelius Endia Banks Mykea Gray Sarah Mortensen Taylor Mason Kelsey Marshall Khalia Prather Team Totals	8-2 A	Total FG-FGA 9-15 6-13 3-13 1-3 2-8 0-2 4-6 0-2 0-2 25-64	3-Ptr FG-FGA 0-0 0-0 0-3 0-2 1-5 0-2 2-3 0-1 0-0	FT-FTA 3-5 6-10 2-2 0-0 5-6 0-0 3-4 0-2 0-0 19-29	Off I 3 6 0 2 0 0 1 0 3 6	00 0 0 0 0 0 0 0 0 0 0 0 0 0 0 0 0 0 0	ds Tot 13 12 3 3 0 0 2 1 3 9	PF 1 4 2 4 3 1 2 1 0 0 18	21 18 8 2 10 0 13 0 72	A 1 1 1 6 2 1 0 0 1 1 0 1 1 2 2 2 5 - 1 2 2 5 - 2 5 - 1 2 2 5 - 2 5 - 2 5 - 2 5 - 2 5 - 2 5 - 2 5 - 2 5 - 2 5 - 2 5 - 2 5 - 2 5 - 2 5 - 2 5 - 2 5 - 2 5 - 2 5 - 2 5 - 2 5 - 2 5 - 2 5 - 2 5 - 2 5 - 2 5 - 2 5 - 2 5 - 2 5 - 2 5 - 2 5 - 2 5 - 2 5 - 2 5 - 2 5 - 2 5 - 2 5 - 2 5 - 2 5 - 2 5 - 2 5 - 2 5 - 2 5 - 2 5 - 2 5 - 2 5 - 2 5 - 2 5 - 2 5 - 2 5 - 2 5 - 2 5 - 2 5 - 2 5 - 2 5 - 2 5 - 2 5 - 2 5 - 2 5 - 2 5 - 2 5 - 2 5 - 2 5 - 2 5 - 2 5 - 2 5 - 2 5 - 2 5 - 2 5 - 2 5 - 2 5 - 2 5 - 2 5 - 2 5 - 2 5 - 2 5 - 2 5 - 2 5 - 2 5 - 2 5 - 2 5 - 2 5 - 2 5 - 2 5 - 2 5 - 2 5 - 2 5 - 2 5 - 2 5 - 2 5 - 2 5 - 2 5 - 2 5 - 2 5 - 2 5 - 2 5 - 2 5 - 2 5 - 2 5 - 2 5 - 2 5 - 2 5 - 2 5 - 2 5 - 2 5 - 2 5 - 2 5 - 2 5 - 2 5 - 2 5 - 2 5 - 2 5 - 2 5 - 2 5 - 2 5 - 2 5 - 2 5 - 2 5 - 2 5 - 2 5 - 2 5 - 2 5 - 2 5 - 2 5 - 2 5 - 2 5 - 2 5 - 2 5 - 2 5 - 2 5 - 2 5 - 2 5 - 2 5 - 2 5 - 2 5 - 2 5 - 2 5 - 2 5 - 2 5 - 2 5 - 2 5 - 2 5 - 2 5 - 2 5 - 2 5 - 2 5 - 2 5 - 2 5 - 2 5 - 2 5 - 2 5 - 2 5 - 2 5 - 2 5 - 2 5 - 2 5 - 2 5 - 2 5 - 2 5 - 2 5 - 2 5 - 2 5 - 2 5 - 2 5 - 2 5 - 2 5 - 2 5 - 2 5 - 2 5 - 2 5 - 2 5 - 2 5 - 2 5 - 2 5 - 2 5 - 2 5 - 2 5 - 2 5 - 2 5 - 2 5 - 2 5 - 2 5 - 2 5 - 2 5 - 2 5 - 2 5 - 2 5 - 2 5 - 2 5 - 2 5 - 2 5 - 2 5 - 2 5 - 2 5 - 2 5 - 2 5 - 2 5 - 2 5 - 2 5 - 2 5 - 2 5 - 2 5 - 2 5 - 2 5 - 2 5 - 2 5 - 2 5 - 2 5 - 2 5 - 2 5 - 2 5 - 2 5 - 2 5 - 2 5 - 2 5 - 2 5 - 2 5 - 2 5 - 2 5 - 2 5 - 2 5 - 2 5 - 2 5 - 2 5 - 2 5 - 2 5 - 2 5 - 2 5 - 2 5 - 2 5 - 2 5 - 2 5 - 2 5 - 2 5 - 2 5 - 2 5 - 2 5 - 2 5 - 2 5 - 2 5 - 2 5 - 2 5 - 2 5 - 2 5 - 2 5 - 2 5 - 2 5 - 2 5 - 2 5 - 2 5 - 2 5 - 2 5 - 2 5 - 2 5 - 2 5 - 2 5 - 2 5 - 2 5 - 2 5 - 2 5 - 2 5 - 2 5 - 2 5 - 2 5 - 2 5 - 2 5 - 2 5 - 2 5 - 2 5 - 2 5 - 2 5 - 2 5 - 2 5 - 2 5 - 2 5 - 2 5 - 2 5 - 2 5 - 2 5 - 2 5 - 2 5 - 2 5 - 2 5 - 2 5 - 2 5 - 2 5 - 2 5 - 2 5 - 2 5 - 2 5 - 2 5 - 2 5 - 2 5 - 2 5 - 2 5 - 2 5 - 2 5 - 2 5 - 2 5 - 2 5 - 2 5 - 2 5 - 2 5 - 2 5 - 2 5 - 2 5 - 2 5 - 2 5 - 2 5 - 2 5 - 2 5 - 2 5 - 2 5 - 2 5 - 2 5 - 2 5 - 2 5 - 2 5 - 2 5 - 2 5 - 2 5 - 2 5 - 2 5 - 2 5 - 2 5 - 2 5 - 2 5 - 2 5 - 2 5 - 2 5 - 2 5 - 2 5 - 2 5 - 2	TO 0 1 3 1 4 0 0 0 1 1 1 1 1 1 1 1 1 1 1 1 1 1 1	Blk 4 1 0 0 0 0 0 0 0 0	Sti 0 2 1 0 0 0 0 0 0 0 0 3	36 34 37 24 25 6 20 13 5
21 32 01 03 05 12 13 20 25	Player Emese Hof Beatrice Mompremier Laura Cornelius Endia Banks Mykea Gray Sarah Mortensen Taylor Mason Kelsey Marshall Khaila Prather Team Totals	f f g g q	Total FG-FGA 9-15 6-13 3-13 1-3 2-8 0-2 4-6 0-2 0-2	3-Ptr FG-FGA 0-0 0-0 0-3 0-2 1-5 0-2 2-3 0-1 0-0	FT-FTA 3-5 6-10 2-2 0-0 5-6 0-0 3-4 0-2 0-0 19-29	Off I 3 6 0 2 0 0 1 0 3 6	00 0 0 0 0 0 0 0 0 0 0 0 0 0 0 0 0 0 0	ds Tot 13 12 3 3 0 0 2 1 3 9 46	PF 1 4 2 4 3 1 2 1 0 0 18	21 18 8 2 10 0 13 0 72	A 1 1 6 2 1 0 0 1 0 1 2 1 2 1 0	TO 0 1 3 1 4 0 0 0 1 1 1 1 1 1 1 1 1 1 1 1 1 1 1	Blk 4 1 0 0 0 0 0 0 5 9.1%	Sti 0 2 1 0 0 0 0 0 0 0 0 3	36 34 37 24 25 6 20 13 5
## 21 32 01 03 05 12 13 20 25	25 Miami 72 • 20-5, 1 Player Emese Hof Beatrice Mompremier Laura Cornelius Endia Banks Mykea Gray Sarah Mortensen Taylor Mason Kelsey Marshall Khaila Prather Team Totals 1-69 % 9-16 56.37% 204 376 % 1-6 16.7% 177 % 3-4 7.5%	f f q g q	Total FG-FGA 9-15 6-13 3-13 1-3 2-8 0-2 4-6 0-2 0-2 25-64 33.3% 66.7%	3-Ptr FG-FGA 0-0 0-0 0-3 0-2 1-5 0-2 2-3 0-1 0-0 3-16	FT-FTA 3-5 6-10 2-2 0-0 5-6 0-0 3-4 0-2 0-0 19-29	Off I 3 6 0 2 0 0 1 0 3 6	00 0 0 0 0 0 0 0 0 0 0 0 0 0 0 0 0 0 0	ds Tot 13 12 3 3 0 0 2 1 3 9 46	PF 1 4 2 4 3 1 2 1 0 0 18	21 18 8 2 10 0 13 0 72	A 1 1 6 2 1 0 0 1 0 1 2 1 2 1 0	TO 0 1 3 1 4 0 0 1 1 1 1 1 1 1 1 1 1 1 1 1 1 1 1	Blk 4 1 0 0 0 0 0 0 5 9.1%	Sti 0 2 1 0 0 0 0 0 0 0 0 3	Min 36 34 37 24 25 6 20 13 5
21 32 01 03 05 12 13 20 25	25 Miami 72 • 20-5, i Player Emese Hof Beatrice Mompremier Laura Cornelius Endia Banks Mykea Gray Sarah Mortensen Taylor Mason Kelsey Marshall Khalla Prather Team Totals 10-10-10-10-10-10-10-10-10-10-10-10-10-1	f f g g q	Total FG-FGA 9-15 6-13 3-13 1-3 2-8 0-2 4-6 0-2 0-2 25-64 33.3% 66.7%	3-Ptr FG-FGA 0-0 0-0 0-3 0-2 1-5 0-2 2-3 0-1 0-0 3-16	FT-FTA 3-5 6-10 2-2 0-0 5-6 0-0 3-4 0-2 0-0 19-29 35.3% 40.0%	Off I 3 6 0 2 0 0 1 0 3 6	00 0 0 0 0 0 0 0 0 0 0 0 0 0 0 0 0 0 0	ds Tot 13 12 3 3 0 0 2 1 3 9 46	PF 1 4 2 4 3 1 2 1 0 0 18	21 18 8 2 10 0 13 0 72	A 1 1 6 2 1 0 0 1 0 1 2 1 2 1 0	TO 0 1 3 1 4 0 0 1 1 1 1 1 1 1 1 1 1 1 1 1 1 1 1	Blk 4 1 0 0 0 0 0 0 5 9.1%	Sti 0 2 1 0 0 0 0 0 0 0 0 3	36 34 37 24 25 6 20 13 5
21 32 01 03 05 12 13 20 25	Player Emese Hof Beatrice Mompremier Laura Cornelius Endia Banks Mykea Gray Sarah Mortensen Tealis Khalia Prather Team Totals Trata Sarah Sarah Sarah Mortensen Team Totals Totals Trata Sarah Sarah Sarah Sarah Mortensen Team Team Team Team Team Team Team Team	f f g g q	Total FG-FGA 9-15 6-13 3-13 1-3 2-8 0-2 4-6 0-2 0-2 25-64 33.3% 66.7%	3-Ptr FG-FGA 0-0 0-0 0-3 0-2 1-5 0-2 2-3 0-1 0-0 3-16	FT-FTA 3-5 6-10 2-2 0-0 5-6 0-0 3-4 0-2 0-0 19-29 35.3% 40.0%	Off I 3 6 0 2 0 0 1 0 3 6	00 0 0 0 0 0 0 0 0 0 0 0 0 0 0 0 0 0 0	ds Tot 13 12 3 3 0 0 2 1 3 9 46	PF 1 4 2 4 3 1 2 1 0 0 18	21 18 8 2 10 0 13 0 72	A 1 1 6 2 1 0 0 1 0 1 2 1 2 1 0	TO 0 1 3 1 4 0 0 1 1 1 1 1 1 1 1 1 1 1 1 1 1 1 1	Blk 4 1 0 0 0 0 0 0 5 9.1%	Sti 0 2 1 0 0 0 0 0 0 0 0 3	36 34 37 24 25 6 20 13 5
21 32 01 03 05 12 13 20 25 Ist	Player Emese Hof Beatrice Momprenier Laura Cornelius Findie Banks Nykoa Mortensen Lykoa Mortensen Lykoa Mortensen Taylor Mason Kelsey Marshall Khalla Parther Team Team Team Team Team Team Team Team	f f f q q q t: 6-18 0-4 2-3 2-3 2-4 None	Total FG-FGA 9-15 6-13 3-13 1-3 2-8 0-2 4-6 0-2 0-2 25-64 33.3% 66.7%	3-Ptr FG-FGA 0-0 0-0 0-3 0-2 1-5 0-2 2-3 0-1 0-0 3-16 3ed: 6-17 2-5 4-16 forris	FT-FTA 3-5 6-10 2-2 0-0 5-6 0-0 3-4 0-2 0-0 19-29 35.3% 40.0% 40.0%	Off I 3 6 0 2 0 0 1 0 3 6	00 0 0 0 0 0 0 0 0 0 0 0 0 0 0 0 0 0 0	ds Tot 13 12 3 3 0 0 2 1 3 9 46	PF 1 4 2 4 3 1 2 1 0 0 18	21 18 8 2 10 0 13 0 72	A 1 1 6 2 1 0 0 1 0 1 0 1 2 1 1 1 1 1 1 1 1 1 1	TO 0 1 3 1 4 0 0 1 1 1 1 1 1 1 1 1 1 1 1 1 1 1 1	Blk 4 1 0 0 0 0 0 0 5 9.1%	Stl 0 2 1 0 0 0 0 0 0 0 3	36 34 37 24 25 6 20 13 5
21 32 01 03 05 12 13 20 25 Offi Tec Atte	25 Miami 72 • 20-5, i Player Emese Hof Beatrice Mompremier Laura Cornelius Endia Banks Mykea Gray Sarah Mortensen Taylor Mason Kelsey Marshall Khalla Prather Team Totals 10-10-10-10-10-10-10-10-10-10-10-10-10-1	f f g g q	Total FG-FGA 9-15 6-13 3-13 1-3 2-8 0-2 4-6 0-2 0-2 25-64 33.3% 66.7% y, Bruce No. #25 Mia	3-Ptr FG-FGA 0-0 0-0 0-3 0-2 1-5 0-2 2-3 0-1 0-0 3-16	FT-FTA 3-5 6-10 2-2 0-0 5-6 0-0 3-4 0-2 0-0 19-29 35.3% 40.0%	Off I 3 6 0 2 0 0 1 0 3 6 21 4th:	00 0 0 0 0 0 0 0 0 0 0 0 0 0 0 0 0 0 0	ds Tot 13 12 3 3 0 0 2 1 3 9 46	PF 1 4 2 4 3 1 2 1 0 0 188%	21 18 8 2 10 0 13 0 0	A 1 1 6 2 1 0 0 1 1 2 2 2 2 5 3 - 1 1 9 - 1 1 9 - 1	TO 0 1 3 1 4 0 0 0 1 1 1 1 1 1 1 1 1 1 1 1 1 1 1	Blk 4 1 0 0 0 0 0 0 0 0 5 9.1%	Sti 0 2 1 0 0 0 0 0 0 0 0 0 0 0 0 0 0 0 0 0	36 34 37 24 25 6 20 13 5

#25 Miami 65 • 21-5, 9-			ents Ce	enter, F	itts	burg	ıh,	Pa.						
	2 A	сс												
		Total	3-Ptr		Rel	ooune	ds							
# Player		FG-FGA		FT-FTA				PF	TP	Δ	то	RIV	Stil	Min
21 Emese Hof		4-8	0-0	3-6	4		11	4	11	4	1	4	0	20
Beatrice Mompremier	f	9-12	0-0	5-7	4	9	13	1	23	0	2	1	1	29
1 Laura Cornelius	9	1-6	1-3	2-2	0	4	4	ō	- 5	3	4	ō	ō	27
3 Endia Banks	g	0-5	0-1	2-2	1	7	8	1	2	4	0	0	0	27
s Mykea Grav	0	3-9	2-6	0-0	0	Ö	ō	2	8	1	2	ō	1	25
2 Sarah Mortensen	- 1	1-5	1-5	0-0	0	0	o	3	3	2	1	0	0	13
3 Taylor Mason		0-3	0-2	0-0	1	1	2	1	0	1	0	0	0	21
15 Jamir Huston		0-1	0-0	2-2	2	0	2	2	2	0	0	0	0	7
No Kelsey Marshall		3-7	2-5	0-0	0	0	0	2	8	1	2	0	1	16
3 Rebecca Ripley		0-3	0-2	0-0	0	0	0	1	0	0	1	0	0	3
s Khaila Prather		1-1	0-0	1-2	0	4	4	3	3	0	1	0	0	12
Team					4	1	5							
Totals		22-60	6-24	15-21	16	33	49	20	65	16	14	5	3	200
FT %: 2-4 50.0%	1-7 6-8	17.6% 14.3% 75.0%	3rd: 9-16 2-6 2-3	56.3% 33.3% 66.7%	4th:	3-13 0-4 5-6	- 0	1.1% 1.0% 1.3%	Gam	6-2 15-3	50 3 94 2 21 7	6.7% 5.0% 1.4%	R	leadbal ebound 4
Pittsburgh 51 • 9-16, 0-	11 /													
		Total	3-Ptr			ooun								
# Player				FT-FTA				PF	TP		TO		Stl	Min
1 Garven,Danielle	f	4-12	0-0	5-12	3	3	6	3	13	0	0	0	1	29
1 Cara Judkins	с	4-10	0-0	0-0	3	1	4	3	8	0	1	0	0	22
3 Whitney, Jasmine	q	3-7	0-2	3-3	1	7	8	3	9	6	2	0	2	28
4 Walsh,Cassidy	9	2-9	1-6	3-3	2	1	3	3	8	1	1	0	1	27
4 Kauai Bradley	9	0-6	0-5	1-2	1	5	6	3	1	0	3	2		25
		1-4	0-0										1	
					1	1	2	2	4	1	1	0	0	16
o Ismini Prapa		1-1	1-1	0-0	0	0	0	0	3	0	ō	0	0	16 5
o Ismini Prapa 3 Kyla Nelson		0-5	0-5	0-0 2-2	0	0	0	0	2	0	0	0	0	16 5 18
o Ismini Prapa 3 Kyla Nelson 2 Jaala Henry		0-5 1-5	0-5 0-0	0-0 2-2 1-3	0 1 0	0	0 1 3	0 1 3	2	0 0 1	0	0 0 0 3	0 0 0	16 5 18 18
o Ismini Prapa 3 Kyla Nelson 2 Jaala Henry 2 Kalista Walters		0-5	0-5	0-0 2-2	0 1 0 0	0 0 3 0	0 1 3 0	0	2	0	0 0 0 1	0	0	16 5 18
o Ismini Prapa 3 Kyla Nelson 2 Jaala Henry		0-5 1-5	0-5 0-0	0-0 2-2 1-3	0 1 0	0 0 3 0 3	0 1 3 0 5	0 1 3 2	3 3 0	0 0 1 1	0	0 0 0 3	0 0 0 0	16 5 18 18 12
0. Ismini Prapa 3. Kyla Nelson 12. Jaala Henry 12. Kalista Walters Team Totals 1st - FG %: 7-17 41.2% 2nd: 1 3rG %: 0-4 0.0% 2nd: 1 7 %: 4-5 80.0%	0-5 2-4	0-5 1-5 0-1 16-60 0.0% 0.0% 50.0%	0-5 0-0 0-0 2-19 3rd: 4-15 1-6 6-8	0-0 2-2 1-3 0-0	0 1 0 0 2	0 0 3 0 3	0 1 3 0 5 38	0 1 3 2	3 2 3 0	0 0 1 1	0 0 0 1 1 10	0 0 0 3 1	0 0 0 0 1	16 5 18 18 12 200
15 Ismini Prapa 13 Kyla Nelson 12 Jaala Henry 12 Kalista Walters Team Totals 13 F6 %: 7.17 41.2% 13 6%: 0-4 0.0% 17%: 1-4 80.0% 17%: 1-4 80.0% 17%: 1-4 80.0% 17%: 1-4 80.0% 17%: 1-4 80.0% 17%: 1-4 80.0% 17%: 1-4 80.0% 17%: 1-4 80.0% 17%: 1-4 80.0% 17%: 1-4 80.0% 17%: 1-4 80.0% 17%: 1-4 80.0% 17%: 1-4 80.0% 17%: 1-4 80.0% 17%: 1-4 80.0% 17%: 1-4 80.0% 17%: 1-4 80.0% 17%: 1-4 80.0% 17%: 1-4 80.0% 17%: 1-4 80.0% 17%: 1-4 80.0% 17%: 1-4 80.0% 17%: 1-4 80.0% 17%: 1-4 80.0% 17%: 1-4 80.0% 17%: 1-4 80.0% 17%: 1-4 80.0% 17%: 1-4 80.0% 17%: 1-4 80.0% 17%: 1-4 80.0% 17%: 1-4 80.0% 17%: 1-4 80.0% 17%: 1-4 80.0% 17%: 1-4 80.0% 17%: 1-4 80.0% 17%: 1-4 80.0% 17%: 1-4 80.0% 17%: 1-4 80.0% 17%: 1-4 80.0% 17%: 1-4 80.0% 17%: 1-4 80.0% 17%: 1-4 80.0% 17%: 1-4 80.0% 17%: 1-4 80.0% 17%: 1-4 80.0% 17%: 1-4 80.0% 17%: 1-4 80.0% 17%: 1-4 80.0% 17%: 1-4 80.0% 17%: 1-4 80.0% 17%: 1-4 80.0% 17%: 1-4 80.0% 17%: 1-4 80.0% 17%: 1-4 80.0% 17%: 1-4 80.0% 17%: 1-4 80.0% 17%: 1-4 80.0% 17%: 1-4 80.0% 17%: 1-4 80.0% 17%: 1-4 80.0% 17%: 1-4 80.0% 17%: 1-4 80.0% 17%: 1-4 80.0% 17%: 1-4 80.0% 17%: 1-4 80.0% 17%: 1-4 80.0% 17%: 1-4 80.0% 17%: 1-4 80.0% 17%: 1-4 80.0% 17%: 1-4 80.0% 17%: 1-4 80.0% 17%: 1-4 80.0% 17%: 1-4 80.0% 17%: 1-4 80.0% 17%: 1-4 80.0% 17%: 1-4 80.0% 17%: 1-4 80.0% 17%: 1-4 80.0% 17%: 1-4 80.0% 17%: 1-4 80.0% 17%: 1-4 80.0% 17%: 1-4 80.0% 17%: 1-4 80.0% 17%: 1-4 80.0% 17%: 1-4 80.0% 17%: 1-4 80.0% 17%: 1-4 80.0% 17%: 1-4 80.0% 17%: 1-4 80.0% 17%: 1-4 80.0% 17%: 1-4 80.0% 17%: 1-4 80.0% 17%: 1-4 80.0% 17%: 1-4 80.0% 17%: 1-4 80.0% 17%: 1-4 80.0% 17%: 1-4 80.0% 17%: 1-4 80.0% 17%: 1-4 80.0% 17%: 1-4 80.0%	0-5 2-4 iles, I Pitts	0-5 1-5 0-1 16-60 0.0% 50.0% Sobby Ra- burgh-No	0-5 0-0 0-0 2-19 3rd: 4-15 1-6 6-8 yone.	0-0 2-2 1-3 0-0 17-27 26.7% 16.7% 75.0%	0 1 0 0 2	0 0 3 0 3 24	0 1 3 0 5 38	0 1 3 2 23	3 2 3 0 51	0 1 1 10 10 10 10 10 10 10 10 10 10 10 1	0 0 1 1 10	0 0 0 3 1 6 6.7% 0.5% 3.0%	0 0 0 0 1	16 5 18 18 12 200 leadbal ebound
10. Ismini Prapa 13. Kyla Nelson 12. Jaala Henry 12. Kalista Walters Team Totals 151-16 %: 7-17 41.2% 2nd: 1 151-1	0-5 2-4 iles, I Pitts	0-5 1-5 0-1 16-60 0.0% 50.0% Sobby Rasburgh-No	0-5 0-0 0-0 2-19 3rd: 4-15 1-6 6-8 yone.	0-0 2-2 1-3 0-0 17-27 26.7% 16.7% 75.0%	0 1 0 0 2	0 0 3 0 3 24 5-17	0 1 3 0 5 38	0 1 3 2 23	3 2 3 0 51 Gam	0 0 1 1 10 10 16-16-17-17-17-17-17-17-17-17-17-17-17-17-17-	0 0 1 1 10 60 2 9 1 27 6	0 0 3 1 6 6.7% 0.5% 3.0%	0 0 0 0 1 6	16 5 18 18 12 200 leadbal ebound 7
10. Ismini Prapa 13. Kyla Nelson 12. Jaala Henry 12. Kalista Walters Team 17otals 111. F08. 7.17 4.2%, 2nd. 1 376 %: 0.4 0.0% 17ic. 45. 80.9%	0-5 2-4 iles, I Pitts	0-5 1-5 0-1 16-60 0.0% 50.0% Sobby Ra- burgh-No	0-5 0-0 0-0 2-19 3rd: 4-15 1-6 6-8 yone.	0-0 2-2 1-3 0-0 17-27 26.7% 16.7% 75.0%	0 1 0 0 2	0 0 3 0 3 24	0 1 3 0 5 38	0 1 3 2 23	3 2 3 0 51	0 0 1 1 10 10 10 10 10 17:	0 0 1 1 10	0 0 3 1 6 6.7% 0.5% 3.0%	0 0 0 0 1 6	16 5 18 18 12 200 leadbal ebound

20 Miami vs #2 Louis		e Gai	ne Tota	ıls Fi	nal s	Stat	isti	cs						
2/17/19 3:00 p.m. at		Yum! C	enter	Louisv	ille,	Ky.								
20 Miami 79 • 22-5.	10-2	ACC												
20 14181111 79 4 22-3,	10-2	Total	3-Ptr		Dok	oun	de							
# Plaver			FG-FGA	I		Def		PF	TP		то	DII.	cul	Min
Fmese Hof	f	10-16	0-0	5-7	2	5	7	3	25	5	0	1	3	35
Beatrice Mompremier		3-12	0-0	2-2	0	7	7	2	8	1	5	1	1	30
Laura Cornelius	9	4-6	2-2	6-7	0	4	4	1	16	6	3	0	0	35
Endia Banks	9	3-3	1-1	0-0	0	2	2	2	7	1	1	0	0	22
Mvkea Grav	9	3-5	1-1	3-5	0	5	5	1	10	0	1	0	2	28
Sarah Mortensen	9	0-0	0-0	0-0	0	0	0	0	0	0	0	0	0	3
Taylor Mason		0-0	0-0	2-2	0	1	1	0	2	0	0	0	1	14
Kelsev Marshall		3-5	2-4	0-0	0	5	5	1	8	0	0	0	0	22
Khaila Prather		1-1	0-0	1-2	2	0	2	Ô	3	0	1	0	0	11
Team					1	0	1				2		Ŭ	
Totals		27-49	6-8	19-25	5	29	34	10	79	13	13	2	7	200
st - FG %: 4-12 33.3% 2nd	: 7-13	53.8%	3rd: 7-10	70.0%		9-14		1.3%	·	27-	40 5	5.1%)eadhall
3FG %: 3-4 75.0%	1-1	100.0%	0-1	0.0%	401.	2-2	100	0.0%	Gam	6-	8 7	5.0%		ebounds
FT %: 2-4 50.0%	1-3	33.3%	4-4	100.0%		12-1-	4 85	5.7%		19-	25 7	6.0%		4
2 Louisville 73 • 23-2	2, 10	-2 ACC												
		Total	3-Ptr		Ret	oun	ds							
: Player			3-Ptr FG-FGA	FT-FTA				PF	TP	А	то	Blk	StI	Min
	f			FT-FTA 0-0				PF 3	TP 6	A 1	TO 1	Blk 0	Stl 0	Min 27
Sam Fuehring	f	FG-FGA	FG-FGA		Off	Def	Tot							
Sam Fuehring Bionca Dunham		FG-FGA 3-10	FG-FGA 0-3	0-0	Off 3	Def	Tot 5 8 3	3	6	1	1	0	0	27
Sam Fuehring Bionca Dunham Arica Carter Jazmine Jones	f	FG-FGA 3-10 6-7 2-7 3-8	0-3 0-0 2-6 0-3	0-0 0-0 0-0 1-1	Off 3 3 1 2	Def 2 5 2 3	Tot 5 8 3 5	3 1 4 2	6 12 6 7	1 1 4 2	1 0 1	0 1 0	0 0 1 0	27 24 28 25
Sam Fuehring Bionca Dunham Arica Carter Jazmine Jones	f g	FG-FGA 3-10 6-7 2-7	FG-FGA 0-3 0-0 2-6	0-0 0-0 0-0	Off 3 3	Def 2 5 2	Tot 5 8 3 5	3 1 4 2 2	6 12 6	1 4	1 0 1 1 3	0 1 0 0	0 1 0 1	27 24 28 25 39
B Sam Fuehring B Bionca Dunham A Arica Carter Jazmine Jones A Sia Durr Dana Evans	f g	FG-FGA 3-10 6-7 2-7 3-8 5-17 5-13	FG-FGA 0-3 0-0 2-6 0-3 1-10 4-7	0-0 0-0 0-0 1-1 5-6 0-0	Off 3 3 1 2 0	Def 2 5 2 3 1	Tot 5 8 3 5 1	3 1 4 2 2 2	6 12 6 7 16 14	1 4 2 5 4	1 0 1 1 3 2	0 1 0 0 0	0 0 1 0 1	27 24 28 25 39 29
B Sam Fuehring B Bionca Dunham Arica Carter B Jazmine Jones Asia Durr Dana Evans Mykasa Robinson	f g	FG-FGA 3-10 6-7 2-7 3-8 5-17 5-13 0-0	FG-FGA 0-3 0-0 2-6 0-3 1-10 4-7 0-0	0-0 0-0 0-0 1-1 5-6 0-0 0-0	Off 3 3 1 2 0 1	Def 2 5 2 3 1 1	Tot 5 8 3 5 1 2	3 1 4 2 2 2 2	6 12 6 7 16 14 0	1 4 2 5 4 0	1 0 1 1 3 2 0	0 1 0 0 0 0	0 0 1 0 1 0	27 24 28 25 39 29 2
Sam Fuehring Bionca Dunham Arica Carter Jazmine Jones Asia Durr Dana Evans Mykasa Robinson Kylee Shook	f g	FG-FGA 3-10 6-7 2-7 3-8 5-17 5-13 0-0 4-6	FG-FGA 0-3 0-0 2-6 0-3 1-10 4-7 0-0 4-5	0-0 0-0 0-0 1-1 5-6 0-0 0-0	Off 3 3 1 2 0 1 0	Def 2 5 2 3 1 1 0 5	Tot 5 8 3 5 1 2 0 6	3 1 4 2 2 2 2 0 1	6 12 6 7 16 14 0 12	1 4 2 5 4 0 1	1 0 1 1 3 2 0	0 1 0 0 0 0 0	0 0 1 0 1 0 0 0	27 24 28 25 39 29 2 26
Sam Fuehring Bionca Dunham Arica Carter Jazmine Jones Asia Durr Dana Evans Mykasa Robinson Kylee Shook	f g	FG-FGA 3-10 6-7 2-7 3-8 5-17 5-13 0-0	FG-FGA 0-3 0-0 2-6 0-3 1-10 4-7 0-0	0-0 0-0 0-0 1-1 5-6 0-0 0-0	Off 3 3 1 2 0 1 0 1	Def 2 5 2 3 1 1 0 5 0	Tot 5 8 3 5 1 2 0 6	3 1 4 2 2 2 2	6 12 6 7 16 14 0	1 4 2 5 4 0	1 0 1 1 3 2 0	0 1 0 0 0 0	0 0 1 0 1 0	27 24 28 25 39 29 2
Sam Fuehring Bionca Dunham Arica Carter Jazmine Jones Asia Durr Dana Evans Mykasa Robinson Kylee Shook Jessica Laemmle Team	f g	FG-FGA 3-10 6-7 2-7 3-8 5-17 5-13 0-0 4-6 0-0	FG-FGA 0-3 0-0 2-6 0-3 1-10 4-7 0-0 4-5 0-0	0-0 0-0 0-0 1-1 5-6 0-0 0-0 0-0	Off 3 3 1 2 0 1 0 1 0 0	Def 2 5 2 3 1 1 0 5 0	Tot 5 8 3 5 1 2 0 6 0	3 1 4 2 2 2 2 0 1 1	6 12 6 7 16 14 0 12 0	1 4 2 5 4 0 1	1 0 1 1 3 2 0 0	0 1 0 0 0 0 0 2	0 0 1 0 1 0 0 0	27 24 28 25 39 29 2 26 0+
3 Sam Fuehring 3 Bionca Dunham 1 Arica Carter 3 Jazmine Jones 5 Asia Durr 1 Dana Evans 5 Mykasa Robinson 1 Kylee Shook 4 Jessica Laemmle	f g	FG-FGA 3-10 6-7 2-7 3-8 5-17 5-13 0-0 4-6	FG-FGA 0-3 0-0 2-6 0-3 1-10 4-7 0-0 4-5	0-0 0-0 0-0 1-1 5-6 0-0 0-0	Off 3 3 1 2 0 1 0 1	Def 2 5 2 3 1 1 0 5 0	Tot 5 8 3 5 1 2 0 6	3 1 4 2 2 2 2 0 1 1	6 12 6 7 16 14 0 12	1 4 2 5 4 0 1	1 0 1 1 3 2 0	0 1 0 0 0 0 0	0 0 1 0 1 0 0 0	27 24 28 25 39 29 2 26 0+
3 Sam Fuehring 3 Bionca Dunham 1 Arica Carter 3 Jazmine Jones 5 Asia Durr 1 Dana Evans 5 Mykasa Robinson 1 Kylee Shook 4 Jessica Laemmle Team Totals	f g g	FG-FGA 3-10 6-7 2-7 3-8 5-17 5-13 0-0 4-6 0-0	FG-FGA 0-3 0-0 2-6 0-3 1-10 4-7 0-0 4-5 0-0	0-0 0-0 0-0 1-1 5-6 0-0 0-0 0-0 0-0	Off 3 3 1 2 0 1 0 1 0 1	Def 2 5 2 3 1 1 0 5 0 0	Tot 5 8 3 5 1 2 0 6 0 0 30 30	3 1 4 2 2 2 2 0 1 1	6 12 6 7 16 14 0 12 0	1 4 2 5 4 0 1 0	1 0 1 1 3 2 0 0 0	0 1 0 0 0 0 0 2 0	0 0 1 0 0 0 0 0 2	27 24 28 25 39 29 2 26 0+ 200
3 Sam Fuehring 3 Bionca Dunham 1 Arica Carter 3 Jazmine Jones 5 Asia Durr Dana Evans 6 Mykasa Robinson 1 Kylee Shook 4 Jessica Laemmle Team Totals	f 9 9	FG-FGA 3-10 6-7 2-7 3-8 5-17 5-13 0-0 4-6 0-0	FG-FGA 0-3 0-0 2-6 0-3 1-10 4-7 0-0 4-5 0-0	0-0 0-0 0-0 1-1 5-6 0-0 0-0 0-0 6-7	Off 3 3 1 2 0 1 0 1 0 1	Def 2 5 2 3 1 1 0 5 0 1 9	Tot 5 8 3 5 1 2 0 6 0 0 30 30	3 1 4 2 2 2 2 0 1 1	6 12 6 7 16 14 0 12 0	1 4 2 5 4 0 1 0	1 0 1 1 3 2 0 0 0	0 1 0 0 0 0 0 2 0	0 0 1 0 0 0 0 0 2	27 24 28 25 39 29 2 26 0+ 200 Deadball ebounds
3 Sam Fuehring 3 Sam Fuehring 4 Arica Carter 3 Jazmine Jones 5 Asia Durr 1 Dana Evans 5 Mykasa Robinson 1 Kylee Shook 4 Jessica Laemmle Team Totals 50 50 49 44.4% 179 50 60 50 80	f g g g	FG-FGA 3-10 6-7 2-7 3-8 5-17 5-13 0-0 4-6 0-0 28-68	FG-FGA 0-3 0-0 2-6 0-3 1-10 4-7 0-0 4-5 0-0 11-34	0-0 0-0 0-0 1-1 5-6 0-0 0-0 0-0 6-7	Off 3 3 1 2 0 1 0 1 0 1	Def 2 5 2 3 1 1 0 5 0 0 19	Tot 5 8 3 5 1 2 0 6 0 0 30 30	3 1 4 2 2 2 2 0 1 1 1	6 12 6 7 16 14 0 12 0	1 4 2 5 4 0 1 0	1 0 1 1 3 2 0 0 0	0 1 0 0 0 0 0 0 2 0	0 0 1 0 0 0 0 0 2	27 24 28 25 39 29 2 26 0+ 200
3 Sam Fuehring 3 Bionca Dunham 4 Arica Carter 4 Arica Carter 5 Asia Durr 5 Dana Evans 6 Mykasa Robinson 1 Kylee Shook 4 Jessica Laemmle Team Totals 102 162 162 162 162 162 162 162 162 162 16	f g g g g	FG-FGA 3-10 6-7 2-7 3-8 5-17 5-13 0-0 4-6 0-0 28-68 37.5% 14.3% 66.7% Dee Kantz	FG-FGA 0-3 0-0 2-6 0-3 1-10 4-7 0-0 4-5 0-0 11-34 3rd: 5-16 2-8 2-2	0-0 0-0 0-0 1-1 5-6 0-0 0-0 0-0 6-7	Off 3 3 1 2 0 1 0 1 0 1	Def 2 5 2 3 1 1 0 5 0 0 19	Tot 5 8 3 5 1 2 0 6 0 0 30 30	3 1 4 2 2 2 2 0 1 1 1	6 12 6 7 16 14 0 12 0	1 4 2 5 4 0 1 0	1 0 1 1 3 2 0 0 0	0 1 0 0 0 0 0 0 2 0	0 0 1 0 0 0 0 0 2	27 24 28 25 39 29 2 26 0+ 200 Deadball ebounds
3 Sam Fuehring 3 Sam Fuehring 3 Bionca Dunham 4 Arica Carter 9 Jazmine Jones 5 Asia Durr 1 Dana Evans 5 Mykasa Robinson 1 Kylee Shook 4 Jessica Laemmle Team Totals 1 Comp. 9 4 4 4 4 4 4 4 4 4 4 4 4 4 4 4 4 4 4	f g g g g	FG-FGA 3-10 6-7 2-7 3-8 5-17 5-13 0-0 4-6 0-0 28-68 37.5% 14.3% 66.7% Dee Kantz	FG-FGA 0-3 0-0 2-6 0-3 1-10 4-7 0-0 4-5 0-0 11-34 3rd: 5-16 2-8 2-2	0-0 0-0 0-0 1-1 5-6 0-0 0-0 0-0 6-7	Off 3 3 1 2 0 1 0 1 0 1	Def 2 5 2 3 1 1 0 5 0 0 19	Tot 5 8 3 5 1 2 0 6 0 0 30 30	3 1 4 2 2 2 2 0 1 1 1	6 12 6 7 16 14 0 12 0	1 4 2 5 4 0 1 0	1 0 1 1 3 2 0 0 0	0 1 0 0 0 0 0 0 2 0	0 0 1 0 0 0 0 0 2	27 24 28 25 39 29 2 26 0+ 200 Deadball ebounds
3 Sam Fuehring 3 Bionca Dunham 4 Arica Carter 5 Agia Durr 1 Dana Evans 5 Agia Durr 1 Dana Evans 5 Mykasa Robinson 1 Kylee Shook 4 Jessica Leemmle Team Totals 1 Total	f g g g g	FG-FGA 3-10 6-7 2-7 3-8 5-17 5-13 0-0 4-6 0-0 28-68 37.5% 14.3% 66.7% Dee Kantz	FG-FGA 0-3 0-0 2-6 0-3 1-10 4-7 0-0 4-5 0-0 11-34 3rd: 5-16 2-2 ner	0-0 0-0 0-0 1-1 5-6 0-0 0-0 0-0 0-0 6-7	Off 3 3 1 2 0 1 0 1 0 1	Def 2 5 2 3 1 1 0 5 0 0 19	Tot 5 8 3 5 1 2 0 6 0 0 30 30	3 1 4 2 2 2 2 0 1 1 1	6 12 6 7 16 14 0 12 0	1 1 4 2 5 4 0 1 0 1 1 0	1 0 1 1 3 2 0 0 0	0 1 0 0 0 0 0 0 2 0	0 0 1 0 1 0 0 0 0	27 24 28 25 39 29 2 26 0+ 200 Deadball ebounds
3 Sam Fuehring 3 Sam Fuehring 3 Bionca Dunham 4 Arica Carter 9 Jazmine Jones 5 Asia Durr 1 Dana Evans 5 Mykasa Robinson 1 Kylee Shook 4 Jessica Laemmle Team Totals 1 Comp. 9 4 4 4 4 4 4 4 4 4 4 4 4 4 4 4 4 4 4	g g g g g	FG-FGA 3-10 6-7 2-7 3-8 5-17 5-13 0-0 4-6 0-0 28-68 37.5% 14.3% 66.7% Dee Kantz Louisville	FG-FGA 0-3 0-0 2-6 0-3 1-10 4-7 0-0 4-5 0-0 11-34 3rd: 5-16 2-8 2-2 ner	0-0 0-0 0-0 1-1 5-6 0-0 0-0 0-0 6-7	Off 3 3 1 2 0 1 0 1 0 1	Def 2 5 2 3 1 1 0 0 5 0 0 19 8-18 4-10 2-2	Tot 5 8 3 5 1 2 0 6 0 0 30 30 10 10 10 10 10 10 10 10 10 10 10 10 10	3 1 4 2 2 2 2 0 1 1 1 16 8.4%	6 12 6 7 16 14 0 12 0	1 1 4 2 5 4 0 1 0 1 1 8 2 1 1 6	1 0 1 1 3 2 0 0 0 0 8 8 68 4 34 3 7 8	0 1 0 0 0 0 0 0 2 0 3 1.2% 5.7%	0 0 1 0 0 0 0 0 0 0 2	27 24 28 25 39 29 2 26 0+ 200 Deadball abounds
3 Sam Fuehring 3 Bionca Dunham 4 Arica Carter Jazmine Jones 5 Asia Durr Dana Evans 5 Mykasa Robinson Kylee Shook Jessica Laemmle Team Totals 7 Tota	g g g g	FG-FGA 3-10 6-7 2-7 3-8 5-17 5-13 0-0 4-6 0-0 28-68 37.5% 14.3% 66-69 Dee Kantz Louisville	FG-FGA 0-3 0-0 2-6 0-3 1-10 4-7 0-0 4-5 0-0 11-34 3rd: 5-16 2-2 ner -None.	0-0 0-0 0-0 1-1 5-6 0-0 0-0 0-0 0-0 6-7	Off 3 3 1 2 0 1 0 1 0 1	Def 2 5 2 3 1 1 0 5 0 0 19 8-18 4-10 2-2	Tot 5 8 3 5 1 2 0 6 0 0 30 30 10 10 10 10 10 10 10 10 10 10 10 10 10	3 1 4 2 2 2 2 0 1 1 1 16 8.4% 8.0% 1.0%	6 12 6 7 16 14 0 12 0 73 Gam	1 1 4 2 5 4 0 1 0 18 8: 28-28-21-6-6-	1 0 1 1 1 3 2 0 0 0 0 0 8 8 68 4 3 7 8	0 1 0 0 0 0 0 0 2 0 3 1.2% 5.7%	0 0 1 0 0 0 0 0 0 2 ER	27 24 28 25 39 29 2 26 0+ 200 Deadball ebounds 1
i Sam Fuehring j Bilonca Dunham i Arica Carter j Jazmine Jones i Asia Durr Dana Evansinson i Mykasa Robinson i Mykasa Ro	f f g g g g g g g s l: 6-16 1:7 2-3 allead, ne. #2	FG-FGA 3-10 6-7 2-7 3-8 5-17 5-13 0-0 4-6 0-0 28-68 37.5% 66.7% Dee Kantz Louisville 2nd 3rc 16 18	FG-FGA 0-3 0-0 2-6 0-3 1-10 4-7 0-0 4-5 0-0 11-34 3rd: 5-16 2-2 ner -None.	0-0 0-0 0-0 1-1 5-6 0-0 0-0 0-0 0-0 6-7 31.3% 100.0%	Off 3 3 1 2 0 1 0 1 0 1	Def 2 5 2 3 1 1 0 0 5 0 0 19 8-18 4-10 2-2	Tot 5 8 3 5 1 2 0 6 0 0 30 30 10 10 10 10 10 10 10 10 10 10 10 10 10	3 1 4 2 2 2 2 0 1 1 1 16 1.0% 1.0% 1.0%	6 12 6 7 16 14 0 12 0	1 1 4 2 5 4 0 1 1 0 18 18 16-6	1 0 1 1 3 2 0 0 0 0 8 68 4 34 37 7 8 2nd Chance 6 6	0 0 0 0 0 0 2 0 3 1.2% 55.7%	0 0 1 0 0 0 0 0 0 2 ER	27 24 28 25 39 29 2 26 0+ 200 Deadball abounds



	/24/19 12:00 p.m. at V						-,						
#2	2/20 Florida State 54	• 2											
			Total	3-Ptr			oounds						
::	Player	_			FT-FTA				TP		TO Blk		
15	Kiah Gillespie	f	4-10	1-5	0-0	7	8 15	2	9	0	1 0	1	35
32	Valencia Myers	f	0-3	0-0	2-2	0	0 0	4	2	0	1 1	1	15
12	Nicki Ekhomu	9	4-11	1-3	3-4	0	2 2	3	12	4	4 2		38
13	Nausia Woolfolk	g	7-18	3-7	3-4	1	3 4	2	20	3	3 0		34
24	Mo. Jones	g	0-1	0-0	0-0	1	1 2	4	0	0	2 0		21
03	Sayawni Lassiter		0-3	0-2	0-0	1	2 3	2	0	1	1 0		15
10	Kourtney Weber		1-2	1-1	0-0	0	0 0	2	3	0	1 1		12
31	Savannah Wilkinson		3-9	0-1	2-2	1	4 5	3	8	2	0 0	1	30
	Team					0	2 2				1		
	Totals	7	19-57	6-19	10-12	11	22 33	22	54	10	14 4	6	200
		1-6 1-0	22.2% 33.3% 0.0%	3rd: 5-12 0-3 3-3	41.7% 0.0% 100.0%	4th:	2-6 3	1.7% 3.3% 0.0%	Game	6-19	7 33.39 9 31.69 2 83.39	ь в	Deadbo lebour 2
# 1	4 Miami 64 • 23-0, 11-	.3	Total	3-Ptr		Rel	nounds						
::	Player	- 1			FT-FTA			PF	TP	Α -	TO BIK	Stl	Min
21	Emese Hof	f	5-10	0-0	4-6	3	5 8	2	14	2	3 2	0	32
32	Beatrice Mompremier	6	7-13	0-1	4-4	4	6 10	1	18	0	1 0	0	36
01	Laura Cornelius	g	3-8	3-7	1-2	o.	6 6	3	10	0	3 0		37
	Endia Banks	g	0-2	0-1	0-0	0	1 1	1	0	0	2 0		12
05	Mykea Gray	9	5-10	2-4	7-9	1	1 2	2	19	4	5 0		33
		1	0-0	0-0	0-0	0	0 0	0	0	0	0 0		-
	Sarah Mortensen												
12		- 1	0-1	0-0	0-0	0	1 1	2	0	1	0 0	0	
12 13	Taylor Mason		0-1	0-0 1-5	0-0	0		3		3	0 0		28
12 13 20									3				28
12 13 20	Taylor Mason Kelsey Marshall		1-7	1-5	0-0	0	1 1	3	3	3	0 1	3	28
12 13	Taylor Mason Kelsey Marshall Khaila Prather		1-7	1-5 0-0	0-0	0 0 3	1 1 3 3	3	3	3	0 1	2	28
12 13 20 25	Taylor Mason Kelsey Marshall Khaila Prather Team Totals - FG %: 0-2 0.0% 30, FT %: 2-2 100.0% 5	1-6 1-5	1-7 0-1 21-52 50.0% 50.0% 100.0%	1-5 0-0 6-18 3rd: 5-14 1-5 2-2	0-0 0-0 16-21 35.7% 20.0% 100.0%	0 0 3 11	1 1 3 3 3 6 27 38	3	3 0 64	3 0 10 : 21-5 6-18	0 1	10	28
12 13 20 25 1st Office Tech	Taylor Mason Kelsey Marshall Khaila Prather Team Totals - FG %: 3-10 30.0% 20.0: 7. 37 Ff %: 2-2 0.00% 3 7 Ff %: 2-2 0.00% 3 Zolals: Erika Herriman-Camarota nincla flosis: 32/2/20 Florida Standance: 2339	i-5 a,Da ate-	1-7 0-1 21-52 50.0% 50.0% 100.0% aryl Hump None. #1-	1-5 0-0 6-18 3rd: 5-14 1-5 2-2 hrey,3ose 4 Miami-h	0-0 0-0 16-21 35.7% 20.0% 100.0% eph Vaszily	0 0 3 11	1 1 3 3 3 6 27 38	3 3 17 17 2.9% 0.0% 8.3%	3 0 64 Game	3 0 10 : 21-5 6-18 16-2	0 1 0 1 14 4 2 40.49 8 33.39 1 76.29	3 2 10	200 200 Deadb
12 13 20 25 1st Office Tech	Taylor Mason Kelsey Marshall Khaila Prather Team Totals - 10	a,Da ate-	1-7 0-1 21-52 50.0% 50.0% 100.0%	1-5 0-0 6-18 3rd: 5-14 1-5 2-2 hrey,Jose 4 Miami-N	0-0 0-0 16-21 35.7% 20.0% 100.0%	0 0 3 11	1 1 3 3 3 6 27 38	3 3 17 2.9%	Game	3 0 10 : 21-5 6-18 16-2	0 1 0 1 14 4 2 40.49 8 33.39 1 76.29	3 2 10	200 200 Deadb

Official Basketball Box Georgia Tech vs #15 M 02/28/19 7:00 p.m. at	iami							cs						
Georgia Tech 56 • 17-1	11.7	-8 ACC												
		Total	3-Ptr		Dat	noun	de							
## Plaver			FG-FGA	ET ETA		Def		PF	TP		то	Blk	C+I	Min
13 Lorela Cubai	f	1-8	0-0	1-2	2	7	9	2	15	1	3	2	0	33
22 Elizabeth Dixon	f	4-10	0-0	4-4	5	2	7	3	12	0	0	3	1	25
os Elizabeth Balogun		7-17	1-8	0-0	0	4	4	3	15	0	6	0	5	38
24 Chanin Scott	9	2-6	0-0	0-0	2	2	4	1	4	0	1	0	1	27
	9													
31 Lotta-Maj Lahtinen	q	4-11	0-0	0-0	2	2	4	1	8	4	2	0	1	39
oo Daijah Jefferson		1-2	1-2	0-0	0	0	0	0	3	0	0	0	0	8
02 Jasmine Carson		3-6	1-3	1-2	0	0	0	2	8	0	3	0	1	16
04 Anne Diouf		0-1	0-0	0-0	0	1	1	1	0	0	0	0	1	5
12 Kondalia Montgomery		0-0	0-0	0-0	0	0	0	0	0	0	1	0	0	1
23 D'asia Gregg		1-5	1-4	0-0	0	1	1	1	3	0	1	0	0	8
Team					4	4	8							
Totals		23-66	4-17	6-8	15	23	38	14	56	5	17	5	7	200
1st - FG %: 6-18 33.3% 2nd 3FG %: 2-4 50.0% FT %: 0-0 0.0%	3-15 1-5 1-2	20.0% 20.0% 50.0%	3rd: 7-17 0-2 1-2	41.2% 0.0% 50.0%	4th:	7-16 1-6 4-4	16	3.8% 5.7% 0.0%	Game	23-6 4-1 6-8	7 2	4.8% 3.5% 5.0%		eboun 1
#15 Miami 69 • 24-6, :	12-3	ACC												
		Total	3-Ptr		Ret	ooun	ds							
## Player		FG-FGA	FG-FGA	FT-FTA	Off	Def	Tot	PF	TP	Α	то	Blk	Stil	Min
21 Fmese Hof	- 1	3-12	0-0	0-0	4	2	6	2	6	3	4	2	1	34
32 Beatrice Mompremier		8-16	0-0	6-8	6	10	16	2	22	0	2	4	ô	35
n Laura Comelius	9	2-4	0-1	0-0	0	2	2	0	4	8	3	0	4	32
ns Endia Banks	q	3-8	2-4	0-0	1	6	7	0	8	1	2	0	0	30
os Mykea Grav	9	7-9	3-4	1-4	Ô	3	3	0	18	Ô	4	0	0	30
12 Sarah Mortensen	q	0-0	0-0	0-0	0	0	0	0	0	0	0	0	1	4
		1-5	0-0	0-0	1	0	1	2	2	1	0	1	ô	12
		0-0	0-2	0-2	0	0	0	0	0	0	0	0	0	0+
15 Jamir Huston														
20 Kelsey Marshall		3-6	3-6	0-0	0	1	1	3	9	0	1	0	0	16
23 Rebecca Ripley		0-0	0-0	0-0	0	0	0	0	0	0	0	0	0	0+
25 Khaila Prather		0-1	0-0	0-0	1	2	3	1	0	0	1	0	0	7
Team					2	3	5		_		1		_	
Totals		27-61	8-17	7-14	15	29	44	10			18	7	6	200
	6-15	40.0%	3rd: 10-1		4th:	7-14		0.0%	Game					eadba
3FG %: 1-5 20.0% FT %: 4-8 50.0%	3-5	60.0%	2-3 0-2	66.7%		1-2		0.0%		8-1 7-1	4 5	7.1%	R	eboun:
Officials: Linda Miles,Angelica S Technical fouls: Georgia Tech-N Attendance: 1151														-
Score by periods	1st	2nd 3rd	d 4th	Total				In	Of		2nd	Fa		
Georgia Tech	14	8 15	19	56		Point	s	Paint	T/0		nance			Bench
#15 Miami	13	17 22	17	69		GT UM		24 30	12 22		18 9	-		14 11
Last FG - GT 4th-01:15, UM 4th-01 Largest lead - GT by 2 2nd-09:00, GT led for 03:08. UM led for 36:10.	UM by :	18 4th-08:	51.						one tie					

#15 Miami vs #10 NC S	tate	e Gar					isti	cs						
03/03/19 2:32 pm at R	-		iseum	(Raleig	h, N	.C.)								
#15 Miami 68 • 24-7, 1	2-4	ACC												
		Total	3-Ptr			oun								
## Player		FG-FGA	FG-FGA	FT-FTA	Off	Def '	Tot	PF	TP	Α	TO	Blk	StI	Min
01 Laura Cornelius		5-11	3-6	0-0	0	1	1	3	13	2	1	0	0	30
03 Endia Banks		0-1	0-0	0-0	0	3	3	1	0	4	0	0	1	29
os Mykea Gray		2-12	0-5	0-0	0	1	1	3	4	0	1	0	0	22
21 Emese Hof		12-15	0-0	0-2	2	6	8	4	24	3	2	2	2	31
32 Beatrice Mompremier		6-16	0-0	3-5	7	10	17	3	15	1	3	3	1	31
12 Sarah Mortensen		0-2	0-2	0-0	0	0	0	2	0	0	0	0	0	6
13 Taylor Mason		1-2	0-1	1-1	1	1	2	0	3	1	0	0	0	13
15 Jamir Huston		0-0	0-0	0-0	0	0	0	0	0	0	0	0	0	1
20 Kelsey Marshall		3-10	3-7	0-0	2	1	3	1	9	2	0	0	0	30
25 Khaila Prather		0-1	0-0	0-0	0	1	1	2	0	0	0	0	0	7
Team					4	3	7				2			
Totals		29-70	6-21	4-8	16	27	43	19	68	13	9	5	4	200
1st - FG %: 7-19 36.8% 2nd: 3FG %: 1-5 20.0% FT %: 0-0 0.0% #10 NC State 70 ● 25-4	2-6 1-1	55.6% 33.3% 100.0%	3rd: 5-18 0-4 3-3	27.8% 0.0% 100.0%	4th:	7-15 3-6 0-4	50	1.7% 1.0% 1.0%	Game	6-2 4-	1 2	1.4% 8.6% 0.0%		ebounds 2
		Total	3-Ptr		Reb	oun	ds							
## Plaver		FG-FGA	FG-FGA	FT-FTA	Off	Def :	Tot	PF	TP	Α	TO	Blk	StI	Min
01 Aislinn Konia		3-8	1-5	2-2	0	2	2	0	9	3	2	0	0	38
03 Kai Crutchfield		3-10	2-7	0-0	0	5	5	0	8	6	1	0		36
11 Kiara Leslie		5-10	1-2											
				1-2				1					2	
		8-19	0-1	1-2 5-9	3	3	6	1	12	3	1	2		38 39
21 DD Rogers	:					3	6 14		12 21	3	0		0	38
21 DD Rogers 33 Elissa Cunane		8-19	0-1	5-9	3 6	8	6	4	12	3	1	2	0	38 39
21 DD Rogers 33 Elissa Cunane 25 Kayla Jones		8-19 2-5 4-10	0-1 0-0 1-7	5-9 7-7 0-0	3 6 1 0	3 8 4 3	6 14 5 3	4	12 21 11 9	3 1 1 2	1 0 2 0	2 2 2	0 0 1 0	38 39 24 22
21 DD Rogers 33 Elissa Cunane 25 Kayla Jones 31 Jada Rice		8-19 2-5	0-1 0-0	5-9 7-7	3 6 1 0 0	3 8 4 3 0	6 14 5 3 0	4 4 0	12 21 11	3 1 1	1 0 2 0 0	2 2 2 0	0 0 1	38 39 24
21 DD Rogers 33 Elissa Cunane 25 Kayla Jones		8-19 2-5 4-10	0-1 0-0 1-7	5-9 7-7 0-0	3 6 1 0	3 8 4 3 0 2	6 14 5 3	4 4 0	12 21 11 9	3 1 1 2 0	1 0 2 0	2 2 2 0	0 0 1 0	38 39 24 22
21 DD Rogers 33 Elissa Cunane 25 Kayla Jones 31 Jada Rice Team Totals	5-16 1-7	8-19 2-5 4-10 0-1	0-1 0-0 1-7 0-0	5-9 7-7 0-0 0-0	3 6 1 0 0 3	3 8 4 3 0 2	6 14 5 3 0 5 40	4 4 0 0	12 21 11 9 0	3 1 1 2 0	1 0 2 0 0 1 7	2 2 2 0 0 6 9.7%	0 0 1 0 0	38 39 24 22 3
21 DD Rogers 31 Elisas Cunane 25 Kayla Jones 31 Jada Rice Team Totals 31 Fi No. 6-16 37.5% 2nd: 31 Fi No. 6-16 37.5% 2nd: 31 Fi No. 6-16 37.5% 2nd: 31 Fi No. 1-4 35.0% 2nd: 31 Fi No. 1-5 37.5% 2nd: 31 Fi No. 1-5 57.5% 2nd	5-16 1-7 2-2 I Crus e. #1i	8-19 2-5 4-10 0-1 25-63 31.3% 14.3% 100.0% e, Norma 0 NC State	0-1 0-0 1-7 0-0 5-22 3rd: 8-15 3-6 4-5 3ones 2-None.	5-9 7-7 0-0 0-0 15-20 53.3% 50.0% 80.0%	3 6 1 0 0 3	3 8 4 3 0 2 27 6-16 0-5	6 14 5 3 0 5 40	4 4 0 0 9	12 21 11 9 0 70	3 1 1 2 0 16 25-25-25-25-25-25-25-25-25-25-25-25-25-2	1 0 2 0 0 1 7	2 2 2 0 0 6 9.7%	0 0 1 0 0	38 39 24 22 3 200 leadball ebounds
21 DD Rogers 33 Elissa Cunane 25 Kayla Jones 31 Jada Rice Team Totals 1st - F0 % 6- 616 37.5% 2nd: 356 % 1-4 22.5% 07/fclair: Edward Scillashy, Tiera Technical fouls: #15 Miami-Non Attendance: 5500	5-16 1-7 2-2 Crus e. #1	8-19 2-5 4-10 0-1 25-63 31.3% 14.3% 100.0% e, Norma 0 NC State	0-1 0-0 1-7 0-0 5-22 3rd: 8-15 3-6 4-5 3ones 2-None.	5-9 7-7 0-0 0-0 15-20 53.3% 50.0% 80.0%	3 6 1 0 0 3	3 8 4 3 0 2 27 6-16 0-5 5-6	6 14 5 3 0 5 40	4 4 0 0 9	12 21 11 9 0	3 1 1 2 0 16 :: 25-25-25-215-	1 0 2 0 0 1 7 63 3 12 2 22 0 7	2 2 2 0 0 6 9.7% 2.7% 5.0%	0 0 1 0 0 0	38 39 24 22 3 200 leadball ebounds 3
21 DD Rogers 31 Elisas Cunane 25 Kayla Jones 31 Jada Rice Team Totals 31 Fi No. 6-16 37.5% 2nd: 31 Fi No. 6-16 37.5% 2nd: 31 Fi No. 6-16 37.5% 2nd: 31 Fi No. 1-4 35.0% 2nd: 31 Fi No. 1-5 37.5% 2nd: 31 Fi No. 1-5 57.5% 2nd	5-16 1-7 2-2 I Crus e. #1i	8-19 2-5 4-10 0-1 25-63 31.3% 14.3% 100.0% e, Norma 0 NC State	0-1 0-0 1-7 0-0 5-22 3rd: 8-15 3-6 4-5 Jones e-None.	5-9 7-7 0-0 0-0 15-20 53.3% 50.0% 80.0%	3 6 1 0 0 3	3 8 4 3 0 2 27 6-16 0-5	6 14 5 3 0 5 40	4 4 0 0 0	12 21 11 9 0 70	3 1 1 2 0 16 16 15	1 0 2 0 0 1 7	2 2 2 0 0 6 9.7% 2.7% 5.0%	0 0 1 0 0 0 3	38 39 24 22 3 200 leadball ebounds

Official Basketball Box S #18/16 Syracuse vs #1	6/1	5 Miam	i											
03/08/19 11:00 a.m. at	the	Green	sboro C	oliseur	n - G	iree	nst	oro,	NC					
#18/16 Syracuse 92 • 2	24-7													
		Total	3-Ptr	FT-FTA		ound		PF			**		اسم	
## Player 32 Miranda Drummond	,	5-8	4-7	5-5	011	2	2	3	TP 19	0	TO 1	1	0	Min 32
32 Miranda Drummond 45 Digna Strautmane	f	5-8	3-7	2-2	3	6	9	3	15	0	2	1	1	36
22 Amaya Finklea-Guity		1-4	0-0	2-4	2	1	3	5	4	0	0	1	0	22
14 Tiana Mangakahia	9	10-21	0-1	5-6	2	4	6	3	25	13	4	0	1	39
11 Gabrielle Cooper	9	5-12	5-12	0-0	0	1	1	1	15	1	0	1	3	33
11 Raven Fox	9	0-0	0-0	0-0	0	0	Ô	0	0	0	0	0	0	0+
3 Maeva Dialdi-Tabdi		1-3	0-0	2-5	4	1	5	4	4	ō	0	0	0	11
12 Kiara Lewis		4-9	2-4	0-0	2	3	5	1	10	2	0	0	1	24
30 Kadiatou Sissoko		0-1	0-0	0-0	0	0	0	1	0	0	1	0	0	3
Team					2	3	5							
Totals		31-69	14-31	16-22	15	21	36	21	92	16	8	4	6	200
1st - FG %: 7-21 33.3% 2nd: 3FG %: 2-8 25.0% FT %: 3-3 100.0%	7-11	57.9% 63.6% 100.0%	3rd: 6-13 2-4 3-6	46.2% 50.0% 50.0%	4th:	7-16 3-8 8-11	37	1.8%	Gam	8: 31- 14- 16-	31 4	4.9% 5.2% 2.7%		Deadball ebound: 3.1
#16/15 Miami 85 • 24-	0 1	2-4 600												-,-
#10/15 Midili 65 • 24-	0, 1	Total	3-Ptr		Dak	nunn	10							
## Player				FT-FTA				PF	TP	^	TO	DIL	Stl	Min
21 Fmese Hof		10-15	0-0	5-7	3	4	7	4	25	- 2	2	3	0	37
32 Beatrice Mompremier		11-16	0-0	5-7	1		10	3	27	3	0	0	0	35
	9	3-7	3-6											38
				0-0	2	3	5	4	9	4	2	0	0	
		1-2	0-0	0-0		3	5	0	9	4	2	0	0	13
3 Endia Banks	9				2									
ns Endia Banks ns Mykea Gray		1-2	0-0	0-0	2	1	1 3 0	0	2	1	3	0	0	13
5 Endia Banks 5 Mykea Gray 5 Sarah Mortensen	9	1-2 4-12	0-0 0-5	0-0 5-6	0	1 2	1 3 0 3	0	2	1	3	0	0	13 33
103 Endia Banks 105 Mykea Gray 12 Sarah Mortensen 13 Taylor Mason 100 Kelsey Marshall	9	1-2 4-12 0-0 1-3 2-8	0-0 0-5 0-0 1-1 2-8	0-0 5-6 0-0 0-0	2 0 1 0 1 0	1 2 0 2 3	1 3 0 3 3	0 2 2 2 2 3	2 13 0 3 6	1 2 0 1 2	3 7 0 0	0 0 0	0 0 0	13 33 6 14 22
103 Endia Banks 105 Mykea Gray 12 Sarah Mortensen 13 Taylor Mason 140 Kelsey Marshall	9	1-2 4-12 0-0 1-3	0-0 0-5 0-0 1-1	0-0 5-6 0-0 0-0	0 1 0 1 0 0	1 2 0 2 3 1	1 3 0 3 3 1	0 2 2 2	2 13 0 3	1 2 0 1	3 7 0 0	0 0 0	0 0	13 33 6 14
Endia Banks Mykea Gray Sarah Mortensen Taylor Mason Kelsey Marshall Khaila Prather Team	9	1-2 4-12 0-0 1-3 2-8 0-0	0-0 0-5 0-0 1-1 2-8 0-0	0-0 5-6 0-0 0-0 0-0 0-0	0 1 0 1 0 0 2	1 2 0 2 3 1 1	1 3 0 3 1 3	0 2 2 2 2 3 1	2 13 0 3 6 0	1 2 0 1 2 0	3 7 0 0 1	0 0 0 0 0	0 0 0 0	13 33 6 14 22 2
Endia Banks Mykea Gray Sarah Mortensen Taylor Mason Kelsey Marshall Khaila Prather	9	1-2 4-12 0-0 1-3 2-8	0-0 0-5 0-0 1-1 2-8 0-0	0-0 5-6 0-0 0-0	0 1 0 1 0 0 2	1 2 0 2 3 1 1	1 3 0 3 3 1	0 2 2 2 2 3	2 13 0 3 6	1 2 0 1 2	3 7 0 0	0 0 0	0 0 0	13 33 6 14 22 2
Endia Banks Mykea Gray Sarah Mortensen Taylor Mason Kelsey Marshall Khaila Prather Team	9	1-2 4-12 0-0 1-3 2-8 0-0	0-0 0-5 0-0 1-1 2-8 0-0	0-0 5-6 0-0 0-0 0-0 0-0	2 0 1 0 1 0 0 2	1 2 0 2 3 1 1	1 3 0 3 3 1 3 3 3	0 2 2 2 2 3 1	2 13 0 3 6 0	1 2 0 1 2 0	3 7 0 0 1 0	0 0 0 0 0	0 0 0 0	13 33 6 14 22 2
03 Endia Banks 05 Mykea Gray 05 Mykea Gray 05 Sarah Mortensen 13 Taylor Mason 05 Kelsey Marshall 15 Khalia Prather 16 Team 17 Totals 14 F6 Ns. 9417 52.9% 2005 17 Ns. 2-3 66.7% 17 Ns. 2-3 66.7% 17 Ns. 2-3 66.7%	6-12 0-4 4-4 /, Fat	1-2 4-12 0-0 1-3 2-8 0-0 32-63 50.0% 0.0% 100.0% ou Cissok	0-0 0-5 0-0 1-1 2-8 0-0 3rd: 9-16 1-4 6-8	0-0 5-6 0-0 0-0 0-0 0-0 15-20 56.3% 25.0% 75.0%	2 0 1 0 1 0 0 2	1 2 0 2 3 1 1 26	1 3 0 3 3 1 3 3 3	0 2 2 2 3 1	2 13 0 3 6 0	1 2 0 1 2 0	3 7 0 0 1 0	0 0 0 0 0 0 0	0 0 0 0	13 33 6 14 22 2 200 Deadball ebound:
0.3 Endia Banks 5 Mykea Gray 12 Sarah Mortensen 13 Taylor Mason 20 Kelsey Marshall 25 Khalla Prather Team Totals 18 16 5% 19 17 52 9% 2nd: 18 16 18 2 56 50 50 50 50 50 50 50 50 50 50 50 50 50	6-12 0-4 4-4 /, Fat	1-2 4-12 0-0 1-3 2-8 0-0 32-63 50.0% 0.0% 100.0% ou Cissok	0-0 0-5 0-0 1-1 2-8 0-0 3rd: 9-16 1-4 6-8	0-0 5-6 0-0 0-0 0-0 0-0 15-20 56.3% 25.0% 75.0%	2 0 1 0 1 0 0 2	1 2 0 2 3 1 1 26	1 3 0 3 3 1 3 3 3	0 2 2 2 3 1	2 13 0 3 6 0	1 2 0 1 2 0	3 7 0 0 1 0	0 0 0 0 0 0 0	0 0 0 0	13 33 6 14 22 2 200 Deadball ebound:
03 Endia Banks 05 Mykea Gray 12 Sarah Mortensen 13 Taylor Mason 05 Kelsey Marshall 15 Khaila Prather Team Totals 18 F6 Marshall 18 F6 Marshal	6-12 0-4 4-4 /, Fatte-Nor	1=2 4=12 0=0 1=3 2=8 0=0 32=63 50.0% 0.0% 100.0% ou Cissok ne. #16/1	0-0 0-5 0-0 1-1 2-8 0-0 3rd: 9-16 1-4 6-8 0-Stepher 5 Miami-h	0+0 5+6 0+0 0+0 0+0 0-0 15-20 15-20 56.3% 25.0% 75.0%	2 0 1 0 1 0 2 10	1 2 0 2 3 1 1 26 8-18 4-8 3-5	1 3 0 3 3 1 3 3 3	0 2 2 2 3 1	2 13 0 3 6 0	1 2 0 1 2 0	3 7 0 0 1 0	0 0 0 0 0 0 0	0 0 0 0	13 33 6 14 22 2 200 Deadball ebound:
03 Endia Banks 05 Mykea Gray 12 Sarah Mortensen 13 Taylor Mason 26 Kelsey Marshall 25 Khaila Prather Team Totals 181 16 04 25 25 29 20 20 20 20 20 20 20 20 20 20 20 20 20	9 9 9 6-12 0-4 4-4 7, Fat e-Nor	1-2 4-12 0-0 1-3 2-8 0-0 32-63 50.0% 0.0% 00.0% ou Cissolo e. #16/1 arterfinal D/UNC wi	0+0 0-5 0-0 1-1 2-8 0-0 3rd: 9-16 6-8 0-Stepher 5 Miami-P 1 nner, Sab	0+0 5-6 0-0 0+0 0-0 0-0 15-20 15-20 56.3% 75.0% as lone.	2 0 1 0 1 0 2 10	1 2 0 2 3 1 1 26 8-18 4-8 3-5	1 3 0 3 3 1 3 3 3	0 2 2 2 3 1	2 13 0 3 6 0	1 2 0 1 2 0 15 15	3 7 0 0 1 0	0 0 0 0 0 0 0	0 0 0 0 0 0	13 33 6 14 22 2 200 Deadball ebound:
as Endia Banks S Mykea Gray 12 Sarah Mortensen 13 Taylor Mason 26 Kelsey Marshall 26 Khalia Prather Totals Totals Totals 16 16 16 16 16 16 16 16 16 16 16 16 16 1	9 9 9 6-12 0-4 4-4 7, Fate e-Nor - Quace N	1-2 4-12 0-0 1-3 2-8 0-0 32-63 50.0% 0.0% 00.0% ou Cissok e. #16/1 arterfinal D/UNC wi	0+0 0-5 0-0 1-1 2-8 0-0 6-20 3rd: 9-16 1-4 6-8 0-Stepher 5 Miami-N	0+0 5+6 0+0 0+0 0+0 0-0 15-20 15-20 56.3% 25.0% 75.0%	2 0 1 0 1 0 2 10	1 2 0 2 3 1 1 1 26 8-18 4-8 3-5	1 3 0 3 3 1 3 3 3 6	0 2 2 2 3 1 21 2.4% 1.0%	2 13 0 3 6 0 85 Gam	1 2 0 1 2 0 1 5 6 5 15 6 6 5 15 6 6 6 6 6 6 6 6 6 6	3 7 0 0 1 1 0 15	0 0 0 0 0 0 0 0 0 0 0 0 0 0 0 0 0 0 0	O O O O O O O O O O O O O O O O O O O	13 33 6 14 22 2 200 Deadball ebound: 4
na Endia Banks s Mykea Gray 12 Sarah Mortensen 13 Taylor Mason 16 Kelsey Marshall 18 Khalla Prather Team Totals Totals 18 1-67 % 937 52-99 206: 18 1-67 % 947 52-50 90 19 10 94 CW Women's Tournament 19 10 94 CW Women's Tournament 19 1-68 95 95 95 95 95 95 95 95 95 95 95 95 95	9 9 9 6-12 0-4 4-4 7, Fat e-Nor	1-2 4-12 0-0 1-3 2-8 0-0 32-63 50.0% 0.0% 00.0% ou Cissok e. #16/1 arterfinal D/UNC wi	0-0 0-5 0-0 1-1 2-8 0-0 6-20 3rd: 9-16 1-4 6-8 9-5Stepher 5 Miami-P 1 nner, Sab	0+0 5-6 0-0 0-0 0-0 0-0 15-20 15-20 75.0% 18 Ione.	2 0 1 0 1 0 2 10	1 2 0 2 3 1 1 26 8-18 4-8 3-5	1 3 0 3 3 1 3 3 3 6	0 2 2 2 3 1 21 8.4% 1.0%	2 13 0 3 6 0 85 Gam	1 2 0 1 2 0 1 5 6-2 15-	3 7 0 0 1 1 0 15	0 0 0 0 0 0 0 0 0 0 0 0 0 0 0 0 0 0 0	0 0 0 0 0 0	13 33 6 14 22 2 200 Deadball ebound:

Miami Player High/Low Analysis (as of Mar 08, 2019) All games

Miami - INDIVIDUAL GAME HIGHS

Points	27		Beatrice Mompremier vs #18/16 Syracuse (03/08/19)
Folits	26		Laura Cornelius vs Colorado (12/02/18)
	25		Emese Hof vs #18/16 Syracuse (03/08/19)
	25		Emese Hof at #2 Louisville (02/17/19)
	25		Emese Hof vs Vanderbilt (12/20/18)
	25		Emese Hof at Purdue (11/29/18)
	25		Mykea Gray vs Stephen F. Austin (11/09/18)
Field Goals Made	12		Emese Hof at #10 NC State (03/03/19)
i leiu doals Made	11		Beatrice Mompremier vs #18/16 Syracuse (03/08/19)
	11		Beatrice Mompremier vs #10/10/3/1acuse (03/00/19)
	11		Emese Hof vs Vanderbilt (12/20/18)
	11		Emese Hof at Purdue (11/29/18)
Field Goal Att.	21		Beatrice Mompremier vs RV/#25 Virginia Tech (01/03/19)
i leiu Goal Att.	20		Beatrice Mompremier vs #19 Marquette (11/15/18)
FG Pct (min 5 made)	1.000	(6-6)	Beatrice Mompremier vs Florida A&M (12/28/18)
rd rct (IIIII 3 IIIade)	1.000	(5-5)	Kelsey Marshall vs Virginia (02/03/19)
3-Point FG Made		(3-3)	Sarah Mortensen at FIU (11/06/18)
3-Pollit FG Made	8		Mykea Gray at Virginia Tech (02/21/19)
	6		Laura Cornelius vs Alabama (12/21/18)
3-Point FG Att.			
3-POINT FG Att.	11		Mykea Gray at #24/21 Florida State (01/31/19)
	10 10		Mykea Gray at Virginia Tech (02/21/19)
2 Dt FC Det (min 2 made)		(F F)	Kelsey Marshall vs Nebraska (11/23/18)
3-Pt FG Pct (min 2 made)	1.000	(5-5)	Kelsey Marshall vs Virginia (02/03/19)
	1.000	(2-2)	Laura Cornelius at #2 Louisville (02/17/19)
	1.000	(2-2)	Sarah Mortensen at #13/14 Syracuse (01/23/19)
Fuer Thursus Made	1.000	(2-2)	Sarah Mortensen vs Central Michigan (12/30/18)
Free Throws Made	11		Emese Hof at #13/14 Syracuse (01/23/19)
	10		Mykea Gray vs Boston College (01/27/19)
Fran Throw Att	10		Mykea Gray vs Clemson (01/10/19)
Free Throw Att.	14 12		Beatrice Mompremier vs Boston College (01/27/19) Beatrice Mompremier at Duke (01/17/19)
FT Pct (min 3 made)	1.000	(11-11)	Emese Hof at #13/14 Syracuse (01/23/19)
i i ret (iiiii 3 iiiade)	1.000	(6-6)	Laura Cornelius vs Colorado (12/02/18)
	1.000	(5-5)	Emese Hof vs Clemson (01/10/19)
	1.000	(5-5)	Laura Cornelius vs Nebraska (11/23/18)
	1.000	(4-4)	Beatrice Mompremier vs #22/20 Florida State (02/24/19)
	1.000	(4-4)	Emese Hof vs Virginia (02/03/19)
	1.000	(4-4)	Laura Cornelius at #13/14 Syracuse (01/23/19)
	1.000	(4-4)	Mykea Gray vs North Carolina (01/20/19)
	1.000	(4-4)	Laura Cornelius at Duke (01/17/19)
	1.000	(4-4)	Beatrice Mompremier vs New Orleans (12/09/18)
	1.000	(4-4)	Taylor Mason at Purdue (11/29/18)
	1.000	(3-3)	Mykea Gray vs Virginia (02/03/19)
	1.000	(3-3)	Laura Cornelius vs Central Michigan (12/30/18)
	1.000	(3-3)	Mykea Gray vs Florida A&M (12/28/18)
	1.000	(3-3)	Mykea Gray vs New Orleans (12/09/18)
Rebounds	21	(3-3)	Beatrice Mompremier vs #19 Marquette (11/15/18)
Reboullus	17		Beatrice Monipremier vs #19 Marquette (11/13/16) Beatrice Monipremier at #10 NC State (03/03/19)
	17		Beatrice Mompremier at #10 NC State (03/03/19) Beatrice Mompremier at Duke (01/17/19)
Assists	10		Laura Cornelius at #13/14 Syracuse (01/23/19)
7331313	8		Laura Cornelius vs Georgia Tech (02/28/19)
	8		Laura Cornelius vs Stephen F. Austin (11/09/18)
Steals	6		Laura Cornelius vs Nebraska (11/23/18)
Jicais	U		Laura Corriento vo Mediaska (11/20/10)

	5	Beatrice Mompremier at Purdue (11/29/18)
Blocked Shots	5	Emese Hof vs Clemson (01/10/19)
	5	Emese Hof at Iowa State (11/18/18)
	5	Emese Hof vs Stephen F. Austin (11/09/18)
Turnovers	7	Mykea Gray vs #18/16 Syracuse (03/08/19)
	7	Beatrice Mompremier vs Colorado (12/02/18)
Fouls	5	Kelsey Marshall vs Central Michigan (12/30/18)
	5	Sarah Mortensen vs Vanderbilt (12/20/18)
Minutes	38	Laura Cornelius vs #18/16 Syracuse (03/08/19)
	38	Beatrice Mompremier at Purdue (11/29/18)
	37	Emese Hof vs #18/16 Syracuse (03/08/19)
	37	Laura Cornelius vs #22/20 Florida State (02/24/19)
	37	Laura Cornelius vs #4 Notre Dame (02/07/19)
	37	Mykea Gray at #24/21 Florida State (01/31/19)
	37	Laura Cornelius vs Boston College (01/27/19)
	37	Mykea Gray at Wake Forest (01/06/19)

Miami Team High/Low Analysis (as of Mar 08, 2019) All games

Miami - TEAM GAME HIGHS

POINTS	103		FLORIDA A&M (12/28/18)
	101		vs Alabama (12/21/18)
	94		at FIU (11/06/18)
	90		vs Vanderbilt (12/20/18)
	85		vs #18/16 Syracuse (03/08/19)
FIELD GOALS MADE	39		vs Alabama (12/21/18)
	39		vs Vanderbilt (12/20/18)
FIELD GOAL ATTEMPTS	73		at FIU (11/06/18)
	71		NEBRASKA (11/23/18)
FIELD GOAL PERCENTAGE	.619	(39-63)	vs Vanderbilt (12/20/18)
	.582	(39-67)	vs Alabama (12/21/18)
	.566	(30-53)	STEPHEN F. AUSTIN (11/09/18)
	.551		at #2 Louisville (02/17/19)
	.540	(27-50)	VIRGINIA (02/03/19)
	.537	(36-67)	FLORIDA A&M (12/28/18)
	.536	(30-56)	HARTFORD (11/11/18)
	.531	(26-49)	COLORADO (12/02/18)
3 PT FIELD GOALS MADE	16	,	vs Alabama (12/21/18)
	16		at FIU (11/06/18)
3 PT FG ATTEMPTS	32		at FIU (11/06/18)
	31		NEBRASKA (11/23/18)
3 PT FG PERCENTAGE	.750	(6-8)	at #2 Louisville (02/17/19)
	.727	(16-22)	vs Alabama (12/21/18)
FREE THROWS MADE	34		BOSTON COLLEGE (01/27/19)
	25		at #13/14 Syracuse (01/23/19)
FREE THROW ATTEMPTS	49		BOSTON COLLEGE (01/27/19)
	32		FLORIDA A&M (12/28/18)
FREE THROW PERCENTAGE	.913	(21-23)	CLEMSON (01/10/19)
	.875	(7-8)	vs Alabama (12/21/18)
REBOUNDS	56		#19 MARQUETTE (11/15/18)
	53		NEW ORLEANS (12/09/18)
ASSISTS	26		vs Alabama (12/21/18)
	24		vs Vanderbilt (12/20/18)
STEALS	16		FLORIDA A&M (12/28/18)
	14		NEBRASKA (11/23/18)
BLOCKED SHOTS	10		FLORIDA A&M (12/28/18)
	9		MARYLAND EASTERN SHORE (12/16/18)
TURNOVERS	24		CLEMSON (01/10/19)
	23		at #24/21 Florida State (01/31/19)
	23		at Duke (01/17/19)
	23		COLORADO (12/02/18)
FOULS	24		CLEMSON (01/10/19)
	22		at Virginia Tech (02/21/19)
	22		at Wake Forest (01/06/19)
	22		vs Alabama (12/21/18)
	22		at Iowa State (11/18/18)



Miami Season Schedule/Results & Leaders (as of Mar 08, 2019) All games

RECORD:	OVERALL	HOME	AWAY	NEUTRAL
ALL GAMES	24-8	16-2	6-5	2-1
CONFERENCE	12-4	7-1	5-3	0-0
NON-CONFERENCE	12-4	9-1	1-2	2-1

Date	Opponent		Score		Att.	High Points	High Rebounds
11/06/18	at FIU	W	94-43		687	(24)Sarah Mortensen	(12)Beatrice Mompremier
11/09/18	&STEPHEN F. AUSTIN	W	81-60		3079	(25)Mykea Gray	(7)Emese Hof
							(7)Beatrice Mompremier
11/11/18	&HARTFORD	W	75-62		783	(21)Emese Hof	(13)Beatrice Mompremier
11/15/18	 MARQUETTE	W	63-55		855	(24)Beatrice Mompremier	(21)Beatrice Mompremier
11/18/18	\$at Iowa State		52-75	L	10064	(14)Emese Hof	(9)Emese Hof
11/23/18	#NEBRASKA	W	82-68		730	(23)Laura Cornelius	(13)Beatrice Mompremier
11/25/18	#TEMPLE	W	73-61		718	(18)Beatrice Mompremier	(12)Beatrice Mompremier
11/29/18	+at Purdue		63-74	L		(25)Emese Hof	(14)Emese Hof
12/02/18	COLORADO	W	73-58		896	(26)Laura Cornelius	(10)Emese Hof
12/09/18	NEW ORLEANS	W	78-38		766	(16)Beatrice Mompremier	(10)Beatrice Mompremier
							(10)Emese Hof
12/16/18	MARYLAND EASTERN SHORE	W	71-53			(20)Emese Hof	(14)Beatrice Mompremier
12/20/18	@vs Vanderbilt	W	90-65		397	(25)Emese Hof	(13)Beatrice Mompremier
12/21/18	@vs Alabama	W	101-74			(21)Mykea Gray	(12)Beatrice Mompremier
12/28/18	%FLORIDA A&M	W	103-54			(22)Emese Hof	(10)Emese Hof
12/30/18	%CENTRAL MICHIGAN		80-90	L	727	(22)Beatrice Mompremier	(11)Beatrice Mompremier
01/03/19	*RV/#25 VIRGINIA TECH	W	68-61		961	(23)Emese Hof	(13)Beatrice Mompremier
01/06/19	*at Wake Forest	W	72-57		704	(20)Mykea Gray	(15)Beatrice Mompremier
01/10/19	*CLEMSON		67-76	L	2490	(24)Mykea Gray	(11)Emese Hof
01/17/19	*at Duke	W	58-50		3664	(16)Beatrice Mompremier	(17)Beatrice Mompremier
01/20/19	*NORTH CAROLINA	W	76-68		1560	(18)Beatrice Mompremier	(10)Laura Cornelius
							(10)Beatrice Mompremier
01/23/19	*at #13/14 Syracuse	W	84-71			(21)Emese Hof	(10)Beatrice Mompremier
01/27/19	*BOSTON COLLEGE	W	76-73		1108	(21)Mykea Gray	(12)Beatrice Mompremier
01/31/19	*at #24/21 Florida State		58-62	L	3570	(14)Mykea Gray	(14)Beatrice Mompremier
02/03/19	*VIRGINIA	W	72-59		1059	(24)Beatrice Mompremier	(13)Emese Hof
02/07/19	*#4 NOTRE DAME	W	72-65		1864	(21)Emese Hof	(13)Emese Hof
02/10/19	*at Pittsburgh	W	65-51		2495	(23)Beatrice Mompremier	(13)Beatrice Mompremier
02/17/19	*at #2 Louisville	W	79-73		12193	(25)Emese Hof	(7)Beatrice Mompremier
							(7)Emese Hof
02/21/19	*at Virginia Tech		65-73	L		(20)Mykea Gray	(15)Beatrice Mompremier
02/24/19	*#22/20 FLORIDA STATE	W	64-54		2339	(19)Mykea Gray	(10)Beatrice Mompremier
02/28/19	*GEORGIA TECH	W	69-56			(22)Beatrice Mompremier	(16)Beatrice Mompremier
03/03/19	*at #10 NC State		68-70	L	5500	(24)Emese Hof	(17)Beatrice Mompremier
03/08/19	^vs #18/16 Syracuse		85-92	L	8121	(27)Beatrice Mompremier	(10)Beatrice Mompremier

^{^ =} ACC Tournament (Greensboro, N.C.)

Attendance Summary	Games	Attend	Avg/Game
Home	18	23134	1285
Away	11	48253	4387
Neutral	3	8990	2997
Total	32	80377	2512

^{* =} Conference game & = Preseason WNIT (Coral Gables, Fla.) \$ = Preseason WNIT Championship (Ames, Iowa) # = Miami Thanksgiving Classic (Coral Gables, Fla.) + = ACC/Big Ten Challege (West Lafayette, Ind.) @ = Florida Sunshine Classic (Winter Park, Fla.) % = Miami Holiday Classic (Coral Gables, Fla.) ^ - ACC Tournament (Greenshore, N.C.)



Miami Team Game-by-Game (as of Mar 08, 2019) All games

TEAM STATISTICS

				Total		3-Point	ers	Free thr	ows		Rebou	ınds								
Opponent	Date	Score		fg-fga	pct	3fg-fga	pct	ft-fta	pct	off	def	tot	avg	pf	а	t/o	blk	stl	pts	avg
at FIU	11/06/18	94-43	W	36-73	.493	16-32	.500	6-11	.545	13	37	50	50.0	17	23	8	2	7	94	94.0
STEPHEN F. AUSTIN	11/09/18	81-60	W	30-53	.566	12-22	.545	9-17	.529	10	25	35	42.5	20	22	17	6	11	81	87.5
HARTFORD	11/11/18	75-62	W	30-56	.536	5-15	.333	10-18	.556	14	29	43	42.7	11	22	18	2	7	75	83.3
#19 MARQUETTE	11/15/18	63-55	W	23-64	.359	5-18	.278	12-19	.632	20	36	56	46.0	17	15	19	2	3	63	78.2
at Iowa State	11/18/18	52-75	L	20-64	.313	2-20	.100	10-16	.625	14	29	43	45.4	22	8	20	7	5	52	73.0
NEBRASKA	11/23/18	82-68	W	31-71	.437	9-31	.290	11-15	.733	17	27	44	45.2	16	13	13	3	14	82	74.5
TEMPLE	11/25/18	73-61	W	26-55	.473	9-19	.474	12-19	.632	12	26	38	44.1	14	19	14	3	6	73	74.3
at Purdue	11/29/18	63-74	L	25-57	.439	4-16	.250	9-11	.818	14	18	32	42.6	21	11	13	3	8	63	72.9
COLORADO	12/02/18	73-58	W	26-49	.531	8-16	.500	13-20	.650	7	31	38	42.1	14	13	23	4	9	73	72.9
NEW ORLEANS	12/09/18	78-38	W	27-62	.435	10-27	.370	14-17	.824	16	37	53	43.2	14	20	14	2	6	78	73.4
MARYLAND EASTERN SH	12/16/18	71-53	W	28-64	.438	6-26	.231	9-19	.474	16	31	47	43.5	14	19	17	9	9	71	73.2
vs Vanderbilt	12/20/18	90-65	W	39-63	.619	7-17	.412	5-10	.500	12	27	39	43.2	15	24	11	0	8	90	74.6
vs Alabama	12/21/18	101-74	W	39-67	.582	16-22	.727	7-8	.875	12	35	47	43.5	22	26	13	3	3	101	76.6
FLORIDA A&M	12/28/18	103-54	W	36-67	.537	9-24	.375	22-32	.688	18	29	47	43.7	20	21	14	10	16	103	78.5
CENTRAL MICHIGAN	12/30/18	80-90	L	30-64	.469	9-21	.429	11-22	.500	16	23	39	43.4	17	15	12	5	6	80	78.6
RV/#25 VIRGINIA TECH	01/03/19	68-61	W	25-63	.397	4-14	.286	14-23	.609	15	30	45	43.5	13	14	11	7	5	68	77.9
at Wake Forest	01/06/19	72-57	W	25-62	.403	3-14	.214	19-27	.704	18	23	41	43.4	22	11	19	3	11	72	77.6
CLEMSON	01/10/19	67-76	L	20-55	.364	6-17	.353	21-23	.913	12	30	42	43.3	24	11	24	5	8	67	77.0
at Duke	01/17/19	58-50	W	21-48	.438	3-14	.214	13-24	.542	14	26	40	43.1	15	12	23	4	9	58	76.0
NORTH CAROLINA	01/20/19	76-68	W	25-62	.403	8-26	.308	18-22	.818	16	33	49	43.4	15	15	18	1	3	76	76.0
at #13/14 Syracuse	01/23/19	84-71	W	25-51	.490	9-15	.600	25-29	.862	7	31	38	43.1	20	18	20	3	7	84	76.4
BOSTON COLLEGE	01/27/19	76-73	W	19-51	.373	4-18	.222	34-49	.694	13	29	42	43.1	21	9	17	0	7	76	76.4
at #24/21 Florida State	01/31/19	58-62	L	22-60	.367	9-25	.360	5-6	.833	14	28	42	43.0	15	10	23	3	5	58	75.6
VIRGINIA	02/03/19	72-59	W	27-50	.540	5-14	.357	13-20	.650	8	29	37	42.8	17	17	17	2	5	72	75.4
#4 NOTRE DAME	02/07/19	72-65	W	25-64	.391	3-16	.188	19-29	.655	21	25	46	42.9	18	12	11	5	3	72	75.3
at Pittsburgh	02/10/19	65-51	W	22-60	.367	6-24	.250	15-21	.714	16	33	49	43.2	20	16	14	5	3	65	74.9
at #2 Louisville	02/17/19	79-73	W	27-49	.551	6-8	.750	19-25	.760	5	29	34	42.8	10	13	13	2	7	79	75.0
at Virginia Tech	02/21/19	65-73	L	24-60	.400	8-20	.400	9-15	.600	12	24	36	42.6	22	13	11	4	2	65	74.7
#22/20 FLORIDA STATE	02/24/19	64-54	W	21-52	.404	6-18	.333	16-21	.762	11	27	38	42.4	17	10	14	4	10	64	74.3
GEORGIA TECH	02/28/19	69-56	W	27-61	.443	8-17	.471	7-14	.500	15	29	44	42.5	10	13	18	7	6	69	74.1
at #10 NC State	03/03/19	68-70	L	29-70	.414	6-21	.286	4-8	.500	16	27	43	42.5	19	13	9	5	4	68	73.9
vs #18/16 Syracuse	03/08/19	85-92	L	32-63	.508	6-20	.300	15-20	.750	10	26	36	42.3	21	15	15	3	0	85	74.3
Miami		2377		862-1910	.451	227-627	.362	426-630	.676	434	919	1353	42.3	553	493	503	124	213	2377	74.3
Opponents		2041		730-2009	.363	228-745	.306	353-496	.712	424	701	1125	35.2	590	413	439	97	225	2041	63.8

Games played: 32 Points/game: 74.3 FG Pct: 45.1 3FG Pct: 36.2 FT Pct: 67.6 Rebounds/game: 42.3 Assists/game: 15.4 Turnovers/game: 15.7 Assist/turnover ratio: 1.0 Steals/game: 6.7 Blocks/game: 3.9



Miami Combined Team Statistics (as of Mar 03, 2019) **Conference games only**

RECORD:	OVERALL	HOME	AWAY	NEUTRAL
ALL GAMES	12-4	7-1	5-3	0-0
CONFERENCE	12-4	7-1	5-3	0-0
NON-CONFERENCE	0-0	0-0	0-0	0-0

					Total		3-Poi	nt	F-Thro	W		Rebou	ınds									
##	Player	gp-gs	min	avg	fg-fga	fg%	3fg-fga	3fg%	ft-fta	ft%	off	def	tot	avg	pf	dq	а	to	blk	stl	pts	avg
32	Beatrice Mompremier	15-15	473	31.5	101-195	.518	0-2	.000	56-91	.615	66	124	190	12.7	38	0	8	43	15	10	258	17.2
05	Mykea Gray	16-16	489	30.6	69-177	.390	33-91	.363	63-84	.750	3	34	37	2.3	36	0	32	51	0	25	234	14.6
21	Emese Hof	16-16	468	29.3	91-164	.555	0-0	.000	52-74	.703	45	80	125	7.8	44	0	32	35	34	14	234	14.6
01	Laura Cornelius	16-16	512	32.0	46-125	.368	16-57	.281	41-47	.872	4	58	62	3.9	33	0	64	44	2	17	149	9.3
20	Kelsey Marshall	16-5	361	22.6	33-99	.333	30-76	.395	7-11	.636	3	27	30	1.9	33	0	20	26	4	13	103	6.4
03	Endia Banks	16-11	352	22.0	17-66	.258	4-16	.250	5-5	1.000	17	46	63	3.9	22	0	27	22	0	5	43	2.7
13	Taylor Mason	16-0	220	13.8	10-32	.313	3-10	.300	14-20	.700	9	16	25	1.6	23	0	16	15	1	2	37	2.3
12	Sarah Mortensen	16-0	124	7.8	9-32	.281	8-27	.296	1-2	.500	2	3	5	0.3	16	0	3	3	1	4	27	1.7
25	Khaila Prather	16-1	163	10.2	8-20	.400	0-0	.000	9-16	.563	15	22	37	2.3	26	0	4	8	3	5	25	1.6
15	Jamir Huston	9-0	32	3.6	0-5	.000	0-0	.000	2-4	.500	5	4	9	1.0	6	0	1	0	0	0	2	0.2
23	Rebecca Ripley	6-0	6	1.0	0-3	.000	0-2	.000	1-2	.500	0	2	2	0.3	1	0	0	3	0	0	1	0.2
	Team										44	37	81					12				
	Total	16	3200		384-918	.418	94-281	.335	251-356	.705	213	453	666	41.6	278	0	207	262	60	95	1113	69.6
	Opponents	16	3200		363-1015	.358	92-345	.267	201-265	.758	225	359	584	36.5	304	-	205	214	62	110	1019	63.7

TEAM STATISTICS	UM	OPP
SCORING	1113	1019
Points per game	69.6	63.7
Scoring margin	+5.9	-
FIELD GOALS-ATT	384-918	363-1015
Field goal pct	.418	.358
3 POINT FG-ATT	94-281	92-345
3-point FG pct	.335	.267
3-pt FG made per game	5.9	5.8
FREE THROWS-ATT	251-356	201-265
Free throw pct	.705	.758
F-Throws made per game	15.7	12.6
REBOUNDS	666	584
Rebounds per game	41.6	36.5
Rebounding margin	+5.1	-
ASSISTS	207	205
Assists per game	12.9	12.8
TURNOVERS	262	214
Turnovers per game	16.4	13.4
Turnover margin	-3.0	-
Assist/turnover ratio	0.8	1.0
STEALS	95	110
Steals per game	5.9	6.9
BLOCKS	60	62
Blocks per game	3.8	3.9
ATTENDANCE	12532	31671
Home games-Avg/Game	8-1566	8-3959
Neutral site-Avg/Game	-	0-0

Score by Periods	1st	2nd	3rd	4th	Totals
Miami	288	243	270	312	1113
Opponents	255	212	259	293	1019

	Date	Opponent		Score	Att.
*	01/03/19	RV/#25 VIRGINIA TECH	W	68-61	961
*	01/06/19	at Wake Forest	W	72-57	704
*	01/10/19	CLEMSON	L	67-76	2490
*	01/17/19	at Duke	W	58-50	3664
*	01/20/19	NORTH CAROLINA	W	76-68	1560
*	01/23/19	at #13/14 Syracuse	W	84-71	1332
*	01/27/19	BOSTON COLLEGE	W	76-73	1108
*	01/31/19	at #24/21 Florida State	L	58-62	3570
*	02/03/19	VIRGINIA	W	72-59	1059
*	02/07/19	#4 NOTRE DAME	W	72-65	1864
*	02/10/19	at Pittsburgh	W	65-51	2495
*	02/17/19	at #2 Louisville	W	79-73	12193
*	02/21/19	at Virginia Tech	L	65-73	2213
*	02/24/19	#22/20 FLORIDA STATE	W	64-54	2339
*	02/28/19	GEORGIA TECH	W	69-56	1151
*	03/03/19	at #10 NC State	L	68-70	5500

^{* =} Conference game

[&]amp; = Preseason WNIT (Coral Gables, Fla.)

^{\$ =} Preseason WNIT Championship (Ames, Iowa) # = Miami Thanksgiving Classic (Coral Gables, Fla.)

^{+ =} ACC/Big Ten Challege (West Lafayette, Ind.)

^{@ =} Florida Sunshine Classic (Winter Park, Fla.)

^{% =} Miami Holiday Classic (Coral Gables, Fla.)



Miami Combined Team Statistics (as of Mar 08, 2019) All games

RECORD:	OVERALL	HOME	AWAY	NEUTRAL
ALL GAMES	24-8	16-2	6-5	2-1
CONFERENCE	12-4	7-1	5-3	0-0
NON-CONFERENCE	12-4	9-1	1-2	2-1

					Total		3-Poir	nt	F-Throw		Rebounds											
##	Player	gp-gs	min	avg	fg-fga	fg%	3fg-fga	3fg%	ft-fta	ft%	off	def	tot	avg	pf	dq	а	to	blk	stl	pts	avg
32	Beatrice Mompremier	31-30	908	29.3	212-395	.537	1-3	.333	98-170	.576	120	249	369	11.9	71	0	30	83	29	29	523	16.9
21	Emese Hof	32-32	908	28.4	191-320	.597	0-0	.000	85-125	.680	105	160	265	8.3	83	0	60	72	68	24	467	14.6
05	Mykea Gray	32-32	884	27.6	130-322	.404	58-166	.349	88-115	.765	7	58	65	2.0	67	0	72	92	0	39	406	12.7
01	Laura Cornelius	32-32	985	30.8	99-239	.414	51-131	.389	72-83	.867	15	95	110	3.4	66	0	133	80	3	36	321	10.0
20	Kelsey Marshall	32-20	764	23.9	92-242	.380	66-174	.379	11-18	.611	7	68	75	2.3	64	1	58	47	5	26	261	8.2
03	Endia Banks	32-12	668	20.9	43-130	.331	11-39	.282	11-19	.579	26	84	110	3.4	41	0	69	42	3	17	108	3.4
12	Sarah Mortensen	32-1	339	10.6	34-87	.391	29-71	.408	3-8	.375	11	32	43	1.3	51	1	15	11	3	11	100	3.1
13	Taylor Mason	32-0	528	16.5	29-95	.305	7-33	.212	34-45	.756	22	43	65	2.0	44	0	41	31	1	11	99	3.1
25	Khaila Prather	19-1	191	10.1	13-29	.448	0-0	.000	9-18	.500	17	24	41	2.2	29	0	5	9	5	6	35	1.8
15	Jamir Huston	23-0	176	7.7	15-37	.405	0-0	.000	12-25	.480	20	25	45	2.0	30	0	9	15	7	13	42	1.8
23	Rebecca Ripley	15-0	49	3.3	4-14	.286	4-10	.400	3-4	.750	1	5	6	0.4	7	0	1	7	0	1	15	1.0
	Team										83	76	159					14				
	Total	32	6400		862-1910	.451	227-627	.362	426-630	.676	434	919	1353	42.3	553	2	493	503	124	213	2377	74.3
	Opponents	32	6400		730-2009	.363	228-745	.306	353-496	.712	424	701	1125	35.2	590	-	413	439	97	225	2041	63.8

TEAM CTATICTICS	UM	OPP		Data	Opponent		Cooro	Λ ++
TEAM STATISTICS SCORING	2377	2041	_	Date	Opponent		Score	Att.
Points per game	74.3	11/00/10 at 110				W	94-43	687
Scoring margin	+10.5	03.0	& &	11/09/18 11/11/18	STEPHEN F. AUSTIN	W	81-60	3079
FIELD GOALS-ATT	862-1910				HARTFORD	W	75-62	783
	.451	.363	&	11/15/18	#19 MARQUETTE	W	63-55	855
Field goal pct 3 POINT FG-ATT	.451 227-627	.303 228-745	\$	11/18/18	at Iowa State	L	52-75	10064
	# 11/20/10				NEBRASKA TEMPLE	W	82-68	730
3-point FG pct	.362	.306	#	W	73-61	718		
3-pt FG made per game	7.1	7.1	+	11/29/18	at Purdue	L	63-74	5831
FREE THROWS-ATT	426-630 353-496 12/02/18 COLORADO					W	73-58	896
Free throw pct	.676 .712 12/09/18 NEW ORLEANS					W	78-38	766
F-Throws made per game	13.3	11.0		12/16/18	MARYLAND EASTERN SHORE	W	71-53	1069
REBOUNDS	1353	1125	@	12/20/18	vs Vanderbilt	W	90-65	397
Rebounds per game	42.3	35.2	@	12/21/18	vs Alabama	W	101-74	472
Rebounding margin	+7.1		%	12/28/18	FLORIDA A&M	W	103-54	979
ASSISTS	493	413	%	12/30/18	CENTRAL MICHIGAN	L	80-90	727
Assists per game	15.4	12.9	*	01/03/19	RV/#25 VIRGINIA TECH	W	68-61	961
TURNOVERS	503	439	*	01/06/19	at Wake Forest	W	72-57	704
Turnovers per game	15.7	13.7	*	01/10/19	CLEMSON	L	67-76	2490
Turnover margin	-2.0	-	*	01/17/19	at Duke	W	58-50	3664
Assist/turnover ratio	1.0	0.9	*	01/20/19	NORTH CAROLINA	W	76-68	1560
STEALS	213	225	*	01/23/19	at #13/14 Syracuse	W	84-71	1332
Steals per game	6.7	7.0	*	01/27/19	BOSTON COLLEGE	W	76-73	1108
BLOCKS	124	97	*	01/31/19	at #24/21 Florida State	L	58-62	3570
Blocks per game	3.9	3.0	*	02/03/19	VIRGINIA	W	72-59	1059
ATTENDANCE	23134	57243	*	02/07/19	#4 NOTRE DAME	W	72-65	1864
Home games-Avg/Game	18-1285	11-4387	*	02/10/19	at Pittsburgh	W	65-51	2495
Neutral site-Avg/Game	-	3-2997	*	02/17/19	at #2 Louisville	W	79-73	12193
			*	02/21/19	at Virginia Tech	L	65-73	2213
Score by Periods 1st	2nd 3rd 4tl	h Totals	*	02/24/19	#22/20 FLORIDA STATE	W	64-54	2339
Miami 611	543 604 61	9 2377	*	02/28/19	GEORGIA TECH	W	69-56	1151
Opponents 491	468 509 57	3 2041	*	03/03/19	at #10 NC State	L	68-70	5500
• •			٨	03/08/19	vs #18/16 Syracuse	L	85-92	8121
					- ·· - · · j · - ·	_		

^{* =} Conference game

[&]amp; = Preseason WNIT (Coral Gables, Fla.)

^{\$ =} Preseason WNIT Championship (Ames, Iowa) # = Miami Thanksgiving Classic (Coral Gables, Fla.)

^{+ =} ACC/Big Ten Challege (West Lafayette, Ind.)

^{@ =} Florida Sunshine Classic (Winter Park, Fla.)

^{% =} Miami Holiday Classic (Coral Gables, Fla.) ^ = ACC Tournament (Greensboro, N.C.)