

2016 MIAMI BASEBALL GAME NOTES

Miami Athletic Communications • 5821 San Amaro Drive • Coral Gables, FL 33146

HurricaneSports.com • Twitter & Instagram: @CanesBaseball • Facebook: Facebook.com/TheUBaseball Home to Four National Championships (1982, 1985, 1999, 2001) and 43 Consecutive NCAA Postseason Appearances

GAME INFORMATION

Date: Wednesday, April 20, 2016

Game Time: 6:00 p.m.

Site: Coral Gables, Fla. | Mark Light Field (4,999)

TV: ESPN3 / WatchESPN

· Joe Zagacki (pxp), Alex Schwartz (color)

Student Radio: WVUM 90.5 FM | WVUM.org (all games)

Live Stats: HurricaneSports.com

In-Game Updates: @CanesBaseball / @MiamiHurricanes

Postgame Recap: HurricaneSports.com

Series History: Miami leads, 57-13 Coral Gables: Miami leads, 48-10 Boca Raton: Miami leads, 8-3 Neutral: Miami leads, 1-0

First Meeting: March 5, 1982 - Miami won, 18-4 Last Meeting: May 12, 2015 - Miami won, 14-6

Streak: Miami, two wins

#1 MIAMI

29-5, 13-3 ACC

50-17, 22-8 ACC (first place, Coastal) 2015. Last Game: April 17, 2016 (Durham, N.C.)

9-0 win, Duke

Head Coach: Jim Morris (Elon, 1973) 1,514-654-4 (35th season) DI Career: at UM: 1,010-410-3 (23rd season)

vs FAU: 39-9-0

Starting Pitcher: SO RHP Jesse Lepore (3-2, 4.89 ERA)

#21 FAU

25-8, 11-4 C-USA

42-19, 19-10 C-USA 2015:

Last Game: April 19, 2016 (Boca Raton, Fla.)

vs. FGCU

Head Coach: John McCormack (Lvnn, 1990) DI Career: 268-171 (eighth season) at FAU: 268-171 (eighth season)

Twitter:

Starting Pitcher: TBA

@FAU Baseball

MIAMI ATHLETICS COMMUNICATIONS

Camron Ghorbi (Miami, 2011) c.ghorbi@miami.edu | @CamronGhorbi (305) 284-3230 (office) (786-877-7329 (cell)



GAME 35

CORAL GABLES, FLA. (Alex Rodriguez Park at Mark Light Field)



#1 MIAMI HURRICANES (29-5, 13-3 ACC)

Head Coach: Jim Morris (Elon, 1973)

Career Division I Record: 1,514-654-4 (35th season) | Record at UM: 1,010-410-3 (23rd season)



FAU OWLS (25-8, 11-4 C-USA)

Head Coach: John McCormack (Lynn, 1990)

Career Division I Record: 268-171 (eighth season) | Record at FAU: 268-171 (eighth season)

MIDWEEK STORYLINES & NEWS

- Miami is the No. 1 team in five of six polls, ranking No. 1 for back-to-back weeks for the first time since June 3/10, 2008.
- UM leads the all-time series against the Owls 57-13, including a 48-10 home mark and seven of the last 10 matchups.
- The first game between the Canes and Owls scheduled for March 30 in Boca Raton, Fla. was postponed due to rain.
- By capturing two of three games in its last series at Duke, Miami won its seventh straight series dating to Feb. 26-28.
- Miami's 26-4 start to the season was the Hurricanes' best through 30 games since starting 27-3 to open the 2008 season.
- . The team's 13-3 conference record is the best in the ACC Miami has won the ACC Coastal Division two straight years.
- In the most recent NCAA RPI release on April 18, UM was ranked No. 2 with nine wins against the current RPI top 25.
- Head coach Jim Morris won his 1,000th game at the University of Miami in a 5-4 walk-off win over Clemson on March 26. With a 4-0 victory over FGCU on April 5, Morris moved past Larry Hays (1,508) into fifth in all-time Division I wins.
- Miami's .982 fielding percentage to open the week was the fourth-best mark in the country & the ACC's best percentage.
- Junior Zack Collins opened the week ranked third among active Division I players in career home runs (34) and RBI (163).
- Junior Bryan Garcia sits in third place in all-time saves (35) at Miami; he is the nation's active leader in career saves.
- In a preseason poll of ACC head coaches, the Hurricanes were picked to win the ACC Coastal Division in 2016. • The Hurricanes made their 24th trip to the College World Series in 2015, finishing 50-17 overall and 22-8 in ACC play.

PROJECTED STARTERS



Miami: Jesse Lepore 5-0, 2.21 ERA



FAU: TBD

	POTENTIAL STARTING LINEUP										
Pos.	#	Player	AVG	AB	R	Н	2B	3B	HR	RBI	SB-SBA
C	0	Zack Collins	.410	100	30	41	6	0	8	39	0-1
1B	17	Christopher Barr	.248	125	20	31	1	2	0	13	7-7
2B	4	Johnny Ruiz	.331	127	24	42	7	0	1	30	2-5
3B	16	Edgar Michelangeli	.292	120	19	35	4	1	0	17	1-3
SS	51	Brandon Lopez	.365	104	20	38	8	0	0	19	0-1
LF	24	Jacob Heyward	.223	112	24	25	6	0	2	18	5-7
CF	9	Carl Chester	.369	130	32	48	8	0	0	17	8-13
RF	13	Willie Abreu	.260	123	26	32	8	1	6	33	3-5
DH	2	Randy Batista	.214	56	13	12	0	0	0	4	2-3



2016 SCHEDULE (29-5, 13-3 ACC) DATE OPPONENT TIME / RESULT DAY eb. 13 Saturday FanFest & Alumni Game** W. 17-4 Feb. 19 Friday **RUTGERS** W, 4-1 Feb. 20 Saturday RUTGERS W 2-N Feb. 21 Sunday RUTGERS W, 8-1 ST. THOMAS (FL) Feb. 24 Wednesday W. 7-6 (10) Feb. 26 Friday #1 FLORIDA L. 0-5 Feh. 27 Saturday #1 FLORIDA W. 5-3 Feb. 28 Sunday #1 FLORIDA L. 3-7 March 1 Tuesday at Miami Marlins (exhibition) L, 1-5 March 2 **FGCU** W. 6-2 Wednesday March 4 Friday MANHATTAN W. 10-0 March 5 Saturday MANHATTAN W, 14-4 MANHATTAN W 7-4 March 6 Sunday March 8 Tuesday MAINE W, 6-2 March 9 Wednesday STETSON W. 4-2 March 11 Friday at Virginia Tech* 1.3-14 March 12 W, 8-6 Saturday at Virginia Tech* March 13 Sunday at Virginia Tech* W. 7-2 March 16 at UCF W. 5-2 Wednesday March 18 LOUISVILLE* W, 8-4 Friday LOUISVILLE* March 19 Saturday W. 6-3 March 20 LOUISVILLE* L, 3-4 Sunday March 23 Wednesday BETHUNE-COOKMAN W, 5-4 March 25 W. 9-8 CLEMSON* Friday March 26 Saturday **CLEMSON*** W, 5-4 March 27 Sunday **CLEMSON*** W, 10-5 March 30 Wednesday at FAU postponed April 1 **NORTH CAROLINA*** W. 10-4 Friday April 2 **NORTH CAROLINA*** W. 7-3 Saturday April 3 Sunday **NORTH CAROLINA*** W. 7-4 April 5 at FGCU W, 4-N Tuesday April 8 at Notre Dame* (1) cancelled Saturday April 9 Saturday at Notre Dame* (2) cancelled April 10 W. 10-2 Sunday at Notre Dame* April 12 Tuesday **NOVA SOUTHEASTERN** W, 8-3 April 13 Wednesday **IICF** W. 8-4 April 15 at Duke* W. 14-2 Friday April 16 at Duke* L. 5-12 Saturday April 17 Sunday at Duke* W. 9-0 April 20 FAU 6:00 p.m. Wednesday April 22 **VIRGINIA*** 7:00 p.m. Friday April 23 Saturday **VIRGINIA*** 7:00 p.m. April 24 Sunday **VIRGINIA*** 1:00 p.m. April 29 Friday FLORIDA A&M 7:00 p.m. April 30 FLORIDA A&M 7:00 p.m. Saturday May 1 Sunday FLORIDA A&M 1:00 p.m. May 4 FAU Wednesday 7:00 p.m. May 7 Saturday at Georgia Tech* 7:00 p.m. May 8 Sunday at Georgia Tech* 4:00 p.m. May 9 Monday at Georgia Tech* 7:00 p.m. May 10 BETHUNE-COOKMAN 7:00 p.m. Tuesday May 13 Friday PITTSRIIRGH* 7:00 p.m. May 14 PITTSBURGH* 7:00 p.m. Saturday May 15 PITTSBURGH* 1:00 p.m. Sunday May 17 Tuesday **FGCII** 7:00 p.m. May 19 Thursday at Florida State* 6:00 p.m. May 20 Friday at Florida State* 6:00 p.m. 1:00 p.m. May 21 Saturday at Florida State⁴ May 24-29 Tues.-Sun.

2016 ACC Championship (Durham, N.C)

Home games in CAPS, played at Mark Light Field in Coral Gables, Fla. indicates Atlantic Coast Conference game

* indicates Atlantic Coast Conference game



UNIVERSITY INFORMATION

Location	Coral Gables, Fla.
Enrollment	15,629
Founded	1925
Nickname	Hurricanes
Colors	Orange (PMS 1665), Green (PMS 3435) and White
President	Dr. Julio Frenk
Athletics Director	Blake James
Conference	Atlantic Coast Conference
Stadium / Capacity	Alex Rodriguez Park at Mark Light Field / 4,999
Ticket Office Phone	305-284-2263

BASEBALL COACHING / SUPPORT STAFF

Head Coach	Jim Morris
Record at Miami / Seasons	1,010-410-3 (.719) / 22+
Career Division I Record / Seasons	1,514-654-4 (.695) / 34+
Career Coaching Record / Seasons	1,644-693-4 (.700) / 38+

Associate Head Coach / Hitting / Recruiting Coor. Gino DiMare (Miami, 1998) Assistant Coach / Pitching J.D. Arteaga (Miami, 2002) Assistant Coach / Catchers Norberto Lopez (Nova Southeastern, 1999)

Brian Gabriel (Incarnate Word, 1996) **Strength & Conditioning Coach Athletic Trainer** H.R. Powell (Montclair State, 2013)

Director of Baseball Operations / Camps Robert "G.M." McDaniel (FIU, 2003)

PROGRAM HISTORY

First Year of Baseball	1940
All-Time Program Record	2,481-994-18 (.708)
College World Series Appearances / Last	24 / 2015
College World Series Record	48-40 (.545)
NCAA Regional Appearances/ Last	44 / 2015
NCAA Regional Record	122-44 (.735)
NCAA Super Regional Appearances / Last	11 / 2015
NCAA Super Regional Record	16-10 (.615)
Last Postseason Opponent	Florida / 2015
	College World Series (Omaha, Neb.)
Result	Lost, 2-10

POSTSEASON HISTORY

National Championships: 4 (1982, 1985, 1999, 2001)

College World Series Appearances: 24 (1974, 1978, 1979, 1980, 1981, 1982, 1984, 1985, 1986, 1988, 1989, 1992, 1994, 1995, 1996, 1997, 1998, 1999, 2001, 2003, 2004, 2006, 2008, 2015)

Super Regional Appearances: 11 (1999, 2000, 2001, 2002, 2003, 2004, 2005, 2006, 2008, 2010, 2015)

Super Regional Titles: 7 (1999, 2001, 2003, 2004, 2006, 2008, 2015)

NCAA Regional Appearances: 44 (1971, 1973, 1974, 1975, 1976, 1977, 1978, 1979, 1980, 1981, 1982, 1983, 1984, 1985, 1986, 1987, 1988, 1989, 1990, 1991, 1992, 1993, 1994, 1995, 1996, 1997, 1998, 1999, 2000, 2001, 2002, 2003, 2004, 2005, 2006, 2007, 2008, 2009, 2010, 2011, 2012, 2013, 2014, 2015)

NCAA Regional Titles: 28 (1974, 1978, 1979, 1980, 1981, 1982, 1984, 1985, 1986, 1988, 1989, 1992, 1994, 1995, 1996, 1997, 1998, 1999, 2001, 2002, 2003, 2004, 2005, 2006, 2008, 2010, 2015)







JBaseBall

No.	Name	Pos.	B/T	HT.	WT.	Year	Hometown / High School / Previous School
0	Zack Collins	C	L/R	6-3	220	Jr.	Pembroke Pines, Fla. / American Heritage
2	Randy Batista	INF	S/R	6-0	185	Jr.	Kissimmee, Fla. / Gateway / Indian River St.
4	Johnny Ruiz	INF	L/R	5-11	195	Jr.	Coral Gables, Fla. / Westminster Christian
9	Carl Chester	OF	R/R	6-0	200	Soph.	Longwood, Fla. / Lake Brantley
10	Romy Gonzalez	INF	R/R	6-2	200	Fr.	Miami, Fla. / American Senior
13	Willie Abreu	OF	L/L	6-4	225	Jr.	Hialeah, Fla. / Mater Academy
14	Danny Garcia	LHP	L/L	6-1	195	Jr.	Miami, Fla. / Westwood Christian
16	Edgar Michelangeli	INF	R/R	6-1	210	R-Jr.	Miami, Fla. / Florida Christian
17	Christopher Barr	1B	L/L	6-1	200	R-Jr.	Royal Palm Beach, Fla. / Royal Palm Beach
18	Michael Mediavilla	LHP	L/L	6-5	225	Soph.	Hialeah, Fla. / Mater Academy
19	Bryan Garcia	RHP	R/R	6-1	205	Jr.	Miami, Fla. / Christopher Columbus
21	Isaiah Musa	RHP	R/R	6-0	170	Fr.	Miami, Fla. / Westminster Christian
24	Jacob Heyward	OF	R/R	6-3	210	Jr.	McDonough, Ga. / Eagle's Landing Christian
27	Daniel Epstein	LHP	L/L	6-0	160	R-Fr.	Weston, Fla. / University School
31	Barry Buchowski	OF	R/R	6-3	215	Jr.	Moorestown, N.J. / St. Augustine / Indian River St.
35	Devin Meyer	RHP	L/R	6-3	190	R-Fr.	Coral Springs, Fla. / Coral Springs Christian
36	Ryan Alvarez	OF	L/R	6-1	185	Fr.	Miami, Fla. / Christopher Columbus
37	Keven Pimentel	RHP	R/R	6-3	225	R-Fr.	Huntington Station, N.Y. / Montverde Academy
39	Cooper Hammond	RHP	R/R	6-3	205	Jr.	Venice, Fla. / Venice Senior
40	Joe Gomez	C	S/R	6-0	190	Jr.	Wellington, Fla. / King / Indian River St.
41	Alex MacDonagh	C	R/R	6-0	177	Fr.	Milton, Mass. / Milton Academy
43	Thomas Woodrey	LHP	L/L	6-3	205	Sr.	Lighthouse Point, Fla. / Cardinal Gibbons
44	Peter Crocitto	C/1B	R/R	6-0	205	Soph.	Palm City, Fla. / South Fork
45	Ryan Guerra	RHP	R/R	6-1	220	R-Jr.	Miami, Fla. / Christopher Columbus
47	Enrique Sosa	RHP	R/R	5-10	180	Sr.	Panama City, Panama / Academia Interamericana
51	Brandon Lopez	SS	R/R	6-1	190	Sr.	Miramar, Fla. / American Heritage
52	Frankie Bartow	RHP	R/R	6-3	180	Fr.	Miami, Fla / TERRA
53	Andrew Cabezas	RHP	R/R	6-0	180	Fr.	Miami, Fla. / Coral Gables Senior
55	Jesse Lepore	RHP	R/R	6-4	210	Soph.	Beverly Hills, Fla. / Trinity Catholic

Head Coach: Jim Morris, Elon (1973), 23rd season

Assistant Coaches: Gino DiMare, Miami (1998), 17th season

J.D. Arteaga, Miami (2002), 14th season

Norberto Lopez, Nova Southeastern (1999), first season

Strength & Conditioning Coach: Brian Gabriel, Incarnate Word (1996), third season **Director of Baseball Operations & Camps:** Robert McDaniel, FIU (2003), 14th season

Athletic Trainer: H.R. Powell, Montclair State (2013), first season Communications: Camron Ghorbi, Miami (2011), fifth season

PRONUNCIATION GUIDE

uh-BRAY-oo Willie Abreu Barry **Buchowski** buh-KOW-skee Frankie Bartow bar-TOE Andrew Cabezas kuh-BAY-suss Peter Crocitto cruh-SHEE-toe leh-POR-ee Jesse Lepore Michael Mediavilla med-EE-uh-VEE-uh my-cuh-LANJ-uh-lee Edgar Michelangeli MOOSE-uh Isaiah Musa Keven Pimentel PIM-in-tell J.D. Arteaga are-tee-AH-gah









JIM MORRIS

HEAD COACH

THE HURRICANES SKIPPER

1999 & 2001 National Coach of the Year (*Collegiate Baseball Newspaper*)
1999 & 2001 National Coach of the Year (ABCA)
1994 Coach of the Year (*Baseball America*)
2008 ACC Coach of the Year

It doesn't matter if his roster is full of rookies or veterans, University of Miami head coach Jim Morris continues to produce some of college baseball's most consistent and dominant teams in his 23rd season in Coral Gables. With a talented staff around him, Morris' Hurricanes are continually the class of collegiate baseball, having won national titles in 1999 and 2001 and the ACC Baseball Regular Season Championship in both 2008 and 2014.

In his 22-plus season tenure at Miami, no program has qualified for the College World Series as much as Morris and his Hurricanes. Miami, which has qualified for the NCAA Tournament a college baseball-record 43 consecutive years, has made it to Omaha in 12 of Morris' 22 seasons in Coral Gables - including most recently in 2015, when Miami was awarded the No. 5 national seed heading into the NCAA postseason.

Morris set an NCAA record for guiding a program to the CWS in each of his first six years at UM. In addition, Morris has won 16 of 22 NCAA Regional appearances at UM, including a record 13-straight to start his tenure in Coral Gables. His teams have qualified for NCAA Regionals for the last 31 years - 22 at Miami and nine at Georgia Tech.

A three-time national coach of the year and 2008 Atlantic Coast Conference Coach of the Year, Morris has directed the Hurricanes to a 1,010-410-3 (.709) mark since arriving in 1994. Including his 12 seasons at Georgia Tech (1982-93), Morris has forged a 1,514-654-4 (.697) Division I record in 33 years as a head coach. Overall, Morris has been the head coach at the collegiate level for 37 seasons, spending the first four at DeKalb (Ga.) C.C. from 1976-79, and has recorded a 1,644-693-4 (.700) mark.


In addition to carrying on Miami's great baseball reputation in the last 22 years, Morris personally led the charge in the construction of Alex Rodriguez Park, and logged hundreds of hours raising funds for the stadium's renovation prior to its reopening in 2009.

Morris became just the sixth coach in the history of Division I baseball to reach the 1,500win plateau when Miami topped Louisville 8-4 in dramatic fashion on March 18, 2016. A walk-off grand slam from junior Willie Abreu gave Morris his 1,500th.

In 2015, Morris led the Hurricanes to their second straight ACC Coastal Division title, the 24th College World Series appearance in program history, and reached the 50-win mark for the 12th time in his 22 seasons.

Miami captured the 2014 ACC Regular Season Championship under his watch, recording 24 wins in conference play for the first time in program history. The conference win total set a new record for the program and tied the ACC's all-time single-season win total.

Morris reached two coaching milestones in the first half of the 2014 season. He became just the eighth Division I coach to reach 1,400 wins in a 5-2 win over Boston College on March 8, and won his 900th game at Miami in a 7-1 upset of No. 3 Virginia on March 22. The Hurricanes, who have never missed the Atlantic Coast Conference Championship since joining the ACC in 2004, qualified for their 10th straight conference tournament under Morris and earned a Regional host spot for their 42nd consecutive postseason trip.



Morris has reached a number of other coaching milestones in his time in Coral Gables. His 1,000th Division-I game on April 4, 2004, at his old stomping grounds at Georgia Tech. He also achieved another milestone during the 2004 season, winning his 500th game at the helm of the Miami program. Morris' 500th win came just a few weeks following his 1,000th overall win as a Division-I head coach by beating Florida State 7-3 on April 17.

Over 150 professional baseball players have played under Morris during their college careers at Miami, Georgia Tech and DeKalb.

Among the players Morris coached at Miami that went on to play in the Major Leagues were Ryan Braun (Milwaukee), Pat Burrell (Tampa Bay), Alex Cora (New York Mets), Bobby Hill (San Diego), Aubrey Huff (Detroit), Chris Perez (Cleveland), Cesar Carrillo (San Diego), Brian Barton (St. Louis), Gaby Sanchez (Florida), Charlton Jimerson (Houston), Jay Tessmer (New York Yankees), and Danny Graves (Cincinnati) and Jason Michaels (Houston). Several more Hurricanes during the Morris tenure are right on the cusp of making the show, including Mike Rodriguez (Houston), David Gil (Cincinnati) and Jon Jay (St. Louis). Standout players under Morris from his days at Georgia Tech were Nomar Garciaparra (Los Angeles Dodgers), Jay Payton (Oakland A's) and Jason Varitek (Boston Red Sox).

Morris has also enjoyed success on the International scene. From 1989-90, Morris served as head coach of the USA Baseball team that won a Silver Medal in the 1989 Presidential Cup (Taiwan), Bronze Medal at the Goodwill Games and the 1990 International Baseball Association (IBA) World All-Star Game in Atlanta.

FAMILY MAN

Coach Morris and his wife Nhan live in Miami with their four-year old son, James W. Morris IV (Will).









MIDWEEK NEWS & NOTES

CANES OPEN HOMESTAND WITH OWLS

- Top-ranked Miami opens an eight-game homestand Wednesday with a midweek matchup vs. No. 21 FAU. First pitch is set for 6 p.m.
- The Hurricanes last took two of three games in a weekend series at **Duke** (April 15-17), and remained **No. 1** in **five of six** major polls.
- Miami and FAU were scheduled to square off three times across the season - once in Boca Raton and twice in Coral Gables - but the first game (March 30) was postponed due to rain.
- The Hurricanes carry a commanding 57-13 all-time lead in the head-to-head series, and have won seven of the last 10 matchups.

NUMBER ONE FOR WEEK NUMBER TWO

- Miami was ranked No. 1 in five of six college baseball polls released Monday, April 18 - marking the first time the Hurricanes have been No. 1 in back-to-back weeks since June 3 & June 10, 2008.
- Miami was ranked No. 1 by Baseball America, Collegiate Baseball, Perfect Game, D1Baseball and the USA TODAY Coaches Poll, and were No. 2 by the National Collegiate Baseball Writers Association (NCBWA).

MORRIS EARNS MILESTONE WINS IN STYLE

- With a walk-off grand slam by junior Willie Abreu vs. Louisville on March 18, Miami head coach Jim Morris became just the sixth coach in history of Division I baseball to reach the 1,500-win milestone.
- A little over a week later, Morris became the second coach in the history of Miami baseball to win 1,000 games when the Hurricanes walked off against Clemson 5-4 on March 26 (Ron Fraser - 1,267).
- With a 4-0 win over FGCU on April 5, Morris moved Larry Hays (1,508) as the **fifth-winningest coach** in Division I history by wins.
 - Since his arrival in 1994, UM's 1,010 wins are sixth-most in D1.

USA TODAY TABS MIAMI #3 PROGRAM

- In a ranking of Division I baseball programs by athletic competitiveness, academic quality, return on investment and leadership, Miami was ranked the No. 3 program in America by USA Today.
 - Miami trailed only Vanderbilt & LSU in the list released on March 4.

CLIMBING UP THE RECORD BOOKS

- Closer Bryan Garcia entered the year with the fifth-most saves in Miami history (25), and has gotten off to a hot start in 2016. His ACC-leading 10th save of 2016 against UCF on April 13.
 - 35 career saves are the most by **any active pitcher** in the nation.
- Garcia is chasing the all-time record for saves in a career for a Miami reliever, which is 39 - held by George Huguet (2001-2004).
- Garcia moved past Robbie Morrison (1996-98, 34) for third in the history of Miami Baseball with his 35th career save on April 13. He needs two more to tie Rick Raether (1984-86) for second (37) and is four behind **Huquet** to move into a tie for first (39).

COLLINS AMONG NATION'S BEST

- As of games through April 18, junior slugger Zack Collins ranked among the nation's active career leaders in a number of hitting categories: home runs (34, 3rd), RBI (163, 3rd), walks (143, 1st), and on-base percentage (.467, 1st).
- Collins' .580 on-base percentage on April 18 was the second-best mark in the nation to open the week (Jameson Fisher, SELA - .587).

SERIES RESULTS: LAST 10

Canes / Owls (UM leads 7-3)

2015	5/12	Coral Gables, Fla.	W 14-6
2015	4/8	Coral Gables, Fla.	W 4-3
2015	2/18	Boca Raton, Fla.	L 3-5
2014	4/23	Boca Raton, Fla.	W 10-9
2014	4/16	Coral Gables, Fla.	W 2-1
2014	2/19	Coral Gables, Fla.	L 2-5
2013	4/24	Coral Gables, Fla.	W 6-4
2013	3/27	Coral Gables, Fla.	L 1-6
2013	2/20	Boca Raton, Fla.	W 5-4
2012	2/24	Coral Gables, Fla.	W 3-1

TEAM COMPARISON (4/19)

HURRICANE	S	OWLS
.295	AVG	.295
17	HR	19
230	RUNS	229
.403	<u>OBP</u>	.390
3.34	ERA	2.72
239	<u>so</u>	242
.239	B/AVG	.232

IN THE POLLS: APRIL 18

- Baseball America: #1
- D1Baseball.com: #1
- USA TODAY Coaches Poll: #1
- Collegiate Baseball Newspaper: #1
- Perfect Game: #1
- NCBWA: #2

WINNINGEST ACTIVE COACHES

- 1) Augie Garrido (Texas) 1,966
- 2) Mike Martin (Florida State) 1,880
- 3) Mark Marguess (Stanford) 1,573
- 4) JIM MORRIS (Miami) 1,514
- 5) Jim Gilligan (Lamar) 1,344
- 6) Mike Fox (North Carolina) 1,327
- 7) Paul Mainieri (LSU) 1,304
- 8) Pete Dunn (Stetson) 1,300
- 9) John Anderson (Minnesota) 1,191
- 10) Keith Guttin (Missouri State) 1,165

BASEBALL AMERICA TOP 25

- 1) MIAMI
- 2) Florida*
- 3) Texas A&M
- 4) Texas Christian
- 5) Louisiana State
- 6) Louisville*
- 7) Mississippi State
- Vanderbilt
- **UC Santa Barbara**
- 10) Texas Tech
- Florida State*
- 12) South Carolina
- 13) Rice
- 14) North Carolina State
- 15) Mississippi
- 16) North Carolina*
- 17) Long Beach State
- 18) Michigan
- 19) Kentucky
- l20) California
- 21) Florida Atlantic*
- 22) Oregon State
- 23) Michigan State
- 24) Louisiana-Lafayette
- 25) Coastal Carolina

ACC PRESEASON POLL

Atlantic Division

- 1) Louisville (14) 98
- 2) Florida State 74
- 3) NC State 72
- 4) Notre Dame 50
- 5) Clemson 46
- 6) Wake Forest 35
- 7) Boston College 17

Coastal Division

1) MIAMI (13) - 97

- 2) Virginia (1) 80
- 3) North Carolina 71
- 4) Georgia Tech 58
 - 5) Duke 38
- 6) Virginia Tech 30
- 7) Pittsburgh 18

Overall Champion:

Louisville (14)







indicates 2016 opponent

MIDWEEK NEWS & NOTES

GOLD GLOVE DEFENSE

- In the newest NCAA Division I statistics released April 18, Miami had the fourth-best fielding percentage in the country and the best fielding percentage in the ACC at .982.
- Miami has made just 23 errors in 2016, compared to 56 by opponents. The Hurricanes had made 44 errors at this point in 2015 - a year where Miami made it to the College World Series.
- The Hurricanes' starting infield of third baseman Edgar Michelangeli (1), shortstop Brandon Lopez (4), second baseman Johnny Ruiz (4) and first baseman Christopher Barr (2) have combined for just 11 errors.

BUILDING A RESUME

- In early Preseason 'Field of 64 projections' by both Baseball America and D1Baseball.com in early April, Miami was projected to be the No. 2 national seed for the NCAA postseason.
- In the most recent NCAA RPI release of 2016 on April 18, Miami was No. 2, trailing only Florida. The Hurricanes have 10 wins against the RPI top 25 (10-3) and are 19-4 against the RPI top 100.

HEATING UP

- Miami has won 24 of its last 27 games dating to a 6-2 win over FGCU at Mark Light Field on March 2. Key contributors over the stretch have been Zack Collins (.432, 8 HR, 34 RBI, 34 BB, .583 OBP), Carl Chester (.387, 6 2Bs .481 OBP) and Brandon Lopez (.376, 8 2Bs).
- Top players on the mound have been **Danny Garcia** (5-1, 2.04 ERA) 39.2 IP with 21 Ks), Bryan Garcia (2-0, seven saves, 32 Ks in 19.1 IP) and **Jesse Lenore** (5-0, 2.14 ERA, 32 Ks in 33.2 IP).

MIDWEEK WARRIORS

• Miami is a perfect 9-0 in midweek games this season, including a 7-0 home mark. Miami last beat UCF 8-4 at The Light on April 13.

MIAMI SWEEPS TAR HEELS AT THE LIGHT

- The Hurricanes captured their fourth straight series over No. 9 North Carolina and fifth straight series of 2016 from April 1-3.
- The series win was Miami's third straight over North Carolina and sixth in the last seven years dating back to 2010.

CANES HAND CARDS 1ST ACC SERIES LOSS

- By capturing the first two games of a weekend series against #4 Louisville (8-4 in Game 1, 6-3 in Game 2) from March 18-20, Miami handed UofL its first ACC series loss since joining the conference.
- UM is now 11-2 in ACC play through its first five weekends, having won all five ACC series (Va Tech, Louisville, Clemson, UNC, ND)

LOOKING FOR A THREE-PEAT

- Miami won its second straight ACC Coastal Division title in 2015, posting a 22-8 record in ACC play to earn the division crown.
- The Hurricanes, who were picked to win the ACC Coastal Division once again in 2016, won 46 ACC games over the 2014-2015 seasons - the second-best two-year stretch by any program since ACC expanded to a 30-game conference schedule prior to 2005.

2015 TEAM LEADERS: RETURNERS

OFFENSE

Average: Jacob Heyward (.327)

Games Played: Z. Collins / W. Abreu (66) Games Started: Z. Collins / W. Abreu (66)

At Bats: Zack Collins (242) Runs: Zack Collins (61) Hits: Zack Collins (73) Doubles: Zack Collins (14) Triples: Z. Collins/C. Barr (5) Home Runs: Zack Collins (15) Runs Batted In: Zack Collins (70) Total Bases: Zack Collins (142)

Walks: Zack Collins (57) OB Percent.: Zack Collins (.445) Stolen Bases: Christopher Barr (14)

SLG Percent.: Zack Collins (.587)

PITCHING

ERA: Thomas Woodrey (2.88)

Wins: T Woodrey / D Garcia / E Sosa (7)

Losses: Enrique Sosa (5)

APP: C. Hammond / M. Mediavilla (37) Starts: T. Woodrey / E. Sosa (17) Complete Games: Thomas Woodrey (1)

Saves: Bryan Garcia (10) Innings: Thomas Woodrey (103.0)

Hits Allowed: Thomas Woodrey (90) Runs Allowed: Thomas Woodrev (50) E. Runs Allowed: Enrique Sosa (39)

Walks: Enrique Sosa (31) Strikeouts: Danny Garcia (80) Wild Pitches: Enrique Sosa (8) B/AVG: Thomas Woodrey (.234)

THE LAST TIME A HURRICANE...

Led Off Game with HR....

Back-to-Back Games with Leadoff HR ... Had Six Hits in a Game...

Five Hits...

Two Hits in One Inning...

Hit Three HR's in a Game...

Two HR's...

Hit Two HR's in One Inning...

Hit Pinch Hit HR...

Hit Inside the Park HR...

Hit Grand Slam...

Hit for the Cycle...

Recorded 10 RBI in One Game...

Six RBI...

Nine RBI... Eight RBI...

Seven RBI...

Threw Complete Game Shutout... Recorded Back-to-Back CG's...

Recorded CG 1-Hit S/O... Recorded a Perfect Game...

Recorded a No-Hitter (non-PG)...

Struck Out 10 Batters... Recorded Three-Pitch Inning...

Carl Chester (3/21/2015 vs. Wake Forest) Charlton Jimerson (6/09/2001, 6/11/2001) Mark Sobolewski (3/18/2008 vs. Cornell) George Iskenderian (6/12/2015 vs. FAU) Zack Collins (3/6/2016 vs. Manhattan) David Thompson (5/15/2015 vs. Georgia Tech) Zack Collins (3/2/2016 vs. FGCU) Kevin Brown (3/16/1999 vs. Ohio State) Sebastian Diaz (5/2/2014 vs. Alabama St.) Paco Figueroa (5/8/2005 vs. Jacksonville) David Thompson (5/15/2015 vs. Georgia Tech) Gaby Sanchez (5/2/2003 vs. Pace)

Kevin Brown (5/27/2001 vs. Stetson) David Thompson (5/15/2015 vs. Georgia Tech) Danny Valencia (4/9/2005 vs. Virginia) David Thompson (3/20/2015 vs. Wake Forest) Jacob Heyward (5/16/2015 vs. Georgia Tech)

Thomas Woodrey (5/14/2015 vs. Georgia Tech) David Gil (5/12/2000, 5/27/2000) Thomas Woodrey (5/14/2015 vs. Georgia Tech) Javi Salas (3/4/2014 vs. Villanova) Alex Fernandez (3/18/1989 vs. Maine)

Andrew Suarez (4/4/2015 vs. Duke) Chris Hernandez (6/2/2010 vs. Florida) Recorded Three Pickoffs in a Game... Brian Walker (3/16/2001 vs. East Carolina)







u 🕕

MIDWEEK NEWS & NOTES

HIGH EXPECTATIONS

- Miami was ranked in the top 10 in preseason polls from nearly every major college baseball outlet, including a No. 4 ranking from Collegiate Baseball Newspaper and a No. 6 ranking from several outlets.
- Miami's preseason ranking of No. 4 from *Collegiate Baseball Newspaper* was its **highest from the publication since 2005**; its No. 6 ranking from *Baseball America* was its highest from BA since **2007**.

DESTINATION: OMAHA

- Miami made its return to the College World Series in 2015, marking the program's first trip to Omaha, Neb., since 2008. Miami's 24 College World Series trips are the second-most of any program.
- The Hurricanes have won **48 games** in the College World Series, the **fourth-most** of any program nationwide; Miami's **four national championships** (1982, 1985, 1999, 2001) rank **fifth-most**.

MIAMI HANDS #1 FLORIDA FIRST LOSS

- Miami dropped **two of three** in its weekend series with No. 1 Florida at Mark Light Field from Feb. 26-28; the Hurricanes **won Game 2** by a final score of **5-3**, but dropped Games 1 and 3.
- The Hurricanes got five strong innings from lefthander Michael Mediavilla (2-0) in Game 2 and four RBI from sluger Zack Collins.
- Saturday's 5-3 win was played in front of a **sellout crowd of 4,999**; over **13,000 fans made their way through the gates** to see the annual rivalry between the Hurricanes and Gators.

CANES SWEEP JASPERS

- Miami cruised to a **weekend sweep of Manhattan** at Mark Light Field from March 4-6; the Hurricanes **outscored** the Jaspers **31-8** in the three-game series, while the staff recorded a collective **2.33 ERA**.
- Among Miami's top performers at the plate against the Jaspers were Edgar Michelangeli (.750, 9-for-12, 3 RBI), junior Zack Collins (.625, 5-for-8, 1 HR, 5 RBI) & sophomore Carl Chester (.400, 4-for 10, 5 runs, 3 RBI); UM hit .371 as a team and recorded 39 hits vs. MC.
- Senior lefthander **Thomas Woodrey** delivered a brilliant start against the Jaspers in the series opener, tossing eight shutout innings, allowing two hits, one walk and striking out a career-best 10 batters.

ONES TO WATCH

- Two Hurricanes picked up 2016 Preseason All-America honors: junior catcher **Zack Collins** and junior closer **Bryan Garcia**.
- Collins, a unanimous Preseason All-America candidate, was among the 50 players named to the initial watch list for the Golden Spikes Award by USA Baseball. He was also named to last year's list.
- Garcia, who was recognized by Louisville Slugger and Perfect Game, was named to the watch list for the Stopper of the Year Award by NCBWA for the second straight year.
- Both players have earned All-America recognition in their two-year Hurricane careers; Collins was a third-team ABCA/Rawlings All America choice last season, while Garcia was a NCBWA third-team All American after his freshman year in 2014.
- UM had three All-Americans in 2015: **David Thompson** (unanimous), **George Iskenderian** (NCBWA) & **Collins** (ABCA).

MORRIS ERA: YEAR-BY-YEAR

l		
2016		29-5
2015	College World Series	50-17
2014	NCAA Regional	44-19
2013	NCAA Regional	37-25
2012	NCAA Regional	36-23
2011	NCAA Regional	38-23
2010	NCAA Super Regional	43-20
2009	NCAA Regional	38-22
2008	College World Series	53-11
2007	NCAA Regional	37-24
2006	College World Series	42-24
2005	NCAA Super Regional	41-19-
2004	College World Series	50-13
2003	College World Series	45-17-
2002	NCAA Super Regional	34-29
2001	National Champions	53-12
2000	NCAA Super Regional	41-19-
1999	National Champions	50-13
1998	College World Series	51-12
1997	College World Series	51-18
1996	College World Series	40-14
1995	College World Series	48-17
1994	College World Series	49-14

ACC YEAR-BY-YEAR RECORDS

2016	13-3	First Place, Coastal
2015	22-8	First Place, Coastal
2014	24-6	First Place, Coastal
2013	14-16	Fifth Place, Coastal
2012	16-14	Third Place, Coastal
2011	19-10	Fourth Place, Coastal
2010	20-10	Third Place, Coastal
2009	18-12	Third Place, Coastal
2008	23-5	First Place, Coastal
2007	17-13	Third Place, Coastal
2006	17-13	Fourth Place, Coastal
2005	19-10-1	Third Place, ACC*

* no Atlantic / Coastal division split

GAMEWINNING HITS / RBI

2/19	Rutgers	Abreu HR (4th)
2/20	Rutgers	Chester 1B (5th)
2/21	Rutgers	Ruiz 1B (1st)
2/24	St. Thomas	Heyward E-1 (10th)
2/27	Florida	Collins 1B (3rd)
3/2	FGCU	Collins HR (5th)
3/4	Manhattan	Ruiz 1B (1st)
3/5	Manhattan	N/A (E-1, 3rd)
3/6	Manhattan	Ruiz 1B (3rd)
3/8	Maine	Batista 1B (6th)
3/9	Stetson	Abreu 1B (2nd)
3/12	at Virginia Tech	Chester 2B (7th)
3/13	at Virginia Tech	Heyward HR (1st)
3/16	at UCF	Ruiz 1B (5th)
3/18	Louisville	Abreu HR (9th)
3/19	Louisville	Heyward HR (4th)
3/23	Bethune-Cookman	Gonzalez 1B (6th)
3/25	Clemson	Abreu HR (9th)
3/26	Clemson	Michelangeli 1B (11th)
3/27	Clemson	Crocitto 1B (4th)
4/1	North Carolina	Collins 2B (5th)
4/2	North Carolina	Lopez 2B (3rd)
4/3	North Carolina	N/A (wild pitch, 5th)
4/5	at FGCU	Ruiz 1B (6th)
4/10	at Notre Dame	Collins 2B (3rd)
4/12	Nova Southeast.	Gomez sac fly (2nd)
4/13	UCF	Lopez walk (1st)
4/15	at Duke	Ruiz 2B (4th)
4/17	at Duke	Chester 1B (3rd)
ı		

HOME RUN TRACKER (17)

Date	Game	Player	RBI	INN.
2/19	Rutgers	Abreu	solo	4th
3/2	FGCU	Collins	solo	1st
3/2	FGCU	Collins	2-R	5th
3/5	Manhattan	Collins	2-R	3rd
3/9	Stetson	Abreu	3-R	4th
3/11	Va. Tech	Collins	solo	5th
3/12	Va. Tech	Ruiz	solo	2nd
3/13	Va. Tech	Heyward	2-R	1st
3/13	Va. Tech	Collins	3-R	8th
3/18	Louisville	Abreu	3-R	2nd
3/18	Louisville	Abreu	slam	9th
3/19	Louisville	Heyward	2-R	4th
3/20	Louisville	Collins	solo	6th
3/25	Clemson	Abreu	2-R	11 th
4/10	Notre Dame	Collins	3-R	6th
4/16	Duke	Abreu	3-R	6th
4/17	Duke	Collins	3-R	3rd











MIDWEEK NEWS & NOTES

MIAMI ADDS ANOTHER MAJOR LEAGUER

- Arizona Diamondbacks slugger Peter O'Brien became the 53rd former University of Miami player to play in Major League Baseball when he was called up late in 2015.
- O'Brien joined a 2015 group that included now Oakland A's teammates Yonder Alonso and Danny Valencia, San Diego Padres outfielder Jon Jay, Dodgers All-Star catcher Yasmani Grandal, new D-Back Chris Herrmann, and Milwaukee All-Star Ryan Braun.
- Miami had five players selected in the 2015 MLB Draft: lefthander Andrew Suarez, third baseman David Thompson, infielder George Iskenderian, catcher Garrett Kennedy and outfielder Ricky Eusebio.

ESPN NETWORK TO CARRY HOME SCHEDULE

- All 37 of UM's home games will be carried on the ESPN Networks in 2016 - Miami is the only ACC school to have its entire home schedule carried.
- In total, 46 of Miami's 55 games are tentatively slated for broadcast on ESPN Networks.
- 560 WQAM, the flagship radio station for Miami Athletics, is slated to carry 15 regular season games throughout the 2016 season. WVUM 90.5 FM carries every game, home and away.

HURRICANES TOP ALUMNI IN EXHIBITION

- In its annual exhibition against the program's alumni, the 2016 Hurricanes won 17-4 on Saturday, Feb 13.
- Roughly 2,000 fans made their way thorugh the gates for Fan Fest and the Alumni Game, which featured a number of Hurricane greats taking part in pregame ceremonies.
- MLB All-Star Yasmani Grandal, former Marlins first-round Draft pick and retired number honoree Charles "CJ" Johnson and 2015 Miami staff ace **Andy Suarez**, with about 50 others, were introduced.
- Alumni taking part in the game included "Downtown" Kevin Brown, former MLB outfielder Brian Barton, fan favorite Jose Trujillo and sidewinder Sam Abrams, who was a key member of Miami's 2015 CWS team.
- Sophomore Carl Chester finished the Alumni game 3-for-6 with four RBI, while junior Johnny Ruiz went 3-for-4 with four runs scored.

DEATH, TAXES & THE NCAA POSTSEASON

- The Miami Hurricanes extended their own college baseball record with their 43rd consecutive trip to the NCAA postseason in 2015. Miami has not missed the postseason since 1973.
- The Hurricanes' 43 straight trips to the NCAA postseason are the longest active postseason streak of any Division I program in any sport nationwide.
- Jim Morris has led teams to the NCAA postseason in 31 straight years - all 22 years at Miami and his final nine years at Georgia Tech.
- Miami is the only school in the state of Florida to have won a national championship; UM won titles in 1982, 1985, 1999 & 2001.

D1BASEBALL POLL

- 1) MIAMI
- 2) Florida*
- 3) Texas A&M
- 4) Vanderbilt
- 5) Louisville*
- 6) Mississippi State
- 7) Florida State*
- 8) North Carolina State
- 9) Texas Christian
- 10) Louisiana State
- 11) Texas Tech
- 12) South Carolina
- 13) **UC Santa Barbara**
- 14) Oregon State
- 15) Rice
- 16) Mississippi
- 17) North Carolina*
- 18) Long Beach State
- 19) Kentucky
- 20) East Carolina
- 21) Coastal Carolina
- 22) Clemson*
- 23) California
- 24) Louisiana-Lafayette
- 25) Minnesota

PERFECT GAME TOP 25

- 1) MIAMI
- 2) Florida*
- 3) Texas A&M
- 4) Texas Christian
- 5) Mississippi State
- 6) Vanderbilt
- 7) Louisville*
- 8) Florida State*
- 9) North Carolina State
- 10) Texas Tech
- 11) South Carolina
- 12) **Oregon State**
- 13) Louisiana State
- 14) Mississippi
- 115) North Carolina*
- 16) Coastal Carolina
- 17) **UC Santa Barbara**
- 18) California
- l19) Florida Atlantic*
- 20) **Brigham Young**
- 21) Michigan State
- 22) Michigan
- 23) Rice
- 24) **Dallas Baptist**
- 25) Kentucky

COLLEGIATE BASEBALL POLL

- MIAMI
- 2) Florida*
- 3) Louisville*
- South Carolina
- 5) Texas A&M
- 6) Vanderbilt
- Texas Tech
- Texas Christian
- 9) Florida State*
- 10) Mississippi State
- 111) **UC Santa Barbara**
- 12) Kentucky
- North Carolina State 13)
- 14) California
- Louisiana State 15)
- 16) Missouri State
- 17) **Oregon State**
- 18) Coastal Carolina
- Southern Mississippi 19)
- **|**20) Virginia*
- 21) North Carolina*
- 22) Minnesota
- 23) South Alabama
- 24) Rice
- 25) Creighton

USA TODAY COACHES POLL

- **MIAMI (16)**
- 2) Florida* (15)
- (3) Texas A&M
- 4) Louisville*
- **|**5) Vanderbilt
- Texas Christian
- **|**7) Louisiana State
- 8) South Carolina
- 9) North Carolina State
- 10) Florida State*
- 11) Mississippi State
- 12) Oregon State
- 13) Texas Tech
- 14) UC Santa Barbara
- 15) North Carolina*
- 16) Mississippi
- 17) Florida Atlantic*
- 18) California
- 19) Missouri State
- 20) Rice
- 21) **Brigham Young**
- 22) Virginia*
- 23) Clemson*
- 24) Louisiana-Lafayette
- Michigan





u U

RHP

2016 MIAMI HURRICANES BASEBALL

PITCHER PROFILES

52 • FRANKIE BARTOW RHP

6-3 • 180 • FR • Miami, FL • TERRA

- $\bullet\hspace{0.4cm}$ Has impressed as one of team's primary relievers in first season
- . Team leader in appearances (21), been mostly used in 8th inning
- Opened week tied for second in ACC in total appearances (21)
- Earned W vs Clemson (3/26); 2 shutout innings, Morris' 1,000th W
- Heavy sink on fastball leads to groundball outs just 7 K's on year
- Pitching coach JD Arteaga says freshman has "no fear on mound"
- · Sisters Ashley & Brittany are UM grads; sis Chelsey is UM student

CAREER STATISTICS

YEAR	ERA	W-L	APP	IP	Н	R	ER	BB	SO	SV
YEAR 2016	3.70	2-0	21	24.1	26	10	10	5	7	0

BARTOW CAREER HIGHS

Innings: 2.1, vs. Florida, 2]27/2016 Hits: 4, twice (last vs. UCF, 4/13/2016) Runs: 3, twice (last vs. UCF, 4/13/2016) Earned Runs: 3, twice (last vs. UCF, 4/13/2016)

Strikeouts: 1, seven times (last at Notre Dame, 4/10/2016)

Walks: 1, five times (last at Duke, 4/17/2016)

BARTOW GAME-BY-GAME

DATE	OPPO.	W-L	GS	ΙP	Н	R	ER	BB	SO	SV	NP
2/19	Rutgers			2.0	1	0	0	1	0		16
2/20	Rutgers			1.0	1	0	0	0	1		14
2/24	STU	W		2.0	0	0	0	0	0		18
2/27	Florida			2.1	3	1	1	0	1		36
3/2	FGCU			1.1	0	0	0	0	0		11
3/6 [Manhattan			1.0	4	3	3	0	0		20
3/8	Maine			1.0	1	0	0	0	1		15
3/12	@Va Tech			0.0	3	1	1	0	0		10
3/13	@Va Tech			1.0	0	0	0	0	0		6
3/16	@UCF			1.0	1	0	0	0	0		10
3/19	Louisville			0.2	2	1	1	0	1		17
3/20	Louisville			1.0	0	0	0	1	0		11
3/23	Bethune			1.0	0	0	0	0	0		9
3/25	Clemson			1.0	0	0	0	1	0		21
3/26	Clemson	W		2.0	3	0	0	0	1		30
4/2	Carolina			0.2	0	0	0	0	1		6
4/3	Carolina			1.1	2	1	1	0	1		20
4/5	@FGCU			1.0	1	0	0	0	0		15
4/10	@ND			1.2	0	0	0	1	0		23
4/13	UCF			0.1	4	3	3	0	0		18
4/17	@Duke			1.0	0	0	0	1	0		12

53 • ANDREW CABEZAS RHP

6-0 • 180 • FR • Miami Gardens, FL • Coral Gables Sr.

- Been dominant in ACC play: 2.16 ERA, 2·0, 21 K & 4BB in 16.2 IP
 28.1 innings are tops amongst relievers; 33 strikeouts are second
- Two scoreless innings, 1 H with 3 Ks last time vs. Duke (4/15)
- Pitched one scoreless inning in team's win over UCF w/2Ks (4/13)
- Earned win vs. North Carolina (4/3) in finale 2.1 scoreless IP, 4 Ks
- Earned first career win with 3.0 scoreless innings vs. VT (3/11)
- Drafted in 34th round of 2015 MLB Draft by Cleveland Indians
- Earned All-Dade recognition from Miami Herald in final three years

CAREER STATISTICS

YE	AR	ERA	W-L	APP	IΡ	Н	R	ER	BB	SO	SV
20	16	4.76	2-0	15	28.1	25	15	15	12	33	SV 0

CABEZAS CAREER HIGHS

Innings: 3.2, vs. St. Thomas, 2/24/2016 Hits: 4, vs. St. Thomas, 2/24/2016 Runs: 4, vs. St. Thomas, 2/24/2016 Earned Runs: 4, vs. St. Thomas, 2/24/2016 Strikeouts: 5, vs. Virginia Tech, 3/11/2016 Walks: 2, vs. Manhattan, 3/5/2016

CABEZAS GAME-BY-GAME

DATE	OPPO.	W-L	GS	IP	Н	R	ER	BB	SO	SV	NP
2/21	Rutgers			1.0	0	0	0	1	0		16
2/21 2/24	STU			3.2	4	4	4	1	2		47
2/28	Florida			1.2	3	3	1	1	1		36
3/5 N 3/9	Manhattan			1.0	2	2	2	2	2		34
3/9	Stetson			1.1	3	2	2	1	3		35
3/12	@Va Tech	W		3.0	1	0	0	1	5		42
2/16	MILLE			2 በ	n	n	Π	1	2		36

CABEZAS GAME-BY-GAME (continued)

UAI	E UPPU.	W-L	65	IP	н	K	ĿК	RR	50	SV	MP	
3/18	Louisville			2.1	1	0	0	1	3		34	
3/20	Louisville			3.0	1	0	0	0	2		31	
3/25	Clemson			0.2	2	3	3	1	1		22	
3/26	Clemson			3.0	2	0	0	0	3		42	
4/3	Carolina	W		2.1	2	0	0	0	4		38	
4/10	@ND			0.1	2	1	1	1	0		16	
4/13	UCF			1.0	1	0	0	1	2		18	
4/15	@Duke			2.01	0	0	0	0	3		23	

27 • DANIEL EPSTEIN

LHP

6-0 • 175 • R-FR • Weston, FL • University School

- Tossed 0.2 innings in relief last time out vs. Duke (April 16)
- . Made career debut vs. Manhattan (3/4) and allowed just one 1B
- Four-year letterwinner at University School in Weston
- · Finished senior season with 1.40 ERA and .321 batting average

CAREER STATISTICS

YEAR	ERA	W-L	APP	IP	Н	R	ER	BB	SO	SV
2016	4.50	0.0	3	2.0	4	1	1	1	0	

EPSTEIN CAREER HIGHS

Innings: 1.0, vs. Manhattan, 3/4/2016 Hits: 2, at Virginia Tech, 3/11/2016 Runs: 1, at Virginia Tech, 3/11/2016 Earned Runs: 1, at Virginia Tech, 3/11/2016 Walks: 1, at Virginia Tech, 3/11/2016

EPSTEIN GAME-BY-GAME

DATE OPPO.	W-L	GS IP	Н	R	ER	BB	SO	SV	NP
3/4 Manhattan		1.0	1	0	0	0	0		12
3/11 @Va Tech		0.1	2	1	1	1	0		17
4/16 @Duke		0.2	1	0	0	0	0		10

19 • BRYAN GARCIA R⊦

6-1 • 205 • JR • Miami, FL • Christopher Columbus

- Picked up ACC-leading 10th save of season vs. UCF (April 13)
- 3rd in UM history 35 saves for career, nation's active leader
- Leads ACC with 10 saves (36 Ks, 7 BBs); had just 10 in 2015
 Preseason All-America pick by Perfect Game & Louisville Slugger
- Preseason Watch List for Stopper of the Year Award (top closer)
- Refined his changeup in offseason, coaches call it "out" pitch
- 3rd-team All-ACC relief pitcher in back-to-back years (2014/2015)
- Two-year team captain, two-time ACC All-Academic Team pick

CAREER STATISTICS

YEAR	ERA	W-L	APP	IP	н	R	ER	BB	SO	SV
2016	2.08	2-0	18	21.2	10	5	5	7	36	10
2015	2.50	6-2	35	39.2	29	12	11	20	38	10
2014	1.75	7-4	31	51.1	40	12	10	19	56	15
CAREER	2.08	15-6	84	112.2	79	29	26	46	130	35

GARCIA CAREER HIGHS

Innings: 3.0, three times (last vs. Texas Tech, 6/1/2014) Hits: 3, 11 times (last vs. Clemson, 3/25/2016)

Runs: 4, vs. Virginia, 4/18/2015 Earned Runs: 4, vs. Virginia, 4/18/2015 Strikeouts: 4, six times (last vs. UCF, 4/13/2016)

Walks: 3, four times (last vs. NC State, 5/22/2015)

Traines of roar times (last vs. 140 otate,

GARCIA GAME-BY-GAME

DATE	OPPO.	W-L	GS	IP	Н	R	ER	BB	SO	SV	NP
2/19	Rutgers			1.0	0	0	0	1	1	1	22
2/20	Rurgers			1.0	0	0	0	0	2	2	11
2/27	Florida			0.1	1	0	0	0	1	3	10
3/2	FGCU			1.0	0	0	0	0	3		17
3/6 [Manhattan			1.0	1	1	1	0	0		16
3/9	Stetson			2.0	1	0	0	2	4	4	40
3/12	@Va Tech			2.0	0	0	0	1	4	5	30
3/13	@Va Tech			1.0	0	0	0	0	3		13
3/16	@UCF			1.0	1	0	0	0	1	6	23
3/18	Louisville	W		1.0	0	0	0	0	2		11
3/19	Louisville			1.1	2	1	1	0	3	7	28
3/23	Bethune			1.0	0	0	0	1	0	8	13
3/25	Clemson	W		2.0	3	3	3	1	3		42
4/2	Carolina			1.0	0	0	0	0	2		11
4/3	Carolina			1.1	1	0	0	0	1	9	10
4/5	@FGCU			1.0	0	0	0	0	1		13
4/13	UCF			1.2	0	0	0	1	4	10	26
4/17	@Duke			1.0	0	0	0	0	1		22

45 • RYAN GUERRA

6-1 • 220 • JR • Miami, FL • Christopher Columbus

- Pitched 1.0+ inning at Duke in last appearance (4/16), 14 pitches
- Made career debut vs. VT (3/1): 3.2 IP, 1 H, 1 ER, 2 BB, 3 Ks
- Made Miami debut in exhibition vs. Marlins, allowed 1R in 9th
- Played at Broward College in 2014-15, led team to state tourney
- Older brother Rene played at Miami in 2008-2009
- Described by coaches as having "great makeup" locker room guy

CAREER STATISTICS

YEAR	ERA	W-L	APP	IP	Н	R	ER	BB	SO	SV
2016	3.86	0-0	2	4.2	2	2	2	2	3	0

GUERRA CAREER HIGHS

Innings: 3.2, at Virginia Tech, 3/11/2016 Hits: 1, twice (last at Duke, 4/16/2016) Runs: 1, twice (last at Duke, 4/16/2016) Earned Runs: 1, twice (last at Duke, 4/16/2016) Strikeouts: 3, at Virginia Tech, 3/11/2016 Walks: 2. at Virginia Tech, 3/11/2016

GUERRA GAME-BY-GAME

DATE	OPPO.	W-L	GS	IP	Н	R	ER	ВВ	SO	SV	NP
3/11	@Va Tech			3.2	1	1	1	2	3	0	58
4/16	MDuke			1 በ	1	1	1	n	n		14

39 • COOPER HAMMOND RHP

6-3 • 205 • JR • Venice, FL • Venice

- . Was pulled from game last time out vs. Maine with arm injury (3/8)
- Has served as Miami's top righthanded reliever in first two years
- Tied for team lead with 37 total appearances in 2015
- Named 2013 Sarasota-Herald Tribune 7A Player of the Year

CAREER STATISTICS

YEAR	EKA	W-L	APP	IP	н	К	ĿК	BB	SU	SV
2016	3.18	0-0	7	5.2	2	2	2	0	6	0
2015	2.25	5-1	37	40.0	40	12	10	9	30	2
2014	2.29	5-2	35	35.1	32	14	9	11	37	2

CAREER 2.33 10-3 79 81.0 74 28 21 20 73

CAREER HIGHS

Innings: 2.1, vs. Texas Tech, 6/2/2014 Hits: 4, twice (last at Wake Forest, 3/21/2015)

Runs: 3, vs. Florida, 6/13/2015

Earned Runs: 2, four times (last vs. Florida, 6/13/2015)

Strikeouts: 4, at Pittsburgh, 5/3/2015 Walks: 2, vs. Florida State, 4/24/2015

HAMMOND GAME-BY-GAME

DATE	OPPO.	W-L	GS	IP	Н	R	ER	BB	SO	SV	NP
2/19	Rutgers			1.0	0	0	0	0	0		14
2/20	Rurgers			1.0	0	0	0	0	2		17
2/24	STU			0.1	0	0	0	0	0		2
2/26	Florida			1.1	1	1	1	0	3		19
3/2	FGCU			1.0	0	0	0	0	1		13
3/6 N	lanhattan			1.0	0	0	0	0	0		7
3/8	Maine			0.0	1	1	1	0	0		2

35 • DEVIN MEYER

RHP

6-3 • 190 • R-FR • Coral Springs, FL • Cor. Sp. Christian

- Went career-long 3.0 innings last time vs. Duke (4/16) 55 pitches
- One scoreless inning vs. Manhattan (3/5), allowed one hit, one BB
- · Was progressing well in spring 2015 before suffering nerve injury

CAREER STATISTICS

YEAR	ERA	W-L	APP	IP	Н	R	ER	BB	SO	SV
2016	1.80	0-0	3	5.0	4	1	1	2	3	0

MEYER CAREER HIGHS

Innings: 3.0 at Duke, 4/16/2016 Hits: 3 at Duke, 4/16/2016 Runs: 1 at Duke, 4/16/2016 Earned Runs: 1 at Duke, 4/16/2016 Strikeouts: 3, at Duke, 4/16/2016 Walks: 1 (twice), last at Duke, 4/16/2016

MEYER GAME-BY-GAME

DATE	OPPO.	W-L	GS	IP	Н	R	ER	BB	SO	SV	NP
2/26	Florida			1.0	0	0	0	0	0		13
3/5 M	anhattan			1.0	1	0	0	1	0		21
4/16	M Duke			3 0	3	1	1	1	3		55







PLAYER PROFILES

21 • ISAIAH MUSA

RHP

6-0 • 170 • FR • Miami, FL • Westminster Christian

- Has seen increased action recently; 9 appear. is 5th-most in pen
- Threw final 1.1 scoreless innings vs. Nova (4/12), 1.1 IP vs. Duke
- Retired CU's Seth Beer for final out of sweep vs. Tigers (3/27)
- Ranked No. 255 nationally in Perfect Game's senior rankings

CAREER STATISTICS

YEAR	ERA	W-L	APP	IΡ	Н	R	ER	BB	SO	SV
YEAR 2016	2.89	0-0	9	9.1	4	3	3	9	8	0

MUSA CAREER HIGHS

Innings: 2.0, vs. Maine, 3/8/2016 Hits: 2, at Virginia Tech, 3/11/2016 Runs: 3, at Virginia Tech, 3/11/2016 Earned Runs: 3. at Virginia Tech. 3/11/2016 Strikeouts: 2, twice (last at Duke, 4/15/2016) Walks: 4, at Virginia Tech, 3/11/2016

MUSA GAME-BY-GAME

DATE	OPPO.	W-L	GS	IP	Н	R	ER	BB	SO	SV	NP
2/28	Florida			1.0	1	0	0	1	0		13
3/5 1	M anhattan			1.0	0	0	0	1	1		16
3/8	Maine			2.0	1	0	0	1	2		35
3/11	@Va Tech			1.1	2	3	3	4	1		35
3/27	Clemson			0.1	0	0	0	0	0		4
4/10	@ND			1.0	0	0	0	2	1		23
4/12	Nova			1.1	0	0	0	0	1		22
4/15	@Duke			1.0	0	0	0	0	2		14
4/16	@Duke			0.1	0	0	0	0	0		6

37 • KEVEN PIMENTEL

OF

6-3 • 225 • R-FR • Huntington Station, N.Y. • Montverde

- Has been among team's top long relievers out of bullpen in 2016 Threw 3.2 innings vs. Nova (4/12) - tossed 1.1 innings at Duke
- Delivered impressive first career start vs. Stetson: 5.2 IP. 2 H. O R
- Started vs. Marlins in exhibition, held his own: 4 IP. 6 H. 3 ER
- Broke arm junior year of high school; ranked #105 by Perfect Game

CAREER STATISTICS

YEAR	ERA	W-L	APP	IP	Н	R	ER	BB	SO	SV
2016	4.15	2-0	10	21.2	27	13	10	8	15	0

PIMENTEL CAREER HIGHS

Innings: 5.2, vs. Stetson, 3/9/2016 Hits: 5, v s. Clemson, 3/27/2016 Runs: 3, vs. Nova Southeastern, 4/12/2016 Earned Runs: 2. four times (last at Duke, 4/16/2016) Strikeouts: 3, vs. North Carolina, 4/1/2016 Walks: 2, three times (last at Duke, 4/16/2016)

PIMENTEL GAME-BY-GAME

DATE	OPPO.	W-L	GS	IP	Н	R	ER	BB	SO	SV	NP
2/21	Rutgers			1.0	1	1	1	2	3		28
2/28	Florida			1.0	1	0	0	0	0		18
3/9	Stetson	W	Х	5.2	4	0	0	0	2		81
3/23	Bethune	W		3.0	4	2	2	0	2		42
3/26	Clemson			2.0	3	2	2	0	2		33
3/27	Clemson			1.2	5	2	2	1	0		32
4/1	Carolina			2.0	3	1	1	2	3		38
4/3	Carolina			0.1	0	0	0	0	0		2
4/12	Nova			3.2	3	3	0	1	1		59
4/16	@Duke			1.1	3	2	2	2	2		35

HITTER PROFILES

13 • WILLIE ABREU

6-4 • 225 • JR • Hialeah, FL • Mater Academy

- Led team with .385 average, five hits, 8 RBI in series at Duke "Walk-Off Willie" - 2nd walk-off Friday night homer vs. Clem (3/25)
- Walk-off grand slam vs. Louisville (3/18) capped 2 HR, 7 RBI game
- Two-year team captain, described as "heart & soul" of Hurricanes
- Toolset stacks up among nation's best: rocket arm & big LH power
- Drafted in 14th round of 2013 MLB Draft by Cincinnati Reds

ABREU CAREER STATISTICS

YEAR	AVG	GP-GS	AB	R	Н	2B	3B	HR	RBI	SB-A
2016	.260	34-34	123	26	32	8	1	6	33	3-5
2015	.288	66-66	229	44	66	10	1	6	47	4-4
2014	.277	61-59	220	29	61	8	1	1	28	SB-A 3-5 4-4 4-5
CAREE	.278	161-159	572	99	159	26	3	13	108	11-14

ABREU CAREER HIGHS

At Bats: 7, vs. North Carolina, 5/16/2014 Runs: 3, three times (last vs. Columbia, 6/1/2015) Hits: 4, twice (last at Virginia, 4/19/2015)

RBI: 7, vs. Louisville, 3/19/2016

Walks: 2, 10 times (last vs. FGCU, 3/2/2016)

Steals: 1, 11 times (last at Notre Dame, 4/10/2016) Hitting Streak: 13 games (2015)

36 • RYAN ALVAREZ

6-1 • 185 • FR • Miami, FL • Christopher Columbus

- Had first RBI of career in 14-2 win over Duke on April 15 (single)
- Recorded first hit of career vs. Nova Southeastern · 8th inning 1B
- Four-year letterman and two-time Miami Herald All-Dade honoree

CARFER STATISTICS

YEAR	AVG	GP-GS	AB	R	Н	2B	3B	HR	RBI	SB-A
2016	.222	9-0	9	1	2	0	0	0	1	0-0

17 • CHRISTOPHER BARR

6-1 • 200 • R-JR • Royal Palm Beach, FL • R. Palm Beach

- Missed final two games of Duke series due to light hamstring pull
- Stepped up with five hits in team's sweep of Carolina (4/1-4/3)
- Perfect 21-for-21 dating to beginning of 2015 in steal attempts
- Was rated No. 37 first baseman in country by D1Baseball.com
- One of best defensive first baseman in recent Miami history
- Single in ninth inning in finale broke up no-hitter by Florida (2/28)
- Father Jim won college championship w/Florida Southern in 1985
- Returned in 2015 after one-year hiatus due to shoulder injury

CAREER STATISTICS

YEAR	AVG	GP-GS	AB	R	Н	2B	3B	HR	RBI	SB-A
2016	.248	32-32	125	20	31	1	2	0	13	7-7
2015	.306	61-58	206	44	63	7	5	1	32	14-14
2013	.217	55-29	115	27	25	1	1	0	6	7-10
CAREER	.261	148-119	456	91	119	9	8	1	51	28-31

BARR CAREER HIGHS

At Bats: 6 vs. Florida State 4/24/2015 Runs: 3, twice (last vs. NYIT, 5/10/2015) Hits: 3, three times (last vs. Maine, 3/8/2016) RBI: 3, three times (last vs. Columbia, 6/1/2015) Walks: 2. three times (last vs. UCF, 4/1/2015) Steals: 2, twice (last vs. Maine, 3/8/2016) Hitting Streak: 11 (2015-2016)

2 • RANDY BATISTA

INF

5-11 • 170 • JR • Kissimmee, FL • Indian River State

- Went 2-for-3 with two runs scored last time out vs. Duke (4/17)
- Reached base in all 4 plate appearances vs. UCF (4/13)
- Has started 17 games, mostly at designated hitter in 9-hole Had two walks, one hit and two runs in finale vs. UNC (4/3)
- Spray hitter who has shown good discipline 11 BBs in 66 PAs

CARFER STATISTICS

OMILE			•							
YEAR	AVG	GP-GS	AB	R	Н	2B	3B	HR	RBI	SB-A
2016	.214	27-17	56	13	12	0	0	0	4	2-3

BATISTA CAREER HIGHS

At Bats: 5, vs. St. Thomas, 2/24/2016 Runs: 2, five times (last at Duke, 4/17/2016) Hits: 2. twice (last at Duke, 4/17/2016) RBI: 2, vs. Maine, 3/8/2016

Walks: 2, three times (last vs. UCF, 4/13/2016) Steals: 1, twice (last vs. UCF, 4/13/2016)

31 • BARRY BUCHOWSKI

6-3 • 215 • JR • Moorestown, NJ • Indian River State

- Went 2-for-2 with double, 2 RBI in two pinch hit at bats vs. Duke
- Had first career RBI sacrifice fly in team's series vs. Manhattan
- Four-year high school letterman started college career at Tulane

CAREER STATISTICS

YEAR	AVG	GP-GS	AB	R	Н	2B	3B	HR	RBI	SB-A
2016	.667	3-0	3	1	2	1	0	0	2	0-0

9 • CARL CHESTER

6-0 • 200 • SO • Longwood, FL • Lake Brantley

- Hitting .387 (2nd-best) on team's current 24-3 run over last 27 GF
- Ranks 2nd on UM with .369 average; 32 runs, 8 2Bs leads team
- Hit .538 in team's sween of UNC (7-for-13) with .571 on-base %
- Reaching base at a .500 clip in ACC play with a .391 batting avg
- Reached base 13x in team's series with Clemson 5x in G2 & G3
- Showed power with five HRs in '15; also is fastest player on team
- Ranked No. 59 college prospect for 2017 Draft by D1Baseball.com
- Scored game-winning run as ninch runner vs. Arkansas at CWS Selected in 38th round of 2014 MLB Draft by Milwaukee Brewers

CAREER STATISTICS

0F

1B

VEAD	AVC	GP-GS	ΛD	D	ш	20	20	ЦΒ	DDI	SB-A
										SD-A
2016	.369	34-34	130	32	48	8	0	0	17	8-13
2015	.267	64-47	191	37	51	10	1	5	25	11-14
CAREE	200	00.01	221	CO	nn	10	- 1		40	10 27

CHESTER CAREER HIGHS At Bats: 6, vs. Wake Forest, 3/21/2015 Runs: 3, at Notre Dame, 4/10/2016 Hits: 3, six times (last at Notre Dame, 4/10/2016)

RBI: 2, five times (last vs. Nova Southeastern, 4/12/2016) Walks: 3, vs. Clemson, 3/26/2016

Hitting Streak: 7 (2015)

0 • ZACK COLLINS

C

CF

6-3 • 220 • JR • Pembroke Pines, Fla. • Amer Heritage

- Had 2nd 3-hit game of 2016 vs. Nova .410 AVG is 4th in ACC
- Reached in 29 straight GP; .580 OBP was 2nd in nation begin/wk
- Team-best .432 AVG over team's current 24-3 stretch last 27 GP
- 143 career walks is most among active D1 players; 34 HRs is 3rd
- Had fourth career multi-HR game vs. FGCU (3/2) 8 HRs team-high
- Returning leader in H, 2B, 3B, HR, RBI, OBP, SLG, BB, TB, runs
- 1 of just 50 on Golden Spikes Award Watch List by USA Baseball
- Rawlings 3T All-America in 2015; tied for sixth in nation w/70 RBI
- Rated No. 2 catcher in country entering 2016 by D1Baseball.com Drafted by Cincinnati Reds in 27th round of 2013 MLB Draft
- CAREER STATISTICS

YEAR	AVG	GP-GS	AB	R	Н	2B	3B	HR	RBI	SB-A
2016	.410	34-34	100	30	41	6	0	8	39	0-1
2015	.302	66-66	242	61	73	14	5	15	70	7-8
2014	.298	61-58	205	32	61	14	3	11	54	0-0
CAREE	320	161-158	547	123	175	34	8	34	163	7-9

COLLINS CAREER HIGHS

At Bats: 8, vs. Florida State, 4/24/2015 Runs: 4, vs. NYIT, 5/8/2015 Hits: 4, twice (last vs. NYIT. 5/8/2015) RBI: 6, at NC State, 3/30/2014 Walks: 4, vs. Clemson, 3/26/2016

Hitting Streak: 15 games (2015)

44 • PETER CROCITTO

1B/3B

6-0 • 205 • SO • Palm City, FL • South Fork

- . Started two games vs. Duke had two hits, scored two runs
- RBI single in finale vs. Clemson (3/27) was game-winning hit
- Will see increased role in 2016 after hitting .389 in 2015
- Swung bat well in fall and spring, impressed in practices
- Four-year letterman at South Fork; named team MVP in final year

CAREER STATISTICS

YEAR	AVG	GP-GS	AB	R	Н	2B	3B	HR	RBI	SB-A
2016	.209	18-11	43	7	9	2	0	0	1	0-0
2015	.389	14-0	18	4	7	4	0	0	4	0-0
CAREE	R .262	32-11	61	11	16	6	0	0	5	0-0

CROCITTO CAREER HIGHS

At Bats: 4, vs. Rutgers, 2/19/2016 Runs: 1, three times (last vs. Florida State, 4/25/2015)

Hits: 2, vs. Rutgers, 2/19/2016 RBI: 1. four times (last at Pittsburgh, 5/2/2015)

Hitting Streak: 3 games





PLAYER PROFILES

40 • JOE GOMEZ

C

6-0 • 190 • JR • Wellington, FL • Indian River State

- · Made first start of career vs. Nova: 2B & game winning RBI
- Played two seasons at Indian River State before moving to Miami
- Helped lead team to back-to-back district titles at King's Academy

CAREER STATISTICS

YEAR AVG GP-GS AB R H 2B 3B HR RBI 8-1 9 6 5 2 0 .556

10 • ROMY GONZALEZ

3B

6-2 • 200 • FR • Miami, FL • American Senior

- . Only freshman in Opening Day lineup starter at third base
- Heralded recruit w/RH power Miami Herald All-Dade (2013-15)
- Checked in at No. 44 in D1Baseball's college freshman rankings
- Batted .420 with four HRs and 36 RBI senior season at American

CAREER STATISTICS

AVG GP-GS AB H 2B 3B HR RBI **2016** .137 17·14 51 7 7 4 0 0 5

24 • JACOB HEYWARD

6-3 • 210 • JR • McDonough, GA • Eagle's Landing Christian

- Reached base at .429 clip, scored 4 runs in series at Duke
- Reached base 3x and had 2-RBI single in win over UCF (4/13)
- Big hit in finale vs. UNC (4/3), two-run double to dead centerfield
- . Ranks second on team with 30 walks; .413 OBP despite .223 BA
- 2-run HR vs. LOU (3/19) proved to be GWH; hit .400 vs. Cardinals
- Highlight reel catch was #2 on SportsCenter Top 10 on March 5
- · Coaches think his toolset stacks up against nation's best
- 2015 CWS All-Tourney pick; hero w/walkoff hit & HR vs. Arkansas
- Older brother is new Chicago Cubs outfielder Jason Heyward

CARFER STATISTICS

YEAR	AVG	GP-GS	AB	R	Н	2B	3B	HR	RBI	SB-A	
2016	.223	34-34	112	24	25	6	0	2	18	5-7	
2015	.327	56-22	110	37	36	4	0	4	24	7-9	
YEAR 2016 2015 2014	.205	24-11	44	8	9	2	0	0	4	0-1	
CAREER	265	11.4.67	26/	60	70	12	n	ß	46	12.17	

CAREER HIGHS

At Bats: 5, three times (last vs. Columbia, 6/1/2015) Runs: 3, four times (last vs. Maine, 3/8/2016) lits: 3, four times (last vs. Maine, 3/8/2016) RBI: 6, vs. Georgia Tech, 5/16/2015

Walks: 3, at UCF, 3/16/2016 Steals: 2, twice (last vs. Maine, 3/8/2016) litting Streak: 8 games (2015)

51 • BRANDON LOPEZ

SS

6-1 • 190 • SR • Miramar, FL • American Heritage

- Riding career long-tying 7-game hit streak, tying freshman yr '13
- Hitting .376 over team's current 24-3 stretch over last 27 games
- Has reached base in 18 straight games: 11 multi-hit games in '16
- 5 hits during team's sweep of Carolina (4/1-4/3) · .365 AVG is 3rd • Batted .538 (7-for-13) in sweep of Clemson - off. production is up
- Tied for team lead with 8 doubles despite missing first 6 games
- . One of just 3 seniors on team (Woodrey, Sosa) four-year starter
- Has started 189 games at SS since freshman season in 2013
- Had big season for Miami in CWS run in 2015, bitting .303 • Known for highlight-reel plays in infield and powerful arm at SS

LOPEZ CAREER STATISTICS

YEAR	AVG	GP-GS	AB	R	Н	2B	3B	HR	RBI	SB-A
2016	.365	28-28	104	20	38	8	0	0	19	0-1
2015	.303	49-47	165	29	50	9	2	0	23	1-2
2014	.233	56-56	189	23	44	6	1	0	29	6-11
2013	.243	28-28 49-47 56-56 59-58	181	17	44	1	0	1	15	5-7
		192-189								12-20

LOPEZ CAREER HIGHS

At Bats: 7, vs. North Carolina, 5/16/2014 Runs: 3, vs. Louisville, 3/18/2016 Hits: 3, six times (last vs. Clemson, 3/27/2016) RBI: 4, twice (last vs. Boston College, 3/7/2014)

Walks: 3, twice (last at Clemson, 4/27/2014) Steals: 2, at Clemson, 4/27/2014 litting Streak: 7 games (2013, 2016 - current)

16 • EDGAR MICHELANGELI INF

6-1 • 210 • R-JR • Miami, FL • Florida Christian

- 4th with .320 AVG over team's 24-3 stretch in last 27 games
- Three-run double in only game at Notre Dame helped clinch win
- Went 2-for-4 with RBI 1B in team's win over FGCU on April 5
- Turning it up of late, batted .500 vs. Clemson fifth with .292 AVG
- Walk-off 1B vs. Clemson (3/26) in 11th was 4th hit; Morris 1K win
- Impressively has made just one error defensively at third base Has already surpassed 2015 hitting totals in nearly every category
- Hit .231 with four doubles and six RBI in 65 at bats in 2015
- · Saw action in two postseason games, including CWS debut vs. UF
- Sat out 2013 season due to NCAA transfer rules (Miami-Dade Coll)

CAREER STATISTICS

YEAR	AVG	GP-GS	AB	R	Н	2B	3B	HR	RBI	SB-A
2016	.292	33-33	120	19	35	4	1	0	17	1-3
2015	.231	36-10	65	10	15	4	0	0	6	1-1
2014	.196	18-10	46	4	9	3	0	0	9	0-1
CARFE	R 263	87-53	231	33	59	11	1	Λ	32	2-5

CARFER HIGHS

At Bats: 6, vs. Clemson, 3/26/2016 Runs: 3, vs. Manhattan, 3/5/2016 Hits: 4, vs. Clemson, 3/26/2016 RBI: 3, at Notre Dame, 4/10/2016 Walks: 2, vs. Wright State, 2/26/2015 Hitting Streak: 4 games, twice (last 2016)

4 • JOHNNY RUIZ

INF

5-11 • 195 • JR • Coral Gables, FL • Westminster Chr.

- Big game in Duke opener: reached in all 6 PA (4 BB), had GWH 2B
- Batted .333 (4-for-12) with five runs. 5 RBI. 4 BB in Duke series
- Had game-winning single (1-for-3) vs. FGCU last Tuesday (4/5)
- One of team's top producers offensively .331 average, 30 RBI
- Batted .400 (4-for-10) with .538 OBP in series W over Louisville
- Posted team-high .400 average vs. Gators (4-for-10) with four RBI Bases-clearing double in finale in ninth cut UF lead from 7-0 to 7-3
- Led UM with .667 AVG vs. Rutgers, including 4 hits in Sunday G3
- · Started at SS on Opening Day, has seen most time at second · Hit .315 sophomore year in 21 starts - had 19 RBI and 16 runs
- Named 2013 4A-2A Player of the Year by Miami Herald
- · Hit .564 with five home runs and 40 RBI during senior season

CARFER STATISTICS

YEAR	AVG	GP-GS	AB	R	Н	2B	3B	HR	RBI	SB-A
2016	.331	34-34	127	24	42	7	0	1	30	2-5
2015	.315	47-21	108	16	34	3	1	0	19	0-0
2014	.229	45-38	131	22	30	7	0	0	11	2-4
2014	.229	45-38	131	22	30	7	0	0	11	
۵RFFI	R 290	126-93	366	62	106	17	1	1	60	4.9

CAREER HIGHS

At Bats: 5, seven times (last at Duke, 4/17/2016) Runs: 3. at Duke. 4/15/2016 Hits: 4, vs. Rutgers, 2/21/2016

RBI: 4, at Virginia Tech, 3/12/2016 Walks: 4. at Duke, 4/15/2016 Steals: 1 four times Hitting Streak: 6 games (2014)

STARTING PITCHERS: START-BY-START (2016)

#43 THOMAS WOODREY

DATE	OPP	W-L	IP	Н	R	ER	ВВ	SO	NP
2/19	Rutgers	W	5.0	4	1	1	1	4	91
2/26	Florida	L	5.0	7	5	5	2	0	81
3/4	Manhattan	W	8.0	2	0	0	1	10	95
3/11	@Va Tech	L	2.2	10	9	8	2	1	84
3/18	Louisville	ND	5.2	8	4	4	1	3	96
3/25	Clemson	ND	5.1	5	2	1	4	4	103
4/1	N. Carolina	W	7.0	4	3	2	3	2	102
4/15	@Duke	W	6.0	6	2	1	3	1	95

#18 MICHAEL MEDIAVILLA

DATE	OPP	W-L	IP	Н	R	ER	BB	SO	NP
2/20	Rutgers	W	6.0	3	0	0	0	7	88
2 27	Florida	W	5.0	2	1	1	4	4	98
3/5	Manhattan	W	6.0	4	2	1	4	5	106
3/12	@Va Tech	ND	4.0	7	5	4	2	9	109
3/19	Louisville	W	7.0	5	1	1	1	4	87
3/26	Clemson	ND	4.0	3	2	2	4	6	100
4/2	N. Carolina	W	7.1	4	3	3	1	6	112
4/10	@Not. Dame	. W	6.0	4	1	1	3	3	97
4/16	@Duke	L	1.2	8	8	8	1	0	47

#14 DANNY GARCIA

DATE	OPP	W-L	IP	Н	R	ER	BB	SO	NP
2/21	Rutgers	W	7.0	2	0	0	1	4	92
2/28	Florida	L	5.1	7	4	3	2	1	91
3/6	Manhattan	W	6.0	5	0	0	0	3	75
3/13	@Va Tech	W	7.0	5	2	0	3	7	106
3/20	Louisville	L	5.0	4	4	3	4	1	76
3/27	Clemson	W	7.0	8	3	3	1	3	98
4/3	N. Carolina	ND	3.2	6	3	3	4	3	77
4/12	Nova*	W	4.0	4	0	0	1	1	49
4/17	@Duke	W	7.0	8	0	0	1	3	92

^{*}on predetermined pitch count of 50 pitches

#55 JESSE LEPORE

DATE	OPP	W-L	IP	Н	R	ER	BB	SO	NP
2/24	STU	ND	4.0	6	2	2	1	1	48
3/2	FGCU	W	5.2	6	2	2	0	7	90
3/8	Maine	W	6.0	6	1	1	1	6	84
3/16	@UCF	W	5.0	6	2	2	4	3	84
3/23	Bethune	ND	4.0	3	2	2	3	3	83
4/5	@FGCU	W	7.0	2	0	0	1	7	101
4/13	UCF	W	6.0	2	1	1	4	6	90

^{*} relief appearance - did not start game

#37 KEVEN PIMENTEL

DATE	OPP	W-L	IP	Н	R	ER	BB	SO	NP
3/9	Stetson	W	5.2	4	0	0	0	2	81





LJ

STARTING PITCHER PROFILES



Senior (2016)...

Made first career start on Opening Day and struck out four batters over five innings to earn a victory over Rutgers (Feb. 19)..Struck out career high 10 batters over eight shutout innings last time out vs. Manhattan (March 4)...One of 30 candidates for Senior CLASS Award, recognizing excellence on & off diamond... Allowed four runs in 5.2 innings, exited with no-decision vs. Louisville (3/18)... Allowed five hits and one earned run vs. Clemson (3/25), no decision...Picked up win with 7.0 innings, allowing four hits and two earned vs. UNC (4/1)...Earned win last at Duke (4/15), tossing 6.0 IP with 6 H, 2 R (1 ER), 3 BB, 95 pitches.

Junior (2015)...

Stepped up in first season as starting pitcher, tossed at least 6.0 innings in every regular season start but one and earned second-team All-ACC recognition... Second among all pitchers with seven wins and first with 103.0 innings...2.88 ERA was lowest among weekend starters...Tossed first completegame, one-hit shutout by Miami pitcher since J.D. Cockroft in 2003...

Sophomore (2014)...

Served as one of team's most reliable relievers, finishing with 31 appearances totaling 49.2 innings...Recorded 2.54 ERA – third-lowest among bullpen regulars...Made six postseason appearances.

Freshman (2013)...

Saw action in 19 games including three starts...Totaled 40.1 innings, fifth-most of any pitcher on staff...Ended season with 4-0 record and 3.12 ERA...

CAREER HIGHS

Innings: 9.0, vs. Georgia Tech, 5/14/2015 Hits Allowed: 11, vs. Louisville, 3/7/2015 Runs Allowed: 9, at Virginia Tech, 3/11/2016 Earned Runs Allowed: 8, at Virginia Tech, 3/11/2016 Strikeouts: 10, vs. Manhattan (3/4/2016) Walks: 5, vs. FAU, 2/20/2013

CAREER STATISTICS

YEAR	ERA	W-L	APP	IP	Н	R	ER	BB	SO	B/AVG
2016	4.43	4-2	8	44.2	46	26	22	17	25	.271
2015	2.88	7-2	17	103.0	90	50	33	24	62	.234
2014	2.54	4-0	31	49.2	38	14	14	11	36	.221
2016 2015 2014 2013										
CAREER	3.14	19-4	75	237.2	209	108	83	66	153	



Sophomore (2016)...

Dazzled in first career start, striking out seven batters over six shutout innings to earn a win over Rutgers (Feb. 20)...Earned second straight victory with five solid innings vs. No. 1 Florida (Feb. 27), allowing just one earned run...Struck out five batters in 106-pitch outing, allowing four hits, one earned run and four walks to earn third win of season over Manhattan (March 5)...Struck out nine batters but got no-decision at Virginia Tech (3/12)...Tossed seven innings, earned win vs. No. 4 Louisville (3/19)...Struggled with command last vs. Clemson (3/26), walking four in no decision...Allowed three runs in career-long 7.1 innings with five strikeouts in win over UNC (4/2)...Improved to 6-0 with 6.0 innings of one-run ball at Notre Dame (4/10)...Allowed career-high totals of eight hits and eight earned last time at Duke (4/16).

True Freshman (2015)...

Served as team's top lefthanded reliever in first season and turned in dominant campaign...Recognized with Louisville Slugger Freshman All-America honors from *Collegiate Baseball Newspaper*...Recorded 1.94 ERA in team-leading 37 appearances (lowest among qualifying relievers), totaling 53 strikeouts in 41.2 innings...Held opponents to paltry .182 batting average and finished with 3-2 record...53 strikeouts were most among all relievers and fifth-most on staff....... Saw action in all three games of team's run at College World Series...

High School/Prep...

Selected by Cincinnati Reds in 40th Round of 2014 MLB First-Year Player Draft...Ranked No. 240 national high school prospect by Perfect Game...Helped lead Mater to 2014 state championship...Finished pitching career with 25-4 record and 237 strikeouts...Hit seven home runs with 143 RBI over four seasons, including three home runs and 41 RBI in final year...

CAREER HIGHS

Innings: 7.1, vs. North Carolina, 4/1/2016 Hits Allowed: 8, at Duke, 4/16/2016 Runs Allowed: 8, at Duke, 4/16/2016 Earned Runs Allowed: 8, at Duke, 4/16/2016 Strikeouts: 9, at Virginia Tech, 3/12/2016 Walks: 4, three times (last vs. Clemson, 3/26/2016)

CAREER STATISTICS

YEAR 2016 2015	ERA	W-L	APP	IP	Н	R	ER	BB	SO	B/AVG
2016	4.02	6-1	9	47.0	40	23	21	20	43	.235
2015	1.94	3-2	37	41.2	26	13	9	19	53	.182
CAREER	3.05	9-3	46	88.2	66	36	30	39	96	







STARTING PITCHER PROFILES



Junior (2016)...

Made first start as member of rotation against Rutgers (Feb. 21) and tossed seven shutout innings...Had strong start in win over Manhattan - 6.0 IP, 5 H, 0 R, 0 BB, 3 Ks (March 6)...Allowed two unearned runs and five hits in start at Virginia Tech (3/13) - 7 SO in 7.0 IP...Tied season-long seven innings vs. Clemson (3/27) - earned win, threw 98 pitches...Struggled with command against UNC (4/3), departed after 3.1 innings - no-decision...Earned win on 50 pitch count vs. Nova Southeastern (4/12), tossing four shutout innings...Picked up second win in five days with 7.0 shutout innings at Duke (4/17).

Sophomore (2015)...

Served as one of team's top pitchers in second season, ending year as No. 4 starter and primary left-handed long reliever...Recorded 3.69 ERA and led all pitchers with 80 strikeouts...83.0 innings were third-most among all pitchers... Tossed 7.2 innings with one earned run and nine strikeouts vs. Barry to pick up first win of his season (Feb. 25)...Helped clinch NCAA Coral Gables Regional with 6.0 innings in finale vs. Columbia (June 1)... Made three relief appearances in CWS (June 13-17), including 2.0 innings in CWS finale vs. Florida (June 17).

Freshman (2014)...

Saw action in 11 games, including three starts...Recorded career-first start against Villanova (March 5), allowing two runs with eight strikeouts.

High School/Prep...

Earned first-team All-Dade recognition from *Miami Herald* for final two seasons at Westwood Christian...Recorded 5-2 record with 1.85 ERA as senior, guiding WC to first state championship history...Program's all-time record in strikeouts.

CAREER HIGHS

Innings: 7.2, vs. Barry, 2/25/2015
Hits Allowed: 11, vs. FGCU, 3/25/2015
Runs Allowed: 7, vs. FGCU, 3/25/2015
Earned Runs Allowed: 5, vs. FGCU, 3/25/2015
Strikeouts: 11, vs. Stetson, 3/11/2015
Walks: 4, twice (last vs. North Carolina, 4/3/2016)

CAREER STATISTICS

YEAR	ERA	W-L	APP	IP	Н	R	ER	BB	SO	B/AVG
2016	2.08	6-2	9	52.0	49	16	12	17	26	.257
2015	3.69	7-1	23	83.0	88	37	34	17	80	.275
2016 2015 2014	6.30	0-1	11	20.0	22	16	14	10	18	.282
CAREER	3.48	13-4	43	155.0	159	69	60	44	124	



Sophomore (2016)...

Made first career start vs. St. Thomas (Feb. 24) and allowed six hits over four innings, exited with no-decision...Tossed 5.2 innings and had career-high seven strikeouts in second start vs. FGCU (March 2), picking up first win of career... Earnd win with line of 6.0 innings, 6 H, 1 R, 1 BB, 6 Ks vs. Maine (March 8)...Won for third straight decision with 5.0 + at UCF (March 16)...Struggled with command last time out vs. Bethune-Cookman (March 23)...Delivered one of best starts of career in win over FGCU (April 5): 7.0 IP, 0 R, 7 Ks...Earned second straight win over UCF (April 13) with 6.0 IP, 2 H, 1 R, 6 Ks

Freshman (2015)...

Saw action in 10 games in first season and recorded 1.93 ERA...Struck out 10 batters in 14.0 innings...Made final appearance of season vs. NYIT (May 8), striking out career-high four batters and surrendering just one hit.

High School/Prep

Ranked No. 210 national high school prospect by Perfect Game...Four-year letterwinner at Trinity Catholic...Led team to state championship in final season... Named 2014 FACA 4A Player of the Year and 2014 Florida Dairy Farmers 4A Player of the Year..Earned Pitcher of the Year recognition from Ocala Star-Banner in 2014...Finished final season with 8-1 record...Struck out 97 batters in 55.1 innings, allowing just five earned runs with 0.63 ERA...Struck out 111 batters junior season, finishing with 1.2 ERA.

High School/Prep...

Son of John and Linda...Has two brothers, Jon (25) and Joe (23)...Won English Award and Student-Athlete Award in final year at Trinity Catholic...Boasted 4.4 cumulative GPA...Member of Spanish Honor Society...

CAREER HIGHS

Innings: 7.0, at FGCU, 4/5/2016

Hits Allowed: 6, four times (last at UCF, 3/16/2016)

Runs Allowed: 3, vs. Rutgers, 2/14/2015 (G2)

Earned Runs Allowed: 2, four times (last at UCF, 3/16/2016)

Strikeouts: 7, twice (last at FGCU, 4/5/2016)

Walks: 4, twice (last vs. UCF, 4/13/2016)

CAREER S	TATISTICS
----------	-----------

OMILEELI										
YEAR	ERA	W-L	APP	IP	Н	R	ER	BB	SO	B/AVG
2016	2.21	5-0	8	40.2	32	10	10	17	34	.224
YEAR 2016 2015	1.93	0-0	10	14.0	13	5	3	7	10	.236
CAREER	2.22	5-0	18	54.2	43	15	13	24	44	









2016 Miami Hurricanes Baseball Overall Statistics for Miami (FL) (as of Apr 17, 2016) (All games Sorted by Batting avg)



Record: 29-5 Home: 22-3 Away: 7-2 ACC: 13-3

Player	avg	gp-gs	ab	r	h	2b	3b	hr	rbi	tb	slg%	bb	hp	so	gdp	ob%	sf	sh	sb-att	ро	а	e	fld%
Zack Collins	.410	34-34	100	30	41	6	0	8	39	71	.710	44	2	22	2	.580	4	0	0-1	220	10	4	.983
Carl Chester	.369	34-34	130	32	48	8	0	0	17	56	.431	14	13	20	1	.472	2	7	8-13	97	0	0	1.000
Brandon Lopez	.365	28-28	104	20	38	8	0	0	19	46	.442	11	4	18	3	.442	1	5	0-1	43	72	4	.966
Johnny Ruiz	.331	34-34	127	24	42	7	0	1	30	52	.409	20	1	29	3	.417	3	1	2-5	77	83	4	.976
Edgar Michelangeli	.292	33-33	120	19	35	4	1	0	17	41	.342	11	1	28	3	.351	2	3	1-3	25	51	1	.987
Willie Abreu	.260	34-34	123	26	32	8	1	6	33	60	.488	10	5	38	1	.341	0	6	3-5	81	3	0	1.000
Christopher Barr	.248	32-32	125	20	31	1	2	0	13	36	.288	11	6	22	3	.333	2	8	7-7	257	24	2	.993
Jacob Heyward	.223	34-34	112	24	25	6	0	2	18	37	.330	30	7	27	0	.413	1	2	5-7	51	1	1	.981
Randy Batista	.214	27-17	56	13	12	0	0	0	4	12	.214	11	3	17	2	.366	1	6	2-3	6	16	2	.917
Joe Gomez	.556	8-1	9	6	5	2	0	0	3	7	.778	1	1	2	0	.583	1	0	0-0	17	2	0	1.000
Barry Buchowski	.400	7-0	5	1	2	1	0	0	3	3	.600	0	0	2	0	.333	1	0	0-0	2	0	0	1.000
Ryan Alvarez	.222	9-0	9	1	2	0	0	0	1	2	.222	1	0	4	0	.300	0	0	0-0	1	0	0	1.000
Peter Crocitto	.209	18-11	43	7	9	2	0	0	1	11	.256	2	2	7	1	.277	0	1	0-0	23	2	0	1.000
Romy Gonzalez	.137	17-14	51	7	7	4	0	0	5	11	.216	2	1	17	1	.185	0	4	0-0	6	18	3	.889
Totals	.295	34	1114	230	329	57	4	17	203	445	.399	168	46	253	20	.403	18	43	28-45	921	347	23	.982
Opponents	.239	34	1132	127	271	43	5	28	122	408	.360	117	19	239	24	.318	13	17	19-31	866	340	56	.956

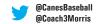
LOB - Team (294), Opp (250). DPs turned - Team (26), Opp (27). CI - Team (0), Opp (1).

(All games Sorted by Earned run avg)

Player	era	w-l	app gs	cg	sho	sv	ip	h	r	er	bb	so	2b	3b	hr	b/avg	wp	hp	bk s	sfa :	sha
Danny Garcia	2.08	6-2	9 9	0	0/1	0	52.0	49	16	12	17	26	6	0	4	.257	1	2	0	2	4
Jesse Lepore	2.21	5-0	8 7	0	0/1	0	40.2	32	10	10	17	34	4	0	3	.224	1	2	0	1	2
Michael Mediavilla	4.02	6-1	9 9	0	0/1	0	47.0	40	23	21	20	43	11	0	5	.235	2	5	0	4	2
Thomas Woodrey	4.43	4-2	8 8	0	0/1	0	44.2	46	26	22	17	25	5	0	7	.271	1	4	0	1	5
Devin Meyer	1.80	0-0	3 0	0	0/0	0	5.0	4	1	1	2	3	1	0	1	.222	0	0	0	0	0
Bryan Garcia	2.08	2-0	18 0	0	0/3	10	21.2	10	5	5	7	36	3	0	2	.133	2	0	0	0	1
Isaiah Musa	2.89	0-0	9 0	0	0/0	0	9.1	4	3	3	9	8	0	0	0	.129	0	0	0	0	0
Cooper Hammond	3.18	0-0	7 0	0	0/1	0	5.2	2	2	2	0	6	1	0	0	.100	0	0	0	0	0
Frankie Bartow	3.70	2-0	21 0	0	0/3	0	24.1	26	10	10	5	7	7	1	0	.283	0	1	1	3	1
Ryan Guerra	3.86	0-0	2 0	0	0/0	0	4.2	2	2	2	2	3	0	0	1	.125	0	1	0	0	0
Keven Pimentel	4.15	2-0	10 1	0	0/0	0	21.2	27	13	10	8	15	4	3	4	.297	1	1	0	1	2
Daniel Epstein	4.50	0-0	3 0	0	0/1	0	2.0	4	1	1	1	0	0	0	0	.400	0	0	0	0	0
Andrew Cabezas	4.76	2-0	15 0	0	0/0	0	28.1	25	15	15	12	33	1	1	1	.238	2	3	1	1	0
Totals	3.34	29-5	34 34	0	4/4	10	307.0	271	127	114	117	239	43	5	28	.239	10	19	2	13	17
Opponents	5.74	5-29	34 34	1	1/0	1	288.2	329	230	184	168	253	57	4	17	.295	38	46	3	18	43

PB - Team (1), Collins, Z. 1, Opp (4). Pickoffs - Team (12), Mediavilla 4, Garcia, D. 3, Lepore, J. 3, Woodrey, T. 1, Cabezas, A. 1, Opp (7).









2016 Miami Hurricanes Baseball Conference statistics for Miami (FL) (as of Apr 17, 2016) (ACC games only Sorted by Batting avg)



Record: 13-3 Home: 8-1 Away: 5-2 ACC: 13-3

Player	avg	gp-gs	ab	r	h	2b	3b	hr	rbi	tb	slg%	bb	hp	so	gdp	ob%	sf	sh	sb-att	ро	а	e fld%
Zack Collins	.417	16-16	48	17	20	5	0	5	24	40	.833	22	0	10	0	.568	4	0	0-0	109	3	1 .991
Carl Chester	.391	16-16	64	16	25	3	0	0	9	28	.438	9	6	10	0	.500	1	3	4-5	52	0	0 1.000
Johnny Ruiz	.339	16-16	62	16	21	3	0	1	13	27	.435	13	0	19	3	.447	1	0	1-3	36	34	4 .946
Brandon Lopez	.328	16-16	64	11	21	4	0	0	12	25	.391	6	2	9	2	.403	0	4	0-0	20	39	2 .967
Willie Abreu	.286	16-16	63	15	18	7	0	4	21	37	.587	4	3	18	0	.357	0	2	2-2	38	2	0 1.000
Edgar Michelangeli	.242	16-16	62	9	15	2	1	0	9	19	.306	5	0	16	0	.294	1	2	0-1	13	33	1 .979
Christopher Barr	.228	14-14	57	9	13	0	1	0	5	15	.263	6	1	9	2	.313	0	6	3-3	104	11	2 .983
Jacob Heyward	.214	16-16	56	12	12	4	0	2	12	22	.393	14	4	13	0	.400	1	0	1-2	25	0	0 1.000
Randy Batista	.200	14-10	30	9	6	0	0	0	1	6	.200	5	1	10	0	.324	1	4	1-1	0	1	0 1.000
			ı																			
Barry Buchowski	.667	3-0	3	1	2	1	0	0	2	3	1.000	0	0	1	0	.667	0	0	0-0	1	0	0 1.000
Joe Gomez	.500	4-0	2	2	1	0	0	0	0	1	.500	1	0	0	0	.667	0	0	0-0	8	0	0 1.000
Ryan Alvarez	.250	4-0	4	1	1	0	0	0	1	1	.250	0	0	2	0	.250	0	0	0-0	0	0	0 .000
Peter Crocitto	.222	10-7	27	6	6	1	0	0	1	7	.259	1	1	4	1	.276	0	0	0-0	18	2	0 1.000
Romy Gonzalez	.000	3-1	5	0	0	0	0	0	1	0	.000	0	0	2	0	.000	0	1	0-0	0	1	0 1.000
Totals	.294	16	547	124	161	30	2	12	111	231	.422	86	18	123	8	.402	9	22	12-17	432	148	11 .981
Opponents	.266	16	552	77	147	28	4	19	75	240	.435	63	11	116	12	.348	9	7	9-14	417	172	30 .952

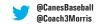
LOB - Team (142), Opp (133). DPs turned - Team (14), Opp (9). CI - Team (0), Opp (1).

(ACC games only Sorted by Earned run avg)

Player	era	w-l	app gs	сg	sho	sv	ip	h	r	er	bb	so	2b	3b	hr	b/avg	wp	hp	bk s	sfa :	sha_
Andrew Cabezas	2.16	2-0	8 0	0	0/0	0	16.2	12	4	4	4	21	0	0	0	.203	1	1	1	1	0
Danny Garcia	2.73	3-1	5 5	0	0/1	0	29.2	31	12	9	13	17	5	0	4	.267	1	1	0	2	2
Thomas Woodrey	5.40	2-1	5 5	0	0/0	0	26.2	33	20	16	13	11	4	0	4	.308	1	3	0	1	3
Michael Mediavilla	5.70	3-1	6 6	0	0/0	0	30.0	31	20	19	12	27	10	0	5	.277	1	4	0	3	2
Frankie Bartow	2.61	1-0	10 0	0	0/1	0	10.1	10	3	3	4	4	3	1	0	.263	0	0	1	2	0
Devin Meyer	3.00	0-0	1 0	0	0/0	0	3.0	3	1	1	1	3	1	0	1	.250	0	0	0	0	0
Bryan Garcia	3.38	2-0	8 0	0	0/1	3	10.2	6	4	4	2	19	3	0	1	.158	1	0	0	0	0
Ryan Guerra	3.86	0-0	2 0	0	0/0	0	4.2	2	2	2	2	3	0	0	1	.125	0	1	0	0	0
Isaiah Musa	6.75	0-0	5 0	0	0/0	0	4.0	2	3	3	6	4	0	0	0	.154	0	0	0	0	0
Keven Pimentel	8.59	0-0	5 0	0	0/0	0	7.1	14	7	7	5	7	2	3	3	.400	0	1	0	0	0
Daniel Epstein	9.00	0-0	2 0	0	0/0	0	1.0	3	1	1	1	0	0	0	0	.500	0	0	0	0	0
Totals	4.31	13-3	16 16	0	1/1	3	144.0	147	77	69	63	116	28	4	19	.266	5	11	2	9	7
Opponents	6.67	3-13	16 16	0	0/0	1	139.0	161	124	103	86	123	30	2	12	.294	15	18	1	9	22

PB - Team (1), Collins, Z. 1, Opp (3). Pickoffs - Team (4), Mediavilla 3, Cabezas, A. 1, Opp (3).











2016 Miami Hurricanes Baseball Games Summary for Miami (FL) (as of Apr 17, 2016) (All games)



Score by innings	1	2	3	4	5	6	7	8	9	EX	Total
Miami (FL)	21	18	29	30	28	34	17	22	29	2	230
Opponents	21	21	12	8	8	12	13	24	8	0	127

5 21 21	12 (, ,	12 1	13 24	O	U	12/
Record when Overall Conference Non-Conference	29-5 13-3 16-2				er 6 lead	iling	26-0 2-5 1-0
Home games Away games Neutral site Day games Night games vs Left starter vs Right starter	22-3 7-2 0-0 9-4 20-1 12-3 17-2			 Afte	er 7 lead tra er 8 lead tra	ding iling tied ding iling	27-0 1-5 1-0 26-0 1-5 2-0
1-Run games 2-Run games 5+Run games Extra innings	4-1 3-0 11-3 2-0				home i L home home i	run	18-2 8-3 3-0
Shutouts Scoring 0-2 runs 3-5 runs	4-1 1-1 7-4			onent 0 		run	16-1 7-2 6-2
6-9 runs 10+ runs	14-0 7-0				de 0 er 1 e . 2+ er	error	17-1 7-3 5-1
Opponent 0-2 runs 3-5 runs 6-9 runs 10+ runs	13-0 13-2 3-1 0-2		0		de 0 er 1 e . 2+ er	error	1-3 12-0 16-2
Scored in 1st inning Opp. scored in 1st Scores first Opp. scores first	11-2 6-5 20-1 9-4		Οι	ut-hit b	t oppoi y oppoi lits are	nent	23-0 4-5 2-0
hen team scores: 0 1 2 3 0-1 0-0 1-0 0-3	4 3-0	5 4-1	6 3-0	7 5-0	8 4-0	9 2-0	10+ 7-0
then annonent scares:							

Record whe Runs 0

W-L	0-1	0-0	1-0	0-3	3-0	4-1	3-0	5-0	4-0	2-0	7-0
Record	d when	oppor	nent so	ores:							
Runs	0	1	2	3	4	5	6	7	8	9	10+
W-I	4-0	2-0	7-0	4-0	8-1	1-1	2-0	0-1	1-0	0-0	0-2

Record when leading after:

Inn.	1	2	3	4	5	6	7	8
W-L	10-1	13-1	16-1	20-0	25-0	26-0	27-0	26-0

Record when trailing after:

Inn.	1	2	3	4	5	6	7	8
W-L	6-4	6-4	5-4	3-4	1-5	2-5	1-5	1-5


Record when tied after:

Inn.	1	2	3	4	5	6	7	8
W-I	13-0	10-0	8-0	6-1	3-0	1-0	1-0	2-0

Current winning streak: 1 Longest winning streak: 12 Longest losing streak: 1

Home attendance : 75284 (25 dates avg = 3011) Away attendance : 10112 (9 dates avg = 1123) Total attendance: 85396 (34 dates avg = 2511)









2015 Miami Hurricanes Baseball Overall Statistics for Miami (FL) (as of Apr 19, 2016) (vs. FAU in 2015 Sorted by Batting avg)



Record: 2-1 Home: 2-0 Away: 0-1 ACC: 0-0

Player	avg	gp-gs	ab	r	h	2b	3b	hr	rbi	tb	slg%	bb	hp	so g	gdp	ob%	sf	sh	sb-att	ро	а	e fld%
George Iskenderian	.692	3-3	13	3	9	1	0	0	3	10	.769	3	0	1	0	.750	0	0	1-2	4	5	1 .900
Edgar Michelangeli	.500	3-1	4	0	2	0	0	0	0	2	.500	1	0	1	0	.600	0	0	0-0	5	3	0 1.000
Garrett Kennedy	.429	3-3	14	2	6	0	0	0	2	6	.429	0	1	0	0	.467	0	0	0-0	0	0	0 .000
Carl Chester	.400	3-2	10	2	4	0	0	1	2	7	.700	1	0	1	0	.455	0	0	2-2	5	0	0 1.000
Christopher Barr	.308	3-3	13	2	4	0	2	0	2	8	.615	1	0	2	0	.357	0	0	1-1	21	2	1 .958
Ricky Eusebio	.250	3-3	12	4	3	0	0	0	0	3	.250	3	1	0	0	.438	0	0	0-0	7	0	0 1.000
Zack Collins	.231	3-3	13	3	3	0	0	1	4	6	.462	1	1	3	0	.333	0	0	1-1	24	3	0 1.000
David Thompson	.182	3-3	11	2	2	0	0	1	2	5	.455	4	0	3	0	.400	0	0	0-0	1	8	0 1.000
Willie Abreu	.154	3-3	13	1	2	0	0	1	3	5	.385	0	0	4	0	.154	0	0	0-0	7	0	0 1.000
Jacob Heyward	.333	2-1	3	1	1	0	0	0	0	1	.333	1	0	0	1	.500	0	0	1-1	3	0	0 1.000
Johnny Ruiz	.250	2-0	4	1	1	0	0	0	0	1	.250	0	0	0	0	.250	0	0	0-0	1	1	0 1.000
Brandon Lopez	.000	2-2	5	0	0	0	0	0	0	0	.000	1	0	1	0	.167	0	0	0-0	1	1	0 1.000
Totals	.322	3	115	21	37	1	2	4	18	54	.470	16	3	16	1	.418	0	0	6-7	81	26	3 .973
Opponents	.260	3	104	14	27	4	1	1	11	36	.346	7	2	23	2	.316	1	2	4-4	79	29	6 .947

LOB - Team (34), Opp (21). DPs turned - Team (3), Opp (1).

(vs. FAU in 2015 Sorted by Earned run avg)

	I					1						- 1									
Player	era	w-l	app gs	cg	sho	sv	ip	h	r	er	bb	so	2b	3b	hr	b/avg	wp	hp	bk s	sfa s	<u>sha</u>
Michael Mediavilla	0.00	0-0	3 (0	0/0	0	3.1	0	0	0	0	3	0	0	0	.000	1	0	0	1	0
Danny Garcia	5.11	0-0	3 2	. 0	0/0	0	12.1	13	7	7	5	10	3	1	0	.265	1	2	0	0	0
Derik Beauprez	6.75	1-0	2 1	. 0	0/0	0	4.0	7	3	3	1	2	0	0	0	.412	1	0	1	0	1
							1														
Bryan Garcia	0.00	1-0	3 (0	0/0	0	2.1	2	0	0	0	4	1	0	0	.250	0	0	0	0	0
Ryan Otero	0.00	0-0	1 (0	0/0	0	1.1	0	0	0	0	0	0	0	0	.000	1	0	0	0	0
Cooper Hammond	7.71	0-1	2 (0	0/0	0	2.1	4	2	2	0	3	0	0	0	.364	0	0	0	0	1
Daniel Briggi	13.50	0-0	2 (0	0/0	0	1.1	1	2	2	1	1	0	0	1	.200	0	0	0	0	0
Totals	4.67	2-1	3 3	0	0/0	0	27.0	27	14	14	7	23	4	1	1	.260	4	2	1	1	2
Opponents	6.49	1-2	3 3	0	0/0	0	26.1	37	21	19	16	16	1	2	4	.322	4	3	0	0	0

PB - Team (2), Collins 2.











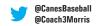
2016 Miami Hurricanes Baseball Game Results for Miami (FL) (as of Apr 17, 2016) (All games)



Date	Opponent		Score	Inns	Overall	ACC	Pitcher of record	Attend	Time
Feb 19, 2016	RUTGERS	W	4-1	9	1-0-0	0-0-0	Woodrey, T. (W 1-0)	3299	2:28
Feb 20, 2016	RUTGERS	W	2-0	9	2-0-0	0-0-0	Mediavilla (W 1-0)	3047	2:23
Feb 21, 2016	RUTGERS	W	8-1	9	3-0-0	0-0-0	Garcia, D. (W 1-0)	2888	2:52
Feb 24, 2016	ST. THOMAS	W	7-6	(10)	4-0-0	0-0-0	Bartow, F. (W 1-0)	2470	10:1
Feb 26, 2016	#1 FLORIDA	L	0-5	9	4-1-0	0-0-0	Woodrey, T. (L 1-1)	4147	2:25
Feb 27, 2016	#1 FLORIDA	W	5-3	9	5-1-0	0-0-0	Mediavilla (W 2-0)	4999	3:24
Feb 28, 2016	#1 FLORIDA	L	3-7	9	5-2-0	0-0-0	Garcia, D. (L 1-1)	4784	3:03
Mar 02, 2016	FLORIDA GULF COAST	W	6-2	9	6-2-0	0-0-0	Lepore, J. (W 1-0)	2289	2:50
Mar 04, 2016	MANHATTAN	W	10-0	9	7-2-0	0-0-0	Woodrey, T. (W 2-1)	2608	2:32
Mar 05, 2016	MANHATTAN	W	14-4	9	8-2-0	0-0-0	Mediavilla (W 3-0)	2734	3:03
Mar 06, 2016	MANHATTAN	W	7-4	9	9-2-0	0-0-0	Garcia, D. (W 2-1)	2659	2:29
Mar 08, 2016	MAINE	W	6-2	9	10-2-0	0-0-0	Lepore, J. (W 2-0)	2411	2:38
Mar 09, 2016	STETSON	W	4-2	9	11-2-0	0-0-0	Pimentel, K. (W 1-0)	2393	2:37
* Mar 11, 2016	at Virginia Tech	L	3-14	9	11-3-0	0-1-0	Woodrey, T. (L 2-2)	1053	3:03
* Mar 12, 2016	at Virginia Tech	W	11-6	9	12-3-0	1-1-0	Cabezas, A. (W 1-0)	1457	3:21
* Mar 13, 2016	at Virginia Tech	W	7-2	9	13-3-0	2-1-0	Garcia, D. (W 3-1)	357	2:36
Mar 16, 2016	at UCF	W	5-2	9	14-3-0	2-1-0	Lepore, J. (W 3-0)	2434	3:35
* Mar 18, 2016	#4 LOUISVILLE	W	8-4	9	15-3-0	3-1-0	Garcia, B. (W 1-0)	2905	3:19
* Mar 19, 2016	#4 LOUISVILLE	W	6-3	9	16-3-0	4-1-0	Mediavilla (W 4-0)	3316	3:07
* Mar 20, 2016	#4 LOUISVILLE	L	3-4	9	16-4-0	4-2-0	Garcia, D. (L 3-2)	2503	2:47
Mar 23, 2016	BETHUNE-COOKMAN	W	5-4	9	17-4-0	4-2-0	Pimentel, K. (W 2-0)	2430	2:33
* Mar 25, 2016	#17 CLEMSON	W	9-8	9	18-4-0	5-2-0	Garcia, B. (W 2-0)	2811	3:58
* Mar 26, 2016	#17 CLEMSON	W	5-4	(11)	19-4-0	6-2-0	Bartow, F. (W 2-0)	3246	4:28
* Mar 27, 2016	#17 CLEMSON	W	10-5	9	20-4-0	7-2-0	Garcia, D. (W 4-2)	2480	3:05
* Apr 01, 2016	#9 NORTH CAROLINA	W	10-4	9	21-4-0	8-2-0	Woodrey, T. (W 3-2)	3243	3:28
* Apr 02, 2016	#9 NORTH CAROLINA	W	7-3	9	22-4-0	9-2-0	Mediavilla (W 5-0)	3441	2:47
* Apr 03, 2016	#9 NORTH CAROLINA	W	7-4	9	23-4-0	10-2-0	Cabezas, A. (W 2-0)	3125	3:30
Apr 05, 2016	at Florida Gulf Coast	W	4-0	9	24-4-0	10-2-0	Lepore, J. (W 4-0)	2254	2:46
* Apr 10, 2016	at Notre Dame	W	10-2	9	25-4-0	11-2-0	Mediavilla (W 6-0)	400	3:10
Apr 12, 2016	NOVA SOUTHEASTERN	W	8-3	9	26-4-0	11-2-0	Garcia, D. (W 5-2)	2395	2:47
Apr 13, 2016	UCF	W	8-4	9	27-4-0	11-2-0	Lepore, J. (W 5-0)	2661	3:36
* Apr 15, 2016	at Duke	W	14-2	9	28-4-0	12-2-0	Woodrey, T. (W 4-2)	673	3:46
* Apr 16, 2016	at Duke	L	5-12	9	28-5-0	12-3-0	Mediavilla (L 6-1)	817	2:56
* Apr 17, 2016	at Duke	W	9-0	9	29-5-0	13-3-0	Garcia, D. (W 6-2)	667	2:34

^{* =} Conference game







⁽⁾ extra inning game



2016 Miami Hurricanes Baseball Miscellaneous Stats for Miami (FL) (as of Apr 19, 2016) (All games)



Multiple Hit Games	2	3	4	5+	Total
Carl Chester	10	6	-	-	16
Zack Collins	13	2	-	-	15
Johnny Ruiz	9	3	1	-	13
Brandon Lopez	7	4	-	-	11
Willie Abreu	10	1	-	-	11
Edgar Michelangeli	4	4	1	-	9
Christopher Barr	7	1	-	-	8
Jacob Heyward	3	1	-	-	4
Randy Batista	2	-	-	-	2
Joe Gomez	1	-	-	-	1
Peter Crocitto	1	-	-	-	1
TEAM	67	22	2	0	91

Multiple RBI Games	2	3	4	5+	Total
Zack Collins	2	4	2	1	9
Willie Abreu	5	1	1	2	9
Johnny Ruiz	1	2	2	-	5
Brandon Lopez	4	1	-	-	5
Jacob Heyward	4	-	-	-	4
Edgar Michelangeli	3	1	-	-	4
Carl Chester	3	-	-	-	3
Christopher Barr	2	-	-	-	2
Romy Gonzalez	2	-	-	-	2
Barry Buchowski	1	-	-	-	1
Randy Batista	1	-	-	-	1
TEAM	28	9	5	3	45

Hitting Streaks	Longest	Current
Brandon Lopez	7	7
Carl Chester	7	1
Jacob Heyward	6	1
Christopher Barr	5	2
Edgar Michelangeli	5	1
Romy Gonzalez	4	-
Joe Gomez	4	4
Zack Collins	4	1
Johnny Ruiz	4	1
Peter Crocitto	2	1
Randy Batista	2	1
Willie Abreu	2	-
Barry Buchowski	2	2
Ryan Alvarez	1	-

Reached Base Streaks	Longest	Current
Zack Collins	29	29
Brandon Lopez	18	18
Carl Chester	14	14
Jacob Heyward	13	13
Willie Abreu	11	6
Johnny Ruiz	10	1
Christopher Barr	9	2
Edgar Michelangeli	7	1
Joe Gomez	5	5
Romy Gonzalez	4	-
Peter Crocitto	3	1
Ryan Alvarez	3	-
Randy Batista	3	1
Barry Buchowski	2	2









2015 Miami Hurricanes Baseball #8 Miami (FL) at FAU



Feb 17, 2015 at Boca Raton, Fla. (FAU Baseball Stadium)

Miami (FL) 3 (4-1)

FAU 5 (4-0)

Player	ab	r	h	rbi	bb	so	ро	а	lob
Carl Chester If	5	2	2	1	0	0	1	0	0
Ricky Eusebio cf	3	0	0	0	1	0	3	0	2
Zack Collins c	4	1	0	0	0	1	5	1	1
Willie Abreu rf	5	0	1	1	0	1	1	0	1
David Thompson 3b	4	0	0	0	1	1	1	5	0
George Iskenderian ss	4	0	1	0	1	0	0	2	3
Garrett Kennedy dh	4	0	1	0	0	0	0	0	0
Edgar Michelangeli 2b	3	0	2	0	1	0	4	2	0
Christopher Barr 1b	4	0	1	0	0	1	8	1	3
Derik Beauprez p	0	0	0	0	0	0	1	0	0
Danny Garcia p	0	0	0	0	0	0	0	0	0
Ryan Otero p	0	0	0	0	0	0	0	0	0
Cooper Hammond p	0	0	0	0	0	0	0	0	0
Michael Mediavilla p	0	0	0	0	0	0	0	0	0
Bryan Garcia p	0	0	0	0	0	0	0	0	0
Totals	36	3	8	2	4	4	24	11	12

Player	ab	r	h	rbi	bb	SO	ро	a	lob
Stephen Kerr 2b	5	1	2	0	0	0	3	3	0
Brett Lashley 1b	5	1	2	0	0	0	8	2	0
Brendon Sanger rf	3	1	1	1	1	1	2	0	3
Ricky Santiago 3b	5	0	2	1	0	0	1	1	3
Roman Collins cf	4	0	1	0	0	0	3	0	0
Kevin Abraham c	2	0	0	0	1	1	3	1	0
Esteban Puerta dh	3	1	1	0	1	0	0	0	1
CJ Chatham ss	4	1	2	0	0	0	2	3	3
Christian Dicks If	2	0	0	0	0	1	3	0	0
Danny Murray If	0	0	0	0	0	0	0	0	0
Brandon Rhodes p	0	0	0	0	0	0	0	0	0
Reily Monkman p	0	0	0	0	0	0	1	0	0
Devon Carr p	0	0	0	0	0	0	1	0	0
Bo Logan p	0	0	0	0	0	0	0	0	0
Totals	33	5	11	2	3	3	27	10	11

Score by Innings	1	2	3	4	5	6	7	8	9	R	Н	E
Miami (FL)	0	0	0	0	0	0	2	1	0	3	8	2
FAU	2	1	0	0	0	0	0	2	Χ	5	11	3

E - Iskenderian; Barr, C.; Chatham; Dicks 2. DP - Miami 1. LOB - Miami 12; FAU 11. HR - Chester, C.. HBP - Eusebio, R.; Collins; Abraham. SH - Dicks 2. SF - Sanger. SB - Collins; Kerr; Lashley; Sanger; Santiago.

Miami (FL)	ip	h	r	er	bb	so	ab	bf	np
Derik Beauprez	2.0	6	3	3	1	1	10	12	44
Danny Garcia	2.2	2	0	0	2	1	10	13	43
Ryan Otero	1.1	0	0	0	0	0	5	5	18
Cooper Hammond	1.1	3	2	2	0	1	7	8	28
Michael Mediavilla	0.1	0	0	0	0	0	0	1	6
Brvan Garcia	0.1	0	0	0	0	0	1	1	8

FAU	ip	h	r	er	bb	so	ab	bf	np
Brandon Rhodes	6.0	5	0	0	3	4	23	27	97
Reily Monkman	0.1	1	1	0	0	0	2	2	8
Devon Carr	0.2	1	1	0	1	0	4	5	19
Bo Logan	2.0	1	1	1	0	0	7	8	22

Win - Logan (1-0). Loss - Hammond, C. (1-1). Save - None.

WP - Otero, R.; Mediavilla. HBP - by Garcia, D. (Abraham); by Rhodes (Collins); by Logan (Eusebio, R.). BK - Beauprez, D. PB - Collins 2. Pitches/strikes: Beauprez, D. 44/26; Garcia, D. 43/27; Otero, R. 18/12; Hammond, C. 28/18; Mediavilla 6/3; Garcia, B. 8/5; Rhodes 97/53; Monkman 8/5; Carr 19/9; Logan 22/15.

Umpires -

Start: 6:30 PM Time: 3:16 Attendance: 1097









2015 Miami Hurricanes Baseball #21 FAU at #11 Miami (FL)



Apr 08, 2015 at Coral Gables, Fla. (Mark Light Field)

FAU 3 (26-7)

Miami (FL) 4 (25-9)

Player	ab	r	h	rbi	bb	so	ро	а	lob	Player	ab	r	h	rbi	bb	so	ро	а	lob
Stephen Kerr dh	4	1	1	0	1	2	0	0	0	Ricky Eusebio cf	4	2	1	0	2	0	1	0	0
Brett Lashley 2b	5	1	1	1	0	2	1	3	2	Garrett Kennedy dh	6	1	2	0	0	0	0	0	3
Brendon Sanger rf	4	0	1	2	0	0	2	0	0	George Iskenderian 2b/ss	4	0	3	1	2	1	3	1	0
Ricky Santiago 3b	4	0	1	0	0	2	1	0	1	Zack Collins c	4	0	1	1	1	1	10	2	1
Roman Collins cf	4	0	0	0	0	0	3	0	0	David Thompson 3b	3	0	1	0	2	1	0	1	2
Esteban Puerta 1b	4	0	1	0	0	1	7	0	1	Willie Abreu rf	4	0	0	0	0	2	3	0	6
Christian Dicks If	3	0	0	0	1	2	2	0	1	Edgar Michelangeli ph	1	0	0	0	0	1	0	0	0
CJ Chatham ss	4	1	2	0	0	0	2	2	0	Jacob Heyward rf	0	0	0	0	0	0	0	0	0
Kevin Abraham c	2	0	0	0	0	0	5	0	0	Brandon Lopez ss	2	0	0	0	0	1	1	0	0
Ryan Miller ph/c	2	0	0	0	0	2	5	0	0	Johnny Ruiz ph/2b	3	1	1	0	0	0	1	1	0
Sean Labsan p	0	0	0	0	0	0	0	2	0	Christopher Barr 1b	4	0	1	0	1	1	7	0	0
John Sebelle p	0	0	0	0	0	0	0	0	0	Carl Chester If	4	0	1	0	1	1	4	0	2
Bo Logan p	0	0	0	0	0	0	0	0	0	Danny Garcia p	0	0	0	0	0	0	0	2	0
Reily Monkman p	0	0	0	0	0	0	0	0	0	Daniel Briggi p	0	0	0	0	0	0	0	0	0
Devon Carr p	0	0	0	0	0	0	0	1	0	Cooper Hammond p	0	0	0	0	0	0	0	0	0
Seth McGarry p	0	0	0	0	0	0	0	0	0	Michael Mediavilla p	0	0	0	0	0	0	0	0	0
Totals	36	3	7	3	2	11	28	8	5	Bryan Garcia p	0	0	0	0	0	0	0	0	0
										Totals	39	4	11	2	9	9	30	7	16

Score by Innings	1	2	3	4	5	6	7	8	9	10	R	Н	E
FAU	0	0	0	0	3	0	0	0	0	0	3	7	2
Miami (FL)	0	0	0	0	Ω	3	0	0	0	1	4	11	1

Note: 1 out, 2 runners LOB when the game ended.

E - Lashley(4); Sanger(2); Garcia, D.(2). DP - Miami 1. LOB - FAU 5; Miami 16. 2B - Sanger(12); Chatham(9). SB - Barr, C.(6); Chester, C.(9).

FAU	ip	h	r	er	bb	so	ab	bf	np
Sean Labsan	5.0	5	0	0	4	4	20	24	102
John Sebelle	0.2	2	2	2	0	0	4	4	12
Bo Logan	0.0	2	1	1	1	0	2	3	12
Reily Monkman	1.0	0	0	0	3	1	3	6	35
Devon Carr	2.2	1	1	1	1	4	9	10	39
Seth McGarry	0.0	1	0	0	0	0	1	1	1

Miami (FL)	ip	h	r	er	bb	so	ab	bf	np
Danny Garcia	5.1	6	3	3	2	4	21	23	91
Daniel Briggi	0.2	0	0	0	0	1	2	2	9
Cooper Hammond	1.0	1	0	0	0	2	4	4	17
Michael Mediavilla	2.0	0	0	0	0	1	6	6	31
Bryan Garcia	1.0	0	0	0	0	3	3	3	17

Win - Garcia, B. (4-1). Loss - Carr (0-2). Save - None.

WP - Labsan 2(5); Monkman(2); Garcia, D.(2). Pitches/strikes: Labsan 102/52; Sebelle 12/9; Logan 12/6; Monkman 35/17; Carr 39/25; McGarry 1/1; Garcia, D. 91/52; Briggi, D. 9/6; Hammond, C. 17/13; Mediavilla 31/20; Garcia, B. 17/11.

Umpires - HP: Olindo Mattia 1B: AJ Lostaglio 3B: Joseph Judkowitz

Start: 6:03 p.m Time: 3:54 Attendance: 2055

Weather: 78 deg. Mostly cloudy E15mph

Logan faced 3 batters in the 6th.











2015 Miami Hurricanes Baseball #20 FAU at #8 Miami (FL)



May 12, 2015 at Coral Gables, Fla. (Mark Light Field)

FAU 6 (36-15)

Miami (FL) 14 (39-13)

Player	ab	r	h	rbi	bb	so	ро	а	lob	Player	ab	r	h	rbi	bb	so	ро	а	lob
Stephen Kerr 2b	5	1	2	0	0	1	1	4	0	Ricky Eusebio cf	5	2	2	0	0	0	3	0	1
Brett Lashley 1b	5	1	2	0	0	0	7	3	2	Christopher Barr 1b	5	2	2	2	0	0	6	1	0
Brendon Sanger rf	2	2	1	0	1	0	2	0	0	George Iskenderian 2b	5	3	5	2	0	0	1	2	0
Ricky Santiago 3b	4	1	1	4	0	2	0	0	2	Edgar Michelangeli 2b	0	0	0	0	0	0	1	1	0
Roman Collins cf	4	1	1	1	0	0	4	0	0	Zack Collins c	5	2	2	3	0	1	9	0	0
Esteban Puerta dh	4	0	0	0	0	3	0	0	0	David Thompson 3b	4	2	1	2	1	1	0	2	1
Billy Endris If	4	0	1	1	0	1	2	0	0	Garrett Kennedy dh	4	1	3	2	0	0	0	0	0
CJ Chatham ss	4	0	1	0	0	0	2	2	1	Willie Abreu rf	4	1	1	2	0	1	3	0	0
Kevin Abraham c	3	0	0	0	1	2	3	1	0	Carl Chester pr/lf	1	0	1	1	0	0	0	0	0
Sean Labsan p	0	0	0	0	0	0	1	0	0	Brandon Lopez ss	3	0	0	0	1	0	0	1	0
Reily Monkman p	0	0	0	0	0	0	0	0	0	Johnny Ruiz ph/ss	1	0	0	0	0	0	0	0	2
Devon Carr p	0	0	0	0	0	0	0	0	0	Jacob Heyward lf/rf	3	1	1	0	1	0	3	0	2
David McKay p	0	0	0	0	0	0	0	0	0	Danny Garcia p	0	0	0	0	0	0	0	1	0
Bo Logan p	0	0	0	0	0	0	0	1	0	Daniel Briggi p	0	0	0	0	0	0	0	0	0
John Sebelle p	0	0	0	0	0	0	2	0	0	Derik Beauprez p	0	0	0	0	0	0	1	0	0
Totals	35	6	9	6	2	9	24	11	5	Michael Mediavilla p	0	0	0	0	0	0	0	0	0
										Bryan Garcia p	0	0	0	0	0	0	0	0	0
										Totals	40	14	18	14	3	3	27	8	6

Score by Innings	1	2	3	4	5	6	7	8	9	R	Н	E
FAU	0	0	0	2	4	0	0	0	0	6	9	1
Miami (FL)	1	0	1	2	2	5	0	3	Χ	14	18	0

E - Abraham(6). DP - FAU 1; Miami 1. LOB - FAU 5; Miami 6. 2B - Collins(11); Chatham(19); Iskenderian(11). 3B - Sanger(3); Barr, C. 2(5). HR - Santiago(7); Collins(13); Thompson, D.(15); Abreu, W.(4). HBP - Sanger; Kennedy, G.. SB - Iskenderian(20); Chester, C.(11); Heyward, J.(1). CS - Iskenderian(1).

FAU	ip	h	r	er	bb	so	ab	bf	nj	<u> </u>	Miami (FL)	ip	h	r	er	bb	so	ab	bf	np
Sean Labsan	3.1	6	4	4	1	1	14	16	7)	Danny Garcia	4.1	5	4	4	1	5	18	20	72
Reily Monkman	1.1	3	2	2	0	0	7	7	2)	Daniel Briggi	0.2	1	2	2	1	0	3	4	15
Devon Carr	0.2	0	0	0	0	1	2	2		7	Derik Beauprez	2.0	1	0	0	0	1	7	7	33
David McKay	0.1	3	4	4	1	0	4	5	2	3	Michael Mediavilla	1.0	0	0	0	0	2	3	3	13
Bo Logan	0.2	2	1	1	0	1	4	4	2	L	Bryan Garcia	1.0	2	0	0	0	1	4	4	20
John Sebelle	1.2	4	3	3	1	0	9	10	2)										

Win - Beauprez, D. (3-2). Loss - McKay (3-1). Save - None.

WP - Labsan(7); Beauprez, D.(6). HBP - by Garcia, D. (Sanger); by Labsan (Kennedy, G.). Pitches/strikes: Labsan 70/42; Monkman 29/18; Carr 7/4; McKay 23/15; Logan 21/14; Sebelle 29/17; Garcia, D. 72/44; Briggi, D. 15/5; Beauprez, D. 33/21; Mediavilla 13/9; Garcia, B. 20/15.

Umpires - HP: Josh Miller 1B: AJ Lostaglio 3B: Manny Salazar

Start: 6:03 p.m Time: 3:31 Attendance: 2014

Weather: Partly Cloudy 82 deg. E12mph





