

# 2019-20 @CANESHOOPS GAME NOTES

Miami Athletics Communications • 5821 San Amaro Drive • Coral Gables, FL 33146 • HurricaneSports.com Associate Director of Communications: Alex Schwartz • Email: alexschwartz@miami.edu • Phone: 609-802-3674/305-284-3249 Twitter: @CanesHoops | Instagram: @CanesHoops | Facebook: /CanesHoops

#### **SHARPSHOOTER**

DJ Vasiljevic is three **3**-pointers away from sole possession of No. 20 in ACC history and tying for third at Miami. *More on page* 7

#### STREAK SNAPPED

From 2014-15 to 2017-18, Miami, Duke, North Carolina and Virginia were the only teams with 10-plus ACC wins each year. 10

#### **TOPPLING THE TITANS**

Aside from the three schools themselves, Miami and Florida State are the only teams with 14-plus wins against Duke, North Carolina and Virginia since Coach L joined the ACC in 2011-12.

The Hurricanes' strength of schedule ranks No. 16 per ESPN, through March 1, good for the highest mark in the ACC. 16

#### **BEAST ON THE BOARDS**

With 18 boards at Virginia Tech, Keith Stone set a program record in ACC play and tied for the second-most in the ACC this season.

#### **SECOND-HALF SURGE**

Down by 20 with 15:33 left, Miami used a 24-2 run in 7:56 to 24 take the lead at Georgia Tech before dropping a 63-57 result.

#### **WALKING WOUNDED**

Miami is 11-6 with nine scholarship players (7-3 with Keith Stone 43 part of the group), but six Canes have totaled 43 missed games.

#### **NEW SHADE OF ORANGE**

Miami GA Justice Bartley played for at Virginia from 2015-18, helping the Cavaliers to an 83-22 (.790) mark over three years. 83

#### **WINNING WAYS**

With a 659-445 career record, Jim Larrañaga ranks No. 10 in victories among active DI coaches and places No. 38 all-time (min. 10 years at DI school). *More on pages 9-10* 659

#### 2019-20 SCHEDULE

DATE	OPPONENT	TIME/SCORE (TV)
OCT. 30	FLAGLER (EXHIB.)	W, 86-65 (ACCNX)
NOV. 5	#5/5 LOUISVILLE*	L, 87-74 (ACCN)
NOV. 8	FLORIDA ATLANTIC	W, 74-60 (RSN)
Nov. 12	at UCF	W, 79-70 (CBSSN)
NOV. 16	QUINNIPIAC	W, 80-52 (ACCNX)
Nov. 21	vs. Missouri State <sup>^</sup>	W, 74-70 (ESPNU)
Nov. 22	vs. RV/RV Florida^	L, 78-58 (ESPN2)
Nov. 24	vs. RV/ UConn^	L, 80-55 (ESPN2)
Dec. 2	at Illinois+	W, 81-79 (ESPN2)
DEC. 14	ALABAMA A&M	W, 88-74 (ACCN)
Dec. 17	vs. Temple&	W, 78-77 (ESPNU)
DEC. 21	COPPIN STATE	W, 91-60 (ACCN)
Dec. 31	at Clemson*	W, 73-68 (OT) (ACCN)
JAN. 4	#2/2 DUKE*	L, 95-62 (ESPN)
Jan. 7	at #13/11 Louisville*	L, 74-58 (ESPN2)
JAN. 12	PITTSBURGH*	W, 66-58 (ACCN)
Jan. 15	at NC State*	L, 80-63 (RSN)
JAN. 18	#9/9 FLORIDA STATE*	L, 83-79 (OT) (ACCN)
Jan. 21	at #8 Duke*	L, 89-59 (ESPN)
Jan. 25	at North Carolina*	L, 94-71 (ESPN2)
JAN. 28	VIRGINIA TECH*	W, 71-61 (ACCN)
Feb. 2	at Pittsburgh*	L, 62-57 (ACCN)
FEB. 5	NC STATE*	L, 83-72 (ACCN)
Feb. 8	at #8/8 Florida State*	L, 99-81 (ACCN)
FEB. 12	BOSTON COLLEGE*	W, 85-58 (RSN)
FEB. 15	WAKE FOREST*	W, 71-54 (RSN)
Feb. 19	at Virginia Tech*	W, 102-95 (3OT) (RSN)
Feb. 23	at Notre Dame*	L, 87-71 (ACCN)
Feb. 29	at Georgia Tech*	L, 63-57 (ACCN)
MARCH 4	#22/22 VIRGINIA*	9 p.m. (ACCN)
MARCH 7	SYRACUSE*	4 p.m. (ACCN)
March 10-14	ACC Tournament (Greensboro, N.C.	) TBD (ESPN/2/ACCN)

BOLD CAPS - home game, played at the Watsco Center in Coral Gables, Fla.

- ACC game
- ^ Charleston Classic (Charleston, S.C.)
- Big Ten/ACC Challenge (Champaign, III.)
- & Air Force Reserve Basketball Hall of Fame Invitational (Brooklyn, N.Y.)

All times Eastern and subject to change

# **GAME 29** | MARCH 4, 2020 • 9 P.M. ET • CORAL GABLES, FLA.



# MIAMI HURRICANES (14-14, 6-12 ACC)

Head Coach: Jim Larrañaga (Providence, 1971)

Record at UM: 189-111 (ninth season), Career Record: 659-445 (36th season)



# **#22 VIRGINIA CAVALIERS** (21-7, 13-5 ACC)

Head Coach: Tony Bennett (Green Bay, 1992)

Record at VA: 275-96 (11th season), Career Record: 344-129 (14th season)

All-Time: 12-11 (10-11 since rebirth) | Home: 7-2 | Away: 4-7 | Neutral: 1-2 | Coach L: 3-8 (3-7 at Miami) Streak: Lost 2 | Last Meeting: 56-46 road loss (Feb. 2, 2019) | First Meeting: 80-75 home win (Feb. 10, 1966)

#### **BROADCAST INFORMATION**

ACC Network • Play-by-Play: Steve Schlanger • Color: Dan Bonner | https://es.pn/2ToK8IY

WQAM 560 AM • Joe Zagacki • Danny Rabinowitz | WQAM.Radio.com

WMYM 990 AM • Broderick Zerpa • Jose Martinez • Lorenzo Berry • Daniel Ramirez | http://bit.ly/2rMyePq

WVUM 90.5 FM • Philip Capuzzi • Cal Friedman | WVUM.org

#### **NEWS & NOTES**

#### **CAVALIER CONNECTION**

Jim Larrañaga served as an assistant to Terry Holland at Virginia from 1979-86 and helped the Cavaliers to a 169-62 (.732) record. Virginia made five NCAA Tournament berths during Coach L's seven years there, reaching the Sweet 16 four years in a row, earning three Elite Eight trips, making the Final Four in 1981 and winning the 1980 NIT title.

#### **HERE COME THE CHAMPS**

Since the program rebirth in 1985-86, Miami is 5-7 against reigning NCAA champions, including 2-3 at home, 3-4 in ACC play and 2-1 under Jim Larrañaga. In its most recent such home game, then-No. 15/13 Miami defeated then-No. 24/20 Duke, 80-69, on Jan. 25, 2016, at the Watsco Center. The Hurricanes' other win over a reigning champion under Coach L came on Feb. 27, 2018, in a 91-88 road victory at ninth-ranked North Carolina.

On Jan. 2, DJ Vasiljevic created a GoFundMe account to raise money for the New South Wales Rural Fire Service to aid its bushfire crisis relief in his home country of Australia. It has already generated over \$9,500, including \$170 from Vasiljevic, who is donating \$5 for every 3-pointer he makes in ACC play (34 in 18 outings thus far).

#### THE U TO THE LEAGUE

Miami is one of nine schools—just two are in the ACC—with at least one player selected in the NBA Draft each of the last three years, along with Duke, Kentucky, Michigan, Oregon, Purdue, Texas, UCLA and Villanova. Miami is also one of 11 schools with at least four total players picked in the NBA Draft over the past three years, joining Duke, Florida State, Gonzaga, Kentucky, Michigan, North Carolina, Oregon, UCLA, Villanova and Virginia. The Hurricanes are one of only seven teams on both of those lists. More information can be found on page five.

Jim Larrañaga ranks second at Miami with 189 victories and third with a .630 winning percentage. His six 20-win seasons at The U are the most of any coach and a third of the program's total. Coach L has also led Miami to all three of its 25-win campaigns, two of its three Sweet 16 berths and half of its eight NCAA Tournament trips.

The Cavaliers, 21-7 (13-5 ACC) so far, are led by redshirt senior forward Mamadi Diakite's 13.6 points per game. After going 35-3 (16-2) and winning the NCAA title last year, Virginia was picked fourth in the ACC preseason poll.

				_			_		 			
	-		_	_	~~			Sī	 		-1	
			_	_	4	_		~		_	/	. ~
_	I 4	u	- 11			_				_	4	-

**CHRIS LYKES** Jr. | G | 5-7 | 165 Mitchellville, Md. 2019-20: 15.2 ppg, 2.1 rpg, 2.5 apg



**CAREER HIGHS** Pts: 28 Stl: 5 Reb: 6 Blk: 2 Ast: 9 Min: 42

ACC's second-leading returning scorer (16.2 ppg); Preseason Second Team All-ACC

NOTES

**DEJAN "DJ" VASILJEVIC** Sr. | G | 6-3 | 190 Melbourne, Australia 2019-20: 13.2 ppg, 4.2 rpg, 1.0 apg

**CAREER HIGHS** Pts: 25 Stl: 4 Reb: 10 Blk: 1 Ast: 5 Min: 44

NOTES Led ACC in 3P% in 2017-18 (41.1%); Sits third all-time at Miami in both 3PM and 3PA

ISAIAH WONG Fr. | G | 6-3 | 172 Piscataway, N.J. 2019-20: 7.6 ppg, 2.6 rpg, 0.9 apg

**CAREER HIGHS** Pts: 27 Stl: 3 Reb: 12 Blk: 1 Ast: 3 Min: 42 NOTES Started the last 10 games, averaging a team-high 15.8 points on 51.5 FG%

**KEITH STONE** RSr. | F | 6-8 | 244 Deerfield Beach, Fla. 2019-20: 4.7 ppg, 4.4 rpg, 0.6 apg

Stl: 3 Pts: 23 Blk: 3 Reb: 18 Ast: 3 Min: 47

**CAREER HIGHS** 

Missed 13 games this vear with injuries: Set Miami record with 18 boards in ACC contest

CAREER HIGHS Pts: 16 Stl: 4 Reb: 13 Blk: 2 Ast: 2 Min: 36 NOTES Played 109 minutes in

first three years; 10.0 ppg on 60.8 FG% in last 12 appearances

RODNEY MILLER, JR. RJr. | C | 7-0 | 238 Laurelton, N.Y. 2019-20: 7.6 ppg, 5.8 rpg, 0.4 apg



# ROSTER BREAKDOWN

NUMER	NUMERICAL ROSTER										
NO.	NAME	POS	HT	WT	CL	HOMETOWN / LAST SCHOOL					
0	Chris Lykes	G	5-7	165	Jr.	Mitchellville, Md. / Gonzaga College HS (D.C.)					
1	Dejan "DJ" Vasiljevic	G	6-3	193	Sr.	Melbourne, Australia / Australian Institute of Sport					
2	Isaiah Wong	G	6-3	170	Fr.	Piscataway, N.J. / Monsignor Bonner (Pa.)					
3	Nysier Brooks	С	6-11	245	Sr.	Philadelphia, Pa. / Cincinnati / Advanced Prep International (Texas)					
4	Keith Stone	F	6-8	244	RSr.	Deerfield Beach, Fla. / Florida / Zion Lutheran					
5	Harlond Beverly	G	6-4	186	Fr.	Detroit, Mich. / Montverde Academy (Fla.)					
11	Anthony Walker	F	6-9	208	Fr.	Baltimore, Md. / Brewster Academy (N.H.)					
13	Filippos Gkogkos	G	6-3	190	Fr.	Athens, Greece / International School of Bucharest (Romania)					
14	Rodney Miller, Jr.	С	7-0	238	RJr.	Laurelton, N.Y. / Oak Hill Academy (Va.)					
15	Willie Herenton	G	6-1	173	Jr.	Lincolnshire, III. / Adlai Stevenson					
21	Sam Waardenburg	F	6-10	215	RJr.	Auckland, New Zealand / Rangitoto College					
22	Deng Gak	F	6-10	222	RSo.	Sydney, Australia / Blair Academy (N.J.)					
23	Kameron McGusty	G	6-5	192	RJr.	Katy, Texas / Oklahoma / Sunrise Christian Academy (Kan.)					
AI PHAF	BETICAL ROSTER										
NO.	NAME	POS	HT	WT	CL	HOMETOWN / LAST SCHOOL					
5	Harlond Beverly	G	6-4	186	Fr.	Detroit, Mich. / Montverde Academy (Fla.)					
3	Nysier Brooks	С	6-11	245	Sr.	Philadelphia, Pa. / Cincinnati / Advanced Prep International (Texas)					
22	Deng Gak	F	6-10	222	RSo.	Sydney, Australia / Blair Academy (N.J.)					
13	Filippos Gkogkos	G	6-3	193	Fr.	Athens, Greece / International School of Bucharest (Romania)					
15	Willie Herenton	G	6-1	173	Jr.	Lincolnshire, III. / Adlai Stevenson					
0	Chris Lykes	G	5-7	165	Jr.	Mitchellville, Md. / Gonzaga College HS (D.C.)					
23	Kameron McGusty	G	6-5	192	RJr.	Katy, Texas / Oklahoma / Sunrise Christian Academy (Kan.)					
	ramoron woodsty	G	0 0	102	1 (01.	raty, roxac / Charlotta / Carriot Crimotari / toadoniy (ran.)					
14	Rodney Miller, Jr.	C	7-0	238	RJr.	Laurelton, N.Y. / Oak Hill Academy (Va.)					
4											
14 4 1	Rodney Miller, Jr.	С	7-0	238	RJr.	Laurelton, N.Y. / Oak Hill Academy (Va.)					
14 4 1 21	Rodney Miller, Jr. Keith Stone	C F	7-0 6-8	238 244	RJr. RSr.	Laurelton, N.Y. / Oak Hill Academy (Va.) Deerfield Beach, Fla. / Florida / Zion Lutheran					
4	Rodney Miller, Jr. Keith Stone Dejan "DJ" Vasiljevic	C F G	7-0 6-8 6-3	238 244 190	RJr. RSr. Sr.	Laurelton, N.Y. / Oak Hill Academy (Va.) Deerfield Beach, Fla. / Florida / Zion Lutheran Melbourne, Australia / Australian Institute of Sport					
4 1 21	Rodney Miller, Jr. Keith Stone Dejan "DJ" Vasiljevic Sam Waardenburg	C F G F	7-0 6-8 6-3 6-10	238 244 190 215	RJr. RSr. Sr. RJr.	Laurelton, N.Y. / Oak Hill Academy (Va.)  Deerfield Beach, Fla. / Florida / Zion Lutheran  Melbourne, Australia / Australian Institute of Sport  Auckland, New Zealand / Rangitoto College					

#### COACHES & STAFF

Head Coach: Jim Larrañaga (Providence '71, ninth season)

Associate Head Coach: Chris Caputo (Westfield State [Mass.] '02, ninth season) Assistant Coach: Adam Fisher (Penn State '06, seventh season, fifth as AC)

Assistant Coach: Bill Courtney (Bucknell '92, first season)

Director of Basketball Operations: Lamont Franklin (UNC Wilmington '97, third season) Associate Director of Basketball Operations: Jeff Dyer (Delaware '14, third season)

Athletic Trainer: Cory Kaplan (Florida '14, first season)

Strength & Conditioning Coach: Phil Baier (Springfield [Mass.] '13, first season)

# RETURNERS (7)

Chris Lykes\* Dejan "DJ" Vasiljevic\* No 1 Rodney Miller, Jr.+ No. 14 No 15 Willie Herenton No. 21 Sam Waardenburg No. 22 Deng Gak Kameron McGusty+ No. 23

\* returning starter

+ redshirted last season

# **NEWCOMERS (6)**

No. 2 Isaiah Wong No. 3 Nysier Brooks<sup>^</sup> No. 4 Keith Stone No. 5 Harlond Beverly No. 11 Anthony Walker

No. 13 Filippos Gkogkos

^ redshirting in 2019-20

Jim Larrañaga: Lare-Uh-NAY-Guh

Chris Caputo: Kuh-PEW-Toe

# FRESHMEN (4)

Isaiah Wong Harlond Beverly No 5 No. 11 Anthony Walker No. 13 Filippos Gkogkos

# SOPHOMORES (1)

No. 22 Deng Gak (RS)

# JUNIORS (5)

Chris Lykes Rodney Miller, Jr. (RS) No. 14 Willie Herenton Sam Waardenburg (RS) No. 21 No. 23 Kameron McGusty (RS)

# SENIORS (3)

Dejan "DJ" Vasiljevic No 1 No. 3 Nysier Brooks<sup>^</sup> No. 4 Keith Stone (RS)

Deng Gak: GACK

Filippos Gkogkos: Fill-EEP-Ose GO-Gose

# BY STATE/COUNTRY

MARYLAND (2) No. 0 Chris Lykes

No. 11 Anthony Walker

AUSTRALIA (2) No. 1 Dejan "DJ" Vasiljevic No. 22 Deng Gak

FLORIDA (1)

No. 4 Keith Stone

ILLINOIS (1)

No. 15 Willie Herenton

MICHIGAN (1)

No. 5 Harlond Beverly

**NEW JERSEY (1)** 

No. 2 Isaiah Wong

**NEW YORK (1)** 

No. 14 Rodney Miller, Jr.

PENNSYLVANIA (1)

Nysier Brooks

TEXAS (1)

No. 23 Kameron McGusty

GREECE (1)

No. 13 Filippos Gkogkos

**NEW ZEALAND (1)** 

No. 21 Sam Waardenburg

# PRONUNCIATION GUIDE

Nysier Brooks: Nah-SEER

Dejan Vasiljevic: DAY-On Vuh-SEE-Luh-Vitch Sam Waardenburg: WAR-Din-Berg

Willie Herenton: HEHR-In-Ton

Phil Baier: BUY-er

# **PLAYER SPOTLIGHTS**



#0 CHRIS LYKES Jr. • G • 5-7 • 165 Mitchellville, Md.

	GP-GS	PPG	RPG	APG	MPG
2019-20	24-23	15.2	2.1	2.5	30.3
CAREER	88-65	13.5	2.0	2.7	28.4



#3 NYSIER BROOKS Sr. • C • 6-11 • 245 Philadelphia, Pa.

	GP-GS	PPG	RPG	APG	MPG
2019-20	-	-	-	-	-
CAREER	103-37	4.4	4.9	0.2	13.8



#11 ANTHONY WALKER
Fr. • F • 6-9 • 208
Baltimore, Md.

	GP-GS	PPG	RPG	APG	MPG	
2019-20	23-0	3.5	2.3	0.2	13.0	
CAREER	23-0	3.5	2.3	0.2	13.0	



#15 WILLIE HERENTON
Jr. • G • 6-1 • 173
Lincolnshire, III.

	GP-GS	PPG	RPG	APG	MPG
2019-20	11-0	0.8	0.2	0.1	2.5
CAREER	27-0	0.9	0.1	0.0	2.1



#1 DEJAN "DJ" VASILJEVIC Sr. • G • 6-3 • 190 Melbourne, Australia

	GP-GS	PPG	RPG	APG	MPG
2019-20	28-28	13.2	4.2	1.0	33.9
CAREER	125-73	9.8	3.1	0.8	26.2




#4 KEITH STONE RSr. • F • 6-8 • 244 Deerfield Beach, Fla.

	GP-GS	PPG	RPG	APG	MPG
2019-20	15-6	4.7	4.4	0.6	21.5
CAREER	100-45	6.0	3.5	0.6	18.8



#13 FILIPPOS GKOGKOS
Fr. • G • 6-3 • 193
Athens, Greece

	GP-GS	PPG	RPG	APG	MPG
2019-20	7-0	0.0	0.4	0.0	2.0
CAREER	7-0	0.0	0.4	0.0	2.0



#21 SAM WAARDENBURG

RJr. • F • 6-10 • 215

Auckland, New Zealand

	GP-GS	PPG	RPG	APG	MPG
2019-20	27-23	6.2	5.9	1.0	28.4
CAREER	80-34	5.1	4.1	1.0	23.4



#22 DENG GAK RSo. • F • 6-10 • 222 Sydney, Australia

	GP-GS	PPG	RPG	APG	MPG
2019-20	7-0	1.7	2.0	0.1	12.0
CAREER	15-1	2.1	3.1	0.4	13.4



#2 ISAIAH WONG Fr. • G • 6-3 • 172 Piscataway, N.J.

	GP-GS	PPG	RPG	APG	MPG
2019-20	28-10	7.6	2.6	0.9	20.0
CAREER	28-10	7.6	2.6	0.9	20.0



#5 HARLOND BEVERLY Fr. • G • 6-4 • 186 Detroit, Mich.

	GP-GS	PPG	RPG	APG	MPG
2019-20	28-5	7.6	2.4	2.5	20.5
CAREER	28-5	7.6	2.4	2.5	20.5



#14 RODNEY MILLER, JR.
RJr. • C • 7-0 • 238
Laurelton, N.Y.

	GP-GS	PPG	RPG	APG	MPG
2019-20	27-26	7.6	5.8	0.4	24.9
CAREER	57-26	4.2	3.0	0.2	13.7



#23 KAMERON McGUSTY

RJr. • G • 6-5 • 192

Katy, Texas

		GP-GS	PPG	RPG	APG	MPG
	2019-20	25-19	13.0	4.1	1.7	29.4
	CAREER	88-44	10.4	2.6	0.9	23.8



Miami Darius Rice (43), vs. Connecticut, 1/20/03 Opponent Sean Singletary (41), vs. Virginia, 3/1/08

Player Scored 35+ Points

Jack McClinton (35), vs. North Carolina, 3/15/09 Opponent Xavier Rathan-Mayes (35), vs. Florida State, 2/25/15

Player Scored 30+ Points

Bruce Brown, Jr. (30), vs. North Carolina, 1/28/17 Miami Opponent Coby White (33), at North Carolina, 2/9/19

Two Players Scored 20 Points

Isaiah Wong (27), Chris Lykes (23), Kameron McGusty (21), at Virginia Tech, Miami

2/19/20 (three players)

Opponent Tyrece Raford (26), Jalen Cone (20), at Virginia Tech, 2/19/20

Three Players Scored 20+ Points

Isaiah Wong (27), Chris Lykes (23), Kameron McGusty (21), at Virginia Tech, Miami

2/19/20

Opponent Travis Mays (40), Alvin Heggs (22), Lance Blanks (21), Texas, 2/22/89

Five (not 5+) Players Scored in Double Figures

Isaiah Wong (27), Chris Lykes (23), Kameron McGusty (21), Keith Stone (12), Miami

Rodney Miller, Jr. (10), at Virginia Tech, 2/19/20

Opponent MJ Walker (14), Patrick Williams (14), Devin Vassell (13), Wyatt Wilkes (11),

Trent Forrest (10), at Florida State, 2/8/20

Six (not 6+) Players Scored in Double Figures

Chris Lykes (18), Ja'Quan Newton (15), Dewan Huell (14), Lonnie Walker IV Miami

(13), Ebuka Izundu (12), DJ Vasiljevic (10), at North Carolina, 2/27/18 Opponent Phil Cofer (21), Braian Angola (18), CJ Walker (17), Terance Mann (14), MJ

Walker (13), Christ Koumadje (13), at Florida State, 1/27/18

Seven+ Players Scored in Double Figures

Sheldon McClellan (18), Ja'Quan Newton (15), James Palmer (14), Ebuka Miami Izundu (11) Angel Rodriguez (11), Ivan Cruz Uceda (10), Anthony Lawrence II

(10), vs. Mississippi State 11/19/15

Player Grabbed 15+ Rebounds

Keith Stone (18), at Virginia Tech, 2/19/20 Miami Opponent Tulio Da Silva (17), vs. Missouri State, 11/21/19

Player Grabbed 20+ Rebounds

Reggie Johnson (20), vs. Florida Atlantic, 3/16/11

Opponent Kelly Wise (21), vs. Memphis, 12/21/00

Two Players Grabbed 10+ Rebounds

Keith Stone (18) & Isaiah Wong (12), at Virginia Tech, 2/19/20 Miami

Opponent Landers Nolley II (11) & Tyrece Radford (10), at Virginia Tech, 2/19/20

Three Players Grabbed 10+ Rebounds

Miami Mark Richardson (11), Eric Brown (10), Joe Wylie (10) vs. FIU, 3/6/89

Opponent Matt Harpring (12), Dion Glover (10), Michael Maddox (10), Georgia Tech, 12/27/97

Player Had 10+ Assists

Bruce Brown, Jr. (10), vs. Gardner-Webb, 11/10/17

Opponent Prentiss Hubb (10), at Notre Dame, 2/23/20

Player Had 10+ Blocks

Anthony King (10) vs. Florida Atlantic, 11/29/04 Miami

Opponent Jarvis Varnado (10), Mississippi State, 12/13/07

Player Had a Double-Double

Keith Stone (12 pts, 18 reb) & Isaiah Wong (27 pts, 12 reb), at Virginia Tech, Miami

Opponent James Banks III (13 pts. 14 reb), at Georgia Tech. 2/29/20

Player Had a Triple-Double

Bruce Brown, Jr. (10 pts, 11 reb, 11 ast), vs. Gardner-Webb, 11/10/17 Miami

Opponent Brendan Haywood (18 pts, 14 reb, 10 blk), North Carolina, 12/4/00

Hit Last-Second Shot to Win

Zach Johnson, jumper with 0.4 secs remaining vs. Clemson to win, 65-64, 2/13/19

**Opponent** Donte Ingram, Loyola Chicago, 3-pointer with 0.3 secs remaining to win, 64-62,

in NCAA Tournament, 3/15/18

Two Plavers Had Double-Doubles

Miami Keith Stone (12 pts, 18 reb) & Isaiah Wong (27 pts, 12 reb), at Virginia Tech,

Opponent Prentiss Hubb (15 pts. 10 ast) & John Mooney (29 pts. 12 reb), at Notre

Dame. 2/23/20

Team Scored 100+ Points

102, at Virginia Tech (3OT), 2/19/20 | In regulation: 105, vs. Mississippi State, Miami

Opponent 103, at Florida State (OT), 1/27/18 | In regulation: 105, at North Carolina,

1/3/07

Team Scored 90-99 Points

Miami 91. vs. Coppin State, 12/21/19 Opponent 99. at Florida State. 2/8/20

Team Scored 50 Points in a Half

50, first half, at Illinois, 12/2/19 Miami Opponent 50, first half, at Florida State, 2/8/20

Team Shot 50 Percent in Both Halves

.556 (15-27) / .600 (15-25), vs. Boston College, 2/12/20 Miami **Opponent** .550 (22-40) / .621 (18-29), at North Carolina, 1/25/20

Team Shot 60 Percent in a Half

Miami .600 (15-25), second half, vs. Boston College, 2/12/20

**Opponent** .621 (18-29), at North Carolina, 1/25/20

Team Shot 70 Percent in a Half

Miami .720 (18-25), second half, vs. Middle Tennessee, 12/25/17

Team Shot 60 Percent in a Game

.600 (30-50), vs. Middle Tennessee, 12/25/17

**Opponent** .600 (33-55), at Florida State, 1/27/18

Team Shot Under 30 Percent in a Game

.279 (17-61), at Louisville, 1/7/20 Miami **Opponent** .288 (15-52), vs. La Salle, 11/22/17

Team Won by 50+ Points

Miami 50, vs. Nova Southeastern (108-58), 11/16/09

**Opponent** 53, vs. Notre Dame (126-73), 2/22/86

Team won by 40-49 Points

49, vs. Western Carolina (92-43), 11/11/16 **Opponent** 41, at North Carolina (105-64), 1/31/07

Team Won by 30-39 Points

31, vs. Coppin State (91-60), 12/21/19 Miami

**Opponent** 33, vs. Duke (95-62), 1/4/20

Miami won in overtime 102-95 (3OT), at Virginia Tech. 2/19/20

Miami lost in overtime 83-79 (OT), vs. Florida State, 1/18/20

Rankings

Miami defeated a ranked opponent 91-88, at No. 9 North Carolina, 2/27/18 Miami lost to a ranked opponent 99-81, at No. 8 Florida State, 2/8/20 Miami defeated a top-10 opponent 91-88, at No. 9 North Carolina, 2/27/18 Miami lost to a top-10 opponent 99-81, at No. 8 Florida State, 2/8/20 Miami defeated a top-five opponent 64-61, vs. No. 3 Virginia, 2/22/16

Miami lost to a top-five opponent 95-62, vs. No. 2 Duke, 1/4/20

THE LAST TIME A MIAMI FRESHMAN...

Scored 30 Points: Bruce Brown, Jr. (30), vs. North Carolina, 1/28/17

Scored 20+ Points: Isaiah Wong (27), at Virginia Tech, 2/19/20

Perfect from Field (5+ att): Reggie Johnson (RS), 8-of-8, vs. Wake Forest, 3/11/10 Perfect from 3-Pt (3+ att): Anthony Lawrence II, 4-of-4, vs. Notre Dame, 2/3/16 Perfect from FT Line (5+ att): Isaiah Wong, 14-of-14, at Virginia Tech, 2/19/20

10+ Rebounds: Isaiah Wong, 12, at Virginia Tech, 2/19/20

10+ Assists: Bruce Brown, Jr., 10, vs. South Carolina State, 12/6/16

5-9 Assists: Harlond Beverly, 6, vs. Boston College, 2/12/20 5+ Steals: Shane Larkin. 6. vs. North Carolina. 1/10/12

4+ Blocks: Raphael Akpejiori, 4, McNeese State, 11/24/10

Double-Double: Isaiah Wong (27 pts, 12 reb), at Virginia Tech, 2/19/20

Triple-Double: Bruce Brown, Jr. (11 pts, 11 reb, 10 ast), vs. South Carolina State, 12/6/16

### **UPCOMING CAREER MILESTONES**

**Chris Lykes** is two minutes away from 2,500, three made field goals from 400 and 12 points from 1,200 ... **Rodney Miller, Jr.,** is 12 points away from 250 ... **Keith Stone** is three points away from 600 ... **DJ Vasiljevic** is one free-throw attempt away from 150 and 19 points from 1,250 ... **Sam Waardenburg** is two blocks, four made 3-pointers and four steals away from 50 each.

#### STARTING LINEUPS

Miami has used five opening lineups thus far, going with the same one in the first 18 games.

- ~ Lykes/McGusty/Miller/Vasiljevic/Waardenburg: 18x, 10-8 record, most recent: 1/21/20
- ~ Beverly/Miller/Vasiljevic/Waardenburg/Wong: 4x, 1-3 record, most recent: 2/5/20
- ~ Beverly/Stone/Vasiljevic/Waardenburg/Wong: 1x, 0-1 record, most recent: 2/8/20
- ~ Lykes/McGusty/Stone/Vasiljevic/Wong: 1x, 1-0 record, most recent: 2/12/20
- ~ Lykes/Stone/Miller/Vasiljevic/Wong: 4x, 2-2 record, most recent: 2/29/20

### **EXCEEDING EXPECTATIONS**

In seven of Jim Larrañaga's eight seasons at Miami, the Hurricanes have finished higher in the final ACC standings than they were picked in the preseason poll.

Year	Pre	Final	Margin	Year	Pre	Final	Margin
2011-12	5th	t-4th	+1	2015-16	5th	t-2nd	+3
2012-13	5th	1st	+4	2016-17	9th	t-7th	+2
2013-14	12th	10th	+2	2017-18	4th	t-3rd	+1
2014-15	10th	t-6th	+4	2018-19	10th	t-11th	-1

### BEATING THE BLUE BLOODS

During Jim Larrañaga's eight seasons at Miami, the Hurricanes have an 11-16 combined record against Duke (5-7) and North Carolina (6-9), good for the third-most wins—trailing only Duke (12) and Virginia's (14)—by any school against those two programs since 2011-12. They defeated at least one of the two in each of Coach L's first seven years, topping both in 2012-13 (four total wins) and 2016-17 (two). Prior to Jim Larrañaga's arrival, Miami was 4-31 all-time against the Blue Devils and Tar Heels. The Hurricanes are the only school with at least five victories over those teams by double digits, posting six. Miami and Duke are the only teams in the country with five road wins against those two schools since 2011-12. Additionally, Miami is the lone team with at least four triumphs by 15-plus—only Louisville even has three—and joins Ohio State as the only schools with two decisions by 20-plus. Duke's most lopsided loss of the last eight years is to Miami (90-63 on 1/23/13) and North Carolina's second-most lopsided loss of that stretch is to the Hurricanes (87-61 on 2/9/13). In 2012-13, Miami became the first team to top both schools by 20-plus since Maryland in 1974-75.

#### QUITE THE COACH

Jim Larrañaga is one of 20 active coaches with 650 career wins, including one of 11 at the DI level. He is the 64th of 66 NCAA coaches all-time to reach 650, including the 39th of 40 with DI experience and the 38th of 39 with at least 10 years at that level. Coach L ranks No. 16 all-time in ACC victories (regular season and ACC Tournament) with 95, including fifth among active coaches. He is also No. 20 all-time in total victories while serving as an ACC coach with 189, good for fifth-most among active coaches. In addition, Larrañaga is one of 17 coaches with 100-plus wins at three DI schools and one of just four such active coaches, alongside Nevada's Steve Alford, Kentucky's John Calipari and Oklahoma's Lon Kruger.

#### HEART OVER HEIGHT

Chris Lykes is one of just 13 recruited scholarship players under 6'0 at a high-major program (Power Five and BIG EAST), five of whom are in the ACC. Only 11 of them are competing in 2019-20 and just nine began college at a high-major school. Standing 5'7, Lykes is the shortest of the bunch, with 5'9 Kihei Clark of Virginia the lone other one under 5'10. At 16.2 points per game, Lykes was the second-leading scorer in 2018-19 of high-major players under 6'0, trailing only 5'11 Markus Howard of Marquette (25.0), and No. 12 among all DI players under 6'0. Of the six high-major starters under 6'0 last season, Lykes and Howard are the lone returnees.

#### THE U TO THE LEAGUE (CONTINUED FROM PAGE 1)

Four Hurricanes have been selected in the NBA Draft over the past three years. In 2017, Davon Reed went No. 32 to the Suns. In 2018–the third time Miami has had two players picked (1968 and 1970)–Lonnie Walker IV went No. 18 to the Spurs and Bruce Brown, Jr., went No. 42 to the Pistons. Most recently, in 2019, Dewan Hernandez went No. 59 to the Raptors.

### **MIAMI'S RECORD WHEN...**

	2019-2	0	Larrañ	aga
Record All games	<b>AII</b> 14-14	<b>ACC</b> 6-12	<b>At UM</b> 189-111	<b>ACC</b> 86-74
Home Away	8-4 <b>4-8</b>	4-4 <b>2-8</b>	107-34 <b>52-54</b>	53-26 33-48
Neutral	2-2	-	31-23	-
November December	<b>4-3</b> 5-0	<b>0-1</b> 1-0	<b>44-14</b> 41-12	<b>0-1</b> 3-1
January	2-6	2-6	33-35	31-35
February March	3-5 <del>-</del>	3-5 <del>-</del>	44-30 <b>27-19</b>	44-30 <b>9-7</b>
April	-	-	0-1	0-0
vs. Top-10 opponents vs. Top-25 (includes Top-10)	<b>0-5</b> 0-5	<b>0-5</b> 0-5	<b>8-23</b> 19-50	<b>7-20</b> 13-39
vs. RV opponents (either poll)	0-3	_	15-10	8-4
vs. Teams over .500 on gameday	8-11	4-9	117-98	62-64
vs. Teams under .500 on gameday vs. Teams at .500 on gameday	<b>4-1</b> 2-2	<b>1-1</b> 1-2	<b>44-9</b> 24-4	18-8 6-2
While UM in Top 25	-	-	58-25	29-17
While UM is RV (only)	_	-	50-18	20-9
Leading at halftime Trailing at halftime	13-0 0-14	<b>5-0</b> 0-12	144-21 35-82	61-17 20-52
Tied at halftime	1-0	1-0	10-8	4-5
In overtime games	2-1	2-1	10-9	7-5
Single overtime  Double overtime	1-1 -	1-1 -	<b>6-8</b> 3-1	<b>4-4</b> 2-1
Triple overtime	1-0	1-0	1-0	1-0
Leading w/2:00 left in regulation Trailing w/2:00 left in regulation	13-1 <b>1-13</b>	5-1 <b>1-11</b>	174-12 <b>12-95</b>	76-7 <b>7-76</b>
Tied w/2:00 left in regulation	-	-	3-2	1-1
UM shoots 50% or better from field UM shoots 40-49% from field	6-0 8-8	<b>2-0</b> 4-6	<b>78-8</b> 91-42	<b>26-3</b> 50-34
UM shoots under 40% from field	0-6	0-6	21-61	10-37
Opp. shoots 50% or better from field	2-8	0-6	16-42	9-26
Opp. shoots 40-49% from field Opp. shoots under 40% from field	5-5 7-1	2-5 4-1	<b>81-48</b> 94-19	<b>42-33</b> 36-13
UM shoots 70% or better from line	9-8	4-8	118-60	55-42
UM shoots under 70% from line UM makes more 3-point FGs	5-6 <b>9-3</b>	2-4 <b>4-3</b>	71-50 <b>104-41</b>	40-30 48-32
UM makes fewer 3-point FGs	5-10	2-8	54-53	27-35
3-point FGs are even 4+ Canes in double figures	<b>0-1</b> 10-3	0-1 3-3	22-10 102-30	11-7 42-22
3 Canes in double figures	4-7	2-7	66-40	35-24
2 or fewer Canes in double figures	0-4	0-2	21-41	9-28
Outrebounding opponent	6-2	4-2	119-32	49-22
Opponent outrebounds UM Tied in rebounds	<b>7-12</b> 1-0	1-10 1-0	60-78 8-1	<b>33-50</b> 4-1
UM records 10 or more steals	0-2	0-2	25-11	9-8
UM records 15 or more assists UM commits fewer than 15 turnovers	4-0 <b>11-10</b>	1-0 <b>4-8</b>	62-7 158-86	27-6 <b>71-59</b>
UM commits 15 or more turnovers	3-4	2-4	28-18	12-15
UM commits fewer turnovers than opp. UM commits more turnovers than opp.		3-6 3-5	109-44 62-47	<b>48-29</b> 29-32
Tied in turnovers	0-1	0-1	15-19	9-13
UM scores 59 points or fewer	0-6	0-4	13-50	7-32
UM scores 60-69 points UM scores 70-79 points	1-2 7-5	1-2 3-5	45-30 76-25	<b>26-16</b> 33-21
UM scores 80-89 points	4-1	1-1	39-5	14-4
UM scores 90-99 points	1-0 <b>1-0</b>	- 1-0	14-1 <b>2-0</b>	4-1 <b>1-0</b>
UM scores 100 or more points Playing in morning	1-0	1 <b>-</b> 0	<b>2-0</b> 4-1	1-U -
Playing in afternoon (12-4:59 p.m.)	5-6	2-4	63-40	35-29
Playing in evening (5 p.m. or later) Games decided by 3 points or fewer	8-8 <b>2-0</b>	4-8 <del>-</del>	120-69 <b>26-19</b>	51-45 <b>15-12</b>
Games decided by 4-10 points	6-3	4-3	59-42	32-33
Games decided by 11-19 points Games decided by 20+ points	<b>3-6</b> 3-5	1-6 1-3	61-34 43-14	<b>27-19</b> 12-9
Tambo accided by 20 - points		. •		0

#### HAPPY AT HOME

The Hurricanes are 107-34 (.759) at the Watsco Center in Jim Larrañaga's nine seasons at the helm, including 57-14 (.803) over their last 71 outings. As a whole, Miami is 202-78 (.721) at the Watsco Center, which opened as the BankUnited Center Jan. 4, 2003. Prior to Coach L's arrival, the Hurricanes were 95-44 (.683) there.

#### Miami at the Watsco Center under Jim Larrañaga

Year	Overall	Non-Conf	ACC
2011-12	14-4	8-2	6-2
2012-13	14-1	6-0	8-1
2013-14	8-8	5-2	3-6
2014-15	12-6	7-2	5-4
2015-16	15-1	6-1	9-0
2016-17	14-2	7-0	7-2
2017-18	11-3	5-0	6-3
2018-19	11-5	6-1	5-4
2019-20	8-4	4-0	4-4
Totals	107-34	54-8	53-26

### **CURRENT PRO CANES (23)**

#### **NBA (3)**

Name	Letter Years	Team
Bruce Brown, Jr.	2016-18	Detroit Pistons
Dewan Hernandez	2016-18	Toronto Raptors (two-way contract)
Lonnie Walker IV	2017-18	San Antonio Spurs

#### **NFL (1)**

name	Letter rears	ı eam
Jimmy Graham	2005-09	Green Bay Packers

#### NBA G League (4)

Name	Letter Years	Team
Anthony Lawrence II	2015-19	Northern Arizona Suns
Sheldon Mac	2014-16	Canton Charge
Davon Reed	2015-18	Sioux Falls Skyforce
Angel Rodriguez	2014-16	Rio Grande Valley Vipers

#### International (15)

international (13)			
Name	Letter Years	Team	Country
Brian Asbury	2005-09	Naturtex-SZTE-Szedeak	Hungary
Rion Brown	2010-14	Panathinaikos BC OPAP	Greece
Ivan Cruz Uceda	2014-16	RETAbet Bilbao Basket	Spain
Guillermo Diaz	2003-06	Plateados de Fresnillo	Mexico
Julian Gamble	2008-11; 12-13	Virtus Pallacanestro Bologna	Italy
Malcolm Grant	2009-12	BC Pieno Žvaigždės	Lithuania
Gary Hamilton	2002-06	Saga Ballooners	Japan
Ebuka Izundu	2015-19	Real Betis	Spain
Tonye Jekiri	2012-16	ASVEL	France
DeQuan Jones	2008-12	Pallacanestro Trieste	Italy
Kenny Kadji	2011-13	Movistar Estudiantes	Spain
Anthony King	2003-08	Keravnos Strovolou B.C.	Cyprus
Shane Larkin	2011-13	Anadolu Efes	Turkey
Trey McKinney Jones	2011-13	Telekom Baskets Bonn	Germany
Kamari Murphy	2015-17	SC Rasta Vechta	Germany

#### TOP TOTALS

On Dec. 21, Hurricanes set program records in both 3-pointers made and attempted in their 91-60 victory over Coppin State at the Watsco Center. Miami went 18-of-38 from long range in the triumph, good for a stellar 47.4 shooting percentage.

### **PRIME PROGRAM**

Through Jim Larrañaga's first eight seasons at Miami (2011-19), the Hurricanes had the fifth-most victories (175) of any team in the ACC for that full stretch. In addition, Miami matched Duke for the third-most road victories (47) and had the fourth-most wins away from home (97) of any such program. In ACC play only, the Hurricanes tied for the fourth-most victories (80) and registered the fourth-most road triumphs (31).

#### SHORT BENCH

With Deng Gak out for the remainder of the 2019-20 campaign, Miami has only nine available scholarship players. The Hurricanes had just eight to start 2018-19 and then played with only seven in the final 24 games, following Gak's previous injury. The last time Miami used double-digit scholarship players in the same game was Dec. 23, 2017, against New Mexico State in the Diamond Head Classic semifiinals in Honolulu. Miami has had just seven scholarship players twice this season, while it had only six in another.

### **MAJOR MINUTES**

In Miami's OT victory at Clemson (12/31), four Hurricanes played 40-plus minutes. It marked the first time since Miami joined the ACC that a quartet of Hurricanes reached that mark and the first time even three did so since Jan. 3, 2015, in an 89-80 2OT loss at third-ranked Virginia. DJ Vasiljevic played a then-career-high 43 minutes, Chris Lykes logged a then-career-high-tying 41 minutes, Kameron McGusty posted a then-season-best 41 minutes and Sam Waardenburg notched a career-high 40 minutes.

Vasiljevic and Waardenburg played all 40 minutes in Miami's victory over Pittsburgh (1/12). Before that, the last time even one Hurricane played a full game was McClellan's 50 minutes of action on Jan. 3, 2015. Two Hurricanes–Vasiljevic and Harlond Beverly–repeated the feat Feb. 5, 2020, in a setback versus NC State.

From the final 7:51 of the first half at No. 13/11 Louisville (1/7) through the full 40 minutes against Pittsburgh (1/12) and the first 5:54 versus NC State (1/15), Vasiljevic played 73 minutes and 45 seconds of consecutive action. In the contests against the Panthers and Wolfpack, he also became the first Hurricane to log 79 minutes in a two-game, non-OT stretch since Shane Larkin did so March 16-17, 2013, against NC State and North Carolina in Miami's ACC Tournament semifinal and championship wins. Miami again had four players go 40-plus minutes in its 3OT win at Virginia Tech (2/19), as Keith Stone (47), DJ Vasiljevic (44) and Isaiah Wong (42) all

# **WELCOME TO THE CLUB**

set career highs and Kameron McGusty (44) tied his top mark.

Two Hurricanes have eclipsed 1,000 points during the 2019-20 season. DJ Vasiljevic did so in Miami's 78-77 triumph over Temple Dec. 17 in Brooklyn, N.Y., while Chris Lykes did so Dec. 31 in the win at Clemson. They are the 40th and 41st quadruple-digit scorers in program history, including the ninth and 10th to reach 1,000 in Jim Larrañaga's nine-year tenure. Lykes is the 26th Hurricane to hit that mark in fewer than four seasons.

#### STANDING ALONE

Miami was home to the ACC's only candidate for the Senior CLASS Award in both men's (DJ Vasiljevic) and women's basketball (Beatrice Mompremier).

#### **BALLIN' ABROAD**

Former Miami star Shane Larkin set the EuroLeague scoring record (49) on 11/29/19 on just 19 shots (10-of-12 on 3-pointers) in Anadolu Efes' 103-75 win over FC Bayern Munich. He also owns the EuroLeague title game scoring record (29), set 5/19/19 in Anadolu Efes' 91-83 loss to CSKA Moscow. In addition, he holds the EuroLeague record for most points in a Final Four (59), as he tallied 30 in his team's 92-73 semifinal win over Lokomotiv Kuban Krasnodar two days before posting 29 in the championship, both in Spain.

# TRACKING VASILJEVIC

Below is DJ Vasiljevic's place on several Miami/ACC career leaderboards, as well as the all-time record-holder and those he is closing in on catching.

3-Pointers N	3-Pointers Made by an ACC Player					
Rank	Name	Years	Total			
1.	JJ Redick, DU	2002-06	457			
T20.	Bobby Hurley, DU	1989-93	264			
T20.	Malcolm Delaney, VT	2007-11	264			
T22.	DJ Vasiljevic, UM	2016-pres.	262			
T22.	Joe Harris, VA	2010-14	262			
3-Pointers N	//ade					
Rank	Name	Years	Total			
1.	Jack McClinton	2006-09	286			
2.	Steven Edwards	1992-96	265			
3.	DJ Vasiljevic	2016-pres.	262			
2 Dointoro A	Attompted					
3-Pointers A	Name	Years	Total			
1.	Steven Edwards	1992-96	766			
2.	Darius Rice	2000-04	755			
3.	DJ Vasiljevic	2016-pres.	714			
•	20 100.,0110	2010  0.00.				
	centage (min. 75 3PA)					
Rank	Name	Years	Total			
1.	Jack McClinton	2006-09	.440 (286-650)			
15.	Doug Elliott	1989-91	.3703 (50-135)			
16.	Levertis Williams	1987-89	.3695 (68-184)			
17.	DJ Vasiljevic	2016-pres.	.367 (262-709)			
ACC-Only S	coring					
Rank	Name	Years	Total			
1.	Jack McClinton	2006-09	888 (18.7)			
4.	Chris Lykes	2017-pres.	705 (14.4)			
5.	DJ Vasiljevic	2016-pres.	639 (8.9)			
ACC-Only 3	-Pointers Made					
Rank	Name	Years	Total			
1.	Jack McClinton	2006-09	150			
2.	DJ Vasiljevic	2016-pres.	132			
	<b>5</b> 1					
ACC-Only 3 Rank	-Pointers Attempted Name	Years	Total			
1.	DJ Vasiljevic	2016-pres.	408			
2.	Jack McClinton	2006-09	357			
<b>-</b> .	odok woomiton	2000 00	001			
-	-Point Percentage (min	•				
Rank	Name	Years	Total			
1.	Kenny Kadji	2011-13	.437 (52-119)			
12.	Rion Brown	2010-14	.3357 (91-271)			
	DJ Vasiljevic	2016-pres.	.324 (132-408)			
ACC-Only N	linutes Played					
Rank	Name	Years	Total (Avg.)			
1.	Durand Scott	2009-13	2,155 (32.7)			
2.	Davon Reed	2013-17	2,000 (27.8)			
3.	DJ Vasiljevic	2016-pres.	1,858 (25.8)			

### **NEW AT THE U**

Miami has three scholarship freshmen on the roster in Harlond Beverly (No. 54 in 247Sports' Composite rankings), Anthony Walker (No. 225) and Isaiah Wong (No. 79). The group placed No. 30 nationally in 247Sports' Composite rankings, including third among three-player classes and sixth in the ACC.

# TRACKING LYKES

Below is Chris Lykes' place on several Miami career leaderboards, as well as the all-time record-holder and those he is closing in on catching.

ao aro an arri	e record-noider and thos	oc no is closing in on					
ACC-Only S	ooring						
Rank	Name	Years	Total (Ava.)				
nank 1.	Jack McClinton	2006-09	Total (Avg.)				
			888 (18.7)				
3.	Davon Reed	2013-17	752 (10.4)				
4.	Chris Lykes	2017-pres.	719 (14.4)				
ACC-Only F	ield Goals Made						
Rank	Name	Years	Total				
1.	Durand Scott	2009-13	293				
4.	Dwayne Collins	2006-10	236				
5.	Chris Lykes	2017-pres.	234				
400015							
-	ree Throws Made	V	T-4-1				
Rank	Name	Years	Total				
T1.	Jack McClinton	2006-09	170				
T1.	Durand Scott	2009-13	170				
3.	Chris Lykes	2017-pres.	159				
ACC-Only F	ree Throws Attempted						
Rank	Name	Years	Total				
1.	Dwayne Collins	2006-10	249				
2.	Durand Scott	2009-13	224				
3.	Chris Lykes	2017-pres.	201				
ACC-Only F	ree Throw Percentage	(min. 1 FTM per gan	ne)				
ACC-Only F Rank	ree Throw Percentage Name	(min. 1 FTM per gan Years	ne) Total				
-			Total				
Rank	Name	Years	<b>Total</b> .904 (170-188)				
Rank 1.	Name Jack McClinton	<b>Years</b> 2006-09	<b>Total</b> .904 (170-188) .805 (128-159)				
<b>Rank</b> 17.	Name Jack McClinton Davon Reed Malcolm Grant	Years 2006-09 2013-17 2009-12	Total .904 (170-188) .805 (128-159) .804 (82-102)				
Rank 17. 8.	Name Jack McClinton Davon Reed	<b>Years</b> 2006-09 2013-17	<b>Total</b> .904 (170-188) .805 (128-159)				
Rank 17. 8. 9. 10.	Name Jack McClinton Davon Reed Malcolm Grant Chris Lykes Lance Hurdle	Years 2006-09 2013-17 2009-12 <b>2017-pres</b> .	Total .904 (170-188) .805 (128-159) .804 (82-102) .791 (159-201)				
Rank 17. 8. 9. 10.  ACC-Only 3	Name Jack McClinton Davon Reed Malcolm Grant Chris Lykes Lance Hurdle  Pointers Made	Years 2006-09 2013-17 2009-12 <b>2017-pres</b> . 2007-09	Total .904 (170-188) .805 (128-159) .804 (82-102) .791 (159-201) .786 (77-98)				
Rank 17. 8. 9. 10.  ACC-Only 3 Rank	Name Jack McClinton Davon Reed Malcolm Grant Chris Lykes Lance Hurdle  Pointers Made Name	Years 2006-09 2013-17 2009-12 <b>2017-pres</b> . 2007-09	Total .904 (170-188) .805 (128-159) .804 (82-102) .791 (159-201) .786 (77-98)				
Rank 17. 8. 9. 10.  ACC-Only 3 Rank 1.	Name Jack McClinton Davon Reed Malcolm Grant Chris Lykes Lance Hurdle  -Pointers Made Name Jack McClinton	Years 2006-09 2013-17 2009-12 2017-pres. 2007-09  Years 2006-09	Total .904 (170-188) .805 (128-159) .804 (82-102) .791 (159-201) .786 (77-98)  Total 170				
Rank 17. 8. 9. 10.  ACC-Only 3 Rank 15.	Name Jack McClinton Davon Reed Malcolm Grant Chris Lykes Lance Hurdle  -Pointers Made Name Jack McClinton Adrian Thomas	Years 2006-09 2013-17 2009-12 2017-pres. 2007-09  Years 2006-09 2005-11	Total .904 (170-188) .805 (128-159) .804 (82-102) .791 (159-201) .786 (77-98) Total 170 99				
Rank 17. 8. 9. 10.  ACC-Only 3 Rank 1.	Name Jack McClinton Davon Reed Malcolm Grant Chris Lykes Lance Hurdle  -Pointers Made Name Jack McClinton	Years 2006-09 2013-17 2009-12 2017-pres. 2007-09  Years 2006-09	Total .904 (170-188) .805 (128-159) .804 (82-102) .791 (159-201) .786 (77-98)  Total 170				
Rank 17. 8. 9. 10.  ACC-Only 3 Rank 15. 6.	Name Jack McClinton Davon Reed Malcolm Grant Chris Lykes Lance Hurdle  Pointers Made Name Jack McClinton Adrian Thomas Chris Lykes	Years 2006-09 2013-17 2009-12 2017-pres. 2007-09  Years 2006-09 2005-11	Total .904 (170-188) .805 (128-159) .804 (82-102) .791 (159-201) .786 (77-98) Total 170 99				
Rank 17. 8. 9. 10.  ACC-Only 3 Rank 15. 6.	Name Jack McClinton Davon Reed Malcolm Grant Chris Lykes Lance Hurdle  -Pointers Made Name Jack McClinton Adrian Thomas	Years 2006-09 2013-17 2009-12 2017-pres. 2007-09  Years 2006-09 2005-11	Total .904 (170-188) .805 (128-159) .804 (82-102) .791 (159-201) .786 (77-98) Total 170 99				
Rank 17. 8. 9. 10.  ACC-Only 3 Rank 15. 6.  ACC-Only 3	Name Jack McClinton Davon Reed Malcolm Grant Chris Lykes Lance Hurdle  Pointers Made Name Jack McClinton Adrian Thomas Chris Lykes  Pointers Attempted	Years 2006-09 2013-17 2009-12 2017-pres. 2007-09  Years 2006-09 2005-11 2017-pres.	Total .904 (170-188) .805 (128-159) .804 (82-102) .791 (159-201) .786 (77-98)  Total 170 99 92  Total				
Rank 17. 8. 9. 10.  ACC-Only 3 Rank 15. 6.  ACC-Only 3 Rank	Name Jack McClinton Davon Reed Malcolm Grant Chris Lykes Lance Hurdle  Pointers Made Name Jack McClinton Adrian Thomas Chris Lykes  Pointers Attempted Name	Years 2006-09 2013-17 2009-12 2017-pres. 2007-09  Years 2006-09 2005-11 2017-pres.	Total .904 (170-188) .805 (128-159) .804 (82-102) .791 (159-201) .786 (77-98)  Total 170 99 92  Total 357				
Rank 17. 8. 9. 10.  ACC-Only 3 Rank 15. 6.  ACC-Only 3 Rank 1.	Name Jack McClinton Davon Reed Malcolm Grant Chris Lykes Lance Hurdle  Pointers Made Name Jack McClinton Adrian Thomas Chris Lykes  Pointers Attempted Name Jack McClinton Davon Reed	Years 2006-09 2013-17 2009-12 2017-pres. 2007-09  Years 2006-09 2005-11 2017-pres.  Years 2006-09 2013-17	Total .904 (170-188) .805 (128-159) .804 (82-102) .791 (159-201) .786 (77-98)  Total 170 99 92  Total 357 286				
Rank 17. 8. 9. 10.  ACC-Only 3 Rank 15. 6.  ACC-Only 3 Rank 13.	Name Jack McClinton Davon Reed Malcolm Grant Chris Lykes Lance Hurdle  Pointers Made Name Jack McClinton Adrian Thomas Chris Lykes  Pointers Attempted Name Jack McClinton	Years 2006-09 2013-17 2009-12 2017-pres. 2007-09  Years 2006-09 2005-11 2017-pres.	Total .904 (170-188) .805 (128-159) .804 (82-102) .791 (159-201) .786 (77-98)  Total 170 99 92  Total 357				
Rank 17. 8. 9. 10.  ACC-Only 3 Rank 15. 6.  ACC-Only 3 Rank 13. 4. 5.	Name Jack McClinton Davon Reed Malcolm Grant Chris Lykes Lance Hurdle  Pointers Made Name Jack McClinton Adrian Thomas Chris Lykes  Pointers Attempted Name Jack McClinton Davon Reed Malcolm Grant Chris Lykes	Years 2006-09 2013-17 2009-12 2017-pres. 2007-09  Years 2006-09 2005-11 2017-pres.  Years 2006-09 2013-17 2009-12	Total .904 (170-188) .805 (128-159) .804 (82-102) .791 (159-201) .786 (77-98)  Total 170 99 92  Total 357 286 285				
Rank 17. 8. 9. 10.  ACC-Only 3 Rank 15. 6.  ACC-Only 3 Rank 13. 4. 5.	Name Jack McClinton Davon Reed Malcolm Grant Chris Lykes Lance Hurdle  Pointers Made Name Jack McClinton Adrian Thomas Chris Lykes  Pointers Attempted Name Jack McClinton Davon Reed Malcolm Grant Chris Lykes  ssists	Years 2006-09 2013-17 2009-12 2017-pres. 2007-09  Years 2006-09 2005-11 2017-pres.  Years 2006-09 2013-17 2009-12 2017-pres.	Total .904 (170-188) .805 (128-159) .804 (82-102) .791 (159-201) .786 (77-98)  Total 170 99 92  Total 357 286 285 276				
Rank 17. 8. 9. 10.  ACC-Only 3 Rank 15. 6.  ACC-Only 3 Rank 13. 4. 5.  ACC-Only A Rank	Name Jack McClinton Davon Reed Malcolm Grant Chris Lykes Lance Hurdle  Pointers Made Name Jack McClinton Adrian Thomas Chris Lykes  Pointers Attempted Name Jack McClinton Davon Reed Malcolm Grant Chris Lykes  ssists Name	Years 2006-09 2013-17 2009-12 2017-pres. 2007-09  Years 2006-09 2005-11 2017-pres.  Years 2006-09 2013-17 2009-12 2017-pres.	Total .904 (170-188) .805 (128-159) .804 (82-102) .791 (159-201) .786 (77-98)  Total 170 99 92  Total 357 286 285 276				
Rank 17. 8. 9. 10.  ACC-Only 3 Rank 15. 6.  ACC-Only 3 Rank 13. 4. 5.	Name Jack McClinton Davon Reed Malcolm Grant Chris Lykes Lance Hurdle  Pointers Made Name Jack McClinton Adrian Thomas Chris Lykes  Pointers Attempted Name Jack McClinton Davon Reed Malcolm Grant Chris Lykes  ssists	Years 2006-09 2013-17 2009-12 2017-pres. 2007-09  Years 2006-09 2005-11 2017-pres.  Years 2006-09 2013-17 2009-12 2017-pres.	Total .904 (170-188) .805 (128-159) .804 (82-102) .791 (159-201) .786 (77-98)  Total 170 99 92  Total 357 286 285 276				

## WELCOME TO THE U

2017-pres.

Chris Lykes

5.

The Hurricanes inked one recruit, Matt Cross, during the early signing period in November. A 6-foot-6, 225-pound forward from Beverly, Mass., Cross attends Brewster Academy in Wolfeboro, N.H., the alma mater of Miami freshman Anthony Walker. The consensus four-star recruit is No. 84 in the 247Sports Composite rankings. Cross chose Miami over schools such as Butler, Florida, Indiana, Iowa and Texas A&M.

143 (2.9)

# 10 COMMITMENTS OF MIAMI BASKETBALL

Prior to each practice, 10 poster boards are placed on the baseline, each featuring one commitment of Miami basketball. The 10 are as follows:

- ~ We will set our defense every time.
- ~ We will pressure the man with the ball.
- ~ We will pack the lane to prevent penetration.
- ~ We will contest all shots, hands high. Without fouling.
- ~ We will block out, rebound and run.
- ~ We will run for layups and open threes.
- ~ We will share the ball.
- ~ We will penetrate the defense.
- ~ We will create good shots both inside and outside.
- ~ We will attack the offensive boards.

### PERFECTION

The Miami men's basketball team posted its first perfect Graduate Success Rate (GSR) in 2018 and then repeated the feat in 2019. The Hurricanes' 100 score was 12 points above the national average in 2019 (88) and 13 above it in 2018 (87). In addition, University of Miami studentathletes as a whole tallied a 92 in 2019, the top mark of any DI school in Florida and tied for No. 20 of all Football Bowl Subdivision (FBS) schools.

### **HURRICANES GO ABROAD**

Miami went on a 10-day, eight-night foreign tour to Italy this past summer. From Aug. 9-18, the Hurricanes spent time sightseeing and exploring in Rome, Florence and Como, while also stopping in cities such as Lucca and Pisa. The team went 3-0 on the court during the trip, winning by an average of 18.0 points per game. DJ Vasiljevic led Miami in scoring (16.3), while Sam Waardenburg paced Miami in rebounding (10.0), Kameron McGusty did so in assists (4.3) and Chris Lykes did so in steals (3.0).

### COACHING CONTINUITY

Miami's three assistant coaches are in the 35th combined season working for Jim Larrañaga. Associate head coach Chris Caputo is in his 18th year (nine at Miami, nine at George Mason), Bill Courtney is in his 10th (one at Miami, eight at George Mason, one at Bowling Green) and Adam Fisher is in his seventh (all at Miami). That is the second-highest total in the ACC, behind only the 40-year tally from North Carolina's three assistants. Florida State (31) is the lone other ACC school at the three-decade mark.

### PRESEASON PICK

Chris Lykes earned 2019-20 Preseason Second Team All-ACC accolades. He is the fourth ACC preseason honoree in program history, joining fellow guards Jack McClinton (2008-09), Malcolm Grant (2011-12) and Bruce Brown, Jr., (2017-18) on the list.

### ATTENDANCE INCREASE

Miami has sold over 5,400 season tickets at the Watsco Center in each of the past four years, fulling selling out the season ticket allotment in three of them (noted with asterisks). The 22,962 season tickets sold over the last four years (2015-19) is good for a 95.9 percent increase over the 11,724 sold in Coach L's first four seasons (2011-15).

**2018-19:** 5,461 **2017-18:** 5,986\* **2016-17:** 5,965\* **2015-16:** 5,550\* **2014-15:** 3,427 **2013-14:** 3,674 **2012-13:** 2,372 **2011-12:** 2,251

### **COACHING COORDINATORS**

Jim Larrañaga's assistant coaching staff is set up in a coordinator system. Associate head coach Chris Captuo, in his ninth year with the Hurricanes, is the defensive coordinator. Adam Fisher, in his seventh season at Miami (fifth as a coach) is the offensive coordinator. Bill Courtney, in his first year with the Hurricanes, handles the scout for every opponent.

### **ACC POLL**

Miami was picked to finish ninth in the ACC this year, two positions above where it finished the 2018-19 season. Below is the predicted order of finish with each team's point total and number of first-place votes.

- 1. Duke (1564, 51)
- 2. North Carolina (1493, 19)
- 3. Louisville (1448, 29)
- 4. Virginia (1405, 12)
- 5. Florida State (1157)
- 6. NC State (1038)
- 7. Notre Dame (915)
- 8. Syracuse (910)
- 9. Miami (768)
- 10. Pittsburgh (577)
- 11. Clemson (564)
- 12. Georgia Tech (437)
- 13. Boston College (382)
- 14. Virginia Tech (334)
- 15. Wake Forest (328)

# **20-GAME SLATE**

This season, 2019-20, is the first of the 20-game ACC schedule. Miami still has the same two primary rivals (Florida State and Virginia Tech) it plays twice each year, while its other repeats are Duke, Louisville, NC State and Pittsburgh. Four of those six were picked top-six in the ACC preseason poll, including two in the top three. Next year, in 2020-21, the Hurricanes' repeat foes will be Boston College, Clemson, Florida State, North Carolina, Notre Dame and Virginia Tech.

#### FAMILIAR FACES

Associate head coach Chris Caputo is in his 18th year on Jim Larrañaga's coaching staff, dating back to 2002-03 at George Mason. Only three assistants in the ACC have worked for their current head coach longer: North Carolina's Steve Robinson (25), Florida State's Stan Jones (23) and Notre Dame's Rod Balanis (20). In addition, Caputo and Larrañaga are both New York natives and graduates of Archbishop Molloy High School, where they played for the legendary Jack Curran. The only other DI staffs in the country with two coaches who attended the same high school are East Tennessee State, Southern Illinois and St. Mary's. The Salukis, with brothers Bryan and Brendan Mullins, are the lone other team with the head coach a part of the duo.

## **VICTORIOUS AT VT**

On 2/19, in the first 3OT game in

program history and first by any teams in ACC play since 12/20/03, Miami won, 102-95, at Virginia Tech. In regulation, the Hurricanes trailed by seven with 4:26 before Isaiah Wong went on a personal 11-2 run to put Miami ahead by two with 1:39 to go. They trailed by three in the closing seconds before a three-point play by Kameron McGusty with 5.0 on the clock sent the game to OT. Miami trailed by four in the final minute of that session, but Wong hit shots with 51 ticks and six ticks on the clock to force another session. He made another shot with 16 seconds remaining in 2OT to force the final frame, in which Miami posted a 12-5 margin. Wong logged a 27-point, 12-rebound outing, setting career highs in both, to become the first Miami freshman with a double-double since Bruce Brown, Jr., on 12/22/16. He went 14-of-14 at the line to also become the first DI freshman with 25plus points, 10-plus boards and 10-plus made free throws without a miss in the past 10 seasons and the first Power Five player with 27-plus points, 12-plus rebounds and 14-plus made free throws since USC junior Nikola Vucevic did so on 12/29/10. Miami had three 20-point scorers for the first time since 1/25/09 and logged 100-plus points against a DI team for the third time since 2000, including the first versus an ACC foe. Wong's 14-of-14 mark from the stripe tied the second-best total in program history and matched the best ledger in the ACC this season. The Hurricanes hit their first 25 free throws and did not miss until 3OT, finshing 29-of-32 (90.6 percent) for their thirdbest tally ever in an ACC game with 20-plus attempts. Miami also grabbed 55 rebounds to set the top mark in the league this season and tie the program record in an ACC contest. Keith Stone, who logged his first double-double. had a career-high 18 boards to set the Miami record for an ACC contest and tie for the second-most by any ACC player in a game this season.

#### HALL CALL

In 2020, Johnny Hemsley (1996-00) will become the 22nd Miami men's basketball player in the UM Sports Hall of Fame, joining a group that includes standouts such as Rick Barry, James Jones and John Salmons.

# **QUICK FACTS**

UNIVERSITY INFORMATION	
Location	Coral Gables, Fla.
Enrollment	17,840
Founded	1925
Nickname	Hurricanes
Colors	Orange (PMS 1665), Green (PMS 3435) and White
President	Dr. Julio Frenk
Director of Athletics	Blake James
Faculty Athletics Representative	Dr. Marvin Dawkins
Conference	Atlantic Coast Conference (joined in 2004)
Arena / Capacity	Watsco Center / 7,972
Ticket Office Phone	1-800-GO-CANES
Press Row Phone	305 <b>-</b> 284-2111
Website	HurricaneSports.com
Mailing Address	5821 San Amaro Drive, Coral Gables, FL 33146
COACHING STAFF	
Head Coach	Jim Larrañaga (Providence, 1971)
Record at Miami	189-111, 86-74 ACC (ninth season)
Career Record	659-445 (36th season)
Associate Head Coach	Chris Caputo (Westfield State [Mass.] '02, ninth season)
Assistant Coach	Bill Courtney (Bucknell '92, first season)
Assistant Coach	Adam Fisher (Penn State '06, seventh season, fifth as AC)
Director of Basketball Operations	Lamont Franklin (UNC Wilmington '97, third season)
Associate Director of Basketball Operation	, ,
Athletic Trainer	Cory Kaplan (Florida '14, first season)
Strength & Conditioning Coach	Phil Baier (Springfield [Mass.] '13, first season)

# PROGRAM INFORMATION

First Year of Basketball  All-Time Record  All-Time ACC Record  All-Time ACC Record  NCAA Tournament Appearances Last NCAA Tournament Opponent  NIT Appearances  12 (1961, '63, '64, '95, '97, 2001, '05, '06, '09, '11, '12, '15 11-12 record Last NIT Opponent  NIT Appearances  12 (1961, '63, '64, '95, '97, 2001, '05, '06, '09, '11, '12, '15 11-12 record Last NIT Opponent  12 (1961, '63, '64, '95, '97, 2001, '05, '06, '09, '11, '12, '15 11-12 record Last NIT Opponent  13 (1960, '98, '99, 2000, '02, '08, '13, '16, '17, '18 8-10 record Last NIT Opponent  14 (1961, '98, '99, 2000, '02, '08, '13, '16, '17, '18 8-10 record Last NIT Opponent  15 (1961, '98, '99, 2000, '02, '08, '13, '16, '17, '18 8-10 record Last NIT Opponent  16 (1960, '98, '99, 2000, '02, '08, '13, '16, '17, '18 8-10 record Last NIT Opponent  17 (1960, '98, '99, 2000, '02, '08, '13, '16, '17, '18 8-10 record Last NIT Opponent  18 (1960, '98, '99, 2000, '02, '08, '13, '16, '17, '18 8-10 record Last NIT Opponent  19 (1960, '98, '99, 2000, '02, '08, '13, '16, '17, '18 8-10 record Last NIT Opponent  10 (1960, '98, '99, 2000, '02, '08, '13, '16, '17, '18 8-10 record Last NIT Opponent  10 (1960, '98, '99, 2000, '02, '08, '13, '16, '17, '18 8-10 record Last NIT Opponent  10 (1960, '98, '99, 2000, '02, '08, '13, '16, '17, '18 8-10 record Last NIT Opponent  10 (1960, '98, '99, 2000, '02, '08, '13, '16, '17, '18 8-10 record Last NIT Opponent  10 (1960, '98, '99, 2000, '02, '08, '13, '16, '17, '18 8-10 record Last NIT Opponent  10 (1960, '98, '99, 2000, '02, '08, '13, '16, '17, '18 8-10 record Last NIT Opponent  10 (1960, '98, '99, 2000, '02, '08, '13, '16, '17, '18 8-10 record Last NIT Opponent  10 (1960, '98, '99, 2000, '02, '08, '13, '16, '17, '18 8-10 record Last NIT Opponent  10 (1960, '98, '99, 2000, '02, '08, '13, '16, '17, '18 8-10 record Last NIT Opponent  10 (1960, '98, '99, 2000, '98, '99, 2000, '02, '08, '13, '16, '17, '18 8-10 record Last NIT Opponent  10 (1960, '98, '99,											
2018-19 Overall Record Home / Away / Neutral ACC Record / Finish Letter Winners Returning / Lost Starters Returning / Lost Newcomers			6		14-18 0-10 / 3-3 13 / T-11th 6 / 6 2 / 3 extransfer)						
RETURNING STARTERS	CL	POS	PPG	RPG	APG						
Chris Lykes	Jr.	G	16.2	2.7	3.2						
Dejan "DJ" Vasiljevic	Sr.	G	11.8	4.5	1.2						
KEY LOSSES (5.0+ PPG)		POS	PPG	RPG	APG						
Ebuka Izundu (graduation)		С	10.9	8.3	1.0						
Anthony Lawrence II (graduation)		G	12.6	6.7	3.1						
Zach Johnson (graduation)		G	11.8	2.8	2.4						
RETURNING NUMBERS		AVG/NUM		PCT							
Points		34.3		.478							
Rebounds (excludes team rebound	ds)	11.8		.387							
Assists		5.7		.443							
Blocks		0.7		.220							
Steals		2.6		.387							
Starts		69 of 160		.431							
NEWCOMERS		POS	HT	WT	CL						
Harlond Beverly		G	6-4	170	Fr.						
Nysier Brooks (redshirting)		С	6-11	240	Sr.						
Filippos Gkogkos (walk-on)		G	6-3	190	Fr.						
Kameron McGusty (redshirted last	year)	G	6-5	192	RJr.						
Keith Stone		F	6-8	253	RSr.						
Anthony Walker		F	6-9	210	Fr.						
Isaiah Wong		G	6-3	170	Fr.						

### **ELITE EIGHT SEASONS**

In his first eight seasons, Jim Larrañaga has led Miami to 20 more wins (175) than it had in any prior eight-year stretch (155 from 1958-66). The six 20-win campaigns in Coach L's tenure are over half of the program's previous total (11) and match the full prior total since the reberth (1985-86). Miami's four NCAA Tournament trips under Larrañaga are two shy of its previous total and one short of its prior postreberth total. The Hurricanes' six postseason trips under Coach L are one shy of their record for an eightyear stretch (seven from 1994-02 and 2010-18), the latter of which features Coach L's first seven years.

2011-12: 20-13 (9-7 ACC; T4th); NIT Second Round 2012-13: 29-7 (15-3 ACC; 1st), NCAA Tournament Sweet 16

2013-14: 17-16 (7-11 ACC; 10th), no postseason 2014-15: 25-13 (10-8 ACC; T6th), NIT Final

2015-16: 27-8 (13-5 ACC; T2nd), NCAA Tournament Sweet 16 2016-17: 21-12 (10-8; T7th), NCAA Tournament First Round 2017-18: 22-10 (11-7; T3rd), NCAA Tournament First Round 2018-19: 14-18 (5-13 ACC; T11th), no postseason

# WINNINGEST COACHES OF ALL-TIME

Γ	Minimi	ım 10 head coac	hing seasons in Division I	
			rareer victories are listed; Coaches in bold are still ac	tive
			yed through March 1, 2020	
ı	Rank		Schools	Wins
ı	1.	Mike Krzyewski	Army West Point, Duke	1,155
ı	2.	Jim Boeheim	Syracuse	962
ı	3.	Jim Calhoun	Northeastern, UConn, St. Joseph (CT)	915
ı	4.	Bob Knight	Army West Point, Indiana, Texas Tech	902
ı	5.	Roy Williams	Kansas, North Carolina	883
ı	6.	Bob Huggins	Walsh (OH), Akron, Cincinnati, Kansas St., West Virginia	879
ı		Dean Smith	North Carolina	879
ı	8.	Adolph Rupp	Kentucky (2x)	876
ı	9.	Jim Phelan	Mount St. Mary's	830
ı	10.	Rollie Massimino	Stony Brook, Villanova, UNLV, Cleveland St., Keiser (FL)	816
ı	11.	Eddie Sutton	Creighton, Arkansas, Kentucky, Oklahoma St., San Francisco	806
ı	12.	Rick Byrd	Maryville (TN), Lincoln Memorial, Belmont	805
ı	13.	Lefty Driesell	Davidson, Maryland, James Madison, Georgia State	786
ı	14.	Lute Olson	Long Beach State, Iowa, Arizona	781
ı	15.	Cliff Ellis	South Alabama, Clemson, Auburn, Coastal Carolina	779
ı		Lou Henson	Hardin-Simmons (TX), New Mexico St. (2x), Illinois	779
ı	17.	Bo Ryan	Wisconsin-Platteville, Milwaukee, Wisconsin	762
ı	18.	Ed Diddle	Western Kentucky	759
ı	19.	Henry Iba	Northwest Missouri State, Colorado, Oklahoma State	
ı	20.	John Beilein	six schools	753
ı	21.	Phog Allen	Baker (KS) (2x), Kansas (3x), Haskell (KS), Central Missouri	
ı	22.	John Chaney	Cheyney (PA), Temple	741
ı	23.	John Calipari	UMass, Memphis, Kentucky	732
ı	24.	Norm Stewart	Northern Iowa, Missouri	729
ı	00	Jerry Tarkanian	Long Beach State, UNLV, Fresno State	729
ı	26.	Ray Meyer	DePaul	724
ı	27.	Jerry Slocum	Nyack (NY), Geneva (PA), Gannon (PA), Youngstown St.	
ı	28.	Don Haskins	UTEP	719
ı	29.	Rick Barnes	George Mason, Providence, Clemson, Texas, Tennessee	
ı	<b>30.</b> 31.	Bill Self	Oral Roberts, Tulsa, Illinois, Kansas	<b>706</b> 702
ı	32.	Larry Hunter	Wittenberg, Ohio, Western Carolina Montana, Stanford, California	677
ı	33.	Denny Crum	Louisville	675
ı	34.	Gary Williams	American, Boston College, Ohio State, Maryland	668
ı	35.	Dana Altman	Marshall, Kansas State, Creighton, Oregon	667
ı	36.	John Wooden	Indiana State, UCLA	664
ı	<b>37.</b>		American Int'l (MA), Bowling Green, George Mason, Miami	
	38.	Lon Kruger	six schools (currently at Oklahoma)	657
	JU.	Ralph Miller	Wichita State, Iowa, Oregon State	657
	40.	Tom Penders	seven schools	649
	41.	Gene Bartow	six schools	647
		Rick Pitino	Hawai'i, Boston U., Providence, Kentucky, Louisville	
	43.	Billy Tubbs	Southwestern (TX), Lamar (2x), Oklahoma, TCU	641
	44	Homer Drew	Bethel (IN), Indiana-South Bend, Valparaiso	640
	45.		Montana Tech, Washington St. Oklahoma, Indiana, Houston	
	46.		Pacific Lutheran (WA), Washington St., Washington	
	47.	Hugh Durham	Florida State, Georgia, Jacksonville	633
	48.	Greg Kampe	Oakland	629
	49.	Tom Izzo	Michigan State	627
	50.	Norm Sloan	Presbyterian, The Citadel, Florida (2x), NC State	624
	51.	Tubby Smith	seven schools (currently at High Point)	622
	52.	Stew Morrill	Montana, Colorado State, Utah State	620
	53.	Ben Braun	Siena Heights (MI), Eastern Michigan, California, Rice	
	54.	Steve Alford	six schools (currently at Nevada)	606

# ATHLETICS COMMUNICATIONS

Associate Director of Communications (MBB Primary) Phone Email Twitter Communications Assistant (MBB Co-Secondary) Phone / Email

Communications Assistant (MBB Co-Secondary) Phone / Email

Twitter

Instagram Facebook

Coach Larrañaga & Blake James Twitter

Alex Schwartz C: 609-802-3674 / O: 305-284-3249 alexschwartz@miami.edu @AlexJSchwartz Ashleigh Young C: 786-423-1320 / ashleigh.young@miami.edu Kevin Ivany C: 305-389-6612 / ksi9@miami.edu @CanesHoops | @MiamiHurricanes @CanesHoops | @Miami Hurricanes /CanesHoops | /MiamiHurricanes @CanesCoachL | @CanesAllAccess



# HEAD COACH JIM LARRAÑAGA

NINTH SEASON AT MIAMI | 36TH SEASON OVERALL

# Alma Mater: Providence, 1971 | Hometown: Bronx, N.Y.

#### LARRAÑAGA'S CAREER

1971-76	Davidson Assistant Coach
1976-77	Geronemo BC Player/Coach
1977-79	American Int'l Head Coach
1979-86	Virginia Assistant Coach
1986-97	Bowling Green Head Coach
1997-2011	George Mason Head Coach
2011-pres.	Miami Head Coach

#### **EDUCATION**

Archbishop Molloy High School, 1967 Providence College, 1971 (B.A. Economics)

#### **NCAA APPEARANCES**

1999 - George Mason - First Round 2001 - George Mason - First Round 2006 - George Mason - Final Four 2008 - George Mason - First Round

2011 - George Mason - Second Round

2013 - Miami - Sweet 16 2016 - Miami - Sweet 16 2017 - Miami - First Round 2018 - Miami - First Round

#### **NIT APPEARANCES**

1990 - Bowling Green - First Round 1991 - Bowling Green - First Round 1997 - Bowling Green - First Round 2002 - George Mason - Opening Round 2004 - George Mason - Round of 16 2009 - George Mason - First Round 2012 - Miami - Round of 16 2015 - Miami - Final

#### **CIT APPEARANCES**

2010 - George Mason - First Round

#### PLAYING CAREER

Archbishop Molloy High School, 1963-67 Providence College, 1968-71 1971 NBA Draft sixth-round pick (Detroit) Geronemo BC (Belgium), 1976-77

#### NATIONAL COACHING HONORS

Associated Press - 2013 Naismith - 2013 Rupp - 2013 USBWA Henry Iba - 2013 Clair Bee - 2006

#### **REGION COACHING HONORS**

USBWA District IV - 2016, 2013 (2x) NABC All-District II - 2013

#### **CONFERENCE COACHING HONORS**

ACC - 2016, 2013 (2x) CAA - 2011, 1999 (2x) MAC - 1997

#### **TEAM SUCCESS**

18 postseason appearances (six at Miami) Nine NCAA Tournament beths (four at Miami) Eight NIT appearances (two at Miami) 12 20-win campaigns (six at Miami) 21 10-win conference seasons (six at Miami) In his eight seasons at the University of Miami, head coach Jim Larrañaga has led the Hurricanes to four NCAA Tournament appearances, including two trips to the Sweet 16, and won the 2013 ACC regular-season and tournament titles. He has been named the Associated Press, Naismith, USBWA and Henry Iba National Coach of the Year, twice was both the ACC and USBWA District Coach of the Year and was the 2013 NABC District Coach of the Year.

LARRAÑAGA'S CAREER RECORDS										
School	Years	Overall	Conf.							
American International	1977-79 (2)	27-26	n/a							
Bowling Green	1986-97 (11)	170-144	101-85							
George Mason	1997-2011 (14)	273-164	165-79							
Miami	2011-pres. (9)	189-111	86-74							
Overall	36	659-445	352-238							

Larrañaga has posted three 25-win seasons at UM – the only Miami coach to do so – and five in his career. He also has recorded six 20-win campaigns at Miami and 12 in his career. In conference action, the Canes have won nine or more league games in six of eight seasons, while prior to Larrañaga's arrival, Miami had never won more than eight ACC games in a season. Larrañaga has helped the Canes to 18 postseason victories, including four in the NCAA Tournament (three appearances), nine in the ACC Tournament (eight) and five in the NIT (two).

Miami's 47 total road wins in the past seven seasons are tied for the third-most among league teams and in that time the Canes are tied for fourth in conference wins (80), fourth in ACC road victories (31) and fifth in ACC home victories (49). In the six years prior to Larrañaga's arrival, when the ACC had only 12 teams, Miami was tied for ninth in ACC victories (36) and won just 10 total ACC road games.

Miami has seen unprecedented fan interest in the program under Larrañaga. For the third straight season in 2017-18, Miami sold out its season-ticket allotment at the Watsco Center. The 2015-16 season marked the first time in Miami Hurricanes' history that any team sold out of season tickets.

Miami played in its fourth NCAA Tournament in the past six years in 2017-18, claiming a No. 6 seed in the South Region. The Hurricanes tied for third in the ACC and finished the season with a 22-10 mark, including an 11-7 record in conference play. The Canes were nationally ranked for 15 weeks, reaching as high as No. 6 in the polls.

Freshman Lonnie Walker IV was named Honorable Mention All-ACC, becoming the first freshman all-conference honoree in program history. He also was named to the ACC All-Freshman Team. Miami earned road wins over then-No. 12 Minnesota and then-No. 9 North Carolina, the fourth straight year and the sixth time in Larrañaga's seven seasons that the Canes defeated two or more top-15 teams.

The 2015-16 Hurricanes played their way into the NCAA Tournament's Sweet 16 for the second time in four seasons, and just the third time in school history.

In 2012-13, Larrañaga helped Miami to a No. 2 national ranking by both the AP and USA TODAY and a No. 2 seed in the NCAA tournament. At the time, he was the 10th coach in the last 10 years to lead two top-10 programs, as Miami was No. 2 on Feb. 18, 2013, and George Mason was No. 8 in the final Top 25 poll in 2006.

Individually, Shane Larkin earned the ACC Player of the Year and Lute Olson National Player of the Year awards, as well as All-American status and finalist nods for the Bob Cousy, John Wooden and James Naismith player of the year honors before declaring early for the 2013 NBA Draft. Larkin was also the ACC Tournament MVP, on the ACC All-Defensive Team and a Defensive All-American. Durand Scott was the ACC Defensive Player of the Year.

Larrañaga came to Miami after serving as the head coach at George Mason for 14 seasons. He guided the program to five NCAA Tournament appearances (1999, 2001, 2006, 2008, 2011), including an unprecedented run to the 2006 Final Four that captured the nation's attention, as the Patriots defeated Michigan State, North Carolina, Wichita State and UConn along the way. Following that run, Larrañaga was selected the 2006 Clair Bee National Coach of the Year.

Larrañaga built the George Mason program

# WINNINGEST ACTIVE COACHES AT MAJOR SCHOOLS (600+ VICTORIES)

Rank	Name	School	Wins							
1.	Mike Krzyzewski	Duke	1,155							
2.	Jim Boeheim	Syracuse	962							
3.	Roy Williams	North Carolina	883							
4.	Bob Huggins	West Virginia	879							
5.	Cliff Ellis	Coastal Carolina	779							
6.	John Calipari	Kentucky	732							
7.	Rick Barnes	Tennessee	708							
8.	Bill Self	Kansas	706							
9.	Dana Altman	Oregon	667							
10.	Jim Larrañaga	Miami	659							
11.	Lon Kruger	Oklahoma	657							
12.	Kelvin Sampson	Houston	638							
13.	Greg Kampe	Oakland	629							
14.	Tom Izzo	Michigan State	627							
15.	Tubby Smith	High Point	622							
16.	Steve Alford	Nevada	606							
List includ	List includes games played through March 1, 2020									

into a perennial contender in the highly-regarded Colonial Athletic Association, winning more games than any other coach in program and conference history (273) en route to three conference titles (1999, 2001, 2008).

In 2006, Larrañaga became the first coach at a mid-major school to take his team to the Final Four in 27 years and earned the CAA's first NCAA tournament at-large berth in 20 years. Along the way, he led Mason to a school record in wins, its first-ever national ranking, its first-ever appearance in the Top 10 and its first wins over Top 10 teams.

Larrañaga served as the head coach at Bowling Green for 11 seasons (1986-1997) and at Division II American International for two seasons (1977-79).

At Bowling Green, he made an immediate impact in his first season. In 1986-87, the Falcons were the nation's most improved team under a first-year head coach that took over a program with a losing record, posting a 15-14 record for an eight-game improvement over the previous season. Larrañaga went on to record a 170-144 mark in 11 years at Bowling Green, earning 1997 Mid-American Conference Coach of the Year honors after leading Bowling Green to a 22-10 record, a conference regular season co-championship and a berth in the NIT. The 22 victories were the most by a Bowling Green team in 47 years and the 13 conference wins were the second- highest total in BGSU history.

Larrañaga's 170 victories at Bowling Green ranked second all-time on the Falcons' coaching list and he was only the second coach to record consecutive postseason appearances. Larrañaga led his squad to NIT berths in 1990 (18-11) and again in 1991 (17-13), the first time the Falcons enjoyed back-to-back postseason appearances since the early '60s. Bowling Green won better than 60 percent of its games in Larrañaga's last four years, recording a 70-44 mark during that stretch. The Falcons finished fourth or better in the MAC in five of Larrañaga's 11 seasons and he is among the winningest coaches in MAC history.

Larrañaga received his first head coaching position in 1977 when he was named to the post at American International, a Division II program in Springfield, Mass. Taking over a team that had suffered through five consecutive losing seasons prior to his arrival, Larrañaga turned AIC into a winning program in his first year and compiled a 28-25 mark in two seasons.

Larrañaga's first coaching opportunity came at Davidson College from 1971-76, serving as an assistant coach to Terry Holland. Davidson captured three Southern Conference regular-season championships and an NIT berth in his five years there, and he compiled a 47-12 record doubling as the freshman team coach. In 1976, he left Davidson and spent one season as player-coach for the Geronemo Basketball Club in Belgium.

After his two-year stint at American International, Larrañaga was reunited with Holland at the University of Virginia in April 1979. An assistant coach under Holland at UVA for seven seasons from 1979-86, he helped the Cavaliers reach the NCAA Final Four

on two occasions (1981 and 1984), finish in the top five of the AP and UPI polls and average more than 24 victories per season. The Cavaliers were 169-62, won three regular-season Atlantic Coast Conference championships and made four NCAA Tournament appearances in that span. Virginia also made a pair of NIT appearances.

# NOTABLE NBA PLAYERS COACHED

HO IADEL HUAT	LAILING GOAGIILD
Name	School
Lee Blanks	Virginia
Frank Booker	Bowling Green
Bruce Brown, Jr.	Miami
Rick Carlisle	Virginia
Antonio Daniels	Bowling Green
Dewan Hernandez	Miami
DeQuan Jones	Miami
Jeff Jones	Virginia
Andrew Kennedy	Virginia
Jeff Lamp	Virginia
Shane Larkin	Miami
Lewis Latimore	Virginia
Sheldon Mac	Miami
Trey McKinney Jones	Miami
Jason Miskiri	George Mason
Olden Polynice	Virginia
Lee Raker	Virginia
Davon Reed	Miami
Ralph Sampson	Virginia
Tom Sheehey	Virginia
Clinton Venable	Bowling Green
Lonnie Walker IV	Miami
Othell Wilson	Virginia

winning the NIT Championship in 1980. Larrañaga was on the staff during the careers of three-time National Player of the Year Ralph Sampson and NBA first-round draft choice Olden Polynice.

A 1971 graduate of Providence College with a degree in economics, Larrañaga was a four-year letterman for the Friars. As the team captain in his senior season, he led Providence to a 20-8 record and an NIT appearance. He graduated as the school's fifth all-time leading scorer with 1,258 points and was selected in the sixth round of the draft by the Detroit Pistons of the National Basketball Association. He was the team's top scorer as a sophomore and junior and was named New England's Division I Sophomore of the Year in 1969. He was inducted into the Providence College Hall of Fame in 1991.

Larrañaga and his wife, Liz, have two sons and four grandchildren. Their son, Jay, played for his father at Bowling Green, was the head coach of the NBDL's Erie Bayhawks and is now an assistant coach with the Boston Celtics. Jon was a member of his father's George Mason teams from 1999-2003, earning first team Academic All-America honors for NCAA Division I-AAA schools.

		Overall	Conf.		Post-
Year	School	W-L	W-L	Finish	Season
1977-78	American Int'l	14-13			
1978-79	American Int'l	13-13			
1986-87	Bowling Green	15-14	10-6	3	
1987-88	Bowling Green	12-16	7-9	t-5	
1988-89	Bowling Green	13-15	6-10	t-6	
1989-90	Bowling Green	18-11	9-7	t-3	NIT 0-1
1990-91	Bowling Green	17-13	9-7	t-4	NIT 0-1
1991-92	Bowling Green	14-15	8-8	5	
1992-93	Bowling Green	11-16	8-10	t-6	
1993-94	Bowling Green	18-10	12-6	t-2	
1994-95	Bowling Green	16-11	10-8	t-5	
1995-96	Bowling Green	14-13	9-9	t-6	
1996-97	Bowling Green	22-10	13-5	t-1	NIT 0-1
1997-98	George Mason	9-18	6-10	6	
1998-99	George Mason	19-11	13-3	1	NCAA 0-
1999-2000	George Mason	19-11	12-4	t-1	
2000-01	George Mason	18-12	11-5	3	NCAA 0-
2001-02	George Mason	19-10	13-5	2	NIT 0-1
2002-03	George Mason	16-12	11-7	4	
2003-04	George Mason	23-10	12-6	3	NIT 2-1
2004-05	George Mason	16-13	10-8	6	
2005-06	George Mason	27-8	15-3	t-1	NCAA 4-
2006-07	George Mason	18-15	9-9	5	
2007-08	George Mason	23-11	12-6	2	NCAA 0-
2008-09	George Mason	22-11	13-5	2	NIT 0-1
2009-10	George Mason	17-15	12-6	4	CIT 0-1
2010-11	George Mason	27-7	16-2	1	NCAA 1-1
2011-12	Miami	20-13	9-7	t-4	NIT 1-1
2012-13	Miami	29-7	15-3	1	NCAA 2-
2013-14	Miami	17-16	7-11	10	
2014-15	Miami	25-13	10-8	t-6	NIT 4-1
2015-16	Miami	27-8	13-5	t-2	NCAA 2-
2016-17	Miami	21-12	10-8	t-7	NCAA 0-
2017-18	Miami	22-10	11-7	t-3	NCAA 0-
2018-19	Miami	14-18	5-13	t-11	
2019-20	Miami	14-14	6-12		
	Overall	659-445	352-2	38	16-18

#### STUDENT-ATHLETE HONORS

#### AT MIAMI

One All-American One USBWA District IV selection One Basketball Times All-District honoree One ACC Player of the Year One ACC Defensive Player of the Year One ACC Skip Prosser Award winner One ACC Tournament MVP Two ACC All-Rookie Team selections Three NABC Honors Court designees Four Preseason All-ACC Team choices Five ACC All-Defensive Team honorees Five ACC Rookies of the Week Six ACC All-Tournament picks Seven ACC Players of the Week Eight NBA players (five drafted) 15 All-ACC Team selections

#### PRIOR TO MIAMI

Two All-Americans
Two MAC Freshman of the Year honorees
Three Dean Ehlers Award winners
Four MAC All-Freshman Team picks
Eight CAA All-Rookie Team choices
Nine CAA All-Defensive Team picks
12 All-MAC Team selections
28 All-CAA Team designees





# HARLOND BEVERLY

#5

FRESHMAN | GUARD | 6-4 | 186

### Detroit, Mich. | Montverde Academy (Fla.)

- 20-Point Games: One (one in 2019-20)10-Point Games: Nine (all in 2019-20)Five-Assist Games: Four (all in 2019-20)
- Size, skill and versatility give Miami the flexibility to play him at multiple positions on both offense and defense
- Brings a genuine, youthful enthusiam to the team and is fun for everyone to be around and play basketball with
- Logged 15 points on 6-of-11 shooting at UCF (11/12) in the first road game of his college career
- One of two players at the Charleston Classic to attempt six-plus free throws and make all of them, along with UConn's Christian Vital
- With six assists against Coppin State (12/21), became the first Miami freshman to tally at least five in a game since Chris Lykes did so against Pittsburgh on 1/31/18
- Limited to three minutes at No. 13/11 Louisville (1/7) due to upper back spasms
- Earned his first collegiate start at North Carolina (1/25) in place of the injured Chris Lykes
- In his first home start, scored six points in the final 42 seconds to help Miami to a win over Virginia Tech (1/28), tied his career highs in assists (six) and steals (three), plus set a new top mark in ACC points (13)
- Logged 20 points on 7-of-12 shooting in 40 minutes of action against NC State (2/5), becoming the first Miami freshman to tally 20 points in a game since 1/27/18 when Lonnie Walker IV had 23 versus Florida State
- Became the fifth Miami true freshmen-then-11th total showing-with a 20-point game in the program's ACC era (2004-05 to present), joining Lonnie Walker IV (three), Bruce Brown, Jr., (three), Durand Scott (three) and Dwayne Collins (one)
- Including redshirt freshmen, was the seventh-then-13th total performance-rookie to post a 20-point game since Miami joined the ACC, as Deandre Burnett (one) and Reggie Johnson (one) also did so
- Stuffed the stat sheet in the win over Boston College (2/12), posting nine points, a career-high seven rebounds and career-high-tying six assists, while making all of his shots from the floor and the line

**High School:** Graduated from Montverde Academy (Fla.) ... Consensus four-star recruit ... Tabbed as the No. 42 recruit nationally by Rivals, including ninth among shooting guards ... Ranked No. 69 in the country by 247Sports and No. 55 by ESPN ... Averaged 14.0 points per game in his lone year at Montverde, aiding the team to a 22-3 record and a No. 4 spot in the USA TODAY Super 25 Expert Rankings ... Scored a team-high 23 points in the GEICO Nationals semifinals against national champion IMG Academy ... Led

Opposition Louisville Florida Atlantic at UCF Quinnipiac vs. Missouri State vs. Florida vs. IJConn	9 14 15 10 6 2 7	1 3 1 3 1 2	2 4 4 3 1
Florida Atlantic at UCF Quinnipiac vs. Missouri State vs. Florida	14 15 10 6 2	3 1 3 1 2	4 4 3 1
at UCF Quinnipiac vs. Missouri State vs. Florida	15 10 6 2	1 3 1 2	4 4 3 1
Quinnipiac vs. Missouri State vs. Florida	10 6 2	3 1 2	3
vs. Missouri State vs. Florida	6	1 2	1
vs. Florida	2	2	
	7		
vs. UConn	7		1
		3	3
at Illinois	2	0	0
Alabama A&M	12	4	3
vs. Temple	6	0	1
Coppin State	3	4	6
at Clemson	3	3	1
Duke	6	1	1
at Louisville	2	0	0
Pittsburgh	6	1	5
at NC State	6	0	0
Florida State	8	3	3
at Duke	0	2	3
at North Carolina	9	3	2
Virginia Tech	13	4	6
at Pittsburgh	11	5	2
NC State	20	3	
at Florida State	14	2	1
Boston College	9	7	6
Wake Forest	2	2	6 3 2
at Virginia Tech	0	1	2
at Notre Dame	12	6	3
at Georgia Tech	6	1	0
Virginia	-	-	-
Syracuse	-	-	-

BEVERLY CAREER / SEASON HIGHS
Points
Career: 20, vs. NC State, 2/5/20
Season: 20, vs. NC State, 2/5/20
ACC: 20, vs. NC State, 2/5/20
Rebounds
Career: 7, vs. Boston College, 2/12/20
Season: 7, vs. Boston College, 2/12/20
ACC: 7, vs. Boston College, 2/12/20
Assists
Carpari 6* va Baston Callaga 2/12/20

Career: 6\*, vs. Boston College, 2/12/20 Season: 6\*, vs. Boston College, 2/12/20 ACC: 6\*, vs. Boston College, 2/12/20 Steals

Career: 3\*, vs. Virginia Tech, 1/28/20 Season: 3\*, vs. Virginia Tech, 1/28/20 ACC: 3\*, vs. Virginia Tech, 1/28/20

Blocked Shots Career: 2, vs. Pittsburgh, 1/12/20 Season: 2, vs. Pittsburgh, 1/12/20 ACC: 2, vs. Pittsburgh, 1/12/20 Field Goals Made

Career: 7, vs. NC State, 2/5/20 Season: 7, vs. NC State, 2/5/20 ACC: 7, vs. NC State, 2/5/20

Field Goal Attempts
Career: 13\*, at Florida State, 2/8/20
Season: 13\*, at Florida State, 2/8/20
ACC: 13, at Florida State, 2/8/20

Free Throws Made
Career: 8, at Florida State, 2/8/20
Season: 8, at Florida State, 2/8/20
ACC: 8, at Florida State, 2/8/20

Free Throw Attempts
Career: 10, at Florida State, 2/8/20
Season: 10, at Florida State, 2/8/20

ACC: 10, at Florida State, 2/8/20
3-Point Field Goals Made
Career: 2\*, vs. Quinnipiac, 11/16/19
Season: 2\*, vs. Quinnipiac, 11/16/19

ACC: 1\*, vs. Boston College, 2/12/20
3-Point Field Goal Attempts
Career: 7, at Pittsburgh, 2/2/20
Season: 7, at Pittsburgh, 2/2/20
ACC: 7, at Pittsburgh, 2/2/20

Minutes
Career: 40, vs. NC State, 2/5/20
Season: 40, vs. NC State, 2/5/20

ACC: 40, vs. NC State, 2/5/20

\* Recorded more than once with most recent listed

Southfield Christian (Mich.) to the Class D state championship during his junior season, tallying 23 points, seven rebounds, four assists, eight blocks and six steals in the title game ... Earned Associated Press Class D Player of the Year honors after averaging 16 points, six rebounds, six assists and three steals per game ... Helped his team to the Class D semifinals as a sophomore .. Attended University of Detroit Jesuit as a freshman and scored 51 points in a junior varsity game... Former Montverde basketball players include RJ Barrett, Jordan Caroline, Joel Embiid, Dakari Johnson, Luc Richard Mbah a Moute, D'Angelo Russell and Ben Simmons.

**Personal:** Full name is Harlond Terrill Beverly ... Goes by "H" ... Born May 31, 2001 ... Parents are Clayton and Rebecca Holmes ... Father works for an energy company and mother works in a senior citizen community ... Has a younger sister, Madison ... Majoring in finance ... Favorite athlete is CJ McCollum ... Best sports memory is playing in the 2019 GEICO Nationals ... Committed to Miami over Georgia, Indiana, Kansas and Michigan State.

CAREER STATISTICS				Tota	I		3-Po	int		Free	Throws	5		Rebo	ounds							Sco	ring		
Year	GP	GS	Min	Avg	FG	FGA	Pct	FG	FGA	Pct	FT	FTA	Pct	Off	Def	Tot	Avg	PF	FO	Ast	TO	Blk	StI	Pts	Avg
2019-20	28	5	574	20.5	80	194	.412	14	56	.250	39	52	.750	10	56	66	2.4	47	0	69	67	6	20	213	7.6
TOTAL	28	5	574	20.5	80	194	.412	14	56	.250	39	52	.750	10	56	66	2.4	47	0	69	67	6	20	213	7.6





# Nysier Brooks

SENIOR | CENTER | 6-11 | 245

2018-19 (at Cincinnati)

10 3

Ohio State
North Carolina Centra

Western Michigan

vs. George Mason vs. Ole Miss

Arkansas-Pine Bluff

Milwaukee

at UNI V



### Philadelphia, Pa. | Cincinnati | Advanced Prep International (Texas)

2017-18 (at Cincinnati)

- 10-Point Games: 14 (13 in 2018-19 at Cincinnati)
- 10-Rebound Games: Six (six in 2018-19 at Cincinnati)
- As big and strong as he is, his greatest attribute is his ability to communicate and make teammates/team better
- Expected to help elevate the Hurricanes on a national level once eligible
- Played against current Miami teammate Keith Stone on 12/9/18 when Brooks was at Cincinnati and Stone was at Florida

As a Junior at Cincinnati (2018-19): Started all 35 games, averaging 8.1 points, 6.3 rebounds and 1.5 blocks in 22.9 minutes ... Ranked among the AAC leaders in blocks (third at 1.5), offensive rebounds (fourth at 2.7) and rebounds (11th at 6.3) ... Posted three double-doubles ... Led the Bearcats in rebounds in 15 games ... Recorded at least two blocks in 17 games ... Scored 17 points on 5-of-8 shooting from the field and 7-of-8 shooting from the free throw line with eight rebounds against South Carolina State (12/22) ... Matched a career high, scoring 17 points on 6-of-8 shooting against UConn (1/12) ... Matched a career high with five blocks against Wichita State (2/17) ... Grabbed a careerhigh 12 rebounds against SMU (2/27) and Memphis (3/2) ... Tallied 16 points on 6-of-8 shooting with six rebounds and two blocks against Houston (3/10) ... Scored a team-high 13 points to go with a game-high nine rebounds against Wichita

	Xavier	4	
	at Mississippi State	9	
	UCLA	14	
,	South Carolina State	17	
	Tulane	0	
9	at East Carolina	15	
t	at Tulsa	2	
	UConn	17	-
S	USF	10	-
Э	at Wichita State	8	1
	Tulsa	8	
)	at Temple	2	-
9	SMU	10	1
	at Memphis	0	į
Э	at Houston	7	1
	Wichita State	3	-
	UCF	9	
3	at UConn	4	1
9	at SMU	8	1
	Memphis	13	1
-	at UCF	2	:
	Houston	16	-
:	vs. SMU	7	1
t	vs. Wichita State	13	
3	vs. Houston	2	
	vs. lowa	11	į
3			

Opposition	Р_	ĸ	<u>A</u>		Opposition	Р_	ĸ	4
Savannah State	3	7	0		Brown	1	1	
Western Carolina	4	8	2		Albany	1	1	
Coppin State	2	2	1		vs. Rhode Island	1	0	
vs. Buffalo	2	2	0		vs. Penn State	0	1	
vs. Richmond	2	1	0		Samford	10	4	
vs. Wyoming	2	2	0		Lipscomb	5	0	
Alabama State	9	1	0		at Iowa State	2	4	
at Xavier	0	0	0		Bowling Green	6	1	
vs. Florida	2	2	0		at Butler	0	0	
Mississippi State	0	1	0		Texas Southern	6	2	
at UCLA	2	1	0		Farleigh Dickinson	8	3	
Arkansas-Pine Bluff	7	1	0		Marshall	2	0	
Cleveland State	8	2	1		at Temple	0	2	
Memphis	6	3	0		Tulane	5	1	
at Temple	2	7	0		at Houston	0	1	
SMU	0	2	0		SMU	0	0	
at USF	6	2	0		at East Carolina	2	4	
at UCF	2	0	0		Temple	2	1	
East Carolina	8	5	1		at Tulane	0	3	
Temple	0	2	0		Xavier	4	3	
at Memphis	0	2	0		USF	-	-	
Houston	6	0	0		at Tulsa	-	-	
at UConn	0	0	0		UConn	-	-	
UCF	3	6	0		UCF	8	1	
at SMU	4	5	1		at SMU	0	0	
at Houston	0	5	0		at USF	1	1	
Wichita State	0	0	0		Tulsa	3	2	
UConn	2	3	1		Memphis	4	2	
Tulsa	0	0	0		at UCF	2	1	
at Tulane	4	3	0		Houston	0	2	
at Wichita State	0	3	0		at UConn	0	0	
vs. SMU	6	1	0		vs. Tulsa	0	3	
vs. Memphis	0	0	0		at UConn	3	5	
vs. Houston	0	1	0		vs. SMU	0	2	
vs. Georgia State	0	1	1		vs. Kansas State	1	1	
vs. Nevada	-	-	-		vs. UCLA	2	1	
				1				

Albany	1	- 1	- 1	II.
vs. Rhode Island	1	0	0	L
vs. Penn State	0	1	0	L
Samford	10			L
Lipscomb	5	0	0	L
at Iowa State	2	4	0	L
Bowling Green	6	1		L
at Butler	0	0		L
Texas Southern	6	2		L
Farleigh Dickinson	8	3		L
Marshall	2	0		L
at Temple	0	2		L
Tulane	5	1		L
at Houston	0	1		L
SMU	0	0	0	L
at East Carolina	2	4		L
Temple	2	- 1	0	L
at Tulane	0	3		L
Xavier	4	3	0	L
USF	-	-	-	L
at Tulsa	-	-	-	L
UConn	-	-	-	L
UCF	8	1	0	L
at SMU	0	0		L
at USF	1	1		L
Tulsa	3	2		L
Memphis	4	2		L
at UCF	2	1		L
Houston	0	2		L
at UConn	0	0		L
vs. Tulsa	0	3		ı
at UConn	3	5		ı
vs. SMU	0	2		ı
vs. Kansas State	1	1	0	ı

2016-17 (at Cincinnati)

**BROOKS CAREER / SEASON HIGHS** (Recorded at University of Cincinnati)

Career: 17\*, vs. UConn, 1/13/19

Season: N/A N/A Rebounds

Career: 12\*, vs. Memphis, 3/3/19

Season: N/A Assists

3, vs. UCLA, 12/20/18 Career:

Season: N/A ACC: N/A

Steals Career: 3, at Tulsa, 1/10/19

Season: N/A ACC: **Blocked Shots** 

Career: 5, vs. Wichita State, 2/17/19

Season: N/A N/A ACC: Field Goals Made

Career: 6\*, vs. Houston, 3/10/19 Season: N/A

N/A Field Goal Attempts

Career: 12, at SMU, 2/27/19

Season: N/A ACC: N/A Free Throws Made

Career: 7, vs. South Carolina State, 12/22/18

Season: N/A ACC: N/A

Free Throw Attempts

Career: 9, at East Carolina, 1/5/19

Season: N/A

3-Point Field Goals Made

Career: N/A Season: N/A

3-Point Field Goal Attempts

Career: N/A Season: N/A ACC: N/A Minutes

Career: 36<sup>^</sup>, vs. Houston, 3/17/19

Season: N/A ACC:

\* Recorded more than once with most recent listed ^ AAC Tournament

State (3/16) in the semifinals of the AAC Tournament ... Aided the Bearcats to a 28-7 (14-4 AAC) finish, including winning the AAC Tournament and reaching the NCAA Tournament. As a Sophomore at Cincinnati (2017-18): Started two of 35 games played, averaging 2.6 points, 2.3 rebounds and 0.6 blocks in 9.7 minutes .

Pulled down three or more rebounds in 11 games ... Recorded at least one block in 10 conference games ... Blocked two shots each at No. 21 Xavier (12/2), at USF (1/13) and at Wichita State (3/4) ... Scored a season-high nine points on 3-of-3 shooting from the field in 13 minutes against Alabama State (11/27) ... Netted eight points on 4-of-5 shooting with two rebounds, a block and a steal in 12 minutes against Cleveland State (12/21) ... Tallied eight points with five rebounds in 11 minutes against ECU (1/20) ... Made his first collegiate start, pulling down a season-best eight rebounds with four points and two assists in 12 minutes against Western Carolina (11/13) ... Grabbed a team-high seven rebounds at Temple (1/4) ... Helped the Bearcats go 31-5 (16-2 AAC), sweep the AAC championships and make the NCAA Tournament Round of 32.

As a Freshman at Cincinnati (2016-17): Played in 33 games as a reserve, averaging 2.4 points, 1.6 rebounds and 0.7 blocks in 8.5 minutes ... Scored 10 points on 4-of-5 shooting with four rebounds and three blocks against Samford (11/23) ... Had eight points with three rebounds against Fairleigh Dickinson (12/17) ... Recorded a season-best five blocks with four rebounds at East Carolina (1/15) ... Tallied eight points in a season-high 16 minutes against USF (1/29) ... Grabbed a season-high five rebounds at UConn (3/5) ... Earned the Legion of Excellence award for the highest GPA (3.5) on the men's basketball team ... Cincinnati finished 30-6 (16-2 AAC) and advanced to the second round of the NCAA Tournament

High School: Graduated from Advanced Prep International (API) in Dallas ... Tabbed as a three-star prospect by 247Sports. ESPN and Rivals ... Considered the No. 207 recruit nationally by 247Sports, as well as No. 213 on its composite list ... Averaged eight points, eight rebounds and two blocks in his lone year at API, helping the team go 34-7 and win the league title ... Helped the team finish No. 24 in the USA TODAY Super 25 Expert Rankings, alongside teammate Terrance Ferguson, the No. 21 pick in the 2017 NBA Draft ... Attended Life Center Academy (N.J.) as a

junior, tallying 12 points and eight rebounds per game while playing for the No. 1 pick in the 1989 NBA Draft, Pervis Ellison ... Went to Archbishop Carroll (Pa.) as a sophomore and Imhotep Charter (Pa.) as a freshman, claiming the Class AAA state title at the latter.

Personal: Full name is Nysier Ta-Jhon Brooks ... Goes by Nas ... First name is pronounced Nah-SEER... Born Dec. 5, 1996 ... Parents are John Walter Mitchell and Monique Brooks ... Guardian is James Johns ... Has 10 siblings (two older sisters, three younger sisters and five younger brothers) ... Majoring in criminology with a minor in sociology ... Career goal is to be a children's psychologist ... Enjoys giving back to the youth in his community ... Made the Dean's List in two of his three years at Cincinnati ... Favorite athlete is Russell Westbrook because of his activity on the court and determination to be the best ... Best sports memory is getting a late-game stop at Wichita State in 2018 to clinch the AAC regular season title with the Bearcats ... Chose Miami because he felt it would help him get better on and off the court, as well as allow him to build a resume and gain the tools he needs for the workplace when he is done with basketball ... Committed to Miami over Baylor, Georgia, LSU, Texas Tech, UCLA, Virginia Tech and West Virginia.

CAREER	STAT	ISTIC	cs		Total			3-Po	int		Free	Throws	5		Rebo	ounds							Sco	ring	
Year	GP	GS	Min	Avg	FG	FGA	Pct	FG	FGA	Pct	FT	FTA	Pct	Off	Def	Tot	Avg	PF	FO	Ast	TO	Blk	Stl	Pts	Avg
2016-17*	33	0	279	8.5	28	53	.528	0	0	.000	23	40	.575	20	33	53	1.6	55	1	2	19	22	4	79	2.4
2017-18*	35	2	340	9.7	38	77	.494	0	0	.000	16	29	.552	32	49	81	2.3	54	0	8	22	20	12	92	2.6
2018-19*	35	35	802	22.9	99	185	.535	0	0	.000	84	133	.632	94	127	221	6.3	114	6	14	31	51	13	282	8.1
2019-20																									
TOTAL	103	37	1421	13.8	165	315	.524	0	0	.000	123	202	.609	146	355	501	4.9	223	7	24	72	93	29	453	4.4
* - at Uni	versit	y of C	Cincinn	ati																					



# DENG GAK

REDSHIRT SOPHOMORE | FORWARD | 6-10 | 222

Sydney, Australia | Blair Academy (N.J.)

- Suffered a season-ending injury to his right knee in practice the week before the Illinois (12/2) game and will miss the remainder of the 2019-20 season
- Missed the final 24 games of the 2018-19 season due to a serious left knee injury that needed surgery
- Height and length are exactly what Miami needs to protect the rim when the defense breaks down
- Offensive game is steadily improving
- Played against his brother, Gorjok, a redshirt junior center, in a competitive game for the first time in his life when Miami met Florida (11/22) in the Charleston Classic

As a Redshirt Freshman (2018-19): Played in eight games, including making one start ... Suffered season-

ending left knee injury on Dec. 1 against Yale ... Played at least 11 minutes

off the bench in each of his eight games ... Recorded six rebounds and three blocks in 14 minutes of action in his Miami debut against Lehigh (11/9) ... Scored first college points in win over Stephen F. Austin (11/13) ... Made first college start against Yale (12/1), scored five points in season-high 19 minutes.

As a Freshman (2017-18): Redshirted and did not compete.

High School: 2017 Jordan Brand Classic Regional Team ... Ranked No. 91 nationally by ESPN, including No. 16 among power forwards and first in New Jersey ... Joined current Hurricane Dejan Vasilievic on the Australian U19 team, averaging 4.0 points, 4.1 rebounds and 0.7 blocks for the Emus at the 2015 FIBA World Championship ... Played high school basketball at Australia's Centre of Excellence before attending Blair Academy in New Jersey ... Other Blair grads include NBA players Luol Deng, Charlie Villanueva and Royal Ivey ... Played on the AAU circuit for the PSA Cardinals ... Pangos All-American Camp Top 30 Cream of the Crop Game ... A long shot blocker who protects the rim with his

7-foot-5-inch wingspan ... A versatile big man who can run the floor and hit the mid-range jump shot ... Chose Miami over Connecticut, Florida and Kansas.

**Personal:** Born in Cairo and moved to Australia at three months old ... Of Dinka descent ... Older brother, Gorjok, plays basketball at Florida ... Moved to New Jersey in the fall of 2015 to begin his career at Blair Academy ... Majoring in sociology with a minor in sport administration.

CAREER	STAT	ISTI	cs		Tota	I		3-Pc	int		Free	Throws	5		Rebo	unds							Sco	ring	
Year	GP	GS	Min	Avg	FG	FGA	Pct	FG	FGA	Pct	FT	FTA	Pct	Off	Def	Tot	Avg	PF	F0	Ast	TO	Blk	StI	Pts	Avg
2017-18	DN	P																							
2018-19	8	1	117	14.6	8	24	.333	0	1	.000	4	10	.400	16	17	33	4.1	15	0	5	3	9	1	20	2.5
2019-20	7	0	84	12.0	5	8	.625	0	0	.000	2	6	.333	4	10	14	2.0	7	0	1	2	4	4	12	1.7
TOTAL	15	1	201	13.4	13	32	.406	0	1	.000	6	16	.375	20	27	47	3.1	22	0	6	5	13	5	32	2.1

2019-20				2018-19	
Opposition 2019-20	Р	R	Α		4
Louisville	2	2	0		1
Florida Atlantic	0	0	0		1
at UCF	4	2	0		'n
Quinnipiac	4	4	0		1
vs. Missouri State	0	0	0		1
vs. Florida	4	3	0		'n
vs. UConn	0	3	1	Rutgers 1 6	1
at Illinois	-	-	- 1		n
Alabama A&M	-	-	-	at Penn	
vs. Temple	_	_	-	Houston Baptist	
Coppin State	_	_	-	Florida Atlantic	
at Clemson	-	-	-	Campbell	-
Duke	-	-	-	NC State	-
at Louisville	-	-	-	at Louisville	-
Pittsburgh	-	-	-	at Florida State	-
at NC State	-	-	-	Wake Forest	-
Florida State	-	-	-	North Carolina	-
at Duke	-	-	-	at Syracuse	-
at North Carolina	-	-	-	Florida State	-
Virginia Tech	-	-	-	Virginia Tech	-
at Pittsburgh	-	-	-	at Virginia	-
NC State	-	-	-	Notre Dame	-
at Florida State	-	-	-	at North Carolina	-
Boston College	-	-	-	Clemson	-
Wake Forest	-	-	-	at boston conege	-
at Virginia Tech	-	-	-	Georgia Tech	-
at Notre Dame	-	-	-	at Wake Forest	-
at Georgia Tech	-	-	-	at Duke	-
Virginia	-	-	-	Pittsburgh	-
Syracuse	-	-	-	at Virginia Tech	-
				vs. Wake Forest	-
				vs. Virginia Tech	-

Career: 5~, vs. Yale, 12/1/18 Season: 4~\*, vs. Florida, 11/22/19 ACC: 2, vs. Louisville, 11/5/19 Rebounds Career: 7~, vs. La Salle, 11/25/18 Season: 4, vs. Quinnipiac, 11/16/19 2, vs. Louisville, 11/5/19 Assists Career: 1~\*, vs. UConn, 11/24/19 Season: 1~, vs. UConn, 11/24/19 N/A Steals Career: 2, vs. Louisville, 11/5/19 Season: 2, vs. Louisville, 11/5/19 2, vs. Louisville, 11/5/19 Blocked Shots Career: 3, vs. Lehigh, 11/9/18 Season: 2\*, vs. Quinnipiac, 11/16/19 ACC: 2, vs. Louisville, 11/5/19 Field Goals Made Career: 2~\*, vs. Florida, 11/22/19 Season: 2~\*, vs. Florida, 11/22/19 N/A ACC: Field Goal Attempts Career: 6, vs. Stephen F. Austin, 1/13/18 Season: 3. vs. Quinnipiac. 11/16/19 ACC: N/A

**GAK CAREER / SEASON HIGHS** 

Free Throws Made Career: 3~, vs. Yale, 12/1/18

Season: 2, at UCF, 11/12/19 ACC: N/A
Free Throw Attempts

Career: 4~, vs. Yale, 12/1/18 Season: 3, at UCF, 11/12/19 1, vs. Louisville, 11/5/19 3-Point Field Goals Made

Career: N/A Season: N/A

3-Point Field Goal Attempts Career: 1, vs. Lehigh, 11/9/18

Season: N/A ACC: N/A Minutes

Career: 20~, vs. UConn, 11/24/19 Season: 20~, vs. UConn, 11/24/19 12, vs. Louisville, 11/5/19

<sup>\*</sup> Recorded more than once with most recent listed

<sup>~</sup> Regular season game at neutral site





# FILIPPOS GKOGKOS

#13

FRESHMAN | GUARD | 6-3 | 193

# Athens, Greece | International School of Bucharest (Romania)

- A brilliant student who has added an energetic personality to the team
- Solid shooter and ball-handler
- After playing five total minutes in the first 18 games of his career, saw six minutes of action at North Carolina (1/25)

**High School:** Graduated from the International School of Bucharest in Romania ... Played for Ka Sam Basketball Club ... Aided his team to a third-place finish in the Romanian Basketball Federation tournament in 2019 ... Ranked as a top-five player in the league after averaging 23 points, 12 rebounds and four assists per game ... Helped his team finish second in 2018 after tallying 20 points, 11 boards and five assists per contest ... Finished in fourth place in Romania in 2017 and took second in 2016 ... Competed in national and international fencing tournaments, including winning the Romanian U16 title in 2017 and U17 crown in 2018, as well as the Greek U20 championship in 2018 ... High school prefect and high honors receipt for his academic success.

2019-20 Opposition	Р	R	Α
Louisville	<u>-</u>	-	
Florida Atlantic	_	_	
at UCF	_	_	
Quinnipiac	Ω	0	0
vs. Missouri State	-	-	-
vs. Florida	_	_	-
vs. UConn	_	_	-
at Illinois	_	_	-
Alahama A&M	_	_	-
vs. Temple	-	-	-
Coppin State	0	2	0
at Clemson	-	-	-
Duke	-	-	-
at Louisville	-	-	-
Pittsburgh	-	-	-
at NC State	0	0	0
Florida State	-	-	-
at Duke	0	0	0
at North Carolina	0	0	0
Virginia Tech	-	-	-
at Pittsburgh	-	-	-
NC State	-	-	-
at Florida State	0	1	0
Boston College	0	0	0
Wake Forest	-	-	-
at Virginia Tech	-	-	-
at Notre Dame	-	-	-
at Georgia Tech	-	-	-
Virginia	-	-	-
Syracuse	-	-	-

**Personal:** Full name is Filippos Gkogkos ... Name is pronounced Fill-EEP-Ose GO-Gose ... Goes by Filip ... Born June 16, 2001 ... Parents are Anargyros Gkogkos and Theano Milla ... Father is a business executive and mother owns a company ... Has an older brother, Alexandros ... Intends to major in finance ... Favorite athlete is LeBron James because of his athletic ability, accomplishments, community involvement and personality ... Best sports memory is winning the Romanian national title in 2015, the year before starting high school ... Chose Miami because of its great business school, receiving an academic scholarship and the opportunities the University provides ... Also considered attending Drexel, Hofstra, North Carolina and San Diego.

<b>GKOGK</b>	OS CAREER / SEASON HIGHS
Points	
Career:	N/A
Season:	
ACC:	N/A
Reboun	
	2, vs. Coppin State, 12/21/19
Concon.	2, vs. Coppin State, 12/21/19
ACC:	1, at Florida State, 2/8/20
Assists	1, at 1 lorida State, 2/0/20
Career:	N/A
Season:	
ACC:	N/A
Steals	IN/A
	1. at North Carolina, 1/25/20
	1, at North Carolina, 1/25/20
ACC:	1, at North Carolina, 1/25/20
Blocked	
	N/A
Season:	
ACC:	N/A
	als Made
Career:	N/A
Season:	1 1/1 1
ACC:	N/A
	oal Attempts
Career:	
	2, at North Carolina, 1/25/20
ACC:	2, at North Carolina, 1/25/20
	rows Made
Career:	
Season:	
ACC:	N/A
	row Attempts
Career:	
Season:	
ACC:	N/A
	Field Goals Made
Career:	
Season:	
ACC:	N/A
	Field Goal Attempts
Career:	
Season:	
Jougoni.	N/A
ACC:	
ACC: Minutes	
Minutes	
Minutes Career:	6, at North Carolina, 1/25/20 6, at North Carolina, 1/25/20

CAF	REER	STAT	ISTIC	cs		Total			3-Po	int		Free	Throws	S		Rebo	unds							Scor	ring	
Year	r	GP	GS	Min	Avg	FG	FGA	Pct	FG	FGA	Pct	FT	FTA	Pct	Off	Def	Tot	Avg	PF	FO	Ast	TO	Blk	StI	Pts	Avg
2019	9-20	7	0	14	2.0	0	3	.000	0	0	.000	0	0	.000	1	2	3	0.4	1	0	0	0	0	1	0	0.0
TOT	ΓAL	7	0	14	2.0	0	3	.000	0	0	.000	0	0	.000	1	2	3	0.4	1	0	0	0	0	1	0	0.0





# WILLIE HERENTON

Junior | Guard | 6-1 | 173

### Lincolnshire, III. | Adlai Stevenson

- Has created a solid role within the program
- Terrific practice player who may earn some playing time because of his tenacious defense and 3-point shooting ability
- Wore No. 2 as a sophomore in 2018-19

As a Sophomore (2018-19): Joined team as walkon, but was awarded scholarship for remainder of season on Jan. 18 ... Played in 16 games, including 11 in conference action ... Hit 3-pointers in ACC play at Syracuse (1/24), Boston College (2/17) and Duke (3/2) ... Saw his first playing time in final minute of season opener against Lehigh (11/9) ... Scored first five Miami points against La Salle (11/22) ... Played two minutes, including final minute of first half, at Louisville (1/6) ... Played season-high four minutes at Boston College (2/17).

2019-20				2018-19		
Opposition 2019-20	Р	R	Α	Opposition 2018-19	Р	
Louisville	-	-	-	Lehigh	0	
Florida Atlantic	_	_	-	Stephen F. Austin	0	
at UCF	_	_	-	Bethune-Cookman		
Quinnipiac	0	0	0	vs. La Salle	5	
vs. Missouri State	-	_	-	vs. Fresno State	į.	
vs. Florida	0	0	0	vs. Seton Hall	-	
vs. UConn	0	0	0	Rutgers	-	
at Illinois	-	-	-	vs. Yale	-	
Alabama A&M	-	-	-	at Penn	-	
vs. Temple	-	-	-	Houston Baptist	-	
Coppin State	0	0	0	Florida Atlantic	0	
at Clemson	-	-	-	Campbell	-	
Duke	-	-	-	NC State	-	
at Louisville	0	0	0	at Louisville	0	
Pittsburgh	-	-	-	at Florida State	0	
at NC State	0	0	0	Wake Forest	-	
Florida State	-	-	-	North Carolina	-	
at Duke	0	0	0	at Syracuse	3	
at North Carolina	6	2	1	Florida State	0	
Virginia Tech	-	-	-	Virginia Tech	-	
at Pittsburgh	0	0	0	at Virginia	-	
NC State	0	0	0	Notre Dame	-	
at Florida State	3	0	0	at North Carolina	0	
Boston College	-	-	-	Clemson	-	
Wake Forest	-	-	-	at Boston College	3	
at Virginia Tech	-	-	-	Georgia Tech	0	
at Notre Dame	-	-	-	at Wake Forest	0	
at Georgia Tech	-	-	-	at Duke	3	
Virginia	-	-	-	Pittsburgh	0	
Syracuse	-	-	-	at Virginia Tech	0	
				vs. Wake Forest	-	
				vs. Virginia Tech	0	

HERENTON CAREER / SEASON HIGHS Career: 6, at North Carolina, 1/25/20 Season: 6, at North Carolina, 1/25/20 ACC: 6, at North Carolina, 1/25/20 Rebounds Career: 2, at North Carolina, 1/25/20 Season: 2, at North Carolina, 1/25/20 2, at North Carolina, 1/25/20 Assists Career: 1, at North Carolina, 1/25/20 Season: 1, at North Carolina, 1/25/20 1, at North Carolina, 1/25/20 Steals Career: 1\*, at North Carolina, 1/25/20 Season: 1\*, at North Carolina, 1/25/20 1, at North Carolina, 1/25/20 Blocked Shots Career: N/A Season: N/A ACC: N/A Field Goals Made Career: 2, at North Carolina, 1/25/20 Season: 2, at North Carolina, 1/25/20 ACC: 2, at North Carolina, 1/25/20 Field Goal Attempts Career: 3\*, at North Carolina, 1/25/20 Season: 3, at North Carolina, 1/25/20 ACC: 3, at North Carolina, 1/25/20 Free Throws Made Career: 2~, vs. La Salle, 11/22/18 Season: 1\*, at Florida State, 2/8/20 ACC: 1\*, at Florida State, 2/8/20 Free Throw Attempts Career: 2~, vs. La Salle, 11/22/18 Season: 1\*, at Florida State, 2/8/20 ACC: 1\*, at Florida State, 2/8/20 3-Point Field Goals Made Career: 1\*, at North Carolina, 1/25/20 Season: 1, at North Carolina, 1/25/20 1\*, at North Carolina, 1/25/20 3-Point Field Goal Attempts

High School: Graduated from Adlai Stevenson High School ... Named First Team All-Area and First Team All-Conference by the *Daily Herald* in 2017 ... Finished as one of the top 10 scorers in Stevenson history despite only playing one year as a full-time starter (2016-17) ... Averaged 17.2 ppg during his senior season, including 19.8 ppg during conference play ... Also averaged 1.8 spg ... Shot 51.0 percent from the field and 80.0 percent at the charity stripe during his senior campaign ... Went to Whitney Young Magnet High School in Chicago his first two years of high school ... Once named Prep Hoops Player of the Week for Illinois ... Played in every AAU Basketball National since the second grade ... Was home schooled up until high school.

Personal: Parents are Rodney and Andrea Herenton, both of whom attended Harvard University ... Has two brothers, Rodney and Samuel ... Rodney is a senior on the Stanford basketball team ... Named after his grandfather, Dr. Willie Herenton, who was a five-time Golden Glove Boxing Champion and whose jersey is retired at Lemoyne-Owen College

Season: 10, at North Carolina, 1/25/20 10, at North Carolina, 1/25/20

Career: 10, at North Carolina, 1/25/20

Career: 2, vs. Coppin State, 12/21/19

Season: 2, vs. Coppin State, 12/21/19

1\*, at North Carolina, 1/25/20

\* Recorded more than once with most recent listed

~ Regular season game at neutral site

Minutes

... His grandfather was also a five-term mayor of Memphis and the first African-American mayor in the state of Tennessee ... Enjoys international travel and entrepreneurialism ... Chose Miami because it was his dream school ... Majoring in economics with a minor in marketing.

CAREER	STAT	ISTIC	cs		Tota			3-Po	int		Free	Throws	s		Rebo	ounds							Scor	ring	
Year	GP	GS	Min	Avg	FG	FGA	Pct	FG	FGA	Pct	FT	FTA	Pct	Off	Def	Tot	Avg	PF	FO	Ast	TO	Blk	StI	Pts	Avg
2018-19	16	0	30	1.9	4	11	.364	4	8	.500	2	2	1.000	1	1	2	0.1	2	0	0	0	0	0	14	0.9
2019-20	11	0	28	2.5	3	7	.429	1	4	.250	2	2	1.000	0	2	2	0.2	2	0	1	2	0	3	9	8.0
TOTAL	27	0	58	2.1	7	18	.389	5	12	.417	4	4	1.000	1	3	4	0.1	4	0	1	2	0	3	23	0.9



# CHRIS LYKES

Opposition Louisville Florida Atlantic

at UCF Quinnipiac vs. Missouri State vs. Florida vs. UConn at Illinois Alabama A&M

vs. Temple Coppin State at Clemson Duke

at Louisville

Pittsburgh at NC State Florida State

at Duke at North Carolina Virginia Tech at Pittsburgh

NC State at Florida State Boston College

Wake Forest

at Virginia Tech at Notre Dame at Georgia Tech

at UCF

JUNIOR | GUARD | 5-7 | 165



# Mitchellville, Md. | Gonzaga College HS (D.C.)

- 20-Point Games: 15 (five in 2019-20)
- 10-Point Games: 62 (19 in 2019-20)
- Five-Assist Games: 15 (three in 2019-20)
- An offensive dynamo with the ability to get in the paint repeatedly against anybody
- Expected to be one of the top scorers in the ACC, but for the Hurricanes to excel, needs to distribute and make others better
- Wore No. 2 as a freshman in 2017-18
- Fourth player in Miami history to garner Preseason All-ACC honors, joining Jack McClinton (2008-09), Malcolm Grant (2011-12) and Bruce Brown, Jr. (2017-18)
- Second-leading returning scorer in the ACC (16.2 ppg)
- Placed No. 12 nationally in 2018-19 among players under
- 6-foot, including second among players in a high-major league (ACC, Big 12, BIG EAST, Big Ten, Pac-

- Shortest of the 13 recruited scholarship players at a high-major program this season
- Tied a career high with 28 points in Miami's win at Illinois (12/2), as well as set career bests in made field goals (11) and steals (four), finishing 11-of-15 from the floor after starting 9-of-11
- Scored 18 points on 7-of-9 shooting in the first half at Illinois, good for a career-best before the break the third-most of his career in any half, one shy of the 19 he posted twice in the second stanza against both Bethune-Cookman (11/17/18) and Wake Forest (1/12/19) last season
- Named MVP in Miami's victory over Temple (12/17) in the Air Force Reserve Basketball HOF Invitational at the Barclays Center after posting 17 points, a season-high six assists and a career-best five steals, as well as making the game-winning free throws with 4.4 seconds left
- Scored 27 points, one shy of his career best, in the overtime victory at Clemson (12/31), to eclipse 1,000 in his career, becoming the 41st Hurricane to reach quadruple digits, including the 26th in fewer than four years and the 10th under Jim Larrañaga
- Needed just 43 games to enter the top five on Miami's all-time ACC-only scoring list, doing so against Florida State (1/18) when he passed Dwayne Collins
- Tallied 24 points and set career highs in minutes (42) and blocks (two), plus tied his career high in made 3-pointers (six), in the Hurricanes' overtime setback versus ninth-ranked Florida State (1/18)
- After appearing in the first 82 contests of his career and making 52 consecutive starts, missed Miami's games versus North Carolina (1/25), Virginia Tech (1/28), Pittsburgh (2/2) and NC State (2/5) with a groin injury, then returned to action with 21 minutes off the bench at eighthranked Florida State (2/8)

As a Junior (2019-20): Preseason Second Team All-ACC ... Air Force Reserve Basketball HOF Invitational Game MVP (12/17)

#### As a Sophomore (2018-19): All-ACC Academic Team

Played and started in all 32 games ... Ranked ninth in ACC in overall scoring (16.2) and eighth in league play (15.9) ... was fifth in conference in free-throw shooting in ACC play at 80.8 percent (63-78) ... Racked up 10 games of 20 or more points, including six in conference action ... Scored in double figures in all but five games and 16 or more points in 20 games ... Upped his scoring average by 6.6 ppg (9.6 to 16.2), which was third highest among ACC players ... Played at least 30 minutes in 26 of 32 games ... Ranked No. 14 in ACC in minutes per game (33.8) and No. 16 in league-only action (34.8) ... Ranked fifth in ACC in free-throw shooting in conference games (63-78,

	2018-19				2017-18			
	Opposition	P	R	Α	Opposition	Ρ	R	A
	Lehigh	22	5	4	Gardner-Webb	3	1	1
	Stephen F. Austin	20	2	6	Navy	8	1	2
	Bethune-Cookman	21	2	6	Florida A&M	13		4
	vs. La Salle	18	1	0	vs. La Salle	0	1	0
	vs. Fresno State	17	5	2	North Florida	10	0	4
	vs. Seton Hall	18	4	2	at Minnesota	10	1	0
	Rutgers	8	2	4	vs. Princeton	5	1	2
	vs. Yale	12	0	3	Boston University	8	0	0
	at Penn	16	4	5	at George Washington		0	1
	Houston Baptist	14	5	4	at Hawai'i	7	5	0
	Florida Atlantic	12	1	7	vs. New Mexico State	1	1	0
	Campbell	21	2	2	vs. Middle Tennessee	8	0	2
	NC State	28	0	2	at Pittsburgh	10	1	0
	at Louisville	18	4	4	at Georgia Tech	8	0	5
	at Florida State	17	3	2	Florida State	18	1	2
	Wake Forest	25	2	4	at Clemson	13	1	1
	North Carolina	20	3	6	Duke	13	1	2
	at Syracuse	8	3	2	at NC State	6	2	5
	Florida State	1	2	2	Louisville	9	0	4
	Virginia Tech	19	0	4	at Florida State	0	0	5
	at Virginia	16	4	1	Pittsburgh	13		5
	Notre Dame	11	3	1	at Virginia Tech	6	2	0
	at North Carolina	27	2	4	Wake Forest	13		5
	Clemson	21	4	2	at Boston College	16		2
	at Boston College	10	2	4	Virginia	19		1
	Georgia Tech	11	2	0	Syracuse	14		4
	at Wake Forest	26	4	1	at Notre Dame	9	1	1
	at Duke	4	3	2	Boston College	15		3
	Pittsburgh	8	2	3	at North Carolina	18		4
	at Virginia Tech	16	3	9	Virginia Tech	15		7
	vs. Wake Forest	13	5	4	vs. North Carolina	6		1
	vs Virginia Tech	19	2	1	vs. Lovola Chicago	10	6	2

		2017-18	_	_	
<u>A</u> 4 6		Opposition	P	R	_ <u>A</u>
4		Gardner-Webb	3	1	
6		Navy	8	1	2
6		Florida A&M	13	1	
0		vs. La Salle	0	1	0
2 4 3		North Florida	10	0	4
2		at Minnesota	10	1	0
4		vs. Princeton	5	1	2
3		Boston University	8	0	0
5 4 7		at George Washington		0	1
4		at Hawai'i	7	5	0
7		vs. New Mexico State	1	1	0
2 4 2 4		vs. Middle Tennessee	8	0	2
2		at Pittsburgh	10	1	0
4		at Georgia Tech	8	0	5
2		Florida State	18	1	2
4		at Clemson	13	1	1
6		Duke	13	1	2
2 2 4		at NC State	6	2	5
2		Louisville	9	0	4
4		at Florida State	0	0	5
1		Pittsburgh	13	3	5
1		at Virginia Tech	6	2	0
2		Wake Forest	13	2	5
2		at Boston College	16	3	2
4		Virginia	19	1	1
0		Syracuse	14	0	4
1		at Notre Dame	9	1	1
2		Boston College	15	0	3
2		at North Carolina	18	1	4
9		Virginia Tech	15	1	7
	1				

LYKES CAREER / SEASON HIGHS

Career: 28\*, at Illinois, 12/2/19 Season: 28, at Illinois, 12/2/19 ACC: 28, vs. NC State, 1/3/19

Rebounds

Career: 6!, vs. Loyola Chicago, 3/15/18 Season: 5, at Georgia Tech, 2/29/20 5, at Georgia Tech, 2/29/20

Assists

Career: 9, at Virginia Tech, 3/8/19 Season: 6~, vs. Temple, 12/17/19 9, at Virginia Tech, 3/8/19

Steals

Career: 5~, vs. Temple, 12/17/19 Season: 5~, vs. Temple, 12/17/19 ACC: 3, at Virginia Tech, 3/8/19

Blocked Shots

Career: 2, vs. Florida State, 1/18/20 Season: 2, vs. Florida State, 1/18/20 2, vs. Florida State, 1/18/20

Field Goals Made

Career: 11, at Illinois, 12/2/19 Season: 11, at Illinois, 12/2/19 ACC: 10\*, at Clemson, 12/31/19

Field Goal Attempts

Career: 23, at North Carolina, 2/9/19 Season: 18, vs. Florida State, 1/18/20 ACC: 23, at North Carolina, 2/9/19

Free Throws Made

Career: 14, vs. Wake Forest, 1/12/19 Season: 8, at Louisville, 1/7/20 ACC: 14, vs. Wake Forest, 1/12/19

Free Throw Attempts

Career: 14, vs. Wake Forest, 1/12/19 Season: 9, at Illinois, 12/2/19 14, vs. Wake Forest, 1/12/19

3-Point Field Goals Made

Career: 6\*, vs. Florida State, 1/18/20 Season: 6, vs. Florida State, 1/18/20 6\*, vs. Florida State, 1/18/20

3-Point Field Goal Attempts Career: 11, at North Carolina, 2/9/19 Season: 10, vs. Florida State, 1/18/20 11, at North Carolina, 2/9/19

Minutes

Career: 42, vs. Florida State, 1/18/20 Season: 42, vs. Florida State, 1/18/20 42, vs. Florida State, 1/18/20 ACC:

- Recorded more than once with most recent listed ! NCAA Tournament
- ~ Regular season game at neutral site

# CHRIS LYKES



80.8 percent) ... First Miami player to record three straight 20-point efforts since Shane Larkin in March 2013 ... Scored 20 or more points in each of the first three games this season, becoming first UM player since Joe Wylie in 1989 to do so ... Scored 22 points and also played then-career-best 39 minutes in season opener against Lehigh (11/9) ... Averaged 17.7 ppg in three games at Wooden Legacy ... Scored career-high 28 points on 10-of-15 shooting in ACC opener against NC State (1/3) ... Scored 25 points against Wake Forest (1/12), including 14-of-14 from free-throw line which is second-best FT performance in program history (Jack McClinton, 16-16 vs. NC State, March 7, 2009) ... Recorded 27 points in career-high 41 minutes at North Carolina (2/9), including 19 points in second half and overtime ... Scored 21 points in win over Clemson (2/13) ... Scored 26 points and hit career-high six 3-pointers at Wake Forest (2/26) ... Had streak of 21 straight made free throws snapped against Florida State (1/27) ... Scored 16 points and dished out career-high nine assists at Virginia Tech (3/8) ... Totaled 19 points and hit 3-pointers against Virginia Tech in ACC Tournament (3/13).

#### As a Freshman (2017-18): All-ACC Academic Team ... ACC Rookie of the Week (1/8)

Played in all 32 games, with 10 starts ... Averaged 9.6 points and 2.3 assists per game ... Shot 72 percent (59-82) from free-throw line ... Averaged 11.9 points per game in ACC play (second on team) ... Scored in double figures in 12 ACC games, including eight of last 10 in regular season ... Averaged team-high 12.8 points per game in the 12 games after Bruce Brown Jr.'s injury ... Averaged 12.1 ppg in his 10 starts ... Hit at least one 3-pointer in 26 of 32 games, including two or more in 17 contests ... Hit a 3-pointer and played 18 minutes in college debut against Gardner-Webb (11/10) ... Scored 13 points and dished out four assists in win over Florida A&M (11/16) ... Scored 10 points and added three steals in win at No. 12 Minnesota (11/29) ... Recorded 10 points (2-3 3FG) in ACC opener at Pitt (12/30) ... Scored eight points and handed out five assists at Georgia Tech (1/3) ... Recorded 18 points on 6-of-10 shooting in 25 minutes in win over Florida State (1/7) ... Named ACC Rookie of Week on Jan. 8 after GT/FSU performances ... Scored 13 points (3-5 3FG) at Clemson (1/13) ... Made first college start at NC State (1/21) ... Started and played season-high 33 minutes against Pitt, scoring 13 points and dishing out five assists (1/31) ... Scored 16 points at Boston College (2/10) ... Scored career-high 19 points (17 in second half) against Virginia (2/13) ... Scored 15 points, including 11 in the game's final four minutes, in comeback win over Boston College (2/24) ... Recorded team-high 18 points, including four 3-pointers, in victory at UNC (2/27) ... Scored 15 points and dished out season-high seven assists against Virginia Tech (3/3); hit goahead free throw with three seconds remaining.

High School: 2017 Jordan Brand Classic Regional Team ... Ranked No. 45 in the ESPN Top 100, No. 12 at his position and first in Maryland ... 2017 All-Met Player of the Year ... 2017 DC State Athletic Association MVP... 2016 Washington, D.C. Gatorade Player of the Year ... 2017 American Family Insurance third team ALL-USA Boys Basketball Team ... 2017 Max Preps All-American, fifth team ... Two-time Washington Catholic Athletic Conference (WCAC) Player of the Year ... As a senior, set school's career scoring record with 2,266 points ... Won 2017 Triple Crown of WCAC Championship, DC State Athletic Association (DCSAA) Championship and Alhambra Catholic Invitational Tournament ... Also won Gonzaga D.C. Classic and took third at Les Schwab Invitational (Ore.) ... Eagles finished No. 1 in D.C. area, according to *The Washington Post final* rankings ... Averaged 17.6 points, 4.2 assists and 2.9 rebounds while leading Gonzaga to a 32-5 overall and 15-3 region record ... As a junior, averaged 22.0 points, 4.3 assists, 3.7 rebounds and 2.7 steals. Knocked down 47.3 percent of shots from three and hit 74.9 percent at the line ... Led Eagles (24-10) to the semifinals in both the WCAC and DCSAA ... As a sophomore won the WCAC Championship ... Skilled ball-handler with a dynamic combination of quickness and shooting ability who can finish in traffic with contact or hit long-range threes ... Played AAU ball for Team Takeover on the EYBL circuit ... Chose Miami over offers from Villanova, Georgetown, Notre Dame and Stanford.

**Personal:** Born July 22, 1998, in Mitchellville, Md. ... Parents are Marvin and Vanessa Lykes ... Sport administration major with a marketing minor ... Has donated his time as a youth basketball instructor, as well as volunteering both at his church and the National Foundation for Cancer Research as a peer tutor.

CAREE	R STA	TISTI(	cs		Total			3-Po	int		Free	Throws	5		Rebo	unds							Sco	ring	
Year	GP	GS	Min	Avg	FG	FGA	Pct	FG	FGA	Pct	FT	FTA	Pct	Off	Def	Tot	Avg	PF	FO	Ast	TO	Blk	StI	Pts	Avg
2017-18	32	10	690	21.6	100	249	.402	48	139	.345	59	82	.720	3	36	39	1.2	70	0	75	58	1	25	307	9.6
2018-19	32	32	1082	33.8	171	421	.406	61	192	.318	114	146	.781	14	72	86	2.7	72	0	103	93	1	43	517	16.2
2019-20	24	23	726	30.3	126	296	.426	44	116	.379	68	84	.810	9	41	50	2.1	64	1	60	50	7	26	364	15.2
TOTAL	88	65	2498	28.4	397	966	.411	153	447	.342	241	312	.772	26	149	175	2.0	206	1	238	201	9	94	1188	13.5





# KAMERON McGusty

REDSHIRT JUNIOR | GUARD | 6-5 | 192

10

13 21 12

Opposition

Louisville Florida Atlantic

Quinnipiac vs. Missouri State vs. Florida

vs. UConn at Illinois Alabama A&M

vs. Temple Coppin State at Clemson Duke

at Louisville

Pittsburgh at NC State Florida State

Virginia Tech at Pittsburgh

at Florida State Boston College

Wake Forest at Virginia Tech at Notre Dame at Georgia Tech

NC State

at North Carolina

at Duke

at UCF

# Katy, Texas | Oklahoma | Sunrise Christian Academy (Kan.)

- 20-Point Games: 10 (four in 2019-20)
- 10-Point Games: 47 (19 in 2019-20)
- 10-Rebound Games: Two (both in 2019-
- Double-Doubles: Two (both in 2019-20)
- Multi-dimensional offensive player adds experience to the backcourt
- Improved his strength, ball handling and 3-point shooting while redshirting in 2018-19
- A quality complement to Chris Lykes and DJ Vasiljevic with the ability to help bring out the best in them
- Wore No. 20 both years at Oklahoma
- Played against current Miami teammate Keith Stone on 1/28/17 when McGusty was at Oklahoma and Stone was at Florida
- Recorded the first double-digit rebounding output (10) and first double-double of his

career in his first road game at Miami, a victory at UCF (11/12) in

which he also paced the team in scoring (17) and tied his career best in assists (three)

- Scored exactly 22 points for the fifth time in his career in Miami's win over Quinnipiac (11/16)

- Recorded three-plus assists in six of his first nine games as a Hurricane, including hitting that figure in four consecutive games, after doing so twice in two seasons at Oklahoma
- Tallied five-plus rebounds in eight of his first 16 games at Miami after doing so three times in two years as a Sooner
- Twice connected on buzzer-beating jump-shots to end the first half this season, doing so both at UCF (11/12/19) and against Florida (11/22/19)
- Set career highs in points (28) and made 3-pointers (nine) versus Coppin State (12/23), tied his top career mark in made field goals (nine) and set a season high in steals (three), plus equaled his best marks of the year in free throws made (five) and attempted (six)
- Earned Co-ACC Player of the Week distinction on 12/23 after averaging 20.0 points on 58.3 percent shooting to go along with 7.5 boards in Miami's wins over Temple (12/17) and Coppin State (12/23), becoming the 10th Hurricane—13th total honor—to claim the award, including the first since Tonye Jekiri on 11/23/15
- After totaling five assists in his first six ACC games, amassed six, to go along with 15 points, in the overtime setback versus ninth-ranked Florida State (1/18)
- Did not play in the Hurricanes' game at North Carolina (1/25) due to back spasms, came off the bench for the first time against Virginia Tech (1/28) and then missed the contests versus Pittsburgh (2/2) and NC State (2/5) again due to back spasms, before returning at eighth-ranked Florida State (2/8) with eight minutes of play off the bench
- Set a new ACC high with 21 points in a career-high-tying 44 minutes in the triple-overtime win at Virginia Tech (2/19), including notching the game-tying three-point play with five seconds left in regulation

As a Redshirt Junior (2019-20): Co-ACC Player of the Week (12/23)

As a Junior (2018-19): Transferred from the University of Oklahoma ... Sat out season in accordance with NCAA transfer rules.

#### As a Sophomore at the University of Oklahoma (2017-18): Preseason All-Big 12 Team Honorable Mention

Played in 32 games, making eight starts ... Averaged 8.0 points per game in 18.5 minutes per game ... Shot 42.3 percent from field, 33.3 percent from 3-point range and 75.0 percent from free-throw line ... Averaged 8.1 points and shot 40.0 percent (20-50) from 3-point range in Big 12 play ... Had nine games of double-digit scoring, including two games with 20-plus points ... Shot 4-of-6 from the field to score nine points against Omaha

	2017-18 (at Ok	lahom	a)			2016-17 (at Ok	lahom	a)	
Α	Opposition	Р	Ŕ	Α		Opposition	Р	R	Α
1	Omaha	9	3	0		Northwestern State	3	1	0
1	Ball State	8	3	1		vs. Tulane	4	2	2
3	vs. Arkansas	7	2	1		vs. Northern Iowa	3	1	0
3	vs. Portland	7	2	2		vs. Clemson	14	1	0
1	vs. Oregon	5	0	0		Abilene Christian	6	2	3
3	North Texas	6	2	1		Northern Colorado	6	3	1
4	UTSA	3	4	0		at Wisconsin	11	1	0
3	vs. USC	8	1	1		Oral Roberts	8	3	2
3	at Wichita State	13	1	0		Wichita State	0	0	0
0	Northwestern State	15	6	0		Memphis	0	0	1
2	Northwestern	11	2	0		vs. Auburn	4	2	1
1	at TCU	22	2	0		Baylor	9	2	0
0	Oklahoma State	15	2	1		at TCU	11	3	3
1	at West Virginia	10	4	1		at Kansas State	20	1	0
1	Texas Tech	5	4	0		Kansas	13	1	1
1	TCU	3	0	0		Texas Tech	10	2	1
6	at Kansas State	0	1	0		at West Virginia	17	5	1
1	at Oklahoma State	5	2	0		Iowa State	19	2	0
-	Kansas	5	1	0		at Texas	21	1	1
1	at Alabama	3	2	0		Florida	10	2	0
-	Baylor	5	2	0		Oklahoma State	22	4	2
-	at Texas	4	1	0		at Texas Tech	16	3	1
1	West Virginia	0	0	0		West Virginia	11	3	1
2	at Iowa State	0	0	0		at Iowa State	13	3	0
0	at Texas Tech	13	1	0		Texas	11	2	1
1	Texas	9	0	0		at Oklahoma State	10	2	1
1	at Kansas	22	3	0		at Baylor	13	1	2
1	Kansas State	4	2	0		Kansas State	7	4	0
-	at Baylor	6	4	1		at Kansas	14	2	0
-	Iowa State	18	2	0		TCU	22	1	0
	vs. Oklahoma State	6	2	0		vs. TCU	9	7	1
	vs. Rhode Island	9	1	2					

2016-17 (at Ok	lahom P	a) R	<u>A</u>
Opposition Northwestern State	3	1	<u>A</u>
vs. Tulane	4		2
vs. Northern Iowa	3	1	0
vs. Clemson	14	1	0
Abilene Christian	6		3
Northern Colorado	6	3	1
at Wisconsin	11		Ö
Oral Roberts	8	3	2
Wichita State	0	0	0
Memphis	0		1
vs. Auburn	4	2	
Baylor	9	2	0
at TCU	11		3
at Kansas State	20		0
Kansas	13	1	1
Texas Tech	10	2	1
at West Virginia	17		1
Iowa State	19		0
at Texas	21	1	1
Florida	10	2	0
Oklahoma State	22	4	2
at Texas Tech	16	3	1
West Virginia	11	3	1
at Iowa State	13	3	0
Texas	11	2	1
at Oklahoma State	10	2	1
at Baylor	13	1	2
Kansas State	7	4	0
at Kansas	14	2	Ω

McGUSTY CAREER / SEASON HIGHS (Includes two years at University of Oklahoma)

Career: 28, vs. Coppin State, 12/21/19 Season: 28, vs. Coppin State, 12/21/19 21, at Virginia Tech, 2/19/20

Rebounds Career: 10~\*, vs. Temple, 12/17/19 Season: 10~\*, vs. Temple, 12/17/19 8, at NC State, 1/15/20 ACC:

Assists Career: 6, vs. Florida State, 1/18/20 Season: 6 vs. Florida State, 1/18/20 6, vs. Florida State, 1/18/20

Steals Career: 5, vs. Texas, 2/14/17 Season: 3, vs. Coppin State, 12/21/19 ACC: 1\*, at Louisville, 1/7/20

**Blocked Shots** Career: 2, vs. Northern Colorado, 11/29/16 Season: 1\*, at Virginia Tech, 2/19/20 ACC: 1\*, at Virginia Tech, 2/19/20

Field Goals Made Career: 9\*, vs. Coppin State, 12/21/19 Season: 9\*, vs. Coppin State, 12/21/19

8, vs. Pittsburgh, 1/12/20 Field Goal Attempts

Career: 18, at Clemson, 12/31/19 Season: 18, at Clemson, 12/31/19 18, at Clemson, 12/31/19 Free Throws Made

Career: 8, at Kansas State, 1/7/17 Season: 6, at Virginia Tech, 2/19/20 6, at Virginia Tech, 2/19/20

Free Throw Attempts Career: 9, at Kansas State, 1/7/17 Season: 8, at Virginia Tech, 2/19/20 8, at Virginia Tech, 2/19/20

3-Point Field Goals Made Career: 5, vs. Coppin State, 12/21/19 Season: 5, vs. Coppin State, 12/21/19 ACC: 3, at Louisville, 1/7/20

3-Point Field Goal Attempts Career: 8. at Kansas. 2/9/18 Season: 7\*, vs. Coppin State, 12/21/19 7, at Louisville, 1/7/20

Minutes Career: 44\*, at Virginia Tech, 2/19/20 Season: 44, at Virginia Tech, 2/19/20

44, at Virginia Tech, 2/19/20

ACC:

<sup>\*</sup> Recorded more than once with most recent listed ~ Regular season game at neutral site

# KAMERON McGusty



(11/12) ... Sunk a pair of 3-pointers and scored eight points against USC (12/8) ... Led Oklahoma reserves with a then-season-high 13 points at Wichita State (12/16), making 3-of-6 attempts from behind the arc ... Produced a career-high-tying 22 points against TCU (12/30) ... Came off bench to shoot 3-of-3 from deep and score 13 points at Texas Tech (2/13) ... Tied his career high with 22 points at Kansas (2/19) ... Scored 18 points with 4-of-7 3-point shooting against lowa State (3/2) Started and scored nine points in the NCAA Tournament Round of 64 against Rhode Island (3/15).

# As a Freshman at the University of Oklahoma (2016-17): All Big-12 Team Honorable Mention ... Big 12 All-Newcomer Team ... Big 12 Newcomer of the Week (3/5)

Played in all 31 games with 17 starts ... Averaged 10.9 points and 2.2 rebounds in 24.9 minutes ... Shot 43.0 percent from the field, 35.2 percent from 3-point range and 77.8 percent from the line ... During conference play, led the Sooners with 14.4 points (No. 12 in Big 12), 2.3 rebounds and 1.0 steal in 30.7 minutes per game ... Shot 30-of-79 (38.0 percent) from 3-point range in Big 12 games (No. 11 in Big 12) ... First Oklahoma freshman to earn All-Big 12 honors and All-Newcomer status since Tommy Mason-Griffin in 2009-10 ... Finished third in conference scoring among freshmen ... Had a double-figure scoring streak of 15 consecutive outings (Jan. 3-Feb. 21), the longest streak by a Sooner freshman since Jeff Webster (22) in 1990-91 and longest by any Big 12 freshman on the season ... Shot 4-of-4 from the field to score 11 points in first true road game at Wisconsin (12/3) ... Logged 20 points, shooting 5-of-9 from the field and 2-of-3 from 3-point range while making 8-of-9 foul shots, against Kansas State (1/7) ... Made his starting debut versus Kansas (1/10), scoring a team-best 13 points ... Notched 17 points at seventh-ranked West Virginia (1/18) ... Tallied 21 points at Texas (1/23) ... Posted 19 points against lowa State (1/21) ... Recorded a career-high 22 points against Oklahoma State (1/30) ... Scored 14 points against Kansas (2/27) ... Tied a career best with 22 points versus TCU (3/4).

High School: Graduated from Sunrise Christian Academy (Kan.) ... Consensus four-star, top-55 recruit ... Ranked as the No. 46 prospect, including the No. 10 shooting guard, by ESPN ... Tabbed as the No. 47 overall player, including seventh among shooting guards, by 247Sports, which placed him No. 41 on its composite list ... Listed as the nation's No. 51 recruit by Rivals ... Attended Seven Lakes High School (Texas) the first three years of his high school tenure ... Averaging 22 points, five rebounds and three rebounds as a junior, winning district offensive player of the year honors and helping team reach the third round of the state playoffs ... Became the first player in his district to win MVP as a sophomore after leading Seven Lakes to a perfect 14-0 mark in district play ... NBA standout Buddy Hield and former Miami basketball player Raphael Akpieiori also attended Sunrise Christian Academy.

Personal: Full name is Kameron Alexander McGusty ... Goes by Kam ... Born Sept. 9, 1997 ... Parents are Kerol McGusty and Julie Winn ... Father played basketball at Stephen F. Austin ... Mother is a talent acquisition manager ... Has a younger half-sister, Kylie, a younger stepsister, Jayden, and a younger stepbrother, Jackson ... Majoring in sport administration with a minor in sociology ... Favorite athlete is LeBron James because of his influence ... Chose Miami because of the opportunity to play and accomplish his goals ... Committed to Miami over Houston and Virginia Tech.

CAREER	STAT	ISTIC	cs		Total			3-Po	int		Free	Throws	6		Rebo	unds							Sco	ring	
Year	GP	GS	Min	Avg	FG	FGA	Pct	FG	FGA	Pct	FT	FTA	Pct	Off	Def	Tot	Avg	PF	FO	Ast	TO	Blk	Stl	Pts	Avg
2016-17*	31	17	771	24.9	125	291	.430	38	108	.352	49	63	.778	12	55	67	2.2	41	0	27	48	8	24	337	10.9
2017-18*	32	8	592	18.5	90	213	.423	34	102	.333	42	56	.750	12	50	62	1.9	34	0	11	26	1	11	256	8.0
2018-19	DNF	)																							
2019-20	25	19	735	29.4	121	271	.446	33	101	.327	49	66	.742	11	91	102	4.1	31	0	42	59	3	17	324	13.0
TOTAL	88	44	2098	23.8	336	775	.434	105	311	.338	140	185	.757	35	196	231	2.6	106	0	80	133	12	52	917	10.4
* - at Univ	ersit)	of C	Oklahor	na																					





# RODNEY MILLER, JR.

#14

REDSHIRT JUNIOR | CENTER | 7-0 | 238

# Laurelton, N.Y. | Oak Hill Academy (Va.)

- 10-Point Games: Ten (all in 2019-20)
- 10-Rebound Games: Two (both in 2019-20)
- Double-Doubles: One (one in 2019-20)
- Expected to have a strong season as one of the most improved players in the ACC
- Back-to-the-basket game is extremely fundamental
- Both left and right jump hooks are very difficult to
- In Miami's season opener against No. 5 Louisville (11/5), earned his first collegiate start and set thencareer highs in points (six), rebounds (nine) and minutes (20), as well as field goals made (three) and attempted (five)
- In the next game, against Florida Atlantic (11/8), logged his first double-digit point total, first two assists and first two steals as a Hurricane, while also setting new highs in field goals made (five) and attempted (six), plus minutes (32)
- Placed ninth in field goal percentage at the Charleston Classic with a 55.0 percent clip (11-of-20)
- Playing in his home state of New York, logged 11 high-tying five made field goals in the Hurricanes'
- Opposition Florida Atlantic at UCF Quinnipiac vs. Missouri State vs. Florida vs. UConn at Illinois Alabama A&M vs. Temple Coppin State at Clemson at Louisville 3 6 7 8 13 4 8 4 3 Pittsburgh 0 0 0 0 0 0 1 at NC State at Duke at North Carolina Virginia Tech at Pittsburgh NC State at Florida State Boston College Wake Forest 7 10 5 6 4 8 10 at Virginia Tech at Notre Dame at Georgia Tech Syracuse

2017-18	P	_	
Opposition Gardner-Webb	0	<u>R</u>	_
Navy	4	0	ď
Florida A&M	2	1	ď
vs. La Salle	0	0	ď
North Florida	U	U	
at Minnesota	-	-	
vs. Princeton	2	0	
	2	U	
Boston University	-	-	
at George Washington	-	-	
at Hawai'i	-		
vs. New Mexico State	0	1	
vs. Middle Tennessee	2	0	
at Pittsburgh	0	0	-
at Georgia Tech	0	0	-
Florida State	-	-	
at Clemson	-	-	
Duke	-	-	
at NC State	-	-	
Louisville	-	-	
at Florida State	-	-	
Pittsburgh	-	-	
at Virginia Tech	2	3	-
Wake Forest	1	0	-
at Boston College	0	0	-
Virginia	-	-	
Syracuse	-	-	
at Notre Dame	0	0	1
Boston College	-	-	
at North Carolina	-	-	
Virginia Tech	2	0	ı
vs. North Carolina	3	1	1
vs. Loyola Chicago	_	-	
,			

П	2016-17			
ı	Opposition	Р	R	Α
	Western Carolina	5	2	0
	at North Florida	4	3	0
	Penn	2	0	0
	s. Stanford	-	-	-
	vs. Iowa State	-	-	-
	vs. Florida	0	0	0
	Rutgers	0	0	0
	vs. Wofford	-	-	-
	South Carolina State	0	2	0
	Florida Atlantic	0	0	0
	George Washington	-	-	-
	Columbia	-	-	-
	NC State	0	0	0
	at Syracuse	0	0	0
	Notre Dame	-	-	-
	at Pittsburgh	0	0	0
	at Wake Forest	1	0	0
	at Duke	-	-	-
	Boston College	-	-	-
	North Carolina	-	-	-
	Florida State	0	0	0
	at NC State	-	-	-
	Virginia Tech	-	-	-
	at Louisville	0	0	0
	Georgia Tech	-	-	-
	Clemson	-	-	-
	at Virginia	-	-	-
	Duke	-	-	-
	at Virginia Tech	-	-	-
	at Florida State	-	-	-
	vs. Syracuse	-	-	-
	vs. North Carolina	2	1	0
	vs. Michigan State	0	1	0

MILLER	, JR.	CAREER / S	EASON HIGHS
Points			
Career	16*	at Pittsburgh	2/2/20

Season: 16\*, at Pittsburgh, 2/2/20 ACC: 16\*, at Pittsburgh, 2/2/20

Rebounds

Career: 13, at Duke, 1/21/20 Season: 13, at Duke, 1/21/20 13, at Duke, 1/21/20

Career: 2\*, at Illinois, 12/2/19 Season: 2\*, at Illinois, 12/2/19 ACC: 1\*, at Pittsburgh, 2/2/20

Steals

Career: 4, at Georgia Tech, 2/29/20 Season: 4, at Georgia Tech, 2/29/20 4, at Georgia Tech, 2/29/20

Blocked Shots

Career: 2\*, at North Carolina, 1/25/20 Season: 2\*, at North Carolina, 1/25/20 ACC: 2\*, at North Carolina, 1/25/20

Field Goals Made

Career: 6\*, at Pittsburgh, 2/2/20 Season: 6\*, at Pittsburgh, 2/2/20 ACC: 6\*, at Pittsburgh, 2/2/20

Field Goal Attempts
Career: 9\*, at Pittsburgh, 2/2/20 Season: 9\*, at Pittsburgh, 2/2/20 ACC: 9, at Pittsburgh, 2/2/20

Free Throws Made

Career: 5, at Duke, 1/21/20 Season: 5, at Duke, 1/21/20 ACC: 5, at Duke, 1/21/20

Free Throw Attempts

Career: 6\*, at Duke, 1/21/20 Season: 6, at Duke, 1/21/20 6, at Duke, 1/21/20

3-Point Field Goals Made

Career: N/A Season: N/A

3-Point Field Goal Attempts

Career: N/A Season: N/A ACC: N/A Minutes

Career: 36, vs. Pittsburgh, 1/12/20 Season: 36, vs. Pittsburgh, 1/12/20 36, vs. Pittsburgh, 1/12/20

\* Recorded more than once with most recent listed

points, a career-high-tying nine boards and a career-

victory over Temple (12/17) at the Barclays Center - Set career highs in points (16), made field goals (six) and made free throws (four), the latter since surpassed, at NC State (1/15)

- In his first game action at Cameron Indoor Stadium, logged his first double-digit rebounding game and first double-double,

finishing with 13 points and 13 rebounds, the latter the most by a Hurricane in 2019-20, in the setback versus eighth-ranked Duke (1/21)

- After notching double-digit points three previous times in his career, did so five times in a six-game span from 1/15/20 to 2/2/20, including hitting that mark in four consecutive outings

- Suffered a left ankle injury versus NC State (2/5) that limited him to just 21 minutes and, after starting the first 22 games, then kept him out of action at eighth-ranked Florida State (2/8) and had him come off the bench against Boston College (2/12)

- In the win over Wake Forest (2/15), logged double-digit rebounds for the second time as a collegian, finishing with 10

As a Junior (2018-19): Redshirted and did not compete.

As a Sophomore (2017-18): Played in 15 games off bench, including seven in ACC play ... Averaged 1.1 points and 0.5 rebounds per game ... Scored four points in five minutes of action against Navy (11/12) ... Played season-high six minutes against Middle Tennessee (12/25) ... Scored two points and matched career high with three rebounds at Virginia Tech (2/3) ... Recorded three points in five minutes of action in ACC tournament against North Carolina (3/8).

As a Freshman (2016-17): Played 15 games ... Averaged 0.9 points, 0.6 rebounds, 0.1 blocks in 3.8 minutes per game ... Totaled 14 points, nine rebounds and one block in 57 minutes ... Hit 45.5 percent (5-of-11) from the field, and 44.4 percent (4-of-9) at the line ... Season highs: 5 points vs. Western Carolina (11/11); 3 rebounds at North Florida (11/16); 1 blocked shot vs. NC State (12/31); 11 minutes at North Florida (11/16) ... Played in six ACC games ... In ACC play, totaled one point in 10 minutes.

High School: Consensus four-star recruit, ranked No. 90 overall by Scout.com and No. 96 by 247.com ... As a center, was ranked No. 15 by ESPN and No. 17 by Scout.com ... Has a 7-foot-1-inch wingspan ... In 2014 participated in the Nike Elite 100 ... Played AAU ball for the NY Lightning ... Played freshman season at St. Benedict's (N.J.) ... On Oak Hill's Honor Court, a leadership committee where student members are chosen by the administration for their citizenship and sound ethical and moral judgment.

Personal: Born Dec. 29, 1996 ... Parents are Rodney, Sr., and Maria ... Has a sister, Sasha ... Majoring in sport administration ... Started playing basketball at age 11 and first dunk was at age 12, in the Rucker League ... While attending Eaglebrook School (Mass.) in seventh and eighth grade, also competed in middle school baseball and water polo.

CAREER	STAT	ISTI	cs		Total			3-Po	int		Free	Throws	s		Rebo	ounds							Scor	ing	
Year	GP	GS	Min	Avg	FG	FGA	Pct	FG	FGA	Pct	FT	FTA	Pct	Off	Def	Tot	Avg	PF	FO	Ast	TO	Blk	StI	Pts	Avg
2016-17	15	0	57	3.8	5	11	.455	0	0	.000	4	9	.444	4	5	9	0.6	6	0	0	1	1	0	14	0.9
2017-18	15	0	52	3.5	8	14	.571	0	0	.000	2	12	.167	3	4	7	0.5	7	0	0	3	1	0	18	1.2
2018-19	DN	>																							
2019-20	27	26	672	24.9	88	151	.583	0	1	.000	30	51	.588	53	103	156	5.8	63	0	12	21	21	18	206	7.6
TOTAL	57	26	781	13.7	101	176	.574	0	1	.000	36	72	.500	60	112	172	3.0	76	0	12	25	23	18	238	4.2



# Keith Stone

REDSHIRT SENIOR | FORWARD | 6-8 | 244

Opposition
--Iner-Webb 2017-18 (at Florida)

New Hampshire

North Florida

vs. Stanford vs. Gonzaga vs. Duke Florida State

Loyola Chicago vs. Cincinnati

vs. Clemson

James Madison Incarnate Word Vanderbilt

at Texas A&M

Mississippi State at Ole Miss

at Missouri

at Kentucky

at Georgia Alabama LSU

at South Carolina

Georgia at Vanderbilt at Tennessee

at Alabama Kentucky

vs. Arkansas

vs. St. Bonaventure

0

2016-17 (at Florida)

Opposition
vs. FGCU
vs. Mercer
vs. St. Bonaventure

vs. Belmont vs. Seton Hall vs. Gonzaga

at North Florida vs. Duke

at Florida State

Arkansas-Little Rock at Arkansas

vs. Charlotte

Ole Miss

Georgia at South Carolina

at Oklahoma Missouri Kentucky at Georgia

Texas A&M

at Auburn at Mississippi State

South Carolina

at Kentucky

Arkansas at Vanderbilt

vs. Vanderbilt

vs. Virginia vs. Wisconsir

vs. East Tenn. State

vs. South Carolina

vs. Miami

### Deerfield Beach, Fla. | Florida | Zion Lutheran

2018-19 (at Florida

Opposition
at Florida State
Charleston Southern

vs. Oklahoma
vs. Stanford
vs. Butler
North Florida
vs. West Virginia
Michigan State

La Salle

Mercer

vs. FGCU

at Arkansas

at Georgia

at TCU

18 6 1

Ole Miss

at Auburn

at Tennessee Vanderbilt

at Alabama

at LSU Missouri at Vanderbilt

vs. Arkansas vs. LSU vs. Auburn vs. Nevada

vs. Michigan

Georgia

LSU

Texas A&M

Tennessee at Mississippi State

PRA

Opposition

Louisville Florida Atlantic

at UCF Quinnipiac vs. Missouri State vs. Florida vs. UConn at Illinois Alabama A&M

vs. Temple

Coppin State at Clemson Duke

at Louisville

Pittsburgh at NC State Florida State

at Pittsburgh

at Florida State Boston College

at Georgia Tech

Wake Forest

NC State

at North Carolina

at Duke

at UCF

- 20-Point Games: Three (zero in 2019-20)
- 10-Point Games: 22 (three in 2019-201
- 10-Rebound Games: Two (one in 2019-20)
- Double-Doubles: One (one in 2019-20)
- A consistent threat from 3-point line
- Has the ability to switch all
- screens and guard smaller players - Wore No. 25 his final three years at Florida after donning No. 23 during his redshirt season in 2015-16
- On 1/28/17, helped Florida to an 84-52 road win over current Miami teammate Kameron McGusty when he was at Oklahoma
- Also helped the Gators to a 66-60 victory in Newark, N.J., over current Miami teammate Nysier Brooks on 12/9/18 when Brooks was at Cincinnati
- Twice competed against Miami while at Florida, the first during his

Orlando, Fla., a game in which he logged his first double-digit point

66-55, on 12/8/15 and the second in a 65-56 victory on 11/27/16 in total (15)

Virginia Syracuse redshirt year when the Gators lost,

- Played 14 minutes in his Miami debut in the victory at Illinois (12/2/19), his first action in 317 days after missing 26 games (19 at Florida and seven at Miami) due to a right knee injury suffered on 1/19/19 while with the Gators - In just his third game playing for Miami, scored 13 points on 4-of-5 shooting from the field and 5-of-7 shooting from the line to help the team defeat Temple (12/17) at the

- Logged six points, a game-high nine rebounds and two assists in 27 minutes of action—the latter three marks all then-season highs—at Clemson (12/31) in his first appearance in an ACC contest
- Suffered a left knee injury in advance of Miami's game at No. 13/11 Louisville (1/7) and missed six games before returning to action against Virginia Tech (1/28)
- Earned his first start as a Hurricane, in place of the injured Rodney Miller, Jr., at eighth-ranked Florida State (2/8)
- In a career-high 47 of action in the triple-overtime victory at Virginia Tech (2/19), logged his first-career double-double, finishing with 12 points and a career-high 18 rebounds, the latter mark setting a new program record for ACC competition and tying for the second-most in a game by an ACC player in 2019-20

As a Redshirt Junior at Florida (2018-19): Averaged 6.1 points and 3.9 rebounds in 17 games with 13 starts ... Suffered a season-ending left knee injury at Georgia (1/19) ... Scored in double figures three times in non-conference play ... Posted nine points and eight boards in the victory over West Virginia (12/4) in the Jimmy V Classic at Madison Square Garden ... Logged a season-high 12 points in a win at Butler (12/29) ... Scored eight points in nine minutes in the aforementioned game against Georgia ... Gators went 20-16 (9-9 SEC) and advanced to the NCAA Tournament Round of 32.

As a Redshirt Sophomore at Florida (2017-18): Averaged 8.8 points and 4.3 rebounds per game, starting 26 games and appearing in all 34 ... Scored 20-plus points three times ... Scored a then-career-high 18 points and set new career highs in made field goals (seven) and 3-pointers (four) in a win at No. 11 Texas A&M (1/2) ... Tallied a career-high 23 points at Ole Miss (1/13) and shot 13-of-18 from the line, good for the most attempts by a Gator since Joakim Noah (22) in 2006 ... Led the team with 22 points in the SEC Tournament game against Arkansas (3/9) ... Posted his first 10-rebound game versus Texas Tech (3/17) in the NCAA Tournament Round of 32 ... Helped the team finish 21-13 (11-7) and make the second round of the NCAA Tournament.

As a Redshirt Freshman at Florida (2016-17): Averaged 3.6 points and 2.2 rebounds in 34 appearances, all off the bench ... Tallied 15 points and eight rebounds against Miami (11/27) at the AdvoCare Invitational ... Led the team with 14 points in a win at Alabama (1/10) ... Scored 17 points in a victory at Georgia (1/14), including making a go-ahead 3-pointer in overtime to give Florida the lead for good ... Helped the Gators go 27-9 (14-4 SEC) and reach the NCAA Tournament Elite Eight.

As a Freshman at Florida (2015-16): Redshirted and did not compete ... Gators finished 21-15 (9-9 SEC) and made the NIT quarterfinals.

STONE CAREER / SEASON HIGHS (includes three years at University of Florida) Career: 23, at Ole Miss, 1/13/18 Season: 13~, vs. Temple, 12/17/19 12, at Virginia Tech, 2/19/20

Rebounds Career: 18, at Virginia Tech, 2/19/20 Season: 18, at Virginia Tech, 2/19/20

18m at Virginia Tech, 2/19/20 Assists

Career: 3\*, vs. Gardner-Webb, 11/3/17 Season: 2, at Clemson, 12/31/19 2, at Clemson, 12/31/19 ACC: Steals

Career: 3\*, vs. Duke, 1/4/20 Season: 3, vs. Duke, 1/4/20 ACC: 3, vs. Duke, 1/4/20 Blocked Shots

Career: 3!\*, vs. St. Bonaventure, 3/15/18 Season: 2, at Virginia Tech, 2/19/20 ACC: 2, at Virginia Tech, 2/19/20

Field Goals Made Career: 8<sup>^</sup>, vs. Arkansas, 3/9/18 Season: 5, at Virginia Tech, 2/19/20 5, at Virginia Tech, 2/19/20

Field Goal Attempts Career: 14, at Texas A&M, 1/2/18 Season: 10, at Virginia Tech, 2/19/20 10, at Virginia Tech, 2/19/20

Free Throws Made Career: 13, at Ole Miss, 1/13/18 Season: 5~, vs. Temple, 12/17/19 ACC: 4, vs. NC State, 2/5/20

Free Throw Attempts Career: 18, at Ole Miss, 1/13/18 Season: 7~, vs. Temple, 12/17/19 4, vs. NC State, 2/5/20

3-Point Field Goals Made Career: 8<sup>^\*</sup>, vs. Arkansas, 3/9/18 Season: 2, at Notre Dame, 2/23/20 2, at Notre Dame, 2/23/20

3-Point Field Goal Attempts Career: 6\*, at Notre Dame, 2/23/20 Season: 6, at Notre Dame, 2/23/20 6, at Notre Dame, 2/23/20

Minutes

Career: 47, at Virginia Tech, 2/19/20 Season: 47, at Virginia Tech, 2/19/20 47, at Virginia Tech, 2/19/20

- \* Recorded more than once with most recent listed
- ~ Regular season game at neutral site
- I NCAA Tournament
- SEC Tournament

High School: Graduated from Zion Lutheran ... Considered a four-star recruit by both ESPN and Rivals, as well as a three-star prospect by 247Sports ... Ranked No. 82 nationally, including seventh in the state and No. 13 nationally by ESPN ... Tabbed No. 94 overall by Rivals and No. 148 by 247Sports, placing No. 82 on the latter's composite list ... Named an FACA 2A All-State honoree as a senior ... Led his team to a 20-8 mark and an appearance in the 2A regional semifinals that year.

Personal: Full name is Keith Martin Stone ... Nicknames are K-Stone and K-Smooth ... Born Aug. 25, 1997 ... Parents are William Stone and Julia Nero ... Has an older brother, Jeremy, and a older sister, Kira ... Wears No. 4 because it was his number his last year of AAU basketball and as a dedication to someone close to him ... Graduated from the University of Florida in May 2018 and pursuing a master's degree in liberal arts at Miami ... Favorite athletes are Carmelo Anthony and Jamal Mashburn ... Best sports memory is hitting a game winner against Ocala High School ... Chose Miami because it is close to home and he loved both the staff and the players ... Committed to Miami over Arizona, Arkansas, Maryland, Nevada, USC and others.

CAREER	STAT	ISTIC	cs		Tota			3-Pc	int		Free	Throws	5		Rebo	ounds							Sco	ring	
Year	GP	GS	Min	Avg	FG	FGA	Pct	FG	FGA	Pct	FT	FTA	Pct	Off	Def	Tot	Avg	PF	FO	Ast	TO	Blk	StI	Pts	Avg
2015-16*	DNF	)																							
2016-17*	34	0	410	12.1	44	104	.423	15	46	.326	20	31	.645	29	45	74	2.2	46	1	18	23	7	11	123	3.6
2017-18*	34	26	817	24.0	98	224	.438	39	92	.424	65	90	.722	53	94	147	4.3	91	1	24	46	29	20	300	8.8
2018-19*	17	13	326	19.2	34	87	.391	15	37	.405	20	33	.606	21	46	67	3.9	34	0	10	24	9	14	103	6.1
2019-20	15	6	322	21.5	24	71	.338	5	30	.167	18	24	.750	23	43	66	4.4	43	2	9	12	8	14	71	4.7
TOTAL	100	45	1875	18.8	200	486	.412	74	205	.361	123	178	.691	126	228	354	3.5	214	4	61	105	53	59	597	6.0
* - at Univ	ersity/	of F	lorida																						





# DEJAN "DJ" VASILJEVIC

SENIOR | GUARD | 6-3 | 190

# Melbourne, Australia | Australian Institute of Sport

- 20-Point Games: Nine (three in 2019-20) - 10-Point Games: 63
- 10-Rebound Games: Two (one in 2019-20)
- One (zero in 2019-20)
- Double-Doubles: Two (one in 2019-20)
- Considered by Jim Larrañaga to be one of the best 3-point shooters he has coached
- Long-range shooting ability is his most consistent asset, but

Opposition Louisville Florida Atlantic 3 4 10 2 at UCF at UCF Quinnipiac vs. Missouri State vs. Florida vs. UConn at Illinois Alabama A&M vs. Temple Coppin State Coppin State at Clemson Duke at Louisville Pittsburgh at NC State Florida State at Duke at North Carolina Virginia Tech at Pittsburgh NC State at Florida State Boston College Wake Forest 1 at Georgia Tech

2016-17

VASILJEVIC CAREER / SEASON HIGHS

25~, vs. Missouri State, 11/21/19 Season: 25~, vs. Missouri State, 11/21/19 ACC: 22, vs. Clemson, 2/13/19

Rebounds

Career: 10\*, vs. Quinnipiac, 11/16/19 Season: 10, vs. Quinnipiac, 11/16/19 10, vs. Notre Dame, 2/6/19

Career: 5~, vs. Seton Hall, 11/25/18 Season: 4, at UCF, 11/12/19 4\*, vs. Georgia Tech, 2/23/19

Steals

Career: 4, vs. Pittsburgh, 3/5/19 Season: 2\*, vs. Florida State, 1/18/20 4, vs. Pittsburgh, 3/5/19

Blocked Shots

Career: 1\*, vs. Clemson, 2/13/19

Season: N/A

1, vs. Clemson, 2/13/19

Field Goals Made

Career: 9,~ vs. Missouri State, 11/21/19 Season: 9~, vs. Missouri State, 11/21/19 ACC: 7\*, vs. Virginia Tech, 1/28/20

Field Goal Attempts

Career: 22, vs. NC State, 2/5/20 Season: 22, vs. NC State, 2/5/20 ACC: 22, vs. NC State, 2/5/20

Free Throws Made

Career: 8, vs. Coppin State, 12/21/19 Season: 8, vs. Coppin State, 12/21/19 ACC: 6, at NC State, 1/15/20

Free Throw Attempts

Career: 8, vs. Coppin State, 12/21/19 Season: 8, vs. Coppin State, 12/21/19

5, at Clemson, 12/31/19 3-Point Field Goals Made

Career: 6\*, at Illinois, 12/2/19 Season: 6, at Illinois, 12/2/19 6\*, at Florida State, 1/27/18 3-Point Field Goal Attempts

Career: 14, vs. NC State, 2/5/20 Season: 14, vs. NC State, 2/5/20 ACC: 14, vs. NC State, 2/5/20

Minutes

Career: 44, at Virginia Tech, 2/19/20 Season: 44, at Virginia Tech, 2/19/20 44, at Virginia Tech, 2/19/20

\* Recorded more than once with most recent listed

~ Regular season game at neutral site

# (21 in 2019-20) - Five-Assist Games:

Opposition	P	R	<u> A</u>
Lehigh	16	3	2
Stephen F. Austin	17	4	0
Bethune-Cookman	20	5	2
vs. La Salle	15	7	3
vs. Fresno State	12	5	1
vs. Seton Hall	8	5	5
Rutgers	3	3	0
vs. Yale	17	6	1
at Penn	10	3	0
Houston Baptist	13	5	4
Florida Atlantic	9	5	3
Campbell	10	4	2
NC State	6	3	1
at Louisville	19	4	0
at Florida State	6	5	-1
Wake Forest	14	4	0
North Carolina	3	3	0
at Syracuse	11	8	-1
Florida State	12	3	0
Virginia Tech	8	1	2
at Virginia	0	2	0
Notre Dame	15	10	-1
at North Carolina	11	7	2
Clemson	22	3	2
at Boston College	2	1	0
Georgia Tech	21	5	4
at Wake Forest	12	6	0
at Duke	4	5	0
Pittsburgh	13	4	0
at Virginia Tech	9	6	0
vs. Wake Forest	21	6	0
vs. Virginia Tech	17	3	0

Opposition	Р_	ĸ	<u>A</u>	Opposition	Р_	
Gardner-Webb	7	2	0	Western Carolina	11	
Navy	16	3	0	at North Florida	13	
Florida A&M	15	4	2	Penn	11	
vs. La Salle	8	1	0	vs. Stanford	3	
North Florida	2	2	0	vs. Iowa State	5	
at Minnesota	11	2	0	vs. Florida	0	
vs. Princeton	20	3	1	Rutgers	3	
Boston University	15	5	0	vs. Wofford	6	
at George Washington		1	0	South Carolina State	17	
at Hawai'i	6	3	0	Florida Atlantic	2	
vs. New Mexico State	15	5	1	George Washington	6	
vs. Middle Tennessee	13	5	1	Columbia	3	
at Pittsburgh	3	2	0	NC State	3	
at Georgia Tech	3	1	0	at Syracuse	18	
Florida State	8	3	4	Notre Dame	3	
at Clemson	0	0	0	at Pittsburgh	6	
Duke	0	2	0	at Wake Forest	3	
at NC State	6	4	0	at Duke	0	
Louisville	0	0	0	Boston College	3	
at Florida State	20	2	0	North Carolina	3	
Pittsburgh	8	3	0	Florida State	3	
at Virginia Tech	14	1	0	at NC State	0	
Wake Forest	9	5	1	Virginia Tech	5	
at Boston College	17	6	0	at Louisville	3	
Virginia	5	0	0	Georgia Tech	13	
Syracuse	6	3	1	Clemson	5	
at Notre Dame	3	0	0	at Virginia	10	
Boston College	8	2	1	Duke	0	
at North Carolina	10	3	0	at Virginia Tech	9	
Virginia Tech	16	1	1	at Florida State	9	
vs. North Carolina	6	1	0	vs. Syracuse	13	
vs. Loyola Chicago	9	5	1	vs. North Carolina	6	
				vs. Michigan State	2	

then making runners, floaters and a variety of layups - Wore No. 4 as a freshman in 2016-17

is also very effective getting in the paint and

- Led the ACC with a 41.1 percent 3-point mark in 2017-18, becoming the fifth Hurricane to pace the league and the first since Malcolm Grant in 2010-11
- Set new career highs in points (25) and made field goals (nine) in the win over Missouri State (11/21), starting 9-of-11 from the floor before finishing 9-of-13
- Finished tied for first at the Charleston Classic in 3-point percentage (50.0, 7-of-14), as well as eighth in scoring (14.7) and No. 10 in field goal percentage (54.8, 17-of-31)
- In the Hurricanes' win over Temple (12/17) at the Barclays Center, became the 40th player in program history to reach 1,000 career points, including the ninth under Jim Larrañaga
- Went 8-of-8 from the line against Coppin State (12/21), setting career highs in both makes and attempts
- Connected on at least one 3-pointer in the first 20 contests of both his junior and senior campaigns before going without a make in the 21st-snapping 33- and 22-game streaks-both years
- Selected as one of 30 Senior CLASS Award candidates in the country, including the only representative from the ACC
- Tabbed as one of 10 ACC players on the Dos Equis 3X3U National Championship Watch List
- One of two men's basketball players to be selected as a 2020 ACC Postgraduate Scholarship recipient
- One of four Hurricanes with at least 250 made 3-pointers and one of four with at least 100 makes in ACC play, joining Jack McClinton as the lone players in both groups
- Ranks third all-time at Miami in 3-pointers made (262) and attempted (714), as well as No. 17 in 3-point percentage (36.7)
- Currently tied with Virginia's Joe Harris at No. 22 on the ACC's all-time made 3-pointers leaderboard
- Started a GoFundMe page on 1/2 to raise money for the New South Wales Fire Service for its bushfire crisis relief efforts in his home country of Australia and is donating \$5 for every 3-pointer he makes in ACC play-currently at \$170 from 34 makes in 18 games-in a pledge that ESPN's Jay Bilas, Holly Rowe and Dan Shulman all matched on 1/4 before Miami's game against Duke

As a Senior (2019-20): Senior CLASS Award candidate ... Dos Equis 3X3U National Championship Watch List ... ACC Postgraduate Scholarship recipient

As a Junior (2018-19): Played in all 32 games, with 25 starts ... Finished sixth in ACC in 3-point field goals made (2.53/game) ... Hit three or more 3-pointers in 16 games ... Had streak of 33 consecutive games with at least one 3-pointer made snapped on Feb. 2 at Virginia (at the time, was longest active streak in ACC, third-longest in program history and 20th-longest in ACC history) ... Placed No. 21 in the ACC in minutes per game (32.0) ... Hit four 3-pointers and scored 16 points in season opener against Lehigh (11/9) ... Averaged 11.7 ppg and 5.7 rpg in three games at Wooden

# DEJAN "DJ" VASILJEVIC



Legacy ... Hit season-high five 3-pointers and scored 19 points at Louisville (1/6) ... Recorded first-career double-double with 15 points and 10 rebounds against Notre Dame (2/6) ... Scored career-high 22 points in win over Clemson (2/13) and hit his first five 3-point attempts to start the second half ... Posted 21 points, including five 3-pointers, against Georgia Tech (2/23) ... Scored 21 points against Wake Forest (3/12) and 17 versus Virginia Tech (3/13) in ACC Tournament, finishing 8-of-17 overall from 3-point range ... Played all 40 minutes for first time in career in the contest against the Hokies.

#### As a Sophomore (2017-18): All-ACC Academic Team

Played in all 32 games, with 20 starts ... Averaged 9.0 points and 2.5 rebounds per game ... Led ACC in 3-point FG percentage at 41.1 percent (67-163) ... Led team in 3-point field goals (67) ... Hit at least one 3-pointer in 29 of 32 games, including 20 games with two or more ... Hit at least one 3-pointer in 13 straight games to end season ... Connected 32-of-66 3-point attempts over last 11 games of season (.485) ... Made first college start in 2017-18 season opener against Gardner-Webb after coming off bench in all 33 games his freshman year ... After tough shooting night in opener, bounced back to score 16 points against Navy and 15 against Florida A&M ... Hit 3-of-5 from 3-point range and scored 11 points in win at No. 12 Minnesota (11/29) ... Scored career-high 20 points and hit 5-of-7 3-pointers in win over Princeton (12/2) ... Recorded 15 points and hit 3-of-6 3-pointers in win over Boston U. (12/5) ... Averaged 11.3 points and 4.3 rebounds in three games at Diamond Head Classic ... Hit six 3-pointers (five in second half) and matched career high with 20 points at Florida State (1/27) ... Scored 14 points, including nine in the first 5:26, in win at Virginia Tech (2/3) ... Scored 17 points at Boston College, including 11 of Miami's first 16 points (2/10) ... Perfect from field in win at UNC: 4-4 FG, 2-2 3FG, 10 points (2/27) ... Scored team-high 16 points, including 4-6 from 3-point range, in win over Virginia Tech (3/3) ... Hit 4-of-5 field-goal attempts and scored nine points with five rebounds in NCAA Tournament against Loyola Chicago (3/15).

#### As a Freshman (2016-17):

*Miami Record Book Listings:* Freshman – Season (since 2004-05): No. 1 3-point field goals made (51), No. 1 3-point field goals attempted (146), No. 5 3-point field goal percentage (34.9% / 51-146).

Freshman – Game (since 2004-05): T-No. 1 3-point field goals made (6), T-No. 1 3-point field goal attempts (12), No. 3 3-point field goal attempts (11).

Season: Played in all 33 games ... Averaged 6.0 points, 1.3 rebounds, 0.5 assists, 0.3 steals in 17.5 minutes per game ... Totaled 197 points, 44 rebounds, 15 assists, 11 steals in 577 minutes ... Hit 35.7 percent (65-182) from the field, 34.9 percent (51-146) from three and 80.0 percent (16-20) at the line ... Led or tied for team high in scoring once and steals twice ... Scored in double digits in eight games ... Notched 3-pointer in 26 outings ... Hit multiple 3-pointers in 13 games ... Multiple assists twice ... Season highs: 18 points at Syracuse, 1/4; 4 rebounds at Virginia, 2/20; 2 assists, twice; 1 steal, 10 times; 1 blocked shot vs. Stanford, 11/24; 29 minutes at Virginia, 2/20 ... Played in all 18 ACC games ... In ACC play averaged 5.3 points, 1.4 rebounds, 0.2 assists, 0.2 steals in 16.7 minutes ... In ACC play totaled 96 points, 25 rebounds, 4 assists and 4 steals in 301 minutes ... Connected on 34.4 percent (32-93) from the field, 33.3 percent (26-78) from three and 60.0 percent (6-10) at the line ... In two ACC Tournament games, averaged 9.5 points, 1.0 rebounds, 1.0 assists and 1.0 steals in 20.5 minutes per game ... Shot 6-18 from the field, 4-14 from three and 3-3 at the line ... In one NCAA Tournament game, had two points, two rebounds, one assist and one steal in 16 minutes ... Hit 1-3 from the field.

High School: Experience of playing in FIBA World Championships ... At 2015 FIBA U19 World Championships in Greece, averaged 13.3 points, 3.1 rebounds and 1.0 assists per game ... At 2014 FIBA U18 Oceania Championships, averaged of 12.6 points, 4.6 rebounds and 4.2 assists per game ... All-tournament team at the 2014 U17s, where he averaged 17.4 points, 6.6 rebounds and 1.3 assists per game and led team to silver medal ... Leading scorer at the 2013 FIBA Oceania U16 Championships, putting up 19.3 points, 3.7 rebounds and 1.0 assists per game ... Won national title with Victorian U18s team ... Captain of the U17 Australian team ... Played in the 2015 Basketball Without Borders Camp ... Participated in adidas Nations Tournament in Los Angeles ... Played at the Australian Institute of Sport (AIS) ... Played in U20 National Championships in Ipswich, averaging 16.3 points, 3.9 rebounds and 1.9 assists, hitting 48 percent of his shots, while notching 20-plus points in three games, with a high of 25 in his first outing.

Personal: Name is pronounced DAY-On Vuh-SEE-Luh-Vitch ... Goes by DJ ... Born April 26, 1997 in Calgary, Alberta, Canada, but moved to Melbourne, Australia, at age six ... Of Serbian descent ... Parents are Todor and Danijela Vasiljevic ... Both parents played semi-pro handball ... Has a younger sister, Ivana ... Started playing basketball at age 12 ... Shaping his game into the mold of Croatian scoring legend, Drazen Petrovic ... Chose to attend Miami over offers from LSU, Louisville and Stanford, among others ... Graduated in May 2019 after majoring in management and minoring in economics ... Enrolled in Miami's graduate sport administration program.

CAREER	STAT	ISTIC	cs		Total			3-Po	int		Free	Throws	6		Rebo	ounds							Scor	ring	
Year	GP	GS	Min	Avg	FG	FGA	Pct	FG	FGA	Pct	FT	FTA	Pct	Off	Def	Tot	Avg	PF	FO	Ast	TO	Blk	StI	Pts	Avg
2016-17	33	0	577	17.5	65	182	.357	51	146	.349	16	20	.800	5	39	44	1.3	31	0	15	13	1	11	197	6.0
2017-18	32	20	731	22.8	104	231	.450	67	163	.411	14	16	.875	15	65	80	2.5	49	0	14	16	2	13	289	9.0
2018-19	32	25	1024	32.0	125	312	.401	81	221	.367	45	49	.918	33	111	144	4.5	50	0	37	27	1	22	376	11.8
2019-20	28	28	948	33.9	125	304	.411	63	184	.342	56	64	.875	8	109	117	4.2	35	0	29	26	2	18	369	13.2
TOTAL	125	73	3280	26.2	419	1029	.407	262	714	.367	131	149	.879	61	324	385	3.1	165	0	95	82	6	64	1231	9.8





# SAM WAARDENBURG

REDSHIRT JUNIOR | FORWARD | 6-10 | 215

### Auckland, New Zealand | Rangitoto College

- 10-Point Games: 12 (five in 2019-20)
- 10-Rebound Games: Five (all in 2019-20)
- Has the potential to be Miami's best defender and is both bigger and stronger than he was the past two
- A quality 3-point shooter who can also drive to the rim and finish strong
- One of four players, just three of whom are on scholarship, from New Zealand in a high-major league (ACC, Big 12, BIG EAST, Big Ten, Pac-12 and SEC), along with DePaul's Flynn Cameron (Auckland), Washington's Sam Timmins (Dunedin) and TCU walk-on Harrison Young (Auckland)
- Logged his first-career double-digit rebounding game by tallying 11 against Florida Atlantic (11/8) and finished one
- Coppin State (12/23), posting a career-high 15 points and co-career-best 11 rebounds, as well as setting new top

in made 3-pointers (three)

Opposition Louisville Florida Atlantic at UCF Quinnipiac vs. Missouri State vs. Florida 5 8 9 5 11 6 6 10 vs. UConn at Illinois Alabama A&M vs. Temple Coppin State at Clemson Duke at Louisville 10 3 11 Pittsburgh at NC State Florida State at Duke at North Carolina Virginia Tech at Pittsburgh NC State at Florida State Boston College Wake Forest at Virginia Tech at Notre Dame at Georgia Tech

2018-19				
<u>Opposition</u>	Р	R	_ <u>A</u>	Opp
Lehigh	11	5	2	Gard
Stephen F. Austin	2	4	5	Nav
Bethune-Cookman	8	4	1	Flori
vs. La Salle	10	4	2	vs. L
vs. Fresno State	6	4	0	Nort
vs. Seton Hall	5	5	0	at M
Rutgers	2	3	0	vs. F
vs. Yale	0	0	0	Bost
at Penn	14	3	0	at G
Houston Baptist	6	3	1	at Ha
Florida Atlantic	4	2	1	vs. N
Campbell	2	4	1	vs. N
NC State	0	0	0	at Pi
at Louisville	2	8	1	at G
at Florida State	4	0	0	Flori
Wake Forest	6	9	3	at Cl
North Carolina	5	3	3	Duke
at Syracuse	0	3	1	at N
Florida State	13	2	1	Loui
Virginia Tech	9	6	3	at FI
at Virginia	10	3	0	Pitts
Notre Dame	2	5	0	at Vi
at North Carolina	8	3	1	Wak
Clemson	6	2	0	at Bo
at Boston College	10	5	2	Virgi
Georgia Tech	7	2	1	Syra
at Wake Forest	4	1	3	at No
at Duke	6	3	2	Bost
Pittsburgh	0	1	2	at No
at Virginia Tech	0	5	0	Virgi
vs. Wake Forest	6	5	1	vs. N
vs. Virginia Tech	2	6	1	vs. L

	2017-10			
	Opposition	Ρ	R	Α
	Gardner-Webb	-	-	-
	Navy	-	-	-
	Florida A&M	-	-	-
	vs. La Salle	7	2	0
	North Florida	9	6	1
	at Minnesota	0	1	0
	vs. Princeton	0	4	0
	Boston University	0	2	0
	at George Washington	-	-	-
	at Hawai'i	-	-	-
	vs. New Mexico State	0	0	0
	vs. Middle Tennessee	-	-	-
	at Pittsburgh	-	-	-
	at Georgia Tech	-	-	-
	Florida State	-	-	-
	at Clemson	-	-	-
	Duke	-	-	-
	at NC State	0	0	0
	Louisville	0	7	1
	at Florida State	5	1	0
	Pittsburgh	4	4	1
	at Virginia Tech	3	5	0
	Wake Forest	12	3	1
	at Boston College	6	0	0
	Virginia	6	0	0
	Syracuse	2	4	0
	at Notre Dame	6	2	0
	Boston College	4	6	1
	at North Carolina	3	2	4
	Virginia Tech	0	5	1
	vs. North Carolina	2	3	3
	vs. Loyola Chicago	0	2	4

point shy of a double-double
- In the win over Alabama A&M (12/14), recorded a
second straight double-digit scoring game for the first
time in his career, as well as set career bests in both free
throws made (five) and attempted (nine)
- Notched his first-career double-double in the win over

marks in made field goals (six) and 3-point attempts (five), plus matching his top total

- Tied his career best and set a new ACC high with 15 points at eighth-ranked Florida State (2/8), making all four of his field goals, his lone 3-pointer and all six of his free throws
- After starting the first 23 contests of the year, did not play against Boston College (2/12) due to an injury sustained from getting elbowed in the face in practice the day before the game

As a Redshirt Sophomore (2018-19): Played in all 32 games, with 11 starts ... Scored 10 points on perfect shooting (3-3 FG, 2-2 3FG, 2-2 FT) at Boston College (2/17) ... Scored 10 points in 36 minutes at Virginia (2/2) ... Recorded nine points in 30 minutes against Virginia Tech (1/30) ... Scored 13 points on 4-for-4 shooting against Florida State (1/27) ... Grabbed career-high nine rebounds and added six points and three assists in 26 minutes against Wake Forest (1/12) ... Recorded eight rebounds at Louisville (1/6) ... Scored career-high 14 points in 37 minutes at Penn (12/4) ... Averaged 7.0 ppg and 4.3 rpg in three games at Wooden Legacy ... Made first-career start and scored 11 points with career-high five rebounds in career-high 28 minutes in season opener against Lehigh (11/9).

As a Redshirt Freshman (2017-18): Played in 21 games off bench, including each of last 15 contests ... Averaged 3.3 points and 2.8 rebounds per game ... Shot 43.8 percent (14-32) from 3-point range ... Averaged 16.7 minutes per game in conference play ... Did not play in first three games of season (back) ... Made solid Miami debut with seven points and two rebounds in 12 minutes of action vs. La Salle (11/22) ... Scored nine points and added six rebounds against North Florida (11/25) ... Saw first action in ACC play in final minute of first half at NC State (1/21) ... Played 13 minutes off bench against Louisville and recorded career-high seven rebounds (1/24) ... Hit three straight 3-pointers in second half and scored career-high 12 points in win over Wake Forest (2/7) ... Nailed pair of 3-pointers and racked up three steals at Boston College (2/10) ... Played season-high 23 minutes and pulled down six rebounds in comeback win over Boston College (2/24).

As a Freshman (2016-17): Enrolled at Miami at the semester break ... Did not compete and redshirted.

WAARDENBURG CAREER / SEASON HIGHS 15\*, at Florida State, 2/8/20 Season: 15\*, at Florida State, 2/8/20 ACC: 15, at Florida State, 2/8/20 Rebounds Career: 11\*, vs. Florida State, 1/18/20 Season: 11\*, vs. Florida State, 1/18/20 11, vs. Florida State, 1/18/20 Career: 5, vs. Stephen F. Austin, 11/13/18 Season: 2\*, at Pittsburgh, 2/2/20

4, at North Carolina, 2/27/18 Steals

Career: 3, at Boston College, 2/10/18 Season: 2\*, at Duke, 1/21/20 3, at Boston College, 2/10/18

Blocked Shots

Career: 3~, vs. Temple, 12/17/19 Season: 3~, vs. Temple, 12/17/19 ACC: 2\*, at Notre Dame, 2/23/20

Field Goals Made

Career: 6, vs. Coppin State, 12/21/19 Season: 6, vs. Coppin State, 12/21/19 ACC: 4\*, at Florida State, 2/8/20

Field Goal Attempts

Career: 10~, vs. La Salle, 11/22/18 Season: 9\*, vs. Pittsburgh, 1/12/20 9\*, vs. Pittsburgh, 1/12/20 ACC:

Free Throws Made

Career: 6, at Florida State, 2/8/20 Season: 6, at Florida State, 2/8/20 ACC: 6, at Florida State, 2/8/20

Free Throw Attempts

Career: 9, vs. Alabama A&M, 12/14/19 Season: 9, vs. Alabama A&M, 12/14/19 6, at Florida State, 2/8/20

3-Point Field Goals Made

Career: 3\*, vs. Coppin State, 12/21/19 Season: 3, vs. Coppin State, 12/21/19 3, vs. Wake Forest, 2/7/18

3-Point Field Goal Attempts Career: 5\*, at Clemson, 12/31/19

Season: 5\*, at Clemson, 12/31/19 5, at Clemson, 12/31/19

Minutes

Career: 41, vs. Florida State, 1/18/20 Season: 41, vs. Florida State, 1/18/20 41, vs. Florida State, 1/18/20

\* Recorded more than once with most recent listed

~ Regular season game at neutral site

High School: Won tournament MVP honors when he helped Rangitoto College win the SAS Secondary Schools National Championship. In the final game, he had 18 points, eight rebounds and four blocks ... Internationally, has represented New Zealand in the FIBA 3x3 U18 World Championship in Kazakhstan ... On the U17 team that won silver at the age-groups FIBA Oceania Championships ... Member of the U16 team that won bronze at the Australian State Championships ... Played in adidas Nations Tournament in Los Angeles, averaging 13.4 points and 6.4 rebounds in five outings, finishing 7-of-11 from long range in the event and to be named one of the top 10 players of the camp ... Played in the National Basketball Players Association (NBPA) Top 100 High School Basketball Camp in Charlottesville, Va. ... Named the most outstanding player at both the Nike All Asia Camp in Beijing and the Basketball Without Borders Camp in Australia ... Spent time with the Supercity Rangers and the Breakers Academy, which led him to a role as a development player for the SKYCITY Breakers ... Played games in the United States with Harbour Basketball.

Personal: Joins Hurricanes DJ Vasiljevic and Deng Gak, both of Australia, as the third player from the Australasia region of the South Pacific ... Majoring in geography with a minor in sociology ... Chose Miami over offers from Virginia, SMU and Utah.

CAREER	STAT	ISTIC	cs		Total			3-Po	int		Free	Throws	6		Rebo	unds							Sco	ring	
Year	GP	GS	Min	Avg	FG	FGA	Pct	FG	FGA	Pct	FT	FTA	Pct	Off	Def	Tot	Avg	PF	FΟ	Ast	TO	Blk	Stl	Pts	Avg
2016-17	DN	)																							
2017-18	21	0	310	14.8	24	58	.414	14	32	.438	7	8	.875	26	33	59	2.8	31	0	17	14	9	10	69	3.3
2018-19	32	11	798	24.9	56	134	.418	19	54	.352	39	52	.750	35	78	113	3.5	71	0	38	37	11	16	170	5.3
2019-20	27	23	766	28.4	58	133	.436	13	47	.277	39	57	.684	43	116	159	5.9	46	1	27	32	28	20	168	6.2
TOTAL	80	34	1874	23.4	138	325	.425	46	133	.346	85	117	.726	104	227	331	4.1	148	1	82	83	48	46	407	5.1





# ANTHONY WALKER

Freshman | Forward | 6-9 | 208

Baltimore, Md. | Brewster Academy (N.H.)

- 10-Point Games: One (one in 2019-20)
- Possesses tremendous long-term potential
- Expected to make an impact as a freshman, but will improve as he gains valuable experience
- Logged nine points and five rebounds versus fifth-ranked Louisville (11/5) in the first game of his career
- After playing 11 total minutes and logging three "DNPs" in the prior five games, saw 13 minutes of action in the game against Florida State (1/18) and followed that with a then-career-high 24 at Duke (1/21) in the Hurricanes' next outing
- Set career highs in points (14), field goals made (four) and attempted (eight), free throws made (five) and attempted (five), 3-point attempts (four) and minutes (25) at North Carolina (1/25), plus tied his high in made 3-pointers (one)
- In the win over Boston College (2/12), finished with nine points, tying his second-highest mark in a game, on 4-of-7 shooting, matching his most makes in a contest

High School: Graduated from Brewster Academy (N.H.) ... Listed as a four-star prospect by ESPN, as well as a three-star recruit by 247Sports and Rivals ... Tabbed as the No. 33 power forward in the country by both 247Sports and Rivals ... McDonald's All-American Game nominee ... Helped Brewster win the National Prep Championships and a region championship, as well as reach the NEPSAC AAA title game, during his lone year with the team ... Led Perry Hall (Md.) to 4A state crowns, the first two in school history, as a junior and sophomore ... Attended Hope Academy (Ga.) as a freshman and did not play basketball ... Member of multiple high schools honor rolls ... Numerous NBA players have attended Brewster, including Will Barton, Donovan Mitchell, Thomas Robinson and TJ Warren.

Personal: Full name is Anthony Edward Walker III ... Born Feb. 9, 2001 ... Parents are Anthony Walker, Jr., and Towanda Hayes ... Has a younger brother, Darius ... Majoring in sociology ... Started playing competitive basketball as a 15-year-old sophomore ... Favorite athlete is Giannis Antetokounmpo ... Best sports memory is making a game-winning shot

Opposition at UCF vs. UConn at Illinois Alabama A&M vs. Temple Coppin State at Clemson Duke at Louisville Pittsburgh at NC State Florida State at Duke at North Carolina Virginia Tech at Pittsburgh NC State at Florida State Boston College Wake Forest at Virginia Tech at Notre Dame at Georgia Tech

WALKER CAREER / SEASON HIGHS

Career: 14, at North Carolina, 1/25/20 Season: 14, at North Carolina, 1/25/20 ACC: 14, at North Carolina, 1/25/20

Career: 7, vs. NC State, 2/5/20 Season: 7, vs. NC State, 2/5/20 7, vs. NC State, 2/5/20

Career: 2, at Florida State, 2/8/20 Season: 2, at Florida State, 2/8/20 ACC: 2, at Florida State, 2/8/20

Steals

Career: 2, at UCF, 11/12/19 Season: 2, at UCF, 11/12/19

1\*, vs. Boston College, 2/12/20

Blocked Shots

Career: 3~, vs. UConn, 11/24/19 Season: 3~, vs. UConn, 11/24/19 ACC: 2, vs. Virginia Tech, 1/28/20

Field Goals Made

Career: 4\*, vs. Boston College, 2/12/20 Season: 4\*, vs. Boston College, 2/12/20 ACC: 4\*, vs. Boston College, 2/12/20

Field Goal Attempts

Career: 8, at North Carolina, 1/25/20 Season: 8, at North Carolina, 1/25/20 ACC: 8, at North Carolina, 1/25/20

Free Throws Made

Career: 5, at North Carolina, 1/25/20 Season: 5, at North Carolina, 1/25/20 ACC: 5, at North Carolina, 1/25/20

Free Throw Attempts

Career: 5, at North Carolina, 1/25/20 Season: 5, at North Carolina, 1/25/20 5, at North Carolina, 1/25/20

3-Point Field Goals Made

Career: 1\*, at North Carolina, 1/25/20 Season: 1\*, at North Carolina, 1/25/20 1\*, at North Carolina, 1/25/20

3-Point Field Goal Attempts

Career: 4, at North Carolina, 1/25/20 Season: 4, at North Carolina, 1/25/20 4, at North Carolina, 1/25/20

Minutes

Career: 25, at North Carolina, 1/25/20 Season: 25, at North Carolina, 1/25/20 25, at North Carolina, 1/25/20

\* Recorded more than once with most recent listed

~ Regular season game at neutral site

in the state playoffs as a junior ... Chose Miami because he felt was a great fit both basketball-wise and academically ... Committed to Miami over Kansas, Maryland, Pittsburgh, Seton Hall and VCU.

CAREER	STAT	ISTIC	CS		Tota			3-Po	int		Free	Throws	5		Rebo	ounds							Scor	ring	
Year	GP	GS	Min	Avg	FG	FGA	Pct	FG	FGA	Pct	FT	FTA	Pct	Off	Def	Tot	Avg	PF	FO	Ast	TO	Blk	StI	Pts	Avg
2019-20	23	0	298	13.0	31	77	.403	3	19	.158	15	21	.714	23	29	52	2.3	31	0	5	14	16	13	80	3.5
TOTAL	23	0	298	13.0	31	77	.403	3	19	.158	15	21	.714	23	29	52	2.3	31	0	5	14	16	13	80	3.5



# ISAIAH WONG

Freshman | Guard | 6-3 | 172



### Piscataway, N.J. | Monsignor Bonner (Pa.)

- 20-Point Games: Three (all in 2019-20)
- 10-Point Games: Nine (all in 2019-20)
- 10-Rebound Games: One (one in 2019-20)
- Double-Doubles: One (one in 2019-20)
- High-octane scorer who is consistently in attack mode
- Aggressive player at both ends of the court
- At North Carolina (1/25), after scoring 20 points in the prior nine games combined, finished with then-career highs in points (19), field goals made (six) and attempted (11), 3-pointers made (two) and attempted (six), made free throws (five) and minutes (35), plus tied his top marks in assists (three)
- His 19 points versus the Tar Heels, which came in his first collegiate start in place of the injured Kameron McGusty, were the most by a Miami freshman since Lonnie Walker IV had the same total on 2/19/18 versus Notre Dame
- Scored in double figures in each of his first nine starts after not tallying even nine points in a game through the first 18 outings of his career
- Set career highs in points (23), made field goals (eight) and field goals attempted (12), as well as tied his top mark in made free throws (five), at eighth-ranked Florida State (2/8)
- Against the Seminoles, became the eighth Miami freshman, including the sixth true freshman, to record a 20-point performance in the ACC era (2004-05) and just the third of that group to do so on the road
- Posted 21 points, five rebounds, three assists and zero turnovers in the win over Boston College (2/12), finishing 7-of-10 from the floor, 2-of-2 on 3-pointers and 5-of-6 at the line
- Named ACC Freshman of the Week on 2/17, becoming the seventh Hurricane to claim the award and furst since Lonnie Walker IV on 2/5/18, after averaging 17.0 points on 60.0 percent shooting in wins over Boston College (2/12) and Wake Forest (2/15), adding 4.5 rebounds and 3.0 assists per outing
- One of six Miami freshmen-fifth true freshman-with back-to-back 20-point games since the program rebirth in 1985-86, including the second in the ACC era fourth to do so in league action
- Finished with career highs in points (27) and rebounds (12) in the triple-overtime win at Virginia Tech (2/19), logging his first double-double, the first by a Miami freshman since Bruce Brown, Jr., against George Washington on 12/22/16
- With Miami down by seven in the closing minutes of regulation against the Hokies, went on a personal 11-2 run to help force overtime, then hit a gametying jump-shot with six seconds left in the first overtime and another with 16 seconds left in the second overtime
- Went 14-of-14 at the line versus the Hokies, tying Chris Lykes for the second-most makes without a miss in program history and matching the best such mark in the ACC in 2019-20
- His 27 points are the 10th-most by a Miami freshman-ninth-most by a true freshman-since the program rebirth and he is the ninth freshman-eighth true freshman-since then to log a 25-point outing, including the fifth-fourth true freshman-to do so on the road
- One of four Division I players in the last 10 seasons to post 27-plus points, 12-plus rebounds and 14-plus made free throws in a game, along with South Dakota State's Mike Daum (1/3/18 at North Dakota State), High Point's John Brown (2/15/14 at Radford) and USC's Nikola Vucevic (12/29/10 vs. Washington), the latter of whom was the last high-major player to do so, over nine yearss ago

The last high-major conference play with 27-plus points, 12-plus rebounds and 14 made free throws without a miss in a game was USC junior Nikola Vucevic, who did so on Dec. 29, 2010, at home against Washington

- The only DI freshman in the last 10 seasons with 25-plus points, 10-plus rebounds and 10-plus made free throws without a miss in a game, as well as one of just two players, regardless of class-along with Washington State sophomore CJ Elleby-to do so in 2019-20
- The only other Miami freshman with multiple 20-point outings in conference road action is Darius Rice, who did so three times in BIG EAST play in 2000-01, while Rice (twice) and Durand Scott (2009-10) are the only other with a 25-point performance in a conference road contest
- Fifth Miami freshman-fourth true freshman-since the rebirth with multiple 20-point games on the road, including the first of the ACC era, and the 13th-11th true freshman-with at least three total 20-point performances, including the fourth of the ACC era, joining Lonnie Walker IV (2017-18), Bruce Brown, Jr. (2016-17) and Durand Scott (2009-10)
- Named ACC Freshman of the Week for the second time in a row on 2/24 after averaging 19.5 points and 7.5 rebounds in Miami's victory at Virginia Tech (2/19) and its setback at Notre Dame (2/23)
- One of four Hurricanes to win multiple ACC Freshman of the Week honors and the only one other than Lonnie Walker IV to do so in back-to-back weeks, while just one other Hurricane (Tim James in 1995-96) did so consecutively when Miami was in the BIG EAST
- One of 14 players since the start of the 2010-11 campaign-Jim Larrañaga's first at Miami-to win consecutive ACC Freshman of the Week honors, with eight of the prior 13 going top-10 in the NBA Draft and all making the NBA: North Carolina's Coby White (2018-19), Duke's RJ Barrett (2018-19), Miami's

Lonnie Walker IV (2017-18), Duke's Marvin Bagley III (2017-18), Duke's Jayson Tatum (2016-17), Boston College's Ky Bowman (2016-17), Duke's Brandon Ingram (2015-16), Florida State's Dwayne Bacon (2015-16), Duke's Jahlil Okafor (2014-15), Duke's Jabari Parker (2013-14), Boston College's Olivier Hanlan (2012-13), Duke's Austin Rivers (2011-12) and Duke's Quinn Cook (2011-12)

#### As a Freshman (2019-20): Two-time ACC Freshman of the Week (2/17, 2/24) ... College Sports Madness ACC Player of the Week (2/17)

High School: Graduated from Monsignor Bonner (Pa.) ... Consensus top-90, four-star recruit ... Ranked No. 78 nationally, including No. 12 among point guards, by Rivals ... Tabbed No. 83 in the country and No. 16 among shooting guards by ESPN ... Listed No. 87 overall, including No. 13 among combo guards, by 247Sports, as well as No. 79 nationally in its composite rankings ... McDonald's All-American Game nominee ... Helped Bonner go 22-6 and reach the 4A state finals his senior season, logging 29 points and eight rebounds in the title game ... Averaged 22.0 points and 7.4 rebounds per game, claiming a second straight Philadelphia Catholic League MVP distinction ... Posted 22.3 points and 6.9 boards per game as a junior, winning his first PCL MVP award ... Attended Notre Dame (N.J.) the first two years of his high school tenure ... Won the Mercer County Tournament title as a freshman ... Notable Bonner alums include former NBA general managers John Nash and Ed Stafanski, La Salle head men's basketball coach Ashley Howard, Villanova head women's basketball coach Harry Perretta, 1973 Heisman Trophy winner John Cappelletti and 12-year NFL veteran Anthony Becht.

Personal: Full name is Isaiah Robert-Johan Wong ... Nickname is Zay ... Born Jan. 28, 2001 ... Parents are Terrence and Lachelle Wong ... Has two older brothers, Brian and Tyler, and a younger brother, Elijah ... Majoring in sport administration ... Favorite athlete is Kobe Bryant ... Best sports memory is making a game-winning shot against Roman Catholic in a league game as a senior ... Chose Miami because he felt it was a great opportunity and he could have a big role ... Committed to Miami over Clemson, Connecticut, Pittsburgh and Villanova.

CAREE	R STA	TIST	ICS		Tota	I		3-Pc	int		Free	Throw	5		Rebo	ounds							Sco	ring	
Year	GF	G G	Min	Avg	FG	FGA	Pct	FG	FGA	Pct	FT	FTA	Pct	Off	Def	Tot	Avg	PF	FO	Ast	TO	Blk	StI	Pts	Avg
2019-2	28	10	561	20.0	70	163	.429	16	40	.400	58	71	.817	25	49	74	2.6	37	0	25	43	9	11	214	7.6
TOTAL	28	10	561	20.0	70	163	.429	16	40	.400	58	71	.817	25	49	74	2.6	37	0	25	43	9	11	214	7.6

Opposition Louisville Florida Atlantic at UCF Quinnipiac vs. Missouri State vs. Florida vs. UConn at Illinois Alabama A&M vs. Temple Coppin State at Clemson Duke at Louisville Pittsburgh at NC State Florida State at Duke at North Carolina Virginia Tech 2 1 2 7 1 5 4 12 3 6 at Pittsburgh 15 12 23 21 13 NC State at Florida State Boston College Wake Forest at Virginia Tech at Notre Dame at Georgia Tech Virginia Syracuse

WONG CAREER / SEASON HIGHS

Career: 27, at Virginia Tech, 2/19/20 Season: 27, at Virginia Tech, 2/19/20 ACC: 27, at Virginia Tech, 2/19/20

Rebounds

Career: 12, at Virginia Tech, 2/19/20 Season: 12, at Virginia Tech, 2/19/20 12, at Virginia Tech, 2/19/20

Career: 3\*, vs. Wake Forest, 2/15/20 Season: 3\*, vs. Wake Forest, 2/15/20 3\*, vs. Wake Forest, 2/15/20

Steals

Career: 3, vs. NC State, 2/5/20 Season: 3, vs. NC State, 2/5/20 3, vs. NC State, 2/5/20

Blocked Shots

Career: 1\*, at Virginia Tech, 2/19/20 Season: 1\*, at Virginia Tech, 2/19/20 ACC: 1\*, at Virginia Tech, 2/19/20 Field Goals Made

Career: 8, at Florida State, 2/8/20 Season: 8, at Florida State, 2/8/20 8, at Florida State, 2/8/20

Field Goal Attempts

Career: 16, at Virginia Tech, 2/19/20 Season: 16, at Virginia Tech, 2/19/20 ACC: 16, at Virginia Tech, 2/19/20

Free Throws Made

Career: 14, at Virginia Tech, 2/19/20 Season: 14, at Virginia Tech, 2/19/20 ACC: 14, at Virginia Tech, 2/19/20

Free Throw Attempts

Career: 14, at Virginia Tech, 2/19/20 Season: 14, at Virginia Tech, 2/19/20 14, at Virginia Tech, 2/19/20

3-Point Field Goals Made

Career: 2\*, at Florida State, 2/8/20 Season: 2\*, at Florida State, 2/8/20 2\*, at Florida State, 2/8/20

3-Point Field Goal Attempts

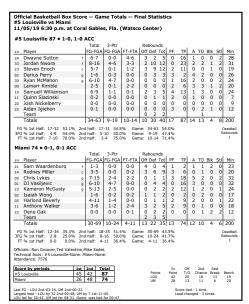
Career: 6, at North Carolina, 1/25/20 Season: 6, at North Carolina, 1/25/20 6, at North Carolina, 1/25/20

Minutes

Career: 42, at Virginia Tech, 2/19/20 Season: 42, at Virginia Tech, 2/19/20 42, at Virginia Tech, 2/19/20

**@CANESHOOPS GAME 29** 

<sup>\*</sup> Recorded more than once with most recent listed



Florida Atlantic 60 • 1-1, 0-0 C-USA  Total 3-Ptr Rebounds  ## Player   FG-FGA FG-FGA   FT-FTA   Off Def Tot   PF TP   A TO Blk Stl   Min. 01   Madiaw Niana   7 2-7   0-2   3-4   4   8   12   2   7   0   1   3   1   23															
	rida Atlantic 60 • 1-1	, 0-				Dok		to.							
	Diamen				let et .				DF.				nu.	CH	١
		-													
01	Javlen Sebree	f	1-10	0-2	1-2	1	3	4	0	3	1	0	1	0	2
25	Karlis Silins	- :	4-8	2-4	2-2	2	3	5	4	12	0	1	0	0	1.
11	Michael Forrest		1-4	1-3	0-0	2	0	2	1	3	2	3	0	1	2
23	Richardson Maitre	9	1-4	0-0	0-0	ő	2	2	Ô	2	3	1	1	1	1
00	Cornelius Taylor	9	4-9	2-4	0-0	1	1	2	1	10	1	2	0	0	2
02	Everett Winchester		1-4	0-1	1-2	ô	ô	ō	ô	3	1	1	0	1	1
04	D.1. Robertson		0-2	0-0	0-0	0	1	1	1	0	2	1	1	0	-
05	Carrington McCaskill		2-2	0-0	1-2	0	Ô	ô	Ô	5	0	Ô	Ô	Õ	
12	Aleksandar Zecevic		3-5	0-1	0-0	1	3	4	1	6	1	1	1	0	1
13	Kenan Blackshear		1-3	0-0	0-0	1	1	2	1	2	0	2	0	0	1
15	Jailyn Ingram		3-7	1-1	0-0	2	4	6	1	7	0	1	0	0	1
35	Dardan Kapiti		0-1	0-0	0-0	1	0	1	2	0	0	0	0	0	
	Team					2	1	3				1			
	Totals		23-66	6-22	8-12	17	27	44	14	60	11	15	7	4	20
	Plaver		Total	3-Ptr FG-FGA	let eta		Dof :	is Tot	PF	TP	۸	то	DII.	Stl	Mi
21	Sam Waardenburg	-	4-9	0-1	1-2	5		11	4	9	2	1	1	1	2
14	Rodney Miller	c	5-6	0-0	2-2	1	4	5	2	12	2	1	0	2	3
			6-14	1-6	2-2	0	3	3	3	15	2	0	0	2	
	Chris Lykes														2
00	Chris Lykes DJ Vasilievic	9	3-8	2-4	0-0	0	3	3	0	8	1	0	0	0	
00 01 23		9				0	3	3	0	8	1		0	0	2
00 01 23	DJ Vasiljevic Kameron McGusty Isaiah Wong	9	3-8	2-4 0-4 0-0	0-0 0-0 2-2	0 0 1	3 0	3	0	8 8 4	1 0	0 0 1	0	0 1 0	2 2
00 01 23	DJ Vasiljevic Kameron McGusty	9	3-8 4-12	2-4 0-4	0-0 0-0	0 0 1 0	3 0 3	3 1 3	0 0 0	8	1 0 4	0 0 1 2	0 1 0 0	0 1 0	2 1 2
00 01 23 02 05	DJ Vasiljevic Kameron McGusty Isaiah Wong Harlond Beverly Anthony Walker	9	3-8 4-12 1-3 6-9 1-5	2-4 0-4 0-0 2-3 0-0	0-0 0-0 2-2 0-2 2-4	0 0 1 0	3 0 3	3 1 3 2	0 0 0 1	8 4 14 4	1 0 4	0 0 1 2 0	0 1 0 0	0 1 0 1	2 1 2
00 01 23 02 05	DJ Vasíljevic Kameron McGusty Isaiah Wong Harlond Beverly Anthony Walker Deng Gak	9	3-8 4-12 1-3 6-9	2-4 0-4 0-0 2-3	0-0 0-0 2-2 0-2	0 0 1 0 1 0	3 0 3 1	3 1 3 2 0	0 0 0	8 8 4 14	1 0 4	0 0 1 2 0 0	0 1 0 0	0 1 0	2 1 2
00 01 23 02 05	DJ Vasiljevic Kameron McGusty Isaiah Wong Harlond Beverly Anthony Walker	9	3-8 4-12 1-3 6-9 1-5	2-4 0-4 0-0 2-3 0-0	0-0 0-0 2-2 0-2 2-4	0 0 1 0	3 0 3	3 1 3 2	0 0 0 1	8 4 14 4	1 0 4	0 0 1 2 0	0 1 0 0	0 1 0 1	2 1 2
00 01 23 02 05 11	DJ Vasiljevic Kameron McGusty Isaiah Wong Harlond Beverly Anthony Walker Deng Gak Team Totals	9	3-8 4-12 1-3 6-9 1-5 0-0	2-4 0-4 0-0 2-3 0-0 0-0	0-0 0-0 2-2 0-2 2-4 0-0	0 0 1 0 1 0 3	3 0 3 1 0 5	3 1 3 2 0 8	0 0 0 1 0 0	8 4 14 4	1 0 4 1 0	0 0 1 2 0 0	0 1 0 0	0 1 0 1 1 0	2 1 2 1
00 01 23 02 05 11 22	DJ Vasíljevic Kameron McGusty Isaiah Wong Harlond Beverly Anthony Walker Deng Gak Team	9 q	3-8 4-12 1-3 6-9 1-5 0-0	2-4 0-4 0-0 2-3 0-0 0-0 5-18	0-0 0-0 2-2 0-2 2-4 0-0 9-14	0 0 1 0 1 0 3	3 0 3 1 0 5 28	3 1 3 2 0 8 39	0 0 0 1 0 0	8 4 14 4 0	1 0 4 1 0	0 0 1 2 0 0	0 1 0 0 1 0	0 1 0 1 1 0	2 1 2 1 20 Dead sebou
00 01 23 02 05 11 22 FG 3FG	DJ Vasiljevic Kameron McGusty Isaiah Wong Harlond Beverly Anthony Walker Deng Gak Team Totals	9 q 2nd 2nd	3-8 4-12 1-3 6-9 1-5 0-0 30-66 half: 16 half: 4	2-4 0-4 0-0 2-3 0-0 0-0 5-18	0-0 0-0 2-2 0-2 2-4 0-0 9-14	0 0 1 0 1 0 3 11	3 0 3 1 0 5 28	3 1 3 2 0 8 39	0 0 0 1 0 0 10	8 4 14 4 0	1 0 4 1 0	0 0 1 2 0 0	0 1 0 0 1 0	0 1 0 1 1 0	2 1 2 1 20 Dead sebou
00 01 23 02 05 11 22 FG 3FG FT	DJ Vasiljevic Kameron McGusty Isalah Wong Harlond Beverly Anthony Walker Deng Gak Team Totals % 1st Half: 14-33 42.4% % 1st Half: 1-8 12.5% % 1st Half: 6-10 60.0%	2nd 2nd 2nd 2nd	3-8 4-12 1-3 6-9 1-5 0-0 30-66 half: 16 half: 4 half: 3	2-4 0-4 0-0 2-3 0-0 0-0 5-18 -33 48.5 -10 40.0 1-4 75.0	0-0 0-0 2-2 0-2 2-4 0-0 9-14 6% Gan 9% Gan	0 0 1 0 1 0 3 11	3 0 3 1 0 5 28	3 1 3 2 0 8 39	0 0 0 1 0 0 10	8 4 14 4 0	1 0 4 1 0	0 0 1 2 0 0	0 1 0 0 1 0	0 1 0 1 1 0	2 1 2 1
00 01 23 02 05 11 22 FG 3FG FT	DJ Vasiljevic Kameron McGusty Isalah Wong Harlond Beverly Anthony Walker Deng Gak Team Totals % 1st Half: 1-8 12.5% % 1st Half: 1-8 12.5% so 1st Half: 1-10 60.0%	g g 2nd 2nd 2nd Gaffri	3-8 4-12 1-3 6-9 1-5 0-0 30-66 half: 16 half: 4 half: 3	2-4 0-4 0-0 2-3 0-0 0-0 5-18 i-33 48.5 -10 40.0 i-4 75.0	0-0 0-0 2-2 0-2 2-4 0-0 9-14 6% Gan 9% Gan	0 0 1 0 1 0 3 11	3 0 3 1 0 5 28	3 1 3 2 0 8 39	0 0 0 1 0 0 10	8 4 14 4 0	1 0 4 1 0	0 0 1 2 0 0	0 1 0 0 1 0	0 1 0 1 1 0	2 1 2 1 20 Deadlebou
00 01 23 02 05 11 22 FG 3FG FT	DJ Vasiljevic Kameron McGusty Isalah Wong Harlond Beverly Anthony Walker Deng Gak Team Totals % 1st Half: 1-8 12.5% % 1st Half: 1-8 12.5% % 1st Half: 6-10 60.0%	g g 2nd 2nd 2nd Gaffri	3-8 4-12 1-3 6-9 1-5 0-0 30-66 half: 16 half: 4 half: 3	2-4 0-4 0-0 2-3 0-0 0-0 5-18 i-33 48.5 -10 40.0 i-4 75.0	0-0 0-0 2-2 0-2 2-4 0-0 9-14 6% Gan 9% Gan	0 0 1 0 1 0 3 11	3 0 3 1 0 5 28	3 1 3 2 0 8 39	0 0 0 1 0 0 10	8 4 14 4 0	1 0 4 1 0	0 0 1 2 0 0	0 1 0 0 1 0	0 1 0 1 1 0	2 1 2 1 20 Deadlebou
00 01 23 02 05 11 22 FG 3FG FT Office	DJ Vasiljevic Kameron McGusty Isaiah Wong Harfond Beverly Anthony Walker Deng Gak Team Totals % 1st Half: 14-33 42-4% % 1st Half: 16-10 60.0% side: Tommy Morrissey John mical Touis: Promissey John mical Touis: Promissey John Mical Half Statistics 168	g q 2nc 2nc 2nc Caffri None.	3-8 4-12 1-3 6-9 1-5 0-0 30-66 d half: 16 d half: 3 ney,Tony Miami-No	2-4 0-4 0-0 2-3 0-0 0-0 5-18 i-33 48.5 i-10 40.0 i-4 75.0 Hendersone.	0-0 0-0 2-2 0-2 2-4 0-0 9-14 6% Gan 9% Gan	0 0 1 0 1 0 3 11	3 0 3 1 0 5 28 10-66 5-18 9-14	3 1 3 2 0 8 39 45 27 64	0 0 0 1 0 0 .5% .8% .3%	8 8 4 14 4 0 74	1 1 0 4 1 0	0 0 1 1 2 0 0 1 1 6	0 1 0 0 0 1 0	0 1 0 1 1 0 8	2 2 1 2 1 20 0eadd sebous 3
00 01 23 02 05 11 22 FG 3FG FT Office Sco	DJ Vasiljevic Kameron McGusty Isaiah Wong Harfond Beverly Anthony Walker Deng Gak Team Totals % 1st Half: 14-33 42-4% % 1st Half: 16-10 60.0% side: Tommy Morrissey John mical Touis: Promissey John mical Touis: Promissey John Mical Half Statistics 168	2nc 2nc 2nc 2nc 2nc 2nc 2nc	3-8 4-12 1-3 6-9 1-5 0-0 30-66 d half: 16 d half: 3 half: 3 half: 3 half: 3	2-4 0-4 0-0 2-3 0-0 0-0 5-18 i-33 48.5 i-0 40.0 i-4 75.0 Hendersoone.	0-0 0-0 2-2 0-2 2-4 0-0 9-14 6% Gan 9% Gan	0 0 1 0 1 0 3 11	3 3 0 3 1 0 5 28 10-66 5-18 9-14	3 1 3 2 0 8 39 45 27 64	0 0 0 1 0 0 10 .5% .8% .3%	8 8 4 4 4 4 0 74	1 0 4 1 0	0 0 1 2 0 0 1 6	0 1 0 0 0 1 0	0 1 0 1 1 1 0 8	2 1 2 1 20 Deadli sebour 3
00 01 23 02 05 11 22 FG 3FG FT Office Sco	DJ Vasiljevic Kameron McGusty Isaiah Wong Harlond Beverly Anthony Walker Deng Gak Team Totals % 1st Haff: 14-33 42-4% % 1st Haff: 1-6 12.5% % 1st Haff: 6-10 60.0% inical folis: Florida Atlantic-Indence: 5168 re by periods	g q 2nc 2nc 2nc Caffri None.	3-8 4-12 1-3 6-9 1-5 0-0 30-66 d half: 16 d half: 3 ney,Tony Miami-No	2-4 0-4 0-0 2-3 0-0 0-0 5-18 i-33 48.5 i-10 40.0 i-4 75.0 Hendersone.	0-0 0-0 2-2 0-2 2-4 0-0 9-14 6% Gan 9% Gan	0 0 1 0 1 0 3 11	3 0 3 1 0 5 28 10-66 5-18 9-14	3 1 3 2 0 8 39 45 27 64	0 0 0 1 0 0 .5% .8% .3%	8 8 4 14 4 0 74	1 0 4 1 0	0 0 1 1 2 0 0 1 1 6	0 1 0 0 0 1 0	0 1 0 1 1 1 0 8	Deadl

Official Basketball Box Sc Miami vs UCF 11/12/19 9:00 p.m. at Or														
	na	nao, Fi	i. (Ada	ition Fi	nano	ciai	Are	na)						
Miami 79 • 2-1, 0-1 ACC														
		Total	3-Ptr			ooun								
## Player				FT-FTA		Def			TP		TO			Min
21 Sam Waardenburg	f	1-4	0-1	0-1	1	1	2	3	2	1	1	0	0	18
14 Rodney Miller	С	4-5	0-0	0-0	3	3	6	4	8	0	0	0	0	21
oo Chris Lykes	g	2-6	1-2	6-7	0	1	1	4	11	3	5	0	1	30
01 DJ Vasiljevic	g	6-12	2-7	2-2	1	3	4	2	16	4	1	0	2	34
23 Kameron McGusty	g	6-17	1-7	4-5	1	9	10	0	17	3	0	0	1	35
02 Isaiah Wong		0-0	0-0	0-0	1	0	1	0	0	0	0	0	0	7
os Harlond Beverly		6-11	1-2	2-4	0	1	1	0	15	4	2	0	0	25
11 Anthony Walker		3-6	0-1	0-0	1	1	2	1	6	1	0	2	2	18
22 Deng Gak		1-1	0-0	2-3	1	1	2	2	4	0	0	0	1	12
Team	_	20.62	F 30	46.33	3	1	4		70		9	2	_	200
Totals		29-62	5-20	16-22	12	21	33	16	79	16	9	- 2	7	200
3FG % 1st Half: 2-13 15.4%	2nd		-30 56.7 -7 42.9 -16 75.0	9% Gan	ne: 2 ne: ne: 1	5-20	25	.8% .0% .7%						Deadball ebounds 3,1
		Total	3-Ptr		Rel	ooun	ds							
** Player		FG-FGA	FG-FGA	FT-FTA	Off	Def	Tot	PF	TP	A	TO	Blk	Stl	Min
35 Collin Smith	f	4-6	0-0	0-2	1	2	3	5	8	1	2	0	0	22
nz Matt Milon	q	2-10	1-7	1-2	3	2	5	0	6	0	1	0	3	23
04 Ceasar DeJesus	g	4-12	0-3	3-4	0	3	3	3	11	2	4	0	0	31
12 Dazon Ingram	g	4-6	0-0	1-3	2	4	6	4	9	4	4	1	0	30
20 Frank Bertz	g	5-7	3-5	0-0	3	2	5	0	13	4	0	0	0	30
03 Dre Fuller Jr.		0-0	0-0	0-0	0	1	1	0	0	1	0	0	0	4
os Avery Diggs		3-5	0-0	0-0	1	4	5	2	6	1	3	0	0	23
13 Brandon Mahan		1-4	0-2	0-0	1	0	1	0	2	0	1	1	0	8
14 Ibrahim Famo Doumbia		1-3	0-0	0-0	3	4	7	2	2	1	2	1	0	9
22 Darin Green Jr.		5-9	3-7	0-1	1	2	3	2	13	0	0	0	1	20
Team					1	0	1							
Totals		29-62	7-24	5-12	16	24	40	18	70	14	17	3	4	200
3FG % 1st Half: 4-10 40.0% FT % 1st Half: 3-5 60.0% Officials: William Covington, Chuck	2nd 2nd Jor	I half: 2 ies,Pat Ac	-14 21.4 -7 28.6	1% Gan	ne: 2 ne: ne:	7-24	29	.2%						Deadball ebounds 2
Technical fouls: Miami-Chris Lykes. Attendance: 7514 Score by periods 1:			otal					In	0		2nd	E-	ect.	
Miami 3			79			Point	s	Paint	T/	0 0	Chano	e Br	eak	Bench
UCF 2			70			UCF		38 42	1		8 17		3 8	25 23
Last FG - UM 2nd-03:15, UCF 2nd-00:0 Largest lead - UM by 15 2nd-06:06, UC UM led for 34:33. UCF led for 04:36. G	CF b								core t				i.	

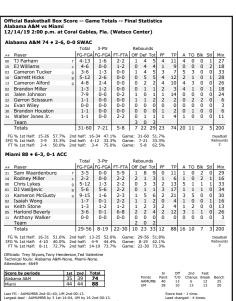
Ωu	innipiac 52 • 0-2, 0	-0 M	AC												
٠-			Total	3-Ptr		Reb	ooun	ds							
	Plaver		FG-FGA	FG-FGA	FT-FTA	Off	Def	Tot	PF	TP	Α	то	Blk	StI	Min
13	Aaron Falzon	f	1-6	1-6	0-0	0	0	0	2	3	1	3	0	1	25
25	Jacob Rigoni	f	5-12	3-8	0-0	0	3	3	1	13	1	1	0	0	27
15	Kevin Marfo	f	2-6	0-0	5-8	3	10	13	1	9	1	1	3	1	30
05	Tyrese Williams	g	2-7	0-4	0-0	1	4	5	3	4	2	2	1	1	26
22	Rich Kelly	9	2-12	1-8	2-2	1	3	4	1	7	0	3	0	0	32
)2	Matt Balanc		0-6	0-4	0-0	0	4	4	1	0	2	1	0	0	24
03	Savion Lewis		8-13	0-0	0-0	0	3	3	2	16	1	1	0	0	26
)4	Seth Pinkney		0-1	0-0	0-0	2	4	6	1	0	1	0	0	0	10
	Team					1	2	3							
	Totals		20-63	5-30	7-10	8	33	41	12	52	9	12	4	3	200
Mia	ami 80 • 3-1, 0-1 A0	c	Total	3-Ptr	FT-FTA		ooun Def		PF	mal.		то.		اسم	Min
		-								TP			Blk 1	Stl	
21	Sam Waardenburg	f	2-6	0-0	0-0	5	0	5	0	4	1	1	1	1	21
14	Sam Waardenburg Rodney Miller	c	2-6 2-5	0-0 0-0	0-0 0-0	5	0	5 7	0	4	1	1	1	1	21 21
14	Sam Waardenburg Rodney Miller Chris Lykes	c q	2-6	0-0	0-0	5	0	5	0	4	1	1	1	1	21
21 14 00 01 23	Sam Waardenburg Rodney Miller	c	2-6 2-5 5-12	0-0 0-0 2-6	0-0 0-0 0-0	5 3 0	0 4 4	5 7 4	0 3 2	4 4 12	1 0 1	1 1 0	1 1 1	0 1	21 21 28
21 14 00	Sam Waardenburg Rodney Miller Chris Lykes DJ Vasiljevic	q 9	2-6 2-5 5-12 4-11	0-0 0-0 2-6 3-9	0-0 0-0 0-0 2-2	5 3 0 0	0 4 4 10	5 7 4 10	0 3 2 1	4 4 12 13	1 0 1	1 1 0 1	1 1 1 0	1 0 1 0	21 21 28 28
21 14 00 01 23	Sam Waardenburg Rodney Miller Chris Lykes DJ Vasiljevic Kameron McGusty	q 9	2-6 2-5 5-12 4-11 7-11	0-0 0-0 2-6 3-9 4-6	0-0 0-0 0-0 2-2 4-4	5 0 0 0	0 4 4 10 3	5 7 4 10 3	0 3 2 1	4 12 13 22	1 0 1 1 3	1 0 1 2	1 1 1 0 0	1 0 1 0	21 21 28 28 33
21 14 00 01 23 02	Sam Waardenburg Rodney Miller Chris Lykes DJ Vasiljevic Kameron McGusty Isaiah Wong	q 9	2-6 2-5 5-12 4-11 7-11 2-8	0-0 0-0 2-6 3-9 4-6 1-1	0-0 0-0 0-0 2-2 4-4 2-2	5 3 0 0 0	0 4 4 10 3 0	5 7 4 10 3	0 3 2 1 0	4 4 12 13 22 7	1 0 1 1 3 2	1 1 0 1 2 0	1 1 1 0 0	1 0 1 0 1	21 21 28 28 33 15
21 14 00 01 23 02 05 11	Sam Waardenburg Rodney Miller Chris Lykes DJ Vasiljevic Kameron McGusty Isaiah Wong Harlond Beverly Anthony Walker Filippos Gkogkos	q 9	2-6 2-5 5-12 4-11 7-11 2-8 4-13 2-3 0-0	0-0 0-0 2-6 3-9 4-6 1-1 2-4 0-0	0-0 0-0 0-0 2-2 4-4 2-2 0-1 0-0	5 3 0 0 1 0 1	0 4 4 10 3 0 3 2	5 7 4 10 3 1 3 0	0 3 2 1 0 0 3 1	4 4 12 13 22 7 10 4 0	1 0 1 1 3 2 3 1	1 0 1 2 0 2 0 0	1 1 0 0 0 0 0	1 0 1 0 1 0 2 0	21 21 28 28 33 15 21 15
21 14 00 01 23 02 05 11 13	Sam Waardenburg Rodney Miller Chris Lykes DJ Vasiljevic Kameron McGusty Isaiah Wong Harlond Beverly Anthony Walker Filippos Gkogkos Willie Herenton	q 9	2-6 2-5 5-12 4-11 7-11 2-8 4-13 2-3 0-0 0-0	0-0 0-0 2-6 3-9 4-6 1-1 2-4 0-0 0-0	0-0 0-0 0-0 2-2 4-4 2-2 0-1 0-0 0-0	5 3 0 0 0 1 0 1 0	0 4 4 10 3 0 3 2 0	5 7 4 10 3 1 3 3 0 0	0 3 2 1 0 0 3 1 0	4 4 12 13 22 7 10 4 0	1 0 1 1 3 2 3 1 0	1 0 1 2 0 2 0 0 1	1 1 0 0 0 0 0 0	1 0 1 0 1 0 2 0 0	21 21 28 28 33 15 21 15 1
11 4 10 11 13 12 15 11 3	Sam Waardenburg Rodney Miller Chris Lykes DJ Vasiljevic Kameron McGusty Isaiah Wong Harlond Beverly Anthony Walker Filippos Gkogkos Willie Herenton Deng Gak	q 9	2-6 2-5 5-12 4-11 7-11 2-8 4-13 2-3 0-0	0-0 0-0 2-6 3-9 4-6 1-1 2-4 0-0	0-0 0-0 0-0 2-2 4-4 2-2 0-1 0-0	5 3 0 0 1 0 1 0 0	0 4 4 10 3 0 3 2 0 0 4	5 7 4 10 3 1 3 0 0 4	0 3 2 1 0 0 3 1	4 4 12 13 22 7 10 4 0	1 0 1 1 3 2 3 1	1 1 0 1 2 0 2 0 0 1	1 1 0 0 0 0 0	1 0 1 0 1 0 2 0	21 21 28 28 33 15 21 15
11 4 10 11 13 12 15 11 3	Sam Waardenburg Rodney Miller Chris Lykes DJ Vasiljevic Kameron McGusty Isaiah Wong Harlond Beverly Anthony Walker Filippos Gkogkos Willie Herenton Deng Gak Team	q 9	2-6 2-5 5-12 4-11 7-11 2-8 4-13 2-3 0-0 0-0 2-3	0-0 0-0 2-6 3-9 4-6 1-1 2-4 0-0 0-0 0-0	0-0 0-0 0-0 2-2 4-4 2-2 0-1 0-0 0-0 0-0	5 0 0 0 1 0 0 0	0 4 4 10 3 0 3 2 0 0 4 5	5 7 4 10 3 1 3 0 0 4 5	0 3 2 1 0 0 3 1 0 1	4 4 12 13 22 7 10 4 0 0 4	1 0 1 1 3 2 3 1 0 0	1 0 1 2 0 2 0 0 1 0 1	1 1 0 0 0 0 0 0 0 2	1 0 1 0 1 0 2 0 0 1	21 21 28 28 33 15 21 15 1 15 1 2
21 14 00 01 123 02 05 11 13 15 22	Sam Waardenburg Rodney Miller Chris Lykes DJ Vasiljevic Kameron McGusty Isaiah Wong Harlond Beverly Anthony Walker Filippos Gkogkos Willie Herenton Deng Gak	g g g	2-6 2-5 5-12 4-11 7-11 2-8 4-13 2-3 0-0 0-0 2-3 30-72	0-0 0-0 2-6 3-9 4-6 1-1 2-4 0-0 0-0 0-0 0-0	0-0 0-0 0-0 2-2 4-4 2-2 0-1 0-0 0-0 0-0 0-0 8-9	5 3 0 0 0 1 0 0 0 0 0 1 0 0	0 4 4 10 3 0 3 2 0 4 5	5 7 4 10 3 1 3 3 0 0 4 5 45	0 3 2 1 0 0 3 1 0 1 1	4 4 12 13 22 7 10 4 0 0 4	1 0 1 1 3 2 3 1 0 0	1 1 0 1 2 0 2 0 0 1	1 1 0 0 0 0 0 0	1 0 1 0 1 0 2 0 0 1 0 0 1	21 21 28 28 33 15 21 15 1 2 15
21 14 00 01 23 02 05 11 13 15 22 FG officient	Sam Waardenburg Rodney Miller Rodney Miller Chris Lykes DJ Vasiljevic Kameron McGusty Isaiah Wong Harlond Beverly Anthony Walker Filippos Gkogkos Willie Herenton Deng Gako Miller Herenton Deng Gako Mi	9 9 9 9 9 2 0 2 2 1 0 2 1 1 1 1 1 1 1 1 1 1 1 1 1	2-6 2-5 5-12 4-11 7-11 2-8 4-13 2-3 0-0 0-0 2-3 30-72 d half: 18 d half: 11 d half: 4 Brian Doi mi-None.	0-0 0-0 2-6 3-9 4-6 1-1 2-4 0-0 0-0 0-0 0-0 12-26 -35 51.4 -15 73.3 -5 80.0	0-0 0-0 0-0 2-2 4-4 2-2 0-1 0-0 0-0 0-0 0-0 8-9	5 3 0 0 0 1 0 0 0 0 0 1 0 0	0 4 4 10 3 0 3 2 0 0 4 5 35	5 7 4 10 3 1 3 3 0 0 4 5 45	0 3 2 1 0 0 3 1 0 1 1 1 1 1 2.7% 2.2% 9.9%	4 4 12 13 22 7 10 4 0 0 4 80	1 0 1 1 3 2 3 1 0 0 0	1 1 0 1 2 0 2 0 0 1 0 1 0 1 9	1 1 0 0 0 0 0 0 0 0 2	1 0 1 0 1 0 2 0 0 1 0 1 0	21 28 28 33 15 21 15 1 2 15
114 000 011 23 022 05 111 13 15 22 FG Office echalte	Sam Waardenburg Rodney Miller Chris Lykes DJ Vasiljevic Kameron McGusty Isaiah Wong Harlond Beverly Anthony Walker Filippos Gkogkos Willie Herenton Deng Gak Team Totals % 1st Half: 12-37 32.4 % 1st Half: 1-11 9.11 % 1st Half: 4-4 100	9 9 9 9 % 2nr % 2nr ssinger	2-6 2-5 5-12 4-11 7-11 2-8 4-13 2-3 0-0 0-0 2-3 30-72 d half: 18 d half: 11 d half: 4 ,Brian Dor mi-None.	0-0 0-0 2-6 3-9 4-6 1-1 2-4 0-0 0-0 0-0 0-0 12-26 -35 51.4 -15 73.3 -5 80.0	0-0 0-0 0-0 2-2 4-4 2-2 0-1 0-0 0-0 0-0 0-0 8-9	5 3 0 0 0 1 0 0 0 0 0 1 0 0	0 4 4 10 3 0 3 2 0 0 4 5 35	5 7 4 10 3 1 3 3 0 0 4 5 45 45 88	0 3 2 1 0 0 3 1 0 1 1 1	4 4 12 13 22 7 10 4 0 0 4	1 0 1 1 3 2 3 1 0 0 0	1 0 1 2 0 2 0 0 1 0 1	1 1 1 0 0 0 0 0 0 0 2 5	1 0 1 0 1 0 2 0 0 1 0 0 1 0 0 1 0	21 28 28 33 15 21 15 1 2 15

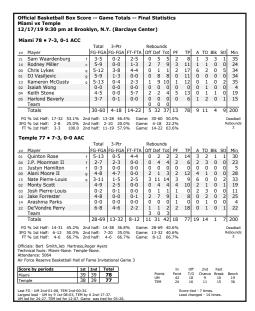
Mi	issouri State 70 • 2-3	, 0-0	MVC												
			Total	3-Ptr			ound								
	Player		FG-FGA	FG-FGA	FT-FTA	Off	Def T	ot	PF	TP	Α	TO	Blk	Stl	Min
15	Lamont West	f	4-9	1-5	4-4	3	4	7	1	13	1	1	0	0	27
23	Kabir Mohammed	f	2-3	0-0	0-1	3	0	3	2	4	3	1	0	1	17
30	Tulio Da Silva	f	5-15	0-2	2-2	7	10 1	17	0	12	1	5	0	0	38
00	Tyrik Dixon	q	2-4	0-0	0-0	2	2	4	3	4	4	2	0	0	30
01	Keandre Cook	g	4-13	2-6	2-3	1	6	7	3	12	1	3	0	1	38
04	Ja'Monta Black		0-0	0-0	0-0	0	0	0	0	0	0	0	0	0	2
11	Isiaih Mosley		1-1	0-0	0-0	0	0	0	0	2	0	0	0	0	- 2
24	Ford Cooper, Jr.		1-1	1-1	0-0	0	0	0	2	3	0	2	0	0	9
33	Josh Hall		1-4	0-1	0-0	1	0	1	2	2	1	0	0	0	14
44	Gaige Prim		8-15	0-0	2-3	1	2	3	3	18	2	2	2	0	23
	Team					2	1	3							
	Totals		28-65	4-15	10-13	20	25 4	15	16	70	13	16	2	2	200
	iami 74 • 4-1, 0-1 AC		Total	3-Ptr	FT-FTA		ound								
	Player	_							PF	TP			Blk	Stl	
21	Sam Waardenburg	f	0-1	0-0	0-0	1	4	5	4	0	1	2	2	2	29
14		С	4-8	0-0	0-0	3	5	8	3	8	0	1	1	1	31
00	Chris Lykes	9	3-14	2-6	3-4	0	1	1	3	11	1	0	0	1	30
01	DJ Vasiljevic	9	9-13	4-7	3-3	0	2	2	3	25	1	1	0	1	36
23	Kameron McGusty	q	6-14	2-7	5-6	0	5	5	1	19	1	1	0	1	32
	Isaiah Wong		2-3	1-1	0-0	0	0	0	1	5	2	1	0	0	11
05			1-4	0-1	4-4	0	1	1	1	6	1	2	0	0	13
11			0-0	0-0	0-0	0	0	0	1	0	0	0	0	0	11
22	Deng Gak		0-0	0-0	0-0				1	U	U	U	U	U	11
	Team	_				2	0	2			-	-	4	_	
	Totals		25-57	9-22	15-17	/	18 2	25	18	74	7	9	4	6	200
3F0		2nd		12 33.3 -8 75.0	1% Gan	ne:	5-57 9-22 5-17	40	.9%						Deadb Sebour 0
Tec Atte	icials: Ray Natili, Jeffrey And hnical fouls: Missouri State- endance: 2914 erleston Classic Game 1	None.	Miami-An	thony Wa	lker.										
	ore by periods			tal			Points		In	01		2nd	Fa		Rench
	souri State	30		0			Points MSU		Paint 36	T/\ 8		hanc 24	e Bn		Bench 25
Mis	imi	38	36 7	4			UM		24	2		12		2	11

Official Basketball Box So Miami vs Florida 11/22/19 12:00 p.m. at					tati	stics					
Miami 58 • 4-2, 0-1 ACC	Total	3-Ptr			nunc						
21 Sam Waardenburg 21 Sam Waardenburg 41 Rodney Miller 52 Chris Lykes 53 D J Vasiljevic 52 Kameron McGusty 53 Isaiah Wong 55 Harlond Beverly 56 Lykes 57 Lykes 58 Player 59 Player 50 Play		FG-FGA 1-2 0-0 2-4 2-5 2-3 0-2 0-2 0-1	FT-FTA 0-0 0-4 0-0 0-0 2-2 1-1 2-2 0-0				TP 5 4 16 8 10 5 2	1 1 2 1 3 1 1	TO 1 1 6 1 1 1 2	1 2 0 0 0 0 0	Sti Min 0 22 2 28 1 30 0 34 1 30 0 11 0 13 1 19
15 Willie Herenton 22 Deng Gak Team Totals	0-0 2-2 23-55	0-0 0-0 7-19	0-0 0-2 5-11	0 2 1	0 1 3	0 0 3 1 4 28 13	0 4 58	0 0	1 14	0 0	0 2 1 11 6 200
FG % 1st Half: 14-28 50.0% 3FG % 1st Half: 5-10 50.0% FT % 1st Half: 0-2 0.0% Florida 78 • 4-2, 0-0 SEC	2nd half: 2 2nd half:	1-27 33.3 2-9 22.2 5-9 55.6 3-Ptr	2% Gan	ne: 7 ne: 5	-19	45.5%					Deadball Rebounds 3
## Player  1 Johnson, Keyontae  28 Blackshear, Kerry  20 Nembhard, Andrew  10 Locke, Noah  21 Lewis, Scottie  30 Glover, Ques  50 Payne, Omar  21 Bassett, Dontay  31 Jikbobn, Jason  Team  Totals	f 5-8 f 6-12 g 3-8 g 2-4 q 5-10 5-6 3-6 0-0 1-2		1-1 5-6 0-1 0-0 2-2 0-0 0-1 0-0 0-2	1 3 0 0 4 0 1 0 0 0	6 8 3 2 4 1 4 0 0 0	7 4 11 1 3 2 2 0 8 1 1 2 5 2 0 2 0 0 0 37 14	TP 12 20 8 6 13 11 6 0 2	A 2 5 9 0 0 2 0 0	TO 2 2 4 0 0 3 0 0 0 1 12	Blk : 0 1 0 0 3 0 1 0 0 0 5	Sti Min 1 29 1 35 4 32 0 29 2 36 0 17 0 14 0 3 0 5
Miami	2nd half: 7 er, John Gaff da-None.  st 2nd T 83 25 88 40 33.	3-7 42.9 -12 58.3 ney	9% Gan	ne: 10 ne: 8	)-19	In Pain 26 30	O: T// 1 2	0 0 1 led -	10 11 3 time		

Mi	ami 55 • 4-3, 0-1 ACC														
••••	u 55 + 4 5, 6 1 Acc		Total	3-Ptr		Dak	noun	de							
	Player	- 1	FG-FGA	FG-FGA	FT-FTA	Off	Def	Tot	PF	TP	l a	то	Blk	Stil	Min
21	Sam Waardenburg	f	3-6	0-0	0-0	2	3	5	1	6	0	2	0	1	23
14		c	5-8	0-0	0-0	0	1	1	2	10	0	1	0	0	17
00		g	3-6	0-2	1-1	Ö	1	1	3	7	1	1	0	ō	22
01		g	5-9	1-2	0-0	0	3	3	1	11	1	0	0	0	32
23	Kameron McGusty	9	2-8	1-2	0-0	0	3	3	0	5	4	0	0	2	28
02	Isaiah Wong		3-5	1-2	0-0	0	1	1	1	7	3	1	1	0	20
05	Harlond Beverly		3-6	1-1	0-0	0	3	3	4	7	3	3	0	0	17
11	Anthony Walker		1-4	0-1	0-1	1	1	2	0	2	0	3	3	1	20
15	Willie Herenton		0-0	0-0	0-0	0	0	0	0	0	0	0	0	0	1
22	Deng Gak		0-2	0-0	0-0	1	2	3	2	0	1	0	0	0	20
	Team Totals		25-54	4-10	1-2	3	19	4 26	14		13	12	4	4	200
3FC	3 % 1st Half: 2-5 40.0% 2	2nd		-27 48.1 -5 40.0 -0 0.0	% Gar	ne: 2 ne: 4		40	1.0% 1.0%						Deadball ebounds 0,1
	Conn 80 • 4-2, 0-0 AAC		Total	3-Ptr	ı		oun							1	
##	Player Tyler Polley	f	FG-FGA 2-4	FG-FGA 0-2	FT-FTA 0-0	Off	Def 1	Tot	2	TP 4	1	TO 1	0	Sti 0	Min 15
12 23	Player Tyler Polley Akok Akok	f	2-4 2-6	FG-FGA 0-2 1-2	0-0	Off 0 1	Def 1 6	Tot 1 7	2	4 5	1	1	6	0	15 25
## 12 23 25	Player Tyler Polley Akok Akok Josh Carlton	f f c	2-4 2-6 7-8	FG-FGA 0-2 1-2 0-0	0-0 0-0 2-4	0 1 3	Def 1 6 2	Tot 1 7 5	2 0 1	4 5 16	0 3	1 0	6	0 0 2	15 25 29
## 12 23 25 01	Player Tyler Polley Akok Akok Josh Carlton Christian Vital	f f c	FG-FGA 2-4 2-6 7-8 5-10	0-2 1-2 0-0 2-4	0-0 0-0 2-4 2-2	0 1 3 0	Def 1 6 2 5	Tot 1 7 5	2 0 1	4 5 16 14	1 0 3 0	1 1 0 0	0 6 0	0 0 2	15 25 29 24
## 12 23 25 01 03	Player Tyler Polley Akok Akok Josh Carlton Christian Vital Alterique Gilbert	f f c	2-4 2-6 7-8 5-10 2-5	0-2 1-2 0-0 2-4 0-3	0-0 0-0 2-4 2-2 0-1	0 1 3 0 0	Def 1 6 2 5 3	Tot 1 7 5 5	2 0 1 1	4 5 16 14 4	1 0 3 0 7	1 0 0 2	0 0 0	0 0 2 1 0	15 25 29 24 27
## 12 23 25 01 03 00	Player Tyler Polley Akok Akok Josh Carlton Christian Vital Alterique Gilbert Jalen Gaffney	f f c	7-8 5-10 2-5 1-4	FG-FGA 0-2 1-2 0-0 2-4 0-3 1-2	0-0 0-0 2-4 2-2 0-1 0-0	0 1 3 0 0	Def 1 6 2 5 3	Tot 7 5 5 3	2 0 1 1 1 0	4 5 16 14 4 3	1 0 3 0 7	1 0 0 2 0	0 0 0 0	0 0 2 1 0	15 25 29 24 27 13
12 23 25 01 03 00 02	Player Tyler Polley Akok Akok Josh Carlton Christian Vital Alterique Gilbert Jalen Gaffney James Bouknight	f f c	FG-FGA 2-4 2-6 7-8 5-10 2-5 1-4 6-7	FG-FGA 0-2 1-2 0-0 2-4 0-3 1-2 1-1	0-0 0-0 2-4 2-2 0-1 0-0 0-0	0 1 3 0 0 0	Def 1 6 2 5 3 1	Tot 7 5 5 3	2 0 1 1 1 0	4 5 16 14 4 3 13	1 0 3 0 7 1 2	1 0 0 2 0	0 6 0 0 0	0 0 2 1 0 0	15 25 29 24 27 13 19
## 12 23 25 01 03 00 02 05	Player Tyler Polley Akok Akok Josh Carlton Christian Vital Alterique Gilbert Jalen Gaffney James Bouknight Isalah Whaley	f f c	FG-FGA 2-4 2-6 7-8 5-10 2-5 1-4 6-7 2-5	FG-FGA 0-2 1-2 0-0 2-4 0-3 1-2 1-1 0-0	0-0 0-0 2-4 2-2 0-1 0-0 0-0	0 1 3 0 0 0 1 2	Def 1 6 2 5 3 1 2	Tot 7 5 5 3 1 3	2 0 1 1 1 0 1 2	4 5 16 14 4 3 13	1 0 3 0 7 1 2	1 0 0 2 0	0 6 0 0 0 0 0	0 0 2 1 0 0 1	15 25 29 24 27 13 19 11
12 23 25 01 03 00 02 05	Player Tyler Polley Akok Akok Josh Carlton Christian Vital Alterique Gilbert Jalen Gaffney James Bouknight	f f c	FG-FGA 2-4 2-6 7-8 5-10 2-5 1-4 6-7	FG-FGA 0-2 1-2 0-0 2-4 0-3 1-2 1-1	0-0 0-0 2-4 2-2 0-1 0-0 0-0	0 1 3 0 0 0	Def 1 6 2 5 3 1	Tot 7 5 5 3	2 0 1 1 1 0	4 5 16 14 4 3 13	1 0 3 0 7 1 2	1 1 0 0 2 0 1	0 6 0 0 0	0 0 2 1 0 0	15 25 29 24 27 13 19
12 23 25 01 03 00 02 05 10	Player Tyler Polley Akok Akok Josh Carlton Christian Vital Alterique Gilbert Jalen Gaffney James Bouknight Isalah Whaley Brendan Adams	f f c	FG-FGA 2-4 2-6 7-8 5-10 2-5 1-4 6-7 2-5 4-9	FG-FGA 0-2 1-2 0-0 2-4 0-3 1-2 1-1 0-0 2-5	0-0 0-0 2-4 2-2 0-1 0-0 0-0 0-0 3-3	0 1 3 0 0 0 1 1 2 1	Def 1 6 2 5 3 1 2 1 0	Tot 1 7 5 5 3 1 3	2 0 1 1 1 0 1 2	4 5 16 14 4 3 13 4 13	1 0 3 0 7 1 2 0 2	1 1 0 0 2 0 1 0	0 6 0 0 0 0 0	0 0 2 1 0 0 1 0	15 25 29 24 27 13 19 11 21
## 12 23 25 01 03 00 02 05 10 15	Player Tyler Polley Akok Akok Josh Carlton Christian Vital Alterique Gilbert Jalen Gaffney James Bouknight Isalah Whaley Brendan Adams Sidney Wilson	f f c	FG-FGA 2-4 2-6 7-8 5-10 2-5 1-4 6-7 2-5 4-9 1-2	FG-FGA 0-2 1-2 0-0 2-4 0-3 1-2 1-1 0-0 2-5 0-0	0-0 0-0 2-4 2-2 0-1 0-0 0-0 0-0 3-3 2-2	Off 0 1 3 0 0 0 1 2 1 2	Def 1 6 2 5 3 1 2 1 0 2	Tot 7 5 5 3 1 3 4	2 0 1 1 1 0 1 2 1	4 5 16 14 4 3 13 4 13 4	1 0 3 0 7 1 2 0 2	1 1 0 0 2 0 1 0 0	0 6 0 0 0 0 0 1	0 0 2 1 0 0 1 0 0	15 25 29 24 27 13 19 11 21
## 12 23 25 01 03 00 02 05 10 15	Player Tyler Polley Akok Akok Josh Carlton Christian Vital Alterique Gilbert Jalen Gaffney James Bouknight Isalah Whaley Brendan Adams Sidney Wilson Matt Garry	f f c	FG-FGA 2-4 2-6 7-8 5-10 2-5 1-4 6-7 2-5 4-9 1-2 0-0	FG-FGA 0-2 1-2 0-0 2-4 0-3 1-2 1-1 0-0 2-5 0-0 0-0	0-0 0-0 2-4 2-2 0-1 0-0 0-0 0-0 3-3 2-2 0-0	Off 0 1 3 0 0 0 1 2 1 2	Def 1 6 2 5 3 1 2 1 0 2	Tot 7 5 5 3 1 3 1 4 0	2 0 1 1 1 0 1 2 1 1 0	4 5 16 14 4 3 13 4 13 4 0	1 0 3 0 7 1 2 0 2 1 0	1 0 0 2 0 1 0 0 1	0 6 0 0 0 0 0 1 0 2	0 0 2 1 0 0 1 0 0	15 25 29 24 27 13 19 11 21 14
## 12 23 25 01 03 00 02 05 10 15	Player Tyler Polley Tyler Polley Akok Akok Josh Carlton Christian Vital Alterique Gilbert Jalen Gaffney James Bouknight Isaiah Whaley Brendan Adams Sidney Wilson Matt Garry Teml Alyegbusi	f f c	FG-FGA 2-4 2-6 7-8 5-10 2-5 1-4 6-7 2-5 4-9 1-2 0-0	FG-FGA 0-2 1-2 0-0 2-4 0-3 1-2 1-1 0-0 2-5 0-0 0-0	0-0 0-0 2-4 2-2 0-1 0-0 0-0 3-3 2-2 0-0 0-0	Off 0 1 3 0 0 0 1 2 1 2 0 0	Def 1 6 2 5 3 1 2 1 0 2 0	Tot 7 5 5 3 1 3 3 1 4 0 0	2 0 1 1 1 0 1 2 1 1 0	4 5 16 14 4 3 13 4 13 4 0 0	1 0 3 0 7 1 2 0 2 1 0	1 0 0 2 0 1 0 0 1	0 6 0 0 0 0 0 1 0 2	0 0 2 1 0 0 1 0 0	15 25 29 24 27 13 19 11 21 14
12 23 25 01 03 00 02 05 10 15 41 45	Player Tyler Polley Akok Akok Josh Carlton Christian Vital Alenque Giller Alenque Giller James Bouknight Isaiah Whaley Brendan Adams Sidney Wilson Matt Garry Temi Alvegbusi Totals % 14 Heli 15-29 51.7% 2 % 14 Heli 15-29 51.7% 2 % 14 Heli 15-20 31.7% 2	f f c 9 9	FG-FGA 2-4 2-6 7-8 5-10 2-5 1-4 6-7 2-5 4-9 1-2 0-0 0-0 32-60	FG-FGA 0-2 1-2 0-0 2-4 0-3 1-2 1-1 0-0 2-5 0-0 0-0 0-0	0-0 0-0 2-4 2-2 0-1 0-0 0-0 3-3 2-2 0-0 0-0 9-12	Off 0 1 3 0 0 0 1 2 1 2 0 0	Def 1 6 2 5 3 1 2 1 0 2 0 0 0 0 7-19	Tot 1 7 5 5 3 1 3 3 3 1 4 0 0 0 1 3 3 4 5 3 3 6	2 0 1 1 1 0 1 2 1 1 0 0 0	4 5 16 14 4 3 13 4 13 4 0 0	1 0 3 0 7 1 2 0 2 1 0	1 0 0 2 0 1 0 0 1 0	0 0 0 0 0 0 1 0 2 0	0 0 2 1 0 0 0 1 0 0 0	15 25 29 24 27 13 19 11 21 14 1
98 12 23 25 01 03 00 02 05 10 15 41 45 FC Office Tecl	Player Tyler Polley Akok Akok Josh Carlotta Akok Akok Josh Carlotta Alterique Gilbert Jalen Gaffney James Bouknight Isaiah Whaley Brendan Adams Matt Garry Temi Alyegbusi Team % 1st Heff: 15-29 51,7% 2 % 1st Heff: 15-20 50.0% 2 kill Heff: 15-20 51,7% 2 kill Heff: 15-20 51	f f c g g g	FG-FGA 2-4 2-6 7-8 5-10 2-5 1-4 6-7 2-5 4-9 1-2 0-0 0-0 32-60 half: 17 half: 4 half: 6	FG-FGA 0-2 1-2 0-0 2-4 0-3 1-2 1-1 0-0 2-5 0-0 0-0 7-19 7-19 7-19 7-19 7-19	0-0 0-0 2-4 2-2 0-1 0-0 0-0 3-3 2-2 0-0 0-0 9-12	Off 0 1 3 0 0 0 1 2 1 2 0 0 1 1 2 1 1 1	Def 1 6 2 5 3 1 2 1 0 2 0 0 0 0 7-19	Tot 1 7 5 5 3 1 3 3 3 1 4 0 0 0 1 3 3 4 5 3 3 6	2 0 1 1 1 0 1 2 1 1 0 0 0	4 5 16 14 4 3 13 4 13 4 0 0	1 0 3 0 7 1 2 0 2 1 0	1 0 0 2 0 1 0 0 1 0	0 0 0 0 0 0 1 0 2 0	0 0 2 1 0 0 0 1 0 0 0	15 25 29 24 27 13 19 11 21 14 1 1 200
12 23 25 01 03 00 02 05 10 15 41 45 FC 3FC FI	Player Tyler Polley Akok Akok Josh Carlotta Akok Akok Josh Carlotta Alterique Gilbert Jalen Gaffney James Bouknight Isaiah Whaley Brendan Adams Matt Garry Temil Alyegbusi Team Natt Garry Temil Alyegbusi Team Natt Half: 15-29 \$1,7%; 2 0 0 0 0 0 0 0 0 0 0 0 0 0 0 0 0 0 0	f f c g g g g g g g g g g g g g g g g g	FG-FGA 2-4 2-6 7-8 5-10 2-5 1-4 6-7 2-5 4-9 1-2 0-0 0-0 32-60 half: 17 half: 4 half: 6 John Gafonn-Non-	FG-FGA 0-2 1-2 0-0 2-4 0-3 1-2 1-1 0-0 0-0 0-0 7-19 -31 54.8 -9 44.4 -6 100 100 100 100 100 100 100 10	0-0 0-0 2-4 2-2 0-1 0-0 0-0 3-3 2-2 0-0 0-0 9-12	Off 0 1 3 0 0 0 1 2 1 2 0 0 1 1 2 1 1 1	Def 1 6 2 5 3 1 2 1 0 2 0 0 0 0 7-19	Tot 1 7 5 5 3 1 3 3 3 1 4 0 0 0 1 3 3 4 5 3 3 6	2 0 1 1 1 1 0 1 2 1 1 1 0 0 0 1 1 1 1 1	4 5 16 14 4 3 13 4 13 4 0 0	1 0 3 0 7 1 2 0 2 1 0 0	1 1 0 0 0 2 0 1 0 0 0 1 0 0 0 0 0 6 6	0 6 0 0 0 0 0 1 0 2 0 0	0 0 2 1 0 0 0 1 0 0 0 1 0 0 0	15 25 29 24 27 13 19 11 21 14 1 1 200
98 12 23 25 01 03 00 02 05 10 15 41 45 FC 3FC FI Official Attached	Player Tyler Polley Akok Akerique Gilbert Jalen Gaffney James Bouknight James Bouknight James Bouknight Brendan Adams Sidney Wilson Matt Garry Temi Alyegbusi Temi Alyegbusi Temi Akerik Temi A	f f c g g g g g g g g g g g g g g g g g	FG-FGA 2-4 2-6 7-8 5-10 2-5 1-4 6-7 2-5 4-9 1-2 0-0 0-0 32-60 half: 17 half: 4 half: 6 John Gaf	FG-FGA 0-2 1-2 1-2 1-1 0-0 2-4 0-3 1-2 1-1 0-0 2-5 0-0 0-0 7-19 7-19 7-19 7-19 7-19 7-19 8-31 54.8 9-44.4 9-6 100 100 100 100 100 100 100 10	0-0 0-0 2-4 2-2 0-1 0-0 0-0 3-3 2-2 0-0 0-0 9-12	0ff 0 1 3 0 0 0 0 1 2 1 2 2 0 0 0 1 1 1 1 1 1 1 1	Def 1 6 2 5 3 1 2 1 0 0 2 0 0 0 2 2 3 1 2 1 0 0 0 0 0 0 0 0 0 0 0 0 0 0 0 0 0	Tot 1 7 5 5 3 1 3 3 1 4 0 0 0 1 34 3 3 3 3 3 6 7 5	2 0 1 1 1 1 0 0 1 2 1 1 1 0 0 0	4 5 16 14 4 3 13 4 13 4 0 0	1 0 3 0 7 1 2 0 2 1 0 0	1 1 0 0 2 0 1 0 0 1 0 0 0	0 6 0 0 0 0 0 0 0 0 0 2 0 0	0 0 2 1 0 0 0 1 0 0 0 5 E R	15 25 29 24 27 13 19 11 21 14 1 1 200 Osadball ebounds 0
98 12 23 25 01 03 00 02 05 10 15 41 45 FC 3FC FI	Player Polley Tyler Polley Ands Carlton Christian Vital Alterique Gilbert Jalen Caffrey Brendan Adams Stdney Wilson Teal Alterique Gilbert Stdney Wilson Teal Alterique Gilbert Teal Alterique Gilbert Teal Alterique Gilbert Totals Teal Gilbert T	f f c g g g g g g g g g g g g g g g g g	FG-FGA 2-4 2-6 7-8 5-10 2-5 1-4 6-7 2-5 1-4 6-7 2-5 1-9 1-2 0-0 32-60 half: 17 half: 4 half: 6 John Gaf conn-Non	FG-FGA 0-2 1-2 0-0 2-4 0-3 1-2 1-1 0-0 0-0 0-0 7-19 -31 54.8 -9 44.4 -6 100 100 100 100 100 100 100 10	0-0 0-0 2-4 2-2 0-1 0-0 0-0 3-3 2-2 0-0 0-0 9-12	0ff 0 1 3 0 0 0 0 1 2 1 2 0 0 0 1 1 1 1 1 1 1 1 1	Def 1 6 2 5 3 1 2 1 0 2 0 0 0 0 7-19	Tot 1 7 5 5 3 1 3 3 1 4 0 0 0 1 34 3 3 3 3 3 6 7 5	2 0 1 1 1 1 0 1 2 1 1 1 0 0 0 1 1 1 1 1	4 5 16 14 4 3 13 4 13 4 0 0	1 0 3 0 7 1 2 0 2 1 1 0 0	1 1 0 0 0 2 0 1 0 0 0 1 0 0 0 0 0 6 6	0 6 0 0 0 0 0 0 0 0 0 2 0 0	0 0 2 1 0 0 0 1 1 0 0 0 5 E R	15 25 29 24 27 13 19 11 21 14 1 1 200

Official Basketball Box : Miami vs Illinois 12/02/19 7:00 p.m. at														
12/02/19 7.00 p.m. at	Ciiai	iipaigi	, III. (3	tate i ai		Jenic	cı ,							
Miami 81 • 5-3, 0-1 AC	С													
		Total	3-Ptr			boun								
** Player		FG-FGA	FG-FGA	FT-FTA	Off	Def	Tot	PF	TP	Α	TO	Blk	Stl	Min
21 Sam Waardenburg	f	4-7	2-4	2-2	1	7	8	2	12	1	1	0	1	34
14 Rodney Miller	c	1-2	0-0	0-0	1	1	2	3	2	2	0	1	0	25
00 Chris Lykes	q	11-17	1-3	5-9	0	0	0	4	28	2	0	0	4	27
01 DJ Vasiljevic	9	7-11	6-9	0-0	0	3	3	2	20	0	1	0	0	37
23 Kameron McGusty	g	6-13	1-2	0-2	1	2	3	1	13	3	3	0	0	35
02 Isaiah Wong		1-2	0-0	0-0	0	2	2	3	2	0	2	1	0	18
04 Keith Stone		1-1	0-0	0-0	1	2	3	3	2	1	0	0	1	15
os Harlond Beverly		1-1	0-0	0-0	0	0	0	3	2	0	3	0	0	5
11 Anthony Walker		0-0	0-0	0-0	0	0	0	0	0	0	0	0	1	4
Team					0	2	2				1			
Totals		32-54	10-18	7-13	4	19	23	21	81	9	11	2	7	200
FG % 1st Half: 20-30 66.7% 3FG % 1st Half: 6-12 50.0% FT % 1st Half: 4-7 57.1% Illinois 79 • 6-2, 0-0 B1	2ni 2ni		2-24 50.0 4-6 66.3 3-6 50.0	7% Gan		32-54 10-18 7-13	55	1.3% i.6% l.8%						Deadball ebounds 2
		Total	3-Ptr		Ret	boun	ds							
## Plaver		FG-FGA	IFG-FGA	FT-FTA	Off	Def	Tot	PF	TP	A	то	Blk	Stil	Min
15 Giorgi Bezhanishvili	f	3-5	0-0	0-2	4	4	8	3	6	5	1	2	0	32
21 Kofi Cockburn	c	8-8	0-0	7-8	2	2	4	3	23	0	3	0	0	23
01 Trent Frazier		4-7	4-5	2-2	0	2	2	2	14	2	2	0	0	34
10 Andres Feliz		4-8	0-1	3-5	0	6	6	1	11	3	3	0	0	25
11 Avo Dosunmu		5-14	0-4	2-2	0	0	0	3	12	4	2	0	2	36
00 Alan Griffin	_	2-4	2-4	2-2	1	2	3	3	8	0	1	2	0	15
02 Kipper Nichols		0-1	0-1	0-0	0	0	0	1	0	0	1	0	0	4
13 Benjamin Bosmans-Ve	er	0-0	0-0	0-0	0	0	0	0	0	0	0	0	0	4
20 Da'Monte Williams		2-6	0-2	1-2	1	6	7	1	5	2	0	0	2	27
Team					2	0	2							
Totals		28-53	6-17	17-23	10	22	32	17	79	16	13	4	4	200
FG % 1st Half: 11-25 44.0% 3FG % 1st Half: 3-8 37.5% FT % 1st Half: 6-8 75.0%	2ni	d half:	7-28 60.3 3-9 33.3 1-15 73.3	3% Gan	ne:	28-53 6-17 17-23	35	1.8% i.3% l.9%						Deadball ebounds 2
Officials: Chris Beaver,Larry Sci Technical fouls: Miami-Chris Lyk Attendance: 11819	es. II	linois-Ala	n Griffin.											
Score by periods	1st		otal			Point	_	In Paint	O T/		2nd hance	Fa		Banch
Miami	50		81			UM		28	2		.nanci	-	7	6
Illinois	31	48	79			ILLID	IOI	36	1		10	1	5	13
Last FG - UM 2nd-03:17, ILLINOIS Largest lead - UM by 27 1st-04:33, UM led for 38:08. ILLINOIS led for	ILLIN	DIS by 3 1	st-19:22. as tied for 0	10:47.							1 time d - 1 t			





Official Basketball Box Scor Coppin State vs Miami	e Ga	me Tota	ıls Fi	nal s	Stat	isti	cs						
12/21/19 2:00 p.m. at Cor-	al Gable	es, Fla. (	Watsc	Ce	nter	)							
Coppin State 60 • 4-9, 0-0		2.00-		0-6									
	Total	3-Ptr	I		oun								
## Player		FG-FGA					PF	TP		TO		Stl	Min
10 Koby Thomas	4-10	0-1	4-6	3	7	10	3	12	1	1	0	0	33
35 Brendan Medley-Bacon of		0-0	0-0	1	2	3	2	2	1	1	1	0	15
00 Aaron Robinson 9		0-5	0-0	2	5	2	1	0	1	1	0	1	23
13 Dejuan Clayton g		0-5	0-0	0	2	5	3	10	4	5	0	3	33 25
14 Andrew Robinson g	1-12	1-6	4-5			5							
01 Ibn Williams	4-10	3-7	0-1	0	1	1	3	11	2	1	0	1	23
03 Giir Ring	3-7	3-6	4-6	1	1	2	1	13	0	0	0	1	20
s Reggie James	1-2	0-0	1-1	1	1	2	0	3	2	1	0	2	17
20 Jordan Hardwick	1-3	0-0	0-0	1	1	2	0	2	0	1	0	0	11
Team				3	5	8					-	_	
Totals	20-66	7-30	13-19	15	25	40	14	60	11	14	1	8	200
3FG % 1st Half: 2-13 15.4% 2r FT % 1st Half: 4-6 66.7% 2r Miami 91 • 8-3, 0-1 ACC		-13 69.2		ne: 1	3-19	68	.3% .4%					R	ebounds 3
	Total	3-Ptr			oun								
** Player	FG-FGA	FG-FGA	FT-FTA	Off	Def '	Tot	PF	TP	Α	TO	Blk	Stl	Min
21 Sam Waardenburg f	6-8	3-5	0-0	4	7	11	1	15	1	2	2	0	29
14 Rodney Miller o		0-0	0-0	0	5	5	2	0	1	0	1	0	21
oo Chris Lykes g	5-8	4-7	2-4	0	4	4	1	16	3	4	0	0	26
o1 DJ Vasiljevic 9		3-11	8-8	0	1	1	1	21	1	1	0	2	27
23 Kameron McGusty 9		5-7	5-6	0	5	5	2	28	2	4	0	3	29
12 Isaiah Wong	1-3	1-2	0-0	0	2	2	1	3	2	2	1	0	14
04 Keith Stone	0-2	0-1	2-2	0	1	1	2	2	0	0	1	1	17
os Harlond Beverly	1-3	1-1	0-0	0	4	4	1	3	6	1	0	1	20
11 Anthony Walker	1-2	1-2	0-0	0	2	2	1	3	0	3	1	0	8
13 Filippos Gkogkos	0-0	0-0	0-0	0	2	2	1	0	0	0	0	0	3
15 Willie Herenton	0-2	0-2	0-0	0	0	0	0	0	0	0	0	0	6
Team				0	1	1							
Totals	28-55	18-38	17-20	4	34	38	13	91	16	17	6	7	200
3FG % 1st Half: 6-17 35.3% 2r FT % 1st Half: 8-9 88.9% 2r	d half: 9	2-21 57.1 1-11 81.8	% Gan	ne: 2 ne: 1 ne: 1	8-38	47	.4%						Deadbal ebound 1
Officials: Tommy Morrissey, Mark Sch Technical fouls: Coppin State-Koby T Attendance: 4963	homas; T	EAM 2. Mis	ami-D3 Va	siljevi	ic.								
Score by periods 1st		otal					In	0		2nd	Fa		
Coppin State 20		60			Point		Paint 24	T/ 1		hance 14	Bre		Bench 29
Miami 34	57	91			UM		16	2		4	1		11
Last FG - CSUM 2nd-03:22, UM 2nd-01:4 Largest lead - CSUM None, UM by 40 2nd CSUM led for 00:00. UM led for 38:39. G	-06:08.	ed for 01:2								time d - 0 t			

	mi vs Clemson '31/19 4:00 p.m. at (	Clen	ison, S.	C. (Litt	lejohn	Coli	seu	m)							
4ia	ımi 73 • 9-3, 1-1 ACC	:													
			Total	3-Ptr		Ret	oun	ds							
z	Player		FG-FGA	FG-FGA	FT-FTA	Off	Def	Tot	PF	TP	Α	TO	Blk	StI	Min
1	Sam Waardenburg	f	3-8	1-5	0-0	1	5	6	0	7	2	- 1	1	1	40
4	Rodney Miller	c	0-0	0-0	0-0	0	2	2	1	0	0	0	0	0	12
0	Chris Lykes	a	10-16	3-6	4-5	0	2	2	2	27	2	1	1	1	41
1	DJ Vasilievic	q	4-11	2-5	5-5	1	6	7	3	15	1	1	0	1	43
3	Kameron McGustv	g	7-18	1-4	0-0	0	3	3	1	15	1	2	0	0	41
2	Isaiah Wong		0-0	0-0	0-0	0	1	1	2	0	0	2	0	0	5
4	Keith Stone		3-6	0-2	0-0	6	3	9	5	6	2	0	0	1	27
5	Harlond Beverly		1-5	1-3	0-0	0	3	3	2	3	1	5	0	3	16
	Team					0	3	3							
	Totals		28-64	8-25	9-10	8	28	36	16	73	9	12	2	7	225
FG	% 1st Half: 11-28 39.3% % 1st Half: 3-12 25.0% % 1st Half: 1-1 100.0 mson 68 • 6-7, 0-3	2nd 2nd	I half: 14 I half: 4 I half: 4	12 33.3	3% OT:	3-4 1-1 4-5		5.09 100. 0.09	0 G	ame: ame: ame:	8-2	15	90.09	6 R	eadball ebounds 0
			Total	3-Ptr		Rot	nun	de							
	Player				FT-FTA				PF	TP	Δ	ΤO	Blk	SHI	Min
5	Aamir Simms	f	8-14	1-2	4-5	4	4	8	0	21	4	1	2	2	41
0	Clyde Trapp	q	4-8	3-5	2-3	0	5	5	3	13	1	2	0	1	35
	Curran Scott	g	5-9	0-3											
					0-0	1	2	3	3	10	2	2	0	2	42
			4-11				2			10		2	0	2	
3	Tevin Mack	9	4-11	0-3	0-0	0	2	4	2	8	1	2	0	0	26
3			4-11 3-9 2-7				2					2	0	2	
3 5 2	Tevin Mack John Newman III	9	3-9	0-3 0-2	0-0 1-1	0	4	4	2	8	1 2	1 2	0	2 0 1	26 29
3 5 2 5	Tevin Mack John Newman III Al-Amir Dawes Hunter Tyson	9	3-9 2-7	0-3 0-2 2-4	0-0 1-1 0-0	0 1 0	2 4 6 1	4 7 1	2 0 4	8 7 6	1 2 4	2 1 2 4	0 0 0	2 0 1	26 29 32
3 5 2 5	Tevin Mack John Newman III Al-Amir Dawes	9	3-9 2-7 1-4	0-3 0-2 2-4 0-3	0-0 1-1 0-0 1-1	0 1 0 0	2 4 6 1 3	4 7 1 3	2 0 4 0	8 7 6 3	1 2 4 1	2 1 2 4 0	0 0 0	2 0 1 1 0	26 29 32 16
3 5 2 5	Tevin Mack John Newman III Al-Amir Dawes Hunter Tyson Trey Jemison	9	3-9 2-7 1-4	0-3 0-2 2-4 0-3	0-0 1-1 0-0 1-1	0 1 0 0 2	2 4 6 1 3 0	4 7 1 3 2 5	2 0 4 0	8 7 6 3	1 2 4 1 0	2 1 2 4 0	0 0 0	2 0 1 1 0	26 29 32 16
3 5 12 15 15 15 15 15 15 15 15 15 15 15 15 15	Tevin Mack John Newman III Al-Amir Dawes Hunter Tyson Trey Jemison Team	2nd 2nd 2nd 2nd	3-9 2-7 1-4 0-0 27-62 half: 14 half: 2 half: 6	0-3 0-2 2-4 0-3 0-0 6-22 -28 50.0 -7 28.6 -8 75.0	0-0 1-1 0-0 1-1 0-2 8-12 0% OT:	0 1 0 0 2 2	2 4 6 1 3 0 3 28	4 7 1 3 2 5	2 0 4 0 2	8 7 6 3 0	1 2 4 1 0	2 1 2 4 0 0 1 13	0 0 0 0 0	2 0 1 0 0 7	26 29 32 16 4
3 5 12 15 15 15 15 15 15 15 15 15 16 17 17 17 18 18 18 18 18 18 18 18 18 18 18 18 18	Tevin Mack John Newman III Al-Amir Dawes Hunter Tyson Trey Jemison Team Totals % 1st Half!: 11-26 42.3% % 1st Half!: 41-136.4% 1st Half!: 62 0.0% lais: Bert Smith, Bill Covingt inical fouls: Mami-None. Ge dadance: 5549	g q 2nc 2nc 2nc 2nc msorr	3-9 2-7 1-4 0-0 27-62 I half: 14 I half: 2 I half: 6 Ted Valei-None.	0-3 0-2 2-4 0-3 0-0 6-22 -28 50.0 -7 28.6 -8 75.0	0-0 1-1 0-0 1-1 0-2 8-12 8-12 0% OT: 5% OT:	0 1 0 0 2 2 10	2 4 6 1 3 0 3 28	4 7 1 3 2 5 38 5.09	2 0 4 0 2	8 7 6 3 0 68 iame:	1 2 4 1 0 15 27- 6-2 8-1	2 1 2 4 0 0 1 13 62	0 0 0 0 0 0 0 0 2 43.59 27.39 566.79	2 0 1 1 0 0 7	26 29 32 16 4 225 Deadball ebounds
FG FFG ech ttter	Tevin Mack John Newman III Al-Amir Dawes Hunter Tyson Trey Jemison Tearn Totals % 1st Half: 11-26 42.3% % 1st Half: 4-11 36.4% % 1st Half: 0-2 0.0% isite Serf Smikel Covingt nical fouls: Mami-None. Cle date: Serf Smikel Covingt nical fouls: Mami-None. Cle date: Serf Smikel Covingt nical fouls: Mami-None. Cle date: Serf Smikel Covingt re by periods	g q 2nc 2nc 2nc 2nc 2nc	3-9 2-7 1-4 0-0 27-62 1 half: 14 1 half: 2 1 half: 6 Ted Vale:-None.	0-3 0-2 2-4 0-3 0-0 6-22 -28 50.0 -7 28.6 -8 75.0 ntine	0-0 1-1 0-0 1-1 0-2 8-12 8-12 0% OT: 5% OT:	0 1 0 0 2 2 10	2 4 6 1 3 0 3 28	4 7 1 3 2 5 38 5.09 0.09	2 0 4 0 2	8 7 6 3 0 68 iame: iame:	1 2 4 1 0 15 27- 6-2 8-1	2 1 2 4 0 0 1 13 62 2 2 2	0 0 0 0 0 0 0 0 2 43.59 27.39 566.79	2 0 1 1 0 0 7 7	26 29 32 16 4 225 Deadball ebounds
3 5 2 5 5 FG FT fficech	Tevin Mack John Newman III Al-Amir Dawes Hunter Tyson Trey Jemison Tearn Totals % 1st Half: 11-26 42.3% % 1st Half: 4-11 36.4% % 1st Half: 0-2 0.0% isite Serf Smikel Covingt nical fouls: Mami-None. Cle date: Serf Smikel Covingt nical fouls: Mami-None. Cle date: Serf Smikel Covingt nical fouls: Mami-None. Cle date: Serf Smikel Covingt re by periods	g q 2nc 2nc 2nc 2nc msorr	3-9 2-7 1-4 0-0 27-62 I half: 14 I half: 2 I half: 6 Ted Valei-None.	0-3 0-2 2-4 0-3 0-0 6-22 -28 50.0 -7 28.6 -8 75.0	0-0 1-1 0-0 1-1 0-2 8-12 8-12 0% OT: 5% OT:	0 1 0 0 2 2 10	2 4 6 1 3 0 3 28	4 7 1 3 2 5 38 5.09 0.09	2 0 4 0 2 14 6 6 6 7	8 7 6 3 0 68 iame: iame:	1 2 4 1 0 15 27- 6-2 8-1	2 1 2 4 0 0 1 13 62 2 2 2	0 0 0 0 0 0 0 0 0 2 27.39 566.79	2 0 1 1 0 0 7 7 6 6 8 8	26 29 32 16 4 225 Readball ebounds 1,1

‡2 Duke vs Miami 01/04/20 8:00 p.m. at (	Cora	l Gable	5, Fld. (											
#2 Duke 95 • 13-1, 3-0	ACC	:												
		Total	3-Ptr		Reb	ounc	ds							
# Player		FG-FGA	FG-FGA	FT-FTA	Off I	Def 1	Tot	PF	TP	Α	то в	3lk	StI	Mir
1 Matthew Hurt	f	6-8	1-2	0-0	2	4	6	0	13	4	2	2	3	2
Vernon Carev	c	11-14	0-0	2-4	2	7	9	2	24	2	2	1	1	25
2 Cassius Stanley		8-11	2-2	2-4	2	3	5	2	20	2	1	0	1	26
3 Tre Jones	9	4-7	0-1	1-2	0	2	2	3	9	5	3	0	2	22
s Alex O'Connell		2-6	0-2	0-0	0	2	2	1	4	0	0	0	1	10
Wendell Moore	_	3-7	0-0	0-0	3	1	4	1	6	2	3	0	0	2:
2 Javin DeLaurier		1-2	0-0	4-4	2	1	3	2	6	1	0	0	o	13
3 Joev Baker		2-5	0-2	0-0	0	2	2	3	4	3	2	1	0	15
4 Jordan Goldwire		1-3	1-2	0-0	ō	1	1	0	3	4	0	1	1	26
Jack White		1-3	1-2	0-0	1	2	3	2	3	0	1	0	0	13
Justin Robinson		1-1	1-1	0-0	0	1	1	0	3	0	0	0	0	- 2
Team					1	2	3							
Totals		40-67	6-14	9-14	13	28	41	16	95	23	14	5	9	200
FG % 1st Half: 21-34 61.8% FG % 1st Half: 4-9 44.4% FT % 1st Half: 4-8 50.0% Miami 62 • 9-4, 1-2 ACC	2no		9-33 57.6 9-5 40.0 9-6 83.3 3-Ptr	1% Gan	ne: 4 ne: 6 ne: 9	-14	64.	9%						
FG % 1st Half: 4-9 44.4% FT % 1st Half: 4-8 50.0% 4iami 62 ◆ 9-4, 1-2 ACC	2no	half: 2 half: 5 Total FG-FGA	9-5 40.0 1-6 83.3 3-Ptr FG-FGA	% Gan	Reb	ounc	42. 64. ds	9% 3% PF	тр		то і		StI	ebour 3
FG % 1st Half: 4-9 44.4% FT % 1st Half: 4-8 50.0% Hiami 62 • 9-4, 1-2 ACC	2no	half: 2 half: 5 Total FG-FGA 4-6	-5 40.0 i-6 83.3 3-Ptr FG-FGA 0-1	% Gan % Gan FT-FTA 3-4	Reb Off I	ounc	42.5 64.5 fs Tot	9% 3% PF 0	11	0	1	1	Stl 1	Mir 21
FG % 1st Half: 4-9 44.4% FT % 1st Half: 4-8 50.0% Alami 62 • 9-4, 1-2 ACC # Player 1 Sam Waardenburg 4 Rodney Miller	2nd 2nd	Total FG-FGA 4-6 4-8	3-Ptr FG-FGA 0-1 0-0	% Gan % Gan FT-FTA 3-4 0-0	Reb Off I	ounc Def 5	42.5 64.5 Is Tot 6	9% 3% PF 0 3	11 8	0	1	1	Sti 1	Min 21
FG % 1st Half: 4-9 44.4% FT % 1st Half: 4-8 50.0% Alami 62 • 9-4, 1-2 ACC Player  Sam Waardenburg  Rodney Miller	2nd 2nd	Total FG-FGA 4-6 4-8 2-15	3-Ptr FG-FGA 0-1 0-0 0-3	% Gan % Gan FT-FTA 3-4 0-0 4-4	Reb Off I	ounc Def 5 2	42.5 64.5 1s Tot 6 3	9% 3% PF 0 3 2	11 8 8	0 0 4	1 1 1	1 1 0	Sti 1 0 0	Mir 21 29 3:
## 15 Half: 4-9 44.4% FT % 1st Half: 4-8 50.0% ## 14 Half: 4-8 50.0% ## 15 Sam Waardenburg ## 15 Sam Waardenburg ## 16 Rodney Miller ## 16 Chris Lykes ## 10 DI Vasiljevic	2nc 2nc	Total FG-FGA 4-6 4-8 2-15 3-9	3-Ptr FG-FGA 0-1 0-0 0-3 1-3	% Gan % Gan 3-4 0-0 4-4 2-2	Reb Off I 1 0	ounc Def 5 2 1	42.5 64.5 Tot 6 3 1 4	9% 3% PF 0 3 2 1	11 8 8 9	0 0 4 1	1 1 1 2	1 1 0 0	Stl 1 0 0 2	Mir 21 29 33
## 44.4%  ## 44.4%  ## 44.4%  ## 50.0%  ## 15 Am Waardenburg  ## Rodney Miller  0 Chris Lykes  1 DJ Vasiljevic  3 Kameron McGusty	2nc 2nc C	Total FG-FGA 4-6 4-8 2-15 3-9 4-7	3-Ptr FG-FGA 0-1 0-0 0-3 1-3 1-3	% Gan % Gan 3-4 0-0 4-4 2-2 3-5	Reb Off I 1 0 1	ounc Def 5 2 1 3	42.5 64.5 1s Tot 6 3 1 4 0	9% 3% PF 0 3 2 1 2	11 8 8 9 12	0 0 4 1	1 1 1 2 6	1 0 0 0	Sti 1 0 0 2 0	Min 21 29 31 34 26
ifG % 1st Half: 4-9 44.4% FT % 1st Half: 4-8 50.0% ifiami 62 • 9-4, 1-2 ACC Player I Sam Waardenburg 4 Rodney Miller 0 Chris Lykes 1 DJ Vasiljevic 3 Kameron McGusty 2 Isaiah Wong	2nc 2nc	Total FG-FGA 4-6 4-8 2-15 3-9 4-7 1-2	3-Ptr FG-FGA 0-1 0-0 0-3 1-3 1-3 0-0	% Gan % Gan 3-4 0-0 4-4 2-2 3-5 0-1	Reb Off I 1 1 0 1	ounc Def 5 2 1 3 0	42.5 64.5 1s Tot 6 3 1 4 0	PF 0 3 2 1 2 0	11 8 8 9 12 2	0 0 4 1 0	1 1 1 2 6	1 0 0 0 0	Stl 1 0 0 2 0 0	Min 21 29 33 34 26
### 44.4% ##################################	2nc 2nc	Total FG-FGA 4-6 4-8 2-15 3-9 4-7 1-2 2-5	3-Ptr FG-FGA 0-1 0-0 0-3 1-3 1-3 0-0 0-1	% Gan % Gan 3-4 0-0 4-4 2-2 3-5 0-1 2-2	Reb Off I 1 0 1 0 2	ounc Def 1 5 2 1 3 0	42.5 64.5 1s Tot 6 3 1 4 0 1 3	PF 0 3 2 1 2 0 4	11 8 8 9 12 2 6	0 0 4 1 0 0	1 1 1 2 6 1	1 0 0 0 0	Stl 1 0 0 2 0 0 3	Min 24 29 31 34 26 8
if 6 % 1 at Half: 4-9 4.4.4% flami 62 • 9-4, 1-2 ACC  Player  Sam Waardenburg  Rodney Miller  Chris Lykes  DJ Vasiljevic  Kameron McGusty  Isaiah Wong  Keith Stone  Harlond Beverly	2nc 2nc	Total FG-FGA 4-6 4-8 2-15 3-9 4-7 1-2 2-5 3-6	3-Ptr FG-FGA 0-1 0-0 0-3 1-3 1-3 0-0 0-1 0-1	% Gan % Gan 3-4 0-0 4-4 2-2 3-5 0-1 2-2 0-0	Reb Off I 1 1 0 0 2	ounc Def 5 2 1 3 0 1	42.5 64.5 1s Tot 6 3 1 4 0 1 3 1	9% 3% PF 0 3 2 1 2 0 4 1	11 8 8 9 12 2 6 6	0 0 4 1 0 0 0	1 1 2 6 1 0 3	1 0 0 0 0 0	Sti 1 0 0 2 0 0 3 0	Min 21 29 3: 34 26 8 1: 15
ifG % i at Half: 4-9 44.4% FT % ist Half: 4-8 50.0%  diami 62 • 9-4, 1-2 ACC  Player 1 Sam Waardenburg 4 Rodney Miller 0 Chris Lykes 1 DJ Vasiljevic 1 Kameron McGusty 2 Isaiah Wong 4 Keith Store 5 Harlond Beverly 1 Anthony Walker	2nc 2nc	Total FG-FGA 4-6 4-8 2-15 3-9 4-7 1-2 2-5	3-Ptr FG-FGA 0-1 0-0 0-3 1-3 1-3 0-0 0-1	% Gan % Gan 3-4 0-0 4-4 2-2 3-5 0-1 2-2	Reb Off I 1 0 1 0 2 1	ounc Def 5 2 1 3 0 1 1 0	42.5 64.5 1s Tot 6 3 1 4 0 1 3 1 0	PF 0 3 2 1 2 0 4	11 8 8 9 12 2 6	0 0 4 1 0 0	1 1 1 2 6 1	1 0 0 0 0	Stl 1 0 0 2 0 0 3	Min 21 29 3: 34 26 8 1: 15
ifG % i at Half: 4-9 44.4% FT % ist Half: 4-8 50.0%  diami 62 • 9-4, 1-2 ACC  Player 1 Sam Waardenburg 4 Rodney Miller 0 Chris Lykes 1 DJ Vasiljevic 1 Kameron McGusty 2 Isaiah Wong 4 Keith Store 5 Harlond Beverly 1 Anthony Walker	2nc 2nc	Total FG-FGA 4-6 4-8 2-15 3-9 4-7 1-2 2-5 3-6	3-Ptr FG-FGA 0-1 0-0 0-3 1-3 1-3 0-0 0-1 0-1	% Gan % Gan 3-4 0-0 4-4 2-2 3-5 0-1 2-2 0-0	Reb Off I 1 1 0 0 2	ounc Def 5 2 1 3 0 1	42.5 64.5 1s Tot 6 3 1 4 0 1 3 1	9% 3% PF 0 3 2 1 2 0 4 1	11 8 8 9 12 2 6 6	0 0 4 1 0 0 0	1 1 2 6 1 0 3	1 0 0 0 0 0	Sti 1 0 0 2 0 0 3 0	Mil 2: 2: 3: 3: 3: 2: 1: 1: 1: 1: 1: 1: 1: 1: 1: 1: 1: 1: 1:
if 6 % 1 at Half: 4-9 4.4.4% flami 62 • 9-4, 1-2 ACC  Player  Sam Waardenburg  Rodney Miller  Chris Lykes  DJ Vasiljevic  Kameron McGusty  Isaiah Wong  Keith Stone  Harlond Beverly	2nc 2nc	Total FG-FGA 4-6 4-8 2-15 3-9 4-7 1-2 2-5 3-6	3-Ptr FG-FGA 0-1 0-0 0-3 1-3 1-3 0-0 0-1 0-1	% Gan % Gan 3-4 0-0 4-4 2-2 3-5 0-1 2-2 0-0	Reb Off I 1 0 1 0 2 1 0 3	ounco Oef 5 2 1 3 0 1 1 0 0 2	42.64. ds Tot 6 3 1 4 0 1 3 1 0 5	9% 3% PF 0 3 2 1 2 0 4 1	11 8 8 9 12 2 6 6	0 0 4 1 0 0 0	1 1 2 6 1 0 3	1 0 0 0 0 0	Sti 1 0 0 2 0 0 3 0 1	Mil 2: 2: 3. 3. 2: 1. 1!
First high: 4-9 44.4% 50.0% film in 62 • 9-4, 1-2 ACK player  Figure 1 Sam Waardenburg 4 Rodney Miller Christ Lykes  DI Vasilievic 1 Sam Waardenburg 4 Rodney Miller Christ Lykes  DI Vasilievic 2 Kameron McGusty 2 Isaalah Wong 4 Keith Stone 5 Hardond Bewerly 1 Anthony Walker Team	2nd	Total FG-FGA 4-6 4-8 2-15 3-9 4-7 1-2 2-5 3-6 0-0	3-Ptr FG-FGA 0-1 0-0 0-3 1-3 1-3 0-0 0-1 0-1	FT-FTA 3-4 0-0 4-4 2-2 3-5 0-1 2-2 0-0 0-0	Reb Off I 1 0 1 0 2 1 0 3	ound Def 1 5 2 1 3 0 1 1 0 0 2	42.4 64 13 10 13 10 5	9% 3% PF 0 3 2 1 2 0 4 1 0	11 8 8 9 12 2 6 6	0 0 4 1 0 0 0	1 1 2 6 1 0 3	1 0 0 0 0 0 1	Stl 1 0 0 2 0 0 3 0 1 7	Mi 2: 2: 3. 3. 3. 2: 1.
Fig. 9, 124 - 9, 44, 49, 44, 49, 44, 49, 41, 41, 41, 41, 41, 41, 41, 41, 41, 41	2nc  f c q g g g	Total FG-FGA 4-6 4-8 2-15 3-9 4-7 1-2 2-5 3-6 0-0 23-58	3-Ptr FG-FGA 0-1 0-0 0-3 1-3 1-3 0-0 0-1 0-1 0-0 2-12 2-12	FT-FTA 3-4 0-0 4-4 2-2 3-5 0-1 2-2 0-0 0-0 14-18	Reb Off I 1 1 0 1 0 2 1 0 3 9	ound Def 5 2 1 3 0 1 1 0 0 2 15 3-58	42.4 64 dis Tot 6 3 1 4 0 1 3 1 0 5 24 39.16.	9% 33% PF 0 3 2 1 2 0 4 1 0 13 7% 7%	11 8 8 9 12 2 6 6	0 0 4 1 0 0 0	1 1 2 6 1 0 3	1 0 0 0 0 0 1	Stl 1 0 0 2 0 0 3 0 1 7	Mii 2: 2: 3 3 3 2: 1 1: 1: 200 Dead!
FIG %: 1st Heif: 4-9 44.4%  ### 4-9 44.4%  ### 50.0%  ### 50.0%  ### 50.0%  ### 50.0%  ### 50.0%  ### 50.0%  ### 50.0%  ### 50.0%  ### 50.0%  ### 50.0%  ### 50.0%  ### 50.0%  ### 50.0%  ### 50.0%  ### 50.0%  ### 50.0%  ### 50.0%  ### 50.0%  ### 50.0%  ### 50.0%  ### 50.0%  ### 50.0%  ### 50.0%  ### 50.0%  ### 50.0%  ### 50.0%  ### 50.0%  ### 50.0%  ### 50.0%  ### 50.0%  ### 50.0%  ### 50.0%  ### 50.0%  ### 50.0%  ### 50.0%  ### 50.0%  ### 50.0%  ### 50.0%  ### 50.0%  ### 50.0%  ### 50.0%  ### 50.0%  ### 50.0%  ### 50.0%  ### 50.0%  ### 50.0%  ### 50.0%  ### 50.0%  ### 50.0%  ### 50.0%  ### 50.0%  ### 50.0%  ### 50.0%  ### 50.0%  ### 50.0%  ### 50.0%  ### 50.0%  ### 50.0%  ### 50.0%  ### 50.0%  ### 50.0%  ### 50.0%  ### 50.0%  ### 50.0%  ### 50.0%  ### 50.0%  ### 50.0%  ### 50.0%  ### 50.0%  ### 50.0%  ### 50.0%  ### 50.0%  ### 50.0%  ### 50.0%  ### 50.0%  ### 50.0%  ### 50.0%  ### 50.0%  ### 50.0%  ### 50.0%  ### 50.0%  ### 50.0%  ### 50.0%  ### 50.0%  ### 50.0%  ### 50.0%  ### 50.0%  ### 50.0%  ### 50.0%  ### 50.0%  ### 50.0%  ### 50.0%  ### 50.0%  ### 50.0%  ### 50.0%  ### 50.0%  ### 50.0%  ### 50.0%  ### 50.0%  ### 50.0%  ### 50.0%  ### 50.0%  ### 50.0%  ### 50.0%  ### 50.0%  ### 50.0%  ### 50.0%  ### 50.0%  ### 50.0%  ### 50.0%  ### 50.0%  ### 50.0%  ### 50.0%  ### 50.0%  ### 50.0%  ### 50.0%  ### 50.0%  ### 50.0%  ### 50.0%  ### 50.0%  ### 50.0%  ### 50.0%  ### 50.0%  ### 50.0%  ### 50.0%  ### 50.0%  ### 50.0%  ### 50.0%  ### 50.0%  ### 50.0%  ### 50.0%  ### 50.0%  ### 50.0%  ### 50.0%  ### 50.0%  ### 50.0%  ### 50.0%  ### 50.0%  ### 50.0%  ### 50.0%  ### 50.0%  ### 50.0%  ### 50.0%  ### 50.0%  ### 50.0%  ### 50.0%  ### 50.0%  ### 50.0%  ### 50.0%  ### 50.0%  ### 50.0%  ### 50.0%  ### 50.0%  ### 50.0%  ### 50.0%  ### 50.0%  ### 50.0%  ### 50.0%  ### 50.0%  ### 50.0%  ### 50.0%  ### 50.0%  ### 50.0%  ### 50.0%  ### 50.0%  ### 50.0%  ### 50.0%  ### 50.0%  ### 50.0%  ### 50.0%  ### 50.0%  ### 50.0%  ### 50.0%  ### 50.0%  ### 50.0%  ### 50.0%  ### 50.0%  ### 50.0%  ### 50.0%  ### 50.0%  ### 50.0%  ### 50.0%  #	2nc  f c q g g g	Total FG-FGA 4-6 4-8 2-15 3-9 4-7 1-2 2-5 3-6 0-0 23-58	3-Ptr FG-FGA 0-1 0-0 1-3 1-3 0-0 0-1 0-1 0-0 2-12	FT-FTA 3-4 0-0 4-4 2-2 3-5 0-1 2-2 0-0 0-0 14-18	Reb Off I 1 1 0 0 2 1 0 0 3	ound Def 5 2 1 3 0 1 1 0 0 2 15 3-58	42.4 64 dis Tot 6 3 1 4 0 1 3 1 0 5 24 39.16.	9% 33% PF 0 3 2 1 2 0 4 1 0 13 7% 7%	11 8 8 9 12 2 6 6	0 0 4 1 0 0 0	1 1 2 6 1 0 3	1 0 0 0 0 0 1	Stl 1 0 0 2 0 0 3 0 1 7	Min 21 20 33 34 20 6 20 0 0 0 0 0 0 0 0 0 0 0 0 0 0 0 0
Fig. 9: 14-9: 4-49: 44-49: 44-49: 44-49: 44-49: 44-49: 45-49: 44-49: 45-49: 45-49: 45-49: 45-49: 45-49: 45-49: 45-49: 45-49: 45-49: 45-49: 45-49: 45-49: 45-49: 45-49: 45-49: 45-49: 45-49: 45-49: 45-49: 45-49: 45-49: 45-49: 45-49: 45-49: 45-49: 45-49: 45-49: 45-49: 45-49: 45-49: 45-49: 45-49: 45-49: 45-49: 45-49: 45-49: 45-49: 45-49: 45-49: 45-49: 45-49: 45-49: 45-49: 45-49: 45-49: 45-49: 45-49: 45-49: 45-49: 45-49: 45-49: 45-49: 45-49: 45-49: 45-49: 45-49: 45-49: 45-49: 45-49: 45-49: 45-49: 45-49: 45-49: 45-49: 45-49: 45-49: 45-49: 45-49: 45-49: 45-49: 45-49: 45-49: 45-49: 45-49: 45-49: 45-49: 45-49: 45-49: 45-49: 45-49: 45-49: 45-49: 45-49: 45-49: 45-49: 45-49: 45-49: 45-49: 45-49: 45-49: 45-49: 45-49: 45-49: 45-49: 45-49: 45-49: 45-49: 45-49: 45-49: 45-49: 45-49: 45-49: 45-49: 45-49: 45-49: 45-49: 45-49: 45-49: 45-49: 45-49: 45-49: 45-49: 45-49: 45-49: 45-49: 45-49: 45-49: 45-49: 45-49: 45-49: 45-49: 45-49: 45-49: 45-49: 45-49: 45-49: 45-49: 45-49: 45-49: 45-49: 45-49: 45-49: 45-49: 45-49: 45-49: 45-49: 45-49: 45-49: 45-49: 45-49: 45-49: 45-49: 45-49: 45-49: 45-49: 45-49: 45-49: 45-49: 45-49: 45-49: 45-49: 45-49: 45-49: 45-49: 45-49: 45-49: 45-49: 45-49: 45-49: 45-49: 45-49: 45-49: 45-49: 45-49: 45-49: 45-49: 45-49: 45-49: 45-49: 45-49: 45-49: 45-49: 45-49: 45-49: 45-49: 45-49: 45-49: 45-49: 45-49: 45-49: 45-49: 45-49: 45-49: 45-49: 45-49: 45-49: 45-49: 45-49: 45-49: 45-49: 45-49: 45-49: 45-49: 45-49: 45-49: 45-49: 45-49: 45-49: 45-49: 45-49: 45-49: 45-49: 45-49: 45-49: 45-49: 45-49: 45-49: 45-49: 45-49: 45-49: 45-49: 45-49: 45-49: 45-49: 45-49: 45-49: 45-49: 45-49: 45-49: 45-49: 45-49: 45-49: 45-49: 45-49: 45-49: 45-49: 45-49: 45-49: 45-49: 45-49: 45-49: 45-49: 45-49: 45-49: 45-49: 45-49: 45-49: 45-49: 45-49: 45-49: 45-49: 45-49: 45-49: 45-49: 45-49: 45-49: 45-49: 45-49: 45-49: 45-49: 45-49: 45-49: 45-49: 45-49: 45-49: 45-49: 45-49: 45-49: 45-49: 45-49: 45-49: 45-49: 45-49: 45-49: 45-49: 45-49: 45-49: 45-49: 45-49: 45-49: 45-49: 45-49: 45-49: 45-49: 45-49: 45-49: 45-49: 45-49: 45-49: 45-49: 45-49: 45-49: 45-	f c q g g g 2nc	Total FG-FGA 4-6 4-8 2-15 3-9 4-7 1-2 2-5 3-6 0-0 23-58 half: 9 half: 0 half: 8	3-Ptr FG-FGA 0-1 0-0 0-3 1-3 1-3 0-0 0-1 0-0 2-12 2-12 88.9	FT-FTA 3-4 0-0 4-4 2-2 3-5 0-1 2-2 0-0 0-0 14-18	Reb Off I 1 1 0 1 0 2 1 0 3 9	ound Def 5 2 1 3 0 1 1 0 0 2 15 3-58	42.4 64 dis Tot 6 3 1 4 0 1 3 1 0 5 24 39.16.	9% 33% PF 0 3 2 1 2 0 4 1 0 13 7% 7%	11 8 8 9 12 2 6 6	0 0 4 1 0 0 0	1 1 2 6 1 0 3	1 0 0 0 0 0 1	Stl 1 0 0 2 0 0 3 0 1 7	Min 28 29 33 34 26 8 1 1 9 6 1 1 1 1 1 1 1 1 1 1 1 1 1 1 1 1
Fig. 5: 12 Half: 4-9 44.49  Aliami 62 • 9-4, 1-2 AC(  Player  Player  Rodrey Miller  Rodrey Mill	2nc  r c q q g g s 2nc  r c q q g g g g s c c c d d d d d d d d d d d d d d d d	Total FG-FGA 4-6 4-8 2-15 3-9 4-7 1-2 2-5 3-6 0-0 23-58 I half: 9 I half: 0 I half: 8	3-Ptr FG-FGA 0-1 0-0 0-3 1-3 1-3 0-0 0-1 0-0 2-12 2-12 88.9	FT-FTA 3-4 0-0 4-4 2-2 3-5 0-1 2-2 0-0 0-0 14-18	Reb Off I 1 1 0 1 0 2 1 0 3 9	ound Def 5 2 1 3 0 1 1 0 0 2 15 3-58	42.4 64 dis Tot 6 3 1 4 0 1 3 1 0 5 24 39.16.	9% 33% PF 0 3 2 1 2 0 4 1 0 13 7% 7%	11 8 8 9 12 2 6 6	0 0 4 1 0 0 0	1 1 2 6 1 0 3	1 0 0 0 0 0 1	Stl 1 0 0 2 0 0 3 0 1 7	Min 28 29 33 34 26 8 1 1 9 6 1 1 1 1 1 1 1 1 1 1 1 1 1 1 1 1
ir 6 % iz i heir. * 4-9 * 4.4 % * 5.0 % * 4.4 % * 5.0 % * 4.4 % 5.0 % * 4.4 % 5.0 % * 5.4 % * 5.4 % * 5.4 % * 5.4 % * 5.4 % * 5.4 % * 5.4 % * 5.4 % * 5.4 % * 5.4 % * 5.4 % * 5.4 % * 5.4 % * 5.4 % * 5.4 % * 5.4 % * 5.4 % * 5.4 % * 5.4 % * 5.4 % * 5.4 % * 5.4 % * 5.4 % * 5.4 % * 5.4 % * 5.4 % * 5.4 % * 5.4 % * 5.4 % * 5.4 % * 5.4 % * 5.4 % * 5.4 % * 5.4 % * 5.4 % * 5.4 % * 5.4 % * 5.4 % * 5.4 % * 5.4 % * 5.4 % * 5.4 % * 5.4 % * 5.4 % * 5.4 % * 5.4 % * 5.4 % * 5.4 % * 5.4 % * 5.4 % * 5.4 % * 5.4 % * 5.4 % * 5.4 % * 5.4 % * 5.4 % * 5.4 % * 5.4 % * 5.4 % * 5.4 % * 5.4 % * 5.4 % * 5.4 % * 5.4 % * 5.4 % * 5.4 % * 5.4 % * 5.4 % * 5.4 % * 5.4 % * 5.4 % * 5.4 % * 5.4 % * 5.4 % * 5.4 % * 5.4 % * 5.4 % * 5.4 % * 5.4 % * 5.4 % * 5.4 % * 5.4 % * 5.4 % * 5.4 % * 5.4 % * 5.4 % * 5.4 % * 5.4 % * 5.4 % * 5.4 % * 5.4 % * 5.4 % * 5.4 % * 5.4 % * 5.4 % * 5.4 % * 5.4 % * 5.4 % * 5.4 % * 5.4 % * 5.4 % * 5.4 % * 5.4 % * 5.4 % * 5.4 % * 5.4 % * 5.4 % * 5.4 % * 5.4 % * 5.4 % * 5.4 % * 5.4 % * 5.4 % * 5.4 % * 5.4 % * 5.4 % * 5.4 % * 5.4 % * 5.4 % * 5.4 % * 5.4 % * 5.4 % * 5.4 % * 5.4 % * 5.4 % * 5.4 % * 5.4 % * 5.4 % * 5.4 % * 5.4 % * 5.4 % * 5.4 % * 5.4 % * 5.4 % * 5.4 % * 5.4 % * 5.4 % * 5.4 % * 5.4 % * 5.4 % * 5.4 % * 5.4 % * 5.4 % * 5.4 % * 5.4 % * 5.4 % * 5.4 % * 5.4 % * 5.4 % * 5.4 % * 5.4 % * 5.4 % * 5.4 % * 5.4 % * 5.4 % * 5.4 % * 5.4 % * 5.4 % * 5.4 % * 5.4 % * 5.4 % * 5.4 % * 5.4 % * 5.4 % * 5.4 % * 5.4 % * 5.4 % * 5.4 % * 5.4 % * 5.4 % * 5.4 % * 5.4 % * 5.4 % * 5.4 % * 5.4 % * 5.4 % * 5.4 % * 5.4 % * 5.4 % * 5.4 % * 5.4 % * 5.4 % * 5.4 % * 5.4 % * 5.4 % * 5.4 % * 5.4 % * 5.4 % * 5.4 % * 5.4 % * 5.4 % * 5.4 % * 5.4 % * 5.4 % * 5.4 % * 5.4 % * 5.4 % * 5.4 % * 5.4 % * 5.4 % * 5.4 % * 5.4 % * 5.4 % * 5.4 % * 5.4 % * 5.4 % * 5.4 % * 5.4 % * 5.4 % * 5.4 % * 5.4 % * 5.4 % * 5.4 % * 5.4 % * 5.4 % * 5.4 % * 5.4 % * 5.4 % * 5.4 % * 5.4 % * 5.4 % * 5.4 % * 5.4 % * 5.4 % * 5.4 % * 5.4 % * 5.4 % * 5.4 % * 5.4 % * 5.4 % * 5.4 % * 5.4 % * 5.4 % * 5.4 % * 5.4 % * 5.4 % * 5.4 % * 5.4 % * 5.4 % * 5.4 % * 5.4 % * 5.4 % * 5.4 % * 5.4 % * 5.4 % *	2nc  r c q q g g s 2nc  r c q q g g g g s c c c d d d d d d d d d d d d d d d d	Total FG-FGA 4-6 4-8 2-15 3-9 4-7 1-2 2-5 3-6 0-0 23-58 I half: 9 I half: 0 I half: 8	3-Ptr FG-FGA 0-1 0-0 0-3 1-3 1-3 0-0 0-1 0-0 2-12 2-12 88.9	FT-FTA 3-4 0-0 4-4 2-2 3-5 0-1 2-2 0-0 0-0 14-18	Reb Off I 1 1 0 1 0 2 1 0 3 9	ound Def 5 2 1 3 0 1 1 0 0 2 15 3-58	42.4 64 dis Tot 6 3 1 4 0 1 3 1 0 5 24 39.16.	9% 33% PF 0 3 2 1 2 0 4 1 0 13 7% 7%	11 8 8 9 12 2 6 6	0 0 4 1 0 0 0	1 1 2 6 1 0 3	1 0 0 0 0 0 1	Stl 1 0 0 2 0 0 3 0 1 7	Min 28 29 33 34 26 8 1 1 9 6 1 1 1 1 1 1 1 1 1 1 1 1 1 1 1 1
ir 6 % iz it hist. * 4-9 * 4.4 % 8 5.0 % Aliami 6 2 * 9-4, 1-2 AC 6 * Player 1 Sam Waardenburg 4 Rodney Miller 0 Chris Lykes 6 C	f c q g g g 2ncc 2ncc 2ncc 2ncc 2ncc 2ncc 2nc	Total FG-FGA 4-6 4-8 2-15 3-9 4-7 1-2 2-5 3-6 0-0 23-58 Half: 9 half: 0 half: 0 half: 8 half: 9 half: 0 half: 8 half: 9 half: 0 half:	3-Ptr FG-FGA 0-1 0-0 0-3 1-3 1-3 0-0 0-1 0-1 0-1 0-1 0-1 0-1 0-1 0-0	FT-FTA 3-4 0-0 4-4 2-2 3-5 0-1 2-2 0-0 0-0 14-18	Reb Off I 1 1 0 1 0 2 1 0 3 9	ound Def 5 2 1 3 0 1 1 0 0 2 15 3-58	42.4 64 dis Tot 6 3 1 4 0 1 3 1 0 5 24 39.16.	9% 3% 0 3 2 1 2 0 4 1 0 13 7% 8%	11 8 8 9 12 2 6 6 0	0 0 4 1 0 0 0 1 0	1 1 1 2 6 1 0 3 0	1 1 0 0 0 0 0 0 1 0	Sti 1 0 0 2 0 0 3 0 1 7	Min 28 29 33 34 26 8 1 1 9 6 1 1 1 1 1 1 1 1 1 1 1 1 1 1 1 1
976 % iz heir. 4-9 44.4%  44iami 62 • 9-4, 1-2 AC4  44iami 62 • 9-4, 1-2 AC4  45iami 62 • 9-4,	2nc  r c q q g g 9	Total FG-FGA 4-6 4-8 2-15 3-9 4-7 1-2 2-5 3-6 0-0 half: 8 dike Stepl-None.	3-Ptr FG-FGA 0-1 0-0 0-3 1-3 1-3 0-0 0-1 0-0 2-12 2-12 88.9	FT-FTA 3-4 0-0 4-4 2-2 3-5 0-1 2-2 0-0 0-0 14-18	Reb Off I 1 0 1 0 0 2 1 0 3 9	ound Def 5 2 1 3 0 1 1 0 0 2 15 3-58	4264ds ds Tot 6 3 1 4 0 1 3 1 0 5 24 391677	9% 33% PF 0 3 2 1 2 0 4 1 0 13 7% 7%	11 8 8 9 12 2 6 6	0 0 4 1 0 0 0 0 1 0	1 1 2 6 1 0 3	1 0 0 0 0 0 1	Sti 1 0 0 2 0 0 3 0 1 7 DR	Mir 28 29 33 34 26 8 17 19 6

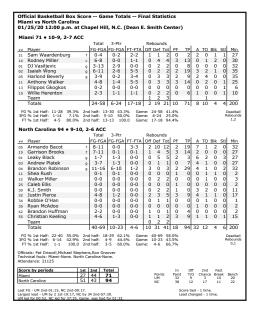
	/07/20 7:00 p.m. at		sville, I	Ky. (KF	Yum!	Cen	ter)	)							
Mi	ami 58 • 9-5, 1-3 AC	С													
	es.		Total	3-Ptr FG-FGA			oun		0.5	-mal				اسم	
: :	Player							Tot	PF	TP		TO		Stl	Mir
21	Sam Waardenburg	f	1-4	1-3	2-2	2	8	10	4	5	2	2	1	1	30
14	Rodney Miller	c	0-3 4-16	0-0 2-6	0-1 8-8	0	6	6	3	0	0	0	0	1	21
00	Chris Lykes	9	4-16	2-6	2-2	1	5	5	1	18	2	1	0	1	38
)1	DJ Vasiljevic Kameron McGusty	9	6-13	3-7	3-5	2	5	7	2	18	1	1	0	1	37
23		q	1-6	0-2	1-1	1	1	2	3	18	0	0	0	0	26
15	Isaiah Wong Harlond Beverly		1-6	0-2	0-0	0	0	0	0	2	0	1	0	0	20
11	Anthony Walker		0-1	0-1	0-0	0	0	0	1	0	0	0	0	1	5
15	Willie Herenton		0-0	0-0	0-0	0	0	0	0	0	0	0	0	0	2
13	Team		0.0	0.0	0.0	1	2	3	J	U	U	U	J	۷	- 4
-	Totals		17-61	8-31	16-19	7	30	37	16	58	5	5	2	5	200
	% 1st Half: 6-6 100.0 3/11 Louisville 74 •			0-13 76.9 ACC 3-Ptr		ne: 1	oun								
	Player			IFG-FGA	FT-FTA				PF	TP	Α	то	Blk	Stil	Mir
24	Dwayne Sutton	f	4-9	0-2	1-2		13	13	2	9	3	2	2	1	35
33	Jordan Nwora	f	6-12	3-5	4-4	1	11	12	3	19	4	1	0	1	37
23	Steven Enoch	c	4-12	0-1	4-6	3	7	10	1	12	1	0	1	0	22
00	Lamarr Kimble	9	0-4	0-0	0-0	1	1	2	1	0	0	0	0	0	21
)2	Darius Perry	9	4-7	1-2	1-1	0	2	2	3	10	3	0	0	0	25
)5	Malik Williams		4-8	0-1	2-4	2	4	6	2	10	1	0	2	0	18
10	Samuell Williamson		3-3	0-0	0-1	1	0	1	3	6	0	2	0	0	9
13	David Johnson		1-2	0-0	0-0	0	0	0	0	2	0	2	1	0	11
30	Ryan McMahon		2-5	2-4	0-0	0	1	1	1	6	1	0	0	0	22
	Team Totals			6-15		9	39	1				_	_		
FC	% 1st Half: 16-33 48.59 % 1st Half: 5-10 50.09 % 1st Half: 6-9 66.79	6 2ni	d half: 6	2-29 41.4 1-5 20.0 3-9 66.7	% Gan	ne: 2 ne: 0 ne: 1	8-62 5-15	40	.0%	74	13	7	6		200 eadb ebour 1
FI	cials: Matt Potter, Brent Han			-None.					In	Of	4	2nd	Fa	et	
offic ech atte	nnical fouls: Miami-None. #: ndance: 14980	1st	2nd T												Rench
offic ech atte	ndance: 14980 re by periods	1st 32		otal 58			Point	ts	Paint			hance			
officech tte	ndance: 14980 re by periods		26				Point UM	ts	Paint 12 42	T/0 7 6		hance 12 11	Bre 2		5

Official Basketball Box Pittsburgh vs Miami 01/12/20 6:00 p.m. at													
Pittsburgh 58 • 11-5, 2	-3 A	cc											
		Total	3-Ptr		Reb	ounds							
## Plaver		FG-FGA	FG-FGA	FT-FTA	Off	Def To	nt PF	TP	Δ	то	RIV	SH	Min
00 Eric Hamilton	f	0-2	0-0	0-0	1		3 1	0	0	0	0	0	14
11 Justin Champagnie	f	3-16	0-4	2-2	6	5 1		8	0	1	1	3	38
		1-5	0-4	2-2	1		2 3	4	3	4	0	1	24
	9		1-3	5-5	0		3 2	18	7	3	0	1	39
02 Trey McGowens	9	6-16											
24 Ryan Murphy	9	4-12	1-5	0-0	1		4 2	9	0	1	0	0	36
os Au'Diese Toney		4-7	1-2	0-2	3		5 0	9	1	0	0	0	23
21 Terrell Brown		5-6	0-0	0-0	2		4 3	10	0	0	1	0	26
Team					2	0	2			2			
Totals		23-64	3-16	9-11	16	18 3	4 13	58	11	11	2	5	200
FG % 1st Half: 8-27 29.69 3FG % 1st Half: 1-8 12.59 FT % 1st Half: 5-5 100.0 Miami 66 • 10-5, 2-3 A	2nd		-37 40.5 -8 25.0 -6 66.7	1% Gan	ne: 3	3-64 3-16 9-11	18.8%						Deadball ebounds 2
Miami 66 • 10-5, 2-3 A		Total	3-Ptr		Reb	ounds							
## Plaver		FG-FGA	FG-FGA	FT-FTA	Off	Def To	nt PF	TP	Α	TO	Blk	SH	Min
21 Sam Waardenburg	f	3-9	0-4	1-1	2	8 1	0 1	7	3	2	2	0	40
14 Rodnev Miller	c	3-6	0-0	1-3	1		7 0	7	0	0	2	1	36
00 Chris Lykes		5-7	0-2	2-2	0		2 5	12	4	4	0	0	19
01 DJ Vasilievic	9	4-10	3-9	2-2	0		1 1	13	1	1	0	1	40
	9			0-0	0		3 1	19		3		0	37
23 Kameron McGusty	9	8-12	3-7						1		1		
02 Isaiah Wong		1-2	0-0	0-2	2		3 1	2	0	1	0	0	10
os Harlond Beverly		3-5	0-2	0-0	0		1 3	6	5	3	2	1	18
Team					4		7			2			
Totals		27-51	6-24	6-10	9	25 3	4 12	66	14	16	7	3	200
FG % 1st Half: 13-25 52.09 3FG % 1st Half: 4-12 33.39 FT % 1st Half: 1-3 33.39	2no	i half: 14 i half: 2- i half: 5		% Gan	ne: 6	7-51 5-24 5-10	25.0%						Deadball ebounds 1
Officials: Jeffrey Anderson,Pat E	triscol	I. Tamie I u	rkie										
Technical fouls: Pittsburgh-Non Attendance: 6387	e. Miai												
Technical fouls: Pittsburgh-Non-	1st	2nd To	otal				In	O		2nd	Fa	ıst	
Technical fouls: Pittsburgh-Non Attendance: 6387			otal 58			Points	Paint	T/	o c	hance	Bre	tak	Bench
Technical fouls: Pittsburgh-Non- Attendance: 6387 Score by periods	1st	36				Points UP UM			0 0			tak	Bench 19 8
Technical fouls: Pittsburgh-Non- Attendance: 6387  Score by periods  Pittsburgh	1st 22 31 ::09.	36 5 35 6	58 56			UP	Paint 28 32 S	T/	o c	hance 10 7 I time	Bre	tak 9	19

м:	ami 63 • 10-6, 2-4	۸۲۲													
	aiiii 03 • 10-0, 2-4 i	400	Total	3-Ptr		Dob	nun	de							
	Player			FG-FGA	ET ETA				DE	TP		то	DII	CHI	Min
21	Sam Waardenburg	f	0-2	0-0	1-2	1	2	3	3	1	0	0	1	1	27
14				0-0	4-5	4	3	7	4	16	0	1	0	1	31
	Chris Lykes	0	6-14	1-5	7-7	3	1	4	3	20	1	5	0	Ô	35
01		9		2-5	6-7	1	6	7	2	16	1	1	0	0	39
	Kameron McGustv	9	1-9	0-4	0-0	Ô	8	8	0	2	1	5	0	0	30
	Isaiah Wong	9	0-6	0-0	2-4	4	2	6	2	2	0	0	0	1	20
	Harlond Beverly		3-7	0-0	0-0	0	0	0	2	6	0	3	1	Ô	18
	Filippos Gkogkos		0-0	0-0	0-0	0	0	0	0	0	0	0	0	0	0+
	Willie Herenton		0-0	0-0	0-0	0	0	0	0	0	0	0	0	0	0+
13	Team		0-0	0-0	0-0	4	1	5	0			0			0+
_	Totals		20-55	3-16	20-25			40	16	63	3	15	-	3	200
	G % 1st Half: 8-27 29.6			-28 42.9		ne: 2								-	
NC	State 80 • 12-5, 3-	-3 AC	C Total	3-Ptr	3% Gar	Reb	oun		.0%						2,1
NC		-3 AC	Total	3-Ptr FG-FGA				ds .		TP	A	то	Blk	Sti	Z,1
NC	Player DJ Funderburk	-3 AC	Total FG-FGA 5-12	FG-FGA 1-2	FT-FTA 8-11	Off 4	Def 4	ds Tot	PF 3	19	1	2	1	0	Min 32
00 15	Player DJ Funderburk Manny Bates		Total FG-FGA 5-12 1-1	FG-FGA 1-2 0-0	FT-FTA 8-11 2-2	Off 4 1	Def 4 2	ds Tot 8	PF 3 1	19	1 0	2	1 3	0	Min 32 21
00 15	Player DJ Funderburk Manny Bates Braxton Beverly	f	Total FG-FGA 5-12 1-1 2-10	1-2 0-0 2-8	FT-FTA 8-11 2-2 0-0	0ff 4 1 0	9 4 2 2	ds Tot 8 3	PF 3 1	19 4 6	1 0 1	0 0	1 3 0	0	Min 32 21 29
00 15 10	Player DJ Funderburk Manny Bates Braxton Beverly Markell Johnson	f f g	Total FG-FGA 5-12 1-1 2-10 4-10	1-2 0-0 2-8 1-1	8-11 2-2 0-0 1-1	Off 4 1 0	Def 4 2 2 4	ds Tot 8 3 2 4	PF 3 1 1 1 1	19 4 6 10	1 0 1 4	2 0 0	1 3 0 1	0 0 4	Min 32 21 29 35
00 15 10 11 24	Player DJ Funderburk Manny Bates Braxton Beverly Markell Johnson Devon Daniels	f f	Total FG-FGA 5-12 1-1 2-10 4-10 7-11	1-2 0-0 2-8 1-1 1-2	8-11 2-2 0-0 1-1 0-0	Off 4 1 0 0	9 4 2 2 4 4	ds Tot 8 3 2 4 2	PF 3 1 1 1 4	19 4 6 10 15	1 0 1 4	2 0 0 1	1 3 0 1	0 0 0 4 2	Min 32 21 29 35 29
00 15 10 11 24 02	Player DJ Funderburk Manny Bates Braxton Beverly Markell Johnson Devon Daniels Chase Graham	f f g	Total FG-FGA 5-12 1-1 2-10 4-10 7-11 0-0	FG-FGA 1-2 0-0 2-8 1-1 1-2 0-0	8-11 2-2 0-0 1-1 0-0 0-0	Off 4 1 0 0 0	Def 4 2 2 4 2 0	ds Tot 8 3 2 4 2	PF 3 1 1 1 4 0	19 4 6 10 15	1 0 1 4 1	2 0 0 1 1	1 3 0 1 0	0 0 4 2	Min 32 21 29 35 29 0+
00 15 10 11 24 02	Player DJ Funderburk Manny Bates Braxton Beverly Markell Johnson Devon Daniels Chase Graham Jericole Hellems	f f g	Total FG-FGA 5-12 1-1 2-10 4-10 7-11 0-0 4-7	FG-FGA 1-2 0-0 2-8 1-1 1-2 0-0 2-3	8-11 2-2 0-0 1-1 0-0 0-0 1-3	0 0 0 0 1	Def 4 2 2 4 2 0 2	ds Tot 8 3 2 4 2 0 3	PF 3 1 1 1 4 0 4	19 4 6 10 15 0	1 0 1 4 1 0 2	2 0 0 1 1 0 2	1 3 0 1 0 0	0 0 0 4 2 0	Min 32 21 29 35 29 0+ 22
88 00 15 10 11 24 02 04 13	Player DJ Funderburk Manny Bates Braxton Beverly Markell Johnson Devon Daniels Chase Graham Jericole Hellems C.J. Bryce	f f g	Total FG-FGA 5-12 1-1 2-10 4-10 7-11 0-0 4-7 3-5	FG-FGA 1-2 0-0 2-8 1-1 1-2 0-0 2-3 0-2	8-11 2-2 0-0 1-1 0-0 0-0 1-3 0-0	0 0 0 0 0 1 1 1	Def 4 2 2 4 2 0 2	ds Tot 8 3 2 4 2 0 3	PF 3 1 1 1 4 0 4 3	19 4 6 10 15 0 11 6	1 0 1 4 1 0 2 5	2 0 0 1 1 0 2	1 3 0 1 0 0 1 1	0 0 0 4 2 0 0	Min 32 21 29 35 29 0+ 22 21
00 15 10 11 24 02 04 13 21	Player DJ Funderburk Manny Bates Braxton Beverly Markell Johnson Devon Daniels Chase Graham Jericole Hellems C.J. Bryce Danny Dixon	f f g	Total FG-FGA 5-12 1-1 2-10 4-10 7-11 0-0 4-7 3-5 1-1	FG-FGA 1-2 0-0 2-8 1-1 1-2 0-0 2-3 0-2 0-0	8-11 2-2 0-0 1-1 0-0 0-0 1-3 0-0 0-0	Off 4 1 0 0 0 0 1 1 1	Def 4 2 2 4 2 0 2 1	ds Tot 8 3 2 4 2 0 3 2	PF 3 1 1 1 4 0 4 3 3 3	19 4 6 10 15 0 11 6 2	1 0 1 4 1 0 2 5	2 0 0 1 1 0 2 1 0	1 3 0 1 0 0 1 1 0	0 0 0 4 2 0 0 2	Min 32 21 29 35 29 0+ 22 21 4
88 00 15 10 11 24 02 04 13 21 22	Player DJ Funderburk Manny Bates Braxton Beverly Markell Johnson Devon Daniels Chase Graham Jericole Hellems C.J. Bryce Danny Dixon Max Farthing	f f g	Total FG-FGA 5-12 1-1 2-10 4-10 7-11 0-0 4-7 3-5 1-1 1-1	FG-FGA 1-2 0-0 2-8 1-1 1-2 0-0 2-3 0-2 0-0 1-1	8-11 2-2 0-0 1-1 0-0 0-0 1-3 0-0 0-0 0-0	Off 4 1 0 0 0 0 1 1 1	Def 4 2 2 4 2 0 2 1 0	ds Tot 8 3 2 4 2 0 3 2 1 0	PF 3 1 1 1 4 0 4 3 3 0	19 4 6 10 15 0 11 6 2	1 0 1 4 1 0 2 5 0	2 0 0 1 1 0 2 1 0	1 3 0 1 0 0 1 1 1 0	0 0 0 4 2 0 0 2 0	Min 32 21 29 35 29 0+ 22 21 4 0+
88 00 15 10 11 24 02 04 13 21 22	Player DJ Funderburk Manny Bates Braxton Beverly Markell Johnson Devon Daniels Chase Graham Jericole Hellems C.J. Bryce Danny Dixon Max Farthing Pat Andree	f f g	Total FG-FGA 5-12 1-1 2-10 4-10 7-11 0-0 4-7 3-5 1-1	FG-FGA 1-2 0-0 2-8 1-1 1-2 0-0 2-3 0-2 0-0	8-11 2-2 0-0 1-1 0-0 0-0 1-3 0-0 0-0	Off 4 1 0 0 0 0 1 1 1 1 0	Def 4 2 2 4 2 0 2 1 0 2	ds Tot 8 3 2 4 2 0 3 2 1 0 3	PF 3 1 1 1 4 0 4 3 3 3	19 4 6 10 15 0 11 6 2	1 0 1 4 1 0 2 5	2 0 0 1 1 0 2 1 0	1 3 0 1 0 0 1 1 0	0 0 0 4 2 0 0 2	Min 32 21 29 35 29 0+ 22 21 4
88 00 15 10 11 24 02 04 13 21 22	Player DJ Funderburk Manny Bates Braxton Beverly Markell Johnson Devon Daniels Chase Graham Jericole Hellems C.J. Bryce Danny Dixon Max Farthing Pat Andree Team	f f g	Total FG-FGA 5-12 1-1 2-10 4-10 7-11 0-0 4-7 3-5 1-1 1-1 1-3	FG-FGA 1-2 0-0 2-8 1-1 1-2 0-0 2-3 0-2 0-0 1-1 1-1	8-11 2-2 0-0 1-1 0-0 0-0 1-3 0-0 0-0 0-0 1-2	Off 4 1 0 0 0 0 1 1 1 1 4	Def 4 2 2 4 2 0 2 1 0 0 2 2	ds Tot 8 3 2 4 2 0 3 2 1 0 3 6	PF 3 1 1 1 4 0 4 3 3 0 0	19 4 6 10 15 0 11 6 2 3 4	1 0 1 4 1 0 2 5 0 0	2 0 0 1 1 0 2 1 0 0	1 3 0 1 0 0 1 1 0 0	0 0 0 4 2 0 0 2 0	Min 32 21 29 35 29 0+ 22 21 4 0+ 7
88 00 15 10 11 24 02 04 13 21 22	Player DJ Funderburk Manny Bates Braxton Beverly Markell Johnson Devon Daniels Chase Graham Jericole Hellems C.J. Bryce Danny Dixon Max Farthing Pat Andree	f f g	Total FG-FGA 5-12 1-1 2-10 4-10 7-11 0-0 4-7 3-5 1-1 1-1	FG-FGA 1-2 0-0 2-8 1-1 1-2 0-0 2-3 0-2 0-0 1-1 1-1	8-11 2-2 0-0 1-1 0-0 0-0 1-3 0-0 0-0 0-0	Off 4 1 0 0 0 0 1 1 1 1 4	Def 4 2 2 4 2 0 2 1 0 2	ds Tot 8 3 2 4 2 0 3 2 1 0 3	PF 3 1 1 1 4 0 4 3 3 0	19 4 6 10 15 0 11 6 2 3 4	1 0 1 4 1 0 2 5 0	2 0 0 1 1 0 2 1 0	1 3 0 1 0 0 1 1 1 0	0 0 0 4 2 0 0 2 0	Min 32 21 29 35 29 0+ 22 21 4 0+
00 15 10 11 24 02 04 13 21 22 31	Player DJ Funderburk Manny Bates Braxton Beverly Markell Johnson Devon Daniels Chase Graham Jericole Hellems C.J. Bryce Danny Dixon Max Farthing Pat Andree Team Totals % % 1st Helf: 11-33 33.3	f f g g g g g g	Total FG-FGA 5-12 1-1 2-10 4-10 7-11 0-0 4-7 3-5 1-1 1-3 29-61 d helf: 18	FG-FGA 1-2 0-0 2-8 1-1 1-2 0-0 2-3 0-2 0-0 1-1 1-1 9-20	FT-FTA 8-11 2-2 0-0 1-1 0-0 0-0 1-3 0-0 0-0 1-2 13-19	Off 4 1 0 0 0 0 1 1 1 1 0 1 4 13	Def 4 2 2 4 2 0 2 1 0 0 2 2 1 0 2 2 2 1 9 9 9 9 9 9 9 9 9 9 9 9 9 9 9 9	ds Tot 8 3 2 4 2 0 3 2 1 0 3 6 34	PF 3 1 1 1 4 4 0 4 3 3 3 0 0 0 20 55%	19 4 6 10 15 0 11 6 2 3 4	1 0 1 4 1 0 2 5 0 0	2 0 0 1 1 0 2 1 0 0	1 3 0 1 0 0 1 1 0 0	0 0 0 4 2 0 0 2 0 0 1	Min 32 21 29 35 29 0+ 22 21 4 0+ 7
00 15 10 11 24 02 04 13 21 22 31	Player D) Funderburk Manny Bates Braxton Beverly Markell Johnson Devon Daniels Chase Graham Jericole Hellems C.J. Bryce Danny Dixon Max Farthing Pat Andree Team Totals 5% 1st Helf: 11-33 33.3 5% 1st Helf: 3-10 30.0	f f g g g g g g	Total FG-FGA 5-12 1-1 2-10 4-10 7-11 0-0 4-7 3-5 1-1 1-1 1-3	FG-FGA  1-2 0-0 2-8 1-1 1-2 0-0 2-3 0-2 0-0 1-1 1-1	8-11 2-2 0-0 1-1 0-0 0-0 1-3 0-0 0-0 1-2 13-19	Off 4 1 0 0 0 0 1 1 1 1 0 1 4 1 3	Def 4 2 2 4 2 0 2 1 0 0 2 2 2 1 9-61 9-61 9-61	ds Tot 8 3 2 4 2 0 3 2 1 0 3 6 3 4 4 7 4 7 8 8 8 7 8 8 8 8 8 8 8 8 8 8 8	PF 3 1 1 1 4 4 0 4 3 3 0 0 0 20 5% 0%	19 4 6 10 15 0 11 6 2 3 4	1 0 1 4 1 0 2 5 0 0	2 0 0 1 1 0 2 1 0 0	1 3 0 1 0 0 1 1 0 0	0 0 0 4 2 0 0 2 0 0 1	Min 32 21 29 35 29 0+ 22 21 4 0+ 7
00 15 10 11 24 02 04 13 21 22 31	Player DI Funderburk Manny Bates Braxton Beverly Markell Johnson Devon Daniels Chase Graham Jericole Hellems C.J. Bryce Danny Dixon Max Farthing Pat Andree Team Totals 3 48 1st Half: 11-33 33.3 5 % 1st Half: 3-10 30.6	f f f g g g g g g g g g g g g g g g g g	Total FG-FGA 5-12 1-1 2-10 4-10 7-11 0-0 4-7 3-5 1-1 1-1 1-3 29-61 d half: 16 d half: 16 d half: 18	FG-FGA  1-2 0-0 2-8 1-1 1-2 0-0 2-3 0-2 0-0 1-1 1-1 9-20 1-28 64.3 1-10 60.6 1-8 62.5	8-11 2-2 0-0 1-1 0-0 0-0 1-3 0-0 0-0 1-2 13-19	Off 4 1 0 0 0 0 1 1 1 1 0 1 4 13	Def 4 2 2 4 2 0 2 1 0 0 2 2 2 1 9-61 9-61 9-61	ds Tot 8 3 2 4 2 0 3 2 1 0 3 6 3 4 4 7 4 7 8 8 8 7 8 8 8 8 8 8 8 8 8 8 8	PF 3 1 1 1 4 4 0 4 3 3 0 0 0 20 5% 0%	19 4 6 10 15 0 11 6 2 3 4	1 0 1 4 1 0 2 5 0 0	2 0 0 1 1 0 2 1 0 0	1 3 0 1 0 0 1 1 0 0	0 0 0 4 2 0 0 2 0 0 1	Min 32 21 29 35 29 0+ 22 21 4 0+ 7
00 15 10 11 24 02 04 13 21 22 31	Player DJ Funderburk Manny Bates Braxton Beverly Markell Johnson Devon Daniels Chase Graham Jericole Hellems CJ. Brycen Max Farthing Pat Andree Team Totals 3% 1st Helf: 11-33 333.3 5% 1st Helf: 3-10 30.0 7% 1st Helf: 8-11 72.7	f f g g g g	Total FG-FGA 5-12 1-1 2-10 4-10 7-11 0-0 4-7 3-5 1-1 1-1 1-3 29-61 d half: 14 d half: 6 d half: 6	FG-FGA  1-2 0-0 2-8 1-1 1-2 0-0 2-3 0-2 0-0 1-1 1-1 9-20 1-28 64.3 1-10 60.6 1-8 62.5	8-11 2-2 0-0 1-1 0-0 0-0 1-3 0-0 0-0 1-2 13-19	Off 4 1 0 0 0 0 1 1 1 1 0 1 4 1 3	Def 4 2 2 4 2 0 2 1 0 0 2 2 2 1 9-61 9-61 9-61	ds Tot 8 3 2 4 2 0 3 2 1 0 3 6 3 4 4 7 4 7 8 8 8 8 8 8 8 8 8 8 8 8 8 8 8	PF 3 1 1 1 4 4 0 4 3 3 0 0 0 20 5% 0%	19 4 6 10 15 0 11 6 2 3 4	1 0 1 4 1 0 2 5 0 0	2 0 0 1 1 0 2 1 0 0	1 3 0 1 0 0 1 1 0 0	0 0 0 4 2 0 0 2 0 0 1	Min 32 21 29 35 29 0+ 22 21 4 0+ 7
00 15 10 11 24 02 04 13 21 22 31	Player  Di Funderburk Manny Bates Braxton Beverly Markell Johnson Devon Daniels Chase Graham Jericole Hellems C.J. Bryce Danny Dixon Max Farthing Pat Andree Team Totals % size Helf: 3-10 30.0 % size Helf: 3-10 30.0 % size Helf: 3-10 30.0 class: Jeffery Clark, Tim Clo hinkell doos: Manniel doos:	f f g g g g	Total FG-FGA 5-12 1-1 2-10 4-10 7-11 0-0 4-7 3-5 1-1 1-1 1-3 29-61 d half: 14 d half: 6 d half: 6	FG-FGA  1-2 0-0 2-8 1-1 1-2 0-0 2-3 0-2 0-0 1-1 1-1 9-20 1-28 64.3 1-10 60.6 1-8 62.5	8-11 2-2 0-0 1-1 0-0 0-0 1-3 0-0 0-0 1-2 13-19	Off 4 1 0 0 0 0 1 1 1 1 0 1 4 1 3	Def 4 2 2 4 2 0 2 1 0 0 2 2 2 1 9-61 9-61 9-61	ds Tot 8 3 2 4 2 0 3 2 1 0 3 6 3 4 4 7 4 7 8 8 8 8 8 8 8 8 8 8 8 8 8 8 8	PF 3 1 1 1 4 4 0 4 3 3 0 0 0 20 5% 0%	19 4 6 10 15 0 11 6 2 3 4	1 0 1 4 1 0 2 5 0 0	2 0 0 1 1 0 2 1 0 0	1 3 0 1 0 0 1 1 0 0	0 0 0 4 2 0 0 2 0 0 1	Min 32 21 29 35 29 0+ 22 21 4 0+ 7
00 15 10 11 24 02 04 13 21 22 31	Player DJ Funderburk Manny Bates Braxton Beverly Markell Johnson Devon Daniels Chase Graham Jericole Hellems CJ. Brycen Max Farthing Pat Andree Team Totals 3% 1st Helf: 11-33 333.3 5% 1st Helf: 3-10 30.0 7% 1st Helf: 8-11 72.7	f f g g g g	Total FG-FGA 5-12 1-1 2-10 4-10 7-11 0-0 4-7 3-5 1-1 1-1 1-3 29-61 d half: 14 d half: 6 d half: 6	FG-FGA  1-2 0-0 2-8 1-1 1-2 0-0 2-3 0-2 0-0 1-1 1-1 9-20 1-28 64.3 1-10 60.6 1-8 62.5	8-11 2-2 0-0 1-1 0-0 0-0 1-3 0-0 0-0 1-2 13-19	Off 4 1 0 0 0 0 1 1 1 1 0 1 4 1 3	Def 4 2 2 4 2 0 2 1 0 0 2 2 2 1 9-61 9-61 9-61	ds Tot 8 3 2 4 2 0 3 2 1 0 3 6 3 4 4 7 4 7 8 8 8 8 8 8 8 8 8 8 8 8 8 8 8	PF 3 1 1 1 4 4 0 4 3 3 0 0 0 20 5% 0%	19 4 6 10 15 0 11 6 2 3 4	1 0 1 4 1 0 2 5 0 0	2 0 0 1 1 0 2 1 0 0	1 3 0 1 0 0 1 1 0 0	0 0 0 4 2 0 0 2 0 0 1	Min 32 21 29 35 29 0+ 22 21 4 0+ 7
00 15 10 11 24 02 04 13 21 22 31 FO FO Office Atte	Player  Di Funderburk Manny Bates Braxton Beverly Markell Johnson Devon Daniels Chase Graham Jericole Hellems C.J. Bryce Danny Dixon Max Farthing Pat Andree Team Totals % size Helf: 3-10 30.0 % size Helf: 3-10 30.0 % size Helf: 3-10 30.0 class: Jeffery Clark, Tim Clo hinkell doos: Manniel doos:	f f f g g g g g g g g g g g g g g g g g	Total FG-FGA 5-12 1-1 2-10 4-10 7-11 0-0 4-7 3-5 1-1 1-3 29-61 d half: 18 d half: 18 d half: 9 y,Mike Eate-None.	FG-FGA 1-2 0-0 2-8 1-1 1-2 0-0 2-3 0-2 0-0 1-1 1-1 9-20 3-28 64.3 -10 60.6 62.5 des	8-11 2-2 0-0 1-1 0-0 0-0 1-3 0-0 0-0 1-2 13-19	Off 4 1 0 0 0 0 0 1 1 1 1 0 1 1 4 4 1 1 3 ne: 2 ne: 1	Def 4 2 2 4 2 0 2 1 0 0 2 2 1 0 2 2 2 1 9-61 3-19 9-61 3-19 9-19 9-19 9-19 9-19 9-19 9-19 9-1	ds Tot 8 3 2 4 2 0 3 2 1 1 0 3 6 3 4 4 4 7 4 6 8 8 8 8 8 8 8 8 8 8 8 8 8 8 8 8 8 8	PF 3 1 1 1 4 4 0 4 3 3 3 0 0 0 20 20 55% 4%	19 4 6 10 15 0 11 6 2 3 4	1 0 1 4 1 0 2 5 0 0 0 0	2 0 0 1 1 0 2 1 0 0 0 7	1 3 0 1 0 0 0 1 1 0 0 0 7	0 0 0 4 2 0 0 2 0 0 1	Min 32 21 29 35 29 0+ 22 21 4 0+ 7 200 Deeadball ebounds
00 15 10 11 24 02 04 13 21 22 31 FG 3FG F Offic Tect Atte	Player DJ Funderburk Manny Bates Braxton Beverly Markell Johnson Markell Johnson Chase Graham Jericole Hellems C.J. Bryce Danny Dixon Max Farthing Pat Andree Totals Totals 4% sat Helf: 3-10 30, 5% s	f f g g g g g g g g g g g g g g g g g g	Total FG-FGA 5-12 1-1 2-10 4-10 7-11 0-0 4-7 3-5 1-1 1-1 1-3 29-61 d half: 18 d half: 6 d half: 6 d half: 6 y,,Mike Eate-None.	FG-FGA 1-2 0-0 2-8 1-1 1-2 0-0 2-3 0-2 0-0 1-1 1-1 9-20 3-28 64.3 60.6 6-8 62.5	8-11 2-2 0-0 1-1 0-0 0-0 1-3 0-0 0-0 1-2 13-19	0ff 4 1 0 0 0 0 0 1 1 1 1 0 1 1 4 1 1 3 ne: 2 ne: 1	Def 4 2 2 4 2 0 2 1 0 0 2 2 2 1 9-61 9-61 9-61	ds Tot 8 3 2 4 2 0 3 2 1 1 0 3 6 3 4 4 4 7 4 6 8 8 8 8 8 8 8 8 8 8 8 8 8 8 8 8 8 8	PF 3 1 1 1 4 4 0 4 3 3 3 0 0 0	19 4 6 10 15 0 11 6 2 3 4	1 0 1 4 1 0 2 5 0 0 0	2 0 0 1 1 0 2 1 0 0 0	1 3 0 1 0 0 0 1 1 0 0 0 7	0 0 0 4 2 0 0 2 0 0 1 1 8	Min 32 21 29 35 29 0+ 22 21 4 0+ 7

255	icial Basketball Box		- 6-	Tak	de E	16								
	Florida State vs Miai		e Ga	me rota	115 FI	nai S	tatisi	ics						
01/	18/20 12:00 p.m. a	t Co	ral Gab	les, Fla.	(Wats	co Ce	enter	1						
#0	Florida State 83 • 1	6-2	6-1 AC	_										
# 3	i ioi ida State 65 • 1	0-2,	Total	3-Ptr		Dob	ounds							
	Player			IFG-FGA	FT-FTA			PF	TP	Δ	то	Blk	SH	Min
01	RaiOuan Grav	f	1-2	0-0	0-0	1	2 3		2	0	2	0	2	14
10	Malik Oshorne	- 1	2-4	0-1	2-3	1	4 5	3	6	0	0	1	1	31
	Trent Forrest	9	4-9	0-0	4-4	5	1 3		12	5	3	1	2	39
23	M.J. Walker	g	6-15	4-9	3-3	0	0 0	3	19	2	1	1	1	23
24	Devin Vassell	9	9-16	2-5	3-4	3	8 11	1	23	5	4	2	3	37
00	RayQuan Evans		1-4	1-2	1-2	1	0 1		4	4	0	0	0	12
	Anthony Polite		4-9	2-6	0-0	2	3 5		10	3	2	0	5	31
	Patrick Williams		0-4	0-2	2-2	0	2 2		2	1	2	4	1	17
	Nathanael Jack		0-0	0-0	0-0	0	0 0		0	0	1	0	0	1
	Dominik Olejniczak		1-2	0-0	0-0	0	0 0		2	0	0	1	0	9
	Wyatt Wilkes		1-4	1-3	0-0	0	1 1		3	1	0	0	0	11
	Team Totals		29-69	10-28		3	2 5	20	83	21	16	10	15	225
Мia	mi 79 • 10-7, 2-5 A	cc		7-7 100	).0 OT:	5-5	100	.0 6	ame:	15-	18 8	13.39	ь	3
		СС	Total	3-Ptr		Reb	ounds							
	Player		FG-FGA	3-Ptr FG-FGA	FT-FTA	Reb Off I	ounds Def To	PF	TP	A	то	Blk	Stl	Min
21	Player Sam Waardenburg	f	FG-FGA 3-9	3-Ptr FG-FGA 0-2	FT-FTA	Reb Off I	ounds Def To	PF 4	TP 7	A 1	TO 0	Blk 1	Stl 1	Min 41
11	Player Sam Waardenburg Rodney Miller	f	FG-FGA 3-9 2-4	3-Ptr FG-FGA 0-2 0-0	FT-FTA 1-2 0-0	Reb Off I	ounds Def To 8 11 5 8	PF 4 4	TP 7 4	A 1 0	TO 0 1	Blk 1 0	Stl 1 0	Min 41 25
21	Player Sam Waardenburg Rodney Miller Chris Lykes	f c	FG-FGA 3-9 2-4 9-18	3-Ptr FG-FGA 0-2 0-0 6-10	FT-FTA 1-2 0-0 0-3	Reb Off I	ounds Def To 8 11 5 8	PF 4 4 1	TP 7 4 24	A 1 0 2	TO 0 1 6	Blk 1 0 2	Stl 1 0 1	Min 41 25 42
21	Player Sam Waardenburg Rodney Miller Chris Lykes DJ Vasiljevic	f c g	3-9 2-4 9-18 6-11	3-Ptr FG-FGA 0-2 0-0 6-10 4-6	FT-FTA 1-2 0-0 0-3 3-3	Reb 0ff 0 3 3 0 0	ounds 0ef To 8 11 5 8 0 0	PF 4 4 1 1 1	TP 7 4 24 19	A 1 0 2	TO 0 1 6 2	Blk 1 0 2	Stl 1 0 1 2	Min 41 25 42 40
21 14 10 01	Player Sam Waardenburg Rodney Miller Chris Lykes DJ Vasiljevic Kameron McGusty	f c	FG-FGA 3-9 2-4 9-18	3-Ptr FG-FGA 0-2 0-0 6-10	FT-FTA 1-2 0-0 0-3	Reb Off I	ounds Def To 8 11 5 8 0 0 3 3	PF 4 4 1 1 1 2	TP 7 4 24	A 1 0 2	TO 0 1 6	Blk 1 0 2	Stl 1 0 1	Min 41 25 42
21 14 00 01 23	Player Sam Waardenburg Rodney Miller Chris Lykes DJ Vasiljevic	f c g	3-9 2-4 9-18 6-11 6-10	3-Ptr FG-FGA 0-2 0-0 6-10 4-6 0-2	FT-FTA 1-2 0-0 0-3 3-3 3-5	Reb Off I 3 3 0 0	ounds Def To 8 11 5 8 0 0 3 3	PF 4 4 1 1 2 0	TP 7 4 24 19 15 0 8	A 1 0 2 1 6	TO 0 1 6 2 4	Blk 1 0 2 0	Sti 1 0 1 2	Min 41 25 42 40 36
11 14 10 11 13 12	Player Sam Waardenburg Rodney Miller Chris Lykes DJ Vasiljevic Kameron McGusty Isaiah Wong	f c g	3-9 2-4 9-18 6-11 6-10 0-0	3-Ptr FG-FGA 0-2 0-0 6-10 4-6 0-2 0-0	FT-FTA 1-2 0-0 0-3 3-3 3-5 0-0	Reb Off I 3 3 0 0 0	ounds Def To  8 11 5 8 0 0 3 3 1 1 2 2 2 3	PF 4 4 1 1 2 0 4	TP 7 4 24 19 15 0	A 1 0 2 1 6	TO 0 1 6 2 4 2	Blk 1 0 2 0 0	Stl 1 0 1 2 1 0	Min 41 25 42 40 36 2
1 4 0 1 3 2	Player Sam Waardenburg Rodney Miller Chris Lykes DJ Vasiljevic Kameron McGusty Isaiah Wong Harlond Beverly	f c g	FG-FGA 3-9 2-4 9-18 6-11 6-10 0-0 3-7 0-3	3-Ptr FG-FGA 0-2 0-0 6-10 4-6 0-2 0-0 1-2 0-2	FT-FTA 1-2 0-0 0-3 3-3 3-5 0-0 1-2 2-2	Reb Off I 3 3 0 0 0 0 1 2	ounds Def To  8 11  5 8  0 ( 3 3  1 1  2 2  1 3  5 10	PF 4 4 1 1 2 0 4 2	TP 7 4 24 19 15 0 8	A 1 0 2 1 6 0 3	TO 0 1 6 2 4 2 5 1 3	Blk 1 0 2 0 0 0	Sti 1 0 1 2 1 0 2 0 0	Min 41 25 42 40 36 2 26 13
11 14 10 11 13 12	Player Sam Waardenburg Rodney Miller Chris Lykes DJ Vasiljevic Kameron McGusty Isaiah Wong Harlond Beverly Anthony Walker	f c g	FG-FGA 3-9 2-4 9-18 6-11 6-10 0-0 3-7	3-Ptr FG-FGA 0-2 0-0 6-10 4-6 0-2 0-0 1-2	FT-FTA 1-2 0-0 0-3 3-3 3-5 0-0 1-2 2-2	Reb Off I 3 3 0 0 0 0 1 2	ounds Def To  8 11 5 8 0 0 3 3 1 1 2 2 2 3	PF 4 4 1 1 2 0 4 2	TP 7 4 24 19 15 0 8	A 1 0 2 1 6 0 3	TO 0 1 6 2 4 2 5 1	Blk 1 0 2 0 0 0	Stl 1 0 1 2 1 0 2	Min 41 25 42 40 36 2 26 13
11 4 10 11 13 12 15 11	Player Sam Waardenburg Rodney Miller Chris Lykes DJ Vasiljevic Kameron McGusty Isaiah Wong Harlond Beverly Anthony Walker Team Totals % 1st Half: 11-29 37.9%	f c g g g q	FG-FGA 3-9 2-4 9-18 6-11 6-10 0-0 3-7 0-3	3-Ptr FG-FGA 0-2 0-0 6-10 4-6 0-2 0-0 1-2 0-2	1-2 0-0 0-3 3-3 3-5 0-0 1-2 2-2	Reb Off I 3 3 0 0 0 0 1 2 5 14	ounds Def To 8 11 5 8 0 0 3 3 1 1 2 2 2 3 5 10 27 41 66.7	PF 4 4 1 1 2 0 4 2 18 % G	TP 7 4 24 19 15 0 8 2	A 1 0 2 1 6 0 3 0	TO 0 1 6 2 4 2 5 1 3 24 52 4	Blk 1 0 2 0 0 0 0 1 1 4 4 16.8%	Stl 1 0 1 2 1 0 2 0 7	Min 41 25 42 40 36 2 26 13
11 14 10 11 13 12 15 11	Player Sam Waardenburg Rodney Miller Chris Lykes DJ Vasiljevic Kameron McGusty Isaiah Wong Harlond Beverly Anthony Walker Team Totals % 1st Haff: 11-29 37.9% 1st Haff: 41-36.4%	f c g g g q 2ni 2ni 2ni	FG-FGA 3-9 2-4 9-18 6-11 6-10 0-0 3-7 0-3 29-62 thalf: 14 thalf: 5	3-Ptr FG-FGA 0-2 0-0 6-10 4-6 0-2 0-0 1-2 0-2	FT-FTA 1-2 0-0 0-3 3-3 3-5 0-0 1-2 2-2 10-17	Reb Off I 3 3 0 0 0 0 1 2 5 14 4-6 2-3	ounds  0ef To  8 11  5 8  0 ( 3 3  1 1  2 2  1 3  5 1(  27 41  66.7  66.7	PF 4 4 1 1 2 0 4 2 18 8% 69% 69%	TP 7 4 24 19 15 0 8 2 79	A 1 0 2 1 6 0 3 0	TO 0 1 6 2 4 2 5 1 3 24 62 4 62 4	Blk 1 0 2 0 0 0 0 1 4 4 (6.8%)	Sti 1 0 1 2 1 0 2 0 7	Min 41 25 42 40 36 2 26 13
11 14 10 11 13 12 15 11	Player Sam Waardenburg Rodney Miller Chris Lykes DJ Vasiljevic Kameron McGusty Isaiah Wong Harlond Beverly Anthony Walker Team Totals % 1st Half: 11-29 37.9%	f c g g g q 2ni 2ni 2ni	FG-FGA 3-9 2-4 9-18 6-11 6-10 0-0 3-7 0-3 29-62 thalf: 14 thalf: 5	3-Ptr FG-FGA 0-2 0-0 6-10 4-6 0-2 0-0 1-2 0-2	FT-FTA 1-2 0-0 0-3 3-3 3-5 0-0 1-2 2-2 10-17	Reb Off I 3 3 0 0 0 0 1 2 5 14	ounds Def To 8 11 5 8 0 0 3 3 1 1 2 2 2 3 5 10 27 41 66.7	PF 4 4 1 1 2 0 4 2 18 8% 69% 69%	TP 7 4 24 19 15 0 8 2	A 1 0 2 1 6 0 3 0	TO 0 1 6 2 4 2 5 1 3 24 62 4 62 4	Blk 1 0 2 0 0 0 0 1 4 4 (6.8%)	Sti 1 0 1 2 1 0 2 0 7	Min 41 25 42 40 36 2 26 13
21 14 00 01 23 02 05 11 FG FT Office	Player Sam Waardenburg Rodney Miller Chris Lykes DJ Vasiljevic Kameron McGusty Isaiah Wong Harlond Beverly Anthony Walker Team Totals % 1st Half: 11-29 37.9% % 1st Half: 4-11 36.4% % 1st Half: 4-8 50.0%	f c g g g q	FG-FGA 3-9 2-4 9-18 6-11 6-10 0-0 3-7 0-3 29-62 d half: 14 d half: 5 d half: 6 on,Bill Cov.	3-Ptr FG-FGA 0-2 0-0 6-10 4-6 0-2 0-0 1-2 0-2 11-24 1-27 51.9 1-0 50.0 1-0 50.0	FT-FTA 1-2 0-0 0-3 3-3 3-5 0-0 1-2 2-2 10-17 1% OT:	Reb Off I 3 3 0 0 0 0 1 2 5 14 4-6 2-3	ounds  0ef To  8 11  5 8  0 ( 3 3  1 1  2 2  1 3  5 1(  27 41  66.7  66.7	PF 4 4 1 1 2 0 4 2 18 8% 69% 69%	TP 7 4 24 19 15 0 8 2 79	A 1 0 2 1 6 0 3 0	TO 0 1 6 2 4 2 5 1 3 24 62 4 62 4	Blk 1 0 2 0 0 0 0 1 4 4 (6.8%)	Sti 1 0 1 2 1 0 2 0 7	Min 41 25 42 40 36 2 26 13 225 Deadbal
21 14 10 10 11 12 12 11 11 FG FT Office	Player Sam Waardenburg Rodney Miller Christ Lykes DJ Vasiljevic Kameron McGusty Isaiah Wong Harlond Beverly Anthony Walker Team Totals W ist Half: 4-11 36-49 % Ist Half: 4-8 50.0% ials: Mike Roberts, Tony Her Incal flows: 89 Florids State	f c g g g q	FG-FGA 3-9 2-4 9-18 6-11 6-10 0-0 3-7 0-3 29-62 d half: 14 d half: 5 d half: 6 on,Bill Cov.	3-Ptr FG-FGA 0-2 0-0 6-10 4-6 0-2 0-0 1-2 0-2 11-24 1-27 51.9 1-0 50.0 1-0 50.0	FT-FTA 1-2 0-0 0-3 3-3 3-5 0-0 1-2 2-2 10-17 1% OT:	Reb Off I 3 3 0 0 0 0 1 2 5 14 4-6 2-3	ounds  0ef To  8 11  5 8  0 ( 3 3  1 1  2 2  1 3  5 1(  27 41  66.7  66.7	PF 4 4 1 1 2 0 4 2 18 8% 69% 69%	TP 7 4 24 19 15 0 8 2 79	A 1 0 2 1 6 0 3 0	TO 0 1 6 2 4 2 5 1 3 24 62 4 62 4	Blk 1 0 2 0 0 0 0 1 4 4 (6.8%)	Sti 1 0 1 2 1 0 2 0 7	Min 41 25 42 40 36 2 26 13
PG FG FT FG FT FT FT FT	Player Sam Waardenburg Rodney Miller Chris Lykes DJ Vasiljevic Kameron McGusty Isaiah Wong Harlond Beverly Anthony Walker Team % 1st Half: 11-29 37-9% % 1st Half: 4-11 36-4% % 1st Half: 4-6 50.0% ist half: 4-8 50.0% ist hild: 8-8 Forman Half: 18-8 Forman Half: 4-8 Forman Half:	f c g g g q q a 2nn a 2n	FG-FGA 3-9 2-4 9-18 6-11 6-10 0-0 3-7 0-3 29-62 d half: 14 d half: 5 d half: 6 on, Bill Cove. Miami-	3-Ptr FG-FGA 0-2 0-0 6-10 4-6 0-2 0-0 1-2 0-2 11-24 1-27 51.9 10 50.0 10 50.0 10 50.0 10 50.0	FT-FTA 1-2 0-0 0-3 3-3 3-5 0-0 1-2 2-2 10-17 % OT: % OT:	Reb Off I 3 3 0 0 0 0 1 2 5 14 4-6 2-3	ounds  0ef To  8 11  5 8  0 ( 3 3  1 1  2 2  1 3  5 1(  27 41  66.7  66.7	PF 4 4 1 1 2 0 4 2 2 18 6 6 6 6 6 6	79 4 24 19 15 0 8 2 79 same:	A 1 0 2 1 6 0 3 0 13 29-1	TO 0 1 6 2 4 2 5 1 3 24 4 17 5	Blk 1 0 2 0 0 0 0 1 4 466.899	Sti 1 0 1 2 1 0 2 0 7 66 F	Min 41 25 42 40 36 2 26 13
21 14 00 01 23 02 05 11 FG 3FG FT Office Fech Atter	Player Sam Waardenburg Rodney Miller Chris Lykee DJ Vasligevic Kameron McGusty Isalah Wong Harlond Beverly Anthony Walker Team Totals % 1st Half: 4-8 50,0% sls: Half: 4-8 50,0%	f c g g g g q a 2nn i 2n	FG-FGA 3-9 2-4 9-18 6-11 6-10 0-0 3-7 0-3 29-62 d half: 14 d half: 5 d half: 6 on,Bill Cove. Miami-l	3-Ptr FG-FGA 0-2 0-0 6-10 4-6 0-2 0-0 1-2 0-2 11-24 1-27 51.9 1-10 50.0 1-2 1-10 50.0 1-10 Fo.0 1-10 Fo.0	FT-FTA 1-2 0-0 0-3 3-3 3-5 0-0 1-2 2-2 10-17 % OT: % OT:	Reb Off I 3 3 0 0 0 0 1 1 2 5 14 4-6 2-3 0-0	ounds  Def To  8 11  5 8  1 1  2 2  3 1  1 2  2 3  1 3  5 10  66.7  0.0	PF 4 4 1 1 1 2 2 0 4 2 2 18 % 6 G	TP 7 4 4 19 15 0 8 8 2 79 same: same:	A 1 0 2 1 6 6 0 3 0 1 1 1 1 1 1 1 1 1 1 1	TO 0 1 6 2 4 2 5 5 1 3 24 4 24 4 17 5 2 2nd	Blk 1 0 2 0 0 0 0 1 4 (6.89) (8.89)	Stl 1 0 1 2 1 0 2 0 7 7 6 6 8 8 6 6 8 8 8 8 8 8 8 8 8 8 8 8	Min 41 25 42 40 36 2 26 13 225 Deadbala
21 14 00 01 23 02 05 11 FG 3FG FT Offic Fech Atter	Player Sam Waardenburg Sam Waardenburg Godney Miller Chris Lykes DJ Vasiljevic Kameron McGusty Kameron McGusty Salah Wong Harlond Bewerly Anthony Walker Team Totals % 1st Half: 4.1 26.4% % 1st Half: 4.3 5.0% % 1st Half: 4.5 7.0% % 1st Half: 4.5 5.0% % 1st Half:	f c g g g g q 2nn 2nn 2nn 2nn 2nn 2nn 2nn 2nn 2nn 2	FG-FGA 3-9 2-4 9-18 6-11 6-10 0-0 3-7 0-3 29-62 d half: 14 d half: 5 d half: 6 on,Bill Cone e. Miami-l	3-Ptr FG-FGA 0-2 0-0 6-10 4-6 0-2 0-0 1-2 0-2 11-24 1-27 51.9 1-27	FT-FTA 1-2 0-0 0-3 3-3 3-5 0-0 1-2 2-2 10-17 % OT: % OT:	Reb Off I 3 3 0 0 0 0 1 2 5 14 4-6 2-3 0-0	ounds 8 18 11 8 11 9 0 0 0 3 3 3 1 1 1 2 2 2 3 5 10 27 41 66.7 0.0	PF 4 4 1 1 1 2 0 4 4 2 2 18 6 6 6 6 6 6 6 6 6 6 6 6 6 6 6 6 6 6	79 15 0 8 2 79 56ame: 5ame:	A 1 0 2 1 6 0 3 0 1 1 1 1 1 1 1 1 1 1 1 1 1 1 1 1 1	TO 0 1 6 2 4 2 5 1 3 24 4 17 5 2 17 5 2 17 5 2 17 5 2 17 5 2 17 5 2 17 5 2 17 5 2 17 5 2 17 5 2 17 5 2 17 5 2 17 5 2 17 5 2 17 5 2 17 5 2 17 5 2 17 5 2 17 5 2 17 5 2 17 5 2 17 5 2 17 5 2 17 5 2 17 5 2 17 5 2 17 5 2 17 5 2 17 5 2 17 5 2 17 5 2 17 5 2 17 5 2 17 5 2 17 5 2 17 5 2 17 5 2 17 5 2 17 5 2 17 5 2 17 5 2 17 5 2 17 5 2 17 5 2 17 5 2 17 5 2 17 5 2 17 5 2 17 5 2 17 5 2 17 5 2 17 5 2 17 5 2 17 5 2 17 5 2 17 5 2 17 5 2 17 5 2 17 5 2 17 5 2 17 5 2 17 5 2 17 5 2 17 5 2 17 5 2 17 5 2 17 5 2 17 5 2 17 5 2 17 5 2 17 5 2 17 5 2 17 5 2 17 5 2 17 5 2 17 5 2 17 5 2 17 5 2 17 5 2 17 5 2 17 5 2 17 5 2 17 5 2 17 5 2 17 5 2 17 5 2 17 5 2 17 5 2 17 5 2 17 5 2 17 5 2 17 5 2 17 5 2 17 5 2 17 5 2 17 5 2 17 5 2 17 5 2 17 5 2 17 5 2 17 5 2 17 5 2 17 5 2 17 5 2 17 5 2 17 5 2 17 5 2 17 5 2 17 5 2 17 5 2 17 5 2 17 5 2 17 5 2 17 5 2 17 5 2 17 5 2 17 5 2 17 5 2 17 5 2 17 5 2 17 5 2 17 5 2 17 5 2 17 5 2 17 5 2 17 5 2 17 5 2 17 5 2 17 5 2 17 5 2 17 5 2 17 5 2 17 5 2 17 5 2 17 5 2 17 5 2 17 5 2 17 5 2 17 5 2 17 5 2 17 5 2 17 5 2 17 5 2 17 5 2 17 5 2 17 5 2 17 5 2 17 5 2 17 5 2 17 5 2 17 5 2 17 5 2 17 5 2 17 5 2 17 5 2 17 5 2 17 5 2 17 5 2 17 5 2 17 5 2 17 5 2 17 5 2 17 5 2 17 5 2 17 5 2 17 5 2 17 5 2 17 5 2 17 5 2 17 5 2 17 5 2 17 5 2 17 5 2 17 5 2 17 5 2 17 5 2 17 5 2 17 5 2 17 5 2 17 5 2 17 5 2 17 5 2 17 5 2 17 5 2 17 5 2 17 5 2 17 5 2 17 5 2 17 5 2 17 5 2 17 5 2 17 5 2 17 5 2 17 5 2 17 5 2 17 5 2 17 5 2 17 5 2 17 5 2 17 5 2 17 5 2 17 5 2 17 5 2 17 5 2 17 5 2 17 5 2 17 5 2 17 5 2 17 5 2 17 5 2 17 5 2 17 5 2 17 5 2 17 5 2 17 5 2 17 5 2 17 5 2 17 5 2 17 5 2 17 5 2 17 5 2 17 5 2 17 5 2 17 5 2 17 5 2 17 5 2 17 5 2 17 5 2 17 5 2 17 5 2 17 5 2 17 5 2 17 5 2 17 5 2 17 5 2 17 5 2 17 5 2 17 5 2 17 5 2 17 5 2 17 5 2 17 5 2 17 5 2 17 5 2 17 5 2 17 5 2 17 5 2 17 5 2 17 5 2 17 5 2 17 5 2 17 5 2 17 5 2 17 5 2 17 5 2 17 5 2 17 5 2 17 5 2 17 5 2 17 5 2 17 5 2 17 5 2 17 5 2 17 5 2 17 5 2 17 5 2 17 5 2 17 5 2 17 5 2 17 5 2 17 5 2 17 5 2 17 5 2 17 5 2 17 5 2 17 5 2 17 5 2 17 5 2 17 5 2 17 5 2 17 5 2 17 5 2 17 5 2 17 5 2 17 5 2 17 5 2 17 5 2 17 5 2 17 5	Blk 1 0 2 0 0 0 0 1 1 4 4 16.899 15.899 18.899	Stl 1 0 1 1 2 1 0 2 0 7 7 66 F	Min 41 25 42 40 36 2 26 13 225 Deadbal ebound 3
FG FT Office Sco	Player Sam Waardenburg Sam Waardenburg Godney Miller Chris Lykes DJ Vasiljevic Kameron McGusty Kameron McGusty Salah Wong Harlond Bewerly Anthony Walker Team Totals % 1st Half: 4.1 26.4% % 1st Half: 4.3 5.0% % 1st Half: 4.5 7.0% % 1st Half: 4.5 5.0% % 1st Half:	f c g g g g q a 2nn i 2n	FG-FGA 3-9 2-4 9-18 6-11 6-10 0-0 3-7 0-3 29-62 d half: 14 d half: 5 d half: 6 on,Bill Cove. Miami-l	3-Ptr FG-FGA 0-2 0-0 6-10 4-6 0-2 0-0 1-2 0-2 11-24 1-27 51.9 1-27	FT-FTA 1-2 0-0 0-3 3-3 3-5 0-0 1-2 2-2 10-17 % OT: % OT:	Reb Off I 3 3 0 0 0 0 1 2 5 14 4-6 2-3 0-0	ounds 8 11 7 5 8 9 6 7 6 7 6 7 7 9 7 9 9 9 9 9 9 9 9 9 9	PF 4 4 1 1 1 2 0 4 2 18 % G	79 74 419 15 0 8 2 79 isame:	A 1 0 2 1 6 0 3 0 1 1 1 1 1 1 1 1 1 1 1 1 1 1 1 1 1	TO 0 1 6 2 4 2 5 1 3 24 4 4 17 5 2 14 4 4 17 5 5 2 10 4 1 4 1 4 1 5 1 1 1 1 1 1 1 1 1 1 1 1 1	Blk 1 0 2 0 0 0 0 1 1 4 4 16.89 15.89 18.89	Stl 1 0 1 1 2 1 0 2 0 7 7 66 F	Min 41 25 42 40 366 2 26 13 225 Deadba

Official Basketball Box Miami vs #8 Duke	Scor	e Gar	ne Tota	ıls Fi	nal s	Statist	ics						
01/21/20 9:00 p.m. at	Durl	nam, N.	C. (Can	neron I	ndo	or Sta	dium	)					
Miami 59 • 10-8, 2-6 A	cc												
		Total	3-Ptr		Ret	ounds							
* Player		FG-FGA	FG-FGA	FT-FTA	Off	Def Tot	PF	TP	A	то	Blk	Stl	Min
21 Sam Waardenburg	f	0-2	0-1	0-0	2	3 5	0	0	2	0	0	2	29
14 Rodney Miller	c	4-8	0-0	5-6	4	9 13	3	13	0	1	0	0	27
00 Chris Lykes	9	3-13	1-4	2-2	0	1 1		9	0	1	0	1	26
n DJ Vasiljevic	9	5-11	2-6	0-0	0	3 3		12	0	3	0	0	28
23 Kameron McGusty	9	3-10	1-3	6-6	0	4 4		13	1	3	0	1	27
12 Isaiah Wong		2-7	0-0	4-6	1	0 1		8	0	1	0	2	15
s Harlond Beverly		0-6	0-3	0-0	1	1 2		0	3	3	0	0	21
11 Anthony Walker		1-3	0-1	2-2	3	1 4		4	0	0	1	1	24
13 Filippos Gkogkos		0-0	0-0	0-0	0	0 0		0	0	0	0	0	1
15 Willie Herenton		0-0	0-0	0-0	0	0 0		0	0	1	0	0	2
Team					.1	1 2			Ь.		_	_	
Totals		18-60	4-18	19-22	12	23 35	10	59	6	13	1	7	200
FG % 1st Half: 10-36 27.89			24 33.3			8-60 3							Deadball
BFG % 1st Half: 1-10 10.09 FT % 1st Half: 3-4 75.09		i half: 3 i half: 16	-8 37.5		ne:	4-18 2 9-22 8	2.2%					R	ebounds 3
F1 % 15t Hair: 3-4 /5.05	% Zno	nair: 16	-18 88.9	% Gan	1e: 1	9-22 8	5.4%						-
#8 Duke 89 • 16-3, 6-2	2 ACC	2											
		Total	3-Ptr										
					Ret	ounds							
* Player			FG-FGA	FT-FTA		ounds Def Tot	PF	TP	А	то	Blk	Stl	Min
	f			FT-FTA 2-3				TP 22	A 1	TO 0	Blk 3	Stl 0	Min 24
1 Matthew Hurt	f	FG-FGA	FG-FGA		Off	Def Tot	3						
Matthew Hurt Vernon Carey		FG-FGA 8-11	FG-FGA 4-7	2-3	Off 1	5 6 5 6 0 1	3 3	22	1	0	3	0	24
Matthew Hurt Vernon Carey Cassius Stanley	с	FG-FGA 8-11 3-9	FG-FGA 4-7 0-1	2-3 5-7	Off 1	Def Tot 5 6 5 6	3 3	22 11	1 3	0	3	0	24 24
Matthew Hurt Vernon Carey Cassius Stanley Tre Jones	c g	FG-FGA 8-11 3-9 4-10 6-13 2-3	FG-FGA 4-7 0-1 1-4	2-3 5-7 0-0	0 ff 1 1 1 0 3	Def Tot 5 6 5 6 0 1 6 6 2 5	3 3 3 1	22 11 9 16 4	1 3 2 6 5	0 1 3 1	3 0 0 0	0 0 1 2	24 24 31
Matthew Hurt Vernon Carey Cassius Stanley Tre Jones Jordan Goldwire	g 9	FG-FGA 8-11 3-9 4-10 6-13 2-3 2-2	FG-FGA 4-7 0-1 1-4 2-4 0-1 0-0	2-3 5-7 0-0 2-2 0-0 1-1	0ff 1 1 1 0	Def Tot 5 6 5 6 0 1 6 6 2 5 7 9	3 3 1 1 3	22 11 9 16 4 5	1 3 2 6 5	0 1 3 1 0 4	3 0 0 0 0 2	0 0 0 1 2	24 24 31 35 34 14
Matthew Hurt Vernon Carey Cassius Stanley Tre Jones Jordan Goldwire Javin DeLaurier	g 9	FG-FGA 8-11 3-9 4-10 6-13 2-3	FG-FGA 4-7 0-1 1-4 2-4 0-1	2-3 5-7 0-0 2-2 0-0 1-1 0-0	Off 1 1 1 0 3 2	Def Tot  5 6 5 6 0 1 6 6 2 5 7 9 1 2	3 3 1 3 3 2	22 11 9 16 4 5	1 3 2 6 5 0	0 1 3 1 0 4	3 0 0 0 0 0 2	0 0 0 1 2 0	24 24 31 35 34 14
Matthew Hurt Vernon Carey Cassius Stanley Tre Jones Jordan Goldwire Jordan Goldwire Jores Baker Alex O'Connell	g 9	FG-FGA 8-11 3-9 4-10 6-13 2-3 2-2 3-8 4-5	FG-FGA 4-7 0-1 1-4 2-4 0-1 0-0 3-5 0-1	2-3 5-7 0-0 2-2 0-0 1-1 0-0	Off 1 1 1 0 3 2 1	Def Tot 5 6 5 6 0 1 6 6 2 5 7 9 1 2 0 0	3 3 3 1 3 3 2 0	22 11 9 16 4 5 9	1 3 2 6 5 0 0	0 1 3 1 0 4 0	3 0 0 0 0 2 0	0 0 0 1 2 0 0	24 24 31 35 34 14 12 5
21 Matthew Hurt 22 Wemon Carey 22 Cassius Stanley 23 Tre Jones 24 Jordan Goldwire 23 Javin DeLaurier 23 Joey Baker 24 Alex O'Connell 24 Jack White	g 9	FG-FGA 8-11 3-9 4-10 6-13 2-3 2-2 3-8 4-5 2-3	FG-FGA 4-7 0-1 1-4 2-4 0-1 0-0 3-5 0-1 1-2	2-3 5-7 0-0 2-2 0-0 1-1 0-0 0-0	Off 1 1 1 0 3 2 1 0 0	Def Tot 5 6 5 6 0 1 6 6 2 5 7 9 1 2 0 0 1 1	3 3 3 1 3 3 2 0 2	22 11 9 16 4 5 9 8	1 3 2 6 5 0 0	0 1 3 1 0 4 0 1	3 0 0 0 0 2 0 0 2	0 0 0 1 2 0 0 1 1	24 24 31 35 34 14 12 5
21 Matthew Hurt 22 Vernon Carey 22 Cassius Stanley 23 Tre Jones 24 Jordan Goldwire 25 Javin DeLaurier 26 Jave Weber 27 Jack White 28 Justin Robinson	g 9	FG-FGA 8-11 3-9 4-10 6-13 2-3 2-2 3-8 4-5 2-3 0-0	FG-FGA 4-7 0-1 1-4 2-4 0-1 0-0 3-5 0-1 1-2 0-0	2-3 5-7 0-0 2-2 0-0 1-1 0-0 0-0 0-0	Off 1 1 0 3 2 1 0 0	Def Tot 5 6 5 6 0 1 6 6 2 5 7 9 1 2 0 0 1 1 1 1	3 3 3 1 3 3 2 0 2	22 11 9 16 4 5 9 8 5	1 3 2 6 5 0 0 0	0 1 3 1 0 4 0 1 0	3 0 0 0 0 2 0 0 2	0 0 0 1 2 0 0 1 1	24 24 31 35 34 14 12 5 18
Matthew Hurt Vernon Carey Cassius Stanley Te Jones Jordan Goldwire Javin DeLaurier Javin DeLaurier Jack White Jack White Mike Buckmire	g 9	FG-FGA 8-11 3-9 4-10 6-13 2-3 2-2 3-8 4-5 2-3	FG-FGA 4-7 0-1 1-4 2-4 0-1 0-0 3-5 0-1 1-2	2-3 5-7 0-0 2-2 0-0 1-1 0-0 0-0	Off 1 1 0 3 2 1 0 0 0	Def Tot 5 6 5 6 0 1 6 6 2 5 7 9 1 2 0 0 1 1 1 1 0 0	3 3 3 1 3 3 2 0 2 0	22 11 9 16 4 5 9 8	1 3 2 6 5 0 0	0 1 3 1 0 4 0 1	3 0 0 0 0 2 0 0 2	0 0 0 1 2 0 0 1 1	24 24 31 35 34 14 12 5
Matthew Hurt Vermon Carrey Cassius Stanley Tree Jones Jordan Goldwire Jordan Goldwire Jordan Goldwire Josephan Saker Jordan Ack White Justin Robinson Mike Buckmire Team	g 9	FG-FGA 8-11 3-9 4-10 6-13 2-3 2-2 3-8 4-5 2-3 0-0	FG-FGA 4-7 0-1 1-4 2-4 0-1 0-0 3-5 0-1 1-2 0-0 0-0	2-3 5-7 0-0 2-2 0-0 1-1 0-0 0-0 0-0	Off 1 1 0 3 2 1 0 0 0 0	Def Tot  5 6  5 6  0 1  6 6  2 5  7 9  1 2  0 0  1 1  1 1  0 0  2 2	3 3 3 1 3 3 2 0 2 0	22 11 9 16 4 5 9 8 5 0	1 3 2 6 5 0 0 0 0	0 1 3 1 0 4 0 1 0 0 0	3 0 0 0 0 2 0 0 2 0	0 0 1 2 0 0 1 1 0 0	24 24 31 35 34 14 12 5 18 2
21 Matthew Hurt 22 Wernon Carey 23 Cassius Stanley 23 Tre Jones 24 Jordan Goldwire 24 Javin DeLaurier 25 Alex O'Connell 26 Jack White 27 Jack White 28 Justin Robinson 29 Michigan 31 Mike Buckmire	g 9	FG-FGA 8-11 3-9 4-10 6-13 2-3 2-2 3-8 4-5 2-3 0-0	FG-FGA 4-7 0-1 1-4 2-4 0-1 0-0 3-5 0-1 1-2 0-0	2-3 5-7 0-0 2-2 0-0 1-1 0-0 0-0 0-0	Off 1 1 0 3 2 1 0 0 0	Def Tot 5 6 5 6 0 1 6 6 2 5 7 9 1 2 0 0 1 1 1 1 0 0	3 3 3 1 3 3 2 0 2 0	22 11 9 16 4 5 9 8 5	1 3 2 6 5 0 0 0 0	0 1 3 1 0 4 0 1 0	3 0 0 0 0 2 0 0 2	0 0 0 1 2 0 0 1 1	24 24 31 35 34 14 12 5 18
21 Matthew Hurt 22 Matthew Hurt 23 Vermon Carey 24 Cassius Stanley 25 Ter Jones 26 Jordan Goldwire 27 Javin DeLaurier 28 Jake O'Connell 29 Jake Mitte 29 Justin Robinson 21 Mike Buckmire 21 Team 22 Team 33 Totals 31 F6 % 1st Half: 17-33 51.59	c 9 9 9	FG-FGA 8-11 3-9 4-10 6-13 2-3 2-2 3-8 4-5 2-3 0-0 0-0	FG-FGA 4-7 0-1 1-4 2-4 0-1 0-0 3-5 0-1 1-2 0-0 0-0	2-3 5-7 0-0 2-2 0-0 1-1 0-0 0-0 0-0 0-0 0-0	Off 1 1 1 0 3 2 1 0 0 0 0 0	Def Tot 5 6 5 6 0 1 6 6 2 5 7 9 1 2 0 0 1 1 1 1 0 0 2 2 30 39	3 3 3 1 3 2 0 2 0 0 2	22 11 9 16 4 5 9 8 5 0	1 3 2 6 5 0 0 0 0	0 1 3 1 0 4 0 1 0 0	3 0 0 0 0 2 0 0 2 0	0 0 0 1 2 0 0 1 1 1 0 0	24 24 31 35 34 14 12 5 18 2 1
Matthew Hurt	c g g g	FG-FGA 8-11 3-9 4-10 6-13 2-3 2-2 3-8 4-5 2-3 0-0 0-0 34-64	FG-FGA 4-7 0-1 1-4 2-4 0-1 0-0 3-5 0-1 1-2 0-0 0-0 11-25 -31 54.8 -8 25.6	2-3 5-7 0-0 2-2 0-0 1-1 0-0 0-0 0-0 0-0 0-0 10-13	Off 1 1 1 0 3 2 1 0 0 0 0 0 9 ne: 3 ne: 1	Def Tot 5 6 5 6 0 1 6 6 2 5 7 9 1 2 0 0 1 1 1 1 1 1 0 0 2 2 30 39	3 3 3 1 3 3 2 0 2 0 0 2 0 0	22 11 9 16 4 5 9 8 5 0	1 3 2 6 5 0 0 0 0	0 1 3 1 0 4 0 1 0 0	3 0 0 0 0 2 0 0 2 0	0 0 0 1 2 0 0 1 1 1 0 0	24 24 31 35 34 14 12 5 18 2 1
21 Matthew Hurt 22 Matthew Hurt 23 Vermon Carey 24 Cassius Stanley 25 Ter Jones 26 Jordan Goldwire 27 Javin DeLaurier 28 Jake O'Connell 29 Jake Mitte 29 Justin Robinson 21 Mike Buckmire 21 Team 22 Team 33 Totals 31 F6 % 1st Half: 17-33 51.59	c g g g	FG-FGA 8-11 3-9 4-10 6-13 2-3 2-2 3-8 4-5 2-3 0-0 0-0 34-64	FG-FGA 4-7 0-1 1-4 2-4 0-1 0-0 3-5 0-1 1-2 0-0 0-0	2-3 5-7 0-0 2-2 0-0 1-1 0-0 0-0 0-0 0-0 0-0 10-13	Off 1 1 1 0 3 2 1 0 0 0 0 0 9 ne: 3 ne: 1	Def Tot 5 6 5 6 0 1 6 6 2 5 7 9 1 2 0 0 1 1 1 1 0 0 2 2 30 39	3 3 3 1 3 3 2 0 2 0 0 2 0 0	22 11 9 16 4 5 9 8 5 0	1 3 2 6 5 0 0 0 0	0 1 3 1 0 4 0 1 0 0	3 0 0 0 0 2 0 0 2 0	0 0 0 1 2 0 0 1 1 1 0 0	24 24 31 35 34 14 12 5 18 2 1
Matthew Hurt	g g g g	FG-FGA 8-11 3-9 4-10 6-13 2-3 2-2 3-8 4-5 2-3 0-0 0-0 34-64 i half: 2 i half: 5	FG-FGA 4-7 0-1 1-4 2-4 0-1 0-0 3-5 0-1 1-2 0-0 0-0 11-25 -31 54.8 -8 25.0 -6 83.3	2-3 5-7 0-0 2-2 0-0 1-1 0-0 0-0 0-0 0-0 0-0 10-13	Off 1 1 1 0 3 2 1 0 0 0 0 0 9 ne: 3 ne: 1	Def Tot 5 6 5 6 0 1 6 6 2 5 7 9 1 2 0 0 1 1 1 1 1 1 0 0 2 2 30 39	3 3 3 1 3 3 2 0 2 0 0 2 0 0	22 11 9 16 4 5 9 8 5 0	1 3 2 6 5 0 0 0 0	0 1 3 1 0 4 0 1 0 0	3 0 0 0 0 2 0 0 2 0	0 0 0 1 2 0 0 1 1 1 0 0	24 24 31 35 34 14 12 5 18 2 1
Matthew Hurt	g g g g	FG-FGA 8-11 3-9 4-10 6-13 2-3 2-2 3-8 4-5 2-3 0-0 0-0 34-64 i half: 2 i half: 5	FG-FGA 4-7 0-1 1-4 2-4 0-1 0-0 3-5 0-1 1-2 0-0 0-0 11-25 -31 54.8 -8 25.0 -6 83.3	2-3 5-7 0-0 2-2 0-0 1-1 0-0 0-0 0-0 0-0 0-0 10-13	Off 1 1 1 0 3 2 1 0 0 0 0 0 9 ne: 3 ne: 1	Def Tot 5 6 5 6 0 1 6 6 2 5 7 9 1 2 0 0 1 1 1 1 1 1 0 0 2 2 30 39	3 3 3 1 3 3 2 0 2 0 0 2 0 0	22 11 9 16 4 5 9 8 5 0	1 3 2 6 5 0 0 0 0	0 1 3 1 0 4 0 1 0 0	3 0 0 0 0 2 0 0 2 0	0 0 0 1 2 0 0 1 1 1 0 0	24 24 31 35 34 14 12 5 18 2 1
Matthew Hurt	g g g g	FG-FGA 8-11 3-9 4-10 6-13 2-3 2-2 3-8 4-5 2-3 0-0 0-0 34-64 i half: 2 i half: 5	FG-FGA 4-7 0-1 1-4 2-4 0-1 0-0 3-5 0-1 1-2 0-0 0-0 11-25 -31 54.8 -8 25.0 -6 83.3	2-3 5-7 0-0 2-2 0-0 1-1 0-0 0-0 0-0 0-0 0-0 10-13	Off 1 1 1 0 3 2 1 0 0 0 0 0 9 ne: 3 ne: 1	Def Tot 5 6 5 6 0 1 6 6 2 5 7 9 1 2 0 0 1 1 1 1 1 1 0 0 2 2 30 39	3 3 3 1 3 3 2 0 2 0 0 2 0 0	22 11 9 16 4 5 9 8 5 0	1 3 2 6 5 0 0 0 0	0 1 3 1 0 4 0 1 0 0	3 0 0 0 0 2 0 0 2 0	0 0 0 1 2 0 0 1 1 1 0 0	24 24 31 35 34 14 12 5 18 2 1
21 Matthew Hurt 21 Vermon Carey 22 Cassius Stanley 22 Cassius Stanley 23 Tre Jones 24 Jordan Goldwire 24 Jordan Goldwire 24 Jordan Goldwire 24 Jack Whitel 24 Jack Whitel 25 Justin Robinson 25 Mike Buckmire 26 Miss Haff: 17-33 51.55 27 14 14 15 15 15 15 15 15 15 15 15 15 15 15 15	g g g g	FG-FGA 8-11 3-9 4-10 6-13 2-3 2-2 3-8 4-5 2-3 0-0 0-0 34-64 d half: 17 d half: 2 i half: 2 i half: 2 s. Roger Ayu	FG-FGA 4-7 0-1 1-4 0-1 0-0 3-5 0-1 1-2 0-0 0-0 11-25 -31 54.8 8 25.0 -6 83.3	2-3 5-7 0-0 2-2 0-0 1-1 0-0 0-0 0-0 0-0 0-0 10-13	Off 1 1 1 0 3 2 1 0 0 0 0 0 9 ne: 3 ne: 1	Def Tot 5 6 5 6 0 1 6 6 2 5 7 9 1 2 0 0 1 1 1 1 1 1 0 0 2 2 30 39	3 3 3 1 3 3 2 0 2 0 0 2 0 0	22 11 9 16 4 5 9 8 5 0	1 3 2 6 5 0 0 0 0 1 0	0 1 3 1 0 4 0 1 0 0 0 0	3 0 0 0 0 0 2 0 0 0 2 7	0 0 0 1 2 0 0 1 1 1 0 0	24 24 31 35 34 14 12 5 18 2 1
21 Matthew Hurt 21 Vermon Carrey 22 Cassius Stanley 23 Tre Jones 23 Tre Jones 24 Jordan Goldwire 24 Jordan Goldwire 24 Jordan Goldwire 25 Javin DeLaurier 25 Alex O'Connell 24 Jack White 25 Justin Robinson 26 Stanley 12 Jones 27 Justin 12 Ju	g g g g g % 2nd % 2nd % 2nd % 2nd	FG-FGA 8-11 3-9 4-10 6-13 2-3 2-2 3-8 4-5 2-3 0-0 0-0 34-64 1 half: 17 1 half: 2 1 half: 5 Roger Aye-None.	FG-FGA 4-7 0-1 1-4 2-4 0-1 0-0 3-5 0-1 1-2 0-0 0-0 11-25 -31 54.8 -8 25.0 -6 83.3	2-3 5-7 0-0 2-2 0-0 1-1 0-0 0-0 0-0 0-0 0-0 10-13	Off 1 1 1 0 3 2 1 0 0 0 0 0 9 ne: 3 ne: 1	Def Tot  5 6  5 6  0 1  6 6  2 5  7 9  1 2  0 0  1 1  1 1  0 0  2 2  30 39  4-64 5  0-13 7	3 3 3 1 3 3 2 0 0 0 0 0 20 0 0 0 6.9%	22 111 9 16 4 5 9 8 5 0 0	1 3 2 6 5 0 0 0 0 1 0	0 1 3 1 0 4 0 1 0 0 0 0 1 0	3 0 0 0 0 0 2 0 0 2 0 0 7	0 0 0 1 2 0 0 0 1 1 0 0 0 5 E R	24 24 31 35 34 14 12 5 18 2 1 200 Deadball ebounds
23 Matthew Hurt 20 Vermon Carrey 20 Cassius Stanley 21 Tes Jones 21 Tes Jones 23 Ter Jones 24 Jordan Goldwire 24 Jordan Goldwire 25 Josephan 25 Josephan 26 Josephan 26 Justin Robinson 27 Tes 27 Justin Robinson 27 Tes 28 Tes	c g g g g % 2no % 2no % 2no derson, 8 Duke	FG-FGA 8-11 3-9 4-10 6-13 2-3 2-2 3-8 4-5 2-3 0-0 0-0 34-64 thalf: 17 thalf: 2 thalf: 2 thalf: 2 thalf: 2 thalf: 2	FG-FGA 4-7 0-1 1-4 2-4 0-1 0-0 3-5 0-1 1-2 0-0 0-0 11-25 -31 54.8 -8 25.0 -6 83.3	2-3 5-7 0-0 2-2 0-0 1-1 0-0 0-0 0-0 0-0 0-0 10-13	Off 1 1 1 0 3 2 1 0 0 0 0 0 9 ne: 3 ne: 1	Def Toto  5 6 5 6 0 1 6 6 6 2 5 7 9 1 2 0 0 0 1 1 1 1 0 0 2 2 30 39 4-64 5 1-25 4 0-13 7	3 3 3 1 3 3 2 0 2 0 0 0 2 0 0 1 1 1 1 1 1 1 1 1 1 1	22 11 9 16 4 5 9 8 5 0 0	1 3 2 6 5 0 0 0 0 1 1 8	0 1 3 1 0 4 0 0 1 1 0 0 0 0 1 0	3 0 0 0 0 0 2 0 0 0 2 7	0 0 0 1 2 0 0 0 1 1 1 0 0 0 5 E R	24 24 31 35 34 14 12 5 18 2 1 200 Deadball ebounds
23 Matthew Hurt 20 Vermon Carney 20 Cassius Stanley 21 Tes Jones 22 Tre Jones 23 Tre Jones 23 Javin DeLaurier 23 Javin DeLaurier 24 Jak: White 25 Alex O'Connell 25 Jak: White 26 Jak: White 26 Michael Stanley 26 Michael 27 Say 27 Say 28 Say	c 9 9 9 9 9 9 16 2nc 16	FG-FGA 8-11 3-9 4-10 6-13 2-3 2-2 3-8 4-5 2-3 0-0 0-0 34-64 thalf: 17 thalf: 2 thalf: 2 thalf: 2 thalf: 2 thalf: 2	FG-FGA 4-7 0-1 1-4 0-1 0-0 3-5 0-1 1-2 0-0 0-0 11-25 -31 54.8 825.0 -6 83.3 ers	2-3 5-7 0-0 2-2 0-0 1-1 0-0 0-0 0-0 0-0 0-0 10-13	Off 1 1 1 0 3 2 1 0 0 0 0 0 9 ne: 3 ne: 1	Def Tot  5 6  5 6  0 1  6 6  2 5  7 9  1 2  0 0  1 1  1 1  0 0  2 2  30 39  4-64 5  0-13 7	3 3 3 1 3 3 2 0 0 0 0 0 20 0 0 0 6.9%	22 111 9 16 4 5 9 8 5 0 0	1 3 2 6 5 0 0 0 0 1 1 8	0 1 3 1 0 4 0 1 0 0 0 0 1 0	3 0 0 0 0 0 2 0 0 2 0 0 7	0 0 0 1 2 0 0 0 1 1 1 0 0 0 5 E R	24 24 31 35 34 14 12 5 18 2 1 200 Deadball ebounds
13 Matthew Hurt 10 Vermon Carney 20 Cassius Stanley 21 Cassius Stanley 21 Tes Jones 21 Tre Jones 21 Tre Jones 21 Javin DeLaurier 21 Javin DeLaurier 21 Javin DeLaurier 21 Javin DeLaurier 21 Jake White 22 Javin DeLaurier 23 Jake White 24 Jake White 25 Jake White 26 White 27 Javin 27 Javin 28 White 2	c 9 9 9 9 9 9 1 1 1 1 1 1 1 1 1 1 1 1 1	FG-FGA 8-11 3-9 4-10 6-13 2-3 2-2 3-8 4-5 2-3 0-0 0-0 34-64 4-5 1 half: 12 1 half: 2 1 half: 5 Roger Ayre-None.	FG-FGA 4-7 0-1 1-4 0-1 0-0 3-5 0-1 1-2 0-0 0-0 11-25 -31 54.8 825.0 -6 83.3 ers	2-3 5-7 0-0 2-2 0-0 1-1 0-0 0-0 0-0 0-0 0-0 10-13	Off 1 1 1 0 3 2 1 0 0 0 0 0 9 ne: 3 ne: 1	Def Toto  5 6 5 6 0 1 6 6 6 2 5 7 9 1 2 0 0 0 1 1 1 1 0 0 2 2 30 39 4-64 5 1-25 4 0-13 7	3 3 3 1 3 3 2 0 2 0 0 2 0 2 0 0 1 1 1 1 1 1 1 1 1 1	22 11 9 16 4 5 9 8 5 0 0	1 3 2 6 5 0 0 0 0 0 1 0 0 18	0 1 3 1 0 4 4 0 1 1 0 0 0 0 10 10 10 10 10 10 10 10 1	3 0 0 0 0 2 0 0 2 0 0 7	0 0 0 1 2 0 0 0 1 1 0 0 0 5 Rest table 1 0 0	24 24 31 35 34 14 12 5 18 2 1 200 Deadball ebounds



				_							
Official Basketball Box Scor Virginia Tech vs Miami	e Gar	ne Tota	ıls Fi	nal :	Stati	stics	•				
01/28/20 8:00 pm at Coral	Gables	, Fla. (\	Vatsco	Cen	ter)						
Virginia Tech 61 • 14-7, 5-	Total	3-Ptr			onunc						
81		3-Ptr FG-FGA	ler er.				F TP	٠.	TO 5		Lie
## Player						Tot P		A	TO E		
02 Landers Nolley II f	6-15	2-6	0-0	1	4		3 14	2	1	0 1	27
14 P.J. Horne f	2-7	2-3	0-0	1	3			1	1		37
03 Wabissa Bede 9	0-5	0-1	1-4	1 0	2		1 1 2 7	8	6	2 2	37 17
04 Nahiem Alleyne 9 23 Tyrece Radford 9	3-4	1-2 0-0	4-5	3	5		2 / 4 24	1	1	0 1	27
	2-3	2-3	0-0	1	3		3 6	1	0	1 1	24
	1-8	1-5	0-0	0	1		0 3	1	0	0 2	13
					2						
15 Jalen Cone	0-2	0-2	0-0	0				0	1		15
21 John Ojiako	0-2	0-0	0-0	0	1 2	2	1 0	0	1	0 0	3
Team	24-59	8-22	5-9	7			9 61		12	5 11	200
Totals	24-59	8-22	5-9	/	24 .	31 1	9 61	14	12	5 11	200
	d half: 15	-33 45.5	% Gar	ne: 2	4-59	40.7	%				Deadball
		-13 30.8		ne:		36.49				- 1	Rebounds
FT % 1st Half: 3-3 100.0 2n	d half: 2	-6 33.3	3% Gar	ne:	5-9	55.6	%				2
Miami 71 • 11-9, 3-7 ACC											
Maiii /1 • 11-9, 5-7 ACC	Total	3-Ptr		D-1	ounc						
		IFG-FGA	ler er.				F TP	А	то в	lk Sti	1
## Player							2 9				Min
21 Sam Waardenburg f	3-4 5-6	1-1	2-3	0	7			1	2	0 1	33
14 Rodney Miller c		0-0	1-1	1							26
01 DJ Vasiljevic q	7-16	2-8	2-4	0	7		1 18	1	2	0 1	37
02 Isaiah Wong g	3-7	1-2	3-3	1	0		1 10	1	1	1 0	29
os Harlond Beverly 9	4-8	1-1	4-4	0	4		2 13	6	4	0 3	31
14 Keith Stone	0-3	0-1	0-0	0	1		1 0	0	0	0 0	9
11 Anthony Walker	3-6	0-0	1-1	2	2		1 7	0	0	2 0	13
23 Kameron McGusty	1-3	1-2	0-0	1	1		1 3	1	4	0 0	22
Team	I	L	L	1	2	3		L.	1		<u> </u>
Totals	26-53	6-15	13-16	6	30	36 1	2 71	10	16	4 5	200
FG % 1st Half: 16-28 57.1% 2n	d half: 10	-25 40.0	1% Gar	ne: 2	6-53	49.19	%				Deadball
		-7 28.6		ne:		40.0					Rebounds
FT % 1st Half: 8-9 88.9% 2n	d half: 5	-7 71.4	l% Gar	ne: 1	3-16	81.3	%				0
Officials: Clarence Armstrong.A.J. De	cai Brian F	nreev									
Technical fouls: Virginia Tech-None.											
Attendance: 5197											
Score by periods 1st Virginia Tech 25		otal 51			Points		In C		2nd bance	Fast Break	Bench
		71			VT		24 1	9	10	4	9
Miami 44	2/ 2	1			UM		36 1	8	13	8	10
Last FG - VT 2nd-00:27. UM 2nd-00:05.							Score !	ind . '	3 times		
Largest lead - VT by 3 1st-16:13, UM by 2							Lead d				
VT led for 01:55. UM led for 36:21. Game	was tied fi	or 01:44.									

2/	02/20 12:00 p.m. at	Pit	tsburgh	(Peter	sen Ev	ents	Ce	nte	r)						
lia	mi 57 • 11-10, 3-8 A	CC													
			Total	3-Ptr		Rel	ooun	ds .							
ı	Player		FG-FGA	FG-FGA	FT-FTA	Off	Def	Tot	PF	TP	Α	TO	Blk	Stl	Min
ı	Sam Waardenburg	f	1-6	0-4	3-4	1	4	5	0	5	2	2	1	0	37
	Rodney Miller	с	6-9	0-0	4-4	2	2	4	3	16	1	2	1	2	33
	DJ Vasiljevic	9	3-11	0-4	4-5	1	8	9	1	10	1	2	0	0	39
	Isaiah Wong	9	5-6	2-2	3-4	1	1	2	4	15	0	3	1	1	39
	Harlond Beverly	9	4-12	1-7	2-2	0	5	5	4	11	2	2	0	0	35
	Keith Stone		0-4	0-4	0-0	1	2	3	1	0	1	1	1	1	14
	Anthony Walker		0-1	0-1	0-0	1	1	2	1	0	0	1	0	0	6
5	Willie Herenton		0-0	0-0	0-0	0	0	0	1	0	0	0	0	0	0+
	Team			L		0	_1	_1						_	
	Totals		19-49	3-22	16-19	7	24	31	15	57	7	13	4	4	203
FT	% 1st Half: 2-10 20.0% % 1st Half: 2-4 50.0% tsburgh 62 • 14-8, 5-	2nd	i half: 1- i half: 14			ne: ne: 1								R	ebounds 2
	- '		Total	3-Ptr		Rel	ooun	ds							
	Plaver		FG-FGA	FG-FGA	FT-FTA	Off	Def	Tot	PF	TP	Α	то	Blk	Stil	Min
1	Fric Hamilton	f	2-2	0-0	0-0	0	1	1	1	4	1	0	0	0	14
	Justin Champagnie	f	3-9	0-1	3-4	5	4	9	4	9	2	1	0	1	37
	Xavier Johnson	a	6-18	1-7	0-0	1	1	2	1	13	6	2	0	3	39
2	Trev McGowens	9	5-16	3-10	4-4	0	4	4	2	17	4	4	0	0	34
5	Au'Diese Toney	9	6-15	1-5	2-3	5	5	10	2	15	0	0	0	2	40
	Gerald Drumgoole Jr.		0-0	0-0	0-0	0	1	1	0	0	0	0	0	0	3
	Abdoul Karim Couliba		1-3	0-0	0-0	1	0	1	0	2	0	0	0	0	10
	Terrell Brown		1-3	0-0	0-0	3	3	6	3	2	0	1	1	0	16
	Onyebuchi Ezeakudo		0-0	0-0	0-0	0	2	2	0	0	2	1	0	0	7
	Team					2	2	4				2		$\Box$	
FG	Totals % 1st Half: 13-28 46.4% % 1st Half: 2-7 28.6% % 1st Half: 5-7 71.4%	2nd		5-23 -38 28.9 -16 18.8 -4 10	3% Gar	ne: 2 ne: ne:	5-23	21		62	15	11	1	-1	200 Readball ebounds 3,1
ter	ials: Jeffrey Clark,Ted Valen nical fouls: Miami-Anthony I ndance: 9759	Walke	er. Pittsbu	rgh-Justir	Champa	gnie.									
ian		1st 24		otal 57			Poin	he .	In Paint	Of		2nd hann	Fa e Bro	nst nak	Bench
ıdf	burah	33		52			UM	-	28	6		12		6	0
tts							F41		34	24	-	6	1	.0	

02/05/20 8:30 p.m. at	Cora	l Gable	s, Fla.	(Watso	o Ce	nter	)						
NC State 83 • 15-8, 6-	6 AC	0											
		Total	3-Ptr		Reb	ouno	ds .						
## Player		FG-FGA	FG-FGA	FT-FTA	Off	Def '	Tot P	F TP	A	TO	Blk	Stl	Min
00 DJ Funderburk	f	1-3	0-1	0-0	0	2	2	2 2	0	1	0	1	14
15 Manny Bates	f	5-5	0-0	0-2	4	3		3 10	1	1	4	2	29
11 Markell Johnson	9	6-12	0-0	7-8	1	4		1 19	12	4	0	0	36
13 C.J. Bryce	9	8-16	2-6	4-5	1			4 22	0	4	1	1	39
24 Devon Daniels	9	5-14	3-6	1-1	1	3		3 14	2	4	0	1	36
02 Chase Graham		0-0	0-0	0-0	0	0		0 0	0	0	0	1	1
10 Braxton Beverly		5-9	4-7	0-0	0	2		2 14	1	2	0	2	29
21 Danny Dixon		1-1	0-0	0-1	0	0		3 2	0	0	0	0	3
31 Pat Andree		0-2	0-2	0-0	0	1		2 0	0	0	0	0	13
Team					2	1	3			1			
Totals		31-62	9-22	12-17	9	26	35 2	83	16	17	5	8	200
FG % 1st Half: 16-33 48.59 3FG % 1st Half: 6-12 50.09 FT % 1st Half: 6-10 60.09 Miami 72 • 11-11, 3-9	6 2n 6 2n		i-29 51.7 -10 30.0 i-7 85.7	0% Gar	ne: 3 ne: 9 ne: 1	9-22	50.09 40.99 70.69	6					eadball ebounds 2
		Total	3-Ptr		Reb	ound	ds						
## Player		FG-FGA	FG-FGA	CT CTA			Tot P	F TP	ΙA	TO	DII.	Stil	Min
## Pidyer				FI-FIA	Off	Det		r ir			DIK		
	f	1-2	0-0	3-6	1	6	7	3 5	0	1	0	0	23
21 Sam Waardenburg	f c						7						
21 Sam Waardenburg 14 Rodney Miller		1-2	0-0	3-6 1-4 1-2	1	6 0 6	7 3 6	3 5 0 5 4 18	0 0 1	1 2	0 1 0	0 2 1	23
21 Sam Waardenburg 14 Rodney Miller 01 DJ Vasiljevic	c	1-2 2-6	0-0 0-0	3-6 1-4	1	6	7 3 6 7	3 5 0 5	0 0 1 2	1	0	0	23 21
21 Sam Waardenburg 14 Rodney Miller 01 DJ Vasiljevic 02 Isaiah Wong	c 9	1-2 2-6 7-22	0-0 0-0 3-14	3-6 1-4 1-2	1 3 0 1 2	6 0 6	7 3 6 7 3	3 5 0 5 4 18 3 12 1 20	0 0 1	1 2	0 1 0 0	0 2 1 3	23 21 40
21 Sam Waardenburg 14 Rodney Miller 01 DJ Vasiljevic 02 Isaiah Wong 05 Harlond Beverly	g 9	1-2 2-6 7-22 3-8	0-0 0-0 3-14 1-2	3-6 1-4 1-2 5-6	1 3 0 1	6 0 6	7 3 6 7 3 1	3 5 0 5 4 18 3 12	0 0 1 2	1 2 2	0 1 0	0 2 1 3	23 21 40 39
21 Sam Waardenburg 14 Rodney Miller 01 DJ Vasiljevic 02 Isaiah Wong 05 Harlond Beverly 04 Keith Stone	g 9	1-2 2-6 7-22 3-8 7-12	0-0 0-0 3-14 1-2 1-6	3-6 1-4 1-2 5-6 5-6	1 3 0 1 2 0 3	6 0 6 6	7 3 6 7 3 1	3 5 0 5 4 18 3 12 1 20 3 6 3 6	0 0 1 2 3	1 1 2 2 5	0 1 0 0	0 2 1 3 1 2	23 21 40 39 40
21 Sam Waardenburg 14 Rodney Miller 10 DJ Vasiljevic 12 Isaiah Wong 15 Harlond Beverly 16 Keith Stone 11 Anthony Walker	g 9	1-2 2-6 7-22 3-8 7-12 1-5	0-0 0-0 3-14 1-2 1-6 0-1	3-6 1-4 1-2 5-6 5-6 4-4	1 3 0 1 2 0 3	6 0 6 6 1	7 3 6 7 3 1	3 5 0 5 4 18 3 12 1 20 3 6	0 0 1 2 3	1 1 2 2 5	0 1 0 0 0	0 2 1 3 1 2	23 21 40 39 40 15
21 Sam Waardenburg 14 Rodney Miller 101 DJ Vasiljevic 12 Isaiah Wong 15 Harlond Beverly 16 Keith Stone 11 Anthony Walker	g 9	1-2 2-6 7-22 3-8 7-12 1-5 3-5	0-0 0-0 3-14 1-2 1-6 0-1 0-0	3-6 1-4 1-2 5-6 5-6 4-4 0-0	1 3 0 1 2 0 3	6 0 6 6 1 1 4	7 3 6 7 3 1	3 5 0 5 4 18 3 12 1 20 3 6 3 6	0 0 1 2 3 1 0	1 1 2 2 5 1	0 1 0 0 0 0	0 2 1 3 1 2	23 21 40 39 40 15 21
21 Sam Waardenburg Andrey Miller DJ Vasiljevic 22 Isaiah Wong 05 Harlond Beverly 64 Keith Stone 11 Anthony Walker 15 Willie Herenton	g 9	1-2 2-6 7-22 3-8 7-12 1-5 3-5	0-0 0-0 3-14 1-2 1-6 0-1 0-0	3-6 1-4 1-2 5-6 5-6 4-4 0-0	1 3 0 1 2 0 3	6 0 6 6 1 1 4 0	7 3 6 7 3 1 7	3 5 0 5 4 18 3 12 1 20 3 6 3 6 0 0	0 0 1 2 3 1 0	1 1 2 2 5 1 1	0 1 0 0 0 0	0 2 1 3 1 2	23 21 40 39 40 15 21
21 Sam Waardenburg	6 2n 6 2n 6 2n	1-2 2-6 7-22 3-8 7-12 1-5 3-5 0-0 24-60 1 half: 11 i half: 4-4 1 half: 14	0-0 0-0 3-14 1-2 1-6 0-1 0-0 0-0 5-23 -30 36.7 17 23.5 1-16 87.5	3-6 1-4 1-2 5-6 5-6 4-4 0-0 0-0	1 3 0 1 2 0 3 0 5 15	6 0 6 1 1 4 0 1 25	7 3 6 7 3 1 7 0	3 5 0 5 4 18 3 12 1 20 3 6 3 6 0 0	0 0 1 2 3 1 0	1 1 2 2 5 1 1 0	0 1 0 0 0 0 1	0 2 1 3 1 2 1 0	23 21 40 39 40 15 21
21 Sam Waardenburg 21 Sam Waardenburg 21 Rodney Millon 21 Saiah Wong 22 Isaiah Wong 23 Harlond Beverly 24 Kelth Stone 21 Anthony Walker 21 Anthony Walker 25 Willie Herenton Team 27 Totals 27 Walter 13-30 43-33 27 Walter 14-6 15-7 27 Fig. 1at Half: 13-10 43-33 27 Fig. 1at Half: 13-10 43-33 27 Fig. 1at Half: 13-10 43-33 28 Technical Flows: NC State-Braxt Memodance: 316-8	6 2n 6 2n 6 2n 6 2n 6 2n 8 2n	1-2 2-6 7-22 3-8 7-12 1-5 3-5 0-0 24-60 d half: 11 d half: 4-d half: 14 on,Ron Greety. Miar	0-0 0-0 3-14 1-2 1-6 0-1 0-0 5-23 -30 36.: -17 23.9 -16 87.9 -30 96	3-6 1-4 1-2 5-6 5-6 4-4 0-0 0-0 19-28 7% Gar 5% Gar	1 3 0 1 2 0 3 0 5 15 ne: 2 ne: 1	6 0 6 6 1 1 4 0 1 25 4-60 5-23 9-28	7 3 6 7 3 1 7 0 6 40 1 40.05 21.75 67.96	3 5 0 5 4 18 3 12 1 20 3 6 3 6 0 0 7 72	0 0 1 2 3 1 0 0	1 1 2 2 5 1 1 0 1 14	0 1 0 0 0 0 0 1 0	0 2 1 3 1 2 1 0	23 21 40 39 40 15 21 1
21 Sam Waardenburg 21 Sam Waardenburg 21 Rodney Millon 21 Saiah Wong 22 Isaiah Wong 23 Harlond Beverly 24 Kelth Stone 21 Anthony Walker 21 Anthony Walker 25 Willie Herenton Team 27 Totals 27 Walter 13-30 43-33 27 Walter 14-6 15-7 27 Fig. 1at Half: 13-10 43-33 27 Fig. 1at Half: 13-10 43-33 27 Fig. 1at Half: 13-10 43-33 28 Technical Flows: NC State-Braxt Memodance: 316-8	6 2n 6 2n 6 2n 6 2n Mnders	1-2 2-6 7-22 3-8 7-12 1-5 3-5 0-0 4 half: 11 4 half: 4-4 5 half: 4-4 6 half: 4-4 9 half: 4	0-0 0-0 3-14 1-2 1-6 0-1 0-0 0-0 5-23 -30 36.: -17 23.9 1-16 87.9	3-6 1-4 1-2 5-6 5-6 4-4 0-0 0-0 19-28 7% Gar 5% Gar	1 3 0 1 2 0 3 0 5 15 ne: 2 ne: 1	6 0 6 6 1 1 4 0 1 25 4-60 5-23 9-28	7 3 6 7 3 1 7 0 6 40 1 40.0° 21.7° 67.9°	3 50 5 0 54 18 3 12 1 20 3 6 3 6 0 0 7 72	0 0 1 2 3 1 0 0	1 1 2 2 5 1 1 0 1 14	0 1 0 0 0 0 0 1 0	0 2 1 3 1 2 1 0 10 10 E R	23 21 40 39 40 15 21 1 200 Deadball ebounds 4
21 Sam Waardenburg 21 Sam Waardenburg 21 Rodney Mire 21 Daysiljevic 22 Isalah Wong 25 Harlond Beverly 26 Kelth Stone 21 Anthony Walker 21 Anthony Walker 27 Willie Herenton Team Totals 27 Six 1st Half: 13-20 43-3 37 Six 1st Half: 1-6 16.7 27 Ff % 1st Half: 5-12 41.7 20 Picclass: John Caffrey, Jeffrey J 21 Christophical Fools: NC State-Brack therodance: 5164 25 Score by periods	6 2n 6 2n 6 2n 6 2n 6 2n 8 2n	1-2 2-6 7-22 3-8 7-12 1-5 3-5 0-0 24-60 d half: 11 d half: 14 d half: 14 on,Ron Greerly. Miar	0-0 0-0 3-14 1-2 1-6 0-1 0-0 0-0 5-23 5-23 5-23 5-23 1-7 23.5 1-16 87.5 1-16 87.5	3-6 1-4 1-2 5-6 5-6 4-4 0-0 0-0 19-28 7% Gar 5% Gar	1 3 0 1 2 0 3 0 5 15 ne: 2 ne: 1	6 0 6 6 1 1 4 0 1 25 4-60 5-23 9-28	7 3 6 7 3 1 1 7 0 6 40 1 40.0° 67.9°	3 50 5 4 18 3 12 1 20 3 6 3 6 3 6 7 72 6 6 6	0 0 1 2 3 1 0 0	1 1 2 2 5 1 1 0 1 14	0 1 0 0 0 0 0 1 0	0 2 1 3 1 2 1 0 10 E R	23 21 40 39 40 15 21 1 200 Deadball ebounds 4

Miami vs #8 Florida Sta	te			(Donal									
02/08/20 12:00 p.m. a Miami 81 • 11-12, 3-10			e, Fla.	(Donai	a L.	IUCK	er C	C)					
miami 81 ♥ 11-12, 3-10	ACC	Total	3-Ptr		Dob	ound							
Discourse				FT-FTA				F TP			Blk	cul	Min
ee Player 04 Keith Stone	- 1	2-5	1-3	1-7	2	1 1		2 6	0	2	DIK O	2	29
14 Keith Stone 21 Sam Waardenburg	f	4-4	1-3	6-6	1	2		2 15	1	0	0	1	30
21 Sam Waardenburg 01 DJ Vasilievic	9	5-13	2-8	0-0	2	1		3 12	2	0	0	ō	30
02 Isaiah Wong	9	8-12	2-0	5-6	0	1		3 23		6	0	0	29
05 Harlond Beverly	9	3-13	0-2	8-10	1	1		1 14	1	3	0	1	28
00 Chris Lykes	9	3-9	2-3	0-0	Ô	1		4 8	Ô	1	0	ô	21
11 Anthony Walker		0-3	0-2	0-0	1	4		2 0	2	0	1	1	21
13 Filippos Gkogkos		0-1	0-0	0-0	1	0	1	0 0	0	0	0	0	2
15 Willie Herenton		1-2	0-1	1-1	0	0		0 3	0	0	0	1	2
23 Kameron McGusty		0-2	0-2	0-0	0	2		0 0	1	1	0	0	8
Team					1	2	3						
Totals		26-64	8-24	21-25	9	15	24 1	7 81	8	13	1	6	200
FT % 1st Half: 11-12 91.7% #8 Florida State 99 • 2			сс	9% Gar	ne: 2			%					3,1
Player		Total FG-FGA	3-Ptr FG-FGA	I FT-FTA		ound Def T		F TP	LA	то	Blk	Stil	Min
1 RaiOuan Grav		1-3	0-0	0-0	0	4			1	0			12
	ŕ	2-3	2-2	0-0	1	2		1 2 6		0	0	0	12
10 Malik Osborne							3						
10 Malik Osborne 03 Trent Forrest 23 M.J. Walker	f	2-3 3-6 4-10	2-2 0-1 2-4	0-0 4-4 4-4	1 2 0	4	6	2 6 1 10 4 14	6 2	3 2	0	0 2 1	12 23 30
10 Malik Osborne 13 Trent Forrest 23 M.J. Walker 24 Devin Vassell	f	2-3 3-6 4-10 5-9	2-2 0-1 2-4 1-4	0-0 4-4 4-4 2-2	1 2 0 2	2 4 1	3 6 1	2 6 1 10 4 14 1 13	0 6 2 3	0 3 2	0 0 0	0 2 1 0	12 23 30 24
10 Malik Osborne 13 Trent Forrest 23 M.J. Walker 24 Devin Vassell 100 RayQuan Evans	9	2-3 3-6 4-10 5-9 3-5	2-2 0-1 2-4 1-4 1-1	0-0 4-4 4-4 2-2 1-2	1 2 0 2 2	2 4 1 3 2	3 6 1 5	2 6 1 10 4 14 1 13 0 8	0 6 2 3 3	0 3 2 1	0 0 0 1 0	0 2 1 0	12 23 30 24 17
10 Malik Osborne 103 Trent Forrest 123 M.J. Walker 124 Devin Vassell 125 RayQuan Evans 126 Anthony Polite	9	2-3 3-6 4-10 5-9 3-5 1-2	2-2 0-1 2-4 1-4 1-1 0-1	0-0 4-4 4-4 2-2 1-2 0-0	1 2 0 2 2 1	2 4 1 3 2 7	3 6 1 5 4	2 6 1 10 4 14 1 13 0 8 1 2	0 6 2 3 0	0 3 2 1 0 3	0 0 1 0 0	0 2 1 0 0	12 23 30 24 17
Malik Osborne Trent Forrest Muller Valler Devin Vassell RayQuan Evans Anthony Polite Patrick Williams	9	2-3 3-6 4-10 5-9 3-5 1-2 5-9	2-2 0-1 2-4 1-4 1-1 0-1 2-3	0-0 4-4 4-4 2-2 1-2 0-0 2-2	1 2 0 2 2 1 3	2 4 1 3 2 7 2	3 6 1 5 4 8	2 6 1 10 4 14 1 13 0 8 1 2 4 14	0 6 2 3 3 0	0 3 2 1 0 3	0 0 0 1 0 0	0 2 1 0 0 1	12 23 30 24 17 17 20
10 Malik Osborne Trent Forrest 23 M.J. Walker 24 Devin Vassell 08 RayQuan Evans 02 Anthony Polite 04 Patrick Williams 05 Balsa Koprivica	9	2-3 3-6 4-10 5-9 3-5 1-2 5-9 1-3	2-2 0-1 2-4 1-4 1-1 0-1 2-3 0-0	0-0 4-4 4-4 2-2 1-2 0-0 2-2 1-1	1 2 0 2 2 1 3	2 4 1 3 2 7 2 4	3 6 1 5 4 8 5	2 6 1 10 4 14 1 13 0 8 1 2 4 14 1 3	0 6 2 3 0 1	0 3 2 1 0 3 3	0 0 0 1 0 0 1	0 2 1 0 0 1 1	12 23 30 24 17 17 20 9
Malik Osborne  Malik Osborne  M.J. Walker  Devin Vassell  RayQuan Evans  Anthony Polite  Patrick Williams  Balsa Koprivica  Nathanael Jack	9	2-3 3-6 4-10 5-9 3-5 1-2 5-9 1-3 0-2	2-2 0-1 2-4 1-4 1-1 0-1 2-3 0-0 0-2	0-0 4-4 4-4 2-2 1-2 0-0 2-2 1-1 0-0	1 2 0 2 2 1 3 1	2 4 1 3 2 7 2 4 0	3 6 1 5 4 8 5 5 0	2 6 1 10 4 14 1 13 0 8 1 2 4 14 1 3 1 0	0 6 2 3 3 0 1 0	0 3 2 1 0 3 3 2	0 0 0 1 0 0 1 0	0 2 1 0 0 1 1 0	12 23 30 24 17 17 20 9
10 Malik Osborne 1 Trent Forrest 123 M.J. Walker 124 Devin Vassell 128 RayQuan Evans 120 Anthony Polite 129 Patrick Williams 130 Balsa Koprivica 11 Nathanael Jack 12 Justin Lindner	9	2-3 3-6 4-10 5-9 3-5 1-2 5-9 1-3 0-2 0-0	2-2 0-1 2-4 1-4 1-1 0-1 2-3 0-0 0-2 0-0	0-0 4-4 4-4 2-2 1-2 0-0 2-2 1-1 0-0 0-0	1 2 0 2 2 1 3 1 0	2 4 1 3 2 7 2 4 0	3 6 1 5 4 8 5 5 0	2 6 1 10 4 14 1 13 0 8 1 2 4 14 1 3 1 0	0 6 2 3 3 0 1 0 0 2	0 3 2 1 0 3 3 2 0 1	0 0 0 1 0 0 1 0 0	0 2 1 0 0 1 1 0 0	12 23 30 24 17 17 20 9 3
10 Malik Osborne 10 Trent Forrest 23 M.J. Walker 24 Devin Vassell 100 RayQuan Evans 101 Anthony Polite 10 Patrick Williams 105 Balsa Koprivica 11 Nathanael Jack 12 Justin Lindner 10 Dominik Olejniczak	9	2-3 3-6 4-10 5-9 3-5 1-2 5-9 1-3 0-2	2-2 0-1 2-4 1-4 1-1 0-1 2-3 0-0 0-2	0-0 4-4 4-4 2-2 1-2 0-0 2-2 1-1 0-0	1 2 0 2 2 1 3 1	2 4 1 3 2 7 2 4 0	3 6 1 5 4 8 5 0 1 2	2 6 1 10 4 14 1 13 0 8 1 2 4 14 1 3 1 0 1 0	0 6 2 3 3 0 1 0	0 3 2 1 0 3 3 2	0 0 0 1 0 0 1 0	0 2 1 0 0 1 1 0	12 23 30 24 17 17 20 9 3 2
10 Malik Osborne 21 Trent Forrest 22 M.J. Walker 22 Pevin Vassell 28 RayQuan Evans 20 Anthony Polite 29 Patrick Williams 29 Balsa Koprivica 21 Nathanael Jack 21 Justin Lindner 25 Dominik Olejniczak 26 Travis Light	9	2-3 3-6 4-10 5-9 3-5 1-2 5-9 1-3 0-2 0-0 3-4	2-2 0-1 2-4 1-4 1-1 0-1 2-3 0-0 0-2 0-0	0-0 4-4 4-4 2-2 1-2 0-0 2-2 1-1 0-0 0-0 2-2	1 2 0 2 2 1 3 1 0 0 2	2 4 1 3 2 7 2 4 0 1	3 6 1 5 4 8 5 5 0 1 2 0	2 6 1 10 4 14 1 13 0 8 1 2 4 14 1 3 1 0 1 0	0 6 2 3 3 0 1 0 0 2	0 3 2 1 0 3 3 2 0 1 3	0 0 0 1 0 0 1 0 0 0 2	0 2 1 0 0 1 1 0 0 0	12 23 30 24 17 17 20 9 3
10 Maliki Osborne 30 Trent Forrest 23 M.J. Walker 24 Devin Vassell 90 RayQuan Evans 20 Anthony Polite 90 Patrick Williams 95 Balsa Koprivica 11 Nathanael Jack 12 Justin Lindner 15 Dominik Olejniczak 16 Travis Lindner 17 Travis Lindner 18 Harrison Prieto 18 Wyatt Wilkes	9	2-3 3-6 4-10 5-9 3-5 1-2 5-9 1-3 0-2 0-0 3-4 2-2	2-2 0-1 2-4 1-4 1-1 0-1 2-3 0-0 0-2 0-0 0-0 2-2	0-0 4-4 4-4 2-2 1-2 0-0 2-2 1-1 0-0 0-0 2-2 0-0	1 2 0 2 2 1 3 1 0 0 2 2 1 1 1	2 4 1 3 2 7 2 4 0 1 0 0 0	3 6 1 5 4 8 5 0 1 2 0	2 6 1 10 4 14 1 13 0 8 1 2 4 14 1 3 1 0 1 0 1 0 1 0 6 0 6 0 6 0 2 2 11	0 6 2 3 3 0 1 0 0 2 0	0 3 2 1 0 3 3 2 0 1 3 0 1 3 0 1	0 0 0 1 0 0 1 0 0 0 2	0 2 1 0 0 1 1 0 0 0 0 0 0	12 23 30 24 17 17 20 9 3 2 13 1 2
10 Maliki Osborne 30 Trent Forrest 23 M.J. Walker 24 Devin Vassell 00 RayQuan Evans 20 Anthony Polite 04 Patrick Williams 05 Balsa Koprivica 11 Nathanael Jack 12 Justin Lindner 15 Dominik Olejniczak 07 Travis Lijot 10 Harrison Prieto 11 Wyatt Wilkes	9	2-3 3-6 4-10 5-9 3-5 1-2 5-9 1-3 0-2 0-0 3-4 2-2 1-1	2-2 0-1 2-4 1-4 1-1 0-1 2-3 0-0 0-2 0-0 0-0 2-2 0-0	0-0 4-4 4-4 2-2 1-2 0-0 2-2 1-1 0-0 0-0 2-2 0-0 0-0	1 2 0 2 2 1 3 1 0 0 2 0 2 1 1 0 0	2 4 1 3 2 7 2 4 0 1 0 0 0 0	3 6 1 5 4 8 5 0 1 2 0 1	2 6 1 10 4 14 1 13 0 8 1 2 4 14 1 3 1 0 1 0 1 8 0 6 0 6 0 6	0 6 2 3 3 0 1 0 0 2 0 0	0 3 2 1 0 3 3 2 0 1 3 0 0	0 0 0 1 0 0 1 0 0 0 2 0	0 2 1 0 0 1 1 0 0 0 0 0	12 23 30 24 17 17 20 9 3 2 13 1
10 Maliki Osborne 30 Trent Forrest 23 M.J. Walker 24 Devin Vassell 36 RayQuan Evans 36 RayQuan Evans 36 RayQuan Evans 36 Raisa Koprivica 37 Rayush Lindner 37 Dominik Olejniczak 37 Travis Light 38 Harrison Priect 38 Will Miles 39 Team 30 Mil Miles 30 Team 31 Will Miles 32 Team 33 Will Miles 34 Team 35 Team 36 Team 37 Team 37 Team 38 Team 48	9	2-3 3-6 4-10 5-9 3-5 1-2 5-9 1-3 0-2 0-0 3-4 2-2 1-1 4-7 0-0	2-2 0-1 2-4 1-1 0-1 2-3 0-0 0-2 0-0 0-0 2-2 0-0 3-6 0-0	0-0 4-4 4-4 2-2 1-2 0-0 2-2 1-1 0-0 2-2 0-0 0-0 0-0 0-0	1 2 0 2 2 1 3 1 0 0 2 0 1 1 0 0	2 4 1 3 2 7 2 4 0 0 0 0 0 0 0	3 6 1 5 4 8 5 5 0 1 1 0 0 0 0 0 0 0 0 0 0 0 0 0 0 0	2 6 1 10 4 14 1 13 0 8 1 2 4 14 1 3 1 0 1 0 1 8 0 6 0 6 0 2 2 11 0 0	0 6 2 3 3 0 1 0 0 2 0 0 0	0 3 2 1 0 3 3 2 0 1 3 0 0 1 0 0	0 0 0 1 0 0 1 0 0 0 2 0 0	0 2 1 0 0 1 1 0 0 0 0 0 0	12 23 30 24 17 17 20 9 3 2 13 1 2
10 Mailk Osborne 20 Mo.J. Walker 21 Mo.J. Walker 22 Mo.J. Walker 22 Mo.J. Walker 23 Mo.J. Walker 24 Mo.J. Walker 26 Patrick Williams 26 Anthony Polite 26 Patrick Williams 26 Anthony Polite 26 Patrick Williams 26 Patrick Williams 27 Mo.J. Walker 27 Mo.J. Walker 28 Justin Lindner 29 Justin Lindner 29 Justin Lindner 20	f q q q q q q q q q q q q q q q q q q q	2-3 3-6 4-10 5-9 3-5 1-2 5-9 1-3 0-0 3-4 2-2 1-1 4-7 0-0 35-66 half: 17 half: 5-1	2-2 0-1 2-4 1-4 1-1 0-1 2-3 0-0 0-2 0-0 0-2 2-2 0-0 3-6 0-35 48.6 10 50.6 11 90.6	0-0 4-4 4-4 4-4 2-2 1-2 0-0 2-2 1-1 0-0 0-0 2-2 0-0 0-0 0-0 16-17	1 2 0 2 2 1 3 1 0 0 2 0 1 1 0 0	2 4 1 3 2 7 2 4 0 0 0 0 0 0 0 0 0 0 5 6 6 3 7 6 6 7 7 8 7 8 7 8 7 8 7 8 7 8 8 7 8 7	3 6 1 5 4 8 5 0 1 2 0 1 1 0 0 0 5 0 0 0 0 0 0 0 0 0 0 0 0 0	2 6 1 10 4 14 1 13 0 8 1 2 4 14 1 3 1 0 1 8 0 6 0 2 2 11 0 0	0 6 2 3 3 0 1 0 0 2 0 0 0	0 3 2 1 0 3 3 2 0 1 3 0 1 3 0 1	0 0 0 1 0 0 1 0 0 0 2 0	0 2 1 0 0 0 1 1 1 0 0 0 0 0 0 0 0 0 0 0	12 23 30 24 17 17 20 9 3 2 13 1 2
10 Mailk Osborne 13 Trent Fornet 14 Devin Vassell 15 Devin Vassell 16 Pevin Vassell 17 ReyQuan Evans 18 Anthony Politic 18 Balsa Koprivic 18 Nathanael Jack 18 Nathanael Jack 19 Markell 19 Deminik Olepincak 19 Tevals Light 19 Complete Olepincak 19 Tevals Light 19 Complete Olepincak 19 Tevals Light 19 Complete Olepincak 19 Markell 19 Markell 19 Complete Olepincak 19 Markell	f q g g q q q q q q q q q q q q q q q q	2-3 3-6 4-10 5-9 3-5 1-2 5-9 1-3 0-2 0-0 3-4 2-2 1-1 4-7 0-0 35-66 half: 17 half: 5 half: 10 Raymond a State-I	2-2 0-1 2-4 1-4 1-1 0-1 2-3 0-0 0-2 0-0 2-2 0-0 3-6 0-0 13-26	0-0 4-4 4-4 4-4 2-2 1-2 0-0 2-2 1-1 0-0 0-0 2-2 0-0 0-0 0-0 16-17	1 2 0 2 2 1 3 1 0 0 2 0 1 1 0 0 1 1 0 0	2 4 1 3 2 7 2 4 0 0 0 0 0 0 0 0 0 0 5 6 6 3 7 6 6 7 7 8 7 8 7 8 7 8 7 8 7 8 8 7 8 7	3 6 1 5 4 8 5 5 0 0 1 1 2 0 0 0 4 6 2 5 5 0 0 1 1 1 1 1 1 1 1 1 1 1 1 1 1 1 1	2 6 1 10 4 14 14 13 0 8 1 2 2 4 14 1 1 3 1 0 1 0 1 0 1 0 0 6 0 0 2 2 11 0 0 0 0 99 %	0 6 2 3 3 0 0 1 0 0 0 0 0 0 0 0 0 0	0 3 2 1 0 3 3 2 0 1 3 0 0 1 1 0 0	0 0 0 0 1 0 0 0 0 0 0 0 0 0 0 0 0 0 0 0	0 2 1 0 0 1 1 1 0 0 0 0 0 0 0 0	12 23 30 24 17 17 20 9 3 2 13 1 2 14 1
10 Mailik Osborne 21 M.J. Walker 22 M.J. Walker 23 M.J. Walker 24 N.J. Walker 26 Devin Vasenins 26 Anthony Polite 26 Patrick Williams 26 Balsa Koprivica 11 Nathaneal Jack 27 Nathaneal Jack 28 Nathaneal Jack 28 Nathaneal Jack 28 Nathaneal Jack 29 Travis Light 20 Travis Light 20 Walt Wiles 21 Wyalt Wilkes 21 Wiles 27 Visit Half 18-11 Saly 18 28 Visit Half 18-11 Saly 18 28 Visit Half 18-11 Saly 18 29 Visit Half 18-11 Saly 18 20 Visit Half 18 20 Vi	f q q q q q q q q q q q q q q q q q q q	2-3 3-6 4-10 5-9 3-5 1-2 5-9 1-3 0-2 0-0 3-4 2-2 1-1 4-7 0-0 35-66 half: 17 half: 55 half: 10 Raymonda State-I	2-2 0-1 2-4 1-4 1-1 0-1 2-3 0-0 0-2 0-0 0-2 2-2 0-0 3-6 0-35 48.6 10 50.6 11 90.6	0-0 4-4 4-4 4-4 2-2 1-2 0-0 2-2 1-1 0-0 0-0 2-2 0-0 0-0 0-0 16-17	1 2 0 0 2 2 1 1 3 1 0 0 0 1 1 1 0 0 0 1 1 1 1 1 1 1	2 4 1 3 2 7 2 4 0 0 0 0 0 0 0 0 0 0 5 6 6 3 7 6 6 7 7 8 7 8 7 8 7 8 7 8 7 8 8 7 8 7	3 6 1 5 4 8 5 5 0 0 1 1 1 0 0 0 94.1	2 6 1 10 4 14 14 1 13 1 2 2 4 14 14 14 1 1 3 1 1 0 0 1 1 0 0 0 0 0 9 9 9 9 9 9 9 9 9	0 6 2 3 3 3 0 0 1 0 0 0 0 0 0 0 0 0 0 0 0 0 0	0 3 2 1 0 3 3 2 0 1 3 0 0 0 1 0 0	0 0 0 0 1 1 0 0 0 0 0 0 0 0 0 0 0 0 0 0	0 2 1 0 0 0 1 1 1 0 0 0 0 0 0 0 0 0 0 0	12 23 30 24 17 17 20 9 3 2 13 1 2 14 1

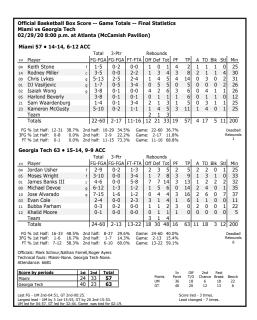
Bos	icial Basketball Box : ston College vs Miam /12/20 7:00 p.m. at	i							cs						
Во	ston College 58 • 12	-13,	6-8 AC												
			Total	3-Ptr			ooun								
::	Player		FG-FGA	FG-FGA	FT-FTA	Off	Def	Tot	PF	TP	Α	TO	Blk	Stl	Min
00	CJ Felder	f	2-3	0-0	1-2	1	0	1	4	5	0	0	0	0	20
01	Jairus Hamilton	f	1-5	0-1	2-3	1	3	4	1	4	1	1	0	0	24
41	Steffon Mitchell	f	4-6	0-1	1-1	3	3	6	1	9	1	0	0	2	31
05	Jay Heath	9	4-17	2-8	0-0	0	3	3	5	10	0	5	1	0	30
11	Derryck Thornton	9	2-11	0-3	2-3	1	1	2	1	6	4	2	0	0	31
02	Julian Rishwain		0-4	0-3	0-0	0	1	1	0	0	4	1	0	0	17
14	Kamari Williams		6-10	2-3	0-0	1	0	1	2	14	0	0	0	0	22
21	Nik Popovic		4-6	0-0	2-5	3	3	6	2	10	6	3	0	3	25
_	Team					5	1	6							
	Totals		23-62	4-19	8-14	15	15	30	16	58	16	12	1	5	200
3FG	% 1st Half: 10-34 29.4% % 1st Half: 1-10 10.0% % 1st Half: 2-4 50.0%	2nd	i half: 13 i half: 3 i half: 6-	-9 33.3	3% Gan	ne: 2 ne: ne:	4-19	21	.1% .1% .1%						Deadball ebounds 2
Mia	ami 85 • 12-12, 4-10	ACC	Total	3-Ptr			חווח								
	Plaver			S-Ptr FG-FGA	l				PF	TP		то	DII.	cul	Min
22		-		0-1	0-0	1	4	5	3		1	1	1	0	
04	Keith Stone	f	0-2 5-10	3-8	3-4	0	2	2	2	16	3	0	1	0	25 29
00	Chris Lykes	9	2-7	1-5	2-2	0	3	3	1	7	2	3	1	1	29
01	DJ Vasiljevic	9	7-10	2-2	5-6	0	5	5	2		3	0	1	0	30
	Isaiah Wong	9	5-9						4	21	2				22
23	Kameron McGusty	9		1-3	1-1	0	7	7		12	6	5	0	0	
	Harlond Beverly		3-3	1-1	2-2			3	1	9					26
11	Anthony Walker Filippos Gkogkos		4-7 0-0	0-0	1-2 0-0	3	0	0	4	9	0	0	0	1	16
13			4-4		3-4	3	4	7	2	11	0	0	1	0	24
14	Rodney Miller Team		4-4	0-0	3-4	0	2	2		11	U	U	1	U	24
_	Totals		30-52	8-20	17-21	7	28	35	19	85	17	11	5	4	200
		_	30°32   half: 15			ne: 1				03	1/	11	3		
3FG	% 1st Half: 15-27 55.6% % 1st Half: 4-10 40.0% % 1st Half: 4-7 57.1%	2nd	i half: 4- i half: 13	-10 40.0	3% Gan	ne: :	8-20	40	.0%						Deadball ebounds 4
Tech	ials: Doug Shows,Tony Hen inical fouls: Boston College- ndance: 5465				ykes.										
Sco	re by periods	1st		otal					In	0		2nd	Fa		- 1
Bos	ton College	23		58			Point RC	s	Paint 38	T/		hano 12	Bre 1		Bench
Mia	mi	38	47 8	35			UM		38	1		13	1		24 29
Large	FG - BC 2nd-00:21, UM 2nd-00 est lead - BC by 5 1st-17:32, U ed for 05:37. UM led for 31:20.	M by 2	19 2nd-00: was tied f	32. for 03:03.						core t ead ch					

	ake Forest vs Miami /15/20 2:00 p.m. at (	Cora													
					-										
wa	ake Forest 54 • 11-14	, 4-		3-Ptr			ınıın								
			Total		I					1					
**					FT-FTA					TP		TO			Min
33	Ody Oquama	f	1-4	0-0	0-0	2	4	6	3	2	0	2	0	0	14
00		9	5-12	2-4	3-5	0	4	4	2	15	1	1	0	0	31
11		9	1-4	0-1	1-2	0	3	3	2	3	1	2	0	2	30
13		9	0-4 2-7	0-3	0-0	0	5	6	1	0	0	1	0	0	18 23
23		9					3	4	1	4			0	0	
	Isaiah Mucius		2-3	0-0	0-0	1					0	2			18
02			0-0 3-6	0-0	0-0	0	0	0	1	7	6	0	0	0	24
			5-7	3-3	0-0	0	3	3	2	13	0	1	2	0	19
30	Olivier Sarr		2-7	0-0	2-6	0	5	5	5	6	0	2	3	0	21
31			0-0	0-0	0-0	0	0	0	0	0	0	0	0	0	1
31	Team		0.0	0.0	0-0	1	1	2	0	U	U	0	0	U	1
	Totals		21-54	6-16	6-13	5	32		21	54	9	14	5	2	200
3FC	G % 1st Half: 11-26 42.3% G % 1st Half: 2-7 28.6% T % 1st Half: 1-2 50.0% ami 71 • 13-12, 5-10	2nd 2nd	half: 4 half: 5	1-28 35.7 1-9 44.4 -11 45.5	1% Gar	ne: 2 ne: 6 ne: 6	5-16 5-13	37 46	.5%						
3FG FI Mi	3 % 1st Half: 2-7 28.6% T % 1st Half: 1-2 50.0% ami 71 • 13-12, 5-10	2nd 2nd	half: 4 half: 5	1-9 44.4 -11 45.5 3-Ptr	1% Gar	ne: 6	5-16 5-13	37 46 ds	.5% i.2%	тр	A	то	Blk	R	eboun 2
3FC	3 % 1st Half: 2-7 28.6% T % 1st Half: 1-2 50.0% ami 71 • 13-12, 5-10	2nd 2nd	half: 4 half: 5	1-9 44.4 -11 45.5 3-Ptr	1% Gar 5% Gar	ne: 6	5-16 5-13	37 46 ds	.5% i.2%	TP 2	A 0	<u>TO</u>	Blk 1	R	eboun 2
SFC FI Mi:	G % 1st Half: 2-7 28.6% T % 1st Half: 1-2 50.0% ami 71 • 13-12, 5-10 Player Keith Stone	2nd 2nd ACC	Total FG-FGA 1-6 3-5	3-Ptr FG-FGA 0-3 0-0	FT-FTA 0-1 2-5	Reb Off	5-16 5-13 soun Def 5	ds Tot 5	PF 4 2	2 8	0	0	1	Sti 1	Min 25 19
3F0 F1 Mi:	3 % 1st Half: 2-7 28.6% T % 1st Half: 1-2 50.0% ami 71 • 13-12, 5-10 Player Keith Stone Rodney Miller Chris Lykes	ACC	Total FG-FGA 1-6 3-5 3-10	3-Ptr FG-FGA 0-3 0-0 2-2	FT-FTA 0-1 2-5 5-6	Reb Off 0 5	5-16 5-13 ioun Def 5 5	ds Tot 5 10 2	PF 4 2 1	2 8 13	1 3	2 2	1 1 0	Sti 1 0 1	Min 25 19 28
3F0 F1 Mi: 04 14 00 01	3 % 1st Half: 2-7 28.6% T % 1st Half: 1-2 50.0% ami 71 • 13-12, 5-10  Player Reith Stone Rodney Miller Chris Lykes DJ Vasiljevic	ACC	Total FG-FGA 1-6 3-5 3-10 4-8	3-Ptr FG-FGA 0-3 0-0 2-2 2-5	FT-FTA 0-1 2-5 5-6 1-3	Ret Off 0 5 0	5-16 5-13 ioun Def 5 5 2	ds Tot 5 10 2	PF 4 2 1 1	2 8 13 11	0 1 3 1	0 2 2 0	1 1 0 0	Stl 1 0 1 1 1	Min 25 19 28 26
3F0 F1 Mi: 04 14 00 01 02	3 % 1st Half: 2-7 28.6% T % 1st Half: 1-2 50.0% ami 71 • 13-12, 5-10  Player Keith Stone Rodney Miller Chris Lykes DJ Vasiljevic Isaiah Wong	ACC	Total FG-FGA 1-6 3-5 3-10 4-8 5-10	3-Ptr FG-FGA 0-3 0-0 2-2 2-5 1-4	FT-FTA 0-1 2-5 5-6 1-3 2-2	Reb Off 0 5 0 0	5-16 5-13 soun Def 5 5 2 5	ds Tot 5 10 2 5 4	PF 4 2 1 1 1	2 8 13 11	0 1 3 1 3	0 2 2 0	1 0 0 0	Sti 1 0 1 1 1 1	Min 25 19 28 26 29
3F0 F1 Mi: 04 14 00 01 02 05	3 % 1st Half: 2-7 Z8.6% T% 1st Half: 1-2 50.0% ami 71 • 13-12, 5-10 Player Keith Stone Rödney Miller Chris Lykes DJ Vasiljevic Isaiah Wong Harlond Beverly	ACC	Total FG-FGA 1-6 3-5 3-10 4-8 5-10 1-5	3-Ptr FG-FGA 0-3 0-0 2-2 2-5 1-4 0-1	FT-FTA 0-1 2-5 5-6 1-3 2-2 0-0	Reb Off 0 5 0 0	5-16 5-13 ioun Def 5 2 5 3	ds Tot 5 10 2 5 4	PF 4 2 1 1 1 1 1	2 8 13 11 13 2	0 1 3 1 3 3	0 2 2 0 1	1 0 0 0	Stl 1 0 1 1 1 0	Min 25 19 28 26 29
3F0 F1 Mi: 04 14 00 01 02 05 11	3 % 1st Haff: 2-7 28.6% T% 1st Haff: 1-2 50.0% ami 71 • 13-12, 5-10  Player  Keith Stone Rodney Miller Chris Lykes DJ Vasiljevic Isaiah Wonq Harlond Beverly Anthony Walker	ACC	Total FG-FGA 1-6 3-5 3-10 4-8 5-10 1-5 1-4	3-Ptr FG-FGA 0-3 0-0 2-2 2-5 1-4 0-1 0-0	FT-FTA 0-1 2-5 5-6 1-3 2-2 0-0 0-0	Reb Off 0 5 0 1 0	5-16 5-13 ioun Def 5 5 2 5 3 2	ds Tot 5 10 2 5 4 2	PF 4 2 1 1 1 1 2	2 8 13 11 13 2 2	0 1 3 1 3 3 0	0 2 2 0 1 0 0	1 1 0 0 0 0	Sti 1 0 1 1 1 0 0 0	Min 25 19 28 26 29 14
3F0 F1 Mi: 04 14 00 01 02 05 11 21	3 % 1st Haff: 2-7 28.6% 7 % 1st Haff: 1-2 50.0% ami 71 • 13-12, 5-10 Player Keith Stone Rodney Miller Chris Lykes DJ Vasiljevic Isaiah Wong Harlond Beverly Anthony Walker Sam Waardenburg	ACC	Total FG-FGA 1-6 3-5 3-10 4-8 5-10 1-5 1-4 3-5	3-Ptr FG-FGA 0-3 0-0 2-2 2-5 1-4 0-1 0-0 1-3	FT-FTA 0-1 2-5 5-6 1-3 2-2 0-0 0-0 2-2	Reb Off 0 5 0 0 1 0 0	5-16 5-13 noun Def 5 5 2 5 3 2 1 6	ds Tot 5 10 2 5 4 2 7	PF 4 2 1 1 1 1 2 1	2 8 13 11 13 2 2 9	0 1 3 1 3 0 0	0 2 2 0 1 0 0	1 0 0 0 0 0	Sti 1 0 1 1 1 0 0 2	Min 25 19 28 26 29 14 11 26
3F0 F1 Mi: 04 14 00 01 02 05 11	3 % 1st Half: 2-7 28.6% "F \( \) 1st Half: 1-2 \( \) 50.0% ami \( 71 \cdot 1 \) 13-12, \( 5-10 \)  Player  Keith Stone  Rodney Miller  Chris Lykes  Di Vasiljevic  Isalah Wonq  Harlond Beverly  Anthony Walker  Sam Waardenburg  Kameron McGusty	ACC	Total FG-FGA 1-6 3-5 3-10 4-8 5-10 1-5 1-4	3-Ptr FG-FGA 0-3 0-0 2-2 2-5 1-4 0-1 0-0	FT-FTA 0-1 2-5 5-6 1-3 2-2 0-0 0-0	Reti Off 0 5 0 0 1 0 0	5-16 5-13 soun Def 5 5 2 5 3 2 1 6 3	ds Tot 5 10 2 5 4 2 1 7	PF 4 2 1 1 1 1 2	2 8 13 11 13 2 2	0 1 3 1 3 3 0	0 2 2 0 1 0 0	1 1 0 0 0 0	Sti 1 0 1 1 1 0 0 0	Min 25 19 28 26 29 14
3F0 F1 Mi: 04 14 00 01 02 05 11 21	3 % 1st Half: 2-7 28.6% "Ne 1st Half: 1-2 50.0% ami 71 • 13-12, 5-10 Player Keith Stone Kodney Miller Chris Lykes DJ Vasijlevic Isalah Wonq Harlond Beverly Anthony Walker Sam Waardenburg Kameron McGusty Team	ACC	Total FG-FGA 1-6 3-5 3-10 4-8 5-10 1-5 1-4 3-5 4-9	3-Ptr FG-FGA 0-3 0-0 2-2 2-5 1-4 0-1 0-0 1-3 2-3	FT-FTA 0-1 2-5 5-6 1-3 2-2 0-0 0-0 2-2 1-2	Reb Off 0 5 0 0 1 0 1 2	5-16 5-13 noun Def 5 5 2 5 3 2 1 6 3	ds Tot 5 10 2 5 4 2 1 7 5	PF 4 2 1 1 1 2 1 1 1 1	2 8 13 11 13 2 2 9 11	0 1 3 1 3 0 0 0	0 2 2 0 1 0 0 2 1	1 0 0 0 0 0 0	Sti 1 0 1 1 1 1 0 0 2 0	Min 25 19 28 26 29 14 11 26 22
Mi: 04 14 00 01 02 05 11 21 23	3 % 1st Half: 2-7 28.6% "N ist Half: 1-2 50.0% ami 71 • 13-12, 5-10 Player Reith Stone Rodney Miller Chris Lykes DJ Vasiljevic Lsaiah Wong Harfond Beverly Anthony Walker Sam Waardenburg Kameron McGusty Team Totals	ACC	Total FG-FGA 1-6 3-5 3-10 4-8 5-10 1-5 1-4 3-5 4-9	3-Ptr FG-FGA 0-3 0-0 2-2 2-5 1-4 0-1 0-0 1-3 2-3	FT-FTA 0-1 2-5 5-6 1-3 2-2 0-0 0-0 2-2 1-2	Reb Off 0 5 0 0 1 0 0 1 2 0	5-16 5-13 soun Def 5 5 2 5 3 2 1 6 3 1	ds Tot 5 10 2 5 4 2 1 7 5 1	PF 4 2 1 1 1 2 1 1 1 1 4	2 8 13 11 13 2 2 9	0 1 3 1 3 0 0 0	0 2 2 0 1 0 0	1 0 0 0 0 0	Stil 1 0 1 1 1 1 0 0 2 0 6	Min 25 19 28 26 29 14 11 26 22
Mi: 04 14 00 01 02 05 11 21 23	3 % 1st Half: 2-7 28.6% The 1st Half: 1-2 50.0% ami 71 • 13-12, 5-10 Player Keith Stone Kodney Miller Chris Lykes DJ Vasiljewic Isaiah Wonq Harfond Beverly Anthony Walker Sam Waardenburg Kameron McGusty Team Totals % 1st Half: 13-30 43.3%	ACCC	Total FG-FGA 1-6 3-5 4-9 25-62 half: 12	3-Ptr FG-FGA 0-3 0-0 2-2 2-5 1-4 0-1 0-0 1-3 2-3 8-21	FT-FTA 0-1 2-5 5-6 1-3 2-2 0-0 0-0 2-2 1-2	Reti Off 0 5 0 0 1 0 0 1 2 0 9	5-16 5-13 100un Def 5 5 2 5 3 2 1 6 3 1 33 5-62	ds Tot 5 10 2 5 4 2 1 7 5 1 4 2 1 7 5 1 4 2 1 4 2 1 4 2 1 4 2 1 4 2 1 4 2 1 4 2 1 4 2 1 4 2 1 4 2 1 4 2 1 4 2 1 4 2 1 4 2 1 4 2 2 2 2	PF 4 2 1 1 1 1 2 1 1 1 1 4 1.3%	2 8 13 11 13 2 2 9 11	0 1 3 1 3 0 0 0	0 2 2 0 1 0 0 2 1	1 0 0 0 0 0 0	Stil 1 0 1 1 1 1 0 0 2 0 6	Min 25 19 28 26 29 14 11 26 22 200 Deadba
98 04 14 00 01 02 05 11 21 23 FG 3FG	3 % 1st Half: 2-7 28.6% "N ist Half: 1-2 50.0% ami 71 • 13-12, 5-10 Player Reith Stone Rodney Miller Chris Lykes DJ Vasiljevic Lsaiah Wong Harfond Beverly Anthony Walker Sam Waardenburg Kameron McGusty Team Totals	ACC	Total FG-FGA 1-6 3-5 3-10 4-8 5-10 1-5 4-9 25-62 lbalf: 12 balf: 12 balf: 12 balf: 12	3-Ptr FG-FGA 0-3 0-0 2-2 2-5 1-4 0-1 0-0 1-3 2-3 8-21	FT-FTA 0-1 2-5 5-6 1-3 2-2 0-0 0-0 2-2 1-2 13-21	Reb Off 0 5 0 0 1 0 0 1 2 0	5-16 5-13 100un Def 5 5 2 5 3 2 1 6 3 1 33 5-62 3-21	ds Tot 5 10 2 5 4 2 1 7 5 1 1 7 5 1 4 2 1 1 2 1 2 1 3 1 4 2 1 1 2 1 2 1 2 1 2 1 2 1 2 1 2 1 2	PF 4 2 1 1 1 1 2 1 1 1 1 1 43%1%	2 8 13 11 13 2 2 9 11	0 1 3 1 3 0 0 0	0 2 2 0 1 0 0 2 1	1 0 0 0 0 0 0	Stil 1 0 1 1 1 1 0 0 2 0 6	Min 25 19 28 26 29 14 11 26 22 200 Deadba
98 04 14 00 01 02 05 11 21 23 FG 3FG	3 % 1st Half: 2-7 28.6% with 1st Half: 1-7 50.0% ami 71 * 13-12, 5-10  Player Keith Stone Rodney Miller Chris Lykes DJ Vasijlevic Isaiah Wonerhy Hothory Walker Sam Waardenburg Kameron McGusty Team Totals % 1st Half: 13-30 43.3% % 1st Half: 14-13 53.6%	f c g g q 2nc	Total FG-FGA 1-6 3-5 3-10 4-8 5-10 1-5 1-4 3-5 4-9 25-62 half: 12 half: 4 half: 6	3-Ptr FG-FGA 0-3 0-0 2-2 2-5 1-4 0-1 0-0 1-3 2-3 8-21 1-32 37.5 1-10 40.0 1-8 75.0	FT-FTA 0-1 2-5 5-6 1-3 2-2 0-0 0-0 2-2 1-2 13-21	Reb Off 0 5 0 0 1 0 0 1 2 0 9	5-16 5-13 100un Def 5 5 2 5 3 2 1 6 3 1 33 5-62 3-21	ds Tot 5 10 2 5 4 2 1 7 5 1 1 7 5 1 4 2 1 1 2 1 2 1 3 1 4 2 1 1 2 1 2 1 2 1 2 1 2 1 2 1 2 1 2	PF 4 2 1 1 1 1 2 1 1 1 1 1 43%1%	2 8 13 11 13 2 2 9 11	0 1 3 1 3 0 0 0	0 2 2 0 1 0 0 2 1	1 0 0 0 0 0 0	Stil 1 0 1 1 1 1 0 0 2 0 6	Min 25 19 28 26 29 14 11 26 22 200 Deadba
98 04 14 00 01 02 05 11 21 23 FG Office Office	3 % 1st Half: 2-7 28.6% mmi 71 • 13-12, 5-10 Player Reith Half: 1-2 50.0% mmi 71 • 13-12, 5-10 Player Reith Stone Redney Miller Reith Stone Redney Miller Lasiah Wong Harlond Beverly Anthony Walker Sam Waardenburg Kameron McGusty Team Totals 5 % 1st Half: 13-30 43.3% 5 % 1st Half: 13-30 43.3%	f c g g g q	Total FG-FGA 1-6 3-5 3-10 4-8 5-10 1-5 1-4 3-5 4-9 25-62 half: 12 half: 4 thalf: 5 thalf: 4 t	3-Ptr FG-FGA 0-3 0-0 2-2 2-5 1-4 0-1 0-0 1-3 2-3 8-21 1-32 37.9 1-10 40.0	FT-FTA 0-1 2-5 5-6 1-3 2-2 0-0 0-0 2-2 1-2 13-21	Reb Off 0 5 0 0 1 0 0 1 2 0 9	5-16 5-13 100un Def 5 5 2 5 3 2 1 6 3 1 33 5-62 3-21	ds Tot 5 10 2 5 4 2 1 7 5 1 1 7 5 1 4 2 1 1 2 1 2 1 3 1 4 2 1 1 2 1 2 1 2 1 2 1 2 1 2 1 2 1 2	PF 4 2 1 1 1 1 2 1 1 1 1 1 43%1%	2 8 13 11 13 2 2 9 11	0 1 3 1 3 0 0 0	0 2 2 0 1 0 0 2 1	1 0 0 0 0 0 0	Stil 1 0 1 1 1 1 0 0 2 0 6	Min 25 19 28 26 29 14 11 26 22 2000 Deadbase eboun
98 04 14 00 01 02 05 11 21 23 FG 3FG FI	3 % 1st Half: 2-7 28.6% mmi 71 * 13-12, 5-10 Player Reith Stone Rodney Miller Control Sylves Grand Word Harlond Beverly Anthony Walker Sam Waardenburg Kameron McGusty Feath Sam Waardenburg S	f c g g g q	Total FG-FGA 1-6 3-5 3-10 4-8 5-10 1-5 1-4 3-5 4-9 25-62 half: 12 half: 4 thalf: 5 thalf: 4 t	3-Ptr FG-FGA 0-3 0-0 2-2 2-5 1-4 0-1 0-0 1-3 2-3 8-21 1-32 37.9 1-10 40.0	FT-FTA 0-1 2-5 5-6 1-3 2-2 0-0 0-0 2-2 1-2 13-21	Reb Off 0 5 0 0 1 0 0 1 2 0 9	5-16 5-13 100un Def 5 5 2 5 3 2 1 6 3 1 33 5-62 3-21	ds Tot 5 10 2 5 4 2 1 7 5 1 1 7 5 1 4 2 1 1 2 1 2 1 3 1 4 2 1 1 2 1 2 1 2 1 2 1 2 1 2 1 2 1 2	PF 4 2 1 1 1 1 2 1 1 1 1 1 43%1%	2 8 13 11 13 2 2 9 11	0 1 3 1 3 0 0 0	0 2 2 0 1 0 0 2 1	1 0 0 0 0 0 0	Stil 1 0 1 1 1 1 0 0 2 0 6	Min 25 19 28 26 29 14 11 26 22 2000 Deadbase eboun
98 04 14 00 01 02 05 11 21 23 FC FF Office Texts	1% siz hari 2-7 28.6% in siz hari 2-7 28.6% in siz hari 2-5 20.6% amii 71 e 13-12, 5-10 Player Rodney Miller Rodney Miller Rodney Miller Rodney Miller Rodney Miller Sam Waardenburg Kameron McGusty Totals 1% siz hari 1-3 0, 43.9% six siz hari 1-3 0, 43.9% six siz hari 1-4 17 17 16 18 18 18 18 18 18 11 11 11 11 11 11 11	f c g g q 2ncc 2ncc 2ncc 2ncc 2ncc 2ncc 2ncc 2n	Total FG-FGA 1-6 3-5 3-10 4-8 5-10 1-5 4-9 25-62 I half: 12 half: 6 frian O'Coriami-Noniami-Noniami-Noniami-Noniami-Noniami-Noniami-Noniami-Noniami-Noniami-Noniami-Noniami-Noniami-Noniami-Noniami-Noniami-Noniami-Noniami-Noniami-Noniami-Noniami-Noniami-Noniami-Noniami-Noniami-Noniami-Noniami-Noniami-Noniami-Noniami-Noniami-Noniami-Noniami-Noniami-Noniami-Noniami-Noniami-Noniami-Noniami-Noniami-Noniami-Noniami-Noniami-Noniami-Noniami-Noniami-Noniami-Noniami-Noniami-Noniami-Noniami-Noniami-Noniami-Noniami-Noniami-Noniami-Noniami-Noniami-Noniami-Noniami-Noniami-Noniami-Noniami-Noniami-Noniami-Noniami-Noniami-Noniami-Noniami-Noniami-Noniami-Noniami-Noniami-Noniami-Noniami-Noniami-Noniami-Noniami-Noniami-Noniami-Noniami-Noniami-Noniami-Noniami-Noniami-Noniami-Noniami-Noniami-Noniami-Noniami-Noniami-Noniami-Noniami-Noniami-Noniami-Noniami-Noniami-Noniami-Noniami-Noniami-Noniami-Noniami-Noniami-Noniami-Noniami-Noniami-Noniami-Noniami-Noniami-Noniami-Noniami-Noniami-Noniami-Noniami-Noniami-Noniami-Noniami-Noniami-Noniami-Noniami-Noniami-Noniami-Noniami-Noniami-Noniami-Noniami-Noniami-Noniami-Noniami-Noniami-Noniami-Noniami-Noniami-Noniami-Noniami-Noniami-Noniami-Noniami-Noniami-Noniami-Noniami-Noniami-Noniami-Noniami-Noniami-Noniami-Noniami-Noniami-Noniami-Noniami-Noniami-Noniami-Noniami-Noniami-Noniami-Noniami-Noniami-Noniami-Noniami-Noniami-Noniami-Noniami-Noniami-Noniami-Noniami-Noniami-Noniami-Noniami-Noniami-Noniami-Noniami-Noniami-Noniami-Noniami-Noniami-Noniami-Noniami-Noniami-Noniami-Noniami-Noniami-Noniami-Noniami-Noniami-Noniami-Noniami-Noniami-Noniami-Noniami-Noniami-Noniami-Noniami-Noniami-Noniami-Noniami-Noniami-Noniami-Noniami-Noniami-Noniami-Noniami-Noniami-Noniami-Noniami-Noniami-Noniami-Noniami-Noniami-Noniami-Noniami-Noniami-Noniami-Noniami-Noniami-Noniami-Noniami-Noniami-Noniami-Noniami-Noniami-Noniami-Noniami-Noniami-Noniami-Noniami-Noniami-Noniami-Noniami-Noniami-Noniami-Noniami-Noniami-Noniami-Noniami-Noniami-Noniami-Noniami-Noniami-Noniami-Noniami-Noniami-Noniami-Noniami-Noniami-Noniami-Noniami-No	3-Ptr FG-FGA 0-3 0-0 2-2 2-5 1-4 0-1 1-3 2-3 8-21 8-21 8-21 8-21 8-21 8-21 8-21 8-21	FT-FTA 0-1 2-5 5-6 1-3 2-2 0-0 0-0 2-2 1-2 13-21	Reb Off 0 5 0 0 1 0 0 1 2 0 9	5-16 5-13 100un Def 5 5 2 1 6 3 1 33 5-62 3-21	ds Tot 5 10 2 5 4 2 1 7 5 1 1 7 5 1 4 2 1 1 2 1 2 1 3 1 4 2 1 1 2 1 2 1 2 1 2 1 2 1 2 1 2 1 2	PF 4 2 1 1 1 1 2 1 1 1 1 4 1.3% 1.1% 1.9%	2 8 13 11 13 2 2 9 11	0 1 3 1 3 3 0 0 0	0 2 2 0 1 0 0 2 1	1 1 0 0 0 0 0 0 0 0 0	Stl 1 1 1 1 0 0 2 0 6	Min 25 19 28 26 29 14 11 26 22 2000 Deadbase eboun
98 04 14 00 01 02 05 11 23 FG 3FG FI Office Field	1% siz hari 2-7 28.6% in siz hari 2-7 28.6% in siz hari 2-5 20.6% amii 71 e 13-12, 5-10 Player Rodney Miller Rodney Miller Rodney Miller Rodney Miller Rodney Miller Sam Waardenburg Kameron McGusty Totals 1% siz hari 1-3 0 43.9% six siz hari 1-3 0 53.6% siz hari 1-3 1 53.6% siz hari	f c g g g q	Total FG-FGA 1-6 3-5 3-10 4-8 5-10 1-5 4-9 25-62 Inalf: 12 Inalf: 6 Inalf:	3-Ptr FG-FGA 0-3 0-0 2-2 2-5 1-4 0-1 0-0 1-3 2-3 8-21 1-32 37.9 1-10 40.0	FT-FTA 0-1 2-5 5-6 1-3 2-2 0-0 0-0 2-2 1-2 13-21	Reb Off 0 5 0 0 1 0 0 1 2 0 9	5-16 5-13 100un Def 5 5 2 1 6 3 1 33 5-62 3-21	ds Tot 5 10 2 5 4 2 1 7 5 1 4 2 1 2 1 4 2 1 4 2 1 6 1 6 1 6 1 6 1 6 1 6 1 6 1 6 1 8 1 8	PF 4 2 1 1 1 1 2 1 1 1 1 1 43%1%	2 8 13 11 13 2 2 9 11	0 1 3 1 3 3 0 0 0 0	0 2 2 0 1 0 0 2 1	1 1 0 0 0 0 0 0 0 0 2	Stil 1 0 1 1 1 1 0 0 2 0 6 6 R	Min 25 19 28 26 29 14 11 26 22 200 Deadba

Miami vs Virginia Tech 02/19/20 9:00 p.m. at	Blac	ksburg,	, Va. (C	assell (	Coliseum)	
Miami 102 • 14-12, 6-1	0 A	с				
		Total	3-Ptr		Rebounds	
## Player		FG-FGA	FG-FGA	FT-FTA	Off Def Tot PF TP A TO BIK Stil M	lin
na Keith Stone	f	5-10	1-3	1-2		17
14 Rodney Miller		5-10	0-1	0-0		35
00 Chris Lykes	9	8-16	3-7	4-4		34
01 DJ Vasilievic	g	1-9	0-6	4-4		14
02 Isaiah Wong	9	6-16	1-4	14-14		12
os Harlond Beverly	9	0-10	0-0	0-0	0 1 1 0 0 2 0 0 0	9
11 Anthony Walker		0-0	0-0	0-0	0 1 1 2 0 0 0 0 0	3
21 Sam Waardenburg		1-4	1-2	0-0		17
23 Kameron McGustv		7-14	1-5	6-8		14
Team		7-14	1-3	0-0	4 1 5	_
Totals		33-79	7-28	29-32	15 40 55 19 102 10 13 8 2 27	75
FG % 1st Half: 14-31 45.2% 3FG % 1st Half: 3-9 33.3% FT % 1st Half: 10-10 100.0	2ni	d half: 11 d half: 3 d half: 11	12 25.0	1% OT:	8-21 38.1% Game: 33-79 41.8% Dear 1-7 14.3% Game: 7-28 25.0% Rebo 8-11 72.7% Game: 29-32 90.6% 1,	unds
Virginia Tech 95 • 15-1	1, 6					
		Total	3-Ptr		Rebounds	
## Player						lin
02 Landers Nolley II	f	4-21	1-8	9-10		10
14 P.J. Horne	f	1-4	0-3	0-0		30
03 Wabissa Bede	g	3-9	1-4	1-3		18
04 Nahiem Alleyne	9	4-8	1-3	0-0		29
23 Tyrece Radford	9	10-21	0-0	6-6		50
oo Hunter Cattoor		2-5	2-3	0-0		11
01 Isaiah Wilkins		0-0	0-0	0-0	0 0 0 2 0 0 0 0 0	8
15 Jalen Cone		5-14	4-9	6-7		36
21 John Ojiako		2-4	0-0	2-2	2 4 6 4 6 0 1 5 0 2	23
Team					4 1 5	
Totals		31-86	9-30	24-28	13 32 45 23 95 11 8 8 6 27	75
FG % 1st Half: 10-27 37.0% 3FG % 1st Half: 4-10 40.0% FT % 1st Half: 8-11 72.7%	2ni	d half: 13 d half: 3- d half: 16	10 30.0	0% OT:	8-23 34.8% Game: 31-86 36.0% Dead 2-10 20.0% Game: 9-30 30.0% Rebo 0-0 0.0% Game: 24-28 85.7% S,	unds
Officials: Keith Kimble,Earl Wats Technical fouls: Miami-Sam Waa Attendance: 8428				TEAM.		
Score by periods	1st			T3 Tot		
Miami	41	36 7		12 10		
Virginia Tech	32	45 7	6	5 <b>9</b> !	VT 38 12 15 15 3	
Last FG - UM OT3-00:20, VT OT3-00 Largest lead - UM by 12 1st-01:04, UM led for 35:08. VT led for 11:32.	VT by				Score tied - 10 times. Lead changed - 8 times.	

Official Basketball Box Score -- Game Totals -- Final Statistics

Official Basketball Box Score Game Totals Final Statistics Milami vs Notre Dame 02/23/20 6:00 pm at Notre Dame, Ind. (Joyce Center)  Miami 71 • 14-13, 6-11 ACC  Total 3-Ptr Rebounds  FEFGA/FG-ROA   FT-FTA   Off Def Tot   PF TP   A TO Bill Official Programme   Prog	0 2 25 0 1 17 0 0 29 0 0 30 0 1 31 0 1 18 1 0 10 2 0 21 0 0 19
Player   Total   3-Pr   Rebounds   Roder   R	0 2 25 0 1 17 0 29 0 0 30 0 1 31 0 1 18 1 0 10 0 20 2 0 21 0 0 19
September   Sept	0 2 25 0 1 17 0 29 0 0 30 0 1 31 0 1 18 1 0 10 0 20 2 0 21 0 0 19
Second Content	0 2 25 0 1 17 0 29 0 0 30 0 1 31 0 1 18 1 0 10 0 20 2 0 21 0 0 19
08 Keith Stone         r         3-9         2-6         2-2         2         4         6         1         10         0         1           28 Rodney Miller         c         2-6         0-0         1-2         2         4         6         5         0         5         0         5         0         5         0         5         0         5         0         5         0         5         0         0         5         0         1         0         0         5         0         1         2         2         2         1         2         2         1         2         2         1         2         2         1         2         2         1         2         2         1         2         2         1         2         2         1         2         2         2         2         2         1         2         3         0         0         0         0         1         0         0         0         1         0         0         0         0         0         0         0         0         0         0         0         0         0         0         0         0         0	0 2 25 0 1 17 0 29 0 0 30 0 1 31 0 1 18 1 0 10 0 20 2 0 21 0 0 19
18 Rodney Miller   c   2-6   0-0   1-2   2   4   6   0   5   0   1   0	0 1 17 0 0 29 0 0 30 0 1 31 0 1 18 1 0 10 2 0 21 0 0 19 Deadball Rebounds
00 Christ Lykes	0 0 29 0 0 30 0 1 31 0 1 18 1 0 10 2 0 21 0 0 19 Deadball Rebounds
20 Di Vasiljevic	0 0 30 0 1 31 0 1 18 1 0 10 2 0 21 0 0 19 B 5 200
202         Isalah Wong         9         5-11         0-2         2-2         1         2         3         1         12         0         1         0         1         0         1         0         1         0         1         1         1         2         0         0         1         1         1         2         0         0         1         1         0         0         0         0         0         0         0         0         0         3         0         1         1         0         3         0         1         1         0         3         0         1         1         0         3         0         1         1         0         3         0         1         1         0         3         0         1         1         0         3         0         1         1         0         3         0         1         1         0         0         2         2         7         1         1         1         1         0         0         0         0         0         1         1         0         0         2         2         7         1         1         0	0 1 31 0 1 18 1 0 10 2 0 21 0 0 19 3 5 200 Deadball Rebounds
255 Hardond Beverly         6-12         0-1         0-0         1         5         6         1         12         3         0           212         Anthony Walker         2-5         0-1         0-0         0         1         1         0         0         0         1         0         0         0         1         0         0         0         1         0         0         0         0         0         0         0         0         0         0         0         0         0         0         0         0         0         0         0         0         0         0         0         0         0         0         0         0         0         0         0         0         0         0         0         0         0         0         0         0         0         0         0         0         0         0         0         0         0         0         0         0         0         0         0         0         0         0         0         0         0         0         0         0         0         0         0         0         0         0         0         0	0 1 18 1 0 10 2 0 21 0 0 19 3 5 200 Deadball Rebounds
12	1 0 10 2 0 21 0 0 19 3 5 200 Deadball Rebounds
12 Sam Waardenburg 1-2 1-2 0-0 0 4 4 0 3 0 1 2 2 Kameron McGusty 2-6 0-1 1-2 1 1 2 0 5 1 1 0 2 2 1 1 2 0 7 1 1 2 0 1 2 1 1 2 0 1 2 1 1 2 0 1 2 1 1 2 0 1 2 1 1 2 1 2	2 0 21 0 0 19 3 5 200 Deadball Rebounds
224	0 0 19 3 5 200 Deadball Rebounds
Team	3 5 200 Deadball Rebounds
Totals   29-70   5-22   8-10   10   26   36   9   71   9   7   3   5   5   5   5   5   5   5   5   5	Deadball Rebounds
FG %, 12 Heart   1-3.23   37 / 18, 2m hart   1-5.25   4.57%   carrier   29-70   41.4%     FT %, 12 Heart   1-12   5.0.9%   2nd half   7-8   87.3%   carrier   5-12   22.7%     FT %, 12 Heart   1-12   5.0.9%   2nd half   7-8   87.3%   carrier   5-12   22.7%     Votre Dame 87 * 17-10, 8 ACC   Total   3-Pt   Total   3-Pt   Total   3-Pt   Total   3-Pt   7-Pt   A   TO   Bi   1-12   1-12   1-12   1-12   1-12   1-12   1-12   1-12   1-12   1-12   1-12   1-12   1-12   1-12   1-12   1-12   1-12   1-12   1-12   1-12   1-12   1-12   1-12   1-12   1-12   1-12   1-12   1-12   1-12   1-12   1-12   1-12   1-12   1-12   1-12   1-12   1-12   1-12   1-12   1-12   1-12   1-12   1-12   1-12   1-12   1-12   1-12   1-12   1-12   1-12   1-12   1-12   1-12   1-12   1-12   1-12   1-12   1-12   1-12   1-12   1-12   1-12   1-12   1-12   1-12   1-12   1-12   1-12   1-12   1-12   1-12   1-12   1-12   1-12   1-12   1-12   1-12   1-12   1-12   1-12   1-12   1-12   1-12   1-12   1-12   1-12   1-12   1-12   1-12   1-12   1-12   1-12   1-12   1-12   1-12   1-12   1-12   1-12   1-12   1-12   1-12   1-12   1-12   1-12   1-12   1-12   1-12   1-12   1-12   1-12   1-12   1-12   1-12   1-12   1-12   1-12   1-12   1-12   1-12   1-12   1-12   1-12   1-12   1-12   1-12   1-12   1-12   1-12   1-12   1-12   1-12   1-12   1-12   1-12   1-12   1-12   1-12   1-12   1-12   1-12   1-12   1-12   1-12   1-12   1-12   1-12   1-12   1-12   1-12   1-12   1-12   1-12   1-12   1-12   1-12   1-12   1-12   1-12   1-12   1-12   1-12   1-12   1-12   1-12   1-12   1-12   1-12   1-12   1-12   1-12   1-12   1-12   1-12   1-12   1-12   1-12   1-12   1-12   1-12   1-12   1-12   1-12   1-12   1-12   1-12   1-12   1-12   1-12   1-12   1-12   1-12   1-12   1-12   1-12   1-12   1-12   1-12   1-12   1-12   1-12   1-12   1-12   1-12   1-12   1-12   1-12   1-12   1-12   1-12   1-12   1-12   1-12   1-12   1-12   1-12   1-12   1-12   1-12   1-12   1-12   1-12   1-12   1-12   1-12   1-12   1-12   1-12   1-12   1-12   1-12   1-12   1-12   1-12   1-12   1-12   1-12   1-12   1-12   1-12	Deadball Rebounds
## GF % Is I Half: 2-12 16 /7% 2 nd half: 3-10 30.0% Game: 5-22 22.7% [are 17 % Is I Half: 1-2 50.0% 2 nd half: 7-8 87.5% Game: 8-10 80.0% [are 18 - 18 00.0% ]  **Notre Dame 87 • 17-10, 8-8 ACC   Total 3-Ptr   Rebounds   Total 3-Ptr   Total 3-Ptr	Rebounds
Total 3-Pt	
## Player   FG-FGA FT-FTA Off Def Tot   PF   TP   A TO   Bli	
11 Juwan Durham     f     3-6     0-0     2-2     0     2     2     3     8     0     1       33 John Mooney     f     9-16     1-3     0-0     5     7     12     0     19     2     1       00 Rex Pflueger     g     2-2     2-2     2-3     1     5     6     3     8     3     0	
33 John Mooney f 9-16 1-3 0-0 5 7 12 0 19 2 1 2 00 Rex Pflueger q 2-2 2-2 2-3 1 5 6 3 8 3 0 2	
no Rex Pflueger q 2-2 2-2 2-3 1 5 6 3 8 3 0 2	
o T.J. Gibbs g 7-10 5-6 0-0 0 2 2 1 19 5 2 0	
3 Nikola Djogo 0-1 0-1 0-0 0 1 1 0 0 0 0 0	
4 Nate Laszewski 1-7 1-5 1-2 0 8 8 2 4 0 0 0	0 20
23 Dane Goodwin 6-11 2-4 0-0 1 2 3 0 14 1 0 0	0 32
31 Elijah Morgan   0-2   0-1   0-0   0 0 0 0 0 0 1 0	0 3
Team 1 3 4	
Totals 32-68 14-31 9-11 9 33 42 10 87 21 7 7	7 4 200
FG % 1st Half: 18-39 46.2% 2nd half: 14-29 48.3% Game: 32-68 47.1%	Deadhall
3FG % 1st Half: 10-18 55.6% 2nd half: 4-13 30.8% Game: 14-31 45.2%	Rebounds
FT % 1st Half: 2-2 100.0 2nd half: 7-9 77.8% Game: 9-11 81.8%	2
Officials: Bill Covington Jr., Doug Shows, Bert Smith	
Technical fouls: Miami-None, Notre Dame-None,	
Attendance: 7351	
	Fast
Notre Dame 48 39 87 ND 26 6 12	Break Bench
Last FG - UM 2nd-00:37, ND 2nd-03:05.  Score ted - 2 times.  Largest Red - UM by 4 1st-10:05, ND by 25 2nd-06:24.  Mill fed for 05'-44, ND left for 31:20; Camer was ted for 02:56.	





## Miami Player High/Low Analysis (as of Feb 29, 2020) All games

### **Miami - INDIVIDUAL GAME HIGHS**

Points	28		Kameron McGusty vs Coppin State (12/21/19)
Follics	28		Chris Lykes at Illinois (12/02/19)
	27		Isaiah Wong at Virginia Tech (02/19/20)
	27		Chris Lykes at Clemson (12/31/19)
	25		DJ Vasiljevic vs Missouri State (11/21/19)
Field Goals Made	11		Chris Lykes at Illinois (12/02/19)
Tield Godis Flade	10		Chris Lykes at Clemson (12/31/19)
Field Goal Att.	22		DJ Vasiljevic vs NC State (02/05/20)
ricia Godi / teel	18		Chris Lykes vs #9 Florida State (01/18/20)
	18		Kameron McGusty at Clemson (12/31/19)
FG Pct (min 5 made)	.833	(5-6)	Isaiah Wong at Pittsburgh (02/02/20)
,	.833	(5-6)	Rodney Miller vs Virginia Tech (01/28/20)
	.833	(5-6)	DJ Vasiljevic vs Alabama A&M (12/14/19)
	.833	(5-6)	Rodney Miller vs Florida Atlantic (11/08/19)
3-Point FG Made	6	, ,	Chris Lykes vs #9 Florida State (01/18/20)
	6		DJ Vasiljevic at Illinois (12/02/19)
3-Point FG Att.	14		DJ Vasiljevic vs NC State (02/05/20)
	11		DJ Vasiljevic at #13/11 Louisville (01/07/20)
	11		DJ Vasiljevic vs Coppin State (12/21/19)
3-Pt FG Pct (min 2 made)	1.000	(2-2)	Chris Lykes vs Wake Forest (02/15/20)
,	1.000	(2-2)	Isaiah Wong vs Boston College (02/12/20)
	1.000	(2-2)	Isaiah Wong at #8 Florida State (02/08/20)
	1.000	(2-2)	Isaiah Wong at Pittsburgh (02/02/20)
Free Throws Made	14		Isaiah Wong at Virginia Tech (02/19/20)
	8		Harlond Beverly at #8 Florida State (02/08/20)
	8		Chris Lykes at #13/11 Louisville (01/07/20)
	8		DJ Vasiljevic vs Coppin State (12/21/19)
Free Throw Att.	14		Isaiah Wong at Virginia Tech (02/19/20)
	10		Harlond Beverly at #8 Florida State (02/08/20)
FT Pct (min 5 made)	1.000	(14-14)	Isaiah Wong at Virginia Tech (02/19/20)
	1.000	(8-8)	Chris Lykes at #13/11 Louisville (01/07/20)
	1.000	(8-8)	DJ Vasiljevic vs Coppin State (12/21/19)
	1.000	(7-7)	Chris Lykes at NC State (01/15/20)
	1.000	(6-6)	Sam Waardenburg at #8 Florida State (02/08/20)
	1.000	(6-6)	Kameron McGusty at #8 Duke (01/21/20)
	1.000	(5-5)	Anthony Walker at North Carolina (01/25/20)
	1.000	(5-5)	Isaiah Wong at North Carolina (01/25/20)
	1.000	(5-5)	DJ Vasiljevic at Clemson (12/31/19)
Rebounds	18		Keith Stone at Virginia Tech (02/19/20)
	13		Rodney Miller at #8 Duke (01/21/20)
Assists	6		Harlond Beverly vs Boston College (02/12/20)
	6		Harlond Beverly vs Virginia Tech (01/28/20)
	6		Kameron McGusty vs #9 Florida State (01/18/20)
	6		Harlond Beverly vs Coppin State (12/21/19)
Charle	6		Chris Lykes vs Temple (12/17/19)
Steals	5		Chris Lykes vs Temple (12/17/19)
	4		Rodney Miller at Georgia Tech (02/29/20)
Placked Chats	4		Chris Lykes at Illinois (12/02/19)
Blocked Shots	3		Sam Waardenburg vs Temple (12/17/19)
Turnovoro	3		Anthony Walker vs UConn (11/24/19)
Turnovers	6		Isaiah Wong at #8 Florida State (02/08/20)  Chris Lykos vs. #9 Florida State (01/18/20)
	6		Chris Lykes vs #9 Florida State (01/18/20)
	6		Kameron McGusty vs #2 Duke (01/04/20)

	6	Chris Lykes vs Florida (11/22/19)
Fouls	5	Sam Waardenburg at Virginia Tech (02/19/20)
	5	Chris Lykes vs Pittsburgh (01/12/20)
	5	Keith Stone at Clemson (12/31/19)
	5	Keith Stone vs Temple (12/17/19)
Minutes	47	Keith Stone at Virginia Tech (02/19/20)
	44	Kameron McGusty at Virginia Tech (02/19/20)
	44	DJ Vasiljevic at Virginia Tech (02/19/20)
	43	DJ Vasiljevic at Clemson (12/31/19)
	42	Isaiah Wong at Virginia Tech (02/19/20)
	42	Chris Lykes vs #9 Florida State (01/18/20)

# Miami Team High/Low Analysis (as of Feb 29, 2020) All games

#### **Miami - TEAM GAME HIGHS**

POINTS	102		at Virginia Tech (02/19/20)
	91		COPPIN STATE (12/21/19)
	88		ALABAMA A&M (12/14/19)
	85		BOSTON COLLEGE (02/12/20)
	81		at #8 Florida State (02/08/20)
	81		at Illinois (12/02/19)
FIELD GOALS MADE	33		at Virginia Tech (02/19/20)
	32		at Illinois (12/02/19)
FIELD GOAL ATTEMPTS	79		at Virginia Tech (02/19/20)
	72		QUINNIPIAC (11/16/19)
FIELD GOAL PERCENTAGE	.593	(32-54)	at Illinois (12/02/19)
	.577	(30-52)	BOSTON COLLEGE (02/12/20)
3 PT FIELD GOALS MADE	18	(,	COPPIN STATE (12/21/19)
	12		QUINNIPIAC (11/16/19)
3 PT FG ATTEMPTS	38		COPPIN STATE (12/21/19)
	31		at #13/11 Louisville (01/07/20)
3 PT FG PERCENTAGE	.556	(10-18)	at Illinois (12/02/19)
	.474		COPPIN STATE (12/21/19)
	.462	(12-26)	QUINNIPIAC (11/16/19)
FREE THROWS MADE	29	()	at Virginia Tech (02/19/20)
	22		ALABAMA A&M (12/14/19)
FREE THROW ATTEMPTS	32		at Virginia Tech (02/19/20)
	30		ALABAMA A&M (12/14/19)
FREE THROW PERCENTAGE	.944	(17-18)	at North Carolina (01/25/20)
	.906	(29-32)	at Virginia Tech (02/19/20)
REBOUNDS	55	,	at Virginia Tech (02/19/20)
	45		QUINNIPIAC (11/16/19)
ASSISTS	17		BOSTON COLLEGE (02/12/20)
	16		COPPIN STATE (12/21/19)
	16		ALABAMA A&M (12/14/19)
	16		at UCF (11/12/19)
STEALS	11		at Georgia Tech (02/29/20)
	10		NC STATE (02/05/20)
BLOCKED SHOTS	8		at Virginia Tech (02/19/20)
	7		PITTSBURGH (01/12/20)
	7		ALABAMA A&M (12/14/19)
TURNOVERS	24		#9 FLORIDA STATE (01/18/20)
	17		at Georgia Tech (02/29/20)
	17		COPPIN STATE (12/21/19)
FOULS	21		at Illinois (12/02/19)
	19		at Georgia Tech (02/29/20)
	19		at Virginia Tech (02/19/20)
	19		BOSTON COLLEGE (02/12/20)
	-		· · · · · · · · · · · · · · · · · · ·



#### Miami Season Schedule/Results & Leaders (as of Feb 29, 2020) All games

RECORD:	OVERALL	HOME	AWAY	NEUTRAL
ALL GAMES	14-14	8-4	4-8	2-2
CONFERENCE	6-12	4-4	2-8	0-0
NON-CONFERENCE	8-2	4-0	2-0	2-2

Date	Opponent		Score		Att.	High Points	High Rebounds
11/05/19	*#5 LOUISVILLE		74-87	L	7576	(18)Chris Lykes	(9)Rodney Miller
11/08/19	FLORIDA ATLANTIC	W	74-60		5168	(15)Chris Lykes	(11)Sam Waardenburg
11/12/19	at UCF	W	79-70		7514	(17)Kameron McGusty	(10)Kameron McGusty
11/16/19	QUINNIPIAC	W	80-52		4882	(22)Kameron McGusty	(10)DJ Vasiljevic
11/21/19	#vs Missouri State	W	74-70		2914	(25)DJ Vasiljevic	(8)Rodney Miller
11/22/19	#vs Florida		58-78	L	3245	(16)Chris Lykes	(5)Sam Waardenburg
							(5)Kameron McGusty
11/24/19	#vs UConn		55-80	L	3122	(11)DJ Vasiljevic	(5)Sam Waardenburg
12/02/19	+at Illinois	W	81-79		11819	(28)Chris Lykes	(8)Sam Waardenburg
12/14/19	ALABAMA A&M	W	88-74			(21)Kameron McGusty	(9)Sam Waardenburg
12/17/19	&vs Temple	W	78-77		5064	(17)Chris Lykes	(10)Kameron McGusty
12/21/19	COPPIN STATE	W	91-60		4963	(28)Kameron McGusty	(11)Sam Waardenburg
12/31/19	*at Clemson	Wot	73-68			(27)Chris Lykes	(9)Keith Stone
01/04/20	*#2 DUKE		62-95	L		(12)Kameron McGusty	(6)Sam Waardenburg
01/07/20	*at #13/11 Louisville		58-74	L	14980	(18)Kameron McGusty	(10)Sam Waardenburg
						(18)Chris Lykes	
01/12/20	*PITTSBURGH	W	66-58			(19)Kameron McGusty	(10)Sam Waardenburg
01/15/20	*at NC State		63-80	L		(20)Chris Lykes	(8)Kameron McGusty
01/18/20	*#9 FLORIDA STATE		79-83	Lot		(24)Chris Lykes	(11)Sam Waardenburg
01/21/20	*at #8 Duke		59-89	L	9314	(13)Rodney Miller	(13)Rodney Miller
						(13)Kameron McGusty	
01/25/20	*at North Carolina		71-94	L		(19)Isaiah Wong	(4)Rodney Miller
01/28/20	*VIRGINIA TECH	W	71-61			(18)DJ Vasiljevic	(8)Rodney Miller
02/02/20	*at Pittsburgh		57-62	L		(16)Rodney Miller	(9)DJ Vasiljevic
02/05/20	*NC STATE		72-83	L	5164	(20)Harlond Beverly	(7)Anthony Walker
							(7)Isaiah Wong
							(7)Sam Waardenburg
02/08/20	*at #8 Florida State		81-99	L		(23)Isaiah Wong	(5)Anthony Walker
02/12/20	*BOSTON COLLEGE	W	85-58		5465	(21)Isaiah Wong	(7)Harlond Beverly
							(7)Rodney Miller
02/15/20	*WAKE FOREST	W	71-54		5360	(13)Chris Lykes	(10)Rodney Miller
						(13)Isaiah Wong	
02/19/20	*at Virginia Tech	Wo3	102-95			(27)Isaiah Wong	(18)Keith Stone
02/23/20	*at Notre Dame		71-87	L	7351	(12)Isaiah Wong	(6)Rodney Miller
						(12)Harlond Beverly	(6)Keith Stone
						(12)DJ Vasiljevic	(6)Harlond Beverly
02/29/20	*at Georgia Tech		57-63	L	6681	(14)Chris Lykes	(6)Isaiah Wong

<sup>\* =</sup> Conference game # = Charleston Classic (Charleston, S.C.) + = Big Ten/ACC Challenge (Champaign, Ill.) & = Air Force Reserve Basketball Hall of Fame Invitational (Brooklyn, N.Y.)

<b>Attendance Summary</b>	Games	Attend	Avg/Game
Home	12	68072	5673
Away	12	129821	10818
Neutral	4	14345	3586
Total	28	212238	7580

#### Miami Individual Double-Doubles (as of Feb 29, 2020) All games

Kameron McGusty	17 pts, 10 reb; at UCF, 11/12/19
Kameron McGusty	12 pts, 10 reb; vs Temple, 12/17/19
Rodney Miller	13 pts, 13 reb; at #8 Duke, 01/21/20
Keith Stone	12 pts, 18 reb; at Virginia Tech, 02/19/20
DJ Vasiljevic	13 pts, 10 reb; QUINNIPIAC, 11/16/19
Sam Waardenburg	15 pts, 11 reb; COPPIN STATE, 12/21/19
Isaiah Wong	27 pts, 12 reb; at Virginia Tech, 02/19/20



# Miami Team Game-by-Game (as of Feb 29, 2020) All games

#### TEAM STATISTICS

				Total		3-Point	ers	Free thr	ows		Rebou	nds								
Opponent	Date	Score		fg-fga	pct	3fg-fga	pct	ft-fta	pct	off	def	tot	avg	pf	а	t/o	blk	stl	pts	avg
#5 LOUISVILLE	11/05/19	74-87	L	30-69	.435	10-24	.417	4-11	.364	13	22	35	35.0	13	12	10	4	6	74	74.0
FLORIDA ATLANTIC	11/08/19	74-60	W	30-66	.455	5-18	.278	9-14	.643	11	28	39	37.0	10	13	6	3	8	74	74.0
at UCF	11/12/19	79-70	W	29-62	.468	5-20	.250	16-22	.727	12	21	33	35.7	16	16	9	2	7	79	75.7
QUINNIPIAC	11/16/19	80-52	W	30-72	.417	12-26	.462	8-9	.889	10	35	45	38.0	12	12	9	5	6	80	76.8
vs Missouri State	11/21/19	74-70	W	25-57	.439	9-22	.409	15-17	.882	7	18	25	35.4	18	7	9	4	6	74	76.2
vs Florida	11/22/19	58-78	L	23-55	.418	7-19	.368	5-11	.455	7	21	28	34.2	13	10	14	4	6	58	73.2
vs UConn	11/24/19	55-80	L	25-54	.463	4-10	.400	1-2	.500	7	19	26	33.0	14	13	12	4	4	55	70.6
at Illinois	12/02/19	81-79	W	32-54	.593	10-18	.556	7-13	.538	4	19	23	31.8	21	9	11	2	7	81	71.9
ALABAMA A&M	12/14/19	88-74	W	29-56	.518	8-19	.421	22-30	.733	10	23	33	31.9	12	16	10	7	3	88	73.7
vs Temple	12/17/19	78-77	W	30-60	.500	4-18	.222	14-22	.636	5	32	37	32.4	13	9	11	4	9	78	74.1
COPPIN STATE	12/21/19	91-60	W	28-55	.509	18-38	.474	17-20	.850	4	34	38	32.9	13	16	17	6	7	91	75.6
at Clemson	12/31/19	73-68	Wot	28-64	.438	8-25	.320	9-10	.900	8	28	36	33.2	16	9	12	2	7	73	75.4
#2 DUKE	01/04/20	62-95	L	23-58	.397	2-12	.167	14-18	.778	9	15	24	32.5	13	6	15	3	7	62	74.4
at #13/11 Louisville	01/07/20	58-74	L	17-61	.279	8-31	.258	16-19	.842	7	30	37	32.8	16	5	5	2	5	58	73.2
PITTSBURGH	01/12/20	66-58	W	27-51	.529	6-24	.250	6-10	.600	9	25	34	32.9	12	14	16	7	3	66	72.7
at NC State	01/15/20	63-80	L	20-55	.364	3-16	.188	20-25	.800	17	23	40	33.3	16	3	15	2	3	63	72.1
#9 FLORIDA STATE	01/18/20	79-83	Lot	29-62	.468	11-24	.458	10-17	.588	14	27	41	33.8	18	13	24	4	7	79	72.5
at #8 Duke	01/21/20	59-89	L	18-60	.300	4-18	.222	19-22	.864	12	23	35	33.8	10	6	13	1	7	59	71.8
at North Carolina	01/25/20	71-94	L	24-58	.414	6-24	.250	17-18	.944	2	19	21	33.2	10	8	10	4	4	71	71.7
VIRGINIA TECH	01/28/20	71-61	W	26-53	.491	6-15	.400	13-16	.813	6	30	36	33.3	12	10	16	4	5	71	71.7
at Pittsburgh	02/02/20	57-62	L	19-49	.388	3-22	.136	16-19	.842	7	24	31	33.2	15	7	13	4	4	57	71.0
NC STATE	02/05/20	72-83	L	24-60	.400	5-23	.217	19-28	.679	15	25	40	33.5	17	7	14	2	10	72	71.0
at #8 Florida State	02/08/20	81-99	L	26-64	.406	8-24	.333	21-25	.840	9	15	24	33.1	17	8	13	1	6	81	71.5
BOSTON COLLEGE	02/12/20	85-58	W	30-52	.577	8-20	.400	17-21	.810	7	28	35	33.2	19	17	11	5	4	85	72.0
WAKE FOREST	02/15/20	71-54	W	25-62	.403	8-21	.381	13-21	.619	9	33	42	33.5	14	11	8	2	6	71	72.0
at Virginia Tech	02/19/20	102-95	Wot	33-79	.418	7-28	.250	29-32	.906	15	40	55	34.3	19	10	13	8	2	102	73.2
at Notre Dame	02/23/20	71-87	L	29-70	.414	5-22	.227	8-10	.800	10	26	36	34.4	9	9	7	3	5	71	73.1
at Georgia Tech	02/29/20	57-63	L	22-60	.367	2-17	.118	11-16	.688	12	21	33	34.4	19	4	17	5	11	57	72.5
Miami		2030		731-1678	.436	192-598	.321	376-498	.755	258	704	962	34.4	407	280	340	104	165	2030	72.5
Opponents		2090		798-1784	.447	212-613	.346	282-401	.703	336	753	1089	38.9	468	440	351	124	175	2090	74.6

Games played: 28 Points/game: 72.5 FG Pct: 43.6 3FG Pct: 32.1 FT Pct: 75.5 Rebounds/game: 34.4 Assists/game: 10.0 Turnovers/game: 12.1 Assist/turnover ratio: 0.8 Steals/game: 5.9 Blocks/game: 3.7



# Miami Combined Team Statistics (as of Feb 29, 2020) Conference games only

RECORD:	OVERALL	HOME	AWAY	NEUTRAL
ALL GAMES	6-12	4-4	2-8	0-0
CONFERENCE	6-12	4-4	2-8	0-0
NON-CONFERENCE	0-0	0-0	0-0	0-0

					Total		3-Poir	nt	F-Thro	W		Rebou	ınds									
##	Player	gp-gs	min	avg	fg-fga	fg%	3fg-fga	3fg%	ft-fta	ft%	off	def	tot	avg	pf	dq	а	to	blk	stl	pts	avg
00	Chris Lykes	14-13	438	31.3	74-183	.404	27-69	.391	43-51	.843	9	23	32	2.3	38	1	34	31	5	10	218	15.6
01	DJ Vasiljevic	18-18	625	34.7	73-201	.363	34-121	.281	39-47	.830	7	74	81	4.5	22	0	18	19	1	13	219	12.2
23	Kameron McGusty	15-9	420	28.0	64-145	.441	16-53	.302	25-35	.714	7	42	49	3.3	21	0	19	42	2	5	169	11.3
02	Isaiah Wong	18-10	432	24.0	57-128	.445	12-31	.387	51-64	.797	21	40	61	3.4	31	0	14	34	6	10	177	9.8
14	Rodney Miller	17-16	436	25.6	58-101	.574	0-1	.000	25-40	.625	35	72	107	6.3	39	0	4	15	13	12	141	8.3
05	Harlond Beverly	18-5	391	21.7	52-131	.397	7-40	.175	25-31	.806	7	37	44	2.4	30	0	43	47	5	15	136	7.6
21	Sam Waardenburg	17-13	497	29.2	30-78	.385	7-32	.219	29-38	.763	23	70	93	5.5	27	1	17	18	16	13	96	5.6
04	Keith Stone	11-6	258	23.5	18-60	.300	4-27	.148	10-13	.769	19	36	55	5.0	31	1	7	9	6	12	50	4.5
11	Anthony Walker	14-0	192	13.7	21-52	.404	2-14	.143	13-16	.813	18	21	39	2.8	25	0	2	7	7	7	57	4.1
15	Willie Herenton	7-0	17	2.4	3-5	.600	1-2	.500	2-2	1.000	0	2	2	0.3	1	0	1	1	0	2	9	1.3
13	Filippos Gkogkos	5-0	10	2.0	0-3	.000	0-0	.000	0-0	.000	1	0	1	0.2	0	0	0	0	0	1	0	0.0
22	Deng Gak	1-0	12	12.0	0-0	.000	0-0	.000	0-1	.000	0	2	2	2.0	0	0	0	1	2	2	0	0.0
	Team										34	35	69					8				
	Total	18	3728		450-1087	.414	110-390	.282	262-338	.775	181	454	635	35.3	265	3	159	232	63	102	1272	70.7
	Opponents	18	3725		529-1164	.454	140-384	.365	192-267	.719	212	493	705	39.2	312	3	292	221	86	125	1390	77.2

TEAM STATISTICS	UM	OPP
SCORING	1272	1390
Points per game	70.7	77.2
Scoring margin	-6.6	-
FIELD GOALS-ATT	450-1087	529-1164
Field goal pct	.414	.454
3 POINT FG-ATT	110-390	140-384
3-point FG pct	.282	.365
3-pt FG made per game	6.1	7.8
FREE THROWS-ATT	262-338	192-267
Free throw pct	.775	.719
F-Throws made per game	14.6	10.7
REBOUNDS	635	705
Rebounds per game	35.3	39.2
Rebounding margin	-3.9	-
ASSISTS	159	292
Assists per game	8.8	16.2
TURNOVERS	232	221
Turnovers per game	12.9	12.3
Turnover margin	-0.6	-
Assist/turnover ratio	0.7	1.3
STEALS	102	125
Steals per game	5.7	6.9
BLOCKS	63	86
Blocks per game	3.5	4.8
ATTENDANCE	48410	110488
Home games-Avg/Game	8-6051	10-11049
Neutral site-Avg/Game	-	0-0

Score by Periods	IST	2na	ΟI	012	013	lotais
Miami	573	653	28	6	12	1272
Opponents	669	683	27	6	5	1390

	Date	Opponent		Score	Att.
*	11/05/19	#5 LOUISVILLE	L	74-87	7576
*	12/31/19	at Clemson	Wot	73-68	5549
*	01/04/20	#2 DUKE	L	62-95	7049
*	01/07/20	at #13/11 Louisville	L	58-74	14980
*	01/12/20	PITTSBURGH	W	66-58	6387
*	01/15/20	at NC State	L	63-80	15801
*	01/18/20	#9 FLORIDA STATE	Lot	79-83	6212
*	01/21/20	at #8 Duke	L	59-89	9314
*	01/25/20	at North Carolina	L	71-94	21125
*	01/28/20	VIRGINIA TECH	W	71-61	5197
*	02/02/20	at Pittsburgh	L	57-62	9759
*	02/05/20	NC STATE	L	72-83	5164
*	02/08/20	at #8 Florida State	L	81-99	11500
*	02/12/20	BOSTON COLLEGE	W	85-58	5465
*	02/15/20	WAKE FOREST	W	71-54	5360
*	02/19/20	at Virginia Tech	Wo3	102-95	8428
*	02/23/20	at Notre Dame	L	71-87	7351
*	02/29/20	at Georgia Tech	L	57-63	6681

<sup>\* -</sup> Conference game



### Miami Combined Team Statistics (as of Feb 29, 2020) All games

RECORD:	OVERALL	HOME	AWAY	NEUTRAL
ALL GAMES	14-14	8-4	4-8	2-2
CONFERENCE	6-12	4-4	2-8	0-0
NON-CONFERENCE	8-2	4-0	2-0	2-2

					Lotal		3-Poir	nt	F-Ihro	W		Rebou	ınds									
##	Player	gp-gs	min	avg	fg-fga	fg%	3fg-fga	3fg%	ft-fta	ft%	off	def	tot	avg	pf	dq	а	to	blk	stl	pts	avg
00	Chris Lykes	24-23	726	30.3	126-296	.426	44-116	.379	68-84	.810	9	41	50	2.1	64	1	60	50	7	26	364	15.2
01	DJ Vasiljevic	28-28	948	33.9	125-304	.411	63-184	.342	56-64	.875	8	109	117	4.2	35	0	29	26	2	18	369	13.2
23	Kameron McGusty	25-19	735	29.4	121-271	.446	33-101	.327	49-66	.742	11	91	102	4.1	31	0	42	59	3	17	324	13.0
02	Isaiah Wong	28-10	561	20.0	70-163	.429	16-40	.400	58-71	.817	25	49	74	2.6	37	0	25	43	9	11	214	7.6
14	Rodney Miller	27-26	672	24.9	88-151	.583	0-1	.000	30-51	.588	53	104	157	5.8	63	0	12	21	21	18	206	7.6
05	Harlond Beverly	28-5	574	20.5	80-194	.412	14-56	.250	39-52	.750	10	55	65	2.3	47	0	69	67	6	20	213	7.6
21	Sam Waardenburg	27-23	766	28.4	58-133	.436	13-47	.277	39-57	.684	43	116	159	5.9	46	1	27	32	28	20	168	6.2
04	Keith Stone	15-6	322	21.5	24-71	.338	5-30	.167	18-24	.750	23	43	66	4.4	43	2	9	12	8	14	71	4.7
11	Anthony Walker	23-0	298	13.0	31-77	.403	3-19	.158	15-21	.714	23	29	52	2.3	31	0	5	14	16	13	80	3.5
22	Deng Gak	7-0	84	12.0	5-8	.625	0-0	.000	2-6	.333	4	10	14	2.0	7	0	1	2	4	4	12	1.7
15	Willie Herenton	11-0	28	2.5	3-7	.429	1-4	.250	2-2	1.000	0	2	2	0.2	2	0	1	2	0	3	9	0.8
13	Filippos Gkogkos	7-0	14	2.0	0-3	.000	0-0	.000	0-0	.000	1	2	3	0.4	1	0	0	0	0	1	0	0.0
	Team										48	53	101					12				
	Total	0	5728		731-1678	.436	192-598	.321	376-498	.755	258	704	962	0.0	407	4	280	340	104	165	2030	0.0
	Opponents	0	5725		798-1784	.447	212-613	.346	282-401	.703	336	753	1089	0.0	468	4	440	351	124	175	2090	0.0

TEAM STATISTICS	UM	<u>OPP</u>
SCORING	2030	2090
Points per game	72.5	74.6
Scoring margin	-2.1	-
FIELD GOALS-ATT	731-1678	798-1784
Field goal pct	.436	.447
3 POINT FG-ATT	192-598	212-613
3-point FG pct	.321	.346
3-pt FG made per game	6.9	7.6
FREE THROWS-ATT	376-498	282-401
Free throw pct	.755	.703
F-Throws made per game	13.4	10.1
REBOUNDS	962	1089
Rebounds per game	34.4	38.9
Rebounding margin	-4.5	-
ASSISTS	280	440
Assists per game	10.0	15.7
TURNOVERS	340	351
Turnovers per game	12.1	12.5
Turnover margin	+0.4	-
Assist/turnover ratio	0.8	1.3
STEALS	165	175
Steals per game	5.9	6.3
BLOCKS	104	124
Blocks per game	3.7	4.4
ATTENDANCE	68072	144166
Home games-Avg/Game	12-5673	12-10818
Neutral site-Avg/Game	-	4-3586

Score by Periods	1st	2nd	Ol	012	013	<u>lotals</u>
Miami	932	1052	28	6	12	2030
Opponents	976	1076	27	6	5	2090

	Date	Opponent		Score	Att.
*	11/05/19	#5 LOUISVILLE	L	74-87	7576
	11/08/19	FLORIDA ATLANTIC	W	74-60	5168
	11/12/19	at UCF	W	79-70	7514
	11/16/19	QUINNIPIAC	W	80-52	4882
#	11/21/19	vs Missouri State	W	74-70	2914
#	11/22/19	vs Florida	L	58-78	3245
#	11/24/19	vs UConn	L	55-80	3122
+	12/02/19	at Illinois	W	81-79	11819
	12/14/19	ALABAMA A&M	W	88-74	4649
&	12/17/19	vs Temple	W	78-77	5064
	12/21/19	COPPIN STATE	W	91-60	4963
*	12/31/19	at Clemson	Wot	73-68	5549
*	01/04/20	#2 DUKE	L	62-95	7049
*	01/07/20	at #13/11 Louisville	L	58-74	14980
*	01/12/20	PITTSBURGH	W	66-58	6387
*	01/15/20	at NC State	L	63-80	15801
*	01/18/20	#9 FLORIDA STATE	Lot	79-83	6212
*	01/21/20	at #8 Duke	L	59-89	9314
*	01/25/20	at North Carolina	L	71-94	21125
*	01/28/20	VIRGINIA TECH	W	71-61	5197
*	02/02/20	at Pittsburgh	L	57-62	9759
*	02/05/20	NC STATE	L	72-83	5164
*	02/08/20	at #8 Florida State	L	81-99	11500
*	02/12/20	BOSTON COLLEGE	W	85-58	5465
*	02/15/20	WAKE FOREST	W	71-54	5360
*	02/19/20	at Virginia Tech	Wo3	102-95	8428
*	02/23/20	at Notre Dame	L	71-87	7351
*	02/29/20	at Georgia Tech	L	57-63	6681

<sup>\* =</sup> Conference game
# = Charleston Classic (Charleston, S.C.)
+ = Big Ten/ACC Challenge (Champaign, Ill.)
& = Air Force Reserve Basketball Hall of Fame Invitational (Brooklyn, N.Y.)``