

## 2016-17 @CANESWBB GAME NOTES

Miami Athletics Communications • 5821 San Amaro Drive • Coral Gables, FL 33146 • HurricaneSports.com Assistant Director of Communications: Alex Schwartz • Email: alexschwartz@miami.edu • Phone: 609-802-3674/305-284-3249 Twitter: @CanesWBB | Instagram: @CanesWBB | Facebook: /CanesWBB

#### CENTURY MARK

Miami is one of two (2) ACC teams to score 100 points in a conference game this year, its most ever in an ACC contest.

#### **CONSISTENT CANES**

of the teams in the ACC since 2010-11, Miami is one of three (3) with a winning percentage over .700 in that timespan. 3

Miami, Florida State and Syracuse are the only teams in the ACC with three (3) active 1,000-point scorers.

#### CATCHING HER COACH

With 1,729 points, Adrienne Motley has surpassed assistant coach Octavia Blue for No. 7 on Miami's career scoring list.

#### DOUBLE-DIGIT W's

Miami is one of just four teams with **10**-plus ACC wins at least four times in the past seven years (including 2016-17). 10

#### ELITE COMPANY

Just 11 teams in the nation have an AP top-10 road win this year: Miami, Connecticut, Maryland, NC State, Oregon State, South Carolina, Stanford, Tennessee, Texas, UCLA and USC.

#### **TENACIOUS 20 MINUTES**

Last year, Miami held Duke to 11 points in the first half, the 11 Blue Devils' lowest point total ever before the break.

#### **V**ICTORIES

The Hurricanes have tallied **20**-plus wins in six of the past 20 seven seasons after doing so once in the prior 16.

#### STELLAR SHOOTING

Erykah Davenport is 77-of-129 from the floor thus far in 2016-17 and her **59.7** field goal percentage is the second-best mark in the ACC.

#### **2016-17 SCHEDULE**

DATE	OPPONENT	TIME/SCORE (TV)
Nov. 11	[14/20] at 19/19 Kentucky@	L, 82-66 (SECN +)
Nov. 13	[14/20] vs. Albany@	W, 77-53
NOV. 16	[22/22] CHARLOTTE	W, 80-46 (ACCN Extra)
Nov. 20	[22/22] at/RV St. John's	W, 62-50 ( <i>ESPN3</i> )
NOV. 25	[21/22] GRAMBLING STATE <sup>^</sup>	W, 89-61 (ACCN Extra)
NOV. 27	[21/22] TEXAS TECH <sup>^</sup>	W, 74-56 (ACCN Extra)
Dec. 1	[18/16] at 9/10 Ohio State!	W, 94-89 (OT) (BTN)
DEC. 4	[18/16] OLD DOMINION	W, 66-56 (ACCN Extra)
DEC. 6	[14/16] LOYOLA CHICAGO	W, 81-43 (ACCN Extra)
Dec. 16	[13/12] at FIU	W, 69-49 (CUSA.tv)
DEC. 19	L.,	W, 75-35 (ACCN Extra)
DEC. 20	[11/11] MAINE#	W, 76-51 (ACCN Extra)
DEC. 29	[11/11] 7/7 FLORIDA STATE*	L, 81-66 (ACCN Extra)
Jan. 2	[14/11] at Pittsburgh*	W, 82-50 (ACCN Extra)
Jan. 5	[14/14] at RV/23 NC State*	W, 67-64 (ACCN Extra)
JAN. 8	[14/14] 7/6 NOTRE DAME*	L, 67-55 (ESPN2)
JAN. 11	[14/14] 15/16 VIRGINIA TECH*	W, 82-75 (ACCN Extra)
Jan. 15	[14/14] at 9/8 Louisville*	L, 63-59 (ESPN2)
Jan. 22	[14/14] at RV/24 Syracuse*	L, 81-48 (RSN/ACCN Extra)
JAN. 26	[17/17] NORTH CAROLINA* W,	100-88 (RSN/ACCN Extra)
JAN. 29	[17/17] BOSTON COLLEGE*	W, 58-51 (ACCN Extra)
Feb. 2	[16/16] at/RV Wake Forest*	W, 79-56 (ACCN Extra)
Feb. 6	[16/16] at 5/5 Florida State*	L, 80-71 (RSN/ACCN Extra)
FEB. 9	[16/17] VIRGINIA*	W, 63-52 (ACCN Extra)
FEB. 12	[16/17] CLEMSON*	W, 81-57 (ACCN Extra)
Feb. 19	[16/17] at 13/14 Duke*	1 p.m. (RSN/ACCN Extra)
Feb. 23	at Virginia Tech*	7 p.m. (ACCN Extra)
FEB. 26		1 p.m. (RSN/ACCN Extra)
Mar. 1-5	ACC Tournament (Conway, S.C.)	) TBA
DOLD CAL	SC haman managed at the Westard	Contania Const Colden Flo

BOLD CAPS - home game, played at the Watsco Center in Coral Gables, Fla. [#/#] - Miami's Associated Press Poll/USA TODAY Coaches Poll rankings

- ACC game

@ - Kentucky Classic (Lexington, Ky.)

- Miami Thanksgiving Tournament (Coral Gables, Fla.)

- ACC/Big Ten Challenge (Columbus, Ohio)

Miami Holiday Tournament (Coral Gables, Fla.)

All times Eastern and subject to change

#### GAME 26 | FEB. 19, 2017 • 1 P.M. ET • DURHAM, N.C.



#### 16/17 **MIAMI HURRICANES** (19-6, 8-5 ACC)

Head Coach: Katie Meier (Duke, 1989 [B.A.], 1990 [M.A.]) **Record at UM:** 226-149 (12th season), **Career Record:** 302-194 (16th season)



#### 13/14 **DUKE BLUE DEVILS** (23-4, 11-3 ACC)

Head Coach: Joanne P. McCallie (Northwestern, 1987)

Record at DU: 268-69 (10th season), Career Record: 584-217 (25th season)

#### SERIES HISTORY

Miami is 2-12 all-time against Duke, but the teams have split the last four matchups after the Blue Devils won each of the first 10. In the most recent contest, the Hurricanes tallied a 61-53 home victory on Feb. 7, 2016.

#### REPORT AST INFORMATION

RSN/ACCN Extra • Play-by-Play: Tom Werme • Color: LaChina Robinson | FOX Sports Sun | http://es.pn/2kvqn3a WVUM 90.5 FM • Matt Walter | WVUM.org

#### **NEWS & NOTES**

#### MEIER AN ALL-TIME DUKE GREAT

A 2002 inductee into the Duke Hall of Honor, Katie Meier is one of the best Blue Devils ever and was Duke's inaugural ACC Legend in 2006. An ACC 50th Anniversary Team choice in 2003, Meier was the 1986 ACC Rookie of the Year, a 1990 First Team All-ACC pick and a four-time All-ACC Academic Team honoree. The first Blue Devil to log a triple-double, she led Duke to its first postseason (1986) and NCAA Tournament (1987) berths.

#### MIAMI LEADERBOARDS

With 345 sssists, Jessica Thomas is six shy of Della Wilson (1990-93) for No. 10 on the Hurricanes' career list. Adrienne Motley's 118 starts put her one back of Jeannie Hebert (1988-92) for third place all-time at Miami.

In 21 of 25 games, the Hurricanes have led their opponent in bench scoring, posting a differential of plus-10 or better 14 times, including at least plus-28 four times. On the season, Miami has registered 600 bench points and allowed just 307, good for a margin of plus-293 (11.7 per game). In total, 33.0 percent of the Hurricanes' points have come from the bench, while opponents have recorded only 20.0 percent of points from the bench.

This is the first time since the 2011-12 campaign the Hurricanes have registered at least three top-25 victories in a season and the first time since 2003-04 they have won multiple top-25 road games in a year.

Miami posted a 94-89 overtime win at No. 9/10 Ohio State in the ACC/Big Ten Challenge on 12/1/16. It was the Hurricanes' first top-10 road win since 2/2/14 (83-80 at No. 6 North Carolina). It was also their first time scoring 90-plus points against a ranked team since 12/5/11 (92-81 in 2OT vs. No. 11/12 Rutgers). Keyona Hayes had a career-high 23 points and Erykah Davenport notched her first double-double (10 points, 10 rebounds).

Miami has made the postseason in seven straight seasons, more than doubling the previous program record (2002-04) and surpassing its total (six) from the prior 16 years. Additionally, the Hurricanes have reached the NCAA Tournament five times in the last six years after making three appearances in the previous 17 seasons.

The Blue Devils, 23-4 (11-3 ACC), are led by junior guard Lexie Brown's 17.8 points per game. Duke, picked sixth in this year's ACC preseason poll, went 20-12 (8-8) in 2015-16 and had its 21-year NCAA Tournament run ended.

#### PROJECTED STARTERS

**Kevanna Harris** 6-0 | F | Jr. Riviera Beach, Fla. Jessica Thomas 5-6 | G | Sr.



#### **CAREER HIGHS** Points: 17 Rebounds: 9 Assists: 4

Steals: 5 Blocks: 2 Minutes: 27

3 Gainesville, Fla.



#### **CAREER HIGHS** Points: 24 Rebounds: 9

Steals: 5 Blocks: 2 Minutes: 42 Assists: 7

**Keyona Hayes** 20 6-1 | F | RSr. Marietta, Ga.



#### **CAREER HIGHS** Points: 23

Steals: 3 Rebounds: 15 Blocks: 4 Minutes: 36 Assists: 5





#### **CAREER HIGHS** Points: 32 Rebounds: 8 Assists: 8

Steals: 5 Blocks: 3 Minutes: 43

#### **Erykah Davenport** 6-2 | F/C | Jr. Decatur, Ga.

#### Points: 16 Rebounds: 15 Assists: 2

#### **CAREER HIGHS** Steals: 5 Blocks: 5 Minutes: 34

## ROSTER BREAKDOWN

NUMERI	ICAL ROSTER				
NO.	NAME	POS	HT	CL	HOMETOWN / LAST SCHOOL
0	Keyanna Harris	F	6-0	Jr.	Riviera Beach, Fla. / William T. Dwyer
1	Laura Cornelius	G	5-8	So.	Groningen, Netherlands / Caland Lyceum
3	Jessica Thomas	G	5-6	Sr.	Gainesville, Fla. / Buchholz
4	Shaneese Bailey	G/F	5-9	RJr.	Callahan, Fla. / Florida Atlantic / University Christian School
5	Nigia Greene	G	5-10	Sr.	Atlanta, Ga. / St. Francis
12	Sarah Mortensen	G/F	6-1	Fr.	Copenhagen, Denmark / Long Island Luthern (N.Y.)
15	Neydja Petithomme	G	5-8	Jr.	Boca Raton, Fla. / Auburn / Grandview Prep
20	Keyona Hayes	F	6-1	RSr.	Marietta, Ga. / St. Francis
21	Emese Hof	F/C	6-3	So.	Utrecht, Netherlands / Caland Lyceum
22	Zada Williams	F/C	6-2	So.	Babson Park, Fla. / Lake Wales
23	Adrienne Motley	G	5-9	Sr.	Newport News, Va. / Woodside
25	Khaila Prather	F	6-1	Jr.	Upper Marlboro, Md. / Riverdale Baptist
30	Erykah Davenport	F/C	6-2	Jr.	Decatur, Ga. / Tucker
51	Serena-Lynn Geldof	С	6-6	Fr.	Ostend, Belgium / KA Redingenhof Leuven
ALDUAD	BETICAL ROSTER				
NO.	NAME	POS	HT	CL	HOMETOWN / LAST SCHOOL
4	Shaneese Bailey	G/F	5-9	RJr.	Callahan, Fla. / Florida Atlantic / University Christian School
1	Laura Cornelius		5-8	So.	Groningen, Netherlands / Caland Lycecum
30	Ervkah Davenport	F/C	6-2	Jr.	Decatur, Ga. / Tucker
51	Serena-Lynn Geldof	C	6-6	Fr.	Ostend, Belgium / KA Redingenhof Leuven
5	Nigia Greene	G	5-10	Sr.	Atlanta, Ga. / St. Francis
0	Keyanna Harris	F	6-0	Jr.	Riviera Beach, Fla. / William T. Dwyer
20	Keyona Hayes	F	6-1	RSr.	Marietta, Ga. / St. Francis
21	Emese Hof	F/C	6-3	So.	Utrecht, Netherlands / Caland Lyceum
12	Sarah Mortensen	G/F	6-1	Fr.	Copenhagen, Denmark / Long Island Luthern (N.Y.)
27	Adrienne Motlev				
23	Adiletitle Piolicy	G	5-9	Sr.	Newport News, Va. / Woodside
15	Neydja Petithomme	G G	5-9 5-8	Sr. Jr.	Boca Raton, Fla. / Auburn / Grandview Prep
					Boca Raton, Fla. / Auburn / Grandview Prep
15	Neydja Petithomme	G	5-8	Jr.	
15 25	Neydja Petithomme Khaila Prather	G F	5-8 6-1	Jr. Jr.	Boca Raton, Fla. / Auburn / Grandview Prep Upper Marlboro, Md. / Riverdale Baptist

Head Coach: Katie Meier (Duke '89 [B.A] & '90 [M.A.], 12th season)

Assistant Coach: Octavia Blue (Miami '98, fifth season) Assistant Coach: Tia Jackson (Iowa '95, second season)

Assistant Coach: Fitzroy Anthony (Palm Beach Atlantic '08, second season)

**Director of Basketball Operations & Special Projects:** Margie Gill (Florida '03, third season)

**Director of Basketball Operations / Coordinator of Recruiting:** Lonnette Hall (Cal State Northridge '94, 10th season)

**Special Assistant:** Sarah Smoak (Lynchburg '06, second season)

Coordinator of Video Services: Michael Whalen (Ohio State '16, first season)

Coordinator of Program & Player Development: Michaela Mabrey (Notre Dame' 16, first season)

Athletic Trainer: Natalie Fontela (Miami '13, second season)

Strength & Conditioning Coach: Tyler Farwell (Illinois State '10, second season)

#### RETURNEES

No. 0	Keyanna Harris
No. 1	Laura Cornelius
No. 3	Jessica Thomas
No. 5	Nigia Greene
No. 20	Keyona Hayes
No. 21	Emese Hof
No. 22	Zada Williams
No. 23	Adrienne Motley
No. 25	Khaila Prather
No. 30	Erykah Davenport

#### **NEWCOMERS**

Shaneese Bailey (sat 2015-16 as a transfer) No. 4

No. 12 Sarah Mortensen

No. 15 Neydja Petithomme (sat 2015-16 as a transfer)

No. 51 Serena-Lynn Geldof

#### FRESHMEN

No. 12 Sarah Mortensen No. 51 Serena-Lynn Geldof

#### **SOPHOMORES**

Laura Cornelius No. 1 No. 21 Emese Hof Zada Williams

#### **JUNIORS**

No. 0 Keyanna Harris No. 4 Shaneese Bailey (redshirt) No. 15 Neydja Petithomme No. 25 Khaila Prather Erykah Davenport No. 30

#### **SENIORS**

Jessica Thomas No. 3 No. 5 Nigia Greene No. 20 Keyona Hayes (redshirt) Adrienne Motley

## **GEOGRAPHIC BREAKDOWN**

#### FLORIDA

Keyanna Harris No. 0 No. 3 Jessica Thomas Shaneese Bailey No. 4 No. 15 Neydja Petithomme No. 22 Zada Williams

#### GEORGIA

No. 5 Nigia Greene No. 20 Keyona Hayes No. 30 Erykah Davenport

#### **NETHERLANDS**

No. 1 Laura Cornelius No. 21 Emese Hof

#### **BELGIUM**

No. 51 Serena-Lynn Geldof

#### DENMARK

Sarah Mortensen No. 12

#### MARYLAND

No. 25 Khaila Prather

#### VIRGINIA

No. 23 Adrienne Motley

#### PRONUNCIATION GUIDE

Katie Meier: MY-Urr Shaneese Bailey: Shuh-NEESE Erykah Davenport: Erica Nigia Greene: Nye-ZHEE-Uh **Keyona** Hayes: Key-AH-Nuh

Keyanna Harris: Key-AH-Nuh Emese Hof: Uh-MASE-Uh HOFF

**Neydja Petithomme**: NEE-Zhuh PET-Ee-Home

Khaila Prather: KAY-Luh PRAY-Thur

Zada Williams: ZAY-Duh

## **PLAYER SPOTLIGHTS**



#O KEYANNA HARRIS
JR • F • 6-0 • Riviera Beach, Fla.

	GP-GS	PPG	RPG	APG	MPG
2016-17	25-19	5.0	3.7	1.2	19.4
CAREER	80-19	3.0	2.1	0.7	12.4



#1 LAURA CORNELIUS SO • G • 5-8 • Groningen, Netherlands

· · · · · · · · · · · · · · · · · · ·					
	GP-GS	PPG	RPG	APG	MPG
2016-17	23-6	8.7	3.3	2.7	25.0
CAREER	56-6	6.9	2.6	2.6	23.4



#3 JESSICA THOMAS SR • G • 5-6 • Gainesville, Fla.

	GP-GS	PPG	RPG	APG	MPG
2016-17	25-25	13.9	2.3	4.0	32.0
CAREER	122-92	9.8	2.7	2.8	26.6



#4 SHANEESE BAILEY RJR • G/F • 5-9 • Callahan, Fla.

	GP-GS	PPG	RPG	APG	MPG
2016-17	25-2	3.3	1.8	0.4	10.3
CAREER	84-35	8.7	3.7	0.6	16.8



#5 NIGIA GREENE SR • G • 5-10 • Atlanta, Ga.

	GP-GS	PPG	RPG	APG	MPG
2016-17	23-0	4.5	1.2	0.7	14.0
CAREER	72-4	4.4	1.2	0.5	13.6



#12 SARAH MORTENSEN
FR • G/F • 6-1 • Copenhagen, Denmark

	GP-GS	PPG	RPG	APG	MPG
2016-17	23-0	2.6	1.9	0.5	8.3
CAREER	23-0	2.6	1.9	0.5	8.3



#15 NEYDJA PETITHOMME JR • G • 5-8 • Boca Raton, Fla.

	GP-GS	PPG	RPG	APG	MPG
2016-17	7-0	0.3	0.3	0.4	1.9
CAREER	38-16	4.6	1.8	2.7	18.3



#20 KEYONA HAYES RSR • F • 6-1 • Marietta, Ga.

	GP-GS	PPG	RPG	APG	MPG
2016-17	25-24	8.5	6.1	1.3	23.0
CAREER	121-78	8.4	5.8	1.1	21.2



#21 EMESE HOF SO • F/C • 6-3 • Utrecht, Netherlands

30 17		Olic	otreent, retireriands			
	GP-GS	PPG	RPG	APG	MPG	
2016-17	23-3	5.9	3.9	0.8	15.5	
CAREER	56-15	7.5	4.8	0.8	17.6	



#22 ZADA WILLIAMS SO • F/C • 6-2 • Babson Park, Fla.

	GP-GS	PPG	RPG	APG	MPG
2016-17	11-0	1.7	1.2	0.0	4.0
CAREER	32-0	1.8	1.5	0.2	4.7



#23 ADRIENNE MOTLEY SR • G • 5-9 • Newport News, Va.

	GP-GS	PPG	RPG	APG	MPG			
2016-17	24-24	12.9	2.8	3.0	29.5			
CAREER	121-118	14.3	3.7	2.5	30.2			



#25 KHAILA PRATHER
JR • F • 6-1 • Upper Marlboro, Md.

	GP-GS	PPG	RPG	APG	MPG
2016-17	24-0	1.2	2.4	0.0	7.9
CAREER	90-2	1.7	2.8	0.1	10.4



#30 ERYKAH DAVENPORT JR • F/C • 6-2 • Decatur, Ga.

	GP-GS	PPG	RPG	APG	MPG		
2016-17	25-22	7.1	5.0	0.4	18.3		
CAREER	91-43	5.5	4.6	0.3	16.0		



#51 SERENA-LYNN GELDOF FR • C • 6-6 • Ostend, Belgium

	GP-GS	PPG	RPG	APG	MPG
2016-17	11-0	1.5	1.5	0.0	4.7
CAREER	11-0	1.5	1.5	0.0	4.7



#### **UPCOMING CAREER MILESTONES**

**Laura Cornelius** is four assists away from 150, seven rebounds from 150 and 12 points from 400 . . . **Erykah Davenport** is three points away from 500 . . . **Keyanna Harris** is one made free throw away from 50, five minutes played from 1,000 and eight points from 250 . . . **Emese Hof** is 12 minutes played away from 1,000 . . . **Adrienne Motley** is three rebounds away from 450 and four made field goals from 650 . . . **Jessica Thomas** is four minutes played away from 3,250 and five assists from 350.

#### **POLL RANKINGS**

Below are Miami's rankings (points received in parenthesis) by week this season, with the AP Poll listed first and the Coaches Poll second.

Preseason: 14 (328) / 20 (179) ... Week 2: 22 (163) / 22 (107) ... Week 3: 21 (155) / 22 (143) ... Week 4: 18 (245) / 16 (255) ... Week 5: 14 (398) / 13 (400) ... Week 6: 13 (415) / 12 (416) ... Week 7: 11 (459) / 11 (452) ... Week 8: 11 (473) / 11 (468) ... Week 9: 14 (405) / 14 (387) ... Week 10: 14 (388) / 14 (337) ... Week 11: 14 (401) / 14 (368) ... Week 12: 17 (254) / 17 (238) ... Week 13: 16 (320) / 16 (311) ... Week 14: 16 (331) / 17 (262) ... Week 15: 16 (313) / 17 (289).

#### **STARTING LINEUPS**

- ~ Cornelius/Davenport/Hayes/Motley/Thomas: 2-1 (most recent: 11/16/16)
- ~ Davenport/Harris/Hayes/Motley/Thomas: 15-4 (most recent: 2/12/17)
- ~ Cornelius/Hayes/Hof/Motley/Thomas: 0-1 (most recent: 1/22/17)
- ~ Bailey/Cornelius/Hayes/Hof/Thomas: 1-0 (most recent: 1/26/17)
- ~ Bailey/Cornelius/Hof/Motley/Thomas: 1-0 (most recent: 1/29/17)

#### **1K CLUB**

Adrienne Motley ranks seventh all-time at Miami with 1,729 points, Jessica Thomas is No. 17 with 1,200 and Keyona Hayes checks in at No. 26 with 1,014. This is the second time in program history, joining the 1998-99 season, Miami has three active 1,000-point scorers on the same team.

#### **ACC ACTIVE LEADERBOARD**

- ~ Points: 2. Motley (1,729), 16. Thomas (1,200) and 19. Hayes (1,014)
- ~ Rebounds: 4. Hayes (704)
- ~ Assists: 7. Thomas (345) and 9. Motley (305)

#### **SENIOR CLASS & GOOD WORKS LISTS**

Two Hurricanes have been selected for lists for achievements not just limited to athletics. Adrienne Motley is one of 10 players, including one of three from the ACC, among the finalsts for the 2016-17 Senior CLASS Award. Khaila Prather was one of 64 DI players, seven of whom were in the ACC, nominated for the 2017 Allstate WBCA Good Works Team.

#### **TV TIME**

For the second straight year, all of Miami's home games are on TV. In total, 27 of Miami's 28 contests will be broadcast live–including all 16 ACC matchups–with two on ESPN2, five on RSN and one on Big Ten Network.

#### FROM OVERSEAS TO THE U

Miami has five players born outside the United States: Laura Cornelius (Netherlands), Serena-Lynn Geldof (Belgium), Emese Hof (Netherlands), Sarah Mortensen (Denmark) and Adrienne Motley (Netherlands).

#### **MAYOR JAMES**

Miami's all-time leading scorer, Tamara James, was elected mayor of Dania Beach, Fla. A three-time conference scoring leader, an ACC Legend and a four-time all-conference pick, James scored 2,406 points from 2002-06.

#### **RECORDS AGAINST 2016-17 OPPONENTS**

<b>OPPONENT</b>	RECORD	STREAK	LAST MEETING
Kentucky	1-5	L1	12/1/01, L, 60-57, away
Albany	n/a	n/a	n/a
Charlotte	1-1	W1	11/23/15, W, 77-70, away
St. John's	18-6	W8	2/10/04, W, 85-74, home
<b>Grambling State</b>	2-2	W1	12/21/08, W, 83-65, home
Texas Tech	0-2	L2	12/6/04, L, 109-49, away
Ohio State	0-2	L2	12/27/86, L, 79-75, away
Old Dominion	1-3	W1	11/17/15, W, 61-35, away
Loyola Chicago	1-0	W1	11/21/16, W, 77-50, away
FIU	34-22	W2	12/22/15, W, 83-55, home
Coppin State	3-0	W3	12/4/15, W, 78-59, home
Maine	1-2	L1	12/29/07, L, 54-53, home
Florida State	13-39	W1	3/4/16, W, 75-56, neutral (ACCT)
Pittsburgh	19-9	W2	3/3/16, W, 77-55, neutral (ACCT)
NC State	9-10	W1	12/30/15, W, 73-44, home
Notre Dame	4-17	L3	3/5/16, L, 78-67, neutral (ACCT)
Virginia Tech	16-6	W10	2/21/16, W, 67-56 (OT), home
Louisville	1-2	L2	2/25/16, L, 79-51, home
Syracuse	18-7	L1	2/1/16, L, 57-51, home
North Carolina	7-13	W1	1/17/16, W, 76-61, away
<b>Boston College</b>	25-17	W2	2/4/16, W, 67-62, away
Wake Forest	9-8	W1	1/14/16, W, 71-60, home
Virginia	7-9	L1	1/3/16, L, 76-56, away
Clemson	9-6	W2	1/10/16, W, 83-49, away
Duke	2-12	W1	2/7/16, W, 61-53, home
Georgia Tech	13-13	W2	2/11/16, W, 58-55, away
All information is as of	the start of the 20	016-17 season	

tion is as of the start of the 2016-17 season

#### **300 WINS AND GOING STRONG**

With a 79-56 win at Wake Forest on Feb. 2, Katie Meier earned career victory No. 300. One of two coaches with over 200 wins at Miami, she has led the Hurricanes to a 176-79 (.690) mark since 2009-10, including 154-65 (.703) since 2010-11.

#### **HEADED TO THE HALL**

Katie Meier has been named a part of the University of Miami Sports Hall of Fame's Class of 2017. Meier, who will be the third head coach in program history inducted, is joined by Ryan Braun, Jeremy Shockey and six others in the class.

#### **MEIER'S PROCANES**

Seventeen of Katie Meier's players at Miami have played professionally: Diane Barnes, Maria Brown, Charmaine Clark, LaToya Drake, Tamara James (WNBA), Shenise Johnson (WNBA), Suriya McGuire, Laura Quevedo, Maurita Reid, Necole Sterling, Morgan Stroman, Renee Taylor, Carla Williams, Jassany Williams, Riquna Williams (WNBA), Shawnice Wilson and Stefanie Yderstrom.

#### **MIAMI IN THE PRESEASON POLLS**

At No. 14 in the AP Poll and No. 20 in the Coaches Poll, Miami received its highest preseason national rankings since checking in at No. 7 in both polls in 2011. The Hurricanes were voted as high as No. 11 in the AP Poll and were in the top 19 on 31 of the 33 ballots. The last time Miami was nationally ranked entering a season was in 2012, when it was No. 24 in the AP Poll and No. 23 in the Coaches Poll.

#### **MOTLEY'S EARLY ACCOLADES**

Adrienne Motley was tabbed as a Preseason First Team All-ACC pick by both the Blue Ribbon Panel and the ACC Coaches for the second year in a row. She was also chosen as a College Sports Madness Preseason Fourth Team All-American and was named to the Naismith Trophy and the Nancy Lieberman Award preseason watch lists, as well as the Wooden Award Preseason Top 30.

#### IN THE RECORD BOOKS

In 2015-16, three Hurricanes combined to post four top-10 single-season marks in the Miami record books across three statistical categories. Emese Hof's 54.2 field goal percentage placed fourth on Miami's list, while Keyona Hayes' 53.5 percent clip ranked eighth. Those marks were also fifth and eighth, respectively, in the ACC last year. Laura Cornelius registered a 42.3 3-point percentage, good for the third-best mark by a Hurricane and the third-best figure in the ACC in 2015-16. Also, Hof's 42 blocks put her No. 10 on Miami's single-season leaderboard, while her 1.3 blocks per game ranked No. 11 in the conference last season.

#### A YEAR TO REMEMBER

The 2015-16 season was the top combined season ever between Miami's men's and women's basketball programs. Together, they went 51-17, setting a school record for combined victories and winning percentage (.750). It was the third time, joining 1997-98 and 2012-13, both reached the NCAA Tournament the same year. Miami was one of 10 schools to have both teams conclude 2015-16 ranked in the USA TODAY Coaches Poll, checking in at No. 8 and No. 24, respectively. The men had the second-most wins in a season in program history, while the women tied for the fifth-most.

#### **WATSCO CENTER**

After 13-plus years as the BankUnited Center, Miami's on-campus arena is now the Watsco Center. Watsco, Inc., based in Miami, is traded on the NYSE and is the largest distributor of air conditioning, heating and refrigeration products with annual sales of more than \$4 billion, 5,000 employees and 563 locations in North America. Watsco has provided funding to Miami since the 1990s through its "Watsco's Kids" program, giving kids in the community free access to performance arts, sports and other events at UM.

#### **FACILITY UPGRADES**

The Miami basketball facility is undergoing a \$1.7 million renovation. The project features upgrades to the locker rooms, student-athlete lounges, office spaces, weight room and practice facility hallways. It is being split into two phases, with the second part to begin following the season. The coaches' offices and hallways of the facility will feature highlights from great moments in program history, plus photos of select stars from both the men's and women's teams. Also on display will be large-scale images of UM's ProCanes, as well as the newest Miami adidas gear. The players' lounge will have a gaming center with couches and televisions. The walls of the practice facility will show photos of celebrity Canes fans throwing up the U. Student-athletes will have custom lockers and the sound system in the locker room, lounges and coaches' offices will be upgraded, too.

#### **EXTENSION, DONATION, CHALLENGE**

On Oct. 13, 2014, Katie Meier received a contract extension from Miami that runs through 2020-21. Upon signing the deal, Meier announced plans to contribute \$75,000 back to the school towards women's athletics and she challenged the UM and South Florida communities to donate, too.

#### AP PRESEASON POLL

The Hurricanes are scheduled to play seven games this season against teams ranked in the top 20 of the preseason Associated Press Poll, with five of them on the road. Below is the preseason AP Poll, with Miami's 2016-17 opponents listed in hold

listea	in bold.
1.	Notre Dame
2.	Baylor
3.	Connecticut
4.	South Carolina
5.	Louisville
6.	Maryland
7.	Ohio State
8.	Texas
9.	UCLA
10.	Mississippi State
11.	Stanford
12.	Florida State (two meetings)
13.	Tennessee
T-14.	Miami
T-14.	Syracuse
16.	Oklahoma
17.	Washington
18.	Arizona State
19.	Kentucky

DePaul
 West Virginia
 Indiana

Florida

20.

24. Missouri25. Oregon State

In addition, the Hurricanes will play four games, including three on the road, against teams that received votes in the preseason USA TODAY Coaches Poll and/or preseason AP Poll: Duke, Georgia Tech, NC State and St. John's.

#### **NEW AT THE U**

After having six new staff members last year, including two assistant coaches, Miami has just two newcomers in 2016-17. Michael Whalen joins the Hurricanes as the coordinator of video services, while former Notre Dame standout Michaela Mabrey is now the coordinator of program & player development.

#### **2015-16 STANDINGS**

Miami finished in fifth place in the ACC last season, one spot above where it was picked in the preseason poll by both the Blue Ribbon Panel and the ACC Coaches. It marked the sixth straight year the Hurricanes went at least .500 in ACC play and ended the season top eight of the standings.

1.	Notre Dame	16-0
2.	Louisville	15-1
3.	Syracuse	13-3
4.	Florida State	13-3
5.	Miami	10-6
6.	NC State	10-6
7.	Georgia Tech	8-8
8.	Duke	8-8
9.	Virginia	6-10
10.	Wake Forest	6-10
11.	Virginia Tech	5-11
12.	Pittsburgh	4-12
13.	North Carolina	4-12
14.	Boston College	2-14
15.	Clemson	0-16

#### **ACC PRESEASON POLL**

Miami was picked to finish fifth in the ACC this year by the Blue Ribbon Panel and the ACC Coaches. It is the highest the team has been tabbed since 2011-12, when it was chosen in the top spot and went on to finish second. Below are the preseason polls from both outlets, with the number of points and first place votes received.

#	BRP	COACH
1.	ND (795, 44)	ND (221, 13)
2.	UL (758, 8)	UL (209, 1)
3.	FS (674, 2)	FS (194, 1)
4.	SU (646)	SU (178)
5.	UM (584)	UM (162)
6.	DU (516)	DU (144)
7.	ST (479)	ST (132)
8.	NC (415)	GT (110)
9.	GT (376)	NC (108)
10.	VA (296)	VA (85)
11.	WF (264)	WF (74)
12.	VT (224)	VT (72)
13.	UP (209)	BC (48)
14.	BC (176)	UP (47)
15.	CU (68)	CU (16)

### **MONEY MOT**

Adrienne Motley was one of three players to finish 2015-16 in the top 10 in the ACC in PPG (15.7, sixth), 3P% (36.5, ninth) and FT% (76.7, 10th). In 2014-15, she was the lone player in the ACC top 15 in PPG, 3P%, FT% and FG%.

#### WELCOME TO THE U

Miami's 2017 signing class is one of the best in program history and includes five highly-touted prospects. The group is ranked as a top-17 class by both ProspectsNation.com and espnW HoopGurlz. Three of Miami's signees are four-star, top-90 recruits according to both outlets, while all of them are four-star, top-125 players on at least one site.

- ~ Endia Banks, 5-9, Guard, Duluth, Ga. ProspectsNation: 4 stars, No. 53 . . . espnW: 3 stars, unranked
- ~ Mykea Gray, 5-6, Guard, Upper Marlboro, Md. ProspectsNation: 4 stars, No. 60 . . . espnW: 4 stars, No. 70
- ~ Kelsey Marshall, 5-9, Guard, Davie, Fla. ProspectsNation: 4 stars, No. 90 . . . espnW: 4 stars, No. 81
- ~ Taylor Mason, 5-9, Guard, Decatur, Ga. ProspectsNation: 4 stars, No. 82 . . . espnW: 4 stars, No. 66
- ~ Rebecca Ripley, 6-0, Wing/Forward, Stratham, N.H. ProspectsNation: 4 stars, No. 125 . . . espnW: 3 stars, unranked ACC top 15 in PPG, 3P%, FT% and FG%.

#### **QUICK FACTS**

**UNIVERSITY INFORMATION** Coral Gables, Fla. Location **Enrollment** 16.818 Founded 1925 Nickname Hurricanes Colors Orange (PMS 1665), Green (PMS 3435) and White President Dr. Julio Frenk **Director of Athletics** Blake James Conference Atlantic Coast Conference Arena / Capacity Watsco Center / 7,972

**COACHING STAFF** 

**Press Row** 

**Ticket Office Phone** 

Katie Meier (Duke, 1989 [B.A.], 1990 [M.A.]) **Head Coach** Record at Miami 226-149 (12th season) **Career Record** 302-194 (16th season) **Assistant Coach** Octavia Blue (Miami '98, fifth season) **Assistant Coach** Tia Jackson (Iowa '95, second season) **Assistant Coach** Fitzroy Anthony (Palm Beach Atlantic '08, second season) **Director of Ops / Coordinator of Recruiting** Lonnette Hall (Cal State Northridge '94, 10th season) **Director of Ops & Special Projects** Margie Gill (Florida '03, third season) **Special Assistant** Sarah Smoak (Lynchburg '06, second season) **Coordinator of Video Services** Michael Whalen (Ohio State '16, first season) Coordinator of Program & Player Development Michaela Mabrey (Notre Dame '16, first season) Natalie Fontela (Miami '13, second season) **Athletic Trainer Strength & Conditioning Coach** Tyler Farwell (Illinois State '10, second season)

#### PROGRAM INFORMATION

First Year of Basketball		1972-73									
All-Time Record		732-523 (.583)									
All-Time ACC Record		91-102 (.472)									
NCAA Tournament Appeara	nces	11 (1989, '92, '93, '98, 2003, '04, '11, '12, '13, '15, '16)									
Last NCAA Tournament Opp	onent	South Dakota State, 2016 (L, 74-71, First Round)									
WNIT Appearances			Six (1990,	'99, 2002, '06	5, '10, '14)						
Last WNIT Opponent			Stetson, 2014	(L, 70-63, Firs	t Round)						
2015-16 Overall Record					24-9						
Home / Away / Neutral				13-3 /	8-3 / 3-3						
ACC Record / Finish				1	0-6 / 5th						
Letter Winners Returning /	Lost				10 / 1						
Starters Returning / Lost					4 /1						
Newcomers					4						
RETURNING STARTERS	CL	POS	PPG	RPG	APG						
Erykah Davenport	Jr.	F/C	6.2	5.2	0.4						
Keyona Hayes	RSr.	F	9.1	5.5	1.5						
Adrienne Motley	Sr.	G	15.7	3.6	2.5						
Jessica Thomas	Sr.	G	11.7	3.7	3.6						
KEY LOSSES		POS	PPG	RPG	APG						
Michelle Woods (graduation)		G	6.5	3.6	3.1						
RETURNING NUMBERS		AVG		PCT							
Points		64.2		.908							
Rebounds		36.1		.908							
Assists		12.5		.804							
Blocks		3.1		.904							
Steals		8.4		.866							
Starts		132 of 165 .800									
NEWCOMERS		POS	HT	CL							
Shaneese Bailey		G/F	5-9	RJr.							
Serena-Lynn Geldof		C	6-6	Fr.							
Sarah Mortensen		G/F	6-1	Fr.							
Neydja Petithomme		G	5-8	Jr.							

#### SEVEN STRAIGHT POSTSEASON BERTHS

Miami has now made the postseason in each of the last seven years, more than doubling the program's prior top streak of three. Below are the results from each of those tournaments, as well as the team's final record each season.

**2009-10:** WNIT Finals (22-14, 4-10 ACC)

**2010-11:** NCAA Tournament Second Round (28-5, 12-2 ACC)

**2011-12:** NCAA Tournament Second Round (26-6, 14-2 ACC) **2012-13:** NCAA Tournament First Round (21-11, 11-7 ACC)

**2013-14:** WNIT First Round (16-15, 8-8 ACC)

**2014-15:** NCAA Tournament Second Round (20-13, 8-8 ACC) **2015-16:** NCAA Tournament First Round (24-9, 10-6 ACC)

#### THE LAST TIME IT HAPPENED...

TEAM SCORING

 Miami scored 100+ points
 100 vs. North Carolina (1/26/17)

 An opponent scored 100+ points
 111 by [1/1] Maryland (1/10/07)

 Miami scored 90-99 points
 94 at [9/10] Ohio State (12/1/16)

 An opponent scored 90-99 points
 90 by [3/3] Notre Dame (2/14/16)

 Miami scored 80-89 points
 81 vs. Clemson (2/12/17)

 An opponent scored 80-89 points
 80 by [5/5] Florida State (2/6/17)

MARGIN OF VICTORY

1-800-GO-CANES

305-284-2111

 Miami won by 50+ points
 51 vs. Illinois State (11/28/14)

 An opponent won by 50+ points
 58 by [1/1] Maryland (1/10/07)

 Miami won by 40-49 points
 40 vs. Coppin State (12/19/16)

 An opponent won by 40-49 points
 40 by [5/5] Maryland (1/31/08)

 Miami won by 30-39 points
 32 at Pittsburgh (1/2/17)

 An opponent won by 30-39 points
 33 by [RV/24] Syracuse (1/22/17)

**O**VERTIME

Miami won in overtime 94-89 (OT) at [9/10] Ohio State (12/1/16) Miami lost in overtime 72-67 (OT) vs. Florida State (3/6/14)

RANKINGS

Miami defeated a ranked opponent
Miami lost to a ranked opponent
Miami defeated a top 11-15 opponent
Miami lost to a top 11-15 opponent
Miami defeated a top 6-10 opponent
Miami lost to a top 6-10 opponent
Miami defeated a top 5 opponent
Miami lost to a top 5 opponent

82-75 vs. [15/16] Virginia Tech (1/11/17) 80-71 at [5/5] Florida State (2/6/17) 82-75 vs. [15/16] Virginia Tech (1/11/17) 70-67 at [12/12] Florida State (2/28/16) 94-89 (OT) at [9/10] Ohio State (12/1/16) 63-59 at [9/8] Louisville (1/15/17) 78-63 vs. [4/4] Notre Dame (1/8/15) 80-71 at [5/5] Florida State (2/6/17)

POINTS

A UM player scored 40+ points
An opponent scored 40+ points
A UM player scored 30-39 points
A UM player scored 30-39 points
An opponent scored 30-39 points
An opponent scored 30-39 points
37 by Ty Marshall of Georgia Tech (2/24/13)

REBOUNDS

A UM player had 20+ rebounds
An opponent had 20+ rebounds
A UM player had 15-19 rebounds
An opponent 15-19 rebounds

Assists

A UM player had 10+ assists 10 by Riquna Williams at Cornell (12/21/09) An opponent had 10+ assists 11 by Emily Pollock of Austin Peay (11/28/08)

Steals

Facebook

**Mailing Address** 

A UM player had 5+ steals 5 by Erykah Davenport vs. Clemson (2/12/17) An opponent had 5+ steals 5 by Kyley Simmons of Illinois (12/2/15)

**BLOCKED SHOTS** 

A UM player had 5+ blocks 5 by Erykah Davenport at Loyola Chicago (11/21/15) An opponent had 5+ blocks 6 by Brianna Turner of Notre Dame (2/14/16)

#### ATHLETICS COMMUNICATIONS

Assistant Director of Communications (Women's Basketball Primary) Alex Schwartz Phone C: 609-802-3674 / O: 305-284-3249 **Fmail** alexschwartz@miami.edu Twitter @AlexJSchwartz Communications Assistant (Women's Basketball Secondary) Kevin Ivany Phone / Email C: 848-480-3783 / ksi9@miami.edu Athletics Website HurricaneSports.com Twitter @CanesWBB | @MiamiHurricanes **Coach Meier Twitter** @CoachKatieMeier Instagram @CanesWBB | @Miami Hurricanes

/CanesWBB | /MiamiHurricanes

5821 San Amaro Drive, Coral Gables, FL 3314



#### **Miami Combined Team Statistics (2015-16 Final)** All games

RECORD:	OVERALL	HOME	AWAY	NEUTRAL
ALL GAMES	24-9	13-3	8-3	3-3
CONFERENCE	10-6	5-3	5-3	0-0
NON-CONFERENCE	14-3	8-0	3-0	3-3

					Total		3-Poir	nt	F-Thro	W		Rebou	ınds									
##	Player	gp-gs	min	avg	fg-fga	fg%	3fg-fga	3fg%	ft-fta	ft%	off	def	tot	avg	pf	dq	а	to	blk	stl	pts	avg
23	Adrienne Motley	33-33	1001	30.3	191-440	.434	58-159	.365	79-103	.767	56	63	119	3.6	53	0	84	51	2	53	519	15.7
03	Jessica Thomas	33-33	1044	31.6	139-363	.383	64-181	.354	45-73	.616	12	110	122	3.7	54	1	120	62	6	50	387	11.7
20	Keyona Hayes	33-31	792	24.0	130-243	.535	6-18	.333	35-52	.673	65	118	183	5.5	67	0	51	57	10	42	301	9.1
21	Emese Hof	33-12	631	19.1	117-216	.542	0-1	.000	50-81	.617	73	107	180	5.5	88	1	24	57	42	25	284	8.6
10	Michelle Woods	33-33	847	25.7	75-233	.322	30-117	.256	34-43	.791	22	98	120	3.6	78	1	101	76	11	43	214	6.5
30	Erykah Davenport	33-21	591	17.9	83-162	.512	0-1	.000	37-72	.514	53	119	172	5.2	80	3	14	53	25	31	203	6.2
01	Laura Cornelius	33-0	738	22.4	66-167	.395	47-111	.423	8-10	.800	14	53	67	2.0	55	1	84	56	1	23	187	5.7
00	Keyanna Harris	32-0	361	11.3	33-87	.379	1-18	.056	26-39	.667	25	37	62	1.9	45	0	19	27	7	22	93	2.9
05	Nigia Greene	16-0	164	10.3	16-56	.286	11-38	.289	3-6	.500	1	9	10	0.6	3	0	6	7	0	9	46	2.9
25	Khaila Prather	33-2	351	10.6	24-67	.358	0-0	.000	14-35	.400	38	50	88	2.7	48	0	5	40	9	16	62	1.9
22	Zada Williams	21-0	105	5.0	16-33	.485	0-0	.000	6-16	.375	16	18	34	1.6	14	0	6	5	1	7	38	1.8
	Team										85	68	153					23				
	Total	33	6625		890-2067	.431	217-644	.337	337-530	.636	460	850	1310	39.7	585	7	514	514	114	321	2334	70.7
	Opponents	33	6625		734-1910	.384	159-503	.316	376-572	.657	416	819	1235	37.4	540	-	381	624	110	239	2003	60.7

TEAM STATISTICS	UM	OPP	Date	Opponent		Score	Att.
SCORING	2334	2003	11/13/	5 WRIGHT STATE	W	80-67	4034
Points per game	70.7	60.7	11/15/	5 BETHUNE-COOKMAN	W	55-47	718
Scoring margin	+10.0	-	11/17/	5 at Old Dominion	W	61-35	2576
FIELD GOALS-ATT	890-2067	734-1910	11/21/		W	77-50	221
Field goal pct	.431	.384	11/23/	5 at Charlotte	W	77-70	720
3 POINT FG-ATT	217-644	159-503	% 11/27/ <sup>-</sup>	5 MILWAUKEE	W	77-38	631
3-point FG pct	.337	.316	% 11/29/ <sup>-</sup>	5 LA SALLE	W	86-58	570
3-pt FG made per game	6.6	4.8	^ 12/02/ <sup>-</sup>	5 ILLINOIS	W	73-64	910
FREE THROWS-ATT	337-530	376-572	12/04/	5 COPPIN STATE	W	78-59	616
Free throw pct	.636	.657	12/06/	5 UMASS LOWELL	W	84-53	556
F-Throws made per game	10.2	11.4	@ 12/19/ <sup>-</sup>	5 vs #4/4 Baylor	L	81-88	1789
REBOUNDS	1310	1235	@ 12/20/		W	89-75	1367
Rebounds per game	39.7	37.4	12/22/	5 FIU	W	83-55	650
Rebounding margin	+2.3	-	* 12/30/ <sup>-</sup>	5 NC STATE	W	73-44	857
ASSISTS	514	381	* 01/03/	6 at Virginia	L	56-76	3656
Assists per game	15.6	11.5	* 01/07/ <sup>-</sup>	6 PITTSBURGH	W	79-55	629
TURNOVERS	514	624	* 01/10/	6 at Clemson	W	83-49	733
Turnovers per game	15.6	18.9	* 01/14/	6 WAKE FOREST	W	71-60	606
Turnover margin	+3.3	-	* 01/17/ <sup>-</sup>	6 at North Carolina	W	76-61	2761
Assist/turnover ratio	1.0	0.6	* 01/24/	6 #14/13 FLORIDA STATE	L	58-69	2313
STEALS	321	239	* 01/28/	6 at Virginia Tech	W	57-45	1447
Steals per game	9.7	7.2	* 02/01/	6 SYRACUSE	L	51-57	745
BLOCKS	114	110	* 02/04/	6 at Boston College	W	67-62	406
Blocks per game	3.5	3.3	* 02/07/ <sup>-</sup>	6 DUKE	W	61-53	1293
ATTENDANCE	18686	56550	* 02/11/ <sup>-</sup>	6 at Georgia Tech	W	58-55	975
Home games-Avg/Game	16-1168	11-2417	* 02/14/ <sup>-</sup>	6 at #3/3 Notre Dame	L	69-90	9149
Neutral site-Avg/Game	-	6-4994	* 02/21/ <sup>-</sup>	6 VIRGINIA TECH	Wot	67-56	2180
			* 02/25/ <sup>-</sup>	6 #10/10 LOUISVILLE	L	51-79	1378
Score by Periods 1st	2nd 3rd 4t		* 02/28/ <sup>-</sup>	6 at #12/12 Florida State	L	67-70	3945
Miami 552	582 587 59		+ 03/03/	6 vs Pittsburgh	W	77-55	8790
Opponents 496	473 527 50	1 6 2003	+ 03/04/	6 vs #14/10 Florida State	W	74-56	8548
			+ 03/05/	6 vs #2/3 Notre Dame	L	67-78	6361
			001101				0 4 0 0

! 03/19/16

vs South Dakota State

71-74

3106

<sup>\* =</sup> Conference game
% = Miami Thanksgiving Classic (Coral Gables, Fla.)
^ = Big Ten/ACC Challenge
@ = Florida Sunshine Classic (Winter Park, Fla.)

<sup>+ =</sup> ACC Tournament (Greensboro, N.C.)

<sup>! =</sup> NCAA Tournament (Stanford, Calif.)



# HEAD COACH KATIE MEIER

12TH SEASON | DUKE, 1989 (B.A.) | DUKE, 1990 (M.A.)

#### Hometown: Wheaton, III. | Head Coach: Charlotte, 2001-05 | Miami, 2005-present

#### **MEIER'S CAREER**

**Assistant Coach** 

1993-94 UNC Asheville 1994-99 Tulane Associate Head Coach

1999-2001

**Head Coach** 

2001-05 Charlotte 2005-pres. Miami

Tulane

#### **EDUCATION**

Wheaton Central High School, 1985 Duke University, 1989 B.A. English (Literature) Duke University, 1990 M.A. English (Teaching English)

#### **NCAA APPEARANCES**

2003 - Charlotte

2011 - Miami

2012 - Miami

2013 - Miami

2015 - Miami

2016 - Miami

#### **WNIT APPEARANCES**

2004 - Charlotte

2005 - Charlotte

2006 - Miami 2010 - Miami

2014 - Miami

#### **PLAYING CAREER**

Wheaton Central High School, 1981-85 Duke University, 1985-90 BBC Mini-Flat Waregem (Belgium), 1990-93

#### **MISCELLANEOUS**

ACC Rookie of the Year, 1986
GTE Academic All-American, 1988
First Team All-ACC, 1990
Kodak/WBCA District All-American, 1990
Duke Hall of Honor Inductee, 2002
C-USA Coach of the Year, 2003
WBCA Region 4 Coach of the Year, 2003
ACC Tournament Legend, 2006
ACC Coach of the Year, 2011
WBCA Region 2 Coach of the Year, 2011
AP National Coach of the Year, 2011
USA Basketball Coach of the Year, 2013

#### **PERSONAL**

Hometown: Wheaton, III.

Katie Meier completed her 11th season as the head coach of the Hurricanes' women's basketball program in 2015-16. A well-known and respected figure in women's basketball, Meier has worked tirelessly to put her mark on Miami's program and to build a winning tradition.

In 2015-16, Meier guided her team to a seventh consecutive postseason, a fifth trip to the NCAA Tournament in the last six years, and a sixth 20-plus win season in the last seven years, all extending program records. The Hurricanes finished with a 24-9 record to tie for the fifth-most wins in a single campaign in program history.

In January 2014, Meier was named a co-recipient of the 2013 USA Basketball National Coach of the Year award after leading the USA U19 team to a gold medal and perfect 9-0 record at the 2013 FIBA U19 World Championship.

All of her hard work was rewarded after the 2010-11 season when she was named the Associated Press National Coach of the Year - sharing the award with Connecticut's Geno Auriemma and Stanford's Tara VanDerveer.

That season, Meier led the Hurricanes into the NCAA tournament for the first time since 2004 and their win over Gardner-Webb in the first round was the first tournament win for Miami since 1993. The Canes entered the 2010-11 season with high internal expectations, but were picked eighth in the Preseason ACC Poll after a season in which they were the No. 12 seed in the ACC Tournament.

However, the Hurricanes exceeded all of the outside expectations and, at one point, won 17 straight games. They were a perfect 20-0 inside the BankUnited Center and finished 12-2 in ACC play - earning their first regular season conference title since joining the league in 2004. As a reward, Meier was named the ACC Coach of the Year and later would be selected as the WBCA/RUSSELL ATHLETIC Region 2 Coach of the Year, as voted on by her peers.

Meier continued that success into the 2011-12 season, a year in which the Canes accomplished many firsts for the program. Miami defeated Maryland - the eventual ACC Tournament champ - twice during the regular season, the first when the Terrapins were ranked fifth in the nation. It was the first time in program history that the Hurricanes had defeated a top-five team. Later in the year, UM ascended to its highest ranking ever, also at No. 5.

The Hurricanes have proved to be formidable on the court in the BankUnited Center, as the 2011-12 season saw Miami go undefeated at home for the second consecutive season. Their 16-0 mark on the year pushed the Canes record home win streak to 40 straight games. Only Stanford ended the season with a longer active streak.

For her dedication to the University of Miami and the athletic department, Meier was signed to a two-year contract extension, securing the Wheaton, Ill., native through the 2017-18 season. Prior to the 2014-15 season, Meier received another extension, through the 2020-21 campaign, and donated \$75,000 back to the school to go towards women's athletics as well as challenged to community to contribute too.

Five people who have been assistants for Meier during her head coaching career have gone on to earn Division I head coaching positions: Lynn Bria (Stetson), Amanda Butler (Florida), Darrick Gibbs (North Florida), Carolyn Kieger (Marquette) and Stephanie McCormick (Western Carolina). Additionally, 17 of Meier's players at Miami have signed professional contracts after their college careers.

Through the 2015-16 season, Meier has a career record of 283-188, including a 207-143 mark at Miami.

#### A New Era

Hired April 19, 2005, Meier was appointed by then-Miami AD Paul Dee in front of national and local media, fans, alumni and support staff, signifying the beginning of a new era.

Following an unprecedented career as one of the greatest athletes to ever play in the Atlantic Coast Conference, Meier quickly established herself in the coaching ranks. Following an impressive four-year tenure as the head coach at Charlotte where she helped bring the 49er program into national prominence, Meier made it clear

<b>MEIER'S CARE</b>	<b>ER RECORD</b>	S	
School	Years	Overall	Conference
Charlotte	2001-05	76-45	36-20
Miami	2005-pres.	226-149	87-92
Overall	16	302-194	123-112

that her goal was to make Miami one of the premier women's basketball programs in the country.

#### **Creating a Winning Program**

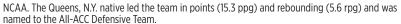
In her first season, Meier wasted little time in making the first steps towards those goals. After receiving little attention in the ACC preseason polls, the Hurricanes posted an impressive overall record of 17-13. They fought through a conference that would send nine teams to the postseason, including three to the NCAA Final Four. Miami finished with a sixth-place, 6-8 record in ACC play en route to earning a berth into the second round of the 2006 Women's National Invitation Tournament.

During the season, Miami posted wins over ranked teams such as No. 25 Mississippi, No. 21 Boston College and No. 25 Virginia Tech, and nearly knocked off then-No. 1 Duke in double overtime. The Hurricanes also recorded wins over two eventual conference champions in Hartford (America East) and Oakland (Mid-Continent). Under Meier's direction, in 2005-06, standout Tamara James produced one of the greatest seasons ever seen by a UM player, becoming the Miami's all-time leading scorer. James was selected with the eighth overall pick in the 2006 WNBA Draft by the Washington Mystics.

In Meier's second season in 2006-07, the Hurricanes got off to a strong start, winning seven of their first eight games-including a 79-70 win over Indiana to claim the UM Thanksgiving Tournament title. On Dec. 1, Meier picked up her 100th career victory as the Hurricanes defeated Jackson State, 77-50. However, with only eight healthy players to call upon by the start of the ACC schedule, Miami faced challenge after challenge competing in a league that ranked among the top-three strongest women's basketball conferences nationally and produced two of the NCAA Tournament's four No. 1 seeds in 2006-07.

Renee Taylor emerged as the ACC's leading scorer--upholding Miami's streak of producing the league's leading scorer in all three years it had been a member. The All-ACC Second Team selection set school records in single-game scoring with 42 points at Houston and becoming the 19th Hurricane to score at least 1,000 points--and just the sixth to do so in her first two seasons. In addition, transfer Maurita Reid emerged as a defensive threat, tying the school record with 10 steals versus Wake Forest and finishing among the ACC's leaders and NCAA's top 10 in steals per game.

The 2007-08 season, Meier's third with the Hurricanes, saw Maurita Reid continue her rise among the ACC elite. The senior was nothing short of impressive shooting beyond the arc and picking opponent's pockets. She hit four or more 3-pointers on 10 different occasions and finished the season with 110 steals, good for second in the conference and fifth in the



With the No. 21-ranked incoming recruiting class, Meier and the Hurricanes saw significant improvement during the 2008-09 season. The freshman class was highlighted by McDonald's All-American Shenise Johnson - out of Henrietta, N.Y. - and Riquna Williams - from nearby Pahokee, Fla.

Johnson lived up to the hype, as she was the team leader on the season in points, rebounds, assists and steals. Under Meier's guidance, Johnson was named the ACC Rookie of the Week on three occasions and was named to the ACC All-Freshmen team as well as ACC Honorable Mention. The versatile guard/forward also led the U19 USA team to a gold medal finish in the 2009 World Championships in Bangkok, Thailand.

The 2009-10 season was one of the most successful in program history. Under Meier's vision, the Hurricanes advanced to the WNIT Championship game. Miami posted a 22-14 overall record - the first 20-win campaign since the 2002-03 season and just the eighth all-time in history.

In her sophomore season, Johnson was joined by a healthy Riquna Williams and the duo racked up accolades throughout the season. Johnson was named first team All-ACC, while Williams garnered second-team honors. The tandem led Miami to a 5-1 WNIT record - the deepest postseason run in team history - with both earning all-tournament honors along the way.

Following the 2009-10 campaign, then-Miami AD Kirby Hocutt announced that Meier signed a contract extension through 2015.

"We are excited about the tremendous progress our women's basketball team achieved this past season," said Hocutt. "Coach Meier continues to assemble a special group of talented young women at the University of Miami and we look forward to the future success of our program."

Miami's success proved to be immediate, as it earned a conference regular season title in 2010-11 and returned to the NCAA Tournament for the first time in seven seasons.

Johnson and Williams proved to be the All-America candidates that they were expect to come. In fact, Johnson was named to four different All-America squads, including the prestigious WBCA/ State Farm Coaches' All-America Team. She also earned AP, USBWA and Full Court Press honors and became the second player in program history to be named the conference player of the year

(Frances Savage - BIG EAST - 1992). Johnson also garnered All-ACC Defensive Team honors for the second straight season and was named to the ACC Tournament Team. Williams, along with Johnson, was named first team All-ACC and was the conference scoring champion, pouring in 21.7 points per game.

The duo combined for seven ACC Player of the Week accolades on the season as Williams took home the award on four occasions. No other team in the league was recognized more than twice for the weekly honor.

The season also saw the emergence of sophomore forward Morgan Stroman. The 6-foot-1, 2009 McDonald's All-American matched Johnson for the team lead with 11 double-doubles on the season, as she scored 13.6 points and grabbed 8.2 rebounds per game. For her efforts she was named third team All-ACC.

Miami's success continued into the 2011-12 season. The Canes finished second in the conference standings with a record of 14-2 and were 26-6 overall. UM also defeated the eventual conference tournament champion - Maryland - both times they played in the regular season.

Seniors Shenise Johnson and Riquna Williams continued to live up to the hype of being the nation's top backcourt duo as they were second and third in the league in scoring and each were again named first team All-ACC. The accolade was the third straight honor for Johnson and the second for Williams. Johnson was also named to the All-ACC Defensive Team for the third consecutive season. Johnson earned a place on five different All-America teams, including the WBCA squad for the second straight year. Williams earned AP All-America third team recognition in her final collegiate campaign as well.

Unfortunately, Morgan Stroman suffered a season-ending injury midway through the conference schedule, leaving a seemingly insurmountable void in the lineup. However, junior guard Stefanie Yderstrom stepped up to the occasion. The native of Sweden ended the season with more 3-pointers than any other player in the league as was rewarded with a Third Team All-ACC selection.

Miami once again advanced to the NCAA Tournament as a No. 3 seed. The Canes traveled to Spokane, Wash., and defeated the No. 14 seed, Idaho State in the first round, but fell to host Gonzaga in the second.

The Hurricanes went to a school record third straight NCAA Tournament in 2012-13, earning a No. 8 seed. Miami dropped its first round contest to ninth-seeded lowa, the host school, but picked up two top-10 wins during the season. Meier's Hurricanes defeated No. 6/7 Penn State and knocked off No. 5/4 Duke on senior day, marking the first win over a team in the top four of either poll in program history and the school's first win over the Blue Devils, who went 20-1 against ACC opponents that season, including winning the ACC Tournament. Stroman averaged 12.9 points and 8.8 rebounds, while Yderstrom posted 11.7 points per game, and both received First Team All-ACC honors.

After reaching the WNIT in 2014, Meier guided the Hurricanes back to the NCAA Tournament in 2015 and the 11th-seeded Hurricanes defeated No. 6 seed Washington in the first round, before dropping their second round matchup against third-seeded lowa, the host school. The victory over the Huskies made Meier the first coach in program history to win an NCAA Tournament game in three different years.

Earlier in the 2014-15 season, Meier also led the Hurricanes to the program's first win over a team in the top four of the AP Poll. They defeated No. 4/4 Notre Dame, 78-63, the Fighting Irish's only loss in their first two years in the ACC. Sophomore guard Adrienne Motley scored 32 points in the game and went on to be named First Team All-ACC by both the Blue Ribbon Panel and the ACC Coaches after averaging 16.9 points on 49.2 percent shooting. Meier also earned her 250th career win during the season.

In 2015-16, Meier led Miami to a 24-9 record to tie for the fifth most wins in a season in program history. The Hurricanes defeated No. 14/10 Florida State, 74-56, to reach the ACC Tournament semifinals for the second time. Miami received a No. 5 seed the NCAA Tournament and made its fifth appearance in the field in the past six years.

The 2015-16 campaign also saw the Hurricanes beat both Duke and North Carolina in the same year for the first time. The victory at North Carolina was good for the 200th of Meier's tenure at Miami. Adrienne Motley was also tabbed as a consensus First Team All-ACC honoree for the second straight year, in addition to garnering WBCA All-America Team Honorable Mention recognition.

#### **Establishing Her Legacy as a Player**

Meier's success as a coach is a direct reflection of her playing career as a standout at Duke University. A four-year letter winner for the Blue Devils under head coach Debbie Leonard from 1986-90, Meier's name is scattered throughout the Duke record books.

She currently ranks among the school's all-time career leaders in scoring average (16.2 points per game), steals (232), free throws made (447) and free throws attempted (624). She is also listed among Duke's leaders in career points (1,761), field goals made (653), field goals attempted (1,283), assists (409) and rebounding average (6.1 rebounds per game). Meier wasted no time making her mark at Duke, earning ACC Rookie of the Year and Basketball Yearbook Freshman All-America honors in 1986. Meier injured her knee in 1988

during her junior season and ultimately missed the entire 1988-89 campaign while recovering.

Meier returned to Duke for her senior season in 1990 without missing a beat, earning Kodak/WBCA District 2 All-America and All-ACC first team accolades while being named the Blue Devils' most valuable player.

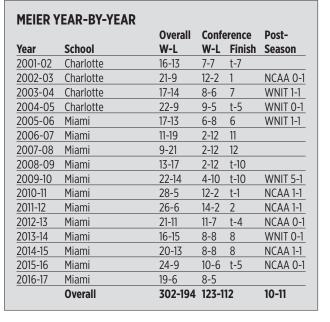
In 2002, Meier was honored by Duke for her efforts as a player when she was named to the inaugural induction class in the Blue Devils' Hall of Honor. That same year Meier was named to the Atlantic Coast Conference's 50th Anniversary Team. In 2006, she was once again honored by the conference when she was named one of 12 ACC Tournament Legends at the 2006 ACC Women's Basketball Tournament.

Meier's success on the court was only outdone by her accomplishments in the classroom. She was named to the Dean's List from 1986-88. In 1988 she also earned GTE Academic All-America Second Team honors.

After receiving a bachelor's degree in English literature with cum laude honors in 1989, Meier went on to earn a master's degree in teaching English from Duke in 1990.

Following her career at Duke, Meier moved overseas to play three seasons with BBC Mini-Flat Waregem in Belgium from 1990-93. There, she helped lead her team to three First Division regular season titles and one Belgian Cup Championship. While in Belgium, Meier also spent time teaching classes of conversational English while coaching teams of 15- to 17-year-olds.

A native of Wheaton, Ill., Meier graduated from Wheaton Central High School in 1985 and in October 2009 was inducted into her high school's athletic hall of fame.





## SHANEESE BAILEY

REDSHIRT JUNIOR | GUARD/FORWARD | 5-9

#### Callahan, Fla. | Florida Atlantic | University Christian School

- Earned the first start of her Miami career against North Carolina (1/26/17) and set a new season high in points (17), matching her total from the prior 12 games, as well as in rebounds (six), field goals made (seven) and minutes (24)
- One of four Floridians from the Orlando area and above to play for Katie Meier at Miami
- Had the highest single-game rebounding total at Florida Atlantic in of both her seasons there (15 as a freshman, 17 as a sophomore)
- Listed by Katie Meier as possibly the most athletic player she has ever coached
- Explosive, can make plays in the air and a versatile defender

As a Junior (2015-16): Transferred from Florida Atlantic University Sat out season due to NCAA transfer rules.

#### As a Sophomore at Florida Atlantic (2014-15): First Team All-C-USA ... C-USA Co-Player of the Week (12/1/14)

Played in 29 of 30 games with 28 starts and scored in double figures 25 times, including 16 games in a row . Posted 15-plus points on 16 occasions and had a stretch of three straight games with 27-plus points ... Led the team in points per game (16.2), steals (34), field goal percentage (51.3), field goals made (175), free throws made (107) and free throws attempted (138) ... Ranked second on Florida

points in the C-USA Tournament opener against Louisiana Tech (3/11).

Atlantic in rebounds per game (5.3), 3-point field goal percentage (min. 13PA per game, 35.3) and free throw percentage (77.5), as well as third in offensive rebounds (42) ...

2016-17 Opposition at Kentucky vs. Albany Charlotte at St. John's Grambling State Texas Tech at Ohio State Old Dominion Loyola Chicago at FIU Coppin State Maine Florida State at Pittsburgh at NC State Notre Dame Virginia Tech at Louisville Boston College at Wake Forest at Florida State Virginia Clemson at Duke at Virginia Tech Georgia Tech

Finished fifth in Conference USA in field goal percentage, seventh in scoring and seventh in free throw percentage, one of just two players in the

top seven of all three categories ... Set a career high with 37 minutes played in the season opener at UCF (11/14) and scored 10 points ... Tallied 16 points and seven rebounds in a victory at Bethune-Cookman (11/16) ... Posted a double-double with 26 points on 11-of-21 shooting and a career-high 17 rebounds, the most by an Owl all season, against NJIT (11/28), while setting a career high with three assists ... Scored 21 points and tied her career high with three assists in a win over Northeastern (11/29) ... Logged 17 points on 7-of-11 shooting in only 15 minutes in a victory over Webber

International (12/6) ... Netted 16 points on 7-of-9 shooting against Long Beach State (12/19) and set a career high with five steals ... Recorded a double-double against New Mexico State (12/20) with 12 points and 12 rebounds ... Poured in a career-high 29 points on a career-best 12 made field goals (12-of-18) in a victory at FIU (1/4) ... Matched her career highs in minutes (37) and points (29) on 11-of-21 shooting in a win against UAB (1/8) and also had 11 rebounds for a double-double ... Tallied 27 points and seven rebounds against Middle Tennessee State (1/10) ... Logged 14 points and

nine rebounds at Western Kentucky (1/15) ... Scored 16 points and shot 10-of-13 at the free throw line at Marshall (1/17) ... Had 25 points on 11-of-16

shooting to go along with four steals in only 18 minutes in a win over FIU (1/24) ... Netted 15 points on 7-of-11 shooting and had seven rebounds in just 18 minutes against Old Dominion (1/31) ... Recorded 24 points on 9-of-17 shooting against Louisiana Tech (2/12) ... Posted 17 points and shot 7-of-

10 at the free throw line at North Texas (2/19) ... Tallied 19 points, seven rebounds and a career-high-tying three assists against Western Kentucky

(2/26), while shooting 7-of-9 at the free throw line ... Had 19 points and seven rebounds in 34 minutes in a victory over Marshall (2/28) ... Scored 19

2014-15 (at Florida			
<u>Opposition</u>		R	<u>A</u>
at UCF	10	5	1
at Bethune-Cookman			0
Cleveland State	9	4	1
Western Illinois	6	1	0
NJIT	26		3
Northeastern	21	6	3
Webber International	17		2
at Colorado State	11		
at Long Beach State	16	1	1
vs. New Mexico State	12		
UNC-Wilmington	12	3	2
at FIU	29	4	1
UAB	29	11	0
Middle Tennessee	27	7	0
at Western Kentucky	14		1
at Marshall	16	5	1
FIU	25	4	0
Charlotte	10	6	1
Old Dominion	15	7	1
at UTEP	12	5	0
at UTSA	9	2	0
Louisiana Tech	24	3	2
Southern Miss	11	3	0
at North Texas	17	5	1
at Rice	-	-	-
Western Kentucky	19	4	3
Marshall	19	7	1
at UAB	13	3	2
at Middle Tennessee	5	2	0
vs. Louisiana Tech	19	3	1

	<u>Opposition</u>	P	R	<u>A</u>	
	at Akron	2	1	0	
	at Ohio State	4	1	2	
	Florida Memorial	15		1	
	at Western Illinois	0	1	0	
	at Cleveland State	6	4	0	
	Georgia Southern	6	6	1	
	Rhode Island	4	0	0	
	UCF	9	9	2	
	vs. Abilene Christian	5	1	1	
	at Texas Tech	0	4	0	
	vs. Jacksonville	0	0	0	
	at UNC-Wilmington	3	3	0	
	Bethune-Cookman	8	4	0	
	at East Carolina	0	1	0	
	Rice	11	5	0	
	FIU	5	3	2	
	at Old Dominion	9	4	0	
	at Louisiana Tech	0	0	0	
	North Texas	11	4	0	
	at FIU	14	10	1	
	UAB	4	2	0	
	at Tulsa	9	4	1	
	Tulane	2	0	0	
	Middle Tennessee	0	0	0	
	at Charlotte	4	1	0	
	Southern Miss	18	4	0	
	at Marshall	13	15	0	
	at UTSA	7	8	1	
	UTEP	2	2	1	
	vs. Marshall	11	7	2	
					_

# 2013-14 (at Florida Atlantic)

**Bailey Season / Career Highs** 

(Career includes two years at Florida Atlantic)

Season: 17, vs. North Carolina, 1/26/17 Career: 29, vs. UAB, 1/8/15 17, vs. North Carolina, 1/26/17

Rebounds

Season: 6, vs. North Carolina, 1/26/17 Career: 17, vs. NJIT, 11/28/14 6, vs. North Carolina, 1/26/17

Assists

Season: 2\*, vs. North Carolina, 1/26/17 Career: 3\*, vs. Western Kentucky, 2/26/15 2, vs. North Carolina, 1/26/17

Season: 2\*, vs. Grambling State, 11/25/16 Career: 5, at Long Beach State, 12/19/14 1\*, at Wake Forest, 2/2/17

Blocked Shots

Season: 1, at St. John's, 11/20/16 Career: 1\*, at St. John's, 11/20/16

ACC: N/A
Field Goals Made

Season: 7. vs. North Carolina, 1/26/17 Career: 12, at FIU, 1/4/15 7, vs. North Carolina, 1/26/17

Field Goal Attempts

Season: 10, vs. North Carolina, 1/26/17 Career: 21\*, vs. UAB, 1/8/15 10, vs. North Carolina, 1/26/17

Free Throws Made

Season: 4. at Florida State. 2/6/17 Career: 10, at Marshall, 1/17/15 4, at Florida State, 2/6/17 Free Throw Attempts

Season: 4\*, vs. Virginia, 2/9/17

Career: 13, at Marshall, 1/17/15 4\*, vs. Virginia, 2/9/17 **3-Point Field Goals Made** 

Season: N/A

Career: 2, vs. UAB, 1/8/15

ACC: N/A
3-Point Field Goal Attempts

Season: 1\*, vs. North Carolina, 1/26/17 Career: 4, vs. UAB, 1/8/15 ACC: 1\*, vs. Clemson, 2/12/17

Minutes

Season: 24, vs. North Carolina, 1/26/17 Career: 37\*, vs. UAB, 1/8/15 24, vs. North Carolina, 1/26/17

\*Recorded more than once with most recent listed

As a Freshman at Florida Atlantic (2013-14): C-USA Freshman of the Week (3/3/14) Played in all 30 games with five starts and scored double digits seven times, including in three of the final five games of the season ... Finished second on the team in field goal percentage (48.6), third in offensive rebounds (50), fourth in rebounds per game (3.6), fourth in free throws attempted (64) and fifth in free throws made (41) ... Made her college debut at Akron (11/8), scoring two points in five minutes ... Poured in 15 points on 6-of-9 shooting in just 15 minutes in a win over Florida Memorial (11/16), also recording her first career blocked shot ... Logged nine points, nine rebounds and a season-high four steals in a double overtime victory against UCF (12/13) ... Scored eight points in her first career start, a win over Bethune-Cookman (1/2) ... Started and posted 11 points in a win against Rice (1/11) ... Tallied 11 points in only 13 minutes in a victory over North Texas (1/25) ... Recorded her first career double-double with 14 points on 7-of-13 shooting and 10 rebounds at FIU (2/1) ... Scored a season-high 18 points on 6-of-9 shooting in just 20 minutes against Southern Miss (2/22), while also tying her season high with four steals and making the first 3-pointer of her career ... Played a season-high 24 minutes and logged a double-double with 13 points and a season-best 15 rebounds, the highest total by an Owl all season, in a win at Marshall (2/26), while also shooting 7-of-10 at the free throw line, both season highs ... Netted 11 points and pulled down seven rebounds in the first round of the C-USA Tournament against Marshall (3/11).

High School: Graduated from University Christian School ... Ranked among the top 250 prospects in her class by Collegiate Girls Basketball Report ... Listed as a three-star recruit by espnW HoopGurlz ... Scored over 1,000 points in her career ... Selected to the FABC/Source Hoops 3A All-State Team as a senior ... Named to the Florida Times-Union All-First Coast First Team as a senior, the second team as a junior and the third team as a sophomore and freshman ... Helped team to a 44-8 record over her final two seasons and won the district title both years ... Attended West Nassau High School as a freshman and led the 3A state classification in scoring ... Lettered in track and field all four years of high school and finished fourth in the 2A state high jump finals as a sophomore ... Earned a letter in volleyball as a freshman ... Member of the National Honor Society.

Personal: Full name is Shaneese Renae Bailey ... First name is pronounced Shuh-NEESE ... Born Sept. 15, 1994 ... Parents are Ken and Alma Bailey ... Mother is a physical education teacher ... Has an older sister, Shayla, and an older brother, Shannon ... Cousin of former NFL players Champ Bailey, a 12-time Pro Bowl selection, and Boss Bailey ... Majoring in communication studies ... Favorite athlete is Kobe Bryant because he will do whatever it takes to win ... Best sports memory is signing with Miami ... Chose Miami because of its atmosphere of both family and competition on the court and in the classroom ... Committed to Miami over Auburn, St. John's, USF and Temple.

CAREE	R ST	ATIS	TICS		Tota	1		3-Pc	oint		Free	Throw	S		Rebo	ounds								Scor	ing
Year	GP	GS	Min	Avg	FG	FGA	Pct	FG	FGA	Pct	FT	FTA	Pct	Off	Def	Tot	Avg	PF	FO	Ast	TO	Blk	Stl	Pts	Avg
2013-14*	30	5	421	14.0	70	144	.486	1	12	.083	41	64	.640	50	59	109	3.6	72	2	15	27	2	37	182	6.1
2014-15*	29	28	730	25.2	175	341	.513	12	34	.353	107	138	.775	42	112	154	5.3	80	2	29	59	1	34	469	16.2
2015-16	DNI	)																							
2016-17	25	2	257	10.3	29	67	.433	0	9	.000	25	31	.806	17	27	44	1.8	42	1	10	31	1	12	83	3.3
TOTAL	84	35	1408	16.8	274	552	.496	13	55	.236	173	233	.742	109	199	307	3.7	134	5	54	117	4	83	734	8.7
* - at Flo	rida A	tlant	ic Univ	ersity																					



# Laura Cornelius

SOPHOMORE | GUARD | 5-8

#### Groningen, Netherlands | Caland Lyceum

- In her first 45 games at Miami, recorded three of the 18 occurrences in program history of a player making at least six 3-pointers
- Has twice shot 6-of-6 from 3-point range, something no other Hurricane has done even once, doing so against NC State (12/30/15) in her firstcareer ACC game and at Pittsburgh (1/2/17)
- Missed in Miami's game at St. John's (11/20/16) due her to participation in the 2017 FIBA EuroBasket Qualifiers with the Dutch National Team and then did not play in the next game versus Grambling State (11/25/16) as a coach's decision
- Upon returning to the court after not playing in back-to-back games, scored a then-career-high 22 points versus Texas Tech and shot 6-of-10 from 3-point range, marking her second-career outing with six made
- Verbally committed to Gonzaga as a class of 2014 prospect, but reopened her recruitment after a right knee injury
- True court leader who excels in the pick and roll game and possesses both elite court vision and basketball IQ

#### As a Sophomore (2016-17): Miami Thanksgiving Tournament All-Tournament Team

As a Freshman (2015-16): Played in all 33 games, logging double-digit points in six of them ... Led the team in 3-point percentage (42.3) and finished third in 3-pointers made (47) ... Also tied for third on the team in assists (2.5) and ranked fifth in minutes (22.4) ... Posted the third-best 3-point percentage in a single season in program history ... Tied the school

record with four 3-pointers made in an NCAA Tournament game ... Became the first Hurricane to make six 3-pointers in a game without a miss and was the eighth (16th occurrence) with at least a half-dozen 3-pointers in a contest ... Finished third in the ACC in 3-point percentage and also ranked third in conference-only games with a 43.6 percent clip ... Ranked fourth among ACC freshmen in assists ... One of two ACC players to make six 3-pointers in game without a miss and the only one to do so in an ACC contest ... Made her Hurricane debut against Wright State (11/13), finishing with six points and four assists in 24 minutes ... Scored eight points and dished out a game-high five assists at Old Dominion (11/17) ... Logged her first double-digit scoring game with 10 points against Milwaukee (11/27), shooting 4-of-4 from the floor and 2-of-2 at the stripe ... Tallied a co-game-high five assists to go along with two assists, her first-career multi-steal game, versus UMass Lowell (12/6) ... Scored 12 points in win over Indiana (12/20) ... In the first ACC game of her career, shot 6-of-6 from 3-point range and 2-of-2 at the line to tally a season-high 20 points in the victory against NC State (12/30) ... Posted five assists and a season-high three steals versus Pittsburgh (1/7) ... Poured in 17 points and shot 5-of-8 from 3-point range at Clemson (1/10) ... Filled the stat sheet in Miami's win at North Carolina (1/17), tallying 13 points, a team-best eight rebounds and a season- and game-high seven assists in a season-high 34 minutes ... Registered co-game-high five assists versus No. 10/10 Louisville (2/25) ... Scored 18 points on 7-of-11 shooting from the floor, including 4-of-6 from beyond the arc, in the NCAA Tournament against South Dakota State (3/19).

High School/Prior to Miami: Graduated from Caland Lyceum ... Played for CTO Amsterdam in Women's First Division in the Netherlands ... Averaged 15.8 points, 6.1 rebounds, 3.3 assists and 2.7 steals per game in 2013-14 ... Listed by Prospects Nation.com as a five-star prospect and the third-best international prospect in her class, including the top point guard ... Named to the Women's First Division All-Star Team in 2014 and helped her team reach the playoff semifinals ... Set the CTO Amsterdam career records for points, assists and steals, as well as ranked third in rebounds ... Named the Rookie of the Year in the Dutch Eredivisie in 2012-13 after posting 12.0 points, 4.3 rebounds, 4.0 assists and 1.6 steals per game ...

Helped her team advance to the playoff semifinals that season ... Recorded 6.7 points, 3.3 rebounds, 2.8 assists and 1.0 steal per game in 2011-12 ... In July 2015, led the FIBA U19 World Championship in assists (6.7) and ranked fifth in average efficiency rating (18.1) ... Part of the first Dutch team regardless of age or gender to win a top-flight medal at a European Championship, earning bronze at the FIBA U20 European Championship in July 2015 ... Ranked eighth in the tournament in 3-point percentage (42.9) and ninth in assists (2.9) ... Averaged 11.4 points per game at the FIBA U19 World Championship in July 2013 ... Selected to the All-Star Five at the FIBA U18 European Championship Division A in July 2013 after finishing first in free throw percentage (85.2), seventh in 3-point percentage (40.0), eighth in field goal percentage (42.7) and ninth in assists (3.0) ... Also played in four other FIBA competitions from 2010-15, for a total of eight.

Personal: Full name is Laura Cornelius ... Born Feb. 8, 1996 ... Parents are Ernst-Jan Cornelius and Marie-Louise Cornelius-DeJonge ... Father is an agriculture official and mother works at a law firm ... Has a younger brother, Stefan ... Intends to major in public health ... Favorite athletes are Stephen Curry because of his shooting ability and great skills, and LeBron James because of his strong mentality and athleticism ... Best sports memory is winning the bronze medal at the 2015 U20 FIBA European Championship Division A ... Chose Miami because of its basketball program and high-level academics ... Committed to Miami over Duke, Gonzaga, Iowa State and Kansas State.

CAREE	R ST	ATIS	STICS		Tota	ıl		3-P	oint		Free	Throw	'S		Rebo	ounds								Scor	ring
Year	GP	GS	Min	Avg	FG	FGA	Pct	FG	FGA	Pct	FT	FTA	Pct	Off	Def	Tot	Avg	PF	FO	Ast	TO	Blk	Stl	Pts	Avg
2015-16	33	0	738	22.4	66	167	.395	47	111	.423	8	10	.800	14	53	67	2.0	55	1	84	56	1	23	187	5.7
2016-17	23	6	574	25.0	70	162	.432	38	90	.422	23	31	.742	18	58	76	3.3	42	1	62	55	0	29	201	8.7
TOTAL	56	6	1312	23.4	136	329	.413	85	201	.423	31	41	.756	32	111	143	2.6	97	2	146	111	1	52	388	6.9

2016-17 Opposition **Opposition** at Kentucky vs. Albany Charlotte at Old Dominion at Loyola Chicago at Charlotte at St. John's Grambling State Texas Tech Milwaukee La Salle at Ohio State Illinois Coppin State UMass Lowell Old Dominion Loyola Chicago at FIU Coppin State Maine vs. Baylor vs. Indiana FIU NC State Florida State at Pittsburgh at Virginia Pittsburgh at Clemson at NC State Notre Dame Virginia Tech at Louisville Wake Forest at Syracuse North Carolina Boston College at North Carolina Florida State at Virginia Tech 0 at Wake Forest Syracuse at Florida State at Boston College Virginia at Georgia Tech at Duke at Notre Dame Virginia Tech Louisville at Florida State at Virginia Tech Georgia Tech

vs. Pittsburgh vs. Florida State vs. Notre Dame 2 vs. South Dakota State 18 Cornelius Season / Career Highs Points Season: 24, at Pittsburgh, 1/2/17

Career: 24, at Pittsburgh, 1/2/17 24, at Pittsburgh, 1/2/17

Rebounds

Season: 6\*, vs. North Carolina, 1/26/17 Career: 8, at North Carolina, 1/17/16 8, at North Carolina, 1/17/16

Assists

Season: 7, at Kentucky, 11/11/16 Career: 7\*, at Kentucky, 11/11/16 7, at North Carolina, 1/17/16

Steals

Season: 3\*, at Wake Forest, 2/2/17 Career: 3\*, at Wake Forest, 2/2/17 ACC: 3\*, at Wake Forest, 2/2/17

**Blocked Shots** Season: N/A

Career: 1, at Georgia Tech, 2/11/16 ACC: 1, at Georgia Tech, 2/11/16

Field Goals Made

Season: 8\*, at Pittsburgh, 1/2/17 Career: 8\*, at Pittsburgh, 1/2/17 8, at Pittsburgh, 1/2/17

Field Goal Attempts

Season: 14, vs. North Carolina, 1/26/17 Career: 13, vs. Texas Tech, 11/27/16 14, vs. North Carolina, 1/26/17

Free Throws Made

Season: 4, at Ohio State, 12/1/16 Career: 4, at Ohio State, 12/1/16 3\*, vs. Clemson, 2/12/17

Free Throw Attempts

Season: 6, at Ohio State, 12/1/16 Career: 6, at Ohio State, 12/1/16 4\*, vs. Clemson, 2/12/17

3-Point Field Goals Made

Season: 6\*, at Pittsburgh, 1/2/17 Career: 6\*, at Pittsburgh, 1/2/17 ACC: 6\*, at Pittsburgh, 1/2/17

3-Point Field Goal Attempts

Season: 10, vs. Texas Tech, 11/27/16 Career: 10, vs. Texas Tech, 11/27/16 8\*, vs. North Carolina, 1/26/17

Minutes

Season: 36, vs. North Carolina, 1/26/17 Career: 36, vs. North Carolina, 1/26/17

36, vs. North Carolina, 1/26/17

\* Recorded more than once with most recent listed

12



# **ERYKAH DAVENPORT**

JUNIOR | FORWARD/CENTER | 6-2

2016-17

Opposition

at Kentucky

vs. Albany Charlotte

at St. John's

Grambling State
Texas Tech
at Ohio State

Old Dominion

Loyola Chicago at FIU

Coppin State

Florida State

at Pittsburgh at NC State

Virginia Tech

North Carolina Boston College

at Wake Forest

at Florida State

at Virginia Tech Georgia Tech

Virginia Clemson

at Duke

at Louisville at Syracuse

#### Decatur, Ga. | Tucker

- Has two double-doubles in her career, logging the first in Miami's overtime win at No. 9/10 Ohio State (12/1/16), as she finished with 10 points and 10 rebounds
- First Hurricane freshman in the Meier era to record 13 rebounds in a game away from home, with Shenise Johnson (12 at FIU, 11/25/08) the only prior one with
- One of three Hurricanes from the Atlanta area, along with Nigia Greene (Atlanta) and Keyona Hayes (Marietta)
- Possesses tremendous athleticism, as well as quality composure and leadership
- Runs the floor well and has great speed

#### As a Junior (2016-17): Miami Holiday Tournament All-Tournament Team

As a Sophomore (2015-16): Played in all 33 games, starting the first 11 contests and the final 10 for a total of 21 . Scored in double figures seven times ... Lone Hurricane to tally five blocked shots in a game and tied for the most rebounds (15) and steals (five) on the team in a game all season ... Led Miami in defensive rebounds (3.6) and finished second in blocked shots (25) ... Ranked third on the team in field goal percentage (51.2) and rebounding (5.2) ... Fourth among Hurricanes in offensive rebounding

(1.6) and free throws attempted (72), as well as fifth in steals (31) ... Averaged 6.2 points, scoring a total of 203 points on the season ... Made her first-career start in

the season opener against Wright State (11/13) ... Nearly recorded a double-double

with 10 points on 5-of-6 shooting and a co-game-high nine rebounds at Old Dominion (11/17) ... Led the Hurricanes in rebounding for the second game in a row with nine at Loyola Chicago (11/21) ... Scored 12 points, recorded four steals and blocked two shots versus La Salle (11/29) ... Recorded double-digit points in back-to-back games for the first time in her career with 10 against both Coppin State (12/4) and UMass Lowell (12/6) ... Posted 11 points in Miami's victory over FIU (12/22) ... Tallied 12 points at Clemson (1/10) ... Finished with nine points and a co-team-high seven boards at Virginia Tech (1/28) ... Led all players with eight rebounds against eventual NCAA runner-up Syracuse (2/1) ... Scored eight points and grabbed a game-high nine rebounds versus Boston College (2/4) ... Set a career best with a game-high 15 rebounds in the Hurricanes' victory over Duke (2/7), marking her fourth straight game with at least seven boards ... Logged 12 points on 5-of-7 shooting blocked a pair of shots in her first-career game in her home state when Miami won at Georgia Tech (2/11) ... Tied for the team lead with seven rebounds against Virginia Tech (2/21) ... Registered nine points, seven rebounds, a game- and career-high five steals and two blocks at No. 12/12 Florida State (2/28).

As a Freshman (2014-15): Played in all 33 games, twice scored double figures and finished second on Miami with 18 blocks ... Ranked fifth on the team with 121 rebounds on the season and had the most boards of any Hurricane in a single game with 13 in the first round of the NCAA Tournament ... Had six points, two rebounds and one block in her Hurricane debut against Oakland (11/14) ... Recorded a block in each of the first five games of her career ... Set then-career bests in points (nine), rebounds (five), field goals (four) and field goal attempts (six) in the win over Jacksonville (12/6), with her five boards tying for the team lead ... Recorded multiple blocks for the first time in her career in Miami's win over Boston College (1/4) ... Set a season high with three steals at Virginia Tech (1/11) and also had five rebounds ... Set a then-career best with a team-high seven rebounds and also played a season-high 24 minutes at No. 16/14 Duke (1/18) ... Set a new career high in rebounds for the second consecutive game, this time grabbing nine to tie for the game's top mark in the win over Virginia (1/21). Recorded a season-high 13 points and pulled down eight rebounds, including a career-high six on the offensive end, at Pittsburgh (2/1), while also equaling her career best with two blocks ... Had seven rebounds in the win over Virginia Tech (2/5), the fourth time in a five-game stretch she had seven-plus boards ... Posted eight points and a season-high-tying three steals in the victory at No. 23/22 Syracuse (2/12) ... Scored in double figures for the second time in her career with 10 points against No. 17/14 North Carolina (2/22), giving her 100 points as a Hurricane ... Led all players with a season-high 13 rebounds in the win over No. 6 seed Washington (3/20) in the first round of the NCAA Tournament, with the 13 boards placing her tied for seventh in program history in NCAA Tournament action, her five offensive rebounds tied

for eighth and eight defensive boards tied for sixth ... Became the eighth player in program history with a block in multiple NCAA Tournament games when she recorded one in the second

round against third-seeded lowa (3/22). High School: Graduated from Tucker High School ... Averaged 15.0 points, 10.0 rebounds, 6.0 assists and 4.0 steals per game as a senior, leading her team in scoring, rebounding and steals ... Ranked as a three-star prospect and top-25 forward recruit by ESPN HoopGurlz ... Selected as the 5A Georgia Player of the Year as a senior ... Team captain and team MVP as both a junior and senior ... Won the first state title in school history as a senior, finishing the season with a 27-4 record ... Averaged 16 points and nine rebounds as a junior ... Named all-state as a sophomore and junior ... Received a varsity letter in basketball all four years of high school ... Played on the volleyball team as a junior and senior ... Junior class president ... Graduated with honors distinction ... Member of the Beta Club ... Part of the Cupcake Kids, a volunteer organization ... High school prom queen ... Notable Tucker alumni in athletics include Dwayne Harris of the New York Giants and former NBA player MarShon Brooks, who now plays in China.

Personal: A																		is Quo	ovadis	Daver	nport	. Has a	an olde	er broth	her, Erus
CAREE Year			STICS Min	Ava	Tota FG	l FGA	Det	3-Po FG	oint FGA	Pct	Free	Throw FTA	s Pct	Off		ounds	Avg	DE	ΕO	Act	TO	BIL	Stl	Scori Pts	
		<u>U3</u>						ГU	FUA		<u> []                                   </u>	ГІА		UII	Dei		Avy	РГ	ΓU	ASL					
2014-15	33	0	409	12.4	50	114	.439	0	0	.000	16	37	.432	47	74	121	3.7	76	2	4	48	18	21	116	3.5
2015-16	33	21	591	17.9	83	162	.512	0	1	.000	37	72	.514	53	119	172	5.2	80	3	14	53	25	31	203	6.2
2016-17	25	22	457	18.3	77	129	.597	0	0	.000	24	46	.522	53	72	125	5.0	65	2	9	39	18	38	178	7.1
TOTAL	91	43	1457	16.0	210	405	.519	0	1	.000	77	155	.497	153	265	418	4.6	221	7	27	140	61	90	497	5.5

**Opposition** Wright State Bethune-Cookman at Old Dominion at Middle Tenn 0 2 0 0 1 0 0 0 North Florida at Lovola Chicago Arizona State at Charlotte Milwaukee La Salle Illinois State Tulsa Wisconsin Illinois Jacksonville Coppin State UMass Lowell vs. Baylor Coppin State vs. UCLA at Tulane vs. Indiana Florida A&M LSII NC State at Virginia Boston College Notre Dame Pittsburgh at Clemson Wake Forest at Virginia Tech Clemson at Duke at North Carolina Virginia Florida State at Virginia Tech Virginia Tech at Boston College 9 15 4 2 7 2 7 at Florida State at Syracuse Georgia Tech at NC State at Georgia Tech at Notre Dame Virginia Tech Louisville at Florida State North Carolina at Wake Forest Florida State vs. Pittsburgh vs. Virginia vs. Florida State vs. Notre Dame vs. Notre Dame vs. South Dakota State vs. Washington

at Iowa

Davenport Season / Career Highs

Season: 16, at St. John's, 11/20/16 Career: 16, at St. John's, 11/20/16 13, at Pittsburgh, 2/1/15

Rebounds

Season: 10\*. vs. Maine. 12/20/16 Career: 15, vs. Duke, 2/7/16 15, vs. Duke, 2/7/16

Assists

Season: 2, vs. Charlotte, 11/16/16 Career: 2\*, vs. Charlotte, 11/16/16 2\*, vs. Virginia Tech, 2/21/16

Steals

Season: 5\*, vs. Clemson, 2/12/17 Career: 5\*, vs. Clemson, 2/12/17 ACC: 5\*, vs. Clemson, 2/12/17

**Blocked Shots** 

Season: 2\*, vs. Virginia, 2/9/17 Career: 5, at Loyola Chicago, 11/21/15 ACC: 2\*, vs. Virginia, 2/9/17

Field Goals Made

Season: 6\*, vs. Coppin State, 12/19/16 Career: 6\*, vs. Coppin State, 12/19/16 6, at Pittsburgh, 2/1/15

**Field Goal Attempts** 

Season: 10, at St. John's, 11/20/16 Career: 10\*, at St. John's, 11/20/16 10, at Pittsburgh, 2/1/15

Free Throws Made

Season: 4\*, at St. John's, 11/20/16 Career: 6, vs. Pittsburgh, 1/7/16 6, vs. Pittsburgh, 1/7/16

Free Throw Attempts

Season: 8, at St. John's, 11/20/16 Career: 8\*, at St. John's, 11/20/16 8, vs. Pittsburgh, 1/7/16

3-Point Field Goals Made

Season: N/A Career: N/A

3-Point Field Goal Attempts

Season: N/A

Career: 1, vs. Virginia Tech, 2/21/16 1, vs. Virginia Tech, 2/21/16

Minutes

Season: 34, at St. John's, 11/20/16 Career: 34, at St. John's, 11/20/16 30. at Florida State. 2/28/16

\* Recorded more than once with most recent listed





# SERENA-LYNN GELDOF

Freshman | Center | 6-6

#### Ostend, Belgium | KA Redingenhof Leuven

- Tallest player Miami has signed out of high school under Katie Meier
- Joins fellow 6-foot-6 center Shawnice "Pepper" Wilson as the two tallest Hurricanes to play for Meier
- Highly-skilled post player with great fluidity and dexterity for her size, allowing her to play in Miami's system
- A player whose potential and development the staff is excited about

**High School/Prior to Miami:** Graduated from KA Redingenhof Leuven ... Ranked by ProspectsNation.com as a four-star recruit and the No. 18 international player in her class, including fifth among post players ... Averaged 8.1 points and 8.3 rebounds per game at the U20 FIBA European Championship Division A in July 2016 ... Tallied 10.2 points, 8.1 rebounds and 2.1 blocks per contest at the FIBA U18 European Championship Division A in August 2015 ... Led all players in the event in blocks per game and singlegame blocks (five), plus ranked ninth in defensive rebounds per contest (5.9) ... Notched 8.7 points and 6.1 rebounds a game at the FIBA U19 World Championship in July 2015 ... Averaged 10.8 points, 6.8 rebounds and 3.8

blocks an outing at the FIBA U16 European Championship Division A in July 2013 ... Logged two double-doubles in the tournament, led all players in blocks per game and single-game blocks (10), as well as finished fourth in field goal percentage (45.7) ... Also played in three other FIBA tournaments with Belgium from 2012-16 for a total of seven ... Participated in the EuroCup with the Lotto Young Cats in both 2014 and 2015 ... Soccer player Dries Mertens of the Belgian Men's National Team and former Alabama men's basketball player Retin Obasohan also attended KA Redingenhof Leuven.

Personal: Full name is Serena-Lynn Petra G Geldof ... The "G" in her middle name is for her godfather, whose name is Guy ... Goes by Serena ... Born March 2, 1997 ... Parents are Paul Covernaecker and Sandra Geldof ... Father is a mechanist and mother is a physiotherapist ... Has an older stepbrother. Vic ... Intends to major in forensic science ... Career goal is to be a forensic scientist for the police ... Enjoys swimming, lifequarding and reading ... Favorite athletes are Ann Wauters and Emma Meesseman because they are Belgian centers who played in the WNBA ... Best sports memory is winning a tournament in Vienna ... Chose Miami because of the coaching staff, the vibe of the team and Katie Meier's familiarity with playing overseas ... Committed to Miami over Illinois.

2016-17			
Opposition	P	R	_A
at Kentucky	-	-	-
vs. Albany	0	3	0
Charlotte	0	1	0
at St. John's	3	2	0
Grambling State	-	-	-
Texas Tech	-	-	-
at Ohio State	-	-	-
Old Dominion	-	-	-
Loyola Chicago	2	0	0
at FIU	2	2	0
Coppin State	2	1	0
Maine	0	1	0
Florida State	-	-	-
at Pittsburgh	2	1	0
at NC State	-	-	-
Notre Dame	-	-	:
Virginia Tech	-	-	-
at Louisville	-	-	-
at Syracuse	4	2	0
North Carolina	-	-	-
Boston College	-	-	-
at Wake Forest	0	0	0
at Florida State	-	-	-
Virginia	-	-	-
Clemson	2	3	0
at Duke	-	-	-
at Virginia Tech	-	-	-
Georgia Tech			

#### Geldof Season / Career Highs

Season: 4, at Syracuse, 1/22/17 Career: 4, at Syracuse, 1/22/17 4, at Syracuse, 1/22/17

#### Rebounds

Season: 3\*, vs. Clemson, 2/12/17 Career: 3\*, vs. Clemson, 2/12/17 3, vs. Clemson, 2/12/17

#### Assists

Season: N/A Career: N/A ACC:

#### Steals

Season: 1\*. at Syracuse. 1/22/17 Career: 1\*, at Syracuse, 1/22/17 1, at Syracuse, 1/22/17

#### Blocked Shots

Season: 1\*, at FIU, 12/16/16 Career: 1\*, at FIU, 12/16/16

#### Field Goals Made

Season: 2, at Syracuse, 1/22/17 Career: 2, at Syracuse, 1/22/17 2, at Syracuse, 1/22/17

#### **Field Goal Attempts**

Season: 2\*, vs. Clemson, 2/12/17 Career: 2\*, vs. Clemson, 2/12/17 ACC: 2\*, vs. Clemson, 2/12/17

#### Free Throws Made

Season: 2, vs. Clemson, 2/12/17 Career: 2, vs. Clemson, 2/12/17 ACC: 2, vs. Clemson, 2/12/17

#### Free Throw Attempts

Season: 2, vs. Clemson, 2/12/17 Career: 2, vs. Clemson, 2/12/17 ACC: 2, vs. Clemson, 2/12/17

#### 3-Point Field Goals Made

Season: N/A Career: N/A

#### 3-Point Field Goal Attempts Season: N/A

Career: N/A N/A

#### Minutes

Season: 8, vs. Coppin State, 12/19/16 Career: 8, vs. Coppin State, 12/19/16 at Pittsburgh, 1/2/17

\* Recorded more than once with most recent listed

CAREE	R ST	ATIS	STICS		Tota	ıl		3-P	oint		Free	Throw	s		Rebo	ounds								Scoi	ring
													Pct												
2016-17	11	0	52	4.7	7	13	.538	0	0	.000	3	3	1.000	7	9	16	1.5	11	0	0	4	4	3	17	1.5
TOTAL	11	0	52	4.7	7	13	.538	0	0	.000	3	3	1.000	7	9	16	1.5	11	0	0	4	4	3	17	1.5



## NIGIA GREENE

SENIOR | GUARD | 5-10

Opposition

at Kentucky

vs. Albany Charlotte at St. John's

Grambling State Texas Tech at Ohio State Old Dominion

Loyola Chicago at FIU

Coppin State

Florida State at Pittsburgh

at NC State

Notre Dame

Virginia Tech at Louisville

at Syracuse

North Carolina Boston College

at Wake Forest

at Florida State

at Virginia Tech Georgia Tech

Virginia Clemson at Duke

0 2 0

Maine



#### Atlanta, Ga. | St. Francis

- Spent one year, 2011-12, as a high school teammate of fellow Hurricane Keyona Haves
- As a freshman, one of her two ACC contests with double-digit points and three of her season highs came in her first-career game against her hometown school, Georgia Tech
- Taken on the role as a tough on-ball defender
- Combo guard with a good 3-point shot

**As a Junior (2015-16):** Played in 16 games, missing 14 contests due to a right knee injury ... Averaged 10.3 minutes and 2.9 points per game ... Turned the ball over only seven times ... Made both of her free throw attempts in the B1G/ACC Challenge win over Illinois (12/2) ... Scored a season-

high 10 points in a co-season-high 17 minutes against UMass Lowell (12/6), connecting on two 3-pointers and tallying two

steals in the victory ... Tallied eight points, including connecting on a pair of 3-pointers, and two steals in her return from injury at third-ranked Notre Dame (2/14) ... Made two 3-pointers versus Virginia Tech (2/21) ... Tied her season best with 17 minutes of court time against No. 10/10 Louisville (2/25) ... Dished out a career-high-tying two assists in Miami's ACC Tournament win over Pittsburgh (3/3).

As a Sophomore (2014-15): Played in all 33 games with four starts and scored in double digits seven times ... Shot 81.8 percent (18-of-22) from the free throw line, the best mark of any Hurricane, and also finished third on the team in total steals (35) ... Scored eight points and shot 2-of-3 from 3-point range in her Miami debut against Oakland (11/14) ... Scored 10 points in her first-career road game at Middle Tennessee (11/17) ... Posted seven points in the first start of her career in Miami's win over North Florida (11/21) ... Tied for the team lead with a career-high 16 points against Illinois State (11/28) and also posted multiple steals for third straight game, leading or sharing the team lead each time ... Had 12 points in the Hurricanes' win over Jacksonville (12/6) ... Scored a game-high 11 points against Coppin State (12/13), giving her double digits for the fourth time in her first nine career games ... Had eight points and hit two 3-pointers in Miami's win over UCLA (12/18) ... Posted 14 points and set career highs in made 3-pointers (three) and minutes played (27) against Florida A&M (12/28) ... Recorded 12 points, the second-most on the team, in a victory at Virginia Tech (1/11) ... Scored 11 points, tied a career best with a team-high three steals and set career highs in free throws made (three) and attempted (four) against Georgia Tech (2/15).

2015-16				2014-15			
Opposition	Р	R	_A	Opposition	P	<u>R</u> 1	
Wright State	-	-	-	Oakland	8	3	(
Bethune-Cookman	-	-	-	at Middle Tennessee	10	2	
at Old Dominion	-	-	-	North Florida	7	1	-
at Loyola Chicago	3	1	0	Arizona State	0		(
at Charlotte	3	0	1	Illinois State	16	2	(
Milwaukee	3		0	Tulsa	3		(
La Salle	5	1	0	Wisconsin	3	0	(
Illinois	2	1	1	Jacksonville	12	1	
Coppin State	3	2	0	Coppin State	11	3	(
UMass Lowell	10	1	1	vs. UCLA	8	1	
vs. Baylor	0	2	0	at Tulane	0	0	(
vs. Indiana	-	-	-	Florida A&M	14	3	
FIU	-	-	-	LSU	7	1	(
NC State	-	-	-	Boston College	2	3	(
at Virginia	-	-	-	Notre Dame	2	0	(
Pittsburgh	-	-	-	at Virginia Tech	12	2	(
at Clemson	-	-	-	Clemson	4	3	1
Wake Forest	-	-	-	at Duke	6	0	(
at North Carolina	-	-	-	Virginia	7	0	
Florida State	-	-	-	at Louisville	0	1	1
at Virginia Tech	-	-	-	at Pittsburgh	0	0	(
Syracuse	-	-	-	Virginia Tech	0	1	(
at Boston College	-	-	-	at Florida State	2	0	(
Duke	-	-	-	at Syracuse	5	4	
at Georgia Tech	-	-	-	Georgia Tech	11	2	
at Notre Dame	8	0	1	at NC State	0	0	(
Virginia Tech	6	1	0	North Carolina	0	0	
Louisville	0	0	0	at Wake Forest	4	1	(
at Florida State	3	0	0	Florida State	4	2	(
vs. Pittsburgh	0	0	2	vs. Virginia	4	3	(
vs. Florida State	0	0	0	vs. Notre Dame	2	2	
vs. Notre Dame	0	0	0	vs. Washington	0	0	1

Greene Season / Career Highs Points Season: 14, vs. Loyola Chicago, 12/6/16 Career: 16, vs. Illinois State, 11/28/14 12, at Virginia Tech, 1/11/15 Rebounds

Season: 4. vs. Lovola Chicago, 12/6/16 Career: 4\*, vs. Loyola Chicago, 12/6/16 4, at Syracuse, 2/12/15

Assists Season: 3\*, vs. Grambling State, 11/25/16 Career: 3\*, vs. Grambling State, 11/25/16 ACC: 2\*, vs. Clemson, 2/12/17

Steals Season: 3, vs. Loyola Chicago, 12/6/16 Career: 3\*, vs. Loyola Chicago, 12/6/16 , vs. Georgia Tech, 2/15/15

ACC: 3, vs. G Blocked Shots Season: 1\*, at FIU, 12/16/16 Career: 1\*, at FIU, 12/16/16

N/A Field Goals Made

Season: 5, vs. Loyola Chicago, 12/6/16 Career: 6, vs. Illinois State, 11/28/14 ACC: 4, at Virginia Tech, 1/11/15 Field Goal Attempts

Season: 9, vs. Loyola Chicago, 12/6/16 Career: 15, vs. Illinois State, 11/28/14 8, vs. Boston College, 1/4/15

Free Throws Made Season: 2\*, at Pittsburgh, 1/2/17

Career: 3, vs. Georgia Tech, 2/15/15 ACC: 3, vs. Georgia Tech, 2/15/15 Free Throw Attempts Season: 3, at St. John's, 11/20/16

Career: 4\*, vs. Milwaukee, 11/27/15 ACC: 4, vs. Georgia Tech, 2/15/15 3-Point Field Goals Made Season: 4, vs. Loyola Chicago, 12/6/16

Career: 4, vs. Loyola Chicago, 12/6/16 vs. Virginia Tech, 2/21/16 3-Point Field Goal Attempts

Season: 8, vs. Loyola Chicago, 12/6/16 Career: 8\*, vs. Loyola Chicago, 12/6/16 6, at Duke, 1/18/15

Minutes

Season: 33, at St. John's, 11/20/16 Career: 33, at St. John's, 11/20/16 23, at Virginia Tech, 1/11/15

\* Recorded more than once with most recent listed

As a Freshman (2013-14): Missed season due to right knee injury.

High School: Graduated from St. Francis High School ... Ranked No. 41 overall in the nation and eighth at position according to ESPN HoopGurlz ... Averaged 18.0 points per game while leading St. Francis to a 25-6 record ... Played for Peak Performance National ... Named to North Fulton All-Metro Honorable Mention ... As a sophomore was named Georgia All-State Class A Second Team.

Personal: Full name is Nigia Greene ... First name is pronounced Nye-ZHEE-Uh ... Goes by Gia ... Born on Oct. 5, 1994, in Chesapeake, Va. ... Majoring in electronic media ... Hobbies include shopping and listening to music ... Daughter of Shikena Greene.

CAREE					Tota			3-Pc				Throw	_			ounds								Scor	
Year	GP	GS	Min	Avg	FG	FGA	Pct	FG	FGA	Pct	FT	FTA	Pct	Off	Def	Tot	Avg	PF	FO	Ast	TO	Blk	Stl	Pts	Avg
2013-14	DNI	)																							
2014-15	33	4	497	15.1	60	155	.387	29	103	.282	18	22	.818	12	34	46	1.4	24	0	14	27	0	35	167	5.1
2015-16	16	0	164	10.3	16	56	.286	11	38	.289	3	6	.500	1	9	10	0.6	3	0	6	7	0	9	46	2.9
2016-17	23	0	321	14.0	37	87	.425	23	62	.371	6	9	.667	11	16	27	1.2	11	0	16	16	2	12	103	4.5
TOTAL	72	4	982	13.6	113	298	.379	63	203	.310	27	37	.730	24	59	83	1.2	38	0	36	50	2	56	316	4.4



# **KEYANNA HARRIS**

JUNIOR | FORWARD | 6-0

#### Riviera Beach, Fla. | William T. Dwyer

- Recorded the first start of her career in Miami's win at St. John's (11/20/16)
- Went to high school with Gage Batten, a fullback on the Miami football team in 2015 and 2016
- High energy player who excels in pressing situations
- Really active and makes hustle plays

**As a Sophomore (2015-16):** Played in 32

Opposition at Kentucky vs. Albany Charlotte Grambling State Texas Tech at Ohio State Old Dominion Loyola Chicago at FIU Coppin State Maine Florida State at Pittsburgh at NC State Notre Dame Virginia Tech at Louisville at Syracuse North Carolina Boston College at Wake Forest at Florida State Virginia at Virginia Tech Georgia Tech

<u>Opposition</u> Wright State Bethune-Cookmar at Old Dominion at Loyola Chicago at Charlotte Milwaukee La Salle 0 Coppin State UMass Lowell vs. Baylor vs. Indiana NC State at Virginia Pittsburgh at Clemson Wake Forest at North Carolina Florida State at Virginia Tech Syracuse at Boston College at Georgia Tech at Notre Dame Virginia Tech at Florida State vs. Pittsburgh vs. Florida State vs. Notre Dame vs. South Dakota State

<u>Opposition</u> at Middle Tennesse 0 North Florida Arizona State Illinois State Tulsa Wisconsin Jacksonville 0 2 1 Coppin State vs. UCLA at Tulane Florida A&M 0 LSU Boston College 0 0 at Virginia Tech at Duke Virginia at Louisville at Pittsburgh Virginia Tech at Florida State 1 0 0 1 at Syracuse Georgia Tech at NC State North Carolina 0 at Wake Forest Florida State vs. Virginia vs. Notre Dame vs. Washington

Harris Season / Career Highs Season: 17, vs. North Carolina, 1/26/17 Career: 17, vs. North Carolina, 1/26/17 17, vs. North Carolina, 1/26/17 Rebounds Season: 9, vs. Charlotte, 11/16/16 Career: 9, vs. Charlotte, 11/16/16 6, at Pittsburgh, 1/2/17 Assists Season: 3\*, vs. Notre Dame, 1/8/17 Career: 4, vs. FIU, 12/22/15

3\*, vs. Notre Dame, 1/8/17 Steals Season: 5\*, vs. Virginia, 2/9/17

Career: 5\*, vs. Virginia, 2/9/17 ACC: 5\*, vs. Virginia, 2/9/17 **Blocked Shots** 

Season: 1\*, at Florida State, 2/6/17 Career: 2!, vs. Notre Dame, 3/5/16 ACC: 1\*, at Florida State, 2/6/17

Field Goals Made Season: 6, vs. North Carolina, 1/26/17 Career: 6, vs. North Carolina, 1/26/17 6, vs. North Carolina, 1/26/17

Field Goal Attempts Season: 10, vs. Albany, 11/13/16 Career: 10, vs. Albany, 11/13/16 9, vs. North Carolina, 1/26/17

Free Throws Made Season: 4, vs. North Carolina, 1/26/17 Career: 4\*, vs. North Carolina, 1/26/17 ACC: 4, vs. North Carolina, 1/26/17

**Free Throw Attempts** Season: 4\*, vs. North Carolina, 1/26/17 Career: 6, vs. Louisville, 2/25/16 6, vs. Louisville, 2/25/16

3-Point Field Goals Made Season: 2, at Ohio State, 12/1/16 Career: 2, at Ohio State, 12/1/16 ACC: 1\*, vs. North Carolina, 1/26/17

3-Point Field Goal Attempts Season: 4, vs. Albany, 11/13/16 Career: 4, vs. Albany, 11/13/16 ACC: 2\*, vs. North Carolina, 1/26/17

Minutes Season: 27\*, vs. North Carolina, 1/26/17 Career: 27\*, vs. North Carolina, 1/26/17 27. vs. North Carolina, 1/26/17

\* Recorded more than once with most recent listed ! ACC Tournament game

of 33 games ... Averaged 2.9 points and 1.9 rebounds ... Tallied 22 steals ... Shot 26-of-39 at the free throw line ... Ranked fourth on the team in free throw percentage (min. 1 FTA per game, 66.7) ... Recorded her first double-digit scoring game with 10 points on a career-high five made field goals at Charlotte (11/23) ... Set a career best with five rebounds against Milwaukee (11/27) ...

Posted 10 points for the second time in her career a win against Coppin State (12/4), while also matching her career best with five rebounds and shooting 4-of-5 at the stripe... Scored eight

points against UMass Lowell (12/6) ... Logged a career-high and co-game-high four assists in a career-best 21 minutes the Hurricanes' victory over FIU (12/22) and also shot 4-of-4 at the line ... Posted three steals in a game for the first time against No. 10/10 Louisville (2/25), while also setting a career high with six free throws attempted ... Scored six points in Miami's NCAA Tournament game versus South Dakota State (3/19).

As a Freshman (2014-15): Played in 23 games and finished the season with 25 points, 15 rebounds, 14 steals and eight assists ... Connected on 8-of-11 free throws in her first season at Miami ... Made her Hurricane debut against Oakland (11/14), recording two steals ... Posted the first points, rebound and assist of her career in the win over North Florida (11/21) ... Set several season highs against Illinois State (11/28), including minutes (17), points (nine), assists (three), field goals made (four) and field goal attempts (five), as well recorded her first block and made 3-pointer ... Scored her first career points in ACC play at No. 9/8 Florida State (2/8) ... Scored five points, the second-most of her season, to help Miami to a win at No. 23/22 Syracuse (2/12) ... Had three assists at Wake Forest (2/26), tying for the team lead and matching her season high, while also setting season bests in free throws made (three) and attempted (three).

High School: Graduated from William T. Dwyer High School ... Averaged 20.4 points, 9.3 rebounds, 4.1 assists and 5.3 steals as a senior ... Ranked as a three-star prospect and a top-25 forward recruit by ESPN HoopGurlz ... McDonald's All-American Game nominee ... Named the Palm Beach Post Large Schools Player of the Year as a junior, as well as the Sun Sentinel 8A Player of the Year ... Palm Beach County Athletic Association First Team selection as a junior ... Won a district title and finished as the state runner-up her

junior year ... First team all-conference as a sophomore ... Second team all-county and Outstanding Rookie of the Year as a freshman ... Member of the track and field team ... Set the school record in the high jump and made regionals ... Named to the honor roll ... Notable William T. Dwyer alumni in athletics include Alonzo Gee of the Denver Nuggets and Matt Elam of the Baltimore Ravens.

Personal: Full name is Keyanna Renika Harris ... Nickname is Keke ... Born Feb. 14, 1995 ... Parents are Lamar and Beverly Harris ... Has an older sister, Shamar, and an older brother, Chris ... Sister played basketball at Lynn University ... Cousin of former NBA player Jumaine Jones ... Majoring in criminology ... Loves to dance ... Lists former Miami All-American Shenise Johnson, a current standout with the Indiana Fever, as her role model and favorite athlete.

CAREE	R ST	ATIS	STICS		Tota	ı		3-Pc	oint		Free	Throw	S		Rebo	ounds								Scor	ing
Year	GP	GS	Min	Avg	FG	FGA	Pct	FG	FGA	Pct	FT	FTA	Pct	Off	Def	Tot	Avg	PF	FO	Ast	TO	Blk	Stl	Pts	Avg
2014-15	23	0	148	6.4	8	23	.348	1	5	.200	8	11	.727	6	9	15	0.7	24	0	8	14	2	14	25	1.1
2015-16	32	0	361	11.3	33	87	.379	1	18	.056	26	39	.667	25	37	62	1.9	45	0	19	27	7	22	93	2.9
2016-17	25	19	486	19.4	51	122	.418	7	26	.269	15	28	.536	37	56	93	3.7	40	0	30	37	3	37	124	5.0
TOTAL	80	19	995	12.4	92	232	.397	9	49	.184	49	78	.628	68	102	170	2.1	109	0	57	78	12	73	242	3.0

16



## **KEYONA HAYES**

REDSHIRT SENIOR | FORWARD | 6-1

#### Marietta, Ga. | St. Francis

13

- In the win against Virginia (2/9/17), became the 26th Hurricane to eclipse 1,000 points and the ninth to surpass 700 rebounds
- Led all players at the 2016 ACC Tournament in field goal percentage (76.2)
- Has recorded 13 doubledoubles in her career, including eight in her first two seasons
- One of five Miami players to ever be named ACC Rookie of the Week
- Possesses the best hands on the team and loves to finish with contact
- One of the toughest matchups on the Miami roster

As a Redshirt Senior (2016-17): NCAA.com Starting Five (12/7) ... Miami Thanksgiving Tournament MVP

#### As a Redshirt Junior (2015-16): Played in all 33 games,

earning 31 starting nods ... Logged double-digit points 13 times, including three games in a row on two occasions, and had one double-double ... Led Miami in rebounding (5.5)

and ranked second in field goal percentage (53.5), offensive rebounding (2.0) and defensive rebounding (3.6) ... Third on the team in scoring (9.1), field goals made (131) and free throw percentage (min. 1 FTA per

at Kentucky

at St. John's

Texas Tech at Ohio State

Old Dominion

Loyola Chicago

Coppin State

Florida State

at NC State

Notre Dame Virginia Tech at Louisville

North Carolina Boston College at Wake Forest

at Florida State

at Virginia Tech Georgia Tech

Virginia Clemson at Duke

Grambling State

vs. Albany

game, 67.3) ... Was fourth among Hurricanes in minutes (24.0), steals (42) and blocks (10), as well as fifth in assists (1.5), free throws made (35) and free throws attempted (52) ... Registered the eighth-best field goal percentage in a single season in Miami history ... Ranked eighth in the ACC in field goal throws attempted (32) ... Registered the eighth-best held goal percentage in a single season in Midhir history ... Rahked eighth in the ACC in held goal percentage and had the second-best clip (56.3) in conference-only games ... One of two players in the ACC to make nine field goals in a game without a miss ... Had the best field goal percentage at the 2016 ACC Tournament (76.2, 16-of-21) ... Opened the season with 14 points and a team-high nine rebounds against Wright State (11/3) ... Tallied a double-double with 12 points and a game-high 11 points versus Bethune-Cookman (11/15) ... Had eight points, eight rebounds and a season-high three blocks at Loyola Chicago (11/21) ... Posted 10 points and nine rebounds at Charlotte (11/23) ... Tallied eight points, a team-high nine rebounds and a game-high three steals versus Coppin State (12/4) ... Recorded a career-high and co-game-high five assists in the win over UMass Lowell (12/6) ... Scored 10 points and grabbed nine rebounds against indiana (12/20) ... Shot 7-of-7 and totaled 15 points versus high 23 reports against mich and (12/20) ... Shot 7-of-7 and totaled 15 points versus Pittsburgh (1/7) ... Scored a season-high 22 points against Wake Forest, shooting 8-of-10 from the field and 6-of-7 at the stripe, in the win over Wake Forest (1/14), while blocking a co-game-high two shots and tallying season-high-tying three steals ... Had 18 points and a co-season-high three steals against No. 14/13 Florida State, shooting 7-of-11 from the floor and 4-of-5 from the line ... Totaled 11 points at Boston College (2/4) ... Scored 13 points in the win over Duke (2/7) ... Registered 16 points in her home state when Miami won at Georgia Tech (2/11) ... Fell just shy of a double-double win 10 points and a game-high nine boards in a season-best 34 minutes at No. 12/12 Florida State (2/28) ... Recorded 18 points and a team-high seven rebounds in the ACC Tournament victory over Pittsburgh (3/3), shooting 9-of-9 from the floor, her second perfect mark of the season against the Panthers ... Notched 13 points in Miami's ACC Tournament quarterfinal win versus No. 14/10 Florida State (3/4).

As a Junior (2014-15): Redshirted due to right ankle injury.

As a Sophomore (2013-14): Started 28 of 31 games ... Averaged 10.5 points, 6.5 rebounds, 1.1 assists in 23.7 minutes per game ... Totaled 327 points, 203 rebounds, 34 assists and 734 minutes ... Hit 50.6 percent (127-251) shots from field, 27.3 (38-115) shots from three and 67.3 (70-104) of shots at free throw line ... Started 11 of 16 ACC games ... In ACC play averaged 9.7 points and 6.1 rebounds in 22.1 minutes ... Totaled 155 points, 12 assists and 97 rebounds ... Connected on 51.7 percent (60-116) from field, 33.3 percent (33-46) from three and 71.7 percent (33-46) at free throw line ... Scored in double-figures in 19 games ... Led Canes in scoring in seven games ... Averaged team-high 14 ppg over last three games while shooting team-best 58 percent ... Finished season with team-high three double-doubles (12/28/13 vs Morgan State, 1/16/14 at Boston College, 3/20/14 vs. Stetson) ... Season highs: 22 points at Virginia, 02/27/14; 13 rebounds at Boston College, 01/16/14; 4 assists vs. Morgan State, 12/28/13; 32 minutes vs. Wake Forest, 02/23/14.

#### As a Freshman (2012-13): ACC Rookie of the Week (1/11/13) ... Miami Holiday Tournament All-Tournament Team

Scored four points and grabbed two rebounds in collegiate debut vs. North Florida (11/9) ... Recorded first double-double of collegiate career with 10 points and 11 rebounds at Richmond (11/12) ... Second double-double came vs. Florida Atlantic, scored new career-high 14 points and grabbed 14 boards (11/23) ... Pulled down six rebounds in win over No. 6 Penn State (11/29) ... Scored 12 points to go with four rebounds and a season-best four block vs. Davidson (12/8) ... Poured in 10 points in ACC opener against NC State (12/20) ... Third double-double came with 11 points and 15 rebounds vs. Central Connecticut State (12/28) ... Scored seven points at Florida State (1/13) ... Led Miami with 11 rebounds vs. Virginia Tech (2/3), also scored eight points ... Netted fourth double-double of season with 12 points and 10 rebounds at Clemson (2/7) ... Pulled down nine rebounds and scored seven points vs. Boston College (2/17) ... Recorded her fifth double-double of the season with 14 points and 11 rebounds at Georgia Tech

High School: Graduated from St. Francis High School ... Ranked as high as No. 31 overall prospect by Blue Star Basketball ... ESPN HoopGurlz ranked her as the No. 11 forward in nation ... Named to 2012 GSWA

CAREE					Tota			3-P			Free	Throw	s			ounds								Scor	
Year	GP	GS	Min	Avg	FG	FGA	Pct	FG	FGA	Pct	FT	FTA	Pct	Off	Def	Tot	Avg	PF	F0	Ast	TO	Blk	Stl	Pts	Avg
2012-13	32	0	458	14.3	67	154	.435	0	1	.000	40	59	.678	65	101	166	5.2	45	0	12	41	18	25	174	5.4
2013-14	31	23	734	23.7	127	251	.506	3	11	.273	70	104	.673	72	131	203	6.5	86	3	34	68	18	39	327	10.5
2014-15	DN	Р																							
2015-16	33	31	792	24.0	130	243	.535	6	18	.333	35	52	.673	65	118	183	5.5	67	0	51	57	10	42	301	9.1
2016-17	25	24	576	23.0	85	170	.500	6	14	.429	36	61	.590	51	101	152	6.1	53	0	33	47	17	24	212	8.5
TOTAL	121	78	2560	21.2	409	818	.500	15	44	.341	181	276	.656	253	451	704	5.8	251	3	130	213	63	130	1014	8.4

2015-16				2013-14				2012-13		
position	P 14	R	<u>A</u>	<u>Opposition</u>	P 17	<i>R</i> 9	<u>A</u>	<u>Opposition</u>	P 4	
right State thune-Cookman	14 12	9 11	2	North Florida Richmond	13	6	0	North Florida at Richmond	10	1
		4	0		-	-	0		7	
Old Dominion	6			Middle Tennessee	12	1		Tennessee		
Loyola Chicago	8	8	3	at Oakland	15	5 7	2	Florida Atlantic	14	. !
Charlotte	10	9	0	Yale	17		0	Radford	0	
waukee	8			St. Francis Brooklyn	15	5		Penn State	4	
Salle	6	4	1	Missouri	0	8	2	Alcorn State	3	(
nois	6	5	3	at Minnesota	20	6	2	Davidson	12	4
ppin State	8	9	1	Coppin State	8	12	0	at Rutgers	0	- 3
fass Lowell	8	1	5	at Arizona State	15	6	2	NC State	10	4
Baylor	7	5	2	Morgan State	17	10	4	Central Conn. State	11	1
Indiana	10	9	2	New Mexico	12	8	2	Wisconsin	6	9
J	4	4	4	Penn	3	1	1	Clemson	5	
State	8	7	1	at Wake Forest	8	4	0	Virginia	4	
Virginia	9	5	2	Florida State	2	3	1	at Maryland	2	
tsburgh	15	5	0	at Virginia Tech	6	12	0	at Florida State	7	- 3
Clemson	8	3	2	at Boston College	11	13	1	Georgia Tech	2	
ake Forest	22	6	1	NC State	4	3	1	at Virginia	8	
North Carolina	7	7	1	at Notre Dame	0	7	0	at Wake Forest	3	- 2
rida State	18	7	2	at Clemson	11	7	0	North Carolina	0	
Virginia Tech	7	7	1	Duke	2	2	0	at Duke	2	- 8
racuse	4	2	2	at North Carolina	14	3	0	Virginia Tech	8	1
Boston College	11	2	1	Georgia Tech	14	7	2	at Clemson	12	1
ke	13	7	2	Maryland	2	1	0	Florida State	8	1
Georgia Tech	16	5	1	at Florida State	22	8	3	Boston College	7	9
Notre Dame	2	2	1	Syracuse	6	7	1	at NC State	4	- (
ginia Tech	6	2	2	Wake Forest	12	4	0	at Georgia Tech	14	1
uisville	0	2	0	at Virginia	22	9	2	Duke	2	- 2
Florida State	10	9	3	Pittsburgh	19	7	1	at Virginia Tech	2	- :
Pittsburgh	18	7	2	vs. Florida State	10	7	4	vs. Virginia Tech	2	
Florida State	13	5	2	Stetson	13	15	1	vs. Florida State	1	
Notre Dame	5	5	0					at Iowa	0	
South Dakota State	2	3	0							

			2012-13	0		
P 17	R	_ <u>A</u>	<u>Opposition</u>	Р	R	<u>A</u>
13	9	2	North Florida	4	2	0
2	6	0	at Richmond	10	11	2
12	1	0	Tennessee	7	6	1
15	5	2	Florida Atlantic	14	11	0
17	7	0	Radford	0	5	0
15	5	0	Penn State	4	6	0
0	8	2	Alcorn State	3	0	0
20	6	2	Davidson	12	4	0
8	12	0	at Rutgers	0	3	1
15	6	2	NC State	10	4	0
17	10	4	Central Conn. State	11	15	0
12	8	2	Wisconsin	6	9	0
3	1	1	Clemson	5	1	0
8	4	0	Virginia	4	1	0
2	3	1	at Maryland	2	3	0
6	12	0	at Florida State	7	3	2
11	13	1	Georgia Tech	2	1	0
4	3	1	at Virginia	8	5	0
0	7	0	at Wake Forest	3	2	0
11	7	0	North Carolina	0	1	0
2	2	0	at Duke	2	8	0
14	3	0	Virginia Tech	8	11	0
14	7	2	at Clemson	12	10	0
2	1	0	Florida State	8	10	1
22	8	3	Boston College	7	9	1
6	7	1	at NC State	4	6	1
12	4	0	at Georgia Tech	14	11	1
22	9	2	Duke	2	2	1
19	7	1	at Virginia Tech	2	3	0
10	7	4	vs. Virginia Tech	2	1	0
13	15	1	vs. Florida State	1	1	1

## Hayes Season / Career Highs

Season: 23, at Ohio State, 12/1/16 Career: 23, at Ohio State, 12/1/16 22\*, vs. Wake Forest, 1/14/16

#### Rebounds

Season: 13. vs. Virginia, 2/9/17 Career: 15#\*, vs. Stetson, 3/20/14 ACC: 13\*, vs. Virginia, 2/9/17

#### Assists

Season: 4\*, at St. John's, 11/20/16 Career: 5, vs. UMass Lowell, 12/6/15 3\*, at Florida State, 2/28/16

#### Steals

Season: 3\*, vs. Virginia, 2/9/17 Career: 3\*, vs. Virginia, 2/9/17 ACC: 3\*, vs. Virginia, 2/9/17

#### **Blocked Shots**

Season: 2\*, vs. Boston College, 1/29/17 Career: 4, vs. Davidson, 12/8/12 ACC: 2\*, vs. Boston College, 1/29/17

#### Field Goals Made

Season: 9, at Ohio State, 12/1/16 Career: 10, at Virginia, 2/27/14 10, at Virginia, 2/27/14

#### Field Goal Attempts

Season: 14, at Ohio State, 12/1/16 Career: 16\*, at Florida State, 2/16/14 16, at Florida State, 2/16/14

#### Free Throws Made

Season: 6, vs. Old Dominion, 12/4/16 Career: 10, vs. Georgia Tech, 2/9/14 10, vs. Georgia Tech, 2/9/14

#### Free Throw Attempts

Season: 8, vs. Boston College, 1/29/17 Career: 10, vs. Georgia Tech, 2/9/14 10, vs. Georgia Tech, 2/9/14

#### 3-Point Field Goals Made

Season: 2, at St. John's, 11/20/16 Career: 2, at St. John's, 11/20/16 ACC: 1\*, at Florida State, 2/6/17

#### 3-Point Field Goal Attempts

Season: 3, at St. John's, 11/20/16 Career: 3, at St. John's, 11/20/16 ACC: 2\*, at North Carolina, 1/17/16

#### Minutes

Season: 35\*, at NC State, 1/5/17 Career: 36!, vs. Florida State, 3/6/14 35\*, at NC State, 1/5/17

\* Recorded more than once with most recent listed ! ACC Tournament game # WNIT game



## **EMESE HOF**

SOPHOMORE | FORWARD/CENTER | 6-3



#### Utrecht, Netherlands | Caland Lyceum

- Did not play in Miami's game at St. John's due her to participation in the 2017 FIBA EuroBasket Qualifiers with the Dutch National Team and then missed the following game against Grambling State due to injury
- Tied for the third-best field goal percentage at the 2016 ACC Tournament (71.4 percent, 15-of-21)
- Logged 15 rebounds in the fifth game of her career, the most by a Miami freshman in a game away from home during the Meier era
- Played with fellow Hurricane freshman Laura Cornelius in the Netherlands. but the two made independent decisions to attend Miami
- Has tremendous touch for a post player, shares the ball as well as anyone on the team and plays with great flow to her game

#### As a Freshman (2015-16): All-ACC Academic Team

Played in 33 games, starting 12 of them  $\dots$  Scored in double figures 12 times and tallied a pair of double-doubles ... Led the Hurricanes in field goal percentage (54.2), offensive rebounding (2.2) blocked shots (42) ... Ranked second on the team in rebounding (5.5), free throws made (50) and free throws attempted (81) ... Fourth on Miami in scoring (8.6) and field goals made (117) ... Scored the most points (26) and tied for the most rebounds (15) by a Hurricane all season ... Recorded the fourth-best single-season field goal percentage in program history, as well as the No. 10 single-season blocks total ... Tied the program record with four blocked shots in an NCAA Tournament game ... Became the first Hurricane in the

Katie Meier era to log 15 rebounds in a game away from home ... Ranked fifth in the ACC in field goal percentage ... Also finished No. 11 in the ACC in blocked shots (1.3) and tied for No. 12 in conferenceonly games (1.1) ... Ranked second among ACC freshmen in both field goal percentage and blocked

shots ... Also finished sixth among ACC freshmen in rebounding and No. 12 (min. 10 games played) in scoring ... Tied for the third-best field goal percentage at the 2016 ACC Tournament (71.4, 15-of-21) ... Made her Miami debut with six points and eight rebounds versus Wright State (11/13) ... Recorded eight points, the first three steals of her career and her first multi-block game at Old Dominion (11/17) ... Tallied her first double-digit scoring game with 14 points at Loyola Chicago (11/21), shooting 6-of-6 from the floor and 2-of-2 at the line, to go along with seven rebounds ... Registered her first double-double with 11 points and a season- and game-high 15 rebounds at Charlotte (11/23) ... Against La Salle (11/29), scored 12 points, shot 4-of-4 at the stripe and set season highs in assists (four) and steals (four) ... Logged 13 points on 6-of-10 shooting in the win over Illinois (12/2) ... Posted 11 points versus UMass Lowell (12/6) ... In the first start of her career, against Indiana (12/20), poured in a team-high 26 points and a game-high 14 rebounds for her second-career double-double, while shooting 10-of-13 from the floor and 6-of-7 from the line ... Recorded eight points, eight rebounds and a game-high four steals against Pittsburgh (1/7) ... Shot 5-of-5 in the victory at North Carolina (1/17) to finish with 10 points ... Tallied 12 points at third-ranked Notre Dame (2/14) ... Scored 15 points, pulled down a co-team-high seven boards and set season bests in free throws made (nine) and attempted (11) ... Registered 11 points in the ACC Tournament against Pittsburgh (3/3) ... Scored 15 points on 7-of-10 shooting in a season-best 32 minutes played in the ACC Tournament guarterfinal win versus No. 14/10 Florida State (3/4) ... Scored 17 points and tied her season high with four blocks in the NCAA Tournament against South Dakota State (3/19).

High School/Prior to Miami: Graduated from Caland Lyceum ... Played for CTO Amsterdam in the Women's First Division in the Netherlands ... Listed by ProspectsNation.com as a four-star recruit and the No. 14 international prospect in her class, including fifth among post players ... Named to the Women's First Division All-Star Team in 2015 and helped lead the team to the playoff semifinals ... Set the CTO Amsterdam career records for rebound and blocks, while ranking second in points and steals, as well as fourth in assists ... At the FIBA U19 World Championship in July 2015, ranked in the top five of the tournament in six different categories, finishing second in average efficiency rating (24.4) and free throw percentage (83.3), third in field goal percentage (51.8), fourth in both scoring (16.9) and rebounding (10.0) and fifth in blocks (2.1) ... Selected to the All-Star Five at the FIBA Ù20 Éuropean Championship Division A in July 2015 after helping the Netherlands win the bronze medal, the nation's first top-

flight medal at the European Championship, regardless of age or gender ... Led all players in the tournament in field goal percentage (55.0), tied for third in double-doubles (three), ranked fourth in scoring (14.8) and finished fifth in both rebounding (7.9) and blocks (1.4) ... Finished fifth in blocks (1.1) and sixth in rebounding (7.9) at the FIBA U18 European Championship Division A in July 2014 ... Ranked fourth in field goal percentage (43.2), sixth in blocks (1.2) and seventh in offensive rebounds (3.0) at the FIBA U18 European Championship Division A in July 2013 ... Averaged a double-double with 13.7 points and 11.7 rebounds in the FIBA U16 European Championship in July 2012 ... Also participated in four other FIBA competitions from 2011-15, for a total of nine.

Personal: Full name is Emese Eva Hof ... Name is pronounced Uh-MASE-Uh HOFF ... Nickname is Mese ... Born May 29, 1996 ... Parents are Ed Hof and Lia Mourits ... Father is an ICT system analyst and mother runs a physiotherapy practice ... Has an older sister, Roos, and a younger brother, Rik ... Both parents played basketball and sister plays professionally in Europe ... Major is undecided ... Favorite athlete is Elena Delle Donne of the Chicago Sky ... Best sports memory is winning the bronze medal at the 2015 U20 FIBA European Championship Division A ... Chose Miami because she felt it would help her grow on and off the court, as well as its academic quality and scenic campus ... Committed to Miami over Syracuse and Vanderbilt.

CAREE	R ST	ATIS	STICS		Tota	ı		3-P	oint		Free	Throw	'S		Rebo	ounds								Scor	ring
Year	GP	GS	Min	Avg	FG	FGA	Pct	FG	FGA	Pct	FT	FTA	Pct	Off	Def	Tot	Avg	PF	FO	Ast	TO	Blk	Stl	Pts	Avg
2015-16	33	12	631	19.1	117	216	.542	0	1	.000	50	81	.617	73	107	180	5.5	88	1	24	57	42	25	284	8.6
2016-17	23	3	357	15.5	59	115	.513	0	0	.000	17	30	.567	29	61	90	3.9	62	4	18	30	21	12	135	5.9
TOTAL	56	15	988	17.6	176	331	.532	0	1	.000	67	111	.604	102	168	270	4.8	150	5	42	87	63	37	419	7.5

2016-17			
<u>Opposition</u>	Р	R	<u>A</u>
at Kentucky	2	0	0
vs. Albany	4	5	1
Charlotte	8	5	1
at St. John's	-	-	-
Grambling State	-	-	-
Texas Tech	2	2	0
at Ohio State	5	3	0
Old Dominion	3	6	1
Loyola Chicago	2	3	1
at FIU	1	3	0
Coppin State	8	6	1
Maine	6	2	1
Florida State	12	6	2
at Pittsburgh	8	1	4
at NC State	6	2	0
Notre Dame	11	6	0
Virginia Tech	14	7	1
at Louisville	10	5	1
at Syracuse	12	4	2
North Carolina	8	5	2
Boston College	0	3	0
at Wake Forest	4	9	0
at Florida State	4	5	0
Virginia	0	1	0
Clemson	5	1	0
at Duke	-	-	-
at Virginia Tech	-	-	-
Georgia Tech	-	-	-

2015-16			
Opposition	P	R	_A
Wright State	6	8	1
Bethune-Cookman	0	1	0
at Old Dominion	8	8	1
at Loyola Chicago	14	7	2
at Charlotte	11	15	2
Milwaukee	6	7	0
La Salle	12	6	4
Illinois	13	6	0
Coppin State	9	5	1
UMass Lowell	11	3	1
vs. Baylor	9	4	0
vs. Indiana	26		1
FIU	4	2	0
NC State	8	6	1
at Virginia	8	3	1
Pittsburgh	8	8	0
at Clemson	7	5	1
Wake Forest	4	5	0
at North Carolina	10	4	2
Florida State	6	4	0
at Virginia Tech	0	2	-1
Syracuse	6	7	0
at Boston College	6	2	0
Duke	3	6	2
at Georgia Tech	2	3	1
at Notre Dame	12	5	0
Virginia Tech	15	7	0
Louisville	4	3	0
at Florida State	5	3	0
vs. Pittsburgh	11	5	1
vs. Florida State	15	4	0
vs. Notre Dame	8	3	0
vs. South Dakota State	17	9	1

#### Hof Season / Career Highs Season: 14, vs. Virginia Tech, 1/11/17 Career: 26, vs. Indiana, 12/20/15

15, vs. Virginia Tech, 2/21/16

Rebounds

Season: 9, at Wake Forest, 2/2/17 Career: 15, at Charlotte, 11/23/15 9, at Wake Forest, 2/2/17

Assists

Season: 4, at Pittsburgh, 1/2/17 Career: 4\*, at Pittsburgh, 1/2/17 4, at Pittsburgh, 1/2/17

Season: 2\*, vs. Virginia, 2/9/17 Career: 4, vs. La Salle, 11/29/15 2\*, vs. Virginia, 2/9/17

Blocked Shots

Season: 3, vs. Loyola Chicago, 12/6/16 Career: 4\*, vs. South Dakota State, 3/19/16 4, vs. Pittsburgh, 1/7/16

Field Goals Made

Season: 7. vs. Virginia Tech. 1/11/17 Career: 10, vs. Indiana, 12/20/15 ACC: 7, vs. Virginia Tech, 1/11/17

Field Goal Attempts

Season: 13, vs. Virginia Tech, 1/11/17 Career: 14+, vs. South Dakota State, 3/19/16 ACC: 13, vs. Virginia Tech, 1/11/17
Free Throws Made

Season: 3\*, vs. Clemson, 2/12/17 Career: 9, vs. Virginia Tech, 2/21/16 ACC: 9, vs. Virginia Tech, 2/21/16

Free Throw Attempts

Season: 5, vs. Clemson, 2/12/17 Career: 11, vs. Virginia Tech, 2/21/16 11, vs. Virginia Tech, 2/21/16

**3-Point Field Goals Made** 

Season: N/A Career: N/A

ACC: N/A
3-Point Field Goal Attempts

Season: N/A

Career: 1+, vs. South Dakota State, 3/19/16

ACC: N/A

Minutes

Season: 26\*, at Louisville, 1/15/17 Career: 32!, vs. Florida State, 3/4/16 31, vs. Virginia Tech, 2/21/16

- Recorded more than once with most recent listed ! ACC Tournament game
- + NCAA Tournament game





# SARAH MORTENSEN

Freshman | Guard/Forward | 6-1

#### Copenhagen, Denmark | Long Island Lutheran (N.Y.)

- The Denmark native and Belgian freshman Serena-Lynn Geldof represent the eighth and ninth different nations Katie Meier has had a player from at Miami (Belgium, Canada, Denmark, England, Jamaica, Lithuania, the Netherlands, Sweden and the USA)
- Swing player with deep 3-point range and a great nose for the ball
- Highly coachable, has great fundamentals and does things the right way on the court

**High School/Prior to Miami:** Attended Long Island Lutheran (N.Y.) High School as a senior ... Went to Falkonergården in Denmark prior to coming to the United States ... Ranked by ProspectsNation.com as a four-star recruit and the No. 15 international player in her class, including third among wings ... Led Long Island Lutheran to the AA state title game as a senior in 2015-16, as the team finished 19-5 and ranked third in the MSG Varsity tri-state (CT/ NJ/NY) rankings ... Named by MSG Varsity as the Long Island Player of the Year and an All-Metro First Team pick as a senior ... Also selected as the team MVP after averaging 22.5 points, 9.5 rebounds and 3.0 assists, while

shooting 57.0 percent from the field ... Averaged 14.0 points, 8.4 rebounds and 2.6 assists at the U18 European Championship Division B in July 2015 ... Recorded two double-doubles in the tournament, including posting 26 points and 13 rebounds against the host nation of Romania ... Led all players in the tournament in free throw percentage (85.7), while ranking fourth in free throws made per game (3.6), eighth in scoring and ninth in rebounding ... Tallied 14.3 points and 8.9 rebounds per game at the U16 European Championship Division B in July 2013 ... Averaged 13.7 points and 11.1 rebounds at the U16 European Championship Division B in July 2012 ... Led Denmark to the U-18 Nordic Championship title in May 2015 and was selected as the tournament MVP ... Played club basketball with BMS at both the senior and U-19 level in 2014-15 ... Named tournament MVP after the U-19 team won the Nordic Championship ... In the senior age group, averaged 18.1 points, 9.3 rebounds, 2.3 assists and shot 45.8 percent from the field, en route to earning the Talent of the Year award, given to the top young player ... Played in the Eastern European Basketball League with BMS at the U-18 level in 2013-14 and the U-17 level in 2012-13 ... Selected as an all-star both years after leading the league in scoring ... Named to the honor roll her senior year ... Three-time NBA champion Bill Wennington also attended Long Island Lutheran.

Personal: Full name is Sarah Sofie Mortensen ... Nickname is Sosa ... Born May 5, 1997 ... Parents are René and Pia Mortensen ... Father is an appraiser and mother is a secretary ... Both parents

at Kentucky	0	0	- 1
vs. Albany	0	4	0
Charlotte	2	1	0
at St. John's	1	1	0
Grambling State	6	4	2
Texas Tech	0	0	0
at Ohio State	-	-	-
Old Dominion	0	0	0
Loyola Chicago	6	6	3
at FIU	12	3	0
Coppin State	6	7	- 1
Maine	0	0	- 1
Florida State	0	1	3
at Pittsburgh	3	1	0
at NC State	-	-	-
Notre Dame	0	0	0
Virginia Tech	10	3	0
at Louisville	0	2	0
at Syracuse	0	4	0
North Carolina	3	1	0
Boston College	1	2	0
at Wake Forest	3	1	- 1
at Florida State	6	2	0
Virginia	0	0	0
Clemson	0	1	0
at Duke	-	-	-
at Virginia Tech	-	-	-
Georgia Tech	-	-	-

2016-17 Opposition	Р	R	4
	0	0	_ <u>A</u>
at Kentucky		-	
vs. Albany	0	4	0
Charlotte	2	1	0
at St. John's	1	1	0
Grambling State	6	4	2
Texas Tech	0	0	0
at Ohio State	-	-	-
Old Dominion	0	0	0
Loyola Chicago	6	6	3
at FIU	12	3	0
Coppin State	6	7	1
Maine	0	0	1
Florida State	0	1	3
at Pittsburgh	3	1	0
at NC State	-	-	-
Notre Dame	0	0	0
Virginia Tech	10	3	0
at Louisville	0	2	0
at Syracuse	0	4	0
North Carolina	3	1	0
Boston College	1	2	0
at Wake Forest	3	1	1
at Florida State	6	2	0
Virginia	0	0	0

#### Mortensen Season / Career Highs **Points**

Season: 12, at FIU, 12/16/16 Career: 12, at FIU, 12/16/16 10, vs. Virginia Tech, 1/11/17

#### Rebounds

Season: 7, vs. Coppin State, 12/19/16 Career: 7, vs. Coppin State, 12/19/16 4, at Syracuse, 1/22/17

#### Assists

Season: 3\*, vs. Florida State, 12/29/16 Career: 3\*, vs. Florida State, 12/29/16 3, vs. Florida State, 12/29/16

Season: 1\*, at Louisville, 1/15/17 Career: 1\*, at Louisville, 1/15/17 ACC: 1\*, at Louisville, 1/15/17

#### Blocked Shots

Season: 1, vs. Virginia Tech, 1/11/17 Career: 1, vs. Virginia Tech, 1/11/17 1, vs. Virginia Tech, 1/11/17

#### Field Goals Made

Season: 4\*, vs. Virginia Tech, 1/11/17 Career: 4\*, vs. Virginia Tech, 1/11/17 ACC: 4, vs. Virginia Tech, 1/11/17

#### Field Goal Attempts

Season: 7\*, vs. Virginia Tech, 1/11/17 Career: 7\*, vs. Virginia Tech, 1/11/17 7, vs. Virginia Tech, 1/11/17

#### Free Throws Made

Season: 1\*, vs. Boston College, 1/29/17 Career: 1\*, vs. Boston College, 1/29/17 1\*, vs. Boston College, 1/29/17

#### Free Throw Attempts

Season: 2\*, at Syracuse, 1/22/17 Career: 2\*, at Syracuse, 1/22/17 , at Syracuse, 1/22/17

#### **3-Point Field Goals Made**

Season: 3, at FIU, 12/16/16 Career: 3, at FIU, 12/16/16 ACC: 2\*, at Florida State, 2/6/17

#### 3-Point Field Goal Attempts

Season: 4\*, vs. Virginia Tech, 1/11/17 Career: 4\*, vs. Virginia Tech, 1/11/17 4, vs. Virginia Tech, 1/11/17

#### Minutes

Season: 20, vs. Grambling State, 11/25/16 Career: 20, vs. Grambling State, 11/25/16 15, vs. Virginia Tech, 1/11/17

\* Recorded more than once with most recent listed

played basketball growing up ... Has an older brother, Daniel, and a younger sister, Josefine ... Brother plays basketball at Barry ... Intends to major within the arts and sciences department ... Enjoys cooking and baking ... Favorite athlete is Maya Moore because of how she plays the game and how humble and likeable she is ... Best sports memories are winning Nordic Championships with both her club team and national team ... Chose Miami because of the coaching staff, family atmosphere and the hard competition in the ACC ... Committed to Miami over Boston College, George Washington and Virginia Tech.

CAREE	R ST	ATI:	STICS		Tota	ıl		3-P	oint		Free	Throw	s		Rebo	ounds								Sco	ring
Year																									
2016-17	23	0	190	8.3	21	59	.356	13	34	.382	4	9	.444	15	29	44	1.9	24	0	12	11	1	4	59	2.6
TOTAL	23	0	190	8.3	21	59	.356	13	34	.382	4	9	.444	15	29	44	1.9	24	0	12	11	1	4	59	2.6



# ADRIENNE MOTLEY

SENIOR | GUARD | 5-9

#### Newport News, Va. | Woodside

Opposition
Wright State
Bethune-Cookman

at Old Dominion

at Loyola Chicago at Charlotte

Milwaukee La Salle

Coppin State

**UMass Lowell** 

vs. Baylor vs. Indiana FIU NC State

at Virginia Pittsburgh at Clemson

Wake Forest

at North Carolina Florida State at Virginia Tech

at Boston College

Duke at Georgia Tech

at Notre Dame

Virginia Tech

at Florida State

vs. Pittsburgh vs. Florida State vs. Notre Dame

vs. South Dakota State 19

at Iowa

2016-17

Opposition at Kentucky vs. Albany Charlotte

at St. John's Grambling State Texas Tech

at Ohio State

Old Dominion

Loyola Chicago at FIU

Coppin State

Florida State at Pittsburgh

at NC State

Notre Dame Virginia Tech

at Louisville

at Syracuse North Carolina Boston College

at Wake Fores

at Florida State

at Virginia Tech Georgia Tech

Virginia

at Duke

- Second-year team cocaptain
- Ranks second on the ACC's active scoring list and sits seventh on Miami's career leaderboard
- Moved into the top 10 on Miami's all-time scoring list against Grambling State (11/25/16) and became the eighth Hurricane to eclipse 1,700 points versus Virginia (2/9/17)
- Had her streak of 116 straight games played and 105 consecutive games started snapped against North Carolina (1/26/17) due to a family matter
- In the seventh game of 2015-16, became the 24th Hurricane to reach 1,000

points and the 13th to do so in under four years

- One of three Hurricanes born in the Netherlands, as her parents were both stationed there with the U.S. Military (father with Air the Force, mother with
- Katie Meier's first recruit at Miami from Virginia
- Consistently hits the difficult midrange jump shot and has improved her 3-point shooting, passing and defensive effort
- Steadying force on the team who shines in big-time moments

As a Senior (2016-17): College Sports Madness Preseason Fourth Team All-American ... Blue Ribbon Panel Preseason All-ACC Team & ACC Coaches Preseason All-ACC Team ... John R. Wooden Award Preseason Top 30 ... Naismith Trophy Player of the Year Preseason Watch List ... The Dawn Staley Award Mid-Season Watch List ... Nancy Lieberman Award Pre-Season Watch List ... Senior CLASS Award Finalist ... Miami Holiday Tournament MVP ... Miami Thanksgiving Tournament All-Tournament Team

As a Junior (2015-16): WBCA Coaches' All-America Team Honorable Mention & Regional Finalist ... Blue Ribbon Panel First Team All-ACC & ACC Coaches First Team All-ACC ... Wade Watch List ... Naismith Trophy Player of the Year Early Season Watch List ... The Dawn Staley Award Mid-Season Watch List ... Blue Ribbon Panel Preseason All-ACC Team & ACC Coaches Preseason All-ACC Team ... College Sports Madness Preseason First Team All-ACC ... Florida Sunshine Classic All-Tournament Team

Team co-captain was one of three Hurricanes to start all 33 contests ... Scored in double digits on 28 occasions, including 17 of the final 18 games, with 10 in a row to start the stretch ... Tallied 15-plus points 20 times and 20-plus eight times, the latter mark tied for fifth-most in the ACC ... Led Miami in scoring (15.7), field goals made (191), free throws made (79), free throws attempted (103), free throw percentage (min 1.5 FTA per game, 76.7) and steals (1.6) ... Ranked second among Hurricanes in 3-point percentage (36.5), 3-pointers made (58) and minutes (30.2) ... Tied for third on the team in assists (2.5) and finished fourth in field goal percentage (min. 1 FGM per game, 43.4) ... Tied for the most steals in a game (five) by a Hurricane all year ... Led or co-led Miami in scoring 19 times ... Became the 24th Hurricane to reach 1,000 career points and the 13th to do so

2014-15					2013-1	4		
Opposition 2014-13	Р	R	Α		Opposition	<b>"</b> P	R	Α
Oakland	21	6	3		North Florida	9	8	2
at Middle Tennessee	0	3	0		Richmond	0	3	3
North Florida	21	4	1		Middle Tennessee	2	3	4
Arizona State	21	3	0		at Oakland	8	3	3
Illinois State	16	4	2		Yale	4	4	2
Tulsa	17	5	0		St. Francis Brooklyn	9	4	2
Wisconsin	21	7	6		Missouri	12	4	3
Jacksonville	17	1	3		at Minnesota	2	0	1
Coppin State	10	3	5		Coppin State	8	1	5
vs. UCLA	23	3	3		at Arizona State	6	1	2
at Tulane	17	3	1		Morgan State	10	4	2
Florida A&M	12	4	5		New Mexico	18	3	2
LSU	16	5	1		Penn	17	6	2
Boston College	16	4	3		at Wake Forest	10	6	1
Notre Dame	32	7	4		Florida State	8	4	5
at Virginia Tech	22	8	0		at Virginia Tech	11	3	3
Clemson	15	4	0		at Boston College	11	5	0
at Duke	8	3	1		NC State	14	2	3
Virginia	8	3	2		at Notre Dame	10	5	1
at Louisville	18	4	2		at Clemson	14	3	1
at Pittsburgh	17	7	2		Duke	15	7	6
Virginia Tech	16	5	1		at North Carolina	27	8	2
at Florida State	14	3	4		Georgia Tech	26	3	8
at Syracuse	14	3	3		Maryland	12	2	0
Georgia Tech	18	6	1		at Florida State	10	3	0
at NC State	27	8	2		Syracuse	5	1	3
North Carolina	13	2	1		Wake Forest	15	3	4
at Wake Forest	19	3	3		at Virginia	21	7	4
Florida State	20	5	2		Pittsburgh	2	6	2
vs. Virginia	15	5	3		vs. Florida State	11	5	3
vs. Notre Dame	5	2	2		Stetson	16	5	3
vs. Washington	30	4	1	1				

18 2 1

Motley	Season ,	/ Career	Highs
Dalmka			

**Points** 

Season: 22, at FIU, 12/16/16 Career: 32, vs. Notre Dame, 1/8/15 ACC: 32, vs. Notre Dame, 1/8/15

Rebounds

Season: 6\*, vs. Virginia, 2/9/17 Career: 8\*, at NC State, 2/19/15 8\*, at NC State, 2/19/15

Assists

Season: 8, at Ohio State, 12/1/16 Career: 8\*, at Ohio State, 12/1/16 8, vs. Georgia Tech, 2/9/14

Steals

Season: 3, vs. Notre Dame, 1/8/17 Career: 5!\*, vs. Florida State, 3/4/16 ACC: 5, vs. Boston College, 1/4/15

**Blocked Shots** 

Season: 3, vs. Texas Tech, 11/27/16 Career: 3, vs. Texas Tech, 11/27/16 vs. Boston College, 1/29/17

Field Goals Made

Season: 8\*, vs. Maine, 12/20/16 Career: 13. vs. Notre Dame, 1/8/15 13, vs. Notre Dame, 1/8/15

Field Goal Attempts

Season: 19, at Kentucky, 11/11/16 Career: 19\*, at Kentucky, 11/11/16 ACC: 19, vs. Notre Dame, 1/8/15

Free Throws Made

Season: 6, at Ohio State, 12/1/16 Career: 8+\*, vs. Washington, 3/20/15 ACC: 8, at Virginia Tech, 1/11/15

Free Throw Attempts

Season: 6, at Ohio State, 12/1/16 Career: 10+\*, vs. Washington, 3/20/15 10, vs. Notre Dame, 1/8/15

3-Point Field Goals Made

Season: 4\*, vs. Florida State, 12/29/16 Career: 5, vs. Baylor, 12/19/15 4\*, vs. Florida State, 12/29/16

**3-Point Field Goal Attempts** Season: 11, at Kentucky, 11/11/16

Career: 11, at Kentucky, 11/11/16 9, vs. Duke, 2/7/16

**Minutes** 

Season: 37, at Louisville, 1/15/17 Career: 43!, vs. Florida State, 3/6/14 38, at Georgia Tech, 2/11/16

Recorded more than once with most recent listed

! ACC Tournament game

+ NCAA Tournament game

in fewer than four years ... Finished sixth in the ACC in scoring and No. 13 in conference-only games (14.8) ... Ranked ninth in the ACC in 3-point percentage and No. 11 in conference-only action (37.0) ... Ended the season No. 10 in the ACC in free throw percentage and No. 12 in conference-only contests (78.3) ... Was No. 15 in the ACC in 3-pointers made per game (1.8) and tied for No. 11 in conference-only matchups (1.9) ... Finished No. 15 in the ACC in steals ... One of three players in the ACC to rank top 10 (or top 15) in the conference in scoring, 3-point percentage and free throw percentage and one of just two players in the top 15 of all three categories in conference-only games ... Had 13 points in the first game of the season versus Wright State (11/13) ... Scored a game-high 22 points on 10-of-17 shooting at Old Dominion (11/17) ... Tallied a co-game-high 17 points, a co-game-high four assists and a game-high three steals at Loyola Chicago (11/21) ... Registered a team-high 22 points and co-game-highs in assists (four) and steals (three) in the win at Charlotte (11/23) ... Recorded a game-high 17 points versus Milwaukee (11/27) ... Finished with 14 points and a team-high five assists against La Salle (11/29), as well as a co-team-high and co-season-high seven rebounds, while eclipsing 1,000 career points in the victory ... Scored a game- and season-high 24 points and grabbed six rebounds while shooting 11-of-18 against Illinois (12/2) ... Posted a game-high 18 points on 7-of-10 shooting versus UMass Lowell (12/6) ... Facing fourth-ranked Baylor, scored 18 points on 9-of-16 shooting from the floor, connecting on a career-high five 3-pointers on only seven attempts ... Had 18 points, shot 8-of-14 from the field and tied for the game lead with four assists in the win over Indiana (12/20) ... Shot 9-of-14 from the floor against FIU (12/22) and scored a team-high 19 points ... Poured in 20 points versus Pittsburgh (1/7), shooting 8-of-11 from the field and 4-of-4 at the line, becoming the fifth Hurricane to make at least four 3-pointers in a game without a miss ... Went 4-of-6 from 3-point range at Clemson to finish with a game-high 18 points ... Totaled 18 point against Wake Forest (1/14) ... Recorded a game-high 20 points and shot 7-of-8 at the stripe in the victory at North Carolina (1/17) ... Logged a game-best 20 points versus No. 14/13 Florida State (1/24) ... Registered a game-high 17 points and pulled down six boards at Virginia Tech (1/28) ... Posted a co-game-high 16 points and a game-high four assists against eventual

Continued on next page

## **ADRIENNE MOTLEY**

NCAA runner-up Syracuse (2/1) ... Had 13 points at Boston College (2/4) ... Tallied a game-high 21 points in the victory over Duke (2/7) ... Scored 13 points in a season-high 38 minutes at Georgia Tech (2/11), her 10th game in a row with over a dozen points ... Logged 12 points against Virginia Tech (2/21) ... Registered a team-best 12 points versus No. 10/10 Louisville (12/25) ... Scored 18 points at No. 12/12 Florida State (2/28) ... Shot 8-of-14 in the Hurricanes' ACC Tournament against Pittsburgh (3/3) to finish with a game-high 19 points ... Scored 13 points and came away with a game-high five steals to tie her career best in the ACC Tournament quarterfinal win over No. 14/10 Florida State (3/4) ... Notched 10 points versus Notre Dame (3/5) in the ACC Tournament semifinals ... Recorded a co-game-high 19 points in the NCAA Tournament against South Dakota State (3/19).

## As a Sophomore (2014-15): Blue Ribbon Panel First Team All-ACC & ACC Coaches First Team All-ACC ... College Sports Madness First Team All-ACC ... espnW National Player of the Week (1/12/15) ... ACC Player of the Week (1/12/15) ... Miami Thanksgiving Tournament MVP ... Tulane/DoubleTree Classic MVP ... Miami Holiday Tournament MVP

One of two Hurricanes to start all 33 games and posted double figures 29 times, with 15-plus on 24 occasions ... Led the team in field goals made (214), field goal percentage (49.2), free throws made (94), free throw percentage (min. 1 FTA per game, 76.4) and steals (47) ... Ranked first on Miami in points (16.9) and minutes (31.4) per game, as well as second in 3-point percentage (35.4), plus third in rebounds (4.2) and assists (2.1) ... Finished fifth in the ACC in scoring, No. 11 in free throw percentage, No. 11 in field goal percentage and No. 15 in 3-point percentage, as the only player in the conference top 12 in the first three categories or top 15 in all four ... Ranked eighth in the NCAA among guards in field goal percentage and No. 11 among players under six-foot ... Scored a team-high 21 points, grabbed six rebounds and tied for a game-best three steals in the season-opening win over Oakland (11/14) ... Led all players with 21 points in just 22 minutes on 8-of-10 shooting against North Florida (11/21) ... Scored a game-high 21 points against Arizona State (11/25) ... Tied for the game lead with 16 points in only 18 minutes on 7-of-9 shooting in Miami's victory over Illinois State (11/28) ... Tied for a game-high 17 points in the Miami Thanksgiving Tournament championship game win against Tulsa (11/29) ... Led all players in points (21), rebounds (seven) and assists (six) in the win over Wisconsin (12/4) ... Posted game highs in points (17) and assists (three) against Jacksonville (12/6) ... In the victory over Coppin State (12/13), tied for game highs with five assists and three steals ... Scored 23 points and shot 7-of-7 at the free throw line in Miami's victory against UCLA (12/18) ... Posted 17 points at Tulane (12/19), scoring in double digits for the 10th straight game ... Recorded five assists in the win over Florida A&M (12/28) ... Posted a team-high 16 points in the Miami Holiday Tournament championship game win over LSU (12/29) ... Recorded 16 points and a career-high five steals against Boston College (1/4) ... Set career highs in points (32), field goals made (13), field goals attempted (19) and free throws attempted (10) in Miami's win over fourth-ranked Notre Dame (1/8), and also matched her then-career high in minutes (36) and then-season high in rebounds (seven) as well as led the team with four assists ... Scored a game-high 22 points and equaled a career high with eight rebounds at Virginia Tech (1/11) ... Scored 15 points in Miami's win over Clemson (1/15), her fifth consecutive game with 15-plus points ... Led the team with 18 points on 8-of-12 shooting at fourth-ranked Louisville (1/25) ... Netted 17 points and grabbed seven rebounds at Pittsburgh (2/1) Scored a game-high 16 points in the win over Virginia Tech (2/5) ... Had a team-high four assists and a game-high three steals at No. 9/8 Florida State (2/8) ... Posted 14 points in the victory at No. 23/22 Syracuse (2/12) ... Led all players with 18 points against Georgia Tech (2/15) and tied for the team high with six rebounds ... Scored a game-high 27 points, including 17 in the first half, on 11-of-16 shooting at NC State (2/19) and equaled her career bests with three made 3-pointers, 37 minutes played and a team-high-tying eight rebounds ... Scored 13 points against No. 17/14 North Carolina (2/22) and also played a career-high-tying 37 minutes for the third game in a row ... Poured in a game-high 19 points at Wake Forest (2/26), plus set a career high with four made 3-pointers and tied for the team lead with three assists ... Led all scorers with 20 points against No. 9/8 Florida State (3/1), her 10th game with 20-plus points on the season ... Scored a game-high 15 points, her 28th straight outing with eight-plus points, and tied for the game lead with three assists in the victory over Virginia (3/5) in the ACC Tournament ... Garnered "Performance of the Day" honors from espnW on the first day of the NCAA Tournament after scoring a school NCAA Tournament record 30 points in Miami's first round victory against sixth-seeded Washington (3/20) to lead all scorers across all games on the day, and also shot 8-of-10 at the free throw line, both marks tying season highs ... Made her mark in Miami's NCAA Tournament record books against Washington, finishing tied for second in field goals made with 10 and free throws made, tied for fifth in free throws attempted, seventh in field goal percentage (min. 10 FGA) at 55.6 percent (10-of-18), ninth in free throw percentage (min. 6 FTA), and becoming one of three players to make multiple 3-pointers without a miss ... Scored 18 points, including 14 in a stretch of six-and-a-half minutes in the second half, in the second round of the NCAA Tournament at No. 3 seed Iowa (3/22) and her eight made field goals tied for the ninth-most in NCAA Tournament play in program history.

## As a Freshman (2013-14): Blue Ribbon Panel ACC All-Freshman Team & ACC Coaches ACC All-Freshman Team ... All-ACC Academic Team ... ACC Rookie of the Week (2/3/14)

Started 28 of 31 games played ... Averaged team-leading 11.1 points, 3.9 rebounds, 2.6 assists in 29.3 minutes per game ... Totaled 343 points, 122 rebounds, 82 assists and 908 minutes ... Hit 44.4 percent of shots (128-288) from field, 30.0 percent (21-70) of shots from three and 72.5 percent (66-91) of shots at free throw line ... Started all 16 ACC games ... In ACC play averaged team-best 13.2 points and 4.3 rebounds in 31.1 minutes ... Totaled 211 points, team-high 43 assists and 68 rebounds ... Connected on 48.5 percent (79-of-163) from field, 38.9 percent (14-of-36) from three and 70.9 percent (39-of-55) at free throw line ... Reached double-figures in 10 straight ACC games from 1/9/14 to 1/16/14 ... Reached double-figures scoring in all but three ACC games ... Led the team in scoring in nine games ... Finished fifth among freshman in ACC play with 13.2 ppg ... Averaged impressive 15.8 ppg against top-10 opponents (Notre Dame, Duke, North Carolina, Maryland) ... Season highs: 26 points at No. 6 North Carolina, 2/2/14; 8 rebounds at No. 6 North Carolina, 2/2/14; 4 steals vs. Wake Forest 2/23/14; 36 minutes vs. Georgia Tech, 2/9/14.

**High School:** Graduated from Woodside High School ... Ranked as the No. 27 overall player in the nation and seventh at her position by ESPN HoopGurlz ... TCIS Player of the Year ... Named TCIS First Team All-Conference ... Named 2011, 2012 and 2013 Peninsula District Player of the Year ... 2012 and 2013 Gatorade Player of the Year Finalist ... 2012 and 2013 first team all-state ... Nominee for 2013 McDonald's All-American Game ... Rated No. 27 overall and No. 7 guard in 2013 ESPN HoopGurlz rankings ... Recipient of 2013 Peninsula Sports Club Award, Outstanding High School Female Athlete of the Year ... 2012 Virginia Co-Player of the Year ... 2011-12 Eastern Region Player of the Year.

**Personal:** Born Sept. 27, 1995, in Amsterdam, Netherlands ... Moved to the United States at age two ... Hobbies include listening to music ... Majoring in electronic media ... Held summer jobs at Hampton University communications program and as youth league coach ... Names Rajon Rondo as athletic role model ... Her uncle, Kenny Harris, played basketball at VCU ... Daughter of Adrian and Norma Motley ... Has two sisters, Nikesha Williams and Dominique Mason.

	AREE! ar			STICS Min		Tota FG	I FGA	Pct	3-Po FG		Pct	Free FT	Throw FTA	rs Pct	Off		ounds Tot		PF	FO	Ast	то	Blk	Stl	Scor Pts	
20	13-14	31	28	908	29.3	128	288	.444	21	70	.300	66	91	.725	49	73	122	3.9	69	1	82	64	5	39	343	11.1
20	14-15	33	33	1035	31.4	214	435	.492	35	99	.354	94	123	.764	43	96	139	4.2	56	0	68	55	3	47	557	16.9
20	15-16	33	33	1001	30.3	191	440	.434	58	159	.365	79	103	.767	56	63	119	3.6	53	0	84	51	2	53	519	15.7
20	16-17	24	24	707	29.5	113	273	.414	45	113	.398	39	54	.722	14	53	67	2.8	51	1	71	40	9	22	310	12.9
TO	TAL	121	118	3651	30.2	646	1436	.450	159	441	.361	278	371	.749	162	265	447	3.7	229	2	305	210	19	161	1729	14.3



# **N**EYDJA **P**ETITHOMME

JUNIOR | GUARD | 5-8

#### Boca Raton, Fla. | Auburn | Grandview Prep

- Joined Miami for the 2016 spring semester and, in accordance with NCAA transfer rules, was eligible to begin playing for the Hurricanes following the 2016 fall semester when they played at FIU (12/16/16)
- Most local player on the Miami roster, hailing from Palm **Beach County**
- Speedy guard who plays the game at a great pace
- Defends with toughness and effort

As a Sophomore (2015-16): Transferred from Auburn University after the fall semester ... Sat out season due to NCAA transfer rules.

As a Freshman at Auburn (2014-15): Played in all 31 games, starting the final 16 ... Scored in double digits five times ... Led the Tigers in assists per game (3.2) and finished third in steals (38) ... Also ranked fifth on the team in points per game (5.5) ... Made her college debut against Troy (11/14). tallying six points, five assists and four rebounds in 21 minutes

... Recorded 11 points and connected on a season-high three 3-pointers against

Southeastern Louisiana (12/4) ... Scored 10 points and tallied a season-best eight assists at FIU (12/29) ... Posted 10 points her first-career conference game at top-ranked South Carolina (1/2) ... Logged five assists in the first start of her career at No. 10/11 Kentucky (1/8) ... Scored 11 points against No. 18/20 Mississippi State (1/26) ... Posted eight points and pulled down a season-high nine rebounds at Missouri (2/8) ... Tallied nine points in a season-high-tying 30 minutes of action at Vanderbilt (2/26) ... Notched a season-high 12 points at Alabama (3/1).

High School: Graduated from Grandview Preparatory School ... Played varsity basketball at American Heritage (Delray Beach) School in eighth and ninth grade ... Rated as a three-star prospect and a top-20 guard recruit by ESPN HoopGurlz ... McDonald's All-American Game nominee ... Grandview Prep's all-time leader in points, assists and steals ... Scored over 1,800 points in her career ... Four-time team captain and four-time district champion ... As a senior year, helped team to the class 2A state title, the first in school history ... Named MVP of the state final ... Tabbed as an FABC First Team All-State selection as a senior ... Chosen as the Palm Beach Post Small Schools Player of the Year as a junior ... Selected as the Sun Sentinel 5A-2A Player of the Year as a sophomore after leading the team to the first of three consecutive 2A state semifinal trips ... Four-time Sun Sentinel All-County selection, including as an eighth grader ... Participated in the 2011 USA U16 National Team Trials in Colorado Springs, Colo. ... Member of the Spanish National Honor Society, chess club and debate club.

Personal: Full name is Neydja D'Jenay Petithomme ... Name is pronounced NEE-Zhuh PET-Ee-Home ... Parents are Dr. Yveny Petithomme II and Junette Petithomme ... Father is a doctor and mother is a nurse

... Has a younger brother, Yveny III ... Majoring in broadcast journalism ... Career goal is to be a television anchor or broadcaster ... Enjoys playing the piano and volunteering at her church ... Favorite athlete is Chris Paul because of his finesse, smooth style of play ... Best sports memory is winning the state championship as a high school senior ... Chose Miami because of its great academics, quality of its conference and the coaching staff.

2016-17 Opposition	Р	R	Α
at Kentucky	<u> </u>	R	
vs. Albany			
Charlotte			
at St. John's			
Grambling State			
Texas Tech			
at Ohio State			
Old Dominion			
Lovola Chicago			
at FIU	0	0	0 2 0
Coppin State	0	0	2
Maine	0	0	0
Florida State	U	U	U
at Pittsburgh	1	1	0
at NC State	- 1	- 1	U
Notre Dame	-	-	-
Virginia Tech	-	-	-
at Louisville	-	-	-
	1	0	1
at Syracuse North Carolina	0	1	1
	U	- 1	U
Boston College	-	-	-
at Wake Forest	-	-	-
at Florida State	-	-	-
Virginia	-	-	-
Clemson	0	0	0
at Duke	-	-	-
at Virginia Tech	-	-	-
Georgia Tech	-	-	-

2014-15 (at Aul	ourn	)	
Opposition	Р	R	_A
Troy	6	4	5
Grambling State	4	3	5
FGCU	7	0	1
at Virginia	5	1	2
at Winthrop	0	2	4
Marquette	8	1	3
Southeastern Louisiana	11	3	6
Samford	9	1	1
Savannah State	4	1	1
at St. John's	0	0	0
at SMU	0	0	4
at FIU	10	4	8
vs. Hampton	0	1	1
at South Carolina	10	4	3
Florida	7	1	3
at Kentucky	4	3	5
Georgia	9	2	4
Tennessee	0	1	3
at Alabama	5	3	3
Mississippi State	11	0	3
at Arkansas	1	0	3
at Texas A&M	6	1	2
LSU	0	2	0
at Missouri	8	9	5
Arkansas	7	2	1
Ole Miss	2	4	2
at Georgia	4	5	6
at Vanderbilt	9	3	3
Alabama	12	3	5
vs. Florida	8	1	4
vs. Texas A&M	4	1	2

2014-15 (at Aul	ourn	)	
Opposition	Р	R	_A
Troy	6	4	5
Grambling State	4	3	5
FGCU	7	0	1
at Virginia	5	1	2
at Winthrop	0	2	4
Marquette	8	1	3
Southeastern Louisiana	11	3	6
Samford	9	1	1
Savannah State	4	1	1
at St. John's	0	0	0
at SMU	0	0	4
at FIU	10	4	8
vs. Hampton	0	1	1
at South Carolina	10	4	3
Florida	7	1	3
at Kentucky	4	3	5
Georgia	9	2	4
Tennessee	0	1	3
at Alabama	5	3	3
Mississippi State	11	0	3
at Arkansas	1	0	3
at Texas A&M	6	1	2
LSU	0	2	0
at Missouri	8	9	5
Arkansas	7	2	1
Ole Miss	2	4	2
at Georgia	4	5	6
at Vanderbilt	9	3	3
Alabama	12	3	5
mr			

Petithomme Season / Career Highs (Career includes one year at Auburn)

Season: 1\*, at Syracuse, 1/22/17 Career: 12, vs. Alabama, 3/1/15 1\*, at Syracuse, 1/22/17

Rebounds Season: 1\*, at Wake Forest, 2/2/17

Career: 9, at Missouri, 2/8/15 1\*, at Wake Forest, 2/2/17 **Assists** 

Season: 2, vs. Coppin State, 12/19/16 Career: 8, at FIU, 12/29/14 1, at Syracuse, 1/22/17

Steals Season: 1, at Pittsburgh, 1/2/17

Career: 4, vs. Grambling State, 11/17/14 1, at Pittsburgh, 1/2/17 Blocked Shots

Season: N/A Career: 1\*, at Missouri, 2/8/15

N/A **Field Goals Made** Season: N/A

Career: 5, vs. Mississippi State, 1/26/15

Field Goal Attempts Season: 1\*, vs. Clemson, 2/12/17

Career: 13, vs. Mississippi State, 1/26/15 1\*, vs. Clemson, 2/12/17

Free Throws Made

Season: 1\*, at Syracuse, 1/22/17 Career: 4=, vs. Florida, 3/4/15 1\*, at Syracuse, 1/22/17

Free Throw Attempts

Season: 2\*, at Syracuse, 1/22/17 Career: 7, vs. Alabama, 3/1/15 ACC: 2\*, at Syracuse, 1/22/17 **3-Point Field Goals Made** 

Season: N/A

Career: 3, vs. SE Lousiana, 12/4/14

3-Point Field Goal Attempts

Season: N/A Career: 5\*, vs. Arkansas, 2/15/15 ACCN/A

Minutes

Season: 5, at Pittsburgh, 1/2/17 Career: 30\*, at Vanderbilt, 2/26/15 5, at Pittsburgh, 1/2/17

\* Recorded more than once with most recent listed = SEC Tournament game

CAREE! Year			TICS Min	Avg	Tota FG	l FGA	Pct	3-Po FG	oint FGA	Pct		Throw FTA		Off		ounds Tot	Avg	PF	F0	Ast	TO	Blk	Stl		ring Avg
2014-15*	31	16	683	22.0	67	206	.325	19	66	.288	18	39	.462	13	53	66	2.1	40	0	98	87	3	38	171	5.5
2015-16	DNF	)																							
2016-17	7	0	13	1.9	0	2	.000	0	0	.000	2	4	.500	0	2	2	0.3	1	0	3	1	0	1	2	0.3
TOTAL	38	16	696	18.3	67	208	.322	19	66	.288	20	43	.465	13	55	68	1.8	41	0	101	88	3	39	173	4.6
* - at Auk	ourn L	Inive	rsity																						



## KHAILA PRATHER

Junior | Forward | 6-1



#### Upper Marlboro, Md. | Riverdale Baptist

- Member of the UM Student-Athlete Advisory Committee (SAAC) Executive Board
- Katie Meier's first recruit at Miami from Maryland
- Possesses the length and energy typically seen on successful Miami teams
- A tremendous leader who is incredibly intelligent, plays with high mental energy and can defend anywhere on the floor

#### As a Junior (2016-17): Allstate WBCA Good Works Team Nominee

As a Sophomore (2015-16): Played in all 33 games and earned a pair of starts ... Averaged 1.9 points and 2.7 rebounds ... Finished fifth on the team in both blocked shots (nine) and offensive rebounds (38) ... Scored four points and grabbed six rebounds in 20 minutes against Bethune-Cookman (11/15) ... Tallied six points and made both of her free throw attempts versus Milwaukee (11/27) ... Led all players with eight

rebounds in Miami's win over UMass Lowell (12/6) ... Recorded six boards vs. South Dakota State 0 0 0 and attempted a career-high six free throws against FIU (12/22) ... Pulled

down seven rebounds in a co-season-high 21 minutes in the Hurricanes'

victory at North Carolina (1/17) ... Blocked two shots at Boston College (2/4) ... Logged six points on 3-of-4 shooting to go along with a team-best six rebounds, a game- and career-high three blocked shots and a co-game-high, career-high-tying three steals at third-ranked Notre Dame (3/5) ... Made the first start of her career in an overtime win versus Virginia Tech (2/21) and scored Miami's first basket of the game ... Also received the starting nod against No. 10/10 Louisville (2/25).

As a Freshman (2014-15): Played in all 33 games and ranked third on the team with 15 blocked shots ... Grabbed 105 rebounds on the season ... Made her Miami debut against Oakland (11/14), scoring four points in the game ... Had a thencareer-best six rebounds in 13 minutes in the win over North Florida (11/21) to tie for the game high ... Grabbed five rebounds against Illinois State (11/28) ... Her five rebounds in 11 minutes against Jacksonville (12/6) tied for the game high ... Set career highs with six points and three made field goals against Florida A&M (12/28), also grabbing five rebounds in the game ... Matched career highs with six points, a team-high six rebounds, three made field goals and two steals in the Miami Holiday Tournament championship game against LSU (12/29) ... Blocked multiple shots for the first time in her career in the win over Boston College (1/4) ... Matched a then-career high with six rebounds in 20 minutes of action at Virginia Tech (1/11) ... Set a then-career high with 23 minutes played against Virginia (1/21) and also equaled her thencareer best with six rebounds ... Blocked two shots at fourth-ranked Louisville (1/25), tying her season best ... Recorded multiple assists for the first time in her career against Virginia Tech (2/5) and also equaled her season high with two blocks ... Grabbed a team-leading, career-high 10 rebounds at No. 9/8 Florida State (2/8) and also played a career-high 27 minutes in the game.

High School: Graduated from Riverdale Baptist School ... Averaged 12 points, 12 rebounds and 2.5 blocks as a senior, and her team was ranked No. 10 by ESPN ... Won the Dick's Sporting Goods High School National Tournament at Madison

Square Garden as a senior and the National Association of Christian Athletes championship ... McDonald's All-American Game nominee and MVP of the 2014 Roundball Classic ... Selected to the All-Gazette Second Team as a senior ... As a junior at North Point High School, helped the team to a 4A state title and the first undefeated season in school history at 27-0, finishing No. 25 in the ESPN rankings ... Started every game of her high school basketball career ... Received two varsity letters in cross country and two in track and field ... Won the Minds in Motion Scholar Award and the Scholar Athlete Award at North Point ... Riverdale Baptist Distinguished Honor Roll as a senior, North Point Highest Honors and Honor Roll the prior three years ... Member of the National Honor Society ... Three-year WNBA veteran Tianna Hawkins also attended Riverdale Baptist.

Personal: Full name is Khaila Alese Prather ... Name is pronounced KAY-Luh PRAY-Thur ... Nicknames are "KP" and "KK" ... Born June 21, 1996 ... Parents are Craig and Susan Prather ... Has an older brother. Craig. Jr. ... Father is a captain in the U.S. Navy and played basketball at the U.S. Naval Academy, where he was a teammate of eventual NBA Hall of Famer David Robinson on the 1986-87 team that went 30-5 ... Career goal is to be a pediatrician ... Enjoys writing poetry and reading ... Athletic role models are Flena Delle Donne of the Chicago Sky and Candace Parker of the Los Angeles Sparks

Tole model	is are	LICI	ia Delle	DOM	C OI ti	ic cilic	ugo Skj	, and ,	canaac	e i dike	01 111	ic Los A	ingeles	Jpui K.	).										
CAREE	R ST	ATIS	STICS		Tota	ı		3-Pc	oint		Free	Throw	S		Rebo	ounds								Scor	ring
Year	GP	GS	Min	Avg	FG	FGA	Pct	FG	FGA	Pct	FT	FTA	Pct	Off	Def	Tot	Avg	PF	FO	Ast	TO	Blk	Stl	Pts	Avg
2014-15	33	0	393	11.9	22	69	.319	0	0	.000	17	36	.472	41	64	105	3.2	61	0	7	30	15	11	61	1.8
2015-16	33	2	351	10.6	24	67	.358	0	0	.000	14	35	.400	38	50	88	2.7	48	0	5	40	9	16	62	1.9
2016-17	24	0	190	7.9	10	36	.278	0	0	.000	9	22	.409	36	21	57	2.4	29	1	1	18	5	11	29	1.2
TOTAL	90	2	934	10.4	56	172	.326	0	0	.000	40	93	.430	115	135	250	2.8	138	1	13	88	29	38	152	1.7

2016-17				2015-16				2014-15			
position	Ρ	R	<u>A</u>	Opposition	Ρ	R	<u>A</u>	Opposition	Р	R	,
Kentucky	0	0	0	Wright State	4	1	0	Oakland	4	1	-
. Albany	2	1	0	Bethune-Cookman	4	6	0	at Middle Tennessee	0	3	(
arlotte	5	4	0	at Old Dominion	2	5	0	North Florida	3	6	-
St. John's	1	4	0	at Loyola Chicago	0	3	0	Arizona State	0	0	-
ambling State	5	5	0	at Charlotte	0	3	0	Illinois State	2	5	-
xas Tech	0	0	0	Milwaukee	6	2	1	Tulsa	2	4	
Ohio State	0	0	0	La Salle	1	3	0	Wisconsin	0	2	-
d Dominion	0	0	0	Illinois	0	2	0	Jacksonville	2	5	-
yola Chicago	2	5	0	Coppin State	5	2	0	Coppin State	5	4	
FIU	0	2	0	UMass Lowell	3	8	0	vs. UCLA	0	0	-
ppin State	0	5	0	vs. Baylor	4	2	0	at Tulane	0	0	-
aine	0	0	0	vs. Indiana	0	2	0	Florida A&M	6	5	
orida State	-	-	-	FIU	3	6	1	LSU	6	6	-
Pittsburgh	0	2	0	NC State	3	5	0	Boston College	4	2	-
NC State	0	0	0	at Virginia	4	4	0	Notre Dame	2	3	-
otre Dame	2	2	0	Pittsburgh	1	2	0	at Virginia Tech	4	6	
rginia Tech	2	4	1	at Clemson	0	1	0	Clemson	2	5	-
Louisville	0	6	0	Wake Forest	4	2	0	at Duke	2	3	-
Syracuse	0	1	0	at North Carolina	2	7	1	Virginia	2	6	
orth Carolina	0	4	0	Florida State	0	0	1	at Louisville	2	3	-
ston College	2	2	0	at Virginia Tech	4	2	0	at Pittsburgh	0	6	-
Wake Forest	2	5	0	Syracuse	0	1	0	Virginia Tech	0	2	
Florida State	4	2	0	at Boston College	2	2	0	at Florida State	2	10	-
rginia	0	2	0	Duke	2	0	0	at Syracuse	2	3	-
emson	2	1	0	at Georgia Tech	0	2	0	Georgia Tech	1	1	-
Duke	-	-	-	at Notre Dame	6	6	1	at NC State	0	1	-
Virginia Tech	-	-	-	Virginia Tech	2	1	0	North Carolina	1	2	-
eorgia Tech	-	-	-	Louisville	0	5	0	at Wake Forest	0	2	-
				at Florida State	0	0	0	Florida State	2	2	1
				vs. Pittsburgh	0	1	0	vs. Virginia	0	0	1
				vs. Florida State	0	1	0	vs. Notre Dame	2	3	1
				vs. Notre Dame	Ω	1	Ω	vs Washington	1	1	

Prather Season / Career Highs

Season: 5\*, vs. Grambling State, 11/25/16 Career: 6\*, at Notre Dame, 2/14/16 6, at Notre Dame, 2/14/16

Rebounds

Season: 6, at Louisville, 1/15/17 Career: 10, at Florida State, 2/8/15 10, at Florida State, 2/8/15

Season: 1, vs. Virginia Tech, 1/11/17 Career: 2, vs. Virginia Tech, 2/5/15 2, vs. Virginia Tech, 2/5/15

Steals

Season: 2, at Florida State, 2/6/17 Career: 3, at Notre Dame, 2/14/16 at Notre Dame, 2/14/16

Blocked Shots

Season: 2, at FIU, 12/16/16 Career: 3, at Notre Dame, 2/14/16 ACC: 3, at Notre Dame, 2/14/16

Field Goals Made

Season: 2, vs. Charlotte, 11/16/16 Career: 3\*, at Notre Dame, 2/14/16 ACC: 3, at Notre Dame, 2/14/16

**Field Goal Attempts** 

Season: 6, vs. Charlotte, 11/16/16 Career: 7, at Old Dominion, 11/17/15 5, at North Carolina, 1/17/16

Free Throws Made

Season: 3, vs. Grambling State, 11/25/16 Career: 3\*, vs. Grambling State, 11/25/16 ACC: 3, vs. NC State, 12/30/15

Free Throw Attempts

Season: 6, vs. Loyola Chicago, 12/6/16 Career: 6, vs. Loyola Chicago, 12/6/16 4\*, vs. Boston College, 1/29/17

3-Point Field Goals Made

Season: N/A Career: N/A

3-Point Field Goal Attempts

Season: N/A Career: N/A N/A

Minutes

Season: 14\*, vs. Virginia Tech, 1/11/17 Career: 27, at Florida State, 2/8/15 27, at Florida State, 2/8/15

\* Recorded more than once with most recent listed



## Jessica Thomas

SENIOR | GUARD | 5-6



#### Gainesville, Fla. | Buchholz

- Second-vear team co-captain
- Became the 25th member of Miami's 1,000 points club when she scored 12 points versus Maine (12/20/16)
- Against Clemson (2/12/17), scored 18 points to become the 17th Hurricane with 1,200 points
- Tied for second in assists per game (5.0), tied for second in 3-pointers made (11) and tied for fourth in 3-point percentage (61.1 percent, 11-of-18)

at the 2016 ACC Tournament

- Motor of the team who provides the fuel

and the spark, and challenges her teammates vocally

- Has developed into a triple-threat point guard

2016-17				
Opposition	Р	R	_A	<u>Op</u>
at Kentucky	10	0	1	Wr
vs. Albany	11	0	5	Bei
Charlotte	18	1	5	at (
at St. John's	15		4	at I
Grambling State	14	0	5	at (
Texas Tech	10		4	Mil
at Ohio State	16		5	La
Old Dominion	21	3	5	Illir
Loyola Chicago	4	4	5	Co
at FIU	12	1	5	UM
Coppin State	5	2	5	VS.
Maine	12	5	7	VS.
Florida State	20	3	1	FIL
at Pittsburgh	10	3	3	NC
at NC State	9	2	5	at '
Notre Dame	15	1	3	Pit
Virginia Tech	17	4	6	at (
at Louisville	11	2	5	Wa
at Syracuse	10	2	3	at I
North Carolina	24	2	7	Flo
Boston College	15	2	3	at '
at Wake Forest	20	2	4	Syr
at Florida State	16	1	2	at I
Virginia	15	5	3	Du
Clemson	18	1	0	at (
at Duke	-	-	-	at I
Clemson at Duke at Virginia Tech	-	-	-	Vir

2015-16			
Opposition	Ρ	R	
Wright State	17	3	
Bethune-Cookman	3	4	
at Old Dominion	1	3	
at Loyola Chicago	17	5	
at Charlotte	11	3	
Milwaukee	9	3	
La Salle	12	0	
Illinois	15	4	
Coppin State	16	0	
UMass Lowell	8	1	
vs. Baylor	18	4	
vs. Indiana	14	2	
FIU	15	6	
NC State	14	5	
at Virginia	12	2	
Pittsburgh	9	4	
at Clemson	13	4	
Wake Forest	12	2	
at North Carolina	13	5	
Florida State	9	3	
at Virginia Tech	14	7	
Syracuse	5	5	
at Boston College	14	6	
Duke	13	5	
at Georgia Tech	10	4	
at Notre Dame	12	4	
Virginia Tech	7	5	
Louisville	9	4	
at Florida State	14	2	
vs. Pittsburgh	6	4	
vs. Florida State	21	5	
vs. Notre Dame	17	3	
vs. South Dakota State	7	5	

2014-15 Opposition	Р	R	,
Oakland	7	2	
at Middle Tennessee	17	2	(
North Florida	11	3	
Arizona State	5	0	
Illinois State	14	1	į
Tulsa	10	4	
Wisconsin	5	1	
Jacksonville	13	5	
Coppin State	8	2	
vs. UCLA	0	2	
at Tulane	5	3	
Florida A&M	11	0	
LSU	9	1	
Boston College	12	4	
Notre Dame	2	2	(
at Virginia Tech	9	1	
Clemson	9	2	
at Duke	8	2	
Virginia	18	0	
at Louisville	8	4	
at Pittsburgh	7	3	-
Virginia Tech	2	3	-
at Florida State	14	3	
at Syracuse	8	4	
Georgia Tech	5	3	
at NC State	0	2	
North Carolina	12	9	
at Wake Forest	4	5	
Florida State	3	0	(
vs. Virginia	8	5	
vs. Notre Dame	24	3	
vs. Washington	19	6	
vs. Iowa	20	1	

	2013-14			
Opposition		Р	R	<u>A</u>
North Florida		13	2	2
Richmond		10	4	1
Middle Tennes	see	11	4	2
at Oakland		15	5	6
Yale		10	2	3
St. Francis Bro	oklyn	7	2	2
Missouri		3	1	0
at Minnesota		0	1	0
Coppin State		4	2	0
at Arizona Sta	te	10	2	1
Morgan State		2	4	3
New Mexico		2	1	1
Penn		3	1	2
at Wake Fores	t	4	4	0
Florida State		0	1	1
at Virginia Teo	h	9	3	2
at Boston Coll	ege	4	0	1
NC State		5	0	1
at Notre Dam	2	7	2	3
at Clemson		11	3	2
Duke		0	2	3 2 2 5
at North Caro	ina	4	3	5
Georgia Tech		11	3	4
Maryland		0	0	0
at Florida Stat	ie.	0	1	0
Syracuse		2	0	0
Wake Forest		0	0	0
at Virginia		3	2	0
Pittsburgh		0	0	1
vs. Florida Sta	te	6	1	2
Stetson		2	2	3

Thomas	Spacon	/ Caroor	Hinhs

#### **Points**

Season: 24, vs. North Carolina, 1/26/17 Career: 24\*, vs. North Carolina, 1/26/17 24, vs. North Carolina, 1/26/17

#### Rebounds

Season: 5\*. vs. Virginia, 2/9/17 Career: 9, vs. North Carolina, 2/22/15 9, vs. North Carolina, 2/22/15

#### Assists

Season: 7\*, vs. North Carolina, 1/26/17 Career: 7\*, vs. North Carolina, 1/26/17 7\*, vs. North Carolina, 1/26/17 ACC:

#### Steals

Season: 4, at Wake Forest, 2/2/17 Career: 5\*, vs. Illinois, 12/2/15 4\*, at Wake Forest, 2/2/17

#### **Blocked Shots**

Season: 1, vs. Virginia Tech, 1/11/17 Career: 2\*, vs. Florida State, 3/4/16 ACC: 1\*, vs. Virginia Tech, 1/11/17

#### Field Goals Made

Season: 8, vs. North Carolina, 1/26/17 Career: 9!, vs. Notre Dame, 3/6/15 8, vs. North Carolina, 1/26/17

#### **Field Goal Attempts**

Season: 20, at Wake Forest, 2/2/17 Career: 22+, at Iowa, 3/22/15 20, at Wake Forest, 2/2/17

#### Free Throws Made

Season: 13, at St. John's, 11/20/16 Career: 13, at St. John's, 11/20/16 8, at Boston College, 2/4/16

#### Free Throw Attempts

Season: 15, at St. John's, 11/20/16 Career: 15, at St. John's, 11/20/16 10, vs. Virginia Tech, 1/11/17

#### 3-Point Field Goals Made

Season: 4\*, at Wake Forest, 2/2/17 Career: 5!\*, vs. Notre Dame, 3/5/16 at Wake Forest, 2/2/17

#### 3-Point Field Goal Attempts

Season: 9, at Wake Forest, 2/2/17 Career: 11+~, at Iowa, 3/22/15 10, at North Carolina, 1/17/16

#### Minutes

Season: 42, at Ohio State, 12/1/16 Career: 42, at Ohio State, 12/1/16 38\*, vs. Virginia, 2/9/17

\* Recorded more than once with most recent listed

! ACC Tournament game

+ NCAA Tournament game

~ Program NCAA Tournament record

#### As a Junior (2015-16): ACC All-Tournament Second Team ... All-ACC Academic Team ... Florida Sunshine Classic All-Tournament Team

Team co-captain was one of three Miami players to start all 33 games ... Scored in double figures 22 times, with 15-plus points on eight occasions, and had five-plus assists 11 times ... Led the Hurricanes in assists (3.6), 3-pointers made (64) and minutes (31.6) ... Ranked second on the team in scoring (11.7), steals (1.5) and field goals made (139) ... Finished third on Miami in 3-point percentage (35.4), free throws made (45) and defensive rebounding (3.3), plus fourth in rebounding (3.7) ... Tied for the most steals in a game (five) by a Hurricane all season ... Logged the ninth-most 3-point field goal attempts (181) in a single season in program history ... Finished second in the ACC and No. 56 in Division I in assist/turnover ratio (1.94:1) and was also second in conference-only games (1.81:1) ... Ranked No. 11 in the ACC in assists, both overall and in conference-only contests (3.6) ... Ended the season tied for No. 11 in the ACC in 3-pointers made per game (1.9) both overall and in conference-only action ... Was No. 12 in the ACC in 3-point percentage ... Finished No. 24 in the ACC in scoring and tied for No. 27 in conference-only games (11.3) ... At the 2016 ACC Tournament, ranked second in assists (5.0), tied for second in 3-pointers made (11) and tied for fourth in 3-point percentage (61.1, 11-of-18) ... Scored 17 points in the first game of the season against Wright State (11/13) ... Shot 7-of-11 and posted a gamehigh 17 points at Loyola Chicago (11/21) ... Tallied 11 points and a co-team-high four assists at Charlotte (11/23) ... Recorded nine points, a game-high six assists and a game-high four steals versus Milwaukee (11/27) ... Had 12 points against La Salle (11/29) ... In the win over Illinois (12/2), logged 15 points, a co-game high five assists and a season-high and co-game-high five steals, plus had a her first-career multi-block game with a game-

high two ... Posted a game-high 16 points and a co-game-high five assists versus Coppin State (12/4) ... Registered 18 points, a co-game-high six assists and zero turnovers against fourth-ranked Baylor (12/19) ... Scored 14 points versus Indiana (12/20) ... Logged 15 points and six rebounds against FIU (12/22) ... Recorded 14 points and five boards versus NC State (12/30) ... Had a team-high 12 points at Virginia (1/3), her fifth straight outing with at least a dozen points ... Totaled 13 points to go along with a game- and career-high seven assists at Clemson (1/10) ... Finished with 12 points and a co-game-high five assists against Wake Forest (1/14) ... Posted 13 points in the win at North Carolina (1/17) ... Notched 14 points and a co-team-high seven boards at Virginia Tech (1/28) ... Scored 14 points, shooting 8-of-9 from the line, and grabbed six rebounds at Boston College (2/4) ... Had 13 points and shot 4-of-7 from 3-point range in 38 minutes in the victory over Duke (2/7) ... Posted 10 points at Georgia Tech (2/11) ... Registered 12 points and a game-high five assists at third-ranked Notre Dame (2/14) ... Scored 14 points at No. 12/12 Florida State (2/28) ... Poured in a season-high 21 points in 38 minutes and made a career-best five 3-pointers on just six attempts in the ACC Tournament guarterfinal win over No. 14/10 Florida State (3/4), also tallying five assists and tying for the game lead with a career-high-tying two blocked shots ... In a career-high 39 minutes against No. 2/3 Notre Dame (3/5) in the ACC Tournament semifinals, finished with 17 points, a team-high five assists and made five 3-pointers for the second game in a row after having never previously done so.

Continued on next page

## Jessica Thomas



As a Sophomore (2014-15): Started 32 of 33 games and led Miami in total assists (74) and made 3-pointers (45) ... Finished second on the team in points (9.3), steals (1.2) and minutes (26.3) per game ... Posted double figures 13 times, ending the season with the three highest points totals of her career in the final three games ... Pulled down five-plus rebounds four times in the final seven games of the year after doing so just twice in the first 57 games of her career ... Recorded a game-high four assists in the season opener against Oakland (11/14) ... Led the team with a then-career-high 17 points and three made 3-pointers at Middle Tennessee (11/17) ... Scored 11 points and had a game-high five assists in the win over North Florida (11/21) ... Had 14 points and a game-high five assists against Illinois State (11/28) ... Posted 10 points and tied for a game-high three assists in the Miami Thanksgiving Tournament championship win over Tulsa (11/29) ... Scored 13 points, hit three shots from 3-point range and tied for a game-high five rebounds against Jacksonville (12/6) ... Tied game highs with five assists, matching her season best, and three steals, equaling her then-career high, in the win over Coppin State (12/13) ... Scored 11 points in the victory against Florida A&M (12/28) and set a new career high in steals with five ... Finished with 12 points, four rebounds and three assists against Boston College (1/4) ... Netted a then-career-high 18 points and matched her then-career best with six made field goals in the victory over Virginia (1/21), while also committing just one turnover in 25 minutes and making all four of her free throw attempts ... Had zero turnovers in a then-career-high 35 minutes at fourth-ranked Louisville (1/25), while tying for the team lead in assists and steals with three each ... Posted 14 points at No. 9/8 Florida State (2/8) to tie for the team lead ... Had a career-high seven assists and just two turnovers in a then-career-high-tying 35 minutes of play in the win at No. 23/22 Syracuse (2/12) ... Dished out a game-high-tying five assists at NC State (2/19), her fifth game of the season with five-plus assists ... Scored 12 points and tied for the team lead with a career-high nine rebounds against No. 17/14 North Carolina (2/22) ... Scored a career-high 24 points on 9-of-14 shooting to lead all players in scoring against second-ranked Notre Dame (3/6) in the ACC Tournament quarterfinals, while also setting career bests in field goals made (nine) and minutes played (36) ... Posted 19 points and six rebounds in Miami's win over No. 6 seed Washington (3/20) in the first round of the NCAA Tournament and also set season highs in free throws made (six) and attempted (10), with the six makes tied for ninth in an NCAA Tournament game in program history and the 10 attempts tied for fifth ... Scored a team-high 20 points to become the 16th Hurricane to reach 20 in an NCAA Tournament game, tied for the team lead with three assists and played a career-high 37 minutes in the second round against third-seeded lowa (3/22), with her 11 3-point attempts the most in an NCAA Tournament contest in program history, her 22 field goal attempts tied for fourth and her three made 3-pointers tied for third.

**As a Freshman (2013-14):** Played in all 31 games, starting two ... Averaged 5.1 points, 1.9 rebounds and 1.6 assists in 17.2 minutes per game ... Totaled 158 points, 58 rebounds and 50 assists in 533 minutes ... Hit 34.2 percent (52-of-152) of shots from field, 26.1 percent (24-of-92) from 3-point range and 73.2 percent (30-of-41) at free throw line ... Appeared in every ACC game where she averaged 3.8 points and 1.5 rebounds in 14.7 minutes ... Totaled 60 points, 22 assists and 24 rebounds... Hit 29.9 percent (20-67) shots from field, 17.5 percent (7-of-40) from three and 92.9 percent (13-of-14) at free throw line ... Scored in double figures in first five games of career ... Finished the year with eight double-digit scoring games ... Season highs: 15 points at Oakland, 11/19/13; 5 rebounds at Oakland, 11/19/13; 6 assists at Oakland, 11/19/13; 3 steals vs. Yale, 11/25/13; 29 minutes played vs. North Florida, 11/8/13.

**High School:** Graduated from Buchholz High School ... Named 2013 Florida Miss Basketball ... Named all-state, first team all-area, 7A MVP and Father Lopez Christmas Tournament MVP ... Named team captain and Queen of the Court ... Averaged 32.0 points, 6.0 assists and 3.0 steals in senior season ... Team won class 7A State Championship ... Also member of the golf team ... Member of National Honor Society and was named Scholar-Athlete of the Year.

**Personal:** Full name is Jessica Lauren Thomas ... Goes by "JT" ... Born Oct. 27, 1994, in Gainesville, Fla. ... Majoring in sport administration ... Daughter of Tara and Larone Thomas ... Has three older brothers, Eric, Daren and Lamar, who played football at Miami and in the NFL.

CAREE Year			TICS Min	Avg	Tota FG	FGA	Pct	3-Po FG	oint FGA	Pct	Free FT	Throw FTA	s Pct	Off		ounds Tot	Avg	PF	FO	Ast	то	Blk	Stl	Scoring Pts Avg
2013-14	31	2	533	17.2	52	152	.342	24	92	.261	30	41	.732	11	47	58	1.9	50	1	50	57	3	27	158 5.1
2014-15	33	32	868	26.3	106	309	.343	45	155	.290	50	68	.735	9	79	88	2.7	64	0	74	67	2	41	307 9.3
2015-16	33	33	1044	31.6	139	363	.383	64	181	.354	45	73	.616	12	110	122	3.7	54	1	120	62	6	50	387 11.7
2016-17	25	25	801	32.0	112	284	.394	40	126	.317	84	106	.792	2	55	57	2.3	34	0	101	70	1	44	348 13.9
TOTAL	122	92	3246	26.6	409	1108	.369	173	554	.312	209	288	.726	34	291	325	2.7	202	2	345	256	12	162	1200 9.8





## ZADA WILLIAMS

SOPHOMORE | FORWARD/CENTER | 6-2



#### Babson Park, Fla. | Lake Wales

- Lone first-year player to go with the Hurricanes on their European tour in the summer of 2015
- Great defensive rebounder who will put a body on someone
- Solid high post player

As a Freshman (2015-16): Played in 21 games and finished the year with 38 points and 34 rebounds ... Shot 48.5 percent from the floor, good for the eighth-best mark among ACC freshmen with at least 30 field goal attempts and the fourth-best clip on the team ... Committed just five turnovers ... Made her Miami debut at Old Dominion (11/17), grabbing one rebound ... Posted three boards and scored the first points of her career against Milwaukee (11/27) ... Pulled down five rebounds versus UMass Lowell (12/6) ... Set season highs in points (seven) and rebounds (six) in Miami's victory over FIU (12/22) ... Played a season-high 12 minutes at Clemson (1/10) and attempted a season-best eight free throws ... Scored five points in just eight minutes on the road at third-ranked Notre Dame (2/14) ... Posted six points in eight minutes of play against No. 10/10 Louisville (2/25).

one in track and field ... Named to the honor roll.

2016-17		0	
Opposition	Р	R	_
at Kentucky	0	-	
vs. Albany Charlotte	4	3	
at St. John's	4	- 1	
	-	- 7	
Grambling State	8	4	
Texas Tech	-	-	
at Ohio State	-	-	
Old Dominion	-	-	
Loyola Chicago	- :	-	
at FIU	1	0	
Coppin State	2	3	
Maine	0	0	
Florida State	4	0	
at Pittsburgh	0	0	
at NC State	-	-	
Notre Dame	-	-	
Virginia Tech	-	-	
at Louisville	-	-	
at Syracuse	0	1	
North Carolina	-	-	
Boston College	-	-	
at Wake Forest	0	1	
at Florida State	-	-	
Virginia	-	-	
Clemson	0	0	
at Duke	-	-	
at Virginia Tech	-	-	
Georgia Tech	-	-	

2015-16			
Opposition	Р	R	_A
Wright State	-	-	-
Bethune-Cookman	-	- 1	-
at Old Dominion	0	1	0
at Loyola Chicago	0	0	0
at Charlotte	-	-	-
Milwaukee	2	3	1
La Salle	2	0	0
Illinois		-	-
Coppin State	4	2	0
UMass Lowell	3	5	1
vs. Baylor	0	0	0
vs. Indiana	-	-	-
FIU	7	6	2
NC State	2	3	0
at Virginia	2	1	0
Pittsburgh	0	0	0
at Clemson	3	2	0
Wake Forest	2	3	0
at North Carolina	0	1	0
Florida State	-	-	-
at Virginia Tech	0	0	0
Syracuse	-	-	-
at Boston College	0	2	0
Duke	-	-	-
at Georgia Tech	-	- 1	-
at Notre Dame	5	1	2
Virginia Tech	0	1	0
Louisville	6	1	0
at Florida State	-	-	-
vs. Pittsburgh	0	2	0
vs. Florida State		-	
vs. Notre Dame	0	0	0
vs. South Dakota State	-	-	-

**High School:** Graduated from Lake Wales High School ... Ranked as a three-star recruit by espnW HoopGurlz ... FABC/Source Hoops 6A Second Team All-State and PolkPreps.com First Team All-County as a senior ... McDonald's All-American Game nominee ... As a team captain, led her team to a 19-4 record as a senior, including 9-3 in conference play ... Named First Team All-County by PolkPreps.com as a junior after averaging 16.2 points, 10.0 rebounds and 4.0 assists per game and was selected to the second team as a sophomore ... Helped her team to a regional championship game appearance as a sophomore ... Tabbed as the Region 13 5A Player of the Year as a freshman ... Earned one varsity letter in volleyball and

**Personal:** Full name is Zada Keandre Williams ... First name is pronounced ZAY-Duh ... Born Dec. 12, 1996 ... Parents are Kindreek and Andrea Williams ... Father is a teacher and mother is a guidance counselor ... Has a younger sister, Zaria ... Intends to major in chemistry on a pre-med track ... Career goal is to work in forensic science ... Favorite athlete is LeBron James ... Best sports memory is making the regional finals as a sophomore ... Chose Miami because of its blend of great academics and a great basketball experience ... Committed to Miami over Auburn, LIU, Southern Miss and Virginia Tech.

#### Williams Season / Career Highs

Points

Season: 8, vs. Grambling State, 11/25/16 Career: 8, vs. Grambling State, 11/25/16 ACC: 6, vs. Louisville, 2/26/16

Rebounds

Season: 4, vs. Grambling State, 11/25/16 Career: 6, vs. FIU, 12/22/15

ACC: 3\*, vs. Wake Forest, 1/14/16
Assists

Assists Season: N/A

Career: 2\*, at Notre Dame, 2/14/16 ACC: 2, at Notre Dame, 2/14/16

Steals

Season: 1, vs. Albany, 11/13/16 Career: 2\*, at Notre Dame, 2/14/16

ACC: 2, at Notre Dame, 2/14/16

Blocked Shots

Season: 1\*, at Wake Forest, 2/2/17 Career: 1\*, at Wake Forest, 2/2/17 ACC: 1\*, at Wake Forest, 2/2/17

Field Goals Made

Season: 4, vs. Grambling State, 11/25/16 Career: 4, vs. Grambling State, 11/25/16 ACC: 3, vs. Louisville, 2/26/16

Field Goal Attempts

Season: 4, vs. Grambling State, 11/25/16

Career: 6, vs. FIU, 12/22/15 ACC: 5, vs. Louisville, 2/26/16

Free Throws Made

Season: 2, vs. Charlotte, 11/16/16 Career: 3, at Clemson, 1/10/16 ACC: 3, at Clemson, 1/10/16

Free Throw Attempts

Season: 2. vs. Charlotte, 11/16/16 Career: 8, at Clemson, 1/10/16 ACC: 8, at Clemson, 1/10/16

3-Point Field Goals Made

Season: N/A Career: N/A ACC: N/A

3-Point Field Goal Attempts

Season: N/A Career: N/A ACC: N/A

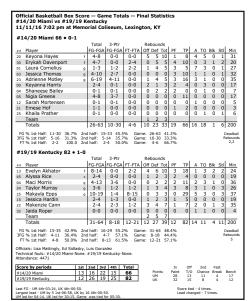
Minutes

Season: 12, vs. Grambling State, 11/25/16 Career: 12\*, vs. Grambling State, 11/25/16 ACC: 12, at Clemson. 1/10/16

\* Recorded more than once with most recent listed

CA	REE	R ST	ATIS	STICS		Tota	nl		3-P	oint		Free	: Throw	ıs		Rebo	ounds								Sco	ring
Yea	ar	GP	GS	Min	Avg	FG	FGA	Pct	FG	FGA	Pct	FT	FTA	Pct	Off	Def	Tot	Avg	PF	FO	Ast	TO	Blk	Stl	Pts	Avg
201	5-16	21	0	105	5.0	16	33	.485	0	0	.000	6	16	.375	16	18	34	1.6	14	0	6	5	1	7	38	1.8
201	6-17	11	0	44	4.0	8	10	.800	0	0	.000	3	4	.750	4	9	13	1.2	3	0	0	3	2	1	19	1.7
T01	ΓAL	32	0	149	4.7	24	43	.558	0	0	.000	9	20	.450	20	27	47	1.5	17	0	6	8	3	8	57	1.8

## **BOX SCORES**



#1	4/20 Miami 77 • 1-1														
#1	14/20 Miami // • 1-1		Total	3-Ptr		Dah	nun	de							
	Player			IFG-FGA	ET-ETA				PF	TP	l a	то	RIV	Sti	Min
20	Kevona Haves	- 1	3-4	0-0	0-0	1	6	7	0	6	1	2	2	0	20
30	Erykah Davenport	- 1	3-4	0-0	4-5	2	2	4	3	10	1	2	1	3	16
01	Laura Comelius	9	5-7	2-4	0-0	2	2	4	1	12	2	4	ô	3	27
03	lessica Thomas	q	4-11	3-7	0-0	0	0	0	1	11	5	3	0	2	26
23	Adrienne Motlev	9	3-9	3-7	0-0	1	3	4	1	9	7	5	0	1	25
00	Kevanna Harris	9	5-10	1-4	0-1	3	1	4	1	11	0	1	0	2	17
04	Shaneese Bailey		0-2	0-1	3-4	1	1	2	4	3	0	3	0	2	12
05	Nigia Greene		3-4	3-4	0-0	1	0	1	1	9	3	3	0	0	18
12	Sarah Mortensen		0-5	0-3	0-0	3	1	4	1	0	ő	2	0	0	9
71	Emese Hof		2-4	0-0	0-2	3	2	5	2	4	1	3	0	1	9
22	Zada Williams		0-1	0-0	0-0	2	1	3	0	0	ô	0	0	1	5
25	Khaila Prather		1-1	0-0	0-0	1	0	1	2	2	0	1	0	0	9
51	Serena-Lynn Geldof		0-2	0-0	0-0	1	2	3	0	0	0	0	1	0	7
	Team					1	3	4	-	_		1		Ť	
3FG FT	Totals  \$ % 1st Half: 18-35 51.4%  \$ % 1st Half: 6-16 37.5%  \$ % 1st Half: 4-5 80.0%  bany 53 • 0-2	2nd	29-64 d half: d half: d half: d half:	1-29 37.9	9% Gan 9% Gan	ne: 2 ne: 1 ne: 1	2-30	40 58	.3%	77	20	30	4		Deadba
3FG FT	G % 1st Half: 18-35 51.4% G % 1st Half: 6-16 37.5% T % 1st Half: 4-5 80.0%	2nd	d half: d half: d half: Total	1-29 37.9 5-14 42.9 3-7 42.9 3-Ptr	9% Gan 9% Gan 9% Gan	ne: 2 ne: 1 ne: 1	9-64 2-30 7-12 ioun Def	45 40 58 ds Tot	.3% .0% .3%	тр	A	то	Blk	Sti	Deadba eboun 4,1
Alt	3 % 1st Half: 18-35 51.4% 3 % 1st Half: 6-16 37.5% 7 % 1st Half: 4-5 80.0% bany 53 • 0-2 Player Bailey Hixson	2nd	half: half: half: Total FG-FG.	1-29 37.9 5-14 42.9 3-7 42.9 3-Ptr 1-6 FG-FGA	9% Gan 9% Gan 9% Gan FT-FTA 0-0	ne: 2 ne: 1 ne: 1	9-64 2-30 7-12 soun Def	45 40 58 ds Tot	.3% .0% .3% PF 0	TP 5	A 0	TO 3	Blk 0	Sti 0	Min 21
Alt	G % 1st Half: 18-35 51.4% G % 1st Half: 6-16 37.5% T % 1st Half: 4-5 80.0% bany 53 • 0-2 Player Bailey Hixson Jessica Fequiere	2nd 2nd	thalf: it half: thalf: thalf: Total FG-FG. 2-6 2-8	1-29 37.9 5-14 42.9 3-7 42.9 3-Ptr A FG-FGA 1-4 1-4	9% Gar 9% Gar 9% Gar 9% Gar 0-0	Reb Off	9-64 2-30 7-12 soun Def 0	45 40 58 ds Tot 0	.3% .0% .3%	TP 5 5	A 0 1	TO 3 1	Blk 0	Sti 0	Min 21 32
3FG FT All:	3 % 1st Half: 18-35 51.4% 3 % 1st Half: 6-16 37.5% T % 1st Half: 4-5 80.0% bany 53 • 0-2 Player Bailey Hixson Jessica Fequiere Heather Forster	2nd 2nd	Total FG-FG 2-6 2-8 1-2	1-29 37.5 5-14 42.5 3-7 42.5 3-Ptr 1-4 1-4 1-4 0-0	9% Gar 9% Gar 9% Gar 9% Gar 1-2	Reti Off 0	9-64 2-30 7-12 soun Def 0	45 40 58 ds Tot 0 3	.3% .0% .3% PF 0 2	TP 5 5 3	A 0 1	TO 3 1 1 1	Blk 0 0 0 0	Stl 0 0 2	Min 21 32
3FG FT Alt	3 % 1st Half: 18-35 51.4% 3 % 1st Half: 6-16 37.5% 7 % 1st Half: 4-5 80.0% bbany 53 • 0-2  Player Bailey Hixson Jessica Fequiere Heather Forster Mackenzie Trpcic	2nd 2nd	Total FG-FG 2-6 2-8 1-2 1-5	1-29 37.5 5-14 42.5 3-7 42.5 3-Ptr A FG-FGA 1-4 1-4 0-0 1-4	9% Gan 9% Gan 9% Gan 900 Gan 1-2 0-0	Ret: 0 0 2 0 2	9-64 2-30 7-12 soun Def 0 1 0	45 40 58 ds Tot 0 3 0 4	.3% .0% .3% PF 0 2 4	TP 5 5 3 3 3	A 0 1 0 5	TO 3 1 1 4	0 0 0	Stl 0 0 2 0	Min 21 32 13 27
3FG FT Alt 10 15 22 00 12	3 % 1st Half: 18-35 51.4% 3 % 1st Half: 6-16 37.5% 7 % 1st Half: 4-5 80.0% bany 53 • 0-2 Player Balley Hixson Jessica Fequiere Heather Forster Mackenzie Trpcic Imani Tatc	2nd 2nd	Total FG-FG 2-6 2-8 1-2 10-17	3-Ptr 3-Ptr 5-FGA 1-4 1-4 0-0 1-4 0-1	FT-FTA 0-0 0-0 1-2 0-0 3-3	Ret Off 0 2 0 2 3	9-64 2-30 7-12 soun Def 0 1 0 2	45 40 58 ds Tot 0 3 0 4 6	.3% .0% .3% PF 0 2 4 1 2	TP 5 3 3 23	A 0 1 0 5	TO 3 1 1 4 4 4	Blk 0 0 0 0 0 0 0	Stl 0 0 2 0 3	Min 21 32 13 27 35
3FG FT All: 10 15 22 00 12 03	5 % 1st Half: 18-35 51.4% 3 % 1st Half: 6-16 37.5% 5 % 1st Half: 6-16 37.5% bany 53 • 0-2  Player Balley Hixson Jessica Fequiere Heather Forster Mackenzie Trycic Imani Tate Khepera Stokes	2nd 2nd f f	Total FG-FG 2-6 2-8 1-2 1-5 10-17 1-5	3-Ptr 3-Ptr 5-14 42.9 3-Ptr 5-FGA 1-4 1-4 0-0 1-4 0-1 0-1	FT-FTA 0-0 0-0 1-2 0-0 3-3 0-0	Ret: 0 0 2 0 2 3 0	9-64 2-30 7-12 soun Def 0 1 0 2 3	45 40 58 ds Tot 0 3 0 4 6 2	.3% .0% .3% PF 0 2 4 1 2 0	TP 5 5 3 3 23 23 2	A 0 1 0 5 2	TO 3 1 1 4 4 4	0 0 0 0 0	Stl 0 0 2 0 3 2	Min 21 32 13 27 35
3FG FI All: 10 15 22 00 12 03 13	5 % 1st Half: 18-35 51.4% 5 % 1st Half: 6-16 37.5% 7 % 1st Half: 4-5 80.0% bany 53 • 0-2  Player Bailey Hixson Jessica Fequiere Heather Forster Mackenzie Trpcic Imani Tate Khepera Stokes Bose Alyalogbe	2nd 2nd f f	Total FG-FG 2-6 2-8 1-2 1-5 10-17 1-5 2-6	3-Ptr 3-Ptr 5-14 42.5 3-7 42.5 3-Ptr 5-FGA 1-4 1-4 0-0 1-4 0-1 0-1 0-0	FT-FTA 0-0 0-0 1-2 0-0 3-3 0-0 0-0	Ret: 0 0 2 0 2 3 0 2	9-64 2-30 7-12 noun Def 0 1 0 2 3 2 4	45 40 58 ds Tot 0 3 0 4 6 2 6	.3% .0% .3% PF 0 2 4 1 2 0 2	TP 5 5 3 23 23 4	A 0 1 0 5 2 1 0	TO 3 1 1 4 4 4 5	Blk 0 0 0 0 0	Sti 0 0 2 0 3 2 1	Min 21 32 13 27 35 16 23
3FG FT Alt 10 15 22 00 12 03 13 24	3 % 1st Half: 18-35 51.4% 3 % 1st Half: 616 37.5% bany 53 • 0-2  Player  Balley Hixson  Jessica Fequiere  Heather Forster  Mackenzie Trpcic  Imani Tate  Khepera Stokes  Bose Alyalogbe  Alexi Schecter	2nd 2nd f f	Total FG-FG 2-6 2-8 1-2 1-5 2-6 1-2	3-Ptr 42.5 3-Ptr 42.5 3-Ptr 42.5 3-Ptr 42.5 3-Ptr 42.5 1-4 1-4 0-0 1-4 0-1 0-1 0-0	FT-FTA 0-0 0-0 1-2 0-0 3-3 0-0 2-4	Reb Off 0 2 0 2 3 0 2	9-64 2-30 7-12 noun Def 0 1 0 2 3 2 4 1	45 40 58 ds Tot 0 3 0 4 6 2 6	.3% .0% .3% PF 0 2 4 1 2 0 2 3	TP 5 5 3 23 23 4 4	A 0 1 0 5 2 1 0	TO 3 1 1 4 4 4 5	Blk 0 0 0 0 0 0 0 0 3	Stil 0 0 2 0 3 2 1 0 0	Min 21 32 13 27 35 16 23
3FG FT Alt 10 15 22 00 12 03 13	S % 1st Half: 18-35 51.46 S % 1st Half: 61-37.5% S % 1st Half: 4-5 80.0% bany 53 • 0-2 Player Bailey Hixson Jessica Fequiere Heather Forster Mackenzie Trpcic Imani Tate Khepera Stokes Bose Alyalogbe Alexi Schecter	2nd 2nd f f	Total FG-FG 2-6 2-8 1-2 1-5 10-17 1-5 2-6	3-Ptr 3-Ptr 5-14 42.5 3-7 42.5 3-Ptr 5-FGA 1-4 1-4 0-0 1-4 0-1 0-1 0-0	FT-FTA 0-0 0-0 1-2 0-0 3-3 0-0 0-0	Reti Off 0 2 0 2 3 0 2 0	9-64 2-30 7-12 noun Def 0 1 0 2 3 2 4 1	45 40 58 ds Tot 0 3 0 4 6 2 6	.3% .0% .3% PF 0 2 4 1 2 0 2	TP 5 5 3 23 23 4	A 0 1 0 5 2 1 0	TO 3 1 1 4 4 4 5 3 0	Blk 0 0 0 0 0	Sti 0 0 2 0 3 2 1	Min 21 32 13 27 35 16 23
3FG FT Alt 10 15 22 00 12 03 13 24	3 % 1st Half: 18-35 51 4% 3 % 1st Half: 61-3 7.5% 7 % 1st Half: 4-5 80.0% bany 53 • 0-2 Player Bailey Hixson Jessica Fequiere Heather Forster Mackenzie Trpcic Hopera Stokes Bose Alyalogbe Alexi Schecter Cassandra Edwards Team	2nd 2nd f f	Total FG-FG 2-6 2-8 1-2 1-5 10-17 1-5 2-6 1-2 1-4	1-29 37.5 5-14 42.5 3-7 42.5 3-Ptr 42.5 3-Ptr 42.5 1-4 1-4 1-4 1-4 1-1 1-1 1-1 1-1	FT-FTA 0-0 0-0 1-2 0-0 2-4 2-2	Reb 0 2 0 2 0 2 0 2 0 1	9-64 2-30 7-12 noun Def 0 1 0 2 3 2 4 1 1 0	45 40 58 ds Tot 0 3 0 4 6 2 6 1 2	.3% .0% .3% PF 0 2 4 1 2 0 2 3	TP 5 5 3 3 2 2 4 4 4 4	A 0 1 0 5 2 1 0 0 1	TO 3 1 1 4 4 4 5 3 0 1 1	Blk 0 0 0 0 0 0 0 0 0 0 0 0 0 0 0 0 0 0 0	Sti 0 0 2 0 3 2 1 0 0	Min 21 32 13 27 35 16 23 18
3FG FT Alt 10 15 22 00 12 03 13 24	S % 1st Half: 18-35 51.46 S % 1st Half: 61-37.5% S % 1st Half: 4-5 80.0% bany 53 • 0-2 Player Bailey Hixson Jessica Fequiere Heather Forster Mackenzie Trpcic Imani Tate Khepera Stokes Bose Alyalogbe Alexi Schecter	2nd 2nd f f	Total FG-FG 2-6 2-8 1-2 1-5 2-6 1-2	1-29 37.5 5-14 42.5 3-7 42.5 3-Ptr 42.5 3-Ptr 42.5 1-4 1-4 1-4 1-4 1-1 1-1 1-1 1-1	FT-FTA 0-0 0-0 1-2 0-0 2-4 2-2	Reb 0 2 0 2 0 2 0 2 0 1	9-64 2-30 7-12 noun Def 0 1 0 2 3 2 4 1	45 40 58 ds Tot 0 3 0 4 6 2 6 1 2	.3% .0% .3% PF 0 2 4 1 2 0 2 3	TP 5 5 3 3 2 2 4 4 4 4	A 0 1 0 5 2 1 0	TO 3 1 1 4 4 4 5 3 0	Blk 0 0 0 0 0 0 0 0 3	Stil 0 0 2 0 3 2 1 0 0	Min 21 32 27 35 16 23 18
3FG FT Alb 10 15 22 00 12 03 13 24 34	3 % 1st Half: 18-35 51 4 % 3 % 1st Half: 61-3 7.5 % 5 % 1st Half: 61-3 7.5 % 5 % 1st Half: 64-5 80.0 % bany 53 * 0-2  Player Bailey Hixson Jessica Fequiere Heather Forster Heather Forster Heather Forster Heather Forster Heather Stokes Bose Alyalogbe Alexi Schecter Cassandra Edwards Team Totals 9 % 1st Half: 12-22 37.5 % 9 st st Half: 12-22 37.5 %	f f f g q	Total FG-FG 2-6 2-8 1-2 1-5 2-6 1-2 1-4 21-55 thalf:	3-Ptr A FG-FGA 1-4 0-0 1-4 0-1 0-0 0-0 0-0 0-0 3-14 3-23 39.1	FT-FTA 0-0 0-0 1-2 0-0 2-4 2-2 8-11	Reb Off 0 2 0 2 0 10 ne: 2	9-64 2-30 7-12 soun Def 0 1 0 2 3 2 4 1 1 0 14	45 40 58 ds Tot 0 3 0 4 6 2 6 1 2 0 24	PF 0 2 4 1 2 0 2 3 1 1 15 1.2%	TP 5 5 3 3 2 2 4 4 4 4	A 0 1 0 5 2 1 0 0 1	TO 3 1 1 4 4 4 5 3 0 1 1	Blk 0 0 0 0 0 0 0 0 0 0 0 0 0 0 0 0 0 0 0	Sti 0 0 2 0 3 2 1 0 0 0 8	Min 21 32 27 35 166 23 188 15
3FG FI Alb 10 15 22 00 12 03 13 24 34	2 % 1st Helf: 18-35 51.46 % 39.5% % 15-46 % 15-37.5% % 15-46 % 15-37.5% % 15-46 % 15-37.5% % 15-46 % 15-37.5% % 15-46 % 15-37.5% % 15-46 % 15-37.5% % 15-46 % 15-37.5% % 15-46 % 15-37.5% % 15-46 % 15-37.5% % 15-46 % 15-37.5% % 15-46 % 15-37.5% % 15-46 % 12-37.5% % 12-37.5% % 1	f f f g q	Total FG-FG 2-6 2-8 1-2 1-5 2-6 1-2 1-4 21-55 half:	1-29 37.5 5-14 42.5 3-7 42.5 3-Ptr 4 FG-FGA 1-4 1-4 0-0 1-4 0-1 0-0 0-0 0-0 0-0 3-14 3-14	FT-FTA 0-0 0-0 1-2 0-0 2-4 2-2 8-11 1-9% Gar	Reb Off 0 2 0 2 3 0 10 10	9-64 2-30 7-12 soun Def 0 1 0 2 3 2 4 1 1 0 14	45 40 58 ds Tot 0 3 0 4 6 2 6 1 2 0 24	PF 0 2 4 1 2 0 2 3 1 1 15 .2% .4%	TP 5 5 3 3 2 2 4 4 4 4	A 0 1 0 5 2 1 0 0 1	TO 3 1 1 4 4 4 5 3 0 1 1	Blk 0 0 0 0 0 0 0 0 0 0 0 0 0 0 0 0 0 0 0	Sti 0 0 2 0 3 2 1 0 0 0 8	Min 21 32 13 27 35 16 23 18 15
3FG FI Alt 10 15 22 00 12 03 13 24 34 FG FF	2 %, 1st Half: 18-35 51.46 % % 1st Half: 6-1 37.5% % 1st Half: 6-1 37.5% % 1st Half: 6-1 37.5% % 1st Half: 4-5 80.0% hang \$3 * 0-2 \$ \$ \$ \$ \$ \$ \$ \$ \$ \$ \$ \$ \$ \$ \$ \$ \$ \$ \$	f f f g q 2ncc2ncc2ncc2ncc2ncc2ncc2ncc2ncc2ncc2nc	Total FG-FG 2-8 1-2 1-5 1-2 1-4 21-55 1 half:	3-Ptr 42.9 3-Ptr 42.9 3-Ptr 42.9 3-Ptr 42.9 3-Ptr 42.9 1-4 1-4 0-1 0-1 0-0 0-0 0-0 3-14 3-14 3-9-23 39.1 5-8 62.9	FT-FTA 0-0 0-0 1-2 0-0 2-4 2-2 8-11 1-9% Gar	Reb Off 0 2 0 2 0 10 ne: 2	9-64 2-30 7-12 soun Def 0 1 0 2 3 2 4 1 1 0 14	45 40 58 ds Tot 0 3 0 4 6 2 6 1 2 0 24	PF 0 2 4 1 2 0 2 3 1 1 15 1.2%	TP 5 5 3 3 2 2 4 4 4 4	A 0 1 0 5 2 1 0 0 1	TO 3 1 1 4 4 4 5 3 0 1 1	Blk 0 0 0 0 0 0 0 0 0 0 0 0 0 0 0 0 0 0 0	Sti 0 0 2 0 3 2 1 0 0 0 8	Min 21 32 13 27 35 16 23 18 15 200 Seadou
3FG FI 10 15 22 00 12 03 13 24 34 FG 3FG FI	3 % 1st Half: 18-35 51,4% 3 % 1st Half: 6-3 73.5% 6 % 1st Half: 6-5 80.0% banny 53 • 0-2 7 % 1st Half: 4-5 80.0% banny 53 • 0-2 7 % 1st Half: 4-5 80.0% banny 53 • 0-2 7 % 1st Half: 4-5 80.0% banny 53 • 0-2 7 % 1st Half: 13-32 7 % 1st Half: 13-32 7 % 1st Half: 13-33 10.00 kill: First J Press, Gins Creden, Gins Creden	f f f g q 2ncc2ncc2ncc2nccx, i	## Total   FG-FG   2-6   2-8   1-2   1-5   1-4   21-55   1 half:   1 half:	3-Ptr 42.9 37.9 42.9 3-Ptr 45-FG-FGA 1-4 1-4 1-4 1-4 1-4 1-1 0-1 0-1 0-0 0-0 1-4 1-4 1-4 1-4 1-4 1-5 1-5 1-5 1-5 1-5 1-5 1-5 1-5 1-5 1-5	FT-FTA 0-0 0-0 1-2 0-0 2-4 2-2 8-11 1-9% Gar	Reb Off 0 2 0 2 3 0 10 10	9-64 2-30 7-12 soun Def 0 1 0 2 3 2 4 1 1 0 14	45 40 58 ds Tot 0 3 0 4 6 2 6 1 2 0 24	PF 0 2 4 1 2 0 2 3 1 1 15 .2% .4%	TP 5 5 3 3 2 2 4 4 4 4	A 0 1 0 5 2 1 0 0 1	TO 3 1 1 4 4 4 5 3 0 1 1	Blk 0 0 0 0 0 0 0 0 0 0 0 0 0 0 0 0 0 0 0	Sti 0 0 2 0 3 2 1 0 0 0 8	Min 21 32 13 27 35 16 23 18 15 200 Seadou
3FG F1 10 15 22 00 12 03 13 24 34 3FG F1 Office	2 %, 1st Half: 18-35 51.46 % % 1st Half: 6-1 37.5% % 1st Half: 6-1 37.5% % 1st Half: 6-1 37.5% % 1st Half: 4-5 80.0% hang \$3 * 0-2 \$ \$ \$ \$ \$ \$ \$ \$ \$ \$ \$ \$ \$ \$ \$ \$ \$ \$ \$	f f f g q 2ncc2ncc2ncc2nccx, i	## Total   FG-FG   2-6   2-8   1-2   1-5   1-4   21-55   1 half:   1 half:	3-Ptr 42.9 37.9 42.9 3-Ptr 45-FG-FGA 1-4 1-4 1-4 1-4 1-4 1-1 0-1 0-1 0-0 0-0 1-4 1-4 1-4 1-4 1-4 1-5 1-5 1-5 1-5 1-5 1-5 1-5 1-5 1-5 1-5	FT-FTA 0-0 0-0 1-2 0-0 2-4 2-2 8-11 1-9% Gar	Reb Off 0 2 0 2 3 0 10 10	9-64 2-30 7-12 soun Def 0 1 0 2 3 2 4 1 1 0 14	45 40 58 ds Tot 0 3 0 4 6 2 6 1 2 0 24	PF 0 2 4 1 2 0 2 3 1 1 15 .2% .4%	TP 5 5 3 3 2 2 4 4 4 4	A 0 1 0 5 2 1 0 0 1	TO 3 1 1 4 4 4 5 3 0 1 1	Blk 0 0 0 0 0 0 0 0 0 0 0 0 0 0 0 0 0 0 0	Sti 0 0 2 0 3 2 1 0 0 0 8	Min 21 32 13 27 35 16 23 18 15 200 Seadou
## 10 15 22 00 12 13 24 34 FG 3FG FI Office Atte	"N as teller," 18-35 \$1.4%, % is teller," 18-35 \$1.4%, % is teller," 18-35 \$1.4%, % is teller, 4-5 80.0%, handy \$3 • 0.2 \$1.2%, % is teller, 4-5 80.0%, handy \$3 • 0.2 \$1.2%, % is teller, 4-5 80.0%, handy \$3 • 0.2 \$1.2%, % is teller, 4-5 80.0%, handy \$1.2%, \$1.2	f f f g q 2nc	Total FG-FG 2-6 2-8 1-2 1-5 1-4 21-55 1 half:	1-29 37.5 5-14 42.5 3-7 42.5 3-Ptr A FG-FGA 1-4 1-4 0-0 1-4 0-1 0-1 0-0 0-0 3-14 9-23 39.1 0-3 0.6 5-8 62.5 purlock kine.	9% Gar 9% Gar 9% Gar 0-0 1-2 0-0 1-2 0-0 0-0 2-4 2-2 8-11 1% Gar 5% Gar	Reb Off 0 2 0 2 3 0 10 10	9-64 2-30 7-12 soun Def 0 1 0 2 3 2 4 1 1 0 14	45 40 58 ds Tot 0 3 0 4 6 2 6 1 2 0 24	PF 0 2 4 1 2 0 2 3 1 1 15 .2% .4%7%	TP 5 5 3 3 2 3 2 4 4 4 4 5 3	A 0 1 0 5 2 1 0 0 1	TO 3 1 1 4 4 4 5 3 0 1 1 26	Bik 0 0 0 0 0 0 0 3 0	Stil 0 0 2 0 3 2 1 0 0 0 8	Min 21 32 13 27 35 16 23 18 15 200 Seadou
3FG F1 10 15 22 00 12 03 13 24 34 34 Office F1 Office F1 Office F1	" % is teller. 18-35 5.1 dh,  % is teller. 18-35 5.1 dh,  % is teller. 18-35 6.1 dh,  % is teller. 4-5 80.0 h,  hamp \$3 * 0-2  Player Balley Hixson Bassica Fequiere Heather Forster Mackenille Tripcic Kingera Stokes Bose Alyalopbe Alexi Schecter Cassandra Edwards Team Totalis 18-12-32 25-56,  % is teller. 2-31 27-56,  % is teller	f f f g q 2ncc2ncc2ncc2nccx, i	## Total   FG-FG   2-6   2-8   1-2   1-5   1-4   21-55   1 half:   1 half:	3-Ptr 42.9 3-Ptr 1-4 1-4 1-4 1-4 1-4 1-4 1-4 1-4 1-4 1-4	FT-FTA 0-0 0-0 1-2 0-0 2-4 2-2 8-11 1-9% Gar	Reb Off 0 2 0 2 3 0 10 10	9-64 2-30 7-12 soun Def 0 1 0 2 3 2 4 1 1 0 14	45 40 58 ds Tot 0 3 0 4 6 2 6 1 2 0 24 3 8 21 72	PF 0 2 4 1 2 0 2 3 1 1 15 .2% .4%	TP 5 5 3 3 23 2 4 4 4 5 5 3	A 0 1 0 5 2 1 0 0 1 1	TO 3 1 1 4 4 4 5 3 0 1 1	Bik 0 0 0 0 0 0 0 0 3 0 0 3	Sti 0 0 2 0 3 2 1 0 0 8 8	Min 21 32 13 27 35 16 23 18 15 200 Seadou

Official Basketball Box S Charlotte vs #22/22 Mia 11/16/16 7:00 p.m. at V	ami							ics						
Charlotte 46 • 2-1														
		Total	3-Ptr			oun								
* Player				FT-FTA		Def		PF	TP		TO			Min
1 Ciara Gregory	*	2-12	1-8	0-0	2	0	2	3	5	3	2	0	1	25
14 Laia Raventos	×	1-6	0-1	1-2	1	2	3	2	3	4	8	0	3	34
21 Lefty Webster	*	2-11	0-4	3-4	1	3	4	3	7	2	3	0	2	32
23 Kenya Olley	×	2-2	0-0	0-0	0	1	1	2	4	0	0	0	0	9
44 Amaya Ransom	*	3-6	2-4	0-0	1	4	5	1	8	0	0	0	0	26
15 Nyilah Jamison-Myers		2-9	0-0	4-10	3	0	3	2	8	0	0	2	1	19
22 Lauren Harley		0-2	0-0	2-4	4	1	5	0	2	2	1	0	1	18
30 Jaida Robinson		1-4	0-2	1-4	0	5	5	0	3	0	2	1	0	18
34 Dara Pearson		3-5	0-0	0-0	1	3	4	1	6	0	0	1	2	19
Team					3	4	7				2			
Totals		16-57	3-19	11-24	16	23	39	14	46	11	18	4	10	200
FG % 1st Half: 7-29 24.1% 3FG % 1st Half: 2-11 18.2% FT % 1st Half: 4-10 40.0% #22/22 Miami 80 • 2-1	2no		28 32.1 -8 12.5 -14 50.0	% Gar	ne: 1 ne: 1	3-19	15	.1% .8% .8%						eadball ebounds 5
# LL / LL · · · · · · · · · · · · · · · ·		Total	3-Ptr		Dol	noun	de							
* Player				FT-FTA				PF	TP	Α	то	DIL	SH	Min
	_	2-5							6					
1 Laura Cornelius	*	7-9	2-4	0-0	0	4	4	1	18	4	3	0	2	21
3 Jessica Thomas							1							
20 Keyona Hayes	*	1-1	0-0 3-4	0-0	0	6	6	1	12	1	2	0	1	16 25
23 Adrienne Motley														
30 Erykah Davenport		5-5 1-6	0-0	1-2 0-0	2	2	4	4	11	2	2	0	4	13
00 Keyanna Harris		2-3	0-0	0-0	0	3	3	1	4	2	2	0	0	13
04 Shaneese Bailey		2-3	2-5	0-0	0	0	0	0	6	1	1	0	2	19
os Nigia Greene		1-4	0-1	0-0	0	1	1			0	1	0	0	10
12 Sarah Mortensen								2	2					
21 Emese Hof		3-6	0-0	2-2	0	5	5	1	8	1	0	1	1	11
22 Zada Williams		1-1	0-0	2-2	0	1	1		4	0	0	0	0	4
25 Khaila Prather		2-6	0-0	1-2	1	3	4	3	5	0	0	0	1	14
51 Serena-Lynn Geldof		0-0	0-0	0-0	1	0	1	3	0	0	0	1	1	3
Team		24.65	40.45	0.47			3	24		24	2	-		200
Totals		31-63	10-19	8-11	11	33	44	21	80	21	16	2	14	200
FG % 1st Half: 18-31 58.1% 3FG % 1st Half: 9-17 52.9% FT % 1st Half: 2-4 50.0%	2nd 2nd	half: 6	-2 50.0 -7 85.7	1% Gar 1% Gar	ne: 3 ne: 1 ne: 1	0-19	52	.2% .6% .7%						eadball ebounds
Officials: Dee Kanter, Jennifer Re Fechnical fouls: Charlotte-None. Attendance: 582 Miami (Fla.) ranked No. 22/22	#22/	22 Miami-	None.											
		2nd 3rd		Total		Point		In Paint	Of T/	Ť .	2nd hance	Fa	st	Ronch
	10	10 13		46		CHA	36	18	1/1		nance 10	Bri		Bench 19
#22/22 Miami	30	17 20	13	80		UM		36	18		12	- 7		31
ast FG - CHA 4th-00:05, UM 4th-01 argest lead - CHA None, UM by 38 4	:45.								core ti		) time			

11/20/16 7:00 p.m. at Q	uee	ens, N.1	r. (Cari	nesecca	Are	ena)							
#22/22 Miami 62 • 3-1													
		Total	3-Ptr			ounds	1	- 1				1	
** Player	_		FG-FGA					TP			Blk		Min
oo Keyanna Harris	f	1-4	0-0	0-2	2		5 3	2	0	2	0	2	20
20 Keyona Hayes	f		2-3	1-1	0		1 2	13	1	2	2	1	34
30 Erykah Davenport	с	6-10	0-0	4-8	4			15	4	6	0	1	
3 Jessica Thomas	9	1-10	0-2	13-15 3-4	0		5 3 3 4	5	0	5	1	1	35 24
23 Adrienne Motley	9	1-7	0-3	2-2	2	0		4	0	2	1	0	
54 Shaneese Bailey								5	0				10
ns Nigia Greene	_	2-3 0-0	0-0	1-3	0		2 1	1	0	1	0	2	33
		0-0	0-0		3		4 1		0	1	0	0	
25 Khaila Prather Team		0-0	0-0	1-2	0		5 1	1	U	1	U	U	9
Totals	_	17-49	2-8	26-39		34 4		62	_	22	7		200
FT % 1st Half: 9-15 60.0% St. John's 50 • 1-2	2110	half: 17		n dan		6-39	JU., 70						8
		Total	3-Ptr			ounds	1	- 1					
* Player	_		FG-FGA					TP	A	TO	Blk	Stil	Min
20 Akina Wellere	f	7-12											
			5-7	0-0	0		1 5	19	1	6	1	2	31
	f	0-2	0-0	2-2	1	4	5 5	2	0	3	0	0	10
35 Imani Littleton	f	0-2 1-2	0-0 0-0	2-2 1-4	1 3	4	5 5	2	0	3	0	0	10 22
Imani Littleton Alisha Kebbe	f g	0-2 1-2 0-5	0-0 0-0 0-2	2-2 1-4 1-2	1 3 1	4 5 0	5 5 8 3 1 4	2 3 1	0 2 0	1 1	0 2 0	0	10 22 10
Imani Littleton Alisha Kebbe Aaliyah Lewis	f	0-2 1-2 0-5 2-13	0-0 0-0 0-2 0-6	2-2 1-4 1-2 0-0	1 3 1 0	4 5 0 7	5 5 8 3 1 4 7 5	2 3 1 4	0 2 0 4	3 1 1 3	0 2 0 0	0 0 1 0	10 22 10 36
Imani Littleton Alisha Kebbe Aliyah Lewis Tamesha Alexander	f g	0-2 1-2 0-5 2-13 0-0	0-0 0-0 0-2 0-6 0-0	2-2 1-4 1-2 0-0 0-2	1 3 1 0	4 5 0 7 1	5 5 8 3 1 4 7 5 1 0	2 3 1 4 0	0 2 0 4 0	3 1 1 3 3	0 2 0 0	0 0 1 0	10 22 10 36 3
Imani Littleton Alisha Kebbe Aaliyah Lewis Tamesha Alexander Kendyl Nunn	f g	0-2 1-2 0-5 2-13 0-0 0-0	0-0 0-0 0-2 0-6 0-0 0-0	2-2 1-4 1-2 0-0 0-2 0-0	1 3 1 0 0	4 5 0 7 1	5 5 8 3 1 4 7 5 1 0 1 0	2 3 1 4 0	0 2 0 4 0 0	3 1 3 3 0	0 2 0 0 0	0 0 1 0 0	10 22 10 36 3
Imani Littleton Alisha Kebbe Aaliyah Lewis Tamesha Alexander Kendyl Nunn Crystal Simmons	f g	0-2 1-2 0-5 2-13 0-0 0-0 2-3	0-0 0-0 0-2 0-6 0-0 0-0	2-2 1-4 1-2 0-0 0-2 0-0 1-4	1 3 1 0 0	4 5 0 7 1 0	5 5 8 3 1 4 7 5 1 0 1 0 1 2	2 3 1 4 0 0 5	0 2 0 4 0 0 2	3 1 1 3 3 0 1	0 2 0 0 0 0	0 0 1 0 0 0	10 22 10 36 3 1
Imani Littleton Alisha Kebbe Alishah Lewis Tamesha Alexander Kendyl Nunn Crystal Simmons Andrayah Adams	f g	0-2 1-2 0-5 2-13 0-0 0-0 2-3 1-8	0-0 0-0 0-2 0-6 0-0 0-0 0-0	2-2 1-4 1-2 0-0 0-2 0-0 1-4 3-4	1 3 1 0 0 1 1	4 5 0 7 1 0 0	5 5 8 3 1 4 7 5 1 0 1 0 1 2 1 2	2 3 1 4 0 0 5	0 2 0 4 0 0 2	3 1 1 3 3 0 1 0	0 2 0 0 0 0	0 0 1 0 0 0 1	10 22 10 36 3 1 32 13
Imani Littleton Alisha Kebbe Aaliyah Lewis Tamesha Alexander Kendyl Nunn Crystal Simmons Andrayah Adams Jordan Agustus	f g	0-2 1-2 0-5 2-13 0-0 0-0 2-3 1-8 0-3	0-0 0-2 0-6 0-0 0-0 0-0 0-4 0-0	2-2 1-4 1-2 0-0 0-2 0-0 1-4 3-4 1-2	1 3 1 0 0 1 1 0	4 5 0 7 1 0 0 1	5 5 8 3 1 4 7 5 1 0 1 0 1 2 1 2 1 0	2 3 1 4 0 0 5 5	0 2 0 4 0 0 2 0	3 1 1 3 3 0 1 0 2	0 2 0 0 0 0 0	0 0 1 0 0 0 1 0	10 22 10 36 3 1 32 13 9
mani Littleton Alisha Kebbe Aaliyah Lewis Tamesha Alexander Corystal Simmons Adrayah Adams	f g	0-2 1-2 0-5 2-13 0-0 0-0 2-3 1-8 0-3 1-3	0-0 0-0 0-2 0-6 0-0 0-0 0-0	2-2 1-4 1-2 0-0 0-2 0-0 1-4 3-4	1 3 1 0 0 1 1	4 5 0 7 1 0 0 1 0	5 5 8 3 1 4 7 5 1 0 1 0 1 2 1 2	2 3 1 4 0 0 5 5 1 2	0 2 0 4 0 0 2	3 1 1 3 3 0 1 0	0 2 0 0 0 0	0 0 1 0 0 0 1 0 0	10 22 10 36 3 1 32 13 9
15	f g	0-2 1-2 0-5 2-13 0-0 0-0 2-3 1-8 0-3	0-0 0-0 0-2 0-6 0-0 0-0 0-0 0-4 0-0	2-2 1-4 1-2 0-0 0-2 0-0 1-4 3-4 1-2 0-0	1 3 1 0 0 1 1 0 1	4 5 0 7 1 0 0 1 0 0 2	5 5 8 3 1 4 7 5 1 0 1 0 1 2 1 2 1 2 1 0	2 3 1 4 0 0 5 5	0 2 0 4 0 0 2 0 0	3 1 1 3 3 0 1 0 2	0 2 0 0 0 0 0 0	0 0 1 0 0 0 1 0	10 22 10 36 3 1 32 13 9
mani Littleton Alisha Kebbe Aaliyah Lewis Tamesha Alexander Corystal Simmons Adrayah Adams	f g	0-2 1-2 0-5 2-13 0-0 0-0 2-3 1-8 0-3 1-3	0-0 0-0 0-2 0-6 0-0 0-0 0-0 0-4 0-0 0-0	2-2 1-4 1-2 0-0 0-2 0-0 1-4 3-4 1-2 0-0	1 3 1 0 0 1 1 0 1 0 2	4 5 0 7 1 0 0 1 0 0 2 2	5 5 8 3 1 4 7 5 1 0 1 0 1 2 1 2 1 0 0 2 4 4	2 3 1 4 0 0 5 5 1 2	0 2 0 4 0 0 2 0 0 0	3 1 1 3 3 0 1 0 2	0 2 0 0 0 0 0 0	0 0 1 0 0 0 1 0 0	10 22 10 36 3 1 32 13 9
35 Imani Littleton O Alisha Kebbe O Anliyah Lewis O Anliyah Lewis O Tamesha Alexander O Kendyi Nunn I Grystal Simmons I Andrayah Adams I Andrayah Adams O Marayah Adams O Mara	g g g 2nd 2nd 2nd 2nd tht,	0-2 1-2 0-5 2-13 0-0 0-0 2-3 1-8 0-3 1-3 4-9 18-60 half: 10 half: 5- Keith Mill	0-0 0-0 0-2 0-6 0-0 0-0 0-0 0-0 0-0 0-0 0-0 0-0 0-0	2-2 1-4 1-2 0-0 0-2 0-0 1-4 3-4 1-2 0-0 0-0	1 3 1 0 0 1 1 0 1 0 2 4 14	4 5 0 7 1 0 0 1 0 0 2 2 23 3	5 5 8 3 1 4 7 5 1 0 1 0 1 2 1 2 1 0 0 2 4 4 5 7 32 80.0% 26.3%	2 3 1 4 0 0 5 5 1 2 8	0 2 0 4 0 0 2 0 0 0	3 1 1 3 3 0 1 0 2 1	0 0 0 0 0 0 0 1	0 0 1 0 0 0 0 1 0 0 0 2	10 22 10 36 3 1 32 13 9 11 22
35 Imani Littleton O Alisha Kebbe O Anliyah Lewis O Anliyah Lewis O Tamesha Alexander O Kendyi Nunn I Grystal Simmons I Andrayah Adams I Andrayah Adams O Marayah Adams O Mara	g g g 2nd 2nd 2nd 2nd tht,	0-2 1-2 0-5 2-13 0-0 0-0 2-3 1-8 0-3 1-3 4-9 18-60 half: 10 half: 5- Keith Mill	0-0 0-0 0-2 0-6 0-0 0-0 0-0 0-0 0-0 0-0 0-0 0-0 0-0	2-2 1-4 1-2 0-0 0-2 0-0 1-4 3-4 1-2 0-0 0-0	1 3 1 0 0 1 1 0 1 0 2 4 14	4 5 0 7 1 0 0 1 0 0 2 2 23 3	5 5 8 3 1 4 7 5 1 0 1 0 1 2 1 2 1 0 0 2 4 4 5 7 32 80.0% 26.3%	2 3 1 4 0 0 5 5 1 2 8	0 2 0 4 0 0 2 0 0 0	3 1 1 3 3 0 1 0 2 1	0 0 0 0 0 0 0 1	0 0 1 0 0 0 0 1 0 0 0 2	10 22 10 36 3 1 32 13 9 11 22
33 Imani Littleton 34 Alinyah Lewis 35 Alinyah Lewis 36 Alinyah Lewis 36 Alinyah Lewis 36 Alinyah Lewis 37 Alinyah Lewis 38 Alinyah Lewis 38 Alinyah Lewis 39 Alinyah Adams 39 Alinyah 39 Alinyah 39 Alinyah 30 A	g g g 2nd 2nd 2nd 2nd 2nd 2nd	0-2 1-2 0-5 2-13 0-0 0-0 2-3 1-8 0-3 1-3 4-9 18-60 half: 10 half: 5- Keith Mill St. John's	0-0 0-0 0-2 0-6 0-0 0-0 0-0 0-0 0-0 0-0 5-19 1-30 33.3 1-8 25.0 1-12 41.7	2-2 1-4 1-2 0-0 0-2 0-0 1-4 1-2 0-0 0-0 9-20 9-20 1% Gan	1 3 1 0 0 1 1 0 1 0 2 4 14	4 5 0 7 1 0 0 1 0 0 2 2 23 3 .8-60 5-19	5 5 8 3 1 4 7 5 1 0 0 1 2 1 2 1 0 0 2 4 4 4 6 6 4 5 0 9 6 4 5 0 9 6 1 1 0 1 0 0 0 0 0 0 0 0 0 0 0 0 0 0 0	2 3 1 4 0 0 5 5 1 1 2 8	0 2 0 4 0 0 0 2 0 0 0 0 0 9	3 1 1 3 3 0 1 0 2 1 0 2 2 1	0 2 0 0 0 0 0 0 0 0 0 0 4	0 0 1 0 0 0 0 1 0 0 0 2	10 22 10 36 3 1 32 13 9 11 22 200 leadball sebounds
os Aallyah Lewis or Tamesha Alexander oz Kendyl Nunn i Crystal Simmons i Andrayah Adams Jordan Agains i Andrayah Adams Jordan Agains i Andrayah Adams Jordan Agains i Amaya Singleton Team Totals FG % is 14 Hsf. 8-30 26.7%, 376 % is 14 Hsf. 3-11 22.7% FM is 14 Hsf. 4-8 50.0% Officials: Norma Jones, Jeffrey Sr Erchicel Golds: 25/22/ Mainsi-No- literadance. 695 Secre by periods  1	g g g 2nd 2nd 2nd 2nd 2nd 2nd	0-2 1-2 0-5 2-13 0-0 0-0 2-3 1-8 0-3 1-3 4-9 18-60 half: 10 half: 2 half: 5 Keith Mill St. John's	0-0 0-0 0-2 0-6 0-0 0-0 0-0 0-0 0-0 0-0 5-19 1-30 33.3 1-8 25.0 1-12 41.7	2-2 1-4 1-2 0-0 0-2 0-0 1-4 3-4 1-2 0-0 0-0 9-20 9-20 Gan	1 3 1 0 0 1 1 0 1 0 2 4 14	4 5 0 7 1 0 0 1 0 0 2 2 23 3	5 5 8 3 1 4 7 5 1 1 0 0 1 0 2 1 2 1 0 0 2 4 4 6 5 7 32 30.0% 26.3% 45.0%	2 3 1 4 0 0 5 5 1 1 2 8	0 2 0 4 0 0 0 2 0 0 0 0 0 9	3 1 1 3 3 0 1 0 2 1 0 2 2 1	0 2 0 0 0 0 0 0 0 0 0 0 4	0 0 1 0 0 0 0 1 0 0 0 2	1 2 1 3 1 1 2 20 20 20 20

	sco Cer	(00	nui oui	,		,							
Grambling State 61 • 1-4	Total	3-Ptr		Reb	ound	s							
# Player	FG-FGA	FG-FGA	FT-FTA	Off I	Def T	ot	PF	TP	Ι Α	то	Blk	Stil	Min
Monisha Neal *	4-10	0-1	0-2	2	4	6	3	8	1	2	0	1	38
s Shakvla Hill *	7-13	0-1	2-4	3	3	6	4	16	1	6	0	2	35
3 Jazmin Boyd *	3-10	2-7	3-4	0	3	3	2	11	1	1	0	2	32
o Jazmine Torian *	4-11	0-1	2-2	3	2	5	1	10	1	4	0	0	33
Bre'Nae Andrews *	3-5	3-5	1-2	0	3	3	1	10	2	1	0	1	34
3 Takerra Parsons	1-3	0-0	0-0	0	0	0	1	2	2	1	1	0	7
o Kiana Jones	0-2	0-2	0-0	0	0	0	0	0	1	1	0	0	5
1 Khadijah Pearson	0-0	0-0	0-0	0	0	0	1	0	0	0	0	0	2
3 Darae Taylor	0-5	0-0	0-0	0	1	1	0	0	0	0	0	0	9
4 Chantiara Lewis	1-1	0-0	0-0	1	0	1	1	2	0	0	0	0	2
s Aliah Kennedy	1-2	0-0	0-0	0	7	10	1	2	0	0	0	0	3
Team Totals	24-62	5-17	8-14				15	61	9	16	1	6	200
#21/22 Miami 89 • 4-1	Total	3-Ptr	lerer:		ound		PF				DII.	ایی	
Player     Voyanna Harris     ** ** ** ** ** ** ** ** ** ** ** **	FG-FGA 3-8	FG-FGA 0-2		Off I	Def 1	ot 8	PF 1	TP 7	A 3	TO	Blk 0	Sti 4	Min 26
Keyanna Harris     Jessica Thomas	5-12	4-7	1-1 0-0	0	0	0	0	14	5	0	0	2	29
	3-12	1-1	1-2	1	6	7	2	8	0	2	1	0	29
n Keyona Hayee *													
iii Keyona nayes -						3	3	12		2	0	0	28
3 Adrienne Motley *	5-13	2-7	0-0	1 0	2	3	3	12	5	2	0	0	28
3 Adrienne Motley *	5-13	2-7	0-0	1	2								
Adrienne Motley  Erykah Davenport	5-13 3-3	2-7 0-0	0-0 3-3	1 0	2	2	4	9	0	1	1	0	12
Adrienne Motley Erykah Davenport Shaneese Bailey Nigia Greene Sarah Mortensen	5-13 3-3 4-5 3-8 3-7	2-7 0-0 0-0 2-7 0-1	0-0 3-3 1-3 0-0 0-0	1 0 0 0 2	2 2 2 0 2	2 2 0 4	4 1 0 2	9 8	0 0 3 2	1 2 0	0 0 0	0 2 0 1	12 14 19 20
Adrienne Motley Erykah Davenport Shaneese Bailey Nigia Greene Sarah Mortensen Zada Williams	5-13 3-3 4-5 3-8 3-7 4-4	2-7 0-0 0-0 2-7 0-1 0-0	0-0 3-3 1-3 0-0 0-0 0-0	1 0 0 0 2	2 2 2 0 2 3	2 2 0 4 4	4 1 0 2	9 8 6 8	0 0 3 2 0	1 2 0 0	0 0 0 0	0 2 0 1	12 14 19 20 12
Adrienne Motley Adrienne Motley Adrienne Motley Adrienne Motley Adrienne Motley Adrienne Adrienne Motley  Adrienne Mot	5-13 3-3 4-5 3-8 3-7 4-4 1-2	2-7 0-0 0-0 2-7 0-1 0-0 0-0	0-0 3-3 1-3 0-0 0-0 0-0 3-4	1 0 0 0 2 1	2 2 2 0 2 3 3	2 2 0 4 4 5	4 1 0 2 1	9 8 6 8	0 0 3 2 0	1 2 0 0 1 2	1 0 0 0 0	0 2 0 1 0	12 14 19 20 12 13
3 Adrienne Motley 4 Erykah Davenport 5 Shaneese Bailey 6 Nigia Greene 2 Sarah Mortensen 2 Zada Williams 5 Khaila Prather 1 Serena-Lynn Geldof	5-13 3-3 4-5 3-8 3-7 4-4	2-7 0-0 0-0 2-7 0-1 0-0	0-0 3-3 1-3 0-0 0-0 0-0	1 0 0 0 2 1 2	2 2 2 0 2 3 3	2 2 0 4 4 5	4 1 0 2	9 8 6 8	0 0 3 2 0	1 2 0 0	0 0 0 0	0 2 0 1	12 14 19 20 12
3 Adrienne Motley 6 Erykah Davenport 7 Shaneese Bailey 6 Nigia Greene 2 Sarah Mortensen 2 Zada Williams 5 Khaila Prather 1 Serena-Lynn Geldof Team	5-13 3-3 4-5 3-8 3-7 4-4 1-2 1-2	2-7 0-0 0-0 2-7 0-1 0-0 0-0	0-0 3-3 1-3 0-0 0-0 0-0 3-4 1-1	1 0 0 0 2 1 2 1 3	2 2 2 0 2 3 3 1 3	2 2 0 4 4 5 2 6	4 1 0 2 1 1	9 9 8 6 8 5 3	0 0 3 2 0 0	1 2 0 0 1 2 0	1 0 0 0 0 0	0 2 0 1 0 1	12 14 19 20 12 13 7
13 Adrienne Motley   10 Erykah Davenport	5-13 3-3 4-5 3-8 3-7 4-4 1-2 1-2 35-70 thaif: 16 thaif: 6	2-7 0-0 0-0 2-7 0-1 0-0 0-0 0-0 9-25	0-0 3-3 1-3 0-0 0-0 0-0 3-4 1-1 10-14	1 0 0 0 2 1 2 1 3	2 2 2 0 2 3 3 1 3 29	2 0 4 4 5 2 6 43	4 1 0 2 1 1 1 1 0 0 2 1 1 0 0 0 0 0 0 0 0	9 8 6 8	0 0 3 2 0 0	1 2 0 0 1 2	1 0 0 0 0	0 2 0 1 0 1 0	12 14 19 20 12 13
13 Adrienne Motley	3-3 4-5 3-8 3-7 4-4 1-2 1-2 35-70 d half: 16 d half: 6 h, Linda M	2-7 0-0 0-0 2-7 0-1 0-0 0-0 9-25 5-32 50.6 16 37.5 5-9 66.3	0-0 3-3 1-3 0-0 0-0 0-0 3-4 1-1 10-14 10-14 9% Gar	1 0 0 0 2 1 2 1 3 14	2 2 2 0 2 3 3 1 3 29	2 0 4 4 5 2 6 43	4 1 0 2 1 1 1 1 0 0 2 1 1 0 0 0 0 0 0 0 0	9 9 8 6 8 5 3	0 0 3 2 0 0	1 2 0 0 1 2 0	1 0 0 0 0 0	0 2 0 1 0 1 0	12 14 19 20 12 13 7
a Adrienne Motley brykah Davenport Shaneese Balley Shigla Greene Sarah Mortensen Zada Williams Lyna Geldof Team Totals Gw 1st Half: 3-9 33,3% 2a FT % 1st Half: 3-9 33,3% 2a FT % 1st Half: 45 80,0% 2a Geldofficials: Liwson Newton, Dawn Marechincal Fous: Greenbling State-Nortendance: 723	5-13 3-3 4-5 3-8 3-7 4-4 1-2 1-2 1-2 35-70 d half: 16 d half: 6 d half: 6 d half: 6	2-7 0-0 0-0 2-7 0-1 0-0 0-0 0-0 9-25 5-32 50.0 16 37.5 5-9 66.3 4tiles 2 Miami-No	0-0 3-3 1-3 0-0 0-0 0-0 3-4 1-1 10-14 0% Gar 0% Gar	1 0 0 0 2 1 2 1 3 14	2 2 2 2 0 2 3 3 1 3 2 9 5-70 9-14	2 2 0 4 4 5 2 6 43 50.36.71.	4 1 0 2 1 1 1 1 16 0% 0% 4%	9 9 8 6 8 5 3	0 0 3 2 0 0 0 0	1 2 0 0 1 1 2 0	1 0 0 0 0 0 1 1	0 2 0 1 0 1 0	12 14 19 20 12 13 7 200 Deadba
23 Adrienne Mottey 6 Derivah Davenport 14 Shanesee Balley 14 Shanesee Balley 14 Shanesee Balley 14 Shanesee Balley 15 Wigla Greene 16 Zada Williams 16 Zada Williams 16 Zada Williams 16 Serena-Lynn Geldof Team 1 Totals 1 Serena-Lynn Geldof Team 1 Serena-Lynn	5-13 3-3 4-5 3-8 3-7 4-4 1-2 1-2 35-70 d half: 16 d half: 6 d half: 6 d half: 6 d half: 6	2-7 0-0 0-0 2-7 0-1 0-0 0-0 0-0 9-25 5-32 50.0 166.7 4liles 2 Miami-Ne	0-0 3-3 1-3 0-0 0-0 0-0 3-4 1-1 10-14 10-14 9% Gar	1 0 0 0 0 2 1 2 1 3 14	2 2 2 0 2 3 3 1 3 2 9 5-70 9-25 0-14	2 2 0 4 4 5 2 6 43 50. 36. 71.	4 1 0 2 1 1 1 1 16 0 0% 0% 4%	9 9 8 6 8 8 5 3	0 0 3 2 0 0 0 0	1 2 0 0 1 1 2 0	1 0 0 0 0 0 1 1	0 2 0 1 0 1 0 1 0 1 0 R	12 14 19 20 12 13 7 200 Seadbal ebound
28 Adrismen Mottey Gervaln Davenport M Shanese Bailey M Shanese M Shalia Pather M Shanese M Shalia Pather M Shanese M Shalia Pather M Shanese	5-13 3-3 4-5 3-8 3-7 4-4 1-2 1-2 1-2 35-70 d half: 16 d half: 6 d half: 6 d half: 6	2-7 0-0 0-0 2-7 0-1 0-0 0-0 0-0 9-25 5-32 50.0 166.7 4liles 2 Miami-Ne	0-0 3-3 1-3 0-0 0-0 0-0 3-4 1-1 10-14 0% Gar 0% Gar	1 0 0 0 2 1 2 1 3 14	2 2 2 2 0 2 3 3 1 3 2 9 5-70 9-14	2 2 0 4 4 5 2 6 43 50. 36. 71.	4 1 0 2 1 1 1 1 1 1 1 1 1 1 1 1 1 1 1 1 1	9 9 8 6 8 5 3	0 0 3 2 0 0 0 0	1 2 0 0 1 1 2 0	1 0 0 0 0 0 1 1 1	0 2 0 1 0 1 0 1 0 R	12 14 19 20 12 13 7 200 Deadba

ex	icial Basketball Box cas Tech vs #21/22 /27/16 12:00 p.m. a	Mian	ni							ics						
•	ras Tech 56 • 3-2			-				٠, .	u.,							
. 6	kas recir 50 • 5-2		Tota	al le	3-Ptr		Pal	houn	de							
	Player		IFG.F	امی	FG-FGA	FT-FTA	Off	Def	Tot	PF	TP	Δ	TO	RIV	Stl	Min
12	Ivonne CookTaylor	*	4-7	7	0-0	0-0	0	5	5	0	8	0	3	0	2	30
14	Recee Caldwell	*	2-1		2-9	2-2	0	2	2	1	8	2	2	0	1	35
15	Larryn Brooks		2-6	5	2-4	0-0	1	0	1	1	6	3	2	0	0	30
2	Jada Terry	*	4-5	5	0-0	3-6	1	5	6	4	11	0	0	1	0	26
3	Arella Guirantes	*	6-1	6	1-5	1-2	0	3	3	1	14	2	3	0	1	36
.0	Grayson Bright		0-0	)	0-0	0-2	1	0	1	0	0	1	0	1	1	10
0	Brittany Brewer		2-4	1	0-0	1-2	3	1	4	3	5	0	4	1	0	17
12	Dayo Olabode		1-2		1-1	1-2	1	2	3	2	4	0	1	0	0	13
2	Ionna McKenzie		0-0	)	0-0	0-0	0	0	0	0	0	0	0	0	0	3
	Team						3	5	8							
	Totals		21-5	52	6-19	8-16	10	23	33	12	56	8	15	3	5	200
FT	i % 1st Half: 2-7 28.69 '% 1st Half: 1-4 25.09 1/22 Miami 74 ● 5-1	b 2n			12 58.		ne: ne:	8-16	50	.6% 1.0%					R	ebound 5
			Tota		3-Ptr			boun								
g.	Player					FT-FTA					TP		TO			Min
10	Keyanna Harris	*	2-5		0-1	0-1	2	3	5	2	4	1	3	0	1	23
13	Jessica Thomas	*	3-1		0-7	4-6	0	3	3	0	10	4	1	0	0	37
0	Keyona Hayes		5-1			2-2	6		10		12		2	2	2	27
	Adrienne Motley Frykah Davennort	*	6-1		2-4 0-0	0-0	1 4	4	4	1 2	14	3	0	3	2	33 26
10	Laura Cornelius		8-1		6-10	0-0	0	1	1	1	22	0	1	0	1	26
14	Shaneese Bailey		1-7		0-10	0-0	1	3	4	1	2	0	1	0	0	12
15	Nigia Greene		0-2		0-1	0-0	0	0	0	0	0	0	1	0	0	10
2	Sarah Mortensen		0-0		0-0	0-0	0	0	0	0	0	0	0	0	0	1
1	Emese Hof		1-3		0-0	0-0	1	1	2	2	2	0	0	1	0	6
5	Khaila Prather		0-0	5	0-0	0-0	0	0	0	0	0	0	0	0	0	3
	Team						0	2	2		-					
_	Totals		30-€	56	8-25	6-9	15	24	39	12	74	12	9	6	6	200
FG FT ffic	% 1st Half: 14-32 43.8% % 1st Half: 3-11 27.3% % 1st Half: 0-1 0.0% itals: Billy Smith, Carla Four inical fouls: Texas Tech-Nor indance: 722	b 2n b 2n ntain,		5- 6- Sm	14 35.1 8 75.0 ith	1% Gar 1% Gar		80-66 8-25 6-9	32	i.5% !.0% i.7%						Deadbal Sebound 1
-	re by periods	1et	2nd	204	4th	Total				In	or		2nd	Fa		
	as Tech	9	14	20	13	56		Point	s	Paint	T/	0 0	hance	Bro	aak	Bench
	/22 Miami	13		19	24	74		TTU		22 30	5 19		12	1		9 26
	FG - TTU 4th-00:42, UM 4th-0:												2 time		-	

		L												
	er.		Total	3-Ptr	l		ounds			١.			اسم	
22	Player				FT-FTA		Def To		TP		TO			Mir
00	Keyanna Harris	f	3-8 9-14	2-2	0-0 4-7	1		6 1	23	1	2	0	0	23
20 30	Keyona Hayes Erykah Dayenport	f f	5-7	0-0	0-0	3	7 1		10	0	0	0	0	32
	Jessica Thomas		4-8	1-1	7-8	0		3 2	16	5	1	0	1	47
	Adrienne Motlev	9	1-11	0-4	6-6	0		1 2	8	8	2	0	0	28
	Laura Cornelius	,	3-7	1-3	4-6	1		5 4	11	3	1	0	1	31
	Shaneese Bailey		1-1	0-0	2-2	Ô		0 2	4	0	1	0	1	7
	Nigia Greene		3-7	2-4	1-2	1		2 0	9	0	0	0	2	17
	Emese Hof		2-4	0-0	1-1	2		3 3	5	0	2	0	0	9
25	Khaila Prather		0-0	0-0	0-0	0	0	0 1	0	0	2	0	0	1
	Team					1	3	4			1			
	ream													
3FG FT	Team Totals % 1st Half: 13-33 39.4% % 1st Half: 3-6 50.0% % 1st Half: 12-14 85.7% /10 Ohio State 89 •	6 2nd	I half: 8-	-8 37.5 -12 66.7	5% OT:	2-3 1-1 5-6	66.1 10 83.1	0.0 ( 3% (	94 iame: iame:	7-1	5 4	6.79	b R	Deadb
3FG FT #9,	Totals % 1st Half: 13-33 39.4% % 1st Half: 3-6 50.0% % 1st Half: 12-14 85.7% /10 Ohio State 89 •	6 2nd	half: 16 half: 3 half: 8 Total	-31 51.6 -8 37.5 12 66.7	5% OT: 5% OT: 7% OT:	2-3 1-1 5-6 Reb	66.10 83.1	7% ( 0.0 ( 3% (	iame: iame: iame:	31- 7-1 25-	67 4 15 4 32 7	6.39 6.79 8.19	io Dio Ri	Deadb ebour 4
3FG FT #9,	Totals % 1st Half: 13-33 39.4% % 1st Half: 3-6 50.0% % 1st Half: 12-14 85.7% /10 Ohio State 89 • Player	6 2nd	I half: 16 I half: 3 I half: 8 Total FG-FGA	-31 51.6 -8 37.5 12 66.7 3-Ptr FG-FGA	5% OT: 5% OT: 7% OT:	2-3 1-1 5-6 Reb	66.: 10 83.: ounds	7% ( 0.0 ( 3% (	ame: ame: ame:	31- 7-1 25-	67 4 15 4 32 7	6.39 6.79 8.19	Stl	Deadb ebour 4
3FG FT #9,	Totals % 1st Half: 13-33 39.4% % 1st Half: 3-6 50.0% % 1st Half: 12-14 85.7% /10 Ohio State 89 • Player Alexa Hart	5 2nd 5 2nd 5-3	I half: 16 I half: 3 I half: 8 Total FG-FGA	-31 51.6 -8 37.5 -12 66.7 3-Ptr FG-FGA 0-0	5% OT: 5% OT: 7% OT: FT-FTA 1-3	2-3 1-1 5-6 Rebi	66.: 10 83.: ounds Def To	7% ( 0.0 ( 3% ( 5 PF	ame: ame: ame:	31- 7-1 25- A	67 4 15 4 32 7	6.39 6.79 8.19 Blk 3	Sti	Mir 33
3FG FT #9, #8 22 32	Totals % 1st Half: 13-33 39.4% % 1st Half: 3-6 50.0% % 1st Half: 12-14 85.7% /10 Ohio State 89 •  Player Alexa Hart Shayla Cooper	5 2nd	Total FG-FGA 5-6 6-11	-31 51.6 -8 37.5 -12 66.7 3-Ptr FG-FGA 0-0 1-4	5% OT: 5% OT: 7% OT: FT-FTA 1-3 4-6	2-3 1-1 5-6 Rebi	66.: 10 83.: ounds Def To 3 7 1	7% (0 0.0 (3 3% (	TP	31- 7-1 25- A 1	67 4 15 4 32 7	6.39 6.79 8.19 Blk 3	Stl 0	Mir 33
3FG FT #9, #8 22 32 03	Totals % 1st Half: 13-33 39.4% % 1st Half: 3-6 50.0% % 1st Half: 12-14 85.7% /10 Ohio State 89 • Player Alexa Hart Shayla Cooper Kelsey Mitchell	5-3 f f	Total FG-FGA 5-6 6-11 9-21	-31 51.6 -8 37.5 -12 66.7 3-Ptr FG-FGA 0-0 1-4 5-11	5% OT: 5% OT: 7% OT: FT-FTA 1-3 4-6 6-7	2-3 1-1 5-6 Rebi Off E 2 4	66.: 10 83.: ounds Oef To 3 7 1	7% (0.0 (0.3%) (0.0 (0.0 (0.0 (0.0 (0.0 (0.0 (0.0 (0.	TP 11 17 29	31- 7-1 25- A 1 3	67 4 15 4 32 7	6.39 6.79 8.19 Blk 3 0	Stl 0	Mir 33 30
3FG FT #9, #8 22 32 03 04	Totals % 1st Half: 13-33 39.4% % 1st Half: 3-6 50.0% % 1st Half: 12-14 85.7% /10 Ohio State 89 • Player Alexa Hart Shayla Cooper Kelsey Mitchell Sierra Calhoun	5-3 f f g	Total FG-FGA 5-6 6-11 9-21 3-13	-31 51.6 -8 37.5 12 66.7 3-Ptr FG-FGA 0-0 1-4 5-11 1-7	5% OT: 5% OT: 7% OT: FT-FTA 1-3 4-6 6-7 1-2	2-3 1-1 5-6 Reb Off E 2 4 0	66.: 10 83.: ounds Def To 3 7 1 4	7% (0.0 (0.3%) (0.0 (0.0 (0.0 (0.0 (0.0 (0.0 (0.0 (0.	TP 11 17 29 8	31- 7-1 25- A 1 3 2	67 4 15 4 32 7 TO 0 8 5	6.39 6.79 8.19 Blk 3 0 0	Stl 0 1 1 0	Mir 33 30 45
3FG FT #9, 22 32 03 04 20	Totals % ist Half: 13-33 39.4% % ist Half: 3-6 50.0% % ist Half: 12-14 85.7% //10 Ohio State 89 • Player Alexa Hart Shayla Cooper Kelsey Mitchell Sierra Calhoun Asia Doss	5-3 f f	Total FG-FGA 5-6 6-11 9-21 3-13 1-6	-31 51.6 -8 37.5 -12 66.7 3-Ptr FG-FGA 0-0 1-4 5-11 1-7 0-3	5% OT: 5% OT: 7% OT: 1-3 4-6 6-7 1-2 2-2	2-3 1-1 5-6 Rebi Off E 2 4 0 2	66.: 10 83.: ounds Oef To 3 7 1 4 1	7% (0.0 (3%) (0.0 (4.1 (4.1 (4.1 (4.1 (4.1 (4.1 (4.1 (4.1	TP 11 17 29 8 4	31- 7-1 25- A 1 3 2 0	67 4 15 4 32 7 TO 0 8 5 0	6.39 6.79 8.19 Blk 3 0 0	Stl 0 1 1 0 0 0	Mir 33 30 45 32
3FG FT #9, 22 32 03 04 20 00	Totals  % 1st Half: 13-33 39.4%  % 1st Half: 3-6 50.0%  % 1st Half: 12-14 85.7%  /10 Ohio State 89 •  Player  Alexa Hart  Shayla Cooper  Kelsey Mitchell  Sierra Calhoun  Asia Doss  Tori Mccoy	5-3 f f g	Total FG-FGA 5-6 6-11 9-21 3-13 1-6 2-2	-31 51.6 -8 37.5 -12 66.7 3-Ptr FG-FGA 0-0 1-4 5-11 1-7 0-3 0-0	5% OT: 5% OT: 7% OT: 1-3 4-6 6-7 1-2 2-2 1-2	2-3 1-1 5-6 Rebi Off E 2 4 0 2 1	66.: 10 83.: ounds Def To 3 7 1 4 1 4 3	7% 0 0.0 0 3% 0 5 2 1 4 4 4 4 3 1 5 5 4 3	TP 11 17 29 8 4 5	31- 7-1 25- A 1 3 2 0 2	67 4 15 4 32 7 TO 0 8 5 0 1 1	6.39 6.79 8.19 Blk 3 0 0 0	Stl 0 1 1 0 0 0 0	Mir 33 30 45 32 40
#9, #9, 22, 32, 03, 04, 20, 00, 23,	Totals % 1st Half: 13-33 39.4% % 1st Half: 3-6 50.0% % 1st Half: 22-14 85.7% /10 Ohio State 89 • Player Alexa Hart Shayla Cooper Kelsey Mitchell Sierra Calhoun Asia Doss Tori Mccoy Klara Lewis	5-3 f f g	Total FG-FGA 5-6 6-11 9-21 3-13 1-6 2-2 5-8	3-Ptr FG-FGA 0-0 1-4 5-11 1-7 0-3 0-0 1-3	5% OT: 5% OT: 5% OT: 7% OT: 1-3 4-6 6-7 1-2 2-2 1-2 0-0	2-3 1-1 5-6 Rebi Off D 2 4 0 2 1 1	66.: 10 83.: ounds Def To 3 7 1 4 1 4 3	7% 0 0.0 0 3% 0 5 2 1 4 4 4 4 3 1 5 5 4 3 1 2	TP 11 17 29 8 4 5 11	31- 7-1 25- A 1 3 2 0 2 0	67 4 15 4 32 7 TO 0 8 5 0 1 1 1 1	6.39 6.79 8.19 Blk 3 0 0 0 0 1	Sti 0 1 1 0 0 0 0 0 0	Mir 33 30 45 32 40 14
#9, #9, 22, 32, 03, 04, 20, 00, 23,	Totals % 1st Half: 13-33 39.4% % 1st Half: 13-36 50.0% % 1st Half: 12-14 85.7% /10 Ohio State 89 • Player Alexa Hart Shayla Cooper Kelsey Mitchell Sierra Calhoun Asia Doss Tori Mccoy Kiara Lewis	5-3 f f g	Total FG-FGA 5-6 6-11 9-21 3-13 1-6 2-2	-31 51.6 -8 37.5 -12 66.7 3-Ptr FG-FGA 0-0 1-4 5-11 1-7 0-3 0-0	5% OT: 5% OT: 7% OT: 1-3 4-6 6-7 1-2 2-2 1-2	2-3 1-1 5-6 Rebi Off E 2 4 0 2 1	66.: 10 83.: ounds Def To 3 7 1 4 1 4 3 1 4	7% 0 0.0 0 3% 0 5 2 1 4 4 4 4 3 1 5 5 4 3	TP 11 17 29 8 4 5	31- 7-1 25- A 1 3 2 0 2	67 4 15 4 32 7 TO 0 8 5 0 1 1	6.39 6.79 8.19 Blk 3 0 0 0	Stl 0 1 1 0 0 0 0	Mir 33 30 45 32 40

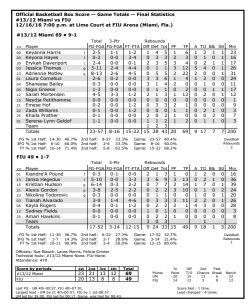
Official Basketball Box Sc Old Dominion vs #18/16 12/04/16 2:02 p.m. at Co	Mia	mi						cs						
Old Dominion 56 • 3-3							•							
		Total	3-Ptr		Ret	oun	ds							
** Player	- 1	FG-FGA	FG-FGA	FT-FTA	Off	Def :	Tot	PF	TP	A	то	Blk	StI	Min
01 Manava Jones		4-10	0-0	1-4	3	6	9	3	9	0	2	- 1	- 1	30
02 Makayla Timmons	×	1-5	0-2	0-0	0	1	1	3	2	2	5	0	0	21
25 Jennie Simms		8-16	3-5	5-6	1	4	- 5	4	24	3	4	0	3	37
30 Ashley Jackson	×	1-3	0-1	2-2	0	3	3	3	4	1	1	1	0	16
40 Destinee Young		6-12	0-0	0-1	3	10	13	4	12	3	3	1	1	36
00 Rhaven Kemp		0-2	0-1	0-0	0	1	1	1	0	3	5	0	2	16
04 Jessica Munoz		0-0	0-0	0-0	0	0	0	0	0	0	0	0	0	5
os Gianna Smith		1-4	1-2	2-4	1	0	1	2	5	0	1	0	1	22
14 Annika Holopainen		0-0	0-0	0-0	0	0	0	0	0	0	0	0	0	0+
20 Keyana Brown		0-2	0-2	0-2	0	0	0	0	0	0	0	0	0	8
34 Odegua Oigbokie		0-1	0-0	0-0	0	1	1	1	0	0	0	0	0	9
Team Totals		21-55	4-13	10-19	10	29	39	21	56	12	22	3	8	200
FT % 1st Half: 5-8 62.5% #18/16 Miami 66 • 7-1	2nd	half: 5-	-11 45.5	% Gan	ne: 1	0-19	52	.6%						4
		Total	3-Ptr		Ret	oun	ds							
#18/16 Miami 66 • 7-1		Total FG-FGA	3-Ptr FG-FGA	FT-FTA	Ret	ouni Def	ds Tot	PF	ТР		то			Min
#18/16 Miami 66 • 7-1  ** Player  ** Keyanna Harris		Total FG-FGA 0-5	3-Ptr FG-FGA 0-2	FT-FTA 2-2	Ret Off	ouni Def	ds Tot	PF 1	2	3	1	0	2	Min 23
#18/16 Miami 66 • 7-1  ** Player  O Keyanna Harris  Jessica Thomas		Total FG-FGA 0-5 6-12	3-Ptr FG-FGA 0-2 2-4	FT-FTA 2-2 7-10	Ret Off 2	Def	ds Tot 3	PF 1 3	2 21	3	1 4	0	2	Min 23 34
#18/16 Miami 66 • 7-1  ## Player  Keyanna Harris  Jessica Thomas  Keyona Hayes	* *	Total FG-FGA 0-5 6-12 6-12	3-Ptr FG-FGA 0-2 2-4 0-1	FT-FTA 2-2 7-10 6-7	Ret Off 2 0 2	Def 1 3 5	ds Tot 3 3	PF 1 3 3 3	2 21 18	3 5 2	1 4 2	0 0 1	2 3	Min 23 34 28
#18/16 Miami 66 • 7-1  ** Player  O Keyanna Harris  Jessica Thomas  Keyona Hayes  Adrienne Motley		Total FG-FGA 0-5 6-12 6-12 1-6	3-Ptr FG-FGA 0-2 2-4 0-1 0-1	FT-FTA 2-2 7-10 6-7 0-0	Ret Off 2 0 2	Def 1 3 5	ds Tot 3 3 7	PF 1 3 3 3 3	2 21 18 2	3 5 2 2	1 4 2	0 0 1	2 3 1	Min 23 34 28 23
#18/16 Miami 66 • 7-1  ** Player  O Keyanna Harris  O Jessica Thomas  Keyona Hayes  Adrienne Motley  Erykah Davenport	* *	Total FG-FGA 0-5 6-12 6-12 1-6 4-8	3-Ptr FG-FGA 0-2 2-4 0-1 0-1 0-0	FT-FTA 2-2 7-10 6-7 0-0 0-2	Ret Off 2 0 2 1	Def 1 3 5 1	ds Tot 3 3 7 2	PF 1 3 3 3 3 3 3	2 21 18 2 8	3 5 2 2 0	1 4 2 1 0	0 0 1 0 2	2 3 1 0 5	Min 23 34 28 23 24
#18/16 Miami 66 • 7-1  ** Player  O Keyanna Harris  Jessica Thomas  Veyona Hayes  Adrienne Motley  Frykah Davenport  Laura Cornelius	* *	Total FG-FGA 0-5 6-12 6-12 1-6 4-8 1-3	3-Ptr FG-FGA 0-2 2-4 0-1 0-1 0-0 1-1	FT-FTA 2-2 7-10 6-7 0-0 0-2 0-0	Ret Off 2 0 2 1	1 3 5 1 4	ds Tot 3 3 7 2 5	PF 1 3 3 3 3 1	2 21 18 2 8 3	3 5 2 2 0 0	1 4 2 1 0 3	0 0 1 0 2	2 3 1 0 5	Min 23 34 28 23 24 22
#18/16 Miami 66 • 7-1  ** Player  O Keyanna Harris  J Sessica Thomas  Keyona Hayes  Adrienne Motley  Erykah Davenport  Laura Cornelius  Shanesse Bailey	* *	Total FG-FGA 0-5 6-12 6-12 1-6 4-8 1-3 0-2	3-Ptr FG-FGA 0-2 2-4 0-1 0-1 0-0 1-1 0-1	FT-FTA 2-2 7-10 6-7 0-0 0-2 0-0 0-0	Ret Off 2 0 2 1 1 0 0	Def 1 3 5 1 4 0 3	ds Tot 3 3 7 2 5 0 3	PF 1 3 3 3 3 1 0	2 21 18 2 8 3 0	3 5 2 2 0 0	1 4 2 1 0 3	0 0 1 0 2 0	2 3 1 0 5 2	Min 23 34 28 23 24 22 9
#18/16 Miami 66 • 7-1  Player  Keyanna Harris  Keyanna Harris  Keyana Hayes  Keyona Hayes  Adrienne Motley  Erykah Davenport  Laura Cornelius  Shaneess Bailey  Nigla Greene	* *	Total FG-FGA 0-5 6-12 6-12 1-6 4-8 1-3 0-2 3-3	3-Ptr FG-FGA 0-2 2-4 0-1 0-1 0-0 1-1 0-1 1-1	FT-FTA 2-2 7-10 6-7 0-0 0-2 0-0 0-0 2-2	Ret Off 2 0 2 1 1 0 0	Def 1 3 5 1 4 0 3	ds Tot 3 3 7 2 5 0 3	PF 1 3 3 3 3 1 0 1	2 21 18 2 8 3 0	3 5 2 2 0 0 0	1 4 2 1 0 3 1	0 0 1 0 2 0 0	2 3 1 0 5 2 0	Min 23 34 28 23 24 22 9
#18/16 Miami 66 • 7-1  ** Player  O Keyanna Harris  O Sessica Thomas  O Keyona Hayes  O Keyona Hayes  O Kardirenne Motley  O Erykah Davenport  Laura Cornellus  O Shaneese Balley  O Niglia Greene  12 Sarah Mortensen	* *	Total FG-FGA 0-5 6-12 6-12 1-6 4-8 1-3 0-2 3-3 0-0	3-Ptr FG-FGA 0-2 2-4 0-1 0-1 0-0 1-1 0-1 1-1 0-0	FT-FTA 2-2 7-10 6-7 0-0 0-2 0-0 0-0 2-2 0-0	Ret Off 2 0 2 1 1 0 0 0	Def 1 3 5 1 4 0 3 2	ds Tot 3 7 2 5 0 3	PF 1 3 3 3 3 1 0 1 0 1 0	2 21 18 2 8 3 0 9	3 5 2 2 0 0 0	1 4 2 1 0 3 1 1	0 0 1 0 2 0 0 0	2 3 1 0 5 2 0	Min 23 34 28 23 24 22 9 17 2
#18/16 Miami 66 • 7-1  ## Player    Keyanna Harris	* *	Total FG-FGA 0-5 6-12 6-12 1-6 4-8 1-3 0-2 3-3 0-0 1-6	3-Ptr FG-FGA 0-2 2-4 0-1 0-1 0-0 1-1 0-1 1-1 0-0 0-0	7-10 6-7 0-0 0-2 0-0 0-0 2-2 0-0 1-2	Ret Off 2 0 2 1 1 0 0 0 2	Def 1 3 5 1 4 0 3 2 0 4	ds Tot 3 3 7 2 5 0 3 2 0 6	PF 1 3 3 3 3 1 0 0 1 0 2	2 21 18 2 8 3 0 9	3 5 2 2 0 0 0 0 0	1 4 2 1 0 3 1 1 0	0 0 1 0 2 0 0 0 0	2 3 1 0 5 2 0 1 0	Min 23 34 28 23 24 22 9 17 2
#18/16 Miami 66 • 7-1  *** Player  *** Player  *** New York Thomas  *** Addrenne Motley  *** Shala Portensen  *** Emse Hof  *** Khalla Porther	* *	Total FG-FGA 0-5 6-12 6-12 1-6 4-8 1-3 0-2 3-3 0-0	3-Ptr FG-FGA 0-2 2-4 0-1 0-1 0-0 1-1 0-1 1-1 0-0	FT-FTA 2-2 7-10 6-7 0-0 0-2 0-0 0-0 2-2 0-0	Ret Off 2 0 2 1 1 0 0 0 0 0 2	1 3 5 1 4 0 3 2 0 4 0	ds Tot 3 3 7 2 5 0 3 2 0 6 0	PF 1 3 3 3 3 1 0 1 0 1 0	2 21 18 2 8 3 0 9	3 5 2 2 0 0 0	1 4 2 1 0 3 1 1	0 0 1 0 2 0 0 0	2 3 1 0 5 2 0	Min 23 34 28 23 24 22 9 17 2
#18/16 Miami 66 • 7-1  *** Player  OK Keyanna Harris  Dissisca Thomas  Keyona Hayes  Keyona Hayes  Keyona Hayes  Keyona House  Keyona Hayes  K	* * * * * * * * * * * * * * * * * * * *	Total FG-FGA 0-5 6-12 6-12 1-6 4-8 1-3 0-2 3-3 0-0 1-6 0-1	3-Ptr FG-FGA 0-2 2-4 0-1 0-1 0-0 1-1 0-1 1-1 0-0 0-0 0-0	FT-FTA 2-2 7-10 6-7 0-0 0-2 0-0 0-0 2-2 0-0 1-2 0-0	Ret Off 2 0 2 1 1 0 0 0 0 2 2 1 2 1 0 0 0 0 0 0	Def 1 3 5 1 4 0 3 2 0 4 0 6 29	ds Tot 3 7 2 5 0 3 2 0 6 0 6	PF 1 3 3 3 3 1 0 0 1 1 0 2 1 1 18	2 21 18 2 8 3 0 9	3 5 2 2 0 0 0 0 0	1 4 2 1 0 3 1 1 0	0 0 1 0 2 0 0 0 0	2 3 1 0 5 2 0 1 0 0 1	Min 23 34 28 23 24 22 9 17 2 15 3
#18/16 Miami 66 • 7-1  **I Bluyer  **I Bluyer  **O Keyanna Harris  **O Keyanna Hayes  **O Kinglia Greene  **O Kinglia Greene  **O Kinglia Prother  **Teach Marchana  **Teach Hayes  **O Kinglia Prother  **Teach Hayes  **O Kinglia Prother  **O Kinglia Prother  **Teach Hayes  **O Kinglia Prother  **O Kinglia Prother  **Teach Hayes  *	× × × × × 2nd 2nd 2nd 2nd 2ndM. #	Total FG-FGA 0-5 6-12 6-12 1-6 4-8 1-3 0-2 3-3 0-0 1-6 0-1 22-58 half: 15 half: 3 half: 10 ttle, Marcetisk/16 M	3-Ptr FG-FGA 0-2 2-4 0-1 0-1 0-1 1-1 0-0 0-0 0-0 4-11 -33 45.5 -7 42.9 -15 66.7 Merritt	7-FTA 2-2 7-10 6-7 0-0 0-2 0-0 0-0 2-2 0-0 1-2 0-0 18-25 5% Gar 9% Gar	Ret Off 2 0 2 1 1 0 0 0 0 2 0 2	Def 1 3 5 1 4 0 3 2 0 4 0 6 6 29 2-58	ds Tot 3 3 7 2 5 0 3 2 0 6 0 6 0 6 3 7	PF 1 3 3 3 3 3 1 0 0 1 1 0 0 2 1 1 18 .9% .4% .0%	2 21 18 2 8 3 0 9 0 3 0	3 5 2 2 0 0 0 0 0 1 0	1 4 2 1 0 3 1 1 1 0 1 1	0 0 1 0 0 2 0 0 0 0 0 0 1 0 0 4	2 3 1 0 5 2 0 1 0 0 1	Min 23 34 28 23 24 22 9 17 2 15 3
### A Player  ### Player  #### Player  ##### Player  ##### Player  ##### Player  ###################################	x x x x 2nd 2nd 2nd dcas M. #	Total FG-FGA 0-5 6-12 1-6 4-8 1-3 0-0 1-6 0-1 22-58 half: 13 half: 3 3 half: 10 title, Marcet 18/16 M	3-Ptr FG-FGA 0-2 2-4 0-1 0-1 0-0 1-1 0-0 0-0 0-0 0-0 4-11 :-7 42-9 :-7 42-9 :-7 42-9 :-7 42-9 :-7 42-9 :-7 42-9	FT-FTA 2-2 7-10 6-7 0-0 0-2 0-0 0-0 1-2 0-0 18-25 5% Garanes	Retion 1	Def 1 3 5 1 4 0 3 2 0 4 0 6 6 2 9 2 - 58 1 - 11 8 - 2 5	ds Tot 3 3 7 2 5 0 3 2 0 6 0 6 0 6 7 2 7 7 7 7 7 7 7 7 7 7 7 7 7 7 7 7 7	PF 1 3 3 3 3 3 1 0 1 1 0 2 1 1 1 8 9%	2 21 18 2 8 3 0 9 0 3 0 66	3 5 2 2 0 0 0 0 0 1 0	1 4 2 1 0 3 1 1 1 1 1 1 1	0 0 1 1 0 2 0 0 0 0 0 1 0 0 4	2 3 1 1 0 5 2 0 0 1 1 15 R	Min 23 34 28 23 24 22 9 17 2 15 3 200 2000 2000 2000 66
#18/16 Miami 66 • 7-1  *** Player  **Description**  **Des	2nd 2nd 2nd 2nd dcass M. #	Total FG-FGA 0-5 6-12 6-12 1-6 4-8 1-3 0-2 3-3 0-0 1-6 0-1 22-58 half: 15 half: 3 half: 10 ttle, Marcetisk/16 M	3-Ptr FG-FGA 0-2 2-4 0-1 0-1 0-0 1-1 0-0 0-0 0-0 4-11 i-33 45.9 i-7 42.9 i-15 66.7 Merritt ismi-Non	7-FTA 2-2 7-10 6-7 0-0 0-2 0-0 0-0 2-2 0-0 1-2 0-0 18-25 5% Gar 9% Gar	Retion 1	Def 1 3 5 1 4 0 3 2 0 4 0 6 6 29 2-58	ds Tot 3 3 7 2 5 0 3 2 0 6 0 6 0 6 7 2 7 7 7 7 7 7 7 7 7 7 7 7 7 7 7 7 7	PF 1 3 3 3 3 3 1 0 0 1 1 0 0 2 1 1 18 .9% .4% .0%	2 21 18 2 8 3 0 9 0 3 0 66	3 5 2 2 0 0 0 0 0 1 1 3	1 4 2 1 0 3 1 1 1 0 1 1	0 0 1 1 0 2 0 0 0 0 0 1 0 0 4	2 3 1 0 5 2 0 0 1 1 15 R	Min 23 34 28 23 24 22 9 17 2 15 3 200 Decadball ebounds

Score tied - 5 times. Lead changed - 4 times.

Official Basketball Box Sco Lovola Chicago vs #14/16		me Tota	als Fi	nal	Staf	tist	ics						
12/06/16 11:00 a.m. at C		les, Fla	. (Wats	со С	ent	er)							
Loyola Chicago 43 • 0-8													
-	Total	3-Ptr		Rel	boun	ds							
** Player	FG-FGA	FG-FGA	FT-FTA	Off	Def	Tot	PF	TP	Α	то	Blk	Stl	Min
13 Katie Salmon	r 5-13	0-2	2-4	0	4	4	1	12	1	4	0	0	34
	r 1-3	0-0	0-0	3	4	7	2	2	1	0	0	0	19
	2-8	2-6	0-0	0	0	0	0	6	0	2	0	1	31
	g 1-5	0-0	3-5	1	0	1	0	5	0	4	0	1	31
	g 0-2	0-2	0-0	0	2	2	0	0	0	1	0	0	11
03 Kianna Mayers	0-0	0-0	0-0	0	1	1	0	0	0	0	1	0	3
os Tiara Wallace	3-5	1-1	0-0	0	1	1	2	7	4	2	0	1	19
11 Brandi Segars	1-10	0-1	1-2	1	3	4	1	3	3	2	1	2	28
22 Kiana Coomber	3-6	1-2	1-2	0	4	4	1	8	0	4	0	0	24
Team	16.50		7.40	3	23	7	_	40	_	2	_	_	200
Totals	16-52	4-14	7-13	8	23	31	7	43	9	21	2	5	200
	nd half: 3	2-7 28.6 3-7 42.9		ne: ne:	7-13	53	1.6%					R	ebounds 3
	Total	3-Ptr			boun								
** Player			FT-FTA		Def		PF	TP	A	TO		Stl	Min
	r 2-3	0-1	0-0	0	3	3	2	4	1	0	0	2	18
	r 2-2	0-0	1-2	1	5	6	2	5	1	0	1	1	18
	r 5-6	0-0	0-0	5	4	9	2	10	0	2	0	0	14 26
		2-7	0-0	1	1	2	0	12	3	1	2	2	26
01 Laura Cornelius	5-14	2-7	1-1	0	0	0	2	13	2	1	0	2	18
04 Shaneese Bailey	3-5	0-1	1-1	0	3	3	0	7	2	1	0	1	16
os Nigia Greene	5-9	4-8	0-0	1	3	4	1	14	2	1	0	3	22
12 Sarah Mortensen	2-6	2-4	0-0	3	3	6	3	6	3	1	0	0	12
21 Emese Hof	1-5	0-0	0-0	2	1	3	2	2	1	3	3	1	13
25 Khaila Prather	0-3	0-0	2-6	3	2	5	1	2	0	1	0	0	10
51 Serena-Lynn Geldof	1-1	0-0	0-0	0	0	0	2	2	0	1	0	1	7
Team	1			1	2	3	-	-	-	-		-	,
Totals	33-71	10-31	5-10	17	31	48	17	81	20	13	7	15	200
3FG % 1st Half: 3-16 18.8% 2	lock, Tim D	-15 46.1 2-4 50.0 Naley	7% Gar 3% Gar	ne: :	10-31	. 32	i.5% !.3% I.0%						Deadball ebounds 3
Attendance: 4989 Program record for home attendance  Score by periods  1si	e		Total				In		_	2nd	Fa	_	
Lovola Chicago 11	11 8	13	43		Point	s	Paint	: T/	0 0	hano	Bre	ak	Bench
#14/16 Miami 20			81		LUC		20 38	1		5 12	1		18 46
Last FG - LUC 4th-04:10, UM 4th-00:19 Largest lead - LUC by 2 1st-04:13, UM t LUC led for 00:14. UM led for 36:09. Ga	v 38 4th-00:	19. for 03:36.						core t					

Largest lead - UM by 11 2nd-02:25, OSU by 5 1st-00:21. UM led for 33:01. OSU led for 09:40. Game was tied for 02:19.

## **BOX SCORES**



Coppin State 35 • 0-9	vat	Jeo cer	iter (Co	. aı udl	es,	ria	٠,							
coppiii state 35 • 0-9		Total	3-Ptr		Reb	oun	ds							
** Player		FG-FGA	FG-FGA	FT-FTA	Off	Def	Tot	PF	TP	Α	то	Blk	StI	Min
14 Tiara Goode	- 1	2-9	1-5	1-2	1	2	3	2	6	0	2	- 1	3	32
20 Vanessa Neal	1	1-4	0-1	0-0	0	0	0	3	2	1	0	1	0	18
23 Chance Graham	c	2-6	0-0	0-2	3	3	6	2	4	0	1	1	1	31
01 Mia Crooms	a	2-12	1-4	0-2	1	2	3	1	5	2	2	0	2	29
21 Keena Samuels	9	4-9	0-3	0-0	0	2	2	2	8	0	4	0	3	36
11 Candice Beverly		3-4	0-0	0-2	1	0	1	2	6	1	4	0	0	16
12 Oluwadamilol Oloyede		0-2	0-0	1-2	0	0	0	1	1	0	0	0	0	9
24 Alexis Taylor		1-3	0-0	1-2	2	3	5	0	3	0	0	1	0	25
25 Jordan Meaur Pickett		0-1	0-0	0-0	0	0	0	0	0	0	0	0	1	2
34 Oluwaseun Adeniji		0-0	0-0	0-0	0	0	0	0	0	0	0	0	0	2
Team					0	3	3				2			
Totals		15-50	2-13	3-12	8	15	23	13	35	4	15	4	10	200
FT % 1st Half: 1-4 25.0% #11/12 Miami 75 • 10-		thalf: 2	3-Ptr	rno Gan	ne: 3	3-12 00UD		.0%						5
				I					1				1	
** Player	_		FG-FGA						TP		TO			Mir
00 Keyanna Harris	- 1	2-4	1-2 0-1	1-3 0-1	3	1	4	1	6	2	0	0	3	17
20 Kevona Haves	f					1	3	0	15	0				
30 Erykah Davenport	f	6-7	0-0	3-4	3						2	0	2	
30 Erykah Davenport 33 Jessica Thomas	9	2-8	1-5	0-0	0	2	2	0	5	5	3	0	3	24
30 Erykah Davenport 33 Jessica Thomas 23 Adrienne Motley		2-8 6-9	1-5 3-4	0-0	0	2	2	0	5 15	5	3	0	3	24
30 Erykah Davenport 33 Jessica Thomas 23 Adrienne Motley 51 Laura Cornelius	9	2-8 6-9 2-8	1-5 3-4 1-5	0-0 0-0 0-0	0 1 2	2 2 2	3	0 1 2	5 15 5	2	0 2	0	0	24 21 21
230 Erykah Davenport 231 Jessica Thomas 232 Adrienne Motley 253 Laura Cornelius 254 Shaneese Balley	9	2-8 6-9 2-8 0-2	1-5 3-4 1-5 0-1	0-0 0-0 0-0 2-2	0 1 2	2 2 2	3 4 3	0 1 2	5 15 5 2	5 2 3 2	3 0 2 2	0 0 0	0 0 1	24 21 21
230 Erykah Davenport 231 Jessica Thomas 232 Adrienne Motley 233 Laura Cornelius 243 Shaneese Balley 254 Nigla Greene	9	2-8 6-9 2-8 0-2 2-7	1-5 3-4 1-5 0-1 1-4	0-0 0-0 0-0	0 1 2 1 0	2 2 2 1	3 4 3	0 1 2 1	5 15 5 2 5	2	3 0 2 2 2	0 0 0 0	0 0 1	24 21 21 14 19
230 Erykah Davenport 231 Jessica Thomas 232 Adrienne Motley 253 Laura Cornelius 254 Shaneese Balley	9	2-8 6-9 2-8 0-2	1-5 3-4 1-5 0-1	0-0 0-0 0-0 2-2 0-0	0 1 2	2 2 2	3 4 3	0 1 2	5 15 5 2	5 2 3 2 1	3 0 2 2	0 0 0	0 0 1	24 21 21 14 19
Erykah Davenport Jessica Thomas Adrienne Motley Laura Cornellus Shaneese Balley Nigla Greene Sarah Mortensen	9	2-8 6-9 2-8 0-2 2-7 2-3	1-5 3-4 1-5 0-1 1-4 2-3	0-0 0-0 0-0 2-2 0-0 0-0	0 1 2 1 0 2	2 2 2 2 1 5	2 3 4 3 1 7	0 1 2 1 1 3	5 15 5 2 5 6	5 2 3 2 1	3 0 2 2 2 2	0 0 0	0 0 1 0	24 21 21 14 19 14
Erykah Davenport Jessica Thomas Adrienne Motley Laura Cornelius Shaneese Bailey Nigla Greene Sarah Mortensen Neydja Petithomme	9	2-8 6-9 2-8 0-2 2-7 2-3 0-0	1-5 3-4 1-5 0-1 1-4 2-3 0-0	0-0 0-0 0-0 2-2 0-0 0-0 0-0	0 1 2 1 0 2	2 2 2 2 1 5 0	2 3 4 3 1 7 0	0 1 2 1 1 3 0	5 15 5 2 5 6 0	5 2 3 2 1 1 2	3 0 2 2 2 0 1	0 0 0 0 0 0	3 0 0 1 0 0	21 21 14 19 14 3
Erykah Davenport  Erykah Davenport  Erykah Davenport  Erykah Davenport  Aura Comellus  Shaneese Bailey  Nigla Greene  Sarah Mortensen  Neydja Petithomme  Emese Hof	9	2-8 6-9 2-8 0-2 2-7 2-3 0-0 4-6	1-5 3-4 1-5 0-1 1-4 2-3 0-0 0-0	0-0 0-0 0-0 2-2 0-0 0-0 0-0	0 1 2 1 0 2 0 2 1 4	2 2 2 2 2 1 5 0 4	2 3 4 3 1 7 0 6	0 1 2 1 1 3 0	5 15 5 2 5 6 0 8 2	5 2 3 2 1 1 2	3 0 2 2 2 0 1	0 0 0 0 0 0 0	3 0 0 1 0 0 0 0	24 21 21 14 19 14 3 15
os Erykah Davenport os Jessica Thomas Adrienne Motley Laura Comellus os Shaneses Bailey os Nigla Greene Sarah Mortensen Es Neydja Petithomme Emese Hof Zada Williams Khalla Prather s Serena-Lynn Geldof	9	2-8 6-9 2-8 0-2 2-7 2-3 0-0 4-6 1-1	1-5 3-4 1-5 0-1 1-4 2-3 0-0 0-0	0-0 0-0 0-0 2-2 0-0 0-0 0-0 0-2 0-0	0 1 2 1 0 2 0 2 0 2 1 4	2 2 2 2 1 5 0 4 2 1	2 3 4 3 1 7 0 6 3 5	0 1 2 1 1 3 0 1	5 15 5 2 5 6 0 8 2	5 2 3 2 1 1 2 1 0	3 0 2 2 2 0 1 1	0 0 0 0 0 0 0	3 0 0 1 0 0 0 0	24 21 21 14 19 14 3 15
200 Erykah Davenport 201 Jessica Thomas 21 Adrienne Mottey 21 Laura Cornelius 202 Shaneses Balley 203 Niglia Greene 21 Sarah Mortensen 21 Emese Hof 22 Zada Williams 23 Khalla Prather 25 Serena-Lynn Geldof Team	9	2-8 6-9 2-8 0-2 2-7 2-3 0-0 4-6 1-1 0-1 1-2	1-5 3-4 1-5 0-1 1-4 2-3 0-0 0-0 0-0 0-0	0-0 0-0 0-0 2-2 0-0 0-0 0-0 0-2 0-0 0-0	0 1 2 1 0 2 0 2 0 2 1 4 0 2	2 2 2 2 1 5 0 4 2 1 1 4	2 3 4 3 1 7 0 6 3 5	0 1 2 1 1 3 0 1 1 1	5 15 5 2 5 6 0 8 2 0 2	5 2 3 2 1 1 2 1 0 0	3 0 2 2 2 0 1 1 0 1	0 0 0 0 0 0 0 0 0	3 0 0 1 0 0 0 0 0	24 21 21 14 19 14 3 15 3 6
os Erykah Davenport os Jessica Thomas Adrienne Motley Laura Comellus os Shaneses Bailey os Nigla Greene Sarah Mortensen Es Neydja Petithomme Emese Hof Zada Williams Khalla Prather s Serena-Lynn Geldof	9 q	2-8 6-9 2-8 0-2 2-7 2-3 0-0 4-6 1-1 0-1 1-2 30-61	1-5 3-4 1-5 0-1 1-4 2-3 0-0 0-0 0-0 0-0 0-0	0-0 0-0 0-0 2-2 0-0 0-0 0-0 0-2 0-0 0-0	0 1 2 1 0 2 0 2 0 2 1 4	2 2 2 2 2 1 5 0 4 2 1 1 4 31	2 3 4 3 1 7 0 6 3 5 1 6 52	0 1 2 1 1 3 0 1 1	5 15 5 2 5 6 0 8 2	5 2 3 2 1 1 2 1 0 0	3 0 2 2 2 2 0 1 1 0	0 0 0 0 0 0 0 0	3 0 0 0 0 0 0 0 0	24 21 21
200 Erykah Davenport 201 Jessica Thomas 201 Adrienne Mottey 201 Adrienne Mottey 201 Laura Cornelius 201 Adrienne Mottey 201 Adrienne 20	2ncc 2ncc 2ncc 2nce el Sc	2-8 6-9 2-8 0-2 2-7 2-3 0-0 4-6 1-1 0-1 1-2 30-61 4 half: 14 4 half: 5 4 half: 5 1 half: 3 hmidt, Nih	1-5 3-4 1-5 0-1 1-4 2-3 0-0 0-0 0-0 0-0 0-0 9-25 1-1 45.5 1-6 50.0 1-6 20.0	0-0 0-0 0-0 0-0 2-2 0-0 0-0 0-0 0-2 0-0 0-0	0 1 2 1 0 2 0 2 1 4 0 2 2 1 2 1 0 2 2 1 2 1 1 1 1 1 1 1 1 1	2 2 2 2 2 1 5 0 4 2 1 1 4 31	2 3 4 3 1 7 0 6 3 5 1 6 52	0 1 2 1 1 3 0 1 1 1 1 1 1 1 1 1 1 1 1 1 1 1 1	5 15 5 2 5 6 0 8 2 0 2	5 2 3 2 1 1 2 1 0 0 0	3 0 2 2 2 2 0 1 1 0 1 1 1	0 0 0 0 0 0 0 0 0 0 0 0 0 0 0 0 0 0 0 0	3 0 0 1 0 0 0 0 0 0 0 0 0	24 21 21 14 19 14 3 15 3 6 8 200
200 Erykah Davenport 201 Jessica Thomas 201 Adrienne Mottey 201 Adrienne 201 Shartesse Balley 201 Niglia Greene 201 Sarah Mortensen 201 Shartesse 201 Ermese Hoff 201 Adrienne 201	2ncc 2ncc 2nce sel Sc	2-8 6-9 2-8 0-2 2-7 2-3 0-0 4-6 1-1 0-1 1-2 30-61 4 half: 14 4 half: 15 5 half: 3 hmidt, Nikit 1/12 Mid	1-5 3-4 1-5 0-1 1-4 2-3 0-0 0-0 0-0 0-0 0-0 0-0 0-0 0-0 0-0 0	0-0 0-0 0-0 0-0 2-2 0-0 0-0 0-2 0-0 0-0	0 1 2 1 0 2 0 2 1 4 0 2 2 1 2 1 0 2 2 1 2 1 1 1 1 1 1 1 1 1	2 2 2 2 2 1 5 0 4 2 1 1 4 31 30-61 9-25 5-12	2 3 4 3 1 7 0 6 3 5 1 6 5 2 9 9 9 9 9 9 9 9 9 9 9 9 9 9 9 9 9 9	0 1 2 1 1 3 0 1 1 1 1 1 1 1 1 1 1 1 1 1 1 1 1	5 15 5 2 5 6 0 8 2 0 2	5 2 3 2 1 1 2 1 0 0 0	3 0 2 2 2 2 0 1 1 0 1 1 1	0 0 0 0 0 0 0 0 0 0 0 0 0 0 0	3 0 0 1 0 0 0 0 0 0 0 0 0 0 0 0 0 0 0 0	24 21 21 14 19 14 3 3 15 3 6 8 200 Deadb.
200 Erykah Davenport 201 Jessica Thomas 201 Adrienne Motley 201 Adrienne 201 Adrienne 201 Singlia Greene 201 Singlia Greene 201 Singlia Greene 201 Ermese Hoff 201 Adrienne	2ncc 2nc 2nc 2nc el Sc	2-8 6-9 2-8 0-2 2-7 2-3 0-0 4-6 1-1 0-1 1-2 30-61 4 half: 14 4 half: 5 4 half: 5 1 half: 3 hmidt, Nih	1-5 3-4 1-5 0-1 1-4 2-3 0-0 0-0 0-0 0-0 0-0 0-0 0-0 0-0 0-0 0	0-0 0-0 0-0 0-0 2-2 0-0 0-0 0-0 0-2 0-0 0-0	0 1 2 1 0 2 0 2 1 4 0 2 2 1 1 0 2 2 1 1 1 1 1 1 1 1 1 1 1 1	2 2 2 2 2 1 5 0 4 2 1 1 4 31	2 3 4 3 1 7 0 6 3 5 1 6 5 2 4 9 3 6 5 5 6 5 6 5 6 7 6 7 8 7 8 7 8 8 7 8 7 8 7 8 7 8 8 7 8 7	0 1 2 1 1 3 0 1 1 1 1 1 1 1 1 1 1 1 1 1 1 1 1	5 15 5 2 5 6 0 8 2 0 2	5 2 3 2 1 1 2 1 0 0 0	3 0 2 2 2 2 0 1 1 0 1 1 1	0 0 0 0 0 0 0 0 0 0 0 0 0 0 0	3 0 0 0 1 0 0 0 0 0 0 0 0 0 0 0 0 0 0 0	24 21 21 14 19 14 3 15 3 6 8 200

Player Laia Sole Fanny Wadling		Total											
Laia Sole Fanny Wadling			3-Ptr		Reb	ounds							
Fanny Wadling		FG-FGA	FG-FGA	FT-FTA	Off D	ef Tot	PF	TP	Α	TO	Blk	Sti	Min
	f	3-4	0-0	0-0	0	1 1	- 1	6	0	2	0	0	17
	f	1-2	0-1	1-3	0	1 1	1	3	3	0	1	1	32
Blanca Millan	9	0-3	0-2	0-0	0	0 0	2	0	0	0	0	1	11
Tanesha Sutton	9	3-6	1-2	6-7	3	3 6	3	13	2	2	0	0	30
Sigi Koizar	q	2-13	1-10	2-2	0	2 2	1	7	4	3	0	0	28
Naira Caceres		0-3	0-0	0-0	0	0 0	1	0	0	2	0	2	24
													6
													21
													11
Anita Kelaya		1-3	0-0	2-4	0		1	4	0	1	0	0	12
I. Hernandez Pepe		1-2	0-1	0-0	1	0 1	Ô	2	0	Ô	0	0	2
Kirsten Johnson		0-0	0-0	0-0	0	0 0	0	0	0	1	0	0	3
Team					2	3 5	_			3	-	- i	
Totals		17-49	4-22	13-18	9	14 23	13	51	9	15	1	6	200
	•	Total	3-Ptr	ı									
													Min
													24
													24
lessica Thomas						5 5							31
Adrienne Motley	9	8-9	3-3	2-2									
					0	1 1	1	21	3	1	0	0	29
Laura Cornelius		2-6	0-1	2-2	0	0 2	3	21	2	2	0	0	29 19
Laura Cornelius Shaneese Bailey		2-6 0-1	0-1 0-0	2-2 0-0	2	0 2	3	6	2	2	0	1	19
Laura Cornelius Shaneese Bailey Nigia Greene		2-6 0-1 2-3	0-1 0-0 1-2	2-2 0-0 0-0	0	0 2 1 1 2 3	3 0 2	6	1 0	1 0	0	1 1 0	19 8 11
Laura Cornelius Shaneese Bailey Nigia Greene Sarah Mortensen		2-6 0-1 2-3 0-2	0-1 0-0 1-2 0-2	2-2 0-0 0-0 0-0	2 0 1	0 2 1 1 2 3 0 0	3 0 2	6 0 5	2 1 0	2 1 0 2	0	1 0 0	19 8 11 11
Laura Cornelius Shaneese Bailey Nigia Greene Sarah Mortensen Neydja Petithomme		2-6 0-1 2-3 0-2 0-0	0-1 0-0 1-2 0-2 0-0	2-2 0-0 0-0 0-0 0-0	2 0 1 0	0 2 1 1 2 3 0 0 0 0	3 0 2 1 0	6 0 5 0	2 1 0 1 0	2 1 0 2 0	0 0 0 0	1 0 0 0	19 8 11 11
Laura Cornelius Shaneese Bailey Nigia Greene Sarah Mortensen Neydja Petithomme Emese Hof		2-6 0-1 2-3 0-2 0-0 3-5	0-1 0-0 1-2 0-2 0-0 0-0	2-2 0-0 0-0 0-0 0-0 0-0	2 0 1 0 0	0 2 1 1 2 3 0 0 0 0 2 2	3 0 2 1 0 3	6 0 5 0 0	2 1 0 1 0	2 1 0 2 0	0 0 0 0 1	1 0 0 0	19 8 11 11 11 14
Laura Cornelius Shaneese Bailey Nigia Greene Sarah Mortensen Neydja Petithomme Emese Hof Zada Williams		2-6 0-1 2-3 0-2 0-0 3-5 0-0	0-1 0-0 1-2 0-2 0-0 0-0	2-2 0-0 0-0 0-0 0-0 0-0	2 0 1 0 0 0	0 2 1 1 2 3 0 0 0 0 2 2 0 0	3 0 2 1 0 3	6 0 5 0 6	1 0 1 0 1	2 1 0 2 0 0	0 0 0 0 1 0	1 0 0 0 0	19 8 11 11 1 14 1
Laura Cornelius Shaneese Bailey Nigia Greene Sarah Mortensen Neydja Petithomme Emese Hof Zeda Williams Khaila Prather		2-6 0-1 2-3 0-2 0-0 3-5	0-1 0-0 1-2 0-2 0-0 0-0	2-2 0-0 0-0 0-0 0-0 0-0	2 0 1 0 0	0 2 1 1 2 3 0 0 0 0 2 2	3 0 2 1 0 3	6 0 5 0 6 0	2 1 0 1 0	2 1 0 2 0	0 0 0 0 1	1 0 0 0	19 8 11 11 11 14
Laura Cornelius Shaneese Bailey Nigia Greene Sarah Mortensen Neydja Petithomme Emese Hof Zada Williams Khaila Prather Serena-Lynn Geldof Team		2-6 0-1 2-3 0-2 0-0 3-5 0-0 0-0	0-1 0-0 1-2 0-2 0-0 0-0 0-0	2-2 0-0 0-0 0-0 0-0 0-0 0-0 0-0 0-0	2 0 1 0 0 0 0 0	0 2 1 1 2 3 0 0 0 0 2 2 0 0 0 0 1 1 4 4	3 0 2 1 0 3 0 1	6 0 5 0 0 6 0 0	2 1 0 1 0 1 0 0 0	2 1 0 2 0 0 0	0 0 0 0 0 0 1 0 0	1 0 0 0 0 0 0	19 8 11 11 14 1 2 2
Laura Cornelius Shaneese Bailey Nigia Greene Sarah Mortensen Neydja Petithomme Emese Hof Zada Williams Khaila Prather Serena-Lynn Geldof		2-6 0-1 2-3 0-2 0-0 3-5 0-0 0-0	0-1 0-0 1-2 0-2 0-0 0-0 0-0	2-2 0-0 0-0 0-0 0-0 0-0 0-0 0-0	2 0 1 0 0 0 0 0	0 2 1 1 2 3 0 0 0 0 2 2 0 0 0 0 1 1	3 0 2 1 0 3 0 1	6 0 5 0 6 0	2 1 0 1 0 1 0 0 0	2 1 0 2 0 0 0 0	0 0 0 0 0 0 1	1 1 0 0 0 0 0 0 0 0 0	19 8 11 11 14 1 1 2
Laura Cornelius Shaneese Bailey Nigia Greene Sarah Mortensen Neydja Petithomme Emese Hof Zada Williams Khaila Prather Serena-Lynn Geldof Team	200	2-6 0-1 2-3 0-2 0-0 3-5 0-0 0-0	0-1 0-0 1-2 0-2 0-0 0-0 0-0 0-0 0-0	2-2 0-0 0-0 0-0 0-0 0-0 0-0 0-0 0-0 0-0	2 0 1 0 0 0 0 0	0 2 1 1 2 3 0 0 0 0 2 2 0 0 0 0 1 1 4 4 25 40	3 0 2 1 0 3 0 1	6 0 5 0 0 6 0 0	2 1 0 1 0 1 0 0 0	2 1 0 2 0 0 0 0 0	0 0 0 0 0 0 1 0 0	1 0 0 0 0 0 0 0	19 8 11 11 14 1 2 2
Laura Comelius Shaneese Bailey Nigia Greene Sarah Mortensen Neydja Petithomme Emese Hof Zada Williams Khalia Prather Serena-Lynn Geldof Team 10 Totals 11 17-30 56.7% 11 thalf: 2-6 33.3%	2nd	2-6 0-1 2-3 0-2 0-0 3-5 0-0 0-0 0-0 31-60 half: 14 half: 4	0-1 0-0 1-2 0-2 0-0 0-0 0-0 0-0 0-0 6-15	2-2 0-0 0-0 0-0 0-0 0-0 0-0 0-0 0-0 0-0	2 0 1 0 0 0 0 0 0 0 15	0 2 1 1 1 2 3 0 0 0 0 0 0 0 0 0 0 0 1 1 1 4 4 4 4 25 40 1-60 5 1-15 40	3 0 2 1 0 3 0 1 0 1 0 1 1 0	6 0 5 0 0 6 0 0	2 1 0 1 0 1 0 0 0	2 1 0 2 0 0 0 0 0	0 0 0 0 0 0 1 0 0	1 0 0 0 0 0 0	19 8 11 11 14 1 2 2 200 Deadba
Laura Comelius Shaneese Bailey Nigia Greene Sarah Mortensen Neeydja Petithomme Emese Hof Zada Williams Khaila Prather Serena-Lynn Geldof Team Totals % 1st Half: 17-30 56.7%	2nd	2-6 0-1 2-3 0-2 0-0 3-5 0-0 0-0 0-0 31-60 half: 14 half: 4	0-1 0-0 1-2 0-2 0-0 0-0 0-0 0-0 0-0 6-15	2-2 0-0 0-0 0-0 0-0 0-0 0-0 0-0 0-0 0-0	2 0 1 0 0 0 0 0 0 0 15	0 2 1 1 1 2 3 0 0 0 0 0 0 0 0 0 0 1 1 1 4 4 4 4 25 40 1-60 5 -15 40	3 0 2 1 0 3 0 1 0 1 8	6 0 5 0 0 6 0 0	2 1 0 1 0 1 0 0 0	2 1 0 2 0 0 0 0 0	0 0 0 0 0 0 1 0 0	1 0 0 0 0 0 0	19 8 11 11 14 1 2 2 200
Laura Comelius Shaneese Bailey Nigia Greene Sarah Mortensen Neydja Petithomme Emese Hof Zada Williams Khalia Prather Serena-Lynn Geldof Team 10 Totals 11 17-30 56.7% 11 thalf: 2-6 33.3%	2nd 2nd	2-6 0-1 2-3 0-2 0-0 3-5 0-0 0-0 0-0 1 half: 14 1 half: 4	0-1 0-0 1-2 0-2 0-0 0-0 0-0 0-0 0-0 0-0 6-15 3-30 46.7 3-9 44.4 1-4 75.0	2-2 0-0 0-0 0-0 0-0 0-0 0-0 0-0 0-0 8-9 % Gan	2 0 1 0 0 0 0 0 0 0 0 15	0 2 1 1 1 2 3 0 0 0 0 0 0 0 0 0 0 1 1 1 4 4 4 4 25 40 1-60 5 -15 40	3 0 2 1 0 3 0 1 0 1 0 1 1 0	6 0 5 0 0 6 0 0	2 1 0 1 0 1 0 0 0	2 1 0 2 0 0 0 0 0	0 0 0 0 0 0 1 0 0	1 0 0 0 0 0 0	19 8 11 11 14 1 2 2 200 Deadba
Laura Comelius Shaneese Bailey Nigia Greene Sarah Mortensen Neydja Petithomme Ernese Hof Zeda Williams Khaila Prather Geerena-Lynn Geldof Team 10 talif 17-30 56.7% 16 1st Half: 17-30 56.7% 16 1st Half: 5-5 100.0	2nd 2nd Cissi	2-6 0-1 2-3 0-2 0-0 3-5 0-0 0-0 0-0 31-60 6 half: 14 6 half: 4 6 half: 3	0-1 0-0 1-2 0-2 0-0 0-0 0-0 0-0 0-0 0-0 6-15 1-30 46.7 1-9 44.4 1-4 75.0	2-2 0-0 0-0 0-0 0-0 0-0 0-0 0-0 0-0 8-9 % Gan	2 0 1 0 0 0 0 0 0 0 0 15	0 2 1 1 1 2 3 0 0 0 0 0 0 0 0 0 0 1 1 1 4 4 4 4 25 40 1-60 5 -15 40	3 0 2 1 0 3 0 1 0 1 0 1 1 0	6 0 5 0 0 6 0 0	2 1 0 1 0 1 0 0 0	2 1 0 2 0 0 0 0 0	0 0 0 0 0 0 1 0 0	1 0 0 0 0 0 0	19 8 11 11 14 1 2 2 200 Deadba
Laura Cornelius Shaneese Bailey Nigia Greene Sarah Mortensen Neydja Petithomme Adel Petithom	2nd 2nd Cisso 1/11	2-6 0-1 2-3 0-2 0-0 3-5 0-0 0-0 0-0 31-60 4 half: 4 4 half: 3 bko-Steph Miami-No	0-1 0-0 1-2 0-2 0-0 0-0 0-0 0-0 0-0 0-0 1-30 0-0 1-30 0-0 0-0 0-0 0-0 0-0 0-0 0-0	2-2 0-0 0-0 0-0 0-0 0-0 0-0 0-0 0-0 0-0	2 0 1 0 0 0 0 0 0 0 0 15	0 2 1 1 1 2 3 0 0 0 0 0 0 0 0 0 0 1 1 1 4 4 4 4 25 40 1-60 5 -15 40	3 0 2 1 0 3 0 1 0 1 0 1 1 0	6 0 5 0 0 6 0 0	2 1 0 1 0 0 0 0 0	2 1 0 2 0 0 0 0 0	0 0 0 0 0 0 1 0 0	1 1 0 0 0 0 0 0 0	19 8 11 11 14 1 2 2 200 Deadba
Laura Cornelius Shanesse Bailey Nigia Greene Sarah Mortensen Neydja Petithomme Emese Hof Zada Williams Khaila Prather Grades Hilliams	2nd 2nd Cissi	2-6 0-1 2-3 0-2 0-0 3-5 0-0 0-0 0-0 31-60 4 half: 4 4 half: 3 bko-Steph Miami-No	0-1 0-0 1-2 0-2 0-0 0-0 0-0 0-0 0-0 0-0 0-0 6-15 1-30 46.7 1-4 75.0 nens, Michine.	2-2 0-0 0-0 0-0 0-0 0-0 0-0 0-0 0-0 8-9 % Gan	2 0 1 0 0 0 0 0 0 15 ne: 31 ne: 6 ne: 8	0 2 1 1 1 2 3 0 0 0 0 0 0 0 0 0 0 1 1 1 4 4 4 4 25 40 1-60 5 -15 40	3 0 2 1 0 3 0 1 0 18 1.7% 3.9%	6 0 5 0 0 6 0 0	2 1 0 1 0 1 0 0 0 0 1 7	2 1 0 2 0 0 0 0 0 0 1 14	0 0 0 0 0 0 0 1 0 0 0	1 1 0 0 0 0 0 0 0 0 0 0 0 0 0 0 0 0 0 0	19 8 11 11 14 1 2 2 200 Deadba
	Maddy Mcvicar.  Stojsavljevic ulie Brosseau sheraton Jones ulita Kelava ulita Kelava ulita Kelava intia Kelava intia Kelava intia Kelava intia Kelava intia Kelava intia Milita intia Jones intia Milita intia Jones intia Milita intia Jones intia Milita intia Jones intia Milita intia	Maddy Mcvicar   Stop  Sale   Sale	Meddy McVicar   0-0   1-0	Maddy Mcvicar	Medicy McVicer   0-0	waddy Nexicar         0-0         0-0         0-0         0	Maddy Movicar         0-0         0-0         0-0         0	Audoly Neckorar         0-0         0-0         0-0         0	Andody McViciar	Adady McNiciar	Audofy Nexicar         0 - 0	Adady Mcvicar	Medody Mcvicar         0-0         0-0         0-0         0         0         1         0

Official Basketball Box : #7/7 Florida State vs #	11/	11 Mia	mi					:5						
12/29/16 7:00 p.m. at	Wat	sco Ce	nter (Co	ral Gab	oles,	Fla.	.)							
#7/7 Florida State 81	13.	.1 1-0	ACC											
#7/7 FIOI Ida State 51	. 10	Total	3-Ptr		Rel	bound	18							
Player			IFG-FGA	FT-FTA		Def 1		PF ·	теІ	Α	то	Blk	SH	Min
Shakayla Thomas	f	5-16	0-0	4-6	6		11		14	0	2	0	1	27
3 Ivey Slaughter	f	1-3	0-1	1-2	1	1	2	5	3	3	3	0	2	22
Leticia Romero	9	7-11	3-6	2-2	0	3	3	0 :	19	6	2	0	4	30
2 Brittany Brown	9	3-8	0-2	4-5	4	3	7		10	4	3	0	1	35
2 Imani Wright	9	7-13	4-7	1-1	0	4	4		19	1	0	0	1	36
A'Tyanna Gaulden		0-0	0-0	1-2	0	0	0	1	2	0	0	0	0	2
Maria Conde Nausia Woolfolk		0-0	0-2	0-0	0	0	0	0	0	1	0	0	0	14
Nausia Woolfolk     Nicole Ekhomu		0-0	0-0	0-0	0	0	0	1	0	0	0	0	0	2
s Ama Degbeon		0-0	0-0	0-0	0	0	0	2	0	0	2	0	0	4
Kai James		0-0	0-0	0-0	2	2	4	0	0	0	0	0	0	5
Chatrice White		5-11	0-3	3-3	6	4	10	2 .	13	0	1	1	0	22
Team					1	0	1						_	
Totals		29-66	7-21	16-21	20	23 -	43	18 8	31	15	14	1	9	200
G % 1st Half: 14-33 42.49	. 2nr	half: 1	5-33 45.5	5% Gan	ne: 2	99-66	43.0	9%						Deadball
FG % 1st Half: 3-10 30.09	b 2nd	d half: 4	1-11 36.4	1% Gan	ne:	7-21	33.3							ebounds
FT % 1st Half: 1-1 100.0	) 2nd	i half: 1	5-20 75.0	J% Gan	ne: 1	16-21	76.2	2%						3
#11/11 Miami 66 • 11-	-2. 0	-1 ACC	:											
,	-, -	Total	3-Ptr		Ret	bound	ds							
<ul> <li>Player</li> </ul>		FG-FG/	FG-FGA	FT-FTA	Off	Def 1	Fot	PF '	TP	Α	TO	Blk	Stl	Min
Keyanna Harris	f	1-2	0-0	3-4	2	2	4	1	5	3	1	0	2	18
Keyona Hayes	f	1-4	0-1	0-2	1	0	1	0	2	0	2	0	1	18
Erykah Davenport	f	0-3	0-0	0-0	0	1	1	1	0	1	2	0	0	17
Jessica Thomas	9	7-12	4-6	2-3	0	3	3		20	1	6	0	1	36
Adrienne Motley	q	0-4	4-7 0-1	2-4	0	1	5	2 :	18	2	1	0	2	35 23
		0-4	0-0	0-0	0	0	0	2	0	0	0	0	0	23
Shaneese Bailey Nigia Greene		1-3	1-3	0-0	0	1	1	1	3	1	2	0	0	11
Sarah Mortensen		0-1	0-1	0-0	0	1	1	1	0	3	1	0	0	8
Emese Hof		5-7	0-0	2-4	0	6	6		12	2	0	2	1	25
2 Zada Williams		2-2	0-0	0-0	0	0	0	0	4	0	0	0	0	4
Team					2	0	2							
Totals		23-49	9-19	11-19	6	19	25	17 (	66	14	18	2	7	200
FG % 1st Half: 12-26 46.29	. 2nr	half: 1	1-23 47.8	8% Gan	ne: 2	23-49	46.9	9%						Deadball
FG % 1st Half: 6-12 50.09	b 2nd	d half:	3-7 42.9	9% Gan	ne:	9-19	47.4							ebounds
FT % 1st Half: 1-4 25.09	2nc	i half: 1	0-15 66.7	.1% Gan	ne: 1	11-19	57.9	3%						5
fficials: Bryan Burnette, Luis G	ionzale	ez. Tiara	Cruse											
echnical fouls: #7/7 Florida St	ate-No	ne. #11	/11 Miami-	None.										
ttendance: 1780														
core by periods		2nd 3r		Total				In	Of		2nd	Fa		
7/7 Florida State	19	13 2		81		Points	a 1	Paint 30	T/1	0 0	Thance 20	Bre S	ak	Bench 16
11/11 Miami	12	19 1	4 21	66		UM		18	1		4	5		21
set EG - EE 4th-03:46 UM 4th 01:	11							c	ro +	ma . 1	n tier -			
Last FG - FS 4th-02:46, UM 4th-01: Largest lead - FS by 22 4th-05:42, FS led for 39:03. UM led for 00:19.	UM by	1 1st-09:	22.								0 time			

### 4/11 Miami 82 • (12-2, 1-1 ACC)   Park   Payer   For-Kal   For
12   Payer
Decommendation         1-4         0-2         0-0         1         5         6         2         2         1         1         0           Decomposition         6         3         7         0-1         0-2         1         3         6         2         2         1         1         0         0         0         0         1         6         3         8         1         1         1         0         0         0         0         0         3         3         0         0         0         0         3         3         0         0         0         0         3         3         0         0         0         0         3         0         0         0         0         3         0
500         Keyona Hayes         r         3-7         0-1         0-2         1         3         4         2         6         2         0         1         0-2         1         3         4         2         6         2         0         1         0-7         0-1
00 Errixan Davenport   c 4-7   0-0   0-0   5 1   6   3 8   1 1   1   2
32   Jesisca Thomas   3-7   0-1   4-4   0   3   3   0   10   3   3   0   2
23 Adrienne Motley   0   3.7   1.3   0.2   0   2   3   7   4   0   0   0
M Shanese Balley 2 2 0-0 2-2 1 0 1 1 6 0 1 0 5 No
58 Nigia Greene   1-4   1-4   2-2   2   1   3   0   5   1   1   0   2   2   2   3   0   5   1   0   2   2   2   3   0   0   0   0   2   2   2   3   0   0   0   0   2   2   2   3   0   0   0   0   0   2   2   2   3   0   0   0   0   0   0   0   0   0
2. Sarán Mortensen 14 02 12 0 1 1 2 3 0 0 0 0 1
ss         Neydia Petithornme         0-1         0-0         1-2         0 1         1         1         1         0         0         0           12         Emsee Hof         4-6         0-0         0-1         1         0         1         1         0
11 Emese Hof
22 Zada Williams 0-0 0-0 0-0 0-0 0 0 0 0 0 0 0 0 0 0 0
s Khalla Prather   0-1   0-0   0-0   1   1-2   0   0   0   0   1   0   0   0   0   0
63 Serona-Lynn Geldof         1-1         0-0         0-0         0         1         1         2         0         0         0         1         1         2         0         0         0         0         3         3         9         0         1         0         0         0         1         1         2         0         0         0         0         1         1         2         0         0         0         0         0         1         1         2         0         0         0         0         0         1         1         2         0         1         0         0         0         1         1         2         0         0         0         0         1         1         2         0         1         0<
Team
Totals   31-59   8-19   12-19   12 24 36   16 82   19 15 2 1: FG % 1st Half: 18-35 \$1.4% 2nd half: 13-34 \$4.2% Game: 13-59 \$2.5% FT % 1st Half: 6-14 42.9% 2nd half: 2-5 40.0% Game: 13-59 \$2.5% FT % 1st Half: 6-8 75.0% 2nd half: 6-11 \$4.5% Game: 12-19 63.2%
FG % lst Half: 18-35 51.4% 2nd half: 13-24 54.2% Garne: 31-59 52.5% FG % lst Half: 6-14 42.9% 2nd half: 12-5 40.0% Garne: 8-19 52.1% FT % lst Half: 6-6 7 5.0% 2nd half: 6-1 34.3% Garne: 12-19 63.2%
Total 3-Ptr   Rebounds     FG-FGA   FG-FGA   FT-FTA   Off Def Tot   PF   TP   A TO BIK SI
2 Destinie Gibbs r 3-7 0-2 0-0 0 3 3 0 6 2 5 0 0
80 Brenna Wise r 1-6 0-3 5-6 4 4 8 0 7 1 4 1 0
22 Aysia Bugg 9 1-10 1-2 0-0 0 1 1 2 3 3 4 1 0 33 Jasmine Whitney 9 3-8 1-3 1-2 1 3 4 2 8 5 4 1
6 Kauai Bradley 1-2 0-1 0-0 0 1 1 3 2 0 3 0
0 Cassidy Walsh 2-4 2-4 0-2 1 1 2 3 6 2 2 0
3 Alayna Gribble 0-2 0-2 0-0 0 0 0 0 0 0 0 0
4 Madison Serio 0-0 0-0 0-0 0 0 2 0 0 1 0 0
2 Kalista Walters 2-3 0-0 0-0 0 2 2 2 4 2 0 1

Official Basketball Box 9 #14/14 Miami vs RV/# 01/05/17 7:02 pm at R	23 N	C State	•					ics						
#14/14 Miami 67 • 13-	2 (2													
		Total	3-Ptr			ooun								
** Player				FT-FTA		Def		PF	TP		TO			Min
oo Keyanna Harris	*	3-5	0-0	0-0	0	3	3	4	6	0	1	0	1	20
03 Jessica Thomas	×	3-10	0-4	3-3	0	2	2	3	9	5	2	0	3	31
20 Keyona Hayes	*	8-13	0-1	2-6	4	6	10	2	18	1	2	1	2	35
23 Adrienne Motley	×	6-15	2-4	2-2	1	2	3	3	16	1	1	0	0	34
30 Erykah Davenport		1-5	0-0	1-2	5	3	8	5	3	0	3	0	0	19
01 Laura Cornelius		3-8	0-1	3-4	0	4	4	2	9	5	1	0	0	34
04 Shaneese Bailey		0-1	0-0	0-0			0				1		0	4
os Nigia Greene		0-0 3-3	0-0	0-0	0	0	0	0	0	0	0	0	0	5 12
21 Emese Hof		0-0	0-0	0-0	0	0	0	0	6	0	0	1	0	6
25 Khaila Prather		0-0	0-0	0-2		3		U	U	U	1	U	U	ь
Team Totals		27-60	2-10	11-19	16	25	9 41	25	67	12	16	2	6	200
lotais		27-60	2-10	11-19	16	25	41	25	6/	12	16	2	ы	200
FG % 1st Half: 15-32 46.9% 3FG % 1st Half: 2-5 40.0% FT % 1st Half: 4-6 66.7% RV/#23 NC State 64 • 1	2nd 2nd	half: 7-	-5 0.0 -13 53.8	1% Gar	ne: 2 ne: 1	2-10	20	1.0%						leadball abounds 4
		Total	3-Ptr		Rel	ooun	ds							
** Player		FG-FGA	FG-FGA	FT-FTA	Off	Def	Tot	PF	TP	Α	то	Blk	Stil	Min
03 Miah Spencer	×	6-12	0-2	4-5	1	2	3	4	16	5	4	0	- 1	32
04 Ashley Williams	×	1-4	1-4	0-0	0	6	6	4	3	2	2	0	1	35
os Chelsea Nelson		4-6	0-1	3-5	2	2	4	3	11	0	1	0	1	20
11 Jennifer Mathurin	×	6-13	2-7	3-3	2	2	4	3	17	0	0	0	0	35
22 Dominique Wilson		3-11	1-4	3-4	1	5	6	3	10	4	1	0	2	38
01 Aislinn Konia		2-6	1-4	0-0	0	1	1	1	5	1	2	0	0	12
02 Kaila Ealey		0-0	0-0	0-0	1	0	1	0	0	0	1	0	0	4
21 DD Rogers		0-1	0-0	0-2	0	1	1	1	0	0	1	0	0	5
24 Erika Cassell		0-1	0-0	0-0	0	0	0	1	0	0	0	0	0	3
32 Akela Maize		1-1	0-0	0-0	1	0	1	3	2	0	0	0	0	9
44 Nae Nae Cole		0-0	0-0	0-2	0	1	1	0	0	0	0	0	0	7
Team					2	1	3							
Totals		23-55	5-22	13-21	10	21	31	23	64	12	12	0	5	200
FG % 1st Half: 13-31 41.9% 3FG % 1st Half: 4-13 30.8% FT % 1st Half: 2-7 28.6% Officials: Karen Preato, Frank St	2nd 2nd	half: 11	-9 11.1 -14 78.6 anaher	1% Gar 5% Gar	ne: 2 ne: 1	5-22	22	.7%						eadball ebounds 5
Technical fouls: #14/14 Miami-N Attendance: 2574	one.	KV/#23 N	L State-I	vone.										
Fouled Out: Miami: #21 Hof, E. #30 Davenpor, E.	3:0	3 in 4th q	uarter											
Score by periods	1st	2nd 3rd		Total		Point		In Paint	Of T/		2nd hance	Fa Bre		Bench
#14/14 Miami	13	23 14		67		UM		36	14		11	- 6	5	15
RV/#23 NC State	23	9 12	20	64		ST		34	22	2	13	9	9	7
Last FG = UM 4th-01:17, ST 4th-00: Largest lead = UM by 11 4th-07:49, UM led for 24:28. ST led for 13:35.	L7. ST by Same	14 1st-01: was tied f	11. or 01:41.						core ti					

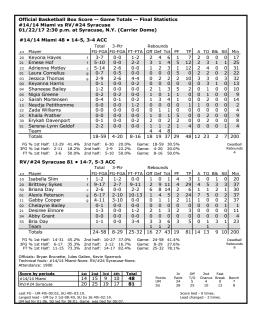
	'/6 Notre Dame vs #1 /08/17 3:00 p.m. at V				ral Gal	oles,	Fla	.)							
#7	7/6 Notre Dame 67 • 1	15-2	2, 3-1 A	cc											
			Total	3-Ptr			oun								
••	Player		FG-FGA	FG-FGA	FT-FTA	Off	Def :	Tot	PF	TP	Α	TO	Blk	Stl	Mi
03	Marina Mabrev	×	5-11	2-7	3-4	1	4	5	1	15	4	4	0	4	3
11	Brianna Turner	*	3-4	0-0	1-2	2	8	10	4	7	2	4	0	1	3
15	Lindsay Allen	*	3-7	0-1	1-1	0	2	2	2	7	7	1	0	0	2
24	Arike Ogunbowale	*	5-12	0-3	1-1	0	4	4	1	11	1	4	1	1	1
33	Kathryn Westbeld	*	6-11	0-1	2-2	3	2	5	1	14	0	1	2	3	3
05	Jackie Young		4-7	1-1	0-0	5	1	6	2	9	1	2	0	0	2
14	Mychal Johnson		0-0	0-0	0-0	0	1	1	3	0	0	0	0	1	1
20	Ali Patberg		0-0	0-0	0-2	0	0	0	2	0	1	2	0	0	1
	Kristina Nelson		2-3	0-0	0-2	1	1	2	0	4	0	2	0	0	
22	Erin Boley		0-1	0-0	0-0	0	1	1	0	0	0	0	0	0	
						2	- 1	3				1			
3F0	Team Totals  \$\mathref{G}\$ \% 1st Half: 13-27 48.1\% \$\mathref{G}\$ \% 1st Half: 1-5 20.0\% \$\mathref{T}\$ \% 1st Half: 3-6 50.0\%	2nd 2nd	half: 5		1% Gar	14 ne: 2 ne: 1	25 8-56 3-13	39 50 23		67	16		3		20 Dead sebou 4
3F0	Totals G % 1st Half: 13-27 48.1% G % 1st Half: 1-5 20.0%	2nd 2nd	half: 15 half: 2 half: 5	5-29 51.7 1-8 25.0 5-8 62.5	1% Gar 1% Gar	14 ne: 2 ne: 1	25 8-56 3-13 3-14	39 50 23 57	.0%	67	16		3		Dead
3F0 F #1	Totals  G % 1st Half: 13-27 48.1% G % 1st Half: 1-5 20.0% T % 1st Half: 3-6 50.0%  L4/14 Miami 55 • 13-3	2nd 2nd	half: 15 half: 2 half: 5 -2 ACC Total	5-29 51.7 2-8 25.0 5-8 62.5 3-Ptr	1% Gar 1% Gar 1% Gar	14 ne: 2 ne: i	25 8-56 3-13 3-14	39 50 23 57	.0% .1% .1%			21		F	Dead lebou 4
3F0 F #1	Totals  \$ % 1st Half: 13-27	2nd 2nd 3, 2	half: 15 half: 2 half: 5 -2 ACC Total FG-FGA	5-29 51.7 1-8 25.0 5-8 62.5 3-Ptr FG-FGA	% Gar 1% Gar 1% Gar	14 ne: 2 ne: 1 ne: 1	25 8-56 3-13 3-14 iouni	39 50 23 57 ds	.0% .1% .1%	TP	A	21 TO	Blk	Sti	Dead sebou 4
#1	Totals  3 % 1st Half: 13-27 48.1%  3 % 1st Half: 1-5 20.0%  7 % 1st Half: 3-6 50.0%  14/14 Miami 55 • 13-3  Player  Keyanna Harris	2nd 2nd 3, 2	half: 15 half: 2 half: 5 -2 ACC Total FG-FGA 1-2	3-Ptr FG-FGA 0-1	% Gar % Gar % Gar FT-FTA	14 ne: 2 ne: 1 Ret Off	25 8-56 3-13 3-14 sound	39 50 23 57 ds Tot	.0% .1% .1%	TP 2	A 3	21 TO 2	Blk 0	Sti 1	Dead sebou 4
#1	Totals 48.1% 48.1% 63 % 1st Helf: 13-27 48.1% 63 % 1st Helf: 13-5 20.0% 75 % 1st Helf: 3-6 50.0% 44/14 Miami 55 • 13-3 Player Keyanna Harris Jessica Thomas	2nd 2nd 3, 2	half: 15 half: 2 half: 5 -2 ACC Total FG-FGA 1-2 6-11	3-Ptr FG-FGA 0-1 2-5	% Gar % Gar % Gar FT-FTA 0-0 1-2	Ret Off	25 8-56 3-13 3-14 nouni Def 2	39 50 23 57 ds Tot 2	.0% .1% .1%	TP 2 15	A 3 3	21 TO 2 2	Blk 0 0	Sti 1	Mi 1
#1 00 03 20	Totals 3 % 114 Half: 13-27 48.1% 3 % 114 Half: 15-20.0% 6 % 114 Half: 1-5 20.0% 1 % 114 Half: 3-6 50.0%  L4/14 Miami 55 • 13-3 Player Keyanna Harris Jessica Thomas Keyona Hayes	2nc 2nc 3, 2	half: 15 half: 2 half: 5 -2 ACC Total FG-FGA 1-2 6-11 1-6	3-Ptr FG-FGA 0-1 2-5 0-1	96 Gar 96 Gar 96 Gar 100 Gar 1-2 0-0	14 ne: 2 ne: 1 Ret Off 0 1 2	25 8-56 3-13 3-14 sound Def 2 0	39 50 23 57 ds Tot 2 1 3	.0% .1% .1%	TP 2 15 2	A 3 3	70 2 2 1	Blk 0 0 0 0	Sti 1 3 0	Dead lebou 4
#1 00 03 20 23	Totals 48.1% 248.1% 26 % 1st Helf: 13-27 48.1% 26 % 1st Helf: 1-5 20.0% 7% 1st Helf: 3-6 50.0% 14/14 Miami 55 • 13-2 Player Keyanna Harris Jessica Thomas Keyona Hayes Adrienne Motley	2nd 2nd 3, 2	half: 15 half: 2 half: 5 -2 ACC Total FG-FGA 1-2 6-11	3-Ptr FG-FGA 0-1 2-5	% Gar % Gar % Gar FT-FTA 0-0 1-2	Ret Off	25 8-56 3-13 3-14 nouni Def 2	39 50 23 57 ds Tot 2	.0% .1% .1%	TP 2 15 2 14	A 3 3	21 TO 2 2	Blk 0 0 0 0	Sti 1	Mi 1 3 2
3F0 F #1 00 03 20 23 30	Totals 48:14-27 48:1% 3%:14-146:1-3-27 48:1% 3%:14-16:1-5 20.0% 1%:14-14-16:1-5 5.0.0% 14/14-16:1-5 13-3 14/14-16:1-5 13-3 14/14-16:1-5 13-3 14/14-16:1-5 13-3 14/14-16:1-5 13-3 14/14-16:1-5 13-3 14/14-16:1-5 14/14	2nc 2nc 3, 2	half: 15 half: 2 half: 5 -2 ACC Total FG-FGA 1-2 6-11 1-6 4-13	3-Ptr FG-FGA 0-1 2-5 0-1 2-4	96 Gar 96 Gar 96 Gar 1-2 0-0 4-4	Ret Off 0 1 2 0	25 8-56 3-13 3-14 sound Def 2 0 1 1 4	39 50 23 57 ds Tot 2 1 3 1 5	.0% .1% .1% .1%	TP 2 15 2 14 2	A 3 3 1 0	TO 2 2 1 4 3	Blk 0 0 0 0 0	Sti 1 3 0 3	Mi 1 3 2
#1 00 03 20 23 30 01	Totals 3 % 1st Melf: 13-27 48.1% 3 % 1st Melf: 13-5 20.0% 7 % 1st Melf: 3-6 50.0% 4/14 Miami 55 • 13-2 Player Keyanna Harris Jessica Thomas Keyona Hayes Adrienne Mottey Erykah Davenport Laura Cornellius	2nc 2nc 3, 2	half: 15 half: 2 half: 5 -2 ACC Total FG-FGA 1-2 6-11 1-6 4-13 1-1	3-Ptr FG-FGA 0-1 2-5 0-1 2-4 0-0	FT-FTA 0-0 1-2 0-0 4-4 0-0	Ret Off 0 1 2 0 1	25 8-56 3-13 3-14 sound Def 2 0 1	39 50 23 57 ds Tot 2 1 3	.0% .1% .1% .1%	TP 2 15 2 14	A 3 3 1 0 0	TO 2 2 1 4	Blk 0 0 0 0 0 0 0	Sti 1 3 0 3 3 3	Mi 1 3 2 3 1 2
#1 00 03 20 23 30 01 04	Totals % 1st Helf: 13-27 48.1% % 1st Helf: 1-5 20.0% % 1st Helf: 1-5 20.0% (4/14 Miami 55 • 13-3 Player Keyanna Harris Jessica Thomas Keyona Hayes Adrienne Motley Erykah Davenport Laura Cornelius Shaneese Balley	2nc 2nc 3, 2	half: 15   half: 2   half: 5   half: 6   half: 5   half: 6   hal	3-Ptr FG-FGA 0-1 2-5 0-1 2-4 0-0 0-3	FT-FTA 0-0 1-2 0-0 4-4 0-0 0-2	Ret Off 0 1 2 0 1 0	25 8-56 3-13 3-14 sound Def 2 0 1 1 4 3	39 50 23 57 ds Tot 2 1 3 1 5	.0% .1% .1% .1%	TP 2 15 2 14 2 2 0	A 3 3 1 0 0 6	TO 2 2 1 4 3 2	Blk 0 0 0 0	Sti 1 3 0 3 3 1	Mil 1 3 2 3 1 2
3F0 F #1 00 03 20 23 30 01 04 05	Totals \$4.15 + 13-27	2nc 2nc 3, 2	Half: 15 Half: 2 Half: 5 Half:	3-Ptr FG-FGA 0-1 2-5 0-1 2-4 0-0 0-3 0-0	FT-FTA 0-0 1-2 0-0 4-4 0-0 0-2 0-0	Ret Off 0 1 2 0 1 0 0 0	25 8-56 3-13 3-14 Iouni Def 2 0 1 1 4 3 0	39 50 23 57 ds Tot 2 1 3 1 5 3 0	.0% .1% .1% .1%	TP 2 15 2 14 2 2	A 3 3 1 0 0 6	TO 2 2 1 4 3 2 2 2	Blk 0 0 0 0 0	Sti 1 3 0 3 3 1 0	Mi 1 3 2
#1	Totals  % 1st Half: 13-27 d8.1%, % 1st Half: 13-20.0%, % 1st Half: 13-5 20.0%, % 1st Half: 3-6 50.0%  Keyona Harris Jessica Thomas Keyona Hayes Adrienne Motley Erykah Davenport Laura Cornellus Shanesse Balley Nigia Greene	2nc 2nc 3, 2	Half: 15 half: 2 half: 5 half: 6 half: 5 half:	3-Ptr FG-FGA 0-1 2-5 0-1 2-4 0-0 0-3 0-0 1-4	FT-FTA 0-0 1-2 0-0 4-4 0-0 0-2 0-0 0-0	Ret Off 0 1 2 0 0 0 0 0	25 8-56 3-13 3-14 sound Def 2 0 1 1 4 3 0 0	39 50 23 57 ds Tot 2 1 3 1 5 3 0 0 0	.0% .1% .1% .2 3 0 2 1 2 2	TP 2 15 2 14 2 2 0 5	A 3 3 1 0 6 0	TO 2 2 1 4 3 3 2 2 0 0	Blk 0 0 0 0 0 0 0 0 0 0 0 0	Stil 1 3 0 0 3 3 3 1 0 0 0	Mi 1 3 2 3 1 2
#1 00 03 20 23 30 01 04 05 12 21	Totals 3 % 1st Heir: 13-27 48 1 %, 3 % 1st Heir: 13-27 48 1 %, 3 % 1st Heir: 1-5 20.0 %, 1 % 1st Heir: 1-5 20.0 %, 1 % 1st Heir: 3-6 50.0 %, 1 % 1st Heir: 3-6 1st	2nc 2nc 3, 2	Half: 15 half: 2 half: 2 half: 5 half:	3-Ptr FG-FGA 0-1 2-5 0-0 0-3 0-0 1-4 0-0	FT-FTA 0-0 1-2 0-0 4-4 0-0 0-2 0-0 0-0 0-0	Ret Off 0 1 2 0 0 0 0 0 0 0 0	25 8-56 3-13 3-14 nounni Def 2 0 1 1 4 3 0 0	39 50 23 57 ds Tot 2 1 3 1 5 3 0 0	.0% .1% .1% .2 3 0 2 1 2 2 0 0	TP 2 15 2 14 2 0 5	A 3 3 1 0 0 6 0 0	TO 2 2 1 4 3 2 2 0 0	Blk 0 0 0 0 0 0 0 0 0 0 0 0 0 0 0 0 0 0 0	Sti 1 3 0 3 3 3 1 0 0 0 0	Mi 1 3 2 3 1 2
#1 00 03 20 23 30 01 04 05	Totals & 1st Istal*: 13-27 48.1% S is 1st Istal*: 13-27 48.1% S is 1st Istal*: 1-5 20.0% Istal*: 1-5 20.0% S istal*: 1-5 20.0%	2nc 2nc 3, 2	half: 15   half: 2   half: 5   hal	3-Ptr FG-FGA 0-1 2-5 0-0 0-3 0-0 1-4 0-0	FT-FTA 0-0 1-2 0-0 4-4 0-0 0-2 0-0 0-0 0-0 3-4	Rek Off 0 1 2 0 0 0 0 0 0 2	25 8-56 3-13 3-14 nounn Def 2 0 1 1 4 3 0 0 0 4	39 50 23 57 dds Tot 2 1 3 1 5 3 0 0 0 6	.0% .1% .1% .1% .2 .2 .1 .2 .2 .0 .3	TP 2 15 2 14 2 2 0 5 0	A 3 3 1 0 0 6 0 0 0	TO 2 2 1 4 3 3 2 2 0 0 1 1	Blk 0 0 0 0 0 0 0 0 0 0 1	Stil 1 3 0 0 3 3 3 1 0 0 0 0 1	Mi 1 3 2 3 1 2
#1 00 03 20 23 30 01 04 05 12 21	Totals %, 13-12* 48.1%, 6%, 13-14* 11.5 20.0%, 14.14* 11.5 20.0%, 14.14* 11.5 20.0%, 14.14* 11.5 20.0%, 15.5 20.0%	2nc 2nc 3, 2	half: 15   half: 2   half: 5   hal	3-Ptr FG-FGA 0-1 2-5 0-0 0-3 0-0 1-4 0-0	FT-FTA 0-0 1-2 0-0 4-4 0-0 0-2 0-0 0-0 0-0 3-4	Rek Off 0 1 1 2 0 0 0 0 0 0 0 0 2 2 2	25 8-56 3-13 3-14 sound Def 2 0 1 1 4 3 0 0 0 4 0	39 50 23 57 dds Tot 2 1 3 1 5 3 0 0 0 6 2	.0% .1% .1% .1% .2 .2 .1 .2 .2 .0 .3	TP 2 15 2 14 2 2 0 5 0 11 2	A 3 3 1 0 0 6 0 0 0	TO 2 2 1 4 3 2 2 0 0 0 1 0	Blk 0 0 0 0 0 0 0 0 0 0 1	Stil 1 3 0 0 3 3 3 1 0 0 0 0 1	Mi 1 3 2 3 1 2 2 1 2
#1 00 03 20 23 30 01 04 05 12 21 25	Totals  % ist Half: 13-27 48.1%, % ist Half: 15- 20.0%, % ist Half: 15- 20.0%, % ist Half: 15- 20.0%, ist ist Half: 15- 20.0%, ist ist Half: 15- 20.0%, keyanna Harris Jessica Thomas Jessica Thomas Adrienne Motley Erykah Davenport Laura Cornelius Shanesee Balley Miglia Greene Emese Hof Khalla Prather Team	2nd 2nd 3, 2	B half: 15 half: 2 half: 5 -2 ACC Total FG-FGA 1-2 6-11 1-6 4-13 1-1 1-7 0-0 2-5 0-0 4-9 1-2	3-Ptr FG-FGA 0-1 2-5 0-0 0-3 0-0 0-0 0-0 5-18	% Gar % Gar % Gar % Gar 7% Gar 7% Gar 70-0 1-2 0-0 4-4 0-0 0-2 0-0 0-0 0-0 0-0 3-4 0-0	Rek Off 0 1 2 0 0 0 0 0 2 2 4 12	25 8-56 3-13 3-14 sound Def 2 0 1 1 4 3 0 0 4 0 0 1 1 1 1	39 50 23 57 ds Tot 2 1 3 1 5 3 0 0 0 6 2 5 5 2	PF 2 3 0 2 1 2 2 0 0 3 1 16	TP 2 15 2 14 2 2 0 5 0 11 2	A 3 3 1 0 0 6 0 0 0 0	TO 2 2 1 4 3 2 2 0 0 0 1 0 1	Blk 0 0 0 0 0 0 0 0 0 0 0 0 0 0 0 0 0 0 0	Stil 1 3 0 3 3 3 1 0 0 0 0 1 0 0 1 2	Mi 1 3 2 3 1 2 2
#1 00 03 20 23 30 01 04 05 12 21 25	Totals & Ist Istal 1.2.27 48.1% S Ist Istal 1.2.27 48.1% S Ist Istal 1.1.5 20.0% Ist Istal 1.1.5 20.0% Ist Istal 1.3.5 20.0% L4/14 Miami 55 • 13-2 Player S Istal 1.3.5 20.0% S Istal 1.3.	2nc	Half: 15 Half: 2 Half: 2 Half: 5 Half: 10	3-Ptr FG-FGA 0-1 2-5 0-0 0-3 0-0 0-0 0-0 5-18	9% Gar 9% Gar 9% Gar 9% Gar 1-2 0-0 4-4 0-0 0-2 0-0 0-0 0-0 3-4 0-0 8-12	Reb 0ff 0 1 2 0 0 0 0 0 2 2 4	25 8-56 3-13 3-14 sounn Def 2 0 1 1 4 3 0 0 0 4 0 1 1 1 1 1 1 1 1 1 1 1 1 1 1 1	39 50 23 57 dds Tot 2 1 3 1 5 3 0 0 0 6 2 5 28 37	PF 2 3 0 2 1 2 2 0 0 3 1 1	TP 2 15 2 14 2 2 0 5 0 11 2	A 3 3 1 0 0 6 0 0 0 0	TO 2 2 1 4 3 2 2 0 0 0 1 0 1	Blk 0 0 0 0 0 0 0 0 0 0 0 0 0 0 0 0 0 0 0	Sti 1 3 0 0 0 0 1 1 0 0 12	Mi 1 3 2 3 1 2 2 1 2

#15/16 Virginia Tech 7	5 • 3	15-1, 2 Total	-1 ACC		Dob	noun	de							
## Player	- 1			FT-FTA				PF	TP		то	Blk	C+I	Min
02 Sidney Cook		1-9	0-3	2-4	1	7	8	3	4	0	5	0	2 2	36
os Vanessa Panousis		2-6	1-5	4-4	Ô	2	2	2	9	1	0	0	0	33
11 Regan Magarity		6-9	1-1	5-8	8	6	14	4	18	0	4	3	0	39
12 Chanette Hicks		8-18	0-2	3-3	2	0	2	5	19	3	2	1	1	31
25 Samantha Hill		9-17	4-9	1-2	0	3	3	4	23	2	3	Ô	0	34
10 Kendyl Brooks	-	0-3	0-2	0-0	0	1	1	5	0	1	0	0	0	17
14 Kaela Kinder		1-2	0-2	0-0	0	0	0	0	2	0	0	0	0	8
35 Tara Nahodil		0-0	0-0	0-0	0	0	0	0	0	0	0	0	0	2
Team		0-0	0-0	0-0	1	2	3	0	U	0	U	U	U	
Totals	_	27-64	6-22	15-21		21	33	23	75	7	14	4	- 2	200
TOLAIS		27-04	0-22	13-21	112	21	ادد	23	/5	-	14	4	2	200
3FG % 1st Half: 2-9 22.2% FT % 1st Half: 5-9 55.6% #14/14 Miami 82 • 14-3		2 ACC	-12 83.3	% Gan	ne: 1			.4%						5
		Total	3-Ptr			ooun								
## Player		FG-FGA	FG-FGA	FT-FTA	Off	Def	Tot	PF	TP	A	TO	Blk	Stl	Min
00 Keyanna Harris	*	1-3	0-0	1-2	1	1	2	1	3	1	1	0	0	15
03 Jessica Thomas	*	4-12	2-5	7-10	0	4	4	2	17	6	3	1	2	36
20 Keyona Hayes	*	1-5	0-1	1-2	2	1	3	4	3	0	3	2	0	15
23 Adrienne Motley	*	7-13	2-3	2-4	1	2	3	2	18	4	0	0	1	34
30 Erykah Davenport	*	1-1	0-0	0-0	0	0	0	2	2	0	2	0	0	5
01 Laura Cornelius		5-8	1-4	2-2	0	6	6	2	13	2	1	0	2	30
04 Shaneese Bailey		0-0	0-0	0-0	0	0	0	0	0	0	0	0	0	0+
os Nigia Greene		0-0	0-0	0-0	0	2	2	0	0	2	0	0	0	11
12 Sarah Mortensen		4-7	2-4	0-0	1	2	3	2	10	0	0	1	0	15
21 Emese Hof		7-13	0-0	0-1	2	5	7	2	14	1	3	1	0	25
25 Khaila Prather		1-3	0-0	0-1	2	2	4	3	2	1	1	0	0	14
Team					3	1	4				1			
Totals		31-65	7-17	13-22	12	26	38	20	82	17	15	5	5	200
FG % 1st Half: 13-30 43.3% 3FG % 1st Half: 5-10 50.0% FT % 1st Half: 5-8 62.5% Officials: Maj Forsberg, Cameron	2nd 2nd Inou	half: 8- ye, Roy G	-7 28.6 14 57.1 ulbeyan	% Gar 1% Gar	ne: 3 ne: 1	7-17	41	.2%						Deadball ebounds 10
Technical fouls: #15/16 Virginia Attendance: 685		None. #1		Total				In	0		2nd	E+	et	
		17 23		75		Point	s	Paint	T/			e Bri		Bench
	17	19 21	25	82		VT	-	24	1	9	12			2
# 14/ 14 Pildilli	1/	19 21	123	02		UM		38	1	0	6	- 1	7	39

Official Basketball Box Score -- Game Totals -- Final Statistics #15/16 Virginia Tech vs #14/14 Miami 01/11/17 7:00 p.m. at Watsco Center (Coral Gables, Fla.)

01/15/17 1:32PM at KF	C Yı	ım! Cer	iter, Lo	uisville	, KY									
#14/14 Miami 59 • 14-	4, 3													
		Total	3-Ptr			oun								
# Player			FG-FGA			Def '		PF	TP		TO			
Keyanna Harris	r	0-0	0-0	0-0	0	0	0	3	0	0	0	0	0	6
Keyona Hayes	f	5-6 1-4	0-0	0-0	0	2	2	3	10	2	3	0	1	29
Erykah Davenport	f	4-11	0-0	3-4	0	2	2	2	11	5	2	0	3	37
3 Jessica Inomas 3 Adrienne Motlev	9	4-11	3-6	2-2	0	6	6	3	13	6	1	0	0	37
Laura Cornelius	9	3-8	2-5	0-0	1	2	3	3	8	1	3	0	1	22
4 Shaneese Bailey		0-1	0-0	0-0	0	0	0	1	0	0	0	0	0	3
s Nigia Greene		2-5	1-3	0-0	0	0	0	0	5	0	0	0	0	15
Sarah Mortensen		0-2	0-1	0-0	0	2	2	1	0	0	0	0	1	4
1 Emese Hof		5-7	0-0	0-0	2	3	5	3	10	1	1	1	1	26
5 Khaila Prather		0-2	0-0	0-0	3	3	6	1	0	0	0	1	1	11
Team					0	0	0							
Totals		24-58	6-19	5-6	8	23	31	20	59	15	11	2	8	200
FT % 1st Half: 2-2 100.0	2nc	half: 3	-4 75.0	1% Gar	ne:	5-6	83	.3%						1,1
\$9/8 Louisville 63 • 16	-4,	1-2 ACC	:											
#9/8 Louisville 63 • 16	-4,	Total	3-Ptr			oun								
Player	_	Total FG-FGA	3-Ptr FG-FGA		Off	Def	Tot	PF	TP		то		Sti	Min
Player     Myisha Hines-Allen	f	Total FG-FGA 4-11	3-Ptr FG-FGA 0-0	2-2	Off 4	Def 7	Tot 11	0	10	1	2	0	2	27
Player Myisha Hines-Allen Mariya Moore	f	Total FG-FGA 4-11 8-18	3-Ptr FG-FGA 0-0 4-9	2-2 4-5	Off 4 4	7 3	Tot 11 7	0	10 24	1 2	2	0	0	27 39
Player Myisha Hines-Allen Mariya Moore Cortnee Walton	f f f	Total FG-FGA 4-11 8-18 2-4	3-Ptr FG-FGA 0-0 4-9 0-0	2-2 4-5 0-0	Off 4 4 2	7 3 4	Tot 11 7 6	0 2 4	10 24 4	1 2 0	2 4 0	0	0	27 39 24
* Player  2 Mylsha Hines-Allen  4 Mariya Moore  3 Cortnee Walton  6 Briahanna Jackson	f f f	Total FG-FGA 4-11 8-18 2-4 5-11	3-Ptr FG-FGA 0-0 4-9 0-0 0-1	2-2 4-5 0-0 1-2	Off 4 4 2 1	7 3 4 4	Tot 11 7 6 5	0 2 4 4	10 24 4 11	1 2 0 4	2 4 0	0 0 0	0 0 3	27 39 24 37
Player  Myisha Hines-Allen  Mariya Moore  Cortnee Walton  Briahanna Jackson  Asia Durr	f f f	Total FG-FGA 4-11 8-18 2-4 5-11 2-12	3-Ptr FG-FGA 0-0 4-9 0-0 0-1 1-5	2-2 4-5 0-0 1-2 3-5	Off 4 4 2 1 3	7 3 4 4 5	Tot 11 7 6 5 8	0 2 4 4 1	10 24 4 11 8	1 2 0 4 4	2 4 0 1 3	0 0 0	0 0 3	27 39 24 37 38
Player  Mariya Moore  Cortnee Walton  Briahanna Jackson  Asia Durr  Sam Fuehring	f f f	Total FG-FGA 4-11 8-18 2-4 5-11 2-12 0-1	3-Ptr FG-FGA 0-0 4-9 0-0 0-1 1-5 0-0	2-2 4-5 0-0 1-2 3-5 0-0	Off 4 4 2 1 3	7 3 4 4 5	Tot 11 7 6 5 8	0 2 4 4 1	10 24 4 11 8 0	1 2 0 4 4 0	2 4 0 1 3	0 0 0 0	2 0 0 3 1	27 39 24 37 38 6
Player  Myisha Hines-Allen  Mariya Moore  Cortnee Walton  Briahanna Jackson  Asia Durr  Sam Fuehring  Taylor Johnson	f f f	Total FG-FGA 4-11 8-18 2-4 5-11 2-12 0-1 0-1	3-Ptr FG-FGA 0-0 4-9 0-0 0-1 1-5 0-0 0-0	2-2 4-5 0-0 1-2 3-5 0-0 0-0	Off 4 4 2 1 3 1	7 3 4 4 5 2	Tot 11 7 6 5 8 3	0 2 4 4 1 0	10 24 4 11 8 0	1 2 0 4 4 0 0	2 4 0 1 3 1 0	0 0 0 0 0	2 0 0 3 1 0	27 39 24 37 38 6 3
# Player  Myisha Hines-Allen  Mariya Moore  Cortnee Walton  Briahanna Jackson  Asia Durr  Sam Fuehring  Taylor Johnson  Kylee Shook	f f f	Total FG-FGA 4-11 8-18 2-4 5-11 2-12 0-1	3-Ptr FG-FGA 0-0 4-9 0-0 0-1 1-5 0-0	2-2 4-5 0-0 1-2 3-5 0-0	Off 4 4 2 1 3	7 3 4 4 5 2 0	Tot 11 7 6 5 8	0 2 4 4 1	10 24 4 11 8 0 0	1 2 0 4 4 0	2 4 0 1 3	0 0 0 0	2 0 0 3 1	27 39 24 37 38 6 3
Player  Myisha Hines-Allen  Mariya Moore  Cortnee Walton  Briahanna Jackson  Asia Durr  Sam Fuehring  Taylor Johnson  Kylee Shook  Jazmine Jones	f f f	Total FG-FGA 4-11 8-18 2-4 5-11 2-12 0-1 0-1 0-1	3-Ptr FG-FGA 0-0 4-9 0-0 0-1 1-5 0-0 0-0	2-2 4-5 0-0 1-2 3-5 0-0 0-0	Off 4 4 2 1 3 1 0	7 3 4 4 5 2	Tot 11 7 6 5 8 3 0	0 2 4 4 1 0 0	10 24 4 11 8 0	1 2 0 4 4 0 0	2 4 0 1 3 1 0	0 0 0 0 0 0	2 0 0 3 1 0 0	27 39 24 37 38 6 3
Player     Myisha Hines-Allen     Mariya Moore     Cortnee Walton     Briahanna Jackson     Sain Buria     Sam Fuehring     Taylor Johnson     Kylee Shook     Jazmine Jones     Jessica Learmile	f f f	Total FG-FGA 4-11 8-18 2-4 5-11 2-12 0-1 0-1 0-1 1-3	3-Ptr FG-FGA 0-0 4-9 0-0 0-1 1-5 0-0 0-0 0-0	2-2 4-5 0-0 1-2 3-5 0-0 0-0 0-0	Off 4 4 2 1 3 1 0 0	7 3 4 4 5 2 0 0	Tot 11 7 6 5 8 3 0 0	0 2 4 4 1 0 0 0	10 24 4 11 8 0 0 0	1 2 0 4 4 0 0 0	2 4 0 1 3 1 0 1 0	0 0 0 0 0 0	2 0 0 3 1 0 0 0	27 39 24 37 38 6 3 1
Player Player Myisha Hines-Allen Mariya Moore Cortnee Walton Briahanna Jackson Asia Durr Sam Fuehring Typor Johnson Kylee Shook Jazmine Jones Besica Laemmle Bionca Dunham Ciera Johnson	f f f	Total FG-FGA 4-11 8-18 2-4 5-11 2-12 0-1 0-1 0-1 1-3 0-0	3-Ptr FG-FGA 0-0 4-9 0-0 0-1 1-5 0-0 0-0 0-0 0-0	2-2 4-5 0-0 1-2 3-5 0-0 0-0 0-0 0-0	Off 4 4 2 1 3 1 0 0 0 0 3 1	7 3 4 4 5 2 0 0 1 0 0	Tot 11 7 6 5 8 3 0 0 1 0 3	0 2 4 4 1 0 0 0	10 24 4 11 8 0 0 0 2	1 2 0 4 4 0 0 0 0	2 4 0 1 3 1 0 1 0	0 0 0 0 0 0 0	2 0 0 3 1 0 0 0 0	27 39 24 37 38 6 3 1 16 0+
Player     Myisha Hines-Allen     Mariya Moore     Ortnee Walton     Briahanna Jackson     Saia Dur     Sam Fuehring     Taylor Johnson     Kylee Shook     Jazmine Jones     Jessica Laemmle     Blonca Dunham     Cliera Johnson     Team	f f f	Total FG-FGA 4-11 8-18 2-4 5-11 2-12 0-1 0-1 1-3 0-0 2-3 0-0	3-Ptr FG-FGA 0-0 4-9 0-0 1-5 0-0 0-0 0-0 0-0 0-0 0-0	2-2 4-5 0-0 1-2 3-5 0-0 0-0 0-0 0-0 0-0 0-0	Off 4 4 2 1 3 1 0 0 0 0 0 3 1 1	7 3 4 4 5 2 0 0 1 0 0	Tot 11 7 6 5 8 3 0 0 1 0 3 1	0 2 4 4 1 0 0 0 0 1 0	10 24 4 11 8 0 0 0 2 0 4	1 2 0 4 4 0 0 0 0 0	2 4 0 1 3 1 0 1 0 0	0 0 0 0 0 0 0 0 0	2 0 0 3 1 0 0 0 0 0	27 39 24 37 38 6 3 1 16 0+ 6
# Player 2 Myisha Hines-Allen 4 Mariya Moore 3 Cortnee Walton 9 Brjahanna Jackson 5 Asia Durr 3 Sam Fuehring 5 Taylor Johnson 1 Kylee Shook 3 Jazmine Jones 4 Jessica Laemmle 8 Bionca Dunham 0 Ciera Johnson	f f f	Total FG-FGA 4-11 8-18 2-4 5-11 2-12 0-1 0-1 1-3 0-0 2-3	3-Ptr FG-FGA 0-0 4-9 0-0 0-1 1-5 0-0 0-0 0-0 0-0 0-0	2-2 4-5 0-0 1-2 3-5 0-0 0-0 0-0 0-0 0-0	Off 4 4 2 1 3 1 0 0 0 0 3 1	7 3 4 4 5 2 0 0 1 0 0	Tot 11 7 6 5 8 3 0 0 1 0 3	0 2 4 4 1 0 0 0 1	10 24 4 11 8 0 0 0 2 0 4	1 2 0 4 4 0 0 0 0 0	2 4 0 1 3 1 0 1 0 0	0 0 0 0 0 0 0 0 0	2 0 0 3 1 0 0 0 0 0	27 39 24 37 38 6 3 1 16 0+ 6
Player  Myisha Hines-Allen  Mariya Moore  Cortnee Walton  Britahana Jackson  Sam Fuelvinon  Sam Fuelvinon  Kyles Shook  Jazmine Johns  Jesses Laemmle  Blonca Dunham  Cliera Johnson  Team  Totals  G% 1st Half: 14-38 36.8%  G% 1st Half: 14-38 36.8%  G% 1st Half: 12-3 25.0%	r r r g g	Total FG-FGA 4-11 8-18 2-4 5-11 2-12 0-1 0-1 1-3 0-0 2-3 0-0 24-65 8 half: 10 6 half: 8 6 half: 8	3-Ptr FG-FGA 0-0 4-9 0-0 0-1 1-5 0-0 0-0 0-0 0-0 0-0 0-0 5-15 -27 37.0 -7 42.9 12 66.7	2-2 4-5 0-0 1-2 3-5 0-0 0-0 0-0 0-0 0-0 0-0 0-0 10-14	Off 4 4 2 1 3 1 0 0 0 0 0 3 1 1	Def 7 7 3 4 4 5 2 0 0 1 0 0 0 0 0 26 4-65 5-15	Tot 11 7 6 5 8 3 0 0 1 1 0 3 1 1 1 4 6 3 6 3 3	0 2 4 4 1 0 0 0 1 0 0 0	10 24 4 11 8 0 0 0 2 0 4	1 2 0 4 4 0 0 0 0 0	2 4 0 1 3 1 0 1 0 0	0 0 0 0 0 0 0 0 0	2 0 0 3 1 0 0 0 0 0 0 0	27 39 24 37 38 6 3 1 16 0+ 6
Player  Mysha Hines-Allen  Mysha Hines-Allen  Mysha Hines-Allen  Brishanna Jackson  Sain Dura  Sam Fueltring  Totals  Clera Johnson  Team  Team  Totals  Clera Johnson  Team  Team  Totals  Clera Johnson  Team  Team  Team  Totals  Clera Johnson  Team  Team  Team  Team  Totals  Clera Johnson  Team  Team  Team  Totals  Clera Johnson  Team  T	r r r g g g	Total FG-FGA 4-11 8-18 2-4 5-11 2-12 0-1 0-1 1-3 0-0 2-3 0-0 24-65 8 half: 10 8 half: 3 half: 8- 4, Mark Re #9/8 Loul	3-Ptr FG-FGA 0-0 4-9 0-0 0-1 1-5 0-0 0-0 0-0 0-0 0-0 0-0 5-15 1-27 37.0 1-27 37.0 1-27 37.0 1-27 37.0 1-35ch	2-2 4-5 0-0 1-2 3-5 0-0 0-0 0-0 0-0 0-0 0-0 0-0 10-14 9% Gar	Off 4 4 2 1 3 1 0 0 0 0 3 1 1 20 ne: 2	7 3 4 4 5 2 0 0 1 0 0 0 0 26 4-655-15	Tot 11 7 6 5 8 3 0 0 1 1 0 3 1 1 1 4 6 3 6 3 3	0 2 4 4 1 0 0 0 0 1 0 0 0 1 2 9% 3% 4%	10 24 4 11 8 0 0 0 2 0 4 0	1 2 0 4 4 0 0 0 0 0 0 0 0 1 1 1	2 4 0 1 3 1 0 0 0 1 1 1	0 0 0 0 0 0 0 0 1 1 0 0	2 0 0 3 1 0 0 0 0 0 0 0	27 39 24 37 38 6 3 1 16 0+ 6 3
2 Myisha Hines-Allen Mariya Moore 3 Cortnee Walton Derhahama Jankson Berlahama Jankson Berlahama Jankson Samuel Sa	r r r g g	Total FG-FGA 4-11 8-18 2-4 5-11 2-12 0-1 0-1 1-3 0-0 2-3 0-0 24-65 8 half: 3 half: 8 5, Mark Re	3-Ptr FG-FGA 0-0 4-9 0-0 0-1 1-5 0-0 0-0 0-0 0-0 0-0 0-0 5-15 -27 37.0 -27 42.9 -27 42.9 -27 42.9 -27 42.9 -27 42.9 -27 42.9 -27 42.9 -27 42.9 -27 42.9 -27 42.9 -27 42.9 -27 42.9 -27 42.9 -27 42.9 -27 42.9 -27 42.9 -28 -28 -28 -28 -28 -28 -28 -28 -28 -28	2-2 4-5 0-0 1-2 3-5 0-0 0-0 0-0 0-0 0-0 0-0 10-14 1% Gar 1% Gar 8% Gar	Off 4 4 2 1 3 1 0 0 0 0 3 1 1 20 ne: 2	7 3 4 4 5 2 0 0 1 0 0 0 0 26 4-655-15	Tot 11 7 6 5 8 3 0 0 1 1 0 3 1 1 1 46 3 3 71	0 2 4 4 1 0 0 0 1 0 0 0	10 24 4 11 8 0 0 0 2 0 4	1 2 0 4 4 0 0 0 0 0 0 0 1 1 1	2 4 0 1 3 1 0 1 0 0	0 0 0 0 0 0 0 0 0 0 0 0 0 1	2 0 0 3 1 0 0 0 0 0 0 0 0	27 39 24 37 38 6 3 1 16 0+ 6 3

## **BOX SCORES**



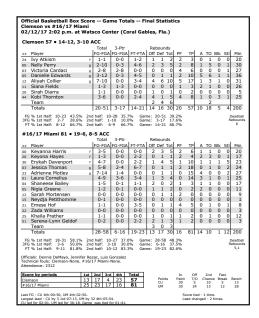
ACC  tal 3-Ptr  GEGA FG-FGA FG	0-0 1-2 5-7 1-2 5-6 0-0 1-2 13-19 8% Gam 7% Gam 5% Gam	1 0 0 0 3 0 3 1 8 1 ne: 33-ne: 13- Rebo Off D	lef Tot 1 2 3 3 1 1 4 4 3 6 0 0 3 6 0 1 15 23 15 23 16 5 50 17 19 68	0 2 4 5 3 2 5 2 5	TP 4 8 8 22 26 23 0 5 5 88 8 8 19 24	0 2 5 4 1 0 1	TO E 1 1 4 4 3	4	Sti Min 1 21 21 35 23 36 3 39 0 6 1 26 29 200 Desaball Rebounds 3,1 36 1 26 26 0 24 1 24 36 0 34 1 24
FGA FG-FGA  70 -2 12 1-7 12 3-7 -18 1-2 112 4-4 -18 1-2 12 1-7 -18 1-2	0-0 1-2 5-7 1-2 5-6 0-0 1-2 13-19 8% Gam 56% Gam FT-FTA 2-2 0-0 0-0 7-7	Off D  1 0 0 0 3 0 3 1 8 1 8 1 Rebo Off D  4 2 1 0	lef Tot 1 2 3 3 1 1 4 4 4 3 6 0 0 0 3 6 0 1 1 5 23 6 6 5 50 6 6 7 1 6 8 6 6 7 1 6 8 6 6 7 1 6 8 6 6 7 1 6 8 6 6 7 1 6 8 6 6 7 1 6 8 6 7 1 6	0 2 4 5 3 2 5 2 5 2 1 8% 2.5% 2.4%	4 8 22 26 23 0 5 88	0 2 5 4 1 0 1 13	3 0 5 3 1 0 1 1 13	1 1 0 0 1 0 0 1 4	1 21 0 37 2 35 2 35 2 36 3 39 0 6 1 26 9 200 Deadball Rebounds 3,1
77 0-2 12 1-7 12 3-7 -18 1-2 12 4-4 12 4-4 12 2-2 0-2 -65 9-24 13 3-Ptr FGA FG-FGA FG-	0-0 1-2 5-7 1-2 5-6 0-0 1-2 13-19 8% Gam 56% Gam FT-FTA 2-2 0-0 0-0 7-7	1 0 0 0 3 0 3 1 8 1 ne: 33-ne: 13- Rebo Off D	1 2 3 3 1 1 4 4 4 3 6 0 0 0 3 6 0 1 1 5 23 1 1 5 24 37 1 1 9 68 1 1 5 2 1 5 5 6 1 5 5 6	0 2 4 5 3 2 5 2 5 2 1 8% 2.5% 2.4%	4 8 22 26 23 0 5 88	0 2 5 4 1 0 1 13	3 0 5 3 1 0 1 1 13	1 1 0 0 1 0 0 1 4	1 21 0 37 2 35 2 35 2 36 3 39 0 6 1 26 9 200 Deadball Rebounds 3,1
12 1-7 12 3-7 12 3-7 1-18 1-2 12 12 4-4 2-2 0-2 2-2 0-0 65 9-24 5: 5-12 41 5: 11-14 78  ACC  FGA FG-FGA FG-FGA 17 1-6 19 0-1 19 1-9	1-2 5-7 1-2 5-6 0-0 1-2 13-19 13-19 13-19 FT-FTA 2-2 0-0 0-0 7-7	0 0 0 3 0 3 1 8 1 ne: 33-ne: 9-ne: 13- Rebo Off D 4 2 1	3 3 1 1 1 4 4 4 3 6 0 0 3 6 0 1 1 5 23 3 3 6 6 5 50 6 6 1 6 1 6 1 6 1 6 1 6 1 6 1 6 1 6 1	2 4 4 5 3 2 5 5 214% PFF 3 2 1	8 22 26 23 0 5 88	2 5 4 1 0 1 13	0 5 3 1 0 1 1 13	1 0 1 0 0 0 1 4	0 37 2 35 2 36 3 39 0 6 1 26 9 200 Deadball Rebounds 3,1
12 3-7 18 1-2 12 4-4 12 0-2 0-0 65 9-24 13 12 11-14 78.  ACC  ACC  ACC  14-32 43. 15-11-14 78.  ACC  14-32 13-9tr 16-65 FGA FG-FGA FGA FG-FGA	5-7 1-2 5-6 0-0 1-2 13-19 13-19 5% Gam 6% Gam 6 Gam 7-7	0 0 3 0 3 1 8 1 ne: 33 ne: 9- ne: 13 Rebo Off D 4 2 1	1 1 4 4 4 3 6 0 0 3 6 0 1 15 23 -65 50 -24 37 -19 68 ounds lef Tot 6 10 3 5 5 6	4 5 3 2 5 21 .8% .5% .4%	22 26 23 0 5 88	5 4 1 0 1 13	5 3 1 0 1 1 13	0 1 0 0 1 4	2 35 2 36 3 39 0 6 1 26 9 200 Deadball Rebounds 3,1 Stt Min 0 26 0 21 0 26 0 34
1-18 1-2 12 4-4 1-2 0-2 10 0-6 15 9-24 11 14-32 43. 12 5-12 41. 13 1-14 78.  ACC  ACC 14 5-8 17 1-6 10 0-1 1-9 1-2	1-2 5-6 0-0 1-2 13-19 8% Gam 7% Gam 5% Gam 2-2 0-0 0-0 7-7	0 3 0 3 1 8 1 ne: 33-ne: 9-ne: 13- Rebo Off D 4 2 1	4 4 4 3 6 0 0 3 6 0 1 15 23 3 6 65 50 6 6 10 3 5 6 6 10 3 5 6	5 3 2 5 21 .8% .5% .4%	26 23 0 5 88	4 1 0 1 1 13	3 1 0 1 1 13	1 0 0 1 1 4	2 36 3 39 0 6 1 26 9 200 Deadball Rebounds 3,1 8tl Min 0 26 0 21 2 36 0 34
12 4-4 -2 0-2 -2 0-0 -65 9-24 :: 14-32 43. :: 5-12 41. **TEGA FG-FGA FG-	5-6 0-0 1-2 13-19 8% Gam 7% Gam 6-6% Gam FT-FTA 2-2 0-0 0-0 7-7	3 0 3 1 8 1 ne: 33-ne: 9-ne: 13- Rebo Off D 4 2 1	3 6 0 0 3 6 0 1 15 23 1-65 50 -24 37 -19 68 10 16 10 3 5 5 6	3 2 5 21 .8% .5% .4%	23 0 5 88 TP 8 8 8	1 0 1 13	1 0 1 13	0 0 1 4 4	3 39 0 6 1 26 9 200 Deadball Rebounds 3,1 Stl Min 0 26 0 21 2 36 0 34
-2 0-2 -2 0-0 -65 9-24 -2 14-32 43. -3 5-12 41. -3 11-14 78. -4 12 14. -5 0-0 -7 0-0 -7 0-0 -14 5-8 -8 17 1-6 -9 1-2	0-0 1-2 13-19 8% Gam 7% Gam 6% Gam 2-2 0-0 0-0 7-7	0 3 1 8 1 ne: 33-ne: 9-ne: 13- Rebo Off D 4 2 1	0 0 0 3 6 0 1 15 23 -65 50 -24 37 -19 68 ounds sef Tot 6 10 3 5 5 6	2 5 21 .8% .5% .4%	0 5 88 TP 8 8	0 1 13	0 1 13	0 1 4 4 0 2 0	0 6 1 26 9 200 Deadball Rebounds 3,1 St Min 0 26 0 21 2 36 0 34
-2 0-0 -65 9-24	1-2 13-19 8% Gam 7% Gam 65% Gam FT-FTA 2-2 0-0 0-0 7-7	3 1 8 1 ne: 33 ne: 9- ne: 13 Rebo Off D 4 2 1	3 6 0 1 15 23 -65 50 -24 37 -19 68 ounds sef Tot 6 10 3 5 5 6	5 21 .8% .5% .4% PF 3 2	5 88 TP 8 8	1 13 A 1 2 4	1 13 10 E 1 1 4	1 4 3lk S 0 2 0	1 26 9 200 Deadball Rebounds 3,1 St Min 0 26 0 21 2 36 0 34
-65   9-24   14-32   43.   5-12   41.   11-14   78.   ACC   tal   3-Ptr   FGA   FG-FGA   FG-FGA   7   0-0   14   5-8   17   1-6   10   0-1   1-9   1-2	13-19 8% Gam 7% Gam 6% Gam FT-FTA 2-2 0-0 0-0 7-7	1 8 1 ne: 33 ne: 9- ne: 13 Rebo Off D 4 2 1	0 1 15 23 -65 50 -24 37 -19 68 ounds lef Tot 6 10 3 5 5 6	21 .8% .5% .4% PF 3 2	TP 8 8 19	13 A 1 2 4	13 TO E 1 1 4	4 3lk 5 0 2	9 200 Deadball Rebounds 3,1  Stl Min 0 26 0 21 2 36 0 34
1: 14-32 43. 1: 5-12 41. 1: 11-14 78. ACC tal 3-Ptr FGA FG-FGA -5 0-0 -7 0-0 14 5-8 17 1-6 10 0-1 -9 1-2	8% Gam 7% Gam 6% Gam 1 FT-FTA 2-2 0-0 0-0 7-7	8 1 ne: 33- ne: 9- ne: 13- Rebo Off D 4 2 1 0	-65 50 -24 37 -19 68 ounds lef Tot 6 10 3 5 5 6	0.8% 0.5% 0.4% PF 3 2	TP 8 8 8 19	A 1 2 4	TO E	0 2 0	Deadball Rebounds 3,1 Stil Min 0 26 0 21 2 36 0 34
1: 14-32 43. 1: 5-12 41. 1: 11-14 78. ACC tal 3-Ptr FGA FG-FGA -5 0-0 -7 0-0 14 5-8 17 1-6 10 0-1 -9 1-2	8% Gam 7% Gam 6% Gam 1 FT-FTA 2-2 0-0 0-0 7-7	ne: 33-ne: 9-ne: 13- Rebo Off D 4 2 1	-65 50 -24 37 -19 68 ounds lef Tot 6 10 3 5 5 6	0.8% 0.5% 0.4% PF 3 2	TP 8 8 8 19	A 1 2 4	TO E	0 2 0	Deadball Rebounds 3,1 Stil Min 0 26 0 21 2 36 0 34
FGA FG-FGA -5 0-0 -7 0-0 14 5-8 17 1-6 10 0-1 -9 1-2	2-2 0-0 0-0 7-7	Off D 4 2 1 0	ef Tot 6 10 3 5 5 6	3 2 1	8 8 19	1 2 4	1 4	0 2 0	0 26 0 21 2 36 0 34
-5 0-0 -7 0-0 14 5-8 17 1-6 10 0-1 -9 1-2	2-2 0-0 0-0 7-7	4 2 1 0	6 10 3 5 5 6	3 2 1	8 8 19	1 2 4	1 4	0 2 0	0 26 0 21 2 36 0 34
-7 0-0 14 5-8 17 1-6 10 0-1 -9 1-2	0-0 0-0 7-7	1 0	3 5 5 6	2	8 19	2	1	2	0 21 2 36 0 34
14 5-8 17 1-6 10 0-1 -9 1-2	0-0 7-7	1 0	5 6	1	19	4	4	0	2 36 0 34
17 1-6 10 0-1 -9 1-2	7-7	0							0 34
10 0-1 -9 1-2									
-9 1-2		3	3 6	3	17	2	2	0	
	4-4		1 1	1	17	2	2	0	1 27
-1 0-1	0-0		0 1	2	0	0	1	0	0 5
-3 1-2	0-0	0	1 1	0	3	0	0	0	0 8
-2 0-0	0-0	2	2 4	0	0	0	1	0	1 5
4 0-0	0-0	1	3 4	3	4	0	0	0	0 14
		4	1 5						
-72 8-20	16-17	18 2	27 45	17	100	18	15	2	5 200
: 5-7 71. : 13-13 10	4% Gam	ne: 8-	20 40	.0%					Deadball Rebounds 1
/17 Miami-Key		is.							
3rd 4th	Total			In					
				22			9	9	5
31   25	100	U	JM	36	26	5	17	2	24
	: 19-30 63. : 5-7 71. : 13-13 10 orma Jones '17 Miami-Ke	: 19-30 63.3% Gan : 5-7 71.4% Gan : 13-13 100.0 Gan orma Jones '17 Miami-Keyanna Harr   3rd 4th Total   17 27 88	: 19-30 63.3% Game: 38 : 5-7 71.4% Game: 8 : 13-13 100.0 Game: 16 corma Jones 17 Miami-Keyanna Harris.	: 19-30 63.3% Game: 38-72 52 : 5-7 71.4% Game: 8-20 40 : 13-13 100.0 Game: 16-17 94 orma Jones :17 Miami-Keyanna Harris.	19-30 63.3% Game: 38-72 52.8% 19-7 71.4% Game: 8-70 40.0% 19-31 31 100.0 Game: 16-17 94.1% roma Jones 17 Maimi-Keyanna Harris: 3rd 4th Total 17 27 88 31 25 100 10 Game: 18-72 Points Paint 10 Foints Paint 10 F	: 19-30 63.3% Game: 38-72 52.8% 19-32 19-3	1. 19-10 6.3-1% Game: 38-72 5.2-8%; 1-5-7 1.1-4% Game: 3-72 40-0%; 1:3-13 100.0 Game: 16-17 94.1%  Troma Jones 17 Mismi-Kepanna Harris.  3rd 4th Total 17 17 27 88 Reside	19-10 63-3%   Game: 8-17-7 82-8%   19-10 63-3%   Game: 8-20 40-0%   13-13 100.0   Game: 8-20 40-0%   13-13 100.0   Game: 16-17 94.1%   Formal Jones   17 Miami-Keyanna Harris.     18-10 100.0   18-	: 19-30 63.3% Game: 38-72 52.8% : 57-17.4% Game: 8-20 40.0% : 57-17.4% Game: 19-17 94.1% come local seme: 19-17 94.1% come local seme: 19-17 94.1% come local seme: 19-17 94.1% come local semes local

	ston College 51 • 8-	14. 1	-8 AC	c											
	gc 51 - 0	/ -	Total			Reb	oune	ds							
	Plaver		FG-FG	A FG-FGA	FT-FTA	Off	Def '	Tot	PF	TP	Α	то	Blk	Sti	Min
11	Emma Guv	f	1-6	0-0	1-1	1	2	3	3	3	1	3	2	1	21
14	Kailey Edwards	f	3-6	0-1	2-2	2	0	2	3	8	3	2	0	2	34
34	Mariella Fasoula	- c	7-11	0-0	7-12	1	5	6	4	21	0	6	2	1	34
04	Taylor Ortlepp	a	2-5	0-2	0-0	0	2	2	1	4	2	6	0	3	25
23	Kelly Hughes		2-8	2-6	0-0	0	7	7	4	6	3	2	0	2	37
02	Georgia Pineau		2-4	0-0	0-0	2	5	7	4	4	1	10	1	2	24
21	Martina Mosetti		1-2	0-1	1-2	1	2	3	5	3	0	2	0	3	17
22	Emilee Daley		1-3	0-2	0-0	1	1	2	2	2	0	1	0	0	7
42	Katie Quandt		0-0	0-0	0-0	0	0	0	0	0	0	ō	0	0	1
	Team					3	3	6				2			
	Totals		19-4	2-12	11-17	11	27	38	26	51	10	34	5	14	200
#1	7/17 Miami 58 • 16	-5, 5	-4 AC			Dah	nouni	de							
	Player			Alfg-fga	FT-FTA		Def '		PF	TP	Δ	TO	RIV	StI	Min
21	Frieger Hof	f	0-1	0-0	0-0	1	2	3	-5	0	0	1	2	0	19
01	Laura Cornelius	9	5-6	3-4	2-2	2	1	3	1	15	1	6	0	0	28
03	lessica Thomas	9	5-13		4-6	0	2	2	1	15	3	6	0	2	35
0.5	Shaneese Bailey	9	2-6	0-0	0-0	0	0	0	2	4	0	3	0	1	14
23	Adrienne Motley	9	2-8	1-3	4-4	0	1	1	1	9	0	4	2	3	31
	Kevanna Harris	q	0-2	0-0	0-2	3	1	4	Ô	0	2	0	0	5	17
			0-0	0-0	0-0	0	1	1	0	0	0				5
	Nigia Greene												0	0	
05	Nigia Greene Sarah Mortensen		0-2	0-2	1-1	0	2	2	1	1	0	1	0	0	7
05	Sarah Mortensen								1	1					7
05 12 20			0-2	0-2	1-1	0	2	2			0	0	0	0	
05 12 20	Sarah Mortensen Keyona Hayes Khaila Prather		0-2 2-7	0-2 1-1	1-1 5-8	0	4	2	1	10	0	0	0	0	7 18
05 12 20 25	Sarah Mortensen Keyona Hayes		0-2 2-7 0-2	0-2 1-1 0-0	1-1 5-8 2-4	0 4 2	2 4 0	2 8 2	1	1 10 2	0	1	0 2 0	2	7 18 8
05 12 20 25	Sarah Mortensen Keyona Hayes Khaila Prather Erykah Davenport		0-2 2-7 0-2	0-2 1-1 0-0 0-0	1-1 5-8 2-4	0 4 2 2 0	2 4 0 2 4	2 8 2 4	1 1 4	1 10 2	0 1 0	0 1 1 3	0 2 0	2	7 18 8 18
05 12 20 25 30 FG 3FG	Sarah Mortensen Keyona Hayes Khaila Prather Erykah Davenport Team Totals % 1st Half: 11-33 33.3% % 1st Half: 4-7 57.19 % 1st Half: 6-9 66.7%	2no	0-2 2-7 0-2 1-5 17-52 1 half: 1 half:	0-2 1-1 0-0 0-0 2 6-13 6-19 31.6 2-6 33.3 12-19 63.2	1-1 5-8 2-4 0-1 18-28 5% Gan	0 4 2 2 0	2 4 0 2 4 20 7-52 5-13	2 8 2 4 4 4 34 32 46	1 4 17 .7%	1 10 2 2	0 1 0 0	0 1 1 3	0 2 0 1	0 2 1 5	7 18 8 18
05 12 20 25 30 FO SFO Offici Atte	Sarah Mortensen Keyona Hayes Khalia Prather Erykah Davenport Team Totals % 1st Half: 11-33 33.39 % 1st Half: 4-7 57.19 % 1st Half: 6-9 66.79 1als: Rachelle Jones, Bob Emical fouis: Boston Collegendance: 1868	2nd 2nd terlin None.	0-2 2-7 0-2 1-5 1 half: 1 half: 1 half: 2 half: 4 half:	0-2 1-1 0-0 0-0 2 6-13 6-19 31.6 2-6 33.3 12-19 63.2 thy Bryant	1-1 5-8 2-4 0-1 18-28 5% Gan 3% Gan 2% Gan	0 4 2 2 0 14	2 4 0 2 4 20 7-52 5-13	2 8 2 4 4 4 34 32 46	1 1 4 17 .7% .2% .3%	1 10 2 2 2	0 1 0 0	0 1 3 1 27	7	0 2 1 5	7 18 8 18 200 Deadba
FC 3FC FI Offic Tech Atte	Sarah Mortensen Keyona Hayes Khaila Prather Erykah Davenport Team Totals % ist Half: 11-33 33.3% % ist Half: 4-7 57.19 % ist Half: 6-9 66.7% initials Rachelle Jones, Bob Erinical folis: Boston Collegendance: 1868 we by periods	2nd 2nd nterlin None.	0-2 2-7 0-2 1-5 1 half: 1 half: 1 half: 2 half:	0-2 1-1 0-0 0-0 2 6-13 6-19 31.6 2-6 33.3 12-19 63.2 thy Bryant Miami-Nor	1=1 5-8 2-4 0-1 18-28 5% Gan 3% Gan ne.	0 4 2 2 0 14	2 4 0 2 4 20 .7-52 6-13 8-28	2 8 2 4 4 34 34 66	1 1 4 17 .7% .2% .3%	1 10 2 2 2 58	0 1 0 0	0 1 1 3 1 27	0 2 0 1 7	0 2 1 5 19	7 18 8 18 200 Deadba sebounce 4
05 12 20 25 30 FO 3FO FO Offici Atte	Sarah Mortensen Keyona Hayes Khalia Prather Erykah Davenport Team Totals % 1st Half: 11-33 33.39 % 1st Half: 4-7 57.19 % 1st Half: 6-9 66.79 1als: Rachelle Jones, Bob Emical fouis: Boston Collegendance: 1868	2nd 2nd terlin None.	0-2 2-7 0-2 1-5 1 half: 1 half: 1 half: 2 half: 2 half: 2 half: 3 half:	0-2 1-1 0-0 0-0 2 6-13 6-19 31.6 2-6 33.3 12-19 63.2 thy Bryant	1-1 5-8 2-4 0-1 18-28 5% Gan 3% Gan 2% Gan	0 4 2 2 0 14	2 4 0 2 4 20 7-52 5-13	2 8 2 4 4 34 34 66	1 1 4 17 .7% .2% .3%	1 10 2 2 2 58	7	0 1 3 1 27	0 2 0 1 7	0 2 1 5 19 I R	7 18 8 18 200 Deadba

#16/16 Miami vs Wake														
02/02/17 7:00 p.m. at	Win	ston-S	alem, N	.C. (LJ\	и с	olise	eur	n)						
#16/16 Miami 79 • 17	-5, 6	-4 ACC												
		Total	. 3-Ptr			ound								
* Player		FG-FGA	FG-FGA	FT-FTA	Off	Def 1	Tot	PF	TP	Α	TO	Blk	Stl	Min
o Keyanna Harris	f	5-12	0-2	0-0	2	1	3	1	10	1	1	0	2	24
o Keyona Hayes	f	1-2	0-0	1-4	3	0	3	4	3	1	1	0	3	18
Erykah Davenport	f	4-6	0-0	0-2	2	2	4	3	8	0	0	2	2	13
3 Jessica Thomas	9	8-20	4-9	0-0	0	2	2	1	20	4	3	0	4	33
3 Adrienne Motley	q	5-13	1-6	5-6	2	3	5	1	16	5	2	0	1	29
1 Laura Cornelius		3-9	2-6	0-0			0	1	8	0			3	25
4 Shaneese Bailey Is Nigia Greene		2-5 0-0	0-1	0-0	0	0	0	0	5	0	0	0	0	15 2
2 Sarah Mortensen		1-1	1-1	0-0	0	1	1	1	3	1	0	0	0	6
s Nevdia Petithomme		0-0	0-0	0-0	0	1	1	0	0	0	0	0	0	0+
Emese Hof		2-2	0-0	0-0	2	7	9	3	4	0	3	1	2	22
2 Zada Williams		0-0	0-0	0-0	0	1	1	0	0	0	0	1	0	22
s Khaila Prather		1-3	0-0	0-0	4	î	ŝ	0	2	0	1	Ô	1	9
Serena-Lynn Geldof		0-0	0-0	0-0	0	0	0	0	0	0	0	0	0	2
Team					0	0	0		-					
Totals FG % 1st Half: 11-37 29.79 BFG % 1st Half: 4-13 30.89 FT % 1st Half: 5-10 50.09	6 2nd	i half:		3% Gar 3% Gar	16 ne: 3	22	38 43 32		79	17	13	4		
Totals  FG % 1st Half: 11-37 29.7%  FG % 1st Half: 4-13 30.8%  FT % 1st Half: 5-10 50.0%  Wake Forest 56 ◆ 13-9	6 2nd	half: 2 half: 4 half: 4 half: ACC Total	1-36 58. 1-12 33. 2-4 50.	3% Gar 3% Gar 0% Gar	16 ne: 3 ne: !	22 2-73 3-25 7-14	38 43 32 50 ds	.8% .0% .0%					R	Deadbal sebound 4,1
Totals  FG % 1st Half: 11-37 29.7%  3FG % 1st Half: 4-13 30.8%  FT % 1st Half: 5-10 50.0%  Wake Forest 56 • 13-9  Player	6 2nd 6 2nd , 4-5	half: 2 half: 4 half: 4 half: ACC Total	1-36 58. 1-12 33. 2-4 50. 3-Ptr	3% Gar 3% Gar 0% Gar	16 ne: 3 ne: ! ne: !	22 2-73 3-25 7-14	38 43 32 50 ds Tot	.8% .0% .0%	TP	A	то	Blk	Sti	Deadbal sebound 4,1 Min
Totals FG % 1st Half: 11-37 29.7% FG % 1st Half: 4-13 30.89 FT % 1st Half: 5-10 50.0% Wake Forest 56 • 13-9  ### Player  ###################################	6 2nd 6 2nd , 4-5	half: 2 half: 4 half: 4 ACC Total FG-FGA	1-36 58. 1-12 33. 2-4 50. 3-Ptr FG-FGA 0-0	3% Gar 3% Gar 0% Gar FT-FTA 1-2	16 ne: 3 ne: ! ne: ! Ret	22 2-73 3-25 7-14 nounce Def	38 43 32 50 ds Tot	.8% .0% .0%	TP 5	A 1	TO 3	Blk 2	Sti 3	Min 32
Totals  FG % 1st Half: 11-37 29.7%  \$16 % 1st Half: 4-13 30.88  FT % 1st Half: 5-10 50.09  Wake Forest 56 ● 13-9  Player  Player  Illian Quinn  Il Elisa Penna	6 2nd 6 2nd , 4-5	half: 2 half: 4 half: 4 half: 4 Total FG-FG/I 2-7 1-8	1-36 58. 1-12 33. 2-4 50. 3-Ptr FG-FGA 0-0 1-5	3% Gar 3% Gar 0% Gar FT-FTA 1-2 0-0	ne: 3 ne: ! ne: ! Ret Off 3 1	22 2-73 3-25 7-14 sound Def 4	38 43 32 50 ds Tot 7	.8% .0% .0%	TP 5 3	A 1 3	TO 3 5	Blk 2	Sti 3	Min 32 24
Totals FG % 1st Half: 11-37 29.79 FG % 1st Half: 4-13 30.88 FT % 1st Half: 5-10 50.09 Wake Forest 56 • 13-9 Player 12 Milan Quinn 11 Elisa Penna 12 Amber Campbell	6 2nd 6 2nd 7 4-5	half: 2 half: 4 half: 4 half: 4 FG-FGA 2-7 1-8 1-6	1-36 58. 1-12 33. 2-4 50. 3-Ptr FG-FGA 0-0 1-5 0-0	3% Gar 3% Gar 0% Gar FT-FTA 1-2 0-0 2-2	Ret Off 3	22 2-73 3-25 7-14 sound Def 2 2	38 32 50 ds Tot 7 3	.8% .0% .0%	TP 5 3 4	A 1 3 3	TO 3 5 8	Blk 2 0 0	Stl 3 0 1	Min 32 24 25
Totals  F6 % 1st Half: 11-37 29.7%  F6 % 1st Half: 4-13 30.8%  F7 % 1st Half: 5-10 50.0%  Wake Forest 56 • 13-9  Player  22 Millan Quinn  13 Elisa Penna  12 Amber Campbell  4 Alex Sharp	6 2nd 6 2nd 7 4-5	ACC Total FG-FGA 2-7 1-8 1-6 4-12	3-Ptr FG-FGA 0-0 1-5 0-0 0-1	FT-FTA 1-2 0-0 2-2 0-0	16 ne: 3 ne: 1 ne: 1 0 1 4	22 2-73 3-25 7-14 sound Def 1 4 2 2 7	38 32 50 ds Tot 7 3 2	.8% .0% .0%	TP 5 3 4 8	A 1 3 3 1	TO 3 5 8 6	Blk 2 0 0 0	Sti 3 0 1 0	Min 32 24 25
Totals  Totals  Fig. 1st Half: 11-37 29.79  Fig. 6s 1st Half: 4-13 30.88  Fif % 1st Half: 5-10 50.09  Wake Forest 56 • 13-9  *** Player  12 Milan Quinn  13 Elisa Penna 12 Amber Campbell  14 Alex Sharp  5 Ariel Stephenson	6 2nd 6 2nd 7 4-5	i half: 2 d half: 4 d half: 4 f half: 4 FG-FGA 2-7 1-8 1-6 4-12 8-16	3-Ptr FG-FGA 0-0 1-5 0-0 0-1 2-4	FT-FTA 1-2 0-0 2-2 0-0 6-6	16 ne: 3 ne: 1 ne: 1 0 Ret 0ff 3 1 0 4 0	22 2-73 3-25 7-14 sound Def 4 2 2 7	38 32 50 ds Tot 7 3 2 11 2	.8% .0% .0%	TP 5 3 4 8 24	A 1 3 3 1 4	TO 3 5 8 6 3	Blk 2 0 0 0	Stl 3 0 1 0 1	Min 32 24 25 40 38
Totals  FG %; sit Helf: 11-37 29.78  FG %; sit Helf: 4-13 30.88  FT % 1st Helf: 4-13 30.88  FT % 1st Helf: 5-10 50.09  Wake Forest 56 • 13-9  *** Player  12 Milan Quinn  1 Elisa Penna  12 Amber Campbell  14 Alex Sharp  15 Ariel Stephenson  15 Clarisse Berranger	6 2nd 6 2nd 7 4-5	ACC Total FG-FGA 2-7 1-8 1-6 4-12	3-Ptr FG-FGA 0-0 1-5 0-0 0-1	FT-FTA 1-2 0-0 2-2 0-0	16 ne: 3 ne: 1 ne: 1 0 1 4	22 2-73 3-25 7-14 sound Def 1 4 2 2 7	38 32 50 ds Tot 7 3 2	.8% .0% .0%	TP 5 3 4 8	A 1 3 3 1	TO 3 5 8 6	Blk 2 0 0 0	Sti 3 0 1 0	Min 32 24 25
Totals  FG %s 1st Half: 11-37 29.7%  FG % 1st Half: 4-13 30.8%  FF %s 1st Half: 5-10 50.0%  Wake Forest 56 • 13-9  *** Player  12 Milan Quinn  13 Elisa Penna 12 Amber Campbell  14 Alex Sharp  5 Ariel Stephenson  55 Clarisse Berranger  15 Kortni Simmons	6 2nd 6 2nd 7 4-5	i half: 2 d half: 4 d half: 4 f half: 4 FG-FGA 2-7 1-8 1-6 4-12 8-16 0-0	3-Ptr FG-FGA 0-0 1-5 0-0 0-1 2-4 0-0	FT-FTA 1-2 0-0 2-2 0-0 6-6 0-0	16 ne: 3 ne: ! ne: 1 ne: 1 0 4 0 0	22 2-73 3-25 7-14 sound Def 2 2 7 2	38 32 50 ds Tot 7 3 2 11 2	.8% .0% .0%	TP 5 3 4 8 24 0	A 1 3 3 1 4 0	TO 3 5 8 6 3 0	Blk 2 0 0 0 1 1 0	Sti 3 0 1 0 1 0 0	Min 32 24 25 40 38
Totals  Totals  Totals  Total: 11-37 20-79  Total: 11-37 20-79  Total: 11-37  Tyra Whitehead	6 2nd 6 2nd 7 4-5	half: 2 half: 4 half:	3-Ptr FG-FGA 0-0 1-5 0-0 1-5 0-0 0-1 2-4 0-0 0-0	FT-FTA 1-2 0-0 2-2 0-0 6-6 0-0 1-4	16 ne: 3 ne: ! ne: 1 0	22 2-73 3-25 7-14 sound Def ' 4 2 2 7 2 1 0 3 3	38 43 32 50 ds Tot 7 3 2 11 2 1 1 4 4	.8% .0% .0% .0%	TP 5 3 4 8 24 0 3	A 1 3 3 1 4 0 1	TO 3 5 8 6 3 0	Blk 2 0 0 0 1 0 0 0	Sti 3 0 1 0 1 0 1 0 1	Min 32 24 25 40 38 3
Totals  Totals  Totals  To % 1at Helf: 4-13 30.88  To % 1at Helf: 4-13 30.88  To % 1at Helf: 4-13 30.88  Wake Forest 56 • 13-9  Player  22 Milan Quinn  12 Elisa Penna  24 Amber Campbell  24 Alex Sharp  5 Ariel Stephenson  5 Clarisse Berranger  5 Kortni Simmons  2 Tyra Whitehead	6 2nd 6 2nd 7 4-5	Half: 2 d half: 4 d half: 4 d half: 4 d half: 4 d half: 4 d half: 4 d half: 4 e half:	3-Ptr FG-FGA 0-0 1-5 0-0 0-0 0-0 0-0 0-0 0-0 0-0 0-0 0-0 0	FT-FTA 1-2 0-0 2-2 0-0 6-6 0-0 1-4 0-0 1-2	Ret Off 3 1 0 0 1 1 1 1 4	22 2-73 3-25 7-14 sounce Def ' 4 2 2 7 2 1 0 3 3	38 32 50 ds Tot 7 3 2 11 2 1 1 4 4 8	.8% .0% .0% .0%	TP 5 3 4 8 8 24 0 3 3 8 1	A 1 3 3 1 4 0 1 0 0	TO 3 5 8 6 3 0 1 2	Blk 2 0 0 0 1 0 0 0 0 0 0	Stil 3 0 1 1 0 1 2 0	Min 32 24 25 40 38 3 11 19 8
Totals  Totals	6 2nd 6 2nd 7 4-5	half: 2 half: 4 half:	3-Ptr FG-FGA 0-0 1-5 0-0 0-0 0-0 0-0 0-0 0-0 0-0 0-0 0-0 0	FT-FTA   1-2   0-0   2-2   0-0   6-6   0-0   1-4   0-0	Ret Off 3 1 0 0 1 1 1 1 4	22 2-73 3-25 7-14 sounce Def ' 4 2 2 7 2 1 0 3 3	38 43 32 50 ds Tot 7 3 2 11 2 1 1 4 4	.8% .0% .0% .0%	TP 5 3 4 8 8 24 0 3 3 8 1	A 1 3 3 1 4 0 1	TO 3 5 8 6 3 0 1 2	Blk 2 0 0 0 1 0 0 0 0 0	Stil 3 0 1 1 0 1 2	Min 32 24 25 40 38 3 11 19 8
Totals  Totals	6 2nd 6 2nd 7 4-5	Half: 2 d half: 4 d half: 4 d half: 4 d half: 4 d half: 4 d half: 4 d half: 4 e half:	1-36 58. 1-12 33. 2-4 50. 3-Ptr FG-FGA 0-0 1-5 0-0 0-1 2-4 0-0 0-0 0-0 0-0	3% Gar 3% Gar 3% Gar 3% Gar 3% Gar 1-2 0-0 2-2 0-0 6-6 0-0 1-4 0-0 1-2	Reb Off 3 1 0 0 1 1 1 1 1 1 1 1 1 1 1 1 1 1 1 1	22 2-73 3-25 7-14 sound Def ' 4 2 2 7 2 1 0 3 3 4 28	38 43 32 50 ds Tot 7 3 2 11 2 1 1 4 4 8 43	.8% .0% .0% .0%	TP 5 3 4 8 8 24 0 3 3 8 1	A 1 3 3 1 4 0 1 0 0	TO 3 5 8 6 3 0 1 2	Blk 2 0 0 0 1 0 0 0 0 0 0	Stil 3 0 1 1 0 1 1 2 0 0 8	Min 32 24 25 40 38 3 11 19 8
Totals	6 2nd 6 2nd 7 4-5	ACC Total FG-FGA 1-8 1-6 4-12 8-16 0-0 1-2 4-5 0-0 15 half: 1 half: 1 half: 1 half: 1	1-36 58. i-12 33. 2-4 50.  3-Ptr FG-FGA 0-0 1-5 0-0 0-1 2-4 0-0 0-0 0-0 3-10	FT-FTA 1-2 0-0 2-2 0-0 1-4 0-0 1-2 11-16 3% Gar 3% Gar	Ret 0 0 0 1 1 1 1 4 1 15	22 2-73 3-25 7-14 sound Def	38 43 32 50 ds Tot 7 3 2 11 2 1 1 4 4 8 43 33 33 33 33 33 33 33 33 33	.8% .0% .0% .0% .0% .0%	TP 5 3 4 8 8 24 0 3 3 8 1	A 1 3 3 1 4 0 1 0 0	TO 3 5 8 6 3 0 1 2	Blk 2 0 0 0 1 0 0 0 0 0 0	Stl 3 0 1 1 0 1 1 2 0 0 8	Min 32 24 25 40 38 3 11 19 8 200 Deadbal
Totals	6 2nd 6 2nd 7 4-5	ACC Total FG-FGA 1-8 1-6 4-12 8-16 0-0 1-2 4-5 0-0 15 half: 1 half: 1 half: 1 half: 1	1-36 58. 1-12 33. 2-4 50.  3-Ptr FG-FGA 0-0 1-5 0-0 0-1 2-4 0-0 0-0 0-0 0-0 1-1-1-2-4 0-0 0-0 0-0 0-0 0-0 0-0 0-0	FT-FTA 1-2 0-0 2-2 0-0 1-4 0-0 1-2 11-16 3% Gar 3% Gar	Reb Off 3 1 0 0 1 1 1 1 1 1 1 1 1 1 1 1 1 1 1 1	22 2-73 3-25 7-14 sound Def	38 43 32 50 ds Tot 7 3 2 11 2 1 1 4 4 8 43 33 33 33 33 33 33 33 33 33	.8% .0% .0% .0% .0% .0%	TP 5 3 4 8 8 24 0 3 3 8 1	A 1 3 3 1 4 0 1 0 0	TO 3 5 8 6 3 0 1 2	Blk 2 0 0 0 1 0 0 0 0 0 0	Stl 3 0 1 1 0 1 1 2 0 0 8	Min 32 24 25 40 38 3 11 19 8
Totals  FO % 1st Haft 11-37 29.79  FO % 1st Haft 4-13 20.89  FO % 1st Haft 4-13 20.89  FO % 1st Haft 4-13 20.89  Wake Forest 56 • 13-9  12 Milan Quinn  12 Milan Quinn  13 Hisa Penna  14 Milan Quinn  15 Ariel Stephenson  16 Clarisse Berranger  16 Vortu Simmons  16 Vortu Simmons  16 Vortu Simmons  17 Totals  To	f f g g g g g g g g g g g g g g g g g g	half: 2 half: 4 half:	1-36 S8. i-12 33. 2-4 50.  3-Ptr FG-FGA 0-0 1-5 0-0 0-1 2-4 0-0 0-0 0-0 3-10 1-26 42. 1-3 33. on Feck	FT-FTA 1-2 0-0 2-2 0-0 6-6 0-0 1-4 0-0 1-2 11-16 3% Gar 3%	Ret 0 0 0 1 1 1 1 4 1 15	22 2-73 3-25 7-14 sound Def	38 43 32 50 ds Tot 7 3 2 11 2 1 1 4 4 8 43 33 33 33 33 33 33 33 33 33	.8% .0% .0% .0% .0% .0%	TP 5 3 4 8 8 24 0 3 3 8 1	A 1 3 3 1 4 0 1 0 0	TO 3 5 8 6 3 0 1 2	Blk 2 0 0 0 1 0 0 0 0 0 0	Stl 3 0 1 1 0 1 1 2 0 0 8	Min 32 24 25 40 38 3 11 19 8 200 Deadbal
Totals  FG % 1st Haft 11-37 29.7%  FG % 1st Haft 4-13 20.8%  FG % 1st Haft 4-13 20.8%  FG % 1st Haft 4-13 20.8%  Wake Forest 56 • 13-9  20 Milan Quinn  21 Milan Quinn  22 Amber Campbell  24 Alex Shaps  55 Ariel Stephenson  55 Clarisse Berranger  55 Ariel Stephenson  75 Clarisse Berranger  56 76 1st Haft 10-30 33.3%  FG % 1st Haft 12-7 28.6%  FG % 1st Haft 2-7 28.6%	f f g g g g g g g g g g g g g g g g g g	half: 2 half: 4 half:	1-36 S8. i-12 33. 2-4 50.  3-Ptr FG-FGA 0-0 1-5 0-0 0-1 2-4 0-0 0-0 0-0 3-10 1-26 42. 1-3 33. on Feck	FT-FTA 1-2 0-0 2-2 0-0 6-6 0-0 1-4 0-0 1-2 11-16 3% Gar 3%	Ret 0 0 0 1 1 1 1 4 1 15	22 2-73 3-25 7-14 sound Def	38 43 32 50 ds Tot 7 3 2 11 2 1 1 4 4 8 43 33 33 33 33 33 33 33 33 33	.8% .0% .0% .0% .0% .0%	TP 5 3 4 8 8 24 0 3 3 8 1	A 1 3 3 1 4 0 1 0 0	TO 3 5 8 6 3 0 1 2	Blk 2 0 0 0 1 0 0 0 0 0 0	Stl 3 0 1 1 0 1 1 2 0 0 8	Min 32 24 25 40 38 3 11 19 8 200 Deadbal
Totals  FG % 1st Haft 11-37 29.7%  FG % 1st Haft 4-13 20.8%  FG % 1st Haft 4-13 20.8%  FG % 1st Haft 4-13 20.8%  Wake Forest 56 • 13-9  20 Milan Quinn  21 Milan Quinn  22 Amber Campbell  24 Alex Shaps  55 Ariel Stephenson  55 Clarisse Berranger  55 Ariel Stephenson  75 Clarisse Berranger  56 76 1st Haft 10-30 33.3%  FG % 1st Haft 12-7 28.6%  FG % 1st Haft 2-7 28.6%	f f g g g g g g g g g g g g g g g g g g	half: 2 half: 4 half:	1-36 S8. i-12 33. 2-4 50.  3-Ptr FG-FGA 0-0 1-5 0-0 0-1 2-4 0-0 0-0 0-0 3-10 1-26 42. 1-3 33. on Feck	FT-FTA 1-2 0-0 2-2 0-0 6-6 0-0 1-4 0-0 1-2 11-16 3% Gar 3%	Ret 0 0 0 1 1 1 1 4 1 15	22 2-73 3-25 7-14 sound Def	38 43 32 50 ds Tot 7 3 2 11 2 1 1 4 4 8 43 33 33 33 33 33 33 33 33 33	.8% .0% .0% .0% .0% .0%	TP 5 3 4 8 8 24 0 3 3 8 1	A 1 3 3 1 4 0 1 0 0	TO 3 5 8 6 3 0 1 2	Blk 2 0 0 0 1 0 0 0 0 0 0	Stl 3 0 1 1 0 1 1 2 0 0 8	Min 32 24 25 40 38 3 11 19 8 200 Deadbal
Totals  FO % 1st Haft 11-37 29.79  FO % 1st Haft 4-13 20.89  FO % 1st Haft 4-13 20.89  FO % 1st Haft 4-13 20.89  Wake Forest 56 • 13-9  12 Milan Quinn  12 Milan Quinn  12 Milan Quinn  13 Milan Quinn  15 Korth Simmons  24 Arriel Stephenson  55 Clarisse Berranger  15 Korth Simmons  25 Tyra Whitehlead  16 W 1st Haft 10-30 33.79  FO % 1st Haft 10-30 33.79  FF % 1st Haft 10-30 33.79  FF % 1st Haft 9-10 9.00	f f 2nu f 6 2nu f 6 2nu f 6 2nu f 7 9 9 9 9	ACC Total FG-FG8 2-7 1-8 1-6 4-12 8-16 0-0 1-2 4-5 0-0 21-56 half: 1	1-36 58. i-12 33. i-12 33. 2-4 50.  3-Ptr FG-FGA 0-0 1-5 0-0 0-1 2-4 0-0 0-0 0-0 0-0 1-26 42. i-3 33. on Feck rest-None	3% Gar 3% Gar 0% Gar 1-2 0-0 2-2 0-0 6-6 0-0 1-4 0-0 1-2 11-16 3% Gar 3% Gar	Ret 0 0 0 1 1 1 1 4 1 15	22 2-73 3-25 7-14 sound Def ' 4 2 2 7 2 1 0 3 3 4 4 2 8 8 1-56 3-10 1-16	38 43 32 50 ds Tot 7 3 2 11 2 1 1 4 4 4 4 8 4 3 3 6 8 6 8 6 8 6 8 8 8 8 8 8 8 8 8 8 8 8 8	.8% .0% .0% .0% .0% .0% .0% .1 .5 .5% .0% .8%	TP 5 3 4 8 8 24 0 3 3 8 1 56	A 1 3 3 1 4 0 1 1 0 0 0	TO 3 5 8 6 3 0 1 2 1	Bik 2 0 0 0 1 0 0 0 0 3	Stil 3 0 1 1 0 1 1 2 0 0 8 R	Min 32 24 25 40 38 3 11 19 8 200 Deadbal
Totals  FO % 1st Haft 11-37 29.79  FO % 1st Haft 4-13 20.89  FO % 1st Haft 4-13 20.89  FO % 1st Haft 4-13 20.89  Wake Forest 56 • 13-9  12 Milan Quinn  12 Milan Quinn  13 Hisa Penna  14 Milan Quinn  15 Ariel Stephenson  16 Clarisse Berranger  16 Vortu Simmons  16 Vortu Simmons  16 Vortu Simmons  17 Totals  To	f r g g g g g g g g g g g g g g g g g g	half: 2 half: 4 half: 4 half: 4 half: 4 half: 4 half: 4 1-6 4-12 8-16 0-0 1-2 4-5 0-0 21-56 d half: 1 half: 1 half: 1 half: 1 half: 4	1-36 58. 1-12 33. 2-4 50.  3-Ptr FG-FGA 0-0 1-5 0-0 1-5 0-0 0-1 2-4 0-0 0-0 0-0 3-10 1-26 42. 1-3 33. 2-6 33. on Feck	3% Gar 3% Gar 0% Gar 1-2 0-0 2-2 0-0 6-6 0-0 1-4 0-0 1-2 11-16	Ret 0 0 0 1 1 1 1 4 1 15	22 2-73 3-25 7-14 sound Def	38 43 32 50 ds Tot 7 3 2 11 2 1 1 4 4 4 4 8 4 3 3 6 8 6 8 6 8 6 8 8 8 8 8 8 8 8 8 8 8 8 8	.8% .0% .0% .0% .0% .0% .0 .0 .0 .0 .0 .0 .0 .0 .0 .0 .0 .0 .0	TP 5 3 4 4 8 24 0 3 8 1 56	A 1 3 3 1 4 4 0 0 1 0 0 0 0 0 0 0	TO 3 5 8 6 3 0 1 2 1	Bik 2 0 0 0 1 0 0 0 0 3	Stil 3 0 1 1 0 1 1 2 0 8 8 I R	Min 32 24 25 40 38 3 11 19 8 200 Deadbal

00															
00			Total	3-Ptr		Reb	ound	s							
	Player		FG-FGA	FG-FGA	FT-FTA	Off I	Def 1	ot	PF	TP	Α	TO	Blk	Stl	Min
	Keyanna Harris	f	0-2	0-0	0-0	0	1	1	4	0	0	2	1	0	- 8
20	Keyona Haves	f	7-11	1-1	2-3	0	3	3	3	17	0	3	1	1	30
30	Erykah Davenport	c	3-6	0-0	3-5	1	4	5	4	9	0	1	2	2	23
03	Jessica Thomas	g	6-15	2-7	2-3	0	1	1	0	16	2	5	0	1	38
23	Adrienne Motley	9	4-11	0-1	1-2	0	0	0	4	9	3	1	0	2	32
01	Laura Cornelius		0-3	0-2	0-0	0	3	3	3	0	2	4	0	0	26
04	Shaneese Bailey		1-3	0-0	4-4	1	1	2	3	6	0	1	0	0	10
12	Sarah Mortensen		2-2	2-2	0-0	1	1	2	0	6	0	0	0	0	6
21	Emese Hof		1-6	0-0	2-2	2	3	5	4	4	0	1	1	0	18
25	Khaila Prather		2-2	0-0	0-1	1	1	2	3	4	0	0	0	2	9
	Team					4	3	7							
	Totals		26-61	5-13	14-20	10	21 :	31	28	71	7	18	5	8	200
	% 1st Half: 2-6 33.3% % 1st Half: 4-7 57.1%	2nd	half: 10	3-7 42.9 3-13 76.9	9% Gan	ne: 2 ne: 5 ne: 1	-13		5%						
#5,	% 1st Half: 4-7 57.1%  /5 Florida State 80 •	2nd	half: 10 half: 10 -2, 10-: Total	3-7 42.9 0-13 76.9 1 ACC 3-Ptr	9% Gan 9% Gan	ne: 5	i-13 4-20 ound	38. 70.	.5% .0%	Tol		TO	DIII	R	ebound 4
#5,	% 1st Half: 4-7 57.1%  /5 Florida State 80 •  Player	200	half: 10 half: 10 -2, 10-: Total FG-FGA	3-7 42.9 3-13 76.9 <b>1 ACC</b> 3-Ptr FG-FGA	9% Gan 9% Gan	Reb	i-13 4-20 ound Def 1	38. 70. s	.5% .0% PF	TP		TO		Stl	ebound: 4 Min
#5,	% 1st Haif: 4-7 57.1%  /5 Florida State 80 •  Player  Shakayla Thomas	2nd	half: 10 -2, 10-: Total FG-FGA 8-17	3-7 42.9 0-13 76.9 <b>1 ACC</b> 3-Ptr FG-FGA 0-0	9% Gan 9% Gan FT-FTA 3-9	Reb Off I	i-13 4-20 ound Def 1	38. 70. s ot	.5% .0% PF 2	19	2	2	1	Stl 0	Min 29
#5, #8 20 23	% 1st Half: 4-7 57.1%  /5 Florida State 80 •  Player  Shakayla Thomas  Ivey Slaughter	2nd	half: 10 -2, 10-: Total FG-FGA 8-17 3-5	3-7 42.9 3-13 76.9 1 ACC 3-Ptr FG-FGA 0-0 0-1	9% Gan 9% Gan FT-FTA 3-9 5-6	Reb Off I	i-13 4-20 ound oef 1 2 3	38. 70. s ot 2	.5% .0% PF 2 4	19 11	0	2	1	Sti 0	Min 29
#5, 20 23	% 1st Half: 4-7 57.1%  /5 Florida State 80   Player  Shakayla Thomas  Ivey Slaughter  Leticia Romero	2nc	half: 10 -2, 10-: Total FG-FGA 8-17 3-5 3-5	3-7 42.9 0-13 76.9 1 ACC 3-Ptr FG-FGA 0-0 0-1 1-2	9% Gan 9% Gan FT-FTA 3-9 5-6 2-2	Reb Off I 0 3	ound 0ef 1 2 3	38. 70. s ot 2 6 7	PF 2 4 4	19 11 9	0	2 3 2	1 1	Stl 0 0 2	Min 29 20 24
#5, 20 23 10	% 1st Half: 4-7 57.1%  /5 Florida State 80 •  Player  Shakayla Thomas  Ivey Slaughter  Leticia Romero  Brittany Brown	2nd	half: 10 -2, 10-: Total FG-FGA 8-17 3-5 3-5 4-9	3-7 42.9 0-13 76.9 1 ACC 3-Ptr FG-FGA 0-0 0-1 1-2 1-4	9% Gan 9% Gan 9% Gan 79 5-6 2-2 4-6	Reb Off I	ound 0ef 1 2 3 4	38. 70. s ot 2 6 7 4	PF 2 4 4 1	19 11 9 13	2 0 1 6	2 3 2 4	1 1 1 0	Stl 0 0 2 2 2	Min 29 20 24 35
#5, 20 23 10 12	% 1st Half: 4-7 57.1%  /5 Florida State 80 •  Player  Shakayla Thomas  Ivey Slaughter  Leticia Romero  Brittany Brown  Imani Wright	2nc	Page 16 1 1 1 1 1 1 1 1 1 1 1 1 1 1 1 1 1 1	3-7 42.9 3-7 42.9 3-13 76.9 1 ACC 3-Ptr FG-FGA 0-0 0-1 1-2 1-4 2-3	FT-FTA 3-9 5-6 2-2 4-6 1-3	Reb Off I 0 3 3 0	ound 0ef 1 2 3 4 4	38. 70. s ot 2 6 7 4 3	PF 2 4 4 1 4	19 11 9 13 9	2 0 1 6 0	2 3 2 4 5	1 1 1 0	Stl 0 0 2 2 0	Min 29 20 24 35 35
#5, 20 23 10 12 32	% 1st Half: 4-7 57.1% /5 Florida State 80 •  Player Shakayla Thomas Ivey Slaughter Lettica Romero Brittany Brown Imani Wright Maria Conde	2nd	Total FG-FGA 8-17 3-5 3-5 4-9 3-8 0-4	3-7 42.9 3-7 42.9 3-13 76.9 1 ACC 3-Ptr FG-FGA 0-0 0-1 1-2 1-4 2-3 0-1	FT-FTA 3-9 5-6 2-2 4-6 1-3 0-0	Reb Off I 0 3 3 0 0	ound 0ef 1 2 3 4 4 4 3	38. 70. s ot 2 6 7 4 3 1	PF 2 4 4 1 4 3	19 11 9 13 9	2 0 1 6 0	2 3 2 4 5	1 1 1 0 1	Stl 0 0 2 2 0 2	Min 29 20 24 35 35 20
#5, 20 23 10 12 32 11 25	% 1st Half: 4-7 57.1%  /5 Florida State 80 •  Player  Shakayla Thomas  Ivey Slaughter  Leticia Romero  Brittany Brown  Imani Wright	2nd	Page 16 1 1 1 1 1 1 1 1 1 1 1 1 1 1 1 1 1 1	3-7 42.9 3-7 42.9 3-13 76.9 1 ACC 3-Ptr FG-FGA 0-0 0-1 1-2 1-4 2-3	FT-FTA 3-9 5-6 2-2 4-6 1-3	Reb Off I 0 3 3 0	ound Def 1 2 3 4 4 4 3 1	38. 70. s ot 2 6 7 4 3	PF 2 4 4 1 4	19 11 9 13 9	2 0 1 6 0	2 3 2 4 5	1 1 1 0	Stl 0 0 2 2 0	Min 29 20 24 35 35
#5, 200 223 100 112 332 111 225 550	% 1st Half: 4-7 57.1% /5 Florida State 80 •  Player Shakayla Thomas Ivey Slaughter Leticia Romero Brittany Brown Imani Wright Maria Conde Ama Deqbeon	2nd	Total FG-FGA 8-17 3-5 3-5 4-9 3-8 0-4 0-1	3-7 42.9 3-7 42.9 3-13 76.9 1 ACC 3-Ptr FG-FGA 0-0 0-1 1-2 1-4 2-3 0-1 0-0	FT-FTA 3-9 5-6 2-2 4-6 1-3 0-0 0-0	Reb Off I 0 3 3 0 0	ound Def 1 2 3 4 4 4 3 1	38. 70. s ot 2 6 7 4 3 1	PF 2 4 4 1 4 3 3 3	19 11 9 13 9 0	2 0 1 6 0 1	2 3 2 4 5 0	1 1 1 0 1 0	Stl 0 0 2 2 0 2 0	Min 29 20 24 35 35 20 9
#5, 20 23 10 12 32 11 25	% Ist Half: 4-7 57.1% /5 Florida State 80 •  Player Shakayla Thomas Ivey Slaughta Ivey Slaughta Ivey Slaughta Ivey Slaughta Maria Conde Ama Deqbeon Chatrice White	2nd	Total FG-FGA 8-17 3-5 3-5 4-9 3-8 0-4 0-1	3-7 42.9 3-7 42.9 3-13 76.9 1 ACC 3-Ptr FG-FGA 0-0 0-1 1-2 1-4 2-3 0-1 0-0	FT-FTA 3-9 5-6 2-2 4-6 1-3 0-0 0-0	Reb Off I 0 3 3 0 0 0 5 4	ound Def 1 2 3 4 4 3 1 0 9	38. 70. s ot 2 6 7 4 3 1 0 14 5	PF 2 4 4 1 4 3 3 3	19 11 9 13 9 0 0 19	2 0 1 6 0 1	2 3 2 4 5 0 1	1 1 1 0 1 0	Stl 0 0 2 2 0 2 0	Min 29 20 24 35 35 20 9 28
#5, 20 23 10 12 32 11 25 50 FG 3FG FT	% ist Half: 4-7 57.1% /5 Florida State 80 • Player Shakayla Thomas Ivey Slaughter Ivey Slaughter Extra Maria Conde Ama Deqbeon Chatrice White Team % ist Half: 3-32 40.6% % ist Half: 3-31 45.5% % ist Half: 3-31 65.2%	f f g g g g g	FG-FGA 8-17 3-5 3-5 4-9 3-8 0-4 4-9 25-58 5 half: 12 6 half: 16 6 half: 16 6 ualani Sp	3-7 42.5 1-13 76.9 1 ACC 3-Ptr FG-FGA 0-0 0-1 1-2 1-4 2-3 0-1 0-0 1-3 5-14 5-14 2-26 46.2 0-3 0.6 5-23 69.6 urlock	FT-FTA 3-9 5-6 2-2 4-6 1-3 0-0 10-10 25-36 25-36 Gan	Reb Off I 0 3 3 0 0 0 5 4	ound Def 1 2 3 4 4 3 1 0 9 1 27	38. 70. s ot 2 6 7 4 3 1 0 14 5 42 43. 35.	PF 2 4 4 1 1 4 3 3 2 23 1.1% 7.7%	19 11 9 13 9 0 0 19	2 0 1 6 0 1 0	2 3 2 4 5 0 1	1 1 0 1 0 1 1	Stl 0 0 2 2 0 0 0 6	Min 29 20 24 35 35 20 9 28
#5, 20 23 10 12 32 11 25 50 FG 3FG FT Offici fech	% ist leaf. 4-7 57.1% / 57.1%	f f g g g g	half: 10   half: 10	3-7 42.9 -13 76.9 1 ACC 3-Ptr FG-FGA 0-0 0-1 1-2 1-4 2-3 0-1 0-0 1-3 5-14 2-26 46.2 3-3 0.0 5-23 69.6 urlock	FT-FTA 3-9 5-6 1-3 0-0 10-10 25-36 Gan FT-FTA 3-9 5-6 6-7 6-7 6-7 6-7 6-7 6-7 6-7 6-7 6-7 6	Reb Off I 0 3 3 0 0 0 0 5 4 15	ound Def 1 2 3 4 4 3 1 0 9 1 27	38. 70. s ot 2 6 7 4 3 1 0 14 5 42 43. 35.	PF 2 4 4 1 1 4 3 3 2 23 1.1% 7.7%	19 11 9 13 9 0 0 19	2 0 1 6 0 1 0 0	2 3 2 4 5 0 1	1 1 1 0 1 1 0 1 1 1	Stl 0 0 2 2 0 0 0 6	Min 29 20 24 35 35 20 9 28 200 Deadball ebounds
#5, 20 23 10 12 32 11 25 50 FG 3FG FT Offici fech Atter	% ist half: 4-7 57.1%  5 Florida State 80 •  Player  Shakayla Thomas  Leve Slaughter  Lettica Romero  Brittany Brown  Imani Wright  Maria Conde  Ama Deobeon  Chatrice White  Totali  % Ist half: 13-32 40.6%  % Ist half: 51-1 45.9%  ist half: 51-1 45.9%  labit Mark Zentz, Karen Pren  labit Mark Zentz, Karen	f f g g g g	half: 10   half: 10	3-7 42.9 -13 76.9 1 ACC 3-Ptr FG-FGA 0-0 0-1 1-2 1-4 2-3 0-1 0-0 1-3 5-14 2-26 46.2 -3 0.5 -2 3 69.6 urlock rida State-	FT-FTA 3-9 5-6 2-2 4-6 1-3 0-0 10-10 25-36 25-36 Gan	Reb Off I 0 3 3 0 0 0 0 5 4 15	ound Def 1 2 3 4 4 3 1 0 9 1 27	38. 70. 2 6 7 4 3 1 0 14 5 42 43. 35. 69.	PF 2 4 4 1 1 4 3 3 2 2 23 1% 7% 4%	19 11 9 13 9 0 0 19	2 0 1 6 0 1 0 0	2 3 2 4 5 0 1 1	1 1 1 0 1 0 1 1 6	Stl 0 0 2 2 0 0 0 6 I R	Min 29 20 24 35 35 20 9 28 200 Deadball ebounds

	icial Basketball Box		e Gai	ne Tota	als Fi	nal s	Stat	isti	cs						
Virginia vs #16/17 Miami 02/09/17 7:02 p.m. at Watsco Center (Coral Gables, Fla.)															
02,															
Vir	ginia 52 • 15-9, 4-7	ACC													
			Total	3-Ptr			oun								
2.2	Player				FT-FTA				PF	TP		TO			
21	Lauren Moses	f	6-17	0-0	0-2	3		10	3	12	1	4	3	2	28
04	Dominique Toussaint	9	2-5	0-2	1-2	0	5	5	4	5	1	4	1	1	24
12	Breyana Mason	9	5-15	1-5	0-0	0	0	0	2	11	7	2	0	1	39
13	Jocelyn Willoughby	9	3-7	0-0	1-3	3	4	7	5	7	1	4	0	2	29
23	Aliyah Huland El	9	0-6	0-2	0-0	0	2	2	2	0	0	1	0	0	24
10	J'Kyra Brown		5-12	4-9	1-2					15	1			2	29
14	Lisa Jablonowski		0-1	0-0	0-0	1	0	1	0	0	0	0	0	0	10
30	Felicia Aiyeotan		1-1	0-0	0-0	0	0	0	0	2	0	4	0	0	7
32	Mone Jones		0-0	0-0	0-0	0	1	1	1	0	1	0	0	0	10
	Team		22-64	5-18	3-9	6	3	9	24			1	4	_	200
	Totals		22-64	5-18	3-9	15	24	39	21	52	12	23	4	8	200
	% 1st Half: 8-25 32.0%		half: 14			ne: 2			.4%						Deadball
	% 1st Half: 2-6 33.3%			-12 25.0 -9 33.3		ne: :	3-9		.8%					P	ebounds 5.1
FI	% 1st Half: 0-0 0.0%	2no	d half: 3	-9 33.3	1% Gan	ne:	3-9	33.	.3%						3,1
#16/17 Miami 63 • 18-6. 7-5 ACC															
***	0, 1, 1,10,111 05 - 10	٠, ,	Total	3-Ptr		Dah	oun	de							
	Plaver				FT-FTA		Def '		PF	TP	Α	то	DII	Сн	Min
00	Kevanna Harris	f	3-7	0-2	2-2	2	3	5	0	8	1	3	0	5	22
20	Keyona Haves	f	7-11	0-0	0-0	5		13	4	14	2	4	0	3	31
30	Ervkah Davenport		3-5	0-0	0-0	0	1	1	2	6	0	3	2	1	25
03	Jessica Thomas	g	5-13	1-6	4-8	0	5	5	0	15	3	3	0	1	38
23	Adrienne Motlev	9	6-12	2-5	1-5	2	4	6	5	15	1	3	1	2	32
01	Laura Cornelius	q	0-12	0-2	0-2	0	2	2	0	0	2	2	0	2	22
04	Shaneese Bailey		1-2	0-0	3-4	0	1	1	0	5	0	0	0	0	9
12	Sarah Mortensen		0-0	0-0	0-0				0	0	0	0	0	0	3
12															
	Emone Hef					0	0	0							
21	Emese Hof		0-1	0-0	0-0	0	1	1	1	0	0	0	0	2	9
21 25	Khaila Prather					0	1	1 2				0			
	Khaila Prather Team		0-1 0-2	0-0	0-0	0	1 2	1 2 5	1	0	0	0	0	0	9
	Khaila Prather Team Totals	_	0-1 0-2 25-58	0-0 0-0 3-15	0-0 0-0 10-22	0	1 2	1 2	1	0	0	0	0	2	9
25 FG	Khaila Prather Team Totals % 1st Half: 12-29 41.4%		0-1 0-2 25-58 half: 13	0-0 0-0 3-15	0-0 0-0 10-22	0 1 3 13	1 2 28 5-58	1 2 5 41	1 1 1 1 3 .1%	0	0	0	0	2 0 16	9 9 200 Deadball
25 FG 3FG	Khaila Prather Team Totals  % 1st Half: 12-29 41.4% % 1st Half: 1-7 14.3%	2no	0-1 0-2 25-58 half: 13 half: 2	0-0 0-0 3-15 -29 44.8 -8 25.0	0-0 0-0 10-22 % Gan	0 1 3 13	1 2 28 5-58 3-15	1 2 5 41 43 20	1 1 13 .1%	0	0	0	0	2 0 16	9 9 200 Deadball sebounds
25 FG 3FG	Khaila Prather Team Totals % 1st Half: 12-29 41.4%	2no	0-1 0-2 25-58 half: 13	0-0 0-0 3-15 -29 44.8 -8 25.0	0-0 0-0 10-22 % Gan	0 1 3 13	1 2 28 5-58 3-15	1 2 5 41 43 20	1 1 13 .1%	0	0	0	0	2 0 16	9 9 200 Deadball
25 FG 3FG FT	Khaila Prather Team Totals '% 1st Haif: 12-29 41.4'% % 1st Haif: 1-7 14.3'% % 1st Haif: 1-3 33.3'% ials: Billy Smith, Bruce Mor	2no 2no ris, Je	0-1 0-2 25-58 1 half: 13 1 half: 2 1 half: 9	0-0 0-0 3-15 -29 44.8 -8 25.0 -19 47.4	0-0 0-0 10-22 % Gan	0 1 3 13	1 2 28 5-58 3-15	1 2 5 41 43 20	1 1 13 .1%	0	0	0	0	2 0 16	9 9 200 Deadball sebounds
25 FG 3FG FT Office Tech	Khaila Prather Team Totals  % 1st Half: 12-29 41.4% % 1st Half: 1-7 14.3% % 1st Half: 1-3 33.3% clials: Billy Smith, Bruce Mor	2no 2no ris, Je	0-1 0-2 25-58 1 half: 13 1 half: 2 1 half: 9	0-0 0-0 3-15 -29 44.8 -8 25.0 -19 47.4	0-0 0-0 10-22 % Gan	0 1 3 13	1 2 28 5-58 3-15	1 2 5 41 43 20	1 1 13 .1%	0	0	0	0	2 0 16	9 9 200 Deadball sebounds
25 FG 3FG FT Office Tech	Khaila Prather Team Totals '% 1st Haif: 12-29 41.4'% % 1st Haif: 1-7 14.3'% % 1st Haif: 1-3 33.3'% ials: Billy Smith, Bruce Mor	2no 2no ris, Je	0-1 0-2 25-58 1 half: 13 1 half: 2 1 half: 9	0-0 0-0 3-15 -29 44.8 -8 25.0 -19 47.4	0-0 0-0 10-22 % Gan	0 1 3 13	1 2 28 5-58 3-15	1 2 5 41 43 20	1 1 13 .1%	0	0	0	0	2 0 16	9 9 200 Deadball sebounds
PG 3FG FT Office Tech Atter	Khaila Prather Team Totals % 1st Half: 12-29 41.4% % 1st Half: 1-7 14.3% % 1st Half: 1-3 33.3% kilals: Billy Smith, Bruce Mor inical fouls: Virginia-None. (indance: 1008	2no 2no ris, Je	0-1 0-2 25-58 1 half: 13 1 half: 2 1 half: 9	0-0 0-0 3-15 -29 44.8 -8 25.0 -19 47.4 h	0-0 0-0 10-22 % Gan	0 1 3 13	1 2 28 5-58 3-15	1 2 5 41 43 20	1 1 13 .1%	0	9	0	4	2 0 16	9 9 200 Deadball sebounds
FG 3FG FT Office Tech Atter	Khaila Prather Team Totals % 1st Half: 12-29 41.4% % 1st Half: 1-7 14.3% % 1st Half: 1-3 33.3% tials: Billy Smith, Bruce Mornical fouls: Virginia-None. indance: 1008 re by periods	2nd 2nd ris, Je #16/1	0-1 0-2 25-58 1 half: 13 1 half: 2 1 half: 9 ffery Smit 7 Miami-N	0-0 0-0 3-15 -29 44.8 -8 25.0 -19 47.4 h lone.	0-0 0-0 10-22 % Gan % Gan % Gan	0 1 3 13	1 2 28 5-58 3-15 0-22	1 2 5 41 43 20 45	1 1 13 .1% .0% .5%	0 0 63	9	0 0 3 21	0 1 4	2 0 16	9 9 200 Deadball ebounds 7
25 FG 3FG FT Offic Tech Atter	Khaila Prather Team Totals 7totals % 1st Hellf: 12-29 41.4% % 1st Hellf: 1-7 14.3% % 1st Hellf: 1-7 14.3% % 1st Hellf: 1-8 33.3% ials: Billy Smith, Bruce Mornical fouls: Virginia-None. ( ndance: 1008 re by periods inite	2nd 2nd ris, Je #16/1 1st	0-1 0-2 25-58 3 half: 13 4 half: 2 4 half: 9- 6 13	0-0 0-0 3-15 -29 44.8 -8 25.0 19 47.4 hoone.	0-0 0-0 10-22 % Gan % Gan Total 52	0 1 3 13 ne: 2 ne: 3	1 2 28 5-58 3-15 0-22 Point VA	1 2 5 41 43 20 45	1 1 13 .1% .0% .5%	0 0 63	9	0 0 3 21	0 1 4	2 0 16 R	9 9 9 200 Deadball lebounds 7
25 FG 3FG FT Offic Tech Atter	Khaila Prather Team Totals % 1st Half: 12-29 41.4% % 1st Half: 1-7 14.3% % 1st Half: 1-3 33.3% tials: Billy Smith, Bruce Mornical fouls: Virginia-None. indance: 1008 re by periods	2no 2no ris, Je #16/1	0-1 0-2 25-58 3 half: 13 3 half: 2 4 half: 9- 6 ffery Smit 7 Miami-N	0-0 0-0 3-15 -29 44.8 -8 25.0 19 47.4 h lone.	0-0 0-0 10-22 % Gan % Gan % Gan	0 1 3 13 ne: 2 ne: 3	1 2 28 5-58 3-15 0-22	1 2 5 41 43 20 45	1 1 13 .1% .0% .5%	0 0 63	9	0 0 3 21	0 1 4	2 0 16	9 9 200 Deadball ebounds 7
FG 3FG FT Office Tech Atter	Khaila Prather Team Totals 7totals % 1st Hellf: 12-29 41.4% % 1st Hellf: 1-7 14.3% % 1st Hellf: 1-7 14.3% % 1st Hellf: 1-8 33.3% ials: Billy Smith, Bruce Mornical fouls: Virginia-None. ( ndance: 1008 re by periods inite	ist 12 12 13 13 13 13 13 13 13 13 13 13 13 13 13	0-1 0-2 25-58 d half: 13 d half: 2 d half: 9- ffery Smit 7 Miami-N 2nd 3rd 6 13 5 15	0-0 0-0 3-15 -29 44.8 -8 25.0 19 47.4 hoone.	0-0 0-0 10-22 % Gan % Gan Total 52	0 1 3 13 ne: 2 ne: 3	1 2 28 5-58 3-15 0-22 Point VA	1 2 5 41 43 20 45	1 1 13 .1% .0% .5%	0 0 63	9	0 0 3 21 2nd hance 9 10	0 1 4	2 0 16 In	9 9 9 200 Deadball lebounds 7





#### Miami Player High/Low Analysis (as of Feb 12, 2017) All games

#### **Miami - INDIVIDUAL GAME HIGHS**

Points	24		Jessica Thomas vs North Carolina (01/26/17)
i dires	24		Laura Cornelius at Pittsburgh (01/02/17)
	23		Keyona Hayes at #9/10 Ohio State (12/01/16)
	22		Adrienne Motley at FIU (12/16/16)
	22		Laura Cornelius vs Texas Tech (11/27/16)
Field Goals Made	9		Keyona Hayes at #9/10 Ohio State (12/01/16)
	8		Jessica Thomas at Wake Forest (02/02/17)
	8		Jessica Thomas vs North Carolina (01/26/17)
	8		Keyona Hayes at RV/#23 NC State (01/05/17)
	8		Laura Cornelius at Pittsburgh (01/02/17)
	8		Adrienne Motley vs Maine (12/20/16)
	8		Adrienne Motley at FIU (12/16/16)
	8		Laura Cornelius vs Texas Tech (11/27/16)
Field Goal Att.	20		Jessica Thomas at Wake Forest (02/02/17)
	19		Adrienne Motley at #19/19 Kentucky (11/11/16)
FG Pct (min 5 made)	1.000	(8-8)	Laura Cornelius at Pittsburgh (01/02/17)
,	1.000	(5-5)	Erykah Davenport vs Charlotte (11/16/16)
3-Point FG Made	6	, ,	Laura Cornelius at Pittsburgh (01/02/17)
	6		Laura Cornelius vs Texas Tech (11/27/16)
3-Point FG Att.	11		Adrienne Motley at #19/19 Kentucky (11/11/16)
	10		Laura Cornelius vs Texas Tech (11/27/16)
3-Pt FG Pct (min 2 made)	1.000	(6-6)	Laura Cornelius at Pittsburgh (01/02/17)
,	1.000	(3-3)	Adrienne Motley vs Maine (12/20/16)
	1.000	(3-3)	Sarah Mortensen at FIU (12/16/16)
	1.000	(2-2)	Sarah Mortensen at #5/5 Florida State (02/06/17)
	1.000	(2-2)	Keyanna Harris at #9/10 Ohio State (12/01/16)
Free Throws Made	13	,	Jessica Thomas at St. John's (11/20/16)
	7		Jessica Thomas vs North Carolina (01/26/17)
	7		Jessica Thomas vs #15/16 Virginia Tech (01/11/17)
	7		Jessica Thomas vs Old Dominion (12/04/16)
	7		Jessica Thomas at #9/10 Ohio State (12/01/16)
Free Throw Att.	15		Jessica Thomas at St. John's (11/20/16)
	10		Jessica Thomas vs #15/16 Virginia Tech (01/11/17)
	10		Jessica Thomas vs Old Dominion (12/04/16)
FT Pct (min 3 made)	1.000	(7-7)	Jessica Thomas vs North Carolina (01/26/17)
	1.000	(6-6)	Adrienne Motley at #9/10 Ohio State (12/01/16)
	1.000	(4-4)	Shaneese Bailey at #5/5 Florida State (02/06/17)
	1.000	(4-4)	Adrienne Motley vs Boston College (01/29/17)
	1.000	(4-4)	Keyanna Harris vs North Carolina (01/26/17)
	1.000	(4-4)	Jessica Thomas at RV/#24 Syracuse (01/22/17)
	1.000	(4-4)	Adrienne Motley vs #7/6 Notre Dame (01/08/17)
	1.000	(4-4)	Jessica Thomas at Pittsburgh (01/02/17)
	1.000	(4-4)	Jessica Thomas at FIU (12/16/16)
	1.000	(3-3)	Jessica Thomas at RV/#23 NC State (01/05/17)
	1.000	(3-3)	Erykah Davenport vs Grambling State (11/25/16)
Rebounds	13		Keyona Hayes vs Virginia (02/09/17)
	11		Keyona Hayes at St. John's (11/20/16)
Assists	8		Adrienne Motley at #9/10 Ohio State (12/01/16)
	7		Jessica Thomas vs North Carolina (01/26/17)
	7		Jessica Thomas vs Maine (12/20/16)
	7		Adrienne Motley vs Albany (11/13/16)
	7		Laura Cornelius at #19/19 Kentucky (11/11/16)
Steals	5		Erykah Davenport vs Clemson (02/12/17)

	5	Keyanna Harris vs Virginia (02/09/17)
	5	Keyanna Harris vs Boston College (01/29/17)
	5	Erykah Davenport vs Boston College (01/29/17)
	5	Erykah Davenport vs Old Dominion (12/04/16)
Blocked Shots	3	Emese Hof vs Loyola Chicago (12/06/16)
	3	Adrienne Motley vs Texas Tech (11/27/16)
Turnovers	6	Jessica Thomas vs Boston College (01/29/17)
	6	Laura Cornelius vs Boston College (01/29/17)
	6	Jessica Thomas vs #7/7 Florida State (12/29/16)
	6	Jessica Thomas at St. John's (11/20/16)
Fouls	5	Adrienne Motley vs Virginia (02/09/17)
	5	Emese Hof vs Boston College (01/29/17)
	5	Emese Hof at RV/#24 Syracuse (01/22/17)
	5	Shaneese Bailey at RV/#24 Syracuse (01/22/17)
	5	Khaila Prather at RV/#24 Syracuse (01/22/17)
	5	Laura Cornelius at RV/#24 Syracuse (01/22/17)
	5	Emese Hof at RV/#23 NC State (01/05/17)
	5	Erykah Davenport at RV/#23 NC State (01/05/17)
	5	Emese Hof vs #7/7 Florida State (12/29/16)
	5	Erykah Davenport at #9/10 Ohio State (12/01/16)
Minutes	42	Jessica Thomas at #9/10 Ohio State (12/01/16)
	38	Jessica Thomas vs Virginia (02/09/17)
	38	Jessica Thomas at #5/5 Florida State (02/06/17)
	37	Jessica Thomas at #9/8 Louisville (01/15/17)
	37	Adrienne Motley at #9/8 Louisville (01/15/17)
	37	Jessica Thomas vs Texas Tech (11/27/16)



## Miami Team High/Low Analysis (as of Feb 12, 2017) All games

#### **Miami - TEAM GAME HIGHS**

POINTS	100		NORTH CAROLINA (01/26/17)
	94		at #9/10 Ohio State (12/01/16)
	89		GRAMBLING STATE (11/25/16)
	82		#15/16 VIRGINIA TÈCH (01/11/17)
	82		at Pittsburgh (01/02/17)
FIELD GOALS MADE	38		NORTH CAROLINA (01/26/17)
	35		GRAMBLING STATE (11/25/16)
FIELD GOAL ATTEMPTS	73		at Wake Forest (02/02/17)
	72		NORTH CAROLINA (01/26/17)
FIELD GOAL PERCENTAGE	.528	(38-72)	NORTH CAROLINA (01/26/17)
	.525	(31-59)	at Pittsburgh (01/02/17)
3 PT FIELD GOALS MADE	12	( )	vs Albany (11/13/16)
	10		LOYOLA CHICAGO (12/06/16)
	10		CHARLOTTE (11/16/16)
	10		at #19/19 Kentucky (11/11/16)
3 PT FG ATTEMPTS	31		LOYOLA CHICAGO (12/06/16)
	30		vs Albany (11/13/16)
	30		at #19/19 Kentucky (11/11/16)
3 PT FG PERCENTAGE	.526	(10-19)	CHARLOTTE (11/16/16)
	.500	(8-16)	at FIU (12/16/16)
FREE THROWS MADE	26	( /	at St. John's (11/20/16)
	25		at #9/10 Ohio State (12/01/16)
FREE THROW ATTEMPTS	39		at St. John's (11/20/16)
	32		at #9/10 Ohio State (12/01/16)
FREE THROW PERCENTAGE	.941	(16-17)	NORTH CAROLINA (01/26/17)
	.889	(8-9)	MAINE (12/20/16)
REBOUNDS	52	,	COPPIN STATE (12/19/16)
	48		LOYOLA CHICAGO (12/06/16)
	48		at St. John's (11/20/16)
ASSISTS	21		CHARLOTTE (11/16/16)
	20		LOYOLA CHICAGO (12/06/16)
	20		vs Albany (11/13/16)
STEALS	19		at Wake Forest (02/02/17)
	19		BOSTON COLLEGE (01/29/17)
BLOCKED SHOTS	7		BOSTON COLLEGE (01/29/17)
	7		at FIU (12/16/16)
	7		LOYOLA CHICAGO (12/06/16)
	7		at St. John's (11/20/16)
TURNOVERS	30		vs Albany (11/13/16)
	27		BOSTON COLLEGE (01/29/17)
FOULS	29		at RV/#24 Syracuse (01/22/17)
	28		at #5/5 Florida State (02/06/17)



#### Miami Season Schedule/Results & Leaders (as of Feb 12, 2017) All games

RECORD:	OVERALL	HOME	AWAY	NEUTRAL
ALL GAMES	19-6	12-2	6-4	1-0
CONFERENCE	8-5	5-2	3-3	0-0
NON-CONFERENCE	11-1	7-0	3-1	1-0

Date	Opponent		Score		Att.	High Points	High Rebounds
11/11/16	@at #19/19 Kentucky		66-82	L	4471	(16)Adrienne Motley	(10)Keyona Hayes
11/13/16	@vs Albany	W	77-53		150	(12)Laura Cornelius	(7)Keyona Hayes
11/16/16	CHARLOTTE	W	80-46			(18)Jessica Thomas	(9)Keyanna Harris
11/20/16	at St. John's	W	62-50			(16)Erykah Davenport	(11)Keyona Hayes
11/25/16	^GRAMBLING STATE	W	89-61		725	(14)Jessica Thomas	(8)Keyanna Harris
11/27/16	^TEXAS TECH	W	74-56		722	(22)Laura Cornelius	(10)Keyona Hayes
12/01/16	!at #9/10 Ohio State	Wot	94-89		4165	(23)Keyona Hayes	(10)Erykah Davenport
12/04/16	OLD DOMINION	W	66-56		537	(21)Jessica Thomas	(7)Keyona Hayes
12/06/16	LOYOLA CHICAGO	W	81-43		4989	(14)Nigia Greene	(9)Erykah Davenport
12/16/16	at FIU	W	69-49		470	(22)Adrienne Motley	(6)Laura Cornelius
12/19/16	#COPPIN STATE	W	75-35		601	(15)Adrienne Motley	(7)Sarah Mortensen
						(15)Erykah Davenport	
12/20/16	#MAINE	W	76-51		624	(21)Adrienne Motley	(10)Erykah Davenport
12/29/16	*#7/7 FLORIDA STATE		66-81	L	1780	(20)Jessica Thomas	(6)Emese Hof
01/02/17	*at Pittsburgh	W	82-50		904	(24)Laura Cornelius	(6)Keyanna Harris
							(6)Erykah Davenport
01/05/17	*at RV/#23 NC State	W	67-64		2574	(18)Keyona Hayes	(10)Keyona Hayes
01/08/17	*#7/6 NOTRE DAME		55-67	L	1546	(15)Jessica Thomas	(6)Emese Hof
01/11/17	*#15/16 VIRGINIA TECH	W	82-75		685	(18)Adrienne Motley	(7)Emese Hof
01/15/17	*at #9/8 Louisville		59-63	L	10016	(13)Adrienne Motley	(6)Adrienne Motley
							(6)Khaila Prather
01/22/17	*at RV/#24 Syracuse		48-81	L	1900	(12)Emese Hof	(6)Keyona Hayes
						(12)Adrienne Motley	
01/26/17	*NORTH CAROLINA	W	100-88		1076	(24)Jessica Thomas	(10)Keyona Hayes
01/29/17	*BOSTON COLLEGE	W	58-51		1868	(15)Jessica Thomas	(8)Keyona Hayes
						(15)Laura Cornelius	
02/02/17	*at Wake Forest	W	79-56		419	(20)Jessica Thomas	(9)Emese Hof
02/06/17	*at #5/5 Florida State		71-80	L	3571	(17)Keyona Hayes	(5)Emese Hof
							(5)Erykah Davenport
02/09/17	*VIRGINIA	W	63-52		1008	(15)Jessica Thomas	(13)Keyona Hayes
						(15)Adrienne Motley	
02/12/17	*CLEMSON	W	81-57		2312	(18)Jessica Thomas	(5)Erykah Davenport
							(5)Keyanna Harris

<sup>\* =</sup> Conference game

<b>Attendance Summary</b>	Games	Attend	Avg/Game
Home	14	19055	1361
Away	10	29185	2918
Neutral	1	150	150
Total	25	48390	1936

 <sup>@ =</sup> Kentucky Classic (Lexington, Ky.)
 ^ = Miami Thanksgiving Tournament (Coral Gables, Fla.)
 ! = ACC/Big Ten Challenge (Columbus, Ohio)
 # = Miami Holiday Tournament (Coral Gables, Fla.)



## Miami Team Game-by-Game (as of Feb 12, 2017) All games

#### TEAM STATISTICS

				Total		3-Point	ers	Free thr	ows		Rebou	nds								
Opponent	Date	Score		fg-fga	pct	3fg-fga	pct	ft-fta	pct	off	def	tot	avg	pf	а	t/o	blk	stl	pts	avg
at #19/19 Kentucky	11/11/16	66-82	L	26-63	.413	10-30	.333	4-6	.667	10	23	33	33.0	19	16	18	1	6	66	66.0
vs Albany	11/13/16	77-53	W	29-64	.453	12-30	.400	7-12	.583	22	24	46	39.5	17	20	30	4	15	77	71.5
CHARLOTTE	11/16/16	80-46	W	31-63	.492	10-19	.526	8-11	.727	11	33	44	41.0	21	21	16	2	14	80	74.3
at St. John's	11/20/16	62-50	W	17-49	.347	2-8	.250	26-39	.667	14	34	48	42.8	20	9	22	7	8	62	71.2
GRAMBLING STATE	11/25/16	89-61	W	35-70	.500	9-25	.360	10-14	.714	14	29	43	42.8	16	18	11	4	10	89	74.8
TEXAS TECH	11/27/16	74-56	W	30-66	.455	8-25	.320	6-9	.667	15	24	39	42.2	12	12	9	6	6	74	74.7
at #9/10 Ohio State	12/01/16	94-89	Wot	31-67	.463	7-15	.467	25-32	.781	10	30	40	41.9	24	18	13	0	5	94	77.4
OLD DOMINION	12/04/16	66-56	W	22-58	.379	4-11	.364	18-25	.720	8	29	37	41.2	18	13	15	4	15	66	76.0
LOYOLA CHICAGO	12/06/16	81-43	W	33-71	.465	10-31	.323	5-10	.500	17	31	48	42.0	17	20	13	7	15	81	76.6
at FIU	12/16/16	69-49	W	23-57	.404	8-16	.500	15-22	.682	15	28	43	42.1	20	9	17	7	7	69	75.8
COPPIN STATE	12/19/16	75-35	W	30-61	.492	9-25	.360	6-12	.500	21	31	52	43.0	14	19	16	1	9	75	75.7
MAINE	12/20/16	76-51	W	31-60	.517	6-15	.400	8-9	.889	15	25	40	42.8	18	17	14	2	4	76	75.8
#7/7 FLORIDA STATE	12/29/16	66-81	L	23-49	.469	9-19	.474	11-19	.579	6	19	25	41.4	17	14	18	2	7	66	75.0
at Pittsburgh	01/02/17	82-50	W	31-59	.525	8-19	.421	12-19	.632	12	24	36	41.0	16	19	15	2	12	82	75.5
at RV/#23 NC State	01/05/17	67-64	W	27-60	.450	2-10	.200	11-19	.579	16	25	41	41.0	25	12	16	2	6	67	74.9
#7/6 NOTRE DAME	01/08/17	55-67	L	21-56	.375	5-18	.278	8-12	.667	12	16	28	40.2	16	13	18	1	12	55	73.7
#15/16 VIRGINIA TECH	01/11/17	82-75	W	31-65	.477	7-17	.412	13-22	.591	12	26	38	40.1	20	17	15	5	5	82	74.2
at #9/8 Louisville	01/15/17	59-63	L	24-58	.414	6-19	.316	5-6	.833	8	23	31	39.6	20	15	11	2	8	59	73.3
at RV/#24 Syracuse	01/22/17	48-81	L	18-59	.305	4-20	.200	8-16	.500	18	19	37	39.4	29	12	23	2	7	48	72.0
NORTH CAROLINA	01/26/17	100-88	W	38-72	.528	8-20	.400	16-17	.941	18	27	45	39.7	17	18	15	2	5	100	73.4
BOSTON COLLEGE	01/29/17	58-51	W	17-52	.327	6-13	.462	18-28	.643	14	20	34	39.4	17	7	27	7	19	58	72.7
at Wake Forest	02/02/17	79-56	W	32-73	.438	8-25	.320	7-14	.500	16	22	38	39.4	18	17	13	4	19	79	73.0
at #5/5 Florida State	02/06/17	71-80	L	26-61	.426	5-13	.385	14-20	.700	10	21	31	39.0	28	7	18	5	8	71	72.9
VIRGINIA	02/09/17	63-52	W	25-58	.431	3-15	.200	10-22	.455	13	28	41	39.1	13	9	21	4	16	63	72.5
CLEMSON	02/12/17	81-57	W	28-58	.483	6-16	.375	19-23	.826	13	17	30	38.7	16	14	10	1	12	81	72.8
Miami		1820		679-1529	.444	172-474	.363	290-438	.662	340	628	968	38.7	468	366	414	84	250	1820	72.8
Opponents		1536		564-1432	.394	121-447	.271	287-462	.621	311	566	877	35.1	450	273	464	84	180	1536	61.4

Games played: 25 Points/game: 72.8 FG Pct: 44.4 3FG Pct: 36.3 FT Pct: 66.2 Rebounds/game: 38.7 Assists/game: 14.6 Turnovers/game: 16.6 Assist/turnover ratio: 0.9 Steals/game: 10.0 Blocks/game: 3.4



#### Miami Combined Team Statistics (as of Feb 12, 2017) Conference games

RECORD:	OVERALL	HOME	AWAY	NEUTRAL
ALL GAMES	8-5	5-2	3-3	0-0
CONFERENCE	8-5	5-2	3-3	0-0
NON-CONFERENCE	0-0	0-0	0-0	0-0

					Total		3-Poi	nt	F-Thro	W		Rebou	ınds									
##	Player	gp-gs	min	avg	fg-fga	fg%	3fg-fga	3fg%	ft-fta	ft%	off	def	tot	avg	pf	dq	а	to	blk	stl	pts	avg
03	Jessica Thomas	13-13	435	33.5	66-158	.418	21-66	.318	47-61	.770	1	29	30	2.3	19	0	45	42	1	26	200	15.4
23	Adrienne Motley	12-12	379	31.6	59-143	.413	21-52	.404	23-35	.657	7	25	32	2.7	27	1	31	21	3	15	162	13.5
01	Laura Cornelius	13-3	342	26.3	39-96	.406	22-53	.415	14-20	.700	7	38	45	3.5	23	1	38	35	0	16	114	8.8
20	Keyona Hayes	13-12	291	22.4	43-87	.494	2-7	.286	16-33	.485	28	39	67	5.2	29	0	15	24	7	16	104	8.0
21	Emese Hof	13-3	253	19.5	41-73	.562	0-0	.000	12-19	.632	17	38	55	4.2	43	4	12	20	13	9	94	7.2
00	Keyanna Harris	13-10	228	17.5	24-54	.444	1-9	.111	10-16	.625	13	23	36	2.8	21	0	15	18	2	18	59	4.5
30	Erykah Davenport	13-10	208	16.0	25-55	.455	0-0	.000	6-15	.400	22	28	50	3.8	31	1	3	22	9	20	56	4.3
04	Shaneese Bailey	13-2	124	9.5	17-37	.459	0-3	.000	14-17	.824	9	6	15	1.2	24	1	3	13	0	4	48	3.7
12	Sarah Mortensen	12-0	92	7.7	9-26	.346	6-16	.375	2-5	.400	3	15	18	1.5	11	0	4	3	1	2	26	2.2
51	Serena-Lynn Geldof	4-0	15	3.8	3-5	.600	0-0	.000	2-2	1.000	3	3	6	1.5	3	0	0	1	0	1	8	2.0
05	Nigia Greene	11-0	102	9.3	7-22	.318	4-18	.222	2-2	1.000	5	6	11	1.0	4	0	6	6	0	1	20	1.8
25	Khaila Prather	12-0	107	8.9	6-20	.300	0-0	.000	2-8	.250	20	11	31	2.6	16	1	1	8	2	7	14	1.2
22	Zada Williams	5-0	16	3.2	2-2	1.000	0-0	.000	0-0	.000	0	2	2	0.4	0	0	0	0	1	0	4	8.0
15	Neydja Petithomme	4-0	8	2.0	0-2	.000	0-0	.000	2-4	.500	0	2	2	0.5	1	0	1	0	0	1	2	0.5
	Team										33	22	55					7				
	Total	13	2600		341-780	.437	77-224	.344	152-237	.641	168	287	455	35.0	252	9	174	220	39	136	911	70.1
	Opponents	13	2600		314-755	.416	66-237	.278	171-252	.679	181	298	479	36.8	258	-	160	249	49	98	865	66.5

TEAM STATISTICS	UM	OPP
SCORING	911	865
Points per game	70.1	66.5
Scoring margin	+3.5	-
FIELD GOALS-ATT	341-780	314-755
Field goal pct	.437	.416
3 POINT FG-ATT	77-224	66-237
3-point FG pct	.344	.278
3-pt FG made per game	5.9	5.1
FREE THROWS-ATT	152-237	171-252
Free throw pct	.641	.679
F-Throws made per game	11.7	13.2
REBOUNDS	455	479
Rebounds per game	35.0	36.8
Rebounding margin	-1.8	-
ASSISTS	174	160
Assists per game	13.4	12.3
TURNOVERŠ	220	249
Turnovers per game	16.9	19.2
Turnover margin	+2.2	-
Assist/turnover ratio	0.8	0.6
STEALS	136	98
Steals per game	10.5	7.5
BLOCKS	39	49
Blocks per game	3.0	3.8
ATTENDANČE	10275	19384
Home games-Avg/Game	7-1468	6-3231
Neutral site-Avg/Game	-	0-0
<b>3</b>		

Score by Periods	1st	2nd	3rd	4th	Totals
Miami	216	231	228	236	911
Opponents	219	190	209	247	865

	Date	Opponent		Score	Att.
*	12/29/16	#7/7 FLORIDA STATE	L	66-81	1780
*	01/02/17	at Pittsburgh	W	82-50	904
*	01/05/17	at RV/#23 NC State	W	67-64	2574
*	01/08/17	#7/6 NOTRE DAME	L	55-67	1546
*	01/11/17	#15/16 VIRGINIA TECH	W	82-75	685
*	01/15/17	at #9/8 Louisville	L	59-63	10016
*	01/22/17	at RV/#24 Syracuse	L	48-81	1900
*	01/26/17	NORTH CAROLINA	W	100-88	1076
*	01/29/17	BOSTON COLLEGE	W	58-51	1868
*	02/02/17	at Wake Forest	W	79-56	419
*	02/06/17	at #5/5 Florida State	L	71-80	3571
*	02/09/17	VIRGINIA	W	63-52	1008
*	02/12/17	CLEMSON	W	81-57	2312

<sup>\* =</sup> Conference game



#### Miami Combined Team Statistics (as of Feb 12, 2017) All games

RECORD:	OVERALL	HOME	AWAY	NEUTRAL
ALL GAMES	19-6	12-2	6-4	1-0
CONFERENCE	8-5	5-2	3-3	0-0
NON-CONFERENCE	11-1	7-0	3-1	1-0

					Total		3-Poir	nt	F-Thro	W		Rebou	ınds									
##	Player	gp-gs	min	avg	fg-fga	fg%	3fg-fga	3fg%	ft-fta	ft%	off	def	tot	avg	pf	dq	а	to	blk	stl	pts	avg
03	Jessica Thomas	25-25	801	32.0	112-284	.394	40-126	.317	84-106	.792	2	55	57	2.3	34	0	101	70	1	44	348	13.9
23	Adrienne Motley	24-24	707	29.5	113-273	.414	45-113	.398	39-54	.722	14	53	67	2.8	51	1	71	40	9	22	310	12.9
01	Laura Cornelius	23-6	574	25.0	70-162	.432	38-90	.422	23-31	.742	18	58	76	3.3	42	1	62	55	0	29	201	8.7
20	Keyona Hayes	25-24	576	23.0	85-170	.500	6-14	.429	36-61	.590	51	101	152	6.1	53	0	33	47	17	24	212	8.5
30	Erykah Davenport	25-22	457	18.3	77-129	.597	0-0	.000	24-46	.522	53	72	125	5.0	65	2	9	39	18	38	178	7.1
21	Emese Hof	23-3	357	15.5	59-115	.513	0-0	.000	17-30	.567	29	61	90	3.9	62	4	18	30	21	12	135	5.9
00	Keyanna Harris	25-19	486	19.4	51-122	.418	7-26	.269	15-28	.536	37	56	93	3.7	40	0	30	37	3	37	124	5.0
05	Nigia Greene	23-0	321	14.0	37-87	.425	23-62	.371	6-9	.667	11	16	27	1.2	11	0	16	16	2	12	103	4.5
04	Shaneese Bailey	25-2	257	10.3	29-67	.433	0-9	.000	25-31	.806	17	27	44	1.8	42	1	10	31	1	12	83	3.3
12	Sarah Mortensen	23-0	190	8.3	21-59	.356	13-34	.382	4-9	.444	15	29	44	1.9	24	0	12	11	1	4	59	2.6
22	Zada Williams	11-0	44	4.0	8-10	.800	0-0	.000	3-4	.750	4	9	13	1.2	3	0	0	3	2	1	19	1.7
51	Serena-Lynn Geldof	11-0	52	4.7	7-13	.538	0-0	.000	3-3	1.000	7	9	16	1.5	11	0	0	4	4	3	17	1.5
25	Khaila Prather	24-0	190	7.9	10-36	.278	0-0	.000	9-22	.409	36	21	57	2.4	29	1	1	18	5	11	29	1.2
15	Neydja Petithomme	7-0	13	1.9	0-2	.000	0-0	.000	2-4	.500	0	2	2	0.3	1	0	3	1	0	1	2	0.3
	Team										46	59	105					12				
	Total	25	5025		679-1529	.444	172-474	.363	290-438	.662	340	628	968	38.7	468	10	366	414	84	250	1820	72.8
	Opponents	25	5025		564-1432	.394	121-447	.271	287-462	.621	311	566	877	35.1	450	-	273	464	84	180	1536	61.4

TEAM STATISTICS	UM	OPP
SCORING	1820	1536
Points per game	72.8	61.4
Scoring margin	+11.4	-
FIELD GOALS-ATT	679-1529	564-1432
Field goal pct	.444	.394
3 POINT FG-ATT	172-474	121-447
3-point FG pct	.363	.271
3-pt FG made per game	6.9	4.8
FREE THROWS-ATT	290-438	287-462
Free throw pct	.662	.621
F-Throws made per game	11.6	11.5
REBOUNDS	968	877
Rebounds per game	38.7	35.1
Rebounding margin	+3.6	-
ASSISTS	366	273
Assists per game	14.6	10.9
TURNOVERS	414	464
Turnovers per game	16.6	18.6
Turnover margin	+2.0	-
Assist/turnover ratio	0.9	0.6
STEALS	250	180
Steals per game	10.0	7.2
BLOCKS	84	84
Blocks per game	3.4	3.4
ATTENDANCE	19055	29335
Home games-Avg/Game	14-1361	10-2918
Neutral site-Avg/Game	-	1-150

Score by Periods	1st	2nd	3rd	4th	OT	Totals
Miami	447	446	459	458	10	1820
Opponents	390	338	393	410	5	1536

	Date	Opponent		Score	Att.
@	11/11/16	at #19/19 Kentucky	L	66-82	4471
@	11/13/16	vs Albany	W	77-53	150
	11/16/16	CHARLOTTE	W	80-46	582
	11/20/16	at St. John's	W	62-50	695
٨	11/25/16	GRAMBLING STATE	W	89-61	725
٨	11/27/16	TEXAS TECH	W	74-56	722
!	12/01/16	at #9/10 Ohio State	Wot	94-89	4165
	12/04/16	OLD DOMINION	W	66-56	537
	12/06/16	LOYOLA CHICAGO	W	81-43	4989
	12/16/16	at FIU	W	69-49	470
#	12/19/16	COPPIN STATE	W	75-35	601
#	12/20/16	MAINE	W	76-51	624
*	12/29/16	#7/7 FLORIDA STATE	L	66-81	1780
*	01/02/17	at Pittsburgh	W	82-50	904
*	01/05/17	at RV/#23 NC State	W	67-64	2574
*	01/08/17	#7/6 NOTRE DAME	L	55-67	1546
*	01/11/17	#15/16 VIRGINIA TECH	W	82-75	685
*	01/15/17	at #9/8 Louisville	L	59-63	10016
*	01/22/17	at RV/#24 Syracuse	L	48-81	1900
*	01/26/17	NORTH CAROLINA	W	100-88	1076
*	01/29/17	BOSTON COLLEGE	W	58-51	1868
*	02/02/17	at Wake Forest	W	79-56	419
*	02/06/17	at #5/5 Florida State	L	71-80	3571
*	02/09/17	VIRGINIA	W	63-52	1008
*	02/12/17	CLEMSON	W	81-57	2312

<sup>\* =</sup> Conference game
@ = Kentucky Classic (Lexington, Ky.)

<sup>^ =</sup> Miami Thanksgiving Tournament (Coral Gables, Fla.)

<sup>! =</sup> ACC/Big Ten Challenge (Columbus, Ohio)

<sup># =</sup> Miami Holiday Tournament (Coral Gables, Fla.)