

# 2017 MIAMI BASEBALL GAME NOTES

Contact: Camron Ghorbi • Miami Athletic Communications • 5821 San Amaro Drive • Coral Gables, FL 33146

HurricaneSports.com • Facebook • Twitter • Instagram: @CanesBaseball

Home to Four National Championships (1982, 1985, 1999, 2001) and 44 Consecutive NCAA Postseason Appearances

### **SERIES INFORMATION**

**Dates:** Friday, May 5, 2017 - Sunday, May 7, 2017

**Game Times:** 7 p.m. | 7 p.m. | 1 p.m.

Site: Alex Rodriguez Park at Mark Light Field (4,999)

TV: ACC Network Extra (all home games)

Student Radio: WVUM 90.5 FM | WVUM.org (all games)

Flagship Radio: 560 WQAM | WQAM.com (all three games)

Twitter Updates: @CanesBaseball / @MiamiHurricanes

**Live Stats:** HurricaneSports.com **Postgame Recap:** HurricaneSports.com

Series History: Miami leads, 32-5 Coral Gables: Miami leads, 32-5 Daytona Beach: N/A

Daytona Beach: N Neutral Site: N/A

First Meeting: February 15, 1983 - Miami won, 12-3 Last Meeting: May 10, 2016 - Miami won, 14-7

Streak: Miami, seven wins

# MIAMI 22-22, 12-11 ACC

**2016:** 50-14, 21-7 ACC (first place, Coastal) **Last Game:** April 30, 2017 (Chestnut Hill, Mass.)

2-9 loss, at Boston College

 Head Coach:
 Jim Morris (Elon, 1973)

 DI Career:
 1,555-684-4 (36th season)

 at UM:
 1,051-440-3 (24th season)

**vs. B-CU:** 29-5-0

Friday: JR LHP Jeb Bargfeldt (5-3, 2.02 EA)
Saturday: JR LHP Michael Mediavilla (4-4, 4.45 ERA)
Sunday: FR RHP Greg Veliz (3-3, 2.91 ERA)

#### BETHUNE-COOKMAN 26-21, 12-8 MEAC

**2016:** 29-27, 17-7 MEAC

**Last Game:** May 3, 2017 (Daytona Beach, Fla.)

5-3 win, FIU

**Head Coach:** Jason Beverlin (Western Carolina, 1994)

**DI Career:** 169-174 (seventh season) **at B-CU:** 169-174 (seventh season)

Twitter: @CookmanBaseball

 Friday:
 FR RHP Anthony Maldonado (6-3, 2.86 ERA)

 Saturday:
 JR RHP Tyler Norris (5-1, 3.72 ERA)

 Sunday:
 SO RHP Tyler Krull (5-1, 3.11 ERA)



#### **GAMES 45-47**

#### CORAL GABLES, Fla. (Mark Light Field)



# **MIAMI** HURRICANES (22-22)

Head Coach: Jim Morris (Elon, 1973)

**Career Division I Record:** 1,557-685-4 (36th season) | **Record at Miami:** 1,053-441-3 (24th season)



# **BETHUNE-COOKMAN** WILDCATS (26-21)


**Head Coach:** Jason Beverlin (Western Carolina, 1994)

Career Division I Record: 169-174 (seventh season) | Record at B-CU: 169-174 (seventh season)


#### **WEEKEND STORY LINES & NEWS**

- Miami returns home for its final nonconference series of the year, a three-game set with Bethune-Cookman (May 5-7).
- Miami leads the all-time series with the Wildcats 32-5, and have won seven straight against Bethune-Cookman overall.
- Junior lefty **Jeb Bargfeldt** (5-3, 2.02 ERA) will start the opener opposite B-CU's **Anthony Maldonado** (6-3, 2.86 ERA)
- Bargfeldt has a 4-2 record with a 1.81 ERA in eight ACC starts this year; his 1.81 conference ERA is fourth-lowest in the ACC.
- Sophomore Romy Gonzalez leads Miami with 11 multi-hit games, nine multi-RBI games, eight home runs and 28 RBI.
   The Hurricanes have not lost a weekend series since March 30, having won three of their last four with one series split.
- Head coach Jim Morris has the fifth-most wins in Division I history (1,557), the third-most wins among active coaches, a
   .695 winning percentage (sixth among active coaches), and 184 more wins than the next active coach Mike Fox of UNC.
- The Hurricanes had four different players earn Preseason All-America recognition; Michael Mediavilla, Jesse Lepore and Johnny Ruiz were recognized by Collegiate Baseball Newspaper while Carl Chester was honored by Baseball America.
- The Hurricanes made their 25th trip to the College World Series in 2016, finishing with a 50-14 record and a 21-9 mark in ACC play. Miami was the No. 3 national seed for the postseason, and won the 2016 ACC Regular Season Championship.
- The Canes had seven players selected in the 2016 MLB Draft, including Chicago White Sox' first-round pick Zack Collins.


#### **PROJECTED STARTERS**



Game 1: LHP **Jeb Bargfeldt** 5-3, 2.02 ERA



<u>Game 2</u>: LHP **Michael Mediavilla** 4-4, 4.45 ERA



Game 3: RHP **Greg Veliz** 3-3, 2.91 ERA

POTENTIAL STARTING LINEUP											
Pos.	#	Player	AVG	AB	R	Н	2B	3B	HR	RBI	SB-SBA
С	40	Joe Gomez	.163	104	15	17	1	0	2	9	1-1
1B	17	<b>Christopher Barr</b>	.198	101	16	20	7	0	0	13	0-1
2B	10	<b>Romy Gonzalez</b>	.261	165	30	43	8	1	8	28	11-12
SS	2	Randy Batista	.220	91	18	20	3	0	1	15	0-2
3B	16	<b>Edgar Michelange</b>	<b>li</b> .194	124	17	24	1	0	3	15	2-3
LF	51	<b>James Davison</b>	.248	117	19	29	2	2	0	11	10-14
CF	9	Carl Chester	.254	169	26	43	8	0	3	25	8-12
RF	44	Michael Burns	.234	136	15	32	4	1	3	25	3-7
DH	21	Hunter Tackett	.241	54	10	13	1	0	2	8	1-2



#### 2017 SCHEDULE (22-22, 12-11 ACC) DATE TIME / RESULT DAY OPPONENT Feb. 13 Saturday FanFest & Alumni Game\*\* W. 9-2 Feb. 17 Friday **RUTGERS** W, 3-0 Feb. 18 Saturday RUTGERS W, 8-4 Feb. 19 Sunday **RUTGERS%** L, 6-17 Feb. 22 Wednesday at FIU postponed Feb. 24 at #2 Florida Friday 1.0-1 Feb. 25 L, 0-2 Saturday at #2 Florida Feb. 26 Sunday at #2 Florida L. 2-6 March 1 Wednesday at FAU W, 5-2 March 3 DARTMOUTH **Friday** L, 0-1 March 4 Saturday DARTMOUTH W. 3-2 March 5 Sunday **DARTMOUTH%** L, 0-5 March 7 FILL L, 1-12 Tuesday at FIU March 8 Wednesday L, 2-3 March 10 Friday **#23 GEORGIA TECH\*** W, 10-8 March 11 **#23 GEORGIA TECH\*** L. 5-7 (11) Saturday March 12 **#23 GEORGIA TECH\*%** Sunday W. 17-7 March 14 Tuesday MAINE W, 4-3 March 15 Wednesday MAINE W. 7-2 March 17 at NC State\* L, 3-5 Friday at NC State\* March 18 Saturday L. 2-5 March 19 Sunday at NC State\* W, 7-5 March 22 Wednesday FAU W, 7-5 at #8 North Carolina 1.2-7 March 24 Friday March 25 Saturday at #8 North Carolina\* L, 3-6 March 26 Sunday at #8 North Carolina\* W, 6-2 March 29 Wednesday at #12 FGCU L. 0-3 March 31 **WAKE FOREST\*** Friday L, 1-2 April 1 Saturday **WAKE FOREST\*%** W. 5-0 April 2 Sunday **WAKE FOREST\*%** L. 0-9 April 5 Wednesday ST. THOMAS (FL) W, 14-2 April 8 Saturday **DUKE\*** W, 9-7 April 9 Sunday **DUKE\*%** W, 7-0 April 10 **DUKE\*** L, 2-5 (10) Monday April 12 Wednesday **FGCU** L, 4-5 April 14 Friday at Pittsburgh\* (Game 1) L, 3-10 April 14 Friday at Pittsburgh\* (Game 2) W 1-0 April 15 at Pittsburgh\* W. 5-3 Saturday April 19 FAU W. 8-2 Wednesday April 21 FLORIDA STATE\*% Friday L. 3-6 April 22 Saturday FLORIDA STATE\*% W, 5-4 (10) April 23 Sunday FLORIDA STATE\*% cancelled April 25 Tuesday at FIU W, 8-7 April 26 Wednesday FIU L, 4-5 W, 3-0 April 28 Friday at Boston College\* April 29 Saturday at Boston College\* W, 14-5 April 30 Sunday at Boston College\* L, 2-9 May 5 Friday **BETHUNE-COOKMAN%** 7:00 p.m. 7:00 p.m. May 6 Saturday **BETHUNE-COOKMAN%** May 7 Sunday **BETHUNE-COOKMAN%** 1:00 p.m. May 10 Wednesday 7:00 p.m. UCF May 12 at Virginia\* 6:00 p.m. Friday May 13 Saturday at Virginia\* 4:00 p.m. May 14 Sunday at Virginia\* 1:00 p.m. May 16 **FGCU** 7:00 p.m. Tuesday May 18 Thursday **VIRGINIA TECH\*%** 7:00 p.m. May 19 Friday **VIRGINIA TECH\*%** 7:00 p.m. **VIRGINIA TECH\*%** 1:00 p.m. May 20 Saturday

May 23-28 Tues.-Sun. 2017 ACC Championship (Louisville, Ky.)

Home games in CAPS, played at Mark Light Field in Coral Gables, Fla.

indicates Atlantic Coast Conference game

% indicates game will be carried on 560 WQAM | all games carried on WVUM 90.5 FM



Location	Coral Gables, Fla.
Enrollment	15,629
Founded	1925
Nickname	Hurricanes
Colors	Orange (PMS 1665), Green (PMS 3435) and White
President	Dr. Julio Frenk
Athletics Director	Blake James
Conference	Atlantic Coast Conference
Stadium / Capacity	Alex Rodriguez Park at Mark Light Field / 4,999
Ticket Office Phone	305-284-2263

# **BASEBALL COACHING / SUPPORT STAFF**

Head Coach	Jim Morris
Record at Miami / Seasons	1,053-441-3 (.710) / 23
Career Division I Record / Seasons	1,557-685-4 (.697) / 35
Career Coaching Record / Seasons	1,688-724-4 (.702) / 39

Associate Head Coach / Recruiting Coor. / Hitting Gino DiMare (Miami, 1998)

Assistant Coach / Pitching J.D. Arteaga (Miami, 2002)

Assistant Coach / Catchers Norberto Lopez (Nova Southeastern, 1999)

Strength & Conditioning Coach
Athletic Trainer

Brian Gabriel (Incarnate Word, 1996)
H.R. Powell (Montclair State, 2013)

**Director of Baseball Operations / Camps** Robert "G.M." McDaniel (FIU, 2003)

# **PROGRAM HISTORY**

First Year of Baseball	1940
All-Time Program Record	2,527-1,026-18 (.710)
College World Series Appearances / Last	25 / 2016
College World Series Record	48-42 (.533)
NCAA Regional Appearances/ Last	45 / 2016
NCAA Regional Record	125-44 (.740)
NCAA Super Regional Appearances / Last	12 / 2016
NCAA Super Regional Record	18-11 (.621)
Last Postseason Opponent	UC Santa Barbara / 2016
	College World Series (Omaha, Neb.)
Result	Lost 3-5

# **POSTSEASON HISTORY**

National Championships: 4 (1982, 1985, 1999, 2001)

**College World Series Appearances: 25** (1974, 1978, 1979, 1980, 1981, 1982, 1984, 1985, 1986, 1988, 1989, 1992, 1994, 1995, 1996, 1997, 1998, 1999, 2001, 2003, 2004, 2006, 2008, 2015, 2016)

**Super Regional Appearances: 12** (1999, 2000, 2001, 2002, 2003, 2004, 2005, 2006, 2008, 2010, 2015, 2016)

**Super Regional Titles: 8** (1999, 2001, 2003, 2004, 2006, 2008, 2015, 2016)

**NCAA Regional Appearances: 45** (1971, 1973, 1974, 1975, 1976, 1977, 1978, 1979, 1980, 1981, 1982, 1983, 1984, 1985, 1986, 1987, 1988, 1989, 1990, 1991, 1992, 1993, 1994, 1995, 1996, 1997, 1998, 1999, 2000, 2001, 2002, 2003, 2004, 2005, 2006, 2007, 2008, 2009, 2010, 2011, 2012, 2013, 2014, 2015, 2016)

**NCAA Regional Titles: 29** (1974, 1978, 1979, 1980, 1981, 1982, 1984, 1985, 1986, 1988, 1989, 1992, 1994, 1995, 1996, 1997, 1998, 1999, 2001, 2002, 2003, 2004, 2005, 2006, 2008, 2010, 2015, 2016)







# 3256 B2

# **2017 UNIVERSITY OF MIAMI BASEBALL ROSTER**

No.	Name	B/T	POS.	HT.	WT.	Year	Hometown / High School / Previous School
0	Gregory Veliz	L/R	RHP / INF	6-2	205	Fr.	Key West, Fla. (North Broward Prep)
2	Randy Batista	S/R	INF	5-11	195	Sr.	Kissimmee, Fla. (Indian River) (Gateway)
4	Johnny Ruiz	L/R	INF	5-11	195	Sr.	Coral Gables, Fla. (Westminster Christian)
9	Carl Chester	R/R	OF	6-0	205	Jr.	Longwood, Fla. (Lake Brantley)
10	Romy Gonzalez	R/R	3B	6-2	200	So.	Miami, Fla. (American Senior)
14	Mason Studstill	R/R	RHP	6-2	205	Fr.	Titusville, Fla. (Rockledge Senior)
16	Edgar Michelangeli	R/R	INF	6-1	210	RSr.	Miami, Fla. (Florida Christian)
17	Christopher Barr	L/L	1B	6-1	200	RSr.	Royal Palm Beach, Fla. (Royal Palm Beach)
18	Michael Mediavilla	R/L	LHP	6-5	225	Jr.	Hialeah, Fla. (Mater Academy)
19	Jeb Bargfeldt	L/L	LHP	6-0	175	Jr.	Owasso, Okla. (Cisco College) (Wichita St.) (Owasso)
21	Hunter Tackett	R/R	OF	6-3	186	Jr.	Knoxville, Tenn. (NW Fla. St.) (Auburn) (Anderson County)
22	Albert Maury, Jr.	R/R	RHP	6-2	205	Fr.	Miami, Fla. (Belen Jesuit)
24	Michael Amditis	R/R	C	5-11	190	Fr.	Boca Raton, Fla. (Boca Raton Community)
27	Daniel Epstein	L/L	LHP	6-0	175	RSo.	Weston, Fla. (University School)
28	Alex Sanchez	R/R	С	5-9	198	RSo.	Harlem, N.Y. (Galveston) (MCSM)
30	Michael Perez	R/R	RHP	6-1	210	RJr.	Miami, Fla. (Miami Dade College) (FIU) (Killian)
31	Barry Buchowski	R/R	OF	6-3	230	Sr.	Moorestown, N.J. (Indian River) (St. Augustine Prep)
32	Evan McKendry	R/R	RHP	6-3	210	Fr.	Pembroke Pines, Fla. (North Broward Prep)
34	Daniel Rivero	R/R	RHP	6-3	200	Fr.	Davie, Fla. (Pembroke Pines Charter)
35	Andrew Cabezas	R/R	RHP	6-0	180	So.	Miami Gardens, Fla. (Coral Gables Senior)
37	Keven Pimentel	R/R	RHP	6-3	225	So.	Huntington Station, N.Y. (Montverde Academy)
39	Cooper Hammond	R/R	RHP	6-3	205	RJr.	Venice, Fla. (Venice Senior)
40	Joe Gomez	S/R	С	6-0	190	Sr.	Wellington, Fla. (Indian River) (King Academy)
43	Nico Baldor	L/R	OF	6-1	190	Fr.	Tampa, Fla. (Jesuit)
44	Michael Burns	R/R	OF	5-9	180	RJr.	Littleton, Colo. (Cisco College) (Wichita St.) (Columbine)
45	Ryan Guerra	R/R	RHP	6-1	220	Sr.	Miami, Fla. (Broward) (Christopher Columbus)
51	James Davison	L/R	OF	5-7	150	Jr.	Dolton, III. (Howard College) (Morgan Park)
52	Frankie Bartow	R/R	RHP	6-3	200	So.	Miami, Fla. (TERRA)
53	Anthony Masiello	L/L	LHP	6-2	180	Fr.	Parkland, Fla. (North Broward Prep)
55	Jesse Lepore	R/R	RHP	6-4	215	Jr.	Beverly Hills, Fla. (Trinity Catholic)

**Head Coach:** Jim Morris, Elon (1973), 24th season

**Assistant Coaches:** Gino DiMare, Miami (1998), 18th season

J.D. Arteaga, Miami (2002), 15th season

Norberto Lopez, Nova Southeastern (1999), second season

Student Coach: Blake Tekotte, Miami

**Strength & Conditioning Coach:** Brian Gabriel, Incarnate Word (1996), fourth season **Director of Baseball Operations & Camps:** Robert McDaniel, FIU (2003), 15th season

Athletic Trainer: H.R. Powell, Montclair State (2013), second season **Communications**: Camron Ghorbi, Miami (2011), sixth season

# **PRONUNCIATION GUIDE**

am-DEE-tiss Michael Amditis J.D. Arteaga ar-tee-AH-gah Jeb Bargfeldt barg-feld Barry Buchowski buh-KOW-skee Frankie **Bartow** bar-TOE Andrew Cabezas kuh-BAY-suss Gino **DiMare** duh-MAWR-ee Brandon Gali GAL-ee Jesse Lepore leh-POR-ee Anthony Masiello mawh-see-EHL-oh Michael **Mediavilla** med-EE-uh-VEE-uh Edgar Michelangeli my-cuh-LANJ-uh-lee Keven Pimentel PIM-in-tell

Gregory **Veliz** 







vuh-LEEZ

# JIM MORRIS

# **HEAD COACH**

#### THE HURRICANES SKIPPER

1999 & 2001 National Coach of the Year (*Collegiate Baseball*)
1999 & 2001 National Coach of the year (*ABCA*)
1994 Coach of the Year (*Baseball America*)
2008 ACC Coach of the Year

It doesn't matter if his roster is full of rookies or veterans, University of Miami head coach Jim Morris continues to produce some of college baseball's most consistent and dominant teams entering his 24th season in Coral Gables. With a talented staff around him, Morris' Hurricanes are continually the class of collegiate baseball, having won national titles in 1999 and 2001 and the ACC Baseball Regular Season Championship in 2008, 2014 and 2016.

In his 23-season tenure at Miami, no program has qualified for the College World Series as much as Morris and his Hurricanes. Miami, which has qualified for the NCAA Tournament a college baseball-record 44 consecutive years, has made it to Omaha in 13 of Morris' 23 seasons in Coral Gables - including most recently in 2016, when Miami was awarded the No. 3 national seed for the NCAA postseason.

Morris set an NCAA record for guiding a program to the CWS in each of his first six years at UM. In addition, Morris has won 17 of 23 NCAA Regional appearances at UM, including a record 13 straight to start his tenure in Coral Gables. His teams have qualified for NCAA Regionals for the last 32 years - all 23 at Miami and his final nine at Georgia Tech.

A three-time national coach of the year and 2008 Atlantic Coast Conference Coach of the Year, Morris has directed the Hurricanes to a 1,053-440-3 (.707) mark since arriving in 1994. Including his 12 seasons at Georgia Tech (1982-93), Morris has forged a 1,557-684-4 (.695) Division I record in 35 years as a head coach. Overall, Morris has been the head coach at the collegiate level for 39 seasons, spending the first four at DeKalb (Ga.) C.C. from 1976-79, and has recorded a 1,688-723-4 (.701) mark.

In addition to carrying on Miami's great baseball reputation in the last 23 years, Morris personally led the charge in the construction of Alex Rodriguez Park, and logged hundreds of hours raising funds for the stadium's renovation prior to its reopening in 2009.

Morris reached two coaching milestones in 2016, as he led the program to its 25th College World Series appearance in history, its third straight ACC Coastal Division title and the program's second ACC Regular Season Championship in a three-year span.

Morris became just the sixth coach in the history of Division I baseball to reach the 1,500-win plateau when Miami topped Louisville 8-4 in dramatic fashion on March 18, 2016. Eight days later, Miami topped Clemson 5-4 in 11 innings - also in walk-off fashion - to send Morris to his 1,000th win at the helm of the Hurricanes.

Under his direction, the Hurricanes set the program record for fielding percentage with a sparkling .983 mark in 2016, a figure that ranked best nationwide. Seven Hurricanes were selected in the 2016 Major League Baseball First-Year Player Draft, including the program's first first-round selection since 2010 in catcher Zack Collins (No. 10, Chicago White Sox). Morris also helped guide two Hurricanes to a pair of major awards: Collins became the first Hurricane to win the Johnny Bench Award as the nation's top collegiate catcher in 2016, while Bryan Garcia set the program saves record and became the first Hurricane to win the NCBWA Stopper of the Year Award.

Morris entered 2015 as among the winningest active coaches in Division I baseball with 1,435 wins. He wasted little time in moving up the record books, moving into sole



possession of eighth place in all-time wins (1,439) on Feb. 15 with a 25-4 win over Rutgers and then seventh place with a 9-5 win over Louisville on March 7 (1,445).

Miami captured the 2014 ACC Regular Season Championship under his watch, recording 24 wins in conference play for the first time in program history.

Morris reached two coaching milestones in the first half of the 2014 season. He became just the eighth Division I coach to reach 1,400 wins in a 5-2 win over Boston College on March 8, and won his 900th game at Miami in a 7-1 upset of No. 3 Virginia on March 22.

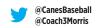
Among the players Morris coached at Miami that have gone on to play in the Major Leagues are Peter O'Brien (Kansas City), Chris Hermann (Arizona), Yasmani Grandal (Los Angeles Dodgers), Jemile Weeks (Boston), Danny Valencia (Oakland), Jon Jay (Chicago), Yonder Alonso (Oakland), Ryan Braun (Milwaukee), Ryan Jackson (St. Louis), Pat Burrell (Philadelphia), Alex Cora (New York Mets), Bobby Hill (San Diego), Aubrey Huff (Detroit), Chris Perez (Cleveland), Cesar Carrillo (San Diego), Brian Barton (St. Louis), Gaby Sanchez (Florida), Charlton Jimerson (Houston), Jay Tessmer (New York Yankees), Danny Graves (Cincinnati) and Jason Michaels (Houston), among many others. From his days at Georgia Tech include Nomar Garciaparra (Los Angeles), Jay Payton (Oakland) and Jason Varitek (Boston).

Morris has also enjoyed success on the international scene. From 1989-90, Morris served as head coach of the USA Baseball team that won a Silver Medal in the 1989 Presidential Cup (Taiwan), Bronze Medal at the Goodwill Games and the 1990 International Baseball Association (IBA) World All-Star Game in Atlanta.

#### **FAMILY MAN**

Coach Morris and his wife Nhan live in Miami with their five-year old son, James W. Morris IV (Will).





# L U

### **WEEKEND NEWS & NOTES**

# **CANES RETURN HOME, HOST WILDCATS**

- After winning their **third series in the past four weekends**, the Hurricanes return to Mark Light Fleld for their final nonconference series of the year: a three-game set with **Bethune-Cookman** from **May 5-7** (ACC Network Extra, 560 WQAM, WVUM 90.5 FM).
- Miami has won **seven straight games** against the Wildcats and has not lost to Bethune-Cookman since **2014**. The Hurricanes lead the all-time series by a commanding **32-5 margin**.
- The last time Miami played Bethune-Cookman in a three-game weekend series was **May 4-6, 2012**, and the Hurricanes swept the Wildcats that year. Miami went 2-0 against B-CU in 2016.
- Junior LHP **Jeb Bargfeldt** (5-3, 2.02 ERA) will oppose Bethune-Cookman's **Anthony Maldonado** (6-3, 2.86 ERA) in the series opener.

# **WEEKEND REWIND: MIAMI WINS SERIES AT BC**

- The Hurricanes won their third series in the last four tries last weekend (April 28-30) in Chestnut Hill, Mass., taking two of three games from host **Boston College** at Shea Field.
- Miami received a career-long eight innings from junior lefthander
   Jeb Bargfeldt to cruise to a 3-0 victory in Game 1. Junior Hunter
   Tackett hit his first home run as a Hurricane in the win.
- With Game 2 tied 5-5 in the final inning, the Hurricanes exploded for **three home runs and nine runs in the top of the ninth** to win the series in resounding fashion, taking a 14-5 victory. **Tackett went 4-for-4** with another home run and reached base five times.
- Battling cold temperatures and inclement weather, Miami fell behind early and couldn't recover in **Game 3**. Making his first official weekend start, freshman **Greg Veliz** tossed six innings and allowed four runs, but Miami fell 9-2 in the series finale.

#### **HEATING UP: TACKETT BREAKS OUT IN BOSTON**

- Junior **Hunter Tackett** broke out for a big weekend in Chestnut Hill, Mass., against Boston College. Tackett batted a team-best .**545** (6-for-11) for the weekend and hit his first two homers as a Hurricane. He had one double, six RBI and a .615 on-base percentage.
- Miami lefthander **Jeb Bargfeldt** has been the most consistent weekend starter for the Canes. In seven ACC starts, Bargfeldt is **4-2** with a **2.02 ERA**. He is holding ACC opponents to a **.188 average**.
- Sophomore **Andrew Cabezas** has been Miami's top performer out of the bullpen this season. In the last 20 games, he has made 12 appearances and totaled **28 strikeouts compared to five walks** in 19.2 combined innings with a bullpen-best **1.83 ERA.**

#### THREE-TIME DEFENDING COASTAL CHAMPS

- Miami won its **third straight ACC Coastal Division title** in 2016, posting a **21-7 record in ACC play** to earn the division crown.
- The Hurricanes have won 67 ACC games in the prior three seasons the most wins in a three-year stretch by any program since ACC expanded to a 30-game conference schedule in 2005.
- Miami has won the ACC Regular Season Championship three times, most recently in 2016 when the Canes finished 21-7; UM won the ACC regular season crown & ACC Tournament in 2008.
- Since the beginning of the **2014** season, Miami has won **28 of its past 38 ACC series**. The Hurricanes went **8-2** in ACC series in **2014**, **7-3** in **2015**, **9-1** in **2016** and are **4-3-1** in **2017**.

### **SERIES RESULTS: LAST 10**

#### Miami / B-CU (Canes lead, 8-2)

2016	5/10	Coral Gables, Fla.	W	14-7
2016	3/23	Coral Gables, Fla.	W	5-4
2015	5/6	Coral Gables, Fla.	W	14-0
2015	4/1	Coral Gables, Fla.	W	13-3
2014	6/1#	Coral Gables, Fla.	W	10-0
2014	5/30#	Coral Gables, Fla.	W	1-0
2014	4/2	Coral Gables, Fla.	W	10-1
2014	3/11	Coral Gables, Fla.	L	3-7
2013	4/17	Coral Gables, Fla.	W	6-1
2013	4/3	Coral Gables, Fla.	L	3-5

# indicates NCAA Regional postseason game

#### **TEAM COMPARISON**

MIAMI		B-CU
.220	AVG	.280
24	HR	19
201	RUNS	274
.336	OBP	.357
3.83	ERA	4.71
343	K	282
.238	B/AVG	.262

### **UM IN THE POLLS: PRESEASON**

- Collegiate Baseball: #8
- USA Today Coaches Poll: #17
- D1Baseball.com: #21

#### **LAST 5 OPENING DAY STARTERS**

2017	Jesse Lepore vs. Rulgers (w)
2016	Thomas Woodrey vs. Rutgers (W)
2015	Andrew Suarez vs. Rutgers (ND)
2014	Thomas Woodrey vs. Rutgers (W) Andrew Suarez vs. Rutgers (ND) Chris Diaz vs. Maine (W) Chris Diaz vs. Rutgers (ND)
2013	Chris Diaz vs. Rutgers (ND)

#### WINNINGEST ACTIVE COACHES (5/4)

- 1) Mike Martin (Florida State) 1,926
- 2) Mark Marguess (Stanford) 1,613
- 3) **JIM MORRIS (Miami) 1,557**
- 4) Mike Fox (North Carolina) 1,373
- 5) Paul Mainieri (LSU) 1,354
- 6) John Anderson (Minnesota) 1,234
- 7) Keith Guttin (Missouri St.) 1,206
- 8) Danny Hall (Georgia Tech) 1,190
- 9) Wayne Graham (Rice) 1,133
- 10) Mike Gillespie (UC Irvine) 1,117

# **USA TODAY: MAY 1 POLL**

- 1) Oregon State
- 2) Louisville
- 3) North Carolina\*
- 4) Texas Tech
- 5) Kentucky
- 6) Clemson
- 7) Florida\*
- 8) Texas Christian
- 9) Auburn
- 10) Virginia\*
- 11) Louisiana State
- 12) Long Beach State
- 13) Mississippi State
- 14) Stanford
- 15) Arkansas
- 16) Cal State Fullerton
- 17) Texas A&M
- 18) Michigan
- 19) Arizona
- 20) Wake Forest
- 21) St. John's
- 22) Southern Mississippi
- 23) South Florida
- 24) Missouri State
- 25) Maryland

# **ACC PRESEASON POLL**

# **Atlantic Division**

- 1) Florida State (10) 93
- 2) Louisville (2) 79
- 3) Clemson (1) 66
- 4) NC State (1) 64
- 5) Wake Forest 38
- T-6) Boston College 26
- T-6) Notre Dame 26

#### **Coastal Division**

- 1) North Carolina (6) 86
  - 2) Virginia (4) 84
  - 3) **MIAMI (3) 77**
- 4) Georgia Tech (1) 59
  - 5) Duke 40
- 6) Virginia Tech 26
- 7) Pittsburgh 20

#### **Overall Champion:**

Florida State (10)

Tie - four teams (1)







<sup>\*</sup> indicates 2017 opponent

### **WEEKEND NEWS & NOTES**

#### **SHUT IT DOWN**

• In his first season serving as closer, sophomore Frankie Bartow ranks **fourth** in the ACC with **10 saves**, including two vs. Pitt.

#### **ROMY POWERING OFFENSE**

• Sophomore infielder **Romy Gonzalez** leads Miami in **doubles** (8), home runs (8), RBI (28), slugging percentage (.467) and steals (11).

#### **JEB! SHINING IN YEAR 1 AT MIAM!**

- Junior **Jeb Bargfeldt** has been among Miami's top performers this season in his first year as a Hurricane. He transferred to UM after spending 2015 at Wichita State and 2016 at Cisco College (TX).
- Bargfeldt has a **team-best 2.02 ERA** and has made 11 starts. all as a member of the weekend rotation. He is holding opponents to a .198 average, allowing just 14 earned runs in 62.1 innings.
- Bargfeldt has been particularly impressive in ACC play; he has compiled a **1.81 ERA** and a **4-2 record** in eight conference starts. surrendering just nine earned runs in 44.2 innings.
- The Owasso, Okla., native, whose father is the head softball coach at Tulsa, has the **second-lowest ERA in the ACC** (2.02) and the **fourth-lowest ERA** in conference play (1.81).

### **MIAMI IS #MLBU**

• No school in the ACC has had more players drafted than Miami, which has seen 280 players picked into the professional ranks including seven in 2016. Since 1990, UM has produced 179 draft picks - 25 more than the next-highest ACC total (154, Clemson).

# ONE OF THE GAME'S TOP SKIPPERS

- Jim Morris' 1,557 wins at the Division I level are fifth-most in the history of college baseball and **third-most** among active skippers.
- Morris reached two major milestones in 2016 he became the fifth coach to reach 1,500 wins on March 18 against Louisville and won his **1,000th game at Miami** on March 26 vs. Clemson.

#### **WELCOME TO THE LIGHT!**

- Miami has made College World Series trips in back-to-back seasons (2015 and 2016) thanks in large part to its **dominant play** inside the confines of Alex Rodriguez Park at Mark Light Field.
- Since the start of the 2015 season, Miami is a whopping 83-19 in its last **102 home games**. Miami finished **36-5** at home in 2015 and **34-6** at home in 2016. The Hurricanes went **13-2 in ACC play** at The Light in 2015 and **12-3 at home in ACC** play in 2016.

#### OFFENSE SPARKS SERIES WIN VS. JACKETS

- Miami had 37 hits against the Yellow Jackets in its first ACC series win. The Hurricanes totaled 23 walks, reached base at a .486 clip as a team, and slugged .532 to win their third straight series against Georgia Tech dating to **2015**.
- Miami's 37 hits agains Georgia Tech were more than its combined total in the **previous seven games** (36). The Hurricanes **have won** three straight series against Tech dating back to 2014.

# **2016 TEAM LEADERS: RETURNERS**

# **OFFENSE**

### **PITCHING**

Average: J. Ruiz (.342) **ERA**: J. Lepore (2.20) **Games Played**: J. Ruiz / C. Chester (64) **Wins**: M. Mediavilla (11) **Games Started**: J. Ruiz / C. Chester (64) **Losses**: M. Mediavilla (2) At Bats: C. Chester (253) **Appearances**: F. Bartow (43) Runs: C. Chester (56) Starts: M. Mediavilla (18) Hits: C. Chester (85) Complete Games: N/A (0) **Doubles**: J. Ruiz (17) **Triples**: J. Ruiz / C. Barr (3) **Home Runs:** E. Michelangeli (5) Runs Batted In: J. Ruiz (57) Total Bases: J. Ruiz (115) **SLG Percent:** J. Ruiz (.491) Walks: M. Mediavilla (43)

On Base Percentage: J. Ruiz (.431) Stolen Bases: C. Chester (16)

**Walks:** J. Ruiz (38)

Saves: K. Pimentel (2) Innings: M. Mediavilla (103.1) Hits Allowed: M. Mediavilla (88) Runs Allowed: M. Mediavilla (42) Earned Runs Allowed: M. Mediavilla (39)

Strikeouts: M. Mediavilla (85) Wild Pitches: A. Cabezas (5) **B/AVG**: J. Lepore (.221)

#### THE LAST TIME A HURRICANE...

Led Off Game with HR.... Had Six Hits in a Game... Five Hits... Two Hits in One Inning... Hit Three HR's in a Game... Two HR's... Hit Two HR's in One Inning... Hit Pinch Hit HR... Hit Inside the Park HR... Hit Grand Slam...

Carl Chester (3/21/2015 vs. Wake Forest) **Back-to-Back Games with Leadoff HR...** Charlton Jimerson (6/09/2001, 6/11/2001) Mark Sobolewski (3/18/2008 vs. Cornell) George Iskenderian (6/12/2015 vs. FAU) Zack Collins (3/6/2016 vs. Manhattan) David Thompson (5/15/2015 vs. Georgia Tech) Romy Gonzalez (2/26/2017 vs. Florida) Kevin Brown (3/16/1999 vs. Ohio State) Johnny Ruiz (4/8/2017 vs. Duke) Paco Figueroa (5/8/2005 vs. Jacksonville) Michael Burns (3/12/2017 vs. Georgia Tech) Gaby Sanchez (5/2/2003 vs. Pace)

Recorded 10 RBI in One Game... Nine RBI... Eight RBI... Seven RBI... Six RBI...

Hit for the Cycle...

Kevin Brown (5/27/2001 vs. Stetson) David Thompson (5/15/2015 vs. Georgia Tech) Danny Valencia (4/9/2005 vs. Virginia) Michael Burns (3/12/2017 vs. Georgia Tech) Jacob Heyward (5/16/2015 vs. Georgia Tech)

**Threw Complete Game Shutout...** Thomas Woodrey (5/14/2015 vs. Georgia Tech) Recorded Back-to-Back CG's... David Gil (5/12/2000, 5/27/2000) Recorded CG 1-Hit S/O... Thomas Woodrey (5/14/2015 vs. Georgia Tech) Recorded a Perfect Game... Javi Salas (3/4/2014 vs. Villanova) Recorded a No-Hitter (non-PG)... Alex Fernandez (3/18/1989 vs. Maine)

Struck Out 10 Batters... Recorded Three-Pitch Inning... Recorded Three Pickoffs in a Game...

Jeb Bargfeldt (4/1/2017 vs. Wake Forest) Chris Hernandez (6/2/2010 vs. Florida) Brian Walker (3/16/2001 vs. East Carolina)









# **WEEKEND NEWS AND NOTES**

#### **HIGH EXPECTATIONS**

• UM was ranked in the **top 25 in three preseason polls**: **#8** by Collegiate Baseball, **#17** in the Coaches Poll and **#21** from D1Baseball.

#### **DESTINATION: OMAHA**

- Miami made its second straight trip to the **College World Series** in **2016**. marking the program's 25th all-time trip to Omaha. Neb.
- Miami's 25 College World Series trips are the second-most of any program in the country. The Hurricanes have won 48 games in the College World Series, the fourth-most of any program; Miami's four national championships rank fifth-most.
- Since the NCAA began award national seeds prior to 1999, Miami has been **among the top eight seven seasons: 1999** (#1), **2001** (#2), **2003** (#8), **2004** (#3), **2008** (#1), **2015** (#5) and **2016** (#3).

#### **FOUR TO WATCH**

- Four Hurricanes picked up 2017 Preseason All-America honors: junior outfielder **Carl Chester**. junior righthander **Jesse Lepore**, junior lefthander **Michael Mediavilla** and senior infielder **Johnny Ruiz**.
- Chester, a *Baseball America* Preseason All-America third-team selection, was among 55 players named to the initial watch list for the **2017 Golden Spikes Award** by USA Baseball on Feb. 15.
- Sophomore reliever **Frankie Bartow**, who was recognized as a Louisville Slugger Freshman All America last season, was named to the watch list for the **2017 Stopper of the Year Award** by NCBWA; former closer Bryan Garcia won the prestigious award in 2016.
- UM had three All-Americans in 2016: **Zack Collins** (several publications), **Garcia** (NCBWA) & **Mediavilla** (ABCA/Rawlings).

# **DEATH. TAXES & THE NCAA POSTSEASON**

- The Miami Hurricanes extended their own college baseball record with a **44th consecutive trip to the NCAA postseason** in 2016. Miami has made the postseason each year since 1973.
- The Hurricanes' 44 straight trips to the NCAA postseason are the **longest active postseason streak of any Division I program** in any sport nationwide.
- Miami's **25 College World Series trips** are the second-most of any program all-time, trailing only Texas.
- Jim Morris has led teams to the NCAA postseason in **32 straight** years all **23 years at Miami** & final nine years at Georgia Tech.
- Miami is the **only school in the state of Florida** to have won a **national championship**; UM won titles in **1982**, **1985**, **1999** & **2001**.

#### adidas RELEASES HERITAGE COLLECTION

- To gear up for the 2017 season, adidas Baseball partnered with Arizona State, Louisville, Miami, Mississippi State, Nebraska, N.C. State and Texas A&M to create the **adidas Baseball Heritage Collection**.
- Working with each school, adidas designers dove into the **archives, vaults** and **libraries** to research logos, word marks, styling and materials to create the retro looks.
- Retro Jersey dates for Miami's jersey: **1970s and '80s era Miami teams**. The jersey features iconic old English blocking with a classic fit and design lines along with modern moisture wicking materials. The cap features an old English gray "M" logo to complete the look.

# **MORRIS ERA: YEAR-BY-YEAR**

2017		22-22
2016	College World Series	50-14
2015	College World Series	50-17
2014	NCAA Regional	44-19
2013	NCAA Regional	37-25
2012	NCAA Regional	36-23
2011	NCAA Regional	38-23
2010	NCAA Super Regional	43-20
2009	NCAA Regional	38-22
2008	College World Series	53-11
2007	NCAA Regional	37-24
2006	College World Series	42-24
2005	NCAA Super Regional	41-19-1
2004	College World Series	50-13
2003	College World Series	45-17-1
2002	NCAA Super Regional	34-29
2001	<b>National Champions</b>	53-12
2000	NCAA Super Regional	41-19-1
1999	<b>National Champions</b>	50-13
1998	College World Series	51-12
1997	College World Series	51-18
1996	College World Series	40-14
1995	College World Series	48-17
1994	College World Series	49-14

#### **ACC YEAR-BY-YEAR RECORDS**

2017	12-11	Third Place, Coastal
2016	21-7	First Place, Coastal
2015	22-8	First Place, Coastal
2014	24-6	First Place, Coastal
2013	14-16	Fifth Place, Coastal
2012	16-14	Third Place, Coastal
2011	19-10	Fourth Place, Coastal
2010	20-10	Third Place, Coastal
2009	18-12	Third Place, Coastal
2008	23-5	First Place, Coastal
2007	17-13	Third Place, Coastal
2006	17-13	Fourth Place, Coastal
2005	19-10-1	Third Place, ACC*

\* no Atlantic / Coastal division split

## **GAMEWINNING HITS / RBI**


2/18         Rutgers         Ruiz         4-3 RBI         B-3           3/1         @FAU         Davison         bunt 1B         T-7           3/10         Gartmouth         N/A         balk         B-9           3/10         Ga. Tech         Burns         4-3 RBI         B-5           3/11         Ga. Tech         Gonzalez         IB         B-1           3/14         Maine         Tackett         E-3         B-2           3/11         Ga. Tech         Gonzalez         IB         B-1           3/14         Maine         Barr         BB RBI         B-2           3/15         Maine         Barr         BB RBI         B-2           3/19         @NCST         Gomez         2-RBI IB         B-3           3/26         @UNC         N/A         E-2         T-1           4/1         Wake         Sanchez         Sac Fly         B-2           4/5         St. Thomas         Davidson         BB RBI         B-2           4/9         Duke         Chester         3-R HR         B-9           4/15         Pitt (2)         Michelangeli         sac fly         B-1           4/16 <t< th=""><th></th></t<>	
--	--

### **HOME RUN TRACKER (24)**

ATE	OPP.	PLAYER	RUNS	INNING
19	Rutgers	Gonzalez	2-R	B-2
26	@Florida	Gonzalez	solo	T-4
26	@Florida	Gonzalez	solo	T-8
1	@FAU	Chester	solo	T-3
11	Ga Tech	Gomez	solo	B-4
12	Ga. Tech	Michelangeli	2-R	B-3
12	Ga. Tech	Burns	slam	B-7
14	Maine	Gonzalez	3-R	B-3
17	@NCST	Ruiz	solo	B-8
17	@NCST	Gonzalez	solo	B-8
/22	FAU	Gomez	solo	B-2
/22	FAU	Chester	2-R	B-2
/5	St. Thomas		2-R	B-6
/8	Duke	Ruiz	3-R	B-9
/9	Duke	Chester	3-R	B-1
/15	@Pitt (2)	Michelangeli	solo	T-5
/16	@Pitt	Michelangeli	2-R	T-8
/21	Florida St.	Gonzalez	solo	B-2
/22	Florida St.	Burns	slam	B-3
/28	@BC	Tackett	solo	T-4
/29	@BC	Tackett	solo	T-6
/29	@BC	Gonzalez	2-R	T-9
/29	@BC	Batista	3-R	T-9
/29	@BC	Burns	solo	T-9







# **2017 MIAMI HURRICANES BASEBALL**

# PITCHER PROFILES

### 52 • FRANKIE BARTOW

- 6-3 200 SO Miami, Fla. TERRA
- 4th in ACC with 10 saves; had one against BC in Game 1 (4/28)
- Blew first save of career against FIU (4/26), charged with loss
- 3 straight saves vs. Pitt (4/14, 4/15) and Game 1 vs. FIU (4/25)
- Charged with loss in finale vs. Duke (4/10): 1.2 IP, 5 H, 3 ER
- Pitched final 1.1 innings to earn 6th save Game 3 vs. UNC (3/27)
- Picked up 1st loss of career (walkoff) in ninth inning at FIU (3/8)
- Earned 1st save of career with 1-2-3 9th in G1 vs. Rutgers (2/18)
- NCBWA Stopper of the Year watch list for nation's top reliever • Earned Louisville Slugger Freshman All-America honors in 2016
- Led nation in appearances as a freshman with 43, all in relief
- Sisters Ashley & Brittany are UM grads; sis Chelsey is UM student

#### BARTOW CAREER STATISTICS

YEAR	ERA	W-L	APP	IP	Н	R	ER	BB	SO	SV	B/AVG
2017	2.86	1-3	20	22.0	23	9	7	6	14	10	.277
YEAR 2017 2016	2.72	6-0	43	56.1	56	21	17	10	29	0	.268

CAREER 2.79 7-3 63 78.1 79 30 24 16 43 10 .271

#### BARTOW CAREER HIGHS

Innings: 3.1, vs. Boston College, 6/12/2016

Hits: 5. vs. Duke. 4/10/2017

Runs: 3, three times (last vs. Duke, 4/10/2017)

Earned Runs: 3, three times (last vs. Duke, 4/10/2017)

Strikeouts: 4, vs. Duke, 4/10/2017

Walks: 2, twice (last vs. Georgia Tech, 3/10/2017)

#### BARTOW GAME-BY-GAME

#### SOPHOMORE (2017)

DATE	OPPO.	W-L	GS	IP	Н	R	ER	BB	SO	SV	NP
2/17	Rutgers			1.0	0	0	0	0	0	1	13
2/26	@Florida			1.0	1	0	0	2	1		16
3/1	@FAU			1.0	1	0	0	0	0	2	28
3/4 [	artmouth	W		1.0	0	0	0	0	0		7
3/8	@FIU	L		0.2	1	1	1	1	0		12
3/10	Ga Tech			1.0	2	1	1	2	1	3	25
3/15	Maine			1.1	2	0	0	0	1	4	14
3/19	@NC ST			1.0	0	0	0	0	0	5	11
3/22	FAU			0.1	1	1	1	0	0		11
3/26	@UNC			1.1	1	0	0	0	0	6	16
3/29	@FGCU			1.1	0	0	0	0	2		19
4/1	Wake			1.0	2	0	0	0	0		11
4/10	Duke	L		1.2	5	3	3	0	4		41
4/12	FGCU			1.2	0	0	0	0	0		15
4/14	@Pitt (2)			1.0	0	0	0	0	0	7	16
4/15	@Pitt			2.0	3	1	1	0	0	8	20
4/25	FIU			1.0	0	0	0	0	1	9	13
4/26	FIU	L		0.2	3	2	0	1	1		25
4/28	@BC			1.0	1	0	0	0	1	10	19

#### FRESHMAN (2016)

DATE	OPPO.	W-L	GS	IP	Н	R	ER	BB	SO	SV	N
2/19	Rutgers			2.0	1	0	0	1	0		10
2/20	Rutgers			1.0	1	0	0	0	1		1.
2/24	STU	W		2.0	0	0	0	0	0		18
2/27	Florida			2.1	3	1	1	0	1		3
3/2	FGCU			1.1	0	0	0	0	0		1
3/6	Manhattan			1.0	4	3	3	0	0		2
3/8	Maine			1.0	1	0	0	0	1		1
3/12	@Va Tech			0.0	3	1	1	0	0		1
3/13	@Va Tech			1.0	0	0	0	0	0		6
3/16	@UCF			1.0	1	0	0	0	0		10
3/19	Louisville			0.2	2	1	1	0	1		1
3/20	Louisville			1.0	0	0	0	1	0		1
3/23	Bethune			1.0	0	0	0	0	0		9
3/25	Clemson			1.0	0	0	0	1	0		2
3/26	Clemson	W		2.0	3	0	0	0	1		3
4/2	Carolina			0.2	0	0	0	0	1		6
4/3	Carolina			1.1	2	1	1	0	1		2
4/5	@FGCU			1.0	1	0	0	0	0		1
4/10	@ND			1.2	0	0	0	1	0		2
4/13	UCF			0.1	4	3	3	0	0		1
4/17	@Duke			1.0	0	0	0	1	0		1
4/20	FAU			1.2	2	0	0	0	2		2
4/22	Virginia			1.0	1	1	1	0	1		1
4/23	Virginia			2.0	2	0	0	0	3		2
5/1	FAMU			1.1	1	0	0	0	2		19
5/5	FAU			1.0	1	0	0	0	1		1.
5/8	@GTech			1.0	0	0	0	0	1		(

#### BARTOW GAME-BY-GAME (cont'd)

#### TRUE FRESHMAN (2016)

DATE	OPPO.	W-L	GS	IP	Н	R	ER	BB	SO	SV	NP
5/9	@GTech			2.0	1	0	0	1	2		23
5/13	Pitt	W		1.0	1	0	0	0	1		7
5/14	Pitt			1.1	3	0	0	0	0		17
5/15	Pitt			1.0	0	0	0	0	1		10
5/19	@FSU			2.0	2	0	0	0	0		19
5/21	@FSU (1)			2.0	3	2	0	0	3		36
5/25	GT%			2.0	0	0	0	1	0		19
5/26	NCST%	W		1.0	2	2	2	0	0		10
5/28	FSU%			1.0	1	2	2	1	0		23
6/3	Stetson +	W		0.1	1	0	0	0	0		9
6/4	LBSU +			1.0	0	0	0	0	1		12
6/5	LBSU +			2.0	2	1	0	0	2		29
6/10	BC\$			0.1	0	0	0	0	0		3
6/12	BC \$	W		3.1	4	1	1	1	1		51
6/18	Arizona#			1.0	1	0	0	0	1		16
6/20	UCSB#			2.2	2	2	1	1	0		31

#### 35 • ANDREW CABEZAS

6-0 • 180 • SO • Miami Gardens, Fla. • Coral Gables Sr. Made one appearance vs. BC (4/29), earned W: 2.0 IP, 3 H, 0 R

- Ranks second for appearances of any pitcher in the ACC (25) Impressive in ACC play: 1.82 ERA, 14 APP, 33 K's, 4 BB in 24.2 IP
- Electric fastball and wipeout slider make him a key asset in pen
- Pitched 3.1 innings and allowed 1 ER, 4 K in win over FSU (4/22)
- Two appearances vs Pitt: 3.1 combined IP, 4 H, 1 R, 0 BB, 3 K
- Tied career high w/5 Ks in just 2.1 innings vs. Duke (4/10)
- Started G3 of Super Regional vs. BC to help send UM to Omaha
- Coaches considered him best pitcher in Dade County senior year
- Drafted in 34th round of 2015 MLB Draft by Cleveland Indians

#### **CABEZAS CAREER STATISTICS**

YEAR	ERA	W-L	APP	IP	Н	R	ER	BB	SO	SV	B/AVG
2017	2.34	3-2	25	42.1	36	16	11	12	55	1	.225
2016	5.07	3-1	28	55.0	45	31	31	24	54	0	.217
CAREER	3.88	6-3	53	97.1	81	47	42	36	109	1	.226

#### CABEZAS CAREER HIGHS

Innings: 4.2, twice (last vs. Florida State, 5/19/2016) Hits: 4, five times (last at Pittsburgh, 4/15/2017) Runs: 4, twice (last vs. Pittsburgh, 5/13/2016)
Earned Runs: 4, twice (last vs. Pittsburgh, 5/13/2016) Strikeouts: 5, five times (last vs. Duke, 4/10/2017) Walks: 3, twice (last vs. Florida State, 5/19/2016)

#### CABEZAS GAME-BY-GAME

#### SOPHOMORE (2017)

DATE	OPPO.	W-L	GS	IP	Н_	R	ER	BB	SO	SV	NP
2/17	Rutgers			2.0	1	0	0	1	2		33
2/19	Rutgers			1.1	4	3	3	1	1		26
2/25	@Florida			2.0	0	0	0	1	3		33
3/1	@FAU			2.0	0	0	0	0	1		22
	artmouth			1.0	1	0	0	1	1		24
3/8	@FIU			2.0	2	1	1	0	3		23
3/10	Ga Tech			1.0	1	0	0	0	3		14
3/11	Ga Tech	L		3.0	1	2	0	1	5		38
3/14	Maine			2.0	1	0	0	0	3	1	22
3/17	@NC ST	L		1.0	2	2	2	2	1		26
3/19	@NC ST			3.0	2	1	1	0	3		34
3/25	@UNC			1.0	0	0	0	0	0		7
3/26	@UNC			1.1	4	0	0	0	1		35
3/29	@FGCU			0.1	3	2	2	1	0		22
3/31	Wake			2.0	0	0	0	0	5		28
4/1	Wake			0.1	0	0	0	0	0		4
4/9	Duke			1.0	1	0	0	0	1		11
4/10	Duke			2.1	1	0	0	1	5		43
4/12	FGCU			1.0	2	3	0	2	2		35
4/15	@Pitt			1.1	4	1	1	0	1		23
4/22	FSU	W		3.1	2	1	1	0	4		43
4/25	@FIU	W		2.0	1	0	0	0	2		21
4/26	FIU			2.0	0	0	0	1	4		25
4/29	@BC	W		2.0	3	0	0	0	2		30

#### TRUE FRESHMAN (2016)

2/24     STU     3.2     4     4     4     1     2     4       2/28     Florida     1.2     3     3     1     1     1     36       3/5     Manhattan     1.0     2     2     2     2     2     2       3/9     Stetson     1.1     3     2     2     1     3     33       3/12     @Va Tech     W     3.0     1     0     0     1     5     44       3/16     @UCF     2.0     0     0     0     1     2     3       3/18     Louisville     2.1     1     0     0     1     3     3	DATE	OPPO.	W-L	GS	ΙP	Н	R	ER	BB	SO	SV	NP
2/28         Florida         1.2         3         3         1         1         1         36           3/5         Manhattan         1.0         2         2         2         2         2         2         3         35           3/9         Stetson         1.1         3         2         2         1         3         35           3/12         @Va Fech         W         3.0         1         0         0         1         5         44           3/16         @UCF         2.0         0         0         0         1         2         36           3/18         Louisville         2.1         1         0         0         1         3         34	2/21	Rutgers			1.0	0	0	0	1	0		16
3/5 Manhattan     1.0     2     2     2     2     2     3/9       3/9 Stetson     1.1     3     2     2     1     3     35       3/12 @Va Tech     W     3.0     1     0     0     1     5     42       3/16 @UCF     2.0     0     0     0     1     2     3/8       18 Louisville     2.1     1     0     0     1     3     3	2/24	STU			3.2	4	4	4	1	2		47
3/9         Stetson         1.1         3         2         2         1         3         35           3/12         @Va Tech         W         3.0         1         0         0         1         5         44           3/16         @UCF         2.0         0         0         0         1         2         36           3/18         Louisville         2.1         1         0         0         1         3         3	2/28	Florida			1.2	3	3	1	1	1		36
3/12         @Va Tech         W         3.0         1         0         0         1         5         42           3/16         @UCF         2.0         0         0         0         1         2         36           3/18         Louisville         2.1         1         0         0         1         3         34	3/5 N	1anhattan			1.0	2	2	2	2	2		34
3/16 @UCF 2.0 0 0 0 1 2 36 3/18 Louisville 2.1 1 0 0 1 3 34	3/9	Stetson			1.1	3	2	2	1	3		35
3/18 Louisville 2.1 1 0 0 1 3 34	3/12	@Va Tech	W		3.0	1	0	0	1	5		42
	3/16	@UCF			2.0	0	0	0	1	2		36
3/20 Louisville 3.0 1 0 0 0 2 31	3/18	Louisville			2.1	1	0	0	1	3		34
	3/20	Louisville			3.0	1	0	0	0	2		31

#### CABEZAS GAME-BY-GAME (cont'd)

#### TRUE FRESHMAN (2016)

DATE	OPPO.	W-L	GS	IP	H	R	ER	BB	SO	SV	NP	
3/25	Clemson			0.2	2	3	3	1	1		22	
3/26	Clemson			3.0	2	0	0	0	3		42	
4/3	Carolina	W		2.1	2	0	0	0	4		38	
4/10	@ND			0.1	2	1	1	1	0		16	
4/13	UCF			1.0	1	0	0	1	2		18	
4/15	@Duke			2.0	0	0	0	0	3		23	
4/20	FAU	L		1.0	0	2	2	1	1		25	
4/22	Virginia			3.1	1	0	0	0	3		43	
4/24	Virginia			1.1	3	1	1	1	1		25	
5/1	FAMU			0.1	2	0	0	0	0		9	
	@Ga Tech			1.0	1	1	1	0	2		14	
5/13	Pitt		Χ	4.2	4	4	4	3	5		68	
5/19	@FSU		Χ	4.2	3	2	2	3	3		99	
5/26	NCST %			1.2	1	0	0	0	0		28	
6/4	LBSU +	W		1.2	0	0	0	0	1		23	
5/5	LBSU +			0.0	1	3	3	2	0		11	
6/11	BC \$			2.1	2	1	1	0	2		37	
6/12	BC \$		Χ	2.2	2	2	2	2	1		47	
6/18	Arizona #			2.0	0	0	0	0	2		31	

#### 27 • DANIEL EPSTEIN

LHP

6-0 • 175 • R-SO • Weston, Fla. • University School

- Tossed one scoreless inning in Game 1 of DH at Pitt (4/14)
- Went career-long 2.0 scoreless innings in Game 1 at UNC (3/24)
- Pitched scoreless inning against FIU (3/7) in season debut
- Four-year letterwinner at University School in Weston

#### EPSTEIN CAREER STATISTICS

YEAR	ERA	W-L	APP	IΡ	Н	R	ER	BB	SO.	SV	B/AVG
2017	2.08	0-0	4	4.1	3	1	1	2	2	0	.176
2016	5.40	0-0	5	3.1	6	2	2	1	1	0	.400
CAREER	3.52	0-0	9	7.2	9	3	3	3	3	0	.281

#### **EPSTEIN CAREER HIGHS**

Innings: 2.0, at North Carolina, 3/24/2017 Hits: 2, twice (last vs. Florida A&M, 4/30/2016) Runs: 1, three times (last vs. Wake Forest, 4/2/2017 Earned Runs: 1, three times (last vs. Wake Forest, 4/2/2017) Strikeouts: 1, three times (last at Pittsburgh, 4/14/2017 [1]) Walks: 1, three times (last at Pittsburgh, 4/14/2017 [1])

#### **EPSTEIN GAME-BY-GAME**

#### REDSHIRT SOPHOMORE (2017)

DATE	OPPO.	W-L	GS	ΙP	Н	R	ER	BB	SO	SV	NP
3/7	FIU			1.0	1	0	0	0	1		17
3/24	@UNC			2.0	0	0	0	1	0		36
4/2	Wake			0.1	1	1	1	0	0		7
1/1/	@Ditt			1.0	1	Λ	0	1	1		24

#### **REDSHIRT FRESHMAN (2016)**

DATE	OPPO.	W-L	GS	ΙP	Н	R	ER	BB	SO.	SV	NP
3/4 Ma	anhattan			1.0	1	0	0	0	0		12
3/11 @	Va Tech			0.1	2	1	1	1	0		17
4/16	@Duke			0.2	1	0	0	0	0		10
4/23	Virginia			0.1	0	0	0	0	0		4
4/30	FAMU			1.0	2	1	1	0	1		21

# 45 • RYAN GUERRA

RHP

6-1 • 220 • SR • Miami, Fla. • Broward • Columbus

- · Needed one pitch to get inning-ending double play at BC (4/30)
- Named team captain prior to 2017 team along with Johnny Ruiz
- Went season-long 3.0 IP in G1 at UNC (3/24), allowing 1 R, 2 Ks
- NCAA Regional Champ. vs. Long Beach: struck out side, got W
- Played at Broward College in 2014-15, led team to state tourney
- Older brother Rene Guerra played at Miami in 2008-2009

#### **GUERRA CAREER STATISTICS**

YEAR	ERA	W-L	APP	IP	Н	R	ER	BB	SO	SV	B/AVG
2017	6.00	0-0	8	9.0	11	6	6	3	3	0	.314
2016	7.36	2-1	10	11.0	12	9	9	6	9	0	.267

**CAREER** 6.75 2-1 18 20.0 23 15 15 9 12 0 .288

#### **GUERRA CAREER HIGHS**

Innings: 3.2, at Virginia Tech, 3/11/2016

Hits: 3. three times (last at North Carolina, 3/24/2017)

Runs: 4, twice (last vs. FIU, 3/7/2017) Earned Runs: 4, twice (last vs. FIU, 3/7/2017) Strikeouts: 3, twice (last vs. Long Beach State, 6/5/2016)

Walks: 3, vs. Boston College, 6/10/2016







# **PLAYER PROFILES**

#### GUERRA GAME-BY-GAME SENIOR (2017) DATE OPPO. ΙP NP 2/19 Rutgers 3/5 Dartmouth 3/7 FIU 1.2 0 0 0 1.0 0 17 0 0 0.0 3/12 Ga Tech 1.0 25 3/18 @NC ST 1.0 0 0 Λ 14 46 3/24 @UNC 3.0 0.2 Wake 4/30 @BC 0.2 0 0 0 0 0 JUNIOR (2016) DATE OPPO. ΙP ВВ SO NP 3/11 4/16 @Va Tech 3.2 14 1.0 @Duke 0 FAMU 1.0 0 21 @GTech @GTech 10 0 0 11 Bethune 1.0 0 14 0.1 0 5/21 @FSU (2) 0.1 0 0 LBSU+ W 1.0 0 0 0 18 6/10 33 BC \$

# 22 • ALBERT MAURY, JR.

#### 6-2• 205 • FR • Miami, Fla. • Belen Jesuit

- Made two appearances vs. BC (4/29 + 30): totaled 0.2 IP, 1 H, 0 R Pitched scoreless ninth inning last midweek vs. FAU (4/20)
- Ranks second in appearances in relief (24), totaled 27.0 innings
- Charged with first career loss vs. FGCU (4/12): 0.2 IP, 1 R, 1 BB
- Made 2 appearances vs. Wake, allowed 2 H, 1 R, 2 BB in G2 (4/1)
- Pitched 1.0 scoreless inning in Game 2 at North Carolina (3/25)
- Made two appearances at NC State (Game 1 & 2), 1 ER in 2.0 IP
- 7th inning go-to pitcher joined the Hurricanes in January 2017
- Finished senior year with Wolverines with 7-3 record & 2.02 ERA
- Earned All-Dade recognition from Miami Herald in final season

#### MAURY, JR. CAREER STATISTICS

YEAR											
2017	3.67	2-1	24	27.0	26	12	11	15	16	0	.277

#### MAURY JR. CAREER HIGHS

Innings: 2.2, vs. Georgia Tech, 3/10/2017 Hits: 4, vs. Georgia Tech, 3/11/2017 Runs: 4, vs. Georgia Tech, 3/11/2017 Earned Runs: 4, vs. Georgia Tech, 3/11/2017

Strikeouts: 2, three times (last at NC State, 3/17/2017) Walks: 2, twice (last vs. Wake Forest, 4/1/2017)

#### MAURY JR. GAME-BY-GAME

#### FRESHMAN (2017)

DATE	OPPO.	W-L	GS	IP	Н	R	ER	BB	SO	SV	NF
2/19	Rutgers			2.1	3	0	0	0	0		25
2/24	@Florida			2.0	2	0	0	1	2		36
2/26	@Florida			1.0	1	1	1	0	0		15
3/1	@FAU			1.0	0	0	0	1	0		21
3/4 C	artmouth			2.0	0	0	0	2	2		30
3/8	@FIU			1.0	0	1	0	1	0		18
3/10	Ga Tech	W		2.2	1	0	0	0	4		35
3/11	Ga Tech			0.2	4	4	4	1	0		24
3/14	Maine			0.0	2	0	0	0	0		11
3/17	@NC ST			1.1	0	0	0	1	2		20
3/17	@NC ST			0.2	2	1	1	0	0		10
3/25	@UNC			1.0	0	0	0	0	0		12
3/31	Wake			1.0	1	0	0	1	1		23
4/1	Wake			0.2	2	1	1	2	0		19
	t. Thomas			0.2	0	0	0	1	0		12
4/8	Duke	W		2.0	0	0	0	0	2		33
4/10	Duke			0.1	1	0	0	0	0		9
4/12	FGCU	L		0.2	1	1	1	1	0		14
4/20	FAU			1.0	0	0	0	0	0		22
4/21	FSU			1.2	1	0	0	1	2		24
4/25	@FIU			1.2	2	2	2	1	0		30
4/25	FIU			1.0	2	1	1	1	1		27
4/29	@BC			0.1	0	0	0	0	0		4
4/30	@BC			0.1	1	0	0	0	0		7

### 32 • EVAN McKENDRY

**RHP** 

- 6-3 210 FR Pembroke Pines, Fla. North Broward Prep Tossed 2.1 innings of relief in Game 2 win at BC: 2 H, 1 R, 3 Ks
- Stuggled in last start at FIU (4/25): allowed career high 7 H, 5 R
- Moved to rotation as midweek in place of Greg Veliz (Sunday)
- Tossed one inning of relief at Pitt (4/14-G2): 1 H, 0 R, 2 BB 1 K
- Struggled in finale vs. Wake: 4.1 IP, 3 H, 3 R but had 6 strikeouts
- Allowed 2 H, 2 R in relief outing in Game 2 at Carolina (3/25)
- Tossed 7.0 strong innings in 1st home start vs. Maine (3/14)
- Dominant 1st career start at FIU (3/8): 5.0 IP, 3 H, 0 R, 6 K (ND)
- Ranked No. 236 high school player in class by Perfect Game
- Finished senior year of high school w/1.50 ERA and 74 strikeouts
- Named to 2016 All-Broward First Team by Herald & Sun Sentinel

YEAR	ERA	W-L	APP	IP	Н	R	ER	BB	SO	SV	B/AVG
2017	3 64	3-1	13	42.0	39	25	17	17	37	Ω	244

#### McKENDRY CAREER HIGHS

Innings: 7.0. vs. Maine, 3/14/2017 Hits: 7, at FIU, 4/25/2017 Runs: 5, at FIU, 4/25/2017 Earned Runs: 4, at NC State, 3/18/2017

Walks: 3, twice (last at FIU, 4/25/2017) Strikeouts: 6, four times (last vs. FAU, 4/19/2017)

#### McKENDRY GAME-BY-GAME

#### FRESHMAN (2017)

RHP

DATE	OPPO.	W-L	GS	IP	Н	R	ER	BB	SO	SV	NP
2/19	Rutgers			1.2	3	3	3	3	0		39
2/26	@Florida			2.0	2	2	0	1	0		34
3/1	@FAU	W		1.0	1	0	0	1	0		17
3/8	@FIU		Χ	5.0	3	0	0	1	6		82
3/14	Maine	W	X	7.0	5	3	2	2	6		99
3/18	@NC ST	L		4.0	4	4	4	1	3		60
3/25	@UNC			1.0	2	2	1	1	0		25
4/2	Wake			4.1	3	3	3	0	6		63
4/8	Duke			2.1	2	0	0	0	3		29
4/14	@Pitt (2)			1.0	1	0	0	2	1		22
4/19	FAU	W	Χ	6.0	4	2	2	1	6		78
4/25	@FIU		Χ	4.1	7	5	2	3	3		91
4/29	@BC			2.1	1	1	0	1	3		42

#### **37 • KEVEN PIMENTEL** RHP

6-3 • 225 • R-SO • Huntington Station, N.Y. • Montverde

- Allowed one hit, two runs in only appearance at BC (4/30)
- Allowed 2 H, 1 ER in 1.0 inning of relief against Florida St. (4/21)
- Has served as team's long reliever, logged 19.1 innings this year
- 5 H, 3 ER, 2 BB in relief outing at Pitt (3.1 IP) (4/14 DH, Game 1) 2.1 scoreless innings of relief in W vs. FAU (3/22), just 23 pitches
- Key outing in Game 3 vs. Ga Tech: 2.0 IP w/depleted bullpen
- Served as team's primary long relief pitcher in first year in 2016

#### PIMENTEL CAREER STATISTICS

YEAR	ERA	W-L	APP	IP	Н	R	ER	BB	SO	SV	B/AVG
2017	5.01	0-0	14	23.1	22	14	13	12	20	0	.247
2016	3.67	2-0	18	34.1	45	18	14	13	20	2	.315
CADEED	1 21	2-0	72	57.2	67	72	27	25	40	2	280

#### PIMENTEL CAREER HIGHS

Innings: 5.2, vs. Stetson, 3/9/2016

Hits: 5, four times (last at Pittsburgh, 4/14/2017 [1])

Runs: 5, vs. Georgia Tech, 5/7/2016

Earned Runs: 4, vs. Georgia Tech, 5/7/2016

Strikeouts: 3, three times (last vs. Dartmouth, 3/5/2017) Walks: 2, five imes (last vs. Georgia Tech, 3/12/2017)

#### PIMENTEL GAME-BY-GAME

#### REDSHIRT SOPHOMORE (2017)

DATE ODDO WILCO ID II D ED DD CO CV N											
DATE	OPPO.	W-L	GS	IP	Н	R	ER	BB	SO	SV	NP
3/5 D	artmouth			3.0	0	0	0	1	3		34
3/7	FIU			1.2	3	2	2	2	1		33
3/11	Ga Tech			1.1	1	0	0	0	1		16
3/12	Ga Tech			2.0	2	2	2	2	4		39
3/15	Maine			2.2	4	2	2	0	3		46
3/22	FAU			2.1	1	0	0	0	1		23
4/5 St	. Thomas			1.0	0	0	0	0	1		16
4/9	Duke			2.0	1	0	0	2	1		31
4/14	@Pitt (1)			3.1	5	3	3	2	3		55
4/19	FAU			2.0	1	0	0	2	1		35
4/21	FSU			1.0	2	1	1	0	1		24
4/26	FIU			0.1	0	0	0	0	0		8
4/30	@BC			0.2	1	2	1	0	0		19

#### PIMENTEL GAME-BY-GAME (cont'd)

#### REDSHIRT FRESHMAN (2016)

DATE	OPPO.	W-L	GS	IP	Н	R	ER	BB	SO	SV	NP
2/21	Rutgers			1.0	1	1	1	2	3		28
2/28	Florida			1.0	1	0	0	0	0		18
3/9	Stetson	W	Χ	5.2	4	0	0	0	2		81
3/23	Bethune	W		3.0	4	2	2	0	2		42
3/26	Clemson			2.0	3	2	2	0	2		33
3/27	Clemson			1.2	5	2	2	1	0		32
4/1	Carolina			2.0	3	1	1	2	3		38
4/3	Carolina			0.1	0	0	0	0	0		2
4/12	Nova			3.2	3	3	0	1	1		59
4/16	@Duke			1.1	3	2	2	2	2		35
4/24	Virginia			0.1	0	0	0	0	0		3
4/29	FAMU			3.0	5	0	0	1	1	1	52
5/1	FAMU			0.1	2	0	0	0	0		13
5/7 (	@Ga Tech			1.2	5	5	4	1	2		41
5/10	Bethune			0.1	0	0	0	0	0		3
5/17	FGCU			3.0	3	0	0	0	1	2	31
5/21	@FSU (2)			3.0	3	0	0	2	1		46
6/5	LBSU +			1.0	0	0	0	1	0		15

# 34 • DANIEL RIVERO

6-3 • 200 • FR • Davie, Fla. • Pembroke Pines Charter

- Allowed 3 H, 2 R in last relief outing in Game 1 at Pitt (4/14)
- Immaculate inning vs. St. Thomas (8th): K'd the side / 9 pitches
- 1st UM immaculate inn. since Cesar Carrillo in '05 vs. Oral Roberts
- Totaled five strikeouts vs. Bobcats, has nine strikeouts this year
- Allowed 3 ER in 0.2 innings in appearance against FAU (3/22)
- Struck out 171 batters and recorded 12 career wins on the mound
- All-Broward by Herald and Sun Sentinel final year: 7-3, 2.00 ERA
- Father David Rivero is Chief of Police at University of Miami

#### RIVERO CAREER STATISTICS

YEAR	ERA	W-L	APP	IΡ	Н	R	ER	BB	SO.	SV	B/AVG
2017	10.57	0-0	6	7.2	9	9	9	5	12	0	.290

#### **RIVERO CAREER HIGHS**

Innings: 1.0, twice (last vs. FIU, 3/7/2017) Hits: 2 vs. Rutgers, 2/19/2017 **Runs**: 3, twice (last vs. FAU, 3/22/2017) Earned Runs: 3, twice (last vs. FAU, 3/22/2017)

Strikeouts: 2, vs. FIU, 3/7/2017 Walks: 2, twice (last vs. FAU, 3/22/2017)

#### RIVERO GAME-BY-GAME

#### FRESHMAN (2017)

DATE	OPPO.	W-L	GS	IP	H	R	ER	BB	SO	SV	<u>NP</u>
2/19	Rutgers			1.0	2	3	3	2	1		28
3/7	FIU			1.0	1	0	0	0	2		14
3/22	FAU			0.2	1	3	3	2	1		19
4/5 S	t. Thomas			2.0	0	0	0	0	5		19
4/10	Duke			1.0	2	1	1	0	1		17
4/14	@Pitt (1)			2.0	3	2	2	1	2		37

#### 14 • MASON STUDSTILL

**RHP** 

6-2 • 205 • FR • Titusville, Fla. • Rockledge Senior Selected in 22nd round of 2016 MLB Draft by Cleveland Indians

- Ranked No. 455 Draft-eligible prospect by Baseball America
- Ranked No. 234 player in high school class by Perfect Game

#### STUDSTILL CAREER STATISTICS

YEAR	ERA	W-L	APP	IP	Н	R	ER	BB	SO	SV	B/AVG				
2017	18.00	0-0	1	1.2	3	3	3	3	0	0	.429				

#### STUDSTILL CAREER HIGHS

Hits: 1, vs. Rutgers, 2/18/2017 Runs: 2, vs. Rutgers, 2/18/2017 Earned Runs: 2, vs. Rutgers, 2/18/2017 Strikeouts: 2, vs. Rutgers, 2/18/2017 Walks: 1, vs. Rutgers, 2/18/2017

#### STUDSTILL GAME-BY-GAME

#### FRESHMAN (2017)

DATE	OPPO.	W-L	GS	IP	Н	R	ER	BB	SO	SV	NF
2/19	Rutgers			1.0	1	2	2	1	2		17





# **2017 MIAMI HURRICANES BASEBALL**

# HITTER PROFILES

#### 24 • MICHAEL AMDITIS

5-11 • 190 • FR • Boca Raton, Fla.• Boca Raton

- · Hurt lower leg (3/1) at FAU, expected to miss rest of season
- Ranked 1st on UM with .357 AVG, 2nd w/5 hits at time of injury
- Selected in 37th round of 2016 MLB Draft by Cleveland Indians
- Ranked No. 295 Draft-eligible player by Perfect Game
- · Under Armour All-America Game selection during junior season
- Led Palm Beach County with 8 HR and 33 RBI junior year in 2015

# AMDITIS CAREER STATISTICS

YEAR	AVG	GP-GS	AB	R	Н	2B	3B	HR	RBI	SB-A	
2017	.357	6-5	14	1	5	1	0	0	3	<b>SB-A</b> 0-0	

#### AMDITIS CAREER HIGHS

**At Bats:** 4, vs. Rutgers, 2/19/2017 Runs: 1, vs. Rutgers, 2/19/2017 Hits: 3, vs. Rutgers, 2/19/2017 RBI: 3, vs. Rutgers, 2/19/2017

#### 43 • NICO BALDOR

OF

C

- 6-1 190 FR Tampa, Fla.• Jesuit
- Batting .294 over the last 10 games (10-for-34) w 2 2Bs, 2 RBI
- Reached base in seven straight games entering series opener
- Has been among team's more impressive off, contributors lately
- Led team with .429 average (3-for-7) in 2 games vs. Florida St.
- Had first career RBI in Game 3 win at Carolina (3/26), sac fly
- Made first start at FAU (3/1) in RF; went 1-for-3 w/key 2B in rally
- Had first career hit on infield single in Game 3 vs. Rutgers (2/19)
- · Four-year letterwinner at Jesuit; known for big arm & good bat
- Batted .350 with 25 RBI in final year at Jesuit in Tampa

#### BALDOR CAREER STATISTICS

YEAR	AVG	GP-GS	AB	R	Н	2B	3B	HR	RBI	SB-A
2017	.269	27-12	52	3	14	3	0	0	3	0-0

#### BALDOR CAREER HIGHS

At Bats: 5 at FILL 4/25/2017 Hits: 2, twice (last at FIU, 4/25/2017) BI: 1, three times (last at FIU, 4/25/2017) **Walks**: 2, vs. FIU, 4/26/2017

uns: 1. three times (last at FIU, 4/25/2017)

### 17 • CHRISTOPHER BARR

- 6-1 200 R-SR Royal Palm Beach, Fla.• Royal Palm Beach
- Has reached base in 16 straight games entering Friday's opener
- Batted .300 (3-for-10) with .417 on-base in series win vs. Pitt
- Led team with four RBI in team's series win over Duke (4/8-10) First multi-hit game of season vs. Wake (4/2) - 2-for-3, 2 2Bs
- Standout defensive player at first has been starter since 2013
- Among team's most veteran contributors & key team leaders
- Missed most of fall w/ back surgery, regaining strength & timing
- Father Jim Barr won college title w/Florida Southern in 1985
- Returned in 2015 after one-year hiatus due to shoulder injury

#### BARR CAREER STATISTICS

										SB-A
2017	.198	38-31	101	16	20	7	0	0	13	0-0 14-15
2016	.256	61-61	234	44	60	6	3	0	25	14-15
2015	.306	61-58	206	44	63	7	5	1	32	14-14
2015 2014	.217	55-29	115	27	25	1	1	0	6	7-10
CAREER	.256	215-179	656	131	168	21	9	1	77	35-39

#### BARR CAREER HIGHS

At Bats: 6, vs. Florida State, 4/24/2015

Runs: 3. three times (last vs. Florida A&M, 4/30/2016) Hits: 3. four times (last vs. Florida A&M. 4/30/2016) RBI: 3, four times (last vs. Pittsburgh, 5/15/2016) Walks: 2, four times (last at Georgia Tech, 5/8/2016)

Steals: 2, three times (last vs. FGCU, 5/17/2016) Hitting Streak: 11 (2015-2016)

# 2 • RANDY BATISTA

- 5-11 195 SR Kissimmee, Fla. Indian River Gateway Streak of 20 straight games reaching base ended vs. BC Game 1
- First home run of season was 3-R shot in ninth at BC G2 (4/29)
- Set career high w/ three runs, 3rd multi-hit game vs. FAU (4/19)
- Had 3 hits (3-for-11) and .273 average in series win at Pittsburgh
- Batted .300 with three runs, four RBI in team's series vs. Duke
- Came up with clutch 2-out, 2-RBI double in G1 vs. Duke in 9th
- Had pinch hit at bats in all 3 games vs. UF; drew walk in Game 3
- Saw action in Game 3 vs. Rutgers, had one pinch hit at bat
- Will challenge for starting spot in infield; can play second or SS
- First Cane since Frank Fleizach ('98) w/1st HR to be a grand slam
- Batted .333 at College World Series (3-for-9) with 12B, 1RBI
- **RATISTA CARFFR STATISTICS**

YEAR	AVG	GP-GS	AB	R	Н	2B	3B	HR	RBI	SB-A	
2017	.220	33-25	91	18	20	3	0	1	15	0-2	
2016	.272	54-42	147	29	40	3	2	2	26	7-10	
CAREER	.258	87-67	238	47	60	6	2	3	41	7-12	

#### **BATISTA CAREER HIGHS**

At Bats: 6, at Georgia Tech, 5/9/2016

Runs: 2, eight times (last vs. Bethune-Cookman, 5/10/2016)

Hits: 4, twice (last at Georgia Tech, 5/9/2016) RBI: 4, vs. Florida A&M, 5/1/2016

Walks: 3, vs. Bethune-Cookman, 5/10/2016

# 31 • BARRY BUCHOWSKI

6-3 • 230 • SR • Moorestown, NJ • Indian River • Tulane • St. Augustine

- Started Game 2 vs. Florida State in LF; went 0-for-2 at plate
- One pinch hit appearance, drew BB in road win at UNC (3/26)
- Made first start of career at C vs. Maine (3/15), went 1-for-4, 1 R
- Started both games vs. FIU at DH, had RBI 2B in 3-2 loss (3/8)
- Saw action in 11 games in first season and totaled nine at bats.
- Totaled two hits and three RBI and scored one run
- Has as much raw player as any player on team; puts on BP show

#### BUCHOWSKI CAREER STATISTICS

YEAR	AVG	GP-GS	AB	R	Н	2B	3B	HR	RBI	SB-A	
2017	.125	18-9	30	3	4	1	0	0	1	1-1	
2016	.222	11-0	9	1	2	1	0	0	3	0-0	
CAREER	.154	29-9	39	4	6	2	0	0	4	1-1	

#### **BUCHOWSKI CAREER HIGHS**

At Bats: 4, vs. Maine, 3/15/2017

Runs: 1, three times (last at North Carolina, 3/26/2017) Hits: 1, five times (last vs. Maine, 3/15/2017) **RBI:** 1, four times (last at FIU, 3/8/2017)

#### 44 • MICHAEL BURNS

OF

- 5-9 180 JR Littleton, Colo. Cisco JC Wichita State Columbine Had big series at BC: .455 (5-for-11), 2 2B, 1 HR, 2 RBI, .600 OBP
- Second grand slam & groundball led to GW E-6 in 10th vs. FSU
- Hard-hit grounder at SS Taylor Walls bad throw scored GW run
- Third with seven multi-hit games, t-third w/3 multi-RBI games
- Had three hits and two RBI in team's series at North Carolina
- Career-best 7 RBI including grand slam in finale vs. GTech (3/12)
- Said after game that grand slam was first at any level for him
- Infield single in G1 vs. UF was one of just two hits by Miami
- Spent freshman year at Wichita St. wih teammate Jeb Bargfeldt Diagnosed w/sarcoma in 2016 at Cisco College, now cancer-free
- Missed Junior College World Series while undergoing treatment
- Played in 41 games freshman year at Wichita St. with 21 starts

#### BURNS CAREER STATISTICS

YEAR	AVG	GP-GS	AB	R	Н	2B	3B	HR	RBI	SB-A	
2017	.235	40-36	136	15	32	4	1	3	25	3-7	

**BURNS CAREER HIGHS** At Bats: 5, twice (last vs. Florida State, 4/22/2017)

Hits: 3, vs. Georgia Tech. 3/11/2017 **RBI:** 7, vs. Georgia Tech, 3/12/2017 Walks: 2, vs. Georgia Tech, 3/10/2017 Steals: 1, three times (last vs. Florida, 2/24/2017)

# 9 • CARL CHESTER

INF

OF

6-0 • 205 • JR • Longwood, Fla. • Lake Brantley

- Batted .286 (4-for-14) with two doubles, two RBI in series at BC
- HR-robbing grab vs FSU on 4/26 was #1 play on SportsCenter
- Batted .400 (4-for-10) with .500 OBP in series win at Pittsburgh
- Went 2-for-3 w/ 2-R HR, two runs scored in win over FAU (3/22)
- Streak of 15 straight games reaching base ended vs. NCST (3/19)
- Named Preseason All-America Third Team by Baseball America 1 of 55 players on 2017 Golden Spikes watch list by USA Baseball
- Took big leap from Year 1 to Year 2; started all 64 games in CF
- Led team with 15 sacrifice hits, 16 steals, 19 HBPs as sophomore
- Dealt with nagging foot injury during fall, early parts of spring Fastest player on team - will start in CF, hit leadoff for Miami
- Selected in 38th round of 2014 MLB Draft by Milwaukee Brewers

#### CHESTER CAREER STATISTICS

YEAR	AVG	GP-GS	AB	R	Н	2B	3B	HR	RBI	SB-A
2017	.254	44-44	169	26	43	8	0	3	25	8-12
2016	.336	64-64	253	56	85	9	0	2	29	16-26
2015	.267	64-47	191	37	51	10	1	5	25	11-14
CAREER	.292	172-155	613	119	179	27	1	10	79	35-52

#### **CHESTER CAREER HIGHS**

At Bats: 6, vs. Wake Forest, 3/21/2015 Runs: 3, twice (last vs. Georgia Tech, 3/10/2017) Hits: 4, vs. Georgia Tech, 3/10/2017

RBI: 3, seven times (last vs. Pittsburgh, 5/13/2016)

Walks: 3, vs. Clemson, 3/26/2016 Steals: 3, vs. Pittsburgh, 5/15/2016 Hitting Streak: 9 (2017)

#### 51 • JAMES DAVISON

OF

0F

5-7 • 150 • JR • Chicago, III. • Howard Coll.• Morgan Park

- Led UM with .500 average (4-for-8) against vs FIU (4/25-26)
- Batted .286 with .500 on-base percentage in series at Pitt Big diving catch in 9th inning helped seal win vs. NCST (3/19)
- Reached base all six plate appearances in finale vs. GTech (3/12)
- 1st multi-hit game of career in G2 vs. Florida (2-for-3) w/2 SBs
- Spent two seasons at Howard College in Big Spring, Texas Ended career at Howard w/.419 AVG, 14 HR, 36 SB, 69 RBI, 86 RS
- Named Chicago Public Schools' Player of the Year senior year
- Selected in 39th round of 2014 MLB Draft by Chicago White Sox

DAVIS	<u>UN CA</u>	KEEK 2	AHS	1102						
YEAR	AVG	GP-GS	AB	R	Н	2B	3B	HR	RBI	SB-A
2017	.248	41-31	117	19	29	2	2	0	11	10-14

# **DAVISON CAREER HIGHS**

At Bats: 5, four times (last vs. Florida State, 4/21/2017) Hits: 3, twice (last at North Carolina, 3/25/2017)

Runs: 5, vs. Georgia Tech. 3/12/2017 RBI: 2, vs. Maine, 3/15/2017

Walks: 2, twice (last at Pittsburgh, 4/14/2017 [1]) Steals: 2, twice (last vs. Georgia Tech, 3/12/2017)

# 40 • JOE GOMEZ

6-0 • 190 • SR • Wellington, Fla. • Indian River • King's

- Has started 40 games at catcher; hit first HR vs. Ga Tech (3/11)
- Scored one run drew two walks in win over St. Thomas (4/5)
- Hit second home run of career in win over FAU (3/22), solo to LF
- 2-RBI single in finale vs. NC State proved to be game-winning H Has seen the majority of time at catcher w/Mike Amditis injury
- Was team's primary backup catcher behind Zack Collins in '16 Helped lead high school to back-to-back district titles in '12/'13

### GOMEZ CAREER STATISTICS

EAR	AVG	GP-GS	AB	R	Н	2B	3B	HR	RBI	SB-A
2017	.163	40-38	104	15	17	1	0	2	9	0-0
2016	.308	16-5	26	12	8	4	1	0	6	0-0

2 15

0-0

# **GOMEZ CAREER HIGHS**

At Bats: 5, Georgia Tech, 3/12/2017 Runs: 3, vs. Georgia Tech, 3/11/2017 Hits: 2, twice (last Georgia Tech, 3/11/2017) RBI: 3, at NC State, 3/19/2017

Walks: 1, twice (last vs. Florida A&M, 4/30/2016)

**CAREER** .192 56-43 130 27 25 5 1

#### @CanesBaseball @Coach3Morris





# PLAYER PROFILES

### 10 • ROMY GONZALEZ

#### INF

#### 6-2 • 200 • SO • Miami, Fla. • American Senior

- Made 6 starts at 1B, 22 starts at 2B, 5 starts at 3B, 11 starts at SS
- · Had three hits, one home run, 2 RBI in series at Boston College
- Two-run home run in ninth at BC was game-winning hit (4/30)
- Leads team with 8 home runs and 28 RBI through 44 games
- Had three hits (3-for-11) with .385 on-base in series at Pittsburgh
- Drove in six RBI in team's series win over Georgia Tech (3/10-12)
- Had first multi-HR game (2 solo) of career in Game 3 at Florida
- Crushed 3rd pitch he saw of year over fence for 2-R HR vs. Rutg.
- Known for power bat, had 5 doubles, one HR, 10 RBI in 2016
- Full name is Roman, goes by "Romy"; played 2 seasons of HS FB

#### GONZALEZ CAREER STATISTICS

YEAR	AVG	GP-GS	AB	R	Н	2B	3B	HR	RBI	SB-A	
2017	.261	44-44	165	30	43	8	1	8	28	11-12	
YEAR 2017 2016											
CAREER	.233	71-62	240	41	56	13	1	9	38	11-12	

#### GONZALEZ CAREER HIGHS

At Bats: 5, several times (last at Pittsburgh, 4/14/2017 [1])

tuns: 3 vs Manhattan 3/5/2016 Hits: 3, twice (last vs. Wake Forest, 3/31/2017)

BI: 3, vs. Maine, 3/14/2017 Walks: 3, vs. Georgia Tech, 3/12/2017

#### 16 • EDGAR MICHELANGELI INF

#### 6-1 • 210 • R-SR • Miami, Fla • Florida Christian

- · Played two of three games at BC and batted .429 (3-for-7)
- Missed series opener at BC (4/29) due to academic obligation
- Entered as defensive replacement in Game 2 vs. FIU (4/26)
- Led team with .417 average in series win at Pitt: 2 HR, 4 RBI
- Solo HR led team to 1-0 win in G2; 2-R HR 8th insurance in G3
- Hit first home run of season in Game 3 win over GTech (3/12)
- Had one of Miami's two hits in Game 1 loss at Florida (2/24).
- Started all 3 games at 3B vs. Rutgers, led UM w/4 runs scored
- Key member of nation's #1 defense in 2016; just 3 errors at 3B
- .269 w/5 HR & 40 RBI in '16; epic 2-HR, 7 RBI G3 vs. BC in Supers

#### MICHELANGELI CAREER STATISTICS

YEAR	AVG	GP-GS	AB	R	Н	2B	3B	HR	RBI	SB-A
2017	.194	39-38	124	17	24	1	0	3	15	2-3
2016	.269	62-61	219	35	59	8	1	5	40	1-3
2015	.231	36-10	65	10	15	4	0	0	6	1-1
2014	.196	18-10	46	4	9	3	0	0	9	<b>SB-A</b> 2-3 1-3 1-1 0-1
CAREER	.236	155-119	454	66	107	16	1	8	70	4-8

#### MICHELANGELI CAREER HIGHS

At Bats: 6, vs. Clemson, 3/26/2016 Runs: 3, vs. Manhattan, 3/5/2016 Hits: 4, vs. Clemson, 3/26/2016 RBI: 7, vs. Boston College, 6/12/2016 Walks: 2, vs. Wright State, 2/26/2015

### 4 • JOHNNY RUIZ

#### 5-11 • 195 • JR • Coral Gables, FL • Westminster Chr.

- Named team captain prior to 2017 season with Ryan Guerra
- Third multi-hit game of year vs. FGCU (4/12): 2-for-4, 1 R, 1 RBI
- Hit game-winning, walk-off HR in Game 1 vs. Duke in 9th inning
- Made first two starts of season at shortstop in final 2 vs. Duke
- Streak of 21 straight games reaching base ended in G3 vs. Wake
- Slow start at plate in senior season but will be top contributor
- Could be starting shortstop but began vr at DH with elbow nag
- Key hit in 7th inning rally a FAU: two-RBI 1B to deep left field
- 28th round pick in MLB Draft by Houston, returned for senior yr
- Second-team All-ACC 2B batted .342 with 4 HR, 57 RBI in 2016
- Senior leader will be relied upon as Miami's top returning player

#### **RUIZ CAREER STATISTICS**

YEAR	AVG	GP-GS	AB	R	Н	2B	3B	HR	RBI	SB-A	
2017	.210	32-31	105	16	22	5	1	2	11	2-3	
2016	.342	64-64	234	46	80	17	3	4	57	3-7	
2015	.315	47-21	108	16	34	3	1	0	19	0-0	
2014	.229	45-38	131	22	30	7	0	0	11	2-4	
CARFER	287	188-154	578	100	166	32	5	6	98	7-14	

#### **RUIZ CAREER HIGHS**

At Bats: 5, seven times (last at Duke, 4/17/2016)

Runs: 3, at Duke, 4/15/2016 Hits: 4, vs. Rutgers, 2/21/2016 RBI: 4. at Virginia Tech. 3/12/2016 Walks: 4, at Duke, 4/15/2016 Steals: 1, five times Hitting Streak: 10 games (2016)

### 0 • GREGORY VELIZ

#### 1B/RHP

6-2 • 205 • FR • Key West, Fla. • North Broward Prep

- Moved to weekend rotation after serving as midweek starter
- Pitching against Florida State, game cancelled due to rain in 3rd
- Took no-hit bid into sixth inning, no-decision last time vs. FGCU
- Tied career high with seven strikeouts in win over FAU (3/22)
- Went career-long 6.1 innings in last start on the hill at FGCU
- First career triple and first career RBI in win over Carolina (3/26)
- Picked up first career win on hil in midweek W vs. Maine (3/15)
- Had first career hit on single against UF in series finale (2/27)
- Nearly had first home run of career in G2 at UF; warning track F8
- Started Game 1 and 2 vs. Rutgers at 1B; also midweek starter
- Was slated to make debut on mound vs. FIU on 3/22, postponed
- Did not record any hits in six at bats agains Scarlet Knights • Ranked No. 304 '16 Draft-eligible prospect by Baseball America
- Ranked No. 127 high school player in class by Perfect Game
- Ranked No. 19 HS player in state of Florida by Perfect Game

#### **VELIZ CAREER STATISTICS**

YEAR	AVG	GP-GS	AB	R	Н	2B	3B	HR	RBI	SB-A
2017	.108	15-11	37	1	4	0	1	0	1	0-0

#### **VELIZ CARFER HIGHS**

At Bats: 3, four times (last vs. Dartmouth, 3/3/2017) Hits: 1, four times (last at North Carolina, 3/26/2017) RBI: 1. at North Carolina, 3/26/2017

# 28 • ALEX SANCHEZ

INF

#### 5-9 • 198 • JR • Harlem, N.Y. • Galveston • MCSM

- · Has made three starts at DH; career-high 4 walks vs. St. Thomas
- Sacrifice fly against Wake (4/1) was game-winning RBI
- Struck out in first at bat of career in Game 1 at Carolina (3/24)
- Spent two seasons at Galveston College in Galveston, Texas
- Four-year player at Manhattan Center for Science & Mathematics 2014 batting champ as senior in Public Schools Athletic League

#### CANCHET CADEED STATISTICS

JAIN	ILL U	INLLN 3	<u> </u>	1163						
YEAR	AVG	GP-GS	AB	R	Н	2B	3B	HR	RBI	SB-A
2017	.000	12-3	12	3	0	0	0	0	2	1-1

#### 21 • HUNTER TACKETT

0F

#### 6-3 • 186 • JR • Knoxville, Tenn. • NW Fla. St. • Auburn

- Breakout weekend vs. BC: .545 (6-for-11), 5 R, 2 HR, 6 RBI, 1 2B
- Slugged 1.182 for the weekend, had a .615 on-base percentage
- Recorded first career RBI on sac fly to right vs. St. Thomas (4/5)
- Started in LF vs. FAU (3/22), has made 13 starts this season
- Streak of six straight games reaching base ended vs. Maine G1
- Started Game 1 & 3 vs. UF; had one walk in series finale (2/27)
- Started first two games of career in left vs. Rutgers (2/17-18) Had pinch hit at bat in Game 3 and drew a walk in 9th inning
- Named 2016 Florida Junior College Player of the Year at NWFSC
- Batted .434 with 10 home runs, 59 RBI and 21 stolen bases in '16
- Spent 2015 at Auburn; drafted in 36th round by MIL out of HS Expected to compete for starting spot in outfield; big-time bat

#### TACKETT CAREER STATISTICS

YEAR	AVG	GP-GS	AB	R	Н	2B	3B	HR	RBI	SB-A
2017	.241	21-16	54	10	13	1	0	2	8	1-2

#### **TACKETT CAREER HIGHS**

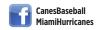
At Bats: 4, twice (last at Boston College, 4/29/2017)

Runs: 3, at Boston College, 4/29/2017 Hits: 4, at Boston College, 4/29/2017

Walks: 1, nine times (last at Boston College, 4/29/2017)

Steals: 1, vs. Rutgers, 2/18/2017












# 19 JEB BARGFELDT JR LHP OWASSO, OKLA. 6-0, 175 LB.



 The Bargfeldt Profile
 Favorite Pitch: Changeup

 B/T: L/L
 Favorite Sport (non-baseball): Football

 High School: Owasso
 Favorite Movie: Lone Survior

 Junior College: Cisco (TX)
 Favorite Actor: Matt Damon

 Other College: Wichita State
 Favorite Music Type: Country

 Career Record: 4-3
 Favorite Athlete (non-baseball): Russell Wilson

Career ERA: 2.32 Favorite Baseball Player: Madison Bumgarner

Major: Criminology / Minors: Communications, History

#### Junior (2017)...

Made first start of Miami career against Rutgers (2/18), tossing 5.2 impressive innings...Scattered five hits and two runs (one earned) with five strike-outs... Father John, head coach of Tulsa softball team, and members of Golden Hurricanes softball were in town for tournament at nearby FAU and watched Jeb make Miami debut...Picked up hard-luck loss at Florida (2/25), tossing six innings and allowing just two runs in 2-0 shutout... Exited with no-decision but pitched six strong innings in eventual 3-2 win over Dartmouth (3/4)...Struck out career-best eight batters against Big Green... Has been teammate and roommate of fellow Hurricane Michael Burns for three years - first at Wichita State, then at Cisco College, now at Miami...Had start at NC State (3/18) cut short due to lightning and weather delay that listed over 90 minutes...Tossed 2.1 scoreless innings before delay hit in third inning...Gave up career-high four runs (three earned) on career-high five walks in 75-pitch performance at No. 8 North Carolina (3/25).

Best start of career in win over Wake Forest (4/1), striking out career-best 10 batters over career-long 7.0 innings...Allowed just one runner to reach as far as second base in victory...Tossed five shutout innings in win over Duke (April 9)...On four days' rest, extended shutout streak to 18.1 innings with five more shutout innings in the second game of a doubleheader at Pittsburgh (April 14)...Tossed career-long eight shutout innings in sparkling performance at Boston College (4/28).

#### Before Miami...

Helped lead Cisco College to Junior College World Series in 2016...Finished only season with Wranglers with 12-1 record...Pitched at Wichita State in 2015 and finished 3-4 in 12 starts...Recorded 4.45 ERA in 58.2 innings with Shockers.

#### High School/Prep...

Four-year letterwinner at Owasso...Helped lead team to 2013 state championship and perfect 36-0 record...Earned 2014 Rawlings Gold Glove...Named 2013 Louisville Slugger All-American.

#### Personal...

Parents are John and Barbara...Has one brother and one sister...Father played professional baseball in Chicago Cubs organization and is current head softball coach at Tulsa...Mother works for Oklahoma Heart Institute

#### BARGFELDT CAREER STATISTICS

YEA	R	<b>ERA</b>	W-L	APP	IP	Н	R	ER	BB	SO	SV	B/AVG
2017	7	2.02	5-3	11	62.1	44	16	14	24	52	0	<b>B/AVG</b> .198
CAR	EER	2.02	5-3	11	62.1	44	16	14	24	52	0	.198

#### BARGFELDT CAREER HIGHS

Innings: 8.0, at Boston College, 4/28/2017 Hits: 7, vs. Florida State, 4/21/2017 Runs: 5, vs. Florida State, 4/21/2017 Earned Runs: 5, vs. Florida State, 4/21/2017 Strikeouts: 10, vs. Wake Forest, 4/1/2017 Walks: 5, at North Carolina, 3/25/2017


		Ba	rgfe	<u>ldt l</u>	<u>n 2(</u>	<u>)17</u>	_												
DATE	OPPON.	W/L	IP	н	R	ER	BB	K	NP										
2/18	Rutgers	W	5.2	5	2	1	2	5	86										
2/25	@Florida	L	6.0	3	2	2	3	3	89										
3/4	Dartmouth	ND	6.0	6	2	2	2	8	95										
3/11	Ga Tech	MD	6.0	6	1	1	3	6	106										
3/18	@NC State	ND	2.1	3	0	0	1	0	28										
3/25	@UNC	L	5.0	2	4	3	5	2	75										
4/1	Wake	W	7.0	3	0	0	1	10	101										
4/9	Duke	W	5.0	6	0	0	2	3	101										
4/14	@Pitt (2)	W	5.0	1	0	0	2	6	83										
4/21	FSU	L	7.1	7	5	5	1	3	95										
4/28	@BC	W	8.0	2	0	0	2	6	109										





# 18 MICHAEL MEDIAVILLA JR LHP HIALEAH, FLA. 6-5, 225 LB.

Favorite Band: Zac Brown Band



The Mediavilla Profile Favorite Pitch: Fastball

Career ERA: 3.30

B/T: R/L Favorite Sport (non-baseball): Football

 High School: Mater Academy
 Favorite Movie: Benchwarmers

 Career Record: 18-8
 Favorite Actor: The Rock

\*2017 PRESEASON ALL-AMERICA Favorite Athlete (non-baseball): Tom Bradv

\*2016 RAWLINGS ALL-AMERICA Favorite Baseball Player: Derek Jeter

\*2016 ALL-ACC SECOND TEAM Major: Sports Administration / Minors: Education

#### Junior (2017)...

Started series finale against Rutgers (2/19) and allowed six runs (three earned) in 3.1 innings...Made second start of season at Florida (2/26) and allowed three runs in 4.0 innings...Struck out six batters but walked four in 82-pitch outing... Allowed two earned runs in 5.0+ innings vs. Darmouth (3/5)...Picked up first win of season with six strong innings vs. Georgia Tech (3/12)...Set career mark with 11 strikeouts, all swinging, vs. Yellow Jackets...Earned second straight win with five effective innings at NC State (3/19)...Struck out three batters and allowed four runs (two earned) across 86 pitches against Wolfpack... Delivered best performance of season in win at No. 8 North Carolina (3/26), allowing just two runs in 6.1 innings across 97 pitches...Picked up win for third straight start in victory over Tar Heels...Struggled in last start vs. Wake Forest (4/2), lasted just 3.2 innings and allowed three runs...Threw 83 pitches and allowed three walks and scattered five hits...Tossed 5.2 innings allowing two runs and five walks against Duke (4/10), exiting with no decision...Picked up win to clinch series at Pittsburgh in finale (4/15), allowing one run in 5.2 innings...Struck out four baters and walked two across 76 pitches against Panthers...Threw 118 pitches across season-high 6.2 innings against Florida State (4/22), striking out 10 batters and allowing just three earned runs...Exited with no decision against Seminoles...Allowed four runs in 3.1 innings in start at Boston College (4/29).

#### Sophomore (2016)...

Recognized with second-team All-America honors from ABCA/Rawlings after shining in first season as membe of weekend rotation...Earned third-team All-ACC honors...Recorded 11-2 record and 3.40 ERA in 18 starts...Led all pitchers with 85 strikeouts in team-high 103.1 innings...Walked 43 batters...Held opponents to .233 average, lowest among weekend starters...Became Miami's first 11-game winner since 2008...Finished home regular season schedule with 7-0 record and 1.70 ERA in regular season...Tossed at least six innings in 12 of 18 starts, and went seven innings in five starts...Earned wins over six ranked teams in regular season...Struck out career-high nine batters in start at Virginia Tech (March 12)...Helped clinch first series victory over Florida State in Tallahassee since 2008 with six innings in Game 1 of doubleheader (May 21)...Allowed just two runs in six innings in start against Seminoles at ACC Championship in Durham, N.C. (May 28)...Exited with nodecision but tossed seven strong innings with six strikeouts against Long Beach State (June 4) in NCAA Coral Gables Regional start...Struck out seven batters in career-long 7.2 innings in NCAA Super Regional start vs. Boston College (June 10)...Started College World Series opener vs. Arizona (June 18), pitched five innings

#### True Freshman (2015)...

Served as team's top lefthanded reliever in first season and turned in dominant campaign...Recognized with Louisville Slugger Freshman All-America honors from Collegiate Baseball Newspaper...Recorded 1.94 ERA in team-leading 37 appearances (lowest among qualifying relievers), totaling 53 strikeouts in 41.2 innings...Held opponents to paltry .182 batting average and finished with 3-2 record...53 strikeouts were most among all relievers and fifth-most on staff...Struck out more than one batter in 13 of 37 appearances...Made career debut on Opening Day vs. Rutgers (Feb. 13), tossing 0.2 innings with one strikeout...Made two relief appearances in team's series at Florida (Feb. 20-22) with three strikeouts...Set career high with four strikeouts in 2.0 clean innings of relief at North Carolina (March 28)... Tossed 2.0 innings in back-to-back NCAA Coral Gables Super Regional games vs. VCU (June 5-6) and combined to strike out five batters...Saw action in all three games of team's run at College World Series, tossing 3.2 combined innings with three combined strikeouts.

#### High School/Prep...

Selected by Cincinnati Reds in 40th Round of 2014 MLB First-Year Player Draft...Ranked No. 240 national high school prospect by Perfect Game...Four-year letterwinner at Mater Academy...Helped lead Mater to 2014 state championship and back-to-back district championships...Finished career with 25-4 record and 237 strikeouts.

MEDIAV	ILLA CA	REER	STATIS	TICS

YEAR	ERA	W-L	APP	IP	Н	R	ER	BB	SO	SV	B/AVG
2017	4.45	4-4	11	54.2	56	37	27	31	49	0	.263
2016	3.40	11-2	18	103.1	88	42	39	43	85	0	.233
2015	1.94	3-2	37	41.2	26	13	9	19	53	0	.182
CAREE	<b>R</b> 3.38	18-8	66	199.2	170	92	75	93	187	0	.232

#### **MEDIAVILLA CAREER HIGHS**

Innings: 7.2, vs. Boston College, 6/10/2016 Hits: 9, vs. Georgia Tech, 3/12/2017 Runs: 8, at Duke, 4/16/2016 Earned Runs: 8, at Duke, 4/16/2016

**Strikeouts**: 11, vs. Georgia Tech, 3/12/2017 **Walks**: 5, twice (last vs. Duke, 4/10/2017)

		Me	diav	illa I	n 20	<u>017</u>			
DATE	OPPON.	W/L	IP	н	R	ER	ВВ	K	NP
2/19	Rutgers	L	3.1	4	6	3	2	2	88
2/26	@Florida	L	4.0	5	3	3	4	6	82
3/5	Dartmouth	L	5.0+	7	5	2	2	3	90
3/12	Ga Tech	W	6.0	9	4	4	0	11	106
3/19	@NC State	W	5.0	3	4	2	4	3	86
3/26	@UNC	W	6.1	6	2	2	2	2	97
4/2	Wake	L	3.2	5	3	2	3	3	83
4/10	Duke	ND	5.2	4	2	2	5	3	97
4/15	@Pitt	W	5.2	5	1	1	2	4	76
4/22	FSU	ND	6.2	3	3	3	4	10	118
4/29	@BC	ND	3.1	5	4	3	3	2	65









# O GREG VELIZ FR RHP KEY WEST, FLA. 6-2, 205 LB.



The Veliz Profile Favorite Pitch: Fastball

**B/T:** L/R **Favorite Sport (non-baseball):** Basketball

High School: Key West / North Broward

Career Record: 3-2

Career ERA: 2.41

Favorite Actor: Will Ferrell

Favorite Music: Rap

\*2015 UNDER ARMOUR ALL-AMERICA Favorite Athlete (non-baseball): Johnny Manziel

Favorite Baseball Player: Yordano Ventura

Major: Pre-Medicine Track / Minors: Sports Admin

#### True Freshman (2017)...

Making first start as member of weekend rotation against Florida State...Has served as team's midweek starter...Has lowest opponent batting average (.152) of any pitcher in ACC...Made career debut at FAU (3/1), striking out five batters across four innings...Picked up first loss of career in seven-strikeout performance against FIU (3/7)...Earned first win of career with five shutout innings against Maine, striking out six batters...Won against FAU (3/22), striking out seven across 5.2 innings...Went career-long 6.1 innings despite picking up loss at FGCU (3/29)...Struck out six across 5.1 innings in win over St. Thomas (4/5)...No decision against FGCU (4/12), striking out four in 5.2 innings...Pltched 2.2 innings against Florida State before game was cancelled due to rain (4/23)...Tossed six solid innings in first official start as member of weekend rotation at Boston College (4/30), allowing four runs.

#### High School/Prep...

Four-year baseball letterwinner...Ranked No. 304 Draft-eligible prospect by Baseball America...Ranked No. 127 player in high school class and No. 19 player in state of Florida by Perfect Game...2015 Under Armour All-America Game selection.

#### Personal..

Parents are Greg and Teri...Has two brothers, Eddie and Matthew, and two sisters, Ashley and Jordan...Undecided on intended major.

#### **VELIZ CAREER STATISTICS**

YEAR	<b>ERA</b>	W-L	APP	IP	Н	R	ER	BB	SO	SV	B/AVG
2017	2.91	3-3	8	43.1	24	14	14	21	42	0	.156
CAREER	2.91	3-3	8	43.1	24	14	14	21	42	0	.156

#### **VELIZ CAREER HIGHS**

**Innings**: 6.1, at FGCU, 3/29/2017

**Hits**: 5, twice (last vs. St. Thomas, 4/5/2017) **Runs**: 4, at Boston College, 4/30/2017 **Earned Runs**: 4, at Boston College, 4/30/2017

**Strikeouts**: 7, twice (last vs. FAU, 3/22/2017)

**Walks**: 4, vs. Maine, 3/15/2017

			Veliz	ln 2	<u> 2017</u>	_			
DATE	OPPON.	W/L	IP	н	R	ER	BB	K	NP
3/1	@FAU	ND	4.0	5	2	2	2	5	79
3/7	FIU	L	5.1	2	3	3	3	7	83
3/15	Maine	W	5.0	1	0	0	4	6	99
3/22	FAU	W	5.2	3	1	1	2	7	91
3/29	@FGCU	L	6.1	3	1	1	3	4	101
4/5	St. Thomas	W	5.1	5	2	2	1	6	93
4/12	FGCU	ND	5.2	1	1	1	3	4	87
4/30	@BC	L	6.0	4	4	4	3	3	107







# 2017 Miami Hurricanes Baseball Overall Statistics for Miami (FL) (as of Apr 30, 2017) (All games Sorted by Batting avg)



Record: 22-22 Home: 14-11 Away: 8-11 ACC: 12-11

Player	avg	gp-gs	ab	r	h	2b	3b	hr	rbi	tb	slg%	bb	hp	so (	gdp	ob%	sf	sh	sb-att	ро	а	е	fld%
Nico Baldor	.269	27-12	52	3	14	3	0	0	3	17	.327	7	0	11	2	.350	1	2	0-0	16	0	1	.941
Romy Gonzalez	.261	44-44	165	30	43	8	1	8	28	77	.467	22	0	42	1	.344	2	1	11-12	88	101	8	.959
Carl Chester	.254	44-44	169	26	43	8	0	3	25	60	.355	17	5	16	3	.339	1	3	8-12	106	2	1	.991
James Davison	.248	41-31	117	19	29	2	2	0	11	35	.299	15	8	38	1	.371	0	10	10-14	83	0	1	.988
Michael Burns	.235	40-36	136	15	32	4	1	3	25	47	.346	13	3	22	0	.314	1	2	3-7	67	1	4	.944
Brandon Gali	.229	29-20	70	8	16	2	1	0	10	20	.286	4	1	16	1	.280	0	2	4-5	38	50	5	.946
Randy Batista	.220	33-25	91	18	20	3	0	1	15	26	.286	18	2	27	2	.360	0	4	0-2	22	20	3	.933
Johnny Ruiz	.210	32-31	105	16	22	5	1	2	11	35	.333	25	0	45	2	.362	0	3	2-3	40	60	4	.962
Christopher Barr	.198	38-31	101	16	20	7	0	0	13	27	.267	21	4	24	4	.357	0	4	0-1	269	19	2	.993
Edgar Michelangeli	.194	39-38	124	17	24	1	0	3	15	34	.274	22	2	42	1	.320	2	2	2-3	21	56	8	.906
Joe Gomez	.163	40-38	104	15	17	1	0	2	9	24	.231	15	10	29	3	.326	0	6	1-1	285	33	4	.988
Michael Amditis	.357	6-5	14	1	5	1	0	0	3	6	.429	2	0	2	0	.438	0	0	0-0	33	1	2	.944
Hunter Tackett	.241	21-16	54	10	13	1	0	2	8	20	.370	9	2	16	0	.369	0	1	1-2	16	1	0	1.000
Barry Buchowski	.125	18-9	32	3	4	1	0	0	1	5	.156	3	5	15	0	.300	0	0	1-1	8	1	0	1.000
Gregory Veliz	.108	15-11	37	1	4	0	1	0	1	6	.162	3	3	14	0	.233	0	0	0-0	39	9	4	.923
Michael Perez	.091	7-2	11	0	1	0	0	0	1	1	.091	1	0	1	0	.167	0	0	0-0	2	0	4	.333
Alex Sanchez	.000	12-3	12	3	0	0	0	0	2	0	.000	5	0	6	0	.278	1	0	1-1	20	1	0	1.000
Totals	.220	44	1394	201	307	47	7	24	181	440	.316	202	45	366	20	.336	8	40	44-64	1169	423	57	.965
Opponents	.238	44	1453	202	346	63	6	32	184	517	.356	174	37	343	25	.331	20	29	42-49	1162	472	50	.970


LOB - Team (327), Opp (343). DPs turned - Team (29), Opp (29). CI - Team (1), Gomez, J. 1, Opp (1).

### (All games Sorted by Earned run avg)

Player	era	w-l	app gs	cg	sho	sv	ip	h	r	er	bb	so	2b	3b	hr	b/avg	wp	hp	bk s	sfa	sha
Jeb Bargfeldt	2.02	5-3	11 11	0	0/3	0	62.1	44	16	14	24	52	6	1	7	.198	1	3	0	1	2
Michael Mediavilla	4.45	4-4	11 11	0	0/0	0	54.2	56	37	27	31	49	12	0	6	.263	4	2	3	2	6
Jesse Lepore	5.26	1-5	11 10	0	0/1	0	49.2	48	36	29	23	38	11	2	3	.261	6	8	1	3	4
	ı																				
Cooper Hammond	0.00	0-0	1 0	0	0/0	0	1.0	1	0	0	0	1	1	0	0	.250	0	0	0	0	0
Daniel Epstein	2.08	0-0	4 0	0	0/0	0	4.1	3	1	1	2	2	0	0	1	.176	0	1	0	0	0
Andrew Cabezas	2.34	3-2	25 0	0	0/3	1	42.1	36	16	11	12	55	5	1	1	.225	4	4	0	0	4
Frankie Bartow	2.86	1-3	20 0	0	0/4	10	22.0	23	9	7	6	14	2	0	1	.277	1	1	0	3	1
Gregory Veliz	2.91	3-3	8 8	0	0/0	0	43.1	24	14	14	21	42	5	1	2	.156	1	8	0	1	1
Evan McKendry	3.64	3-1	13 4	0	0/1	0	42.0	39	25	17	17	37	8	0	6	.244	1	4	1	3	6
Albert Maury Jr.	3.67	2-1	24 0	0	0/0	0	27.0	26	12	11	15	16	3	1	0	.277	3	3	0	6	4
Keven Pimentel	5.01	0-0	14 0	0	0/1	0	23.1	22	14	13	12	20	5	0	1	.247	4	2	0	0	1
Ryan Guerra	6.00	0-0	8 0	0	0/0	0	9.0	11	6	6	3	3	1	0	2	.314	0	1	0	1	0
Daniel Rivero	10.57	0-0	6 0	0	0/0	0	7.2	9	9	9	5	12	2	0	1	.290	3	0	0	0	0
Mason Studstill	18.00	0-0	1 0	0	0/0	0	1.0	1	2	2	1	2	0	0	1	.250	0	0	0	0	0
Michael Perez	99.00	0-0	2 0	0	0/0	0	0.0	3	5	5	2	0	2	0	0	1.000	0	0	0	0	0
Totals	3.83	22-22	44 44	0	4/4	11	389.2	346	202	166	174	343	63	6	32	.238	28	37	5	20	29
Opponents	4.04	22-22	44 44	1	6/5	10	387.1	307	201	174	202	366	47	7	24	.220	32	45	5	8	40

PB - Team (9), Gomez, J. 5, Buchowski, B 2, Amditis, M. 1, Sanchez, A. 1, Opp (6). Pickoffs - Team (6), Mediavilla 2,











# 2017 Miami Hurricanes Baseball Conference statistics for Miami (FL) (as of Apr 30, 2017) (ACC games only Sorted by Batting avg)



Record: 12-11 Home: 6-5 Away: 6-6 ACC: 12-11

Player	avg	gp-gs	ab	r	h	2b	3b	hr	rbi	tb	slg%	bb	hp	so :	gdp	ob%	sf	sh	sb-att	ро	а	e	fld%
Carl Chester	.297	23-23	91	15	27	8	0	1	17	38	.418	7	2	7	2	.356	1	3	5-6	53	0	0	1.000
Nico Baldor	.290	15-7	31	1	9	1	0	0	2	10	.323	2	0	6	2	.324	1	2	0-0	15	0	1	.938
Michael Burns	.286	21-19	70	10	20	2	1	3	19	33	.471	8	2	10	0	.375	0	2	0-2	41	0	2	.953
Romy Gonzalez	.275	23-23	91	12	25	2	1	3	12	38	.418	9	0	21	0	.333	2	0	4-5	46	46	6	.939
James Davison	.257	23-18	70	15	18	2	1	0	3	22	.314	8	5	19	0	.373	0	6	6-10	49	0	1	.980
Brandon Gali	.243	15-10	37	5	9	1	1	0	5	12	.324	2	1	11	0	.300	0	1	2-2	19	28	3	.940
Christopher Barr	.241	20-17	58	11	14	7	0	0	8	21	.362	9	2	12	4	.362	0	4	0-1	141	15	2	.987
Johnny Ruiz	.234	15-14	47	10	11	2	0	2	7	19	.404	15	0	21	1	.419	0	2	0-0	29	41	2	.972
Edgar Michelangeli	.226	18-18	62	7	14	0	0	3	10	23	.371	10	1	19	1	.338	1	0	0-0	15	19	4	.895
Randy Batista	.203	18-16	59	11	12	1	0	1	7	16	.271	8	2	18	1	.319	0	2	0-0	9	6	2	.882
Joe Gomez	.183	23-23	60	7	11	1	0	1	6	15	.250	8	8	16	1	.355	0	5	1-1	169	16	1	.995
Hunter Tackett	.391	9-6	23	9	9	1	0	2	7	16	.696	2	2	5	0	.481	0	1	0-1	2	0	0	1.000
Gregory Veliz	.158	8-5	19	1	3	0	1	0	1	5	.263	1	2	6	0	.273	0	0	0-0	4	2	2	.750
Barry Buchowski	.056	12-5	18	1	1	0	0	0	0	1	.056	2	4	11	0	.292	0	0	1-1	0	0	0	.000
Alex Sanchez	.000	8-2	11	0	0	0	0	0	1	0	.000	1	0	5	0	.077	1	0	0-0	12	0	0	1.000
Michael Perez	.000	5-1	7	0	0	0	0	0	0	0	.000	1	0	1	0	.125	0	0	0-0	0	0	2	.000
Totals	.243	23	754	115	183	28	5	16	105	269	.357	93	31	188	12	.347	6	28	19-29	615	208	29	.966
Opponents	.249	23	787	113	196	37	3	17	105	290	.368	89	17	178	12	.334	11	13	22-26	618	244	27	.970


LOB - Team (179), Opp (190). DPs turned - Team (13), Opp (16). CI - Team (1), Gomez, J. 1.

# (ACC games only Sorted by Earned run avg)

Player	era	w-l	app gs	cg	sho	sv	ip	h	r	er	bb	so	2b	3b	hr	b/avg	wp	hp	bk:	sfa	sha_
Jeb Bargfeldt	1.81	4-2	8 8	0	0/3	0	44.2	30	10	9	17	36	5	1	2	.188	1	1	0	1	2
Andrew Cabezas	1.82	2-2	14 0	0	0/2	0	24.2	21	7	5	4	33	3	0	1	.228	2	2	0	0	3
Michael Mediavilla	4.04	4-1	8 8	0	0/0	0	42.1	40	23	19	23	38	8	0	5	.248	2	2	1	1	6
Jesse Lepore	9.49	0-3	7 6	0	0/0	0	24.2	33	32	26	17	15	9	1	2	.320	6	5	1	2	0
Cooper Hammond	0.00	0-0	1 0	0	0/0	0	1.0	1	0	0	0	1	1	0	0	.250	0	0	0	0	0
Daniel Epstein	2.70	0-0	3 0	0	0/0	0	3.1	2	1	1	2	1	0	0	1	.154	0	1	0	0	0
Ryan Guerra	2.84	0-0	5 0	0	0/0	0	6.1	6	2	2	2	3	1	0	1	.261	0	0	0	1	0
Frankie Bartow	4.09	0-1	9 0	0	0/3	6	11.0	14	5	5	2	8	1	0	0	.311	1	1	0	2	0
Albert Maury Jr.	4.26	2-0	12 0	0	0/0	0	12.2	13	6	6	6	11	1	1	0	.283	1	1	0	4	0
Evan McKendry	4.80	0-1	6 0	0	0/1	0	15.0	14	10	8	5	16	4	0	3	.233	1	2	0	0	1
Gregory Veliz	6.00	0-1	1 1	0	0/0	0	6.0	4	4	4	3	3	0	0	1	.182	0	0	0	0	0
Keven Pimentel	7.84	0-0	7 0	0	0/1	0	10.1	13	10	9	7	10	3	0	1	.289	3	2	0	0	1
Daniel Rivero	9.00	0-0	2 0	0	0/0	0	3.0	5	3	3	1	3	1	0	0	.385	3	0	0	0	0
Totals	4.26	12-11	23 23	0	3/3	6	205.0	196	113	97	89	178	37	3	17	.249	20	17	2	11	13
Opponents	4.37	11-12	23 23	1	1/0	5	206.0	183	115	100	93	188	28	5	16	.243	16	31	1	6	28

PB - Team (2), Sanchez, A. 1, Gomez, J. 1, Opp (3). Pickoffs - Team (2), Lepore, J. 1, Mediavilla 1, Opp (1).









# 2017 Miami Hurricanes Baseball Game Results for Miami (FL) (as of Apr 30, 2017) (All games)




Date	Opponent		Score	Inns	Overall	ACC	Pitcher of record	Attend	Time
Feb 17, 2017	RUTGERS	W	3-0	9	1-0-0	0-0-0	Lepore, J. (W 1-0)	3135	2:29
Feb 18, 2017	RUTGERS	W	8-4	9	2-0-0	0-0-0	Bargfeldt, J (W 1-0)	3109	3:01
Feb 19, 2017	RUTGERS	L	6-17	9	2-1-0	0-0-0	Mediavilla (L 0-1)	2614	4:00
Feb 24, 2017	at #2 Florida	L	0-1	9	2-2-0	0-0-0	Lepore, J. (L 1-1)	5385	2:36
Feb 25, 2017	at #2 Florida	L	0-2	9	2-3-0	0-0-0	Bargfeldt, J (L 1-1)	6160	2:28
Feb 26, 2017	at #2 Florida	L	2-6	9	2-4-0	0-0-0	Mediavilla (L 0-2)	5262	2:43
03/01/17	at Florida Atlantic	W	5-2	9	3-4-0	0-0-0	McKendry, E. (W 1-0)	1729	3:31
Mar 03, 2017	DARTMOUTH	L	0-1	9	3-5-0	0-0-0	Lepore, J. (L 1-2)	2113	2:14
Mar 04, 2017	DARTMOUTH	W	3-2	9	4-5-0	0-0-0	Bartow, F. (W 1-0)	3088	2:50
Mar 05, 2017	DARTMOUTH	L	0-5	9	4-6-0	0-0-0	Mediavilla (L 0-3)	2627	2:41
Mar 07, 2017	FIU	L	1-12	9	4-7-0	0-0-0	Veliz, G. (L 0-1)	2440	2:58
Mar 08, 2017	at FIU	L	2-3	9	4-8-0	0-0-0	Bartow, F. (L 1-1)	1564	2:50
* Mar 10, 2017	#23 GEORGIA TECH	W	10-8	9	5-8-0	1-0-0	Maury Jr., A (W 1-0)	2546	3:18
* Mar 11, 2017	#23 GEORGIA TECH	L	5-7	(11)	5-9-0	1-1-0	Cabezas, A. (L 0-1)	2577	4:17
* Mar 12, 2017	#23 GEORGIA TECH	W	17-7	9	6-9-0	2-1-0	Mediavilla (W 1-3)	2957	3:23
Mar 14, 2017	MAINE	W	4-3	9	7-9-0	2-1-0	McKendry, E. (W 2-0)	2327	2:16
Mar 15, 2017	MAINE	W	7-2	9	8-9-0	2-1-0	Veliz, G. (W 1-1)	2431	3:02
* Mar 17, 2017	at NC State	L	3-5	9	8-10-0	2-2-0	Cabezas, A. (L 0-2)	2463	2:47
* Mar 18, 2017	at NC State	L	2-5	9	8-11-0	2-3-0	McKendry, E. (L 2-1)	2511	4:24
* Mar 19, 2017	at NC State	W	7-5	9	9-11-0	3-3-0	Mediavilla (W 2-3)	2897	2:50
Mar 22, 2017	FLORIDA ATLANTIC	W	7-5	9	10-11-0	3-3-0	Veliz, G. (W 2-1)	2375	2:50
* Mar 24, 2017	at #8 North Carolina	L	2-7	9	10-12-0	3-4-0	Lepore, J. (L 1-3)	1063	3:08
* Mar 25, 2017	at #8 North Carolina	L	3-6	9	10-13-0	3-5-0	Bargfeldt, J (L 1-2)	2476	3:05
* Mar 26, 2017	at #8 North Carolina	W	6-2	9	11-13-0	4-5-0	Mediavilla (W 3-3)	1110	3:05
Mar 29, 2017	at #9 FGCU Eagles	L	0-3	9	11-14-0	4-5-0	Veliz, G. (L 2-2)	2074	2:26
* Mar 31, 2017	WAKE FOREST	L	1-2	9	11-15-0	4-6-0	Lepore, J. (L 1-4)	2844	2:56
* Apr 01, 2017	WAKE FOREST	W	5-1	9	12-15-0	5-6-0	Bargfeldt, J (W 2-2)	2880	2:52
* Apr 02, 2017	WAKE FOREST	L	0-9	9	12-16-0	5-7-0	Mediavilla (L 3-4)	2431	2:31
Apr 05, 2017	ST. THOMAS	W	14-2	9	13-16-0	5-7-0	Veliz, G. (W 3-2)	2446	3:24
* Apr 08, 2017	DUKE	W	9-7	9	14-16-0	6-7-0	Maury Jr., A (W 2-0)	2839	2:53
* Apr 09, 2017	DUKE	W	7-0	9	15-16-0	7-7-0	Bargfeldt, J (W 3-2)	2772	3:20
* Apr 10, 2017	DUKE	L	2-5	(10)	15-17-0	7-8-0	Bartow, F. (L 1-2)	2458	3:19
Apr 12, 2017	FGCU EAGLES	L	4-5	9	15-18-0	7-8-0	Maury Jr., A (L 2-1)	2474	4:35
* Apr 14, 2017	at Pittsburgh-1	L	3-10	9	15-19-0	7-9-0	Lepore, J. (L 1-5)	338	3:21
* Apr 14, 2017	at Pittsburgh-2	W	1-0	9	16-19-0	8-9-0	Bargfeldt, J (W 4-2)	737	2:50
* Apr 15, 2017	at Pittsburgh	W	5-3	9	17-19-0	9-9-0	Mediavilla (W 4-4)	817	2:57
Apr 19, 2017	FLORIDA ATLANTIC	W	8-2	9	18-19-0	9-9-0	McKendry, E. (W 3-1)	2335	2:46
* Apr 21, 2017	FLORIDA STATE	L	3-6	9	18-20-0	9-10-0	Bargfeldt, J (L 4-3)	3523	3:20
* Apr 22, 2017	FLORIDA STATE	W	5-4	(10)	19-20-0	10-10-0	Cabezas, A. (W 1-2)	4999	3:19
Apr 25, 2017	at FIU	W	8-7	9	20-20-0	10-10-0	Cabezas, A. (W 2-2)	1658	3:47
Apr 26, 2017	FIU	L	4-5	9	20-21-0	10-10-0	Bartow, F. (L 1-3)	2493	3:27
* Apr 28, 2017	at Boston College	W	3-0	9	21-21-0	11-10-0	Bargfeldt, J (W 5-3)	652	2:40
* Apr 29, 2017	at Boston College	W	14-5	9	22-21-0	12-10-0	Cabezas, A. (W 3-2)	1061	3:31
* Apr 30, 2017	at Boston College	L	2-9	9	22-22-0	12-11-0	Veliz, G. (L 3-3)	527	2:49

<sup>\* =</sup> Conference game

<sup>()</sup> extra inning game











# 2017 Miami Hurricanes Baseball Games Summary for Miami (FL) (as of Apr 30, 2017) (All games)



	<b>2 3 4</b> 4 30 20 5 14 26	5       6       7       8       9       EX         24       13       25       25       19       1         25       27       29       19       19       5	<b>Total</b> 201 202
Record when Overall Conference Non-Conference Home games Away games Neutral site Day games Night games vs Left starter	22-22 12-11 10-11 14-11 8-11 0-0 8-9 14-13 7-3	After 6 leading trailing tied After 7 leading trailing tied After 8 leading trailing trailing tied	17-4 4-17 1-1 18-1 2-19 2-2 17-1 1-18 4-3
vs Right starter 1-Run games 2-Run games 5+Run games Extra innings Shutouts	15-19 5-6 5-3 6-7 1-2 4-6	Hit 0 home runs 1 home runs 2+ home runs Opponent 0 home runs	9-18 10-2 3-2 12-13
Scoring 0-2 runs 3-5 runs 6-9 runs 10+ runs	1-14 8-7 9-1 4-0	1 home run 2+ HRs  Made 0 errors 1 error 2+ errors	5-5 5-4 9-7 8-3 5-12
Opponent 0-2 runs 3-5 runs 6-9 runs 10+ runs	11-4 7-8 4-7 0-3	Opp. made 0 errors 1 error 2+ errors	6-11 5-6 11-5
Scored in 1st inning Opp. scored in 1st Scores first	7-3 3-6 14-7	Out-hit opponent Out-hit by opponent Hits are tied	14-5 5-16 3-1

Record	when	team	scores:
D	^	4	_

Runs W-L						

8-15

# **Record when opponent scores:**

Opp. scores first

Runs	0	1	2	3	4	5	6	7	8	9	10+
W-L	4-0	1-2	6-2	2-2	2-0	3-6	0-3	3-2	1-0	0-2	0-3

# Record when leading after:


Inn.	1	2	3	4	5	6	7	8
W-L	7-3	12-4	14-4	17-5	17-4	17-4	18-1	17-1

# Record when trailing after:

Inn.	1	2	3	4	5	6	7	8
W-L	2-6	3-12	2-13	2-14	3-16	4-17	2-19	1-18

# Record when tied after:

Inn.	1	2	3	4	5	6	7	8
W-L	13-13	7-6	6-5	3-3	2-2	1-1	2-2	4-3









# 2017 Miami Hurricanes Baseball Miscellaneous Stats for Miami (FL) (as of May 05, 2017) (All games)



Multiple Hit Games	2	3	4	5+	Total
Romy Gonzalez	10	1	-	-	11
Carl Chester	9	-	1	-	10
Michael Burns	6	2	-	-	8
James Davison	6	2	-	-	8
Edgar Michelangeli	6	-	-	-	6
Randy Batista	3	-	-	-	3
Brandon Gali	3	-	-	-	3
Joe Gomez	3	-	-	-	3
Christopher Barr	3	-	-	-	3
Johnny Ruiz	2	1	-	-	3
Hunter Tackett	2	-	1	-	3
Nico Baldor	2	-	-	-	2
Michael Amditis	-	1	-	-	1
TEAM	55	7	2	0	64

Multiple RBI Games	2	3	4	5+	Total
Romy Gonzalez	8	1	-	-	9
Carl Chester	6	-	1	-	7
Michael Burns	1	2	1	1	5
Randy Batista	4	1	-	-	5
Edgar Michelangeli	3	-	-	-	3
Johnny Ruiz	2	1	-	-	3
Joe Gomez	1	1	-	-	2
Hunter Tackett	1	1	-	-	2
Christopher Barr	-	2	-	-	2
Michael Amditis	-	1	-	-	1
Brandon Gali	1	-	-	-	1
James Davison	1	-	-	-	1
TEAM	28	10	2	1	41

Hitting Streaks	Longest	Current
Carl Chester	9	3
Romy Gonzalez	8	-
Randy Batista	7	2
Christopher Barr	6	6
Johnny Ruiz	5	1
Edgar Michelangeli	5	2
Brandon Gali	4	1
Michael Burns	4	3
James Davison	4	-
Joe Gomez	3	-
Nico Baldor	3	3
Hunter Tackett	2	-
Michael Amditis	2	2
Gregory Veliz	1	-
Barry Buchowski	1	-
Michael Perez	1	_

Reached Base Streaks	Longest	Current
Johnny Ruiz	21	1
Randy Batista	20	2
Christopher Barr	16	16
Carl Chester	15	3
Romy Gonzalez	12	-
Joe Gomez	8	8
James Davison	8	5
Nico Baldor	7	7
Michael Burns	7	3
Edgar Michelangeli	6	2
Hunter Tackett	6	4
Brandon Gali	6	1
Barry Buchowski	5	-
Gregory Veliz	5	-
Michael Perez	2	2
Alex Sanchez	2	-
Michael Amditis	2	2





# 2017 Miami Hurricanes Baseball Team Game-by-Game for Miami (FL) (as of May 05, 2017) Batting (All games)

Feb 18	Date	Opponent	ab	r	h	rbi	2b	3b	hr	tb	bb	ibb	sb	CS	hbp	sac	sf	gdp	k	ро	а	е	lob	avg
Feb 24   Alforda   Alfor	Feb 17	RUTGERS	30	3	4	2	1	0	1	8	3	0	0	0	0	0	0	1	9	27	8	0	6	.133
Feb 24   Althorida   Althori	Feb 18	RUTGERS	31	8	8	8	3	0	0	11	4	0	3	0	0	0	0	0	5	27	10	1	3	.197
Feb 26   at Florida   30				6	8	6	2	0	0	10	10	0	3	1	2	0	0	0	9		14	6	13	
Feb 26								0	0		1	0	1	0		0	0	0			6	0		
Feb 26							0				3	0	2			0								
Mar   Mar														-		1		-						
Mar 03												-	1		1	1		0			-		-	
Mar 04   DARTMOUTH							•		-				0	-		0								
Mar 05							•					1	1											
Mar												0	n											
Mar 18												•	-		•	•								
Mar   Mar				-			•							-		1								
Mar 11         GEORGIA TECH         42         5         12         5         2         0         1         17         7         3         1         2         0         1         17         7         3         1         1         0         10         33         11         3         17         194           Mar 14         MAINE         24         4         3         3         1         0         1         0         0         6         27         10         1         1         20           Mar 15         MAINE         30         7         8         6         1         0         0         9         13         0         1         0         0         2         5         27         10         1         13         20         9           Mar 18         at NC State         28         3         5         3         0         0         9         5         0         1         0         0         9         27         11         2         24         11         0         0         2         5         1         0         0         0         0         2         1         1												-	-	•		3							-	
**Mar 12         GEORGIA TECH         37         17         15         15         2         0         2         23         9         1         3         0         4         2         0         1         7         27         3         2         11         210           Mar 14         MAINE         24         4         3         3         6         1         0         9         13         1         0         0         6         27         16         1         3         206           *Mar 17         at NC State         28         3         5         3         0         0         2         11         0         9         5         0         1         0         0         2         2         1         1         0         9         5         0         1         0         0         2         1         1         1         7         9         7         0									1				1			1								
Mar 14   MAINE									1		-	1	2			2	•							
Mar 15         MAINE         30         7         8         6         1         0         9         13         0         1         0         0         2         5         27         10         1         13         209           Mar 17         at NC State         28         3         5         3         0         0         2         11         5         0         1         0         2         1         1         13         24         9         0         6         20           Mar 18         at NC State         29         2         6         2         1         1         0									1			١	1			4								
Mar 17         at NC State         28         3         5         3         0         0         2         11         5         0         0         1         0         2         1         1         13         24         9         0         6         208           Mar 18         at NC State         35         7         6         5         0         0         0         6         0         1         0         0         2         6         24         11         0         7         208           Mar 22         FLORIDA ATLANTIC         31         7         9         7         0         1         0 <td></td> <td></td> <td></td> <td></td> <td></td> <td></td> <td>•</td> <td></td> <td>1</td> <td></td> <td></td> <td>-</td> <td>1</td> <td></td> <td>•</td> <td>1</td> <td></td> <td></td> <td></td> <td></td> <td></td> <td>-</td> <td></td> <td></td>							•		1			-	1		•	1						-		
*Mar 18 at NC State													0											
*Mar 19         at NC State         35         7         6         5         0         0         6         6         0         1         0         0         0         9         27         11         2         8         206           Mar 22         FLORIDA ATLANTIC         31         7         9         7         0         1         2         17         5         0         1         1         1         0         0         0         5         27         7         0         6         210           *Mar 24         at North Carolina         35         3         10         3         0         0         10         1         1         0         1         7         2         4         4         9         212           *Mar 25         at North Carolina         35         6         7         5         0         1         0         0         0         1         1         1         0         5         27         8         0         7         211           Mar 29         at FGCU Eagles         29         0         2         0         0         0         0         0         0         0 <td></td> <td>-</td> <td>0</td> <td>•</td> <td></td> <td>_</td> <td>•</td> <td>-</td> <td></td> <td></td> <td></td> <td></td> <td></td> <td></td>												-	0	•		_	•	-						
Mar 22         FLORIDA ATLANTIC         31         7         9         7         0         1         2         17         5         0         1         1         1         0         0         5         27         7         0         6         .210           *Mar 24         at North Carolina         30         2         5         1         0         0         5         5         0         0         0         0         2         11         24         7         2         6         .20           Mar 25         at North Carolina         35         6         7         5         0         1         0         0         1         1         0         1         7         2         2         0         0         0         1         1         1         0         5         27         7         0         6         .20         2         2         0         1         0         0								-					1											
*Mar 24 at North Carolina 30 2 5 1 0 0 0 0 5 5 5 0 0 0 0 0 0 2 11 24 7 2 6 208 *Mar 25 at North Carolina 35 3 10 3 0 0 0 0 10 2 0 0 1 1 0 0 1 7 24 8 4 9 212 *Mar 26 at North Carolina 35 6 7 5 0 1 0 9 2 0 1 0 1 1 1 0 1 7 24 8 0 7 211 Mar 29 at FGCU Eagles 29 0 2 0 0 0 0 0 2 1 0 0 0 0 0 1 1 1 0 5 27 8 0 7 211 Mar 29 at FGCU Eagles 29 0 2 0 0 0 0 0 0 2 1 0 0 0 0 0 0 1 1 0 0 0 1 1 0 24 6 0 3 206 *Mar 31 WAKE FOREST 32 1 7 1 2 0 0 0 9 1 0 0 2 0 2 2 0 0 1 1 0 1 1 0 24 6 0 3 206 *Apr 01 WAKE FOREST 30 5 8 4 2 0 0 1 1 1 0 4 0 2 2 2 1 0 8 27 11 0 7 209 *Apr 02 WAKE FOREST 30 0 3 0 2 0 0 5 0 0 0 0 0 0 0 0 0 0 0 5 27 11 0 7 209 *Apr 02 WAKE FOREST 30 0 3 14 8 12 1 0 1 12 16 0 5 0 1 0 0 0 0 0 0 5 27 11 2 3 205 *Apr 08 DUKE 35 9 9 8 3 0 1 15 3 0 0 0 0 0 0 0 0 0 0 0 1 27 11 1 3 208 *Apr 09 DUKE 32 7 9 7 1 0 1 13 6 0 0 0 1 1 3 0 0 0 1 2 7 1 1 1 3 208 *Apr 09 DUKE 33 2 5 2 1 0 0 6 1 1 13 6 0 0 0 1 1 1 0 1 0 1 9 30 12 1 4 209 *Apr 14 at Pittsburgh 32 3 9 3 1 0 0 0 1 0 5 0 1 1 2 4 1 0 1 1 2 1 0 1 1 2 1 0 1 1 2 1 0 1 1 2 1 0 1 1 2 1 0 1 1 2 1 0 1 1 2 1 0 1 1 2 1 0 1 1 2 1 0 1 1 2 1 0 1 1 2 1 0 1 1 2 1 0 1 1 2 1 0 1 1 2 1 0 1 1 2 1 0 1 1 2 1 0 1 1 2 1 0 1 1 2 1 1 2 1 0 1 1 2 1 1 4 1 0 1 1 2 1 1 0 1 1 2 1 1 0 1 1 2 1 1 1 2 1 1 2 1 1 2 1 1 2 1 1 1 2 1 1 1 2 1 1 1 2 1				-		-						-	1		•									
*Mar 25													1											
*Mar 26						•					-	-	-			0	-							
Mar 29         at FGCU Eagles         29         0         2         0         0         0         0         0         0         0         0         0         0         0         0         0         0         0         0         0         0         0         1         10         24         6         0         3         2.06           *Apr 01         WAKE FOREST         30         5         8         4         2         0         0         1         0         4         0         2         2         1         0         8         27         11         0         7         2.09           *Apr 02         WAKE FOREST         30         0         3         0         2         0         5         0         0         0         0         0         5         27         11         2         3         205           Apr 05         ST. THOMAS         33         14         8         12         1         0         1         0         0         0         0         0         4         27         4         0         12         20           *Apr 08         DUKE         32         7													0			1								
*Mar 31 WAKE FOREST 32 1 7 1 2 0 0 9 1 0 2 0 2 2 0 0 12 27 10 3 9 .206 *Apr 01 WAKE FOREST 30 5 8 4 2 0 0 10 1 0 1 0 4 0 2 2 1 1 0 8 27 11 0 7 .209 *Apr 02 WAKE FOREST 30 0 3 0 2 0 0 5 0 0 0 0 0 0 0 0 0 5 27 11 2 3 .205 Apr 05 ST. THOMAS 33 14 8 12 1 0 1 12 16 0 5 0 1 0 0 0 0 4 27 4 0 12 .206 *Apr 08 DUKE 35 9 9 8 3 0 1 15 3 0 0 0 0 0 0 0 0 10 27 11 1 3 .208 *Apr 10 DUKE 32 7 9 7 1 0 1 13 6 0 0 0 1 3 0 0 3 27 8 0 1 1 .210 *Apr 10 DUKE 33 2 7 9 7 1 0 1 13 6 0 0 0 1 1 0 0 0 3 27 8 0 1 1 .210 *Apr 11 FIGURE 33 4 9 3 1 0 0 10 5 0 4 0 0 3 0 0 11 27 11 2 10 .211 *Apr 14 at Pittsburgh 32 3 9 3 1 0 0 10 5 0 1 2 4 1 0 1 8 24 8 2 12 .213 *Apr 14 at Pittsburgh 33 5 10 5 1 0 1 14 4 0 0 1 1 2 1 0 1 1 2 1 0 1 1 2 2 1 0 1 8 .27 5 0 7 .211 *Apr 15 at Pittsburgh 33 5 10 5 1 0 1 14 4 0 0 1 1 0 2 0 0 7 27 14 0 7 .214 Apr 19 FLORIDA STATE 32 3 7 3 1 0 1 1 1 5 0 0 0 0 0 1 1 2 27 8 0 8 .214 *Apr 22 FLORIDA STATE 33 8 3 0 0 1 1 1 5 0 0 0 0 0 0 0 0 0 0 0 0 0 0						-		•				0	1			1	•							
*Apr 01 WAKE FOREST 30 5 8 4 2 0 0 0 10 1 0 1 0 4 0 2 2 1 1 0 8 27 11 0 7 .209 *Apr 02 WAKE FOREST 30 0 3 0 2 0 0 5 0 0 0 0 0 0 0 0 0 0 5 27 11 2 3 .205 Apr 05 ST. THOMAS 33 14 8 12 1 0 1 12 16 0 5 0 1 0 0 0 0 0 4 27 4 0 12 .206 *Apr 08 DUKE 35 9 9 8 3 0 1 15 3 0 0 0 0 0 0 0 0 0 10 27 11 1 3 .208 *Apr 09 DUKE 32 7 9 7 1 0 1 13 6 0 0 0 1 1 3 0 0 0 3 27 8 0 11 .210 *Apr 10 DUKE 33 2 5 2 1 0 0 6 1 0 0 0 1 1 0 0 1 9 30 12 1 4 .209 Apr 12 FGCU EAGLES 33 4 9 3 1 0 0 10 5 0 4 0 0 3 0 0 11 27 11 2 10 .211 *Apr 14 at Pittsburgh 32 3 9 3 1 0 0 10 5 0 1 2 4 1 0 1 8 24 8 2 12 .213 *Apr 14 at Pittsburgh 27 1 4 1 0 0 1 7 5 0 0 1 2 4 1 0 1 8 24 8 2 12 .213 *Apr 15 at Pittsburgh 33 5 10 5 1 0 1 14 4 0 0 1 1 0 2 0 0 7 27 14 0 7 .214 Apr 19 FLORIDA ATLANTIC 28 8 6 7 2 0 0 8 7 0 0 1 2 0 2 0 5 27 8 1 7 .214 *Apr 24 FLORIDA STATE 33 5 5 4 1 0 1 1 1 5 0 1 0 1 1 1 0 0 0 0 0 0 0 0				0		0		0			1	0	0	0		0	0							
*Apr 02 WAKE FOREST 30 0 3 0 2 0 0 5 0 0 0 0 0 0 0 0 5 27 11 2 3 .205 Apr 05 ST. THOMAS 33 14 8 12 1 0 1 12 16 0 5 0 1 0 0 0 0 4 27 4 0 12 .206 *Apr 08 DUKE 35 9 9 8 3 0 1 15 3 0 0 0 0 0 0 0 10 27 11 1 3 .208 *Apr 09 DUKE 32 7 9 7 1 0 1 13 6 0 0 0 1 3 0 0 1 27 11 1 3 .208 *Apr 10 DUKE 33 2 5 2 1 0 0 6 1 0 0 0 1 1 0 0 1 1 9 30 12 1 4 .209 Apr 12 FGCU EAGLES 33 4 9 3 1 0 0 10 5 0 4 0 0 3 0 0 11 27 11 2 10 .211 *Apr 14 at Pittsburgh 32 3 9 3 1 0 0 1 0 5 0 1 2 4 1 0 1 8 24 8 2 12 .213 *Apr 14 at Pittsburgh 27 1 4 1 0 0 1 7 5 0 0 1 2 1 0 1 8 27 5 0 7 .211 *Apr 15 at Pittsburgh 33 5 10 5 1 0 1 14 4 0 0 1 0 2 0 0 7 27 14 0 7 .214 Apr 19 FLORIDA ATLANTIC 28 8 6 7 2 0 0 8 7 0 0 1 2 0 0 7 27 14 0 7 .214 *Apr 25 at FIU 34 8 10 6 1 0 0 11 7 0 2 1 1 3 0 0 0 1 1 2 2 7 8 0 8 .214 *Apr 25 at FIU 31 4 8 10 6 1 0 0 11 7 0 2 1 1 3 0 0 0 0 7 27 6 1 8 .215 *Apr 26 FIU 31 4 8 8 0 0 1 1 1 5 0 0 1 2 1 0 0 0 0 0 0 0 0 0 0 0 0 0 0 0				1		1		0	0		1	0	2	0		2	0	0			10	3		
Apr 05         ST. THOMAS         33         14         8         12         1         0         1         12         16         0         5         0         1         0         0         4         27         4         0         12         .206           *Apr 08         DUKE         35         9         9         8         3         0         1         15         3         0         0         0         0         0         10         27         11         1         3         .208           *Apr 09         DUKE         32         7         9         7         1         0         1         13         6         0         0         0         1         1         0         1         9         30         12         1         4         .209           Apr 10         DUKE         33         2         5         2         1         0         0         1         1         0         1         2         1         4         .209           Apr 12         FGCU EAGLES         33         4         9         3         1         0         0         10         5         0 <th< td=""><td></td><td></td><td></td><td>5</td><td></td><td>4</td><td></td><td>0</td><td>0</td><td>10</td><td>1</td><td>0</td><td>4</td><td>0</td><td>2</td><td>2</td><td>1</td><td>0</td><td>8</td><td></td><td></td><td>0</td><td></td><td></td></th<>				5		4		0	0	10	1	0	4	0	2	2	1	0	8			0		
*Apr 08 DUKE 35 9 9 8 3 0 1 15 3 0 0 0 0 0 0 0 10 27 11 1 3 .208 *Apr 09 DUKE 32 7 9 7 1 0 1 13 6 0 0 0 1 3 0 0 0 3 27 8 0 11 .210 *Apr 10 DUKE 33 2 5 2 1 0 0 0 6 1 0 0 0 1 1 0 1 9 30 12 1 4 .209 Apr 12 FGCU EAGLES 33 4 9 3 1 0 0 10 5 0 4 0 0 3 0 0 11 27 11 2 10 .211 *Apr 14 at Pittsburgh 32 3 9 3 1 0 0 10 5 0 1 2 4 1 0 1 8 24 8 2 12 .213 *Apr 14 at Pittsburgh 27 1 4 1 0 0 1 7 5 0 0 1 2 1 0 1 8 27 5 0 7 .211 *Apr 15 at Pittsburgh 33 5 10 5 1 0 1 14 4 0 0 1 0 1 0 2 0 0 7 27 14 0 7 .214 Apr 19 FLORIDA ATLANTIC 28 8 6 7 2 0 0 8 7 0 0 1 2 0 0 7 27 14 0 7 .214 *Apr 21 FLORIDA STATE 32 3 7 3 1 0 1 1 1 5 0 0 0 0 1 1 1 2 0 2 0 0 7 27 12 2 10 .214 *Apr 22 FLORIDA STATE 33 5 5 4 1 0 1 1 1 5 0 0 0 1 0 1 1 2 1 2 0 2 0 0 7 27 12 2 10 .214 Apr 26 FIU 31 4 6 4 0 1 0 8 6 0 0 0 0 0 2 0 1 7 27 6 1 8 .215 *Apr 29 at Boston College 44 14 18 14 4 0 4 34 2 1 1 0 0 2 0 0 0 5 24 7 1 7 .220	-	WAKE FOREST	30	0	3		2	0	0		0	0	0	0	0	0	0	0	5		11	2		
*Apr 09 DUKE 32 7 9 7 1 0 1 13 6 0 0 0 1 3 0 0 3 27 8 0 11 .210 *Apr 10 DUKE 33 2 5 2 1 0 0 6 1 0 0 0 1 1 0 1 9 30 12 1 4 .209 Apr 12 FGCU EAGLES 33 4 9 3 1 0 0 10 5 0 4 0 0 3 0 0 11 27 11 2 10 .211 *Apr 14 at Pittsburgh 32 3 9 3 1 0 0 1 0 5 0 1 2 4 1 0 1 8 24 8 2 12 .213 *Apr 14 at Pittsburgh 27 1 4 1 0 0 1 7 5 0 0 1 2 1 0 1 8 27 5 0 7 .211 *Apr 15 at Pittsburgh 33 5 10 5 1 0 1 14 4 0 0 1 0 2 0 0 7 27 14 0 7 .214 Apr 19 FLORIDA ATLANTIC 28 8 6 7 2 0 0 8 7 0 0 1 2 0 2 0 5 27 8 1 7 .214 *Apr 21 FLORIDA STATE 32 3 7 3 1 0 1 11 5 0 0 0 0 1 1 2 1 2 2 2 2 2 2 2 2 2 2 2 2		ST. THOMAS	33	14	8	12	1	0	1	12	16	0	5	0	1	0	0	0	4	27	4	0	12	
*Apr 10 DUKE 33 2 5 2 1 0 0 6 1 0 0 0 1 1 0 1 9 30 12 1 4 209  Apr 12 FGCU EAGLES 33 4 9 3 1 0 0 10 5 0 4 0 0 3 0 0 11 27 11 2 10 211  *Apr 14 at Pittsburgh 32 3 9 3 1 0 0 10 5 0 1 2 4 1 0 1 8 24 8 2 12 213  *Apr 14 at Pittsburgh 27 1 4 1 0 0 1 7 5 0 0 1 2 1 0 1 8 27 5 0 7 211  *Apr 15 at Pittsburgh 33 5 10 5 1 0 1 14 4 0 0 1 1 8 27 5 0 7 211  Apr 19 FLORIDA ATLANTIC 28 8 6 7 2 0 0 8 7 0 0 1 2 0 2 0 5 27 8 1 7 214  *Apr 21 FLORIDA STATE 32 3 7 3 1 0 1 11 5 0 0 0 0 1 1 2 2 2 2 2 2 2 2 2 2 2 2 2 2		DUKE	35	9	9	8	3	0	1	15	3	0	0	0	0	0	0	0	10	27	11	1	3	.208
Apr 12       FGCU EAGLES       33       4       9       3       1       0       0       10       5       0       4       0       0       33       0       0       11       27       11       2       10       .211         *Apr 14       at Pittsburgh       27       1       4       1       0       0       1       7       5       0       0       1       2       1       0       1       8       24       8       2       12       .213         *Apr 14       at Pittsburgh       27       1       4       1       0       0       1       7       5       0       0       1       2       1       0       1       8       2       12       .213         *Apr 15       at Pittsburgh       33       5       10       5       1       0       1       14       4       0       0       1       0       2       0       0       7       2.214         Apr 19       FLORIDA ATLANTIC       28       8       6       7       2       0       0       8       7       0       0       1       0       1       12       2		DUKE	32	7	9	7	1	0	1	13	6	0	0	0	1	3	0	0	3	27	8	0	11	
*Apr 14 at Pittsburgh 32 3 9 3 1 0 0 10 5 0 1 2 4 1 0 1 8 24 8 2 12 .213 *Apr 14 at Pittsburgh 27 1 4 1 0 0 1 7 5 0 0 1 2 1 0 1 8 27 5 0 7 .211 *Apr 15 at Pittsburgh 33 5 10 5 1 0 1 14 4 0 0 1 0 2 0 0 7 27 14 0 7 .214 Apr 19 FLORIDA ATLANTIC 28 8 6 7 2 0 0 8 7 0 0 1 2 0 2 0 5 27 8 1 7 .214 *Apr 21 FLORIDA STATE 32 3 7 3 1 0 1 11 5 0 0 0 0 1 0 1 12 27 8 0 8 .214 *Apr 22 FLORIDA STATE 33 5 5 4 1 0 1 9 3 0 1 0 1 1 0 0 9 30 9 2 5 .212 Apr 25 at FIU 34 8 10 6 1 0 0 11 7 0 2 1 1 3 0 0 10 27 12 2 10 .214 *Apr 26 FIU 31 4 6 4 0 1 0 8 6 0 0 0 0 0 2 0 1 7 27 7 4 9 .214 *Apr 28 at Boston College 30 3 8 3 0 0 1 11 5 0 1 2 1 2 0 0 0 5 24 7 1 7 .220 *Apr 30 at Boston College 30 2 5 2 2 0 0 7 4 0 0 1 2 0 0 5 24 7 1 7 .220	*Apr 10	DUKE	33	2	5	2	1	0	0	6	1	0	0	0	1	1	0	1	9	30	12	1	4	.209
*Apr 14 at Pittsburgh 27 1 4 1 0 0 1 7 5 0 0 1 2 1 0 1 8 27 5 0 7 .211 *Apr 15 at Pittsburgh 33 5 10 5 1 0 1 14 4 0 0 1 0 2 0 0 7 27 14 0 7 .214 Apr 19 FLORIDA ATLANTIC 28 8 6 7 2 0 0 8 7 0 0 1 2 0 2 0 5 27 8 1 7 .214 *Apr 21 FLORIDA STATE 32 3 7 3 1 0 1 11 5 0 0 0 0 1 0 1 12 27 8 0 8 .214 *Apr 22 FLORIDA STATE 33 5 5 4 1 0 1 19 3 0 1 0 1 1 0 0 9 30 9 2 5 .212 Apr 25 at FIU 34 8 10 6 1 0 0 11 7 0 2 1 1 3 0 0 10 27 12 2 10 .214 Apr 26 FIU 31 4 6 4 0 1 0 8 6 0 0 0 0 0 2 0 1 7 27 7 4 9 .214 *Apr 28 at Boston College 30 3 8 3 0 0 1 11 5 0 1 2 1 2 0 0 7 27 6 1 8 .215 *Apr 29 at Boston College 30 2 5 2 2 0 0 7 4 0 0 1 2 0 0 5 24 7 1 7 .220	Apr 12	FGCU EAGLES	33	4	9	3	1	0	0	10	5	0	4	0	0	3	0	0	11	27	11	2	10	.211
*Apr 15 at Pittsburgh 33 5 10 5 1 0 1 14 4 0 0 1 0 2 0 0 7 27 14 0 7 .214 Apr 19 FLORIDA ATLANTIC 28 8 6 7 2 0 0 8 7 0 0 1 2 0 2 0 5 27 8 1 7 .214 *Apr 21 FLORIDA STATE 32 3 7 3 1 0 1 11 5 0 0 0 0 1 0 1 12 27 8 0 8 .214 *Apr 22 FLORIDA STATE 33 5 5 4 1 0 1 9 3 0 1 0 1 1 0 0 9 30 9 2 5 .212 Apr 25 at FIU 34 8 10 6 1 0 0 11 7 0 2 1 1 3 0 0 10 27 12 2 10 .214 Apr 26 FIU 31 4 6 4 0 1 0 8 6 0 0 0 0 0 2 0 1 7 27 7 4 9 .214 *Apr 28 at Boston College 30 3 8 3 0 0 1 11 5 0 1 2 1 2 0 0 7 27 6 1 8 .215 *Apr 29 at Boston College 30 2 5 2 2 0 0 7 4 0 0 1 2 0 0 5 24 7 1 7 .220	*Apr 14	at Pittsburgh	32	3	9	3	1	0	0	10	5	0	1	2	4	1	0	1	8	24	8	2	12	.213
Apr 19 FLORIDA ATLANTIC 28 8 6 7 2 0 0 8 7 0 0 1 2 0 2 0 5 27 8 1 7 .214  *Apr 21 FLORIDA STATE 32 3 7 3 1 0 1 11 5 0 0 0 0 1 1 2 2 7 8 0 8 .214  *Apr 22 FLORIDA STATE 33 5 5 4 1 0 1 9 3 0 1 0 1 1 0 0 9 30 9 2 5 .212  Apr 25 at FIU 34 8 10 6 1 0 0 11 7 0 2 1 1 3 0 0 10 27 12 2 10 .214  Apr 26 FIU 31 4 6 4 0 1 0 8 6 0 0 0 0 0 2 0 1 7 27 7 4 9 .214  *Apr 28 at Boston College 30 3 8 3 0 0 1 11 5 0 1 2 1 2 0 0 7 27 6 1 8 .215  *Apr 29 at Boston College 30 2 5 2 2 0 0 7 4 0 0 1 2 0 0 5 24 7 1 7 .220	*Apr 14	at Pittsburgh	27	1	4	1	0	0	1	7	5	0	0	1	2	1	0	1	8	27	5	0	7	.211
*Apr 21 FLORIDA STATE 32 3 7 3 1 0 1 11 5 0 0 0 0 1 0 1 12 27 8 0 8 .214 *Apr 22 FLORIDA STATE 33 5 5 4 1 0 1 9 3 0 1 0 1 1 0 0 9 30 9 2 5 .212 Apr 25 at FIU 34 8 10 6 1 0 0 11 7 0 2 1 1 3 0 0 10 27 12 2 10 .214 Apr 26 FIU 31 4 6 4 0 1 0 8 6 0 0 0 0 0 2 0 1 7 27 7 4 9 .214 *Apr 28 at Boston College 30 3 8 3 0 0 1 11 5 0 1 2 1 2 0 0 7 27 6 1 8 .215 *Apr 29 at Boston College 30 2 5 2 2 0 0 7 4 0 0 1 2 0 0 5 24 7 1 7 .220	*Apr 15	at Pittsburgh	33	5	10	5	1	0	1	14	4	0	0	1	0	2	0	0	7	27	14	0	7	.214
*Apr 21 FLORIDA STATE 32 3 7 3 1 0 1 11 5 0 0 0 0 1 0 1 12 27 8 0 8 .214 *Apr 22 FLORIDA STATE 33 5 5 4 1 0 1 9 3 0 1 0 1 1 0 0 9 30 9 2 5 .212 Apr 25 at FIU 34 8 10 6 1 0 0 11 7 0 2 1 1 3 0 0 10 27 12 2 10 .214 Apr 26 FIU 31 4 6 4 0 1 0 8 6 0 0 0 0 0 2 0 1 7 27 7 4 9 .214 *Apr 28 at Boston College 30 3 8 3 0 0 1 11 5 0 1 2 1 2 0 0 7 27 6 1 8 .215 *Apr 29 at Boston College 30 2 5 2 2 0 0 7 4 0 0 1 2 0 0 5 24 7 1 7 .220	•	FLORIDA ATLANTIC	28	8	6	7	2	0	0	8	7	0	0	1	2	0	2	0	5	27	8	1	7	.214
*Apr 22 FLORIDA STATE 33 5 5 4 1 0 1 9 3 0 1 0 1 1 0 0 9 30 9 2 5 .212  Apr 25 at FIU 34 8 10 6 1 0 0 11 7 0 2 1 1 3 0 0 10 27 12 2 10 .214  Apr 26 FIU 31 4 6 4 0 1 0 8 6 0 0 0 0 0 2 0 1 7 27 7 4 9 .214  *Apr 28 at Boston College 30 3 8 3 0 0 1 11 5 0 1 2 1 2 0 0 7 27 6 1 8 .215  *Apr 29 at Boston College 44 14 18 14 4 0 4 34 2 1 1 0 2 0 1 1 6 27 15 2 8 .221  *Apr 30 at Boston College 30 2 5 2 2 0 0 7 4 0 0 1 2 0 0 5 24 7 1 7 .220				3	7	3	1	0	1	11	5	0	0	0	0	1	0	1	12	27	8	0	8	
Apr 25       at FIU       34       8       10       6       1       0       0       11       7       0       2       1       1       3       0       0       10       27       12       2       10       .214         Apr 26       FIU       31       4       6       4       0       1       0       8       6       0       0       0       0       2       0       1       7       7       4       9       .214         *Apr 28       at Boston College       30       3       8       3       0       0       1       11       5       0       1       2       1       2       0       0       7       27       6       1       8       .215         *Apr 29       at Boston College       44       14       18       14       4       0       4       34       2       1       1       0       2       0       1       1       6       27       15       2       8       .221         *Apr 30       at Boston College       30       2       5       2       2       0       0       7       4       0       0	•			5	5	4	1	0	1	9	3	0	1	0	1	1	0	0	9	30	9	2	5	
Apr 26       FIU       31       4       6       4       0       1       0       8       6       0       0       0       2       0       1       7       27       7       4       9       .214         *Apr 28       at Boston College       30       3       8       3       0       0       1       11       5       0       1       2       1       2       0       0       7       27       6       1       8       .215         *Apr 29       at Boston College       44       14       18       14       4       0       4       34       2       1       1       0       2       0       1       1       6       27       15       2       8       .221         *Apr 30       at Boston College       30       2       5       2       2       0       0       7       4       0       0       0       1       2       0       0       0       5       24       7       1       7       .220						6	1		0				2	1		3		0						
*Apr 28 at Boston College 30 3 8 3 0 0 1 11 5 0 1 2 1 2 0 0 7 27 6 1 8 .215 *Apr 29 at Boston College 44 14 18 14 4 0 4 34 2 1 1 0 2 0 1 1 6 27 15 2 8 .221 *Apr 30 at Boston College 30 2 5 2 2 0 0 7 4 0 0 1 2 0 0 0 5 24 7 1 7 .220							0							0	0									
*Apr 29 at Boston College 44 14 18 14 4 0 4 34 2 1 1 0 2 0 1 1 6 27 15 2 8 .221 *Apr 30 at Boston College 30 2 5 2 2 0 0 7 4 0 0 1 2 0 0 0 5 24 7 1 7 .220																								
*Apr 30 at Boston College 30 2 5 2 2 0 0 7 4 0 0 1 2 0 0 0 5 24 7 1 7 .220		*											-		-				-					
												-												
1034 ZUI 0UI 101 47 7 Z4 44U ZUZ 0 40 40 40 0 ZU 000 1109 4Z3 5Z 5Z/ ZZI	Totals	200.0 0011090	1394	201	307	181	47			440	202	6	44	20			8	20			423	57	327	.220





# 2017 Miami Hurricanes Baseball Team Game-by-Game for Miami (FL) (as of May 05, 2017) Pitching (All games)

Date	Opponent	qi	h	r	er	bb	SO	2b	3b	hr	wp	bk	hbp	dp	ibb	score	W-l	SV	era
Feb 17	RUTGERS	9.0	3	0	0	1	9	0	0	0	1	0	0	1	0	3-0	1-0	1	0.00
Feb 18	RUTGERS	9.0	9	4	3	3	7	0	0	2	0	0	1	2	0	8-4	2-0	1	1.50
Feb 19	RUTGERS	9.0	16	17	14	9	4	5	0	1	0	1	0	2	1	6-17	2-1	1	5.67
Feb 24	at Florida	8.0	8	1	1	3	8	0	1	0	0	0	1	1	0	0-1	2-2	1	4.63
Feb 25	at Florida	8.0	3	2	2	4	6	1	0	2	0	0	0	1	0	0-2	2-3	1	4.19
Feb 26	at Florida	8.0	9	6	4	7	7	3	0	0	1	0	0	1	0	2-6	2-4	1	4.24
03/01/17	at Florida Atlantic	9.0	7	2	2	4	6	2	0	0	0	0	2	1	0	5-2	3-4	2	3.90
Mar 03	DARTMOUTH	9.0	5	1	1	4	7	2	1	0	0	0	1	2	1	0-1	3-5	2	3.52
Mar 04	DARTMOUTH	9.0	6	2	2	4	10	0	0	2	0	0	1	2	0	3-2	4-5	2	3.35
Mar 05	DARTMOUTH	9.0	7	5	2	4	6	0	0	1	2	1	0	0	0	0-5	4-6	2	3.21
Mar 07	FIU	9.0	12	12	12	6	11	3	0	2	0	0	3	0	0	1-12	4-7	2	4.03
Mar 08	at FIU	8.2	6	3	2	3	9	1	0	0	0	0	0	0	1	2-3	4-8	2	3.87
*Mar 10	GEORGIA TECH	9.0	12	8	8	3	10	3	0	1	1	1	1	0	0	10-8	5-8	3	4.20
*Mar 11	GEORGIA TECH	11.0	12	7	5	5	12	4	0	0	0	0	1	0	1	5-7	5-9	3	4.19
*Mar 12	GEORGIA TECH	9.0	12	7	7	2	15	4	0	4	1	0	0	0	0	17-7	6-9	3	4.38
Mar 14	MAINE	9.0	8	3	2	2	9	1	0	1	0	0	2	0	0	4-3	7-9	4	4.23
Mar 15	MAINE	9.0	7	2	2	4	10	1	0	0	1	0	2	0	0	7-2	8-9	5	4.09
*Mar 17	at NC State	8.0	9	5	5	4	9	4	0	0	3	0	0	0	0	3-5	8-10	5	4.17
*Mar 18	at NC State	8.0	10	5	5	2	4	2	1	0	1	0	0	1	0	2-5	8-11	5	4.24
*Mar 19	at NC State	9.0	5	5	3	4	6	1	0	1	0	0	1	1	0	7-5	9-11	6	4.18
Mar 22	FLORIDA ATLANTIC	9.0	6	5	5	4	9	1	0	2	0	0	3	0	0	7-5	10-11	6	4.22
*Mar 24	at North Carolina	8.0	10	7	6	8	2	0	0	0	0	0	2	0	0	2-7	10-12	6	4.32
*Mar 25	at North Carolina	8.0	4	6	4	6	2	1	1	2	0	0	1	0	0	3-6	10-13	6	4.33
*Mar 26	at North Carolina	9.0	11	2	2	2	3	0	0	0	0	0	1	1	0	6-2	11-13	7	4.23
Mar 29	at FGCU Eagles	8.0	6	3	3	4	6	1	0	0	0	0	0	0	0	0-3	11-14	7	4.20
*Mar 31	WAKE FOREST	9.0	2	2	2	6	10	0	0	0	1	0	1	2	0	1-2	11-15	7	4.11
*Apr 01	WAKE FOREST	9.0	7	1	1	3	10	1	0	0	1	0	0	1	0	5-1	12-15	7	3.99
*Apr 02	WAKE FOREST	9.0	11	9	8	4	9	1	0	4	2	0	1	0	0	0-9	12-16	7	4.14
Apr 05	ST. THOMAS	9.0	5	2	2	2	12	2	1	0	0	0	0	0	0	14-2	13-16	7	4.06
*Apr 08	DUKE	9.0	8	7	7	2	8	4	0	1	4	0	2	0	0	9-7	14-16	7	4.16
*Apr 09	DUKE	9.0	8	0	0	4	7	0	0	0	0	0	0	1	0	7-0	15-16	7	4.03
*Apr 10	DUKE	10.0	11	5	5	6	12	2	0	0	0	0	1	0	0	2-5	15-17	7	4.04
Apr 12	FGCU EAGLES	9.0	4	5	2	6	6	0	0	0	1	0	1	1	0	4-5	15-18	7	3.98
*Apr 14	at Pittsburgh	8.0	12	10	5	6	7	2	1	0	2	0	1	1	0	3-10	15-19	7	4.02
*Apr 14	at Pittsburgh	9.0	2	0	0	4	9	0	0	0	1	0	0	0	0	1-0	16-19	8	3.91
*Apr 15	at Pittsburgh	9.0	12	3	3	2	5	2	0	0	0	1	1	2	0	5-3	17-19	9	3.88
Apr 19	FLORIDA ATLANTIC	9.0	5	2	2	3	7	0	0	1	1	0	0	1	0	8-2	18-19	9	3.83
*Apr 21	FLORIDA STATE	9.0	10	6	6	2	6	2	0	1	0	0	2	1	0	3-6	18-20	9	3.89
*Apr 22	FLORIDA STATE	10.0	5	4	4	4	14	0	0	2	1	0	0	1	0	5-4	19-20	9	3.88
Apr 25	at FIU	9.0	10	7	4	4	6	2	0	0	0	1	2	0	0	8-7	20-20	10	3.88
Apr 26	FIU	9.0	8	5	2	4	10	1	0	1	1	0	1	1	0	4-5	20-21	10	3.84
*Apr 28	at Boston College	9.0	3	0	0	2	7	0	0	0	0	0	0	0	0	3-0	21-21	11	3.74
*Apr 29	at Boston College	9.0	11	5	3	4	8	3	0	0	1	0	0	0	0	14-5	22-21	11	3.73
*Apr 30	at Boston College	8.0	9	9	8	4	3	1	0	1	1	0	1	1	0	2-9	22-22	11	3.83
Totals		389.2	346	202	166	174	343	63	6	32	28	5	37	29	4	201-202	22-22	11	3.83







# 2017 Miami Hurricanes Baseball Bethune-Cookman at #4 Miami (FL)



Mar 23, 2016 at Coral Gables, Fla. (Alex Rodriguez Park)

#### Bethune-Cookman 4 (9-13)

#### Miami (FL) 5 (17-4)

Player	ab	r	h	rbi	bb	so	ро	а	lob	Player	ab	r	h	rbi	bb	so	ро	а	lob
Rakeem Quinn cf	3	0	0	0	1	1	2	0	4	Carl Chester cf	3	1	1	0	0	0	3	0	0
Jameel Edney 2b	4	0	0	0	0	1	0	2	0	Christopher Barr 1b	4	1	1	0	0	0	12	0	2
Michael Cruz dh	4	1	1	2	1	0	0	0	0	Zack Collins c	3	1	1	1	0	0	5	0	0
Danny Rodriguez 1b	4	1	1	0	1	0	10	0	3	Jacob Heyward If	3	0	0	1	0	0	2	0	1
Clay Middleton c	3	0	0	0	1	1	4	0	1	Johnny Ruiz 2b	4	0	0	1	0	1	0	4	0
Nathan Bond If	4	1	2	0	0	0	5	0	0	Brandon Lopez ss	4	0	1	0	0	1	0	3	1
Jake Hellweg rf	2	0	0	1	0	0	3	0	0	Willie Abreu rf	3	1	1	0	0	0	5	0	1
Brandon Amendolare 3b	4	0	1	0	0	1	0	0	1	Edgar Michelangeli dh	3	1	1	0	1	0	0	0	0
Demetrius Sims ss	4	1	2	1	0	1	0	2	0	Romy Gonzalez 3b	4	0	1	2	0	2	0	2	2
Donte Lindsay p	0	0	0	0	0	0	0	1	0	Jesse Lepore p	0	0	0	0	0	0	0	0	0
Tyler Krull p	0	0	0	0	0	0	0	1	0	Keven Pimentel p	0	0	0	0	0	0	0	2	0
Charles Eytel p	0	0	0	0	0	0	0	0	0	Frankie Bartow p	0	0	0	0	0	0	0	0	0
Zach Olszewski p	0	0	0	0	0	0	0	1	0	Bryan Garcia p	0	0	0	0	0	0	0	0	0
Totals	32	4	7	4	4	5	24	7	9	Totals	31	5	7	5	1	4	27	11	7

Score by Innings	1	2	3	4	5	6	7	8	9	R_	<u>H</u>	<u>E</u>
Bethune-Cookman	0	1	1	0	0	1	1	0	0	4	7	2
Miami (FL)	3	0	0	0	0	2	0	0	Χ	5	7	1

E - Bond, N.(2); Sims, D.(9); Lopez, B.(4). DP - B-CU 1. LOB - B-CU 9; Miami (FL) 7. HR - Cruz, M.(7). HBP - Chester, C.; Collins, Z.; Abreu, W.. SH - Quinn, R.(2); Edney, J.(1); Hellweg, J.(1); Heyward, J.(2). SF - Hellweg, J.(1). SB - Chester, C.(6); Michelangeli(1).

Bethune-Cookman	ip	h	r	er	bb	so	ab	bf	np	Miami (FL)	ip	h	r	er	bb	so	ab	bf	np
Donte Lindsay	5.2	7	5	3	1	2	25	27	97	Jesse Lepore	4.0	3	2	2	3	3	14	19	83
Tyler Krull	1.1	0	0	0	0	1	3	6	22	Keven Pimentel	3.0	4	2	2	0	2	12	13	42
Charles Eytel	0.1	0	0	0	0	0	1	1	5	Frankie Bartow	1.0	0	0	0	0	0	3	3	9
Zach Olszewski	0.2	0	0	0	0	1	2	2	4	Bryan Garcia	1.0	0	0	0	1	0	3	5	13

Win - Pimentel, K. (2-0). Loss - Lindsay, D. (2-2). Save - Garcia, B. (8). HBP - by Lindsay, D. (Abreu, W.); by Krull, T. (Chester, C.); by Krull, T. (Collins, Z.). Pitches/strikes: Lindsay, D. 97/62; Krull, T. 22/11; Eytel, C. 5/3; Olszewski, Z 4/4; Lepore, J. 83/49; Pimentel, K. 42/28; Bartow, F. 9/7; Garcia, B. 13/7.

Umpires - HP: Marshal Santos 1B: Olindo Mattia 3B: Joseph Judkowitz

Start: 6:02 p.m Time: 2:33 Attendance: 2430







# 2017 Miami Hurricanes Baseball Bethune-Cookman at #4 Miami (FL)



May 10, 2016 at Coral Gables, Fla. (Alex Rodriguez Park)

#### Bethune-Cookman 7 (23-24)

#### Miami (FL) 14 (37-9)

Player	ab	r	h	rbi	bb	so	ро	а	lob	Player	ab	r	h	rbi	bb	so	ро	а	lob
Rakeem Quinn If	5	3	1	0	0	0	1	0	0	Carl Chester cf	5	2	2	1	0	0	4	0	0
Demetrius Sims ss	5	1	3	2	0	1	2	3	1	Ryan Alvarez ph/lf	1	0	1	0	0	0	0	0	0
Michael Cruz dh	4	1	2	1	1	0	0	0	0	Christopher Barr 1b	4	1	1	2	0	0	13	2	2
Danny Rodriguez 1b	5	0	3	1	0	1	9	0	2	Peter Crocitto ph/1b	1	0	0	0	0	0	1	0	0
Clay Middleton c	5	1	1	1	0	0	8	2	2	Zack Collins c	3	2	2	2	2	1	2	1	0
Nathan Bond rf	5	0	1	0	0	0	2	1	1	Joe Gomez c	1	0	0	0	0	1	1	0	0
Brandon Amendolare 3b	5	0	2	1	0	0	1	0	0	Brandon Lopez ss	4	1	2	2	0	0	1	7	0
Josten Heron cf	5	0	1	0	0	1	0	1	2	Edgar Michelangeli ph/2b	1	0	0	0	0	1	1	1	1
Nate Sterijevski 2b	3	1	0	0	1	0	1	4	2	Johnny Ruiz 2b/ss	4	2	2	0	1	2	1	3	1
German Hernandez p	0	0	0	0	0	0	0	0	0	Willie Abreu rf	4	1	0	0	1	1	1	0	4
Alex Seibold p	0	0	0	0	0	0	0	1	0	Randy Batista dh	1	2	1	3	3	0	0	0	0
Ivan Coutinho p	0	0	0	0	0	0	0	0	0	Jacob Heyward If/cf	3	1	1	1	1	1	1	0	1
Joseph Calamita p	0	0	0	0	0	0	0	0	0	Romy Gonzalez 3b	4	2	3	2	1	0	0	1	0
Zach Olszewski p	0	0	0	0	0	0	0	1	0	Jesse Lepore p	0	0	0	0	0	0	1	1	0
Charles Eytel p	0	0	0	0	0	0	0	0	0	Devin Meyer p	0	0	0	0	0	0	0	0	0
Clint Clymer p	0	0	0	0	0	0	0	0	0	Ryan Guerra p	0	0	0	0	0	0	0	0	0
Alexis Herrera p	0	0	0	0	0	0	0	0	0	Thomas Woodrey p	0	0	0	0	0	0	0	0	0
Totals	42	7	14	6	2	3	24	13	10	Keven Pimentel p	0	0	0	0	0	0	0	0	0
										Totals	36	14	15	13	9	7	27	16	11

Score by Innings	1	2	3	4	5	6	7	8	9	R	<u>H</u>	<u>E</u>
Bethune-Cookman	0	0	0	0	3	0	1	0	3	7	14	2
Miami (FL)	1	4	0	2	2	0	5	0	Χ	14	15	3

E - Sims, D.(15); Coutinho, I.(1); Ruiz, J.(5); Gonzalez, R. 2(5). DP - B-CU 1; Miami (FL) 1. LOB - B-CU 10; Miami (FL) 11. 2B - Heyward, J.(9); Gonzalez, R.(5). 3B - Sims, D.(3). HR - Collins, Z.(10). HBP - Barr, C.; Batista, R.; Heyward, J.. SF - Lopez, B.(2). SB - Sims, D. 2(12); Lopez, B.(2); Ruiz, J.(3).

Bethune-Cookman	ip	h	r	er	bb	so	ab	bf	np
German Hernandez	1.0	6	5	5	1	0	9	11	42
Alex Seibold	2.2	3	2	0	2	3	11	14	58
Ivan Coutinho	0.2	2	2	1	0	1	4	4	9
Joseph Calamita	1.0	0	0	0	2	1	3	5	23
Zach Olszewski	1.0	1	0	0	0	0	3	3	11
Charles Eytel	0.1	1	4	4	2	0	1	5	23
Clint Clymer	0.1	1	1	1	2	0	1	3	13
Alexis Herrera	1.0	1	0	0	0	2	4	4	15

Miami (FL)	ip	h	r	er	bb	so	ab	bf	np
Jesse Lepore	5.0	7	3	0	1	2	22	23	101
Devin Meyer	2.0	1	1	0	0	0	8	8	25
Ryan Guerra	1.0	2	0	0	0	1	5	5	14
Thomas Woodrey	0.2	4	3	2	1	0	6	7	20
Keven Pimentel	0.1	0	0	0	0	0	1	1	3

Win - Lepore, J. (7-0). Loss - Hernandez, G (4-5). Save - None.

WP - Lepore, J.(3). HBP - by Hernandez, G (Batista, R.); by Seibold, A. (Heyward, J.); by Eytel, C. (Barr, C.). Pitches/strikes: Hernandez, G 42/26; Seibold, A. 58/34; Coutinho, I. 9/7; Calamita, J. 23/14; Olszewski, Z 11/9; Eytel, C. 23/8; Clymer, C. 13/4; Herrera, A. 15/12; Lepore, J. 101/70; Meyer, D. 25/17; Guerra, R. 14/8; Woodrey, T. 20/10; Pimentel, K. 3/2.

Umpires - HP: Manny Salazar 1B: Joseph Judkowitz 3B: AJ Lostaglio

Start: 7:02 p.m Time: 3:33 Attendance: 2356





