

2017-18 @CANESWBB GAME NOTES

Miami Athletics Communications • 5821 San Amaro Drive • Coral Gables, FL 33146 • HurricaneSports.com Assistant Director of Communications: Alex Schwartz • Email: alexschwartz@miami.edu • Phone: 609-802-3674/305-284-3249 Twitter: @CanesWBB | Instagram: @CanesWBB | Facebook: /CanesWBB

BOOKS AND BALL

Three (3) Miami players earned All-ACC Academic Team honors: Endia Banks, Emese Hof and Kelsey Marshall.

EFFICIENT INSIDE Emese Hof (52.8) and Erykah Davenport (52.3) both rank top-four (4) on Miami's career field goal percentage list.

GOING TO GAMPEL

Miami is 6-5 in postseason play in Storrs—all in BIG EAST Tournament action—and 5-4 against teams besides UConn.

LEADING THE WAY

The ACC tied its best mark ever and paced all conferences with eight (8) teams in the NCAA Tournament this season.

DOUBLE-DIGIT W's

Miami, Duke and Florida State are the only teams with **10**-plus ACC victories in six of the past eight years. 10

DOMINANT DOWN LOW

In the paint, the Hurricanes have outscored opponents by **10.4** 322 points this year, good for a **+10.4** margin, and have led in paint scoring in 22 of their 31 outings, tying in another.

The Hurricanes have recorded **20**-plus wins in eight of the 20 past nine seasons after doing so once in the prior 16 years.

DANCING YET AGAIN

Miami is one of 21 teams—five are in the ACC—to make the NCAA Tournament in each of the past four seasons. 21

CONSISTENT CANES

With a 180-78 record since the start of the 2010-11 season, **.698** Miami's **.698** winning percentage is the third-best of any team that has been in the ACC for that entire stretch.

2017-18 SCHEDULE

| DATE | OPPONENT | TIME/SCORE (TV) |
|--------------------------|--|--|
| OCT. 31 | NOVA SOUTHEASTERN (EXHIB.) | W, 102-47 (ACCN Extra) |
| NOV. 10 | [RV/24] FIU | W, 77-69 (ACCN Extra) |
| NOV. 12 | IRV/241 VERMONT | W, 73-49 (ACCN Extra) |
| Nov. 18 | [RV/24] at Colorado | L, 67-61 (<i>Pac-12 Plus</i>) |
| NOV. 21 | [/24] NEW ORLEANS | W, 76-46 (ACCN Extra) |
| NOV. 24 | [/RV] MAINE^ | W, 80-70 (ACCN Extra) |
| NOV. 26 | [/RV] 15/15 MARYLAND^ | L, 79-71 (ACCN Extra) |
| NOV. 30 | [/RV] RV/RV MICHIGAN STATE! | W, 67-57 (ACCN Extra) |
| DEC. 3 | [/RV] ST. JOHN'S | L, 74-64 (ACCN Extra) |
| DEC. 10 | 20/23 KENTUCKY | W, 65-54 (ACCN Extra) |
| DEC. 15 | [/RV] ALABAMA STATE | W, 79-31 (ACCN Extra) |
| Dec. 18 | [/RV] vs. Sacramento State% | W, 82-56 (<i>Facebook</i>) |
| Dec. 20 | [/RV] vs. Southern Illinois% | W, 75-65 (<i>Facebook</i>) |
| DEC. 28 | BETHUNE-COOKMAN | W, 85-39 (ACCN Extra) |
| DEC. 31 | 14/15 DUKE* | W, 51-48 (RSN) |
| Jan. 4 | [RV/RV] at 2/2 Notre Dame* | L, 83-76 (ACCN Extra) |
| JAN. 7 Jan. 11 | [RV/RV] WAKE FOREST* | L, 61-50 (ACCN Extra) |
| Jan. 14 | at 13/12 Florida State* at Clemson* | L, 105-67 (RSN) W, 72-60 (ACCN Extra) |
| JAN. 18 | RV/RV SYRACUSE* | W. 72-67 (RSN) |
| Jan. 21 | at Boston College* | W, 65-43 (ACCN Extra) |
| JAN. 25 | [/RV] 4/4 LOUISVILLE* | L, 84-74 (ACCN Extra) |
| Jan. 28 | [/RV] at Virginia Tech* | W. 82-78 (ACCN Extra) |
| Feb. 4 | [/RV] at North Carolina* | W, 92-72 (ACCN Extra) |
| FEB. 8 | [/RV] 23/23 NC STATE* | W, 52-48 (ACCN Extra) |
| FEB. 11 | [/RV] 12/12 FLORIDA STATE* | L, 91-71 (ESPN2) |
| FEB. 15 | [RV/RV] PITTSBURGH* | W, 82-58 (ACCN Extra) |
| Feb. 18 | [RV/RV] at/RV Virginia* | W, 77-62 (RSN) |
| Feb. 22 | [RV/RV] at Georgia Tech* | L, 70-51 (RSN) |
| Feb. 25 | [RV/RV] VIRGINIA TECH* | W, 76-46 (ACCN Extra) |
| March 1 | [RV/RV] vs. Wake Forest+ | W, 68-60 <i>(RSN)</i> |
| March 2 | [RV/RV] vs. 11/11 Florida State+ | L, 73-69 (RSN) |
| March 17 | [/RV] vs. RV/RV Quinnipiac= | 1:30 p.m. <i>(ESPN2)</i> |
| BOLD CAPS | - home game, played at the Watsco Center | in Coral Gables, Fla. |

[#/#] - Miami's Associated Press Poll/USA TODAY Coaches Poll rankings

- ACC game
- Miami Thanksgiving Tournament (Coral Gables, Fla.)
- ! Big Ten/ACC Challenge (Coral Gables, Fla.) % Puerto Rico Classic (Trujillo Alto, P.R.)
- ACC Tournament (Greensboro, N.C.)
- NCAA Tournament (Storrs, Conn.)

GAME 32 | MARCH 17, 2018 • 1:30 P.M. ET • STORRS, CONN



Head Coach: Katie Meier (Duke, 1989 [B.A.], 1990 [M.A.])

Record at UM: 252-162 (13th season), **Career Record:** 328-207 (17th season)



RV/RV [9] QUINNIPIAC BOBCATS (27-5, 18-0 MAAC)

Head Coach: Tricia Fabbri (Fairfield, 1991)

Record at QU: 406-281 (22nd season), **Career Record:** 406-281 (22nd season)

SERIES HISTORY

Miami is 2-1 in its all-time series with Quinnipiac, with both wins by 30-plus (31 in 2002 and 45 in 2009). Most recently, the Bobcats notched an 85-78 road triumph on March 20, 2017 in the NCAA Tournament Round of 32.

BROADCAST INFORMATION

ESPN2 • Play-by-Play: Adam Amin • Color: Kara Lawson | http://es.pn/2GsmTXO WVUM 90.5 FM • Matt Walter | WVUM.org

NEWS & NOTES

FAMILIAR FOE

Quinnipiac will be the third team Miami has played twice in its 21 postseason berths, including the only one in back-to-back years. The other two are FGCU (2017 NCAA, 2010 WNIT) and Iowa (2015 NCAA, 2013 NCAA).

Miami is the only school in the men's and women's NCAA Tournaments and a bowl game the last three years. The lone schools in both 2017-18 tournaments and a New Year's Six Bowl are Miami, Ohio State and Oklahoma.

ACC Accolades

For the third time—first since 2011-12—three Hurricanes got ACC postseason honors. Erykah Davenport was a Second Team All-ACC pick by the Blue Ribbon Panel and ACC Coaches. Mykea Gray earned All-Freshman Team distinction from both and Kelsey Marshall garnered the accolade from the former. It is the first time, in any league, two Hurricanes made the all-freshman team and they are the third and fourth to do so in the ACC.

Of the 29 games she has played at least 10 minutes this year, Erykah Davenport has led Miami in rebounding 20 times, doing so outright on 18 occasions. She has paced the Hurricanes in scoring 12 times, solely atop the list in 11 games. The senior has 11 double-doubles, tied for fifth in the ACC. Davenport has double-digit points 21 times, with 20-plus in seven outings, and 10-plus boards 12 times, the last mark tied for fourth in the ACC. She is fifth in the league with 8.6 rebounds per game and ranks second with 3.4 offensive boards per contest.

Miami's Katie Meier, Jim Larrañaga, Mark Richt and Jim Morris form the lone group of active coaches in their respective sports at the same school who have all won ACC Coach of the Year. It is the sixth such occurrence—fifth different school—in league history in those four sports and first since Florida State and Virginia in 2009.

Miami has made the postseason in nine straight seasons, tripling the previous program record (2002-04) and well surpassing its total (six) from the previous 16 years. Additionally, the Hurricanes have reached the NCAA Tournament seven times in the last eight years after making three appearances in the prior 17 seasons.

The Bobcats, 27-5 (18-0 MAAC) with 22 straight wins, are led by senior forward Sarah Shewan's 13.3 points per game. Quinnipiac has won 20-plus games seven years in a row and reached its first NCAA Sweet 16 in 2016-17.

PROJECTED STARTERS

Kevanna Harris 6-0 | F | Sr. Riviera Beach, Fla.



CAREER HIGHS Points: 17 Rebounds: 10 Assists: 8

Steals: 6 Blocks: 2 Minutes: 35

Endia Banks 5-9 | G | Fr. Duluth, Ga.



CAREER HIGHS

Points: 15 Rebounds: 8 Assists: 8

Steals: 3 Blocks: 1 Minutes: 36

Mykea Gray 5-4 | G | Fr. Upper Marlboro, Md.

CAREER HIGHS Points: 27

Rebounds: 7 Assists: 5

Steals: 4 Blocks: 0 Minutes: 35

Emese Hof 6-3 | F/C | Jr. Utrecht, Netherlands



CAREER HIGHS Points: 26

Rebounds: 15 Assists: 4

Steals: 4 Blocks: 4 Minutes: 33

Erykah Davenport 6-2 | F/C | Sr. Decatur, Ga.



CAREER HIGHS Points: 24 Rebounds: 19 Assists: 4

Steals: 6 Blocks: 5 Minutes: 35

ROSTER BREAKDOWN

| NUMERICAL ROST | |
|----------------|--|

| NO. | NAME | POS | HT | CL | HOMETOWN / LAST SCHOOL |
|----------|---------------------|-----|-----|------|---|
| 0 | Keyanna Harris | F | 6-0 | Sr. | Riviera Beach, Fla. / William T. Dwyer |
| 1 | Laura Cornelius | G | 5-8 | Jr. | Groningen, Netherlands / Caland Lyceum |
| 3 | Endia Banks | G | 5-9 | Fr. | Duluth, Ga. / Duluth |
| 4 | Shaneese Bailey | G/F | 5-9 | RSr. | Callahan, Fla. / Florida Atlantic / University Christian School |
| 5 | Mykea Gray | G | 5-4 | Fr. | Upper Marlboro, Md. / National Christian Academy |
| 12 | Sarah Mortensen | G/F | 6-1 | So. | Copenhagen, Denmark / Long Island Luthern (N.Y.) |
| 13 | Taylor Mason | G | 5-9 | Fr. | Decatur, Ga. / Norcross |
| 15 | Neydja Petithomme | G | 5-8 | Sr. | Boca Raton, Fla. / Auburn / Grandview Prep |
| 20 | Kelsey Marshall | G | 5-9 | Fr. | Davie, Fla. / Miami Country Day School |
| 21 | Emese Hof | F/C | 6-3 | Jr. | Utrecht, Netherlands / Caland Lyceum |
| 23 | Rebecca Ripley | G/F | 6-0 | Fr. | Stratham, N.H. / New Hampton School |
| 25 | Khaila Prather | F | 6-1 | Sr. | Upper Marlboro, Md. / Riverdale Baptist |
| 30 | Erykah Davenport | F/C | 6-2 | Sr. | Decatur, Ga. / Tucker |
| 32 | Beatrice Mompremier | F | 6-4 | Jr. | Miami, Fla. / Baylor / Miami Senior |
| 51 | Serena-Lynn Geldof | С | 6-6 | So. | Ostend, Belgium / KA Redingenhof Leuven |
| | | | | | |
| ALPHABE1 | TICAL ROSTER | | | | |

| ALI IIADE | I ICAL NOSI EN | | | | |
|-----------|---------------------|-----|-----|------|---|
| NO. | NAME | POS | HT | CL | HOMETOWN / LAST SCHOOL |
| 4 | Shaneese Bailey | G/F | 5-9 | RSr. | Callahan, Fla. / Florida Atlantic / University Christian School |
| 3 | Endia Banks | G | 5-9 | Fr. | Duluth, Ga. / Duluth |
| 1 | Laura Cornelius | G | 5-8 | Jr. | Groningen, Netherlands / Caland Lycecum |
| 30 | Erykah Davenport | F/C | 6-2 | Sr. | Decatur, Ga. / Tucker |
| 51 | Serena-Lynn Geldof | C | 6-6 | So. | Ostend, Belgium / KA Redingenhof Leuven |
| 5 | Mykea Gray | G | 5-4 | Fr. | Upper Marlboro, Md. / National Christian Academy |
| 0 | Keyanna Harris | F | 6-0 | Sr. | Riviera Beach, Fla. / William T. Dwyer |
| 21 | Emese Hof | F/C | 6-3 | Jr. | Utrecht, Netherlands / Caland Lyceum |
| 20 | Kelsey Marshall | G | 5-9 | Fr. | Davie, Fla. / Miami Country Day School |
| 13 | Taylor Mason | G | 5-9 | Fr. | Decatur, Ga. / Norcross |
| 32 | Beatrice Mompremier | F | 6-4 | Jr. | Miami, Fla. / Baylor / Miami Senior |
| 12 | Sarah Mortensen | G/F | 6-1 | So. | Copenhagen, Denmark / Long Island Luthern (N.Y.) |
| 15 | Neydja Petithomme | G | 5-8 | Sr. | Boca Raton, Fla. / Auburn / Grandview Prep |
| 25 | Khaila Prather | F | 6-1 | Sr. | Upper Marlboro, Md. / Riverdale Baptist |
| 23 | Rebecca Ripley | G/F | 6-0 | Fr. | Stratham, N.H. / New Hampton School |
| | | | | | |

Head Coach: Katie Meier (Duke '89 [B.A] & '90 [M.A.], 13th season) Assistant Coach: Octavia Blue (Miami '98, sixth season)

Assistant Coach: Tia Jackson (Iowa '95, third season)

Assistant Coach: Fitzroy Anthony (Palm Beach Atlantic '08, third season))

Director of Basketball Operations & Special Projects: Margie Gill (Florida '03, fourth season)

Director of Basketball Operations / Coordinator of Recruiting: Lonnette Hall (Cal State Northridge '94, 11th season)

Coordinator of Video Operations: Michael Whalen (Ohio State '16, second season) Assistant Video Coordinator: Jay Carroll (North Carolina '16, first season) Coordinator of Program & Player Development: Sakellie Daniels (Charlotte '06, first season)

Athletic Trainer: Natalie Fontela (Miami '13, third season)

Strength & Conditioning Coach: Kristin Zdanczewicz (UW-Whitewater '03, first season)

RETURNEES (9)

| No. 0 | Keyanna Harris |
|--------|--------------------|
| No. 1 | Laura Cornelius |
| No. 4 | Shaneese Bailey |
| No. 12 | Sarah Mortensen |
| No. 15 | Neydja Petithomme |
| No. 21 | Emese Hof |
| No. 25 | Khaila Prather |
| No. 30 | Erykah Davenport |
| No. 51 | Serena-Lynn Geldof |

FRESHMEN (5)

| No. 3 | Endia Banks |
|--------|-----------------|
| No. 5 | Mykea Gray |
| No. 13 | Taylor Mason |
| No. 20 | Kelsey Marshall |
| No. 23 | Rebecca Ripley |

SOPHOMORES (2)

| No. 12 | Sarah Mortensen |
|--------|--------------------|
| No. 51 | Serena-Lynn Geldof |

JUNIORS (3)

| No. 1 | Laura Corneliu |
|--------|----------------|
| No. 21 | Emese Hof |

Beatrice Mompremier (redshirting as a transfer)

SENIORS

| No. 0 | Keyanna Harris |
|--------|------------------------|
| No. 4 | Shaneese Bailey (redst |
| No. 15 | Neydja Petithomme |
| No. 25 | Khaila Prather |
| No. 30 | Erykah Davenport |

GEOGRAPHIC BREAKDOWN

FLORIDA (5)

| No. 0 | Keyanna Harris |
|--------|--------------------|
| No. 4 | Shaneese Bailey |
| No. 15 | Neydja Petithomme |
| No. 20 | Kelsey Marshall |
| No. 32 | Beatrice Mompremie |

GEORGIA (3)

| OLUNO | n (3) |
|--------|------------------|
| No. 3 | Endia Banks |
| No. 13 | Taylor Mason |
| No. 30 | Erykah Davenport |

MARYLAND (2)

| No. 5 | Mykea Gray |
|--------|----------------|
| No. 25 | Khaila Prather |

NETHERI ANDS (2)

| No. 1 | Laura Cornelius |
|--------|-----------------|
| No. 21 | Emese Hof |

BELGIUM (1)

Serena-Lynn Geldof

DENMARK (1)

Sarah Mortensen No. 12

NEW HAMPSHIRE (1)

No. 23 Rebecca Ripley

NEWCOMERS (6)

| No. 3 | Endia Banks |
|--------|---|
| No. 5 | Mykea Gray |
| No. 13 | Taylor Mason |
| No. 20 | Kelsey Marshall |
| No. 23 | Rebecca Ripley |
| No. 32 | Beatrice Mompremier (redshirting as a transfer) |

PRONUNCIATION GUIDE

Katie **Meier**: MY-Urr **Sakellie** Daniels: Suh-KELLY Kristin **Zdanczewicz**: Zuh-DAN-Sih-Vich **Shaneese** Bailey: Shuh-NEESE

Endia Banks: IN-Dee-Uh **Erykah** Davenport: Erica Mykea Gray: My-KEY-Uh Keyanna Harris: Key-AH-Nuh Emese Hof: Uh-MASE-Uh HOFF

Neydja Petithomme: NEE-Zhuh PET-Ee-Home

Khaila Prather: KAY-Luh PRAY-Thur

Beatrice Mompremier: BEE-Uh-Triss MOM-Prih-Meer

PLAYER SPOTLIGHTS



#O KEYANNA HARRIS SR • F • 6-0 • Riviera Beach, Fla.

| | GP-GS | PPG | RPG | APG | MPG |
|---------|--------|-----|-----|-----|------|
| 2017-18 | 31-17 | 6.9 | 4.4 | 2.4 | 23.9 |
| CAREER | 119-44 | 4.1 | 2.8 | 1.1 | 16.1 |



#1 LAURA CORNELIUS
JR • G • 5-8 • Groningen, Netherlands

| | | | . , | | |
|---------|-------|-----|------------|-----|------|
| | GP-GS | PPG | RPG | APG | MPG |
| 2017-18 | - | - | - | - | - |
| CAREER | 64-6 | 6.8 | 2.6 | 2.7 | 24.0 |



#3 ENDIA BANKS FR • G • 5-9 • Duluth, Ga.

| | GP-GS | PPG | RPG | APG | MPG |
|---------|-------|-----|-----|-----|------|
| 2017-18 | 31-31 | 7.5 | 4.2 | 2.8 | 26.2 |
| CAREER | 31-31 | 7.5 | 4.2 | 2.8 | 26.2 |



RSR • G/F • 5-9 • Callahan, Fla.

| | GP-GS | PPG | RPG | APG | MPG |
|---------|--------|-----|-----|-----|------|
| 2017-18 | 29-17 | 7.6 | 3.6 | 1.0 | 21.7 |
| CAREER | 121-53 | 8.1 | 3.5 | 0.7 | 17.5 |



#5 MYKEA GRAY
FR • G • 5-4 • Upper Marlboro, Md.

| | GP-GS | PPG | RPG | APG | MPG |
|---------|-------|------|-----|-----|------|
| 2017-18 | 31-31 | 11.7 | 1.6 | 2.3 | 25.9 |
| CAREER | 31-31 | 11.7 | 1.6 | 2.3 | 25.9 |



#12 SARAH MORTENSEN SO • G/F • 6-1 • Copenhagen, Denmark

| | GP-GS | PPG | RPG | APG | MPG |
|---------|-------|-----|-----|-----|------|
| 2017-18 | 25-5 | 3.8 | 2.2 | 0.3 | 13.8 |
| CAREER | 55-5 | 3.0 | 1.9 | 0.4 | 10.2 |



#13 TAYLOR MASON FR • G • 5-9 • Decatur, Ga.

| | GP-GS | PPG | RPG | APG | MPG |
|---------|-------|-----|-----|-----|------|
| 2017-18 | 31-0 | 2.5 | 1.4 | 0.7 | 12.4 |
| CAREER | 31-0 | 2.5 | 1.4 | 0.7 | 12.4 |



#15 NEYDJA PETITHOMME SR • G • 5-8 • Boca Raton, Fla.

| | GP-GS | PPG | RPG | APG | MPG |
|---------|-------|-----|-----|-----|------|
| 2017-18 | 21-0 | 3.2 | 1.5 | 1.7 | 13.4 |
| CAREER | 59-16 | 4.1 | 1.7 | 2.3 | 16.6 |



#20 KELSEY MARSHALL FR • G • 5-9 • Davie, Fla.

| | GP-GS | PPG | RPG | APG | MPG | |
|---------|-------|-----|-----|-----|------|--|
| 2017-18 | 30-0 | 8.3 | 2.2 | 1.3 | 19.5 | |
| CAREER | 30-0 | 8.3 | 2.2 | 1.3 | 19.5 | |



#21 EMESE HOF
JR • F/C • 6-3 • Utrecht, Netherlands

| | GP-GS | PPG | RPG | APG | MPG |
|---------|-------|-----|-----|-----|------|
| 2017-18 | 28-24 | 8.8 | 5.4 | 1.0 | 22.0 |
| CAREER | 92-39 | 7.9 | 5.0 | 0.8 | 19.1 |



#23 REBECCA RIPLEY FR • G/F • 6-0 • Stratham, N.H.

| | GP-GS | PPG | RPG | APG | MPG |
|---------|-------|-----|-----|-----|-----|
| 2017-18 | - | - | - | - | - |
| CAREER | - | - | - | - | - |



#25 KHAILA PRATHER
SR • F • 6-1 • Upper Marlboro, Md.

| l | | GP-GS | PPG | RPG | APG | MPG |
|---|---------|-------|-----|-----|-----|------|
| | 2017-18 | - | - | - | - | - |
| | CAREER | 93-2 | 1.7 | 2.8 | 0.1 | 10.4 |



#30 ERYKAH DAVENPORT SR • F/C • 6-2 • Decatur, Ga.

| | GP-GS | PPG | RPG | APG | MPG |
|---------|--------|------|-----|-----|------|
| 2017-18 | 30-30 | 12.3 | 8.6 | 1.0 | 25.6 |
| CAREER | 129-81 | 7.1 | 5.5 | 0.5 | 18.4 |



#32 BEATRICE MOMPREMIER
JR • F • 6-4 • Miami, Fla.

| | GP-GS | PPG | RPG | APG | MPG |
|---------|-------|-----|-----|-----|------|
| 2017-18 | - | - | - | - | - |
| CAREER | 70-36 | 7.7 | 6.3 | 0.6 | 14.7 |



#51 SERENA-LYNN GELDOF SO • C • 6-6 • Ostend, Belgium

| | GP-GS | PPG | RPG | APG | MPG |
|---------|-------|-----|-----|-----|-----|
| 2017-18 | 26-0 | 2.8 | 2.2 | 0.2 | 9.0 |
| CAREER | 38-0 | 2.4 | 1.9 | 0.1 | 7.5 |



UPCOMING CAREER MILESTONES

Shaneese Bailey is 21 points away from 1,000 . . . **Erykah Davenport** is six steals away from 150 . . . **Mykea Gray** is three made 3-pointers away from 50 . . . **Keyanna Harris** is two steals away from 150 and nine points from 500 . . . **Emese Hof** is eight free-throw attempts away from 200 and 20 points from 750 . . . **Kelsey Marshall** is two points away from 250.

STARTING LINEUPS

The Hurricanes have used five starting lineups thus far in 2017-18.

- ~ Banks/Davenport/Gray/Harris/Mortensen: 4-1 (most recent: 11/24/17)
- ~ Banks/Davenport/Gray/Harris/Hof: 5-4 (most recent: 3/2/18)
- ~ Bailey/Banks/Davenport/Gray/Hof: 10-4 (most recent: 2/11/18)
- ~ Bailey/Banks/Gray/Harris/Hof: 1-0 (most recent: 12/20/17)
- ~ Bailey/Banks/Davenport/Gray/Harris: 1-1 (most recent: 1/25/18)

ALL IN THE FAMILY

Four Hurricanes, three of whom are newcomers, have older brothers who play(ed) college basketball. Kelsey Marshall's brother, Khyle, was a three-year starter at Butler and made the 2011 NCAA title game. Taylor Mason's brother, Nate, is a senior at Minnesota and was a First Team All-Big Ten pick in 2016-17. Beatrice Mompremier's brother, Wadly, is a senior at Arkansas-Little Rock after playing three seasons at Ohio. Sarah Mortensen's brother, Daniel, is a junior at Barry and made the SSC All-Newcomer Team last year after transferring from Wright State. Both of Mortensen's parents also played basketball growing up. In addition. four other Miami players have direct relatives who play(ed) basketball. Keyanna Harris' sister, Shamar, played at Lynn. Emese Hof's parents both played and her sister, Roos, is a professional player in the Netherlands. Khaila Prather's father, Craig, was a teammate of David Robinson at Navy and was on the 1986-87 team that went 30-5. Rebecca Ripley's mother, Jen, played at UMass Dartmouth. Eight of the 15 Hurricanes have a sibling and/or parent who played basketball in college and/or professionally.

FROM NEAR AND FAR

Miami has four players from South Florida in Keyanna Harris (Riviera Beach), Kelsey Marshall (Davie), Beatrice Mompremier (Miami) and Neydja Petithomme (Boca Raton), plus a fifth in-state player in Shaneese Bailey (Callahan). The Hurricanes also have four players born outside the United States in Laura Cornelius (Netherlands), Serena-Lynn Geldof (Belgium), Emese Hof (Netherlands) and Sarah Mortensen (Denmark).

MAYOR JAMES

Miami's all-time leading scorer, Tamara James, is the mayor of Dania Beach, Fla. In 2006, the three-time conference scoring champion and UMSHoF member was an All-American and went No. 8 in the WNBA Draft.

TV TIME

This season, for the first time ever, all of the Hurricanes' games are being televised, with five on RSN and two on ESPN2. Additionally, for the third straight year, each of Miami's home games was broadcast live.

PRESEASON PICKS

Miami was one of seven schools—four were from the ACC—with its men's and women's basketball teams in the preseason USA TODAY Coaches Poll, along with Baylor, Duke, Louisville, Notre Dame, UCLA and West Virginia.

ERYKAH'S ACCOLADE

Erykah Davenport was one of 20 power forwards—three were from the ACC—named to the Katrina McClain Award Watch List before the season.

RECORDS AGAINST 2017-18 OPPONENTS

| OPPONENT | RECORD | STREAK | LAST MEETING |
|-----------------------------|---------------------|-------------|----------------------------------|
| FIU | 35-22 | W3 | 12/16/16, W, 69-49, away |
| Vermont | n/a | n/a | n/a |
| Colorado | n/a | n/a | n/a |
| New Orleans | 1-0 | W1 | 11/26/84, W, 77-57, neutral |
| Maine | 2-2 | W1 | 12/20/16, W, 76-51, home |
| Maryland | 5-10 | L2 | 2/13/14, L, 67-52, home |
| Michigan State | 2-2 | W1 | 12/1/11, W, 76-60, away |
| St. John's | 19-6 | W9 | 11/20/16, W, 62-50, away |
| Kentucky | 1-6 | L2 | 11/11/16, L, 82-66, away |
| Alabama State | n/a | n/a | n/a |
| Sacramento State | n/a | n/a | n/a |
| Southern Illinois | 1-0 | W1 | 12/20/95, W, 70-61, home |
| Bethune-Cookman | 8-1 | W6 | 11/15/15, W, 55-47, home |
| Duke | 2-14 | L2 | 3/4/17, L, 57-52, neutral (ACCT) |
| Notre Dame | 4-18 | L4 | 1/8/17, L, 67-55, home |
| Wake Forest | 10-8 | W2 | 2/2/17, W, 79-56, away |
| Florida State | 14-41 | W1 | 3/3/17, W, 56-54, neutral (ACCT) |
| Clemson | 10-6 | W3 | 2/12/17, W, 81-57, home |
| Syracuse | 18-9 | L2 | 1/22/17, L, 81-48, away |
| Boston College | 26-17 | W3 | 1/29/17, W, 58-51, home |
| Louisville | 1-3 | L3 | 1/15/17, L, 63-59, away |
| Virginia Tech | 18-7 | W12 | 2/23/17, W, 79-68, away |
| North Carolina | 8-13 | W2 | 1/26/17, W, 100-88, home |
| NC State | 10-10 | W2 | 1/5/17, W, 67-64, away |
| Pittsburgh | 20-9 | W3 | 1/2/17, W, 82-50, away |
| Virginia | 8-9 | W1 | 2/9/17, W, 63-52, home |
| Georgia Tech | 15-13 | W4 | 3/2/17, W, 87-71, neutral (ACCT) |
| Quinnipiac | 2-1 | L1 | 3/20/17, L, 85-78, home (NCAAT) |
| All information is as of th | e start of the 2017 | '-18 season | , , , , |

MEIER AT MIAMI

One of two coaches with over 250 wins at Miami, Katie Meier has led the team to a 202-92 (.687) mark since 2009-10, including 180-78 (.698) since 2010-11. Her 10 postseason appearances in 13 seasons with the Hurricanes are just one fewer than the program's six other coaches combined for in 33 years.

WELCOME TO THE HALL

Katie Meier was a part of the University of Miami Sports Hall of Fame's Class of 2017. The fourth Miami basketball coach, male or female, to be in inducted, Meier was joined by Ryan Braun, Jeremy Shockey and six others in the class. She is one of five female coaches in the UMSHoF, three of whom are still active at Miami. Chanivia Broussard (2000-04) will soon become the 10th former Miami women's basketball player to make the UMSHoF, as one of nine Class of 2018 honorees, along with Frank Gore, Devin Hester, John Salmons and five other greats.

MEIER'S PROCANES

Twenty of Katie Meier's players at Miami have played professionally: Diane Barnes, Maria Brown, Charmaine Clark, LaToya Drake, Keyona Hayes, Tamara James, Shenise Johnson, Suriya McGuire, Adrienne Motley, Laura Quevedo, Maurita Reid, Necole Sterling, Morgan Stroman, Renee Taylor, Jessica Thomas, Carla Williams, Jassany Williams, Riquna Williams, Shawnice Wilson and Stefanie Yderstrom. James, Johnson and Williams have played in WNBA regular season games. Motley was a draftee, while Hayes, Thomas and Wilson had WNBA deals.

DIFFERENT DYNAMIC

In 2016-17, Miami returned over 90 percent of its scoring, rebounding and blocks and at least 80 percent of its assists, steals and starts. This year, it brought back under 70 percent in all those areas, including below 45 percent in half of them.

MIAMI ACC RANKINGS

Scoring Offense: No. 7 (71.0) Scoring Defense: No. 8 (63.4) Scoring Margin: No. 8 (+7.6) Free Throw Pct: No. 10 (.687) Free Throws Made: No. 4 (426) Free Throw Attempts: No. 3 (620) Field Goal Pct: No. 5 (.429) Field Goal Pct Defense: No. 5 (.396) 3-Point FG Pct: No. 13 (.303) 3-Point FG Pct Defense: No. 2 (.294) Rebounding Offense: No. 6 (39.4) Rebounding Defense: No. 9 (36.6) Rebounding Margin: No. 9 (+2.7) Blocked Shots: No. 11 (3.5) Assists: No. 8 (13.9) Steals: No. 3 (9.7) Turnover Margin: No. 5 (+2.2) Assist/Turnover Ratio: No. 12 (0.79:1) Turnovers Forced: No. 2 (19.7) Offensive Rebounds: No. 8 (13.1) Defensive Rebounds: No. 6 (26.3) Defensive Rebound Pct: No. 8 (.679) Offensive Rebound Pct: No. 9 (.351) 3-Point FG Made: No. 11 (5.2) Won-Lost Pct: No. 7 (.677)

All ACC statistical rankings are through 3/14

MIAMI NCAA RANKINGS

Scoring Offense: No. 68 (71.0) Scoring Margin: No. 74 (+7.6) Field Goal Pct: No. 73 (.429) Field Goal Pct Defense: No. 78 (.396) Free Throws Made: No. 64 (426) Free Throw Attempts: No. 47 (620) 3-Point FG Pct Defense: No. 62 (.294) Rebounding Offense: No. 98 (39.4) Steals Per Game: No. 54 (9.7) Turnover Margin: No. 88 (+2.2) Turnovers Forced: No. 32 (19.7) Won-Lost Pct: No. 77 (.677)

All NCAA statistical rankings are through 3/13 and only areas in which Miami is ranked in the top 100 are included

ACC STATS RANKINGS

Scoring

T-22. Erykah Davenport, 12.3 (368 total) 26. Mykea Gray, 11.7 (363 total)

Rebounding

5. Erykah Davenport, 8.6 (258 total)

Field Goal Percentage

5. Erykah Davenport, .539 (144-of-267) 9. Emese Hof, .524 (100-of-191)

Steals

7. Keyanna Harris, 2.1 (64 total) T-14. Erykah Davenport, 1.6 (47 total)

Blocked Shots

9. Emese Hof, 1.4 (39 total)

Offensive Rebounding

2. Erykah Davenport, 3.4 (103 total)

Defensive Rebounding

7. Ervkah Davenport, 5.2 (155 total)

All ACC statistical rankings are through 3/14

NCAA STATS RANKINGS

Rebounding

98. Erykah Davenport, 8.6 (258 total)

Steals

137. Keyanna Harris, 2.1 (64 total)

Blocked Shots

130. Emese Hof. 1.4 (39 total)

Free Throw Percentage

206. Emese Hof, .757 (78-of-103)

All NCAA statistical rankings, which include differing amounts of players per category, are through 3/13

DIVISION I WOMEN'S



CAREER NCAA TOURNAMENT STATS

| NAME | GP | GS | FG | 3P | FT | MPG | PPG | RPG | APG |
|--------------------|-----|----|-------|------|-------|------|------|-----|-----|
| <u>PLAYING</u> | | | | | | | | | |
| Shaneese Bailey | 2 | 0 | 1-6 | 0-0 | 2-2 | 9.0 | 2.0 | 1.5 | 0.5 |
| Erykah Davenport | 5 | 3 | 5-17 | 0-0 | 5-7 | 17.8 | 3.0 | 6.8 | 0.6 |
| Keyanna Harris | 3 | 2 | 7-14 | 2-5 | 4-5 | 22.0 | 6.7 | 3.7 | 0.7 |
| Emese Hof | 3 | 0 | 14-27 | 0-1 | 9-13 | 20.3 | 12.3 | 5.3 | 0.7 |
| Sarah Mortensen | 1 | 0 | 0-0 | 0-0 | 0-0 | 2.0 | 0.0 | 0.0 | 0.0 |
| <u>NOT PLAYING</u> | | | | | | | | | |
| Laura Cornelius | 3 | 0 | 11-23 | 5-12 | 0-0 | 27.0 | 9.0 | 3.0 | 2.0 |
| Beatrice Mompremie | r 8 | 4 | 25-44 | 0-0 | 11-22 | 13.6 | 7.6 | 5.6 | 0.6 |
| Khaila Prather | 3 | 0 | 1-3 | 0-0 | 1-4 | 5.7 | 1.0 | 1.3 | 0.0 |

DIVISION I WOMEN'S BASKETBALL CHAMPIONSHIP

TEAM NCAA TOURNAMENT RECORDS

| • | | | | |
|---|--|----------------------------|---|---|
| | Margin of Victory Category Largest Margin of Victory Largest Margin of Defeat | Points 29 24 | Opponent vs. Idaho State (UM 70-41) at Oklahoma State (OSU 93-69) | Date 3/17/12 3/15/89 |
| | Points Category Most Points | Points 86 86 | Opponent vs. Washington North Carolina | Date 3/20/15 3/21/92 |
| | Fewest Points Most Points Allowed Fewest Points Allowed Most Points in a Loss | 49 93 41 85 85 | vs. Clemson at Oklahoma State vs. Idaho State vs. Maryland at New Mexico (OT) | 3/14/98 3/15/89 3/17/12 3/21/04 3/22/03 |
| | Most Points Combined | 176 | at New Mexico (UNM 91-85, OT) | 3/22/03 |
| | Field Goals | | | |
| | Category | FG | Opponent | Date |
| | Most Field Goal Attempts Fewest Field Goal Attempts | 81 43 | at New Mexico (OT) North Carolina | 3/22/03 3/21/92 |
| | Most Field Goals Made | 43 34 | at New Mexico (OT) | 3/21/92 |
| | Fewest Field Goals Made | 13 | vs. Clemson | 3/14/98 |
| | Highest Field Goal Percentage Lowest Field Goal Percentage | | North Carolina vs. Clemson | 3/21/92 3/14/98 |

Free Throws Category

| Most Free Throw Attempts | 40 | vs. Washington |
|-------------------------------|-------------|--------------------|
| Fewest Free Throw Attempts | 10 | at Gonzaga |
| | | at New Mexico (OT) |
| Most Free Throws Made | 30 | North Carolina |
| Fewest Free Throws Made | 7 | at Iowa |
| Highest Free Throw Percentage | .900 (9-10) | at Gonzaga |

3FG

23

8

.538 (14-26) at lowa

Opponent

Opponent

vs. Oklahoma

North Carolina

vs. Oklahoma

North Carolina

St. Peter's

.583 (7-12) vs. Washington

.000 (0-2) St. Peter's

at New Mexico (OT)

at New Mexico (OT)

Date 3/20/15

3/19/12

3/22/03

3/21/92 3/22/15

3/19/12

3/22/03

3/24/13

Date

3/22/11

3/21/92

3/22/03

3/22/11

3/17/93

3/21/92

3/20/15

3/17/93

Date

3/24/13

3/21/92

3/24/13

3/21/92

3/20/15

3/20/93

3/17/93

Lowest Free Throw Percentage

3-Point Field Goals

| Category |
|-------------------------|
| Most 3-Point Attempts |
| Fewest 3-Point Attempts |
| Most 3-Pointers Made |
| |
| Fewest 3-Pointers Made |

Highest 3-Point Percentage Lowest 3-Point Percentage

Rebounds

| Category |
|---------------------------|
| Most Rebounds |
| Fewest Rebounds |
| Most Offensive Rebounds |
| Fewest Offensive Rebounds |
| Most Defensive Rebounds |
| Fewest Defensive Rebounds |

Reb Opponent at Iowa 53 26 North Carolina 25 at Iowa 6 North Carolina 34 vs. Washington 18 at Western Kentucky St. Peter's

Assists

| Dia des d'Obeste | | | |
|------------------|-----|--------------------|---------|
| Fewest Assists | 7 | at Gonzaga | 3/19/12 |
| Most Assists | 24 | at New Mexico (OT) | 3/22/03 |
| Category | Ast | Opponent | Date |

Blocked Shots

| 0 | at Western Kentucky | 3/20/11 3/20/93 |
|-----|----------------------|--------------------|
| BIK | T. F. | Date 7/20/11 |
| | <i>BIK</i> 8 0 | 8 vs. Gardner-Webb |

S

F

| Category | Stl | Opponent | Date |
|---------------|-----|------------------------|---------|
| Most Steals | 14 | vs. South Dakota State | 3/19/16 |
| Fewest Steals | 4 | vs. Washington | 3/20/15 |
| _ | | | |

Turnovers

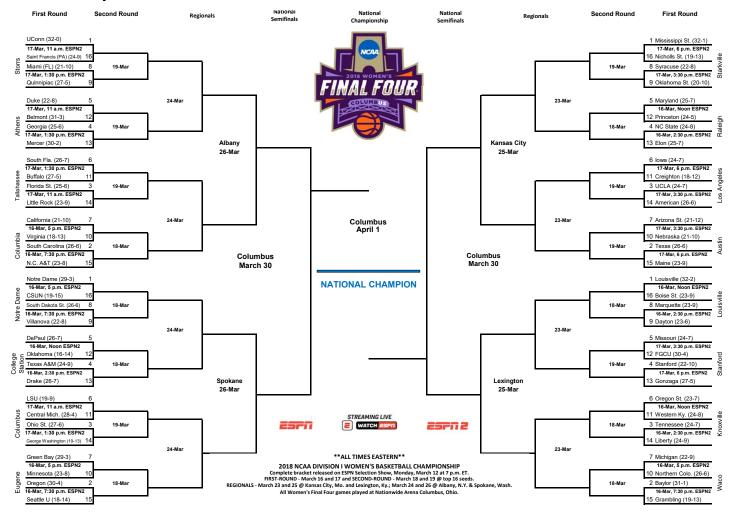
| Category | <i>TO</i> 27 4 | Opponent | <i>Date</i> |
|------------------|----------------|-------------------|-------------|
| Most Turnovers | | at Oklahoma State | 3/15/89 |
| Fewest Turnovers | | vs. Washington | 3/20/15 |
| l | | | |

Personal Fouls

| I GIOGIIGII GAIG | | | |
|-----------------------|----|--------------------|---------|
| Category | PF | Opponent | Date |
| Most Personal Fouls | 24 | at Iowa | 3/22/15 |
| | | at New Mexico (OT) | 3/22/03 |
| Fewest Personal Fouls | 12 | vs Gardner-Wehh | 3/20/11 |



2018 NCAA Division I Women's **BASKETBALL CHAMPIONSHIP**



SCORING

| NIC A A | CINICI | E CAME | SCORING |
|---------|--------|-----------|---------|
| NCAA. | SHINGL | _E=GAI*IE | SCURING |

| Name | Opponent (date) | Pts |
|--------------------|----------------------------|-----|
| 1. Adrienne Motley | vs. Washington (3/20/15) | 30 |
| 2. Riquna Williams | vs. Gardner-Webb (3/20/11) | 28 |
| 2. Vicki Plowden | vs. Vanderbilt (3/26/92) | 28 |

FIELD GOALS

| NCAA SINGLE-GAME FI | ELD GOALS MADE |
|---------------------|-----------------|
| Name | Opponent (date) |

| Name | Opponent (date) | FGM |
|------------------|--------------------------|-----|
| 1. Vicki Plowden | vs. Vanderbilt (3/26/92) | 12 |
| 2. Six tied with | | 10 |

NCAA SINGLE-GAME FIELD GOAL ATTEMPTS

| Name | Opponent (date) | FGA |
|--------------------|-----------------------------|-----|
| 1. Frances Savage | at Oklahoma State (3/15/89) | 24 |
| 2. Shenise Johnson | at Gonzaga (3/19/12) | 23 |
| 2. Vicki Plowden | vs. Vanderbilt (3/26/92) | 23 |

NCAA SINGLE-GAME FG PERCENTAGE (10 FGA minimum) FG FGA Pct Opponent (date)

| Numc | | Δ | | Opponichi (date) |
|---------------------|----|----------|------|--------------------------|
| 1. Shaquana Wilkins | 8 | 10 | .800 | vs. Maryland (3/21/04) |
| 2. Frances Savage | 10 | 14 | .714 | North Carolina (3/21/92) |
| 3. Keyona Hayes | 8 | 12 | .667 | Quinnipiac (3/20/17) |

3-POINT FIELD GOALS

NCAA SINGLE-GAME 3-POINT FG MADE

| Name | Opponent (date) | 3PM |
|-----------------------|--------------------------------|-----|
| 1. Laura Cornelius | vs. South Dakota St. (3/19/16) | 4 |
| 1. Yalonda McCormick | vs. Maryland (3/21/04) | 4 |
| 1. Stefanie Yderstrom | vs. Oklahoma (3/22/11) | 4 |

NCAA SINGLE-GAME 3-POINT FG ATTEMPTS

| Name | Opponent (date) | 3PA |
|-----------------------|----------------------------|-----|
| 1. Jessica Thomas | at Iowa (3/22/15) | 11 |
| 2. Stefanie Yderstrom | vs. Oklahoma (3/22/11) | 9 |
| 3. Riquna Williams | vs. Gardner-Webb (3/20/11) | 8 |
| 3. Yalonda McCormick | vs. Maryland (3/21/04) | 8 |
| | | |

NCAA SINGLE-GAME 3-POINT FG PCT. (2 3PM minimum)

| Name | 3P | M 3PA | Pct | Opponent (date) |
|--------------------|----|-------|-------|--------------------------|
| 1. Tamara James | 3 | 3 | 1.000 | at New Mexico (3/22/03) |
| 2. Keyanna Harris | 2 | 2 | 1.000 | Quinnipiac (3/20/17) |
| 2. Adrienne Motley | 2 | 2 | 1.000 | vs. Washington (3/20/15) |
| 2. Necole Sterling | 2 | 2 | 1.000 | vs. Washington (3/20/15) |

FREE THROWS

NCAA SINGLE-GAME FREE THROWS MADE

| Name | Opponent (date) | FTM |
|-----------------------|----------------------------|-----|
| 1. Riquna Williams | vs. Gardner-Webb (3/20/11) | 10 |
| 2. Adrienne Motley | vs. Washington (3/20/15) | 8 |
| 2. Chanivia Broussard | vs. Maryland (3/21/04) | 8 |
| 2. Jeannie Hebert | North Carolina (3/21/92) | 8 |

NCAA SINGLE-GAME FREE THROW ATTEMPTS

| Name | Opponent (date) | FTA |
|-----------------------|----------------------------|-----|
| 1. Chanivia Broussard | vs. Maryland (3/21/04) | 14 |
| 2. Michelle Woods | vs. Washington (3/20/15) | 11 |
| 2. Morgan Stroman | vs. Gardner-Webb (3/20/11) | 11 |
| 2. Riquna Williams | vs. Gardner-Webb (3/20/11) | 11 |

NCAA SINGLE-GAME FREE THROW PCT (5 FTA minimum)

| Name | FTM | FTA | Pct | Opponent (date) |
|--------------------------------|-----|-----|-------|--------------------------|
| 1. Jeannie Hebert | 8 | 8 | 1.000 | vs. Maryland (3/21/04) |
| 2. Della Wilson | 7 | 7 | 1.000 | St. Peter's (3/17/93) |
| Carla Harris | 6 | 6 | 1.000 | North Carolina (3/21/92) |

ASSISTS

NCAA SINGLE-GAME ASSISTS

| Name | Opponent (date) | Ast |
|-------------------|--------------------------|-----|
| 1. Jeannie Hebert | vs. Vanderbilt (3/26/92) | 8 |
| 2. Meghan Saake | at New Mexico (3/22/03) | 7 |
| 3. Six tied with | | 6 |

REBOUNDS

NCAA SINGLE-GAME REBOUNDS

| Name | Opponent (date) | Reb |
|--------------------|----------------------------|-----|
| 1. Shawnice Wilson | at Iowa (3/24/13) | 18 |
| 1. Shenise Johnson | vs. Gardner-Webb (3/20/11) | 18 |
| 7 Eranços Cayago | vs Vandorhilt (7/26/02) | 16 |

STEALS

NCAA SINGLE-GAME STEALS

| Name | Opponent (date) | Stl |
|-------------------|-----------------------------|-----|
| Yalonda McCormick | vs. Maryland (3/21/04) | 5 |
| 1. Carla Harris | St. Peter's (3/17/93) | 5 |
| 1. Jeannie Hebert | at Oklahoma State (3/15/89) | 5 |

BLOCKED SHOTS

NCAA SINGLE-GAME BLOCKED SHOTS

| 1. Emese Hof vs. South Dakota St. (3/19/16) 4 |
|--|
| 1. Sylvia Bullock vs. Gardner-Webb (3/20/11) 4 |
| 3. Kym Hope vs. Clemson (3/14/98) 3 |
| 3. Ronnie McGarry North Carolina (3/21/92) 3 |

POSTSEASON HISTORY

NCAA Tournament Results (6-12)

| 1988-89 (No. | 8 seed — Midwest Region) | | | | |
|---|------------------------------------|------|------------|----------------------|--|
| 3/15/89 | at No. 9 Oklahoma State | L | 93-69 | Stillwater, Okla. | |
| 1001-02 (No. 3 | 2 seed — East Region) | | | | |
| 3/21/92 | No. 7 North Carolina | W | 86-72 | Coral Gables, Fla. | |
| 3/26/92 | vs. No. 3 Vanderbilt | I | 77-67 | Charlottesville, Va. | |
| 3, 20, 32 | vo. ivo. 5 variacione | _ | ,, 0, | charlottesvine, va. | |
| 1992-93 (No. ! | 5 seed — East Region) | | | | |
| 3/17/93 | No. 12 St. Peter's | W | 61-44 | Coral Gables, Fla. | |
| 3/20/93 | at No. 4 Western Kentucky | L | 73-63 | Bowling Green, Ky. | |
| 1997-98 (No. 1 | 11 seed — Midwest Region) | | | | |
| 3/14/98 | vs. No. 6 Clemson | I | 60-49 | Ruston, La. | |
| 3/11/30 | V3. 110. 0 CICITISON | _ | 00 13 | rtustori, Lu. | |
| 2002-03 (No. | 11 seed — Midwest Region) | | | | |
| 3/22/03 | at No. 6 New Mexico | L | 91-85 (OT) | Albuquerque, N.M. | |
| | | | | | |
| | 5 seed — West Region) | | | | |
| 3/21/04 | vs. No. 12 Maryland | L | 86-85 | Baton Rouge, La. | |
| *2010-11 (No. 3 seed — Dayton Region) | | | | | |
| 3/20/11 | vs. No. 14 Gardner-Webb | W | 80-62 | Charlottesville, Va. | |
| 3/22/11 | vs. No. 6 Oklahoma | Ĺ | 88-83 | Charlottesville, Va. | |
| | | | | , | |
| *2011-12 (No. 3 | seed — Kingston Region) | | | | |
| 3/17/12 | vs. No. 14 Idaho State | W | 70-41 | Spokane, Wash. | |
| 3/19/12 | at No. 11 Gonzaga | L | 65-54 | Spokane, Wash. | |
| *2012_17 (No. 0 | 3 seed — Norfolk Region) | | | | |
| 3/24/13 | at No. 9 Iowa | I | 69-53 | Iowa City, Iowa | |
| 3/ 24/ 13 | at No. 3 lowa | L | 09-33 | lowa City, lowa | |
| *2014-15 (No. 1 | 11 seed — Oklahoma City Reg | ion) | | | |
| 3/22/15 | vs. No. 6 Washington | W | 86-80 | lowa City, Iowa | |
| 3/24/15 | at No. 3 Iowa | L | 88-70 | lowa City, Iowa | |
| | | | | | |
| | <u> 5 seed — Lexington Region)</u> | | | | |
| 3/19/16 | vs. No. 12 South Dakota St. | L | 74-71 | Stanford, Calif. | |
| *2016-17 (No. 4 seed — Stockton Region) | | | | | |
| 3/18/17 | vs. No. 13 FGCU | W | 62-60 | Coral Gables, Fla. | |
| 3/20/17 | vs. No. 12 Quinnipiac | L | 85-78 | Coral Gables, Fla. | |
| 0, 20, 1, | | - | 00 / 0 | co.ar oubico, i lu. | |

^{*} Indicates team was coached by Katie Meier

NCAA Tournament

| NCAA Appearances Overall Record | 12 6-12 |
|------------------------------------|---------------|
| Sweet 16 Appearances | 1 |
| Under Katie Meier | 4-6 |
| Home | 3-1 |
| Away | 0-6 |
| Neutral | 3-5 |
| As the No. 8 seed | 0-2 |
| Vs. lower seeds | 5-8 |
| Vs. higher seeds | 1-4 |
| Vs. double-digit seeds | 4-4 |
| Vs. single-digit seeds | 2-8 |
| 1988-89 | First Round |
| 1991-92 | Sweet Sixteen |
| 1992-93 | Second Round |
| 1997-98 | First Round |
| 2002-03 | First Round |
| | |

WNIT Results (8-7)

| ^1989-90 | | | | |
|--------------------|--------------------|-----|-------|----------------------|
| 3/22/90 | vs. Illinois State | W | 85-83 | Amarillo, Texas |
| 3/23/90 | vs. Kentucky | L | 80-68 | Amarillo, Texas |
| 3/24/90 | vs. Charlotte | L | 82-80 | Amarillo, Texas |
| | | | | |
| 1998-99 | | | | |
| 3/12/99 | at Rice | L | 65-58 | Houston, Texas |
| | | | | |
| 2001-02 | | | | |
| 3/13/02 | at Georgia Tech | W | 73-64 | Atlanta, Ga. |
| 3/16/02 | at Houston | L | 83-76 | Houston, Texas |
| | | | | |
| <u>*2005-06</u> | | | | |
| 3/18/06 | FIU | W | 95-83 | Coral Gables, Fla. |
| 3/22/06 | at Virginia | L | 82-73 | Charlottesville, Va. |
| | | | | |
| *2009-10 | | | | |
| 3/18/10 | FGCU | W | 70-57 | Coral Gables, Fla. |
| 3/21/10 | Florida | W | 77-64 | Coral Gables, Fla. |
| 3/25/10 | North Carolina A&T | W | 84-77 | Coral Gables, Fla. |
| 3/28/10 | at Providence | W | 73-65 | Providence, R.I. |
| 3/31/10 | at Michigan | W | 76-59 | Ann Arbor, Mich. |
| . /= /. 0 | at Fileriigan | * * | | |
| 4/3/10 | at California | Ľ | 73-61 | Berkeley, Calif. |
| 4/3/10 | • | | | |
| 4/3/10 *2013-14 | • | | | |
| , -, - | • | | | |

[^] Then called the National Women's Invitational Tournament

WNIT

| WNIT Appearances | 6 |
|-------------------------|--------------|
| Overall Record | 8-7 |
| Championship Apperances | 1 |
| Under Katie Meier | 6-3 |
| Home | 4-1 |
| Away | 3-4 |
| Neutral | 1-2 |
| 1989-90 | Second Round |
| 1998-99 | First Round |
| 2001-02 | Second Round |
| 2005-06 | Second Round |
| 2009-10 | Final |
| 2013-14 | First Round |

AIAW Results (0-2)

| 1980-81 | | | | |
|---------|------------------|---|-------|--------------------|
| 3/5/81 | at Southern Miss | L | 80-75 | Hattiesburg, Miss. |
| 1981-82 | | | | |
| 3/7/82 | vs. Delta State | L | 81-66 | Tallahassee, Fla. |

AIAW

| AIAW Appearances | 2 |
|------------------|-----|
| Overall Record | 0-2 |

First Round

First Round

First Round

Second Round

Second Round

Second Round

Second Round

2003-04

2010-11

2011-12

2012-13

2014-15

2015-16

2016-17

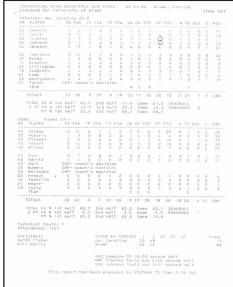
^{*} Indicates team was coached by Katie Meier

PAST NCAA TOURNAMENT TEAMS

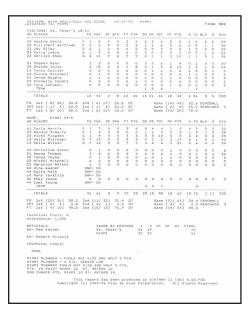
| 1988-89 Record: 21-8 (11-1 H, 7-7 A, 3-0 N) Head Coach: Ferne Labati ACs: Robin Harmony, Carlos Aldave 3 Lisa Jones F 5-9 JR Miami, Fla. (Florida JC) 12 Elaine Harlow G 5-5 JR Cocoa Beach, Fla. (Cocoa Beach) 15 Julie Feicht G 5-7 FR East Liverpool, Ohio (Wellsville) | 23 Shaquana Wilkins F 6-2 SR Plymouth, Fla. (Winter Park) 30 Hutashi Wilson G 5-6 SR Toronto, Canada (Michael Power) 40 Katie Hayek G 5-9 SO Lancaster, Pa. (Lancaster Catholic) 53 Chaniyia Broussard F 6-0 SR Miami, Fla. (Northwestern) |
|--|--|
| 12 Elaline Harlow G 5-3 JR Cottob Beattl, Pla. (Cottob Beattl) 15 Julie Feicht G 5-7 FR East Liverpool, Ohio (Wellsville) 16 Julie Feicht G 5-9 FR Annville, Pa. (Annville) 17 Julie Feicht G 5-9 FR Annville, Pa. (Annville) 18 Jersey City, N.J. (St. Peter's College) 19 Jersey City, N.J. (St. Peter's College) 19 Jersey City, N.J. (St. Peter's College) 10 Jersey City, N.J. (St. Peter's College) 10 Jersey City, N.J. (St. Peter's College) 11 Jersey City, N.J. (St. Peter's College) 12 Jenie Feicht G 6-0 JR Morrow, Ga. (Morrow) 13 Vicki Bowers F 5-10 FR Nevada, Ohio (Upper Sandusky) 14 Sherri Eyer F 5-10 JR Bradenton, Fla. (USF) 15 Jersey City, N.J. (St. Peter's College) 16 Jersey City, N.J. (St. Peter's College) 17 Jersey City, N.J. (St. Peter's College) 18 Morrow, Ga. (Morrow) 19 Jersey City, N.J. (St. Peter's College) 19 Jersey City, N | 2010-11 Record: 28-5 (11-2 ACC, 20-0 H, 6-3 A, 2-2 N) HC: Katie Meier ACs: Darrick Gibbs, Carolyn Kieger, Vernette Skeete 1 Riquna Williams G 5-6 JR Pahokee, Fla. (Pahokee) 3 Stefanie Yderstrom G 5-8 SO Ostertalje, Sweden (Igelstaviken) 12 Krystal Saunders G 5-8 FR West Park, Fla. (South Broward) 21 Stephanie Gardner G 5-7 FR Glassboro) 23 Shanel Williams G 5-8 SO Chesapeake, Va. (Indian River) 32 Morgan Stroman F 6-1 SO Hopkins, S.C. (Lower Richland) 34 Sylvia Bullock F 6-2 JR Anchorage, Alaska (South Anchorage) 42 Shenise Johnson G 5-11 IR Henrietta NY (Rush-Henrietta) |
| 1991-92 Record: 30-2 (18-0 BIG EAST, 17-0 H, 11-1 A, 2-1 N) BIG EAST Regular Season & Tournament Champions HC: Ferne Labati ACs: Robin Harmony, Dan Olson, Toni Smiley | 50 Maria Brown F 6-1 FR Monroe, La. (Ouchita Parish) 54 Selina Archer C 6-4 FR Clermont, Fla. (East Ridge) |
| 14 Mary Tantillo G 5-5 SO North Beach, N.J. (Southern Regional) 15 Dellareese Wilson G 5-9 JR Miami, Fla. (Norland) 20 Tanya Young F 5-11 FR Miami, Fla. (South Miami) 22 Merren Armour G 5-9 SR Canberra, Australia (Annville, PA) 23 Ronnie McGarry F 5-11 SO W. Swanzey, N.H. (Monadnock Regional) 24 Frances Savage F 5-9 SR Ft. Lauderdale, Fla. (Piper) 25 Vicki Plowden C 6-0 JR Miami, Fla. (South Miami) 33 Vicki Bowers F 5-10 SR Nevada, Ohio (Upper Sandusky) 40 Carla Harris G 5-9 JR Miami, Fla. (Norland) 41 Sherri Eyer F 5-10 SR Hershey, Pa. (Hershey) 42 Jeannie Hebert G 5-8 SR North Pole, Alaska (Monroe Catholic) 43 Galia Maik F 6-0 SO Petah-Tikva, Israel (Tel-Aviv University) 44 Cami Young F 6-0 JR Orlando, Fla. (Valencia CC) | 2011-12 Record: 26-6 (14-2 ACC, 16-0 H, 9-5 A, 1-1 N) HC: Katie Meier ACs: Darrick Gibbs, Carolyn Kieger, Vernette Skeete 1 Riquna Williams G 5-6 SR Pahokee, Fla. (Pahokee) 3 Stefanie Yderstrom G 5-8 JR Ostertalje, Sweden (Igelstaviken) 10 Michelle Woods G 5-8 FR Naples, Fla. (Community) 12 Krystal Saunders G 5-8 SO West Park, Fla. (South Broward) 15 Tyler Hobgood F 6-1 FR Oxford, N.C. (J.F. Webb) 23 Shanel Williams G 5-8 JR Chesapeake, Va. (Indian River) 24 Jessica Capers F 6-2 JR Gastonia, N.C. (Indian River CC) 32 Morgan Stroman F 6-1 JR Hopkins, S.C. (Lower Richland) 33 Suriya McGuire G 5-11 FR Minneapolis, Minn. (Roosevelt) 34 Sylvia Bullock F 6-2 SR Anchorage, Alaska (South Anchorage) 40 Shawnice Wilson C 6-6 JR Pittsburgh) 42 Shenise Johnson G 5-11 SR Henrietta, N.Y. (Rush-Henrietta) |
| 1992-93 Record: 24-7 (15-3 BIG EAST, 13-3 H, 8-4 A, 2-0 N) BIG EAST Regular Season & Tournament Champions HC: Ferne Labati ACs: Robin Harmony, Toni Smiley, Jeannie Hebert (GA) | 50 Maria Brown F 6-1 SO Monroe, La. (Ouchita Parish) 54 Selina Archer C 6-4 SO Clermont, Fla. (East Ridge) |
| 3 Nickki Mitchell G 5-6 JR St. Pete, Fla. (Miami-Dade CC South) 12 Holly Rilinger G 5-4 FR Waynesboro, Va. (Waynesboro) 14 Mary Tantillo G 5-6 SR North Beach, N.J. (Southern Regional) 15 Dellareese Wilson G 5-9 SR Miami, Fla. (Norland) 20 Tanya Young F 5-11 SO Miami, Fla. (South Miami) 21 Desma Thomas F 5-11 FR Miami, Fla. (Seminole) 22 Christine Olson C 6-4 FR Seminole, Fla. (Seminole) 23 Ronnie McGarry F 5-11 JR W. Swanzey, N.H. (Monadnock Regional) 25 Vicki Plowden C 6-0 SR Miami, Fla. (South Miami) 30 Nina Wagner G 5-5 SO Horsham, Pa. (Archbishop Wood) 31 Veronica Watson C 6-3 FR Pigeon Forge, Tenn. (Sevier County) 33 Mionsha Jones F 5-11 FR Miami, Fla. (American) | 2012-13 Record: 21-11 (11-7 ACC, 15-3 H, 5-7 A, 1-1 N) HC: Katie Meier ACs: Darrick Gibbs, Carolyn Kleger, Octavia Blue 1 Caprice Dennis G 5-9 FR Detroit, Mich. (Pershing) 3 Stefanie Yderstrom G 5-8 SR Ostertalje, Sweden (Igelstaviken) 10 Michelle Woods G 5-8 SO Naples, Fla. (Community) 12 Krystal Saunders G 5-8 SO West Park, Fla. (South Broward) 32 Morgan Stroman F 6-1 SR Hopkins, S.C. (Lower Richland) 33 Suriya McGuire G 5-11 SO Minneapolis, Minn. (Roosevelt) 40 Shawnice Wilson C 6-6 SR Pittsburgh, Pa. (Pittsburgh) 50 Maria Brown F 6-1 JR Monroe, La. (Ouchita Parish) 2014-15 Record: 20-13 (8-8 ACC, 15-3 H, 2-9 A, 3-1 N) |
| 41 Carla Harris G 5-9 SR Miami, Fla. (Norland) 43 Galia Maik F 6-0 JR Petah-Tikva, Israel (Tel-Aviv University) 44 Cami Young F 6-0 JR Orlando, Fla. (Valencia CC) 1997-98 Record: 19-10 (13-5 BIG EAST, 12-1 H, 5-8 A, 2-1 N) HC: Ferne Labati ACs: Robin Harmony (AHC), Toni Smiley, Nina Wagner 3 MeChelle Murray G 5-11 SR Hollywood, Fla. (Norland) 10 Octavia Blue F 6-1 SR Deerfield Beach, Fla. (Davie Nova) 13 Gina Graziani G 5-8 SO Pembroke Pines, Fla. (Cooper City) 14 Tessa lacoboni G 5-5 SR Hollidaysburg, Pa. (Hollidaysburg Sr.) 20 Shannon Drury G 5-8 SO Virginia Beach, Va. (Frank W. Cox) 23 Kym Hope F/C 6-2 JR Hollywood, Fla. (McArthur) 24 Dona Nando G 5-6 FR Flushing, NY. (Cardozo) | HC: Katie Meier ACs: Darrick Gibbs, Octavia Blue, Žach Kancher O Keyanna Harris F 6-0 FR Riveria Beach, Fla. (William T. Dwyer) 3 Jessica Thomas G 5-6 SO Gainesville, Fla. (Buchholz) 5 Nigia Greene G 5-10 SO Atlanta, Ga. (St. Francis) 10 Michelle Woods G 5-8 RJR Naples, Fla. (Community) 14 Aisha Edwards G 5-8 FR Boca Raton, Fla. (West Boca Raton) 15 Necole Sterling F 5-10 SR Los Angeles, Calif. (Gulf Coast State College) 20 Keyona Hayes F 6-1 JR Marietta, Ga. (St. Francis) 21 Jassany Williams F 6-2 RSR Davie, Fla. (Auburn) 23 Adrienne Motley G 5-9 SO Newport News, Va. (Woodside) 25 Khaila Prather F 6-1 FR Upper Marlboro, Md. (Riverdale Baptist) 30 Erykah Davenport F 6-2 FR Decatur, Ga. (Tucker) 33 Suriya McGuire G 5-11 SR Minneapolis, Minn (Roosevelt) |
| 34 Beth Barnhart G 5-9 JR Hodgen, Okla. (Moss School) 41 Camilla Östh F/C 6-2 FR Sodertalje, Sweden (Sodertalje BBK) 42 Jennifer Jordan C 6-0 JR Miami, Fla. (Norland) | 2015-16 Record: 24-9 (10-6 ACC, 14-3 H, 8-3 A, 3-3 N) HC: Katie Meier ACs: Fitzroy Anthony, Octavia Blue, Tia Jackson O Keyanna Harris F 6-0 SO Riveria Beach, Fla. (William T. Dwyer) 1 Laura Cornelius G 5-8 FR Groningen, Netherlands (Caland Lyceum) |
| 2002-03 Record: 18-11 (8-8 BIG EAST, 11-4 H, 5-7 A, 2-2 N) HC: Ferne Labati ACs: Robin Harmony (AHC), Geneva Morgan, Nina Wagner 1 Tatjana Marincic G/F 6-2 FR Mississauga, Ontario (T.L. Kennedy) 2 Tamara James G/F 5-9 FR Dania, Fla. (South Broward) 3 Melissa Knight F 5-11 SO Philadelphia, Pa. (William Penn Charter) 10 Yalonda McCormick G 5-8 SO Miami, Fla. (Monsignor Pace) 15 Vera Arsova F 6-1 JR STIP, Macedonia (Slavco Stojmenski) 22 Fallon Phanord G 5-9 SO Miami, Fla. (Dr. Michael M. Krop) 23 Shaquana Wilkins F 6-2 JR Plymouth, Fla. (Winter Park) | 1 Laúra Cornelius G 5-8 FR Groningen, Nétherlands (Caland Lýcéum) 3 Jessica Thomas G 5-6 JR Gainesville, Fla. (Buchholz) 5 Nigia Greene G 5-10 JR Atlanta, Ga. (St. Francis) 10 Michelle Woods G 5-8 RSR Naples, Fla. (Community) 20 Keyona Hayes F 6-1 RJR Marietta, Ga. (St. Francis) 21 Emese Hof F/C 6-3 FR Utrecht , Netherlands (Caland Lyceum) 22 Zada Williams F/C 6-2 FR Babson Park, Fla. (Lake Wales) 23 Adrienne Motley G 5-9 JR Newport News, Va. (Woodside) 25 Khaila Prather F 6-1 SO Upper Marlboro, Md. (Riverdale Baptist) 30 Erykah Davenport F/C 6-2 SO Decatur, Ga. (Tucker) |
| 22 Fallon Phanord G 5-9 SO Miami, Fla. (Dr. Michael M. Krop) 23 Shaquana Wilkins F 6-2 JR Plymouth, Fla. (Winter Park) 25 Meghan Saake G 5-10 SR Wellington, Fla. (Wellington) 30 Hutashi Wilson G 5-6 JR Toronto, Canada (Michael Power) 34 Alicia Hartlaub F 6-2 SR Schaefferstown, Pa. (Elco) 40 Katie Hayek G 5-9 FR Lancaster, Pa. (Lancaster Catholic) 53 Chanivia Broussard F 6-0 JR Miami, Fla. (Northwestern) | 2016-17 Record: 24-9 (10-6 ACC, 14-2 H, 7-5 A, 3-2 N) HC: Katie Meier ACs: Fitzroy Anthony, Octavia Blue, Tia Jackson O Keyanna Harris F 6-0 JR Riveria Beach, Fla. (William T. Dwyer) 1 Laura Cornelius G 5-8 SO Groningen, Netherlands (Caland Lyceum) 3 Jessica Thomas G 5-6 SR Gainesville, Fla. (Buchholz) |
| 2003-04 Record: 22-7 (11-5 BIG EAST, 12-2 H, 7-3 A, 3-2 N) HC: Ferne Labati ACs: Robin Harmony (AHC), Meghan Burke, Jackie Moore 00 Amy Audibert F/C 6-3 FR Niagara Falls, Ontario (A.N. Myer) 1 Tatjana Marincic G/F 6-2 SO Mississauga, Ontario (T.L. Kennedy) 2 Tamara James G/F 5-9 SO Dania, Fla. (South Broward) 3 Melissa Knight F 5-11 JR Philadelphia, Pa. (William Penn Charter) 5 Imani Dhahabu F/C 6-1 FR Vallejo, Calif. (Salesian) 10 Yalonda McCormick G 5-8 JR Miami, Fla. (Monsignor Pace) 15 Vera Arsova F 6-1 SR STIP, Macedonia (Slavco Stojmenski) 21 Sandra Jansson G 5-6 FR Sodertalje, Sweden (Vastergards) 22 Fallon Phanord G 5-9 JR Miami, Fla. (Dr. Michael M. Krop) | 4 Shaneese Bailey G/F 5 Nigia Greene G 5-10 SR Atlanta, Ga. (St. Francis) 12 Sarah Mortensen G/F 15 Neydja Petithomme G 5-8 JR Boca Raton, Fla. (Auburn) 20 Keyona Hayes F 21 Emese Hof F/C 22 Zada Williams F/C 23 Adrienne Motley G 25 SR 26 SR 27 SR 28 Newport News, Va. (Woodside) 29 Khaila Prather F 20 G-2 JR 21 Decatur, Ga. (St. Francis) 21 Emese Hof F/C 22 Decatur, Ga. (St. Francis) 23 Adrienne Motley G 25 SR 26 SR 27 Newport News, Va. (Woodside) 28 Newport News, Va. (Woodside) 39 Erykah Davenport F/C 30 Erykah Davenport F/C 31 Serena-Lynn Geldof C 31 SP 32 Serena-Lynn Geldof C 32 SR 33 Decatur, Ga. (Tucker) 34 Ostend, Belgium (KA Redingenhof Leuven) |

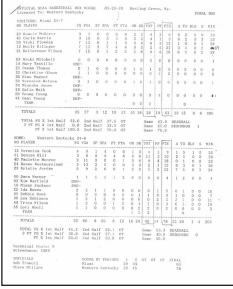
PAST NCAA TOURNAMENT BOX SCORES





| OFFICIAL NCAA, BASKETBA VISITORS (Last name, first) (Indicat | | | II dili e | | e.j | | | | | | | | | | |
|--|---------------------------------------|---|-----------|------------------------|--------------|-----------------------|--|-----------------------|---|--|-------------------------------|-------------------------|-------|-----|-------------|
| No. VANDERBILT (22-8) | FC | FGA | ra | I FGA | FT | FTA | OH. | Det | Tot. | PF | TP | Α | то | BLK | s |
| 14 LAMB, Misty * | 4 | 7 | | | 1 | 3 | 15 | 9 | 14 | 1 | 9 | 2 | 3 | 1 | 1 |
| 21 JARRARD, Shelly * | 19 | 17 | 14 | 18 | 4 | 4 | 12 | 2 | 4 | 3 | 26 | 1 | 1 | 1 | 3 |
| 34 GILLINGHAM, Heidi * | 17 | 12 | 1 | | 1 | 2 | 13 | 5 | 8 | 14 | 15 | 1 | 1 | 4 | 1 |
| 4 HUNTINGTON, Jade * | 3 | 52 | | | 1 | 4 | r | 1 | 1 | 2 | 7 | 7 | | _ | 3 |
| 32 POWELL, Julie . * | 0 | | | 2 | | | | | | 2 | | | 7 | | 2 |
| 55 HARRIS, Donna | 5 | 10 | 13 | 7 | 13 | 4 | 1 | 5 | 6 | | 16 | 4 | 1 | | |
| 31 KING, Lisa | 2 | 4 | ┖ | _ | _ | | 2 | 1 | 3 | 1 | 4 | 2 | 1 | | |
| 11 BLADES, Rhonda | C | | 0 | 1 | _ | | | 1 | 1 | | | | | | |
| 24 DUNN, Christine | - | 1 | 0 | / | | | F | | F | F | H | | | | |
| | | | | | | | | | | E | | | | | |
| 7544 0590 0 99 0 0 0 0 0 | | _ | _ | _ | L | L_ | | 24 | | \vdash | \Box | | | | |
| TEAM RESCUNDS (included in 1 TOTALS | | 159 | - | 19 | | | 1, | 2 | 3 | | _ | 17 | | | |
| TOTAL FG%: 1st helf433 (13-30 3-Pt. FG%: 1st helf200 (2-10) FT%: 1st helf500 (1-2) HOME (Last name, first) (Indicate etc. | rtore v | 2nd h | aif ad | 200 | 79. | 15) | Gam | 0 _ | 55 | 87 | 10.1 | 9)00 7) [™] | cunds | _ | - |
| HOME (Last name, first) (Indicate sta No. MIANI (30-2) | rters v | 2nd h | aster | ISK) | 79. | <i>is</i>) ^ 2 | Gam Gam | Det 2 | Tot. | PF | 10:1 7 | 5)™ ^ | | BLK | s |
| HOME (Last name, first) (Indicate str No. MIANI (30-2) 23 McGARRY, Ronnie (27) 24 SAVAGE, Frances * | 70 70 3 | FGA FGA 22 | aster | isk) | гт 1 4 | 7 2 4 | Gam | 2 9 | Tot. | ₽F ⑤ 3 | ™ 7 16 | | | | s 1 3 |
| HOME (Last name, first) (Indicate str No. MIANI (30-2) 23 McGARRY, Ronnie (27) 24 SAVAGE, Frances * | 5 5 /2 | #FGA 44 22 23 | 3-p FG | isk) FGA | FT 1 | 7 2 4 5 | Gam Of 7 | 2 9 4 | 31613 | ₽F ⑤ 3 | тр 7 | Î | то / | | 1 |
| HOME (Last name, first) (indicate state) MIANI (30-2) MIGARRY, Ronnie (27) Les SAVAGE, Frances * SAVAGE, Frances * SPLONDEN, Vicki * MILSON, Dellareese * HEBERT, Jeannie (39) | 70 70 3 | FGA FGA 22 | 3-p FG | isk) | гт 1 4 | 7 2 4 | Gam 0# 7 7 | 2 9 4 | Tot. | ₽F ⑤ 3 | ™ 7 16 | Â | то / | | 13 |
| HOME (Last name, first) (Indicate str No. MIAMI (30.2) 23 McGARRY, Ronnie (27) 24 SAYAGE, Frances | 3 5 12 4 | 22 23 9 | 3-p FG | isk) FGA | гт 1 4 | 7 2 4 5 | o# 1 7 9 | 2 9 4 | 3161331 | ₽F ⑤ 3 | 7 16 28 10 4 | Î | то / | |] 4 |
| HOME (Last name, first) (indicate size M. MARI (30 2) | 3 5 12 4 | #FGA 44 22 23 | 3-p FG | isk) FGA | гт 1 4 | 7 2 4 5 | Gam 1 7 9 | 2 9 4 | 31613 | ₽F ⑤ 3 | ™ 7 16 28 10 | Î | то / | |] 4 |
| HOME (Last name, first) (Indicate str No. MIAMI (30.2) 23 McGARRY, Ronnie (27) 24 SAYAGE, Frances | 3 5 12 4 | 22 23 9 | 3-p FG | isk) FGA | гт 1 4 | 7 2 4 5 | o# 1 7 9 | 2 9 4 | 3161331 | ₽F ⑤ 3 | 7 16 28 10 4 | Î | то / | |] 4 |
| HOME (Last name, first) (indicate size who MIANI (30-Z)) 33 McGARRY, Ronnie (27) 24 SAYAGE, Frances * 25 PLOWDEN, Vi cki * 15 MILSON, Dell'areese * 42 HEBERT, Jeannie (39) 22 ARMOUR, Merren 40 HARRIS, Carla | 3 5 12 4 | 22 23 9 | 3-p FG | isk) FGA | гт 1 4 | 2 4 5 2 |) 7 9 | 2 9 4 3 1 | 31613 | ₽F ⑤ 3 | 7 16 28 10 4 | Î | то / | |] 4 |
| HOME (Latr area, first) (indicate size) MEANT (2008) MEA | 3 5 12 4 2 | 22 23 9 | 3-p FG | isk) FGA | гт 1 4 | 2 4 5 2 | o= 1 17 9 1 | 29431 | 3 161331 | ₽F ⑤ 3 | 7 16 28 10 4 | Î | то / | |] 4 |
| HOME (Last name, first) (indicate size who MIANI (30-Z)) 33 McGARRY, Ronnie (27) 24 SAYAGE, Frances * 25 PLOWDEN, Vi cki * 15 MILSON, Dell'areese * 42 HEBERT, Jeannie (39) 22 ARMOUR, Merren 40 HARRIS, Carla | 1 1 1 1 1 1 1 1 1 1 | ith an around a round around a round around a round a | 2 / / | SK) FOA 6 1 3 | 1431 | 24 52 2 | o= 1 17 9 1 | 29431 | 3161331 | F (多) スペタ | 7 16 28 10 4 2 | 1 5 2 8 | 13223 | I. | 2 |
| HOME (Latr amen, find) (incline) size MIRINI (2008) MIRINI | 1 1 1 1 1 1 1 1 1 1 | 22 23 9 | 2 / / | isk) over FGA 6 1 3 | 9 (13.2 | 73 13 | /8 / / / / / / / / / / / / / / / / / / | 29431 | 37 2 37 2 37 2 37 2 37 2 37 2 37 2 37 2 | 所 33 22 5 7 | 7 16 28 10 4 2 | 2 8 | 13223 | I. |] 4 |



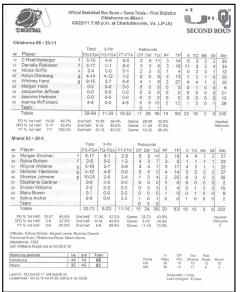


| OFFICIAL BASKSTBALL BOX SCORE G A M E T O T A L S Minni (Fl.) No Clemenon 3/14 6 p.m. at Midwest Regional First Round-Ruston, La. |
|---|
| VISITORS: Miami (Fl.) #11 seed |
| No. W.A. M.E. TOT-FG 3-PT REBOUNDS TO THE AND |
| TOTAL FG% 1st Half: 5-24 .208 2nd Half: 8-26 .308 Game: .260 DEADBALL |
| TOTAL F08 ist Half: 5-24 .208 2nd Half: 8-26 .308 Game: .260 DEADBALL P08 ist Half: 2-5 .400 2nd Half: 4-9 .444 Game: .429 REBOUNDS F Throw & 1st Half: 9-12 .730 2nd Half: 8-11 .277 Game: .273 2 |
| |
| TOT-FG 3-PT REBOUNDS |
| SOUR TIME Clemen # Seedon-pgPF RESUMENT |
| CTAL FG% lat Half: 9-36 .250 2nd Half: 14-35 .400 Game: .324 DEADBALL i=Pt. FG% lat Half: 2-9 .222 2nd Half: 0-3 .000 Game: .167 REBOUNDS Throw % lat Half: 3-3 1.000 2nd Half: 9-12 .750 Game: .800 1 |
| FFICIALE: Ray Bomeli, Randy Campbell, Connie Pardue BENNICAL FOULS: - none |

```
| Official Bankschall Box Score -- CAME TOTALS -- FINAL EXTINITED TO A MARYLAND WHAT MAIN (FLA.) | OS/71/04 6 p.m. CST at Baton Rouge, La. (Marwich Center) | OS/71/04 6 p.m. CST at Baton Rouge, La. (Marwich Center) | OS/71/04 6 p.m. CST at Baton Rouge, La. (Marwich Center) | OS/71/04 6 p.m. CST at Baton Rouge, La. (Marwich Center) | OS/71/04 6 p.m. CST at Baton Rouge, La. (Marwich Center) | OS/71/04 6 p.m. CST at Baton Rouge, La. (Marwich Center) | OS/71/04 6 p.m. CST at Baton Rouge, La. (Marwich Center) | OS/71/04 6 p.m. CST at Baton Rouge, La. (Marwich Center) | OS/71/04 6 p.m. CST at Baton Rouge, La. (Marwich Center) | OS/71/04 6 p.m. CST at Baton Rouge, La. (Marwich Center) | OS/71/04 6 p.m. CST at Baton Rouge, La. (Marwich Center) | OS/71/04 6 p.m. CST at Baton Rouge, La. (Marwich Center) | OS/71/04 6 p.m. CST at Baton Rouge, La. (Marwich Center) | OS/71/04 6 p.m. CST at Baton Rouge, La. (Marwich Center) | OS/71/04 6 p.m. CST at Baton Rouge, La. (Marwich Center) | OS/71/04 6 p.m. CST at Baton Rouge, La. (Marwich Center) | OS/71/04 6 p.m. CST at Baton Rouge, La. (Marwich Center) | OS/71/04 6 p.m. CST at Baton Rouge, La. (Marwich Center) | OS/71/04 6 p.m. CST at Baton Rouge, La. (Marwich Center) | OS/71/04 6 p.m. CST at Baton Rouge, La. (Marwich Center) | OS/71/04 6 p.m. CST at Baton Rouge, La. (Marwich Center) | OS/71/04 6 p.m. CST at Baton Rouge, La. (Marwich Center) | OS/71/04 6 p.m. CST at Baton Rouge, La. (Marwich Center) | OS/71/04 6 p.m. CST at Baton Rouge, La. (Marwich Center) | OS/71/04 6 p.m. CST at Baton Rouge, La. (Marwich Center) | OS/71/04 6 p.m. CST at Baton Rouge, La. (Marwich Center) | OS/71/04 6 p.m. CST at Baton Rouge, La. (Marwich Center) | OS/71/04 6 p.m. CST at Baton Rouge, La. (Marwich Center) | OS/71/04 6 p.m. CST at Baton Rouge, La. (Marwich Center) | OS/71/04 6 p.m. CST at Baton Rouge, La. (Marwich Center) | OS/71/04 6 p.m. CST at Baton Rouge, La. (Marwich Center) | OS/71/04 6 p.m. CST at Baton Rouge, La. (Marwich Center) | OS/71/04 6 p.m. CST at Baton Rouge, La. (Marwich Center) |
```

| Gar | icial Basketball Box S dner-Webb vs Miam | i | | | | nal | Stat | isti | ics | | | | | | |
|---|---|----------------|---|---|--------|------------|------------------------|----------|--------------|---------|-----|--------------|--------|------------|---------------------------|
| 03/ | /20/11 12 p.m. at Ch | arlo | ttesvill | e, Va. (| JPJA) | | | | | | | | | | |
| Gai | rdner-Webb 62 • 23- | -11 | | | | | | | | | | | | | |
| | | | Total | 3-Ptr | | | boun | | | | | | | | |
| 22 | Player | | | | FT-FTA | | Def | | | TP | Α | TO | | Stl | Min |
| 23 | Latroya Pope | f | 2-6 | 1-2 | 0-1 | 3 | 4 | 7 | 4 | 5 | 3 | 1 | 0 | 1 | 33 |
| 11 | Sandra Vaitkute | С | 2-5 | 0-0 | 2-2 | 0 | 2 | 2 | 3 | 6 | 0 | 1 | 1 | 1 | 26 |
| | Brianna Dillard | g | 0-5 | 0-1 | 2-2 | 0 | 1 | 1 | 2 | 2 | 0 | 1 | 0 | 0 | 21 |
| 12 | Dominique Hudson | g | 8-15 | 1-3 | 1-1 | 1 | 6 | 7 | 4 | 18 | 5 | 4 | 0 | 3 | 40 |
| 15 | Monique Hudson | g | 7-23 | 3-7 | 0-0 | 4 | 3 | 7 | 5 | 17 | 1 | 8 | 0 | 2 | 38 |
| | Cierra Harris | | 0-1 | 0-0 | 0-0 | 0 | 0 | 0 | 0 | 0 | 0 | 0 | 0 | 0 | 2 |
| 21 | Kim Mckenney | | 1-2 | 1-2 | 0-0 | 0 | 0 | 0 | 0 | 3 | 0 | 0 | 0 | 0 | 4 |
| | Tabby Koerner | | 0-0 | 0-0 | 0-0 | 0 | 0 | 0 | 0 | 0 | 0 | 1 | 0 | 0 | 1 |
| 31 | Catrina Green | | 1-1 | 0-0 | 1-1 | 0 | 1 | 1 | 2 | 3 | 0 | 0 | 0 | 0 | 6 |
| 33 | Jasmine Dale Brevnna Winkler | | 2-11 | 2-7 | 0-0 | 2 | 0 | 6 | 1 | 2 | 1 | 1 | 0 | 0 | 24 |
| | | | 0-0 | 0-0 | 0-0 | 0 | 0 | 0 | 0 | 0 | 0 | 0 | 0 | 0 | 0+ |
| 44 | Erin Boggan | | 0-0 | 0-0 | 0-0 | 5 | 3 | 8 | U | U | U | 2 | U | U | 0+ |
| _ | Team Totals | | 24-70 | 8-22 | 6-7 | 16 | 24 | 40 | 23 | 62 | 10 | 21 | 1 | 8 | 200 |
| FT | i % 1st Half: 5-9 55.6% '% 1st Half: 3-3 100.0 ami 80 • 28-4 | | d half: 3 d half: 3 | -13 23.: I-4 75.0 | | ne: ne: | 6-7 | 85 | i.4% i.7% | | | | | | lebounds 0,1 |
| | Discourse | | | | FT-FTA | | Def | | | трІ | | | | | Min |
| | Player Morgan Stroman | f | 5-14 | 0-0 | 7-11 | 5 | 7 7 | 12 | PF 2 | 17 | 3 | TO 3 | 1 1 | 4 | 32 |
| 32 | Morgan Stroman Svlvia Bullock | f | 2-5 | 0-0 | 2-2 | 0 | 1 | 12 | 0 | 6 | 0 | 2 | 4 | 0 | 31 |
| 34 | Riguna Williams | | 8-19 | 2-8 | 10-11 | 2 | 7 | 9 | 0 | 28 | 3 | 2 | 1 | 4 | 36 |
| 01 | Stefanie Yderstrom | g | 3-7 | 3-7 | 2-2 | 0 | 4 | 4 | 4 | 11 | 2 | 5 | 1 | 1 | 30 |
| 42 | Shenise Johnson | g | 5-15 | 1-5 | 0-3 | 9 | 9 | 18 | 4 | 11 | 6 | 2 | 0 | 2 | 32 |
| 21 | Stephanie Gardner | 9 | 0-0 | 0-0 | 0-0 | Ó | 0 | 0 | 0 | 0 | 0 | 0 | 0 | 0 | 3 |
| 23 | Shanel Williams | | 0-1 | 0-0 | 2-2 | 0 | 2 | 2 | 1 | 2 | 1 | 0 | 1 | 1 | 24 |
| 50 | Maria Brown | | 0-0 | 0-0 | 0-0 | 0 | 0 | 0 | 0 | o o | 0 | 0 | 0 | 0 | 2 |
| 54 | Selina Archer | | 2-5 | 0-0 | 1-2 | 1 | 1 | 2 | 1 | 5 | 0 | 0 | 0 | 0 | 10 |
| | Team | | | 0.0 | | 2 | 0 | 2 | - | - 1 | | | | | 10 |
| | Totals | | 25-66 | 6-20 | 24-33 | | 31 | | 12 | 80 | 15 | 14 | 8 | 12 | 200 |
| 3FG FT Offic ech ktter SWL | i % 1st Halif: 16-43 37.2% i % 1st Halif: 31 23.1% i % 1st Halif: 31-3 23.1% i % 1st Halif: 10-13 76.20 titlas: Angela Lewis, Rodney of inical fouls: Gardner-Webb-1 ndance: i: Hudson, M. fouls out at 1: re by periods dner-Webb | Creec None. | d half: 3 d half: 14 h, Tim Bri Miami-No I) | -23 39.: 1-7 42.9 1-20 70.0 yant one. | 9% Gar | ne: 2 | 6-20 24-33 Point | 30 72 | In Paint | O T/ | o d | 2nd Chanc | e Br | nst eak | Deadball tebounds 6 |
| Miar | | 45 | | 30 | | | GWL | 1 | 28 32 | 11 | | 12 20 | | 4 | 14 |
| | FG - GWU 2nd-01:09. UM 2nd- | | | | | | OPT | | | - | | ZU O timi | | | , |

PAST NCAA TOURNAMENT BOX SCORES



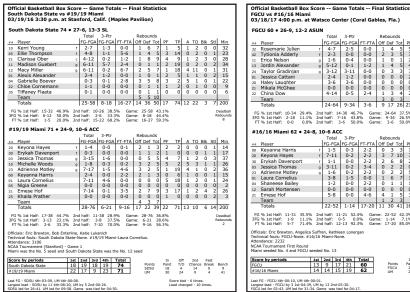
| 13 | /17/12 3:40 pm at McC | | | | | | | | | | | | | | |
|--|---|---|--|--|--|--|---|--|--|---|--|---|---|--------------------------------------|--|
| ID | AHO STATE 41 • 24-8 | | | | | | | | | | | | | | |
| | | | Total | 3-Ptr | | | oound | | | | | | | | |
| 22 | Player | | FG-FGA | FG-FGA | FT-FTA | Off | Def ' | Tot | PF | TP | A | TO | Blk | StI | Min |
| 22 | VELLA, Ashleigh | f | 3-10 | 1-4 | 5-7 | 2 | 5 | 7 | 2 | 12 | 0 | 1 | 2 | З | 35 |
| 24 | HORTON, Cydney | f | 1-6 | 0-0 | 1-2 | 2 | 1 | 3 | 4 | 3 | 0 | 1 | 3 | 0 | 22 |
| 04 | OAKES, Kaela | g | 1-10 | 0-6 | 1-2 | 0 | 1 | 1 | 1 | 3 | 1 | 4 | 0 | 0 | 35 |
| 14 | PICKERING, Chelsea | g | 3-10 | 1-4 | 2-2 | 3 | 2 | 5 | 1 | 9 | 1 | 3 | 0 | 2 | 29 |
| 30 | REED, Lindsey | g | 2-11 | 0-5 | 2-2 | 3 | 0 | 3 | 5 | 6 | 3 | 6 | 0 | 1 | 34 |
| 05 | BRADY, Blaire | | 0-0 | 0-0 | 0-0 | 1 | 0 | 1 | 0 | 0 | 0 | 1 | 0 | 0 | 4 |
| 10 | JENSEN, Jessica | | 0-0 | 0-0 | 0-0 | 0 | 1 | 1 | 2 | 0 | 0 | 1 | 0 | 0 | 5 |
| 11 | JEPPESEN, Jessa | | 1-2 | 0-0 | 0-0 | 1 | 1 | 2 | 0 | 2 | 0 | 1 | 0 | 0 | 12 |
| 15 | JENKINS, Kara | | 1-2 | 1-1 | 0-0 | 1 | 1 | 2 | 2 | 3 | 0 | 1 | 1 | 2 | 17 |
| 20 | SCHRIMPSHER, Rebecc | | 0-0 | 0-0 | 0-0 | 0 | 0 | 0 | 1 | 0 | 0 | 0 | 0 | 0 | 2 |
| 23 | BITTER, Sheryl | | 0-0 | 0-0 | 0-0 | 0 | 2 | 2 | 0 | 0 | 0 | 0 | 0 | 0 | 1 |
| 33 | FLOYD, Taylor MARACIGAN, Abvee | | 1-1 | 0-0 | 1-2 | 0 | 0 | 0 | 0 | 3 | 0 | 0 | 0 | 0 | 1 |
| 44 | Team MARACIGAN, Abyee | | 1-1 | 0-0 | 1-2 | 0 | 1 | 1 | 0 | 3 | U | 0 | U | U | 1 |
| _ | Totals | - | 13-52 | 3-20 | 12-17 | 13 | | 28 | 18 | 41 | 6 | 20 | 6 | 9 | 200 |
| M | IAMI 70 • 26-5 | | | | | ne: I | | | .6% | | | | | | |
| - | | | Total FG-FGA | 3-Ptr FG-FGA | FT-FTA | Rel | oound Def | | | те | А | то | Blk | Sti | Min |
| M) | | f | | | FT-FTA | Rel Off | Def 3 | | | 11 | Α 0 | 0 | 0 | 1 | Min 29 |
| | Player Sylvia Bullock Shawnice Wilson | f c | FG-FGA 5-9 3-3 | FG-FGA 0-0 0-0 | 1-2 3-4 | Rel Off 1 | Def 3 9 | Tot 4 14 | PF 1 | 11 | 0 | 0 | 0 | 1 2 | 29 27 |
| ## 34 40 | Player Sylvia Bullock Shawnice Wilson Stefanie Yderstrom | c g | FG-FGA 5-9 3-3 2-9 | 0-0 0-0 0-5 | 1-2 3-4 0-0 | Rel Off 1 5 | Def 3 9 2 | Tot 4 14 2 | PF 1 1 4 | 11 9 4 | 0 1 3 | 0 4 3 | 0 2 0 | 1 2 0 | 29 27 20 |
| ## 34 40 03 12 | Player Sylvia Bullock Shawnice Wilson Stefanie Yderstrom Krystal Saunders | c g | 5-9 3-3 2-9 1-4 | 0-0 0-0 0-5 1-2 | 1-2 3-4 0-0 0-0 | Rel Off 1 5 0 | 3 9 2 0 | Tot 4 14 2 2 | PF 1 1 4 2 | 11 9 4 3 | 0 1 3 0 | 0 4 3 0 | 0 2 0 0 | 1 2 0 | 29 27 20 15 |
| ## 34 40 03 12 42 | Player Sylvia Bullock Shawnice Wilson Stefanie Yderstrom Krystal Saunders Shenise Johnson | c g | 5-9 3-3 2-9 1-4 8-15 | 0-0 0-0 0-5 1-2 1-4 | 1-2 3-4 0-0 0-0 3-3 | Rel Off 1 5 0 2 | 3 9 2 0 4 | Tot 4 14 2 2 6 | PF 1 1 4 2 1 | 11 9 4 3 20 | 0 1 3 0 4 | 0 4 3 0 2 | 0 2 0 0 | 1 2 0 0 4 | 29 27 20 15 28 |
| ## 34 40 03 12 42 10 | Player Sylvia Bullock Shawnice Wilson Stefanie Yderstrom Krystal Saunders Shenise Johnson Michelle Woods | c g | 5-9 3-3 2-9 1-4 8-15 1-4 | FG-FGA 0-0 0-0 0-5 1-2 1-4 0-1 | 1-2 3-4 0-0 0-0 3-3 5-6 | Rel Off 1 5 0 2 2 | Def 3 9 2 0 4 | Tot 4 14 2 2 6 1 | PF 1 1 4 2 1 1 1 | 11 9 4 3 20 7 | 0 1 3 0 4 0 | 0 4 3 0 2 2 | 0 2 0 0 1 | 1 2 0 4 2 | 29 27 20 15 28 22 |
| ## 34 40 03 12 42 10 15 | Player Sylvia Bullock Shawnice Wilson Stefanie Yderstrom Krystal Saunders Shenise Johnson Michelie Woods Tyler Hobqood | c g | FG-FGA 5-9 3-3 2-9 1-4 8-15 1-4 0-0 | FG-FGA 0-0 0-0 0-5 1-2 1-4 0-1 0-0 | 1-2 3-4 0-0 0-0 3-3 5-6 1-2 | Rel Off 1 5 0 2 2 0 2 | 3 9 2 0 4 1 | Tot 4 14 2 2 6 1 | PF 1 1 4 2 1 1 1 1 | 11 9 4 3 20 7 | 0 1 3 0 4 0 | 0 4 3 0 2 2 | 0 2 0 0 1 0 | 1 2 0 0 4 2 | 29 27 20 15 28 22 3 |
| ## 34 40 03 12 42 10 15 23 | Player Sylvia Bullock Shawnice Wilson Stefanie Yderstrom Krystal Saunders Shenise Johnson Michelle Woods Tyler Hobqood Shanel Williams | c g | FG-FGA 5-9 3-3 2-9 1-4 8-15 1-4 0-0 1-1 | FG-FGA 0-0 0-0 0-5 1-2 1-4 0-1 0-0 0-0 | 1-2 3-4 0-0 0-0 3-3 5-6 1-2 2-6 | Rel Off 1 5 0 2 2 0 2 | 3 9 2 0 4 1 0 | Tot 4 14 2 2 6 1 2 | PF 1 1 4 2 1 1 1 2 | 11 9 4 3 20 7 1 | 0 1 3 0 4 0 0 2 | 0 4 3 0 2 2 1 3 | 0 2 0 0 1 0 0 | 1 2 0 4 2 0 | 29 27 20 15 28 22 3 23 |
| ## 34 40 03 12 42 10 15 23 24 | Player Sylvia Bullock Shawnice Wilson Stefanle Yderstrom Krystal Saunders Shenise Johnson Michelle Woods Tyler Hobgood Shanel Williams Jessica Capers | c g | FG-FGA 5-9 3-3 2-9 1-4 8-15 1-4 0-0 1-1 1-1 | FG-FGA 0-0 0-0 0-5 1-2 1-4 0-1 0-0 0-0 0-0 | 1-2 3-4 0-0 0-0 3-3 5-6 1-2 2-6 0-0 | Rel Off 1 5 0 2 2 0 2 | 3 9 2 0 4 1 0 1 3 | Tot 4 14 2 2 6 1 2 2 3 | PF 1 1 4 2 1 1 1 2 0 | 11 9 4 3 20 7 1 4 2 | 0 1 3 0 4 0 0 2 | 0 4 3 0 2 2 1 3 | 0 2 0 0 1 0 0 0 | 1 2 0 0 4 2 0 0 | 29 27 20 15 28 22 3 23 8 |
| ## 34 40 03 12 42 10 15 23 24 33 | Player Sylvia Bullock Shawnice Wilson Stefanie Yderstrom Krystal Saunders Shenise Johnson Michelle Woods Tyler Hobqood Shanel Williams Jessica Capers Surlya McGuire | c g | FG-FGA 5-9 3-3 2-9 1-4 8-15 1-4 0-0 1-1 1-1 2-3 | FG-FGA 0-0 0-5 1-2 1-4 0-1 0-0 0-0 0-0 1-1 | 1-2 3-4 0-0 0-0 3-3 5-6 1-2 2-6 0-0 4-4 | Rei Off 1 5 0 2 2 0 2 1 0 | 3 9 2 0 4 1 0 1 3 | Tot 4 14 2 2 6 1 2 2 3 | PF 1 4 2 1 1 1 2 0 | 11 9 4 3 20 7 1 4 2 | 0 1 3 0 4 0 0 2 0 | 0 4 3 0 2 2 1 3 1 | 0 2 0 0 1 0 0 0 | 1 2 0 4 2 0 0 3 | 29 27 20 15 28 22 3 23 8 17 |
| ## 34 40 03 12 42 10 15 23 24 33 | Player Sylvia Bullock Shawnice Wilson Stefanle Yderstrom Krystal Saunders Shenise Johnson Michelle Woods Tyler Hobgood Shanel Williams Jessica Capers Suriya McGuire Maria Brown | c g | FG-FGA 5-9 3-3 2-9 1-4 8-15 1-4 0-0 1-1 1-1 | FG-FGA 0-0 0-0 0-5 1-2 1-4 0-1 0-0 0-0 0-0 | 1-2 3-4 0-0 0-0 3-3 5-6 1-2 2-6 0-0 | Rel Off 1 5 0 2 2 0 2 | 3 9 2 0 4 1 0 1 3 | Tot 4 14 2 2 6 1 2 2 3 | PF 1 1 4 2 1 1 1 2 0 | 11 9 4 3 20 7 1 4 2 | 0 1 3 0 4 0 0 2 | 0 4 3 0 2 2 1 3 | 0 2 0 0 1 0 0 0 | 1 2 0 0 4 2 0 0 | 29 27 20 15 28 22 3 23 8 |
| ## 34 40 03 12 42 10 15 23 24 | Player Sylvia Bullock Shawnice Wilson Stefanie Yderstrom Krystal Saunders Shenise Johnson Michelle Woods Tyler Hobqood Shanel Williams Jessica Capers Surlya McGuire | c g | FG-FGA 5-9 3-3 2-9 1-4 8-15 1-4 0-0 1-1 1-1 2-3 | FG-FGA 0-0 0-5 1-2 1-4 0-1 0-0 0-0 0-0 1-1 | 1-2 3-4 0-0 0-0 3-3 5-6 1-2 2-6 0-0 4-4 | Rei Off 1 5 0 2 2 0 2 1 0 1 | Def 3 9 2 0 4 1 0 1 3 0 1 3 | Tot 4 14 2 2 6 1 2 2 3 1 | PF 1 4 2 1 1 1 2 0 | 11 9 4 3 20 7 1 4 2 | 0 1 3 0 4 0 0 2 0 0 | 0 4 3 0 2 2 1 3 1 2 | 0 2 0 0 1 0 0 0 | 1 2 0 4 2 0 0 3 | 29 27 20 15 28 22 3 23 8 17 |
| ## 34 40 03 12 42 10 15 23 24 33 50 FI 3FG F | Player Sylvia Bullock Shawnice Wilson Shawnice Wilson Krystal Saunders Shenise Johnson Michelle Woods Tyler Hobson Michelle Woods Tyler Hobson Jessica Capers Surlya McGuire Maria Brown Totals G* 11 trait: 13-25 \$2.0% 6* 12 trait: 1-6 15.7% 6* 14 trait: 1-6 15.7% 6* 14 trait: 1-6 15.7% 6* 14 trait: 1-6 15.7% 6* 15 trait: | g g q q 2nc 2nc 2nc 2nc | FG-FGA 5-9 3-3 2-9 1-4 8-15 1-4 0-0 1-1 1-1 2-3 0-3 24-52 i half: 1: i half: 1: i half: 1: i half: 1: | FG-FGA 0-0 0-0 0-5 1-2 1-4 0-1 0-0 0-0 1-1 0-0 3-13 1-27 28.6 1-22 59.1 k Munoz | 1-2 3-4 0-0 0-0 3-3 5-6 1-2 2-6 0-0 4-4 0-1 19-28 | Rei Off 1 5 0 2 2 2 0 0 2 1 1 1 3 18 | Def 3 9 2 0 4 1 0 1 3 0 1 3 27 24-522 3-13 19-28 | Tot 4 14 2 2 6 1 2 2 3 1 2 6 45 | PF 1 1 4 2 1 1 1 1 2 0 0 0 3 3 | 11 9 4 3 20 7 1 4 2 9 0 | 0 1 3 0 4 0 0 0 2 0 0 0 | 0 4 3 0 2 2 2 1 3 1 2 1 1 20 | 0 2 0 0 0 1 0 0 0 1 0 0 4 | 1 2 0 0 0 4 2 0 0 0 3 0 12 E | 29 27 20 15 28 22 3 23 8 17 8 200 beadball |
| ## 34 40 03 12 42 10 15 23 24 33 50 Fi 3FG F | Player Sylvia Bullock Shawnice Wilson Shawnice Wilson Krystal Saunders Shenise Johnson Michelle Woods Tyler Hobson Michelle Woods Tyler Hobson Jessica Capers Surlya McGuire Maria Brown Totals Ge %1 th Half: 18-25 \$2.0% % 12 Half: 16-16.7% % 14 Half: 6-6 100.0.7 % 14 Half: 6-6 100.0.7 % 14 Half: 6-6 100.0.7 % 15 Half: 6-6 100.0.7 % 16 Half: 6-6 100.0.7 % 17 Half: 6-6 100.0.7 % 18 Half: 6- | g g g q 2nc 2nc 2nc 2nc 2nc | FG-FGA 5-9 3-3 2-9 1-4 8-15 1-4 0-0 1-1 1-1 2-3 0-3 24-52 i half: 1i half: 1i half: 1i drich, Maidine, | FG-FGA 0-0 0-0 0-5 1-2 1-4 0-1 0-0 0-0 1-1 0-0 3-13 1-27 40.7 2-7 28.6 1-22 59.1 | 1-2 3-4 0-0 0-0 3-3 5-6 1-2 2-6 0-0 4-4 0-1 19-28 | Rei Off 1 5 0 2 2 2 0 0 2 1 1 1 3 18 | Def 3 9 2 0 4 1 0 1 3 0 1 3 27 | Tot 4 14 2 2 6 1 2 2 3 1 2 6 45 | PF 1 1 4 2 1 1 1 2 0 0 3 3 | 11 9 4 3 20 7 1 4 2 9 0 | 0 1 3 0 4 0 0 0 0 0 0 0 | 0 4 3 0 2 2 1 3 1 2 1 1 2 2 | 0 2 0 0 0 1 0 0 0 1 0 0 4 | 1 2 0 0 4 2 0 0 0 3 0 0 12 R | 29 27 20 15 28 22 3 23 8 17 8 |

| GONZAGA 65 • 28-5 | | | | | | | | | | | | | | |
|--|--|---|--|--|----------------------------------|--|---|---|------------------------|-------------|---------------------------------------|----------------------------|---|-----------------------------------|
| | | Total | 3-Ptr | | Re | boun | ds | | | | | | | |
| as Player | | FG-FGA | FG-FGA | FT-FTA | Off | Def | Tot | PF | TP | Α | TO | Blk | StI | м |
| 32 STANDISH, Kavla | f | 8-15 | 0-0 | 3-5 | 2 | 6 | 8 | 2 | 19 | 3 | 2 | 2 | 0 | 3 |
| 44 BOWEN, Kelly | f | 1-5 | 1-4 | 0-0 | 1 | 4 | 5 | 2 | 3 | 1 | 2 | 0 | 1 | 2 |
| 03 PALMER, Halden | q | 5-13 | 2-6 | 3-4 | 4 | 4 | 8 | 1 | 15 | 2 | 3 | 2 | n | 3 |
| 12 KARR, Taelor | 9 | 1-6 | 1-4 | 1-4 | 0 | 4 | 4 | 1 | 4 | 5 | 1 | 1 | | 3 |
| 23 REDMON, Katelan | q | 6-11 | 0-0 | 4-4 | 1 | 7 | 8 | 1 | 16 | 1 | 5 | 1 | | 3 |
| 10 WALTER, Danielle | | 0-1 | 0-0 | 0-0 | 1 | 0 | 1 | 0 | 0 | 1. | 0 | 0 | | |
| 14 GREINACHER, Sunny | | 0-0 | 0-0 | 0-0 | 0 | 0 | 0 | 0 | 0 | 0 | 0 | 0 | | 0 |
| 31 READER, Shannon | | 1-1 | 0-0 | 0-0 | 1 | 0 | 1 | 1 | 2 | 1 | 0 | 0 | 0 | |
| 34 REDMON, Jazmine | | 3-6 | 0-3 | 0-0 | 0 | 1 | 1 | 2 | 6 | 3 | 0 | 0 | 1 | - 2 |
| Team | | | | | 1 | 3 | 4 | | | | 1 | | | |
| Totals | | 25-58 | 4-17 | 11-17 | 11 | 29 | 40 | 10 | 65 | 17 | 11 | 6 | 2 | 20 |
| MIAMI 54 • 26-6 | | Total | 3-Ptr | | Rel | ooun | ds | | | | | | | |
| ## Player | | FG-FGA | FG-FGA | FT-FTA | Off | Def | Tot | PF | TP | Α | TO | Blk | Stil | М |
| 34 BULLOCK, Sylvia | f | 0-2 | 0-0 | 1-2 | 1 | 2 | 3 | 1 | 1 | 1 | 2 | 1 | 1 | 2 |
| 40 WILSON, Shawnice | c | 5-11 | 0-0 | 2-2 | 4 | 5 | 9 | 4 | 12 | ô | 1 | 2 | ô | 2 |
| 03 YDERSTROM, Stefani | e q | 1-9 | 0-2 | 4-4 | 1 | 0 | 1 | 5 | 6 | 2 | 2 | 0 | 2 | 3 |
| 12 SAUNDERS, Krystal | g | 1-7 | 1-5 | 0-0 | 0 | - 1 | 1 | 2 | 3 | 1 | 0 | 0 | 0 | - 2 |
| | g. | 10-23 | | 0-0 | - 5 | 8 | 13 | | | | | | | 13 |
| 42 JOHNSON, Shenise | | | 0-4 | 0-0 | | | | 2 | 20 | 1 | 3 | 0 | 1 | |
| JOHNSON, Shenise WOODS, Michelle | 9 | 1-3 | 0-4 | 0-0 | 1 | 0 | 1 | 1 | 2 | 0 | 1 | 0 | 0 | 1 |
| JOHNSON, Shenise WOODS, Michelle WILLIAMS, Shanel | g | 1-3 1-2 | 0-0 0-1 | 0-0 | 1 | 0 | 1 | 1 | 2 | 0 | | 0 | 0 | |
| 42 JOHNSON, Shenise 10 WOODS, Michelle 23 WILLIAMS, Shanel 24 CAPERS, Jessica | g | 1-3 1-2 1-2 | 0-0 0-1 0-0 | 0-0 0-0 0-0 | 1 0 1 | 0 | 1 0 1 | 1 1 2 | 2 2 2 | 0 1 0 | 0 | 0 | 0 | |
| 42 JOHNSON, Shenise 10 WOODS, Michelle 23 WILLIAMS, Shanel 24 CAPERS, Jessica 33 McGUIRE, Suriya | g | 1-3 1-2 1-2 2-6 | 0-0 0-1 0-0 0-0 | 0-0 0-0 0-0 2-2 | 1 0 1 | 0 | 1 0 1 2 | 1 2 0 | 2 2 6 | 0 1 0 1 | 1 0 1 | 0 0 0 | 0 0 0 | 1 |
| 42 JOHNSON, Shenise 10 WOODS, Michelle 23 WILLIAMS, Shanel 24 CAPERS, Jessica 25 BROWN, Maria | y | 1-3 1-2 1-2 | 0-0 0-1 0-0 | 0-0 0-0 0-0 | 1 0 1 1 0 | 0 0 1 4 | 1 0 1 2 4 | 1 1 2 | 2 2 2 | 0 1 0 | 1 0 1 1 0 | 0 | 0 | 1 |
| 42 JOHNSON, Shenise 10 WOODS, Michelle 23 WILLIAMS, Shanel 24 CAPERS, Jessica 33 McGUIRE, Surlya BROWN, Maria Team | y | 1-3 1-2 1-2 2-6 0-2 | 0-0 0-1 0-0 0-0 0-0 | 0-0 0-0 0-0 2-2 0-0 | 1 0 1 1 0 3 | 0 0 1 4 5 | 1 0 1 2 4 8 | 1 1 2 0 | 2 2 2 6 0 | 0 1 0 1 0 | 1 0 1 1 0 | 0 0 0 0 1 | 0 0 0 1 | 1 1 1 |
| 42 JOHNSON, Shenise 10 WOODS, Michelle 23 WILLIAMS, Shanel 24 CAPERS, Jessica 3 McGUIRE, Surlya 50 BROWN, Maria | % 2nd % 2nd | 1-3 1-2 1-2 2-6 0-2 22-67 half: 12 half: 0 | 0-0 0-1 0-0 0-0 0-0 | 0-0 0-0 0-0 2-2 0-0 9-10 % Gan | 1 0 1 1 0 3 17 | 0 0 1 4 5 26 | 1 0 1 2 4 8 43 | 1 1 2 0 | 2 2 6 | 0 1 0 1 | 1 0 1 1 0 | 0 0 0 | 0 0 0 1 | 1 |
| 42 JOHNSON, Shenise 10 WOODS, Michelle 23 WILLIAMS, Shanel 24 CAPERS, Jossich 33 McGUIRE, Suriya 36 BROWN, Maria Team Totals FG % 15t Half: 10-29 34.5 FG % 15t Half: 1-4 25.0 Officials: Usa Jones, Charles George Good McCade Good Care Good McCade McCad Gome | % 2nd % 2nd .0 2nd onzalez ne. MIA | 1-3 1-2 1-2 2-6 0-2 22-67 ! half: 12 half: 12 half: 3 Kathlee MI-None. | 0-0 0-1 0-0 0-0 0-0 1-12 1-38 31.6 1-8 0.0 1-4 75.0 | 0-0 0-0 0-0 2-2 0-0 9-10 % Gan | 1 0 1 1 0 3 17 | 0 0 1 4 5 26 | 1 0 1 2 4 8 43 | 1 1 2 0 0 18 .8% .3% | 2 2 6 0 | 0 1 0 1 0 7 | 1 0 1 1 1 2 | 0 0 0 0 1 | 0 0 0 0 0 1 | 1 20 pead ebou |
| 42 JOHNSON, Shenise 10 WODDS, Michelle 20 WILLIAMS, Shanel 21 CAPERS, Jessich 31 McGUIRE, Surlya 38 ROWN, Maria Team Totals 576 % 1st Half: 10-29 34,5 776 % 1st Half: 14 25,0 776 % 1st Half: 14 25,0 776 Michelle 14 25,0 776 Michelle 16 Michelle 1 | % 2nd % 2nd .0 2nd onzalez ne. MIA | 1-3 1-2 1-2 2-6 0-2 22-67 half: 12 half: 0 half: 0 half: 0 half: 0 half: 0 half: 0 half: 0 | 0-0 0-1 0-0 0-0 0-0 1-12 1-38 31.6 1-8 0.0 1-4 75.0 n Lynch | 0-0 0-0 0-0 2-2 0-0 9-10 % Gan | 1 0 1 1 0 3 17 | 0 0 1 4 5 26 22-67 1-12 9-10 | 1 0 1 2 4 8 43 32 8 90 | 1 1 2 0 0 18 .8% .3% | 2 2 6 0 54 | 0 1 0 1 0 7 | 1 0 1 1 1 0 1 12 | 0 0 0 0 0 1 | 0 0 0 0 0 1 1 8 | 1 1 20 Dead ebou 0 |
| 42 JOHNSON, Shenise 10 WOODS, Michelle 20 WILLIAMS, Shanel 21 CAPERS, JOSSICH 31 MCGUIRE, Suriya 30 MCGUIRE, Suriya 30 BROWN, Maria Team Totals FG % 1st Half: 10-29 34.5 FG % 1st Half: 1-4 25.0 Officials: ISa Jones, Charles Carchical folia: COMZAGA And Attendance: 1524 Second Round MCAA Game | % 2nd % 2nd .0 2nd onzalez ne. MIA | 1-3 1-2 1-2 2-6 0-2 22-67 half: 12 half: 0 half: 3 , Kathlee MI-None. | 0-0 0-1 0-0 0-0 0-0 1-12 1-38 31.6 1-8 0.0 1-4 75.0 | 0-0 0-0 0-0 2-2 0-0 9-10 % Gan | 1 0 1 1 0 3 17 | 0 0 1 4 5 26 | 1 0 1 2 4 8 43 90 | 1 1 2 0 0 18 .8% .3% | 2 2 6 0 | 7 | 1 0 1 1 1 2 | 0 0 0 0 0 1 | 0 0 0 0 0 1 5 K R R R R R R R R R R R R R R R R R R | 1 20 pead ebou |

| Towa 69 • 21-12 | Total FG-FGA 0-0 0-1 23-58 half: 1: 1 Total FG-FGA 6-9 4-10 | 3-Ptr FG-FGA 0-0 1-2 0-2 1-2 0-0 0-0 3-4 0-0 0-1 5-11 4-29 48 3-Ptr FG-FGA 0-0 0-0 0-1 5-14 4-7 57 5-14 4-7 57 1-8 5 1-8 | FT-FTA 2-4 1-2 6-7 7-8 2-2 0-0 0-1 0-1 0-0 18-25 3% Gar 3% Gar | Ret Off 4 4 2 2 0 0 1 1 0 0 0 2 2 14 2 2 1 1 0 0 0 0 0 0 0 0 0 0 0 0 0 0 0 0 | Def T 2 7 1 1 2 0 0 0 1 1 0 0 0 1 1 23 -58 25 -11 18-25 | s PF Cot PF Co | | A 1 1 4 4 3 0 0 0 0 0 0 | TO 0 3 1 4 4 0 1 0 3 0 0 0 16 | | Sti 0 0 1 4 2 0 0 1 1 2 0 0 0 1 1 0 1 0 1 0 1 0 1 0 | 18 30 40 35 36 1 8 5 25 1 |
|--|---|--|---|--|--|--|---|--|--|--|---|---|
| ## Player 31 Doolittle, Bethany f 32 Dolittle, Bethany f 33 Doolittle, Bethany f 34 Johnson, Morgan c 25 Logic, Samantha g 26 Logic, Samantha g 27 Till, Claire g 28 Till, Claire g 30 Till, Claire g 31 Till, Claire g 32 Dixon, Melissa g 33 Dixon, Bethalia g 34 Dixon, Melissa g 35 Peschel, Kali Team g 36 Was te Half 1-4 25 0.0% g 37 Equation g 36 Was te Half 1-2 0.0% g 37 Morgan Stroman g 38 Morgan Stroman g 39 Morgan Stroman g 30 Stefanle Volentrom g 30 Stefanle Volentrom g 31 Suriya McGuire g 32 Suriya McGuire g 33 Suriya McGuire g 34 Caprice Dennis g 35 Morgan Stroman g 36 Was Maria g 37 Suriya McGuire g 38 Caprice Dennis g 39 Maria Brown g 30 Maria Brown g 30 Maria Brown g 50 Was te Half 1-32 3.4% g 50 Was te Half 1-12 1.6 7% g 57 Was te Half 1-12 1.6 7% g 57 Was te Half 1-10 0.0% g 57 Morgan Strombur g 50 Was te Half 1-12 1.6 7% g 57 Was te Half 1-12 1.6 7% g 57 Was te Half 1-10 0.0% g 57 Was t | FG-FGA 1-6 4-9 8-14 1-10 3-8 0-0 1-2 0-0 5-8 0-0 0-1 23-58 half: 10 half: 4 half: 4 half: 4 4-10 | FG-FGA 0-0 0-0 1-2 0-2 1-2 0-0 0-0 0-0 0-0 0-1 5-11 4-29 48: 4-7 57: 0-12 83: 3-Ptr FG-FGA 0-0 0-0 | 2-4 1-2 6-7 7-8 2-2 0-0 0-1 0-1 0-0 18-25 3% Gar 8-6 FT-FTA | Off 4 4 4 2 0 0 1 0 0 0 0 0 1 1 0 0 0 2 1 1 4 ne: 2 ne: 1 Ret Off 3 | Def T 2 7 1 1 1 2 0 0 0 0 1 1 0 0 0 1 23 3 58 5-11 88-25 | ot PF 6 4 11 2 11 2 1 2 3 3 0 0 0 0 3 0 0 0 2 3 0 0 0 1 3 37 20 39.7% 45.5% 72.0% | 4 9 23 9 0 2 0 13 0 | 1 4 4 3 0 0 0 0 0 | 0 3 1 4 4 0 1 0 3 0 | 0 1 0 0 1 0 0 0 0 0 | 0 0 1 4 2 0 0 1 2 0 0 | 18 30 40 35 36 1 8 5 25 1 1 200 Deadbounder |
| 31 Doollttle, Bethany f 23 Johnson, Morgan c 22 Logic, Samantha g 23 Taylor, Theairra g 24 Printy, Jaime g 24 Printy, Jaime g 26 Printy, Jaime g 27 Printy, Jaime g 27 Printy, Jaime g 28 Printy, Jaime 28 Printy, Jaime g 28 Printy, Jaime 28 Printy, Jaime g 28 Printy, Jaime | FG-FGA 1-6 4-9 8-14 1-10 3-8 0-0 1-2 0-0 5-8 0-0 0-1 23-58 half: 10 half: 4 half: 4 half: 4 4-10 | FG-FGA 0-0 0-0 1-2 0-2 1-2 0-0 0-0 0-0 0-0 0-1 5-11 4-29 48: 4-7 57: 0-12 83: 3-Ptr FG-FGA 0-0 0-0 | 2-4 1-2 6-7 7-8 2-2 0-0 0-1 0-1 0-0 18-25 3% Gar 8-6 FT-FTA | Off 4 4 4 2 0 0 1 0 0 0 0 0 1 1 0 0 0 2 1 1 4 ne: 2 ne: 1 Ret Off 3 | Def T 2 7 1 1 1 2 0 0 0 0 1 1 0 0 0 1 23 3 58 5-11 88-25 | ot PF 6 4 11 2 11 2 1 2 3 3 0 0 0 0 3 0 0 0 2 3 0 0 0 1 3 37 20 39.7% 45.5% 72.0% | 4 9 23 9 0 2 0 13 0 | 1 4 4 3 0 0 0 0 0 | 0 3 1 4 4 0 1 0 3 0 | 0 1 0 0 1 0 0 0 0 0 | 0 0 1 4 2 0 0 1 2 0 0 | 18 30 40 35 36 1 8 5 25 1 1 200 Deadbounder |
| 31 Doollttle, Bethany f 23 Johnson, Morgan c 22 Logic, Samantha g 23 Taylor, Theairra g 24 Printy, Jaime g 24 Printy, Jaime g 26 Printy, Jaime g 27 Printy, Jaime g 27 Printy, Jaime g 28 Printy, Jaime 28 Printy, Jaime g 28 Printy, Jaime 28 Printy, Jaime g 28 Printy, Jaime | 1-6 4-9 8-14 1-10 3-8 0-0 1-2 0-0 5-8 0-0 0-1 23-58 half: 1: half: 1: half: 1: half: 4: half: 4: | 0-0 0-0 1-2 0-2 1-2 0-0 0-0 3-4 0-0 0-1 5-11 4-29 48.3 4-7 57.3 0-12 83.3 3-Ptr FG-FGA 0-0 | 2-4 1-2 6-7 7-8 2-2 0-0 0-1 0-1 0-0 18-25 3% Gar 8-6 FT-FTA | 4 4 4 2 0 0 1 0 0 0 0 1 1 0 0 0 2 1 4 ne: 2 ne: 1 Ret | 2 7 1 9 1 1 2 0 0 0 1 0 0 1 23 3 23-58 5-11 18-25 | 6 4 11 2 11 2 1 2 3 3 3 0 0 0 0 3 0 0 0 2 3 0 0 0 1 3 37 20 39.7% 45.5% 72.0% | 4 9 23 9 0 2 0 13 0 | 1 4 4 3 0 0 0 0 0 | 0 3 1 4 4 0 1 0 3 0 | 0 1 0 0 1 0 0 0 0 0 | 0 0 1 4 2 0 0 1 2 0 0 | 18 30 40 35 36 1 8 5 25 1 1 200 Deadbounder |
| 12 Johnson, Morgan C 22 Logic, Samatha 9 23 Taylor, Theairra 9 23 Taylor, Theairra 9 23 Taylor, Theairra 9 27 Taylor, Theairra 9 27 Taylor, Theairra 10 Till, Claire 11 Nesbitt, Trisha 11 Thomas, Kathy 12 Dixon, Melissa 12 Dixon, M | 4-9 8-14 1-10 3-8 0-0 1-2 0-0 5-8 0-0 0-1 23-58 half: 10 half: 10 Total FG-FGA 6-9 4-10 | 0-0 1-2 0-2 1-2 0-0 0-0 0-0 3-4 0-0 0-1 5-11 5-11 4-29 48. 4-7 55. 0-12 83. 3-Ptr FG-FGA 0-0 | 1-2 6-7 7-8 2-2 0-0 0-1 0-1 0-0 18-25 3% Gar FT-FTA 3-6 | 4 2 2 0 1 1 0 0 0 0 1 1 0 0 0 2 1 1 4 ne: 1 1 Ret | 7 1 9 1 1 2 0 0 0 1 0 0 1 23 3 5 5 11 18-25 | 11 2 11 2 1 2 3 3 0 0 0 3 0 0 2 3 0 0 0 1 3 72.0% | 9 23 9 9 0 2 0 13 0 | 1 4 4 3 0 0 0 0 0 | 3 1 4 4 0 1 0 3 0 0 | 1 0 0 1 0 0 0 0 0 | 0 1 4 2 0 0 1 2 0 0 | 30 40 35 36 1 8 5 25 1 1 200 Deadb: |
| 22 Logic, Samantha 9 23 Logic, Samantha 9 24 Printy, Jaime q 26 Printy, Jaime q 27 Printy, Jaime q 28 Printy, Jaime q 28 Printy, Jaime q 29 Printy, Jaime q 20 Printy, Jaime q 21 Printy, Jaime q 21 Printy, Jaime q 22 Printy, Jaime q 23 Printy, Jaime q 24 Printy, Jaime q 25 Printy, Jaime q 26 Printy, Jaime q 26 Printy, Jaime q 26 Printy, Jaime q 26 Printy, Jaime q 27 Printy, Jaime q 27 Printy, Jaime q 28 Printy | 8-14 1-10 3-8 0-0 1-2 0-0 5-8 0-0 0-1 23-58 half: 10 Total FG-FGA 6-9 4-10 | 1-2 0-2 1-2 0-0 0-0 0-0 3-4 0-0 0-1 5-11 4-29 48.: 4-7 57.: 0-12 83.: FG-FGA 0-0 | 6-7 7-8 2-2 0-0 0-1 0-1 0-0 0-0 18-25 3% Gar FT-FTA 3-6 | 2 0 0 1 0 0 0 0 1 0 0 0 2 14 ne: 2 ne: 1 Ret | 9 1 1 2 0 0 0 1 0 0 1 23 3 23-58 5-11 [8-25 | 11 2 1 2 3 3 0 0 0 3 0 0 2 3 0 0 0 1 3 37 20 39.7% 45.5% 72.0% | 23 9 9 0 2 0 13 0 | 4 4 3 0 0 0 0 0 | 1 4 4 0 1 0 3 0 0 | 0 0 1 0 0 0 0 0 | 1 4 2 0 0 1 2 0 0 | 40 35 36 1 8 25 1 1 200 Deadb |
| 23 Taylor, Theairra 9 23 Taylor, Theairra 9 24 Trily, Jaime q 25 Till, Claire 1 26 Till, Claire 1 26 Till, Claire 1 27 Till, Claire 1 27 Till, Claire 1 28 Deschel, Kathy 28 Deschel, Kathy 29 Dixon, Melissa 29 Peschel, Kayla 20 Totals 20 Totals 20 Totals 20 Totals 20 Totals 21 Totals 21 Totals 26 Till 1 25 0% 20 10% | 1-10 3-8 0-0 1-2 0-0 5-8 0-0 0-1 23-58 half: 14 half: 16 Total FG-FGA 6-9 4-10 | 0-2 1-2 0-0 0-0 0-0 3-4 0-0 0-1 5-11 4-29 48.: 4-7 57.: 0-12 83.: 3-Ptr FG-FGA 0-0 | 7-8 2-2 0-0 0-0 0-1 0-1 0-0 0-0 18-25 3% Gar 3% Gar | 0 1 1 0 0 0 0 1 1 0 0 0 0 1 1 4 me: 2 2 me: 1 Reb | 1 2 0 0 0 1 0 0 1 23 3 8 5-11 8-25 | 1 2 3 3 0 0 0 3 0 0 2 3 0 0 0 1 3 37 20 39.7% 45.5% 72.0% | 9 0 2 0 13 0 | 4 3 0 0 0 0 0 | 4 4 0 1 0 3 0 0 | 0 1 0 0 0 0 0 | 4 2 0 0 1 2 0 0 | 35 36 1 8 25 1 1 200 Deadb |
| 20 | 3-8 0-0 1-2 0-0 5-8 0-0 0-1 23-58 half: 14 half: 16 Total FG-FGA 6-9 4-10 | 1-2 0-0 0-0 0-0 0-0 3-4 0-0 0-1 5-11 4-29 48.3 4-7 57.3 0-12 83.3 3-Ptr FG-FGA | 2-2 0-0 0-0 0-1 0-1 0-0 0-0 18-25 3% Gar 1% Gar 1% Gar | 1 0 0 0 1 0 0 2 14 ne: 2 ne: 1 | 2 0 0 0 1 0 0 1 23 3 3-58 5-11 8-25 | 3 3 0 0 0 0 3 0 0 0 2 3 0 0 0 1 3 37 20 39.7% 45.5% 72.0% | 9 0 2 0 13 0 | 3 0 0 0 0 0 | 4 0 1 0 3 0 0 | 1 0 0 0 0 0 0 | 2 0 0 1 2 0 0 | 36 1 8 2 1 1 200 Deadb |
| 20 Till, Claire 11 Nesbitt, Trisha 13 Thormas, Kathy 13 Thormas, Kathy 13 Thormas, Kathy 13 Thormas, Kathy 14 Thormas, Kathy 15 Till Neshitt, Market 15 Till Neshitt, Market 16 Till Neshitt 16 Till Neshitt 16 Till Neshitt 17 Team 17 Totals 17 Till Neshitt 18 Player 18 Player 19 Morqan Stroman f 19 Shawnice Wilson c 19 Stefane' Koerstrom c 19 Stefane' Koerstrom 19 Stefane' Koerstrom 10 Caprice Dennis 10 Michelle Woods 10 Caprice Dennis 10 Michelle Woods 10 Keyona Hayes 10 Market Neshitt 11 Totals 10 Keyona Hayes 10 Market Neshitt 11 Totals 17 Totals 17 Stefane' Keyona Hayes 17 Stefane' Stefane' L. 21 E.67% 18 Team 17 Stefane' Stefane' L. 21 E.67% 18 Team 17 Stefane' Keyona Hayes 17 Stefane' Keyona Hayes 17 Stefane' Keyona Hayes 18 Stefane' Keyona Hayes | 0-0 1-2 0-0 5-8 0-0 0-1 23-58 half: 1-4 half: 1-6 Total FG-FGA 6-9 4-10 | 0-0 0-0 0-0 3-4 0-0 0-1 5-11 4-29 48.3 4-7 57.3 0-12 83.3 3-Ptr 4-FG-FGA 0-0 | 0-0 0-0 0-1 0-1 0-0 0-0 18-25 3% Gar 1% Gar 3% Gar | 0 0 0 1 0 0 2 14 ne: 2 ne: 1 | 0 0 0 1 0 0 1 23 3 23-58 5-11 8-25 | 0 0 0 3 0 0 2 3 0 0 0 1 3 37 20 39.7% 45.5% 72.0% | 0 2 0 13 0 | 0 0 0 0 0 | 0 1 0 3 0 0 | 0 0 0 0 0 0 | 0 0 1 2 0 0 | 25 25 1 1 200 Deadb |
| 11 Nesbitt, Trisha 12 Thomas, Kathy 12 Dixon, Melissa 13 Thomas, Kathy 14 Thomas, Kathy 15 Totals 16 Totals 16 Totals 17 Totals 18 Maria S3 - 21.1 18 Maria S3 - 21.1 18 Morqan Storman 18 Morqan Storman 19 Stefanie Vefestrom 19 Ste | 1-2 0-0 5-8 0-0 0-1 23-58 half: 1 half: 4 half: 10 Total FG-FGA 6-9 4-10 | 0-0 0-0 3-4 0-0 0-1 5-11 4-29 48.: 4-7 57.: 0-12 83.: 3-Ptr FG-FGA 0-0 | 0-0 0-1 0-1 0-0 0-0 18-25 3% Gar 3% Gar 3% Gar | 0 0 1 0 0 2 14 ne: 2 ne: 1 | 0 0 1 0 0 1 23 3 23-58 5-11 18-25 | 0 3 0 0 2 3 0 0 0 1 3 37 20 39.7% 45.5% 72.0% | 0 13 0 0 | 0 0 0 0 | 1 0 3 0 0 | 0 0 0 0 | 0 1 2 0 0 | 25 25 25 20 200 200 200 200 |
| 13 Thomas, Kathy 21 Dixon, Melissa 25 Peschel, Kali 25 Peschel, Kali 26 Peschel, Kali 27 Totals 27 Totals 28 Totals 29 Totals 20 Totals 21 Totals 22 Totals 23 Totals 24 Totals 24 Totals 25 Totals 26 Totals 27 Totals 28 Player 29 Moran Stroman f 40 Shawnice Wilson c 20 Stefanie Verstrom 20 Stefanie Verstrom 21 Kernals 23 Koryan Stroman 24 Totals 25 Totals 26 Totals 26 Totals 26 Totals 26 Totals 27 Totals | 0-0 5-8 0-0 0-1 23-58 half: 10 half: 4 half: 10 Total FG-FGA 6-9 4-10 | 0-0 3-4 0-0 0-1 5-11 4-29 48.: 4-7 57.: 0-12 83.: 3-Ptr FG-FGA 0-0 | 0-1 0-1 0-0 0-0 18-25 3% Gar 3% Gar FT-FTA | 0 1 0 0 2 14 ne: 2 ne: 1 | 0 1 0 0 1 23 3 23-58 5-11 88-25 | 0 0 2 3 0 0 0 1 3 37 20 39.7% 45.5% 72.0% | 0 13 0 0 | 0 0 0 | 0 3 0 0 | 0 0 0 | 1 2 0 0 | 25 1 1 200 Deadb |
| 22 Dixon, Melissa 25 Peschel, Rail 36 Timmerman, Kayla 36 Timmerman, Kayla 36 Timmerman, Kayla 37 Totals 38 Totals 3 | 5-8 0-0 0-1 23-58 half: 14 half: 16 Total FG-FGA 6-9 4-10 | 3-4 0-0 0-1 5-11 4-29 48.: 4-7 57.: 0-12 83.: 3-Ptr FG-FGA 0-0 | 0-1 0-0 0-0 18-25 3% Gar 3% Gar 57-FTA | 1 0 0 2 14 ne: 2 ne: 1 | 1 0 0 1 23 3 3-58 5-11 [8-25 | 2 3 0 0 0 1 37 20 39.7% 45.5% 72.0% | 13 0 0 | 0 | 0 | 0 | 2 0 0 | 25 1 200 Deadb |
| 25 Peschel, Kali | 0-0 0-1 23-58 half: 14 half: 16 Total FG-FGA 6-9 4-10 | 0-0 0-1 5-11 4-29 48.: 4-7 57.: 0-12 83.: 3-Ptr FG-FGA 0-0 0-0 | 0-0 0-0 18-25 3% Gar 1% Gar 3% Gar FT-FTA | 0 0 2 14 ne: 2 ne: 1 | 0 0 1 23 3-58 5-11 8-25 | 0 0 0 1 3 37 20 39.7% 45.5% 72.0% | 0 | 0 | 0 | 0 | 10 | 200 Deadb |
| 154 Timmerman, Kayla Team Totals Tota | 0-1 23-58 half: 14 half: 15 Total FG-FGA 6-9 4-10 | 0-1 5-11 4-29 48.: 4-7 57.: 0-12 83.: 3-Ptr FG-FGA 0-0 0-0 | 0-0 18-25 3% Gar 1% Gar 3% Gar FT-FTA 3-6 | 0 2 14 ne: 2 ne: 1 Ret Off | 0 1 23 3 23-58 5-11 8-25 | 0 1 3 37 20 39.7% 45.5% 72.0% | ō | ō | ō | ō | 10 | 200 Deadb |
| Team Totals Totals F6 % 1st Half: 9-29 31.0% 2nd Totals F6 % 1st Half: 1-4 25.0% 2nd Mamni S3 - 21.11 21 Player 22 Player 23 Morqan Stroman f 40 Shawnice Wilson c 50 Stefanie Verstrom q 12 Krystal Saunders 9 3 Suriya McGuire 9 3 Suriya McGuire 9 10 Michelle Woods Keyona Hayes 50 Maria Brown Team Totals Totals F6 % 1st Half: 1-12 24.4% 2nc F7 % 1st Half: 4-10 40.0% 2nd F7 % 1st Half: 4-10 40.0% 2nd F7 michelle Woods F7 % 1st Half: 4-10 40.0% 2nd F7 % 1st Half: 4-10 40.0% 2nd F7 michelle Woods F7 % 1st Half: 4-10 40.0% 2nd F7 % 1st Half: 4-10 40.0% 2nd F7 michelle Woods F7 michell | 23-58 half: 14 half: 4 half: 10 Total FG-FGA 6-9 4-10 | 5-11 4-29 48.: 4-7 57.: 0-12 83.: 3-Ptr FG-FGA 0-0 0-0 | 18-25 3% Gar 1% Gar 3% Gar FT-FTA | 2 14 ne: 2 ne: 1 Ret Off | 23 3 23-58 5-11 18-25 | 3 37 20 39.7% 45.5% 72.0% | | Ť | _ | _ | 10 | 200 Deadb |
| Totals FG % 1st Haff. 9-29 31.0% 2nd 37G % 1st Haff. 1-4 25.0% 2nd 37G % 1st Haff. 1-4 25.0% 2nd Miami 53 • 21-11 61.5% 2nd Miami 53 • 21-11 zz Player J Morqan Stroman f 40 Shawnice Wilson c Stefanie Voerstrom g Stefanie Voerstrom G Stefanie Voerstrom St | half: 14 half: 4 half: 10 Total FG-FGA 6-9 4-10 | 4-29 48.: 4-7 57.: 0-12 83.: 3-Ptr 1 FG-FGA 0-0 0-0 | 3% Gar 1% Gar 3% Gar FT-FTA 3-6 | ne: 2 ne: 1 ne: 1 | 23 3 23-58 5-11 18-25 | 37 20 39.7% 45.5% 72.0% | 69 | 13 | 16 | 2 | , | Deadb |
| F6 % set staff 9-20 31.0% 2nd 76 % set staff 1-4 25.0% 2nd F7 % is the fit 1-4 25.0% 2nd F7 % is the fit 1-5 % 2nd F7 % is the fit 1-2 % 2nd F7 % is the fit 1-3 % 2nd F7 % is the fit 1-1 % % is | half: 14 half: 4 half: 10 Total FG-FGA 6-9 4-10 | 4-29 48.: 4-7 57.: 0-12 83.: 3-Ptr 1 FG-FGA 0-0 0-0 | 3% Gar 1% Gar 3% Gar FT-FTA 3-6 | ne: 2 ne: 1 ne: 1 | 23-58 5-11 18-25 Dound: | 39.7% 45.5% 72.0% | 69 | 13 | 16 | 2 | , | Deadb |
| 376 % 1st Half 1-4 25.0% 2nd | Total FG-FGA 6-9 4-10 | 4-7 57.: 0-12 83.: 3-Ptr FG-FGA 0-0 0-0 | FT-FTA | Ret | 5-11 18-25 cound: | 45.5% 72.0% | | | | | | ebour |
| 232 Morqan Stroman F | 6-9 4-10 | 0-0 0-0 | 3-6 | Off 3 | | s | | | | | | |
| 232 Moraan Stroman F | 6-9 4-10 | 0-0 0-0 | 3-6 | 3 | | 1 | | | | | 1 | |
| 49 Shawnice Wilson c os Stefanie Veferstrom q 12 Krystal Saunders g 13 Suriya McGuire q ol Caprice Dennis io Michelle Woods 20 Keyona Hayes Maria Brown Team Totals 76 % 1st Half. 11-32 34.4% 2nd 376 % 1st Half. 2-12 16.7% 20 FT % 1st Half. 4-10 40.0% 2nd Diffdisis William L. Smith, Kimberly N. Smi | 4-10 | 0-0 | | | | | TP | | TO | | | |
| 03 Stefanie Yderstrom q 12 Krystal Saunders g 33 Suriya McGuire q 01 Caprice Dennis 10 Michelle Woods 10 Keyona Hayes 10 Maria Brown Team Totals F6 % 1st Half: 11-32 34.4% 2nd 376 % 1st Half: 2-12 16.7% 2nd Ff % 1st Half: 3-14 04.0% 2nd | | | | | 5 | 8 2 | 15 | 1 | 5 | 1 | 3 | 33 |
| 12 | | | | 7 | | 18 2 | 15 | 0 | 7 | 0 | 1 | 34 |
| 33 Suriva McGuire q 10 Caprice Dennis 10 Michelle Woods 10 Michelle Woods 10 Michelle Woods 10 Michelle Moods 10 Michelle Moods 10 Michelle Moods 10 Michelle Michelle Michelle 10 Michelle Michelle Michelle 10 Michelle Michelle 10 Michelle Michelle 10 Michell | 0-7 | 0-5 | 2-2 | 0 | 1 2 | 1 4 | 2 | 2 | | 0 | 2 | 29 |
| 01 Caprice Dennis 10 Michelle Woods 120 Keyona Hayes 120 Keyona Hayes 121 Maria Brown Team Totals FG % 1st Half: 11-32 34.4% 2nd 1FG % 1st Half: 2-12 16.7% 2nd 1FG % 1st Half: 4-10 40.0% 2nd 1FG Michael Swilling L Smith, Kimberly Th | 2-9 | 1-7 | 1-2 | 3 | | | 6 | 1 | 1 | 0 | 0 | 29 |
| 10 Michelle Woods 20 Keyona Hayes 20 Keyona Hayes 50 Maria Brown Team Totals FG % 1st Half: 11-32 34.4% 2nd 3FG % 1st Half: 2-12 16.7% 2nd FT % 1st Half: 4-10 40.0% 2nd Officials: William L Smith, Kimberly Th | 3-11 | 1-2 | 1-2 | 3 | 3 | 6 4 | 8 | 3 | 6 | 0 | 1 | 28 |
| 20 Keyona Hayes 50 Maria Brown Team Totals F0 % 1st Helf: 11-32 34.4% 2nd 3F6 % 1st Helf: 2-12 16.7% 2nd FT % 1st Helf: 10 40.0% 2nd Officials: William L. Smith, Kimberly Th | 1-8 | 0-3 | 0-2 | 4 | 3 | 7 3 | 2 | 1 | 1 | 0 | 2 | |
| Maria Brown Team Totals FG % 1st Helf: 11-32 34.4% 2nd 3FG % 1st Helf: 2-12 16.7% 2nd FT % 1st Helf: 4-10 40.0% 2nd Officials: William L. Smith, Kimberly Th | 0-0 | 0-3 | 0-2 | 0 | 1 | 1 0 | 0 | 0 | 0 | 0 | 0 | 27 |
| Team Totals FG % 1st Half: 11-32 34.4% 2nd 3FG % 1st Half: 2-12 16.7% 2nd FT % 1st Half: 4-10 40.0% 2nd 0fficials: William L. Smith, Kimberly Th | 1-2 | 0-0 | 0-0 | 1 | 2 | 3 2 | 2 | 0 | 1 | 0 | 0 | 1 |
| Totals FG % 1st Half: 11-32 34.4% 2nd 3FG % 1st Half: 2-12 16.7% 2nd FT % 1st Half: 4-10 40.0% 2nd Officials: William L. Smith, Kimberly Th | 1-2 | 0-0 | 0-0 | 4 | 0 | 4 4 | - 4 | U | 1 | U | ۷ | _ ′ |
| FG % 1st Half: 11-32 34.4% 2nd 3FG % 1st Half: 2-12 16.7% 2nd FT % 1st Half: 4-10 40.0% 2nd Officials: William L. Smith, Kimberly Th | 18-60 | 3-19 | 14-26 | 25 | | 3 21 | 53 | 8 | 24 | 2 | | 200 |
| | half: 7 | 7-28 25.0 1-7 14.1 0-16 62.1 |)% Gar 3% Gar | ne: 1 | 18-60 3-19 | 30.0% 15.8% 53.8% | 331 | Ü | | - | | Deadb sebour 7 |
| Technical fouls: Iowa-None. Miami-Non Attendance: 6836 | | evin Dillard | | | | | | | | | | |
| | | | | | | | | | | | | |
| | | otal | | | | Ir | 0 | | 2nd | Fa | | |
| Miami 28 | 42 | 69 | | | Points 10WA | | t T/ | o c | 2nd hance | | ak | Bench 15 |
| ast FG - IOWA 2nd-02:38, UM 2nd-04:18. aroest lead - IOWA by 18 2nd-01:18. UM | 42 | | | | Points IOWA UM | Pai | t T/ | D C | hance | Bre | ak | |

| Official Basketball Box S MIAMI vs Washington | cor | e Ga | me Tota | als Fi | nal : | Statis | ics | | | | | | |
|--|---|--|--|--|---|--|--|--|---|---|---|---|--|
| 03/20/15 11:15 am at (| Carv | er-Hav | keye A | rena - | Iow | a City, | Iow | а | | | | | |
| MIAMI 86 • 20-12, 8-8 | ACC | | | | | | | | | | | | |
| | | Total | 3-Ptr | | Ret | ounds | | | | | | | |
| ## Plaver | | FG-FGA | FG-FGA | FT-FTA | Off | Def Tot | PF | TP | A | TO | Blk | StI | Mir |
| 21 Jassany Williams | f | 0-3 | 0-0 | 0-0 | 3 | 2 5 | | 0 | 0 | 0 | 2 | 0 | 15 |
| na lessica Thomas | a | 6-12 | 1-2 | 6-10 | 0 | 6 6 | 3 | 19 | 1 | 1 | 0 | 1 | 3: |
| 10 Michelle Woods | a | 4-11 | 2-4 | 7-11 | 1 | 3 4 | | 17 | 2 | ô | 0 | 1 | 34 |
| 23 Adrienne Motlev | a | 10-18 | 2-2 | 8-10 | ō | 4 4 | | 30 | 1 | 1 | 0 | 2 | 3 |
| 33 Suriva McGuire | a | 1-3 | 0-0 | 0-0 | 0 | 5 5 | | 2 | 0 | 1 | 0 | 0 | 2 |
| os Nigia Greene | ٠, | 0-3 | 0-2 | 0-0 | 0 | 0 0 | | 0 | 1 | 0 | 0 | 0 | - |
| 15 Necole Sterling | | 4-5 | 2-2 | 1-2 | 0 | 4 4 | | 11 | 3 | 0 | 0 | 0 | 2 |
| 25 Khaila Prather | | 0-1 | 0-0 | 1-4 | 1 | 0 1 | | 1 | 0 | 0 | 0 | 0 | - |
| 30 Erykah Davenport | | 2-5 | 0-0 | 2-3 | 5 | 8 13 | | 6 | 1 | 1 | 1 | 0 | 2 |
| Team | | 2-3 | 0-0 | 2-3 | 2 | 2 4 | | | - | - | - | ۰ | - |
| Totals | | 27-61 | 7-12 | 25-40 | | 34 46 | | 86 | 9 | 4 | 3 | 4 | 20 |
| | | | | | | | | 00 | 9 | 4 | 2 | | |
| FG % 1st Half: 15-32 46.9% | | | -29 41.4 | | | 7-61 4 | | | | | | | Deadt |
| 3FG % 1st Half: 5-8 62.5% | | half: 2 | | | | | 8.3% | | | | | R | lebou 7 |
| FT % 1st Half: 6-8 75.0% | Zno | nair: 19 | -32 59.4 | % Gan | ne: 2 | 5-40 6 | 2.5% | | | | | | , |
| Washington 80 • 23-10 | . 11 | -7 P12 | | | | | | | | | | | |
| | , | Total | 3-Ptr | | Dok | nounds | | | | | | | |
| ## Plaver | | FG-FGA | | I | | | 1 | | ٠. | | Blk | | lмi |
| | | | | | | | | | | | | | |
| | - | | | | | | | TP | | | | | |
| 03 Walton, Talia | f | 6-14 | 2-5 | 3-4 | 0 | 4 4 | 4 | 17 | 1 | 0 | 0 | 0 | 3 |
| 03 Walton, Talia 23 Williams, Aminah | f | 6-14 5-12 | 2-5 0-1 | 3-4 3-5 | 0 | 4 4 5 10 | 4 5 | 17 13 | 1 | 0 | 0 | 0 | 3 |
| 03 Walton, Talia 23 Williams, Aminah 10 Plum, Kelsey | f g | 6-14 5-12 5-14 | 2-5 0-1 3-7 | 3-4 3-5 4-4 | 0 5 1 | 4 4 5 10 3 4 | 4 5 4 | 17 13 17 | 1 1 3 | 0 1 1 | 0 | 0 | 3 3 40 |
| 03 Walton, Talia 23 Williams, Aminah 10 Plum, Kelsey 21 Ruiz, Brianna | f g g | 6-14 5-12 5-14 1-3 | 2-5 0-1 3-7 0-2 | 3-4 3-5 4-4 0-0 | 0 5 1 | 4 4 5 10 3 4 2 2 | 4 5 4 2 | 17 13 17 2 | 1 1 3 0 | 0 1 1 | 0 0 0 | 0 1 0 | 3 40 1 |
| 03 Walton, Talia 23 Williams, Aminah 10 Plum, Kelsey 21 Ruiz, Brianna 32 Davis, Jazmine | f g | 6-14 5-12 5-14 1-3 5-16 | 2-5 0-1 3-7 0-2 2-9 | 3-4 3-5 4-4 0-0 4-6 | 0 5 1 0 | 4 4 5 10 3 4 2 2 3 4 | 4 5 4 2 4 | 17 13 17 2 16 | 1 1 3 0 8 | 0 1 1 1 2 | 0 0 0 | 0 1 0 0 | 3 40 1 |
| 03 Walton, Talia 23 Williams, Aminah 10 Plum, Kelsey 21 Ruiz, Brianna 32 Davis, Jazmine 00 Oshahor, Chantel | f g g | 6-14 5-12 5-14 1-3 5-16 5-9 | 2-5 0-1 3-7 0-2 2-9 3-5 | 3-4 3-5 4-4 0-0 4-6 0-0 | 0 5 1 0 1 | 4 4 5 10 3 4 2 2 3 4 4 5 | 4 5 4 2 4 | 17 13 17 2 16 13 | 1 3 0 8 4 | 0 1 1 1 2 | 0 0 0 0 0 | 0 0 1 0 0 | 3: 40 1: 4: 2: |
| 03 Walton, Talia 23 Williams, Aminah 10 Plum, Kelsey 21 Ruiz, Brianna 32 Davis, Jazmine 0 Oshahor, Chantel 13 Collier, Katie | f g g | 6-14 5-12 5-14 1-3 5-16 5-9 1-1 | 2-5 0-1 3-7 0-2 2-9 3-5 0-0 | 3-4 3-5 4-4 0-0 4-6 0-0 0-0 | 0 5 1 0 1 1 | 4 4 5 10 3 4 2 2 3 4 4 5 2 3 | 4 5 4 2 4 1 | 17 13 17 2 16 13 2 | 1 1 3 0 8 4 0 | 0 1 1 1 2 1 0 | 0 0 0 0 0 0 | 0 0 1 0 0 1 | 3 40 1 4 2 |
| 33 Walton, Talia 23 Williams, Aminah 10 Plum, Kelsey 21 Ruiz, Brianna 32 Davis, Jazmine 00 Oshahor, Chantel 13 Collier, Katie 15 Lark, Khalia | f g g | 6-14 5-12 5-14 1-3 5-16 5-9 1-1 0-0 | 2-5 0-1 3-7 0-2 2-9 3-5 0-0 0-0 | 3-4 3-5 4-4 0-0 4-6 0-0 0-0 0-0 | 0 5 1 0 1 1 1 | 4 4 5 10 3 4 4 5 2 3 4 5 0 0 0 0 | 4 5 4 2 4 1 2 | 17 13 17 2 16 13 2 0 | 1 3 0 8 4 0 | 0 1 1 1 2 1 0 0 | 0 0 0 0 0 0 1 | 0 0 1 0 0 1 0 | 3 40 1! 40 20 |
| 33 Walton, Talia 23 Williams, Aminah Plum, Kelsey 21 Ruiz, Brianna 23 Davis, Jazmine 0 Oshahor, Chantel 13 Collier, Katie 15 Lark, Khalia 24 Atchley, Alexus | f g g | 6-14 5-12 5-14 1-3 5-16 5-9 1-1 | 2-5 0-1 3-7 0-2 2-9 3-5 0-0 | 3-4 3-5 4-4 0-0 4-6 0-0 0-0 | 0 5 1 0 1 1 1 0 0 | 4 4 5 10 3 4 4 5 2 3 0 0 0 0 0 | 4 5 4 2 4 1 2 1 0 | 17 13 17 2 16 13 2 | 1 1 3 0 8 4 0 | 0 1 1 1 2 1 0 | 0 0 0 0 0 0 | 0 0 1 0 0 1 | 3 40 1! 40 20 |
| 33 Walton, Talia 34 Williams, Aminah Plum, Kelsey 21 Ruiz, Brianna 20 Davis, Jazmine 30 Oshahor, Chantel 31 Collier, Katie 32 Atchley, Alexus Team 32 Team | f g g | 6-14 5-12 5-14 1-3 5-16 5-9 1-1 0-0 0-0 | 2-5 0-1 3-7 0-2 2-9 3-5 0-0 0-0 | 3-4 3-5 4-4 0-0 4-6 0-0 0-0 0-0 | 0 5 1 0 1 1 1 0 0 | 4 4 5 10 3 4 4 5 2 3 4 5 2 0 0 0 0 7 8 | 4 5 4 2 4 1 2 1 0 | 17 13 17 2 16 13 2 0 | 1 1 3 0 8 4 0 0 | 0 1 1 1 2 1 0 0 | 0 0 0 0 0 1 0 0 | 0 0 1 0 0 1 0 0 | 3: 40 1: 4: 2: 0- 0- |
| 33 Walton, Talia 34 Williams, Aminah Plum, Kelsey 25 Ruiz, Brianna 35 Davis, Jazmine Oshahor, Chantel 36 Collier, Katie 51 Lark, Khalia 27 Atchley, Alexus | f g g | 6-14 5-12 5-14 1-3 5-16 5-9 1-1 0-0 | 2-5 0-1 3-7 0-2 2-9 3-5 0-0 0-0 | 3-4 3-5 4-4 0-0 4-6 0-0 0-0 0-0 | 0 5 1 0 1 1 1 0 0 | 4 4 5 10 3 4 4 5 2 3 0 0 0 0 0 | 4 5 4 2 4 1 2 1 0 | 17 13 17 2 16 13 2 0 | 1 1 3 0 8 4 0 0 | 0 1 1 1 2 1 0 0 | 0 0 0 0 0 0 1 | 0 0 1 0 0 1 0 | 3 40 1 4 2 0- |
| 03 Walton, Talia 23 Williams, Aminah Delum, Kelsey 21 Ruiz, Brianna 22 Davis, Jazmine 00 Oshahor, Chantel 13 Collier, Katie 14 Lark, Khalia 22 Atchley, Alexus Team Totals | f g g | 6-14 5-12 5-14 1-3 5-16 5-9 1-1 0-0 0-0 | 2-5 0-1 3-7 0-2 2-9 3-5 0-0 0-0 10-29 | 3-4 3-5 4-4 0-0 4-6 0-0 0-0 0-0 0-0 | 0 5 1 0 1 1 1 0 0 1 | 4 4 5 10 3 4 4 5 2 3 4 4 5 2 3 0 0 0 0 7 8 30 40 | 4 5 4 2 4 1 2 1 0 | 17 13 17 2 16 13 2 0 | 1 1 3 0 8 4 0 0 | 0 1 1 1 2 1 0 0 | 0 0 0 0 0 1 0 0 | 0 0 1 0 0 1 0 0 | 3 3 40 1 4 2 0 |
| 03 Walton, Talia 22 Williams, Aminah 10 Plum, Kelsey 21 Ruiz, Brianna 22 Davis, Jazmine 00 Oshahor, Chantel 15 Lark, Khalia 22 Atchley, Alexus Team Totals FG % 1st Half: 13-39 33.3% | f g g g | 6-14 5-12 5-14 1-3 5-16 5-9 1-1 0-0 0-0 28-69 | 2-5 0-1 3-7 0-2 2-9 3-5 0-0 0-0 | 3-4 3-5 4-4 0-0 4-6 0-0 0-0 0-0 0-0 14-19 | 0 5 1 0 1 1 1 0 0 1 10 | 4 4 5 10 3 4 4 5 2 3 4 4 5 2 3 0 0 0 0 7 8 30 40 8 69 4 | 4 5 4 2 4 1 2 1 0 | 17 13 17 2 16 13 2 0 | 1 1 3 0 8 4 0 0 | 0 1 1 1 2 1 0 0 | 0 0 0 0 0 1 0 0 | 0 0 1 0 0 1 0 0 | 3 3 40 1 4 2 0 0 |
| 01 Walton, Talia 22 Williams, Aminah 10 Plum, Kelsey 12 Davis, Jacon 12 Davis, Jacon 13 Collier, Katie 15 Lark, Khalia 12 Atchley, Alexus 16 Total 17 Total 18 Total | f g g g g | 6-14 5-12 5-14 1-3 5-16 5-9 1-1 0-0 0-0 28-69 | 2-5 0-1 3-7 0-2 2-9 3-5 0-0 0-0 0-0 | 3-4 3-5 4-4 0+0 4-6 0-0 0-0 0-0 0-0 14-19 | 0 5 1 0 1 1 1 0 0 1 10 ne: 2 | 4 4 5 10 3 4 4 5 2 3 4 4 5 2 3 0 0 0 0 7 8 30 40 8 69 4 | 4 5 4 2 4 1 2 1 0 | 17 13 17 2 16 13 2 0 | 1 1 3 0 8 4 0 0 | 0 1 1 1 2 1 0 0 | 0 0 0 0 0 1 0 0 | 0 0 1 0 0 1 0 0 | 3 3 40 1 4 2 0 |
| 03 Walton, Talia 23 Williams, Aminah 24 Pilum, Kelsey 24 Ruiz, Brianna 25 Davis, Jazmine 26 Oshahor, Chantel 26 Coller, Katie 25 Lark, Khalia 27 Atchley, Alexus Team Totals 26 G % 1st Half: 13-39 33.3% 376 % 1st Half: 13-36 27.8% 27 8 5st Half: 2-2 200.0 | f g g g g | 6-14 5-12 5-14 1-3 5-16 5-9 1-1 0-0 0-0 28-69 1 half: 15 1 half: 5 | 2-5 0-1 3-7 0-2 2-9 3-5 0-0 0-0 0-0 10-29 1-30 50.0 11 45.5 1-17 70.6 | 3-4 3-5 4-4 0-0 4-6 0-0 0-0 0-0 0-0 14-19 0% Gar 5% Gar 5% Gar | 0 5 1 0 1 1 1 0 0 1 10 ne: 2 | 4 4 4 5 10 3 4 4 5 2 3 4 4 5 2 3 3 0 0 0 0 7 8 3 3 0 4 0 0 0 0 0 0 0 0 0 0 0 0 0 0 0 0 | 4 5 4 2 4 1 2 1 0 | 17 13 17 2 16 13 2 0 | 1 1 3 0 8 4 0 0 | 0 1 1 1 2 1 0 0 | 0 0 0 0 0 1 0 0 | 0 0 1 0 0 1 0 0 | 3 3 40 1 4 2 0 0 |
| 03 Walton, Talia 22 Williams, Aminah 10 Plum, Kelsey 22 Ruiz, Brianna 12 Davis, Jazmine 10 Oshahor, Chantel 11 Collier, Katie 11 Collier, Katie 12 Calter, Katie 12 Calter, Katie 13 Calter, Katie 14 Calter, Alexus Team Totals 16 % 1st Half: 13-39 33.3% 17 % 1st Half: 2-2 100.0 17 Ff % 1st Half: 2-2 100.0 17 Gridais: Charles Gooralez, Luis | f g g g g | 6-14 5-12 5-14 1-3 5-16 5-9 1-1 0-0 0-0 28-69 4 half: 15 5 half: 5 6 half: 12 alez, Gera | 2-5 0-1 3-7 0-2 2-9 3-5 0-0 0-0 0-0 10-29 i-30 50.0 11 45.5 i-17 70.6 | 3-4 3-5 4-4 0-0 4-6 0-0 0-0 0-0 0-0 14-19 0% Gar 5% Gar 5% Gar | 0 5 1 0 1 1 1 0 0 1 10 ne: 2 | 4 4 4 5 10 3 4 4 5 2 3 4 4 5 2 3 3 0 0 0 0 7 8 3 3 0 4 0 0 0 0 0 0 0 0 0 0 0 0 0 0 0 0 | 4 5 4 2 4 1 2 1 0 | 17 13 17 2 16 13 2 0 | 1 1 3 0 8 4 0 0 | 0 1 1 1 2 1 0 0 | 0 0 0 0 0 1 0 0 | 0 0 1 0 0 1 0 0 | 3 3 40 1 4 2 0 0 |
| ou Walton, Talia 22 Williams, Aminah 10 Plum, Kelsey 22 Ruiz, Brianna 13 Davis, Jazmine 30 Oshahor, Chantel 13 Collier, Katie 13 Collier, Katie 13 Collier, Katie 13 Collier, Katie 13 Caller, Katie 14 Caller, Katie 15 Caller, Katie 16 Santa Half: 13-39 33 3% 16 Sa Lat Half: 13-39 33 3% 17 Sa Sa Lat Half: 5-18 27 2% 10 Officials: Charles Goozaler, List 12 Carchinal Gloss: MiMM-None, M. | f g g g g | 6-14 5-12 5-14 1-3 5-16 5-9 1-1 0-0 0-0 28-69 4 half: 15 5 half: 5 6 half: 12 alez, Gera | 2-5 0-1 3-7 0-2 2-9 3-5 0-0 0-0 0-0 10-29 i-30 50.0 11 45.5 i-17 70.6 | 3-4 3-5 4-4 0-0 4-6 0-0 0-0 0-0 0-0 14-19 0% Gar 5% Gar 5% Gar | 0 5 1 0 1 1 1 0 0 1 10 ne: 2 | 4 4 4 5 10 3 4 4 5 2 3 4 4 5 2 3 3 0 0 0 0 7 8 3 3 0 4 0 0 0 0 0 0 0 0 0 0 0 0 0 0 0 0 | 4 5 4 2 4 1 2 1 0 | 17 13 17 2 16 13 2 0 | 1 1 3 0 8 4 0 0 | 0 1 1 1 2 1 0 0 | 0 0 0 0 0 1 0 0 | 0 0 1 0 0 1 0 0 | 3 340 1! 44 20 0- 0- |
| 03 Walton, Telia 03 Walton, Telia 04 Williams, Aminah 10 Plum, Kelsey 12 Ruiz, Brianna 12 Davis, Jazmine 10 Oshahor, Chardel 13 Colley, Kathe 13 Colley, Kathe 13 Colley, Kathe 17 Colley, Kathe 17 Colley, Kathe 18 Colley, Kathe 18 Colley, Kathe 19 Colley, Kathe | g g g g g | 6-14 5-12 5-14 1-3 5-16 5-9 1-1 0-0 0-0 28-69 4 half: 15 5 half: 5 6 half: 12 alez, Gera | 2-5 0-1 3-7 0-2 2-9 3-5 0-0 0-0 0-0 10-29 i-30 50.0 11 45.5 i-17 70.6 | 3-4 3-5 4-4 0-0 4-6 0-0 0-0 0-0 0-0 14-19 0% Gar 5% Gar 5% Gar | 0 5 1 0 1 1 1 0 0 1 10 ne: 2 | 4 4 4 5 10 3 4 4 5 2 3 4 4 5 2 3 3 0 0 0 0 7 8 3 3 0 4 0 0 0 0 0 0 0 0 0 0 0 0 0 0 0 0 | 4 5 4 2 4 1 2 1 0 | 17 13 17 2 16 13 2 0 | 1 1 3 0 8 4 0 0 | 0 1 1 1 2 1 0 0 | 0 0 0 0 0 1 0 0 | 0 0 1 0 0 1 0 0 | 3 340 1! 44 20 0- 0- |
| co Walton, Telia zo Williams, Aminah D Plum, Kelsey Z Ruiz, Brianna 22 Davis, Jazmine O Shahor, Chardel 13 Coller, Katie Totals Totals | g g g g g | 6-14 5-12 5-14 1-3 5-16 5-9 1-1 0-0 0-0 28-69 4 half: 15 5 half: 5 6 half: 12 alez, Gera | 2-5 0-1 3-7 0-2 2-9 3-5 0-0 0-0 0-0 10-29 i-30 50.0 11 45.5 i-17 70.6 | 3-4 3-5 4-4 0-0 4-6 0-0 0-0 0-0 0-0 14-19 0% Gar 5% Gar 5% Gar | 0 5 1 0 1 1 1 0 0 1 10 ne: 2 | 4 4 4 5 10 3 4 4 5 2 3 4 4 5 2 3 3 0 0 0 0 7 8 3 3 0 4 0 0 0 0 0 0 0 0 0 0 0 0 0 0 0 0 | 4 5 4 2 4 1 2 1 0 | 17 13 17 2 16 13 2 0 | 1 1 3 0 8 4 0 0 | 0 1 1 1 2 1 0 0 | 0 0 0 0 0 1 0 0 | 0 0 1 0 0 1 0 0 | 3 340 1! 44 20 0- 0- |
| co Walton, Telia zo Williams, Aminah D Plum, Kelsey Ze Ruiz, Brianna D Plum, Kelsey Ze Ruiz, Brianna D Plum, Kelsey D Shahor, Chardel Lo Coller, Katie Lark, Khalie Jack, Khal | f g g g g g 2nd | 6-14 5-12 5-14 1-3 5-16 5-9 1-1 0-0 0-0 28-69 1 half: 15 1 half: 5 1 half: 12 alez, Geragton-None | 2-5 0-1 3-7 0-2 2-9 3-5 0-0 0-0 10-29 1-30 50.6 11 45.5 1-17 70.6 | 3-4 3-5 4-4 0-0 4-6 0-0 0-0 0-0 0-0 14-19 0% Gar 5% Gar 5% Gar | 0 5 1 0 1 1 1 0 0 1 10 ne: 2 | 4 4 4 5 10 3 4 4 5 2 3 4 4 5 2 3 3 0 0 0 0 7 8 3 3 0 4 0 0 0 0 0 0 0 0 0 0 0 0 0 0 0 0 | 4 5 4 2 4 1 1 2 1 0 0 .6% 4 .5% 3.7% | 17 13 17 2 16 13 2 0 0 | 1 1 3 0 8 4 0 0 0 | 0 1 1 1 2 1 0 0 0 | 0 0 0 0 0 0 1 0 0 0 | 0 0 1 0 0 0 0 0 0 | 3 340 1! 44 20 0- 0- |
| ou Walton, Talia 22 Williams, Aminah 10 Plum, Kelsey 22 Ruiz, Brianna 22 Davis, Jazmine 23 Davis, Jazmine 24 Davis, Jazmine 25 Davis, Jazmine 26 Dathero, Chantel 25 Lark, Khalia 25 Lark, Khalia 26 Atchley, Alexus Team Totals 26 Nat Half: 13-39 33.3% 276 % 1st Half: 13-27.2% 276 % 1st Half: 2-2 100.0 Condicis: Charlet Gonzaler, Luis Attendance: 4791 Attendance: | g g g g g g g g g g g g g g g g g g g | 6-14 5-12 5-14 1-3 5-16 5-9 1-1 0-0 0-0 28-69 I half: 15 I half: 5 I half: 1 I half: 1 | 2-5 0-1 3-7 0-2 2-9 3-5 0-0 0-0 0-0 10-29 :-30 50.6 11 45.5 :-17 70.6 | 3-4 3-5 4-4 0-0 4-6 0-0 0-0 0-0 0-0 14-19 0% Gar 5% Gar 5% Gar | 0 5 1 0 1 1 1 0 0 1 10 ne: 2 | 4 4 4 5 10 3 4 4 5 10 0 0 0 0 7 8 30 40 8 8 6 9 4 3 4 - 19 7 | 4 5 4 2 4 1 1 2 1 0 0 23 0.6% 4.5% 3.7% | 17 13 17 2 16 13 2 0 0 | 1 1 3 0 8 4 0 0 0 | 0 1 1 1 2 1 0 0 0 | 0 0 0 0 0 0 1 0 0 0 | 0 0 1 0 0 0 0 0 | 3 3 40 1! 4! 20 0- 0- 200 |
| OJ Walton, Talia OJ Walton, Talia Walton, Talia OJ Plum, Kelsey Ruiz, Brianna Ruiz, Brianna OJ Shahor, Chartel OJ Collier, Katie OJ Collier, Shahor, OJ Collier, Shahor, Officials: Chartel Ojonzier, Luis Officials: Chartel Ojonzier, Luis OJ Collier, OJ Collier, OJ Collier, OJ Collier, Shahor, OJ Collier, OJ | g g g g g g g g g g g g g g g g g g g | 6-14 5-12 5-14 1-3 5-16 5-9 1-1 0-0 0-0 28-69 4 half: 15 6 half: 15 6 half: 15 6 half: 12 8 half: 15 9 half: 15 | 2-5 0-1 3-7 0-2 2-9 3-5 0-0 0-0 0-0 10-29 i-30 50.0 11 45.5 i-17 70.6 iddine Smi | 3-4 3-5 4-4 0-0 4-6 0-0 0-0 0-0 0-0 14-19 0% Gar 5% Gar 5% Gar | 0 5 1 0 1 1 1 0 0 1 10 ne: 2 | 4 4 4 5 10 3 4 4 5 10 0 0 0 0 0 0 0 0 0 0 0 0 0 0 0 0 0 | 4 5 4 2 4 1 1 2 1 0 0 23 23 23 7% | 17 13 17 2 16 13 2 0 0 | 1 1 3 0 8 4 0 0 0 0 | 0 1 1 1 1 2 1 0 0 0 0 | 0 0 0 0 0 0 0 0 0 0 0 | 0 0 1 0 0 0 0 0 0 | 3.340 400 114 4120 0-0-200 200 200 200 200 200 200 200 2 |
| OJ Walton, Talia OJ Walton, Talia Walton, Talia OJ Plum, Kelsey Ruiz, Brianna Ruiz, Brianna OJ Shahor, Chartel OJ Collier, Katie OJ Collier, Shahor, OJ Collier, Shahor, Officials: Chartel Ojonzier, Luis Officials: Chartel Ojonzier, Luis OJ Collier, OJ Collier, OJ Collier, OJ Collier, Shahor, OJ Collier, OJ | g g g g g g g g g g g g g g g g g g g | 6-14 5-12 5-14 1-3 5-16 5-9 1-1 0-0 0-0 28-69 4 half: 15 6 half: 15 6 half: 15 6 half: 12 8 half: 15 9 half: 15 | 2-5 0-1 3-7 0-2 2-9 3-5 0-0 0-0 0-0 10-29 :-30 50.6 11 45.5 :-17 70.6 | 3-4 3-5 4-4 0-0 4-6 0-0 0-0 0-0 0-0 14-19 0% Gar 5% Gar 5% Gar | 0 5 1 0 1 1 1 0 0 1 10 ne: 2 | 4 4 4 5 10 3 4 4 5 2 3 4 4 5 2 3 3 0 0 0 0 7 8 3 0 4 0 0 0 8 6 9 4 0 - 29 3 4 - 19 7 | 4 5 4 2 4 1 2 1 0 23 0.6% 4.5% 3.7% | 17 13 17 2 16 13 2 0 0 | 1 1 3 0 8 4 0 0 0 0 | 0 1 1 1 1 2 1 0 0 0 0 | 0 0 0 0 0 0 1 0 0 0 | 0 0 1 0 0 0 0 0 0 | 3 3 40 1! 4! 20 0- 200 Deadt tebour 2 |
| 93 Walton, Talia 94 Williams, Aminah 10 Plum, Kelsey 25 Williams, Aminah 10 Plum, Kelsey 12 Ruiz, Brianna 12 Davis, Jazmina 12 Davis, Jazmina 12 Davis, Jazmina 13 Davis, Jazmina 14 Collier, Kate 15 Lark, Khalia 15 Lark, Khalia 15 Lark, Khalia 16 Lark, Khalia 16 Lark, Khalia 17 Totals 16 Williams, Jazminah 17 Totals | g g g g g g g g g g g g g g g g g g g | 6-14 5-12 5-14 1-3 5-16 5-9 1-1 0-0 0-0 28-69 3 half: 15 3 half: 5 5 half: 12 45 half: 445 47 8 | 2-5 0-1 3-7 0-2 2-9 3-5 0-0 0-0 0-0 10-29 i-30 50.0 11 45.5 i-17 70.6 iddine Smi | 3-4 3-5 4-4 0-0 4-6 0-0 0-0 0-0 0-0 14-19 0% Gar 5% Gar 5% Gar | 0 5 1 0 1 1 1 0 0 1 10 ne: 2 | 4 4 4 5 10 3 4 4 5 10 0 0 0 0 0 0 0 0 0 0 0 0 0 0 0 0 0 | 4 5 4 2 4 1 1 2 1 0 0.6% 4.5% 3.7% | 17 13 17 2 16 13 2 0 0 80 | 1 1 3 0 8 4 0 0 0 | 0 1 1 1 2 1 0 0 0 0 | 0 0 0 0 0 0 1 0 0 0 | 0 0 1 0 0 0 0 0 0 | 3: 38 40 19 40 26 (0+ 0+ 200 Deadth 2 |
| 20 Walton, Talia 20 Williams, Ammah 10 Plum, Kelsey 20 Williams, Samhah 20 Plum, Kelsey 21 Ruiz, Brianna 22 Ruiz, Brianna 20 Oshahor, Chantel 20 Oshahor, Chantel 20 Collier, Katie 21 Lork, Khalia 21 Atchley, Alexus Team 70 Collier 70 Samhar 12-39 32-3% 376 W. six Harif 1-3-39 23-3% 376 W. six Harif 1-3-39 32-3% 377 W. six Harif 1-3-39 | g g g g g g g g g g g g g g g g g g g | 6-14 5-12 5-14 1-3 5-16 5-9 1-1 0-0 0-0 28-69 3 half: 15 3 half: 15 3 half: 25 47 47 47 | 2-5 0-1 3-7 0-2 2-9 3-5 0-0 0-0 0-0 10-29 i-30 50.0 11 45.5 i-17 70.6 isldine Smi | 3-4 3-5 4-4 0-0 4-6 0-0 0-0 0-0 0-0 14-19 0% Gar 5% Gar 5% Gar | 0 5 1 0 1 1 1 0 0 1 10 ne: 2 | 4 4 4 5 10 3 4 4 5 10 0 0 0 0 0 0 0 0 0 0 0 0 0 0 0 0 0 | 4 5 4 2 4 1 1 2 1 0 23 0.6% 4.5% 5 4.5% 6 5 7 8 8 8 8 8 8 8 8 8 8 8 8 8 8 8 8 8 8 | 17 13 17 2 16 13 2 0 0 | 1 1 3 0 8 4 0 0 0 17 | 0 1 1 1 2 1 0 0 0 0 6 | 0 0 0 0 0 0 1 0 0 0 | 0 0 1 0 0 0 0 0 0 0 0 0 0 0 0 0 0 0 0 0 | 3 3 4(1 4 2 0 0 0 20 Dead 2 |

| MIAMI vs #18/15 Iowa 03/22/15 11:10 AM at Carv | | ne Tota keye A | | | | | | | | | | | |
|--|----------------------------------|---------------------|--------|-----------------------|---------------------|-----|-------|----|-----|-------|-----|------|-----------------------|
| MIAMI 70 • 20-13, 8-8 ACC | | | | | | | | | | | | | |
| | Total | 3-Ptr | | Reb | oun | ds | | | | | | | |
| ## Player | FG-FGA | FG-FGA | FT-FTA | Off | Def | Tot | PF | TP | Α | TO | Blk | Sti | Min |
| 15 Necole Sterling f | 6-11 | 1-1 | 2-3 | 2 | 5 | 7 | 3 | 15 | 3 | 2 | 0 | 2 | 31 |
| 21 Jassany Williams f | 2-4 | 0-0 | 2-2 | 1 | 4 | 5 | 4 | 6 | 0 | 3 | 2 | 0 | 19 |
| 03 Jessica Thomas q | 8-22 | 3-11 | 1-1 | 0 | 1 | 1 | 2 | 20 | 3 | 1 | 0 | 1 | 37 |
| 10 Michelle Woods q | 3-10 | 0-2 | 0-0 | 1 | 1 | 2 | 5 | 6 | 3 | 1 | 0 | 3 | 34 |
| 23 Adrienne Motley q | 8-16 | 0-2 | 2-3 | 1 | 1 | 2 | 4 | 18 | 1 | 3 | 0 | 2 | 32 |
| os Nigia Greene | 1-3 | 1-3 | 0-0 | 0 | 2 | 2 | 0 | 3 | 0 | 1 | 0 | 0 | 11 |
| 25 Khaila Prather | 1-2 | 0-0 | 0-0 | 2 | 1 | 3 | 1 | 2 | 0 | 0 | 0 | 0 | 8 |
| 30 Erykah Davenport | 0-2 | 0-0 | 0-0 | 1 | 2 | 3 | 3 | 0 | 0 | 2 | 1 | 0 | 13 |
| 33 Suriya McGuire | 0-3 | 0-2 | 0-2 | 1 | 1 | 2 | 2 | 0 | 0 | 0 | 0 | 0 | 15 |
| Team | | | | 5 | 3 | 8 | | | | 1 | | | |
| Totals | 29-73 | 5-21 | 7-11 | 14 | 21 | 35 | 24 | 70 | 10 | 14 | 3 | 8 | 200 |
| 3FG % 1st Half: 2-11 18.2% 2nd | | -10 30.0 -9 66.7 | 1% Gan | ne: 2 ne: : | 5-21 | 23 | .8% | | | | | | Deadba ebouni 2 |
| #10/13 10Wa 00 • 20-7, 14 | Total | 3-Ptr | | Pol | nun | de | | | | | | | |
| ## Player | | FG-FGA | CT.CTA | | | | PF | TP | ٨ | то | DII | Stil | Min |
| 51 Doolittle, Bethany C | 8-16 | 0-0 | 6-6 | 6 | 5 | 11 | 3 | 22 | 1 | 1 | 3 | 2 | 34 |
| 02 Disterhoft, Ally q | 4-7 | 1-1 | 6-10 | 1 | 3 | 4 | 0 | 15 | 2 | 2 | 0 | 2 | 36 |
| 15 Jennings, Whitney q | 4-9 | 0-1 | 3-3 | 1 | 1 | 2 | 3 | 11 | 3 | 2 | 0 | 0 | 34 |
| 21 Dixon, Melissa q | 3-5 | 2-3 | 4-4 | 0 | 5 | 5 | 4 | 12 | 1 | 0 | 0 | 0 | 31 |
| 22 Logic, Samantha q | 4-11 | 0-2 | 4-9 | 0 | 5 | 5 | 0 | 12 | 7 | 7 | 0 | 1 | 38 |
| 01 Kastanek, Alexa | 1-2 | 0-0 | 0-0 | 0 | 4 | 4 | 1 | 2 | 2 | 0 | 0 | 1 | 8 |
| 04 Coley, Chase | 3-4 | 0-0 | 0-0 | 0 | 1 | 1 | Ô | 6 | ĩ | 0 | 0 | Ô | 5 |
| 25 Peschel, Kali | 3-3 | 2-2 | 0-1 | 2 | 3 | 5 | 3 | 8 | 0 | 1 | 0 | 0 | 14 |
| Team | | | | 2 | 5 | 7 | _ | | _ | 1 | _ | _ | |
| Totals | 30-57 | 5-9 | 23-33 | 12 | 32 | 44 | 14 | 88 | 17 | 14 | 3 | 6 | 200 |
| | | -5 60.0 | 1% Gan | ne: 3 ne: ne: 2 | 5-9 | 55 | .6% | | | | | | Deadba ebouni 4 |
| FT % 1st Half: 12-12 100.0 2nd | | | | | | | | | | | | | |
| | Iowa-Nor | | | | | | | | | | | | |
| FT % 1st Half: 12-12 100.0 2nc Officials: Charles Gonzalez, Gina Cros Technical fouls: MIAMI-None. #18/15 Attendance: 7220 Fouled Out: #10 UM 1:52 2nd CNGAT Tournament Second Round garr Score by periods 1st | Iowa-Nor ne 2nd To | otal | | | | | In | Of | | 2nd | Fa | | |
| FT % 1st Half: 12-12 100.0 2nc Officials: Charles Gonzalez, Gina Carchical fouls: MIAMI-None. #18/15 Attendance: 7220 Fouled Out: #10 UM 1:52 2nd NCAA Tournament Second Round gar Score by periods 1st MIAMI 31. | Iowa-Nor ne 2nd To 39 7 | otal 70 | | | Point | s | Paint | T/ | 0 0 | hance | Bro | ak | Bench |
| FT % 1st Half: 12-12 100.0 2nc Officials: Charles Gonzalez, Gina Cros Technical fouls: MIAMI-None. #18/15 Attendance: 7220 Fouled Out: #10 UM 1:52 2nd CAA Tournament Second Round garr Score by periods [1st] | Iowa-Nor ne 2nd To 39 7 | otal | | | Point UM 10W/ | _ | | | 0 0 | | | ak | Bench 5 16 |



| | UN | Total | 3-Ptr | | | noun | | | | | | | | |
|--|-------------------------------------|--|---|---|-----------------------------|---|--|--|-------------------------|-----------------------|----------------------------------|-----------------------|----------------------------|---|
| | | | | FT-FTA | | | | | | ٠. | | | | |
| ## Player | | | | | | | | | TP | | TO | | | |
| 32 Rosemarie Julien | f | 4-7 | 2-5 | 0-0 | 1 | 4 | 5 | 5 | 10 | 0 | 2 | 0 | 0 | 28 16 |
| 42 Tytionia Adderly 11 Frica Nelson | f | 2-3 | | | 1 | 0 | 5 | 3 | 2 | 0 | 0 | 0 | 1 | |
| 11 Erica Nelson 13 Jordin Alexander | 9 | 1-6 5-12 | 0-4 | 1-2 | 1 | 4 | 5 | 4 | 11 | 5 | 4 | 0 | 1 | 18 36 |
| | g | | | | 0 | | 3 | | | | | | | |
| 24 Taylor Gradinjan | q | 3-12 2-4 | 3-11 | 0-0 | 0 | 0 | 0 | 2 | 9 | 2 | 0 | 0 | 1 | 37 17 |
| 01 Jessica Cattani | | 3-6 | 3-6 | 0-0 | | 0 | 0 | 0 | 9 | 1 | 0 | 1 | 0 | |
| 20 Haley Laughter | | | | | 0 | 0 | 0 | 0 | | 0 | 0 | 0 | 0 | 20 |
| 21 Mikala McGhee 22 China Dow | | 0-0 4-14 | 0-0 | 0-0 2-4 | 1 | 3 | 4 | 2 | 10 | 3 | 2 | 0 | 1 | 25 25 |
| | | 4-14 | 0-5 | 2-4 | | | | 2 | 10 | 3 | | 0 | 1 | 25 |
| Team | | 24.64 | 0.24 | 3.6 | 3 | 0 | 3 | 24 | | | 1 | _ | _ | 200 |
| Totals | | 24-64 | 9-34 | 3-6 | 9 | 17 | 26 | 21 | 60 | 14 | 12 | 1 | 6 | 200 |
| FT % 1st Half: 0-0 0.0% #16/16 Miami 62 • 24-8 | | 0-6 AC | |)% Gan | | 3-6 | | .0% | | | | | | 4,2 |
| | | Total | 3-Ptr | | | oun | | | | | | | | |
| ## Player | | FG-FGA | FG-FGA | FT-FTA | Off | Def | Tot | PF | TP | A | TO | Blk | Stl | Min |
| oo Keyanna Harris | f | 1-5 | 0-3 | 2-2 | 0 | 3 | 3 | 1 | 4 | 1 | 3 | 2 | 2 | 29 |
| 20 Keyona Hayes | f | 7-11 | 0-2 | 2-2 | 3 | 7 | 10 | 3 | 16 | 0 | 2 | 1 | 0 | 34 |
| 30 Erykah Davenport | f | 1-1 | 0-0 | 2-2 | 2 | 6 | 8 | 2 | 4 | 0 | 2 | 0 | 2 | 19 |
| | a | 3-11 | 0-2 | 3-4 | 0 | 2 | 2 | 0 | 9 | 2 | 3 | 0 | 0 | 37 |
| 03 Jessica Thomas | | | | | | | | | | | | | | 23 |
| 23 Adrienne Motley | q | 1-6 | 0-2 | 2-2 | 0 | 2 | 2 | 5 | 4 | 1 | 1 | 0 | 0 | |
| 23 Adrienne Motley 01 Laura Cornelius | q | 3-8 | 1-5 | 0-0 | 1 | 6 | 7 | 1 | 7 | 2 | 4 | 0 | 2 | 28 |
| 23 Adrienne Motley 01 Laura Cornelius 04 Shaneese Bailey | q | 3-8 1-2 | 1-5 0-0 | 0-0 2-2 | 1 | 6 | 7 | 1 | 7 | 2 | 4 | 0 | 2 | 28 |
| 23 Adrienne Motley 01 Laura Cornelius 04 Shaneese Bailey 12 Sarah Mortensen | q | 3-8 1-2 0-0 | 1-5 0-0 0-0 | 0-0 2-2 0-0 | 0 0 | 6 | 7 1 0 | 1 1 0 | 7 4 0 | 1 0 | 1 0 | 0 | 0 | 28 8 2 |
| 23 Adrienne Motley 10 Laura Cornelius 10 Shaneese Bailey 12 Sarah Mortensen 21 Emese Hof | q | 3-8 1-2 | 1-5 0-0 | 0-0 2-2 | 1 0 0 4 | 6 1 0 | 7 1 0 5 | 1 | 7 | 2 | 4 1 0 2 | 0 | 2 | 28 |
| 23 Adrienne Motley 10 Laura Cornelius 10 Shaneese Bailey 12 Sarah Mortensen 12 Emese Hof Team | q | 3-8 1-2 0-0 5-8 | 1-5 0-0 0-0 0-0 | 0-0 2-2 0-0 4-6 | 1 0 0 4 1 | 6 1 0 1 2 | 7 1 0 5 3 | 1 0 3 | 7 4 0 14 | 2 1 0 1 | 4 1 0 2 2 | 0 0 0 | 0 0 | 28 8 2 20 |
| 23 Adrienne Motley 10 Laura Cornelius 10 Shaneese Bailey 12 Sarah Mortensen 21 Emese Hof | q | 3-8 1-2 0-0 | 1-5 0-0 0-0 | 0-0 2-2 0-0 | 1 0 0 4 1 | 6 1 0 1 2 | 7 1 0 5 | 1 0 3 | 7 4 0 | 1 0 | 4 1 0 2 | 0 | 0 | 28 8 2 20 |
| 23 Adrienne Mottey 10 Laura Cornelius 10 Shaneese Bailey 12 Sarah Mortensen 12 Emese Hof 16 Team 17 Totals 16 % 1st Half: 11-31 35.5% 18 % 1st Half: 1-9 11.1% 17 % 1st Half: 5-7 71.4% | 2nd 2nd 2nd | 3-8 1-2 0-0 5-8 22-52 half: 11 half: 0 | 1-5 0-0 0-0 0-0 1-14 -21 52.4 -5 0.0 -13 92.3 | 0-0 2-2 0-0 4-6 17-20 1% Gan 0% Gan 6% Gan | 1 0 0 4 1 | 6 1 0 1 2 30 2-52 1-14 | 7 0 5 3 41 | 1 1 0 3 16 | 7 4 0 14 | 2 1 0 1 | 4 1 0 2 2 | 0 0 0 | 0 0 | 28 8 2 20 200 |
| 222 Adrienne Motley | 2nd 2nd 2nd 2nd 416 | 3-8 1-2 0-0 5-8 22-52 half: 11 half: 12 en, Kathle Miami-Nor | 1-5 0-0 0-0 0-0 1-14 -21 52.4 -5 0.0 -13 92.3 | 0-0 2-2 0-0 4-6 17-20 1% Gan 0% Gan 6% Gan | 1 0 0 4 1 11 | 6 1 0 1 2 30 2-52 1-14 | 7 0 5 3 41 | 1 1 0 3 16 | 7 4 0 14 | 2 1 0 1 | 4 1 0 2 2 | 0 0 0 | 0 0 | 28 8 2 20 200 200 Deadball ebound |
| 23 Adrienne Motley | 2nd 2nd 2nd 2nd 416 | 3-8 1-2 0-0 5-8 22-52 half: 11 half: 12 en, Kathle Miami-Nor | 1-5 0-0 0-0 0-0 1-14 -21 52.4 -5 0.0 -13 92.3 | 0-0 2-2 0-0 4-6 17-20 1% Gan 0% Gan 6% Gan | 1 0 0 4 1 11 | 6 1 0 1 2 30 2-52 1-14 | 7 0 5 3 41 | 1 1 0 3 16 | 7 4 0 14 | 2 1 0 1 | 4 1 0 2 2 | 0 0 0 | 0 0 | 28 8 2 20 200 200 200 200 200 |
| 22 Adrienne Motley 22 Adrienne Motley 23 Elara Comelius 24 Shankesse Bailey 25 Sarah Mottensen 25 Ernes Hof Team Totals 376 % Ist Half: 1-31 35.5%, 376 % Ist Half: 1-9 11.1%, 376 % Ist Half: 1-9 11.1%, 376 % Ist Half: 1-7 71.4%, 376 % Ist Half: 1-8 11.1%, 377 % Is | 2nd 2nd 2nd viffn viffn | 3-8 1-2 0-0 5-8 22-52 half: 11 half: 0 half: 12 en, Kathle Miami-Nor | 1-5 0-0 0-0 0-0 1-14 -21 52.4 -5 0.0 -13 92.3 sen Lonergne. | 0-0 2-2 0-0 4-6 17-20 1% Gan 9% Gan gan | 1 0 0 4 1 11 | 6 1 0 1 2 30 2-52 1-14 7-20 | 7 1 0 5 3 41 42 7 85 | 1 0 3 16 .3% .1% .0% | 7 4 0 14 62 | 2 1 0 1 1 8 | 4 1 0 2 2 2 20 | 0 0 0 0 | 2 0 0 0 0 | 28 8 2 20 200 200 Deadball ebounds 3 |
| 22 | 2nd 2nd 2nd 2nd 416 | 3-8 1-2 0-0 5-8 22-52 half: 11 half: 0 half: 12 en, Kathle Miami-Nos No. 13 2nd 3rd 9 17 | 1-5 0-0 0-0 0-0 1-14 21 52.4 5 0.0 13 92.3 sen Lonergne. | 0-0 2-2 0-0 4-6 17-20 1% Gan 1% Gan 1% Gan 1% Gan 1% Gan | 1 0 0 4 1 11 | 6 1 0 1 2 30 2-52 1-14 7-20 | 7 1 0 5 3 41 42 7 85 | 1 0 3 16 .3% .1% .0% | 7 4 0 14 62 | 2 1 0 0 1 8 | 4 1 0 2 2 2 20 | 0 0 0 0 0 | 2 0 0 0 0 | 28 8 2 20 200 Deadball ebounds 3 |
| 22 | 2nd 2nd 2nd viffn viffn | 3-8 1-2 0-0 5-8 22-52 half: 11 half: 0 half: 12 en, Kathle Miami-Nor | 1-5 0-0 0-0 0-0 1-14 21 52.4 5 0.0 13 92.3 sen Lonergne. | 0-0 2-2 0-0 4-6 17-20 1% Gan 9% Gan gan | 1 0 0 4 1 11 | 6 1 0 1 2 30 2-52 1-14 7-20 | 7 1 0 5 3 41 42 7 85 | 1 0 3 16 .3% .1% .0% | 7 4 0 14 62 | 2 1 0 1 8 | 4 1 0 2 2 2 20 | 0 0 0 0 | 2 0 0 0 0 0 | 28 8 2 20 200 200 200 200 200 200 3 |

| Quinnipiac vs #16/16 Miami 03/20/17 9:00 pm at Watsco Center, Coral Gables, Fla. | | | | | | | | | | | | | | |
|--|---|--|--|---|--|---|---|--|--|--|---|--|---------------------------------|--|
| Quinnipiac 85 • 29-6, 1 | 7-3 | MAAC | | | | | | | | | | | | |
| | | Total | 3-Ptr | | Rel | noun | ds | | | | | | | |
| # Player | | FG-FGA | FG-FGA | FT-FTA | Off | Def | Tot | PF | TP | Α | то | RIV | Sti | Min |
| Paula Strautmane | f | 4-8 | 1-2 | 2-2 | 2 | 9 | 11 | 3 | 11 | 7 | 3 | 1 | 2 | 35 |
| Jen Fay | f | 3-8 | 1-3 | 2-4 | 0 | 3 | 3 | 4 | 9 | 1 | 0 | 0 | 2 | 15 |
| s Arvn McClure | ř | 5-8 | 0-0 | 5-6 | 1 | 3 | 4 | 4 | 15 | 3 | 5 | 1 | 0 | 27 |
| 3 Adily Martucci | 9 | 3-8 | 3-4 | 0-0 | ō | 1 | 1 | 4 | 9 | 2 | 2 | 0 | 0 | 30 |
| Fdel Thornton | 9 | 0-2 | 0-1 | 0-0 | 0 | 0 | 0 | 0 | 0 | 3 | 2 | 0 | 0 | 14 |
| Vanessa Udoii | 9 | 0-0 | 0-0 | 0-0 | 0 | 0 | 0 | 0 | 0 | 0 | 0 | 0 | 1 | 0 |
| 5 Carly Fabbri | | 3-8 | 2-2 | 0-0 | 0 | 0 | 0 | 3 | 8 | 4 | 0 | 0 | Ô | 31 |
| 3 Sarah Shewan | | 3-9 | 2-6 | 3-4 | 3 | 3 | 6 | 3 | 11 | 1 | 0 | 2 | 0 | 18 |
| s Morgan Manz | | 7-9 | 6-8 | 2-4 | 1 | 4 | 5 | 2 | 22 | 3 | 1 | 1 | 1 | 30 |
| Team | | 7-9 | 0-0 | 2-4 | 2 | 2 | 4 | | | , | - | - | - 1 | 30 |
| Totals | | 28-60 | 15.76 | 14-20 | 9 | 25 | 34 | 23 | 85 | 24 | 13 | 5 | 6 | 200 |
| 3FG % Lst Helf: 9-15 60.0% 2nd helf: 6-11 54.5% Game: 15-26 57.7% Rebounds FT % 1st Helf: 6-9 66.7% 2nd helf: 8-11 72.7% Game: 14-20 70.0% 1 #16/16 Miami 78 • 24-9, 10-6 ACC | | | | | | | | | | | | | | ebound |
| | 2n | 1 half: 8 | -11 72.7 C | | ne: 1 | 5-26 4-20 | 70 | .7% | | | | | | |
| ‡16/16 Miami 78 • 24- | 2n | t half: 8 0-6 AC Total | -11 72.1 C . 3-Ptr | 7% Gan | ne: 1 | 5-26 4-20 | 57 70 ds | .7% .0% | | | | | R | ebound: |
| #16/16 Miami 78 • 24- | 2n | 0-6 AC Total FG-FGA | -11 72.1 C 3-Ptr FG-FGA | 7% Gan | ne: 1 ne: 1 Rel | 5-26 4-20 ooun Def | 57 70 ds | .7% .0% | TP | | | Blk | Sti | ebounds 1 Min |
| #16/16 Miami 78 • 24- # Player Keyanna Harris | 2n | 0-6 AC Total FG-FGA 4-5 | -11 72.3 C 3-Ptr FG-FGA 2-2 | FT-FTA 0-1 | Ret Off | 5-26 4-20 ooun Def | 57 70 ds Tot | .7% .0% | 10 | 0 | 1 | 1 | Sti 2 | Min 22 |
| #16/16 Miami 78 • 24- # Player 0 Keyanna Harris 0 Keyona Hayes | 9, 1 | 0-6 AC Total FG-FGA 4-5 8-12 | -11 72.1 C 3-Ptr FG-FGA 2-2 0-1 | FT-FTA 0-1 5-6 | Rel Off | 5-26 4-20 0oun Def 4 | 57 70 ds Tot 5 | .7% .0% PF 5 | 10 21 | 0 | 1 2 | 1 | Sti 2 | Min 22 32 |
| # 16/16 Miami 78 • 24- # Player 0 Keyanna Harris 0 Keyona Hayes 0 Erykah Davenport | 2n 9, 1 | 0-6 AC Total FG-FGA 4-5 8-12 2-6 | 3-Ptr FG-FGA 2-2 0-1 0-0 | FT-FTA 0-1 5-6 1-2 | Ret Off 1 4 | 5-26 4-20 0oun Def 4 4 5 | 57 70 ds Tot 5 8 | .7% .0% PF 5 3 2 | 10 21 5 | 0 4 0 | 1 2 1 | 1 0 1 | Sti 2 1 0 | Min 22 32 19 |
| * Player O Keyanna Harris O Keyona Hayes O Erykah Davenport Jessica Thomas | 9, 1 | Total FG-FGA 4-5 8-12 2-6 8-18 | -11 72.3 C 3-Ptr FG-FGA 2-2 0-1 0-0 3-4 | FT-FTA 0-1 5-6 1-2 6-8 | Ret Off 1 4 3 | 5-26 4-20 0oun Def 4 4 5 | 57 70 ds Tot 5 8 8 | .7% .0% PF 5 3 2 2 | 10 21 5 25 | 0 4 0 4 | 1 2 1 | 1 0 1 0 | Stl 2 1 0 2 | Min 22 32 19 39 |
| Player Neyanna Harris Keyanna Harris Keyona Hayes Fixkah Davenport Jessica Thomas Adrienne Motley | 9, 1 | 0-6 AC Total FG-FGA 4-5 8-12 2-6 8-18 2-10 | 3-Ptr FG-FGA 2-2 0-1 0-0 3-4 0-3 | FT-FTA 0-1 5-6 1-2 6-8 5-8 | Ret Off 1 4 3 0 | 5-26 4-20 5 4 4 5 1 3 | 57 70 ds Tot 5 8 8 1 4 | .7% .0% PF 5 3 2 2 | 10 21 5 25 9 | 0 4 0 4 3 | 1 2 1 1 | 1 0 1 0 2 | Stl 2 1 0 2 2 2 | Min 22 32 19 39 34 |
| # Player # Player # Player # Keyanna Harris # Keyona Hayes # Erykah Davenport # Jessica Thomas # Adrienne Motley # Laura Cornelius | 9, 1 | Total FG-FGA 4-5 8-12 2-6 8-18 2-10 1-4 | 3-Ptr FG-FGA 2-2 0-1 0-0 3-4 0-3 0-1 | FT-FTA 0-1 5-6 1-2 6-8 5-8 0-0 | Ret Off 1 4 3 0 1 | 5-26 4-20 boun Def 4 4 5 1 3 | 57 70 ds Tot 5 8 8 1 4 | .7% .0% PF 5 3 2 2 1 3 | 10 21 5 25 9 | 0 4 0 4 3 3 | 1 2 1 1 1 2 | 1 0 1 0 2 | Stl 2 1 0 2 2 0 | Min 22 32 19 39 34 29 |
| * Player Player Neyona Hayes Keyona Hayes Erykah Davenport Jessica Thomas Adrienne Motley Laura Cornelius Shaneese Bailey | 9, 1 | 0-6 AC Total FG-FGA 4-5 8-12 2-6 8-18 2-10 1-4 0-4 | -11 72.7 C 3-Ptr FG-FGA 2-2 0-1 0-0 3-4 0-3 0-1 0-0 | FT-FTA 0-1 5-6 1-2 6-8 5-8 0-0 0-0 | Ret Off 1 4 3 0 1 | 5-26 4-20 boun Def 4 4 5 1 3 2 | 57 70 ds Tot 5 8 8 1 4 2 | .7% .0% PF 5 3 2 2 1 3 0 | 10 21 5 25 9 2 | 0 4 0 4 3 3 | 1 2 1 1 1 2 0 | 1 0 1 0 2 0 | Sti 2 1 0 2 2 0 1 | Min 22 32 19 39 34 29 10 |
| # Player Neyanna Harris Keyona Hayes Frykah Davenport Jessica Thomas Adnenne Motley Laura Cornelius Shaneese Bailey Emese Hof | 9, 1 | 0-6 AC Total FG-FGA 4-5 8-12 2-6 8-18 2-10 1-4 0-4 2-5 | 3-Ptr FG-FGA 2-2 0-1 0-0 3-4 0-3 0-1 0-0 0-0 | FT-FTA 0-1 5-6 1-2 6-8 5-8 0-0 0-0 2-2 | Ret Off 1 4 3 0 1 0 | 5-26 4-20 Def 4 4 5 1 3 2 1 2 | 57700 dds Tot 5 8 8 1 4 2 2 2 2 | .7% .0% PF 5 3 2 2 1 3 0 4 | 10 21 5 25 9 2 0 6 | 0 4 0 4 3 3 0 | 1 2 1 1 1 2 0 3 | 1 0 1 0 2 0 0 | Sti 2 1 0 2 2 0 1 0 | Min 22 32 19 39 34 29 10 15 |
| Player Reyanna Harris Keyanna Harris Keyona Hayes Erykah Davenport Jessica Thomas Adrienne Motley Laura Cornelius Shaneese Bailey Emse Hof Zada Williams | 9, 1 | 0-6 AC Total FG-FGA 4-5 8-12 2-6 8-18 2-10 1-4 0-4 | -11 72.7 C 3-Ptr FG-FGA 2-2 0-1 0-0 3-4 0-3 0-1 0-0 | FT-FTA 0-1 5-6 1-2 6-8 5-8 0-0 0-0 | Ret Off 1 4 3 0 1 0 0 | 5-26 4-20 Doun Def 4 5 1 3 2 1 2 | 57 70 ds Tot 5 8 8 1 4 2 2 2 | .7% .0% PF 5 3 2 2 1 3 0 | 10 21 5 25 9 2 | 0 4 0 4 3 3 | 1 2 1 1 1 2 0 | 1 0 1 0 2 0 | Sti 2 1 0 2 2 0 1 | Min 22 32 19 39 34 29 10 |
| * Player O Keyanna Harris Keyona Hayes O Erykah Davenport Jessica Thomas Adrienne Mottey Laura Cornelius Shaneese Bailey Emese Hof Zada Williams Team | 9, 1 | Total FG-FGA 4-5 8-12 2-6 8-18 2-10 1-4 0-4 2-5 0-0 | 3-Ptr FG-FGA 2-2 0-1 0-0 3-4 0-3 0-1 0-0 0-0 0-0 | FT-FTA 0-1 5-6 1-2 6-8 5-8 0-0 0-0 2-2 0-0 | Ret Off 1 4 3 0 1 0 1 0 0 3 | 5-26 4-20 00un Def 4 4 5 1 3 2 1 2 0 4 | 5770 ds Tot 5 8 8 1 4 2 2 2 0 7 | PF 5 3 2 2 1 3 0 4 0 | 10 21 5 25 9 2 0 6 | 0 4 0 4 3 3 0 0 | 1 2 1 1 1 2 0 3 0 | 1 0 1 0 2 0 0 1 | Stl 2 1 0 2 2 0 1 0 0 | Min 22 32 19 39 34 29 10 15 0+ |
| **Player Diagram Tarris Reyanna Harris Keyanna Harris Keyanna Hayes Erykah Davenport Jessica Thomas Adrienne Motley Laura Cornelius Shaneses Bailey Ermese Hof Zada Williams Team Totalis Team Totalis To % 1st Haff: 11-29 37.9% To % 1st Haff: 5-71 81.8% | 9, 1 f f f g g q | Total FG-FGA 4-5 8-12 2-6 8-18 2-10 1-4 2-5 0-0 27-64 d half: 16 d half: 17 d half: 17 d half: 18 d | 3-Ptr FG-FGA 2-2 0-1 0-0 3-4 0-3 0-1 0-0 0-0 0-0 5-11 3-35 45.3 | FT-FTA 0-1 5-6 1-2 6-8 5-8 0-0 2-2 0-0 19-27 7% Gan | Ret Off 1 4 3 0 1 0 0 | 5-26 4-20 00um Def 4 4 5 1 3 2 1 2 0 4 26 | 57 70 ds Tot 5 8 8 1 4 2 2 2 0 7 39 | PF 5 3 2 2 1 3 0 4 0 0 20 .2% .5% | 10 21 5 25 9 2 0 6 | 0 4 0 4 3 3 0 0 | 1 2 1 1 1 2 0 3 | 1 0 1 0 2 0 0 | Stl 2 1 0 2 2 0 1 1 0 0 0 8 | Min 22 32 19 39 34 29 10 15 0+ |
| ### 16/16 Miami 78 * 24- ### 24 #### 24 ### 24 ### 24 ### 24 ### 24 #### 24 ### 24 #### 24 ### 24 ### 24 ### 24 ## | 9, 1 f f f g g q i 2n ird, T s. #1i di iac sindanci | 9 half: 8 0-6 AC Total FG-FGA 4-5 8-12 2-6 8-18 2-10 1-4 2-5 0-0 27-64 d half: 11 d half: 10 d ha | -11 72.: C 3-Ptr FG-FGA 2-2 0-1 0-0 3-4 0-3 0-1 0-0 0-0 5-11 5-35 45.: 0-16 62.: ner ii-None. | FT-FTA 0-1 5-6 1-2 6-8 5-8 0-0 2-2 0-0 19-27 96 Gan Gan | Rel Off 1 4 3 0 1 0 0 0 3 1 3 ne: 2 | 5-26 4-20 00um Def 4 4 5 1 3 2 1 2 0 4 26 | 57 70 ds Tot 5 8 8 1 4 2 2 2 0 7 39 | PF 5 3 2 2 1 3 0 4 0 0 20 .2% .5% | 10 21 5 25 9 2 0 6 | 0 4 0 4 3 3 0 0 | 1 2 1 1 1 2 0 3 0 | 1 0 1 0 2 0 0 1 | Stl 2 1 0 2 2 0 1 1 0 0 0 8 | Min 22 32 19 39 34 29 10 15 0+ 200 Deadball sebounds |
| 2 Player 2 Player 3 Keyanna Harris 3 Keyanna Harris 5 Keyanna Harris 6 Keyanna Harris 6 Keyanna Harris 6 Keyanna Harris 6 Erykah Davenport 9 Jessica Thomas 1 Laura Cornelius 1 Ennes Bulle 1 Ennes Bulle 1 Ennes Hof 1 Ennes 1 Ennes 1 Totals 1 Fest States 1 Fes | f f f f g g g g s s s s s s s s s s s s | 9 half: 8 0-6 AC Total FG-FGA 4-5 8-12 2-6 8-18 2-10 1-4 0-4 2-5 0-0 27-64 d half: 1d ha | 3-Ptr FG-FGA 2-2 0-1 0-0 3-4 0-3 0-1 0-0 0-0 0-0 5-11 5-35 45.: 0-6 62.! eer ni-None. | FT-FTA 0-1 5-6 1-2 6-8 5-8 0-0 0-0 2-2 0-0 19-27 96 Gan | Rel Off 1 4 3 0 1 0 0 0 3 1 3 ne: 2 | 5-26 4-20 00un Def 4 4 5 1 3 2 1 2 0 4 26 | 5770 ds Tot 588 814 222 207 739 | PF 5 3 2 2 1 3 0 4 0 0 20 20 | 10 21 5 25 9 2 0 6 0 | 0 4 0 4 3 3 0 0 0 | 1 2 1 1 1 2 0 3 0 | 1 0 1 0 2 0 0 0 1 0 | Stl 2 1 0 2 2 2 0 1 0 0 8 8 E R | Min 22 32 19 34 29 10 15 0+ 200 200 deadball leebounds 7,2 |
| ### Player Player | 9, 1 f f f g g q i 2n ird, T s. #1i di iac sindanci | 9 half: 8 0-6 AC Total FG-FGA 4-5 8-12 2-6 8-18 2-10 1-4 2-5 0-0 27-64 d half: 11 d half: 10 d ha | 7 2.3 3-Ptr FG-FGA 2-2 0-1 0-0 3-4 0-3 0-1 0-0 0-0 5-11 5-35 45.0 0-16 62.9 ter ii-None. | FT-FTA 0-1 5-6 1-2 6-8 5-8 0-0 2-2 0-0 19-27 96 Gan Gan | Rel Off 1 4 3 0 1 0 0 0 3 1 3 ne: 2 | 5-26 4-20 00um Def 4 4 5 1 3 2 1 2 0 4 26 | 5770 ds Tot 588 142 227 739 4245 70 | PF 5 3 2 2 1 3 0 4 0 0 20 20 20 4% | 10 21 5 25 9 2 0 6 0 | 0 4 0 4 3 3 0 0 0 0 | 1 2 1 1 1 2 0 3 0 | 1 0 1 0 2 0 0 0 1 0 | Sti 2 1 0 2 2 0 1 0 0 0 8 R | Min 22 32 19 39 34 29 10 15 0+ 200 Deadball sebounds |

TREMENDOUS TRIO

Three members of Miami's 2016-17 senior class—Keyona Hayes, Adrienne Motley and Jessica Thomas—signed WNBA contracts, becoming the first graduating trio in program history to do so. They were also the second trio of active Hurricanes to all have 1,000 points, finishing their careers with a combined total of 4,266. Motley and Thomas, All-ACC honorees who went on to be teammates in Sweden, placed sixth and No. 16, respectively, on the Hurricanes' all-time scoring list. Meanwhile, Hayes ended her career at No. 21 on the Hurricanes' leaderboard. Each finished top-10 all-time at Miami in at least three statistical categories. In both 2015-16 and 2016-17, Hayes, Motley and Thomas were Miami's top three scorers, averaging a combined 36.6 points per game last year and 36.5 the prior season. The three also combined for 194 of a possible 198 starts the past two years.

TWO YEARS TO REMEMBER

During the 2015-16 and 2016-17 seasons, the Miami men's and women's basketball teams combined to go 96-38, a .716 winning percentage. The 96 victories tied with 2011-12 and 2012-13 for the most the two teams have combined to post in a two-year span. The .716 mark ranks second behind 2011-12 and 2013-13 (.722) for the best two-year winning percentage between the two. In addition, 2015-16 and 2016-17 was the first time both Miami teams reached the NCAA Tournament in back-to-back campaigns.

WATSCO CENTER

After 13-plus years as the BankUnited Center, Miami's on-campus arena is now the Watsco Center. Watsco, Inc., based in Miami, is traded on the NYSE and is the largest distributor of air conditioning, heating and refrigeration products with annual sales of more than \$4 billion, 5,000 employees and 563 locations in North America. Watsco has provided funding to Miami since the 1990s through its "Watsco's Kids" program, giving kids in the community free access to performance arts, sports and other events at UM.

FACILITY UPGRADES

The Miami basketball facility has undergone a multimillion-dollar renovation. The project featured upgrades to the locker rooms, student-athlete lounges, office spaces, weight room, practice facility hallways and concourse. The coaches' offices and hallways of the facility now showcase highlights from great moments in program history, plus photos of select stars from both the men's and women's teams. Also on display are large-scale images of UM's ProCanes, as well as the newest Miami adidas gear. The players' lounge has a gaming center with couches and televisions. The walls of the practice facility show photos of celebrity Canes fans throwing up the U. Student-athletes have custom lockers and the sound system in the locker room, film room, lounges and coaches' offices were upgraded, too. The concourse features a variety of changes and has new displays.

HERE TO STAY

On April 10, 2017, Miami Director of Athletics Blake James announced a three-year contract extension for Katie Meier through the 2023-24 season.

PRESEASON POLL

The Hurricanes have played six games this season against teams in the top 15 of the preseason USA TODAY Coaches Poll. Below is the full poll, in which Miami was No. 24, with the Hurricanes' 2017-18 opponents listed in bold.

| 2017-1 | 8 opponents listed in bold. |
|--------|------------------------------|
| 1. | Connecticut |
| 2. | South Carolina |
| 3. | Baylor |
| 4. | Mississippi State |
| 5. | Notre Dame |
| 6. | Texas |
| 7. | UCLA |
| 8. | Ohio State |
| 9. | Stanford |
| 10. | Louisville |
| 11. | Oregon |
| 12. | Duke |
| 13. | Maryland |
| 14. | Florida State (two meetings) |
| 15 | West Virginia |

15. West Virginia16. Missouri17. Oregon State

18. Tennessee

19. Marquette20. DePaul

21. Oklahoma

22. USF

23. Michigan

24. Miami T- 25. California

T-25. Washington

Miami has also has eight games against teams that received votes in the preseason USA TODAY Coaches Poll: Georgia Tech, Kentucky, Michigan State, NC State, Syracuse, Virginia and Virginia Tech (two meetings).

NEW AT THE U

Miami has three newcomers on its staff this year. Jay Carroll joins the fold as the assistant video coordinator, while Sakellie Daniels, who played for Katie Meier at Charlotte, is now the coordinator of program & player development and Kristin Zdanczewicz is the strength & conditioning coach.

FINAL ACC STANDINGS

Miami tied for sixth in the ACC this season. It marked the eighth straight year the Hurricanes ended top-eight in the standings and went at least .500 in ACC play and. It was also the six time in the last eight seasons Katie Meier led Miami to 10-plus ACC wins.

| 1. | Louisville | 15-1 |
|-----|----------------|------|
| 2. | Notre Dame | 15-1 |
| 3. | Florida State | 12-4 |
| 4. | Duke | 11-5 |
| 5. | NC State | 11-5 |
| 6. | Miami | 10-6 |
| 7. | Virginia | 10-6 |
| 8. | Syracuse | 10-6 |
| 9. | Virginia Tech | 6-10 |
| 10. | Georgia Tech | 6-10 |
| 11. | Wake Forest | 5-11 |
| 12. | North Carolina | 4-12 |
| 13. | Boston College | 2-14 |
| 14. | Pittsburgh | 2-14 |
| 15. | Clemson | 1-15 |

ACC PRESEASON POLL

Miami was picked to finish fifth in the ACC this year by the Blue Ribbon Panel and eighth by the ACC Coaches. It marked the second straight year the Hurricanes were voted fifth by the Blue Ribbon Panel. Below are the preseason polls from both outlets, with the number of points and first place votes received.

| # | BRP | COACH |
|-----|--------------|-------------|
| 1. | ND (858, 35) | ND (212, 8) |
| 2. | UL (809, 5) | UL (205, 1) |
| 3. | DU (799, 10) | DU (200, 3) |
| 4. | FS (752, 10) | FS (188, 3) |
| 5. | UM (515) | VA (148) |
| 6. | VA (505) | GT (141) |
| 7. | SU (497) | SU (122) |
| 8. | ST (463) | UM (113) |
| 9. | GT (456) | NC (103) |
| 10. | NC (434) | ST (97) |
| 11. | VT (334) | WF (90) |
| 12. | WF (316) | VT (82) |
| 13. | UP (193) | CU (43) |
| 14. | CU (164) | UP (37) |
| 15. | BC (86) | BC (19) |

WELCOME TO THE U

Miami inked one player in the early signing period, officially adding 6-foot forward Jamir Huston to the program. A Cleveland native who attends John Hay High School, Huston is ranked by espnW HoopGurlz as the No. 14 wing prospect in the 2018 class.

FIVE FANTASTIC FRESHMEN

Miami's 2017 signing class was one of the best in program history and includes five talented prospects. The group was ranked as a top-20 class by both ProspectsNation.com and espnW HoopGurlz. Four of Miami's signees were at least four-star, top-70 recruits according to both outlets, while all were four-star, top-125 players on at least one site.

- ~ Endia Banks, 5-9, Guard, Duluth, Ga.: ProspectsNation: 4 stars, No. 53 . . . espnW: 3 stars, unranked
- ~ Mykea Gray, 5-4, Guard, Upper Marlboro, Md.: ProspectsNation: 4 stars, No. 60 . . . espnW: 4 stars, No. 69
- ~ Kelsey Marshall, 5-9, Guard, Davie, Fla.: ProspectsNation: 4 stars, No. 90 . . . espnW: 5 stars, No. 44
- ~ Taylor Mason, 5-9, Guard, Decatur, Ga.: ProspectsNation: 4 stars, No. 82 . . . espnW: 4 stars, No. 66
- ~ Rebecca Ripley, 6-0, Guard/Forward, Stratham, N.H.: ProspectsNation: 4 stars, No. 125 . . . espnW: 3 stars, unranked

QUICK FACTS

UNIVERSITY INFORMATION Coral Gables, Fla. Location **Enrollment** 17.021 Founded 1925 Nickname Hurricanes Colors Orange (PMS 1665), Green (PMS 3435) and White President Dr. Julio Frenk **Director of Athletics** Blake James Conference Atlantic Coast Conference Arena / Capacity Watsco Center / 7.972 Ticket Office / Press Row 1-800-GO-CANES / 305-284-2111

COACHING STAFF Katie Meier (Duke, 1989 [B.A.], 1990 [M.A.]) **Head Coach** Record at Miami 252-162 (13th season) Career Record 328-207 (17th season) **Assistant Coach** Octavia Blue (Miami '98, sixth season) **Assistant Coach** Tia Jackson (Iowa '95, third season) Fitzroy Anthony (Palm Beach Atlantic '08, third season) **Assistant Coach Director of Ops / Coordinator of Recruiting** Lonnette Hall (Cal State Northridge '94, 11th season) **Director of Ops & Special Projects** Margie Gill (Florida '03, fourth season) Michael Whalen (Ohio State '16, second season) Coordinator of Video Operations **Assistant Video Coordinator** Jay Carroll (North Carolina '16, first season Coordinator of Program & Player Development Sakellie Daniels (Charlotte '06, first season) **Athletic Trainer** Natalie Fontela (Miami '13. third season) **Strength & Conditioning Coach** Kristin Zdanczewicz (UW-Whitewater '03, first season)

PROGRAM INFORMATION

| First Year of Basketball | | | | | 1972-73 |
|---------------------------------|-------------------|--------------------|---------------|----------------------------|-----------------|
| All-Time Record | | | | | 36 (.586) |
| All-Time ACC Record | | | | | 09 (.486) |
| NCAA Tournament Appeara | | (1989, '92, '93, ' | | | |
| Last NCAA Tournament Opp | onent | Quinni | , , , | 85-78, Second | , |
| WNIT Appearances | | | • • | '99, 2002, '0 6 | |
| Last WNIT Opponent | | 5 | Stetson, 2014 | (L, 70-63, Firs | |
| 2016-17 Overall Record | | | | | 24-9 |
| Home / Away / Neutral | | | | , | 7-5 / 3-2 |
| ACC Record / Finish | | | | | 0-6 / 7th |
| Letter Winners Returning / I | LOST | | | | 9/5 |
| Starters Returning / Lost | | | | | 2/3 |
| Newcomers RETURNING STARTERS | CL | POS | PPG | RPG | 6 APG |
| Erykah Davenport | Sr. | F/C | 6.8 | 4.9 | 0.4 |
| Keyanna Harris | Sr. | F | 4.8 | 3.5 | 1.0 |
| KEY LOSSES (5.0+ PPG) | | POS | PPG | RPG | APG |
| Keyona Hayes (graduation) | | F | 10.3 | 6.1 | 1.2 |
| Adrienne Motley (graduation) | | G | 13.3 | 12.9 | 2.7 |
| Jessica Thomas (graduation) | | G | 13.0 | 2.4 | 3.9 |
| RETURNING NUMBERS | | AVG/NUN | 1 | PCT | |
| Points | | 32.2 | | .447 | |
| Rebounds | | 25.5 | | .669 | |
| Assists | | 5.8 | | .414 | |
| Blocks | | 2.4 | | .661 | |
| Steals | | 5.5 | | .586 | |
| Starts | | 68 of 165 | | .412 | |
| NEWCOMERS | | POS | HT | CL | |
| Endia Banks | | G | 5-9 | Fr. | |
| Mykea Gray | | G | 5-4 | Fr. | |
| Kelsey Marshall | | G | 5-9 | Fr. | |
| Taylor Mason | | G | 5-9 | Fr. | |
| Beatrice Mompremier (redshirt | ing as a transfer | | 6-4 | Jr. | |
| Rebecca Ripley | | G/F | 6-0 | Fr. | |

EIGHT STRAIGHT POSTSEASON BERTHS

Miami has now made the postseason in each of the last eight years, far more than doubling the program's prior top streak of three, which was set from 2002 to 2004.

2009-10: WNIT Finals (22-14, 4-10 ACC)

2010-11: NCAA Tournament Second Round (28-5, 12-2 ACC) **2011-12:** NCAA Tournament Second Round (26-6, 14-2 ACC)

2012-13: NCAA Tournament First Round (21-11, 11-7 ACC)

2013-14: WNIT First Round (16-15, 8-8 ACC)

2014-15: NCAA Tournament Second Round (20-13, 8-8 ACC) **2015-16:** NCAA Tournament First Round (24-9, 10-6 ACC) **2016-17:** NCAA Tournament Second Round (24-9, 10-6 ACC)

THE LAST TIME IT HAPPENED...

TEAM SCORING

 Miami scored 100+ points
 100 vs. North Carolina (1/26/17)

 An opponent scored 100+ points
 105 by [13/12] Florida State (1/11/18)

 Miami scored 90-99 points
 92 at North Carolina (2/4/18)

 An opponent scored 90-99 points
 91 by [12/12] Florida State (2/11/18)

 Miami scored 80-89 points
 82 vs. Pittsburgh (2/15/18)

 An opponent scored 80-89 points
 84 by [4/4] Louisville (1/25/18)

MARGIN OF VICTORY

 Miami won by 50+ points
 51 vs. Illinois State (11/28/14)

 An opponent won by 50+ points
 58 by [1/1] Maryland (1/10/07)

 Miami won by 40-49 points
 46 vs. Bethune-Cookman (12/28/17)

 An opponent won by 40-49 points
 40 by [5/5] Maryland (1/31/08)

 Miami won by 30-39 points
 30 vs. Virginia Tech (2/25/18)

 An opponent won by 30-39 points
 38 by [13/12] Florida State (1/11/18)

OVERTIME

Miami won in overtime 94-89 (OT) at [9/10] Ohio State (12/1/16)

Miami lost in overtime 72-67 (OT) vs. Florida State (3/6/14)

RANKINGS

Miami defeated a ranked opponent 52-48 vs. [23/23] NC State (2/8/18) Miami lost to a ranked opponent 73-69 vs. [11/11] Florida State (3/2/18) 51-48 vs. [14/15] Duke (12/31/17) Miami defeated a top 11-15 opponent Miami lost to a top 11-15 opponent 73-69 vs. [11/11] Florida State (3/2/18) Miami defeated a top 6-10 opponent 56-54 vs. [8/12] Florida State (3/3/17) 63-59 at [9/8] Louisville (1/15/17) Miami lost to a top 6-10 opponent 78-63 vs. [4/4] Notre Dame (1/8/15) Miami defeated a top 5 opponent Miami lost to a top 5 opponent 84-74 vs. [4/4] Louisville (1/25/18)

POINTS

A UM player scored 40+ points
An opponent scored 40+ points
A UM player scored 30-39 points
A UM player scored 30-39 points
An opponent scored 30-39 points
30 by Adrienne Motley vs. Washington (3/20/15)
An opponent scored 30-39 points
31 by Paris Kea of North Carolina (2/4/18)

REBOUNDS

A UM player had 20+ rebounds
An opponent had 20+ rebounds
A UM player had 15-19 rebounds
A UM player had 15-19 rebounds
An opponent 15-19 rebounds

Assists

A UM player had 10+ assists 10 by Riquna Williams at Cornell (12/21/09) An opponent had 10+ assists 10 by Nausia Woolfolk of Florida State (2/11/18)

STEAL

A UM player had 5+ steals 5 by Erykah Davenport vs. Wake Forest (3/1/18) 7 by Amber Campbell of Wake Forest (1/7/18)

BLOCKED SHOTS

A UM player had 5+ blocks 5 by Erykah Davenport at Loyola Chicago (11/21/15) An opponent had 5+ blocks 6 by Brianna Turner of Notre Dame (2/14/16)

ATHLETICS COMMUNICATIONS

Assistant Director of Communications (Women's Basketball Primary) Alex Schwartz Phone C: 609-802-3674 / O: 305-284-3249 **Fmail** alexschwartz@miami.edu Twitter @AlexJSchwartz Communications Assistant (Women's Basketball Secondary) Teodor Handarov Phone / Email C: 757-332-1542 / txh480@miami.edu Athletics Website HurricaneSports.com Twitter @CanesWBB | @MiamiHurricanes **Coach Meier Twitter** @CoachKatieMeier Instagram @CanesWBB | @Miami Hurricanes /CanesWBB | /MiamiHurricanes Facebook 5821 San Amaro Drive, Coral Gables, FL 3314 **Mailing Address**



HEAD COACH KATIE MEIER

13th Season | Duke, 1989 (B.A.) | Duke, 1990 (M.A.)

Hometown: Wheaton, III. | Head Coach: Charlotte, 2001-05 | Miami, 2005-present

MEIER'S CAREER

Assistant Coach

1993-94 **UNC** Asheville 1994-99 Tulane Associate Head Coach

1999-2001 Tulane

Head Coach

2001-05 Charlotte 2005-pres. Miami

EDUCATION

Wheaton Central High School, 1985 Duke University, 1989 B.A. English (Literature) Duke University, 1990 M.A. English (Teaching English)

NCAA APPEARANCES

2003 - Charlotte

2011 - Miami

2012 - Miami

2013 - Miami

2015 - Miami

2016 - Miami

2017 - Miami

WNIT APPEARANCES

2004 - Charlotte

2005 - Charlotte

2006 - Miami

2010 - Miami

2014 - Miami

PLAYING CAREER

Wheaton Central High School, 1981-85 Duke University, 1985-90 BBC Mini-Flat Waregem (Belgium), 1990-93

MISCELLANEOUS

ACC Rookie of the Year, 1986 GTE Academic All-American, 1988 First Team All-ACC, 1990 Kodak/WBCA District All-American, 1990 Duke Hall of Honor Inductee, 2002 C-USA Coach of the Year. 2003 WBCA Region 4 Coach of the Year, 2003 ACC Tournament Legend, 2006 ACC Coach of the Year, 2011 WBCA Region 2 Coach of the Year, 2011 AP National Coach of the Year, 2011 USA Basketball Coach of the Year, 2013

PERSONAL

Hometown: Wheaton, III.

Katie Meier completed her 12th season at the helm of the Hurricanes' women's basketball program in 2016-17. A well-known and respected figure in women's basketball with 16 years of head coaching experience, Meier has worked tirelessly to put her mark on Miami's program and to build a winning tradition.

In 2016-17, Meier guided her team to an eighth consecutive postseason, a sixth trip to the NCAA Tournament in the last seven years, and a seventh 20-plus win season in the last eight years, all extending program records. The Hurricanes finished with a 24-9 record, tied for the fifth-most wins in a single campaign in program history, and made the ACC Tournament semifinals for the second straight year.

Following the season, Meier was indcuted into the University of Miami Sports Hall of Fame, becoming the fourth basketball coach, male or female, to garner the prestigious honor.

In January 2014, Meier was named a co-recipient of the 2013 USA Basketball National Coach of the Year award after leading the USA U19 team to a gold medal and perfect 9-0 record at the 2013 FIBA U19 World Championship.

All of her hard work was rewarded after the 2010-11 season when she was named the Associated Press National Coach of the Year - sharing the award with Connecticut's Geno Auriemma and Stanford's Tara VanDerveer.

That season, Meier led the Hurricanes into the NCAA tournament for the first time since 2004 and their win over Gardner-Webb in the first round was the first tournament win for Miami since 1993. The Canes entered the 2010-11 season with high internal expectations, but were picked eighth in the Preseason ACC Poll after a season in which they were the No. 12 seed in the Atlantic Coast Conference Tournament.

However, the Hurricanes exceeded all of the outside expectations and, at one point, won 17 straight games. They were a perfect 20-0 inside the BankUnited Center and finished 12-2 in ACC play - earning their first regular season conference title since joining the league in 2004. As a reward, Meier was named the ACC Coach of the Year and later would be selected as the WBCA/RUSSELL ATHLETIC Region 2 Coach of the Year, as voted on by her peers.

Meier continued that success into the 2011-12 season, a year in which the Canes accomplished many firsts for the program. Miami defeated Maryland - the eventual ACC Tournament champ - twice during the regular season, the first when the Terrapins were ranked fifth in the nation. It was the first time in program history that the Hurricanes had defeated a top-five

team. Later in the year, UM ascended to its highest ranking ever, also at No. 5.

The Hurricanes have proved to be formidable on the court in the BankUnited Center, as the 2011-12 season saw Miami go undefeated at home for the second consecutive season. Their 16-0 mark on the year pushed the Canes record home win streak to 40 straight games. Only Stanford ended the season with a longer active streak.

For her dedication to the University of Miami and the athletic department, Meier was signed to a two-year contract extension, securing the Wheaton, III., native through the 2017-18 season. Prior to the 2014-15 season, Meier received another extension, through the 2020-21 campaign, and donated \$75,000 back to the school to go towards women's athletics as well as challenged to community to contribute as well.

Meier earned another well-deserved extension after a 2016-17 season that included the Hurricanes hosting NCAA Tournament play for the first time since 1993. The new deal added three years to her contract, which now runs through the 2023-24 season.

School

Miami

Overall

Charlotte

MEIER'S CAREER RECORDS

Years

17

2001-05

Overall

76-45

2005-pres. 252-162

Conference

36-20

99-99

328-207 135-119

Five people who have been assistants for Meier during her head coaching career have gone on to earn Division I head coaching positions: Lynn Bria (Stetson), Amanda Butler (Florida), Darrick Gibbs (North Florida), Carolyn Kieger (Marquette) and Stephanie McCormick (Western Carolina). Additionally, 20 of Meier's players at Miami have signed professional contracts after their college careers.

Through the 2016-17 campaign, Meier has a career record of 307-197, including a 231-152 mark at Miami.

A New Era

Hired April 19, 2005, Meier was appointed by then-Miami AD Paul Dee in front of national and local media, fans, alumni and support staff, signifying the beginning of

Following an unprecedented career as one of the greatest athletes to ever play in the Atlantic Coast Conference, Meier quickly established herself in the coaching ranks. Following an impressive four-year tenure as the head coach at Charlotte where she helped bring the 49er program into national prominence, Meier made it clear that her goal was to make Miami one of the premier women's basketball programs in the country.

Creating a Winning Program

In her first season, Meier wasted little time in making the first steps towards those goals. After receiving little attention in the ACC preseason polls, the Hurricanes posted an impressive overall record of 17-13. They fought through a conference that would send nine teams to the postseason, including three to the NCAA Final Four. Miami finished with a sixth-place, 6-8 record

in ACC play en route to earning a berth into the second round of the 2006 Women's National Invitation Tournament.

During the season, Miami posted wins over ranked teams such as No. 25 Mississippi, No. 21 Boston College and No. 25 Virginia Tech, and nearly knocked off then-No. 1 Duke in double overtime. The Hurricanes also recorded wins over two eventual conference champions in Hartford (America East) and Oakland (Mid-Continent). Under Meier's direction, in 2005-06, standout Tamara James produced one of the greatest seasons ever seen by a UM player, becoming the Miami's all-time leading scorer. James was selected with the eighth overall pick in the 2006 WNBA Draft by the Washington Mystics.

In Meier's second season in 2006-07, the Hurricanes got off to a strong start, winning seven of their first eight games-including a 79-70 win over Indiana to claim the UM Thanksgiving Tournament title. On Dec. 1, Meier picked up her 100th career

victory as the Hurricanes defeated Jackson State, 77-50.

Renee Taylor emerged as the ACC's leading scorer, upholding Miami's streak of producing the league's leading scorer in all three years it had been a member. The All-ACC Second Team selection a set school records in single-game scoring with 42 points at Houston. In addition, transfer Maurita Reid emerged as a defensive threat, tying the school record with 10 steals versus Wake Forest and finishing among the ACC's leaders and NCAA's top 10 in steals per game.

The 2007-08 season, Meier's third with the Hurricanes, saw Maurita Reid continue her rise among the ACC elite. The senior was nothing short of impressive shooting beyond the

arc and picking opponent's pockets. She hit four or more 3-pointers on 10 different occasions and finished the season with 110 steals, good for second in the conference and fifth in the NCAA. The Queens, N.Y. native led the team in points (15.3 ppg) and rebounding (5.6 rpg) and was named to the All-ACC Defensive Team.

With the No. 21-ranked incoming recruiting class, Meier and the Hurricanes saw significant improvement during the 2008-09 season. The freshman class was highlighted by McDonald's All-American Shenise Johnson of Henrietta, N.Y., and Riguna Williams from nearby Pahokee, Fla.

Johnson lived up to the hype, as she was the team leader on the season in points, rebounds, assists and steals. Under Meier's guidance, Johnson was named the ACC Rookie of the Week on three occasions and was named to the ACC All-Freshmen team as well as ACC Honorable Mention. The versatile guard/forward also led the U19 USA team to a gold medal finish in the 2009 World Championships in Bangkok, Thailand

The 2009-10 season was one of the most successful in program history. Under Meier's vision, the Hurricanes advanced to the WNIT Championship game. Miami posted a 22-14 overall record - the first 20-win campaign since the 2002-03 season and just the eighth all-time in history.

In her sophomore season, Johnson was joined by a healthy Riquna Williams and the duo racked up accolades throughout the season. Johnson was named first team All-ACC, while Williams garnered second-team honors. The tandem led Miami to a 5-1 WNIT record - the deepest postseason run in team history, with both earning all-tournament honors along the way.

Following the 2009-10 campaign, then-Miami AD Kirby Hocutt announced that Meier signed a contract extension through 2015.

Miami's success proved to be immediate, as it earned a conference regular season title in 2010-11

and returned to the NCAA Tournament for the first time in seven seasons.

Johnson and Williams turned out to be the All-America candidates that they were expected to become. In fact, Johnson was named to four different All-America squads and became the second player in program history to be named the conference player of the year (Frances Savage - BIG EAST - 1992). Johnson also garnered All-ACC Defensive Team honors for the second straight season and was named to the ACC All-Tournament Team. Williams, along with Johnson, was named First Team All-ACC and was the conference scoring leader, posting 21.7 points per game.

The duo combined for seven ACC Player of the Week accolades on the season as Williams took

home the award on four occasions. No other team in the league was recognized more than twice for the weekly honor.

Miami's success continued into the 2011-12 season. The Canes finished second in the conference standings with a record of 14-2 and were 26-6 overall. UM also defeated the eventual conference tournament champion, Maryland, both times they played in the regular season.

Seniors Shenise Johnson and Riguna Williams continued to live up to the hype of being the nation's top backcourt duo as they were second and third in the league in scoring and each were again named First Team All-ACC. The accolade was the third straight honor for Johnson and the second for Williams. Johnson was also named to the All-ACC Defensive Team for the third consecutive season. Johnson earned a place on five different All-America teams, including the WBCA squad for the second straight year. Williams eanred AP All-America third team recognition in her final collegiate campaign as well.

Unfortunately, junior forward Morgan Stroman, a former McDonald's All-American who was a Third Team All-ACC pick in 2010-11 after posting a team-best 11 double-doubles, suffered a season-ending injury midway through the conference schedule. However, junior guard Stefanie Yderstrom stepped up and ended the season with more 3-pointers than any other player in the league and was rewarded with a Third Team All-ACC nod.

Miami once again advanced to the NCAA Tournament as a No. 3 seed. The Canes traveled to Spokane, Wash., and defeated the No. 14 seed, Idaho State in the first round, but fell to host Gonzaga in the second.

The Hurricanes went to a school record third straight NCAA Tournament in 2012-13, earning a No. 8 seed. Miami dropped its first round contest to ninth-seeded lowa, the host school, but picked up two top-10 wins during the season. Meier's Hurricanes defeated No. 6/7 Penn State and knocked off No. 5/4 Duke on senior day, marking the first win over a team in the top four of either poll in program history and the school's first win over the Blue Devils, who went 20-1 against ACC opponents that season, including winning the ACC Tournament. Stroman averaged 12.9 points and 8.8 rebounds, while Yderstrom posted 11.7 points per game, and both received First Team All-ACC honors.

After reaching the WNIT in 2014, Meier guided the Hurricanes back to the NCAA Tournament in 2015 and the 11th-seeded Hurricanes defeated No. 6 seed Washington in the first round, before dropping their second round matchup against third-seeded lowa, the host school. The victory over the Huskies made Meier the first coach in program history to win an NCAA Tournament game in three different years.

Earlier in the 2014-15 season, Meier also led the Hurricanes to the program's first win over a team in the top four of the AP Poll. They defeated No. 4/4 Notre Dame, 78-63, the Fighting Irish's only loss in their first two years in the ACC. Sophomore guard Adrienne Motley went on to be named a consensus First Team All-ACC pick after averaging 16.9 points on 49.2 percent shooting. Meier also earned her 250th career win during the season.

In 2015-16, Meier led Miami to a 24-9 record to tie for the fifth-most wins in a season in program history. The Hurricanes defeated No. 14/10 Florida State, 74-56, to reach the ACC Tournament semifinals for the second time. Miami received a No. 5 seed the NCAA Tournament and made its fifth appearance in the field in the past six years.

The 2015-16 campaign also saw the Hurricanes beat both Duke and North Carolina in the same year for the first time. The victory at North Carolina was good for the 200th of Meier's tenure at Miami. Adrienne Motley was also tabbed as a consensus First Team All-ACC honoree for the second straight year, in addition to garnering WBCA All-America Team Honorable Mention recognition.

In 2016-17, Meier guided the Hurricanes to a second straight 24-9 record. In the quarterfinals of the ACC Tournament, Miami again defeated a Florida State team ranked in the top 10, downing the No. 8/12 Seminoles, 56-54, to earn back-to-back semifinal appearances for the first time. The Hurricanes beat four top-25 teams, defeating three ranked teams – two of which were in the top 10 - away from home for the first time in the ACC era. Miami earned a No. 4 seed in the NCAA Tournament, hosting the first two rounds of play, and reached the second round for the fourth time in seven years.

Adrienne Motley and Jessica Thomas were both consensus Second Team All-ACC picks in 2016-17, with Motley becoming Miami's fifth WNBA Draft pick. In addition, Motley, Thomas and Keyona Hayes formed the second Miami teammate trio to all reach 1,000 points and each signed a WNBA contract, the first time three Hurricanes in the same class did so.

Establishing Her Legacy as a Player

Meier's success as a coach is a direct reflection of her playing career as a standout at Duke University. A four-year letter winner for the Blue Devils under head coach Debbie Leonard from 1986-90, Meier's name is scattered throughout the Duke record books.

She currently ranks among the school's all-time career leaders in scoring average (16.2 points per game), steals (232), free throws made (447) and free throws attempted (624). She is also listed among Duke's leaders in career points (1,761), field goals made (653), field goals attempted (1,283), assists (409) and rebounding average (6.1 rebounds per game). Meier wasted no time making her mark at Duke, earning ACC Rookie of the Year and Basketball Yearbook Freshman All-America honors in 1986. Meier injured her knee in 1988 during her junior season and ultimately missed the entire 1988-89 campaign while recovering.

Meier returned to Duke for her senior season in 1990 without missing a beat, earning Kodak/WBCA District 2 All-America and All-ACC first team accolades while being named the Blue Devils' most valuable player.

In 2002, Meier was honored by Duke for her efforts as a player when she was named to the inaugural induction class in the Blue Devils' Hall of Honor. That same year, Meier was named to the ACC's 50th Anniversary Team. In 2006, she was once again honored by the conference when she was named an ACC Legend at the 2006 ACC Women's Basketball Tournament.

Meier's success on the court was only outdone by her accomplishments in the classroom. She was named to the Dean's List from 1986-88. In 1988 she also earned GTE Academic All-America Second Team honors.

After receiving a bachelor's degree in English literature with cum laude honors in 1989, Meier went on to earn a master's degree in teaching English from Duke in 1990.

Following her career at Duke, Meier moved overseas to play three seasons with BBC Mini-Flat Waregem in Belgium from 1990-93. There, she helped lead her team to three First Division regular season titles and one Belgian Cup Championship. While in Belgium, Meier also spent time teaching classes of conversational English while coaching teams of 15- to

A native of Wheaton, Ill., Meier graduated from Wheaton Central High School in 1985 and in October 2009 was inducted into her high school's athletic hall of fame.

| MEIER Y | EAR-BY-YEAR | | | | |
|----------------|-------------|------------|-------|--------|----------|
| | | Overall | Confe | erence | Post- |
| Year | School | W-L | W-L | Finish | Season |
| 2001-02 | Charlotte | 16-13 | 7-7 | t-7 | |
| 2002-03 | Charlotte | 21-9 | 12-2 | 1 | NCAA 0-1 |
| 2003-04 | Charlotte | 17-14 | 8-6 | 7 | WNIT 1-1 |
| 2004-05 | Charlotte | 22-9 | 9-5 | t-5 | WNIT 0-1 |
| 2005-06 | Miami | 17-13 | 6-8 | 6 | WNIT 1-1 |
| 2006-07 | Miami | 11-19 | 2-12 | 11 | |
| 2007-08 | Miami | 9-21 | 2-12 | 12 | |
| 2008-09 | Miami | 13-17 | 2-12 | t-10 | |
| 2009-10 | Miami | 22-14 | 4-10 | t-10 | WNIT 5-1 |
| 2010-11 | Miami | 28-5 | 12-2 | t-1 | NCAA 1-1 |
| 2011-12 | Miami | 26-6 | 14-2 | 2 | NCAA 1-1 |
| 2012-13 | Miami | 21-11 | 11-7 | t-4 | NCAA 0-1 |
| 2013-14 | Miami | 16-15 | 8-8 | 8 | WNIT 0-1 |
| 2014-15 | Miami | 20-13 | 8-8 | 8 | NCAA 1-1 |
| 2015-16 | Miami | 24-9 | 10-6 | t-5 | NCAA 0-1 |
| 2016-17 | Miami | 24-9 | 10-6 | 7 | NCAA 1-1 |
| 2017-18 | Miami | 21-10 10-6 | | t-6 | |
| | Overall | 19 | 11-12 | | |



SHANEESE BAILEY

REDSHIRT SENIOR | GUARD/FORWARD | 5-9

Callahan, Fla. | Florida Atlantic | University Christian School

- Did not play versus Pittsburgh (2/15/18) and Virginia (2/18/18) because of an injury to a lower extremity, ending a streak of 17 straight starts and marking the first times in two years with Miami she did not take the court
- Has scored doubledigit points in nine of her 19 starts as a Hurricane and done so twice in her other 43 outings with Miami
- Earned the first start of her Miami career against North Carolina (1/26/17) and set a

season high in points (17), matching her

2017-18 at Colorado New Orleans Maine Maryland 2 0 0 0 0 1 0 2 1 3 0 4 0 0 1 0 3 1 3 1 0 0 0 0 0 0 0 0 Michigan State St. John's Kentucky Alabama State 5 10 vs. Sacramento State vs. Southern Illinois Bethune-Cookman Duke at Notre Dame Wake Forest at Florida State at Clemson Louisville at Virginia Tech at North Carolina NC State Florida State at Georgia Tech 13 Virginia Tech vs. Wake Forest vs. Florida State vs. Quinnipiac

| 2016-17 | | | |
|-------------------|----|---|----------|
| Opposition | Ρ | R | <u>A</u> |
| at Kentucky | 0 | 2 | 0 |
| vs. Albany | 3 | 2 | 0 |
| Charlotte | 4 | 3 | 2 |
| at St. John's | 4 | 2 | 0 |
| Grambling State | 9 | 2 | 0 |
| Texas Tech | 2 | 4 | 0 |
| at Ohio State | 4 | 0 | 0 |
| Old Dominion | 0 | 3 | 0 |
| Loyola Chicago | 7 | 3 | 2 |
| at FIU | 0 | 4 | 0 |
| Coppin State | 2 | 3 | 2 |
| Maine | 0 | 1 | -1 |
| Florida State | 0 | 0 | 0 |
| at Pittsburgh | 6 | 1 | 0 |
| at NC State | 0 | 0 | 0 |
| Notre Dame | 0 | 0 | 0 |
| Virginia Tech | 0 | 0 | 0 |
| at Louisville | 0 | 0 | 0 |
| at Syracuse | 2 | 3 | 0 |
| North Carolina | 17 | 6 | 2 |
| Boston College | 4 | 0 | 0 |
| at Wake Forest | 5 | 0 | 0 |
| at Florida State | 6 | 2 | 0 |
| Virginia | 5 | 1 | 0 |
| Clemson | 3 | 2 | 1 |
| at Duke | 2 | 3 | 0 |
| at Virginia Tech | 0 | 0 | 0 |
| Georgia Tech | 8 | 0 | 0 |
| vs. Georgia Tech | 8 | 5 | 2 |
| vs. Florida State | 3 | 2 | -1 |
| vs. Duke | 0 | 0 | 0 |
| FGCU | 4 | 1 | -1 |
| Quinnipiac | 0 | 2 | 0 |
| | | | |

| Opposition | Р | R | Α |
|----------------------|----|----|----|
| at UCF | 10 | 5 | -1 |
| at Bethune-Cookman | 16 | 7 | 0 |
| Cleveland State | 9 | 4 | -1 |
| Western Illinois | 6 | 1 | 0 |
| NJIT | 26 | 17 | 3 |
| Northeastern | 21 | 6 | 3 |
| Webber International | 17 | 3 | 2 |
| at Colorado State | 11 | 5 | -1 |
| at Long Beach State | 16 | 1 | -1 |
| vs. New Mexico State | 12 | 12 | 0 |
| UNC-Wilmington | 12 | 3 | 2 |
| at FIU | 29 | 4 | -1 |
| UAB | 29 | | 0 |
| Middle Tennessee | 27 | 7 | 0 |
| at Western Kentucky | 14 | 9 | -1 |
| at Marshall | 16 | 5 | -1 |
| FIU | 25 | 4 | 0 |
| Charlotte | 10 | 6 | 1 |
| Old Dominion | 15 | 7 | 1 |
| at UTEP | 12 | 5 | 0 |
| at UTSA | 9 | 2 | 0 |
| Louisiana Tech | 24 | 3 | 2 |
| Southern Miss | 11 | 3 | 0 |
| at North Texas | 17 | 5 | 1 |
| at Rice | - | - | - |
| Western Kentucky | 19 | 4 | 3 |
| Marshall | 19 | 7 | 1 |
| at UAB | 13 | 3 | 2 |
| at Middle Tennessee | 5 | 2 | 0 |
| vs. Louisiana Tech | 19 | 3 | 1 |
| | | | |
| | | | |
| | | | |

2014-15 (at Florida Atlantic)

| <u>A</u> | <u>Opposition</u> | P | R | _ <u>A</u> | |
|----------|-----------------------|---------------|----|------------|--|
| 1 | at Akron | <u>Р</u> 2 | 1 | 0 | |
| 0 | at Ohio State | 4 | 1 | 2 | |
| 1 | Florida Memorial | 15 | | 1 | |
| 0 | at Western Illinois | 0 | 1 | 0 | |
| 3 | at Cleveland State | | | 0 | |
| 3 2 | Georgia Southern | 6 | | 1 | |
| 2 | Rhode Island | 4 | 0 | 0 | |
| 1 | UCF | 9 | 9 | 2 | |
| 1 | vs. Abilene Christian | | 1 | 1 | |
| 0 | at Texas Tech | 0 | 4 | 0 | |
| 2 | vs. Jacksonville | 0 | 0 | 0 | |
| 1 | at UNC-Wilmington | 3 | 3 | 0 | |
| 0 | Bethune-Cookman | | 4 | 0 | |
| 0 | at East Carolina | 0 | 1 | 0 | |
| 1 | Rice | 11 | 5 | 0 | |
| 1 | FIU | 5 | 3 | 2 | |
| 0 | at Old Dominion | 9 | 4 | 0 | |
| 1 | at Louisiana Tech | 0 | 0 | 0 | |
| 1 | North Texas | 11 | 4 | 0 | |
| 0 | at FIU | 14 | 10 | 1 | |
| 0 | UAB | 4 | 2 | 0 | |
| 2 | at Tulsa | 9 | 4 | 1 | |
| 0 | Tulane | 2 | 0 | 0 | |
| 1 | Middle Tennessee | 0 | 0 | 0 | |
| - | at Charlotte | 4 | 1 | 0 | |
| 3 | Southern Miss | 18 | 4 | 0 | |
| 1 | at Marshall | 13 | 15 | 0 | |
| 2 | at UTSA | 7 | 8 | 1 | |
| 0 | UTEP | 2 | 2 | 1 | |
| 1 | vs. Marshall | 11 | 7 | 2 | |
| | | | | | |
| | | | | | |

2013-14 (at Florida Atlantic)

total from the prior 12 games, as well as in rebounds (six), field goals made (seven) and minutes (24)

- One of four Floridians from the Orlando area and above to play for Katie Meier at Miami
- Recorded the highest single-game rebounding total in each of her seasons at Florida Atlantic (15 as a freshman, 17 as a sophomore)
- Listed by Katie Meier as possibly the most athletic player she has ever coached
- Versatile defender who is explosive, can make plays in the air and has improved her 3-point range

As a Redshirt Junior (2016-17): Played in all 33 games and earned a pair of starts ... Averaged 3.3 points and 1.7 rebounds in 10.1 minutes per game ... Shot 36-of-43 from the free throw line to post a team-best (no min.) clip of 83.7 percent and rank fourth in makes ... Co-led Miami in rebounding on one occasion ... Notched a pair of rebounds in seven minutes of action her Miami debut at No. 19/19 Kentucky (11/11) ... Scored her first three points as a Hurricane and logged a co-season-high two steals versus Albany (11/13) ... Registered four points, three rebounds and her first two assists as a Hurricane in the home opener against Charlotte (11/16) ... Notched four points and the first blocked shot of her career at St. John's (11/20) ... Logged nine points on 4-of-5 shooting and a season-high-tying two steals versus Grambling State (11/25) ... Registered seven points and a season-high-tying two assists against Loyola Chicago (12/6) ... Scored six points in her first ACC road game at Pittsburgh (1/2) ... In her first start as a Hurricane versus North Carolina (1/26), set season highs in points (17), rebounds (six), minutes (24), field goals made (seven) and field goals attempted (10), plus tied her season best with two assists ... Scored Miami's first nine points against

Bailey Season / Career Highs (Career includes two seasons at Florida Atlantic) Points

Season: 14, vs. New Orleans, 11/21/17 Career: 29, vs. UAB, 1/8/15 17, vs. North Carolina, 1/26/17

Rehounds Season: 10, vs. Alabama State, 12/15/17

Career: 17, vs. NJIT, 11/28/14 8, at Notre Dame, 1/4/18 Assists

Season: 4, at Notre Dame, 1/4/18 Career: 4, at Notre Dame, 1/4/18

4, at Notre Dame, 1/4/18

Season: 3, vs. Virginia Tech, 2/25/18 Career: 5, at Long Beach State, 12/19/14 3, vs. Virginia Tech, 2/25/18 Blocked Shots

Season: 1*, vs. NC State, 2/8/18 Career: 1*, vs. NC State, 2/8/18 ACC: 1*, vs. NC State, 2/8/18

Field Goals Made Season: 6*, vs. Virginia Tech, 2/25/18 Career: 12, at FIU, 1/4/15

7, vs. North Carolina, 1/26/17 Field Goal Attempts Season: 11, vs. Duke, 12/31/17

Career: 21*, vs. UAB, 1/8/15 11, vs. Duke, 12/31/17 ACC: Free Throws Made

Season: 6. vs. Louisville, 1/28/17 Career: 10, at Marshall, 1/17/15 6, vs. Louisville, 1/28/17

Free Throw Attempts Season: 9. vs. Louisville. 1/28/17 Career: 13, at Marshall, 1/17/15 9, vs. Louisville, 1/28/17

3-Point Field Goals Made Season: 2, at Colorado, 11/18/17 Career: 2*, at Colorado, 11/18/17 1, vs. Virginia Tech, 2/25/18

3-Point Field Goal Attempts Season: 3, at Colorado, 11/18/17 Career: 4, vs. UAB, 1/8/15 2*, vs. Virginia Tech, 2/25/18

Minutes

Season: 35, at Notre Dame, 1/4/18 Career: 37*, vs. UAB, 1/8/15 35, at Notre Dame, 1/4/18

* Recorded more than once with most recent listed

the Tar Heels, matching her highest mark in any other full game all season ... Also earned the starting nod against Boston College (1/29), logging four points ... Posted six points and made all four of her free throw attempts at fifth-ranked Florida State (2/6) ... Registered eight points and went 4-of-4 from the stripe in the regular season finale against Georgia Tech (2/26) ... Totaled eight points, a co-game-high five rebounds and a season-high-tying two assists versus Georgia Tech (3/2) in the ACC Tournament opener.

As a Junior (2015-16): Transferred from Florida Atlantic University ... Sat out season due to NCAA transfer rules.

As a Sophomore at Florida Atlantic (2014-15): First Team All-C-USA ... C-USA Co-Player of the Week (12/1/14)

Played in 29 of 30 games with 28 starts and scored in double figures 25 times, including 16 games in a row ... Posted 15-plus points on 16 occasions and had a stretch of three straight games with 27-plus points ... Led the team in points per game (16.2), steals (34), field goal percentage (51.3), field goals made (175), free throws made (107) and free throws attempted (138) ... Ranked second on Florida Atlantic in rebounds per game (5.3), 3-point field goal percentage (min. 13PA per game, 35.3) and free throw percentage (77.5), as well as third in offensive rebounds (42) ... Finished fifth in Conference USA in field goal percentage, seventh in scoring and seventh in free throw percentage, one of just two players in the top seven

Continued on next page

SHANEESE BAILEY



of all three categories ... Set a career high with 37 minutes played in the season opener at UCF (11/14) and scored 10 points ... Tallied 16 points and seven rebounds in a victory at Bethune-Cookman (11/16) ... Posted a double-double with 26 points on 11-of-21 shooting and a career-high 17 rebounds, the most by an Owl all season, against NJIT (11/28), while setting a career high with three assists ... Scored 21 points and tied her career high with three assists in a win over Northeastern (11/29) ... Logged 17 points on 7-of-11 shooting in only 15 minutes in a victory over Webber International (12/6) ... Netted 16 points on 7-of-9 shooting against Long Beach State (12/19) and set a career high with five steals ... Recorded a double-double against New Mexico State (12/20) with 12 points and 12 rebounds ... Poured in a career-high 29 points on a career-best 12 made field goals (12-of-18) in a victory at FIU (1/4) ... Matched her career highs in minutes (37) and points (29) on 11-of-21 shooting in a win against UAB (1/8) and also had 11 rebounds for a double-double ... Tallied 27 points and seven rebounds against Middle Tennessee State (1/10) ... Logged 14 points and nine rebounds at Western Kentucky (1/15) ... Scored 16 points and shot 10-of-13 at the free throw line at Marshall (1/17) ... Had 25 points on 11-of-16 shooting to go along with four steals in only 18 minutes in a win over FIU (1/24) ... Netted 15 points on 7-of-11 shooting and had seven rebounds in just 18 minutes against Old Dominion (1/31) ... Recorded 24 points on 9-of-17 shooting against Louisiana Tech (2/12) ... Posted 17 points and shot 7-of-10 at the free throw line at North Texas (2/19) ... Tallied 19 points, seven rebounds in 34 minutes in a victory over Marshall (2/28) ... Scored 19 points in the C-USA Tournament opener against Louisiana Tech (3/11).

As a Freshman at Florida Atlantic (2013-14): C-USA Freshman of the Week (3/3/14)

Played in all 30 games with five starts and scored double digits seven times, including in three of the final five games of the season ... Finished second on the team in field goal percentage (48.6), third in offensive rebounds (50), fourth in rebounds per game (3.6), fourth in free throws attempted (64) and fifth in free throws made (41) ... Made her college debut at Akron (11/8), scoring two points in five minutes ... Poured in 15 points on 6-of-9 shooting in just 15 minutes in a win over Florida Memorial (11/16), also recording her first blocked shot ... Logged nine points, nine rebounds and a season-high four steals in a double overtime victory against UCF (12/13) ... Scored eight points in her first start, a win over Bethune-Cookman (1/2) ... Started and posted 11 points in a win against Rice (1/11) ... Tallied 11 points in only 13 minutes in a victory over North Texas (1/25) ... Tallied her first double-double with 14 points on 7-of-13 shooting and 10 rebounds at FIU (2/1) ... Scored a season-high 18 points on 6-of-9 shooting in just 20 minutes against Southern Miss (2/22), while also tying her season high with four steals and making the first 3-pointer of her career ... Played a season-high 24 minutes and logged a double-double with 13 points and a season-best 15 rebounds, the highest total by an Owl all season, in a win at Marshall (2/26), while also shooting 7-of-10 at the free throw line, both season highs ... Netted 11 points and pulled down seven rebounds in the first round of the C-USA Tournament against Marshall (3/11).

High School: Graduated from University Christian School ... Ranked among the top 250 prospects in her class by Collegiate Girls Basketball Report ... Listed as a three-star recruit by espnW HoopGurlz ... Scored over 1,000 points in her career ... Selected to the FABC/Source Hoops 3A All-State Team as a senior ... Named to the Florida Times-Union All-First Coast First Team as a senior, the second team as a junior and the third team as a sophomore and freshman ... Helped team to a 44-8 record over her final two seasons and won the district title both years ... Attended West Nassau High School as a freshman and led the 3A state classification in scoring ... Lettered in track and field all four years of high school and finished fourth in the 2A state high jump finals as a sophomore ... Earned a letter in volleyball as a freshman ... Member of the National Honor Society.

Personal: Full name is Shaneese Renae Bailey ... First name is pronounced Shuh-NEESE ... Born Sept. 15, 1994 ... Parents are Ken and Alma Bailey ... Mother is a physical education teacher ... Has an older sister, Shayla, and an older brother, Shannon ... Cousin of former NFL players Champ Bailey, a 12-time Pro Bowl selection, and Boss Bailey ... Majoring in communication studies ... Favorite athlete is Kobe Bryant because he will do whatever it takes to win ... Best sports memory is signing with Miami ... Chose Miami because of its atmosphere of both family and competition on the court and in the classroom ... Committed to Miami over Auburn, St. John's, USF and Temple.

| CAREER STATISTICS Total | | | | | | | 3-Point Free Throws | | | | | Rebounds | | | | | | Scoring | | | | | | | |
|-------------------------|--------|-------|---------|--------|-----|-----|---------------------|----|-----|------|-----|----------|------|-----|-----|-----|-----|---------|----|-----|-----|-----|-----|-----|------|
| Year | GP | GS | Min | Avg | FG | FGA | Pct | FG | FGA | Pct | FT | FTA | Pct | Off | Def | Tot | Avg | PF | FO | Ast | TO | Blk | Stl | Pts | Avg |
| 2013-14* | 30 | 5 | 421 | 14.0 | 70 | 144 | .486 | 1 | 12 | .083 | 41 | 64 | .640 | 50 | 59 | 109 | 3.6 | 72 | 2 | 15 | 27 | 2 | 37 | 182 | 6.1 |
| 2014-15* | 29 | 28 | 730 | 25.2 | 175 | 341 | .513 | 12 | 34 | .353 | 107 | 138 | .775 | 42 | 112 | 154 | 5.3 | 80 | 2 | 29 | 59 | 1 | 34 | 469 | 16.2 |
| 2015-16 | DNF |) | | | | | | | | | | | | | | | | | | | | | | | |
| 2016-17 | 33 | 2 | 333 | 10.1 | 36 | 86 | .419 | 0 | 10 | .000 | 36 | 43 | .837 | 21 | 36 | 57 | 1.7 | 50 | 1 | 14 | 36 | 1 | 15 | 108 | 3.3 |
| 2017-18 | 29 | 18 | 628 | 21.7 | 73 | 162 | .451 | 5 | 26 | .192 | 69 | 93 | .742 | 38 | 67 | 105 | 3.6 | 49 | 1 | 28 | 46 | 5 | 22 | 220 | 7.6 |
| TOTAL | 121 | 53 | 2112 | 17.5 | 354 | 733 | .483 | 18 | 82 | .220 | 253 | 338 | .749 | 151 | 274 | 425 | 3.5 | 251 | 6 | 86 | 168 | 9 | 108 | 979 | 8.1 |
| * - at Flor | rida A | tlant | ic Univ | ersity | | | | | | | | | | | | | | | | | | | | | |



ENDIA BANKS

Freshman | Guard | 5-9



Duluth, Ga. | Duluth

- Joined teammate Kelsey Marshall and Syracuse's Digna Strautmane as the lone freshmen on the 2017-18 All-ACC Academic Team
- One of four Hurricanes to play in every contest this season and one of two to start each game
- In the ninth game of her career, against No. 20/23 Kentucky (12/10/17), became the first Hurricane in over a year to record eight assists in an outing
- One of three Miami players from the Atlanta area, along with fellow freshman Taylor Mason (Decatur) and senior Erykah Davenport (Decatur)
- Of Miami's five freshmen, she is one of three who are 5-foot-9
- Possesses a high basketball IQ, has great command on the court and knows where everyone should be
- Has made a very smooth transition to the college game and can be a go-to scorer when needed

As a Freshman (2017-18): All-ACC Academic Team

High School: Graduated from Duluth High School ... Listed by ProspectsNation.com as a four-star recruit and the No. 53 player in the country, including the No. 13 guard and the eighth-best player in Georgia ...

McDonald's All-American Game nominee ... As a senior, named the Region 6-7A Player of the Year by the league's coaches and a *Gwinnett Daily Post* Super Six selection ... Helped lead her team to the state Sweet 16 while serving as a captain ... Tabbed as a Second Team All- Region 7-6A pick following a junior year in which she averaged 13.6 points, 7.0 rebounds, 3.9 assists, 2.4 steals and 1.3 blocks per game ... Also chosen as a Second Team All-Region 6-7A pick as a sophomore ... George Rogers, the 1980 Heisman Trophy winner and first pick in the 1981 NFL Draft, also attended Duluth, as did Brian McCann of the Houston Astros and former MLB player Nick Green.

Personal: Full name is Endia Nakyra Banks ... First name is pronounced IN-Dee-Uh, like the country ... Born Feb. 9, 1999 in Starkville, Miss. ... Parents are Dewitt Banks and Yalunda Winters ... Has two younger sisters, Olivia and London ... Intends to major in physical therapy ... Enjoys playing the piano and drawing ... Favorite athlete is LeBron James because he is a champion and it is so rare it is to find a player with his size and athleticism ... Best sports memory is defeating her top rival, Norcross High School, as a freshman ... Chose Miami because of the way the coaches treated her and the family-oriented nature of the program ... Committed to Miami over Auburn, Cincinnati and Georgia Tech.

| 2017-18 | | | |
|-----------------------|----|----|-------------|
| <u>Opposition</u> | Р | R | A |
| FIU | 15 | 8 | 4 |
| Vermont | 3 | 4 | 5 |
| at Colorado | 11 | 4 | 5 2 2 |
| New Orleans | 2 | 3 | 2 |
| Maine | 4 | 3 | 2 |
| Maryland | 10 | 3 | 1 |
| Michigan State | 10 | 2 | 1 |
| St. John's | 10 | 6 | 0 |
| Kentucky | 13 | 2 | 8 |
| Alabama State | 7 | 6 | 3 |
| vs. Sacramento State | 6 | 10 | 5 |
| vs. Southern Illinois | 14 | 6 | 5 |
| Bethune-Cookman | 4 | 3 | 1 |
| Duke | 6 | 3 | 4 |
| at Notre Dame | 8 | 6 | 6 |
| Wake Forest | 8 | 4 | 1 |
| at Florida State | 14 | 6 | 1 |
| at Clemson | 8 | 4 | 0 |
| Syracuse | 5 | 4 | 3 |
| at Boston College | 6 | 5 | 2 |
| Louisville | 9 | 2 | |
| at Virginia Tech | 4 | 5 | 2 |
| at North Carolina | 9 | 8 | 6 |
| NC State | 0 | 1 | 1 |
| Florida State | 6 | 2 | 2 |
| Pittsburgh | 5 | 7 | 4 |
| at Virginia | 6 | 5 | 1 |
| at Georgia Tech | 2 | 4 | 6 |
| Virginia Tech | 12 | 0 | 1 |
| vs. Wake Forest | 8 | 3 | 0 |
| vs. Florida State | 7 | 2 | 5 |
| vs. Quinnipiac | - | - | - |
| | | | |

Banks Season / Career Highs

Points

Season: 15, vs. FIU, 11/10/17 Career: 15, vs. FIU, 11/10/17 ACC: 14, at Florida State, 1/11/18

Rebounds

Season: 10, vs. Sacramento State, 12/18/17 Career: 10, vs. Sacramento State, 12/18/17 ACC: 8, at North Carolina, 2/4/18

Assists

Season: 8, vs. Kentucky, 12/10/17 Career: 8, vs. Kentucky, 12/10/17 ACC: 6*, at Georgia Tech, 2/22/18

Steals

Season: 3*, vs. Virginia Tech, 2/25/18 Career: 3*, vs. Virginia Tech, 2/25/18 ACC: 3*, vs. Virginia Tech, 2/25/18

Blocked Shots

Season: 1*, vs. NC State, 2/8/18 Career: 1*, vs. NC State, 2/8/18 ACC: 1*, vs. NC State, 2/8/18

Field Goals Made

Season: 7, vs. FIU, 11/10/17 Career: 7, vs. FIU, 11/10/17 ACC: 6, at Florida State, 1/11/18

Field Goal Attempts

Season: 13, vs. FIU, 11/10/17 Career: 13, vs. FIU, 11/10/17 ACC: 10, at Florida State, 1/11/18

Free Throws Made

Season: 6, vs. Michigan State, 11/30/17 Career: 6, vs. Michigan State, 11/30/17 ACC: 2*, at Clemson, 1/14/18

Free Throw Attempts

Season: 8, vs. Southern Illinois, 12/20/17 Career: 8, vs. Southern Illinois, 12/20/17 ACC: 2*, vs. Louisville, 1/28/17

3-Point Field Goals Made

Season: 2, vs. Virginia Tech, 2/25/18 Career: 2, vs. Virginia Tech, 2/25/18 ACC: 2, vs. Virginia Tech, 2/25/18

3-Point Field Goal Attempts

Season: 3*, vs. Sacramento State, 12/18/17 Career: 3*, vs. Sacramento State, 12/18/17 ACC: 2*, vs. Virginia Tech, 2/25/18

Minutes

Season: 36, vs. Southern Illinois, 12/20/17 Career: 36, vs. Southern Illinois, 12/20/17 ACC: 32, at North Carolina, 2/4/18

* Recorded more than once with most recent listed

| CAREER STATISTICS Total | | | | | otal 3-Point I | | | | | | Free Throws Rebou | | | | ounds | unds | | | | | | | Scor | Scoring | | |
|-------------------------|------|----|----|-----|----------------|----|-----|------|----|-----|-------------------|----|----|------|-------|------|-----|-----|----|---|----|----|------|---------|-----|-----|
| Yea | | | | | | | | | | FGA | | | | | | | | | | | | | | | | |
| 2017 | 7-18 | 31 | 31 | 812 | 26.2 | 92 | 212 | .434 | 11 | 46 | .239 | 37 | 55 | .673 | 35 | 96 | 131 | 4.2 | 51 | 0 | 87 | 88 | 2 | 34 | 232 | 7.5 |
| TOT | AL | 31 | 31 | 812 | 26.2 | 92 | 212 | .434 | 11 | 46 | .239 | 37 | 55 | .673 | 35 | 96 | 131 | 4.2 | 51 | 0 | 87 | 88 | 2 | 34 | 232 | 7.5 |



LAURA CORNELIUS

Cornelius Season / Career Highs

24, at Pittsburgh, 1/2/17

Career: 24, at Pittsburgh, 1/2/17

Points

Season: N/A

Rebounds

JUNIOR | GUARD | 5-8

Groningen, Netherlands | Caland Lyceum

Opposition FIU

Vermont at Colorado New Orleans Maine

2017-18

Opposition

at Kentucky

vs. Albany Charlotte

at St. John's

- While injured this season, team cocaptain is serving phenomenally on the sidelines helping the coaches, as well as taking the other guards under her wing and aiding in the film room
- In her first 45 games at Miami, recorded three of the 18 occurrences in program history of a player making at least six 3-pointers
- Has twice shot 6-of-6 from 3-point range, something no other Hurricane has done even once, doing so against NC State (12/30/15) in her first-career ACC game and at Pittsburgh (1/2/17)
- Missed Miami's game at St. John's last season due her to participation in the 2017 FIBA EuroBasket Qualifiers with the Dutch National Team and then did not play in the next game versus Grambling State as a coach's decision
- Verbally committed to Gonzaga as a class of 2014 prospect, but reopened her recruitment after a right knee injury
- True court leader who excels in the pick and roll game and possesses both elite court vision and basketball IQ

As a Sophomore (2016-17): All-ACC Academic Team ... Miami Thanksgiving Tournament All-Tournament Team

Played in 31 of 33 games and earned six starts ... Scored in double figures 10 times, including posting 20-plus twice ... Led Miami in 3-point percentage (min. 1 3PM per game, 37.3) and placed second in assists (2.8) ... Ranked third on the team in minutes (25.8) and 3-pointers made (44) ... Finished fourth among Hurricanes in scoring (8.0), steals (1.2) and defensive rebounding (2.5), as well as tied for fifth in field goals made (87) ... Recorded the most 3-pointers made (six), 3-pointers made without a miss (six) and field goals made without a miss (eight) by a Hurricane all season ... Led or co-led Miami in scoring four times, in rebounding twice and in assists eight times ... Posted a top-10 singleseason 3-point percentage for the second year in a row, tying for No. 10 in the Miami record book ... Connected on six 3-pointers in a game without a miss for the second straight season, something no other Hurricane has done even once ... Logged the 17th and 18th occurences in program history of a Miami player making at least six 3-pointers in a game ... Lone player in the ACC all season to make eight field goals in a game without a miss and to make six 3-pointers without a miss ... Ranked No. 14

Grambling State
Texas Tech
at Ohio State Maryland Michigan State St. John's Milwaukee La Salle Season: N/A Old Dominion 0 Illinois Kentucky Alabama State vs. Sacramento State vs. Southern Illinois Loyola Chicago at FIU Coppin State UMass Lowell vs. Baylor Career: 8, at North Carolina, 1/17/16 8. at North Carolina, 1/17/16 Coppin State Assists Maine vs. Indiana Season: N/A Career: 7*, at Kentucky, 11/11/16 Florida State Duke at Notre Dame at Pittsburgh NC State at NC State at Virginia 7, at North Carolina, 1/17/16 Pittsburgh at Clemson Wake Forest Wake Forest Notre Dame at Florida State at Clemson Virginia Tech at Louisville Steals Season: N/A Syracuse at Syracuse 0 at North Carolina Career: 3*, at Wake Forest, 2/2/17 ACC: 3*, at Wake Forest, 2/2/17 at Boston College North Carolina Florida State at Virginia Tech at Wake Forest Syracuse **Blocked Shots** at North Carolina at Florida State at Boston College Season: N/A NC State Florida State Pittsburgh 0 14 10 Career: 1, at Georgia Tech, 2/11/16 at Notre Dame at Duke 1, at Georgia Tech, 2/11/16 at Virginia at Georgia Tech Virginia Tech at Virginia Tech Georgia Tech vs. Georgia Tech Virginia Tech Louisville at Florida State Field Goals Made Season: N/A vs. Wake Forest vs. Florida State vs. Quinnipiac vs. Florida State vs. Pittsburgh Career: 8*, at Pittsburgh, 1/2/17 vs. Florida State 8, at Pittsburgh, 1/2/17 vs. Notre Dame 2 vs. South Dakota State 18 Field Goal Attempts Quinnipiac Season: N/A Career: 14, vs. North Carolina, 1/26/17 14, vs. North Carolina, 1/26/17 Free Throws Made Season: N/A Career: 4!*, vs. Georgia Tech, 3/2/17 ACC: 3*, at Duke, 2/19/17 Free Throw Attempts Season: N/A Career: 6, at Ohio State, 12/1/16 4* at Duke 2/19/17 3-Point Field Goals Made Season: N/A Career: 6*, at Pittsburgh, 1/2/17 ACC: 6*, at Pittsburgh, 1/2/17 **3-Point Field Goal Attempts** Season: N/A Career: 10, vs. Texas Tech, 11/27/16 8*, vs. North Carolina, 1/26/17

Opposition

at Charlotte

Wright State Bethune-Cookman at Old Dominion

at Lovola Chicago

4

in the conference in 3-point percentage and placed No. 10 in ACC-only play (39.1) ... In conference action only, also finished No. 11 in assist/ turnover ratio (1.26:1) and No. 13 in assists (3.1) ... Making her first start as a collegian, logged a career-high-tying seven assists, good for a game best, at No. 19/19 Kentucky (11/11) in the season opener ... Had a team-best 12 points on 5-of-7 shooting, plus a co-season-high three steals, tying for the game lead, in a team-high 27 minutes versus Albany (11/13) ... Missed Miami's game at St. John's (11/20) due to her participation in the 2017 FIBA EuroBasket Qualifiers with the Dutch National Team and then did not play in the following game versus Grambling State (11/25) due to a coach's decision ... Upon returning to the court, scored a game-high 22 points, then a career best, against Texas Tech (11/27), shooting 8-of-13 from the field, including 6-of-10 from long range, with both marks co-career-highs in makes ... Logged 11 points and three assists in the overtime triumph at No. 9/10 Ohio State (12/1) ... Scored 13 points versus Loyola Chicago (12/6) ... Pulled down a team-best six boards at FIU (12/16) ... Tallied a season- and game-high 24 points in just 21 minutes at Pittsburgh (1/2), hitting all eight of her field goal attempts, including finishing 6-of-6 from beyond the arc ... Scored nine points and dished out a co-game-high five assists, with just one turnover, in 34 minutes in the win at RV/No. 23 NC State (1/5) ... Posted eight points at No. 9/8 Louisville (1/15) ... Recorded a team-best six assists versus No. 7/6 Notre Dame (2/8) ... Finished with 13 points and six rebounds against

Continued on next page

Minutes

Season: N/A

! ACC Tournament game

Career: 36, vs. North Carolina, 1/26/17

36, vs. North Carolina, 1/26/17

* Recorded more than once with most recent listed

LAURA CORNELIUS



No. 15/16 Virginia Tech (1/11) ... Playing a career- and game-high 36 minutes, registered 19 points, shooting 5-of-8 from 3-point range, and grabbed six boards versus North Carolina (1/26) ... Notched 15 points, tying for the team lead, against Boston College (1/29), shooting 5-of-6 from the floor, including 3-of-4 from beyond the arc ... At Wake Forest (2/2), logged eight points, a co-team-best five assists and a season-high-tying three steals ... Scored 14 points against Clemson (2/12) ... Had 10 points and a game-leading five assists at No. 13/14 Duke ... Tallied six boards at Virginia Tech (2/23) ... Scored eight points, grabbed a co-game-best five boards and tied her career high in free throws made by finishing 4-of-4 at the line versus Georgia Tech (3/2) in the ACC Tournament opener ... Logged nine points and a team-high four assists in the ACC Tournament quarterfinal win over No. 8/12 Florida State (3/3) ... Pulled down a season-best seven rebounds against FGCU (3/18) in the first round of the NCAA Tournament.

As a Freshman (2015-16): Played in all 33 games, logging double-digit points in six of them ... Led the team in 3-point percentage (42.3) and finished third in 3-pointers made (47) ... Also tied for third on the team in assists (2.5) and ranked fifth in minutes (22.4) ... Posted the third-best 3-point percentage in a single season in program history ... Tied the school record with four 3-pointers made in an NCAA Tournament game ... Became the first Hurricane to make six 3-pointers in a game without a miss and was the eighth (16th occurrence) with at least a half-dozen 3-pointers in a contest ... Finished third in the ACC in 3-point percentage and also ranked third in conferenceonly games with a 43.6 percent clip ... Ranked fourth among ACC freshmen in assists ... One of two ACC players to make six 3-pointers in game without a miss and the only one to do so in an ACC contest ... Made her Hurricane debut against Wright State (11/13), finishing with six points and four assists in 24 minutes ... Scored eight points and dished out a game-high five assists at Old Dominion (11/17) ... Logged her first double-digit scoring game with 10 points against Milwaukee (11/27), shooting 4-of-4 from the floor and 2-of-2 at the stripe ... Tallied a co-game-high five assists to go along with two assists, her first-career multi-steal game, versus UMass Lowell (12/6) ... Scored 12 points in the win over Indiana (12/20) ... In the first ACC game of her career, shot 6-of-6 from 3-point range and 2-of-2 at the line to tally a season-high 20 points in the victory against NC State (12/30) ... Posted five assists and a season-high three steals versus Pittsburgh (1/7) ... Poured in 17 points and shot 5-of-8 from 3-point range at Clemson (1/10) ... Filled the stat sheet in Miami's win at North Carolina (1/17), tallying 13 points, a team-best eight rebounds and a season- and game-high seven assists in a season-high 34 minutes ... Registered co-game-high five assists versus No. 10/10 Louisville (2/25) ... Scored 18 points on 7-of-11 shooting from the floor, including 4-of-6 from beyond the arc, in the NCAA Tournament against South Dakota State (3/19).

High School/Prior to Miami: Graduated from Caland Lyceum ... Played for CTO Amsterdam in Women's First Division in the Netherlands ... Averaged 15.8 points, 6.1 rebounds, 3.3 assists and 2.7 steals per game in 2013-14 ... Listed by ProspectsNation.com as a five-star prospect and the third-best international prospect in her class, including the top point guard ... Named to the Women's First Division All-Star Team in 2014 and helped her team reach the playoff semifinals ... Set the CTO Amsterdam career records for points, assists and steals, as well as ranked third in rebounds ... Named the Rookie of the Year in the Dutch Eredivisie in 2012-13 after posting 12.0 points, 4.3 rebounds, 4.0 assists and 1.6 steals per game ... Helped her team advance to the playoff semifinals that season ... Recorded 6.7 points, 3.3 rebounds, 2.8 assists and 1.0 steal per game in 2011-12 ... In July 2015, led the FIBA U19 World Championship in assists (6.7) and ranked fifth in average efficiency rating (18.1) ... Part of the first Dutch team regardless of age or gender to win a top-flight medal at a European Championship, earning bronze at the FIBA U20 European Championship in July 2015 ... Ranked eighth in the tournament in 3-point percentage (42.9) and ninth in assists (2.9) ... Averaged 11.4 points per game at the FIBA U19 World Championship in July 2013 ... Selected to the All-Star Five at the FIBA U18 European Championship Division A in July 2013 after finishing first in free throw percentage (85.2), seventh in 3-point percentage (40.0), eighth in field goal percentage (42.7) and ninth in assists (3.0) ... Also played in four other FIBA competitions from 2010-15, for a total of eight.

Personal: Full name is Laura Cornelius ... Born Feb. 8, 1996 ... Parents are Ernst-Jan Cornelius and Marie-Louise Cornelius-DeJonge ... Father is an agriculture official and mother works at a law firm ... Has a younger brother, Stefan ... Intends to major in public health ... Favorite athletes are Stephen Curry because of his shooting ability and great skills, and LeBron James because of his strong mentality and athleticism ... Best sports memory is winning the bronze medal at the 2015 U20 FIBA European Championship Division A ... Chose Miami because of its basketball program and high-level academics ... Committed to Miami over Duke, Gonzaga, Iowa State and Kansas State.

| CAREE | R ST | ATIS | STICS | | Tota | ıl | | 3-Pc | oint | | Free | Throw | 'S | | Rebo | ounds | | | | | | | | Scori | ng |
|---------|------|------|-------|------|------|-----|------|------|------|------|------|-------|------|-----|------|-------|-----|-----|----|-----|-----|-----|-----|-------|-----|
| Year | GP | GS | Min | Avg | FG | FGA | Pct | FG | FGA | Pct | FT | FTA | Pct | Off | Def | Tot | Avg | PF | FO | Ast | TO | Blk | Stl | Pts | Avg |
| 2015-16 | 33 | 0 | 738 | 22.4 | 66 | 167 | .395 | 47 | 111 | .423 | 8 | 10 | .800 | 14 | 53 | 67 | 2.0 | 55 | 1 | 84 | 56 | 1 | 23 | 187 | 5.7 |
| 2016-17 | 31 | 6 | 799 | 25.8 | 87 | 215 | .405 | 44 | 118 | .373 | 31 | 41 | .756 | 25 | 77 | 102 | 3.3 | 59 | 1 | 88 | 77 | 0 | 38 | 249 | 8.0 |
| 2017-18 | 0 | 0 | 0 | 0.0 | 0 | 0 | .000 | 0 | 0 | .000 | 0 | 0 | .000 | 0 | 0 | 0 | 0.0 | 0 | 0 | 0 | 0 | 0 | 0 | 0 | 0.0 |
| TOTAL | 64 | 6 | 1537 | 24.0 | 153 | 382 | .401 | 91 | 229 | .397 | 39 | 51 | .765 | 39 | 130 | 169 | 2.6 | 114 | 2 | 172 | 133 | 1 | 61 | 436 | 6.8 |



ERYKAH DAVENPORT

Senior | Forward/Center | 6-2

Decatur, Ga. | Tucker

- Logged 13 doubledoubles in her career. including five against ranked teams, eight versus ACC opponents and 11 this season
- Has seven 20-point outings this year after tallying zero in her first three campaigns
- Suffered a lower extremity injury versus Sacramento State (12/18/17) and played just three minutes
- In Miami's victory over Southern Illinois did not (12/20/17),play for the first time as a collegian, snapping a streak of 110 straight appearances

2017-18 Opposition FIU 6 8 19 New Orleans Maine Maryland Michigan State 20 11 15 6 St. John's Kentucky Alabama State 12 7 1 vs. Sacramento State vs. Southern Illinois 9 14 4 5 3 11 13 Bethune-Cookman Duke at Notre Dame 0 at Florida State at Clemson Syracuse 21 10 10 22 10 9 5 at Boston College Louisville at Virginia Tech at North Carolina 20 NC State 5 12 4 14 2 6 8 Florida State Pittsburgh 20 at Virginia at Georgia Tech Virginia Tech 19 7 8 vs. Wake Forest vs. Florida State 10

Opposition at Kentucky vs. Albany Charlotte at St. John's Grambling State
Texas Tech
at Ohio State 0 Old Dominion 5 9 5 4 10 1 6 Loyola Chicago at FIU Coppin State Florida State at NC State Virginia Tech at Louisville at Syracuse North Carolina Boston College at Wake Forest at Florida State Virginia Clemson 0 at Duke at Virginia Tech Georgia Tech vs. Georgia Tech vs. Florida State 2 5 8 8 vs. Duke Quinnipiac

Opposition Wright State Bethune-Cookman at Old Dominion at Middle Tenne 0 2 0 0 1 0 0 0 North Florida at Lovola Chicago Arizona State at Charlotte Milwaukee La Salle Illinois State Tulsa Wisconsin Illinois Jacksonville Coppin State UMass Lowell Coppin State vs. UCLA vs. Baylor at Tulane vs. Indiana 0 Florida A&M LSII NC State at Virginia Boston College Notre Dame Pittsburgh at Clemson Wake Forest at Virginia Tech Clemson at Duke at North Carolina Virginia at Louisville at Pittsburgh Virginia Tech Florida State at Virginia Tech at Boston College at Florida State at Syracuse Georgia Tech at NC State 15 4 2 7 at Georgia Tech at Notre Dame Virginia Tech Louisville at Florida State North Carolina 10 at Wake Forest Florida State vs. Pittsburgh vs. Virginia vs. Florida State vs. Notre Dame vs. Notre Dame vs. South Dakota State vs. Washington 0 at Iowa

Davenport Season / Career Highs

Season: 24, at Notre Dame, 1/4/18 Career: 24, at Notre Dame, 1/4/18 24, at Notre Dame, 1/4/18

Rebounds

Season: 19. vs. New Orleans, 11/21/17 Career: 19, vs. New Orleans, 11/21/17 15, vs. Duke, 2/7/16

Assists Season: 4, vs. Pittsburgh, 2/18/18 Career: 4, vs. Pittsburgh, 2/18/18

4, vs. Pittsburgh, 2/18/18 Steals Season: 6, vs. Louisville, 1/28/17 Career: 6, vs. Louisville, 1/28/17

ACC: 6, vs. Louisville, 1/28/17

Blocked Shots Season: 3, vs. Kentucky, 12/10/17 Career: 5, at Loyola Chicago, 11/21/15 ACC: 2*, at Virginia, 2/18/18

Field Goals Made

Season: 12, at Notre Dame, 1/4/18 Career: 12, at Notre Dame, 1/4/18 12, at Notre Dame, 1/4/18

Field Goal Attempts

Season: 19, at Notre Dame, 1/4/18 Career: 19, at Notre Dame, 1/4/18 19, at Notre Dame, 1/4/18

Free Throws Made

Season: 10, at Virginia Tech, 1/28/18 Career: 10, at Virginia Tech, 1/28/18 10, at Virginia Tech, 1/28/18

Free Throw Attempts

Season: 12, at Virginia Tech, 1/28/18 Career: 12, at Virginia Tech, 1/28/18 12, at Virginia Tech, 1/28/18

3-Point Field Goals Made

Season: N/A Career: N/A

3-Point Field Goal Attempts Season: N/A

Career: 1, vs. Virginia Tech, 2/21/16 1, vs. Virginia Tech, 2/21/16

Minutes

Season: 35, vs. Kentucky, 12/10/17 Career: 35, vs. Kentucky, 12/10/17 34. vs. Duke. 12/31/17

* Recorded more than once with most recent listed

- Tied for the lead in steals per game (3.0) at the 2018 ACC Tournament, as well as tied for fifth in both rebounds per game (9.5) and field goal percentage (60.0, 9-of-15)

- In Miami's victory over New Orleans (11/21/17), had the 18th 19-rebound game in program history, tied for

ninth on the single-game list and good for the most since Tamara James had 21 in 2002 - Against New Orleans (11/21/17) and Maine (11/24/17), became the first Hurricane with a double-double in consecutive games since Shawnice Wilson on 3/8/13 and 3/24/13, as well as the first with 30 rebounds in a

two-game stretch since Wilson did so in the same two - Versus New Orleans (11/21/17), Maine (11/24/17) and Maryland (11/26/17), became the first Miami player with

double-digit rebounds in three straight games since Shawnice Wilson on 2/21/13, 2/24/13 and 2/28/13

- Against Clemson (1/14/18), Syracuse (1/18/18) and Boston College (1/21/18), became the first Miami player with three consecutive double-doubles since Shawnice Wilson on 2/21/13, 2/24/13 and 2/28/13

- Team co-captain represented Miami at 2017 ACC Women's Basketball Media Day

- First Hurricane freshman in the Meier era to record 13 rebounds in a game away from home (3/20/15 vs. Washington), with Shenise Johnson (FIU, 11/25/08) the only prior one with even 12

- Possesses quality composure and leadership, as well as tremendous athleticism

- Runs the floor well, has great speed and has improved her game to include pinch post play and a 10-foot jump shot

As a Senior (2017-18): Blue Ribbon Panel Second Team All-ACC & ACC Coaches Second Team All-ACC ... Katrina McClain Award Watch List, Miami Thanksgiving Tournament All-Tournament Team

As a Junior (2016-17): Miami Holiday Tournament All-Tournament Team

Played in all 33 games, starting the first 18 outings and the final 12 for a total of 30 ... Scored double-digit points nine times, including eight times in the first 12 games of the season ... Posted 10 rebounds twice and had five steals three times ... Finished with two double-doubles ... Led the Hurricanes in field goal percentage (min. 1 FGM per game, 56.5) ... Ranked second on the team in blocked shots (23), rebounding (4.9), offensive rebounding (2.0) and defensive rebounding (2.9) ... Placed third among Hurricanes in steals (1.4), fourth in field goals made (95) and fifth in both scoring (6.8) and free throws made (33) ... Paced Miami in scoring twice and led or co-led the team in rebounding seven times ... Just missed qualifying for the ACC field goal percentage leaderboard and would have finished fifth if eligible ... Had 10 points and five rebounds in the season opener at No. 19/19 Kentucky (11/11) ... Posted 10 points and a co-game-high three steals versus Albany (11/13), finishing 4-of-5 at the line ... Notched 11 points on 5-of-5 shooting to go along with a game-leading four steals and a career-high-tying two assists against Charlotte (11/16) ... Set career highs in points (team-high 16) and minutes (34) at St. John's (11/20), as well as posted co-season-highs in field goals made (six), free throws made (four) and blocks (co-game-high two), plus grabbed nine rebounds ... Marked the fourth game in a row she scored in double figures ... Shot 3-of-3 from the field and from the line to finish with nine points against Grambling State (11/25) ... Logged eight points and eight rebounds versus Texas Tech (11/27) ... Posted 10 points on 5-of-7 shooting and a co-season-high 10 rebounds, good for the team lead, in the overtime victory at No. 9/10 Ohio State (12/1), earning

Continued on next page

ERYKAH DAVENPORT

her first double-double in 32 minutes of action ... Recorded eight points, five rebounds, a co-season-high five steals and a co-season-high two blocks, leading all players in the latter two categories, versus Old Dominion (12/4) ... Finished with 10 points on 5-of-6 shooting to go along with a game-best nine rebounds against Loyola Chicago (12/6) ... Scored a co-game-high 15 points on 6-of-7 shooting from the field versus Coppin State (12/19) ... Registered her second double-double against Maine, tallying 10 points on 5-of-7 shooting and a game-best 10 boards, tying her season high ... Recorded eight points and a team-leading six rebounds to go along with a co-game-high two steals at Pittsburgh (1/2) ... Had a co-game-high three steals versus No. 7/6 Notre Dame (1/8) ... Grabbed eight rebounds in the win at RV/No. 23 NC State (1/5) ... Logged a season-high-tying five steals, tied for the game lead, against Boston College (1/29) ... At Wake Forest (2/2), had eight points and a co-season-high two blocked shots, tying for the game high ... Posted nine points, a team-high-tying five rebounds and a co-season-best two blocks, good for the game lead, at fifth-ranked Florida State (2/6) ... Against Virginia (2/9), led the team with a pair of blocks, notching two for the third game in a row ... Tallied 10 points, a co-team-high five boards and a game-best five steals, tying a season high, versus Clemson (2/12) ... Finished with eight points and a career-high-tying two steals against Georgia Tech (2/26) ... Co-led all players with five rebounds versus Georgia Tech (3/20), tying for the team lead in the latter.

As a Sophomore (2015-16): Played in all 33 games, starting the first 11 contests and the final 10 for a total of 21 ... Scored in double figures seven times ... Lone Hurricane to tally five blocked shots in a game and tied for the most rebounds (15) and steals (five) on the team in a game all season ... Led Miami in defensive rebounds (3.6) and finished second in blocked shots (25) ... Ranked third on the team in field goal percentage (51.2) and rebounding (5.2) ... Fourth among Hurricanes in offensive rebounding (1.6) and free throws attempted (72), as well as fifth in steals (31) ... Averaged 6.2 points, scoring a total of 203 points on the season ... Made her first-career start in the season opener against Wright State (11/13) ... Nearly recorded a double-double with 10 points on 5-of-6 shooting and a co-game-high nine rebounds at Old Dominion (11/17) ... Led the Hurricanes in rebounding for the second game in a row with nine at Loyola Chicago (11/21) ... Scored 12 points, recorded four steals and blocked two shots versus La Salle (11/29) ... Recorded double-digit points in back-to-back games for the first time in her career with 10 against both Coppin State (12/4) and UMass Lowell (12/6) ... Posted 11 points in Miami's victory over FIU (12/22) ... Tallied 12 points at Clemson (1/10) ... Finished with nine points and a coteam-high seven boards at Virginia Tech (1/28) ... Led all players with eight rebounds against eventual NCAA runner-up Syracuse (2/1) ... Scored eight points and grabbed a game-high nine rebounds versus Boston College (2/4) ... Set a career best with a game-high 15 rebounds in the Hurricanes' victory over Duke (2/7), marking her fourth straight game with at least seven boards ... Logged 12 points on 5-of-7 shooting blocked a pair of shots in her first-career game in her home state when Miami won at Georgia Tech (2/11) ... Tied for the team lead with seven rebounds against Virginia Tech (2/21) ... Registered nine points, seven rebounds, a game- and career-high five steals and two blocks at No

As a Freshman (2014-15): Played in all 33 games, twice scored double figures and finished second on Miami with 18 blocks ... Ranked fifth on the team with 121 rebounds on the season and had the most boards of any Hurricane in a single game with 13 in the first round of the NCAA Tournament ... Had six points, two rebounds and one block in her Hurricane debut against Oakland (11/14) ... Recorded a block in each of the first five games of her career ... Set then-career bests in points (nine), rebounds (five), field goals (four) and field goal attempts (six) in the win over Jacksonville (12/6), with her five boards tying for the team lead ... Recorded multiple blocks for the first time in her career in Miami's win over Boston College (1/4) ... Set a season high with three steals at Virginia Tech (1/11) and also had five rebounds ... Set a then-career best with a team-high seven rebounds and also played a season-high 24 minutes at No. 16/14 Duke (1/18) ... Set a new career high in rebounds for the second consecutive game, this time grabbing nine to tie for the game's top mark in the win over Virginia (1/21) ... Recorded a season-high 13 points and pulled down eight rebounds, including a career-high six on the offensive end, at Pittsburgh (2/1), while also equaling her career best with two blocks ... Had seven rebounds in the win over Virginia Tech (2/5), the fourth time in a five-game stretch she had seven-plus boards ... Posted eight points and a season-high-tying three steals in the victory at No. 23/22 Syracuse (2/12) ... Scored in double figures for the second time in her career with 10 points against No. 17/14 North Carolina (2/22), giving her 100 points as a Hurricane ... Led all players with a season-high 13 rebounds in the win over No. 6 seed Washington (3/20) in the first round of the NCAA Tournament, with the 13 boards placing her tied for seventh in program history in NCAA Tournament action, her five offensive rebounds tied for eighth and eight defensive boards tied for sixth ... Became the eighth player

High School: Graduated from Tucker High School ... Averaged 15.0 points, 10.0 rebounds, 6.0 assists and 4.0 steals per game as a senior, leading her team in scoring, rebounding and steals ... Ranked as a three-star prospect and top-25 forward recruit by ESPN HoopGurlz ... Selected as the 5A Georgia Player of the Year as a senior ... Team captain and team MVP as both a junior and senior ... Won the first state title in school history as a senior, finishing the season with a 27-4 record ... Averaged 16 points and nine rebounds as a junior ... Named all-state as a sophomore and junior ... Received a varsity letter in basketball all four years of high school ... Played on the volleyball team as a junior and senior ... Junior class president ... Graduated with honors distinction ... Member of the beta club ... Part of the Cupcake Kids, a volunteer organization ... High school prom queen ... Notable Tucker alumni in athletics include Dwayne Harris of the New York Giants and former NBA player MarShon Brooks, who now plays in China.

Personal: Full name is Erykah Joyn'e Davenport ... First name is pronounced like Erica ... Nickname is "E" ... Born July 24, 1996 ... Mother is Quovadis Davenport ... Has an older brother, Erus ... Majoring in broadcast journalism ... Enjoys singing and taking pictures ... Favorite athlete is Érika de Souza of the Atlanta Dream.

| CAREE Year | | | TICS Min | Avg | Tota FG | I FGA | Pct | 3-Po FG | oint FGA | Pct | Free FT | Throw FTA | s Pct | Off | | ounds Tot | Avg | PF | FO | Ast | то | Blk | Stl | Scor Pts | ing Avg |
|---------------|-----|----|-------------|------|------------|----------|------|------------|-------------|------|------------|--------------|----------|-----|-----|--------------|-----|-----|----|-----|-----|-----|-----|-------------|------------|
| 2014-15 | 33 | 0 | 409 | 12.4 | 50 | 114 | .439 | 0 | 0 | .000 | 16 | 37 | .432 | 47 | 74 | 121 | 3.7 | 76 | 2 | 4 | 48 | 18 | 21 | 116 | 3.5 |
| 2015-16 | 33 | 21 | 591 | 17.9 | 83 | 162 | .512 | 0 | 1 | .000 | 37 | 72 | .514 | 53 | 119 | 172 | 5.2 | 80 | 3 | 14 | 53 | 25 | 31 | 203 | 6.2 |
| 2016-17 | 33 | 30 | 609 | 18.5 | 95 | 168 | .565 | 0 | 0 | .000 | 33 | 60 | .550 | 65 | 97 | 162 | 4.9 | 86 | 3 | 13 | 50 | 23 | 45 | 223 | 6.8 |
| 2017-18 | 30 | 30 | 768 | 25.6 | 144 | 267 | .539 | 0 | 0 | .000 | 80 | 121 | .661 | 103 | 155 | 258 | 8.6 | 86 | 1 | 30 | 67 | 25 | 47 | 368 | 12.3 |
| TOTAL | 129 | 81 | 2377 | 18.4 | 372 | 711 | .523 | 0 | 1 | .000 | 166 | 290 | .572 | 268 | 445 | 713 | 5.5 | 328 | 9 | 61 | 218 | 91 | 144 | 910 | 7.1 |



SERENA-LYNN GELDOF

SOPHOMORE | CENTER | 6-6

Ostend, Belgium | KA Redingenhof Leuven

- After participating in just 12 of 33 games as a freshman, played in each of Miami's first 13 games this season
- Had at least eight points and seven rebounds in back-to-back games, against Alabama State (12/15/17) and Sacramento State (12/18/17), after never reaching either number once previously
- Blocked four shots in the victory over Vermont (11/12/17), matching her total from the entire 2016-17 season
- Tallest player Miami has signed out of high school under Katie Meier
- Joins fellow 6-foot-6 center Shawnice "Pepper" Wilson as the two tallest Hurricanes to play for Meier
- Highly-skilled post player with great fluidity and dexterity for her size, allowing her to play in Miami's system
- Added about 15 pounds to her frame since her freshman year and is a player whose potential and development the staff is excited about
- Gained confidence while playing with the Belgian National Team at the 2017 FIBA European Championships, as the team won a bronze medal

Opposition at Kentucky Vermont vs. Albany at Colorado New Orleans Maine Charlotte at St. John's 4 3 2 2 1 5 0 7 8 3 Grambling State Maryland Michigan State St. John's Texas Tech at Ohio State Old Dominion 0 2 1 1 Kentucky Lovola Chicago Alabama State vs. Sacramento State at FILL Coppin State Maine 2 Florida State Bethune-Cookman Duke at Notre Dame at Pittsburgh at NC State Wake Forest Notre Dame Virginia Tech at Louisville at Syracuse at Florida State 2 at Boston College North Carolina Louisville at Virginia Tech at North Carolina Boston College at Wake Forest at Florida State Virginia Clemson at Duke NC State Florida State 2 3 0 Pittsburgh at Virginia at Virginia Tech at Georgia Tech Virginia Tech vs. Wake Forest Georgia Tech vs. Georgia Tech vs. Florida State 0 0 0 vs. Florida State vs. Duke vs. Quinnipiac EGCII Quinnipiac

As a Freshman (2016-17): Played in 12 games and ended the year with 17 points, 16 rebounds and four blocked shots ... Shot 53.8 percent from the floor, connecing on seven of her 13 field goal attempts ... Made all three of her free throws ... Debuted with a co-season-high three rebounds and one blocked shot against Albany (11/13) ... Notched her first three points, plus two rebounds, versus Grambling State (11/25) in her first home appearance ... Logged two points and two rebounds in a season-high eight minutes against Coppin State (12/19) ... Had two points and one rebound at Pittsburgh (1/2) in her first ACC action ... Scored a season-best four points and pulled down a pair of rebounds at RV/No. 24 Syracuse (1/22) ... Recorded two points and season-high-tying three boards against Clemson (2/12).

High School/Prior to Miami: Graduated from KA Redingenhof Leuven ... Ranked by ProspectsNation. com as a four-star recruit and the No. 18 international player in her class, including fifth among post players ... Averaged 8.1 points and 8.3 rebounds per game at the U20 FIBA European Championship Division A in July 2016 ... Tallied 10.2 points, 8.1 rebounds and 2.1 blocks per contest at the FIBA U18 European Championship Division A in August 2015 ... Led all players in the event in blocks per game and single-game blocks (five), plus ranked ninth in defensive rebounds per contest (5.9) ... Notched 8.7 points and 6.1 rebounds a game at the FIBA U19 World Championship in July 2015 ... Averaged 10.8 points, 6.8 rebounds and 3.8 blocks an outing at the FIBA U16 European Championship Division A in July 2013 ... Logged two double-doubles in the tournament, led all players in blocks per game and single-

game blocks (10), as well as finished fourth in field goal percentage (45.7) ... Also played in three other FIBA tournaments with Belgium from 2012-16 for a total of seven ... Participated in the EuroCup with the Lotto Young Cats in both 2014 and 2015 ... Soccer player Dries Mertens of the Belgian Men's National Team and former Alabama men's basketball player Retin Obasohan also attended KA Redingenhof Leuven.

Personal: Full name is Serena-Lynn Petra G Geldof ... The "G" in her middle name is for her godfather, whose name is Guy ... Goes by Serena ... Born March 2, 1997 ... Parents are Paul Covemaecker and Sandra Geldof ... Father is a mechanist and mother is a physiotherapist ... Has an older stepbrother, Vic ... Intends to major in forensic science ... Career goal is to be a forensic scientist for the police ... Enjoys swimming, lifeguarding and reading ... Favorite athletes are Ann Wauters and Emma Meesseman because they are Belgian centers who played in the

| WNBA Katie Me | | | | | | | | | | | | | | | ecaus | e or t | ne co | acnii | ng s | tarr, i | ne v | ibe (| or the | e tea | m and |
|------------------|----|---------------|--------------|-----|------------|----|------|---------------|---------------|---------------------|----|--------------|-------|-----|-------|--------------|-------|-------|------|---------|-----------|----------|--------|-------------|-------------|
| CAREE! Year | | | STICS Min | | Tota FG | | Pct | 3-Po FG | | Pct | | Throw FTA | | Off | | ounds Tot | | PF | FO | Ast | то | Blk | Stl | Scoi Pts | ring Avg |
| 2016-17 | 12 | 0 | 52 | 4.3 | 7 | 13 | .538 | 0 | 0 | .000 | 3 | 3 | 1.000 | 7 | 9 | 16 | 1.3 | 11 | 0 | 0 | 4 | 4 | 3 | 17 | 1.4 |
| 2017-18 | 26 | 0 | 234 | 9.0 | 32 | 65 | .492 | 0 | 0 | .000 | 9 | 21 | .429 | 24 | 34 | 58 | 2.2 | 38 | 1 | 5 | 19 | 25 | 11 | 73 | 2.8 |
| TOTAL | 70 | $\overline{}$ | 206 | 75 | 70 | 70 | 500 | $\overline{}$ | $\overline{}$ | $\overline{\Omega}$ | 12 | 2/ | 500 | 71 | 17 | 7/ | 10 | 10 | 1 | | <u>77</u> | <u> </u> | 1/ | <u> </u> | 2/ |

Geldof Season / Career Highs Season: 8*. vs. Sacramento State, 12/18/17 Career: 8*, vs. Sacramento State, 12/18/17 6, vs. Pittsburgh, 2/18/18 Rebounds

Season: 8, vs. Sacramento State, 12/18/17 Career: 8, vs. Sacramento State, 12/18/17 4, vs. Pittsburgh, 2/18/18

Season: 1*, at Virginia, 2/18/18 Career: 1*, at Virginia, 2/18/18 1*, at Virginia, 2/18/18

Steals Season: 2*, at Boston College, 1/21/18 Career: 2*, at Boston College, 1/21/18

2. at Boston College, 1/21/18 Blocked Shots Season: 4, vs. Vermont, 11/12/17

Career: 4, vs. Vermont, 11/12/17 ACC: 2, vs. Pittsburgh, 2/18/18

Field Goals Made Season: 4*, vs. Sacramento State, 12/18/17 Career: 4*, vs. Sacramento State, 12/18/17

2, at Syracuse, 1/22/17 Field Goal Attempts

Season: 8, vs. Alabama State, 12/15/17 Career: 8, vs. Alabama State, 12/15/17 2*, at Boston College, 1/21/18

Free Throws Made Season: 3, vs. Vermont, 11/12/17 Career: 3, vs. Vermont, 11/12/17 2, vs. Clemson, 2/12/17

Free Throw Attempts Season: 4, vs. Vermont, 11/12/17 Career: 4, vs. Vermont, 11/12/17 ACC: 2*, at Virginia Tech, 1/28/18

3-Point Field Goals Made Season: N/A

Career: N/A

3-Point Field Goal Attempts

Season: N/A Career: N/A N/A Minutes

Season: 20. vs. Sacramento State. 12/18/17 Career: 20, vs. Sacramento State, 12/18/17 17. at Boston College, 1/21/18

* Recorded more than once with most recent listed

| CAILL | ANEEN SIAIISTICS TOTAL | | | | | | <i>-</i> | JIIIL | | 1166 | HILLOW | • | | VEN | Julius | | | | | | | | 300 | IIII | |
|---------|------------------------|---|-----|-----|----|----|----------|-------|---|------|--------|----|-------|-----|--------|----|-----|----|---|---|----|----|-----|------|-----|
| | | | | | | | | | | | | | Pct | | | | | | | | | | | | |
| 2016-17 | 12 | 0 | 52 | 4.3 | 7 | 13 | .538 | 0 | 0 | .000 | 3 | 3 | 1.000 | 7 | 9 | 16 | 1.3 | 11 | 0 | 0 | 4 | 4 | 3 | 17 | 1.4 |
| 2017-18 | 26 | 0 | 234 | 9.0 | 32 | 65 | .492 | 0 | 0 | .000 | 9 | 21 | .429 | 24 | 34 | 58 | 2.2 | 38 | 1 | 5 | 19 | 25 | 11 | 73 | 2.8 |
| TOTAL | 38 | 0 | 286 | 7.5 | 39 | 78 | .500 | 0 | 0 | .000 | 12 | 24 | .500 | 31 | 43 | 74 | 1.9 | 49 | 1 | 5 | 23 | 29 | 14 | 90 | 2.4 |
| | | | | | | | | | | | | | | | | | | | | | | | | | |



MYKEA GRAY

Freshman | Guard | 5-4



Upper Marlboro, Md. | National Christian Academy

- One of four ACC All-Freshman Team honorees in program history, along with Kelsey Marshall (2017-18), Adrienne Motley (2013-14) and Shenise Johnson (2008-09)
- One of two players in program history to win multiple ACC Rookie of the Week honors, along with Shenise Johnson (three in 2008-09)
- One of four Miami players to compete in every game this season and one of two to start each contest
- Scored double-digit points in each of her first six collegiate games, posting over 20 in three of them
- Meier's second recruit at Miami from Maryland, following teammate Khaila Prather, who is also from Upper Marlboro
- Fourth player 5-foot-4 or shorter whom Katie Meier has coached at Miami, along with 5-foot-2-inch Renee Taylor (2005-07), 5-foot-3-inch Lee Anna Osei (2009-10) and 5-foot-4-inch Tara Schwitter (2013-14)
- Electrifying point guard who reminds Katie Meier of Renee Taylor
- Plays downhill all the time offensively and is also a deceptively good, smart defender

| 2017-18 | | | |
|-----------------------|----|---|-----|
| Opposition | P | R | _ |
| FIU | 27 | 3 | |
| Vermont | 21 | 1 | - (|
| at Colorado | 10 | 2 | |
| New Orleans | 13 | 2 | |
| Maine | 16 | 1 | |
| Maryland | 21 | 0 | - (|
| Michigan State | 4 | 3 | |
| St. John's | 5 | 0 | |
| Kentucky | 12 | 1 | |
| Alabama State | 18 | 3 | |
| vs. Sacramento State | 10 | 3 | |
| vs. Southern Illinois | 9 | 1 | |
| Bethune-Cookman | 24 | 4 | |
| Duke | 7 | 1 | - (|
| at Notre Dame | 7 | 1 | |
| Wake Forest | 2 | 3 | - |
| at Florida State | 11 | 1 | |
| at Clemson | 14 | 0 | - (|
| Syracuse | 9 | 2 | |
| at Boston College | 7 | 1 | - |
| Louisville | 13 | 0 | |
| at Virginia Tech | 5 | 0 | |
| at North Carolina | 14 | 1 | |
| NC State | 4 | 7 | |
| Florida State | 8 | 1 | |
| Pittsburgh | 17 | 1 | |
| at Virginia | 8 | 2 | |
| at Georgia Tech | 18 | 1 | - |
| Virginia Tech | 5 | 2 | |
| vs. Wake Forest | 9 | 2 | |
| vs. Florida State | 15 | 0 | |
| vs. Quinnipiac | - | - | |

Field Goals Made Season: 8*, vs. Bethune-Cookman, 12/28/17 Career: 8*, vs. Bethune-Cookman, 12/28/17 ACC: 6*, at Georgia Tech, 2/22/18

Field Goal Attempts Season: 17, vs. Vermont, 11/12/17 Career: 17, vs. Vermont, 11/12/17 16*, at Georgia Tech, 2/22/18

Gray Season / Career Highs

18, at Georgia Tech, 2/22/18

Season: 27, vs. FIU, 11/10/17 Career: 27, vs. FIU, 11/10/17

Season: 7, vs. NC State, 2/8/18

Career: 7, vs. NC State, 2/8/18

7, vs. NC State, 2/8/18

5*, vs. <u>Pittsburgh</u>, 2/18/18

Season: 4, vs. Sacramento State, 12/18/17

Career: 4. vs. Sacramento State. 12/18/17

, at Georgia Tech, 2/22/18

Season: 5*, vs. Pittsburgh, 2/18/18 Career: 5*, vs. Pittsburgh, 2/18/18

Points

Rebounds

Assists

Steals

Blocked Shots

Season: N/A

Career: N/A

Free Throws Made Season: 8, vs. FIU, 11/10/17 Career: 8, vs. FIU, 11/10/17 6, at Florida State, 1/11/18

Free Throw Attempts Season: 11, vs. FIU, 11/10/17 Career: 11, vs. FIU, 11/10/17 7, at Florida State, 1/11/18 3-Point Field Goals Made

Season: 4*, at Georgia Tech, 2/22/18 Career: 4*, at Georgia Tech, 2/22/18 at Georgia Tech, 2/22/18 3-Point Field Goal Attempts

Season: 8*, vs. Vermont, 11/12/17 Career: 8*, vs. Vermont, 11/12/17 7*, at Georgia Tech, 2/22/18

Minutes

Season: 35!*, vs. Florida State, 3/2/18 Career: 35!*, vs. Florida State, 3/2/18 34. vs. Louisville. 1/28/17

* Recorded more than once with most recent listed ! ACC Tournament game

As a Freshman (2017-18): Blue Ribbon Panel ACC All-Freshman Team & ACC Coaches ACC All-Freshman Team ... Two-time ACC Rookie of the Week (11/13, 11/27) ... Miami Thanksgiving Tournament All-Tournament Team

High School: Graduated from SHABACH! Christian Academy Homeschool and played basketball for National Christian Academy ... Listed by ProspectsNation.com as a four-star recruit, the No. 60 overall player and the No. 16 point guard ... Ranked as a four-star prospect and the No. 69 prospect in the country by espnW HoopGurlz, as well as the No. 14 point guard and third-best player in Maryland ... Two-time Washington Post First Team All-Met selection and a McDonald's All-American Game nominee ... Averaged 18.9 points per game as a senior, helping her team to a 25-7 record and a No. 3 finish in the Washington Post's area rankings ... Tabbed as the Maryland Gatorade Player of the Year and a USA TODAY First Team All-State pick as a junior ... Logged 18.1 points, 4.2 assists and 2.9 assists, as her team finished a perfect 30-0 ... Attended Capital Christian Academy as a freshman ... Member of the honor society ... Played on the AAU circuit with the Fairfax Stars and won the Nike EYBL championship in 2015 ... Dante Taylor, a 2013 McDonald's All-American, also played for National Christian Academy, as did Kevin Durant for his first two years of high school.

Personal: Full name is Mykea Denise Gray ... First name is pronounced My-KEY-Uh ... Nickname is Kea ... Born May 19, 1998 ... Parents are Michael II and Nakia Gray ... Father is a realtor and mother is a lawyer ... Has a younger brother, Michael III ... Intends to major in criminal justice ... Career goal is to be an FBI agent ... Enjoys dancing and listening to music ... Favorite athlete is Kyrie Irving because of how difficult he is to quard ... Best sports memory is hitting a game-winning shot at the buzzer while playing up in age as a seventh grader and hugging her dad afterwards ... Chose Miami because it was the best school she visited in terms of the combination of academics and basketball ... Committed to Miami over DePaul, George Washington, Georgia, Penn State, Rhode Island, Seton Hall, USF and Temple.

| CAREE | R ST | ATIS | STICS | | Tota | ı | | 3-Pc | oint | | Free | Throw | S | | Rebo | ounds | | | | | | | | Scor | ing |
|---------|------|------|-------|------|------|-----|------|------|------|------|------|-------|------|-----|------|-------|-----|----|----|-----|----|-----|-----|------|------|
| Year | GP | GS | Min | Avg | FG | FGA | Pct | FG | FGA | Pct | FT | FTA | Pct | Off | Def | Tot | Avg | PF | FO | Ast | TO | Blk | Stl | Pts | Avg |
| 2017-18 | 31 | 31 | 802 | 25.9 | 119 | 325 | .366 | 47 | 149 | .315 | 78 | 103 | .757 | 8 | 42 | 50 | 1.6 | 70 | 0 | 72 | 82 | 0 | 44 | 363 | 11.7 |
| TOTAL | 31 | 31 | 802 | 25.9 | 119 | 325 | .366 | 47 | 149 | .315 | 78 | 103 | .757 | 8 | 42 | 50 | 1.6 | 70 | 0 | 72 | 82 | 0 | 44 | 363 | 11.7 |



KEYANNA HARRIS

SENIOR | FORWARD | 6-0



Riviera Beach, Fla. | William T. Dwyer

- Set career highs in assists (eight) and free-throw attempts in Miami's ACC Tournament win against Wake Forest (3/1/18)
- In the victory at Virginia Tech (1/28/18), grabbed double-digit rebounds for the first time and had her first double-double
- Has tallied five-plus steals in a game six times as a Hurricane Tied for fourth in steals per game (2.5) at the 2018 ACC
- Tournament Started 27 of 33 games as a junior after starting none in her first two years as a Hurricane
- Went to high school with Gage Batten, a fullback on the Miami football team in 2015 and 2016
- Really active, high-energy player who makes hustle plays and excels in pressing situations Has become more of a facilitator and some one whom

the ball can swing through and

will make the right reads

As a Junior (2016-17): Played in all 33 games and started 27, including each of the final

... Averaged 4.8 points, 3.5 rebounds, 1.0 assist and 1.8 steals in 20.1 minutes per game .

Vermont at Colorado Maryland Michigan State St. John's Kentucky Alabama State vs. Sacramento State vs. Southern Illinois Bethune-Cookman Duke at Notre Dame at Florida State at Boston College Louisville at Virginia Tech at North Carolina NC State Florida State Pittsburgh at Virginia at Georgia Tech Virginia Tech vs. Wake Forest vs. Florida State vs. Quinnipiac

| 2010-17 | | | |
|-------------------|----|---|-----|
| <u>Opposition</u> | Ρ | R | A |
| at Kentucky | 4 | 3 | (|
| vs. Albany | 11 | 4 | (|
| Charlotte | 2 | 9 | 3 |
| at St. John's | 2 | 5 | (|
| Grambling State | 7 | 8 | 3 |
| Texas Tech | 4 | 5 | - 1 |
| at Ohio State | 8 | 6 | 1 |
| Old Dominion | 2 | 3 | 3 |
| Loyola Chicago | 4 | 3 | - 1 |
| at FIU | 6 | 5 | 1 |
| Coppin State | 6 | 4 | 2 |
| Maine | 9 | 2 | (|
| Florida State | 5 | 4 | 3 |
| at Pittsburgh | 2 | 6 | - 1 |
| at NC State | 6 | 3 | (|
| Notre Dame | 2 | 2 | 3 |
| Virginia Tech | 3 | 2 | - 1 |
| at Louisville | 0 | 0 | (|
| at Syracuse | 0 | 0 | (|
| North Carolina | 17 | 1 | 2 |
| Boston College | 0 | 4 | 2 |
| at Wake Forest | 10 | 3 | - 1 |
| at Florida State | 0 | 1 | (|
| Virginia | 8 | 5 | - 1 |
| Clemson | 6 | 5 | 1 |
| at Duke | 6 | 2 | (|
| at Virginia Tech | 5 | 6 | (|
| Georgia Tech | 3 | 2 | (|
| vs. Georgia Tech | 3 | 1 | (|
| vs. Florida State | 4 | 3 | 2 |
| vs. Duke | 0 | 2 | |
| FGCU | 4 | 3 | - 1 |

10 5

Recorded double-digit points four times ... Placed second on the team in steals, plus fourth in rebounding and offensive rebounding (1.5) ... Ranked fifth on Miami in both assists, blocks and minutes ... Led or co-led the Hurricanes in rebounding five times and co-led the team in assists once ... Became the fourth

player in program history to make multiple 3-pointers in an NCAA Tournament game without a miss ... Scored 11 points on 5-of-10 shooting and grabbed

four rebounds versus Albany (11/13) ... Registered a game- and career-high nine rebounds and a co-season-high three assists in a team-best 27 minutes

against Charlotte (11/16) in the home opener ... Grabbed five rebounds and a co-game-high two steals at St. John's (11/20) in the first start of her career . Posted seven points, a game-high eight rebounds and a game-best four steals in 26 minutes versus Grambling State (11/25) ... Had eight points, six boards in the overtime victory at No. 9/10 Ohio State (12/1), shooting 2-of-2 from beyond the arc for her first outing with multiple made 3-pointers ... Notched six

points and five rebounds ar FIU (12/16) ... Totaled six points, four rebounds and a co-game-high three steals versus Coppin State (12/19) ... Tallied nine points

against Maine (12/20) ... Posted five points, four rebounds, a season-high-tying three assists, good for the team lead, and a co-team-high two steals versus seventh-ranked Florida (12/29) ... Grabbed a co-team-best six rebounds at Pittsburgh (1/2) ... Set career highs in points (17), field goals made (six) and free throws made (four) versus North Carolina (1/26), finishing 6-of-9 from the field and 4-of-4 at the line in 27 minutes of court time ... Logged four rebounds

and a game-high-tying five steals against Boston College (1/29) ... Put up 10 points at Wake Forest (2/2) ... Tallied eight points, five rebounds and a game-

leading five steals versus Virginia (2/9) ... Recorded six points and a co-team-high five rebounds against Clemson (2/12) ... Registered five points and six boards at Virginia Tech (2/23) ... Tied a career best with a game-high two blocked shots in a career-high 29 minutes versus FGCU (3/18) in the opening round of the NCAA Tournament, also tying for the game lead with two steals ... Finished with 10 points on 4-of-5 shooting, including making both of her 3-pointers,

As a Sophomore (2015-16): Played in 32 of 33 games ... Averaged 2.9 points and 1.9 rebounds ... Tallied 22 steals ... Shot 26-of-39 at the free throw line ... Ranked fourth on the team in free throw percentage (min. 1 FTA per game, 66.7) ... Recorded her first double-digit scoring game with 10 points on a career-high five made field goals at Charlotte (11/23) ... Set a career best with five rebounds against Milwaukee (11/27) ... Posted 10 points for the second time in

her career a win against Coppin State (12/4), while also matching her career best with five rebounds and shooting 4-of-5 at the stripe... Scored eight points

against UMass Lowell (12/6) ... Logged a career-high and co-game-high four assists in a career-best 21 minutes the Hurricanes' victory over FIU (12/22) and also shot 4-of-4 at the line ... Posted three steals in a game for the first time against No. 10/10 Louisville (2/25), while also setting a career high with six free

against Quinnipiac (3/20) in the second round of the NCAA Tournament, plus tallied a co-game-high two steals.

throws attempted ... Scored six points in Miami's NCAA Tournament game versus South Dakota State (3/19).

| 2015-16 | | | | 2014-15 |
|------------------------|----|---|----------|-------------------------|
| <u>Opposition</u> | Р | R | <u>A</u> | Opposition P R |
| Wright State | 4 | 1 | 0 | Oakland 0 0 |
| Bethune-Cookman | 0 | 1 | 2 | at Middle Tennessee 0 0 |
| at Old Dominion | 2 | 1 | 1 | North Florida 2 1 |
| at Loyola Chicago | 2 | 2 | 0 | Arizona State |
| at Charlotte | 10 | 3 | 0 | Illinois State 9 2 |
| Milwaukee | 4 | 5 | 0 | Tulsa 0 1 |
| La Salle | 3 | 2 | 0 | Wisconsin 0 0 |
| Illinois | 0 | 0 | 0 | Jacksonville 2 2 |
| Coppin State | 10 | 5 | 1 | Coppin State 2 1 |
| JMass Lowell | 8 | 2 | 2 | vs. UCLA |
| s. Baylor | 0 | 0 | 0 | at Tulane 0 0 |
| vs. Indiana | 2 | 0 | 0 | Florida A&M 0 2 |
| FIU | 4 | 4 | 4 | LSU |
| NC State | 2 | 2 | 1 | Boston College 0 0 |
| at Virginia | 0 | 2 | 1 | Notre Dame |
| Pittsburgh | 5 | 4 | 0 | at Virginia Tech 0 0 |
| at Clemson | 0 | 3 | 2 | Clemson 0 1 |
| Wake Forest | 0 | 1 | 0 | at Duke 0 1 |
| at North Carolina | 5 | 2 | 0 | Virginia 0 0 |
| Florida State | 1 | 0 | 2 | at Louisville |
| at Virginia Tech | 3 | 0 | 0 | at Pittsburgh 0 1 |
| Syracuse | 2 | 3 | 0 | Virginia Tech 0 1 |
| at Boston College | 2 | 2 | 1 | at Florida State 2 1 |
| Duke | 0 | 3 | 0 | at Syracuse 5 0 |
| at Georgia Tech | 2 | 1 | 1 | Georgia Tech 0 0 |
| at Notre Dame | 3 | 1 | 0 | at NC State 0 1 |
| Virginia Tech | 2 | 1 | 0 | North Carolina |
| Louisville | 5 | 4 | 0 | at Wake Forest 3 0 |
| at Florida State | - | - | - | Florida State 0 0 |
| vs. Pittsburgh | 2 | 1 | 0 | vs. Virginia |
| vs. Florida State | 0 | 2 | 0 | vs. Notre Dame |
| vs. Notre Dame | 4 | 1 | 0 | vs. Washington |
| vs. South Dakota State | 6 | 3 | 1 | at Iowa |
| | | | | |

| <u>Opposition</u> | Р | R | <u>A</u> |
|---------------------|---|---|----------|
| Oakland | 0 | 0 | 0 |
| at Middle Tennessee | 0 | 0 | 0 |
| North Florida | 2 | 1 | 1 |
| Arizona State | - | - | - |
| Illinois State | 9 | 2 | 3 |
| Tulsa | 0 | 1 | 0 |
| Wisconsin | 0 | 0 | 0 |
| Jacksonville | 2 | 2 | 0 |
| Coppin State | 2 | 1 | 1 |
| vs. UCLA | - | - | - |
| at Tulane | 0 | 0 | 0 |
| Florida A&M | 0 | 2 | 0 |
| LSU | - | - | - |
| Boston College | 0 | 0 | 0 |
| Notre Dame | - | - | - |
| at Virginia Tech | 0 | 0 | 0 |
| Clemson | 0 | 1 | 0 |
| at Duke | 0 | 1 | 0 |
| Virginia | 0 | 0 | 0 |
| at Louisville | - | - | - |
| at Pittsburgh | 0 | 1 | 0 |
| Virginia Tech | 0 | 1 | 0 |
| at Florida State | 2 | 1 | 0 |
| at Syracuse | 5 | 0 | 0 |
| Georgia Tech | 0 | 0 | 0 |
| at NC State | 0 | 1 | 0 |
| North Carolina | - | - | - |
| at Wake Forest | 3 | 0 | 3 |
| Florida State | 0 | 0 | 0 |
| vs. Virginia | - | - | - |
| vs. Notre Dame | - | - | - |
| vs. Washington | - | - | - |
| at Iowa | - | - | - |

Harris Season / Career Highs

Season: 17, vs. NC State, 2/8/18 Career: 17*, vs. NC State, 2/8/18 ACC: 17*, vs. NC State, 2/8/18

Rebounds

Season: 10, at Virginia Tech, 1/28/18 Career: 10, at Virginia Tech, 1/28/18 10, at Virginia Tech, 1/28/18

Season: 8!, vs. Wake Forest, 3/1/18 Career: 8!, vs. Wake Forest, 3/1/18 7, vs. Pittsburgh, 2/18/18

Steals

Season: 6, vs. Southern Illinois, 12/20/17 Career: 6, vs. Southern Illinois, 12/20/17 ACC: 5*, vs. Virginia, 2/9/17

Blocked Shots

Season: 1*, vs. Virginia Tech, 2/25/18 Career: 2+*, FGCU, 3/18/17 ACC: 1*, vs. Virginia Tech, 2/25/18

Field Goals Made

Season: 7, vs. Syracuse, 1/18/18 Career: 7, vs. Syracuse, 1/18/18 ACC: 7, vs. Syracuse, 1/18/18 Field Goal Attempts

Season: 14*, vs. Pittsburgh, 2/18/18 Career: 14*, vs. Pittsburgh, 2/18/18 ACC: 14*, vs. Pittsburgh, 2/18/18

Free Throws Made

Season: 7!, vs. Wake Forest, 3/1/18 Career: 7!, vs. Wake Forest, 3/1/18 ACC: 4, at Virginia Tech, 1/28/18

Free Throw Attempts

Season: 8!, vs. Wake Forest, 3/1/18 Career: 8!, vs. Wake Forest, 3/1/18 6, vs. Louisville, 2/25/16

3-Point Field Goals Made

Season: 2*, vs. NC State, 2/8/18 Career: 2*, vs. NC State, 2/8/18 ACC: 2, vs. NC State, 2/8/18

3-Point Field Goal Attempts

Season: 4*, at Virginia, 2/18/18 Career: 4*, at Virginia, 2/18/18 4*, at Virginia, 2/18/18

Minutes

Season: 35, vs. Pittsburgh, 2/18/18 Career: 35, vs. Pittsburgh, 2/18/18 35. vs. Pittsburgh. 2/18/18

* Recorded more than once with most recent listed I ACC Tournament game

As a Freshman (2014-15): Played in 23 games and finished the season with 25 points, 15 rebounds, 14 steals and eight assists ... Connected on 8-of-11 free throws in her first season at Miami ... Made her Hurricane debut against Oakland (11/14), recording two steals ... Posted the first points, rebound and assist of her career in the win over North Florida (11/21) ... Set several season highs against Illinois State (11/28), including minutes (17), points (nine), assists (three),

field goals made (four) and field goal attempts (five), as well recorded her first block and made 3-pointer ... Scored her first career points in ACC play at No. 9/8 Florida State (2/8) ... Scored five points, the secondmost of her season, to help Miami to a win at No. 23/22 Syracuse (2/12) ... Had three assists at Wake Forest (2/26), tying for the team lead and matching her season high, while also setting season bests in free throws made (three) and attempted (three).

High School: Graduated from William T. Dwyer High School ... Averaged 20.4 points, 9.3 rebounds, 4.1 assists and 5.3 steals as a senior ... Ranked as a three-star prospect and a top-25 forward recruit by ESPN HoopGurlz ... McDonald's All-American Gamé nominee ... Named the Palm Beach Post Large Schools Player of the Year as a junior, as well as the Sun Sentinel 8A Player of the Year ... Palm Beach County Athletic Association First Team selection as a junior ... Won a district title and finished as the state runner-up her junior year ... First team all-conference as a sophomore ... Second team all-county and Outstanding Rookie of the Year as a freshman ... Member of the track and field team ... Set the school record in the high jump and made regionals ... Named to the honor roll ... Notable Dwyer alumni in athletics include eight-year NBA veteran Alonzo Gee, four-year NFL veteran Matt Elam and Nick O'Leary of the Buffalo Bills.

Personal: Full name is Keyanna Renika Harris ... Nickname is Keke ... Born Feb. 14, 1995 ... Parents are Lamar Harris and Beverly Clayton ... Has an older sister, Shamar, and an older brother, Chris ... Sister played basketball at Lynn University ... Cousin of former NBA player Jumaine Jones ... Majoring in criminology ... Loves to dance ... Lists former Miami All-American Shenise Johnson, a current standout with the Indiana Fever, as her role model and favorite athlete.

| CAREE | R ST | ATIS | TICS | | Tota | ı | | 3-P | oint | | Free | Throw | S | | Rebo | ounds | | | | | | | | Scor | ing |
|---------|------|------|------|------|------|-----|------|-----|------|------|------|-------|------|-----|------|-------|-----|-----|----|-----|-----|-----|-----|------|-----|
| Year | GP | GS | Min | Avg | FG | FGA | Pct | FG | FGA | Pct | FT | FTA | Pct | Off | Def | Tot | Avg | PF | FO | Ast | TO | Blk | Stl | Pts | Avg |
| 2014-15 | 23 | 0 | 148 | 6.4 | 8 | 23 | .348 | 1 | 5 | .200 | 8 | 11 | .727 | 6 | 9 | 15 | 0.7 | 24 | 0 | 8 | 14 | 2 | 14 | 25 | 1.1 |
| 2015-16 | 32 | 0 | 361 | 11.3 | 33 | 87 | .379 | 1 | 18 | .056 | 26 | 39 | .667 | 25 | 37 | 62 | 1.9 | 45 | 0 | 19 | 27 | 7 | 22 | 93 | 2.9 |
| 2016-17 | 33 | 27 | 662 | 20.1 | 65 | 153 | .425 | 10 | 37 | .270 | 19 | 35 | .543 | 48 | 69 | 117 | 3.5 | 56 | 1 | 34 | 49 | 11 | 48 | 159 | 4.8 |
| 2017-18 | 31 | 17 | 742 | 23.9 | 86 | 216 | .398 | 15 | 51 | .294 | 27 | 43 | .628 | 37 | 100 | 137 | 4.4 | 76 | 2 | 74 | 67 | 5 | 64 | 214 | 6.9 |
| TOTAL | 119 | 44 | 1913 | 16.1 | 192 | 479 | .401 | 27 | 111 | .243 | 80 | 128 | .625 | 116 | 215 | 331 | 2.8 | 201 | 3 | 135 | 157 | 25 | 148 | 491 | 4.1 |



EMESE HOF

JUNIOR | FORWARD/CENTER | 6-3



Utrecht, Netherlands | Caland Lyceum

- Serving as a team co-captain along with Laura Cornelius and Erykah Davenport
- One of two three-time All-ACC Academic Team honorees in program history, along with Stefanie Yderstrom (2011-13)
- Currently sits in sixth place on Miami's career blocks leaderboard and is one of eight Hurricanes to reach triple digits
- Has five double-doubles in her career. including three this season
- Tallied 20-plus points three times this season after doing so once previously
- Did not play in the Hurricanes' exhibition contest (injury) or their games against Vermont (injury), New Orleans (injury) and Boston College (fever)
- Tied for fifth in field goal percentage (60.0 percent, 15-of-25) and ninth in scoring (17.0) at the 2018 ACC Tournament
- Tied for third in field goal percentage (71.4 percent, 15-of-21) at the 2016 ACC Tournament
- Logged 15 rebounds in the fifth game of her career, the most by a Miami freshman in a game away from home during the Meier era

| 2017-18 | | | |
|-----------------------|----|-----|----|
| <u>Opposition</u> | P | R | _A |
| FIU | 8 | 5 | 1 |
| Vermont | - | - 1 | - |
| at Colorado | 6 | 2 | 0 |
| New Orleans | - | - | - |
| Maine | 4 | 2 | 0 |
| Maryland | 4 | 5 | 0 |
| Michigan State | 2 | 9 | 2 |
| St. John's | 6 | 5 | 0 |
| Kentucky | 8 | 7 | 1 |
| Alabama State | 13 | 10 | 3 |
| vs. Sacramento State | 21 | 10 | 0 |
| vs. Southern Illinois | 9 | 6 | 2 |
| Bethune-Cookman | 6 | 5 | 1 |
| Duke | 4 | 6 | 0 |
| at Notre Dame | 14 | 6 | 2 |
| Wake Forest | 14 | 5 | 0 |
| at Florida State | 2 | 1 | 0 |
| at Clemson | 4 | 11 | 2 |
| Syracuse | 6 | 4 | 3 |
| at Boston College | - | - | - |
| Louisville | 20 | 2 | -1 |
| at Virginia Tech | 7 | 4 | 0 |
| at North Carolina | 7 | 5 | 3 |
| NC State | 13 | 5 | -1 |
| Florida State | 1 | 0 | 0 |
| Pittsburgh | 11 | 8 | 2 |
| at Virginia | 13 | 12 | 2 |
| at Georgia Tech | 2 | 2 | 0 |
| Virginia Tech | 6 | 8 | 0 |
| vs. Wake Forest | 13 | 4 | -1 |
| vs. Florida State | 21 | 2 | -1 |
| vs Ouinniniac | | | |

| 2016-17 | | | | 2015-16 | | | |
|-------------------|-----|----------|------------|------------------------|----|----|---|
| <u>Opposition</u> | P 2 | <i>R</i> | _ <u>A</u> | Opposition | P | R | _ |
| at Kentucky | 4 | 5 | | Wright State | 6 | 8 | 1 |
| vs. Albany | 8 | 5 | 1 | Bethune-Cookman | 0 | 1 | (|
| Charlotte | 8 | 5 | 1 | at Old Dominion | 8 | 8 | 1 |
| at St. John's | - | - | - | at Loyola Chicago | 14 | 7 | 2 |
| Grambling State | - | - | - | at Charlotte | 11 | 15 | 2 |
| Texas Tech | 2 | 2 | 0 | Milwaukee | 6 | 7 | (|
| at Ohio State | 5 | | 0 | La Salle | 12 | 6 | 4 |
| Old Dominion | 3 | 6 | 1 | Illinois | 13 | 6 | (|
| Loyola Chicago | 2 | 3 | 1 | Coppin State | 9 | 5 | 1 |
| at FIU | 1 | 3 | 0 | UMass Lowell | 11 | 3 | 1 |
| Coppin State | 8 | 6 | 1 | vs. Baylor | 9 | 4 | (|
| Maine | 6 | 2 | 1 | vs. Indiana | 26 | 14 | 1 |
| Florida State | 12 | 6 | 2 | FIU | 4 | 2 | (|
| at Pittsburgh | 8 | 1 | 4 | NC State | 8 | 6 | 1 |
| at NC State | 6 | 2 | 0 | at Virginia | 8 | 3 | 1 |
| Notre Dame | 11 | 6 | 0 | Pittsburgh | 8 | 8 | (|
| Virginia Tech | 14 | 7 | 1 | at Clemson | 7 | 5 | 1 |
| at Louisville | 10 | 5 | 1 | Wake Forest | 4 | 5 | (|
| at Syracuse | 12 | 4 | 2 | at North Carolina | 10 | 4 | 2 |
| North Carolina | 8 | 5 | 2 | Florida State | 6 | 4 | (|
| Boston College | 0 | 3 | 0 | at Virginia Tech | 0 | 2 | 1 |
| at Wake Forest | 4 | 9 | 0 | Syracuse | 6 | 7 | (|
| at Florida State | 4 | 5 | 0 | at Boston College | 6 | 2 | (|
| Virginia | 0 | 1 | 0 | Duke | 3 | 6 | 2 |
| Clemson | 5 | 1 | 0 | at Georgia Tech | 2 | 3 | 1 |
| at Duke | 4 | 5 | 3 | at Notre Dame | 12 | 5 | (|
| at Virginia Tech | 12 | 6 | 2 | Virginia Tech | 15 | 7 | (|
| Georgia Tech | 3 | 6 | 0 | Louisville | 4 | 3 | (|
| vs. Georgia Tech | 14 | 5 | 2 | at Florida State | 5 | 3 | (|
| vs. Florida State | 6 | 6 | 0 | vs. Pittsburgh | 11 | 5 | 1 |
| vs. Duke | 7 | 3 | 0 | vs. Florida State | 15 | 4 | (|
| FGCU | 14 | 5 | 1 | vs. Notre Dame | 8 | 3 | (|
| Quinnipiac | 6 | 2 | 0 | vs. South Dakota State | 17 | 9 | 1 |
| | | | | | | | |

| Hof Season / | Career Highs |
|-----------------|-------------------|
| Points | |
| Sancon: 211* vc | Elorida Stato 7/2 |

Career: 26, vs. Indiana, 12/20/15 20, vs. Louisville, 1/28/17

Rebounds

Season: 12, at Virginia, 2/18/18 Career: 15, at Charlotte, 11/23/15 12, at Virginia, 2/18/18

Assists

Season: 3*, at North Carolina, 2/4/18 Career: 4*, at Pittsburgh, 1/2/17 4, at Pittsburgh, 1/2/17

Season: 3*, at Notre Dame, 1/4/18 Career: 4, vs. La Salle, 11/29/15 , at Notre Dame, 1/4/18

Blocked Shots

Season: 4*, vs. Wake Forest, 1/7/18 Career: 4*, vs. Wake Forest, 1/7/18 ACC: 4*, vs. Wake Forest, 1/7/18

Field Goals Made

Season: 10. vs. Sacramento State. 12/18/17 Career: 10*, vs. Sacramento State, 12/18/17 ACC: 7*, vs. Louisville, 1/28/17 Field Goal Attempts

Season: 16!, vs. Florida State, 3/2/18 Career: 16!, vs. Florida State, 3/2/18 ACC: 16!, vs. Florida State, 3/2/18
Free Throws Made

Season: 6, vs. Louisville, 1/28/17 Career: 9, vs. Virginia Tech, 2/21/16 ACC: 9, vs. Virginia Tech, 2/21/16

Free Throw Attempts

Season: 8, vs. Alabama State, 12/15/17 Career: 11, vs. Virginia Tech, 2/21/16 11, vs. Virginia Tech, 2/21/16

3-Point Field Goals Made

Season: N/A Career: N/A

3-Point Field Goal Attempts

Season: 1!, vs. Florida State, 3/2/18 Career: 1!*, vs. Florida State, 3/2/18 N/A

Minutes

Season: 33*, vs. NC State, 2/8/18 Career: 33*, vs. NC State, 2/8/18 ACC: 33*, vs. NC State, 2/8/18

* Recorded more than once with most recent listed ! ACC Tournament game

- Did not play in Miami's game at St. John's last year due her to participation in the 2017 FIBA EuroBasket Qualifiers with the Dutch National Team and then missed the following game against Grambling State due to injury

- Played with fellow Hurricane freshman Laura Cornelius in the Netherlands, but the two made independent decisions to attend Miami

- Played through a significant ankle injury in 2016-17 and is more mobile this season
- Has tremendous touch for a post player, shares the ball as well as ant Hurricane and plays with great flow to her
- Experienced player has extended her offensive game to 15 feet and is a high-level defender

As a Junior (2017-18): All-ACC Academic Team

As a Sophomore (2016-17): All-ACC Academic Team

Played in 31 of 33 games, making three starts ... Registered double-digit points eight times ... Led Miami in blocked shots (31) ... Placed third in field goal percentage (min. 1 FGM per game, 51.5), rebounding (4.1) and defensive rebounding (2.8) ... Also ranked fifth on the team in offensive rebounding (1.4) and free throws attempted (45), plus tied for fifth in field goals made (87) ... Topped Miami in scoring once, led or co-led the Hurricanes in rebounding seven times and tied for the lead in assists once ... Tied for No. 13 in the ACC in blocks per game (1.0) ... In ACC play only, shot 53.8 percent, good for the seventh-best mark in the conference ... Also tied for No. 13 in ACC-only acion with 1.1 blocks per outing ... Logged eight points and five rebounds in the home opener against Charlotte (11/16) ... Missed Miami's game at St. John's (11/20) due to her participation in the 2017 FIBA EuroBasket

Qualifiers with the Dutch National Team and then did not play in the following game versus Grambling State (11/25) due to injury ... Recorded a coseason-high three blocked shots, good for the game lead, against Loyola Chicago (12/6) ... Had eight points and six rebounds versus Coppin State (12/19) ... Registered 12 points on 5-of-7 shooting to go along with six rebounds and a game-best two blocks against seventh-ranked Florida State (12/29) ... Notched eight points and a career-high-tying four assists, matching the team high, at Pittsburgh (1/2) ... Posted 11 points and a team-leading six rebounds in a co-season-best 26 minutes versus No. 7/6 Notre Dame (1/8) ... Logged a co-season-best 14 points to go along with a team- and season-high seven rebounds against No. 15/16 Virginia Tech (1/11), connecing on a season-high seven field goals ... Totaled 10 points on 5-of-7 shooting, plus five rebounds, in a season-high-tying 26 minutes of action at No. 9/8 Louisville (1/15) ... Scored in double figures for the fourth straight game with a co-team-best 12 points at RV/No. 24 Syracuse (1/22) in her first start of the year ... Started against North Carolina (1/26) and finished with eight points, five rebounds and a game-high two blocked shots ... Pulled down a season-best nine rebounds at Wake Forest (2/2) to lead all Hurricanes ... Tied for the team lead with five boards at fifth-ranked Florida State (2/6) ... Posted a team-high five rebounds and season-best three steals, tied for the game lead, at No. 13/14 Duke (2/19) ... Recorded 12 points, six rebounds and a co-game-high two blocks at Virginia Tech (2/23) ... Blocked a co-season-high three shots, good for the game lead, and grabbed six boards against Georgia Tech (2/26) ... Shot 7-of-11 in the ACC Tournament opener versus Georgia Tech (3/2), tying season bests in field goals made, points (14) and blocked shots (three), leading all players in blocks ... Tallied a season-high-tying 14 points against FGCU (3/18) in the opening round of the NCAA Tournament.

Continued on next page

EMESE HOF

#21

As a Freshman (2015-16): All-ACC Academic Team

Played in 33 games, starting 12 of them ... Scored in double figures 12 times and tallied a pair of double-doubles ... Led the Hurricanes in field goal percentage (54.2), offensive rebounding (2.2) blocked shots (42) ... Ranked second on the team in rebounding (5.5), free throws made (50) and free throws attempted (81) ... Fourth on Miami in scoring (8.6) and field goals made (117) ... Scored the most points (26) and tied for the most rebounds (15) by a Hurricane all season ... Recorded the fourth-best single-season field goal percentage in program history, as well as the No. 10 single-season blocks total ... Tied the program record with four blocked shots in an NCAA Tournament game ... Became the first Hurricane in the Katie Meier era to log 15 rebounds in a game away from home ... Ranked fifth in the ACC in field goal percentage ... Also finished No. 11 in the ACC in blocked shots (1.3) and tied for No. 12 in conference-only games (1.1) ... Ranked second among ACC freshmen in both field goal percentage and blocked shots ... Also finished sixth among ACC freshmen in rebounding and No. 12 (min. 10 games played) in scoring ... Tied for the third-best field goal percentage at the 2016 ACC Tournament (71.4, 15of-21) ... Made her Miami debut with six points and eight rebounds versus Wright State (11/13) ... Recorded eight points, the first three steals of her career and her first multi-block game at Old Dominion (11/17) ... Tallied her first double-digit scoring game with 14 points at Loyola Chicago (11/21), shooting 6-of-6 from the floor and 2-of-2 at the line, to go along with seven rebounds ... Registered her first double-double with 11 points and a season- and game-high 15 rebounds at Charlotte (11/23) ... Against La Salle (11/29), scored 12 points, shot 4-of-4 at the stripe and set season highs in assists (four) and steals (four) ... Logged 13 points on 6-of-10 shooting in the win over Illinois (12/2) ... Posted 11 points versus UMass Lowell (12/6) ... In the first start of her career, against Indiana (12/20), poured in a team-high 26 points and a game-high 14 rebounds for her second-career double-double, while shooting 10-of-13 from the floor and 6-of-7 from the line ... Recorded eight points, eight rebounds and a game-high four steals against Pittsburgh (1/7) ... Shot 5-of-5 in the victory at North Carolina (1/17) to finish with 10 points ... Tallied 12 points at third-ranked Notre Dame (2/14) ... Scored 15 points, pulled down a co-team-high seven boards and set season bests in free throws made (nine) and attempted (11) ... Registered 11 points in the ACC Tournament against Pittsburgh (3/3) ... Scored 15 points on 7-of-10 shooting in a season-best 32 minutes played in the ACC Tournament quarterfinal win versus No. 14/10 Florida State (3/4) ... Scored 17 points and tied her season high with four blocks in the NCAA Tournament against South Dakota State (3/19).

High School/Prior to Miami: Graduated from Caland Lyceum ... Played for CTO Amsterdam in the Women's First Division in the Netherlands ... Listed by ProspectsNation.com as a four-star recruit and the No. 14 international prospect in her class, including fifth among post players ... Named to the Women's First Division All-Star Team in 2015 and helped lead the team to the playoff semifinals ... Set the CTO Amsterdam career records for rebound and blocks, while ranking second in points and steals, as well as fourth in assists ... At the FIBA U19 World Championship in July 2015, ranked in the top five of the tournament in six different categories, finishing second in average efficiency rating (24.4) and free throw percentage (83.3), third in field goal percentage (51.8), fourth in both scoring (16.9) and rebounding (10.0) and fifth in blocks (2.1) ... Selected to the All-Star Five at the FIBA U20 European Championship Division A in July 2015 after helping the Netherlands win the bronze medal, the nation's first top-flight medal at the European Championship, regardless of age or gender ... Led all players in the tournament in field goal percentage (55.0), tied for third in double-doubles (three), ranked fourth in scoring (14.8) and finished fifth in both rebounding (7.9) and blocks (1.4) ... Finished fifth in blocks (1.1) and sixth in rebounding (7.9) at the FIBA U18 European Championship Division A in July 2014 ... Ranked fourth in field goal percentage (43.2), sixth in blocks (1.2) and seventh in offensive rebounds (3.0) at the FIBA U18 European Championship Division A in July 2012 ... Also participated in four other FIBA competitions from 2011-15, for a total of nine.

Personal: Full name is Emese Eva Hof ... Name is pronounced Uh-MASE-Uh HOFF ... Nickname is Mese ... Born May 29, 1996 ... Parents are Ed Hof and Lia Mourits ... Father is an ICT system analyst and mother runs a physiotherapy practice ... Has an older sister, Roos, and a younger brother, Rik ... Parents both played basketball and sister plays professionally in the Netherlands ... Major is undecided ... Favorite athlete is Elena Delle Donne of the Chicago Sky ... Best sports memory is winning the bronze medal at the 2015 U20 FIBA European Championship Division A ... Chose Miami because she felt it would help her grow on and off the court, as well as its academic quality and scenic campus ... Committed to Miami over Syracuse and Vanderbilt.

| CAR | EER | ST/ | ATIS | TICS | | Tota | | | 3-P | oint | | Free | Throw | s | | Rebo | ounds | | | | | | | | Scoring |
|-------|-----|-----|------|------|------|------|-----|------|-----|------|------|------|-------|------|-----|------|-------|-----|-----|----|-----|-----|-----|-----|---------|
| Year | | GP | GS | Min | Avg | FG | FGA | Pct | FG | FGA | Pct | FT | FTA | Pct | Off | Def | Tot | Avg | PF | FO | Ast | TO | Blk | Stl | Pts Avg |
| 2015- | -16 | 33 | 12 | 631 | 19.1 | 117 | 216 | .542 | 0 | 1 | .000 | 50 | 81 | .617 | 73 | 107 | 180 | 5.5 | 88 | 1 | 24 | 57 | 42 | 25 | 284 8.6 |
| 2016- | -17 | 31 | 3 | 510 | 16.5 | 87 | 169 | .515 | 0 | 1 | .000 | 27 | 45 | .600 | 42 | 86 | 128 | 4.1 | 84 | 4 | 26 | 41 | 31 | 15 | 201 6.5 |
| 2017- | -18 | 28 | 24 | 616 | 22.0 | 100 | 191 | .524 | 0 | 1 | .000 | 45 | 66 | .682 | 49 | 102 | 151 | 5.4 | 76 | 1 | 28 | 45 | 39 | 20 | 245 8.8 |
| TOTA | L | 92 | 39 | 1757 | 19.1 | 304 | 576 | .528 | 0 | 3 | .000 | 122 | 192 | .635 | 164 | 295 | 459 | 5.0 | 248 | 6 | 78 | 143 | 112 | 60 | 730 7.9 |





KELSEY MARSHALL

Freshman | Guard | 5-9

#20

Davie, Fla. | Miami Country Day School

- One of four ACC All-Freshman Team honorees in program history, along with Mykea Gray (2017-18), Adrienne Motley (2013-14) and Shenise Johnson (2008-09)
- Joined teammate Endia Banks and Syracuse's Digna Strautmane as the lone freshmen on the 2017-18 All-ACC Academic Team
- Set career highs in rebounds (eight) and assists (six) in the win over Virginia Tech (2/25/18), also finishing two points shy of her top scoring total with 17
- In the victory at Clemson (1/14/18), set new then-career highs in points (19), assists (four), made field goals (five) and made free throws (five), as well as tied her top marks in made 3-pointers (four) and free-throw attempts (six)
- Did not play in the season opener due to a family matter
- One of four Hurricanes from South Florida, including the only one from Broward County
- Miami's first player from Broward County since fellow Davie native Jassany Williams (2013-15)
- Brings a winning pedigree, a scorer's mentality and great shooting range to the team
- A confident player who believes she is ready for any challenge and is adaptive to whatever is needed on the floor

2017-18 Vermont at Colorado New Orleans Maine Maryland Michigan State St. John's Kentucky Alabama State vs. Sacramento State vs. Southern Illinois Bethune-Cookman at Notre Dame Wake Forest at Florida State Syracuse at Boston College Louisville at Virginia Tech at North Carolina NC State Florida State Pittsburgh at Virginia at Georgia Tech Virginia Tech vs. Wake Forest vs. Florida State vs. Quinnipiac

Marshall Season / Career Highs

PointsSeason: 19, at Clemson, 1/14/18
Career: 19, at Clemson, 1/14/18

ACC: 19, at Clemson, 1/14/18 **Rebounds**

Season: 8, vs. Virginia Tech, 2/25/18 Career: 8, vs. Virginia Tech, 2/25/18 ACC: 8, vs. Virginia Tech, 2/25/18

Assists

Season: 6, vs. Virginia Tech, 2/25/18 Career: 6, vs. Virginia Tech, 2/25/18 ACC: 6, vs. Virginia Tech, 2/25/18

Steals

Season: 4, vs. Vermont, 11/12/17 Career: 4, vs. Vermont, 11/12/17 ACC: 2*, vs. Virginia Tech, 2/25/18

Blocked Shots

Season: 1, at Georgia Tech, 2/22/18 Career: 1, at Georgia Tech, 2/22/18 ACC: 1, at Georgia Tech, 2/22/18

Field Goals Made

Season: 6, vs. Virginia Tech, 2/25/18 Career: 6, vs. Virginia Tech, 2/25/18 ACC: 6, vs. Virginia Tech, 2/25/18

Field Goal Attempts

Season: 11*, vs. Kentucky, 12/10/17 Career: 11*, vs. Kentucky, 12/10/17 ACC: 10*, vs. Virginia Tech, 2/25/18

Free Throws Made

Season: 5, at Clemson, 1/14/18 Career: 5, at Clemson, 1/14/18 ACC: 5, at Clemson, 1/14/18

Free Throw Attempts

Season: 6*, at Clemson, 1/14/18 Career: 6*, at Clemson, 1/14/18 ACC: 6, at Clemson, 1/14/18 **3-Point Field Goals Made**

Season: 4*, at Clemson, 1/14/18 Career: 4*, at Clemson, 1/14/18

ACC: 4, at Clemson, 1/14/18 **3-Point Field Goal Attempts**

Season: 9, vs. Maryland, 11/26/17 Career: 9, vs. Maryland, 11/26/17 ACC: 7*, vs. Virginia Tech, 2/25/18

Minutes

Season: 28, at Virginia Tech, 1/28/18 Career: 28, at Virginia Tech, 1/28/18 ACC: 28, at Virginia Tech, 1/28/18

* Recorded more than once with most recent listed

As a Freshman (2017-18): Blue Ribbon Panel ACC All-Freshman Team ... All-ACC Academic Team

High School: Graduated from Miami Country Day School ... Listed by espnW HoopGurlz as a five-star prospect and the No. 44 player in the nation, including the No. 13 guard and third-best Floridian ... Considered a four-star recruit by ProspectsNation.com, which ranked her No. 90 overall, No. 20 among guards and eighth in the state ... Four-year starter, three-time *Miami Herald* First Team All-Dade selection and a McDonald's All-American Game nominee ... Aided her team to four state titles and the DICK's Nationals crown as both a senior and sophomore ... Served as a captain as a senior and averaged 18.5 points, 7.5 rebounds and 4.5 assists ... Led her team to a 29-1 and No. 1 national ranking in the *USA TODAY* Super 25 Expert Rankings in 2016-17 ... Posted 17.5 points, 6.2 rebounds and 4.7 assists per outing during a 21-6 junior campaign ... Attended The Sagemont School as a freshman ... Member of the honor roll her senior year ... Manny Diaz, the defensive coordinator of the Miami football team, also attended MCDS, as did singer Emily Estefan and actresses Zoë Kravitz and Navi Rawat.

Personal: Full name is Kelsey Allysandra Marshall ... Nickname is Kels ... Born Feb. 26, 1999 ... Parents are Joseph and Myrline Marshall ... Father is a culinary arts teacher and mother is the head manager of a hospital ... Has two older brothers, Khyle and Brandon ... Khyle, a former professional basketball player, was a three-year starter at Butler and played in the 2011 national title game ... Major is undecided ... Enjoys listening to music ... Favorite athlete is LeBron James because he is so versatile and is a hard worker ... Best sports memory is winning the DICK's Nationals title at Madison Square Garden in 2015 ... Chose Miami because of how much she liked the coaches and players when she visited ... Committed to Miami over Illinois and USF.

| CAREE | R ST | ATIS | STICS | | Tota | ıl | | 3-P | oint | | Free | Throw | s | | Rebo | ounds | | | | | | | | Scor | ing |
|---------|------|------|-------|------|------|-----|------|-----|------|------|------|-------|------|----|------|-------|-----|----|---|----|----|---|----|------|-----|
| Year | | | | | | | | | | | | | | | | | | | | | | | | | |
| 2017-18 | | | | | | | | | | | | | | | | | | | | | | | | | |
| TOTAL | 30 | 0 | 586 | 19.5 | 80 | 218 | .367 | 51 | 153 | .333 | 37 | 50 | .740 | 10 | 57 | 67 | 2.2 | 49 | 0 | 39 | 46 | 1 | 25 | 248 | 8.3 |





TAYLOR MASON

Freshman | Guard | 5-9



Decatur, Ga. | Norcross

- The lone Miami player without a start to participate in every game this season and one of four Hurricanes to play in every outing
- One of two Decatur natives on Miami's roster, along with senior Erykah Davenport
- Attended the rival high school of fellow Miami freshman Endia Banks
- Coached at Norcross by Angie Hembree, who was an assistant under Katie Meier at Miami from 2005-07 and coached Maya Moore in high school
- Gritty, gutsy, tough and a fearless competitor
- Plays with both speed and poise

High School: Graduated from Norcross High School ... Tabbed by espnW HoopGurlz as a four-star prospect and the nation's No. 66 recruit, including No. 21 among guards and sixth in Georgia ... Ranked as a four-star player by ProspectsNation.com, which ranks her No. 82 overall, No. 18 at the guard position and No. 13 among Georgians ... McDonald's All-American Game nominee ... Aided her team to the region title every year and earned all-county honors three times ... As a senior, selected as a 7A North All-State pick and First Team All-Region 7-7A choice by the coaches ... Also tabbed as a *Gwinnett Daily Post* First Team All-County and Super Six honoree ...

Served as a captain and helped her team to the 7A state championship game, while finishing 29-3 ... Posted 17 points and eight rebounds in the state final ... As a junior, chosen as a *Gwinnett Daily Post* Second Team All-County pick, as well as a *The Atlanta Journal Constitution* Class 6A all-state honorable mention ... Team captain as a junior and led her team to a 25-5 record ... Averaged 10.8 points, 6.4 rebounds and 2.4 assists per outing ... *Gwinnett Daily Post* Third Team All-County choice as a sophomore ... Reached the 6A state championship game ... Teammate of Diamond DeShields as a freshman ... Won the 2016 Nike EYBL title with Team Elite ... NBA players Al-Farouq Aminu, Jeremy Lamb, Gani Lawal and Jodie Meeks also attended Norcross, as did NFL players Jeff Backus, Brice Butler, Geremy Davis, Max Garcia, Larry Grant and Alvin Kamara.

Personal: Full name is Taylor Symone Mason ... Nickname is Taymay ... Born Sept. 8, 1998 in Baltimore ... Parents are Nate and LaTonya Mason ... Father is a car dealer and mother is a letter carrier ... Has an older brother, Nate, who plays basketball at Minnesota and was a First Team All-Big Ten pick in 2016-17 ... Intends to major in human development ... Career goal is play basketball and be an entrepreneur ... Enjoys running, writing poetry, meditating and listening to music ... Favorite athlete is Maya Moore because she is an all-around player who never quits or

2017-18 Opposition FIU Vermont at Colorado New Orleans Marvland Michigan State St. John's (entucky Alabama State vs. Sacramento State vs. Southern Illinois Bethune-Cookman Duke at Notre Dame Wake Forest at Florida State at Clemson Syracuse at Boston College Louisville at Virginia Tech at North Carolina NC State Florida State Pittsburgh at Virginia Virginia Tech vs. Wake Forest vs. Florida State 0

Mason Season / Career Highs

Points

Season: 9, vs. New Orleans, 11/21/17 Career: 9, vs. New Orleans, 11/21/17 ACC: 7*, at Georgia Tech, 2/22/18

Rebounds

Season: 7, at Georgia Tech, 2/22/18 Career: 7, at Georgia Tech, 2/22/18 ACC: 7, at Georgia Tech, 2/22/18

Assists

Season: 3*, vs. Virginia Tech, 2/25/18 Career: 3*, vs. Virginia Tech, 2/25/18 ACC: 3, vs. Virginia Tech, 2/25/18

Steals

Season: 2*, vs. Southern Illinois, 12/20/17 Career: 2*, vs. Southern Illinois, 12/20/17 ACC: 1, vs. Pittsburgh, 2/15/18

Blocked Shots Season: N/A Career: N/A ACC: N/A

Field Goals Made

Season: 3*, at Georgia Tech, 2/22/18 Career: 3*, at Georgia Tech, 2/22/18 ACC: 3, at Georgia Tech, 2/22/18

Field Goal Attempts

Season: 5*, at Georgia Tech, 2/22/18 Career: 5*, at Georgia Tech, 2/22/18 ACC: 5*, at Georgia Tech, 2/22/18

Free Throws Made

Season: 5, at Virginia, 2/18/18 Career: 5, at Virginia, 2/18/18 ACC: 5, at Virginia, 2/18/18

Free Throw Attempts

Season: 6*, at Virginia, 2/18/18 Career: 6*, at Virginia, 2/18/18 ACC: 6, at Virginia, 2/18/18

3-Point Field Goals Made

Season: 1*, vs. Virginia Tech, 2/25/18 Career: 1*, vs. Virginia Tech, 2/25/18 ACC: 1*, vs. Virginia Tech, 2/25/18

3-Point Field Goal Attempts

Season: 2*, vs. Virginia Tech, 2/25/18 Career: 2*, vs. Virginia Tech, 2/25/18 ACC: 2*, vs. Virginia Tech, 2/25/18

Minutes

Season: 25, at Georgia Tech, 2/22/18 Career: 25, at Georgia Tech, 2/22/18 ACC: 25, at Georgia Tech, 2/22/18

* Recorded more than once with most recent listed

shows weakness ... Chose Miami because of the coaching staff, the genuine love the school is filled with and the family feeling of the basketball program ... Committed to Miami over Auburn, Georgia, Ole Miss and Virginia.

| CA | AREEF | R ST | ATIS | TICS | | Tota | ı | | 3-Pc | oint | | Free | Throw | s | | Rebo | ounds | | | | | | | | Sco | ring |
|-----|-------|------|------|------|------|------|----|------|------|------|------|------|-------|------|----|------|-------|-----|----|---|----|----|---|----|-----|------|
| | | | | | | | | | | | | | | | | | | | | | | | | | | Avg |
| 201 | 17-18 | 31 | 0 | 384 | 12.4 | 26 | 76 | .342 | 4 | 15 | .267 | 22 | 37 | .595 | 15 | 29 | 44 | 1.4 | 32 | 0 | 23 | 26 | 0 | 13 | 78 | 2.5 |
| TO | TAL | 31 | 0 | 384 | 12.4 | 26 | 76 | .342 | 4 | 15 | .267 | 22 | 37 | .595 | 15 | 29 | 44 | 1.4 | 32 | 0 | 23 | 26 | 0 | 13 | 78 | 2.5 |



BEATRICE MOMPREMIER

#32

JUNIOR | FORWARD | 6-4

Miami, Fla. | Baylor | Miami Senior

- Redshirting this season after transferring to Miami from Baylor
- Former top-20 prospect is one of the most highly-recruited players to ever attend Miami
- In her 12th game as a freshman at Baylor, earned her third collegiate start versus the Hurricanes, finishing with five points and seven rebounds in 12 minutes of action in a neutral-site contest in Winter Park. Fla.
- Great help in Miami practices while redshirting, making her fellow post players better
- Intense competitor is mobile, rangy and makes it difficult to get shots off against her

As a Junior (2017-18): Transferred from Baylor University ... Sitting out season due to NCAA transfer rules.

As a Sophomore at Baylor (2016-17): Played in 32 of 37 games and started 10, all consecutively to open the season ... Scored double-digit points 13 times, doing so in 10 of the first 16 games and tallying 15-plus three times ... Finished with double figures in the rebounding column eight times, including 15-plus twice ... Recorded six double-doubles ... Ranked second on the team in rebounds per game (6.5), as well as third in both offensive (2.2) and defensive (4.3) board

per game ... Also ranked third in blocks (47) and free throw attempts (102) ... Placed fourth in field goal percentage (55.0) and free throws made (59), plus fifth in points per game (8.3) and field goals made (104) ... Opened the year with 14 points on 7-of-11 shooting and seven rebounds against Houston Baptist (11/11) ... Pulled down 10 boards at top-ranked Connecticut (11/17) ... Notched 11 points and 15 rebounds against Mississippi Valley State (11/20), shooting 7-of-10 at the line and blocking three shots ... Scored 18 points on 8-of-9 shooting against Southeastern Louisiana (11/22) ... Registered 14 points on 6-of-9 shooting in a season-high 26 minutes versus No. 18/17 DePaul (11/26) ... Posted 13 points, 14 rebounds and a co-season-best four blocks in a win over eighth-ranked Ohio State (11/27) ... Scored

2016-17 (at Baylor) 2015-16 (at Baylor) Houston Baptist UCLA UT Arlington at Connecticut USF Mississippi Valley State Southeastern Louisiana DePaul vs. Cincinnati vs. Michigan State vs. Kent State vs DePaul Rice vs. Ohio State Abilene Christian 13 Grambling State at Tennessee McNeese State Texas State Oral Roberts Winthrop Kansas State vs. Miami vs. James Madison Kansas 10 at Oklahoma State at West Virginia Oklahoma at Oklahoma State at Kansas TCU at Kansas West Virginia Iowa State West Virginia at Texas at Iowa State at Kansas State Texas Tech Oklahoma at Iowa State at West Virginia Kansas State at Texas Tech Texas at TCU at TCU at Texas Tech Oklahoma State 0 6 2 Oklahoma Stati at Texas Iowa State Texas Tech at Oklahoma vs. Texas Tech at Oklahoma at Kansas State vs. Texas Tech vs. Kansas State vs. West Virginia Texas Southern California vs. Oklahoma 0 2 0 Idaho vs. Louisville vs. Mississippi State 13 Auburn vs. Florida State

| Poi | |
|------|--|
| | son: 22+, vs. Texas Southern, 3/18/1 |
| | <u>eer: 22+, vs. Texas Southern, 3/18/1</u> |
| | ounds |
| | son: 17, vs. Winthrop, 12/15/16 |
| | eer: 17*, vs. Winthrop, 12/15/16 |
| Ass | |
| | son: 4+, vs. Texas Southern, 3/18/17 |
| | eer: 4+*, vs. Texas Southern, 3/18/17 |
| Ste | |
| | son: 1!*, vs. Louisville, 3/24/17 |
| | eer: 3*, at Kansas State, 2/27/16 |
| | cked Shots |
| | son: 4*, vs. Kansas, 1/1/17 |
| | eer: 5, vs. Oklahoma State, 2/17/16 |
| | d Goals Made |
| | son: 10+, vs. <u>T</u> exas Southern, 3/18/17 |
| | eer: 10+, vs. Texas Southern, 3/18/17 |
| | d Goal Attempts |
| | son: 14!, vs. Texas Southern, 3/18/17 |
| | eer: 15, at West Virginia, 1/30/16 |
| | e Throws Made |
| | son: 9, vs. Kansas, 1/1/17 |
| | eer: 9, vs. Kansas, 1/1/17 |
| | e Throw Attempts |
| | son: 12, vs. Kansas, 1/1/17 |
| Care | eer: 13. vs. TCU. 1/9/16 |

Career: N/A **Minutes**Season: 26, vs. DePaul, 11/26/16
Career: 26*, vs. DePaul, 11/26/16

3-Point Field Goal Attempts

3-Point Field Goals Made

Season: N/A Career: N/A

Season: N/A

* Recorded more than once with most recent listed + NCAA Tournament game

12 points against Texas State (12/6) ... Tallied nine points, a season-best 17 boards and a season-high-tying four blocks versus Winthrop (12/15) ... Had 15 points, 10 rebounds and a co-season-high four blocked shots against Kansas (1/1) and went 9-of-12 at the line, both career bests ... Recorded 12 points and eight rebounds in the victory at No. 17/16 West Virginia (1/4) ... Scored 12 points at Oklahoma State (1/7) ... Logged 11 points and 11 rebounds versus Texas Tech (2/25) ... Registered nine points and eight boards in the win at No. 19/16 Oklahoma (2/27) ... Tallied a career-high 22 points on 10-of-14 shooting, both season bests, and added 11 rebounds, a season-high four assists and three blocks in just 21 minutes versus Texas Southern (3/18) in the opening round of the NCAA Tournament ... Posted 14 points and 13 rebounds in the victory over No. 13/12 Louisville (3/24) in the Sweet 16.

As a Freshman at Baylor (2015-16): Big 12 All-Freshman Team (unanimous) ... Two-time Big 12 Freshman of the Week (12/28/15, 3/3/16)

One of five Lady Bears to play in all 38 games ... Earned 26 starts, including each of the final 22 ... Scored in double figures nine times, including 15-plus on five occasions ... Grabbed double-digit rebounds in five outings, recording 15-plus twice ... Tallied four double-doubles ... Notched three-plus blocks 10 times ... Co-led the team in rebounds (6.1) and offensive rebounds per game (2.3), as well as placed second in defensive rebounds per game (3.9) ... Also paced Baylor in blocked shots (60) ... Ranked fourth in field goal percentage (53.5), field goals made (116) and free throws attempted (101), as well as fifth in points per game (7.2) and steals (25) ... Posted eight points and six rebounds in 14 minutes in her college debut against UT Arlington (11/13) ... Notched nine points, seven boards and her first two collegiate blocks and steals versus Southern Miss (11/16) ... Tallied a co-season-best four assists versus Cincinnati (11/26) ... Registered 12 points of 6-of-7 shooting to go along with seven rebounds against Northwestern State (12/4) ... Posted co-season-highs in points and field goals made against Grambling State (12/6), finishing with 18 points on 8-of-11 shooting and adding eight rebounds ... Recorded her first double-double with 15 points and 13 boards in her opening start against McNeese State (12/13), going 7-of-9 from the floor and posting a trio of

BEATRICE MOMPREMIER

both assists and blocks ... Playing against No. 23/21 Miami (12/19), had five points and seven rebounds ... In a co-season-high 26 minutes versus James Madison (12/21), tallied 14 points and a season-best 17 rebounds ... Logged 10 points and seven boards at Oklahoma State (12/30) in her first conference game ... Scored a season-high-tying 18 points on a co-season-best eight made field goals against TCU (1/9) and set a season high with 13 free throw attempts ... Registered 16 points and 15 rebounds at No. 24/RV West Virginia (1/30) and set or tied season highs in minutes (26), field goals made (eight) and field goal attempts (15) ... Notched 14 points and 12 rebounds against Kansas (2/6) and made a season-best four free throws on five attempts ... Set a season high with five blocks in the win over No. 17/24 Oklahoma State (2/17) ... Finished with nine points and nine rebounds at No. 20/21 Oklahoma (2/22) ... Against No. 6/8 Texas (2/29), notched nine points, 10 rebounds and three blocked shots ... Tied a season high with four assists in the Big 12 Tournament quarterfinals versus Texas Tech (3/5) ... Blocked four shots in the semifinals in a win over No. 24/22 Oklahoma (3/6) ... Tallied 15 points on 6-of-10 shooting and added nine boards versus seventh-ranked Texas (3/7) to help the Lady Bears win the conference title ... Started all four of Baylor's NCAA Tournament games.

High School: Graduated from Miami Senior High School ... Started in the McDonald's All-American Game and also made the Jordan Brand Classic ... Ranked as a four-star prospect and the No. 11 player in the country, including third-best post recruit and top Floridian, by ProspectsNation.com ... Tabbed by espnW HoopGurlz as a five-star recruit, the No. 20 overall prospect, third-ranked post player and second-best Floridian ... Helped the USA U18 National Team to a FIBA Americas Championship gold medal in 2014 ... Played in all five games in the tournament, averaging 9.0 points and 5.4 rebounds, shooting 58.1 percent from the field, fourth-best among all players ... Two-time Florida Gatorade Player of the Year, three-time first team all-state pick and the 2015 Miss Florida Basketball honoree ... Two-time South Florida player of the year and three-time Miami Herald First Team All-Dade selection ... Named the Miami Herald All-Dade 8A-6A Girls' Athlete of the Year as a senior, becoming the first Miami High athlete to win the award in any classification ... Also tabbed as the 8A-6A Player of the Year as a senior ... Garnered 8A state tournament MVP honors and USA TODAY Florida Player of the Year recognition as a junior ... Won back-to-back 8A state titles to conclude her career after finishing as the runner-up her sophomore season ... Averaged a double-double all four years ... Posted 25.2 points, 15.2 rebounds, 5.0 blocks, 3.5 steals and 2.6 assists per game as a senior, shooting 63.2 percent and helping the team finish 29-3 ... As a junior, logged 14.2 points and 13.6 rebounds per outing, as the team went 31-1 ... Averaged 11.9 points and 14.5 rebounds per game in a 25-7 campaign as a sophomore ... Tallied 10.5 points and 13.5 rebounds per game her freshman year ... Also competed in volleyball and cross country ... Volunteered as a youth basketball instructor and scorekeeper with the school's special education program, as well as with Key Club International and Kiwanis International ... Among the many notable Miami High alumni are former University of Miami stars Eddie Brown, Doug Edwards, Andre Johnson Gardnar Mulloy and Roscoe Parrish, basketball coaches Anthony Grant and Frank Martin, Udonis Haslem of the Miami HEAT, Atlanta Falcons defensive coordinator Marquand Manuel, 1953 American League MVP AI Rosen, Pulitzer Prize-winning poet Donald Justice and 18-year U.S. Senator George Smathers.

Personal: Full name is Beatrice Mompremier ... Name is pronounced BEE-Uh-Triss MOM-Prih-Meer ... Nickname is "Born Aug. 8, 1996 ... Parents are Madilien Mompremier and Marie Claude Edouard ... Has three older brothers, Clifford, Wadly and Claudy, a younger brother, Rodney, and a younger sister, Marilyn ... Wadly plays basketball at Arkansas-Little Rock ... Intends to major within the business school ... Enjoys singing, reading comic books and doing yoga ... Speaks Creole ... Favorite athlete is Chris Bosh because he is a great athlete and she would like to expand her game like his ... Best sports memories are winning two state titles in high school ... Chose Miami because of the environment, the proximity to home and the quality of business school ... Committed to Miami over Florida State.

| CARE | ER ST | ATIS | STICS | | Tota | ı | | 3-Pc | oint | | Free | Throw | S | | Rebo | ounds | | | | | | | | Scorin | ng |
|----------|---------|-------|-------|------|------|-----|------|------|------|------|------|-------|------|-----|------|-------|-----|-----|---|----|-----|-----|----|--------|-----|
| Year | | | | | | | | | | | | | | | | | | | | | | | | Pts A | |
| 2015-16 | * 38 | 26 | 568 | 14.9 | 116 | 217 | .535 | 0 | 0 | .000 | 41 | 101 | .406 | 86 | 147 | 233 | 6.1 | 66 | 0 | 25 | 69 | 60 | 25 | 273 7. | /.2 |
| 2016-17 | * 32 | 10 | 464 | 14.5 | 104 | 189 | .550 | 0 | 0 | .000 | 59 | 102 | .578 | 69 | 139 | 208 | 6.5 | 52 | 1 | 17 | 55 | 47 | 3 | 267 8 | 3.3 |
| TOTAL | 70 | 36 | 1032 | 14.7 | 220 | 406 | .542 | 0 | 0 | .000 | 100 | 203 | .493 | 155 | 286 | 441 | 6.3 | 118 | 1 | 42 | 124 | 107 | 28 | 540 7. | 7.7 |
| * - at B | aylor U | niver | sity | | | | | | | | | | | | | | | | | | | | | | |





SARAH MORTENSEN

SOPHOMORE | GUARD/FORWARD | 6-1

#12

Copenhagen, Denmark | Long Island Lutheran (N.Y.)

- Missed the final five games of non-conference play this season because of a hand injury
- At Boston College (1/21/18), set new career highs for ACC play in points (11), made 3-pointers (three), 3-point attempts (five) and minutes (21), as well as tied her top marks in made field goals (four) and field-goal attempts (seven)
- Earned the first start of her career in Miami's 2017-18 season opener against FIU, beginning a stretch of five consecutive starting nods
- Made all three of her field-goal attempts in the first ACC Tournament game of her career, a win over Georgia Tech (3/2/17)
- The Denmark native and Belgian sophomore Serena-Lynn Geldof represent the eighth and ninth different nations Katie Meier has had a player from at Miami (Belgium, Canada, Denmark, England, Jamaica, Lithuania, the Netherlands, Sweden and the U.S.)
- Swing player with deep 3-point range who is also a deceptive offensive rebounder and a quality back-side rebounder on the defensive end
- Highly coachable, has strong fundamentals, does things the right way on the court and has a great nose for the ball

As a Freshman (2016-17): Played in 30 of 33 games ... Averaged 2.4 points and 1.7 rebounds per outing ... Twice scored in double figures ... Shot 40.0 percent from 3-point range, the best mark on the team (no min.) ... Ranked fifth on Miami in 3-pointers made (16) ... Led the Hurricanes in rebounding on one occasion and tied for the lead in assists

once ... Made her collegiate debut with one assist in five minutes of play at No. 19/19 Kentucky

(11/11) ... Pulled down the first four rebounds of her career versus Albany (11/13) ... Got in the scoring column for the first time by posting two points in the home opener against Charlotte (11/16) ... Recorded six points, four rebounds and the first steal of her career in a season-high 20 minutes versus Grambling State (11/25) ... Posted six points, six rebounds and a co-season-best three assists against Loyola Chicago (12/6) ... Scored a season-high 12 points in 12 minutes at FIU (12/16), shooting 4-of-5 from the field, including 3-of-3 from beyond the arc ... Notched six points and a season-best seven rebounds, good for a game high, versus Coppin State (12/19) ... Tied her season high with a co-team-leading three assists against seventh-ranked Florida State (12/29) ... Registered 10 points in 15 minutes against No. 15/16 Virginia Tech (1/11), tying a season high with four made field goals and recording her first blocked shot ... Grabbed four rebounds at RV/No. 24 Syracuse (1/22) ... Totaled six points at fifth-ranked Florida State (2/6), making both of her shots from 3-point range ... Scored six points, connecting on both of her long range attempts, at No. 13/14 Duke (2/19) ... Logged seven points in the ACC Tournament opener against Georgia Tech (3/2), hitting all three of her shots from the floor.

High School: Attended Long Island Lutheran (N.Y.) High School as a senior ... Went to Falkonergården in Denmark prior to coming to the United States ... Ranked by ProspectsNation.com as a four-star recruit and the No. 15 international player in her class, including third among wings ... Led Long Island Lutheran to the AA state title game as a senior in 2015-16, as the team finished 19-5 and ranked third in the MSG Varsity tri-state (CT/NJ/NY) rankings ... Named by MSG Varsity as the Long Island Player of the Year and an All-Metro First Team pick as a senior ... Also selected as the team MVP after averaging 22.5 points, 9.5 rebounds and 3.0 assists, while shooting 57.0 percent from the field ... Averaged 14.0 points, 8.4 rebounds and 2.6 assists at the U18 European Championship Division B in July 2015 ... Recorded two double-doubles in the tournament, including posting 26 points and 13 rebounds against the host nation of Romania ... Led all players in the tournament in free throw percentage (85.7), while ranking fourth in free throws made per game (3.6), eighth in scoring and ninth in

rebounding ... Tallied 14.3 points and 8.9 rebounds per game at the U16 European Championship Division B in July 2013 ... Averaged 13.7 points and 11.1 rebounds at the U16 European Championship Division B in July 2012 ... Led Denmark to the U-18 Nordic Championship title in May 2015 and was selected as the tournament MVP ... Played club basketball with BMS at both the senior and U-19 level in 2014-15 ... Named tournament MVP after the U-19 team won the Nordic Championship ... In the senior age group, averaged 18.1 points, 9.3 rebounds, 2.3 assists and shot 45.8 percent from the field, en route to earning the Talent of the Year award, given to the top young player ... Played in the Eastern European Basketball League with BMS at the U-18 level in 2013-14 and the U-17 level in 2012-13 ... Selected as an all-star both years after leading the league in scoring ... Named to the honor roll her senior year ... Three-time NBA champion Bill Wennington also attended Long Island Lutheran.

Personal: Full name is Sarah Sofie Mortensen ... Nickname is Sosa ... Born May 5, 1997 ... Parents are René and Pia Mortensen ... Father is an appraiser and mother is a secretary ... Both parents played basketball growing up ... Has an older brother, Daniel, and a younger sister, Josefine ... Brother plays basketball at Barry ... Intends to major within the arts and sciences department ... Enjoys cooking and baking ... Favorite athlete is Maya Moore because of how she plays the game and how humble and likeable she is ... Best sports memories are winning Nordic Championships with both her club team and national team ... Chose Miami because of the coaching staff, family atmosphere and the hard competition in the ACC ... Committed to Miami over Boston College, George Washington and Virginia Tech.

| CAREE | R ST | ATIS | STICS | | Tota | ı | | 3-P | oint | | Free | Throw | 'S | | Rebo | ounds | | | | | | | | Scor | ring |
|---------|------|------|-------|------|------|-----|------|-----|------|------|------|-------|------|----|------|-------|-----|----|---|----|----|---|----|------|------|
| Year | | | | | | | | | | | | | | | | | | | | | | | | | |
| 2016-17 | 30 | 0 | 217 | 7.2 | 26 | 69 | .377 | 16 | 40 | .400 | 4 | 9 | .444 | 18 | 32 | 50 | 1.7 | 28 | 0 | 13 | 13 | 2 | 4 | 72 | 2.4 |
| 2017-18 | 25 | 5 | 346 | 13.8 | 34 | 90 | .378 | 15 | 51 | .294 | 11 | 17 | .647 | 22 | 34 | 56 | 2.2 | 29 | 0 | 8 | 11 | 5 | 9 | 94 | 3.8 |
| TOTAL | 55 | 5 | 563 | 10.2 | 60 | 159 | .377 | 31 | 91 | .341 | 15 | 26 | .577 | 40 | 66 | 106 | 1.9 | 57 | 0 | 21 | 24 | 7 | 13 | 166 | 3.0 |

Opposition at Kentucky vs. Albany Vermont at Colorado Charlotte New Orleans Maine at St. John's Grambling State 4 Maryland Texas Tech Michigan State St. John's Kentucky at Ohio State Old Dominio Loyola Chicago Alabama State at FIU vs. Sacramento State vs. Southern Illinois Bethune-Cookman Coppin State Maine Florida State at Pittsburgh at Notre Dame at NC State Notre Dame Wake Forest at Florida State Virginia Tech at Clemson at Louisville Syracuse at Boston College at Syracuse North Carolina Louisville Boston College at Virginia Tech at North Carolina NC State at Wake Forest 1 2 0 Virginia Florida State Pittsburgh at Virginia at Duke at Virginia Tech 0 4 1 at Georgia Tech Georgia Tech Virginia Tech vs. Wake Forest vs. Florida State vs. Georgia Tech 1 0 0 0 vs. Florida State vs. Duke FGCU vs. Quinnipiac 0 Quinnipiac

Mortensen Season / Career Highs Points

Season: 13, at North Carolina, 2/4/18 Career: 13, at North Carolina, 2/4/18 ACC: 13, at North Carolina, 2/4/18

Rebounds

Season: 4*, at North Carolina, 2/4/18 Career: 7, vs. Coppin State, 12/19/16 ACC: 4*, at North Carolina, 2/4/18

Assists

Season: 2, at North Carolina, 2/4/18 Career: 3*, vs. Florida State, 12/29/16 ACC: 3, vs. Florida State, 12/29/16

Steals

Season: 2, at Florida State, 1/11/18 Career: 2, at Florida State, 1/11/18 ACC: 2, at Florida State, 1/11/18

Blocked Shots

Season: 1*, at Georgia Tech, 2/22/18 Career: 1*, at Georgia Tech, 2/22/18 ACC: 1*, at Georgia Tech, 2/22/18

Field Goals Made

Season: 5, at North Carolina, 2/4/18 Career: 5, at North Carolina, 2/4/18 ACC: 5, at North Carolina, 2/4/18

Field Goal Attempts

Season: 9, at North Carolina, 2/4/18 Career: 9, at North Carolina, 2/4/18 ACC: 9, at North Carolina, 2/4/18

Free Throws Made

Season: 3, vs. Vermont, 11/12/17 Career: 3, vs. Vermont, 11/12/17 ACC: 2*, at Virginia, 2/18/18

Free Throw Attempts

Season: 4*, vs. St. John's, 12/3/17 Career: 4*, vs. St. John's, 12/3/17 ACC: 2*, at Virginia, 2/18/18

3-Point Field Goals Made

Season: 3*, at North Carolina, 2/4/18 Career: 3*, at North Carolina, 2/4/18 ACC: 3*, at North Carolina, 2/4/18

3-Point Field Goal Attempts

Season: 6, vs. New Orleans, 11/21/17 Career: 6, vs. New Orleans, 11/21/17 ACC: 5, at Boston College, 1/21/18

linutes

Season: 23, vs. New Orleans, 11/21/17 Career: 23, vs. New Orleans, 11/21/17 ACC: 21, at Boston College, 1/21/18

* Recorded more than once with most recent listed

32



NEYDJA **P**ETITHOMME

SENIOR | GUARD | 5-8

Opposition FIU

Vermont at Colorado

New Orleans

Maine Maryland Michigan State St. John's

Kentucky Alabama State

vs. Southern Illinois

Bethune-Cookman

at Notre Dame

Wake Forest at Florida State at Clemson

Syracuse at Boston College Louisville

at Virginia Tech

NC State Florida State

Pittsburgh

at Virginia at Georgia Tech Virginia Tech

vs. Wake Forest vs. Florida State vs. Quinnipiac

at North Carolina

Boca Raton, Fla. | Auburn | Grandview Prep

Suffered a season-ending injury to a lower extremity prior to the Hurricanes' game at Virginia Tech (1/28/18) and had surgery later that week

Set new then-highs for her Miami career in points (nine), assists (five) and minutes (21), plus free throws made (four) and attempted (four) against Michigan State (11/30/17), all eclipsing or tying her full totals from the 2016-17 season

- Connected on two 3-pointers in the win over Vermont (11/12/17) after not making one since March 1, 2015 as a freshman at Auburn

 Joined Miami for the 2016 spring semester and. in accordance with NCAA transfer rules, was eligible to begin competing for the Hurricanes following the 2016 fall semester when they played at FIU (12/16/16)

- Hails from Palm Beach County and is one of four South Florida natives on Miami's roster

 Speedy guard who plays the game at a great pace

- Defends with toughness and effort

As a Junior (2016-17): Sat out the first nine games of the season during the fall semester in

accordance with NCAA transfer rules ... Played in seven games, finishing

the year with two points, two rebounds and three assists ... Committed just one turnover ... Made her Miami debut at FIU (12/16) ... Tallied a pair of assists in the first home outing of her career against Coppin State (12/19) ... Notched her first point and rebound as a Hurricane in a season-high five minutes at Pittsburgh (1/2) in the first ACC playing time of her career ... Registered one point at RV/No. 24 Syracuse (1/22).

As a Sophomore (2015-16): Transferred from Auburn University after the fall semester ... Sat out season due to NCAA transfer rules.

As a Freshman at Auburn (2014-15): Played in all 31 games, starting the final 16 ... Scored in double digits five times ... Led the Tigers in assists per game (3.2) and finished third in steals (38) ... Also ranked fifth on the team in points per game (5.5) Made her college debut against Troy (11/14), tallying six points, five assists and four rebounds in 21 minutes ... Recorded 11 points and connected on a season-high three 3-pointers against Southeastern Louisiana (12/4) ... Scored 10 points and tallied a season-best eight assists at FIU (12/29) ... Posted 10 points her first-career conference game at top-ranked South Carolina (1/2) ... Logged five assists in the first start of her career at No. 10/11 Kentucky (1/8) ... Scored 11 points against No. 18/20 Mississippi State (1/26) ... Posted eight points and pulled down a season-high nine rebounds at Missouri (2/8) ... Tallied nine points in a season-high-tying 30 minutes of action at Vanderbilt (2/26) ... Notched a season-high 12 points at Alabama (3/1).

High School: Graduated from Grandview Preparatory School ... Played varsity basketball at American Heritage (Delray Beach) School in eighth and ninth grade ... Rated as a three-star prospect and a top-20 guard recruit by ESPN HoopGurlz ... McDonald's All-American Game nominee ... Grandview Prep's all-time leader in points, assists and steals ... Scored over 1,800 points in her career ... Four-time team captain and four-time district champion ... As a senior year, helped team to

the class 2A state title, the first in school history ... Named MVP of the state final ... Tabbed as an FABC First Team All-State selection as a senior ... Chosen as the Palm Beach Post Small Schools Player of the Year as a junior ... Selected as the Sun Sentinel 5A-2A Player of the Year as a sophomore after leading the team to the first of three consecutive 2A state semifinal trips ... Four-time Sun Sentinel All-County selection, including as an eighth grader ... Participated in the 2011 USA U16 National Team Trials in Colorado Springs, Colo. ... Member of the Spanish National Honor Society, chess club and debate club.

Personal: Full name is Neydja D'Jenay Petithomme ... Name is pronounced NEE-Zhuh PET-Ee-Home ... Parents are Dr. Yveny Petithomme II and Junette Petithomme ... Father is a doctor and mother is a nurse ... Has a younger brother, Yveny III ... Majoring in broadcast journalism ... Career goal is to be a television anchor or broadcaster ... Enjoys playing the piano and volunteering at her church ... Favorite athlete is Chris Paul because of his finesse, smooth style of play ... Best sports memory is winning the state championship as a high school senior ... Chose Miami because of its great academics, quality of its conference and the coaching staff.

| CAREE | R ST | ATIS | STICS | | Tota | ı | | 3-P | oint | | Free | Throw | S | | Rebo | ounds | | | | | | | | Sco | ring |
|------------|------|-------|--------|------|------|-----|------|-----|------|------|------|-------|------|-----|------|-------|-----|----|----|-----|-----|-----|-----|-----|------|
| Year | GP | GS | Min | Avg | FG | FGA | Pct | FG | FGA | Pct | FT | FTA | Pct | Off | Def | Tot | Avg | PF | FO | Ast | TO | Blk | Stl | Pts | Avg |
| 2014-15* | 31 | 16 | 683 | 22.0 | 67 | 206 | .325 | 19 | 66 | .288 | 18 | 39 | .462 | 13 | 53 | 66 | 2.1 | 40 | 0 | 98 | 87 | 3 | 38 | 171 | 5.5 |
| 2015-16 | DN | P | | | | | | | | | | | | | | | | | | | | | | | |
| 2016-17 | 7 | 0 | 13 | 1.9 | 0 | 2 | .000 | 0 | 0 | .000 | 2 | 4 | .500 | 0 | 2 | 2 | 0.3 | 1 | 0 | 3 | 1 | 0 | 1 | 2 | 0.3 |
| 2017-18 | 21 | 0 | 282 | 13.4 | 22 | 62 | .355 | 12 | 36 | .333 | 11 | 14 | .786 | 4 | 28 | 32 | 1.5 | 15 | 0 | 36 | 28 | 0 | 12 | 67 | 3.2 |
| TOTAL | 59 | 16 | 978 | 16.6 | 89 | 270 | .330 | 31 | 102 | .304 | 31 | 57 | .544 | 17 | 83 | 100 | 1.7 | 56 | 0 | 137 | 116 | 3 | 51 | 240 | 4.1 |
| * - at Auk | ourn | Unive | ersity | | | | | | | | | | | | | | | | | | | | | | |

2017-18 2016-17 2014-15 (at Auburn) Opposition Oppositio Troy Grambling State FGCU at Kentucky vs. Albany Charlotte at Virginia at Winthrop Marquette at St. John's Grambling State Texas Tech at Ohio State Old Dominion Southeastern Louisiana Samford Loyola Chicago at FIU Savannah State at St. John's at SMU at FIU 0 0 vs. Sacramento State Coppin State 6 0 3 0 3 0 0 3 2 Maine Florida State at Pittsburgh vs. Hampton at South Carolina at NC State Notre Dame Virginia Tech at Louisville at Kentucky 0 at Syracuse 0 at Alabama North Carolina Boston College Mississippi State at Arkansas at Texas A&M at Wake Forest at Florida State LSU at Missouri Arkansas Ole Miss at Duke at Virginia Tech Georgia Tech vs. Georgia Tech at Georgia at Vanderbilt Alabama vs. Florida vs. Texas A&M vs. Florida State vs. Duke FGCU Quinnipiac

Petithomme Season / Career Highs (Career includes one season at Auburn)

Season: 9*, vs. Southern Illinois, 12/20/17 Career: 12, vs. Alabama, 3/1/15 6, at Notre Dame, 1/4/18

Rebounds Season: 5, vs. Vermont, 11/12/17 Career: 9, at Missouri, 2/8/15

4, vs. Syracuse, 1/18/18 ACC: **Assists**

Season: 6, vs. Sacramento State, 12/18/17 Career: 8, at FIU, 12/29/14

3*, at Boston College, 1/21/18 Steals

Season: 3, vs. Maine, 11/24/17 Career: 4, vs. Grambling State, 11/17/14 2, vs. Wake Forest, 1/7/18

Blocked Shots Season: N/A

Career: 1*, at Missouri, 2/8/15 N/A

Field Goals Made Season: 3, vs. Southern Illinois, 12/20/17 Career: 5, vs. Mississippi State, 1/26/15 ACC: 2*, at Notre Dame, 1/4/18

Field Goal Attempts Season: 6*, vs. Duke, 12/31/17 Career: 13, vs. Mississippi State, 1/26/15 6, vs. Duke, 12/31/17

Free Throws Made

Season: 4, vs. Michigan State, 11/30/17 Career: 4*, vs. Michigan State, 11/30/17 1*, at Syracuse, 1/22/17

Free Throw Attempts

Season: 4, vs. Michigan State, 11/30/17 Career: 7, vs. Alabama, 3/1/15 ACC: 2*, at Syracuse, 1/22/17 **3-Point Field Goals Made**

Season: 2*, at Notre Dame, 1/4/18 Career: 3, vs. SE Lousiana, 12/4/14 2. at Notre Dame, 1/4/18 3-Point Field Goal Attempts

Season: 5, vs. Duke, 12/31/17 Career: 5*, vs. Duke, 12/31/17 ACC5, vs. Duke, 12/31/17

Minutes

Season: 24*, vs. Syracuse, 1/18/18 Career: 30*, at Vanderbilt, 2/26/15 24, vs. Syracuse, 1/18/18

^{*} Recorded more than once with most recent listed



KHAILA PRATHER

Junior | Forward | 6-1



Upper Marlboro, Md. | Riverdale Baptist

- Not playing this year due to offseason surgery and will return to Miami in 2018-19 to conclude her eligibility in a fifth year with the Hurricanes
- Member of Miami's Student-Athlete Advisory Committee (SAAC) Executive Board
- Missed the both 2017 ACC Tournament and NCAA Tournament because of a left
- leg injury Katie Meier's first recruit at
- Miami from Maryland
 Possesses the length and energy typically seen on successful Miami teams
- A tremendous leader who is incredibly intelligent, plays with high mental energy, can defend anywhere on the floor and is relentless on the glass

As a Junior (2016-17): Allstate WBCA Good Works Team Nominee

Played in 27 games ... Missed the final five games of the season with a left leg injury ... Averaged 1.2 points and 2.5

starting nod against No. 10/10 Louisville (2/25).

| 2017 10 | | | |
|-----------------------|---|---|--|
| 2017-18 Opposition | Р | R | |
| FIU | - | - | |
| Vermont | | - | |
| at Colorado | | - | |
| New Orleans | | | |
| Maine | - | - | |
| Marvland | - | - | |
| Michigan State | - | - | |
| St. John's | - | - | |
| Kentucky | - | - | |
| Alabama State | - | - | |
| vs. Sacramento State | - | - | |
| vs. Southern Illinois | - | - | |
| Bethune-Cookman | - | - | |
| Duke | - | - | |
| at Notre Dame | - | - | |
| Wake Forest | - | - | |
| at Florida State | - | - | |
| at Clemson | - | - | |
| Syracuse | - | - | |
| at Boston College | - | - | |
| Louisville | - | - | |
| at Virginia Tech | - | - | |
| at North Carolina | - | - | |
| NC State | - | - | |
| Florida State | - | - | |
| Pittsburgh | - | - | |
| at Virginia | - | - | |
| at Georgia Tech | - | - | |
| Virginia Tech | - | - | |
| vs. Wake Forest | - | - | |
| vs. Florida State | - | - | |
| vs. Quinnipiac | - | - | |
| | | | |

| 2016-17 | | | |
|--------------------|---|--------|--|
| Opposition 2010 17 | Р | R | |
| at Kentucky | 0 | 0 | |
| vs. Albany | 2 | 1 | |
| Charlotte | 5 | 4 | |
| at St. John's | 1 | 4 | |
| Grambling State | 5 | 5 | |
| Texas Tech | 0 | 0 | |
| at Ohio State | 0 | 0 | |
| Old Dominion | 0 | 0 | |
| Loyola Chicago | 2 | 5 | |
| at FIU | 0 | 2 | |
| Coppin State | 0 | 5 | |
| Maine | 0 | 0 | |
| Florida State | - | - | |
| at Pittsburgh | 0 | 2 | |
| at NC State | 0 | 0 | |
| Notre Dame | 2 | 2 | |
| Virginia Tech | 2 | 4 | |
| at Louisville | 0 | 6 | |
| at Syracuse | 0 | 1 | |
| North Carolina | 0 | 4 | |
| Boston College | 2 | 2 | |
| at Wake Forest | 2 | 5 2 | |
| at Florida State | 4 | 2 | |
| Virginia | 0 | 2 | |
| Clemson | 2 | 1 | |
| at Duke | 4 | 4 | |
| at Virginia Tech | 0 | 5 | |
| Georgia Tech | 0 | 1 | |
| vs. Georgia Tech | - | - | |
| vs. Florida State | - | - | |
| vs. Duke | - | - | |
| FGCU | - | - | |

Quinnipiac

rebounds ... Ranked third among Hurricanes in offensive rebounding (1.5) ... Co-led the team in rebounding one time ... Registered a co-season-high five points to go along with four rebounds against Charlotte (11/16) ... Posted a season-high-tying five points versus Grambling State (11/25), also

pulling down five rebounds ... Notched two points and five rebounds against Loyola Chicago (12/6) ... Blocked a season-best two shots, good for a

game high, and had two rebounds at FIU (12/16) ... Posted two points and four rebounds against No. 15/16 Virginia Tech (1/11) ... Tallied a season-high

six rebounds, tied for the most on the team, at No. 9/8 Louisville (1/15) ... Registered two points and five boards at Wake Forest (2/2) ... Finished with four points, two rebounds and a season-high two steals, tied for the game lead, at fifth-ranked Florida State (2/6) ... Recorded four points and four

rebounds in a season-high 17 minutes at No. 13/14 Duke (2/19) ... Suffered a season-ending injury in Miami's regular season finale versus Georgia

As a Sophomore (2015-16): Played in all 33 games and earned a pair of starts ... Averaged 1.9 points and 2.7 rebounds ... Finished fifth on the team

in both blocked shots (nine) and offensive rebounds (38) ... Scored four points and grabbed six rebounds in 20 minutes against Bethune-Cookman

(11/15) ... Tallied six points and made both of her free throw attempts versus Milwaukee (11/27) ... Led all players with eight rebounds in Miami's win

over UMass Lowell (12/6) ... Recorded six boards and attempted a career-high six free throws against FIU (12/22) ... Pulled down seven rebounds in a co-season-high 21 minutes in the Hurricanes' victory at North Carolina (1/17) ... Blocked two shots at Boston College (2/4) ... Logged six points on

3-of-4 shooting to go along with a team-best six rebounds, a game- and career-high three blocked shots and a co-game-high, career-high-tying

three steals at third-ranked Notre Dame (3/5) ... Made the first start of her career in an overtime win versus Virginia Tech (2/21) ... Also received the

As a Freshman (2014-15): Played in all 33 games and ranked third on the team with 15 blocked shots ... Grabbed 105 rebounds on the season ... Made her Miami debut against Oakland (11/14), scoring four points in the game ... Had a then-career-best six rebounds in 13 minutes in the win over North Florida (11/21) to tie for the game high ... Grabbed five rebounds against Illinois State (11/28) ... Her five rebounds in 11 minutes against Jacksonville

(12/6) tied for the game high ... Set career highs with six points and three made field goals against Florida A&M (12/28), also grabbing five rebounds

| Wright State | 4 | - 1 | 0 |
|------------------------|---|-----|---|
| Bethune-Cookman | 4 | 6 | 0 |
| at Old Dominion | 2 | 5 | 0 |
| at Loyola Chicago | 0 | 3 | 0 |
| at Charlotte | 0 | 3 | 0 |
| Milwaukee | 6 | 2 | 1 |
| La Salle | 1 | 3 | 0 |
| Illinois | 0 | 2 | 0 |
| Coppin State | 5 | 2 | 0 |
| UMass Lowell | 3 | 8 | 0 |
| vs. Baylor | 4 | 2 | 0 |
| vs. Indiana | 0 | 2 | 0 |
| FIU | 3 | 6 | 1 |
| NC State | 3 | 5 | 0 |
| at Virginia | 4 | 4 | 0 |
| Pittsburgh | 1 | 2 | 0 |
| at Clemson | 0 | 1 | 0 |
| Wake Forest | 4 | 2 | 0 |
| at North Carolina | 2 | 7 | 1 |
| Florida State | 0 | 0 | 1 |
| at Virginia Tech | 4 | 2 | 0 |
| Syracuse | 0 | 1 | 0 |
| at Boston College | 2 | 2 | 0 |
| Duke | 2 | 0 | 0 |
| at Georgia Tech | 0 | 2 | 0 |
| at Notre Dame | 6 | 6 | 1 |
| Virginia Tech | 2 | 1 | 0 |
| Louisville | 0 | 5 | 0 |
| at Florida State | 0 | 0 | 0 |
| vs. Pittsburgh | 0 | 1 | 0 |
| vs. Florida State | 0 | 1 | 0 |
| vs. Notre Dame | 0 | 1 | 0 |
| vs. South Dakota State | 0 | 0 | 0 |
| | | | |

| Oakland | 4 | - 1 | 0 |
|---------------------|---|-----|-----|
| at Middle Tennessee | 0 | 3 | 0 |
| North Florida | 3 | 6 | 0 |
| Arizona State | 0 | 0 | 0 |
| Illinois State | 2 | 5 | 0 |
| Tulsa | 2 | 4 | - 1 |
| Wisconsin | 0 | 2 | 0 |
| Jacksonville | 2 | 5 | 0 |
| Coppin State | 5 | 4 | - 1 |
| vs. UCLA | 0 | 0 | 0 |
| at Tulane | 0 | 0 | 0 |
| Florida A&M | 6 | 5 | - 1 |
| LSU | 6 | 6 | 0 |
| Boston College | 4 | 2 | 0 |
| Notre Dame | 2 | 3 | 0 |
| at Virginia Tech | 4 | 6 | - 1 |
| Clemson | 2 | 5 | 0 |
| at Duke | 2 | 3 | 0 |
| Virginia | 2 | 6 | - 1 |
| at Louisville | 2 | 3 | 0 |
| at Pittsburgh | 0 | 6 | 0 |
| Virginia Tech | 0 | 2 | 2 |
| at Florida State | 2 | 10 | 0 |
| at Syracuse | 2 | 3 | 0 |
| Georgia Tech | 1 | - 1 | 0 |
| at NC State | 0 | 1 | 0 |
| North Carolina | 1 | 2 | 0 |
| at Wake Forest | 0 | 2 | 0 |
| Florida State | 2 | 2 | 0 |
| vs. Virginia | 0 | 0 | 0 |
| vs. Notre Dame | 2 | 3 | 0 |
| vs. Washington | 1 | 1 | 0 |
| at Iowa | 2 | 3 | 0 |

Prather Season / Career Highs

Season: N/A

Career: 6*, at Notre Dame, 2/14/16 6, at Notre Dame, 2/14/16

Rebounds

Season: N/A Career: 10, at Florida State, 2/8/15 10, at Florida State, 2/8/15

Assists

Season: N/A Career: 2, vs. Virginia Tech, 2/5/15 2, vs. Virginia Tech, 2/5/15

Steals

Season: N/A Career: 3, at Notre Dame, 2/14/16

at Notre Dame, 2/14/16 Blocked Shots

Season: N/A

Career: 3, at Notre Dame, 2/14/16 ACC: 3, at Notre Dame, 2/14/16

Field Goals Made

Season: N/A

Career: 3*, at Notre Dame, 2/14/16 ACC: 3, at Notre Dame, 2/14/16

Field Goal Attempts

Season: N/A

Career: 7, at Old Dominion, 11/17/15 ACC: 5, at North Carolina, 1/17/16

Free Throws Made

Season: N/A

Career: 3*, vs. Grambling State, 11/25/16 ACC: 3, vs. NC State, 12/30/15

Free Throw Attempts

Season: N/A

Career: 6, vs. Loyola Chicago, 12/6/16 4*, at Virginia Tech, 2/23/17

3-Point Field Goals Made

Season: N/A Career: N/A

3-Point Field Goal Attempts

Season: N/A Career: N/A

N/A Minutes

Season: N/A

Career: 27, at Florida State, 2/8/15 27. at Florida State, 2/8/15

* Recorded more than once with most recent listed

in the game ... Matched career highs with six points, a team-high six rebounds, three made field goals and two steals in the Miami Holiday Tournament championship game against LSU (12/29) ... Blocked multiple shots for the first time in her career in the win over Boston College (1/4) ... Matched a then-career high with six rebounds in 20 minutes of action at Virginia Tech (1/11) ... Set a then-career high with 23 minutes played against Virginia (1/21) and also equaled her then-career best with six rebounds ... Blocked two shots at fourth-ranked Louisville (1/25), tying her season best Recorded multiple assists for the first time in her career against Virginia Tech (2/5) and also equaled her season high with two blocks ... Grabbed a team-leading, career-high 10 rebounds at No. 9/8

High School: Graduated from Riverdale Baptist School ... Averaged 12 points, 12 rebounds and 2.5 blocks as a senior, and her team was ranked No. 10 by ESPN ... Won the Dick's Sporting Goods High Roundball Classic ... Selected to the All-American Game as a senior and the National Association of Christian Athletes championship ... McDonald's All-American Game nominee and MVP of the 2014 Roundball Classic ... Selected to the All-Gazette Second Team as a senior ... As a junior at North Point High School, helped the team to a 4A state title and the first undefeated season in school history at 27-0, finishing No. 25 in the ESPN rankings ... Started every game of her high school basketball career ... Received two varsity letters in cross country and two in track and field ... Won the Minds in Motion Scholar Award and the Scholar Athlete Award at North Point ... Riverdale Baptist Distinguished Honor Roll as a senior, North Point Highest Honors and Honor Roll the prior three years ... Member of the National Honor Society ... Three-year WNBA veteran Tianna Hawkins also attended Riverdale Baptist.

Personal: Full name is Khaila Alese Prather ... Name is pronounced KAY-Luh PRAY-Thur ... Nicknames are "KP" and "KK" ... Born June 21, 1996 ... Parents are Craig and Susan Prather ... Has an older brother, Craig, Jr. ... Father is a captain in the U.S. Navy and played basketball at the U.S. Naval Academy, where he was a teammate of eventual NBA Hall of Famer David Robinson on the 1986-87 team that went 30-5 ... Career goal is to be a pediatrician ... Enjoys writing poetry and reading ... Athletic role models are Elena Delle Donne of the Washington Mystics and Candace Parker of the Los Angeles Sparks.

| CARE Year | | | STICS Min | Ava | Tota FG | il FGA | Pct | 3-Po | oint FGA | Pct | Free | Throw | s Pct | Off | Rebo Def | ounds Tot | Ava | PF | FO | Ast | то | Blk | StI | Scoi Pts | ring Ava |
|--------------|----|---|--------------|------|------------|-----------|------|------|-------------|------|------|-------|----------|-----|-------------|--------------|-----|-----|----|-----|----|-----|-----|-------------|-------------|
| 2014-15 | | 0 | 393 | 11.9 | 22 | 69 | .319 | 0 | 0 | .000 | 17 | 36 | .472 | 41 | 64 | 105 | 3.2 | 61 | 0 | 7 | 30 | 15 | 11 | 61 | 1.8 |
| 2015-16 | 33 | 2 | 351 | 10.6 | 24 | 67 | .358 | Ŏ | Ŏ | .000 | 14 | 35 | .400 | 38 | 50 | 88 | 2.7 | 48 | Ŏ | 5 | 40 | 9 | 16 | 62 | |
| 2016-17 | 27 | 0 | 220 | 8.1 | 12 | 43 | .279 | 0 | 0 | .000 | 9 | 26 | .346 | 41 | 26 | 67 | 2.5 | 36 | 1 | 1 | 19 | 6 | 11 | 33 | 1.2 |
| 2017-18 | 0 | 0 | 0 | 0.0 | 0 | 0 | .000 | 0 | 0 | .000 | 0 | 0 | .000 | 0 | 0 | 0 | 0.0 | 0 | 0 | 0 | 0 | 0 | 0 | 0 | 0.0 |
| TOTAL | 93 | 2 | 964 | 10.4 | 58 | 179 | .324 | 0 | 0 | .000 | 40 | 97 | .412 | 120 | 140 | 260 | 2.8 | 145 | 1 | 13 | 89 | 30 | 38 | 156 | 1.7 |

Florida State (2/8) and also played a career-high 27 minutes in the game.





REBECCA RIPLEY

#23

Freshman | Guard/Forward | 6-0

Stratham, N.H. | New Hampton School

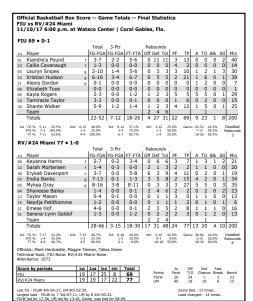
- Not playing this season after having surgery on Nov. 22, 2017 on a lower extremity injury
- The first player from New England whom Meier has signed in her tenure at Miami
- Only member of Miami's five-player freshman class who is not a pure guard and is over 5-foot-9
- Can stretch the floor with her shooting range and brings physicality to the guard/forward spot
- Relentless competitor on the glass who rebounds well

High School: Graduated from New Hampton School ... Ranked by ProspectsNation.com as a four-star recruit and the No. 125 player in the nation, including No. 21 among wings ... Four-year high school starter competed in the 2017 Rose Classic and was a McDonald's All-American Game nominee ... Averaged 20.0 points, 10.0 rebounds and 2.0 assists per game as a senior ... Garnered MVP honors and All-NEPSAC distinction for the second year in a row ... Aided her team to a 20-7 record and a berth in the NEPSAC AA championship game ... Named the New Hampshire Gatorade Player of the Year as a junior ... Posted 15.2 points, 10.5 points, 1.9 assists and 1.3 blocks per game ... Helped her team to a 21-7 mark and a NEPSAC AA semifinals appearance ... Averaged 15.0 points and 9.0 rebounds per game as a sophomore ... Logged 13.0 points and 8.0 rebounds an outing during her freshman season ... Member of the high honor roll her final three years of high school ... For her AAU basketball, played with the New York Gauchos on the Nike EYBL circuit ... Current NBA players Tyler Lydon and Noah Vonleh also attended New Hampton, as did former NBA players Rashad McCants and Darius Songaila, two-time MLB All-Star Roberto Hernandez, former U.S. Supreme Court justice Nathan Clifford and three ex-governors.

| 2017-18 | Р | R | |
|------------------------------|---|---|--|
| Opposition FILL | Ρ | K | |
| Vermont | | - | |
| at Colorado | | - | |
| New Orleans | | - | |
| Maine | | - | |
| Marvland | | - | |
| | | - | |
| Michigan State St. John's | - | - | |
| | - | - | |
| Kentucky | - | - | |
| Alabama State | - | - | |
| vs. Sacramento State | - | - | |
| vs. Southern Illinois | - | - | |
| Bethune-Cookman | - | - | |
| Duke | - | - | |
| at Notre Dame | - | - | |
| Wake Forest | - | - | |
| at Florida State | - | - | |
| at Clemson | - | - | |
| Syracuse | - | - | |
| at Boston College | - | - | |
| Louisville | - | - | |
| at Virginia Tech | - | - | |
| at North Carolina | - | - | |
| NC State | - | - | |
| Florida State | - | - | |
| Pittsburgh | - | - | |
| at Virginia | - | - | |
| at Georgia Tech | - | - | |
| Virginia Tech | - | - | |
| vs. Wake Forest | - | - | |
| vs. Florida State | | - | |
| vs. Quinnipiac | - | - | |

Personal: Full name is Rebecca Rae Ripley ... Goes by Becca ... Born Nov. 11, 1998 ... Parents are Jen and Bill Ripley ... Mother, a teacher, played Division III basketball at UMass Dartmouth ... Has an older brother, Neil ... Intends to major in marketing ... Career goal is to own a business or work at a large corporation ... Enjoys surfing, swimming and doing community service ... Favorite athlete is LeBron James because of his relentlessness, effort and ability ... Best sports memory is defeating the top team her league, Worcester Academy, to reach the championship game as a senior ... Chose Miami because of its location, the quality of the ACC and the coaching staff, with whom she formed a great bond ... Committed to Miami over Ohio State, St. John's and Syracuse.

| | | | | STICS | | Tota | | | 3-Pc | | | | Throw | | | | ounds | | | | | | | | Scor | |
|-----|------|---|---|-------|---|------|---|------|------|---|------|---|-------|------|---|---|-------|-----|---|---|---|---|---|---|------|-----|
| | | | | | | | | | | | | | | Pct | | | | | | | | | | | | |
| 201 | 7-18 | 0 | 0 | 0.0 | 0 | 0 | 0 | .000 | 0 | 0 | .000 | 0 | 0 | .000 | 0 | 0 | 0 | 0.0 | 0 | 0 | 0 | 0 | 0 | 0 | 0 | 0.0 |
| TOT | TAL | 0 | 0 | 0.0 | 0 | 0 | 0 | .000 | 0 | 0 | .000 | 0 | 0 | .000 | 0 | 0 | 0 | 0.0 | 0 | 0 | 0 | 0 | 0 | 0 | 0 | 0.0 |



| Vermont 49 • 0-2 | | | | 0. 0. 00 | bles | , 1 10 | • | | | | | | | |
|--|---|---|---|--|---|---|--|--|---|---|--|---|---|--|
| | | | | | | | | | | | | | | |
| | | Total FG-FGA | 3-Ptr | I FT-FTA | | ound | | PF | TP | | то | | | Min |
| ** Player | _ | 1-6 | O-1 | 0-0 | 011 | n n | O | 3 | 2 | 0 0 | 4 | U BIK | Stl | 16 |
| 3 Sydney Smith 10 Hanna Crymble | | 3-6 | 0-1 | 3-3 | 1 | 2 | 3 | 4 | 9 | 0 | 1 | 0 | 0 | 21 |
| 10 Hanna Crymble | | 1-3 | 0-0 | 4-6 | 2 | 1 | 3 | 3 | 6 | 4 | 6 | 0 | 1 | 30 |
| 12 Katie Lavelle 13 Kristina White | | 4-12 | 2-7 | 1-3 | 1 | 2 | 3 | 2 | 11 | 3 | 3 | 0 | 3 | 30 |
| is Cassidy Derda | - : | 0-2 | 0-2 | 0-0 | 0 | 2 | 2 | 3 | 0 | 1 | 2 | 0 | 1 | 17 |
| 2 Josie Larkins | | 0-2 | 0-2 | 0-0 | 0 | 0 | 0 | 2 | 0 | 0 | 0 | 1 | 0 | 10 |
| Havley Robertson | | 0-2 | 0-2 | 0-0 | 1 | 4 | 5 | 2 | 0 | 2 | 3 | 0 | 1 | 24 |
| s Kianna Funderburk | | 2-3 | 0-0 | 1-2 | 0 | 1 | 1 | 5 | 5 | 1 | 4 | 0 | 1 | 10 |
| 11 Candice Wright | | 1-3 | 0-0 | 2-2 | 2 | 4 | 6 | 2 | 4 | 0 | 4 | 0 | 0 | 21 |
| 14 Lauren Handy | | 4-6 | 2-3 | 0-0 | 0 | 2 | 2 | 2 | 10 | 1 | 1 | 0 | 0 | 15 |
| 21 Courtney Wright | | 0-0 | 0-0 | 0-0 | 0 | 1 | 1 | 0 | 0 | 0 | 1 | 0 | 0 | 5 |
| 24 Carmen Handy | | 0-0 | 0-0 | 2-2 | 0 | 0 | 0 | 0 | 2 | 0 | 0 | 0 | 0 | 1 |
| Team | | 0 0 | 0.0 | | 4 | 5 | 9 | | | | 1 | | - | - |
| Totals | | 16-50 | 4-18 | 13-18 | | | 35 | 28 | 49 | 12 | 30 | 1 | 7 | 200 |
| Player | | Total FG-FGA | 3-Ptr | IFT-FTA | | ound | | PF | теІ | | то | DII | Sti | Min |
| o Kevanna Harris | - | 5-9 | | | | | | | | | | | | |
| | | | | 0-0 | 2 | -1 | 4 | 2 | | | | | | 24 |
| | | | 0-0 | 0-0 | 3 | 1 | 4 | 2 | 10 | 2 | 2 | 0 | 5 | 24 |
| 3 Endia Banks | : | 1-2 8-17 | 0-0 0-0 4-8 | 0-0 1-2 1-2 | 3 0 0 | 4 | 4 | 2 2 2 | | | | | | 24 28 25 |
| 3 Endia Banks 35 Mykea Gray | * | 1-2 8-17 | 0-0 | 1-2 | 0 | 4 | | 2 | 10 3 | 2 5 | 2 | 0 | 5 1 | 28 25 |
| 23 Endia Banks 25 Mykea Gray 22 Sarah Mortensen | | 1-2 | 0-0 4-8 | 1-2 | 0 | 4 | 4 | 2 | 10 3 21 | 2 5 0 | 2 | 0 | 5 | 28 |
| Endia Banks Mykea Gray Sarah Mortensen Erykah Davenport | | 1-2 8-17 0-4 | 0-0 4-8 0-3 | 1-2 1-2 3-4 | 0 0 3 | 1 | 4 1 4 | 2 2 1 | 10 3 21 3 | 2 5 0 | 2 2 1 4 | 0 0 0 | 5 1 1 | 28 25 20 |
| Erykah Davenport Shanese Bailey | | 1-2 8-17 0-4 4-7 | 0-0 4-8 0-3 0-0 | 1-2 1-2 3-4 2-5 | 0 0 3 2 1 3 | 4 1 1 4 4 | 4 1 4 6 5 4 | 2 2 1 2 1 3 | 10 3 21 3 10 2 6 | 2 5 0 0 0 2 | 2 2 1 4 3 | 0 0 0 1 | 5 1 1 1 1 0 | 28 25 20 15 |
| 23 Endia Banks 25 Mykea Gray 24 Sarah Mortensen 25 Erykah Davenport 26 Shaneese Bailey 27 Taylor Mason | : | 1-2 8-17 0-4 4-7 1-3 1-2 2-5 | 0-0 4-8 0-3 0-0 0-0 0-1 2-4 | 1-2 1-2 3-4 2-5 0-0 4-6 0-2 | 0 0 3 2 1 3 0 | 4 1 1 4 4 1 5 | 4 1 4 6 5 4 5 | 2 2 1 2 1 3 0 | 10 3 21 3 10 2 6 6 | 2 5 0 0 2 1 2 | 2 2 1 4 3 1 2 0 | 0 0 0 1 0 | 5 1 1 1 1 0 1 | 28 25 20 15 23 14 13 |
| 23 Endia Banks 25 Mykea Gray 2 Sarah Mortensen 26 Erykah Davenport 27 Shaneese Bailey 28 Taylor Mason 29 Neydja Petithomme 20 Kelsey Marshall | * | 1-2 8-17 0-4 4-7 1-3 1-2 2-5 1-9 | 0-0 4-8 0-3 0-0 0-0 0-1 2-4 1-5 | 1-2 1-2 3-4 2-5 0-0 4-6 0-2 2-2 | 0 0 3 2 1 3 0 | 4 1 1 4 4 1 5 | 4 1 4 6 5 4 5 2 | 2 2 1 2 1 3 0 3 | 10 3 21 3 10 2 6 6 5 | 2 5 0 0 2 1 2 3 | 2 2 1 4 3 1 2 0 2 | 0 0 0 1 0 0 0 0 | 5 1 1 1 1 0 1 0 4 | 28 25 20 15 23 14 13 20 |
| 23 Endia Banks Mykea Gray 25 Sarah Mortensen 26 Erykah Davenport Shaneese Bailey 21 Taylor Mason Kelsey Marshall 25 Serena-Lynn Geldol | * | 1-2 8-17 0-4 4-7 1-3 1-2 2-5 | 0-0 4-8 0-3 0-0 0-0 0-1 2-4 | 1-2 1-2 3-4 2-5 0-0 4-6 0-2 | 0 0 3 2 1 3 0 1 | 4 1 1 4 4 1 5 1 2 | 4 1 4 6 5 4 5 2 3 | 2 2 1 2 1 3 0 | 10 3 21 3 10 2 6 6 | 2 5 0 0 2 1 2 | 2 2 1 4 3 1 2 0 2 4 | 0 0 0 1 0 0 0 | 5 1 1 1 1 0 1 | 28 25 20 15 23 14 13 |
| 23 Endia Banks 25 Mykea Gray 25 Sarah Mortensen 26 Erykah Davenport 27 Taylor Mason 28 Neydja Petithomme 20 Kelsey Marshall 29 Serena-Lynn Geldol Team | * | 1-2 8-17 0-4 4-7 1-3 1-2 2-5 1-9 2-2 | 0-0 4-8 0-3 0-0 0-0 0-1 2-4 1-5 0-0 | 1-2 1-2 3-4 2-5 0-0 4-6 0-2 2-2 3-4 | 0 0 3 2 1 3 0 1 1 3 | 4 1 1 4 4 1 5 1 2 2 | 4 1 4 6 5 4 5 2 3 5 | 2 2 1 2 1 3 0 3 3 | 10 3 21 3 10 2 6 6 5 7 | 2 5 0 0 2 1 2 3 0 | 2 2 1 4 3 1 2 0 2 4 2 | 0 0 0 1 0 0 0 0 0 | 5 1 1 1 0 1 0 4 | 28 25 20 15 23 14 13 20 18 |
| 23 Endia Banks Mykea Gray 25 Sarah Mortensen 26 Erykah Davenport Shaneese Bailey 21 Taylor Mason Kelsey Marshall 25 Serena-Lynn Geldol | * | 1-2 8-17 0-4 4-7 1-3 1-2 2-5 1-9 | 0-0 4-8 0-3 0-0 0-0 0-1 2-4 1-5 | 1-2 1-2 3-4 2-5 0-0 4-6 0-2 2-2 | 0 0 3 2 1 3 0 1 1 3 | 4 1 1 4 4 1 5 1 2 2 | 4 1 4 6 5 4 5 2 3 | 2 2 1 2 1 3 0 3 3 | 10 3 21 3 10 2 6 6 5 | 2 5 0 0 2 1 2 3 0 | 2 2 1 4 3 1 2 0 2 4 | 0 0 0 1 0 0 0 0 | 5 1 1 1 1 0 1 0 4 | 28 25 20 15 23 14 13 20 18 |
| 232 Endia Banks 255 Mykea Gray 252 Sarah Mortensen 250 Erykah Davenport 253 Faylor Mason 254 Nameses Bailey 255 Argylor Mason 256 Kelsey Marshall 256 Kelsey Marshall 257 Erena-Lynn Geldor 258 Totals | * | 1-2 8-17 0-4 4-7 1-3 1-2 2-5 1-9 2-2 | 0-0 4-8 0-3 0-0 0-0 0-1 2-4 1-5 0-0 | 1-2 1-2 3-4 2-5 0-0 4-6 0-2 2-2 3-4 16-27 | 0 0 3 2 1 3 0 1 1 1 3 | 4 1 1 4 4 1 5 1 2 2 | 4 1 4 6 5 4 5 2 3 5 4 4 3 7 | 2 2 1 2 1 3 0 3 3 | 10 3 21 3 10 2 6 6 5 7 | 2 5 0 0 2 1 2 3 0 | 2 2 1 4 3 1 2 0 2 4 2 2 2 3 | 0 0 0 1 0 0 0 0 0 | 5 1 1 1 0 4 1 | 28 25 20 15 23 14 13 20 18 |
| 332 Endia Banks 335 Endia Banks 35 Mykea Gray 122 Sarah Mortensen 237 Davenport 34 Shaneese Bailey 35 Taylor Mason 55 Nevdja Petithomme 56 Kelsey Marshall 51 Endis 18 January 76 State Sale 77 %: 44 6 65.7% 76 State Sale 76 State Sale 76 State Sale 76 State Sale 77 %: 44 6 65.7% | * * * * * * * * * * * * * * * * * * * | 1-2 8-17 0-4 4-7 1-3 1-2 2-5 1-9 2-2 25-60 53.3% 56.7% Kevin Pet | 0-0 4-8 0-3 0-0 0-0 0-1 2-4 1-5 0-0 7-21 3rd: 6-13 1-4 7-10 | 1-2 1-2 3-4 2-5 0-0 4-6 0-2 2-2 3-4 16-27 | 0 0 3 2 1 3 0 1 1 1 3 | 4 1 1 4 4 1 5 1 2 2 26 6-16 3-8 | 4 1 4 6 5 4 5 2 3 5 4 4 3 7 | 2 2 1 2 1 3 0 3 3 3 | 10 3 21 3 10 2 6 6 5 7 | 2 5 0 0 2 1 2 3 0 | 2 2 1 4 3 1 2 0 2 4 2 2 2 3 | 0 0 0 1 0 0 0 0 4 | 5 1 1 1 0 4 1 | 28 25 20 15 23 14 13 20 18 200 |
| 33 Endia Banks 35 Mykea Gray 12 Sarah Mortensen 26 Erykah Davenport 36 Shanesse Bailey 36 Taylor Mason 55 Neydja Petithomen 55 Neydja Petithomen 56 Respendent State Petithomen Totals 184 F0 86 5-16 31.3% 2 56 86 5-16 31.3% | f f dend: 8-15 2-4 4-6 as Jones, ne. RV/# | 1-2 8-17 0-4 4-7 1-3 1-2 2-5 1-9 2-2 25-60 50.0% 66.7% Kevin Pet 24 Miami- | 0-0 4-8 0-3 0-0 0-0 0-1 2-4 1-5 0-0 7-21 3rd: 6-13 1-4 7-10 hell | 1-2 1-2 3-4 2-5 0-0 4-6 0-2 2-2 3-4 16-27 | 0 0 3 2 1 3 0 1 1 1 3 | 4 1 1 4 4 1 5 1 2 2 2 6-16 3-8 1-5 | 4 1 4 6 5 4 5 2 3 5 4 4 3 7 2 2 3 7 2 2 2 2 2 2 2 2 2 2 2 2 2 2 | 2 2 1 2 1 3 0 0 3 3 3 3 19 | 10 3 21 3 10 2 6 6 5 7 73 Game | 2 5 0 0 0 2 1 2 3 0 15 :: 25-7-2 16-5 | 2 2 1 4 3 1 2 0 2 4 2 2 23 80 4 11 3 12 7 7 80 80 80 80 80 80 80 80 80 80 80 80 80 | 0 0 0 1 0 0 0 0 0 0 4 5 5 | 5 1 1 1 1 0 4 1 1 15 8 | 28 25 20 15 23 14 13 20 18 200 ebound 5 |
| 33 Endia Banks 5 Mykea Gray 12 Sarah Mortensen 15 Shaneese Bailey 13 Taylor Mason 15 Neydja Petithomme 16 Kelsey Marshall 16 Serena-Lynn Geldol 16 Team 17 Totals 18 16 16 15 11 17 18 12 10 18 | tend: 8-15 2-4 4-6 as Jones, ne. RV/# | 1-2 8-17 0-4 4-7 1-3 1-2 2-5 1-9 2-2 25-60 50.0% 66.7% Kevin Pet 24 Miami- | 0-0 4-8 0-3 0-0 0-1 2-4 1-5 0-0 7-21 3rd: 6-13 1-4 7-10 | 1-2 1-2 3-4 2-5 0-0 4-6 0-2 2-2 3-4 16-27 | 0 0 3 2 1 3 0 1 1 1 3 | 4 1 1 4 4 1 5 1 2 2 26 6-16 3-8 | 4 1 4 6 5 4 5 2 3 5 4 3 7 3 7 3 7 2 2 0 | 2 2 1 2 1 3 0 3 3 3 3 19 | 10 3 21 3 10 2 6 6 5 7 | 2 5 0 0 0 2 1 2 3 0 15 | 2 2 1 4 3 1 2 0 2 4 2 2 23 | 0 0 0 1 0 0 0 0 0 0 4 5 5 | 5 1 1 1 1 0 1 0 4 1 1 1 1 1 1 1 1 1 1 1 1 | 28 25 20 15 23 14 13 20 18 200 |

| Official Basketball Box So RV/#24 Miami vs Colorad 11/18/17 1:02 p.m. at Bo | 0 | | | | | | | | | | | | | |
|---|------------|--------------------------|--------------------------|-------------------------|------|---------------------|------|----------------------|----------|---------------------|------|-------------------------|-----|------------------------|
| RV/#24 Miami 61 • 2-1 | | | | | | | | | | | | | | |
| | | Total | 3-Ptr | | Reb | ound | 1s | | | | | | | |
| ## Player | | FG-FGA | FG-FGA | FT-FTA | Off | Def 1 | Tot | PF | TP | Α | TΩ | Blk | SH | Min |
| 00 Kevanna Harris | f | 1-4 | 0-0 | 1-2 | 2 | 1 | 3 | 5 | 3 | 1 | 4 | 0 | 0 | 24 |
| 12 Sarah Mortensen | f | 4-6 | 1-2 | 0-0 | 1 | 2 | 3 | 3 | 9 | 0 | 0 | 1 | 1 | 18 |
| 30 Erykah Davenport | c | 3-7 | 0-0 | 0-0 | Ô | 8 | 8 | 3 | 6 | 0 | 2 | Ô | 1 | 24 |
| ns Endia Banks | q | 4-11 | 0-2 | 3-4 | 3 | 1 | 4 | 3 | 11 | 5 | 3 | 0 | 2 | 25 |
| os Mykea Grav | 9 | 2-11 | 1-7 | 5-5 | ő | 2 | 2 | 4 | 10 | 3 | 2 | 0 | 2 | 21 |
| o4 Shaneese Bailey | 9 | 3-6 | 2-3 | 0-0 | 2 | 2 | 4 | 1 | 8 | 1 | 3 | 1 | 1 | 20 |
| 13 Taylor Mason | | 0-2 | 0-0 | 0-2 | 0 | 2 | 2 | 1 | 0 | î | 1 | Ô | Ô | 14 |
| 15 Nevdia Petithomme | | 0-1 | 0-0 | 0-0 | 1 | 0 | 1 | 0 | 0 | 1 | 1 | 0 | 0 | 10 |
| 20 Kelsev Marshall | | 1-7 | 0-0 | 1-2 | 0 | 2 | 2 | 1 | 3 | 2 | 1 | 0 | 0 | 17 |
| 21 Fmese Hof | | 3-6 | 0-4 | 0-0 | 0 | 2 | 2 | 4 | 6 | 0 | 2 | 1 | 0 | 18 |
| 51 Serena-Lynn Geldof | | 2-6 | 0-0 | 1-2 | 3 | 1 | 4 | 2 | 5 | 0 | 0 | 0 | 1 | 10 |
| Team | | 2-0 | 0-0 | 1-2 | 0 | 3 | 3 | | 2 | U | U | U | 1 | 9 |
| Totals | ٠ | 23-67 | 4-18 | 11-17 | 12 | | 38 | 27 | 61 | 14 | 19 | 3 | 8 | 200 |
| 1st - FG %: 0-16 0.0% 2nd: 9- 3FG %: 0-4 0.0% 3 FT %: 1-2 50.0% 2 | -6 | 56.3% 50.0% 100.0% | 3rd: 4-18 1-3 3-4 | 22.2% 33.3% 75.0% | 4th: | 10-17 0-5 5-9 | - 1 | 3.8% 3.0% 5.6% | Game | 23-4 4-1 11- | 8 | 54.3% 12.2% 54.7% | | Deadba ebound 3 |
| Colorado 67 • 3-1 | | | | | | | | | | | | | | |
| | | Total | 3-Ptr | | Reb | ound | ds . | | | | | | | |
| ** Player | | FG-FGA | FG-FGA | FT-FTA | Off | Def 1 | Tot | PF | TP | Α | то | Blk | Sti | Min |
| oi Janea Bunn | f | 3-6 | 0-0 | 2-3 | 1 | 8 | 9 | 4 | 8 | 0 | 2 | 3 | 0 | 28 |
| 25 Annika Jank | f | 6-14 | 0-2 | 2-2 | 1 | 11 | 12 | 3 | 14 | 1 | 4 | 1 | 0 | 36 |
| oo Quinessa Caylao-Do | g | 1-2 | 0-0 | 0-2 | 1 | 2 | 3 | 2 | 2 | 1 | 4 | 1 | 2 | 17 |
| 14 Kennedy Leonard | g | 1-8 | 0-4 | 9-16 | 1 | 2 | 3 | 2 | 11 | 8 | 3 | 0 | 5 | 38 |
| 24 Aubrey Knight | g | 2-5 | 0-1 | 0-0 | 2 | 5 | 7 | 4 | 4 | 1 | 1 | 0 | 2 | 28 |
| 02 Alexis Robinson | Û | 3-6 | 1-3 | 0-0 | 1 | 0 | 1 | 0 | 7 | 0 | 0 | 0 | 0 | 13 |
| 13 Brecca Thomas | | 7-9 | 0-1 | 2-2 | 0 | 0 | 0 | 2 | 16 | 1 | 6 | 0 | 1 | 25 |
| 15 Zoe Correal | | 1-1 | 0-0 | 3-7 | 0 | 3 | 3 | 1 | 5 | 0 | 2 | 0 | 0 | 11 |
| 21 Mya Hollingshed | | 0-1 | 0-1 | 0-0 | 0 | 1 | - 1 | 0 | 0 | 0 | 1 | 0 | 0 | 4 |
| 23 Mathilde Diop | | 0-0 | 0-0 | 0-0 | 0 | 0 | 0 | 0 | 0 | 0 | 0 | 0 | 0 | 0+ |
| Team | | | | | 1 | 3 | 4 | | | | 1 | | | |
| Totals | П | 24-52 | 1-12 | 18-32 | 8 | 35 | 43 | 18 | 67 | 12 | 24 | 5 | 10 | 200 |
| 1st - FG %: 3-12 25.0% 2nd: 7- 3FG %: 0-3 0.0% 0 FT %: 1-5 20.0% 3 | 3 | 58.3% 0.0% 60.0% | 3rd: 9-15 1-4 7-12 | 25.0% | 4th: | 5-13 0-2 7-10 | - 1 | 3.5% 3.0% 3.0% | Game | 24-5 1-1 18-5 | 2 | 6.2% 8.3% 6.3% | | Deadbal ebound 8 |
| Officials: Michol Murray (R), Kimbe Technical fouls: RV/#24 Miami-Nor Attendance: 1450 Miami is ranked No. 24 in the WBC Miami #0 fouled out with 1:45 left | ne. A p | Colorado- | | e | | | | | | | | | | |
| Score by periods 1s | t | 2nd 3rd | 4th | Total | | | | In | Of | | 2nd | Fa | | |
| RV/#24 Miami 1 | 1 | 23 12 | 25 | 61 | | Points | s | Paint | T/0 | | hano | | | Bench |
| Colorado 7 | ╛ | 17 26 | | 67 | | UM | | 32 34 | 22 11 | | 10 | 8 | | 22 28 |
| Last FG - UM 4th-00:10, COLO 4th-01: Largest lead - UM by 2 2nd-05:57, COL UM led for 02:23, COLO led for 29:12. | .O b | y 15 3rd-0 | 10:34. | | | | | | ore ti | | | | | |

| | icial Basketball Box S w Orleans vs/#24 /21/17 11:02 a.m. at | Miar | mi | | | | | | | cs | | | | | | |
|--|--|---|--|---|--|--|--|--|--|--|-----------------------------------|---|--|---|---------------------------------|--|
| | | | | | | | | -, | | | | | | | | |
| Ne | w Orleans 46 • 1-3 | | Tota | vi. | 3-Ptr | | Dob | ound | to. | | | | | | | |
| | Discourse | | | | | I FT-FTA | | | | PF | TP | | то | ъ | | Min |
| 21 | Player Whitlow Larny | | 0-2 | | 0-0 | 0-0 | 011 | Jer 1 | 1 1 | 3 | 0 | A 0 | 10 | RIK | Sti 0 | Min 17 |
| | Whitley Larry Randi Brown | | 9-11 | | 5-12 | 3-4 | 0 | 4 | 4 | 1 | 26 | 0 | 7 | 0 | 2 | 36 |
| 22 | Mariah Wright | | 0-3 | | 0-0 | 0-0 | 1 | 3 | 4 | 2 | 26 | 3 | 3 | 0 | 1 | 36 |
| 30 | Shania Woods | * | 2-10 | | 0-0 | 3-3 | 3 | 6 | 9 | 3 | 7 | 0 | 0 | 1 | 2 | 24 |
| 32 | Kavla Mundy | | 4-7 | | 2-3 | 0-0 | 0 | 0 | 0 | 5 | 10 | 0 | 5 | 0 | 0 | 29 |
| 00 | Halie Matthews | | 0-6 | | 0-0 | 0-0 | 1 | 5 | 6 | 3 | 0 | 1 | 0 | 0 | 0 | 21 |
| 01 | lada Duncantell | | 0-3 | | 0-1 | 0-0 | î | 0 | 1 | 0 | 0 | 0 | 2 | 0 | 0 | 7 |
| 03 | Dionihae Thomas | | 0-0 | | 0-0 | 0-0 | Ô | 0 | 0 | 1 | 0 | 0 | 0 | 0 | 0 | 3 |
| 11 | Annalise Brisco | | 0-1 | | 0-0 | 0-0 | 0 | 0 | 0 | 1 | 0 | 0 | 0 | 0 | 0 | 3 |
| 20 | Jada Swafford | | 0-0 | | 0-0 | 0-0 | 0 | 0 | 0 | 2 | 0 | 0 | 2 | 0 | 0 | 5 |
| 24 | Katarina Maricic | | 0-1 | | 0-0 | 0-0 | 0 | 0 | 0 | 1 | 0 | 0 | 0 | 0 | 0 | 3 |
| 25 | Alyssa Quixley | | 0-2 | | 0-1 | 0-0 | 0 | 0 | 0 | 1 | 0 | 0 | 3 | 0 | 0 | 8 |
| 31 | Asia Woods | | 1-5 | | 0-0 | 0-4 | 4 | 1 | 5 | 1 | 2 | 2 | 0 | 0 | 1 | 12 |
| 33 | Nicole Hutchins | | 0-0 |) | 0-0 | 1-2 | 0 | 1 | 1 | 1 | 1 | 0 | 0 | 0 | 0 | 2 |
| | Team Totals | | 16-5 | _ | 7-17 | 7-13 | 13 | 25 | 7 38 | 25 | 46 | 6 | 23 | 1 | 6 | 200 |
| | - PG %: 3-15 20.0% 2nd: 3PG %: 1-2 50.0% PT %: 1-3 33.3% #24 Miami 76 • 3-1 | 4-11 1-6 0-0 | 36.4% 16.7% 0.0% | | 3rd: 7-17 4-5 1-2 | 41.2% 66.7% 50.0% | 4th: | 2-15 1-3 5-8 | 62 | .3% .3% .5% | Game | 7- 7- | 17 4 | 7.6% 11.2% 13.8% | | |
| / | 3rG %: 1-2 50.0% PT %: 1-3 33.3% #24 Miami 76 ● 3-1 | 1-6 | 16.7% 0.0% Tota | al . | 4-6 1-2 3-Ptr | 66.7% | Reb | 1-3 5-8 ound | 33 62 Is | 3% | TP | 7- | 17 4 | 11.2% 13.8% | | ebour 4 |
| / | 3rg %: 1-2 50.0% PT %: 1-3 33.3% #24 Miami 76 • 3-1 Player | 1-6 0-0 | Tota | el GA I | 3-Ptr FG-FGA | 66.7% 50.0% | Reb Off I | ound | is Fot | 3% .5% PF | ТР | 7- 7- | 17 4 13 5 | 11.2% 13.8% Blk | Sti | Min |
| / | 3rG %: 1-2 50.0% PT %: 1-3 33.3% #24 Miami 76 ● 3-1 | 1-6 | 16.7% 0.0% Tota | BI GA I | 4-6 1-2 3-Ptr | 66.7% 50.0% | Reb | 1-3 5-8 ound | 33 62 Is | .5% | | 7- | 17 4 | 11.2% 13.8% | F | eboun 4 |
| / 00 03 | 37G %: 1-2 50.0% FT %: 1-3 33.3% #24 Miami 76 • 3-1 Player Keyanna Harris | 1-6 | Tota FG-F0 | al GA I | 3-Ptr FG-FGA 0-3 | 66.7% 50.0% FT-FTA | Reb Off I | ound | is Fot | 2% .5% PF 0 | TP 2 | 7- 7- A | TO 2 | Blk | Sti 5 | Mir 20 |
| / 00 03 05 | 376 %: 1-2 50.0% FT %: 1-3 33.3% #24 Miami 76 • 3-1 Player Keyanna Harris Endia Banks | 1-6 0-0 | Tota FG-FC 1-5 | GA I | 3-Ptr FG-FGA 0-3 0-2 | 66.7% 50.0% FT-FTA 0-0 0-1 | Reb Off I | ound | is Fot 3 | PF 0 3 | TP 2 2 2 | 7- 7- A 6 2 | TO 2 3 | Blk 1 0 | Sti 5 | Min 20 |
| 00 03 05 12 | #24 Miami 76 • 3-1 Player Keyanna Harris Endia Banks Mykea Gray Sarah Mortensen Erykah Davenport | 1-6 0-0 | Tota FG-FC 1-5 1-5 4-1: 2-8 5-9 | GA I | 3-Ptr FG-FGA 0-3 0-2 0-4 2-6 0-0 | FT-FTA 0-0 0-1 5-8 0-0 6-9 | Reb Off I 0 1 1 2 7 | 0und Def 5 2 1 1 | is Fot 3 2 3 19 | PF 0 3 2 1 0 | TP 2 2 13 6 16 | A 6 2 4 0 | TO 2 3 3 0 1 | Blk 1 0 0 2 | Sti 5 1 2 0 1 | Mir 20 22 26 23 30 |
| / 00 03 05 12 30 | 376 %: 1-2 50.0% 177 %: 1-3 33.3% #24 Miami 76 ● 3-1 Player Keyanna Harris Endia Banks Mykea Gray Sarah Mortensen Erykah Davenport Shaneese Bailey | 1-6 0-0 | Tota FG-FC 1-5 1-5 4-1: 2-8 5-9 5-9 | GA 1 1 3 3 3 3 3 3 3 3 | 3-Ptr FG-FGA 0-3 0-2 0-4 2-6 0-0 0-1 | FT-FTA 0-0 0-1 5-8 0-0 6-9 4-5 | Reb Off I 1 1 2 7 5 | 0unc Def 5 2 1 1 12 2 | is Fot 3 2 3 19 7 | PF 0 3 2 1 0 4 | TP 2 2 13 6 16 14 | A 6 2 4 0 0 | TO 2 3 3 0 1 3 | Blk 1 0 0 2 0 | Stl 5 1 2 0 1 2 | Mir 20 22 26 23 30 18 |
| 00 03 05 12 30 04 | #24 Miami 76 • 3-1 Player Keyanna Harris Endia Banks Mykea Gray Sarah Mortensen Erykah Davenport Shaneese Bailey Taylor Mason | 1-6 0-0 | Tota FG-FC 1-5 1-5 4-1 2-8 5-9 5-9 3-3 | GA GA GA GA GA GA GA GA | 3-Ptr FG-FGA 0-3 0-2 0-4 2-6 0-0 0-1 0-0 | FT-FTA 0-0 0-1 5-8 0-0 6-9 4-5 3-4 | Reb Off I 0 1 1 2 7 5 | 0und Def 5 2 1 1 12 2 | is Fot 3 2 3 19 7 | PF 0 3 2 1 0 4 2 | TP 2 2 13 6 16 14 9 | A 6 2 4 0 0 2 0 | TO 2 3 3 0 1 3 1 | Blk 1 0 0 0 2 0 0 0 | Stl 5 1 2 0 1 2 0 0 | Mir 20 22 26 23 30 18 |
| / 00 03 05 12 30 04 13 | #24 Miami 76 • 3-1 Player Keyanna Harris Endia Banks Mykea Gray Sarah Mortensen Erykah Davenport Shaneese Bailey Taylor Mason Neydja Petithomme | 1-6 0-0 | Tota FG-FC 1-5 1-5 4-1: 2-8 5-9 5-9 3-3 0-1 | GA I | 3-Ptr FG-FGA 0-3 0-2 0-4 2-6 0-0 0-1 0-0 0-1 | FT-FTA 0-0 0-1 5-8 0-0 6-9 4-5 3-4 1-2 | Reb Off I 1 1 2 7 5 0 | 5 2 1 1 12 2 1 | 1s Fot 3 2 3 19 7 | PF 0 3 2 1 0 4 2 0 | TP 2 2 13 6 16 14 9 1 | A 6 2 4 0 0 2 0 | TO 2 3 3 0 1 3 1 0 | Blk 1 0 0 0 2 0 0 0 0 | Sti 5 1 2 0 1 2 0 0 0 | Mir 20 22 26 23 30 18 |
| 00 03 05 12 30 04 13 15 20 | #24 Miami 76 • 3-1 Player Keyanna Harris Endia Banks Mykea Gray Sarah Mortensen Erykah Davenport Shaneese Balley Taylor Mason Neydja Petithomme Kelsey Marshall | 1-6 0-0 | Tota FG-FC 1-5 1-5 4-1: 2-8 5-9 5-9 3-3 0-1 | 5 1 1 3 3 3 3 3 3 3 3 3 3 3 3 3 3 3 3 3 | 3-Ptr FG-FGA 0-3 0-2 0-4 2-6 0-0 0-1 0-0 1-8 | 65.7% 50.0% FT-FTA 0-0 0-1 5-8 0-0 6-9 4-5 3-4 1-2 4-6 | Reb Off I 1 2 7 5 0 0 | 5 2 1 1 1 2 2 1 0 | sis Fot 5 3 2 3 19 7 1 | PF 0 3 2 1 0 4 2 0 1 | TP 2 2 13 6 16 14 9 1 7 | A 6 2 4 0 0 2 0 1 | TO 2 3 3 0 1 3 1 0 1 | Blk 1 0 0 0 2 0 0 0 | Sti 5 1 2 0 1 2 0 0 3 | Mir 20 22 26 23 30 18 |
| 00 00 03 05 12 30 04 13 15 20 | 370% : 12 30.0% #24 Miami 76 • 3-1 Player Keyanna Harris Endia Banks Mykea Gray Sarah Mortensen Erykah Davenport Shaneese Balley Taylor Mason Neydja Petithomme Kelsey Marshall | 1-6 0-0 | Tota FG-FC 1-5 1-5 4-1: 2-8 5-9 5-9 3-3 0-1 | 5 1 1 3 3 3 3 3 3 3 3 3 3 3 3 3 3 3 3 3 | 3-Ptr FG-FGA 0-3 0-2 0-4 2-6 0-0 0-1 0-0 0-1 | FT-FTA 0-0 0-1 5-8 0-0 6-9 4-5 3-4 1-2 | Reb Off I 0 1 1 2 7 5 0 0 0 | 5 2 1 1 1 2 2 1 1 0 2 | is Fot 5 3 2 3 19 7 1 1 0 3 | PF 0 3 2 1 0 4 2 0 | TP 2 2 13 6 16 14 9 1 | A 6 2 4 0 0 2 0 | TO 2 3 3 0 1 3 1 0 1 1 1 | Blk 1 0 0 0 2 0 0 0 0 | Sti 5 1 2 0 1 2 0 0 0 | Mir 20 22 26 23 30 18 |
| 00 00 03 05 12 30 04 13 15 20 | #24 Miami 76 • 3-1 Player Keyanna Harris Endia Banks Mykea Gray Sarah Mortensen Erykah Davenport Shaneese Balley Taylor Mason Neydja Petithomme Kelsey Marshall | 1-6 0-0 | Tota FG-FC 1-5 1-5 4-1: 2-8 5-9 5-9 3-3 0-1 | 55 11 13 3 3 3 3 3 3 3 3 3 3 3 3 3 3 3 3 | 3-Ptr FG-FGA 0-3 0-2 0-4 2-6 0-0 0-1 0-0 1-8 | 65.7% 50.0% FT-FTA 0-0 0-1 5-8 0-0 6-9 4-5 3-4 1-2 4-6 | Reb Off I 1 2 7 5 0 0 | 5 2 1 1 12 2 1 0 2 | sis Fot 5 3 2 3 19 7 1 | PF 0 3 2 1 0 4 2 0 1 | TP 2 2 13 6 16 14 9 1 7 6 | A 6 2 4 0 0 2 0 1 | TO 2 3 3 0 1 3 1 0 1 | Blk 1 0 0 0 2 0 0 0 | Sti 5 1 2 0 1 2 0 0 3 | Min 20 22 26 23 30 18 16 14 |
| / 00 03 05 12 30 04 13 15 20 51 | 370% : 12 30.5% #24 Miami 76 • 3-1 Player Keyanna Harris Endia Banks Mykea Gray Sarah Mortensen Erykah Davenport Shanesee Balley Taylor Mason Neydja Petithomme Kelsey Marshall Serena-Lynn Geldof Team Totals | 1-6 0-0 * * * * * * * * * * | Tota FG-FC 1-5 1-5 4-1: 2-8 5-9 5-9 3-3 0-1 1-8 3-5 25-6 | GA II 55 51 11 33 99 93 14 15 16 16 16 16 16 16 16 16 16 16 | 3-Ptr FG-FGA 0-3 0-2 0-4 2-6 0-0 0-1 1-8 0-0 3-25 3rd: 7-18 0-5 6-11 0-0 0-5 | 65.7% 50.0% FT-FTA 0-0 0-1 5-8 0-0 6-9 4-5 3-4 1-2 4-6 0-2 23-37 | Reb Off I 1 2 7 5 0 0 1 1 2 7 | 5 2 1 1 12 2 1 0 2 | sis Fot 5 3 2 3 19 7 1 1 0 3 6 5 | PF 0 3 2 1 0 4 2 0 1 2 | TP 2 2 13 6 16 14 9 1 7 6 | A 6 2 4 0 0 2 0 1 1 0 0 16 E 25 3- | TO 2 3 3 0 1 1 3 1 1 1 1 1 1 1 1 1 1 1 1 1 1 | Blk 1 0 0 0 2 0 0 0 1 1 | Stil 5 1 2 0 1 2 0 0 3 0 0 14 | Mirr 200 22 26 30 18 16 7 24 14 200 Deadb |
| / 00 03 05 12 30 04 13 15 20 51 | 270 to 1.2 50.50 t | 1-6 0-0 * * * * * * * * * * * * * | Tota FG-FC 1-5 1-5 4-1: 2-8 5-9 5-9 3-3 0-1 1-8 3-5 25-6 | GA I | 3-Ptr FG-FGA 0-3 0-2 0-4 2-6 0-0 0-1 0-0 1-8 0-0 3-25 3rd: 7-18 0-5 6-21 0-9 0-1 0-1 0-0 | 65.7% 50.0% FT-FTA 0-0 0-1 5-8 0-0 6-9 4-5 3-4 1-2 4-6 0-2 23-37 | Reb Off I 0 1 1 2 7 5 0 0 0 1 1 2 7 5 0 0 4 1 1 2 1 4 4 4 4 4 4 4 4 4 4 4 4 4 4 4 | 1-3 5-8 ounce Def 5 2 1 1 12 2 1 1 1 0 2 4 31 8-14 7-12 | is Fot 5 3 2 3 19 7 1 1 0 3 6 5 5 5 5 5 5 5 5 5 5 5 5 5 5 5 5 5 5 | PF 0 3 2 1 1 0 4 2 0 1 1 2 1 1 5 1 1 1 1 1 1 1 1 1 1 1 1 1 1 | TP 2 2 2 13 6 16 14 9 1 7 6 Games | 7-7-7-7-7-7-7-7-7-7-7-7-7-7-7-7-7-7-7- | TO 2 3 3 0 1 1 1 1 1 1 6 64 3 3 3 7 6 | Blk 1 0 0 0 2 0 0 0 1 1 4 4 Fa | Stil 5 1 2 0 0 1 2 0 0 3 0 0 14 | Mirr 20 22 26 23 30 18 16 7 24 14 200 Deadbelour 9 |
| / 00 03 05 12 30 04 13 15 20 51 1st Office Tech | 270 to 1.2 50.50 t | 1-6 0-0 * * * * * * * * * * * * * | Total FG-FC 1-5 1-5 1-5 1-5 1-5 1-5 1-5 1-5 1-5 1-5 | GA I | 3-Ptr FG-FGA 0-3 0-2 0-4 2-6 0-0 0-1 0-0 1-8 0-0 3-25 3rd: 7-18 0-5 6-21 0-9 0-1 0-1 0-0 | 65.7% 50.0% FT-FTA 0-0 0-1 5-8 0-0 6-9 4-5 3-4 1-2 4-6 0-2 23-37 54.5% street | Reb Off I 0 1 1 2 7 5 0 0 0 0 1 1 2 2 7 5 4 4 4 4 4 4 4 4 4 4 4 4 4 4 4 4 4 4 | 0 ounc Def 5 2 1 1 1 2 1 1 0 2 4 31 | sis Fot 5 3 2 3 19 7 1 1 0 3 6 50 | PF 0 3 2 1 0 4 4 2 0 1 1 2 1 1 1 1 1 1 1 1 1 1 1 1 1 1 1 | TP 2 2 2 13 6 16 14 9 1 7 6 Games | A 6 2 4 0 0 2 2 0 1 1 1 0 16 15 3 3 3 2 3 | TO 2 3 3 0 0 1 1 1 1 1 1 1 1 6 6 4 1 1 1 6 6 4 1 1 1 1 | Blk 1 0 0 0 2 0 0 0 1 1 4 4 Fa | Stil 2 0 0 1 2 0 0 3 0 14 | Mir 20 22 26 23 30 18 16 7 24 14 200 Deadb |

| Maine vs Miami 11/24/17 4:20 p.m. at Wa | sco Cer | iter C | oral Ga | bles | , Fla | | | | | | | | |
|---|-------------------------|--------------------------|---------|------|--------------------|-----|-------------------|---------|------------|-----------|-------------------------|-----|-------------|
| Maine 70 • 3-2 | | | | | | | | | | | | | |
| | Total | 3-Ptr | | | oound | | | | | | | | |
| ## Player | | FG-FGA | | | | | PF | TP | | | Blk | StI | Min |
| 12 Parise Rossignol * | 1-1 | 1-1 | 0-0 | 0 | 0 | 0 | 3 | 3 | 0 | 0 | 0 | 1 | 10 |
| 15 Dor Saar | 3-6 | 2-5 | 1-2 | 0 | 2 | 2 | 0 | 9 | 5 | 6 | 0 | 1 | 29 |
| 22 Blanca Millan • | 6-16 | 4-8 | 5-6 | 0 | 4 | 4 | 0 | 21 | 3 | 0 | 1 | 6 | 39 |
| 23 Tanesha Sutton | | 0-1 | 1-1 | 4 | 2 | 6 | 5 | 5 | 4 | 4 | 0 | 0 | 20 |
| sı Fanny Wadling • | 4-7 | 1-1 | 0-2 | 0 | 7 | 7 | 2 | 9 | 2 | 5 | 1 | 1 | 30 |
| 02 Sierra Tapley | 0-0 | 0-0 | 0-0 | 0 | 0 | 0 | 1 | 0 | 0 | 0 | 0 | 0 | 0 |
| 04 Maddy McVicar | 0-1 | 0-1 | 1-2 | 0 | 0 | 0 | 1 | 1 | 0 | 2 | 0 | 0 | 9 |
| os Maeve Carroll | 0-0 | 0-0 | 0-0 | 1 | 0 | 1 | 1 | 0 | 0 | 2 | 0 | 0 | 3 |
| 10 Julie Brosseau | 5-12 | 3-9 | 7-8 | 1 | 3 | 4 | 3 | 20 | 2 | 1 | 0 | 0 | 33 |
| 32 Kira Barra | 0-2 | 0-0 | 0-0 | 0 | 2 | 2 | 2 | 0 | 0 | 0 | 0 | 0 | 9 |
| 33 Kirsten Johnson | 1-2 | 0-0 | 0-0 | 1 | 1 | 2 | 3 | 2 | 0 | 2 | 0 | 0 | 18 |
| Team | | | | 3 | 3 | 6 | | | | 1 | | | |
| Totals | 22-53 | 11-26 | 15-21 | 10 | 24 | 34 | 21 | 70 | 16 | 23 | 2 | 9 | 200 |
| 1st - FG %: 4-10 40.0% 2nd: 7-11 3FG %: 3-7 42.9% 4-5 FT %: 5-6 83.3% 3-4 | 63.6% 80.0% 75.0% | 3rd: 4-16 0-6 6-10 | 0.0% | 4th: | 7-16 4-8 1-1 | | .8% .0% .0% | Game | 11- 15- | 26 4 | 11.5% 12.3% 11.4% | | ebound 5 |
| Miami 80 • 4-1 | | | | | | | | | | | | | |
| | Total | 3-Ptr | | | oound | | | | | | | | |
| ** Player | FG-FGA | FG-FGA | FT-FTA | Off | Def : | Tot | PF | TP | Α | то | Blk | Stl | Min |
| oo Keyanna Harris | 4-9 | 0-0 | 2-2 | 3 | 3 | 6 | 3 | 10 | 3 | 4 | 0 | 3 | 27 |
| 03 Endia Banks . | 2-3 | 0-0 | 0-0 | 1 | 2 | 3 | 2 | 4 | 2 | 1 | 0 | 0 | 21 |
| os Mykea Gray | 6-11 | 3-6 | 1-3 | 0 | 1 | 1 | 3 | 16 | 4 | 4 | 0 | 2 | 28 |
| 12 Sarah Mortensen | 0-3 | 0-3 | 0-0 | 0 | 4 | 4 | 0 | 0 | 0 | 0 | 0 | 0 | 14 |
| 30 Erykah Davenport • | 6-11 | 0-0 | 8-10 | 7 | 4 | 11 | 1 | 20 | 2 | 1 | 0 | 2 | 32 |
| 04 Shaneese Bailey | 1-3 | 0-2 | 3-5 | 0 | 1 | 1 | 1 | 5 | 0 | 0 | 0 | 0 | 19 |
| 13 Taylor Mason | 1-1 | 0-0 | 2-2 | 0 | 1 | 1 | 1 | 4 | 1 | 3 | 0 | 2 | 10 |
| 15 Neydja Petithomme | 2-3 | 0-1 | 2-2 | 0 | 1 | 1 | 1 | 6 | 2 | 1 | 0 | 3 | 14 |
| 20 Kelsey Marshall | 1-7 | 1-7 | 2-4 | 0 | 1 | 1 | 3 | 5 | 0 | 1 | 0 | 0 | 15 |
| 21 Emese Hof | 1-3 | 0-0 | 2-2 | 1 | 1 | 2 | 2 | 4 | 0 | 0 | 0 | 0 | 11 |
| 51 Serena-Lynn Geldof | 3-4 | 0-0 | 0-1 | 1 | 1 | 2 | 2 | 6 | 0 | 0 | 0 | 1 | 9 |
| Team | | | | 0 | 2 | 2 | | | | 1 | | | |
| Totals | 27-58 | 4-19 | 22-31 | 13 | 22 | 35 | 19 | 80 | 14 | 16 | 0 | 13 | 200 |
| 1st - FG %: 11-18 61.1% 2nd: 3-11 3FG %: 1-6 16.7% 0-4 FT %: 3-5 60.0% 5-6 | 27.3% 0.0% 83.3% | 3rd: 8-17 1-4 12-1 | 25.0% | 4th: | 5-12 2-5 2-4 | 40. | .7% .0% .0% | Game | 4-1 22- | 9 2 | 16.6% 11.1% 11.0% | | ebound 3 |
| Officials: Billy Smith, Joanne Aldrich, Technical fouls: Maine-None. Miami- Natendance: 713 | | s | | | | | | | | | | | |
| | 2nd 3re | | Total | | | | In | O | | 2nd | Fa | | |
| Maine 16 | | | 70 | | Point | | Paint 16 | T/ 2 | o c | hano 7 | e Bre | ak | Bench 23 |
| Miami 26 | 11 29 | 14 | 80 | | UM | - | 44 | 2 | | 10 | 1 | | 30 |
| ast FG - MAINE 4th-02:31, UM 4th-04:3 argest lead - MAINE None, UM by 20 4th | | | | | | | | ore ti | | | | | |

| | ami Wa | e Gai tsco Ce | | | | | | | | | | | | |
|---|------------------------------|--|--|---------------------------------|---------|-------------------------------|---------|----------------------------|------------|--------------------------|--------------------------|---------------------------|-----|----------------------|
| #15/15 Maryland 79 • | 5-2 | | | | | | | | | | | | | |
| | | Total | 3-Ptr | | | oun | ds . | | | | | | | |
| ## Player | | FG-FGA | FG-FGA | FT-FTA | Off | Def ' | Tot | PF | TP | Α | TO | Blk | Stl | Min |
| 3 Channise Lewis | | 5-11 | 0-2 | 2-2 | 1 | 4 | 5 | 0 | 12 | 3 | 3 | 2 | 1 | 40- |
| ns Kaila Charles | | 9-13 | 0-0 | 0-0 | 4 | 8 | 12 | 4 | 18 | 1 | 7 | 0 | 3 | 31 |
| 2 Kristen Confroy | | 4-14 | 2-10 | 0-0 | 1 | 2 | 3 | 4 | 10 | 5 | 3 | 0 | 3 | 36 |
| 22 Blair Watson | | 1-8 | 1-7 | 0-0 | 2 | 1 | 3 | 1 | 3 | 1 | 2 | 1 | 0 | 15 |
| 4 Stephanie Jones | | 4-6 | 0-0 | 2-4 | 2 | 2 | 4 | 3 | 10 | 1 | 2 | 1 | 1 | 29 |
| 1 Ieshia Small | | 7-10 | 0-1 | 9-10 | 5 | 5 | 10 | 4 | 23 | 3 | 2 | 0 | 1 | 32 |
| 1 Sarah Myers | | 0-0 | 0-0 | 0-0 | 0 | 0 | 0 | 0 | 0 | 0 | 0 | 0 | 0 | 0+ |
| 4 Brianna Fraser | | 1-3 | 0-0 | 1-1 | 1 | 3 | 4 | 3 | 3 | 1 | 1 | 1 | 0 | 17 |
| Team | | | | | 1 | 2 | 3 | | | | | | | |
| Totals | | 31-65 | 3-20 | 14-17 | 17 | 27 | 44 | 19 | 79 | 15 | 20 | 5 | 9 | 200 |
| 3FG %: 1:4 25.0% FT %: 3:4 75.0% | 8-19 0-6 4-4 | 42.1% 0.0% 100.0% | 3rd: 9-20 2-9 2-3 | 45.0% 22.2% 66.7% | 4th: | 8-14 0-1 5-6 | | 7.1% 0.0% 3.3% | Game | 31- 3-2 14- | 0 1 | 7.7% 5.0% 2.4% | | ebour 0,2 |
| Miami 71 • 4-2 | | | | | | | | | | | | | | |
| | | Total | 3-Ptr | | | oun | | | - 1 | | | | - 1 | |
| # Player | | | | FT-FTA | | Def ' | | PF | TP | | TO | | Stl | Min |
| o Keyanna Harris | | 0-4 | 0-1 | 1-2 | 0 | 0 | 0 | 3 | 1 | 2 | 3 | 0 | 0 | 13 |
| 3 Endia Banks | * | 5-8 | 0-1 | 0-0 | 2 | 1 | 3 | 2 | 10 | 1 | 2 | 0 | 3 | 30 |
| s Mykea Gray | | 8-15 | 3-4 | 2-4 | 0 | 0 | 0 | 4 | 21 | 0 | 1 | 0 | 1 | 24 |
| 1 Emese Hof | * | 2-7 | 0-0 | 0-0 | 5 | 0 | 5 | 2 | 4 | 0 | 0 | 0 | 0 | 20 |
| o Erykah Davenport | | 2-11 | 0-0 | 1-2 | 5 | 10 | 15 | 3 | 5 | 2 | 3 | 1 | 1 | 31 |
| 4 Shaneese Bailey | | 0-3 | 0-2 | 0-0 | 2 | 2 | 4 | 0 | 0 | 0 | 0 | 0 | 0 | 14 |
| 2 Sarah Mortensen | | 2-6 | 0-2 | 1-1 | 4 | 0 | 4 | 0 | 5 | 1 | 0 | 0 | 1 | 11 |
| 3 Taylor Mason | | 1-2 | 0-0 | 2-2 | 1 | 0 | 1 | 1 | 4 | 1 | 2 | 0 | 1 | 12 |
| | | 2-5 | 1-2 | 0-0 | 0 | 2 | 2 | 1 | 5 | 1 | 1 | 0 | 0 | 9 |
| 5 Neydja Petithomme | | 4-11 | 3-9 | 0-0 | 0 | 2 | 2 | 1 | 11 | 0 | 1 | 0 | 0 | 22 |
| 5 Neydja Petithomme 10 Kelsey Marshall | | | | | | | | | 5 | 1 | 2 | 1 | οl | 14 |
| Neydja Petithomme Kelsey Marshall Serena-Lynn Geldof | | 2-3 | 0-0 | 1-2 | 1 | 1 | 2 | 2 | - 7 | 1 | | - | Ť | |
| Neydja Petithomme Kelsey Marshall | | 2-3 | 7-21 | 1-2 8-13 | 0 20 | 2 | 2 40 | 19 | 71 | 9 | 16 | 2 | 7 | 200 |
| Neydja Petithomme Kelsey Marshall Serena-Lynn Geldof Team Totals | 6-19 2-4 1-2 | | | | 20 | 2 | 40 | | | 9 | 1 16 | | | leadb |
| 15 Ne'ydja Petithomme | 2-4 1-2 sberg | 28-75 31.6% 50.0% 50.0% | 7-21 3rd: 8-19 3-6 3-5 irinter | 8-13 42.1% 50.0% | 20 | 20 | 40 | 19 | 71 | 9 : 28 : 7 : 2 | 1 16 | 2 | | eadba |
| is Neydja Petithomme 20 Kelsey Marshall 31 Serena-Lynn Geldof Team Totals 1st - FG Nr. 9-18 50.0% 2nd: 376 % 2-6 3.33% 176 20 0.00% FT % 0-0 | 2-4 1-2 sberg d-Nor | 28-75 31.6% 50.0% 50.0% 1, Felicia Ge. Miami- | 7-21 3rd: 8-19 3-6 3-5 irinter None. | 8-13 42.1% 50.0% 60.0% | 20 | 2 20 5-19 0-5 4-6 | 2 40 | 19 5.3% 1.0% 5.7% | 71 Game | 9 : 28- 7-2 8-1 | 16 75 3 1 3 3 6 | 2 7.3% 3.3% 1.5% | R) | leadba eboun 3 |
| Neydja Petithomme Kelsey Marshall Serena-Lynn Geldof Team Totals | 2-4 1-2 sberg d-Nor | 28-75 31.6% 50.0% 50.0% 1, Felicia C ne. Miami- | 7-21 3rd: 8-19 3-6 3-5 irinter None. | 8-13 42.1% 50.0% 60.0% | 20 | 20 | 2 40 | 19 5.3% 1.0% 5.7% | 71 Game | 9 : 28- 7-2 8-1 | 16 75 3 1 3 3 6 | 2 7.3% 3.3% 1.5% | R) | 200 leadba |

| Official Basketball Box Sc Michigan State vs Miami 11/30/17 7:00 p.m. at W | | | | | | | tics | | | | | | |
|--|----------------------------|--|--|--|--|--|---|--|---|--|--|--|--|
| Michigan State 57 • 4-2 | | | | | | | | | | | | | |
| - | | Total | 3-Ptr | | Reb | ounds | | | | | | | |
| ** Player | _ | | | FT-FTA | Off | Def To | | TP | A | то | Blk | | Min |
| 01 Sidney Cooks | f | 3-5 | 2-3 | 1-2 | 1 | | 2 4 | 9 | 1 | 1 | 0 | 0 | 15 |
| 02 Mardrekia Cook | f | 2-5 | 0-0 | 2-4 | 4 | | 4 3 | 6 | 1 | 3 | 0 | 1 | 18 |
| 15 Victoria Gaines | f | 1-4 | 0-2 | 0-0 | 2 | | 5 5 | 2 | 1 | 2 | 1 | 1 | 24 |
| 00 Shay Colley | 9 | 2-11 | 1-5 | 3-7 | 1 | | 4 3 | 8 | 6 | 3 | 2 | 3 | 34 |
| 04 Taryn McCutcheon | 9 | 5-8 | 4-4 | 0-0 | 1 | | 2 1 | 14 | 3 | 4 | 0 | 0 | 31 |
| 10 Branndais Agee | - | 1-3 | 1-3 | 0-0 | 1 | | 4 2 | 2 | 0 | 6 | 0 | 2 | 15 |
| | _ | 1-2 | 1-3 | 0-0 | 0 | | 0 0 | 3 | 1 | 1 | 0 | 0 | 9 |
| 24 Lexi Gussert 32 Tava Reimer | - | 3-9 | 0-0 | 0-0 | 1 | | 7 3 | 6 | 1 | 4 | 1 | 0 | 24 |
| 33 Jenna Allen | - | 2-3 | 0-0 | 0-0 | 0 | | 2 3 | 4 | 0 | 3 | 1 | 0 | 8 |
| 55 Kennedy Johnson | - | 0-1 | 0-0 | 0-0 | 1 | | 2 2 | 0 | 0 | 0 | 0 | 1 | 8 |
| Team | - | 0-1 | 0-0 | 0-0 | 3 | | 5 2 | U | U | 1 | U | 1 | ۰ |
| Totals | _ | 21-54 | 9-21 | 6-14 | 15 | 24 3 | | 57 | 16 | 28 | 5 | 8 | 200 |
| Miami 67 • 5-2 | | | | | | | | | | | | | |
| | | Total | 3-Ptr | | Reb | ounds | | | | | | | |
| ** Player | ı | | | FT-FTA | | | t PF | TP | А | то | Blk | Stl | Min |
| | f | | | FT-FTA | | Def To | t PF | 4 | A 0 | TO 3 | Blk 0 | Sti 3 | Min 22 |
| ** Player | | FG-FGA | FG-FGA | | Off 0 3 | 5 : 6 : | 5 1 9 4 | 4 | | 3 | 0 | 3 | 22 26 |
| Player Keyanna Harris Emese Hof Frykah Davenport | f | FG-FGA 2-8 1-5 4-10 | FG-FGA 0-2 0-0 0-0 | 0-0 0-0 4-6 | Off 0 3 4 | 5 : 6 : | 5 1 9 4 6 4 | 4 2 12 | 0 2 0 | 3 1 0 | 0 | 3 1 0 | 22 26 28 |
| ** Player ON Keyanna Harris Emese Hof SO Erykah Davenport Hoff Banks | f | FG-FGA 2-8 1-5 4-10 2-8 | 0-2 0-0 0-0 0-3 | 0-0 0-0 4-6 6-6 | Off 0 3 4 0 | 5 5 6 5 2 1 2 1 2 1 2 1 2 1 2 1 2 1 2 1 2 1 2 | 5 1 9 4 6 4 2 1 | 4 2 12 10 | 0 2 0 | 3 1 0 3 | 0 0 1 | 3 1 0 | 22 26 28 28 |
| ** Player O Keyanna Harris Emese Hof Frykah Davenport Endia Banks Mykea Gray | f f | FG-FGA 2-8 1-5 4-10 2-8 1-5 | 0-2 0-0 0-0 0-3 0-3 | 0-0 0-0 4-6 6-6 2-2 | Off 0 3 4 0 2 | 5 6 9 2 1 1 1 1 1 1 1 1 1 1 1 1 1 1 1 1 1 1 | 5 1 9 4 6 4 2 1 3 3 | 4 2 12 10 4 | 0 2 0 1 2 | 3 1 0 3 3 | 0 0 1 0 | 3 1 0 0 2 | 22 26 28 28 17 |
| Player Emese Hof Emese Hof Emese Hof Emese Hof Emese Hof Emese Hof | f f f | FG-FGA 2-8 1-5 4-10 2-8 1-5 1-3 | FG-FGA 0-2 0-0 0-0 0-3 0-3 1-2 | 0-0 0-0 4-6 6-6 2-2 5-7 | Off 0 3 4 0 2 | Def To 5 6 2 2 1 | 5 1 9 4 6 4 2 1 3 3 1 2 | 2 12 10 4 8 | 0 2 0 1 2 | 3 1 0 3 3 | 0 0 1 0 0 | 3 1 0 0 2 | 22 26 28 28 17 14 |
| Player Keyanna Harris Emese Hof Erykah Davenport Hofe | f f f | FG-FGA 2-8 1-5 4-10 2-8 1-5 1-3 2-4 | FG-FGA 0-2 0-0 0-0 0-3 0-3 1-2 0-1 | 0-0 0-0 4-6 6-6 2-2 5-7 0-0 | Off 0 3 4 0 2 1 2 | Def To 5 6 2 2 1 0 | 5 1 9 4 6 4 2 1 3 3 1 2 4 3 | 4 2 12 10 4 8 4 | 0 2 0 1 2 0 0 | 3 1 0 3 3 1 1 | 0 0 1 0 0 0 | 3 1 0 0 2 0 0 | 22 26 28 28 17 14 8 |
| Player Keyanna Harris Emese Hof Emese Hof Erikah Davenport Endia Banks Mykea Gray Shaneese Bailey Sarah Mortensen Taylor Mason | f f f | FG-FGA 2-8 1-5 4-10 2-8 1-5 1-3 2-4 1-3 | FG-FGA 0-2 0-0 0-0 0-3 0-3 1-2 0-1 1-1 | 0-0 0-0 4-6 6-6 2-2 5-7 0-0 0-0 | Off 0 3 4 0 2 1 2 | Def To 5 | 5 1 9 4 6 4 2 1 3 3 1 2 4 3 2 1 | 4 2 12 10 4 8 4 3 | 0 2 0 1 2 0 0 | 3 1 0 3 3 1 1 | 0 0 1 0 0 0 | 3 1 0 0 2 0 0 | 22 26 28 28 17 14 8 |
| ss Player O Keyanna Harris Emese Hof Emese Hof Endia Banks Mykea Gray A Shaneese Bailey Sarah Mortensen Taylor Mason Neyda Petithomme | f f f | FG-FGA 2-8 1-5 4-10 2-8 1-5 1-3 2-4 1-3 2-4 | FG-FGA 0-2 0-0 0-0 0-3 0-3 1-2 0-1 1-1 1-3 | 0-0 0-0 4-6 6-6 2-2 5-7 0-0 0-0 4-4 | Off 0 3 4 0 2 1 2 0 1 | Def To 5 | 5 1 9 4 6 4 2 1 3 3 1 2 4 3 2 1 2 2 | 4 2 12 10 4 8 4 3 | 0 2 0 1 2 0 0 1 5 | 3 1 0 3 3 1 1 0 0 | 0 0 1 0 0 0 0 | 3 1 0 0 2 0 0 1 | 22 26 28 28 17 14 8 9 |
| Player Keyanna Harris Emese Hof Emese Hof Erikah Davenport Findia Banks Mykea Gray Shaneese Balley Tarah Mortensen Taylor Msson Hore Msson Keydja Petithomme Kelsey Marshall | f f f | FG-FGA 2-8 1-5 4-10 2-8 1-5 1-3 2-4 1-3 2-4 4-6 | FG-FGA 0-2 0-0 0-0 0-3 0-3 1-2 0-1 1-1 1-3 3-5 | 0-0 0-0 4-6 6-6 2-2 5-7 0-0 0-0 4-4 0-2 | Off 0 3 4 0 2 1 2 0 1 1 | Def To 5 : 6 : 2 : 2 : 1 : 0 : 2 : 2 : 1 : 1 : 1 : 1 : 1 | 5 1 9 4 6 4 2 1 3 3 3 1 1 2 4 3 2 1 2 2 2 0 | 4 2 12 10 4 8 4 3 9 | 0 2 0 1 2 0 0 1 5 | 3 1 0 3 3 1 1 0 0 4 | 0 0 1 0 0 0 0 0 | 3 1 0 0 2 0 0 1 0 2 | 22 26 28 28 17 14 8 9 21 22 |
| ## Player Keyanna Harris Emese Hof Fremse Fremse Hof Fremse Fremse Hof Fremse Hof Fremse Hof Fremse Hof Fremse Fremse Hof Fremse Frense Fremse Fremse Fremse Fremse Fremse Fremse Fremse Fremse Frems | f f f | FG-FGA 2-8 1-5 4-10 2-8 1-5 1-3 2-4 1-3 2-4 | FG-FGA 0-2 0-0 0-0 0-3 0-3 1-2 0-1 1-1 1-3 | 0-0 0-0 4-6 6-6 2-2 5-7 0-0 0-0 4-4 | Off 0 3 4 0 2 1 2 0 1 1 1 | Def To 5 : 6 : 2 : 2 : 1 : 0 : 2 : 1 : 1 : 0 | 5 1 9 4 6 4 2 1 3 3 1 2 4 3 2 1 2 2 2 0 1 0 | 4 2 12 10 4 8 4 3 | 0 2 0 1 2 0 0 1 5 | 3 1 0 3 3 1 1 0 0 | 0 0 1 0 0 0 0 | 3 1 0 0 2 0 0 1 | 22 26 28 28 17 14 8 9 |
| Player Keyanna Harris Emese Hof Erykah Davenport Endis Banks Mykea Gray Shanese Bailey Sarah Mortensen Taylory Bettinger Meson Bettinger Meson Meso | f f f | FG-FGA 2-8 1-5 4-10 2-8 1-5 1-3 2-4 1-3 2-4 4-6 0-1 | FG-FGA 0-2 0-0 0-0 0-3 0-3 1-2 0-1 1-1 1-3 3-5 | 0-0 0-0 4-6 6-6 2-2 5-7 0-0 0-0 4-4 0-2 0-0 | Off 0 3 4 0 2 1 2 0 1 1 | Def To 5 6 2 1 0 2 1 1 0 0 0 0 0 | 5 1 9 4 6 4 2 1 3 3 11 2 4 3 2 1 2 2 2 0 1 0 | 4 2 12 10 4 8 4 3 9 11 0 | 0 2 0 1 2 0 0 1 5 0 | 3 1 0 3 3 1 1 0 0 4 0 | 0 0 1 0 0 0 0 0 | 3 1 0 0 2 0 0 1 0 2 | 22 26 28 28 17 14 8 9 21 22 5 |
| Player ON Keyanna Harris I Emese Hof Frykah Davenport Endia Banks Mykea Gray Si Slaneses Balley Si | f f g g | FG-FGA 2-8 1-5 4-10 2-8 1-5 1-3 2-4 1-3 2-4 4-6 0-1 | FG-FGA 0-2 0-0 0-0 0-3 0-3 1-2 0-1 1-1 1-3 3-5 0-0 | 0-0 0-0 4-6 6-6 2-2 5-7 0-0 0-0 4-4 0-2 0-0 | Off 0 3 4 0 2 1 2 0 1 1 1 1 2 | Def To 5 6 2 2 1 0 2 1 1 0 2 2 2 2 2 2 2 2 2 2 3 | 5 1 9 4 6 4 2 1 3 3 1 2 4 3 2 1 2 2 2 0 0 0 2 | 4 2 12 10 4 8 4 3 9 11 0 | 0 2 0 1 2 0 0 1 5 0 | 3 1 0 3 3 1 1 0 0 4 0 | 0 0 1 0 0 0 0 0 0 | 3 1 0 0 2 0 0 1 0 2 0 0 | 22 26 28 28 17 14 8 9 21 22 5 |
| Player oo Keyanna Harris 1 Emese Hof oo Erykah Davenport oo Endis Banks oo Mykea Gray oo Shaneese Bailey 12 Sarah Mortensen 13 Taylor Mason 18 Neydja Petithonme oo Keisey Harshall 5 Teal Totals 14 10 14 10 14 10 14 10 14 10 14 10 14 10 11 11 11 11 11 11 11 11 11 11 11 11 | f f f g g | FG-FGA 2-8 1-5 4-10 2-8 1-5 1-3 2-4 1-3 2-4 4-6 0-1 | FG-FGA 0-2 0-0 0-0 0-3 0-3 1-2 0-1 1-1 1-3 3-5 0-0 | 0-0 0-0 4-6 6-6 2-2 5-7 0-0 0-0 4-4 0-2 0-0 | Off 0 3 4 0 2 1 2 0 1 1 1 1 | Def To 5 6 2 2 1 0 2 1 1 0 2 2 2 2 2 2 2 2 2 2 3 | 5 1 9 4 6 4 2 1 3 3 11 2 4 3 2 1 2 2 2 0 1 0 | 4 2 12 10 4 8 4 3 9 11 0 | 0 2 0 1 2 0 0 1 5 0 | 3 1 0 3 3 1 1 1 0 0 4 0 | 0 0 1 0 0 0 0 0 0 | 3 1 0 0 2 0 0 1 0 2 0 0 | 22 26 28 28 17 14 8 9 21 22 5 |
| ## Player Keyanna Harris | f f g g g | FG-FGA 2-8 1-5 4-10 2-8 1-5 1-3 2-4 1-3 2-4 1-3 2-4 4-6 0-1 20-57 37.5% 16.7% Bruce M | FG-FGA 0-2 0-0 0-0 0-3 1-2 0-1 1-1 1-3 3-5 0-0 3rd: 4-14 2-5 7-10 orris | 0-0 0-0 4-6 6-6 2-2 5-7 0-0 0-0 4-4 0-2 0-0 | Off 0 3 4 0 2 1 2 0 1 1 1 1 2 | Def To 5 6 2 1 0 2 1 1 0 2 2 1 1 0 0 2 2 3 4-9 2-4 | 5 1 9 4 6 4 2 1 3 3 3 1 1 2 2 1 2 2 2 0 1 0 2 | 4 2 12 10 4 8 4 3 9 11 0 | 0 2 0 1 2 0 0 1 5 0 0 | 3 1 0 3 3 1 1 1 0 0 4 0 | 0 0 1 0 0 0 0 0 0 0 0 0 0 | 3 1 0 0 2 0 0 1 0 2 0 0 | 22 26 28 28 17 14 8 9 21 22 5 |
| ## Player OK Keyanna Harris Ernese Hof Ernese Hof Ernese Hof Ernese Hof Stemese Horizon Ernese Horizon Mykea Gray Shykea Gray Shykea Gray Sharha Mortensen In Neydja Petthornun Shykea Gray Kessey Marshall Serena-Lynn Geldof Team Total Shykea List Shiph Dade 6 Shykea List Shiph Dade 6 Shykea List Shiph Dade 6 Shiph List Shiph | f f f g g g | FG-FGA 2-8 1-5 4-10 2-8 1-5 1-3 2-4 1-3 2-4 4-6 0-1 20-57 37.5% 16.7% 100.0% Bruce M Miami-No | FG-FGA 0-2 0-0 0-0 0-3 0-3 1-2 0-1 1-1 1-3 3-5 0-0 6-20 3rd: 4-14 2-5 7-10 orrris | 0-0 0-0 4-6 6-6 2-2 5-7 0-0 0-0 4-4 0-2 0-0 21-27 23.6% 70.0% | Off 0 3 4 0 2 1 2 0 1 1 1 1 2 | Def To 5 6 2 1 0 2 1 1 0 0 2 2 1 1 0 0 2 2 3 4-9 2-4 6-8 | 5 1 9 4 6 4 2 1 3 3 1 2 4 3 1 2 2 2 2 0 1 0 2 1 9 21 44.4% 50.0% 75.0% | 4 2 12 10 4 8 4 3 9 11 0 | 0 2 0 1 2 0 0 1 5 0 0 0 1 1 1 1 4: 20-6-21- | 3 1 0 3 3 1 1 0 0 4 0 | 0 0 1 0 0 0 0 0 0 0 0 0 0 0 0 0 0 0 0 0 | 3 1 0 0 2 0 0 1 0 2 0 0 | 22 26 28 28 17 14 8 9 21 22 5 200 Deadball sebounds |
| Player Do Keyanon Harris Emese Hof Do Eyrikah Davenport Endis Banks Endis Banks Shark | f f f g g g | FG-FGA 2-8 1-5 4-10 2-8 1-5 1-3 2-4 1-3 2-4 4-6 0-1 20-57 37.5% Bruce M Miami-Nc 2nd 3rd 10 3rd | FG-FGA 0-2 0-0 0-3 0-3 1-2 0-1 1-1 1-3 3-5 0-0 6-20 3rd: 4-14 2-5 7-20 orrisinne. | 0-0 0-0 4-6 6-6 2-2 5-7 0-0 0-0 4-4 0-2 0-0 21-27 23.6% 40.0% | Off 0 3 4 0 2 1 2 0 1 1 1 1 2 | Def To 5 | 5 1 9 4 6 4 2 1 3 3 3 1 1 2 2 4 3 3 2 1 2 2 2 0 1 0 2 1 9 21 | 4 2 12 10 4 8 8 4 3 9 11 0 67 Gam | 0 2 0 1 2 0 0 0 1 5 0 0 0 1 1 1 1 4: 20-6-21- | 3 1 0 3 3 1 1 0 0 4 0 0 16 | 0 0 1 0 0 0 0 0 0 0 0 0 0 0 0 1 1 35.1% | 3 1 0 0 2 0 0 1 0 2 0 9 | 22 26 28 28 17 14 8 9 21 22 5 200 Deadball ebounds 2 |
| ## Player OK Keyanna Harris Ernese Hoff SE Ernese Hoff Ernese Hoff Ernese Hoff Ernese Hoff Ernese Hoff Ernese Hoff Mykea Gray Hykea Gray Hykea Gray Sharh Mortensen Shark Hoff Search Lynn Geldof Folial Search Lynn Geldof Medical Cooled Folial Search Lynn Geldof Attendance: 1002 | f f f g g g | FG-FGA 2-8 1-5 4-10 2-8 1-5 1-3 2-4 1-3 2-4 4-6 0-1 20-57 37.5% 16.7% 100.0% Bruce M Miami-No | FG-FGA 0-2 0-0 0-0 0-3 0-3 1-2 0-1 1-1 1-3 3-5 0-0 6-20 3rd: 4-14 2-5 7-10 orrris | 0-0 0-0 4-6 6-6 2-2 5-7 0-0 0-0 4-4 0-2 0-0 21-27 23.6% 70.0% | Off 0 3 4 0 2 1 2 0 1 1 1 1 2 | Def To 5 6 2 1 0 2 1 1 0 0 2 2 1 1 0 0 2 2 3 4-9 2-4 6-8 | 5 1 9 4 6 4 2 1 3 3 1 2 4 3 1 2 2 2 2 0 1 0 2 1 9 21 44.4% 50.0% 75.0% | 4 2 12 10 4 8 4 3 9 11 0 | 0 2 0 1 2 0 0 0 1 5 0 0 0 6 2 1 - 6 - 2 1 - 6 | 3 1 0 3 3 1 1 0 0 4 0 | 0 0 1 0 0 0 0 0 0 0 0 0 0 0 0 0 0 0 0 0 | 3 1 0 0 2 0 0 1 0 2 0 9 | 22 26 28 28 17 14 8 9 21 22 5 200 Deadball sebounds |

| St. | John's 74 • 5-2 | | | | | | | | | | | | | | |
|--|--|------------------------------|---|---|--|--|---|--|---|--|---|--|--|--|--|
| | | | Total | 3-Ptr | | Reh | ounc | ls | | | | | | | |
| | Player | | FG-FGA | FG-FGA | FT-FTA | Off I | of 1 | Tot | PF | TP | Δ | то | RIV | SH | Min |
| 34 | Maya Singleton | f | 7-15 | 0-0 | 1-2 | | | 17 | 5 | 15 | 4 | 3 | 3 | 3 | 37 |
| 35 | Imani Littleton | f | 1-3 | 0-0 | 2-3 | 2 | 1 | 3 | 4 | 4 | 0 | 1 | 2 | 0 | 25 |
| 03 | Tiana England | 9 | 5-9 | 0-0 | 3-3 | 0 | 1 | 1 | 1 | 13 | 6 | 3 | 0 | 1 | 39 |
| 20 | Akina Wellere | 9 | 5-12 | 2-5 | 0-0 | 1 | 0 | 1 | 3 | 12 | 1 | 3 | 0 | 1 | 21 |
| 21 | Oadashah Hoppie | 9 | 6-10 | 4-7 | 0-0 | Ô | 2 | 2 | 1 | 16 | 2 | 3 | 1 | 2 | 36 |
| 01 | Tamesha Alexander | , | 0-2 | 0-0 | 0-2 | 0 | 1 | 1 | 0 | 0 | 1 | 1 | 0 | 1 | 7 |
| 11 | Kavla Charles | | 0-1 | 0-0 | 1-2 | 3 | 3 | 6 | 3 | 1 | 0 | 1 | 0 | 0 | 7 |
| | Andravah Adams | | 4-10 | 2-5 | 3-4 | 0 | 0 | 0 | 2 | 13 | 2 | 0 | 0 | 0 | 28 |
| -3 | Team | | . 10 | | | 1 | 2 | 3 | - | | - | 2 | - | | |
| | Totals | _ | 28-62 | 8-19 | 10-16 | | | 34 | 19 | 74 | 16 | | 6 | 8 | 200 |
| | - FG %: 8-16 50.0% 2nd: | | 33.3% | | 72.7% | | | | | | | | | | eadhal |
| | 3FG %: 2-4 50.0% | 6-18 0-4 | 0.0% | 3rd: 8-11 5-6 | 83.3% | 4th: | 6-17 1-5 | 20 | 1.3% | Game | 28-1 8-1 | 9 4 | 5.2% | | ebound |
| | FT%: 2-2 100.0% | 3-6 | 50.0% | 1-2 | 50.0% | | 4-6 | 66 | .7% | | 10- | 6 6 | 2.5% | - | 3 |
| | Di | | Total | 3-Ptr | CT CT4 | | ounc | | DE | -nl | | TO | DII. | ابت | MI- |
| | Player | | FG-FGA | FG-FGA | FT-FTA | Off I | Def 1 | Tot | | TP | | то | | | Min |
| 00 | Keyanna Harris | f | FG-FGA 4-6 | FG-FGA 1-2 | 0-0 | Off I | Def 1 | Tot 3 | 1 | 9 | 4 | 2 | 0 | 1 | 25 |
| 00 21 | Keyanna Harris Emese Hof | f | FG-FGA 4-6 2-3 | FG-FGA 1-2 0-0 | 0-0 2-2 | Off I | 0ef 1 3 4 | Tot 3 5 | 1 | 9 6 | 4 | 2 | 0 | 1 | 25 21 |
| | Keyanna Harris Emese Hof Erykah Davenport | f f | FG-FGA 4-6 | FG-FGA 1-2 | 0-0 | Off I | Def 1 | Tot 3 | 1 | 9 | 4 | 2 | 0 | 1 | 25 |
| 00 21 30 03 | Keyanna Harris Emese Hof Erykah Davenport Endia Banks | f f | FG-FGA 4-6 2-3 2-5 | 1-2 0-0 0-0 1-2 | 0-0 2-2 3-3 | 0 1 2 | 3 4 6 | 3 5 8 | 1 3 3 | 9 6 7 10 | 4 0 2 0 | 2 2 3 4 | 0 1 0 | 1 1 1 | 25 21 31 |
| 00 21 30 | Keyanna Harris Emese Hof Erykah Davenport Endia Banks Mykea Gray | f f | 4-6 2-3 2-5 4-10 | FG-FGA 1-2 0-0 0-0 | 0-0 2-2 3-3 1-1 | 0 1 2 3 | 3 4 6 3 | 3 5 8 6 | 1 3 3 | 9 6 7 10 5 | 4 0 2 | 2 2 3 | 0 1 0 0 | 1 1 1 0 | 25 21 31 26 |
| 00 21 30 03 05 | Keyanna Harris Emese Hof Erykah Davenport Endia Banks | f f | FG-FGA 4-6 2-3 2-5 4-10 1-9 | 1-2 0-0 0-0 1-2 1-5 | 0-0 2-2 3-3 1-1 2-2 | 0 1 2 3 0 | 3 4 6 3 | 3 5 8 6 0 | 1 3 3 1 3 | 9 6 7 10 | 4 0 2 0 2 | 2 2 3 4 2 | 0 1 0 0 | 1 1 0 1 | 25 21 31 26 20 |
| 00 21 30 03 05 04 | Keyanna Harris Emese Hof Erykah Davenport Endia Banks Mykea Gray Shaneese Bailey | f f | FG-FGA 4-6 2-3 2-5 4-10 1-9 2-4 | 1-2 0-0 0-0 1-2 1-5 0-0 | 0-0 2-2 3-3 1-1 2-2 3-4 | Off I 0 1 2 3 0 2 | 0ef 1 3 4 6 3 0 3 | 3 5 8 6 0 5 | 1 3 3 1 3 | 9 6 7 10 5 7 | 4 0 2 0 2 0 | 2 2 3 4 2 0 | 0 1 0 0 0 | 1 1 1 0 1 | 25 21 31 26 20 15 |
| 00 21 30 03 05 04 12 | Keyanna Harris Emese Hof Erykah Davenport Endia Banks Mykea Gray Shaneese Bailey Sarah Mortensen | f f | FG-FGA 4-6 2-3 2-5 4-10 1-9 2-4 2-2 | FG-FGA 1-2 0-0 0-0 1-2 1-5 0-0 1-1 | 0-0 2-2 3-3 1-1 2-2 3-4 1-4 | 0 1 2 3 0 2 1 | 0ef 1 3 4 6 3 0 3 | Tot 3 5 8 6 0 5 1 1 | 1 3 3 1 3 1 2 2 | 9 6 7 10 5 7 6 2 | 4 0 2 0 2 0 1 | 2 2 3 4 2 0 0 1 3 | 0 1 0 0 0 0 | 1 1 0 1 0 0 1 0 | 25 21 31 26 20 15 |
| 00 21 30 03 05 04 12 13 | Keyanna Harris Emese Hof Erykah Davenport Endia Banks Mykea Gray Shaneese Bailey Sarah Mortensen Taylor Mason | f f | FG-FGA 4-6 2-3 2-5 4-10 1-9 2-4 2-2 0-2 | FG-FGA 1-2 0-0 0-0 1-2 1-5 0-0 1-1 0-0 | 0-0 2-2 3-3 1-1 2-2 3-4 1-4 2-2 | 0 1 2 3 0 2 1 | 0ef 1 3 4 6 3 0 3 0 | Tot 3 5 8 6 0 5 1 1 1 | 1 3 3 1 3 1 2 2 0 3 | 9 6 7 10 5 7 6 2 | 4 0 2 0 2 0 1 | 2 2 3 4 2 0 0 | 0 1 0 0 0 0 0 | 1 1 0 1 0 0 1 | 25 21 31 26 20 15 10 |
| 00 21 30 03 05 04 12 13 15 | Keyanna Harris Emese Hof Erykah Davenport Endia Banks Mykea Gray Shaneese Bailey Sarah Mortensen Taylor Mason Neydja Petithomme Kelsey Marshall Serena-Lynn Geldof | f f | FG-FGA 4-6 2-3 2-5 4-10 1-9 2-4 2-2 0-2 0-2 | FG-FGA 1-2 0-0 0-0 1-2 1-5 0-0 1-1 0-0 0-1 | 0-0 2-2 3-3 1-1 2-2 3-4 1-4 2-2 0-0 | Off I 2 3 0 2 1 1 0 4 | 3 4 6 3 0 3 0 0 1 1 | 3 5 8 6 0 5 1 1 1 | 1 3 3 1 3 1 2 2 | 9 6 7 10 5 7 6 2 | 4 0 2 0 2 0 1 1 | 2 2 3 4 2 0 0 1 3 | 0 1 0 0 0 0 0 0 | 1 1 0 1 0 0 1 0 | 25 21 31 26 20 15 10 12 |
| 00 21 30 03 05 04 12 13 15 20 | Keyanna Harris Emese Hof Erykah Davenport Endia Banks Mykea Gray Shaneese Bailey Sarah Mortensen Taylor Mason Neydja Petithomme Kelsey Marshall Serena-Lynn Geldof Team | f f | FG-FGA 4-6 2-3 2-5 4-10 1-9 2-4 2-2 0-2 0-2 3-11 1-4 | FG-FGA 1-2 0-0 0-0 1-2 1-5 0-0 1-1 0-0 0-1 2-7 0-0 | 0-0 2-2 3-3 1-1 2-2 3-4 1-4 2-2 0-0 0-0 2-2 | Off I 0 1 2 3 0 2 1 1 0 4 4 | 3 4 6 3 0 3 0 1 1 | Tot 3 5 8 6 0 5 1 1 1 1 5 | 1 3 3 1 3 1 2 2 0 3 2 | 9 6 7 10 5 7 6 2 0 8 4 | 4 0 2 0 2 0 1 1 0 2 | 2 2 3 4 2 0 0 1 3 3 3 | 0 1 0 0 0 0 0 0 0 0 | 1 1 0 1 0 0 1 1 0 0 | 25 21 31 26 20 15 10 12 11 22 7 |
| 00 21 30 03 05 04 12 13 15 20 | Keyanna Harris Emese Hof Erykah Davenport Endia Banks Mykea Gray Shaneese Bailey Sarah Mortensen Taylor Mason Neydja Petithomme Kelsey Marshall Serena-Lynn Geldof | f f | FG-FGA 4-6 2-3 2-5 4-10 1-9 2-4 2-2 0-2 0-2 3-11 | FG-FGA 1-2 0-0 0-0 1-2 1-5 0-0 1-1 0-0 0-1 2-7 | 0-0 2-2 3-3 1-1 2-2 3-4 1-4 2-2 0-0 | Off I 0 1 2 3 0 2 1 1 0 4 4 | 3 4 6 3 0 3 0 1 1 | 3 5 8 6 0 5 1 1 1 | 1 3 3 1 3 1 2 2 0 3 | 9 6 7 10 5 7 6 2 0 8 | 4 0 2 0 2 0 1 1 0 2 | 2 2 3 4 2 0 0 1 3 3 | 0 1 0 0 0 0 0 0 0 | 1 1 0 1 0 0 1 1 0 0 | 25 21 31 26 20 15 10 12 11 22 |
| 00 21 30 03 05 04 12 13 15 20 51 | Keyanna Harris Ernese Hof Erykah Davenport Endia Banks Mykea Gray Shaneese Bailey Sarah Mortensen Taylor Mason Neydja Petithomme Kelsey Marshall Serena-Lynn Geldof Team | f f g g | FG-FGA 4-6 2-3 2-5 4-10 1-9 2-4 2-2 0-2 0-2 3-11 1-4 21-58 | FG-FGA 1-2 0-0 0-0 1-2 1-5 0-0 1-1 0-0 0-1 2-7 0-0 6-18 | 0-0 2-2 3-3 1-1 2-2 3-4 1-4 2-2 0-0 0-0 2-2 16-20 | Off I 0 1 2 3 0 2 1 1 0 4 4 18 | Def 1 3 4 6 3 0 0 3 0 0 1 1 1 1 1 23 - | Tot 3 5 8 6 0 5 1 1 1 1 5 5 | 1 3 3 1 3 1 2 2 0 3 2 | 9 6 7 10 5 7 6 2 0 8 4 | 4 0 2 0 2 0 1 1 0 2 0 | 2 2 3 4 2 0 0 1 3 3 3 3 | 0 1 0 0 0 0 0 0 0 0 0 2 | 1 1 1 0 0 1 1 0 0 0 1 1 0 0 | 25 21 31 26 20 15 10 12 11 22 7 |
| 00 21 30 03 05 04 12 13 15 20 51 | Keyanna Harris Emese Hof Erykah Davenport Endia Banks Mykea Gray Shaneese Bailey Sarah Mortensen Taylor Mason Neydja Petithomme Kelsey Marshall Serena-Lynn Geldof Team | f f g g | FG-FGA 4-6 2-3 2-5 4-10 1-9 2-4 2-2 0-2 0-2 3-11 1-4 | FG-FGA 1-2 0-0 0-0 1-2 1-5 0-0 1-1 0-0 0-1 2-7 0-0 | 0-0 2-2 3-3 1-1 2-2 3-4 1-4 2-2 0-0 0-0 2-2 | Off I 0 1 2 3 0 2 1 1 0 4 4 18 | 0 0 1 1 1 1 1 2 3 - | Tot 3 5 8 6 0 5 1 1 1 1 1 5 5 41 | 1 3 3 1 3 1 2 2 0 3 2 | 9 6 7 10 5 7 6 2 0 8 4 | 4 0 2 0 2 0 1 1 0 2 0 | 2 2 3 4 2 0 0 1 3 3 3 3 | 0 1 0 0 0 0 0 0 0 0 0 2 | 1 1 1 0 0 1 1 0 0 0 1 1 0 0 | 25 21 31 26 20 15 10 12 11 22 7 200 |
| 00 21 30 03 05 04 12 13 15 20 51 | Keyanna Harris Ermese Hof Erykah Davenport Endia Banks Mykea Gray Shaneese Bailey Sarah Mortensen Taylor Mason Neydja Petithomme Kelsey Marshall Serena-Lynn Geldof Team Totals Fig. 58: 141 22.3% 20 de: 144 25.0% Fig. 58: 10 2.3% | f f g g | FG-FGA 4-6 2-3 2-5 4-10 1-9 2-4 2-2 0-2 0-2 3-11 1-4 21-58 41.7% 33.3% 0.0% | FG-FGA 1-2 0-0 0-0 1-2 1-5 0-0 1-1 0-0 0-1 2-7 0-0 6-18 3rd: 6-18 1-3 5-5 | 0-0 2-2 3-3 1-1 2-2 3-4 1-4 2-2 0-0 0-0 2-2 16-20 | Off I 0 1 2 3 0 2 1 1 0 4 4 18 | Def 1 3 4 6 3 0 3 0 0 1 1 1 1 1 1 23 | Tot 3 5 8 6 0 5 1 1 1 1 1 5 5 41 | 1 3 3 1 3 1 2 2 0 3 2 | 9 6 7 10 5 7 6 2 0 8 4 | 4 0 2 0 2 0 1 1 1 0 2 0 | 2 2 3 4 2 0 0 1 3 3 3 3 | 0 1 0 0 0 0 0 0 0 0 0 2 | 1 1 1 0 0 1 1 0 0 0 1 1 0 0 | 25 21 31 26 20 15 10 12 11 22 7 |
| 00 21 30 03 05 04 12 13 15 20 51 | Keyanna Harris Ermese Hof Errykah Davenport Endia Banks Mykea Gray Shaneese Bailey Sarah Mortensen Taylor Mason Neydja Petithomme Kelsey Marshall Serena-Lynn Geldof Team | f f g g g | FG-FGA 4-6 2-3 2-5 4-10 1-9 2-4 2-2 0-2 0-2 3-11 1-4 21-58 41.7% 33.3% 0.0% | FG-FGA 1-2 0-0 0-0 1-2 1-5 0-0 1-1 0-0 0-1 2-7 0-0 6-18 3rd: 6-18 1-3 5-5 | 0-0 2-2 3-3 1-1 2-2 3-4 1-4 2-2 0-0 0-0 2-2 16-20 | Off I 0 1 2 3 0 2 1 1 0 4 4 18 | Def 1 3 4 6 3 0 3 0 0 1 1 1 1 1 1 23 | Tot 3 5 8 6 0 5 1 1 1 1 1 5 5 41 | 1 3 3 1 3 1 2 2 0 3 2 | 9 6 7 10 5 7 6 2 0 8 4 | 4 0 2 0 2 0 1 1 1 0 2 0 | 2 2 3 4 2 0 0 1 3 3 3 3 | 0 1 0 0 0 0 0 0 0 0 0 2 | 1 1 1 0 0 1 1 0 0 0 1 1 0 0 | 25 21 31 26 20 15 10 12 11 22 7 200 |
| 00 21 30 03 05 04 12 13 15 20 51 | Keyanna Harris Ermese Hof Errykah Davenport Endia Banks Mykea Gray Shaneese Bailey Shaneese Bailey Sarah Mortensen Taylor Mason Neydja Petithomme Kelsey Marshall Serena-Lynn Geldof Team Totals | f f g g g | FG-FGA 4-6 2-3 2-5 4-10 1-9 2-4 2-2 0-2 0-2 3-11 1-4 21-58 41.7% 33.3% 0.0% | FG-FGA 1-2 0-0 0-0 1-2 1-5 0-0 1-1 0-0 0-1 2-7 0-0 6-18 3rd: 6-18 1-3 5-5 | 0-0 2-2 3-3 1-1 2-2 3-4 1-4 2-2 0-0 0-0 2-2 16-20 | Off I 0 1 2 3 0 2 1 1 0 4 4 18 | Def 1 3 4 6 3 0 3 0 0 1 1 1 1 1 1 23 | Tot 3 5 8 6 0 5 1 1 1 1 1 5 5 41 | 1 3 3 1 3 1 2 2 0 3 2 | 9 6 7 10 5 7 6 2 0 8 4 | 4 0 2 0 2 0 1 1 1 0 2 0 | 2 2 3 4 2 0 0 1 3 3 3 3 | 0 1 0 0 0 0 0 0 0 0 0 2 | 1 1 1 0 0 1 1 0 0 0 1 1 0 0 | 25 21 31 26 20 15 10 12 11 22 7 200 |
| 00 21 30 03 05 04 12 13 15 20 51 | Keyanna Harris Ermese Höf Erykah Davenport Erdia Banks Mykea Gray Shaneese Bailey Sarah Mortensen Taylor Mason Neydja Petithomme Kelsey Marshall Serena-Lynn Geldof Team Totals | 5-12 2-6 0-0 Jones, | FG-FGA 4-6 2-3 2-5 4-10 1-9 2-4 2-2 0-2 0-2 3-11 1-4 21-58 41.7% 33.3% 0.0% | FG-FGA 1-2 0-0 0-0 1-2 1-5 0-0 1-1 0-0 0-1 2-7 0-0 6-18 3rd: 6-18 1-3 5-5 Bryant | 0-0 2-2 3-3 1-1 2-2 3-4 1-4 2-2 0-0 0-0 2-2 16-20 | Off I 0 1 2 3 0 2 1 1 0 0 4 4 18 | Def 1 3 4 6 3 0 0 1 1 1 1 23 7-17 2-5 2-5 | Tot 3 5 8 6 0 5 1 1 1 1 5 5 41 | 1 3 3 1 1 2 2 0 3 2 2 21 22 21 246 0.0% | 9 6 7 10 5 7 6 2 0 8 4 | 4 0 2 0 2 0 1 1 0 2 0 | 2 2 3 4 2 0 0 1 3 3 3 3 3 23 | 0 1 0 0 0 0 0 0 0 0 0 2 3 3.3.% | 1 1 1 0 0 0 1 1 0 0 0 | 25 21 31 26 20 15 10 12 11 22 7 |
| 00 21 30 03 05 04 12 13 15 20 51 | Keyanna Harris Ermese Höf Erykah Davenport Erykah Davenport Endia Banks Mykea Gray Sarah Mortensen Taylor Massun Newsoy Morshall Serena-Lynn Geldof Team Totals 16 % 141 22 % 246 17 % 142 22 % 246 183 % 144 22 % 246 183 % 144 23 % 246 183 % 144 23 % 246 184 % 144 23 % 246 185 % 154 30 % 156 % 1 | 5-12 2-6 0-0 Jones, | FG-FGA 4-6 2-3 2-5 4-10 1-9 2-4 2-2 0-2 0-2 3-11 1-4 21-58 41.7% 33.3% 0.0% Timothyni-None. | FG-FGA 1-2 0-0 0-0 1-2 1-5 0-0 1-1 0-0 0-1 2-7 0-0 6-18 3rd: 6-18 1-3 5-5 Bryant | 0-0 2-2 3-3 1-1 2-2 3-4 1-4 2-2 0-0 0-0 2-2 16-20 | Off I 0 1 2 3 0 0 2 1 1 0 0 4 4 4 118 4th: | Def 1 3 4 6 3 0 3 0 0 1 1 1 1 1 1 23 | Tot 3 5 8 6 0 5 1 1 1 1 5 5 41 | 1 3 3 1 1 2 2 0 3 2 2 2 1 2 2 0 0 0 0 0 0 0 0 0 0 0 0 0 0 | 9 6 7 10 5 7 6 2 0 8 4 | 4 0 2 0 2 0 1 1 0 2 0 1 1 1 0 2 0 1 1 1 6-1 1 6-1 1 6-1 1 6-1 | 2 2 3 4 2 0 0 1 3 3 3 3 3 2 2 8 8 8 8 8 8 8 8 8 8 8 8 8 | 0 1 0 0 0 0 0 0 0 0 0 2 3 3.3.% | 1 1 0 0 0 1 1 1 0 0 0 6 | 25 21 31 26 20 15 10 12 11 22 7 200 |

| Official Basketball Box | Scor | e Ga | ne Tota | als Fi | nal: | Stat | ist | ics | | | | | | |
|---|------|--------------|------------|----------------|------|-------|-----|----------|---------|----------|-------|-------|------|--------------|
| 20/23 Kentucky vs M | | | | | | | | | | | | | | |
| 12/10/17 1:02 p.m. at | Wat | sco Cer | ter C | oral Ga | bles | , Fla | а. | | | | | | | |
| #20/23 Kentucky 54 • | 0_2 | | | | | | | | | | | | | |
| #20/25 Relitucky 54 • | 0-3 | Total | 3-Ptr | | 0-1 | noun | | | | | | | | |
| ## Plaver | | | | FT-FTA | | | | PF | TP | А | то | DII | stil | Min |
| 14 Tatvana Wvatt | f | 2-8 | 7-4 | 0-0 | 1 | 1 | 2 | 2 | 6 | 0 | 1 | O IK | 0 | 20 |
| 22 Makenzie Cann | f | 0-6 | 0-4 | 1-2 | 2 | 2 | 4 | 5 | 1 | 2 | 2 | 0 | 1 | 33 |
| 45 Alvssa Rice | · | 4-8 | 0-0 | 3-4 | 4 | 8 | 12 | 5 | 11 | 0 | 2 | 1 | Ô | 31 |
| Maci Morris | a | 7-22 | 2-8 | 2-2 | 2 | 5 | 7 | 3 | 18 | 1 | 4 | 1 | 2 | 35 |
| 24 Taylor Murray | 9 | 3-8 | 1-1 | 1-2 | 1 | 7 | 8 | 4 | 8 | 2 | 1 | Ô | 0 | 34 |
| 3 Keke Mckinney | , | 0-1 | 0-0 | 0-0 | 0 | 1 | 1 | 0 | 0 | 0 | 1 | 0 | 1 | 4 |
| 2 Amanda Paschal | | 1-3 | 0-1 | 2-2 | 1 | 1 | 2 | 3 | 4 | 1 | Ô | 0 | 1 | 20 |
| s Jessica Hardin | | 0-0 | 0-0 | 0-0 | 0 | 1 | 1 | 0 | 0 | 0 | 0 | 0 | 0 | 3 |
| Dorie Harrison | | 1-3 | 0-0 | 0-0 | 0 | 0 | 0 | 3 | 2 | 0 | 0 | 0 | ō | 5 |
| 23 Kameron Roach | | 2-4 | 0-1 | 0-0 | 0 | 0 | 0 | 0 | 4 | 0 | 4 | 0 | 0 | 15 |
| Team | | | | | 2 | 2 | 4 | | | | | | | |
| Totals | | 20-63 | 5-19 | 9-12 | 13 | 28 | 41 | 25 | 54 | 6 | 15 | 2 | 5 | 200 |
| 1st - FG %: 8-18 44.4% 2nd: | 5-16 | 31.3% | 3rd: 4-12 | 33.3% | 4th: | 3-17 | | 7.6% | Game | . 20 | | 1.7% | | leadball |
| 3FG %: 2-6 33.3% | 0.3 | 0.0% | 3-5 | 60.0% | won: | 0-5 | | 0.0% | Game | 5- | 19 2 | 6.3% | | ebounds |
| FT %: 0-0 0.0% | 2-4 | 50.0% | 7-8 | 87.5% | | 0-0 | | 0.0% | | 9- | 12 7 | 5.0% | | 4 |
| Miami 65 • 6-3 | | | | | | | | | | | | | | |
| | | Total | 3-Ptr | | | oun | | | | | | | | |
| # Player | | | | FT-FTA | | | | | TP | | TO | | | Min |
| 21 Emese Hof | f | 3-7 | 0-0 | 2-4 | 4 | 3 | 7 | 2 | 8 | 1 | 1 | 1 | 1 | 27 |
| 30 Erykah Davenport | f | 5-7 | 0-0 | 2-4 | 5 | 7 | 12 | 2 | 12 | 3 | 0 | 3 | 1 | 35 |
| 33 Endia Banks | 9 | 5-9 | 0-1 | 3-6 | 0 | 2 | 2 | 2 | 13 | 8 | 4 | 0 | 2 | 30 |
| 54 Shaneese Bailey | 9 | 4-8 | 1-2 | 2-5 | 0 | 5 | 5 | 1 | 11 | 1 | 0 | 1 | 0 | 30 |
| os Mykea Gray | 9 | 3-12 | 0-4 | 6-8 | 0 | 1 | 1 | 3 | 12 | 1 | 3 | 0 | 2 | 34 |
| oo Keyanna Harris | | 0-1 | 0-0 | 0-0 | 0 | 1 | 1 | 3 | 0 | 0 | 0 | 1 | 0 | 10 |
| 13 Taylor Mason | | 0-4 | 0-1 | 0-0 | 0 | 1 | 1 | 2 | 0 | 0 | 0 | 0 | 1 | 10 |
| 15 Neydja Petithomme | | 0-1 | 0-1 | 0-0 | 0 | 2 | 2 | 0 | 0 | 0 | 1 | 0 | 0 | 4 |
| 20 Kelsey Marshall | | 4-11 | 1-6 | 0-1 | 0 | 4 | 4 | 2 | 9 | 1 | 2 | 0 | 1 | 18 |
| 51 Serena-Lynn Geldof | | 0-0 | 0-0 | 0-0 | 0 | 0 | 0 | 0 | 0 | 0 | 0 | 0 | 1 | 2 |
| Team | | | | | 5 | 3 | 8 | | | | 1 | | _ | |
| Totals | | 24-60 | 2-15 | 15-28 | 14 | 29 | 43 | 17 | 65 | 15 | 12 | 6 | 9 | 200 |
| | 4-16 | 25.0% | 3rd: 11-1 | | 4th: | 3-14 | | 1.4% | Game | | 60 4 | | | leadball |
| 3FG %: 0-2 0.0% FT %: 2-5 40.0% | 0.5 | 0.0% | 1-4 5-7 | 25.0% 71.4% | | 7-17 | | 5.0% | | 2- 15 | | 3.3% | R | ebounds 7 |
| Officials: Eric Brewton, Bryan B | | | | | | | | | | | | | | , |
| rechnical fouls: #20/23 Kentuc | | | | | | | | | | | | | | |
| Attendance: 868 | ., | nc. riigiiii | reone. | | | | | | | | | | | |
| Score by periods | 1st | 2nd 3rd | 4th | Total | | | | In | Of | | 2nd | Fa | | |
| #20/23 Kentucky | 18 | 12 18 | | 54 | | Point | s | Paint | T/ | o o | hance | e Bre | ak | Bench |
| | 14 | 9 28 | | 65 | | UK | | 22 38 | 10 | | 10 | 1 | | 10 |
| | | | | | | | | | | | 9 | | | 9 |
| Miami | 2.1 | | | | | 01-1 | | - | | | - | - 1 | | - |
| Miami ast FG - UK 4th-00:47, UM 4th-01 aroest lead - UK by 7 2nd-04:30. | 01. | | | | | 01-1 | | s | core ti | ed - | | s. | | - |

| | | ter I C | als Fi oral Ga | | | | ics | | | | | | |
|--|---|--|--|---|---|--|---|---|--|--|--|--|--|
| Alabama State 31 • 1-8 | | | | | , | | | | | | | | |
| Alabama State 31 • 1-8 | Total | 3-Ptr | | Dok | nunn | 40 | | | | | | | |
| * Plaver | | FG-FGA | ET ETA | | | | PF | TP | А | то | DIL | Stil | Min |
| 22 Kavla Stephens f | 1-4 | 0-0 | 2-2 | 011 | 3 | 3 | 0 | 4 | 0 | 3 | O IK | 0 | 24 |
| 54 Tatvana Calhoun c | 1-3 | 0-0 | 0-2 | 2 | 2 | 4 | 5 | 2 | 0 | 3 | 1 | 0 | 13 |
| 02 Kenya Pye g | 0-5 | 0-2 | 0-0 | 0 | 1 | 1 | 3 | ő | 1 | 4 | 0 | 0 | 14 |
| 03 Keimeshia Walker g | 4-19 | 2-9 | 2-2 | 0 | 1 | 1 | 3 | 12 | 0 | 5 | 0 | 1 | 29 |
| 11 Shamviah Smith | 1-4 | 0-2 | 0-0 | 0 | Ô | 0 | 0 | 2 | 4 | 5 | 0 | 2 | 23 |
| os Alivah Nelson | 0-1 | 0-0 | 1-1 | 2 | 5 | 7 | 1 | 1 | 0 | 1 | 0 | 0 | 15 |
| 10 Courtney Lee | 0-7 | 0-2 | 0-0 | õ | 1 | 1 | 1 | ô | 0 | 4 | 0 | 0 | 23 |
| 21 Nia Sapp | 0-2 | 0-1 | 3-4 | 3 | 0 | 3 | 0 | 3 | 0 | 2 | 0 | 0 | 10 |
| 23 Arleatha Gipson | 1-2 | 0-0 | 2-2 | 0 | ō | 0 | 1 | 4 | 1 | 0 | 0 | 4 | 15 |
| 25 Amber Hunt | 1-6 | 1-3 | 0-0 | 0 | 3 | 3 | 1 | 3 | 0 | 2 | 0 | 0 | 11 |
| 34 Victoria Harvey | 0-4 | 0-0 | 0-0 | 2 | 4 | 6 | 3 | 0 | 0 | 1 | 1 | 0 | 23 |
| Team | | | | 4 | 4 | 8 | | | | 1 | | | |
| Totals | 9-57 | 3-19 | 10-13 | 13 | 24 | 37 | 18 | 31 | 6 | 31 | 2 | 7 | 200 |
| Miami 79 • 7-3 | Total | 3-Ptr | | Reb | ounc | ds . | | | | | | | |
| ** Player | FG-FGA | FG-FGA | FT-FTA | Off | Def ' | Tot | PF | TP | Α | TO | Blk | Stl | Min |
| 21 Emese Hof f | 4-8 | 0-0 | 5-8 | 5 | 5 | 10 | 3 | 13 | 3 | 0 | 2 | 2 | 19 |
| 30 Erykah Davenport f | 6-11 | 0-0 | 2-4 | | 4 | 7 | 4 | | | | | | 19 |
| | | | | 3 | | | | 14 | 3 | 1 | 0 | 3 | 24 |
| | 3-8 | 1-2 | 0-0 | 4 | 2 | 6 | 0 | 7 | 3 | 2 | 0 | 3 | 24 26 |
| 04 Shaneese Bailey 9 | 2-8 | 0-2 | 0-0 1-2 | 4 | 6 | 6 10 | 0 | 7 | 3 | 2 | 0 | 3 2 | 24 26 24 |
| 04 Shaneese Bailey 9 05 Mykea Gray 9 | 2-8 8-13 | 0-2 2-6 | 0-0 1-2 0-0 | 4 4 0 | 6 | 6 10 3 | 0 | 7 5 18 | 3 0 5 | 2 2 8 | 0 0 0 | 3 2 2 | 24 26 24 26 |
| o4 Shaneese Bailey 9 o5 Mykea Gray 9 o0 Keyanna Harris | 2-8 8-13 3-9 | 0-2 2-6 0-3 | 0-0 1-2 0-0 0-0 | 4 4 0 3 | 2 6 3 4 | 6 10 3 7 | 0 0 0 3 | 7 5 18 6 | 3 0 5 5 | 2 8 1 | 0 0 0 | 3 2 2 3 | 24 26 24 26 23 |
| 04 Shaneese Bailey 9 05 Mykea Gray 9 00 Keyanna Harris 13 Taylor Mason | 2-8 8-13 3-9 0-2 | 0-2 2-6 0-3 0-0 | 0-0 1-2 0-0 0-0 | 4 4 0 3 | 2 6 3 4 3 | 6 10 3 7 4 | 0 0 0 3 | 7 5 18 6 0 | 3 0 5 5 2 | 2 2 8 1 2 | 0 0 0 0 | 3 2 2 3 1 | 24 26 24 26 23 16 |
| 04 Shaneese Bailey 9 05 Mykea Gray 9 06 Keyanna Harris 13 Taylor Mason 15 Neydja Petithomme | 2-8 8-13 3-9 0-2 1-2 | 0-2 2-6 0-3 0-0 1-2 | 0-0 1-2 0-0 0-0 0-0 | 4 4 0 3 1 | 2 6 3 4 3 | 6 10 3 7 4 | 0 0 0 3 1 | 7 5 18 6 0 | 3 0 5 5 2 1 | 2 8 1 2 | 0 0 0 0 0 | 3 2 2 3 1 | 24 26 24 26 23 16 |
| 90 Shaneese Bailey 9 90 Mykea Gray 9 90 Keyanna Harris 1 13 Taylor Mason 1 15 Neydja Petithomme 1 20 Kelsey Marshall | 2-8 8-13 3-9 0-2 1-2 2-8 | 0-2 2-6 0-3 0-0 1-2 1-6 | 0-0 1-2 0-0 0-0 0-0 0-0 | 4 4 0 3 1 0 | 2 6 3 4 3 1 2 | 6 10 3 7 4 1 | 0 0 0 3 1 0 2 | 7 5 18 6 0 3 5 | 3 0 5 5 2 1 0 | 2 2 8 1 2 0 2 | 0 0 0 0 0 0 | 3 2 2 3 1 0 0 | 24 26 24 26 23 16 5 |
| 94 Shaneese Bailey g 95 Mykea Gray g 96 Keyanna Harris 131 Taylor Mason 15 Neydja Petithomme 20 Kelsey Marshall 5 Serena-Lynn Geldof | 2-8 8-13 3-9 0-2 1-2 | 0-2 2-6 0-3 0-0 1-2 | 0-0 1-2 0-0 0-0 0-0 | 4 4 0 3 1 | 2 6 3 4 3 | 6 10 3 7 4 1 2 7 | 0 0 0 3 1 | 7 5 18 6 0 | 3 0 5 5 2 1 | 2 8 1 2 | 0 0 0 0 0 | 3 2 2 3 1 | 24 26 24 26 23 16 5 |
| 90 Shaneese Bailey 9 90 Mykea Gray 9 90 Keyanna Harris 1 13 Taylor Mason 1 15 Neydja Petithomme 1 20 Kelsey Marshall | 2-8 8-13 3-9 0-2 1-2 2-8 | 0-2 2-6 0-3 0-0 1-2 1-6 0-0 | 0-0 1-2 0-0 0-0 0-0 0-0 | 4 4 0 3 1 0 0 4 | 2 6 3 4 3 1 2 3 2 | 6 10 3 7 4 1 | 0 0 0 3 1 0 2 | 7 5 18 6 0 3 5 | 3 0 5 5 2 1 0 | 2 2 8 1 2 0 2 | 0 0 0 0 0 0 0 0 3 | 3 2 2 3 1 0 0 | 24 26 24 26 23 16 5 18 |
| 94 Shaneese Bailey 9 95 Mykea Gray 9 96 Keyanna Harris 13 Taylor Mason 15 Neydja Petithomme 19 19 Kelsey Marshall 19 19 Serena-Lynn Geldof Team | 2-8 8-13 3-9 0-2 1-2 2-8 4-8 33-77 | 0-2 2-6 0-3 0-0 1-2 1-6 0-0 5-21 3rd: 11-2: 3-7 1-2 i Paris | 0-0 1-2 0-0 0-0 0-0 0-0 0-0 0-2 8-16 | 4 4 0 3 1 0 0 4 0 | 2 6 3 4 3 1 2 3 2 | 6 10 3 7 4 1 2 7 2 59 | 0 0 0 3 1 0 2 | 7 5 18 6 0 3 5 8 | 3 0 5 5 2 1 0 | 2 2 8 1 2 0 2 1 | 0 0 0 0 0 0 0 0 3 | 3 2 2 3 1 0 0 1 | 24 26 24 26 23 16 5 18 19 |
| 04 Shaineese Bailey 0 05 Mykea Gray 0 06 Keyanna Harris 1 17 Taylor Mason 1 18 Neydja Petithomme 2 06 Kelsey Marshall 1 19 Serena-Lynn Geldof Tool Tool Tool 2 18 18 18 18 18 18 18 19 2 17 12 2 18 19 2 19 10 2 10 2 3 10 2 3 10 2 3 10 2 3 10 2 3 10 2 3 10 2 3 10 2 3 10 2 3 10 2 3 10 3 3 <trr< td=""><td>2-8 8-13 3-9 0-2 1-2 2-8 4-8 33-77</td><td>0-2 2-6 0-3 0-0 1-2 1-6 0-0 5-21 3rd: 11-2: 3-7 1-2 i Paris</td><td>0-0 1-2 0-0 0-0 0-0 0-0 0-0 0-2 8-16</td><td>4 4 0 3 1 0 0 4 0</td><td>2 6 3 4 3 1 2 3 2 35</td><td>6 10 3 7 4 1 2 7 2 59</td><td>0 0 0 3 1 0 2 2 2</td><td>7 5 18 6 0 3 5 8</td><td>3 0 5 5 2 1 0 1 23</td><td>2 2 8 1 2 0 2 1</td><td>0 0 0 0 0 0 0 3</td><td>3 2 2 3 1 0 0 1</td><td>24 26 24 26 23 16 5 18 19 200 Deadba</td></trr<> | 2-8 8-13 3-9 0-2 1-2 2-8 4-8 33-77 | 0-2 2-6 0-3 0-0 1-2 1-6 0-0 5-21 3rd: 11-2: 3-7 1-2 i Paris | 0-0 1-2 0-0 0-0 0-0 0-0 0-0 0-2 8-16 | 4 4 0 3 1 0 0 4 0 | 2 6 3 4 3 1 2 3 2 35 | 6 10 3 7 4 1 2 7 2 59 | 0 0 0 3 1 0 2 2 2 | 7 5 18 6 0 3 5 8 | 3 0 5 5 2 1 0 1 23 | 2 2 8 1 2 0 2 1 | 0 0 0 0 0 0 0 3 | 3 2 2 3 1 0 0 1 | 24 26 24 26 23 16 5 18 19 200 Deadba |
| 04 Shaneese Balley 0 05 Mykea Gray 0 06 Keyanna Harris 13 Taylor Mason 15 Neydja Petithomme 15 Neydja Petithomme 16 Kelsey Marshall 16 Serena-Lynn Geldof 17 Teach 17 | 2-8 8-13 3-9 0-2 1-2 2-8 4-8 33-77 38.9% 25.0% 0.0% ey, Tomm Miami-No | 0-2 2-6 0-3 0-0 1-2 1-6 0-0 5-21 3rd: 11-2: 3-7 1-2 i Paris | 0-0 1-2 0-0 0-0 0-0 0-0 0-0 0-2 8-16 | 4 4 0 3 1 0 0 4 0 | 2 6 3 4 3 1 2 3 2 35 | 6 10 3 7 4 1 2 7 2 59 | 0 0 0 3 1 0 2 2 2 | 7 5 18 6 0 3 5 8 79 | 3 0 5 5 2 1 0 1 23 8:33-52 8:36-63 | 2 2 8 1 2 0 2 1 19 | 0 0 0 0 0 0 0 0 3 3 | 3 2 2 3 1 0 0 1 17 17 | 24 26 24 26 23 16 5 18 19 200 Deadba |

| | ami vs Sacramento S /18/17 4:30 p.m. at | | en Ri | | | | 7 E | | | | | | | | |
|--|--|--|--|---|--|---|--|---|--|--|---|--|--|------------------------------|--|
| | | Cons | SEO K | ibeli Zay | as 1-1011 | carre | , r | к. | | | | | | | |
| Mia | ami 82 • 8-3 | | Total | 3-Ptr | | 0-1 | noun | | | | | | | | |
| | Pri . | | | A FG-FGA | l | | | | PF | тр | | то | | | |
| 22 | Player | | | | | | | | | | | | | | |
| 03 | Endia Banks | | 2-6 | 1-3 | 1-2 | 0 | 10 | 10 | 1 | 6 | 5 | 7 | 0 | 1 | 25 |
| 04 | Shaneese Bailey | * | 5-9 | 0-1 | 3-4 | 1 | 3 | 4 | 1 | 13 | 2 | 5 | 0 | 1 | 29 |
| 05 | Mykea Gray | | 3-9 | 1-5 | 3-5 | 0 | 3 | 3 | 2 | 10 | 4 | 2 | 0 | 4 | |
| 21 | Emese Hof | | 10-13 | | 1-1 0-1 | 1 0 | 9 | 10 | 1 | 21 | 0 | 1 | 4 | 0 | 17 |
| 30 | Erykah Davenport | | 2-2 | 0-0 | | | | | | | | | | 2 | 3 |
| 00 | Keyanna Harris Taylor Mason | | 1-5 2-4 | 0-0 | 0-2 | 3 | 3 | 6 | 4 | 2 | 2 | 2 | 0 | 0 | 29 |
| 13 | | | 2-4 | 0-0 | 2-2 | 0 | 2 | 2 | 2 | 6 | 6 | 3 | 0 | 0 | 20 |
| 15 | | | | 2-6 | 0-0 | 0 | 2 | | 0 | 8 | 0 | 3 | 0 | 0 | |
| 20 | Kelsey Marshall Serena-Lynn Geldof | | 3-7 4-6 | 0-0 | 0-0 | 3 | 5 | 2 | 5 | 8 | 0 | 2 | 3 | 0 | 21 |
| 51 | Team | | 4=0 | 0-0 | 0-0 | 2 | 5 | 7 | 3 | 0 | U | 2 | 2 | U | 20 |
| - | Totals | _ | 34-64 | 4 4-16 | 10-17 | | | 53 | 17 | 82 | 20 | 25 | 7 | 8 | 200 |
| | TULdIS | | 34-0- | + 4-10 | 110-17 | 10 | 43 | 22 | 1/ | 02 | 20 | 23 | / | 0 | 200 |
| | - FG %: 6-16 37.5% 2nd: 3FG %: 1-5 20.0% | 0.3 | 0.0% | 2-4 | 50.0% | | 1-4 | | | | | | | | ebour |
| Sa | FT %: 5-10 50.0% | 0-0 7-8 | 0.0% | 4-6 | 66.7% | | 1-1 | 10 | 5.0% 0.0% | | 4-1 10-1 | 6 2 17 5 | 5.0% 8.8% | R | 2 |
| Sa | cramento State 56 • | | 0.0% Total | 4-6 | | Ret | | 10 | 5.0% 3.0% | | 4-1 | 6 2 | 5.0% 8.8% | R | |
| | cramento State 56 • | | Total | 4-6 3-Ptr | 66.7% | | 1-1 ooun | ds , | 0.0% | трІ | 10-: | 17 5 | 8.8% | | 2 |
| | cramento State 56 • | | Total | 4-6 | 66.7% | | 1-1 | ds , | 0.0% | TP 5 | 10-: | 17 S | 8.8% | Stl | 2 Mir |
| \$3 03 | Player Tiara Scott | 2-8 | Total FG-FG | 3-Ptr A FG-FGA | 66.7% FT-FTA | Off | 1-1 ooun | ds Tot | PF | | 10-: A | 17 5 | 8.8% Blk | | Min 25 |
| ## 03 | Player Tiara Scott | 2-8 | Total FG-FG | 3-Ptr A FG-FGA 0-3 0-0 | 66.7% FT-FTA 3-4 | Off 0 | oouni Def | ds Tot 4 | PF 1 | 5 | A 4 | TO 3 | 8.8% Blk 0 | Stl 0 | Min 25 18 |
| ## 03 | Player Tiara Scott Dana Degraffenreid Maranne Johnson | 2-8 | Total FG-FG 1-8 1-7 | 3-Ptr A FG-FGA 0-3 0-0 3-7 | 66.7% FT-FTA 3-4 4-4 | Off 0 | Def 4 | ds Tot 4 | PF 1 5 | 5 | A 4 0 | TO 3 | BIK 0 0 | Stl 0 | Mir 25 18 27 |
| ## 03 11 22 | Player Tiara Scott Dana Degraffenreid Maranne Johnson | 2-8 | Total FG-FG 1-8 1-7 5-13 | 3-Ptr A FG-FGA 0-3 0-0 3-7 | 66.7% FT-FTA 3-4 4-4 0-2 | 0 0 0 3 | Def 4 | ds Tot 4 3 | PF 1 5 4 | 5 6 13 | A 4 0 2 | TO 3 1 2 | Blk 0 0 | Stl 0 1 5 | Mir 25 18 27 27 |
| 03 11 22 32 | Player Tiara Scott Dana Degraffenreid Maranne Johnson Hannah Friend | 2-8 | Total FG-FG 1-8 1-7 5-13 4-18 | 3-Ptr A FG-FGA 0-3 0-0 3-7 1-9 | 66.7% FT-FTA 3-4 4-4 0-2 4-7 | Off 0 0 3 | Def 4 3 2 3 | ds Tot 4 3 5 | PF 1 5 4 1 | 5 6 13 13 | A 4 0 2 0 | TO 3 1 2 6 | Blk 0 0 0 | Stl 0 1 5 | Min 25 18 27 27 31 |
| 03 11 22 32 33 | Player Tiara Scott Dana Degraffenreid Maranne Johnson Hannah Friend Kennedy Nicholas | 2-8 | Total FG-FG 1-8 1-7 5-13 4-18 1-5 | 3-Ptr A FG-FGA 0-3 0-0 3-7 1-9 0-0 | 66.7% FT-FTA 3-4 4-4 0-2 4-7 0-0 | Off 0 0 3 3 | 00uni Def 4 3 2 3 | ds Tot 4 3 5 6 | PF 1 5 4 1 5 | 5 6 13 13 | A 4 0 2 0 1 | TO 3 1 2 6 3 | BIK 0 0 0 0 | Stl 0 1 5 3 | Mir 25 18 27 27 31 26 |
| 03 11 22 32 33 04 | Player Tiara Scott Dana Degraffenreid Maranne Johnson Hannah Friend Kennedy Nicholas Justyce Dawson | 2-8 | Total FG-FG 1-8 1-7 5-13 4-18 1-5 4-7 | 3-Ptr A FG-FGA 0-3 0-0 3-7 1-9 0-0 3-4 | 66.7% FT-FTA 3-4 4-4 0-2 4-7 0-0 0-0 | Off 0 0 3 3 3 | Def 4 3 2 3 3 3 3 | ds Tot 4 3 5 6 6 4 2 2 | PF 1 5 4 1 5 1 1 0 | 5 6 13 13 2 11 0 | A 4 0 2 0 1 0 0 1 | TO 3 1 2 6 3 2 | Blk 0 0 0 0 0 3 0 | Stl 0 1 5 3 2 1 0 0 | 25 18 27 27 31 26 9 |
| 33 11 22 32 33 04 12 | Player Tiara Scott Dana Degraffenreid Maranne Johnson Hannah Friend Kennedy Nicholas Justyce Dawson Anna Weibel Quayonna Harris Raegen Rohn | 2-8 | Total FG-FG 1-8 1-7 5-13 4-18 1-5 4-7 0-1 | 3-Ptr A FG-FGA 0-3 0-0 3-7 1-9 0-0 3-4 0-0 | 66.7% FT-FTA 3-4 4-4 0-2 4-7 0-0 0-0 0-0 | Off 0 3 3 3 1 1 2 0 | Def 4 3 2 3 3 3 1 0 | ds Tot 4 3 5 6 6 4 2 2 | PF 1 5 4 1 5 1 1 1 | 5 6 13 13 2 11 0 | A 4 0 2 0 1 0 0 0 | TO 3 1 2 6 3 2 1 | Blk 0 0 0 0 0 0 | Stl 0 1 5 3 2 1 0 | 25 18 27 27 31 26 9 |
| 88 03 11 22 32 33 04 12 | Player Tiara Scott Dana Degraffenreid Maranne Johnson Hannah Friend Kennedy Nicholas Justyce Dawson Anna Weibel Quayonna Harris Raegen Rohn Team | 2-8 | Total FG-FG 1-8 1-7 5-13 4-18 1-5 4-7 0-1 0-6 3-9 | 3-Ptr A FG-FGA 0-3 0-0 3-7 1-9 0-0 3-4 0-0 0-2 0-5 | 66.7% FT-FTA 3-4 4-4 0-2 4-7 0-0 0-0 0-0 0-0 | Off 0 3 3 3 1 1 2 0 2 | Def 4 3 2 3 3 1 0 1 5 | ds Tot 4 3 5 6 6 4 2 2 1 7 | PF 1 5 4 1 5 1 1 0 2 | 5 6 13 13 2 11 0 0 6 | A 4 0 2 0 1 0 0 1 0 0 | TO 3 1 2 6 3 2 1 1 1 1 | Blk 0 0 0 0 0 0 0 | Stl 0 1 5 3 2 1 0 0 0 | 25 18 27 27 31 26 9 |
| 88 03 11 22 32 33 04 12 | Player Tiara Scott Dana Degraffenreid Maranne Johnson Hannah Friend Kennedy Nicholas Justyce Dawson Anna Weibel Quayonna Harris Raegen Rohn | 2-8 | Total FG-FG 1-8 1-7 5-13 4-18 1-5 4-7 0-1 0-6 | 3-Ptr A FG-FGA 0-3 0-0 3-7 1-9 0-0 3-4 0-0 0-2 0-5 | 66.7% FT-FTA 3-4 4-4 0-2 4-7 0-0 0-0 0-0 0-0 | Off 0 3 3 3 1 1 2 0 | Def 4 3 2 3 3 1 0 1 5 | ds Tot 4 3 5 6 6 4 2 2 | PF 1 5 4 1 5 1 1 0 2 | 5 6 13 13 2 11 0 | A 4 0 2 0 1 0 0 1 0 0 | TO 3 1 2 6 3 2 1 1 | BIK 0 0 0 0 0 0 0 | Stl 0 1 5 3 2 1 0 0 | 2 Mir 25 18 27 27 31 26 28 |
| 98 03 11 22 32 33 04 12 14 20 | Player Tiara Scott Dana Degraffenreid Maranne Johnson Hannah Friend Kennedy Nicholas Justyce Dawson Anna Weibel Quayonna Harris Raegen Rohn Team Totals | 2-8 | Total FG-FG 1-8 1-7 5-13 4-18 1-5 4-7 0-1 0-6 3-9 | 3-Ptr A FG-FGA 0-3 0-0 3-7 1-9 0-0 3-4 0-0 0-2 0-5 | 66.7% 3-4 4-4 0-2 4-7 0-0 0-0 0-0 0-0 11-17 | Off 0 0 3 3 3 1 1 2 0 2 | Def 4 3 2 3 3 1 0 1 5 | ds Tot 4 3 5 6 6 4 2 2 1 7 | PF 1 5 4 1 5 1 1 0 2 | 5 6 13 13 2 11 0 0 6 | A 4 0 2 0 1 0 0 0 1 0 0 8 | TO 3 1 2 6 3 2 1 1 1 1 20 | Blk 0 0 0 0 0 0 0 0 0 | Sti 0 1 5 3 2 1 0 0 0 0 12 | 25 18 27 27 31 26 9 |
| 98 03 11 22 32 33 04 12 14 20 | Player Tiara Scott Dana Degraffenreid Maranne Johnson Hannah Friend Kennedy Nicholas Justyce Dawson Anna Weibel Quayonna Harris Raegen Roh Team Totals 105 4:19 21:15 26:5 | 2-8 * * * * * * * * * * * * * * * * * * * | Total FG-FG 1-8 1-7 5-13 4-18 1-5 4-7 0-1 0-6 3-9 19-74 | 4-6 3-Ptr A FG-FGA 0-3 0-0 3-7 1-9 0-0 3-4 0-0 0-2 0-5 4 7-30 3rd: 9-26 3-6 3-3 3-3 | 66.7% 3-4 4-4 0-2 4-7 0-0 0-0 0-0 0-0 11-17 | Off 0 0 3 3 1 1 2 0 2 | 1-1 00uni Def 4 3 2 3 3 3 1 0 1 5 25 | ds Tot 4 3 5 6 6 4 2 2 1 7 | PF 1 5 4 1 5 1 1 0 2 2 20 20 8.85% | 5 6 13 13 2 11 0 0 6 | A 4 0 2 0 1 0 0 1 0 0 8 | TO 3 1 2 6 3 2 1 1 1 1 20 | Blk 0 0 0 0 0 0 0 0 0 0 0 0 0 0 0 0 0 0 0 | Sti 0 1 5 3 2 1 0 0 0 0 12 | 25 18 27 27 31 26 9 9 28 200 Deadb |
| 33 04 12 14 20 1st Office Tech | Player Tiara Scott Dana Degraffenreid Dana Degraffenreid Dana Degraffenreid Dana Degraffenreid Dana Degraffenreid Dana Degraffenreid Hannah Friend Kennedy Nicholas Justyce Dawson Anna Weibel Quayonna Harris Raegen Rohn Team Totals 165 % 1459 211% 2006. 167 % 124 250% Lidás: Joed Ortiz, Pastor Torn Lidás: Joed | 2-8 * * * * * * * * * * * * * * * * * * | Total FG-FG 1-8 1-7 5-13 4-18 1-5 4-7 0-1 0-6 3-9 19-74 13.3% 66.7% beert Mclento Sta | 4-6 3-Ptr A FG-FGA 0-3 0-0 3-7 1-9 0-0 3-4 0-0 0-2 0-5 4 7-30 3rd: 9-26 3-6 3-3 3-3 | 66.7% 3-4 4-4 0-2 4-7 0-0 0-0 0-0 0-0 11-17 | Off 0 0 3 3 1 1 2 0 2 | 1-1 Def 4 3 2 3 3 1 0 1 5 25 4-20 2-7 1-4 | ds Tot 4 3 5 6 6 4 2 2 1 7 40 | PF 1 5 4 1 5 1 1 1 0 2 2 20 20 0.0% | 5 6 13 13 2 11 0 0 6 | A 4 0 2 0 1 1 0 0 1 1 0 0 8 8 1 19-1 7-3 11-1 | TO 3 1 2 6 3 2 1 1 1 1 20 20 22 20 22 21 27 6 | Blk 0 0 0 0 0 0 3 0 0 0 0 0 0 7 8 5.7% | Sti 0 1 5 3 2 1 0 0 0 12 R | Min 25 18 27 27 31 26 9 28 2000 Decado. ebour 3 |
| 33 04 12 14 20 1st Office Tech | Player Player Tran Scott Tran Scott Tran Bopgrafferreid Maranne Johnson Hannah Friend Kennedy Nitchloas Justyce Dawson Hannah Friend Kennedy Nitchloas Justyce Dawson Totalis Total | 2-8 * * * * * * * * * * * * * * * * * * | Total FG-FG 1-8 1-7 5-13 4-18 1-5 4-7 0-1 0-6 3-9 19-74 13.3% c.0% 2nd 3 2nd 3 2nd 3 2nd 3 2nd 3 3 | 3-Ptr A FG-FGA 0-3 0-0 3 3-7 1-9 0-0 0-2 0-5 4 7-30 0-0 3-3-3-3 0-0 0-0 0-0 0-0 0-0 0-0 | 66.7% FT-FTA 3-4 4-4 0-2 4-7 0-0 0-0 0-0 0-0 11-17 45.0% 50.0% | Off 0 0 3 3 1 1 2 0 2 | 1-1 00uni Def 4 3 2 3 3 3 1 0 1 5 25 | ds Tot 4 3 5 6 6 4 2 2 1 7 40 | PF 1 5 4 1 5 1 1 0 2 2 20 0.0% 8.6% 0.0% | 5 6 13 13 2 11 0 0 6 | A 4 0 2 0 1 0 0 0 1 0 0 0 1 1 0 0 0 1 1 0 0 0 0 1 1 0 | TO 3 1 2 6 3 2 1 1 1 1 | Blk 0 0 0 0 0 0 3 0 0 0 0 0 0 7 8 5.7% | Stl 0 1 5 3 2 1 0 0 0 12 R | 25 18 27 27 31 26 9 9 28 200 Deadb |

| _ ` | /20/17 2:00 p.m. at | | | | | | | | | | | | | | |
|---|--|--|--|---|--|--|--|---|--|--|---|--|---|-------------------------------------|--|
| So | uthern Illinois 65 • ! | 5-6 | Total | 3-Ptr | | Dok | nun | de | | | | | | | |
| | Player | | | Alfg-FGA | FT-FTA | | Def ' | | PF | TP | Δ | то | Blk | SH | Min |
| 12 | Makenzie Silvev | | 2-10 | | 0-0 | 1 | 4 | 5 | 1 | 4 | 0 | 2 | 0 | 0 | 32 |
| 23 | Kristen Nelson | | 5-11 | | 3-4 | 0 | 0 | 0 | 2 | 14 | 2 | 7 | 0 | 2 | 29 |
| 32 | Kylie Giehelhausen | | 5-12 | | 0-0 | 0 | 2 | 2 | 1 | 12 | 1 | 2 | 1 | 1 | 37 |
| 34 | Nicole Martin | | 5-6 | 0-0 | 4-4 | 2 | 3 | 5 | 4 | 14 | Ô | 0 | 0 | 1 | 21 |
| 35 | Celina VanHyfte | | 0-3 | 0-0 | 2-2 | 2 | 1 | 3 | 2 | 2 | 0 | 2 | 0 | Ô | 17 |
| 10 | Brittney Patrick | | 0-2 | 0-0 | 0-0 | 0 | 1 | 1 | 2 | 0 | 2 | 4 | 0 | 0 | 13 |
| 22 | Tiaianev Hawkins | | 0-2 | 0-0 | 0-0 | 1 | Ô | 1 | 0 | 0 | 0 | 0 | 0 | 0 | 1 |
| 25 | Abby Brockmeyer | | 1-4 | 0-1 | 4-6 | 3 | 6 | 9 | 2 | 6 | 1 | 2 | 0 | 0 | 26 |
| 31 | Lauren Hartman | | 1-7 | 0-0 | 0-0 | 2 | 0 | 2 | 0 | 2 | Ô | 0 | 0 | 0 | 5 |
| 33 | Rachel Pudlowski | | 0-0 | 0-0 | 2-2 | 0 | 0 | 0 | 4 | 2 | 0 | 1 | 0 | 2 | 8 |
| 42 | Ashlev Hummel | | 3-8 | 1-1 | 2-3 | 2 | 1 | 3 | 0 | 9 | 1 | 2 | 0 | 0 | 11 |
| 74 | Team | | 3.0 | 1-1 | 2.5 | 0 | 5 | 5 | | , | - | - | | | 11 |
| | Totals | | 22-5 | 9 4-18 | 17-21 | 13 | | 36 | 18 | 65 | 7 | 22 | 1 | 6 | 200 |
| | 3FG %: 2-6 33.3% FT %: 5-7 71.4% | 5-14 1-4 2-2 | 35.7% 25.0% 100.0% | 3rd: 5-14 0-4 7-8 | 35.7% 0.0% 87.5% | 4th: | 6-13 1-4 3-4 | 25 | 5.2% 5.0% 5.0% | Game | 4-1 17-1 | 59 3 18 2 21 8 | 7.3% 2.2% 11.0% | | |
| | 3FG %: 2-6 33.3% | 1-4 | 25.0% 100.0% Total | 0-4 7-8 3-Ptr | 0.0% 87.5% | Reb | 1-4 3-4 | 25 75 ds | 5.0% 5.0% | Game | 17-0 | 18 2 21 8 | 2.2% | | ebound |
| Mia | 376 %: 2-6 33.3% FT %: 5-7 71.4% ami 75 • 9-3 | 1-4 2-2 | 25.0% 100.0% Total | 3-Ptr | 0.0% 87.5% FT-FTA | Reb | 1-4 3-4 lound | ds Tot | 0% 5.0% PF | TP | 4-1 17-3 | 18 2 21 8 | 2.2% 1.0% Blk | Sti | ebound 2 Min |
| Mia | 376 %: 2-6 33.3% FT %: 5-7 71.4% ami 75 ● 9-3 Player Keyanna Harris | 1-4 2-2 | 25.0% 100.0% Total FG-FG | 3-Ptr A FG-FGA 2-2 | 0.0% 87.5% FT-FTA 0-0 | Reb Off | 1-4 3-4 iouni Def | ds Tot | PF 4 | TP 14 | 4-1 17-3 A | TO 2 | 2.2% 11.0% Blk 0 | Sti 6 | Min 32 |
| ## 00 03 | 360 %: 2-6 33.3% FT %: 5-7 71.4% ami 75 ● 9-3 Player Keyanna Harris Endia Banks | 1-4 2-2 | 25.0% 100.0% Total FG-FG 6-8 5-9 | 3-Ptr A FG-FGA 2-2 0-2 | 0.0% 87.5% FT-FTA 0-0 4-8 | Reb Off 1 | 1-4 3-4 nouni Def 2 6 | ds Tot 3 | PF 4 1 | TP 14 14 | A 17-3 A 2 5 | TO 2 | 2.2% 11.0% Blk 0 | Stl 6 | Min 32 36 |
| ## 00 03 04 | 376 %: 2-6 33.3% FT %: 5-7 71.4% ami 75 ◆ 9-3 Player Keyanna Harris Endia Banks Shaneese Bailey | 1-4 2-2 | 25.0% 100.0% Total FG-FG 6-8 5-9 2-6 | 3-Ptr A FG-FGA 2-2 0-2 0-2 | 0.0% 87.5% FT-FTA 0-0 4-8 4-4 | Reb Off 1 0 | 1-4 3-4 nouni Def 2 6 4 | ds Tot 3 6 4 | PF 4 1 3 | TP 14 14 8 | A 2 5 1 | TO 2 4 4 | 2.2% 11.0% Blk 0 0 | Stl 6 3 0 | Min 32 36 23 |
| ## 00 03 04 05 | 3fG %: 2-6 33.3% Ff %: 5-7 71.4% ami 75 • 9-3 Player Keyanna Harris Endia Banks Shaneese Bailey Mykea Gray | * * | Total FG-FG 6-8 5-9 2-6 3-9 | 3-Ptr A FG-FGA 2-2 0-2 0-2 0-3 | 0.0% 87.5% FT-FTA 0-0 4-8 4-4 3-3 | Ret Off 1 0 0 | 1-4 3-4 nouni Def 2 6 4 | ds Tot 3 6 4 | PF 4 1 3 0 | TP 14 14 8 9 | A 2 5 1 | TO 2 4 4 1 | Blk 0 0 0 | Stl 6 3 0 0 | Min 32 36 23 26 |
| ## 00 03 04 05 21 | 3fG %: 2-6 33.3% FT %: 5-7 71.4% ami 75 ● 9-3 Player Keyanna Harris Endia Banks Shaneese Bailey Mykea Gray Ermese Hof | 1-4 2-2 | 25.0% 100.0% Total FG-FG 6-8 5-9 2-6 3-9 3-7 | 3-Ptr A FG-FGA 2-2 0-2 0-2 0-3 0-0 | 0.0% 87.5% FT-FTA 0-0 4-8 4-4 3-3 3-4 | Reb Off 1 0 0 0 | 1-4 3-4 louni Def 2 6 4 1 4 | ds Tot 3 6 4 1 | PF 4 1 3 0 2 | TP 14 14 8 9 | A 2 5 1 3 2 | TO 2 4 4 1 3 | Blk 0 0 0 0 2 | Stl 6 3 0 0 0 | Min 32 36 23 26 29 |
| ## 00 03 04 05 21 13 | ard % 2-66 33.3% FF % 5-7 72.4% ami 75 • 9-3 Player Keyanna Harris Endia Banks Shaneese Bailey Mykea Gray Emese Hof Taylor Mason | * * | 25.0% 100.0% Total FG-FG 6-8 5-9 2-6 3-9 3-7 1-1 | 3-Ptr A FG-FGA 2-2 0-2 0-2 0-3 0-0 0-0 | 0.0% 87.5% FT-FTA 0-0 4-8 4-4 3-3 3-4 0-2 | Reb Off 1 0 0 0 2 | 1-4 3-4 lound Def ' 2 6 4 1 4 2 | ds Tot 3 6 4 1 6 2 | PF 4 1 3 0 2 0 | TP 14 14 8 9 9 | A 2 5 1 3 2 0 | TO 2 4 4 1 3 1 | Blk 0 0 0 0 2 | Stl 6 3 0 0 0 2 | Min 32 36 23 26 29 7 |
| ## 00 03 04 05 21 13 | arG %: 2-6 33.3% FT %: 5-7 72.4% ami 75 • 9-3 Player Keyanna Harris Endia Banks Shaneese Bailey Mykea Gray Ernese Hof Taylor Mason | * * | 25.0% 100.0% Total FG-FG 6-8 5-9 2-6 3-9 3-7 1-1 3-5 | 3-Ptr A FG-FGA 2-2 0-2 0-2 0-3 0-0 0-0 1-1 | 0.0% 87.5% FT-FTA 0-0 4-8 4-4 3-3 3-4 0-2 2-2 | Reb Off 1 0 0 0 2 0 | 1-4 3-4 lound Def 2 6 4 1 4 2 2 | ds Tot 3 6 4 1 6 2 | PF 4 1 3 0 2 0 2 | TP 14 14 8 9 9 | A 2 5 1 3 2 0 | TO 2 4 4 1 3 1 3 | Blk 0 0 0 0 2 0 | Stl 6 3 0 0 0 2 0 | Min 32 36 23 26 29 7 |
| ## 00 03 04 05 21 13 15 20 | aro %: 2-6 33.3% ami 75 • 9-3 Player Keyanna Harris Endia Banks Shaneese Bailey Mykea Gray Ermese Hof Taylor Mason Neydja Petithomme Kelsey Marshall | * * | 25.0% 100.0% Total FG-FG 6-8 5-9 2-6 3-9 3-7 1-1 3-5 3-7 | 3-Ptr A FG-FGA 2-2 0-2 0-3 0-0 0-0 1-1 1-4 | 0.0% 87.5% FT-FTA 0-0 4-8 4-4 3-3 3-4 0-2 2-2 3-3 | Ret 0 0 0 0 2 0 1 2 | 1-4 3-4 louni Def 2 6 4 1 4 2 2 3 | ds Tot 3 6 4 1 6 2 3 | PF 4 1 3 0 2 0 2 2 2 | TP 14 14 8 9 9 2 9 | A 2 5 1 3 2 0 0 1 | TO 2 4 4 1 3 1 3 1 | Blk 0 0 0 0 0 0 0 | Stl 6 3 0 0 0 2 0 1 | Min 32 36 23 26 29 7 18 18 |
| Mia 00 03 04 05 21 13 15 20 | aro %: 26 33.3% Ff %: 57 72.4% ami 75 • 9-3 Player Keyanna Harris Endia Banks Shaneese Bailey Mykea Gray Emese Hof Taylor Mason Neydja Petithomme Kelsey Marshall Serena-Lynn Geldof | * * | 25.0% 100.0% Total FG-FG 6-8 5-9 2-6 3-9 3-7 1-1 3-5 | 3-Ptr A FG-FGA 2-2 0-2 0-2 0-3 0-0 0-0 1-1 | 0.0% 87.5% FT-FTA 0-0 4-8 4-4 3-3 3-4 0-2 2-2 | Ret Off 1 0 0 0 2 0 1 2 | 1-4 3-4 sound Def 2 6 4 1 4 2 2 3 2 | 25 75 ds Tot 3 6 4 1 6 2 3 5 3 | PF 4 1 3 0 2 0 2 | TP 14 14 8 9 9 | A 2 5 1 3 2 0 | TO 2 4 4 1 3 1 3 | Blk 0 0 0 0 2 0 | Stl 6 3 0 0 0 2 0 | Min 32 36 23 26 29 7 |
| ## 00 03 04 05 21 13 | 370 %: 26 33.3% ami 75 • 9-3 Player Keyanna Harris Endia Banks Shaneese Balley Mykea Gray Emese Hof Taylor Mason Neydja Petithomme Kelsey Marshall Serena-Lynn Geldof Team | * * | 25.0% 100.0% Total FG-FG 6-8 5-9 2-6 3-9 3-7 1-1 3-5 3-7 0-2 | 3-Ptr A FG-FGA 2-2 0-2 0-3 0-0 0-0 1-1 1-4 0-0 | 0.0% 87.5% FT-FTA 0-0 4-8 4-4 3-3 3-4 0-2 2-2 3-3 0-0 | Reb Off 1 0 0 0 2 0 1 2 1 | 1-4 3-4 nounce Def 2 6 4 1 4 2 2 3 2 0 | 25 75 ds Tot 3 6 4 1 6 2 3 5 3 | PF 4 1 3 0 2 0 2 2 2 2 2 | TP 14 14 8 9 9 2 9 10 0 | A 2 5 1 3 2 0 0 1 0 | TO 2 4 4 1 3 1 3 1 1 | Blk 0 0 0 0 0 0 1 | Sti 6 3 0 0 0 2 0 1 2 | Min 32 36 23 26 29 7 18 18 |
| ## 00 03 04 05 21 13 15 20 51 1st Office | Ji Garage 2 333% Payer September 2 334% Payer Keyanna Harris Endia Banks Shaneese Balley Mykea Gray Ermese Hof Taylor Mason Message Marshall Serena-Lynn Geldor Team 100 100 100 100 100 100 100 100 100 10 | 10-16 0-3 2-2 | 25.0% 100.0% Total FG-FG 6-8 5-9 2-6 3-9 3-7 1-1 3-7 0-2 26-5- 62.5% 0.0% 100.0% | 3-Ptr A FG-FGA 2-2 0-2 0-2 0-3 0-0 1-1 1-4 0-0 4 4-14 3rd: 4-11 1-5 2-6 rlos Alvarez | 0.0% 87.5% 0-0 4-8 4-4 0-2 2-2 3-3 0-0 19-26 | Reb Off 1 0 0 0 2 0 1 2 1 1 1 8 | 1-4 3-4 sound Def 2 6 4 1 4 2 2 3 2 | 25 75 ds Tot 3 6 4 1 6 2 3 5 3 1 3 1 3 4 1 3 1 3 1 3 1 3 1 3 1 3 1 3 | PF 4 1 3 0 2 0 2 2 2 2 2 | TP 14 14 8 9 9 2 9 10 0 | A 2 5 1 3 2 0 0 1 0 | TO 2 4 4 1 3 1 1 1 20 54 4 4 1 4 1 1 3 1 1 1 1 1 1 1 1 1 1 1 1 | Blk 0 0 0 0 0 2 0 0 1 3 | Sti 6 3 0 0 0 2 0 1 1 2 14 | Min 32 36 23 26 29 7 18 18 11 200 Deadba |
| ## 00 03 04 05 21 13 15 20 51 1st Office Tech | Ji Ching J. 20 3336 Ji Ching J. 20 3376 Ji Chi | 10-16 0-3 2-2 tor Tot | 25.0% Total FG-FG 6-8 5-9 2-6 3-9 3-7 1-1 3-5 3-7 0-2 26-5- 0.0% rres, Ca e. Miam | 0-4 7-8 3-Ptr A FG-FGA 2-2 0-2 0-2 0-3 0-0 1-1 1-4 0-0 4 4-14 3rd: 4-13 2-6 rlos Alvarez i-None. | 0.0% 87.5% FT-FTA 0-0 4-8 4-4 3-3 3-4 0-2 2-2 3-3 0-0 19-26 | Reb Off 1 0 0 0 2 0 1 2 1 1 1 8 | 1-4 3-4 nounne Def ' 2 6 4 1 4 2 2 3 2 0 26 | 25 75 ds Tot 3 6 4 1 6 2 3 5 3 1 3 1 3 4 1 3 1 3 1 3 1 3 1 3 1 3 1 3 | PF 4 1 3 0 2 2 2 2 2 2 16 3.3% 3.3% | TP 14 14 8 9 9 2 9 10 0 | A 2 5 1 3 2 0 0 1 1 0 144 1 194 1 194 1 | TO 2 4 4 1 3 1 1 1 20 54 4 4 1 2 2 6 7 | Blk 0 0 0 0 0 0 1 3 8.1% 8.6% | Stl 6 3 0 0 0 2 0 1 2 14 | Min 32 36 23 26 29 7 18 18 11 |
| ## 00 00 03 04 05 21 13 15 20 51 | John J 49 333-54 Jamin 75 • 9-3 Jami | 10-16 0-3 2-2 tor To s-Non | 75.0% Total FG-FG 6-8 5-9 2-6 3-9 3-7 1-1 3-5 3-7 0-2 26-5 62.5% 0.0% 100.0% rres, Cae. Miam | 0-4 7-8 3-Ptr A FG-FGA 2-2 0-2 0-2 0-3 0-0 1-1 1-4 0-0 4 4-14 3rd: 4-13 1-5 2-6 crios Alvarez 1-None. | 0.0% 87.5% FT-FTA 0-0 4-8 4-4 3-3 3-4 0-2 2-2 3-3 0-0 19-26 30.8% 20.0% 33.3% | Reb Off 1 0 0 0 2 0 1 2 1 1 1 8 | 1-4 3-4 sound Def ' 2 6 4 1 4 2 2 3 2 0 26 7-12 2-3 5-6 | ds Tot 3 6 4 1 6 2 3 3 1 3 4 8 8 8 8 8 8 | PF 4 1 3 0 2 0 0 2 2 2 2 16 5.5% 5.5% In | TP 14 14 8 9 9 9 10 0 Game | A 2 5 1 3 2 0 0 1 1 0 1 4 4 1 1 1 1 1 1 1 1 1 1 1 1 | TO 2 4 4 1 3 3 1 1 1 20 2nd | Blk 0 0 0 0 0 2 0 0 0 1 1 3 8.1% 8.6% (3.1%) | Stil 6 3 0 0 0 2 0 1 1 2 ER | Min 32 36 23 26 29 7 18 18 11 200 Oeadba ebound 4 |
| ## 00 00 03 04 05 21 13 15 20 51 | JON 2.0 4 333% JON 2.0 4 335% JON 2. | 10-16 0-3 2-2 tor Tot | 25.0% Total FG-FG 6-8 5-9 2-66 3-9 3-7 1-1 3-5 3-7 0-2 26-5-62.5% Cabon 100.0% Trees, Ca e. Miam | 0-4 7-8 3-Ptr A FG-FGA 2-2 0-2 0-2 0-3 0-0 1-1 1-4 0-0 4 4-14 3rd: 4-13 2-6 rlos Alvarez i-None. | 0.0% 87.5% FT-FTA 0-0 4-8 4-4 3-3 3-4 0-2 2-2 3-3 0-0 19-26 | Reb Off 1 0 0 0 2 0 1 2 1 1 1 8 | 1-4 3-4 nounne Def ' 2 6 4 1 4 2 2 3 2 0 26 | ds Tot 3 6 4 1 6 2 3 3 1 3 4 8 8 8 8 8 8 | PF 4 1 3 0 2 2 2 2 2 2 16 3.3% 3.3% | TP 14 14 8 9 9 9 10 0 Game | A 2 5 1 3 2 0 0 1 1 0 1 4 4 1 1 1 9 -0 0 7 | TO 2 4 4 1 3 3 1 1 1 20 2nd | Blk 0 0 0 0 0 0 1 3 8.1% 8.6% | Stil 6 3 0 0 0 2 2 0 1 1 2 14 I R | Min 32 36 23 26 29 7 18 18 11 |

| Bethune-Cookman vs M | | e Gai | me Tota | als Fi | nal : | Stati | stics | | | | | |
|--|--------------------------------|--|---|---|-----------------------|---|--|---------------------------------|---|--|---|---|
| 12/28/17 7:02 p.m. at | Wat | sco Cen | ter C | oral Ga | bles | , Fla. | | | | | | |
| Bethune-Cookman 39 | 8-4 | | | | | | | | | | | |
| bethane cookinan 55 - | | Total | 3-Ptr | | Reh | ound | 4 | | | | | |
| ** Player | | FG-FGA | FG-FGA | FT-FTA | Off | Def T | ot PF | TP | А ТС | Blk | Stil N | Min |
| u Ashanti Hunt | f | 2-4 | 1-2 | 2-4 | 1 | 3 | 4 2 | 7 | 2 7 | | | 28 |
| 12 Chasimmie Brown | r | 3-9 | 0-0 | 1-2 | 1 | 2 | 3 4 | 7 | 0 1 | | | 22 |
| 22 Lyndsev Edwards | - | 0-1 | 0-0 | 0-0 | ô | 1 | 1 0 | ó | 0 1 | | õ | 8 |
| oı Emily Williams | a | 1-5 | 1-4 | 0-0 | 0 | 0 | 0 1 | 3 | 4 2 | 0 | 2 | 28 |
| 24 Angel Golden | 9 | 2-7 | 1-2 | 2-2 | 0 | 2 | 2 1 | 7 | 0 4 | | | 28 |
| 03 Brianna Battle | 9 | 0-2 | 0-1 | 0-0 | 0 | 0 | 0 1 | Ó | 1 3 | | | 16 |
| ns Armani Walker | | 1-2 | 0-0 | 1-3 | 1 | 1 | 2 2 | 3 | 0 3 | | | 14 |
| 10 Briana Hardee | | 2-5 | 0-0 | 1-1 | Ô | 3 | 3 0 | 5 | 1 (| | | 12 |
| 15 Amani Ball | | 0-2 | 0-1 | 0-0 | 0 | 3 | 3 0 | ő | 0 0 | | ő | - |
| 21 Amaya Scott | | 1-3 | 0-0 | 0-2 | 0 | 3 | 3 2 | 2 | 0 4 | | | 16 |
| 23 Kanesha Battle | | 1-5 | 1-1 | 0-0 | 0 | 0 | 0 0 | 3 | 0 1 | | 0 | q |
| 25 Javla Powers | | 1-1 | 0-0 | 0-0 | 2 | 1 | 3 2 | 2 | 0 1 | | 0 | 8 |
| 2 Chardanae Hamilton | | 0-1 | 0-0 | 0-0 | o o | Ô | 0 0 | o o | 0 1 | | 0 | 2 |
| Team | | 1.1 | - 0 | - 0 | 4 | 1 | 5 | Ŭ | | | - | ů |
| Totals | | 14-47 | 4-11 | 7-14 | 9 | 20 2 | 9 15 | 39 | 8 28 | 0 | 10 2 | 00 |
| Miami 85 • 10-3 | | Total | 3-Ptr | | Reb | ound: | s | | | | | |
| ** Plaver | | FG-FGA | FG-FGA | FT-FTA | off | Def T | ot PF | TP | A TO | Blk | Stil N | Min |
| 21 Emese Hof | f | 3-4 | 0-0 | 0-0 | 1 | 4 | 5 3 | 6 | 1 1 | - 1 | 0 | 19 |
| 30 Erykah Davenport | f | 6-9 | 0-0 | 0-0 | 3 | 6 | 9 2 | 12 | 1 5 | 1 | 2 | 24 |
| 3 Endia Banks | g | 1-4 | 0-2 | 2-2 | 2 | 1 | 3 1 | 4 | 1 (| 0 | 1 | 19 |
| o4 Shaneese Bailey | 9 | 2-6 | 0-2 | 3-4 | 1 | 3 | 4 3 | 7 | 3 2 | . 0 | 1 | 20 |
| os Mykea Gray | 9 | 8-12 | 4-6 | 4-4 | 1 | 3 | 4 1 | 24 | 3 1 | . 0 | | |
| | | | | | | | | | | | | 22 |
| 00 Keyanna Harris | | 2-6 | 0-1 | 0-0 | 0 | 5 | 5 1 | 4 | 1 2 | . 0 | 5 | |
| 13 Taylor Mason | | 1-5 | 0-2 | 2-2 | 0 | 3 | 3 0 | 4 | 3 (| 0 | 1 | 19 |
| 13 Taylor Mason | | 1-5 2-6 | | 2-2 0-0 | 0 | 3 | 3 0 | 4 | 3 3 | 0 | 1 2 | 19 18 24 |
| Taylor Mason Neydja Petithomme Kelsey Marshall | | 1-5 2-6 4-8 | 0-2 2-4 4-8 | 2-2 0-0 2-2 | 0 0 | 2 | 3 0 2 0 1 3 | 4 6 14 | 3 3 3 3 3 | 0 | 1 2 0 | 19 18 24 21 |
| Taylor Mason Neydja Petithomme Kelsey Marshall Serena-Lynn Geldof | | 1-5 2-6 | 0-2 2-4 | 2-2 0-0 | 0 0 1 | 3 2 0 2 | 3 0 2 0 1 3 3 3 | 4 | 3 G 3 G 3 I | 0 0 | 1 2 0 | 19 18 24 21 |
| Taylor Mason Septiment Sep | | 1-5 2-6 4-8 2-4 | 0-2 2-4 4-8 0-0 | 2-2 0-0 2-2 0-0 | 0 0 1 1 | 3 2 0 2 1 | 3 0 2 0 1 3 3 3 2 | 4 6 14 4 | 3 3 3 1 0 0 | 0 0 | 1 2 0 2 | 19 18 24 21 14 |
| Taylor Mason Neydja Petithomme Kelsey Marshall Serena-Lynn Geldof | | 1-5 2-6 4-8 2-4 | 0-2 2-4 4-8 | 2-2 0-0 2-2 0-0 | 0 0 1 1 | 3 2 0 2 1 | 3 0 2 0 1 3 3 3 | 4 6 14 4 | 3 G 3 G 3 I | 0 0 | 1 2 0 2 | 19 18 24 21 14 |
| 13 Taylor Mason 15 Neydja Petithomme 20 Kelsey Marshall 51 Serena-Lynn Geldof Team Totals 12 F.C %: 12.17 70.6% 2nd: 13 C %: 3-6 50.0% FT %: 1 100.0% | | 1-5 2-6 4-8 2-4 31-64 37.5% 33.3% 100.0% | 0-2 2-4 4-8 0-0 10-25 3rd: 7-17 2-7 4-4 | 2-2 0-0 2-2 0-0 | 0 0 1 1 1 | 3 2 0 2 1 | 3 0 2 0 1 3 3 3 2 | 4 6 14 4 | 3 3 3 1 0 0 | 0 0 | 1 2 0 2 17 2 Dea Rebi | 19 24 21 14 |
| 13 Taylor Mason 15 Neydja Petithomme 20 Kelsey Marshall 51 Serena-Lynn Geldof Team Totals 10 - F6 % 1 21-17 70.6% 2nd: 376 % 3-6 50.0% 2nd: 57 % 1 1 100.0% 57 % 1 1 100.0% 57 % 1 1 100.0% 57 % 1 1 100.0% 57 % 1 1 100.0% | 2-6 3-3 urham, nan-No | 1-5 2-6 4-8 2-4 31-64 37.5% 33.3% 100.0% Jenna Scone, Miam | 0-2 2-4 4-8 0-0 10-25 3rd: 7-17 2-7 4-4 chroeder i-None. | 2-2 0-0 2-2 0-0 13-14 41.2% 28.6% 100.0% | 0 0 1 1 1 | 3 2 0 2 1 30 4 | 3 0 2 0 1 3 3 3 2 11 17 42.9% 50.0% 83.3% | 4 6 14 4 | 3 (3 3 1 0 (19 16 31-64 10-25 13-14 | 0 0 0 3 48.4% 40.0% 92.9% | 1 2 0 2 17 2 Dea Rebi | 19 24 21 14 |
| 13 Taylor Mason 15 Neydja Petithomme 20 Kelsey Marshall 21 Serena-Lynn Geldof Team Totals 1st -16 %: 22-12 70.6% 2nd: 376 %: 3.6 50.00% 20 John Service Servi | 2-6 3-3 irham, | 1-5 2-6 4-8 2-4 31-64 37.5% 33.3% 100.0% Jenna Scone, Miam | 0-2 2-4 4-8 0-0 10-25 3rd: 7-17 2-7 4-4 throeder i-None. | 2-2 0-0 2-2 0-0 13-14 | 0 0 1 1 1 | 3 2 0 2 1 30 4 6-14 3-6 5-6 | 3 0 2 0 1 3 3 3 2 1 1 17 42.9% 50.0% 83.3% | 4 6 14 4 85 Game | 3 0 3 1 0 0 19 16 31-64 10-25 13-14 | 0 0 0 1 3 48.4% 49.0% 92.9% | 1 2 0 2 17 2 Dea Rebi | oun 2 |
| 13 Taylor Mason 15 Neydja Petithomme 20 Kelsey Marshall 51 Serena-Lynn Geldof Team Totals 184 - FG %: 12-17 70.6% 2nd: | 2-6 3-3 urham, nan-No | 1-5 2-6 4-8 2-4 31-64 37.5% 33.3% 100.0% Jenna Scone. Miam | 0-2 2-4 4-8 0-0 10-25 3rd: 7-17 2-7 4-4 throeder i-None. | 2-2 0-0 2-2 0-0 13-14 41.2% 28.6% 100.0% | 0 0 1 1 1 | 3 2 0 2 1 30 4 | 3 0 2 0 1 3 3 3 2 1 17 42.9% 83.3% | 4 6 14 4 85 Game | 3 1 3 1 0 0 119 16 31-64 10-25 13-14 | 0 0 0 1 3 48.4% 492.9% | 1 2 0 2 2 17 2 Dea Rebi | 19 18 24 21 14 200 adbound 2 |

| | 4/15 Duke vs Miami /31/17 12:32 p.m. a | | itsco Ce | enter | Coral G | able | s, F | la. | | | | | | | |
|--|---|---|---|--|---|---|--|--|--|-----------------------------------|---|--|---|---------------------------------|---|
| #1 | 4/15 Duke 48 • 11- | 3, 0- | 1 ACC | | | | | | | | | | | | |
| | | | Total | 3-Ptr | | | oun | | | | | | | | |
| 22 | Player | | | FG-FGA | | | | | | TP | | TO | | | Min |
| 05 | Leaonna Odom | f | 5-10 | 0-0 | 2-2 | 3 | 4 | 7 | 1 | 12 | 0 | 3 | 1 | 1 | 35 |
| 35 | Erin Mathias | f | 2-6 | 0-0 | 1-2 | 2 | 5 | 7 | 3 | 5 | 2 | 5 | 0 | 0 | 30 |
| 02 | Haley Gorecki | 9 | 7-15 | 2-5 | 0-2 | 0 | 3 | 3 | 1 | 16 | 3 | 2 | 0 | 1 | 37 |
| 04 | Lexie Brown | 9 | 3-12 | 1-5 | 3-4 | 0 | 3 | 3 | 3 | 10 | 1 | 9 | 1 | 8 | 36 |
| 23 | Rebecca Greenwell | 9 | 2-8 | 0-5 | 0-0 | 0 | 6 | 6 | 3 | 4 | 1 | 0 | 0 | 3 | 32 |
| 14 | Faith Suggs | | 0-0 | 0-0 | 0-0 | 1 | 0 | 1 | 0 | 0 | 0 | 1 | 0 | 0 | 4 |
| 21 | Bego Faz Davalos | | 0-1 | 0-0 | 0-0 | 0 | 0 | 0 | 2 | 0 | 1 | 0 | 0 | 0 | 8 |
| 25 | Jade Williams | | 0-2 | 0-0 | 0-0 | 1 | 1 | 2 | 3 | 0 | 0 | 1 | 1 | 0 | 8 |
| 32 | Jayda Adams | | 0-1 | 0-1 | 1-2 | 0 | 0 | 0 | 0 | 1 | 0 | 0 | 0 | 0 | 10 |
| | Team Totals | | 19-55 | 3-16 | 7-12 | 12 | 23 | 6 | 16 | 48 | 8 | 22 | 3 | 13 | 200 |
| | - FG %: 7-15 46.7% 2nd 3FG %: 0-2 0.0% FT %: 0-2 0.0% | 3-12 2-4 5-6 | 25.0% 50.0% 83.3% | 3rd: 5-14 0-5 1-2 | 35.7% 0.0% 50.0% | 4th: | 4-14 1-5 1-2 | - 2 | 8.6% 0.0% 0.0% | Game | - | 55 3 6 1 | 4.5% 8.8% 8.3% | | |
| | 3FG %: 0-2 0.0% | 2-4 5-6 | 50.0% 83.3% Total | 0-5 1-2 3-Ptr | 50.0% | Ret | 1-5 1-2 00un | ds . | 0.0% | | 19-1 3-1 7-1 | 55 3 6 1 2 5 | 8.8% 8.3% | R | ebour |
| Mia | 3FG %: 0-2 0.0% FT %: 0-2 0.0% ami 51 ◆ 11-3, 1-0 A | 2-4 5-6 | 50.0% 83.3% Total FG-FGA | 3-Ptr | 0.0% 50.0% | Ret | 1-5 1-2 ooun Def | ds Tot | 0.0% 0.0% | ТР | : 19- 3-1 7-1 | 55 3 6 1 2 5 | 8.8% 8.3% Blk | Stl | 1,1 Min |
| Mia | 3FG %: 0-2 0.0% FT %: 0-2 0.0% ami 51 ◆ 11-3, 1-0 A Player Emese Hof | 2-4 5-6 ACC | Total FG-FGA 2-3 | 3-Ptr FG-FGA 0-0 | 0.0% 50.0% FT-FTA 0-0 | Ret Off | 1-5 1-2 ooun Def | ds Tot | 0.0% 0.0% | TP 4 | : 19- 3-1 7-1 | 55 3 6 1 2 5 | 8.8% 8.3% Blk 1 | Stl 3 | Min 23 |
| Mia 21 30 | 369 %: 0-2 0.0% FT %: 0-2 0.0% ami 51 ● 11-3, 1-0 A Player Ernese Hof Erykah Davenport | 2-4 5-6 | Total FG-FGA 2-3 5-9 | 3-Ptr FG-FGA 0-0 0-0 | 6.0% 50.0% FT-FTA 0-0 3-4 | Ret Off 2 | 1-5 1-2 00un Def 4 | ds Tot 6 | PF 4 1 | TP 4 13 | 19-3-1 7-1 A 0 2 | 55 3 6 1 2 5 | 8.8% 8.3% Blk 1 2 | Stl 3 | Min 23 |
| ## 21 30 03 | 369 %: 0-2 0.0% FT %: 0-2 0.0% ami 51 ● 11-3, 1-0 A Player Ernese Hof Erykah Davenport Endia Banks | 2-4 5-6 ACC | Total FG-FGA 2-3 5-9 2-6 | 3-Ptr FG-FGA 0-0 0-0 0-0 | 0.0% 50.0% FT-FTA 0-0 3-4 2-2 | Ret Off 2 3 | 1-5 1-2 00un Def 4 11 | ds Tot 6 14 3 | PF 4 1 1 | TP 4 13 6 | A 0 2 4 | TO 1 7 | 8.8% 8.3% Blk 1 2 0 | Stl 3 0 3 | Min 23 34 26 |
| ## 21 30 03 04 | 360 %: 0-2 0.0% Ff %: 0-2 0.0% ami 51 ● 11-3, 1-0 A Player Emese Hof Erykah Davenport Endia Banks Shaneese Bailey | 2-4 5-6 ACC | Total FG-FGA 2-3 5-9 2-6 6-11 | 3-Ptr FG-FGA 0-0 0-0 0-0 0-2 | 0.0% 50.0% FT-FTA 0-0 3-4 2-2 1-2 | Ret Off 2 3 1 | 1-5 1-2 00un Def 4 11 2 | ds Tot 6 14 3 2 | PF 4 1 1 1 1 | TP 4 13 6 13 | A 0 2 4 0 | TO 1 7 3 | 8.8% 8.3% Blk 1 2 0 | Stl 3 0 3 0 | Min 23 34 26 31 |
| ## 21 30 03 04 05 | 360 %: 0-2 0.0% Ff %: 0-2 0.0% ami 51 ◆ 11-3, 1-0 A Player Emese Hof Erykah Davenport Endia Banks Shaneese Bailey Mykea Gray | 2-4 5-6 ACC | Total FG-FGA 2-3 5-9 2-6 6-11 2-11 | 3-Ptr FG-FGA 0-0 0-0 0-0 0-2 1-7 | 0.0% 50.0% FT-FTA 0-0 3-4 2-2 1-2 2-2 | Ret Off 2 3 1 0 | 00un Def 4 11 2 2 | ds Tot 6 14 3 2 | PF 4 1 1 1 2 | TP 4 13 6 13 7 | A 0 2 4 0 0 | TO 1 7 3 2 | 8.8% 8.3% Blk 1 2 0 0 | Stl 3 0 3 0 2 | Min 23 34 26 31 |
| ## 21 30 03 04 05 | 3FG %: 0-2 0.0% FT %: 0-2 0.0% ami 51 ● 11-3, 1-0 A Player Emese Hof Erykah Davenport Endia Banks Shaneese Bailey Mykea Gray Keyanna Harris | 2:4 5:6 ACC | Total FG-FGA 2-3 5-9 2-6 6-11 2-11 1-3 | 3-Ptr FG-FGA 0-0 0-0 0-0 0-2 1-7 0-1 | 0.0% 50.0% FT-FTA 0-0 3-4 2-2 1-2 2-2 1-2 | Ret Off 2 3 1 0 1 3 | 00un Def 4 11 2 2 0 3 | ds Tot 6 14 3 2 1 6 | PF 4 1 1 1 2 3 | TP 4 13 6 13 7 3 | A 0 2 4 0 0 2 | TO 1 1 7 3 2 2 2 | 8.8% 8.3% Blk 1 2 0 0 0 | Stl 3 0 3 0 2 2 2 | Min 23 34 26 31 19 26 |
| ## 21 30 03 04 05 00 | 360 %: 0-2 0.0% Ff %: 0-2 0.0% ami 51 ● 11-3, 1-0 A Player Emese Hof Erykah Davenport Endia Banks Shaneese Bailey Mykea Gray Keyanna Harris Sarah Mortensen | 2:4 5:6 ACC | Total FG-FGA 2-3 5-9 2-6 6-11 2-11 1-3 0-0 | 3-Ptr FG-FGA 0-0 0-0 0-0 0-2 1-7 0-1 0-0 | 0.0% 50.0% FT-FTA 0-0 3-4 2-2 1-2 2-2 1-2 0-0 | Ret Off 2 3 1 0 1 3 0 | 1-5 1-2 0oun Def 4 11 2 2 0 3 | ds Tot 6 14 3 2 1 6 | PF 4 1 1 1 2 3 0 | TP 4 13 6 13 7 3 0 | A 0 2 4 0 0 2 0 | TO 1 1 7 3 2 2 0 | 8.8% 8.3% Blk 1 2 0 0 0 0 | Stl 3 0 3 0 2 2 0 | Min 23 34 26 31 19 26 3 |
| ## 21 30 03 04 05 00 12 | 360 %: 0-2 0.0% Ff %: 0-2 0.0% ami 51 • 11-3, 1-0 A Player Emese Hof Erykah Davenport Endia Banks Shaneses Bailey Mykea Gray Keyanna Harris Sarah Mortensen Taylor Mason | 2:4 5:6 ACC | 50.0% 83.3% Total FG-FGA 2-3 5-9 2-6 6-11 2-11 1-3 0-0 0-0 | 3-Ptr FG-FGA 0-0 0-0 0-2 1-7 0-1 0-0 | 0.0% 50.0% FT-FTA 0-0 3-4 2-2 1-2 2-2 1-2 0-0 0-0 | Ret Off 2 3 1 0 1 3 0 0 | 1-5 1-2 00un Def 4 11 2 2 0 3 0 | ds Tot 6 14 3 2 1 6 0 | PF 4 1 1 1 2 3 0 2 | TP 4 13 6 13 7 3 0 0 | A 0 2 4 0 0 2 0 0 | TO 1 1 7 3 2 2 0 1 | 8.8% 8.3% Blk 1 2 0 0 0 0 | Stl 3 0 3 0 2 2 2 0 0 | Min 23 34 26 31 19 26 3 8 |
| ## 21 30 03 04 05 00 12 13 | 3FG %: 0-2 0.0% Ff %: 0-2 0.0% ami 51 • 11-3, 1-0 A Player Emese Hof Erykah Davenport Endia Banks Shaneese Bailey Mykea Gray Keyanna Harris Sarah Mortensen Taylor Mason | 2:4 5:6 ACC | 50.0% 83.3% Total FG-FGA 2-3 5-9 2-6 6-11 2-11 1-3 0-0 0-0 2-6 | 3-Ptr FG-FGA 0-0 0-0 0-0 0-2 1-7 0-1 0-0 1-5 | 0.0% 50.0% FT-FTA 0-0 3-4 2-2 1-2 2-2 1-2 0-0 0-0 | Ret Off 2 3 1 0 1 3 0 0 0 | 1-5 1-2 00un Def 4 11 2 2 0 3 0 0 | ds Tot 6 14 3 2 1 6 0 0 | PF 4 1 1 1 2 3 0 2 1 | TP 4 13 6 13 7 3 0 0 5 | A 0 2 4 0 0 2 0 0 0 3.1 7.1 | TO 1 1 7 3 2 2 0 1 3 | Blk 1 2 0 0 0 0 0 0 | Stl 3 0 3 0 2 2 0 0 1 | Min 23 34 26 31 19 26 3 8 |
| ## 21 30 03 04 05 00 12 13 | 3FG %: 0-2 0.0% ami 51 e 11-3, 1-0 A Player Ernese Hof Erykah Davenport Endla Banks Shaneese Bailey Mykea Gray Keyanna Harris Sarah Mortensen Taylor Mason Neydja Petithomme Kelsey Marshall | 2:4 5:6 ACC | 50.0% 83.3% Total FG-FGA 2-3 5-9 2-6 6-11 2-11 1-3 0-0 0-0 | 3-Ptr FG-FGA 0-0 0-0 0-2 1-7 0-1 0-0 | 0.0% 50.0% FT-FTA 0-0 3-4 2-2 1-2 2-2 1-2 0-0 0-0 | Ret Off 2 3 1 0 1 3 0 0 0 0 0 | 1-5 1-2 00un Def 4 11 2 2 0 3 0 0 0 2 | ds Tot 6 14 3 2 1 6 0 0 0 | PF 4 1 1 1 2 3 0 2 | TP 4 13 6 13 7 3 0 0 | A 0 2 4 0 0 2 0 0 | TO 1 1 7 3 2 2 0 1 3 0 | 8.8% 8.3% Blk 1 2 0 0 0 0 | Stl 3 0 3 0 2 2 2 0 0 | Min 23 34 26 31 19 26 3 8 |
| ## 21 30 03 04 05 00 12 13 | 3FG %: 0-2 0.0% Ff %: 0-2 0.0% ami 51 • 11-3, 1-0 A Player Emese Hof Erykah Davenport Endia Banks Shaneese Bailey Mykea Gray Keyanna Harris Sarah Mortensen Taylor Mason | 2:4 5:6 ACC | 50.0% 83.3% Total FG-FGA 2-3 5-9 2-6 6-11 2-11 1-3 0-0 0-0 2-6 | 3-Ptr FG-FGA 0-0 0-0 0-0 0-2 1-7 0-1 0-0 1-5 | 0.0% 50.0% FT-FTA 0-0 3-4 2-2 1-2 2-2 1-2 0-0 0-0 0-0 | Ret Off 2 3 1 0 1 3 0 0 0 | 1-5 1-2 00un Def 4 11 2 2 0 3 0 0 | ds Tot 6 14 3 2 1 6 0 0 | PF 4 1 1 1 2 3 0 2 1 1 | TP 4 13 6 13 7 3 0 0 5 | A 0 2 4 0 0 2 0 0 0 0 0 | TO 1 1 7 3 2 2 0 1 3 | Blk 1 2 0 0 0 0 0 0 | Stl 3 0 3 0 2 2 0 0 1 | Min 23 34 26 31 19 26 3 8 17 13 |
| Mia ## 21 30 03 04 05 00 12 13 15 20 1st | 3FG %: 0-2 0.0% Ff %: 0-2 0.0% ami 51 • 11-3, 1-0 A Player Emese Hof Erykah Davenport Endia Banks Shaneese Bailey Mykea Gray Keyanna Harris Sarah Mortensen Taylor Mason Neydia Petithomme Kelsey Marshall Totals | 2-4 5-6 ACC f f q q g g | 50.% 83.3% Total FG-FGA 2-3 5-9 2-6 6-11 2-11 1-3 0-0 0-0 2-6 0-4 20-53 43.8% 20.0% 0.0% oith, Dan Oith, | 3-Ptr FG-FGA 0-0 0-0 0-0 0-2 1-7 0-1 0-0 0-0 1-5 0-4 2-19 3rd: 6-12 1-5 2-2 Outlaw | 0.0% 50.0% FT-FTA 0-0 3-4 2-2 1-2 2-2 1-2 0-0 0-0 0-0 9-12 | Ret Off 2 3 1 1 0 1 3 0 0 0 0 0 0 1 1 0 1 0 1 0 1 | 1-5 1-2 00un Def 4 11 2 2 0 3 0 0 0 0 2 3 | ds Tot 6 14 3 2 1 6 0 0 0 2 3 3 3 7 | PF 4 1 1 1 2 3 0 2 1 1 | TP 4 13 6 13 7 3 0 0 5 0 51 | A 0 2 4 0 0 2 0 0 0 11 | TO 1 1 7 7 3 2 2 0 1 3 0 0 1 21 21 553 3 9 1 1 | Blk 1 2 0 0 0 0 0 0 0 0 | Stl 3 0 3 0 2 2 0 0 1 1 0 | Min 23 34 26 31 19 26 3 8 17 13 200 0eadbir |
| Mia ## 21 30 03 04 05 00 12 13 15 20 Ist | Seque 0.3 0.5% mm 15.1 × 113, 1-0 A Blaver Ernkel havenport. Ernkel Banks Shaneese Balley Mykea Gray Keyama Harrien Taylor Mason Nevdia Petithorme Kelsey Marshall Totals Totals 1.5% 4.6% 5.6% 5.6% 5.6% 5.6% 5.6% 5.6% 5.6% 5 | 2-4 5-6 ICC f f q q g g g | 50.0% 83.3% Total FG-FGA 2-3 5-9 2-6 6-11 2-11 1-3 0-0 0-0 2-6 0-4 20-53 43.8% 20.0% 0.0% 0.0% 0.0% 0.0% 0.0% 0.0% 0. | 3-Ptr FG-FGA 0-0 0-0 0-0 0-2 1-7 0-1 0-0 0-0 1-5 0-4 2-19 3rd: 6-12 2-2 Dutlaw se. | 0.0% 50.0% 0-0 3-4 2-2 1-2 2-2 1-2 0-0 0-0 0-0 9-12 50.0% 100.0% | Ret Off 2 3 1 1 0 1 3 0 0 0 0 0 0 1 1 0 1 0 1 0 1 | 1-5 1-2 2 2 0 3 0 0 0 2 3 27 | ds Tot 6 14 3 2 1 6 0 0 0 2 3 3 3 7 | PF 4 1 1 1 2 3 0 0 2 1 1 1 1 1 1 1 1 1 1 1 1 1 1 1 1 1 | TP 4 13 6 13 7 3 0 0 5 0 5 1 Game | A 0 2 4 0 0 2 0 0 0 0 11 11 | TO 1 1 7 3 2 2 0 0 1 3 0 1 21 533 39 1 7 7 | 8.8% 8.3% Blk 1 2 0 0 0 0 0 0 0 0 0 0 0.5% 5.0% | Stil 3 0 3 0 2 2 0 0 1 1 0 0 11 | Min 23 34 26 31 19 26 3 8 17 13 |
| ## 21 30 03 04 05 00 12 13 15 20 Office Tech Atte | 350% o 2 0.5% mmi 51 - 11-3, 1-0 Å mmi 51 - 11-3, 1-0 Å Player Ermese Hof Errykah Davenport Errykah Davenport Errykah Davenport Errykah Mortensen Taylor Mason Nevdis Petithornne Taylor Mason Nevdis Petithornne Taylor Mason Totals Team Totals | 2-4 5-6 ICC f f q q g g g | 50.% 83.3% Total FG-FGA 2-3 5-9 2-6 6-11 2-11 1-3 0-0 0-0 2-6 0-4 20-53 43.8% 20.0% 0.0% oith, Dan Oith, | 3-Ptr FG-FGA 0-0 0-0 0-0 0-2 1-7 0-1 0-0 0-0 1-5 0-4 2-19 3rd: 6-12 2-2 Dutlaw se. | 0.0% 50.0% 0-0 3-4 2-2 1-2 2-2 1-2 0-0 0-0 0-0 9-12 | Ret Off 2 3 1 1 0 1 3 0 0 0 0 0 0 1 1 0 1 0 1 0 1 | 1-5 1-2 2 2 0 3 0 0 0 2 3 27 | ds Tot 6 14 3 2 1 6 0 0 0 2 3 3 3 7 | PF 4 1 1 1 2 3 0 0 2 1 1 1 16 33.3% | TP 4 13 6 13 7 3 0 0 5 0 51 Game | A A O 2 4 4 0 0 0 2 0 0 0 3 0 0 11 1 1 9 1 | TO 1 1 7 7 3 2 2 0 1 3 0 0 1 21 21 553 3 9 1 1 | 8.8% 8.3% Blk 1 2 0 0 0 0 0 0 0 0 0 0 0 0 0 0 0 0 0 0 | Stl 3 0 3 0 2 2 0 0 1 1 1 R | Min 23 344 266 31 199 266 3 8 177 13 2000 |

| Mia | icial Basketball Box ami vs #2/2 Notre D /04/18 7:00 p.m. at | ame | | | | | | | cs | | | | | | |
|---|---|---|---|--|---|--|--|---|--|---|---|---|--|---|--|
| Mi | ami 76 • 11-4, 1-1 A | сс | | | | | | | | | | | | | |
| | | | Total | 3-Ptr | | | oun | | | | | | | | |
| 22 | Player | | | FG-FGA | | | Def ' | | | TP | | | Blk | | |
| 21 | Emese Hof | f | 6-14 | 0-0 | 2-4 | 1 | 5 | 6 | 2 | 14 | 2 | 5 | 2 | 3 | 33 |
| 30 | Erykah Davenport | f | 12-19 | 0-0 | 0-0 | 2 | 2 | 4 | 4 | 24 | 0 | 1 | 0 | 1 | 23 |
| 03 | Endia Banks | 9 | 4-8 | 0-2 | 0-0 | 1 | 5 | 6 | 3 | 13 | 6 | 6 | 0 | 2 | 31 |
| 04 | Shaneese Bailey | 9 | 4-9 2-7 | 0-0 1-3 | 5-6 2-2 | 3 | 1 | 8 | 1 | 7 | 2 | 2 | 0 | 0 | 35 20 |
| 05 | Mykea Gray Kevanna Harris | 9 | 1-2 | 0-1 | 0-0 | 0 | 5 | 5 | 1 | 2 | 0 | 2 | 0 | 0 | 19 |
| 13 | Taylor Mason | | 0-0 | 0-0 | 0-0 | 1 | 0 | 1 | 0 | 0 | 0 | 1 | 0 | 0 | 6 |
| 15 | Nevdia Petithomme | | 2-5 | 2-4 | 0-0 | 1 | 2 | 3 | 1 | 6 | 0 | 2 | 0 | 0 | 18 |
| 20 | Kelsev Marshall | | 1-4 | 0-1 | 0-0 | 0 | 3 | 3 | 1 | 2 | 2 | 0 | 0 | 2 | 15 |
| 20 | Team | | 1-4 | 0-1 | 0-0 | 2 | 3 | 5 | 1 | - 4 | | U | U | - 2 | 15 |
| _ | Totals | | 32-68 | 3-11 | 9-12 | 11 | | 42 | 18 | 76 | 16 | 21 | 2 | 8 | 200 |
| | TOLAIS | | 32-00 | 3-11 | 9-12 | 111 | 31 | 42 | 10 | 70 | 10 | 21 | - | 0 | 200 |
| ist | - FG %: 10-19 52.6% 2nd: 3FG %: 0-1 0.0% FT %: 2-3 66.7% | 6-13 1-3 1-1 | 46.2% 33.3% 100.0% | 3rd: 9-19 1-4 0-0 | 47.4% 25.0% 0.0% | 4th: | 7-17 1-3 6-8 | 33 | .2% 1.3% i.0% | Gam | 32- 3-1 9-1 | 11 2 | 47.1% 27.3% 75.0% | | Deadball bebounds |
| #2 | /2 Notre Dame 83 • | 14- | 1 3-0 / | cc | | | | | | | | | | | - 1 |
| | , 2 11001 C Dainie 05 - | | Total | 3-Ptr | | Dob | nun | de | | | | | | | |
| | Plaver | | | | | | | | | | | | | | |
| 22 | | | | EC ECA | LT LTA | | | | DE | Tol | | то | DII. | cul | Min |
| 22 | Josefen Chenned | , | | FG-FGA | | Off | Def ' | Tot | PF | TP | Α 1 | | Blk | | |
| 23 | Jessica Shepard | f | 4-10 | 0-0 | 4-5 | Off 1 | Def 5 | Tot 6 | 3 | 12 | 1 | 4 | 3 | 0 | 28 |
| 33 | Kathryn Westbeld | f | 4-10 5-10 | 0-0 0-2 | 4-5 0-0 | Off 1 | Def 5 2 | Tot 6 3 | 3 4 | 12 10 | 1 | 4 | 3 | 0 | 28 31 |
| 33 | Kathryn Westbeld Marina Mabrey | f g | 4-10 5-10 7-14 | 0-0 0-2 3-8 | 4-5 0-0 4-4 | Off 1 1 0 | Def 5 2 4 | Tot 6 3 4 | 3 4 2 | 12 10 21 | 1 3 7 | 4 1 4 | 3 0 0 | 0 2 1 | 28 31 40- |
| 33 03 05 | Kathryn Westbeld Marina Mabrey Jackie Young | f g | 4-10 5-10 7-14 5-10 | 0-0 0-2 3-8 0-1 | 4-5 0-0 4-4 1-2 | Off 1 1 0 2 | Def 5 2 4 5 | Tot 6 3 4 7 | 3 4 2 0 | 12 10 21 11 | 1 3 7 5 | 4 1 4 3 | 0 0 0 | 0 2 1 3 | 28 31 40- 38 |
| 33 03 05 24 | Kathryn Westbeld Marina Mabrey Jackie Young Arike Oqunbowale | f g | 4-10 5-10 7-14 5-10 4-17 | 0-0 0-2 3-8 0-1 0-1 | 4-5 0-0 4-4 1-2 12-13 | Off 1 1 0 2 2 | Def 5 2 4 5 4 | Tot 6 3 4 7 6 | 3 4 2 0 3 | 12 10 21 11 20 | 1 3 7 5 4 | 4 1 4 3 3 | 3 0 0 0 | 0 2 1 3 2 | 28 31 40- 38 37 |
| 33 03 05 24 02 | Kathryn Westbeld Marina Mabrey Jackie Young Arike Oqunbowale Kaitlin Cole | f g | 4-10 5-10 7-14 5-10 4-17 0-0 | 0-0 0-2 3-8 0-1 0-1 0-0 | 4-5 0-0 4-4 1-2 12-13 0-0 | Off 1 1 0 2 2 2 | Def 5 2 4 5 4 0 | Tot 6 3 4 7 6 0 | 3 4 2 0 3 0 | 12 10 21 11 20 0 | 1 3 7 5 4 0 | 4 1 4 3 3 0 | 3 0 0 0 0 | 0 2 1 3 2 | 28 31 40- 38 37 0+ |
| 33 03 05 24 02 21 | Kathryn Westbeld Marina Mabrey Jackie Young Arike Oqunbowale Kaitlin Cole Kristina Nelson | f g | 4-10 5-10 7-14 5-10 4-17 0-0 2-4 | 0-0 0-2 3-8 0-1 0-1 0-0 0-0 | 4-5 0-0 4-4 1-2 12-13 0-0 0-0 | Off 1 1 0 2 2 0 | Def 5 2 4 5 4 0 2 | Tot 6 3 4 7 6 0 | 3 4 2 0 3 0 | 12 10 21 11 20 0 4 | 1 3 7 5 4 0 2 | 4 1 4 3 3 0 1 | 3 0 0 0 0 0 | 0 2 1 3 2 0 | 28 31 40- 38 37 0+ 12 |
| 33 03 05 24 02 | Kathryn Westbeld Marina Mabrey Jackie Young Arike Oqunbowale Kaitlin Cole | f g | 4-10 5-10 7-14 5-10 4-17 0-0 | 0-0 0-2 3-8 0-1 0-1 0-0 | 4-5 0-0 4-4 1-2 12-13 0-0 | Off 1 1 0 2 2 2 | Def 5 2 4 5 4 0 | Tot 6 3 4 7 6 0 | 3 4 2 0 3 0 | 12 10 21 11 20 0 | 1 3 7 5 4 0 | 4 1 4 3 3 0 | 3 0 0 0 0 | 0 2 1 3 2 | 28 31 40- 38 37 0+ |
| 33 03 05 24 02 21 | Kathryn Westbeld Marina Mabrey Jackie Young Arike Oqunbowale Kaitlin Cole Kristina Nelson Danielle Patterson | f g | 4-10 5-10 7-14 5-10 4-17 0-0 2-4 | 0-0 0-2 3-8 0-1 0-1 0-0 0-0 | 4-5 0-0 4-4 1-2 12-13 0-0 0-0 | Off 1 1 0 2 2 0 1 3 | Def 5 2 4 5 4 0 2 2 2 2 | Tot 6 3 4 7 6 0 3 5 | 3 4 2 0 3 0 0 | 12 10 21 11 20 0 4 | 1 3 7 5 4 0 2 | 4 1 4 3 3 0 1 | 3 0 0 0 0 0 | 0 2 1 3 2 0 | 28 31 40- 38 37 0+ 12 14 |
| 33 03 05 24 02 21 32 | Kathryn Westbeld Marina Mabrey Jackie Young Arike Oqunbowale Kaitlin Cole Kristina Nelson Danielle Patterson Team Totals | f g | 4-10 5-10 7-14 5-10 4-17 0-0 2-4 2-4 | 0-0 0-2 3-8 0-1 0-1 0-0 0-0 | 4-5 0-0 4-4 1-2 12-13 0-0 0-0 1-2 | Off 1 1 0 2 2 0 1 3 2 12 | Def 5 2 4 5 4 0 2 2 2 2 | Tot 6 3 4 7 6 0 3 5 4 38 | 3 4 2 0 3 0 0 | 12 10 21 11 20 0 4 5 | 1 3 7 5 4 0 2 | 4 1 4 3 3 0 1 0 | 3 0 0 0 0 0 | 0 2 1 3 2 0 1 0 | 28 31 40- 38 37 0+ 12 14 |
| 33 03 05 24 02 21 32 1st | Kathryn Westbeld Marina Mabrey Jackie Young Arike Oqunbowale Kaitlin Cole Kristina Nelson Danielle Patterson Team Totals 22.0% 24.5 | 9-22 1-1 3-5 | 4-10 5-10 7-14 5-10 4-17 0-0 2-4 2-4 29-69 40.9% 60.0% s, Fatou C | 0-0 0-2 3-8 0-1 0-1 0-0 0-0 0-0 3-12 3rd: 6-17 2-2 issoko-Sb | 4-5 0-0 4-4 1-2 12-13 0-0 0-0 1-2 22-26 35.3% 14.3% 100.0% | Off 1 1 0 2 2 0 1 3 2 12 | Def 5 2 4 5 4 0 2 2 2 2 6 9-15 0-0 | Tot 6 3 4 7 6 0 3 5 4 38 | 3 4 2 0 3 0 0 0 | 12 10 21 11 20 0 4 5 | 1 3 7 5 4 0 2 0 | 4 1 4 3 3 0 1 0 | 3 0 0 0 0 0 0 0 0 3 | 0 2 1 3 2 0 1 0 | 28 31 40- 38 37 0+ 12 14 200 Deadball |
| 33 03 05 24 02 21 32 1st Office Atte | Kathryn Westbeld Marina Mabrey Jackie Young Arike Oqunbowale Kaitlin Cole Kristina Nelson Danielle Patterson Team Totals Totals 144 250% FT % 7-8 250% FT % 7-8 250% | 9-22 1-1 3-5 Morri 2/2 No | 4-10 5-10 7-14 5-10 4-17 0-0 2-4 2-4 29-69 40.9% 100.0% 60.0% ss, Fatou C | 0-0 0-2 3-8 0-1 0-1 0-0 0-0 0-0 3-12 3rd: 6-17 2-2 2: issoko-St-None. | 4-5 0-0 4-4 1-2 12-13 0-0 0-0 1-2 22-26 35.3% 14.3% 100.0% ephens | Off 1 1 0 2 2 0 1 3 2 12 | Def 5 2 4 5 4 0 2 2 2 2 2 6 9-15 0-0 10-11 | Tot 6 3 4 7 6 0 3 5 4 38 38 | 3 4 2 0 3 0 0 0 0 0 12 | 12 10 21 11 20 0 4 5 | 1 3 7 5 4 0 2 0 2 2 0 | 4 1 4 3 3 0 1 0 16 | 3 0 0 0 0 0 0 0 0 0 3 42.0% | 0 2 1 3 2 0 1 0 | 28 31 40- 38 37 0+ 12 14 200 Deadball sebounds |
| 33 03 05 24 02 21 32 1st Office Atte | Kathryn Westbeld Marina Mabrey Jackie Young Arike Oqunbowale Kaitlin Cole Kristina Nelson Danielle Patterson Team Totals 15-15 33.3% 2nd | 9-22 1-1 3-5 Morri 2/2 No | 4-10 5-10 7-14 5-10 4-17 0-0 2-4 2-4 29-69 40.9% 100.0% 60.0% 50.0% 50.0% 50.0% 100.0% | 0-0 0-2 3-8 0-1 0-1 0-0 0-0 0-0 3-12 3rd: 6-17 1-7 2-2 issoko-St -None. | 4-5 0-0 4-4 1-2 12-13 0-0 0-0 1-2 22-26 35.3% 14.3% 100.0% ephens | Off 1 1 0 2 2 0 1 3 2 12 | Def 5 2 4 5 4 0 2 2 2 26 9-15 0-0 10-11 | Tot 6 3 4 7 6 0 3 5 4 38 38 | 3 4 2 0 3 0 0 0 0 0 12 12 10% | 12 10 21 11 20 0 4 5 | 1 3 7 5 4 0 2 0 2 2 0 | 4 1 4 3 3 0 1 0 16 69 12 226 | 3 0 0 0 0 0 0 0 0 0 0 3 42.0% | 0 2 1 3 2 0 1 0 9 | 28 31 40- 38 37 0+ 12 14 200 Deadball lebounds |
| 33 03 05 24 02 21 32 05 1st Office Atte | Kathryn Westbeld Marina Mabrey Jackie Young Arike Oqunbowale Kaitlin Cole Kristina Nelson Danielle Patterson Team Totals 15-15 33.3% 2nd | 9-22 1-1 3-5 Morri 2/2 No | 4-10 5-10 7-14 5-10 4-17 0-0 2-4 2-4 29-69 40.9% 100.0% 60.0% ss, Fatou C | 0-0 0-2 3-8 0-1 0-1 0-0 0-0 0-0 3-12 3rd: 6-17 1-7 2-2 issoko-St -None. | 4-5 0-0 4-4 1-2 12-13 0-0 0-0 1-2 22-26 35.3% 14.3% 100.0% ephens | Off 1 1 0 2 2 0 1 3 2 12 | Def 5 2 4 5 4 0 2 2 2 2 2 6 9-15 0-0 10-11 | Tot 6 3 4 7 6 0 3 5 4 38 38 | 3 4 2 0 3 0 0 0 0 0 12 | 12 10 21 11 20 0 4 5 | 1 3 7 5 4 0 2 0 2 2 0 | 4 1 4 3 3 0 1 0 16 | 3 0 0 0 0 0 0 0 0 0 0 3 42.0% 25.0% 84.6% | 0 2 1 3 2 0 1 0 | 28 31 40- 38 37 0+ 12 14 200 Deadball sebounds |
| 33 03 05 24 02 21 32 Offici Atte | Kathryn Westbeld Marina Mabrey Jackie Young Arike Oqunbowale Kaitlin Cole Kristina Nelson Danielle Patterson Team Totals Totals 23.9% 24.5 2.5 2.5 2.5 2.5 2.5 2.5 2.5 2.5 2.5 2 | 9-22 1-1 3-5 Morri 22 18 | 4-10 5-10 7-14 5-10 4-17 0-0 2-4 2-4 29-69 40.9% 100.0% 60.0% 50.0% s, Fatou C tre Dame 2nd 3rd 14 19 22 15 | 0-0 0-2 3-8 0-1 0-1 0-0 0-0 0-0 3-12 3rd: 6-17 2-2 issoko-St-None. | 4-5 0-0 4-4 1-2 12-13 0-0 0-0 1-2 22-26 35.3% 14.3% 100.0% ephens | Off 1 1 0 2 2 0 1 3 2 12 | Def 5 2 4 5 4 0 2 2 2 2 6 9-15 10-11 | Tot 6 3 4 7 6 0 3 5 4 38 38 | 3 4 2 0 3 0 0 0 0 0 12 1.0% 1.9% | 12 10 21 11 20 0 4 5 | 1 3 7 5 4 0 2 0 22 0 22 3:1 22: | 4 1 4 3 3 0 1 0 16 16 10 12 226 8 time | 3 0 0 0 0 0 0 0 0 0 0 0 0 0 0 0 0 0 0 0 | 0 2 1 3 2 0 1 0 9 | 28 31 40- 38 37 0+ 12 14 200 Deadball ebounds 1 |

| Official Basketball Box S Nake Forest vs Miami | cor | e Gai | me Tot | als Fi | nal | Stat | isti | cs | | | | | | |
|--|---------------------|------------------|--------------|-----------------|------|-------------------|------|-------------------|---------|---------------------|-------------|----------------------|-----|------------------------|
| 01/07/18 12:02 p.m. at | Wa | tsco Ce | nter | Coral G | able | s, F | la. | | | | | | | |
| Wake Forest 61 • 10-6, | 2-1 | ACC | | | | | | | | | | | | |
| | | Total | 3-Ptr | | Ret | bound | is | | | | | | | |
| | | FG-FGA | FG-FGA | FT-FTA | Off | Def ' | Tot | PF | TP | Α | TO | Blk | Stl | Min |
| 2 Amber Campbell | * | 8-17 | 0-2 | 6-6 | 7 | 1 | 8 | 2 | 22 | 3 | 2 | 1 | 7 | 38 |
| 4 Alex Sharp | * | 3-9 | 1-2 | 2-2 | 3 | 3 | 6 | 2 | 9 | 3 | 5 | 1 | 1 | 32 |
| 5 Ariel Stephenson | * | 2-8 | 0-3 | 0-0 | 1 | 1 | 2 | 4 | 4 | 3 | 2 | 0 | 1 | 23 |
| 1 Elisa Penna | * | 5-16 | 1-8 | 1-2 | 1 | 6 | 7 | 1 | 12 | 3 | 1 | 0 | 3 | 38 |
| 4 Ona Udoh | * | 0-1 | 0-0 | 0-0 | 1 | 1 | 2 | 1 | 0 | 0 | 0 | 0 | 0 | 5 |
| 5 Gina Conti | | 0-2 | 0-1 | 0-0 | 0 | 1 | 1 | 0 | 0 | 1 | 0 | 0 | 1 | 11 |
| 11 Ivana Raca | | 0-0 | 0-0 | 0-0 | 0 | 1 | 1 | 0 | 0 | 0 | 1 | 0 | 0 | 4 |
| 15 Kortni Simmons | | 2-4 | 0-1 | 0-0 | 1 | 0 | 1 | 2 | 4 | 0 | 0 | 0 | 0 | 12 |
| 1 Raegyn Branch | | 2-6 | 1-2 | 0-2 | 2 | 3 | 5 | 0 | 5 | 1 | 0 | 0 | 0 | 24 |
| 12 Tyra Whitehead | | 2-5 | 0-0 | 1-2 | 1 | 1 | 2 | 2 | 5 | 0 | 1 | 2 | 1 | 13 |
| Team | | | | | 5 | 1 | 6 | | | | | | _ | |
| Totals | | 24-68 | 3-19 | 10-14 | 22 | 19 | 41 | 14 | 61 | 14 | 12 | 4 | 14 | 200 |
| FT %: 0-0 0.0% Miami 50 • 11-5, 1-2 AC | 2-4 CC | 50.0% Total | 2-4 3-Ptr | 50.0% | Bol | 6-6 bound | 100 | .0% | | 10- | 14 7 | 1.4% | | ebound 1 |
| Player | | | | FT-FTA | | | | PF | TP | | то | DII. | اب | Min |
| 3 Endia Banks | - | 4-9 | 0-2 | 0-0 | 1 | 3 | 4 | 3 | - 8 | 1 | 5 | 0 | 0 | 27 |
| 3 Shaneese Bailey | * | 5-6 | 0-2 | 0-0 | 1 | 3 | 4 | 1 | 10 | Ô | 2 | 0 | 0 | 27 |
| s Mykea Gray | | 1-4 | 0-1 | 0-0 | î | 2 | 3 | Ô | 2 | 0 | 4 | 0 | 0 | 15 |
| Emese Hof | * | 7-9 | 0-0 | 0-2 | 0 | 5 | 5 | 2 | 14 | 0 | 3 | 4 | 1 | 28 |
| Erykah Davenport | | 2-5 | 0-0 | 2-2 | 2 | 3 | 5 | 3 | 6 | 0 | 2 | 0 | ô | 22 |
| o Kevanna Harris | | 2-5 | 1-1 | 0-0 | 1 | 2 | 3 | 3 | 5 | 2 | 4 | 1 | 1 | 25 |
| 2 Sarah Mortensen | | 0-1 | 0-1 | 0-0 | 0 | 1 | 1 | 2 | 0 | 0 | 0 | 0 | 0 | 3 |
| 3 Taylor Mason | | 0-0 | 0-0 | 0-0 | 0 | 0 | 0 | 0 | 0 | 1 | 0 | 0 | 0 | 7 |
| s Nevdia Petithomme | | 0-3 | 0-2 | 0-0 | 0 | 1 | 1 | 1 | 0 | 3 | 1 | 0 | 2 | 18 |
| No Kelsey Marshall | | 1-6 | 1-4 | 2-2 | 0 | 3 | 3 | 2 | 5 | 2 | 3 | 0 | 1 | 26 |
| 51 Serena-Lynn Geldof | | 0-0 | 0-0 | 0-0 | 0 | 0 | 0 | 0 | 0 | 0 | 0 | 0 | 0 | 2 |
| Team | | | | | 2 | 2 | 4 | | | | | | | |
| Totals | | 22-48 | 2-11 | 4-6 | 8 | 25 | 33 | 17 | 50 | 9 | 24 | 5 | 5 | 200 |
| 1st - FG %: 6-14 42.9% 2nd: 3FG %: 0-1 0.0% FT %: 0-0 0.0% Officials: Denise Brooks, Pulani S echnical fouls: Wake Forest-Nor ttendance: 1138 | 0-4 2-4 purle | | | 33.3% 100.0% | 4th: | 4-8 1-3 0-0 | 33 | .0% .3% .0% | Gam | 8: 22- 2-: 4- | 11 1 | 5.8% 8.2% 6.7% | | leadbal ebound 1 |
| | | | | Total | | | | In | 0 | rr | 2nd | Fa | ct | |
| | 1st | 2nd 3rd | 4th | | | | | | | | | | | |
| | 1st 6 | 2nd 3rd 22 13 | | 61 | | Point | 5 | Paint 34 | T/ 2 | | hance 13 | | ak | Bench 14 |

| | _ | | | | _ | _ | | | | | | | | |
|--|-------------------------------|---|--|--|------------------------|--|------------------------|---|------------------------------|--|---|--|------------------------------|---|
| Official Basketball Box 5 Miami vs #13/12 Florid | | | me Tota | als Fi | nal | Stat | isti | cs | | | | | | |
| 01/11/18 7:00 p.m. at | The | Tucker | Center | - Talla | has | see, | FL | | | | | | | |
| Miami 67 • 11-6, 1-3 A | СС | | | | | | | | | | | | | |
| | | Total | 3-Ptr | | Rel | oound | is | | | | | | | |
| ## Player | | FG-FGA | FG-FGA | FT-FTA | Off | Def ' | Tot | PF | TP | Α | TO | Blk | Stl | Min |
| 30 Erykah Davenport | f | 1-7 | 0-0 | 0-2 | 1 | 2 | 3 | 2 | 2 | 1 | 4 | 0 | 1 | 23 |
| 21 Emese Hof | с | 0-3 | 0-0 | 2-2 | 0 | 1 | 1 | 3 | 2 | 0 | 2 | 0 | 0 | 10 |
| 03 Endia Banks | 9 | 6-10 | 1-2 | 1-1 | 2 | 4 | 6 | 4 | 14 | 1 | 3 | 0 | 1 | 27 |
| 04 Shaneese Bailey | 9 | 3-6 2-7 | 0-0 | 4-4 | 1 0 | 2 | 3 | 2 | 10 | 0 | 4 | 0 | 1 | 29 |
| os Mykea Gray | 9 | 2-7 | 1-4 | 1-2 | 2 | 0 | | | 5 | 2 | 3 | 0 | 2 | 23 |
| 00 Keyanna Harris 12 Sarah Mortensen | | 2-8 | 1-3 | 2-2 | 1 | 2 | 2 | 3 | 7 | 1 | 1 | 0 | 2 | 17 |
| 13 Taylor Mason | | 1-5 | 0-2 | 0-2 | 1 | 0 | 1 | 1 | 2 | 1 | 0 | 0 | 0 | 18 |
| 15 Nevdia Petithomme | | 1-3 | 1-1 | 0-2 | 0 | 0 | 0 | 1 | 3 | 0 | 1 | 0 | 1 | 10 |
| 20 Kelsey Marshall | | 3-6 | 2-4 | 3-4 | 0 | 1 | 1 | 2 | 11 | 0 | 1 | 0 | 1 | 14 |
| 51 Serena-Lynn Geldof | | 0-2 | 0-0 | 0-0 | 1 | 2 | 3 | 1 | 0 | 0 | 0 | 1 | 0 | 8 |
| Team | | | | | 3 | 1 | 4 | - | - 1 | - | - | - | Ť | _ |
| Totals | | 21-60 | 6-18 | 19-26 | 12 | 16 | 28 | 23 | 67 | 7 | 20 | 1 | 9 | 200 |
| 1st - FG %: 4-14 28.6% 2nd: 3FG %: 1-3 33.3% FT %: 6-8 75.0% #13/12 Florida State 1 | 6-13 1-4 3-3 | 46.2% 25.0% 100.0% | 3rd: 4-15 1-3 3-6 3-1 ACC | 33.3% 50.0% | 4th: | 7-18 3-8 7-9 | 37 | 7.5% 7.8% | Game | 6-1 19- | 60 3 8 3 26 7 | 5.0% 3.3% 3.1% | | ebound: 5,2 |
| , | | Total | 3-Ptr | | Rel | oound | İs | | | | | | | |
| ## Player | | FG-FGA | FG-FGA | FT-FTA | Off | Def ' | Tot | PF | TP | Α | то | Blk | StI | Min |
| 20 Shakavla Thomas | f | 6-9 | 0-0 | 0-0 | 5 | 3 | 8 | 3 | 12 | 1 | 1 | 0 | 0 | 17 |
| 25 Ama Degbeon | f | 2-2 | 0-0 | 0-1 | 2 | 1 | 3 | 2 | 4 | 2 | 3 | 0 | 2 | 23 |
| 50 Chatrice White | c | 6-9 | 1-3 | 1-3 | 2 | 6 | 8 | 3 | 14 | 1 | 0 | 1 | 2 | 24 |
| 04 AJ Alix | 9 | 3-12 | 2-8 | 2-2 | 0 | 2 | 2 | 1 | 10 | 6 | 3 | 0 | 1 | 27 |
| 32 Imani Wright | 9 | 6-11 | 4-6 | 1-2 | 0 | 1 | 1 | 4 | 17 | 3 | 2 | 0 | 1 | 24 |
| 11 Iho Lopez | | 0-2 | 0-0 | 1-2 | | | 3 | 1 | | | | | | |
| | | | | | 2 | 1 | | | 1 | 0 | 2 | 1 | 1 | 14 |
| 12 Nicki Ekhomu | | 5-8 | 1-2 | 6-8 | 2 | 5 | 7 | 3 | 17 | 5 | 1 | 0 | 3 | 31 |
| 13 Nausia Woolfolk | | 9-13 | 2-4 | 6-8 3-4 | 2 | 5 | 7 | 3 | 17 23 | 5 | 1 | 0 | 3 | 31 27 |
| 13 Nausia Woolfolk 31 Savannah Wilkinson | | | | 6-8 | 1 1 | 5 4 2 | 7 5 3 | 3 | 17 | 5 | 1 | 0 | 3 | 31 |
| 13 Nausia Woolfolk | | 9-13 | 2-4 2-3 | 6-8 3-4 1-2 | 2 1 1 | 5 4 2 4 | 7 5 3 5 | 3 2 2 | 17 23 7 | 5 2 0 | 1 4 1 | 0 | 3 1 0 | 31 27 13 |
| 13 Nausia Woolfolk 31 Savannah Wilkinson Team Totals 181 - FG %: 12-18 66-7% 2nd: | 10-19 | 9-13 2-4 39-70 | 2-4 2-3 12-26 | 6-8 3-4 1-2 15-24 | 2 1 1 1 16 | 5 4 2 4 29 | 7 5 3 5 45 | 2 2 21 | 17 23 7 | 20 | 1 4 1 17 | 0 | 3 1 0 | 31 27 13 |
| 13 Nausia Woolfolk 31 Savannah Wilkinson Team Totals | 10-19 2-5 6-8 | 9-13 2-4 39-70 | 2-4 2-3 12-26 | 6-8 3-4 1-2 15-24 | 2 1 1 1 16 | 5 4 2 4 29 | 7 5 3 5 45 | 3 2 2 2 | 17 23 7 | 5 2 0 | 1 4 1 17 | 0 0 0 | 3 1 0 | 31 27 13 200 |
| 13 Nausia Woolfolk 31 Savannah Wilkinson Team Totals 1st - FG %: 12-18 66.7% 2nd: 366 %: 3-6 50.0% FT %: 2-3 66.7% Officials: Eric Brewton, Thomas | 2-5 6-8 Danal | 9-13 2-4 39-70 52.6% 40.0% 75.0% ner, Marc | 2-4 2-3 12-26 3rd: 10-21 5-10 3-4 Merritt | 6-8 3-4 1-2 15-24 50.0% 50.0% 75.0% | 2 1 1 1 16 | 5 4 2 4 29 | 7 5 3 5 45 | 3 2 2 2 21 | 17 23 7 | 20 | 1 4 1 17 | 0 0 0 2 5.7% | 3 1 0 | 31 27 13 200 Deadball |
| 13 Nausia Woolfolk 31 Savannah Wilkinson Team Totals 1st. FG %: 12-18 66.7% 2nd: 5FG %: 3-6 50.0% FF %: 2-3 66.7% Technical fouls: Miami-Keyanna Technical fouls: Miami-Keyanna | 2-5 6-8 Danal | 9-13 2-4 39-70 52.6% 40.0% 75.0% ner, Marc | 2-4 2-3 12-26 3rd: 10-21 5-10 3-4 Merritt | 6-8 3-4 1-2 15-24 50.0% 50.0% 75.0% | 2 1 1 1 16 | 5 4 2 4 29 | 7 5 3 5 45 | 3 2 2 2 21 | 17 23 7 | 20 | 1 4 1 17 | 0 0 0 2 5.7% | 3 1 0 | 31 27 13 200 Deadball |
| 13 Nausia Woolfolk 31 Savannah Wilkinson Team Totals 1st - FG %: 12-18 66.7% 2nd: 366 %: 3-6 50.0% FT %: 2-3 66.7% Officials: Eric Brewton, Thomas | 2-5 6-8 Danal | 9-13 2-4 39-70 52.6% 40.0% 75.0% ner, Marc | 2-4 2-3 12-26 3rd: 10-21 5-10 3-4 Merritt Florida S | 6-8 3-4 1-2 15-24 50.0% 50.0% 75.0% | 2 1 1 1 16 | 5 4 2 4 29 7-13 2-5 4-9 | 7 5 3 5 45 | 3 2 2 21 3.8% 1.0% 1.4% | 17 23 7 105 Game | 5 2 0 20 20 20 12: 15: | 1 4 1 17 70 5 26 4 24 6 | 0 0 0 2 5.7% 6.2% 2.5% | 3 1 0 | 31 27 13 200 Deadball ebounds 6 |
| 13 Nausia Woolfolk 31 Savannah Wilkinson Team Totals 146 - FG %: 12-18 - 66-7% 2nd: 7F %: 2-3 - 66.7% FT %: 2-3 - 66.7% Officials: Eric Brewton, Thomas Technical foolis: Maini-Keyanna Attendance: 3281 | 2-5 6-8 Danal Harris | 9-13 2-4 39-70 52.6% 40.0% 75.0% ner, Marc s. #13/12 | 2-4 2-3 12-26 3rd: 10-21 5-10 3-4 Merritt Florida S | 6-8 3-4 1-2 15-24 50.0% 75.0% tate-AJ Al | 2 1 1 1 16 | 5 4 2 4 29 | 7 5 3 5 45 | 2 2 21 8.8% | 17 23 7 105 Game | 5 2 0 20 20 | 1 4 1 17 20 5 26 4 24 6 | 0 0 0 2 5.7% 6.2% 2.5% | 3 1 0 11 11 R | 31 27 13 200 Deadball ebounds |

| Official Basketball Box Miami vs Clemson | Scor | e Ga | ne Tota | als Fi | nal : | Stat | isti | cs | | | | | | |
|--|-------------------------|----------------------|------------------|-------------------------|-------|--------------------|------|-------|---------------|-------|---------------------|----------------|-----|---------------------|
| 01/14/18 2:00 p.m. at | Clen | nson, S | .C. (Lit | tlejohn | Coli | seu | m) | | | | | | | |
| Miami 72 • 12-6, 2-3 | cc | | | | | | | | | | | | | |
| | | Total | 3-Ptr | | Reb | oun | ds . | | | | | | | |
| * Player | | FG-FGA | FG-FGA | FT-FTA | Off | Def | Tot | PF | TP | Α | то | Blk | StI | Min |
| 1 Emese Hof | f | 2-7 | 0-0 | 0-0 | 3 | 8 | 11 | 3 | 4 | 2 | 6 | 1 | 1 | 31 |
| 80 Erykah Davenport | c | 3-6 | 0-0 | 4-6 | 5 | 6 | 11 | 4 | 10 | 2 | 0 | 1 | 4 | 27 |
| 3 Endia Banks | g | 3-8 | 0-1 | 2-2 | 1 | 3 | 4 | 3 | 8 | 0 | 2 | 0 | 0 | 20 |
| 4 Shaneese Bailey | g | 1-3 | 0-0 | 3-4 | 2 | 0 | 2 | 2 | 5 | 1 | 3 | 0 | 0 | 14 |
| 5 Mykea Gray | 9 | 5-11 | 2-4 | 2-2 | 0 | 0 | 0 | 4 | 14 | 0 | 4 | 0 | 1 | 23 |
| o Keyanna Harris | | 2-4 | 0-1 | 0-0 | 0 | 1 | 1 | 4 | 4 | 1 | 1 | 0 | 1 | 23 |
| 2 Sarah Mortensen | | 2-4 | 0-1 | 0-0 | 0 | 3 | 3 | 2 | 4 | 0 | 0 | 0 | 1 | 12 |
| 13 Taylor Mason | | 2-5 | 0-0 | 0-0 | 0 | 0 | 0 | 2 | 4 | 0 | 1 | 0 | 0 | 18 |
| s Neydja Petithomme | | 0-0 | 0-0 | 0-0 | 0 | 0 | 0 | 0 | 0 | 0 | 0 | 0 | 0 | 5 |
| No Kelsey Marshall | | 5-7 | 4-5 | 5-6 | 0 | 3 | 3 | 2 | 19 | 4 | 1 | 0 | 1 | 25 |
| 51 Serena-Lynn Geldof | | 0-1 | 0-0 | 0-0 | 0 | 0 | 0 | 0 | 0 | 0 | 0 | 0 | 0 | 2 |
| Team | | | | | 1 | 1 | 2 | | | | | | | |
| Totals | | 25-56 | 6-12 | 16-20 | 12 | 25 | 37 | 26 | 72 | 10 | 18 | 2 | 9 | 200 |
| 1st - FG %: 9-15 60.0% 2nd | : 6-14 | 42.9% | 3rd: 5-13 | 38.5% | dele | 5.14 | 26 | 7% | Game | . 26. | | 14 6% | | Deadball |
| 3FG %: 1-1 100.0% | 1-4 | 25.0% | 2-4 | 50.0% | | 2-3 | 66 | .7% | Commission | 6-1 | 2 5 | 60.0% | | ebounds |
| FT %: 4-6 66.7% | 1-2 | 50.0% | 7-8 | 87.5% | | 4-4 | 100 | .0% | | 16- | 20 8 | 90.0% | | 4 |
| Clemson 60 • 10-8, 0- | 5 AC | С | | | | | | | | | | | | |
| | | Total | 3-Ptr | | Reb | oun | ds | | | | | | | |
| # Player | | FG-FGA | FG-FGA | FT-FTA | Off | Def | Tot | PF | TP | Α | TO | Blk | Stl | Min |
| 4 Ivv Atkism | f | 2-5 | 0-0 | 1-4 | 0 | 2 | 2 | 1 | 5 | 1 | 1 | 0 | 1 | 19 |
| 4 Kobi Thornton | f | 7-9 | 0-0 | 4-6 | 3 | 6 | 9 | 1 | 18 | 1 | 5 | 3 | 2 | 35 |
| 5 Danielle Edwards | q | 4-13 | 2-6 | 2-2 | 1 | 0 | 1 | 4 | 12 | 4 | 2 | 1 | 4 | 34 |
| o Fran. Tagliapietra | g | 1-2 | 0-0 | 0-0 | 1 | 4 | 5 | 2 | 2 | 1 | 2 | 1 | 0 | 22 |
| 3 Alexis Carter | 9 | 1-4 | 0-1 | 0-0 | 0 | 1 | 1 | 3 | 2 | 2 | 4 | 0 | 2 | 27 |
| 1 Destiny Thomas | | 1-2 | 1-1 | 0-0 | 0 | 1 | 1 | 1 | 3 | 0 | 1 | 0 | 1 | 19 |
| 2 Jenise Strover | | 0-0 | 0-0 | 0-0 | 0 | 0 | 0 | 0 | 0 | 0 | 0 | 0 | 0 | 5 |
| 15 Jaia Alexander | | 6-14 | 0-0 | 6-8 | 1 | 4 | 5 | 4 | 18 | 1 | 4 | 0 | 1 | 31 |
| o Sirah Diarra | | 0-1 | 0-0 | 0-2 | 0 | 0 | 0 | 1 | 0 | 0 | 1 | 0 | 0 | 2 |
| 22 Keniece Purvis | | 0-0 | 0-0 | 0-0 | 0 | 0 | 0 | 1 | 0 | 0 | 0 | 0 | 0 | 0+ |
| ss Tylar Bennett | | 0-0 | 0-0 | 0-2 | 2 | 0 | 2 | 2 | 0 | 0 | 0 | 0 | 0 | 6 |
| Team | | | | | 1 | 1 | 2 | | \rightarrow | | | | _ | |
| Totals | | 22-50 | 3-8 | 13-24 | 9 | 19 | 28 | 20 | 60 | 10 | 20 | 5 | 11 | 200 |
| | : 8-15 | 53.3% | 3rd: 6-12 1-3 | 50.0% 33.3% 60.0% | 4th: | 5-12 0-1 4-8 | 0 | .7% | Game | 3- | 50 4 8 3 24 5 | 14.0% 17.5% | | Deadball ebounds |
| 3FG %: 0-1 0.0% | 2-3 | | | | | +-0 | 50 | -0.00 | | 23- | 4- 3 | r.2% | | 5 |
| 3FG %: 0-1 0.0% FT %: 6-10 60.0% | 0-1 | 0.0% | 3-5 | 00.010 | | | | | | | | | | |
| 3FG %: 0-1 0.0% FT %: 6-10 60.0% Officials: Joseph Vaszily, Tiara Technical fouls: Miami-None. C | 0-1 Cruse, | 0.0% Talisa Gn | | 00.010 | | | | | | | | | | |
| 3FG %: 0-1 0.0% FT %: 6-10 60.0% Officials: Joseph Vaszily, Tiara Technical fouls: Miami-None. C | 0-1 Cruse, | 0.0% Talisa Gn | | 00.010 | | | | | | | | | | |
| 3FG %: 0-1 0.0% FT %: 6-10 60.0% Officials: Joseph Vaszily, Tiara fechnical fouls: Miami-None. C kttendance: 830 | 0-1 Cruse, Jemson | Talisa Gn 1-None. | een | Total | | | | In | or | | 2nd | Fa | | |
| 3fG %: 0-1 0.0% FT %: 6-10 60.0% Officials: Joseph Vaszily, Tiara fechnical fouls: Miami-None. C kttendance: 830 Score by periods | 0-1 Cruse, Jemson | Talisa Gr n-None. | een | Total 72 | | Point | s | Paint | T/0 | | hance | e Bro | ak | Bench |
| 3FG %: 0-1 0.0% | 0-1 Cruse, Jemson | Talisa Gn 1-None. | een | Total | | Point UM | s | | | | | | ak | Bench 31 |

| | | | | | _ | _ | _ | _ | | | | | | |
|--|-----|------------------------|-------------------------|------------------------|------|--------------------|------|----------------------|------|---------------------|---------|----------------------|-----|-------------|
| Official Basketball Box Sc Svracuse vs Miami | ore | e Gar | me Tota | als Fi | nal | Stat | isti | cs | | | | | | |
| 01/18/18 7:03 p.m. at Wa | ats | sco Cen | ter C | oral Ga | bles | , Fla | a. | | | | | | | |
| Svracuse 67 • 14-5, 2-4 | | _ | | | | | | | | | | | | |
| Syracuse 67 • 14-5, 2-4 F | 4CI | Total | 3-Ptr | | Dol | noun | de | | | | | | | |
| ## Plaver | 1 | | | FT-FTA | | Def | | PF | TP | Δ | TΩ | Blk | SH | Min |
| 32 Miranda Drummond | f | 6-12 | 2-6 | 3-3 | 5 | 4 | 9 | 4 | 17 | 0 | 2 | 0 | 0 | 28 |
| 45 Digna Strautmane | f | 1-11 | 0-7 | 1-2 | 1 | 2 | 3 | 3 | 3 | 1 | 0 | 1 | 0 | 33 |
| 22 Amaya Finklea-Guity | c | 5-6 | 0-0 | 1-3 | 1 | 2 | 3 | 1 | 11 | 0 | 1 | 3 | 0 | 28 |
| 04 Tiana Mangakahia | 9 | 5-12 | 2-7 | 5-6 | 1 | 8 | 9 | 3 | 17 | 14 | 10 | 0 | 1 | 37 |
| 11 Gabrielle Cooper | 9 | 4-11 | 3-8 | 0-0 | 1 | 3 | 4 | 4 | 11 | 0 | 4 | 0 | 2 | 27 |
| 01 Raven Fox | 4 | 2-4 | 1-2 | 0-0 | 1 | 1 | 2 | 1 | 5 | 1 | 0 | 0 | 3 | 13 |
| 02 Chelayne Bailey | _ | 1-1 | 1-1 | 0-0 | 0 | 1 | 1 | 2 | 3 | 0 | 3 | 0 | 0 | 19 |
| 23 Isis Young 44 Jasmine Nwaiei | - | 0-4 | 0-3 | 0-0 | 0 | 3 | 3 | 0 | 0 | 0 | 1 | 0 | 0 | 12 |
| Team | - | 0-1 | 0-1 | 0-0 | 3 | 1 | 4 | U | U | U | 1 | U | U | 12 |
| Totals | - | 24-62 | 9-35 | 10-14 | 13 | 26 | 39 | 19 | 67 | 17 | 21 | 4 | 6 | 200 |
| | | | | | | | | | | | | | | |
| 1st - FG %: 9-20 45.0% 2nd: 3- 3FG %: 4-11 36.4% 1-: | 18 | 16.7% | 3rd: 8-15 4-10 | 53.3% | 4th: | 4-9 0-2 | | 1.4% | Game | a: 24- | 62 3 | 8.7% 5.7% | | eadba |
| FT %: 0-1 0.0% 2- | | 66.7% | 0-0 | 0.0% | | 8-10 | | 0.0% | | 10 | | 1.4% | | 1 |
| Miami 72 • 13-6, 3-3 ACC | | Total | 3-Ptr | | Dol | noun | de | | | | | | | |
| ## Plaver | - 1 | | | FT-FTA | | Def | | PF | TP | Δ | TO | Blk | сы | Min |
| 21 Emese Hof | f | 3-7 | 0-0 | 0-0 | 2 | 2 | 4 | 5 | 6 | 3 | 0 | 1 | 1 | 24 |
| 30 Erykah Davenport | f | 10-14 | 0-0 | 1-3 | 5 | 8 | 13 | 4 | 21 | 2 | 4 | 0 | 1 | 30 |
| 03 Endia Banks | q | 2-6 | 0-1 | 1-2 | 1 | 3 | 4 | 1 | 5 | 3 | 1 | 0 | 2 | 22 |
| o4 Shaneese Bailey | 9 | 1-5 | 0-0 | 3-4 | 1 | 4 | 5 | 0 | 5 | 0 | 1 | 1 | 1 | 20 |
| os Mykea Gray | 9 | 2-12 | 1-6 | 4-4 | 1 | 1 | 2 | 0 | 9 | 2 | 4 | 0 | 0 | 25 |
| 00 Keyanna Harris | | 7-14 | 1-4 | 1-1 | 2 | 3 | 5 | 4 | 16 | 3 | 0 | 0 | 3 | 27 |
| 12 Sarah Mortensen | _ | 3-6 | 1-2 | 0-0 | 1 | 0 | 1 | 0 | 7 | 0 | 0 | 0 | 0 | 12 |
| 13 Taylor Mason | - | 0-1 | 0-1 | 0-0 | 1 0 | 4 | 4 | 0 | 0 | 1 | 2 | 0 | 0 | 24 |
| 15 Neydja Petithomme 20 Kelsev Marshall | | 1-3 | 0-1 | 0-0 | 1 | 0 | 1 | 1 | 3 | 0 | 3 | 0 | 1 | 7 |
| Team | _ | 1-3 | 1-3 | 0.0 | 3 | 3 | 6 | - | | 0 | 2 | 0 | - | - ' |
| Totals | _ | 29-70 | 4-18 | 10-14 | 18 | 28 | 46 | 15 | 72 | 17 | 18 | 2 | 9 | 200 |
| | | | | | | | | | | | | _ | - 1 | |
| 1st - FG %: 9-19 47.4% 2nd: 9-1 3FG %: 2-5 40.0% 2- FT %: 2-4 50.0% 0- | 8 | 45.0% 25.0% 0.0% | 3rd: 5-17 0-5 3-4 | 29.4% 0.0% 75.0% | 4th: | 6-14 0-0 5-6 | | 2.9% 3.0% 3.3% | Gami | 8: 29- 4- 10- | 18 2 | 1.4% 2.2% 1.4% | | ebouni 1 |
| Officials: Bryan Burnette, Jeffrey Si Fechnical fouls: Syracuse-None, Mi | | | Jones | | | | | | | | | | | |
| Attendance: 631 | αιΠ | invoite. | | | | | | | | | | | | |
| | | 2nd 3rd | 4th | Total | | | | In | 01 | | 2nd | Fac | | |
| Syracuse 2: | 2 | 9 20 | 16 | 67 | | Point | 3 | Paint | TΛ | 0 0 | hance | Bre | ak | Bench |
| | | | | | | | | | | | | | | |
| Miami 2: | | 20 13 | | 72 | | SU | | 26 44 | 2: | | 6 13 | 5 | | 8 26 |

| | /21/18 1:05 pm at ami 65 • 14-6, 4-3 | | | | | | | | | | | | | | |
|---|--|-----------------------|--|---|---|---|--|---|--|---|---|--|--|----------------------------------|---|
| mi | aiiii 65 • 14-6, 4-3 | ACC | Total | 3-Ptr | | Reh | oun | de | | | | | | | |
| | Player | | | IFG-FGA | ET-FTA | | | | PF | TP | Δ | TO | RIL | Stil | Min |
| nn | Kevanna Harris | - 1 | 3-9 | 1-2 | 0-0 | 3 | 6 | 9 | 0 | 7 | 3 | 3 | 0 | 2 | 26 |
| 30 | Ervkah Davenport | c | 4-11 | 0-0 | 2-6 | 5 | 5 | 10 | 3 | 10 | 1 | 2 | 0 | 2 | 20 |
| 03 | Endia Banks | q | 2-5 | 1-1 | 1-2 | 0 | 5 | 5 | 0 | 6 | 2 | ĩ | 1 | ñ | 21 |
| 04 | Shaneese Bailey | 9 | 4-8 | 0-1 | 4-4 | 1 | 4 | 5 | 3 | 12 | 3 | 1 | 1 | 1 | 23 |
| 05 | Mykea Grav | 9 | 2-7 | 1-3 | 2-2 | 0 | 1 | 1 | 0 | 7 | 0 | 2 | 0 | 3 | 24 |
| 12 | Sarah Mortensen | | 4-7 | 3-5 | 0-0 | 1 | 2 | 3 | 0 | 11 | 0 | 0 | 1 | 0 | 21 |
| 13 | Taylor Mason | | 1-2 | 0-0 | 0-2 | 0 | 0 | 0 | 0 | 2 | 0 | 0 | 0 | 0 | 15 |
| 15 | Neydja Petithomme | | 0-3 | 0-1 | 0-0 | 0 | 0 | 0 | 2 | 0 | 3 | 1 | 0 | 0 | 17 |
| 20 | Kelsey Marshall | | 3-7 | 1-3 | 0-0 | 1 | 0 | 1 | 2 | 7 | 2 | 0 | 0 | 0 | 16 |
| 51 | Serena-Lynn Geldof | | 1-2 | 0-0 | 1-2 | 0 | 2 | 2 | 2 | 3 | 1 | 1 | 1 | 2 | 17 |
| | Team | | | | | 3 | 1 | 4 | | | | 1 | | | |
| | Totals | | 24-61 | 7-16 | 10-18 | 14 | 26 | 40 | 12 | 65 | 15 | 12 | 4 | 10 | 200 |
| | 3FG %: 3-6 50.0% FT %: 0-0 0.0% | 3-3 | 100.0% | 1-3 | 33.3% | | 0.4 | | 0.0% | | 7-1 | | 3.8% | | eboun |
| Во | ston College 43 • 6 | | | | 37.5% | | 3-6 | | 0.0% | | 10- | 18 5 | 5.6% | | 3 |
| | ston College 43 • 6 | | -5 ACC | 3-Ptr | | Reb | oun | ds . | | | 10- | 18 5 | 5.6% | | |
| | ston College 43 • 6 | 5-13, 1 | -5 ACC Total FG-FGA | 3-Ptr FG-FGA | FT-FTA | Off I | oun Def | ds Tot | PF | ТР | 10- A | 18 S | 5.6% Blk | Stl | Min |
| ## 02 | ston College 43 • 6 Player Georgia Pineau | 5-13, 1 | -5 ACC Total FG-FGA 6-9 | 3-Ptr FG-FGA 0-0 | FT-FTA | Off I | oun | ds Tot | PF 2 | 16 | 10- A | TO 2 | 5.6% Blk 1 | Stl | Min 29 |
| ## 02 11 | Player Georgia Pineau Emma Guy | 5-13, 1 | Total FG-FGA 6-9 2-8 | 3-Ptr FG-FGA 0-0 0-0 | FT-FTA 4-5 0-0 | Off I | ouni Def 7 | ds Tot 8 | PF 2 3 | 16 4 | 10- A 1 | TO 2 2 | 5.6% Blk 1 3 | Stl 1 | Min 29 28 |
| ## 02 11 03 | Player Georgia Pineau Emma Guy Andie Anastos | 5-13, 1 | FG-FGA 6-9 2-8 0-2 | 3-Ptr FG-FGA 0-0 0-0 0-1 | FT-FTA 4-5 0-0 0-0 | Off I 1 3 0 | ouni Def 7 5 | ds Tot 8 8 | PF 2 3 1 | 16 4 0 | A 1 1 4 | TO 2 2 3 | 5.6% Blk 1 3 0 | Stl 1 0 0 | Min 29 28 31 |
| 02 11 03 04 | Player Georgia Pineau Emma Guy Andie Anastos Taylor Ortlepp | 5-13, 1 | -5 ACC Total FG-FGA 6-9 2-8 0-2 2-10 | 3-Ptr FG-FGA 0-0 0-0 0-1 0-6 | FT-FTA 4-5 0-0 0-0 0-0 | 0ff I 3 0 0 | ouni 7 5 3 | ds Tot 8 8 3 | PF 2 3 1 1 3 | 16 4 0 4 | 10- A 1 1 4 | TO 2 2 3 5 | 5.6% Blk 1 3 0 | Stl 1 0 0 0 0 | Min 29 28 31 26 |
| 02 11 03 04 23 | Player Georgia Pineau Emma Guy Andie Anastos Taylor Ortlepp Milan Bolden-Morris | 5-13, 1 | Total FG-FGA 6-9 2-8 0-2 2-10 4-12 | 3-Ptr FG-FGA 0-0 0-0 0-1 0-6 2-8 | FT-FTA 4-5 0-0 0-0 0-0 1-2 | Off I 3 0 0 | ound 7 5 3 2 | ds Tot 8 8 3 2 4 | PF 2 3 1 3 1 | 16 4 0 4 11 | 10- 1 1 4 1 1 1 | TO 2 2 3 5 2 | Blk 1 3 0 0 | Stl 1 0 0 0 2 | Min 29 28 31 26 34 |
| ## 02 11 03 04 23 05 | Player Georgia Pineau Emma Guy Andie Anastos Taylor Ortlepp Milan Bolden-Morris Rachel Gartner | 5-13, 1 | FG-FGA 6-9 2-8 0-2 2-10 4-12 0-0 | 3-Ptr FG-FGA 0-0 0-0 0-1 0-6 2-8 0-0 | FT-FTA 4-5 0-0 0-0 0-0 1-2 0-0 | Off I 3 0 0 1 | ouni 7 5 3 2 3 | ds Tot 8 8 3 2 4 | PF 2 3 1 3 1 0 | 16 4 0 4 11 | 10- 1 1 4 1 1 0 | TO 2 2 3 5 2 1 | Blk 1 3 0 0 0 | Stl 1 0 0 0 2 0 0 | Min 29 28 31 26 34 3 |
| 02 11 03 04 23 05 21 | Player Georgia Pineau Emma Guy Andie Anastos Taylor Ortlepp Milan Bolden-Morris Rachel Gartner Martina Mosetti | 5-13, 1 | Total FG-FGA 6-9 2-8 0-2 2-10 4-12 0-0 1-4 | 3-Ptr FG-FGA 0-0 0-0 0-1 0-6 2-8 0-0 1-2 | FT-FTA 4-5 0-0 0-0 0-0 1-2 0-0 0-0 | 0 0 0 1 0 0 0 0 | ound 7 5 3 2 | ds Tot 8 8 3 2 4 1 | PF 2 3 1 3 1 0 0 0 | 16 4 0 4 11 0 3 | 10 1 1 4 1 1 0 0 | TO 2 2 3 5 2 1 1 | Blk 1 3 0 0 0 | Stl 1 0 0 0 2 0 0 0 | Min 29 28 31 26 34 3 17 |
| 02 11 03 04 23 05 21 31 | Player Georgia Pineau Emma Guy Andie Anastos Taylor Ortlepp Milan Bolden-Morris Rachel Gartner Martina Mosetti Sydney Lowery | 5-13, 1 | -5 ACC Total FG-FGA 6-9 2-8 0-2 2-10 4-12 0-0 1-4 2-5 | 3-Ptr FG-FGA 0-0 0-0 0-1 0-6 2-8 0-0 1-2 1-1 | FT-FTA 4-5 0-0 0-0 1-2 0-0 0-0 0-0 | 0 0 0 1 0 0 2 | ound 7 5 3 2 3 1 1 | 8 8 8 3 2 4 1 1 | PF 2 3 1 3 1 0 0 4 | 16 4 0 4 11 0 3 5 | 10- 1 1 4 1 1 0 0 0 0 | TO 2 2 3 5 2 1 1 2 | Blk 1 3 0 0 0 0 | Stl 1 0 0 0 2 0 0 1 1 | Min 29 28 31 26 34 3 17 28 |
| 02 11 03 04 23 05 21 31 | Player Georgia Pineau Emma Guy Andie Anastos Taylor Ortlepp Milan Bolden-Morris Rachel Gartner Martina Mosetti | 5-13, 1 | Total FG-FGA 6-9 2-8 0-2 2-10 4-12 0-0 1-4 | 3-Ptr FG-FGA 0-0 0-0 0-1 0-6 2-8 0-0 1-2 | FT-FTA 4-5 0-0 0-0 0-0 1-2 0-0 0-0 | 0 0 0 1 0 0 0 0 | ound 7 5 3 2 3 | ds Tot 8 8 3 2 4 1 | PF 2 3 1 3 1 0 0 0 | 16 4 0 4 11 0 3 | 10 1 1 4 1 1 0 0 | TO 2 2 3 5 2 1 1 | Blk 1 3 0 0 0 | Stl 1 0 0 0 2 0 0 0 | Min 29 28 31 26 34 3 17 |
| 02 11 03 04 23 05 21 | ston College 43 • 6 Player Georgia Pineau Emma Guy Andie Anastos Taylor Ortlepp Milan Bolden-Morris Rachel Gartner Martina Mosetti Sydney Lowery Katle Quandt | 5-13, 1 | -5 ACC Total FG-FGA 6-9 2-8 0-2 2-10 4-12 0-0 1-4 2-5 | 3-Ptr FG-FGA 0-0 0-0 0-1 0-6 2-8 0-0 1-2 1-1 | FT-FTA 4-5 0-0 0-0 1-2 0-0 0-0 0-0 | 0 0 1 0 0 2 0 2 | ound 7 5 3 2 3 1 1 4 | ds Tot 8 8 3 2 4 1 1 6 0 | PF 2 3 1 3 1 0 0 4 0 | 16 4 0 4 11 0 3 5 | A 1 1 4 1 1 0 0 0 0 2 2 | TO 2 2 3 5 2 1 1 2 0 | Blk 1 3 0 0 0 0 | Stl 1 0 0 0 2 0 0 1 1 | Min 29 28 31 26 34 3 17 28 4 |
| ## 02 11 03 04 23 05 21 31 42 | ston College 43 • 6 Player Georgia Pineau Emma Guy Andie Anastos Taylor Ordep Martina Mosetti Sydney Lowery Katie Quandt Team Totals | f f g g g i g g | 7-5 ACC Total FG-FGA 6-9 2-8 0-2 2-10 0-0 1-4 2-5 0-1 17-51 17-51 25.0% 16.7% 75.0% | 3-Ptr FG-FGA 0-0 0-0 0-1 0-6 2-8 0-0 1-2 1-1 0-0 4-18 3rd: 5-13 1-3 0-1 | FT-FTA 4-5 0-0 0-0 0-0 1-2 0-0 0-0 0-0 0-0 | Off I 3 0 0 1 0 0 2 0 2 9 | ound 7 5 3 2 3 1 1 4 0 | 8 8 3 2 4 1 1 6 0 3 36 | PF 2 3 1 3 1 0 0 4 0 | 16 4 0 4 11 0 3 5 0 | A 1 1 4 1 1 0 0 0 0 2 2 | TO 2 2 3 5 2 1 1 2 2 2 2 2 0 2 2 0 5 1 3 8 8 2 2 | Blk 1 3 0 0 0 0 0 0 0 0 0 | Sti 1 0 0 0 2 0 0 1 0 0 4 | Min 29 28 31 26 34 3 17 28 4 |
| ## 02 11 03 04 23 05 21 31 42 1st Office Atte | Player Georgia Pineau Emma Guy Andie Anastos Taylor Ortley Main Bolden-Horis Marin Bolden-Horis Marin Bolden-Horis Sydney Lowery Katle Quandt Team Totals | f f g g g; g g si g g | -5 ACC Total FG-FGA 6-9 2-8 0-2 2-10 4-12 0-0 1-4 2-5 0-1 17-51 25.0% 15.7% 75.0% Mark Recollege-No | 3-Ptr FG-FGA 0-0 0-0 0-1 0-6 2-8 0-0 1-2 1-1 0-0 4-18 3rd: 5-13 0-1 | FT-FTA 4-5 0-0 0-0 0-0 1-2 0-0 0-0 0-0 0-0 5-7 38.5% 0.0% | Off I 3 0 0 1 0 0 2 0 2 9 | ound 7 7 5 3 2 3 1 1 4 0 1 27 4-13 2-7 | 8 8 3 2 4 1 1 6 0 3 36 | PF 2 3 1 3 1 0 0 4 0 0 14 0 0 14 0 0 14 0 0 15 0 0 0 16 0 0 16 0 0 0 16 0 0 0 16 0 0 0 0 | 16 4 0 4 11 0 3 5 0 | 10- A 1 1 4 1 1 0 0 0 2 2 10 4-15 5-1 | TO 2 2 3 5 2 1 1 2 0 2 2 2 0 5 1 3 8 2 7 7 7 | 8.6% Blk 1 3 0 0 0 0 0 0 0 0 0 0 0 0 0 0 0 0 0 0 | Sti 1 0 0 0 2 0 0 0 1 0 0 4 | Min 29 28 31 26 34 3 17 28 4 |
| 98 02 11 03 04 23 05 21 31 42 1st Office Fech | ston College 43 • 6 Player Georgia Pineau Elman Andrea Elman Andrea Elman Andrea Taylor Ortlep Milan Bolden-Norris Rachel Gartner Martina Mosetti Sydney Lowery Kate Quant Team Totals 10 10 10 10 10 10 10 10 10 10 10 10 10 1 | f f g g g g i g g | -5 ACC Total FG-FGA 6-9 2-8 0-2 2-10 4-12 0-0 1-4 2-5 0-1 17-51 25.0% 16.7% 75.0% Mark Re- College-No | 3-Ptr FG-FGA 0-0 0-0 0-1 0-6 2-8 0-0 1-2 1-1 0-0 4-18 3rd: 5-13 0-1 sch | FT-FTA 4-5 0-0 0-0 1-2 0-0 0-0 1-2 0-0 0-0 5-7 38.5% 0.0% | Off 1 1 3 0 0 0 1 0 0 2 0 2 9 | ound 7 5 3 2 3 1 1 4 0 1 27 4-13 2-7 2-2 | ds Tot 8 8 8 3 2 4 1 1 6 0 3 3 3 6 | PF 2 3 1 3 1 0 0 0 4 0 0 14 0 0 14 15 16 16 16 16 16 16 16 16 16 16 16 16 16 | 16 4 0 4 11 0 3 5 0 | 10- A 1 1 4 1 1 0 0 0 2 | TO 2 2 3 5 2 1 1 2 0 2 2 2 2 2 2 2 2 2 2 2 2 2 2 2 | 5.6% Blk 1 3 0 0 0 0 0 4 3.3% 5.2.2% | Sti 1 0 0 0 2 0 0 0 1 0 4 IR | Min 29 28 31 266 34 3 17 28 4 200 Deadbar 1,1 |
| 98 02 11 03 04 23 05 21 31 42 1st Dfffic Tech Atte | ston College 43 • 6 Player Georgia Pineau Elman Andrea Elman Andrea Elman Andrea Taylor Ortlep Milan Bolden-Norris Rachel Gartner Martina Mosetti Sydney Lowery Kate Quant Team Totals 10 10 10 10 10 10 10 10 10 10 10 10 10 1 | f f g g g; g g si g g | -5 ACC Total FG-FGA 6-9 2-8 0-2 2-10 4-12 0-0 1-4 2-5 0-1 17-51 25.0% 15.7% 75.0% Mark Recollege-No | 3-Ptr FG-FGA 0-0 0-0 0-1 0-6 2-8 0-0 1-2 1-1 0-0 4-18 3rd: 5-13 0-1 sch | FT-FTA 4-5 0-0 0-0 0-0 1-2 0-0 0-0 0-0 0-0 5-7 38.5% 0.0% | Off 1 1 3 0 0 0 1 0 0 2 0 2 9 | ound 7 7 5 3 2 3 1 1 4 0 1 27 4-13 2-7 | ds Tot 8 8 8 3 2 4 1 1 6 0 3 3 3 6 | PF 2 3 1 3 1 0 0 4 0 0 14 0 0 14 0 0 14 0 0 15 0 0 0 16 0 0 16 0 0 0 16 0 0 0 16 0 0 0 0 | 16 4 0 4 11 0 3 5 0 | 10- A 1 1 1 1 1 1 1 1 1 1 1 1 1 1 1 1 1 1 1 | TO 2 2 3 5 2 1 1 2 0 2 2 2 0 5 1 3 8 2 7 7 7 | 5.6% Blk 1 3 0 0 0 0 0 4 3.3% 5.2.2% | Stl 1 0 0 0 2 0 0 1 0 4 8 st ask | Min 29 28 31 26 34 3 17 28 4 |

| | /4 Louisville 84 • 2: | | | | | | | | | | | | | | |
|---|--|---------------------------------------|---|---|---|--|--|--|--|---|---|---|---|---|---|
| | / 4 LOUISVIIIE 64 • 2. | 1-1, | Total | 3-Ptr | | Dob | nunn | de. | | | | | | | |
| | Player | | | FG-FGA | | | Def 1 | | PF | TP | | то | nu. | Stl | Min |
| | Mvisha Hines-Allen | | 11-13 | 1-1 | 3-4 | 2 | | 11 | 4 | 26 | 1 | 2 | 1 | <u>5u</u> | 32 |
| 02 | | | | | | | | | | | | | | | |
| 03 | Sam Fuehring | | 6-7 | 1-1 | 4-6 | 2 | 2 | 4 | 4 | 17 | 2 | 1 | 1 | 0 | 26 |
| 11 | Arica Carter lazmine lones | | 1-4 | 0-1 | 4-4 4-6 | 2 | 2 | 4 | 3 | 10 | 7 | 4 | 0 | 0 | 33 |
| 23 | | * | | 0-0 | | | | 2 | | | | | | 1 | |
| 25 | Asia Durr | | 1-7 | 0-3 | 5-7 | 0 | 1 | 1 | 3 | 7 | 1 | 3 | 0 | 2 | 31 |
| 01 | Dana Evans | | 3-5 | 2-2 | 1-2 | 0 | 2 | 2 | 5 | 9 | 1 | 1 | 0 | 1 | 22 |
| 10 | Sydney Zambrotta | | 1-2 | 1-2 | 2-2 | 2 | 0 | 2 | 1 | | 1 | 0 | 0 | 0 | 8 |
| 21 | Kylee Shook | | 0-3 | 0-2 | 0-0 | 0 | 2 | 2 | 1 | 0 | 1 | 0 | 0 | 0 | 6 |
| 24 | Jessica Laemmle | | 0-0 | 0-0 | 0-0 | 0 | 0 | 0 | 1 | 0 | 0 | 1 | 0 | 0 | 3 |
| 33 | Bionca Dunham | | 1-1 | 0-0 | 2-4 | 1 | 2 | 3 | 3 | 4 | 1 | 1 | 1 | 0 | 16 |
| | Team Totals | | 27-49 | 5-12 | 25-35 | 12 | 25 | 6 37 | 30 | 84 | 15 | 18 | 3 | 5 | 200 |
| | 3FG %: 0-3 0.0% FT %: 7-10 70.0% | 6-13 2-3 2-4 | 46.2% 66.7% 50.0% | 3rd: 8-10 2-2 8-10 | 100.0% | 4th: | 6-11 1-4 8-11 | 25 | 4.5% 5.0% 2.7% | Game | 5-1 25- | 2 4 | 5.1% 1.7% 1.4% | | Deadba tebouni 6,1 |
| Mi | ami 74 • 14-7, 4-4 A | CC | | | | | | | | | | | | | |
| | | | Total | 3-Ptr | | | ound | | | | | | | | |
| 0.0 | Player | | | FG-FGA | | | Def 1 | | PF | TP | Α | TO | Blk | Sti | |
| | Keyanna Harris | | 1-3 | | | | | | | | | | | | |
| | | | | 1-2 | 0-0 | 0 | 1 | 1 | 5 | 3 | 1 | 0 | 0 | 0 | 11 |
| 03 | Endia Banks | * | 4-6 | 0-1 | 1-2 | 0 | 2 | 2 | 3 | 9 | 0 | 3 | 0 | 0 | 25 |
| 03 04 | Endia Banks Shaneese Bailey | | 4-6 1-6 | 0-1 0-1 | 1-2 6-9 | 0 | 0 | 2 | 3 | 9 | 0 | 3 | 0 | 0 | 25 21 |
| 00 03 04 05 | Endia Banks Shaneese Bailey Mykea Gray | | 4-6 1-6 4-16 | 0-1 0-1 1-6 | 1-2 6-9 4-5 | 0 1 0 | 0 | 1 0 | 3 3 4 | 9 8 13 | 0 1 4 | 0 | 0 | 0 | 25 21 34 |
| 03 04 05 30 | Endia Banks Shaneese Bailey Mykea Gray Erykah Davenport | | 4-6 1-6 4-16 4-7 | 0-1 0-1 1-6 0-0 | 1-2 6-9 4-5 2-5 | 0 1 0 6 | 0 0 3 | 1 0 9 | 3 4 4 | 9 8 13 10 | 0 1 4 0 | 3 0 3 2 | 0 0 0 | 0 0 6 | 25 21 34 30 |
| 03 04 05 30 12 | Endia Banks Shaneese Bailey Mykea Gray Erykah Davenport Sarah Mortensen | | 4-6 1-6 4-16 4-7 0-2 | 0-1 0-1 1-6 0-0 0-1 | 1-2 6-9 4-5 2-5 0-0 | 0 1 0 6 | 0 0 3 3 | 2 1 0 9 | 3 3 4 4 2 | 9 8 13 10 0 | 0 1 4 0 | 3 0 3 2 | 0 0 0 0 | 0 0 6 | 25 21 34 30 18 |
| 03 04 05 30 12 | Endia Banks Shaneese Bailey Mykea Gray Erykah Davenport Sarah Mortensen Taylor Mason | | 4-6 1-6 4-16 4-7 0-2 0-1 | 0-1 0-1 1-6 0-0 0-1 0-0 | 1-2 6-9 4-5 2-5 0-0 0-0 | 0 1 0 6 0 | 2 0 0 3 3 | 2 1 0 9 3 | 3 3 4 4 2 1 | 9 8 13 10 0 | 0 1 4 0 0 | 3 0 3 2 1 0 | 0 0 0 0 0 | 0 0 6 0 0 | 25 21 34 30 18 11 |
| 03 04 05 30 12 13 | Endia Banks Shaneese Bailey Mykea Gray Erykah Davenport Sarah Mortensen Taylor Mason Neydja Petithomme | | 4-6 1-6 4-16 4-7 0-2 0-1 0-1 | 0-1 0-1 1-6 0-0 0-1 0-0 0-1 | 1-2 6-9 4-5 2-5 0-0 0-0 | 0 1 0 6 0 0 | 2 0 0 3 3 0 0 | 2 1 0 9 3 0 0 | 3 3 4 4 2 1 0 | 9 8 13 10 0 0 | 0 1 4 0 0 0 2 | 3 0 3 2 1 0 1 | 0 0 0 0 0 0 0 | 0 0 0 6 0 0 | 25 21 34 30 18 11 |
| 03 04 05 30 12 13 15 | Endia Banks Shaneese Bailey Mykea Gray Erykah Davenport Sarah Mortensen Taylor Mason Neydja Petithomme Kelsey Marshall | | 4-6 1-6 4-16 4-7 0-2 0-1 0-1 3-9 | 0-1 0-1 1-6 0-0 0-1 0-0 0-1 3-7 | 1-2 6-9 4-5 2-5 0-0 0-0 0-0 2-2 | 0 1 0 6 0 0 | 2 0 0 3 3 0 0 | 2 1 0 9 3 0 0 2 | 3 3 4 4 2 1 0 3 | 9 8 13 10 0 0 0 | 0 1 4 0 0 0 2 | 3 0 3 2 1 0 1 | 0 0 0 0 0 0 0 0 | 0 0 0 6 0 0 | 25 21 34 30 18 11 11 |
| 03 04 05 30 12 13 15 | Endia Banks Shaneese Bailey Mykea Gray Erykah Davenport Sarah Mortensen Taylor Mason Neydja Petithomme Kelsey Marshall Emese Hof | | 4-6 1-6 4-16 4-7 0-2 0-1 0-1 | 0-1 0-1 1-6 0-0 0-1 0-0 0-1 | 1-2 6-9 4-5 2-5 0-0 0-0 | 0 1 0 6 0 0 0 | 2 0 0 3 3 0 0 2 2 | 2 1 0 9 3 0 0 2 2 | 3 3 4 4 2 1 0 | 9 8 13 10 0 0 | 0 1 4 0 0 0 2 | 3 0 3 2 1 0 1 1 | 0 0 0 0 0 0 0 | 0 0 0 6 0 0 | 25 21 34 30 18 11 |
| 03 04 05 30 12 13 15 | Endia Banks Shaneese Bailey Mykea Gray Erykah Davenport Sarah Mortensen Taylor Mason Neydja Petithomme Kelsey Marshall Emese Hof Team | | 4-6 1-6 4-16 4-7 0-2 0-1 0-1 3-9 7-9 | 0-1 0-1 1-6 0-0 0-1 0-0 0-1 3-7 0-0 | 1-2 6-9 4-5 2-5 0-0 0-0 0-0 2-2 6-6 | 0 1 0 6 0 0 0 0 0 | 2 0 0 3 3 0 0 2 2 | 2 1 0 9 3 0 0 2 2 5 | 3 3 4 4 2 1 0 3 | 9 8 13 10 0 0 0 11 20 | 0 1 4 0 0 0 2 0 | 3 0 3 2 1 0 1 1 0 | 0 0 0 0 0 0 0 0 | 0 0 0 6 0 0 1 0 2 | 25 21 34 30 18 11 11 18 21 |
| 03 04 05 30 12 13 15 | Endia Banks Shaneese Bailey Mykea Gray Erykah Davenport Sarah Mortensen Taylor Mason Neydja Petithomme Kelsey Marshall Emese Hof | | 4-6 1-6 4-16 4-7 0-2 0-1 0-1 3-9 | 0-1 0-1 1-6 0-0 0-1 0-0 0-1 3-7 | 1-2 6-9 4-5 2-5 0-0 0-0 0-0 2-2 | 0 1 0 6 0 0 0 | 2 0 0 3 3 0 0 2 2 | 2 1 0 9 3 0 0 2 2 | 3 3 4 4 2 1 0 3 | 9 8 13 10 0 0 0 | 0 1 4 0 0 0 2 | 3 0 3 2 1 0 1 1 | 0 0 0 0 0 0 0 0 | 0 0 0 6 0 0 1 0 2 | 25 21 34 30 18 11 11 |
| 03 04 05 30 12 13 15 20 21 | Endia Banks Shaneese Bailey Mykea Gray Erykah Davenport Sarah Mortensen Taylor Mason Neydja Petithomme Kelsey Marshall Emese Hof Team Totals Totals 15 80.0% 2nd: 176 %: 61.5 40.0% 2nd: 176 %: 15 20.0% 2nd: 176 %: 16 20.0% | * * * * * * * * * * * * * * * * * * * | 4-6 1-6 4-16 4-7 0-2 0-1 0-1 3-9 7-9 24-60 | 0-1 0-1 1-6 0-0 0-1 0-0 0-1 3-7 0-0 5-19 | 1-2 6-9 4-5 2-5 0-0 0-0 0-0 2-2 6-6 | 0 1 0 6 0 0 0 0 0 4 | 2 0 0 3 3 0 0 2 2 | 2 1 0 9 3 0 0 2 2 5 | 3 3 4 4 2 1 0 3 | 9 8 13 10 0 0 0 11 20 | 0 1 4 0 0 0 2 0 | 3 0 3 2 1 0 1 1 0 1 1 1 2 1 2 1 0 1 | 0 0 0 0 0 0 0 0 | 0 0 0 6 0 0 1 0 2 | 25 21 34 30 18 11 11 18 21 |
| 03 04 05 30 12 13 15 20 21 | Endia Banks Shaneese Bailey Mykea Gray Erykah Davenport Sarah Mortensen Taylor Mason Neydja Petithomme Kelsey Marshall Emese Hof Team Totals Totals 104 105 200% 17 104 105 200% 17 104 105 200% 17 10 | * 6-15 2-8 0-0 Lewis. | 4-6 1-6 4-16 4-7 0-2 0-1 0-1 3-9 7-9 24-60 40.0% 25.0% 0.0% Frank St Miami-No | 0-1 0-1 1-6 0-0 0-1 0-0 0-1 3-7 0-0 3-d: 5-16 1-2 10-1 | 1-2 6-9 4-5 2-5 0-0 0-0 2-2 6-6 21-29 50.0% 51.4% | 0 1 0 6 0 0 0 0 0 4 | 2 0 0 3 3 0 0 2 2 1 14 | 2 1 0 9 3 0 0 2 2 5 | 3 3 4 4 2 1 0 3 1 | 9 8 13 10 0 0 0 11 20 74 | 0 1 4 0 0 0 2 0 1 9 9: 24-5:1 | 3 0 3 2 1 0 1 1 0 1 1 1 2 1 2 1 0 1 | 0 0 0 0 0 0 0 0 | 0 0 0 6 0 0 1 0 2 | 25 21 34 30 18 11 11 18 21 200 Deadba |
| 03 04 05 30 12 13 15 20 21 1st Offici Atte | Endia Banks Shaneese Bailey Mykea Gray Erykah Davenport Sarah Mortensen Taylor Mason Neydja Petithomen Kelsey Marshall Emese Hof Totals Totals Totals 16 % 6-15 40.0% 20d: 17 % 3-6 50.0% 20d: 17 % 3-6 50.0% 20d: 1881: Lius Gonzalez, Angela Indian Folks: 8-44 Louwille ridance: 2706 | * * * * * * * * * * * * * * * * * * * | 4-6 1-6 4-16 4-7 0-2 0-1 0-1 3-9 7-9 24-60 40.0% 25.0% 0.0% Miami-Ne | 0-1 0-1 1-6 0-0 0-1 0-0 0-1 3-7 0-0 5-19 3rd: 5-16 1-2 10-1- eratore one. | 1-2 6-9 4-5 2-5 0-0 0-0 2-2 6-6 21-29 50.0% 4 71.4% | 0 1 0 6 0 0 0 0 0 4 | 2 0 0 3 3 0 0 2 2 1 14 7-20 1-4 8-9 | 2 1 0 9 3 0 0 2 2 5 25 | 3 3 4 4 4 2 1 0 3 1 26 5.0% 8.9% | 9 8 13 10 0 0 0 11 20 | 0 1 4 0 0 0 2 0 1 9 | 3 0 3 2 1 0 1 1 1 0 1 1 1 1 2 2 1 2 2 1 2 2 1 2 2 1 2 2 1 2 2 3 1 2 2 3 1 2 2 3 1 2 3 1 3 2 3 3 1 3 1 | 0 0 0 0 0 0 0 0 0 0 0 0 0 0 0 0 0 0 0 | 0 0 0 6 0 0 1 0 2 | 25 21 34 30 18 11 11 18 21 200 Deadba |
| 03 04 05 30 12 13 15 20 21 1st Offici Atte | Endia Banks Shaneese Bailey Mykea Gray Erykah Davenport Sarah Mortensen Taylor Mason Neydja Petithomme Kelsey Marshall Emese Hof Team Totals Fram. 6-15 - 60-0% 2nd. Fram. 1-2 6-20-0% Fram. 1-2 | * 6-15 2-8 0-0 Lewis. | 4-6 1-6 4-16 4-7 0-2 0-1 0-1 3-9 7-9 24-60 40.0% 25.0% 0.0% Frank St Miami-No | 0-1 0-1 1-6 0-0 0-1 0-0 0-1 3-7 0-0 5-19 3rd: 5-16 1-12 10-1- eratore one. | 1-2 6-9 4-5 2-5 0-0 0-0 2-2 6-6 21-29 50.0% 51.4% | 0 1 0 6 0 0 0 0 0 4 | 2 0 0 3 3 0 0 2 2 1 14 | 2 1 0 9 3 0 0 2 2 5 25 | 3 3 4 4 2 1 0 3 1 | 9 8 13 10 0 0 0 11 20 | 0 1 4 0 0 0 2 0 1 1 9 9 | 3 0 3 2 1 0 1 1 1 0 1 1 1 1 2 2 9 1 1 1 1 1 1 2 9 1 9 1 9 1 | 0 0 0 0 0 0 0 0 0 0 0 0 0 0 0 0 0 0 0 | 0 0 0 6 0 0 1 0 2 | 25 21 34 30 18 11 11 18 21 200 Deadba |

| Off | | | _ | _ | | _ | | | | _ | | | _ | |
|---|--|---|---|---|--|--|--|--|---|---|--|---|---|--|
| Mi: | icial Basketball Box ami vs Virginia Tech | Scor | e Ga | me Tota | als Fi | nal : | Stati | istic | s | | | | | |
| | /28/18 2:00 p.m. at | Cass | ell Coli | seum, | Blacksb | urg | Va. | | | | | | | |
| | | | | | | | | | | | | | | |
| Mi | ami 82 • 15-7, 5-4 A | CC | | | | | | | | | | | | |
| | | | Total | 3-Ptr | | | ound | | | | | | | |
| 00 | Player | | | FG-FGA | | | | | PF T | | | Blk | | |
| 03 | Endia Banks | | 1-8 | 0-2 | 2-2 | 1 | 4 | 5 | | | 2 3 | | 0 | 22 |
|)4 | Shaneese Bailey | * | 1-3 | 0-0 | 4-6 | 2 | 1 | 3 | | | 3 2 | | 1 | 23 |
| 05 | Mykea Gray | | 2-10 | 1-2 | 0-0 | 0 | 0 | 0 | | | 3 2 | | 1 | 29 |
| 1 | Emese Hof | * | 2-3 | 0-0 | 3-4 | 0 | 4 | 4 | | | 0 0 | | 0 | 16 |
| 0 | Erykah Davenport | | 6-8 | 0-0 | 10-12 | 3 | 2 | 5 | 4 2 | | 0 3 | | 1 | 29 |
| 10 | Keyanna Harris | | 4-5 | 1-1 | 4-5 | 2 | | 10 | 2 1 | | 1 3 | | 0 | 25 |
| 2 | Sarah Mortensen | | 3-5 | 2-3 | 0-0 | 1 | 1 | 2 | | | 0 1 | | 1 | 18 |
| 3 | Taylor Mason | | 1-3 | 1-1 | 0-0 | 2 | 0 | 2 | | | 0 0 | | 0 | 7 |
| 0 | Kelsey Marshall | | 5-10 | 2-7 | 2-2 | 1 | 2 | 3 | 3 1 | | 1 1 | | 2 | 28 |
| 1 | Serena-Lynn Geldof | | 0-1 | 0-0 | 0-2 | 0 | 0 | 0 | 0 | 0 | 0 0 | 0 | 0 | 3 |
| - | Team Totals | | 25-56 | 7-16 | 25-33 | 2 14 | 22 | 2 36 1 | 17 8 | 2 1 | 0 15 | . 4 | - | 200 |
| | TOLdIS | | 23-30 | 1 /-10 | 23-33 | 14 | 22 | 201 | 1/ 0 | 2 1 | 0 13 | , 4 | o | 200 |
| ist | - FG %: 7-17 41.2% 2nd: | 7-13 | 53.8% | 3rd: 8-16 | | 4th: | 3-10 | 30.0 | | ime: 3 | 25-56 | 44.6% | | Deadball |
| | 3FG %: 2-2 100.0% FT %: 4-7 57.1% | 4-6 9-13 | 66.7% | 1-4 2-2 | 25.0% | | 10-11 | 90.5 | 2% 2% | | 7-16 | 43.8% | R | ebounds 5 |
| | | | | | | | | | | | | | | 3 |
| VII | ginia Tech 78 • 14-8 | 3, 3-6 | | | | | | | | | | | | |
| | | | Total | 3-Ptr | | | ound | | | | | | | |
| | Plaver | | | | | | | | | | | | | |
| _ | | | | | FT-FTA | | | | PF T | | | Blk | Stl | Min |
| 1 | Taylor Emery | | 6-12 | 1-4 | 1-2 | 2 | 6 | 8 | 1 1 | 4 | 1 3 | 3 1 | 0 | 36 |
| 1 | Taylor Emery Kendyl Brooks | | 6-12 1-5 | 1-4 1-5 | 1-2 0-0 | 2 | 6 | 8 | 1 1 | 4 | 1 3 | 0 0 | 0 | 36 23 |
| 1 0 1 | Taylor Emery Kendyl Brooks Regan Magarity | | 6-12 1-5 5-9 | 1-4 1-5 4-6 | 1-2 0-0 3-4 | 2 0 5 | 6 0 4 | 8 0 9 | 1 1 3 3 1 | 4 3 7 | 1 3 0 0 1 5 | 0 0 | 0 | 36 23 34 |
| 1 0 1 3 | Taylor Emery Kendyl Brooks Regan Magarity Rachel Camp | | 6-12 1-5 5-9 9-15 | 1-4 1-5 4-6 1-4 | 1-2 0-0 3-4 6-7 | 2 0 5 2 | 6 0 4 3 | 8 0 9 | 1 1 3 3 3 1 2 2 | 4 3 7 5 | 1 3 0 0 1 5 2 1 | 0 0 1 0 | 0 0 1 0 | 36 23 34 35 |
| 0 1 1 3 | Taylor Emery Kendyl Brooks Regan Magarity Rachel Camp Alexis Jean | | 6-12 1-5 5-9 9-15 0-5 | 1-4 1-5 4-6 1-4 0-1 | 1-2 0-0 3-4 6-7 0-0 | 2 0 5 2 0 | 6 0 4 3 2 | 8 0 9 5 2 | 1 1 3 3 1 2 2 4 | 4 3 7 5 | 1 3 0 0 1 5 2 1 2 2 | 3 1 0 0 5 1 1 0 | 0 0 1 0 | 36 23 34 35 21 |
| 1 0 1 3 | Taylor Emery Kendyl Brooks Regan Magarity Rachel Camp Alexis Jean Aisha Sheppard | | 6-12 1-5 5-9 9-15 0-5 2-7 | 1-4 1-5 4-6 1-4 0-1 1-5 | 1-2 0-0 3-4 6-7 0-0 1-1 | 2 0 5 2 0 | 6 0 4 3 2 | 8 0 9 5 2 | 1 1 3 3 1 2 2 4 2 | 4 3 7 5 0 6 | 1 3 0 0 1 5 2 1 2 2 | 3 1 0 0 5 1 1 0 2 0 | 0 0 1 0 1 | 36 23 34 35 21 15 |
| 1 | Taylor Emery Kendyl Brooks Regan Magarity Rachel Camp Alexis Jean Aisha Sheppard Chanette Hicks | | 6-12 1-5 5-9 9-15 0-5 2-7 4-7 | 1-4 1-5 4-6 1-4 0-1 1-5 0-0 | 1-2 0-0 3-4 6-7 0-0 1-1 5-8 | 2 0 5 2 0 0 | 6 0 4 3 2 1 | 8 0 9 5 2 1 3 | 1 1 3 3 1 2 2 4 2 5 1 | 4 3 7 5 0 6 | 1 3 0 0 1 5 2 1 2 2 1 1 4 2 | 3 1 0 0 5 1 1 0 2 0 1 1 | 0 0 1 0 1 0 | 36 23 34 35 21 15 29 |
| 1 | Taylor Emery Kendyl Brooks Regan Magarity Rachel Camp Alexis Jean Aisha Sheppard Chanette Hicks Kaela Kinder | | 6-12 1-5 5-9 9-15 0-5 2-7 4-7 0-0 | 1-4 1-5 4-6 1-4 0-1 1-5 0-0 | 1-2 0-0 3-4 6-7 0-0 1-1 5-8 0-0 | 2 0 5 2 0 0 2 | 6 0 4 3 2 1 1 | 8 0 9 5 2 1 3 | 1 1 3 3 1 2 2 4 2 5 1 2 | 4 3 7 5 0 6 3 | 1 3 0 0 1 5 2 1 2 2 1 1 4 2 0 2 | 3 1 0 0 5 1 1 0 2 0 1 1 2 1 | 0 0 1 0 1 0 1 | 36 23 34 35 21 15 29 4 |
| 1 0 1 3 5 2 2 | Taylor Emery Kendyl Brooks Regan Magarity Rachel Camp Alexis Jean Aisha Sheppard Chanette Hicks | | 6-12 1-5 5-9 9-15 0-5 2-7 4-7 | 1-4 1-5 4-6 1-4 0-1 1-5 0-0 | 1-2 0-0 3-4 6-7 0-0 1-1 5-8 | 2 0 5 2 0 0 2 0 | 6 0 4 3 2 1 1 1 | 8 0 9 5 2 1 3 1 | 1 1 3 3 1 2 2 4 2 5 1 2 | 4 3 7 5 0 6 3 | 1 3 0 0 1 5 2 1 2 2 1 1 4 2 | 3 1 0 0 5 1 1 0 2 0 1 1 2 1 | 0 0 1 0 1 0 | 36 23 34 35 21 15 29 |
| 1 0 1 3 5 2 4 | Taylor Emery Kendyl Brooks Regan Magarity Rachel Camp Alexis Jean Aisha Sheppard Chanette Hicks Kaela Kinder | | 6-12 1-5 5-9 9-15 0-5 2-7 4-7 0-0 | 1-4 1-5 4-6 1-4 0-1 1-5 0-0 | 1-2 0-0 3-4 6-7 0-0 1-1 5-8 0-0 | 2 0 5 2 0 0 2 | 6 0 4 3 2 1 1 | 8 0 9 5 2 1 3 | 1 1 3 3 1 2 2 4 2 5 1 2 | 4 3 7 5 0 6 3 | 1 3 0 0 1 5 2 1 2 2 1 1 4 2 0 2 | 3 1 0 0 5 1 1 0 2 0 1 1 2 1 | 0 0 1 0 1 0 1 | 36 23 34 35 21 15 29 4 |
| 1 0 1 3 5 2 4 | Taylor Emery Kendyl Brooks Regan Magarity Rachel Camp Alexis Jean Aisha Sheppard Chanette Hicks Kaela Kinder Michelle Berry | | 6-12 1-5 5-9 9-15 0-5 2-7 4-7 0-0 | 1-4 1-5 4-6 1-4 0-1 1-5 0-0 0-0 | 1-2 0-0 3-4 6-7 0-0 1-1 5-8 0-0 | 2 0 5 2 0 0 2 0 | 6 0 4 3 2 1 1 1 1 | 8 0 9 5 2 1 3 1 2 | 1 1 3 3 1 2 2 4 4 2 5 1 2 | 4 3 7 5 0 6 3 | 1 3 0 0 1 5 2 1 2 2 2 2 1 1 4 2 0 2 | 3 1 0 0 5 1 1 0 2 0 1 1 2 1 2 1 | 0 0 1 0 1 0 1 | 36 23 34 35 21 15 29 4 3 |
| 1 0 1 3 5 2 2 4 0 | Taylor Emery Kendyl Brooks Regan Magarity Rachel Camp Alexis Jean Aisha Sheppard Chanette Hicks Kaela Kinder Michelle Berry Team Totals | : | 6-12 1-5 5-9 9-15 0-5 2-7 4-7 0-0 0-2 | 1-4 1-5 4-6 1-4 0-1 1-5 0-0 0-0 0-1 | 1-2 0-0 3-4 6-7 0-0 1-1 5-8 0-0 0-0 | 2 0 5 2 0 0 2 0 1 1 | 6 0 4 3 2 1 1 1 1 0 | 8 0 9 5 2 1 3 1 2 1 3 2 | 1 1 3 3 1 2 2 4 2 5 1 2 2 2 4 7 | 4 3 7 5 0 6 3 0 0 | 1 3 0 0 1 5 2 1 2 2 1 1 4 2 0 2 0 0 | 3 1 0 0 5 1 1 0 2 0 1 1 2 1 2 0 | 0 0 1 0 1 0 1 0 | 36 23 34 35 21 15 29 4 3 |
| 1 0 1 3 5 2 2 4 0 | Taylor Emery Kendyl Brooks Regan Magarity Rachel Camp Alexis Jean Alisha Sheppard Chanette Hicks Kaela Kinder Michelle Berry Team Totals Totals | * * * * * * * * * * * * * * * * * * * | 6-12 1-5 5-9 9-15 0-5 2-7 4-7 0-0 0-2 27-62 41.2% | 1-4 1-5 4-6 1-4 0-1 1-5 0-0 0-1 8-26 | 1-2 0-0 3-4 6-7 0-0 1-1 5-8 0-0 0-0 | 2 0 5 2 0 0 2 0 1 1 | 6 0 4 3 2 1 1 1 1 0 19 | 8 0 9 5 2 1 3 1 2 1 3 2 1 2 1 3 2 1 | 1 1 3 3 1 2 2 4 4 2 5 1 2 2 2 2 4 7 G | 4 3 7 5 0 6 3 0 0 | 1 3 0 0 1 5 2 1 2 2 1 1 4 2 0 2 0 0 | 3 1 0 0 5 1 1 0 2 0 1 1 2 1 2 1 2 0 1 1 | 0 0 1 0 1 0 1 0 0 | 36 23 34 35 21 15 29 4 |
| 01 10 11 23 25 02 12 14 | Taylor Emery Kendyl Brooks Regan Magarity Rachel Camp Alexis Jean Alisha Sheppard Chanette Hicks Kaela Kinder Michelle Berry Team Totals | * | 6-12 1-5 5-9 9-15 0-5 2-7 4-7 0-0 0-2 27-62 | 1-4 1-5 4-6 1-4 0-1 1-5 0-0 0-0 0-1 8-26 | 1-2 0-0 3-4 6-7 0-0 1-1 5-8 0-0 0-0 | 2 0 5 2 0 0 2 0 1 1 | 6 0 4 3 2 1 1 1 1 0 | 8 0 9 5 2 1 3 1 2 1 3 2 463 | 1 1 3 3 1 2 2 4 4 2 5 1 2 2 2 2 4 7 G | 4 3 7 5 0 6 3 0 0 | 1 3 0 0 1 5 2 1 2 2 1 1 4 2 0 2 0 0 | 3 1 0 0 5 1 1 0 2 0 1 1 2 1 2 0 1 1 2 0 | 0 0 1 0 1 0 1 0 0 | 36 23 34 35 21 15 29 4 3 |
| 01 10 11 23 25 02 12 14 20 | Taylor Emery Kendyl Brooks Regan Magarity Rachel Camp Alexis Jean Alexis Jean Alexis Jean Alexis Deapard Chanette Hicks Kaela Kinder Michelle Berry Team Totals | 5-12 1-6 5-7 | 6-12 1-5 5-9 9-15 0-5 2-7 4-7 0-0 0-2 27-62 41.2% 16.2% 71.4% h, Dawn | 1-4 1-5 4-6 1-4 0-1 1-5 0-0 0-1 8-26 3-6 6-8 | 1-2 0-0 3-4 6-7 0-0 1-1 5-8 0-0 0-0 | 2 0 5 2 0 0 2 0 1 1 | 6 0 4 3 2 1 1 1 1 0 19 | 8 0 9 5 2 1 3 1 2 1 3 2 1 2 1 3 2 1 | 1 1 3 3 1 2 2 4 4 2 5 1 2 2 2 2 4 7 G | 4 3 7 5 0 6 3 0 0 | 1 3 0 0 1 5 2 1 2 2 1 1 4 2 0 2 0 0 | 3 1 0 0 5 1 1 0 2 0 1 1 2 1 2 1 2 0 1 1 5 5 | 0 0 1 0 1 0 1 0 0 | 36 23 34 35 21 15 29 4 3 200 Deadball lebounds |
| 01 10 11 123 25 12 12 12 14 20 | Taylor Emery Kendyl Brooks Regan Magarity Rachel Camp Alexis Jean Aisha Sheppard Chanette Hicks Kaela Kinder Michelle Berry Team Totals Fig. 10, 20, 20, 20, 20, 20, 20, 20, 20, 20, 2 | 5-12 1-6 5-7 | 6-12 1-5 5-9 9-15 0-5 2-7 4-7 0-0 0-2 27-62 41.2% 16.2% 71.4% h, Dawn | 1-4 1-5 4-6 1-4 0-1 1-5 0-0 0-1 8-26 3-6 6-8 | 1-2 0-0 3-4 6-7 0-0 1-1 5-8 0-0 0-0 | 2 0 5 2 0 0 2 0 1 1 | 6 0 4 3 2 1 1 1 1 0 19 | 8 0 9 5 2 1 3 1 2 1 3 2 1 2 1 3 2 1 | 1 1 3 3 1 2 2 4 4 2 5 1 2 2 2 2 4 7 G | 4 3 7 5 0 6 3 0 0 | 1 3 0 0 1 5 2 1 2 2 1 1 4 2 0 2 0 0 | 3 1 0 0 5 1 1 0 2 0 1 1 2 1 2 1 2 0 1 1 5 5 | 0 0 1 0 1 0 1 0 0 | 36 23 34 35 21 15 29 4 3 200 Deadball lebounds |
| 01 10 11 23 25 02 12 14 20 | Taylor Emery Kendyl Brooks Regan Magarity Rachel Camp Alexis Jean Alexis Jean Alexis Jean Alexis Deapard Chanette Hicks Kaela Kinder Michelle Berry Team Totals | 5-12 1-6 5-7 | 6-12 1-5 5-9 9-15 0-5 2-7 4-7 0-0 0-2 27-62 41.2% 16.2% 71.4% h, Dawn | 1-4 1-5 4-6 1-4 0-1 1-5 0-0 0-1 8-26 3-6 6-8 | 1-2 0-0 3-4 6-7 0-0 1-1 5-8 0-0 0-0 | 2 0 5 2 0 0 2 0 1 1 | 6 0 4 3 2 1 1 1 1 0 19 | 8 0 9 5 2 1 3 1 2 1 3 2 1 2 1 3 2 1 | 1 1 3 3 1 2 2 4 4 2 5 1 2 2 2 2 4 7 G | 4 3 7 5 0 6 3 0 0 | 1 3 0 0 1 5 2 1 2 2 1 1 4 2 0 2 0 0 | 3 1 0 0 5 1 1 0 2 0 1 1 2 1 2 1 2 0 1 1 5 5 | 0 0 1 0 1 0 1 0 0 | 36 23 34 35 21 15 29 4 3 200 Deadball lebounds |
| 01 10 11 23 25 02 12 14 20 1st | Taylor Emery Kendyl Brooks Regan Magarity Rachel Camp Alexis Jean Alisha Sheppard Chanette Hicks Kaela Kinder Michelle Bery Teals Totals Totals Same Same Same Totals Same | : 5-12 1-6 5-7 n Lyncirginia | 6-12 1-5 5-9 9-15 0-5 2-7 4-7 0-0 0-2 27-62 41.2% 16.2% 71.4% h, Dawn | 1-4 1-5 4-6 1-4 0-1 1-5 0-0 0-0 0-1 8-26 3-6 6-8 Marsh | 1-2 0-0 3-4 6-7 0-0 1-1 5-8 0-0 0-0 16-22 50.0% 50.0% | 2 0 5 2 0 0 2 0 1 1 | 6 0 4 3 2 1 1 1 1 0 19 | 8 0 9 5 2 1 3 1 2 1 3 2 1 2 1 3 2 1 | 1 1 3 3 1 2 2 4 4 2 5 1 2 2 2 2 4 7 G | 4 3 7 5 0 6 3 0 0 | 1 3 0 0 0 1 5 2 1 2 2 2 1 1 1 4 2 2 0 0 0 1 16 227-62 | 8 1 0 0 5 1 1 0 2 0 1 1 2 1 2 0 1 1 5 5 43.5% | 0 0 1 0 1 0 0 1 0 0 | 36 23 34 35 21 15 29 4 3 200 Deadball lebounds |
| 01 10 11 23 25 02 12 14 20 1st | Taylor Emery Kendyl Brooks Regan Magarity Rachel Camp Alexis Jean Alisha Sheppard Chanette Hicks Kaela Kinder Michelle Berry Team Totals Totals 1-60 %: 61-12 35.3%, 2nd: 370 %: 100 20.0%, 71 %: 80 20.0%, 71 %: 80 20.0%, 71 %: 80 00.0%, 2nd: 4nd: 80 00.0%, 2nd: 80 00.0%, | 5-12 1-6 5-7 n Lync irginia | 6-12 1-5 5-9 9-15 0-5 2-7 4-7 0-0 0-2 27-62 41.7% 16.7% 71.4% 16.7% 71.4% | 1-4 1-5 4-6 1-4 0-1 1-5 0-0 0-1 8-26 3-6 6-8 Marsh e. | 1-2 0-0 3-4 6-7 0-0 1-1 5-8 0-0 0-0 16-22 50.0% 75.0% | 2 0 5 2 0 0 2 0 1 1 | 6 0 4 3 2 1 1 1 1 1 0 19 7-15 2-4 5-7 | 8 0 9 5 2 1 3 1 2 1 332 2 46.3 50.0 71.4 | 1 1 3 3 3 1 2 2 4 4 2 5 1 2 2 2 4 7 Grillion Grillion Paint | 4 3 7 5 0 0 6 6 3 3 0 0 0 0 0 | 1 1 1 1 1 1 1 1 1 1 1 1 1 1 1 1 1 1 1 | 3 1 0 0 0 0 0 0 0 0 0 0 0 0 0 0 0 0 0 0 | 0 0 1 0 1 0 0 0 3 | 36 23 34 35 21 15 29 4 3 200 Deadball sebounds 6,1 |
| 11 13 15 12 2 4 10 1st | Taylor Emery Kendyl Brooks Regan Magarity Rachel Camp Alexis Jean Alsha Sheppard Chanette Hicks Kaela Kinder Michelle Berry Tean Totals | 5-12 1-6 5-7 n Lyncirginia | 6-12 1-5 5-9 9-15 0-5 2-7 4-7 0-0 0-2 27-62 41.7% 15.7% 71.4% h, Dawn Tech-Non | 1-4 1-5 4-6 1-4 0-1 1-5 0-0 0-0 0-1 8-26 3rd: 9-18 3-6-8 Marsh e. | 1-2 0-0 3-4 6-7 0-0 1-1 5-8 0-0 0-0 16-22 50.0% 75.0% | 2 0 5 2 0 0 2 0 1 1 | 6 0 4 3 2 1 1 1 1 0 7-15 2-4 5-7 | 8 0 9 5 2 1 3 1 2 1 332 2 46.3 50.0 71.4 | 1 1 3 3 3 1 2 2 4 2 5 1 2 2 2 2 4 7 Gride | 4 3 7 5 5 0 0 6 6 3 3 0 0 0 0 0 0 0 0 0 1 0 1 0 1 0 1 0 1 | 1 1 1 1 1 1 1 1 1 1 1 1 1 1 1 1 1 1 1 | 3 1 0 0 0 0 0 0 0 0 0 0 0 0 0 0 0 0 0 0 | 0 0 1 0 1 0 0 1 0 0 1 0 0 1 0 0 0 | 36 23 34 35 21 15 29 4 3 200 Deadball lebounds 6,1 |
| D1 10 11 23 25 02 12 14 20 1st Office office | Taylor Emery Kendyl Brooks Regan Magarity Rachel Camp Alexis Jean Alisha Sheppard Chanette Hicks Kaela Kinder Michelle Berry Team Totals Totals 1-60 %: 61-12 35.3%, 2nd: 370 %: 100 20.0%, 71 %: 80 20.0%, 71 %: 80 20.0%, 71 %: 80 00.0%, 2nd: 4nd: 80 00.0%, 2nd: 80 00.0%, | 5-12 1-6 5-7 n Lync irginia | 6-12 1-5 5-9 9-15 0-5 2-7 4-7 0-0 0-2 27-62 41.7% 16.7% 71.4% 16.7% 71.4% | 1-4 1-5 4-6 1-4 0-1 1-5 0-0 0-0 0-1 8-26 3rd: 9-18 3-6-8 Marsh e. | 1-2 0-0 3-4 6-7 0-0 1-1 5-8 0-0 0-0 16-22 50.0% 75.0% | 2 0 5 2 0 0 2 0 1 1 | 6 0 4 3 2 1 1 1 1 1 0 19 7-15 2-4 5-7 | 8 0 9 5 2 1 3 1 2 1 332 2 46.3 50.0 71.4 | 1 1 3 3 3 1 2 2 4 4 2 5 1 2 2 2 4 7 Grillion Grillion Paint | 4 3 7 5 0 0 6 6 3 3 0 0 0 0 0 | 1 1 1 1 1 1 1 1 1 1 1 1 1 1 1 1 1 1 1 | 3 1 0 0 0 0 0 0 0 0 0 0 0 0 0 0 0 0 0 0 | 0 0 1 0 1 0 0 1 0 0 0 1 0 0 0 0 1 0 | 36 23 34 35 21 15 29 4 3 200 Deadball sebounds 6,1 |
| 01 10 11 23 25 02 12 14 20 Office Atte | Taylor Emery Kendryl Brooks Regan Magarity Rachel Camp Alexis Saen Alexis Sheppard Chanette Hicks Kaela Kinder Hicks Alexis Sheppard Chanette Hicks Kaela Kinder Totals 200 4 27 32.3% 200 200 4 200 | * 5-12 1-6 5-7 n Lync rginia 1st 20 14 | 6-12 1-5 5-9 9-15 0-5 2-7 4-7 0-0 0-2 27-62 41.7% 16.7% 171.4% h, Dawn 1 Tech-Non 27 15 16 27 | 1-4 1-5 4-6 1-4 0-1 1-5 0-0 0-0 0-1 8-26 3-6 6-8 Marsh e. | 1-2 0-0 3-4 6-7 0-0 1-1 5-8 0-0 0-0 16-22 50.0% 75.0% | 2 0 5 2 0 0 2 0 1 1 | 6 0 4 3 2 1 1 1 1 0 7-15 2-4 5-7 | 8 0 9 5 2 1 3 1 2 1 332 2 46.3 50.0 71.4 | 1 1 1 3 3 3 1 2 2 2 4 4 2 2 5 5 1 2 2 2 2 1 In Palint 13 3 3 3 2 6 Score | 4 3 3 7 5 5 0 0 6 6 3 3 0 0 0 0 1 9 1 1 1 1 1 1 1 1 1 1 1 1 1 1 | 1 1 1 1 1 1 1 1 1 1 1 1 1 1 1 1 1 1 1 | 3 1 0 0 0 0 0 0 0 0 0 0 0 0 0 0 0 0 0 0 | 0 0 1 0 1 0 0 1 0 0 0 1 0 0 0 0 1 0 | 36 23 34 35 21 15 29 4 3 200 Deadball lebounds 6,1 |
| 01 10 11 23 25 02 12 12 14 20 1st Offici ect Mia Virg | Taylor Emery Kendyl Brooks Regan Magarity Redhyl Rosel Regan Magarity Alsha Sheppard Chanette Hicks Kaela Kinder Michaella Berry Team Totals T | * 5-12 1-6 5-7 n Lync rginia 1st 20 14 | 6-12 1-5 5-9 9-15 0-5 2-7 4-7 0-0 0-2 27-62 41.2% 16.2% 71.4% h, Dawn Tech-Non | 1-4 1-5 4-6 1-4 0-1 1-5 0-0 0-1 8-26 3nd: 9-18 3-6-8 Marsh e. | 1-2 0-0 3-4 6-7 0-0 1-1 5-8 0-0 0-0 16-22 50.0% 75.0% | 2 0 5 2 0 0 2 0 1 1 | 6 0 4 3 2 1 1 1 1 0 7-15 2-4 5-7 | 8 0 9 5 2 1 3 1 2 1 332 2 46.3 50.0 71.4 | 1 1 1 3 3 3 1 2 2 2 4 4 2 2 5 5 1 2 2 2 2 1 In Palint 13 3 3 3 2 6 Score | 4 3 3 7 5 5 0 0 6 6 3 3 0 0 0 0 1 9 1 1 1 1 1 1 1 1 1 1 1 1 1 1 | 1 1 1 1 1 1 1 1 1 1 1 1 1 1 1 1 1 1 1 | 3 1 0 0 0 0 5 1 1 0 0 0 0 0 0 0 0 0 0 0 0 | 0 0 1 0 1 0 0 1 0 0 0 1 0 0 0 0 1 0 | 36 23 34 35 21 15 29 4 3 200 Deadball sebound: 6,1 |

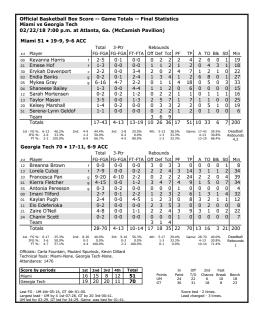
| | icial Basketball Box ami vs North Carolin | | e Ga | me Tota | als Fi | nal : | Stat | isti | ics | | | | | | |
|---|--|--|--|---|---|--|--|--|---|--|--|--|---|--|---|
| 02, | /04/18 2:00 p.m. at | Carn | nichael | Arena, | Chape | l Hill | 1 | | | | | | | | |
| Mia | ami 92 • 16-7, 6-4 | ACC | | | | | | | | | | | | | |
| | | | Total | 3-Ptr | | | oun | | | | | | | | |
| | Player | | | FG-FGA | | | | | | TP | | TO | | | |
| 21 | Emese Hof | f | 3-6 | 0-0 | 1-2 | 0 | 5 | 5 | 3 | 7 | 3 | 1 | 1 | 0 | 18 |
| 30 | | f | 9-16 | 0-0 | 2-2 | 3 | 8 | 11 | 4 | 20 | 0 | 0 | 1 | 2 | 26 |
| 03 | Endia Banks | q | 4-7 | 1-1 | 0-0 | 3 | 5 | 8 | 2 | 9 | 6 | 2 | 0 | 0 | 32 |
| 04 | Shaneese Bailey | 9 | 4-6 | 0-0 | 3-4 | 2 | 2 | 4 | 1 | 11 | 1 | 0 | 0 | 1 | 23 |
| 05 | Mykea Gray | q | 4-12 | 2-5 | 4-4 | 0 | 1 | 1 | 3 | 14 | 3 | 1 | 0 | 1 | 23 |
| 00 | Keyanna Harris | | 2-5 | 0-1 | 0-0 | 1 | 1 | 2 | 3 | 4 | 3 | 1 | 0 | 1 | 16 |
| 12 | Sarah Mortensen | | 5-9 | 3-3 | 0-0 | 1 | 3 | 4 | 1 | 13 | 2 | 0 | 0 | 1 | 20 |
| 13 | Taylor Mason | | 2-5 | 0-0 | 0-0 | 0 | 1 | 1 | 1 | 4 | 1 | 1 | 0 | 0 | 11 |
| 20 | Kelsey Marshall | | 4-8 | 2-4 | 0-0 | 0 | 4 | 4 | 0 | 10 | 2 | 2 | 0 | 1 | 25 |
| 51 | | | 0-1 | 0-0 | 0-0 | 1 | 0 | 1 | 0 | 0 | 0 | 0 | 0 | 0 | 6 |
| | Team | | 22.25 | 0.44 | 40.43 | 2 | 2 | 4 | 40 | 0.3 | 24 | - | 2 | _ | 200 |
| | Totals | | 37-75 | 8-14 | 10-12 | 113 | 32 | 45 | 18 | 92 | 21 | 8 | 2 | / | 200 |
| 1st | - FG %: 10-20 50.0% 2nd 3FG %: 1-3 33.5% FT %: 2-2 100.0% | 9-24 3-5 1-2 | 37.5% 60.0% 50.0% | 3rd: 12-11 3-4 1-2 | 9 66.7% 75.0% 50.0% | 4th: | 6-13 1-2 6-6 | 5 | 6.2% 0.0% 0.0% | Game | 8: 37- 8-: 10- | 75 4 14 5 12 8 | 9.3% 7.1% 3.3% | | Deadba leboun 2.2 |
| N. | rth Carolina 72 • 14 | -0 4 | -6 ACC | | | | | | | | | | | | -,- |
| 140 | ittii Carollila 72 • 14 | , | Total | 3-Ptr | | 0-1 | noun | | | | | | | | |
| | | | | FG-FGA | l | | | | | | | | | - 4 | Min |
| 8.0 | Player | | | | | | | | | | | | | | |
| | | | 4.0 | | | | | | | TP | | TO | | Stl | |
| 30 | Jaelynn Murray | f | 1-6 | 0-2 | 0-0 | 1 | 7 | 8 | 2 | 2 | 1 | 0 | 4 | 0 | 25 |
| 44 | Janelle Bailey | c | 5-10 | 0-2 0-0 | 0-0 4-5 | 1 | 7 | 8 | 2 | 2 14 | 1 | 0 | 4 | 0 | 25 32 |
| 44 | Janelle Bailey Taylor Koenen | c 9 | 5-10 4-13 | 0-2 0-0 0-5 | 0-0 4-5 0-2 | 1 1 1 | 7 5 5 | 8 6 6 | 2 4 1 | 2 14 8 | 1 5 | 0 3 1 | 4 3 3 | 0 1 | 25 32 32 |
| 44 01 10 | Janelle Bailey Taylor Koenen Jamie Cherry | g 9 | 5-10 4-13 2-11 | 0-2 0-0 0-5 2-7 | 0-0 4-5 0-2 6-6 | 1 1 1 | 7 5 5 0 | 8 6 6 | 2 4 1 | 2 14 8 12 | 1 1 5 5 | 0 3 1 4 | 4 3 3 0 | 0 1 1 0 | 25 32 32 36 |
| 44 01 10 22 | Janelle Bailey Taylor Koenen Jamie Cherry Paris Kea | c 9 | 5-10 4-13 2-11 11-16 | 0-2 0-0 0-5 2-7 5-5 | 0-0 4-5 0-2 6-6 4-5 | 1 1 1 1 | 7 5 5 0 2 | 8 6 1 3 | 2 4 1 1 3 | 2 14 8 12 31 | 1 5 5 | 0 3 1 4 2 | 4 3 3 0 1 | 0 1 1 0 2 | 25 32 32 36 36 |
| 44 01 10 22 04 | Janelle Bailey Taylor Koenen Jamie Cherry Paris Kea Jocelyn Jones | g 9 | 5-10 4-13 2-11 11-16 1-1 | 0-2 0-0 0-5 2-7 5-5 0-0 | 0-0 4-5 0-2 6-6 4-5 0-0 | 1 1 1 1 1 0 | 7 5 5 0 2 | 8 6 6 1 3 | 2 4 1 1 3 0 | 2 14 8 12 31 2 | 1 5 5 1 0 | 0 3 1 4 2 2 | 4 3 3 0 1 | 0 1 1 0 2 | 25 32 32 36 39 2 |
| 44 01 10 22 04 | Janelle Bailey Taylor Koenen Jamie Cherry Paris Kea Jocelyn Jones Emily Sullivan | g 9 | 5-10 4-13 2-11 11-16 1-1 0-0 | 0-2 0-0 0-5 2-7 5-5 0-0 0-0 | 0-0 4-5 0-2 6-6 4-5 0-0 0-0 | 1 1 1 1 1 0 0 | 7 5 5 0 2 1 | 8 6 6 1 3 1 | 2 4 1 1 3 0 | 2 14 8 12 31 2 0 | 1 1 5 5 1 0 | 0 3 1 4 2 2 | 4 3 3 0 1 0 0 | 0 1 1 0 2 0 | 25 32 32 36 39 2 |
| 44 01 10 22 04 11 | Janelle Bailey Taylor Koenen Jamie Cherry Paris Kea Jocelyn Jones Emily Sullivan Liz Roberts | g 9 | 5-10 4-13 2-11 11-16 1-1 0-0 0-0 | 0-2 0-0 0-5 2-7 5-5 0-0 0-0 | 0-0 4-5 0-2 6-6 4-5 0-0 0-0 | 1 1 1 1 1 0 | 7 5 5 0 2 1 0 | 8 6 6 1 3 1 0 | 2 4 1 1 3 0 0 | 2 14 8 12 31 2 0 | 1 5 5 1 0 | 0 3 1 4 2 2 | 4 3 3 0 1 0 0 0 | 0 1 1 0 2 0 0 | 25 32 32 36 39 2 2 |
| 44 01 10 22 04 | Janelle Bailey Taylor Koenen Jamie Cherry Paris Kea Jocelyn Jones Emily Sullivan | g 9 | 5-10 4-13 2-11 11-16 1-1 0-0 | 0-2 0-0 0-5 2-7 5-5 0-0 0-0 | 0-0 4-5 0-2 6-6 4-5 0-0 0-0 | 1 1 1 1 1 0 0 | 7 5 5 0 2 1 | 8 6 6 1 3 1 | 2 4 1 1 3 0 | 2 14 8 12 31 2 0 | 1 5 5 1 0 0 | 0 3 1 4 2 2 0 0 | 4 3 3 0 1 0 0 | 0 1 1 0 2 0 | 25 32 36 39 2 2 2 1 |
| 44 01 10 22 04 11 14 | Janelle Bailey Taylor Koenen Jamie Cherry Paris Kea Jocelyn Jones Emily Sullivan Liz Roberts Olivia Smith Leah Church | g 9 | 5-10 4-13 2-11 11-16 1-1 0-0 0-0 0-1 | 0-2 0-0 0-5 2-7 5-5 0-0 0-0 0-0 | 0-0 4-5 0-2 6-6 4-5 0-0 0-0 0-0 | 1 1 1 1 1 0 0 | 7 5 5 0 2 1 0 0 | 8 6 6 1 3 1 0 0 | 2 4 1 1 3 0 0 0 | 2 14 8 12 31 2 0 0 | 1 5 5 1 0 0 0 | 0 3 1 4 2 2 0 0 | 4 3 3 0 1 0 0 0 | 0 1 1 0 2 0 0 0 | 25 32 36 39 2 2 1 11 15 |
| 44 01 10 22 04 11 14 15 | Janelle Bailey Taylor Koenen Jamie Cherry Paris Kea Jocelyn Jones Emily Sullivan Liz Roberts Olivia Smith Leah Church Naomi Van Nes | g 9 | 5-10 4-13 2-11 11-16 1-1 0-0 0-0 0-1 1-6 | 0-2 0-0 0-5 2-7 5-5 0-0 0-0 0-0 0-1 1-5 | 0-0 4-5 0-2 6-6 4-5 0-0 0-0 0-0 0-0 | 1 1 1 1 1 0 0 0 0 | 7 5 5 0 2 1 0 0 1 3 | 8 6 6 1 3 1 0 0 | 2 4 1 1 3 0 0 0 0 | 2 14 8 12 31 2 0 0 0 | 1 5 5 1 0 0 0 | 0 3 1 4 2 2 0 0 0 | 4 3 3 0 1 0 0 0 0 | 0 1 1 0 2 0 0 0 0 | 25 32 36 39 2 2 1 11 15 |
| 44 01 10 22 04 11 14 15 | Janelle Bailey Taylor Koenen Jamie Cherry Paris Kea Jocelyn Jones Emily Sullivan Liz Roberts Olivia Smith Leah Church | g 9 | 5-10 4-13 2-11 11-16 1-1 0-0 0-0 0-1 1-6 | 0-2 0-0 0-5 2-7 5-5 0-0 0-0 0-1 1-5 0-0 | 0-0 4-5 0-2 6-6 4-5 0-0 0-0 0-0 0-0 | 1 1 1 1 0 0 0 0 0 0 | 7 5 5 0 2 1 0 0 1 3 | 8 6 1 3 1 0 0 1 3 1 | 2 4 1 1 3 0 0 0 0 | 2 14 8 12 31 2 0 0 0 3 0 | 1 5 5 1 0 0 0 1 0 | 0 3 1 4 2 2 0 0 0 0 | 4 3 3 0 1 0 0 0 0 | 0 1 1 0 2 0 0 0 0 | 25 32 32 36 39 2 2 1 11 15 5 |
| 36 44 01 10 22 04 11 14 15 20 34 | Janelle Bailey Taylor Koenen Jamie Cherry Paris Kea Jocelyn Jones Emily Sullivan Liz Roberts Olivia Smith Leah Church Naomi Van Nes Team Totals | g g g | 5-10 4-13 2-11 11-16 1-1 0-0 0-1 1-6 0-0 25-64 | 0-2 0-0 0-5 2-7 5-5 0-0 0-0 0-1 1-5 0-0 8-25 | 0-0 4-5 0-2 6-6 4-5 0-0 0-0 0-0 0-0 0-0 14-18 | 1 1 1 1 1 0 0 0 0 0 0 0 | 7 5 0 2 1 0 0 1 3 1 0 | 8 6 6 1 3 1 0 0 1 3 1 1 1 1 3 1 | 2 4 1 1 3 0 0 0 0 0 2 0 | 2 14 8 12 31 2 0 0 0 3 0 | 1 1 5 5 1 0 0 0 0 1 0 0 | 0 3 1 4 2 2 0 0 0 0 | 4 3 3 0 0 0 0 0 0 0 0 0 | 0 1 1 0 2 0 0 0 0 0 0 | 25 32 36 39 2 2 1 11 15 5 |
| 36 44 01 10 22 04 11 14 15 20 34 | Janelle Bailey Taylor Koenen Jamie Cherry Paris Kea Jocelyn Jones Emily Sullivan Liz Roberts Olivia Smith Leah Church Naomi Van Nes Team Totals | 9 9 9 | 5-10 4-13 2-11 11-16 1-1 0-0 0-0 1-6 0-0 | 0-2 0-0 0-5 2-7 5-5 0-0 0-0 0-1 1-5 0-0 | 0-0 4-5 0-2 6-6 4-5 0-0 0-0 0-0 0-0 0-0 14-18 | 1 1 1 1 1 0 0 0 0 0 0 0 | 7 5 0 2 1 0 0 1 3 1 0 | 8 6 6 1 3 1 0 0 1 3 1 1 1 3 1 3 1 | 2 4 1 1 3 0 0 0 0 2 0 | 2 14 8 12 31 2 0 0 0 3 0 | 1 5 5 1 0 0 0 1 0 0 | 0 3 1 4 2 2 0 0 0 0 | 4 3 0 1 0 0 0 0 0 | 0 1 1 0 2 0 0 0 0 0 0 | 25 32 36 39 2 2 1 11 15 5 |
| 110 122 04 111 14 15 20 34 | Janelle Bailey Taylor Koenen Jamie Cherry Paris Kea Jocelyn Jones Emily Sullivan Liz Roberts Olivia Smith Leah Church Naomi Van Nes Team Totals 1-6 % 1-7.16 41.37% 2nd 376 % 1-8 16.77% 217% 4.58 20.57% | g g g g | 5-10 4-13 2-11 11-16 1-1 0-0 0-1 1-6 0-0 25-64 33.3% 100.0% | 0-2 0-0 0-5 2-7 5-5 0-0 0-0 0-1 1-5 0-0 8-25 3rd: 5-17 1-4 5-6 | 0-0 4-5 0-2 6-6 4-5 0-0 0-0 0-0 0-0 0-0 0-0 14-18 | 1 1 1 1 1 0 0 0 0 0 0 0 | 7 5 0 2 1 0 0 1 3 1 0 25 | 8 6 6 1 3 1 0 0 1 3 1 1 1 3 1 3 1 | 2 4 1 1 3 0 0 0 0 2 0 | 2 14 8 12 31 2 0 0 0 3 0 | 1 1 5 5 1 0 0 0 1 0 0 0 | 0 3 1 4 2 2 0 0 0 0 | 4 3 3 0 0 0 0 0 0 0 0 0 | 0 1 1 0 2 0 0 0 0 0 0 | 25 32 36 39 2 2 1 11 15 5 |
| 110 122 04 111 14 15 20 34 | Janelle Bailey Taylor Koenen Jamie Cherry Paris Kea Jocelyn Jones Emily Sullivan Liz Roberts Olivia Smith Lurch Naomi Van Nes Team Totals | 9 9 9 9 | 5-10 4-13 2-11 11-16 1-1 0-0 0-0 0-1 1-6 0-0 25-64 33.3% w, Marc M | 0-2 0-0 0-5 2-7 5-5 0-0 0-0 0-1 1-5 0-0 8-25 3rd: 5-17 1-4 5-6 | 0-0 4-5 0-2 6-6 4-5 0-0 0-0 0-0 0-0 0-0 0-0 14-18 | 1 1 1 1 1 0 0 0 0 0 0 0 | 7 5 0 2 1 0 0 1 3 1 0 25 | 8 6 6 1 3 1 0 0 1 3 1 1 1 3 1 3 1 | 2 4 1 1 3 0 0 0 0 2 0 | 2 14 8 12 31 2 0 0 0 3 0 | 1 1 5 5 1 0 0 0 1 0 0 0 | 0 3 1 4 2 2 0 0 0 0 | 4 3 3 0 0 0 0 0 0 0 0 0 | 0 1 1 0 2 0 0 0 0 0 0 | 25 32 36 39 2 2 1 11 15 5 |
| 10 10 22 04 11 14 15 20 34 | Janelle Bailey Taylor Koenen Jamie Cherry Paris Kea Jocelyn Jones Emily Sullivan Liz Roberts Olivia Smith Leah Church Naomi Van Nes Team Totals | 9 9 9 9 | 5-10 4-13 2-11 11-16 1-1 0-0 0-0 0-1 1-6 0-0 25-64 33.3% w, Marc M | 0-2 0-0 0-5 2-7 5-5 0-0 0-0 0-1 1-5 0-0 8-25 3rd: 5-17 1-4 5-6 | 0-0 4-5 0-2 6-6 4-5 0-0 0-0 0-0 0-0 0-0 0-0 14-18 | 1 1 1 1 1 0 0 0 0 0 0 0 | 7 5 0 2 1 0 0 1 3 1 0 25 | 8 6 6 1 3 1 0 0 1 3 1 1 1 3 1 3 1 | 2 4 1 1 3 0 0 0 0 2 0 | 2 14 8 12 31 2 0 0 0 3 0 | 1 1 5 5 1 0 0 0 1 0 0 0 | 0 3 1 4 2 2 0 0 0 0 | 4 3 3 0 0 0 0 0 0 0 0 0 | 0 1 1 0 2 0 0 0 0 0 0 | 25 32 36 39 2 2 1 11 15 5 |
| 10 22 04 11 14 15 20 34 1st | Janelle Bailey Taylor Koenen Jamie Cherry Paris Kea Jocelyn Jones Emily Sullivan Liz Roberts Olivia Smith Leah Church Naomi Van Nes Team Totals - 15 | g g g g g | 5-10 4-13 2-11 11-16 1-1 0-0 0-0 0-1 1-6 0-0 25-64 33.3% w, Marc Merolina-No | 0-2 0-0 0-5 2-7 5-5 0-0 0-0 0-1 1-5 0-0 8-25 3rd: 5-17 1-4 5-6 | 0-0 4-5 0-2 6-6 4-5 0-0 0-0 0-0 0-0 14-18 | 1 1 1 1 1 0 0 0 0 0 0 0 | 7 5 0 2 1 0 0 1 3 1 0 25 | 8 6 6 1 3 1 0 0 1 3 1 1 1 3 1 3 1 | 2 4 1 1 3 0 0 0 0 2 0 1 3 7.1% 4.4% 0.0.0% | 2 14 8 12 31 2 0 0 0 3 0 | 1 1 5 5 1 0 0 0 1 0 0 0 1 1 0 0 1 1 1 1 | 0 3 1 4 2 2 0 0 0 0 0 0 | 4 3 3 0 0 0 0 0 0 0 0 0 0 1 1 1 1 1 1 1 1 | 0 1 1 0 2 0 0 0 0 0 0 | 25 32 36 39 2 2 1 11 15 5 |
| 150 100 100 100 111 114 115 120 334 1st | Janelle Bailey Taylor Koenen Jamie Cherry Paris Kea Jocelyn Jones Jocelyn Jones Liz Roberts Olivia Smith Lean Church Lean Chur | 9 9 9 9 9 1: 5-14 2-6 5-5 1 Outlav | 5-10 4-13 2-11 11-16 1-1 0-0 0-1 1-6 0-0 25-64 35.7% 33.3% 100.0% w, Marc Marolina-No | 0-2 0-0 0-5 2-7 5-5 0-0 0-0 0-1 1-5 0-0 8-25 3rd: 5-17 1-4 5-6 erritt | 0-0 4-5 0-2 6-6 4-5 0-0 0-0 0-0 0-0 0-0 14-18 | 1 1 1 1 1 0 0 0 0 0 0 0 | 7 5 5 0 2 1 0 0 1 3 1 0 25 8-17 4-9 0-2 | 8 6 6 1 3 1 0 0 1 3 1 1 3 1 3 1 4 4 | 2 4 1 1 3 0 0 0 0 0 2 0 0 13 72.1% 4.4% 9.00.0% | 2 14 8 12 31 2 0 0 0 3 0 72 Game | 1 1 5 5 1 0 0 0 1 1 0 0 0 1 1 1 1 1 1 1 | 0 3 1 4 2 2 0 0 0 0 0 12 | 4 3 3 0 0 0 0 0 0 0 0 0 0 1 1 1 1 1 1 1 1 | 0 1 1 0 2 0 0 0 0 0 0 0 | 25 32 36 39 2 2 1 11 15 5 200 Deadb: |
| 150 150 150 150 151 151 151 151 151 151 | Janelle Bailey Taylor Koenen Jamie Cherry Paris Kea Jocelyn Jones Emily Sullivan Liz Roberts Olivia Smith Leah Church Naomi Van Nes Team Totals | 9 9 9 9 9 1 1 1 1 1 1 1 1 1 1 1 1 1 1 1 | 5-10 4-13 2-11 11-16 1-1 0-0 0-1 1-6 0-0 25-64 35.7% 100.0% w, Marc Merolina-No | 0-2 0-0 0-5 2-7 5-5 0-0 0-0 0-1 1-5 0-0 8-25 3rd: 5-17 1-4 5-6 erritt | 0-0 4-5 0-2 6-6 4-5 0-0 0-0 0-0 0-0 0-0 14-18 29.4% 83.3% | 1 1 1 1 1 0 0 0 0 0 0 0 | 7 5 5 0 2 1 0 0 1 3 1 0 2 5 8-17 4-9 0-2 | 8 6 6 1 3 1 0 0 1 3 1 1 3 1 3 1 4 4 | 2 4 1 1 3 0 0 0 0 0 2 0 0 13 7.1% 4.4% 0.0.0% | 2 14 8 12 31 2 0 0 0 3 0 72 Game | 1 1 5 5 1 0 0 0 0 1 1 0 0 0 1 1 4 1 1 1 1 1 1 1 | 0 3 1 4 2 2 0 0 0 0 0 0 0 1 1 1 2 2 2 0 0 0 0 0 | 4 3 3 0 0 0 0 0 0 0 0 0 0 1 1 1 1 1 1 1 1 | 0 1 1 0 2 0 0 0 0 0 0 0 0 4 | 25 32 36 39 2 2 1 11 15 5 200 Deadbit tebour 3 |
| 150 150 150 150 151 151 151 151 151 151 | Janelle Bailey Taylor Koenen Jamie Cherry Paris Kea Jocelyn Jones Jocelyn Jones Liz Roberts Olivia Smith Lean Church Lean Chur | 9 9 9 9 9 1: 5-14 2-6 5-5 1 Outlav | 5-10 4-13 2-11 11-16 1-1 0-0 0-1 1-6 0-0 25-64 35.7% 33.3% 100.0% w, Marc Marolina-No | 0-2 0-0 0-5 2-7 5-5 0-0 0-0 0-1 1-5 0-0 8-25 3rd: 5-17 1-4 5-6 erritt | 0-0 4-5 0-2 6-6 4-5 0-0 0-0 0-0 0-0 0-0 14-18 | 1 1 1 1 1 0 0 0 0 0 0 0 | 7 5 5 0 2 1 0 0 1 3 1 0 25 8-17 4-9 0-2 | 8 6 6 1 3 1 0 0 1 3 1 1 3 1 3 1 4 4 | 2 4 1 1 3 0 0 0 0 0 2 0 1 3 1 3 1 1 1 1 1 1 1 1 1 1 1 1 1 1 1 | 2 14 8 12 31 2 0 0 0 3 0 72 Game | 1 1 5 5 1 0 0 0 0 1 1 0 0 0 1 1 4 1 1 1 1 1 1 1 | 0 3 1 4 2 2 0 0 0 0 0 12 12 64 3 18 7 | 4 3 3 0 1 0 0 0 0 0 0 0 0 0 1 1 1 1 1 1 1 | 0 1 1 0 2 0 0 0 0 0 0 0 0 4 | 25 32 32 36 39 2 2 1 11 15 5 200 Deadb: |
| 110 122 04 111 14 115 220 34 1st Office Mia | Janelle Bailey Taylor Koenen Jamie Cherry Paris Kea Jocelyn Jones Emily Sullivan Liz Roberts Olivia Smith Leah Church Naomi Van Nes Team Totals | g g g g g g g g g g g g g g g g g g g | 5-10 4-13 2-11 11-16 1-1 0-0 0-1 1-6 0-0 25-64 35.7% 100.0% w, Marc Merolina-No | 0-2 0-0 0-5 2-7 5-5 0-0 0-0 0-1 1-5 0-0 8-25 3rd: 5-17 1-4 5-6 erritt | 0-0 4-5 0-2 6-6 4-5 0-0 0-0 0-0 0-0 0-0 14-18 29.4% 83.3% | 1 1 1 1 1 0 0 0 0 0 0 0 | 7 5 5 0 2 1 0 0 1 3 1 0 2 5 8-17 4-9 0-2 | 8 6 6 1 3 1 0 0 1 3 1 1 3 1 3 1 4 4 | 2 4 1 1 3 0 0 0 0 0 2 0 13 7.1% 4.4% 9.0.0% | 2 14 8 12 31 2 0 0 0 3 0 72 Game | 1 1 5 5 1 0 0 0 1 0 0 1 1 4 8: 25- 14- | 0 3 1 4 2 2 0 0 0 0 0 0 12 2 nd chance 9 7 | 4 3 3 0 0 0 0 0 0 0 0 0 0 0 0 0 0 0 0 0 | 0 1 1 0 2 0 0 0 0 0 0 0 0 4 | 25 32 36 39 2 2 1 11 15 5 200 Deadbit tebour 3 |

| Official Basketball Box #23/23 NC State vs Mi 02/08/18 7:02 p.m. at | ami | | | | | | | | | | | |
|---|--------------------|------------------------|-------------------------|------------------------|-------|--------------------|------------------------|-------|-----------------------|-------------------------|-----|----------------------|
| #23/23 NC State 48 • | 19-6 | , 8-4 A | СС | | | | | | | | | |
| | | Total | 3-Ptr | | Reb | ound | S | | | | | |
| ## Player | | FG-FGA | FG-FGA | FT-FTA | Off I | Def T | ot PF | TP | A 1 | O Blk | Sti | Min |
| 01 Aislinn Konig | | 2-13 | 1-9 | 0-0 | 0 | 4 | 4 1 | 5 | 2 | 1 0 | 1 | 38 |
| 02 Kaila Ealev | | 1-11 | 1-4 | 3-4 | 1 | 4 | 5 2 | 6 | 2 | 5 0 | 1 | 36 |
| os Chelsea Nelson | | 5-9 | 0-0 | 1-4 | 2 | 3 | 5 5 | 11 | 1 | 2 0 | 0 | 28 |
| 11 Kiara Leslie | | 3-13 | 0-5 | 5-7 | 1 | 4 | 5 4 | 11 | 2 | 4 2 | 4 | 38 |
| 32 Akela Maize | | 0-8 | 0-0 | 2-2 | 1 | 5 | 6 2 | 2 | 1 | 1 2 | 2 | 27 |
| 03 Kai Crutchfield | | 0-0 | 0-0 | 0-0 | 0 | 0 | 0 0 | 0 | 0 | 0 0 | 0 | 0+ |
| 4 Frika Cassell | | 5-7 | 1-3 | 0-0 | 8 | 3 1 | 11 1 | 11 | 1 | 1 0 | - 1 | 25 |
| so Armani Hawkins | | 1-3 | 0-2 | 0-0 | 0 | 0 | 0 0 | 2 | 0 | 0 0 | 0 | 8 |
| Team | | | | | 2 | 4 | 6 | | - | | _ | _ |
| Totals | | 17-64 | 3-23 | 11-17 | | 27 4 | 12 15 | 48 | 9 : | 4 4 | 9 | 200 |
| 1st - FG %: 6-20 30.0% 2nd 3FG %: 1-8 12.5% FT %: 4-5 80.0% | 2-13 0-4 5-6 | 15.4% 0.0% 83.3% | 3rd: 5-14 2-6 0-2 | 35.7% 33.3% 0.0% | 4th: | 4-17 0-5 2-4 | 23.5% 0.0% 50.0% | Game: | 3-23 | 26.6% 13.0% 64.7% | R | Deadba eboun 6 |
| Miami 52 • 17-7, 7-4 Æ ## Player | cc | Total FG-FGA | 3-Ptr FG-FGA | FT-FTA | | ound Def T | | ТР | A 1 | O Blk | Sti | Min |
| 3 Endia Banks | | 0-3 | 0-1 | 0-0 | 0 | 1 | 1 1 | 0 | 1 | 2 1 | 0 | 24 |
| 34 Shaneese Bailey | | 1-4 | 0-0 | 2-2 | 0 | 0 | 0 2 | 4 | 0 | 2 1 | 0 | 18 |
| ns Mykea Gray | | 2-7 | 0-2 | 0-0 | 0 | 7 | 7 3 | 4 | 2 | 3 0 | 1 | 29 |
| 21 Emese Hof | | 5-8 | 0-0 | 3-6 | 0 | 5 | 5 3 | 13 | 1 | 5 3 | 0 | 33 |
| 30 Erykah Davenport | | 0-2 | 0-0 | 0-0 | 1 | 4 | 5 3 | 0 | 0 | 3 2 | 0 | 18 |
| 00 Keyanna Harris | | 7-11 | 2-3 | 1-3 | 1 | 6 | 7 1 | 17 | 1 | 0 0 | 3 | 31 |
| 12 Sarah Mortensen | | 0-2 | 0-1 | 0-0 | 0 | 2 | 2 1 | 0 | 0 | 0 0 | 0 | 12 |
| 13 Taylor Mason | | 0-0 | 0-0 | 0-0 | 0 | 1 | 1 1 | 0 | 0 | 0 0 | 0 | 5 |
| 20 Kelsey Marshall | | 5-9 | 2-5 | 2-2 | 0 | 2 | 2 0 | 14 | 0 | 1 0 | 2 | 25 |
| 51 Serena-Lynn Geldof | | 0-1 | 0-0 | 0-0 | 0 | 2 | 2 3 | 0 | 0 | 0 1 | 0 | 5 |
| Team | | | | | 0 | 2 | 2 | | | 2 | | |
| Totals | | 20-47 | 4-12 | 8-13 | 2 | 32 3 | 34 18 | 52 | 5 : | 8 8 | 6 | 200 |
| 1st - FG %: 6-14 42.9% 2nd 3FG %: 3-5 60.0% FT %: 4-6 66.7% | 4-15 0-5 0-0 | 26.7% 0.0% 0.0% | 3rd: 5-8 1-2 0-0 | 62.5% 50.0% 0.0% | 4th: | 5-10 0-0 4-7 | 50.0% 0.0% 57.1% | Game: | 20-47 4-12 8-13 | 33.3% | | Deadba eboun 3 |
| Officials: Maj Forsberg, Billy Sn echnical fouls: #23/23 NC Sta kttendance: 786 | | | | arota | | | | | | | | |
| Score by periods | 1st | 2nd 3rd | | Total | | | In | Off | | nd Fa | | |
| #23/23 NC State | 17 | 9 12 | | 48 | | Points ST | Paint 14 | : T/C | | ance Bro | | Bench 13 |
| Miami | 19 | 8 11 | 14 | 52 | | UM | 28 | 18 | | 4 6 | | 31 |
| | | | | | | | | | | | | |

| #1 | 2/12 Florida State 9 | 1 • : | | | | | | | | | | | | | |
|---|--|--|--|--|--|---|--|--|--|---|---|---|--|---|--|
| | | | Total | 3-Ptr | | | ound | | | | | | | | |
| | | | | FG-FGA | | | | | | TP | | TO | | | |
| 20 | Shakayla Thomas | f | 9-17 | 0-0 | 1-2 | 0 | 5 | 5 | 2 | 19 | 0 | 2 | 1 | 2 | 24 |
| 25 | | с | 4-6 | 0-0 | 1-2 | 2 | 5 | 7 | 4 | 9 | 1 | 1 | 1 | 1 | 29 |
| 50 | Chatrice White | с | 6-9 | 1-2 | 1-3 | 3 | 2 | 5 | 4 | 14 | 1 | 4 | 1 | 3 | 25 |
| 04 | | 9 | 2-5 | 1-3 | 0-0 | 0 | 1 | 1 | 2 | 5 | 4 | 2 | 0 | 1 | 21 |
| 32 | Imani Wright | q | 7-14 | 4-9 | 3-3 | 0 | 3 | 3 | 2 | 21 | 3 | 2 | 0 | 1 | 36 |
| 11 | Iho Lopez | | 0-0 | 0-0 | 0-0 | 0 | 2 | 2 | 2 | 0 | 1 | 1 | 0 | 0 | 3 |
| 12 | Nicki Ekhomu Nausia Woolfolk | | 1-3 | 0-0 | 3-6 8-10 | 3 | 4 | 7 | 2 | 18 | 10 | 2 | 0 | 0 | 21 |
| 13 | | | 0-0 | 0-2 | 8-10 n-n | 0 | 1 | 1 | 3 | 18 | 10 | 0 | 1 | 4 | 33 |
| 31 | | | 0-0 | 0-0 | 0-0 | 1 | 2 | 3 | 1 | U | U | | U | 1 | 8 |
| | Team Totals | | 34-62 | 6-16 | 17-26 | | | 43 | 22 | 91 | 22 | 20 | 4 | 13 | 200 |
| Mi | ami 71 • 17-8, 7-5 A | - | Total | 3-Ptr | | Reb | ound | is | | | | | | | |
| Mi | • | | | 3-Ptr FG-FGA | FT-FTA | | | | PF | TP | A | то | Blk | StI | Min |
| | Player Emese Hof | f | FG-FGA 0-2 | FG-FGA 0-0 | 1-2 | Off 0 | Def 1 | Tot 0 | 3 | 1 | 0 | 2 | 0 | 0 | 18 |
| ## 21 30 | Player Emese Hof Erykah Davenport | f | FG-FGA 0-2 8-13 | FG-FGA 0-0 0-0 | 1-2 5-5 | Off 0 3 | Def 1 0 9 | Tot 0 12 | 3 | 1 21 | 0 | 7 | 0 | 0 | 18 27 |
| ## 21 30 03 | Player Emese Hof Erykah Davenport Endia Banks | f f g | FG-FGA 0-2 8-13 3-4 | FG-FGA 0-0 0-0 0-1 | 1-2 5-5 0-0 | 0 3 0 | Def 1 0 9 | 0 12 2 | 3 4 4 | 1 21 6 | 0 0 2 | 2 7 1 | 0 2 0 | 0 3 0 | 18 27 23 |
| ## 21 30 03 04 | Player Emese Hof Erykah Davenport Endia Banks Shaneese Bailey | f f g | FG-FGA 0-2 8-13 3-4 1-3 | FG-FGA 0-0 0-0 0-1 0-0 | 1-2 5-5 0-0 2-2 | Off 0 3 0 0 | Def 1 0 9 2 2 | 0 12 2 2 | 3 4 4 3 | 1 21 6 4 | 0 0 2 0 | 2 7 1 0 | 0 2 0 | 0 3 0 2 | 18 27 23 23 |
| 21 30 03 04 05 | Player Emese Hof Erykah Davenport Endia Banks Shaneese Bailey Mykea Gray | f f g | FG-FGA 0-2 8-13 3-4 1-3 2-9 | FG-FGA 0-0 0-0 0-1 0-0 1-5 | 1-2 5-5 0-0 2-2 3-5 | Off 0 3 0 0 | 0 9 2 2 | Tot 0 12 2 2 | 3 4 4 3 3 | 1 21 6 4 8 | 0 0 2 0 5 | 2 7 1 0 3 | 0 2 0 0 | 0 3 0 2 3 | 18 27 23 23 30 |
| ## 21 30 03 04 05 00 | Player Emese Hof Errykah Davenport Endia Banks Shaneese Bailey Mykea Gray Keyanna Harris | f f g | FG-FGA 0-2 8-13 3-4 1-3 2-9 5-12 | FG-FGA 0-0 0-0 0-1 0-0 1-5 1-1 | 1-2 5-5 0-0 2-2 3-5 2-4 | Off 0 3 0 0 0 | Def 1 0 9 2 2 1 4 | Tot 0 12 2 2 1 5 | 3 4 4 3 3 | 1 21 6 4 8 13 | 0 0 2 0 5 | 2 7 1 0 3 | 0 2 0 0 0 | 0 3 0 2 3 2 | 18 27 23 23 30 28 |
| 21 30 03 04 05 00 | Player Emese Hof Erykah Davenport Endia Banks Shaneese Bailey Mykea Gray Keyanna Harris Sarah Mortensen | f f g | FG-FGA 0-2 8-13 3-4 1-3 2-9 5-12 0-2 | FG-FGA 0-0 0-0 0-1 0-0 1-5 1-1 0-2 | 1-2 5-5 0-0 2-2 3-5 2-4 0-0 | Off 0 3 0 0 0 1 | Def 1 0 9 2 2 1 4 | Tot 0 12 2 2 1 5 | 3 4 4 3 3 3 0 | 1 21 6 4 8 13 | 0 0 2 0 5 2 | 2 7 1 0 3 1 | 0 2 0 0 0 0 | 0 3 0 2 3 2 | 18 27 23 23 30 28 17 |
| 21 30 03 04 05 00 12 13 | Player Emese Hof Erykah Davenport Endia Banks Shaneese Bailey Mykea Gray Keyanna Harris Sarah Mortensen Taylor Mason | f f g | FG-FGA 0-2 8-13 3-4 1-3 2-9 5-12 0-2 2-3 | FG-FGA 0-0 0-0 0-1 0-0 1-5 1-1 0-2 1-1 | 1-2 5-5 0-0 2-2 3-5 2-4 0-0 1-2 | Off 0 3 0 0 0 1 | Def 1 0 9 2 2 1 4 1 | Tot 0 12 2 2 1 5 | 3 4 4 3 3 3 0 0 | 1 21 6 4 8 13 0 6 | 0 0 2 0 5 2 0 | 2 7 1 0 3 1 1 | 0 2 0 0 0 0 | 0 3 0 2 3 2 0 0 | 18 27 23 23 30 28 17 |
| 21 30 03 04 05 00 12 13 20 | Player Emese Hof Erykah Davenport Endia Banks Shaneese Bailey Mykea Gray Keyanna Harris Sarah Mortensen Taylor Mason Kelsey Marshall | f f g | FG-FGA 0-2 8-13 3-4 1-3 2-9 5-12 0-2 2-3 3-10 | FG-FGA 0-0 0-0 0-1 0-0 1-5 1-1 0-2 1-1 2-4 | 1-2 5-5 0-0 2-2 3-5 2-4 0-0 1-2 2-4 | Off 0 3 0 0 0 1 0 0 | Def 1 0 9 2 2 1 4 1 0 | Tot 0 12 2 2 1 5 1 0 | 3 4 4 3 3 3 0 | 1 21 6 4 8 13 0 6 10 | 0 0 2 0 5 2 | 2 7 1 0 3 1 | 0 2 0 0 0 0 | 0 3 0 2 3 2 0 0 | 18 27 23 23 30 28 17 13 |
| 21 30 03 04 05 00 12 13 20 | Player Emese Hof Erykah Davenport Endia Banks Shaneese Bailey Mykea Gray Keyanna Harris Sarah Mortensen Taylor Mason | f f g | FG-FGA 0-2 8-13 3-4 1-3 2-9 5-12 0-2 2-3 | FG-FGA 0-0 0-0 0-1 0-0 1-5 1-1 0-2 1-1 | 1-2 5-5 0-0 2-2 3-5 2-4 0-0 1-2 | Off 0 3 0 0 0 1 | Def 1 0 9 2 2 1 4 1 | Tot 0 12 2 2 1 5 | 3 4 4 3 3 3 0 0 | 1 21 6 4 8 13 0 6 | 0 0 2 0 5 2 0 2 2 | 2 7 1 0 3 1 1 2 3 | 0 2 0 0 0 0 0 | 0 3 0 2 3 2 0 0 | 18 27 23 23 30 28 17 |
| ## 21 30 03 04 05 00 | Player Emese Hof Errykah Davenport Endia Banks Shaneese Bailey Mykea Gray Keyanna Harris | f f g | FG-FGA 0-2 8-13 3-4 1-3 2-9 5-12 | FG-FGA 0-0 0-0 0-1 0-0 1-5 1-1 | 1-2 5-5 0-0 2-2 3-5 2-4 | Off 0 3 0 0 0 | Def 1 0 9 2 2 1 4 | Tot 0 12 2 2 1 5 | 3 4 4 3 3 | 1 21 6 4 8 13 | 0 0 2 0 5 | 2 7 1 0 3 | 0 2 0 0 0 | 0 3 0 2 3 2 | 18 27 23 23 30 28 |
| 21 30 03 04 05 00 12 13 20 | Player Emese Hof Erykah Davenport Endia Banks Shaneese Bailey Mykea Gray Keyanna Harris Sarah Mortensen Taylor Mason Kelsey Marshall Serena-Lynn Geldof | f f g | FG-FGA 0-2 8-13 3-4 1-3 2-9 5-12 0-2 2-3 3-10 | FG-FGA 0-0 0-0 0-1 0-0 1-5 1-1 0-2 1-1 2-4 | 1-2 5-5 0-0 2-2 3-5 2-4 0-0 1-2 2-4 | Off 0 3 0 0 0 1 0 0 0 | Def 1 0 9 2 2 1 4 1 0 | Tot 0 12 2 2 1 5 1 0 | 3 4 4 3 3 3 0 0 | 1 21 6 4 8 13 0 6 10 | 0 0 2 0 5 2 0 2 2 | 2 7 1 0 3 1 1 2 3 | 0 2 0 0 0 0 0 | 0 3 0 2 3 2 0 0 | 18 27 23 23 30 28 17 13 |
| 21 30 03 04 05 00 12 13 20 | Player Emese Hof Erykah Davenport Endia Banks Shaneese Bailey Mykea Gray Keyanna Harris Sarah Mortensen Taylor Mason Kelsey Marshall Serena-Lynn Geldof | f f g | FG-FGA 0-2 8-13 3-4 1-3 2-9 5-12 0-2 2-3 3-10 | FG-FGA 0-0 0-0 0-1 0-0 1-5 1-1 0-2 1-1 2-4 | 1-2 5-5 0-0 2-2 3-5 2-4 0-0 1-2 2-4 | Off 0 3 0 0 0 1 0 0 0 | Def 1 0 9 2 2 1 4 1 0 | Tot 0 12 2 2 1 5 1 0 | 3 4 4 3 3 3 0 0 | 1 21 6 4 8 13 0 6 10 | 0 0 2 0 5 2 0 2 2 | 2 7 1 0 3 1 1 2 3 | 0 2 0 0 0 0 0 | 0 3 0 2 3 2 0 0 | 18 27 23 23 30 28 17 13 |
| 21 30 03 04 05 00 12 13 20 | Player Emese Hof Erykah Davenport Endia Banks Shaneese Bailey Mykea Gray Keyanna Harris Sarah Mortensen Taylor Mason Kelsey Marshall | f f g | FG-FGA 0-2 8-13 3-4 1-3 2-9 5-12 0-2 2-3 3-10 | FG-FGA 0-0 0-0 0-1 0-0 1-5 1-1 0-2 1-1 2-4 | 1-2 5-5 0-0 2-2 3-5 2-4 0-0 1-2 2-4 | Off 0 3 0 0 0 1 0 0 | Def 1 0 9 2 2 1 4 1 0 | Tot 0 12 2 2 1 5 1 0 | 3 4 4 3 3 3 0 0 | 1 21 6 4 8 13 0 6 10 | 0 0 2 0 5 2 0 2 2 | 2 7 1 0 3 1 1 2 3 | 0 2 0 0 0 0 0 | 0 3 0 2 3 2 0 0 | 1 2 2 2 3 2 1 1 |
| 21 30 03 04 05 00 12 13 20 51 | Player Ernese Hof Erykah Davenport Erdia Banks Shaneese Bailey Mykea Gray Keyanna Harris Sarah Mortensen Taylor Mason Kelsey Marshall Serena-Lynn Geldof Team | f f g g | FG-FGA 0-2 8-13 3-4 1-3 2-9 5-12 0-2 2-3 3-10 1-1 | FG-FGA 0-0 0-0 0-1 0-0 1-5 1-1 0-2 1-1 2-4 0-0 | 1-2 5-5 0-0 2-2 3-5 2-4 0-0 1-2 2-4 0-0 | Off 0 3 0 0 0 1 0 0 0 0 3 7 | Def 1 0 9 2 2 1 4 1 0 1 0 2 | Tot 0 12 2 2 1 5 1 0 1 0 5 29 | 3 4 4 3 3 3 0 0 0 3 0 | 1 21 6 4 8 13 0 6 10 2 | 0 0 2 0 5 2 0 2 2 0 | 2 7 1 0 3 1 1 2 3 0 | 0 2 0 0 0 0 0 0 | 0 3 0 2 3 2 0 0 0 | 18 27 23 30 28 17 13 18 3 |
| 21 30 03 04 05 00 12 13 20 51 | Player Emese Hof Erykah Davenport Endia Banks Shaneese Balley Mykea Gray Keyanna Harris Sarah Mortensen Taylor Mason Kelsey Marshall Serena-Lynn Geldof Team Totals | f f g g g g 9 | FG-FGA 0-2 8-13 3-4 1-3 2-9 5-12 0-2 2-3 3-10 1-1 25-59 | FG-FGA 0-0 0-0 0-1 0-0 1-5 1-1 0-2 1-1 2-4 0-0 5-14 | 1-2 5-5 0-0 2-2 3-5 2-4 0-0 1-2 2-4 0-0 | Off 0 3 0 0 0 1 0 0 0 0 3 7 | Def 1 0 9 2 2 1 4 1 0 1 0 2 22 | Fot 0 12 2 2 1 5 1 0 0 5 29 | 3 4 4 3 3 3 0 0 0 3 0 | 1 21 6 4 8 13 0 6 10 2 | 0 0 2 0 5 2 0 2 2 0 | 2 7 1 0 3 1 1 2 3 0 | 0 2 0 0 0 0 0 0 0 0 | 0 3 0 2 3 2 0 0 0 0 | 18 27 23 30 28 17 13 18 3 |
| 21 30 03 04 05 00 12 13 20 51 | Player Ernese Hof Erykah Davenport Erdia Banks Shaneese Bailey Mykea Gray Keyanna Harris Sarah Mortensen Taylor Mason Kelsey Marshall Serena-Lynn Geldof Team | f f g g g g 7-14 1-1 3-5 Smitl | FG-FGA 0-2 8-13 3-4 1-3 2-9 5-12 0-2 2-3 3-10 1-1 25-59 \$0.0% 60.0% | FG-FGA 0-0 0-0 0-1 0-0 1-5 1-1 0-2 1-1 2-4 0-0 5-14 3rd: 7-16 | 1-2 5-5 0-0 2-2 3-5 2-4 0-0 1-2 2-4 0-0 16-24 43.8% 60.0% | Off 0 3 0 0 0 1 0 0 0 0 3 7 | Def 1 0 9 2 2 1 4 1 0 1 0 2 | Fot 0 12 2 2 1 5 1 0 0 5 29 | 3 4 4 3 3 3 0 0 0 3 0 | 1 21 6 4 8 13 0 6 10 2 | 0 0 2 0 5 2 0 2 2 0 | 2 7 1 0 3 1 1 2 3 0 | 0 2 0 0 0 0 0 0 | 0 3 0 2 3 2 0 0 0 0 | 18 27 23 30 28 17 13 18 3 |
| 21 30 03 04 05 00 12 13 20 51 1st Offici Atte | Player Emese Hof Emyse Hof Emylah Davenport. Endia Banks Shanese Balley Hykaca Gray Hykaca Gray Sarah Mortensen Taylor Mason Kelsey Marshall Serena-Lynn Geldof Team Totals Total | f f g g g g 9 7-14 1-1 3-5 SmittlState | FG-FGA 0-2 8-13 3-4 1-3 2-9 5-12 0-2 2-3 3-10 1-1 25-59 50.0% 60.0% on, Jennife | FG-FGA 0-0 0-0 0-1 0-0 1-5 1-1 0-2 1-1 2-4 0-0 5-14 3rd: 7-16 1-3 3-5 Rezac | 1-2 5-5 0-0 2-2 3-5 2-4 0-0 1-2 2-4 0-0 16-24 43.8% 33.3% 60.0% | Off 0 3 0 0 0 1 0 0 0 0 3 7 | Def 7 0 9 2 2 1 4 1 0 1 0 2 22 2 1 | Fot 0 12 2 2 1 5 1 0 0 5 29 | 3 4 4 3 3 3 0 0 0 3 0 0 23 | 1 21 6 4 8 13 0 6 10 2 | 0 0 2 0 5 2 0 2 2 2 0 | 2 7 1 0 3 1 1 1 2 3 0 | 0 2 0 0 0 0 0 0 0 0 0 2 2 2,4% 5,5% 6,7% | 0 3 0 2 3 2 0 0 0 0 0 | 18 27 23 30 28 17 13 18 3 200 |
| 21 30 03 04 05 00 12 13 20 51 1st Offic Tecl | Player Emese Hof Ernykah Davenport Endla Banks Shaneese Bailey Mykea Gray Keyanna Harris Sarah Mortensen Taylor Mason Kelsey Marshall Serena-Lynn Geldor Team Totals 16 8 8 8 8 8 8 8 8 8 8 8 8 8 8 8 8 8 8 8 | f f g g g g 9 7-14 1-1 3-5 SmittlState | FG-FGA 0-2 8-13 3-4 1-3 2-9 5-12 0-2 2-3 3-10 1-1 25-59 50.0% 60.0% 60.0% 100.0% 60.0% 100.0% | FG-FGA 0-0 0-0 0-1 0-0 1-5 1-1 0-2 1-1 2-4 0-0 5-14 3rd: 7-16 1-3 3-5 Rezac | 1-2 5-5 0-0 2-2 3-5 2-4 0-0 1-2 2-4 0-0 16-24 43.8% 60.0% | Off 0 3 0 0 0 1 0 0 0 0 3 7 | Def 7 0 9 2 2 1 4 1 0 1 0 2 22 2 1 | Tot 0 112 2 2 1 5 1 0 5 5 29 62 | 3 4 4 3 3 3 0 0 0 3 0 | 1 21 6 4 8 13 0 6 10 2 71 | 0 0 2 0 5 2 0 2 2 2 0 133 ec 25-5-16- | 2 7 1 0 3 1 1 2 3 0 | 0 2 0 0 0 0 0 0 0 0 0 0 0 0 0 0 0 0 0 0 | 0 3 0 2 3 2 0 0 0 0 | 18 27 23 30 28 17 13 18 3 |

| | cial Basketball Box sburgh vs Miami | Scor | e Gar | ne Tota | als Fi | inal S | Stat | istics | | | | | | |
|--|--|---|---|---|--|---|---|---|--|--|---|---|---|---|
| 02/ | 15/18 7:02 p.m. at | Wat | sco Cen | ter C | oral Ga | bles | , Fla | ١. | | | | | | |
| Pitt | sburgh 58 • 10-16, | 2-1 | | | | | | | | | | | | |
| | | | Total | 3-Ptr | | | ouno | | | | | | | |
| ** | Player | | | FG-FGA | | Off | | | | | TO | Blk | | Min |
| 03 . | Jasmine Whitney | * | 5-14 | 0-1 | 4-5 | 0 | 1 | 1 3 | | 3 | 3 | 0 | 1 | 34 |
| 05 | Kauai Bradley | * | 0-0 | 0-0 | 2-2 | 0 | 1 | 1 1 | | 1 | 1 | 0 | 1 | 16 |
| 12 | Yacine Diop | * | 3-16 | 0-3 | 1-2 | 1 | 3 | 4 4 | | 7 | 4 | 0 | 0 | 31 |
| 23 . | Alayna Gribble | * | 6-8 | 4-5 | 1-2 | 0 | 1 | 1 1 | 17 | 0 | 1 | 0 | 1 | 33 |
| 32 | Kalista Walters | * | 4-4 | 0-0 | 0-1 | 3 | 2 | 5 2 | 8 | 0 | 1 | 2 | 3 | 32 |
| 01 | Danielle Garven | | 2-4 | 0-0 | 2-2 | 0 | 4 | 4 1 | 6 | 0 | 3 | 0 | 1 | 18 |
| 10 | Cassidy Walsh | | 0-1 | 0-0 | 0-0 | 0 | 0 | 0 0 | 0 | 0 | 0 | 0 | 0 | 2 |
| 11 | Cara Judkins | | 0-1 | 0-0 | 0-0 | 1 | 0 | 1 0 | 0 | 0 | 0 | 0 | 0 | 2 |
| 13 | Kyla Nelson | | 0-3 | 0-1 | 2-2 | 0 | 0 | 0 0 | | 0 | 1 | 0 | 0 | 13 |
| 20 | Pika Rodriguez | | 0-0 | 0-0 | 0-0 | 0 | 0 | 0 0 | 0 | 0 | 0 | 0 | 1 | 2 |
| | Jaala Henry | | 1-4 | 0-0 | 0-0 | 1 | 1 | 2 1 | | 0 | 0 | 0 | 1 | 17 |
| | Team | | | | | 2 | 3 | 5 | | Ť | | | -1 | |
| | Totals | | 21-55 | 4-10 | 12-16 | 8 | 16 | 24 13 | 58 | 11 | 14 | 7 | 9 | 200 |
| | | | | | | | | | - | | | - | | |
| 1st - | FG %: 8-17 47.1% 2nd: FG %: 3-6 50.0% | 6-11 | 54.5% | 3rd: 4-15 0-1 | 26.7% | 4th: | 3-12 0-1 | 25.0% | Gam | e: 21 | 55 3 10 4 | 8.2% | | eadball |
| | FT%: 1-3 33.3% | 2-3 | 66.7% | 5-6 | 83.3% | | 4-4 | 100.0% | | | 16 7 | | K | 2.1 |
| M:- | mi 82 • 18-8, 8-5 A | ~ | | | | | | | | | | | | |
| mia | IIII 02 • 10"0, 0"3 A | | | | | | | | | | | | | |
| | | | | | | | | | | | | | | |
| | | | Total | 3-Ptr | I | | ound | | | | | | 1 | |
| | Player | | FG-FGA | FG-FGA | | Off | Def ' | Tot PF | | | то | | Sti | Min |
| 00 | Keyanna Harris | | FG-FGA 5-14 | FG-FGA 1-4 | 2-2 | Off 3 | Def ' | Tot PF | 13 | 7 | 1 | 0 | 3 | 35 |
| 00 | Keyanna Harris Endia Banks | | FG-FGA 5-14 2-5 | FG-FGA 1-4 1-2 | 2-2 0-0 | Off 3 | Def ' | Fot PF 6 2 7 1 | 13 5 | 7 | 1 2 | 0 | 3 | 35 27 |
| 00 03 05 | Keyanna Harris Endia Banks Mykea Gray | | FG-FGA 5-14 2-5 6-10 | FG-FGA 1-4 1-2 4-6 | 2-2 0-0 1-2 | Off 3 1 0 | Def 3 6 1 | Tot PF 6 2 7 1 1 4 | 13 5 17 | 7 4 5 | 2 | 0 | 3 1 1 | 35 27 27 |
| 00 03 05 | Keyanna Harris Endia Banks | * | FG-FGA 5-14 2-5 | FG-FGA 1-4 1-2 | 2-2 0-0 | Off 3 1 0 5 | Def 3 6 1 3 | Tot PF 6 2 7 1 1 4 8 1 | 13 5 17 11 | 7 4 5 2 | 1 2 | 0 | 3 1 1 | 35 27 27 22 |
| 00 03 05 21 30 | Keyanna Harris Endia Banks Mykea Gray Emese Hof Erykah Davenport | | FG-FGA 5-14 2-5 6-10 | 1-4 1-2 4-6 0-0 0-0 | 2-2 0-0 1-2 | Off 3 1 0 5 2 | Def ' | Tot PF 6 2 7 1 1 4 8 1 4 3 | 13 5 17 11 20 | 7 4 5 2 4 | 1 2 3 0 4 | 0 0 0 2 | 3 1 1 1 0 | 35 27 27 27 22 25 |
| 00 03 05 21 30 | Keyanna Harris Endia Banks Mykea Gray Emese Hof | | FG-FGA 5-14 2-5 6-10 5-8 | 1-4 1-2 4-6 0-0 | 2-2 0-0 1-2 1-2 | Off 3 1 0 5 2 | Def 3 6 1 3 2 | Tot PF 6 2 7 1 1 4 8 1 4 3 1 1 | 13 5 17 11 20 2 | 7 4 5 2 | 1 2 3 0 4 0 | 0 0 0 2 1 | 3 1 1 1 0 0 | 35 27 27 22 25 11 |
| 00 03 05 21 30 | Keyanna Harris Endia Banks Mykea Gray Emese Hof Erykah Davenport | | FG-FGA 5-14 2-5 6-10 5-8 10-12 | 1-4 1-2 4-6 0-0 0-0 | 2-2 0-0 1-2 1-2 0-1 | Off 3 1 0 5 2 | Def ' | Tot PF 6 2 7 1 1 4 8 1 4 3 | 13 5 17 11 20 2 | 7 4 5 2 4 | 1 2 3 0 4 | 0 0 0 2 | 3 1 1 1 0 | 35 27 27 27 22 25 |
| 00 03 05 21 30 12 | Keyanna Harris Endia Banks Mykea Gray Emese Hof Erykah Davenport Sarah Mortensen | | FG-FGA 5-14 2-5 6-10 5-8 10-12 1-4 | FG-FGA 1-4 1-2 4-6 0-0 0-0 0-3 | 2-2 0-0 1-2 1-2 0-1 0-0 | Off 3 1 0 5 2 | Def 3 6 1 3 2 | Tot PF 6 2 7 1 1 4 8 1 4 3 1 1 | 13 5 17 11 20 2 | 7 4 5 2 4 0 | 1 2 3 0 4 0 | 0 0 0 2 1 | 3 1 1 1 0 0 | 35 27 27 22 25 11 |
| 00 03 05 21 30 12 13 | Keyanna Harris Endia Banks Mykea Gray Emese Hof Erykah Davenport Sarah Mortensen Taylor Mason | | FG-FGA 5-14 2-5 6-10 5-8 10-12 1-4 1-5 | FG-FGA 1-4 1-2 4-6 0-0 0-0 0-3 0-1 | 2-2 0-0 1-2 1-2 0-1 0-0 0-0 | 0 5 2 0 2 | Def 3 6 1 3 2 1 | Tot PF 6 2 7 1 1 4 8 1 4 3 1 1 5 0 | 13 5 17 11 20 2 2 6 | 7 4 5 2 4 0 | 1 2 3 0 4 0 2 | 0 0 0 2 1 1 | 3 1 1 1 0 0 | 35 27 27 22 22 25 11 18 |
| 00 03 05 21 30 12 13 20 | Keyanna Harris Endia Banks Mykea Gray Emese Hof Erykah Davenport Sarah Mortensen Taylor Mason Kelsey Marshall | | FG-FGA 5-14 2-5 6-10 5-8 10-12 1-4 1-5 2-6 | FG-FGA 1-4 1-2 4-6 0-0 0-0 0-3 0-1 2-5 | 2-2 0-0 1-2 1-2 0-1 0-0 0-0 | Off 3 1 0 5 2 0 2 | Def 3 6 1 3 2 1 3 | Tot PF 6 2 7 1 1 4 8 1 4 3 1 1 5 0 3 2 | 13 5 17 11 20 2 2 6 | 7 4 5 2 4 0 0 | 1 2 3 0 4 0 2 | 0 0 0 2 1 1 0 | 3 1 1 1 0 0 1 | 35 27 27 22 22 25 11 18 23 |
| 00 03 05 21 30 12 13 20 51 | Keyanna Harris Endia Banks Mykea Gray Emese Hof Erykah Davenport Sarah Mortensen Taylor Mason Kelsey Marshall Serena-Lynn Geldof | | FG-FGA 5-14 2-5 6-10 5-8 10-12 1-4 1-5 2-6 | FG-FGA 1-4 1-2 4-6 0-0 0-0 0-3 0-1 2-5 | 2-2 0-0 1-2 1-2 0-1 0-0 0-0 | Off 3 1 0 5 2 0 2 0 | Def ' 3 6 1 3 2 1 3 3 3 3 2 | Tot PF 6 2 7 1 1 4 8 1 4 3 1 1 5 0 3 2 4 3 | 13 5 17 11 20 2 2 6 | 7 4 5 2 4 0 0 3 1 | 1 2 3 0 4 0 2 1 1 | 0 0 0 2 1 1 0 | 3 1 1 1 0 0 1 0 | 35 27 27 22 22 25 11 18 23 |
| 00 03 05 21 30 12 13 20 51 | Keyanna Harris Endia Banks Mykea Gray Emese Hof Erykah Davenport Sarah Mortensen Taylor Mason Kelsey Marshall Serena-Lynn Geldof Team | : | FG-FGA 5-14 2-5 6-10 5-8 10-12 1-4 1-5 2-6 3-4 35-68 | FG-FGA 1-4 1-2 4-6 0-0 0-0 0-3 0-1 2-5 0-0 | 2-2 0-0 1-2 1-2 0-1 0-0 0-0 0-0 0-0 | Off 3 1 0 5 2 0 2 0 1 4 | Def ' 3 6 1 3 2 1 3 3 3 2 27 | Fot PF 6 2 7 1 1 4 8 1 4 3 1 1 5 0 3 2 4 3 6 | 13 5 17 11 20 2 2 6 6 | 7 4 5 2 4 0 0 3 1 | 1 2 3 0 4 0 2 1 1 | 0 0 0 2 1 1 0 0 2 | 3 1 1 1 0 0 1 0 0 | 35 27 27 22 25 11 18 23 12 |
| 00 03 05 21 30 12 13 20 51 | Keyanna Harris Endia Banks Mykea Gray Emese Hof Erykah Davenport Sarah Mortensen Taylor Mason Kesley Marshall Serena-Lynn Geldof Team Totals FG %: 10.16 62.5% 2nd: 56%: 47 57.5% 2nd: | 10-16 | FG-FGA 5-14 2-5 6-10 5-8 10-12 1-4 1-5 2-6 3-4 35-68 | FG-FGA 1-4 1-2 4-6 0-0 0-0 0-3 0-1 2-5 0-0 8-21 | 2-2 0-0 1-2 1-2 0-1 0-0 0-0 0-0 0-0 4-7 | Off 3 1 0 5 2 0 2 0 1 4 | Def ' 3 6 1 3 2 1 3 3 3 2 27 6-15 2-6 | Fot PF 6 2 7 1 1 4 8 1 4 3 1 1 5 0 3 2 4 3 6 45 17 | 13 5 17 11 20 2 2 2 6 6 | 7 4 5 2 4 0 0 3 1 | 1 2 3 0 4 0 2 1 1 14 | 0 0 0 2 1 1 0 0 2 | 3 1 1 1 0 0 1 0 0 | 35 27 27 22 25 11 18 23 12 |
| 00 03 05 21 30 12 13 20 51 | Keyanna Harris Endia Banks Mykea Gray Emese Hof Erkah Davenport Sarah Mortensen Taylor Mason Kelsey Marshall Serena-Lynn Geldof Team Totals F6 %: 10-16 62.5% 2nd: | 10:16 | FG-FGA 5-14 2-5 6-10 5-8 10-12 1-4 1-5 2-6 3-4 35-68 | FG-FGA 1-4 1-2 4-6 0-0 0-0 0-3 0-1 2-5 0-0 8-21 3rd: 9-21 | 2-2 0-0 1-2 1-2 0-1 0-0 0-0 0-0 0-0 4-7 | Off 3 1 0 5 2 0 2 0 1 4 | Def ' 3 6 1 3 2 1 3 3 3 2 27 6-15 | Fot PF 6 2 7 1 1 4 8 1 4 3 1 1 5 0 3 2 4 3 6 | 13 5 17 11 20 2 2 2 6 6 | 7 4 5 2 4 0 0 3 1 | 1 2 3 0 4 0 2 1 1 14 | 0 0 0 2 1 1 0 0 2 | 3 1 1 1 0 0 1 0 0 | 35 27 27 22 25 11 18 23 12 |
| 00 03 05 21 30 12 13 20 51 | Keyanna Harris Endia Banks Mykea Gray Emese Hof Erykah Davenport Sarah Mortensen Taylor Mason Kesley Marshall Serena-Lynn Geldof Team Totals FG %: 10.16 62.5% 2nd: 56%: 47 57.5% 2nd: | 10-16 1-5 0-0 | FG-FGA 5-14 2-5 6-10 5-8 10-12 1-4 1-5 2-6 3-4 35-68 | FG-FGA 1-4 1-2 4-6 0-0 0-0 0-3 0-1 2-5 0-0 8-21 | 2-2 0-0 1-2 1-2 0-1 0-0 0-0 0-0 0-0 4-7 | Off 3 1 0 5 2 0 2 0 1 4 | Def ' 3 6 1 3 2 1 3 3 3 2 27 6-15 2-6 | Fot PF 6 2 7 1 1 4 8 1 4 3 1 1 5 0 3 2 4 3 6 45 17 | 13 5 17 11 20 2 2 2 6 6 | 7 4 5 2 4 0 0 3 1 | 1 2 3 0 4 0 2 1 1 14 | 0 0 0 2 1 1 0 0 2 | 3 1 1 1 0 0 1 0 0 | 35 27 27 22 25 11 18 23 12 200 leadball shounds |
| 00 03 05 21 30 12 13 20 51 | Keyanna Harris Endia Banks Mykea Gray Ernese Hof Erykah Davenport Sarah Mortensen Taylor Mason Kelsey Marshall Serena-Lynn Geldof Team Totals Koths. 10-16 62.5% 2nd: Foths. 13-16 71:58 Foths. 13-16 82.5% 2nd: Foths. 13-16 82.5% 2nd: Bass Julia Sallien, Mark Re inside fouis: Pittburgh-Non | 10-16 1-5 0-0 sch, Li | FG-FGA 5-14 2-5 6-10 5-8 10-12 1-4 1-5 2-6 3-4 35-68 62.5% 0.0% nda Miles | FG-FGA 1-4 1-2 4-6 0-0 0-0 0-3 0-1 2-5 0-0 8-21 | 2-2 0-0 1-2 1-2 0-1 0-0 0-0 0-0 0-0 4-7 | Off 3 1 0 5 2 0 2 0 1 4 | Def ' 3 6 1 3 2 1 3 3 3 2 27 6-15 2-6 | Fot PF 6 2 7 1 1 4 8 1 4 3 1 1 5 0 3 2 4 3 6 45 17 | 13 5 17 11 20 2 2 2 6 6 | 7 4 5 2 4 0 0 3 1 | 1 2 3 0 4 0 2 1 1 14 | 0 0 0 2 1 1 0 0 2 | 3 1 1 1 0 0 1 0 0 | 35 27 27 22 25 11 18 23 12 200 leadball shounds |
| 00 03 05 21 30 12 13 20 51 | Keyanna Harris Endia Banks Mykea Gray Emese Hof Erykah Davenport Sarah Mortensen Taylor Mason Kelsey Marshall Geserena-Lynn Geldof Team Totalls FG %: 47 2 5.7% 67 5%: 47 2 5.7% FF %: 35 6.0.5% | 10-16 1-5 0-0 sch, Li | FG-FGA 5-14 2-5 6-10 5-8 10-12 1-4 1-5 2-6 3-4 35-68 62.5% 0.0% nda Miles | FG-FGA 1-4 1-2 4-6 0-0 0-0 0-3 0-1 2-5 0-0 8-21 | 2-2 0-0 1-2 1-2 0-1 0-0 0-0 0-0 0-0 4-7 | Off 3 1 0 5 2 0 2 0 1 4 | Def ' 3 6 1 3 2 1 3 3 3 2 27 6-15 2-6 | Fot PF 6 2 7 1 1 4 8 1 4 3 1 1 5 0 3 2 4 3 6 45 17 | 13 5 17 11 20 2 2 2 6 6 | 7 4 5 2 4 0 0 3 1 | 1 2 3 0 4 0 2 1 1 14 | 0 0 0 2 1 1 0 0 2 | 3 1 1 1 0 0 1 0 0 | 35 27 27 22 25 11 18 23 12 200 leadball shounds |
| 00 03 05 21 30 12 13 20 51 ist - | Keyanna Harris Endia Banks Mykea Gray Emese Hof Erykah Davenport Sarah Mortensen Taylor Mason Kelisey Marshall Serena-Lynn Geldof Team Fotosis 12 57.1% Fotosis 12 57.1% Fotosis 12 57.1% Fotosis 12 57.1% Fotosis 14 57.5% Fotosis | 10-16 1-5 0-0 sch, Li | FG-FGA 5-14 2-5 6-10 5-8 10-12 1-4 1-5 2-6 3-4 35-68 62.5% 20.0% 0.0% one. | FG-FGA 1-4 1-2 4-6 0-0 0-3 0-1 2-5 0-0 8-21 3rd: 9-21 1-3 0-0 | 2-2 0-0 1-2 1-2 0-1 0-0 0-0 0-0 0-0 4-7 42.9% 0.0% | Off 3 1 0 5 2 0 2 0 1 4 | Def ' 3 6 1 3 2 1 3 3 3 2 27 6-15 2-6 | Tot PF 6 2 7 1 1 4 8 1 4 3 1 1 5 0 3 2 4 3 6 45 17 40.0% | 13 5 17 11 20 2 2 6 6 6 | 7 4 5 2 4 0 0 3 1 26 e: 35-8-4 | 1 2 3 0 4 0 2 1 1 1 14 68 5 81 3 7 5 | 0 0 0 2 1 1 0 0 2 6 8.1% 7.1% | 3 1 1 1 0 0 1 0 0 7 | 35 27 27 22 25 11 18 23 12 200 leadball shounds |
| 00 03 05 21 30 12 13 20 51 1st - 3 Official Techra Atten | Keyanna Harris Endia Banks Mykea Gray Emese Hof Erykah Davenport Sarah Mortensen Taylor Mason Kelsey Marshall Serena-Lynn Geldof Team Totals Children 1, 1976 | 10-16 1-5 0-0 sch, Lie | FG-FGA 5-14 2-5 6-10 5-8 10-12 1-4 1-5 2-6 3-4 35-68 62.5% 0.0% nda Miles mi-None. | FG-FGA 1-4 1-2 4-6 0-0 0-3 0-1 2-5 0-0 8-21 3rd: 9-21 1-3 0-0 | 2-2 0-0 1-2 1-2 0-1 0-0 0-0 0-0 0-0 4-7 42.9% 33.3% 0.0% | Off 3 1 0 5 2 0 2 0 1 4 | Def ' 3 6 1 3 2 1 3 3 3 2 27 6-15 2-6 | Tot PF 6 2 7 1 1 4 8 1 4 3 1 1 5 0 3 2 4 3 6 45 17 40.0% | 13 5 17 11 20 2 2 6 6 6 | 7 4 5 2 4 0 0 3 1 26 e: 35-8-4 | 1 2 3 0 4 0 2 1 1 14 | 0 0 0 2 1 1 0 0 2 6 1.5% 8.1% | 3 1 1 1 0 0 0 1 0 0 7 | 35 27 27 22 25 11 18 23 12 200 leadball shounds |
| 00 03 05 21 30 12 13 20 51 S1 Officir Techr Atten | Keyanna Harris Endia Banks Mykea Gray Emses Hof Erykah Davenport Sarah Mortensen Taylor Mason Keksey Marshall Serena-Lynn Geldof Teal Fölk 125 50 200 Total Serena-Lynn Geldof Teal Serena-Lynn Geldof | 10-16 1-5 0-0 sch, Li | FG-FGA 5-14 2-5 6-10 5-8 10-12 1-4 1-5 2-6 3-4 35-68 62.5% 20.0% nda Miles mi-None. | FG-FGA 1-4 1-2 4-6 0-0 0-0 0-3 0-1 2-5 0-0 8-21 3rd: 9-21 1-3 0-0 | 2-2 0-0 1-2 1-2 0-1 0-0 0-0 0-0 4-7 42,9% 0.0% | Off 3 1 0 5 2 0 2 0 1 4 18 | Def 3 6 1 3 2 1 3 3 3 2 27 6-15 2-6 1-2 | Tot PF 6 2 7 1 1 4 8 1 4 3 1 1 5 0 3 2 4 3 6 45 17 40.0% | 13 5 17 11 20 2 2 6 6 6 | 7 4 5 2 4 0 0 3 1 1 26 8: 35-8 4 | 1 2 3 0 4 0 2 1 1 1 1 4 68 5 11 3 3 7 7 5 | 0 0 0 2 1 1 0 0 2 6 8.1% 8.1% 8.1% | 3 1 1 1 0 0 0 1 0 0 7 | 35 27 27 27 22 25 11 18 23 12 200 leadball abounds 1,1 |
| 00 03 05 21 30 12 13 20 51 1st - 3 Official Techra Atten | Keyanna Harris Endia Banks Mykea Gray Emses Hof Erykah Davenport Sarah Mortensen Taylor Mason Keksey Marshall Serena-Lynn Geldof Teal Fölk 125 50 200 Total Serena-Lynn Geldof Teal Serena-Lynn Geldof | 10-16 1-5 0-0 sch, Lie | FG-FGA 5-14 2-5 6-10 5-8 10-12 1-4 1-5 2-6 3-4 35-68 62.5% 0.0% nda Miles mi-None. | FG-FGA 1-4 1-2 4-6 0-0 0-3 0-1 2-5 0-0 8-21 3rd: 9-21 1-3 0-0 | 2-2 0-0 1-2 1-2 0-1 0-0 0-0 0-0 0-0 4-7 42.9% 33.3% 0.0% | Off 3 1 0 5 2 0 2 0 1 4 18 | Def ' 3 6 1 3 2 1 3 3 3 2 27 6-15 2-6-15 2-6-15 | Tot PF 6 2 7 1 1 4 8 1 4 3 1 1 5 0 3 2 4 3 6 4 5 17 40.0% | 13 5 17 11 20 2 2 6 6 6 | 7 4 5 2 4 0 0 3 1 1 26 8: 35-8 4 | 1 2 3 0 4 0 2 1 1 1 14 68 5 81 3 7 5 | 0 0 0 2 1 1 0 0 2 2 6 8.1% 8.1% | 3 1 1 1 0 0 0 1 0 0 7 | 35 27 27 22 25 11 18 23 12 200 esadball abounds 1,1 |
| 00 03 05 21 30 12 13 20 51 1st - 3 Officia Techr Atten | Keyanna Harris Fendia Banks Mykea Gray Ermsee Hof Frykah Davenport Sarah Mortensen Taylor Mason Keksey Marshal Serena-Lynn Geldof Feam Totals Gray Gray Trail Solon Solo | 10-16 1-5 0-0 sech, Li e. Mias 1st 20 27 | FG-FGA 5-14 2-5 6-10 5-8 10-12 1-4 1-5 2-6 3-4 35-68 62.5% 20.0% nda Miles mi-None. | FG-FGA 1-4 1-2 4-6 0-0 0-0 0-3 0-1 2-5 0-0 8-21 3rd: 9-21 1-3 0-0 | 2-2 0-0 1-2 1-2 0-1 0-0 0-0 0-0 4-7 42,9% 0.0% | Off 3 1 0 5 2 0 2 0 1 4 18 | Def 3 6 1 3 2 1 3 3 3 2 27 6-15 2-6 1-2 | Tot PF 6 2 7 1 1 4 8 1 4 3 1 1 5 0 3 2 4 3 6 45 17 40.0% | 133 55 177 111 200 2 2 6 6 6 6 6 82 82 Gam | 7 4 5 2 4 0 0 3 1 1 26 8: 35-8-4 | 1 2 3 0 4 0 2 1 1 1 1 4 68 5 11 3 7 7 5 5 2 2 nd chance 8 20 | 0 0 0 2 1 1 0 0 2 6 6 8.1.5% 8.1% 7.1% | 3 1 1 1 0 0 0 1 0 0 7 | 35 27 27 27 22 25 11 18 23 12 200 leadball abounds 1,1 |
| 000 03 05 21 30 12 13 13 20 Official Fechir Atten Scor Pittsi Miant | Keyanna Harris Endia Banks Mykea Gray Emses Hof Erykah Davenport Sarah Mortensen Taylor Mason Keksey Marshall Serena-Lynn Geldof Teal Fölk 125 50 200 Total Serena-Lynn Geldof Teal Serena-Lynn Geldof | 10-16 1-5 0-0 0-0 1-st 20 27 | FG-FGA 5-14 2-5 6-10 5-8 10-12 1-4 1-5 2-6 3-4 35-68 62.5% 20.0% 0.0% nda Miles mi-None. | FG-FGA 1-4 1-2 4-6 0-0 0-0 0-3 0-1 2-5 0-0 8-21 3rd: 9-21 1-3 0-0 4th 10 15 | 2-2 0-0 1-2 1-2 0-1 0-0 0-0 0-0 4-7 42,9% 0.0% | Off 3 1 0 5 2 0 2 0 1 4 18 | Def 3 6 1 3 2 1 3 3 3 2 27 6-15 2-6 1-2 | Tot PF 6 2 7 1 1 4 8 1 4 3 1 1 5 0 3 2 4 3 6 45 17 40.0% | 13 5 17 11 20 2 2 6 6 6 | 7 4 5 2 4 0 0 3 1 26 e: 35-8-4- | 1 2 3 0 4 0 2 1 1 1 1 4 68 5 1 3 7 5 5 2 1 1 1 1 1 1 1 1 1 1 1 1 1 1 1 1 1 | 0 0 0 2 1 1 0 0 2 6 8.1% 7.1% | 3 1 1 1 0 0 0 1 1 0 0 0 7 7 CR | 35 27 27 27 22 25 11 18 23 12 200 leadball abounds 1,1 |

| liami vs Virginia | | | | theory il | | _ | | | | | | | | |
|--|--|--|--|---|---|--|--|-------------------------------------|---|--|--|--|---|---|
| 2/18/18 12:30 p.m. a | t JP. | Arena | , Charle | Juesvii | le, V | a. | | | | | | | | |
| liami 77 • 19-8, 9-5 A | cc | | | | | | | | | | | | | |
| | | Total | 3-Ptr | | Reb | oun | ds | | | | | | | |
| # Plaver | | FG-FGA | FG-FGA | FT-FTA | Off | Def | Tot | PF | TP | Α | то | Blk | SH | Min |
| Fmese Hof | f | 5-13 | 0-0 | 3-4 | 8 | 4 | 12 | 3 | 13 | 2 | 0 | 3 | 1 | 24 |
| Erykah Davenport | f | 7-16 | 0-0 | 5-8 | 9 | 5 | 14 | 1 | 19 | 2 | 3 | 2 | 3 | 28 |
| Kevanna Harris | 9 | 2-8 | 1-4 | 0-0 | 0 | 4 | 4 | 1 | 5 | 4 | 1 | 0 | 2 | 30 |
| Endia Banks | 9 | 2-5 | 1-2 | 1-1 | 0 | 5 | 5 | 1 | 6 | 1 | 1 | 0 | 0 | 28 |
| s Mykea Grav | g | 3-9 | 1-5 | 1-3 | Ö | 2 | 2 | 4 | 8 | 2 | 2 | 0 | 0 | 28 |
| Sarah Mortensen | , | 1-1 | 1-1 | 2-2 | 0 | 0 | 0 | 1 | 5 | 1 | 0 | 0 | 0 | 14 |
| 3 Taylor Mason | | 1-2 | 0-1 | 5-6 | 0 | 1 | 1 | 2 | 7 | 1 | 0 | 0 | 0 | 17 |
| Kelsev Marshall | | 3-8 | 3-6 | 3-4 | 0 | 1 | 1 | 2 | 12 | 0 | 0 | 0 | 1 | 18 |
| Serena-Lynn Geldof | | 1-2 | 0-0 | 0-0 | 0 | 1 | 1 | 1 | 2 | 1 | 1 | 0 | 0 | 13 |
| Team | | | | | 1 | 8 | 9 | | | | | | | |
| Totals | | 25-64 | 7-19 | 20-28 | 18 | 31 | 49 | 16 | 77 | 14 | 8 | 5 | 7 | 200 |
| Lst - FG %: 9-19 47.4% 2nd | 6-17 | 35 3% | 3rd: 6-16 | 37 5% | 4th- | 4-12 | 37 | 3% | Gam | : 25 | 64 7 | 9 1% | | neadhall |
| 3FG %: 2-5 40.0% | 2-9 | 22.2% | 2-4 | 50.0% | | 1-1 | | 1.0% | | 7. | | | | ebounds |
| | | | | | | | | | | | | 6.8% | R | |
| FT %: 4-4 100.0% | 3-4 | 75.0% | 5-6 | 83.3% | | 8-14 | | 1.1% | | | 28 7 | | R | 4 |
| | | 75.0% | | | | | | | | | | | R | |
| | | 75.0% | | | Reb | | 57 | | | | | | R | |
| 'irginia 62 • 16-11, 9- | | 75.0% C Total | 5-6 | 83.3% | | 8-14 10UN | ds . | | тр | 20- | | 1.4% | | |
| 'irginia 62 • 16-11, 9- | | 75.0% C Total | 5-6 3-Ptr | 83.3% | | 8-14 10UN | ds . | 1.1% | TP 6 | 20- | 28 7 | 1.4% | | 4 |
| rirginia 62 • 16-11, 9- Player Jocelyn Willoughby | 5 AC | 75.0% C Total FG-FGA | 3-Ptr FG-FGA | 83.3% FT-FTA | Off | 8-14 loun Def | ds Tot | .1% PF | | 20- A | 28 7 | 1.4% Blk | Stl | 4 Min |
| Flayer 3 Jocelyn Willoughby 5 Felicia Aiyeotan | 5 AC | 75.0% C Total FG-FGA 2-8 | 3-Ptr FG-FGA 2-4 | 83.3% FT-FTA 0-0 | Off 5 | 8-14 loun Def | ds Tot 8 | PF 5 | 6 | A 0 | TO 1 | Blk 1 | Stl 1 | 4 Min 31 |
| rirginia 62 • 16-11, 9- property Player Jocelyn Willoughby Felicia Aiyeotan Brianna Tinsley | 5 AC | 75.0% C Total FG-FGA 2-8 4-4 | 3-Ptr FG-FGA 2-4 0-0 | 83.3% FT-FTA 0-0 1-2 | Off 5 | 8-14 noun Def 3 | ds Tot 8 | PF 5 0 | 6 | A 0 0 | TO 1 0 | Blk 1 1 | Sti 1 | Min 31 24 |
| rirginia 62 ● 16-11, 9- z Player 3 Jocelyn Willoughby 6 Felicia Aiyeotan 1 Brianna Tinsley 4 Dominique Toussaint | 5 AC | 75.0% C Total FG-FGA 2-8 4-4 4-6 | 3-Ptr FG-FGA 2-4 0-0 4-4 | 83.3% FT-FTA 0-0 1-2 1-4 | Off 5 1 0 | 8-14 noun Def 3 7 1 8 | ds Tot 8 8 | PF 5 0 2 | 6 9 13 18 0 | A 0 0 | TO 1 0 1 | Blk 1 1 0 | Stl 1 1 0 | Min 31 24 28 |
| rirginia 62 ● 16-11, 9- ** Player 3 Jocelyn Willoughby 6 Felicia Aiyeotan 1 Brianna Tinsley Dominique Toussaint 3 Aliyah Huland El | f c g | 75.0% C Total FG-FGA 2-8 4-4 4-6 6-15 | 3-Ptr FG-FGA 2-4 0-0 4-4 2-7 | 83.3% FT-FTA 0-0 1-2 1-4 4-6 | Off 5 1 0 | 8-14 noun Def 3 7 1 8 | ds Tot 8 8 | PF 5 0 2 3 | 6 9 13 18 | A 0 0 1 7 | TO 1 0 1 2 | Blk 1 1 0 1 | Stl 1 1 0 4 | Min 31 24 28 37 |
| rirginia 62 • 16-11, 9- property Willoughby o Felicia Alyeotan Brianna Tinsley Dominique Toussaint Aliyah Huland El Lauren Moses | f c g | 75.0% C Total FG-FGA 2-8 4-4 4-6 6-15 0-11 | 3-Ptr FG-FGA 2-4 0-0 4-4 2-7 0-5 | 83.3% FT-FTA 0-0 1-2 1-4 4-6 0-0 | Off 5 1 0 1 | 8-14 noun Def 3 7 1 8 | ds Tot 8 8 1 9 | PF 5 0 2 3 4 | 6 9 13 18 0 | A 0 0 1 7 | TO 1 0 1 2 2 2 | Blk 1 0 1 1 1 | Stl 1 1 0 4 | Min 31 24 28 37 20 |
| rirginia 62 • 16-11, 9- z Player 3 Jocelyn Willoughby 6 Felicia Alyeotan 1 Brianna Tinsley 1 Dominique Toussaint 3 Aliyah Huland El 3 Lauren Moses 5 Khyasia Caldwell | f c g | 75.0% C Total FG-FGA 2-8 4-4 4-6 6-15 0-11 1-5 | 3-Ptr FG-FGA 2-4 0-0 4-4 2-7 0-5 0-0 | 83.3% FT-FTA 0-0 1-2 1-4 4-6 0-0 1-2 | Off 5 1 0 1 1 2 | 8-14 noun Def 3 7 1 8 1 | ds Tot 8 8 1 9 2 | PF 5 0 2 3 4 3 | 6 9 13 18 0 3 | A 0 0 1 7 1 | TO 1 0 1 2 2 1 | Blk 1 1 0 1 1 0 0 | Stl 1 1 0 4 0 0 0 | Min 31 24 28 37 20 16 |
| Flaginia 62 • 16-11, 9- Player Jocelyn Willoughby Felicia Aiyeotan Brianna Tinsley Dominique Toussaint Aliyah Huland El Lauren Moses Khyasia Caldwell J'Kyra Brown | f c g | 75.0% C Total FG-FGA 2-8 4-4 4-6 6-15 0-11 1-5 0-0 | 3-Ptr FG-FGA 2-4 0-0 4-4 2-7 0-5 0-0 0-0 | 83.3% FT-FTA 0-0 1-2 1-4 4-6 0-0 1-2 0-0 | Off 5 1 0 1 1 2 0 0 0 | 8-14 100un Def 3 7 1 8 1 2 0 | ds Tot 8 8 1 9 2 4 0 2 | PF 5 0 2 3 4 3 1 | 6 9 13 18 0 3 0 | A 0 0 1 7 1 1 0 | TO 1 0 1 2 2 1 0 | Blk 1 1 0 1 1 0 0 | Sti 1 0 4 0 0 | Min 31 24 28 37 20 16 1 |
| iriginia 62 • 16-11, 9- player locelyn Willoughby Felicia Alyeotan Brianna Tinsley Dominique Toussain Allyah Hulanda El Lauren Moses Khyasia Caldwell Kyra Brown Lisa Jablonowski Team | f c g | 75.0% C Total FG-FGA 2-8 4-4 4-6 6-15 0-11 1-5 0-0 3-10 1-2 | 3-Ptr FG-FGA 2-4 0-0 4-4 2-7 0-5 0-0 1-5 0-1 | 83.3% FT-FTA 0-0 1-2 1-4 4-6 0-0 1-2 0-0 4-4 0-0 | Off 5 1 0 1 1 2 0 0 0 3 | 8-14 noun Def 3 7 1 8 1 2 0 2 1 0 | ds Tot 8 8 1 9 2 4 0 2 1 3 | PF 5 0 2 3 4 3 1 3 2 | 6 9 13 18 0 3 0 11 2 | A 0 0 1 7 1 1 0 4 0 | TO 1 0 1 2 2 1 0 4 2 2 | Blk 1 1 0 0 1 1 0 0 0 0 0 0 | Stl 1 1 0 4 0 0 0 0 0 0 0 | Min 31 24 28 37 20 16 1 28 15 |
| Firginia 62 • 16-11, 9- Player Jocelyn Willoughby Felicia Alyeotan Brianna Tinsley Dominique Toussaint Aliyah Huland El Lauren Moses Khyasia Caldwell Ykyra Brown Lisa Jablonowski | f c g | 75.0% Total FG-FGA 2-8 4-4 4-6 6-15 0-11 1-5 0-0 3-10 | 3-Ptr FG-FGA 2-4 0-0 4-4 2-7 0-5 0-0 0-0 1-5 | 83.3% FT-FTA 0-0 1-2 1-4 4-6 0-0 1-2 0-0 4-4 | Off 5 1 0 1 1 2 0 0 0 | 8-14 noun Def 3 7 1 8 1 2 0 2 | ds Tot 8 8 1 9 2 4 0 2 | PF 5 0 2 3 4 3 1 3 | 6 9 13 18 0 3 0 | A 0 0 1 7 1 1 0 4 | TO 1 0 1 2 2 1 0 4 | Blk 1 1 0 1 1 0 0 | Stl 1 1 0 4 0 0 0 0 0 0 0 | Min 31 24 28 37 20 16 1 28 |
| Player Player Player Player Policy Willoughby Pelicia Alyeotan Brianna Tinsley Dominique Toussaint Aliyah Huland El Lauren Mosels Khyasia Caldwell Pikyra Brown Lisa Jablonowski Team Totals | f c 9 9 9 | 75.0% C Total FG-FGA 2-8 4-4 4-6 6-15 0-11 1-5 0-0 3-10 1-2 21-61 | 3-Ptr FG-FGA 2-4 0-0 4-4 2-7 0-5 0-0 1-5 0-1 | 83.3% FT-FTA 0-0 1-2 1-4 4-6 0-0 1-2 0-0 4-4 0-0 11-18 | Off 5 1 0 1 1 2 0 0 0 3 | 8-14 noun Def 3 7 1 8 1 2 0 2 1 0 25 | ds Tot 8 8 8 1 9 2 4 0 2 1 3 3 8 | PF 5 0 2 3 4 3 1 3 2 23 3% | 6 9 13 18 0 3 0 11 2 | A 0 0 1 7 1 1 0 4 0 | TO 1 0 1 2 2 1 0 4 2 13 61 3 | 1.4% Blk 1 1 0 1 1 0 0 4 4444 | Sti 1 1 0 4 0 0 0 0 0 0 0 0 6 | Min 31 24 28 37 20 16 1 28 15 |
| rirginia 62 • 16-11, 9- player Jocelyn Willoughby Felicia Alyeotan Brianna Tinsley Dominique Toussaint Allyah Huland El Lauren Moses Khyasia Caldwell J'Kyra Brown Lisa Jablonowski Team Totals | f c g g g g | 75.0% C Total FG-FGA 2-8 4-4 4-6 6-15 0-11 1-5 0-0 3-10 1-2 21-61 | 3-Ptr FG-FGA 2-4 0-0 4-4 2-7 0-5 0-0 1-5 0-1 9-26 | 83.3% FT-FTA 0-0 1-2 1-4 4-6 0-0 1-2 0-0 4-4 0-0 11-18 | Off 5 1 0 1 1 2 0 0 0 3 | 8-14 8-14 8-14 7-15 8-16 1-20 2-15 1-3-10 3-3-10 3-3-10 | ds Tot 8 8 1 9 2 4 0 0 2 1 3 3 3 3 3 3 3 3 3 3 3 3 3 3 3 3 3 3 | PF 5 0 2 3 4 3 1 3 2 23 23 3% 1.0% | 6 9 13 18 0 3 0 11 2 | A 0 0 1 1 7 1 1 0 4 0 1 1 4 0 1 2 2 1 9 2 1 9 3 1 | TO 1 0 1 2 2 1 0 4 2 2 13 | 1.4% Blk 1 1 0 0 0 0 0 0 4 | Sti 1 1 0 4 0 0 0 0 0 0 0 0 6 | Min 31 24 28 37 20 16 1 28 15 200 Deadball ebounds |
| Player Player Player Player Poelicia Alyeotan Brianna Tinsley Dominique Toussaint Aliyah Huland El Lauren Moses Khyasia Caldwell Player Player Totals Foelicia Alyeotan Totals Foelicia Alyeotan Totals Foelicia Aliyah Foelicia Aliyah Totals Foelicia Aliyah Foelicia A | f c 9 9 9 9 | 75.0% C Total FG-FGA 2-8 4-4 4-6 6-15 0-11 1-5 0-0 3-10 1-2 21-61 50.0% 50.0% | 3-Ptr FG-FGA 2-4 0-0 4-4 2-7 0-5 0-0 0-0 1-5 0-1 9-26 3rd: 3-17 3-8 | 83.3% FT-FTA 0-0 1-2 1-4 4-6 0-0 1-2 0-0 4-4 0-0 11-18 | Off 5 1 0 1 1 2 0 0 0 3 | 8-14 noun Def 3 7 1 8 1 2 0 2 1 0 25 | ds Tot 8 8 1 9 2 4 0 0 2 1 3 3 3 3 3 3 3 3 3 3 3 3 3 3 3 3 3 3 | PF 5 0 2 3 4 3 1 3 2 23 3% | 6 9 13 18 0 3 0 11 2 | A 0 0 1 1 7 1 1 0 4 0 1 1 4 0 1 2 2 1 9 2 1 9 3 1 | TO 1 0 1 2 2 1 0 4 2 13 61 3 | 1.4% Blk 1 1 0 0 0 0 0 0 4 | Sti 1 1 0 4 0 0 0 0 0 0 0 0 6 | Min 31 24 28 37 20 16 1 28 15 |
| // Irginia 62 • 16-11, 9- z Player 3 Jocelyn Willoughby 6 Felicia Alyeotan 1 Brianna Tinsley 4 Dominique Toussaint 3 Alyah Huland El 3 Alyah Huland El 4 Lauren Moses 6 July Fra Brown 4 Lisa Jablonowski Team 7 Totals 18 56 6 512 41.7% 200 17 (19) 50.7% 200 18 57 (19) 50.9% 18 12 50.9% | 5 AC f c g g g g g | 75.0% C Total FG-FGA 2-8 4-4 4-6 6-15 0-11 1-5 0-0 3-10 1-2 21-61 | 3-Ptr FG-FGA 2-4 0-0 4-4 2-7 0-5 0-0 0-0 1-5 0-1 9-26 3rd: 3-17 3-8 | 83.3% FT-FTA 0-0 1-2 1-4 4-6 0-0 1-2 0-0 4-4 0-0 11-18 | Off 5 1 0 1 1 2 0 0 0 3 | 8-14 8-14 8-14 7-15 8-16 1-20 2-15 1-3-10 3-3-10 3-3-10 | ds Tot 8 8 1 9 2 4 0 0 2 1 3 3 3 3 3 3 3 3 3 3 3 3 3 3 3 3 3 3 | PF 5 0 2 3 4 3 1 3 2 23 23 3% 1.0% | 6 9 13 18 0 3 0 11 2 | A 0 0 1 1 7 1 1 0 4 0 1 1 4 0 1 2 2 1 9 2 1 9 3 1 | TO 1 0 1 2 2 1 0 4 2 2 13 | 1.4% Blk 1 1 0 0 0 0 0 0 4 | Sti 1 1 0 4 0 0 0 0 0 0 0 0 6 | Min 31 24 28 37 20 16 1 28 15 200 Deadball ebounds |
| // Irginia 62 • 16-11, 9- 2 Player 3 Poelyn Willoughby 4 Poelyn Willoughby 5 Pelicia Ayeotoe 4 Dominique Toussain 5 Allyah Hulanda El 5 Lauren Moses 5 Khyasia Caldwell 6 J'Kyra Brown 1 Lisa Jablonowski Team 7 Totals 15 15 6 15 12 12 12 10 10 10 10 10 10 10 10 10 10 10 10 10 | 5 AC f c g g g g g | 75.0% C Total FG-FGA 2-8 4-4 4-6 6-15 0-11 1-5 0-0 3-10 1-2 21-61 | 3-Ptr FG-FGA 2-4 0-0 4-4 2-7 0-5 0-0 0-0 1-5 0-1 9-26 3rd: 3-17 3-8 | 83.3% FT-FTA 0-0 1-2 1-4 4-6 0-0 1-2 0-0 4-4 0-0 11-18 | Off 5 1 0 1 1 2 0 0 0 3 | 8-14 8-14 8-14 7-15 8-16 1-20 2-15 1-3-10 3-3-10 3-3-10 | ds Tot 8 8 1 9 2 4 0 0 2 1 3 3 3 3 3 3 3 3 3 3 3 3 3 3 3 3 3 3 | PF 5 0 2 3 4 3 1 3 2 23 23 3% 1.0% | 6 9 13 18 0 3 0 11 2 | A 0 0 1 1 7 1 1 0 4 0 1 1 4 0 1 2 2 1 9 2 1 9 3 1 | TO 1 0 1 2 2 1 0 4 2 2 13 | 1.4% Blk 1 1 0 0 0 0 0 0 4 | Sti 1 1 0 4 0 0 0 0 0 0 0 0 6 | Min 31 24 28 37 20 16 1 28 15 200 Deadball ebounds |
| //Irginia 62 • 16-11, 9- / Player Joceyn Willoughby O Felicia Alyectan I brianna Tinsley Bominique Foussaint Bominique Foussaint Bominique Foussaint Bominique Foussaint Bominique Foussaint Bominique Foussaint Schwasia Caldwell J.Kyra Brown Lisa Jablonowski Team Totals 18-15% N. 13-14.7% 2nd Willow 2.5 4-60% Fill 12-2 500% Fill 12-2 500% Fill 12-2 500% Fill 12-2 500% Fill 13-15% New Political Schwarzen, Bruce W Foundation Schwarzen, Bruce W Foundation Schwarzen, Bruce W Foundation Schwarzen, Bruce W Fill 18-15% New Political Schwarzen, Bruce W | f c 9 9 9 9 8-16 3-4 1-2 orris, rginia | 75.0% C Total FG-FGA 2-8 4-4 4-6 6-15 0-1 1-5 0-0 3-10 1-2 21-61 50.0% 75.0% 50.0% Nic Cappe | 3-Ptr FG-FGA 2-4 0-0 4-4 2-7 0-5 0-0 1-5 0-1 9-26 3rd: 3-17 3-8 | 83.3% FT-FTA 0-0 1-2 1-4 4-6 0-0 1-2 0-0 4-4 0-0 11-18 | Off 5 1 0 1 1 2 0 0 0 3 | 8-14 8-14 8-14 7-15 8-16 1-20 2-15 1-3-10 3-3-10 3-3-10 | ds Tot 8 8 1 9 2 4 0 0 2 1 3 3 3 3 3 3 3 3 3 3 3 3 3 3 3 3 3 3 | PF 5 0 2 3 4 3 1 3 2 23 3% 1.0% | 69 13 18 0 3 0 11 2 62 Game | A 0 0 1 7 1 1 0 4 0 14 | TO 1 0 1 2 2 1 0 4 2 2 1 3 3 6 1 3 3 6 1 8 6 6 1 3 3 6 6 1 8 6 6 6 1 8 6 6 6 6 6 6 6 6 6 6 6 | 1.4% Blk 1 1 0 0 0 0 0 4.4% 4.6% 1.1% | Sti 1 1 0 4 0 0 0 0 0 0 0 0 6 1 8 | Min 31 24 28 37 20 16 1 28 15 200 Deadball ebounds |
| // Irginia 62 * 16-11, 9- - Player | f c g g g g g 8-16 3-4 1-2 orris, rginia | 75.0% C Total FG-FGA 2-8 4-4 4-6 6-15 0-1 1-5 0-0 3-10 1-2 21-61 50.0% 50.0% Nic Cappe None. | 3-Ptr FG-FGA 2-4 0-0 4-4 2-7 0-5 0-0 1-5 0-1 9-26 3rd: 3-17 3-8 | 83.3% FT-FTA 0-0 1-2 1-4 4-6 0-0 1-2 0-0 4-4 0-0 11-18 | Off 5 1 0 1 1 2 0 0 0 3 3 13 4th: | 8-14 8-14 8-14 8-14 8-14 8-14 8-14 8-14 9-14 | ds Tot 8 8 1 9 2 4 0 0 2 1 3 38 1 1 1 1 1 1 1 1 1 1 1 1 1 1 1 1 | PF 5 0 2 3 4 3 1 3 2 23 23 33% 1.0% | 66 9 13 18 0 3 0 11 2 62 Game | A 0 0 1 7 1 1 0 4 0 14 14 11 11 11 11 11 11 11 11 | TO 1 0 1 1 2 2 1 0 4 2 2 1 3 661 3 266 3 18 66 | Blk 1 1 0 0 0 0 0 4 4 4 4 4 4 4 4 4 4 4 4 4 | Stl 1 1 0 4 0 0 0 0 0 0 6 R | Min 31 24 28 37 20 16 1 28 15 200 200 200 200 200 200 200 200 37 200 200 200 200 200 200 200 200 200 20 |
| rirginia 62 • 16-11, 9- player Jocelyn Willoughby Felicia Alyeotan Brianna Tinsley Dominique Toussaint Allyah Huland El Lauren Moses Khyasia Caldwell J'Kyra Brown Lisa Jablonowski Team Totals | f c 9 9 9 9 8-16 3-4 1-2 orris, rginia | 75.0% C Total FG-FGA 2-8 4-4 4-6 6-15 0-1 1-5 0-0 3-10 1-2 21-61 50.0% 75.0% 50.0% Nic Cappe | 3-Ptr FG-FGA 2-4 0-0 4-4 2-7 0-5 0-0 1-5 0-1 9-26 3-rd: 3-17 3-8 | 83.3% FT-FTA 0-0 1-2 1-4 4-6 0-0 1-2 0-0 4-4 0-0 11-18 | Off 5 1 0 1 1 2 0 0 0 0 3 13 4th: | 8-14 8-14 8-14 7-15 8-16 1-20 2-15 1-3-10 3-3-10 3-3-10 | ds Tot 8 8 1 9 2 4 0 0 2 1 3 38 1 1 1 1 1 1 1 1 1 1 1 1 1 1 1 1 | PF 5 0 2 3 4 3 1 3 2 23 3% 1.0% | 66 9 13 18 0 3 0 11 2 62 Game | A 0 0 1 7 1 1 0 4 0 14 | TO 1 0 1 2 2 1 0 4 2 2 1 3 3 6 1 3 3 6 1 8 6 6 1 3 3 6 6 1 8 6 6 6 1 8 6 6 6 6 6 6 6 6 6 6 6 | Blk 1 1 0 0 0 0 0 4 4 4 4 4 4 4 4 4 4 4 4 4 | Sti 1 1 0 4 0 0 0 0 0 0 6 8 8 8 8 8 8 8 8 8 8 8 8 8 | Min 31 24 28 37 20 16 1 28 15 200 Deadball ebounds |



| - | /25/18 4:02 p.m. at \ | Nat | sco Cen | ter C | oral Ga | bles | , Fla | ١. | | | | | | | |
|--|--|---|--|---|--|---|--|---|---|--|---|--|--|---|--|
| Vii | rginia Tech 46 • 17-1: | 2. 6 | -10 AC | | | | | | | | | | | | |
| | · · · · · · · · · · · · · · · · · · · | -, - | Total | 3-Ptr | | Rel | oound | ds | | | | | | | |
| | Player | | FG-FGA | FG-FGA | FT-FTA | Off | Def ' | Tot | PF | TP | Α | то | Blk | Stl | Min |
| 11 | Regan Magarity | f | 3-12 | 1-4 | 1-2 | 3 | 6 | 9 | 3 | 8 | 2 | 7 | 1 | 1 | 34 |
| 25 | Alexis Jean | f | 2-10 | 0-5 | 0-0 | 2 | 6 | 8 | 4 | 4 | 3 | 0 | 0 | 0 | 26 |
| 01 | Taylor Emery | q | 3-9 | 1-4 | 0-0 | 1 | 0 | 1 | 0 | 7 | 2 | 4 | 0 | 1 | 32 |
| 02 | Aisha Sheppard | q | 3-7 | 2-5 | 0-1 | 1 | 2 | 3 | 3 | 8 | 1 | 2 | 0 | 0 | 29 |
| 23 | Rachel Camp | 9 | 2-8 | 2-4 | 7-10 | 3 | 4 | 7 | 2 | 13 | 2 | 3 | 1 | 1 | 32 |
| 10 | Kendyl Brooks | | 0-2 | 0-2 | 0-0 | 0 | 0 | 0 | 0 | 0 | 0 | 1 | 0 | 1 | 18 |
| 20 | Michelle Berry | | 3-5 | 0-0 | 0-0 | 3 | 5 | 8 | 0 | 6 | 0 | 2 | 0 | 0 | 25 |
| 40 | Erinn Brooks | | 0-0 | 0-0 | 0-0 | 0 | 0 | 0 | 0 | 0 | 0 | 0 | 0 | 0 | - |
| | Team | | | | | 0 | 2 | 2 | | | | 1 | | | |
| | Totals | | 16-53 | 6-24 | 8-13 | 13 | 25 | 38 | 12 | 46 | 10 | 20 | 2 | 4 | 200 |
| 1st | :- FG %: 4-15 26.7% 2nd: | 4-13 | 30.8% | 3rd: 3-10 | 30.0% | 4th: | 5-15 | 33 | 3.3% | Game | : 16- | 53 3 | 0.2% | | Deadi |
| | 3FG %: 2-7 28.6% FT %: 1-2 50.0% | 2-8 0-1 | 25.0% 0.0% | 1-4 5-8 | 25.0% 62.5% | | 1-5 2-2 | | 0.0% | | | | 15.0% | F | lebou 2 |
| | ami 76 • 20-9, 10-6 A | | | | | | | | | | | | | | |
| | aiii 76 • 20-9, 10-6 A | ıcc | | 2.00 | | | | | | | | | | | |
| | | | Total | 3-Ptr FG-FGA | i | | oound | | | 1 | | | | | ١ |
| 22 | Player | | | | | | | | | TP | | | Blk | | |
| | | | | | | | | | | | | | | | |
| 00 | Keyanna Harris | f | 4-10 | 1-3 | 0-0 | 0 | 3 | 3 | 1 | 9 | 1 | 3 | 1 | 1 | |
| 21 | Emese Hof | f | 1-3 | 0-0 | 4-4 | 0 | 8 | 8 | 3 | 6 | 0 | 1 | 0 | 0 | 1 |
| 21 30 | Emese Hof Erykah Davenport | f f | 1-3 4-9 | 0-0 | 4-4 0-0 | 0 | 8 | 8 | 3 | 6 | 0 | 0 | 0 | 0 | 2 |
| 21 30 03 | Emese Hof Erykah Davenport Endia Banks | f f g | 1-3 4-9 5-7 | 0-0 0-0 2-2 | 4-4 0-0 0-0 | 0 2 0 | 8 4 0 | 8 6 0 | 3 2 1 | 6 8 12 | 1 | 0 | 0 1 0 | 3 | 2: |
| 21 30 03 05 | Emese Hof Erykah Davenport Endia Banks Mykea Gray | f f | 1-3 4-9 5-7 2-5 | 0-0 0-0 2-2 1-4 | 4-4 0-0 0-0 0-2 | 0 2 0 1 | 8 4 0 1 | 8 6 0 2 | 3 2 1 1 | 6 8 12 5 | 0 1 1 2 | 1 0 0 3 | 0 1 0 0 | 0 3 3 | 2: |
| 21 30 03 05 04 | Emese Hof Erykah Davenport Endia Banks Mykea Gray Shaneese Bailey | f f g | 1-3 4-9 5-7 2-5 6-10 | 0-0 0-0 2-2 1-4 1-2 | 4-4 0-0 0-0 0-2 0-1 | 0 2 0 1 | 8 4 0 1 | 8 6 0 2 2 | 3 2 1 1 | 6 8 12 5 13 | 0 1 1 2 | 1 0 0 3 | 0 1 0 0 | 0 3 3 1 3 | 2: 2: 2: 2: 2: |
| 21 30 03 05 04 12 | Emese Hof Erykah Davenport Endia Banks Mykea Gray Shaneese Bailey Sarah Mortensen | f f g | 1-3 4-9 5-7 2-5 6-10 0-0 | 0-0 0-0 2-2 1-4 1-2 0-0 | 4-4 0-0 0-0 0-2 0-1 1-2 | 0 2 0 1 1 | 8 4 0 1 1 0 | 8 6 0 2 2 | 3 2 1 1 1 | 6 8 12 5 13 | 0 1 1 2 1 0 | 1 0 0 3 1 | 0 1 0 0 0 0 | 0 3 3 1 3 0 | 2: 2: 2: 2: 2: |
| 21 30 03 05 04 12 13 | Emese Hof Erykah Davenport Endia Banks Mykea Gray Shaneese Bailey Sarah Mortensen Taylor Mason | f f g | 1-3 4-9 5-7 2-5 6-10 0-0 1-4 | 0-0 0-0 2-2 1-4 1-2 0-0 1-2 | 4-4 0-0 0-0 0-2 0-1 1-2 0-0 | 0 2 0 1 1 1 0 | 8 4 0 1 1 0 0 | 8 6 0 2 2 1 0 | 3 2 1 1 1 1 | 6 8 12 5 13 1 3 | 0 1 1 2 1 0 3 | 1 0 0 3 1 0 | 0 1 0 0 0 0 | 0 3 3 1 3 0 0 | 1 2 2 2 2 2 2 1 |
| 21 30 03 05 04 12 13 20 | Emese Hof Erykah Davenport Endia Banks Mykea Gray Shaneese Bailey Sarah Mortensen Taylor Mason Kelsey Marshall | f f g | 1-3 4-9 5-7 2-5 6-10 0-0 1-4 6-10 | 0-0 0-0 2-2 1-4 1-2 0-0 1-2 3-7 | 4-4 0-0 0-0 0-2 0-1 1-2 0-0 2-2 | 0 2 0 1 1 1 0 | 8 4 0 1 1 0 0 7 | 8 6 0 2 2 1 0 8 | 3 2 1 1 1 1 1 1 0 | 6 8 12 5 13 1 3 17 | 0 1 1 2 1 0 3 6 | 1 0 0 3 1 0 1 | 0 1 0 0 0 0 0 | 0 3 3 1 3 0 0 2 | 1: 2: 2: 2: 2: 1: 1: 2: |
| 21 30 03 05 04 12 13 20 | Ernese Hof Erykah Davenport Endia Banks Mykea Gray Shaneese Balley Sarah Mortensen Taylor Mason Kelsey Marshall Serena-Lynn Geldof | f f g | 1-3 4-9 5-7 2-5 6-10 0-0 1-4 | 0-0 0-0 2-2 1-4 1-2 0-0 1-2 | 4-4 0-0 0-0 0-2 0-1 1-2 0-0 | 0 2 0 1 1 1 0 1 | 8 4 0 1 1 0 0 7 | 8 6 0 2 2 1 0 8 0 | 3 2 1 1 1 1 | 6 8 12 5 13 1 3 | 0 1 1 2 1 0 3 | 1 0 0 3 1 0 1 0 | 0 1 0 0 0 0 | 0 3 3 1 3 0 0 | 1: 2: 2: 2: 2: 1: 1: 2: |
| 21 30 03 05 04 12 13 | Emese Hof Erykah Davenport Endia Banks Mykea Gray Shaneese Bailey Sarah Mortensen Taylor Mason Kelsey Marshall Serena-Lynn Geldof Team | f f g | 1-3 4-9 5-7 2-5 6-10 0-0 1-4 6-10 1-1 | 0-0 0-0 2-2 1-4 1-2 0-0 1-2 3-7 0-0 | 4-4 0-0 0-0 0-2 0-1 1-2 0-0 2-2 0-0 | 0 2 0 1 1 1 0 1 | 8 4 0 1 1 0 0 7 0 2 | 8 6 0 2 2 1 0 8 0 3 | 3 2 1 1 1 1 1 0 0 | 6 8 12 5 13 1 3 17 2 | 0 1 1 2 1 0 3 6 | 1 0 0 3 1 0 1 0 0 | 0 1 0 0 0 0 0 0 | 0 3 3 1 3 0 0 2 | 1 2 2 2 2 1 1 2 |
| 21 30 03 05 04 12 13 20 | Ernese Hof Erykah Davenport Endia Banks Mykea Gray Shaneese Balley Sarah Mortensen Taylor Mason Kelsey Marshall Serena-Lynn Geldof | f f g | 1-3 4-9 5-7 2-5 6-10 0-0 1-4 6-10 | 0-0 0-0 2-2 1-4 1-2 0-0 1-2 3-7 | 4-4 0-0 0-0 0-2 0-1 1-2 0-0 2-2 | 0 2 0 1 1 1 0 1 | 8 4 0 1 1 0 0 7 0 2 | 8 6 0 2 2 1 0 8 0 | 3 2 1 1 1 1 1 0 0 | 6 8 12 5 13 1 3 17 2 | 0 1 1 2 1 0 3 6 | 1 0 0 3 1 0 1 0 | 0 1 0 0 0 0 0 | 0 3 3 1 3 0 0 2 | 1 2: 2: 2: 2: 1: 1: 2: |
| 21 30 03 05 04 12 13 20 51 | Emese Hof Erykah Davenport Endia Banks Mykea Gray Shaneese Bailey Sarah Mortensen Taylor Mason Kelsey Marshall Serena-Lynn Geldof Team Totalis | f f g g | 1-3 4-9 5-7 2-5 6-10 0-0 1-4 6-10 1-1 30-59 | 0-0 0-0 2-2 1-4 1-2 0-0 1-2 3-7 0-0 9-20 | 4-4 0-0 0-0 0-2 0-1 1-2 0-0 2-2 0-0 7-11 | 0 2 0 1 1 1 0 1 | 8 4 0 1 1 0 0 7 0 2 26 | 8 6 0 2 2 1 0 8 0 3 33 | 3 2 1 1 1 1 1 0 0 | 6 8 12 5 13 1 3 17 2 | 0 1 1 2 1 0 3 6 0 | 1 0 0 3 1 0 1 0 0 1 10 | 0 1 0 0 0 0 0 0 0 | 0 3 3 1 3 0 0 2 0 | 2: 2: 2: 2: 1: 1: 2: |
| 21 30 03 05 04 12 13 20 51 | Emese Hof Erykah Davenport Endia Banks Mykea Gray Shanesse Bailey Sarah Mortensen Taylor Mason Kelsey Marshall Serena-Lynn Geldof Team Totals 166 %: 2.14 \$50.0% 200: | f f g g | 1-3 4-9 5-7 2-5 6-10 0-0 1-4 6-10 1-1 30-59 | 0-0 0-0 2-2 1-4 1-2 0-0 1-2 3-7 0-0 | 4-4 0-0 0-0 0-2 0-1 1-2 0-0 2-2 0-0 7-11 | 0 2 0 1 1 1 0 1 0 1 7 | 8 4 0 1 1 0 0 7 0 2 26 | 8 6 0 2 2 1 0 8 0 3 3 33 | 3 2 1 1 1 1 1 0 0 | 6 8 12 5 13 1 3 17 2 | 0 1 1 2 1 0 3 6 0 | 1 0 0 3 1 0 1 0 0 1 1 0 1 | 0 1 0 0 0 0 0 0 0 | 0 3 3 1 3 0 0 2 0 | 2: 2: 2: 2: 1: 1: 2: 2: 2: 2: 2: 2: 2: 2: 2: 2: 2: 2: 2: |
| 21 30 03 05 04 12 13 20 51 | Emese Hof Erykah Davenport Endia Banks Mykea Gray Shaneese Balley Sarah Mortensen Taylor Mason Kelsey Marshall Serena-Lynn Geldof Team Totals | f f g g | 1-3 4-9 5-7 2-5 6-10 0-0 1-4 6-10 1-1 30-59 | 0-0 0-0 2-2 1-4 1-2 0-0 1-2 3-7 0-0 9-20 3rd: 9-19 2-6 1-4 | 4-4 0-0 0-0 0-2 0-1 1-2 0-0 2-2 0-0 7-11 47.4% 33.3% 25.0% | 0 2 0 1 1 1 0 1 0 1 7 | 8 4 0 1 1 0 0 7 0 2 26 | 8 6 0 2 2 1 0 8 0 3 3 33 | 3 2 1 1 1 1 1 0 0 | 6 8 12 5 13 1 3 17 2 | 0 1 1 2 1 0 3 6 0 | 1 0 0 3 1 0 1 0 0 1 1 0 1 | 0 1 0 0 0 0 0 0 0 | 0 3 3 1 3 0 0 2 0 | 2: 2: 2: 2: 1: 1: 2: 2: 2: 2: 2: 2: 2: 2: 2: 2: 2: 2: 2: |
| 21 30 03 05 04 12 13 20 51 | Emese Hof Erykah Dawenport Endia Banks Mykea Gray Shaneese Bailey Sarah Mortensen Taylor Mason Kelsey Marshall Serena-Lynn Geldof Team Totals 16 % 1744 \$5.0% 206: 176 % 124 \$5.0% 206: 176 % 124 \$5.0% 206: 176 % 124 \$6.0% | f f g g 5-13 3-5 0-0 | 1-3 4-9 5-7 2-5 6-10 0-0 1-4 6-10 1-1 30-59 38.5% 60.0% 0.0% | 0-0 0-0 2-2 1-4 1-2 0-0 1-2 3-7 0-0 9-20 3rd: 9-19 2-6 1-4 m Hallead | 4-4 0-0 0-0 0-2 0-1 1-2 0-0 2-2 0-0 7-11 47.4% 33.3% 25.0% | 0 2 0 1 1 1 0 1 0 1 7 | 8 4 0 1 1 0 0 7 0 2 26 | 8 6 0 2 2 1 0 8 0 3 3 33 | 3 2 1 1 1 1 1 0 0 | 6 8 12 5 13 1 3 17 2 | 0 1 1 2 1 0 3 6 0 | 1 0 0 3 1 0 1 0 0 1 1 0 1 | 0 1 0 0 0 0 0 0 0 | 0 3 3 1 3 0 0 2 0 | 2: 2: 2: 2: 1: 1: 2: 2: 2: 2: 2: 2: 2: 2: 2: 2: 2: 2: 2: |
| 21 30 03 05 04 12 13 20 51 | Emese Hof Erykah Davenport Endia Banks Mykea Gray Shaneese Balley Sarah Mortensen Taylor Mason Kelsey Marshall Serena-Lynn Geldof Team Totals | f f g g 5-13 3-5 0-0 | 1-3 4-9 5-7 2-5 6-10 0-0 1-4 6-10 1-1 30-59 38.5% 60.0% 0.0% | 0-0 0-0 2-2 1-4 1-2 0-0 1-2 3-7 0-0 9-20 3rd: 9-19 2-6 1-4 m Hallead | 4-4 0-0 0-0 0-2 0-1 1-2 0-0 2-2 0-0 7-11 47.4% 33.3% 25.0% | 0 2 0 1 1 1 0 1 0 1 7 | 8 4 0 1 1 0 0 7 0 2 26 | 8 6 0 2 2 1 0 8 0 3 3 33 | 3 2 1 1 1 1 1 0 0 | 6 8 12 5 13 1 3 17 2 | 0 1 1 2 1 0 3 6 0 | 1 0 0 3 1 0 1 0 0 1 1 0 1 | 0 1 0 0 0 0 0 0 0 | 0 3 3 1 3 0 0 2 0 | 200 200 21 200 21 200 200 |
| 21 30 03 05 04 12 13 20 51 1st Offii Tecl Atte | Emese Hof Erykah Dawenport Endia Banks Mykea Gray Shaneese Bailey Sarah Mortensen Taylor Mason Kelsey Marshall Serena-Lynn Geldof Totals Totals 10.50% 20.00% 20.00% Coldes Edward Sidlasky, Angel Indian Color William Color Sidlasky (1976) 10.00% Coldes Edward Sidlasky, Angel Indiance: 1165 | f f g g 5-13 3-5 0-0 ica S | 1-3 4-9 5-7 2-5 6-10 0-0 1-4 6-10 1-1 30-59 38.5% 60.9% 60.9% uffren, To tiami-Non | 0-0 0-0 2-2 1-4 1-2 0-0 1-2 3-7 0-0 9-20 3rd: 9-19 2-6 1-4 m Halleade. | 4-4 0-0 0-0 0-2 0-1 1-2 0-0 2-2 0-0 7-11 47.4% 33.3% 25.0% | 0 2 0 1 1 1 0 1 0 1 7 | 8 4 0 1 1 0 0 7 0 2 26 | 8 6 0 2 2 1 0 8 0 3 3 33 | 3 2 1 1 1 1 1 1 0 0 0 | 6 8 12 5 13 1 3 17 2 | 0 1 1 2 1 0 3 6 0 0 | 1 0 0 3 1 0 1 0 0 1 1 10 10 10 10 10 10 10 10 1 | 0 1 0 0 0 0 0 0 0 0 0 0 0 0 0 0 0 0 0 0 | 0 3 3 1 3 0 0 2 0 | 200 200 21 200 21 200 200 200 200 200 |
| 21 30 03 05 04 12 13 20 51 1st Offici Atte | Emese Hof Errykah Dawenport Endia Banks Mykea Gray Shaneese Balley Sarah Mortensen Taylor Mason Kelsey Marshall Serena-Lynn Geldof Team Totals 16 %: 1744 50.0% 2nd: 176 %: 274 | f f g g 5-13 3-5 0-0 | 1-3 4-9 5-7 2-5 6-10 0-0 1-4 6-10 1-1 30-59 38.5% 60.0% 0.0% | 0-0 0-0 2-2 1-4 1-2 0-0 1-2 3-7 0-0 9-20 3rd: 9-19 2-6 1-4 m Halleade. | 4-4 0-0 0-0 0-2 0-1 1-2 0-0 2-2 0-0 7-11 47.4% 33.3% 25.0% | 0 2 0 1 1 1 0 1 0 1 7 | 8 4 0 1 1 0 0 7 0 2 26 | 8 6 0 2 2 1 0 8 0 3 3 3 3 | 3 2 1 1 1 1 1 0 0 | 6 8 12 5 13 1 3 17 2 | 0 1 1 2 1 0 3 6 0 15 | 1 0 0 3 1 0 1 0 0 1 1 10 10 10 10 11 10 11 11 1 | 0 1 0 0 0 0 0 0 0 0 0 0 0 0 0 0 0 0 0 0 | 0 3 3 1 3 0 0 2 0 | 28 22 26 22 11 16 29 20 20 Deadlt tebour 1,1 |

| | /01/18 8:00 pm at th | | | | seum - | are | en | 500 | υ, κ | | | | | | |
|---------------------|--|--------------------|-------------------------|-------------------------|--------------------------|------|-------------------|-----|----------------------|---------|-------------------|-------------|-------------------------|-----|-----------------------|
| wa | ake Forest 60 • 14-17 | , 5- | Total | 3-Ptr | | Dol | bour | .de | | | | | | | |
| | Discourse | | | | I FT-FTA | | Def | | PF | TP | l a | - | Blk | cul | Mir |
| ** | Player Flisa Penna | - | 6-19 | 2-11 | 3-3 | 1 | 4 | 5 | 3 | 17 | 2 | 3 | 1 DIK | 2u | 3(|
| 41 | | r | 2-3 | 0-0 | 2-2 | 6 | | 7 | 1 | 6 | 0 | 1 | | 1 | 1 |
| 44 | Ona Udoh | f | 0-4 | 0-0 | 0-0 | 2 | 1 | 3 | 2 | 0 | 3 | 2 | 0 | 2 | 31 |
| 02 | Amber Campbell Gina Conti | 9 | 0-4 | 0-0 | 0-0 | 0 | 0 | 0 | 2 | 0 | 1 | 3 | 0 | 0 | 31 |
| 05 | Alex Sharp | 9 | 7-17 | 1-4 | 2-2 | 5 | 8 | 13 | 3 | 17 | 3 | 5 | 0 | 0 | 3 |
| 14 | | 9 | 1-3 | 0-2 | 0-0 | 0 | 2 | 2 | 1 | 2 | 1 | 0 | 0 | 1 | 1 |
| 11 | Ivana Raca | | 1-3 | 0-2 | 2-2 | 1 | 1 | 2 | 0 | 4 | 0 | | 0 | 1 | |
| 15 | Kortni Simmons Raegyn Branch | | 1-1 | 1-3 | 0-0 | 0 | 2 | 2 | 1 | 3 | 0 | 0 | 2 | 0 | 1 |
| | Ariel Stephenson | | 2-8 | 1-5 | 0-0 | 0 | 0 | 0 | 3 | 5 | 2 | 3 | 0 | 0 | 12 |
| 25 | Tyra Whitehead | | 3-4 | 0-0 | 0-0 | 1 | 2 | 3 | 2 | 6 | 1 | 2 | 0 | 1 | 1 |
| 42 | Team | | 3-4 | 0-0 | 0-0 | 0 | 0 | 0 | | ь | 1 | - 2 | U | 1 | 1 |
| | Totals | | 23-62 | 5-25 | 9-9 | 16 | 21 | 37 | 18 | 60 | 13 | 21 | 4 | 8 | 20 |
| 1st | - FG %: 4-14 28.6% 2nd: 3FG %: 1-7 14.3% FT %: 0-0 0.0% | 9-15 2-5 0-0 | 60.0% 40.0% 0.0% | 3rd: 4-14 1-6 2-2 | 28.6% 16.7% 100.0% | 4th | 6-1 1-7-1 | 1 1 | 1.6% 4.3% 0.0% | Gam | e: 23 5- 9 | 25 : | 37.1% 20.0% 00.0% | | Deadl lebou 0,1 |
| Mi | ami 68 • 21-9, 10-6 A | CC | | | | | | | | | | | | | |
| | | | Total | 3-Ptr | | | bour | | | | | | | | |
| ** | Player | | | | FT-FTA | | Def | | PF | TP | | | Blk | | Mi |
| 00 | Keyanna Harris | f | 3-10 | 0-2 | 7-8 | 1 | 4 | 5 | 2 | 13 | 8 | 3 | 0 | 2 | 3 |
| 21 | Emese Hof | f | 6-9 | 0-0 | 1-2 | 1 | 3 | 4 | 3 | 13 | 1 | 3 | 1 | 0 | 3 |
| 30 | Erykah Davenport | с | 5-8 | 0-0 | 6-7 | 1 | 7 | 8 | 2 | 16 | 0 | 4 | 2 | 5 | 3 |
| 03 | Endia Banks | 9 | 3-8 | 0-2 | 2-2 | 2 | 1 | 3 | 0 | 8 | 0 | 2 | 0 | 1 | 2 |
| 05 | Mykea Gray | 9 | 3-8 | 2-5 | 1-2 | 0 | 2 | 2 | 3 | 9 | 2 | 2 | 0 | 0 | 3 |
| 04 | Shaneese Bailey | | 3-4 | 0-1 | 0-0 | 0 | 0 | 0 | 2 | 6 | 1 | 1 | 0 | 2 | 1 |
| 12 | Sarah Mortensen | | 0-1 | 0-0 | 0-0 | 0 | 1 | 1 | 0 | 0 | 0 | 0 | 0 | 0 | |
| | Taylor Mason | | 0-0 | 0-0 | 0-0 | 0 | 1 | 1 | 2 | 0 | 0 | 1 | 0 | 1 | 1 |
| 20 | Kelsey Marshall | | 1-2 | 1-2 | 0-0 | 0 | 1 | 1 | 1 | 3 | 0 | 2 | 0 | 0 | 1 |
| 51 | Serena-Lynn Geldof | | 0-0 | 0-0 | 0-0 | 0 | 0 | 0 | 0 | 0 | 0 | 0 | 0 | 0 | 0. |
| | Team | | | | | 1 | _ 2 | 3 | | | | | | | _ |
| | Totals | | 24-50 | 3-12 | 17-21 | 6 | 22 | 28 | 15 | 68 | 12 | 18 | 3 | 11 | 20 |
| 1st | - FG %: 8-17 47.1% 2nd: 3FG %: 0-3 0.0% FT %: 0-0 0.0% | 7-13 2-4 5-7 | 53.8% 50.0% 71.4% | 3rd: 3-11 1-5 3-4 | 27.3% 20.0% 75.0% | 4th | 6-1 0-0 9-1 |) | 6.7% 0.0% 0.0% | Gam | e: 24 3- 17 | 12 : | 48.0% 25.0% 81.0% | | Deadl lebou 2,1 |
| Tech Atte 201 | cials: Dee Kantner, Mark Resinical fouls: Wake Forest-Nor ndance: 4008 8 ACC Women's Tournament seed Miami advances to face | - Sec #3-s | ond Rour eed Florid | e. nd ia State - | | 8:00 | p ET | | | | | | | | |
| | | 1st 9 | 2nd 3rd | | Total | | Poin | er. | In Paint | O T/ | | 2nd hanc | Fa e Bre | | Beno |
| Scc | ke Forest | 16 | 20 11 | | 68 | | WF | | 28 | 1 | 8 | 15 | | 5 | 20 |
| Scc | | | | 1 1 2 1 1 | ซซ | | UM | | 36 | 2 | 2 | 8 | 8 | 3 | 9 |
| Scc | mi | 10 | | | | | | | | | | | | | |

| | cial Basketball Box mi vs #11/11 Florid | | | me Tota | als Fi | nal : | Stat | isti | cs | | | | | | |
|-------------|--|--------------------|------------------------|-------------------------|---------------------------|-------|--------------------|------|----------------------|---------|------------|-------------|-------------------------|------|--------------|
| | 02/18 8:00 pm at t | | | oro Coli | seum - | Gre | ens | bor | o, N | С | | | | | |
| Mia | mi 69 • 21-10, 10-6 | ACC | | | | | | | | | | | | | |
| | | | Total | 3-Ptr | | Reb | oun | ds | | | | | | | |
| | Player | | FG-FGA | FG-FGA | FT-FTA | Off | Def ' | Tot | PF | TP | Α | TO | Blk | StI | Min |
| 00 | Kevanna Harris | f | 2-7 | 1-1 | 1-4 | 2 | 5 | 7 | 3 | 6 | 2 | 3 | 0 | 3 | 28 |
| 21 | Emese Hof | f | 9-16 | 0-1 | 3-4 | 1 | 1 | 2 | 4 | 21 | 1 | 0 | 2 | 1 | 27 |
| 30 | Erykah Davenport | c | 4-7 | 0-0 | 2-2 | 4 | 7 | 11 | 5 | 10 | 0 | 4 | 0 | 1 | 29 |
| 03 | Endia Banks | g | 3-9 | 1-1 | 0-0 | 1 | 1 | 2 | 0 | 7 | 5 | 2 | 0 | 2 | 34 |
| 05 | Mykea Gray | g | 6-14 | 1-5 | 2-2 | 0 | 0 | 0 | 1 | 15 | 3 | 0 | 0 | 2 | 35 |
| 04 | Shaneese Bailey | | 2-3 | 0-0 | 0-0 | 1 | 1 | 2 | 2 | 4 | 1 | 1 | 0 | 1 | 14 |
| 12 | Sarah Mortensen | | 0-2 | 0-2 | 0-0 | 1 | 1 | 2 | 2 | 0 | 1 | 0 | 0 | 0 | 11 |
| 13 | Taylor Mason | | 0-0 | 0-0 | 0-0 | 0 | 0 | 0 | 1 | 0 | 0 | 0 | 0 | 0 | 6 |
| 20 | Kelsey Marshall | | 2-5 | 2-5 | 0-0 | 1 | 0 | 1 | 1 | 6 | 2 | 0 | 0 | 0 | 16 |
| | Team | | | | | 4 | 2 | 6 | | | | | | | |
| | Totals | | 28-63 | 5-15 | 8-12 | 15 | 18 | 33 | 19 | 69 | 15 | 10 | 2 | 10 | 200 |
| | FG %: 7-16 43.8% 2nd: 3FG %: 0-2 0.0% FT %: 0-0 0.0% | 7-16 2-5 0-0 | 43.8% 40.0% 0.0% | 3rd: 6-13 1-1 4-4 | 46.2% 100.0% 100.0% | 4th: | 8-18 2-7 4-8 | 28 | 4.4% 8.6% 0.0% | Game | 5-1 8-1 | 5 3 | 14.4% 13.3% i6.7% | | eboun |
| #1. | 1/11 Florida State 7 | | DE-E 1 | 2-4 ACC | | | | | | | | | | | |
| π1 . | 1/11 i ioiiua State / | | Total | 3-Ptr | - | Dak | oun | de | | | | | | | |
| | Dieves | | | FG-FGA | l | | Def ' | | PF | TP | Α | то. | Blk | اددا | Min |
| | Player Shakavla Thomas | f | 3-9 | 0-0 | 4-6 | 011 | 7 | 7 | 2 | 10 | 1 | 5 | O IK | 0 | 27 |
| | Ama Degbeon | f | 4-6 | 0-0 | 2-2 | 3 | 4 | 7 | 0 | 10 | 1 | 1 | 0 | 1 | 29 |
| | Chatrice White | | 3-10 | 1-1 | 5-5 | 6 | 3 | 9 | 3 | 12 | 0 | 0 | 4 | 0 | 29 |
| | AJ Alix | a a | 1-5 | 1-3 | 2-2 | 0 | 1 | 1 | 1 | 5 | 4 | 5 | 0 | 1 | 26 |
| | Imani Wright | 9 | 8-12 | 3-5 | 1-2 | 1 | 4 | 5 | 0 | 20 | 3 | 2 | 0 | 1 | 37 |
| | Nicki Ekhomu | 9 | 3-7 | 0-2 | 2-2 | 2 | 0 | 2 | 1 | 8 | 2 | 0 | 0 | 0 | 24 |
| | Nausia Woolfolk | | 3-7 | 0-2 | 2-2 | 1 | 2 | 3 | 1 | 8 | 1 | 1 | 0 | 1 | 28 |
| | Team | | 3-7 | 0-1 | 4-4 | 1 | 0 | 1 | | | - | - | | 1 | 20 |
| | Totals | | 25-56 | 5-12 | 18-21 | 14 | 21 | 35 | 8 | 73 | 12 | 14 | 4 | 4 | 200 |
| 1ct - | FG %: 7-18 38.9% 2nd: | 7-16 | 43.8% | 3rd: 8-14 | 57.1% | 4th: | 3-8 | 33 | 7.5% | Gami | : 25- | 6 4 | 14 6% | r | Deadba |
| | 3FG %: 2-6 33.3% FT %: 2-2 100.0% | 2-3 | 66.7% 66.7% | 1-3 2-2 | 33.3% | | 0-0 | | 0.0% | | 5-1 | | 1.7% | | eboun 2.1 |
| 266.0 | ials: Joseph Vaszily, Karen | Dennie | | elor | | | | - | | | | - | | | 2,1 |
| | nical fouls: Miami-Emese H | | | | None. | | | | | | | | | | |
| | ndance: 4316 | | | | | | | | | | | | | | |
| | ACC Women's Tournamen | | | | | _ | | | | | | | | | |
| #3-S | eed Florida State advances | to fac | e Notre D | ame in S | emitinals i | on Sa | turda | y | | | | | | | |
| | re by periods | | 2nd 3rd | | Total | | | | In | 01 | | 2nd | Fa | | |
| Mian | | 14 | 16 17 | 22 | 69 | | Point | 3 | Paint 42 | T/ 2 | | nance 15 | e Bre | ak | Bench 10 |
| #11, | /11 Florida State | 18 | 18 19 | 18 | 73 | | FLST | | 32 | 1 | 5 | 18 | 4 | | 16 |
| | G - UM 4th-00:20, FLST 4th-0 st lead - UM by 8 1st-07:01, F | LST by | 17 4th-05 | | | | | | | core ti | | | | | |



Miami Player High/Low Analysis (as of Mar 02, 2018) All games

Miami - INDIVIDUAL GAME HIGHS

| Points | 27 | | Mykea Gray vs FIU (11/10/17) |
|---------------------------|-------|---------|---|
| ronnes | 24 | | Erykah Davenport at #2/2 Notre Dame (01/04/18) |
| | 24 | | Mykea Gray vs Bethune-Cookman (12/28/17) |
| | 22 | | Erykah Davenport at Virginia Tech (01/28/18) |
| | 21 | | Emese Hof vs #11/11 Florida State (03/02/18) |
| | 21 | | Erykah Davenport vs #12/12 Florida State (02/11/18) |
| | 21 | | Erykah Davenport vs Syracuse (01/18/18) |
| | 21 | | Emese Hof vs Sacramento State (12/18/17) |
| | 21 | | Mykea Gray vs #15/15 Maryland (11/26/17) |
| | 21 | | Mykea Gray vs Vermont (11/12/17) |
| Field Goals Made | 12 | | Erykah Davenport at #2/2 Notre Dame (01/04/18) |
| Tield Godis Flade | 10 | | Erykah Davenport vs Pittsburgh (02/15/18) |
| | 10 | | Erykah Davenport vs Syracuse (01/18/18) |
| | 10 | | Emese Hof vs Sacramento State (12/18/17) |
| Field Goal Att. | 19 | | Erykah Davenport at #2/2 Notre Dame (01/04/18) |
| ricia Godi Acc. | 17 | | Mykea Gray vs Vermont (11/12/17) |
| FG Pct (min 5 made) | .833 | (10-12) | |
| r & r ec (min 5 made) | .833 | (10-12) | |
| | .833 | (5-6) | Shaneese Bailey vs Wake Forest (01/07/18) |
| 3-Point FG Made | 4 | (3 0) | Mykea Gray at Georgia Tech (02/22/18) |
| 3 Tome 1 & Flade | 4 | | Mykea Gray vs Pittsburgh (02/15/18) |
| | 4 | | Kelsey Marshall at Clemson (01/14/18) |
| | 4 | | Kelsey Marshall vs Bethune-Cookman (12/28/17) |
| | 4 | | Mykea Gray vs Bethune-Cookman (12/28/17) |
| | 4 | | Mykea Gray vs Vermont (11/12/17) |
| 3-Point FG Att. | 9 | | Kelsey Marshall vs #15/15 Maryland (11/26/17) |
| 5 Tome To Acci | 8 | | Kelsey Marshall vs Bethune-Cookman (12/28/17) |
| | 8 | | Kelsey Marshall vs New Orleans (11/21/17) |
| | 8 | | Mykea Gray vs Vermont (11/12/17) |
| | 8 | | Mykea Gray vs FIU (11/10/17) |
| 3-Pt FG Pct (min 2 made) | 1.000 | (3-3) | Sarah Mortensen at North Carolina (02/04/18) |
| 3 Ter Gree (mm 2 made) | 1.000 | (2-2) | Endia Banks vs Virginia Tech (02/25/18) |
| | 1.000 | (2-2) | Keyanna Harris vs Southern Illinois (12/20/17) |
| Free Throws Made | 10 | (2 2) | Erykah Davenport at Virginia Tech (01/28/18) |
| rice illiows ridge | 8 | | Erykah Davenport vs Maine (11/24/17) |
| | 8 | | Mykea Gray vs FIU (11/10/17) |
| Free Throw Att. | 12 | | Erykah Davenport at Virginia Tech (01/28/18) |
| Tree Throw Acc. | 11 | | Mykea Gray vs FIU (11/10/17) |
| FT Pct (min 3 made) | 1.000 | (6-6) | Emese Hof vs #4/4 Louisville (01/25/18) |
| i i i ce (iiiii 5 iiiaae) | 1.000 | (6-6) | Endia Banks vs Michigan State (11/30/17) |
| | 1.000 | (5-5) | Erykah Davenport vs #12/12 Florida State (02/11/18) |
| | 1.000 | (5-5) | Mykea Gray at Colorado (11/18/17) |
| | 1.000 | (4-4) | Emese Hof vs Virginia Tech (02/25/18) |
| | 1.000 | (4-4) | Shaneese Bailey at Georgia Tech (02/22/18) |
| | 1.000 | (4-4) | Mykea Gray at North Carolina (02/04/18) |
| | 1.000 | (4-4) | Shaneese Bailey at Boston College (01/21/18) |
| | 1.000 | (4-4) | Mykea Gray vs Syracuse (01/18/18) |
| | 1.000 | (4-4) | Shaneese Bailey at #13/12 Florida State (01/11/18) |
| | 1.000 | (4-4) | Mykea Gray vs Bethune-Cookman (12/28/17) |
| | 1.000 | (4-4) | Shaneese Bailey vs Southern Illinois (12/20/17) |
| | 1.000 | (4-4) | Neydja Petithomme vs Michigan State (11/30/17) |
| | 1.000 | (3-3) | Mykea Gray vs Southern Illinois (12/20/17) |
| | 1.000 | (3-3) | Kelsey Marshall vs Southern Illinois (12/20/17) |
| | | () | (,,,,,,,,,, |

| 1.000 | (3-3) | Erykah Davenport vs St. John's (12/03/17) |
|-------|---|---|
| 19 | | Erykah Davenport vs New Orleans (11/21/17) |
| 15 | | Erykah Davenport vs #15/15 Maryland (11/26/17) |
| 8 | | Keyanna Harris vs Wake Forest (03/01/18) |
| 8 | | Endia Banks vs #20/23 Kentucky (12/10/17) |
| 6 | | Erykah Davenport vs #4/4 Louisville (01/25/18) |
| 6 | | Keyanna Harris vs Southern Illinois (12/20/17) |
| 4 | | Emese Hof vs Wake Forest (01/07/18) |
| 4 | | Emese Hof vs Sacramento State (12/18/17) |
| 4 | | Serena-Lynn Geldof vs Vermont (11/12/17) |
| 8 | | Endia Banks at Georgia Tech (02/22/18) |
| 8 | | Mykea Gray vs Alabama State (12/15/17) |
| 5 | | Erykah Davenport vs #11/11 Florida State (03/02/18) |
| 5 | | Keyanna Harris vs #4/4 Louisville (01/25/18) |
| 5 | | Emese Hof vs Syracuse (01/18/18) |
| 5 | | Shaneese Bailey at #2/2 Notre Dame (01/04/18) |
| 5 | | Serena-Lynn Geldof vs Sacramento State (12/18/17) |
| 5 | | Keyanna Harris at Colorado (11/18/17) |
| 36 | | Endia Banks vs Southern Illinois (12/20/17) |
| 35 | | Mykea Gray vs #11/11 Florida State (03/02/18) |
| 35 | | Keyanna Harris vs Pittsburgh (02/15/18) |
| 35 | | Shaneese Bailey at #2/2 Notre Dame (01/04/18) |
| 35 | | Erykah Davenport vs #20/23 Kentucky (12/10/17) |
| 35 | | Mykea Gray vs FIU (11/10/17) |
| | 19 15 8 8 6 6 4 4 4 8 8 5 5 5 5 5 5 5 5 36 35 35 | 19 15 8 8 8 6 6 4 4 4 8 8 5 5 5 5 5 36 35 35 35 |



Miami Team High/Low Analysis (as of Mar 02, 2018) All games

Miami - TEAM GAME HIGHS

| POINTS | 92 | | at North Carolina (02/04/18) |
|-----------------------|------|---------|--------------------------------|
| | 85 | | BETHUNE-COOKMAN (12/28/17) |
| | 82 | | PITTSBURGH (02/15/18) |
| | 82 | | at Virginia Tech (01/28/18) |
| | 82 | | vs Sacramento State (12/18/17) |
| FIELD GOALS MADE | 37 | | at North Carolina (02/04/18) |
| | 35 | | PITTSBURGH (02/15/18) |
| FIELD GOAL ATTEMPTS | 77 | | ALABAMA STATE (12/15/17) |
| | 75 | | at North Carolina (02/04/18) |
| | 75 | | #15/15 MARYLAND (11/26/17) |
| FIELD GOAL PERCENTAGE | .531 | (34-64) | vs Sacramento State (12/18/17) |
| | .515 | (35-68) | PITTSBURGH (02/15/18) |
| 3 PT FIELD GOALS MADE | 10 | | BETHUNE-COOKMAN (12/28/17) |
| | 9 | | VIRGINIA TECH (02/25/18) |
| 3 PT FG ATTEMPTS | 25 | | BETHUNE-COOKMAN (12/28/17) |
| | 25 | | NEW ORLEANS (11/21/17) |
| 3 PT FG PERCENTAGE | .571 | (8-14) | at North Carolina (02/04/18) |
| | .500 | (6-12) | at Clemson (01/14/18) |
| FREE THROWS MADE | 25 | | at Virginia Tech (01/28/18) |
| | 23 | | NEW ORLEANS (11/21/17) |
| FREE THROW ATTEMPTS | 37 | | NEW ORLEANS (11/21/17) |
| | 33 | | at Virginia Tech (01/28/18) |
| FREE THROW PERCENTAGE | .929 | (13-14) | BETHUNE-COOKMAN (12/28/17) |
| | .833 | (10-12) | at North Carolina (02/04/18) |
| REBOUNDS | 59 | | ALABAMA STATE (12/15/17) |
| | 53 | | vs Sacramento State (12/18/17) |
| ASSISTS | 26 | | PITTSBURGH (02/15/18) |
| | 23 | | ALABAMA STATE (12/15/17) |
| STEALS | 17 | | BETHUNE-COOKMAN (12/28/17) |
| | 17 | | ALABAMA STATE (12/15/17) |
| BLOCKED SHOTS | 8 | | #23/23 NC STATE (02/08/18) |
| | 7 | | vs Sacramento State (12/18/17) |
| TURNOVERS | 33 | | at Georgia Tech (02/22/18) |
| | 25 | | vs Sacramento State (12/18/17) |
| FOULS | 27 | | at Colorado (11/18/17) |
| | 26 | | #4/4 LOUISVILLE (01/25/18) |
| | 26 | | at Clemson (01/14/18) |



Miami Season Schedule/Results & Leaders (as of Mar 02, 2018) All games

| RECORD: | OVERALL | HOME | AWAY | NEUTRAL |
|----------------|---------|------|------|---------|
| ALL GAMES | 21-10 | 13-5 | 5-4 | 3-1 |
| CONFERENCE | 10-6 | 5-3 | 5-3 | 0-0 |
| NON-CONFERENCE | 11-4 | 8-2 | 0-1 | 3-1 |

| Date | Opponent | | Score | | Att. | High Points | High Rebounds |
|----------|--------------------------|---|--------|---|------|----------------------|----------------------|
| 11/10/17 | FIU | W | 77-69 | | 1073 | (27)Mykea Gray | (9)Erykah Davenport |
| 11/12/17 | VERMONT | W | 73-49 | | 777 | (21)Mykea Gray | (6)Erykah Davenport |
| 11/18/17 | at Colorado | | 61-67 | L | 1450 | (11)Endia Banks | (8)Erykah Davenport |
| 11/21/17 | NEW ORLEANS | W | 76-46 | | 2005 | (16)Erykah Davenport | (19)Erykah Davenport |
| 11/24/17 | ^MAINE | W | 80-70 | | 713 | (20)Erykah Davenport | (11)Erykah Davenport |
| 11/26/17 | ^#15/15 MARYLAND | | 71-79 | L | 884 | (21)Mykea Gray | (15)Erykah Davenport |
| 11/30/17 | !MICHIGAN STATE | W | 67-57 | | 1062 | (12)Erykah Davenport | (9)Emese Hof |
| 12/03/17 | ST. JOHN'S | | 64-74 | L | 665 | (10)Endia Banks | (8)Erykah Davenport |
| 12/10/17 | #20/23 KENTUCKY | W | 65-54 | | 868 | (13)Endia Banks | (12)Erykah Davenport |
| 12/15/17 | ALABAMA STATE | W | 79-31 | | 929 | (18)Mykea Gray | (10)Emese Hof |
| | | | | | | | (10)Shaneese Bailey |
| 12/18/17 | #vs Sacramento State | W | 82-56 | | 105 | (21)Emese Hof | (10)Endia Banks |
| | | | | | | | (10)Emese Hof |
| 12/20/17 | #vs Southern Illinois | W | 75-65 | | 116 | (14)Keyanna Harris | (6)Endia Banks |
| | | | | | | (14)Endia Banks | (6)Emese Hof |
| 12/28/17 | BETHUNE-COOKMAN | W | 85-39 | | 793 | (24)Mykea Gray | (9)Erykah Davenport |
| 12/31/17 | *#14/15 DUKE | W | 51-48 | | 878 | (13)Erykah Davenport | (14)Erykah Davenport |
| | | | | | | (13)Shaneese Bailey | |
| 01/04/18 | *at #2/2 Notre Dame | | 76-83 | L | 7828 | (24)Erykah Davenport | (8)Shaneese Bailey |
| 01/07/18 | *WAKE FOREST | | 50-61 | L | 1138 | (14)Emese Hof | (5)Emese Hof |
| | | | | | | | (5)Erykah Davenport |
| 01/11/18 | *at #13/12 Florida State | | 67-105 | L | | (14)Endia Banks | (6)Endia Banks |
| 01/14/18 | *at Clemson | W | 72-60 | | 830 | (19)Kelsey Marshall | (11)Emese Hof |
| | | | | | | | (11)Erykah Davenport |
| 01/18/18 | *SYRACUSE | W | 72-67 | | 631 | (21)Erykah Davenport | (13)Erykah Davenport |
| 01/21/18 | *at Boston College | W | 65-43 | | 1232 | (12)Shaneese Bailey | (10)Erykah Davenport |
| 01/25/18 | *#4/4 LOUISVILLE | | 74-84 | L | | (20)Emese Hof | (9)Erykah Davenport |
| 01/28/18 | *at Virginia Tech | W | 82-78 | | 2878 | (22)Erykah Davenport | (10)Keyanna Harris |
| 02/04/18 | *at North Carolina | W | 92-72 | | | (20)Erykah Davenport | (11)Erykah Davenport |
| 02/08/18 | *#23/23 NC STATE | W | 52-48 | | 786 | (17)Keyanna Harris | (7)Mykea Gray |
| | | | | | | | (7)Keyanna Harris |
| 02/11/18 | *#12/12 FLORIDA STATE | | 71-91 | L | 2527 | (21)Erykah Davenport | (12)Erykah Davenport |
| 02/15/18 | *PITTSBURGH | W | 82-58 | | 840 | (20)Erykah Davenport | (8)Emese Hof |
| 02/18/18 | *at Virginia | W | 77-62 | | | (19)Erykah Davenport | (14)Erykah Davenport |
| 02/22/18 | *at Georgia Tech | | 51-70 | L | | (18)Mykea Gray | (7)Taylor Mason |
| 02/25/18 | *VIRGINIA TECH | W | 76-46 | | 1165 | (17)Kelsey Marshall | (8)Kelsey Marshall |
| | | | | | | | (8)Emese Hof |
| 03/01/18 | +vs Wake Forest | W | 68-60 | | | (16)Erykah Davenport | (8)Erykah Davenport |
| 03/02/18 | +vs #11/11 Florida State | | 69-73 | L | 4316 | (21)Emese Hof | (11)Erykah Davenport |

| Attendance Summary | Games | Attend | Avg/Game |
|--------------------|-------|--------|----------|
| Home | 18 | 20440 | 1136 |
| Away | 9 | 26414 | 2935 |
| Neutral | 4 | 8545 | 2136 |
| Total | 31 | 55399 | 1787 |

^{* =} Conference game
^ = Miami Thanksgiving Tournament (Coral Gables, Fla.)
! = Big Ten/ACC Challenge (Coral Gables, Fla.)
= Puerto Rico Classic (Trujillo Alto, P.R.)
+ = ACC Tournament (Greensboro, N.C.)



Miami Team Game-by-Game (as of Mar 02, 2018) All games

TEAM STATISTICS

| | | | | Total | | 3-Point | ers | Free thr | ows | | Rebou | ınds | | | | | | | | |
|-------------------------|----------|--------|---|----------|------|---------|------|----------|------|-----|-------|------|------|-----|-----|-----|-----|-----|------|------|
| Opponent | Date | Score | | fg-fga | pct | 3fg-fga | pct | ft-fta | pct | off | def | tot | avg | pf | а | t/o | blk | stl | pts | avg |
| FIU | 11/10/17 | 77-69 | W | 28-66 | .424 | 3-15 | .200 | 18-30 | .600 | 17 | 31 | 48 | 48.0 | 24 | 13 | 20 | 4 | 10 | 77 | 77.0 |
| VERMONT | 11/12/17 | 73-49 | W | 25-60 | .417 | 7-21 | .333 | 16-27 | .593 | 17 | 26 | 43 | 45.5 | 19 | 15 | 23 | 5 | 15 | 73 | 75.0 |
| at Colorado | 11/18/17 | 61-67 | L | 23-67 | .343 | 4-18 | .222 | 11-17 | .647 | 12 | 26 | 38 | 43.0 | 27 | 14 | 19 | 3 | 8 | 61 | 70.3 |
| NEW ORLEANS | 11/21/17 | 76-46 | W | 25-64 | .391 | 3-25 | .120 | 23-37 | .622 | 19 | 31 | 50 | 44.8 | 15 | 16 | 16 | 4 | 14 | 76 | 71.8 |
| MAINE | 11/24/17 | 80-70 | W | 27-58 | .466 | 4-19 | .211 | 22-31 | .710 | 13 | 22 | 35 | 42.8 | 19 | 14 | 16 | 0 | 13 | 80 | 73.4 |
| #15/15 MARYLAND | 11/26/17 | 71-79 | L | 28-75 | .373 | 7-21 | .333 | 8-13 | .615 | 20 | 20 | 40 | 42.3 | 19 | 9 | 16 | 2 | 7 | 71 | 73.0 |
| MICHIGAN STATE | 11/30/17 | 67-57 | W | 20-57 | .351 | 6-20 | .300 | 21-27 | .778 | 17 | 22 | 39 | 41.9 | 21 | 11 | 16 | 1 | 9 | 67 | 72.1 |
| ST. JOHN'S | 12/03/17 | 64-74 | L | 21-58 | .362 | 6-18 | .333 | 16-20 | .800 | 18 | 23 | 41 | 41.8 | 21 | 12 | 23 | 3 | 6 | 64 | 71.1 |
| #20/23 KENTUCKY | 12/10/17 | 65-54 | W | 24-60 | .400 | 2-15 | .133 | 15-28 | .536 | 14 | 29 | 43 | 41.9 | 17 | 15 | 12 | 6 | 9 | 65 | 70.4 |
| ALABAMA STATE | 12/15/17 | 79-31 | W | 33-77 | .429 | 5-21 | .238 | 8-16 | .500 | 24 | 35 | 59 | 43.6 | 15 | 23 | 19 | 5 | 17 | 79 | 71.3 |
| vs Sacramento State | 12/18/17 | 82-56 | W | 34-64 | .531 | 4-16 | .250 | 10-17 | .588 | 10 | 43 | 53 | 44.5 | 17 | 20 | 25 | 7 | 8 | 82 | 72.3 |
| vs Southern Illinois | 12/20/17 | 75-65 | W | 26-54 | .481 | 4-14 | .286 | 19-26 | .731 | 8 | 26 | 34 | 43.6 | 16 | 14 | 20 | 3 | 14 | 75 | 72.5 |
| BETHUNE-COOKMAN | 12/28/17 | 85-39 | W | 31-64 | .484 | 10-25 | .400 | 13-14 | .929 | 11 | 30 | 41 | 43.4 | 17 | 19 | 16 | 5 | 17 | 85 | 73.5 |
| #14/15 DUKE | 12/31/17 | 51-48 | W | 20-53 | .377 | 2-19 | .105 | 9-12 | .750 | 10 | 27 | 37 | 42.9 | 16 | 11 | 21 | 3 | 11 | 51 | 71.9 |
| at #2/2 Notre Dame | 01/04/18 | 76-83 | L | 32-68 | .471 | 3-11 | .273 | 9-12 | .750 | 11 | 31 | 42 | 42.9 | 18 | 16 | 21 | 2 | 8 | 76 | 72.1 |
| WAKE FOREST | 01/07/18 | 50-61 | L | 22-48 | .458 | 2-11 | .182 | 4-6 | .667 | 8 | 25 | 33 | 42.2 | 17 | 9 | 24 | 5 | 5 | 50 | 70.8 |
| at #13/12 Florida State | 01/11/18 | 67-105 | L | 21-60 | .350 | 6-18 | .333 | 19-26 | .731 | 12 | 16 | 28 | 41.4 | 23 | 7 | 20 | 1 | 9 | 67 | 70.5 |
| at Clemson | 01/14/18 | 72-60 | W | 25-56 | .446 | 6-12 | .500 | 16-20 | .800 | 12 | 25 | 37 | 41.2 | 26 | 10 | 18 | 2 | 9 | 72 | 70.6 |
| SYRACUSE | 01/18/18 | 72-67 | W | 29-70 | .414 | 4-18 | .222 | 10-14 | .714 | 18 | 28 | 46 | 41.4 | 15 | 17 | 18 | 2 | 9 | 72 | 70.7 |
| at Boston College | 01/21/18 | 65-43 | W | 24-61 | .393 | 7-16 | .438 | 10-18 | .556 | 14 | 26 | 40 | 41.3 | 12 | 15 | 12 | 4 | 10 | 65 | 70.4 |
| #4/4 LOUISVILLE | 01/25/18 | 74-84 | L | 24-60 | .400 | 5-19 | .263 | 21-29 | .724 | 11 | 14 | 25 | 40.6 | 26 | 9 | 12 | 0 | 9 | 74 | 70.6 |
| at Virginia Tech | 01/28/18 | 82-78 | W | 25-56 | .446 | 7-16 | .438 | 25-33 | .758 | 14 | 22 | 36 | 40.4 | 17 | 10 | 15 | 4 | 6 | 82 | 71.1 |
| at North Carolina | 02/04/18 | 92-72 | W | 37-75 | .493 | 8-14 | .571 | 10-12 | .833 | 13 | 32 | 45 | 40.6 | 18 | 21 | 8 | 2 | 7 | 92 | 72.0 |
| #23/23 NC STATE | 02/08/18 | 52-48 | W | 20-47 | .426 | 4-12 | .333 | 8-13 | .615 | 2 | 32 | 34 | 40.3 | 18 | 5 | 18 | 8 | 6 | 52 | 71.2 |
| #12/12 FLORIDA STATE | 02/11/18 | 71-91 | L | 25-59 | .424 | 5-14 | .357 | 16-24 | .667 | 7 | 22 | 29 | 39.8 | 23 | 13 | 20 | 2 | 10 | 71 | 71.2 |
| PITTSBURGH | 02/15/18 | 82-58 | W | 35-68 | .515 | 8-21 | .381 | 4-7 | .571 | 18 | 27 | 45 | 40.0 | 17 | 26 | 14 | 6 | 7 | 82 | 71.6 |
| at Virginia | 02/18/18 | 77-62 | W | 25-64 | .391 | 7-19 | .368 | 20-28 | .714 | 18 | 31 | 49 | 40.4 | 16 | 14 | 8 | 5 | 7 | 77 | 71.8 |
| at Georgia Tech | 02/22/18 | 51-70 | L | 17-43 | .395 | 4-13 | .308 | 13-19 | .684 | 10 | 26 | 36 | 40.2 | 17 | 10 | 33 | 6 | 7 | 51 | 71.0 |
| VIRGINIA TECH | 02/25/18 | 76-46 | W | 30-59 | .508 | 9-20 | .450 | 7-11 | .636 | 7 | 26 | 33 | 40.0 | 11 | 15 | 10 | 2 | 13 | 76 | 71.2 |
| vs Wake Forest | 03/01/18 | 68-60 | W | 24-50 | .480 | 3-12 | .250 | 17-21 | .810 | 6 | 22 | 28 | 39.6 | 15 | 12 | 18 | 3 | 11 | 68 | 71.1 |
| vs #11/11 Florida State | 03/02/18 | 69-73 | L | 28-63 | .444 | 5-15 | .333 | 8-12 | .667 | 15 | 18 | 33 | 39.4 | 19 | 15 | 10 | 2 | 10 | 69 | 71.0 |
| Miami | | 2202 | | 808-1884 | .429 | 160-528 | .303 | 426-620 | .687 | 406 | 814 | 1220 | 39.4 | 571 | 430 | 541 | 107 | 301 | 2202 | 71.0 |
| Opponents | | 1965 | | 702-1829 | .384 | 173-588 | .294 | 388-564 | .688 | 384 | 751 | 1135 | 36.6 | 591 | 382 | 610 | 105 | 259 | 1965 | 63.4 |

Games played: 31 Points/game: 71.0 FG Pct: 42.9 3FG Pct: 30.3 FT Pct: 68.7 Rebounds/game: 39.4 Assists/game: 13.9 Turnovers/game: 17.5 Assist/turnover ratio: 0.8 Steals/game: 9.7 Blocks/game: 3.5



Miami Combined Team Statistics (as of Feb 25, 2018) Conference games only

| RECORD: | OVERALL | HOME | AWAY | NEUTRAL |
|----------------|---------|------|------|---------|
| ALL GAMES | 10-6 | 5-3 | 5-3 | 0-0 |
| CONFERENCE | 10-6 | 5-3 | 5-3 | 0-0 |
| NON-CONFERENCE | 0-0 | 0-0 | 0-0 | 0-0 |

| | | | | | Tota | | 3-Poi | nt | F-Thro | W | | Rebou | ınds | | | | | | | | | |
|----|--------------------|-------|------|------|---------|------|---------|------|---------|------|-----|-------|------|------|-----|----|-----|-----|-----|-----|------|------|
| ## | Player | gp-gs | min | avg | fg-fga | fg% | 3fg-fga | 3fg% | ft-fta | ft% | off | def | tot | avg | pf | dq | а | to | blk | stl | pts | avg |
| 30 | Erykah Davenport | 16-16 | 412 | 25.8 | 87-156 | .558 | 0-0 | .000 | 39-60 | .650 | 54 | 74 | 128 | 8.0 | 50 | 0 | 16 | 38 | 15 | 27 | 213 | 13.3 |
| 05 | Mykea Gray | 16-16 | 406 | 25.4 | 47-153 | .307 | 22-70 | .314 | 33-42 | .786 | 4 | 20 | 24 | 1.5 | 36 | 0 | 31 | 44 | 0 | 17 | 149 | 9.3 |
| 20 | Kelsey Marshall | 16-0 | 315 | 19.7 | 46-111 | .414 | 28-71 | .394 | 23-28 | .821 | 4 | 37 | 41 | 2.6 | 26 | 0 | 24 | 22 | 1 | 14 | 143 | 8.9 |
| 04 | Shaneese Bailey | 14-12 | 325 | 23.2 | 39-83 | .470 | 1-6 | .167 | 41-52 | .788 | 16 | 27 | 43 | 3.1 | 25 | 1 | 14 | 21 | 3 | 10 | 120 | 8.6 |
| 21 | Emese Hof | 15-14 | 336 | 22.4 | 49-98 | .500 | 0-0 | .000 | 26-38 | .684 | 22 | 57 | 79 | 5.3 | 41 | 1 | 16 | 30 | 23 | 14 | 124 | 8.3 |
| 00 | Keyanna Harris | 16-6 | 392 | 24.5 | 50-118 | .424 | 11-32 | .344 | 12-19 | .632 | 19 | 52 | 71 | 4.4 | 38 | 1 | 35 | 31 | 2 | 24 | 123 | 7.7 |
| 03 | Endia Banks | 16-16 | 404 | 25.3 | 44-99 | .444 | 7-22 | .318 | 13-18 | .722 | 13 | 53 | 66 | 4.1 | 30 | 0 | 40 | 47 | 2 | 13 | 108 | 6.8 |
| 12 | Sarah Mortensen | 15-0 | 207 | 13.8 | 21-50 | .420 | 11-28 | .393 | 6-8 | .750 | 6 | 21 | 27 | 1.8 | 15 | 0 | 4 | 5 | 3 | 6 | 59 | 3.9 |
| 13 | Taylor Mason | 16-0 | 204 | 12.8 | 15-41 | .366 | 3-9 | .333 | 7-15 | .467 | 9 | 11 | 20 | 1.3 | 12 | 0 | 11 | 11 | 0 | 1 | 40 | 2.5 |
| 15 | Neydja Petithomme | 8-0 | 120 | 15.0 | 5-21 | .238 | 4-15 | .267 | 0-0 | .000 | 1 | 7 | 8 | 1.0 | 6 | 0 | 14 | 11 | 0 | 5 | 14 | 1.8 |
| 51 | Serena-Lynn Geldof | 12-0 | 79 | 6.6 | 8-17 | .471 | 0-0 | .000 | 1-4 | .250 | 3 | 12 | 15 | 1.3 | 11 | 0 | 3 | 4 | 5 | 2 | 17 | 1.4 |
| | Team | | | | | | | | | | 34 | 39 | 73 | | | | | 8 | | | | |
| | Total | 16 | 3200 | | 411-947 | .434 | 87-253 | .344 | 201-284 | .708 | 185 | 410 | 595 | 37.2 | 290 | 3 | 208 | 272 | 54 | 133 | 1110 | 69.4 |
| | Opponents | 16 | 3200 | | 390-965 | .404 | 90-309 | .291 | 206-300 | .687 | 201 | 381 | 582 | 36.4 | 290 | - | 220 | 271 | 63 | 142 | 1076 | 67.2 |

| TEAM STATISTICS | UM | OPP |
|------------------------|---------|---------|
| SCORING | 1110 | 1076 |
| Points per game | 69.4 | 67.2 |
| Scoring margin | +2.1 | - |
| FIELD GOALS-ATT | 411-947 | 390-965 |
| Field goal pct | .434 | .404 |
| 3 POINT FG-ATT | 87-253 | 90-309 |
| 3-point FG pct | .344 | .291 |
| 3-pt FG made per game | 5.4 | 5.6 |
| FREE THROWS-ATT | 201-284 | 206-300 |
| Free throw pct | .708 | .687 |
| F-Throws made per game | 12.6 | 12.9 |
| REBOUNDS | 595 | 582 |
| Rebounds per game | 37.2 | 36.4 |
| Rebounding margin | +0.8 | - |
| ASSISTS | 208 | 220 |
| Assists per game | 13.0 | 13.8 |
| TURNOVERS | 272 | 271 |
| Turnovers per game | 17.0 | 16.9 |
| Turnover margin | -0.1 | - |
| Assist/turnover ratio | 0.8 | 0.8 |
| STEALS | 133 | 142 |
| Steals per game | 8.3 | 8.9 |
| BLOCKS | 54 | 63 |
| Blocks per game | 3.4 | 3.9 |
| ATTENDANCE | 10671 | 24964 |
| Home games-Avg/Game | 8-1334 | 8-3120 |
| Neutral site-Avg/Game | - | 0-0 |
| | | |

| Score by Periods | 1st | 2nd | 3rd | 4th | <u>lotals</u> |
|------------------|-----|-----|-----|-----|---------------|
| Miami | 303 | 267 | 273 | 267 | 1110 |
| Opponents | 273 | 269 | 269 | 265 | 1076 |

| | Date | Opponent | | Score | Att. |
|---|----------|-------------------------|---|--------|------|
| * | 12/31/17 | #14/15 DUKE | W | 51-48 | 878 |
| * | 01/04/18 | at #2/2 Notre Dame | L | 76-83 | 7828 |
| * | 01/07/18 | WAKE FOREST | L | 50-61 | 1138 |
| * | 01/11/18 | at #13/12 Florida State | L | 67-105 | 3281 |
| * | 01/14/18 | at Clemson | W | 72-60 | 830 |
| * | 01/18/18 | SYRACUSE | W | 72-67 | 631 |
| * | 01/21/18 | at Boston College | W | 65-43 | 1232 |
| * | 01/25/18 | #4/4 LOUISVILLE | L | 74-84 | 2706 |
| * | 01/28/18 | at Virginia Tech | W | 82-78 | 2878 |
| * | 02/04/18 | at North Carolina | W | 92-72 | 3549 |
| * | 02/08/18 | #23/23 NC STATE | W | 52-48 | 786 |
| * | 02/11/18 | #12/12 FLORIDA STATE | L | 71-91 | 2527 |
| * | 02/15/18 | PITTSBURGH | W | 82-58 | 840 |
| * | 02/18/18 | at Virginia | W | 77-62 | 3890 |
| * | 02/22/18 | at Georgia Tech | L | 51-70 | 1476 |
| * | 02/25/18 | VIRGINIA TECH | W | 76-46 | 1165 |

^{* =} Conference game
^ = Miami Thanksgiving Tournament (Coral Gables, Fla.)
! = Big Ten/ACC Challenge (Coral Gables, Fla.)
= Puerto Rico Classic (Trujillo Alto, P.R.)



Miami Combined Team Statistics (as of Mar 02, 2018) All games

| RECORD: | OVERALL | HOME | AWAY | NEUTRAL |
|----------------|---------|------|------|---------|
| ALL GAMES | 21-10 | 13-5 | 5-4 | 3-1 |
| CONFERENCE | 10-6 | 5-3 | 5-3 | 0-0 |
| NON-CONFERENCE | 11-4 | 8-2 | 0-1 | 3-1 |

| | | | | | Total | | 3-Poir | nt | F-Thro | W | | Rebou | ınds | | | | | | | | | |
|----|--------------------|-------|------|------|----------|------|---------|------|---------|------|-----|-------|------|------|-----|----|-----|-----|-----|-----|------|------|
| ## | Player | gp-gs | min | avg | fg-fga | fg% | 3fg-fga | 3fg% | ft-fta | ft% | off | def | tot | avg | pf | dq | а | to | blk | stl | pts | avg |
| 30 | Erykah Davenport | 30-30 | 768 | 25.6 | 144-267 | .539 | 0-0 | .000 | 80-121 | .661 | 103 | 155 | 258 | 8.6 | 86 | 1 | 30 | 67 | 25 | 47 | 368 | 12.3 |
| 05 | Mykea Gray | 31-31 | 802 | 25.9 | 119-325 | .366 | 47-149 | .315 | 78-103 | .757 | 8 | 42 | 50 | 1.6 | 70 | 0 | 72 | 82 | 0 | 44 | 363 | 11.7 |
| 21 | Emese Hof | 28-24 | 616 | 22.0 | 100-191 | .524 | 0-1 | .000 | 45-66 | .682 | 49 | 102 | 151 | 5.4 | 76 | 1 | 28 | 45 | 39 | 20 | 245 | 8.8 |
| 20 | Kelsey Marshall | 30-0 | 586 | 19.5 | 80-218 | .367 | 51-153 | .333 | 37-50 | .740 | 10 | 57 | 67 | 2.2 | 49 | 0 | 39 | 46 | 1 | 25 | 248 | 8.3 |
| 04 | Shaneese Bailey | 29-17 | 628 | 21.7 | 73-162 | .451 | 5-26 | .192 | 69-93 | .742 | 38 | 67 | 105 | 3.6 | 49 | 1 | 28 | 46 | 5 | 22 | 220 | 7.6 |
| 03 | Endia Banks | 31-31 | 812 | 26.2 | 92-212 | .434 | 11-46 | .239 | 37-55 | .673 | 35 | 96 | 131 | 4.2 | 51 | 0 | 87 | 88 | 2 | 34 | 232 | 7.5 |
| 00 | Keyanna Harris | 31-17 | 742 | 23.9 | 86-216 | .398 | 15-51 | .294 | 27-43 | .628 | 37 | 100 | 137 | 4.4 | 76 | 2 | 74 | 67 | 5 | 64 | 214 | 6.9 |
| 12 | Sarah Mortensen | 25-5 | 346 | 13.8 | 34-90 | .378 | 15-51 | .294 | 11-17 | .647 | 22 | 34 | 56 | 2.2 | 29 | 0 | 8 | 11 | 5 | 9 | 94 | 3.8 |
| 15 | Neydja Petithomme | 21-0 | 282 | 13.4 | 22-62 | .355 | 12-36 | .333 | 11-14 | .786 | 4 | 28 | 32 | 1.5 | 15 | 0 | 36 | 28 | 0 | 12 | 67 | 3.2 |
| 51 | Serena-Lynn Geldof | 26-0 | 234 | 9.0 | 32-65 | .492 | 0-0 | .000 | 9-21 | .429 | 24 | 34 | 58 | 2.2 | 38 | 1 | 5 | 19 | 25 | 11 | 73 | 2.8 |
| 13 | Taylor Mason | 31-0 | 384 | 12.4 | 26-76 | .342 | 4-15 | .267 | 22-37 | .595 | 15 | 29 | 44 | 1.4 | 32 | 0 | 23 | 26 | 0 | 13 | 78 | 2.5 |
| | Team | | | | | | | | | | 61 | 70 | 131 | | | | | 16 | | | | |
| | Total | 31 | 6200 | | 808-1884 | .429 | 160-528 | .303 | 426-620 | .687 | 406 | 814 | 1220 | 39.4 | 571 | 6 | 430 | 541 | 107 | 301 | 2202 | 71.0 |
| | Opponents | 31 | 6200 | | 702-1829 | .384 | 173-588 | .294 | 388-564 | .688 | 384 | 751 | 1135 | 36.6 | 591 | - | 382 | 610 | 105 | 259 | 1965 | 63.4 |

| TEAM STATISTICS | UM | OPP | | Date | Opponent | | Score | Att. |
|------------------------|-------------|----------|---|----------|-------------------------|---|--------|------|
| SCORING | 2202 | 1965 | _ | 11/10/17 | FIU | W | 77-69 | 1073 |
| Points per game | 71.0 | 63.4 | | 11/12/17 | VERMONT | W | 73-49 | 777 |
| Scoring margin | +7.6 | - | | 11/18/17 | at Colorado | L | 61-67 | 1450 |
| FIELD GOALS-ATT | 808-1884 | 702-1829 | | 11/21/17 | NEW ORLEANS | W | 76-46 | 2005 |
| Field goal pct | .429 | .384 | ٨ | 11/24/17 | MAINE | W | 80-70 | 713 |
| 3 POINT FG-ATT | 160-528 | 173-588 | ٨ | 11/26/17 | #15/15 MARYLAND | L | 71-79 | 884 |
| 3-point FG pct | .303 | .294 | ! | 11/30/17 | MICHIGAN STATE | W | 67-57 | 1062 |
| 3-pt FG made per game | 5.2 | 5.6 | | 12/03/17 | ST. JOHN'S | L | 64-74 | 665 |
| FREE THROWS-ATT | 426-620 | 388-564 | | 12/10/17 | #20/23 KENTUCKY | W | 65-54 | 868 |
| Free throw pct | .687 | .688 | | 12/15/17 | ALABAMA STATE | W | 79-31 | 929 |
| F-Throws made per game | 13.7 | 12.5 | # | 12/18/17 | vs Sacramento State | W | 82-56 | 105 |
| REBOUNDS | 1220 | 1135 | # | 12/20/17 | vs Southern Illinois | W | 75-65 | 116 |
| Rebounds per game | 39.4 | 36.6 | | 12/28/17 | BETHUNE-COOKMAN | W | 85-39 | 793 |
| Rebounding margin | +2.7 | - | * | 12/31/17 | #14/15 DUKE | W | 51-48 | 878 |
| ASSISTS | 430 | 382 | * | 01/04/18 | at #2/2 Notre Dame | L | 76-83 | 7828 |
| Assists per game | 13.9 | 12.3 | * | 01/07/18 | WAKE FOREST | L | 50-61 | 1138 |
| TURNOVERS | 541 | 610 | * | 01/11/18 | at #13/12 Florida State | L | 67-105 | 3281 |
| Turnovers per game | 17.5 | 19.7 | * | 01/14/18 | at Clemson | W | 72-60 | 830 |
| Turnover margin | +2.2 | - | * | 01/18/18 | SYRACUSE | W | 72-67 | 631 |
| Assist/turnover ratio | 8.0 | 0.6 | * | 01/21/18 | at Boston College | W | 65-43 | 1232 |
| STEALS | 301 | 259 | * | 01/25/18 | #4/4 LOUISVILLE | L | 74-84 | 2706 |
| Steals per game | 9.7 | 8.4 | * | 01/28/18 | at Virginia Tech | W | 82-78 | 2878 |
| BLOCKS | 107 | 105 | * | 02/04/18 | at North Carolina | W | 92-72 | 3549 |
| Blocks per game | 3.5 | 3.4 | * | 02/08/18 | #23/23 NC STATE | W | 52-48 | 786 |
| ATTENDANCE | 20440 | 34959 | * | 02/11/18 | #12/12 FLORIDA STATE | L | 71-91 | 2527 |
| Home games-Avg/Game | 18-1136 | 9-2935 | * | 02/15/18 | PITTSBURGH | W | 82-58 | 840 |
| Neutral site-Avg/Game | - | 4-2136 | * | 02/18/18 | at Virginia | W | 77-62 | 3890 |
| | | | * | 02/22/18 | at Georgia Tech | L | 51-70 | 1476 |
| Score by Periods 1st | 2nd 3rd 4tl | | * | 02/25/18 | VIRGINIA TECH | W | 76-46 | 1165 |
| Miami 568 | 520 566 54 | | + | 03/01/18 | vs Wake Forest | W | 68-60 | 4008 |
| Opponents 488 | 469 526 48 | 2 1965 | + | 03/02/18 | vs #11/11 Florida State | L | 69-73 | 4316 |

^{* =} Conference game

^{^ =} Miami Thanksgiving Tournament (Coral Gables, Fla.)
! = Big Ten/ACC Challenge (Coral Gables, Fla.)
= Puerto Rico Classic (Trujillo Alto, P.R.)

^{+ =} ACC Tournament (Greensboro, N.C.)