

## 2018 MIAMI BASEBALL GAME NOTES

Contact: Camron Ghorbi • Miami Athletic Communications • 5821 San Amaro Drive • Coral Gables, FL 33146 Website: HurricaneSports.com • Facebook • Twitter • Instagram: @CanesBaseball

Home to Four National Championships (1982, 1985, 1999, 2001) and 45 NCAA Postseason Appearances

### SERIES INFORMATION

Date: Friday, April 6, 2018 - Sunday, April 8, 2018 Game Time (ET): 7 p.m. | 7 p.m. | 1 p.m. Site: Coral Gables, Fla. | Alex Rodriguez Park (4,999)

TV: ACC Network Extra (all home games)

Flagship Radio: 790 The Ticket (Saturday, Sunday)

Student Radio: WVUM 90.5 FM | WVUM.org (all games)

Spanish Radio: 990 AM ESPN Deportes (Sunday only)

Twitter Updates: @CanesBaseball / @MiamiHurricanes Live Stats: HurricaneSports.com Postgame Recap: HurricaneSports.com

Series History: Miami leads, 38-29-1 Coral Gables: Miami leads, 24-10 Chapel Hill: North Carolina leads, 16-11-1 Neutral Site: Series tied, 3-3 First Meeting: March 8, 1976 - Miami won, 10-2 Last Meeting: May 27, 2017 - Miami lost, 4-12 Streak: North Carolina, one win

MIAMI

#### 12-15, 6-6 ACC

	· · · · · · · · · · · · · · · · · · ·
2017: Last Game:	31-27, 16-13 ACC (third place, Coastal) April 4, 2018 (Coral Gables, Fla.) 4-7 loss, FAU
Head Coac DI Caree at Mian vs. UN	Instruction         Instruction           1,578-706-4 (37th season)         1,074-462-3 (25th season)
Friday: Saturday: Sunday:	SR LHP <b>Jeb Bargfeldt</b> (2-3, 3.63 ERA) SO RHP <b>Evan McKendry</b> (4-3, 3.12 ERA) JR RHP <b>Andrew Cabezas</b> (2-3, 3.58 ERA)
NORTH	I CAROLINA 19-10, 8-4 ACC
2017: Last Game:	49-14, 23-7 (first place, Coastal) April 3, 2018 (Charlotte, N.C.)

	11-3 win, South Carolina
Head Coach:	Mike Fox (North Carolina, 1978)
DI Career:	865-369-1 (20th season)
at UNC:	865-369-1 (20th season)
Twitter:	@DiamondHeels

 Friday:
 SO RHP Tyler Baum (3-0, 4.38 ERA)

 Saturday:
 SO RHP Austin Bergner (4-1, 3.58 ERA)

 Sunday:
 JR RHP Rodney Hutchison (3-1, 5.18 ERA)






### **WEEKEND STORYLINES & NEWS**

- Miami's 25th and final season under the direction of Jim Morris continues with a weekend series against North Carolina.
- The Hurricanes lead the all-time series with the Tar Heels, 38-29-1, but lost three of four games against Carolina in 2017.
- UM dropped two of three in the 2017 regular season in Chapel Hill, and lost to UNC in the ACC Championship semifinals.
- Senior LHP Jeb Bargfeldt (2-3, 3.63 ERA) will start the Friday night opener opposite UNC's Tyler Baum (3-0, 4.38 ERA).
   Morris, the fifth-winningest coach in the history of college baseball, has compiled 1,578 wins as a Division I head coach.
- Morris, the first-winningest codor in the history of conege baseball, has complete 1,578 wins as a Division i field codor.
   Exception second baseman Willy Eccels has started all 29 games and is riding a career long nine, game hitting streak.
- Freshman second baseman Willy Escala has started all 28 games and is riding a career-long nine-game hitting streak.
  Last weekend, the Canes were swept in a three-game series against Georgia Tech at Russ Chandler Stadium in Atlanta.
- Last weekend, the carles well swept in a three-game series against deorgia tech at Russ chandler stadium in Atlanta.
   Miami has the top two statistical hitters in ACC play through four ACC weekends: Escala (.439) and Isaac Quinones (.432)
- The Canes were ranked No. 24 in the preseason USA TODAY coaches' poll released in late January. Miami also picked up a No. 9 preseason ranking from Perfect Game and a No. 20 preseason ranking from Collegiate Baseball Newspaper.
- UM added a recruiting class ranked as the eighth-best nationwide by Baseball America to a group of 15 returning players.
- Miami has qualified for the College World Series 25 times the second-most of any program nationwide, trailing only Texas (35). The Hurricanes' four national championships (1982, 1985, 1999, 2001) are tied for fifth-most all-time.

### **PROJECTED STARTING PITCHERS**



Game 1: LHP Jeb Bargfeldt 2-3, 3.63 ERA



<u>Game 2</u>: RHP **Evan McKendry** 4-3, 3.12 ERA



Game <u>3:</u> RHP **Andrew Cabezas** 2-3, 3.58 ERA

	POSSIBLE STARTING LINEUP												
Pos.	#	Player	AVG	AB	R	Η	2B	3B	HR	RBI	SB-SBA		
С	31	Isaac Quinones	.364	66	10	24	6	0	0	11	0-0		
1B	30	Alex Toral	.149	67	7	10	3	0	1	9	3-4		
2B	9	Willy Escala	.333	90	14	30	4	0	1	5	5-7		
SS	16	Freddy Zamora	.271	96	11	26	4	2	0	10	8-10		
3B	10	Romy Gonzalez	.194	93	10	18	1	2	2	12	6-7		
LF	44	Dylan Cloonan	.226	53	4	12	4	0	0	5	0-2		
CF	4	Michael Burns	.226	106	13	24	5	0	0	11	4-6		
RF	21	Hunter Tackett	.278	56	6	15	1	1	0	6	1-3		
DH	47	Michael Perez	.234	64	6	15	1	2	2	9	1-1		

### 2018 SCHEDULE (12-16, 6-6 ACC)

FEBRUARY	(3-5)		
DATE	DAY	OPPONENT	TIME / RESULT
eb. 13	Saturday	FanFest & Alumni Game**	W, 2-0
Feb. 16	Friday	RUTGERS %	W, 7-1
eb. 17	Saturday	RUTGERS	W, 8-5
eb. 18	Sunday	<b>RUTGERS %</b>	Ľ, 5-7
eb. 21	Wednesday	MISSOURI	L, 0-9
eb. 23	Friday	FLORIDA	L, <b>3-7</b>
eb. 24	Saturday	FLORIDA	L, 2-8
eb. 25	Sunday	FLORIDA %	W, 2-0
eb. 28	Wednesday	at FAU %	L. 4-5
00.20	meaneouay		2, 1 0
1ARCH (9- DATE	•	OPPONENT	TIME / RESULT
farch 2	Friday	MAINE %	L, 1-6
farch 3	Saturday	MAINE	W. 7-6 (16)
farch 4	Sunday	MAINE %	W, 7-0 (10) W, 7-1
			,
1arch 7	Wednesday	at FIU %	L, 3-5
1arch 9	Friday	NOTRE DAME* %	W, 3-0
1arch 10	Saturday	NOTRE DAME* (Game 1)	W, 9-0
larch 10	Saturday	NOTRE DAME* (Game 2)	L, 5-9 (10)
1arch 14	Wednesday	at UCF	W, 4-3
1arch 16	Friday	at Duke*	L, 3-4
1arch 17	Saturday	at Duke*	L, 1-4
1arch 18	Sunday	at Duke*	W, 8-2
larch 21	Wednesday	FAU	L, 9-11
1arch 23	Friday	VIRGINIA*	W, 3-2 (11)
1arch 24	Saturday	VIRGINIA* %	W, 1-0
larch 25	Sunday	VIRGINIA*	W, 8-1
1arch 27	Tuesday	at Miami Marlins (exhibitio	on) L, 2-22
1arch 28	Wednesday	at FGCU	L. 0-1
1arch 30	Friday	at Georgia Tech*	L, 1-6
1arch 31	Saturday	at Georgia Tech*	L, 4-13
	2		, .
APRIL (0-2 Date	2) DAY	OPPONENT	TIME / RESULT
April 1	Sunday	at Georgia Tech*	L, 1-4
April 4	Wednesday	FAU	L, 4-7
April 6	Friday	NORTH CAROLINA*	7 p.m.
April 7	Saturday	NORTH CAROLINA* %	7 p.m.
April 8	Sunday	NORTH CAROLINA* %	1 p.m.
April 11	Wednesday	UCF	6 p.m.
April 13	Friday	at Clemson*	6:30 p.m.
April 14	Saturday	at Clemson*	5 p.m.
April 15	Sunday	at Clemson*	1 p.m.
April 18	Wednesday	FGCU	6 p.m.
April 20	Friday	PITTSBURGH*	7 p.m.
April 21	Saturday	PITTSBURGH*	7 p.m.
April 22	Sunday	PITTSBURGH*	1 p.m.
April 25	Wednesday	FIU	6 p.m.
April 27	Friday	at Florida State*	6 p.m.
April 28	Saturday	at Florida State*	6 p.m.
pril 29	Sunday	at Florida State*	1 p.m.
1AY (0-0)			
DATE	DAY	OPPONENT	TIME / RESULT
1ay 4	Friday	BETHUNE-COOKMAN	7 p.m.
1ay 5	Saturday	BETHUNE-COOKMAN	7 p.m.
	Sunday	BETHUNE-COOKMAN	1 p.m.
lav 6		FGCU	7 p.m.
-	Wednesday		6 p.m.
1ay 9	Wednesday Friday		
<b>1ay 9</b> 1ay 11	Friday	at Virginia Tech*	
<b>1ay 9</b> 1ay 11 1ay 12	Friday Saturday	at Virginia Tech* at Virginia Tech*	3 p.m.
<b>1ay 9</b> 1ay 11 1ay 12 1ay 13	Friday Saturday Sunday	at Virginia Tech* at Virginia Tech* at Virginia Tech*	3 p.m. 1 p.m.
<b>1ay 9</b> 1ay 11 1ay 12 1ay 13 <b>1ay 15</b>	Friday Saturday Sunday <b>Wednesday</b>	at Virginia Tech* at Virginia Tech* at Virginia Tech* <b>STETSON</b>	3 p.m. 1 p.m. <b>7 p.m.</b>
<b>May 9</b> May 11 May 12 May 13 <b>May 15</b> <b>May 17</b>	Friday Saturday Sunday <b>Wednesday</b> Thursday	at Virginia Tech* at Virginia Tech* at Virginia Tech* <b>STETSON BOSTON COLLEGE*</b>	3 p.m. 1 p.m. <b>7 p.m.</b> <b>7 p.m.</b>
<b>1 ay 9</b> 1 ay 11 1 ay 12 1 ay 13 1 ay 13 1 ay 15 1 ay 17 1 ay 18	Friday Saturday Sunday Wednesday Thursday Friday	at Virginia Tech* at Virginia Tech* at Virginia Tech* STETSON BOSTON COLLEGE* BOSTON COLLEGE*	3 p.m. 1 p.m. <b>7 p.m.</b> <b>7 p.m.</b> <b>7 p.m.</b>
May 6 May 9 May 11 May 12 May 13 May 15 May 17 May 18 May 19 May 22-27	Friday Saturday Sunday Wednesday Thursday Friday Saturday	at Virginia Tech* at Virginia Tech* at Virginia Tech* <b>STETSON BOSTON COLLEGE*</b>	3 p.m. 1 p.m. <b>7 p.m.</b> <b>7 p.m.</b> <b>7 p.m.</b> <b>1 p.m.</b>

Home games in CAPS, played at Mark Light Field in Coral Gables, Fla.

\* indicates Atlantic Coast Conference game

% indicates game will be carried on 790 The Ticket | all games carried on WVUM 90.5 FM All home games carried on ACC Network Extra

### **UNIVERSITY INFORMATION**

Location	Coral Gables, Fla.
Enrollment	15,629
Founded	1925
Nickname	Hurricanes
Colors	Orange (PMS 1665), Green (PMS 3435) and White
President	Dr. Julio Frenk
Athletics Director	Blake James
Conference	Atlantic Coast Conference
Stadium / Capacity	Alex Rodriguez Park at Mark Light Field / 4,999
Ticket Office Phone	305-284-2263

### **BASEBALL COACHING / SUPPORT STAFF**

DAGEDALE COACHING / SO	
Head Coach	Jim Morris
Record at Miami / Seasons	1,074-462-3 (.710) / 24+
Career Division   Record / Seasons	1,578-706-4 (.697) / 36+
Career Coaching Record / Seasons	1,709-745-4 (.702) / 40+
Associate Head Coach / Recruiting Coor. / H	litting Gino DiMare (Miami, 1998)
Assistant Coach / Pitching	J.D. Arteaga (Miami, 2002)
Assistant Coach / Catchers Norb	erto Lopez (Nova Southeastern, 1999)
Strength & Conditioning Coach	Brian Gabriel (Incarnate Word, 1996)
Athletic Trainer	H.R. Powell (Montclair State, 2013)
Director of Baseball Operations / Camps	Robert "G.M." McDaniel (FIU, 2003)
PROGRAM HISTORY	
First Year of Baseball	1940
All-Time Program Record	2,548-1,046-18 (.707)
College World Series Appearances / Last	25 / 2016
College World Series Record	48-42 (.533)
NCAA Regional Appearances/ Last	45 / 2016
NCAA Regional Record	125-44 (.740)
NCAA Super Regional Appearances / Last	12 / 2016
NCAA Super Regional Record	18-11 (.621)
Last Postseason Opponent	UC Santa Barbara / 2016
	College World Series (Omaha, Neb.)
Result	Lost, 3-5

**POSTSEASON HISTORY** 

National Championships: 4 (1982, 1985, 1999, 2001)

College World Series Appearances: 25 (1974, 1978, 1979, 1980, 1981, 1982, 1984, 1985, 1986, 1988, 1989, 1992, 1994, 1995, 1996, 1997, 1998, 1999, 2001, 2003, 2004, 2006, 2008, 2015, 2016)

Super Regional Appearances: 12 (1999, 2000, 2001, 2002, 2003, 2004, 2005, 2006, 2008, 2010, 2015, 2016)

Super Regional Titles: 8 (1999, 2001, 2003, 2004, 2006, 2008, 2015, 2016)

NCAA Regional Appearances: 45 (1971, 1973, 1974, 1975, 1976, 1977, 1978, 1979, 1980, 1981, 1982, 1983, 1984, 1985, 1986, 1987, 1988, 1989, 1990, 1991, 1992, 1993, 1994, 1995, 1996, 1997, 1998, 1999, 2000, 2001, 2002, 2003, 2004, 2005, 2006, 2007, 2008, 2009, 2010, 2011, 2012, 2013, 2014, 2015, 2016)

NCAA Regional Titles: 29 (1974, 1978, 1979, 1980, 1981, 1982, 1984, 1985, 1986, 1988, 1989, 1992, 1994, 1995, 1996, 1997, 1998, 1999, 2001, 2002, 2003, 2004, 2005, 2006, 2008, 2010, 2015, 2016)







# **3256B2**

### **2018 UNIVERSITY OF MIAMI BASEBALL ROSTER**

No.	Name	B/T	POS.	HT.	WT.	Year	Hometown / High School / Previous School
0	Gregory Veliz	L/R	RHP	6-2	205	So.	Key West, Fla. (North Broward Prep)
2	Danny Reyes	R/R	OF	6-2	215	Jr.	Miami Springs, Fla. (Broward) (Florida) (Mater Academy)
4	Michael Burns	R/R	OF	5-9	180	RSr.	Littleton, Colo. (Cisco College) (Wichita St.) (Columbine)
7	Chris McMahon	R/R	RHP	6-2	190	Fr.	West Chester, Pa. (West Chester Bayard Rustin)
9	Willy Escala	R/R	INF	5-10	180	Fr.	Miami, Fla. (South Dade)
10	Romy Gonzalez	R/R	INF	6-2	200	Jr.	Miami, Fla. (American Senior)
13	Tyler Paige	R/R	INF	5-10	185	Fr.	Miami, Fla. (Westminster Christian)
14	Evan McKendry	R/R	RHP	6-3	210	So.	Pembroke Pines, Fla. (North Broward Prep)
16	Freddy Zamora	R/R	INF	6-1	180	Fr.	Miami, Fla. (Miami Killian Senior)
18	Michael Mediavilla	R/L	LHP	6-5	225	Sr.	Hialeah, Fla. (Mater Academy)
19	Jeb Bargfeldt	L/L	LHP	6-0	175	Sr.	Owasso, Okla. (Cisco College) (Wichita St.) (Owasso)
21	Hunter Tackett	R/R	OF	6-3	186	Sr.	Knoxville, Tenn. (NW Fla. St.) (Auburn) (Anderson County)
22	Albert Maury, Jr.	R/R	RHP	6-2	205	Sp.	Miami, Fla. (Belen Jesuit)
24	Michael Amditis	R/R	С	5-11	190	RFr	Boca Raton, Fla. (Boca Raton Community)
27	Daniel Epstein	L/L	LHP	6-0	175	RJr.	Weston, Fla. (University School)
28	Raymond Gil	R/R	3B	6-0	215	Fr.	Miami, Fla. (Gulliver Prep)
30	Alex Toral	L/L	1B	6-1	225	Fr.	Davie, Fla. (Archbishop McCarthy)
31	Isaac Quinones	R/R	С	5-9	189	Fr.	Pembroke Pines, Fla. (West Broward)
32	Alex Ruiz	R/R	RHP	6-1	195	Fr.	Miami, Fla. (Westminster Christian)
34	Daniel Rivero	R/R	RHP	6-3	200	So.	Davie, Fla. (Pembroke Pines Charter)
35	Andrew Cabezas	R/R	RHP	6-0	180	Jr.	Miami Gardens, Fla. (Coral Gables Senior)
36	Jeremy Cook	L/L	LHP	6-1	205	Fr.	Weston, Fla. (Flanagan)
37	Kam Lane	R/R	OF	6-2	195	Jr.	Eagle, Idaho (Salt Lake Community College) (Eagle)
38	Connor Allen	L/L	1B	6-4	210	Fr.	Merritt Island, Fla. (Merritt Island)
39	<b>Cooper Hammond</b>	R/R	RHP	6-3	205	RSr.	Venice, Fla. (Venice Senior)
43	Gabe Rivera	R/R	OF	5-11	210	Fr.	Miami, Fla. (Miami Killian Senior)
44	Dylan Cloonan	L/L	LHP/OF	6-2	194	Fr.	Cutler Bay, Fla. (Westminster Christian)
45	Joe Sparber	R/R	С	6-1	205	Fr.	Lincroft, N.J. (Christian Brothers Academy)
47	Michael Perez	R/R	RHP	6-1	210	RSr.	Miami, Fla. (Miami Dade College) (FIU) (Killian)
51	Tony Jenkins	R/R	OF	6-0	190	Fr.	Rockledge, Fla. (Holy Trinity Episcopal)
52	Frankie Bartow	R/R	RHP	6-3	200	Jr.	Miami, Fla. (TERRA)
99	Daniel Federman	L/R	RHP	6-0	195	Fr.	Pembroke Pines, Fla. (Archbishop McCarthy)

Head Coach: Jim Morris, Elon (1973), 25th season Assistant Coaches: Gino DiMare, Miami (1998), 19th season J.D. Arteaga, Miami (2002), 16th season Norberto Lopez, Nova Southeastern (1999), third season Student Coach: Chris Diaz, Miami (first season) Strength & Conditioning Coach: Brian Gabriel, Incarnate Word (1996), fifth season Director of Baseball Operations & Camps: Robert McDaniel, FIU (2003), 16th season Athletic Trainer: H.R. Powell, Montclair State (2013), third season **Communications**: Camron Ghorbi, Miami (2011), seventh season

#### **PRONUNCIATION GUIDE**

Michael Amditis J.D. Arteaga Jeb Bargfeldt Frankie **Bartow** Andrew Cabezas Gino **DiMare** Michael Mediavilla Isaac Quinones Danny **Reyes** Gregory Veliz

#### am-DEE-tiss ar-tee-AH-gah BARG-feld bar-TOE kuh-BAY-suss duh-MAWR-ee med-EE-uh-VEE-uh keh-NYO-nez RAY-iss vuh-LEEZ







CanesBaseball MiamiHurricanes

### **3** JIM MORRIS

#### HEAD COACH

#### **THE HURRICANES' SKIPPER**

1999 & 2001 National Coach of the Year (*CBN*) 1999 & 2001 National Coach of the year (*ABCA*) 1994 Coach of the Year (*Baseball America*) 2008 ACC Coach of the Year



It doesn't matter if his roster is full of rookies or veterans, University of Miami head coach Jim Morris continues to produce some of college baseball's most consistent and dominant teams entering his 25th and final season in Coral Gables. With a talented staff around him, Morris' Hurricanes are continually the class of collegiate baseball, having won national titles in 1999 and 2001 and the ACC Baseball Regular Season Championship in 2008, 2014 and 2016.

In his 24-season tenure at Miami, no program has qualified for the College World Series as much as Morris and his Hurricanes. Miami, which has qualified for the NCAA Tournament on 45 occasions, has made it to Omaha in 13 of Morris' 24 seasons in Coral Gables - including most recently in 2016, when Miami was awarded the No. 3 national seed for the NCAA postseason.

Morris set an NCAA record for guiding a program to the CWS in each of his first six years at UM. In addition, Morris has won 17 of 23 NCAA Regional appearances at UM, including a record 13 straight to start his tenure in Coral Gables. His teams qualified for NCAA Regionals for a streak of 32 straight years, beginning with his final nine seasons (1985-1993) at Georgia Tech and his first 23 seasons at Miami (1994-2016).

A three-time national coach of the year and 2008 Atlantic Coast Conference Coach of the Year, Morris has directed the Hurricanes to a 1,074-462-3 (.703) mark since arriving in 1994. Including his 12 seasons at Georgia Tech (1982-93), Morris has forged a 1,578-706-4 (.693) Division I record in 36 years as a head coach. Overall, Morris has been the head coach at the collegiate level for 40 seasons, spending the first four at DeKalb (Ga.) C.C. from 1976-79, and has recorded a 1,709-745-4 (.698) mark.

In addition to carrying on Miami's great baseball reputation in the last 24 years, Morris personally led the charge in the construction of Alex Rodriguez Park, and logged hundreds of hours raising funds for the stadium's renovation prior to its reopening in 2009.

Two Hurricanes were selected in the 2017 Major League Baseball First-Year Player Draft; junior outfielder Carl Chester was selected in the 12th round by Tampa Bay and junior righhander Jesse Lepore was drafted in the 24th round by Colorado. The Hurricanes finished sixth in the overall ACC standings in 2017 and advanced to the semifinals of the ACC Championship in Louisville, Ky.

Morris reached two coaching milestones in 2016, as he led the program to its 25th College World Series appearance in history, its third straight ACC Coastal Division title and the program's second ACC Regular Season Championship in a three-year span.

Morris became just the sixth coach in the history of Division I baseball to reach the 1,500-win plateau when Miami topped Louisville 8-4 in dramatic fashion on March 18, 2016. Eight days later, Miami topped Clemson 5-4 in 11 innings - also in walk-off fashion - to send Morris to his 1,000th win at the helm of the Hurricanes.

Under his direction, the Hurricanes set the program record for fielding percentage with a sparkling .983 mark in 2016, a figure that ranked best nationwide. Seven Hurricanes were selected in the 2016 Major League Baseball First-Year Player Draft, including the program's first first-round selection since 2010 in catcher Zack Collins (No. 10, Chicago



White Sox). Morris also helped guide two Hurricanes to a pair of major awards: Collins became the first Hurricane to win the Johnny Bench Award as the nation's top collegiate catcher in 2016, while Bryan Garcia set the program saves record and became the first Hurricane to win the NCBWA Stopper of the Year Award.

Morris entered 2015 as among the winningest active coaches in Division I baseball with 1,435 wins. He wasted little time in moving up the record books, moving into sole possession of eighth place in all-time wins (1,439) on Feb. 15 with a 25-4 win over Rutgers and then seventh place with a 9-5 win over Louisville on March 7 (1,445).

Miami captured the 2014 ACC Regular Season Championship under his watch, recording 24 wins in conference play for the first time in program history. Morris reached two coaching milestones in the first half of the 2014 season. He became just the eighth Division I coach to reach 1,400 wins in a 5-2 win over Boston College on March 8, and won his 900th game at Miami in a 7-1 upset of No. 3 Virginia on March 22.

Among the players Morris coached at Miami that have gone on to play in the Major Leagues are Peter O'Brien (Kansas City), Chris Hermann (Arizona), Yasmani Grandal (Los Angeles Dodgers), Jemile Weeks (Boston), Danny Valencia (Oakland), Jon Jay (Chicago), Yonder Alonso (Oakland), Ryan Braun (Milwaukee), Ryan Jackson (St. Louis), Pat Burrell (Philadelphia), Alex Cora (New York Mets), Bobby Hill (San Diego), Aubrey Huff (Detroit), Chris Perez (Cleveland), Cesar Carrillo (San Diego), Brian Barton (St. Louis), Gaby Sanchez (Florida), Charlton Jimerson (Houston), Jay Tessmer (New York Yankees), Danny Graves (Cincinnati) and Jason Michaels (Houston), among many others. From his days at Georgia Tech include Nomar Garciaparra (Los Angeles), Jay Payton (Oakland) and Jason Varitek (Boston).

#### FAMILY MAN

Coach Morris and his wife Nhan live in Miami with their six-year old son, James W. Morris IV (Will).









USA TODAY POLL (4/2)

### **WEEKEND NEWS & NOTES**

### HURRICANES HOST TAR HEELS AT THE LIGHT

• The University of Miami will continue its 25th and final season under the direction of head coach **Jim Morris** with a weekend series against visiting North Carolina from April 6-8 at Mark Light Field.

• Miami leads the all-time series with the Tar Heels, 38-29-1, but dropped three of four total games against North Carolina in 2017. Miami fell in the regular season series in Chapel Hill, N.C., and lost in the 2017 ACC Championship semifinals in Louisville, Ky.

• Miami has a 24-10 all-time record vs. Carolina in Coral Gables and has not lost a home series to the Tar Heels sicne 2008.

• Senior LHP **Jeb Bargfeldt** (2-3, 3.63 ERA) will start Friday's series opener opposite UNC's **Tyler Baum** (3-0, 4.38 ERA) at 7 p.m.

### **MORRIS TO CAP LEGENDARY 25-YEAR CAREER**

• Head coach **Jim Morris** - the fifth-winningest coach in the history of Division I baseball and second-winningest active coach - is in his 25th and final season at the helm in Coral Gables in 2018.

• The "Jim Morris Final Season" logo will be painted behind home plate for all home games at The Light, and a jersey patch with the logo will adorn every one of the Hurricanes' uniform combos.

### HEATING UP: QUINONES, ESCALA #1/#2 IN ACC

• Freshman catcher **Isaac Quinones** has stepped up admirably behind the plate with a team-high .366 batting average in 20 starts. Quinones has compiled seven multi-hit games and has at least one hit in 18 of 20 games since making his Miami debut on March 2.

• Freshman **Willy Escala** is riding a nine-game hitting streak into Friday's series opener. He has the highest average of any ACC hitter in conference play at .439; Quinones ranks second in the ACC (.432). Escala has at least one hit in 19 of his last 20 games dating to March 3.

• Junior **Frankie Bartow** has made 11 appearances totaling 15.2 innings and has allowed just three earned runs for a 1.72 ERA.

### **UM LOOKING TO EXTEND DOMINANCE VS. UNC**

• Since the 2010 season, the Miami Hurricanes are 6-2 in their last eight series against North Carolina, including a perfect 4-0 record in four home series against the Tar Heels.

• Miami is 11-1 in its last 12 home games against North Carolina, including series sweeps in 2010, 2012 and 2016. The last time the Hurricanes lost a series at home to North Carolina was 2008.

• The Canes are 19-9 in the 28 games played vs. North Carolina since 2010, and are 24-10 all-time against the Heels at The Light.

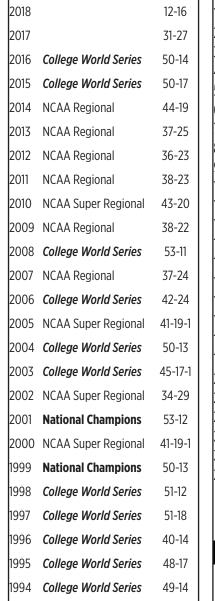
### WEEKEND REWIND: CANES DROP SERIES AT GT

• The Hurricanes were swept in a weekend series at Georgia Tech from March 30 - April 1, falling in three straight to the Yellow Jackets in Atlanta. Miami fell 7-4 in its midweek game against FAU on April 4.

• Junior righthander **Andrew Cabezas** was one of the bright spots on the weekend vs. Georgia Tech, as he fanned a career-best 11 batters in a career-long outing Sunday (7.2 innings), April 1.

• Freshman **Willy Escala** had at least one hit in all three games against Georgia Tech to extend his career-long hitting streak to eight straight games - he made it nine straight games Wednesday vs. FAU.

• Freshman **Gabe Rivera** recorded a home run for his first hit in Game 2, while junior **Romy Gonzalez** also homered in the finale.



**MORRIS ERA: YEAR BY YEAR** 

#### LAST 5 OPENING DAY STARTERS

- **2018** Jeb Bargfeldt vs. Rutgers (W)
- **2017** Jesse Lepore vs. Rutgers (W)
- **2016** Thomas Woodrey vs. Rutgers (W)
- **2015** Andrew Suarez vs. Rutgers (ND)
- **2014** Chris Diaz vs. Maine (W)

#### WINNINGEST ACTIVE COACHES (4/2)

- 1) Mike Martin (Florida State) 1,967
- 2) **JIM MORRIS (Miami) 1,578**
- 3) Mike Fox (North Carolina) 1,404
- 4) Paul Mainieri (LSU) 1,394
- 5) John Anderson (Minnesota) 1,261

- 1) Florida\* 2) Stanford 3) Mississippi 4) **Oregon State** 5) Texas Tech 6) Florida State\* 7) North Carolina State 8) Arkansas 9) Clemson\* 10) Kentuckv 11) Indiana 12) Duke\* 13) East Carolina 14) Southern Mississippi 15) Auburn 16) Vanderbilt 17) Georgia 18) UCLA 19) Texas A&M 20) Louisiana State 21) Louisville 22) Missouri\* 23) Oklahoma 24) Coastal Carolina
- 25) Wichita State

\* indicates 2018 opponent

#### 2018 ACC PRESEASON POLL

<u>Atlantic Division</u> 1) Florida State (13) - 95 2) Louisville - 78 3) Clemson - 70 4) NC State - 53 5) Wake Forest (1) - 52 6) Boston College - 25 7) Notre Dame - 19

Coastal Division

North Carolina (12) - 96
 Virginia (2) - 83
 Duke - 62
 Duke - 62
 MIAMI - 60
 Georgia Tech - 46
 Virginia Tech - 27

7) Pittsburgh - 18

**Overall Champion:** 

Florida State (10) North Carolina - 3 Wake Forest - 1







### **WEEKEND NEWS & NOTES**

### SHUT THEM DOWN: UM STAFF STRONG IN 2018

• The Miami Hurricanes' pitching staff has more than held its own against the competition this year, and its 3.45 staff ERA is the fifthlowest of any team in the ACC entering the April 6-8 weekend.

 Miami's results in conference play have also been impressive; the Canes have compiled a 3.40 ERA - the third-best mark in the ACC.

• Freshman Daniel Federman (2.27) has the fourth-lowest ERA of any qualifying pitcher in the ACC. Also included in the top 20 are sophomore Evan McKendry (3.12, No. 14) and junior Andrew Cabezas (3.58, T-19).

### FEDERMAN IMPRESSING AS MIDWEEK STARTER

• Freshman Daniel Federman has been impressive in his role as the midweek starter, despite picking up a loss last time out vs. FAU.

• Last week against FGCU, Federman was a hard-luck loser in a 1-0 loss against the Eagles (March 28). Federman allowed just four hits and had a career-high seven strikeouts against the Eagles. The one run he allowed was unearned, as Miami fell in a pitchers' duel.

• Federman started March 21 vs. FAU and allowed three runs (two earned) in 6.0 innings. He departed with a 9-2 lead in a game Miami eventually dropped after a furious late Owls comeback.

### **UM RECOVERING FROM MIDYEAR INJURY BUG**

• Freshman Chris McMahon (meniscus), junior Danny Reyes (torn ligament in thumb) and redshirt freshman catcher Michael Amditis (bone bruise) were among the Canes battling early injuries.

• Amditis made his return with a start behind the plate on March 30 and McMahon returned in the same game.

• Reyes, who was hurt sliding on Feb. 25 against Florida, was expected to miss 5-to-6 weeks. McMahon started Miami's exhibition game vs. the Marlins (March 27) and made his official debut March 30

• The Hurricanes have already lost relievers Albert Maury. Jr., and Alex Ruiz to season-ending Tommy John surgeries.

### **CABEZAS ENJOYING MOVE TO THE ROTATION**

• In the series finale against Duke on March 18, junior righthander Andrew Cabezas made his first start since a 2016 NCAA Super Regional game against Boston College which helped send Miami to Omaha and the College World Series in Game 3.

• The results were impressive - Cabezas tossed six shutout innings for Miami and struck out five batters. He walked one and scattered three hits in a dominant outing against the Blue Devils to pick up his first win of the year (1-2).

• He matched his outing with another six innings against No. 24 Virginia to finish off a sweep on March 25. In his last start on April 1, Cabezas struck out a career-high 11 in a career-long 7.2 innings against Georgia Tech in Atlanta, despite picking up the loss.

• Cabezas was named Miami's closer entering the year, but has started the last three weekends as a member of the rotation.

### **HIGH EXPECTATIONS**

• The Hurricanes were ranked in the top 25 in three preseason polls: #9 by Perfect Game. #20 by Collegiate Baseball Newspaper and **#24** in the USA TODAY preseason coaches poll.

### **2017 RETURNING TEAM LEADERS**

### **OFFENSE**

Average: Amditis (.357) Games Played: Gonzalez (58) Games Started: Gonzalez (58) At Bats: Gonzalez (223) Runs: Gonzalez (37) Hits: Gonzalez (59) **Doubles**: Gonzalez (9) Triples: Burns (3) Home Runs: Gonzalez (11) Runs Batted In: Gonzalez (38) Total Bases: Gonzalez (103) Slugging: Gonzalez (.462) Walks: Gonzalez (27) **On-Base**: Amditis (.438) Steals: Gonzalez (13)

### PITCHING

**ERA**: Cabezas (2.15) Wins: Bargfeldt (7) Losses: Mediavilla (5) Appearances: Cabezas (35) Starts: Bargfeldt (15) **Complete Games**: Bargfeldt (1) Saves: Bartow (12) Innings: Bargfeldt (87.0) Hits Allowed: Bargfeldt/Mediavilla (62) Runs Allowed: Mediavilla (45) Earned Runs Allowed: Mediavilla (37) Walks: Mediavilla (40) Strikeouts: Cabezas (80) **Wild Pitches**: Mediavilla (9) **B/AVG**: Veliz (.166)

### THE LAST TIME A HURRICANE...

Led Off Game with HR.... Had Six Hits in a Game... Five Hits... Two Hits in One Inning... Hit Three HR's in a Game... Two HR's... Hit Two HR's in One Inning... Hit Pinch Hit HR... Hit Inside the Park HR... Hit Grand Slam...

Hit for the Cycle...

Recorded 10 RBI in One Game... Nine RBI... Eight RBI... Seven RBI... Six RBI...

Recorded Back-to-Back CG's... Recorded CG 1-Hit S/O.... Recorded a Perfect Game... Recorded a No-Hitter (non-PG)...

Struck Out 10 Batters... Recorded Three-Pitch Inning... Recorded Three Pickoffs in a Game...

Carl Chester (3/21/2015 vs. Wake Forest) Back-to-Back Games with Leadoff HR ... Charlton Jimerson (6/09/2001, 6/11/2001) Mark Sobolewski (3/18/2008 vs. Cornell) George Iskenderian (6/12/2015 vs. FAU) Zack Collins (3/6/2016 vs. Manhattan) David Thompson (5/15/2015 vs. Georgia Tech) Romy Gonzalez (5/5/2017 vs. Bethune-Cookman) Kevin Brown (3/16/1999 vs. Ohio State) Johnny Ruiz (4/8/2017 vs. Duke) Paco Figueroa (5/8/2005 vs. Jacksonville) Michael Burns (4/22/2017 vs. Florida State) Gaby Sanchez (5/2/2003 vs. Pace)

> Kevin Brown (5/27/2001 vs. Stetson) David Thompson (5/15/2015 vs. Georgia Tech) Danny Valencia (4/9/2005 vs. Virginia) Michael Burns (3/12/2017 vs. Georgia Tech) Jacob Heyward (5/16/2015 vs. Georgia Tech)

Threw Complete Game Shutout... Thomas Woodrey (5/14/2015 vs. Georgia Tech) David Gil (5/12/2000, 5/27/2000) Thomas Woodrey (5/14/2015 vs. Georgia Tech) Javi Salas (3/4/2014 vs. Villanova) Alex Fernandez (3/18/1989 vs. Maine)

> Evan McKendry (3/24/2017 vs. Virginia, 12) Chris Hernandez (6/2/2010 vs. Florida) Brian Walker (3/16/2001 vs. East Carolina)







3ALL POLL (4/2)

### **WEEKEND NEWS & NOTES**

### Mckendry Shining in Sophomore Season

• Sophomore RHP Evan McKendry was named ACC Co-Pitcher of the Week on March 26, earning his third honor of the season and fourth by a Hurricane this year. He tossed seven shutout innings, striking out a career high-tying 12 batters in a 1-0 win over Virginia.

• McKendry was also named ACC Pitcher of the Week Feb. 26 after helping Miami hand No. 1 Florida its first loss of the season on Feb. 25.

• McKendry's 59 strikeouts are third-most in the ACC and his 13.17 strikeouts-per-nine average was the second-best mark among all ACC pitchers to begin the week.

### 'FAB-5' FRESHMEN A BIG PART OF UM INFIELD

· Four true freshmen and one redshirt freshman comprised the University of Miami's starting infield during the opening weekend against Rutgers, marking the first time in Jim Morris' 25 years that such a young group started in the field. That group got even younger when an all-true freshman infield started in Miami's series at Duke.

• 1B Alex Toral, 2B Willy Escala, SS Freddy Zamora, 3B Raymond Gil and C Michael Amditis all started in each of the three games against Rutgers. C Isaac Quinones has joined in on the fun, starting the last 20 games since Amditis incurred a hand injury on Feb. 28.

• Toral crushed a three-run home run for his first collegiate hit on Feb. 17, while Escala, Zamora and Gil each recorded the first hits of their careers vs. Rutgers. Amditis batted .417 vs. the Scarlet Knights.

• Junior Romy Gonzalez has started the last eight games at third.

### YOUNGSTERS PRODUCING IN MIDSEASON

 Miami has started eight different true freshman and one redshirt freshman early this year and the results have been impressive. The Hurricanes have also battled early injuries.

 Freshman Isaac Quinones leads the Hurricanes with a .366 average. Freshman **Willy Escala** has at least one hit in 19 of the past 20 games, while freshman Dylan Cloonan made SportsCenter with a highlight-reel catch vs. Maine on March 13.

• Freshman 1B Alex Toral leads Miami with 17 walks this season, while SS Freddy Zamora is the team leader in steals, with eight.

### JEB! SOUTHPAW STARRING ON FRIDAY NIGHTS

• Senior lefthander Jeb Bargfeldt, an All-ACC Second Team selection a season ago, picked up where he left off in his first start of the season, tossing five strong innings to pick up a win against Rutgers on Opening Day.

 In 22 career starts, Bargfeldt has allowed two or fewer total runs in 16, including Rutgers, Maine, Notre Dame and Virginia this year.

### TORAL, RIVERA IN ELITE COMPANY WITH HRs

• Freshman 1B Alex Toral joined elite company when he swatted his first hit as a Hurricane over the fence for a three-run home run in a 7-5 win over Rutgers on Sat., Feb. 17.

• Toral became the first Hurricane to connect on a home run for his first collegiate hit since Chicago White Sox' first-round draft pick Zack Collins did so in 2014. The last player before Collins did it was Cleveland Indians' All-Star slugger Yonder Alonso in 2006.

• Freshman Gabe Rivera managed the same feat in a game against Georgia Tech on March 30, crushing a two-run homer in

MO	RRIS ER	A: OPE	NING DAY
	Jim Moi	rric Fra	(22-3)
			(22-3)
2018	Rutger	·c	W, 7-
2018	Rutger		W, 7-
2017 2016	Rutger		W, 3-0 W, 4-
2016	Rutger		W, 4- W, 5-2
2013	Maine	2	W, 5-2 W, 6-3
2014	Rutger	·c	W, 5-4
2013	Rutger		W, 5-2 W, 6-2
2012	Rutger		W, 2-1 (11)
2010	Rutger		W, 2-1 (11) W, 12-
2010	Rutger		W, 12- W, 6-
2009	Cincin		W, 0- W, 3-
2008	Mercer		L, 5-6
2007	FIU		W, 17-3
2000	FIU		W, 7-0
2005	Florida	•	L, 0-3
2004	FIU	•	W, 12-7
2003	Tennes	see	W, 12 /
2002	FAU		W, 9-3
2000	Lynn		W, 5-4
1999	Barry		W, 8-3
1998	Barry		W, 9-0
997	Hawai	'i	L, 2-3
996	Barry		W, 25-0
995	FAU		W, 5-2
994	Barry		W, 8-0
ACC	YEAR-	<b>BY-YEAR</b>	R RECORDS
1/110			
2018	6-6	T-First	Place, Coast
	6-6 16-13		Place, Coast Place, Coast
2017		Third	-
2018 2017 2016 2015	16-13 <b>21-7</b>	Third <b>First</b> l	Place, Coast Place, Coast
2017 2016 2015	16-13 21-7 22-8	Third First I First I	Place, Coast Place, Coast Place, Coast
2017 2016 2015 2014	16-13 21-7 22-8 24-6	Third First   First   First	Place, Coast Place, Coast Place, Coast Place, Coast
2017 2016 2015 2014	16-13 <b>21-7</b> <b>22-8</b> <b>24-6</b> 14-16	Third First   First   First   Fifth	Place, Coast Place, Coast Place, Coast Place, Coast Place, Coast
2017 2016 2015 2014 2013	16-13 21-7 22-8 24-6	Third First   First   First   Fifth	Place, Coast Place, Coast Place, Coast Place, Coast
2017 2016 2015 2014 2013 2012	16-13 <b>21-7</b> <b>22-8</b> <b>24-6</b> 14-16	Third First I First I First I Fifth Third	Place, Coast Place, Coast Place, Coast Place, Coast Place, Coast
2017 2016 2015 2014 2013 2012 2011	16-13 <b>21-7</b> <b>22-8</b> <b>24-6</b> 14-16 16-14	Third First I First I First I Fifth Third Fourth	Place, Coast Place, Coast Place, Coast Place, Coast Place, Coast Place, Coast
2017 2016 2015 2014 2013 2012 2011 2010	16-13 <b>21-7</b> <b>22-8</b> <b>24-6</b> 14-16 16-14 19-10	Third First I First I First I Fifth Third Fourth Third	Place, Coast Place, Coast Place, Coast Place, Coast Place, Coast Place, Coast Place, Coast
2017 2016 2015 2014 2013 2012 2011 2010 2009	16-13 <b>21-7</b> <b>22-8</b> <b>24-6</b> 14-16 16-14 19-10 20-10	Third First I First I First I Fifth Third Third Third	Place, Coast Place, Coast Place, Coast Place, Coast Place, Coast Place, Coast Place, Coast Place, Coast
2017 2016 2015 2014 2013 2012 2011 2010 2009 2008	16-13 <b>21-7</b> <b>22-8</b> <b>24-6</b> 14-16 16-14 19-10 20-10 18-12 <b>23-5</b>	Third First I First I Fifth Third Fourth Third Third First I	Place, Coast Place, Coast Place, Coast Place, Coast Place, Coast Place, Coast Place, Coast Place, Coast Place, Coast
2017 2016	16-13 <b>21-7</b> <b>22-8</b> <b>24-6</b> 14-16 16-14 19-10 20-10 18-12	Third First I First I Fifth Third Fourth Third Third First I Third	Place, Coast Place, Coast Place, Coast Place, Coast Place, Coast Place, Coast Place, Coast Place, Coast Place, Coast

\* indicates 2018 opponent





2005 19-10-1

Third Place, ACC\*

\* no Atlantic / Coastal division split



### **WEEKEND NEWS & NOTES**

### RETURNING ARMS APLENTY

• Head coach Jim Morris and pitching coach J.D. Arteaga are enjoying the return of Miami's top nine pitchers from 2017 ranked by ERA. One pitcher - Albert Maury, Jr. - had Tommy John surgery.

• Redshirt senior Cooper Hammond (0.00), redshirt junior Daniel Epstein (2.08), junior Andrew Cabezas (2.15), senior Jeb Bargfeldt (2.28), sophomore Greg Veliz (3.38), junior Frankie Bartow (3.60), sophomore Albert Maury, Jr. (3.62), sophomore Evan McKendry (4.10) and senior Michael Mediavilla (4.45) all returned for 2018.

### REYES ANOTHER IMPACT NEWCOMER

• Junior outfielder Danny Reyes was another key addition to the Hurricanes this offseason after transferring in from Broward College.

• A power bat from Mater Academy and a native of Miami Springs, Fla., Reves has missed every game since Feb. 28 with a torn ligament in his thumb. Reyes was drafted by the Boston Red Sox in 2015.

### THE DESTINATION IS THE SAME: OMAHA

 Miami made its second straight trip to the College World Series in 2016, marking the program's 25th all-time trip to Omaha, Neb.

 Miami's 25 College World Series trips are the second-most of any program in the country. The Hurricanes have won 48 games in the College World Series, the fourth-most of any program; Miami's four national championships rank fifth-most.

 Since the NCAA began award national seeds prior to 1999, Miami has been among the top eight seven seasons: 1999 (#1), 2001 (#2), 2003 (#8), 2004 (#3), 2008 (#1), 2015 (#5) and 2016 (#3).

### **RECRUITING CLASS AMONG NATION'S ELITE**

 Miami's class was ranked as the eighth-best group nationwide by both Baseball America and D1Baseball in their yearly rankings.

### GIL. MCMAHON PICK 'THE U' OVER 'THE SHOW'

 Freshmen Ravmond Gil (37th round, Oakland) and Chris McMahon (33rd round, Atlanta) both spurned professional overtures for a career at Miami after being selected in the 2017 MLB Draft.

 McMahon was ranked No. 76 overall in Baseball America's list of the top 500 MLB Draft-eligible prospects. Fellow freshmen Alex Toral (No. 199), Gabe Rivera (No. 329) and Connor Allen (No. 440) also cracked Baseball America rankings.

### **MIAMI IS #MLBU**

• No school in the ACC has had more players drafted than Miami, which has seen 282 players picked into the professional ranks including seven in 2016. Since 1990, UM has produced 181 draft picks - 18 more than the next-highest ACC total (163, Clemson).

### "FROM THE CORNER OF PONCE & SAN AMARO"

• For the third consecutive season, every single one of the Miami Hurricanes' home games will be broadcast on ACC Network Extra.

 790 The Ticket and 990 AM ESPN Deportes will be carrying some regular season and 790 will do postseason. WVUM 90.5 FM, the student radio station at Miami, carries every UM baseball game.

		D1 Baseball Poll (4/2)		G	AME-W	INNING	HITS / I	RBI
, t	1) 2) 3) 4) 5) 6) 7) 8) 9) 10) 11) 12) 13) 14) 15) 14) 15) 16) 17) 18) 19) 20) 21) 22) 23) 24) 25)	Florida* Stanford Mississippi Oregon State Arkansas Florida State* Texas Tech North Carolina State Kentucky Indiana Clemson* East Carolina Southern Mississippi Duke* Vanderbilt Georgia Louisiana State Missouri* Auburn Oklahoma UCLA Louisiana Tech Missouri State Coastal Carolina Wichita State		DATE 2/16 2/17 2/25 3/3 3/4 3/9 3/10 3/14 3/18 3/23 3/24		PLAYER Amditis Burns Toral Jenkins Tackett Escala Quinones Perez Gil Gonzalez Quinones	HIT/RBI FC RBI 2-RBI 1B RBI 2B RBI 1B 2-RBI 3B 2-RBI 2B solo HR 6-3 g/o RBI 2B RBI 1B	INNING B-2 B-3 B-5 B-15 B-4 B-2 B-3 T-6 T-1 B-11 B-2
i		* indicates 2018 opponent						
'								0)
,		ASEBALL AMERICA POLL (4/2)			HOME R	RUN TRA	· · · ·	·
, ; ;	1) 2) 3) 4) 5) 6) 7) 8) 9) 10) 11) 12) 13) 14) 15) 16) 17) 18) 19) 20) 21) 22) 23) 24)	Florida* Stanford Mississippi Florida State* Oregon State North Carolina State Texas Tech Clemson* Arkansas Duke* East Carolina Southern Mississippi Kentucky Vanderbilt Auburn Indiana East Carolina Indiana East Carolina Indiana Oklahoma UCLA Georgia UCF* Texas A&M Louisville	2 2 2 3 3 3 3 3 3	DATE //16 //17 //23 //28 //28 //10 //21 //11 //11		RUN TRA PLAYER Reyes Toral Perez Gonzalez Escala Gil Rivera Gonzalez	CKER ( RUNS 2-R 3-R 2-R solo solo solo 2-R solo	9) INNING B-3 B-3 B-1 T-3 B-6 B-3 B-2 T-7 T-3
5	1) 2) 3) 4) 5) 6) 7) 8) 9) 10) 11) 12) 13) 14) 15) 16) 17) 18) 19) 20) 21) 22) 23)	Florida* Stanford Mississippi Florida State* Oregon State North Carolina State Texas Tech Clemson* Arkansas Duke* East Carolina Southern Mississippi Kentucky Vanderbilt Auburn Indiana East Carolina Indiana Oklahoma UCLA Georgia UCF* Texas A&M	2 2 2 3 3 3 3 3 3	<b>DATE</b> 2/16 2/17 2/23 2/28 5/2 5/10 5/21 5/31	OPP. Rutgers Rutgers Florida at FAU Maine ND (1) FAU at GT	PLAYER Reyes Toral Perez Perez Gonzalez Escala Gil Rivera	RUNS 2-R 3-R 2-R 2-R solo solo solo 2-R	INNING B-3 B-3 B-1 T-3 B-6 B-3 B-2 T-7







19	JEB BAR	GFELDT	SR	LHP	OWASSO, OKLA.	6-0, 175 LB.
ſ		<u>The Bargfeldt Profile</u> B <b>/T:</b> L/L		Favorite Pitch: Changet		
TE	5000	High School: Owasso		Favorite Movie: Lone Su	irvior	
	8	Junior College: Cisco (TX) Other College: Wichita State		Favorite Actor: Matt Da Favorite Music Type: Co		
		Career Record: 9-6		Favorite Athlete (non-l	baseball): Russell Wilson	
		Career ERA: 2.73		Favorite Baseball Playe	r: Madison Bumgarner	
	• /			Major: Criminology / M	inors: Communications, History	

#### Senior (2018)...

Picked up where he left off in 2017 with another impressive performance on Opening Day, tossing five innings of one-run ball and picking up the win vs. Rutgers (Feb. 16)...Struggled vs. Florida (Feb. 23), allowing career-high nine hits and career high-tying five earned...Rebounded with 7.1 innings against Maine (March 2), allowing just one run with three strikeouts...Dominated in first ACC start, tossing 7.2 shutout innings in win over Notre Dame (March 9)...Surrendered four runs on four hits in 6.0 innings in ACC road opener at Duke (March 16)...Dominated vs. Virginia (March 23), allowing just two runs over season high-tying 7.2 innings with four strikeouts... Struggled vs. Georgia Tech (March 30), allowing 10 hits and five runs (four earned)...Has allowed two or fewer runs in 16 of 22 starts since arriving at The U in 2017.

#### Junior (2017)...

Served as ace of pitching staff in first season, earning second-team All-ACC honors after dominant first campaign...Finished 7-3 with 2.28 ERA...Topped rotation in almost every statistical category, including wins (seven), starts (15), ERA (2.28), innings pitched (87.0) and fewest earned runs allowed (22)...Did not miss start in ACC play, finishing with 6-2 record and eye-popping 1.63 ERA across 10 ACC starts...Totaled 60.2 innings and allowed just 11 earned runs against conference competition... Held ACC opponents to .172 batting average...At conclusion of regular season, had second-lowest ERA of any pitcher in conference (2.20) and second-lowest in ACC play (1.63)...Allowed two earned runs or fewer in 13 of 15 starts...Went at least 5.0 innings in 14 of 16 starts...Picked up win in Miami debut, tossing 5.2 innings with five strikeouts in victory over Rutgers (Feb. 18)...Charged with loss despite allowing just two runs in 6.0 innings at Florida (Feb. 25)...Struck out six batters in 6.0 innings against Georgia Tech (March 11)...Struck out career-best 10 batters in 7.0 shutout innings in win over Wake Forest (April 1)...Did not allow any runs in stretch of three starts from April 1-14...Tossed 5.0 shutout innings in win over Duke (April 9) and 5.0 shutout in back end of doubleheader at Pittsburgh (April 14)...Went 8.0 shutout innings with six strikeouts to earn win over Boston College...Tossed first complete game by Hurricane hurler since 2015 with nine innings in Game 1 of doubleheader at Virginia (May 13)...Struck out six Cavaliers and allowed just three hits...Went 7.0 innings and allowed just one run in win over Virginia Tech (May 19)...Tossed 5.0 innings and allowed two earned runs but exited with no-decision in eventual win over Wake Forest at 2017 ACC Championship in Louisville. Kv.

#### Before Miami...

Helped lead Cisco College to Junior College World Series in 2016...Finished only season with Wranglers with 12-1 record...Pitched at Wichita State in 2015 and finished 3-4 in 12 starts...Recorded 4.45 ERA in 58.2 innings with Shockers.

#### High School/Prep...

Four-year letterwinner at Owasso...Helped lead team to 2013 state championship and perfect 36-0 record...Earned 2014 Rawlings Gold Glove...Named 2013 Louisville Slugger All-American.

#### Personal...

Parents are John and Barbara...Has one brother and one sister...Father played professional baseball in Chicago Cubs organization and is current head softball coach at Tulsa...Mother works for Oklahoma Heart Institute

#### **BARGFELDT CAREER STATISTICS**

YEAR	ERA	W-L	APP	IP	Η	R	ER	BB	SO	SV	<b>B/AVG</b> .271 .198
2018	3.63	2-3	7	44.2	46	18	18	10	27	0	.271
2017	2.28	7-3	15	87.0	62	24	22	29	61	0	.198
CAREER	2.73	9-6	22	131.2	108	42	40	39	88	0	.224

#### BARGFELDT CAREER HIGHS

Innings: 9.0, at Virginia, 5/13/2017 [1] **Hits**: 10, at Georgia Tech, 3/30/2018 **Runs**: 5, three times (last at Georgia Tech, 3/30/2018) Earned Runs: 5, vs. Florida State, 4/21/2017 Strikeouts: 10, vs. Wake Forest, 4/1/2017 Walks: 5, at North Carolina, 3/25/2017

Bargfeldt In 2018													
DATE	OPPON.	W/L	IP	н	R	ER	BB	К	NP				
2/16	Rutgers	W	5.0	6	1	1	1	5	85				
2/23	Florida	L	6.0	9	5	5	3	2	100				
3/2	Maine	ND	7.1	6	1	1	1	3	96				
3/9	Notre Dame	W	7.2	5	0	0	2	5	102				
3/16	@Duke	L	6.0	4	4	4	2	4	85				
3/23	Virginia	ND	7.2	6	2	2	2	4	114				
3/30	@GT	L	5.0	10	5	4	1	3	72				







#### RHD PEMBROKE PINES ELA 6-4 2201B 14 EVAN McKENDRY 50



	NI II	I ENDRORE I INES, I EA	$\mathbf{v}$ $\mathbf{\bar{\tau}}$ , $\mathbf{z}\mathbf{z}\mathbf{v}$ $\mathbf{c}\mathbf{D}$ .
The McKendry Profile	Favorite Pitch: Slider		
<b>B/T:</b> R/R	Favorite Sport (non-baseball): F	ootball	
High School: North Broward Prep	Favorite Movie: 22 Jump Street		
Career Record: 8-5	Favorite Actor: Kevin Hart		
Career ERA: 3.72	Favorite Band / Aritst: Drake		
	Favorite Athlete (non-baseball):	Mike White	
	Favorite Baseball Player: Jose Fe	rnandez	
	Major: Business / Minor: Sports A	Administration	

#### Sophomore (2018)...

Has been Miami's best pitcher this season...Leads all players in the ACC with three 'ACC Pitcher of the Week' or 'Co-Pitcher of the Week' selctions... first weekend start of career vs. Rutgers (Feb. 18) and allowed four earned runs in 3.1 innings...Struck out eight batters against Scarlet Knights...Twirled six shutout innings against No. 1 Florida to hand Gators their first loss of season (Feb. 25)...Struck out eight and did not allow first hit vs. Florida until fifth inning...Earned ACC Pitcher of the Week hnors for dominant performance...Tossed six innings and allowed just one run with career high-tying 10 strikeouts vs. Maine (March 4)...Named ACC Pitcher of the Week for second time in three weeks with six shutout innings vs. Notre Dame in Game 1 of a doubleheader (March 10)...Struck out career-high 12 batters to pick up third straight win on weekend...Picked up first loss since opening weekend in seven innings at Duke (March 17)...Delivered best start of his career and was named ACC Co-Pitcher of the Week for seven shutout innings with 12 strikeouts against No. 24 Virginia (March 24)...Allowed career-high nine hits and six earned runs at Georgia Tech (March 31).

#### True Freshman (2017)...

Made 18 appearances with seven starts in first season...Posted 4-2 record and 4.10 ERA in 63.2 innings...Compiled 64 strikeouts and held opponents to .236 average in impressive rookie campaian...63.2 innings and 64 strikeouts were third-most on team...Made career debut with 1.2 innings of relief against Rutgers (Feb. 19)...Picked up first win of career with scoreless inning of relief at FAU (March 1)...Totaled 5.0 shutout innings with six strikeouts and no walks in first start of career at FIU (March 8)...Went 7.0 innings, struck out six batters, surrendered two runs and earned second win of career in start against Maine (March 14)...Fanned six batters in 4.1 innings of relief against Wake Forest (April 2)...Threw 6.0 innings and allowed two earned runs with six strikeouts in win over FAU (April 19)...Delivered efficient outing vs. UCF (May 10), striking out seven batters in 6.0 innings, but picked up loss...Compiled career-high 10 strikeouts over career-long-tving 7.0 shutout innings vs. FGCU (May 16) in final midweek start of season...Allowed just two hits and two walks against Eagles...Started ACC Championship opener vs. Georgia Tech (May 23) in Louisville, Ky., and surrendered five runs with four strikeouts in first start against ACC competition.

#### High School/Prep...

Four-year varsity letterwinner...Ranked No. 236 player in high school class by Perfect Game...Finished senior season at North Broward Prep with 1.50 ERA and 74 strikeouts in 56.0 innings...Named to 2016 All-Broward First Team by Miami Herald...Recognized with first-team All-Broward 6A-2A honors by South Florida Sun Sentinel... Recorded 1.85 ERA with 66 strikeouts in 56.2 innings during junior year...2015 All-Broward second-team selection by Herald after junior season...2015 Honorable Mention All-Broward pick by Sentinel...Earned all-district recognition for final three years of high school.

#### Personal...

Parents are Dan and Veronica McKendry...Has one brother. Brendan, who plays baseball at Flagler College...Intends to major in School of Business...Father Dan played collegiate soccer, mother Veronica member of college swimming & diving team.

#### McKENDRY CAREER STATISTICS

YEAR	ERA	W-L	APP	IP	Н	R	ER	BB	SO	SV	B/AVG
2018	3.12	4-3	7	40.1	32	18	14	15	59	0	.205
2017	4.10	4-2	18	63.2	57	37	29	27	64	0	<b>B/AVG</b> .205 .236
Career	3.72	8-5	25	104.0	89	55	43	42	123	0	.224

#### McKENDRY CAREER HIGHS

Innings: 7.0. four times (last vs. Virginia, 3/24/2018) Hits: 9, at Georgia Tech, 3/31/2018 **Runs**: 7, twice (last at Georgia Tech, 3/31/2018) Earned Runs: 6, at Georgia Tech, 3/31/2018 Strikeouts: 12, twice (last vs. Virginia, 3/24/2018) Walks: 4. vs. Georgia Tech. 5/23/2017


		Мс	Kend	łrv I	n 2(	118			
DATE	OPPON.	W/L	IP	H	R	ER	BB	к	NP
2/18	Rutgers	L	3.1	4	7	4	2	8	67
2/25	Florida	W	6.0	2	0	0	2	8	87
3/4	Maine	W	6.0	5	1	1	3	10	105
3/10	Notre Dame (1)	W	6.0	2	0	0	2	12	105
3/17	at Duke	L	7.0	7	3	3	0	5	92
3/24	Virginia	W	7.0	3	0	0	3	12	114
3/31	@GT	L	5.0	9	7	6	3	4	93







#### MIAMICADDENS ELA **ANDREW CABEZAS** DUD 100 I D 35



ADEZAJ	JK	MILL	MAMI GARDENS, FLA.	0-0, 100 LD.
The Cabezas Profile		Favorite Pitch: Slider		
<b>B/T:</b> R/R		Favorite Sport (non-base	eball): Football	
High School: Coral Gables Senior		Favorite Movie: Now You	See Me	
Career Record: 10-7		Favorite Actor: Adam Sar	ndler	
Career ERA: 3.53		Favorite Music Type: EDM	1	
Career Strikeouts: 173		Favorite Baseball Player:	Marcus Stroman	
		Favorite Athlete (non-ba	seball): Dwyane Wade	

#### Junior (2018)...

Has impressed since moving from role as team's closer to rotation prior to series at Duke (March 16-18)...Started Sunday game at Duke and tossed six scoreless innings... Start vs. Blue Devils (March 18) was first since 2016 NCAA Coral Gables Super Regional Game 3, when he helped guide Miami to the College World Series...Did not start a game as a sophomore...Starting at Miami was always his dream...Added six innings vs. Virginia in series finale (March 25) to help finish off sweep of No. 24 Cavaliers... Delivered impressive start at Georgia Tech (April 1), despite picking up loss...Struck out career-high 11 batters in career-long outing (7.2 innings) in Atlanta.

#### Sophomore (2017)...

Delivered sparkling season in relief, finishing with bullpen-low 2.15 ERA in 35 appearances...Recorded 5-3 record and totaled three saves...Struck out 80 batters in 62.2 innings and surrendered just 15 earned runs...Held opponents to .221 average and walked just 23 batters...Finished with 2.48 ERA in ACC play, with 38 strikeouts compared to nine walks in 32.2 innings...Struck out multiple batters in 20 of 35 appearances...Tossed 2.0 scoreless innings in season debut against Rutgers (Feb. 17)...Struck out three batters in 2.0 shutout innings at Florida (Feb. 25)...Struck out the side in appearance against Georgia Tech (March 10)...Struck out five batters and allowed two unearned runs in 3.0 innings against Yellow Jackets (March 11)...Over span of four appearances, struck out 14 batters and walked three from March 8-14...Earned first save of career with 2.0 scoreless innings against Maine (March 14)...Tied then-career-high with five punchouts in 2.0 innings against Wake Forest (March 31)...Did not allow any earned runs for stretch of six appearances spanning 8.2 innings from March 31-April 14...Struck out multiple batters in stretch of seven straight appearances from April 22-May 10. compiling 20 strikeouts compared to three walks over that stretch in 13.1 innings... Picked up second save of career with 2.0 innings in first game of doubleheader against Virginia Tech (May 19)...Tossed 3.0 scoreless innings of relief to help Miami finish off sweep of Hokies (May 20) in regular season finale... Delivered best performance of career in ACC Championship pool game vs. Georgia Tech (May 23), tossing 6.1 shutout innings of relief and throwing 90 pitches...Struck out career-best 10 batters and did not allow any hits in dominant outing vs. Yellow Jackets... Earned third save of career in final outing of season, tossing scoreless ninth inning against Wake Forest (May 26).

#### True Freshman (2016)...

Served as one of team's primary relievers in first season, totaling 55.0 innings in 28 appearances...Made starts during final two series of regular season...Struck out 54 batters and walked 24...Held opponents to .227 average...Struck out multiple batters in 17 of 28 appearances, including stretch of six straight appearances from March 5-March 20...Made career debut with one scoreless inning against Rutgers (Feb. 21)...Tossed three innings with career-high five strikeouts at Virginia Tech (March 12)... Tied career high with five strikeouts in 4.2 innings in start vs. Pittsburgh (May 13)...Tied career high with 4.2 innings in second start at Florida State (May 19)...Tossed 1.2 innings of relief against NC State (May 26) at ACC Championship in Durham, N.C...,Made two appearances in Coral Gables Regional, both against Long Beach State... Earned win against Dirtbags (June 4), pitching final 1.2 innings in relief...Made two appearances in NCAA Super Regional against Boston College...Tossed 1.2 innings of relief vs. BC in Game 2 (June 11)...Started and threw 2.2 innings in Game 3 finale vs. Eagles (June 12)...Tossed two scoreless innings of relief in College World Series debut vs. Arizona (June 18)...Struck out two batters vs. Wildcats.

#### High School/Prep...

Drafted in 34th round of 2015 Major League Baseball Draft by Cleveland...Played final two seasons of high school career at Coral Gables Senior HS, earning Miami Herald first-team All-Dade honors in 2015...Was third-team All-Dade selection by Herald as junior in 2014...Honorable Mention selection sophomore season at Mater Academy.. Finished senior season at Coral Gables with 6-3 record and 84 strikeouts...Recorded 0.39 ERA with just eight walks.


#### CABEZAS CAREER STATISTICS

YEAR	ERA	W-L	APP	IP	Н	R	ER	BB	SO	SV	B/AVG
2018	3.58	2-3	12	32.2	21	14	13	19	39	2	.183
2017	2.15	5-3	35	62.2	52	24	15	23	80	3	.221
2016	5.07	3-1	28	55.0	45	31	31	24	54	0	.227
Career	3.53	10-7	75	150.1	118	69	59	66	173	5	.215

#### CABEZAS CAREER HIGHS

Innings: 7.2, at Georgia Tech, 4/1/2018 **Hits**: 8, at Georgia Tech, 4/1/2018 **Runs**: 4, four times (last at Georgia Tech, 4/1/2018) **Earned Runs**: 4, three times (last at Georgia Tech, 4/1/2018) Strikeouts: 11, at Georgia Tech, 4/1/2018 Walks: 3, five times (last at Georgia Tech, 4/1/2018)

		<u>Ca</u>	abez	as ir	<u>120</u>	<u>18</u>			
DATE	OPPON.	W/L	IP	н	R	ER	BB	к	NP
2/17	Rutgers	S	1.2	1	0	0	1	1	28
2/18	Rutgers	ND	1.1	0	0	0	1	1	26
2/23	Florida	ND	1.0	0	0	0	1	0	13
2/25	Florida	S	3.0	1	0	0	3	5	64
2/28	at FAU	ND	0.1	0	0	0	0	1	6
3/2	Maine	L	0.0	2	3	3	2	0	24
3/3	Maine	ND	1.0	1	2	2	2	2	28
3/10	Notre Dame	L	3.2	1	4	3	2	4	57
3/14	at UCF	ND	1.0	1	0	0	1	1	16
3/18	at Duke*	W	6.0	3	0	0	1	5	74
3/25	Virginia	W	6.0	3	1	1	2	8	90
4/1	@GT	L	7.2	8	4	4	3	11	105











#### 2018 Miami Hurricanes Baseball Game Results for Miami (FL) (as of Apr 04, 2018) (All games)



Date	Opponent		Score	Inns	Overall	ACC	Pitcher of record	Attend	Time
Feb 16, 2018	RUTGERS	W	7-1	9	1-0-0	0-0-0	Bargfeldt, J (W 1-0)	3001	3:14
Feb 17, 2018	RUTGERS	W	8-5	9	2-0-0	0-0-0	Hammond, C. (W 1-0)	2750	3:56
Feb 18, 2018	RUTGERS	L	5-7	9	2-1-0	0-0-0	McKendry, E. (L 0-1)	2257	3:22
Feb 21, 2018	MIZZOU	L	0-9	9	2-2-0	0-0-0	Mediavilla (L 0-1)	2202	3:20
Feb 23, 2018	#1 FLORIDA	L	3-7	9	2-3-0	0-0-0	Bargfeldt, J (L 1-1)	3596	2:43
Feb 24, 2018	#1 FLORIDA	L	2-8	9	2-4-0	0-0-0	Veliz, G. (L 0-1)	4156	2:56
Feb 25, 2018	#1 FLORIDA	W	2-0	9	3-4-0	0-0-0	McKendry, E. (W 1-1)	3388	2:48
Feb 28, 2018	at FAU	L	4-5	9	3-5-0	0-0-0	Mediavilla (L 0-2)	1844	3:23
Mar 02, 2018	MAINE	L	1-6	9	3-6-0	0-0-0	Cabezas, A. (L 0-1)	2290	3:05
Mar 03, 2018	MAINE	W	7-6	(15)	4-6-0	0-0-0	Epstein, D. (W 1-0)	2593	6:00
Mar 04, 2018	MAINE	W	7-1	9	5-6-0	0-0-0	McKendry, E. (W 2-1)	2368	3:03
Mar 07, 2018	at FIU	L	3-5	9	5-7-0	0-0-0	Federman, D. (L 0-1)	1715	3:05
* Mar 09, 2018	NOTRE DAME	W	3-0	9	6-7-0	1-0-0	Bargfeldt, J (W 2-1)	2650	2:58
* Mar 10, 2018	NOTRE DAME-1	W	9-0	9	7-7-0	2-0-0	McKendry, E. (W 3-1)	-	2:53
* Mar 10, 2018	NOTRE DAME-2	L	5-9	(10)	7-8-0	2-1-0	Cabezas, A. (L 0-2)	2573	3:31
Mar 14, 2018	at #19 UCF	W	4-3	9	8-8-0	2-1-0	Federman, D. (W 2-0)	2188	2:51
* Mar 16, 2018	at #21 Duke	L	3-4	9	8-9-0	2-2-0	Bargfeldt, J (L 2-2)	531	2:58
* Mar 17, 2018	at #21 Duke	L	1-4	9	8-10-0	2-3-0	McKendry, E. (L 3-2)	1006	2:23
* Mar 18, 2018	at #21 Duke	W	8-2	9	9-10-0	3-3-0	Cabezas, A. (W 1-2)	1126	3:04
Mar 21, 2018	FAU	L	9-11	9	9-11-0	3-3-0	Hammond, C. (L 1-1)	2831	3:20
* Mar 23, 2018	#24 VIRGINIA	W	3-2	(11)	10-11-0	4-3-0	Bartow, F. (W 1-0)	2347	3:41
* Mar 24, 2018	#24 VIRGINIA	W	1-0	9	11-11-0	5-3-0	McKendry, E. (W 4-2)	2962	3:00
* Mar 25, 2018	#24 VIRGINIA	W	8-1	9	12-11-0	6-3-0	Cabezas, A. (W 2-2)	2273	3:19
Mar 28, 2018	at Florida Gulf Coast	L	0-1	9	12-12-0	6-3-0	Federman, D. (L 1-2)	1982	2:21
* Mar 30, 2018	at Georgia Tech	L	1-6	9	12-13-0	6-4-0	Bargfeldt, J (L 2-3)	1191	2:45
* Mar 31, 2018	at Georgia Tech	L	4-13	9	12-14-0	6-5-0	McKendry, E. (L 4-3)	1648	3:00
* Apr 01, 2018	at Georgia Tech	L	1-4	9	12-15-0	6-6-0	Cabezas, A. (L 2-3)	1137	2:28
Apr 04, 2018	FAU	L	4-7	9	12-16-0	6-6-0	Federman, D. (L 1-3)	2253	3:10

() extra inning game



#### 2018 Miami Hurricanes Baseball Overall Statistics for Miami (FL) (as of Apr 04, 2018) (All games Sorted by Batting avg)



#### Record: 12-16 Home: 10-8 Away: 2-8 ACC: 6-6

Player	avg g	p-gs	ab	r	h	2b	3b	hr	rbi	tb	slg%	bb	hp	so g	gdp	ob%	sf	sh	sb-att	ро	а	е	fld%
Isaac Quinones	.366 2	0-20	71	10	26	6	0	0	11	32	.451	7	4	21	3	.446	1	0	0-0	168	13	1	.995
Willy Escala	.337 2	8-28	95	14	32	4	0	1	7	39	.411	9	3	36	1	.411	0	2	6-8	54	81	4	.971
Freddy Zamora	.280 2	8-28	100	12	28	4	3	0	11	38	.380	11	4	9	2	.371	1	4	8-10	41	69	9	.924
Hunter Tackett	.259 1	8-16	58	6	15	1	1	0	6	18	.310	5	3	20	1	.348	0	1	1-3	23	1	1	.960
Michael Burns	.227 2	8-28	110	13	25	5	0	0	11	30	.273	9	3	23	1	.303	0	0	4-6	51	2	1	.981
Dylan Cloonan	.222 2	0-12	54	4	12	4	0	0	5	16	.296	6	1	18	2	.311	0	1	0-2	23	1	2	.923
Michael Perez	.217 2	3-20	69	6	15	1	2	2	9	26	.377	11	2	21	3	.337	1	0	1-1	1	10	3	.786
Romy Gonzalez	.216 2	6-26	97	12	21	1	2	2	13	32	.330	8	1	32	1	.283	0	2	7-8	26	10	1	.973
Raymond Gil	.200 2	5-17	65	8	13	3	0	1	7	19	.292	6	1	28	0	.278	0	2	1-2	66	20	6	.935
Tony Jenkins	.194 2	3-18	72	8	14	2	1	0	6	18	.250	12	1	27	2	.318	0	0	2-7	33	0	1	.971
Alex Toral	.149 2	1-21	67	7	10	3	0	1	9	16	.239	17	2	30	0	.330	2	0	3-4	166	10	3	.983
	1										1												
Danny Reyes	.400	7-7	25	5	10	5	0	1	4	18	.720	1	1	5	0	.429	1	0	0-0	2	0	0	1.000
Kam Lane	.333 1	11-0	3	1	1	0	0	0	0	1	.333	0	0	1	0	.333	0	0	1-1	1	0	0	1.000
Michael Amditis	.313	9-9	32	5	10	1	0	0	4	11	.344	2	1	7	0	.361	1	0	0-0	79	3	1	.988
Gabe Rivera	.182	6-1	11	2	2	0	0	1	2	5	.455	0	0	5	0	.182	0	0	0-0	6	0	1	.857
Connor Allen	.000	4-1	6	0	0	0	0	0	0	0	.000	0	1	5	0	.143	0	0	0-0	8	0	0	1.000
Joe Sparber	.000	4-0	1	0	0	0	0	0	0	0	.000	0	0	1	0	.000	0	0	0-0	2	1	0	1.000
Tyler Paige	.000	8-0	1	0	0	0	0	0	0	0	.000	3	0	1	0	.750	0	1	0-0	2	2	0	1.000
Totals	.250	28	937	113	234	40	9	9	105	319	.340	107	28	290	16	.342	7	13	34-52	759	278	41	.962
Opponents	.233	28	957	127	223	37	4	15	107	313	.327	107	23	257	16	.321	11	10	21-28	753	256	26	.975

LOB - Team (226), Opp (222). DPs turned - Team (19), Opp (22).

### (All games Sorted by Earned run avg)

Player	era	w-I	app gs	cg	sho	sv	ip	h	r	er	bb	so	2b	3b	hr	b∕avg	wp	hp	bk s	sfa :	sha
Daniel Federman	2.27	1-3	13 4	1	0/0	0	39.2	28	17	10	13	36	3	1	2	.193	2	0	0	3	2
Evan McKendry	3.12	4-3	77	0	0/3	0	40.1	32	18	14	15	59	4	1	1	.205	3	4	0	0	1
Andrew Cabezas	3.58	2-3	12 3	0	0/1	2	32.2	21	14	13	19	39	5	0	0	.183	4	5	0	2	2
Jeb Bargfeldt	3.63	2-3	77	0	0/1	0	44.2	46	18	18	10	27	11	1	3	.271	1	3	1	0	2
Frankie Bartow	1.72	1-0	11 0	0	0/2	2	15.2	13	4	3	3	15	0	0	1	.217	2	1	0	0	0
Cooper Hammond	2.04	1-1	17 0	0	0/1	3	17.2	24	12	4	1	14	5	0	2	.324	0	1	0	1	1
Greg Veliz	3.31	0-1	4 4	0	0/0	0	16.1	12	11	6	14	26	0	1	1	.197	4	3	1	1	1
Jeremy Cook	3.38	0-0	14 0	0	0/0	0	13.1	12	5	5	14	11	1	0	1	.255	3	4	0	3	0
Michael Mediavilla	5.23	0-2	93	0	0/0	0	20.2	21	15	12	11	24	3	0	3	.263	2	1	0	1	1
Dylan Cloonan	6.75	0-0	3 0	0	0/0	0	4.0	5	4	3	3	1	1	0	0	.294	0	0	0	0	0
Chris McMahon	8.44	0-0	2 0	0	0/0	0	5.1	6	5	5	1	4	2	0	1	.286	2	0	0	0	0
Daniel Epstein	11.57	1-0	4 0	0	0/0	0	2.1	3	3	3	1	0	2	0	0	.300	1	0	0	0	0
Daniel Rivero	27.00	0-0	1 0	0	0/0	0	0.1	0	1	1	2	1	0	0	0	.000	0	1	0	0	0
Totals	3.45	12-16	28 28	1	4/4	7	253.0	223	127	97	107	257	37	4	15	.233	24	23	2	11	10
Opponents	3.55	16-12	28 28	0	2/2	10	251.0	234	113	99	107	290	40	9	9	.250	22	28	2	7	13

PB - Team (6), Quinones, I. 3, Amditis, M. 3, Opp (7). Pickoffs - Team (5), Bargfeldt, J 2, Hammond, C. 1, Veliz, G. 1, McKendry, E. 1, Opp (4).



#### 2018 Miami Hurricanes Baseball Overall Statistics for Miami (FL) (as of Apr 04, 2018) (All games Sorted by Fielding pct)



Player	с	ро	а	е	fld%	dp	sba	csb	sba%	pb	ci
Jeb Bargfeldt	15	1	14	0	1.000	1	2	1	.667	0	0
Cooper Hammond	11	1	10	0	1.000	0	2	1	.667	0	0
Connor Allen	8	8	0	0	1.000	2	0	0		0	0
Andrew Cabezas	7	2	5	0	1.000	0	1	0	1.000	0	0
Frankie Bartow	5	1	4	0	1.000	0	0	1	.000	0	0
Tyler Paige	4	2	2	0	1.000	1	0	0		0	0
Joe Sparber	3	2	1	0	1.000	0	0	0		0	0
Chris McMahon	3	0	3	0	1.000	0	1	0	1.000	0	0
Danny Reyes	2	2	0	0	1.000	0	0	0		0	0
Kam Lane	1	1	0	0	1.000	0	0	0		0	0
Isaac Quinones	182	168	13	1	.995	1	9	4	.692	3	0
Michael Amditis	83	79	3	1	.988	0	7	1	.875	3	0
Alex Toral	179	166	10	3	.983	11	0	0		0	0
Michael Burns	54	51	2	1	.981	0	0	0		0	0
Romy Gonzalez	37	26	10	1	.973	0	0	0		0	0
Willy Escala	139	54	81	4	.971	17	0	0		0	0
Tony Jenkins	34	33	0	1	.971	0	0	0		0	0
Hunter Tackett	25	23	1	1	.960	1	0	0		0	0
Raymond Gil	92	66	20	6	.935	6	0	0		0	0
Freddy Zamora	119	41	69	9	.924	12	0	0		0	0
Dylan Cloonan	26	23	1	2	.923	0	0	0		0	0
Gabe Rivera	7	6	0	1	.857	0	0	0		0	0
Evan McKendry	5	0	4	1	.800	0	2	0	1.000	0	0
Michael Perez	14	1	10	3	.786	0	0	0		0	0
Jeremy Cook	4	1	2	1	.750	0	1	2	.333	0	0
Greg Veliz	4	0	3	1	.750	0	4	0	1.000	0	0
Michael Mediavilla	4	0	3	1	.750	0	0	1	.000	0	0
Daniel Federman	11	1	7	3	.727	0	2	1	.667	0	0
Daniel Epstein	0	0	0	0	.000	0	1	0	1.000	0	0
Daniel Rivero	0	0	0	0	.000	0	0	0		0	0
Totals	1078	759	278	41	.962	19	21	7	.750	6	0
Opponents	1035	753	256	26	.975	22	34	18	.654	7	0

Hitting minimums - 11 Games 6 AB Pitching minimums - 1 Games 1.0 IP/Game



#### 2018 Miami Hurricanes Baseball Conference statistics for Miami (FL) (as of Apr 02, 2018) (ACC games only Sorted by Batting avg)



#### Record: 6-6 Home: 5-1 Away: 1-5 ACC: 6-6

Player	avg	ap-as	ab	r	h	2b	3b	hr	rbi	tb	slg%	bb	hp	SO (	qdp	ob%	sf	sh	sb-att	ро	а	e f	ld%
Willy Escala	.439	12-12	41	8	18	2	0	1	2	23	.561	3	2	13	1	.500	0	2	2-3	17	38	2	.965
Isaac Quinones	.432	12-12	44	6	19	3	0	0	4	22	.500	2	2	13	3	.479	0	0	0-0	93	10	0 -	1.000
Hunter Tackett	.368	11-11	38	5	14	1	1	0	6	17	.447	4	2	12	0	.455	0	0	1-3	14	1	0 -	1.000
Dylan Cloonan	.269	10-5	26	2	7	3	0	0	4	10	.385	2	0	6	2	.321	0	0	0-1	8	0	0 -	1.000
Michael Burns	.240	12-12	50	5	12	1	0	0	4	13	.260	0	0	6	1	.240	0	0	2-2	24	1	1	.962
Freddy Zamora	.205	12-12	44	3	9	1	1	0	4	12	.273	5	1	6	1	.300	0	1	3-5	19	30	2	.961
Raymond Gil	.192	11-7	26	4	5	2	0	0	5	7	.269	1	0	8	0	.222	0	2	1-1	40	7	2	.959
Romy Gonzalez	.189	11-11	37	5	7	1	2	1	5	15	.405	2	1	11	0	.250	0	1	1-1	5	9	1	.933
Tony Jenkins	.161	10-8	31	3	5	1	0	0	3	6	.194	5	0	13	2	.278	0	0	1-2	16	0	1	.941
Michael Perez	.154	10-8	26	1	4	1	0	0	2	5	.192	5	0	10	2	.290	0	0	0-0	0	2	2	.500
Kam Lane	.333	7-0	3	0	1	0	0	0	0	1	.333	0	0	1	0	.333	0	0	1-1	0	0	0	.000
Michael Amditis	.333	1-1	3	1	1	0	0	0	0	1	.333	1	0	0	0	.500	0	0	0-0	6	0	0 -	1.000
Alex Toral	.167	7-7	18	3	3	1	0	0	2	4	.222	8	0	9	0	.407	1	0	0-0	55	2	0 -	1.000
Gabe Rivera	.143	4-1	7	1	1	0	0	1	2	4	.571	0	0	3	0	.143	0	0	0-0	5	0	1	.833
Connor Allen	.000	2-1	5	0	0	0	0	0	0	0	.000	0	0	4	0	.000	0	0	0-0	8	0	0 -	1.000
Joe Sparber	.000	3-0	1	0	0	0	0	0	0	0	.000	0	0	1	0	.000	0	0	0-0	2	1	0 -	1.000
Tyler Paige	.000	5-0	1	0	0	0	0	0	0	0	.000	2	0	1	0	.667	0	1	0-0	2	2	0 -	1.000
Totals	.264	12	401	47	106	17	4	3	43	140	.349	40	8	117	12	.342	1	7	12-19	318	123	13	.971
Opponents	.233	12	399	45	93	18	1	6	37	131	.328	34	14	108	8	.313	3	4	9-12	318	125	12	.974

LOB - Team (92), Opp (91). DPs turned - Team (10), Opp (13).

#### (ACC games only Sorted by Earned run avg)

Player	era	w-I	app gs	cg	sho	sv	ip	h	r	er	bb	so	2b	3b	hr	b∕avg	wp	hp	bk s	sfa s	sha
Andrew Cabezas	3.09	2-2	4 3	0	0/0	0	23.1	15	9	8	8	28	4	0	0	.185	3	4	0	2	1
Evan McKendry	3.24	2-2	4 4	0	0/2	0	25.0	21	10	9	8	33	2	0	1	.219	2	2	0	0	1
Jeb Bargfeldt	3.76	1-2	4 4	0	0/1	0	26.1	25	11	11	7	16	9	1	1	.253	1	3	1	0	2
	L															i					
Daniel Federman	0.00	0-0	1 0	0	0/0	0	2.0	2	0	0	1	3	1	0	0	.250	0	0	0	0	0
Michael Mediavilla	0.00	0-0	2 0	0	0/0	0	2.0	3	0	0	1	1	0	0	0	.375	0	0	0	0	0
Daniel Epstein	0.00	0-0	1 0	0	0/0	0	0.1	0	0	0	0	0	0	0	0	.000	0	0	0	0	0
Frankie Bartow	2.61	1-0	7 0	0	0/2	2	10.1	10	3	3	2	9	0	0	1	.250	2	1	0	0	0
Cooper Hammond	3.86	0-0	5 0	0	0/1	2	4.2	5	3	2	1	3	1	0	1	.250	0	0	0	0	0
Greg Veliz	4.50	0-0	1 1	0	0/0	0	4.0	3	4	2	1	8	0	0	1	.200	0	1	0	1	0
Jeremy Cook	4.76	0-0	6 0	0	0/0	0	5.2	8	3	3	4	5	1	0	1	.348	1	3	0	0	0
Chris McMahon	7.71	0-0	1 0	0	0/0	0	2.1	1	2	2	1	2	0	0	0	.125	2	0	0	0	0
Totals	3.40	6-6	12 12	0	3/3	4	106.0	93	45	40	34	108	18	1	6	.233	11	14	1	3	4
Opponents	3.31	6-6	12 12	0	0/0	3	106.0	106	47	39	40	117	17	4	3	.264	8	8	0	1	7

PB - Team (0), Opp (3). Pickoffs - Team (2), Bargfeldt, J 1, McKendry, E. 1, Opp (1).



#### 2018 Miami Hurricanes Baseball Conference statistics for Miami (FL) (as of Apr 02, 2018) (ACC games only Sorted by Fielding pct)



Player	с	ро	а	е	fld%	dp	sba	csb	sba%	pb	ci
Isaac Quinones	103	93	10	0	1.000	1	6	3	.667	0	0
Alex Toral	57	55	2	0	1.000	4	0	0		0	0
Hunter Tackett	15	14	1	0	1.000	1	0	0		0	0
Jeb Bargfeldt	9	1	8	0	1.000	0	2	0	1.000	0	0
Dylan Cloonan	8	8	0	0	1.000	0	0	0		0	0
Connor Allen	8	8	0	0	1.000	2	0	0		0	0
Andrew Cabezas	7	2	5	0	1.000	0	1	0	1.000	0	0
Michael Amditis	6	6	0	0	1.000	0	2	0	1.000	0	0
Tyler Paige	4	2	2	0	1.000	1	0	0		0	0
Frankie Bartow	3	0	3	0	1.000	0	0	1	.000	0	0
Cooper Hammond	3	1	2	0	1.000	0	1	0	1.000	0	0
Joe Sparber	3	2	1	0	1.000	0	0	0		0	0
Willy Escala	57	17	38	2	.965	9	0	0		0	0
Michael Burns	26	24	1	1	.962	0	0	0		0	0
Freddy Zamora	51	19	30	2	.961	5	0	0		0	0
Raymond Gil	49	40	7	2	.959	4	0	0		0	0
Tony Jenkins	17	16	0	1	.941	0	0	0		0	0
Romy Gonzalez	15	5	9	1	.933	0	0	0		0	0
Gabe Rivera	6	5	0	1	.833	0	0	0		0	0
Evan McKendry	3	0	2	1	.667	0	1	0	1.000	0	0
Michael Perez	4	0	2	2	.500	0	0	0		0	0
Kam Lane	0	0	0	0	.000	0	0	0		0	0
Greg Veliz	0	0	0	0	.000	0	2	0	1.000	0	0
Michael Mediavilla	0	0	0	0	.000	0	0	1	.000	0	0
Chris McMahon	0	0	0	0	.000	0	1	0	1.000	0	0
Daniel Federman	0	0	0	0	.000	0	0	0		0	0
Daniel Epstein	0	0	0	0	.000	0	0	0		0	0
Jeremy Cook	0	0	0	0	.000	0	0	1	.000	0	0
Totals	454	318	123	13	.971	10	9	3	.750	0	0
Opponents	455	318	125	12	.974	13	12	7	.632	3	0

Hitting minimums - 10 Games 6 AB Pitching minimums - 1 Games 1.0 IP/Game







Score by innings Miami (FL) Opponents	2 16 12	3 23 7	4 20 20	5 10 7	6 6 12	7 10 4	8 13 20	9   1 18	EX 4 6		otal 113 127	
Record w Conf Non-Conf Home Away Neut Day Night vs Left vs Right	12-1 6-1 10- 2- 0- 5- 7-1 5- 7-1	6 0 8 8 0 4 2 4				After	6 lea tra 7 lea tra 8 lea tra	ailing tiec ading ailing tiec ading ailing		11-3 0-12 1-1 11-2 0-12 1-2 11-1 0-14 1-1		
1-Run 2-Run 5+Run Extra	4- 1- 5- 2-	3 3 5 1				. 2+ ł	home nome	e rur runs	1	9-10 3-6 0-0		
Sr Scoring 0- 3-		S	4- 2- 3-	7		Орр		ent 0 ł 1 		e rur	۱	10-8 2-3 0-5
6· 10	-9 runs + runs	S S	7- 0-	1 0					le 0 e 1 2+ e	error	-	2-3 8-5 2-8
Opponent 0- 3- 6- 10	-5 runs -9 runs	S S	9- 2- 1- 0-	5 8				. mac	1 (	error	~	6-9 3-0 3-7
Scored in 1st Opp. scored Scor Opp. scor	d in 1s es firs	t t	3- 3- 8- 4-1	8 4		C		ut-hit hit by Hi		nent	t	11-3 0-13 1-0
Record when team sc Runs 0 1 W-L 0-2 1-4 1	2	3 2-3		4 - 3	5 0-2	6 0-0		7 3-0	8 3-0	D	9 1-1	10+ 0-0
Record when opponer Runs 0 1 W-L 4-0 3-1 2	nt scoi 2 2-0	3	0-	1 - 3	5 1-2	6 1-2		7 0-3	8 0-1	1	9 0-2	10+ 0-2
Record when leading Inn. 1 2 W-L 2-3 5-2 7	3	4 9-2		5 1-2	6 11-3	7 11-		8 11-1				
Record when trailing Inn. 1 2 W-L 2-8 4-9 2	3	4 0-9	0- [	5 -9	6 0-12	7 0-1		8 0-14				
Record when tied after Inn. 1 2 W-L 8-5 3-5 3	3	4 3-5		5 -5	6 1-1	7 1-2		8 1-1				
Current losing streak: 5 Longest winning streak: Longest losing streak: 5												
Away attendance : 143	Home attendance : 46490 ( 17 dates avg = 2734 ) Away attendance : 14368 ( 10 dates avg = 1436 ) Total attendance: 60858 ( 27 dates avg = 2254 )											





Multiple Hit Games	2	3	4	5+	Total
Freddy Zamora	9	1	-	-	10
Willy Escala	10	-	-	-	10
Isaac Quinones	6	1	-	-	7
Hunter Tackett	4	1	-	-	5
Danny Reyes	2	2	-	-	4
Raymond Gil	3	1	-	-	4
Michael Burns	4	-	-	-	4
Romy Gonzalez	2	1	-	-	3
Michael Perez	2	1	-	-	3
Dylan Cloonan	1	1	-	-	2
Michael Amditis	2	-	-	-	2
Tony Jenkins	2	-	-	-	2
Alex Toral	1	1	-	-	2
TEAM	48	10	0	0	58

Hitting Streaks	Longest	Current
Isaac Quinones	14	4
Willy Escala	9	9
Michael Burns	7	2
Freddy Zamora	7	1
Michael Amditis	6	2
Romy Gonzalez	6	2
Tony Jenkins	5	-
Hunter Tackett	5	-
Dylan Cloonan	4	-
Alex Toral	3	-
Danny Reyes	3	-
Michael Perez	3	-
Raymond Gil	2	1
Gabe Rivera	1	1
Kam Lane	1	-

Multiple RBI Games	2	3	4	5+	Total
Isaac Quinones	2	-	1	-	3
Michael Perez	3	-	-	-	3
Michael Burns	3	-	-	-	3
Willy Escala	3	-	-	-	3
Tony Jenkins	2	-	-	-	2
Raymond Gil	2	-	-	-	2
Freddy Zamora	1	-	-	-	1
Hunter Tackett	1	-	-	-	1
Danny Reyes	-	1	-	-	1
Romy Gonzalez	1	-	-	-	1
Dylan Cloonan	1	-	-	-	1
Alex Toral	-	1	-	-	1
Gabe Rivera	1	-	-	-	1
TEAM	20	2	1	0	23
December Dece Ctreelie		a a t	<u>~</u>	~ ·= +	

Reached Base Streaks	Longest	Current
Isaac Quinones	15	4
Michael Perez	13	-
Michael Burns	12	2
Willy Escala	9	9
Tony Jenkins	8	-
Freddy Zamora	8	1
Alex Toral	7	2
Hunter Tackett	6	-
Michael Amditis	6	2
Romy Gonzalez	6	2
Danny Reyes	5	-
Dylan Cloonan	5	-
Raymond Gil	4	1
Tyler Paige	3	3
Connor Allen	1	-
Gabe Rivera	1	1
Kam Lane	1	-



Evan McKendry

Greg Veliz

CATCHER:

FIRST BASE: Alex Toral

Raymond Gil

Connor Allen

SECOND BASE:

Willy Escala

Raymond Gil

Michael Perez Romy Gonzalez

Freddy Zamora

Dylan Cloonan

Tony Jenkins Danny Reyes

CENTER FIELD: Michael Burns

Tony Jenkins

Hunter Tackett

Romy Gonzalez

Dylan Cloonan

Romy Gonzalez

Danny Reyes

Tony Jenkins

Dylan Cloonan

Isaac Quinones

**DESIGNATED HITTER:** Michael Perez

Gabe Rivera

**RIGHT FIELD**:

THIRD BASE:

SHORTSTOP:

LEFT FIELD: Michael Burns

Daniel Federman

Andrew Cabezas

Isaac Quinones

Michael Amditis

Michael Mediavilla

PITCHER: Jeb Bargfeldt Starting Lineup By Lineup Spot

(Team W-L record when starter)



(1-0)

(0 1)

1

1

#### Starting Lineup By Position (Team W-L record when starter)

7

7

4

4

3

3

19

21

6

1

11

9

8

14

9

3

2

14

14

16

9

2

1

11

9

5

1

1

1

9

28 (12-16)

28 (12-16)

(3-4) (4-3)	LEADOFF: Freddy Zamora Tony Jenkins	11 10	(4-7) (5-5)
(1-3)	Michael Burns	7	(3-4)
(2-2) (2-1)	2ND SPOT: Dylan Cloonan	10	(6-4)
(0-3)	Michael Burns	8	(3-5)
(9-10)	Willy Escala Michael Perez	6 3	(2-4) (1-2)
(3-6)	Tony Jenkins	1	(0-1)
(8-13)	3RD SPOT: Romy Gonzalez	11	(5-6)
(3-3)	Hunter Tackett	10	(5-5)
(1-0)	Freddy Zamora Isaac Quinones	3 3	(2-1) (0-3)
(12-16)	Danny Reyes	1	(0-1)
(4-7)	CLEANUP: Michael Perez	13	(6-7)
(5-4)	Danny Reyes	6	(3-3)
(3-5)	Romy Gonzalez	4	(1-3)
(12-16)	Michael Burns Isaac Quinones	3 1	(2-1) (0-1)
	Hunter Tackett	1	(0-1)
(6-8) (4-5)	5TH SPOT: Michael Burns	10	(4-6)
(1-2)	Freddy Zamora		(2-3)
(1-1)	Alex Toral	3	(0-3)
(6-8)	Isaac Quinones Hunter Tackett	5 3 3 2	(2-1) (2-1)
(ð-8)	Michael Amditis	2	(1-1)
(8-8)	Romy Gonzalez Raymond Gil	1 1	(1-0) (0-1)
(3-6)	6TH SPOT:		. ,
(1-1) (0-1)	Alex Toral Isaac Quinones	7 7	(3-4) (4-3)
	Romy Gonzalez	4	(1-3)
(3-8)	Michael Amditis	3	(0-3)
(5-4) (2-3)	Raymond Gil Freddy Zamora	2 1	(2-0) (1-0)
(1-0)	Michael Perez	1	(1-0)
(1-0) (0-1)	Willy Escala Dylan Cloonan	1 1	(0-1) (0-1)
	Hunter Tackett	1	(0-1)
	7TH SPOT: Willy Escala	10	(6-4)
	Tony Jenkins	5	(1-4)
	Raymond Gil	3	(1-2)
	Romy Gonzalez Isaac Quinones	3 3 2 2	(1-2) (1-1)
	Alex Toral	2	(2-0)
	Michael Amditis Michael Perez	1 1	(0-1) (0-1)
	Dylan Cloonan	1	(0-1)
	8TH SPOT: Willy Escala	5	(2-3)
	Raymond Gil	5	(2-3)
	Freddy Zamora Michael Amditis	4 2	(1-3) (2-1)
	Alex Toral	4 3 2 2	(2-1)
	Isaac Quinones	2	(1-1)
	Michael Perez Romy Gonzalez	2	(0-2) (1-1)
	Huntor Tackott	1	

Cabo Divor

Hunter Tackett



#### 2018 Miami Hurricanes Baseball Miscellaneous Stats for Miami (FL) (as of Apr 04, 2018) (All games)



#### STARTERS SUMMARY

	1		Position												Batting Order								
Player	GS	р	С	1b	2b	3b	SS	lf	cf	rf	of	dh	1st	2nd	3rd	4th	5th	6th	7th	8th	9th		
Freddy Zamora	28						28						11		3		5	1		4	4		
Michael Burns	28							14	14				7	8		3	10						
Willy Escala	28				28									6				1	10	5	6		
Romy Gonzalez	26					8				9		9			11	4	1	4	3	2	1		
Alex Toral	21			21													3	7	2	3	6		
Isaac Quinones	20		19									1			3	1	3	7	2	2	2		
Michael Perez	20					9						11		3		13		1	1	2			
Tony Jenkins	18							3	14			1	10	1					5		2		
Raymond Gil	17			6		11											1	2	3	5	6		
Hunter Tackett	16									16					10	1	3	1		1			
Dylan Cloonan	12							9		2		1		10				1	1				
Michael Amditis	9		9														2	3	1	3			
Jeb Bargfeldt	7	7											.										
Danny Reyes	7							2				5	.		1	6							
Evan McKendry	7	7											.										
Greg Veliz	4	4											.										
Daniel Federman	4	4																					
Michael Mediavilla	3	3																					
Andrew Cabezas	3	3																					
Connor Allen	1			1																	1		
Gabe Rivera	1									1			.							1			

#### 2018 Miami Hurricanes Baseball Team Game-by-Game for Miami (FL) (as of Apr 04, 2018) Batting (All games)

Date	Opponent	ab	r	h	rbi	2b	3b	hr	tb	bb	ibb	sb	CS	hbp	sac	sf	gdp	k	ро	а	е	lob	avg
Feb 16	RUTGERS	27	7	6	7	1	0	1	10	6	0	1	1	1	0	2	0	9	27	9	1	5	.222
Feb 17	RUTGERS	33	8	10	8	4	0	1	17	5	0	2	1	2	0	0	0	8	27	10	0	8	.267
Feb 18	RUTGERS	36	5	11	3	2	0	0	13	2	0	2	2	0	0	1	0	11	27	10	3	7	.281
Feb 21	MIZZOU	32	0	6	0	0	1	0	8	1	0	0	0	1	0	0	0	15	27	12	1	7	.258
Feb 23	FLORIDA	38	3	9	3	2	0	1	14	1	0	0	0	0	0	0	0	7	27	6	1	9	.253
Feb 24	FLORIDA	31	2	5	2	0	0	0	5	3	0	0	0	2	0	0	1	9	27	6	3	7	.239
Feb 25	FLORIDA	30	2	7	2	2	0	0	9	1	0	2	1	1	0	0	0	11	27	7	1	6	.238
Feb 28	at FAU	33	4	7	4	1	0	1	11	6	0	2	0	4	0	1	0	10	24	8	1	13	.235
Mar 02	MAINE	32	1	4	1	1	0	1	8	5	0	0	0	0	0	0	0	14	27	10	3	9	.223
Mar 03	MAINE	49	7	15	6	4	1	0	21	13	1	2	2	4	3	1	1	19	45	18	2	21	.235
Mar 04	MAINE	32	7	10	7	1	1	0	13	8	0	5	1	4	1	0	0	8	27	9	1	14	.241
Mar 07	at FIU	31	3	5	2	3	0	0	8	5	0	2	1	0	0	0	0	14	24	8	0	6	.235
*Mar 09	NOTRE DAME	30	3	6	2	3	0	0	9	7	0	1	0	3	0	0	0	11	27	12	1	13	.233
*Mar 10	NOTRE DAME	32	9	11	8	2	0	1	16	5	0	1	1	0	1	0	2	4	27	14	1	5	.240
*Mar 10	NOTRE DAME	34	5	6	5	1	0	0	7	7	0	4	0	1	1	1	1	12	30	11	3	9	.236
Mar 14	at UCF	32	4	7	4	1	1	0	10	4	0	1	1	0	0	0	1	10	27	11	2	5	.235
*Mar 16	at Duke	37	3	10	2	0	1	0	12	0	0	5	1	0	0	0	1	9	24	10	0	7	.237
*Mar 17	at Duke	30	1	6	1	0	0	0	6	3	0	0	1	0	0	0	2	10	24	9	2	5	.235
*Mar 18	at Duke	39	8	15	8	5	0	0	20	4	0	0	1	1	1	0	1	10	27	7	1	10	.245
Mar 21	FAU	34	9	10	9	1	0	1	14	4	0	0	1	0	1	1	0	10	27	12	5	4	.247
*Mar 23	VIRGINIA	39	3	14	3	1	0	0	15	3	0	0	1	0	2	0	3	10	33	9	1	11	.253
*Mar 24	VIRGINIA	30	1	10	1	1	1	0	13	1	0	1	1	0	0	0	0	11	27	9	1	6	.256
*Mar 25	VIRGINIA	33	8	9	7	2	2	0	15	4	0	0	1	2	1	0	0	5	27	12	0	8	.257
Mar 28	at Florida Gulf Coast	27	0	3	0	0	0	0	3	2	0	1	0	1	1	0	1	12	24	5	1	4	.252
*Mar 30	at Georgia Tech	33	1	7	1	0	0	0	7	1	0	0	0	1	0	0	1	12	24	12	0	7	.251
*Mar 31	at Georgia Tech	33	4	6	4	2	0	1	11	3	0	0	0	0	0	0	0	14	24	12	1	5	.248
*Apr 01	at Georgia Tech	31	1	6	1	0	0	1	9	2	0	0	0	0	1	0	1	9	24	6	2	6	.246
Apr 04	FAU	39	4	13	4	0	1	0	15	1	0	2	0	0	0	0	0	6	27	14	3	9	.250
Totals		937	113	234	105	40	9	9	319	107	1	34	18	28	13	7	16	290	759	278	41	226	.250

#### 2018 Miami Hurricanes Baseball Team Game-by-Game for Miami (FL) (as of Apr 04, 2018) Pitching (All games)

Date	Opponent	ip	h	r	er	bb	S0	2b	3b	hr	wp	bk	hbp	dp	ibb	score	w-l	SV	era
Feb 16	RUTGERS	9.0	6	1	1	4	9	0	0	0	0	0	0	1	0	7-1	1-0	0	1.00
Feb 17	RUTGERS	9.0	8	5	5	9	11	2	0	0	3	0	1	0	0	8-5	2-0	1	3.00
Feb 18	RUTGERS	9.0	6	7	4	5	11	1	1	0	1	0	0	0	0	5-7	2-1	1	3.33
Feb 21	MIZZOU	9.0	9	9	6	9	9	2	0	0	1	0	1	1	0	0-9	2-2	1	4.00
Feb 23	FLORIDA	9.0	11	7	6	3	4	2	0	2	0	0	0	1	0	3-7	2-3	1	4.40
Feb 24	FLORIDA	9.0	7	8	3	6	7	1	1	0	1	0	2	0	0	2-8	2-4	1	4.17
Feb 25	FLORIDA	9.0	3	0	0	5	13	1	0	0	1	0	0	0	0	2-0	3-4	2	3.57
Feb 28	at FAU	8.0	8	5	5	4	9	2	0	0	1	0	1	1	0	4-5	3-5	2	3.80
Mar 02	MAINE	9.0	9	6	4	4	4	0	0	0	0	0	1	1	0	1-6	3-6	2	3.83
Mar 03	MAINE	15.0	13	6	5	11	16	1	0	0	3	1	0	1	0	7-6	4-6	2	3.69
Mar 04	MAINE	9.0	8	1	1	4	12	1	1	0	0	0	2	0	0	7-1	5-6	2	3.46
Mar 07	at FIU	8.0	8	5	5	2	10	2	0	2	0	0	0	0	0	3-5	5-7	2	3.62
*Mar 09	NOTRE DAME	9.0	5	0	0	2	6	2	0	0	0	0	1	2	0	3-0	6-7	3	3.35
*Mar 10	NOTRE DAME	9.0	6	0	0	3	14	1	0	0	1	0	0	1	0	9-0	7-7	4	3.12
*Mar 10	NOTRE DAME	10.0	8	9	5	4	15	3	0	1	1	0	2	0	0	5-9	7-8	4	3.21
Mar 14	at UCF	9.0	5	3	1	3	10	0	0	1	0	0	0	0	1	4-3	8-8	5	3.08
*Mar 16	at Duke	8.0	6	4	4	2	6	3	0	0	0	0	1	0	0	3-4	8-9	5	3.15
*Mar 17	at Duke	8.0	8	4	4	1	7	1	0	2	0	0	0	0	0	1-4	8-10	5	3.22
*Mar 18	at Duke	9.0	7	2	2	2	8	1	0	1	0	0	0	1	0	8-2	9-10	5	3.16
Mar 21	FAU	9.0	13	11	4	2	8	1	0	2	1	0	1	1	0	9-11	9-11	5	3.20
*Mar 23	VIRGINIA	11.0	6	2	2	3	6	1	0	0	1	1	1	0	0	3-2	10-11	5	3.11
*Mar 24	VIRGINIA	9.0	3	0	0	3	13	0	0	0	1	0	2	0	0	1-0	11-11	6	2.97
*Mar 25	VIRGINIA	9.0	6	1	1	3	10	0	0	0	0	0	4	2	0	8-1	12-11	7	2.89
Mar 28	at Florida Gulf Coast	8.0	4	1	0	0	7	0	0	0	0	0	0	0	0	0-1	12-12	7	2.78
*Mar 30	at Georgia Tech	8.0	15	6	6	2	5	3	1	1	0	0	2	2	0	1-6	12-13	7	2.92
*Mar 31	at Georgia Tech	8.0	14	13	12	6	7	0	0	1	5	0	1	2	0	4-13	12-14	7	3.28
*Apr 01	at Georgia Tech	8.0	9	4	4	3	11	3	0	0	2	0	0	0	0	1-4	12-15	7	3.32
Apr 04	FAU	9.0	12	7	7	2	9	3	0	2	1	0	0	2	0	4-7	12-16	7	3.45
Totals		253.0	223	127	97	107	257	37	4	15	24	2	23	19	1	113-127	12-16	7	3.45