

2015-16 @CANESWBB GAME NOTES

Miami Athletics Communications • 5821 San Amaro Drive • Coral Gables, FL 33146 • HurricaneSports.com Assistant Director of Communications: Alex Schwartz • Email: alexschwartz@miami.edu • Phone: 609-802-3674/305-284-3249 Twitter: @CanesWBB | Instagram: @CanesWBB | Facebook: /CanesWBB | Team Website: CanesWBB.com

TOP OF THE LIST

Emese Hof is shooting 59.7 percent from the field, the No. 1 mark in the ACC in all games, and Keyona Hayes is at 68.6 percent in ACC action, good for No. 1 in conference play.

THOMAS THE DISTRIBUTOR

Jessica Thomas' 12 assists-to just four turnovers-are the 12 most in her career in a two-game span (previous high of 10).

Of Miami's 16 victories so far this season, 13 of them have come by double figures, including eight by over 25 points.

VICTORIES

The Hurricanes have tallied 20-plus wins in five of the last six 20 seasons after doing so once in the prior 17

KEY PERFORMANCE

In the win over Wake Forest, Keyona Hayes matched her career best with **22** points, her fourth-career 20-point game.

STAYING IN FRONT

Over Miami's last three games, it has trailed for a total of 53 seconds, including never falling behind Pittsburgh or Clemson.

ACC Success

The Hurricanes' 57 victories in ACC play over the past five seasons rank second in the conference, behind only Duke (68).

DATE

Katie Meier is just one victory away from 200 in her 11 years at Miami, as she currently has **199** wins in her tenure. 199

CONSISTENT CANES

OPPONENT

At126-52 since the start of 2010-11, Miami's .710 winning .710 percentage is third among the 11 ACC schools in the league that entire time (1. Duke-.807, 2. North Carolina-.728).

2015-16 SCHEDULE

Nov. 4	NOVA SOUTHEASTERN (exh.)	W, 83-53 (ESPN3)
Nov. 13	WRIGHT STATE	W, 80-67 (ESPN3)
Nov. 15	BETHUNE-COOKMAN	W, 55-47 (ESPN3)
Nov. 17	at Old Dominion	W, 61-35
Nov. 21	at Loyola Chicago	W, 77-50 (ESPN3)
Nov. 23	at Charlotte	W, 77-70
Nov. 27	MILWAUKEE^	W, 77-38 (ESPN3)
Nov. 29	LA SALLE^	W, 86-58 <i>(ESPN3)</i>
Dec. 2	ILLINOIS!	W, 73-64 (<i>ESPN3</i>)
Dec. 4	COPPIN STATE	W, 78-59 (ESPN3)
Dec. 6	UMASS LOWELL	W, 84-53 <i>(ESPN3)</i>
Dec. 19	[23/21] vs. No. 4/4 Baylor#	L, 88-81
Dec. 20	[23/21] vs. Indiana#	W, 89-75
Dec. 22	[23/20] FIU	W, 83-55 <i>(ESPN3)</i>
Dec. 30	[22/20] NC STATE*	W, 73-44 (ESPN3)
Jan. 3	[22/20] at Virginia*	L, 76-56 (RSN/ESPN3)
Jan. 7	PITTSBURGH*	W, 79-55 (ESPN3)
Jan. 10	at Clemson*	W, 83-49 (ESPN3)
Jan. 14	[21/20] WAKE FOREST*	W, 71-60 (ESPN3)
Jan. 17	[21/20] at/RV North Carolina*	
Jan. 24	FLORIDA STATE*	1 p.m. <i>(ESPN3)</i>
Jan. 28	at Virginia Tech*	7 p.m.
Feb. 1	SYRACUSE*	7 p.m. (RSN/ESPN3)
Feb. 4	at Boston College*	7 p.m.
Feb. 7	DUKE*	1 p.m. (RSN/ESPN3)
Feb. 11	at Georgia Tech*	7 p.m. (ESPN3)
Feb. 14	at Notre Dame*	1 p.m. (RSN/ESPN3)
Feb. 21	VIRGINIA TECH*	4 p.m. (ESPN3)
Feb. 25	LOUISVILLE*	7 p.m. (ESPN3)
Feb. 28	at Florida State*	TBA (ESPN2 or ESPN3)
March 2-6	ACC Tournament (Greensboro, N.C	C.) RSN/ESPNU/ESPN

BOLD CAPS - home game, played at the BankUnited Center in Coral Gables, Fla.

[#/#] - Miami's Associated Press Poll/USA TODAY Coaches Poll rankings

* - ACC game

^ - Miami Thanksgiving Classic (Coral Gables, Fla.)

! - Big Ten/ACC Challenge # - Florida Sunshine Classic (Winter Park, Fla.)

GAME 19 JAN. 17, 2016 • 12:30 P.M. ET • CHAPEL HILL, N.C.



21/20 **MIAMI HURRICANES** (16-2, 4-1 ACC)

Head Coach: Katie Meier (Duke, 1989 [B.A], 1990 [M.A.]) Record at UM: 199-136 (11th season), Career Record: 275-181 (15th season)

-/RV NORTH CAROLINA TAR HEELS (12-7, 2-2 ACC)

Head Coach: Sylvia Hatchell (Carson-Newman, 1974)

Record at UNC: 701-267 (30th season), Career Record: 973-347 (41st season)

North Carolina has a 13-6 edge in the all-time series, but the teams have split the last eight games and the past three have been decided by six total points. Most recently, North Carolina won 66-65 at Miami on Feb. 22, 2015.

BROADCAST INFORMATION

RSN, ESPN3 • Play-by-Play: Mike Hogewood • Color: Debbie Antonelli | FOX Sports Sun locally | http://es.pn/1RiDQp8 WVUM 90.5 FM • Matt Walter | WVUM.org

NEWS & NOTES

STATS RANKINGS (through 1/15)

Miami ranks in the top 20 in Division I in seven statistical categories, including top-15 in six: No. 9 in winning percentage (.889), No. 10 in rebounds (765), No. 11 in scoring margin (+17.8), No. 11 in assists (309), No. 12 in steals (189), No. 13 in turnover margin (+5.22) and No. 17 in offensive rebounds per game (16.6).

LAST TIME IN CHAPEL HILL

In Miami's last game at North Carolina, on Feb. 2, 2014, the Hurricanes earned an 83-80 victory. Adrienne Motley had a game-high 27 points, tied for the third-most in her career, on 10-of 14 shooting (71.4%) from the field and 6-of-8 (75.0%) at the line, to go along with eight rebounds, tied for her most as a Hurricane. The Tar Heels were ranked sixth at the time, making them the highest-ranked opponent Miami has ever defeated on the road.

POURING IN THE POINTS

Miami has scored 70-plus points 15 times in 18 games this season after doing so 12 times in 33 games in 2014-15. Additionally, Miami has posted 80-plus on seven occassions this year after doing so five times last season.

TIME/SCORE (TV)

Per Joe Reedy of The Associated Press, this is the first week ever in which four teams from the state of Florida are ranked in the Top 25. Miami re-entered the poll after a one-week hiatus, checking in at No. 21, while Florida debuted at No. 20. Florida State is ranked No. 16 and USF sits in the the No. 19 position.

MEN & WOMEN IN THE TOP 25

The University of Miami is one of just 10 schools in the nation ranked in the top 25 of both The Associated Press Poll and the USA TODAY Coaches Poll in both men's and women's basketball. The men are ranked No. 8/9 and the women are No. 21/20. Miami is joined by Baylor, Duke, Kentucky, Louisville, Maryland, Michigan State, Oklahoma, South Carolina and Texas A&M on the list.

Miami has made a postseason tournament each of the last six seasons, doubling the previous program record (2002-04) and matching its total from the prior 16 years. Additionally, the Hurricanes have been selected for the NCAA Tournament four times in the last five years after making three appearances in the previous 17 seasons.

The Tar Heels, at 12-7 (2-2 ACC), are led by sophomore guard Jamie Cherry's 14.7 points a game. North Carolina was tabbed seventh in the ACC preseason poll after going 23-7 (10-6 ACC) and making the Sweet 16 last year.

PROJECTED STARTERS

Jessica Thomas 5-6 | G | Jr. Gainesville, Fla.



CAREER HIGHS Points: 24 Rebounds: 9 Assists: 7

Steals: 5 Blocks: 2 Minutes: 37

Michelle Woods 5-8 | G | RSr. Naples, Fla.

CAREER HIGHS Points: 20

Steals: 6 Rebounds: 10 Blocks: 2 Assists: 9 Minutes: 36

Keyona Hayes 6-1 | F | RJr. Marrieta, Ga.

CAREER HIGHS Points: 22

Rebounds: 15 Assists: 5

Steals: 3 Blocks: 4 Minutes: 36

Emese Hof 6-3 | F/C | Fr. Utrecht, Netherlands

CAREER HIGHS Points: 26 Rebounds: 15 Assists: 4

Blocks: 4 Minutes: 28

Steals: 4

Adrienne Motley 5-9 | G | Jr. Newport News, Va.



CAREER HIGHS Points: 32 Rebounds: 8 Assists: 8

Steals: 5 Blocks: 1 Minutes: 37

HURRICANESPORTS.COM

ROSTER BREAKDOWN

NUNERI	CAL ROSTER				
NO.	NAME	POS	HT	CL	HOMETOWN / LAST SCHOOL
0	Keyanna Harris	F	6-0	So.	Riviera Beach, Fla. / William T. Dwyer
1	Laura Cornelius	G	5-8	Fr.	Groningen, Netherlands / Caland Lyceum
3	Jessica Thomas	G	5-6	Jr.	Gainesville, Fla. / Buchholz
4	Shaneese Bailey	G/F	5-9	Jr.	Callahan, Fla. / Florida Atlantic / University Christian School
5	Nigia Greene	G	5-10	RSo.	Atlanta, Ga. / St. Francis
10	Michelle Woods	G	5-8	RSr.	Naples, Fla. / Community
15	Neydja Petithomme	G	5-8	So.	Boca Raton, Fla. / Auburn / Grandview Prep
20	Keyona Hayes	F	6-1	RJr.	Marietta, Ga. / St. Francis
21	Emese Hof	F/C	6-3	Fr.	Utrecht, Netherlands / Caland Lyceum
22	Zada Williams	F/C	6-2	Fr.	Babson Park, Fla. / Lake Wales
23	Adrienne Motley	G	5-9	Jr.	Newport News, Va. / Woodside
25	Khaila Prather	F	6-1	So.	Upper Marlboro, Md. / Riverdale Baptist
30	Erykah Davenport	F/C	6-2	So.	Tucker, Ga. / Tucker
AI DH AR	ETICAL ROSTER				
				01	HOMETOWN / LAST SCHOOL
////	NAME	PNS	HI	1.1	
<i>NO.</i>	NAME Shaneese Bailev	<i>POS</i>	<i>HT</i> 5-9	<i>CL</i> Jr.	
1 1	Shaneese Bailey	<i>POS</i> G/F G	5-9		Callahan, Fla. / Florida Atlantic / University Christian School
1	Shaneese Bailey Laura Cornelius	G/F		Jr.	Callahan, Fla. / Florida Atlantic / University Christian School Groningen, Netherlands / Caland Lycecum
1 30 5	Shaneese Bailey Laura Cornelius Erykah Davenport	G/F G	5-9 5-8	Jr. Fr.	Callahan, Fla. / Florida Atlantic / University Christian School Groningen, Netherlands / Caland Lycecum Tucker, Ga. / Tucker
1	Shaneese Bailey Laura Cornelius Erykah Davenport Nigia Greene	G/F G F/C	5-9 5-8 6-2	Jr. Fr. So.	Callahan, Fla. / Florida Atlantic / University Christian School Groningen, Netherlands / Caland Lycecum Tucker, Ga. / Tucker Atlanta, Ga. / St. Francis
4 1 30 5 0	Shaneese Bailey Laura Cornelius Erykah Davenport Nigia Greene Keyanna Harris	G/F G F/C	5-9 5-8 6-2 5-10	Jr. Fr. So. RSo.	Callahan, Fla. / Florida Atlantic / University Christian School Groningen, Netherlands / Caland Lycecum Tucker, Ga. / Tucker
4 1 30 5	Shaneese Bailey Laura Cornelius Erykah Davenport Nigia Greene	G/F G F/C	5-9 5-8 6-2 5-10 6-0	Jr. Fr. So. RSo. So.	Callahan, Fla. / Florida Atlantic / University Christian School Groningen, Netherlands / Caland Lycecum Tucker, Ga. / Tucker Atlanta, Ga. / St. Francis Riviera Beach, Fla. / William T. Dwyer Marietta, Ga. / St. Francis
4 1 30 5 0 20 21	Shaneese Bailey Laura Cornelius Erykah Davenport Nigia Greene Keyanna Harris Keyona Hayes Emese Hof	G/F G F/C G F	5-9 5-8 6-2 5-10 6-0 6-1	Jr. Fr. So. RSo. So. RJr.	Callahan, Fla. / Florida Atlantic / University Christian School Groningen, Netherlands / Caland Lycecum Tucker, Ga. / Tucker Atlanta, Ga. / St. Francis Riviera Beach, Fla. / William T. Dwyer Marietta, Ga. / St. Francis Utrecht, Netherlands / Caland Lyceum
4 1 30 5 0 20 21 23	Shaneese Bailey Laura Cornelius Erykah Davenport Nigia Greene Keyanna Harris Keyona Hayes Emese Hof Adrienne Motley	G/F G F/C G F F	5-9 5-8 6-2 5-10 6-0 6-1 6-3	Jr. Fr. So. RSo. So. RJr. Fr.	Callahan, Fla. / Florida Atlantic / University Christian School Groningen, Netherlands / Caland Lycecum Tucker, Ga. / Tucker Atlanta, Ga. / St. Francis Riviera Beach, Fla. / William T. Dwyer Marietta, Ga. / St. Francis Utrecht, Netherlands / Caland Lyceum Newport News, Va. / Woodside
4 1 30 5 0 20 21	Shaneese Bailey Laura Cornelius Erykah Davenport Nigia Greene Keyanna Harris Keyona Hayes Emese Hof	G/F G F/C G F F F/C	5-9 5-8 6-2 5-10 6-0 6-1 6-3 5-9	Jr. Fr. So. RSo. So. RJr. Fr.	Callahan, Fla. / Florida Atlantic / University Christian School Groningen, Netherlands / Caland Lycecum Tucker, Ga. / Tucker Atlanta, Ga. / St. Francis Riviera Beach, Fla. / William T. Dwyer Marietta, Ga. / St. Francis Utrecht, Netherlands / Caland Lyceum Newport News, Va. / Woodside Boca Raton, Fla. / Auburn / Grandview Prep
4 1 30 5 0 20 21 23	Shaneese Bailey Laura Cornelius Erykah Davenport Nigia Greene Keyanna Harris Keyona Hayes Emese Hof Adrienne Motley Neydja Petithomme	G/F G F/C G F F F/C	5-9 5-8 6-2 5-10 6-0 6-1 6-3 5-9 5-8	Jr. Fr. So. RSo. So. RJr. Fr. Jr.	Callahan, Fla. / Florida Atlantic / University Christian School Groningen, Netherlands / Caland Lycecum Tucker, Ga. / Tucker Atlanta, Ga. / St. Francis Riviera Beach, Fla. / William T. Dwyer Marietta, Ga. / St. Francis Utrecht, Netherlands / Caland Lyceum Newport News, Va. / Woodside
4 1 30 5 0 20 21 23 15 25	Shaneese Bailey Laura Cornelius Erykah Davenport Nigia Greene Keyanna Harris Keyona Hayes Emese Hof Adrienne Motley Neydja Petithomme Khaila Prather	G/F G F/C G F F F/C G G	5-9 5-8 6-2 5-10 6-0 6-1 6-3 5-9 5-8 6-1	Jr. Fr. So. RSo. So. RJr. Fr. Jr. So.	Callahan, Fla. / Florida Atlantic / University Christian School Groningen, Netherlands / Caland Lycecum Tucker, Ga. / Tucker Atlanta, Ga. / St. Francis Riviera Beach, Fla. / William T. Dwyer Marietta, Ga. / St. Francis Utrecht, Netherlands / Caland Lyceum Newport News, Va. / Woodside Boca Raton, Fla. / Auburn / Grandview Prep Upper Marlboro, Md. / Riverdale Baptist

Head Coach: Katie Meier (Duke '89 [B.A] & '90 [M.A.], 11th season)

Assistant Coach: Octavia Blue (Miami '98, fourth season) Assistant Coach: Tia Jackson (lowa '95, first season)

Assistant Coach: Fitzroy Anthony (Palm Beach Atlantic '08, first season)

Director of Operations / Recruiting: Lonnette Hall (Cal State Northridge '94, ninth season)

Director of Operations / Assistant to HC: Margie Gill (Florida '03, second season) Director of Video Operations: Sarah Smoak (Lynchburg '06, first season)

Athletic Trainer: Alana Brown (UCF '03, seventh season) Athletic Trainer: Natalie Fontela (Miami '13, first season)

Strength & Conditioning Coach: Tyler Farwell (Illinois State '10, first season)

RETURNEES

Keyanna Harris No. 0

No. 3 Jessica Thomas

Nigia Greene No. 5

No. 10 Michelle Woods

No. 20 Keyona Hayes (redshirted last year)

No. 23 Adrienne Motlev

No. 25 Khaila Prather

Erykah Davenport

FRESHMEN

Laura Cornelius No. 1

No. 21 Emese Hof

No. 22 Zada Williams

JUNIORS

No. 3 Jessica Thomas

No. 4 Shaneese Bailey

Keyona Hayes (redshirt) No. 20

No. 23 Adrienne Motley

NEWCOMERS

Laura Cornelius

No. 4 Shaneese Bailey

No. 15 Neydja Petithomme

No. 21 Emese Hof

No. 22 Zada Williams

SOPHOMORES

Keyanna Harris No. 0

No. 5 Nigia Greene (redshirt)

No. 15 Nevdja Petithomme

Khaila Prather No. 25

Erykah Davenport

SENIORS

No. 10 Michelle Woods (redshirt)

GEOGRAPHIC BREAKDOWN

FLORIDA

Keyanna Harris No. O

Jessica Thomas No. 3

Shaneese Bailey

No. 10 Michelle Woods

No. 15 Neydja Petithomme

No. 22 Zada Williams

GEORGIA

No. 5 Nigia Greene

No. 20 Keyona Hayes

No. 30 Erykah Davenport

THE NETHERLANDS

No. 1 Laura Cornelius No. 21 Emese Hof

MARYLAND

No. 25 Khaila Prather

VIRGINIA

No. 23 Adrienne Motley

PRONUNCIATION GUIDE

Coach Katie Meier: MY-Urr No. O Keyanna Harris: Key-AH-Nuh No. 4 Shaneese Bailey: Shuh-NEESE

No. 5 Nigia Greene: Nye-ZHEE-Uh

No. 15 Neydja Petithomme: NEE-Zhuh PET-Ee-Home

No. 20 Keyona Hayes: Key-AH-Nuh No. 21 Emese Hof: Uh-MASE-Uh HOFF

No. 22 Zada Williams: ZAY-Duh

No. 25 Khaila Prather: KAY-Luh PRAY-Thur

PLAYER SPOTLIGHTS



0 • KEYANNA HARRIS• SO • F GP-GS PPG RPG APG MIN



3 • JESSICA THOMAS • JR • G

GP-GS	PPG	RPG	APG	MIN
18-18	12.0	3.1	3.7	30.1



5 • NIGIA GREENE • RSO • G

GP-GS	PPG	RPG	APG	MIN
8-0	3.6	1.1	0.4	12.8



10 • MICHELLE WOODS • RSR • G 1 • LAURA CORNELIUS • FR • G

GP-GS	PPG	RPG	APG	MIN
18-18	7.5	4.4	3.5	27.0



GP-GS	PPG	RPG	APG	MIN
18-0	6.6	2.0	2.9	21.6



20 • KEYONA HAYES • RJR • F

GP-GS	PPG	RPG	APG	MIN
18-18	9.4	6.2	1.7	24.7



21 • EMESE HOF • FR • F/C

GP-GS	PPG	RPG	APG	MIN
17-6	9.1	6.3	0.9	18.7



23 • ADRIENNE MOTLEY • JR • G

GP-GS	PPG	RPG	APG	MIN
18-18	16.0	3.9	2.8	28.2



GP-GS	PPG	RPG	APG	MIN
18-0	2.4	3.3	0.1	11.3



25 • KHAILA PRATHER • SO • F 30 • ERYKAH DAVENPORT • SO • F/C 22 • ZADA WILLIAMS • FR • F/C

GP-GS	PPG	RPG	APG	MIN
18-11	6.5	4.7	0.3	16.9



GP-GS	PPG	RPG	APG	MIN
13-0	2.1	2.0	0.3	5.4



STELLAR START

Miami opened the 2015-16 season by winning its first 10 games, good for the second-best start in program history. It was the second time the team has logged double-digit wins before recording a loss, joining a 12-0 beginning to the 2003-04 campaign.

When Miami topped UMass Lowell 84-53 on Dec. 6 for its 10th win of the season, it became the first team in Division I to have double-digit victories in 2015-16.

The Hurricanes were one of the final 13 remaining undefeated Division I teams this season before falling 88-81 to fourth-ranked Baylor, also among the unbeatens then, on Dec. 19. The other schools were Connecticut, Kentucky, Maryland, Missouri, Northwestern, Oklahoma State, Oregon, Oregon State, USC, South Carolina and Texas. Two of those teams, Oregon State and Northwestern, also suffered their first loss the same day as Miami.

STARTING LINEUPS

Miami has used just two starting lineups this season and four players have been on the court to open every game. Below is each lineup, the Hurricanes' record with that starting five and the most recent game it was used. Davenport/Hayes/Motley/Thomas/Woods – 10-1 (most recently on 12/19/15) Hof/Hayes/Motley/Thomas/Woods – 6-1 (most recently on 1/14/16)

TOP-25 ONCE AGAIN

Miami entered the Top 25 of both The Associated Press Poll and USA TODAY Coaches Poll this season for the first time since the week of Jan. 7, 2013. Below is Miami's ranking (points received in parenthesis) by week this season, with the AP Poll listed first and then the Coaches Poll. Preseason: RV (1) / RV (11) ... Week 2: RV (1) / RV (6) ... Week 3: RV (1) / RV (17) ... Week 4: RV (13) / RV (50) ... Week 5: RV (78) / 22 (118) ... Week 6: 23 (98) / 21 (138) ... Week 7: 23 (124) / 20 (180) ... Week 8: 22 (119) / 20 (165) ... Week 9: RV (43) / RV (62) ... Week 10: 21 (121) / 20 (150).

1,000 POINTS CLUB

Junior guard Adrienne Motley entered 2015-16 with exactly 900 points and reached 1,000 with her first basket in the season's seventh game. She is the 24th Hurricane to score quadruple digits and the 13th to do so in fewer than four years of play. Motley currently ranks No. 16 on the program's all-time scoring list with 1,188 points. The next three players just above Motley are listed below.

- 15. Stefanie Yderstrom (2009-13) 1.203
- 14. Desma Thomas (1992-97) 1,287
- 13. Robin Harmony (1980-84) 1,308

EXTENSION, DONATION, CHALLENGE

On Oct. 13, 2014, head coach Katie Meier received a contract extension from Miami that runs through the 2021 season. Upon signing the deal, Meier announced plans to contribute \$75,000 back to the school, to go towards women's athletics. Meier also issued a challenge to the UM and south Florida communities to donate, too.

WELCOME TO THE U

Head coach Katie Meier announced on Dec. 17 the signing of Auburn transfer Neydja Petithomme. A 5-foot-8-inch guard from nearby Boca Raton, Fla., Petithomme led the Tigers in assists as a freshman in 2014-15, posting 3.2 per game. A graduate of Grandview Prep (Fla.), where she won MVP honors in the state title game victory as a senior, Petithomme joined Miami for the spring semester. In accordance with NCAA transfer rules, she will be eligible to begin playing for the Hurricanes after final exams in December of 2016.

RECORD AGAINST 2015-16 OPPONENTS

Prior to the start of the season, the Hurricanes were 186-192 all-time against their 2015-16 opponents. Below are Miami's records against those teams, as well as the current streak and result of their last meetings. Games this season are not included.

OPPONENT	RECORD	STREAK	LAST MEETING
Wright State	n/a	n/a	n/a
Bethune-Cookman	7-1	W5	11/18/09, W, 88-46, home
Old Dominion	0-3	L3	12/1/96, L, 94-55, away
Loyola Chicago	n/a	n/a	n/a
Charlotte	0-1	L1	3/24/90, L, 82-80, neutral (WNIT)
Milwaukee	2-0	W2	11/28/07, W, 73-70 (OT), away
La Salle	n/a	n/a	n/a
Illinois	0-2	L2	12/30/87, L, 85-83, home
Coppin State	2-0	W2	12/13/14, W, 70-54, home
UMass Lowell	n/a	n/a	n/a
Baylor	1-0	W1	11/30/85, W, 64-55, neutral
Indiana	1-1	L1	12/5/08, L, 69-54, home
FIU	33-22	W1	11/25/08, W, 66-49, away
NC State	8-10	L1	2/19/15, L, 68-65, away
Virginia	7-8	W3	3/5/15, W, 62-52, neutral (ACCT)
Pittsburgh	17-9	L1	2/1/15, L, 81-66, away
Clemson	8-6	W1	1/15/15, W, 79-42, home
Wake Forest	8-8	L1	2/26/15, L, 60-59, away
North Carolina	6-13	L1	2/22/15, L, 66-65, home
Florida State	12-37	L3	3/1/15, L, 69-55, home
Virginia Tech	14-6	W8	2/5/15, W, 42-39, home
Syracuse	18-7	W1	2/12/15, W, 85-71, away
Boston College	24-17	W1	1/4/15, W, 74-53, home
Duke	1-12	L2	1/18/15, L, 68-55, away
Georgia Tech	12-13	W1	2/15/15, W, 64-59, home
Notre Dame	4-15	L1	3/6/15, L, 77-61, neutral (ACCT)
Louisville	1-1	L1	1/25/15, L, 68-55, away

UPCOMING CAREER MILESTONES

Laura Cornelius is four field goals attempted away from 100 ... Erykah

Davenport is one field goal made away from 100 ... Nigia Greene is four points
away from 200 ... Keyona Hayes is six free throws attempted away from 200
and seven blocks from 50 ... Adrienne Motley is 12 points from 1,200 ... Jessica

Thomas is five free throws attempted away from 150, nine assists from 200 and
19 points from 700 ... Michelle Woods is two 3-pointers made away from 100 and
five points from 700.

NAISMITH WATCH LIST

Junior guard Adrienne Motley was announced on Dec. 9 as one of 50 players on the Naismith Trophy Women's College Player of the Year Early Season Watch List. The Newport News, Va., native is one of seven ACC players on the list and one of 26 non-seniors among the group. Prior to the season, Motley was named Preseason All-ACC by both the Blue Ribbon Panel and the ACC Coaches.



2014-15 SEASON RESULTS

	ESTITIO SENSOIL HESSELO	
DATE	<i>OPPONENT</i>	RESULT
Nov. 14	OAKLAND	W, 66-53
Nov. 17	at Middle Tennessee	L, 53-48
Nov. 21	NORTH FLORIDA	W, 81-53
Nov. 25	RV/RV ARIZONA STATE	L, 65-61
Nov. 28	ILLINOIS STATE @	W, 95-44
Nov. 29	TULSA @	W, 69-57
Dec. 4	WISCONSIN#	W, 66-54
Dec. 6	JACKSONVILLE	W, 65-36
Dec. 13	COPPIN STATE	W, 70-54
Dec. 18	vs. UCLA ^	W, 74-67
Dec. 19	at/RV Tulane ^	L, 70-65
Dec. 28	FLORIDA A&M!	W, 83-47
Dec. 29	LSU!	W, 76-71
Jan. 4	BOSTON COLLEGE *	W, 74-53
Jan. 8	4/4 NOTRE DAME *	W, 78-63
Jan. 11	at Virginia Tech *	W, 62-45
Jan. 15	CLEMSON *	W, 79-42
Jan. 18	at 16/14 Duke *	L, 68-53
Jan. 21	VIRGINIA	W, 67-58
Jan. 25	at 4/4 Louisville *	L, 68-55
Feb. 1	at Pittsburgh *	L, 81-66
Feb. 5	VIRGINIA TECH *	W, 42-39
Feb. 8	at 9/8 Florida State *	L, 80-60
Feb. 12	at 23/22 Syracuse *	W, 85-71
Feb. 15	GEORGIA TECH *	W, 64-59
Feb. 19	at NC State *	L, 68-65
Feb. 22	17/14 NORTH CAROLINA *	L, 66-65
Feb. 26	at Wake Forest	L, 60-59
March 1	9/8 FLORIDA STATE *	L, 69-55
March 5	vs. Virginia %	W, 62-52
March 6	vs. 2/2 Notre Dame %	L, 77-61
March 20	vs. Washington +	W, 86-80
March 22	at 18/15 lowa +	L, 88-70

BOLD CAPS - home game, played at the BankUnited Center in Coral Gables, Fla.

- * ACC game
- @ Miami Thanksgiving Tournament (Coral Gables, Fla.)
- # ACC/Big Ten Challenge
- ^ Tulane/DoubleTree Classic (New Orleans, La.)
- ! Miami Holiday Tournament (Coral Gables, Fla.)
- % ACC Tournament (Greensboro, N.C.)
- + NCAA Tournament (Iowa City, Iowa)

RETURNING NUMBERS FROM 2014-15

CATEGORY	AVG.	PCT.
Points	45.8	.679
Rebounds	23.9	.613
Assists	7.5	.703
Blocks	1.4	.326
Steals	6.1	.662
Starts	84 of 165	.509

AP PRESEASON POLL

The Hurricanes are scheduled to play eight games this season against teams ranked in the Associated Press preseason poll. Four of those contests will come away from the BankUnited Center, with three of them being true road games. Below is the preseason AP Poll, with Miami's 2015-16 opponents listed in bold.

Connecticut
South Carolina
Notre Dame
Tennessee
Baylor
Ohio State
Florida State (two m

7. Florida State (two meetings)8. Louisville

10. Oregon State11. Mississippi State12. Texas13. Texas A&M

Maryland

3-42 14. Duke 8-53 15. Arizona State **7-58** 16. Stanford
17. Oklahoma **8-55** 18. Kentucky

81-66 19. Northwestern 19-30 20. USF

9.

21. George Washington
22. North Carolina
23. Syracuse
24. Michigan State

25. Chattanooga

Although it did not receive votes in the AP Poll, Virginia did earn votes in the preseason USA TODAY Coaches Poll and the Hurricanes will face the Cavaliers this year, too.

NEW AT THE U

Miami has two new assistant coaches this season in Tia Jackson and Fitzroy Anthony. Jackson has 19 years of coaching experience, including four as the head coach at the University of Washington, and was an assistant at Rutgers University for the last four seasons. Anthony spent three years as an assistant coach at Florida Atlantic University and was the head coach at Coral Springs (Fla.) Charter School prior to that. In addition to Jackson and Anthony, Sarah Smoak (director of video operations), Natalie Fontela (athletic trainer) and Tyler Farwell (strength & conditioning coach) are also new members of the Hurricanes' staff this season.

2014-15 STANDINGS

Miami finished in eighth place in the ACC last season, the same spot it was picked in the preseason poll by both the Blue Ribbon Panel and the ACC Coaches. It marked the fifth-consecutive year the Hurricanes went at least .500 in ACC play and ended the season top eight of the conference standings.

1.	Notre Dame	15-1
2.	Florida State	14-2
3.	Louisville	12-4
4.	Duke	11-5
5.	Syracuse	11-5
6.	North Carolina	10-6
7.	Pittsburgh	9-7
8.	Miami	8-8
9.	Virginia	7-9
10.	NC State	7-9
11.	Georgia Tech	7-9
12.	Boston College	5-11
13.	Wake Forest	2-14
14.	Clemson	1-15
15.	Virginia Tech	1-15

ACC PRESEASON POLL

Miami was picked to finish sixth in the ACC this year by the Blue Ribbon Panel and the ACC Coaches. It is the highest the team has been tabbed since 2012-13, when it was also sixth and went on to finish tied for fourth. Below are the preseason polls from both outlets, with the number of points and first place votes (in parenthesis) received.

No.	Team	BRP	COACH
1.	Notre Dame	753 (41)	221 (11)
2.	Florida State	695 (8)	212 (4)
3.	Louisville	649 (2)	190
4.	Duke	638	185
5.	Syracuse	544	162
6.	Miami	477	146
7.	North Carolina	435	118
8.	Virginia	364	113
9.	NC State	336	105
10.	Pittsburgh	329	93
11.	Georgia Tech	328	85
12.	Boston College	204	57
13.	Virginia Tech	148	52
14.	Wake Forest	139	43
15.	Clemson	81	18

BIG YEAR AT THE BUC

Miami was one of just three schools predicted to finish in the top six of the ACC preseason poll in both men's and women's basketball, along with Duke and Notre Dame. The Hurricane men were selected fifth in the voting.

QUICK FACTS

UNIVERSITY INFORMATION	
Location	Coral Gables, Fla.
Enrollment	16,188
Founded	1925
Nickname	Hurricanes
Colors	Orange (PMS 1665), Green (PMS 3435) and White
President	Dr. Julio Frenk
Director of Athletics	Blake James
Conference	Atlantic Coast Conference

Arena / Capacity BankUnited Center / 7.972 **Ticket Office Phone** 305-284-2263 **Press Row** 305-284-2111

COACHING STAFF

2014-15 Overall Record

Katie Meier (Duke, 1989 [B.A.], 1990 [M.A.]) **Head Coach** 199-136 (11th season) Record at Miami Career Record 275-181 (15th season) **Assistant Coach** Octavia Blue (Miami '98, fourth season) **Assistant Coach** Tia Jackson (Iowa '95, first season) Fitzroy Anthony (Palm Beach Atlantic '08, first season) Assistant Coach Lonnette Hall (Cal State Northridge '94, ninth season) **Director of Operations / Recruiting** Director of Operations / Assistant to HC Margie Gill (Florida '03, second season) **Director of Video Operations** Sarah Smoak (Lynchburg '06, first season) **Athletic Trainer** Alana Brown (UCF '03, seventh season) **Athletic Trainer** Natalie Fontela (Miami '13, first season) **Strength & Conditioning Coach** Tyler Farwell (Illinois State '10, first season)

ŀ	
1	
ł	
ıT	
Н	
R	
Δ	
١	
И	
ı	
١	
١	
N	
R	
ı	
V	
Δ	
Ī	
II	
1)	
Ν	
ı	

				_0.0
Home / Away / Neutral				15-3 2-9 3-1
ACC Record / Finish				8-8 / 8th
Letterwinners Returning / Lost				8 / 4
Newcomers				5
RETURNING STARTERS	YEAR	POS	PPG	RPG
Adrienne Motley	Jr.	G	16.9	4.2
Jessica Thomas	Jr.	G	9.3	2.7
Michelle Woods	RSr.	G	8.5	3.8
KEY LOSSES		POS	PPG	RPG
Suriya McGuire		G	6.5	4.3
Necole Sterling		F	7.2	2.7
Jassany Williams		F	5.5	6.0
PROGRAM HISTORY				
First Year of Basketball				1972-73
All-Time Record				705-510 (.580)
All-Time ACC Record				77-92 (.456)
NCAA Tournament Appearances	10 (198	9, '92, '93, '	98, 2003, '04, '1	1, '12, '13, '15)
Last NCAA Taurnament Onnament				Janua (201E)

Last NCAA Tournament Opponent Iowa (2015) Result: L, 88-70 (Second Round) **WNIT Appearances** Six (1990, '99, 2002, '06, '10, '14)

Last WNIT Opponent Stetson (2014) Result: L, 70-63 (First Round)

ATHLETICS COMMUNICATIONS

Assistant Director of Communications (Women's Basketball) Alex Schwartz Cell 609-802-3674 Office 305-284-3249 alexschwartz@miami.edu **Email** Twitter @AlexJSchwartz **Athletics Website** HurricaneSports.com **Team Website** CanesWBB.com **Twitter** @CanesWBB **Coach Meier Twitter** @CoachKatieMeier **Facebook** /CanesWBB Instagram @CanesWBB 5821 San Amaro Drive, Coral Gables, FL 3314 **Mailing Address**

THE LAST TIME IT HAPPENED...

TEAM SCORING

Miami scored 100+ points 103 vs. Louisiana-Monroe (12/16/11) An opponent scored 100 + points 111 by [1/1] Maryland (1/10/07) Miami scored 90-99 points 95 vs. Illinois State (11/28/14) An opponent scored 90-99 points 93 by [19/20] Florida State (2/10/13) Miami scored 80-89 points 83 at Clemson (1/10/16) An opponent scored 80-89 points 88 by [4/4] Baylor (12/19/15)

MARGIN OF VICTORY

Miami won by 50+ points 51 vs. Illinois State (11/28/14) An opponent won by 50+ points 58 by Maryland (1/10/07) Miami won by 40-49 points 40 vs. North Florida (11/8/13) An opponent won by 40-49 points 40 by Maryland (1/31/08) Miami won by 30-39 points 34 at Clemson (1/10/16) An opponent won by 30-39 points 39 by [5/4] Duke (1/31/13)

OVERTIME

Miami won in overtime 91-82 (20T) vs. [11/11] Rutgers (12/5/11) 72-67 (OT) vs. Florida State (3/6/14) Miami lost in overtime

RANKINGS

Miami defeated a ranked opponent 85-71 at [23/22] Syracuse (2/12/15) Miami lost to a ranked opponent 88-81 vs. [4/4] Baylor (12/19/15) Miami defeated a top 11-15 opponent 92-81 vs. [11/11] Rutgers (12/15/11) 88-70 vs. [18/15] lowa (3/22/15) Miami lost to a top 11-15 opponent 83-80 at [6/6] North Carolina (2/2/14) Miami defeated a top 6-10 opponent 69-55 vs. [9/8] Florida State (3/1/15) Miami lost to a top 6-10 opponent 78-63 vs. [4/4] Notre Dame (1/8/15) Miami defeated a top 5 opponent Miami lost to a top 5 opponent 88-81 vs. [4/4] Baylor (12/19/15)

Points

20-13

A UM player scored 40 + points 42 by Renee Taylor at Houston (12/19/05) An opponent scored 40+ points 43 by Monique Currie of Duke (2/19/06) A UM player scored 30-39 points 30 by Adrienne Motley vs. Washington (3/20/15) An opponent scored 30-39 points 37 by Ty Marshall of Georgia Tech (2/24/13)

REBOUNDS

A UM player had 20+ rebounds 21 by Tamara James vs. USF (11/22/02) An opponent had 20 + rebounds 22 by Crystal Langhorne of Maryland (2/17/05) A UM player had 15-19 rebounds 15 by Emese Hof at Charlotte (11/23/15) An opponent 15-19 rebounds 17 by Adut Bulgak of Florida State (2/8/15)

Assists

A UM player had 10 + assists 10 by Riquna Williams at Cornell (12/21/09) An opponent had 10+ assists 11 by Emily Pollock of Austin Peay (11/28/08)

STEALS

A UM player had 5+ steals 5 by Jessica Thomas vs. Illinois (12/2/15) An opponent had 5+ steals 5 by Kyley Simmons of Illinos (12/2/15)

BLOCKED SHOTS

A UM player had 5+ blocks 5 by Erykah Davenport at Loyola Chicago (11/21/15) An opponent had 5+ blocks 5 by Monica Wignot & Stasha Carey of Pitt (2/1/15)

SIX-STRAIGHT YEARS OF POSTSEASON PLAY

Miami has made the postseason each of the last six years, doubling the program's prior top streak. Below are the results from each of those tournaments and the team's final records. 2009-10: WNIT Finals (22-14, 4-10 ACC)

2010-11: NCAA Tournament Second Round (28-5, 12-2 ACC) **2011-12:** NCAA Tournament Second Round (26-6, 14-2 ACC) **2012-13:** NCAA Tournament First Round (21-11, 11-7 ACC)

2013-14: WNIT First Round (16-15, 8-8 ACC)

2014-15: NCAA Tournament Second Round (20-13, 8-8 ACC)



HEAD COACH KATIE MEIER

11th Season | Duke, 1989 (B.A.) | Duke, 1990 (M.A.)

Hometown: Wheaton, III. | Head Coach: Charlotte, 2001-05 | Miami, 2005-present

MEIER'S CAREER

Assistant 1993-94

UNC Asheville

1994-99 Tulane

Associate Head Coach

1999-2001 Tulane

Head Coach 2001-05

Charlotte

2005-pres. Miami

EDUCATION

Wheaton (III.) High School, 1985 Duke University, 1989 B.A. English (Literature) Duke University, 1990

M.A. English (Teaching English)

NCAA APPEARANCES

2003 - Charlotte

2011 - Miami

2012 - Miami

2013 - Miami 2015 - Miami

WNIT APPEARANCES

2004 - Charlotte

2005 - Charlotte

2006 - Miami

2010 - Miami

2014 - Miami

PLAYING CAREER

Wheaton High School, 1981-85 Duke University, 1985-90 BBC Mini-Flat Waregem (Belgium), 1990-93

MISCELLANEOUS

ACC Rookie of the Year, 1986
GTE Academic All-American, 1988
First Team All-ACC, 1990
Kodak/WBCA District All-American,1990
Duke Hall of Honor Inductee, 2002
ACC Tournament Legend, 2006
ACC Coach of the Year, 2011
AP National Coach of the Year, 2011
USA Basketball Coach of the Year, 2013

PERSONAL

Hometown: Wheaton, III.

Katie Meier completed her 10th season as the head coach of the Hurricanes' women's basketball program in 2014-15. A well-known and respected figure in women's basketball, Meier has worked tirelessly to put her mark on Miami's program and to build a winning tradition. In 2014-15, Meier guided her team to a sixth-consecutive postseason, a fourth trip to the NCAA Tournament in the last five years, and a fifth 20-plus win season in the last six years, all program records.

In January 2014, Meier was named a co-recipient of the 2013 USA Basketball National Coach of the Year award after leading the USA U-19 team to a gold medal and perfect 9-0 record at the 2013 FIBA U-19 World Championship.

All of her hard work was rewarded after the 2010-11 season when she was named the Associated Press National Coach of the Year-sharing the award with Connecticut's Geno Auriemma and Stanford's Tara VanDerveer.

That season, Meier led the Hurricanes into the NCAA tournament for the first time since 2004 and their win over Gardner-Webb in the first round was the first tournament win for Miami since 1993. The Canes entered the 2010-11 season with high internal expectations, but were picked eighth in the Preseason ACC Poll after a season in which they were the No. 12 seed in the ACC Tournament.

However, the Hurricanes exceeded all of the outside expectations and, at one point, won 17-straight games. They were a perfect 20-0 inside the BankUnited Center and finished 12-2 in ACC play - earning their first regular season conference title since joining the league in 2004. As a reward, Meier was named the ACC Coach of the Year and later would be selected as the WBCA/RUSSELL ATHLETIC Region 2 Coach of the Year, as voted on by her peers.

Meier continued that success into the 2011-12 season, a year in which the Canes accomplished many firsts for the program.

Miami defeated Maryland - the eventual ACC Tournament champ - twice during the regular season, the first when the Terrapins were ranked fifth in the nation. It was the first time in program history that the Hurricanes had defeated a top-five team. Later in the year, UM ascended to its highest ranking ever, also at No. 5.

The Hurricanes have proved to be formidable on the court in the BankUnited Center, as the 2011-12 season saw Miami go undefeated at home for the second-consecutive season. Their 16-0 mark on the year pushed the Canes record home win streak to 40-straight games. Only Stanford ended the season with a longer active streak.

For her dedication to the University of Miami and the athletic department, Meier was signed to a two-year contract extension, securing the Wheaton, Ill., native through the 2017-18 season. Prior to the 2014-15 season, Meier received another extension, through the 2020-21 campaign, and donated \$75,000 back to the school to go towards women's athletics as well as challenged to community to contribute too.

Five people who have been assistants for Meier during her head coaching career have gone on to earn Division I head coaching positions: Lynn Bria (Stetson), Amanda Butler (Florida), Darrick Gibbs (North Florida), Carolyn Kieger (Marquette) and Stephanie McCormick (Western Carolina).

Through the 2014-15 season, Meier has a career record of 259-179, including a 183-134 mark at Miami.

A New Era

Hired April 19, 2005, Meier was appointed by then-Miami AD Paul Dee in front of national and local media, fans, alumni and support staff, signifying the beginning of a new era.

Following an unprecedented career as one of the greatest athletes to ever play in the Atlantic Coast Conference, Meier quickly established herself in the coaching ranks. Following an impressive four-year tenure as the head coach at Charlotte where she helped bring the 49er program into national prominence, Meier made it clear that her goal was to make Miami one of the premier women's basketball programs in the country.

MEIER'S CAR	EER RECOR	DS	
School	Years	Overall	Conference
Charlotte	2001-05	76-45	36-20
Miami	2005-pres.	199-136	73-82
Overall	15	275-181	109-102
Ovorum	.0	270 101	.00 .02

Creating a Winning Program

In her first season, Meier wasted little time in making the first steps towards those goals. After receiving little attention in the ACC preseason polls, the Hurricanes posted an impressive overall record of 17-13. They fought through a conference that would send nine teams to the postseason, including three to the NCAA Final Four. Miami finished with a sixth-place, 6-8 record in ACC play en route to earning a berth into the second round of the 2006 Women's National Invitation Tournament.

During the season, Miami posted wins over ranked teams such as No. 25 Mississippi, No. 21 Boston College and No. 25 Virginia Tech, and nearly knocked off then-No. 1 Duke in double overtime. The Hurricanes also recorded wins over two eventual conference champions in Hartford (America East) and Oakland (Mid-Continent). Under Meier's direction, in 2005-06, standout Tamara James produced one of the greatest seasons ever seen by a UM player, becoming the Miami's all-time leading scorer. James was selected with the eighth overall pick in the 2006 WNBA Draft by the Washington Mystics.

In Meier's second season in 2006-07, the Hurricanes got off to a strong start, winning seven of their first eight games-including a 79-70 win over Indiana to claim the UM Thanksgiving Tournament title. On Dec. 1, Meier picked up her 100th career victory as the Hurricanes defeated Jackson State, 77-50. However, with only eight healthy players to call upon by the start of the ACC schedule, Miami faced challenge after challenge competing in a league that ranked among the top-three strongest women's basketball conferences nationally and produced two of the NCAA Tournament's four No. 1 seeds in 2006-07.

Renee Taylor emerged as the ACC's leading scorer-upholding Miami's streak of producing the league's leading scorer in all three years it had been a member. The All-ACC Second Team selection set school records in single-game scoring with 42 points at Houston and becoming the 19th Hurricane to score at least 1,000 points-and just the sixth to do so in her first two seasons. In addition, transfer Maurita Reid emerged as a defensive threat, tying the school record with 10 steals versus Wake Forest and finishing among the ACC's leaders and NCAA's top 10 in steals per game.

The 2007-08 season, Meier's third with the Hurricanes, saw Maurita Reid continue her rise among the ACC elite. The senior was nothing short of impressive shooting beyond the arc and picking opponent's pockets. She hit four or more 3-pointers on 10 different occasions and finished the season with 110 steals, good for second in the conference and fifth in the NCAA. The Queens, N.Y. native led the team in points (15.3 ppg) and rebounding (5.6 rpg) and was named to the All-ACC Defensive Team.

With the No. 21-ranked incoming recruiting class, Meier and the Hurricanes saw significant improvement during the 2008-09 season. The freshman class was highlighted by McDonald's All-American Shenise Johnson - out of Henrietta, N.Y. - and Riguna Williams - from nearby Pahokee, Fla.

Johnson lived up to the hype, as she was the team leader on the season in points, rebounds, assists and steals. Under Meier's guidance, Johnson was named the ACC Rookie of the Week on three occasions and was named to the ACC All-Freshmen team as well as ACC Honorable Mention. The versatile guard/forward also led the U19 USA team to a gold medal finish in the 2009 World Championships in Bangkok, Thailand

The 2009-10 season was one of the most successful in program history. Under Meier's vision, the Hurricanes advanced to the WNIT Championship game. Miami posted a 22-14 overall record - the first 20-win campaign since the 2002-03 season and just the eighth all-time in history.

In her sophomore season, Johnson was joined by a healthy Riquna Williams and the duo racked up accolades throughout the season. Johnson was named first team All-ACC, while Williams garnered second-team honors. The tandem led Miami to a 5-1 WNIT record - the deepest postseason run in team history - with both earning all-tournament honors along the way.

Following the 2009-10 campaign, then-Miami AD Kirby Hocutt announced that Meier signed a contract extension through 2015.

"We are excited about the tremendous progress our women's basketball team achieved this past season," said Hocutt. "Coach Meier continues to assemble a special group of talented young women at the University of Miami and we look forward to the future success of our program."

Miami's success proved to be immediate, as it earned a conference regular season title in 2010-11 and returned to the NCAA Tournament for the first time in seven seasons.

Johnson and Williams proved to be the All-America candidates that they were expect to come. In fact, Johnson was named to four different All-America squads, including the prestigious WBCA/State Farm Coaches' All-America Team. She also earned AP, USBWA and Full Court Press honors and became the

second player in program history to be named the conference player of the year (Frances Savage - BIG EAST - 1992). Johnson also garnered All-ACC Defensive Team honors for the second-straight season and was named to the ACC Tournament Team. Williams, along with Johnson, was named first team All-ACC and was the conference scoring champion, pouring in 21.7 points per game.

The duo combined for seven ACC Player of the Week accolades on the season as Williams took home the award on four occasions. No other team in the league was recognized more than twice for the weekly honor.

The season also saw the emergence of sophomore forward Morgan Stroman. The 6-foot-1, 2009 McDonald's All-American matched Johnson for the team lead with 11 double-doubles on the season, as she scored 13.6 points and grabbed 8.2 rebounds per game. For her efforts she was named third team All-ACC.

Miami's success continued into the 2011-12 season. The Canes finished second in the conference standings with a record of 14-2 and were 26-6 overall. UM also defeated the eventual conference tournament champion - Maryland - both times they battled in the regular season.

Seniors Shenise Johnson and Riquna Williams continued to live up to the hype of being the nation's top backcourt duo as they were second and third in the league in scoring and each were again named first team All-ACC. The accolade was the third-straight honor for Johnson and the second for Williams. Johnson was also named to the All-ACC Defensive Team for the third-consecutive season. Johnson earned a place on five different All-America teams, including the WBCA squad for the second-straight year. Williams earned AP All-America third team recognition in her final collegiate campaign as well.

Unfortunately, Morgan Stroman suffered a season-ending injury midway through the conference schedule, leaving a seemingly insurmountable void in the lineup. However, junior guard Stefanie Yderstrom stepped up to the occasion. The native of Sweden ended the season with more 3-pointers than any other player in the league as was rewarded with a Third Team All-ACC selection.

Miami once again advanced to the NCAA Tournament as a No. 3 seed. The Canes traveled to Spokane, Wash., and defeated the No. 14 seed, Idaho State in the first round, but fell to host Gonzaga in the second.

The Hurricanes went to a school record third-straight NCAA Tournament in 2012-13, earning a No. 8 seed. Miami dropped its first round contest to ninth-seeded lowa, the host school, but picked up two top-10 wins during the season. Meier's Hurricanes defeated No. 6/7 Penn State and knocked off No. 5/4 Duke on senior day, marking the first win over a team in the top four of either poll in program history and the school's first win over the Blue Devils, who went 20-1 against ACC opponents that season, including winning the ACC Tournament. Stroman averaged 12.9 points and 8.8 rebounds, while Yderstrom posted 11.7 points per game, and both received First Team All-ACC honors.

After reaching the WNIT in 2014, Meier guided the Hurricanes back to the NCAA Tournament in 2015 and the 11th-seeded Hurricanes defeated No. 6 seed Washington in the first round, before dropping their second round matchup against third-seeded lowa, the host school. The victory over the Huskies made Meier the first coach in program history to win an NCAA Tournament game in three different years.

Earlier in the 2014-15 season, Meier also led the Hurricanes to the program's first win over a team in the top four of the AP Poll. They defeated No. 4/4 Notre Dame, 78-63, the Fighting Irish's only loss in their first two years in the ACC. Sophomore guard Adrienne Motley scored 32 points in the game and went on to be named First Team All-ACC by both the Blue Ribbon Panel and the ACC Coaches after averaging 16.9 points on 49.2 percent shooting. Meier also earned her 250th career win during the season.

Establishing Her Legacy as a Player

Meier's success as a coach is a direct reflection of her playing career as a standout at Duke University. A four-year letter winner for the Blue Devils under head coach Debbie Leonard from 1986-90, Meier's name is scattered throughout the Duke record books.

She currently ranks among the school's all-time career leaders in scoring average (16.2 points per game), steals (232), free throws made (447) and free throws attempted (624). She is also listed among Duke's leaders in career points (1,761), field goals made (653), field goals attempted (1,283), assists (409) and rebounding average (6.1 rebounds per game).

Meier wasted no time making her mark at Duke, earning ACC Rookie of the Year and Basketball Yearbook Freshman All-America honors in 1986. Meier injured her knee in 1988 during her junior season and ultimately missed the entire 1988-89 campaign while recovering.

Meier returned to Duke for her senior season in 1990 without missing a beat, earning Kodak/WBCA District 2 All-America and All-ACC first team accolades while being named the Blue Devils' most valuable player.

In 2002, Meier was honored by Duke for her efforts as a player when she was named to the inaugural induction class in the Blue Devils' Hall of Honor. That same year Meier was named to the Atlantic Coast Conference's 50th Anniversary Team. In 2006, she was once again honored by the conference when she was named one of 12 ACC Tournament Legends at the 2006 ACC Women's Basketball Tournament.

Meier's success on the court was only outdone by her accomplishments in the classroom. She was named to the Dean's List from 1986-88. In 1988 she also earned GTE Academic All-America Second Team honors.

After receiving a bachelor's degree in English literature with cum laude honors in 1989, Meier went on to earn a master's degree in teaching English from Duke in 1990.

Following her career at Duke, Meier moved overseas to play three seasons with BBC Mini-Flat Waregem in Belgium from 1990-93. There, she helped lead her team to three First Division regular season titles and one Belgian Cup Championship. While in Belgium, Meier also spent time teaching classes of conversational English while coaching teams of 15- to 17-year-olds.

A native of Wheaton, Ill., Meier graduated from Wheaton High School in 1985 and in October 2009 was inducted into her high school's athletic hall of fame.

MEIER Y	YEAR-BY-YEAR				
		Overall	Confe	erence	Post-
Year	School	W-L	W-L	Finish	Season
2001-02	Charlotte	16-13	7-7	t-7	
2002-03	Charlotte	21-9	12-2	1	NCAA 0-1
2003-04	Charlotte	17-14	8-6	7	WNIT 1-1
2004-05	Charlotte	22-9	9-5	t-5	WNIT 0-1
2005-06	Miami	17-13	6-8	6	WNIT 1-1
2006-07	Miami	11-19	2-12	11	
2007-08	Miami	9-21	2-12	12	
2008-09	Miami	13-17	2-12	t-10	
2009-10	Miami	22-14	4-10	t-10	WNIT 5-1
2010-11	Miami	28-5	12-2	t-1	NCAA 1-1
2011-12	Miami	26-6	14-2	2	NCAA 1-1
2012-13	Miami	21-11	11-7	t-4	NCAA 0-1
2013-14	Miami	16-15	8-8	8	WNIT 0-1
2014-15	Miami	20-13	8-8	8	NCAA 1-1
2015-16	Miami	16-2	4-1		
	Overall	275-181	109-1	102	10-10



SHANEESE BAILEY

Junior | Guard/Forward | 5-9

Florida Atlantic Callahan. Fla. 🛚 **University Christian School**

- Sitting out the 2014-15 season in accordance with NCAA transfer rules and then will have two seasons of eligibility left beginning in 2015-16
- One of four Floridians from the Orlando area and above to play for Katie Meier at Miami
- Had the highest single game rebounding total at Florida Atlantic in both of her seasons there (15 as a freshman, 17 as a sophomore)
- Listed by Katie Meier as possibly the most athletic player she has ever coached
- Explosive, can make plays in the air and a versatile defender

As a Sophomore at Florida Atlantic (2014-15): 2014-15 First Team All-C-USA ... C-USA Co-Player of the Week (12/1/14)

Played in 29 of 30 games with 28 starts and scored in double figures 25 times, including 16 games in a row ... Posted 15-plus points on 16 occasions and had a stretch of three-straight games with 27-plus points ... Led the team in points per game (16.2), steals (34), field goal percentage (51.3), field goals made (175), free throws made (107) and free throws attempted (138) ... Ranked second on Florida Atlantic in rebounds per game (5.3), 3-point field goal percentage (min. 1 3PA per game, 35.3) and free throw percentage (77.5), as well as third in offensive rebounds (42) ... Finished fifth in Conference USA in field goal percentage, seventh in scoring and seventh in free throw percentage, one of just two players in the top seven of all three categories ... Set a career high with 37 minutes played in the season opener at UCF (11/14) and scored 10 points ... Tallied 16 points and seven rebounds in a victory at Bethune-Cookman (11/16) ...

Posted a double-double with 26 points on 11-of-21 shooting and a career-high 17 rebounds, the most by an Owl all season, against NJIT (11/28), while setting a career high with three assists ... Scored 21 points and tied her career high with three assists in a win over Northeastern (11/29) ... Logged 17 points on 7-of-11 shooting in only 15 minutes in a victory over Webber International (12/6) ... Netted 16 points on 7 of 9 shooting against Long Beach State (12/19) and set a career high with five steals ... Recorded a double-double against New Mexico State (12/20) with 12 points and 12 rebounds ... Poured in a career-high 29 points on a career-best 12 made field goals (12-of-18) in a victory at FIU (1/4) ... Matched her career highs in minutes (37) and points (29) on 11-of-21 shooting in a win against UAB (1/8) and also had 11 rebounds for a double-double ... Tallied 27 points and seven rebounds against Middle Tennessee State (1/10) ... Logged 14 points and nine rebounds at Western Kentucky (1/15) ... Scored 16 points and shot 10-of-13 at the free throw line at Marshall (1/17) ... Had 25 points on 11-of-16 shooting to go along with four steals in only 18 minutes in a win over FIU (1/24) ... Netted 15 points on 7 of 11 shooting and had seven rebounds in just 18 minutes against Old Dominion (1/31) ... Recorded 24 points on 9-of-17 shooting against Louisiana Tech (2/12) ... Posted 17 points and shot 7 of 10 at the free throw line at North Texas (2/19) ... Tallied 19 points, seven rebounds and a career-high-tying three assists against Western Kentucky (2/26), while shooting 7 of 9 at the free throw line ... Had 19 points and seven rebounds in 34 minutes in a victory over Marshall (2/28) ... Scored 19 points in the C-USA Tournament opener against Louisiana Tech (3/11).

2014-15 (at Florid			
Opposition	Р	R	_ <u>A</u>
t UCF	10	5	
t Bethune-Cookman			0
Cleveland State	9		1
Vestern Illinois	6		0
IJIT	26		3
lortheastern	21		3
Vebber International	17		2
t Colorado State	11		1
t Long Beach State			1
s. New Mexico State			0
JNC-Wilmington	12	-	2
rt FIU	29		1
JAB	29		0
Middle Tennessee	27		0
t Western Kentucky	14		1
it Marshall	16		1
IU	25	4	0
Charlotte	10		1
Old Dominion	15		1
t UTEP	12		0
it UTSA	9		0
ouisiana Tech	24		2
Southern Miss	11		0
t North Texas	17	5	1
t Rice			
Vestern Kentucky	19		3
Marshall	19		1
t UAB	13		2
t Middle Tennessee	5		0
a Lauisiana Taab	10	2	1

Bailey Season / Career Highs

(Recorded at Florida Atlantic University) **Points**

Season: N/A

Career: 29, vs. UAB, 1/8/15

Rebounds Season: N/A

Career: 17, vs. NJIT, 11/28/14

Assists

Season: N/A

Career: 3*, vs. Western Kentucky, 2/26/15

Career: 5, at Long Beach State, 12/19/14
Blocked Shots

Season: N/A

Career: 1*, at Middle Tennessee, 3/7/15 Field Goals Made

Season: N/A

Career: 12, at FIU, 1/4/15

Field Goal Attempts

Season: N/A

Career: 21*, vs. UAB, 1/8/15 Free Throws Made

Season: N/A Career: 10, at Marshall, 1/17/15

Free Throw Attempts

Season: N/A

Career: 13, at Marshall, 1/17/15
3-Point Field Goals Made

Season: N/A

Career: 2, vs. UAB, 1/8/15 3-Point Field Goal Attempts

Season: N/A

Career: 4, vs. UAB, 1/8/15

Minutes

Season: N/A

Career: 37*, vs. UAB, 1/8/15

*Recorded more than once with most recent listed

As a Freshman at Florida Atlantic (2013-14): C-USA Freshman of the Week (3/3/14)

Played in all 30 games with five starts and scored double digits seven times, including in three of the final five games of the season ... Finished second on the team in field goal percentage (48.6), third in offensive rebounds (50), fourth in rebounds per game (3.6), fourth in free throws attempted (64) and fifth in free throws made (41) ... Made her college debut at Akron (11/8), scoring two points in five minutes ... Poured in 15 points on 6-of-9 shooting in just 15 minutes in a win over Florida Memorial (11/16), also recording her first career blocked shot ... Logged nine points, nine rebounds and a season-high four steals in a double overtime victory against UCF (12/13) ... Scored eight points in her first career start, a win over Bethune-Cookman (1/2) ... Started and posted 11 points in a win against Rice (1/11) ... Tallied 11 points in only 13 minutes in a victory over North Texas (1/25) ... Recorded her first career double-double with 14 points on 7-of-13 shooting and 10 rebounds at FIU (2/1) ... Scored a season-high 18 points on 6-of-9 shooting in just 20 minutes against Southern Miss (2/22), while also tying her season high with four steals and making the first 3-pointer of her career ... Played a season-high 24 minutes and logged a doubledouble with 13 points and a season-best 15 rebounds, the highest total by an Owl all season, in a win at Marshall (2/26), while also shooting 7-of-10 at the free throw line, both season highs ... Netted 11 points and pulled down seven rebounds in the first round of the C-USA Tournament against Marshall (3/11).

High School: Graduated from University Christian School ... Ranked among the top 250 prospects in her class by Collegiate Girls Basketball Report ... Listed as a three-star recruit by espnW HoopGurlz ... Scored over 1,000 points in her career ... Selected to the FABC/Source Hoops 3A All-State Team as a senior ... Named to the Florida Times Union All-First Coast First Team as a senior, the second team as a junior and the third team as a sophomore and freshman ... Helped team to a 44-8 record over her final two seasons and won the district title both years ... Attended West Nassau High School as a freshman and led the 3A state classification in scoring ... Lettered in track and field all four years of high school and finished fourth in the 2A state high jump finals as a sophomore ... Earned a letter in volleyball as a freshman ... Member of the National Honor Society.

Personal: Full name is Shaneese Renae Bailey ... Born Sept. 15, 1994 ... Parents are Ken and Alma Bailey ... Mother is a physical education teacher ... Has an older sister, Shayla, and an older brother, Shannon ... Cousin of former NFL players Champ Bailey, a 12-time Pro Bowl selection, and Boss Bailey ... Intends to major in communication studies ... Favorite athlete is Kobe Bryant because he will do whatever it takes to win ... Best sports memory is signing with Miami ... Chose Miami because of its atmosphere of both family and competition on the court and in the classroom ... Committed to Miami over Auburn, St. John's, USF and Temple.

CAREER	R STA	TIST	ΓICS		Tota			3-Po	int		Free	Throws	S		Rebo	unds								Scori	ing
Year	GP	GS	Min	Avg	FG	FGA	Pct	FG	FGA	Pct	FT	FTA	Pct	Off	Def	Tot	Avg	PF	F0	Ast	TO	Blk	Stl	Pts	Āvg
2013-14*	30	5	421	14.0	70	144	.486	1	12	.083	41	64	.640	50	59	109	3.6	72	2	15	27	2	37	182	6.1
2014-15*	29	28	730	25.2	175	341	.513	12	34	.353	107	138	.775	42	112	154	5.3	80	2	29	59	1	34	469	16.2
2015-16	0	0	0	0.0	0	0	.000	0	0	.000	0	0	.000	0	0	0	0.0	0	0	0	0	0	0	0	0.0
TOTAL	59	33	1151	19.5	245	485	.505	13	46	.283	148	202	.733	92	171	263	4.6	152	4	44	86	3	71	651	11.0
* - at Flori	da Atla	antic l	Universit	y																					



LAURA CORNELIUS

1

Freshman | Guard | 5-8

Groningen, Netherlands | Caland Lyceum

- Shot 6-of-6 from 3-point range in her first-career ACC game (vs. NC State, 12/30/15), making her the first-ever Hurricane to connect on six long range shots in a game without a miss and the eighth (16th occurrence) with at least six threes in a game
- As natives of the Netherlands, she and fellow Miami freshman Emese Hof represent the seventh different country outside the United States Katie Meier has signed a recruit from
- Verbally committed to Gonzaga as a class of 2014 prospect, but reopened her recruitment after a right knee injury
- True court leader who possesses elite court vision and basketball IQ
- Excels in the pick and roll game

from 2010-15, for a total of eight.

High School: Graduated from Caland Lyceum ... Played for CTO Amsterdam in Women's First Division in the Netherlands ... Averaged 15.8 points, 6.1 rebounds, 3.3 assists and 2.7 steals per game in 2013-14 ... Listed by ProspectsNation.com as a five-star prospect and the third-best international prospect in her class, including the top point guard ... Named to the Women's First Division All-Star Team in 2014 and helped her team reach the playoff semifinals ... Set the CTO Amsterdam career records for points, assists and steals, as well as ranked third in rebounds ... Named the Rookie of the Year in the Dutch Fredivisie in 2012-13 after nosting 12 0 points 4.3 rehounds

for points, assists and steals, as well as ranked third in rebounds ... Named the Rookie of the Year in the Dutch Eredivisie in 2012-13 after posting 12.0 points, 4.3 rebounds, 4.0 assists and 1.6 steals per game ... Helped her team advance to the playoff semifinals that season ... Recorded 6.7 points, 3.3 rebounds, 2.8 assists and 1.0 steal per game in 2011-12 ... In July 2015, led the FIBA U-19 World Championship in assists (6.7) and ranked fifth in average efficiency rating (18.1) ... Part of the first Dutch team regardless of age or gender to win a top-flight medal at a European Championship, earning bronze at the FIBA U-20 European Championship in July 2015 ... Ranked eighth in the tournament in 3-point percentage (42.9) and ninth in assists (2.9) ... Averaged 11.4 points per game at the FIBA U-19 World Championship in July 2013 ... Selected to the All-Star Five at the FIBA U-18 European Championship Division A in July 2013 after finishing first in free throw percentage (85.2), seventh in 3-point percentage (40.0), eighth in field goal percentage (42.7) and ninth in assists (3.0) ... Also played in four other FIBA competitions

Personal: Full name is Laura Cornelius ... Born Feb. 8, 1996 ... Parents are Ernst-Jan Cornelius and Marie-Louise Cornelius-DeJonge ... Father is an agriculture official and mother works at a law firm ... Has a younger brother, Stefan ... Intends to major in public health ... Favorite athletes are Stephen Curry because of his shooting ability and great skills, and LeBron James because of his strong mentality and athleticism ... Best sports memory is winning the bronze medal at the 2015 U-20 FIBA European Championship Division A ... Chose Miami because of its basketball program and high-level academics ... Committed to Miami over Duke, Gonzaga, Iowa State and Kansas State.

Opposition	Р	R	_
Wright State	6	4	
Bethune-Cookman	6	1	
at Old Dominion	8	4	
at Loyola Chicago	5	0	
at Charlotte	2	1	
Milwaukee	10	3	
La Salle	2	1	
Illinois	0	2	
Coppin State	3	2	
UMass Lowell	3	4	
vs. Baylor	7	1	
vs. Indiana	12	1	
FIU	6	1	
NC State	20	1	
at Virginia	7	4	
Pittsburgh	4	2	
at Clemson	17	1	
Wake Forest	0	3	
at North Carolina			
Florida State			
at Virginia Tech			
Syracuse			
at Boston College			
Duke			
at Georgia Tech			
at Notre Dame			
Virginia Tech			
Louisville			
at Florida State			

Corne	nus Season / Career Highs
Points	_
	20, vs. NC State, 12/30/15
Career:	20, vs. NC State, 12/30/15
ACC:	20, vs. NC State, 12/30/15 20, vs. NC State, 12/30/15
Reboun	ds
Season:	4*, at Virginia, 1/3/16 4*, at Virginia, 1/3/16
Career:	4*, at Virginia, 1/3/16
ACC:	4, at Virginia, 1/3/16
Assists	
Season:	5*, vs. Wake Forest, 1/14/16
Career:	5*, vs. Wake Forest, 1/14/16
ACC:	5*, vs. Wake Forest, 1/14/16 5*, vs. Wake Forest, 1/14/16 5*, vs. Wake Forest, 1/14/16
Steals	
Season:	3, vs. Pittsburgh, 1/7/16
	3, vs. Pittsburgh, 1/7/16
ACC:	3, vs. Pittsburgh, 1/7/16
Blocked	
Season:	N/A
Career:	N/A
ACC:	N/A
	oals Made
Season:	6, vs. NC State, 12/30/15
Career:	6, vs. NC State, 12/30/15
ACC:	6, vs. NC State, 12/30/15
Field G	oal Attempts
	9, at Clemson, 1/10/16
	9, at Clemson, 1/10/16
	9, at Clemson, 1/10/16
	rows Made
Season:	2*, at Clemson, 1/10/16
Career:	2*, at Clemson, 1/10/16
ACC:	2*, at Clemson, 1/10/16
Free Th	row Attempts
Season:	2*, at Clemson, 1/10/16 2*, at Clemson, 1/10/16
Career:	2*, at Clemson, 1/10/16
	2*, at Clemson, 1/10/16
	Field Goals Made
Season:	6, vs. NC State, 12/30/15
Career:	6, vs. NC State, 12/30/15 6, vs. NC State, 12/30/15
ACC:	6, vs. NC State, 12/30/15
3-Point	Field Goal Attempts
	8, at Clemson, 1/10/16
	8, at Clemson, 1/10/16
	8, at Clemson, 1/10/16
Minute	
Season:	28. at Virginia. 1/3/16

Career: 28, at Virginia, 1/3/16

28. at Virginia, 1/3/16

* Recorded more than once with most recent listed

Cornelius Season / Career Highs

CAREER STATISTICS
 Total
 3-Point
 Free Throws
 Rebounds
 Free Total
 Report No.
 <



ERYKAH DAVENPORT

SOPHOMORE | FORWARD/CENTER | 6-2

Tucker, Ga. | **Tucker**

- First Hurricane freshman in the Meier era to record 13 rebounds in a game away from home, with Shenise Johnson (12 at FIU, 11/25/08) the only prior one with even 12
- One of three Hurricanes from the Atlanta area, along with Nigia Greene (Atlanta) and Keyona Hayes (Marietta)
- Might be the most improved player on the team after giving full commitment to conditioning in the offseason
- Possesses tremendous athleticism, as well as quality composure and leadership

As a Freshman (2014-15): Played in all 33 games, twice scored double figures and finished second on Miami with 18 blocks ... Ranked fifth on the team with 121 rebounds on the season and had the most boards of any Hurricane in a single game with 13 in the first round of the NCAA Tournament ... Had six points, two rebounds and one block in her Hurricane debut against Oakland (11/14) ... Recorded a block in each of the first five games of her career ... Set then-career bests in points (nine), rebounds (five), field goals (four) and field goal attempts (six) in the win

over Jacksonville (12/6), with her five boards tying for the team lead ... Scored seven points, pulled down four rebounds and recorded multiple blocks for the first time in

her career in Miami's win over Boston College (1/4) ... Set a career high with three steals at Virginia Tech (1/11) and also equaled her then career best with five rebounds ... Set a then career best with a team-high seven rebounds and also played a career-high 24 minutes at fourth-ranked Duke (1/18) ... Set a new career high in rebounds for the second-consecutive game, this time grabbing nine to tie for the game's top mark in the win over Virginia (1/21) ... Recorded a career-high 13 points and pulled down eight rebounds, including a career-high six on the offensive end, at Pittsburgh (2/1), while also equaling her career best with two blocks ... Had seven rebounds in the win over Virginia Tech (2/5), the fourth time in a five-game stretch she had seven-plus boards ... Posted eight points, five rebounds and a career-high-tying three steals in the victory at No. 23/22 Syracuse (2/12) ... Scored in double figures for the second time in her career with 10 points against No. 17/14 North Carolina (2/22), giving her 100 points as a Hurricane ... Scored six points and led all players with a career-high 13 rebounds in the win over No. 6 seed Washington (3/20) in the first round of the NCAA Tournament, with the 13 boards placing her tied for seventh in prorgram history in NCAA Tournament action, her five offensive rebounds tied for eighth and eight defensive boards tied for sixth ... Became the eighth player in program history with a block in multiple NCAA Tournament games when she recorded one in the second round against third-seeded lowa (3/22).

High School: Graduated from Tucker High School ... Averaged 15.0 points, 10.0 rebounds, 6.0 assists and 4.0 steals per game as a senior, leading her team in scoring, rebounding and steals ... Ranked as a three-star prospect and top-25 forward recruit by ESPN HoopGurlz ... Selected as the 5A Georgia Player of the Year as

a senior ... Team captain and team MVP as both a junior and senior ... Won the first state title in school history as a senior, finishing the season with a 27-4 record ... Averaged 16 points and nine rebounds as a junior ... Named all-state as a sophomore and junior ... Received a varsity letter in basketball all four years of high school ... Played on the volleyball team as a junior and senior ... Junior class president ... Graduated with honors distinction ... Member of the beta club ... Part of the Cupcake Kids, a volunteer organization ... High school prom gueen ... Notable Tucker alumni in athletics include Dwayne Harris of the New York Giants and former NBA player MarShon Brooks, who now plays in China.

Personal: Full name is Erykah Joyn'e Davenport ... Nickname is "E" ... Born July 24, 1996 ... Mother is Quovadis Davenport ... Has an older brother, Erus ... Majoring in business ... Enjoys singing and taking pictures ... Favorite athlete is Érika de Souza of the Atlanta Dream.

2015-1	6			2014-15					
Opposition	Р	R	A	Opposition	Р	R	Α		
Wright State	2	4	0	Oakland	6	2	0		
Bethune-Cookman	6	6	- 1	at Middle Tennessee	0	2	0		
at Old Dominion	10	9	0	North Florida	2	4	0		
at Loyola Chicago	6	9	2	Arizona State	4	2	0		
at Charlotte	3	4	0	Illinois State	5	2	0		
Milwaukee	8	6	0	Tulsa	0	0	0		
La Salle	12	3	- 1	Wisconsin	0	2	0		
Illinois	6	1	0	Jacksonville	9	5	-1		
Coppin State	10	7	0	Coppin State	5	5	0		
UMass Lowell	10	5	0	vs. UCLA	4	4	0		
vs. Baylor	2	2	0	at Tulane	4	0	0		
vs. Indiana	2	5	0	Florida A&M	1	5	0		
FIU	- 11	4	- 1	LSU	0	1	0		
NC State	0	5	0	Boston College	7	4	0		
at Virginia	9	5	0	Notre Dame	0	0	0		
Pittsburgh	6	4	- 1	at Virginia Tech	2	5	0		
at Clemson	12	4	0	Clemson	2	2	0		
Wake Forest	2	2	0	at Duke	4	7	-1		
at North Carolina				Virginia	3	9	0		
Florida State				at Louisville	0	2	0		
at Virginia Tech				at Pittsburgh	13	8	0		
Syracuse				Virginia Tech	5	7	0		
at Boston College				at Florida State	2	3	0		
Duke				at Syracuse	8	5	0		
at Georgia Tech				Georgia Tech	0	3	0		
at Notre Dame				at NC State	4	3	-1		
Virginia Tech				North Carolina	10	3	0		
Louisville				at Wake Forest	4	2	0		
at Florida State				Florida State	5	3	0		
				vs. Virginia	0	2	0		
				vs. Notre Dame	1	3	0		

	2014-15	Р		
	Opposition Oakland	6	<u>R</u> 2	<u>A</u>
	at Middle Tennessee	0	2	0
	North Florida	2	4	0
	Arizona State	4	2	0
	Illinois State	5	2	0
	Tulsa	0	0	0
	Tuisa Wisconsin	0	2	0
	Jacksonville	9	5	1
		5	5 5	n
	Coppin State vs. UCLA	4	4	U N
	vs. UCLA at Tulane	4	4 0	U N
	at Tulane Florida A&M	1	υ 5	U N
	LSU	n	-	0
		7	1	0
	Boston College Notre Dame	n		U O
		2	0 5	-
	at Virginia Tech	2	-	0
	Clemson	4	2	0
	at Duke			1
	Virginia	3	9	0
	at Louisville	0	2	0
	at Pittsburgh	13	8	0
	Virginia Tech	5	7	0
	at Florida State	2	3	0
	at Syracuse	8	5	0
	Georgia Tech	0	3	0
	at NC State	4	3	1
	North Carolina	10	3	0
	at Wake Forest	4	2	0
	Florida State	5	3	0
	vs. Virginia	0	2	0
	vs. Notre Dame	1	3	0
	vs. Washington	6	13	1
1	at lowa	0	3	0

Davenport Season / Career Highs Points Season: 12*, at Clemson, 1/10/16 Career: 13, at Pittsburgh, 2/1/15 13, at Pittsburgh, 2/1/15 Rebounds Season: 9*, at Loyola Chicago, 11/21/15 Career: 13+, vs. Washington, 3/20/15 9 vs. Virginia, 1/21/15 Season: 2, at Loyola Chicago, 11/21/15 Career: 2, at Loyola Chicago, 11/21/15 1*, vs. Pittsburgh, 1/7/16 Steals Season: 4, vs. La Salle, 11/29/15 Career: 4, vs. La Salle, 11/29/15

ACC: 3*, at Syracuse, 2/12/15

Blocked Shots Season: 5, at Loyola Chicago, 11/21/15 Career: 5, at Loyola Chicago, 11/21/15 ACC: 2*, at Pittsburgh, 2/1/15 Field Goals Made Season: 5*, vs. FIU, 12/22/15 Career: 6, at Pittsburgh, 2/1/15 6, at Pittsburgh, 2/1/15 Field Goal Attempts

Season: 10, vs. UMass Lowell, 12/6/15 Career: 10*, vs. UMass Lowell, 12/6/15 10, at Pittsburgh, 2/1/15 Free Throws Made

Season: 6, vs. Pittsburgh, 1/7/16 Career: 6, vs. Pittsburgh, 1/7/16 ACC: 6, vs. Pittsburgh, 1/7/16 Free Throw Attempts

Season: 8, vs. Pittsburgh, 1/7/16 Career: 8, vs. Pittsburgh, 1/7/16 8, vs. Pittsburgh, 1/7/16 3-Point Field Goals Made Season: N/A

Career: N/A 3-Point Field Goal Attempts Season: N/A Career: N/A

ACC: N/A Minutes Season: 25*, vs. FIU, 12/22/15 Career: 25*, vs. FIU, 12/22/15

ACC: 24, at Duke, 1/18/15

* Recorded more than once with most recent listed + NCAA Tournament game

CAREER	R STA	TIS	ΓICS		Tota	ı		3-Po	int		Free	Throws	5		Rebo	unds								Scori	ing
Year	GP	GS	Min	Avg	FG	FGA	Pct	FG	FGA	Pct	FT	FTA	Pct	Off	Def	Tot	Avg	PF	F0	Ast	TO	Blk	Stl	Pts	Āvg
2014-15	33	0	409	12.4	50	114	.439	0	0	.000	16	37	.432	47	74	121	3.7	76	2	4	48	18	21	116	3.5
2015-16	18	11	304	16.9	49	99	.495	0	0	.000	19	40	.475	33	52	85	4.7	41	1	6	19	12	17	117	6.5
TOTAL	51	11	713	14.0	99	213	.465	0	0	.000	35	77	.455	80	126	206	4.0	117	3	10	67	30	38	233	4.6



NIGIA GREENE

#5

RS SOPHOMORE | GUARD | 5-10

Atlanta, Ga. | St. Francis

- Spent one year, 2011-12, as a high school teammate of fellow Hurricane Keyona Hayes
- As a redshirt freshman, one of her two ACC contests with double-digit points and three of her season highs came in her first-career game against her hometown school, Georgia Tech
- Working her way back to being a complete player after knee injuries and used the 3-point shot to help keep her game at a high level in 2014-15
- Taken on the role as a tough on-ball defender

As a Redshirt Freshman (2014-15): Played in all 33 games with four starts and scored double digits seven times ... Shot 81.8 percent (18-of-22) from the free throw line, the best mark of any Hurricane, and also finished third on the team in total steals (35) ... Scored eight points and shot 2-of-3 from 3-point range in her Miami debut against Oakland (11/14) ... Scored 10 points in her first career road game at Middle Tennessee (11/17) ... Posted seven points in the first start of her career in Miami's win over North Florida (11/21) ... Tied for the team lead with a

career-high 16 points against Illinois State (11/28) and also posted multiple steals for third-straight game, leading or sharing the team lead each time ... Had 12 points in

the Hurricanes' win over Jacksonville (12/6) ... Scored a game-high 11 points against Coppin State (12/13), giving her double digits for the fourth time in her first nine career games ... Had eight points and hit two 3-pointers in Miami's win over UCLA (12/18) ... Posted 14 points and set career highs in made 3-pointers (three) and minutes played (27) against Florida A&M (12/28) ... Recorded 12 points, the second most on the team, in a victory at Virginia Tech (1/11) ... Scored 11 points, tied a career best with a team-high three steals and set career highs in free throws made (three) and attempted (four) against Georgia Tech (2/15).

As a Freshman (2013-14): Redshirted due to right knee injury.

High School: Graduated from St. Francis High School ... Ranked No. 41 overall in the nation and eighth at position according to ESPN HoopGurlz ... Averaged 18.0 points per game while leading St. Francis to a 25-6 record ... Played for Peak Performance National ... Named to North Fulton All-Metro Honorable Mention ... As a sophomore was named Georgia All-State Class A Second Team.

Personal: Full name is Nigia Greene ... First name is pronounced Nye-ZHEE-Uh ... Goes by Gia ... Born on Oct. 5, 1994, in Chesapeake, Va. ... Majoring in communication ... Hobbies include shopping and listening to music ... Daughter of Shikena Greene.

2015-16				
Opposition	Р	R	Α	Oppositio.
Wright State				Oakland
Bethune-Cookman				at Middle
at Old Dominion	-			North Flo
	3		0	Arizona S
at Charlotte	3	0	1	Illinois St
Milwaukee	3	1	0	Tulsa
La Salle	5	1	0	Wisconsir
Illinois	2	-1	-1	Jacksonv
Coppin State	3		0	Coppin St
UMass Lowell	10	-1	-1	vs. UCLA
vs. Baylor	0	2	0	at Tulane
vs. Indiana				Florida A8
FIU				LSU
NC State				Boston Co
at Virginia				Notre Dar
Pittsburgh				at Virginia
at Clemson				Clemson
Wake Forest				at Duke
at North Carolina				Virginia
Florida State				at Louisvi
at Virginia Tech				at Pittsbu
Syracuse				Virginia T
at Boston College				at Florida
Duke				at Syracu
at Georgia Tech				Georgia T
at Notre Dame				at NC Sta
Virginia Tech				North Car
Louisville				at Wake F
at Florida State				Florida St
				vs. Virgini
				vs. Notre
				vs. Washi

2014-1			
Opposition	Р	R	Α
Oakland	8	1	0
at Middle Tennessee	10	3	0
North Florida	7	2	2
Arizona State	0	1	0
Illinois State	16		0
Tulsa	3	2	0
Wisconsin	3	0	0
Jacksonville	12	1	1
Coppin State	11	3	0
vs. UCLA	8	1	1
at Tulane	0	0	
Florida A&M	14	3	2
LSU	7	1	0
Boston College	2	3	0
Notre Dame	2	0	0
at Virginia Tech	12	2	0
Clemson	4	3	1
at Duke	6	0	0
Virginia	7	0	1
at Louisville	0	1	1
at Pittsburgh	0	0	0
Virginia Tech	0	1	0
at Florida State	2	0	0
at Syracuse	5	4	1
Georgia Tech	11	2	1
at NC State	0	0	0
North Carolina	0	0	1
at Wake Forest	4	1	0
Florida State	4	2	0
vs. Virginia	4	3	0
vs. Notre Dame	2	2	1
vs. Washington	0	0	1
		-	

Greene Season / Career Highs

Season: 10, vs. UMass Lowell, 12/6/15 Career: 16, vs. Illinois State, 11/28/14

Rebounds

ACC:

Season: 2, vs. Coppin State, 12/4/15 Career: 4, at Syracuse, 2/12/15 ACC: 4, at Syracuse, 2/12/15

12, at Virginia Tech, 1/11/15

Assists

Season: 1*, vs. UMass Lowell, 12/6/15 Career: 2*, vs. Florida A&M, 12/28/14 ACC: 1*, vs. North Carolina, 2/22/15

Steals

Season: 2, vs. UMass Lowell, 12/6/15 Career: 3*, vs. Georgia Tech, 2/15/15 ACC: 3, vs. Georgia Tech, 2/15/15

Blocked Shots Season: N/A Career: N/A ACC: N/A

ACC: N/A Field Goals Made

Season: 4, vs. UMass Lowell, 12/6/15 Career: 6, vs. Illinois State, 11/28/14 ACC: 4, at Virginia Tech, 1/11/15

Field Goal Attempts

Season: 10, vs. UMass Lowell, 12/6/15 Career: 15, vs. Illinois State, 11/28/14 ACC: 8, vs. Boston College, 1/4/15

Free Throws Made

Season: 2, vs. Illinois, 12/2/15 Career: 3, vs. Georgia Tech, 2/15/15 ACC: 3, vs. Georgia Tech, 2/15/15

Free Throw Attempts

Season: 4, vs. Milwaukee, 11/27/15 Career: 4*, vs. Milwaukee, 11/27/15 ACC: 4, vs. Georgia Tech, 2/15/15

3-Point Field Goals Made

Season: 2, vs. UMass Lowell, 12/6/15 Career: 3, vs. Florida A&M, 12/28/14 ACC: 2*, vs. Georgia Tech, 2/15/15

3-Point Field Goal Attempts

Season: 7, vs. Coppin State, 12/4/15 Career: 8, vs. Coppin State, 12/13/14

ACC: 6, at Duke, 1/18/15

Minutes

Season: 18, vs. Coppin State, 12/4/15 Career: 27, vs. Florida A&M, 12/28/14 ACC: 23, at Virginia Tech, 1/11/15

* Recorded more than once with most recent listed

CAREER									int			Throw				unds								Scor	
Year	GP	GS	Min	Avg	FG	FGA	Pct	FG	FGA	Pct	FT	FTA	Pct	Off	Def	Tot	Avg	PF	F0	Ast	TO	Blk	Stl	Pts	Āvg
2014-15	33	4	497	15.1	60	155	.387	29	103	.282	18	22	.818	12	34	46	1.4	24	0	14	27	0	35	167	5.1
2015-16	8	0	102	12.8	10	40	.250	6	27	.222	3	6	.500	1	8	9	1.1	2	0	3	5	0	7	29	3.6
TOTAL	41	4	599	14.6	70	195	.359	35	130	.269	21	28	.750	13	42	55	1.3	26	0	17	32	0	42	196	4.8



KEYANNA HARRIS

SOPHOMORE | FORWARD | 6-0

Riviera Beach, Fla. William T. Dwyer

- Went to high school with Gage Batten, a fullback on the Miami football team
- High energy player who excels in pressing situations
- Has greatly improved her shot from 3-point range

As a Freshman (2014-15): Played in 23 games and finished the season with 25 points, 15 rebounds, 14 steals and eight assists ... Connected on 8-of-11 free throws in her first season at Miami ... Made her Hurricane debut against Oakland (11/14), recording two steals ... Posted the first points, rebound and assist of her career in the win over North Florida (11/21) ... Set several career highs against Illinois State (11/28), including minutes (17), points (nine), assists (three), field goals (four) and field goal attempts (five), as well recorded her first block and made 3-pointer ... Scored her first career points in ACC play at No. 9/8 Florida State (2/8) ... Scored five points, the second most of her career, to help Miami to a win at No. 23/22 Syracuse (2/12) ... Had three assists at Wake Forest (2/26), tying for the team lead and matching her career high, while also setting career bests in free throws made (three) and attempted (three).

2015-1		
Opposition	Р	R
Wright State	4	1
Bethune-Cookman	0	1
at Old Dominion	2	1
at Loyola Chicago	2	2
at Charlotte	10	3
Milwaukee	4	5
La Salle	3	2
Illinois	0	0
Coppin State	10	5
UMass Lowell	8	2
vs. Baylor	0	0
vs. Indiana	2	0
FIU	4	4
NC State	2	2
at Virginia	0	2
Pittsburgh	5	4
at Clemson	0	3
Wake Forest	0	1
at North Carolina		
Florida State		
at Virginia Tech		
Syracuse		
at Boston College		
Duke		
at Georgia Tech		
at Notre Dame		
Virginia Tech		
Louisville		
at Florida State		

2014-15			
Opposition	Р	R	A
Oakland	0	0	0
at Middle Tennessee	0	0	0
North Florida	2	1	1
Arizona State			
Illinois State	9	2	3
Tulsa	0	1	0
Wisconsin	0	0	0
Jacksonville	2	2	0
Coppin State	2	0	1
vs. UCLA			
at Tulane	0	0	0
Florida A&M	0	2	0
LSU			
Boston College	0	0	0
Notre Dame			
at Virginia Tech	0	0	0
Clemson	0	1	0
at Duke	0	1	0
Virginia	0	0	0
at Louisville			
at Pittsburgh	0	1	0
Virginia Tech	0	1	0
at Florida State	2	1	0
at Syracuse	5	0	0
Georgia Tech	0	0	0
at NC State	0	1	0
North Carolina			
at Wake Forest	3	0	3
Florida State	0	0	0
vs. Virginia			
vs. Notre Dame			
vs. Washington			

Harris Season / Career Highs

Season: 10*, vs. Coppin State, 12/4/15 Career: 10*, vs. Coppin State, 12/4/15

ACC: 5*, vs. Pittsburgh, 1/7/16 Rebounds

Season: 5*, vs. Coppin State, 12/4/15 Career: 5*, vs. Coppin State, 12/4/15 4, vs. Pittsburgh, 1/7/16

Season: 4, vs. FIU, 12/22/15 Career: 4, vs. FIU, 12/22/15

3*, at Wake Forest, 2/26/15

Steals

Season: 2*, at Clemson, 1/10/16 Career: 2*, at Clemson, 1/10/16 ACC: 2*, at Clemson, 1/10/16 Blocked Shots

Season: 1*, at Virginia, 1/3/16 Career: 1*, at Virginia, 1/3/16 ACC: 1, at Virginia, 1/3/16

Field Goals Made

Season: 5. at Charlotte, 11/23/15 Career: 5, at Charlotte, 11/23/15 ACC: 2*, vs. Pittsburgh, 1/7/16 Field Goal Attempts

Season: 6*, vs. UMass Lowell, 12/6/15 Career: 6*, vs. UMass Lowell, 12/6/15 ACC: 5*, at Syracuse, 2/12/15

Free Throws Made

Season: 4*, vs. FIU, 12/22/15 Career: 4*, vs. FIU, 12/22/15 ACC: 3, at Wake Forest, 2/26/15

Free Throw Attempts

Season: 5, vs. Coppin State, 12/4/15 Career: 5, vs. Coppin State, 12/4/15 ACC: 4, at Wake Forest, 2/26/15

3-Point Field Goals Made

Season: N/A

Career: 1, vs. Illinois State, 11/28/14

N/A

3-Point Field Goal Attempts Season: 3, at Old Dominion, 11/17/15 Career: 3, at Old Dominion, 11/17/15 1, vs. Virginia Tech, 2/5/15

Minutes

Season: 21, vs. FIU, 12/22/15 Career: 21, vs. FIU, 12/22/15 16, at Clemson, 1/10/16

*Recorded more than once with most recent listed

High School: Graduated from William T. Dwyer High School Averaged 20.4 points, 9.3 rebounds, 4.1
assists and 5.3 steals as a senior Ranked as a three-star prospect and a top-25 forward recruit by ESPN
HoopGurlz McDonald's All-American Game nominee Named the Palm Beach Post Large Schools Player
of the Year as a junior, as well as the Sun Sentinel 8A Player of the Year Palm Beach County Athletic
Association First Team selection as a junior Won a district title and finished as the state runner up her
junior year First team all-conference as a sophomore Second team all-county and Outstanding Rookie
of the Year as a freshman Member of the track and field team Set the school record in the high jump
and made regionals Named to the honor roll Notable Dwyer alumni in athletics include Alonzo Gee of
the New Orleans Pelicans and Matt Elam of the Baltimore Ravens.

Personal: Full name is Keyanna Renika Harris ... Nickname is Keke ... Born Feb. 14, 1995 ... Parents are Lamar and Beverly Harris ... Has an older sister, Shamar, and an older brother, Chris ... Sister played basketball at Lynn University ... Cousin of former NBA player Jumaine Jones ... Majoring in communication ... Loves to dance ... Lists former Miami All-American Shenise Johnson as her role model and favorite athlete.

CARE	ER ST	ATIS	TICS		Tota	ı		3-Pc	int		Free	Throws	S		Rebo	unds								Scor	ing
Year	GF	' GS	Min	Avg	FG	FGA	Pct	FG	FGA	Pct	FT	FTA	Pct	Off	Def	Tot	Avg	PF	F0	Ast	TO	Blk	Stl	Pts	Āvg
2014-1	5 23	0	148	6.4	8	23	.348	1	5	.200	8	11	.727	6	9	15	0.7	24	0	8	14	2	14	25	1.1
2015-1	6 18	0	216	12.0	20	54	.370	0	12	.000	16	24	.667	16	22	38	2.1	31	0	14	23	3	13	56	3.1
TOTAL	41	0	364	8.9	28	77	.364	1	17	.059	24	35	.686	22	31	53	1.3	55	0	22	37	5	27	81	2.0



Keyona Hayes

RS Junior | Forward | 6-1

Marietta, Ga. St. Francis

- Recorded nine double-doubles in her career, including eight in her first two seasons, and has come within one rebound or one made field goal (two points) eight other times
- Pulled down eight rebounds in Miami's 2014 exhibition game before missing the season due to an injury to her right ankle
- One of five Hurricanes to ever be named ACC Rookie of the Week
- Possesses the best hands on the team and loves to finish with contact
- Has extended her game to the 3-point line

As a Junior (2014-15): Redshirted due to right ankle injury.

As a Sophomore (2013-14): Started 28 of 31 games ... Averaged 10.5 points, 6.5

Opposition
Wright State Bethune-Cookmar 12 11 4 8 at Old Dominion 3 at Loyola Chicago at Charlotte Milwaukee La Salle Coppin State UMass Lowell vs. Baylor vs. Indiana NC State at Virginia Pittsburgh at Clemson Wake Forest at North Carolina Florida State at Virginia Tech Syracuse at Boston College at Georgia Tech at Notre Dame Virginia Tech at Florida State

2013-14				2012-13		
Opposition	Р	R	A	Opposition	Р	R
North Florida	13	9	2	North Florida	4	2
Richmond	2	6	0	at Richmond	10	11
Middle Tennessee	12	1	0	Tennessee	7	6
at Oakland	15	5	2	Florida Atlantic	14	11
Yale	17	7	0	Radford	0	5
St. Francis Brooklyn	15	5	0	Penn State	4	6
Missouri	0	8	2	Alcorn State	3	0
at Minnesota	20	6	2	Davidson	12	4
Coppin State	8	12	0	at Rutgers	0	3
at Arizona State	15	6	2	NC State	10	4
Morgan State	17	10	4	Central Conn. State	11	
New Mexico	12	8	2	Wisconsin	6	9
Penn	3	1	1	Clemson	5	1
at Wake Forest	8	4	0	Virginia	4	1
Florida State	2	3	1	at Maryland	2	3
at Virginia Tech	6	12	0	at Florida State	7	3
at Boston College	11	13	1	Georgia Tech	2	1
NC State	4	3	1	at Virginia	8	5
at Notre Dame	0	7	0	at Wake Forest	3	2
at Clemson	11	7	0	North Carolina	0	1
Duke	2	2	0	at Duke	2	8
at North Carolina	14	3	0	Virginia Tech	8	11
Georgia Tech	14	7	2	at Clemson	12	10
Maryland	2	1	0	Florida State	8	10
at Florida State	22	8	3	Boston College	7	9
Syracuse	6	7	1	at NC State	4	6
Wake Forest	12	4	0	at Georgia Tech	14	11
at Virginia	22	9	2	Duke	2	2
Pittsburgh	19	7	1	at Virginia Tech	2	3
vs. Florida State	10	7	4	vs. Virginia Tech	2	1
Stetson	13	15	1	vs. Florida State	1	1
				at lowa	0	1

	2012-13				
Α	Opposition	Р	R	Α	
<u>A</u> 2 0	North Florida	4	2	0	
0	at Richmond	10	11	2	
0	Tennessee	7	6	1	
2	Florida Atlantic	14	11	0	
0	Radford	0	5	0	
0	Penn State	4	6	0	
2	Alcorn State	3	0	0	
2	Davidson	12	4	0	
2	at Rutgers	0	3	1	
2	NC State	10	4	0	
4	Central Conn. State	11	15	0	
2	Wisconsin	6	9	0	
1	Clemson	5	1	0	
0	Virginia	4	1	0	
1	at Maryland	2	3	0	
0	at Florida State	7	3	2	
1	Georgia Tech	2	1	0	
1	at Virginia	8	5	0	
0	at Wake Forest	3	2	0	
0	North Carolina	0	1	0	
0	at Duke	2	8	0	
0	Virginia Tech	8	11	0	
2	at Clemson	12	10	0	
0	Florida State	8	10	1	
3	Boston College	7	9	1	
1	at NC State	4	6	1	
0	at Georgia Tech	14	11	1	
2	Duke	2	2	1	
1	at Virginia Tech	2	3	0	
4	vs. Virginia Tech	2	1	0	
1	vs. Florida State	1	1	1	
	at lowa	0	1	0	

rebounds, 1.1 assists in 23.7 minutes per game ... Totaled 327 points, 203 rebounds, 34 assists and 734 minutes ... Hit 50.6 percent (127-251) shots from field, 27.3 (38-

115) shots from three and 67.3 (70 104) of shots at free throw line ... Started 11 of 16 ACC games ... In ACC play averaged 9.7 points and 6.1 rebounds in 22.1 minutes ... Totaled 155 points, 12 assists and 97 rebounds ... Connected on 51.7 percent (60-116) from field, 33.3 percent (33-46) from three and 71.7 percent (33-46) at free throw line ... Scored in double-figures in 19 games ... Led Canes in scoring in seven games ... Averaged team-high 14 ppg over last three games while shooting team-best 58 percent ... Finished season with team-high three double-doubles (12/28/13 vs Morgan State, 1/16/14 at Boston College, 3/20/14 vs. Stetson) ... Season highs: 22 points at Virginia, 02/27/14; 13 rebounds at Boston College, 01/16/14; 4 assists vs. Morgan State, 12/28/13; 32 minutes vs. Wake Forest, 02/23/14.

As a Freshman (2012-13): ACC Rookie of the Week (1/11/13) ... Miami Holiday Tournament All-Tournament Team

Scored four points and grabbed two rebounds in collegiate debut vs. North Florida (11/9) ... Recorded first double-double of collegiate career with 10 points and 11 rebounds at Richmond (11/12) ... Second doubledouble came vs. Florida Atlantic, scored new career-high 14 points and grabbed 14 boards (11/23) ... Pulled down six rebounds in win over No. 6 Penn State (11/29) ... Scored 12 points to go with four rebounds and a season-best four block vs. Davidson (12/8) ... Poured in 10 points in ACC opener against NC State (12/20) ... Third double-double came with 11 points and 15 rebounds vs. Central Connecticut State (12/28) ... Scored seven points at Florida State (1/13) ... Led Miami with 11 rebounds vs. Virginia Tech (2/3), also scored eight points ... Netted fourth double-double of season with 12 points and 10 rebounds at Clemson (2/7) ... Pulled down nine rebounds and scored seven points vs. Boston College (2/17) ... Recorded her fifth double-double of the season with 14 points and 11 rebounds at Georgia Tech (2/24).

Hayes Season / Career Highs

Points Season: 22, vs. Wake Forest, 1/14/16 Career: 22*, vs. Wake Forest, 1/14/16 ACC: 22*, vs. Wake Forest, 1/14/16

Rebounds

Season: 11, vs. Bethune-Cookman, 11/15/15 Career: 15#*, vs. Stetson, 3/20/14 13, at Boston College, 1/16/14

Season: 5, vs. UMass Lowell, 12/6/15 Career: 5, vs. UMass Lowell, 12/6/15 3, at Florida State, 2/16/14

Steals

Season: 3*, vs. Wake Forest, 1/14/16 Career: 3*, vs. Wake Forest, 1/14/16 ACC: 3*, vs. Wake Forest, 1/14/16 Blocked Shots

Season: 3, at Loyola Chicago, 11/21/15 Career: 4, vs. Davidson, 12/8/12 ACC: 2*, vs. Wake Forest, 1/14/16
Field Goals Made

Season: 8, vs. Wake Forest, 1/14/16 Career: 10, at Virginia, 2/27/14 10. at Virginia, 2/27/14

Field Goal Attempts

Season: 12, vs. Wright State, 11/13/15 Career: 16*, at Florida State, 2/16/14 16, at Florida State, 2/16/14

Free Throws Made

Season: 3, at Virginia, 1/3/16 Career: 10, vs. Georgia Tech, 2/9/14 ACC: 10, vs. Georgia Tech, 2/9/14

Free Throw Attempts

Season: 5, at Virginia, 1/3/16 Career: 10, vs. Georgia Tech, 2/9/14 10, vs. Georgia Tech, 2/9/14

3-Point Field Goals Made Season: 1, vs. Baylor, 12/19/15 Career: 1*, vs. Baylor, 12/19/15 ACC: 1*, at Virginia Tech, 1/12/14 3-Point Field Goal Attempts

Season: 2, vs. Baylor, 12/19/15 Career: 2*, vs. Baylor, 12/19/15 2, at Virginia Tech, 1/12/14

Minutes

Season: 33, vs. Wake Forest, 1/14/16 Career: 36!, vs. Florida State, 3/6/14 33, vs. Wake Forest, 1/14/16

* Recorded more than once with most recent listed ! ACC Tournament game # WNIT game

High School: Graduated from St. Francis High School ... Ranked as high as No. 31 overall prospect by Blue Star Basketball ... ESPN HoopGurlz ranked her as the No. 11 forward in nation ... Named to 2012 GSWA Class A All-State First Team and 2012 Atlanta Journal-Constitution Class A All-State First Team averaging 16.0 points and 6.0 rebounds per game as a senior ... Averaged 18.0 points, 12.0 rebounds, 6.0 assists and 5.0 blocks a game as junior ... Posted 19.0 points and 13.0 rebounds per game as sophomore.

CAREE	R STA	TIST	ICS		Total			3-Po	int		Free	Throws	;		Rebo	unds								Scor	ing
Year	GP	GS	Min	Avg	FG	FGA	Pct	FG	FGA	Pct	FT	FTA	Pct	0ff	Def	Tot	Avg	PF	F0	Ast	TO	Blk	Stl	Pts	Āvg
2012-13	32	0	458	14.3	67	154	.435	0	1	.000	40	59	.678	65	101	166	5.2	45	0	12	41	18	25	174	5.4
2013-14	31	23	734	23.7	127	251	.506	3	11	.273	70	104	.673	72	131	203	6.5	86	3	34	68	18	39	327	10.5
2014-15	0	0	0	0.0	0	0	.000	0	0	.000	0	0	.000	0	0	0	0.0	0	0	0	0	0	0	0	0.0
2015-16	18	18	444	24.7	74	141	.525	1	8	.125	20	31	.645	45	66	111	6.2	31	0	31	25	7	24	169	9.4
TOTAL	81	41	1636	20.2	268	546	.491	4	20	.200	130	194	.670	182	298	480	5.9	162	3	77	134	43	88	670	8.3



EMESE **H**OF

Freshman | Forward/Center | 6-3

Utrecht, Netherlands **Caland Lyceum**

- Logged 15 rebounds in the fifth game of her career, two more than any Hurricane had in any contest during the 2014-15 season and the most by a Miami freshman in a game away from home during the Meier era
- Tallest player Miami has signed out of high school since 2010
- Played with fellow Hurricane freshman Laura Cornelius in the Netherlands, but the two made independent decisions to attend Miami
- Has tremendous touch for a post player and shares the ball as well as anyone on the team
- Plays with great flow to her game

High School: Graduated from Caland Lyceum ... Played for CTO Amsterdam in the Women's First Division in the Netherlands ... Listed by ProspectsNation.com as a fourstar recruit and the No. 14 international prospect in her class, including fifth among post players ... Named to the Women's First Division All-Star Team in 2015 and helped lead the team to the playoff semifinals ... Set the CTO Amsterdam career records for rebound and blocks, while ranking second in points and steals, as well as fourth in assists ... At the FIBA U-19 World Championship in July 2015, ranked in the top five of the tournament in six different categories, finishing second in average efficiency rating (24.4) and free throw percentage (83.3), third in field goal percentage (51.8),

fourth in both scoring (16.9) and rebounding (10.0) and fifth in blocks (2.1) ... Selected to the All-Star Five at the 2015 FIBA U-20 European Championship Division A in July 2015 after helping the Netherlands win the bronze medal, the nation's first top-flight medal at the European Championship, regardless of age or gender ... Led all players in the tournament in field goal percentage (55.0), tied for third in double-doubles (three), ranked fourth in scoring (14.8) and finished fifth in both rebounding (7.9) and blocks (1.4) ... Finished fifth in blocks (1.1) and sixth in rebounding (7.9) at the FIBA U-18 European Championship Division A in July 2014 ... Ranked fourth in field goal percentage (43.2), sixth in blocks (1.2) and seventh in offensive rebounds (3.0) at the FIBA U-18 European Championship Division A in July 2013 ... Averaged a double-double with 13.7 points and 11.7 rebounds in the FIBA U-16 European Championship in July 2012 ... Also participated in four other FIBA competitions from 2011-15, for a total of nine.

Personal: Full name is Emese Eva Hof ... Name is pronounced Uh-MASE-Uh HOFF ... Nickname is Mese ... Born May 29, 1996 ... Parents are Ed Hof and Lia Mourits ... Father is an ICT system analyst and mother runs a physiotherapy practice ... Has an older sister, Roos, and a younger brother, Rik ... Parents both played basketball and sister plays professionally in the Netherlands ... Major is undecided ... Favorite athlete is Elena Delle Donne of the Chicago Sky ... Best sports memory is winning the bronze medal at the 2015 U-20 FIBA European Championship Division A ... Chose Miami because she felt it would help her grow on and off the court, as well as its academic quality and scenic campus ... Committed to Miami over Syracuse and Vanderbilt.

2015-16			
Opposition	Р	R	1
Wright State	6	8	1
Bethune-Cookman	0	-1	0
at Old Dominion	8	8	1
at Loyola Chicago	14	7	2
at Charlotte	11	15	2
Milwaukee	6	7	0
La Salle	12	6	4
Illinois	13	6	0
Coppin State	9	5	1
UMass Lowell	11	3	-1
vs. Baylor	9	4	0
vs. Indiana	26	14	-1
FIU	4	2	0
NC State	8	6	-1
at Virginia	8	3	-1
Pittsburgh	8	8	0
at Clemson	7	5	-1
Wake Forest	4	5	0
at North Carolina			
Florida State			
at Virginia Tech			
Syracuse			
at Boston College			
Duke		-	
at Georgia Tech			
at Notre Dame			
Virginia Tech			
Louisville			
at Florida State			

Hof Season / Career Highs

Season: 26, vs. Indiana, 12/20/15 Career: 26, vs. Indiana, 12/20/15 8*, vs. Pittsburgh, 1/7/16

Rebounds

Season: 15, at Charlotte, 11/23/15 Career: 15. at Charlotte. 11/23/15 8, vs. Pittsburgh, 1/7/16

Assists

Season: 4, vs. La Salle, 11/29/15 Career: 4, vs. La Salle, 11/29/15 ACC: 1*, at Virginia, 1/3/16

Steals

Season: 4, vs. La Salle, 11/29/15 Career: 4, vs. La Salle, 11/29/15 ACC: 1*, at Virginia, 1/3/16
Blocked Shots

Season: 4, vs. Pittsburgh, 1/7/16 Career: 4, vs. Pittsburgh, 1/7/16

ACC: 4, vs. Pittsburgh, 1/7/16 Field Goals Made

Season: 6*, vs. Illinois, 12/2/15 Career: 6*, vs. Illinois, 12/2/15 ACC: 4*, at Virginia, 1/3/16

Field Goal Attempts

Season: 10*, vs. Pittsburgh, 1/7/16 Career: 10*, vs. Pittsburgh, 1/7/16 10, vs. Pittsburgh, 1/7/16

Free Throws Made

Season: 6, vs. Indiana, 12/20/15 Career: 6, vs. Indiana, 12/20/15 1, at Clemson, 1/10/16

Free Throw Attempts

Season: 7, vs. Indiana, 12/20/15 Career: 7, vs. Indiana, 12/20/15 3, at Clemson, 1/10/16

3-Point Field Goals Made Season: N/A

Career: N/A ACC:

3-Point Field Goal Attempts

Season: N/A Career: N/A N/A ACC: Minutes

Season: 28, vs. Indiana, 12/20/15 Career: 28. vs. Indiana, 12/20/15 22. vs. NC State, 12/30/15

*Recorded more than once with most recent listed

CAREEF	R STA	\TIS1	ΓICS		Tota	ı		3-Pc	oint		Free	Throws	5		Rebo	ounds								Scori	ing
Year	GP	GS	Min	Avg	FG	FGA	Pct	FG	FGA	Pct	FT	FTA	Pct	0ff	Def	Tot	Avg	PF	F0	Ast	TO	Blk	Stl	Pts	Āvg
2015-16	18	7	336	18.7	71	119	.597	0	0	.000	22	33	.667	53	60	113	6.3	42	1	16	31	20	16	164	9.1
TOTAL	18	7	336	18.7	71	119	.597	0	0	.000	22	33	.667	53	60	113	6.3	42	1	16	31	20	16	164	9.1



ADRIENNE MOTLEY

JUNIOR | GUARD | 5-9

Newport News, Va. Woodside

- Team co-captain
- In the seventh game of this season, became the 24th Hurricane to reach 1,000 points and the 13th to do so in fewer than four years ACC's leading returning scorer posted fewer than eight points just twice as a sophomore

 One of three Hurricanes born in the Netherlands, as her parents
- were both stationed there at the time with the United States Military (father with Air Force, mother with Army)
 - Katie Meier's first recruit at Miami from the state of Virginia
- Consistently hits the difficult midrange jump shot and has now
- improved her 3-point shooting and passing
- Steadying force on the team who shines in big-time moments

As a Junior (2015-16): 2015-16 Blue Ribbon Panel Preseason All-ACC Team & ACC Coaches Preseason All-ACC Team ... 2015-16 College Sports Madness Preseason First Team All-ACC ... Naismith Trophy Player of the Year Early Season Watch List ... Florida Sunshine Classic All-Tournament Team

As a Sophomore (2014-15): 2014-15 Blue Ribbon Panel First Team All-ACC & Coaches First Team All-ACC ... 2014-15 College Sports Madness First Team All-ACC ... espnW National Player of the Week (1/12/15) ... ACC Player of the Week (1/12/15) ... Miami Thanksgiving Tournament MVP ... Tulane/ DoubleTree Classic MVP ... Miami Holiday Tournament MVP One of two Hurricanes to start all 33 games and posted double figures 29 times, with 15-plus on 24 occassions ... Led the team in field goals made (214), field goal percentage (49.2), free throws made (94), free throw percentage (min. 1 FTA per game, 76.4) and steals (47) ... Ranked first on Miami in points (16.9) and minutes

(31.4) per game, as well as third in rebounds (4.2) and assists (2.1) ... Finished fifth in the ACC in scoring, 11th in free throw percentage, 12th in field goal percentage and 15th in 3-point percentage,

as the only player in the conference top 12 in the first three categories or top 15 in all four ... Ranked eighth in the NCAA among guards in field goal percentage and 11th among players under six-foot ... Scored a team-high 21 points, grabbed six rebounds and tied for a game-best three steals in the season-opening win over Oakland (11/14) ... Led all players with 21 points in just 22 minutes on 8-of-10 shooting against North Florida (11/21) ... Scored a game-high 21 points against Arizona State (11/25) ... Tied for the game lead with 16 points in only 18 minutes on 7-of-9 shooting in Miami's victory over Illinois State (11/28) ... Tied for a game-high 17 points in the Miami Thanksgiving Tournament championship game win against Tulsa (11/28) ... Led all players in points (21), rebounds (seven) and assists (six) in the ACC/Big Ten Challenge win over Wisconsin (12/4) ... Posted game highs in points (17) and assists (three) against Jacksonville (12/6) ... In the win over Coppin State (12/13), tied for game highs with five assists and three steals ... Scored 23 points and shot 7-of-7 at the free throw line in Miami's victory against UCLA (12/18) ... Posted 17 points at Tulane (12/19), scoring in double digits for the 10th-straight game ... Recorded five assists in the in Windows and (12/28) ... Posted a team-high 16 points at Tulane (12/19), Scoring in double digits for the 10th-straight game ... Recorded five assists in the over LSU (12/29) ... Posted a team-high 16 points in the Miami Holiday Tournament championship game win over LSU (12/29) ... Recorded 16 points and a career-high five steals against Boston College (14) ... Set career highs in points (32), field goals made (13), field goals attempted (19) and free throws attempted (10) in Miami's win over fourth-ranked Notre Dame (1/8), and also matched her then-career high in minutes (36) and then-season high in rebounds (seven) as well as led the team with four assists ... Scored a game-high 22 points and equaled a career high with eight rebounds at Virginia Tech (1/11) ... Scored 15 points in Miami's win over Clemson (1/15), her fifth-consecutive game with 15-plus points ... Led the team with 18 points on 8-of-12 shooting at fourth-ranked Louisville (1/25) ... Netted 17 points and grabbed seven rebounds at Pittsburgh (2/1) ... Scored a game-high 16 points in the win over Virginia Tech (2/5) ... Had a team-high four assists and a game-high three and grabbed sever recording a fritsbudging 27 in. Screece a gainering in 0 points in the window right and text (27), ... How a detailing from sassists and a gainering trach (2115) and teed for the team high with six rebounds ... Scored a game-high 27 points, including 17 in the first half, on 11-of-16 shooting at NC State (2719) and equaled her career bests with three made 3-pointers, 37 minutes played and a team-high-tying eight rebounds ... Scored 13 points against No. 17/14 North Carolina (2)22) and also played a career-high-tying 37 minutes for the third game in a row ... Poured in a game-high 19 points at Wake Forest (2/26), plus set a career high with four made 3-pointers and tied for the team lead with three assists ... Led all scorers with 20 points against No. 9/8 Florida State (3/1), her 10th game with 20-plus points on the season ... Scored a game-high 15 points, her 28th-straight outing with eight-plus points, and tied for the game lead with three assists in the victory over Virginia (3/5) in the ACC Tournament . Garnered "Performance of the Day" honors from expnW on the first day of the NCAA Tournament after scoring a school NCAA Tournament record 30 points in Miami's first round victory against sixth-seeded Washington (3/20) to lead all scorers across all games on the day, and also shot 8-of-10 at the free throw line, both marks tying career highs ... Made her mark in Miami's NCAA Tournament record books against Washington, finishing tied for second in field goals made with 10 and free throws made, tied for fifth in free throws attempted, seventh in field goal percentage (min. 10 FGA) at 55.6 percent (10-of-18), ninth in free throw percentage (min. 6 FTA), and becoming one of three players to make multiple 3-pointers without a miss ... Scored 18 points, including 14 in a stretch of six and a half minutes in the second half, in the second round of the NCAA Tournament at No. 3 seed lowa (3/22) and her eight made field goals tied for the ninth most in NCAA Tournament play in program history.

As a Freshman (2013-14): 2013-14 Blue Ribbon Panel ACC All-Freshman Team & Coaches ACC All-Freshman Team ... 2013-14 All-ACC Academic Team ACC Rookie of the Week (2/3/14)

Started 28 of 31 games played ... Averaged team-leading 11.1 points, 3.9 rebounds, 2.6 assists in 29.3 minutes per game ... Totaled 343 points, 122 rebounds, 82 assists and 908 minutes ... Hit 44.4 percent of shots from field, 30.0 percent (21.70) of shots from three and 72.5 percent (66.91) of shots at free throw line ... Started all 16 ACC games ... In ACC play averaged team-best 13.2 points and 4.3 rebounds in 31.1 minutes ... Totaled 211 points, team-high 43 assists and 68 rebounds ... Connected on 48.5 percent (79.of-163) from field, 38.9 percent (14.of-36) from three and 70.9 percent (39.of-55) at free points and 4.5 dependent of the points and the points at the team in scoring in nine games. I fail the ACC games in 10-straight ACC games from 1/9/14 to 1/16/14... Reached double-figures scoring in all but three ACC games in Led the team in scoring in nine games. I fail the first among freshman in ACC play with 13.2 ppg ... Averaged impressive 15.8 ppg against top 10 opponents (Notre Dame, Duke, North Carolina, Maryland) ... Season highs: 26 points at No. 6 North Carolina, 2/2/14; 8 rebounds at No. 6 North Carolina, Maryland) ... Season highs: 26 points at No. 6 North Carolina, Maryland in the points and the points are not points. 2/2/14; 4 steals vs. Wake Forest 2/23/14; 36 minutes vs. Georgia Tech, 2/9/14.

High School: Graduated from Woodside High School ... Ranked as the No. 27 overall player in the nation and seventh at her position by ESPN HoopGurlz ... TCIS Player of the Year ... Named TCIS First Team All-Conference ... Named 2011, 2012 and 2013 Peninsula District Player of the Year ... 2012 and 2013 Gatorade Player of the Year Finalist ... 2012 and 2013 first team all-state ... Nominee for 2013 McDonald's All-American Game ... Rated No. 27 overall and No. 7 guard in 2013 ESPN HoopGurlz rankings ... Recipient of 2013 Peninsula Sports Club Award, Outstanding High School Female Athlete of the Year ... 2012 Virginia Co-Player of the Year ... 2011-12 Eastern Region Player of the Year.

Personal: Born Sept. 27, 1995, in Amsterdam, Netherlands ... Moved to the United States at age two ... Hobbies include listening to music ... Majoring in communication ... Held summer jobs at Hampton University communications program and as youth league coach ... Names Rajon Rondo as athletic role model ... Her uncle, Kenny Harris, played basketball at VCU ... Daughter of Adrian and Norma Motley ... Has two sisters, Nikesha Williams and Dominique Mason.

CAREER Year			TICS Min	Ave	Tota FG	I FGA	Dat	3-Po	int FGA	Pct	Free FT	Throws FTA		Off	Rebo Def	unds	Aum	DE	EΩ	Act	TO	DIL	Scoring Stl Pts Ava		
2013-14				Avg 29.3			Pct .444	<u> </u>		.300	<u> </u>		Pct .725	49	73	122	Avg 3.9	69	<u>ru</u> 1	Ast 82		5 DIK		343	<u></u>
2014-15						435	.492		99	.354	94	123	.764	43	96	139	4.2	• • •	Ö		55		47	557	
2015-16	18	18	507	28.2	114	232	.491	30	77	.390	30	41	.732	37	33	70	3.9	21	0	51	26	0	28	288	16.0
TOTAL	82	79	2450	29.9	456	955	.478	86	246	.350	190	255	.745	129	202	331	4.0	146	1	201	146	8	114	1188	14.5

2015-16	_	_	
Opposition	Р	R	<u>A</u>
Wright State	13	3	3
Bethune-Cookman	7	3	4
at Old Dominion	22	4	2
at Loyola Chicago	17	3	4
at Charlotte	22	5	4
Milwaukee	17	5	3
La Salle	14	7	5
Illinois	24	6	4
Coppin State	7	2	3
UMass Lowell	18	5	2
vs. Baylor	24	1	2
vs. Indiana	18	5	4
FIU	19	3	1
NC State	5	4	2
at Virginia	5	3	1
Pittsburgh	20	2	1
at Clemson	18	4	4
Wake Forest	18	5	2
at North Carolina			
Florida State			
at Virginia Tech			
Syracuse			
at Boston College			
Duke			
at Georgia Tech			
at Notre Dame			
Virginia Tech			
Louisville			
at Florida State			

2014-15				2013-14	
Opposition 2014-15	Р	R	А	Opposition P R A	
Dakland	21	6	3	North Florida 9 8 2	
at Middle Tennessee	0	3	0	Richmond 0 3 3	
North Florida	21	4	1	Middle Tennessee 2 3 4	
Arizona State	21	3	0	at Oakland 8 3 3	
Illinois State	16	4	2	Yale 4 4 2	4
Tulsa	17	5	0	St. Francis Brooklyn 9 4 2	
Wisconsin	21	7	6	Missouri 12 4 3	
Jacksonville	17	1	3	at Minnesota 2 0 1	
Coppin State	10	3	5	Coppin State 8 1 5	
vs. UCLA	23	3	3	at Arizona State 6 1 2	
at Tulane	17	3	1	Morgan State 10 4 2	
Florida A&M	12	4	5	New Mexico 18 3 2	
LSU	16	5	1	Penn 17 6 2	
Boston College	16	4	3	at Wake Forest 10 6 1	
Notre Dame	32	7	4	Florida State 8 4 5	
at Virginia Tech	22	8	0	at Virginia Tech 11 3 3	
Clemson	15	4	0	at Boston College 11 5 0	
at Duke	8	3	1	NC State 14 2 3	
Virginia	8	3	2	at Notre Dame 10 5 1	
at Louisville	18	4	2	at Clemson 14 3 1	
at Pittsburgh	17	7	2	Duke 15 7 6	
Virginia Tech	16	5	1	at North Carolina 27 8 2	
at Florida State	14	3	4	Georgia Tech 26 3 8	
at Syracuse	14	3	3	Maryland 12 2 0	
Georgia Tech	18	6	1	at Florida State 10 3 0	
at NC State	27	8	2	Syracuse 5 1 3	
North Carolina	13	2	1	Wake Forest 15 3 4	
at Wake Forest	19	3	3	at Virginia 21 7 4	
Florida State	20	5	2	Pittsburgh 2 6 2	
vs. Virginia	15	5	3	vs. Florida State 11 5 3	
vs. Notre Dame	5	2	2	Stetson 16 5 3	1
vs. Washington	30	4	1		
at lowa	18	2	1		

	1					
		2013-	14			
1		Opposition		R	Α	
3		North Florida	9	8	2	
)		Richmond	0	3	3	
ı		Middle Tennessee	2	3	4	
)		at Oakland	8	3	3	
2		Yale	4	4	2	
)		St. Francis Brooklyn	9	4	2	
3		Missouri	12	4	3	
3		at Minnesota	2	0	1	
5		Coppin State	8	1	5	
3		at Arizona State	6	1	2	
1		Morgan State	10	4	2	
1 3 3 3 3 3 3 3 3 3 3 3 3 3 3 3 3 3 3 3		New Mexico	18	3		
1		Penn	17	6	2	
3		at Wake Forest	10	6	1	
1		Florida State	8	4	5	
)		at Virginia Tech	11	3	3	
) 		at Boston College		5	0	
1		NC State	14	2	3	
2		at Notre Dame	10	5	1	
2		at Clemson	14			
2		Duke	15			
2 2 1		at North Carolina	27		2	
		Georgia Tech	26		8	
3		Maryland	12	2	0	
1		at Florida State	10	3	0	
2		Syracuse	5	1	3	
1		Wake Forest	15	3	4	
3			21		4	
2		Pittsburgh	2	6		
3		vs. Florida State	-11			
1 2 1 3 2 1		Stetson	16	5	3	
1						
	ı					

Motley Season / Career Highs

Points Season: 24*, vs. Baylor, 12/19/15 Career: 32, vs. Notre Dame, 1/8/15 ACC: 32, vs. Notre Dame, 1/8/15

Rehounds

Season: 7, vs. La Salle, 11/29/15 Career: 8*, at NC State, 2/19/15 ACC: 8*, at NC State, 2/19/15

Assists

Season: 5, vs. La Salle, 11/29/15 Career: 8, vs. Georgia Tech, 2/9/14 8, vs. Georgia Tech, 2/9/14

Season: 3*, vs. Pittsburgh, 1/7/16 Career: 5, vs. Boston College, 1/4/15 ACC: 5, vs. Boston College, 1/4/15
Blocked Shots

Season: N/A

Career: 1*, at Wake Forest, 2/26/15 ACC: 1*, at Wake Forest, 2/26/15 Field Goals Made

Season: 11, vs. Illinois, 12/2/15 Career: 13, vs. Notre Dame, 1/8/15 13, vs. Notre Dame, 1/8/15

Field Goal Attempts

Season: 18, vs. Illinois, 12/2/15 Career: 19, vs. Notre Dame, 1/8/15 19, vs. Notre Dame, 1/8/15

Free Throws Made

Season: 5*, vs. Wake Forest, 1/14/16 Career: 8+*, vs. Washington, 3/20/15 8, at Virginia Tech, 1/11/15

Free Throw Attempts

Season: 7, vs. Wake Forest, 1/14/16 Career: 10+*, vs. Washington, 3/20/15 ACC: 10, vs. Notre Dame, 1/8/15

3-Point Field Goals Made

Season: 5, vs. Baylor, 12/19/15 Career: 5, vs. Baylor, 12/19/15 ACC: 4*, at Clemson, 1/10/16 3-Point Field Goal Attempts

Season: 7*, vs. Baylor, 12/19/15 Career: 8, at Wake Forest, 2/26/15 ACC: 8, at Wake Forest, 2/26/15

Minutes

Season: 36, vs. Illinois, 12/2/15 Career: 37*, vs. North Carolina, 2/22/15 ACC: 37*, vs. North Carolina, 2/22/15

*Recorded more than once with most recent listed + NCAA Tournament game



NEYDJA **P**ETITHOMME

#15

SOPHOMORE | GUARD | 5-8

Boca Raton, Fla. | Auburn | Grandview Prep

- Joined Miami for the 2016 spring semester and, in accordance with NCAA transfer rules, will be eligible to begin playing after final exams in December of 2016
- Most local player on the Miami roster, hailing from Palm Beach County
- A competitor at the point guard position who plays at a great pace and excels in the transition game
- Defends with toughness and effort

As a Freshman at Auburn (2014-15): Played in all 31 games, starting the final 16 ... Scored in double digits five times ... Led the Tigers in assists per game (3.2) and finished third in steals (38) ... Also ranked fifth on the team in points per game (5.5) ... Made her college debut against Troy (11/14), tallying six points, five assists and four rebounds in 21 minutes ... Recorded 11 points and connected on a season-high three 3-pointers against Southeastern Louisiana (12/4) ... Scored 10 points and tallied a season-best eight assists at FIU (12/29) ... Posted 10 points her first-career conference game at top-ranked South Carolina (1/2) ... Logged five assists in the first start of her career at No. 10/11 Kentucky (1/8) ... Scored 11 points against No. 18/20 Mississippi State (1/26) ... Posted eight points and pulled down a season-high nine rebounds at Missouri (2/8) ... Tallied nine points in a season-high-tying 30 minutes of action at Vanderbilt (2/26) ... Notched a season-high 12 points at Alabama (3/1).

2014-15 (at Au	burn)	
Opposition	Р	R	Α
Troy	6	4	5
Grambling State	4	3	5
FGCU	7	0	-1
at Virginia	5	1	2
at Winthrop	0	2	4
Marquette	8	1	3
Southeastern Louisiana	11	3	6
Samford	9	1	-1
Savannah State	4	1	-1
at St. John's	0	0	0
at SMU	0	0	4
at FIU	10	4	8
vs. Hampton	0	1	-1
at South Carolina	10	4	3
Florida	7	1	3
at Kentucky	4	3	5
Georgia	9	2	4
Tennessee	0	1	3
at Alabama	5	3	3
Mississippi State	11	0	3
at Arkansas	-1	0	3
at Texas A&M	6	1	2
LSU	0	2	0
at Missouri	8	9	5
Arkansas	7	2	-1
Ole Miss	2	4	2
at Georgia	4	5	6
at Vanderbilt	9	3	3
Alabama	12	3	5
vs. Florida	8	1	4
vs. Texas A&M	4	1	2

High School: Graduated from Grandview Prep ... Rated as a three-star prospect by ESPN and ProspectsNation. com ... Ranked as the No. 19 guard nationally by ESPN ... Finalist for selection consideration as a McDonald's All-American ... Played at Grandview Preparatory School ... School's all-time leader in points, assists and steals ... Scored greater than 1,800 points in her career ... Helped team to class 2A state title as a senior ... Named MVP of state championship game ... Helped team to four-straight district titles and three-straight state semifinal appearances ... Three-time first team all-state selection ... As a junior in 2013, was named the FACA Player of the Year and the *Palm Beach Post* Small Schools Player of the Year ... Named the Miss Florida Basketball runner-up as a junior, too ... *Sun Sentinel* Player of the Year as a sophomore ... Team captain all four years ... Four-time all-county selection ... Also ran track and played tennis.

Personal: Full name is Neydja D'Jenay Petithomme ... Name is pronounced NEE-Zhuh PET-Ee-Home ... Parents are Dr. Yveny Petithomme II and Junette Petithomme ... Has a brother, Yveny III ... Plays the piano.

D	d at Auburn University)
Points	NI/A
Season:	
	12, at Vanderbilt, 2/26/15
Reboun	
Season:	
	9, at Missouri, 2/8/15
Assists	
Season:	
	8, at FIU, 12/29/14
Steals	NI/A
Season:	
Blocker	4, vs. Grambling State, 11/17/14
Season:	0010
	•
	1*, at Missouri, 2/8/15 nals Made
Season:	
	5, vs. Mississippi State, 1/26/15 pal Attempts
Season:	
	13, vs. Mississippi State, 1/26/15
	rows Made
Season:	
	4=, vs. Florida, 3/4/15
	row Attempts
Season:	
	7, vs. Alabama, 3/1/15
	Field Goals Made
Season:	
	3, vs. SE Lousiana, 12/4/14

*Recorded more than once with most recent listed
= SEC Tournament game

Career: 5*, vs. Arkansas, 2/15/15

Career: 30*, at Vanderbilt, 2/26/15

Season: N/A

Season: N/A

CAREE	R STA	TIST	rics		Tota			3-Po	int		Free	Throws	5		Rebo	unds								Scori	ing
Year	GP	GS	Min	Avg	FG	FGA	Pct	FG	FGA	Pct	FT	FTA	Pct	Off	Def	Tot	Avg	PF	FO	Ast	TO	Blk	Stl	Pts	Āvg
2014-15*	31	16	683	22.0	67	206	.325	19	66	.288	18	39	.462	13	53	66	2.1	40	0	98	87	3	38	171	5.5
2015-16	0	0	0	0.0	0	0	.000	0	0	.000	0	0	.000	0	0	0	0.0	0	0	0	0	0	0	0	0.0
TOTAL	31	16	683	22.0	67	206	.325	19	66	.288	18	39	.462	13	53	66	2.1	40	0	98	87	3	38	171	5.5
* - at Aub	urn Un	iversit	ty																						



KHAILA PRATHER

SOPHOMORE | FORWARD | 6-1

Upper Marlboro, Md. **Riverdale Baptist**

Wright State

Bethune-Cookma at Old Dominion

at Loyola Chicag

at Charlotte

Coppin State UMass Lowell

vs. Baylor vs. Indiana

NC State

at Virginia

Pittsburgh at Clemson Wake Forest

at North Carolin

Florida State at Virginia Tech

at Boston College

Duke at Georgia Tech

Virginia Tech Louisville at Florida State

Illinois

- Katie Meier's first recruit at Miami from the state of Maryland
- Member of the UM Student-Athlete Advisory Committee
- Possesses the length and energy typically seen on successful Miami teams
- Incredibly intelligent, plays with high mental energy and can defend anywhere on the floor

As a Freshman (2014-15): Played in all 33 games and ranked third on the team with 15 blocked shots ... Grabbed 105 rebounds on the season ... Made her Miami debut against Oakland (11/14), scoring four points in the game ... Had a then-career-best six rebounds in 13 minutes in the win over North Florida (11/21) to tie for the game high ... Grabbed five rebounds against Illinois State (11/28) ... Her five rebounds in 11 minutes against Jacksonville (12/6) tied for the game high ... Set career highs with six points and three made field goals against Florida A&M (12/28), also grabbing five rebounds in the game ... Matched career highs with six points, a team-high six rebounds, three made field goals and two steals in the Miami Holiday Tournament championship game

against LSU (12/29) ... Blocked multiple shots for the first time in her career in the win over Boston College (1/4) ... Matched a career high with six rebounds in 20 minutes of

action at Virginia Tech (1/11) ... Set a then-career high with 23 minutes played against Virginia (1/21) and also equaled her then-career best with six rebounds ... Blocked two shots at fourth-ranked Louisville (1/25), tying her career best ... Recorded multiple assists for the first time in her career against Virginia Tech (2/5) and also equaled her career high with two blocks ... Grabbed a team-leading, career-high 10 rebounds at No. 9/8 Florida State (2/8) and also played a career-high 27 minutes in the game.

High School: Graduated from Riverdale Baptist School ... Averaged 12 points, 12 rebounds and 2.5 blocks as a senior, and her team was ranked No. 10 by ESPN ... Won the Dick's Sporting Goods High School National Tournament at Madison Square Garden as a senior and the National Association of Christian Athletes championship ... McDonald's All-American Game nominee and MVP of the 2014 Roundball Classic ... Selected to the All-Gazette Second Team as a senior ... As a junior at North Point High School, helped the team to a 4A state title and the first undefeated season in school history at 27-0, finishing No. 25 in the ESPN rankings ... Started every game of her high school basketball career ... Received two varsity letters in cross country and two in track and field ... Won the Minds in Motion Scholar Award and the Scholar Athlete Award at North Point ... Riverdale Baptist Distinguished Honor Roll as a senior, North Point Highest Honors and Honor Roll the prior three years ... Member of the National Honor Society ... Tianna Hawkins of the Washington Mystics also attended Riverdale Baptist.

015-16				2014-15			
	Р	R	Α	Opposition	Р	R	Α
	4	1	0	Oakland	4	-1	0
n	4	6	0	at Middle Tennessee	0	3	0
	2	5	0	North Florida	3	6	0
0	0	3	0	Arizona State	0	0	0
	0	3	0	Illinois State	2	5	0
	6	2	1	Tulsa	2	4	1
	1	3	0	Wisconsin	0	2	0
	0	2	0	Jacksonville	2	5	0
	5	2	0	Coppin State	5	4	1
	3	8	0	vs. UCLA	0	0	0
	4	2	0	at Tulane	0	0	0
	0	2	0	Florida A&M	6	5	1
	3	6	1	LSU	6	6	0
	3	5	0	Boston College	4	2	0
	4	4	0	Notre Dame	2	3	0
	1	2	0	at Virginia Tech	4	6	1
	0	1	0	Clemson	2	5	0
	4	2	0	at Duke	2	3	0
1				Virginia	2	6	1
				at Louisville	2	3	0
				at Pittsburgh	0	6	0
				Virginia Tech	0	2	2
е				at Florida State	2	10	0
				at Syracuse	2	3	0
				Georgia Tech	1	-1	0
				at NC State	0	-1	0
				North Carolina	1	2	0
				at Wake Forest	0	2	0
				Florida State	2	2	0
				vs. Virginia	0	0	0
				vs. Notre Dame	2	3	0

R	А	Prather Season / Career Highs
1	0	Points
3	0	Season: 6, vs. Milwaukee, 11/27/15
6	0	Career: 6*, vs. Milwaukee, 11/27/15
0 5	0	ACC: 4*, at Virginia, 1/3/16
4	1	Rebounds
2 5	0	Season: 8, vs. UMass Lowell, 12/6/15
5 4	0	Career: 10, at Florida State, 2/8/15
0	0	ACC: 10, at Florida State, 2/8/15
	0	Assists
0 5 6	1	
6	0	Season: 1*, vs. FIU, 12/22/15
2	0	Career: 2, vs. Virginia Tech, 2/5/15
	0	ACC: 2, vs. Virginia Tech, 2/5/15
6 5	1	Steals
3	0	Season: 1*, vs. UMass Lowell, 12/6/15

ell, 12/6/15 Career: 2*, vs. LSU, 12/29/14 ACC: 1*, vs. Florida State, 3/1/15 Blocked Shots

Season: 1*, vs. Illinois, 12/2/15 Career: 2*, vs. Virginia Tech, 2/5/15 ACC: 2*, vs. Virginia Tech, 2/5/15 Field Goals Made

Season: 3, vs. Milwaukee, 11/27/15 Career: 3*, vs. Milwaukee, 11/27/15 ACC: 2*, vs. Virginia Tech, 2/5/15 Field Goal Attempts

Season: 7, at Old Dominion, 11/17/15 Career: 7, at Old Dominion, 11/17/15 5, vs. Clemson, 1/15/15

Free Throws Made Season: 3*, vs. NC State, 12/30/15 Career: 3*, vs. NC State, 12/30/15 3, vs. NC State, 12/30/15

Free Throw Attempts Season: 6, vs. FIU, 12/22/15 Career: 6, vs. FIU, 12/22/15 4*, vs. Pittsburgh, 1/7/16 3-Point Field Goals Made

Season: N/A Career: N/A

3-Point Field Goal Attempts

Season: N/A Career: N/A Minutes

Season: 20, vs. Bethune-Cookman, 11/15/15 Career: 27, at Florida State, 2/8/15 27. at Florida State, 2/8/15

* Recorded more than once with most recent listed

Personal: Full name is Khaila Alese Prather ... Name is pronounced KAY-Luh PRAY-Thur ... Nicknames are "KP" and "KK" ... Born June 21, 1996 ... Parents are Craig and Susan Prather ... Has an older brother, Craig, Jr. ... Father is a captain in the U.S. Navy and played basketball at the U.S. Naval Academy, where he was a teammate of eventual NBA Hall of Famer David Robinson on the 1986-87 team that went 30-5 ... Majoring in arts and sciences (pre-health) ... Career goal is to be a pediatrician ... Enjoys writing poetry and reading ... Athletic role models are Elena Delle Donne of the Chicago Sky and Candace Parker of the Los Angeles Sparks.

CAREER	R STA	TIST	TICS		Tota	ı		3-Po	int		Free	Throws	5		Rebo	unds								Scor	ing
Year	GP	GS	Min	Avg	FG	FGA	Pct	FG	FGA	Pct	FT	FTA	Pct	0ff	Def	Tot	Avg	PF	FO	Ast	TO	Blk	Stl	Pts	Āvg
2014-15	33	0	393	11.9	22	69	.319	0	0	.000	17	36	.472	41	64	105	3.2	61	0	7	30	15	11	61	1.8
2015-16	18	0	204	11.3	15	49	.306	0	0	.000	14	28	.500	26	33	59	3.3	27	0	2	22	2	6	44	2.4
TOTAL	51	0	597	11.7	37	118	.314	0	0	.000	31	64	.484	67	97	164	3.2	88	0	9	52	17	17	105	2.1



JESSICA THOMAS

JUNIOR | GUARD | 5-6



Gainesville, Fla. **Buchholz**

- Team co-captain
- Holds the program record for 3-point field goal attempts in an NCAA Tournament game with 11 at lowa (3/22/15)
- Motor of the team who provides the fuel and the spark, and challenges her teammates vocally
- Has developed into a triple-threat point guard

As a Junior (2015-16): Florida Sunshine Classic All-Tournament Team

As a Sophomore (2014-15): Started 32 of 33 games and led Miami in total assists (74) and made 3-pointers (45) ... Finished second on the team in points (9.3), steals (1.2) and minutes (26.3) per game ... Posted double figures 13 times, ending the season with the three highest points totals of her career in the final three games ... Pulled down five-plus rebounds four times in the final seven games of the year after doing so just twice in the first 57 games of her career ... Recorded a game-high four assists in the season opener against Oakland (11/14) ... Led the team with a then-career-high 17 points and three made 3-pointers at Middle Tennessee (11/17)

... Scored 11 points and had a game-high five assists in the win over North

Florida (11/21) ... Had 14 points and a game-high five assists against Illinois

2015-1	6	
Opposition	Р	R
Wright State	17	3
Bethune-Cookman	3	4
at Old Dominion	- 1	3
at Loyola Chicago	17	5
at Charlotte	- 11	3
Milwaukee	9	3
La Salle	12	0
Illinois	15	4
Coppin State	16	0
UMass Lowell	8	1
vs. Baylor	18	4
vs. Indiana	14	2
FIU	15	6
NC State	14	5
at Virginia	12	2
Pittsburgh	9	4
at Clemson	13	4
Wake Forest	12	2
at North Carolina		
Florida State		
at Virginia Tech		
Syracuse		
at Boston College		
Duke		
at Georgia Tech		
at Notre Dame		
Virginia Tech		
Louisville		
at Florida State		

State (11/28) ... Posted 10 points and tied for a game-high three assists in the Miami Thanksgiving Tournament championship win over

Tulsa (11/29) ... Scored 13 points, hit three shots from 3-point range and tied for a game-high five rebounds against Jacksonville (12/6)

... Tied game highs with five assists, matching her season best, and three steals, equaling her then-career high, in the win over Coppin State (12/13) ... Scored 11 points in the victory against Florida A&M (12/28) and set a new career high in steals with five ... Finished

with 12 points, four rebounds and three assists against Boston College (1/4) ... Netted a then-career-high 18 points and matched her

then-career best with six made field goals in the victory over Virginia (1/21), while also committing just one turnover in 25 minutes and

making all four of her free throw attempts ... Had zero turnovers in a then-career-high 35 minutes at fourth-ranked Louisville (1/25),

while tying for the team lead in assists and steals with three each ... Posted 14 points at No. 9/8 Florida State (2/8) to tie for the team

lead ... Had a career-high seven assists and just two turnovers in a then career high tying 35 minutes of play in the win at No. 23/22

Syracuse (2/12) ... Dished out a game-high-tying five assists at NC State (2/19), her fifth game of the season with five-plus assists ...

Scored 12 points and tied for the team lead with a career-high nine rebounds against No. 17/14 North Carolina (2/22) ... Posted five

rebounds and tied for the game high with three assists in the win over Virginia (3/5) in the second round of the ACC Tournament ...

2014-15			
Opposition	Р	R	Α
Oakland	7	2	4
at Middle Tennessee	17	2	0
North Florida	11	3	5
Arizona State	5	0	2
Illinois State	14	1	5
Tulsa	10	4	3
Wisconsin	5	1	-1
Jacksonville	13	5	-1
Coppin State	8	2	5
vs. UCLA	0	2	-1
at Tulane	5	3	-1
Florida A&M	11	0	3
LSU	9	1	2
Boston College	12	4	3
Notre Dame	2	2	0
at Virginia Tech	9	1	-1
Clemson	9	2	2
at Duke	8	2	3
Virginia	18	0	2
at Louisville	8	3	4
at Pittsburgh	7	3	0
Virginia Tech	2	3	0
at Florida State	14	3	1
at Syracuse	8	4	7
Georgia Tech	5	3	2
at NC State	0	2	5
North Carolina	12	9	1
at Wake Forest	4	5	3
Florida State	3	0	0
vs. Virginia	8	5	3
vs. Notre Dame	24	3	1
vs. Washington	19	6	1
at lowa	20	1	3

2013-14			
Opposition	Р	R	Α
North Florida	13	2	2
Richmond	10	4	1
Middle Tennessee	11	4	2
at Oakland	15	5	6
Yale	10	2	3
St. Francis Brooklyn	7	2	2
Missouri	3	1	0
at Minnesota	0	1	0
Coppin State	4	2	0
at Arizona State	10	2	1
Morgan State	2	4	3
New Mexico	2	1	1
Penn	3	1	2
at Wake Forest	4	4	0
Florida State	0	1	1
at Virginia Tech	9	3	2
at Boston College	4	0	1
NC State	5	0	1
at Notre Dame	7	2	3
at Clemson	11	3	2
Duke	0	2	2
at North Carolina	4	3	5
Georgia Tech	11	3	4
Maryland	0	0	0
at Florida State	0	1	0
Syracuse	2	0	0
Wake Forest	0	0	0
at Virginia	3	2	0
Pittsburgh	0	0	1
vs. Florida State	6	1	2
Stetson	2	2	3

Thomas Season / Career Highs

Season: 18, vs. Baylor, 12/19/15 Career: 24!, vs. Notre Dame, 3/6/15 18, vs. Virginia, 1/21/15

Rebounds

Season: 6, vs. FIU, 12/22/15

Career: 9, vs. North Carolina, 2/22/15 9, vs. North Carolina, 2/22/15

Assists

Season: 7, at Clemson, 1/10/16 Career: 7*, at Clemson, 1/10/16 7*, at Clemson, 1/10/16

Steals

Season: 5, vs. Illinois, 12/2/15 Career: 5*, vs. Illinois, 12/2/15 ACC: 4, vs. Virginia, 1/21/15

Blocked Shots

Season: 2, vs. Illinois, 12/2/15 Career: 2, vs. Illinois, 12/2/15

1*, vs. North Carolina, 2/22/15

Field Goals Made

Season: 7* vs. Baylor, 12/19/15 Career: 9!, vs. Notre Dame, 3/6/15 6, vs. Virginia, 1/21/15

ACC: 6, vs. Virginia
Field Goal Attempts

Season: 16, vs. FIŪ, 12/22/15 Career: 22+, at lowa, 3/22/15 15, at Florida State, 2/8/15

Free Throws Made

Season: 5, vs. NC State, 12/30/15 Career: 6+*, vs. Washington, 3/20/15 6, at Clemson, 1/26/14

Free Throw Attempts

Season: 8, vs. NC State, 12/30/15 Career: 10, vs. Washington, 3/20/15 8, vs. NC State, 12/30/15

3-Point Field Goals Made Season: 3*, at Clemson, 1/10/16 Career: 4, at Oakland, 11/19/13 3*, at Clemson, 1/10/16 **3-Point Field Goal Attempts**

Season: 8, vs. FIU, 12/22/15 Career: $11 + \sim$, at lowa, 3/22/15ACC: 9, at Duke, 1/18/15

Minutes

Season: 37*, vs. Wake Forest, 1/14/16 Career: 37*, vs. Wake Forest, 1/14/16 37, vs. Wake Forest, 1/14/16

- * Recorded more than once with most recent listed ! ACC Tournament game
- + NCAA Tournament game
- ~ Program NCAA Tournament record

Scored a career-high 24 points on 9-of-14 shooting to lead all players in scoring against second ranked Notre Dame (3/6) in the ACC Tournament quarterfinals, while also setting career bests in field goals made (nine) and minutes played (36) ... Posted 19 points and six rebounds in Miami's win over No. 6 seed Washington (3/20) in the first round of the NCAA Tournament and also set career highs in free throws made (six) and attempted (10), with the six makes tied for ninth in an NCAA Tournament game in program history and the 10 attempts tied for fifth ... Scored a team-high 20 points to become the 16th Hurricane to reach 20 in an NCAA Tournament game, tied for the team lead with three assists and played a career-high 37 minutes in the second round against third seeded lowa (3/22), with her 11 3-point attempts the most in an NCAA Tournament contest in program history, her 22 field goal attempts tied for fourth and her three made 3-pointers tied for third.

As a Freshman (2013-14): Played in all 31 games, starting two ... Averaged 5.1 points, 1.9 rebounds and 1.6 assists in 17.2 minutes per game ...Totaled 158 points, 58 rebounds and 50 assists in 533 minutes ... Hit 34.2 percent (52 of 152) of shots from field, 26.1 percent (24-of-92) from 3-point range and 73.2 percent (30-of-41) at free throw line ... Appeared in every ACC game where she averaged 3.8 points and 1.5 rebounds in 14.7 minutes ... Totaled 60 points, 22 assists and 24 rebounds... Hit 29.9 percent (20-67) shots from field, 17.5 percent (7-of-40) from three and 92.9 percent (13-of-14) at free throw line ... Scored in double figures in first five games of career ... Finished the year with eight double-digit scoring games ... Season highs: 15 points at Oakland, 11/19/13; 5 rebounds at Oakland, 11/19/13; 6 assists at Oakland,

11/19/13; 3 steals vs. Yale, 11/25/13; 29 minutes played vs. North Florida, 11/8/13. High School: Graduated from Buchholz High School ... Named 2013 Florida Miss Basketball ... Named all-state, first team all-area, 7A MVP and Father Lopez Christmas Tournament

MVP ... Named team captain and Queen of the Court ... Averaged 32.0 points, 6.0 assists and 3.0 steals in senior season ... Team won class 7A State Championship ... Also member of the golf team ... Member of National Honor Society and was named Scholar-Athlete of the Year.

Personal: Full name is Jessica Lauren Thomas ... Goes by "JT" ... Born Oct. 27, 1994, in Gainesville, Fla. ... Majoring in communications ... Daughter of Tara and Larone Thomas ... Has three older brothers, Eric, Daren and Lamar, who played football at Miami and in the NFL.

CAREEF	R STA	TIST	rics		Tota	ı		3-Po	int		Free	Throws	5		Rebo	unds								Scor	ing
Year	GP	GS	Min	Avg	FG	FGA	Pct	FG	FGA	Pct	FT	FTA	Pct	Off	Def	Tot	Avg	PF	FO	Ast	TO	Blk	Stl	Pts	Āvg
2013-14	31	2	533	17.2	52	152	.342	24	92	.261	30	41	.732	11	47	58	1.9	50	1	50	57	3	27	158	5.1
2014-15	33	32	868	26.3	106	309	.343	45	155	.290	50	68	.735	9	79	88	2.7	64	0	74	67	2	41	307	9.3
2015-16	18	18	542	30.1	80	198	.404	33	96	.344	23	36	.639	7	48	55	3.1	25	0	67	29	2	37	216	12.0
TOTAL	82	52	1943	23.7	238	659	.361	102	343	.297	103	145	.710	27	174	201	2.5	139	1	191	153	7	105	681	8.3



ZADA WILLIAMS

Freshman | Forward/Center | 6-2

Babson Park, Fla. **Lake Wales**

- Set career highs in seven statistical categories and tied her top mark in an eighth in Miami's win over FIU (12/22/15)
- Lone first-year player to go with the Hurricanes on their European tour in the summer
- Great defensive rebounder who will put a body on someone
- Especially good pinch post player

High School: Graduated from Lake Wales High School ... Ranked as a three-star recruit by espnW HoopGurlz ... FABC/Source Hoops 6A Second Team All-State and PolkPreps.com First Team All-County as a senior ... McDonald's All-American Game nominee ... As a team captain, led her team to a 19-4 record as a senior, including 9-3 in conference play ... Named First Team All-County by PolkPreps.com as a junior after averaging 16.2 points, 10.0 rebounds and 4.0 assists per game and was selected to the second team as a sophomore ... Helped her team to a regional championship game appearance as a sophomore ... Tabbed as the Region 13 5A Player of the Year as a freshman ... Earned one varsity letter in volleyball and one in track and field ... Named to the honor roll.

Personal: Full name is Zada Keandre Williams ... First name is pronounced ZAY-Duh ... Born Dec. 12, 1996 ... Parents are Kindreek and Andrea Williams ... Father is a teacher and mother is a guidance counselor ... Has a younger sister, Zaria ... Intends to major in chemistry on a pre-med track ... Career goal is to work in forensic science ... Favorite athlete is LeBron James ... Best sports memory is making the regional finals as a sophomore ... Chose Miami because of its blend of great academics and a great basketball experience ... Committed to Miami over Auburn, LIU, Southern Miss and Virginia Tech.

Opposition
Wright State Bethune-Cookma at Old Dominion at Charlotte Milwaukee La Salle Illinois Coppin State UMass Lowell vs. Indiana 6 NC State at Virginia Pittsburgh at Clemson Wake Forest at North Carolina Florida State at Virginia Tech Syracuse at Boston College at Georgia Tech Virginia Tech at Florida State

Williams Season / Career Highs Season: 7, vs. FIU, 12/22/15

Career: 7, vs. FIU, 12/22/15 ACC: 3, at Clemson, 1/10/16 Rebounds

Season: 6, vs. FIU, 12/22/15 Career: 6, vs. FIU, 12/22/15 3*, vs. Wake Forest, 1/14/16

Season: 2, vs. FIU, 12/22/15 Career: 2, vs. FIU, 12/22/15

ACC: N/A Steals

Season: 2, vs. La Salle, 11/29/15 Career: 2, vs. La Salle, 11/29/15 at Clemson, 1/10/16 ACC:

Blocked Shots

Season: 1, vs. NC State, 12/30/15 Career: 1, vs. NC State, 12/30/15 1, vs. NC State, 12/30/15

ACC: 1, vs. NC S Field Goals Made

Season: 3, vs. FIU, 12/22/15 Career: 3, vs. FIU, 12/22/15 ACC: 1*, vs. Wake Forest, 1/14/16

Field Goal Attempts Season: 6, vs. FIU, 12/22/15

Career: 6, vs. FIU, 12/22/15 1*, vs. Wake Forest, 1/14/16 ACC: Free Throws Made

Season: 3, at Clemson, 1/10/16 Career: 3, at Clemson, 1/10/16 3, at Clemson, 1/10/16 Free Throw Attempts

Season: 8, at Clemson, 1/10/16 Career: 8, at Clemson, 1/10/16 ACC: 8, at Clemson, 1/10/16 3-Point Field Goals Made

Season: N/A Career: N/A

3-Point Field Goal Attempts

Season: N/A Career: N/A N/A Minutes

Season: 12, at Clemson, 1/10/16 Career: 12, at Clemson, 1/10/16 12, at Clemson, 1/10/16

* Recorded more than once with most recent listed



MICHELLE WOODS

RS SENIOR | GUARD | 5-8

Naples, Fla. **Community**

- Team co-cantain
- Began playing high school basketball in eighth grade
- After returning from injury, averaged 4.6 points and 1.4 assists per game in the first nine games of 2014-15 and then 9.9 points and 2.5 assists in the final 24
- Team's most reliable player utilizes her strength well on the defensive end
- Uses strong cutbacks and slashes to complement a very

As a (2014-15): Played in all 33 games with 15 starts and posted double figures in points 13 times, with 10 in the final 17 games ... Ranked second on the team in total assists (73), free throws made (77) and free throws attempted (112), plus third in made 3-pointers (36) ...

Opposition Wright State Bethune-Cookmar 17 at Old Dominion at Loyola Chicago at Charlotte Milwaukee La Salle Coppin State 5 2 3 3 UMass Lowell 0 4 3 vs. Indiana 10 2 3 9 0 5 NC State at Virginia Pittsburgh at Clemson 0 Wake Forest at North Carolina Florida State at Virginia Tech Syracuse at Boston College at Georgia Tech at Notre Dame Virginia Tech at Florida State

at Middle Ten 0 North Florida Arizona State Illinois State Tulsa 5 4 2 5 2 5 Wisconsin Jacksonville Coppin State vs. UCLA at Tulane Florida A&M LSU Boston College at Virginia Tech 12 at Duke Virginia at Louisville 10 at Pittsburgh Virginia Tech at Florida State 15 at Syracuse 6 5 6 0 3 4 3 4 2 Georgia Tech at NC State North Carolina 18 at Wake Forest Florida State vs. Virginia

vs. Notre Dame

vs. Washington

North Florida at Richmond 20 Radford Penn State 5 3 4 1 Alcorn State at Rutgers 15 0 Wisconsin Clemson 3 2 0 at Florida State Georgia Tech 0 1 1 3 5 2 North Carolina at Duke Virginia Tech at Clemson Florida State Roston College at Georgia Tech Duke 3 1 8 2 7 at Virginia Tech vs. Virginia Tech vs. Florida State

Opposition Texas Pan-Amer at Tennessee Prairie View A&M at Alaska-Anchorage vs. USF Longwood at Michigan State Rutgers Mississipp Louisiana-Monroe at Georgetown Holy Cross 3 1 4 0 0 0 VCU at North Carolina NC State at Georgia Tech Maryland at Florida State 0 0 2 3 0 4 5 2 1 0 at Virginia Virginia Tech Wake Forest at Boston College North Carolina at Maryland at NC State Florida State at Duke 0 2 1 Boston College vs. Wake Forest vs. Idaho State 0 at Gonzaga

Woods Season / Career Highs

Season: 17*, vs. La Salle, 11/29/15 Career: 20*, at NC State, 2/19/15 ACC: 20, at NC State, 2/19/15

Season: 10, vs. FIU, 12/22/15 Career: 10, vs. FIU, 12/22/15 9, vs. Pittsburgh, 1/7/16

Season: 9, vs. Pittsburgh, 1/7/16 Career: 9, vs. Pittsburgh, 1/7/16 9, vs. Pittsburgh, 1/7/16

Steals

Season: 3*, vs. Milwaukee, 11/27/15 Career: 6, vs. Prairie View A&M, 11/17/11 ACC: 3*, at Louisville, 1/25/15 Blocked Shots

Season: 2, vs. FIU, 12/22/15 Career: 2*, vs. FIU, 12/22/15 ACC: 2, at Wake Forest, 2/26/15

Field Goals Made

Season: 6*, vs. La Salle, 11/29/15 Career: 7*, at NC State, 2/19/15 ACC: 7, at NC State, 2/19/15

Field Goal Attempts

Season: 14, vs. Bethune-Cookman, 11/15/15 Career: 14*, vs. Bethune-Cookman, 11/15/15

14, at NC State, 2/19/15 Free Throws Made

Season: 2*, vs. FIU, 12/22/15 Career: 13, at Syracuse, 2/12/15 13, at Syracuse, 2/12/15

Free Throw Attempts Season: 2*, vs. FIU, 12/22/15 Career: 15, at Syracuse, 2/12/15

15, at Syracuse, 2/12/15 3-Point Field Goals Made

Season: 4*, vs. Bethune-Cookman, 11/15/15 Career: 5, vs. North Florida, 11/9/12 4, at NC State, 2/19/15

3-Point Field Goal Attempts

Season: 10, vs. Bethune-Cookman, 11/15/15 Career: 10, vs. Bethune-Cookman, 11/15/15 9, at NC State, 2/19/15

Season: 34*, vs. Indiana, 12/20/15 Career: 36, vs. Florida State, 3/1/15 36, vs. Florida State, 3/1/15

*Recorded more than once with most recent listed

accurate 3-point shot Redshirt Junior

Finished third on Miami in both points (8.5) and minutes (25.9) per game ... Started the season opener against

Oakland (11/14) in her return to the court after missing 2013-14 due to injury ... Scored 11 points in the road opener at Middle Tennessee (11/17), setting then-career highs in free throws made (seven) and attempted (13) ... Scored a then-season-high 17 points against UCLA (12/18), connecting on three shots from 3-point range to also set a then-season best ... Led all scorers by tying her then-season best with 17 points in Miami's victory over Florida A&M (12/28) and also set new then season bests in assists (four), made 3-pointers (four) and made field goals (six), and her 80 percent shooting from beyond the arc tied the eighth-best mark in program history (min. 4 3PA). ... Matched her then-season high with a game-high four assists in the Miami Holiday Tournament championship game win over LSU (12/29) ... Recorded four assists for the third-straight game and also set a then-season best with seven rebounds against Boston College (1/4) ... Scored nine points in the victory over fourth-ranked Notre Dame (1/8) ... Netted 12 points in the win against Clemson (1/15) ... Scored 12 points and dished out a game-high five assists, good for a then-season best, in Miami's win against Virginia (1/21) ... Posted 10 points at fourth-ranked Louisville (1/25) and also tied for the team lead in assists (three) and steals (three) ... Scored double digits for the third-consecutive game, recording 11 points at Pittsburgh (2/1), and also tied for the team lead with three assists ... Matched her career best with a team-high eight rebounds in the win over Virginia Tech (2/5) ... Scored 15 points and grabbed a team-high six rebounds in the victory at No. 23/22 Syracuse (2/12), while setting career highs in free throws made (13) and attempted (15) ... Had 13 points, with 10 in the final four minutes, including the go-ahead 3-pointer with 33 seconds left, against Georgia Tech (2/15) and also tied for the team lead with six rebounds ... Tied career highs in points (20) and field goals made (seven) at NC State (2/19), as well as matched her season high in 3-pointers made (four) ... Poured in a game high 18 points and grabbed six rebounds against No. 17/14 North Carolina (2/22), her fourth-straight game with 13-plus points and five-plus rebounds .. Played a career-high 36 minutes, scored 12 points and matched a career best with six assists to tie for the game high against No. 9/8 Florida State (3/1) ... Recorded 17 points and shot 7-of-11 at the free throw line in the victory over sixth-seeded Washington (3/20) in the first round of the NCAA Tournament, with the seven makes tied for fifth in program history in an NCAA Tournament game and the 11 attempts tied for second ... Her game-high three steals against lowa (3/22) in the second round of the NCAA Tournament tied for the ninth-most in an NCAA Tournament game in program history.

17

As a Junior (2013-14): Redshirted due to chest injury.

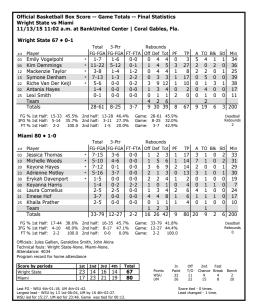
As a Sophomore (2012-13): Scored career-best 19 points while hitting 5-of-7 3-pointers, also added four rebounds vs. North Florida (11/9) ... For second-straight game, scored a new career best, pouring in 20 at Richmond (11/12) ... Scored 11 points and grabbed five rebounds in Miami's win over No. 6 Penn State (11/29) ... Dished out a career-best six assists to go with nine points vs. Alcorn State (12/3) ... Scored 15 points to go with five rebounds and four assists vs. NC State (12/20) ... Poured in 15 points, grabbed five rebounds and dished out six assists vs. Virginia Tech (2/3) ... Scored nine points vs. Florida State (2/10) ... Grabbed a career-best eight rebounds vs. Virginia Tech in the first round of the ACC Tournament (3/7).

As a Freshman (2011-12): In collegiate debut against Texas-Pan American (11/11), scored seven points and hit one of three UM 3-pointers, to go along with three steals ... Had six steals to go with five points and three assists against Prairie View A&M (11/17) ... Scored seven points with pair of assists vs. USF (11/24) ... Scored freshman season-high 13 points vs. Louisiana-Monroe (12/16) to go along with five assists and three steals ... In only 11 minutes at Georgetown (12/21), hit three 3-pointers in seven attempts, for all nine of her points ... Grabbed season-best four rebounds vs. Holy Cross (12/28) Scored nine points and grabbed three rebounds vs. Wake Forest (1/26) ... Dished out team-high four assists at Boston College (1/29) ... Scored eight points to go with three assists vs. Clemson (2/5) ... Grabbed season-best five rebounds vs. North Carolina (2/8).

High School: Graduated from Community School of Naples ... Ranked as high as No. 44 overall prospect by ESPN HoopGurlz and No. 10 best shooting guard by AllStarGirlsReport.com ... Finished high school with 2,365 career points ... Averaged 18 points, 5.5 rebounds and 4.0 assists per game at Naples Community School ... Named 2A State Player of the Year during sophomore and senior years ... Led team to two state championships and five district championships.

CAREER Year	STA GP	TIST GS	ICS Min	Avg	Tota FG	I FGA	Pct	3-Po FG	int FGA	Pct	Free FT	Throws FTA	Pct	Off	Rebo Def	unds Tot	Avg	PF	FO	Ast	TO	Blk	Stl	Scori Pts	ng Avg
2011-12	31	0	350	11.3	29	92	.315	15	58	.259	24	33	.727	17	27	44	1.4	48	0	30	31	0	31	97	3.1
2012-13	31	15	698	22.5	62	183	.339	24	83	.289	36	62	.581	32	56	88	2.8	67	0	67	85	7	35	184	5.9
2013-14	0	0	0	0.0	0	0	.000	0	0	.000	0	0	.000	0	0	0	0.0	0	0	0	0	0	0	0	0.0
2014-15	33	15	856	25.9	83	240	.346	36	114	.316	77	112	.688	31	95	126	3.8	90	3	73	66	5	31	279	8.5
2015-16	18	18	486	27.0	48	142	.338	23	80	.288	16	21	.762	13	67	80	4.4	36	0	63	42	7	24	135	7.5
TOTAL	113	48	2390	21.2	222	657	.338	98	335	.293	153	228	.671	93	245	338	3.0	241	3	233	224	19	121	695	6.2

BOX SCORES



Bethune-Cookman 47 •	0-2	Total	3-Ptr			nun								
			FG-FGA					PF	трІ		то		اسم	
## Player	-							3	0	A 3			Stl	Min
11 Ashanti Hunt 21 Jasmine Knowles		0-1	0-0 3-5	0-2	0	2	2	4	11	3	6	0	2	28
	- :	1-4	1-2	0-2	1	3	4	2	3	1	2	0	0	27
22 Lyndsey Edwards 30 Kailvn Williams	- :	2-5	0-0	1-1	2	6	8	1	5	1	1	0	3	39
35 Taylor Houston	- :	6-9	1-2	2-2	1	3	4	2	15	0	2	0	0	38
33 Taylor Houston		0-1	0-0	0-0	0	0	0	0	0	2	1	0	0	4
12 Chasimmie Brown		0-0	0-0	0-0	0	0	0	0	0	0	0	0	0	1
24 Angel Golden		4-9	4-6	1-2	1	3	4	0	13	1	0	0	1	27
Team		. 9	0	1.2	1	2	3	3	-3	-	5	3		21
Totals	_	17-41	9-15	4-11	6	20	26	12	47	12	17	0	7	200
Miami 55 • 2-0														
		Total	3-Ptr	i		oun								
## Player		FG-FGA	FG-FGA		Off	Def	Tot		TP		то			
## Player 33 Jessica Thomas		FG-FGA 0-7	FG-FGA 0-6	3-4	Off 2	Def 2	Tot 4	1	3	1	1	0	0	26
Player Jessica Thomas Michelle Woods	*	0-7 6-14	FG-FGA 0-6 4-10	3-4 1-2	Off 2 0	Def 2 3	Tot 4 3	1	3 17	1	1 2	0	0	26 27
Player 33 Jessica Thomas 40 Michelle Woods 40 Keyona Hayes		FG-FGA 0-7 6-14 5-8	FG-FGA 0-6 4-10 0-0	3-4 1-2 2-4	Off 2 0 7	2 3 4	Tot 4 3 11	1 1 1	3 17 12	1 3 2	1 2 1	0	0 3	26 27 28
Player Pl	•	0-7 6-14 5-8 3-10	FG-FGA 0-6 4-10 0-0 1-4	3-4 1-2 2-4 0-0	Off 2 0 7	2 3 4 2	Tot 4 3 11 3	1 1 1	3 17 12 7	1 3 2 4	1 2 1 2	0 0 0	0 3 1	26 27 28 34
Player Jessica Thomas Michelle Woods Keyona Hayes Adrienne Motley Frykah Davenport		0-7 6-14 5-8 3-10 3-7	FG-FGA 0-6 4-10 0-0 1-4 0-0	3-4 1-2 2-4 0-0 0-0	Off 2 0 7 1 4	Def 2 3 4 2 2	Tot 4 3 11 3 6	1 1 1 1 2	3 17 12 7 6	1 3 2 4 1	1 2 1 2 3	0 0 0 0	0 3 1 1 0	26 27 28 34 16
Player Pl	•	FG-FGA 0-7 6-14 5-8 3-10 3-7 0-0	FG-FGA 0-6 4-10 0-0 1-4 0-0 0-0	3-4 1-2 2-4 0-0 0-0	Off 2 0 7 1 4	Def 2 3 4 2 2 0	Tot 4 3 11 3 6 1	1 1 1 2 2	3 17 12 7 6 0	1 3 2 4 1	1 2 1 2 3	0 0 0 0 1	0 3 1 1 0	26 27 28 34 16 20
Player Jos Jessica Thomas Michelle Woods Keyona Hayes Adrienne Motley Frykah Davenport Keyanna Harris Laura Cornelius	•	FG-FGA 0-7 6-14 5-8 3-10 3-7 0-0 2-7	FG-FGA 0-6 4-10 0-0 1-4 0-0 0-0 2-6	3-4 1-2 2-4 0-0 0-0 0-0 0-0	Off 2 0 7 1 4 1	Def 2 3 4 2 2 0 1	Tot 4 3 11 3 6 1	1 1 1 1 2 2 2	3 17 12 7 6 0 6	1 3 2 4 1 2	1 2 1 2 3 1 1	0 0 0 0 1 0	0 3 1 1 0 1 0	26 27 28 34 16 20 19
Player Jay Player Michelle Woods Veyona Hayes Adrienne Motley Frykah Davenport Keyanna Harris Laura Cornelius Emese Hof	•	FG-FGA 0-7 6-14 5-8 3-10 3-7 0-0	FG-FGA 0-6 4-10 0-0 1-4 0-0 0-0	3-4 1-2 2-4 0-0 0-0	Off 2 0 7 1 4	Def 2 3 4 2 2 0	Tot 4 3 11 3 6 1	1 1 1 2 2	3 17 12 7 6 0	1 3 2 4 1	1 2 1 2 3	0 0 0 0 1	0 3 1 1 0	26 27 28 34 16 20 19
Player Jay Player Michelle Woods Keyona Hayes Adrienne Motley Frykah Davenport Keyanna Harris Laura Comelius Emese Hof	•	FG-FGA 0-7 6-14 5-8 3-10 3-7 0-0 2-7 0-2	FG-FGA 0-6 4-10 0-0 1-4 0-0 0-0 2-6 0-0	3-4 1-2 2-4 0-0 0-0 0-0 0-0 0-0	Off 2 0 7 1 4 1 0	Def 2 3 4 2 2 0 1 1	Tot 4 3 11 3 6 1 1	1 1 1 1 2 2 2 4	3 17 12 7 6 0 6	1 3 2 4 1 2 2 0	1 2 1 2 3 1 1	0 0 0 0 0 1 0 0	0 3 1 1 0 1 0 0	26 27 28 34 16 20 19
Player Jessica Thomas Michelle Woods Keyona Hayes Adrienne Motley Erykah Davenport Keyanna Harris Laura Cornelius Emese Hof Skhalla Prather	•	FG-FGA 0-7 6-14 5-8 3-10 3-7 0-0 2-7 0-2	FG-FGA 0-6 4-10 0-0 1-4 0-0 0-0 2-6 0-0	3-4 1-2 2-4 0-0 0-0 0-0 0-0 0-0	Off 2 0 7 1 4 1 0 0 2	Def 2 3 4 2 2 0 1 1 4 3	Tot 4 3 11 3 6 1 1 1 6	1 1 1 1 2 2 2 4 2	3 17 12 7 6 0 6	1 3 2 4 1 2 2 0	1 2 1 2 3 1 1 1	0 0 0 0 0 1 0 0	0 3 1 1 0 1 0 0	26 27 28 34 16 20 19 10 20
Player 33 Jessica Thomas 33 Jessica Thomas 34 Jessica Thomas 36 Mirhelle Woods 36 Keyona Hayes 36 Adrienne Mottey 36 Erikah Davenport 36 Evana Harris 31 Laura Cornelius 31 Emese Hof 35 Khalia Prather Team Totals 57 6% 1st Haif: 1-13 7.7% 376 % 1st Haif: 1-13 7.7% 376 fixed Haif: 1-12 7.7% 376 Mirchia Haif: 1-13 7.7% 376 Mirchia Limpson Newton, Nation	2nd 2nd 2nd ha Ha	FG-FGA 0-7 6-14 5-8 3-10 3-7 0-0 2-7 0-2 2-3 21-58 half: 12 half: 6- half: 6-	FG-FGA 0-6 4-10 0-0 1-4 0-0 0-0 2-6 0-0 0-0 7-26 -29 41.4 13 46.2 10 60.0 Miles	3-4 1-2 2-4 0-0 0-0 0-0 0-0 0-2 6-12	Off 2 0 7 1 4 1 0 0 2 4	Def 2 3 4 2 2 0 1 1 4 3 22 1-58 7-26	Tot 4 3 11 3 6 1 1 1 1 6 7 43	1 1 1 1 2 2 2 4 2	3 17 12 7 6 0 6 0 4	1 3 2 4 1 2 2 0	1 2 1 2 3 1 1 1 1	0 0 0 0 1 0 0 0	0 3 1 1 0 0 1 0 0 1	26 27 28 34 16 20 19 10 20
Player 33 Jessica Thomas 34 Jessica Thomas 36 Michelle Woods 36 Keyona Hayes 32 Adrienne Motley 36 Frykah Davenport 37 Keyanna Harris 38 Emses Hof 38 Harris 38 Khalia Prather 38 Totals 57 Wis Hair. 9-29 31.0% 57 Wis Hair. 13 7.7% 57 His Hair. 9-20 31.0% 57 His Hair. 9-20 31.0% 57 His Hair. 9-20 31.0% 58 Chinding Hair. 9-20 31.0% 58 C	2nd	FG-FGA 0-7 6-14 5-8 3-10 3-7 0-0 2-7 0-2 2-3 21-58 half: 12 half: 6- half: 6- rris, Lindane. Miam	FG-FGA 0-6 4-10 0-0 1-4 0-0 0-0 2-6 0-0 0-0 7-26 -29 41.4 13 46.2 10 60.0 a Miles i-None.	3-4 1-2 2-4 0-0 0-0 0-0 0-0 0-0 0-2 6-12 % Gar	Off 2 0 7 1 4 1 0 0 2 4 21 ne: 2 ne: 2	Def 2 3 4 2 2 0 1 1 4 3 22 1-58 7-26	Tot 4 3 11 3 6 1 1 1 1 6 7 43	1 1 1 1 1 2 2 2 4 2 2 4 2 16 .2% .9%	3 17 12 7 6 0 6 0 4	1 3 2 4 1 2 2 0 0	1 2 1 2 3 1 1 1 1 1 1 1	0 0 0 0 0 1 0 0 0 0	0 3 1 1 0 0 0 1	26 27 28 34 16 20 19 10 20 200
22 Player 33 Jessica Thomas 34 Michelle Woods 35 Michelle Woods 36 Keyona Hoydes 36 Aleineme Motles 36 Erykah Davenport 36 Keyanna Harris 31 Laura Comelius 32 Emese Hof 32 Khaila Prather Team Totals 56 % 1st Haif: 9-29 31.0%	2nd 2nd 2nd ha Ha	FG-FGA 0-7 6-14 5-8 3-10 3-7 0-0 2-7 0-2 2-3 21-58 half: 12 half: 6- half: 6-	FG-FGA 0-6 4-10 0-0 1-4 0-0 0-0 2-6 0-0 0-0 7-26 -29 41.4 13 46.2 10 60.0 s Miles i-None.	3-4 1-2 2-4 0-0 0-0 0-0 0-0 0-2 6-12	Off 2 0 7 1 4 1 0 0 2 4 21 ne: 2 ne: 2	Def 2 3 4 2 2 0 1 1 4 3 22 1-58 7-26	Tot 4 3 11 3 6 1 1 1 1 6 7 43 36 50	1 1 1 1 2 2 2 2 4 2 4 2	3 17 12 7 6 0 6 0 4	1 3 2 4 1 2 2 0 0	1 2 1 2 3 1 1 1 1	0 0 0 0 0 1 0 0 0 0	0 3 1 1 0 0 1 0 0 1	26 27 28 34 16 20 19 10 20 200

	ami 61 • 3-0														
••••	01 - 5 0		Total	3-Ptr		Rel	noun	19							
	Player				Let-eta		Def :		PF	TP	Α	то	RIL	stil	Min
20	Kevona Haves	f	2-6	0-0	2-2	2	2	4	2	6	0	0	0	2	23
an	Erykah Davenport	r	5-6	0-0	0-2	2	7	9	3	10	0	1	0	1	25
13	Jessica Thomas	9	0-9	0-6	1-4	0	3	3	3	1	2	3	0	5	31
0	Michelle Woods	9	0-5	0-3	2-2	1	6	7	3	2	4	1	0	1	30
3	Adrienne Motley	9	10-17	2-5	0-0	3	1	4	1	22	2	ô	ő	î	34
0	Kevanna Harris	-	1-4	0-3	0-0	0	1	1	4	2	1	0	0	0	9
1	Laura Cornelius		3-7	2-4	0-0	ō	4	4	2	8	5	4	0	1	14
1	Emese Hof		4-7	0-0	0-0	3	5	8	2	8	1	1	2	3	16
2	Zada Williams		0-0	0-0	0-0	1	0	1	0	0	0	0	0	0	3
5	Khaila Prather		1-7	0-0	0-0	3	2	5	1	2	0	0	0	0	15
	Team					4	2	6				2			
	Totals		26-68	4-21	5-10	19	33	52	21	61	15	12	2	11	200
ole	d Dominion 35 • 1-2		Total	3-Ptr			oun								
	Player		FG-FGA	FG-FGA	FT-FTA	Off	Def :	Tot	PF	TP	Α	TO	Blk	Sti	Min
3	Ije Ajemba	f	2-4	0-0	4-6	3	4	7	1	8	0	2	0	1	32
0	Destinee Young	f	2-6	0-0	0-0	0	4	4	0	4	0	1	1	0	35
2	Makayla Timmons	9	0-1	0-1	0-0	0	1	1	1	0	1	1	0	0	19
94	Laquanda Younger	9	1-4	1-2	2-2	0	2	2	1	5	0	2	0	0	28
5	Jennie Simms	q	5-19	2-7	4-11	1	8	9	2	16	2	7	1	1	37
0	Rhaven Kemp Carolina Bernardeco		1-5	0-3	0-0	0	0	0	3	2	3	2	0	1	11
13	Carolina Bernardeco Gianna Smith		0-0	0-0	0-0	0	0	1	1	0	0	2	0	0	3
15			0-1	0-1	0-0	0			2	0	0	0	0	0	12
4	Annika Holopainen Kevana Brown		0-3	0-1	0-0	0	2	2	0	0	0	0	0	0	5
	Ashlev Jackson		0-3	0-2	0-0	1	1	2	1	0	0	0	0	0	13
	Team		0-1	0-0	0-0	3	2	5		۷	0	0	0	۷	13
	Totals	_	11-47	3-17	10-19	8	25	33	12	35	6	19	2	3	200
			half- 6-	25 24.		ne: 1	3-17	17	.6%						eadball ebounds 4
FC SFC FI officed atte	6 % 1st Half: 5-22 22.7% 6 % 1st Half: 2-8 25.0% 6 % 1st Half: 8-16 50.0% 6 % 1st Half: 8-16 50.0% 6 isls: Sue Blauch, Angelica S onical fouls: Miami-None. Old ordance: 2576	2nd 2nd uffred	n. Frank S	-3 66. teratore	7% Ga	ne: 1	.0-19	32							
FC FT editte	3 % 1st Half: 2-8 25.0% 1 % 1st Half: 8-16 50.0% ials: Sue Blauch, Angelica S inical fouls: Miami-None. Old indance: 2576	2nd 2nd uffred I Don	d half: 2 n, Frank S ninion-Nor	-3 66. teratore ne.		ne: 1	.0-19	-	To.	01	,	Test		urt.	
FG FG FT ech ech tte :4:	3 % 1st Half: 2-8 25.0% 1 % 1st Half: 8-16 50.0% cials: Sue Blauch, Angelica S inical fouls: Miami-None. Old ndance: 2576 7	2nd 2nd uffred I Don	d half: 2 n, Frank S ninion-Nor	-3 66. teratore ne.	7% Ga	ne: 1	Point		Paint		0 0	2nd Thanc	e Bri	ak	Bench
FC SFC Officient (tte	3 % 1st Half: 2-8 25.0% 1 % 1st Half: 8-16 50.0% cials: Sue Blauch, Angelica S inical fouls: Miami-None. Old ndance: 2576 7	2nd 2nd uffred Don	d half: 2 n, Frank S ninion-Nor	-3 66. teratore ne.	Total	ne: 1					0 0		e Bri	ak 4	Bench 20 2

Miami vs Loyola Chicaç l 1-21-15 1:30 p.m. at		ile Arei												
Miami 77 • 4-0														
		Total	3-Ptr			ound								
* Player		FG-FGA	FG-FGA	FT-FTA	Off I	Def 1	Tot	PF	TP	Α	TO	Blk	Stl	Min
3 Jessica Thomas	×	7-11	2-4	1-2	0	5	5	1	17	2	0	0	2	27
o Michelle Woods	×	2-9	1-6	0-0	0	1	1	2	5	2	1	0	0	25
No Keyona Hayes	*	3-8	0-0	2-3	2	6	8	3	8	3	4	3	2	21
3 Adrienne Motley	*	8-17	1-7	0-0	2	1	3	3	17	4	0	0	3	27
Erykah Davenport		3-7	0-0	0-3	1	8	9	2	6	2	0	5	2	21
o Keyanna Harris		0-2	0-0	2-2	1	1	2	2	2	0	3	0	1	13
1 Laura Cornelius		2-5	1-3	0-0	0	0	0	1	5	4	1	0	0	26
s Nigia Greene		1-5	1-4	0-0	0	1	1	0	3	0	1	0	0	15
Emese Hof		6-6	0-0	2-2	3	4	7	3	14	2	2	0	0	13
2 Zada Williams		0-1	0-0	0-0	0	0	0	0	0	0	0	0	0	3
S Khaila Prather		0-2	0-0	0-0	1 5	2	7	2	0	0	0	0	0	9
Team Totals		32-73	6-24	7-12			46	19	77	19	12	8	10	200
		d half: 6	-11 54.	5% Gan	ne: 6	-12		.0% .3%					R	1
oyola Chicago 50 • 1-		Total	3-Ptr		ne: 7	ound	58. is	.3%						
Loyola Chicago 50 • 1	-2	Total FG-FGA	3-Ptr FG-FGA	FT-FTA	Reb Off I	ound	58. Is	.3% PF	TP		то		Sti	Min
Loyola Chicago 50 • 1	-2	Total FG-FGA 1-7	3-Ptr FG-FGA 0-4	FT-FTA 2-3	Reb Off I	0und	ss fot	.3% PF 2	4	1	1	1	Sti 0	Min 24
Loyola Chicago 50 • 1-	-2	Total FG-FGA 1-7 2-3	3-Ptr FG-FGA 0-4 0-0	FT-FTA 2-3 0-0	Reb Off I	ound Def 1	58. Is Fot 5	PF 2 1	4	1	1	1 2	Stl 0 2	Min 24 22
Loyola Chicago 50 • 1- Player Dakota Vann Ryaen Johnson Taylor Johnson	-2 * *	Total FG-FGA 1-7 2-3 5-11	3-Ptr FG-FGA 0-4 0-0 0-1	FT-FTA 2-3 0-0 0-0	Reb Off I	ound Def 1 4 5	58. Is Fot 5 6	PF 2 1 3	4 4 10	0 2	0	1 2 2	Stl 0 2 2	Min 24 22 25
Player Dakota Vann Ryaen Johnson Taylor Johnson Nieka Wheeler	-2	Total FG-FGA 1-7 2-3 5-11 2-7	3-Ptr FG-FGA 0-4 0-0 0-1 0-2	FT-FTA 2-3 0-0 0-0 4-6	Reb Off I 1 1 1	ound Def 1 4 5 2	58. fot 5 6 3	PF 2 1 3 3 3	4 4 10 8	1 0 2 0	1 0 6 3	1 2 2 0	Sti 0 2 2 1	Min 24 22 25 28
Loyola Chicago 50 • 1- Player Dakota Vann Ryaen Johnson Taylor Johnson Nieka Wheeler Taylor Manuel	-2 * * *	Total FG-FGA 1-7 2-3 5-11	3-Ptr FG-FGA 0-4 0-0 0-1	FT-FTA 2-3 0-0 0-0	Reb Off I	ound Def 1 4 5	58. Fot 5 6 3 10 3	PF 2 1 3	4 4 10	0 2	0	1 2 2	Stl 0 2 2 1	Min 24 22 25 28 26
Loyola Chicago 50 • 1- Player Dakota Vann Ryaen Johnson Taylor Johnson Nieka Wheeler Taylor Manuel Whisper Fisher	-2 * * *	Total FG-FGA 1-7 2-3 5-11 2-7 4-11	3-Ptr FG-FGA 0-4 0-0 0-1 0-2 0-0	FT-FTA 2-3 0-0 0-0 4-6 3-3	Reb Off 1 1 1 5	ound Def 1 4 5 2 5	58. fot 5 6 3	PF 2 1 3 3 2	4 4 10 8 11	1 0 2 0 2	1 0 6 3 4	1 2 2 0 1	Sti 0 2 2 1	Min 24 22 25 28
Loyola Chicago 50 • 1- Player A Dakota Vann Ryaen Johnson Taylor Johnson Taylor Johnson Taylor Manuel Taylor Manuel Taylor Manuel Taylor Manuel Taylor Manuel Taylor Manuel	-2 * * *	Total FG-FGA 1-7 2-3 5-11 2-7 4-11 0-0	3-Ptr FG-FGA 0-4 0-0 0-1 0-2 0-0 0-0	FT-FTA 2-3 0-0 0-0 4-6 3-3 0-0	Reb Off 1 1 1 5 0	ound Def 1 4 5 2 5 3	58 fot 5 6 3 10 3	PF 2 1 3 3 2 0	4 4 10 8 11 0	1 0 2 0 2 0	1 0 6 3 4 0	1 2 2 0 1	Stl 0 2 2 1 1	Min 24 22 25 28 26 8
Loyola Chicago 50 • 1- Player Dakota Vann Ryaen Johnson Taylor Johnson Neka Wheeler Taylor Manuel Whisper Fisher Brandl Segars Citiana Negatu	-2 * * *	Total FG-FGA 1-7 2-3 5-11 2-7 4-11 0-0 3-5	3-Ptr FG-FGA 0-4 0-0 0-1 0-2 0-0 0-0 0-0	FT-FTA 2-3 0-0 0-0 4-6 3-3 0-0 2-4	Reb Off 1 1 1 5 0	ound Def 1 4 5 2 5 3 1	58 fot 5 6 3 10 3 2	PF 2 1 3 3 2 0 0	4 4 10 8 11 0 8	1 0 2 0 2 0 0	1 0 6 3 4 0	1 2 2 0 1 0	Stl 0 2 2 1 1 0 0 0	Min 24 22 25 28 26 8
Loyola Chicago 50 • 1- Player Dakota Vann Read Johnson Taylor Johnson Kana Johnson Neka Wheeler Taylor Manuel Whisper Fisher Brandl Segars Citiana Negatu Katie Salmon	-2 * * *	Total FG-FGA 1-7 2-3 5-11 2-7 4-11 0-0 3-5 0-2	3-Ptr FG-FGA 0-4 0-0 0-1 0-2 0-0 0-0 0-0 0-1	FT-FTA 2-3 0-0 0-0 4-6 3-3 0-0 2-4 0-0	Reb Off 1 1 1 5 0 1 0	ound Def 1 4 5 2 5 3 1 1	58 fot 5 6 3 10 3 2 1	PF 2 1 3 3 2 0 0 1	4 4 10 8 11 0 8	1 0 2 0 2 0 0 1	1 0 6 3 4 0 1	1 2 2 0 1 0 0	Stl 0 2 2 1 1 0 0 0 0	Min 24 22 25 28 26 8 11 9
Loyola Chicago 50 • 1- Player Dakota Vann Royaen Johnson Nayeen Johnson N	-2 * * *	Total FG-FGA 1-7 2-3 5-11 2-7 4-11 0-0 3-5 0-2 0-3	3-Ptr FG-FGA 0-4 0-0 0-1 0-2 0-0 0-0 0-0 0-1 0-0	FT-FTA 2-3 0-0 0-0 4-6 3-3 0-0 2-4 0-0 0-0	Reb Off 1 1 1 5 0 1 0 0 1	0und 0ef 1 4 5 2 5 3 1 1 1 2 2	58 fot 5 6 3 10 3 2 1 1 2 2 2	PF 2 1 3 3 2 0 0 1 1 1	4 4 10 8 11 0 8 0 0	1 0 2 0 2 0 0 1	1 0 6 3 4 0 1 0	1 2 2 0 1 0 0 0	Stl 0 2 2 1 1 0 0 0 0 0	Min 24 22 25 28 26 8 11 9 7
oyola Chicago 50 • 1- Player Description Player Description Descr	-2 * * *	Total FG-FGA 1-7 2-3 5-11 2-7 4-11 0-0 3-5 0-2 0-3 0-8 2-4	3-Ptr FG-FGA 0-4 0-0 0-1 0-2 0-0 0-0 0-0 0-0 0-1 0-0 1-1	FT-FTA 2-3 0-0 0-0 4-6 3-3 0-0 2-4 0-0 0-0 0-0	Reb Off 1 1 1 5 0 1 0 0 1 0 0 3	ound Def 1 4 5 2 5 3 1 1 1 1 2 2 3	58 fot 5 6 3 10 3 2 1 1 2 2 2 6	PF 2 1 3 3 2 0 0 1 1 0 1	4 4 10 8 11 0 8 0 0 0 5	1 0 2 0 2 0 0 1 1 1	1 0 6 3 4 0 1 0 0 2 2	1 2 2 0 1 0 0 0 0 0	Stil 0 2 2 1 1 1 0 0 0 0 0 0 0 0	Min 24 22 25 28 26 8 11 9 7 17 23
oyola Chicago 50 • 1- Player Dakota Vann Dakota Vann Ryaen Johnson Taylor Johnson Nieka Wheeler Taylor Johnson Hikka Wheeler Daylor Manuel Whisper Fisher Brandi Segars Citiana Negatu Skate Salmon Grace Goodhart Becca Smith	-2 * * *	Total FG-FGA 1-7 2-3 5-11 2-7 4-11 0-0 3-5 0-2 0-3 0-8	3-Ptr FG-FGA 0-4 0-0 0-1 0-2 0-0 0-0 0-0 0-1 0-0	2-3 0-0 0-0 4-6 3-3 0-0 2-4 0-0 0-0	Reb Off 1 1 1 5 0 1 0 0 1 0 0 3	ound Def 1 4 5 2 5 3 1 1 1 1 2 2 3	58 fot 5 6 3 10 3 2 1 1 2 2 2	PF 2 1 3 3 2 0 0 1 1 0	4 4 10 8 11 0 8 0 0	1 0 2 0 2 0 0 1 1 1	1 0 6 3 4 0 1 0 0 2	1 2 2 0 1 0 0 0 0	Stl 0 2 2 1 1 0 0 0 0 0 0 0	Min 24 22 25 28 26 8 11 9 7 17 23
Loyola Chicago 50 • 1. Je Player Dakota Vann Dakota Vann Dakota Shinson Saylor Johnson Nieka Wheeler Daylor Manuel Hista Wheeler Daylor Manuel Whisper Fisher Histand Segars Citiana Negatu Citiana Negatu Citiana Negatu Citiana Negatu Totals Grace Goodhart Team Totals Totals Totals Totals Totals Totals Totals Totals	-2 * * * * * * * * * * * * * * * * * * *	Total FG-FGA 1-7 2-3 5-11 2-7 4-11 0-0 3-5 0-2 0-3 0-8 2-4 19-61 i half: 1:	3-Ptr FG-FGA 0-4 0-0 0-1 0-2 0-0 0-0 0-0 0-0 0-1 0-0 1-1	FT-FTA 2-3 0-0 0-0 4-6 3-3 0-0 2-4 0-0 0-0 0-0 11-16	Reb Off 1 1 1 5 0 1 0 0 1 0 0 3	ound Def 1 4 5 2 5 3 1 1 1 1 2 2 3 3 0 9-61	58. Is Fot 5 6 3 10 3 2 1 1 2 2 2 6 43	PF 2 1 3 3 2 0 0 1 1 1 0 1 1 1 1 1 1 1 1 1 1 1 1 1	4 4 10 8 11 0 8 0 0 0 5	1 0 2 0 2 0 0 1 1 1	1 0 6 3 4 0 1 0 0 2 2	1 2 2 0 1 0 0 0 0 0	Stil 0 2 2 1 1 0 0 0 0 0 0 0 0 0 0 0 0 0 0 0	Min 24 22 25 28 26 8 11 9 7 17 23
Loyola Chicago 50 • 1 22 Player 23 Dispersion of the Chicago 50 • 1 24 Player 25 Taylor Johnson 26 Nieka Wheeler 26 Taylor Johnson 27 Nieka Wheeler 27 Taylor Johnson 28 Nieka Wheeler 28 Taylor Johnson 29 Taylor Manuel 20 Citiana Negatu 21 Citiana Negatu 23 Katle Salmon 26 Grace Goodhart 27 Totals 27 Totals 27 Totals 27 Totals 27 Totals 28 Totals 28 Totals 29 24.17 21 Totals 28 Totals 29 24.17 29 24.17 20	-2 x x x x x x x x x x x x x x x x x x	Total FG-FGA 1-7 2-3 5-11 2-7 4-11 0-0 3-5 0-2 0-3 0-8 2-4 19-61 half: 1 i half: 1 i half: 6 i half: 6 er, David er, David	3-Ptr FG-FGA 0-4 0-0 0-1 0-2 0-0 0-0 0-1 0-0 0-4 1-1 1-13 2-32 37.9 0-4 0.6 1-6 66.3 Stewart	FT-FTA 2-3 0-0 0-0 4-6 3-3 0-0 2-4 0-0 0-0 0-0 11-16	Reb Off I 1 1 1 5 0 0 1 0 0 0 1 3 13	ound Def 1 4 5 2 5 3 1 1 1 1 2 2 3 3 0 9-61	58. Is Fot 5 6 3 10 3 2 1 1 2 2 2 6 43	PF 2 1 3 3 2 0 0 1 1 1 0 1 1 1 1 1 1 1 1 1 1 1 1 1	4 4 10 8 11 0 8 0 0 0 5	1 0 2 0 2 0 0 1 1 1	1 0 6 3 4 0 1 0 0 2 2	1 2 2 0 1 0 0 0 0 0	Stil 0 2 2 1 1 0 0 0 0 0 0 0 0 0 0 0 0 0 0 0	Min 24 22 25 28 26 8 11 9 7 17 23
Loyola Chicago 50 • 1 2 Flayer 3 Dalocta Vann 10 Rydean Johnson 10 Rydean 10 Rydean 10 Rydean 10 Rydean 11 Rydean 11 Rydean 12 Citiana Negatu 13 Katle Salmon 15 Grace Goodhart 15 Grace Goodhart 16 Grace Harliff 17 Rydean 17 Rydean 17 Rydean 18 Rydean 19 Rydean 19 Rydean 19 Rydean 19 Rydean 19 Rydean 19 Rydean 10 Ryd	× × × × × × × × × × × × × × × × × × ×	Total FG-FGA 1-7 2-3 5-11 2-7 4-11 0-0 3-5 0-2 0-3 0-8 2-4 19-61 d half: 1 d half: 6 d	3-Ptr FG-FGA 0-4 0-0 0-1 0-2 0-0 0-0 0-1 1-13 2-32 37.9 3-4 0.6 4-6 66.3 Stewart one.	2-3 0-0 0-0 4-6 3-3 0-0 2-4 0-0 0-0 0-0 0-0 11-16 5% Gam	Reb Off 1 1 1 1 5 0 0 1 0 0 0 3 13	ound Def 1 4 5 2 5 3 1 1 1 2 2 3 30 9-61 1-13 1-16	58. Is Fot 5 6 3 10 3 2 1 1 2 2 6 43 31. 7 68.	PF 2 1 3 3 3 2 0 0 1 1 1 0 1 1 1 1 1 1 1 1 1 1 1 1 1	4 4 4 10 8 11 0 8 0 0 0 0 5	1 0 2 0 2 0 0 1 1 1 1	1 0 6 3 4 0 1 0 0 2 2 2	1 2 2 0 0 1 0 0 0 0 0 0	Stil 0 2 2 1 1 0 0 0 0 0 0 0 6 Rest	Min 24 22 25 28 26 8 11 9 7 7 23 200 Deadbal 3
Loyola Chicago 50 • 1- Player Davida Chicago 50 • 1- Player Davida Chicago 50 • 1- Player Davida Nieka Wheeler Davida Miseka Wheeler Davida Miseka Pisher Davida Miseka Miseka Davida Miseka D	× × × × × × × × × × × × × × × × × × ×	Total FG-FGA 1-7 2-3 5-11 2-7 4-11 0-0 3-5 0-2 0-3 0-8 2-4 19-61 d half: 1: d half: 6: d	3-Ptr FG-FGA 0-4 0-0 0-1 0-2 0-0 0-0 0-1 0-0 0-1 1-1 1-13 2-32 37.9 1-6 66.3 Stewart one.	2-3 0-0 0-0 4-6 3-3 0-0 2-4 0-0 0-0 0-0 0-0 11-16	Reb Off I 1 1 1 5 0 0 0 1 1 0 0 0 3 13 ne: 1	ound Def 1 4 5 2 5 3 1 1 1 1 2 2 3 3 0 9-61	58. Is Fot 5 6 3 10 3 2 1 1 2 2 6 43 31. 7 68.	PF 2 1 3 3 2 0 0 1 1 1 0 1 1 1 1 1 1 1 1 1 1 1 1 1	4 4 4 10 8 11 0 8 0 0 0 0 5	1 0 2 0 0 2 0 0 0 1 1 1 1	1 0 6 3 4 0 1 0 0 2 2	1 2 2 0 0 1 0 0 0 0 0 0	Stil 0 2 2 2 1 1 1 0 0 0 0 0 0 0 0 6 Rest	Min 24 22 25 28 26 8 11 9 7 17 23

,,	aito	n Are	na											
Miami 77 • 5-0														
		Tota				ooun								
## Player				A FT-FTA		Def			TP		TO		Stl	
20 Keyona Hayes	f	5-8	0-0	0-0	4	5	9	2	10	0	1	0	1	26
30 Erykah Davenport	f	1-5		1-2	2	2	4	1	3	0	1	0	1	13
3 Jessica Thomas	9	3-10		3-5	0	3	3	1	11	4	2	0	1	31
10 Michelle Woods	9	2-5		0-0	0	4	4	4	5	3	2	0	1	20
23 Adrienne Motley	9	8-1		5-6	2	3	5	0	22	4	2	0	3	35
o Keyanna Harris		5-6		0-1	1	2	3	2	10	0	0	0	1	12
1 Laura Cornelius		1-6		0-0	1	0	1	1	2	2	1	0	0	24
ns Nigia Greene		1-4 5-9		1-3	9	6	15	2	11	2	1 2	0	1	10 24
		0-0		0-0	0	3	15	3	11	0	1	0	0	24 5
		0-0	0-0	0-0	0	0	0	3	0	0	- 1	0	0	- 5
Team Totals		31-6	9 5-19	10-17		28	47	16	77	16		1	_	200
lotais		31-6	a 2-1a	10-17	119	28	4/	10	//	10	13	1	9	200
FG % 1st Half: 15-38 39.5%			16-31 51		me: 3			.9%						Deadba
FG % 1st Half: 3-10 30.0% FT % 1st Half: 2-5 40.0%		d half:	2-9 22 8-12 66		me: me: 1			.3%						lebound 1
F1 % 15CHBH. 2-3 40.0%	2111	a IIaii.	0-12 UL	1.770 Ga	ne. i	0-17	, 30	.070						
Charlotte 70 • 2-2		Tota	I 3-Ptr			חווחר								
P.I				ALET-ETA				PF	TP	٠.		Blk		Min
## Player			A FG-FG											
					-	_								
	f	7-9		7-9	2	8	10	1	24	0	1	0	0	36
32 Alexis Alexander	f	7-1	1 0-0	3-4	4	6	10	2	24 17	0	1	0	0	29
2 Alexis Alexander 21 Ciara Gregory	f g	7-1-	1 0-0 2-4	3-4 0-0	4	6	10	2	24 17 6	0 1 1	1 1 5	0 1 0	0 1 1	29 25
Alexis Alexander Ciara Gregory Laia Raventos	f 9	7-1- 2-5 3-8	1 0-0 2-4 0-1	3-4 0-0 0-0	0 0	0	10 0 0	3 2	24 17 6 6	0 1 1 6	1 1 5	0 1 0 0	0 1 1 3	29 25 36
Alexis Alexander Ciara Gregory Laia Raventos Lefty Webster	f g	7-1- 2-5 3-8 4-1	1 0-0 2-4 0-1 5 0-3	3-4 0-0 0-0 2-2	0 0 1	6 0 0 3	10 0 0 4	2 3 2 2	24 17 6 6 10	0 1 1 6 2	1 5 1 2	0 1 0 0	0 1 1 3	29 25 36 34
Alexis Alexander Ciara Gregory Laia Raventos Lefty Webster Amaya Ransom	f 9	7-1- 2-5 3-8 4-1: 0-0	0-0 2-4 0-1 5 0-3 0-0	3-4 0-0 0-0 2-2 0-0	4 0 0 1	6 0 0 3 1	10 0 0 4 1	2 3 2 2 0	24 17 6 6 10 0	0 1 1 6 2 0	1 1 5 1 2	0 1 0 0 0	0 1 1 3 1 0	29 25 36 34 10
Alexis Alexander Ciara Gregory Laia Raventos Lefty Webster Amaya Ransom Kenya Olley	f 9	7-1- 2-5 3-8 4-1: 0-0 2-4	0-0 2-4 0-1 0-3 0-0 0-0	3-4 0-0 0-0 2-2 0-0 0-0	4 0 0 1 0 0	6 0 0 3 1 3	10 0 0 4 1 3	2 3 2 2 0 4	24 17 6 6 10 0 4	0 1 1 6 2 0	1 1 5 1 2 1 0	0 1 0 0 0 0 0	0 1 1 3 1 0	29 25 36 34 10 18
Alexis Alexander Ciara Gregory Laia Raventos Lefty Webster Amaya Ransom Kenya Olley Grace Hunter	f 9	7-1- 2-5 3-8 4-1: 0-0	0-0 2-4 0-1 5 0-3 0-0	3-4 0-0 0-0 2-2 0-0	4 0 0 1 0 0	6 0 0 3 1 3 3	10 0 0 4 1 3 4	2 3 2 2 0	24 17 6 6 10 0	0 1 1 6 2 0	1 1 5 1 2	0 1 0 0 0	0 1 1 3 1 0	29 25 36 34 10
Alexis Alexander Ciara Gregory Laia Raventos Lefty Webster Amaya Ransom Kenya Olley	f 9	7-1- 2-5 3-8 4-1: 0-0 2-4	0-0 2-4 0-1 5 0-3 0-0 0-0 0-1	3-4 0-0 0-0 2-2 0-0 0-0 1-2	4 0 0 1 0 0	6 0 0 3 1 3	10 0 0 4 1 3	2 3 2 2 0 4	24 17 6 6 10 0 4	0 1 1 6 2 0	1 1 5 1 2 1 0	0 1 0 0 0 0 0	0 1 1 3 1 0	29 25 36 34 10 18 12
Alexis Alexander Ciara Gregory Laia Raventos	f 9 9	7-1- 2-5 3-8 4-1! 0-0 2-4 1-5	0-0 2-4 0-1 5 0-3 0-0 0-0 0-1 0 5-13	3-4 0-0 0-0 2-2 0-0 0-0 1-2	4 0 0 1 0 0 1 1 1 9	6 0 0 3 1 3 3 1 25	10 0 0 4 1 3 4 2	2 3 2 2 0 4 0	24 17 6 6 10 0 4	0 1 1 6 2 0 0	1 1 5 1 2 1 0	0 1 0 0 0 0 4	0 1 1 3 1 0 1 0	29 25 36 34 10 18 12
Alexis Alexander Alexander Ciara Gregory Laia Rayentos Lefty Webster Amaya Ransom Kenya Olley Grace Hunter Team Totals FG % 1st Half: 14-35 40.0%	f g g g	7-1- 2-5 3-8 4-1: 0-0 2-4 1-5	4 0-0 2-4 0-1 5 0-3 0-0 0-0 0-1 0 5-13	3-4 0-0 0-0 2-2 0-0 0-0 1-2 13-17	4 0 0 1 0 0 1 1	6 0 3 1 3 3 1 25	10 0 0 4 1 3 4 2 34	2 3 2 2 0 4 0	24 17 6 6 10 0 4	0 1 1 6 2 0 0	1 1 5 1 2 1 0	0 1 0 0 0 0 4	0 1 1 3 1 0 1 0	29 25 36 34 10 18 12 200
Alexis Alexander Clara Gregory Laia Raventos Lefty Webster Manya Ransom Kenya Olley Grace Hunter Team Totals FG % 1st Half: 14-35 40.0%	f g g g	7-1- 2-5 3-8 4-1: 0-0 2-4 1-5	4 0-0 2-4 0-1 5 0-3 0-0 0-0 0-1 0 5-13	3-4 0-0 0-0 2-2 0-0 0-0 1-2 13-17	4 0 0 1 0 0 1 1 1 9	6 0 0 3 1 3 1 25	10 0 0 4 1 3 4 2 34 2 34	2 3 2 2 0 4 0	24 17 6 6 10 0 4	0 1 1 6 2 0 0	1 1 5 1 2 1 0	0 1 0 0 0 0 4	0 1 1 3 1 0 1 0	29 25 36 34 10 18 12
122 Alexis Alexander	f g g g g 2ni 2ni 2ni 2ni	7-1- 2-5 3-8 4-1! 0-0 2-4 1-5 26-6 4 half: 4 half:	4 0-0 2-4 0-1 5 0-3 0-0 0-0 0-1 0 5-13 12-25 48 2-6 33 5-8 62	3-4 0-0 0-0 2-2 0-0 0-0 1-2 13-17	4 0 0 1 0 0 1 1 1 1 9	6 0 0 3 1 3 1 25	10 0 0 4 1 3 4 2 34 2 34	2 3 2 2 0 4 0	24 17 6 6 10 0 4	0 1 1 6 2 0 0	1 1 5 1 2 1 0	0 1 0 0 0 0 4	0 1 1 3 1 0 1 0	29 25 36 34 10 18 12 200 Deadba
122 Alexis Alexander	f g g g g	7-1- 2-5 3-8 4-1: 0-0 2-4 1-5 26-6 4 half: 4 half: 6 half:	4 0-0 2-4 0-1 5 0-3 0-0 0-0 0-1 0 5-13 12-25 48 2-6 33 5-8 62	3-4 0-0 0-0 2-2 0-0 0-0 1-2 13-17	4 0 0 1 0 0 1 1 1 1 9	6 0 0 3 1 3 1 25	10 0 0 4 1 3 4 2 34 2 34	2 3 2 2 0 4 0	24 17 6 6 10 0 4	0 1 1 6 2 0 0	1 1 5 1 2 1 0	0 1 0 0 0 0 4	0 1 1 3 1 0 1 0	29 25 36 34 10 18 12 200 Deadba
Alexis Alexander Alexis Alexander Alexis Alexander Alexis Alexander	f g g g g	7-1- 2-5 3-8 4-1: 0-0 2-4 1-5 26-6 4 half: 4 half: 6 half:	4 0-0 2-4 0-1 5 0-3 0-0 0-0 0-1 0 5-13 12-25 48 2-6 33 5-8 62	3-4 0-0 0-0 2-2 0-0 0-0 1-2 13-17	4 0 0 1 0 0 1 1 1 1 9	6 0 0 3 1 3 1 25	10 0 0 4 1 3 4 2 34 2 34	2 3 2 2 0 4 0	24 17 6 6 10 0 4	0 1 1 6 2 0 0	1 1 5 1 2 1 0	0 1 0 0 0 0 4	0 1 1 3 1 0 1 0	29 25 36 34 10 18 12 200 Deadba
122 Alexis Alexander 125 Clara Gregory 126 Laia Raventos 12 Lefty Webster 126 Alexis Alexis Alexis 126 Alexis Alexis 127 Alexis Alexis 127 Alex	f g g g g g 2nn 2nn 2nn 2nn 2nn 2nn 2nn 2	7-1- 2-5 3-8 4-1! 0-0 2-4 1-5 26-6 d half: d half: d half:	4 0-0 2-4 0-1 5 0-3 0-0 0-0 0-1 0 5-13 12-25 48 2-6 33 5-8 62	3-4 0-0 0-0 2-2 0-0 0-0 1-2 13-17 1.0% Ga 1.3% Ga	4 0 0 1 0 0 1 1 1 1 9	6 0 0 3 1 3 1 25	10 0 0 4 1 3 4 2 34 2 34	2 3 2 2 0 4 0 14 .5%	24 17 6 6 10 0 4 3	0 1 1 6 2 0 0 2	1 1 5 1 2 1 0 1	0 1 0 0 0 0 0 4 0	0 1 1 3 1 0 1 0	29 25 36 34 10 18 12 200 Deadba
22. Alexis Alexander 23. Clara Gregory 24. Laia Raventos 25. Lefty Webster 26. Amaya Ransom 27. Kenya Olley 26. Grace Hunter Team Totals 27. To 42. Sept. 14.35. 40.0% 27. This List Haif: 14.35. 40.	f g g g g g g s 2nn 2nn 2nn 2nn 2nn 2nn 2nn 2nn 2nn 2	7-1- 2-5 3-8 4-1! 0-0 2-4 1-5 26-6 d half: d half: d half:	4 0-0 2-4 0-1 5 0-3 0-0 0-0 0-1 0 5-13 12-25 48 2-6 33 5-8 62	3-4 0-0 0-0 2-2 0-0 0-0 1-2 13-17 8.0% Ga 1.3% Ga	4 0 0 1 0 0 1 1 1 1 9	6 0 0 3 1 3 3 1 25 26-66 5-13 13-17	10 0 0 4 1 3 4 2 34 2 34 7 76	2 3 2 2 0 4 0 14 .5%	24 17 6 6 10 0 4 3	0 1 1 6 2 0 0 2	1 1 5 1 2 1 0 1 1	0 1 0 0 0 0 0 4 0	0 1 1 3 1 0 1 0 7	29 25 36 34 10 18 12 200 Desadbat tebounce
122 Alexis Alexander 125 Clara Gregory 126 Laia Raventos 12 Lefty Webster 126 Annya Ransom 127 Kenya Olley 126 Grace Hunter 126 March Harls 14-35 40 00 1376 % 1st Harls 14-35 40 00 1376 % 15 Harls 1	f g g g g g g g s 2nn 2nn 2nn 2nn 2nn 2nn 2nn 2nn 2nn 2	7-1- 2-5 3-8 4-1: 0-0 2-4 1-5 26-6 d half: d half: d half: d half: d half:	4 0-0 2-4 0-1 5 0-3 0-0 0-0 0-1 0 5-13 12-25 48 2-6 33 5-8 62 een	3-4 0-0 0-0 2-2 0-0 0-0 1-2 13-17 1.0% Ga 3.3% Ga 5.5% Ga	4 0 0 1 0 0 1 1 1 1 9	6 0 0 3 1 3 3 1 25 26-60 5-13 3-17	10 0 0 4 1 3 4 2 34 2 34 7 76	2 3 2 2 0 4 0 14 3.3% i.5% i.5%	24 17 6 6 10 0 4 3	0 1 1 6 2 0 0 2 12	1 1 5 1 2 1 0 1 1 12	0 1 0 0 0 0 0 4 0	0 1 1 3 1 0 1 0 7	29 25 36 34 10 18 12 200 Deadbail 200 Deadbail 1
122 Alexis Alexander 125 Clara Gregory 126 Laia Raventos 12 Lefty Webster 126 Alexis Alexis Alexis 126 Alexis Alexis 127 Alexis Alexis 127 Alex	f g g g g g g s 2nn 2nn 2nn 2nn 2nn 2nn 2nn 2nn 2nn 2	7-1- 2-5 3-8 4-1: 0-0 2-4 1-5 26-6 d half: d half: d half: d half: d half:	4 0-0 2-4 0-1 5 0-3 0-0 0-0 0-1 0 5-13 12-25 48 2-6 33 5-8 62	3-4 0-0 0-0 2-2 0-0 0-0 1-2 13-17 8.0% Ga 1.3% Ga	4 0 0 1 0 0 1 1 1 1 9	6 0 0 3 1 3 3 1 25 26-66 5-13 13-17	10 0 0 4 1 3 4 2 34 2 34 7 76	2 3 2 2 0 4 0 14 .5% .5%	24 17 6 6 10 0 4 3	0 1 1 6 2 0 0 2 12	1 1 5 1 2 1 0 1 1 12	0 1 0 0 0 0 0 4 0	0 1 1 3 1 0 1 0 7	29 25 36 34 10 18 12 200 Deadbatebound 1
122 Alexis Alexander 125 Clara Gregory 126 Laia Raventos 12 Lefty Webster 126 Annya Ransom 127 Kenya Olley 126 Grace Hunter 126 March Harls 14-35 40 00 1376 % 1st Harls 14-35 40 00 1376 % 15 Harls 1	g g g g g g g s s s s s s s s s s s s s	7-1- 2-5 3-8 4-1: 0-0 2-4 1-5 26-6 d half: d half: d half: d half: d half:	4 0-0 2-4 0-1 5 0-3 0-0 0-0 0-1 0 5-13 12-25 48 2-6 33 5-8 62 een	3-4 0-0 0-0 2-2 0-0 0-0 1-2 13-17 1.0% Ga 3.3% Ga 5.5% Ga	4 0 0 1 0 0 1 1 1 1 9	6 0 0 3 1 3 3 1 25 26-60 5-13 3-17	10 0 0 4 1 3 4 2 34 2 34 7 76	2 3 2 2 0 4 0 14 3.3% 5.5% In Paint 42 32	24 17 6 6 10 0 4 3	0 1 1 6 2 0 0 2 1 1 1 6 7	1 1 5 1 2 1 0 1 1 12 2 1 1 2 1 1 2 1 1 1 1 1	0 1 0 0 0 0 0 4 0 5	0 1 1 3 1 0 1 0 7	29 25 36 34 10 18 12 200 Deadbail 200 Deadbail 1

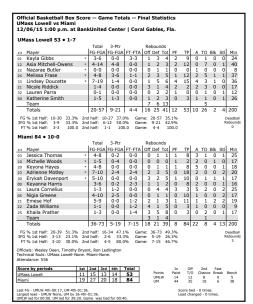
Official Basketball Box Milwaukee vs Miami 11/27/15 1:00 p.m. at														
Milwaukee 38 • 1-2				,										
		Total	3-Ptr			boun								.
es Player		FG-FGA	FG-FGA	FT-FTA	Off	Def	Tot	PF	TP	Α	TO	Blk	Sti	Min
os Alexis Lindstrom		3-6	1-3	0-0	1	0	1	1	7	1	1	0	0	21
15 Sydney Howard	×	2-5	2-3	0-0	1	1	2	3	6	2	1	0	0	24
20 Jenny Lindner	*	4-10	1-6	3-4	1	5	6	2	12	0	2	0	0	28
30 S. Ford-Washington	×	1-6	0-1	2-2	1	1	2	0	4	1	3	0	1	18
32 Steph Kostowicz		2-12	0-0	3-4	7	6	13	2	7	2	6	2	0	26
02 Akaylah Hayes		0-2	0-0	0-0	1	1	2	0	0	0	2	1	0	7
12 Kelsey Cunningham		1-5	0-1	0-0	0	2	2	0	2	0	2	0	1	16
14 Alba Izquierdo		0-3	0-0	0-0	0	1	1	0	0	0	2	0	0	13
21 Alyssa Fischer		0-5	0-1	0-0	1	2	3	0	0	0	2	0	0	15
23 Taylor Baker		0-1	0-1	0-0	0	0	0	1	0	0	0	0	0	5
40 Emma Dau		0-1	0-1	0-0	1	2	3	1	0	0	1	0	0	12
43 Christina Wakeman		0-2	0-0	0-2	0	0	7	1	0	0	0	0	0	15
Team		40.50	4 4 7	0.40		25	42		38	_	23	3	-	200
Totals		13-58	4-17	8-12	17	25	42	11	38	6	23	3	2	200
FG % 1st Half: 6-30 20.0% 3FG % 1st Half: 3-6 50.0% FT % 1st Half: 4-8 50.0% Miami 77 • 6-0	2no	half: 1	28 25.0 -11 9.1 -4 100	% Gar	ne: I ne: ne:	4-17	23	.4% .5% .7%						Deadball sebounds 2
Maiii 77 • 0-0		Total	3-Ptr		Del	houn	do							
** Player			FG-FGA	ET ETA		Def		PF	тр	Α	то	DII	SH	Min
03 Jessica Thomas		4-10	1-2	0-0	011	3	3	1	9	6	0	0	3u	27
10 Michelle Woods		2-10	0-4	0-0	1	3	4	1	4	4	2	1	3	28
20 Kevona Haves		4-11	0-0	0-0	4	3	7	0	8	0	2	0	1	23
23 Adrienne Motlev	×	7-12	2-4	1-2	2	3	5	0	17	3	0	0	2	25
30 Erykah Davenport	-	4-6	0-0	0-0	4	2	6	3	8	0	1	0	1	14
00 Kevanna Harris		2-5	0-1	0-2	0	5	5	2	4	0	2	0	0	17
or Laura Cornelius		4-4	2-2	0-0	1	2	3	2	10	2	1	0	1	20
os Nigia Greene		1-7	0-5	1-4	0	1	1	1	3	0	0	0	1	16
21 Emese Hof		2-4	0-0	2-2	3	4	7	3	6	0	1	2	1	13
22 Zada Williams		1-2	0-0	0-0	2	1	3	1	2	1	0	0	0	4
25 Khaila Prather		2-4	0-0	2-2	2	0	2	2	6	1	0	1	1	13
Team					2	3	5	-	-	-	1	-	-	
Totals		33-75	5-18	6-13	21	30	51	16	77	17	10	4	15	200
FG % 1st Half: 16-38 42.19 3FG % 1st Half: 3-9 33.39 FT % 1st Half: 0-3 0.09	2no		-37 45.9 -9 22.2 -10 60.0	% Gar	ne: 3 ne: ne:	5-18	27	.0% .8% .2%						Deadball sebounds 3
Officials: Joe Cunningham, Deni Technical fouls: Milwaukee-Non- Attendance: 631			sti Vera											
Score by periods	1st	2nd 3rd		Total				In	0		2nd		ist	
Milwaukee	9	10 15		38		Point	s	Paint 8	T/	0 0	hance	Br	ak	Bench 2
Miami	19	16 16	26	77		UMN		44	3		21		4	31
Last FG - UWM 4th-03:52, UM 4th-1 Largest lead - UWM by 1 1st-08:36, UWM led for 00:15. UM led for 38:5	UM be	y 39 4th-00 ne was tie	l:41. d for 00:31						core ti					·

	t BankUnited	Center Co	ral Gables, Fla.		I	12/02/15 7:04 p.m. at B	ankUnit	ed Cente	er Cora	al Gable	es, I
La Salle 58 • 0-6					- 1	Illinois 64 • 4-1					
	Total	3-Ptr	Rebounds		- 1	1	Tota	I 3-Ptr		Rebou	nds
# Plaver	FG-FGA	FG-FGA FT-FT	A Off Def Tot PF	TP A TO	Blk Stl Min	## Player	FG-F0	SA FG-FGA	FT-FTA	Off Def	Tot
1 Tasmine Alston	* 1-7	1-3 0-0	2 3 5 3	3 9 6	1 3 37	32 Chatrice White	c 2-9	1-4	1-2	3 4	
s Adreana Miller	* 3-9	2-5 0-0	0 3 3 4	8 0 4	0 0 39	m Sarah Hartwell	a 3-6		0-0	2 3	
2 Deia Bullock	* 1-5	0-0 0-0	0 0 0 3	2 1 7	2 0 28	os Cierra Rice	a 8-1	4 1-2	5-6	3 4	- 7
Micahya Owens	* 9-17	3-8 2-3	1 4 5 0	23 3 3	0 4 37	15 Kyley Simmons	a 4-1	1 2-9	0-0	0 1	- 1
Ashanti Freeland	* 7-12	0-0 0-0	3 1 4 4	14 0 0	2 0 31	25 Kennedy Cattenhead	a 3-8	0-0	3-6	2 4	- 6
Jordan Williams	0-0	0-0 0-0	0 0 0 0	0 1 0	0 0 3	21 Brooke Kissinger	2-5	2-5	0-0	0 2	
Ivonna Crenshaw	1-2	0-0 0-1	2 2 4 0	2 0 0	1 1 12	23 Jaelyne Kirkpatrick	1-3	1-2	0-0	0 1	-
Ebony Wells	3-6	0-0 0-0	1 3 4 3	6 1 5	1 0 13	35 Alex Wittinger	0-1	0-0	0-0	1 2	
Team			1 3 4	1		Team				2 3	
Totals	25-58	6-16 2-4	10 19 29 17	58 15 26	7 8 200	Totals	23-5	7 9-24	9-14	13 24	. 3
ami 86 • 7-0	Total	3-Ptr	Rebounds			Miami 73 • 8-0	Tota			Rebou	
Player	FG-FGA	FG-FGA FT-FT	A Off Def Tot PF	TP A TO	Blk Stl Min	** Player	FG-F0	GA FG-FGA	FT-FTA	Off Def	То
Jessica Thomas	* 5-7	2-2 0-2	0 0 0 1	12 2 3		20 Keyona Hayes	f 3-8	0-1	0-0	2 3	
Michelle Woods	* 6-10	3-4 2-2		17 3 1	1 0 25	30 Erykah Davenport	c 2-6	0-0	2-3	0 1	
Keyona Hayes	* 3-6	0-0 0-0	2 2 4 1	6 1 1	0 1 21	03 Jessica Thomas	g 6-1	4 1-6	2-2	0 4	
Adrienne Motley	* 5-9	1-2 3-3	4 3 7 2	14 5 3		10 Michelle Woods	g 2-6		2-2	0 8	
	* 5-8	0-0 2-5	0 3 3 0	12 1 2		23 Adrienne Motley	g 11-1		0-0	5 1	
		0-0 1-2	1 1 2 1	3 0 2	1 1 14	oo Keyanna Harris	0-1		0-0	0 0	
Keyanna Harris	1-5								0-0	1 0 2	
Keyanna Harris Laura Cornelius	1-3	0-2 0-0	0 1 1 1	2 3 1	0 1 19	01 Laura Cornelius	0-3				
Keyanna Harris Laura Cornelius Nigia Greene	1-3 2-4	1-2 0-0	0 1 1 0	5 0 1	0 1 13	os Nigia Greene	0-1	0-1	2-2	0 1	
Keyanna Harris Laura Cornelius Nigia Greene Emese Hof	1-3 2-4 4-6	1-2 0-0 0-0 4-4	0 1 1 0 2 4 6 1	5 0 1 12 4 2	0 1 13 0 4 23	os Nigia Greene 21 Emese Hof	0-1 6-1	0-1	2-2 1-2	0 1	
Keyanna Harris Laura Cornelius Nigia Greene Emese Hof Zada Williams	1-3 2-4 4-6 1-4	1-2 0-0 0-0 4-4 0-0 0-0	0 1 1 0 2 4 6 1 0 0 0 0	5 0 1 12 4 2 2 0 2	0 1 13 0 4 23 0 2 4	os Nigia Greene 21 Emese Hof 25 Khaila Prather	0-1	0-1	2-2	0 1 4 2 1 1	
Keyanna Harris Laura Cornelius Nigia Greene Emese Hof Zada Williams Khaila Prather	1-3 2-4 4-6	1-2 0-0 0-0 4-4	0 1 1 0 2 4 6 1 0 0 0 0 1 2 3 2	5 0 1 12 4 2	0 1 13 0 4 23 0 2 4	os Nigia Greene 21 Emese Hof 25 Khaila Prather Team	0-1 6-1 0-0	0-1	2-2 1-2 0-0	0 1 4 2 1 1 3 1	
Keyanna Harris Laura Cornelius Nigia Greene Emese Hof Zada Williams Khaila Prather Team	1-3 2-4 4-6 1-4 0-2	1-2 0-0 0-0 4-4 0-0 0-0 0-0 1-2	0 1 1 0 2 4 6 1 0 0 0 0 1 2 3 2 4 3 7	5 0 1 12 4 2 2 0 2 1 0 1	0 1 13 0 4 23 0 2 4 0 0 15	os Nigia Greene 21 Emese Hof 25 Khaila Prather	0-1 6-1	0-1	2-2 1-2	0 1 4 2 1 1	
O Kéyanna Harris Laura Cornelius Nigia Greene Emese Hof Zada Williams Khaila Prather Team Totals FG % 1st Half: 19-33 57.6 FG % 1st Half: 6-9 66.7 FT % 1st Half: 2-6 33.3	1-3 2-4 4-6 1-4 0-2 33-64 % 2nd half: 14 % 2nd half: 11 % 2nd half: 11	1-2 0-0 0-0 4-4 0-0 0-0 0-0 1-2 7-12 13-2 1-31 45.2% G 1-3 33.3% G 1-14 78.6% G	0 1 1 0 2 4 6 1 0 0 0 0 1 2 3 2	5 0 1 12 4 2 2 0 2	0 1 13 0 4 23 0 2 4	os Nigia Greene 21 Emese Hof 25 Khaila Prather Team Totals FG % 1st Half: 13-35 37.1% 3FG % 1st Half: 1-10 10.0% FT % 1st Half: 1-1 100.0 Officials: Denise Brooks, Billy Smi	30-6 30-6 2nd half: 2nd half: 2nd half:	0-1 0 0-0 0-0 7 4-19 17-32 53. 3-9 33. 8-10 80.	2-2 1-2 0-0 9-11 1% Gar 3% Gar	0 1 4 2 1 1 3 1	3
o Keyanna Harris I Laura Comelius S Nigia Greene I Ernese Hof Zada Williams Khalia Prather Tearn Totals FG % 1st Half: 19-33 57.6 FG % 1st Half: 2-6 33.3 fficials: Bryan Enterline, Kevitchnical Guist: La Salle-None.	1-3 2-4 4-6 1-4 0-2 33-64 % 2nd half: 1 % 2nd half: 1 n Sparrock, Jeffr Miami-None.	1-2 0-0 0-0 4-4 0-0 0-0 0-0 1-2 7-12 13-2 1-31 45.2% G -3 33.3% G -1-14 78.6% G	0 1 1 0 2 4 6 1 0 0 0 0 1 2 3 2 4 3 7 0 17 24 41 9 ame: 33-64 51.6% ame: 7-12 58.3%	5 0 1 12 4 2 2 0 2 1 0 1	0 1 13 0 4 23 0 2 4 0 0 15 4 18 200 Deadball Rebounds	os Nigia Greene 21 Emese Hof 25 Khaila Prather Team Totals FG % 1st Half: 13-35 37.1% 3FG % 1st Half: 1-10 10.0% FF % 1st Half: 1-10 10.0% GFGiclais: Denise Brooks, Billy Smi Technical foots: Illinies-house Attendance: 910 Program record for student attend	30-6 2nd half: 2nd half: 2nd half: 2nd half: 2nd half: 3nd half: 3nd half: 3nd half: 3nd half:	0-1 0 0-0 0-0 7 4-19 17-32 53. 3-9 33. 8-10 80.	2-2 1-2 0-0 9-11 1% Gar 3% Gar 0% Gar	0 1 4 2 1 1 3 1 15 24 ne: 30-6 ne: 4-1	3
o Keyanna Harris Laura Cornelius S Nigia Greene I Ernese Hof Z Zada Williams S Khaila Prather Team Totals Totals FG % 1st Half 19-33 57-6 FG % 1st Half 2-6 33.3 FG % 1st Half 2-6 6-7 FG % 1st Half 3-8 FG % 1st Half 2-6 cornelius Size Noticel Buds: Is Allewone.	1-3 2-4 4-6 1-4 0-2 33-64 % 2nd half: 14 2nd half: 11 n Sparrock, Jeffr Miami-None.	1-2 0-0 0-0 4-4 0-0 0-0 0-0 1-2 7-12 13-2i 1-31 45.2% G 6-3 33.3% G 1-14 78.6% G ey Smith	0 1 1 0 2 4 6 1 0 0 0 0 1 2 3 2 4 3 7 0 17 24 41 9 ame: 33-64 51.6% ame: 7-12 58.3% ame: 13-20 65.0%	5 0 1 12 4 2 2 0 2 1 0 1 86 19 19	0 1 13 0 4 23 0 2 4 0 0 15 4 18 200 Deadball Rebounds	os. Nigia Greene 21 Emese Hof 25 Khalia Prather Team Totals 16 % 1st Half: 1.3-35 37.1% 16 % 1st Half: 1-10 10.0% 17 % 1st Half: 1-10.00 Officials: Dense Brooks, Billy Sind Attendance: 910 Program record for student atten	30-6 30-6 2nd half: 2nd half: 2nd half: 2nd half: 3nd ha	0-1 0 0-0 0-0 7 4-19 17-32 53. 3-9 33. 8-10 80. nzalez	2-2 1-2 0-0 9-11 1% Gar 3% Gar 0% Gar	0 1 4 2 1 1 1 3 1 15 24 ne: 30-6 ne: 4-1 ne: 9-1	3
0 Keyanna Harris 1 Laura Comellius 5 Nigia Greene 1 Emese Hof 2 Zada Williams 5 Khaila Prather Team Totals FG % 1st Half: 19-33 57.6	1-3 2-4 4-6 1-4 0-2 33-64 % 2nd half: 1 % 2nd half: 1 n Sparrock, Jeffr Miami-None.	1-2 0-0 0-0 4-4 0-0 0-0 0-0 1-2 7-12 13-21 7-12 13-21 1-31 45.2% G 1-3 33.3% G 1-14 78.6% G ey Smith	0 1 1 0 2 4 6 1 0 0 0 0 1 2 3 2 4 3 7 0 17 24 41 9 ame: 33-64 51.6% ame: 7-12 58.3% ame: 13-20 65.0%	5 0 1 12 4 2 2 0 2 1 0 1 86 19 19	0 1 13 0 4 23 0 2 4 0 0 15 4 18 200 Deadball Rebounds	os Nigia Greene 21 Emese Hof 25 Khalia Prather Team Totals F6 % 1st Half: 1-3-5 37.1%, 3F6 % 1st Half: 1-1 10.0 % F7 % 1st Half: 1-1 10.0 Officials: Dense Brooks, Billy Sm Technical Totals: Elmoss Alone, Ma Attendance: 910 Program record or student atten Score by periods	0-1 6-1 0-0 30-6 2nd half: 2nd half: 2nd half: h, Luis Goni-None. ance (284 st 2nd 1 14	0-1 0 0-0 0-0 7 4-19 17-32 53. 3-9 33. 8-10 80.	2-2 1-2 0-0 9-11 1% Gar 3% Gar 0% Gar	0 1 4 2 1 1 3 1 15 24 ne: 30-6 ne: 4-1	7 9 1

12/02/15 7:04 p.m. at I	Bank	United	Center	r Cora	l Ga	bles	s, Fla	a.					
11111015 04 - 4 1		Total	3-Ptr		Dob	ound	de						
## Plaver			FG-FGA	ET-ETA				PF	TP		TO I	Blk S	til Min
32 Chatrice White	-	2-9	1-4	1-2	3	4	7	3	6	1	3		3 35
on Sarah Hartwell	_	3-6	2-2	0-0	2	3	5	2	8	1	4		3 34
os Cierra Rice	9	8-14	1-2	5-6	3	4	7		22	1	3	0	1 35
15 Kyley Simmons		4-11	2-9	0-0	0	1	1	5	10	5	3		5 34
25 Kennedy Cattenhead	9	3-8	0-0	3-6	2	4	6	4	9	0	2		0 24
21 Brooke Kissinger	9	2-5	2-5	0-0	0	2	2	0	6	3	2		0 17
23 Jaelyne Kirkpatrick		1-3	1-2	0-0	0	1	1	1	3	0	3		0 8
35 Alex Wittinger		0-1	0-0	0-0	1	2	3	1	0	0	2		0 13
Team		0 1	0 0	0 0	2	3	5	-	-		4		3
Totals		23-57	9-24	9-14				18	64	11	26	1 1	2 200
FG % 1st Half: 13-27 48.1% 3FG % 1st Half: 5-13 38.5% FT % 1st Half: 4-6 66.7%	2nd	half: 10 half: 4- half: 5		% Gan	ne: 2 ne: 9	9-24	40.4 37.5 64.3	5%					Deadba Reboun 2
Miami 73 • 8-0		Total	3-Ptr		Reb	ounc	ds .						
## Player		FG-FGA	FG-FGA	FT-FTA	Off	Def '	Tot	PF	TP	Α.	TO I	Blk S	tl Min
20 Keyona Hayes	f	3-8	0-1	0-0	2	3	5	2	6	3	0	1	1 31
30 Erykah Davenport	с	2-6	0-0	2-3	0	1	1	3	6	0	0		0 14
03 Jessica Thomas	g	6-14	1-6	2-2	0	4	4	1	15	5	1		5 37
10 Michelle Woods	g	2-6	1-4	2-2	0	8	8	3	7	5	7		2 29
23 Adrienne Motley	g	11-18	2-4	0-0	5	1	6	1	24	4	1		1 36
oo Keyanna Harris		0-1	0-1	0-0	0	0	0	0	0	0	1		1 2
01 Laura Cornelius		0-3	0-2	0-0	0	2	2	1	0	2	2		0 15
os Nigia Greene		0-1	0-1	2-2	0	1	1	0	2	1	0		1 5
21 Emese Hof		6-10	0-0	1-2	4	2	6	5	13	0	4		0 26
25 Khaila Prather		0-0	0-0	0-0	1	1	2	0	0	0	2	1	1 5
Team					3	_1	4		_			5 1	
Totals FG % 1st Half: 13-35 37.1% 3FG % 1st Half: 1-10 10.0% FT % 1st Half: 1-1 100.0	2nd 2nd	half: 3 half: 8		% Gan	15 ne: 3 ne: 4 ne: 9	0-67 4-19		1%	73	20	18	3 I	2 200 Deadba Reboun 0
Officials: Denise Brooks, Billy Sn Technical fouls: Illinois-None. Mi Attendance: 910 Program record for student atter	ami-N ndano	lone. e (284)											
Score by periods		2nd 3rd		Total				In	Of		2nd	Fast	
Illinois	21	14 17		64		Point	s	Paint 16	T/0		nance 12	Break	Bench
Miami	18	10 21	24	73		UM		34	34		6	15	15
Last FG - ILL 4th-00:32, UM 4th-00: Largest lead - ILL by 13 2nd-08:03, ILL led for 28:34. UM led for 08:28.	UM by									ed - 3 anged			

	_	_								_	_		
Official Basketball Box S Coppin State vs Miami	cor	e Gai	ne Tota	als Fi	nal S	Stat	istic	5					
12/04/15 7:02 p.m. at B	anl	United	Cente	r Cora	I Ga	bles	, Fla						
Coppin State 59 • 2-5													
Coppin State 59 • 2-5		Total	3-Ptr		Dah	nunn	te						
e Player				FT-FTA		Def 1		F TE	م ا	то	RIL	си	Min
1 lanelle Lane	×	1-2	0-0	0-0	011	2	2	4 2		1	0	0	9
2 Genesis Lucas	×	3-12	0-4	6-6	0	5	5	3 12		6	0	2	33
Amber Griffin	*	4-12	0-0	2-2	0	2	2	1 10		3	0	0	38
Keena Samuels	×	4-9	0-1	0-0	0	0	0	2 8		3	0	2	27
3 Jordan Swails	*	2-5	2-2	4-6	0	3	3	3 10		4	0	2	32
3 Tanaysa Henderson		2-3 0-1	0-0	0-0	0	1	1	0 4		2	0	1	6
D'Ajahnae Smith Candice Beverly		1-2	0-0	2-2	1	2	1	2 4		0	0	0	13
NEAL.VANESSA		0-0	0-0	0-0	0	0	0	0 0		0	0	0	13
4 Bria Harris		0-0	0-0	0-0	0	0	0	0 0		0	0	0	0+
2 Omaah Tayong		4-12	0-0	1-4	5		10	3 9		2	0	ő	25
4 Oluwaseun Adeiini		0-1	0-0	0-0	0	0	0	3 0	0	2	0	0	13
Team		_			7		11						
Totals		21-59	2-7	15-20	13	25	38 2	1 59	10	23	0	7	200
FG % 1st Half: 1-6 16.7% FT % 1st Half: 6-8 75.0% Iami 78 • 9-0		half: 9	-1 10 -12 75.0		ne: 1								ebounds 3
News		Total	3-Ptr										
		EC ECA	LEC ECA	LET ETA		ound		ne Tr	۰ ا	то	DIII	cul	Min
	,			FT-FTA	Off	Def 1	Fot F	2F TF		TO		Sti	Min
o Keyona Hayes	f c	FG-FGA 4-6 4-6	FG-FGA 0-0 0-0	0-0 2-3				9F TF	1	TO 1 2	Blk 0 1	Sti 3	Min 22 17
Keyona Hayes Erykah Davenport		4-6	0-0	0-0	Off I	Def 7	Fot F	4 8	1 0	1	0	3	22
Keyona Hayes Erykah Davenport Jessica Thomas	c	4-6 4-6	0-0 0-0	0-0 2-3	Off I	Def 7	Fot F	4 8	1 0 5	1 2	0	3	22 17
0 Keyona Hayes 0 Erykah Davenport 3 Jessica Thomas 0 Michelle Woods 3 Adrienne Motley	c q	4-6 4-6 5-12 1-5 3-8	0-0 0-0 3-7 1-5 0-3	0-0 2-3 3-4 0-0 1-3	0 0 0 2	7 5 0 4 0	7 0 4 2	4 8 2 10 2 16 1 3 2 7	1 0 5 5	1 2 2 3 3	0 1 0 0	3 2 2 0 1	22 17 28 21 21
0 Keyona Hayes 0 Erykah Davenport 3 Jessica Thomas 0 Michelle Woods 3 Adrienne Motley 0 Keyanna Harris	q 9	4-6 4-6 5-12 1-5 3-8 3-6	0-0 0-0 3-7 1-5 0-3 0-1	0-0 2-3 3-4 0-0 1-3 4-5	Off I	7 5 0 4 0 2	7 0 4 2 5	4 8 2 10 2 16 1 3 2 7 3 10	1 0 5 5 3	1 2 2 3 3	0 1 0 0 0	3 2 2 0 1	22 17 28 21 21 17
0 Keyona Hayes 0 Erykah Davenport 3 Jessica Thomas 0 Michelle Woods 3 Adrienne Motley 0 Keyanna Harris 1 Laura Cornelius	q 9	4-6 4-6 5-12 1-5 3-8 3-6 1-4	0-0 0-0 3-7 1-5 0-3 0-1 1-4	0-0 2-3 3-4 0-0 1-3 4-5 0-0	0 0 2 3 1	Def 7 5 0 4 0 2 1	Fot F 9 7 0 4 2 5	4 8 2 10 2 16 1 3 2 7 3 10 0 3	1 0 5 5 3 1	1 2 2 3 3 1	0 1 0 0 0	3 2 2 0 1 1	22 17 28 21 21 17 24
0 Keyona Hayes 0 Erykah Davenport 3 Jessica Thomas 0 Michelle Woods 3 Adrienne Motley 0 Keyanna Harris 1 Laura Cornelius 5 Nigia Greene	q 9	4-6 4-6 5-12 1-5 3-8 3-6 1-4 1-8	0-0 0-0 3-7 1-5 0-3 0-1 1-4 1-7	0-0 2-3 3-4 0-0 1-3 4-5 0-0 0-0	0 0 0 2 3 1 1 1	Def 7 5 0 4 0 2 1 1	Fot F 9 7 0 4 2 5 2	4 8 2 10 2 16 1 3 2 7 3 10 0 3 1 3	1 0 5 5 3 1 3	1 2 2 3 3 1 1 2	0 1 0 0 0 0	3 2 2 0 1 1 1	22 17 28 21 21 17 24 18
Keyona Hayes Erykah Davenport Jessica Thomas Michelle Woods Adrienne Motley Keyanna Harris Laura Cornelius Si Nigla Greene Ernese Hof	q 9	4-6 4-6 5-12 1-5 3-8 3-6 1-4 1-8 4-6	0-0 0-0 3-7 1-5 0-3 0-1 1-4 1-7 0-0	0-0 2-3 3-4 0-0 1-3 4-5 0-0 0-0 1-4	Off 2 2 0 0 2 3 1 1 1 1	7 5 0 4 0 2 1 1	Fot F 9 7 0 4 2 5 2 2 5	4 8 2 10 2 16 1 3 2 7 3 10 0 3 1 3 3 9	1 0 5 5 3 1 3 0	1 2 2 3 3 1 1 2	0 1 0 0 0 0 0	3 2 2 0 1 1 1 0	22 17 28 21 21 17 24 18 16
0 Keyona Hayes Erykah Davenport 3 Jessica Thomas 0 Michelle Woods 3 Adrienne Motley 0 Keyanna Harris 1 Laura Cornelius 5 Nigla Greene 1 Emese Hof 2 Zada Williams	q 9	4-6 4-6 5-12 1-5 3-8 3-6 1-4 1-8 4-6 2-2	0-0 0-0 3-7 1-5 0-3 0-1 1-4 1-7 0-0	0-0 2-3 3-4 0-0 1-3 4-5 0-0 0-0 1-4 0-0	Off I	7 5 0 4 0 2 1 1 4	Fot F 9 7 0 4 2 5 2 2 2 2	4 8 2 10 2 16 1 3 2 7 3 10 0 3 1 3 3 9 0 4	1 0 5 5 3 1 3 0 1	1 2 2 3 3 1 1 2 1 0	0 1 0 0 0 0 0 0 0	3 2 2 0 1 1 1 0 1	22 17 28 21 21 17 24 18 16 4
o Keyona Hayes Erykah Davenport Jessica Thomas Michelle Woods Adrienne Motley Keyanna Harris Laura Cornellus Nigia Greene Emese Hof Zada Williams Khalla Prather	q 9	4-6 4-6 5-12 1-5 3-8 3-6 1-4 1-8 4-6	0-0 0-0 3-7 1-5 0-3 0-1 1-4 1-7 0-0	0-0 2-3 3-4 0-0 1-3 4-5 0-0 0-0 1-4	Off 2 2 0 0 2 3 1 1 1 1	7 5 0 4 0 2 1 1	Fot F 9 7 0 4 2 5 2 2 5	4 8 2 10 2 16 1 3 2 7 3 10 0 3 1 3 3 9	1 0 5 5 3 1 3 0	1 2 2 3 3 1 1 2	0 1 0 0 0 0 0	3 2 2 0 1 1 1 0	22 17 28 21 21 17 24 18 16
0 Keyona Hayes Erykah Davenport 3 Jessica Thomas 0 Michelle Woods 3 Adrienne Motley 0 Keyanna Harris 1 Laura Cornelius 5 Nigla Greene 1 Emese Hof 2 Zada Williams	q 9	4-6 4-6 5-12 1-5 3-8 3-6 1-4 1-8 4-6 2-2	0-0 0-0 3-7 1-5 0-3 0-1 1-4 1-7 0-0	0-0 2-3 3-4 0-0 1-3 4-5 0-0 0-0 1-4 0-0	Off 1 2 2 0 0 2 3 1 1 1 1 0 4	7 5 0 4 0 2 1 1 4 1 2	Fot F 9 7 0 4 2 5 2 2 2 2 4	4 8 2 10 2 16 1 3 2 7 3 10 0 3 1 3 3 9 0 4	1 0 5 5 3 1 3 0 1 0 0	1 2 2 3 3 1 1 2 1 0	0 1 0 0 0 0 0 0 0	3 2 2 0 1 1 1 0 1	22 17 28 21 21 17 24 18 16 4
o Keyona Hayes o Erykah Davenport so Jessica Thomas o Michelle Woods o Michelle Woods o Adrienne Motley Keyanna Harris Laura Cornelius Nogla Greene Nogla Greene Eam Zada Williams Shalia Prather Team Totals FG % Ist Haif: 12-11 38.7% FF % Ist Haif: 10-16 0.25%	g g g g	4-6 4-6 5-12 1-5 3-8 3-6 1-4 1-8 4-6 2-2 1-2 29-65 8 half: 3 1 half: 3	0-0 0-0 3-7 1-5 0-3 0-1 1-4 1-7 0-0 0-0 0-0 6-27 -34 50.0 16 188.8 -7 57.1	0-0 2-3 3-4 0-0 1-3 4-5 0-0 0-0 1-4 0-0 3-4 14-23	Off 1 2 2 0 0 2 3 1 1 1 1 0 4	Def 7 7 5 0 4 0 2 1 1 4 1 2 0 27 9-65 5-27	Fot F 9 7 0 4 2 5 2 2 2 2 2 4 4 4 1 4 4.6 6 22.2	4 8 2 10 2 16 1 3 2 7 3 10 0 3 1 3 3 9 0 4 1 5	1 0 5 5 3 1 3 0 1 0 0	1 2 2 3 3 1 1 2 1 0 3	0 1 0 0 0 0 0 0 0 0	3 2 2 0 1 1 1 0 0 0	22 17 28 21 21 17 24 18 16 4
100 Keyona Haves 100 Keyona Haves 100 Ergkán Davenport 101 Jessíca Thomas 101 Aller Woods 101 Adrianne Motley 101 Adrianne 101 Adria	g g g g	4-6 4-6 5-12 1-5 3-8 3-6 1-4 1-8 4-6 2-2 1-2 29-65 8 half: 3 1 half: 3	0-0 0-0 3-7 1-5 0-3 0-1 1-4 1-7 0-0 0-0 0-0 6-27 -34 50.0 16 188.8 -7 57.1	0-0 2-3 3-4 0-0 1-3 4-5 0-0 0-0 1-4 0-0 3-4 14-23	Off I 2 2 0 0 2 3 1 1 1 1 7 ne: 2	Def 7 7 5 0 4 0 2 1 1 4 1 2 0 27 9-65 5-27	Fot F 9 7 0 4 2 5 2 2 2 2 2 4 4 4 1 4 4.6 6 22.2	4 8 2 10 2 16 1 3 2 7 3 10 0 3 1 3 3 9 0 4 1 5	1 0 5 5 3 1 3 0 1 0 0	1 2 2 3 3 1 1 2 1 0 3	0 1 0 0 0 0 0 0 0 0	3 2 2 0 1 1 1 0 0 0	22 17 28 21 21 17 24 18 16 4 12 200
to Keyona Hayes Erykah Davenport Jessica Thomas Jessica Thomas Jessica Thomas Arrise Laura Cornellus Nigia Greene Nigia Gr	g g g g	4-6 4-6 5-12 1-5 3-8 3-6 1-4 1-8 4-6 2-2 1-2 29-65 8 half: 37 8 ha	0-0 0-0 3-7 1-5 0-3 0-1 1-4 1-7 0-0 0-0 0-0 6-27 -34 50.0 16 18.8 -7 57.1 issoko-St	0-0 2-3 3-4 0-0 1-3 4-5 0-0 0-0 1-4 0-0 3-4 14-23	Off I 2 2 0 0 2 3 1 1 1 1 7 ne: 2	Def 7 7 5 0 4 0 2 1 1 4 1 2 0 27 9-65 5-27	Fot Fot 9 9 7 0 4 2 2 5 2 2 2 4 4 4 1 44.6 22.2 60.9	4 8 2 10 2 16 1 3 2 7 3 3 10 0 3 1 3 3 9 0 4 1 5 9 78 % %	1 0 5 5 3 1 3 0 1 0 0	1 2 2 3 3 1 1 2 1 0 3 1 1 2 2	0 1 0 0 0 0 0 0 0 0 0 0 0 0 3	3 2 2 0 1 1 1 0 0 0 1 1 1 1 R	22 17 28 21 21 17 24 18 16 4 12 200
io Keyona Haves De Frykah Davenport De Frykah Davenport De State Thomas De Sta	one Men	4-6 4-6 5-12 1-5 3-8 3-6 1-4 1-8 4-6 2-2 1-2 29-65 8 half: 37 8 ha	0-0 0-0 3-7 1-5 0-3 0-1 1-4 1-7 0-0 0-0 0-0 6-27 -34 50.0 16 18.8 -7 57.1 issoko-Ste.	0-0 2-3 3-4 0-0 1-3 4-5 0-0 1-4 0-0 3-4 14-23 0% Gar 19% Gar ephens	Off I 2 2 0 0 0 2 3 1 1 1 1 1 0 4 4 17 ne: 2 ne: 6 ne: 1	Def 7 7 5 0 4 0 2 1 1 1 2 0 2 7 4 4 2 3 Points	Fot 9 7 0 4 2 5 5 2 2 2 4 4 4 1 4 4 6 6 6 6 9	4 8 8 2 10 2 16 1 3 2 7 3 10 0 3 1 3 3 9 0 4 1 5 9 78 %	1 0 0 5 5 5 3 1 1 3 3 0 0 1 1 0 0 0 1 1 9	1 2 2 3 3 3 1 1 2 1 0 3 1 2 2 2 2 3 3 3 1 2 2 2 2 2 2 2 2 2 2	0 1 0 0 0 0 0 0 0 0 0 0 0 0 0 0 0 0 0 0	3 2 2 0 1 1 1 0 0 0 1 1 1 R	22 17 28 21 17 24 18 16 4 12 200 Deadball ebounds 3
o Keyona Hayes o Erykah Davenport a) Jessica Thomas Michelle Woods Michelle Woods Michelle Woods Michelle Woods A Michelle Woods O Keyanna Harrie I Laura Cornelius 5 Nigla Greene I Ermese Hof S Kipalia Prather Team Totals F To % 1st Hair: 12-31 38.7% F O % 1st Hair: 12-31 38.7% F O % 1st Hair: 12-31 1 22.7% F O % 1st Hair: 13-11 22.7% F	g g g g g	4-6 4-6 5-12 1-5 3-8 3-6 1-4 1-8 4-6 2-2 1-2 29-65 8 half: 17 6 half: 17 6 half: 3 6 half: 4 5, Fatou C	0-0 0-0 3-7 1-5 0-3 0-1 1-4 1-7 0-0 0-0 0-0 6-27 -34 50.0 16 188.8 -7 57.1 Issoko-Ste.	0-0 2-3 3-4 0-0 1-3 4-5 0-0 0-0 1-4 0-0 3-4 14-23 0-6 Gar 196 Gar ephens	Off I 2 2 0 0 2 3 1 1 1 1 1 0 4 17 nee: 2 nee: 1	Def 7 7 5 0 4 0 2 1 1 1 2 0 27 9-65 5-27 4-23	Fot 9 7 0 4 2 5 2 2 2 2 4 4 1 4 4 6 6 2 2 6 6 6 9	4 8 8 2 10 2 16 1 3 2 7 3 10 0 3 1 3 3 9 0 4 1 5 9 78 % % % % % % % % % % % % % % % % % %	1 0 0 5 5 3 1 1 3 0 0 1 1 0 0 0 0 1 1 9	1 2 2 3 3 1 1 1 2 1 0 3 1 2 2 2 2 3 2 2 2 2 2 2 2 2 2 2 2 2 2	0 1 0 0 0 0 0 0 0 0 0 0 0 0 0 0 0 0 0 0	3 2 2 0 1 1 1 0 0 0 1 1 1 R	22 17 28 21 21 17 24 18 16 4 12 200 Deadball ebounds 3

BOX SCORES



#4/4 Baylor 88 • 12-0														
,		Total	3-Ptr		Reh	nun	ds							
** Player		FG-FGA	FG-FGA	FT-FTA	Off	Def :	Tot	PF	TP	Α	то	RIk	Stil	Min
13 Nina Davis	- 1	10-17	0-0	5-5	4	3	7	2	25	3	0	1	3	40
32 Beatrice Mompremier	f	2-4	0-0	1-2	2	5	7	1	5	0	3	0	0	12
44 Kristina Higgins	- 7	5-8	0.0	1-2	4	9	13	î	11	1	2	0	0	28
2 Niva Johnson	· a	4-6	0-0	3-3	1	3	4	3	11	4	5	1	0	33
Alexis Jones	9	8-20	2-7	6-8	1	0	1	3	24	6	3	Ô	1	31
Dekeiva Cohen	9	0-0	0-0	0-0	0	0	Ô	0	0	0	0	0	Ô	2
4 Kristy Wallace		0-5	0-2	0-2	0	2	2	1	ő	4	2	1	2	28
21 Kalani Brown		1-2	0-0	0-0	1	1	2	2	2	0	1	0	0	5
ss Khadiiiah Cave		5-9	0-0	0-0	5	3	8	1	10	2	1	0	0	21
Team		3.9	5.0	5.0	2	1	3	-	-0	-		J	٥	21
Totals		35-71	2-9	16-22			47	14	88	20	17	3	6	200
	1	Total	3-Ptr			oun								
Player	1	FG-FGA	FG-FGA		Off	Def	Tot		ТР		то		Sti	
Player Keyona Hayes	f	FG-FGA 3-9	FG-FGA 1-2	0-2	Off 2	Def 3	Tot 5	3	7	2	2	0	1	24
Player Reyona Hayes Erykah Davenport	f	FG-FGA 3-9 1-1	FG-FGA 1-2 0-0	0-2	Off 2	Def 3	Tot 5	3	7	2	2	0	1	24
Player Keyona Hayes Frykah Davenport Jessica Thomas	f c g	7-14	FG-FGA 1-2 0-0 3-7	0-2 0-0 1-1	Off 2 1	3 1 3	Tot 5 2 4	3 3	7 2 18	0	1	0	1 0 1	24 10 33
Player Erykah Davenport Jessica Thomas Michelle Woods	f c g	FG-FGA 3-9 1-1 7-14 3-9	FG-FGA 1-2 0-0 3-7 1-5	0-2 0-0 1-1 3-6	Off 2 1 1	Def 3 1 3 4	Tot 5 2 4 4	3 3 2	7 2 18 10	0 6 3	2 1 1 2	0 0 0	1 0 1 0	24 10 33 34
Player Keyona Hayes Erykah Davenport Sessica Thomas Michelle Woods Adrienne Motley	f c g	7-14 3-9 1-1 7-14 3-9 9-16	FG-FGA 1-2 0-0 3-7 1-5 5-7	0-2 0-0 1-1 3-6 1-1	Off 2 1 1 0 0	3 1 3 4	Tot 5 2 4 4 1	3 3 3 2 2	7 2 18 10 24	0 6 3 2	2 1 1 2 4	0 0 0 0	1 0 1 0 2	24 10 33 34 31
Keyona Hayes Erykah Davenport Sessica Thomas Michelle Woods Adrienne Motley Keyanna Harris	f c g	FG-FGA 3-9 1-1 7-14 3-9 9-16 0-0	FG-FGA 1-2 0-0 3-7 1-5 5-7 0-0	0-2 0-0 1-1 3-6 1-1 0-0	Off 2 1 1 0 0	3 1 3 4 1 0	Tot 5 2 4 4 1	3 3 2 2 0	7 2 18 10 24 0	2 0 6 3 2	2 1 1 2 4 0	0 0 0 0 0 0	1 0 1 0 2	24 10 33 34 31
Player Reyona Hayes Reyona Hayes Reyona Hayes Reyona Hayes Reyona Hayes Reyona Hayes Adrienne Motley Reyanna Harris Laura Cornelius	f c g	FG-FGA 3-9 1-1 7-14 3-9 9-16 0-0 3-5	FG-FGA 1-2 0-0 3-7 1-5 5-7 0-0 1-1	0-2 0-0 1-1 3-6 1-1 0-0 0-0	Off 2 1 1 0 0 0 0 0 0	3 1 3 4 1 0	Tot 5 2 4 4 1 0	3 3 2 2 0	7 2 18 10 24 0 7	2 0 6 3 2 0 2	2 1 1 2 4 0	0 0 0 0 0	1 0 1 0 2 0 2	24 10 33 34 31 6
Player Reyona Hayes Frykah Davenport Si Jessica Thomas Michelle Woods Keyanna Harris Laura Cornelius Si Nigia Greene	f c g	FG-FGA 3-9 1-1 7-14 3-9 9-16 0-0 3-5 0-1	FG-FGA 1-2 0-0 3-7 1-5 5-7 0-0 1-1 0-0	0-2 0-0 1-1 3-6 1-1 0-0 0-0	0 0 0 0 0 0 0	Def 3 1 3 4 1 0 1	Tot 5 2 4 4 1 0 1 2	3 3 2 2 0 1	7 2 18 10 24 0 7	2 0 6 3 2 0 2	2 1 1 2 4 0 0	0 0 0 0 0 0	1 0 1 0 2 0 2	24 10 33 34 31 6 18
Player Keyona Hayes Frykah Davenport Jessica Thomas Arienne Motley Keyana Harris Laura Cornelius Michiglia Greene Emese Hof	f c g	FG-FGA 3-9 1-1 7-14 3-9 9-16 0-0 3-5 0-1 3-5	FG-FGA 1-2 0-0 3-7 1-5 5-7 0-0 1-1 0-0 0-0	0-2 0-0 1-1 3-6 1-1 0-0 0-0 0-0 3-4	0 0 0 0 0 3	Def 3 1 3 4 1 0 1 2	Tot 5 2 4 4 1 0 1 2 4	3 3 3 2 2 0 1 0 4	7 2 18 10 24 0 7 0 9	2 0 6 3 2 0 2 0	2 1 1 2 4 0 0 0	0 0 0 0 0 0 0	1 0 1 0 2 0 2 1 1	24 10 33 34 31 6 18 8 23
Player Keyona Hayes Keyona Hayes Erykah Davenport Jessica Thomas Michelle Woods Adrienne Motley Keyanna Harris Laura Comellus Si Nigia Greene Greene	f c g	FG-FGA 3-9 1-1 7-14 3-9 9-16 0-0 3-5 0-1 3-5 0-0	FG-FGA 1-2 0-0 3-7 1-5 5-7 0-0 1-1 0-0 0-0	0-2 0-0 1-1 3-6 1-1 0-0 0-0 0-0 3-4 0-0	0 0 0 0 0 3 0 0	3 1 3 4 1 0 1 2 1	Tot 5 2 4 4 1 0 1 2 4 0 0	3 3 3 2 2 0 1 0 4 0	7 2 18 10 24 0 7 0 9	2 0 6 3 2 0 2 0 0	2 1 1 2 4 0 0 0 2 0	0 0 0 0 0 0 0 0	1 0 1 0 2 0 2 1 1	24 10 33 34 31 6 18 23
Player Keyona Hayes Erykah Davenport Jessica Thomas Michelle Woods Adrienne Motley Keyanna Harris Laura Cornelius Sinjia Greene Emese Hof Zada Williams Skalaines Skalaines Skalaines Skalaines Skalaines Skalaines Skalaines	f c g	FG-FGA 3-9 1-1 7-14 3-9 9-16 0-0 3-5 0-1 3-5	FG-FGA 1-2 0-0 3-7 1-5 5-7 0-0 1-1 0-0 0-0	0-2 0-0 1-1 3-6 1-1 0-0 0-0 0-0 3-4	Off 2 1 0 0 0 0 0 0 0 2	3 1 3 4 1 0 1 2 1 0	Tot 5 2 4 4 1 0 1 2 4 0 2	3 3 3 2 2 0 1 0 4	7 2 18 10 24 0 7 0 9	2 0 6 3 2 0 2 0	2 1 1 2 4 0 0 0	0 0 0 0 0 0 0	1 0 1 0 2 0 2 1 1	24 10 33 34 31 6 18 23
Player Keyona Hayes Keyona Hayes Erykah Davenport Jessica Thomas Michelle Woods Adrienne Motley Keyanna Harris Laura Comellus Si Nigia Greene Greene	f c g	FG-FGA 3-9 1-1 7-14 3-9 9-16 0-0 3-5 0-1 3-5 0-0 2-5	FG-FGA 1-2 0-0 3-7 1-5 5-7 0-0 1-1 0-0 0-0	0-2 0-0 1-1 3-6 1-1 0-0 0-0 0-0 3-4 0-0 0-0	Off 2 1 1 0 0 0 0 0 0 0 2 0	3 1 3 4 1 0 1 2 1	Tot 5 2 4 4 1 0 1 2 4 0 0	3 3 3 2 2 0 1 0 4 0 3	7 2 18 10 24 0 7 0 9	2 0 6 3 2 0 2 0 0 0	2 1 1 2 4 0 0 0 2 0	0 0 0 0 0 0 0 0	1 0 1 0 2 0 2 1 1	24 10 33 34 31 6 18 23 23
Player Jesus Player Keyon Hayes Erykah Davenport Jessica Thomas Michelle Woods Michelle Woods Michelle Woods Michelle Woods Keyanna Harris Laura Comelius Niglia Greene Emese Hof Zeda Williams Totals For % 1st Heir: 16-30 \$3.3% For which is the for heir heir heir heir heir heir heir hei	f c g g g g g 2nd	FG-FGA 3-9 1-1 7-14 3-9 9-16 0-0 3-5 0-1 3-5 0-0 2-5 31-65 half: 15 half: 4-1 half: 3 Kelly John 33/21 Mia	FG-FGA 1-2 0-0 3-7 1-5 5-7 0-0 1-1 0-0 0-0 0-0 0-0 11-22 -35 42.9 10 40.0 -6 50.0	0-2 0-0 1-1 3-6 1-1 0-0 0-0 0-0 3-4 0-0 0-0 0-0	Off 2 1 1 0 0 0 0 0 0 0 2 0	Def 3 1 3 4 1 0 1 2 1 0 0 3 19 1-65 1-22	Tot 5 2 4 4 1 1 0 1 1 2 4 0 0 2 3 28 47 50	3 3 3 2 2 0 1 0 4 0 3	7 2 18 10 24 0 7 0 9 0 4	2 0 6 3 2 0 2 0 0 0	2 1 1 2 4 0 0 0 2 0 2	0 0 0 0 0 0 0 0 0 2 0	1 0 1 0 2 0 2 1 1 0 0 0 2 1 1 0 0 8	24 10 33 34 31 6 18 23 2 11
Player 20 Keyona Hayes 20 Keyona Hayes 20 Erykah Davenport 23 Jessica Thomas 20 Adrienne Motley 20 Adrienne Motley 21 Adrienne Motley 22 Adrienne Motley 25 King Greene 26 Temse Hof 27 Adrienne Hotley 27 Temse Hof 28 Temse Hof 29 Temse Hof 20 Temse Hof	f c g g g g g g g g g g g g g g g g g g	FG-FGA 3-9 1-1 7-14 3-9 9-16 0-0 3-5 0-1 3-5 0-0 2-5 31-65 1 half: 15 half: 15 half: 3 Kelly John 23/21 Mia	FG-FGA 1-2 0-0 3-7 1-5 5-7 0-0 1-1 0-0 0-0 0-0 11-22 -35 42.9 10 40.0 -6 50.0	0-2 0-0 1-1 3-6 1-1 0-0 0-0 3-4 0-0 0-0 8-14	Off 2 1 1 0 0 0 0 0 0 3 0 2 0 9 ne: 3 ne: 1	Def 3 1 3 4 1 0 1 2 1 0 0 3 19 1-65 1-22	Tot 5 2 4 4 1 1 0 1 1 2 4 0 0 2 3 28 47 50	3 3 3 2 2 0 1 0 4 0 3	7 2 18 10 24 0 7 0 9 0 4	2 0 6 3 2 0 2 0 0 0 0	2 1 1 2 4 0 0 0 2 0 2	0 0 0 0 0 0 0 0 0 0 0 0 2 0 0	1 0 1 0 2 0 2 1 1 0 0 0 8	24 10 33 34 31 6 18 8 23 2 11
Player Player Negoria Hayes Erykah Davenport Player Playe	f c g g g g g g g g g g g g g g g g g g	FG-FGA 3-9 1-1 7-14 3-9 9-16 0-0 3-5 0-1 3-5 0-0 2-5 31-65 half: 15 half: 4-1 half: 3 Kelly John 33/21 Mia	FG-FGA 1-2 0-0 3-7 1-5 5-7 0-0 1-1 0-0 0-0 0-0 11-22 -35 42.9 10 40.0 -6 50.0	0-2 0-0 1-1 3-6 1-1 0-0 0-0 0-0 3-4 0-0 0-0 0-0	Off 2 1 1 0 0 0 0 0 0 3 0 0 2 0 9 9 ne: 3 ne: 1 ne: 8	Def 3 1 3 4 1 0 1 2 1 0 0 3 19 1-65 1-22	Tot 5 2 4 4 1 0 1 1 2 4 0 0 2 3 28 57	3 3 3 2 2 0 1 0 4 0 3 2 2 1 0 4 0 3 2 1 7 6 6 6 6 7 6 7 6 7 6 7 6 7 6 7 6 7 6	7 2 18 10 24 0 7 0 9 0 4	2 0 6 3 2 0 0 0 0 0	2 1 1 2 4 0 0 0 2 0 2	0 0 0 0 0 0 0 0 0 0 2 0 0	1 0 1 0 2 0 2 1 1 0 0 8	Min 244 10 33 344 31 6 188 8 23 11 2000 Seablos 4 Bench 12

#2	icial Basketball Box 3/21 Miami vs India /20/15 7:15 p.m. at	ına							cs						
#2	3/21 Miami 89 • 11	-1													
			Total	3-Ptr			oun								
	Player		FG-FGA	FG-FGA	FT-FTA	Off	Def	Tot	PF	TP	Α	TO	Blk	Stl	Min
20	Keyona Hayes	f	5-9	0-2	0-0	3	6	9	1	10	2	1	1	1	30
21	Emese Hof	с	10-13	0-0	6-7	5	9	14	1	26	1	1	1	2	28
03	Jessica Thomas	9	6-12	2-5	0-0	0	2	2	3	14	4	3	0	3	31
10	Michelle Woods	9	2-12	1-6	0-0	0	3	3	3	5	3	1	0	2	34
23	Adrienne Motley	9	8-14	1-4	1-2	3	2	5	1	18	4	1	0	2	29
00	Keyanna Harris		1-3	0-1	0-1	0	0	0	4	2	0	2	0	0	8
01	Laura Cornelius		4-7	4-5	0-0	0	1	1	1	12	3	2	0	0	21
25	Khaila Prather		0-1	0-0	0-0	0	2	2	1	0	0	1	0	0	4
30	Erykah Davenport		1-2	0-0	0-0	1	4	5	1	2	0	0	1	0	15
	Team Totals		37-73	8-23	7-10	3 15	29	3 44	16	89		12	3	10	200
3FG FT	% 1st Half: 16-35 45.76 % 1st Half: 4-14 28.66 % 1st Half: 3-5 60.09 diana 75 • 7-3	% 2n		1-38 55. 1-9 44. 1-5 80.	4% Gar	ne: 3 ne: i	8-23	34	.7% .8% .0%						Deadball ebounds 0
			Total	3-Ptr		Ret	noun	ds							
	Plaver		FG-FGA	FG-FGA	FT-FTA	Off	Def	Tot	PF	TP	Α	то	Blk	Stil	Min
33	Amanda Cahill	f	6-13	3-5	0-2	3	3	6	2	15	Ω	6	0	2	31
43	Jenn Anderson	c	3-6	0-0	2-2	1	1	2	2	8	2	0	0	0	24
03	Tyra Buss	0	10-18	3-4	5-7	1	6	7	2	28	4	2	0	2	36
23	Alexis Gassion	9	8-17	2-3	1-2	0	3	3	1	19	0	1	1	3	36
24	Tyshee Towner	9	0-2	0-2	0-0	0	0	0	1	0	1	0	0	0	16
02	Jess Walter		0-5	0-3	0-0	0	1	1	1	0	0	0	0	0	23
11	Kym Royster		0-1	0-0	0-0	1	0	1	0	0	0	2	0	0	5
21	Karlee McBride		0-0	0-0	2-2	0	0	0	1	2	0	1	0	0	8
40	Lyndsay Leikem		1-1	1-1	0-0	1	6	7	0	3	3	0	1	1	21
	Team					2	2	4	1						
FT	Totals % 1st Half: 15-35 42.9 % 1st Half: 6-11 54.5 % 1st Half: 4-7 57.1	% 2n % 2n	d half: 3 d half: 6	3-28 46. 3-7 42. 5-8 75.	9% Gar	9 ne: 2 ne: 1	9-18	50	.0%	75	10	12	2		200 Deadball ebounds 2,2
Atte 201	cials: Ed Sidlasky, Pualani S inical fouls: #23/21 Miami- ndance: 1367 5 Florida Sunshine Classic (None. Same	Indiana-1	TEAM.											
	re by periods		2nd 3n		Total		Point	_	In Paint	Of T/		2nd hano	Fa		Rench
		18	21 30		89		LIM	-	44	20		14		3 3	16
#23	I/21 Miami														
#23	ana	24	16 15	20	75		IND		32	16	5	7	- 3	,	5

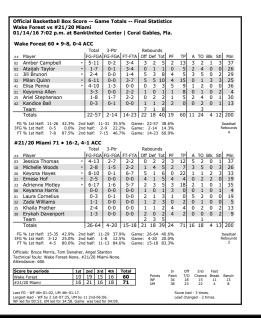
k Stl Mir 0 0 10 0 4 37 1 0 32 0 1 38 0 0 36 0 0 35
0 0 10 0 4 37 1 0 32 0 1 38 0 0 36 0 0 35
0 4 37 1 0 32 0 1 38 0 0 36 0 0 35
1 0 32 0 1 38 0 0 36 0 0 35
0 1 38 0 0 36 0 0 35
0 0 36
0 0 35
า กไ 12
1 5 200
k Stil Mir
0 2 29
2 1 30
0 1 23
0 0 7
0 0 22
0 0 21
0 1 21
0 1 21
0 1 21 0 0 11 0 0 11
0 1 21

NC State vs #22/20 Mia 12/30/15 7:02 p.m. at E	mi		me Toti I Cente										
NC State 44 • 9-5, 0-1	cc												
** Player		Total	3-Ptr FG-FGA	let eta		ounds Def To	tl pr	TP	ΙA	то	Blk	Stl	Mi
	-	1-10	0-5	0-0	3		4	2	1 1	10	O O	0	2·
11 Jennifer Mathurin 25 Carlee Schuhmacher	f c	0-4	0-5	0-0	2		1	0	0	0	0	0	1
03 Miah Spencer	9	4-11	1-1	2-3	0		4	11	4	5	0	0	3
04 Ashley Williams	a	2-5	2-5	1-2	1		2 2	7	1	3	0	1	2
22 Dominique Wilson	9	3-9	2-6	3-4	Î		1	11	Ô	2	0	ô	2
on Camille Anderson	,	1-3	1-3	0-0	0		0	3	0	0	0	0	1
os Chelsea Nelson		2-4	0-0	3-11	2	5	2 2	7	1	1	0	1	1
10 Ashlev Eli		0-0	0-0	0-0	0	1	0	0	0	1	0	0	1
15 Sara Boric		0-1	0-0	0-0	0	0	0	0	0	0	0	0	
21 DD Rogers		0-2	0-0	0-0	2	0	0	0	0	1	1	1	1
23 Amber Richardson		1-6	1-3	0-2	3	0	3 2	3	1	1	0	0	1
24 Lena Niang		0-1	0-0	0-0	0	0	0 0	0	0	0	0	1	
32 Akela Maize		0-0	0-0	0-0	0		0 0	0	0	0	0	0	
44 Nae Nae Cole		0-1	0-0	0-0	0		0	0	0	1	0	0	
Team					3	4	7			1			
3FG % 1st Half: 4-14 28.6% FT % 1st Half: 3-8 37.5%		half: 3- half: 6-	-10 30.0 -14 42.9				9.2%						Reboi 7
	1, 1	Total	3-Ptr	let eta		ounds	d ne	-rol	١.	то.	DIIL	CH.	L
** Player		Total FG-FGA	FG-FGA		Off	Def To		TP			Blk	Stl	
** Player 20 Keyona Hayes	ŕ	Total		FT-FTA 2-2 0-0		Def To	7 3	8	A 1	TO 2 2	Blk 0	2	2
Player Reyona Hayes Emese Hof	f	Total FG-FGA 3-7	FG-FGA 0-1	2-2	Off 1	Def To 6 3	7 3		1	2	0		2
Player Reyona Hayes Emese Hof Jessica Thomas	f f	Total FG-FGA 3-7 4-8	FG-FGA 0-1 0-0	2-2 0-0	Off 1 3	6 3 4	3 3 0	8	1	2	0	2 1 2	2 2
Player 20 Keyona Hayes 21 Emese Hof 3 Jessica Thomas 3 Michelle Woods	f f g	Total FG-FGA 3-7 4-8 4-10	FG-FGA 0-1 0-0 1-5	2-2 0-0 5-8	Off 1 3 1	6 3 4 2	3 3 0	8 8 14	1 1 4	2 2	0	2	2 2 2
Player Keyona Hayes Emese Hof Sessica Thomas Michelle Woods Adrienne Motley	f f	Total FG-FGA 3-7 4-8 4-10 4-7	0-1 0-0 1-5 2-3	2-2 0-0 5-8 1-1	Off 1 3 1	6 3 4 2	7 3 5 3 6 0 2 3	8 8 14 11	1 1 4 3	2 2 2	0 0	2 1 2	2 2 2 2
Player Keyona Hayes Emese Hof Jessica Thomas Michelle Woods Adrienne Motley Keyanna Harris	f f g	Total FG-FGA 3-7 4-8 4-10 4-7 2-10	FG-FGA 0-1 0-0 1-5 2-3 0-2	2-2 0-0 5-8 1-1 1-2	Off 1 3 1 0 1 0	Def To 6 3 4 2 3 2	3 3 3 5 0 2 3 4 0 0 1 2 0 1 2	8 8 14 11 5 2	1 4 3 2	2 2 2 2	0 0 0	2 1 2 1 1 0 0	2 2 2 2 2
Player Reyona Hayes Emese Hof So Jessika Thomas Michelle Woods Adrienne Motley Keyanna Harris Laura Cornelius Z Zada Williams	f f g	Total FG-FGA 3-7 4-8 4-10 4-7 2-10 1-3 6-7 1-1	FG-FGA 0-1 0-0 1-5 2-3 0-2 0-0 6-6 0-0	2-2 0-0 5-8 1-1 1-2 0-0 2-2 0-0	Off 1 3 1 0 1 0 0 0	Def To 6 3 4 2 3 2 1 3	3 3 3 5 0 2 3 4 0 0 2 0 1 2 3 2	8 8 14 11 5 2 20 2	1 4 3 2 1 0	2 2 2 2 2 1 2 0	0 0 0 0 0 0 0	2 1 2 1 1 0 0	2 2 2 2 2 2 1 1
Player Reyona Hayes Freese Hof Substitute Hofe Reyona Hayes Freese Hof Substitute Homas Freese Hof Reyona Harris Laura Cornellus Zada Williams Khalla Prather	f f g	Total FG-FGA 3-7 4-8 4-10 4-7 2-10 1-3 6-7 1-1 0-1	FG-FGA 0-1 0-0 1-5 2-3 0-2 0-0 6-6 0-0 0-0	2-2 0-0 5-8 1-1 1-2 0-0 2-2 0-0 3-4	0ff 1 3 1 0 1 0 0 0 0 0 3	Def To 6 3 4 2 3 2 1 3	3 3 3 5 0 2 3 4 0 0 1 2 0 1 2 3 2 5 2 5 2	8 8 14 11 5 2 20 2 3	1 4 3 2 1 0 0	2 2 2 2 2 1 2 0 0	0 0 0 0 0 0 0 0	2 1 2 1 1 0 0 0	2 2 2 2 2 1 1 2
** Player 20 Keyona Hayes 21 Emese Hof 21 Emese Hof 22 Jessica Thomas 23 Jessica Thomas 24 Adrienne Motley 25 Adrienne Motley 26 Keyanna Harris 27 Laura Comellus 27 Zada Williams 26 Khaila Prather 26 Erykah Davenport	f f g	Total FG-FGA 3-7 4-8 4-10 4-7 2-10 1-3 6-7 1-1	FG-FGA 0-1 0-0 1-5 2-3 0-2 0-0 6-6 0-0	2-2 0-0 5-8 1-1 1-2 0-0 2-2 0-0	Off 1 3 1 0 1 0 0 0 0 3 2	Def To 6 3 4 2 3 2 1 3 2 1 3 2	3 3 3 5 0 2 3 4 0 0 2 0 1 2 2 3 2 2 3 3 2 2 3 3 3	8 8 14 11 5 2 20 2	1 4 3 2 1 0	2 2 2 2 2 1 2 0	0 0 0 0 0 0 0	2 1 2 1 1 0 0	2 2 2 2 2 1 1 2
ve Player New York New York New Yo	f f g	Total FG-FGA 3-7 4-8 4-10 4-7 2-10 1-3 6-7 1-1 0-1 0-3	FG-FGA 0-1 0-0 1-5 2-3 0-2 0-0 6-6 0-0 0-0	2-2 0-0 5-8 1-1 1-2 0-0 2-2 0-0 3-4 0-2	Off 1 3 1 0 1 0 0 0 3 2 2	Def To 6 3 4 2 3 2 1 3 2 3 2	3 3 3 0 0 2 3 4 0 0 2 0 1 2 2 3 2 3 3 5 3 5 5 5 5 5 5 5 5 5 5 5 5	8 8 14 11 5 2 20 2 3 0	1 4 3 2 1 0 0 0	2 2 2 2 2 1 2 0 0	0 0 0 0 0 0 0 0 1	2 1 2 1 1 0 0 0 0	2 2 2 2 2 1 2 1
** Player 20 Keyona Hayes 21 Emese Hof 21 Emese Hof 22 Jessica Thomas 23 Jessica Thomas 24 Adrienne Motley 25 Adrienne Motley 26 Keyanna Harris 27 Laura Comellus 27 Zada Williams 26 Khaila Prather 26 Erykah Davenport	f f g	Total FG-FGA 3-7 4-8 4-10 4-7 2-10 1-3 6-7 1-1 0-1	FG-FGA 0-1 0-0 1-5 2-3 0-2 0-0 6-6 0-0 0-0	2-2 0-0 5-8 1-1 1-2 0-0 2-2 0-0 3-4	Off 1 3 1 0 1 0 0 0 0 3 2	Def To 6 3 4 2 3 2 1 3 2 1 3 2	3 3 3 0 0 2 3 4 0 0 2 0 1 2 2 3 2 3 3 5 3 5 5 5 5 5 5 5 5 5 5 5 5	8 8 14 11 5 2 20 2 3	1 4 3 2 1 0 0 0	2 2 2 2 2 1 2 0 0	0 0 0 0 0 0 0 0	2 1 2 1 1 0 0 0	2 2 2 2 2 1 2 1
Player 20 Keyona Hayes 20 Keyona Hayes 21 Emese Hof 30 Jessica Thomas 31 Michelle Woods 40 Michelle Woods 40 Keyanna Harris 50 Kayanna Harris 51 Khaila Prather 52 Zada Williams 52 Khaila Prather 53 Keyanna Harris 56 Kyala Davenport 70 Michelle Ford 57 Michelle Ford 57 Michelle Ford 58 Ford	f f g g g q	Total FG-FGA 3-7 4-8 4-10 4-7 2-10 1-3 6-7 1-1 0-1 0-1 25-57 half: 12 half: 3 half: 8	FG-FGA 0-1 0-0 1-5 2-3 0-2 0-0 6-6 0-0 0-0 0-0 9-17 -26 46.2 -19 33.3 -13 61.5	2-2 0-0 5-8 1-1 1-2 0-0 2-2 0-0 3-4 0-2 14-21	Off 1 3 1 0 1 0 0 0 0 3 2 2 13 ne: 2	Def To 6 3 4 2 3 2 1 3 2 3 3 3 4 5-57	7 3 3 5 0 0 2 3 4 0 0 1 2 0 1 2 0 1 2 0 1 2 1 5 1 8 1 3 1 9 % 1 2 1 9 %	8 8 14 11 5 2 20 2 3 0	1 4 3 2 1 0 0 0	2 2 2 2 2 1 2 0 0	0 0 0 0 0 0 0 0 1	2 1 2 1 1 0 0 0 0	2 2 2 2 2 2 1 1 2 2 2 1 1 1
20 Keyona Hayes 22 Emese Hof 30 Jessica Thomas 30 Michelle Woods 40 Michelle Woods 40 Michelle Woods 40 Keyanna Harris 50 Keyanna Harris 50 Erykanna Harris 50 Erykanna Parther 50 Erykanna Davenport 50 Totals 50 Fin Harris 50 F	2nd 2nd 2nd 2nd 2nd 2nd 2nd	Total FG-FGA 3-7 4-8 4-8 4-10 4-7 2-10 1-3 6-7 1-1 0-1 0-3 25-57 half: 12 half: 3 half: 8-ma Jones 20 Miami-	FG-FGA 0-1 0-0 1-5 2-3 0-2 0-0 6-6 0-0 0-0 0-0 9-17 1-2-26 1-9 33.3 1-3 61.5	2-2 0-0 5-8 1-1 1-2 0-0 2-2 0-0 3-4 0-2 14-21 2% Gar 3% Gar	Off 1 3 1 0 1 0 0 0 0 3 2 2 13 ne: 2	Def To 6 3 4 2 3 2 1 3 2 3 3 3 3 4 5-57	7 3 3 5 0 0 2 3 0 0 2 0 0 2 0 0 2 0 0 0 0 0 0 0	8 8 8 14 11 5 2 20 2 3 0 0 73	1 1 4 3 2 1 0 0 0 0	2 2 2 2 2 2 1 2 0 0 0	0 0 0 0 0 0 0 0 0 1	2 1 2 1 1 0 0 0 0 0 7	Mi 2 2 2 2 2 2 2 2 1 1 2 2 1 1 1 1 2 0 Dead Reboot 2
Player 20 Keyona Hayes 20 Keyona Hayes 22 Emese Hof 23 Emese Hof 24 Emese Hof 25 Emese Hof 26 Emese Hof 26 Emese Hof 26 Emese 26 Adrienne Motey 26 Keyanna Harris 26 Khalia Prather 26 Kyalan Brather 27 Erykah Daenport 27 Totals 27 Totals 27 Hayes 26 Hayes 27 Hayes 27 Hayes 27 Hayes 27 Hayes 28 Hayes 28 Hayes 29 Hayes 20 Hayes 21 Hayes 21 Hayes 22 Hayes 23 Hayes 24 Hayes 25 Hayes 26 Hayes 26 Hayes 26 Hayes 26 Hayes 27 Hayes 27 Hayes 27 Hayes 28	2nd	Total FG-FGA 3-7 4-8 4-10 4-7 2-10 1-3 6-7 1-1 0-3 25-57 half: 12 half: 12 half: 8-ma Jones 20 Miami-	FG-FGA 0-1 0-0 1-5 2-3 0-2 0-0 6-6 0-0 0-0 0-0 9-17 1-26 46.2 1-3 1-3 1-3 1-5 1-5 1-5 1-5 1-5 1-5 1-5 1-5	2-2 0-0 5-8 1-1 1-2 0-0 2-2 0-0 3-4 0-2 14-21 196 Gard 5% Gard	Off 1 3 1 0 1 0 0 0 0 3 2 2 13 ne: 2	Def To 6 3 4 2 3 2 1 3 2 3 3 3 3 4 5-57	7 3 3 5 0 0 2 3 1 0 0 1 2 2 3 2 5 2 3 5 18 13.9% 66.7%	8 8 14 11 5 2 20 2 3 3 0 7 3	1 1 4 3 2 1 0 0 0 0	2 2 2 2 2 1 2 0 0 0	0 0 0 0 0 0 0 0 0 0 0 0 1 0 0	2 1 2 1 1 0 0 0 0 0 7	2 2 2 2 1 2 1 1 1
J. Player J. Reyona Hayes J. Reyona Hayes J. Ernese Hof J. Linder Homas J. Michelle Woods J. Adrienne Motley J. Adrienne Motley J. Adrienne Motley J. Adrienne Harris J. Khalia Prather J. Erlykah Dawenport Totals T. Totals T. Totals T. Totals T. W. Linder, J. J. J. J. J. M. J. Chen J. L. Linder, J. J. J. J. J. M. J. Chen J. L. Linder, J. J. J. J. J. M. J. Chen J. L. Linder, J. J. J. J. J. M. J. Chen J. L. Linder, J. J. J. J. J. M. J. Chen J. L. J. J. J. J. J. M. J. Chen J. J. J. J. J. J. J. M. J. Chen J.	f f g g g q 2nd	Total FG-FGA 3-7 4-8 4-10 4-7 2-10 1-3 6-7 1-1 0-1 0-3 25-57 half: 12 half: 3 half: 8-ma Jones 20 Miami-2nd 3rd 15 13	FG-FGA 0-1 0-0 1-5 2-3 0-2 0-0 6-6 0-0 0-0 9-17 -26 46.2 -13 61.5 -None.	2-2 0-0 5-8 1-1 1-2 0-0 2-2 0-0 3-4 0-2 14-21 196 Gar 5% Gar	Off 1 3 1 0 1 0 0 0 0 3 2 2 13 ne: 2	Def To 6 3 4 2 3 2 1 3 2 2 3 3 3 3 3 4 5-57 9-17 4-21	7 3 3 5 3 6 0 2 3 1 0 0 2 3 1 0 0 1 2 2 3 2 5 2 3 3 5 1 8 13.9% 66.7%	8 8 14 11 5 2 20 2 3 3 0 7 3	1 1 4 3 2 1 0 0 0 0	2 2 2 2 2 1 2 0 0 0 1 3	0 0 0 0 0 0 0 0 0 0 1 0 0	2 1 2 1 1 0 0 0 0 0 7 7 F	2 2 2 2 2 2 2 2 2 2 2 1 1 2 2 2 2 2 2 2
Player Player Nevona Hayes Emese Hof Emese Hof Emese Hof Emese Hof Emese Hof Michael Woods Adrienne Mottey Never Hof English Horizo Evylan Barris Enylan Davenport Team Tea	2nd	Total FG-FGA 3-7 4-8 4-10 4-7 2-10 1-3 6-7 1-1 0-3 25-57 half: 12 half: 12 half: 8-ma Jones 20 Miami-	FG-FGA 0-1 0-0 1-5 2-3 0-2 0-0 6-6 0-0 0-0 9-17 -26 46.2 -13 61.5 -None.	2-2 0-0 5-8 1-1 1-2 0-0 2-2 0-0 3-4 0-2 14-21 196 Gard 5% Gard	Off 1 3 1 0 1 0 0 0 0 3 2 2 13 ne: 2	Def To 6 3 4 2 3 2 1 3 2 1 3 2 3 3 3 4 5-57 4-21	7 3 3 5 0 0 2 3 0 0 0 0 0 0 0 0 0 0 0 0 0 0 0 0	8 8 14 11 5 2 20 2 3 0 0 73	1 1 4 3 2 1 0 0 0 0	2 2 2 2 2 1 2 0 0 0 0	0 0 0 0 0 0 0 0 0 0 1 0 0	2 1 2 1 1 0 0 0 0 0 7	2 2 2 2 2 2 2 2 1 1 2 2 1 1 1 1 1 2 0 Dead Rebook 2

Official Basketball E #22/20 Miami vs Vi 01/03/16 1 p.m. at	rginia					Stat	isti	cs						
#22/20 Miami 56 •	13-2, 1	-1 ACC												
		Total	3-Ptr			boun								
## Player				FT-FTA		Def		PF	TP		TO			
20 Keyona Hayes	f	3-4	0-0	3-5	1	4	5	1	9	2	3	0	0	21
21 Emese Hof	с	4-6	0-0	0-0	1	2	3	1	8	1	4	0	1	20
03 Jessica Thomas	9	4-11	2-6	2-2	1	1	2	1	12	3	5	0	3	35
10 Michelle Woods	9	0-5	0-2	0-0	1	2	3	3	0	1	4	0	2	26
23 Adrienne Motley	9	0-9	0-3	5-6	2	1	3	3	5	1	3	0	0	23
oo Keyanna Harris		0-1	0-0	0-0	0	2	2	1	0	1	1	1	2	11
01 Laura Cornelius		3-6	1-3	0-0	0	4	4	4	7	2	3	0	0	28
22 Zada Williams		1-1	0-0	0-0	1	0	1	1	2	0	0	0	0	3
25 Khaila Prather		2-4	0-0	0-0	2	2	4	0	4	0	3	0	0	12
30 Erykah Davenport		4-7	0-0	1-4	2	3	5 7	5	9	0	1	0	1	21
Team Totals		21-54	3-14	11-17	14	25	39	20	56	11	28	1	9	200
									201	11	20	1	-	
		f half: 14 f half: 2	-31 45.2 -8 25.0		ne: 2			.9%						Deadball Sebounds
	3.3% 2nd				ne: ne: 1								-	2
F1 70 15C Hall. 3*0 C	3.376 2110	a main. O	11 34	110 Gai	iie	1-1/	04	. / 70						-
Virginia 76 • 11-4,	1-0 ACC													
		Total	3-Ptr		Rel	boun	ds							
## Player		FG-FGA	FG-FGA	FT-FTA	Off	Def	Tot	PF	TP	Α	TO	Blk	Stl	Min
21 Lauren Moses	f	7-11	0-0	2-4	2	4	6	4	16	0	3	2	3	32
44 Sydney Umeri	f	1-4	0-0	0-0	0	1	1	3	2	1	1	1	1	18
01 Mikayla Venson	q	4-12	1-2	3-4	0	0	0	2	12	5	5	0	1	36
12 Breyana Mason	g	7-11	0-0	0-0	1	6	7	0	14	3	2	0	1	33
20 Faith Randolph	9	5-11	1-3	5-6	1	3	4	2	16	8	1	0	4	32
10 J'Kyra Brown		1-2	1-1	0-0	0	1	1	1	3	1	1	0	0	11
23 Aliyah Huland El		3-6	3-3	2-2	0	2	2	3	11	1	1	3	0	27
32 Mone Jones		1-3	0-0	0-0				1	2	0	2	- 1	0	11
					0	1	1							
Team			-		4	5	9				1		_	
Team Totals		29-60	6-9	12-16					76	19		7	10	200
Totals	1 5% 200	29-60	6-9	12-16	8	23	9 31	16	76	19	1		10	
Totals FG % 1st Half: 17-33 5 3FG % 1st Half: 4-4	100.0 2nd	29-60 thalf: 12 thalf: 2	6-9 -27 44.4 -5 40.0	12-16 1% Gar 1% Gar	4 8 ne: 2	23 29-60 6-9	9 31 48 66	16 .3%	76	19	1		10	Deadball
Totals FG % 1st Half: 17-33 5 3FG % 1st Half: 4-4	100.0 2nd	29-60 half: 12	6-9 -27 44.4 -5 40.0	12-16 1% Gar 1% Gar	8 ne: 2	23 29-60 6-9	9 31 48 66	16 .3%	76	19	1		10	Deadball
Totals FG % 1st Half: 17-33 5 3FG % 1st Half: 4-4 FT % 1st Half: 2-2	100.0 2nd 100.0 2nd	29-60 5 half: 12 5 half: 2 5 half: 10	6-9 -27 44.4 -5 40.0 -14 71.4	12-16 1% Gar 1% Gar	4 8 ne: 2	23 29-60 6-9	9 31 48 66	16 .3%	76	19	1		10	Deadball
Totals FG % 1st Half: 17-33 5 3FG % 1st Half: 4-4 FT % 1st Half: 2-2 Officials: Denise Brooks, D Technical fouls: #22/20 Mi	100.0 2nd 100.0 2nd ennis DeMa	29-60 d half: 12 d half: 2 d half: 10 d half: 10	6-9 -27 44.4 -5 40.0 -14 71.4	12-16 1% Gar 1% Gar	4 8 ne: 2	23 29-60 6-9	9 31 48 66	16 .3%	76	19	1		10	Deadball
Totals FG % 1st Half: 17-33 5 3FG % 1st Half: 4-4 FT % 1st Half: 2-2 Officials: Denise Brooks, D Technical fouls: #22/20 Mi Attendance: 3656	100.0 2nd 100.0 2nd ennis DeMa emi-None.	29-60 d half: 12 d half: 2 d half: 10 dyo, Jennit Virginia-N	6-9 -27 44.4 -5 40.0 -14 71.4	12-16 1% Gar 1% Gar	4 8 ne: 2	23 29-60 6-9	9 31 48 66	16 .3%	76	19	1		10	Deadball
Totals FG % 1st Half: 17-33 5 FG % 1st Half: 4-4 FT % 1st Half: 2-2 Officials: Denise Brooks, D Technical fouls: #22/20 Mi	100.0 2nd 100.0 2nd ennis DeMa emi-None.	29-60 d half: 12 d half: 2 d half: 10 dyo, Jennit Virginia-N	6-9 -27 44.4 -5 40.0 -14 71.4	12-16 1% Gar 1% Gar	4 8 ne: 2	23 29-60 6-9	9 31 48 66	16 .3%	76	19	1		10	Deadball
Totals FG % 1st Half: 17-33 5 3FG % 1st Half: 4-4 FT % 1st Half: 2-2 Officials: Denise Brooks, D Technical fouls: #22/20 Mi Attendance: 3556 Miami: Erykah Davenport f	100.0 2nd 100.0 2nd ennis DeMa ami-None.	29-60 d half: 12 d half: 2 d half: 10 d yo, Jennii Virginia-N	6-9 -27 44.4 -5 40.0 -14 71.4 fer Rezac	12-16 1% Gar 1% Gar 1% Gar	4 8 ne: 2	23 29-60 6-9	9 31 48 66	16 .3% .7% .0%			17	7	10 R	Deadball
Totals FG % 1st Half: 17-33 5 3FG % 1st Half: 4-4 FT % 1st Half: 2-2 Officials: Denise Brooks, D Technical fouls: #22/20 Mi Attendance: 3656	100.0 2nd 100.0 2nd ennis DeMa ami-None.	29-60 d half: 12 d half: 2 d half: 10 d yo, Jennii Virginia-N	6-9 -27 44.4 -5 40.0 -14 71.4 fer Rezactione.	12-16 1% Gar 1% Gar	4 8 ne: 2	5 23 29-60 6-9 12-16	9 31 48 66 75	16 .3% .7% .0%	O T/	ff 0 0	1 17	7	10	Deadball iebounds 2
Totals FG % 1st Half: 17-33 5 FG % 1st Half: 4-4 FT % 1st Half: 2-2 Officials: Denise Brooks, D Technical fouls: #22/20 Mi Attendance: 3656 Miami: Erykah Davenport f Score by periods	100.0 2nd 100.0 2nd ennis DeMa emi-None. ouled out 2	29-60 d half: 12 d half: 2 d half: 10 syo, Jennii Virginia-N	6-9 -27 44.4 -5 40.6 -14 71.4 fer Rezactione.	12-16 % Gar % Gar 1% Gar	4 8 ne: 2	5 23 29-60 6-9 12-16	9 31 48 66 75	16 .3% .7% .0%	O T// 8	ff o	1 17 2nd thance	7	10	Deadball Debounds 2 Bench 22
Totals FG % 1st half: 17-33 5 3FG % 1st half: 4-7 FT % 1st half: 2-2 Officials: Denise Brooks, D Technical fouts: #22/20 Mi Attendance: 3656 Miami: Erykah Davenport f Score by periods #22/20 Miami	100.0 2nd 100.0 2nd ennis DeMa ami-None. ouled out 2	29-60 1 half: 12 1 half: 2 1 half: 10 1 half: 10 1 half: 10 2 half: 10 2 half: 10 2 half: 10 2 half: 10 3 half: 10 4 hal	6-9 -27 44.4 -5 40.6 -14 71.4 fer Rezactione.	12-16 1% Gar 1% Gar 1% Gar	4 8 ne: 2	5 23 29-60 6-9 12-16	9 31 48 66 75	16 .3% .7% .0%	O T/	ff o	1 17	7	10	Deadball iebounds 2
Totals FG % 1st Half: 17-33 5 3FG % 1st Half: 4-4 FT % 1st Half: 2-2 Officials: Denise Brooks, D Technical fouls: #22/20 Miami Exore by periods #22/20 Miami Uriginia Last FG - UM 4th-00:50, VA 4 Last FG - UM 4th-00:50, VA 4	ami-None. Ist 111 12 1-01:21.	29-60 d half: 12 d half: 2 d half: 2 d half: 10 kyo, Jennit Virginia-N 2:44 (IV) 2nd 3rc 9 12 28 23	6-9 -27 44.4 -5 40.6 -14 71.4 fer Rezactione.	12-16 1% Gar 1% Gar 1% Gar	4 8 ne: 2	5 23 29-60 6-9 12-16	9 31 48 66 75	16 .3% .7% .0%	Or T/ 8 2	ff O C I 5	1 17 2nd chance 9 9	7	10	Deadball Debounds 2 Bench 22
Totals FG % 1st Half: 17-33 '5 FG % 1st Half: 4-4 FF % 1st Half: 4-2 Officials: Denise Brooks, D Technical flost: #22/20 Mi Manni: Erykan Devenport f Score by periods #22/20 Miami Virginia Last FG - UM 4th-00:50, VA & Last FG - UM Hono; VA by Last FG - UM 4th-00:50, VA & Largest last - UM Hono; VA by	100.0 2nd 100.0 2nd ennis DeMa emi-None. ouled out 2 1st 11 12 th-01:21.	29-60 d half: 12 d half: 2 d half: 2 d half: 10 d hyo, Jennil Virginia-N 2:44 (IV) 2nd 3rc 9 12 28 23	6-9 -27 44.6 -5 40.0 -14 71.6 fer Rezactione.	12-16 1% Gar 1% Gar 1% Gar	4 8 ne: 2	5 23 29-60 6-9 12-16	9 31 48 66 75	16 .3% .7% .0%	Or T/ 8 2	ff O C I 5	1 17 2nd thance	7	10	Deadball Debounds 2 Bench 22
Totals FG % 1st Half: 17-33 5 FG % 1st Half: 4-4 FF % 1st Half: 2-2 Officials: Denies Brooks, D Attendance: 3656 Score by periods #22/20 Miami Virginia Last FG - UM 4th-00:50, VA 4	100.0 2nd 100.0 2nd ennis DeMa emi-None. ouled out 2 1st 11 12 th-01:21.	29-60 d half: 12 d half: 2 d half: 2 d half: 10 d hyo, Jennil Virginia-N 2:44 (IV) 2nd 3rc 9 12 28 23	6-9 -27 44.6 -5 40.0 -14 71.6 fer Rezactione.	12-16 1% Gar 1% Gar 1% Gar	4 8 ne: 2	5 23 29-60 6-9 12-16	9 31 48 66 75	16 .3% .7% .0%	Or T/ 8 2	ff O C I 5	1 17 2nd chance 9 9	7	10	Deadball Debounds 2 Bench 22

Pit	icial Basketball Box tsburgh vs Miami														
	/07/16 7:02 p.m. at			Cente	r Cora	ıl Ga	bles	, FI	la.						
Pit	tsburgh 55 • 8-7, 0-	-2 AC	C	3-Ptr		D - 1									
	Discourse .			3-Ptr FG-FGA	I-T ETA		Dof		PF	TP		то	211/	сы	Mir
**	Player Vacing Diop		4-13	n-2	0-0	2	Der 3	5	2	1P 8	A 3	3	RIK	Sti 0	24
12	Yacine Diop Kalista Walters		5-11	0-2	1-1	1	0	1	2	11	0	1	1	2	19
32	Kalista Walters Stasha Carev	f	1-10	0-0	1-1	3	6	9	1	11	1	5	0	4	35
35		f	1-10	0-3	0-0	0	1	1	1	2	3	6	0	0	27
	Aysia Bugg Brenna Wise	9	7-13	0-1	1-2	2	1	6	4	15	2	2	1	0	34
50 04	Brenna Wise Tania Lamb	Q	7-13	3-4	1-2	0	0	0	4	12	0	0	0	0	34
04	Kauai Bradlev		1-2	0-1	0-2	0	1	1	0	2	1	1	0	0	12
	Cassidy Walsh		0-4	0-1	0-2	2	0	2	1	0	2	0	0	2	15
10	Fred Potvin		0-4	0-2	0-0	0	0	0	0	0	0	0	0	0	10
14 22	Pred Potvin Destinie Gibbs		0-1	0-1	0-0	1	1	2	2	0	0	0	0	0	- 1
	SERIO.MADISON		0-2	0-0	0-0	0	0	0	0	0	0	0	0	0	- :
	Brittany Gordon		1-2	0-0	0-0	1	0	1	1	2	3	1	1	2	13
25	Team		1-2	0-0	0-0	1	4	5	1	- 2	- 5	1	1	-	1.
_	Totals	_	24-66	2.45						_			_		_
3FG FT	6 % 1st Half: 10-30 33.39 6 % 1st Half: 0-5 0.09	% 2nd % 2nd	half: 14 half: 3		9% Gan 19% Gan	ne: 2 ne: : ne: :	4-66 3-15	36. 20. 40.	.4%	55	15	20	3		Deadb lebour 3
3FG FT	6 % 1st Half: 10-30 33.3% 6 % 1st Half: 0-5 0.0 7 % 1st Half: 2-5 40.0% ami 79 ● 14-2, 2-1 A	% 2nd % 2nd	half: 14 half: 3 half: 2 Total FG-FGA	3-Ptr	9% Gan 1% Gan 1% Gan	ne: 2 ne: : ne: :	24-66 3-15 4-10 oound	36. 20. 40. ds	.4% .0% .0%	ТР	L A	то		Sti	Deadb sebour 3
3FG FT Mia	5 % 1st Half: 10-30 33.39 5 % 1st Half: 0-5 0.09 7 % 1st Half: 2-5 40.09 ami 79 • 14-2, 2-1 A Player Keyona Hayes	% 2nd % 2nd	half: 14 half: 3 half: 2 Total FG-FGA 7-7	3-96 38.9 -10 30.0 -5 40.0 3-Ptr FG-FGA 0-0	9% Gan 9% Gan 9% Gan 9% Gan	Ret	24-66 3-15 4-10 bound Def 2	36. 20. 40. ds Tot	.4% .0% .0%	TP 15	A 0	TO 2	Blk 0	Sti 1	Min 2:
3FG FT Mia	is % 1st Half: 10-30 33.39 % 1st Half: 0-5 0.09 f % 1st Half: 2-5 40.09 ami 79 • 14-2, 2-1 A Player Keyona Hayes Emese Hof	% 2nd % 2nd	half: 14 half: 3- half: 2 Total FG-FGA 7-7 4-10	3-96 38.9 -10 30.0 -5 40.0 3-Ptr FG-FGA 0-0 0-0	9% Gan 9% Gan 9% Gan 1% Gan 1-3 1-3	Ret Off	24-66 3-15 4-10 Dound	36. 20. 40. 1s Tot 5	.4% .0% .0%	TP 15	A 0	TO 2 4	Blk 0 4	Sti 1	Mi 2
Mii Mii 20	% 1st Half: 10-30 33.3% % 1st Half: 0-5 0.00 f % 1st Half: 2-5 40.00 ami 79 ● 14-2, 2-1 A Player Keyona Hayes Emese Hof Jessica Thomas	% 2nd % 2nd ACC	half: 14 half: 3- half: 2 Total FG-FGA 7-7 4-10 3-8	3-96 38.9 -10 30.0 -5 40.0 3-Ptr FG-FGA 0-0 0-0 3-4	9% Gan 9% Gan 9% Gan 1% Gan 1-3 1-3 0-0 0-0	Ret Off 3	24-66 3-15 4-10 bound Def 2 6 4	36. 20. 40. ds Tot 5	.4% .0% .0%	TP 15 8	A 0 0 2	TO 2 4 0	Bik 0 4 0	Stl 1 0 3	Mil 2: 2:
3FG FT Mia 20 21	3 % 1st Half: 10-30 33.3% % 1st Half: 0-5 0.00 (% 1st Half: 0-5 0.00 (% 1st Half: 0-5 40.00 ami 79 ● 14-2, 2-1 A Player Keyona Hayes Emese Hof Jessica Thomas Michelle Woods	% 2nd % 2nd ACC	half: 14 half: 3 half: 2 Total FG-FGA 7-7 4-10 3-8 5-9	3-Ptr FG-FGA 0-0 0-0 3-4 1-4	9% Gan 0% Gan 0% Gan 1-3 0-0 0-0 0-0	Ret Off 3 2 0 2	24-66 3-15 4-10 0ound Def 2 6 4 7	36. 20. 40. ds Tot 5 8 4	.4% .0% .0%	TP 15 8 9	A 0 0 2	TO 2 4 0 5	Blk 0 4 0 1	Stl 1 0 3 1	Mi 2: 2: 2:
3FG FT Mia 20 21 03	% 1st Half: 10-30 33.3% % 1st Half: 0-5 0.0° % 1st Half: 2-5 40.0° ami 79 ● 14-2, 2-1 A Player Keyona Hayes Emese Hof Jessica Thomas Michelle Woods Adrienne Motley	% 2nd % 2nd ACC	Total FG-FGA 7-7 4-10 3-8 5-9 8-11	3-Ptr FG-FGA 0-0 0-0 3-4 1-4 4-4	9% Gan 0% Gan 0% Gan 0% Gan 0 Gan 0 Gan 0 Gan 0 Gan 0 Gan 0 Gan 0 Gan 0 Gan 0 Gan	Ret Off 3 2 0 2 0	24-66 3-15 4-10 Dound Def 2 6 4 7 2	36. 20. 40. ds Tot 5 8 4	.4% .0% .0% .0%	TP 15 8 9 11 20	A 0 0 2 9	TO 2 4 0 5 0	Bik 0 4 0	Stl 1 0 3 1 3	Mii 2: 2: 3: 3: 2: 3: 2:
3FG FT Mia 20 21 03 10	5 % 1st Half: 10-30 33.3% % 1st Half: 0-5 0.00 % 1st Half: 0-5 0.00 % 1st Half: 2-5 40.00 ami 79 • 14-2, 2-1 A Player Keyona Hayes Emese Hof Jessica Thomas Michelle Woods Adrienne Motley Keyanna Harris	% 2nd % 2nd ACC	Total FG-FGA 7-7 4-10 3-8 5-9 8-11 2-4	3-9tr FG-FGA 0-0 3-9tr FG-FGA 0-0 3-4 1-4 4-4 0-0	FT-FTA 1-3 0-0 0-0 0-0 0-0 1-2	Ret Off 3 2 0 2 0 2	24-66 3-15 4-10 Dound Def 2 6 4 7 2	36. 20. 40. ds Tot 5 8 4 9 2	.4% .0% .0% .0%	TP 15 8 9 11 20 5	A 0 0 2 9 1	TO 2 4 0 5 0 3	Blk 0 4 0 1 0 0	Stl 1 0 3 1 3 1	Min 2: 2: 3: 3: 2: 1:
3FG FT Mia 20 21 03 10 23 00 01	% 1st Half: 10-30 33.3% % 1st Half: 0-5 0.0% W 1st Half: 25 40.0% ami 79 • 14-2, 2-1 A Player Keyona Hayes Emese Hof Jessica Thomas Michelle Woods Adrienne Mottey Keyanna Harris Laura Cornelius	% 2nd % 2nd ACC	Half: 14 half: 3 half: 2 Total FG-FGA 7-7 4-10 3-8 5-9 8-11 2-4 2-5	3-96 38.5 10 30.0 2-5 40.0 3-Ptr FG-FGA 0-0 0-0 3-4 1-4 4-4 0-0 0-1	9% Gam 9% Gam 9% Gam 9% Gam 900 Gam 1-3 0-0 0-0 0-0 0-0 1-2 0-0	Ret Off 3 2 0 2 0 2 0 0	24-66 3-15 4-10 Dound Def 2 6 4 7 2 2 2	36. 20. 40. ds Tot 5 8 4 9 2 4	.0% .0% .0% .0%	TP 15 8 9 11 20 5	A 0 0 2 9 1 0 5	TO 2 4 0 5 0 3 1	Blk 0 4 0 1 0 0 0 0	Stl 1 0 3 1 3 1 3	Min 2: 2: 3: 2: 1: 2:
3FG FT Mia 20 21 03 10 23 00 01 22	% 1st Half: 10-30 33.3% 1st Half: 10-30 33.3% 1st Half: 0-5 0.0% 1st Half: 25 40.0% ami 79 • 14-2, 2-1 A Player Keyona Hayes Ermese Hof Jessica Thomas Michelle Woods Adrienne Motley Keyanna Harris Laura Cornellus Zada Williams	% 2nd % 2nd ACC	Total FG-FGA 7-7 4-10 3-8 5-9 8-11 2-4 2-5 0-1	3-96 38.5 10 30.6 10 30.6 10 30.6 10 40.6 3-Ptr FG-FGA 0-0 0-0 3-4 1-4 4-4 0-0 0-1 0-0	9% Gan 9% Gan 9% Gan 9% Gan 1-3 0-0 0-0 0-0 1-2 0-0 0-0	Ret Off 3 2 0 2 0 0 0 0	24-66 3-15 4-10 Dound Def 2 6 4 7 2 2 2 2	36. 20. 40. ds Tot 5 8 4 9 2 4 2 0	.0% .0% .0% .0%	TP 15 8 9 11 20 5 4	A 0 0 2 9 1 0 5	TO 2 4 0 5 0 3 1 0	Blk 0 4 0 1 0 0 0 0 0 0	Stil 1 0 3 1 3 1 3 0	Mii 2: 2: 3: 3: 2: 1: 2: 3: 3: 3: 3: 3: 3: 3: 3: 3: 3: 3: 3: 3:
3FG FT Mia 20 21 03 10 23 00 01 22 25	1% ist Helf: 11-30 31; 55 50; 56 ist Helf: 05 50; 57 56 ist Helf: 05 50; 57 56 ist Helf: 2-5 40.01 ami 79 • 14-2, 2-1 Å Player Keyona Hayes Emese Hof Jessica Thomas Michelle Woods Adrienne Mottey Keyana Harris Laura Cornelius Zada Williams Kalla Prather	% 2nd % 2nd ACC	Total FG-FGA 7-7 4-10 3-8 5-9 8-11 2-4 2-5 0-1 0-3	3-96 38.5 10 30.0 10 30.0 10 30.0 10 40.0 3-Ptr FG-FGA 0-0 0-0 3-4 1-4 4-4 0-0 0-1 0-0 0-0	9% Gan 9% Gan 9% Gan 9% Gan 1-3 0-0 0-0 0-0 1-2 0-0 1-4	Ret Off 3 2 0 2 0 0 0 0 0	2 6 4 7 2 2 2 0 2	36. 20. 40. ds Tot 5 8 4 9 2 4 2 0 2	PF 2 1 0 3 1 3 1 2 2	TP 15 8 9 11 20 5 4 0	A 0 0 2 9 1 0 5 0 0	TO 2 4 0 5 0 3 1 0 2	Blk 0 4 0 1 0 0 0 0 0 0 0	Stil 1 0 3 1 1 3 0 0 0	Mii 2: 2: 2: 3: 3: 1: 1:
3FG FT Mia 20 21 03 10 23 00 01 22 25	% 1st Half: 10-30 33.33 % 1st Half: 6-5 0.07 % 1st Half: 2-5 0.07 ami 79 • 14-2, 2-1 A Player Keyona Hayes Ermese Hof Jessica Thomas Michelle Woods Adrienne Motley Keyanna Harris Laura Cornelius Zada Williams Khalla Prather	% 2nd % 2nd ACC	Total FG-FGA 7-7 4-10 3-8 5-9 8-11 2-4 2-5 0-1	3-96 38.5 10 30.6 10 30.6 10 30.6 10 40.6 3-Ptr FG-FGA 0-0 0-0 3-4 1-4 4-4 0-0 0-1 0-0	9% Gan 9% Gan 9% Gan 9% Gan 1-3 0-0 0-0 0-0 1-2 0-0 0-0	Ret Off 3 2 0 2 0 0 0 1	24-66 3-15 4-10 Def 2 6 4 7 2 2 2 2 0 2	36. 20. 40. ds Tot. 5 8 4 9 2 4 2 0 2	.0% .0% .0% .0%	TP 15 8 9 11 20 5 4	A 0 0 2 9 1 0 5	TO 2 4 0 5 0 3 1 0 2 3	Blk 0 4 0 1 0 0 0 0 0 0	Stil 1 0 3 1 3 1 3 0	Mii 2: 2: 2: 3: 3: 1: 1:
3FG FT Mia 20 21 03 10 23 00 01 22 25	% 1st Helf: 10-30 31-37 % 1st Helf: 65 0.07 % 1st Helf: 2-5 40.07	% 2nd % 2nd ACC	Total FG-FGA 7-7 4-10 3-8 5-9 8-11 2-4 2-5 0-1 0-3	3-Ptr FG-FGA 0-0 3-4 1-4 4-4 0-0 0-1 0-0 0-0 0-0	PM Gam PT-FTA 1-3 0-0 0-0 0-0 1-2 0-0 1-4 6-8	Rek Off 3 2 0 2 0 2 0 0 1 4	24-66 3-15 4-10 00unc Def 2 6 4 7 2 2 2 2 0 2 3	36. 20. 40. ds Tot. 5 8 4 9 2 4 2 0 2 4 6	PF 2 1 0 3 1 3 1 2 2 3	TP 15 8 9 11 20 5 4 0	A 0 0 2 9 1 0 5 0 0	TO 2 4 0 0 5 0 3 1 0 2 3 3 3	Blk 0 4 0 1 0 0 0 0 0 0 0 0	Stil 1 0 3 1 3 1 3 0 0 0 0	Mii 2: 2: 3: 3: 2: 1: 1: 1: 1: 1: 1: 1: 1: 1: 1: 1: 1: 1:
3FG FT Mia 20 21 03 10 23 00 01 22 25	% 1st Half: 10-30 33.33 % 1st Half: 6-5 0.07 % 1st Half: 2-5 0.07 ami 79 • 14-2, 2-1 A Player Keyona Hayes Ermese Hof Jessica Thomas Michelle Woods Adrienne Motley Keyanna Harris Laura Cornelius Zada Williams Khalla Prather	% 2nd % 2nd ACC	Total FG-FGA 7-7 4-10 3-8 5-9 8-11 2-4 2-5 0-1 0-3	3-96 38.5 10 30.0 10 30.0 10 30.0 10 40.0 3-Ptr FG-FGA 0-0 0-0 3-4 1-4 4-4 0-0 0-1 0-0 0-0	9% Gan 9% Gan 9% Gan 9% Gan 1-3 0-0 0-0 0-0 1-2 0-0 1-4	Ret Off 3 2 0 2 0 0 0 1	24-66 3-15 4-10 00unc Def 2 6 4 7 2 2 2 2 0 2 3	36. 20. 40. ds Tot. 5 8 4 9 2 4 2 0 2	PF 2 1 0 3 1 3 1 2 2	TP 15 8 9 11 20 5 4 0	A 0 0 2 9 1 0 5 0 0	TO 2 4 0 5 0 3 1 0 2 3	Blk 0 4 0 1 0 0 0 0 0 0 0	Stil 1 0 3 1 1 3 0 0 0	Mii 2: 2: 3: 3: 2: 1: 1: 1: 1: 1: 1: 1: 1: 1: 1: 1: 1: 1:
3FG FT Mi: 20 21 03 10 23 00 01 22 25 30	1% ist Helf: 10-30 33,2 % ist Helf: 0-5 0,00 % ist Helf: 0-5 0,00 min 179 % ist Helf: 2-5 40,00 % ist Helf: 15-34 44,1% ist Helf: 15-34 44,1%	% 2nd 2nd ACC	Total FG-FGA 7-7 4-10 3-8 5-9 8-11 2-4 2-5 0-1 0-3 0-1 31-59 8-11; 16-1	3-Ptr FG-FGA 0-0 0-0 3-4 1-4 4-4 0-0 0-0 0-0 8-13	996 Gan 996 Gan 997 Gan 998 Gan 1-3 0-0 0-0 0-0 1-2 0-0 1-4 6-8 9-17	Ret Off 3 2 0 2 0 0 0 1 1 4 1 1 4 ne: 3	24-66 3-15 4-10 00unc Def 7 2 6 4 7 2 2 2 2 0 2 3 2 32	36, 20, 40, 40, 55, 8, 4, 9, 2, 4, 6, 6, 6, 6, 52, 52, 52, 52, 52, 53, 54, 55, 52, 52, 54, 55, 52, 54, 55, 52, 54, 55, 52, 54, 55, 52, 54, 55, 52, 54, 55, 52, 54, 55, 52, 54, 55, 52, 54, 55, 52, 54, 55, 52, 54, 55, 52, 54, 55, 52, 54, 55, 52, 54, 55, 52, 54, 54, 54, 54, 54, 54, 54, 54, 54, 54	PF 2 1 0 3 1 3 1 2 2 3 3 18 .5%	TP 15 8 9 11 20 5 4 0	A 0 0 2 9 1 0 5 0 0	TO 2 4 0 0 5 0 3 1 0 2 3 3 3	Blk 0 4 0 1 0 0 0 0 0 0 0 0	Sti 1 0 3 1 3 1 3 0 0 0 0 12	Mii 2: 2: 3: 3: 2: 1: 1: 1: 2: 0: 0: 0: 0: 0: 0: 0: 0: 0: 0: 0: 0: 0:
3FG F1 Mia 20 21 03 10 23 00 01 22 25 30	1% ist Helf: 10-30 33; % ist Helf: 0-5 0,00 cm of % ist Helf: 0-5 0,00 cm of % ist Helf: 2-5 40,00 cm of % ist Helf: 15-34 44; % ist Helf: 15-34 45;	% 2nd ACC r r 9 9 9 2nd % 2nd	Total FG-FGA 7-7 4-10 3-8 5-9 8-11 2-4 2-5 0-1 31-59 8 half: 16 ha	3-Ptr FG-FGA 0-0 0-1 1-4 4-4 0-0 0-1 0-0 0-0 8-13 6-25 64.0	FT-FTA 1-3 0-0 0-0 1-2 0-0 1-4 6-8 9-17 Garn 19%	Reb Reb 0ff 3 2 0 2 0 0 1 1 4 14	24-66 4-10 000und Def 2 6 4 7 2 2 2 2 2 3 2 32 11-59 8-13	36, 20, 40, 40, 55, 88, 44, 99, 24, 46, 46, 52, 61, 61, 61, 61, 61, 61, 61, 61, 61, 61	0.0% 0.0% 0.0% PF 2 1 0 3 1 1 2 2 3 1 18 5.5%	TP 15 8 9 11 20 5 4 0	A 0 0 2 9 1 0 5 0 0	TO 2 4 0 0 5 0 3 1 0 2 3 3 3	Blk 0 4 0 1 0 0 0 0 0 0 0 0	Sti 1 0 3 1 3 1 3 0 0 0 0 12	Mii 2: 2: 3: 3: 2: 1: 1: 1: 2: 0: 0: 0: 0: 0: 0: 0: 0: 0: 0: 0: 0: 0:
3FG F1 Mia 20 21 03 10 23 00 01 22 25 30	1% ist Helf: 10-30 33; % ist Helf: 0-5 0,00 cm of % ist Helf: 0-5 0,00 cm of % ist Helf: 2-5 40,00 cm of % ist Helf: 15-34 44; % ist Helf: 15-34 45;	% 2nd 2nd ACC	Total FG-FGA 7-7 4-10 3-8 5-9 8-11 2-4 2-5 0-1 31-59 8 half: 16 ha	3-Ptr FG-FGA 0-0 0-0 3-4 1-4 4-4 0-0 0-0 0-0 8-13	FT-FTA 1-3 0-0 0-0 1-2 0-0 1-4 6-8 9-17 Garn 19%	Ret Off 3 2 0 2 0 0 0 1 1 4 1 1 4 ne: 3	24-66 4-10 000und Def 2 6 4 7 2 2 2 2 2 3 2 32 11-59 8-13	36, 20, 40, 40, 55, 88, 44, 99, 24, 46, 46, 52, 61, 61, 61, 61, 61, 61, 61, 61, 61, 61	PF 2 1 0 3 1 3 1 2 2 3 3 18 .5%	TP 15 8 9 11 20 5 4 0	A 0 0 2 9 1 0 5 0 0	TO 2 4 0 0 5 0 3 1 0 2 3 3 3	Blk 0 4 0 1 0 0 0 0 0 0 0 0	Sti 1 0 3 1 3 1 3 0 0 0 0 12	Mii 22 20 31 21 11 200 Deadtlebou
3FG FI Mia 20 21 03 10 23 00 01 22 25 30 FI Office	1,5 1s Helf. 10-03 3.37 mil 15-03 10-05 10	% 2nd	Total FG-FGA 7-7 4-10 3-8 5-9 8-11 0-3 0-1 31-59 8 half: 16 half: 3 half: 7 Pualani S	3-Ptr FG-FGA 0-0 0-0 3-4 1-4 4-4 0-0 0-1 0-0 0-0 8-13 8-25 64.6 6-5-5 60.6 13 53.8	FT-FTA 1-3 0-0 0-0 1-2 0-0 1-4 6-8 9-17 Garn 19%	Reb Reb 0ff 3 2 0 2 0 0 1 1 4 14	24-66 4-10 000und Def 2 6 4 7 2 2 2 2 2 3 2 32 11-59 8-13	36, 20, 40, 40, 55, 88, 44, 99, 24, 46, 46, 52, 61, 61, 61, 61, 61, 61, 61, 61, 61, 61	0.0% 0.0% 0.0% PF 2 1 0 3 1 1 2 2 3 1 18 5.5%	TP 15 8 9 11 20 5 4 0	A 0 0 2 9 1 0 5 0 0	TO 2 4 0 0 5 0 3 1 0 2 3 3 3	Blk 0 4 0 1 0 0 0 0 0 0 0 0	Sti 1 0 3 1 3 1 3 0 0 0 0 12	Mii 22 20 31 21 11 200 Deadtlebou
96 F1 P2 P3 P4	1% 12 Helf 10-30 31-31 % 14 Helf 10-30 13-31 % 14 Helf 2-5 40-01 main 79 • 14-2, 2-1 A Player Keyona Hayes Emese Hof Jessica Thomas Michelle Woods Adrienne Wotley Keyona Haris England Haris England Haris England Haris Tada Williams Khalla Prather Enykah Davenport Totals Was Helf 15-34 44.13 % 12 Helf 5-3 62.51 % 12 Helf 5-3 62.51	% 2nd	Total FG-FGA 7-7 4-10 3-8 5-9 8-11 0-3 0-1 31-59 8 half: 16 half: 3 half: 7 Pualani S	3-Ptr FG-FGA 0-0 0-0 3-4 1-4 4-4 0-0 0-1 0-0 0-0 8-13 8-25 64.6 6-5-5 60.6 13 53.8	FT-FTA 1-3 0-0 0-0 1-2 0-0 1-4 6-8 9-17 Garn 19%	Reb Reb 0ff 3 2 0 2 0 0 1 1 4 14	24-66 4-10 000und Def 2 6 4 7 2 2 2 2 2 3 2 32 11-59 8-13	36, 20, 40, 40, 55, 88, 44, 99, 24, 46, 46, 52, 61, 61, 61, 61, 61, 61, 61, 61, 61, 61	0.0% 0.0% 0.0% PF 2 1 0 3 1 1 2 2 3 1 18 5.5%	TP 15 8 9 11 20 5 4 0	A 0 0 2 9 1 0 5 0 0	TO 2 4 0 0 5 0 3 1 0 2 3 3 3	Blk 0 4 0 1 0 0 0 0 0 0 0 0	Sti 1 0 3 1 3 1 3 0 0 0 0 12	Mii 22 20 31 21 11 200 Deadtlebou
## 20 21 03 10 23 00 01 22 25 30 FG 3FG FT Atte	1% 15 Heft 10-30 32-31. % 15 Heft 25 60.07 % 15 Heft 25 60.07 % 15 Heft 25 60.07 Reyona Hayes Emesse Hof Emesse Hof Adrienne Modely Keyana Hayes Emesse Hof Emesse Emess	% 2nd	Total FG-FGA 7-7 4-10 3-8 5-9 8-11 0-3 0-1 31-59 8 half: 16 half: 3 half: 7 Pualani S	3-Ptr FG-FGA 0-0 3-4 1-4 4-4 0-0 0-0 0-0 0-0 0-0 0-0 0-0 0-0 0	FT-FTA 1-3 0-0 0-0 1-2 0-0 1-4 6-8 9-17 Garn 19%	Reb Reb 0ff 3 2 0 2 0 0 1 1 4 14	24-66 3-15 4-10 000und Def 2 6 4 7 2 2 2 0 2 3 2 3 2 3 11-59 8-13 9-17	36, 20, 40, 40, 40, 40, 40, 40, 40, 40, 40, 4	.4% .0% .0% .0% .0% .0% .0% .0% .0% .0% .0	TP 15 8 9 11 200 5 4 0 1 6	A 0 0 0 2 9 1 0 0 5 0 0 1 1 18	TO 2 4 0 0 5 0 3 1 0 2 3 3 23	Bik 0 4 0 0 1 0 0 0 0 0 0 5	Stil 1 0 3 1 3 1 3 0 0 0 0 12 R	Miii 2: 2: 3: 2: 3: 2: 1: 1: 1: 2: 0: 0: 0: 0: 0: 0: 0: 0: 0: 0: 0: 0: 0:
## 20 21 03 10 01 22 25 30 FG FT Cert Atte	1% 1s Helf 1-0-03 23-14 % 1s Helf 1-0-05 0.00 % 1s Helf 2-5 0.00 % 1s Helf 2-5 0.00 he	% 2nd	Total FG-FGA 7-7 4-10 3-8 5-9 8-11 2-4 2-5 0-1 0-3 0-1 31-59 blaff: 16 blaff: 7 Pualani S ni-None.	3-Ptr FG-FGA 0-0 3-4 1-4 0-0 0-1 0-0 0-0 8-13 3-25 64.6 5-5 60.6 1-35 8-13 5-25 64.6	9% Gan 9% Gan 9% Gan 1-3 0-0 0-0 0-0 0-0 1-2 0-0 1-4 6-8 9-17 9% Gan 9% Gan	Reb Reb 0ff 3 2 0 2 0 0 1 1 4 14	24-66 4-10 000und Def 2 6 4 7 2 2 2 2 2 3 2 32 11-59 8-13	36, 20, 40, 40, 40, 40, 40, 40, 40, 40, 40, 4	.4% .0% .0% .0% .0% .0% .0% .0% .0% .0% .1 .2 .2 .3 .1 .2 .2 .3 .5% .5% .9%	TP 15 8 9 11 20 5 4 0 1 6	A 0 0 2 9 1 0 5 0 0 1 1 18	TO 2 4 0 0 5 0 0 3 1 0 0 2 3 3 2 3	Blk 0 4 4 0 1 1 0 0 0 0 0 0 0 5 5	Stil 1 0 3 1 3 1 3 0 0 0 0 12 R	Mii 22 20 31 21 11 200 Deadtlebou

Official Basketball Box Score Game Totals Final Statistics Miami vs Clemson 01/10/16 4:00 PM at Clemson, S.C. Jervey Gym														
Miami 83 • 15-2, 3-1 A	cc													
Miaili 65 4 15-2, 5-1 A	cc	Total	3-Ptr		Dal	noun	de							
## Plaver				FT-FTA				PF	TP	Δ.	то	RIV	SH	Min
na lessica Thomas		5-11	3-7	0-0	0	4	4	1	13	7	2	0	1	32
10 Michelle Woods		2-5	0-2	1-1	0	0	0	2	5	Ó	2	1	2	24
20 Kevona Haves		3-7	0-0	2-3	1	2	3	3	8	2	2	ô	1	23
21 Emese Hof * 3-3 0-0 1-3 2 3 5 3 7 1 0								0	0	19				
23 Adrienne Motley	*	5-8	4-6	4-4	1	3	4	1	18	4	1	0	2	23
oo Kevanna Harris		0-1	0-0	0-0	1	2	3	0	0	2	3	0	2	16
01 Laura Cornelius		5-9	5-8	2-2	0	1	1	1	17	2	0	0	2	25
22 Zada Williams		0-2	0-0	3-8	1	1	2	3	3	0	0	0	1	12
25 Khaila Prather		0-1	0-0	0-0	0	1	1	1	0	0	1	0	0	7
30 Erykah Davenport		4-8	0-0	4-6	2	2	4	1	12	0	0	1	1	19
Team					1	1	2				1			
Totals		27-55	12-23	17-27	9	20	29	16	83	18	12	2	12	200
FG % 1st Half: 15-28 53.6% 2nd half: 12-27 44.4% Game: 27-55 49.1% Deschall 376 % 1st Half: 10-16 56.7% and half: 2.8 2.50.6 (Game: 12-55 52.2% Rebound: 17-21 53.5% 2nd half: 10-14 71.4% Game: 17-27 63.0% Common 49 4-11, 0-2 ACC C														
		Total	3-Ptr			ooun								
## Player				FT-FTA					TP		TO			Min
oo Perry,Nelly	*	4-9	1-4	5-5	2	1	w	1	14	4	2	0	1	33
os Edwards,Danielle	*	2-4	0-1	0-0	0	2	2	3	4	1	1	0	1	21
14 Mosley,Paige	*	2-4	0-0	0-0	0	5	5	3	4	0	3	0	0	24
33 Carter, Alexis	*	4-6	0-0	1-2	0	1	1	1	9	1	4	0	0	31
34 Wright, Justice 03 Cardaci, Victoria	*	1-4 0-1	0-0	0-4	0	0	0	1	0	2	0	0	0	7
03 Cardaci,Victoria 12 Collier,Aliyah		4-8	0-1	0-0	2	6	8	3	8	3	9	1	0	32
20 Diarra,Sirah		3-4	0-0	0-2	2	3	5	1	6	0	4	0	1	22
21 Johnson, Makavla		0-0	0-0	1-2	0	3	3	3	1	0	1	0	1	7
32 Roos,Morgan		0-0	0-0	1-2	0	0	0	1	1	0	0	0	1	4
Team		0-0	0-0	1-2	0	1	1		- 1	0	1	U	-	-
Totals		20-40	1-6	8-17	6	22	28	20	49	11	26	- 1	8	200
20-40 1-6 8-17 6 - 22 - 28 20 49 11 - 26 1 8 200 1														
Technical fouls: Miami-None. Cl Attendance: 733														
Score by periods	1st 26	2nd 3rd 21 22		Total 83		Point	he	In Paint	O T/		2nd Chance	Fa Bro		Rench
	4	11 20		49		UM	-	22	3	4	10		2	32
Clemson	4	11 20	14	49		CU		24		,	4	-		16
Last FG - LM 4th-01-53, CLI 4th-02-18. Score tied - 0 times. Lagest lad - Uby 49 43 rd-66-52, CLI None. Lead changed - 0 times. UM led for 39-42. CLI led for 00:00. Game was tied for 00:18.														



Miami Combined Team Statistics (as of Jan 14, 2016) All games

RECORD:	OVERALL	HOME	AWAY	NEUTRAL	
ALL GAMES	16-2	11-0	4-1	1-1	
CONFERENCE	4-1	3-0	1-1	0-0	
NON-CONFERENCE	12-1	8-0	3-0	1-1	
	Total 3	-Point F-Throw	Rebounds		
an as min ava	fa fao fa% 2fa f	faa 2fa% ft fta	ft% off dof tot	ava of da a	+

					Total		3-Poir	nt	F-Thro	W		Rebou	ınds									
##	Player	gp-gs	min	avg	fg-fga	fg%	3fg-fga	3fg%	ft-fta	ft%	off	def	tot	avg	pf	dq	а	to	blk	stl	pts	avg
23	Adrienne Motley	18-18	507	28.2	114-232	.491	30-77	.390	30-41	.732	37	33	70	3.9	21	0	51	26	0	28	288	16.0
03	Jessica Thomas	18-18	542	30.1	80-198	.404	33-96	.344	23-36	.639	7	48	55	3.1	25	0	67	29	2	37	216	12.0
20	Keyona Hayes	18-18	444	24.7	74-141	.525	1-8	.125	20-31	.645	45	66	111	6.2	31	0	31	25	7	24	169	9.4
21	Emese Hof	18-7	336	18.7	71-119	.597	0-0	.000	22-33	.667	53	60	113	6.3	42	1	16	31	20	16	164	9.1
10	Michelle Woods	18-18	486	27.0	48-142	.338	23-80	.288	16-21	.762	13	67	80	4.4	36	0	63	42	7	24	135	7.5
01	Laura Cornelius	18-0	389	21.6	42-96	.438	30-65	.462	4-4	1.000	6	30	36	2.0	28	0	52	26	0	14	118	6.6
30	Erykah Davenport	18-11	304	16.9	49-99	.495	0-0	.000	19-40	.475	33	52	85	4.7	41	1	6	19	12	17	117	6.5
05	Nigia Greene	8-0	102	12.8	10-40	.250	6-27	.222	3-6	.500	1	8	9	1.1	2	0	3	5	0	7	29	3.6
00	Keyanna Harris	18-0	216	12.0	20-54	.370	0-12	.000	16-24	.667	16	22	38	2.1	31	0	14	23	3	13	56	3.1
25	Khaila Prather	18-0	204	11.3	15-49	.306	0-0	.000	14-28	.500	26	33	59	3.3	27	0	2	22	2	6	44	2.4
22	Zada Williams	13-0	70	5.4	11-22	.500	0-0	.000	5-13	.385	15	11	26	2.0	9	0	4	3	1	3	27	2.1
	Team										47	36	83					13				
	Total	18	3600		534-1192	.448	123-365	.337	172-277	.621	299	466	765	42.5	293	2	309	264	54	189	1363	75.7
	Opponents	18	3600		395-1025	.385	94-281	.335	159-257	.619	217	424	641	35.6	267	-	205	358	54	122	1043	57.9

TEAN CTATICTICS	1 15 4	000
TEAM STATISTICS	UM	OPP 1040
SCORING	1363	1043
Points per game	75.7	57.9
Scoring margin	+17.8	-
FIELD GOALS-ATT	534-1192	395-1025
Field goal pct	.448	.385
3 POINT FG-ATT	123-365	94-281
3-point FG pct	.337	.335
3-pt FG made per game	6.8	5.2
FREE THROWS-ATT	172-277	159-257
Free throw pct	.621	.619
F-Throws made per game	9.6	8.8
REBOUNDS	765	641
Rebounds per game	42.5	35.6
Rebounding margin	+6.9	_
ASSISTS	309	205
Assists per game	17.2	11.4
TURNOVERS	264	358
Turnovers per game	14.7	19.9
Turnover margin	+5.2	-
Assist/turnover ratio	1.2	0.6
STEALS	189	122
Steals per game	10.5	6.8
BLOCKS	54	54
2200.10	3.0	3.0
Blocks per game ATTENDANCE	3.0 10777	
, <u></u>		11062
Home games-Avg/Game	11-980	5-1581
Neutral site-Avg/Game	-	2-1578

Score by Periods	1st	2nd	3rd	4th	Totals
Miami	320	342	378	323	1363
Opponents	242	274	279	248	1043

Date	Opponent		Score	Att.
11/13/15	WRIGHT STATE	W	80-67	4034
11/15/15	BETHUNE-COOKMAN	W	55-47	718
11/17/15	at Old Dominion	W	61-35	2576
11/21/15	at Loyola Chicago	W	77-50	221
11/23/15	at Charlotte	W	77-70	720
11/27/15	MILWAUKEE	W	77-38	631
11/29/15	LA SALLE	W	86-58	570
12/02/15	ILLINOIS	W	73-64	910
12/04/15	COPPIN STATE	W	78-59	616
12/06/15	UMASS LOWELL	W	84-53	556
12/19/15	vs #4/4 Baylor	L	81-88	1789
12/20/15	vs Indiana	W	89-75	1367
12/22/15	FIU	W	83-55	650
12/30/15	NC STATE	W	73-44	857
01/03/16	at Virginia	L	56-76	3656
01/07/16	PITTSBURGH	W	79-55	629
01/10/16	at Clemson	W	83-49	733
01/14/16	WAKE FOREST	W	71-60	606
	11/13/15 11/15/15 11/17/15 11/21/15 11/23/15 11/27/15 11/29/15 12/02/15 12/04/15 12/06/15 12/19/15 12/20/15 12/20/15 12/20/15 12/20/15 01/03/16 01/07/16	11/13/15 WRIGHT STATE 11/15/15 BETHUNE-COOKMAN 11/17/15 at Old Dominion 11/21/15 at Loyola Chicago 11/23/15 at Charlotte 11/27/15 MILWAUKEE 11/29/15 LA SALLE 12/02/15 ILLINOIS 12/04/15 COPPIN STATE 12/06/15 UMASS LOWELL 12/19/15 vs #4/4 Baylor 12/20/15 FIU 12/20/15 FIU 12/30/15 NC STATE 01/03/16 at Virginia 01/07/16 PITTSBURGH 01/10/16 at Clemson	11/13/15 WRIGHT STATE W 11/15/15 BETHUNE-COOKMAN W 11/17/15 at Old Dominion W 11/21/15 at Loyola Chicago W 11/23/15 at Charlotte W 11/27/15 MILWAUKEE W 11/29/15 LA SALLE W 12/02/15 ILLINOIS W 12/04/15 COPPIN STATE W 12/06/15 UMASS LOWELL W 12/19/15 vs #4/4 Baylor L 12/20/15 vs Indiana W 12/22/15 FIU W 12/30/15 NC STATE W 01/03/16 at Virginia L 01/07/16 PITTSBURGH W 01/10/16 at Clemson W	11/13/15 WRIGHT STATE W 80-67 11/15/15 BETHUNE-COOKMAN W 55-47 11/17/15 at Old Dominion W 61-35 11/21/15 at Loyola Chicago W 77-50 11/23/15 at Charlotte W 77-70 11/27/15 MILWAUKEE W 77-38 11/29/15 LA SALLE W 86-58 12/02/15 ILLINOIS W 73-64 12/04/15 COPPIN STATE W 78-59 12/06/15 UMASS LOWELL W 84-53 12/19/15 vs #4/4 Baylor L 81-88 12/20/15 vs Indiana W 89-75 12/22/15 FIU W 83-55 12/30/15 NC STATE W 73-44 01/03/16 at Virginia L 56-76 01/07/16 PITTSBURGH W 79-55 01/10/16 at Clemson W 83-49

^{* =} Conference game % = Miami Thanksgiving Classic (Coral Gables, Fla.)

^{^ =} Big Ten/ACC Challenge

^{@ =} Florida Sunshine Classic (Winter Park, Fla.)

Miami Combined Team Statistics (as of Jan 14, 2016) **Conference games**

RECORD:	OVERALL	HOME	AWAY	NEUTRAL
ALL GAMES	4-1	3-0	1-1	0-0
CONFERENCE	4-1	3-0	1-1	0-0
NON-CONFERENCE	0-0	0-0	0-0	0-0

					Total		3-Poi	nt	F-Thro	WC		Rebou	ınds									
##	Player	gp-gs	min	avg	fg-fga	fg%	3fg-fga	3fg%	ft-fta	ft%	off	def	tot	avg	pf	dq	а	to	blk	stl	pts	avg
23	Adrienne Motley	5-5	138	27.6	21-55	.382	9-21	.429	15-19	.789	6	12	18	3.6	8	0	10	7	0	7	66	13.2
20	Keyona Hayes	5-5	125	25.0	24-35	.686	0-2	.000	14-20	.700	11	15	26	5.2	9	0	6	10	2	7	62	12.4
03	Jessica Thomas	5-5	159	31.8	20-53	.377	11-29	.379	9-12	.750	2	15	17	3.4	5	0	21	11	0	10	60	12.0
01	Laura Cornelius	5-0	119	23.8	16-30	.533	12-19	.632	4-4	1.000	2	9	11	2.2	9	0	14	8	0	5	48	9.6
21	Emese Hof	5-5	101	20.2	17-32	.531	0-0	.000	1-3	.333	12	15	27	5.4	12	0	3	12	6	2	35	7.0
10	Michelle Woods	5-5	135	27.0	13-34	.382	4-16	.250	4-4	1.000	4	15	19	3.8	13	0	16	18	2	9	34	6.8
30	Erykah Davenport	5-0	82	16.4	9-22	.409	0-0	.000	11-20	.550	9	11	20	4.0	16	1	1	4	1	4	29	5.8
25	Khaila Prather	5-0	57	11.4	4-13	.308	0-0	.000	4-8	.500	6	8	14	2.8	9	0	0	8	0	2	12	2.4
22	Zada Williams	5-0	30	6.0	3-6	.500	0-0	.000	3-8	.375	3	6	9	1.8	8	0	0	1	1	1	9	1.8
00	Keyanna Harris	5-0	54	10.8	3-9	.333	0-0	.000	1-2	.500	4	8	12	2.4	7	0	4	9	1	6	7	1.4
	Team										12	13	25					6				
	Total	5	1000		130-289	.450	36-87	.414	66-100	.660	71	127	198	39.6	96	1	75	94	13	53	362	72.4
	Opponents	5	1000		109-280	.389	19-68	.279	47-88	.534	66	107	173	34.6	86	-	64	104	16	44	284	56.8

TEAM STATISTICS	UM	OPP
SCORING	362	284
Points per game	72.4	56.8
Scoring margin	+15.6	-
FIELD GOALS-ATT	130-289	109-280
Field goal pct	.450	.389
3 POINT FG-ATT	36-87	19-68
3-point FG pct	.414	.279
3-pt FG made per game	7.2	3.8
FREE THROWS-ATT	66-100	47-88
Free throw pct	.660	.534
F-Throws made per game	13.2	9.4
REBOUNDS	198	173
Rebounds per game	39.6	34.6
Rebounding margin	+5.0	-
ASSISTS	75	64
Assists per game	15.0	12.8
TURNOVERS	94	104
Turnovers per game	18.8	20.8
Turnover margin	+2.0	-
Assist/turnover ratio	0.8	0.6
STEALS	53	44
Steals per game	10.6	8.8
BLOCKS	13	16
Blocks per game	2.6	3.2
ATTENDANCE	2092	4389
Home games-Avg/Game	3-697	2-2194
Neutral site-Avg/Game	-	0-0

Score by Periods	1st	2nd	3rd	4th	Totals
Miami	83	96	102	81	362
Opponents	46	83	86	69	284

	Date	Opponent		Score	Att.
*	12/30/15	NC STATE	W	73-44	857
*	01/03/16	at Virginia	L	56-76	3656
*	01/07/16	PITTSBURGH	W	79-55	629
*	01/10/16	at Clemson	W	83-49	733
*	01/14/16	WAKE FOREST	W	71-60	606

^{* =} Conference game

^{% =} Miami Thanksgiving Classic (Coral Gables, Fla.)

^{^ =} Big Ten/ACC Challenge @ = Florida Sunshine Classic (Winter Park, Fla.)

Miami Player High/Low Analysis (as of Jan 14, 2016) All games

Miami - INDIVIDUAL GAME HIGHS

Points	26		Emese Hof vs Indiana (12/20/15)
ronnes	24		Adrienne Motley vs #4/4 Baylor (12/19/15)
	24		Adrienne Motley vs Illinois (12/02/15)
	22		Keyona Hayes vs Wake Forest (01/14/16)
	22		Adrienne Motley at Charlotte (11/23/15)
	22		Adrienne Motley at Old Dominion (11/17/15)
Field Goals Made	11		Adrienne Motley vs Illinois (12/02/15)
ricia dodis riade	10		Emese Hof vs Indiana (12/20/15)
	10		Adrienne Motley at Old Dominion (11/17/15)
Field Goal Att.	18		Adrienne Motley vs Illinois (12/02/15)
Tield Godi Att.	17		Adrienne Motley vs Wake Forest (01/14/16)
	17		Adrienne Motley at Loyola Chicago (11/21/15)
	17		Adrienne Motley at Old Dominion (11/17/15)
FG Pct (min 5 made)	1.000	(7-7)	Keyona Hayes vs Pittsburgh (01/07/16)
1 d 1 cc (IIIII 3 IIIade)	1.000	(6-6)	Emese Hof at Loyola Chicago (11/21/15)
3-Point FG Made	6	(0-0)	Laura Cornelius vs NC State (12/30/15)
3-1 office of Made	5		Laura Cornelius at Clemson (01/10/16)
	5		Adrienne Motley vs #4/4 Baylor (12/19/15)
3-Point FG Att.	10		Michelle Woods vs Bethune-Cookman (11/15/15)
3-FOILL I G ALL.	8		Laura Cornelius at Clemson (01/10/16)
	8		Jessica Thomas vs FIU (12/22/15)
3-Pt FG Pct (min 2 made)	1.000	(6-6)	Laura Cornelius vs NC State (12/30/15)
3-Ft 1 G Fct (IIIII 2 IIIade)	1.000	(4-4)	Adrienne Motley vs Pittsburgh (01/07/16)
	1.000	(2-2)	Jessica Thomas vs La Salle (11/29/15)
	1.000	(2-2)	Laura Cornelius vs Milwaukee (11/27/15)
Free Throws Made	1.000	(2-2)	Keyona Hayes vs Wake Forest (01/14/16)
Free Tillows Made	6		Erykah Davenport vs Pittsburgh (01/07/16)
	6		Emese Hof vs Indiana (12/20/15)
Free Throw Att.	8		Zada Williams at Clemson (01/10/16)
Tree Tillow Att.	8		Erykah Davenport vs Pittsburgh (01/07/16)
	8		Jessica Thomas vs NC State (12/30/15)
FT Pct (min 3 made)	1.000	(4-4)	Adrienne Motley at Clemson (01/10/16)
11 FCC (IIIIII 5 IIIade)	1.000	(4-4)	Keyanna Harris vs FIU (12/22/15)
	1.000	(4-4)	Emese Hof vs La Salle (11/29/15)
	1.000	(3-3)	Adrienne Motley vs La Salle (11/29/15)
Rebounds	1.000	(3-3)	Emese Hof at Charlotte (11/23/15)
Reboullus	14		Emese Hof vs Indiana (12/20/15)
Assists	9		Michelle Woods vs Pittsburgh (01/07/16)
A3313C3	7		Jessica Thomas at Clemson (01/10/16)
	7		Michelle Woods vs Wright State (11/13/15)
Steals	5		Jessica Thomas vs Illinois (12/02/15)
Steals	4		Erykah Davenport vs La Salle (11/29/15)
	4		Emese Hof vs La Salle (11/29/15)
	4		Jessica Thomas vs Milwaukee (11/27/15)
Blocked Shots	5		Erykah Davenport at Loyola Chicago (11/21/15)
Biocked Shots	4		Emese Hof vs Pittsburgh (01/07/16)
Turnovers	7		Michelle Woods vs Illinois (12/02/15)
	5		Michelle Woods vs Wake Forest (01/14/16)
	5		Michelle Woods vs Pittsburgh (01/07/16)
	5		Jessica Thomas at Virginia (01/03/16)
Fouls	5		Erykah Davenport at Virginia (01/03/16)
. 5315	5		Emese Hof vs Illinois (12/02/15)
Minutes	37		Jessica Thomas vs Wake Forest (01/14/16)
	3,		1000.00

37	Jessica Thomas vs Illinois (12/02/15)
36	Adrienne Motley vs Illinois (12/02/15)
35	Adrienne Motley vs Wake Forest (01/14/16)
35	Jessica Thomas at Virginia (01/03/16)
35	Adrienne Motley at Charlotte (11/23/15)

Miami Team High/Low Analysis (as of Jan 14, 2016) All games

Miami - TEAM GAME HIGHS

POINTS	89		vs Indiana (12/20/15)
	86		LA SALLE (11/29/15)
	84		UMASS LOWELL (12/06/15)
	83		at Clemson (01/10/16)
	83		FIU (12/22/15)
FIELD GOALS MADE	37		vs Indiana (12/20/15)
	36		UMASS LOWELL (12/06/15)
FIELD GOAL ATTEMPTS	79		WRIGHT STATE (11/13/15)
	75		MILWAUKEE (11/27/15)
FIELD GOAL PERCENTAGE	.525	(31-59)	PITTSBURGH (01/07/16)
	.516	(33-64)	LA SALLE (11/29/15)
3 PT FIELD GOALS MADE	12	·	at Clemson (01/10/16)
	12		WRIGHT STATE (11/13/15)
3 PT FG ATTEMPTS	27		COPPIN STATE (12/04/15)
	27		WRIGHT STATE (11/13/15)
3 PT FG PERCENTAGE	.615	(8-13)	PITTSBURGH (01/07/16)
	.583	(7-12)	LA SALLE (11/29/15)
FREE THROWS MADE	17	,	at Clemson (01/10/16)
	15		WAKE FOREST (01/14/16)
FREE THROW ATTEMPTS	27		at Clemson (01/10/16)
	23		COPPIN STATE (12/04/15)
FREE THROW PERCENTAGE	1.000	(2-2)	WRIGHT STATE (11/13/15)
	.833	(15-18)	WAKE FOREST (01/14/16)
REBOUNDS	52	,	at Old Dominion (11/17/15)
	51		FIU (12/22/15)
	51		MILWAUKEE (11/27/15)
ASSISTS	22		UMASS LOWELL (12/06/15)
	20		FIU (12/22/15)
	20		ILLINOIS (12/02/15)
	20		WRIGHT STATE (11/13/15)
STEALS	18		LA SALLE (11/29/15)
	15		MILWAUKEE (11/27/15)
BLOCKED SHOTS	8		at Loyola Chicago (11/21/15)
	5		PITTSBURGH (01/07/16)
	5		ILLINOIS (12/02/15)
TURNOVERS	28		at Virginia (01/03/16)
	23		PITTSBURGH (01/07/16)
FOULS	24		WAKE FOREST (01/14/16)
	21		vs #4/4 Baylor (12/19/15)
	21		at Old Dominion (11/17/15)
			dt 0.0 20

Miami Season Schedule/Results & Leaders (as of Jan 14, 2016) All games

RECORD:	OVERALL	HOME	AWAY	NEUTRAL
ALL GAMES	16-2	11-0	4-1	1-1
CONFERENCE	4-1	3-0	1-1	0-0
NON-CONFERENCE	12-1	8-0	3-0	1-1

Date	Opponent		Score		Att.	High Points	High Rebounds
11/13/15	WRIGHT STATE	W	80-67		4034	(17)Jessica Thomas	(9)Keyona Hayes
11/15/15	BETHUNE-COOKMAN	W	55-47		718	(17)Michelle Woods	(11)Keyona Hayes
11/17/15	at Old Dominion	W	61-35		2576	(22)Adrienne Motley	(9)Erykah Davenport
11/21/15	at Loyola Chicago	W	77-50		221	(17)Jessica Thomas	(9)Erykah Davenport
						(17)Adrienne Motley	
11/23/15	at Charlotte	W	77-70		720	(22)Adrienne Motley	(15)Emese Hof
11/27/15	%MILWAUKEE	W	77-38		631	(17)Adrienne Motley	(7)Emese Hof
							(7)Keyona Hayes
11/29/15	%LA SALLE	W	86-58		570	(17)Michelle Woods	(7)Adrienne Motley
							(7)Michelle Woods
12/02/15	^ILLINOIS	W	73-64		910	(24)Adrienne Motley	(8)Michelle Woods
12/04/15	COPPIN STATE	W	78-59		616	(16)Jessica Thomas	(9)Keyona Hayes
12/06/15	UMASS LOWELL	W	84-53		556	(18)Adrienne Motley	(8)Khaila Prather
12/19/15	@vs #4/4 Baylor		81-88	L	1789	(24)Adrienne Motley	(5)Keyona Hayes
12/20/15	@vs Indiana	W	89-75		1367	(26)Emese Hof	(14)Emese Hof
12/22/15	FIU	W	83-55		650	(19)Adrienne Motley	(10)Michelle Woods
12/30/15	*NC STATE	W	73-44		857	(20)Laura Cornelius	(7)Keyona Hayes
01/03/16	*at Virginia		56-76	L	3656	(12)Jessica Thomas	(5)Erykah Davenport
	-						(5)Keyona Hayes
01/07/16	*PITTSBURGH	W	79-55		629	(20)Adrienne Motley	(9)Michelle Woods
01/10/16	*at Clemson	W	83-49		733	(18)Adrienne Motley	(5)Emese Hof
01/14/16	*WAKE FOREST	W	71-60		606	(22)Keyona Hayes	(6)Keyona Hayes

^{* =} Conference game

Attendance Summary	Games	Attend	Avg/Game
Home	11	10777	980
Away	5	7906	1581
Neutral	2	3156	1578
Total	18	21839	1213

^{% =} Miami Thanksgiving Classic (Coral Gables, Fla.)
^ = Big Ten/ACC Challenge
@ = Florida Sunshine Classic (Winter Park, Fla.)

Miami Team Game-by-Game (as of Jan 14, 2016) All games

TEAM STATISTICS

				Total	ĺ	3-Point	ers	Free thr	OWS		Rebou	nds								
Opponent	Date	Score		fg-fga	pct	3fg-fga	pct	ft-fta	pct	off	def	tot	avg	pf	а	t/o	blk	stl	pts	avg
WRIGHT STATE	11/13/15	80-67	W	33-79	.418	12-27	.444	2-2	1.000	16	26	42	42.0	9	20	9	2	6	80	80.0
BETHUNE-COOKMAN	11/15/15	55-47	W	21-58	.362	7-26	.269	6-12	.500	21	22	43	42.5	16	15	14	1	7	55	67.5
at Old Dominion	11/17/15	61-35	W	26-68	.382	4-21	.190	5-10	.500	19	33	52	45.7	21	15	12	2	11	61	65.3
at Loyola Chicago	11/21/15	77-50	W	32-73	.438	6-24	.250	7-12	.583	15	31	46	45.8	19	19	12	8	10	77	68.2
at Charlotte	11/23/15	77-70	W	31-69	.449	5-19	.263	10-17	.588	19	28	47	46.0	16	16	13	1	9	77	70.0
MILWAUKEE	11/27/15	77-38	W	33-75	.440	5-18	.278	6-13	.462	21	30	51	46.8	16	17	10	4	15	77	71.2
LA SALLE	11/29/15	86-58	W	33-64	.516	7-12	.583	13-20	.650	17	24	41	46.0	9	19	19	4	18	86	73.3
ILLINOIS	12/02/15	73-64	W	30-67	.448	4-19	.211	9-11	.818	15	24	39	45.1	16	20	18	5	12	73	73.2
COPPIN STATE	12/04/15	78-59	W	29-65	.446	6-27	.222	14-23	.609	17	27	44	45.0	19	19	20	3	11	78	73.8
UMASS LOWELL	12/06/15	84-53	W	36-73	.493	5-19	.263	7-15	.467	18	21	39	44.4	8	22	8	4	13	84	74.8
vs #4/4 Baylor	12/19/15	81-88	L	31-65	.477	11-22	.500	8-14	.571	9	19	28	42.9	21	15	14	2	8	81	75.4
vs Indiana	12/20/15	89-75	W	37-73	.507	8-23	.348	7-10	.700	15	29	44	43.0	16	17	12	3	10	89	76.5
FIU	12/22/15	83-55	W	32-74	.432	7-21	.333	12-18	.667	26	25	51	43.6	11	20	9	2	6	83	77.0
NC STATE	12/30/15	73-44	W	25-57	.439	9-17	.529	14-21	.667	13	32	45	43.7	18	12	13	1	7	73	76.7
at Virginia	01/03/16	56-76	L	21-54	.389	3-14	.214	11-17	.647	14	25	39	43.4	20	11	28	1	9	56	75.3
PITTSBURGH	01/07/16	79-55	W	31-59	.525	8-13	.615	9-17	.529	14	32	46	43.6	18	18	23	5	12	79	75.6
at Clemson	01/10/16	83-49	W	27-55	.491	12-23	.522	17-27	.630	9	20	29	42.7	16	18	12	2	12	83	76.0
WAKE FOREST	01/14/16	71-60	W	26-64	.406	4-20	.200	15-18	.833	21	18	39	42.5	24	16	18	4	13	71	75.7
Miami		1363		534-1192	.448	123-365	.337	172-277	.621	299	466	765	42.5	293	309	264	54	189	1363	75.7
Opponents		1043		395-1025	.385	94-281	.335	159-257	.619	217	424	641	35.6	267	205	358	54	122	1043	57.9

Games played: 18 Points/game: 75.7 FG Pct: 44.8 3FG Pct: 33.7 FT Pct: 62.1 Rebounds/game: 42.5 Assists/game: 17.2 Turnovers/game: 14.7 Assist/turnover ratio: 1.2 Steals/game: 10.5 Blocks/game: 3.0