

# 2014 MIAMI BASEBALL GAME NOTES

Miami Athletic Communications • 5821 San Amaro Drive • Coral Gables, FL 33146

HurricaneSports.com • Facebook: Facebook.com/TheUBaseball • Twitter: @CanesBaseball • Instagram: @TheUBaseball Home to Four National Championships (1982, 1985, 1999, 2001) and 41 Consecutive NCAA Postseason Appearances

#### **SERIES INFORMATION**

Dates: Tues., March 11 | Wed., March 12 Game Times: 6:00 p.m. | 6:30 p.m.

Tuesday: Coral Gables, Fla. / Alex Rodriguez Park (4,999) Wednesday: DeLand, Fla. / Conrad Park (2,500)

TV: Canes All-Access (HurricaneSports.com) (Tuesday only) (\$)

Student Radio: WVUM 90.5 FM (both games) • Tuesday: Neil Dwyer, Dan Kane, Matt Ciabattari • Wednesday: Chris Wittyngham, Jorge Salas

Live Stats: HurricaneSports.com

Twitter Updates: @CanesBaseball / @HurricaneSports

Postgame Recap: HurricaneSports.com

Bethune-Cookman - Series: Miami leads, 25-4

Coral Gables: Miami leads, 25-4 Daytona Beach: N/A First Meeting: 1983 - W, 12-3 Last Meeting: 2013 - W, 6-1

Stetson - Series: Miami leads, 110-42 Coral Gables: Miami leads, 69-16 DeLand: Miami leads, 39-25 Neutral Site: Miami leads, 2-1 First Meeting: 1947 - W, 4-1 Last Meeting: 2013 - W, 8-2

#### #13 MIAMI

10-5, 3-0 ACC

37-25, 14-16 ACC (fifth, Coastal) 2013: .ast Game: March 9, 2014 (Coral Gables, Fla.)

4-3 win, Boston College

Head Coach: Jim Morris (Elon, 1973) DI Career: 1.401-618-4 (33rd season) at UM: 897-351-3 (21st season)

vs B-CU: 22-4-0 vs. SU: 13-6-0

Tuesday: FR LHP Danny Garcia (0-0, 2.57 ERA) Wednesday: SR RHP Javi Salas (1-1, 1.59 ERA)

#### BETHUNE-COOKMAN 8-7, 4-2 MEAC

2013: 34-25, 17-7 MEAC

March 9, 2014 (Daytona Beach, Fla.) Last Game:

4-7 loss, N.C. Central

Jason Beverlin (Western Carolina, 1994) Head Coach:

Tuesday: SR RHP Montana Durapau (2-0, 1.38 ERA)

2013: 26-31. 15-12 Atlantic Sun

5-4 win, Siena

Head Coach: Pete Dunn (Stetson, 1972)

SR LHP Austin Perez (0-3, 4.29 ERA)

#### **GAMES 16-17**

CORAL GABLES, FLA. (Alex Rodriguez Park) | DeLAND, FLA. (Conrad Park)



### #13 MIAMI HURRICANES (10-5. 3-0 ACC)

Head Coach: Jim Morris (Elon, 1973)

Career Record: 1,401-617-4 (33rd season) | Record at Miami: 897-350-3 (21st season)



### BETHUNE-COOKMAN WILDCATS (8-7, 4-2 MEAC)

Head Coach: Jason Beverlin (Western Carolina, 1994) Career Record: 76-59 (third season) | Record at B-CU: 76-59 (third season)



### STETSON HATTERS (4-11, 0-0 Atlantic Sun)

Head Coach: Pete Dunn (Stetson, 1972)

Career Record: 1,232-804-3 (34th season) | Record at SU: 1,232-804-3 (34th season)

#### MIDWEEK STORY LINES

VS.

at

- · After a perfect 5-0 week at home, No. 13 Miami wraps up a six-game homestand with a midweek matchup against Bethune-Cookman Tuesday before traveling to DeLand, Fla. for a second midweek contest against Stetson on Wednesday.
- Miami is coming off its first sweep of 2014, having topped Boston College in three straight ACC games (March 7-9).
- Senior Javi Salas tossed just the 23rd perfect game in modern NCAA Division I history (since 1957) in a 17-0 shutout of Villanova on March 4. Salas, who recorded the second perfect game in Miami history, returns to the mound Wednesday
- The Hurricanes will be returning to Conrad Park in Wednesday's game against Stetson for the first time since 1997.
- . Miami is ranked in the top 25 in every major college baseball poll. The Hurricanes check in at No. 13 in Baseball America, No. 17 by Perfect Game, No. 18 by Collegiate Baseball Newspaper, and No. 24 in the USA Today Coaches Poll.
- After struggling to hit for power in 2013, Miami has 10 home runs through its first 15 games the most of any team in the ACC. Dale Carey leads the team with three homers, while Zack Collins and Garrett Kennedy have two apiece.
- After Wednesday's matchup with Stetson, Miami will travel straight to Atlanta for an ACC series against Georgia Tech at Russ Chandler Stadium. The Yellow Jackets dropped two of three in their opening ACC weekend with Wake Forest.

#### **PROJECTED STARTERS**



Tuesday: Danny Garcia 0-0, 2.57 ERA

POTENTIAL STARTING LINEUP



Wednesday: Javi Salas 1-1, 1.59 ERA

#### STETSON 4-11, 0-0 A-SUN

Last Game: March 9, 2014 (DeLand, Fla.)

Wednesday:

# **Player** AVG AB R Н **2B** 3B HR **RBI** SB-SBA Pos. 40 7 **Garrett Kennedy** 42 6 2 0 2 0-0 .167 6 1B 8 **David Thompson** .304 46 6 14 4 0 0 9 0-1 2B 7 **Alex Hernandez** .269 7 14 6 0 9 0 - 152 0 3B 27 .300 50 7 15 0 9 0-0 **Brad Fieger** 5 1 SS 51 5 7 .286 28 8 0 0-1 **Brandon Lopez** 1 LF 9 **Tyler Palmer** .300 50 9 15 3 1 8 4-5 CF 36 **Dale Carey** .286 56 11 16 3 3 8 4-8 RF 13 Willie Abreu 49 2 0 5 .327 16 16 1 1-1 DH 0 **Zack Collins** .114 44 5 5 2 0 2 8 0-0









#### 2014 SCHEDULE (10-5, 3-0 ACC) DATE DAY OPPONENT TIME (ET) MAINE (W, 6-1) Feb. 14 Friday 7:00 p.m. **MAINE (L, 1-3)** 7:00 p.m. Feb. 15 Saturday Feb. 16 Sunday MAINE (W, 11-2) 12:00 p.m. Feb. 19 Wednesday FLORIDA ATLANTIC (L. 2-5) 6:00 p.m. Feb. 21 FLORIDA (W, 6-4) 7:00 p.m. Friday 7:00 p.m. Feb. 22 Saturday FLORIDA (W, 5-2) Feb. 23 FLORIDA (L, 4-6) 1:00 p.m. Sunday Feb. 26 Wednesday at Miami Marlins (exhibition) (L, 2-5) 1:05 p.m. Feb. 28 Friday at Florida State (W. 3-1) 4:00 p.m. 2:00 p.m. March 1 Saturday at Florida State (L, 2-10) March 2 at Florida State (L, 6-13) 1:00 p.m. Sunday VILLANOVA (W, 17-0) 6:00 p.m. March 4 Tuesday VILLANOVA (W, 7-2) March 5 Wednesday 6:00 p.m. March 7 **BOSTON COLLEGE\* (W. 6-2)** 7:00 p.m. Friday March 8 Saturday **BOSTON COLLEGE\* (W, 5-2)** 7:00 p.m. **BOSTON COLLEGE\* (W, 4-3)** 1:00 p.m. March 9 Sunday March 11 BETHUNE-COOKMAN 6:00 p.m. Tuesday March 12 Wednesday at Stetson 6:00 p.m. March 14 at Georgia Tech\* 7:00 p.m. Friday 7:30 p.m. March 15 Saturday at Georgia Tech\* March 16 Sunday at Georgia Tech\* 1:00 p.m. IICE 6:00 p.m. March 18 Tuesday March 19 Wednesday at Florida Gulf Coast 6:30 p.m. **VIRGINIA\*** March 22 Saturday 7:00 p.m. March 23 Sunday **VIRGINIA\*** 7:00 p.m. March 24 **VIRGINIA\*** 7:00 p.m. Monday FLORIDA GULF COAST 6:00 p.m. March 26 Wednesday March 28 at North Carolina State<sup>3</sup> 6:30 p.m. Friday March 29 Saturday at North Carolina State\* 1:00 p.m. March 30 Sunday at North Carolina State\* 1:00 p.m. April 2 Wednesday BETHUNE-COOKMAN 6:00 p.m. April 4 at Virginia Tech\* 5:30 p.m. Friday April 5 Saturday at Virginia Tech\* 2:00 p.m. April 6 Sunday at Virginia Tech\* 1:00 p.m. April 9 Wednesday at UCF 6:30 p.m. April 11 PITTSBURGH\* 7:00 p.m. Friday April 12 PITTSBURGH\* 7:00 p.m. Saturday April 13 Sunday PITTSBURGH\* 1:00 p.m. April 16 Wednesday FLORIDA ATLANTIC 6:00 p.m. April 19 **NOTRE DAME\*** 7:00 p.m. Saturday April 20 Sunday **NOTRE DAME\*** 7:00 p.m. April 21 Monday **NOTRE DAME\*** 7:00 p.m. April 23 at Florida Atlantic 6:00 p.m. Wednesday April 25 6:30 p.m. Friday at Clemson\* April 26 Saturday at Clemson\* 7:00 p.m. April 27 Sunday at Clemson\* 1:00 p.m. **ALABAMA STATE** May 2 7:00 p.m. Friday May 3 Saturday **ALABAMA STATE** 7:00 p.m. May 4 Sunday **ALABAMA STATE** 1:00 p.m. FLORIDA GULF COAST 7:00 p.m. May 7 Wednesday May 9 Friday at Duke\* 6:00 p.m. May 10 Saturday at Duke\* 1:00 p.m. 12:00 p.m. May 11 Sunday at Duke<sup>3</sup> **NORTH CAROLINA\*** 7:30 p.m. May 15 Thursday

May 20-25 2014 ACC Championship (Greensboro, N.C)
May 30 - June 25 2014 NCAA Baseball Championship

**NORTH CAROLINA\*** 

**NORTH CAROLINA\*** 

Home games in BOLD CAPS, played at Mark Light Field in Coral Gables, Fla.



Friday

Saturday

May 16

May 17



7:30 p.m.

12:00 p.m.

### **UNIVERSITY INFORMATION**

Coral Gables, Fla.
Gurai davies, ria.
15,629
1925
Hurricanes
Orange (PMS 1665), Green (PMS 3435) and White
Donna E. Shalala
Blake James
Atlantic Coast Conference
Alex Rodriguez Park at Mark Light Field / 4,999
305-284-2263

### **BASEBALL COACHING / SUPPORT STAFF**

Head Coach	Jim Morris
Record at Miami / Seasons	897-351-3 (.717) / 20
Career Division I Record / Seasons	1,401-618-4 (.693) / 32
Career Coaching Record / Seasons	1,532-658-4 (.698) / 36

Assistant Coach / Recruiting Coordinator / Hitting Gino DiMare (Miami, 1998)
Assistant Coach / Pitching J.D. Arteaga (Miami, 2002)
Assistant Coach / Catchers Rich Witten (Coastal Carolina, 2011)

Strength & Conditioning Coach
Athletic Trainer
Brian Gabriel (Incarnate Word, 1996)
Kenny Johnson (FIU, 2009)

Director of Baseball Operations / Camps Robert "G.M." McDaniel (FIU, 2003)

#### PROGRAM HISTORY

First Year of Baseball	1940
All-Time Program Record	2,371-959-18 (.708)
College World Series Appearances / Last	23 / 2008
College World Series Record	47-38 (.553)
NCAA Regional Appearances/ Last	42 / 2013
NCAA Regional Record	116-41 (.739)
NCAA Super Regional Appearances / Last	10 / 2010
NCAA Super Regional Record	14-10 (.583)
Last Postseason Opponent	Oklahoma State / 2013
	Louisville (Ky.) Regional
Result	Lost, 1-7

### **POSTSEASON HISTORY**

National Championships: 4 (1982, 1985, 1999, 2001)

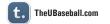
**College World Series Appearances: 23** (1974, 1978, 1979, 1980, 1981, 1982, 1984, 1985, 1986, 1988, 1989, 1992, 1994, 1995, 1996, 1997, 1998, 1999, 2001, 2003, 2004, 2006, 2008)


**Super Regional Appearances: 10** (1999, 2000, 2001, 2002, 2003, 2004, 2005, 2006, 2008, 2010)

Super Regional Titles: 6 (1999, 2001, 2003, 2004, 2006, 2008)

NCAA Regional Appearances: 42 (1971, 1973, 1974, 1975, 1976, 1977, 1978, 1979, 1980, 1981, 1982, 1983, 1984, 1985, 1986, 1987, 1988, 1989, 1990, 1991, 1992, 1993, 1994, 1995, 1996, 1997, 1998, 1999, 2000, 2001, 2002, 2003, 2004, 2005, 2006, 2007, 2008, 2009, 2010, 2011, 2012, 2013)

**NCAA Regional Titles: 27** (1974, 1978, 1979, 1980, 1981, 1982, 1984, 1985, 1986, 1988, 1989, 1992, 1994, 1995, 1996, 1997, 1998, 1999, 2001, 2002, 2003, 2004, 2005, 2006, 2008, 2010)





<sup>\*</sup> indicates Atlantic Coast Conference game



# BaseBal

No.	Name	Pos.	B/T	HT.	WT.	Year	Hometown / High School / Previous School
0	Zack Collins	С	L/R	6-3	220	Fr.	Pembroke Pines, Fla. / American Heritage
2	Laz Rivera	INF	R/R	6-0	180	Fr.	Miami, Fla. / Christopher Columbus
4	Johnny Ruiz	INF	L/R	5-11	195	Fr.	Coral Gables, Fla. / Westminster Christian
7	Alexander Hernandez	2B	R/R	5-8	170	Sr.	West Palm Beach, Fla. / Palm Beach Central / PBSC
8	David Thompson	3B	R/R	6-2	207	Soph.	Miami, Fla. / Westminster Christian
9	Tyler Palmer	OF	R/R	5-11	189	Sr.	Pembroke Pines, Fla. / University /Florida
10	John Lawroski	OF	R/R	5-10	180	Sr.	Ocala, Fla. / Trinity Catholic / Birmingham Southern
13	Willie Abreu	OF	L/L	6-3	225	Fr.	Hialeah, Fla. / Mater Academy
14	Danny Garcia	LHP	L/L	6-1	195	Fr.	Miami, Fla. / Westwood Christian
16	AJ Salcines	LHP	L/L	6-0	202	Sr.	Miami, Fla. / Florida Christian School
18	Chris Diaz	LHP	L/L	6-0	195	Jr.	Florida City, Fla. / Gulliver Prep
19	Bryan Garcia	RHP	R/R	6-1	195	Fr.	Miami, Fla. / Christopher Columbus
22	Javi Salas	RHP	R/R	6-4	227	Sr.	Coral Gables, Fla. / Christopher Columbus
24	Brad Zunica	1B/RHP	L/R	6-6	254	Fr.	Bradenton, Fla. / Lakewood Ranch
27	Brad Fieger	1B	R/R	6-1	193	Sr.	Naples, Fla. / Naples
28	Jacob Heyward	OF	R/R	6-1	201	Fr.	McDonough, Ga. / Eagle's Landing Christian
30	Andrew Suarez	LHP	L/L	6-0	205	R-Soph.	Miami, Fla. / Christopher Columbus
31	Sam Abrams	RHP	R/R	5-9	175	R-Jr.	Miami, Fla. / Killian
32	Adam Sargent	RHP	R/R	5-11	195	Sr.	Miami, Fla. / Miami Palmetto Senior
34	Derik Beauprez	RHP	L/R	6-5	233	Fr.	Cherry Hills Village, Colo. / Cherry Creek
36	Dale Carey	OF	R/R	6-2	207	Sr.	Marietta, Ga. / Wheeler
38	Ryan Otero	RHP	R/R	6-3	195	R-Soph.	Coral Gables, Fla. / Ransom Everglades School
39	Cooper Hammond	RHP	R/R	6-2	195	Fr.	Venice, Fla. / Venice Senior
40	Garrett Kennedy	C	L/R	6-1	205	Jr.	Davie, Fla. / Archbishop McCarthy
41	Ricky Eusebio	OF	R/R	5-10	175	Soph.	Homestead, Fla. / Gulliver Prep
42	Edgar Michelangeli	INF	R/R	6-0	205	R-Fr.	Miami, Fla. / Florida Christian
43	Thomas Woodrey	LHP	L/L	6-3	205	Soph.	Lighthouse Point, Fla. / Cardinal Gibbons
44	Sebastian Diaz	INF	R/R	6-1	170	Fr.	Southwest Ranches, Fla. / University
45	Chase Hodson	RHP	R/R	6-1	200	Jr.	Richmond, Texas / Travis / Alvin Community College
47	Enrique Sosa	RHP	R/R	5-8	180	Soph.	Panama City, Panama / Acad. Interamericana de Panama
48	Dylan White	LHP	L/L	6-5	230	Fr.	Sarasota, Fla. / Sarasota
49	Carlos Diaz	С	R/R	5-10	185	Fr.	Bayamon, Puerto Rico / Grandview Preparatory
51	Brandon Lopez	SS	R/R	6-1	170	Soph.	Miramar, Fla. / American Heritage
52	Daniel Sayles	LHP	L/L	6-4	212	Jr.	Wauwatosa, Wisc / Wauwatosa E / Sac. City College
77	Bryan Radziewski	LHP	L/L	5-9	195	R-Jr.	Miami, Fla. / Florida Christian School

Head Coach: Jim Morris, Elon (1973), 21st season

Assistant Coaches: Gino DiMare, Miami (1998), 15th season

J.D. Arteaga, Miami (2002), 12th season

Rich Witten, Coastal Carolina (2011), first season

Strength & Conditioning Coach: Brian Gabriel, Incarnate Word (1996), first season **Director of Baseball Operations & Camps:** Robert McDaniel, FIU (2003), 14th season

Athletic Trainer: Kenny Johnson, FIU (2009), second season Communications: Camron Ghorbi, Miami (2011), third season

### PRONUNCIATION GUIDE

John Lawroski Luh-RAW-skee uh-BRAY-oo Willie Abreu **AJ Salcines** sal-SEE-ness Brad Zunica Z00-nick-uh FEE-ger Brad Fieger boh-PRAY Derik **Beauprez** Ricky Eusebio you-SAY-bee-oh Edgar Michelangeli mick-uh-LANG-uh-lee Bryan Radziewski rad-Z00-skee J.D. Arteaga are-tee-AH-gah











### JIM MORRIS

#### **HEAD COACH**

#### THE HURRICANES SKIPPER

1999 & 2001 National Coach of the Year (*Collegiate Baseball*)
1999 & 2001 National Coach of the year (*ABCA*)
1994 Coach of the Year (*Baseball America*)
2008 ACC Coach of the Year

In his 21st season at Miami, few programs have qualified for the College World Series as much as Jim Morris and his Hurricanes. Miami, which has qualified for the NCAA Tournament an NCAA-record 41 consecutive years, has made it to Omaha in 11 of Morris' 20 seasons in Coral Gables. Morris set an NCAA record for guiding a program to the CWS in each of his first six years at UM. In addition, Morris won a record 13 consecutive NCAA Regionals from 1994-2006.

Morris has directed the Hurricanes to a 897-350-3 (.717) mark since arriving in 1994. Including his 12 seasons at Georgia Tech (1982-93), Morris has forged a 1,401-617-4 (.693) Division I record in 32 years as a head coach. Overall, Morris has been the head coach at the collegiate level for 36 seasons, spending the first four at DeKalb (Ga.) C.C. (now Georgia Perimeter College) from 1976-79, and has recorded a 1,532-657-4 (.698) mark.

In addition to carrying on Miami's great baseball reputation in the last 20 years, Morris personally led the charge in the construction of Alex Rodriguez Park, and logged hundreds of hours raising funds for the stadium project.

#### MORRIS IS A REGIONAL REGULAR

Jim Morris earned his 29th consecutive NCAA regional bid in 2013 when he guided the Canes to a No. 2 seed in the Louisville [Ky.] Regional. He has led Miami to a regional in each of his 20 seasons (1994-2013), winning 15 of those appearances. The 13 consecutive regional championships (94-06) was an NCAA record. He also went to nine straight regionals from 1985-93 with Georgia Tech. Additionally, Miami has advanced to nine Super Regionals under Morris.

Affectionately known as "3" by those surrounding the UM program, Morris led the 2013 Hurricanes to their 41st-straight NCAA Tournament. Despite six signees being drafted in the 2013 MLB Draft, the Hurricanes reeled in a top 5 recruiting class by national publications.

#### MORRIS IN 36th SEASON AS HEAD COACH

Morris entered 2014 as the fifth-winningest active coach in Division I baseball with 1,391 wins. His impressive win total ranks him No. 12 all-time for any coach, regardless of division. Including his time at DeKalb C.C., Morris won his 1,500th game as a head coach in Miami's 4-1 upset of No. 1 North Carolina on March 15, 2013 in Chapel Hill, N.C.

Morris currently has a 1,401-617-4 (.693) record at the Division I level. As a head coach overall, he has compiled a 1,532-657-4 (.698) record over 30-plus years.

Morris notched his milestone 1,000th win against his former school, Georgia Tech, with a 16-13 win on April 4, 2004. Thirteen days later, he notched win No. 500 at Miami with a 7-3 win against Florida State on April 17. Morris' 1,000th win as a head coach, including four years at DeKalb Junior College, came in a 5-3 win over Northeastern in March 2001



#### **MAJOR LEAGUE GUIDANCE**

Over 150 professional baseball players have played under Morris during their college careers at Miami, Georgia Tech and DeKalb.

Among the players Morris coached at Miami that went on to play in the Major Leagues were Yonder Alonso (San Diego), Ryan Braun (Milwaukee), Pat Burrell (Tampa Bay), Alex Cora (New York Mets), Yasmani Grandal (San Diego), Bobby Hill (San Diego), Aubrey Huff (Detroit), Ryan Jackson (St. Louis), Chris Perez (Cleveland), Cesar Carrillo (San Diego), Brian Barton (St. Louis), Eddy Rodriguez (San Diego), Gaby Sanchez (Florida), Blake Tekotte (Chicago White Sox), Charlton Jimerson (Houston), Jay Tessmer (New York Yankees), Danny Valencia (Minnesota Twins), Jon Jay (St. Louis), Danny Graves (Cincinnati) and Jason Michaels (Houston).

Standout players under Morris from his days at Georgia Tech were Nomar Garciaparra (Los Angeles Dodgers), Jay Payton (Oakland A's) and Jason Varitek (Boston Red Sox).

Morris has also enjoyed success on the International scene. From 1989-90, Morris served as head coach of the USA Baseball team that won a Silver Medal in the 1989 Presidential Cup (Taiwan), Bronze Medal at the Goodwill Games and the 1990 International Baseball Association (IBA) World All-Star Game in Atlanta. At the Goodwill Games, his USA squad won two of three games against Cuba, marking the first time in history a senior-level team won a series with Cuba. In 1987, Morris served as pitching coach under Ron Fraser at the Pan American Games (Silver Medal).

#### **FAMILY MAN**

Coach Morris and his wife Nhan live in Miami with their two-year old son, Will.









### и 🕕

#### **WEEKEND NEWS & NOTES**

#### **HOW SWEEP IT IS...**

- No. 13 Miami opened ACC play by winning all three games against visiting Boston College (March 7-9). The sweep was the first of 2014 for the Hurricanes, who did not record an ACC sweep last season
- Miami went a perfect 5-0 on the week, including a midweek sweep of visiting Villanova (March 4-5). The Hurricanes sit alone atop the Coastal Division at 10-5 overall and 3-0 in the ACC.
- Bolstered by an impressive week at home, Miami rose to No. 13 in *Baseball America*'s rankings (from No. 16) · its **highest ranking** from the publication since **April 9, 2012**.
- The Hurricanes' current five-game winning streak is their longest since a 10-game winning streak to open the 2013 season.

#### **HEATING UP...**

- Freshman Willie Abreu had a stellar week at the plate for the Hurricanes, with seven hits in 16 at bats (.438), raising his season average to a team-leading .327. He scored eight runs on the week, and ranks second in the ACC with 16 this season.
- Sophomore David Thompson entered the team's weekend series with BC hitting just .243. He recorded five hits in three games to raise his average to. 304.
- Freshman closer Bryan Garcia ranks second in the ACC with five saves. He picked up back-to-back saves against the Eagles (3/8-3/9).

#### SIMPLY PERFECT...

- Senior RHP Javi Salas twirled just the second perfect game in program history and the 23rd in modern NCAA Division I history (since 1957) in a 17-0 shutout of Villanova on March 4. He was named ACC Pitcher of the Week Monday (March 10) for his efforts.
- Salas needed just 113 pitches to get through his outing, scattering six strikeouts across his night of perfection. His perfect game was the first for a Miami pitcher since Kevin Sheary accomplished the feat on March 4, 1987.
- Miami's two perfect games are tied with Auburn and lowa for the second-most of any program all-time behind Washington State's three.
- Salas, a Coral Gables native and graduate of nearby
   Christopher Columbus High School, was selected in the 38th round of the 2013 MLB Draft but elected to return for his senior season.

#### **POWER SURGE...**

- Miami ranks first in the ACC with 10 home runs through its first 15 games of the regular season.
- The Hurricane offense exploded for six home runs in its series with Florida (Feb. 21-23), the most for a Miami team in a single series since an April 2010 weekend set at Virginia Tech.
- Collins became the first Hurricane since current San Diego Padres slugger Yonder Alonso (2006) to record a home run as his first collegiate hit a three-run blast against Florida (Feb. 22). He also recorded home runs in an exhibition with the Marlins (solo HR, Feb. 26) and on the road at Florida State (two-run HR, March 2).
- Miami did not record its 10th home run in 2013 until an 8-3 win over Wake Forest on May 10 - the team's 51st game of that season

#### **MIAMI IN THE POLLS**

**National Rankings** 

- Baseball America: #13
- Perfect Game: #17
- Collegiate Baseball Newspaper: #18
- NCBWA: #23
- USA Today Coaches Poll: #24

#### **NCAA PERFECT GAMES**

Division I (since 1957)

2011 Will Robe	rte (Virginia)
	i to (vii giiiia)
2003 Greg Pren	ger (Ohio State)
2002 Eric Brand	don (Auburn)
2000 Chad Blad	kwell (lowa)
1997 John Stev	wart (West. Mich.)
1996 Chris McC	Connell (St. Francis)
1991 <b>Jason Jol</b>	nnson (Auburn)
1987 Mark Bow	vlan (Memphis)
1987 Kevin She	eary (Miami)
1980 Cliff Faus	t (Nebraska)
1980 <b>Joe Hous</b>	<b>ey</b> (New Orleans)
1973 Joe McInt	t <b>osh</b> (Wash. State)
1972 Jim Jacob	osen (Okla. State)
	ort (Buffalo)
1971 Larry Ang	ell (Wash. State)
1968 Rick Aust	in (Wash. State)
1967 Bruce Bau	udier (LSU)
1967 Larry Gon	salves (Fresno St)
1965 Bob Scha	uenberg (lowa)
1965 <b>George D</b> ı	ugan (Murray St.)
1963 Don Woel	tjen (Georgia)
1959 Dick Reitz	z (Maryland)

#### **HOME RUN TRACKER**

2014

Game 1	Tyler Palmer (solo, Maine)	
Game 4	Dale Carey (solo, Florida)	
Game 4	Willie Abreu (solo, Florida)	
Game 4	Garrett Kennedy (solo, Florida)	
Game 5	Garrett Kennedy (solo, Florida)	
Game 5	Zack Collins (3-R, Florida)	
Game 6	Dale Carey (solo, Florida)	
Game 10	Zack Collins (2-R, FSU)	
Game 11	<b>Brad Fieger</b> (2-R, Villanova)	

### GAMEWINNING HITS / RBI

21	14	David Thompson (BB)
2	16	N/A (error by pitcher)
	21	Willie Abreu (HR)
2	22	Zack Collins (HR)
	28	N/A (error by shortstop)
3	4	David Thompson (1B)
3	5	Brad Fieger (1B)
3	7	Brandon Lopez (3B)
3	8	Brandon Lopez (f-choice)
3	9	Alex Hernandez ( <i>E-4</i> )

#### **ON THE AIRWAVES**

<b>WQAM 560</b>									
3/22	Virginia*	7 p.m.							
3/24	Virginia*	7 p.m.							
4/11	Pittsburgh*	7 p.m.							
4/13	Pittsburgh*	1 p.m.							
4/19	Notre Dame*	7 p.m.							
4/20	Notre Dame*	7 p.m.							
4/21	Notre Dame*	7 p.m.							
5/15	UNC*	7:30 p.m.							
5/16	UNC*	7:30 p.m.							

<u>WVUM 90.5 FM | WVUM.org</u> Carries every Miami baseball game (H&A)

Noon

#### WHERE TO WATCH

UNC\*

5/17

3/14 3/15 3/16 3/22 3/23 3/24 3/28 3/29 3/30	@Georgia Tech* @Georgia Tech* @Georgia Tech* Virginia* Virginia* Virginia* @NC State* @NC State* @NC State*	ESPN3 CSS/ESPN3 ESPN3 ESPN3 ESPNU ESPN3 RSN ESPN3
4/6	@Va Tech*	ESPN3
4/19	Notre Dame*	ESPN3
4/20	Notre Dame*	ESPN3
4/21	Notre Dame*	ESPNU
4/25	@Clemson*	CSS/ESPN3
4/26	@Clemson*	CSS/ESPN3
4/27	@Clemson*	CSS/ESPN3
5/11	@Duke*	RSN
5/15	North Carolina*	ESPN3
5/16	North Carolina*	ESPN3
5/17	North Carolina*	ESPNU







Game 12 **Dale Carey** (solo, Villanova)



### **WEEKEND NEWS & NOTES**

#### FOUR UP, FOUR DOWN...

- Junior LHP Chris Diaz picked up his fourth straight win to open the 2014 season in a 6-2 victory over Boston College (March 7).
- Due to lack of run support, Diaz who ranked second in the ACC in ERA in 2013 (1.64) - did not pick up his fourth win of the 2013 season until May 3 against St. John's. He finished 2013 with a 7-5 record.
- The Florida City, Fla., native went a season-long 7.1 innings and allowed just two earned runs against Boston College. The talented lefthander has a 2.05 ERA through his first four starts of 2014 and is tied for first in the ACC with four wins.

#### RISING UP...

- Bolstered by their 5-0 week, the Miami Hurricanes rose to No. 13 in Baseball America's top 25 rankings - matching the team's highest rating since April 2012.
- Miami also jumped two spots to No. 18 in Collegiate Baseball Newspaper's weekly poll, and rose three spots to No. 17 in Perfect Game's top 25 rankings.
- Miami was one of six teams from the ACC ranked in the newest Baseball America top 25, joining: Florida State (No. 2), Virginia (No. 3), NC State (No. 5), Clemson (No. 14) and North Carolina (No. 19).

#### FRESHMEN PHENOMS...

- Three freshmen were in head coach Jim Morris' Opening Day lineup: Zack Collins (first base), Willie Abreu (designated hitter) and Johnny Ruiz (second base). Laz Rivera, Jacob Heyward and Brad Zunica have also earned starts through the first three weekends of the season.
- Righthander Brvan Garcia ranks second in the ACC with five saves, including four requiring more than one inning of work.
- Lefthander Danny Garcia earned his career-first start in March 5 tilt with Villanova, striking out eight batters across 4.0+ innings.
- Abreu, Collins and Zunica found themselves on the same lineup card for the first time in the series finale against FSU (March 2), and combined for seven hits, two doubles, one home run, four RBI and four runs scored.
- Four players from the recruiting class were selected in the 2013 MLB Draft but opted to play collegiately: Abreu, Collins, Heyward and righthanded pitcher Derik Beauprez.

#### CANES LEGENDS RECOGNIZED...

- Alex Fernandez and Mike Fiore will be among the seven-member Class of 2014 to be inducted into the College Baseball Hall of Fame, the College Baseball Foundation announced.
- Fernandez and Fiore join former head coach Ron Fraser (Class of 2006), assistant coach/player Skip Bertman (2006) and pitcher Neal Heaton (2008) as University of Miami inductees.
- Fernandez was named Freshman of the Year and a first-team All-American in 1989, where he won 15 games with a 2.01 ERA and 177 strikeouts in 147 innings. A four-year UM starter, Fiore set 12 UM career batting marks, including hits (341) and runs (258).

### **2013 TEAM LEADERS: RETURNERS**

#### **OFFENSE**

Average: David Thompson (.286) Games Played: Alex Hernandez (62) Games Started: Alex Hernandez (62) At Bats: Alex Hernandez (225) Runs: Alex Hernandez (42) Hits: Alex Hernandez (60)

**Doubles:** Alex Hernandez (16) Triples: Dale Carey (2)

Home Runs: David Thompson (6) Runs Batted In: David Thompson (46) Total Bases: David Thompson (84)

**SLG Percent.**: David Thompson (.462) Walks: Garrett Kennedy (27) **OB Percent.:** Garrett Kennedy (.417)

Stolen Bases: Dale Carey (12)

#### **PITCHING**

ERA: Chris Diaz (1.64) Wins: Bryan Radziewski (9) Losses: Andrew Suarez (6) Appearances: AJ Salcines (28) Games Started: Chris Diaz (16) Complete Games: Bryan Radziewski (2)

Saves: AJ Salcines (2)

Innings Pitched: Chris Diaz (109.2) Hits Allowed: Chris Diaz (101) Runs Allowed: Andrew Suarez (47) Earned Runs Allowed: Andrew Suarez (38)

Walks: Bryan Radziewski (30) Strikeouts: Bryan Radziewski (109) Wild Pitches: C. Diaz/T. Woodrev (4) B/AVG Against: Bryan Radziewski (.175)

#### THE LAST TIME A HURRICANE...

Led Off Game with HR.... Had Six Hits in a Game... Five Hits... Two Hits in One Inning... Hit Three HR's in a Game... Two HR's... Hit Two HR's in One Inning... Hit Pinch Hit HR... Hit Inside the Park HR... Hit Grand Slam... Hit for the Cycle... Record 10 RBI in One Game... Nine RBI... Eight RBI... Seven RBI...

Zeke DeVoss (4/3/2011 vs. Boston College) Back-to-Back Games with Leadoff HR ... Charlton Jimerson (6/09/2001, 6/11/2001) Mark Sobolewski (3/18/2008 vs. Cornell) Nathan Melendres (4/23/2011 vs. North Carolina) Jason Hagerty (3/7/2008 vs. Boston College) Scott Lawson (6/5/2010 vs. Texas A&M) Peter O'Brien (3/13/12 vs. Illinois State) Kevin Brown (3/16/1999 vs. Ohio State) Cade Kreuter (4/3/2011 vs. Boston College) Paco Figueroa (5/8/2005 vs. Jacksonville) Michael Broad (4/22/2012 vs. Florida) Gaby Sanchez (5/2/2003 vs. Pace) Kevin Brown (5/27/2001 vs. Stetson) Chad Rupp (4/25/1998 vs. FSU) Danny Valencia (4/9/2005 vs. Virginia) Blake Tekotte (4/12/2008 vs. Georgia Tech)

Recorded Back-to-Back CG's... Recorded CG 1-Hit S/O... Recorded a Perfect Game... Recorded a No-Hitter... Struck Out 10 Batters... Recorded Three-Pitch Inning... Recorded Three Pickoffs in a Game... Threw Four Wild Pitches... Hit Four Batters... Balked Twice...

Threw Complete Game Shutout... Bryan Radziewski (4/27/2013 vs. Virginia Tech) David Gil (5/12/2000, 5/27/2000) J.D. Cockroft (5/31/2003 vs. FAU) Kevin Sheary (3/14/1987 vs. Southern Illinois) Alex Fernandez (3/18/1989 vs. Maine) Chris Diaz (5/31/2013 vs. Oklahoma State) Chris Hernandez (6/2/2010 vs. Florida) Brian Walker (3/16/2001 vs. East Carolina) Chris Sheffield (5/5/2011 vs. Jacksonville) Iden Nazario (3/15/2009 vs. Duke) Enrique Garcia (6/8/2008 vs. Arizona)







### @CANESBASEBALL

RHP

### **2014 MIAMI HURRICANES BASEBALL**

### PITCHER PROFILES

#### 31 • SAM ABRAMS

RHP

5-9 • 185 • JR • Miami, FL • Killian

- · Returned to team in 2013 after a one-year hiatus
- · Provides different look out of bullpen with sidearm delivery
- Saw action in three games last season, totaling 1.2 innings
- Local product, who carried a perfect 4.0 GPA in high school
- CAREER STATISTICS

YEAR	ERA	W-L	APP	IP	Н	R	ER	BB	SO	B/AVG
2013	10.80	0-0	3	1.2	1	2	2	2	2	.200
										B/AVG .200 .243
CAREER	4.76	0.0	10	11 1	10	7	6	6	7	

#### CAREER HIGHS

nnings: 3.2, vs. Florida, 3/26/2011

Hits: 2, four times

Runs: 4. vs. Georgia Tech. 3/26/2011

Earned Runs: 4, vs. Georgia Tech, 3/26/2011

Strikeouts: 2, twice Walks: 2. twice

#### 34 • DERIK BEAUPREZ

6-5 • 233 • FR • Cherry Hills Vill., CO • Cherry Creek

- Drafted in 25th round of 2013 MLB Draft by Boston Red Sox
- Ranked No. 128 high school senior nationwide by Perfect Game
- Selected to play in 2012 Under-Armour All-America Game
- Hit .468 with five home runs and 26 RBI senior season
- Back-to-back first-team All-Colorado from Denver Post (2012-13)

#### 19 • BRYAN GARCIA

RHP

- 6-1 195 FR Miami, FL Christopher Columbus
- Ranks 2nd in ACC with five saves through team's first 15 games • Recorded back-to-back saves against Boston College (March 8-9)
- Four of five saves have been more than one inning
- Named 2013 Class 6A-8A Pitcher of the Year by Miami Herald
- Finished senior season with 8-1 record, 82 strikeouts, 1.23 ERA

#### CAREER STATISTICS

YEAR	ERA	W-L	APP	IP	Н	R	ER	BB	SO	B/AVG
2014	1.50	0-0	7	12.0	6	2	2	4	12	.154

#### CAREER HIGHS

Innings: 2.0, four times Hits: 2, vs. Florida, 2/21/2014 Runs: 1. twice

Earned Runs: 1, twice Strikeouts: 3, vs. Florida, 2/21/2014 Walks: 2, vs. Maine, 2/15/2014

#### 14 • DANNY GARCIA LHP

6-1 • 195 • FR • Miami, FL • Westwood Christian

- Made career-first start versus Villanova (3/5), striking out eight
- Earned first-team All-Dade from Miami Herald last two seasons
- Recorded 5-2 record with 85 strikeouts and 1.85 ERA senior year
- · Helped guide Westwood Christian to first state title in history

#### CAREER STATISTICS

YEAR	ERA	W-L	APP	IP	Н	R	ER	BB	SO	B/AVG
2014	2.57	0-0	4	7.0	3	2	2	4	11	B/AVG .125

#### CAREER HIGHS

nnings: 4.0, vs. Villanova, 3/5/2014 Hits: 2, vs. Villanova, 3/5/2014 Runs: 2, vs. Villanova, 3/5/2014 Earned Runs: 2, vs. Villanova, 3/5/2014 Strikenuts: 8 vs. Villanova 3/5/2014

Walks: 2, vs. Villanova, 3/5/2014

#### 39 • COOPER HAMMOND

RHP

6-2 • 196 • FR • Venice, FL • Venice

- Earned second win of his career in 7-2 victory over Villanova (3/5)
- Made appearances in final two games of Florida State series
- Named 2013 Sarasota-Herald Tribune 7A Player of the Year
- Earned first-team All-America honors from Louisville Slugger Registered 9-0 record with 0.13 ERA in 56 innings as senior

#### CARFER STATISTICS

YEAR	ERA	W-L	APP	IP	Н	R	ER	BB	SO	B/AVG
2014	4.76	2-0	6	5.2	6	5	3	3	4	.286

#### CARFER HIGHS

Innings: 1.2, vs. Florida State, 3/1/2014

Hits: 2. twice Runs: 2. twice

Earned Runs: 1, three times Strikeouts: 1. four times Walks: 1, three times

#### 45 • CHASE HODSON

RHP

6-2 • 200 • JR • Richmond, Texas • Alvin C.C.

- · Played two seasons in junior college before transferring to Miami
- Could serve as one of primary righthanders out of bullpen
- Competed at Metropolitan C.C. (Kansas City) freshman year
- Transferred to Alvin C.C. (Alvin, Texas) sophomore year

#### 38 • RYAN OTERO

6-3 • 195 • SO • Coral Gables, FL • Ransom Everglades

- Made career debut against Duke on March 9, 2013
- Recorded four appearances totaling 3.1 innings in 2013
- Redshirted freshman season in 2012
- Attended nearby Ransom Everglades for high school career
- Had 5-5 record with 2.52 ERA and five saves during senior year

#### **CAREER STATISTICS**

YEAR	ERA	W-L	APP	IP	Н	R	ER	BB	SO	B/AVG
2013	13.50	0-0	4	3.1	4	7	5	5	2	.267

#### **CAREER HIGHS**

Innings: 1.0, three times Hits: 3 vs Virginia 3/29/2013 Runs: 4, vs. Virginia, 3/29/2013 Earned Runs: 3, twice Strikeouts: 1. twice

Walks: 2. vs. Illinois State. 3/12/2013

#### 16 • AJ SALCINES

LHP

6-0 • 202 • SR • Miami, FL • Christopher Columbus

- Finished among bullpen leaders in several categories in 2013
- · Among bullpen arms, finished first in appearances (28), second in wins (three), first in strikeouts (30) and first in innings (29.2)
- Named 2012 Team MVP after dominant sophomore season
- Has nine saves over his career, including seven in 2012
- Has totaled 75 appearances in first three seasons with 7-3 record

#### **CAREER STATISTICS**

YEAR	ERA	W-L	APP	IΡ	Н	R	ER	BB	SO	B/AVG
2014	24.00	0-1	6	3.0	7	9	8	4	6	.412
2013	7.28	3-3	28	29.2	35	27	24	14	30	.292
2012	1.40	3-0	39	38.2	26	10	6	11	44	.193
2011	5.27	1-0	18	27.1	33	18	16	13	27	.306

CAREER 4.93 7-4 91 98.2 101 64 54 42 107

#### **CAREER HIGHS**

Walks: 2. four times

Innings: 4.0, vs. FGCU, 3/23/2011 Hits: 5. vs. Virginia, 3/30/2013 Runs: 7, vs. Florida State, 3/2/2014 Earned Runs: 6, vs. Florida State, 3/2/2014 Strikeouts: 4. twice

### 32 • ADAM SARGENT

- 5-11 195 SR Miami, Fla. Palmetto Senior · Has made four appearances across last two weekend series
  - Missed first half of 2013 with arm tightness
- Served as one of team's most reliable relievers in 2012
- · Allowed just eight runs in 25.2 innings as sophomore, striking out 24 batters and allowing just 13 walks

#### CAREER STATISTICS

YEAR	ERA	W-L	APP	IP	Н	R	ER	BB	SO	B/AVG
2014	0.00	0-0	6	4.1	7	0	0	2	3	.357
2013	4.50	0-0	4	2.0	2	4	1	4	2	.250
2012	2.81	0-2	27	25.2	28	11	8	13	24	.267
2011	4.40	2-2	29	30.2	25	16	15	15	25	.227
CAREER	3.45	2-4	65	62.2	62	31	24	34	54	

#### CAREER HIGHS

Innings: 3.0, vs. Appalachian State, 2/24/2011 Hits: 5, vs. Virginia, 4/30/2012

Runs: 4, vs. Barry, 4/13/2011 Earned Runs: 4, vs. Barry, 4/13/2011

Strikeouts: 3, four times Walks: 2. twice

#### 52 • DANIEL SAYLES

LHP

6-4 • 212 • Jr. • Wauwatosa, Wisc. • Sacra. City Coll.

- Made career debut with scoreless inning in win over Villanova (3/5)
- Spent two seasons at Sacramento City College
- Named 2012-13 Male Scholar-Athlete of the Year in final season
- Threw 76.1 innings with 49 strikeouts and 3.77 ERA in 2013

#### CARFER STATISTICS

YEAR	ERA	W-L	APP	IP	Н	R	ER	BB	SO	B/AVG
2014	0.00	0-0	1.	1.0	0	0	0	0	0	.000

#### **47 • ENRIQUE SOSA**

RHP

LHP

5-10 • 180 • SO • Panama City, Panama

- Made five appearances freshman year in 2013, all out of bullpen
- Allowed five earned runs in 7.0 innings (6.40 ERA)
- Went career-high 2.2 innings against Illinois State (March 12)

#### CAREER STATISTICS

YEAR	ERA	W-L	APP	IP	Н	R	ER	BB	SO	B/AVG
2014	0.00	0-0	1	1.0	0	0	0	2	2	.000
2013	6.43	0-0	5	7.0	8	5	5	6	3	.296
CAREER	5.62	0-0	6	8.0	8	5	5	8	5	

#### CAREER HIGHS

Innings: 2.2, vs. Illinois State, 3/12/2013 Hits: 3, vs. Duke, 3/9/2013

Runs: 2, twice Earned Runs: 2, twice Strikeouts: 2, twice Walks: 2 three times

#### 43 • THOMAS WOODREY

6-3 • 205 • SO. • Lighthouse Point, FL • Card. Gibbons

- · Made two appearances in team's series against Florida State
- Saw action in 19 games with three starts in 2013
- Totaled 40.1 innings, fifth-most of any pitcher on staff Ended season with 4-0 record and 3.12 ERA
- Finished with 30 strikeouts compared to just 14 walks

#### CAREER STATISTICS

YEAR	ERA	W-L	APP	IP	Н	R	ER	BB	SO	B/AVG
2014	3.72	0-0	7	9.2	8	4	4	1	10	.229
2013	3.12	4-0	19	40.1	35	18	14	14	30	.230

CAREER 3.24 4-0 26 50.0 43 22 18 15

#### CAREER HIGHS

Innings: 8.0, vs. Maine, 3/5/2013 Hits: 7, vs. FAU, 2/20/2013 Runs: 4, vs. Florida State, 3/1/2014 Earned Runs: 4, vs. Florida State, 3/1/2014 Strikeouts: 5, vs. FAU, 2/20/2013 Walks: 5 vs FAII 2/20/2013









### **PLAYER PROFILES**

### **HITTER PROFILES**

### 13 • WILLIE ABREU

0F

#### 6-4 • 225 • FR • Hialeah, FL • Mater Academy

- . Ranks second in the ACC in runs scored (16)
- Raised average to team-high .327 with four hits against BC
- Set career high with three hits in finale against #2 FSU (3/2)
- Connected on career-first home run, solo blast, against UF (2/21)
- Drafted by Cincinnati Reds in 14th round of 2013 MLB Draft
- Ranked No. 66 high school senior nationwide by Perfect Game
- Earned Miami Herald first-team All-Dade recognition in 2013

#### CAREER STATISTICS

YEAR	AVG	GP-GS	AB	R	Н	2B	3B	HR	RBI	SB-A
2014	.327	15-13	49	16	16	2	0	1	5	1-1

#### CAREER HIGHS

At Bats: 5, vs. Maine, 2/16/2014 Runs: 3, twice Hits: 3, vs. Florida State, 3/2/2014

RBI: 2, vs. Villanova, 3/4/2014 Walks: 2. vs. Florida, 2/22/2014 Steals: 1, vs. Villanova, 3/4/2014 Hitting Streak: 3 games, twice

#### 0 • ZACK COLLINS

1B/C

#### 6-3 • 220 • FR • Pembroke Pines, Fla. • Amer Heritage

- Matched career high with three RBI in 17-0 win over Nova (3/4)
- Went 2-for-4 with one double and homer in finale with FSU (3/2)
- Became first Hurricane since Yonder Alonso (2006) to record home
- run as career-first hit three-run blast against UF (2/22)
- Drafted by Cincinnati Reds in 27th round of 2013 MLB Draft
- Selected to All-Broward first team by Sun-Sentinel final two years
- Named to All-Broward first team by *Miami Herald* in 2012 & 2013

#### CAREER STATISTICS

YEAR	AVG	GP-GS	AB	R	Н	2B	3B	HR	RBI	SB-A
2014	.114	15-13	44	5	5	2	0	2	8	0-0

#### CAREER HIGHS

At Rats: 4 six times Runs: 1, five times

Hits: 2, vs. Florida State, 3/2/2014

RBI: 3, twice

Walks: 2, vs. Villanova, 3/4/2014

Steals: N/A

Hitting Streak: two games, 3/2/2014 - 3/4/2014

#### 36 • DALE CAREY

0F

#### 6-2 • 207 • SR • Marietta, Ga. • Wheeler

- . Leads the team with three home runs in first 15 games
- Connected for two doubles in series finale against ESU (3/2)
- Hit two home runs in team's series with Florida (Feb. 21, Feb. 23)
- Rated No. 8 senior in nation by Baseball America prior to 2014
- Serves as one of team's most veteran players, having made 173 appearances and 151 starts in three seasons (2011-13)

#### CAREER STATISTICS

YEAR	AVG	GP-GS	AB	R	Н	2B	3B	HR	RBI	SB-A
2014	.286	15-15	56	11	16	3	1	3	8	4-8
2013	.192	57-49	146	22	28	5	2	1	12	12-17
2012	.271	58-58	214	42	58	11	2	2	20	9-14
2011	.271	58-44	155	30	42	8	0	1	24	5-7
l										
CAREER	.252	187-165	571	105	144	27	5	7	64	30-46

#### CAREER HIGHS

At Bats: 6, twice Runs: 3, four times Hits: 3, five times RBI: 3, three times

Walks: 3, vs. Maryland, 3/23/2012

Steals: 2. three times

Hitting Streak: 9 games, 3/25/2012 - 4/7/2012

#### 49 • CARLOS DIAZ

5-10 • 185 • FR • Bayamon, Puerto Rico

- Played at Grandview Preparatory School
- Selected to Rawlings Preseason All-America (Canada/Puerto Rico) Region Team in 2013
- Earned 2012 Perfect Game Underclass All-America honorable mention honors after junior season

#### CAREER STATISTICS

YEAR	AVG	GP-GS	AB	R	Н	2B	3B	HR	RBI	SB-A
2014	.000	4-0	2	1	0	0	0	0	0	0-0

#### 44 • SEBASTIAN DIAZ

6-1 • 170 • FR • Southwest Ranches, FL • University

- · Made diving catch in 8th to preserve Javi Salas' perfect game
- Earned 2012 second-team All-Broward honors from Miami Herald
- Named All-Broward honorable mention by Miami Herald in 2011
- All-Broward honorable mention from Sun-Sentinel in 2011-12

#### CAREER STATISTICS

YEAR	AVG	GP-GS	AB	R	Н	2B	3B	HR	RBI	SB-A
2014	.000	4-0	4	1	0	0	0	0	0	0-0

#### 41 • RICKY EUSEBIO

0F

C

0F

#### 5-10 • 175 • SO • Homestead, FL • Gulliver Prep

- Considered among team's best defensive outfielders
- Saw action in 47 games in his first season, including 23 starts
- Finished 2013 with 21 hits in 95 AB's (.221 average) and 14 runs
- Drove in career-high three runs in win over Va Tech on March 22
- Named to first team All-Dade senior season by Miami Herald

#### CAREER STATISTICS

YEAR	AVG	GP-GS	AB	R	Н	2B	3B	HR	RBI	SB-A	
2014	.133	12-4	15	1	2	0	0	0	2	2-2	
2013	.221	47-23	95	14	21	3	0	0	8	8-9	
CAREE	R .213	59-27	110	15	23	3	0	0	10	10-11	

#### CAREER HIGHS

At Bats: 5, twice Runs: 2, twice Hits: 2, twice

RBI: 3, vs. Virginia Tech, 3/22/2013 Walks: 2, vs. Virginia Tech, 3/22/2013 Steals: 2, vs. North Carolina, 3/17/2013 Hitting Streak: 5 games, 3/19/2013 - 3/24/2013

#### 27 • BRAD FIEGER

1B

- 6-1 193 SR Naples, FL Naples
- . Serves among ACC's active all-time leaders in hits with 194
- Also ranks among conference's all-time active leaders in games played (190, 3rd) and doubles (46, T-3rd)
- Led team with five hits and five RBI in sweep of Nova (3/4-3/5) Ranked among team's offensive leaders in 2013, including hits
- (50, fifth), batting average (.279, fourth), doubles (13, third) and RBI (34, second).

#### CAREER STATISTICS

OMILE			•							
YEAR	AVG	GP-GS	AB	R	Н	2B	3B	HR	RBI	SB-A
2014	.300	14-13	50	7	15	5	0	1	9	0-0
2013	.279	56-55	179	14	50	13	0	0	34	2-4
2012	.295	59-59	224	29	66	14	0	4	39	3-4
2011	.280	61-60	225	28	63	14	0	2	29	1-1
CARFER	286	190.187	678	78	194	46	Π	7	111	6.9

#### CAREER HIGHS

At Bats: 7, twice Runs: 4, vs. FGCU, 4/29/2011 Hits: 4. twice RBI: 5, vs. Illinois State, 3/13/2013

Hitting Streak: 14 games, 2/16/2013 - 3/18/2013

#### 7 • ALEX HERNANDEZ

5-8 • 170 • SR • West Palm Beach, FL • PB Central

- · Leads team with six doubles and tied for lead with 9 RBI
- Moved back to second base ahead of Florida State series
- Led team with .455 average in series against UF (5-for-11)
- One of two Hurricanes to start all 62 games in 2013
- Ranked as the leader in multiple offensive categories in 2013, including at bats (225), hits (60) & runs (42)

#### CAREER STATISTICS

YEAR	AVG	GP-GS	AB	R	Н	2B	3B	HR	RBI	SB-A
2014	.269	15-15	52	7	14	6	0	0	9	0-1
2013	.267	62-62	225	42	60	16	0	1	31	4-11

CAREER .267 77-77 277 49 74 22 0 1 40 4.12

#### **CAREER HIGHS**

At Bats: 5, seven times Runs: 3, twice Hits: 3. three times

RBI: 3, vs. St. John's, 5/3/2013

Steals: 1. four times Hitting Streak: 9 games, 2/16/2013 - 2/27/2013

#### 28 • JACOB HEYWARD

OF

C

INF

6-3 • 201 • FR • McDonough, GA • Eagle's Landing

- Recorded career-first hit in team's win over Villanova (3/4)
- Drafted in the 38th round of the 2013 MLB Draft by Atlanta Ranked No. 196 senior overall (No. 11 in Georgia) by Perfect Game
- . Batted .331 with nine homers and 42 RBI senior year, guiding Eagle's Landing Christian Academy to Class A championship

#### CAREER STATISTICS

OAIIE			•							
YEAR	AVG	GP-GS	AB	R	Н	2B	3B	HR	RBI	SB-A
2014	111	6.2	0	1	- 1	1	n	n	n	0.0

#### 40 • GARRETT KENNEDY

II 2D 2D IID DDI

- 6-1 205 JR Davie, Fla. Archbishop McCarthy
- Connected for two home runs in series against Florida (2/21-2/23) Will serve as primary catcher, where he impresses defensively
- · Finished with .282 average in 2013 third-best among starters
- 417 on-base percentage and 27 walks ranked second on team.
- Named to 2013 Louisville Regional All-Tournament Team Led team with seven hits in 20 postseason at bats (.350 AVG)

#### **CAREER STATISTICS**

TEAR	AVG	66-69	AB	ĸ	п	ZB	JB	пĸ	KBI	2B-A
2014	.167	14-14	42	6	7	2	0	2	6	0-0
2013	.282	45-39	124	17	35	4	0	3	16	0-2
2012	.165	40-31	85	6	14	0	0	0	4	0-1
CAREE	R .226	99-84	251	29	56	6	0	5	26	0-3

#### CAREER HIGHS

At Bats: 5, vs. St. Thomas, 3/28/2012 Runs: 3, twice

Hits: 3, vs. Oklahoma State, 5/31/2013 RBI: 3, vs. Oklahoma State, 5/31/2013 Walks: 3, vs. St. John's, 3/5/2013

Hitting Streak: 4 games, 3/23/2013 - 3/30/2013

#### 10 • JOHN LAWROSKI

INF/OF

5-10 • 180 • SR • Ocala, FL • Trinity Catholic


- · Saw action in 16 games, including two starts, in 2013 . Serves as one of team's primary pinch-runners
- Made career-first start at Virginia (March 30, 2013)
- Dual-sport athlete (baseball/football) at Birmingham Southern

#### CAREER STATISTICS

YEAR	AVG	GP-GS	AB	R	Н	2B	3B	HR	RBI	SB-A
2014	.000	2-0	0	0	0	0	0	0	0	0-0
2013	.000	16-2	12	2	0	0	0	0	0	4-4
CAREER	.000	18-2	12	2	0	0	0	0	0	4-4









### PLAYER PROFILES

#### 51 • BRANDON LOPEZ

SS

6-1 • 170 • SO • Miramar, FL • American Heritage

- . Made spring debut in exhibition against Miami Marlins (2/26)
- Knocked in career high-tying four RBI in win over BC (3/7)
- Has started past eight games at shortstop since return
- Saw action in 59 games at shortstop in 2013, including 58 starts
- · Registered 10 multi-hit games in 2013 fifth-most on team
- Drafted in 34th round of 2012 MLB Draft by Toronto
- · Selected to All-Broward first team by Miami Herald in 2012

#### CAREER STATISTICS

YEAR	AVG	GP-GS	AB	R	Н	2B	3B	HR	RBI	SB-A
2014	.286	8-8	28	5	8	1	1	0	8	0-1
<b>YEAR</b> 2014 2013	.243	59-58	181	17	44	1	0	1	15	5-7
CAREER	.249	67-66	209	22	52	2	1	1	23	5-8

#### CAREER HIGHS

At Bats: 5, vs. St. John's, 5/5/2013

Runs: 2. twice Hits: 3. four times RBI: 4, twice

Walks: 2, vs. Duke, 3/10/2013

Steals: 1. five times

Hitting Streak: 7 games, 2/24/2013-3/5/2013

#### 42 • EDGAR MICHELANGELI INF

6-2 • 205 • SO • Miami, FL • Florida Christian

- Recorded career-first hit in 11-1 win over Maine (2/16)
- Sat out 2013 season due to NCAA transfer regulations
- Named second-team All-Dade by Miami Herald after junior season (2011) and senior season (2012)
- · Hit .413 with six homeruns and 32 RBI as junior

#### CAREER STATISTICS

YEAR	AVG	GP-GS	AB	R	Н	2B	3B	HR	RBI	SB-A
2014	.500	3-0	4	1	2	2	0	0	0	0-0

#### 9 • TYLER PALMER

5-11 • 189 • SR • Pembroke Pines, FL • University

- Connected on career-first triple in win over Villanova (3/5)
- Named team captain prior to 2014 season
- Six-game hitting streak snapped in series finale vs. FSU (3/2)
- · Saw action in 48 games in 2013, including starts in 36 games
- Named to 2013 Louisville Regional All-Tournament Team
- Hit four home runs with 20 RBI sophomore year in 2012

#### CAREER STATISTICS

YEAR	AVG	GP-GS 15-15 48-36 46-44	AB	R	Н	2B	3B	HR	RBI	SB-A
2014	.300	15-15	50	9	15	3	1	1	8	4-5
2013	.268	48-36	142	24	38	4	0	0	6	11-15
2012	.250	46-44	152	30	38	8	0	4	20	10-13
CARFER	268	109-95	344	63	91	15	1	5	34	25,33

#### CAREER HIGHS

At Bats: 6. vs North Carolina, 4/17/2012

Runs: 3, twice Hits: 3. four times

RBI: 3, vs. Albany, 2/26/2012 Walks: 3, vs. Boston College, 3/10/2012

Steals: 2, three times

litting Streak: 7 games, 2/19/2012 - 3/12/2012

2 • LAZ RIVERA INF

6-0 • 180 • FR • Miami, FL • Christopher Columbus

- Named to 2013 All-Dade second team by Miami Herald
- . Hit .373 with one home run. 13 RBI and 10 steals senior year
- Selected to compete for 6A-8A at 2013 All-Dade All-Star Game
- Earned 2012 All-Dade honorable mention from Miami Herald

#### CAREER STATISTICS

/EAR	AVG	GP-GS	AB	R	Н	2B	3B	HR	RBI	SB-A
2014	.200	4-2	5	1	1	0	0	0	1	1-1

#### 4 • JOHNNY RUIZ

INF

5-11 • 195 • FR • Coral Gables, FL • Westminster Chr.

- Scored two runs in team's 17-0 win over Villanova (3/4)
- Named 2013 4A-2A Player of the Year by Miami Herald
- Earned 2013 first-team All-Dade recognition from Miami Herald
- Hit .564 with five home runs and 40 RBI during senior season
- Selected first-team All-Dade as junior by Miami Herald, hitting .505 with five home runs and 21 RBI

#### CAREER STATISTICS

YEAR	AVG	GP-GS	AB	R	Н	2B	3B	HR	RBI	SB-A
2014	.100	9-5	10	4	1	0	0	0	0	1-1

#### CARFER HIGHS

At Bats: 2, twice

Runs: 2, vs. Villanova, 3/4/2014 Hits: 1, vs. FAU, 2/19/2014

RBI: N/A

Walks: 2, vs. Maine, 2/14/2014 Steals: 1, vs. Florida, 2/21/2014 Hitting Streak: N/A

### 8 • DAVID THOMPSON

3B

6-2 • 207 • SO • Miami, FL • Westminster Christian

- Raised average to .304 (from .243) with five hits against BC
- RBI single in second inning was gamewinner over Villanova (3/4)
- Opened 2014 at third base, but has played 1B since FSU series
- Earned Freshman All-America honors from Perfect Game in 2013
- · Led team in several offensive categories, including home runs (six), RBI (46), total bases (84) and multi-RBI games (14)
- Was the first three-time Miami Herald Athlete of the Year winner
- State home run leader for single season (19) and career (55)

#### CAREER STATISTICS

YEAR	AVG	GP-GS	AB	R	Н	2B	3B	HR	RBI	SB-A
2014	.304	14-14	46	6	14	4	0	0	9	0-1
2013	.286	52-51	182	22	52	14	0	6	46	3.5
CARFFI	R 279	66-65	228	28	66	18	Λ	6	55	3-6

#### CARFER HIGHS

At Bats: 5, five times

Runs: 3, vs. Georgia Tech, 5/17/2013 Hits: 3, vs. Boston College, 3/9/2014 RBI: 5, vs. Georgia Tech, 5/17/2013

Walks: 2 three times Steals: 1, three times

Hitting Streak: 9 games, 5/3/2013 - 5/18/2013

### 24 • BRAD ZUNICA

6-6 • 254 • FR • Brandeneton, FL • Lakewood Ranch

- Career-first start against FSU (3/2): went 2-for-4, 2B and 2 RBI
- Skipped senior year of high school to enroll full year early
- Named 2013 Bradenton Herald All-Area Player of the Year Batted .468 with eight home runs, 29 RBI and 27 runs in 2013
- Finished year 4-4 as pitcher with 2.60 ERA and 44 strikeouts

#### CAREER STATISTICS

YEAR	AVG	GP-GS	AB	R	Н	2B	3B	HR	RBI	SB-A
2014	.300	6-2	10	3	3	1	0	0	2	0-0

#### CAREER HIGHS

At Bats: 4, vs. Florida State, 3/2/2014

Runs: 1 twice

Hits: 2, vs. Florida State, 3/2/2014 RBI: 2, vs. Florida State, 3/2/2014

Walks: N/A Steals: N/A Hitting Streak: N/A

## PITCHER PROFILES START-BY-START

#### 18 • CHRIS DIAZ

LHP

DATE	OPP.	W-L	IP	Н	R	ER	BB	SO	NP
2/14	Maine	W	5.0	6	1	1	3	7	94
2/21	Florida	W	7.0	8	3	3	0	3	99
2/28	FSU	W	7.0	4	1	0	2	6	99
3/7	BC	W	7.1	5	2	2	1	7	100

#### 77 • BRYAN RADZIEWSKI

LHP

DATE	OPP.	W-L	ΙP	Н	R	ER	BB	SO	NP	
2/15	Maine	L	5.0	4	2	1	2	10	86	
2/22	Florida	ND	5.2	6	2	2	2	6	92	
3/1	FSU	L	4.1	3	5	5	5	5	103	
3/8	BC	W	7.0	3	2	0	3	8	114	

#### **30 • ANDREW SUAREZ**

LHP

DATE	OPP.	W-L	IP	Н	R	ER	ВВ	SO	NP
2/16	Maine	W	5.0	4	2	1	0	10	87
2/23	Florida	L	7.0	11	6	4	1	5	100
3/2	FSU	ND	5.0	7	6	6	3	5	103
3/9	BC	W	7.0	4	1	0	2	3	107

#### 22 • JAVI SALAS

RHP

DATE	OPP.	W-L	IP	Н	R	ER	BB	SO	NP
2/19	FAU	L	6.0	6	3	3	0	7	81
3/4	NOVA	W	9.0	Ω	Ω	Ω	Ω	6	113

#### 14 • DANNY GARCIA

LHP

DATE OPP. W.L IP H R ER BB SO NP NOVA ND 4.0 2 2 2 2 66 8







### U

### STARTING PITCHER PROFILES



#### Sophomore (2013)...

Ranked among ACC leaders in several statistical categories after dominant campaign...Selected semifinalist for inaugural Gregg Olson Award honoring college baseball's breakout player... Earned 2013 All-ABCA second team recognition...Named Opening Day starter prior to team's series with Rutgers... Ended regular season ranked second in conference in ERA and innings pitched... Finished year with lowest ERA (1.64) and most innings (109.2) of any pitcher on staff... Delivered 14 quality starts (at least six innings, three earned runs or less) in 16 chances, including nine straight to end season...Held hitters to .250 average with 78 strikeouts, allowing just 20 earned runs... Allowed just two earned runs over six starts (44.1 innings) from April 5 through May 10, combining for 0.41 ERA...Recorded career-first double-digit strikeout game (10) in 7-0 win over Oklahoma State (May 31) at Louisville Regional.

#### Freshman (2012)...


Served as one of team's key arms out of bullpen in first year as a Hurricane, registering 23 appearances...Made two starts on year, finishing with 4.18 ERA and 2-1 record...Struck out 20 batters in 32.1 innings of work while walking 13 batters...Allowed only four extra-base hits (all doubles) all season... Registered then-career best six-inning scoreless streak stretching across six appearances from March 30 to April 18...Went three innings in first career start against Florida Atlantic, striking out two bat- ters in three scoreless frames...

#### **CAREER HIGHS**

Innings: 8.0, four times
Hits Allowed: 11, vs. Duke, 3/8/2013
Runs Allowed: 6, vs. Virginia, 3/29/2013
Earned Runs Allowed: 5, vs. Virginia, 3/29/2013
Strikeouts: 10, vs. Oklahoma State, 5/31/2013
Walks: 5, vs. Oklahoma State, 5/31/2013

#### CAREER STATISTICS

ERA	W-L	APP	IP	Н	R	ER	BB	SO	B/AVG
2.05	4-0	4	26.1	23	7	6	6	23	.235
1.64	7-5	16	109.2	101	29	20	27	78	.250
2.19	13-6	43	168.1	159	53	41	46	121	
	2.05 1.64 4.18	2.05       4.0         1.64       7.5         4.18       2.1	2.05     4.0     4       1.64     7.5     16       4.18     2.1     23	2.05     4-0     4     26.1       1.64     7-5     16     109.2       4.18     2-1     23     32.1	2.05     4-0     4     26.1     23       1.64     7-5     16     109.2     101       4.18     2-1     23     32.1     35	2.05     4-0     4     26.1     23     7       1.64     7-5     16     109.2     101     29       4.18     2-1     23     32.1     35     17	2.05     4·0     4     26.1     23     7     6       1.64     7·5     16     109.2     101     29     20       4.18     2·1     23     32.1     35     17     15	2.05     4-0     4     26.1     23     7     6     6       1.64     7-5     16     109.2     101     29     20     27       4.18     2-1     23     32.1     35     17     15     13	ERA         W-L         APP         IP         H         R         ER         BB         SO           2.05         4-0         4         26.1         23         7         6         6         23           1.64         7-5         16         109.2         101         29         20         27         78           4.18         2-1         23         32.1         35         17         15         13         20           2.19         13-6         43         168.1         159         53         41         46         121



#### Redshirt Sophomore (2013)...

Recovered from 2012 season-ending shoulder surgery to deliver one of most dominant campaigns nationwide...Became program's first All-American since 2010, earning second-team Louisville Slugger honors (Collegiate Baseball)... Recognized as All-ACC first-team selection...Named to 2013 Golden Spikes Award Midseason Watch List by USA Baseball...Captured one of four nods on ABCA All-Atlantic Region first team...Earned third-team Rawlings All-America honors...Finished with a 9-3 record and 1.78 ERA in 14 starts...Struck out career-high 109 batters in 91.0 innings... Marked return to weekend rotation with complete game shutout of Virginia Tech (March 23), striking out career-best 16 batters - three shy of conference single-game record...

#### Sophomore (2012)...

Recorded five starts before missing rest of year to season-ending surgery... Finished with 2-0 record and 3.08 ERA in limited action...Struck out 21 batters in 26.1 innings of work...

#### Freshman (2011)...

Named to the 2011 Baseball America Freshman All-America Second Team... Finished the 2011 campaign with a team-leading nine wins, amassing a 9-2 record with a team third-lowest 3.35 earned run average... The Florida Christian School product started a team-high matching 16 games for the Hurricanes, and was the first freshman in over 20 years to start a season-opener on the hill.

#### **CAREER HIGHS**

Innings: 8.0, four times
Hits Allowed: 11, vs. Duke, 3/8/2013
Runs Allowed: 6, vs. Virginia, 3/29/2013
Earned Runs Allowed: 5, vs. Virginia, 3/29/2013
Strikeouts: 10, vs. Oklahoma State, 5/31/2013
Walks: 5, vs. Oklahoma State, 5/31/2013

#### CAREER STATISTICS

YEAR	ERA	W-L	APP	IP	Н	R	ER	BB	SO	B/AVG
2014	2.86	1-2	4	22.0	16	11	7	12	29	.203
2013	1.78	9-3	15	91.0	53	24	18	30	109	.175
2012	3.08	2-0	5	26.1	24	10	9	14	21	.250
YEAR 2014 2013 2012 2011	3.35	9-2	16	91.1	87	48	34	37	92	.252
CAREER	2.65	21-7	40	230.2	180	93	68	93	251	









### STARTING PITCHER PROFILES



#### Sophomore (2013)...

Recovered from shoulder surgery and made 15 starts as member of weekend rotation...Finished with 3-5 record and 3.95 ERA...Threw 86.2 innings, third-most of any pitcher on staff...Struck out 57 batters and issued 19 walks... Went 5.0 shutout innings in first career start against Rutgers (Feb. 17)... Allowed one earned run in 7.0 innings in 5-3 win over Duke (March 10)... Struck out career-high seven in 6.2 innings at North Carolina (March 17)... Named ACC Pitcher of the Week for complete-game shutout of Clemson (April 22)...Matched career high with seven strikeouts in 8.0 innings against Boston College (April 28)...Yielded one earned in 6.2 innings in 6-4 win over St. John's (May 5)...Totaled 12.0 innings in two postseason starts against North Carolina (May 23) and Oklahoma State (June 2) with eight strikeouts and one walk.

#### Freshman (2012)...

Missed nearly entire season rehabbing from surgery...Started and pitched thre impressive innings against the Miami Marlins in the team's stadium-opening exhibition at Marlins Park...

#### High School/Prep...

Played at Christopher Columbus High School under head coach Joe Weber...
Played club league for the Florida Legends and coaches Angel Herrera and
Carlos Marts... As a senior, helped Columbus to an 18-7 record... Tossed 34
complete innings, striking out 58 and collecting an ERA of 1.65 and a record of
5-3 on the campaign...

#### **CAREER HIGHS**

Innings: 9.0, vs. Clemson, 4/21/2013 Hits Allowed: 11, twice

Runs Allowed: 7, vs. North Carolina, 5/23/2013
Earned Runs Allowed: 7, vs. North Carolina, 5/23/2013

**Strikeouts:** 10, vs. Maine, 2/16/2014 **Walks:** 5, vs. Wake Forest, 5/12/2013

CV	RFFR	CTV	TICT	פחו

YEAR	ERA	W-L	APP	IP	Н	R	ER	BB	SO	B/AVG
2014	4.12	2-1	4	24.0	26	15	11	6	23	.260
	3.95									
2012	19.29	0-0	3	2.1	6	5	5	1	1	.462
040550	4.00		00	440.0	400	0.7	<b>-</b> 4	00	0.1	
CAREER	4.30	5-/	22	113.0	126	6/	54	26	81	



#### Junior (2013)...

Drafted by Minnesota Twins in 38th round of 2013 Major League Baseball First-Year Player Draft (No. 1130 overall)...Named team captain...Opened season in weekend rotation before shifting to bullpen late in year...Made 11 starts in 17 total appearances, finishing season with 5-5 record and 3.18 ERA... Delivered three straight quality starts (six innings or more, three earned runs or less) to open season...Threw six shutout innings in season debut against Rutgers (Feb. 16)...Yielded just one earned run in six innings at Florida (March 2)...Twirled career-first complete game against Stetson (April 10), scattering seven hits...

#### Sophomore (2012)...

Served as the team's fourth starter for the final four midweek match-ups of the regular season...Made 19 appearances on the year, including five starts...Tied for second on the team with six wins, finishing with a 6-3 record...Recorded a 3.21 ERA in 47.2 innings pitched, allowing 17 earned runs...Ranked fourth on the team with 48 strikeouts...Registered the only double-digit strikeout performance of the year for Miami

#### Freshman (2011)...

Saw action in 21 games out of the bullpen as a freshman for the Hurricanes... Picked up a 0-2 record on the year with an ERA of 5.59... Combined for one shutout... Tossed 29 complete innings, allowing 22 runs (18 earned)...

#### **CAREER HIGHS**

Innings: 9.0, vs. Stetson, 4/10/2013 Hits Allowed: 8, twice

Runs Allowed: 7, vs. North Carolina, 3/16/2013

Earned Runs Allowed: 7, vs. North Carolina, 3/16/2013

**Strikeouts:** 10, vs. FAU, 4/24/2012

Walks: 3, twice

CAREER	STAT	ISTICS
--------	------	--------

YEAR	ERA	W-L	APP	IP	Н	R	ER	BB	SO	B/AVG
2014	3.38	1-1	3	17.0	9	3	3	1	16	.158
2013	3.18	5-5	17	70.2	68	36	25	19	44	.256
2012	3.21	6-3	19	47.2	48	26	17	16	48	.261
	5.59		21	29.0	31	22	18	8	13	.279
CAREER	3.99	12-11	60	164.1	156	87	73	44	125	











#### 2014 Miami Hurricanes Baseball

Overall Statistics for Miami Hurricanes (as of Mar 09, 2014)

### (All games Sorted by Batting avg)



Record: 10-5 Home: 9-3 Away: 1-2 ACC: 3-0

Player	avg	gp-gs	ab	r	h	2b	3b	hr	rbi	tb	slg%	bb	hp	so g	gdp	ob%	sf	sh	sb-att	ро	а	e	fld%
Willie Abreu	.327	15-13	49	16	16	2	0	1	5	21	.429	6	0	8	0	.400	0	0	1-1	6	0	0	1.000
David Thompson	.304	14-14	46	6	14	4	0	0	9	18	.391	5	0	7	0	.365	1	3	0-1	73	17	5	.947
Tyler Palmer	.300	15-15	50	9	15	3	1	1	8	23	.460	6	2	6	0	.397	0	6	4-5	26	1	1	.964
Brad Fieger	.300	14-13	50	7	15	5	0	1	9	23	.460	2	0	2	2	.327	0	0	0-0	37	17	2	.964
Dale Carey	.286	15-15	56	11	16	3	1	3	8	30	.536	6	3	6	0	.385	0	2	4-8	23	0	0	1.000
Alex Hernandez	.269	15-15	52	7	14	6	0	0	9	20	.385	3	2	8	0	.328	1	0	0-1	28	50	1	.987
Garrett Kennedy	.167	14-14	42	6	7	2	0	2	6	15	.357	5	2	7	0	.286	0	0	0-0	122	10	2	.985
Ricky Eusebio	.133	12-4	15	1	2	0	0	0	2	2	.133	1	0	3	0	.188	0	0	2-2	7	0	0	1.000
Zack Collins	.114	15-13	44	5	5	2	0	2	8	13	.295	10	2	18	1	.304	0	0	0-0	44	4	1	.980
			i																				
Edgar Michelangeli	.500	3-0	4	1	2	2	0	0	1	4	1.000	0	0	1	0	.500	0	0	0-0	0	0	0	.000
Brad Zunica	.300	6-2	10	3	3	1	0	0	2	4	.400	1	0	2	2	.364	0	0	0-0	0	0	0	.000
Brandon Lopez	.286	8-8	28	5	8	1	1	0	7	11	.393	2	0	5	1	.333	0	0	0-1	10	21	4	.886
Laz Rivera	.200	5-2	5	1	1	0	0	0	1	1	.200	1	1	2	0	.429	0	0	1-1	2	5	2	.778
Jacob Heyward	.111	6-2	9	1	1	1	0	0	0	2	.222	1	0	4	0	.200	0	0	0-0	1	0	0	1.000
Johnny Ruiz	.100	9-5	10	4	1	0	0	0	0	1	.100	8	0	4	0	.500	0	3	1-1	2	15	3	.850
Sebastian Diaz	.000	4-0	4	1	0	0	0	0	0	0	.000	1	0	3	0	.200	0	0	0-0	1	0	0	1.000
Carlos Diaz	.000	4-0	2	1	0	0	0	0	0	0	.000	0	1	0	0	.333	0	0	0-0	8	1	0	1.000
John Lawroski	.000	3-0	1	0	0	0	0	0	0	0	.000	0	0	1	0	.000	0	0	0-0	0	0	0	.000
Totals	.252	15	477	85	120	32	3	10	75	188	.394	58	13	87	6	.347	2	14	13-21	399	172	25	.958
Opponents	.225	15	494	58	111	19	2	2	52	140	.283	45	8	139	9	.299	2	11	8-15	378	145	20	.963

LOB - Team (101), Opp (103). DPs turned - Team (10), Opp (6). IBB - Team (4), Abreu, W. 2, Thompson, D. 1, Collins, Z. 1, Opp (2). Picked off - Palmer, T. 2, Carey, D. 1, Fieger, B. 1.


#### (All games Sorted by Earned run avg)

Player	era	w-l	app g	ıs	cg	sho	sv	ip	h	r	er	bb	so	2b	3b	hr	b/avg	wp	hp	bk s	sfa s	sha_
Adam Sargent	0.00	0-0	6	0	0	0/0	0	4.1	7	0	0	2	3	1	0	0	.368	0	0	0	0	0
Daniel Sayles	0.00	0-0	1	0	0	0/0	0	1.0	0	0	0	0	0	0	0	0	.000	0	0	0	0	0
Enrique Sosa	0.00	0-0	1	0	0	0/0	0	1.0	0	0	0	2	2	0	0	0	.000	1	0	0	0	0
Bryan Garcia	1.50	0-0	7	0	0	0/0	5	12.0	6	2	2	4	12	2	0	0	.154	1	0	0	1	1
Javi Salas	1.59	1-1	3	2	1	1/0	0	17.0	9	3	3	1	16	1	0	1	.158	0	0	0	0	1
Chris Diaz	2.05	4-0	4	4	0	0/0	0	26.1	23	7	6	6	23	4	0	0	.235	1	2	0	0	3
Danny Garcia	2.57	0-0	4	1	0	0/0	0	7.0	3	2	2	4	11	0	0	1	.125	0	1	0	0	0
Bryan Radziewski	2.86	1-2	4	4	0	0/0	0	22.0	16	11	7	12	29	4	0	0	.203	1	1	0	1	2
Thomas Woodrey	3.72	0-0	7	0	0	0/0	0	9.2	8	4	4	1	10	2	0	0	.229	1	1	0	0	1
Andrew Suarez	4.12	2-1	4	4	0	0/0	0	24.0	26	15	11	6	23	2	2	0	.260	6	1	0	0	2
Cooper Hammond	4.76	2-0	6	0	0	0/0	0	5.2	6	5	3	3	4	1	0	0	.286	0	2	0	0	1
AJ Salcines	24.00	0-1	6	0	0	0/0	1	3.0	7	9	8	4	6	2	0	0	.412	0	0	0	0	0
Totals	3.11	10-5	15 1	15	1	1/0	6	133.0	111	58	46	45	139	19	2	2	.225	11	8	0	2	11
Opponents	5.07	5-10	15 1	15	0	0/0	3	126.0	120	85	71	58	87	32	3	10	.252	10	13	3	2	14

PB - Team (1), Kennedy, G. 1, Opp (7). Pickoffs - Team (5), Radziewski 2, Diaz, C. 1, Woodrey, T. 1, Hammond, C. 1, Opp (4). SBA/ATT - Kennedy, G. (6-9), Diaz, C. (1-3), Salas, J. (0-3), Radziewski (2-3), Hammond, C. (2-2), Suarez, A. (1-1), Woodrey, T. (0-1), Garcia, B. (1-1), Sargent, A. (1-1), Diaz, Ca. (1-1).











### 2014 Miami Hurricanes Baseball

Games Summary for Miami Hurricanes (as of Mar 10, 2014)
(All games)



Score by innings	1	2	3	4	5	6	7	8	9	Total
Miami Hurricanes	8	8	14	8	11	23	9	4	0	85
Opponents	14	2	12	3	4	8	11	3	1	58

	F	Record	when											
		C	Over onferen		10-5 3-0				6 leadi		10-0 0-5			
			onferen		7-5				traili ti		0-0			
			ne gam		9-3 1-2				7 leadi		10-0 0-5			
			ay game eutral si		0-0				traili ti		0-0			
			ay gam		3-3				8 leadi		10-0			
		vs Le	ht game eft start	es er	7-2 4-3				traili ti		0-5 0-0			
		vs Rig	ht start	er	6-2									
			un gam un gam		1-0 2-2				ome ru home r		5-3 3-2			
		5+Rı	un ğam	es	3-2		•	2+ h	ome ru	ns	2-0			
		EXU	a innin Shutou		0-0 1-0		Oppon	ent 0 h	ome ru	ns	9-4			
		Scoring	0.2 500	nc	0-3		•••	1	home r	un	1-1			
	•	Scoring 	3-5 ru		0-3 4-1				2+ H	KS	0-0			
			6-9 ru		4-1 2-0		ors	3-1 4-0						
							1 error 2+ errors							
	Op	ponent	: 0-2 ru : 3-5 ru		7-0 3-2		nre	3-1						
			6-9 ru	ns	0-1				1 erı	or	4-3			
			10+ ru	ns	0-2				2+ erro	ors	3-1			
		red in 1			2-2			Out-hit			6-0			
	O	pp. sco Sc	red in 1 cores fir		2-3 7-2		Out	-hit by Hit	oppone s are ti		2-5 2-0			
		Opp. so			3-3									
Record	l when	team	scores											
Runs W-L	0 0-0	1 0-1	2 0-2	3 1-0	4 1-1	5 2-0	6 3-1	7 1-0	8 0-0	9 0-0	10+ 2-0			
			-			2 0	<i>J</i> 1	1 0	0 0	0 0	2 0			
Record Runs	l when O	oppon 1	ent sc 2	ores: 3	4	5	6	7	8	9	10+			
W-L	1-0	1-0	5-0	2-1	1-0	0-1	0-1	0-0	0-0	0-0	0-2			
Record	l when	leadin	g after	:										
Inn.	1	2	3	4	5	6	7	8						
W-L		4-1			8-0	10-0	10-0	10-0						
Record Inn.	l when	trailin 2	g after 3	<b>:</b> 4	5	6	7	8						
W-L	2-3	3-3	2-5	1-5	0-5	0-5	0-5	0-5						
Record	l when	tied at	fter:											
Inn.	1	2	3	4	5	6	7	8						
W-L	6-2	3-1	2-0	2-0	2-0	0-0	0-0	0-0						











### 2014 Miami Hurricanes Baseball

Miscellaneous Stats for Miami Hurricanes (as of Mar 10, 2014)





<b>Multiple Hit Games</b>	2	3	4	5+	Total
Alex Hernandez	4	1	-	-	5
Willie Abreu	4	1	-	-	5
Dale Carey	4	-	-	-	4
Tyler Palmer	3	1	-	-	4
David Thompson	3	1	-	-	4
Brad Fieger	2	1	-	-	3
Brandon Lopez	2	-	-	-	2
Zack Collins	1	-	-	-	1
Brad Zunica	1	-	-	-	1
TEAM	24	5	0	0	29

<b>Multiple RBI Games</b>	2	3	4	5+	Total
Zack Collins	1	2	-	-	3
Brad Fieger	2	1	-	-	3
Alex Hernandez	3	-	-	-	3
Dale Carey	2	-	-	-	2
Tyler Palmer	2	-	-	-	2
Brandon Lopez	1	-	1	-	2
Garrett Kennedy	1	-	-	-	1
Brad Zunica	1	-	-	-	1
David Thompson	-	1	-	-	1
Willie Abreu	1	-	-	-	1
TEAM	14	4	1	0	19

Hitting Streaks	Longest	Current
Tyler Palmer	6	1
David Thompson	5	3
Willie Abreu	5	-
Dale Carey	5	4
Brad Fieger	5	2
Alex Hernandez	3	-
Brandon Lopez	3	1
Zack Collins	2	-
Garrett Kennedy	2	-
Brad Zunica	1	-
Ricky Eusebio	1	-
Johnny Ruiz	1	-
Jacob Heyward	1	1
Edgar Michelangeli	1	1
Laz Rivera	1	-

Reached Base Streaks	Longest	Current
Dale Carey	8	4
Brad Fieger	8	2
David Thompson	6	6
Zack Collins	6	6
Willie Abreu	6	6
Tyler Palmer	6	5
Garrett Kennedy	5	-
Brandon Lopez	5	5
Alex Hernandez	3	-
Johnny Ruiz	3	1
Jacob Heyward	2	2
Laz Rivera	2	1
Brad Zunica	2	2
Carlos Diaz	1	1
Ricky Eusebio	1	-
Edgar Michelangeli	1	1
Sebastian Diaz	1	1









# 2013 University of Miami Baseball Bethune-Cookman at Miami Hurricanes



Apr 03, 2013 at Coral Gables, Fla. (Alex Rodriguez Park)

#### Bethune-Cookman 5 (15-17)

Player	ab	r	h	rbi	bb	so	ро	а	lob
JOHNSON,Josh dh	5	0	2	0	0	0	0	0	1
TURNER,Brandon cf	4	1	1	1	0	1	1	0	0
MODENA, Eros If	4	1	1	0	0	0	0	0	2
LEE,David rf	4	0	0	0	0	0	1	0	0
SAMS,Eric 1b	4	1	1	1	0	1	8	0	0
NOBLE,Matt 3b	4	0	0	0	0	1	0	1	1
BIOCIC,Chris c	4	0	2	1	0	1	10	2	0
BIOCIC,PJ 2b	3	1	0	0	1	0	3	3	1
McCARTY,Shaun ss	4	1	2	1	0	0	4	4	0
DURAPAU, Montana p	0	0	0	0	0	0	0	0	0
DAILEY,Jordan p	0	0	0	0	0	0	0	0	0
Totals	36	5	9	4	1	4	27	10	5

#### Miami Hurricanes 3 (20-12)

Player	ab	r	h	rbi	bb	so	ро	а	lob
Ricky Eusebio 2b	4	0	0	0	0	1	2	2	2
Alex Hernandez ss	3	0	1	1	1	1	5	6	0
Chantz Mack rf	4	1	2	0	0	1	4	0	0
Alex San Juan dh	4	0	1	0	0	2	0	0	0
Brad Fieger 3b	2	0	0	0	0	0	1	3	2
Tyler Palmer ph/3b	1	0	0	0	0	0	0	0	0
Grant Heyman ph	1	0	0	0	0	0	0	0	1
Esteban Tresgallo 3b	0	0	0	0	0	0	0	0	0
Michael Broad If	4	1	2	2	0	1	0	0	0
David Thompson 1b	4	0	0	0	0	2	11	0	0
Garrett Kennedy c	3	0	1	0	0	1	3	2	0
Roger Gonzalez ph	1	0	0	0	0	0	0	0	0
Dale Carey cf	3	1	2	0	0	1	1	0	0
Javi Salas p	0	0	0	0	0	0	0	1	0
Eric Whaley p	0	0	0	0	0	0	0	1	0
Totals	34	3	9	3	1	10	27	15	5

Score by Innings	1	2	3	4	5	6	7	8	9	R	Н	E
Bethune-Cookman	0	0	0	2	2	1	0	0	0	5	9	2
Miami Hurricanes	0	0	0	0	1	2	0	0	0	3	9	3

E - NOBLE,M(7); DAILEY,J(2); R Eusebio(3); D Carey(2); J Salas(2). DP - Bethune 1; Miami 1. LOB - Bethune 5; Miami 5. 2B - McCARTY,S(6). HR - M Broad(1). SB - TURNER,B(11); D Carey(9). CS - A Hernandez(7); M Broad(2).

Bethune-Cookman	ip	h	r	er	bb	so	ab	bf		np	Miami Hurricanes	ip	<u>h</u>	r	er	bb	so	ab	bf	np
DURAPAU, Montana	7.0	8	3	2	1	7	27	28	1	.05	Javi Salas	7.0	8	5	3	1	3	29	30	84
DAILEY,Jordan	2.0	1	0	0	0	3	7	7		35	Eric Whaley	2.0	1	0	0	0	1	7	7	30

Win - DURAPAU,M (4-3). Loss - J Salas (2-4). Save - DAILEY,J (5).

Pitches/strikes: DURAPAU,M 105/71; DAILEY,J 35/23; J Salas 84/55; E Whaley 30/21.

Umpires - HP: Josh Miller 1B: Jeffrey Cox 3B: Jessi Pereira

Start: 6:00 p.m Time: 2:30 Attendance: 2419











# 2013 University of Miami Baseball Bethune-Cookman at Miami Hurricanes



Apr 17, 2013 at Coral Gables, Fla. (Alex Rodriguez Park)

#### Bethune-Cookman 1 (23-19)

#### Miami Hurricanes 6 (25-15)

Diaves	- h	_	<b>L</b>	h:	<b>L</b> L			_	lah
Player	ab	r	n	rbi	bb	so	ро	a	lob
JOHNSON,Josh dh	4	0	0	0	0	1	0	0	0
TURNER, Brandon cf	4	0	0	0	0	2	2	0	0
MODENA, Eros If	4	1	0	0	0	1	2	0	0
STOKES, Anthony 1b	4	0	2	0	0	0	5	1	0
SAMS,Eric 2b	4	0	0	0	0	1	1	1	1
NOBLE,Matt 3b	2	0	1	1	2	0	0	2	0
LEE,David rf	4	0	1	0	0	3	4	1	4
MIDDLETON,Clay c	2	0	0	0	1	0	7	1	0
McCARTY,Shaun ss	3	0	0	0	0	0	1	1	1
SIMPSON,Ali p	0	0	0	0	0	0	1	1	0
AUSTIN,Michael p	0	0	0	0	0	0	1	1	0
WALTERMIRE,Chris p	0	0	0	0	0	0	0	1	0
DAILEY,Jordan p	0	0	0	0	0	0	0	0	0
Totals	31	1	4	1	3	8	24	10	6

Player	ab	r	h	rbi	bb	so	ро	а	lob
Tyler Palmer If	4	1	2	1	0	1	1	0	0
Alex Hernandez 2b	3	2	2	1	1	0	0	2	0
Chantz Mack rf	3	0	2	0	0	0	2	0	0
David Thompson 3b	3	1	0	1	2	1	0	2	1
Alex San Juan dh	5	0	4	2	0	0	0	0	3
Garrett Kennedy c	3	0	1	1	1	0	8	0	2
Brad Fieger 1b	2	1	0	0	1	2	9	0	0
Grant Heyman ph	1	0	0	0	0	1	0	0	0
Chris Barr 1b	1	0	0	0	0	1	1	1	2
Brandon Lopez ss	3	1	0	0	1	1	1	2	3
Dale Carey cf	3	0	0	0	0	0	4	0	2
Javi Salas p	0	0	0	0	0	0	0	3	0
Eric Whaley p	0	0	0	0	0	0	1	0	0
Aj Salcines p	0	0	0	0	0	0	0	0	0
Totals	31	6	11	6	6	7	27	10	13

Score by Innings	1	2	3	4	5	6	7	8	9	R	Н	E
Bethune-Cookman	0	0	0	1	0	0	0	0	0	1	4	0
Miami Hurricanes	0	0	1	2	0	0	0	3	Χ	6	11	1

E - D Thompson(4). DP - Miami 1. LOB - Bethune 6; Miami 13. 2B - LEE,D(4); A Hernandez 2(10); A San Juan(5). HBP - A Hernandez; C Mack 2; G Kennedy. SH - D Carey(7). SF - T Palmer(1). SB - T Palmer(4). CS - T Palmer(2).

Bethune-Cookman	ip	h	r	er	bb	so	ab	bf	np	Mian
SIMPSON,Ali	3.1	4	3	3	3	3	11	18	69	Javi
AUSTIN, Michael	3.0	3	0	0	2	2	11	15	58	Eric
WALTERMIRE, Chris	1.1	4	3	3	1	1	8	9	33	Aj Sa
DAILEY,Jordan	0.1	0	0	0	0	1	1	1	6	

Miami Hurricanes	ip	h	r	er	bb	so	ab	bf	np
Javi Salas	7.0	4	1	0	2	4	25	27	98
Eric Whaley	1.0	0	0	0	0	2	3	3	12
Aj Salcines	1.0	0	0	0	1	2	3	4	20

Win - J Salas (4-4). Loss - SIMPSON, A (3-6). Save - None.

HBP - by SIMPSON,A (C Mack); by SIMPSON,A (G Kennedy); by SIMPSON,A (C Mack); by AUSTIN,M (A Hernandez). Pitches/strikes: SIMPSON,A 69/33; AUSTIN,M 58/33; WALTERMIRE,C 33/19; DAILEY,J 6/4; J Salas 98/62; E Whaley 12/9; A Salcines 20/13.

Umpires - HP: Olindo Mattia 1B: David Meyer 3B: Cory Gottsegen

Start: 6:00 p.m Time: 2:47 Attendance: 2266

Weather: 81 degrees, cloudy











# **2013 University of Miami Baseball Stetson Hatters at Miami Hurricanes**



Apr 10, 2013 at Coral Gables, Fla. (Alex Rodriguez Park)

#### Stetson Hatters 2 (15-19)

#### Miami Hurricanes 8 (22-14)

Player	ab	r	h	rbi	bb	so	ро	a l	ob	avg
Kevin Fagan dh	4	1	1	0	0	0	0	0	0	.271
Tyler Bocock ss	4	1	2	0	0	1	1	1	0	.240
Patrick Mazeika 1b	4	0	2	0	0	0	8	0	0	.395
Garrett Russini c	4	0	0	0	0	0	5	0	0	.256
James Rasmussen If	4	0	0	0	0	0	1	1	2	.246
Carlos Garmendia 3b	3	0	1	0	0	2	1	1	0	.218
Mitchel Brennan rf	3	0	1	0	0	0	2	0	0	.238
Mike Fernland cf	2	0	0	0	0	0	3	0	0	.212
Darby McCormick ph	1	0	0	0	0	0	0	0	0	.192
Kyle Zech cf	0	0	0	0	0	0	0	0	0	.100
K'shawn Smith 2b	2	0	0	0	0	0	3	5	0	.176
Konner Lutz ph	1	0	0	0	0	1	0	0	1	.267
Adam Schaly p	0	0	0	0	0	0	0	0	0	-
Josh Thorne p	0	0	0	0	0	0	0	0	0	-
Joe Dye p	0	0	0	0	0	0	0	0	0	-
Cameron Griffin p	0	0	0	0	0	0	0	0	0	-
Ben Rakus p	0	0	0	0	0	0	0	0	0	-
Brandon Diaz p	0	0	0	0	0	0	0	0	0	
Totals	32	2	7	0	0	4	24	8	3	

	_		_							
Player	ab	r	<u>h</u>	rbi	bb	so	ро	a	ob	avg
Chris Barr 1b	4	1	1	2	1	0	14	0	0	.268
Esteban Tresgallo 1b	0	0	0	0	0	0	0	0	0	.000
Alex Hernandez 2b	4	1	1	1	0	1	0	4	2	.282
Tyler Palmer 2b	1	0	1	1	0	0	2	0	0	.229
Chantz Mack rf	3	0	1	2	1	1	0	0	0	.279
Grant Heyman ph	0	0	0	0	1	0	0	0	0	.182
Alex San Juan dh	4	0	0	0	0	1	0	0	1	.300
Roger Gonzalez ph	0	0	0	0	1	0	0	0	0	.417
Michael Broad If	5	1	1	0	0	1	3	0	3	.270
David Thompson 3b	4	0	1	1	0	0	1	2	0	.270
Dale Carey cf	1	1	1	1	0	0	0	0	0	.202
Ricky Eusebio cf	1	0	0	0	0	0	0	0	0	.227
Garrett Kennedy c	3	3	2	0	1	0	4	0	0	.278
Brandon Lopez ss	3	1	1	0	1	1	3	10	1	.240
Javi Salas p	0	0	0	0	0	0	0	1	0	_
Totals	33	8	10	8	6	5	27	17	9	

Score by Innings Ε 7 8 Stetson Hatters 0 0 0 0 0 0 0 1 2 7 3 Miami Hurricanes 0 3 2 0 0 2 0 8 10

E - Bocock(8); Rasmussen(3); Smith(17); T Palmer(3). DP - Miami 2. LOB - Stetson 3; Miami 9. 2B - Brennan(6); A Hernandez(7); B Lopez(1). SH - R Eusebio(8). SF - D Carey(1). SB - M Broad(2).

Stetson Hatters	ip	h	r	er	bb	so	ab	bf	np	era	Miami Hurricanes	ip	h	r	er	bb	so	ab	bf	np	era
Adam Schaly	3.1	5	4	4	0	2	15	15	50	5.46	Javi Salas	9.0	7	2	1	0	4	32	32	117	3.58
Josh Thorne	0.2	1	1	1	2	1	2	5	19	5.75											
Joe Dye	2.0	0	0	0	0	1	6	7	24	4.58											
Cameron Griffin	0.0	0	1	0	1	0	0	1	4	6.65											
Ben Rakus	1.2	4	2	2	1	0	9	10	41	5.62											
Brandon Diaz	0.1	0	0	0	2	1	1	3	17	8.44											

Win - J Salas (3-4). Loss - Schaly (0-2). Save - None.

WP - Diaz(2). Pitches/strikes: Schaly 50/31; Thorne 19/8; Dye 24/17; Griffin 4/0; Rakus 41/26; Diaz 17/6; J Salas 117/78.

Umpires - HP: Manny Salazar 1B: Josh Miller 3B: AJ Lostaglio

Start: 6:03 p.m Time: 2:45 Attendance: 2367







