





December 6, 2014 • 1:00 PM CT BankUnited Center • Coral Gables, Fla. • Non-Conference

SATURDAY BRINGS SECOND GAME AGAINST TOP-25 OPPONENT

Concluding a stretch of six out of seven games away from home, Green Bay meets its second top-25 opponent of the season on Saturday afternoon, playing at No. 15/15 Miami. The unde-feated Hurricanes are 8-0 in 2013-14 and most recently posted an impressive 70-61 victory over No. 24 Illinois on Tuesday.

Green Bay looks to bounce back after seeing its four-game winning streak come to an end on Thursday night at Georgia State. The Phoenix offense struggled, shooting a season-low 28.8 percent against the Panthers. Senior Keifer Sykes led the Phoenix with 16 points including a trio of three-pointers, but he was the only player to reach double figures.

Sykes is the reigning Horizon League Player of the Week after being named the tournament MVP last week. It was the senior's 11th career player of the week award, breaking the Horizon League record. Sykes has won 11 of the past 38 weekly awards handed out by the league.

THREE-POINT PLAY

50

Henry Uwadiae

F/C

So. 6-11 240

1. INSIDE THE SERIES: Saturday's meeting will be the fourth all-time between Green Bay and Miami and first since 2005. In the only other matchup in Coral Gables, back on Jan. 3, 1987, Green Bay posted a 62-45 victory over the Hurricanes.

2. AMONG THE NATION'S BEST: Sykes has been recognized this preseason with numerous accolades. In addition to earning a spot on the Naismith Award Watch List, the Chicago native has earned spots on the John R. Wooden Award Watch List and the Bob Cousy Award Watch List as one of the nation's top point guards.

3. FLORIDA FLASHBACK: Green Bay returns to Florida just 10 days after winning three games in three days to claim the title at the 2014 Gulf Coast Showcase in Estero, Fla. The Phoenix used stifling defense to defeat East Carolina, Evansville and Florida Gulf Coast. The opponents combined to average 52 points per game on just 34 percent shooting from the field.

RE	TURNERS								
<u>No.</u>	<u>Name</u>	Pos.	<u>Yr.</u>	<u>Ht.</u>	Wt.	PPG	<u>RPG</u>	MPG	<u>Notes</u>
2	Turner Botz	G	So.	6-7	215	3.1	1.1	14.4	12-23 3FGs in career
4	Jordan Fouse	F	Jr.	6-7	225	5.9	6.0	27.4	103 career blocks
10	Josh Humphrey	G/F	Sr.	6-5	204	0.3	0.8	4.8	1 block against UIS
12	Carrington Love	G	Jr.	6-1	171	5.4	2.6	26.1	18 assists, 7 turnovers
15	Greg Mays	F	Sr.	6-9	220	11.3	4.9	25.4	Career 53.6% FGs
24	Keifer Sykes	G	Sr.	6-0	180	18.1	4.0	31.9	1,609 career points
32	Tevin Findlay	G	So.	6-4	190	1.0	0.8	5.0	5 assists, 0 turnovers
34	Alfonzo McKinnie	F	Sr.	6-8	215	6.0	3.1	16.0	7-19 3-pointers
45	Kenneth Lowe	F	So.	6-8	230	4.0	2.3	22.4	8 blocks
NE	WCOMERS								
No.	<u>Name</u>	Pos.	<u>Yr.</u>	<u>Ht.</u>	Wt.	PPG	RPG	MPG	<u>Notes</u>
1	Kerem Kanter	F	Fr.	6-9	235	3.3	1.5	5.3	6 points against Wisconsin
3	Khalil Small	G	Fr.	6-2	205	4.0	2.0	8.2	8 points, 4-4 FGs on Monday
23	Daeshon Francis	G	Fr.	6-3	175	4.9	2.3	13.6	12-17 FGs

1.3

1.0

6.4

ATHLETICS COMMUNICATIONS Asst. AD/Communications: Andrew Gavin Email: gavina@uwgb.edu

Office: 920.465.2498 Cell: 920.609.9682 Twitter: @GBGavin; @GBPhoenixMBB

Gameday Information

SERIES AT A GLANCE

Overall Record/Streak	1-2/L1
in Green Bay	0-1 (63-67/12-9-85)
in Coral Gables	1-0 (62-45/1-3-87)
in Neutral Sites	0-1 (54-80/11-15-05)
Wardle vs. Miami	0-0
BROADCAST INFO	

Online: ESPN3

On the Call: Bernie Guenther/Mark Wise Radio: WNFL 1440 AM/92.1 FM On the Call: Matt Menzl/Andrew Gavin

2014-15 Schedule

Oct. 30	RIPON@	W, 78-56
Nov. 15	ILLINOIS-SPRINGFIELD	W, 88-57
Nov. 19	at No. 3/4 Wisconsin	L, 84-60
Nov. 24	vs. East Carolina+	W, 66-49
Nov. 25	vs. Evansville+	W, 64-62
Nov. 26	vs. Florida Gulf Coast+	W, 59-45
Dec. 1	MINNESOTA-DULUTH	W, 78-52
Dec. 4	at Georgia State	L, 48-72
Dec. 6	at No. 15/15 Miami	1 p.m.
Dec. 13	DRAKE	4 p.m.
Dec. 17	MOREHEAD STATE	7 p.m.
Dec. 21	UALR^	1 p.m.
Dec. 22	Bradley/UC-Irvine [^]	TBA
Dec. 27	GEORGIA STATE	12 p.m.
Dec. 31	CHICAGO STATE	12 p.m.
Jan. 5	WRIGHT STATE*	7 p.m.
Jan. 9	at Milwaukee*	8 p.m.
Jan. 11	YOUNGSTOWN STATE*	1 p.m.
Jan. 15	at Oakland*	TBA
Jan. 17	at Detroit*	12 p.m.
Jan. 20	UIC*	7 p.m.
Jan. 23	VALPARAISO*	8 p.m.
Jan. 31	at Cleveland State*	1 p.m.
Feb. 2	at Wright State*	6 p.m.
Feb. 5	MILWAUKEE*	7 p.m.
Feb. 11	at Youngstown State*	6:45 p.m.
Feb. 13	at Valparaiso*	TBA
Feb. 18	DETROIT*	7 p.m.
Feb. 20	CLEVELAND STATE*	6 p.m.
Feb. 26	at UIC*	7 p.m.
Feb. 28	OAKLAND*	1 p.m.

Home games in BOLD CAPS

@ Exhibition contest
 + Gulf Coast Showcase (Estero, Fla.)

^ South Pointe Holiday Classic (Las Vegas)

* denotes Horizon League contest



8 blocks

2014-15 QUICK FACTS

Location	Green Bay, Wis.
Founded	
Enrollment	
Nickname	Phoenix
ColorsGre	en and White with Red Trim
Home Court	
Conference	Horizon League
President	Dr. Gary L. Miller
Director of Athletics	Mary Ellen Gillespie

COACHING STAFF

Head Coach	Brian Wardle
Record at Green Bay/Years	75-58/5th Season
Alma Mater	Marquette '01
Assistant Coach	Brian Barone
Alma Mater	Marquette, '00
Assistant Coach	Chrys Cornelius
Alma Mater	Western Illinois, '95
Assistant Coach	Jimmie Foster
Alma Mater	South Dakota, '02
Basketball Office Phone	

TEAM INFORMATION

2013-14 Record24	-7
Horizon League Record (Finish)14-2 (19	st)
Letterwinners Returning/Lost9	/3
Starters Returning/Lost4	/1
Newcomers	. 4

BASKETBALL HISTORY

First Year of Basketball	1969-70
First Year at Division I Level	1981-82
First Year in Horizon League	1995-96
All-Time Record	797-536
NCAA Tournament Appearances (Div. I)	4
Last Appearance/Result1996/Firs	t Round

Phoenix Notes

2K24: Averaging 18.1 points per game, Sykes has already scored 127 points in seven games this season. With 1,609 career points, Sykes is ranked ninth in program history and needs 11 points Saturday to move into eighth place (Richard Sims, 1984-88 - 1619). With 307 more points, Sykes will move into second place on the scoring ledger. With 391 more points, Sykes will join all-time leading scorer Tony Bennett (2,285) as the second Phoenix player to score at least 2,000 career points. The senior point guard is also currently sixth on the program's career assist chart.

HOT STARTS: While in Florida, Green Bay jumped out to quick starts in two of the three games, and used excellent first-half defense to build halftime leads in every game. Against East Carolina and Florida Gulf Coast, Green Bay held the opponent without a point for nearly eight minutes of action. The three opponents averaged 22 points on 26.8 percent shooting in the first 20 minutes of action.

WARDLE KOMBAT: Green Bay held Florida Gulf Coast to just 45 points and 27.3 percent shooting, both season lows for a Phoenix opponent. It was the lowest field goal percentage allowed by head coach Brian Wardle's team against a Division I opponent since March 5, 2013 (Milwaukee, 26.8%). In Wardle's career at the helm, the Phoenix has held 16 opponents to below 50 points and seven opponents have failed to shoot 30 percent from the field.

PHO SLAMMA JAMMA: Last season, Green Bay tallied 97 dunks in 31 games, an average of 3.1 per contest. In 2014-15, the Phoenix has 23 dunks in seven games (3.3), with senior Greg Mays tallying 11 and senior Keifer Sykes flushing home eight dunks. Mays has 83 career dunks and the 6-foot Sykes has 44. The high-flying Phoenix was dubbed Pho Slamma Jamma by the *Anchorage Daily News* during the 2013 Great Alaska Shootout.

A-MAYS-ING: Greg Mays had the best season of his career in 2013-14, averaging 10.2 points, 5.2 rebounds and one block per game. Now a senior and the team's second leading scorer, Mays has upped his scoring to 12.2 points per game with five double-digit efforts. He is shooting 73.1 percent (19-26) from the free-throw line.

SWAT TEAM: Former Phoenix standout Alec Brown may have rewritten the program block records, but he was not alone as a Phoenix eraser in 2013-14, helping Green Bay finish second nationally in blocks per game (7.2) and break the school record with 223. It marked the fourth-straight season that the program had set a single-season record for blocked shots. Without Brown, Green Bay blocked 12 shots against UIS, tied for the third-most in program history. Sophomore newcomer Henry Uwadiae, displaying his 7-foot-5 wingspan, rejected five shots in just six first-half minutes, and seven other players tallied at least one.

Media Policies and Information

Credential Requests

• Requests for media credentials for the 2014-15 Green Bay men's basketball team should be made directly to Andrew Gavin. Credentials for Green Bay's away games should be obtained through the athletics communications office of the home team.

Interview Requests

• Members of the media wanting to interview head coach Brian Wardle and student-athletes must make arrangements through the Green Bay athletics communications office. Please contact Andrew Gavin with all requests.

Practice Schedule and Policies

• Weekday practice for the Green Bay men's basketball team will generally take place in the Dick Bennett Gym at the Kress Events Center. All practice times are subject to change.

- Please contact Andrew Gavin in advance when planning to attend practice to confirm practice times and locations.
- Interviews with student-athletes and head coach Brian Wardle can be conducted before or after practice upon request.

GreenBayPhoenix.com

 Visit the official Green Bay athletics website at GreenBayPhoenix.com. The website will feature complete coverage of the program, including press releases, game notes, bios, game recaps, feature stories and videos.

Please Green Bay, Not UWGB, UW-Green Bay, etc.

• Please refer to the University of Wisconsin-Green Bay as Green Bay, not UWGB. Green Bay Athletics is making an effort to brand itself as Green Bay and in lieu of other references, including UW-Green Bay, Wisc.-Green Bay, Wisconsin-Green Bay, etc. We appreciate your assistance with this effort in advance.

Media Services

• Game programs, game notes, updated team and conference statistics will be available one hour prior to each game. First half statistics will be distributed during halftime and full statistical packets will be distributed to the media at the conclusion of each game.

Post-Game Interviews

• Head coach Brian Wardle and select student-athletes will be made available in the media room following a brief 10-minute cooling off period. A member of the Green Bay athletics communications staff will solicit media requests for players with approximately five minutes left in the game. At the conclusion of most contests, the visiting coach will also conduct a press conference in the media room.

Follow the Phoenix

- On the Radio: All home and away games will be broadcast
- On the Web: Access GreenBayPhoenix.com
- On Twitter: Follow @GBPhoenix, @GBPhoenixMBB and @GBGavin
- On Facebook: Like Green Bay Phoenix and Green Bay Men's Basketball



Horizon League Update

<u>Horizon</u>	Leagu	ue Stan	dings	
<u>Team</u>	<u>HL</u>	<u>Pct.</u>	<u>GB</u>	<u>All</u>
Valparaiso	0-0	.000		8-1
Green Bay	0-0	.000		5-2
Detroit	0-0	.000		5-3
Youngstown St.	0-0	.000		5-4
Wright State	0-0	.000		4-4
Milwaukee	0-0	.000		4-4
Cleveland St.	0-0	.000		3-4
Oakland	0-0	.000		3-5
UIC	0-0	.000		2-6

Around the Horizon League

Monday, December 1 at Detroit 109, Aquinas 59 at Green Bay 78, Minnesota-Duluth 52

Tuesday, December 2

Youngstown St 89, at Robert Morris 81 Grand Canyon 66, at UIC 61 at Evansville 86, Wright St 78

Wednesday, December 3

at Oakland 84, Rochester 52 Valparaiso 72, at Eastern Kentucky 66 Toledo 59, at Cleveland St 54 at Milwaukee 65, UMKC 56

Thursday, December 4 at Georgia State 72, Green Bay 48

Friday, December 5 Youngstown St at South Dakota, 7 p.m.

Saturday, December 6

Loyola at UIC, 1 p.m. Oakland at Morehead St, 1 p.m. **Green Bay at No. 15/20 Miami, 1 p.m.** South Florida at Detroit, 2 p.m. New Mexico at Valparaiso, 7:05 p.m.

Sunday, December 7

Western Illinois at Cleveland State, 12 p.m. Milwaukee at DePaul, 1 p.m. Thiel at Youngstown St, 3 p.m. Urbana at Wright St, 6 p.m.

ON THE ROAD AGAIN

• In 2013-14, Green Bay went 9-2 on the road, marking its best road winning percentage since the 1995-96 squad went 10-2.

• Green Bay posted a 7-1 record on the road in league play, and with Alec Brown in the lineup the Phoenix was unbeaten (7-0).

• Dating back to 2012-13, Green Bay has won 10 of its past 11 road games in Horizon League play.

HOME SWEET HOME

• With two early wins at the Resch Center, Green Bay has now posted a 49-13 home record in four-plus seasons under head coach Brian Wardle.

• Last season, the Phoenix went 13-4 at home but actually lost its final two games at the Resch Center.

RESERVE ROLES

• Geen Bay received a big lift from its bench in the Gulf Coast Showcase.

• Against East Carolina, senior Alfonzo McKinnie scored nine points, sophomore Turner Botz tallied six points, three rebounds and two assists and freshman Daeshon Francis posted five points, three rebounds and two blocked shots.

• For the tournament, Green Bay's bench made 14-of-26 shots from the field.

• On Monday, the reserves contributed 34 points in a win over Minnesota-Duluth.

QUALITY OVER QUANTITY

• Sophomore Turner Botz has used his shots efficiently in his two seasons with the Phoenix.

• Botz made 7-of-15 three-pointers as a freshman.

• The 6-foot-7 sophomore is off to a hot start this season, knocking down 5-of-8 triples.

LEAGUE PREVIEW

• In the preseason Horizon League voting, Green Bay was selected to repeat as the league's regular season champion, obtaining 32 of 41 first-place votes.

• Senior Keifer Sykes was selected to repeat as the Horizon League Player of the Year.

• Junior Jordan Fouse, who has earned a spot on the Horizon League's All-Defensive Team the past two seasons, appeared on the Preseason All-Horizon League Second Team.

INTERNATIONAL FLAVOR

• The 2014-15 version of the Phoenix will have an international flavor, featuring players from three other countries.

Sophomore Tevin Findlay (Malton, Ontario) represents Canada, sophomore



Phoenix Notes

Henry Uwadiae hails originally from Benin City, Nigeria, and freshman Kerem Kanter is a native of Istanbul, Turkey.

• Green Bay will also have players from three different states, including five from Illinois, four from Wisconsin and one from Indiana.

NO 7-FOOTERS BUT STILL TALL

• Despite coaching a team without 7-foot-1 NBA Draft Pick Alec Brown for the first time, Wardle will still have lots of height and length at his disposal.

• The 13 Phoenix players have an average height of 6-foot-5 3/4 with sophomore newcomer Henry Uwadiae standing tallest at 6-foot-11 with a 7-foot-5 wingspan.

• Seven players, including Uwadiae, Mays, Kanter, McKinnie, Lowe, Fouse and Botz, stand at 6-foot-7 or higher.

PERCENTS RETURNING

• Head coach Brian Wardle brings back four starters from the 2013-14 team which won 24 games.

• Joining Sykes is senior Greg Mays and juniors Jordan Fouse and Carrington Love.

• Green Bay's four returning starters and nine players returning overall accounted for 70.7 percent of the team's points, 78.1 percent of the rebounds and 81.6 percent of the assists in 2013-14.

TRIPLE THREATS

• In 2013-14, Green Bay ranked last in the Horizon League in three-point field goals made per game.

• That number was fine for Wardle, who is more concerned with defensive three-point field goal percentage (Green Bay ranked first, .319).

• Green Bay is again last in the league in three-pointers made per game (4.8) and first in three-point field goal percentage defense (27.4%, 29-206).

TOUGH COMPETITION

• Green Bay's non-conference schedule will again challenge Wardle's team before the begins Horizon League play.

• On Nov. 19, the Phoenix faced a topfive opponent (No. 2/2 Wisconsin) for the first time since 1995-96.

• This week, the Phoenix traveled south to play two tough opponents on the road. After playing at Georgia State on Dec. 4, the Phoenix faces No. 17/20 Miami on Dec. 6.

• Georgia State, the Sun Belt champions and winners of 25 games last season, will make a return trip to Green Bay later in December, playing at the Resch Center on

2014-15 Phoenix Leaders

ZU14-1	j Pilu	enix lea	luers
Double-Figure Sc	oring Game		
	HL	Season	Career
Sykes		7	84
Mays		5	26
Love		1	16
Fouse		2	15
Lowe			1
McKinnie			1
<u>30-Plus Points</u>	HL	Season	Career
Sykes			4
20-Plus Points			
	HL	Season	Career
Sykes		3	29
Mays			2
10-Plus Rebound		_	
F	HL 	Season	Career
Fouse		1 1	15
Mays Sykes			6 1
Five-Plus Assists			
	HL	Season	Career
Sykes		3	45
Fouse			7
Love			4
Single-Game Poin	n t Leader HL	Season	Career
Sykes	nL 	6	43
Mays		1	5
Fouse			3
Single-Game Reb			
Fourse	HL 	Season 4	Career 43
Fouse Mays		4	43
Sykes		1	6
Lowe			1
Humphrey			1
Double-Doubles			
	HL	Season	Career
Fouse			6
Mays		1	4
Sykes			3
Games Started	Season	Career	Consecutiv
Sykes	Season 7	99	Consecutiv 7
Fouse	7	72	72
Mays	7	55	21
Love	7	25	19
Humphrey		10	
Lowe	7	7	7
Findley		1	
<u>Dunks</u>	HL	Season	Career
Mays		12	83
Sykes		7	44
Fouse			11
Lowe		2	10
McKinnie			2
Humphrey		1	1
Uwadiae		1	1

Dec. 27.

MID-MAJOR POLLS

• Including Georgia State, the Phoenix will face or potentially face five different teams appearing in the CollegeInsider.com Top-25 Mid-Major Poll.

• Last week, Green Bay defeated two teams in the poll - Evansville and FGCU.

• The Phoenix ranks seventh in the CollegeInsider.com poll and 11th in the Mid-Major Madness Top-15.

COMPETE, DEFEND, REBOUND

• Wardle has preached Compete, Defend and Rebound since he took over as the program's head coach in 2010-11.

• The mantra unveils itself in the team's defensive statistics.

• Green Bay has led the Horizon League in field goal percentage in each of the past two seasons, including holding opponents to just 39.4 percent from the field in 2013-14, the lowest for the program since 1996-97.

• The Phoenix ranked second in the league in rebounding margin in 2013-14 at plus-3.2.

SEVENTY FOR SUCCESS

• In 2013-14, Green Bay posted a perfect 17-0 record when scoring 70 or more points, including 9-0 when scoring 80 or more points.

• Defensively, seventy was also a bit of a magic number as Green Bay was 19-2 when holding opponents to less than 70 points.

Phoenix Notes

• When the Phoenix opponent scored less than 60, including four times in the forties, Green Bay was 12-0.

NORTH OF NINETY

• Green Bay scored 90 or more points five times in 2013-14 en route to the highest single-season scoring average in the program's Division I history (74.3).

• The team was the first in the program's Division I history to reached 90 five times in a season.

• The team's scoring average was the highest for a Phoenix team since 1971-72.

FOUSE OF FURY

• Fouse has made life challenging on opposing scorers in his Phoenix career.

• Last season, the 6-foot-7 junior held the Horizon League's top-six non-Green Bay scorers to an average of 9.8 points on 28.9 percent shooting in 11 total games.

• Fouse collected 68 steals on the season, breaking the single-season program record.

• His 135 steals rank eighth on the program's all-time steals list, just one shy of seventh place.

• The two-time Horizon League All-Defensive Team performer blocked 48 shots, sixth-most in program history.

• Fouse has also blocked 103 shots in his career, good for fifth in school history.

Last Time Out: Georgia State 72, Green Bay 48

Georgia State 72, Green Bay 48

For the first time this season, Green Bay (5-2) did not score first on Thursday night, and it turned out to be a sign of things to come as the Phoenix offense struggled and Georgia State (6-2) returned home with a 72-48 victory.

The game was tied 4-4 early as the teams traded baskets, but the Panthers rattled off a 15-2 run over the next six-plus minutes to lead 19-6 and led by double digits for the rest of the night.

Georgia State made things worse for its guests late in the half, tallying the final 11 points to lead 42-18 at intermission. The Panthers made 18-of-29 shots in the opening 20 minutes and Green Bay knocked down only 8-of-29.

Keifer Sykes led the Phoenix out of halftime by nailing a trio of three-pointers in the first few minutes to cut the lead to 15, but Georgia State immediately responded with a 10-0 run.

Sykes finished with 16 points to lead the Phoenix, but the visitors did not have another player reach double figures. Official Basketball Box Score -- Game Totals -- Final Statistics Green Bay vs Georgia State 12/4/14 7:00 PM at Atlanta, Ga. (GSU Sports Arena)

ireen	Bay	48	•	5-3

Gr	een Bay 48 • 5-2		Total	3-Ptr		Rel	boun	ds							
	Plaver		EG-EGA	EG-EGA	FT-FTA	Off	Def	Tot	PF	TP	A	то	Blk	Stl	Min
04	FOUSE, Jordan	f	0-4	0-2	0-0	0	2	2	1	0	3	3	0	1	28
45	LOWE, Kenneth	f	1-3	0-2	1-2	0	2	2	3	3	0	0	1	2	18
15	MAYS, Greg	c	3-10	0-1	0-0	1	5	6	1	6	1	3	1	õ	28
12	LOVE, Carrington	9	0-4	0-1	2-3	1	2	3	0	2	2	0	0	0	20
24	SYKES, Keifer	9	5-15	3-8	3-4	1	1	2	4	16	2	3	0	1	32
01	KANTER, Kerem	4	0-0	0-0	0-0	ō	Ô	0	0	0	õ	0	0	Ô	2
02	BOTZ, Turner		0-0	0-0	0-0	0	0	0	1	0	0	0	0	0	8
03	SMALL, Khalil		2-6	1-1	2-4	1	3	4	1	7	0	1	0	1	15
10	HUMPHREY, Josh		0-0	0-0	0-0	ō	2	2	0	ó	0	1	0	Ô	4
23	FRANCIS, Daeshon		2-2	0-0	2-4	0	1	1	1	6	0	1	0	0	12
32	FINDLAY, Tevin		0-1	0-0	0-0	Ő	ô	Ô	2	ŏ	1	ô	ő	ŏ	4
34	MCKINNIE, Alfonzo		2-6	0-2	3-4	3	2	5	5	7	1	1	0	0	20
50	UWADIAE, Henry		0-0	0-2	1-2	0	1	1	1	1	Ô	1	0	0	20
50	Team		0-0	0-0	1-2	3	Ô	3	-	-	0	-	0	0	5
-	Totals		15-52	4-15	14-23	10	21	31	20	48	10	14	2	5	200
								-		-10	10	7.4	2		
	% 1st Half: 8-29 27.69			23 30.4			15-52		8.8%						Deadbal
	% 1st Half: 1-7 14.3			-8 37.5		ne:			5.7%					P	ebound 4
FT	% 1st Half: 1-2 50.09	% 2n	d half: 13	-21 61.9	9% Gar	ne: 1	14-23	60	0.9%						4
Ge	orgia State 72 • 6-2														
	orgia otate / 2 - 0 2		Total	3-Ptr		Rol	houn	de							
	Player				FT-FTA		Def		PF	TP	A	то	Blk	Stl	Min
31	Shipes, T.J.	f	5-6	0-0	1-2	3	8	11	0	11	0	0	2	1	28
33	Crider, Markus	f	4-4	0-0	1-2	1	4	5	5	9	0	1	0	0	28
33 00	Ware, Kevin		1-2	1-1	0-2	2	3	5	3	3	3	5	1	2	31
		9	6-16	4-13	10-12	0	5	5	4	26	2	3	1	2	36
22 55	Hunter, R.J. Harrow, Rvan	9	7-16	2-3	10-12	0	2	2	4	26	8	3	1	3	35
02	Green, Ryann	q	0-1	0-1	0-2	0	0	0	0	0	2	0	0	1	14
02	Dennis, Isaiah		0-1	0-0	0-2	0	0	0	0	0	0	0	0	0	2
15	Brown, Jalen		0-0	0-0	0-0	0	2	2	0	0	0	0	0	0	2
15 20	Tobin, Corev		0-0	0-0	0-0	0	2	2	0	0	0	0	0	0	1
20			0-0	0-0	0-0	0	1	1	3	0	0	0	0	0	6
23 34	Session, Jordan Cagle, Carter		0-0	0-0	0-0	0	0	0	1	0	0	1	0	0	1
						2	2	4	0	6	0	0	2	0	13
42	Washington, Curtis		3-3	0-0	0-0	2	2	4	U	D	0	1	2	0	13
	Team Totals		26-49	7-18	13-26	9	30	39	17	72	15	14	7	9	200
						-				. 2	1.5	14			
	% 1st Half: 18-29 62.19			20 40.0			26-49		1.1%						Deadbal
	% 1st Half: 4-10 40.0% % 1st Half: 2-6 33.3%		d half: 3 d half: 11	-8 37.5		ne:	7-18 13-26		8.9%					P	ebound 6.2
· · ·	20 ISLIIGH. 2-0 33.3%	nu 211	u nan: 11	-20 33.0	J Ye Gdl	ne: 1	13-20	50	1.0.70						-,2
Offic	ials: Karl Hess, Tim Gattis,	Rav N	latili												
	inical fouls: Green Bay-BOT			gia State-	None.										
	ndance: 2181			-											
2nd	Half 16:10; Flagrant Foul 1	; GSU	Ryan Har	row #55											
Sco	re by periods	1st	2nd Te	otal					In	0	ff	2nd	E	ast .	
	en Bav	18		18			Point	s	Paint	T/	io o	Chano	e Bri	eak	Bench
	rgia State	42		72			GB		18	1		5		4	21
960	rgia oldte	1 42	1001	-			GSU		34	1	2	8	2	20	6
	EC CR 2nd 00.08 CEU 2nd	04.00							c.		in d	2 time			
	FG - GB 2nd-00:08, GSU 2nd- est lead - GB None, GSU by 31		9-34									2 time d - 0			
	ed for 00:00. GSU led for 38:0			for 01:56							ige				



Keifer's Key Notes

CHARITY WORK

• In 2013-14, Sykes made 188 free throws to break his own single-season program record for free throws made (159), set in 2012-13.

• With 434 free throws made in his career, Sykes has already broken Tony Bennett's Division I program record of 411 and is just 29 shy of breaking the all-time mark.

• Sykes made 66.7 percent as a freshman but is 366-of-451 in the past three seasons (81.2%).

WINNING WEEKLY

• The Horizon League handed out weekly awards 17 times during the 2013-14, and either Alec Brown or Keifer Sykes were recognized 10 times.

• Sykes' six weekly awards in 2013-14 marked a Green Bay and Horizon League record.

• After winning Monday, Sykes has now won the award 11 times in his career, the most in league history.

THE BEST AGAINST THE BEST

• In seven games against NCAA Tournament teams in 2013-14, Sykes averaged an outstanding 25.6 points and 5.1 assists.

• Sykes scored 32 points against NCAA Final Four participant Wisconsin.

• In a 75-72 win over eventual ACC Champion Virginia, Sykes posted 21 points and 10 assists.

• The point guard totaled 26 points on 10-of-17 shooting against Ivy League champion Harvard, and tallied 25 points and nine assists against Conference USA champion Tulsa.

SECOND-HALF SYKES

• During Horizon League play, Sykes averaged 13.5 second-half points and scored double digits after halftime in 13 of 16 games.

• In league action, Sykes' second-half scoring average alone still ranked in the top-10.

• For the season, Sykes averaged 12 points after intermission. As a sophomore, Sykes averaged 9.2 second-half points.

AHEAD OF HIS TIME

• As a freshman, Sykes started 12 games before turning 18 years old.

• Sykes turned 20 years old on Dec. 30, 2013 after scoring 1,108 points in 76 career games as a teenager.

• By comparison, that gave Sykes more points by his 20th birthday than Creighton's Doug McDermott.

• As a teen, Sykes won a Phoenix record seven Horizon League Player of the Week awards and became the third-fastest player in Green Bay's Division I era to reach 1,000 points.

TERRIFIC TWENTIES

• Sykes reached the 20-point plateau in half of his games played in 2013-14.

• Against Virginia, Sykes became the first player in the program's Division I history to score 20 or more in six-straight games.

• The 6-foot point guard had 15 20-point games, fourth-most in the program's Division I history.

• Sykes, Jeff Nordgaard and Tony Bennett are the only Phoenix players since 1990 to have 15 or more in a season.



Green Bay

Phoenix Leaders

Points
Keifer Sykes18.1
Rebounds
Jordan Fouse6.0
Offensive Rebounds
Jordan Fouse11
Defensive Rebounds
Jordan Fouse31
Assists
Keifer Sykes40
<u>Steals</u>
Jordan Fouse1.7
Blocks
Henry Uwadiae/Kenneth Lowe1.1
Minutes
Keifer Sykes31.9
Field Goal Percentage (Min. 25 FGA)
Keifer Sykes510 (50-98)
Field Goals Made
Keifer Sykes50
3FG Percentage (Min. 5 3FGA)
Turner Botz625 (5-8)
3-Point Field Goals Made
Keifer Sykes8
Free Throw Percentage (Min. 10 FTA)
Keifer Sykes792 (19-24)
Free Throws Made
Greg Mays/Keifer Sykes19

College Insider Top-25

1. Wichita State (25)	
2. Gonzaga (6)	6-0
3. Northern Iowa	7-0
4. Saint Mary's	5-0
5. Harvard	
6. Belmont	6-1
7. Green Bay	5-2
8. BYU	
9. Akron	
10. Stephen F. Austin	3-3
11. Georgia State	
12. Iona	
13. UC Irvine	
14. Valparaiso	7-1
15. Evansville	
16. Florida Gulf Coast	6-1
17. Western Michigan	
18. Eastern Washington	6-1
19. Wofford	
20. Eastern Michigan	6-0
21. Toledo	2-4
22. Cleveland State	
23. Northeastern	5-1
24. Holy Cross	
25. Yale	

Mid-Major Madness Top-15

1. Wichita State Shockers	4-0
2. Gonzaga Bulldogs	6-0
3. Northern Iowa Panthers	
t4. Dayton Flyers	4-1
t4. BYU Cougars	
6. UTEP Miners	
t7. Harvard Crimson	4-1
t7. VCU Rams	4-2
9. Louisiana Tech Bulldogs	
10. Saint Mary's Gaels	5-0
11. Green Bay Phoenix	
12. Massachusetts Minutemen	5-2
13. Old Dominion Monarchs	5-1
14. Valparaiso	8-1
15. Georgia State Panthers	5-2
2014-15 opponents or potential opponents in	italics

The Last Time Green Bay...

By the Numbers

<u>Overall</u>	
Overall	5-2
Home	2-0
Away	0-2
Neutral	3-0
Monthly Records	
November	4-1
December	1-1
January	0-0
February	0-0
March	0-0
Daily Records	
Monday	2-0
Tuesday	1-0
Wednesday	1-1
Thursday	0-1
Friday	0-0
Saturday	1-0
Sunday	0-0
Miscellaneous	
Winning the tip	4-1
Losing the tip	1-1
Score first	5-1
Opponent scores first	0-1
Leading at halftime	5-0
Trailing at halftime	0-2
Tied at halftime	0-0
Leading with 5 min. to play	5-0
Trailing with 5 min. to play	0-2
Tied with 5 min. to play	0-0
Games decided by 3 pts. or less	
Games decided by 4-10 pts	0-0
Games decided by 11-plus pts	
Score less than 60 points	1-1
Score 60-69 points	
Score 70-79 points	
Score 80-plus points	
Opp. score less than 60 points	
Opp. score 60-69 points	
Opp. score 70-79 points	
Opp. score 80-plus points	
Shoot 50% or higher	
Shoot less than 50%	
Shoot higher % than opp	
Shoot lower % than opp	
Opp. shoot 50% or higher	
Opp. shoot 50% or lower	
Outrebound opponent	
Outrebounded by opponent	
Rebounds are even	
Commit same or less turnovers than opp	
Commit more turnovers than opp	
Make more or same 3FGs than opp	
Make fewer 3FGs than opp.	
Make more or same FTs than opp	
Make fewer FTs than opp	
Overtime	
Games vs. Top 25 opponent	
Games following a win	
Games following a loss	
Games vs. winning teams	
Games vs. losing teams	
Games vs500 teams	0-0

Scored 100 points 106 vs. Northern Michigan (12/29/05) Scored 90 points 93 at Milwaukee (1/12/14) Had 50 rebounds 51 vs. Southern Utah (11/16/12) Hit 10-plus three-pointers 11 vs. St. Francis (12/28/13) Had 20-plus assists 20 at Chicago State (1/7/14) Shot 50-plus percent from the field .517 (30-58) vs. Minnesota-Duluth (12/1/14) Shot 50-plus percent from three .545 (6-11) vs. Minnesota-Duluth (12/1/14) Shot 80-plus percent from the free-throw line .850 (17-20) vs. UIS (11/15/14) Won five or more consecutive games 5 (2013-14) Won 10 or more consecutive games 23 (1995-96) HAD A PLAYER... Score 30 points 34 by Keifer Sykes at Milwaukee (1/12/14) Score 25 points 29 by Keifer Sykes at Detroit (3/1/14) Score 20 points 20 by Keifer Sykes vs Evansville (11/25/14) Make 10 field goals 11 by Alec Brown at Youngstown State (2/13/14) Have a double-double Greg Mays (12P/10R) vs FGCU (11/26/14) Have 15 rebounds 15 by Jordan Fouse vs. Wright State (2/7/13) Have 10 assists

 10 by Keifer Sykes vs. Virginia (12/7/13)

 Have five steals

 8 by Jordan Fouse vs. Virginia (12/7/13)

 Have five blocks

 5 by Henry Uwadiae vs. UIS (11/15/14)

 Play 40 or more minutes

 2 bw Keins cherge at Mahuer

 42 bw Keins cherge at Mahuer

43 by Keifer Sykes at Milwaukee (1/12/14)

Standout Performances

40+ Point Scoring Games (0):

30+ Point Scoring Games (0):

20+ Point Scoring Games (3): Keifer Sykes (3)

Double-Figure Points (17): Keifer Sykes (7), Greg Mays (5), Jordan Fouse (2), Carrington Love (1)

Double-Figure Rebounds (2): Jordan Fouse (1), Greg Mays (1)

Double-Doubles (Pts/Reb) (0): Greg Mays (1)

Double-Doubles (Points/Assists) (0):

Triple-Doubles (Pts/Reb/Blocks) (0):

Five or more assists (4): Keifer Sykes (3), Carrington Love (1)

Four or more blocks (1): Henry Uwadiae (1)

Four or more steals (0):

4.	Ron Ripley, 1975-79	.1751
5.	Alec Brown, 2010-14	.1678
	Rahmon Fletcher, 2007-11	.1678
7.	Mike Schachtner, 2005-08	.1667
8.	Richard Sims, 1983-88	.1619
9 .	Keifer Sykes, 2011-present	.1609
10	. Tom Anderson, 1974-78	.1505

Career Assists

Career Points

1.	Tony Bennett, 1988-92	601
2.	Tom Anderson, 1974-78	560
3.	Gary Grzesk, 1992-96	496
4.	Frank Nardi, 1984-88	471
5.	Rahmon Fletcher, 2007-11	438
6.	Keifer Sykes, 2011-present	422
	Keifer Sykes, 2011-present Paul Anderson, 1978-82	
7.		409
7. 8.	Paul Anderson, 1978-82	.409 .408
7. 8. 9.	Paul Anderson, 1978-82 John Martinez, 1990-94	.409 .408 .400

Career Free Throws Made

1	Dennis Woeffler, 1969-73	462
	-	
2.	Ron Ripley, 1975-79	459
З.	Keifer Sykes, 2011-present	434
4.	Tony Bennett, 1988-92	411
5.	Alec Brown, 2010-14	389
6.	Mike Schachtner, 2005-09	385
7.	Jerry Blackwell, 1974-78	361
8.	Jeff Nordgaard, 1992-96	352
9.	Terry Schott, 1969-73	346
10	. Ryan Evanochko, 2003-07	321

Career Blocks

1.	Alec Brown, 2010-14	309
2.	Terry Evans, 2005-09	132
3.	Larry Hill, 1988-92	112
4.	Matt Hill, 1995-99	111
5.	Jordan Fouse, 2012-present	103
6.	Mike King, 2000-04	90
7.	Randy Berry, 2006-10	81
8.	Greg Babcock, 1999-2003	72
9.	Greg Mays, 2011-present	65
10	. Scott LeMoine, 1988-92	58

Career Steals

1.	Terry Evans, 2005-09	237
2.	Rahmon Fletcher, 2007-11	197
3.	Frank Nardi, 1984-88	176
4.	Ben Johnson, 1988-92	166
5.	Tony Bennett, 1988-92	161
6.	Gary Grzesk, 1992-96	154
7.	B.J. LaRue, 1996-00	136
8.	Jordan Fouse, 2013-present	135
9.	John Martinez, 1990-94	124
10). Kevin Olm, 1994-98	114
	Keifer Sykes, 2011-present	109



Record Book Watch

1. Tony Bennett, 1988-92......2285

2014-15 Stats and Results

RECO				01	ERA			OME			WAY			NEU.			-				
ALL GA		_			5-2			2-0			0-2				-0						
CONFE NON-C			Ē		0-0 5-2			0-0 2-0			0-0 0-2				-0 -0						
NON-C		NLINC	· L		J-2			2-0		,	0-2			5.	-0						
				Total		3-Poi	nt	F-Thro	w		Rebou	inds									
# Player	gp-gs	min	avg	fg-fga	fg%	3fg-fga	3fg%	ft-fta	ft%	off	def	tot	avg	pf	dq	а	to	blk	stl	pts	av
4 SYKES, Keifer	7-7	223	31.9	50-98	.510	8-28	.286	19-24	.792	8	20	28	4.0	16	0	28	15	0	9	127	18.
5 MAYS, Greg	7-7	178	25.4	30-66	.455	0-8	.000	19-26	.731	6	28	34	4.9	11	1	3	14	5	3	79	11.
4 MCKINNIE, Alfonzo	7-0	112	16.0	15-39	.385	7-19	.368	5-11	.455	7	15	22	3.1	26	2	2	8	2	2	42	6.
4 FOUSE, Jordan	7-7	192	27.4	17-38	.447	4-14	.286	3-7	.429	11	31	42	6.0	22	2	16	12	6	12	41	5.
2 LOVE, Carrington	7-7	183	26.1	12-45	.267	7-21	.333	7-11	.636	2	16	18	2.6	9	0	18	7	1	8	38	5.
3 FRANCIS, Daeshon	7-0	95	13.6	12-17	.706	0-0	.000	10-16	.625	8	8	16	2.3	9	0	6	3	3	2	34	4.
3 SMALL, Khalil	6-0	49	8.2	7-14	.500	1-1	1.000	9-13	.692	4	8	12	2.0	4	0	2	6	0	4	24	4.
5 LOWE, Kenneth	7-7	157	22.4	11-29	.379	0-0	.000	6-11	.545	5	11	16	2.3	14	0	7	7	8	4	28	4.
1 KANTER, Kerem	4-0	21	5.3	5-11	.455	1-5	.200	2-4	.500	2	4	6	1.5	1	0	0	1	2	2	13	3.
2 BOTZ, Turner	7-0	101	14.4	7-14	.500	5-8	.625	3-4	.750	4	4	8	1.1	6	0	4	1	0	0	22	3.
0 UWADIAE, Henry	7-0	45	6.4	4-6	.667	0-0	.000	1-3	.333	1	6	7	1.0	10	0	1	4	8	1	9	1.
2 FINDLAY, Tevin	5-0	25	5.0	2-8	.250	0-0	.000	1-1	1.000	1	3	4	0.8	5	0	5	0	0	0	5	1.
0 HUMPHREY, Josh	4-0	19	4.8	0-1	.000	0-0	.000	1-2	.500	0	3	3	0.8	3	0	0	2	1	0	1	0.
Team										13	17	30									
Total	7	1400		172-386	.446	33-104	.317	86-133	.647	72	174	246	35.1	136	5	92	80	36	47	463	66.
Opponents	7	1400		148-373	.397	36-124	.290	89-145	.614	79	168	247	35.3	112	-	82	85	22	39	421	60.
			~ -		_			. .										-			.
EAM STATISTICS			<u>GB</u> 463	OP 42				<u>Date</u> 11/15/14		pone		RINGF	ח ובו			14/		<u>Scor</u> 88-5			<u>Att.</u> 201
Points per game			6.1	60				11/19/14		Wisco		INGI	ILLU			W		60-3 60-8			279
Scoring margin		+	-6.0		-			11/24/14			Caroli	ina				Ŵ		66-4			118
IELD GOALS-ATT		172-		148-37			+	11/25/14	VS	Evan	sville					W		64-6	2	3	027
Field goal pct			446	.39				11/26/14		FGCI						W		59-4			867
POINT FG-ATT 3-point FG pct		33-	104 317	36-12 29.				12/1/14				DULU	JTH			W		78-5			249
3-pt FG made per game			4.7		.1			12/4/14	at	Georg	gia Sta	ate				L		48-7	2	2	181
REE THROWS-ATT		86-		89-14			* =	Conferen	nce dam	P											
Free throw pct			647	.61				Gulf Coa			(Este	ero, Fla	a.)								
F-Throws made per game			2.3	12							`	,	,								
REBOUNDS			246	24																	
Rebounds per game Rebounding margin			35.1 -0.1	35	.3																
			92	8	- 32																
Assists per game		1	13.1	11																	
URNOVERŠ			80	8	35																
Turnovers per game			1.4	12	.1																
Turnover margin			-0.7	4	-																
Assist/turnover ratio			1.2 47		.0 39																
Steals per game			6.7		.6																
BLOCKS			36		22																
Blocks per game			5.1		.1																
TTENDANČE			450	2847	72																
Home games-Avg/Game		2-2	725	2-973																	
Neutral site-Avg/Game			-	3-300	J4																
	st 2nd 26 237		<u>tals</u> 463																		



2013-14 Stats and Results

	ORD:				ERA	LL		OME			WAY	,		NEUT		۱L	_				
	GAMES				24-7			13-4			9-2			2-							
	IFERENC		_		14-2			7-1			7-1			0-							
NON	I-CONFE	RENC	E		10-5			6-3			2-1			2-	-1						
				Total		3-Poir	nt	F-Thro	W		Rebou	inds									
# Player	gp-gs	min	avg	fg-fga	fg%	3fg-fga	3fg%	ft-fta	ft%	off	def	tot	avg	pf	dq	а	to	blk	stl	pts	av
4 SYKES, Keifer	30-30	1029	34.3	195-416	.469	30-97	.309	188-232	.810	22	111	133	4.4	52	0	147	64	0	37	608	20
1 BROWN, Alec	30-30	909	30.3	165-347	.476	42-100	.420	88-121	.727	63	108	171	5.7	67	3	30	65	94	15	460	15
5 MAYS, Greg	31-30	788	25.4	130-222	.586	3-9	.333	57-88	.648	40	120	160	5.2	64	0	23	46	31	17	320	10
2 LOVE, Carrington	31-14	832	26.8	77-194	.397	34-108	.315	58-82	.707	13	70	83	2.7	58	1	77	41	5	38	246	7
4 FOUSE, Jordan	31-31	978	31.5	75-155	.484	0-3	.000	50-92	.543	82	150	232	7.5	84	3	90	59	48	68	200	6
5 GARRETT, Vince	24-13	377	15.7	53-131	.405	16-32	.500	28-39	.718	22	45	67	2.8	48	0	33	29	10	7	150	6
4 MCKINNIE, Alfonzo	9-0	115	12.8	15-35	.429	6-13	.462	5-6	.833	4	21	25	2.8	19	0	2	2	4	3	41	4
5 LOWE, Kenneth	31-0	499	16.1	52-86	.605	0-0	.000	25-43	.581	39	69	108	3.5	48	1	24	35	28	14	129	4
5 FULTON, Lamin	29-5		10.7		.345	12-42	.286		.875	2	9	11	0.4	38	0	24	24	0	8	66	2
2 FINDLAY, Tevin	25-1	201		20-41	.488	0-4	.000	11-20	.550	2	16	18	0.7	17	0	16	11	1	9	51	2
2 BOTZ, Turner	15-0	79		8-19	.421	7-15	.467	1-2	.500	5	14	19	1.3	8	0	1	5	0	2	24	1
0 HUMPHREY, Josh	19-1	132	6.9	3-11	.273	0-1	.000		.300	5	10	15	0.8	17	0	6	8	2	4	9	0
Team										47	50	97					4				
Total	31	6250		813-1715	.474	150-424	.354	528-751	.703	346		1139	36.7	520	8	473	393	223 2	222 2	304	74
Opponents	31	6250		701-1780		188-590		409-575	.711	366		1041		606	-	353	428				64
EAM STATISTICS CORING Points per game		2	<u>GB</u> 304 74.3	OP 199 64	99			Date 11/9/13 11/16/13	N	opone ORTH ISCO	IERN	ИІСНІ	GAN			w	-	<u>Scor</u> 71-49	9	1	<u>Att.</u> 663 906
Scoring margin			+9.8	01	-			11/23/13			SOTA	וווח	ітн			L W		92-5			356
FIELD GOALS-ATT		813-1		701-178	30		+	11/28/13			berdine		/ 1 1 1			W		97-89			815
Field goal pct			474	.39	94		+	11/29/13		Harv		-				L		64-76			064
3 POINT FG-ATT		150-		188-59			+	11/30/13	VS	Tulsa	a					W	(67-59	9	4	107
3-point FG pct			354	.31				12/7/13		RGIN						W		75-72			491
3-pt FG made per game	9		4.8	6				12/10/13			ern Mi	•	l			L		58-6			583
FREE THROWS-ATT		528-	751 703	409-57 71.				12/14/13			1 Dako					W		39-8			735
F-Throws made per gai	me		17.0	.7 13				12/17/13 12/21/13		inne Airfie	SSEE	TECH	1			W		76-49 74-58			013 830
REBOUNDS	110		139	104				12/28/13			ANCIS					W		91-4 ⁻			024
Rebounds per game			36.7	33			*	1/2/14			LAND		F			Ŵ		66-5			298
Rebounding margin		-	+3.2		-		*	1/4/14			STO					W		35-69			644
ASSISTS			473	35				1/7/14	at	Chica	ago St	ate				W	9	98-62	2		879
Assists per game			15.3	11			*	1/12/14	at	Milwa	aukee					Wo		93-86			212
			393	42			*	1/17/14	at	Wrigh	nt Stat	е				W		79-69			600
Turnovers per game Turnover margin			12.7 ⊦1.1	13	.8		*	1/19/14			Flame	6				W		59-64			089
Assist/turnover ratio			1.2	٥	.8		*	1/22/14		AKLA						W		33-69			569
STEALS			222	19			*	1/26/14 1/29/14		ETRO Valpa						W		62-52 60-7			503 524
Steals per game			7.2		.3		*	2/1/14			T STA	TE				L W		50-73 52-58			098
BLOCKS			223	10			*	2/5/14	U		1017					W		32-30 31-7(733
Blocks per game			7.2		.2		*	2/8/14			UKEE					L		53-73			071
ATTENDANČE		67	646	4260	00		*	2/13/14			gstow		е			Ŵ		71-4(153
Home games-Avg/Gam	e	17-3	979	11-278			*	2/15/14			eland \$					W		68-54		4	033
Neutral site-Avg/Game			-	3-399	95		*	2/20/14			RAISC)				W		67-5			564
Same has Dis to t	1.1 0			.t.l.			*	2/27/14		Oakla						W		71-63			731
Score by Periods	<u>1st 2n</u>			otals			*	3/1/14		Detro						W		75-66			075
	1040 124			2304				3/8/14			UKEE					Lo		66-7			113
Opponents	975 100	9 1	0	1999			٨	3/18/14	B	ELMO	IN I					L	(65-80	1	- 2	770

+ = Great Alaska Shootout (Anchorage, Ala.)

* = Horizon League game
 % = Horizon League Championship (Green Bay, Wis.)
 ^ = National Invitation Tournament (Green Bay, Wis.)



2013-14 Horizon League Stats and Results

	RECOR	RD:			ov	ERA	LL	н	IOME		A	WAY			NEUT	rr/	L					
	ALL GA	MES				14-2			7-1			7-1			0-			_				
	CONFE					14-2			7-1			7-1			0-							
	NON-C	ONFE	RENC	E		0-0			0-0			0-0			0-	0						
					Total		3-Poi	nt	F-Thr	W		Rebou	inds									
##	Player	qp-qs	min	avg	fg-fga	fg%	3fg-fga	3fg%		ft%	off	def	tot	avg	pf	dq	а	to	blk	stl	pts	avg
24		<u>99 95</u> 16-16		0	104-230	.452	18-55		112-141	.794	14	80	94	5.9	31	0	76	38		19	338	21.1
21		15-15			86-172	.500	24-54	.444	43-59	.729	28	50	78	5.2	34	1	17		47	4	239	15.9
15		16-15			63-106	.594	2-4	.500	25-36	.694	22	61	83	5.2	29	0	9			10	153	9.6
04		16-16		32.2	45-81	.556	0-1	.000	33-58	.569	43	68	111	6.9	46	2	49			30	123	7.7
12		16-11		28.1	34-88	.386	12-50	.240	23-34	.676	5	33	38	2.4	30	0	42	15		24	103	6.4
34	MCKINNIE, Alfonzo	6-0		12.7	13-26	.500	4-8	.500	2-2	1.000	3	11	14	2.3	12	0	1	1	4	2	32	5.3
45	LOWE, Kenneth	16-0		17.6	30-47	.638	0-0	.000	7-17	.412	17	40	57	3.6	28	0	9	-	15	7	67	4.2
35	GARRETT, Vince	10-7		12.9	12-44	.273	3-10	.300	12-18	.667	8	12	20	2.0	19	0	13	9	2	4	39	3.9
32	FINDLAY, Tevin	13-0	129	9.9	12-23	.522	0-2	.000	6-10	.600	1	11	12	0.9	12	0	.0	8	1	8	30	2.3
05	FULTON, Lamin	14-0	109	7.8	9-25	.360	4-17	.235	6-6	1.000	2	5	7	0.5	12	0	8	8	0	0	28	2.0
02	BOTZ, Turner	5-0	17	3.4	1-4	.250	1-2	.500	0-0	.000	0	0	0	0.0	0	0	0	0	0	0	3	0.6
10	HUMPHREY, Josh	6-0	26	4.3	0-1	.000	0-0	.000	0-0	.000	0	2	2	0.3	3	0	2	2	0	1	0	0.0
	Team				•						26	22	48	0.0	Ū	Ū	_	3	·		Ū	010
	Total	16	3225		409-847	.483	68-203	.335	269-381	.706	169	395	564	35.2	256	3	235	195	110	109	1155	72.2
	Opponents	16	3225		368-902		90-286		187-274		182				309		189	208				63.3
	opponenterin		0220		000 002		00 200						0.0									0010
TE	AM STATISTICS			GB	OF	P			Date	0	opone	ent						\$	Scor	e		Att.
	ORING			155	101			*	1/2/14			AND	STAT	E			W		66-55			298
	pints per game			2.2	63	.3		*	1/4/14	YC	DUNG	STO	VN ST	ATE			W		85-69			644
	coring margin			-8.9		-		*	1/12/14		Milwa						Wo		93-86			212
	LD GOALS-ATT		409-	847 483	368-90 .4(*	1/17/14		•	nt Stat					W		79-69			600
	eld goal pct OINT FG-ATT		68-1		.40 90-28			*	1/19/14 1/22/14		aklai		6				W		69-64 83-69			089 569
	point FG pct			335	.3			*	1/26/14		ETRO						W		62-52			503
	pt FG made per game			4.3	5	.6		*	1/29/14		Valpa						L		60-7			524
	EE THROWS-ATT		269-		187-27			*	2/1/14			T STA	TE				W		62-5			098
	ee throw pct			706	.68			*	2/5/14	UI							W		81-7(733
	Throws made per game BOUNDS			6.8 564	11 5'				2/8/14			JKEE	<u> </u>				L		63-73			071
	ebounds per game			304 35.2	32			*	2/13/14 2/15/14			gstow		е			W		71-4(68-54			153 033
	ebounding margin			-3.2	02	-		*	2/20/14			RAISC					W		67-53			564
AS	SISTS			235	18	39		*	2/27/14		Oakla						w		71-63			731
A	ssists per game			4.7	11			*	3/1/14	at	Detro	it					W	-	75-66	6		075
	RNOVERS			195	20																	
	urnovers per game urnover margin			2.2 ·0.8	13	.0		* =	Confere	nce gam	ie											
	ssist/turnover ratio			1.2	0	.9																
	EALS			109		92																
	eals per game			6.8		.8																
	OCKS			110		18																
	ocks per game TENDANCE			6.9		.0																
	ome games-Avg/Game			480 810	274 8-342																	
	eutral site-Avg/Game		0-01	-		-0																
		st 2nd			otals																	
	en Bay 53 ponents 49	35 609 97 512			155 1013																	
Oh		. 012																				



<u>2014-15 Box Scores</u>

GAME 1: GREEN BAY 88, UIS 57 11/15/14 • GREEN BAY, WISCONSIN (RESCH CENTER)

22 Despot,Dusko f 0-3 0-2 0-0 1 1 2 0 0 0 1 1 1 24 Millison,Jamall f 1-5 0-3 0-0 0 2 2 3 2 0 0 0 1 0 0 0 1 1 0 0 1 1 0 1<	Illi	nois-Springfield 57 • 0-														
22 Despot,Dusko f 0-3 0-2 0-0 0 1 0																
24 Millison, Jamail f 1-5 0-3 0-0 0 2 2 3 2 2 5 0 0 1 25 Sparfman, Dylan c 2-3 0-0 0-1 1 5 4 0 1 0 0 1 1 5 4 0 1 0 1 <t< td=""><td>_</td><td></td><td></td><td></td><td></td><td></td><td></td><td></td><td></td><td></td><td></td><td></td><td></td><td></td><td></td><td>Min</td></t<>	_															Min
sispartman,Dylan c 2-3 0-0 0-0 0 1 1 1 5 4 0 0 0 1 1 1 1 0 <td></td> <td>16</td>																16
Is fung, Kentreli g 1-5 0-0 0-1 1 3 4 4 2 2 1 0 1 1 1 1	24															14
11 Cravatta, Ji 0 <	54															16
Do Guyton,Kendall O-0 O-0 O-0 O-0 O-0 O-0 O-0 O <t< td=""><td>01</td><td></td><td></td><td></td><td></td><td></td><td></td><td></td><td></td><td></td><td></td><td></td><td></td><td></td><td></td><td>14</td></t<>	01															14
Day String 2-7 0-3 2-2 1 4 5 0 6 3 1 0 1 <th1< th=""> 1 1</th1<>	11					0-0										15
33 Goral, Wes 0-0 1-2 0 0 1 0 0 0 1 0 0 0 1 0 1 1 1 1 1 <th1< th=""> <th1< th=""> 1</th1<></th1<>	00															1
bit Todd,Xavier 0-1 0-1 0-0 0	02															24
10 Walker, Vincent 4-9 4-7 1-2 0 0 0 1 1 0 0 0 1 1 1 0	03	Koral,Wes	0.	-0	0-0	1-2										6
Display O-2 O-0 O-1 O-1 O-0 O-1	04															2
Lis Elem, Sammle 4-9 0-1 0-0 3 2 5 0 8 1 0 1	10															11
23 Weering, Mark 6-13 1-1 2-2 3 3 6 2 15 2 1 0 1 Team 1-3 0-0 4-4 0 5 2 6 0 0 1 1 Total 2 1-3 0-0 4-4 0 5 2 6 0 0 1 1 Total 21-64 5-22 10-13 11 27 3 6 57 1 1 4 2 6 0 0 0 1 1 376<% ist Haif: 1-13 23.4% Came 5-22 2.7% 6 mean Green Bay 85 • 1-0 3 1 3 12 27.5% Game: 5-22 2.7% Rebounds # Player Total 3-Ptr Rebounds Rebounds 1 1 1 2 2 5 LOWE, Keneneth 1 2	12	Flota,Trevor	0.	-2	0-0	0-0				0		0	0	0		2
10 Blaydes, Colin 1-3 0-0 4-4 0 5 5 5 2 6 0 0 1 1 Team 1 2 4 6 6 0 0 1 1 1 Totals 21-64 5-22 10-13 11 27 38 16 57 11 14 2 6 0 0 0 1 1 FG % ist Haif: 1-13 34.4% 2nd haif: 10-13 11 27 38 16 57 11 14 2 6 0 0 1 1 8 2 6 0 0 1 1 2 6 0 0 1 </td <td>15</td> <td>Elem,Sammie</td> <td>4</td> <td>-9</td> <td>0-1</td> <td>0-0</td> <td></td> <td></td> <td></td> <td>0</td> <td>8</td> <td></td> <td></td> <td>0</td> <td>0</td> <td>29</td>	15	Elem,Sammie	4	-9	0-1	0-0				0	8			0	0	29
Team Image: Constraint of the second se	23	Weems, Mark	6-	13	1-1	2-2	3	3	6	2	15	2	5	1	0	33
Totals 21-64 5-22 10-13 11 27 38 16 57 11 14 2 6 20 FG % ist Half: 11-32 31.3% Game: 21-64 32.8% Game: 22.7% Rebou FT % ist Half: 2-12 50.0% 2nd half: 9-11 81.8% Game: 22.7% Rebounds FT % ist Half: 1-2 50.0% 2nd half: 9-11 81.8% Game: 10-13 76.9% Rebounds Green Bay 88 • 1-0 Total 3-Ptr Rebounds Rebounds 1 1 2 1 1 1 2 1 1 1 2 1 1 1 1 1 1 2 1	30	Blaydes,Colin	1.	-3	0-0	4-4	0	5	5	2	6	0	0	0	1	17
FG % 1st Half: 1-32 34.4% 2 and half: 10-32 31.3% Game: 21-64 32.8% Readi FG % 1st Half: 1-32 20.0% 20.0% 20.0% Colspan="2">2 2.7% Readi FG FGA FGA FG-FGA FG-FGA FT-FTA Off Def Tot FT T T Total 3-Ptr Rebounds FG FGA FG-FGA FT-FTA Off Def Tot FT T T SUSSE, Jordan f 6-FGA FG-FGA FT-FTA Off Def Tot FT T A T SUSSE, Jordan f 4-70-0 0 1 1 2 1 1 1 2 1 1 1 1 1 1 2 1 1 <th< td=""><td></td><td>Team</td><td></td><td></td><td></td><td></td><td>2</td><td>4</td><td>6</td><td></td><td></td><td></td><td></td><td></td><td></td><td></td></th<>		Team					2	4	6							
SFG % List Half: 2-12 25.0 % Game: 5-22 22.7 % Rebou 2 FT % List Half: 1-2 50.0 % 2nd half: 9-11 81.8 % Game: 5-22 22.7 % 2 2 2 2 2 2 2 2 2 2 2 2 2 2 2 2 2 2 1 1 2 2 1 1 2 2 1 1 2 2 1 1 2 2 1 1 2 2 1 1 2 2 1 1 2 2 1 1 2 2 1 1 2 2 1 1 1 2 2 1 1 1 2 2 1 1 1 2 2 1 1 1 1 1 2 2 1 <td></td> <td>Totals</td> <td>21.</td> <td>-64</td> <td>5-22</td> <td>10-13</td> <td>11</td> <td>27</td> <td>38</td> <td>16</td> <td>57</td> <td>11</td> <td>14</td> <td>2</td> <td>6</td> <td>200</td>		Totals	21.	-64	5-22	10-13	11	27	38	16	57	11	14	2	6	200
# Player FG-FGA FG-FGA FF-FTA Off Def Tot PF TP A TO BIx StI Mi 14 FOUSE, Jordan f 4-7 2-4 0-0 2 4 6 1 10 3 1 1 2 2 1 1 1 2 1 1 1 2 1 1 1 2 1 1 1 2 1 1 1 2 1 1 1 2 1 1 1 2 1 1 1 2 1																
bit Div Div <thdiv< th=""> <thdiv< th=""> <thdiv< th=""></thdiv<></thdiv<></thdiv<>																
is LOWE, Kenneth f 1-2 0-0 0-0 0 1 1 2 1 1 2 1 1 1 2 1	¢#	Player			FG-FGA	FT-FTA	Off	Def	Tot	PF	TP		TO	Blk	Stl	Min
$\begin{array}{c c c c c c c c c c c c c c c c c c c $	04					0-0										21
12 LOVE, Carrington 3-9 2-7 0-0 0 3 3 1 8 2 3 0 1 2 4 5 0 3 3 2 2 6 0 0 2 3 3 1 8 2 3 0 1 2 4 5 0 3 3 2 2 6 0 0 0 2 2 1 3 3 2 2 6 0 0 1 0 2 0 1 0 0 1 0 1 0 0 1 0	45															22
24 SYKES, Keifer 9 8-11 2-3 4-5 0 3 3 2 22 6 0 0 0 0 11 <kanter, kerem<="" td=""> 1-2 0-1 0-0 0 2 0 0 0 0 0 12<botz, td="" turner<=""> 1-2 1-2 0-0 1 1 2 1 3 0 0 0 13<smail, khalil<="" td=""> 0-3 0-0 0-2 1 1 2 0 0 1 0 10 HUMPHREY, Josh 0-1 0-0 0-0 1 1 2 0 0 1 0 12<francis, daeshon<="" td=""> 0-2 0-0 0 1 1 2 0 0 1 0 12<francis, daeshon<="" td=""> 1-3 0-0 0-0 0 1 2 3 2 3 0 0 0 1 12<francis, marciner<="" td=""> 1-3 0-0 0-0 0 2 4 8 0 0 0 1 13<francis, marciner<="" td=""> 3-4 0-0 0 1 3 4 0 1 1 2 2 0 14 1</francis,></francis,></francis,></francis,></smail,></botz,></kanter,>	15															18
$\begin{array}{c c c c c c c c c c c c c c c c c c c $	12															23
22 BOTZ, Turner 1-2 1-2 0-0 1 1 2 1 3 0	24															26
33 SMALL Khalil 0-3 0-0 2-2 1 0 1 0 2 0 1 1 0 0 10 HUMPHRFY, Josh 0-1 0-0 0 1 1 0 1 1 0 1 23 FRANCIS, Daeshon 2-2 0-0 5-6 2 3 5 1 9 4 1 1 0 1 23 FRANCIS, Daeshon 2-2 0-0 5-6 2 3 3 2 3 0 0 0 32 FINDLAY, Tevin 1-3 0-0 0-0 1 2 3 3 2 3 0 0 0 1 0 1 34 MCKINNIE, Alfonzo 3-9 2-6 0-0 0 2 2 4 8 0 0 1 0 1 50 WADIAE, Henry 3-4 0-0 0-1 1 3 4 0 0 1 <	01															6
$ \begin{array}{c c c c c c c c c c c c c c c c c c c $	02															18
23 FRANCIS, Daeshon 2-2 0-0 5-6 2 3 5 1 9 4 1 0 0 32 FRANCIS, Daeshon 3-3 0-0 0-0 1 2 3 2 3 0 0 0 34 MCKINNIE, Alfonzo 3-9 2-6 0-0 0 2 2 4 8 0 1 0 1 50 UMADIAE, Henry 3-4 0-0 0-1 0 3 1 6 0 1 5 0 1 Team 31-65 9-24 17-20 9 3 42 1 1 1 2 5 0 1 Team 31-65 9-24 17-20 9 3 42 1 1 1 2 5 0 1 Team 31-65 9-24 17-20 9 33 42 1 1 1 1 2 5 0 1 Team 31-65 9-24 17/70	33															7
1-3 0-0 0-0 1 2 3 2 3 0 0 0 1 34 MCKINNIE, Alfonzo 3-9 2-6 0 0 0 1 2 3 3 2 3 0 0 0 1 50 UWADIAE, Henry 3-4 0-0 0 1 3 1 6 0 1 5 0 1 1 3 4 0 0 1 1 5 0 1 1 3 4 0 0 0 1 3 4 0 0 1 1 3 4 0 0 1 1 3 4 0 0 1<	10															7
Jay MCKINNIE, Alfonzo 3-9 2-6 0-0 0 2 2 4 8 0 0 1 0 1 50 UWADIAE, Henry 3-4 0-0 0-1 0 3 1 6 0 1 0 1 0 1 0 1 0 1 0 1 0 1 0 1 0 0 1 0 0 1 0 0 1 0 0 1 0 0 1 0 0 1 0 0 1 0 0 1 0 0 1 0 1 0 1 0 1 0 1 0 1 1 3 4 1 7 88 19 11 12 5 0 1 0 1 0 1 0 1 0 1 0 1 0 1 0 1 <td< td=""><td></td><td></td><td></td><td></td><td></td><td></td><td></td><td></td><td></td><td></td><td></td><td></td><td></td><td></td><td></td><td>18</td></td<>																18
So UMADIAE, Henry 3-4 0-0 0-1 0 3 3 1 6 0 1 5 0 1 Team Totals 31-65 9-24 17-20 9 33 42 17 88 19 11 12 5 0 1 FG % List Half: 18-34 52.9% 2nd half: 13-31 41.9% Game: 31-65 47.7% Bead Dead Totals Dead Totals 1 10 11 12 5 20 FG % List Half: 14:1 33.% 2nd half: 11:12 91 13 14 6 0 1 5 0 Dead FT % List Half: 648 75.0% 2nd half: 11:12 91.7% Game: 17-20 85.0% Point 1 1 Jfficials: Jeff Spedoske, Greg Langsdorf, Larry Martin echnical fouls: Illinois-Springfield-Mone. Fore Bay Point 70 Afa	32															9
Team 1 3 4 1 3 4 Totals 31-65 9-24 17-20 9 33 42 17 88 19 11 12 5 20 FG % List Half: 18-34 52.9% 2nd half: 13-34 41.9% Game: 31-65 47.7% Bame: 15-54 47.7% Bame: 15-54 47.7% Rebou Paint 77.0% Rebou 1 10 11 10 12 91.7% Game: 17-20 85.0% 1 1 1 1 10 11 10 11 10 1 10 11 11 11 11 11 11 11 11 11 11 12 11 11 12 12 12 12 12 12 12 12 12 13 11 11 12 12 12 12 12 12 12 12 12 12 12	34															14
Totals 31-65 9-24 17-20 9 33 42 17 88 19 11 12 5 20 FG % List Half: 18-34 52.9% 2nd half: 13-31 41.9% Game: 31-65 47.7% Dead FG % List Half: 4-12 33.3% 2nd half: 51-2 41.7% Game: 31-65 47.7% Rebou FT % List Half: 6-12 41.7% Game: 17-20 85.0% Rebou 1 Officials: Jeff Spedoske, Greg Langsdorf, Larry Martin Carhical fouls: Illinois-Springfield-Mone. Green Bay-None. 1 1 1 Score by periods Ist Int Total 1 11 0ff 2nd Fast Illinois-Springfield 25 32 57 0 12 6 6 49	50		3.	-4	0-0	0-1				1	6	0	1	5	0	11
FG % 1st Half: 18-34 52.9% 2.nd half: 13-31 41.9% Game: 31-65 47.7% Deadl 3FG % 1st Half: 4-12 33.3% 2nd half: 5-12 41.7% Game: 9-24 37.5% Rebou 1 576 St Half: 6-8 7.6% 2nd half: 1-12 91.7% Game: 17-20 85.0% 1 0 fridials: Jeff Spedoske, Greg Langsdorf, Larry Martin Game: 17-20 85.0% 1 0 fridials: Jeff Spedoske, Greg Langsdorf, Larry Martin Game: 17-20 85.0% 1 0 Score by periods Ist Zod Total Paint 7/0 Cane Break Bench Ullnois-Springfield 25 32 57 UL 20 12 6 6 49			-												_	
SrG % List Half: 4-12 33.3% 2nd half: 5-12 41.7% Game: 9-24 37.5% Rebou FT % List Half: 6-8 75.0% 2nd half: 11-12 91.7% Game: 17-20 85.0% 1 Microlis: Jeff Spedoske, Greg Langsdorf, Larry Martin rechnical fouls: 11<		Totals	31-	-65	9-24	17-20	9	33	42	17	88	19	11	12	5	200
Score by periods 1st 2nd Total In Off 2nd Fast Ullinois-Springfield 25 32 57 Ullinois-250 Ullinois-260 Ullinois-260 Ullinois-260 Ullinois-260 12 6 6 49	3FG FT Offic	% 1st Half: 4-12 33.3% 2 % 1st Half: 6-8 75.0% 2 ials: Jeff Spedoske, Greg Langs inical fouls: Illinois-Springfield-N	nd half nd half dorf, Li	: 5 : 11 arry	-12 41.7 -12 91.7 Martin	'% Gan '% Gan	ne:	9-24	37	.5%						0eadbal ebound 1
Illinois-Springfield 25 32 57 Points Paint T/O Chance Break Benc UIS 20 12 6 6 49			2nd	T	otal					In	0	ff	2nd	F	ast	
UIS 20 12 6 6 49								Point	s	Paint						Bench
								LITS		20		2	6			

GAME 3: GREEN BAY 66, EAST CAROLINA 49 11/24/14 • ESTERO, FLORIDA (GERMAIN ARENA)

East Carolina 49 e 2-2

Eas	st Carolina 49 • 2-2														
			Total	3-Ptr		Ret	oun	ds							
##	Player		FG-FGA	FG-FGA	FT-FTA	Off	Def	Tot	PF	TP	А	то	Blk	Stl	Min
00	WHISNANT, Terry	*	9-17	3-8	2-4	2	0	2	3	23	0	3	0	0	35
02	WHITE, Caleb	*	1-8	0-2	4-4	2	1	3	2	6	Ō	2	Ō	1	36
11	ROBINSON, Antonio	*	0-2	0-1	0-0	0	2	2	3	0	1	1	0	3	19
13	NZEGE, Michel	*	0-1	0-0	1-2	0	2	2	2	1	0	1	0	0	13
34	ZANGARI, Michael	*	0-2	0-1	0-0	3	2	5	2	0	1	1	0	0	21
04	WILLIAMS, Prince		3-5	1-1	2-2	1	2	3	0	9	1	2	0	1	23
05	TEJADA, Lance		0-6	0-3	2-5	1	0	1	1	2	1	0	0	1	22
21	TYSON, B.J.		1-4	0-2	2-4	0	0	0	0	4	1	0	0	0	13
24	ARMSTRONG, Keith		0-0	0-0	0-0	0	0	0	0	0	0	0	0	0	1
44	AJA, Kanu		1-2	0-0	2-4	0	2	2	2	4	0	1	0	1	17
	Team					4	1	5						-	
_	Totals		15-47	4-18	15-25	13	12	25	15	49	5	11	0	7	200
3FG	% 1st Half: 8-29 27.6% % 1st Half: 2-12 16.7% % 1st Half: 5-9 55.6%	2nc	half: 2	-18 38.9 -6 33.3 -16 62.5	3% Gar	ne: 1 ne: 4 ne: 1	4-18	22	.9% .2% .0%						Deadba ebound 5
Gre	een Bay 66 • 2-1														
			Total	3-Ptr			oun								
88	Player		FG-FGA	FG-FGA	FT-FTA	Off	Def	Tot	PF	TP	Α	то	Blk	Stl	Min
)4	FOUSE, Jordan	*	4-6	0-1	0-0	2	7	9	5	8	1	4	1	0	26
12	LOVE, Carrington	*	3-8	1-5	1-2	0	0	0	3	8	1	1	0	2	30
15	MAYS, Greg	*	6-9	0-0	3-3	2	4	6	3	15	0	2	0	0	27
24	SYKES, Keifer	*	5-10	1-4	1-2	1	4	5	2	12	5	5	0	1	35
45	LOWE, Kenneth	*	1-1	0-0	1-2	1	0	1	3	3	1	2	1	1	18
02	BOTZ, Turner		2-3	1-2	1-2	1	2	3	1	6	2	0	0	0	20
23	FRANCIS, Daeshon		1-1	0-0	3-4	2	1	3	2	5	0	0	2	1	18
34	MCKINNIE, Alfonzo		4-9	1-4	0-0	1	1	2	3	9	0	1	0	1	20
50	UWADIAE, Henry		0-0	0-0	0-0	0	1	1	1	0	1	0	1	1	6
	Team					2	4	6							
	Totals		26-47	4-16	10-15	12	24	36	23	66	11	15	5	7	200
3FG FT	% 1st Half: 14-26 53.8% % 1st Half: 3-9 33.3% % 1st Half: 5-7 71.4%	2nc 2nc	l half: 1 l half: 5	-21 57.1 -7 14.3 -8 62.5	3% Gar	ne: 2 ne: 4 ne: 1	4-16	25	.3% .0% .7%						Deadba ebound 2
Tech Atte	ials: Kevin Mathis, Andrew W Inical fouls: East Carolina-Nor ndance: 2118	ne. G	ireen Bay	-MCKINNI	E, Alfonzo	D.									
		1st		otal			Point	~	In Paint	0 T/		2nd Chance		ist ≥ak	Bench
		23		19			ECU	5	16	1		8		зак)	19
Gre	en Bay	36	30 6	56			GB		36	1		21	-	1	20
arg	FG - ECU 2nd-03:16, GB 2nd-01 est lead - ECU None, GB by 21 2r led for 00:00. GB led for 38:13.	nd-16		for 01:13.								0 time d - 0 1			

GAME 2: NO. 3/4 WISCONSIN 84, GREEN BAY 60 11/19/14 • MADISON, WISCONSIN (KOHL CENTER)

Green Bay 60 • 1-1

45 LOWE, Kenneth f 2-8 0-0 0-0 1 1 2 2 4 2 0 2 0 2 2 2 1 1 2 2 4 6 2 0 2 0 2 2 2 1 1 1 2 2 1 1 4 0 0 0 2 2 1 1 4 0 0 0 2 1 1 1 4 0 0 0 1 0 1 0 1 0 0 1 0	Gre	en Bay 60 • 1-1														
15 MÅYS, Greg r 3-7 0-2 2-3 0 0 0 5 8 0 1 0 2 45 LOWE, Kenneth r 2-8 0-0 0-0 1 1 2 4 2 0 0 0 45 LOWE, Kenneth r 2-7 0-2 2-2 2 8 10 4 6 2 0 0 0 12 LOVE, Carrington g 0-8 0-2 1-2 1 2 2 2 1 1 0				Total	3-Ptr		Rel	ooun	ds .							
45 LOWE, Kenneth f 2-8 0-0 0-0 1 1 2 2 4 2 0 2 0 04 FOUSE, Jordan g 0-8 0-2 2-2 2 8 10 4 6 2 0 2 0 2 0 2 1 1 4 0 0 0 2 24 SYKES, Keifer g 9-17 0-2 2-2 1 1 3 0		Player		FG-FGA	FG-FGA	FT-FTA	Off	Def	Tot	PF	TP	Α	то	Blk	Stl	Min
of FOUSÉ, Jordan g 2-7 0-2 2-2 2 8 10 4 6 2 0 <td>15</td> <td>MAYS, Greg</td> <td>f</td> <td>3-7</td> <td>0-2</td> <td>2-3</td> <td>0</td> <td>0</td> <td>0</td> <td>5</td> <td>8</td> <td>0</td> <td>1</td> <td>0</td> <td>0</td> <td>16</td>	15	MAYS, Greg	f	3-7	0-2	2-3	0	0	0	5	8	0	1	0	0	16
of FOUSE, Jordan 0 2-7 0-2 2-2 2 8 10 4 6 2 0 0 0 2 LOVE, Carrington 9 0.8 0-2 1-2 0 2 1 1 4 0 0 0 24 SYKES, Keifer 9 9-17 0-2 2-2 1 2 3 2 20 1 1 0 <td></td> <td></td> <td>f</td> <td>2-8</td> <td>0-0</td> <td>0-0</td> <td>1</td> <td>1</td> <td>2</td> <td>2</td> <td>4</td> <td>2</td> <td>0</td> <td>2</td> <td>0</td> <td>23</td>			f	2-8	0-0	0-0	1	1	2	2	4	2	0	2	0	23
12 LOVE, Carrington 0 0-8 0-2 1-2 0 2 2 1 1 4 0 0 24 SYKES, Keifer 9 9-17 0-2 2-2 1 2 3 2 20 1 1 1 0 0 0 0 02 BOTZ, Turner 1-3 1-1 0-0 0			a	2-7	0-2	2-2	2	8	10	4	6	2	0	0	2	27
24 SYRES, Keifer 9 9-17 0-2 2-2 1 2 3 2 2 1 1 0 0 KANTER, Kerem 2-4 0-2 2-4 2 0 2 1 1 0 0 0 1 0 1 0 1 0<			-	0-8	0-2	1-2	0	2	2	1	1	4	0	0	0	27
OIL KANTER, Kerem 2-4 0-2 2-4 2 0 2 1 6 0 1 0 1 20 2077, Turner 1-3 1-1 0 1 1 3 0			-									1			0	34
02 BOTZ, Turner 1-3 1-1 0-0 1 1 3 0 0 0 0 03 SMALL, Khalil 0-0 0-0 3-4 0 2 2 0 3 1 1 0 <td></td> <td></td> <td>9</td> <td></td> <td>1</td> <td>6</td>			9												1	6
Design of the system O-O				1-3		0-0	1	0		1				0	0	16
10 HUMPHREY, Josh 0-0 0-0 0-0 0															1	6
$\begin{array}{c c c c c c c c c c c c c c c c c c c $															Ô	2
12: FINDLAY, Tevin 0-2 0-0 0													-		0	17
$\begin{array}{c c c c c c c c c c c c c c c c c c c $															0	3
So UMADIAE, Henry 0-0 0-0 0-0 0 0 1 1 0 1 1 0 1 1 0 1 1 1 1 1 1 1 1															0	14
Team D3 D3 D3 D4 D3 D4 D5 D5 D4 D5 D6 D5 D5 D6 D5 D5 D6 D5 D5 D6 D7 D1 D7 D1 D1 D5 D6 D7 D1 D1 D2 D1 D1 <d1< th=""> D0 D5 D1 D1<d1< th=""> D2<d1<d1<d1<d1<d1<d1<d1<d1<d1<d1<d1<d1<d1<< td=""><td></td><td></td><td></td><td></td><td></td><td></td><td></td><td></td><td></td><td></td><td></td><td></td><td></td><td></td><td></td><td>9</td></d1<d1<d1<d1<d1<d1<d1<d1<d1<d1<d1<d1<d1<<></d1<></d1<></d1<></d1<></d1<></d1<></d1<></d1<></d1<></d1<>																9
$ \begin{array}{ c c c c c c c c c c c c c c c c c c c$				0-0	0-0	0-0		•	~	5	0	1	0	1	0	9
FG % ist Half: 12-33 36.4% Can half: 11-32 34.4% Game: 23-65 35.4% STOR 11: 13-2 34.4% Game: 23-65 35.4% STOR 11: 13-2 34.4% Game: 23-65 35.4% STOR 11: 1-32 34.4% Game: 23-65 35.4% STOR 11: 1-1 Can half: 1-7 14.3% Game: 12-18 66.7% Wisconsin 84 • 3-0 Total 3-Ptr Rebounds FG-FGA FFT-FTA Off Tot PF T A TO Bik St Mayer Total 3-Ptr Rebounds FG-FGA FFT-FTA Off Tot Tot PF T A TO Bik St Mayer Total 3-Ptr Rebounds FG-FGA FFT-FTA Off Tot Tot PF T A TO Bik St 10 A TO Bik St 13 4 0 1 1 1 1 1 1 1 <td< td=""><td></td><td></td><td></td><td>22.65</td><td>2 1 2</td><td>12 10</td><td></td><td></td><td></td><td>26</td><td>60</td><td>12</td><td>6</td><td>2</td><td>4</td><td>200</td></td<>				22.65	2 1 2	12 10				26	60	12	6	2	4	200
Wisconsin 84 + 3-0 Total 3 -Ptr Rebounds Payer FG-FGA FG-FGA FTO OF Def Tot PF T N N ID Hayes, Nigel f 8-FGA FTA OF Def Tot PF T A TO Bik St 10 Hayes, Nigel f 8-FGA FTA OF Def Tot PF T A TO Bik St 10 Hayes, Nigel f 8-FGA FTA OF Def Tot PF T A TO Bik St 10 Hayes, Nigel f 8-FG FGA FTA OF Def Tot PF T A TO Bik St 10 Hayes, Nigel f 8-FG FG FG 1 1 1 0 0 1 2 0 0 0 0 0 0 0 0 <t< td=""><td>BFG</td><td>% 1st Half: 1-5 20.0%</td><td>2 no</td><td>d half: 1</td><td>-7 14.3</td><td>3% Gar</td><td>ne:</td><td>2-12</td><td>16</td><td>.7%</td><td></td><td></td><td></td><td></td><td></td><td>Deadbal ebound 3</td></t<>	BFG	% 1st Half: 1-5 20.0%	2 no	d half: 1	-7 14.3	3% Gar	ne:	2-12	16	.7%						Deadbal ebound 3
#* Player FG-FGA FG-FGA FT-FA Off Def Tot PF TP A TO Blk St 10 Hayes, Nigel r 8-11 2-2 7-11 2 9 11 0 25 1 1 1 0 15 Dekker, Sam r 6-12 1-4 6-9 1 3 4 0 19 1 1 0 0 14 Kaminsky, Frank r 8-13 0-3 4-6 5 10 15 1 20 2 1 7 1 12 Jackson, Traevon g 1-4 0-0 2-2 0 0 1 4 5 0 <td< th=""><th>Wis</th><th>consin 84 • 3-0</th><th></th><th>Total</th><th>3-Ptr</th><th></th><th>Ref</th><th>วดมท</th><th>ds</th><th></th><th></th><th></th><th></th><th></th><th></th><th></th></td<>	Wis	consin 84 • 3-0		Total	3-Ptr		Ref	วดมท	ds							
$ \begin{array}{c c c c c c c c c c c c c c c c c c c $		Player		EG-EGA	FG-FGA	FT-FTA				DF	тр	۵	то	BIŁ	Sti	Min
$\begin{array}{c c c c c c c c c c c c c c c c c c c $			6												0	34
Arr Arr <td></td> <td>0</td> <td>32</td>															0	32
12 Jackson, Traevon 9 1-4 0-0 2-2 0 0 1 4 5 2 0 2 21 Gasser, Josh 9 2-4 2-3 1-2 0 2 2 4 7 2 0 0 0 1 2 0															1	32
21 Gasser, Josh 9 2-4 2-3 1-2 0 2 2 4 7 2 0 0 0 0 03 Showalter, Zak 0-0 0-0 2-2 0 0 0 1 2 0 </td <td></td> <td>2</td> <td>26</td>															2	26
Das Showalter, Zak O-O O-O 2-2 O O I 2 O			-													20
13 Dukan, Duje 2-3 1-2 0-2 1 5 6 1 5 0 0 0 0 24 Koenig, Bronson 0-4 0-2 0-2 0 2 3 5 2 0 2 0 0 0 0 03 Brown, Vitto 0-0 0-0 2-3 1 1 2 3 2 0 2 0 2 0			g													29
24 Koenig, Bronson 0-4 0-2 0-0 2 3 5 2 0 2 0 1 2 3 5 2 0 2 0 1 1 2 3 5 2 0 2 0																16
Bit Spearing, Riley 0-0 0-0 2-3 1 1 2 3 2 0 2 0 2 0 2 0 2 0 2 0 2 0 2 0 2 0 2 0 <td></td> <td>19</td>																19
Image: size of the second se																19
Team 0 1 Totals Totals 2 7 2 6 1 2 7 2 6 1 2 7 2 6 7 2 3 4 1 7 8 4 FG % 1st Half: 1-2-25 40.0% 2nd half: 15-27 55.6% Game: 2-5.2 51.9% 3 5 7 8 4 13 7 8 4 7 8 4 13 7 8 4 13 7 8 4 13 7 8 4 13 7 8 4 13 7 8 4 13 7 8 4 13 7 8 4								-								2
Totals 27-52 6-17 24-37 12 33 45 13 84 13 7 8 FG % Ist Half: 12-25 48.0% 2nd half: 15-27 55.6% Game: 27-52 51.9% FG % Ist Half: 1-52 55.6% Came: 61.7 35.3% FT % Ist Half: 1-52 55.5% Came: 61.7 35.3% FT % Ist Half: 1-52 56.5% 2nd half: 51.2 41.7% Gene: 24-37 64.9% 24-37 64.9% Officials: Ted Valentine, Tim Clougherty, Rob Riley 6ame: 24-37 64.9% Visconsin national ranking: 34 34 36 6 7 Score by periods 1st 2nd Total 7 8 4 Green Bay 29 31 60 7 4 7 6				0-1	0-1	0-0				0	0	0	0	0	0	2
FG % 1st Half: 12-25 48.0% 2nd half: 15-27 55.6% Game: 27-52 51.9% SFG % 1st Half: 1-5 20.0% 2nd half: 15-27 55.6% Game: 6-17 35.3% SFG % 1st Half: 1-5 20.0% 2nd half: 1-14 78.6% Game: 24-37 64.9% Vificials: Ted Valentine, Tim Clougherty, Rob Riley echnical fouls: Green Bay-None. Wisconsin - None. Visconsin national ranking: 3/4 3/4 5/6 Game: 7/4 Score by periods 1st 2/9 31 60 7/4 GB 36 6 7 4				27 52	6 17	24.27				12	0.4	12	7	0	4	200
Single 2nd half: 5-12 41.7% Game: 6-17 35.3% F1% % Lst Half: 13-23 56.5% 2nd half: 11-14 78.6% Game: 64.9% Vfficials: Ted Valentine, Tim Clougherty, Rob Riley Echnical fouls: Game: 24-37 64.9% Vfficials: Ted Valentine, Tim Clougherty, Rob Riley Echnical fouls: Game: 24-37 64.9% Vfficials: Ted Valentine, Tim Clougherty, Rob Riley Echnical fouls: Game: 24-37 64.9% Visconsin national ranking: 3/4 Score by periods Image: Image: Total The Off Cande Streak Score by periods 1st 2nd Total Paints Paints T/O Chance Break GB 36 6 7 4 GB 36 6 7 4		Totals		27=32	0-17	24-37	112	55	45	15	04	13		0	4	200
FT % 1st Half: 13-23 56.5% 2nd half: 11-14 78.6% Game: 24-37 64.9% Officials: Technical foults: Green Bay Kenda																Deadbal
Difficials: Ted Valentine, Tim Clougherty, Rob Riley fechnical fouls: Green Bay-None. Wisconsin-None. Hittendance: 12729 Wisconsin national ranking: 3/4 Score by periods <u>1st 2nd Total</u> Gene Bay <u>29 31 60</u> GB 36 6 7 4															F	ebound 7
Technical fouls: Green Bay-None, Wisconsin-None, Attendance: 17279 Wisconsin atomical ranking: 3/4 Score by periods 1st 2nd Total Green Bay 29 31 60 GB 36 6 7 4	FI	™ ISL HalT: 13-23 56.5%	> 2nd	u nair: 11	-14 /8.6	om Gar	ne: 2	:4-37	64	.9%						'
Attendance: 17279 Wisconsin national ranking: 3/4 Score by periods Green Bay 29 31 60 GB 36 6 7 4	Offici	als: Ted Valentine, Tim Clo	ugher	ty, Rob Ri	iley											
Score by periods 1st 2nd Total In Off Znd Fast Green Bay 29 31 60 Points Paint T/O Chance Break GB 36 6 7 4 GB 36 7 4	Fechr	nical fouls: Green Bay-None														
Score by periods 1st 2nd Total In Off 2nd Fast Green Bay 29 31 60 Points Paint T/O Chance Break GB 36 6 7 4																
Green Bay 29 31 60 Points Paint T/O Chance Break GB 36 6 7 4	NISCO	onsin national ranking: 3/4														
Green Bay 29 31 60 Points Paint T/O Chance Break GB 36 6 7 4	Scor	e by periods	1st	2nd Te	otal					In	O	ff	2nd	Fa	ast	
GB 36 6 7 4									ts							Bench
Wisconsin 38 46 84 WIS 36 7 13 4		. ,	38		34											21 9

GAME 4: GREEN BAY 64, EVANSVILLE 62 11/25/14 • ESTERO, FLORIDA (GERMAIN ARENA)

Evansville 62 • 3-1

	ansville 62 • 5-1		Total	3-Ptr		Reb	oun	ds							
##	Player		EG-EGA	FG-FGA	FT-FTA	Off I	Def '	Tot	PF	TP	А	то	Blk	Stil	Min
04	Gibson, Duane	*	0-3	0-0	1-2	1	0	1	0	1	2	1	0	0	19
12	Wing, Adam	*	4-7	2-4	0-0	Ó	2	2	3	10	3	4	0	0	33
31	Balentine, D.J.	*	5-15	2-8	0-2	0	5	5	1	12	4	1	Ő	1	38
50	Simmons, Blake	*	3-6	2-3	4-4	2	1	3	2	12	1	1	0	0	28
55	Mockevicius, Egidiju	*	2-2	0-0	2-2	1	5	6	4	6	0	0	0	1	16
01	Stafford, Taylor		0-1	0-1	0-0	0	1	1	1	0	0	0	0	0	4
03	Brown, Jaylon		1-5	0-0	1-2	1	4	5	1	3	5	0	0	1	19
05	Brzoja, Mislav		1-4	1-3	0-0	0	1	1	2	3	0	5	0	0	18
10	Moore, Jaylon		5-6	0-0	3-4	0	0	0	2	13	0	0	0	0	16
44	Howard, David		1-2	0-0	0-0	1	1	2	1	2	0	0	0	0	9
44	Team		1-2	0-0	0-0	3	2	5	1	4	0	0	0	0	5
	Totals		22-51	7-19	11-16			31	17	62	15	12	0	3	200
	Totals		22=31	/-19	11-10	9	22	21	1/	021	13	12	0	2	200
	6 % 1st Half: 7-25 28.0%		d half: 15			ne: 2									Deadb
	% 1st Half: 3-9 33.3%			10 40.0			7-19		.8%					R	ebour 2
FI	% 1st Half: 6-8 75.0%	2nc	d half: 5	-8 62.5	5% Gan	ne: 1	1-16	68	.8%						2
Gri	een Bay 64 • 3-1														
			Total	3-Ptr		Deb	oun	de							
										Tol		-			
<i>8 4</i>	Player			FG-FGA					PF	TP		TO			Min
04	FOUSE, Jordan	*	0-3	0-1	0-0	1	2	3	5	0	1	1	1	3	31
12	LOVE, Carrington	*	3-6	2-4	3-4	0	4	4	2	11	2	2	0	2	28
15	MAYS, Greg	*	5-10	0-2	1-2	1	2	3	0	11	2	3	0	2	33
24	SYKES, Keifer	*	9-17	0-5	2-3	3	5	8	2	20	4	1	0	2	37
45	LOWE, Kenneth	*	2-5	0-0	2-4	1	2	3	2	6	1	0	2	0	30
02	BOTZ, Turner		1-1	1-1	2-2	0	0	0	0	5	0	0	0	0	12
03	SMALL, Khalil		1-1	0-0	2-3	0	1	1	0	4	1	1	0	1	7
23	FRANCIS, Daeshon		2-3	0-0	0-1	0	1	1	0	4	0	0	0	0	12
32	FINDLAY, Tevin		0-0	0-0	0-0	0	0	0	0	0	0	0	0	0	1
34	MCKINNIE, Alfonzo		0-1	0-1	1-3	1	2	3	3	1	0	2	0	0	7
50	UWADIAE, Henry		1-1	0-0	0-0	0	1	1	2	2	0	1	0	0	2
	Team					0	3	3							
	Totals		24-48	3-14	13-22	7	23	30	16	64	11	11	3	10	200
		-				' _									
	% 1st Half: 9-20 45.0% % 1st Half: 1-3 33.3%		d half: 15 d half: 2	-28 53.6 -11 18.2		ne: 2 ne: 3			.0%						Deadba eboun
	% 1st Half: 7-11 63.6%		d half: 6			ne: 1								N.	4
	ials: Duke Edsall, John Ham														
	nical fouls: Evansville-None.	Gree	en Bay-No	ne.											
Tech															
Tech	ndance: 3027														
Tech Atte		1st	2nd Te	otal					In	01	ff	2nd	Fa	ist	
Tech Atte Sco	re by periods						Point	s	Paint	Т/	0 0	Chanc	e Bri	eak	
Tech Atte Sco Eva	re by periods nsville	23	39 (52			UE	s	Paint 30	T/ 8	0 0	Chanc 5	e Bri	eak 5	Bench
Tech Atte Sco Eva	re by periods		39 (s	Paint	Т/	0 0	Chanc	e Bri	eak	

Last FG - UE 2nd-01:26, GB 2nd-02:12. Largest lead - UE by 6 1st-10:52, GB by 8 2nd-17:12. UE led for 09:12. GB led for 26:31. Game was tied for 04:11.



2014-15 Box Scores

GAME 5: GREEN BAY 59, FLORIDA GULF COAST 45 11/26/14 • ESTERO, FLORDIA (GERMAIN ARENA)

GAME 6: GREEN BAY 78, MINNESOTA-DULUTH 52 12/1/14 • GREEN BAY, WISCONSIN (RESCH CENTER)

FGCU 45 • 5-1	Minnesota-Duluth 52 • 3-5		
Total 3-Ptr Rebounds Rebounds Reference (SA) FC-FTA (off Def Tot) PF TP A TO Bik Stil Min 00 COMER, Brett 3 12 1-3 3 77 0 2 3 10 2 3 10 2 3 10 2 3 10 2 3 10 2 3 10 2 3 10 2 3 10 1 1 3 0 0 1 1 3 0 0 1 1 3 0 0 0 0 0 0 0 0 0 0 0 0 <th <="" colspan="2" th=""><th>Total Rebounds ## Player FCFGA FCFGA FT-FTA Off Def TOT F TP A TO Bik Sti Min 24 Pineda,Brendon f 2-7 1-3 0-0 1 2 3 4 5 1 2 2 0 27 44 Ervin, Brett c 6-14 1-3 0-0 1 3 4 5 1 2 2 1 0 28 10 Newton, Pierre g 2-4 1-3 0-0 1 1 1 1 2 2 0 0 10 1 5 0 1 0 0 1 2 0 1 2 0 1 2 0 0 1 1 2 0 0 1 1 2 0 0 1 2 0 0 1 1</th></th>	<th>Total Rebounds ## Player FCFGA FCFGA FT-FTA Off Def TOT F TP A TO Bik Sti Min 24 Pineda,Brendon f 2-7 1-3 0-0 1 2 3 4 5 1 2 2 0 27 44 Ervin, Brett c 6-14 1-3 0-0 1 3 4 5 1 2 2 1 0 28 10 Newton, Pierre g 2-4 1-3 0-0 1 1 1 1 2 2 0 0 10 1 5 0 1 0 0 1 2 0 1 2 0 1 2 0 0 1 1 2 0 0 1 1 2 0 0 1 2 0 0 1 1</th>		Total Rebounds ## Player FCFGA FCFGA FT-FTA Off Def TOT F TP A TO Bik Sti Min 24 Pineda,Brendon f 2-7 1-3 0-0 1 2 3 4 5 1 2 2 0 27 44 Ervin, Brett c 6-14 1-3 0-0 1 3 4 5 1 2 2 1 0 28 10 Newton, Pierre g 2-4 1-3 0-0 1 1 1 1 2 2 0 0 10 1 5 0 1 0 0 1 2 0 1 2 0 1 2 0 0 1 1 2 0 0 1 1 2 0 0 1 2 0 0 1 1
Total 3-Ptr Rebounds ar Player FG-FGA FG-FGA FF-FTA Off Def Tot PF PF A TO BIK Sti Min ar Player FG-FGA FG-FGA FF-FTA Off Def Tot PF TP A TO BIK Sti Min ar Player FG-FGA FG-FGA FF-FTA Off Def Tot PF TP A TO BIK Sti Min 4 Of Def Tot PF TP A TO BIK Sti Min OF 1 2 3 3 7 2 2 3 10 2 2 0 3 3 0 1 1 2 2 2 2 2 3 7 2 2 2 2 2 2 3 3 3 3 3 <	Green Bay 78 + 5-1 Total 3 -Ptr Rebounds ## Player FG-FGA FG-FGA FT-FTA Off Def Tot PF PT A TO BI Stress of the total stress of the total stress of total		
GAME 7: GEORGIA STATE 72, GREEN BAY 43 L3/2014 • ATLANTA, GEORGIA (GSU SPORTS ARELA) Bina and and an and and and and and and an			
$ \begin{array}{c c c c c c c c c c c c c c c c c c c $			





BRIAN WARDLE

Head Coach • Fifth Season as Head Coach Alma Mater: Marguette 2001 • Hometown: Willowbrook, Ill.

Now with four seasons under his belt as the head men's basketball coach at Green Bay, Brian Wardle has certainly placed his imprint in every facet of the program, and the result has been championship level basketball.

In 2013-14, Wardle guided the Phoenix to a 24-7 overall record and a 14-2 mark in Horizon League action which secured the program's first conference championship since 1995-96. The season included a 12-game winning streak and a 7-0 start to league play. The Phoenix also received votes in national top-25 polls for the first time in 18 seasons.

During the non-conference season, Green Bay earned third place in the Great Alaska Shootout and posted a 75-72 victory over the eventual regular season and tournament champions of the Atlantic Coast Conference. The Phoenix played in the postseason for the second-straight season, making the program's first appearance in the National Invitation Tournament in 22 years. After the 2013-14 season, Wardle was honored with multiple awards, including being named the Horizon League Coach of the Year, the Skip Prosser Man of the Year and the NABC District 12 Coach of the Year.

Several standout players have joined the program under Wardle's watch, including All-Horizon League big man and

2014 NBA Draft pick Alec Brown. On June 26, 2014, Brown was selected as the 50th overall pick by the Phoenix Suns, becoming just the fifth NBA Draft pick in program history. In his three seasons at Green Bay, Brown has been a three-time All-Region and All-League selection and is the only player in program or Horizon League history to tally more than 1,500 points, 750 rebounds and 300 blocked shots. As a junior, the 7-foot-1 Brown continued to develop his skillset and shot over 40 percent from long range in final two seasons in the program.

Under Wardle's watch, Green Bay has also recruited and developed Keifer Sykes, the 2014 Horizon League Player of the Year and a two-time All-League and all-district performer. After his junior campaign in 2013-14, Sykes was named the program's first Associated Press Honorable Mention All-American since 1995-96.

Racine native Jordan Fouse is another talented recruit to make an impact as a freshman. In 2012-13, Fouse became the first Horizon League freshman to lead the league in rebounding since 1995-96 and broke the Green Bay freshman records for rebounds and steals in a season. Along with Brown, Fouse was named to the Horizon League All-Defensive Team in 2012-13 and 2013-14. He broke the program's single-season steals record as a sophomore.

In 2012-13, Green Bay finished 18-16 overall and tied for third place in the Horizon League standings with a 10-6 record. The Phoenix won two conference tournament games for the first time 1998 before losing on a desperation three-pointer to top-seeded Valparaiso in the semifinals. After the season, which included a 49-47 win over BIG EAST champion Marquette on Dec. 19, Green Bay earned a berth into the CollegeInsider.com Tournament.

Wardle preached a motto of compete, defend and rebound when he was hired on April 15, 2010, and the 2012-13 team began to embody this mantra. In conference play, Green Bay led the Horizon League in rebounding margin, field goal percentage defense and blocked shots. In 2011-12, Green Bay won its last five regular season games and eight of its last 11 contests overall to finish the season at 15-15. The Phoenix improved its overall win total and finished at 10-8 in the Horizon League. Green Bay's non-conference schedule ranked among the 10 toughest nationally as the Phoenix played road games against three NCAA Tournament teams - Marquette, Wisconsin and Virginia.

Former Green Bay Director of Athletics Ken Bothof announced the hiring of Wardle as Green Bay's head men's basketball coach on April 15, 2010. Wardle, who at the time was the youngest active head coach in NCAA Division I basketball, is the sixth head coach ever to pilot in the Phoenix program. Wardle, 34, had spent the previous five seasons as a Phoenix assistant coach from 2005-10 under Tod Kowalczyk. During his assistant coaching tenure, the Phoenix totaled 92 victories, an average of 18.4 wins per season. Among his duties, he served as the team's primary recruiting and player evaluation coach.

With a 44-24 (.647) record in his final two years as an assistant, the Phoenix made back-to-back appearances in the College Basketball Invitational, the program's first postseason trips since 1996. The 24 Horizon League wins during that stretch were the most in back-to-back years dating back to 1995-96 and 1996-97. During his time at Green Bay, Wardle developed five players--Mike Schachtner, Ryan Tillema, Terry Evans, Troy Cotton and Rahmon Fletcher-who reached the 1,000-point plateau. Tillema and Fletcher each claimed first-team All-Horizon League honors, while Schachtner was a two-time second-team performer.

Wardle came to the Phoenix after two years as director of basketball operations at his alma mater of Marquette University (2003-04, 2004-05), where he worked under his college coach, Tom Crean. The Golden Eagles earned National Invitation Tournament berths both years, and reached the quarterfinals of the postseason event in 2004. A pair of current NBA players, Travis Diener and Steve Novak, played for Marquette during Wardle's time on staff. Prior to accepting the Green Bay job, he spent the final three months of his Marquette tenure as an assistant coach.

Wardle currently ranks as the school's seventh all-time leading scorer with 1,690 career points. He averaged double figures all four years from 1997-98 through 2000-01, and led the Golden Eagles in scoring in each of his final three seasons in Milwaukee. Wardle also ranks among the school's all-time top 10 in 3-point field goals made (197) and free throw percentage (.811).

During his collegiate career, Wardle helped guide the Golden Eagles to a pair of National Invitation Tournament appearances (1998, 2000) and was voted team captain each of his last two seasons. As a senior at Marquette, Wardle was mentored by Crean, who is now the head coach at Indiana University, and Kowalczyk, the current University of Toledo head coach. He tossed in a career-high 18.8 points per game his senior year to rank second in Conference USA. Following the season, he captured first-team all-conference honors, becoming the first Marquette player to be such honored. Wardle was also chosen to the National Association of Basketball Coaches (NABC) District 11 second team. During his freshman season, he was named the C-USA Sixth Man of the Year and also was tabbed to the all-freshman team.

Wardle graduated from Marquette with a bachelor's degree in communication studies in 2001 and was a Conference USA Commissioner's Honor Roll member each of his final three seasons. In addition, he received Marquette's 2000 Hank Raymonds Sportsmanship Award and the 2001 McCahill Leadership Award. Following his graduation, Wardle played one season in the National Basketball Association Developmental League for Fayetteville (Ark.) and one with Rockford (III.) of the Continental Basketball Association. A Willowbrook, III., native, Wardle was a two-time all-state selection for Hinsdale Central High School, where he ranks as the school's all-time leading scorer and rebounder. He led the Red Devils to a 55-7 record over his final two years and was an honorable mention selection on the USA Today All-USA Team.





KEREM KANTER

Freshman • 6-9 • 245 • Forward Istanbul, Turkey • Wilbraham & Monson Academy/IMG Academy

#1

Prior to Green Bay


#1

- Averaged 17 points and nine rebounds per game in 2013-14 at IMG Academy.
- Shot 64 percent from the field while at IMG Academy.
- Was a key member of the Under-18 Turkish National Team.
- Helped Turkey to the gold medal at the 2013 U18 European Championships
- In a semifinal win over Spain, scored a team-high 22 points.

				14-15 Ka												ason/Career Highs
Opponent	GS Mir		Pct.	3FG-A	Pct.	FT-A	Pct.	O-D-TR	PF	Α	то	BS	ST	Pts	Points	
ILLINOIS-SPRINGFIELD	6		.500	0-1	.000	0-0	.000	0-2-2	0	0	0	1	0	2	Season	6 vs. Wisconsin (11/19/14)
at Wisconsin	6	2-4	.500	0-2	.000	2-4	.500	2-0-2	1	0	1	0	1	6	Career	6 vs. Wisconsin (11/19/14)
vs. East Carolina				id not play -											Rebounds	
vs. Evansville				id not play -											Season	2 vs. three opponents
vs. Florida Gulf Coast				id not play -											Career	2 vs. three opponents
MINNESOTA-DULUTH	7		.400	1-2	.500	0-0	.000	0-2-2	0	0	0	1	1	5	Field Goals	
at Georgia State	5		.000	0-0	.000	1-2	.500	0-1-1	1	0	1	0	0	1	Season	2 vs. two opponents
at Miami	2	0-0	.000	0-0	.000	0-0	.000	0-0-0	0	0	0	0	0	0	Career	2 vs. two opponents
DRAKE															Field Goal A	
MOREHEAD STATE															Season	5 vs. Minnesota-Duluth (12/1/14
vs. UALR															Career	5 vs. Minnesota-Duluth (12/1/14
vs. Bradley/UC Irvine															Three-Point	Field Goals
GEORGIA STATE															Season	1 vs. Minnesota-Duluth (12/1/14
CHICAGO STATE															Career	1 vs. Minnesota-Duluth (12/1/14
WRIGHT STATE															Three-Point	Attempts
at Milwaukee*															Season	2 vs. Wisconsin (11/19/14)
YOUNGSTOWN STATE*															Career	2 vs. Wisconsin (11/19/14)
at Oakland*															Free Throws	
at Detroit*															Season	2 vs. Wisconsin (11/19/14)
UIC*															Career	2 vs. Wisconsin (11/19/14)
VALPARAISO*															Free Throw	Attempts
at Cleveland State*															Season	4 vs. Wisconsin (11/19/14)
at Wright State*															Career	4 vs. Wisconsin (11/19/14)
MILWAUKEE*															Assists	
at Youngstown State*															Season	N/A
at Valparaiso*															Career	N/A
DETROIT*															Steals	/
CLEVELAND STATE*															Season	1 vs. Wisconsin (11/19/14)
at UIC*															Career	1 vs. Wisconsin (11/19/14)
OAKLAND*															Blocked Sho	
															Season	1 vs. two opponents
															Career	1 vs. two opponents
															Minutes Pla	
															Season	7 vs. Minnesota-Duluth (12/1/14
															Career	7 vs. Minnesota-Duluth (12/1/14

						Kerem Ka	anter's	s Career	Statis	tics							
Year	GP-GS	Min	Avg.	FG-FGA	Pct.	3FG-3FGA	Pct.	FT-FTA	Pct.	Rebs.	Avg.	Α	то	В	S	Pts	Avg.
2014-15	4-0	21	5.3	5-11	.455	1-5	.200	2-4	.500	6	1.5	0	1	2	2	13	3.3
Totals	4-0	21	5.3	5-11	.455	1-5	.200	2-4	.500	6	1.5	0	1	2	2	13	3.3





TURNER BOTZ

Sophomore • 6-7 • 215 • Guard Little Chute, Wis. • Little Chute

#2

2013-14 (Freshman Season)

#2

- Knocked down a three-pointer at Valparaiso (1/29).
- Scored a career-high nine points against St. Francis (12/28).
- In 12 minutes against Tulsa (11/30), Botz scored three points and grabbed six rebounds.
- Drained a three-pointer with 2:24 left against Tulsa, giving the Phoenix a 5-point lead.
- Made both three-pointers and finished with six points and four rebounds against Minnesota Duluth (11/23).
- Played seven minutes in the opener and made only three-point attempt.

Prior to Green Bay

- Starred for Little Chute High School alongside Phoenix freshman Kenneth Lowe.
- Averaged 16.2 points and 6.8 rebounds per game as a senior.
- Led Little Chute to the semifinals of the 2013 WIAA State Tournament.
- Named Associated Press Second-Team All-State.
- Scored 19 points in the WBCA Division 3 North-South All-Star Game.

				20	014-15 E	Botz G	ame-l	by-Gar	ne							Sea	ason/Career Highs
Opponent	GS	Min	FG-A	Pct.	3FG-A	Pct.	FT-A	Pct.	O-D-TR	PF	А	то	BS	ST	Pts	Points	
ILLINOIS-SPRINGFIE	LD	18	1-2	.500	1-2	.500	0-0	.000	1-1-2	1	0	0	0	0	3	Season	6 vs. East Carolina (11/24/14)
at Wisconsin		16	1-3	.333	1-1	1.000	0-0	.000	1-0-1	1	0	0	0	0	3	Career	9 vs. St. Francis (12/28/13)
vs. East Carolina		32	2-3	.667	1-2	.500	1-2	.500	1-2-3	0	2	0	0	0	6	Rebounds	
vs. Evansville		12	1-1	1.000	1-1	1.000	2-2	1.000	0-0-0	0	0	0	0	0	5	Season	3 vs. East Carolina (11/24/14)
vs. Florida Gulf Coas	t	12	1-3	.333	1-2	.500	0-0	.000	0-1-1	1	1	1	0	0	3	Career	6 vs. Tulsa (11/30/13)
MINNESOTA-DULUT	н	15	1-1	1.000	0-0	.000	0-0	.000	1-0-1	1	1	0	0	0	2	Field Goals	
at Georgia State		8	0-1	.000	0-0	.000	0-0	.000	0-0-0	1	0	0	0	0	0	Season	2 vs. East Carolina (11/24/14)
at Miami																Career	3 vs. St. Francis (12/28/13)
DRAKE																Field Goal A	ttempts
MOREHEAD STATE																Season	3 vs. three opponents
vs. UALR																Career	5 vs. St. Francis (12/28/13)
vs. Bradley/UC Irvin	e															Three-Point	Field Goals
GEORGIA STATE																Season	1 vs. five opponents
CHICAGO STATE																Career	2 vs. two opponents
WRIGHT STATE																Three-Point	Attempts
at Milwaukee*																Season	2 vs. three opponents
YOUNGSTOWN STAT	E*															Career	4 vs. St. Francis (12/28/13)
at Oakland*																Free Throws	5
at Detroit*																Season	2 vs. Evansville (11/25/14)
UIC*																Career	2 vs. Evansville (11/25/14)
VALPARAISO*																Free Throw	Attempts
at Cleveland State*																Season	2 vs. two opponents
at Wright State*																Career	2 vs. three opponents
MILWAUKEE*																Assists	
at Youngstown State	·*															Season	2 vs. East Carolina (11/24/14)
at Valparaiso*																Career	2 vs. East Carolina (11/24/14)
DETROIT*																Steals	
CLEVELAND STATE*																Season	N/A
at UIC*																Career	1 vs. two opponents
OAKLAND*																Blocked Sho	its
																Season	N/A
																Career	N/A
																Minutes Pla	yed
																Season	32 vs. East Carolina (11/24/14)
																Career	32 vs. East Carolina (11/24/14)

						Turner Bo	tz' Ca	reer Stat	istics								
Year	GP-GS	Min	Avg.	FG-FGA	Pct.	3FG-3FGA	Pct.	FT-FTA	Pct.	Rebs.	Avg.	Α	то	В	S	Pts	Avg.
2014-15	7-0	101	14.4	7-14	.500	5-8	.625	3-4	.750	8	1.1	4	1	0	0	22	3.1
2013-14	15-0	79	5.3	8-19	.421	7-15	.467	1-2	.500	19	1.3	1	5	0	2	24	1.6
Totals	22-0	180	8.2	15-33	.455	12-23	.522	4-6	.667	27	1.2	5	6	0	2	46	2.1





KHALIL SMALL

Freshman • 6-2 • 205 • Guard Chicago, Ill. • Providence-St. Mel/Victory Rock Prep

#3

Prior to Green Bay

#3

- Averaged 21 points, 4 rebounds, and 4 assists for Victory Rock Prep.
- Helped Providence St. Mel to a 25-6 record as a senior.
- Averaged 18 points, 4.8 rebounds, 2.2 steals, and 1.8 assists per game as a senior.
- Illinois Basketball Coaches Association first-team all-state as a junior and senior.
- Chicago Prep Conference Most Valuable Player as a junior and a senior.

				20	14-15 S	mall (Game	by-Ga	me							Sea	son/Career Highs
Opponent	GS Mi	n FG-/	4	Pct.	3FG-A	Pct.	FT-A	Pct.	O-D-TR	PF	А	то	BS	ST	Pts	Points	
ILLINOIS-SPRINGFIELD		7 0-	3.	.000	0-0	.000	2-2	1.000	1-0-1	0	0	1	0	0	2	Season	8 vs. Minnesota-Duluth (12/1/14
at Wisconsin		6 0-).	.000	0-0	.000	3-4	.750	0-2-2	0	1	1	0	1	3	Career	8 vs. Minnesota-Duluth (12/1/14
vs. East Carolina			-		d not play -	Coach	's Decis	on								Rebounds	
vs. Evansville		7 1-	1 1.	.000	0-0	.000	2-3	.667	0-1-1	0	1	1	0	1	4	Season	4 vs. two opponents
vs. Florida Gulf Coast		1 0-).	.000	0-0	.000	0-0	.000	0-0-0	1	0	1	0	1	0	Career	4 vs. two opponents
MINNESOTA-DULUTH	1	3 4-	41.	.000	0-0	.000	0-0	.000	2-2-4	2	0	1	0	0	8	Field Goals	
at Georgia State	1	5 2-	<u>.</u>	.333	1-1	1.000	2-4	.500	1-3-4	1	0	1	0	1	7	Season	4 vs. Minnesota-Duluth (12/1/14
at Miami																Career	4 vs. Minnesota-Duluth (12/1/14
DRAKE																Field Goal A	ttempts
MOREHEAD STATE																Season	6 vs. Georgia State (12/4/14)
vs. UALR																Career	6 vs. Georgia State (12/4/14)
vs. Bradley/UC Irvine																Three-Point	Field Goals
GEORGIA STATE																Season	1 vs. Georgia State (12/4/14)
CHICAGO STATE																Career	1 vs. Georgia State (12/4/14)
WRIGHT STATE																Three-Point	Attempts
at Milwaukee*																Season	1 vs. Georgia State (12/4/14)
YOUNGSTOWN STATE*																Career	1 vs. Georgia State (12/4/14)
at Oakland*																Free Throws	5
at Detroit*																Season	3 vs. Wisconsin (11/19/14)
UIC*																Career	3 vs. Wisconsin (11/19/14)
VALPARAISO*																Free Throw	Attempts
at Cleveland State*																Season	4 vs. two opponents
at Wright State*																Career	4 vs. two opponents
MILWAUKEE*																Assists	
at Youngstown State*																Season	1 vs. two opponents
at Valparaiso*																Career	1 vs. two opponents
DETROIT*																Steals	
CLEVELAND STATE*																Season	1 vs. four opponents
at UIC*																Career	1 vs. four opponents
OAKLAND*																Blocked Sho	ts
																Season	N/A
																Career	N/A
																Minutes Pla	yed
																Season	15 vs. Georgia State (12/4/14)
																Career	15 vs. Georgia State (12/4/14)

						Khalil S	mall's	Career S	tatist	ics							
Year	GP-GS	Min	Avg.	FG-FGA	Pct.	3FG-3FGA	Pct.	FT-FTA	Pct.	Rebs.	Avg.	Α	то	В	S	Pts	Avg.
2014-15	6-0	49	8.2	7-14	.500	1-1	1.000	9-13	.692	12	2.0	2	6	0	4	24	4.0
Totals	6-0	49	8.2	7-14	.500	1-1	1.000	9-13	.692	12	2.0	2	6	0	4	24	4.0





JORDAN FOUSE

Junior • 6-7 • 225 • Guard/Forward Racine, Wis. • St. Catherine's

#4

Career Accolades/Accomplishments

#4

- Selected to the Horizon League All-Defensive Team in 2012-13 and 2013-14.
- Named to Horizon League All-Newcomer Team in 2012-13.
- Collected 68 steals in 2013-14, breaking the program's single-season record.
- Led the Horizon League in rebounds per game, the first conference freshman to do so since 1995-96.
- Broke the program's freshman records for rebounds (268) and steals (55) in a season.

2013-14 (Sophomore Season)

- Scored 16 points on 6-of-6 field goals and added nine rebounds in win at Oakland (2/27).
- Finished with 11 points, nine rebounds and a career-high seven assists at Milwaukee (1/12).
- Tallied 15 points, 7 rebounds, 5 assists and 3 steals against Cleveland State (1/2).
 - Recorded double-double (11 points, 14 rebounds) at South Dakota (12/14).
 - Had six points, six rebounds and a program-record eight steals against Virginia (12/7).
 - Had 0 points, 7 rebounds, 6 steals, 4 assists and 3 blocks against Pepperdine (11/28).

2012-13 (Freshman Season)

- Posted a double-double at YSU (2/17) and was named HL Newcomer of the Week (2/19).
- Grabbed a career-high 15 rebounds to go with nine points against WSU (2/7).
- Grabbed 13 rebounds in 38 minutes, adding eight points and four assists at Loyola (2/2).
- Named Horizon League Newcomer of the Week (1/21).
- Had a career-high 17 points and 10 boards, 4 assists, 4 steals and 3 blocks against CSU (1/19).

			20	14-15 Fo	ouse (Game	-by-Ga	ime							Sea	ason/Career Highs
Opponent GS	Min	FG-A	Pct.	3FG-A	Pct.	FT-A	Pct.	O-D-TR	PF	А	то	BS	ST	Pts	Points	
ILLINOIS-SPRINGFIELD *	21	4-7	.571	2-4	.500	0-0	.000	2-4-6	1	3	1	1	2	10	Season	10 vs. two opponents
at Wisconsin *	27	2-7	.286	0-2	.000	2-2	1.000	2-8-10	4	2	0	0	2	6	Career	17 vs. Cleveland State (1/19/13)
vs. East Carolina *	27	4-6	.667	0-1	.000	0-0	.000	2-7-9	5	1	4	1	0	8	Rebounds	
vs. Evansville *	31	0-3	.000	0-1	.000	0-0	.000	1-2-3	5	1	1	1	3	0	Season	10 vs. Wisconsin (11/19/14)
vs. Florida Gulf Coast *	37	3-5	.600	1-2	.500	0-2	.000	3-2-5	3	2	2	2	2	7	Career	15 vs. Wright State (2/7/13)
MINNESOTA-DULUTH *	22	4-6	.667	1-2	.500	1-3	.333	1-6-7	3	4	1	1	2	10	Field Goals	
at Georgia State *	28	0-4	.000	0-2	.000	0-0	.000	0-2-2	1	3	3	0	1	0	Season	4 vs. three opponents
at Miami															Career	7 vs. Cleveland State (1/2/14)
DRAKE															Field Goal A	ttempts
MOREHEAD STATE															Season	7 vs. two opponents
vs. UALR															Career	10 vs. Detroit (2/9/13)
vs. Bradley/UC Irvine															Three-Point	Field Goals
GEORGIA STATE															Season	2 vs. Illinois-Springfield (11/15/14)
CHICAGO STATE															Career	2 vs. Illinois-Springfield (11/15/14)
WRIGHT STATE															Three-Point	Attempts
at Milwaukee*															Season	4 vs. Illinois-Springfield (11/15/14)
YOUNGSTOWN STATE*															Career	4 vs. Illinois-Springfield (11/15/14)
at Oakland*															Free Throws	5
at Detroit*															Season	2 vs. Wisconsin (11/19/14)
UIC*															Career	7 vs. Cleveland State (1/19/13)
VALPARAISO*															Free Throw	Attempts
at Cleveland State*															Season	3 vs. Minnesota-Duluth (12/1/14)
at Wright State*															Career	9 vs. Cleveland State (1/19/13)
MILWAUKEE*															Assists	
at Youngstown State*															Season	4 vs. Minnesota-Duluth (12/1/14)
at Valparaiso*															Career	7 vs. two opponents
DETROIT*															Steals	
CLEVELAND STATE*															Season	3 vs. Evansville (11/25/14)
at UIC*															Career	8 vs. Virginia (12/7/13)
OAKLAND*															Blocked Sho	ts
-															Season	2 vs. Florida Gulf Coast (11/26/14)
															Career	4 vs. two opponents
															Minutes Pla	yed
															Season	37 vs. Florida Gulf Coast (11/26/14)
															Career	46 vs. Wright State (2/7/13)
															•	2 () / /

					,	Jordan Fou	ise's C	areer Sta	atistic	s							
Year	GP-GS	Min	Avg.	FG-FGA	Pct.	3FG-3FGA	Pct.	FT-FTA	Pct.	Rebs.	Avg.	Α	то	В	S	Pts	Avg.
2014-15	7-7	192	27.4	17-38	.447	4-14	.286	3-7	.429	42	6.0	16	12	6	12	41	5.9
2013-14	31-31	978	31.5	75-155	.484	0-3	.000	50-92	.543	232	7.5	90	59	48	68	200	6.5
2012-13	34-34	995	29.3	88-185	.476	1-8	.125	54-94	.574	268	7.9	68	56	49	55	231	6.8
Totals	72-72	2165	30.1	180-378	.476	5-25	.200	107-193	.554	542	7.5	174	127	103	135	472	6.6





JOSH HUMPHREY

Senior • 6-5 • 204 • Guard/Forward Chicago, III. • Crete-Monee/St. John's Military Academy

#10

2013-14 (Redshirt Sophomore Season)

- Started against Virginia (12/7) and scored two points and grabbed a rebound.
- Played a season-high 18 minutes against Tulsa (11/30), scoring two points and grabbing three rebounds.

2012-13 (Sophomore Season)

• Was a medical redshirt after offseason knee surgery.

2011-12 (Freshman Season)

- Started 10 of 22 games played as a freshman in 2011-12.
- Averaged 1.1 points and 2.2 rebounds per contest.
- Grabbed a career-high nine rebounds in his first career start against Valpo (1/26/12).
- Scored his first career points on a dunk at Marguette (12/10/11).

Prior to Green Bay


#10

- Joined Green Bay after playing one season of prep basketball at St. John's Military Academy.
- Attended Crete-Monee High School with teammate Greg Mays and helped the school to a regional title in 2010.

			2014	-15 Hum	nphrey	Gam	e-by-0	Game							Sea	ason/Career Highs
Opponent G	S Min	FG-A	Pct.	3FG-A	Pct.	FT-A	Pct.	O-D-TR	PF	А	то	BS	ST	Pts	Points	
ILLINOIS-SPRINGFIELD	7	0-1	.000	0-0	.000	0-0	.000	0-1-1	2	0	1	1	0	0	Season	1 vs. Minnesota-Duluth (12/1/14)
at Wisconsin	2	0-0	.000	0-0	.000	0-0	.000	0-0-0	0	0	0	0	0	0	Career	5 vs. two opponents
vs. East Carolina				Die	d not pla	y Coa	ach's Dec	ision							Rebounds	
Evansville				Die	d not pla	y Coa	ach's Dec	ision							Season	2 vs. Georgia State (12/4/14)
vs. Florida gulf Coast				Die	d not pla	y Coa	ach's Dec	ision							Career	9 vs. Valparaiso (1/26/12)
MINNESOTA-DULUTH	6	0-0	.000	0-0	.000	1-2	.500	0-0-0	1	0	0	0	0	1	Field Goals	
at Georgia State	4	0-0	.000	0-0	.000	0-0	.000	0-2-2	0	0	1	0	0	0	Season	N/A
at Miami															Career	2 vs. three opponents
DRAKE															Field Goal A	attempts
MOREHEAD STATE															Season	1 vs. Illinois-Springfield (11/15/14)
vs. UALR															Career	6 at Cleveland State (1/20/12)
vs. Bradley/UC Irvine															Three-Point	Field Goals
GEORGIA STATE															Season	N/A
CHICAGO STATE															Career	N/A
WRIGHT STATE															Three-Point	Attempts
at Milwaukee*															Season	N/A
YOUNGSTOWN STATE*															Career	2 at Wisconsin (12/7/11)
at Oakland*															Free Throw	S
at Detroit*															Season	1 vs. Minnesota-Duluth (12/1/14)
UIC*															Career	2 vs. E. Michigan (2/18/12)
VALPARAISO*															Free Throw	Attempts
at Cleveland State*															Season	2 vs. Minnesota-Duluth (12/1/14)
at Wright State*															Career	6 vs. Minn. Duluth (11/23/13)
MILWAUKEE*															Assists	
at Youngstown State*															Season	N/A
at Valparaiso*															Career	2 vs. two opponents
DETROIT*															Steals	
CLEVELAND STATE*															Season	N/A
at UIC*															Career	1 vs. nine opponents
OAKLAND*															Blocked Sho	ots
															Season	1 vs. Illinois-Springfield (11/15/14)
															Career	2 vs. Harvard (11/29/13)
															Minutes Pla	yed
															Season	7 vs. Illinois-Springfield (11/15/14)
															Career	24 at Detroit (2/12/12)

					Jo	osh Humph	irey's	Career S	tatisti	cs							
Year	GP-GS	Min	Avg.	FG-FGA	Pct.	3FG-3FGA	Pct.	FT-FTA	Pct.	Rebs.	Avg.	Α	то	в	S	Pts	Avg.
2014-15	4-0	19	4.8	0-1	.000	0-0	.000	1-2	.500	3	0.8	0	2	1	0	1	0.3
2013-14	19-1	132	6.9	3-11	.273	0-1	.000	3-10	.300	15	0.8	6	8	2	4	9	0.5
2011-12	22-10	261	11.9	8-35	.229	0-2	.000	9-16	.563	47	2.1	11	13	4	5	25	1.1
Totals	44-11	408	9.3	11-47	.234	0-3	.000	13-28	.464	63	1.4	17	22	7	9	35	0.8





CARRINGTON LOVE

Junior • 6-1 • 171 • Guard Milwaukee, Wis. • Pius XI

#12

2013-14 (Sophomore Season)

#<u>12</u>

- Totaled 11 points on 4-of-5 shooting and added six assists at Detroit (3/1).
- Tallied a career-high 17 points on 5-of-6 shooting against Oakland (1/22).
- Drained three shots from long range and scored 10 points at Chicago State (1/7).
- Hit 3-of-4 three-pointers and scored 13 points off the bench against St. Francis (12/28).
- Made two three-pointers and scored 11 points in win at South Dakota (12/14).
- Scored 10 points and knocked down three from long range against Virginia (12/7).
- Totaled 12 points, 4 rebounds and 4 assists against Harvard (11/29).
- Scored 15 points and added five assists against Pepperdine (11/28).
- Recorded 12 of his 13 points in the first half against Minnesota Duluth (11/23).
- Started and scored seven points with win over No. 20/19 Wisconsin (11/16).

2012-13 (Freshman Season)

- Totaled four points and four rebounds against Wright State (2/7).
- Tied his career high with 11 points on 3-for-3 shooting against YSU (1/17).
- Dished out a career-best six assists in win over Illinois-Springfield (12/30).
- Made first career start against Marquette (12/19) and tallied three points and three assists.
- Contributed four points, two rebounds and two steals at Wisconsin (12/12).
- Totaled seven points and two assists at Tennessee Tech (12/6).
- Scored career-high 11 points in win over Southern Utah (11/16).
- Played eight minutes in college debut against Chicago State (11/10), tallying four points, an assist and a steal.

			20)14-15 L	_ove G	ame-l	oy-Gai	me							Sea	son/Career Highs
Opponent GS	Min	FG-A	Pct.	3FG-A	Pct.	FT-A	Pct.	O-D-TR	PF	А	то	BS	ST	Pts	Points	
ILLINOIS-SPRINGFIELD *	23	3-9	.333	2-7	.286	0-0	.000	0-3-3	1	2	3	0	1	8	Season	11 vs. Evansville (11/25/14)
at Wisconsin *	27	0-8	.000	0-2	.000	1-2	.500	0-2-2	1	4	0	0	0	1	Career	17 vs. Oakland (1/22/14)
vs. East Carolina *	33	3-8	.375	1-5	.200	1-2	.500	0-0-0	3	1	1	0	2	8	Rebounds	
vs. Evansville *	28	3-6	.500	2-4	.500	3-4	.750	0-4-4	2	2	2	0	2	11	Season	4 vs. Evansville (11/25/14)
vs. Florida Gulf Coast *	32	3-7	.429	2-2	1.000	0-0	.000	0-3-3	0	2	1	1	2	8	Career	7 vs. Milwaukee (3/8/14)
MINNESOTA-DULUTH *	19	0-3	.000	0-0	.000	0-0	.000	1-2-3	2	5	0	0	1	0	Field Goals	
at Georgia State *	24	0-4	.000	0-1	.000	2-3	.667	1-2-3	0	2	0	0	0	2	Season	3 vs. four opponents
at Miami															Career	5 vs. five opponents
DRAKE															Field Goal A	ttempts
MOREHEAD STATE															Season	9 vs. Illinois-Springfield (11/15/14)
vs. UALR															Career	9 vs. six opponents
vs. Bradley/UC Irvine															Three-Point	Field Goals
GEORGIA STATE															Season	2 vs. three opponents
CHICAGO STATE															Career	3 vs. three opponents
WRIGHT STATE															Three-Point	Attempts
at Milwaukee*															Season	7 vs. Illinois-Springfield (11/15/14)
YOUNGSTOWN STATE*															Career	7 vs. three opponents
at Oakland*															Free Throws	5
at Detroit*															Season	3 vs. Evansville (11/25/14)
UIC*															Career	7 vs. Pepperdine (11/28/13)
VALPARAISO*															Free Throw	Attempts
at Cleveland State*															Season	4 vs. Evansville (11/25/14)
at Wright State*															Career	9 vs. Pepperdine (11/28/13)
MILWAUKEE*															Assists	
at Youngstown State*															Season	5 vs. Minnesota-Duluth (12/1/14)
at Valparaiso*															Career	6 vs. two opponents
DETROIT*															Steals	
CLEVELAND STATE*															Season	2 vs. three opponents
at UIC*															Career	3 vs. four opponents
OAKLAND*															Blocked Sho	ts
															Season	1 vs. Florida Gulf Coast (11/26/14)
															Career	1 vs. eleven opponents
															Minutes Pla	yed
															Season	, 33 vs. East Carolina (11/25/14)
															Career	36 vs. two opponents

					С	arrington L	ove's	Career S	tatisti	ics							
Year	GP-GS	Min	Avg.	FG-FGA	Pct.	3FG-3FGA	Pct.	FT-FTA	Pct.	Rebs.	Avg.	Α	то	в	S	Pts	Avg.
2014-15	7-7	183	26.1	12-45	.267	7-21	.333	7-11	.636	18	2.6	18	7	1	8	38	5.4
2013-14	31-14	832	26.8	77-194	.397	34-108	.315	58-82	.707	83	2.7	77	41	5	38	246	7.9
2012-13	34-4	538	15.8	32-89	.360	3-23	.130	23-34	.676	49	1.4	50	39	5	21	90	2.6
Totals	72-25	1553	21.6	121-328	.369	44-152	.289	88-127	.693	150	2.1	145	87	11	67	374	5.2





GREG MAYS

Senior • 6-9 • 220 • Forward Chicago, Ill. • Crete-Monee

#15

2013-14 (Junior Season)

#15

- Reached double figures 14 times during his junior campaign.
- Made 6-of-10 shots and scored 15 points in the National Invitation Tournament against Belmont (3/18).
- Tallied 17 points on 7-of-10 shooting in Horizon League semifinal against Milwaukee (3/8).
- Made 7-of-8 shots at Cleveland State (2/15), scoring 15 points.
- Scored 22 points, including 17 in the second half, in a victory over Wright State (2/1).
- Posted double-double with 11 points and 10 rebounds against Detroit (1/26).
- Finished with 19 points and seven boards at Chicago State (1/7).
- Scored a career-high 24 points against Virginia (12/7).

2012-13 (Sophomore Season)

- Scored 15 points and grabbed eight rebounds against Milwaukee (3/2).
- Posted career double-double with 10 points and 10 rebounds at Cleveland State (2/15).
- Made 4-of-5 shots (including 3 dunks) and had 10 points and five rebounds at UIC (1/31).
- Made 8-of-9 shots en route to a career-high 18 points at Detroit (1/5).
- Scored 11 points on 5-of-9 shooting and added three blocks against Marquette (12/19).

2011-12 (Freshman Season)

- Played in 27 games and made one start during his freshman campaign.
- Averaged 2.6 points and 2.4 rebounds per contest.
- Scored a season-high 13 points and added eight rebounds at UIC (2/25/12).
- Had eight points and three dunks at Youngstown State (1/22/12).
- Recorded 10 points and 10 rebounds in an impressive collegiate debut against Mary (11/11).

				20)14-15 N	lays (Game	-by-Ga	me							Sea	ason/Career Highs
Opponent	GS	Min	FG-A	Pct.	3FG-A	Pct.	FT-A	Pct.	O-D-TR	PF	А	то	BS	ST	Pts	Points	
ILLINOIS-SPRINGFIELD	*	18	4-10	.400	0-1	.000	6-6	1.000	1-5-6	0	0	2	1	1	14	Season	15 vs. East Carolina (11/24/14)
at Wisconsin	*	16	3-7	.429	0-2	.000	2-3	.667	0-0-0	5	0	1	0	0	8	Career	24 vs. Virginia (12/7/13)
vs. East Carolina	*	22	6-9	.667	0-0	.000	3-3	1.000	2-4-6	3	0	2	0	0	15	Rebounds	
vs. Evansville	*	33	5-10	.500	0-2	.000	1-2	.500	1-2-3	0	2	3	0	2	11	Season	10 vs. Florida Gulf Coast (11/26/14
vs. Florida Gulf Coast	*	34	5-11	.455	0-1	.000	2-4	.500	1-9-10	2	0	1	1	0	12	Career	10 vs. six opponents
MINNESOTA-DULUTH	*	22	4-9	.444	0-1	.000	5-8	.625	0-3-3	0	0	2	2	0	13	Field Goals	
at Georgia State	*	28	3-10	.300	0-1	.000	0-0	.000	1-5-6	1	1	3	1	0	6	Season	6 vs. East Carolina (11/24/14)
at Miami																Career	9 vs. two opponents
DRAKE																Field Goal A	ttempts
MOREHEAD STATE																Season	11 vs. Florida Gulf Coast (11/26/14
vs. UALR																Career	14 vs. Virginia (12/7/13)
vs. Bradley/UC Irvine																Three-Point	Field Goals
GEORGIA STATE																Season	N/A
CHICAGO STATE																Career	1 vs. four opponents
WRIGHT STATE																Three-Point	Attempts
at Milwaukee*																Season	2 vs. two opponents
YOUNGSTOWN STATE*																Career	2 vs. three opponents
at Oakland*																Free Throws	5
at Detroit*																Season	6 vs. Illinois-Springfield (11/15/14)
UIC*																Career	7 vs. Virginia (12/7/13)
VALPARAISO*																Free Throw	Attempts
at Cleveland State*																Season	8 vs. Minnesota-Duluth (12/1/14)
at Wright State*																Career	10 vs. Virginia (12/7/13)
MILWAUKEE*																Assists	
at Youngstown State*																Season	2 vs. Evansville (11/25/14)
at Valparaiso*																Career	3 vs. Minn. Duluth (11/23/13)
DETROIT*																Steals	
CLEVELAND STATE*																Season	2 vs. Evansville (11/25/14)
at UIC*																Career	3 vs. two opponents
OAKLAND*																Blocked Sho	
																Season	2 vs. Minnesota-Duluth (12/1/14)
																Career	3 vs. four opponents
																Minutes Pla	
																Season	34 vs. Florida Gulf Coast (11/26/14
																Career	34 vs. Florida Gulf Coast (11/26/14

						Greg May	/s' Car	eer Stati	stics								
Year	GP-GS	Min	Avg.	FG-FGA	Pct.	3FG-3FGA	Pct.	FT-FTA	Pct.	Rebs.	Avg.	Α	то	В	S	Pts	Avg.
2014-15	7-7	178	25.4	30-66	.455	0-8	.000	19-26	.731	34	4.9	3	14	5	3	79	11.3
2013-14	31-30	788	25.4	130-222	.586	3-9	.333	57-88	.648	160	5.2	23	46	31	17	320	10.3
2012-13	31-18	630	20.3	75-143	.524	1-1	1.000	50-77	.649	146	4.7	13	31	19	9	201	6.5
2011-12	27-1	264	9.8	28-60	.467	0-0	.000	15-30	.500	65	2.4	4	19	10	4	71	2.6
Totals	96-56	1860	19.4	263-491	.536	4-18	.222	141-221	.638	405	4.2	43	110	65	33	671	7.0





DAESHON FRANCIS

Freshman • 6-3 • 175 • Guard Indianapolis, Ind. • Lawrence North



Prior to Green Bay


#23

- Named Associated Press Indiana All-State Honorable Mention
- Named to the IBCA Indiana All-State Honorable Mention
- Averaged 13 points per game as a junior at Lawrence North High School.
- Led Spiece Indy Fire to the championship at the Adidas Invitational.
- Named MVP of the Adidas Invitational after scoring 18 points in the championship game.

				201	14-15 Fra	ancis	Game	-by-Ga	ame							Sea	ason/Career Highs
Opponent	GS	Min	FG-A	Pct.	3FG-A	Pct.	FT-A	Pct.	O-D-TR	PF	А	то	BS	ST	Pts	Points	
ILLINOIS-SPRINGFIE	LD	18	2-2	1.000	0-0	.000	5-6	.833	2-3-5	1	4	1	1	0	9	Season	9 vs. Illinois-Springfield (11/15/14
at Wisconsin		17	2-4	.500	0-0	.000	0-1	.000	2-0-2	2	1	0	0	0	4	Career	9 vs. Illinois-Springfield (11/15/14
vs. East Carolina		18	1-1	1.000	0-0	.000	3-4	.750	2-1-3	2	0	0	2	1	5	Rebounds	
vs. Evansville		12	2-3	.667	0-0	.000	0-1	.000	0-1-1	0	0	0	0	0	4	Season	5 vs. Illinois-Springfield (11/15/14
vs. Florida Gulf Coa	st	5	0-0	.000	0-0	.000	0-0	.000	0-0-0	1	0	1	0	0	0	Career	5 vs. Illinois-Springfield (11/15/14
MINNESOTA-DULUT	н	13	3-5	.600	0-0	.000	0-0	.000	2-2-4	2	1	0	0	1	6	Field Goals	
at Georgia State		12	2-2	1.000	0-0	.000	2-4	.500	0-1-1	1	0	1	0	0	6	Season	3 vs. Minnesota-Duluth (12/1/14)
at Miami									-		-			-		Career	3 vs. Minnesota-Duluth (12/1/14)
DRAKE																Field Goal A	Attempts
MOREHEAD STATE																Season	5 vs. Minnesota-Duluth (12/1/14)
vs. UALR																Career	5 vs. Minnesota-Duluth (12/1/14)
vs. Bradley/UC Irvin	e															Three-Point	Field Goals
GEORGIA STATE	-															Season	N/A
CHICAGO STATE																Career	N/A
WRIGHT STATE																Three-Point	Attempts
at Milwaukee*																Season	N/A
YOUNGSTOWN STAT	E*															Career	N/A
at Oakland*	-															Free Throw	s
at Detroit*																Season	5 vs. Illinois-Springfield (11/15/14
UIC*																Career	5 vs. Illinois-Springfield (11/15/14
VALPARAISO*																Free Throw	
at Cleveland State*																Season	6 vs. Illinois-Springfield (11/15/14
at Wright State*																Career	6 vs. Illinois-Springfield (11/15/14
MILWAUKEE*																Assists	
at Youngstown State	*															Season	4 vs. Illinois-Springfield (11/15/14
at Valparaiso*																Career	4 vs. Illinois-Springfield (11/15/14
DETROIT*																Steals	
CLEVELAND STATE*																Season	1 vs. two opponents
at UIC*																Career	1 vs. two opponents
OAKLAND*																Blocked Sho	
0,000																Season	2 vs. East Carolina (11/24/14)
																Career	2 vs. East Carolina (11/24/14)
																Minutes Pla	
																Season	18 vs. two opponents
																Career	18 vs. two opponents
																	10 vs. two opponents

						Daeshon	Franci	s' Career	Stati	stics							
Year	GP-GS	Min	Avg.	FG-FGA	Pct.	3FG-3FGA	Pct.	FT-FTA	Pct.	Rebs.	Avg.	Α	то	В	S	Pts	Avg.
2014-15	7-0	95	13.6	12-17	.706	0-0	.000	10-16	.625	16	2.3	6	3	3	2	34	4.9
Totals	7-0	95	13.6	12-17	.706	0-0	.000	10-16	.625	16	2.3	6	3	3	2	34	4.9





KEIFER SYKES

Senior • 6-0 • 180 • Guard Chicago, Ill. • Marshall



Career Accolades/Accomplishments

- 2013-14 Horizon League Player of the Year and Associated Press Honorable Mention All-American
- Totaled 1,524 career points in 96 games; third-fastest to 1,000 points (70 games) in program's Division I history.
- Named to All-Horizon League First Team and NABC All-District Team in 2012-13 and 2013-14.
- Broke the program's record for made free throws in two-straight seasons, making 159 in 2012-13 and 188 in 2013-14.
- Has been named Horizon League Player of the Week a record 10 times, including a record six times in 2013-14.

2013-14 (Junior Season)

#24

- Reached 20 points 15 times in 2013-14, fourth-most in program's Division I history
- Scored 20 or more points for Green Bay Division I record sixth-straight game against Virginia (12/7), finishing with 21 points and 10 assists.
- Scored 23 of his career-high 34 points after halftime in win at Milwaukee (1/12).
- Made 10-of-17 shots and scored 26 points against Harvard (11/29).
- Totaled 32 points against No. 20/19 Wisconsin (11/16).

2012-13 (Sophomore Season)

- Scored 31 points at Valpo (3/9) in Horizon League semifinals.
- Scored 20 points and added five assists and zero turnovers in 49-47 win over Marquette (12/19).
- Scored then career-high 31 points in season opener against Chicago State (11/10). Made school record 17-of-19 free throws against CSU.
- Scored more points in 2012-13 than any sophomore in school history.

2011-12 (Freshman Season)

Totals

101-99 3303 32.7

550-1197 .459

75-226

- The All-Newcomer Team selection tallied 335 points on the season, the most scored by a Phoenix freshmen since Tony Bennett.
- Played as the nation's second-youngest player; turned 18 on Dec. 30, 2011.

				2014	-15 Syl	kes (Game	-by-Ga	ime							Se	aso	n/Ca	reer H	lighs
Opponent	GS	Min	FG-A	Pct.	3FG-A	Pct.	FT-A	Pct.	O-D-T	'R PF	A .	о в	S ST	Pts	Po	oints				
ILLINOIS-SPRIN	IGFIELD *	26	8-11	.727	2-3	.667	4-5	.800	0-3-3	3 2	6	0	0 0	22	Se	ason	22	2 vs. Illir	nois-Sprir	ngfield (11/15/1
at Wisconsin	*	34	9-17	.529	0-2	.000	2-2	1.000	1-2-3	3 2	1	1	0 0	20	Ca	ireer	34	1 at Mil	waukee (1/12/14)
vs. East Carolin		36	5-10	.500	1-4	.250	1-2	.500	1-4-5	5 2	5	5	0 1	12		bounds				
vs. Evansville	*	37	9-17	.529	0-5	.000	2-3	.667	3-5-8	3 2	3	1	0 2	20		ason	8	vs. Evar	nsville (11	L/25/14)
vs. Florida Gulf		33	7-17	.412	1-4	.250	4-4	1.000	1-4-5	5 3	5	4	0 3	19		ireer) vs. UIO	C (2/5/14	.)
MINNESOTA-D		26	7-11	.636	1-2	.500	3-4	.750	1-1-2	2 1	3		0 2	18	- 1	eld Goals	;			
at Georgia Stat	e *	32	5-15	.333	3-8	.375	3-4	.750	1-1-2	2 4	2	3	0 1	16		ason			opponer	
at Miami																ireer			o oppone	ents
DRAKE															- 1	eld Goal		•		
MOREHEAD ST	ATE															ason			ee oppo	
vs. UALR																reer				1/12/14)
vs. Bradley/UC																ree-Poin				
GEORGIA STATI															- 1	ason			0	e (12/4/14)
CHICAGO STAT																reer			roit (3/1/	14)
WRIGHT STATE																ree-Poin				(42 (4 (4 4)
at Milwaukee*															-	ason			0	e (12/4/14)
YOUNGSTOWN at Oakland*	I STATE*														_	ireer ee Throw		vs. tour	oppone	nts
at Detroit*															- 1	ason			opponer	
UIC*															- 1	reer				te (11/10/12)
VALPARAISO*																ee Throw			icago sta	10/12/
at Cleveland St	ato*															ason		•	oic-Spring	gfield (11/15/14
at Wright State																ireer				te (11/10/12)
MILWAUKEE*																sists		7 V3. CH	icago sta	(11/10/12)
at Youngstown	State*														- 1 '	ason	6	vs Illina	nis-Snring	gfield (11/15/14
at Valparaiso*	Juic															ireer			o oppor	, , , ,
DETROIT*																eals	-		0 0 0 0 0 0 0	
CLEVELAND ST	ATE*															ason	3	vs. Flori	ida Gulf (Coast (11/26/14
at UIC*	=															reer			opponer	
OAKLAND*																ocked Sh			- 1- 1	
															- Se	ason	N	/A		
															Ca	ireer	1	, vs. fou	r oppon	ents
															M	inutes Pl	ayed			
																ason		7 vs. Eva	ansville (2	11/25/14)
															Ca	ireer	45	5 vs. W	right Sta	te (2/7/13)
						K	eifer	Svke	s' Car	reer Sta	tisti	cs								
Year	GP-GS	Min	Avg.	FG-FG	A Pct		G-3F		Pct.	FT-FTA			bs. A	vg.	Α	то	в	S	Pts	Avg.
2014-15	7-7	223	31.9	50-98		0	8-28		286	19-24	.79			1.0	28	15	0	9	127	18.1
2013-14	30-30	1029	34.3	195-41			30-97			188-232	.81	0 13	33 4	.4	147	64	0	37	608	20.3
2012-13	34-34	1175	34.6	175-40			30-71			159-195					146	84	4	37	539	15.9
2012-13	30-28	876	29.2	130-28		-	7-30	-	233	68-102	.66			2.5	101	67	2	26	335	11.2
2011-12	00-20	010	20.2	100-20			1-00		200	00-102	.00	, ,	2		101	07	2	20	000	11.2



434-553

.785


347

3.4

422 230

6 109 1609 15.9

.332



TEVIN FINDLAY

#32

Sophomore • 6-4 • 190 • Guard

Malton, Ontario • Quality Education Academy/IMG Academy

2013-14 (Freshman Season)

#32

• Appeared in 25 games, making one start.

- \bullet Scored five points and dished out a career-high four assists at Oakland (2/27).
- In 14 minutes, scored two points and dished out an assist against Detroit (1/26).
- Played seven key minutes at Milwaukee (1/12), scoring two points.
- Totaled three points and two assists in win over St. Francis (12/28).
- Tallied four points and one assist in win over Tennessee Tech (12/17).
- Scored four points against Minnesota Duluth (11/23).

Prior to Green Bay

- Averaged 15 points, six assists, five rebounds and three steals per game while helping IMG Academy to 20-plus wins.
 Played his high school senior year for Quality Education Academy.
- Competing for CIA Bounce, played AAU basketball alongside Syracuse's Tyler Ennis and Kansas' Andrew Wiggins.

				201	4-15 Fir	ndlay	Game	e-by-Ga	ame							Sea	ason/Career Highs
Opponent	S Mi	n FC	G-A	Pct.	3FG-A	Pct.	FT-A	Pct.	O-D-TR	PF	А	то	BS	ST	Pts	Points	
ILLINOIS-SPRINGFIELD		9	1-3	.333	0-0	.000	0-0	.000	1-2-3	3	3	0	0	0	2	Season	3 vs. Minnesota-Duluth (12/1/14)
at Wisconsin		3	0-2	.000	0-0	.000	0-0	.000	0-0-0	0	0	0	0	0	0	Career	6 at Valparaiso (1/29/14)
vs. East Carolina				Die	d not play -	- Coach	's Decis	on								Rebounds	
vs. Evansville		1	0-0	.000	0-0	.000	0-0	.000	0-0-0	0	0	0	0	0	0	Season	3 vs. Illinois-Springfield (11/15/14)
vs. Florida Gulf Coast				Die	d not play -	Coach	's Decis	on								Career	4 at Detroit (3/1/14)
MINNESOTA-DULUTH		8	1-2	.500	0-0	.000	1-1	1.000	0-1-1	0	1	0	0	0	3	Field Goals	
at Georgia State		4	0-1	.000	0-0	.000	0-0	.000	0-0-0	2	1	0	0	0	0	Season	1 vs. two opponents
at Miami																Career	3 at Valparaiso (1/29/14)
DRAKE																Field Goal A	attempts
MOREHEAD STATE																Season	3 vs. Illinois-Springfield (11/15/14)
vs. UALR																Career	5 at Valparaiso (1/29/14)
vs. Bradley/UC Irvine																Three-Point	Field Goals
GEORGIA STATE																Season	N/A
CHICAGO STATE																Career	N/A
WRIGHT STATE																Three-Point	Attempts
at Milwaukee*																Season	N/A
YOUNGSTOWN STATE*																Career	2 vs. Wright State (2/1/14)
at Oakland*																Free Throws	5
at Detroit*																Season	1 vs. Minnesota-Duluth (12/1/14)
UIC*																Career	2 vs. four opponents
VALPARAISO*																Free Throw	Attempts
at Cleveland State*																Season	1 vs. Minnesota-Duluth (12/1/14)
at Wright State*																Career	6 vs. N. Michigan (11/9/13)
MILWAUKEE*																Assists	
at Youngstown State*																Season	3 vs. Illinois-Springfield (11/15/14)
at Valparaiso*																Career	4 at Oakland (2/27/14)
DETROIT*																Steals	
CLEVELAND STATE*																Season	N/A
at UIC*																Career	2 vs. two opponents
OAKLAND*																Blocked Sho	ots
																Season	N/A
																Career	1 vs. UIC (2/4/14)
																Minutes Pla	yed
																Season	9 vs. Illinois-Springfield (11/15/14)
																Career	19 at Youngstown St. (2/13/14)

						Tevin Findl	ay's C	areer Sta	atistic	s							
Year	GP-GS	Min	Avg.	FG-FGA	Pct.	3FG-3FGA	Pct.	FT-FTA	Pct.	Rebs.	Avg.	Α	то	В	S	Pts	Avg.
2014-15	5-0	25	5.0	2-8	.250	0-0	.000	1-1	1.000	4	0.8	5	0	0	0	5	1.0
2013-14	25-1	201	8.0	20-41	.488	0-4	.000	11-20	.550	18	0.7	16	11	1	9	51	2.0
Totals	30-1	226	7.5	22-49	.449	0-4	.000	12-21	.571	22	0.7	21	11	1	9	56	1.9





ALFONZO MCKINNIE

Senior • 6-8 • 215 • Forward

#34

Chicago, III. • Marshall/Eastern Illinois

2013-14 Season (Redshirt Junior Season)

- Reached double figures with 10 points on 4-of-5 shooting and 2-of-2 from long range at Oakland (2/27).
- Scored nine points and blocked three shots in a season-high 16 minutes against Valparaiso (2/20).
- Totaled five points and four rebounds at Cleveland State (2/15), making his first career three-pointer.
- Played 11 minutes and scored first two points in a Phoenix uniform at Youngstown State (2/13).
- Missed first 10 games of the season after undergoing meniscus surgery on Oct. 22.

2012-13 Season (Junior Season)

#34

• Redshirted and practiced with the Phoenix after transferring from Eastern Illinois.

2011-12 (Sophomore Season, Eastern Illinois)

- Averaged a team-best seven rebounds per game.
- Averaged 2.9 offensive rebounds per game, grabbing 89 boards on the offensive glass.
- Ranked second in the Ohio Valley Conference in field goal percentage (56.7%).
- Scored a career-high 24 and grabbed 14 rebounds points in an overtime victory over Maine.
- Posted team highs of 13 points and eight rebounds in a win over Loyola.


2010-11 (Freshman Season, Eastern Illinois)

• Averaged 3.6 points and 3.6 rebounds per game.

			2014	4-15 Mc	Kinnie	Gam	e-by-G	Same							Sea	son/Career Highs
Opponent GS	Min	FG-A	Pct.	3FG-A	Pct.	FT-A	Pct.	O-D-TR	PF	А	то	BS	ST	Pts	Points	
ILLINOIS-SPRINGFIELD	14	3-9	.333	2-6	.333	0-0	.000	0-2-2	4	0	0	1	0	8	Season	9 vs. two opponents
at Wisconsin	14	2-5	.400	1-1	1.000	0-0	.000	0-3-3	5	0	2	0	0	5	Career	24 vs. Maine (11/30/11)
vs. East Carolina	20	4-9	.444	1-4	.250	0-0	.000	1-1-2	3	0	1	0	1	9	Rebounds	
vs. Evansville	7	0-1	.000	0-1	.000	1-3	.333	1-2-3	3	0	2	0	0	1	Season	5 vs. Florida Gulf Coast (11/26/14)
vs. Florida Gulf Coast	15	1-3	.333	0-1	.000	1-2	.500	1-4-5	2	1	1	0	0	3	Career	14 vs. Maine (11/30/11)
MINNESOTA-DULUTH	22	3-6	.500	3-4	.750	0-2	.000	1-1-2	4	0	1	1	1	9	Field Goals	
at Georgia State	20	2-6	.333	0-2	.000	3-4	.750	3-2-5	5	1	1	0	0	7	Season	4 vs. East Carolina (11/24/14)
at Miami															Career	9 vs. Maine (11/30/11)
DRAKE															Field Goal A	ttempts
MOREHEAD STATE															Season	9 vs. two opponents
vs. UALR															Career	15 vs. Maine (12/21/11)
vs. Bradley/UC Irvine															Three-Point	Field Goals
GEORGIA STATE															Season	3 vs. Minnesota-Duluth (12/1/14)
CHICAGO STATE															Career	3 vs. Minnesota-Duluth (12/1/14)
WRIGHT STATE															Three-Point	Attempts
at Milwaukee*															Season	6 vs. Illinois-Springfield (11/15/14)
YOUNGSTOWN STATE*															Career	6 vs. Illinois-Springfield (11/15/14)
at Oakland*															Free Throws	5
at Detroit*															Season	3 vs. Georgia State (12/4/14)
UIC*															Career	8 vs. E. Kentucky (2/25/12)
VALPARAISO*															Free Throw	Attempts
at Cleveland State*															Season	4 vs. Georgia State (12/4/14)
at Wright State*															Career	8 vs. E. Kentucky (2/25/12)
MILWAUKEE*															Assists	
at Youngstown State*															Season	1 vs. two opponents
at Valparaiso*															Career	2 vs. two opponents
DETROIT*															Steals	
CLEVELAND STATE*															Season	1 vs. two opponents
at UIC*															Career	2 vs. four opponents
OAKLAND*															Blocked Sho	ts
															Season	1 vs. two opponents
															Career	4 vs Loyola (11/16/11)
															Minutes Pla	yed
															Season	, 22 vs. Minnesota-Duluth (12/1/14
															Career	33 vs. SIU-Edwardsville (1/4/12)

	Alfonzo McKinnie's Career Statistics																
Year	GP-GS	Min	Avg.	FG-FGA	Pct.	3FG-3FGA	Pct.	FT-FTA	Pct.	Rebs.	Avg.	Α	то	В	S	Pts	Avg.
2014-15	7-0	112	16.0	15-39	.385	7-19	.368	5-11	.455	22	3.1	2	8	2	2	42	6.0
2013-14	9-0	115	12.8	15-35	.429	6-13	.462	5-6	.833	25	2.8	2	2	4	3	41	4.6
2011-12	29-28	689	23.8	115-203	.567	0-0	.000	65-90	.722	204	7.0	11	45	24	16	295	10.2*
2010-11	25-5	294	11.8	36-66	.545	0-0	.000	17-32	.531	90	3.6	4	28	6	12	89	3.6*
Totals	16-0	227	14.2	30-74	.405	13-32	.406	10-17	.588	47	2.9	4	10	6	5	83	5.2
													*= s	tatistic	s at E	Eastern	Illinois





KENNETH LOWE

Sophomore • 6-8 • 230 • Forward Little Chute, Wis. • Little Chute

#45

2013-14 (Freshman Season)

#45

- Scored a career-high 12 points off the bench against Belmont (3/18) in the NIT.
- Tallied six points and five rebounds in victory at Youngstown State (2/13).
- Scored eight points and added five rebounds and two blocks against UIC (2/5).
- Scored eight points and added five rebounds and two blocks at Milwaukee (1/12).
- Totaled five points, six rebounds and two assists against Youngstown State (1/4).
- Posted six points, seven rebounds, three blocks and two steals against St. Francis (12/28).
- Tallied six points and four rebounds against Tennessee Tech (12/17).
- Scored five points and grabbed three rebounds in 11 minutes against Pepperdine (11/28).
- Played 21 minutes in the opener, tallying five points and nine rebounds against Northern Michigan (11/9/13).
- Scored six points, grabbed four rebounds and blocked three shots against Wisconsin (11/16).

Prior to Green Bay

- Standout at Little Chute High School alongside fellow freshman Turner Botz.
- Averaged 12 points and 6.8 rebounds per game while shooting 61 percent from the field

as a senior.

• Helped lead Little Chute to the semifinals of the 2013 WIAA State Tournament.

• Voted to the Associated Press All-State Third-Team.

• Selected to play in the WBCA Division 3 North-South All-Star Game.

				20)14-15 L	owe G	Game-	by-Ga	me							Sea	ason/Career Highs
Opponent	GS	Min	FG-A	Pct.	3FG-A	Pct.	FT-A	Pct.	O-D-TR	PF	А	то	BS	ST	Pts	Points	
ILLINOIS-SPRINGFIELD	*	22	1-2	.500	0-0	.000	0-0	.000	0-1-1	1	1	1	1	1	2	Season	7 vs. Florida Gulf Coast (11/26/14
at Wisconsin	*	23	2-8	.250	0-0	.000	0-0	.000	1-1-2	2	2	0	2	0	4	Career	12 vs. Belmont (3/18/14)
vs. East Carolina	*	18	1-1	1.000	0-0	.000	1-2	.500	1-0-1	3	1	2	1	1	3	Rebounds	
vs. Evansville	*	30	2-5	.400	0-0	.000	2-4	.500	1-2-3	2	1	0	2	0	6	Season	7 vs. Florida Gulf Coast (11/26/14
vs. Florida Gulf Coast	*	30	3-5	.600	0-0	.000	1-1	1.000	2-5-7	3	2	4	1	0	7	Career	9 vs. N. Michigan (11/9/13)
MINNESOTA-DULUTH	*	16	1-5	.200	0-0	.000	1-2	.500	0-0-0	0	0	0	0	0	3	Field Goals	
at Georgia State	*	20	1-3	.333	0-0	.000	1-2	.500	0-2-2	3	0	0	1	2	3	Season	3 vs. Florida Gulf Coast (11/26/14
at Miami		-	-						-			-				Career	5 vs Belmont (3/18/14)
DRAKE																Field Goal A	ttempts
MOREHEAD STATE																Season	8 vs. Wisconsin (11/19/14)
vs. UALR																Career	8 vs. Wisconsin (11/19/14)
vs. Bradley/UC Irvine																Three-Point	Field Goals
GEORGIA STATE																Season	N/A
CHICAGO STATE																Career	N/A
WRIGHT STATE																Three-Point	
at Milwaukee*																Season	N/A
YOUNGSTOWN STATE	k															Career	N/A
at Oakland*																Free Throws	
at Detroit*																Season	2 vs. Evansville (11/25/14)
UIC*																Career	4 vs. Tennessee Tech (12/17/13
VALPARAISO*																Free Throw	
at Cleveland State*																Season	4 vs. Evansville (11/25/14)
at Wright State*																Career	5 vs. two opponents
MILWAUKEE*																Assists	
at Youngstown State*																Season	2 vs. two opponents
at Valparaiso*																Career	2 vs. ten opponents
DETROIT*																Steals	
CLEVELAND STATE*																Season	2 vs. Georgia State (12/4/14)
at UIC*																Career	2 vs. two opponents
OAKLAND*																Blocked Sho	
OARLAND																Season	2 vs. two opponents
																Career	4 at Cleveland State (2/15/14)
																Minutes Pla	
																Season	30 vs. two opponents
																Career	30 vs. two opponents
																	so vs. two opponents

	Kenneth Lowe's Career Statistics																
Year	GP-GS	Min	Avg.	FG-FGA	Pct.	3FG-3FGA	Pct.	FT-FTA	Pct.	Rebs.	Avg.	Α	то	в	S	Pts	Avg.
2014-15	7-7	157	22.4	11-29	.379	0-0	.000	6-11	.545	16	2.3	7	7	8	4	28	4.0
2013-14	31-0	499	16.1	52-86	.605	0-0	.000	25-43	.581	108	3.5	24	35	28	14	129	4.2
Totals	38-7	656	17.3	63-115	.548	0-0	.000	31-54	.574	124	3.3	31	42	36	18	157	4.1





HENRY UWADIAE

Sophomore • 6-11 • 240 • Forward/Center Benin City, Nigeria • Evelyn Mack/Kirkwood CC



Prior to Green Bay

#50

- Attended Kirkwood Community College in Iowa for the 2013-14 season.
- Aided the Eagles to a 21-10 overall record with a 10-4 mark in conference play.
- Averaged 15.8 points per 40 min his freshman year at Kirkwood.
- Finished with an impressive 15-1 home record while at Kirkwood.
- Played his senior year of high school at Evelyn Mack Academy in Charlotte, N.C.

				2014	4-15 Uw	adiae	Game	e-by-G	ame							Sea	ason/Career Highs
Opponent	GS M	in FG	-A	Pct.	3FG-A	Pct.	FT-A	Pct.	O-D-TR	PF	А	то	BS	ST	Pts	Points	
ILLINOIS-SPRINGFIELD		11 3	-4	.750	0-0	.000	0-1	.000	0-3-3	1	0	1	5	0	6	Season	6 vs. Illinois-Springfield (11/15/14
at Wisconsin		9 0)-0	.000	0-0	.000	0-0	.000	0-0-0	3	1	0	1	0	0	Career	6 vs. Illinois-Springfield (11/15/14
vs. East Carolina		7 C)-0	.000	0-0	.000	0-0	.000	0-1-1	1	1	0	1	1	0	Rebounds	
vs. Evansville		2 1	-1	1.000	0-0	.000	0-0	.000	0-1-1	2	0	1	0	0	2	Season	3 vs. Illinois-Springfield (11/15/14
vs. Florida Gulf Coast		1 0)-0	.000	0-0	.000	0-0	.000	0-0-0	1	0	0	0	0	0	Career	3 vs. Illinois-Springfield (11/15/14
MINNESOTA-DULUTH	:	11 C)-1	.000	0-0	.000	0-0	.000	1-0-1	1	0	1	1	0	0	Field Goals	
at Georgia State)-0	.000	0-0	.000	1-2	.500	0-1-1	1	0	1	0	0	1	Season	3 vs. Illinois-Springfield (11/15/14
at Miami			-						-		-			-		Career	3 vs. Illinois-Springfield (11/15/14
DRAKE																Field Goal A	ttempts
MOREHEAD STATE																Season	4 vs. Illinois-Springfield (11/15/14
vs. UALR																Career	4 vs. Illinois-Springfield (11/15/14
vs. Bradley/UC Irvine																Three-Point	Field Goals
GEORGIA STATE																Season	N/A
CHICAGO STATE																Career	N/A
WRIGHT STATE																Three-Point	Attempts
at Milwaukee*																Season	N/A
YOUNGSTOWN STATE*	k															Career	N/A
at Oakland*																Free Throws	
at Detroit*																Season	1 vs. Georgia State (12/4/14)
UIC*																Career	1 vs. Georgia State (12/4/14)
VALPARAISO*																Free Throw	
at Cleveland State*																Season	2 vs. Georgia State (12/4/14)
at Wright State*																Career	2 vs. Georgia State (12/4/14)
MILWAUKEE*																Assists	
at Youngstown State*																Season	1 vs. two opponents
at Valparaiso*																Career	1 vs. two opponents
DETROIT*																Steals	
CLEVELAND STATE*																Season	1 vs. East Carolina (11/24/14)
at UIC*																Career	1 vs. East Carolina (11/24/14)
OAKLAND*																Blocked Sho	
0/110/110																Season	5 vs. Illinois-Springfield (11/15/14
																Career	5 vs. Illinois-Springfield (11/15/14
																Minutes Pla	
																Season	11 vs. two opponents
																Career	11 vs. two opponents

	Henry Uwadiae's Career Statistics																
Year	GP-GS	Min	Avg.	FG-FGA	Pct.	3FG-3FGA	Pct.	FT-FTA	Pct.	Rebs.	Avg.	Α	то	В	S	Pts	Avg.
2014-15	7-0	45	6.4	4-6	.667	0-0	.000	1-3	.333	7	1.0	1	4	8	1	9	1.3
Totals	7-0	45	6.4	4-6	.667	0-0	.000	1-3	.333	7	1.0	1	4	8	1	9	1.3



2014-15 GREEN BAY PHOENIX ROSTER

Numerical Roster

	nemean noster					
<u>No.</u>	<u>Name</u>	<u>Pos.</u>	<u>Yr.</u>	<u>Ht.</u>	<u>Wt.</u>	<u>Hometown/High School (Previous School)</u>
1	Kerem Kanter	F	Fr.	6-9	245	Istanbul, Turkey/Wilbraham & Monson Academy (IMG)
2	Turner Botz	G	So.	6-7	215	Little Chute, Wis./Little Chute
3	Khalil Small	G	Fr.	6-2	205	Chicago, Ill./Providence-St. Mel (Victory Rock Prep)
4	Jordan Fouse	G/F	Jr.	6-7	225	Racine, Wis./Racine St. Catherine's
10	Josh Humphrey	G/F	Sr.	6-5	204	Chicago, Ill./Crete-Monee (St. John's Military)
12	Carrington Love	G	Jr.	6-1	171	Milwaukee, Wis./Pius XI
15	Greg Mays	F/C	Sr.	6-9	220	Chicago, III./Crete-Monee
23	Daeshon Francis	G	Fr.	6-3	175	Indianapolis, Ind./Lawrence North
24	Keifer Sykes	G	Sr.	6-0	180	Chicago, Ill./Marshall
32	Tevin Findlay	G	So.	6-4	190	Malton, Ont./Quality Education Academy (IMG Academy)
34	Alfonzo McKinnie	F	Sr.	6-8	215	Chicago, Ill./Marshall (Eastern Illinois)
45	Kenneth Lowe	F	So.	6-8	230	Little Chute, Wis./Little Chute
50	Henry Uwadiae	F/C	So.	6-11	240	Benin City, Nigeria/Evelyn Mack (Kirkwood CC)
Alpl	habetical Roster					
<u>No.</u>	<u>Name</u>	Pos.	<u>Yr.</u>	<u>Ht.</u>	<u>Wt.</u>	<u>Hometown/High School (Previous School)</u>
2	Turner Botz	G	So.	6-7	215	Little Chute, Wis./Little Chute
32	Tevin Findlay	G	So.	6-4	190	Malton, Ont./Quality Education Academy (IMG Academy)
4	Jordan Fouse	G/F	Jr.	6-7	225	Racine, Wis./Racine St. Catherine's
23	Daeshon Francis	G	Fr.	6-3	175	Indianapolis, Ind./Lawrence North
10	Josh Humphrey	G/F	Sr.	6-5	204	Chicago, Ill./Crete-Monee (St. John's Military)
1	Kerem Kanter	F	Fr.	6-9	245	Istanbul, Turkey/Wilbraham & Monson Academy (IMG)
12	Carrington Love	G	Jr.	6-1	171	Milwaukee, Wis./Pius XI
45	Kenneth Lowe	F	So.	6-8	230	Little Chute, Wis./Little Chute
15	Greg Mays	F/C	Sr.	6-9	220	Chicago, III./Crete-Monee
34	Alfonzo McKinnie	F	Sr.	6-8	215	Chicago, Ill./Marshall (Eastern Illinois)
3	Khalil Small	G	Fr.	6-2	205	Chicago, Ill./Providence-St. Mel (Victory Rock Prep)
24	Keifer Sykes	G	Sr.	6-0	180	Chicago, Ill./Marshall
50	Henry Uwadiae	F/C	So.	6-11	240	Benin City, Nigeria/Evelyn Mack (Kirkwood CC)

Coaching and Support Staff

Head Coach: Brian Wardle, Fifth Season Associate Head Coach: Brian Barone, Fifth Season Assistant Coach: Chrys Cornelius, Fifth Season Assistant Coach: Jimmie Foster, Fifth Season Director of Basketball Operations: Rick Karius, Second Season Director of Sports Medicine and Performance: Jeremy Cleven Strength & Conditioning Coach: Mike DeLong Assistant AD/Communications & Video Services: Andrew Gavin

Pronunciations

Tevin FINDLAY	fin-LEE
Jordan FOUSE	fowse
DAESHON Francis	DAY-shawn
KEREM Kanter	care-um
KHALIL Small	kuh-LEEL
KEIFER Sykes	KEY-fur
Henry UWADIAE	eww-wah-DEE-eh
Brian WARDLE	war-dul



	•	etball • Game 8: No. 15/15 Miami	
	2014-15 GREEN BAY	PHOENIX SCHEDULE	
<u>Date</u>	<u>Opponent</u>	Location	<u>Time</u>
Oct. 30 (Thurs)	RIPON^	Green Bay, Wis.	W, 78-56
Nov. 15 (Sat)	ILLINOIS-SPRINGFIELD	Green Bay, Wis.	W, 88-57
Nov. 19 (Wed)	at Wisconsin	Madison, Wis.	L, 60-84
Gulf Coast Showcas	<u>se (Estero, Florida)</u>		
Nov. 24 (Mon)	vs. East Carolina	Estero, Fla.	W, 66-49
Nov. 25 (Tues)	vs. Evansville	Estero, Fla.	W, 64-62
Nov. 26 (Wed)	vs. Florida Gulf Coast	Estero, Fla.	W, 59-45
Dec. 1 (Mon)	MINNESOTA-DULUTH	Green Bay, Wis.	W, 78-52
Dec. 4 (Thurs)	at Georgia State	Atlanta, Ga.	L, 72-48
Dec. 6 (Sat)	at Miami	Miami, Fla.	1 p.m.
Dec. 13 (Sat)	DRAKE	Green Bay, Wis.	4 p.m.
Dec. 17 (Wed)	MOREHEAD STATE	Green Bay, Wis.	7 p.m.
(,			
South Point Holiday	y Hoops Classic (Las Vegas, Nevada	a)	
Dec. 21 (Sun)	UALR	Las Vegas, Nev.	1 p.m.
Dec. 22 (Mon)	Bradley/UC Irvine	Las Vegas, Nev.	TBD
Dec. 27 (Sat)	GEORGIA STATE	Green Bay, Wis.	12 p.m.
Dec. 31 (Wed)	CHICAGO STATE	Green Bay, Wis.	12 p.m.
Jan. 5 (Mon)	WRIGHT STATE*	Green Bay, Wis.	7 p.m.
Jan. 9 (Fri)	at Milwaukee*	Milwaukee, Wis.	8 p.m.
Jan. 11 (Sun)	YOUNGSTOWN STATE*	Green Bay, Wis.	1 p.m.
Jan. 15 (Thurs)	at Oakland*	Rochester, Mich.	TBD
Jan. 17 (Sat)	at Detroit*	Detroit, Mich.	12 p.m.
Jan. 20 (Tues)	UIC*	Green Bay, Wis.	7 p.m.
Jan. 23 (Fri)	VALPARAISO*	Green Bay, Wis.	8 p.m.
Jan. 31 (Sat)	at Cleveland State*	Cleveland, Ohio	1 p.m.
Feb. 2 (Mon)	at Wright State*	Dayton, Ohio	6 p.m.
Feb. 5 (Thurs)	MILWAUKEE*	Green Bay, Wis.	7 p.m.
Feb. 11 (Wed)	at Youngstown State*	Youngstown, Ohio	6:45 p.m.
Feb. 13 (Fri)	at Valparaiso*	Valparaiso, Ind.	0.43 p.m. TBD
Feb. 18 (Wed)	DETROIT*	Green Bay, Wis.	7 p.m.
Feb. 20 (Fri)	CLEVELAND STATE*	Green Bay, Wis.	6 p.m.
Feb. 26 (Thurs)	at UIC*	Chicago, Ill.	7 p.m.
			7 p.m.

^ Exhibition game • * Denotes Horizon League contest • Home Games in BOLD CAPS • All times listed in Central Time and are subject to change

Green Bay, Wis.

1 p.m.

Feb. 28 (Sat)

OAKLAND*

