

# 2019 MIAMI BASEBALL GAME NOTES

Contact: David Villavicencio • Miami Athletic Communications • 5821 San Amaro Drive • Coral Gables, FL 33146

Website: HurricaneSports.com • Facebook • Twitter • Instagram: @CanesBaseball

Home to Four National Championships (1982, 1985, 1999, 2001) and 46 NCAA Postseason Appearances

## **ACC CHAMPIONSHIP INFORMATION**

**Dates:** Friday, May 31, 2019 - Monday, June 3, 2019 **Site:** Starkville, Miss. | Dudy Noble Field (13,000)

#### Game Dates (ET):

#### Friday, May 31:

- 1 PM ET | Game 1: Mississippi State (1) vs. Southern (4) - 8 PM ET | Game 2: Miami (2) vs. Central Michigan (3)

#### Saturday. June 1:

- 1 PM ET | Game 3: Loser of Game 1 vs. Loser of Game 2 - 7 PM ET | Game 4: Winner of Game 1 vs. Winner of Game 2

#### Sunday, June 2:

- 3 PM ET | Game 5: Winner of Game 3 vs. Loser of Game 4 - 9 PM ET | Game 6: Winner of Game 5 vs. Winner of Game 4

#### Monday, June 4:

- 7 PM ET | Game 7 (If necessary): same teams as in Game 6

TV: SEC Network | ESPN3

-Talent: Roy Philpott (PxP) and Nick Belmonte (color)

Flagship Radio: 790 The Ticket (all postseason)

-Talent: Joe Zagacki (PxP)

Student Radio: WVUM 90.5 FM | WVUM.org (all games)

Twitter Updates: @CanesBaseball / @MiamiHurricanes

Live Stats: NCAA.com

Postgame Recap: HurricaneSports.com

#### **#1 MISSISSIPPI ST.**

46-13

Last Game: 4-8 loss, May 24, 2019 (Hoover, Ala.)

Series History: Miami leads, 3-1 Coral Gables: Miami leads, 2-0

Neutral Site: Tied, 1-1

Last Meeting: June 5, 2005 - Miami won, 10-4

Streak: Miami, three wins

#### #3 CENTRAL MICHIGAN

Last Game: 6-0 win, May 25, 2019 (Avon, Ohio)

Series History: First Meeting

#### **#4 SOUTHERN**

32-22

46-12

Last Game: 15-0 win, May 19, 2019 (New Orleans, La.) Series History: First Meeting





#### **GAMES 58-61**

#### 2019 NCAA BASEBALL CHAMPIONSHIP | STARKVILLE REGIONAL



## #2 **MIAMI** HURRICANES (39-18, 18-12 ACC)

Head Coach: Gino DiMare (Miami, 1992)

Career Division I Record: 39-18 (first season) | Record at Miami: 39-18 (first season)



## #3 **CENTRAL MICHIGAN** CHIPPEWAS (46-12, 22-5 MAC)

**Head Coach:** Jordan Bischel (St. Norbert College, 2003)

Career Division | Record: 46-12 (first season) | Record at CMU: 46-12 (first season)



## #1 MISSISSIPPI STATE BULLDOGS (46-13, 20-10 SEC)

**Head Coach:** Chris Lemonis (The Citadel, 1978)

Career Record: 187-104-2 (first season) | Record at MSU: 46-13 first season)



## #4 **SOUTHERN** TIGERS (32-22, 18-6 SWAC)

**Head Coach:** Kerrick Jackson (Nebraska, 1999)

Career Record: 41-55 (second season) | Record at Southern: 41-55 (second season)

#### **REGIONAL STORYLINES & NEWS**

- After finishing the 2019 season with a 39-18 record, Miami was selected to the NCAA Division I Baseball Championship.
- The second-seeded Hurricanes will join No. 1 Mississippi State, No. 3 Central Michigan and No. 4 Southern in the Starkville Regional.
- The Starkville Regional is paired with the Stanford Regional, hosted by Stanford and featuring UCSB, Fresno State and Sacramento State.
- · Miami will play on the road in the regional round for the first time since 2013, when they were No. 2 at the Louisville Regional.
- The Hurricanes head to the Starkville Regional for the fourth time in history, playing there in 1973, 1974 and 1975.
- Miami has played made 18 of its 46 regional appearances away from Coral Gables, with just 11 of those 18 coming outside of Florida.
- Miami is in its first season under the direction of head coach **Gino DiMare**, who has the Canes ranked in all five major polls.
- DiMare has participated in 21 postseasons: four as a player from 1989-92 and 17 as an assistant coach (1997-2008, 2012-2016).
- Miami pitching coach J.D. Arteaga has participated in 18 postseasons: four as a player from 1994-97 and 14 as an assistant (2003-16).
- No player on Miami's 2019 roster has ever played in the NCAA Division I Baseball Championship tournament.
- UM is 126-46 (.733) all-time in the regional round. They are 38-29 (.567) in road regional games and 9-5 (.643) in Starkville Regional games.
- The Canes had four players earn All-ACC recognition: Michael Amditis, Adrian Del Castillo, Brian Van Belle & Raymond Gil.
- Miami wrapped up the regular season second in the Coastal Division, finishing a game behind division winner Georgia Tech.
- Sophomore 1B Alex Toral enters the postseason ranked second in the ACC and tied for sixth in Division I with 22 home runs.
- Miami ranks 14th in Division I with 75 home runs, which are more than the combined team home run totals from the
  previous two seasons (58, 35 in 2017 and 23 in 2018). Twelve different Hurricanes have hit at least one home run in 2019.
- Miami has qualified for the College World Series **25 times** the second-most of any program nationwide, trailing only Texas (36). The Hurricanes' **four national championships** (1982, 1985, 1999, 2001) are tied for fifth-most all-time.

			POTEN	TIAL	STAR	TING	LINEU	JP			
Pos.	#	Player	AVG	AB	R	Н	2B	3B	HR	RBI	SB-SBA
Pos. C 1B 2B SS 3B LF CF	24	Michael Amditis	.290	155	27	45	6	0	7	24	1-2
1B	30	Alex Toral	.286	199	42	57	4	0	22	59	1-1
2B	27	Anthony Vilar	.282	220	46	62	12	1	4	37	0-1
SS	16	Freddy Zamora	.302	182	41	55	12	0	6	45	12-15
3B	16	Raymond Gil	.312	199	34	62	14	0	11	39	1-1
LF	43	Gabe Rivera	.261	88	24	23	2	2	5	24	6-6
CF	28	Jordan Lala	.284	197	65	56	9	1	4	17	28-33
RF	44	Adrian Del Castillo	.329	219	52	72	20	0	9	65	3-3
DH	10	JP Gates	.346	133	18	46	9	2	4	30	0-1
INF	9	Willy Escala	.258	66	17	17	5	1	0	8	8-8
0F	35	Chad Crosbie	.197	66	10	13	0	0	1	7	4-6
OF	41	Chet Moore	.167	24	2	4	0	0	0	3	0-0

KEY PITCHERS												
L/R	#	Player	ERA	W-L	APP	ΙP	Н	R	ER	BB	SO	SV
RHP	53	Brian Van Belle	3.30	9-2	15	87.1	83	38	32	24	76	0
RHP	7	Chris McMahon	3.70	3-2	11	56.0	43	25	23	22	62	0
RHP	21	Slade Cecconi	4.09	5-3	15	70.1	70	39	32	18	79	0
RHP	14	Evan McKendry	4.69	6-2	12	63.1	69	39	33	19	69	0
RHP	19	Mark Mixon	2.52	3-1	25	25.0	25	15	7	11	25	0
RHP	0	Gregory Veliz	2.68	2-1	29	40.1	30	14	12	21	65	9
RHP	99	Daniel Federman	3.09	3-4	33	46.2	40	21	16	17	57	7
RHP	47	Tyler Keysor	3.78	6-1	22	47.2	52	27	20	16	38	0
LHP	36	Jeremy Cook	3.97	0-1	14	11.1	9	6	5	8	4	0



EBRUARY			
DATE	DAY	OPPONENT	TIME / RESULT
EB 9	Saturday	FanFest & Alumni Game (exh.)	W, 4-2
EB. 15	Friday	RUTGERS%	W, 19-3
EB. 16	Saturday	RUTGERS%	W, 7-1
EB. 17	Sunday	RUTGERS^	W, 9-3
EB. 20	Wednesday	FAU	W, 11-4
eb. 22	Friday	at #4 Florida at #4 Florida	W, 5-2
eb. 23	Saturday	at #4 Florida	L, 3-9
eb. 24	Sunday	at #4 Florida	L, 1-4
eb. 27	Wednesday	at FIU#	W, 10-8
MARCH (12	-8) DAY	OPPONENT	TIME / DECILIA
DATE Mar. 1			TIME / RESULT
	Friday	UMBC%	W, 8-2
1AR. 2	Saturday	UMBC UMBC%	W, 3-2
1AR. 3	Sunday		W, 20-1
1AR. 6	Wednesday	APPALACHIAN STATE	W, 6-1
1AR. 8	Friday	GEORGIA TECH*	L, 4-5 (10 inn.)
1AR. 9	Saturday	GEORGIA TECH*%	W, 6-5
1AR. 10	Sulluay	GEORGIA TECH*^ JACKSON STATE	W, 9-6
1AR. 12	Tuesday	JACKSON STATE	W, 4-3
1AR. 13	Wednesday	JACKSON STATE	W, 8-1
1ar. 15	Friday	at #8 North Carolina*	W, 6-4
1ar. 16	Saturday	JACKSON STATE JACKSON STATE at #8 North Carolina* at #8 North Carolina* at #8 North Carolina*	L, 3-9
1ar. 17	Sunday		L, 5-8
1AR. 19	Tuesday	COLUMBIA	Cancelled
1AR. 20	Wednesday	COLUMBIA	L, 2-4
1AR. 22	Friday	NC STATE*	L, 3-6
1AR. 23	Saturday	NC STATE*	L, 6-7
MAR. 24	Sunday	NC STATE*%^	L, 4-6
4ar. 27	Wednesday	at FAU	W. 16-6
Mar. 29	Friday	at Pittsburgh*	W. 13-10
Mar. 30	Saturday	at Pittsburgh*	L, 10-11
Mar. 31	Sunday	at Pittsburgh*	W, 5-3
APRIL (13-4		ODDONENT	TIME / DECILIA
DATE	DAY	OPPONENT	TIME / RESULT
APR. 3	Wednesday	FAU	L, 4-6
APR. 5	Friday	FLORIDA STATE*	W, 11-0
APR. 6	Saturday	FLORIDA STATE*%	W, 4-0
APR. 7	Sunday	FLORIDA STATE*^	L, 5-6
APR. 9	Tuesday	FGCU	W, 13-9
Apr. 10	Wednesday	at. FGCU	W, 10-1
Apr. 13	Saturday	at Virginia*	W, 9-6
Apr. 13	Saturday	at Virginia*	W, 2-1
Apr. 14	Sunday	at Virginia*	W, 3-1
Apr. 16	Tuesday	FGCU	W, 13-4
Apr. 18	Thursday	at Louisville*	L, 5-7
Apr. 19	Friday	at Louisville*	Ŵ, 16-11
Apr. 20	Saturday	at Louisville*	L, 6-9
APR. 24	Wednesday	FIU#^	W, 18-10
APR. 26	Friday	VIRGINIA TECH*%	W, 4-3
APR. 27	Saturday	VIRGINIA TECH*%	W, 1-0
APR. 28	Sunday	VIRGINIA TECH*%^	W, 2-0
1AY (8-4)	DAV	ODDONENT	TIME / DEC!
DATE	DAY	OPPONENT SOCKMAN	TIME / RESULT
1AY 3	Friday	BETHUNE-COOKMAN	W, 9-3
MAY 4	Saturday	BETHUNE-COOKMAN%	W, 12-7
MAY 5	Sunday	BETHUNE-COOKMAN^	W, 13-5
AY 8	Wednesday	UCF%	L, 7-8
10 Yay	Friday	at Wake Forest*	W, 7-3
1ay 11	Saturday	at Wake Forest*	W, 8-4
4ay 13	Monday	at Wake Forest*@	L, 7-9
MAY 16	Thursday	DUKE*%	W, 4-3
1AY 17	Friday	DUKE*%	L, 3-12
1AY 18	Saturday	DUKE*%^	W, 5-1
1ay 23	Thursday	Virginia (Durham, N.C.)	W, 10-3
iuy ZJ	Friday	North Carolina (Durham, N.C.)	L, 5-7
1av 21	Friday	Central Michigan (Starkville, Miss)	
1ay 24 1ay 31			
1ay 31	)		
1ay 31 I <b>UNE (0-0</b> )		OPPONENT	TIME / RESILIT
	DAY Saturday	OPPONENT Mississippi State / Southern%	TIME / RESULT

% indicates game will be carried on 790 The Ticket

@ indicates game will be televised on ESPN U

indicates game will be carried on 990 ESPN Deportes

All games carried on WVUM 90.5 FM

All home games carried on ACC Network Extra

## **UNIVERSITY INFORMATION**

Location Enrollment	Coral Gables, Fla. 17,348
Founded	1925
Nickname	Hurricanes
Colors	Orange (PMS 1665), Green (PMS 3435) and White
President	Dr. Julio Frenk
Athletics Director	Blake James
Conference	Atlantic Coast Conference
Stadium / Capacity	Alex Rodriguez Park at Mark Light Field / 4,999
Ticket Office Phone	305-284-2263

## **BASEBALL COACHING / SUPPORT STAFF**

Head Coach	Gino DiMare
Record at Miami	39-18 (first season)
Career Overall Record	39-18 (first season)

Associate Head Coach / Pitching J.D. Arteaga (Miami, 2002) Assis. Coach / Recruiting / Catchers Norberto Lopez (Nova Southeastern, 1999) **Assistant Coach / Infielders** Bo Durkac (Virginia Tech, 1995)

**Strength & Conditioning Coach** Brian Gabriel (Incarnate Word, 1996) **Athletic Trainer** H.R. Powell (Montclair State, 2013)

**Director of Baseball Operations / Camps** Robert "G.M." McDaniel (FIU, 2003)

## **PROGRAM HISTORY**

First Year of Baseball	1940
All-Time Program Record	2,638-1,100-18 (.702)
College World Series Appearances / Last	25 / 2016
College World Series Record	48-42 (.533)
NCAA Regional Appearances/ Last	46 / 2019
NCAA Regional Record	125-44 (.740)
NCAA Super Regional Appearances / Last	12 / 2016
NCAA Super Regional Record	18-11 (.621)
Last Postseason Opponent	UC Santa Barbara / 2016
	College World Series (Omaha, Neb.)
Result	Lost, 3-5

## **POSTSEASON HISTORY**

**National Championships: 4** (1982, 1985, 1999, 2001)

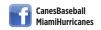
**College World Series Appearances: 25** (1974, 1978, 1979, 1980, 1981, 1982, 1984, 1985, 1986, 1988, 1989, 1992, 1994, 1995, 1996, 1997, 1998, 1999, 2001, 2003, 2004, 2006, 2008, 2015, 2016)

**Super Regional Appearances: 12** (1999, 2000, 2001, 2002, 2003, 2004, 2005, 2006, 2008, 2010, 2015, 2016)

**Super Regional Titles: 8** (1999, 2001, 2003, 2004, 2006, 2008, 2015, 2016)

NCAA Regional Appearances: 46 (1971, 1973, 1974, 1975, 1976, 1977, 1978, 1979, 1980, 1981, 1982, 1983, 1984, 1985, 1986, 1987, 1988, 1989, 1990, 1991, 1992, 1993, 1994, 1995, 1996, 1997, 1998, 1999, 2000, 2001, 2002, 2003, 2004, 2005, 2006, 2007, 2008, 2009, 2010, 2011, 2012, 2013, 2014, 2015, 2016, 2019)

NCAA Regional Titles: 29 (1974, 1978, 1979, 1980, 1981, 1982, 1984, 1985, 1986, 1988, 1989, 1992, 1994, 1995, 1996, 1997, 1998, 1999, 2001, 2002, 2003, 2004, 2005, 2006, 2008, 2010, 2015, 2016)









## **2019 UNIVERSITY OF MIAMI BASEBALL ROSTER**

No.	Name	B/T	POS.	HT.	WT.	Year	Hometown / High School / Previous School
0	Gregory Veliz	RHP	L/R	6-2	200	Jr.	Key West, Fla. / North Broward Prep
2	Freddy Zamora	INF	R/R	6-1	190	So.	Miami, Fla. / Miami Killian
4	Dylan Cloonan	OF/ LHP	L/L	6-2	195	So.	Cutler Bay, Fla. / Westminster Christian
7	Christopher McMahon	RHP	RHP	6-2	205	So.	West Chester, Pa. / West Chester Bayard Rustin
9	Willy Escala	INF	R/R	5-10	185	So.	Miami, Fla. / South Dade
10	JP Gates	LHP/UT	L/L	6-1	210	Fr.	Brooksville, Fla. / Nature Coast
13	Tyler Paige	INF	R/R	5-8	180	So.	Miami, Fla. / Westminster Christian
14	Evan McKendry	RHP	R/R	6-3	200	Jr.	Pembroke Pines, Fla. / North Broward Prep
16	Raymond Gil	INF	R/R	6-0	220	So.	Miami, Fla. / Gulliver Prep
17	Joe Sparber	RHP	R/R	6-1	210	So.	Lincroft, N.J. / Christian Brothers Academy
19	Mark Mixon	RHP	R/R	6-2	180	Jr.	Ponte Vedra Fla. / South Georgia State / Ponte Vedra
21	Slade Cecconi	RHP	R/R	6-4	212	Fr.	Oviedo, Fla. / Trinity Prep
22	Albert Maury, Jr.	RHP	R/R	6-2	200	R-So.	Miami, Fla. / Belen Jesuit
24	Michael Amditis	C	R/R	5-10	190	R-So.	Boca Raton, Fla. / Boca Raton Community
27	Anthony Vilar	INF	L/R	5-10	190	Fr.	Miami, Fla. / Westminster Christian
28	Jordan Lala	OF	L/R	5-10	175	Fr.	Tampa, Fla. / Steinbrenner
30	Alejandro Toral	INF	L/L	6-1	220	So.	Davie, Fla. / Archbishop McCarthy
31	Isaac Quinones	C	R/R	5-9	195	So.	Pembroke Pines, Fla. / West Broward
32	Alex Ruiz	RHP	R/R	6-1	200	R-Fr.	Miami, Fla / Westminster Christian
34	Daniel Rivero	RHP	R/R	6-3	215	Jr.	Davie, Fla. / Pembroke Pines Charter
35	Chad Crosbie	OF	L/R	5-10	195	Jr.	Mission Viejo, Calif. / Saddleback J.C. / Trabuco Hills
36	Jeremy Cook	LHP	L/L	6-1	195	So.	Weston, Fla. / Flanagan
38	Luis Tuero	INF	L/R	5-11	180	Fr.	Hialeah, Fla. / Monsignor Pace
40	Austin Pollak	OF	R/R	5-9	185	Fr.	Miami, Fla. / Miami Country Day
41	Chet Moore	OF	R/R	5-8	180	Fr.	Hattiesburg, Miss. / Satellite Beach
43	Gabe Rivera	OF	R/R	5-11	215	So.	Miami, Fla. / Miami Killian
44	Adrian Del Castillo	C	L/R	5-11	205	Fr.	Miami, Fla. / Gulliver Prep
47	Tyler Keysor	RHP	R/R	6-5	225	Jr.	Windermere, Fla. / Eastern Florida State College / Olympia
51	Tony Jenkins	OF	R/R	6-0	190	So.	Rockledge, Fla. / Holy Trinity Episcopal
53	Brian Van Belle	RHP	R/R	6-2	180	R-Jr.	Pembroke Pines, Fla. / Broward College / Archbishop McCarthy
55	Bailey Mantilla	LHP	L/L	6-1	240	Fr.	Hialeah, Fla. / Plantation American Heritage
99	Daniel Federman	RHP	L/R	6-0	200	So.	Pembroke Pines, Fla. / Archbishop McCarthy

**Head Coach:** 6 Gino DiMare (1st season, 20th season at Miami, Miami '92)

**Associate Head Coach:** 33 J.D. Arteaga (17th season, Miami '97)

**Assistant Coaches:** 8 Norberto Lopez (4th season, Nova Southeastern '99)

49 Bo Durkac (1st season, Virginia Tech '95)

**Strength & Conditioning Coach:** Brian Gabriel, Incarnate Word (1996), sixth season **Director of Baseball Operations & Camps:** Robert McDaniel, FIU (2003), 17th season

**Athletic Trainer:** H.R. Powell, Montclair State (2013), fourth season **Communications**: David Villavicencio (1st season, Miami '09)

## **PRONUNCIATION GUIDE**

Michael Amditis am-DEE-tiss ar-tee-AH-gah J.D. Arteaga Slade **Cecconi** sih-CO-nee Adrian **Del Castillo** Del Cas-TEE-yoh Gino **DiMare** duh-MAWR-ee Bo **Durkac DURR-kack** Tyler **Keysor** KY-zor Bailey **Mantilla** man-TEE-yah Albert Maury, Jr. MAOW-reee Isaac Quinones keen-YOH-nez **Luis Tuero** loo-EESE too-EH-row Gregory **Veliz** vuh-LEEZ

Anthony Vilar







vee-LAR



## **GINO DIMARE**

### **HEAD COACH**

#### THE HURRICANES' SKIPPER

UM Associate Head Coach 2011-2018 UM Assistant Head Coach 2008 UM Assistant Coach 1998-2007 UM Outfielder 1989-92



Gino DiMare became the ninth head baseball coach in University of Miami history prior to the 2019 season.

DiMare previously served as associate head coach in charge of hitting, as well as the baseball program's recruiting coordinator. Overall, 2018 marked DiMare's 19th year as a member of the Hurricanes baseball staff. DiMare rejoined the University of Miami baseball program after three years away from the program in 2011. Prior to his exit in 2008, DiMare served as the Canes recruiting coordinator and hitting coach over his final nine seasons. He held the title of assistant head coach during the 2008 season - a year the Canes won the Atlantic Coast Conference championship before advancing to the College World Series.

The Hurricanes qualified for their second straight College World Series berth and 25th in program history in 2016. Under DiMare's guidance as hitting coach, five field players (Zack Collins - first round, Willie Abreu - sixth round, Brandon Lopez - 10th round, Jacob Heyward - 18th round, Johnny Ruiz - 28th round) were selected in the 2016 MLB First-Year Player Draft. Collins was named a first-team All-American by several publications, and became Miami's first first-round draft pick since Yasmani Grandal in 2010 when he was selected by the Chicago White Sox with the No. 10 overall pick.

In 2015, DiMare guided the Hurricanes to the No. 1 national ranking in offense. Miami scored 547 runs over the season, which ranked first nationally at an average of 8.16 runs per game. Miami's offense, which ranked No. 7 nationally in batting average (.307) and No. 2 in on-base percentage (.417), led the way to the team's 24th College World Series appearance in program history and second straight ACC Coastal Division title.

DiMare's impact on the program was felt immediately upon his return in 2012, as the first recruiting class under his watch was ranked among the top 10 by two national publications. Miami's incoming 2012 freshman class was ranked No. 10 by Baseball America, its first top-10 ranking from BA since 2006, and No. 9 by Collegiate Baseball. One of those newcomers, third baseman David Thompson, earned Freshman All-America honors from Perfect Game following the conclusion of the 2013 season.

Previously, DiMare helped recruit and coach players such as Yonder Alonso, Ryan Braun, Jon Jay, Gaby Sanchez, Danny Valencia and Jemile Weeks - all of whom have reached the big leagues in recent years. DiMare's accomplishments on the recruiting scene during his nine years in the capacity of recruiting coordinator are as impressive as the Hurricanes' annual postseason results. His 2001 class was rated among the top five nationally and his 2003 class was ranked among the top 15 nationally.

UM's 2008 recruiting class, which was targeted primarily by DiMare, was ranked second by Collegiate Baseball and fifth by Baseball America prior to the 2007 season. That includes Braun, the 2005 ACC Player of the Year and Cesar Carrillo, the ACC's Pitcher of the Year that same season. Braun and Carrillo were also Miami's two first-round draft picks in 2005. DiMare has also kept Florida's top talent home, including 2006 first-round pick Chris Perez (Holmes Beach) and second-round pick Jay (Miami).

DiMare's offensive teams also proved to be some of the best in the history of the Hurricanes program. UMiami's offense ranked among the top 10 in school history in eight of DiMare's nine seasons as the club's hitting instructor. The 2005 team hit .321, the seventh-best team batting average in school history and the 2004 squad finished the season with a .330 batting average, which ranks fourth in school history. UM's .310 average in 2006 was only bested by five teams that were not under the guidance of DiMare. dating back 62 years.



The 1999 Hurricanes posted the third-best batting average in school history with a .333 mark, while the 2000 team finished with a .323 batting average that ranks sixth all time. Miami batted .315 in 2003 and .314 in 2002 (10th). The 2008 team that advanced to the College World Series and spent much of the season atop the national collegiate baseball polls finished the year hitting at a school eighth-best .320 average, while also ranking tied for second in home runs (106), fourth in slugging percentage (.541), eighth in total bases (1,202) and RBI (517), tied for ninth in doubles (135) and 10th in hits (711).

DiMare has long been associated with the Miami baseball program. First, he was a fan as a kid growing up in South Florida. Then, DiMare was a player for the Hurricanes following a stellar career at Miami Westminster Christian. He was a standout outfielder for the Canes from 1989-92, with a career batting average of .290. He currently ranks among UM's leaders in career games played (243), career stolen bases (93) and total sacrifices (36). In 1991, DiMare led the Hurricanes with a .353 batting average.

Following his career in Coral Gables, he was signed as a free agent by the Boston Red Sox. He played the 1992-93 seasons in the Red Sox minor league system in Winter Haven and Ft. Lauderdale. Upon returning to Miami, DiMare spent the 1996 season as an assistant coach at Westminster - the 1996 High School National Champions. DiMare then returned to UM in 1997 and was a volunteer coach for three seasons, in charge of outfielders and base running.

DiMare currently resides in Miami with his wife Denise and four daughters: Nicolette, Gianna, Giselle and Gina.





### ACC BASEBALL CHAMPIONSHIP NEWS & NOTES

## **HURRICANES RETURN TO NCAA TOURNAMENT**

- The University of Miami will continue its first season under the direction of head coach **Gino DiMare** with their first trip to the NCAA postseason under DiMare's leadership.
- Second-seeded Miami (39-18) will join host and first-seeded Mississippi St. (46-13), third-seeded Central Michigan (46-12) and fourth-seeded Southern (32-22) in the Starkville Regional.
- The Hurricanes will face Central Michigan in their first game of the Starkville Regional, beginning Friday at 8 p.m. ET.
- With their selection to the Starkville Regional, the Canes return to the postseason for the first time since 2016.
- Miami will play outside of the state of Florida in the regional round for the first time since 2013, when they were the No. 2 seed in the Louisville Regional.
- The Hurricanes are 38-29 (.567) in road regional games and 9-5 (.643) in Starkville Regional games, having played there in 1973, 1974 and 1975.

### **HURRICANES ENTER POSTSEASON IN TOP 20**

- The University of Miami baseball program is ranked for the seventh consecutive week and in all five major polls for the fifth straight week in 2019.
- The Hurricanes (39-18, 18-12 ACC) held steady in the D1Baseball Top 25 at No. 17. Miami came in at No. 18 in Collegiate Baseball's NCAA Div. I Baseball Poll and No. 19 in the Baseball America Top 25. The Canes were ranked No. 20 in both the USA Today Coaches Poll and the NCBWA Top 25.

#### FOUR CANES RECEIVE ALL-ACC HONORS

- Four Miami players were among those recognized by the Atlantic Coast Conference Monday for their outstanding performances during the 2019 season.
- Redshirt sophomore C Michael Amditis, freshman DH/UT Adrian **Del Castillo** and redshirt junior SP **Brian Van Belle** were selected to the All-ACC Second Team, while sophomore 3B Raymond Gil was named to the All-ACC Third Team. Del Castillo was also one of 12 players picked for the 2019 ACC All-Freshman Team.

#### HURRICANES FLEXING MUSCLE AT THE PLATE

- After hitting two homers in the ACC Tournament, the Canes have hit 75 home runs over 57 games in 2019.
- UM, which ended the regular season third in the ACC with 73 homers, matched its 2018 season total of 23 home runs after just 15 games in 2019.
- Miami's 75 homers are the most since they hit 106 in 2010 and more than the combined team home runs from the previous two seasons (58, 35 in 2017 and 23 in 2018).
- 1B **Alex Toral** is tied for sixth in Division I with a team-best 22 home runs, while 3B **Raymond Gil** is second on the team with 11 homers.
  - Twelve different Hurricanes have hit at least one home run in 2019.

## AMDITIS & McKENDRY LEADING THE WAY

• The University of Miami players and coaches combined to select junior RHP Evan McKendry and redshirt sophomore C Michael **Amditis** as team captains for the 2019 season.

#### **USA TODAY COACHES POLL - 5/27**

- **UCLA**
- 2) 3) Vanderbilt
- Stanford
- 4) Mississippi State
- 5) Arkansas
- 6) Georgia
- Georgia Tech\*
- 8) Louisville\*
- 9) Fast Carolina
- 10) Texas Tech
- 111) Oklahoma State
- 12) North Carolina\*
- 13) UC Santa Barbara
- 114) Oregon State
- 15) West Virginia
- NC State\* 16)
- 17) Louisiana State
- 18) Texas A&M
- 119) Mississippi
- 20) Miami
- 21) **Baylor**
- 22)
- Tennessee 23) Creighton
- 24) Indiana
- 25) **Dallas Baptist**

\* indicates 2019 opponent

## **BASEBALL AMERICA TOP 25 - 5/27**

- UCI A
- Vanderbilt
- Stanford
- Arkansas
- Mississippi State
- Georgia
- 1) 2) 3) 4) 5) 6) 7) Georgia Tech\*
- East Carolina
- 9) Texas Tech
- lιόι Oklahoma State
- 111) Louisville\*
- 12) Mississippi
- 13) UC Santa Barbara
- 14) North Carolina\*
- 15) Louisiana State
- 16) Oregon State
- 17)
- West Virginia
- 18) NC State\*
- 19) Miami
- 20) Texas A&M
- 21) Fresno State
- 22) **Baylor**
- 23) Creighton
- 24) Indiana
- 25) Indiana State

\* indicates 2019 opponent

#### **COLLEGIATE BASEBALL POLL - 5/27**

- **UCLA**
- Vanderbilt
- 2) 3) Stanford
- 4) Arkansas
- Mississippi State
- 5) 6) Georgia
- 7) Louisville\*
- UC Santa Barbara
- 8) 9) 10) Oklahoma State
- East Carolina
- 11) Georgia Tech\*
- Oregon State 12)
- 13) Texas Tech
- 14) North Carolina\*
- 15) NC State\* Central Michigan
- 16)
- Baylor 17) 18) Miami
- 19) Louisiana State
- 20) 21) Florida State\*
- Arizona State
- 2Ź) West Virginia
- 23) Fresno State
- 24) Indiana
- 25) Texas A&M

\* indicates 2019 opponent

#### **CANES IN THE POLLS - 5/27/19**

- USA Today Coaches Poll: #20
- Baseball America Top 25: #19
- D1Baseball Top 25: #17
- Collegiate Baseball Top 25: #18 • NCBWA Top 25: #20

#### **D1 BASEBALL TOP 25 - 5/27**

- UCI A
- Vanderbilt
- Mississippi State
- Stanford
- Arkansas
- 1) 2) 3) 4) 5) 6) 7) 8) 9) Georgia Tech\*
- Georgia
- Texas Tech
- Oklahoma State
- 1Ó) East Carolina
- 11) Louisville\* Louisiana State 12)
- 13) West Virginia
- 14) Mississippi
- 15) North Carolina\*
- Oregon State 16)
- *17*) Miami
- 18) Texas A&M
- 19) UC Santa Barbara
- 2Ó) NC State\*
- 21) **Baylor**
- 22) Creighton Indiana State
- 23) 24) **Dallas Baptist**
- 25) California

\* indicates 2019 opponent







## U

### **ACC BASEBALL CHAMPIONSHIP NEWS & NOTES**

## **WELCOME BACK, EVAN, CHRIS AND FREDDY!**

- The Hurricanes got a trio of key players back in the final week of the regular season, as ace **Evan McKendry**, No. 2 starter **Chris McMahon** and standout shortstop **Freddy Zamora** all returned to action after missing extended time due to injury.
- McMahon, who missed a month with a shoulder injury, has allowed just one run on four hits while striking out nine over 7.2 IP since his return.
- Zamora missed 11 games with a shoulder injury, but returned to action on May 16 and turned in a three-hit performance to help Miami beat Duke, 4-3. He went 4-for-9 with two doubles, three runse scored and five RBI at the ACC Baseball Championship.
- On May 17, McKendry pitched for the first time since April 19 and tossed 3.1 strong innings, allowing two runs on one hit vs. Duke. He held UNC to three runs over 4.1 innings in his ACC tournament start.

## TORAL TORCHING THE COMPETITION

- Sophomore 1B **Alex Toral** is second in the ACC and tied for sixth in Division I with a team-best 22 home runs.
- Toral has been especially hot over the last 10 games, batting .429 (15-for-35) with five homers, a double and a team-leading 11 RBI to go with an impressive 1.386 OPS.
- One of three Hurricanes to start all 57 games this season, Toral has hit safely in nine of the last 10 games and posted five multi-hit performances in that span.
  - Toral's 17 multi-RBI games are the most by a Hurricane in 2019.

## "EL CABALLO" DEL CASTILLO DELIVERING

- Freshman **Adrian Del Castillo** opened his career with a 15-game hit streak and has reached base in 50 of 57 games in 2019.
- Del Castillo has been entrenched in the middle of Miami's lineup, batting third 13 times and cleanup 44 times.
- Del Castillo's 72 hits, 65 RBI and 20 doubles lead the Hurricanes. He has a team-high 20 multi-hit games and 16 multi-RBI outings.
- His 65 RBI are the most by any Hurricane since Zack Collins had 59 in 2016 and are the most by a UM freshman since Yonder Alonso's 69 in 2006.
- Del Castillo's 16 multi-RBI games are the most by a Hurricane freshman since Zack Collins posted 15 in 2014.
- A versatile player, Del Castillo has started double-digit games at catcher (12), right field (27) and designated hitter (16) and made two starts at third base.

#### FOUR FANTASTIC FRESHMEN FLOURISHING

- Four freshmen have started at least 25 games for Miami, with **Adrian Del Castillo** (57), **Anthony Vilar** (57) and **Jordan Lala** (56) all making over 40 starts and **JP Gates** starting 34 games.
- As a group, the four freshmen are batting .307 and combining for 236 hits, 181 runs, 50 doubles, 4 triples, 21 homers and 149 RBI.

#### LALA IN THE LEADOFF SPOT

- In 48 games as a leadoff hitter, freshman OF **Jordan Lala** has 49 hits with a .461 OBP, eight doubles, four homers, 57 runs scored, 52 walks, 24 stolen bases and 16 RBI.
- Lala's 27 stolen bases in 2019 are the most by a Hurricane since Zeke DeVoss stole 32 bags in 2011.

## **2018 RETURNING TEAM LEADERS**

## **OFFENSE**

Average: Zamora (.303) Games Played: Zamora (54) Games Started: Zamora (54) At Bats: Zamora (211)

> Runs: Zamora (32) Hits: Zamora (64) Doubles: Zamora (12)

Triples: Zamora (4)
Home Runs: Gil (3)

Runs Batted In: Zamora (28) Total Bases: Zamora (87)

Slugging: Zamora (.412) Walks: Zamora (24) On-Base: Paige (.448) Steals: Zamora (20)

## **PITCHING**

ERA: Federman (2.25)
Wins: McKendry (7)
Losses: McKendry (6)
Appearances: Federman (23)
Starts: McKendry (14)
Complete Games: Federman/McKendry (1)

Saves: --- (0)
Innings: McKendry (87.0)
Hits Allowed: McKendry (79)
Runs Allowed: McKendry (44)
Earned Runs Allowed: McKendry (34)
Walks: McKendry (33)

Strikeouts: McKendry (114) Wild Pitches: McKendry (11) B/AVG: Veliz (.188)

#### THE LAST TIME A HURRICANE...

Led Off Game with HR...

Back-to-Back Games with Leadoff HR... Had Six Hits in a Game...

Five Hits...

Two Hits in One Inning...

Hit Three HRs in a Game...

Hit Two HRs in a Game...

Hit Two HRs in One Inning...

Hit Pinch Hit HR...

Hit Walk-off HR...

Hit Inside the Park HR...

Hit Grand Slam...

Hit for the Cycle...

Recorded 10 RBI in One Game...

Nine RBI... Eight RBI... Seven RBI...

Six RBI...

Threw Complete Game Shutout...
Recorded Back-to-Back CG's...
Recorded CG 1-Hit S/O...
Recorded a Perfect Game...
Recorded a No-Hitter (non-PG)...

Struck Out 10 Batters... Recorded Three-Pitch Inning... Recorded Three Pickoffs in a Game... Jordan Lala (3/27/2019 at FAU)
Charlton Jimerson (6/09/2001, 6/11/2001)
Mark Sobolewski (3/18/2008 vs. Cornell)
Raymond Gil (5/10/2019 at Wake Forest)
Raymond Gil (4/19/2019 at Louisville)
David Thompson (5/15/2015 vs. Georgia Tech)
Raymond Gil (3/27/2019 at FAU)
Kevin Brown (3/16/1999 vs. Ohio State)
Isaac Quiñones (5/8/2019 vs. UCF)
Freddy Zamora (3/9/2019 vs. Georgia Tech)
Paco Figueroa (5/8/2005 vs. Jacksonville)
Gabe Rivera (4/10/2019 at FGCU)
Gaby Sanchez (5/2/2003 vs. Pace)

Kevin Brown (5/27/2001 vs. Stetson) David Thompson (5/15/2015 vs. Georgia Tech) Danny Valencia (4/9/2005 vs. Virginia) Michael Burns (3/12/2017 vs. Georgia Tech) Jacob Heyward (5/16/2015 vs. Georgia Tech)

Jeb Bargfeldt (5/17/2018 vs. Boston College) David Gil (5/12/2000, 5/27/2000) Thomas Woodrey (5/14/2015 vs. Georgia Tech) Javi Salas (3/4/2014 vs. Villanova) Alex Fernandez (3/18/1989 vs. Maine)

Chris McMahon (3/2/2019 vs. UMBC) Chris Hernandez (6/2/2010 vs. Florida) Brian Walker (3/16/2001 vs. East Carolina)





2-R

2-R

2-R

solo

solo

solo

3-R

solo

solo

solo

2-R

solo

GS

2-R

solo (leadoff)

solo (PH)

2-R

solo

3-R

2-R

3-R

solo

solo

2-R 2-R (PH)

2-R

solo

2-R

2-R

3-R

solo

solo

solo

2-R

solo

3-R

solo

solo

solo

2-R

solo

GS

3-R

2-R

solo

2-R

2-R

3-R

3-R

solo

solo

2-R

solo

solo

3-R

2-P

solo

solo

solo

solo

2-R

2-R (PH)

solo (PH)

solo (leadoff)

2-R (walkoff)

R-6

B-4

R-6

B-8

T-2 T-7

T-6

T-4 T-7

B-2

B-3

B-4

B-9

B-1

B-7

B-5

T-1

R-8

B-8

R-9

B-9

T-1 T-1

T-1

T-8

T-4

T-6

T-9

B-9

T-3

T-7

T-3

T-8

T-6

T-4 T-6 T-5 T-8

T-1

B-2

B-5

B-4

B-3

B-8

R-2

B-1

T-8

T-8

T-8

T-2

B-2

B-6

R-6

B-4

T-1

B-3

### **ACC BASEBALL CHAMPIONSHIP NEWS & NOTES**

### JP GATES: PITCHER WHO RAKES

- Freshman **JP Gates** came into the season as a late-inning option in the Miami bullben, but emerged as a big-time bat for the Canes.
- Gates had a memorable debut as a hitter, going 2-for-3 with a 2B and an RBI vs. UMBC (3/3), and crushed a pinch-hit two-run HR vs. NC State on March 23. He's been Miami's regular DH ever since.
- In the Bethune-Cookman series, Gates hit .615 (8-for-13) with a triple, a homer, seven RBI and three runs scored.
- On May 5, Gates had three hits and a career-best four RBI vs. Bethune-Cookman finishing a double shy of the cycle.
- He also threw a scoreless inning of relief to become the first Hurricane to homer and throw a scoreless inning in the same game since Dennis Raben in 2007.

## **POWER IN A PINCH**

- Sophomore C Isaac Quiñones crushed a pinch-hit two-run homer in the bottom of the ninth inning on May 8 against UCF that marked the fourth pinch-hit home run hit by a Cane this season.
- Sophomore INF Raymond Gil belted a pinch-hit solo homer in the top of the ninth inning on March 30 at Pitt. Sophomore OF Dylan Cloonan (B-7, 3/9 vs GT) and freshman UT JP Gates (B-9, 3/23 vs NC State) also have hit pinch-hit home runs for Miami in 2019.

## **EXPERIENCED YOUTH**

- Miami's roster features 25 underclassmen, tied for most in the ACC with Notre Dame.
- The Canes have zero seniors and seven juniors on the 2019 roster.
- Nine sophomores on the 2019 roster appeared in 20+ games in 2018, with eight on the current roster starting at least 21 games a year ago.

#### **DIMARE'S HISTORIC HOT START**

- After starting the season 12-3, head coach **Gino DiMare** has the most wins over the first 15 games by a first-year head coach in UM
- Perry Moss ('55) and Jim Morris ('94) both won 11 of their first 15 games in their debut seasons at Miami.
- Whitey Campbell ('58) and Ron Fraser ('63) went 10-5 over the first 15 games of their first season at the helm of the program.

#### MIAMI BASEBALL ENTERS 75TH SEASON

- The 2019 season is the 75th in Miami Hurricanes baseball history.
- The Hurricanes enter the season with a new leader, as **Gino DiMare** embarks on his first season at the helm of the Canes after spending 19 years as a coach and four years as a player at Miami.
- DiMare, who is the ninth head coach in program history, follows the footsteps of legendary head coaches Ron Fraser and Jim Morris.
- The Hurricanes have accomplished a lot in advance of their 75th season: national championships in 1982, 1985, 1999 and 2001, 25 trips to the College World Series, an NCAA record 44 consecutive NCAA Tournament appearances and an NCAA record 30 NCAA Regional titles.
- Miami's program has also produced 49 All-Americans, while 61 different Hurricanes have gone on to play Major League Baseball.

## **GAME-WINNING HITS/RBI**

| DATE | OPP.       | PLAYER       | HIT / RBI       | INNING |
|------|------------|--------------|-----------------|--------|
| 2/15 | Rutgers    | Zamora       | 2B / 1 RBI      | B-1    |
| 2/16 | Rutgers    | Toral        | HR / 2 RBI      | B-4    |
| 2/17 | Rutgers    | Vilar        | 2B / 1 RBI      | B-3    |
| 2/22 | @Florida   | Amditis      | HR / 1 RBI      | B-7    |
| 2/27 | @FIU       | Zamora       | 1B / 2 RBI      | T-3    |
| 3/1  | UMBC       | Del Castillo | 1B / 1 RBI      | B-1    |
| 3/2  | UMBC       | Vilar        | 1B              | B-8    |
| 3/3  | UMBC       | Toral        | 1B / 1 RBI      | B-1    |
| 3/6  | App State  | Lala         | HR / 1 RBI      | B-1    |
| 3/9  | GT         | Zamora       | HR / 2 RBI      | B-9    |
| 3/10 | GT         | Gil          | 2B / 1 RBI      | B-4    |
| 3/12 | Jackson St | Del Castillo | Sac Fly / 1 RBI | B-5    |
| 3/13 | Jackson St | Del Castillo | 1B / 1 RBI      | B-5    |
| 3/15 | @UNC       | Gil          | 2B / 1 RBI      | T-4    |
| 3/27 | @FAU       | Lala         | HR / 1 RBI      | T-1    |
| 3/29 | @Pitt      | Rivera       | BB / 1 RBI      | T-2    |
| 4/5  | FSU        | Toral        | HR / 4 RBI      | B-5    |
| 4/6  | FSU        | Rivera       | HR / Solo       | B-3    |
| 4/9  | FGCU       | Del Castillo | 2B / 3 RBI      | B-2    |
| 4/10 | @FGCU      | Lala         | 1B / 1 RBI      | T-3    |
| 4/13 | @UVA [G1]  | Del Castillo | HR / 3 RBI      | T-3    |
| 4/13 | @UVA [G2]  | Jenkins      | 2B / 1 RBI      | T-4    |
| 4/14 | @UVA       | Gates        | HR/1RBI         | T-4    |
| 4/24 | FIU        | Jenkins      | BB / 1 RBI      | B-4    |
| 4/26 | VT         | Rivera       | 1B / 2 RBI      | B-8    |
| 4/27 | VT         | Toral        | SF9 / 1 RBI     | B-2    |
| 4/28 | VT         | Del Castillo | HR / 2 RBI      | B-4    |
| 5/3  | BCU        | Vilar        | 1B / 2 RBI      | B-5    |
| 5/5  | BCU        | Gates        | Sac Fly / 1 RBI | B-1    |
| 5/10 | @Wake      | Amditis      | 1B / 2 RBI      | T-4    |
| 5/11 | @Wake      | Del Castillo | HR / 1 RBI      | T-8    |
| 5/16 | Duke       | Lala         | 1B / 1 RBI      | B-8    |
| 5/18 | Duke       | Gil          | 1B / 1 RBI      | B-1    |
| 5/23 | UVA        | Zamora       | 1B / 1 RBI      | T-5    |

#### NCBWA DIVISION | POLL - 5/27

| 1\ | 1.1 | $\sim$ 1 | ٨ |
|----|-----|----------|---|
| 1) | U   | CL       | А |

- Vanderbilt
- 2) 3) Stanford 4)
- Georgia Mississippi State
- 5) 6) Texas Tech
- Georgia Tech\*
- 8) Arkansas
- Oklahoma State
- 1Ó) Louisville\*
- 11) East Carolina
- 12) Oregon State
- 13) North Carolina\*
- 14) UC Santa Barbara
- 15) West Virginia
- 16) Louisiana State
- 17) Mississippi
- 18) Texas A&M
- 19) NC State\*

#### 20) Miami

- 21) Baylor
- 2Ź) Creighton
- 23) Fresno State
- 24) California
- 25) **Tennessee** 
  - \* indicates 2019 opponent

#### **HOME RUN TRACKER (75)** PLAYER OPP. INNING

Zamora

Toral

Toral

Toral

Toral

Toral

Gil

Toral

Gil

Gil

7amora

Amditis

Cloonan

Zamora

Zamora

Toral

Toral

Toral

Toral

Gates

Lala

Gil

Gil

Toral

Del Castillo

Del Castillo

Rivera

Toral

Rivera

Amditis

Zamora

Vilar

Toral

Rivera

Lala

Gates

Toral

Toral

Toral

Rivera

Lala

Rivera

Gates

Gates

Toral

Vilar

Quiñones

Del Castillo

Crosbie

Toral

Toral

Toral

Gil

Toral

Amditis

Del Castillo

CanesBaseball

MiamiHurricanes

Amditis

Del Castillo

Del Castillo

**Amditis** 

Gil

Del Castillo

Del Castillo

7amora

Amditis

Vilar

Amditis

Del Castillo

DATE

2/15

2/16

2/17

2/20 FAU

2/20 FΔII

2/22

2/22

2/23

2/24

2/27 @FIU

2/27 @FIU

3/3 UMBC

3/6

3/8

3/9

3/9

3/9 GT

3/10 GT

3/10

3/13

3/16 @UNC

3/17

3/17

3/22

3/23

3/23

3/27

3/27 @FAU

3/27 @FAU

3/27

3/29

3/30

3/30

4/6

4/10

4/10

4/10

4/13

4/13

4/13

4/14 @UVA

4/14 @HVA

4/18

4/19

4/20

4/24 FIU

4/24

4/28

5/8 UCF

5/8

5/11

5/11

5/13

5/16 Duke

5/16

5/17 Duke

5/23

5/24

Rutgers

Rutgers

Rutgers

@Florida

@Florida

@Florida

@Florida

LIMBO

LIMBO

UMBO

App State

Jackson St

@LINC

@UNC

NC State

NC State

NC State

@FAU

@FAU

@Pitt

**ESU** 

@FGCU

@FGCU

@FGCU

@UVA [G1]

@UVA [G1]

@UVA [G2]

@Louisville

@Louisville

@Louisville

FIU

BCU

UCF

@Wake

@Wake

@Wake

@Wake

@Wake

@Wake

Duke 5/16

Duke

UVA



### **ACC BASEBALL CHAMPIONSHIP NEWS & NOTES**

## **NEW FACES IN NEW PLACES**

- Miami has 13 newcomers on the 2019 roster, with 10 freshmen and three JUCO transfers joining the 18 letterwinners from a year ago.
- Freshmen Slade Cecconi, JP Gates, Adrian Del Castillo, Jordan Lala and Anthony Vilar have been key players, along with JUCO transfer OF Chad Crosbie and RHPs Tyler Keysor and Mark Mixon.

#### THREE FRESHMEN AMONG NATION'S BEST

- Baseball America rated three Miami freshmen among the Top 50 for the 2019 season: RHP Slade Cecconi was #12, LHP/UT JP Gates ranked #16 and C Adrian Del Castillo came in at #31.
- Cecconi, who was drafted by the Baltimore Orioles in the 38th round, is Miami's midweek starter.
- Gates is a late-inning reliever and will also get at-bats as a designated hitter and pinch hitter.
- Del Castillo, who was a 36th round pick of the White Sox, projects as a middle of the order bat that can play a variety of positions.

### THE DESTINATION IS THE SAME: OMAHA

- Miami made its second straight trip to the **College World Series** in 2016, marking the program's 25th all-time trip to Omaha, Neb.
- Miami's 25 College World Series trips are the second-most of any program in the country. The Hurricanes have won 48 games in the College World Series, the **fourth-most** of any program; Miami's four national championships rank fifth-most.
- Since the NCAA began award national seeds prior to 1999, Miami has been among the top eight seven seasons: 1999 (#1), 2001 (#2), 2003 (#8), 2004 (#3), 2008 (#1), 2015 (#5) and 2016 (#3).

### **RECRUITING CLASS AMONG NATION'S ELITE**

- The University of Miami's recruiting class was ranked among the nation's best by a number of publications heading into 2019.
- Miami's class was ranked as the No. 8 class by DI Baseball and the 10th-best group nationwide by Baseball America in their yearly rankings.

### THREE CANES PICK 'THE U' OVER 'THE SHOW'

- Freshmen Adrian Del Castillo (36th round, White Sox), Anthony Vilar (37th round, Cubs) and Slade Cecconi (38th round, Orioles) all spurned professional overtures for a career at Miami after being selected in the 2018 MLB Draft.
- Cecconi (#2), Del Castillo (#8) and Vilar (#48) were among the Top 50 Impact Freshmen in the ACC according to D1Baseball.com. Freshman LHP/UT **JP Gates** was ranked 10th among ACC freshmen.

#### **MIAMI IS #MLBU**

• No school in the ACC has had more players drafted than Miami, which has seen 288 players picked into the professional ranks including six in 2018. Since 1991, UM has produced **185 draft picks** - 22 more than the next-highest ACC total (163, Clemson).

#### "FROM THE CORNER OF PONCE & SAN AMARO"

- For the fourth consecutive season, every single Miami Hurricanes' home baseball game was carried live on ACC Network Extra.
- 790 The Ticket (WAXY-AM) carried 15 regular season games as well as all postseason baseball, including the ACC Championship and NCAA tournament. Joe Zagacki, the Voice of the Hurricanes, will be carrying those games on 790 The Ticket.

#### 2019 ALL-ACC SELECTIONS (5)

#### Second Team (3)

Michael Amditis (C) Adrian Del Castillo (UT) Brian Van Belle (SP)

#### Third Team (1)

Raymond Gil (3B)

#### All-Freshman Team (1)

Adrian Del Castillo (UT)

### **2019 ACC PRESEASON POLL**

#### **Atlantic Division**

- 1. Louisville (7) 90
- 2. Florida State (6) 86
  - 3. Clemson (1) 71
  - 4. NC State 53
  - 5. Wake Forest 49
  - 6. Notre Dame 24
- 7. Boston College 19

#### **Coastal Division**

- 1. North Carolina (13) 97
  - 2. Virginia (1) 64
    - **Duke 64**

#### 4. MIAMI - 61

- 5. Georgia Tech 59 6. Pitt - 24
- 7. Virginia Tech 23

#### **Overall Champion:**

Louisville

#### **FINAL 2019 ACC STANDINGS** Atlantic Division Overall ACC 1. Louisville 43-13 21-9 2. NC State 41-15 18-12 17-13 3. Florida State 35-20 33-23 15-15 4. Clemson 5. Wake Forest 30-25 14-16 6. Notre Dame 24-28 13-17 7. Boston College 29-26 12-18

| Coastal Division  | Overall | ACC   |
|-------------------|---------|-------|
| 1. Georgia Tech   | 38-16   | 19-11 |
| 2. MIAMI          | 38-17   | 18-12 |
| 3. North Carolina | 38-17   | 17-13 |
| 4. Duke           | 30-24   | 15-15 |
| 5. Virginia       | 32-22   | 14-16 |
| 6. Virginia Tech  | 26-27   | 9-21  |
| 7. Pitt           | 21-34   | 8-22  |
|                   |         |       |

## **ACC YEAR-BY-YEAR RECORDS**

| 2019 | 18-12   | Second Place, Coastal |
|------|---------|-----------------------|
| 2018 | 16-13   | Third Place, Coastal  |
| 2017 | 16-13   | Third Place, Coastal  |
| 2016 | 21-7    | First Place, Coastal  |
| 2015 | 22-8    | First Place, Coastal  |
| 2014 | 24-6    | First Place, Coastal  |
| 2013 | 14-16   | Fifth Place, Coastal  |
| 2012 | 16-14   | Third Place, Coastal  |
| 2011 | 19-10   | Fourth Place, Coastal |
| 2010 | 20-10   | Third Place, Coastal  |
| 2009 | 18-12   | Third Place, Coastal  |
| 2008 | 23-5    | First Place, Coastal  |
| 2007 | 17-13   | Third Place, Coastal  |
| 2006 | 17-13   | Fourth Place, Coastal |
| 2005 | 19-10-1 | Third Place, ACC*     |
| •    |         |                       |

\* no Atlantic / Coastal division split



## MIAMI IN THE NCAA POSTSEASON

## 1971: NCAA REGIONAL

| Gastonia, N.C District III (1-2) |                |
|----------------------------------|----------------|
| Miami 4                          | Georgia Tech 3 |
| Mississippi St. 7                |                |
| Georgia Tech 5                   | Miami 3        |

## 1973: NCAA REGIONAL

| Starkville, Miss Distric | t III (3-2)         |
|--------------------------|---------------------|
| Miami 5                  | South Alabama 3     |
| Georgia Southern 1       | Miami 0             |
| Miami 13                 | Appalachian State 6 |
| Miami 6                  |                     |
| Georgia Southern 4       | Miami 1             |

## 1974: COLLEGE WORLD SERIES

| Starkville, Miss Distri |                    |
|-------------------------|--------------------|
| Miami 2                 | Georgia Southern 1 |
| Miami 7                 | Vanderbilt 1       |
| Miami 5                 | South Carolina O   |
| South Carolina 3        | Miami 1            |
| Miami 2                 | South Carolina 1   |
|                         |                    |

| Omaha, Neb College World Series (3-2) |                |
|---------------------------------------|----------------|
| Miami 4                               | Harvard 1      |
| Miami 5                               | Oklahoma 1     |
| Miami 7                               | Southern Cal 3 |
| Southern Illinois 4                   | Miami 3        |
| Southern Cal 7                        | Miami 3        |

## 1975: NCAA REGIONAL

| Starkville, Miss South (2-2) |                |
|------------------------------|----------------|
| Florida State 1              | Miami 0        |
| Miami 8                      | Murray State 7 |
| Miami 8                      | LSU 1          |
| Florida State 6              | Miami 5        |

## 1976: NCAA REGIONAL

| Arlington, lexas - South Central (2-1) |         |
|--|---------|
| Oklahoma 11                            | Miami 3 |
| Miami 6                                | Lamar 5 |
| Texas 5                                | Miami 0 |
|  |         |

## **1977: NCAA REGIONAL**

| Coral Gables, Fla South |                  |
|-------------------------|------------------|
| Miami 6                 | Morehead State 1 |
| Miami 5                 | Mississippi 2    |
| Clemson 7               | Miami 3          |
| Miami 10                | Clemson 3        |
| Clemson 10              | Miami 9          |

## 1978: COLLEGE WORLD SERIES

| Coral Gables, Fla Atla | ntic (3-2)      |
|------------------------|-----------------|
| Clemson 8              | Miami 6         |
| Miami 7                | Florida State 2 |
| Miami 7                | Clemson 5       |
| Miami 6                | Marshall O      |

### MIAMI IN THE NCAA POSTSEASON

| Omaha, Neb College World Series (2-2) |                |
|---------------------------------------|----------------|
| Southern Cal 9                        | Miami 3        |
| Miami 12                              | Baylor 1       |
| Miami 5                               | Oral Roberts 3 |
| Arizona State 11                      | Miami 3        |
|                                       |                |

## 1979: COLLEGE WORLD SERIES

| Coral Gables, Fla Atlantic (3-0) |               |
|----------------------------------|---------------|
| Miami 3                          | The Citadel 1 |
| Miami 2                          | Clemson 1     |
| Miami 4                          | Clemson 1     |
|                                  |               |

| Omaha, Neb College World Seri<br>Arizona 5 | es (0-2) |
|--|----------|
| Arizona 5                                  | Miami 1  |
| Pepperdine 9                               | Miami 3  |

## **1980: COLLEGE WORLD SERIES**

| Coral Gables, Fla East (3-0) |                 |
|------------------------------|-----------------|
| Miami 15                     | South Alabama 6 |
| Miami 10                     | James Madison 3 |
| Miami 10                     | Delaware 1      |
|                              |                 |

| Omaha, Neb College World Series (2-2) Miami 13Clemson 5 Miami 3Michigan 2 Hawai'i 9Miami 3 California 4Miami 3 |            |
|--|------------|
| Miami 13   | Clemson 5  |
| Miami 3  | Michigan 2 |
| Hawai'i 9  | Miami 3    |
| California 4   | Miami 3    |

## **1981: COLLEGE WORLD SERIES**

| Coral Gables, Fla Souti | 1 (3-0)            |
|-------------------------|--------------------|
| Miami 12                | Minnesota 0        |
| Miami 2                 | Middle Tenn. St. 0 |
| Miami 14                | Florida State 6    |
| Miami 8                 | Florida 6          |
|                         |                    |

| Omaha, Neb College World Series | s (1-2) |
|---------------------------------|---------|
| Miami 6                         | Maine 1 |
| Oklahoma St. 12                 | Miami 6 |
| Texas 5                         | Miami 4 |
|                                 |         |

## 1982: NATIONAL CHAMPIONS

Miami 18.....Stetson 2 Miami 9.....South Florida 4

Coral Gables, Fla. - Atlantic (3-0)

| Miami 15           | Stetson 3          |
|--------------------|--------------------|
| Omaha, Neb College | World Series (5-0) |
| Miami 7            | Maine 2            |
| Miami 4            | Wichita State 3    |
| Miami 2            | Texas 1            |
| Miami 10           | Maine 4            |
| Miami 0            | Wichita State 3    |

## MIAMI IN THE NCAA POSTSEASON

## 1983: NCAA REGIONAL

Tallahassee, Fla. - South (4-1)

| Tallahassee, Fla South (2-2) |                 |
|------------------------------|-----------------|
| Alabama 6                    | Miami 4         |
| Miami 14                     | South Alabama 5 |
| Miami 10                     | Florida State 5 |
| Alabama 11                   | Miami 9         |

## **1984: COLLEGE WORLD SERIES**

Miami 6.....Florida 5

| Miami 13                                    | Stetson 8       |
|---|-----------------|
| Miami 6                                     | East Carolina 4 |
| South Alabama 6                             | Miami 4         |
| Miami 10                                    | South Alabama 2 |
|   |                 |
| Omaha Nah Callaga Warld                     | Carios (1.2)    |
| Omaha, Neb College World                    | Series (1-2)    |
| Omaha, Neb College World<br>Arizona State 9 |                 |
|   | Miami 6         |

## 1985: NATIONAL CHAMPIONS

| Coral Gables, Fla Atlan<br>Miami 22<br>Miami 11<br>Florida 8<br>Miami 12 | Princeton 6Virginia 6Miami 1 |
|--|------------------------------|
| Omaha, Neb College Wo  | orld Series (5-1)            |
| Miami 17   | Stanford 3                   |
| Texas 8  | Miami 4                      |
| Miami 2  | Oklahoma State 1             |
| Miami 6  | Mississippi State 5          |

## **1986: COLLEGE WORLD SERIES**

Miami 2.....Texas 1 Miami 10.....Texas 6

| Coral Gables, Fla Atla | antic (4-U)        |
|------------------------|--------------------|
| Miami 10               | Western Carolina 8 |
| Miami 7                | South Carolina 5   |
| Miami 7                | Georgia Tech 6     |
| Miami 15               | Georgia Tech 9     |
|                        | Ü                  |

| Omaha, Neb College World | d Series (3-2)   |
|--------------------------|------------------|
| Miami 6                  | Oklahoma State 2 |
| Florida State 7          | Miami 2          |
| Miami 4                  | LSU 3            |
| Miami 4                  | Arizona 3        |
| Florida State 4          | Miami 3          |

## **1987: NCAA REGIONAL**

| Tallahassee, Fla South (0-2) |         |
|------------------------------|---------|
| Georgia Southern 11          | Miami 6 |
| Florida State 5              | Miami 2 |









## MIAMI IN THE NCAA POSTSEASON

## 1988: COLLEGE WORLD SERIES

| Coral Gables, Fla Atlantic (4-0) |                 |
|----------------------------------|-----------------|
| Miami 4                          | Towson St. 0    |
| Miami 18Ja                       |                 |
| Miami 4                          | .Georgia Tech 2 |
| Miami 10                         |                 |
|                                  |                 |

| Omaha, Neb College World | I Series (1-2) |
|--------------------------|----------------|
| Cal St. Fullerton 6      | Miami 3        |
| Miami 8                  | Fresno St. 4   |
| Stanford 2               | Miami 1        |

## **1989: COLLEGE WORLD SERIES**

| Gainesville, Fla East (4-1) |             |
|-----------------------------|-------------|
| Miami 3                     | Villanova 1 |
| Georgia Tech 9              | Miami 7     |
| Miami 9                     | Florida 1   |
| Miami 10                    | UCF 1       |
| Miami 4                     | Villanova 1 |
|                             |             |
|                             | . (4.0)     |

| Omaha, Neb College World Serie | s (1-2) |
|--------------------------------|---------|
| Miami 5                        | LSU 2   |
| Texas 12                       | Miami 2 |
| LSU 6                          | Miami 3 |

## 1990: NCAA REGIONAL

| Coral Gables, Fla Atlantic (3-2) |                 |
|----------------------------------|-----------------|
| Miami 4                          | Stetson 3       |
| Miami 5                          | South Florida 2 |
| The Citadel 6                    | Miami 2         |
| Miami 6                          | NC State 1      |
| The Citadel 4                    | Miami 1         |

## 1991: NCAA REGIONAL

| Fresno, Calif West II (1-2) |            |
|-----------------------------|------------|
| Miami 13                    | Portland 1 |
| Cal State Northridge 13     | Miami 6    |
| Stanford 15                 | Miami 7    |

## 1992: COLLEGE WORLD SERIES

| Coral Gables, Fla Atlantic (4-<br>Miami 3 | <u>1)</u>        |
|---|------------------|
| Miami 3                                   | UMBC 1           |
| Notre Dame 6                              | Miami 3          |
| Miami 5                                   | NC State 4       |
| Miami 17                                  | South Carolina 2 |
| Miami 5                                   | Notre Dame 1     |
|   |                  |
| Omaha Neh - College World So              | eries (2-2)      |

| Umaha, Neb College Wo | rld Series (2-2)      |
|-----------------------|-----------------------|
| Miami 4               | California 3          |
| Miami 4               | Cal State Fullerton 3 |
| Cal State Fullerton 6 | Miami 5               |
| Cal State Fullerton 8 | Miami 1               |

## MIAMI IN THE NCAA POSTSEASON

## 1993: NCAA REGIONAL

| Baton Rouge, La South (0-2) |         |
|-----------------------------|---------|
| South Alabama 7             | Miami 3 |
| Western Carolina 10         | Miami 5 |

## **1994: COLLEGE WORLD SERIES**

| Coral Gables, Fla Atlantic (4-0) |             |
|----------------------------------|-------------|
| Miami 17                         | Rider 4     |
| Miami 4                          | Kent 1      |
| Miami 11                         | Minnesota 3 |
| Miami 10                         | Florida 6   |
|                                  |             |

| Omaha, Neb College World S  | Series (1-2) |
|---|--------------|
| Arizona State 4   | Miami 0      |
| Miami 7   | Auburn 5     |
| Omaha, Neb College World S<br>Arizona State 4<br>Miami 7<br>Arizona State 9 | Miami 5      |
|   |              |

## 1995: COLLEGE WORLD SERIES

|   | Coral Gables, Fla A | tlantic II (4-1)  |
|---|---------------------|---|
|   | Miami 3             | Massachusetts 1   |
|   | Miami 11            | tlantic II (4-1)Massachusetts 1South Florida 10North Carolina 4Miami 0Texas A&M 2 |
|   | Miami 8             | North Carolina 4  |
|   | Texas A&M 4         | Miami 0   |
|   | Miami 5             | Texas A&M 2   |
|   |                     |   |
| ı |                     |   |

| Omaha, Neb. · College World Series (2-2) Miami 15Southern Cal 10 Miami 4Florida State 2 |                 |
|---|-----------------|
| Miami 15  | Southern Cal 10 |
| Miami 4   | Florida State 2 |
| Southern Cal 7  | Miami 5         |
| Southern Cal 7  | Miami 3         |

## 1996: COLLEGE WORLD SERIES

| Austin, lexas - Central I (4-1) |                  |
|---------------------------------|------------------|
| Sam Houston St. 5               |                  |
| Miami 5                         | Long Beach St. 2 |
| Miami 9                         |                  |
| Miami 8                         | SW Missouri St 2 |
| Miami 8                         | UCLA 4           |
|                                 |                  |
| Omaha, Neb College World S      | Series (3-1)     |

| Omaha, Neb College Worl | d Series (3-1) |
|-------------------------|----------------|
| Miami 7                 | Clemson 3      |
| Miami 15                | Alabama 1      |
| Miami 14                | Clemson 5      |
| LSU 9                   | Miami 8        |

# 1997: COLLEGE WORLD SERIES

| Coral Gables, Fla Atlantic (5-1) Miami 11 Miami 5 Arizona State 10 Miami 6 | FIU 2<br>Miami 3 |
|--|------------------|
| Miami 7<br>Miami 6   | Arizona State 6  |
| Omaha, Neb College World Series (2-2)<br>Miami 7UCLA 3                     |                  |

Alabama 8.....Miami 6

## MIAMI IN THE NCAA POSTSEASON

## 1998: COLLEGE WORLD SERIES

| Coral Gables, Fla Atlant | tic (4-1)        |
|--------------------------|------------------|
| Miami 21                 | Bowling Green 6  |
| North Carolina 6         |                  |
| Miami 13                 |                  |
| Miami 14                 | South Carolina 2 |
| Miami 7                  | North Carolina 4 |
|                          |                  |
|                          |                  |

| Omaha, Neb College W | orld Series (1-2) |
|----------------------|-------------------|
| Miami 3              | Long Beach St. 1  |
| Arizona State 9      | Miami 2           |
| Long Beach St. 6     | Miami 3           |

## 1999: NATIONAL CHAMPIONS

| Coral Gables, Fla. Regional (3-0) Miami 15Bethune-Cookman 9 Miami 6FlU 4 Miami 3FAU 2 |
|---|
| Coral Gables, Fla. Super Regional (2-0) Miami 10Wake Forest 2 Miami 8Wake Forest 1    |
| Omaha, Neb College World Series (4-0)   |
| Miami 8Rice 4   |
| Miami 8Alabama 1  |
| Miami 5Alabama 2  |
| Miami 6Florida State 5  |
| Miami 2Texas 1  |
| Miami 10 Texas 6  |


## 2000: NCAA SUPER REGIONAL

| Coral Gables, Fla. Regional (3-0) |                |
|-----------------------------------|----------------|
| Miami 19                          | Wagner 5       |
| Miami 11                          | FAU 5          |
| Miami 14                          | FIU 4          |
|                                   |                |
| Tallahassee Super Regional (1-2)  |                |
| Florida State 9                   | Miami 2        |
| Miami 7F                          | lorida State 5 |
| Florida State 6                   | Miami 1        |

## **2001: NATIONAL CHAMPIONS**

| Coral Gables, Fla. Regional (3-0) | <u>-</u>   |
|-----------------------------------|------------|
| Miami 14                          | Bucknell 6 |
| Miami 6                           | Florida 2  |
| Miami 16                          | Stetson 8  |
| Coral Gables, Fla. Super Region   | al (2-0)   |
| Miami 10                          | Clemson 8  |
| Miami 14                          | Clemson 6  |

| Omaha, Neb College | World Series (4-0) |
|--------------------|--------------------|
| Miami 21           | Tennessee 13       |
| Miami 4            | Southern Cal 3     |
| Miami 12           | Tennessee 6        |
|                    |                    |







## MIAMI IN THE NCAA POSTSEASON

## **2002: NCAA SUPER REGIONAL**

Gainesville, Fla. Regional (3-1)

| Miami 9  | FIU 1            |
|--|------------------|
| Miami 9<br>Miami 7                                 | Florida 2        |
| Florida 11   | Miami 10         |
| Miami 8  | Florida 7        |
|  |                  |
| Columbia, S.C. Super Regional<br>South Carolina 10 | (1-2)            |
| South Carolina 10                                  | Miami 7          |
| Miami 5  | South Carolina 2 |
| South Carolina 6                                   | Miami 4          |

## **2003: COLLEGE WORLD SERIES**

Coral Gables, Fla. Regional (3-1)
Miami 10.....Bethune-Cookman 5

|                          | FAU U             |
|--------------------------|-------------------|
| Florida 15               | Miami 5           |
| Miami 13                 | Florida 10        |
|                          |                   |
| Coral Gables, Fla. Super | Regional (2-0)    |
| Miami 10                 | NC State 9        |
| Miami 11                 | NC State 5        |
|                          |                   |
| Omaha, Neb College W     | orld Series (4-0) |
| Texas 13                 | Miami 2           |
| Miami 7                  |                   |
| Texas 5                  | Miami 15          |
|                          |                   |

## **2004: COLLEGE WORLD SERIES**

Coral Gables, Fla. Regional (3-0)

| Miami 19   | NC State 5        |
|--|-------------------|
| Miami 6  | St. Bonaventure 3 |
| Miami 19   | FAU 6             |
| Coral Gables, Fla. Super Regiona<br>Miami 8<br>Miami 3 | Florida 7         |
| Omaha, Neb College World Se                            | ries (1-2)        |
| Miami 9  | LSU 5             |
| Cal St. Fullerton 6                                    | Miami 3           |
| South Carolina 15                                      | Miami 11          |

## 2005: NCAA SUPER REGIONAL

| Gainesville, Fla. Regional (3-0            | O)                  |
|--|---------------------|
| Miami 6                                    |                     |
| Miami 4                                    | Mississippi State 1 |
| Miami 10                                   | Mississippi State 4 |
| Lincoln, Neb., Super Regiona<br>Nebraska 3 |                     |
|  |                     |
| Nebraska 6                                 | Miami 3             |

## **2006: COLLEGE WORLD SERIES**

| San Francisco 2 |
|-----------------|
| Manhattan 2     |
| Manhattan 4     |
|                 |

## MIAMI IN THE NCAA POSTSEASON

| Uxford, Miss. Super Regional (2-1) |               |
|------------------------------------|---------------|
| Ole Miss 11                        | Miami 9       |
| Miami 7                            | Ole Miss 0    |
| Miami 14                           | Ole Miss 9    |
|                                    | 44.00         |
| Omaha, Neb College World Series    | (1-2)         |
| Miami 110                          | regon State 1 |
| Rice 3                             | Miami 2       |
| Oregon State 8                     | Miami 1       |
|                                    |               |
|                                    |               |

## 2007: NCAA REGIONAL

| Columbia, Mo. Regional (1-2) |              |
|------------------------------|--------------|
| Louisville 13                | Miami 7      |
| Miami 8                      | Kent State 7 |
| Louisville 14                | Miami 8      |

## **2008: COLLEGE WORLD SERIES**

| Coral Gables, Fla. Regional (3-0) Miami 7Bethune-Cook Miami 6Miss Miami 11Ole N  | ouri 5 |
|--|--------|
| Coral Gables Super Regional (2-1)           Arizona 6                            | ona 10 |
| Omaha, Neb. · College World Series (1-2) Georgia 7Miami 7Florida St Stanford 8Mi | ate 5  |

## 2009: NCAA REGIONAL

| Gainesville, Fla. Regional (2-2) |                |
|----------------------------------|----------------|
| Miami 9                          | Jacksonville 4 |
| Florida 8                        |                |
| Miami 4                          | Jacksonville   |
| 0                                |                |
| Florida 16                       | Miami !        |
|                                  |                |

## **2010: NCAA SUPER REGIONAL**

| Coral Gables, Fla. Regional (3-1)   |             |
|-------------------------------------|-------------|
| Miami 12                            | Dartmouth 8 |
| Miami 14                            | Texas A&M 1 |
| Texas A&M 11                        |             |
| Miami 10                            | Texas A&M 3 |
|                                     |             |
| Gainesville, Fla. Super Regional (0 | 0-2)        |
| Florida 7                           |             |
| Florida 4                           | Miami 3     |

## **2011: NCAA REGIONAL**

| Gainesville, Fla. Regional (2-2) |                |
|----------------------------------|----------------|
| Miami 7                          | Jacksonville 2 |
| Florida 5                        | Miami 4        |
| Miami 6                          | Jacksonville 3 |
| Florida 11                       | Miami 4        |

## MIAMI IN THE NCAA POSTSEASON

## **2012: NCAA REGIONAL**

| Coral Gables, Fla. Regional (0-2) |         |
|-----------------------------------|---------|
| Stony Brook 10                    | Miami 2 |
| Missouri State 12                 |         |
|                                   |         |

## **2013: NCAA REGIONAL**

| Louisville, Ky. Regional (1-2)<br>Miami 7 |                  |
|---|------------------|
| Miami 7                                   | Oklahoma State O |
| Louisville 6                              | Miami 4          |
| Louisville 6Oklahoma State - 7            | Miami 1          |

## **2014: NCAA REGIONAL**

| Coral Gables, Fla. Regio | nal (3-2)         |
|--------------------------|-------------------|
| Miami 1                  | Bethune-Cookman O |
| Texas Tech 3             | Miami 0           |
|                          | Bethune-Cookman O |
|                          | Texas Tech 1      |
| Texas Tech 4             | Miami 0           |
|                          |                   |

## **2015: COLLEGE WORLD SERIES**

| Coral Gables, Fla. Regional (3-1) |            |
|-----------------------------------|------------|
| Miami 6                           | FIU 2      |
| Miami 8                           | Columbia 3 |
| Columbia 3                        | Miami 0    |
| Columbia 3,                       |            |
| Coral Gables Super Regional (2-0) |            |
| Miami 3                           | VCU 2      |
| Miami 10                          | VCU 3      |
| Omaha, Neb College World Series   | <u> </u>   |
| Florida 15                        | Miami 3    |
| Miami 4                           | Arkansas 3 |
| Florida 10                        | Miami 2    |
|                                   |            |

## **2016: NCAA SUPER REGIONAL**

| Coral Gables, Fla. Region<br>Miami 4 | Stetson 2          |
|--------------------------------------|--------------------|
| Miami 4                              |                    |
| Miami 9                              | Long Beach State 8 |
| Coral Gables, Fla. Super             | Regional (2-1)     |
| Miami 12                             | Boston College 7   |
| Boston College 5                     | Miami 3            |
| Miami 9                              | Boston College 4   |
| Omaha, Neb College W                 | orld Series (0-2)  |
| Arizona 5                            | Miami 1            |
| LICSR 5                              | Miami 3            |







## **2019 MIAMI HURRICANES BASEBALL**

## PITCHER PROFILES

#### 36 • JEREMY COOK LHP

- 6-1 195 SO Weston, Fla. Flanagan
- Returns as left-handed specialist out of the pen in 2019
- Pitched in 22 games as a freshman, posting 4.58 ERA in 19.2 IP
- Four-year varsity letterwinner at Flanagan, impressive HS career
- Named first-team all-county during junior year by Sun Sentinel
- Second-team all-county by Miami Herald in junior & senior year

#### COOK CAREER STATISTICS

| YEAR                 | ERA  | W-L | APP | IΡ   | Н  | R  | ER | BB | SO. | SV | B/AVG |
|----------------------|------|-----|-----|------|----|----|----|----|-----|----|-------|
| 2018                 | 4.58 | 0-0 | 22  | 19.2 | 21 | 11 | 10 | 20 | 18  | 0  | .280  |
| YEAR<br>2018<br>2019 |      |     |     |      |    |    |    |    |     |    |       |
| CAREER               | 4.35 | 0-1 | 36  | 31.0 | 30 | 17 | 15 | 28 | 22  | 0  | .256  |

#### COOK CAREER HIGHS

Innings: 3.0, vs. Maine, 3/3/2018 Hits: 3. twice (last vs. FGCU, 4/9/2019) Runs: 3, vs. FGCU, 4/9/2019 Earned Runs: 3, vs. FGCU, 4/9/2019

Strikeouts: 2, five times (last vs. FIU, 4/25/2018)

Walks: 3, vs. Rutgers, 2/17/2018

#### COOK GAME-BY-GAME

#### SOPHOMORE (2019)

| DATE   | OPPO.       | W-L | GS | IP  | Н | R | ER | BB | SO | SV | NP |
|--------|-------------|-----|----|-----|---|---|----|----|----|----|----|
| 3/3    | UMBC        |     |    | 1.0 | 0 | 0 | 0  | 0  | 0  |    | 16 |
| 3/10   | Ga Tech     |     |    | 1.0 | 2 | 0 | 0  | 1  | 0  |    | 19 |
| 3/17   | @UNC        |     |    | 2.2 | 1 | 0 | 0  | 1  | 1  |    | 50 |
| 3/22   | NC State    |     |    | 0.2 | 0 | 0 | 0  | 1  | 0  |    | 11 |
| 3/27   | @FAU        |     |    | 1.0 | 1 | 0 | 0  | 0  | 0  |    | 9  |
| 3/29   | @Pitt       |     |    | 0.0 | 0 | 0 | 0  | 1  | 0  |    | 4  |
| 3/30   | @Pitt       | L   |    | 0.0 | 0 | 1 | 1  | 1  | 0  |    | 6  |
| 4/9    | FGCU        |     |    | 0.0 | 3 | 3 | 3  | 0  | 0  |    | 11 |
| 4/18 ( | @Louisville |     |    | 1.1 | 0 | 0 | 0  | 2  | 0  |    | 29 |
| 5/5    | Bethune     |     |    | 0.1 | 0 | 0 | 0  | 0  | 0  |    | 4  |
| 5/8    | UCF         |     |    | 2.0 | 2 | 2 | 1  | 1  | 1  |    | 27 |
| 5/13   | @Wake       |     |    | 0.1 | 0 | 0 | 0  | 0  | 0  |    | 2  |
| 5/17   | Duke        |     |    | 0.1 | 0 | 0 | 0  | 0  | 1  |    | 14 |
| 5/24   | UNC         |     |    | 0.2 | 0 | 0 | 0  | 0  | 1  |    | 14 |

#### EDECHMAN (2018)

| LKES | HMAN (20 | 18) |    |     |   |   |    |    |    |    |    |
|------|----------|-----|----|-----|---|---|----|----|----|----|----|
| DATE | OPPO.    | W-L | GS | IP  | Н | R | ER | BB | SO | SV | NP |
| 2/17 | Rutgers  |     |    | 1.0 | 1 | 2 | 2  | 3  | 1  |    | 31 |
| 2/18 | Rutgers  |     |    | 0.2 | 0 | 0 | 0  | 2  | 1  |    | 15 |
| 2/21 | MIzzou   |     |    | 0.2 | 0 | 0 | 0  | 2  | 0  |    | 21 |
| 2/24 | Florida  |     |    | 0.2 | 0 | 0 | 0  | 2  | 0  |    | 23 |
| 2/28 | @FAU     |     |    | 0.2 | 0 | 0 | 0  | 0  | 2  |    | 12 |
| 3/2  | Maine    |     |    | 0.2 | 1 | 0 | 0  | 0  | 0  |    | 12 |
| 3/3  | Maine    |     |    | 3.0 | 2 | 0 | 0  | 1  | 2  |    | 40 |
| 3/7  | @FIU     |     |    | 0.1 | 0 | 0 | 0  | 0  | 0  |    | 2  |
| 3/17 | @Duke    |     |    | 1.0 | 1 | 1 | 1  | 1  | 2  |    | 19 |
| 3/18 | @Duke    |     |    | 0.1 | 1 | 0 | 0  | 0  | 1  |    | 9  |
| 3/23 | Virginia |     |    | 2.1 | 0 | 0 | 0  | 1  | 1  |    | 29 |
| 3/25 | Virginia |     |    | 1.1 | 2 | 0 | 0  | 1  | 0  |    | 21 |
| 3/30 | @Ga Tech |     |    | 0.2 | 2 | 1 | 1  | 0  | 1  |    | 16 |
| 3/31 | @Ga Tech |     |    | 0.0 | 2 | 1 | 1  | 1  | 0  |    | 7  |
| 4/6  | UNC      |     |    | 0.2 | 1 | 0 | 0  | 0  | 0  |    | 22 |
| 4/7  | UNC      |     |    | 1.0 | 0 | 0 | 0  | 0  | 2  |    | 11 |
| 4/21 | Pitt (1) |     |    | 1.1 | 2 | 1 | 1  | 0  | 1  |    | 24 |
| 4/25 | FIU      |     |    | 1.1 | 3 | 1 | 1  | 0  | 2  |    | 27 |
| 4/28 | @FSU     |     |    | 0.0 | 0 | 2 | 2  | 2  | 0  |    | 11 |
| 5/5  | Bethune  |     |    | 0.0 | 0 | 0 | 0  | 1  | 0  |    | 7  |
| 5/6  | Bethune  |     |    | 1.0 | 2 | 2 | 1  | 1  | 1  |    | 18 |
| 5/13 | @Va Tech |     |    | 1.0 | 1 | 0 | 0  | 2  | 1  |    | 23 |

## 99 • DANIEL FEDERMAN

- 200 FR Pembroke Pines, Fla. Archbishop McCarthy
  - Will be a key late inning arm for the Canes in 2019
- Named 2018 Freshman All-American by Collegiate Baseball Led 2018 Canes with a 2.25 ERA in 60.0 IP with 54 strikeouts
- Four-year varsity letterwinner at Archbishop McCarthy
- #348 by Perfect Game in its top-400 freshmen rankings
- Helped lead team to three state championships & national title

#### FEDERMAN CAREER STATISTICS

| YEAR   | ERA  | W-L | APP | IP    | Н  | R  | ER | BB | SO  | SV | B/AVG |
|--------|------|-----|-----|-------|----|----|----|----|-----|----|-------|
| 2018   | 2.25 | 2-4 | 23  | 60.0  | 45 | 27 | 15 | 22 | 54  | 0  | .203  |
| 2019   | 3.09 | 3-4 | 33  | 46.2  | 40 | 21 | 16 | 17 | 57  | 7  | .231  |
| CAREER | 2.62 | 5-8 | 56  | 106.2 | 85 | 48 | 31 | 39 | 111 | 7  | .215  |

#### FEDERMAN CAREER HIGHS

Innings: 8.0, at FGCU, 3/28/2018 Hits: 6, vs. FAU, 3/21/2018 **Runs:** 5, at Wake Forest, 5/13/2019 Earned Runs: 5, at Wake Forest, 5/13/2019 Strikeouts: 7. at FGCU, 3/28/2018 Walks: 3, vs Bethune-Cookman, 5/4/2019

#### FEDERMAN GAME-BY-GAME

#### SOPHOMORE (2019)

| JUF  | HOHOKE (2   | 015) |    |     |   |   |    |    |    |    |    |
|------|-------------|------|----|-----|---|---|----|----|----|----|----|
| DATE | OPPO.       | W-L  | GS | IP  | Н | R | ER | BB | S0 | SV | NP |
| 2/16 | Rutgers     |      |    | 1.0 | 0 | 0 | 0  | 0  | 1  |    | 8  |
| 2/17 | Rutgers     |      |    | 2.0 | 4 | 3 | 2  | 1  | 2  |    | 34 |
| 2/22 | @Florida    |      |    | 2.0 | 1 | 0 | 0  | 1  | 2  | 1  | 32 |
| 2/27 | @FIU        |      |    | 1.0 | 4 | 2 | 2  | 0  | 1  |    | 18 |
| 3/2  | UMBC        |      |    | 1.0 | 1 | 0 | 0  | 1  | 2  | 2  | 15 |
| 3/6  | App State   |      |    | 0.1 | 0 | 0 | 0  | 0  | 0  | 3  | 3  |
| 3/8  | Ga Tech     | L    |    | 2.0 | 1 | 1 | 1  | 0  | 3  |    | 30 |
| 3/10 | Ga Tech     |      |    | 1.0 | 3 | 1 | 1  | 0  | 2  |    | 18 |
| 3/12 | Jackson St  |      |    | 1.0 | 0 | 0 | 0  | 0  | 1  | 4  | 8  |
| 3/15 | @UNC        |      |    | 1.0 | 1 | 0 | 0  | 0  | 0  | 5  | 7  |
| 3/17 | @UNC        |      |    | 1.0 | 2 | 1 | 0  | 2  | 1  |    | 29 |
| 3/23 | NC State    |      |    | 0.2 | 0 | 0 | 0  | 0  | 1  |    | 5  |
| 3/24 | NC State    | L    |    | 1.1 | 3 | 4 | 1  | 1  | 0  |    | 37 |
| 3/27 | @FAU        |      |    | 1.0 | 0 | 0 | 0  | 0  | 1  |    | 7  |
| 3/29 | @Pitt       | W    |    | 1.2 | 1 | 0 | 0  | 0  | 2  |    | 17 |
| 3/29 | @Pitt       |      |    | 2.0 | 3 | 0 | 0  | 1  | 2  |    | 44 |
| 4/6  | FSU         |      |    | 1.0 | 1 | 0 | 0  | 0  | 2  |    | 18 |
| 4/7  | FSU         |      |    | 2.0 | 1 | 0 | 0  | 1  | 4  |    | 27 |
| 4/9  | FGCU        |      |    | 1.0 | 2 | 0 | 0  | 1  | 2  |    | 21 |
| 4/13 | @UVA        |      |    | 2.2 | 1 | 0 | 0  | 0  | 2  | 6  | 33 |
| 4/14 | @UVA        |      |    | 1.0 | 0 | 0 | 0  | 0  | 1  |    | 8  |
| 4/20 | @Louisville | L    |    | 2.1 | 4 | 3 | 3  | 1  | 2  |    | 39 |
| 4/26 | VT          | W    |    | 2.0 | 0 | 0 | 0  | 0  | 2  |    | 14 |
| 4/28 | VT          |      |    | 3.0 | 1 | 0 | 0  | 1  | 4  | 7  | 46 |
| 5/3  | Bethune     |      |    | 1.0 | 0 | 0 | 0  | 0  | 3  |    | 15 |
| 5/4` | Bethune     |      |    | 1.2 | 1 | 0 | 0  | 3  | 2  |    | 37 |
| 5/10 | @Wake       |      |    | 0.2 | 2 | 1 | 1  | 1  | 1  |    | 17 |
| 5/11 | @Wake       |      |    | 1.0 | 0 | 0 | 0  | 1  | 0  |    | 15 |
| 5/13 | @Wake       | L    |    | 0.1 | 3 | 5 | 5  | 1  | 0  |    | 18 |
| 5/16 | Duke        | W    |    | 2.0 | 0 | 0 | 0  | 0  | 5  |    | 27 |
| 5/18 | Duke        |      |    | 1.1 | 0 | 0 | 0  | 0  | 2  |    | 19 |
| 5/23 | Virginia    |      |    | 1.2 | 0 | 0 | 0  | 0  | 2  |    | 14 |
| 5/24 | UNC         |      |    | 2.0 | 0 | 0 | 0  | 0  | 2  |    | 28 |
|      |             |      |    |     |   |   |    |    |    |    |    |
|      |             |      |    |     |   |   |    |    |    |    |    |

#### FRESHMAN (2018)

| DAIL | UPPU.    | W-L | 65 | IP. | _ н_ | ĸ | Ŀĸ | RR | 20 | 21 | NP |
|------|----------|-----|----|-----|------|---|----|----|----|----|----|
| 2/16 | Rutgers  |     |    | 2.0 | 0    | 0 | 0  | 2  | 2  |    | 34 |
| 2/18 | Rutgers  |     |    | 2.2 | 2    | 0 | 0  | 0  | 1  |    | 48 |
| 2/21 | MIzzou   |     |    | 1.0 | 1    | 0 | 0  | 1  | 1  |    | 25 |
| 2/23 | Florida  |     |    | 2.0 | 2    | 2 | 1  | 1  | 1  |    | 40 |
| 2/28 | @FAU     |     |    | 1.2 | 0    | 0 | 0  | 0  | 2  |    | 14 |
| 3/2  | Maine    |     |    | 0.2 | 0    | 2 | 0  | 1  | 1  |    | 14 |
| 3/3  | Maine    |     |    | 2.0 | 2    | 1 | 1  | 1  | 2  |    | 41 |
| 3/7  | @FIU     | L   |    | 2.2 | 1    | 1 | 1  | 0  | 2  |    | 30 |
| 3/10 | ND (2)   |     |    | 2.0 | 2    | 0 | 0  | 1  | 3  |    | 34 |
| 3/14 | @UCF     | W   | *  | 5.0 | 3    | 3 | 1  | 2  | 5  |    | 76 |
| 3/21 | FAU      |     | *  | 6.0 | 6    | 3 | 2  | 2  | 5  |    | 96 |
| 3/28 | @FGCU    | L   | *  | 8.0 | 4    | 1 | 0  | 0  | 7  |    | 93 |
| 4/4  | FAU      | L   | *  | 4.0 | 5    | 4 | 4  | 2  | 4  |    | 68 |
| 4/7  | UNC      |     |    | 2.2 | 3    | 2 | 2  | 1  | 1  |    | 44 |
| 4/14 | @Clemson | (2) |    | 2.1 | 2    | 0 | 0  | 1  | 2  |    | 37 |
| 4/18 | FGCU     |     |    | 1.0 | 1    | 0 | 0  | 1  | 2  |    | 23 |
| 4/20 | Pitt     | L   |    | 2.0 | 1    | 1 | 1  | 0  | 3  |    | 21 |
| 4/25 | FIU      |     |    | 1.0 | 0    | 0 | 0  | 0  | 2  |    | 11 |
| 4/28 | @FSU     |     |    | 1.0 | 2    | 3 | 0  | 0  | 3  |    | 24 |
| 5/5  | Bethune  |     |    | 2.2 | 3    | 2 | 1  | 1  | 1  |    | 44 |
| 5/6  | Bethune  |     |    | 2.1 | 1    | 0 | 0  | 2  | 1  |    | 41 |
| 5/11 | @Va Tech | W   |    | 2.1 | 1    | 0 | 0  | 1  | 0  |    | 29 |
| 5/13 | @Va Tech |     |    | 3.0 | 3    | 2 | 1  | 2  | 3  |    | 52 |
|      |          |     |    |     |      |   |    |    |    |    |    |

#### 10 · JP GATES

# LHP/UT

6-1 • 210 • FR • Brooksville, Fla. • Nature Coast

- Impressive lefty opened the season late-inning reliever Two-way player with a powerful lefty bat that can play 1B & DH
- Named No. 16 freshman nationally by Baseball America Ranked No. 10 Impact Freshman in ACC by D1 Baseball
- 2018 Perfect Game All-American
- Posted 1.05 ERA, nine wins, six CG, 135 K over 14 starts (80 IP)
- Threw a perfect game in HS in which all 15 outs were strikeouts

#### GATES CAREER STATISTICS

| YEAR | ERA  | W-L | APP | IΡ   | Н  | R  | ER | BB | SO. | SV | B/AVG |
|------|------|-----|-----|------|----|----|----|----|-----|----|-------|
| 2019 | 5.82 | 1-1 | 20  | 17.0 | 19 | 13 | 11 | 18 | 18  | 0  | .292  |

#### **GATES CAREER HIGHS**

Innings: 2.1. at UNC, 3/16/19 Hits: 4, vs FGCU, 4/9/19

Runs: 3, three times (last vs FGCU, 4/9/19) Earned Runs: 3. twice (last vs FGCU, 4/9/19) Strikeouts: 3, vs Rutgers, 2/16/19 Walks: 5, at Pitt, 3/30/19

#### GATES GAME-RY-GAME

#### FRESHMAN (2019)

| DATE | OPPO.       | W-L | GS | IP  | Н | R | ER | BB | SO. | SV | NP |
|------|-------------|-----|----|-----|---|---|----|----|-----|----|----|
| 2/16 | Rutgers     |     |    | 1.0 | 1 | 0 | 0  | 0  | 3   |    | 18 |
| 2/23 | @Florida    | L   |    | 0.0 | 2 | 3 | 3  | 2  | 0   |    | 19 |
| 3/1  | UMBC        |     |    | 1.0 | 0 | 0 | 0  | 0  | 2   |    | 10 |
| 3/6  | App State   |     |    | 1.0 | 0 | 0 | 0  | 0  | 0   |    | 15 |
| 3/8  | Ga Tech     |     |    | 1.0 | 0 | 0 | 0  | 2  | 1   |    | 24 |
| 3/9  | Ga Tech     |     |    | 0.2 | 1 | 0 | 0  | 1  | 1   |    | 18 |
|      | lackson St  |     |    | 1.0 | 1 | 0 | 0  | 0  | 1   |    | 11 |
| 3/15 | @UNC        |     |    | 0.1 | 0 | 0 | 0  | 1  | 0   |    | 9  |
| 3/17 | @UNC        |     |    | 2.1 | 2 | 3 | 2  | 3  | 1   |    | 38 |
| 3/22 | NC State    |     |    | 1.1 | 1 | 0 | 0  | 0  | 0   |    | 13 |
| 3/27 | @FAU        |     |    | 0.1 | 1 | 0 | 0  | 0  | 0   |    | 8  |
| 3/30 | @Pitt       |     |    | 1.0 | 0 | 1 | 1  | 5  | 1   |    | 41 |
| 4/9  | FGCU        |     |    | 0.2 | 4 | 3 | 3  | 1  | 1   |    | 38 |
| 4/16 | FGCU        |     |    | 1.0 | 0 | 0 | 0  | 0  | 2   |    | 12 |
|      | @Louisville | W   |    | 1.0 | 0 | 0 | 0  | 0  | 2   |    | 15 |
| 4/24 | FIU         |     |    | 1.0 | 3 | 1 | 0  | 0  | 2   |    | 22 |
| 4/26 | VT          |     |    | 0.1 | 0 | 0 | 0  | 0  | 1   |    | 10 |
| 4/28 | VT          |     |    | 0.2 | 0 | 0 | 0  | 0  | 0   |    | 5  |
| 5/5  | Bethune     |     |    | 1.0 | 1 | 0 | 0  | 1  | 0   |    | 17 |
| 5/8  | UCF         |     |    | 0.1 | 2 | 2 | 2  | 1  | 0   |    | 19 |

#### 47 • TYLER KEYSOR

RHP

6-5 • 225 • JR • Windermere, Fla. • Eastern Florida State College

- Hard-throwing RHP will be in the mix to throw late innings
- Played two seasons at EFSC, appearing in 29 games
- Went 5-5 with a 2.32 ERA and 80 Ks over 14 outings in 2018
- Was ranked a Top 50 JUCO Prospect for the 2018 class

#### KEYSOR CAREER STATISTICS

| YEAR | ERA  | W-L | APP | IΡ   | Н  | R  | ER | BB | S0 | SV | B/AVG |
|------|------|-----|-----|------|----|----|----|----|----|----|-------|
| 2019 | 3.78 | 6-1 | 22  | 47.2 | 52 | 27 | 20 | 16 | 38 | 0  | .267  |

#### **KEYSOR CAREER HIGHS**

Innings: 6.0, vs Bethune-Cookman, 5/5/19 Hits: 6. at Wake Forest, 5/13/2019

Runs: 3, four times (last at Wake Forest, 5/13/2019) Earned Runs: 3, three times (last at Pitt, 3/30/19) Strikeouts: 7. twice (vs Bethune-Cookman, 5/5/19) Walks: 2, three times (last at Wake Forest, 5/13/2019)

#### KEYSOR GAME-BY-GAME

#### JUNIOR (2019)

| JOHN   | JK (2013)   |     |    |     |   |   |    |    |    |    |    |
|--------|-------------|-----|----|-----|---|---|----|----|----|----|----|
| DATE   | OPPO.       | W-L | GS | IP  | Н | R | ER | BB | SO | SV | NP |
| 2/17   | Rutgers     |     |    | 1.0 | 2 | 0 | 0  | 0  | 1  |    | 15 |
| 2/20   | FAU         |     |    | 1.0 | 1 | 0 | 0  | 0  | 0  |    | 10 |
| 2/23   | @Florida    |     |    | 0.1 | 2 | 3 | 3  | 1  | 1  |    | 15 |
| 2/27   | @FIU        | W   |    | 2.2 | 3 | 3 | 3  | 1  | 3  |    | 51 |
| 3/1    | UMBC        |     |    | 1.0 | 0 | 0 | 0  | 0  | 0  |    | 11 |
| 3/9    | Ga Tech     | W   |    | 2.0 | 3 | 1 | 1  | 1  | 1  |    | 32 |
| 3/12 . | lackson St  |     | *  | 4.0 | 3 | 2 | 2  | 2  | 2  |    | 60 |
| 3/20   | Columbia    |     |    | 1.0 | 1 | 0 | 0  | 0  | 1  |    | 9  |
| 3/22   | NC State    |     |    | 0.1 | 0 | 0 | 0  | 1  | 0  |    | 8  |
| 3/23   | NC State    |     |    | 1.0 | 1 | 1 | 1  | 0  | 1  |    | 12 |
| 3/29   | @Pitt       |     |    | 0.1 | 2 | 2 | 0  | 1  | 1  |    | 19 |
| 3/30   | @Pitt       |     |    | 1.1 | 3 | 3 | 3  | 1  | 2  |    | 28 |
| 4/3    | FAU         |     |    | 2.0 | 4 | 1 | 1  | 1  | 1  |    | 33 |
| 4/9    | FGCU        | W   |    | 2.0 | 0 | 0 | 0  | 2  | 1  |    | 34 |
| 4/16   | FGCU        | W   |    | 3.0 | 4 | 1 | 0  | 0  | 3  |    | 46 |
|        | @Louisville |     |    | 3.0 | 2 | 0 | 0  | 1  | 2  |    | 60 |
| 4/24   | FIU         |     |    | 3.0 | 3 | 2 | 2  | 1  | 1  |    | 40 |
| 4/28   | VT          | W   |    | 4.2 | 3 | 0 | 0  | 0  | 7  |    | 74 |
| 5/5    | Bethune     | W   |    | 6.0 | 4 | 2 | 0  | 0  | 7  |    | 83 |
| 5/13   | @Wake       |     |    | 3.1 | 6 | 3 | 2  | 2  | 2  |    | 79 |
| 5/18   | Duke        |     |    | 2.2 | 3 | 1 | 0  | 0  | 1  |    | 53 |
| 5/24   | UNC         | L   |    | 2.0 | 2 | 2 | 2  | 1  | 0  |    | 38 |

#### 55 • BAILEY MANTILLA

LHP

- 6-1 240 FR Hialeah, Fla. Plantation American Heritage
- Freshman southpaw will open the season as a lefty reliever
- Made Miami debut throwing 2.0 scoreless innings vs FSU on 4/5
- Had a 2.05 ERA and 141 strikeouts over 116.1 IP in high school.

#### MANTILLA CAREER STATISTICS

| YEAR | ERA  | W-L | APP | ΙP   | Н  | R  | ER | BB | S0 | SV | B/AVG |
|------|------|-----|-----|------|----|----|----|----|----|----|-------|
| 2019 | 8.79 | 0-0 | 14  | 14.1 | 22 | 16 | 14 | 9  | 15 | 0  | .349  |

#### MANTILLA CAREER HIGHS

Innings: 2.0, three times (last vs. UCF, 5/8/2019) Hits: 5, vs FIU, 4/24/2019

Runs: 5. vs Duke. 5/17/2019 Earned Runs: 5, vs Duke, 5/17/2019 Strikeouts: 3 vs. FGCU, 4/9/2019

**Walks**: 2, twice (last vs Duke, 5/17/2019)







## **PLAYER PROFILES**

MANTILLA GAME-RV-GAME

| MAN (201<br>OPPO. |  |   |  |   |      |   |   |  |      |   |  |  |  |  |  |
|-------------------|--|---|--|---|------|---|---|--|------|---|--|--|--|--|--|
| OPPO.             | 147 1  | FRESHMAN (2019)<br>Date oppo. W-L GS IP H R ER BB SO SV NP                |  |   |      |   |   |  |      |   |  |  |  |  |  |
|                   | W-L  | GS  | IP   | Н   | R    | ER  | BB  | SO   | SV   | NP  |  |  |  |  |  |
| FSU               |  |   | 2.0  | 1   | 0    | 0   | 1   | 2  |      | 31  |  |  |  |  |  |
| FGCU              |  |   | 1.0  | 2   | 1    | 0   | 0   | 3  |      | 27  |  |  |  |  |  |
| @FGCU             |  |   | 1.1  | 0   | 0    | 0   | 0   | 2  |      | 17  |  |  |  |  |  |
| @UVA              |  |   | 1.0  | 1   | 1    | 1   | 1   | 1  |      | 20  |  |  |  |  |  |
| FGCU              |  |   | 2.0  | 2   | 0    | 0   | 1   | 0  |      | 32  |  |  |  |  |  |
| Louisville        |  |   | 1.0  | 2   | 1    | 1   | 0   | 1  |      | 18  |  |  |  |  |  |
| Louisville        |  |   | 0.1  | 2   | 0    | 0   | 1   | 0  |      | 12  |  |  |  |  |  |
| FIU               |  |   | 1.0  | 5   | 4    | 3   | 0   | 1  |      | 18  |  |  |  |  |  |
| VT                |  |   | 0.2  | 1   | 1    | 1   | 0   | 1  |      | 10  |  |  |  |  |  |
| Bethune           |  |   | 0.2  | 2   | 3    | 3   | 2   | 0  |      | 26  |  |  |  |  |  |
| UCF               |  |   | 2.0  | 1   | 0    | 0   | 0   | 2  |      | 21  |  |  |  |  |  |
| @Wake             |  |   | 0.0  | 0   | 0    | 0   | 1   | 0  |      | 4   |  |  |  |  |  |
| @Wake             |  |   | 0.2  | 0   | 0    | 0   | 0   | 1  |      | 7   |  |  |  |  |  |
| Duke              |  |   | 0.2  | 3   | 5    | 5   | 2   | 1  |      | 22  |  |  |  |  |  |
|                   | FGCU<br>@FGCU<br>@UVA<br>FGCU<br>@Louisville<br>@Louisville<br>FIU<br>VT<br>Bethune<br>UCF<br>@Wake<br>@Wake | FGCU @FGCU @UVA FGCU Douisville Douisville FIU VT Bethune UCF @Wake @Wake | FGCU<br>@FGCU<br>@UVA<br>FGCU<br>@Louisville<br>@Louisville<br>FIU<br>VT<br>Bethune<br>UCF<br>@Wake<br>@Wake | FGCU 1.0 @FGCU 1.1 @UVA 1.0 FGCU 2.0 @Louisville 1.0 PLouisville 0.1 FIU 1.0 VT 0.2 Bethune 0.2 UCF 2.0 @Wake 0.0 @Wake 0.0 | FGCU | FGCU 1.0 2 1 @FGCU 1.1 0 0 @UVA 1.0 1 1 FGCU 2.0 2 0 @Louisville 1.0 2 1 ELouisville 0.1 2 0 FIU 1.0 5 4 VT 0.2 1 1 Bethune 0.2 2 3 UCF 2.0 1 0 @Wake 0.0 0 0 @Wake 0.0 0 | FGCU 1.0 2 1 0 @FGCU 1.1 0 0 0 @UVA 1.0 1 1 1 1 FGCU 2.0 2 0 0 @Louisville 1.0 2 1 1 1 @Louisville 0.1 2 0 0 FIU 1.0 5 4 3 VT 0.2 1 1 1 Bethune 0.2 2 3 3 3 UCF 2.0 1 0 0 @Wake 0.0 0 0 0 | FGCU 1.0 2 1 0 0 @FGCU 1.1 0 0 0 0 0 @UVA 1.0 1 1 1 1 1 FGCU 2.0 2 0 0 1 @Louisville 1.0 2 1 1 0 ELouisville 0.1 2 0 0 1 FIU 1.0 5 4 3 0 VT 0.2 1 1 1 0 Bethune 0.2 2 3 3 2 2 UCF 2.0 1 0 0 0 @Walke 0.0 0 0 0 | FGCU | FGCU 1.0 2 1 0 0 3 @FGCU 1.1 0 0 0 0 2 @UVA 1.0 1 1 1 1 1 FGCU 2.0 2 0 0 1 0 @Louisville 1.0 2 1 1 0 0 1 ELouisville 0.1 2 0 0 1 0 FIU 1.0 5 4 3 0 1 VT 0.2 1 1 1 0 1 Bethune 0.2 2 3 3 2 0 UCF 2.0 1 0 0 0 2 @Wake 0.0 0 0 0 1 |  |  |  |  |  |

## 22 • ALBERT MAURY, JR.

6-2 • 200 • R-SO • Miami, Fla. • Belen Jesuit

- Missed first two weeks due to injury but will be key in pen
- Missed all of 2018 season due to Tommy John surgery
- Ranked third on team in appearances with 25 in 2017
- Struck out 16 batters in 27.1 innings, played key role in first year
- Finished senior year with Wolverines with 7-3 record & 2.02 ERA

#### MAURY, JR. CAREER STATISTICS

| YEAR                         | ERA  | W-L | APP      | IΡ      | н       | R     | ER     | BB     | SO       | S۷ | B/AVG |
|------------------------------|------|-----|----------|---------|---------|-------|--------|--------|----------|----|-------|
| YEAR<br>2017<br>2018<br>2019 | 3.62 | 3-1 | 25       | 27.1    | 26      | 12    | 11     | 15     | 16       | 0  | .274  |
| 2018                         |      | Di  | d not pl | ay. Red | dshirte | ed to | preser | ve eli | gibility | /  |       |
| 2019                         | 5.87 | 1-0 | 20       | 23.0    | 22      | 19    | 15     | 15     | 21       | 0  | .253  |
| 1                            |      |     |          |         |         |       |        |        |          |    |       |
| CAREER                       | 4.65 | 4-1 | 45       | 50.1    | 48      | 31    | 26     | 30     | 37       | 0  | .264  |

#### MAURY JR. CAREER HIGHS

Innings: 3.0, vs. UCF, 5/8/2019 Hits: 6, at Louisville, 4/19/2019 Runs: 5, at Louisville, 4/19/2019 Earned Runs: 5, at Louisville, 4/19/2019 Strikeouts: 3, vs FIU, 4/24/2019

Walks: 2, six times (last at Wake Forest, 5/13/2019)

#### MAURY JR. GAME-BY-GAME

## REDSHIRT SOPHOMORE (2019)

| DATE | OPPO.       | W-L | GS | IP_ | н_ | R | ER | BB | S0 | SV | NP |
|------|-------------|-----|----|-----|----|---|----|----|----|----|----|
| 3/1  | UMBC        |     |    | 1.0 | 0  | 0 | 0  | 0  | 2  |    | 10 |
| 3/3  | UMBC        |     |    | 1.0 | 0  | 0 | 0  | 0  | 1  |    | 13 |
| 3/10 | Ga Tech     |     |    | 0.1 | 1  | 3 | 3  | 2  | 0  |    | 15 |
| 3/12 | Jackson St  | W   |    | 2.0 | 1  | 1 | 0  | 0  | 0  |    | 24 |
| 3/16 | @UNC        |     |    | 1.0 | 2  | 0 | 0  | 1  | 1  |    | 23 |
| 3/20 | Columbia    |     |    | 1.0 | 1  | 1 | 1  | 0  | 1  |    | 14 |
| 3/24 | NC State    |     |    | 1.0 | 0  | 0 | 0  | 0  | 1  |    | 12 |
| 3/27 | @FAU        |     |    | 0.1 | 0  | 0 | 0  | 1  | 0  |    | 13 |
| 3/29 | @Pitt       |     |    | 1.0 | 1  | 1 | 1  | 0  | 0  |    | 17 |
| 4/3  | FAU         |     |    | 2.0 | 0  | 0 | 0  | 0  | 3  |    | 26 |
| 4/7  | FSU         |     |    | 1.1 | 1  | 1 | 0  | 0  | 3  |    | 25 |
| 4/9  | FGCU        |     |    | 1.0 | 1  | 2 | 0  | 1  | 2  |    | 19 |
| 4/16 | FGCU        |     |    | 1.2 | 3  | 3 | 3  | 2  | 0  |    | 45 |
| 4/18 | @Louisville |     |    | 0.2 | 0  | 1 | 1  | 2  | 1  |    | 19 |
| 4/19 | @Louisville |     |    | 2.0 | 6  | 5 | 5  | 1  | 0  |    | 50 |
| 4/24 | FIU         |     |    | 2.0 | 0  | 0 | 0  | 1  | 3  |    | 30 |
| 5.8  | UCF         |     | *  | 3.0 | 2  | 0 | 0  | 0  | 2  |    | 40 |
| 5/11 | @Wake       |     |    | 0.1 | 1  | 1 | 1  | 1  | 0  |    | 13 |
| 5/13 | @Wake       |     |    | 0.0 | 0  | 0 | 0  | 2  | 0  |    | 12 |
| 5/17 | Duke        |     |    | 0.1 | 1  | 0 | 0  | 1  | 1  |    | 16 |
| ı    |             |     |    |     |    |   |    |    |    |    |    |

#### TRUE FRESHMAN (2017)

| DATE | OPPO.     | W-L | GS | IP  | Н | R | ER | BB | SO | SV | NF |
|------|-----------|-----|----|-----|---|---|----|----|----|----|----|
| 2/19 | Rutgers   |     |    | 2.1 | 3 | 0 | 0  | 0  | 0  |    | 25 |
| 2/24 | @Florida  |     |    | 2.0 | 2 | 0 | 0  | 1  | 2  |    | 36 |
| 2/26 | @Florida  |     |    | 1.0 | 1 | 1 | 1  | 0  | 0  |    | 15 |
| 3/1  | @FAU      |     |    | 1.0 | 0 | 0 | 0  | 1  | 0  |    | 21 |
|      | artmouth  |     |    | 2.0 | 0 | 0 | 0  | 2  | 2  |    | 30 |
| 3/8  | @FIU      |     |    | 1.0 | 0 | 1 | 0  | 1  | 0  |    | 18 |
| 3/10 | Ga Tech   | W   |    | 2.2 | 1 | 0 | 0  | 0  | 4  |    | 35 |
| 3/11 | Ga Tech   |     |    | 0.2 | 4 | 4 | 4  | 1  | 0  |    | 24 |
| 3/14 | Maine     |     |    | 0.0 | 2 | 0 | 0  | 0  | 0  |    | 11 |
| 3/17 | @NC ST    |     |    | 1.1 | 0 | 0 | 0  | 1  | 2  |    | 20 |
| 3/17 | @NC ST    |     |    | 0.2 | 2 | 1 | 1  | 0  | 0  |    | 10 |
| 3/25 | @UNC      |     |    | 1.0 | 0 | 0 | 0  | 0  | 0  |    | 12 |
| 3/31 | Wake      |     |    | 1.0 | 1 | 0 | 0  | 1  | 1  |    | 23 |
| 4/1  | Wake      |     |    | 0.2 | 2 | 1 | 1  | 2  | 0  |    | 19 |
|      | t. Thomas |     |    | 0.2 | 0 | 0 | 0  | 1  | 0  |    | 12 |
| 4/8  | Duke      | W   |    | 2.0 | 0 | 0 | 0  | 0  | 2  |    | 33 |
| 4/10 | Duke      |     |    | 0.1 | 1 | 0 | 0  | 0  | 0  |    | 9  |
| 4/12 | FGCU      | L   |    | 0.2 | 1 | 1 | 1  | 1  | 0  |    | 14 |
| 4/20 | FAU       |     |    | 1.0 | 0 | 0 | 0  | 0  | 0  |    | 22 |
| 4/21 | FSU       |     |    | 1.2 | 1 | 0 | 0  | 1  | 2  |    | 24 |
| 4/25 | @FIU      |     |    | 1.2 | 2 | 2 | 2  | 1  | 0  |    | 30 |
| 4/26 | FIU       |     |    | 1.0 | 2 | 1 | 1  | 1  | 1  |    | 27 |
| 4/29 | @BC       |     |    | 0.1 | 0 | 0 | 0  | 0  | 0  |    | 4  |

#### 5/20 VT 0.1 0 0 0

## 19 • MARK MIXON

RHP

6-2 • 180 • JR • Ponte Vedra, Fla. • South Ga. State

- Sidewinding right-hander will be late inning option in 2019
- Threw a scoreless inning vs. FAU in Hurricane debut on Feb. 20
- Went 6-1 with 3.09 ERA & 92 Ks over 75.2 IP in 2018
- Named second team all-conference as sophomore at S. Ga. St. • Went 2-1 with 15 Ks and one save as freshman in 2017.

#### MIXON CAREER STATISTICS

 
 ERA
 W-L
 APP
 IP
 H
 R
 ER
 BB
 SO
 SV
 B/AVC

 2.52
 3-1
 25
 25.0
 25
 15
 7
 11
 25
 0
 .253
 IP H R ER BB SO SV B/AVG

#### MIXON CAREER HIGHS

Innings: 2.1, vs FGCU, 4/9/19 Hits: 4. at Louisville, 4/19/19 **Runs:** 4, vs UCF, 5/8/19

Earned Runs: 2, twice (last vs Duke, 5/17/19)

Strikeouts: 3, vs FSU, 4/7/19

**Walks**: 2, three times (last vs Bethune-Cookman, 5/5/19)

#### MIXON GAME-BY-GAME

| JUNIOR | (2019) |
|--------|--------|
| DATE   | OPPO.  |
| 0/00   | E 411  |

|      | OR (2019)   |     |    |     |   |   |    |    |    |    |    |
|------|-------------|-----|----|-----|---|---|----|----|----|----|----|
| DATE | OPPO.       | W-L | GS | IP  | Н | R | ER | BB | SO | SV | NP |
| 2/20 | FAU         |     |    | 1.0 | 0 | 0 | 0  | 1  | 10 |    | 16 |
| 2/23 | @Florida    |     |    | 1.0 | 2 | 1 | 1  | 1  | 1  |    | 25 |
| 3/3  | UMBC        |     |    | 1.0 | 1 | 0 | 0  | 0  | 1  |    | 15 |
| 3/6  | App State   |     |    | 0.2 | 1 | 0 | 0  | 2  | 0  |    | 19 |
|      | Jackson St  |     |    | 1.0 | 1 | 0 | 0  | 0  | 2  |    | 16 |
| 3/22 | NC State    |     |    | 0.1 | 0 | 0 | 0  | 0  | 1  |    | 7  |
| 3/27 | @FAU        |     |    | 1.0 | 0 | 0 | 0  | 0  | 2  |    | 15 |
| 3/30 |             |     |    | 2.0 | 2 | 0 | 0  | 0  | 1  |    | 23 |
| 4/7  | FSU         |     |    | 1.0 | 0 | 0 | 0  | 0  | 3  |    | 17 |
| 4/9  | FGCU        |     |    | 2.1 | 0 | 0 | 0  | 0  | 2  |    | 26 |
| 4/10 | @FGCU       |     |    | 1.2 | 1 | 0 | 0  | 0  | 2  |    | 28 |
| 4/13 | @UVA        | W   |    | 1.1 | 0 | 0 | 0  | 0  | 1  |    | 12 |
| 4/14 | @UVA        |     |    | 0.1 | 1 | 0 | 0  | 0  | 0  |    | 7  |
| 4/16 | FGCU        |     |    | 0.1 | 1 | 0 | 0  | 0  | 0  |    | 14 |
| 4/18 | @Louisville |     |    | 1.0 | 2 | 0 | 0  | 0  | 1  |    | 17 |
| 4/19 | @Louisville |     |    | 1.2 | 4 | 3 | 0  | 1  | 2  |    | 38 |
| 4/24 | FIU         | W   |    | 2.0 | 2 | 3 | 2  | 2  | 1  |    | 40 |
| 4/26 | VT          |     |    | 0.0 | 1 | 0 | 0  | 1  | 0  |    | 7  |
| 4/28 | VT          |     |    | 0.2 | 1 | 0 | 0  | 1  | 1  |    | 13 |
| 5/4  | Bethune     |     |    | 0.1 | 0 | 1 | 1  | 2  | 1  |    | 16 |
| 5/5  | Bethune     |     |    | 1.0 | 0 | 0 | 0  | 0  | 1  |    | 16 |
| 5/8  | UCF         | L   |    | 1.2 | 2 | 4 | 1  | 0  | 2  |    | 36 |
| 5/11 | @Wake       | W   |    | 1.0 | 0 | 0 | 0  | 0  | 0  |    | 12 |
| 5/13 | @Wake       |     |    | 0.2 | 0 | 0 | 0  | 0  | 0  |    | 6  |
| 5/17 | Duke        |     |    | 0.0 | 3 | 3 | 2  | 0  | 0  |    | 9  |
|      |             |     |    |     |   |   |    |    |    |    |    |
|      |             |     |    |     |   |   |    |    |    |    |    |

### 32 • ALEX RUIZ

6-1• 200 • R-FR • Miami, Fla. • Westminster Christian

- · Missed entire 2018 season due to Tommy John surgery
- · Three-year varsity letterwinner at Westminster Christian
- Older brother Johnny was four-year player at Miami (2014-17)
- Helped lead team to 2015 state championship at Westminster

#### **RIJIZ CARFER STATISTICS**

| ROLE CARLETT STATISTICS |      |     |     |     |   |   |    |    |    |    |       |  |
|-------------------------|------|-----|-----|-----|---|---|----|----|----|----|-------|--|
| YEAR                    | ERA  | W-L | APP | IΡ  | Н | R | ER | BB | S0 | SV | B/AVG |  |
| 2019                    | 1.59 | 0-0 | 6   | 5.2 | 6 | 1 | 1  | 3  | 6  | 0  | .261  |  |

#### RUIZ CAREER HIGHS

Innings: 1.0, five times (last vs Duke, 5/17/19)

Hits: 2, at FGCU, 4/10/19 Runs: 1, at FGCU, 4/10/19 Earned Runs: 1, at FGCU, 4/10/19

Strikeouts: 2, three times (last vs Duke, 5/17/19) Walks: 1, twice (last vs Bethune-Cookman, 5/5/19)

#### RUIZ GAME-BY-GAME

#### **REDSHIRT FRESHMAN (2019)**

| DATE | OPPO.   | W-L | GS | IP  | Н | R | ER | BB | SO | SV | NP |
|------|---------|-----|----|-----|---|---|----|----|----|----|----|
| 3/3  | UMBC    |     |    | 1.0 | 1 | 0 | 0  | 0  | 0  |    | 23 |
| 3/16 | @UNC    |     |    | 0.2 | 1 | 0 | 0  | 0  | 0  |    | 12 |
| 4/10 | @FGCU   |     |    | 1.0 | 2 | 1 | 1  | 1  | 2  |    | 34 |
| 4/16 | FGCU    |     |    | 1.0 | 1 | 0 | 0  | 0  | 2  |    | 13 |
| 5/3  | Bethune |     |    | 1.0 | 1 | 0 | 0  | 1  | 0  |    | 16 |
| 5/17 | Duke    |     |    | 1.0 | 0 | 0 | 0  | 1  | 2  |    | 15 |

### 0 • GREG VELIZ

**RHP** 

6-2 • 200 • JR • Key West, Fla. • North Broward Prep

- Power right-hander who has experience starting and relieving
- High-leverage relief arm that has served as set-up man in 2019
- Four-pitch mix / arguably has the best "stuff" on the team
- Was a 2018 Cape Cod League All-Star as a reliever
- Posted consectuive seasons with BAA below .200

#### VELIZ CAREER STATISTICS

| YEAR | ERA  | W-L | APP | IΡ   | Н  | R  | ER | BB | SO | S۷ | B/AVG |
|------|------|-----|-----|------|----|----|----|----|----|----|-------|
| 2017 | 3.38 | 6-4 | 12  | 61.1 | 36 | 23 | 23 | 33 | 66 | 0  | .166  |
| 2018 | 3.12 | 0-1 | 5   | 17.1 | 12 | 11 | 6  | 14 | 26 | 0  | .188  |
| 2019 | 2.68 | 2-1 | 29  | 40.1 | 30 | 14 | 12 | 21 | 65 | 9  | .201  |
|      |      |     |     |      |    |    |    |    |    |    |       |

#### CARFFR 310 8-6 46 1190 78 48 41 68 157 9 181

#### **VELIZ CAREER HIGHS**

Innings: 8.0, vs Virginia Tech, 5/19/2017 Hits: 6, at Virginia, 5/13/2017 [2] Runs: 7. at Virginia. 5/13/2017 [2] **Earned Runs:** 7, at Virginia, 5/13/2017 [2] Strikeouts: 13, vs Virginia Tech, 5/19/2017 Walks: 7, vs. Wake Forest, 5/26/2017

#### VELIZ GAME-BY-GAME

| IUNIOR | (2019) |
|--------|--------|
|        |        |
|        |        |

| DATE   | OPPO.       | W-L | GS | IP  | Н | R | ER | BB | SO | SV | NP |
|--------|-------------|-----|----|-----|---|---|----|----|----|----|----|
| 2/16   | Rutgers     |     |    | 3.0 | 1 | 0 | 0  | 3  | 3  | 1  | 51 |
| 2/20   | FAU         |     |    | 2.0 | 3 | 1 | 1  | 1  | 3  |    | 38 |
| 2/24   | @Florida    |     |    | 2.0 | 3 | 1 | 1  | 1  | 2  |    | 37 |
| 2/27   | @FIU        |     |    | 1.1 | 1 | 1 | 1  | 1  | 1  |    | 19 |
| 3/2    | UMBC        | W   |    | 2.0 | 2 | 1 | 1  | 0  | 4  |    | 29 |
|        | App State   |     |    | 1.0 | 1 | 0 | 0  | 1  | 2  |    | 22 |
| 3/8    | Ga Tech     |     |    | 1.0 | 0 | 0 | 0  | 1  | 1  |    | 14 |
| 3/9    | Ga Tech     |     |    | 1.0 | 2 | 1 | 1  | 1  | 1  |    | 15 |
| 3/12 . | Jackson St  |     |    | 2.0 | 0 | 0 | 0  | 0  | 6  |    | 26 |
| 3/15   | @UNC        |     |    | 2.0 | 0 | 0 | 0  | 2  | 4  |    | 28 |
| 3/17   | @UNC        |     |    | 1.1 | 0 | 0 | 0  | 0  | 2  |    | 21 |
| 3/20   | Columbia    |     |    | 1.2 | 2 | 0 | 0  | 0  | 3  |    | 30 |
| 3/23   | NC State    |     |    | 1.1 | 4 | 1 | 1  | 1  | 3  |    | 38 |
| 3/24   | NC State    |     |    | 0.2 | 0 | 0 | 0  | 1  | 2  |    | 13 |
| 3/29   | @Pitt       |     |    | 1.2 | 2 | 3 | 3  | 4  | 3  | 2  | 58 |
| 3/31   | @Pitt       |     |    | 0.2 | 0 | 0 | 0  | 1  | 2  | 3  | 15 |
| 4/6    | FSU         |     |    | 1.0 | 0 | 0 | 0  | 0  | 1  |    | 9  |
| 4/7    | FSU         | L   |    | 1.0 | 2 | 2 | 0  | 0  | 2  |    | 26 |
| 4/9    | FGCU        |     |    | 1.0 | 1 | 0 | 0  | 0  | 3  |    | 19 |
| 4/13   | @UVA        |     |    | 2.0 | 0 | 0 | 0  | 1  | 3  | 4  | 30 |
| 4/14   | @UVA        |     |    | 1.0 | 1 | 0 | 0  | 0  | 0  | 5  | 16 |
|        | @Louisville |     |    | 1.0 | 1 | 1 | 1  | 0  | 2  |    | 22 |
| 4/26   | VT          |     |    | 1.0 | 0 | 0 | 0  | 0  | 2  | 6  | 12 |
| 4/27   | VT          |     |    | 0.2 | 0 | 0 | 0  | 0  | 1  | 7  | 7  |
| 5/4    | Bethune     | W   |    | 1.1 | 1 | 0 | 0  | 0  | 1  |    | 11 |
| 5/10   | @Wake       |     |    | 1.2 | 1 | 0 | 0  | 1  | 3  | 8  | 29 |
| 5/11   | @Wake       |     |    | 1.0 | 0 | 0 | 0  | 1  | 1  |    | 22 |
| 5/16   | Duke        |     |    | 1.0 | 1 | 0 | 0  | 0  | 1  | 9  | 5  |
| 5/24   | UNC         |     |    | 2.0 | 1 | 2 | 2  | 0  | 3  |    | 29 |

#### SOPHOMORE (2018)

**RHP** 

| DATE   | OPPO.      | W-L | GS | IP  | Н | R | ER | BB | S0 | SV | NP  |
|--------|------------|-----|----|-----|---|---|----|----|----|----|-----|
| 2/17   | Rutgers    |     | *  | 3.0 | 2 | 2 | 2  | 5  | 5  |    | 84  |
| 2/24   | Florida    | L   | *  | 5.1 | 4 | 4 | 1  | 3  | 5  |    | 102 |
| 3/3    | Maine      |     | *  | 4.0 | 3 | 1 | 1  | 5  | 8  |    | 97  |
| 3/10 N | lotre Dame |     | *  | 4.0 | 3 | 4 | 2  | 1  | 8  |    | 79  |
| 5/12 ( | @Va Tech   |     |    | 1.0 | 0 | 0 | 0  | 0  | 0  |    | 9   |

#### FRESHMAN (2017) DATE OPPO. W-L GS IP H R ER BB SO SV NP

| 3/1    | @FAU        |   | * | 4.0 | 5 | 2 | 2 | 2 | 5  | 79  |
|--------|-------------|---|---|-----|---|---|---|---|----|-----|
| 3/7    | FIU         | L | * | 5.1 | 2 | 3 | 3 | 3 | 7  | 83  |
| 3/15   | Maine       | W | * | 5.0 | 1 | 0 | 0 | 4 | 6  | 99  |
| 3/22   | FAU         | W | * | 5.2 | 3 | 1 | 1 | 2 | 7  | 91  |
| 3/29   | @FGCU       | L |   | 6.1 | 3 | 1 | 1 | 3 | 4  | 101 |
| 4/5 St | . Thomas    | W | * | 5.1 | 5 | 2 | 2 | 1 | 6  | 93  |
| 4/12   | FGCU        |   | * | 5.2 | 1 | 1 | 1 | 3 | 4  | 87  |
| 4/30   | @BC         | L | * | 6.0 | 4 | 4 | 4 | 3 | 3  | 107 |
| 5/7    | Bethune     | W | * | 6.0 | 2 | 1 | 1 | 2 | 6  | 96  |
| 5/13 @ | @UVA (2)    | L | * | 1.2 | 6 | 7 | 7 | 3 | 1  | 52  |
| 5/19 V | a. Tech (2) | W | * | 8.0 | 4 | 1 | 1 | 0 | 13 | 105 |
| 5/26   | Wake        | W |   | 2.1 | 0 | 0 | 0 | 7 | 4  | 64  |





## **2018 MIAMI HURRICANES BASEBALL**

## HITTER PROFILES

## 24 • MICHAEL AMDITIS

5-10 • 190 • R-SO • Boca Raton, Fla.• Boca Raton

- · Team captain is the lone third-year regular on 2019 roster
- · Played in 24 games during injury-plagued sophomore season
- Had four multi-hit games and three multi-RBI games in 2018
- Broke bone in left leg in 7th game and missed rest of fresh. year
- Ranked 1st on UM with .357 AVG, 2nd w/5 hits at time of injury
- Selected in 37th round of 2016 MLB Draft by Cleveland Indians
- Under Armour All-America Game selection during junior season

| IAMDITIS | CAREER | STAT | ISTICS |
|----------|--------|------|--------|
|          |        |      |        |

| YEAR   | AVG  | GP-GS | AB  | R  | Н  | 2B | 3B | HR | RBI | SB-A |  |
|--------|------|-------|-----|----|----|----|----|----|-----|------|--|
| 2017   | .357 | 6-5   | 14  | 1  | 5  | 1  | 0  | 0  | 3   | 0-0  |  |
| 2018   | .225 | 24-21 | 80  | 9  | 18 | 5  | 0  | 0  | 14  | 0-0  |  |
| 2019   | .290 | 47-44 | 155 | 27 | 45 | 6  | 0  | 7  | 24  | 1-2  |  |
| CAREER | .273 | 77-70 | 249 | 37 | 68 | 12 | 0  | 7  | 41  | 1-2  |  |

#### AMDITIS CARFER HIGHS

At Bats: 5, six times (last vs Virginia, 5/23/2019)

uns: 3, vs FIU, 4/24/2019 Hits: 4, at Wake Forest, 5/10/2019 2B: 2. at Virginia Tech. 5/12/2018

RBI: 3, five times (last at Wake Forest, 5/10/2019)

## 4 • DYLAN CLOONAN

OF/LHP

6-2 • 195 • SO • Cutler Bay, Fla. • Westminster Christian

- Hit game-tying pinch hit HR vs Georgia Tech on March 9, 2019
- Saw action in 34 games, making 24 starts as a freshman hitter
- Hit. 289 with 28 hits, four doubles, 14 RBI and slugged .402
- Four-year letterwinner at Westminster Christian, won states in '15
- Served as team captain in 2017 and won team's slugger award
- Recognized with first-team All-Dade honors senior year

#### CLOONAN CAREER STATISTICS

| YEAR   | AVG  | GP-GS | AB  | R  | Н  | 2B | 3B | HR | RBI | SB-A                      |  |
|--------|------|-------|-----|----|----|----|----|----|-----|---------------------------|--|
| 2018   | .289 | 34-24 | 97  | 11 | 28 | 9  | 1  | 0  | 14  | 1-3                       |  |
|        |      |       |     |    |    |    |    |    |     | <b>SB-A</b><br>1-3<br>1-2 |  |
| CAREER | .275 | 53-35 | 142 | 16 | 39 | 11 | 1  | 1  | 18  | 2-5                       |  |

#### CLOONAN CAREER HIGHS

At Bats: 6, vs. Maine, 3/3/2018 Hits: 3, at Duke, 3/18/2018 HR: 1, vs Georgia Tech, 3/9/19

RBI: 2, three times (last at Virginia Tech. 5/12/2018) Walks: 3, twice (last at Virginia Tech, 5/13/2018) eals: 1 twice (last, vs Jackson State, 3/13/2019)

## 35 • CHAD CROSBIE

5-10 • 195 • JR • Mission Viejo, Calif. • Saddleback JC

- · Could see time both in corner outfield spots
- Hit. 277 with 7 2B, 3 HR, 37 BB and .423 OBP at Saddleback in '18
- Spent 2017 at UC San Diego, where he hit .322, 10 2B & 2 HR
- Two-year letterwinner in HS: two-time All-CIF baseball team
- Also standout football player in HS, first team all-CIF
- Played RB and led team with CIF Championship in 2014

#### CROSBIE CAREER STATISTICS

| YEAR   | AVG  | GP-GS | AB | R  | Н  | 2B | 3B | HR | RBI | SB-A               |
|--------|------|-------|----|----|----|----|----|----|-----|--------------------|
| I      |      |       |    |    |    |    |    |    |     | <b>SB-A</b><br>4-6 |
| CAREER | .197 | 37-15 | 66 | 10 | 13 | 0  | 0  | 1  | 7   | 4-6                |

#### CROSBIE CAREER HIGHS

At Bats: 4, six times (last vs Duke, 5/18/2019)

Runs: 2. vs FIU. 4/24/2019

Hits: 2. twice (last at Wake Forest, 5/11/2019)

HR: 1, at Wake Forest, 5/11/2019 RBI: 3, at Wake Forest, 5/11/2019

BB: 2, vs Bethune-Cookman, 5/4/2019

## 44 • ADRIAN DEL CASTILLO

5-11 • 205 • FR • Miami, Fla. • Gulliver Prep

- An impact middle of the order bat that can play all over the field
- 15-game hit streak to start career tied for longest since 2013
- Was Miami's top hitter in fall; Orange & Green World Series MVP
- Rated No. 31 freshman nationally by Baseball America
- Ranked No. 8 Impact Freshman in ACC by D1 Baseball
- 36th round pick of Chicago White Sox in 2018 MLB Draft
- First team All-Dade after he hit. 530 with 15 HR and 39 RBI in '18
- Hit .435 with six home runs in '17, Hit .449 with 8 HR in '16

#### **DEL CASTILLO CAREER STATISTICS**

| YEAR   | AVG  | GP-GS | AB  | R  | Н  | 2B | 3B | HR | RBI | SB-A |
|--------|------|-------|-----|----|----|----|----|----|-----|------|
| 2019   | .329 | 57-57 | 219 | 52 | 72 | 20 | 0  | 9  | 65  | 3-3  |
| CAREER | .329 | 57-57 | 219 | 52 | 72 | 20 | 0  | 9  | 65  | 3-3  |

#### **DEL CASTILLO CAREER HIGHS**

**At Bats:** 6, vs. Rutgers, 2/15/2019 **Runs:** 2, nine times (last vs FIU, 4/24/2019)

Hits: 4, vs Bethune-Cookman, 5/4/2019

2B: 2, three times (last vs Bethune-Cookman, 5/4/2019)

HR: 1 nine times (last vs Virginia 5/23/2019) RBI: 4, five times (last vs FGCU, 4/16/2019)

### 9 • WILLY ESCALA

INF

5-10 • 185 • SO • Miami, Fla. • South Dade

- Was Opening Day 3B after making 53 starts at 2B in '18
- Hit .280 with 6 2B, 2 HR, 11 RBI, 7 SB and 25 runs scored in '18
- Ranked third on '18 team with 51 hits, 63 total bases and 22 walks
- Four-year varsity letterwinner at South Dade Senior HS
- Batted 354 in senior year at South Dade: batted 377 as junior
- Helped lead team to state title in 2015 and three district titles
- · Intends to major in business management; has three sisters

#### **ESCALA CAREER STATISTICS**

| YEAR   | AVG  | GP-GS | AB  | R  | Н  | 2B | 3B | HR | RBI | SB-A  |
|--------|------|-------|-----|----|----|----|----|----|-----|-------|
| 2018   | .280 | 54-53 | 182 | 25 | 51 | 6  | 0  | 2  | 11  | 7-14  |
| 2019   | .258 | 37-15 | 66  | 17 | 17 | 5  | 1  | 0  | 8   | 8-8   |
|        |      |       |     |    |    |    |    |    |     |       |
| CAREER | .274 | 90-68 | 248 | 42 | 68 | 11 | 1  | 2  | 19  | 15-22 |

#### **ESCALA CAREER HIGHS**

At Bats: 7, at Clemson, 4/13/2018 Runs: 3, vs. Bethune Cookman, 5/6/2018 Hits: 3, twice (last vs. Notre Dame, 5/22/2018)

RBI: 3, vs Rutgers, 2/15/19 Walks: 2, four times (last vs. Bethune-Cookman, 5/5/2019) Steals: 2, four times (last vs. Bethune-Cookman, 5/5/2019)

## 10 · JP GATES

LHP/UT

6-1 • 210 • FR • Brooksville, Fla. • Nature Coast

- Two-way player with a powerful lefty bat that can play 1B & DH
- Named No. 16 freshman nationally by Baseball America
- Ranked No. 10 Impact Freshman in ACC by D1 Baseball
- 2018 Perfect Game All-American
- Had 22 extra-base hits, 10 2B, 10 HR and 48 RBI in high school
- Father, Jonathan, played baseball at Flagler College

#### CATES CADEED STATISTICS

| OVIES | DATES CARLER STATISTICS |       |     |    |    |    |    |    |     |      |  |  |
|-------|-------------------------|-------|-----|----|----|----|----|----|-----|------|--|--|
| YEAR  | AVG                     | GP-GS | AB  | R  | Н  | 2B | 3B | HR | RBI | SB-A |  |  |
| 2019  | .346                    | 48-34 | 133 | 18 | 46 | 9  | 2  | 4  | 30  | 0-1  |  |  |
| CAREE | 346                     | 48-34 | 133 | 18 | 46 | 9  | 2  | 4  | 30  | 0-1  |  |  |

#### **GATES CAREER HIGHS**

RBI: 4, vs Bethune-Cookman, 5/5/2019

At Bats: 5, five times (last vs North Carolina, 5/24/2019) Hits: 3, three times, (last vs Bethune-Cookman, 5/5/2019) 2B: 1, nine times, (last vs Duke, 5/18/2019) HR: 1, four times (last vs UCF, 5/8/2019)

## 16 • RAYMOND GIL

INF

6-0 • 220 • SO • Miami, Fla. • Gulliver Prep

- Powerful corner infielder who is Miami's returning HR leader
- Had two hits and made #SCTop10 catch vs. FALL on Feb. 20.
- Played in 46 games, making 34 starts as a freshman
- Hit. 234 with 6 2B, 3 HR, 19 RBI and 19 runs scored in 2018
- Selected in 37th round of 2017 MLB Draft by Oakland
- Ranked #60 by Perfect Game in its top-400 freshmen rankings
- 4-year letterwinner at Gulliver Prep: led team to 2 district titles
- Played w/Team USA 14U, 15U & 17U teams and won silver medal Recognized with Miami Herald All-Dade honors senior year
- Finished high school career with .350 average, 13 HRs & 80 RBI

#### **GIL CAREER STATISTICS**

| YEAR   | AVG  | GP-GS | AB  | R  | Н  | 2B | 3B | HR | RBI | SB-A |  |
|--------|------|-------|-----|----|----|----|----|----|-----|------|--|
| 2018   | .234 | 46-34 | 128 | 19 | 30 | 6  | 1  | 3  | 19  | 3-4  |  |
| 2019   | .312 | 54-52 | 199 | 34 | 62 | 14 | 0  | 11 | 39  | 1-1  |  |
|        |      |       |     |    |    |    |    |    |     |      |  |
| CARFER | 281  | 10-86 | 327 | 53 | 92 | 20 | 1  | 14 | 58  | 4-5  |  |

#### **GIL CAREER HIGHS**

At Bats: 5, 17 times (last vs North Carolina, 5/24/2019) Runs: 3. twice (last at Wake Forest, 5/10/2019) Hits: 5, at Wake Forest, 5/10/2019 HR: 2, twice, (last at FAU, 3/27/2019) RBI: 5. at FAU 3/27/2019

## 51 • TONY JENKINS

Walks: 3, vs Virginia Tech, 4/17/2019

OF

6-0 • 190 • SO • Rockledge, Fla. • Holy Trinity Episcopa

- Opening Day CF started 2019 on four-game hit streak
- Recorded first career three-hit game vs. FAU on Feb. 20
- Played in 35 games with 25 starts as freshman in 2018
- Had four multi-hit games and three multi-RBI games in 2018
- Stole 44 bases to break county record as a HS junior in 2016 Full name is Matey Antonio Jenkins, Jr. but goes by 'Tony'

#### JENKINS CAREER STATISTICS

| YEAR | AVG  | GP-GS | AB  | R  | Н  | 2B | 3B | HR | RBI | SB-A |  |  |
|------|------|-------|-----|----|----|----|----|----|-----|------|--|--|
| 2018 | .218 | 35-25 | 101 | 19 | 22 | 3  | 1  | 2  | 12  | 4-9  |  |  |
| 2019 | .258 | 45-26 | 93  | 27 | 24 | 4  | 1  | 0  | 11  | 9-11 |  |  |
|      |      |       |     |    |    |    |    |    |     |      |  |  |

CAREER .237 80-51 194 46 46 7 2 2 23 13-20

### JENKINS CAREER HIGHS

At Bats: 5, four times (last at FGCU, 4/10/2019) Runs: 4. at Virginia Tech. 5/12/2018 Hits: 3, vs. FAU, 2/20/2019

HR: 2, at Virginia Tech, 5/12/2018 RBI: 4, at Virginia Tech. 5/12/2018

## Walks: 3, three times (last at Louisville, 4/19/2019) 28 • JORDAN LALA

OF

- 5-10 195 FR Tampa, Fla. Steinbrenner
- · Speedy outfielder that can play all three spots
- First career HR was a leadoff shot vs. App State on 3/6/19
- Missed the fall due to injury, but is ready to play on Opening Day Played varsity baseball all four years, hitting over. 400 in final 3
- Was team captain in 2018 and team MVP in 2017 and 2018

| LALA   | AKEE | K SIAII | <u>311C3</u> |    |    |    |    |    |     |       |  |
|--------|------|---------|--------------|----|----|----|----|----|-----|-------|--|
| YEAR   | AVG  | GP-GS   | AB           | R  | Н  | 2B | 3B | HR | RBI | SB-A  |  |
| 2019   | .284 | 56-56   | 197          | 65 | 56 | 9  | 1  | 4  | 17  | 28-33 |  |
| CAREER | .284 | 56-56   | 197          | 65 | 56 | 9  | 1  | 4  | 17  | 28-33 |  |

LALA CAREER HIGHS At Bats: 6, twice (last at Pitt, 3/30/2019) Runs: 4, vs Bethune-Cookman, 5/5/2019 Hits: 3, vs App State, 3/6/2019

SB: 3, twice (last at Virginia, 4/13/2019)

2B: 1, nine times (last vs North Carolina, 5/24/2019) HR: 1, four times, (last vs Bethune-Cookman, 5/3/2019) Walks: 3, twice (last vs Bethune-Cookman, 5/5/2019)







## PLAYER PROFILES

### 41 • CHET MOORE

OF

5-8 • 180 • FR • Hattiesburg, Miss. • Satellite Beach

- Versatile outfielder that can play all three spots
- Started all three games in RF vs. Rutgers on opening weekend
- One of the top hitters for the Hurricanes in the fall
- Team captain and All-Conference in 2017-2018
- Hit. 405 with 10 doubles and five homers as a senior in 2018
- Also played soccer and football at Satellite Beach

MOORE CAREER STATISTICS

| YEAR   | AVG  | GP-GS | AB | R | Н | 2B | 3B | HR | RBI | SB-A |  |
|--------|------|-------|----|---|---|----|----|----|-----|------|--|
| 2019   | .167 | 18-5  | 24 | 2 | 4 | 0  | 0  | 0  | 3   | 0-0  |  |
| CAREER | .167 | 18-5  | 24 | 2 | 4 | 0  | 0  | 0  | 3   | 0-0  |  |

#### **MOORE CAREER HIGHS**

At Bats: 3, four times (last vs Georgia Tech, 3/9/2019) Runs: 1. twice. (last at FAU. 3/27/2019). Hits: 1, four times (last at FGCU, 4/10/2019)

RBI: 2, vs FIU, 4/24/2019 Walks: 1, vs Rutgers, 2/16/2019

### 13 • TYLER PAIGE

INF

• 180 • S0 • Miami, Fla. • Westminster Christian

- Versatile infielder that can play all over the diamond
- Saw action in 17 games, making four starts as a freshman
- Reached base at a .588 clip during ACC play in 2018
- Four-year varsity letterwinner at Westminster Christian
- Batted .330 with four home runs and 25 RBI junior year

#### PAIGE CAREER STATISTICS

| YEAR   | AVG  | GP-GS | AB | R | Н | 2B | 3B | HR | RBI | SB-A |  |
|--------|------|-------|----|---|---|----|----|----|-----|------|--|
| 2018   | .111 | 17-4  | 18 | 4 | 2 | 0  | 0  | 0  | 4   | 1-2  |  |
| 2019   | .111 | 10-0  | 9  | 3 | 1 | 1  | 0  | 0  | 1   | 0-0  |  |
| CAREER | .111 | 27-4  | 27 | 7 | 3 | 1  | 0  | 0  | 5   | 1-2  |  |

#### PAIGE CAREER HIGHS

At Bats: 4, vs. UCF, 4/11/2018 Runs: 2, at Florida State, 4/29/2018 **RBI**: 2, at Virginia Tech, 5/13/2018 Walks: 2, twice (last vs. FGCU. 4/18/2018) Steals: 1, at Virginia Tech, 5/13/2018

#### 40 • AUSTIN POLLAK

INF/OF

5-9 • 185 • FR • Miami, Fla. • Miami Country Day

- Got first career hit with pinch-hit single vs. Duke on 5/17/19
- Primarily a second baseman, but can also play the outfield
- Played six years of varsity baseball at MCD, four-time captain
- All-Dade honorable mention after hitting .415 with four HR in '18
- Father, Jay, played football at Northwestern

#### **POLLAK CAREER STATISTICS**

| YEAR   | AVG  | GP-GS | AB | R | Н | 2B | 3B | HR | RBI | SB-A |  |
|--------|------|-------|----|---|---|----|----|----|-----|------|--|
| 2019   | .167 | 6-0   | 6  | 0 | 1 | 0  | 0  | 0  | 0   | 0-0  |  |
| CAREER | .167 | 6-0   | 6  | 0 | 1 | 0  | 0  | 0  | 0   | 0-0  |  |

#### POLLAK CAREER HIGHS

At Rats: 1 six times (last vs Duke 5/17/2019)

Hits: 1, vs Duke, 5/17/2019

### 31 • ISAAC QUIÑONES

5-9 • 195 • SO • Pembroke Pines, Fla. • West Broward

- Hit pinch-hit 2-R HR in bottom of ninth vs UCF on May 8
- Freshman All-American by Collegiate Baseball in 2018
- Hit .291 with 10 2B, 1 HR and 24 RBI while starting 44 at C
- Named 2018 Hurricanes' Rookie of the Year
- Three-year varsity letterwinner at West Broward High School
- Honorable Mention all-county Sun Sentinel & Miami Herald in '17
- Batted .293 with one home run and 19 RBI in final HS season

#### QUIÑONES CAREER STATISTICS

| YEAR   | AVG  | GP-GS | AB  | R  | Н  | 2B | 3B | HR | RBI | SB-A |
|--------|------|-------|-----|----|----|----|----|----|-----|------|
| 2018   | .291 | 45-44 | 165 | 20 | 48 | 10 | 0  | 1  | 24  | 1-2  |
| 2019   | .188 | 18-1  | 16  | 3  | 3  | 0  | 0  | 1  | 4   | 0-0  |
| CAREER | .282 | 63-45 | 181 | 23 | 51 | 10 | 0  | 2  | 28  | 1-2  |

#### QUIÑONES CAREER HIGHS

At Bats: 6, three times (last vs. Bethune, 5/6/2018) Runs: 1, 22 times (last vs UCF, 5/8/2019) Hits: 3, three times (last vs. Bethune, 5/6/2018) HR: 1, twice (last vs. UCF, 5/8/2018)

RBI: 5. at Florida State. 4/29/2018

Walks: 2, three times (last at Virginia Tech. 5/11/2018)

## 43 • GABE RIVERA

0F

5-11 • 215 • SO • Miami, Fla. • Miami Killian

- Powerful corner outfielder that can be a middle of the order bat
- Saw action in 22 games with 14 starts, hitting .224 with 5 XBH
- Had three multi-hit games and three multi-RBI games in 2018
- Three-year varsity letterwinner that led team to state title
- Named Class 9A player of the year and hitter of the year in 2017

#### RIVERA CAREER STATISTICS

| YEAR   | AVG  | GP-GS | AB  | R  | Н  | 2B | 3B | HR | RBI | SB-A |
|--------|------|-------|-----|----|----|----|----|----|-----|------|
| 2018   | .224 | 22-14 | 58  | 6  | 13 | 2  | 1  | 2  | 9   | 0-1  |
| 2019   | .261 | 34-25 | 88  | 24 | 23 | 2  | 2  | 5  | 24  | 6-6  |
| CAREER | .247 | 56-39 | 146 | 30 | 36 | 4  | 3  | 7  | 33  | 6-7  |

#### RIVERA CAREER HIGHS

At Bats: 5, twice ((last vs Bethune-Cookman, 5/4/2019) Runs: 3, last vs Bethune-Cookman, 5/3/2019 Hits: 3, three times (last vs. Bethune, 5/6/2018) HR: 1, seven times (last vs Bethune-Cookman, 5/3/2019)

GS: 1, at FGCU, 4/10/19

RBI: 4. twice (last at FGCU, 4/10/19) Walks: 2 at Clemson 4/13/2018

## **30 • ALEX TORAL**

6-1 • 220 • SO • Davie, Fla. • Archbishop McCarthy

- Powerful bat was Opening Day starter at 1B
- Hit four homers over first four games; 2 HR on Feb. 20 vs. FAU
- Saw action in 33 games with 28 starts and three multi-hit games
- First Cane since Zack Collins to homer for first NCAA hit
- Four-year varsity letterwinner at Archbishop McCarthy
- Two-time Under Armour and Perfect Game All-American pick #2 overall prospect among college freshmen by Perfect Game
- Ranked No. 199 MLB Draft-eligible prospect by Baseball America
- Ranked No. 198 MLB Draft prospect by MLB Pipeline (MLB.com)
- Honor roll student all four years of high school business major

#### TORAL CAREER STATISTICS

| YEAR   | AVG  | GP-GS | AB  | R  | Н  | 2B | 3B | HR | RBI | SB-A |  |
|--------|------|-------|-----|----|----|----|----|----|-----|------|--|
| 2018   | .161 | 33-28 | 93  | 9  | 15 | 4  | 0  | 1  | 11  | 3-4  |  |
| 2019   | .286 | 57-57 | 199 | 42 | 57 | 4  | 0  | 22 | 59  | 1-1  |  |
| CARFFR | 247  | 90-85 | 292 | 51 | 72 | 8  | 0  | 23 | 70  | 4-5  |  |

#### CAREER .247 90-85 292 51 72 8 0 23 70

#### TORAL CAREER HIGHS

At Bats: 7, vs. Maine, 3/3/2018 Runs: 3, vs FAU, 2/20/2019

Hits: 3, seven times (last at Wake Forest, 5/10/2019) HR: 2, twice (last vs Duke, 5/16/2019) RBI: 4, four times (last at Louisville, 4/19/2019)

Walks: 3, vs. FGCU, 4/9/2019

### 38 • LUIS TUERO

5-11 • 180 • FR • Hialeah, Fla. • Monsignor Pace

- · Versatile athlete that can play all over the infield and outfield
- Made first career start vs. FAU on Feb. 20, playing RF
- Helped Pace win Class 5A State Championship in 2018
- Batted 468 with one homer and 14 RBI as a senior
- Named to Miami Herald All-Dade Class 6A-2A First Team in 2018

#### TUERO CAREER STATISTICS

| YEAR   | AVG  | GP-GS | AB | R | Н  | 2B | 3B | HR | RBI | SB-A |
|--------|------|-------|----|---|----|----|----|----|-----|------|
| 2019   | .333 | 14-11 | 36 | 6 | 12 | 3  | 0  | 0  | 2   | 1-2  |
| CAREER | .333 | 14-11 | 36 | 6 | 12 | 3  | 0  | 0  | 2   | 1-2  |

#### **TUERO CAREER HIGHS**

At Bats: 4, twice (last vs. Georgia Tech, 3/8/19) Runs: 1, six times (last vs. Georgia Tech. 3/8/19) Hits: 2, three times (last vs App State, 3/6/2019) Walks: 1, four times (last vs App State, 3/6/2019)

### 27 • ANTHONY VILAR

5-10 • 190 • FR • Miami, Fla. • Westminster Christian

- Opening Day starter at second base went 7-for-11 vs. Rutgers
- 37th round pick of Chicago Cubs in 2018 MLB Draft
- Team MVP and team captain as junior and senior at WCS
- Hit .457 with 12 HR as a senior and .500 with 10 HR as a junior
- .434 with 10 home runs, 59 RBI and 21 stolen bases in 2016
- Member of WCS state championship team in 2015
- Father, Henry, played baseball at Miami from 1990-91

#### VII AD CAPEED STATISTICS

| YEAR   | AVG  | GP-GS | AB  | R  | Н  | 2B | 3B | HR | RBI | SB-A |
|--------|------|-------|-----|----|----|----|----|----|-----|------|
| 2019   | .282 | 57-57 | 220 | 46 | 62 | 12 | 1  | 4  | 37  | 0-1  |
| CARFER | 282  | 57-57 | 220 | 46 | 62 | 12 | 1  | 4  | 37  | 0-1  |

#### VILAR CAREER HIGHS

At Bats: 5, 18 times (last vs North Carolina, 5/24/2019)

Runs: 4, twice (last at FAU, 3/27/2019) Hits: 4, twice (last at FAU, 3/27/2019) 2B: 2. vs Rutgers, 2/17/2019

HR: 2, at Wake Forest, 5/11/2019 RBI: 3, four times (last at Wake Forest, 5/11/2019)

Walks: 3. three times (last vs FGCU, 4/16/2019)

## 16 • FREDDY ZAMORA

6-1 • 190 • SO • Miami, Fla. • Miami Killian Senior

- Opening Day SS with All-America potential; Five-tool player
- Named ACC Player of the Week on March 11, 2019
- Freshman All-American by Collegiate Baseball in 2018
- Named to 2018 ACC All-Freshman Team
- Started all 54 games as freshman, leading team in most categories
- Four-year varsity letterwinner at Miami Killian Senior
- Ranked #53 by Perfect Game in its top-400 freshmen rankings
- Helped lead team to district title and GMAC title senior year Earned 2017 and 2016 first-team All-Dade from Miami Herald
- Batted .430 during junior season and batted .400 senior year


Father, Freddy, was a professional baseball player in Nicaragua

#### ZAMORA CAREER STATISTICS

| YEAR   | AVG    | GP-GS | AB  | R  | Н   | 2B | 3B | HR | RBI | SB-A  |
|--------|--------|-------|-----|----|-----|----|----|----|-----|-------|
| 2018   | .303   | 54-54 | 211 | 32 | 64  | 12 | 4  | 1  | 28  | 20-24 |
| 2019   | .302   | 46-46 | 182 | 41 | 55  | 12 | 0  | 6  | 45  | 12-15 |
| CAREER | ₹ .303 | 98-98 | 393 | 73 | 119 | 24 | 4  | 7  | 73  | 32-39 |

**ZAMORA CAREER HIGHS** At Bats: 6, four times (last at Pitt, 3/29/2019) Runs: 3. four times (last at Pitt. 3/29/2019) Hits: 4, three times (last at Pitt, 3/29/2019) 2B: 2, five times (last vs. UNC, 5/24/19) HR: 1, seven times (last vs FSU, 4/7/19) RBI: 5, at Pitt, 3/29/2019

Walks: 2, 10 times (last at Louisville, 5/24/19)







## J.

## 14 EVAN McKENDRY

### RHP

JR

## PEMBROKE PINES, FLA.

6-3. 200 LE



2018 ALL-ACC THIRD TEAM 2018 ALL-ACC ACADEMIC

**The McKendry Profile** 

**B/T:** R/R

High School: North Broward Prep

Career Record: 17-10

Career ERA: 4.04

Favorite Pitch: Change-up

Favorite Sport (non-baseball): Football

Favorite Movie: 22 Jump Street

Favorite Actor: Kevin Hart

Favorite Band / Aritst: Drake

Favorite Athlete (non-baseball): Mike White

Favorite Baseball Player: Jose Fernandez

Major: Business / Minor: Sports Administration

Sophomore (2018): Enjoyed breakout season on mound serving as one of team's weekend starters...Recognized with third-team All-ACC recognition...Earned three ACC Pitcher of the Week honors over course of season...Posted 7-6 record with 3.52 ERA...Struck out team-high 114 batters in 87.0 innings...Allowed 34 earned runs and held opponents to .239 average...Compiled first 100-strikeout season by Miami pitcher since 2014...Struck out 10 or more batters in four of 14 starts and eight or more batters nine times...Finished 5-5 with 3.25 ERA and 82 strikeouts in 66.2 innings in ACC play...Earned first ACC Pitcher of the Week honor of career with six shutout innings and eight strikeouts vs. Florida (Feb. 25)...Struck out 10 batters and allowed just one run in win over Maine (March 4)...Improved to 3-1 with career-high 12 strikeouts across six innings in Game 1 of doubleheader vs. Notre Dame (March 10), earning ACC Pitcher of the Week honors for second time in three weeks...Tied career high with 12 strikeouts across seven shutout innings vs. Virginia (March 24) to earn fourth win, earning ACC Co-Pitcher of the Week honors...Picked up fifth win in first complete game of career in Game 1 of doubleheader at Clemson (April 14)...Allowed just one run and struck out five vs. Tigers...Struck out nine in 6.2 innings in loss vs. Pittsburgh (April 21)...Credited with sixth win with 8.0 innings at Virginia Tech (May 12) in final road start...Struck out eight Hokies...Shined in final start of season, striking out 11 – one shy of career high – and allowing zero earned runs in 6.2 innings against Boston College (May 18).

#### 2017 ALL-ACC ACADEMIC

True Freshman (2017): Made 18 appearances with seven starts in first season...Posted 4-2 record and 4.10 ERA in 63.2 innings...Compiled 64 strikeouts and held opponents to .236 average in impressive rookie campaign...63.2 innings and 64 strikeouts were third-most on team...Made career debut with 1.2 innings of relief against Rutgers (Feb. 19)...Picked up first win of career with scoreless inning of relief at FAU (March 1)...Totaled 5.0 shutout innings with six strikeouts and no walks in first start of career at FIU (March 8)...Went 7.0 innings, struck out six batters, surrendered two runs and earned second win of career in start against Maine (March 14)...Fanned six batters in 4.1 innings of relief against Wake Forest (April 2)...Threw 6.0 innings and allowed two earned runs with six strikeouts in win over FAU (April 19)...Delivered efficient outing vs. UCF (May 10), striking out seven batters in 6.0 innings, but picked up loss...Compiled career-high 10 strikeouts over career-long-tying 7.0 shutout innings vs. FGCU (May 16) in final midweek start of season...Allowed just two hits and two walks against Eagles...Started ACC Championship opener vs. Georgia Tech (May 23) in Louisville, Ky., and surrendered five runs with four strikeouts in first start against ACC competition.

**High School/Prep:** Four-year varsity letterwinner...Ranked No. 236 player in high school class by Perfect Game...Finished senior season at North Broward Prep with 1.50 ERA and 74 strikeouts in 56.0 innings...Named to 2016 All-Broward First Team by Miami Herald...Recognized with first-team All-Broward 6A-2A honors by South Florida Sun Sentinel...Recorded 1.85 ERA with 66 strikeouts in 56.2 innings during junior year...2015 All-Broward second-team selection by Herald after junior season...2015 Honorable Mention All-Broward pick by Sentinel...Earned all-district recognition for final three years of high school.

**Personal:** Parents are Dan and Veronica McKendry...Has one brother, Brendan, who plays baseball at Flagler College...Intends to major in School of Business...Father Dan played collegiate soccer, mother Veronica member of college swimming & diving team

#### McKENDRY CAREER STATISTICS

| YEAR   | ERA  | W-L   | APP | IP    | Н   | R   | ER | BB | SO  | SV | B/AVG |
|--------|------|-------|-----|-------|-----|-----|----|----|-----|----|-------|
| 2017   | 4.10 | 4-2   | 18  | 63.2  | 57  | 37  | 29 | 27 | 64  | 0  | .236  |
| 2018   | 3.52 | 7-6   | 14  | 87.0  | 79  | 44  | 34 | 33 | 114 | 0  | .239  |
| 2019   | 4.69 | 6-2   | 12  | 63.1  | 69  | 39  | 33 | 19 | 69  | 0  | .268  |
| Career | 4.04 | 17-10 | 44  | 214.0 | 205 | 120 | 96 | 79 | 247 | 0  | .247  |

#### McKENDRY CAREER HIGHS

Innings: 9.0, at Clemson, 4/14/2018 Hits: 12, vs NC State, 3/22/2019

Runs: 7 (3x), last vs. North Carolina, 4/7/2018 Earned Runs: 7, vs. North Carolina, 4/7/2018 Strikeouts: 12 (2x), last vs. Virginia, 3/24/2018 Walks: 4 (2x), last vs. North Carolina, 4/7/2018


| DATE | OPPON.       | W/L | IP  | Н  | R | ER | BB | K  | NP  |
|------|--------------|-----|-----|----|---|----|----|----|-----|
| 2/15 | Rutgers*     | W   | 6.0 | 4  | 3 | 2  | 1  | 8  | 83  |
| 2/22 | @Florida*    | W   | 7.0 | 4  | 2 | 2  | 1  | 9  | 91  |
| 3/1  | UMBC*        | W   | 6.0 | 3  | 2 | 0  | 2  | 8  | 85  |
| 3/8  | Ga Tech*     | ND  | 6.0 | 9  | 4 | 4  | 1  | 5  | 97  |
| 3/15 | @UNC*        | W   | 5.2 | 6  | 4 | 3  | 3  | 3  | 94  |
| 3/22 | NC State*    | L   | 6.1 | 12 | 6 | 6  | 1  | 11 | 109 |
| 3/29 | @Pitt*       | ND  | 4.1 | 9  | 4 | 4  | 2  | 8  | 84  |
| 4/5  | Florida St.* | W   | 7.0 | 3  | 0 | 0  | 2  | 9  | 98  |
| 4/13 | @UVA*        | W   | 6.1 | 10 | 6 | 4  | 1  | 3  | 101 |
| 4/19 | @Louisville* | ND  | 1.0 | 3  | 3 | 3  | 1  | 1  | 25  |
| 5/17 | Duke*        | L   | 3.1 | 1  | 2 | 2  | 3  | 2  | 46  |
| 5/24 | UNC*         | ND  | 4.1 | 5  | 3 | 3  | 1  | 2  | 52  |







# 7 CHRIS McMAHON SO RHP WEST CHESTER, PA. 6-2, 205 LB.



The McMahon Profile Favorite Pitch: Fastball

**B/T:** R/R **Favorite Sport (non-baseball):** Basketball

High School: West Chester Bayard Rustin Favorite Movie: The Sandlot

Career Record: 4-3 Favorite Actor: Will Ferrell

Career ERA: 3.94 Favorite Band / Artist: Meek Mill

Favorite Athlete (non-baseball): Kobe Bryant

Favorite Baseball Player: Chase Utley

Major: Business Management

True Freshman (2018): Made six appearances and four starts in first season...Posted 4.44 ERA and 18 strikeouts in 26.1 innings...Finished 1-1 in first year...Missed first month of season due to offseason meniscus surgery...Made career debut with 2.1 innings of relief at Georgia Tech (March 31)...Collected first two strikeouts of career against Yellow Jackets...Allowed three runs in 3.0 innings vs. FAU (April 4)...Made first start of career vs. UCF (April 11), scattering four hits in 4.2 scoreless innings...Delivered best start of career vs. FGCU (April 18), tossing 8.0 dominant frames and allowing just one run to pick up first win...Struck out eight batters vs. Eagles and issued zero walks in 89-pitch outing...Struck out four in 5.1 innings in loss vs. FIU (April 25)...Made final start of season at Virginia Tech (May 13), allowing three earned runs in 3.0 innings.

**High School/Prep:** Selected in 33rd round of 2017 Major League Baseball First-Year Player Draft by Atlanta...Three-year letterwinner at West Chester Rustin...Helped lead team to league championships all three seasons of high school...Earned first-team all-conference recognition each year of career...Named conference's "Player of the Year" in 2017...Went 8-0 on hill and finished with 0.77 ERA senior year...Batted .437 in final year and .417 in junior year...Ranked No. 76 overall in Baseball America's list of top 500 MLB Draft prospects...Also played basketball and soccer at West Chester...First-team all-conference selection in final season playing soccer.

Personal: Parents are Jim and Jo Anne...Intends to major in finance...Honor roll student all four years of high school.

#### McMAHON CAREER STATISTICS

| YEAR   | <b>ERA</b> | W-L | APP | IP   | Н  | R  | ER | BB | SO | SV | B/AVG                        |
|--------|------------|-----|-----|------|----|----|----|----|----|----|------------------------------|
| 2018   | 4.44       | 1-1 | 6   | 26.1 | 25 | 15 | 13 | 9  | 18 | 0  | .248                         |
| 2019   | 3.70       | 3-2 | 11  | 56.0 | 43 | 25 | 23 | 22 | 62 | 0  | <b>B/AVG</b><br>.248<br>.218 |
| CAREER | 3.94       | 4-3 | 17  | 82.1 | 68 | 40 | 36 | 31 | 80 | 0  | .228                         |

#### McMAHON CAREER HIGHS

Innings: 8.0, vs. FGCU, 4/18/2018 Hits: 7, twice (last vs Pitt, 3/30/19) Runs: 6, twice (last vs Pitt, 3/30/19)

**Earned Runs**: 6, twice (last vs Pitt, 3/30/19)

**Strikeouts**: 10, vs. UMBC, 3/2/2019 **Walks**: 5, at UNC, 3/16/2019

|      |              | Mc  | MAH | <u>ON</u> | ln 2 | <u>019</u> |    |    |    |
|------|--------------|-----|-----|-----------|------|------------|----|----|----|
| DATE | OPPON.       | W/L | IP  | н         | R    | ER         | ВВ | K  | NP |
| 2/16 | Rutgers*     | W   | 5.0 | 3         | 1    | 1          | 2  | 4  | 81 |
| 2/23 | @Florida*    | ND  | 6.2 | 5         | 2    | 2          | 2  | 7  | 97 |
| 3/2  | UMBC*        | ND  | 6.0 | 3         | 1    | 0          | 2  | 10 | 99 |
| 3/9  | Ga Tech*     | ND  | 5.1 | 5         | 3    | 3          | 2  | 6  | 94 |
| 3/16 | @UNC*        | L   | 4.0 | 5         | 6    | 6          | 5  | 3  | 93 |
| 3/23 | NC State*    | L   | 6.0 | 6         | 5    | 4          | 1  | 9  | 91 |
| 3/30 | @Pitt*       | ND  | 3.2 | 7         | 6    | 6          | 3  | 1  | 97 |
| 4/6  | Florida St.* | W   | 7.0 | 3         | 0    | 0          | 3  | 9  | 95 |
| 4/13 | @UVA*        | ND  | 4.2 | 2         | 0    | 0          | 1  | 4  | 67 |
| 5/13 | @Wake*       | ND  | 2.2 | 3         | 1    | 1          | 1  | 3  | 42 |
| 5/18 | Duke*        | .M  | 5.0 | 1         | 0    | 0          | 0  | 6  | 60 |





#### **BRIAN VAN BELLE** 53

#### R-JR RHP

## PEMBROKE PINES, FLA.



The Van Belle Profile

**B/T:** R/R

High School: Archbishop McCarthy Previous School: Broward College

Career Record: 9-2

Career ERA: 330

Favorite Pitch: Circle Change-Up

Favorite Sport (non-baseball): Basketball

Favorite Movie: The Benchwarmers

Favorite Actor: Zach Galifianakis Favorite Band / Aritst: Kodak Black

Favorite Athlete (non-baseball): Kobe Bryant

Favorite Baseball Player: Jacob DeGrom

Major: Sport Admnistration / Minor: Criminology

Redshirt Junior (2019): Made collegiate debut vs. Rutgers, earning his first Division I win after scattering five hits over six shutout innings while striking out five and walking just one (Feb. 17).

Prior to Miami: Spent three seasons at Broward College, missing first two due to injury...Named to 2018 FCSAA All-Academic Team...Helped Seahawks win Southern Conference Championship in 2018...Made 11 starts in 2018, going 5-1 with a 4.15 ERA and striking out 48 while walking 11 over 65 innings pitched.

High School: Played for four years at Archbishop McCarthy...Earned three varsity letters...2013 & 2015 FHSAA Class 6A state champions.

Personal: Parents are Mike and Jackie Van Belle...has two sisters, Kimberly and Lindsay...intends to major in sport administration.

#### VAN BELLE CAREER STATISTICS

| YEAR   | ERA  | W-L | APP | ΙP   | Н  | R  | ER | BB | SO | SV | B/AVG |
|--------|------|-----|-----|------|----|----|----|----|----|----|-------|
| 2019   | 3.30 | 9-2 | 15  | 87.1 | 83 | 38 | 32 | 23 | 76 | 0  | .247  |
| CAREER | 3.30 | 9-2 | 15  | 87.1 | 83 | 38 | 32 | 23 | 76 | 0  | .247  |

#### **VAN BELLE CAREER HIGHS**

**Innings**: 8.1, vs Virginia Tech, 4/27/2019 Hits: 7, six times (last vs Virginia, 5/23/2019)

**Runs**: 7, at UNC, 3/17/2019

**Earned Runs**: 6, at UNC, 3/17/2019 **Strikeouts**: 9, vs. UMBC, 3/3/2019 Walks: 5, at Louisville, 4/20/2019


| DATE | OPPON.          | W/L  | IP  | Н | R | ER | BB | K | NP  |
|------|-----------------|------|-----|---|---|----|----|---|-----|
| 2/17 | Rutgers*        | W    | 6.0 | 5 | 0 | 0  | 1  | 5 | 79  |
| 2/24 | @Florida*       | L    | 6.0 | 7 | 3 | 2  | 2  | 2 | 92  |
| 3/3  | UMBC*           | W    | 5.0 | 2 | 1 | 0  | 1  | 9 | 78  |
| 3/10 | Ga Tech*        | W    | 6.2 | 6 | 2 | 2  | 2  | 4 | 108 |
| 3/17 | @UNC*           | L    | 3.0 | 7 | 7 | 6  | 0  | 5 | 56  |
| 2/24 | NC State*       | ND   | 6.0 | 7 | 2 | 2  | 1  | 7 | 91  |
| 3/31 | @Pitt*          | W    | 6.1 | 4 | 3 | 2  | 2  | 9 | 108 |
| 4/7  | Florida St.*    | ND   | 3.2 | 6 | 3 | 3  | 1  | 6 | 79  |
| 4/14 | @UVA*           | W    | 6.2 | 7 | 1 | 1  | 1  | 6 | 78  |
| 4/20 | @Louisville*    | ND   | 4.2 | 5 | 5 | 5  | 5  | 0 | 91  |
| 4/27 | Virginia Tech*  | W    | 8.1 | 4 | 0 | 0  | 2  | 8 | 104 |
| 5/3  | Bethune-Cookmai | n* W | 7.0 | 4 | 3 | 2  | 0  | 3 | 84  |
| 5/10 | @Wake*          | W    | 6.2 | 5 | 2 | 2  | 3  | 2 | 99  |
| 5/16 | Duke*           | ND   | 6.0 | 7 | 3 | 3  | 1  | 5 | 96  |
| 5/23 | Virginia*       | W    | 5.1 | 7 | 3 | 2  | 1  | 5 | 90  |





# 21 SLADE CECCONI FR RHP OVIEDO, FLA. 6-4, 212 LB.

Favorite Pitch: Located Fastball



The Cecconi Profile

Career ERA: 4.09

**B/T:** R/R **Favorite Sport (non-baseball):** Football

High School: Trinity Prep Favorite Movie: Forrest Gump

Career Record: 5-3 Favorite Actor: Johnny Depp

Favorite Band/Artist: J. Cole and Drake

Favorite Athlete (non-baseball): LeBron James

Favorite Baseball Player: Max Scherzer

Major: Undeclared

True Freshman (2019): Made collegiate debut vs. Rutgers, allowing just two hits and striking out a pair over two innings of relief (Feb. 16).

High School: Selected in the 38th round of the 2018 Major League Baseball First-Year Player Draft by the Baltimore Orioles...2018 Under Amour All-American, 2018 Perfect Game All-American and 2018 Rawlings First Team All-American...Rated the No. 39 overall 2018 draft prospect by Perfect Game, No. 62 by MLB Pipeline...Five-year varsity letterman at Trinity Prep, where he was named Offensive Player of the Year in 2018 and team MVP in 2017.... Member of Team USA development program and 2018 40-man roster.

Personal: Parents are TJ and Kelly Cecconi...Has one brother, Cole...Intends to major in health sciences

#### CECCONI CAREER STATISTICS

| YEAR   | <b>ERA</b> | W-L | APP | IP   | Н  | R  | ER | BB | SO | SV | B/AVG |
|--------|------------|-----|-----|------|----|----|----|----|----|----|-------|
| 2019   | 4.09       | 5-3 | 15  | 70.1 | 70 | 39 | 32 | 18 | 79 | 0  | .249  |
| CAREER | 4.09       | 5-3 | 15  | 70.1 | 70 | 39 | 32 | 18 | 79 | 0  | .249  |

#### **CECCONI CAREER HIGHS**

**Innings**: 7.0, vs. Jackson State, 3/13/2019 **Hits**: 8, vs. Bethune-Cookman, 5/4/2019

**Runs**: 6, twice (last vs. Bethune-Cookman, 5/4/2019)

**Earned Runs**: 6, at FAU, 3/27/2019

**Strikeouts**: 9, twice (last vs. Bethune-Cookman, 5/4/2019)

**Walks**: 4, at FIU, 2/27/2019

|          |                  | _        | ecco      |        |        |    |    |   |     |
|----------|------------------|----------|-----------|--------|--------|----|----|---|-----|
| DATE     | OPPON.           | W/L      | IP        | Н      | R      | ER | BB | K | NP  |
| 2/16     | Rutgers          | ND       | 2.0       | 2      | 0      | 0  | 0  | 2 | 38  |
| 2/20     | FAU*             | W        | 5.0       | 4      | 3      | 2  | 0  | 5 | 74  |
| 2/27     | @FIU*            | ND       | 4.0       | 5      | 2      | 2  | 4  | 4 | 84  |
| 3/6      | App State*       | W        | 6.0       | 4      | 1      | 1  | 1  | 8 | 88  |
| 3/13     | Jackson St.*     | W        | 7.0       | 7      | 1      | 1  | 2  | 5 | 113 |
| 3/20     | Columbia*        | L        | 5.1       | 5      | 3      | 2  | 2  | 3 | 86  |
| 3/27     | @FAU*            | W        | 5.1       | 6      | 6      | 6  | 2  | 6 | 89  |
| 4/3      | FAU*             | L        | 5.0       | 7      | 5      | 5  | 0  | 4 | 98  |
| 4/10     | @FGCU*           | W        | 5.0       | 0      | 0      | 0  | 4  | 7 | 90  |
| 4/18     | @Louisville*     | L        | 4.0       | 7      | 5      | 5  | 0  | 4 | 84  |
| 4/26     | Virginia Tech*   | ND       | 5.0       | 4      | 2      | 2  | 1  | 9 | 101 |
| 5/4 E    | ethune-Cookma    | n*ND     | 5.2       | 8      | 6      | 1  | 0  | 9 | 90  |
| 5/11     | @Wake*           | ND       | 5.2       | 6      | 3      | 3  | 1  | 4 | 88  |
| 5/17     | Duke             | ND       | 3.1       | 4      | 2      | 2  | 1  | 5 | 64  |
| 5/23     | Virginia         | ND       | 2.0       | 1      | 0      | 0  | 0  | 4 | 33  |
| * indica | tes game started | : others | are relie | f appe | arance | S  |    |   |     |









# 2019 Miami Hurricanes Baseball Game Results for Miami (FL) (as of May 29, 2019) (All games)



| Date           | Opponent              |   | Score | Inns | Overall | ACC     | Pitcher of record    | Attend | Time |
|----------------|-----------------------|---|-------|------|---------|---------|----------------------|--------|------|
| Feb 15, 2019   | RUTGERS               | W | 19-3  | 9    | 1-0-0   | 0-0-0   | McKendry, E. (W 1-0) | 2785   | 3:30 |
| Feb 16, 2019   | RUTGERS               | W | 7-1   | 9    | 2-0-0   | 0-0-0   | McMahon, C. (W 1-0)  | 2902   | 3:21 |
| Feb 17, 2019   | RUTGERS               | W | 9-3   | 9    | 3-0-0   | 0-0-0   | Van Belle, B (W 1-0) | 2211   | 3:21 |
| Feb 20, 2019   | FAU                   | W | 11-4  | 9    | 4-0-0   | 0-0-0   | Cecconi, S. (W 1-0)  | 2141   | 3:16 |
| Feb 22, 2019   | at #3 Florida         | W | 5-2   | 9    | 5-0-0   | 0-0-0   | McKendry, E. (W 2-0) | 4775   | 3:04 |
| Feb 23, 2019   | at #3 Florida         | L | 3-9   | 9    | 5-1-0   | 0-0-0   | Gates, J. (L 0-1)    | 6206   | 3:09 |
| Feb 24, 2019   | at #3 Florida         | L | 1-4   | 9    | 5-2-0   | 0-0-0   | Van Belle, B (L 1-1) | 4398   | 2:39 |
| Feb 27, 2019   | at FIU                | W | 10-8  | 9    | 6-2-0   | 0-0-0   | Keysor, T. (W 1-0)   | 1923   | 4:02 |
| Mar 01, 2019   | UMBC                  | W | 8-2   | 9    | 7-2-0   | 0-0-0   | McKendry, E. (W 3-0) | 2353   | 2:31 |
| Mar 02, 2019   | UMBC                  | W | 3-2   | 9    | 8-2-0   | 0-0-0   | Veliz, G. (W 1-0)    | 2434   | 3:01 |
| Mar 03, 2019   | UMBC                  | W | 20-1  | 9    | 9-2-0   | 0-0-0   | Van Belle, B (W 2-1) | 2101   | 3:01 |
| Mar 06, 2019   | APPALACHIAN STATE     | W | 6-1   | 9    | 10-2-0  | 0-0-0   | Cecconi, S. (W 2-0)  | 2023   | 3:12 |
| * Mar 08, 2019 | GEORGIA TECH          | L | 4-5   | (10) | 10-3-0  | 0-1-0   | Federman, D. (L 0-1) | 2729   | 3:06 |
| * Mar 09, 2019 | GEORGIA TECH          | W | 6-5   | 9    | 11-3-0  | 1-1-0   | Keysor, T. (W 2-0)   | 2801   | 3:05 |
| * Mar 10, 2019 | GEORGIA TECH          | W | 9-6   | 9    | 12-3-0  | 2-1-0   | Van Belle, B (W 3-1) | 2320   | 3:05 |
| Mar 12, 2019   | JACKSON STATE         | W | 4-3   | 9    | 13-3-0  | 2-1-0   | Maury Jr., A (W 1-0) | 1950   | 2:33 |
| Mar 13, 2019   | JACKSON STATE         | W | 8-1   | 9    | 14-3-0  | 2-1-0   | Cecconi, S. (W 3-0)  | 1986   | 2:51 |
| * Mar 15, 2019 | at #8 North Carolina  | W | 6-4   | 9    | 15-3-0  | 3-1-0   | McKendry, E. (W 4-0) | 1773   | 3:28 |
| * Mar 16, 2019 | at #8 North Carolina  | L | 3-9   | 9    | 15-4-0  | 3-2-0   | McMahon, C. (L 1-1)  | 2480   | 3:00 |
| * Mar 17, 2019 | at #8 North Carolina  | L | 5-8   | 9    | 15-5-0  | 3-3-0   | Van Belle, B (L 3-2) | 2146   | 2:50 |
| Mar 20, 2019   | COLUMBIA              | L | 2-4   | 9    | 15-6-0  | 3-3-0   | Cecconi, S. (L 2-1)  | 2130   | 2:54 |
| * Mar 22, 2019 | #5 NC STATE           | L | 3-6   | 9    | 15-7-0  | 3-4-0   | McKendry, E. (L 4-1) | 2729   | 3:03 |
| * Mar 23, 2019 | #5 NC STATE           | L | 6-7   | 9    | 15-8-0  | 3-5-0   | McMahon, C. (L 1-2)  | 2868   | 2:51 |
| * Mar 24, 2019 | #5 NC STATE           | L | 4-6   | 9    | 15-9-0  | 3-6-0   | Federman, D. (L 0-2) | 2589   | 3:15 |
| Mar 27, 2019   | at FAU                | W | 16-6  | 9    | 16-9-0  | 3-6-0   | Cecconi, S. (W 4-1)  | 1125   | 3:04 |
| * Mar 29, 2019 | at Pittsburgh         | W | 13-10 | 9    | 17-9-0  | 4-6-0   | Federman, D. (W 1-2) | 429    | 4:12 |
| * Mar 30, 2019 | at Pittsburgh         | L | 10-11 | 9    | 17-10-0 | 4-7-0   | Cook, J. (L 0-1)     | 440    | 4:01 |
| * Mar 31, 2019 | at Pittsburgh         | W | 5-3   | 9    | 18-10-0 | 5-7-0   | Van Belle, B (W 4-2) | 201    | 3:26 |
| Apr 03, 2019   | FAU                   | L | 4-6   | 9    | 18-11-0 | 5-7-0   | Cecconi, S. (L 4-2)  | 2327   | 2:45 |
| * Apr 05, 2019 | FLORIDA STATE         | W | 11-0  | 9    | 19-11-0 | 6-7-0   | McKendry, E. (W 5-1) | 3227   | 2:52 |
| * Apr 06, 2019 | FLORIDA STATE         | W | 4-0   | 9    | 20-11-0 | 7-7-0   | McMahon, C. (W 2-2)  | 4115   | 2:57 |
| * Apr 07, 2019 | FLORIDA STATE         | L | 5-6   | 9    | 20-12-0 | 7-8-0   | Veliz, G. (L 1-1)    | 2781   | 3:31 |
| Apr 09, 2019   | FLORIDA GULF COAST    | W | 13-9  | 9    | 21-12-0 | 7-8-0   | Keysor, T. (W 3-0)   | 1849   | 4:31 |
| Apr 10, 2019   | at Florida Gulf Coast | W | 10-1  | 9    | 22-12-0 | 7-8-0   | Cecconi, S. (W 5-2)  | 1488   | 3:31 |
| * Apr 13, 2019 | at Virginia-1         | W | 9-6   | 9    | 23-12-0 | 8-8-0   | McKendry, E. (W 6-1) | 2989   | 3:18 |
| * Apr 13, 2019 | at Virginia-2         | W | 2-1   | 9    | 24-12-0 | 9-8-0   | Mixon, M. (W 1-0)    | 3666   | 3:07 |
| * Apr 14, 2019 | at Virginia           | W | 3-1   | 9    | 25-12-0 | 10-8-0  | Van Belle, B (W 5-2) | 4209   | 3:04 |
| Apr 16, 2019   | FLORIDA GULF COAST    | W | 13-4  | 9    | 26-12-0 | 10-8-0  | Keysor, T. (W 4-0)   | 1961   | 3:50 |
| * Apr 18, 2019 | at #7 Louisville      | L | 5-7   | 9    | 26-13-0 | 10-9-0  | Cecconi, S. (L 5-3)  | 1004   | 3:08 |
| * Apr 19, 2019 | at #7 Louisville      | W | 16-11 | 9    | 27-13-0 | 11-9-0  | Gates, J. (W 1-1)    | 486    | 3:35 |
| * Apr 20, 2019 | at #7 Louisville      | L | 6-9   | 9    | 27-14-0 | 11-10-0 | Federman, D. (L 1-3) | 521    | 3:20 |
| Apr 24, 2019   | FIU                   | W | 18-10 | 9    | 28-14-0 | 11-10-0 | Mixon, M. (W 2-0)    | 2239   | 3:44 |
| * Apr 26, 2019 | VIRGINIA TECH         | W | 4-3   | 9    | 29-14-0 | 12-10-0 | Federman, D. (W 2-3) | 2272   | 3:20 |
| * Apr 27, 2019 | VIRGINIA TECH         | W | 1-0   | 9    | 30-14-0 | 13-10-0 | Van Belle, B (W 6-2) | 3484   | 2:41 |
| * Apr 28, 2019 | VIRGINIA TECH         | W | 2-0   | 9    | 31-14-0 | 14-10-0 | Keysor, T. (W 5-0)   | 1988   | 2:57 |
| May 03, 2019   | BETHUNE-COOKMAN       | W | 9-3   | 9    | 32-14-0 | 14-10-0 | Van Belle, B (W 7-2) | 1993   | 2:33 |
| May 04, 2019   | BETHUNE-COOKMAN       | W | 12-7  | 9    | 33-14-0 | 14-10-0 | Veliz, G. (W 2-1)    | 2266   | 3:45 |
| May 05, 2019   | BETHUNE-COOKMAN       | W | 13-5  | 9    | 34-14-0 | 14-10-0 | Keysor, T. (W 6-0)   | 2244   | 2:58 |
| May 08, 2019   | UCF                   | L | 7-8   | 9    | 34-15-0 | 14-10-0 | Mixon, M. (L 2-1)    | 2235   | 3:19 |
| * May 10, 2019 | at Wake Forest        | W | 7-3   | 9    | 35-15-0 | 15-10-0 | Van Belle, B (W 8-2) | 924    | 3:35 |
| * May 11, 2019 | at Wake Forest        | W | 8-4   | 9    | 36-15-0 | 16-10-0 | Mixon, M. (W 3-1)    | 539    | 3:01 |
| * May 13, 2019 | at Wake Forest        | L | 7-9   | 9    | 36-16-0 | 16-11-0 | Federman, D. (L 2-4) | 644    | 3:43 |
| * May 16, 2019 | DUKE                  | W | 4-3   | 9    | 37-16-0 | 17-11-0 | Federman, D. (W 3-4) | 2395   | 2:48 |
| * May 17, 2019 | DUKE                  | L | 3-12  | (10) | 37-17-0 | 17-12-0 | McKendry, E. (L 6-2) | 2680   | 3:40 |
| * May 18, 2019 | DUKE                  | W | 5-1   | 9    | 38-17-0 | 18-12-0 | McMahon, C. (W 3-2)  | 2133   | 3:11 |
| May 23, 2019   | vs Virginia           | W | 10-3  | 9    | 39-17-0 | 18-12-0 | Van Belle, B (W 9-2) | 2577   | 3:38 |
| May 24, 2019   | vs #17 North Carolina | L | 5-7   | (11) | 39-18-0 | 18-12-0 | Keysor, T. (L 6-1)   | 4067   | 3:50 |







## 2019 Miami Hurricanes Baseball Overall Statistics for Miami (FL) (as of May 29, 2019) (All games Sorted by Batting avg)



Record: 39-18 Home: 25-9 Away: 13-8 Neutral: 1-1 ACC: 18-12

| Player                 | avg  | gp-gs | ab   | r   | h   | 2b  | 3b | hr | rbi | tb  | slg% | bb  | hp | so ( | gdp | ob%  | sf | sh | sb-att | ро   | а   | e  | fld%  |
|------------------------|------|-------|------|-----|-----|-----|----|----|-----|-----|------|-----|----|------|-----|------|----|----|--------|------|-----|----|-------|
| 44 Adrian Del Castillo | .329 | 57-57 | 219  | 52  | 72  | 20  | 0  | 9  | 65  | 119 | .543 | 28  | 8  | 22   | 3   | .414 | 6  | 0  | 3-3    | 162  | 10  | 0  | 1.000 |
| 16 Raymond Gil         | .312 | 54-52 | 199  | 34  | 62  | 14  | 0  | 11 | 39  | 109 | .548 | 25  | 2  | 65   | 3   | .392 | 1  | 0  | 1-1    | 38   | 59  | 16 | .858  |
| 2 Freddy Zamora        | .302 | 46-46 | 182  | 41  | 55  | 12  | 0  | 6  | 45  | 85  | .467 | 28  | 4  | 27   | 4   | .399 | 4  | 0  | 12-15  | 58   | 108 | 22 | .883  |
| 24 Michael Amditis     | .290 | 47-44 | 155  | 27  | 45  | 6   | 0  | 7  | 24  | 72  | .465 | 23  | 1  | 20   | 4   | .385 | 0  | 2  | 1-2    | 376  | 36  | 7  | .983  |
| 30 Alex Toral          | .286 | 57-57 | 199  | 42  | 57  | 4   | 0  | 22 | 59  | 127 | .638 | 38  | 2  | 63   | 2   | .399 | 4  | 0  | 1-1    | 417  | 30  | 4  | .991  |
| 28 Jordan Lala         | .284 | 56-56 | 197  | 65  | 56  | 9   | 1  | 4  | 17  | 79  | .401 | 58  | 6  | 45   | 4   | .456 | 2  | 1  | 28-33  | 128  | 2   | 3  | .977  |
| 27 Anthony Vilar       | .282 | 57-57 | 220  | 46  | 62  | 12  | 1  | 4  | 37  | 88  | .400 | 45  | 3  | 55   | 5   | .407 | 2  | 1  | 0-1    | 76   | 149 | 8  | .966  |
| 51 Tony Jenkins        | .258 | 45-26 | 93   | 27  | 24  | 4   | 1  | 0  | 11  | 30  | .323 | 15  | 6  | 15   | 2   | .388 | 2  | 2  | 9-11   | 70   | 1   | 2  | .973  |
|                        |      |       |      |     |     |     |    |    |     |     |      |     |    |      |     |      |    |    |        |      |     |    |       |
| 10 JP Gates            | .346 | 38-34 | 133  | 18  | 46  | 9   | 2  | 4  | 30  | 71  | .534 | 7   | 1  | 29   | 0   | .375 | 3  | 0  | 0-1    | 7    | 3   | 0  | 1.000 |
| 38 Luis Tuero          | .333 | 14-11 | 36   | 6   | 12  | 3   | 0  | 0  | 2   | 15  | .417 | 4   | 0  | 4    | 1   | .400 | 0  | 0  | 1-2    | 6    | 1   | 1  | .875  |
| 43 Gabe Rivera         | .261 | 34-25 | 88   | 24  | 23  | 2   | 2  | 5  | 24  | 44  | .500 | 9   | 4  | 29   | 2   | .353 | 1  | 0  | 6-6    | 49   | 0   | 4  | .925  |
| 9 Willy Escala         | .258 | 37-15 | 66   | 17  | 17  | 5   | 1  | 0  | 8   | 24  | .364 | 7   | 1  | 22   | 1   | .338 | 0  | 1  | 8-8    | 23   | 47  | 6  | .921  |
| 4 Dylan Cloonan        | .244 | 16-11 | 45   | 5   | 11  | 2   | 0  | 1  | 4   | 16  | .356 | 2   | 0  | 14   | 1   | .271 | 1  | 0  | 1-2    | 20   | 1   | 0  | 1.000 |
| 35 Chad Crosbie        | .197 | 37-15 | 66   | 10  | 13  | 0   | 0  | 1  | 7   | 16  | .242 | 6   | 2  | 17   | 0   | .280 | 1  | 1  | 4-6    | 24   | 0   | 0  | 1.000 |
| 31 Isaac Quinones      | .188 | 18-1  | 16   | 3   | 3   | 0   | 0  | 1  | 4   | 6   | .375 | 3   | 0  | 4    | 0   | .316 | 0  | 0  | 0-0    | 35   | 2   | 0  | 1.000 |
| 41 Chet Moore          | .167 | 18-5  | 24   | 2   | 4   | 0   | 0  | 0  | 3   | 4   | .167 | 1   | 2  | 7    | 0   | .250 | 1  | 0  | 0-0    | 9    | 1   | 0  | 1.000 |
| 40 Austin Pollak       | .167 | 6-0   | 6    | 0   | 1   | 0   | 0  | 0  | 0   | 1   | .167 | 0   | 0  | 3    | 0   | .167 | 0  | 0  | 0-0    | 0    | 0   | 0  | .000  |
| 13 Tyler Paige         | .111 | 10-0  | 9    | 3   | 1   | 1   | 0  | 0  | 1   | 2   | .222 | 1   | 0  | 5    | 0   | .200 | 0  | 0  | 0-0    | 0    | 3   | 0  | 1.000 |
| 7 Chris McMahon        | .000 | 1-1   | 0    | 0   | 0   | 0   | 0  | 0  | 0   | 0   | .000 | 0   | 0  | 0    | 0   | .000 | 0  | 0  | 0-0    | 1    | 11  | 0  | 1.000 |
| Totals                 | .289 | 57    | 1953 | 422 | 564 | 103 | 8  | 75 | 380 | 908 | .465 | 300 | 42 | 446  | 32  | .390 | 28 | 8  | 75-92  | 1524 | 512 | 83 | .961  |
| Opponents              | .249 | 57    | 1967 | 273 | 490 | 94  | 9  | 38 | 240 | 716 | .364 | 200 | 48 | 535  | 26  | .331 | 17 | 22 | 41-53  | 1475 | 466 | 58 | .971  |

LOB - Team (434), Opp (457). DPs turned - Team (33), Opp (41).


## (All games Sorted by Earned run avg)

| Player               | era  | w-l   | app gs | cg | sho | sv | ip    | h   | r   | er  | bb  | so  | 2b  | 3b | hr | b/avg | wp | hp | bk s | sfa : | sha |
|----------------------|------|-------|--------|----|-----|----|-------|-----|-----|-----|-----|-----|-----|----|----|-------|----|----|------|-------|-----|
| 53 Brian Van Belle   | 3.30 | 9-2   | 15 15  | 0  | 0/1 | 0  | 87.1  | 83  | 38  | 32  | 23  | 76  | 17  | 1  | 8  | .247  | 3  | 8  | 0    | 1     | 0   |
| 21 Slade Cecconi     | 4.09 | 5-3   | 15 12  | 0  | 0/0 | 0  | 70.1  | 70  | 39  | 32  | 18  | 79  | 18  | 1  | 6  | .249  | 2  | 6  | 1    | 3     | 1   |
| 14 Evan McKendry     | 4.69 | 6-2   | 12 12  | 0  | 0/1 | 0  | 63.1  | 69  | 39  | 33  | 19  | 69  | 15  | 1  | 6  | .268  | 3  | 6  | 0    | 1     | 1   |
|                      |      |       |        |    |     |    |       |     |     |     |     |     |     |    |    |       |    |    |      |       |     |
| 32 Alex Ruiz         | 1.59 | 0-0   | 6 0    | 0  | 0/0 | 0  | 5.2   | 6   | 1   | 1   | 3   | 6   | 2   | 0  | 0  | .261  | 0  | 0  | 1    | 0     | 0   |
| 19 Mark Mixon        | 2.52 | 3-1   | 25 0   | 0  | 0/1 | 0  | 25.0  | 25  | 15  | 7   | 11  | 25  | 5   | 1  | 0  | .253  | 2  | 5  | 1    | 1     | 2   |
| 0 Greg Veliz         | 2.68 | 2-1   | 29 0   | 0  | 0/2 | 9  | 40.1  | 30  | 14  | 12  | 21  | 65  | 5   | 0  | 4  | .201  | 3  | 5  | 0    | 0     | 1   |
| 99 Daniel Federman   | 3.09 | 3-4   | 33 0   | 0  | 0/2 | 7  | 46.2  | 40  | 21  | 16  | 17  | 57  | 5   | 0  | 3  | .231  | 2  | 2  | 0    | 4     | 4   |
| 7 Chris McMahon      | 3.70 | 3-2   | 11 11  | 0  | 0/1 | 0  | 56.0  | 43  | 25  | 23  | 22  | 62  | 10  | 1  | 2  | .218  | 0  | 4  | 0    | 1     | 4   |
| 47 Tyler Keysor      | 3.78 | 6-1   | 22 5   | 0  | 0/1 | 0  | 47.2  | 52  | 27  | 20  | 16  | 38  | 7   | 0  | 3  | .267  | 2  | 4  | 0    | 4     | 2   |
| 36 Jeremy Cook       | 3.97 | 0-1   | 14 0   | 0  | 0/0 | 0  | 11.1  | 9   | 6   | 5   | 8   | 4   | 1   | 0  | 2  | .214  | 2  | 1  | 0    | 0     | 0   |
| 10 JP Gates          | 5.82 | 1-1   | 20 1   | 0  | 0/1 | 0  | 17.0  | 19  | 13  | 11  | 18  | 18  | 2   | 3  | 2  | .292  | 6  | 1  | 0    | 0     | 2   |
| 22 Albert Maury, Jr. | 5.87 | 1-0   | 20 1   | 0  | 0/0 | 0  | 23.0  | 22  | 19  | 15  | 15  | 21  | 6   | 1  | 2  | .253  | 6  | 5  | 0    | 2     | 3   |
| 55 Bailey Mantilla   | 8.79 | 0-0   | 14 0   | 0  | 0/1 | 0  | 14.1  | 22  | 16  | 14  | 9   | 15  | 1   | 0  | 0  | .349  | 3  | 1  | 0    | 0     | 2   |
| Totals               | 3.88 | 39-18 | 57 57  | 0  | 4/4 | 16 | 508.0 | 490 | 273 | 219 | 200 | 535 | 94  | 9  | 38 | .249  | 34 | 48 | 3    | 17    | 22  |
| Opponents            | 6.90 | 18-39 | 57 57  | 0  | 0/0 | 14 | 491.2 | 564 | 422 | 377 | 300 | 446 | 103 | 8  | 75 | .289  | 81 | 42 | 6    | 28    | 8   |

PB - Team (11), Amditis, M. 6, Del Castillo 5, Opp (7). Pickoffs - Team (6), Van Belle, B 3, Cecconi, S. 2, Veliz, G. 1, Opp (9).









## 2019 Miami Hurricanes Baseball Conference statistics for Miami (FL) (as of May 29, 2019) (ACC games only Sorted by Batting avg)



Record: 18-12 Home: 9-6 Away: 9-6 ACC: 18-12

| Player                 | avg   | gp-gs | ab   | r   | h   | 2b | 3b  | hr | rbi | tb  | slg%  | bb  | hp | so ( | gdp | ob%   | sf | sh | sb-att | ро  | а   | e f | ld%   |
|------------------------|-------|-------|------|-----|-----|----|-----|----|-----|-----|-------|-----|----|------|-----|-------|----|----|--------|-----|-----|-----|-------|
| 16 Raymond Gil         | .321  | 29-28 | 106  | 18  | 34  | 11 | 0   | 4  | 17  | 57  | .538  | 13  | 0  | 38   | 1   | .395  | 0  | 0  | 0-0    | 15  | 33  | 7   | .873  |
| 10 JP Gates            | .320  | 24-21 | 75   | 9   | 24  | 6  | 0   | 2  | 13  | 36  | .480  | 7   | 1  | 23   | 0   | .376  | 2  | 0  | 0-0    | 1   | 2   | 0 1 | 1.000 |
| 2 Freddy Zamora        | .303  | 24-24 | 99   | 19  | 30  | 3  | 0   | 4  | 22  | 45  | .455  | 12  | 2  | 15   | 3   | .383  | 2  | 0  | 8-10   | 29  | 52  | 13  | .862  |
| 24 Michael Amditis     | .295  | 29-29 | 105  | 17  | 31  | 5  | 0   | 5  | 16  | 51  | .486  | 12  | 1  | 13   | 4   | .373  | 0  | 1  | 0-0    | 255 | 22  | 6   | .979  |
| 51 Tony Jenkins        | .269  | 23-8  | 26   | 9   | 7   | 1  | 1   | 0  | 2   | 10  | .385  | 7   | 2  | 6    | 0   | .457  | 0  | 0  | 1-2    | 28  | 0   | 0 1 | 1.000 |
| 44 Adrian Del Castillo | .254  | 30-30 | 114  | 23  | 29  | 6  | 0   | 6  | 28  | 53  | .465  | 14  | 3  | 19   | 2   | .343  | 3  | 0  | 1-1    | 46  | 3   | 0 1 | 1.000 |
| 28 Jordan Lala         | .252  | 30-30 | 111  | 24  | 28  | 3  | 1   | 1  | 4   | 36  | .324  | 28  | 4  | 23   | 1   | .420  | 0  | 0  | 12-17  | 80  | 1   | 2   | .976  |
| 27 Anthony Vilar       | .248  | 30-30 | 113  | 15  | 28  | 5  | 0   | 2  | 15  | 39  | .345  | 25  | 1  | 27   | 4   | .388  | 0  | 1  | 0-0    | 37  | 83  | 2   | .984  |
| 30 Alex Toral          | .248  | 30-30 | 105  | 19  | 26  | 2  | 0 1 | 11 | 28  | 61  | .581  | 16  | 1  | 37   | 0   | .347  | 2  | 0  | 1-1    | 226 | 13  | 2   | .992  |
|                        |       |       |      |     |     |    |     |    |     |     |       |     |    |      |     |       |    |    |        |     |     |     |       |
| 40 Austin Pollak       | 1.000 | 1-0   | 1    | 0   | 1   | 0  | 0   | 0  | 0   | 1   | 1.000 | 0   | 0  | 0    | 0   | 1.000 | 0  | 0  | 0-0    | 0   | 0   | 0   | .000  |
| 43 Gabe Rivera         | .227  | 18-13 | 44   | 9   | 10  | 2  | 1   | 1  | 7   | 17  | .386  | 5   | 1  | 14   | 2   | .320  | 0  | 0  | 1-1    | 23  | 0   | 0 1 | 1.000 |
| 4 Dylan Cloonan        | .214  | 9-8   | 28   | 3   | 6   | 1  | 0   | 1  | 4   | 10  | .357  | 2   | 0  | 9    | 0   | .258  | 1  | 0  | 0-0    | 14  | 1   | 0 1 | 1.000 |
| 38 Luis Tuero          | .200  | 2-1   | 5    | 1   | 1   | 1  | 0   | 0  | 0   | 2   | .400  | 0   | 0  | 1    | 0   | .200  | 0  | 0  | 0-0    | 0   | 0   | 0   | .000  |
| 9 Willy Escala         | .185  | 18-7  | 27   | 4   | 5   | 2  | 0   | 0  | 2   | 7   | .259  | 2   | 0  | 8    | 1   | .241  | 0  | 1  | 2-2    | 12  | 21  | 1   | .971  |
| 35 Chad Crosbie        | .167  | 17-8  | 30   | 4   | 5   | 0  | 0   | 1  | 4   | 8   | .267  | 3   | 0  | 8    | 0   | .235  | 1  | 1  | 1-2    | 10  | 0   | 0 1 | 1.000 |
| 31 Isaac Quinones      | .167  | 7-0   | 6    | 0   | 1   | 0  | 0   | 0  | 1   | 1   | .167  | 0   | 0  | 0    | 0   | .167  | 0  | 0  | 0-0    | 4   | 0   | 0 1 | 1.000 |
| 41 Chet Moore          | .111  | 7-2   | 9    | 1   | 1   | 0  | 0   | 0  | 0   | 1   | .111  | 0   | 0  | 3    | 0   | .111  | 0  | 0  | 0-0    | 1   | 0   | 0 1 | 1.000 |
| 13 Tyler Paige         | .000  | 3-0   | 1    | 1   | 0   | 0  | 0   | 0  | 0   | 0   | .000  | 0   | 0  | 1    | 0   | .000  | 0  | 0  | 0-0    | 0   | 0   | 0   | .000  |
| 7 Chris McMahon        | .000  | 1-1   | 0    | 0   | 0   | 0  | 0   | 0  | 0   | 0   | .000  | 0   | 0  | 0    | 0   | .000  | 0  | 0  | 0-0    | 0   | 8   | 0 1 | 1.000 |
| Totals                 | .266  | 30    | 1005 | 176 | 267 | 48 | 3   | 38 | 163 | 435 | .433  | 146 | 16 | 245  | 18  | .364  | 11 | 4  | 27-36  | 795 | 266 | 37  | .966  |
| Opponents              | .263  | 30    | 1039 | 156 | 273 | 55 | 4   | 23 | 137 | 405 | .390  | 122 | 27 | 279  | 14  | .353  | 7  | 14 | 22-28  | 788 | 250 | 19  | .982  |

LOB - Team (218), Opp (258). DPs turned - Team (19), Opp (23).

## (ACC games only Sorted by Earned run avg)

| Player               | era   | w-l   | app gs | cg | sho | sv | ip    | h   | r   | er  | bb  | so  | 2b | 3b | hr | b/avg | wp | hp | bk: | sfa | <u>sha</u> |
|----------------------|-------|-------|--------|----|-----|----|-------|-----|-----|-----|-----|-----|----|----|----|-------|----|----|-----|-----|------------|
| 99 Daniel Federman   | 3.60  | 3-4   | 20 0   | 0  | 0/2 | 3  | 30.0  | 27  | 16  | 12  | 10  | 36  | 5  | 0  | 3  | .237  | 2  | 2  | 0   | 3   | 2          |
| 53 Brian Van Belle   | 4.03  | 5-1   | 10 10  | 0  | 0/1 | 0  | 58.0  | 58  | 28  | 26  | 18  | 52  | 14 | 1  | 7  | .253  | 2  | 7  | 0   | 0   | 0          |
| 7 Chris McMahon      | 4.70  | 2-2   | 8 8    | 0  | 0/1 | 0  | 38.1  | 32  | 21  | 20  | 16  | 41  | 7  | 0  | 2  | .230  | 0  | 2  | 0   | 0   | 3          |
| 14 Evan McKendry     | 5.85  | 3-2   | 8 8    | 0  | 0/1 | 0  | 40.0  | 53  | 29  | 26  | 14  | 42  | 11 | 0  | 5  | .312  | 3  | 5  | 0   | 1   | 1          |
|                      |       |       |        |    |     |    |       |     |     |     |     |     |    |    |    |       |    |    |     |     |            |
| 32 Alex Ruiz         | 0.00  | 0-0   | 2 0    | 0  | 0/0 | 0  | 1.2   | 1   | 0   | 0   | 1   | 2   | 0  | 0  | 0  | .167  | 0  | 0  | 0   | 0   | 0          |
| 36 Jeremy Cook       | 1.42  | 0-1   | 8 0    | 0  | 0/0 | 0  | 6.1   | 3   | 1   | 1   | 7   | 2   | 0  | 0  | 0  | .136  | 2  | 1  | 0   | 0   | 0          |
| 19 Mark Mixon        | 1.80  | 2-0   | 12 0   | 0  | 0/1 | 0  | 10.0  | 14  | 6   | 2   | 3   | 10  | 2  | 1  | 0  | .341  | 1  | 0  | 1   | 0   | 2          |
| 0 Greg Veliz         | 2.57  | 0-1   | 18 0   | 0  | 0/2 | 8  | 21.0  | 14  | 8   | 6   | 14  | 34  | 3  | 0  | 1  | .187  | 3  | 3  | 0   | 0   | 1          |
| 10 JP Gates          | 3.12  | 1-0   | 9 0    | 0  | 0/1 | 0  | 8.2   | 4   | 4   | 3   | 13  | 7   | 0  | 0  | 1  | .160  | 0  | 0  | 0   | 0   | 2          |
| 47 Tyler Keysor      | 3.38  | 2-0   | 9 1    | 0  | 0/1 | 0  | 18.2  | 23  | 11  | 7   | 7   | 17  | 2  | 0  | 1  | .280  | 2  | 3  | 0   | 0   | 0          |
| 21 Slade Cecconi     | 6.00  | 0-1   | 4 3    | 0  | 0/0 | 0  | 18.0  | 21  | 12  | 12  | 3   | 22  | 6  | 1  | 1  | .280  | 1  | 2  | 1   | 2   | 0          |
| 55 Bailey Mantilla   | 11.37 | 0-0   | 8 0    | 0  | 0/1 | 0  | 6.1   | 10  | 8   | 8   | 6   | 7   | 1  | 0  | 0  | .385  | 1  | 0  | 0   | 0   | 2          |
| 22 Albert Maury, Jr. | 12.38 | 0-0   | 10 0   | 0  | 0/0 | 0  | 8.0   | 13  | 12  | 11  | 10  | 7   | 4  | 1  | 2  | .371  | 3  | 2  | 0   | 1   | 1          |
| Totals               | 4.55  | 18-12 | 30 30  | 0  | 4/4 | 11 | 265.0 | 273 | 156 | 134 | 122 | 279 | 55 | 4  | 23 | .263  | 20 | 27 | 2   | 7   | 14         |
| Opponents            | 5.62  | 12-18 | 30 30  | 0  | 0/0 | 8  | 262.2 | 267 | 176 | 164 | 146 | 245 | 48 | 3  | 38 | .266  | 33 | 16 | 2   | 11  | 4          |

PB - Team (4), Amditis, M. 4, Opp (6). Pickoffs - Team (2), Van Belle, B 1, Veliz, G. 1, Opp (5).







## 2019 Miami Hurricanes Baseball Team Game-by-Game for Miami (FL) (as of May 29, 2019) Batting (All games)

| Date               | Opponent                               | ab       |          | h      | rbi      | 2b     | 3b | hr | tb       | bb        | ibb | sb | cs | hbp  | sac | sf | gdp      | k          | no              | •             | е   | lob     | 21/4         |
|--------------------|--|----------|----------|--------|----------|--------|----|----|----------|-----------|-----|----|----|------|-----|----|----------|------------|-----------------|---------------|-----|---------|--------------|
| Feb 15             | RUTGERS                                | 44       | 19       | 20     | 18       | 6      | 1  | 2  | 34       | <u>55</u> | 0   | 3  | 0  | 110p | 0   | 0  | gup<br>1 | - <u>R</u> | <b>ро</b><br>27 | <u>a</u><br>9 | 1   | 7       | .455         |
| Feb 16             | RUTGERS                                | 33       | 7        | 9      | 6        | 2      | Ó  | 1  | 14       | 7         | 0   | 2  | Ö  | Ó    | 0   | 0  | Ó        | 10         | 27              | 12            | 2   | 9       | .377         |
| Feb 17             | RUTGERS                                | 35       | 9        | 10     | 5        | 4      | ő  | Ö  | 14       | 6         | Õ   | 1  | Õ  | 3    | Õ   | 0  | Õ        | 11         | 27              | 7             | 1   | 11      | .348         |
| Feb 20             | FAU                                    | 33       | 11       | 12     | 10       | 2      | 0  | 2  | 20       | 5         | 0   | 2  | 1  | 2    | 0   | 2  | 1        | 7          | 27              | 6             | 1   | 7       | .352         |
| Feb 22             | at Florida                             | 39       | 5        | 13     | 5        | 1      | 0  | 2  | 20       | 3         | 0   | 0  | Ó  | 0    | 1   | 0  | Ó        | 7          | 27              | 12            | 1   | 11      | .348         |
| Feb 23             | at Florida                             | 30       | 3        | 6      | 3        | 1      | 0  | 1  | 10       | 4         | 1   | 2  | 0  | 3    | 1   | 0  | 2        | 6          | 24              | 4             | 0   | 8       | .327         |
| Feb 24             | at Florida                             | 33       | 1        | 8      | 1        | Ó      | 0  | 1  | 11       | 2         | Ó   | 0  | 1  | 0    | Ó   | 0  | 1        | 10         | 24              | 8             | 1   | 7       | .316         |
| Feb 27             | at FIU                                 | 33       | 10       | 11     | 9        | 1      | 0  | 2  | 18       | 7         | 0   | 2  | 1  | 1    | 0   | 2  | Ó        | 9          | 27              | 4             | 2   | 6       | .318         |
| Mar 01             | UMBC                                   | 32       | 8        | 10     | 7        | 3      | 0  | 0  | 13       | 6         | 0   | 2  | 0  | Ó    | 0   | 0  | 0        | 3          | 27              | 10            | 4   | 6       | .317         |
| Mar 02             | UMBC                                   | 34       | 3        | 10     | 1        | 3      | 0  | 0  | 13       | 6         | 1   | 3  | 0  | 1    | 0   | 0  | 0        | 7          | 27              | 6             | 1   | 14      | .317         |
| Mar 03             | UMBC                                   | 45       | 20       | 19     | 19       | 5      | 1  | 5  | 41       | 6         | Ó   | 1  | 0  | 1    | 0   | 0  | 0        | 7          | 27              | 8             | 2   | 8       | .327         |
| Mar 06             | APPALACHIAN STATE                      | 31       | 6        | 11     | 4        | 0      | 0  | 1  | 14       | 6         | 0   | 1  | 0  | 0    | 0   | 1  | 1        | 7          | 27              | 11            | 1   | 8       | .329         |
| *Mar 08            | GEORGIA TECH                           | 38       | 4        | 10     | 4        | 4      | 0  | 1  | 17       | 1         | 1   | 0  | 1  | 3    | 0   | 0  | 0        | 9          | 30              | 13            | 2   | 8       | .329         |
| *Mar 09            | GEORGIA TECH                           | 37       | 6        | 10     | 6        | 1      | 0  | 3  | 20       | 2         | 0   | 2  | 0  | 0    | 0   | 0  | 0        | 8          | 27              | 9             | 0   | 7       | .324         |
| *Mar 10            | GEORGIA TECH                           | 36       | 9        | 10     | 7        | 2      | 1  | 2  | 20       | 4         | 1   | 1  | 0  | 1    | 0   | 0  | 0        | 12         | 27              | 10            | 0   | 8       | .320         |
| Mar 12             | JACKSON STATE                          | 26       | 4        | 5      | 4        | 4      | 0  | 0  | 6        | 6         | 0   | 3  | 1  | 1    | 0   | 2  | 0        | 6          | 27              | 11            | 1   | 7       | .311         |
|                    |  | 30       | 8        | 7      | 8        | 1      | 0  | 1  | 11       | 10        | 1   | 4  | 0  | 2    | 0   | 0  | 2        | 7          | 27              | 12            | 2   |         |              |
| Mar 13             | JACKSON STATE                          | 33       | 6        | 10     |          | 1      | 0  | 0  | 11       | 6         | 0   | 0  | 0  | 0    | 0   | 2  | 1        | 9          | 27              | 13            | 1   | 10<br>8 | .307<br>.307 |
| *Mar 15            | at North Carolina                      |          | 3        |        | 5        | 1      | 0  | 1  |          | 0         | 0   | •  | 0  | 0    | 0   |    |          | 7          |                 |               | - 7 | -       |              |
| *Mar 16<br>*Mar 17 | at North Carolina<br>at North Carolina | 29<br>33 | 5        | 5<br>7 | 5        | 1      | 0  | 2  | 9<br>14  | 4         | 0   | 0  | 0  | 0    | 0   | 0  | 2        | 3          | 24<br>24        | 13<br>7       | 1   | 0<br>5  | .301<br>.297 |
|                    |  |          | 2        | 6      | 1        | 1      | 0  | 0  | 7        | 3         | - 7 | -  | 0  | 1    | 0   | 0  | 1        |            |                 |               |     |         | .292         |
| Mar 20<br>*Mar 22  | COLUMBIA                               | 32<br>31 |          | 7      |          | 1      | 0  | 1  |          | •         | 0   | 2  | 0  | 2    | 0   | 0  | 0        | 4          | 27              | 11            | 2   | 7       | .289         |
| *Mar 23            | NC STATE<br>NC STATE                   | 36       | 3        | 11     | 3        | 1      | 0  | 2  | 11<br>18 | 6         | 0   | 4  | 0  | 2    | 0   | 0  | 1        | 10         | 27<br>27        | 10            | 2   | 9       | .209         |
| *Mar 24            | NC STATE<br>NC STATE                   | 33       | 4        | 9      | 4        | 3      | 0  | 0  | 12       | 4         | 0   | 0  | 1  | 0    | 0   | 2  | 1        | 9          | 27              | 6             | 3   | 8       | .289         |
| Mar 27             |  | 41       | 16       | 16     | 13       | 2      | 0  | 4  | 30       | 5         | 0   | 1  | 0  | 1    | 0   | 1  | 0        | 7          | 27              | 8             | 0   | 5       | .209         |
| *Mar 29            | at FAU                                 | 38       |          | 14     |          | 1      | 0  | 1  | 18       | -         | 1   | 1  | 0  | 0    | 0   | 1  | 1        | 8          | 27              | 6             | 2   | 12      | .297         |
|                    | at Pittsburgh                          | 42       | 13<br>10 | 15     | 13<br>10 | 2      | 0  | 2  | 23       | 13        | 0   | 0  | 0  | 0    | 0   | 1  | 1        | 7          | 24              | 11            | 2   |         | .300         |
| *Mar 30<br>*Mar 31 | at Pittsburgh                          | 36       | 5        | 10     | 3        | 3      | 0  | 0  | 13       | 1         | 0   | 1  | 1  | 2    | 0   | 0  | 1        | 6          | 27              | 5             | 1   | 11<br>7 |              |
|                    | at Pittsburgh<br>FAU                   | 33       | 4        | 11     | 4        | ა<br>1 | 0  | 1  | 15       | 4         | 0   | 0  | 1  | 0    | 1   | 1  | 1        | 1          | 27              | 10            | 0   | 8       | .299         |
| Apr 03             | FLORIDA STATE                          | 32       | 11       | 8      | 10       | 1      | 0  | 1  | 12       | 7         | 1   | 0  | 1  | 1    | 0   | 0  | 0        | 9          | 27              | 15            | 0   | 5       | .299         |
| *Apr 05<br>*Apr 06 | FLORIDA STATE                          | 30       | 4        | 6      | 4        | 2      | 0  | 1  | 11       | 5         | 0   | 2  | 0  | 0    | 0   | 0  | 0        | 12         | 27              | 7             | 0   | 7       | .299         |
| *Apr 07            | FLORIDA STATE                          | 34       | 5        | 10     | 5        | 3      | 0  | 2  | 19       | 6         | 1   | 0  | 0  | 0    | 0   | 0  | 0        | 10         | 27              | 4             | 3   | 8       | .296         |
| Apr 09             | FLORIDA GULF COAST                     | 35       | 13       | 13     | 11       | 5      | 0  | 0  | 18       | 11        | Ó   | 2  | 0  | 2    | 0   | 2  | 0        | 11         | 27              | 5             | 2   | 13      | .298         |
| Apr 10             | at Florida Gulf Coast                  | 37       | 10       | 14     | 9        | 0      | 0  | 3  | 23       | 6         | 0   | 2  | 2  | 0    | 0   | 0  | 0        | 8          | 27              | 6             | 1   | 6       | .301         |
| *Apr 13            | at Virginia                            | 39       | 9        | 13     | 9        | 2      | 0  | 2  | 21       | 5         | 1   | 1  | 0  | 0    | 0   | 0  | 0        | 8          | 27              | 7             | 2   | 8       | .302         |
| *Apr 13            | at Virginia                            | 34       | 2        | 6      | 2        | 2      | 0  | 1  | 11       | 3         | 1   | 3  | 0  | 0    | 0   | 0  | 0        | 8          | 27              | 8             | 0   | 8       | .298         |
| *Apr 14            | at Virginia                            | 32       | 3        | 6      | 3        | 1      | 0  | 2  | 13       | 6         | 1   | 2  | 0  | 1    | 1   | 0  | 0        | 3          | 27              | 10            | 1   | 10      | .296         |
| Apr 16             | FLORIDA GULF COAST                     | 36       | 13       | 10     | 10       | 4      | 0  | 0  | 14       | 7         | Ó   | 3  | 0  | i    | Ó   | 0  | 0        | 9          | 27              | 9             | 3   | 7       | .295         |
| *Apr 18            | at Louisville                          | 35       | 5        | 9      | 4        | 4      | ŏ  | 1  | 16       | Ó         | ő   | Ő  | ő  | Ó    | ŏ   | Ö  | ő        | 12         | 24              | 10            | 2   | 3       | .294         |
| *Apr 19            | at Louisville                          | 34       | 16       | 8      | 14       | 3      | 0  | 1  | 14       | 16        | 1   | 0  | 0  | 2    | 0   | 0  | 2        | 4          | 27              | 12            | 2   | 9       | .293         |
| *Apr 20            | at Louisville                          | 31       | 6        | 6      | 6        | 1      | ő  | 1  | 10       | 4         | Ó   | 1  | 2  | 1    | 0   | 0  | 0        | 10         | 24              | 11            | 0   | 3       | .290         |
| Apr 24             | FIU                                    | 35       | 18       | 13     | 18       | 1      | 2  | 2  | 24       | 7         | 0   | 2  | 0  | 3    | 0   | 2  | 1        | 6          | 27              | 11            | 3   | 5       | .292         |
| *Apr 26            | VIRGINIA TECH                          | 28       | 4        | 6      | 4        | i      | 0  | 0  | 7        | 4         | 1   | 0  | ő  | Õ    | ő   | 1  | 1        | 11         | 27              | 3             | 1   | 5       | .291         |
| *Apr 27            | VIRGINIA TECH                          | 23       | 1        | 5      | 1        | Ó      | 0  | 0  | 5        | 10        | 2   | 1  | 0  | 0    | 0   | 1  | 3        | 5          | 27              | 10            | Ö   | 9       | .290         |
| *Apr 28            | VIRGINIA TECH                          | 28       | 2        | 5      | 2        | 1      | ő  | 1  | 9        | 3         | 0   | 1  | 1  | Õ    | 1   | Ó  | 0        | 9          | 27              | 7             | ő   | 6       | .288         |
| May 03             | BETHUNE-COOKMAN                        | 33       | 9        | 8      | 8        | 1      | Ö  | 2  | 15       | 2         | Ő   | 1  | Ó  | 2    | 1   | 0  | Õ        | 5          | 27              | 17            | 1   | 5       | .287         |
| May 04             | BETHUNE-COOKMAN                        | 39       | 12       | 15     | 10       | 2      | ŏ  | 0  | 17       | 6         | 1   | 3  | 1  | 0    | Ö   | Õ  | ő        | 10         | 27              | 6             | 4   | 9       | .289         |
| May 05             | BETHUNE-COOKMAN                        | 32       | 13       | 12     | 13       | 3      | 1  | 1  | 20       | 9         | Ó   | 5  | Ö  | Õ    | 0   | 3  | 1        | 6          | 27              | 10            | 4   | 7       | .291         |
| May 08             | UCF                                    | 36       | 7        | 10     | 7        | Ő      | Ö  | 4  | 22       | 4         | Ô   | 0  | Õ  | Õ    | 0   | Õ  | i        | 8          | 27              | 11            | 2   | 6       | .291         |
| *May 10            | at Wake Forest                         | 38       | 7        | 15     | 7        | 4      | Ö  | 0  | 19       | 5         | 1   | 1  | 0  | 0    | 1   | 1  | Ó        | 9          | 27              | 12            | 0   | 11      | .293         |
| *May 11            | at Wake Forest                         | 34       | 8        | 10     | 8        | 0      | 0  | 5  | 25       | 6         | Ó   | 2  | 1  | 0    | Ó   | 0  | 1        | 9          | 27              | 7             | 0   | 5       | .293         |
| *May 13            | at Wake Forest                         | 35       | 7        | 9      | 5        | 1      | 2  | 1  | 17       | 4         | 0   | 1  | Ó  | 0    | 0   | 1  | Ó        | 7          | 24              | 10            | 1   | 6       | .292         |
| *May 16            | DUKE                                   | 33       | 4        | 11     | 4        | Ó      | 0  | 3  | 20       | 4         | 0   | i  | 0  | 0    | 1   | Ö  | 0        | 9          | 27              | 7             | Ó   | 10      | .293         |
| *May 17            | DUKE                                   | 32       | 3        | 7      | 3        | 0      | Ö  | 1  | 10       | 6         | 0   | Ó  | 0  | 0    | Ó   | 1  | 1        | 5          | 27              | 6             | 3   | 9       | .292         |
| *May 18            | DUKE                                   | 31       | 5        | 9      | 4        | 1      | ő  | ò  | 10       | 4         | Õ   | 2  | 1  | 1    | Õ   | Ó  | Ó        | 10         | 27              | 11            | 5   | 7       | .292         |
| May 23             | vs Virginia                            | 39       | 10       | 9      | 8        | 1      | Ö  | 1  | 13       | 7         | 0   | 0  | Ö  | Ö    | 0   | 0  | Õ        | 10         | 27              | 9             | 3   | 9       | .290         |
| May 24             | vs North Carolina                      | 42       | 5        | 9      | 5        | 4      | ŏ  | 1  | 16       | 4         | ő   | 1  | ő  | 1    | ŏ   | 1  | 1        | 11         | 33              | 13            | 1   | 10      | .289         |
| Totals             |  | 1953     | 422      | 564    | 380      | 103    | 8  | 75 | 908      | 300       | 17  | 75 | 17 | 42   | 8   | 28 | 32       | 446        | 1524            | 512           | 83  | 434     | .289         |
|                    |  |          |          |        |          |        |    |    |          |           |     |    |    |      |     |    |          |            |                 |               |     |         |              |





# 2019 Miami Hurricanes Baseball Team Game-by-Game for Miami (FL) (as of May 29, 2019) Pitching (All games)

| Date    | Opponent              | ip    | h   | r   | er  | bb  | so              | 2b | 3b       | hr      | wp             | bk | hbp            | dp        | ibb | score          | w-l   | sv | era  |
|---------|-----------------------|-------|-----|-----|-----|-----|-----------------|----|----------|---------|----------------|----|----------------|-----------|-----|----------------|-------|----|------|
| Feb 15  | RÚTGERS               | 9.0   | 5   | 3   | 2   | 4   | 11              | 2  | 0        | 0       | 0              | 0  | 0              | Ò         | 0   | 19-3           | 1-0   | 1  | 2.00 |
| Feb 16  | RUTGERS               | 9.0   | 6   | 1   | 1   | 2   | 10              | 0  | 1        | 0       | 0              | 0  | 1              | 1         | 0   | 7-1            | 2-0   | 1  | 1.50 |
| Feb 17  | RUTGERS               | 9.0   | 11  | 3   | 2   | 2   | 8               | 0  | 0        | 0       | 0              | 0  | 0              | 1         | 0   | 9-3            | 3-0   | 1  | 1.67 |
| Feb 20  | FAU                   | 9.0   | 8   | 4   | 3   | 2   | 8               | 4  | 0        | 0       | 0              | 0  | 1              | 0         | 0   | 11-4           | 4-0   | 1  | 2.00 |
| Feb 22  | at Florida            | 9.0   | 5   | 2   | 2   | 2   | 11              | 2  | 1        | 0       | 0              | 0  | 0              | 0         | 0   | 5-2            | 5-0   | 2  | 2.00 |
| Feb 23  | at Florida            | 8.0   | 11  | 9   | 9   | 6   | 9               | 3  | 2        | 0       | 3              | 0  | 1              | 0         | 0   | 3-9            | 5-1   | 2  | 3.23 |
| Feb 24  | at Florida            | 8.0   | 10  | 4   | 3   | 3   | 4               | ĭ  | ō        | ĭ       | ĭ              | Ŏ  | Ò              | ĭ         | Ŏ   | 1-4            | 5-2   | 2  | 3.25 |
| Feb 27  | at FIU                | 9.0   | 13  | 8   | 8   | 6   | 9               | i  | Ŏ        | 3       | 1              | Õ  | 1              | Ö         | Ŏ   | 10-8           | 6-2   | 2  | 3.86 |
| Mar 01  | UMBC                  | 9.0   | 3   | 2   | ŏ   | 2   | 12              | Ò  | Õ        | ŏ       | Ö              | ŏ  | Ö              | ŏ         | ŏ   | 8-2            | 7-2   | 2  | 3.42 |
| Mar 02  | UMBC                  | 9.0   | 6   | 2   | 1   | 3   | 16              | 1  | Ö        | 1       | Ö              | Ö  | Ö              | Õ         | Ö   | 3-2            | 8-2   | 3  | 3.17 |
| Mar 03  | UMBC                  | 9.0   | 5   | 1   | Ó   | 1   | 11              | Ó  | 0        | Ó       | 0              | 0  | 0              | 0         | 0   | 20-1           | 9-2   | 3  | 2.88 |
| Mar 06  | APPALACHIAN STATE     | 9.0   | 6   | 1   | 1   | 4   | 10              | 1  | 0        | 0       | 0              | 0  | 0              | 1         | 0   | 6-1            | 10-2  | 4  | 2.72 |
| *Mar 08 | GEORGIA TECH          | 10.0  | 10  | 5   | 5   | 4   | 10              | 1  | 0        | 3       | 1              | 0  | 1              | 2         | 1   | 4-5            | 10-2  | 4  | 2.72 |
|         |                       |       |     |     |     |     |                 |    | -        |         | 1              | -  |                | 1         |     |                |       |    |      |
| *Mar 09 | GEORGIA TECH          | 9.0   | 11  | 5   | 5   | 5   | 9               | 5  | 0        | 0       | 1              | 0  | 0              | •         | 1   | 6-5            | 11-3  | 4  | 3.02 |
| *Mar 10 | GEORGIA TECH          | 9.0   | 12  | 6   | 6   | 5   | 6               | 1  | 0        | 1       | 1              | 0  | 1              | 3         | 0   | 9-6            | 12-3  | 4  | 3.22 |
| Mar 12  | JACKSON STATE         | 9.0   | 4   | 3   | 2   | 2   | 9               | 1  | 0        | 1       | 0              | 0  | 0              | 1         | 0   | 4-3            | 13-3  | 5  | 3.15 |
| Mar 13  | JACKSON STATE         | 9.0   | 9   | 1   | 1   | 2   | 8               | 2  | 0        | 0       | 0              | 0  | 1              | 0         | 0   | 8-1            | 14-3  | 5  | 3.02 |
| *Mar 15 | at North Carolina     | 9.0   | 7   | 4   | 3   | 6   | 7               | 0  | 0        | 1       | 1              | 0  | 1              | 1         | 0   | 6-4            | 15-3  | 6  | 3.02 |
| *Mar 16 | at North Carolina     | 8.0   | 10  | 9   | 8   | 9   | 5               | 0  | 0        | 1       | 0              | 0  | 1              | 3         | 0   | 3-9            | 15-4  | 6  | 3.30 |
| *Mar 17 | at North Carolina     | 8.0   | 10  | 8   | 6   | 3   | 9               | 2  | 0        | 3       | 1              | 0  | 1              | 0         | 2   | 5-8            | 15-5  | 6  | 3.46 |
| Mar 20  | COLUMBIA              | 9.0   | 9   | 4   | 3   | 2   | 8               | 2  | 0        | 0       | 1              | 0  | 1              | 0         | 0   | 2-4            | 15-6  | 6  | 3.44 |
| *Mar 22 | NC STATE              | 9.0   | 13  | 6   | 6   | 3   | 12              | 4  | 0        | 1       | 0              | 0  | 0              | 0         | 0   | 3-6            | 15-7  | 6  | 3.55 |
| *Mar 23 | NC STATE              | 9.0   | 11  | 7   | 6   | 2   | 14              | 1  | 0        | 2       | 0              | 0  | 0              | 0         | 0   | 6-7            | 15-8  | 6  | 3.66 |
| *Mar 24 | NC STATE              | 9.0   | 10  | 6   | 3   | 3   | 10              | 3  | 0        | 0       | 0              | 0  | 0              | 0         | 0   | 4-6            | 15-9  | 6  | 3.63 |
| Mar 27  | at FAU                | 9.0   | 8   | 6   | 6   | 3   | 9               | 3  | 0        | 2       | 0              | 0  | 1              | 1         | 0   | 16-6           | 16-9  | 6  | 3.73 |
| *Mar 29 | at Pittsburgh         | 9.0   | 15  | 10  | 8   | 8   | 14              | 3  | Ō        | 2       | 2              | Ō  | 1              | 1         | Ō   | 13-10          | 17-9  | 7  | 3.90 |
| *Mar 30 | at Pittsburgh         | 8.0   | 12  | 11  | 11  | 10  | 5               | 3  | Ö        | 1       | 1              | 1  | 1              | Ó         | Ö   | 10-11          | 17-10 | 7  | 4.18 |
| *Mar 31 | at Pittsburgh         | 9.0   | 7   | 3   | 2   | 4   | 13              | Õ  | Ŏ        | Ö       | i              | Ö  | 3              | 2         | Ŏ   | 5-3            | 18-10 | 8  | 4.10 |
| Apr 03  | FAU                   | 9.0   | 11  | 6   | 6   | i   | 8               | 1  | Õ        | Õ       | Ö              | Õ  | Õ              | 0         | 1   | 4-6            | 18-11 | 8  | 4.17 |
| *Apr 05 | FLORIDA STATE         | 9.0   | 4   | Õ   | Ö   | 3   | 11              | Ó  | Ö        | Ö       | Ö              | Ö  | 1              | 1         | Ó   | 11-0           | 19-11 | 8  | 4.03 |
| *Apr 06 | FLORIDA STATE         | 9.0   | 4   | 0   | 0   | 3   | 12              | Ö  | 0        | Ö       | 0              | 0  | Ó              | Ó         | Ö   | 4-0            | 20-11 | 8  | 3.89 |
| *Apr 07 | FLORIDA STATE         | 9.0   | 10  | 6   | 3   | 2   | 18              | 3  | 0        | 2       | 0              | 0  | 0              | 0         | 1   | 5-6            | 20-11 | 8  | 3.87 |
| Apr 09  | FLORIDA GULF COAST    | 9.0   | 13  | 9   | 6   | 5   | 14              | 0  | 1        | 2       | 2              | 0  | 3              | 0         | Ó   | 13-9           | 21-12 | 8  | 3.93 |
|         |                       | 9.0   | 3   | 3   | 1   | 5   | 13              |    | •        | 0       | 0              | 0  | 1              | 1         | 0   | 10-1           |       | 8  |      |
| Apr 10  | at Florida Gulf Coast |       |     | ı   |     | 1   |                 | 2  | 0        |         |                |    | •              | 1         |     | 9-6            | 22-12 |    | 3.84 |
| *Apr 13 | at Virginia           | 9.0   | 11  | 6   | 4   | 1   | 5               | 3  | 0        | 0       | 1              | 0  | 0              | 0         | 0   |                | 23-12 | 9  | 3.85 |
| *Apr 13 | at Virginia           | 9.0   | 3   | 1   | 1   | 3   | 9               | 1  | 0        | 0       | 0              | 0  | 0              | 1         | 0   | 2-1            | 24-12 | 10 | 3.77 |
| *Apr 14 | at Virginia           | 9.0   | 9   | 1   | 1   | 1   | 7               | 2  | 1        | 0       | 0              | 0  | 1              | 0         | 0   | 3-1            | 25-12 | 11 | 3.69 |
| Apr 16  | FLORIDA GULF COAST    | 9.0   | 11  | 4   | 3   | 3   | 7               | 2  | 0        | 0       | 0              | 1  | 1              | 1         | 0   | 13-4           | 26-12 | 11 | 3.67 |
| *Apr 18 | at Louisville         | 8.0   | 11  | . 7 | 7   | 4   | 7               | 3  | 0        | 1       | 0              | 1  | 2              | 1         | 0   | 5-7            | 26-13 | 11 | 3.77 |
| *Apr 19 | at Louisville         | 9.0   | 17  | 11  | 8   | 5   | 7               | 4  | 1        | 2       | 1              | 0  | 1              | 0         | 0   | 16-11          | 27-13 | 11 | 3.88 |
| *Apr 20 | at Louisville         | 8.0   | 10  | 9   | 9   | 6   | 4               | 3  | 0        | 0       | 2              | 0  | 2              | 0         | 1   | 6-9            | 27-14 | 11 | 4.02 |
| Apr 24  | FIU                   | 9.0   | 13  | 10  | 7   | 4   | 8               | 0  | 0        | 1       | 1              | 0  | 2              | 0         | 0   | 18-10          | 28-14 | 11 | 4.09 |
| *Apr 26 | VIRGINIA TECH         | 9.0   | 6   | 3   | 3   | 3   | 15              | 1  | 0        | 0       | 1              | 0  | 1              | 0         | 0   | 4-3            | 29-14 | 12 | 4.06 |
| *Apr 27 | VIRGINIA TECH         | 9.0   | 4   | 0   | 0   | 2   | 9               | 1  | 0        | 0       | 0              | 0  | 2              | 0         | 0   | 1-0            | 30-14 | 13 | 3.97 |
| *Apr 28 | VIRGINIA TECH         | 9.0   | 5   | 0   | 0   | 2   | 12              | 0  | 0        | 0       | 1              | 0  | 1              | 0         | 0   | 2-0            | 31-14 | 14 | 3.88 |
| May 03  | BETHUNE-COOKMAN       | 9.0   | 5   | 3   | 2   | 1   | 6               | 2  | 0        | 0       | 0              | 0  | 1              | 2         | 0   | 9-3            | 32-14 | 14 | 3.84 |
| May 04  | BETHUNE-COOKMAN       | 9.0   | 10  | 7   | 2   | 5   | 13              | 1  | 0        | 1       | 0              | 0  | 1              | 0         | 0   | 12-7           | 33-14 | 14 | 3.80 |
| May 05  | BETHUNE-COOKMAN       | 9.0   | 7   | 5   | 3   | 3   | 8               | 1  | 0        | 0       | 3              | 0  | 1              | 0         | 0   | 13-5           | 34-14 | 14 | 3.78 |
| May 08  | UCF                   | 9.0   | 9   | 8   | .2  | 2   | 7               | 4  | Ŏ        | 1       | 2              | Ö  | 2              | Ŏ         | Ž   | 7-8            | 34-15 | 14 | 3.74 |
| *May 10 | at Wake Forest        | 9.0   | 8   | 3   | 3   | 5   | 6               | 2  | 1        | Ö       | 0              | Ö  | 0              | 1         | Ö   | 7-3            | 35-15 | 15 | 3.73 |
| *May 11 | at Wake Forest        | 9.0   | 7   | 4   | 4   | 5   | 5               | 3  | 1        | ŏ       | 1              | ő  | 1              | Ó         | ŏ   | 8-4            | 36-15 | 15 | 3.74 |
| *May 13 | at Wake Forest        | 8.0   | 12  | 9   | 8   | 6   | 6               | 2  | Ó        | 2       | 2              | 0  | 2              | Ö         | 1   | 7-9            | 36-16 | 15 | 3.83 |
| *May 16 | DUKE                  | 9.0   | 8   | 3   | 3   | 1   | 11              | 1  | Ö        | 1       | 1              | 0  | 1              | Ö         | Ó   | 4-3            | 37-16 | 16 | 3.81 |
| *May 17 | DUKE                  | 9.0   | 12  | 12  | 11  | 8   | 12              | 3  | 0        | Ó       | 1              | 0  | 1              | 1         | 0   | 3-12           | 37-10 | 16 | 3.95 |
| *May 18 | DUKE                  | 9.0   | 4   | 12  | 0   | 0   | 9               | 0  | 0        | 0       | 0              | 0  | 1              | 1         | 0   | 5-12<br>5-1    | 38-17 | 16 | 3.87 |
|         | vs Virginia           | 9.0   | 8   | 3   | 2   | 1   | 11              | 2  | 0        | 0       | 0              | 0  | 0              | 1         | 0   | 10-3           | 39-17 | 16 | 3.84 |
| May 23  |                       | 11.0  |     | 7   | 7   |     |                 |    |          |         |                | 0  |                | 3         | 0   |                |       |    |      |
| May 24  | vs North Carolina     |       | 400 |     | 219 | 200 | <u>8</u><br>535 | 94 | <u>0</u> | 2<br>38 | <u>0</u><br>34 | 3  | <u>2</u><br>48 | 3<br>33   |     | 5-7<br>422 272 | 39-18 | 16 | 3.88 |
| Totals  |                       | 508.0 | 490 | 273 | 219 | 200 | 232             | 94 | 9        | JÖ      | 34             | 3  | 40             | <b>33</b> | 9   | 422-273        | 39-18 | 16 | 3.88 |







## 2019 Miami Hurricanes Baseball Games Summary for Miami (FL) (as of May 29, 2019) (All games)



| Score I<br>Miami (<br>Oppone | (FL)     | ngs  | <b>1</b><br>50<br>25   | <b>2</b><br>37<br>13                          | <b>3</b><br>39<br>20                      | <b>4</b><br>56<br>34                 | <b>5</b><br>50<br>42 | <b>6</b><br>57<br>39 | <b>7</b><br>47<br>32 | <b>8</b><br>67<br>44 | <b>9</b><br>19<br>21           | <b>EX</b> 0 3   |                       | <b>otal</b><br>422<br>273   |
|------------------------------|----------|--|--|---|---|--------------------------------------|----------------------|----------------------|----------------------|----------------------|--------------------------------|---|-----------------------|---|
|                              | ı        | Co<br>Non-Co<br>Hon<br>Awa<br>Ne<br>Do<br>Nig<br>Vs Le | when Overa conference one game ay game eutral si ay game ht game eft start | all<br>ce<br>ce<br>es<br>es<br>te<br>es<br>es | 39-18 18-12 21-6 25-9 13-8 1-1 14-8 25-10 | 2<br>6<br>9<br>8<br>1<br>8<br>0<br>5 |                      |                      |                      | Afte                 | t<br>r 7 le<br>t<br><br>r 8 le | eading<br>railing<br>tieg<br>eading<br>railing<br>eading<br>railing | 9<br>d<br>g<br>d<br>g | 33-3<br>2-13<br>4-2<br>34-2<br>2-13<br>3-3<br>38-1<br>1-15<br>0-2 |
|                              |          | 1-Ri<br>2-Ri<br>5+Ri                                   | ht start<br>un game<br>un game<br>un game<br>a inning<br>Shutou            | es<br>es<br>es<br>gs                          | 28-13<br>7-3<br>5-6<br>18-3<br>0-3<br>4-6 | 5<br>6<br>3<br>3                     |                      | Op                   | • •                  | 1<br>2+              | l hon<br>hom                   | e run<br>ne run<br>e run<br>e run                                   | n<br>S                | 13-2<br>11-11<br>15-5<br>27-6                                     |
|                              |          |  | 0-2 rui<br>3-5 rui<br>6-9 rui<br>10+ rui                                   | ns<br>ns<br>ns                                | 3-2<br>9-1<br>12-4<br>15-1                | 2<br>1<br>4                          |                      | - r                  |                      | 1<br><br>Ma          | l hon<br>2<br>de 0<br>1        | ne rui<br>+ HR<br>error<br>l erro<br>error                          | n<br>s<br>s<br>r      | 7-6<br>5-6<br>11-3<br>13-5<br>15-10                               |
|                              | Op       |  | : 0-2 rui<br>: 3-5 rui<br>: 6-9 rui<br>:10+ rui                            | าร<br>าร                                      | 15-0<br>15-3<br>6-13<br>3-2               | 3<br>3                               |                      |                      |                      | o. ma                | de 0                           | error<br>L erro<br>error  | s<br>r                | 11-9<br>15-6<br>13-3  |
|                              |          | pp. sco<br>So  | 1st innir<br>red in 1<br>cores fir<br>cores fir                            | st<br>st                                      | 17-6<br>10-5<br>26-9<br>13-9              | 5<br>9                               |                      |                      |                      | hit by               | y opp                          | oonen<br>oonen<br>re tie  | t                     | 26-3<br>9-11<br>4-4   |
| Record<br>Runs<br>W-L        | 0<br>0-0 | 1<br>1<br>1-1  | scores<br>2<br>2-1   | 3<br>2-4                                      | 4<br>4-                                   | -                                    | 5<br>3-4             |                      | 5<br>-2              | 7<br>2-2             |                                | 8<br>-0   | 9<br>4-0              | 10+<br>15-1   |
| <b>Record</b><br>Runs<br>W-L | 0<br>4-0 | oppor<br>1<br>8-0                                      | 2<br>3-0   | ores:<br>3<br>9-0                             | 4<br>4-                                   | ↓<br>·2                              | 5<br>2-1             | (<br>3-              | 5<br>-4              | 7<br>1-3             | 1                              | 8<br>-2   | 9<br>1-4              | 10+<br>3-2  |
| <b>Record</b><br>Inn.<br>W-L | 1        | 2  |  | 4   | 5<br>' 34                                 |                                      | 6<br>33-3            |                      |                      |                      |                                |   |                       |   |
| Record<br>Inn.<br>W-L        | 1        | 2  | 3  | 4   | 5<br>2-:                                  | 5<br>11                              | 6<br>2-13            | 2-                   | 7<br>13              | 8<br>1-15            |                                |   |                       |   |
| D                            |          | 4:   | CL   |   |   |                                      |                      |                      |                      |                      |                                |   |                       |   |



Inn.

Record when tied after:

2

1



6 7

8

4

5







# 2019 Miami Hurricanes Baseball Miscellaneous Stats for Miami (FL) (as of May 29, 2019) (All games)



| Multiple Hit Games     | 2   | 3  | 4 | 5+ | <b>Total</b> | Multiple RBI Games     | 2  | 3  | 4  | 5+ | <b>Total</b> |
|------------------------|-----|----|---|----|--------------|------------------------|----|----|----|----|--------------|
| 27 Anthony Vilar       | 17  | 1  | 2 | -  | 20           | 30 Alex Toral          | 9  | 4  | 4  | -  | 17           |
| 44 Adrian Del Castillo | 15  | 4  | 1 | -  | 20           | 44 Adrian Del Castillo | 8  | 3  | 5  | -  | 16           |
| 16 Raymond Gil         | 9   | 5  | 1 | 1  | 16           | 2 Freddy Zamora        | 6  | 2  | 2  | 1  | 11           |
| 2 Freddy Zamora        | 9   | 6  | 1 | -  | 16           | 27 Anthony Vilar       | 7  | 4  | -  | -  | 11           |
| 24 Michael Amditis     | 11  | 2  | 1 | -  | 14           | 16 Raymond Gil         | 3  | 4  | -  | 1  | 8            |
| 30 Alex Toral          | 7   | 6  | - | -  | 13           | 10 JP Gates            | 3  | 3  | 1  | -  | 7            |
| 28 Jordan Lala         | 12  | 1  | - | -  | 13           | 24 Michael Amditis     | 5  | 1  | -  | -  | 6            |
| 10 JP Gates            | 10  | 3  | - | -  | 13           | 43 Gabe Rivera         | 2  | 1  | 2  | -  | 5            |
| 51 Tony Jenkins        | 5   | 1  | - | -  | 6            | 28 Jordan Lala         | 2  | -  | -  | -  | 2            |
| 43 Gabe Rivera         | 5   | -  | - | -  | 5            | 9 Willy Escala         | 1  | 1  | -  | -  | 2            |
| 9 Willy Escala         | 4   | -  | - | -  | 4            | 35 Chad Crosbie        | -  | 1  | -  | -  | 1            |
| 38 Luis Tuero          | 3   | -  | - | -  | 3            | 41 Chet Moore          | 1  | -  | -  | -  | 1            |
| 35 Chad Crosbie        | 2   | -  | - | -  | 2            | 31 Isaac Quinones      | 1  | -  | -  | -  | 1            |
| 4 Dylan Cloonan        | 2   | -  | - | -  | 2            | 51 Tony Jenkins        | 1  | -  | -  | -  | 1            |
| TEAM                   | 111 | 29 | 6 | 1  | 147          | TEAM                   | 49 | 24 | 14 | 2  | 89           |

| Hitting Streaks        | Longest | Current | Reached Base Streaks   | Longest | Current |
|------------------------|---------|---------|------------------------|---------|---------|
| 44 Adrian Del Castillo | 15      | 2       | 28 Jordan Lala         | 25      | 12      |
| 10 JP Gates            | 14      | 1       | 44 Adrian Del Castillo | 23      | 3       |
| 2 Freddy Zamora        | 10      | 3       | 27 Anthony Vilar       | 22      | 8       |
| 28 Jordan Lala         | 8       | 3       | 2 Freddy Zamora        | 17      | 3       |
| 30 Alex Toral          | 8       | 2       | 10 JP Gates            | 17      | 1       |
| 16 Raymond Gil         | 7       | -       | 16 Raymond Gil         | 15      | -       |
| 27 Anthony Vilar       | 7       | -       | 30 Alex Toral          | 13      | 2       |
| 9 Willy Escala         | 6       | -       | 43 Gabe Rivera         | 13      | -       |
| 51 Tony Jenkins        | 6       | -       | 51 Tony Jenkins        | 10      | -       |
| 24 Michael Amditis     | 6       | -       | 24 Michael Amditis     | 9       | 1       |
| 4 Dylan Cloonan        | 5       | -       | 9 Willy Escala         | 6       | -       |
| 38 Luis Tuero          | 5       | -       | 38 Luis Tuero          | 5       | -       |
| 43 Gabe Rivera         | 5       | -       | 4 Dylan Cloonan        | 5       | -       |
| 35 Chad Crosbie        | 3       | -       | 35 Chad Crosbie        | 4       | 1       |
| 31 Isaac Quinones      | 2       | -       | 41 Chet Moore          | 3       | -       |
| 13 Tyler Paige         | 1       | -       | 31 Isaac Quinones      | 3       | -       |
| 40 Austin Pollak       | 1       | 1       | 40 Austin Pollak       | 1       | 1       |
| 41 Chet Moore          | 1       | -       | 13 Tyler Paige         | 1       | -       |









## 2019 Miami Hurricanes Baseball Miscellaneous Stats for Miami (FL) (as of May 29, 2019) (All games)



# Starting Lineup By Position (Team W-L record when starter)

| PITCHER: 53 Brian Van Belle 21 Slade Cecconi 14 Evan McKendry 7 Chris McMahon 47 Tyler Keysor 10 JP Gates 22 Albert Maury, Jr. CATCHER:  | 15<br>12<br>12<br>11<br>5<br>1                    | (10-5)<br>(9-3)<br>(8-4)<br>(6-5)<br>(5-0)<br>(1-0)<br>(0-1) |
|--|---|--|
| 24 Michael Amditis<br>44 Adrian Del Castillo<br>31 Isaac Quinones<br>FIRST BASE:   | 44<br>12<br>1                                     | (28-16)<br>(10-2)<br>(1-0)                                   |
| 30 Alex Toral<br>SECOND BASE:  | 57  | (39-18)  |
| 27 Anthony Vilar<br>9 Willy Escala<br>THIRD BASE:  | 46<br>11  | (30-16)<br>(9-2)   |
| 16 Raymond Gil<br>9 Willy Escala<br>44 Adrian Del Castillo<br>SHORTSTOP:   | 52<br>3<br>2                                      | (36-16)<br>(2-1)<br>(1-1)                                    |
| 2 Freddy Zamora<br>27 Anthony Vilar<br>LEFT FIELD:   | 46<br>11  | (30-16)<br>(9-2)   |
| 28 Jordan Lala 43 Gabe Rivera 4 Dylan Cloonan 35 Chad Crosbie CENTER FIELD:  | 25<br>16<br>9<br>7                                | (19-6)<br>(11-5)<br>(3-6)<br>(6-1)                           |
| 28 Jordan Lala<br>51 Tony Jenkins<br>RIGHT FIELD:  | 31<br>26  | (20-11)<br>(19-7)  |
| 44 Adrian Del Castillo 43 Gabe Rivera 35 Chad Crosbie 38 Luis Tuero 41 Chet Moore 4 Dylan Cloonan 9 Willy Escala DESIGNATED HITTER: 10 JP Gates 44 Adrian Del Castillo 38 Luis Tuero | 27<br>9<br>8<br>6<br>5<br>1<br>1<br>34<br>16<br>5 | (10-6)   |
| 7 Chris McMahon<br>4 Dylan Cloonan   | 5<br>1<br>1                                       | (1-0)<br>(1-0)   |

# Starting Lineup By Lineup Spot (Team W-L record when starter)

| _                                 |                                 | -               |
|-----------------------------------|---------------------------------|-----------------|
| LEADOFF:                          |                                 |                 |
| 28 Jordan Lala                    |                                 | (33-15)         |
| 51 Tony Jenkins 2ND SPOT:         | 9                               | `(6-3)´         |
| 27 Anthony Vilar                  | 54                              | (38-16)         |
| 2 Freddy Zamora                   | 2                               | (0-2)           |
| 28 Jordan Lala                    | 2<br>1                          | (0-2)<br>(1-0)  |
| 3RD SPOT:                         | _                               | ()              |
| 2 Freddy Zamora                   | 44                              | (30-14)         |
| 44 Adrian Del Castillo            | 13                              | `(9-4)´         |
| CLEANUP:                          |                                 | (00 4 4)        |
| 44 Adrian Del Castillo            |                                 | (30-14)         |
| 16 Raymond Gil<br>10 JP Gates     | 11<br>1                         | (8-3)<br>(1-0)  |
| 24 Michael Amditis                | 1                               | (0-1)           |
| 5TH SPOT:                         |                                 | (0 1)           |
| 30 Alex Toral                     | 25                              | (15-10)         |
| 16 Raymond Gil                    | 23                              | (17-6)          |
| 10 JP Gates                       | 8                               | (6-2)           |
| 24 Michael Amditis                | 1                               | (1-0)           |
| 6TH SPOT:                         | 4.0                             | (4.4.7)         |
| 16 Raymond Gil                    | 18<br>17                        | (11-7)          |
| 10 JP Gates<br>24 Michael Amditis | 10                              | (11-6)<br>(9-1) |
| 30 Alex Toral                     | 8                               | (6-2)           |
| 43 Gabe Rivera                    | 1                               | (1-0)           |
| 4 Dylan Cloonan                   | 1                               | (0-1)           |
| 27 Anthony Vilar                  | 1                               | (0-1)           |
| 7 Chris McMahon                   | 1                               | (1-0)           |
| 7TH SPOT:                         |                                 | (0.5)           |
| 24 Michael Amditis                | 13                              | (8-5)           |
| 30 Alex Toral                     | 12<br>10                        | (9-3)           |
| 38 Luis Tuero<br>4 Dylan Cloonan  |                                 | (7-3)<br>(3-4)  |
| 51 Tony Jenkins                   | 5                               | (5-4)           |
| 28 Jordan Lala                    | 3                               | (3-0)           |
| 28 Jordan Lala<br>10 JP Gates     | 3                               | (3-0)           |
| 43 Gabe Rivera                    | 7<br>5<br>3<br>3<br>1           | (1-2)           |
| 35 Chad Crosbie                   | 1                               | (0-1)           |
| 8TH SPOT:                         | 4.0                             | (0.0)           |
| 24 Michael Amditis                | 18<br>12                        | (9-9)           |
| 30 Alex Toral<br>43 Gabe Rivera   | 7                               | (9-3)<br>(6-1)  |
| 51 Tony Jenkins                   |                                 | (4-1)           |
| 10 JP Gates                       | 5<br>4<br>3<br>2<br>2<br>2<br>1 | (2-2)           |
| 35 Chad Crosbie                   | 3                               | (3-0)           |
| 9 Willy Escala                    | 2                               | (1-1)           |
| 27 Anthony Vilar                  | 2                               | (1-1)           |
| 41 Chet Moore                     | 2                               | (2-0)           |
| 4 Dylan Cloonan                   | 1<br>1                          | (1-0)           |
| 31 Isaac Quinones<br>9TH SPOT:    | 1                               | (1-0)           |
| 43 Gabe Rivera                    | 14                              | (11-3)          |
| 9 Willy Escala                    | 13                              | (10-3)          |
| 35 Chad Crosbie                   | 11                              | (8-3)           |
| 51 Tony Jenkins                   | 7                               | (4-3)           |
| 28 Jordan Lala                    | 4                               | (2-2)           |
| 43 / bot Moore                    |                                 | , , 1 \         |

41 Chet Moore 4 Dylan Cloonan







# 2019 Miami Hurricanes Baseball Miscellaneous Stats for Miami (FL) (as of May 29, 2019) (All games)



### **STARTERS SUMMARY**

|                    |    | Position |    |    |    |    |    |    |    |    |    |    | Batting Order |     |     |     |     |     |     |     |     |
|--------------------|----|----------|----|----|----|----|----|----|----|----|----|----|---------------|-----|-----|-----|-----|-----|-----|-----|-----|
| Player             | GS | р        | С  | 1b | 2b | 3b | SS | lf | cf | rf | of | dh | 1st           | 2nd | 3rd | 4th | 5th | 6th | 7th | 8th | 9th |
| 44 Adrian Del Cas  | 57 |          | 12 |    |    | 2  |    |    |    | 27 |    | 16 |               |     | 13  | 44  |     |     |     |     |     |
| 30 Alex Toral      | 57 |          |    | 57 |    |    |    |    |    |    |    |    |               |     |     |     | 25  | 8   | 12  | 12  |     |
| 27 Anthony Vilar   | 57 |          |    |    | 46 |    | 11 |    |    |    |    |    | .             | 54  |     |     |     | 1   |     | 2   |     |
| 28 Jordan Lala     | 56 |          |    |    |    |    |    | 25 | 31 |    |    |    | 48            | 1   |     |     |     |     | 3   |     | 4   |
| 16 Raymond Gil     | 52 |          |    |    |    | 52 |    |    |    |    |    |    |               |     |     | 11  | 23  | 18  |     |     |     |
| 2 Freddy Zamora    | 46 |          |    |    |    |    | 46 |    |    |    |    |    |               | 2   | 44  |     |     |     |     |     |     |
| 24 Michael Amditi  | 44 |          | 44 |    |    |    |    |    |    |    |    |    |               |     |     | 1   | 1   | 10  | 13  | 18  | 1   |
| 10 JP Gates        | 34 | 1        |    |    |    |    |    |    |    |    |    | 34 |               |     |     | 1   | 8   | 17  | 3   | 4   | 1   |
| 51 Tony Jenkins    | 26 |          |    |    |    |    |    |    | 26 |    |    |    | 9             |     |     |     |     |     | 5   | 5   | 7   |
| 43 Gabe Rivera     | 25 |          |    |    |    |    |    | 16 |    | 9  |    |    |               |     |     |     |     | 1   | 3   | 7   | 14  |
| 9 Willy Escala     | 15 |          |    |    | 11 | 3  |    |    |    | 1  |    |    |               |     |     |     |     |     |     | 2   | 13  |
| 35 Chad Crosbie    | 15 |          |    |    |    |    |    | 7  |    | 8  |    |    |               |     |     |     |     |     | 1   | 3   | 11  |
| 53 Brian Van Belle | 15 | 15       |    |    |    |    |    |    |    |    |    |    |               |     |     |     |     |     |     |     |     |
| 7 Chris McMahon    | 12 | 11       |    |    |    |    |    |    |    |    |    | 1  |               |     |     |     |     | 1   |     |     |     |
| 21 Slade Cecconi   | 12 | 12       |    |    |    |    |    |    |    |    |    |    |               |     |     |     |     |     |     |     |     |
| 14 Evan McKendry   | 12 | 12       |    |    |    |    |    |    |    |    |    |    |               |     |     |     |     |     |     |     |     |
| 4 Dylan Cloonan    | 11 |          |    |    |    |    |    | 9  |    | 1  |    | 1  |               |     |     |     |     | 1   | 7   | 1   | 2   |
| 38 Luis Tuero      | 11 |          |    |    |    |    |    |    |    | 6  |    | 5  |               |     |     |     |     |     | 10  |     | 1   |
| 47 Tyler Keysor    | 5  | 5        |    |    |    |    |    |    |    |    |    |    |               |     |     |     |     |     |     |     |     |
| 41 Chet Moore      | 5  |          |    |    |    |    |    |    |    | 5  |    |    |               |     |     |     |     |     |     | 2   | 3   |
| 31 Isaac Quinones  | 1  |          | 1  |    |    |    |    |    |    |    |    |    |               |     |     |     |     |     |     | 1   |     |
| 22 Albert Maury, J | 1  | 1        |    |    |    |    |    |    |    |    |    |    |               |     |     |     |     |     |     |     |     |



