NOTRE DAME BASKETBALL 2015-16

Fighting Irish Media Contacts


Alan Wasielewski • awasiele@nd.edu • 574-532-4167

Ashley Albertson • aalberts@nd.edu • 740-502-1468

SCHE	DULE/RESU	LTS		GAME 20							
Date	Opponent		ime/Result		RE DAME	MIAN	AI	GAMEDAY			
030 Fri.	ST. FRANCIS (IL) ¹	Watch ND	W, 87-56	FIGH	TING IRISH	HURRICANES		ESFN 2 INFORMATION			
N5 Thu.	CALDWELL ¹	Watch ND	W, 81-56					DATE Wednesday, Feb. 3			
N13 Fri.	ST. FRANCIS (PA)	ESPN3	W, 87-56	2015-16 Record: 1		2015-16 Record: 16	-	TIME 7 p.m. ET			
N17 Tue.	MILWAUKEE	ESPN3	W, 86, 78	Series Record: 10-	8, Notre Dame	Ranking: AP - No. 17; US	A Today Coaches Poll - No.15	PLACE Coral Gables, Fla.Bank - United Center Capacity: 7,972			
N21 Sat.	UMASS-LOWELL	ESPN3	W, 83-57	Head Coach	Mike Brey	Head Coach	Jim Larranaga	TV / INTERNET ESPN2			
N26 Thu.	vs. Monmouth ²	ESPNU	L, 68-70	Career Record	446-223 (.667)/21	Career Record	577-387/32	Dan Shulman (play-by-play) Jeff Van Gundy (analyst)			
N27 Fri.	vs. Iowa ²	ESPN3	W, 68-62	Record at ND	347-171 (.670)/16	Record at Miami	107-53/5	Dick Vitale (analyst)			
N29 Sun.	vs. Alabama ²	ESPNU	L, 73-74					RADIO Broadcast on WatchND (free) Check Affiliates (page 6)			
D2 Wed.	at Illinois ³	ESPN2	W, 84-79	Leading Scorers Demetrius Jackson	(16.5 ppg, 5.2 apg)	Leading Scorers Sheldon McClellan	(16 4 nng 2 4 mg)	Sirius/XM 84- Home Team Broadcast Jack Nolan (play-by-play)			
D8 Tue.	STONY BROOK	ESPNU	W, 86-61	Zach Auguste	(10.5 ppg, 5.2 apg) (14.0 ppg, 10.1 rpg)	Ja'Quan Newton	(16.4 ppg, 3.4 rpg) (11.9 ppg, 2.7 rpg)	Jack Notan (play-by-play) Jordan Cornette (analyst)			
D13 Sun.	LOYOLA CHICAGO	ESPN3	W, 81-61	5	· · · · · · · · · · · · · · · · · · ·	sa quan nen ton	(
D19 Sat.	vs. Indiana ⁴	ESPN2	L, 73-80			NEWS AN	D NOTES				
D21 Mon	YOUNGSTOWN STATE	ESPN3	W, 87-78	NOTRE DAME -	MIAMI BY THE NU	JMBERS	11 - Consecutive	e 'bounce-back' games in which			
D29 Tue.	LIBERTY	ESPNU	W, 73-56		point separating N		the Irish have ea	arned a victory, including the 85-62			
J2 Sat.	at No. 5/5 Virginia	ESPN2	L, 66-77	Offense index, gi	e (122.7) in the Pon iving the Irish the s	second-most		ke Forest on Jan. 31. Notre Dame secutive games since the end of the			
J7 Thur.	at Boston College	RSN	W, 82-54	efficient offense	in the country.		2013-14 season.				
J9 Sat.	PITTSBURGH	RSN	L, 82-86		or guard Demetriu		10.1 - Average rebounds per game for senior for-				
J13 Wed.	GEORGIA TECH	ACC Network	W, 72-64					Auguste - good for third in the ACC and country. Auguste also is fifth in the ACC			
J16 Sat.	at Duke	ESPN2	W, 95-91	season with a pulled hamstring, suffered in the in			in field goal per				
J20 Wed.	VIRGINIA TECH	RSN	W, 83-81	early minutes of ND's victory over Boston College on Jan. 23. Jackson's return stat line was impressive			62 - Games in a	row played by Demetrius Jackson			
J23 Sat.	BOSTON COLLEGE	RSN/ACC	W, 76-49	- 14 points, eight	assists, seven reb		before being sid	leline on Jan. 28 at Syracuse with			
J28 Thur.	at Syracuse	ESPN2	L, 81-66	steals.				I. Jackson returned to the starting Forest to score 14 points with eight			
J31 Sun.	WAKE FOREST	ACC Network	W, 85-62		points scored by s /ake Forest on Sun			bounds and a career-high six steals.			
F3 Wed.	at Miami	ESPN2	7:10 p.m.	since March 3, 20	014. Burgett also h	it a career-best	126 - Points sco	red by Notre Dame in the first-ever			
F6 Sat.	NORTH CAROLINA	ESPN	7 p.m.	four three pointe 25 minutes of ac	ers and grabbed five	ve rebounds in		en the Irish and Miami on Feb. 22, e most points ever scored by the			
F8 Mon.	at Clemson	ESPNU	9 p.m.					osing team's home court.			
F13 Sat.	LOUISVILLE	ESPN2	4 p.m.		marks the 19th me Miami. The Irish le		981 - Career poi	ints scored by junior guard Deme-			
F20 Sat.	at Georgia Tech	ESPN2	8 p.m.	series 10-8 and a	re 4-4 on the Hurr		trius Jackson, w	ho is poised to become the 58th			
F24 Wed.	at Wake Forest	RSN	9 p.m.	court.				yer to reach that scoring plateau. vined the exclusive club Jan. 16 at			
F27 Sat.	at Florida State	ESPN/ESPN2	TBA	19.3 - Points per	game averaged b st seven FULL gam	y Demetrius	Duke.				
M2 Wed.	MIAMI	ESPN2	7 p.m.	2016 (going bac	k to Jan. 2). Jacksoi	n was sidelined					
M5 Sat.	NC STATE	CBS	12 p.m.	in the first two m	ninutes of the gam ssed the Syracuse	e vs. Boston game Over					
				that same stretch	h, he has averaged	6.7 assists, 3.5					
ACC TOURN	IAMENT - Washington,	D.C. (Verizon	Center)	rebounds and 2.	3 steals per game.						
M8 Tue.	First Round										
M9 Wed.											
M10 Thur. M11 Fri.	. Quarterfinals Semifinals				I	PROJECTED	STARTERS	5			
M11 Fil. M12 Sat.	Championship										
All times Ea Pavilion at t 1 - Exhibitic 2 - Advocar	istern. Home games in Bo he Joyce Center in Notre I on e Invitational (Orlando, Fl	Dame, Ind.	ed at Purcell		NOTRE DA	IME St		OTRE DAME			
3 - Big Ten/	ACC Challenge			NOTRE DAME		NOTE	DAME	20 NOTRE DAME			

4 - Crossroads Classic (Indianapolis, Ind.)

V.J. BEACHEM JR|F Demetrius JACKSON JR|G 11.7 ppg, 4.2 rpg Based on last game's starters



A.J. BURGETT SR | F 16.5 ppg, 5.2 apg, 3.5 rpg

2.1 ppg, 1.0 rpg



Steve VASTURIA JR | G 12.8 ppg, 3.3 apg

Zach AUGUSTE SR|F

14.0 ppg, 10.1 rpg

NEWS AND NOTES (CONT.)

NOTRE DAME – MIAMI SERIES HISTORY:

- All-time series: Notre Dame leads 10-8.
- Notre Dame at Miami: 4-4
- First meeting: Feb. 22, 1986, a 126-73 victory for the Irish at Miami.
- Most recent meeting: March 12, 2015, a 70-63 victory for the Irish in the ACC Championship Quarterfinals.
- Mike Brey vs. Miami at Notre Dame: 4-1

THE LAST TIME... VS. MIAMI:

Notre Dame scored 45 points in the first half and held off a Miami rally to advance to the ACC Championship Semifinals with a 70-63 victory over the Hurricanes at the Greensboro Coliseum on March 12, 2015. Five Irish players scored in double figures, led by current junior Steve Vasturia's 16 points. The Irish held Miami to 36.4% shooting in the contest. The Hurricanes were led by Angel Rodriguez with 15 points off the bench.

MEMORABLE START FOR 'BURG':

Senior captain A.J. Burgett made his first start for the Fighting Irish since March 3, 2014 in Notre Dame's 85-62 victory over Wake Forest this past Sunday. Called upon due to his outstanding practice performances over the past month, Burgett responded with a career day. He ended the game with career-best in points (14) and three pointers made (4).

Heading into the game with Wake Forest, Burgett had seen 41 minutes played but ended up with a season-high 25 minutes against the Demon Deacons.

IRISH BENCH READY FOR ACTION:

Three Irish players have made an impression on the box score in their first significant minutes of the 2015-16 season.

On November 27, freshman forward Matt Ryan saw a season-high 26 minutes against Iowa, scoring a then-career best 11 points. Ryan moved into the starting line up against Georgia Tech on Jan. 13 and played a career-high 35 minutes with 10 points and seven rebounds.

On January 16, freshman guard Rex Pflueger came off the bench to play 23 key minutes in Notre Dame's victory at Duke. Pflueger contributed seven points, two blocks and plenty of defense in the program's first win in Cameron Indoor Stadium. Prior to the Duke game, Pflueger's highest minutes played in a game was 12 against Youngstown State.

Last Sunday, Jan. 31, A.J. Burgett joined the starting lineup and played a season-high 25 minutes, scoring a career-high 14 points.

20 and 10:

Zach Auguste is putting together a stellar senior campaign. Averaging a career-best 14.0 points and 10.1 rebounds, Auguste has 12 'double-doubles' to his credit this season and has reached the 20 and 10 plateau (20+ points, 10+ rebounds) three times this season. Auguste had 23 points and 11 rebounds vs. Stony Brook, 22 points and a career-high 15 rebounds vs. Georgia Tech and 21 points and 12 rebounds vs. Wake Forest.

Auguste just missed reaching that 20-10 mark vs. Georgia Tech (24-9) and UMass-Lowell (19-10).

IRISH IN THE ACC:

Notre Dame is 25-19 in ACC regular-season play after two-plus seasons in the conference. After going 6-12 in its first season in 2014-15, the Irish finished 14-4 in 2014-15.

Notre Dame's 14 wins a year ago (+8.0) marked the second-best improvement from the previous season in ACC history.

NOTRE DAME REACHES 1800-WIN MILESTONE:

Notre Dame's 84-79 victory at Illinois on Dec. 2 marked the 1800th win in program history.

The Fighting Irish are 1810-978 (.649) all-time in 111-plus seasons.

Notre Dame ranks eighth in Division I in all-time program wins behind Kentucky, Kansas, North Carolina, Duke, Temple, Syracuse and UCLA. The Irish have improved four spots in the all-time wins list since Mike Brey took over the program for the 2000-01 season, surpassing Indiana, Oregon State, Pennsylvania and St. John's.

As of Jan. 21, Notre Dame is the only NCAA program to rank in the top 10 for men's basketball victories (1810) and football victories (892, 2nd).

FIGHTING IRISH AT A GLANCE

#	PLAYER	GP-GS	PPG	RPG	MISC	QUICK NOTES
0	Rex Pflueger (6-6, 198, G, Fr.)	15-1	2.6	1.3	_	Earned first career start vs. Syracuse
1	Austin Torres (6-7, 234, F, Jr.)	19-0	1.0	0.9	_	Contributed a season-high 14 minutes vs. Virginia
3	V.J. Beachem (6-8, 200, F, Jr.)	21-21	11.7	4.1	44.1% - 3PT%	Scored a career-high 22 points vs. Syracuse; has scored a 3-pointer 17 of 21 games
4	Matt Ryan (6-8, 217, F, Fr.)	21-4	5.8	1.8	34.5% - 3PT%	Earned first career start vs. Georgia Tech; has secured a 3-pointer in 17 of 21 games
5	Matt Farrell (6-1, 175, G, So.)	19-0	2.3	0.9	-	Scored a career-high 10 points vs. Illinois
<u>11</u>	Demetrius Jackson (6-1, 201, G, Jr.)	20-20	16.5	3.5	5.2 apg	Registered first career double-double vs. Stony Brook; leads the team in points and assists
<u>20</u>	A.J. Burgett (6-9, 232, F, Sr.)	12-1	2.1	1.0	-	Started first game this season vs. Wake Forest, earning a career-high 14 points
<u>21</u>	Matt Gregory (6-6, 200, F, So.)	5-0	0.0	0.0	-	Earned minutes in five games this season
<u>23</u>	Martinas Geben (6-10, 253, F, So.)	11-0	1.6	1.0	-	Earned a season-high nine minutes of action vs. St. Francis
<u>30</u>	Zach Auguste (6-10, 245, F, Sr.)	21-21	14.0	10.1	-	Has secured a double-double in 12 of Notre Dame's first 21 games
<u>32</u>	Steve Vasturia (6-5, 212, G, Jr.)	21-21	12.8	3.0	3.3 apg	Has reached double figures in 18 of 21 games this season; totaled 22 points vs. Duke
<u>35</u>	Bonzie Colson (6-5, 225, F, So.)	21-16	12.0	7.0	1.10 bpg	Secured a career-high 31 points against Duke, marking his first 30-pt performance

NOTRE DAME VS. MIAMI

	ND	STAT	MIAMI
	78.9	Points Per Game	78.8
	69.4	Opponent Points Per Game	65.9
	.496	Field-Goal Percentage	.475
	.427	Opponent Field-Goal Percentage	.413
	7.9	3-pointers Per Game	7.1
	.386	3-point Field Goal Percentage	.360
	.386	Opponent 3-point Field Goal %	.328
e	.723	Free-Throw Percentage	.762
	36.1	Rebounds Per Game	37.3
	31.7	Opponent Rebounds Per Game	33.2
	14.5	Assists Per Game	13.5
	9.5	Turnovers Per Game	11.0
	1.5	Assist/Turnover Ratio	1.2
	6.0	Steals Per Game	6.3
	4.2	Blocks Per Game	3.7

NOTRE DAME/MIAMI SERIES

Notre Dame lea	ads, 10-8		
Home: 5-3, Awa	ay: 4-4, Neutral: 1-1		
Date	Site	Result	Score
2-22-1986	Miami, FL	W	126-73
3-5-1987	Notre Dame, IN	W	65-49
1-27-1990	Notre Dame, IN	W	107-60
1-12-1991	Miami, FL	W	60-52
1-23-1996	Miami, FL	L	64-72
2-28-1996	Notre Dame, IN	L	59-71
2-25-1997	Notre Dame, IN	W	69-60
2-14-1998	Miami, FL	L	57-66
2-22-1998	Notre Dame, IN	L	59-65
1-9-1999	Miami, FL	W	71-68
1-25-2000	Notre Dame, IN	L	49-63
2-26-2000	Miami, FL	L	52-55
3-9-2000	New York, NY *	L	58-61
2-23-2002	Miami, FL	W	90-77
1-28-2004	Notre Dame, IN	W	72-62
2-19-2014	Miami, FL	L	64-71
1-17-2015	Notre Dame , IN	W	75-70
3-12-2015	Greensboro, NC@	W	70-63
@ - ACC Tournam	ent		

* - BIG EAST Tournament

Notre Dame Men's Basketball • 2015 ACC Champions

2015-16 SEASON RECORD WHEN...

Played at the Purcell Pavilion	11-1
Played on the road	3-2
Played at a neutral site	1-3
Vs. ACC opponents	6-3
Vs. Non-conference opponents	9-3
Leading at halftime	12-2
Trailing at halftime	3-4
Tied at halftime	0-0
In overtime	0-0
Shoots .500 or better	10-1
Shoots less than .500	5-5
Shoots better than opponent	13-3
Shoots worse than opponent	1-3
Shoots same as opponent	0-0
Makes more free throws than opponent	12-1
Makes fewer free throws than opponent	2-5
Same number of free throws	1-0
Outrebounds opponents	13-1
Outrebounded by opponent	1-5
Same number of rebounds	1-0
Has fewer turnovers than opponent	8-3
Has more turnovers than opponent	5-3
Has same number of turnovers	2-0
Bench outscores opponent's bench	7-0
Outscored by opponent's bench	8-6
Bench points are the same	0-0
Plays a ranked opponent	1-2
Makes 10 or more three-pointers	5-1
No ND player fouls out	14-3
One ND player fouls out	1-3
Two or more ND players foul out	0-0
Wears White Uniforms	8-2
Wears Blue Uniforms	3-3
Wears Gold Uniforms	<u> </u>
Plays in November	4-2
Plays in December	5-1
Plays in January	6-3
Plays in February	0-0
Plays in March	0-0
Plays in Day Games	5-2
Plays in Night Games	<u> </u>
Plays on Sundays	<u>9-4</u> 2-1
Plays on Mondays	<u> </u>
Plays on Tuesdays	3-0
Plays on Wednesdays	3-0
Plays on Thursdays	1-1
Plays on Fridays	2-0
Plays on Saturdays	3-2
Final Margin is 5 points or less	3-3
Final Margin is 6-10 points	
Final Margin is 11-19 points	1-2
Final Margin is 20-plus points	7-0
Has a player score 20-plus points	
Has a player score 30-plus points	1-0
Scores 59 points or less	0-0
Scores 60-69 points	1-3
Scores 70-79 points	3-2
Scores 80-89 points	10-1
Scores 90-plus points	1-0

NEWS AND NOTES (CONT.)

FANTASTIC FOUR:

On Jan. 4, Irish head coach Mike Brey named Steve Vasturia a captain for the remainder of the 2015-16 season, joining Demetrius Jackson, Zach Auguste and A.J. Burgett as Irish players with a 'C' on their uniforms.

BEST POINT GUARD IN THE COUNTRY:

Demetrius Jackson has been named as one of 10 finalists for the 2016 Bob Cousy Award, given to the top point guard in the nation by the Naismith Memorial Hall of Fame. Jackson leads the Irish with 16.5 points and 5.2 assists per game.

Over his past seven full games played (Jackson missed the BC and Syracuse games with an injury), Jackson is averaging 19.3 points, 6.7 assists, 3.5 rebounds and 2.3 steals per game.

SUCCESS IN THE TAR HEEL STATE:

Notre Dame joined the ACC at the start of the 2013-14 basketball season. The Irish ended up 0-3 in the state of North Carolina that year (65-58 loss at Wake Forest, 63-61 loss at North Carolina, 81-69 loss to Wake Forest in the ACC Tournament in Greensboro).

Since breaking through for the program's first win in Chapel Hill, 71-70, at North Carolina on Jan. 5, 2015, the Irish have won six of the last seven games they have played in the Tar Heel State:

at North Carolina	W	71-70	Jan. 5, 2015
at NC State	W	81-78 (OT)	Jan. 25, 2015
at Duke	L	60-90	Feb. 7, 2015
vs. Miami	W	70-63	March 12, 2015
vs. Duke	W	74-64	March 13, 2015
vs. North Carolina	W	90-82	March 14, 2015
at Duke	W	95-91	Jan. 16, 2016

IRISH INK THREE ON SIGNING DAY:

Guards Nikola Djogo (Stoney Creek, Canada) and Temple (T.J.) Gibbs (Scotch Pines, New Jersey) and power forward John Mooney (Longwood, Florida) signed their National Letters of intent on the first day of the 2015 November early signing period. The trio is set to enroll at Notre Dame in the fall of 2016.

Gibbs and Mooney recently were named nominees for the 2016 McDonald's All-American Game.

NOTRE DAME FIRST AGAIN IN GRADUATION SUCCESS RATE:

Notre Dame claimed a share of the 2015 national championship for graduating student-athletes in all sports - in the process posting the top NCAA Graduation Success Rate (GSR) figure (98) for its student-athletes for the ninth straight year.

The GSR number for all Notre Dame student-athletes rates the Irish first (tied with Duke and Stanford) among the football-playing institutions in the NCAA Football Bowl Subdivision (formerly Division I-A). The 2015 NCAA figures are based on entering classes from 2005 through 2008.

Nineteen of Notre Dame's men's and women's athletic programs posted GSR numbers that rank them best in the nation within their sports (including 19 perfect 100 scores)--and 10 produced federal graduation rates that led all NCAA FBS institutions (including nine perfect 100 scores). Men's basketball at 100 tied for first with 10 other schools.

Ten of 11 Irish women's programs had GSR rates ranking them first within their sports among the NCAA FBS subset of schools. Nine of 11 Irish men's programs had GSR rates ranking them first within their sports. Men's basketball at 83 ranked fourth behind Old Dominion (92), Tulane (88) and Northwestern (86).

GRANT, CONNAUGHTON HEAR NAMES CALLED IN 2015 NBA DRAFT:

Jerian Grant became the 17th player in Notre Dame history, and third under head coach Mike Brey, to be selected in the first round as the 19th overall pick by the Washington Wizards at the 2015 National Basketball Association Draft. Less than an hour after hearing his name, he was traded to the New York Knicks.

The Brooklyn Nets chose Pat Connaughton in the second round as the 41st pick overall, but Connaughton ultimately traded to the Portland Trailblazers.

It marked the first time since 1992 (LaPhonso Ellis as the fifth overall pick and Elmer Bennett in the second-round) Notre Dame had two draft selections in the same year.

NATIONAL RANKINGS

AP TOP 25 (Feb. 1)	USA TODAY COACHES POLL (Feb. 1)
1. Oklahoma	1. North Carolina
2. North Carolina	2. Oklahoma
3. Villanova	3. Maryland
4. Maryland	4. Villanova
5. Iowa	5. Xavier
6. Xavier	6. Kansas
7. Kansas	7. Iowa
8. Texas A&M	8. Texas A&M
9. Virginia	9. Virginia
10. Michigan State	10. Michigan State
11. Providence	11. Providence
12. SMU	12. West Virginia
13. Iowa State	13. Baylor
14. West Virginia	14. Iowa State
15. Baylor	15. Miami
16. Oregon	16. Purdue
17. Miami	17. Oregon
18. Purdue	18. Louisville
19. Louisville	19. Kentucky
20. Kentucky	20. Arizona
21. Wichita State	21. Indiana
22. Indiana	22. Wichita State
23. Arizona	23. South Carolina
24. Dayton	24. Dayton
25. South Carolina	25. St. Mary's

ALL-TIME WINNINGEST NCAA DI MEN'S BASKETBALL PROGRAMS

School	Record	Seasons
1. Kentucky	2194-678 (.764)	113
2. North Carolina	2156-769 (.737)	106
3. Kansas	2167-835 (.722)	118
4. Duke	2077-860 (.707)	111
5. Temple	1862-1033 (.643)	120
6. Syracuse	1831-859 (.681)	115
7. UCLA	1818-811 (.692)	97
8. NOTRE DAME	1810-978 (.649)	111
9. St. John's	1802-988 (.646)	109
10. Indiana	1775-997 (.640)	116

TEAM-HIGH TOTALS THIS SEASON

Career figure in parenthesis ZACH AUGUSTE

ZACH AUGUS	ΓE		MATT FARREI	LL	
Points	6	(17)	Steals	2	(3)
Rebounds	16	(36)			
Assists	2	(2)	MARTINAS G	EBEN	
Blocks	6	(26)	Blocks	-	(3)
Steals	5	(17)			
			DEMETRIUS J	ACKS	ON
V.J. BEACHEN	۱		Points	6	(13)
Points	3	(3)	Rebounds	1	(6)
Rebounds	3	(3)	Assists	16	(24)
Assists	1	(1)	Steals	10	(32)
Blocks	6	(10)	Blocks	3	(8)
Steals	3	(9)			
			MATT RYAN		
AJ. BURGETT			Points	1	(1)
Blocks	-	(6)	Steals	4	(4)
Rebounds	-	(1)	Blocks	1	(1)
Steals	-	(4)			
Blocks	1	(1)	AUSTIN TORR	ES	
			Rebounds	-	(1)
BONZIE COLS	ON		Blocks	1	(1)
Points	5	(8)	Steals	1	(1)
Rebounds	4	(6)			
Blocks	7	(17)	STEVE VASTU	RIA	
Steals	7	(8)	Points	5	(10)
			Rebounds	-	(1)
REX PFLUEGE	R		Assists	6	(7)
Steals	2	(2)	Steals	3	(14)
Assists	1	(1)	Blocks	2	(8)
Blocks	2	(2)			

GAMES THIS SEASON WITH... Career figure in parenthesis

Career figure in parenthesis			
DOUBLE-FIGURE POINTS Zach Auguste Demetrius Jackson Steve Vasturia V.J. Beachem Bonzie Colson Matt Ryan Rex Pfleuger Martinas Geben Austin Torres A.J. Burgett Matt Farrell	16 17 18 13 14 3 1 - 1 1	(55) (54) (24) (19) (3) (1) (1) (1) (2) (1)	
30-PLUS POINTS Bonzie Colson	1	(1)	
20-PLUS POINTS Zach Auguste Demetrius Jackson Steve Vasturia Bonzie Colson V.J. Beachem	3 7 2 2 1	(8) (11) (3) (2) (1)	
10-PLUS REBOUNDS Zach Auguste Bonzie Colson Demetrius Jackson A.J. Burgett	14 2 - -	(20) (2) (1) (1)	
10-PLUS ASSISTS Demetrius Jackson	1	(1)	
DOUBLE-DOUBLES Zach Auguste Demetrius Jackson Bonzie Colson	12 1 2	(17) (1) (2)	

MIKE BREY TELECONFERENCE

All times listed Eastern

Thur., Feb. 4	11:30 a.m.
Thur., Feb. 11	11:30 a.m.
Thur., Feb. 18	11:30 a.m.
Thur., Mar. 3	11:30 a.m.

Contact Alan Wasielewski for more information (awasiele@nd.edu)

568 AND COUNTING

Notre Dame has made at least one three-pointer in 568 straight contests dating back to the 1998-99 campaign The Fighting Irish have made at least one three pointer during every game of the Mike Brey era. The last time an Irish team failed to hit a three-pointer in a game was in a 101-70 loss to Connecticut at the Hartford Civic Center on Jan. 12, 1999. Notre Dame finished 0-7 from beyond the arc in that contest.

	IRISH ROSTER VS. MIAMI										
Name Jackson	FG 5-10 4-10 7-13	3PT 1-4 1-6 3-5	FT 1-2 1-2 0-0	RB 5 5 3	TP 12 10 17	A 3 4 5	TO 0 1 1	BLK 1 0 0	STL 0 2 1	MIN 38 38 27	DATE 3-12-15 1-17-15 2-19-14
Auguste	4-7	0-0	3-9	9	11	0	2	1	3	28	3-12-15
	1-3	0-0	2-2	4	4	0	2	0	1	9	1-17-15
	0-0	0-0	0-0	1	0	0	0	0	0	8	2-19-14
Colson	0-0	0-0	0-0	1	6	0	1	2	0	6	3-12-15
	1-3	0-0	2-2	3	4	0	0	2	1	12	1-17-15
Beachem	0-0	0-0	4-4	1	4	1	0	0	0	14	3-12-15
	5-11	3-7	0-0	2	13	1	0	1	0	31	1-17-15
	3-8	2-6	0-0	1	8	1	1	0	0	14	2-19-14
Vasturia	4-8	3-6	5-6	4	16	4	2	0	3	36	3-12-15
	5-8	1-4	0-0	5	11	3	0	1	1	34	1-17-15
	1-6	1-4	2-4	0	5	3	1	0	2	26	2-19-14
Torres	0-0	0-0	0-0	0	0	0	0	0	0	0+	3-12-15
	0-0	0-0	0-0	0	0	0	0	0	0	2	1-17-15
Burgett	0-2	0-1	0-0	0	0	0	0	0	0	3	2-19-14

GAME-BY-GAME STARTING LINEUP

DATE	OPPONENT	RESULT	STARTING LINEUP	LINEUP RECORD
11/13/15	St. Francis (Pa.)	W, 87-56	Beachem—Auguste—Colson—Jackson—Vasturia	1-0
11/17/15	Milwaukee	W, 86-78	Beachem–Auguste–Colson–Jackson–Vasturia	2-0
11/21/15	UMass Lowell	W, 83-57	Beachem–Auguste–Colson–Jackson–Vasturia	3-0
11/26/15	Monmouth	L, 68-70	Beachem–Auguste–Colson–Jackson–Vasturia	3-1
11/27/15	lowa	W, 68-62	Beachem–Auguste–Colson–Jackson–Vasturia	4-1
11/29/15	Alabama	L,73-74	Beachem–Auguste–Colson–Jackson–Vasturia	4-2
12/02/15	Illinois	W, 84-79	Beachem–Auguste–Colson–Jackson–Vasturia	5-2
12/08/15	Stony Brook	W, 86-61	Beachem–Auguste–Colson–Jackson–Vasturia	6-2
12/13/15	Loyola Chicago	W, 81-61	Beachem–Auguste–Colson–Jackson–Vasturia	7-2
12/19/15	Indiana	W, 73-80	Beachem–Auguste–Colson–Jackson–Vasturia	7-3
12/21/15	Youngstown State	W, 87-78	Beachem–Auguste–Colson–Jackson–Vasturia	8-3
12/29/15	Liberty	W, 73-56	Beachem–Auguste–Colson–Jackson–Vasturia	9-3
1/2/16	Virginia	L, 66-77	Beachem–Auguste–Colson–Jackson–Vasturia	9-4
1/7/16	Boston College	W, 83-54	Beachem–Auguste–Colson–Jackson–Vasturia	10-4
1/9/16	Pittsburgh	L, 82-86	Beachem–Auguste–Colson–Jackson–Vasturia	10-5
*1/13/16	Georgia Tech	W, 72-64	Beachem-Auguste-Ryan-Jackson-Vasturia	1-0
1/18/16	Duke	W, 95-91	Beachem-Auguste-Ryan-Jackson-Vasturia	2-0
1/21/16	Virginia Tech	W, 83-81	Beachem–Auguste–Ryan–Jackson–Vasturia	3-0
1/23/16	Boston College	W, 76-49	Beachem-Auguste-Ryan-Jackson-Vasturia	4-0
*1/28/16	Syracuse	L, 66-81	Beachem-Auguste-Pflueger-Vasturia-Colson	0-1
*1/31/16	Wake Forest	W, 85-62	Beachem–Auguste–Burgett–Jackson–Vasturia	1-0
*- Indicates firs	st time lineup was used thi	s season		

Notre Dame Men's Basketball • 2015 ACC Champions

ACC TELECONFERENCE SCHEDULE

Contact Brian Morrison for more information (336-854-8787)

Contact Brian Worrison for more info	011111111011 (33	0 00 1 07 0
Monday, Feb. 8		
Jim Christian, Boston College	10:30	
Brian Gregory, Georgia Tech		10:40
Jamie Dixon, Pittsburgh	10:50	
Buzz Williams, Virginia Tech		11:00
Danny Manning, Wake Forest	11:10	
Leonard Hamilton, Florida State	11:20	
Jim Larrañaga, Miami	11:30	
Mark Gottfried, NC State	11:40	
Jim Boeheim, Syracuse	11:50	N
Roy Williams, North Carolina	12.10	Noon
Tony Bennett, Virginia	12:10	
Monday Fob 15		
Monday, Feb. 15 NC State at Virginia		
Jim Christian, Boston College	10:30	
Brian Gregory, Georgia Tech	10.50	10:40
Jamie Dixon, Pittsburgh	10:50	10.40
Brad Brownell, Clemson	11:00	
Mike Brey, Notre Dame	11:10	
Buzz Williams, Virginia Tech	11.10	11:20
Danny Manning, Wake Forest	11:30	11.20
Leonard Hamilton, Florida State	11:40	
Rick Pitino, Louisville	11.10	11:50
Jim Larrañaga, Miami	Noon	
Jim Boeheim, Syracuse	12:10	
Mike Krzyzewski, Duke	12:20	
Roy Williams, North Carolina		12:30
.,,		
Monday, Feb. 22		
Monday, Feb. 22 Jim Christian, Boston College	10:30	
Jim Christian, Boston College Brian Gregory, Georgia Tech		10:40
Jim Chr ⁱ stian, Boston College Brian Gregory, Georgia Tech Jamie Dixon, Pittsburgh	10:50	10:40
Jim Christian, Boston College Brian Gregory, Georgia Tech Jamie Dixon, Pittsburgh Brad Brownell, Clemson	10:50 11:00	10:40
Jim Christian, Boston College Brian Gregory, Georgia Tech Jamie Dixon, Pittsburgh Brad Brownell, Clemson Mike Brey, Notre Dame	10:50	
Jim Christian, Boston College Brian Gregory, Georgia Tech Jamie Dixon, Pittsburgh Brad Brownell, Clemson Mike Brey, Notre Dame Buzz Williams, Virginia Tech	10:50 11:00 11:10	10:40 11:20
Jim Christian, Boston College Brian Gregory, Georgia Tech Jamie Dixon, Pittsburgh Brad Brownell, Clemson Mike Brey, Notre Dame Buzz Williams, Virginia Tech Danny Manning, Wake Forest	10:50 11:00 11:10 11:30	
Jim Christian, Boston College Brian Gregory, Georgia Tech Jamie Dixon, Pittsburgh Brad Brownell, Clemson Mike Brey, Notre Dame Buzz Williams, Virginia Tech Danny Manning, Wake Forest Leonard Hamilton, Florida State	10:50 11:00 11:10	11:20
Jim Christian, Boston College Brian Gregory, Georgia Tech Jamie Dixon, Pittsburgh Brad Brownell, Clemson Mike Brey, Notre Dame Buzz Williams, Virginia Tech Danny Manning, Wake Forest Leonard Hamilton, Florida State Rick Pitino, Louisville	10:50 11:00 11:10 11:30 11:40	
Jim Christian, Boston College Brian Gregory, Georgia Tech Jamie Dixon, Pittsburgh Brad Brownell, Clemson Mike Brey, Notre Dame Buzz Williams, Virginia Tech Danny Manning, Wake Forest Leonard Hamilton, Florida State Rick Pitino, Louisville Mark Gottfried. NC State	10:50 11:00 11:10 11:30 11:40 Noon	11:20
Jim Christian, Boston College Brian Gregory, Georgia Tech Jamie Dixon, Pittsburgh Brad Brownell, Clemson Mike Brey, Notre Dame Buzz Williams, Virginia Tech Danny Manning, Wake Forest Leonard Hamilton, Florida State Rick Pitino, Louisville Mark Gottfried, NC State Jim Boeheim, Syracuse	10:50 11:00 11:10 11:30 11:40 Noon 12:10	11:20
Jim Christian, Boston College Brian Gregory, Georgia Tech Jamie Dixon, Pittsburgh Brad Brownell, Clemson Mike Brey, Notre Dame Buzz Williams, Virginia Tech Danny Manning, Wake Forest Leonard Hamilton, Florida State Rick Pitino, Louisville Mark Gottfried, NC State Jim Boeheim, Syracuse Mike Krzyzewski, Duke	10:50 11:00 11:10 11:30 11:40 Noon	11:20 11:50
Jim Christian, Boston College Brian Gregory, Georgia Tech Jamie Dixon, Pittsburgh Brad Brownell, Clemson Mike Brey, Notre Dame Buzz Williams, Virginia Tech Danny Manning, Wake Forest Leonard Hamilton, Florida State Rick Pitino, Louisville Mark Gottfried, NC State Jim Boeheim, Syracuse	10:50 11:00 11:10 11:30 11:40 Noon 12:10	11:20
Jim Christian, Boston College Brian Gregory, Georgia Tech Jamie Dixon, Pittsburgh Brad Brownell, Clemson Mike Brey, Notre Dame Buzz Williams, Virginia Tech Danny Manning, Wake Forest Leonard Hamilton, Florida State Rick Pitino, Louisville Mark Gottfried, NC State Jim Boeheim, Syracuse Mike Krzyzewski, Duke Roy Williams, North Carolina	10:50 11:00 11:10 11:30 11:40 Noon 12:10	11:20 11:50
Jim Christian, Boston College Brian Gregory, Georgia Tech Jamie Dixon, Pittsburgh Brad Brownell, Clemson Mike Brey, Notre Dame Buzz Williams, Virginia Tech Danny Manning, Wake Forest Leonard Hamilton, Florida State Rick Pitino, Louisville Mark Gottfried, NC State Jim Boeheim, Syracuse Mike Krzyzewski, Duke Roy Williams, North Carolina Monday, Feb. 29	10:50 11:00 11:10 11:30 11:40 Noon 12:10 12:20	11:20 11:50
Jim Christian, Boston College Brian Gregory, Georgia Tech Jamie Dixon, Pittsburgh Brad Brownell, Clemson Mike Brey, Notre Dame Buzz Williams, Virginia Tech Danny Manning, Wake Forest Leonard Hamilton, Florida State Rick Pitino, Louisville Mark Gottfried, NC State Jim Boeheim, Syracuse Mike Krzyzewski, Duke Roy Williams, North Carolina Monday, Feb. 29 Jim Christian, Boston College	10:50 11:00 11:10 11:30 11:40 Noon 12:10	11:20 11:50 12:30
Jim Christian, Boston College Brian Gregory, Georgia Tech Jamie Dixon, Pittsburgh Brad Brownell, Clemson Mike Brey, Notre Dame Buzz Williams, Virginia Tech Danny Manning, Wake Forest Leonard Hamilton, Florida State Rick Pitino, Louisville Mark Gottfried, NC State Jim Boeheim, Syracuse Mike Krzyzewski, Duke Roy Williams, North Carolina Monday, Feb. 29 Jim Christian, Boston College Brian Gregory, Georgia Tech	10:50 11:00 11:10 11:30 11:40 Noon 12:10 12:20	11:20 11:50
Jim Christian, Boston College Brian Gregory, Georgia Tech Jamie Dixon, Pittsburgh Brad Brownell, Clemson Mike Brey, Notre Dame Buzz Williams, Virginia Tech Danny Manning, Wake Forest Leonard Hamilton, Florida State Rick Pitino, Louisville Mark Gottfried, NC State Jim Boeheim, Syracuse Mike Krzyzewski, Duke Roy Williams, North Carolina Monday, Feb. 29 Jim Christian, Boston College Brian Gregory, Georgia Tech Jamie Dixon, Pittsburgh	10:50 11:00 11:10 11:30 11:40 Noon 12:10 12:20 10:30 10:50	11:20 11:50 12:30
Jim Christian, Boston College Brian Gregory, Georgia Tech Jamie Dixon, Pittsburgh Brad Brownell, Clemson Mike Brey, Notre Dame Buzz Williams, Virginia Tech Danny Manning, Wake Forest Leonard Hamilton, Florida State Rick Pitino, Louisville Mark Gottfried, NC State Jim Boeheim, Syracuse Mike Krzyzewski, Duke Roy Williams, North Carolina Monday, Feb. 29 Jim Christian, Boston College Brian Gregory, Georgia Tech Jamie Dixon, Pittsburgh Brad Brownell, Clemson	10:50 11:00 11:10 11:30 11:40 Noon 12:10 12:20 10:30 10:50 11:00	11:20 11:50 12:30
Jim Christian, Boston College Brian Gregory, Georgia Tech Jamie Dixon, Pittsburgh Brad Brownell, Clemson Mike Brey, Notre Dame Buzz Williams, Virginia Tech Danny Manning, Wake Forest Leonard Hamilton, Florida State Rick Pitino, Louisville Mark Gottfried, NC State Jim Boeheim, Syracuse Mike Krzyzewski, Duke Roy Williams, North Carolina Monday, Feb. 29 Jim Christian, Boston College Brian Gregory, Georgia Tech Jamie Dixon, Pittsburgh Brad Brownell, Clemson Mike Brey, Notre Dame	10:50 11:00 11:10 11:30 11:40 Noon 12:10 12:20 10:30 10:50	11:20 11:50 12:30 10:40
Jim Christian, Boston College Brian Gregory, Georgia Tech Jamie Dixon, Pittsburgh Brad Brownell, Clemson Mike Brey, Notre Dame Buzz Williams, Virginia Tech Danny Manning, Wake Forest Leonard Hamilton, Florida State Rick Pitino, Louisville Mark Gottfried, NC State Jim Boeheim, Syracuse Mike Krzyzewski, Duke Roy Williams, North Carolina Monday, Feb. 29 Jim Christian, Boston College Brian Gregory, Georgia Tech Jamie Dixon, Pittsburgh Brad Brownell, Clemson Mike Brey, Notre Dame Buzz Williams, Virginia Tech	10:50 11:00 11:10 11:30 11:40 Noon 12:10 12:20 10:30 10:50 11:00 11:10	11:20 11:50 12:30
Jim Christian, Boston College Brian Gregory, Georgia Tech Jamie Dixon, Pittsburgh Brad Brownell, Clemson Mike Brey, Notre Dame Buzz Williams, Virginia Tech Danny Manning, Wake Forest Leonard Hamilton, Florida State Rick Pitino, Louisville Mark Gottfried, NC State Jim Boeheim, Syracuse Mike Krzyzewski, Duke Roy Williams, North Carolina Monday, Feb. 29 Jim Christian, Boston College Brian Gregory, Georgia Tech Jamie Dixon, Pittsburgh Brad Brownell, Clemson Mike Brey, Notre Dame Buzz Williams, Virginia Tech Danny Manning, Wake Forest	10:50 11:00 11:10 11:30 11:40 Noon 12:10 12:20 10:30 10:50 11:00	11:20 11:50 12:30 10:40
Jim Christian, Boston College Brian Gregory, Georgia Tech Jamie Dixon, Pittsburgh Brad Brownell, Clemson Mike Brey, Notre Dame Buzz Williams, Virginia Tech Danny Manning, Wake Forest Leonard Hamilton, Florida State Rick Pitino, Louisville Mark Gottfried, NC State Jim Boeheim, Syracuse Mike Krzyzewski, Duke Roy Williams, North Carolina Monday, Feb. 29 Jim Christian, Boston College Brian Gregory, Georgia Tech Jamie Dixon, Pittsburgh Brad Brownell, Clemson Mike Brey, Notre Dame Buzz Williams, Virginia Tech	10:50 11:00 11:10 11:30 11:40 Noon 12:10 12:20 10:30 10:50 11:00 11:10 11:30	11:20 11:50 12:30 10:40
Jim Christian, Boston College Brian Gregory, Georgia Tech Jamie Dixon, Pittsburgh Brad Brownell, Clemson Mike Brey, Notre Dame Buzz Williams, Virginia Tech Danny Manning, Wake Forest Leonard Hamilton, Florida State Rick Pitino, Louisville Mark Gottfried, NC State Jim Boeheim, Syracuse Mike Krzyzewski, Duke Roy Williams, North Carolina Monday, Feb. 29 Jim Christian, Boston College Brian Gregory, Georgia Tech Jamie Dixon, Pittsburgh Brad Brownell, Clemson Mike Brey, Notre Dame Buzz Williams, Wirginia Tech Danny Manning, Wake Forest Leonard Hamilton, Florida State	10:50 11:00 11:10 11:30 11:40 Noon 12:10 12:20 10:30 10:50 11:00 11:10 11:30	11:2011:5012:3010:4011:20
Jim Christian, Boston College Brian Gregory, Georgia Tech Jamie Dixon, Pittsburgh Brad Brownell, Clemson Mike Brey, Notre Dame Buzz Williams, Virginia Tech Danny Manning, Wake Forest Leonard Hamilton, Florida State Rick Pitino, Louisville Mark Gottfried, NC State Jim Boeheim, Syracuse Mike Krzyzewski, Duke Roy Williams, North Carolina Monday, Feb. 29 Jim Christian, Boston College Brian Gregory, Georgia Tech Jamie Dixon, Pittsburgh Brad Brownell, Clemson Mike Brey, Notre Dame Buzz Williams, Virginia Tech Danny Manning, Wake Forest Leonard Hamilton, Florida State Rick Pitino, Louisville	10:50 11:00 11:10 11:30 11:40 Noon 12:10 12:20 10:30 10:50 11:00 11:10 11:30 11:40	11:2011:5012:3010:4011:20
Jim Christian, Boston College Brian Gregory, Georgia Tech Jamie Dixon, Pittsburgh Brad Brownell, Clemson Mike Brey, Notre Dame Buzz Williams, Virginia Tech Danny Manning, Wake Forest Leonard Hamilton, Florida State Rick Pitino, Louisville Mark Gottfried, NC State Jim Boeheim, Syracuse Mike Krzyzewski, Duke Roy Williams, North Carolina Monday, Feb. 29 Jim Christian, Boston College Brian Gregory, Georgia Tech Jamie Dixon, Pittsburgh Brad Brownell, Clemson Mike Brey, Notre Dame Buzz Williams, Virginia Tech Danny Manning, Wake Forest Leonard Hamilton, Florida State Rick Pitino, Louisville	10:50 11:00 11:10 11:30 11:40 Noon 12:10 12:20 10:30 10:50 11:00 11:10 11:30 11:40 Noon	11:2011:5012:3010:4011:20
Jim Christian, Boston College Brian Gregory, Georgia Tech Jamie Dixon, Pittsburgh Brad Brownell, Clemson Mike Brey, Notre Dame Buzz Williams, Virginia Tech Danny Manning, Wake Forest Leonard Hamilton, Florida State Rick Pitino, Louisville Mark Gottfried, NC State Jim Boeheim, Syracuse Mike Krzyzewski, Duke Roy Williams, North Carolina Monday, Feb. 29 Jim Christian, Boston College Brian Gregory, Georgia Tech Jamie Dixon, Pittsburgh Brad Brownell, Clemson Mike Brey, Notre Dame Buzz Williams, Virginia Tech Danny Manning, Wake Forest Leonard Hamilton, Florida State Rick Pitino, Louisville	10:50 11:00 11:10 11:30 11:40 Noon 12:10 12:20 10:30 10:50 11:00 11:10 11:30 11:40 Noon 12:10	11:2011:5012:3010:4011:20

2015-16 ACC STANDINGS

	ACC G	iames	0ve	rall
North Carolina	8-0	1.000	19-2	.905
Louisville	6-2	.750	17-4	.810
Pittsburgh	6-3	.667	17-4	.810
Virginia	6-3	.667	17-4	.810
Notre Dame	6-3	.667	15-6	.714
Clemson	6-3	.667	13-8	.619
Miami	5-3	.625	16-4	.800
Duke	4-4	.500	15-6	.714
Syracuse	5-5	.500	15-8	.652
Florida State	4-5	.444	14-7	.667
Virginia Tech	4-5	.444	12-10	.545
Georgia Tech	2-6	.250	12-9	.571
NC State	2-7	.222	12-10	.545
Wake Forest	1-8	.111	10-11	.476
Boston College	0-8	.000	7-14	.333

ACC PRESEASON SELECTIONS

PRESEASON ACC POLL 1. North Carolina (60): 1292 2. Virginia (18): 1226 3. Duke (8): 1187 4. Notre Dame (1): 949 5. Miami: 841 6. Florida State (1): 827 7. Louisville: 821 8. NC State: 808 9. Syracuse (1): 666 10. Pitt: 623 11. Wake Forest: 391 12. Clemson: 359 13. Georgia Tech: 296 14. Virginia Tech: 260 15. Boston College: 134

PRESEASON ALL-ACC TEAM **FIRST TEAM** Marcus Paige (North Carolina) Malcolm Brogdon (Virginia)

Xavier Rathan-Mayes (FSU) Brandon Ingram (Duke) **Demetrius Jackson (Notre Dame)**

SECOND TEAM

Anthony Gill (Virginia) Grayson Allen (Duke) Zach Auguste (Notre Dame) Anthony "Cat" Barber (NC State) Brice Johnson (North Carolina)

ACC PLAYERS OF THE WEEK

PL Fel Jaı

Nov. 30

Nov. 23

Nov. 16

Tyler Lydon

Malik Beasley

Dwayne Bacon

PLAYER OF	THE WEEK	
Feb. 1	Cat Barber	NC State
Jan. 25	Brice Johnson	North Carolin
Jan. 18	Jaron Blossomgame	Clemson
Jan. 11	Brice Johnson	North Carolin
Jan. 4	Grayson Allen	Duke
Dec. 28	Jamel Artis	Pitt
Dec. 21	Cat Barber	NC State
	Brice Johnson	North Carolin
Dec. 14	Anthony Gill	Virginia
Dec. 7	Marcus Paige	North Carolin
Nov. 30	Anthony "Cat" Barber	NC State
Nov. 23	Tonye Jekiri	Miami
Nov. 16	Grayson Allen	Duke
	THE WEEK	
Feb. 1	Dwayne Bacon	Florida State
Jan. 25	Malachi Richardson	Syracuse
Jan. 18	Malik Beasley	Florida State
Jan. 11	Brandon Ingram	Duke
Jan. 4	Brandon Ingram	Duke
Dec. 28	Dwayne Bacon	Florida State
Dec. 21	Dwayne Bacon	Florida State
Dec. 14	Kerry Blackshear Jr.	Virginia Tech
Dec. 7	Brandon Ingram	Duke

Syracuse Florida State Florida State

WHAT THEY'RE SAYING ABOUT DEMETRIUS JACKSON ...

"[DEMETRIUS] JACKSON IS A BIG TIME PLAYER." - ESPN's Jay Bilas during Notre Dame's Jan. 16 victory at Duke.

"WHEN YOU HAVE SOMEONE LIKE [JACK-SON], HE SHOULD HANDLE THE BALL, HE IS A PRO. HE IS A BIG TIME PLAYER. HIM ON THE COURT GIVES YOU A CHANCE TO BEAT ANYBODY BECAUSE HE UNDERSTANDS HIS WEAPONRY AND HE DOESN'T GET TIRED. HE IS AN OLD, STRONG GUY AND HE IS PERFECT MENTALLY, HE IS JUST REALLY POISED. FOR **ME, I THINK HE IS A TERRIFIC PLAYER."** - Duke head coach Mike Krzyzewski after Notre

Dame's Jan. 16 victory at Duke.

"[DEMETRIUS] JACKSON IS AS GOOD A GUARD AS THERE IS IN THE COUNTRY. HE IS SO POISED AND STRONG AND THEY ARE A REALLY GOOD TEAM." - Duke head coach Mike Krzyzewski after Notre

Dame's Jan. 16 victory.

"[DEMETRIUS] IS TOUGH AS NAILS, REALLY HARD TO KEEP OUT OF THE PAINT ... HE'S A HARD GUARD FOR ANYBODY, ANY TEAM, ANYWHERE. HE KNOWS WHEN IT'S TIME TO GET ONE FOR SOMEBODY ELSE AND KNOWS WHEN IT'S TIME TO GET ONE FOR HIMSELF." - Virginia Tech head coach Buzz Williams after Notre Dame's victory Jan. 26.

2015-16 ROSTER / BREAKDOWN

NUMERICAL

NO.	NAME	POS.	ELG.	HGT.	WGT.	HOMETOWN	HIGH
0	Rex Pflueger	G	FR	6-6	198	Dana Point, CA	Mater
1	Austin Torres	F	JR	6-7	234	Granger, Ind.	Penn
3	V.J. Beachem	F	JR	6-8	200	Fort Wayne, Ind.	New H
4	Matt Ryan	F	FR	6-8	217	Cortlandt Manor, NY	Iona Pi
5	Matt Farrell	G	SO	6-1	175	Bridgewater, NJ	Point P
11	Demetrius Jackson	G	JR	6-1	201	Mishawaka, Ind.	Mariar
12	Elijah Burns	F	FR	6-9	234	Troy, NY	Blair A
15	Chad Holtz	F	FR	6-5	198	Ruston, LA	Jesuit (
20	A.J. Burgett	F	SR	6-9	232	Avon, Ind.	Avon
21	Matt Gregory	F	SO	6-6	200	Avon, Ind.	Cathed
23	Matinas Geben	F	SO	6-10	253	Vilnius, Lithuania	St. Mai
30	Zach Auguste	F	SR	6-10	245	Marlborough, Mass.	New H
32	Steve Vasturia	G	JR	6-5	212	Medford, NJ	St. Jose
35	Bonzie Colson	F	SO	6-5	225	New Bedford, Mass.	St. And

COACHING STAFF

Head Coach: Mike Brey (16th at Notre Dame, 21st overall; George Washington '82)

Assistant Coach: Anthony Solomon (Virginia '87)

Assistant Coach: Rod Balanis (Georgia Tech '93)

Assistant Coach: Martin Ingelsby (Notre Dame '01)

Director of Basketball Operations: Harold Swanagan (Notro

Video Coordinator: Pat Rogers (Notre Dame '10) PLAYERS BY HEIGHT

23	Martinas Geben	6-10		
30	Zach Auguste	6-10		
12	Elijah Burns	6-9		
20	A.J. Burgett	6-9		
3	V.J. Beachem	6-8		
4	Matt Ryan	6-8		
1	Austin Torres	6-7		
0	Rex Pflueger	6-6		
21	Matt Gregory	6-6		
15	Chad Holtz	6-5		
32	Steve Vasturia	6-5		
35	Bonize Colson	6-5		
5	Matt Farrell	6-1		
11	Demetrius Jackson	6-1		

PLA	<u>XERS BX PUSI.</u>	LINN
0	Rex Pflueger	G
5	Matt Farrell	G
11	Demetrius Jackson	G
32	Steve Vasturia	G
1	Austin Torres	F
3	V.J. Beachem	F
4	Matt Ryan	F
12	Elijah Burns	F
15	Chad Holtz	F
20	A.J. Burgett	F
21	Matt Gregory	F
23	Martinas Geben	F
30	Zach Auguste	F
35	Bonzie Colson	F

HIGH SCHOOL
Mater Dei
Penn
New Haven
Iona Prepatory
Point Pleasant Beach
Marian
Blair Academy (NJ)
Jesuit (FL)
Avon
Cathedral
St. Maria Goretti
New Hampton School
St. Joseph's Prep
St. Andrew's School (RI)

A.J. Burgett 30 Zach Auguste JUNIORS (4) Austin Torres V.J. Beachem 3 Demetrius Jackson 11 32 Steve Vasturia

BY ELIGIBILITY

SENIORS (2)

20

SOPHOMORES (4) Matt Farrell 5

21 Matt Gregory 23 Martinas Geben 35 **Bonzie Colson**

BY STATE/COUNTRY CALIFORNIA (1)

Rex Pflueger 0

INDIANA (5) 1

- Austin Torres 3
 - V.J. Beachem **Demetrius Jackson**
- 11 A.J. Burgett 20
 - Matt Gregory
- 21

LOUISIANA (1)

Chad Holtz 15

LITHUANIA (1)

30

5

23 Martinas Geben **MASSACHUSETTS (2)**

FRESHMEN (4)

0	Rex Pflueg
4	Matt Ryan
12	Elijah Burn
15	Chad Holtz

ZACH AUGUSTE

ROD BALANIS

ELIJAH BURNS

A.J. BURGETT

BONZIE COLSON

REX PFLUEGER

MARTINAS GEBEN

ATHLETICS COMMUNICATIONS

STEVE VASTURIA

35 Bonzie Colson **NEW JERSEY (2)** Matt Farrell

Zach Auguste

32 Steve Vasturia

- NEW YORK (2)
- 4 Matt Ryan
- 12 Elijah Burns

- PRONUNCIATIONS AW-gust Buh-LAH-nuss e-lai-JA Burr-GET
 - BON-zee COAL-sin FLU-gurr mar-TIN-ES GEB-in vas-TORE-ee-uh

QUICK FACTS

THE UNIVERSITY		
Name	Ur	niversity of Notre Dame
Location		Notre Dame, Ind.
Founded		1842
Enrollment	8,448 (undergr	aduate); 12,179 (total)
Nickname	-	Fighting Irish
Colors		Blue and Gold
Home Arena (capacity)	Purcell Pavilion at the	ne Joyce Center (9,149)
President	Rev	. John I. Jenkins, C.S.C.
Athletic Director		Jack Swarbrick
NCAA Faculty Represer	itative	Patricia Bellia
Athletic Department P	hone	<u>(574) 631-6107</u>
2015-16 TEAM		
Monogram Winners Re	turning/Lost	10/3
Starters Returning/Los		3/2
Newcomers		3
2014-15 Record		32-6
2014-15 ACC Conference	e Record	14-4
Final Rankings	8th (AP); 5th	(USA Today Coaches)
ACC Regular Season F		3rd
ACC Tournament		1st

NCAA Championship

BASKETBALL HISTORY	
First Season	1898
Full Seasons	110
All-Time Record	1810-978 (.649)
NCAA Appearances/Record	34; 34-38
First/Last NCAA Appearance	1953/2015
Final Fours	1 (1978)
ACC Member	2013-14 to present
ACC Regular Season	26-19 (.578)
ACC Tournament	3-1 (.750)
ACC Titles	1 (2015 - ACC Tournament)

COACHING STAFF

Regional Final

Head Coach	Mike Brey
Alma Mater	George Washington '82
Overall Record	446-223/21
Record at Notre Dame	347-171/16
Assistant Coaches	Anthony Solomon (Virginia'87)
	Rod Balanis (Georgia Tech '93)
	Martin Ingelsby (Notre Dame '01)
Director of Basketball Operatio	Harold Swanagan
Athletic Trainer	Skip Meyer
Men's Basketball Office	(574) 631-6225

Assistant Athletics Director/MBB Contact	Alan Wasielewski
E-Mail	awasiele@nd.edu
Phone	574-532-4167
Twitter	@ndmddsid
MBB Secondary Contact	Ashley Albertson
E-Mail	aalberts@nd.edu
Phone	(740) 502-1468
NOTRE DAME BASKETBALL RADIO NETWORK	AFFILIATES
WSBT-AM 960	South Bend, Ind.
WSBT-FM 96.1	South Bend, Ind.
WXNT-AM 1430	Indianapolis, Ind.
WEFM-FM 95.9	Michigan City, Ind.
WFGA-FM 106.7	Fort Wayne, Ind.
WLS-AM 890	Chicago, III.
WLUV-AM 1520	Rockford, III.
WKKX-AM 1600	Wheeling, W. Va.
WatchND.tv	Worldwide (free)
Each game will be available on Sirius/XM Satellite Radio (check listings prior to each game)	

e Dame '02)	
	,

PL.	AYERS	BY F	OSITION
	D D4		C


LAST WIN/LOSS VS. RANKED OPPONENT IN ASSOCIATED PRESS POLL

	Dete		6	MC	1 5 15	(12) N (11) (12) (12)	71 70
Win vs. #1	Date 1-21-12	Opponent (Location) Syracuse (H)	<u>Score</u> 67-58	Win vs. #18 Loss vs. #18	1-5-15 12-17-11	(13) North Carolina (A)	71-70 58-69
Loss vs. #1	3-28-15	(8) Kentucky (N)\$	66-68	LUSS VS. #10	12-17-11	Indiana (CC)	30-09
L033 V3. #1	5 20 15		00 00	Win vs. #19	3-14-15	(11) North Carolina% (GC)	90-82
Win vs. #2	3-13-15	(11) Duke% (GC)	74-64	Loss vs. #19	11-30-11	Gonzaga (A)	53-73
Loss vs. #2	2-28-09	Connecticut (A)	65-72			5	
				Win vs. #20	2-18-13	(25) Pittsburgh (A)	51-42
Win vs. #3	3-3-90	Missouri (H)	98-67	Loss vs. #20	1-12-09	(12) Louisville (A)	73-87
Loss vs. #3	1-10-15	(13) Virginia (H)	56-62	11/2 11/21	4 7 40		
Win vs. #4	1-28-15	(8) Duke (H)	77-73	Win vs. #21 Loss vs. #21	1-7-13 11-21-11	(17) Cincinnati (A) Missouri (KC)	66-60 58-87
Loss vs. #4	2-7-15	(8) Duke (A) (10) Duke (A)	60-90	LOSS VS. #21	11-21-11	MISSOUTI (KC)	20-07
LU33 V3. #4	2-7-15	(10) Duke (A)	00-90	Win vs. #22	12-27-11	Pittsburgh (H)	72-59
Win vs. #5	2-12-09	Louisville (H)	90-57	Loss vs. #22	3-2-13	(21) Marguette (A)	64-72
Loss vs. #5	1-2-16	Virginia (À)	66-77				
		•		Win vs. #23	12-3-06	Maryland (VC)@	81-74
Win vs. #6	11-25-08	(8) Texas (LC)!	81-80	Loss vs. #23	12-3-13	lowa (A)	93-98
Loss vs. #6	1-6-03	(5) Pittsburgh (A)	55-72				
14/5	1 4 1 4	Dulya (U)	70 77	Win vs. #24	3-21-15	(8) Butler (N)\$	67-64 (ot)
Win vs. #7 Loss vs. #7	1-4-14 3-12-10	Duke (H) West Virginia (MSG)*	79-77 51-53	Loss vs. #24	1-9-16	Pittsburgh (H)	82-86
LU33 V3. #7	J-12-10	west virginia (m5d)	21-22	Win vs. #25	3-10-11	(4) Cincinnati (MSG)*	89-51
Win vs. #8	11-29-12	Kentucky (H)	64-50	Loss vs. #25	3-13-08	Marquette (MSG)*	79-89
Loss vs. #8	3-9-13	(24) Louisville (A)	57-73				
				Event/Location	n Notes		
Win vs. #9	1-16-16	Duke	95-91	\$ - NCAA Tourn			
Loss vs. #9	2-4-13	(25) Syracuse (A)	47-63	% - ACC Tourna			
M/m	2 21 01	(10) Dester Cellere (U)	76 75	* - BIG EAST To			
Win vs. #10 Loss vs. #10	2-21-01 1-2-10	(18) Boston College (H) Connecticut (A)	76-75 70-82	<pre>! - Maui Invitati ^ - SEC/BIG EA:</pre>		I	
LUSS VS. #10	1-2-10	Connecticut (A)	70-02	@ - BB&T Classi		I	
Win vs. #11	2-9-13	(25) Louisville (H) (5ot)	104-101	(H) - Home			
Loss vs. #11	2-27-12	(20) Georgetown (A)	41-59	(A) - Away			
		.		(LC) - Lahaina (
Win vs. #12	3-14-13	(24) Marquette (MSG)*	73-65	(MCI) - MCI Cer	nter (Washing	ton, D.C.)	
Loss vs. #12	3-4-03	Syracuse (A)	88-92			den (New York, N.Y.)	
M/:	12 2 02		02 71	(KC) - Kansas C			
Win vs. #13 Loss vs. #13	12-2-02 2-28-08	Marquette (H) (17) Louisville (A)	92-71 85-90	(D) - Dayton, O (BFC) - Big Fou	nio r Classic (Indi:	anapolis Ind)	
LUSS VS. #15	2-20-00	(17) Louisville (A)	03-90	(FH) - Freedom			
Win vs. #14	3-26-15	(8) Wichita State (N)\$	81-70	(PC) - Pepsi Cer			
Loss vs. #14	3-3-14	North Carolina (A)	61-63	(SA) - Spokane			
				(VC) - Verizon C	Center (Washi	ngton, D.C.)	
Win vs. #15	2-4-12	Marquette (H)	76-59			lianapolis, Ind.)	
Loss vs. #15	2-7-09	UCLA (A)	63-89	(GC) - Greensb	oro Coliseum	(Greensboro, N.C.)	
Min vc #16	3-4-15	(12) $auisville (A)$	71 50	Noto Number	hoforo anno -	ant indicator Notro Dama's AD	ing at the time
Win vs. #16 Loss vs. #16	3-4-15 1-18-03	(12) Louisville (A) (10) Kentucky (A)	71-59 73-88	of the game	before oppone	ent indicates Notre Dame's AP rank	ang at the time
LUSS VS. #10	1-10-05	(10) Remucky (A)	100-01				
Win vs. #17	3-7-70	(15) Ohio U. (D)\$	112-82	Bold indicates	result from th	nis season	
Loss vs. #17	1-14-12	Connecticut (H)	53-67				

Taking Care Of The Basketball Under head coach Mike Brey, Notre Dame always has been a team that has had a high number of assists and					lways has	-	Assist-to-Turi kings Under			Home Winning Since the Beginni	ing of 200	06-07 Season
2000-01			TOs 434	Asst/Bskt .647		Year 2000-01	National Rank 11	BIG EAST/ACC Rank 1		(As of gam Team Kansas	es played Jan Record 162-6	<u>Percentage</u> 96.43
2001-02 2002-03 2003-04 2004-05	934 917 766 671	629 558 434 415	435 446 329 341	.673 .609 .567 .618	1.45 1.25 1.32 1.22	2001-02 2002-03 2003-04 2004-05	3 4 4 18	1 1 1	2. 3. 4.	Duke Belmont Ohio State	151-12 117-13 168-19	92.64 90.00 89.84
2005-06 2006-07 2007-08	772 869 914	468 552 608	364 414 429	.606 .635 .665	1.29 1.33 1.42	2005-06 2006-07 2007-08	6 8 2	2 2 3 1	5. 6. 7.	BYU NOTRE DAME San Diego State	142-16 157-18 139-16	89.87 89.71 89.68
2008-09 2009-10 2010-11 2011-12	988 918 843 781	601 585 563 497	343 362 364 342	.608 .637 .668 .636	1.75 1.62 1.55 1.45	2008-09 2009-10 2010-11 2011-12	1 2 4 6	1 1 1 2	8. 9. 10.	Xavier Memphis Wisconsin	135-18 164-22 146-22	88.24 88.17 86.90
2012-13 2013-14 2014-15 2015-16	892 839 1050 601	587 484 576 304	393 331 357 200	.658 .577 .549 .506	1.49 1.46 1.61 1.52	2012-13 2013-14 2014-15 2015-16	2 14 4 16	1 3 2 4		otre Dame is 94-3 in ne games.	n its last 9	4 non-conference

MIKE BREY, HEAD COACH

16th Season at ND | George Washington '82 | Career Record: 446-222 | ND Record: 347-171



RECOGNITIONS

INDIVIDUAL

- 2012 Jim Phelan National Coach of the Year
- 2011 AP, Basketball Times & Henry Iba Coach of the Year
- 2007, 2008 & 2011 BIG EAST Coach of the Year
- Fifth-most wins in Big East History (146) .
- 2014 George Washington University Athletics Hall of Fame Inductee

TEAM

- 2015 ACC Champions •
- 12 NCAA Championship Appearances (10 at Notre Dame)
- 17 Postseason Appearances
- Notre Dame: 10 NCAA, 4 NIT | Delaware: 2 NCAA, 1 NIT
- 3 BIG EAST Players of the Year Troy Murphy '01 | Luke Harangody '08 | Ben Hansbrough '11
- 12 First Team All-Conference Honorees

NOTRE DAME SEASON-BY-SEASON UNDER MIKE BREY

	Overall	BE/ACC (regular season)	BE/ACC Tournament	Postseason
2000-01 (BE)	20-10	11-5 (1st-West Division)	0-1 (Quarterfinals)	NCAA: 1-1 (Second Round)
2001-02 (BE)	22-11	10-6 (2nd-West Division)	1-1 (Semifinals)	NCAA: 1-1 (Second Round)
2002-03 (BE)	24-10	10-6 (t-3rd-West Division)	0-1 (Quarterfinals)	NCAA: 2-1 (Sweet 16)
2003-04 (BE)	19-13	9-7 (7th)	1-1 (Quarterfinals)	NIT: 2-1 (Quarterfinals)
2004-05 (BE)	17-12	9-7 (6th)	0-1 (First Round)	NIT: 0-1 (First Round)
2005-06 (BE)	16-14	6-10 (t-11th)	0-1 (First Round)	NIT: 1-1 (Second Round)
2006-07 (BE)	24-8	11-5 (4th)	1-1 (Semifinals)	NCAA: 0-1 (First Round)
2007-08 (BE)	25-8	14-4 (t-2nd)	0-1 (Quarterfinals)	NCAA: 1-1 (Second Round)
2008-09 (BE)	21-15	8-10 (t-9th)	1-1 (Second Round)	NIT: 3-1 (Semifinals)
2009-10 (BE)	23-12	10-8 (t-7th)	2-1 (Semifinals)	NCAA: 0-1 (First Round)
2010-11 (BE)	27-7	14-4 (2nd)	1-1 (Semifinals)	NCAA: 1-1 (Third Round)
2011-12 (BE)	22-12	13-5 (3rd)	1-1 (Semifinals)	NCAA: 0-1 (Second Round)
2012-13 (BE)	25-10	11-7 (t-5th)	2-1 (Semifinals)	NCAA: 0-1 (Second Round)
2013-14 (ACC)	15-17	6-12 (t-11th)	0-1 (First Round)	—
2014-15 (ACC)	32-6	14-4 (3rd)	3-0 (Champion)	NCAA: 3-1 (Elite Eight)
2015-16 (ACC)	15-6	6-3 –	_	-
Totals	347-171 (.670)	BE/ACC: 142-87 (.620)	BE/ACC: 10-13 (.435)	NCAA: 9-10(.474)

FIGHTING IRISH UNDER MIKE BREY

IN OVERTIME	IN GAMES DECIDED BY	VS. RANKED OPPONENTS		AWAY FRO	ом номе	
at Georgetown (2/9/02)				Awav	Neutral	Overall
vs. Georgetown (2/1/03)	1 point14-13	2000-014-3	2000-01	6-4	2-2	8-6
at Pittsburgh (1/4/06)L, 97-100 (2ot)	2 points 11-15	2001-02	2001-02	8-4	5-3	13-7
V_{S} (seorgetown (1/)4/()6) 1 8)-85 (201)	3 points23-18	2002-035-6	2002-03	4-5	6-3	10-8
at Louisville (2/4/06)	4 points	2003-042-8	2002-03	6-5	2-1	8-6
at Michigan (3/20/06) 1 84-87 (20t)	5 points	2004-052-5	2003-04	4-6	0-1	4-7
vs. Providence (1/31/08) W. 81-74	6 points	2005-061-7			• •	
at Louisville (1/12/09)L, 73-87 at Louisville (2/17/10)L, 89-91 (2ot)	7 points	2006-07	2005-06	4-7	0-2	4-9
at Marquette (3/6/10) W. 63-60			2006-07	3-5	3-3	6-8
vs Georgia (11/25/10) W 89-83 (2ot)	8 points15-12	2007-082-6	2007-08	5-4	3-4	8-8
vs. Louisville (2/9/11)	9 points12-5	2008-09	2008-09	3-8	3-4	6-12
VS. LOUISVIIIE (3/11/11)L, //-83	10 points	2009-104-4	2009-10	3-6	3-3	6-9
at Villanova (2/18/12)W, 74-70	11-15 points64-34	2010-118-3	2010-11	5-4	5-3	10-7
vs. USF (3/8/12)W, 57-53	16-20 points	2011-125-5	2011-12	5-5	1-6	6-11
vs. Saint Joseph's (11/16/12)L, 70-79	21-30 points	2012-135-4	2012-13	4-5	3-4	7-9
at DePaul (2/2/13)	31-40 points	2013-141-5	2012-13	1-9	1-2	2-11
vs DePaul (7/13/13) W 87-78	41-50 points	2014-15				
vs. Canisius (12/29/13)	50+points0-0	2015-161-2	2014-15	7-2	8-2	15-4
vs. Boston College (2/1/14)W, 76-73	•		2015-16	3-2	1-3	4-5
vs. Clemson (2/11/14)	Total	Total	Totals	71-81	46-46	117-127
vs. Pittsburgh (3/1/14)			I			
vs. Georgia Tech (1/3/15)						
at NC State (1/25/15)W, 81-78						
vs. Butler (3/21/15)						
Total						

NOTRE DAME HIGHS & LOWS UNDER MIKE BREY

NOTRE DAME - TEAM GAME HIGHS (1ST HALF)

Points	62 vs. Loyola-Chicago (11/22/00)			
	62 vs. Georgia Southern (11/12/10)*			
Field Goals Made	24 vs. IPFW (11/10/06)*			
	24 vs. Syracuse (1/30/07)			
Field Goals Attempted	43 vs. New Hampshire (11/16/01)*			
	43 vs. Syracuse (1/30/07)			
Field Goal Percentage	75.0% (18-24) vs. West Virginia (1/9/10)*			
3 PT Field Goals Made	14 vs. South Dakota (12/2/08)*			
3 PT Field Goals Attempted	23 vs. South Dakota (12/2/08)*			
3 PT Field Goals Percentage	85.7% (6-7) vs. West Virginia (1/9/10)*			
Free Throws Made	18 vs. Liberty (11/22/09)*			
	18 vs. Maine (11/22/10)*			
Free Throws Attempted	24 vs. Liberty (11/22/09)*			
Free Throw Percentage	100.0% on 38 occasions			
Total Rebounds	32 vs. Chicago State (11/17/10)*			
Assists	19 vs. Canisius (12/19/00)*			
Steals	12 vs. New Hampshire (11/16/01)*			
Blocked Shots	13 vs. Belmont (11/17/02)*			
Turnovers	14 on three occasions			
Fouls	13 vs. St. John's (1/16/11)			

NOTRE DAME - TEAM GAME HIGHS (2ND HALF)

Points	68 vs. Georgetown (4OT) (2/9/02)
Field Goals Made	24 vs. Pittsburgh (1/4/06)
	24 vs. Army (11/24/13)*
Field Goals Attempted	63 vs. Georgetown (40T) (2/9/02)
Field Goal Percentage	75.0% on four occasions
3 PT Field Goals Made	11 vs. St. John's (3/6/04)
	11 vs. North Carolina (11/26/08)
3 PT Field Goals Attempted	24 vs. Pittsburgh (1/4/06)
3 PT Field Goals Percentage	83.3% (5-6) vs. BYU (11/17/12)
	83.3% (5-6) vs. St. John's (3/5/13)*
Free Throws Made	27 vs. Seton Hall (2/18/06)
Free Throws Attempted	32 vs. California (11/26/10)
Free Throw Percentage	100.0% on nine occasions
Total Rebounds	34 vs. Seton Hall (1/8/01)
Assists	19 vs. Army (11/24/13)*
Steals	14 vs. New Hampshire (11/16/01)*
Blocked Shots	6 on six occasions
Turnovers	13 vs. Niagara (12/21/05)*
	13 vs. Marquette (1/12/08)
Fouls	26 vs. Pittsburgh (1/4/06)

NOTRE DAME - TEAM GAME HIGHS (TOTAL)

	. ,
Points	116 vs. Georgetown (4OT) (2/9/02)
Field Goals Made	42 vs. Canisius (12/19/00)*
Field Goals Attempted	94 vs. Georgetown (4OT) (2/9/02)
Field Goal Percentage	66.7% (34-51) vs. Pittsburgh (1/30/02)*
3 PT Field Goals Made	20 vs. Villanova (2/28/11)*#
3 PT Field Goals Attempted	44 vs. Canisius (12/22/00)
3 PT Field Goals Percentage	72.7% (16-22) vs.Loyola Chicago (11/22/00)*#
Free Throws Made	34 vs. Cincinnati (1/15/08)*
Free Throws Attempted	49 vs. Louisville (5OT) (2/9/13)*
Free Throw Percentage	100% (19-19) vs. Villanova (1/8/05)#*
Total Rebounds	64 vs. Georgetown (4OT) (2/9/02)
Assists	32 vs. Canisius (12/19/00)*#
Steals	26 vs. New Hampshire (11/16/01)*#
Blocked Shots	19 vs. Belmont (12/17/02)*#
Turnovers	24 vs. Marquette (1/12/08)
Fouls	32 vs. Pittsburgh (1/4/06)
	32 vs. Louisville (50T) (2/9/13)*

* - Indicates game played at the Purcell Pavilion, Notre Dame, Ind.

- Indicates school record

NOTRE DAME - TEAM GAME LOWS (1ST HALF)

Points	17 vs. Connecticut (3/3/10)*
	17 vs. USF (3/8/12)
Field Goals Made	4 vs. St. John's (1/16/11)
	4 vs. Indiana (12/17/11)
Field Goals Attempted	14 vs. St. John's (1/16/11)
Field Goal Percentage	18.8% (6-32) vs. Connecticut (2/21/04)
3 PT Field Goals Made	0 seven occasions
3 PT Field Goals Attempted	2 vs. Northeastern (3/19/15)
3 PT Field Goals Percentage	0.0% on seven occasions
Free Throws Made	0 on 17 occasions
Free Throws Attempted	0 on nine occasions
Free Throw Percentage	0.0% on 17 occasions
Total Rebounds	8 vs. Pittsburgh (1/9/16)*
	<u>8 vs. Pittsburgh (3/1/14)*</u>
Assists	1 vs. Villanova (1/27/07)*
Steals	0 on 23 occasions
Blocked Shots	0 on 64 occasions
Turnovers	0 vs. Pittsburgh (1/9/16)*
	0 vs. DePaul (1/23/10)*
Fouls	0 vs. Samford (12/30/04)*

NOTRE DAME - TEAM GAME LOWS (2ND HALF)

Points	<u> 18 vs. Pittsburgh (3/11/10)</u>
Field Goals Made	5 vs. West Virginia (1/9/10)*
	5 vs. Pittsburgh (3/11/10)
Field Goals Attempted	<u>13 vs. Pittsburgh (3/11/10)</u>
Field Goal Percentage	21.4% (6-28) vs. Harvard (11/19/04)*
3 PT Field Goals Made	0 on nine occasions
3 PT Field Goals Attempted	2 vs. Rutgers (2/6/11)*
	2 vs. Duke (3/13/15)
3 PT Field Goals Percentage	0.0% on nine occasions
Free Throws Made	0 vs. Pittsburgh (1/12/04)
	0 vs. Indiana (11/24/08)
	0 vs. Old Dominion (3/18/10)
	0 vs. Indiana (12/19/15
Free Throws Attempted	0 vs. Indiana (11/24/08)
	0 vs. Old Dominion (3/18/10)
Free Throw Percentage	0.0% on five occasions
Total Rebounds	7 vs. Rutgers (3/1/03)
	7 vs. Northeastern (3/19/15)
Assists	0 vs. Harvard (11/19/04)
<u>Steals</u>	0 on 20 occasions
Blocked Shots	0 on 63 occasions
Turnovers	0 on three occasions
Fouls	3 on six occasions

NOTRE DAME - TEAM GAME LOWS (TOTAL)

Points	41 vs. Washington State (3/22/08)
	41 vs. Georgetown (2/27/12)
Field Goals Made	13 on three occasions
Field Goals Attempted	<u>34 vs. Pittsburgh (3/11/10)</u>
Field Goal Percentage	24.5% (13-53) vs. Washington State (3/22/08)
3 PT Field Goals Made	1 on four occasions
3 PT Field Goals Attempted	6 vs. Northeastern (3/19/15)
<u>3 PT Field Goals Percentage</u>	5.0% (1-20) vs. California (11/26/10)
Free Throws Made	1 vs. Connecticut (2/28/09)
Free Throws Attempted	3 vs. Old Dominion (3/18/10)
Free Throw Percentage	20.0% (1-5) vs. Connecticut (2/28/09)
Total Rebounds	17 vs. Northeastern (3/19/15)
Assists	6 vs. Mississippi (3/18/01)
	6 vs. Gonzaga (11/30/11)
Steals	1 on seven occasions
Blocked Shots	0 on 14 occasions
Turnovers	2 vs. DePaul (1/23/10)*
Fouls	6 on three occasions

OPPONENT HIGHS & LOWS UNDER MIKE BREY

OPPONENT - TEAM GAME HIGHS (1ST HALF)

Points	53, Arizona (3/27/03)
Field Goals Made	23, Arizona (3/27/03)
Field Goals Attempted	44, Georgetown (3/4/01)*
Field Goal Percentage	81.0% (17-21), Duke (2/7/15)
3 PT Field Goals Made	9, Syracuse (1/11/06)*
	9, Lehigh (11/27/06)*
3 PT Field Goals Attempted	19, Syracuse (1/11/06)*
3 PT Field Goal Percentage (min. 5 att.)	87.5% (7-8), Duke (2/7/15)
Free Throws Made	14, Sacred Heart (11/18/00)*
Free Throws Attempted	19, Sacred Heart (11/18/00)*
Free Throw Percentage	100.0%, on 53 occasions
Total Rebounds	33, Connecticut (2/21/04)
Assists	15, Seton Hall (2/11/10)
Steals	9, Miami (Fla.) (2/23/02)
	9, Marquette (1/12/08)
Blocked Shots	10, Connecticut (2/21/04)
Turnovers	16, Loyola (Chicago) (11/22/00)*
Fouls	16, on four occasions

OPPONENT - TEAM GAME HIGHS (2ND HALF)

OFFONENT - TEAM GAME HIGHS (2ND HAEF)		
Points	68, Georgetown (4 OT) (2/9/02)	
Field Goals Made	21, Syracuse (2/24/08)*	
Field Goals Attempted	49, Syracuse (2/24/08)*	
Field Goal Percentage	76.2% (16-21), Virginia (2/22/14)	
3 PT Field Goals Made	9, on three occasions	
3 PT Field Goals Attempted	22, Tennessee Tech (12/17/00)*	
3 PT Field Goal Percentage	100.0% on three occasions	
Free Throws Made	24, Pittsburgh (2 OT) (1/4/06)	
Free Throws Attempted	<u>39, Pittsburgh (2 OT) (1/4/06)</u>	
Free Throw Percentage	100.0% on 24 occasions	
Total Rebounds	38, Georgetown (4 OT) (2/9/02)	
Assists	<u> 19, Pittsburgh (2 OT) (1/4/06)</u>	
Steals	9, on two occasions	
Blocked Shots	11, Georgetown (4 OT) (2/9/02)	
Turnovers	15, New Hampshire (11/16/01)*	
Fouls	20, Seton Hall (2/18/06)	
	20, Rutgers (2/6/11)	

OPPONENT - TEAM GAME HIGHS (TOTAL)

Points	111, Georgetown (4 OT) (2/9/02)
Field Goals Made	41, Syracuse (3/4/03)*
Field Goals Attempted	82, Syracuse (2/24/08)*
Field Goal Percentage	63.6% (28-44), Virginia (2/22/14)
3 PT Field Goals Made	14, Texas (12/7/02)
	14, Lehigh (11/27/06)*
3 PT Field Goals Attempted	37, West Virginia (1/9/10)*
<u>3 PT Field Goal Percentage</u>	73.7% (14-19), Lehigh (11/27/06)*
Free Throws Made	35, Louisville (2OT) (2/17/10)
Free Throws Attempted	48, Louisville (5OT) (2/9/13)*
Free Throw Percentage (min. 8 att.)	100%, on seven occasions
Total Rebounds	59, Connecticut (2/21/04)
Assists	<u>30, Pittsburgh (2 OT) (1/4/06)</u>
Steals	13, Niagara (12/21/05)*
	13, North Carolina (2/8/14)*
Blocked Shots	19, Connecticut (OT) (2/21/06)
Turnovers	30, New Hampshire (11/16/01)*
Fouls	34, Louisville (5OT) (2/9/13)*

OPPONENT - TEAM GAME LOWS (1ST HALF)

	/
Points	5, California (11/26/10)
Field Goals Made	2, California (11/26/10)
Field Goals Attempted	18, Georgetown (2/27/10)
Field Goal Percentage	8.0% (2-25), California (11/26/10)
3 PT Field Goals Made	0, on 21 occasions
3 PT Field Goals Attempted	1, Marquette (3/14/13)
<u>3 PT Field Goal Percentage</u>	0.0%, on 21 occasions
Free Throws Made	0, on 41 occasions
Free Throws Attempted	0, on 21 occasions
Free Throw Percentage	0.0%, on 41 occasions
Total Rebounds	7, Georgetown (2/27/10)
	7, Maine (11/22/10)*
Assists	1, Georgia Tech (1/13/16)*
	1, California (11/26/10)
	1, Miami (Fla.) (3/12/15)
Steals	0, on 24 occasions
Blocked Shots	0, on 78 occasions
Turnovers	1, on 10 occasions
Fouls	1, on three occasions

OPPONENT - TEAM GAME LOWS (2ND HALF)

Points	8, Monmouth (11/16/07)
Field Goals Made	3, Monmouth (11/16/07)
Field Goals Attempted	16, Wake Forest (3/12/14)
Field Goal Percentage	13.0% (3-23), Monmouth (11/16/07)
3 PT Field Goals Made	0, on 21 occasions
3 PT Field Goals Attempted	2 on three occasions
3 PT Field Goal Percentage	0.0% on 20 occasions
Free Throws Made	0, on seven occasions
Free Throws Attempted	0, on two occasions
Free Throw Percentage	0.0%, on seven occasions
Total Rebounds	5, Boston College (2/21/15)
Assists	1 on five occasions
Steals	0, on 20 occasions
Blocked Shots	0, on 65 occasions
Turnovers	0, Monmouth (11/26/15)
	0, West Virginia (3/10/04)
	0, Pittsburgh (1/31/09)
Fouls	2, Boston College (1/7/16
	2, Connecticut (2/21/05)

OPPONENT - TEAM GAME LOWS (TOTAL)

Points	33, Monmouth (11/16/07)
Field Goals Made	12, Bucknell (11/22/02)*
Field Goals Attempted	35, Rutgers (3/1/03)
Field Goal Percentage	21.1% (12-57), Bucknell (11/22/02)*
3 PT Field Goals Made	0, Pittsburgh (2/18/13)
3 PT Field Goals Attempted	7, Seton Hall (2/5/03)
	7, Indiana (12/17/11)
3 PT Field Goal Percentage	0.0% (0-8), Pittsburgh (2/18/13)
Free Throws Made	0, Loyola Chicago (12/13/15)*
	0, Charleston Southern (11/26/04)*
Free Throws Attempted	0, Charleston Southern (11/26/04)*
Free Throw Percentage	0.0% (0-0), Loyola Chicago (12/13/15)*
	0.0% (0-0), Charleston Southern (11/26/04)*
Total Rebounds	17, Kennesaw State (12/19/12)*
Assists	4 on four occasions
Steals	0, Mikwaukee (11/17/15)*
	0, Binghamton (11/14/14)*
Blocked Shots	0, on 26 occasions
Turnovers	3 on four occasions
Fouls	7, Connecticut (1/24/09)*
	7, Connecticut (2/28/09)

* - Indicates games played at Purcell Pavilion (Notre Dame, Ind.)

NOTRE DAME HIGHS & LOWS IN AN ACC GAME

Notre Dame – Team Game Highs (1st Half)

Points	46 vs. Wake Forest (1/31/16)*
Field Goals Made	19 vs. Duke (1/16/16)
Field Goals Attempted	38 vs. Georgia Tech (1/11/14)
Field Goal Percentage	73.7% (14-19) vs. Pittsburgh (3/1/14)*
3 PT Field Goals Made	8 vs. Miami (3/12/15)
3 PT Field Goals Attempted	14 vs. Syracuse (1/28/16)
3 PT Field Goals Percentage	77.8% (7-9) vs. Pittsburgh (3/1/14)*
Free Throws Made	12 vs. Wake Forest (2/17/15)*
Free Throws Attempted	13 vs. Wake Forest (2/17/15)*
Free Throw Percentage	100.0% on eight occasions
Total Rebounds	24 vs. Georgia Tech (1/13/16)*
	24 vs. Duke (1/4/14)*
Assists	13 vs. Clemson (3/7/15)*
Steals	6 on four occasions
Blocked Shots	5 vs. Virginia Tech (1/22/15)
Turnovers	13 vs. Virginia (1/28/14)*
Fouls	12 vs. Duke (1/16/16)

Notre Dame - Team Game Highs (2nd Half)

Notre Dame – Team Game Hig	ns (2nd Hair)
Points	51 vs. North Carolina (3/14/15)
Field Goals Made	18 vs. Boston College (1/7/16)
	18 vs. Boston College (2/21/15)
Field Goals Attempted	36 vs. Duke (1/16/16)
	36 vs. North Carolina State (1/7/14)*
	36 vs. Duke (2/7/15)
Field Goal Percentage	75.0% (18-24) vs. Boston College (2/21/15)
3 PT Field Goals Made	7 on three occasions
3 PT Field Goals Attempted	17 vs. Virginia Tech (1/19/14)*
3 PT Field Goals Percentage	75.0% (6-8) vs. Boston College (1/7/16)
Free Throws Made	18 vs. North Carolina (3/14/15)
Free Throws Attempted	21 vs. North Carolina (3/14/15)
Free Throw Percentage	100.0% (15-15) vs. Wake Forest (2/17/15)*
	100.0% (10-10) vs. Boston College (2/21/15)
Total Rebounds	24 vs. North Carolina State (1/7/14)*
Assists	11 on three occasions
Steals	7 vs. Miami (2/19/14)
Blocked Shots	6 vs. Pittsburgh (1/9/16)*
Turnovers	9 vs. Wake Forest (1/31/16)*
	9 vs. Miami (3/12/15)
Fouls	16 vs. Maryland (1/15/14)

Notre Dame – Team Game Highs (Total)

	- (,
Points	90 vs. North Carolina (3/14/15)
Field Goals Made	35 vs. Boston College (2/21/15)
Field Goals Attempted	72 vs. Duke (1/16/16)
Field Goal Percentage	66.0% (35-53) vs. Boston College (2/21/15)
3 PT Field Goals Made	13 vs. Miami (2/19/14)
3 PT Field Goals Attempted	28 on four occasions
3 PT Field Goals Percentage	64.7% (11-17) vs. Boston College (1/7/16)
Free Throws Made	28 vs. North Carolina (3/14/15)
Free Throws Attempted	32 vs. North Carolina (3/14/15)
Free Throw Percentage	96.4% (27-28) vs. Wake Forest (2/17/15)*
Total Rebounds	43 on four occasions
Assists	20 vs. Clemson (3/7/15)*
Steals	12 vs. Wake Forest (2/17/15)*
Blocked Shots	7 on three occasions
Turnovers	20 vs. Virginia (1/28/14)*
Fouls	24 vs. Wake Forest (3/12/14)

Notre Dame - Team Game Lows (1st Half)

Notie Danie – Teani Ganie Lows (15t)	(iai)
Points	18 vs. Syracuse (2/3/14)
Field Goals Made	5 vs. Syracuse (2/24/15)*
Field Goals Attempted	19 vs. Virginia (1/28/14)*
-	19 vs. Pittsburgh (3/1/14)*
Field Goal Percentage	20.8% (5-24) vs. Syracuse (2/24/15)*
3 PT Field Goals Made	1 on seven occasions
3 PT Field Goals Attempted	4 vs. Wake Forest (1/25/14)
	4 vs. Boston College (2/16/14)
<u>3 PT Field Goals Percentage</u>	9.1% (1-11) vs. NC State (1/25/15)
Free Throws Made	0 vs. Boston College (2/21/15)
Free Throws Attempted	2 on seven occasions
Free Throw Percentage	0.0% (0-2) vs. Boston College (2/21/15)
Total Rebounds	8 vs. Pittsburgh (1/9/16)*
	8 vs. Pittsburgh (3/1/14)*
Assists	3 on three occasions
Steals	0 on six occasions
Blocked Shots	0 on 12 occasions
Turnovers	0 vs. Pittsburgh (1/9/16)*
Fouls	3 vs. Miami (1/17/15)*
	3 vs. Boston College (2/4/15)*

Notre Dame – Team Game Lows (2nd Half)

Points	19 vs. Virginia (2/22/14)
Field Goals Made	6 vs. Miami (3/12/15)
Field Goals Attempted	15 vs. Virginia (2/22/14)
Field Goal Percentage	31.0% (9-29) vs. Virginia (2/22/14)
<u>3 PT Field Goals Made</u>	0 on three occasions
3 PT Field Goals Attempted	2 vs. Duke (3/13/15)
3 PT Field Goals Percentage	0.0% on three occasions
Free Throws Made	1 vs. Miami (2/19/14)
	1 vs. Virginia (2/22/14)
Free Throws Attempted	2 vs. Miami (2/19/14)
Free Throw Percentage	20.0% (1-5) vs. Virginia (2/22/14)
Total Rebounds	9 vs. Georgia Tech (2OT) (1/3/15)*
Assists	3 vs. Miami (3/12/15)
Steals	0 on four occasions
Blocked Shots	0 on 16 occasions
Turnovers	1 vs. Florida State (12/13/14)*
	1 vs. Clemson (3/7/15)*
Fouls	4 vs. Boston College (2/4/15)*

Notre Dame - Team Game Lows (Total)

Points	49 vs. Virginia (2/22/14)*
Field Goals Made	17 vs. Syracuse (2/24/15)*
Field Goals Attempted	42 vs. Pittsburgh (3/1/14)*
Field Goal Percentage	33.9% (20-59) vs. Virginia (1/10/15)*
<u>3 PT Field Goals Made</u>	2 on four occasions
<u>3 PT Field Goals Attempted</u>	8 vs. Duke (3/13/15)
<u>3 PT Field Goals Percentage</u>	12.5% (2-16) vs. Wake Forest (1/25/14)
Free Throws Made	2 vs. Virginia (2/22/14)
Free Throws Attempted	6 vs. Miami (2/19/14)
Free Throw Percentage	28.6% (2-7) vs. Virginia (2/22/14)
Total Rebounds	22 vs. Pittsburgh (3/1/14)*
Assists	8 vs. Virginia (1/2/16)
	8 vs. Wake Forest (1/25/14)
	8 vs. North Carolina (3/3/14)
Steals	1 vs. Virginia (2/22/14)
Blocked Shots	0 on four occasions
Turnovers	3 vs. Pittsburgh (1/9/16)*
Fouls	7 vs. Boston College (2/4/15)*

* - Indicates games played at Purcell Pavilion (Notre Dame, Ind.)

OPPONENT HIGHS & LOWS IN AN ACC GAME

Opponent – Team Game Highs (1st Half)

Points	50, Duke (1/16/16)
	50, Duke (2/7/15)
Field Goals Made	18, NC State (1/25/15)
Field Goals Attempted	38, Florida State (12/13/14)*
Field Goal Percentage	81.0% (17-21), Duke (2/7/15)
3 PT Field Goals Made	8, Duke (1/4/14)*
3 PT Field Goals Attempted	16, Syracuse (1/28/16)
	16, Duke (1/4/14)*
	16, Maryland (1/15/14)
3 PT Field Goal Percentage (min. 5 att.)	87.5% (7-8), Duke (2/7/15)
Free Throws Made	9 on four occasions
Free Throws Attempted	14. Duke (1/16/16)
Free Throw Percentage	100.0% on six occasions
Total Rebounds	23 on three occasions
Assists	13, NC State (1/25/15)
Steals	8, Virginia (1/28/14)*
Blocked Shots	4 on five occasions
Turnovers	10, Virginia Tech (1/19/14)*
Fouls	10, Virginia Tech (1/19/14)*
	10, Syracuse (2/24/15)*

Opponent – Team Game Highs (2nd Half)

Opponent – ream Game Fighs (zhu i	ndii)
Points	49, Maryland (1/15/14)
Field Goals Made	19, North Carolina (3/14/15)
Field Goals Attempted	44, Clemson(2/11/14)*
Field Goal Percentage	76.2% (16-21), Virginia (2/22/14)
3 PT Field Goals Made	6, Boston College (1/7/16)
	6, North Carolina (3/14/15)
<u>3 PT Field Goals Attempted</u>	18, Clemson (2/11/14)*
3 PT Field Goal Percentage	80.0% (4-5), Wake Forest (3/12/14)
Free Throws Made	18, Wake Forest (3/12/14)
Free Throws Attempted	25, Wake Forest (3/12/14)
Free Throw Percentage	100.0% (6-6), Boston College (1/7/16)
	100.0% (10-10), Miami (2/19/14)
Total Rebounds	28, Duke (2/7/15)
Assists	12, Pittsburgh (1/31/15)
Steals	8, North Carolina (2/8/14)*
Blocked Shots	4, North Carolina State (1/7/14)*
Turnovers	10, Wake Forest (3/12/14)
Fouls	15, North Carolina (3/14/15)

Opponent – Team Game Highs (Total)

Points	90, Duke (2/7/15)
Field Goals Made	35, North Carolina (3/14/15)
Field Goals Attempted	73, Georgia Tech (2OT) (1/3/15)*
Field Goal Percentage	63.6% (28-44), Virginia (2/22/14)
3 PT Field Goals Made	12, Duke (1/4/14)*
<u>3 PT Field Goals Attempted</u>	29, Clemson (2/11/14)*
<u>3 PT Field Goal Percentage</u>	70.0% (7-10), Wake Forest (3/12/14)
Free Throws Made	25,North Carolina State (1/7/14)*
Free Throws Attempted	32, North Carolina State (1/7/14)*
	32, Wake Forest (3/12/14)
Free Throw Percentage	100.0% (12-12), Boston College (1/7/16)
	100.0% (5-5), Clemson (2/10/15)
Total Rebounds	46, Georgia Tech (2OT) (1/3/15)*
Assists	24, Pittsburgh (1/31/15)
Steals	13, North Carolina (2/8/14)
Blocked Shots	6 on four occasions
Turnovers	17, Virginia Tech (1/19/14)*
Fouls	24, Virginia Tech (1/20/16)*

* - Indicates games played at Purcell Pavilion (Notre Dame, Ind.)

Opponent – Team Game Lows (1st Half)

Points	24, Boston College (1/7/16)
	24, Virginia Tech (1/19/14)*
	24, Virginia (1/10/15)*
Field Goals Made	8, Boston College (1/7/16)
Field Goals Attempted	21, Miami (2/19/14)
	21, Duke (2/7/15)
Field Goal Percentage	25% (9-36), Georgia Tech (1/13/16)*
3 PT Field Goals Made	1 on 10 occasions
3 PT Field Goals Attempted	5, Boston College (1/7/16)*
3 PT Field Goal Percentage	10.0% (1-10), Miami (3/12/15)
Free Throws Made	0 on six occasions
Free Throws Attempted	0, UMass Lowell (11/21/15)*
	0, Florida State (12/13/14)*
	0, Clemson (2/10/15)
Free Throw Percentage	0.0% on six occasions
Total Rebounds	9, Virginia (1/28/14)*
Assists	1, Georgia Tech (1/13/16)*
	<u>1, Miami (3/12/15)</u>
Steals	0 on five occasions
Blocked Shots	0 on 10 occasions
Turnovers	1, Georgia Tech (2/26/14)*
Fouls	2, Boston College (2/4/15)*

Opponent – Team Game Lows (2nd Half)

Points	20, Boston College (1/23/16)*
Field Goals Made	6, Georgia Tech (1/14/15)
	6, Boston College (1/23/16)*
Field Goals Attempted	16, Wake Forest (3/12/14)
Field Goal Percentage	20.0% (6-30), Boston College (1/23/16)*
3 PT Field Goals Made	0, North Carolina (3/3/14)
3 PT Field Goals Attempted	2, North Carolina (3/3/14)
	2, Pittsburgh (1/31/15)
<u>3 PT Field Goal Percentage</u>	0.0% (0-2), North Carolina (3/3/14)
Free Throws Made	1, Boston College (2/4/15)*
Free Throws Attempted	2, Boston College (2/4/15)*
Free Throw Percentage	30.8% (4-13), North Carolina (3/3/14)
Total Rebounds	5, Boston College (2/21/15)
Assists	3, Duke (1/4/14)*
Steals	0 on seven occasions
Blocked Shots	0 on 11 occasions
Turnovers	2 on four occasions
Fouls	2, Boston College (1/7/16)

Opponent – Team Game Lows (Total)

Points	49, Boston College (1/23/16)*
Field Goals Made	16, Boston College (1/23/16)*
Field Goals Attempted	41, Wake Forest (3/12/14)
Field Goal Percentage	28.6% (16-56), Boston College (1/23/16)*
3 PT Field Goals Made	3 on three occasions
3 PT Field Goals Attempted	8, Pittsburgh (1/31/15)
<u>3 PT Field Goal Percentage</u>	17.6% (3-17), Duke (3/13/15)
Free Throws Made	3, Boston College (2/4/15)*
Free Throws Attempted	5, Clemson (2/10/15)
Free Throw Percentage	45.5% (10-22), North Carolina (3/3/14)
	45.5% (5-11), Virginia Tech (1/22/15)
Total Rebounds	20, Boston College (2/21/15)
Assists	5, Miami (3/12/15)
Steals	1 on three occasions
Blocked Shots	0, Miami (3/12/15)
Turnovers	6, Duke (1/4/14)*
	6, Georgia Tech (2/26/14)*
Fouls	10, Miami (2/19/14)

THE LAST TIME ...

NOTRE DAME RECORDED A ...

30-Point win	31, vs. St. Francis (11/13/15)
40-Point win	48, vs. Chicago State (11/29/14)*
50-Point win	50, vs. Rider (12/28/06)
30-Point loss	30, vs. Duke (2/7/15)

NOTRE DAME SHOT ...

<u>60% on FGs</u>	62.3% (33-53), vs. Boston College (1/7/16)
<u>65% on FGs</u>	66.0% (35-53), vs. Boston College (2/21/15)
<u>90% on FTs</u>	92.5% (25-27), vs. Boston College (1/23/16)*

NOTRE DAME

NOTRE DAME	
Won 10 games in a row	11, (11/26/14 - 1/5/15)
Won 15 games in a row	18, (12/31/53 - 3/9/54)
Won 20 games in a row	Never
Lost 5 games in a row	7, (1/12/09 - 2/7/09)
Scored 100 points	104, vs. Coppin State (11/19/14)*
 Scored 100 points on the road 	103, vs. Providence (2/21/09)
 Scored 100 points at a neutral site 	100, vs. Houston (3/12/78)
Scored 100 points and lost	106, vs. Houston 119) (3/20/71)
Allowed 100 points	101, vs. Louisville (2/9/13)*
Scored less than 50 points	49, vs. Virginia (2/22/14)
Allowed less than 40 points	39, vs. Binghamton (11/14/14)*
Allowed less than 50 points	42, vs. Chicago State (11/29/14)*
Played an Overtime Game	vs. Butler (3/21/15)
Played in a Multi-Overtime Game	20T, vs. Georgia Tech (1/3/15)*
Won on a "last second" shot	vs. Boston College (2/1/14)*
Had 5 double-figure scorers	vs. Wake Forest (1/31/16)*
V.J. Beach	em (15), A.J. Burgett (14), Zach Auguste (21)
	Demetrius Jackson (14), Steve Vasturia (10)
Had 6 double-figure scorers	vs. Boston College (2/21/15)
	Bonzie Colson 16, Demetrius Jackson 15,
	Zach Auguste 14, Jerian Grant 10,
	Steve Vasturia 10, V.J. Beachem 10
Had 7 double-figure scorers	Never
5	
Had two double-figure rebounders	vs. Syracuse (1/28/16)
_	vs. Syracuse (1/28/16) Zach Auguste (10), Bonzie Colson (10)
_	vs. Syracuse (1/28/16) Zach Auguste (10), Bonzie Colson (10) vs. Chicago State (11/26/12)
Had two double-figure rebounders Had two players with 10 or more assists	vs. Syracuse (1/28/16) Zach Auguste (10), Bonzie Colson (10) vs. Chicago State (11/26/12) Eric Atkins (11), Jerian Grant (10)*
Had two double-figure rebounders Had two players with 10 or more assists Had two players with double-doubles	vs. Syracuse (1/28/16) Zach Auguste (10), Bonzie Colson (10) vs. Chicago State (11/26/12) Eric Atkins (11), Jerian Grant (10)* vs. Stony Brook (12/8/15)*
Had two double-figure rebounders Had two players with 10 or more assists Had two players with double-doubles Zach Auguste (23 pts, 11	vs. Syracuse (1/28/16) Zach Auguste (10), Bonzie Colson (10) vs. Chicago State (11/26/12) Eric Atkins (11), Jerian Grant (10)* vs. Stony Brook (12/8/15)* rbs), Demetrius Jackson (19 pts, 10 asts)
Had two double-figure rebounders Had two players with 10 or more assists Had two players with double-doubles Zach Auguste (23 pts, 11) Had three players with double-doubles	vs. Syracuse (1/28/16) Zach Auguste (10), Bonzie Colson (10) vs. Chicago State (11/26/12) Eric Atkins (11), Jerian Grant (10)* vs. Stony Brook (12/8/15)* I rbs), Demetrius Jackson (19 pts, 10 asts) vs. Chicago State (11/26/12)
Had two double-figure rebounders Had two players with 10 or more assists Had two players with double-doubles Zach Auguste (23 pts, 11) Had three players with double-doubles	vs. Syracuse (1/28/16) Zach Auguste (10), Bonzie Colson (10) vs. Chicago State (11/26/12) Eric Atkins (11), Jerian Grant (10)* vs. Stony Brook (12/8/15)* I rbs), Demetrius Jackson (19 pts, 10 asts) vs. Chicago State (11/26/12) 22 pts, 10 assts), Eric Atkins (13 pts, 11 assts),
Had two double-figure rebounders Had two players with 10 or more assists Had two players with double-doubles Zach Auguste (23 pts, 11 Had three players with double-doubles Jerian Grant (vs. Syracuse (1/28/16) Zach Auguste (10), Bonzie Colson (10) vs. Chicago State (11/26/12) Eric Atkins (11), Jerian Grant (10)* vs. Stony Brook (12/8/15)* Trbs), Demetrius Jackson (19 pts, 10 asts) vs. Chicago State (11/26/12) 22 pts, 10 assts), Eric Atkins (13 pts, 11 assts), Jack Cooley (11 pts, 11 rebs)*
Had two double-figure rebounders Had two players with 10 or more assists Had two players with double-doubles Zach Auguste (23 pts, 11 Had three players with double-doubles Jerian Grant (Had two 30-point scorers	vs. Syracuse (1/28/16) Zach Auguste (10), Bonzie Colson (10) vs. Chicago State (11/26/12) Eric Atkins (11), Jerian Grant (10)* vs. Stony Brook (12/8/15)* Trbs), Demetrius Jackson (19 pts, 10 asts) vs. Chicago State (11/26/12) (22 pts, 10 assts), Eric Atkins (13 pts, 11 assts), Jack Cooley (11 pts, 11 rebs)* vs. Villanova (2/28/11)
Had two double-figure rebounders Had two players with 10 or more assists Had two players with double-doubles Zach Auguste (23 pts, 11 Had three players with double-doubles Jerian Grant (Had two 30-point scorers	vs. Syracuse (1/28/16) Zach Auguste (10), Bonzie Colson (10) vs. Chicago State (11/26/12) Eric Atkins (11), Jerian Grant (10)* vs. Stony Brook (12/8/15)* rbs), Demetrius Jackson (19 pts, 10 asts) vs. Chicago State (11/26/12) (22 pts, 10 assts), Eric Atkins (13 pts, 11 assts), Jack Cooley (11 pts, 11 rebs)* vs. Villanova (2/28/11) Ben Hansbrough - 30, Tim Abromaitis - 30*
Had two double-figure rebounders Had two players with 10 or more assists Had two players with double-doubles Zach Auguste (23 pts, 11 Had three players with double-doubles Jerian Grant (Had two 30-point scorers Had two 20-point scorers	vs. Syracuse (1/28/16) Zach Auguste (10), Bonzie Colson (10) vs. Chicago State (11/26/12) Eric Atkins (11), Jerian Grant (10)* vs. Stony Brook (12/8/15)* rbs), Demetrius Jackson (19 pts, 10 asts) vs. Chicago State (11/26/12) (22 pts, 10 assts), Eric Atkins (13 pts, 11 assts), Jack Cooley (11 pts, 11 rebs)* vs. Villanova (2/28/11) Ben Hansbrough - 30, Tim Abromaitis - 30* vs. Duke (1/16/16)
Had two double-figure rebounders Had two players with 10 or more assists Had two players with double-doubles Zach Auguste (23 pts, 11 Had three players with double-doubles Jerian Grant (Had two 30-point scorers Had two 20-point scorers Bonzie Colson (31), De	vs. Syracuse (1/28/16) Zach Auguste (10), Bonzie Colson (10) vs. Chicago State (11/26/12) Eric Atkins (11), Jerian Grant (10)* vs. Stony Brook (12/8/15)* rbs), Demetrius Jackson (19 pts, 10 asts) vs. Chicago State (11/26/12) (22 pts, 10 assts), Eric Atkins (13 pts, 11 assts), Jack Cooley (11 pts, 11 rebs)* vs. Villanova (2/28/11) Ben Hansbrough - 30, Tim Abromaitis - 30* vs. Duke (1/16/16) emetrius Jackson (24), Steve Vasturia (22)
Had two double-figure rebounders Had two players with 10 or more assists Had two players with double-doubles Zach Auguste (23 pts, 11 Had three players with double-doubles Jerian Grant (Had two 30-point scorers Had two 20-point scorers Had three 20-point scorers	vs. Syracuse (1/28/16) Zach Auguste (10), Bonzie Colson (10) vs. Chicago State (11/26/12) Eric Atkins (11), Jerian Grant (10)* vs. Stony Brook (12/8/15)* Trbs), Demetrius Jackson (19 pts, 10 asts) vs. Chicago State (11/26/12) (22 pts, 10 assts), Eric Atkins (13 pts, 11 assts), Jack Cooley (11 pts, 11 rebs)* vs. Villanova (2/28/11) Ben Hansbrough - 30, Tim Abromaitis - 30* vs. Duke (1/16/16) emetrius Jackson (24), Steve Vasturia (22) vs. Duke (1/16/16)
Had two double-figure rebounders Had two players with 10 or more assists Had two players with double-doubles Zach Auguste (23 pts, 11 Had three players with double-doubles Jerian Grant (Had two 30-point scorers Had two 20-point scorers Bonzie Colson (31), De Bonzie Colson (31), De	vs. Syracuse (1/28/16) Zach Auguste (10), Bonzie Colson (10) vs. Chicago State (11/26/12) Eric Atkins (11), Jerian Grant (10)* vs. Stony Brook (12/8/15)* 1 rbs), Demetrius Jackson (19 pts, 10 asts) vs. Chicago State (11/26/12) (22 pts, 10 assts), Eric Atkins (13 pts, 11 assts), Jack Cooley (11 pts, 11 rebs)* vs. Villanova (2/28/11) Ben Hansbrough - 30, Tim Abromaitis - 30* vs. Duke (1/16/16) emetrius Jackson (24), Steve Vasturia (22) vs. Duke (1/16/16)
Had two double-figure rebounders Had two players with 10 or more assists Had two players with double-doubles Zach Auguste (23 pts, 11 Had three players with double-doubles Jerian Grant (Had two 30-point scorers Had two 20-point scorers Had three 20-point scorers	vs. Syracuse (1/28/16) Zach Auguste (10), Bonzie Colson (10) vs. Chicago State (11/26/12) Eric Atkins (11), Jerian Grant (10)* vs. Stony Brook (12/8/15)* 17bs), Demetrius Jackson (19 pts, 10 asts) vs. Chicago State (11/26/12) (22 pts, 10 assts), Eric Atkins (13 pts, 11 assts), Jack Cooley (11 pts, 11 rebs)* vs. Villanova (2/28/11) Ben Hansbrough - 30, Tim Abromaitis - 30* vs. Duke (1/16/16) metrius Jackson (24), Steve Vasturia (22) vs. Duke (1/16/16)
Had two double-figure rebounders Had two players with 10 or more assists Had two players with double-doubles Zach Auguste (23 pts, 11) Had three players with double-doubles Jerian Grant (Had two 30-point scorers Had two 20-point scorers Bonzie Colson (31), Dee Made 10 or more three-point field goals	vs. Syracuse (1/28/16) Zach Auguste (10), Bonzie Colson (10) vs. Chicago State (11/26/12) Eric Atkins (11), Jerian Grant (10)* vs. Stony Brook (12/8/15)* 1 rbs), Demetrius Jackson (19 pts, 10 asts) vs. Chicago State (11/26/12) (22 pts, 10 assts), Eric Atkins (13 pts, 11 assts), Jack Cooley (11 pts, 11 rebs)* vs. Villanova (2/28/11) Ben Hansbrough - 30, Tim Abromaitis - 30* vs. Duke (1/16/16) metrius Jackson (24), Steve Vasturia (22) vs. Duke (1/16/16) metrius Jackson (24), Steve Vasturia (22)
Had two double-figure rebounders Had two players with 10 or more assists Had two players with double-doubles Zach Auguste (23 pts, 11) Had three players with double-doubles Jerian Grant (Had two 30-point scorers Had two 20-point scorers Bonzie Colson (31), Dee Made 10 or more three-point field goals Made 20 three-point field goals	vs. Syracuse (1/28/16) Zach Auguste (10), Bonzie Colson (10) vs. Chicago State (11/26/12) Eric Atkins (11), Jerian Grant (10)* vs. Stony Brook (12/8/15)* 1 rbs), Demetrius Jackson (19 pts, 10 asts) vs. Chicago State (11/26/12) (22 pts, 10 assts), Eric Atkins (13 pts, 11 assts), Jack Cooley (11 pts, 11 rebs)* vs. Villanova (2/28/11) Ben Hansbrough - 30, Tim Abromaitis - 30* vs. Duke (1/16/16) metrius Jackson (24), Steve Vasturia (22) vs. Duke (1/16/16) metrius Jackson (24), Steve Vasturia (22) vs. Duke (1/16/16) metrius Jackson (24), Steve Vasturia (22) 41.7% (10-24), vs. Syracuse (1/18/16) 62.5% (20-32), vs. Villanova (2/28/11)*
Had two double-figure rebounders Had two players with 10 or more assists Had two players with double-doubles Zach Auguste (23 pts, 11 Had three players with double-doubles Jerian Grant (Had two 30-point scorers Had two 20-point scorers Bonzie Colson (31), De Had three 20-point field goals Made 10 three-point field goals Made 10 three-point field goals in a half	vs. Syracuse (1/28/16) Zach Auguste (10), Bonzie Colson (10) vs. Chicago State (11/26/12) Eric Atkins (11), Jerian Grant (10)* vs. Stony Brook (12/8/15)* I rbs), Demetrius Jackson (19 pts, 10 asts) vs. Chicago State (11/26/12) (22 pts, 10 assts), Eric Atkins (13 pts, 11 assts), Jack Cooley (11 pts, 11 rebs)* vs. Villanova (2/28/11) Ben Hansbrough - 30, Tim Abromaitis - 30* vs. Duke (1/16/16) emetrius Jackson (24), Steve Vasturia (22) vs. Duke (1/16/16) emetrius Jackson (24), Steve Vasturia (22) vs. Duke (1/16/16) emetrius Jackson (24), Steve Vasturia (22) (11.7% (10-24), vs. Syracuse (1/18/16) 62.5% (20-32), vs. Villanova (2/28/11)* 62.5% (10-16) 1st, vs. Chicago State (11/26/12)*
Had two double-figure rebounders Had two players with 10 or more assists Had two players with double-doubles Zach Auguste (23 pts, 11 Had three players with double-doubles Jerian Grant (Had two 30-point scorers Had two 20-point scorers Bonzie Colson (31), De Had three 20-point field goals Made 10 or more three-point field goals Made 10 three-point field goals in a half Committed 5 turnovers or less	vs. Syracuse (1/28/16) Zach Auguste (10), Bonzie Colson (10) vs. Chicago State (11/26/12) Eric Atkins (11), Jerian Grant (10)* vs. Stony Brook (12/8/15)* Trbs), Demetrius Jackson (19 pts, 10 asts) vs. Chicago State (11/26/12) (22 pts, 10 assts), Eric Atkins (13 pts, 11 assts), Jack Cooley (11 pts, 11 rebs)* vs. Villanova (2/28/11) Ben Hansbrough - 30, Tim Abromaitis - 30* vs. Duke (1/16/16) metrius Jackson (24), Steve Vasturia (22) vs. Duke (1/16/16) emetrius Jackson (24), Steve Vasturia (22) vs. Duke (1/16/16) emetrius Jackson (24), Steve Vasturia (22) t 41.7% (10-24), vs. Syracuse (1/18/16) 62.5% (20-32), vs. Villanova (2/28/11)* 62.5% (10-16) 1st, vs. Chicago State (11/26/12)* 3 turnovers vs. Pittsburgh (1/9/16)*
Had two double-figure rebounders Had two players with 10 or more assists Had two players with double-doubles Zach Auguste (23 pts, 11 Had three players with double-doubles Jerian Grant (Had two 30-point scorers Had two 20-point scorers Bonzie Colson (31), Dee Had three 20-point scorers Made 10 or more three-point field goals Made 20 three-point field goals Made 10 three-point field goals in a half Committed 5 turnovers or less Committed 10 turnovers or less	vs. Syracuse (1/28/16) Zach Auguste (10), Bonzie Colson (10) vs. Chicago State (11/26/12) Eric Atkins (11), Jerian Grant (10)* vs. Stony Brook (12/8/15)* Trbs), Demetrius Jackson (19 pts, 10 asts) vs. Chicago State (11/26/12) 22 pts, 10 assts), Eric Atkins (13 pts, 11 assts), Jack Cooley (11 pts, 11 rebs)* vs. Villanova (2/28/11) Ben Hansbrough - 30, Tim Abromaitis - 30* vs. Duke (1/16/16) emetrius Jackson (24), Steve Vasturia (22) vs. Duke (1/16/16) emetrius Jackson (24), Steve Vasturia (22) ster (10-24), vs. Syracuse (1/18/16) 62.5% (20-32), vs. Villanova (2/28/11)* 62.5% (10-16) 1st, vs. Chicago State (11/26/12)* 3 turnovers vs. Pittsburgh (1/9/16)* 8 turnovers vs. Boston College (1/23/16*
Had two double-figure rebounders Had two players with 10 or more assists Had two players with double-doubles Zach Auguste (23 pts, 11 Had three players with double-doubles Jerian Grant (Had three players with double-doubles Had two 30-point scorers Bonzie Colson (31), De Made 10 or more three-point field goals Made 20 three-point field goals Made 10 three-point field goals Made 10 three-point field goals Committed 5 turnovers or less Committed 25 turnovers	vs. Syracuse (1/28/16) Zach Auguste (10), Bonzie Colson (10) vs. Chicago State (11/26/12) Eric Atkins (11), Jerian Grant (10)* vs. Stony Brook (12/8/15)* Trbs), Demetrius Jackson (19 pts, 10 asts) vs. Chicago State (11/26/12) (22 pts, 10 assts), Eric Atkins (13 pts, 11 assts), Jack Cooley (11 pts, 11 rebs)* vs. Villanova (2/28/11) Ben Hansbrough - 30, Tim Abromaitis - 30* vs. Duke (1/16/16) metrius Jackson (24), Steve Vasturia (22) vs. Duke (1/16/16) emetrius Jackson (24), Steve Vasturia (22) vs. Duke (1/16/16) emetrius Jackson (24), Steve Vasturia (22) t 41.7% (10-24), vs. Syracuse (1/18/16) 62.5% (20-32), vs. Villanova (2/28/11)* 62.5% (10-16) 1st, vs. Chicago State (11/26/12)* 3 turnovers vs. Pittsburgh (1/9/16)*

AN IRISH PLAYER HAD ...

25+ points	Bonzie Colson (31) vs. Duke (1/16/16)
30+ points	Bonzie Colson (31) vs. Duke (1/16/16)
35+ points	Luke Harangody (37), vs. Cincinnati (2/4/10)*
40+ points	Luke Harangody (40), vs. Louisville (2/28/08)
50+ points	Austin Carr 52, vs. TCU (3/13/71)
15 or more rebounds	Zach Auguste 15, vs. Virginia Tech (1/20/16)*
20 rebounds	Luke Harangody (22), vs. Washington State (3/22/08)
a double-double	vs. Wake Forest (1/31/16)*
	Zach Auguste (21 pts, 12 rbs)
a triple-double Chris Th	nomas (24 pts, 11 ast, 11 steals), vs. New Hampshire (11/16/01)*
20 points & 10 rebounds	Bonzie Colson (31 pts, 11 rbs), vs. Duke (1/16/16)*
20 points & 20 rebounds	Troy Murphy (25 pts, 20 rebs), vs. Seton Hall (1/8/01)
20 points & 10 assists	Jerian Grant (24 pts, 10 assts), vs. North Carolina (3/14/15)
10 assists	Demetrius Jackson (10), vs. Stony Brook (12/8/15)*
10 blocks	Jordan Cornette (11), vs. Belmont (11/17/02)*#
10 steals	Chris Thomas (11) vs. New Hampshire (11/16/01)*#

AN OPPOSING PLAYER HAD ...

25+ points	Luke Kennard (30), Brandon Ingram (25), Duke (1/16/16)
<u>30+ points</u>	Luke Kennard (30), Duke (1/16/16)
35+ points	LaDontae Henton (38), Providence (11/23/14)
40+ points	Marshon Brooks (52), Providence (2/23/11)
50+ points	Marshon Brooks (52), Providence (2/23/11)
15 rebounds	Kameron Woods (15), Butler (3/21/15)
20 rebounds	DeJuan Blair (22), Pittsburgh (1/31/09)
a double-double	Tyler Lydon (15 pts, 10 rebs), Syracuse (1/28/16)
a triple-double	Marcus Williams (18 pts, 10 rebs, 13 asts), Connecticut (2/21/06)
20 points & 10 reboun	ds Jaron Blossomgame (22 pts, 10 rebs), Clemson (3/7/15)*
20 points & 20 reboun	ds DeJuan Blair (23 pts., 22 rebs.), Pittsburgh (1/31/09)
10 assists	Akeem Springs (10), Milwaukee (11/17/15)
10 blocks	Hasheem Thabeet (10), Connecticut (1/5/08)*
10 steals	Mark Macon (11), Temple (1/29/89)*
*:	

*indicates Notre Dame home game; #school record; @Purcell Pavilion record; **bold** *italics* indicates result from this season

THE LAST TIME IN AN ACC GAME ...

NOTRE DAME RECORDED A ...

20-Point win	27, vs. Boston College (1/23/16)
<u>30-Point win</u>	Never
40-Point win	Never
50-Point win	Never
<u>30-Point loss</u>	30, vs. Duke (2/7/15)

NOTRE DAME SHOT ...

60% on FGs	62.3% (33-53), vs. Boston College (1/7/16)
65% on FGs	66.0% (35-53), vs. Boston College (2/21/15)
90% on FTs	96.4% (27-28), vs. Wake Forest (2/17/15)*

NOTRE DAME

Wan 10 games in a row	Nover
Won 10 games in a row Won 15 games in a row	<u>Never</u> Never
Won 20 games in a row	Never
Lost 5 games in a row	Never
Scored 100 points	Never
Scored 100 points on the road	Never
Scored 100 points on the road Scored 100 points at a neutral site	Never
Scored 100 points and lost	Never
Allowed 100 points	Never
Scored less than 50 points	49, vs. Virginia (2/22/14)
Allowed less than 50 points	+2, v3. virginia (2/22/14) Never
Played an Overtime Game	vs. NC State (1/25/15)
 Played in a Multi-Overtime Game 	20T, vs. Georgia Tech (1/3/15)*
Won on a "last second" shot	vs. Boston College (2/1/14)*
Had 5 double-figure scorers	vs. Wake Forest (1/31/16)*
-	nem (15), A.J. Burgett (14), Zach Auguste (21)
v.j. Deuci	Demetrius Jackson (14), Steve Vasturia (10)
Had 6 double-figure scorers	vs. Boston College (2/21/15)
	e Colson 16, Demetrius Jackson 15, Zach Auguste 14,
DOTIZIO	Jerian Grant 10, Steve Vasturia 10, V.J. Beachem 10
Had 7 double-figure scorers	Never
Had two double-figure rebounders	vs. Syracuse (1/28/16)
·····	Zach Auguste (10), Bonzie Colson (10)
Had two players with 10 or more assists	Never
Had two players with double-doubles	vs. North Carolina (3/14/15)
	rant (24 pts, 10 assts), Zach Auguste (16 pts, 13 rebs)
Had three players with double-doubles	Never
Had two 30-point scorers	Never
Had two 20-point scorers	vs. Duke (1/16/16)
Bonzie Colson (31), D	emetrius Jackson (24), Steve Vasturia (22)
Had three 20-point scorers	vs. Duke (1/16/16)
	emetrius Jackson (24), Steve Vasturia (22)
Made 10 or more three-point field goals	
	41.7% (10-24), vs. Syracuse (1/18/16)
Made 20 three-point field goals	
Made 20 three-point held goals	Never
Made 10 three-point field goals in a half	Never
	Never
Made 10 three-point field goals in a half	Never Never
Made 10 three-point field goals in a half Committed 5 turnovers or less	Never Never 3 turnovers vs. Pittsburgh (1/9/16)*
Made 10 three-point field goals in a half Committed 5 turnovers or less Committed 10 turnovers or less	Never Never 3 turnovers vs. Pittsburgh (1/9/16)* 8 turnovers vs. Boston College (1/23/16)*

AN IRISH PLAYER HAD ...

25+ points	Jerian Grant (25) vs. NC State (1/25/15)
30+ points	Bonzie Colson (31) vs. Duke (1/16/16)
35+ points	Never
40+ points	Never
50+ points	Never
15 or more rebounds	Pat Connaughton (15), vs. Syracuse (2/24/15)*
20 rebounds	Never
a double-double	vs. Wake Forest (1/31/16)*
	Zach Auguste (21 pts, 12 rbs)
a triple-double	Zach Auguste (21 pts, 12 rbs) Never
a triple-double 20 points & 10 rebounds	
•	Never
20 points & 10 rebounds	Never Bonzie Colson (31 pts, 11 rbs), vs. Duke (1/16/16)*
20 points & 10 rebounds 20 points and 20 rebounds	Never Bonzie Colson (31 pts, 11 rbs), vs. Duke (1/16/16)* Never
20 points & 10 rebounds 20 points and 20 rebounds 20 points and 10 assists	Never Bonzie Colson (31 pts, 11 rbs), vs. Duke (1/16/16)* Never Jerian Grant (24 pts, 10 assts), vs. North Carolina (3/14/15)
20 points & 10 rebounds 20 points and 20 rebounds 20 points and 10 assists 10 assists	Never Bonzie Colson (31 pts, 11 rbs), vs. Duke (1/16/16)* Never Jerian Grant (24 pts, 10 assts), vs. North Carolina (3/14/15) Jerian Grant (10), vs. North Carolina (3/14/15)

AN OPPOSING PLAYER HAD ...

25+ points	Luke Kennard (30), Brandon Ingram (25), Duke (1/16/16)
30+ points	Luke Kennard (30), Duke (1/16/16)
<u>35+ points</u>	Never
<u>40+ points</u>	Never
50+ points	Never
15 rebounds	Jahlil Okafor (17), Duke (1/28/15)*
20 rebounds	Never
a double-double	Tyler Lydon (15 pts, 10 rebs), Syracuse (1/28/16)
a triple-double	Never
20 points and 10 rebound	ds Jaron Blossomgame (22 pts, 10 rebs), Clemson (3/7/15)*
20 points and 20 rebound	ds Never
10 assists	James Robinson (10), Pittsburgh (1/31/15)
10 blocks	Never
10 steals	Never



REX PFLUEGER

GUARD | 6-6 / 198 | FRESHMAN | DANA POINT, CA | MATER DEI

GAMES WITH ...

	Season	Career	
Double Figure Points	1	1	
20-Plus Points			
30-Plus Points			
10-Plus Rebounds			
10-Plus Assists			
Double-Double			

NOTABLES

2015-16 SEASON

- Made his first career start at Syracuse on Jan. 28 and dished out a career-best six assists in 28 minutes.
- Scored seven points at Duke (Jan. 16) with a career-best two blocks.

OUTLOOK & HIGH SCHOOL

- Had the luxury of playing for one of the great high school coaches (Gary McKnight) in the country at Mater Dei
- Has an all-around game as a shooter and passer, providing the Irish tremendous depth at the guard position
- Named Orange County Register Player of the Year after leading Mater Dei in scoring (17.0 ppg.), assists (3.4 aspg.) and steals (3.0 spg.) during final scholastic seasons
- Enjoyed stellar career for four seasons in highly regarded Trinity League
- Two-time captain at Mater Dei
- Played first two campaigns at JSerra Catholic in San Juan Capistrano and final two at Mater Dei

PERSONAL

Full name is Charles Rex Pflueger ... born in Mission Viejo, California ... son of Russell and Rebecca Pflueger ... has an older brother, Devon ... attended same high school as current Irish football players Joe Schmidt and Sam Bush ... enrolled in the First Year of Studies.

CAREER AND SEASON HIGHS

Points

Season 11 vs. Boston College (1/23/16) Career 11 vs. Boston College (1/23/16)

Rebounds

Season 3 twice Career 3 twice

Assists

Season 6 vs. Syracuse (1/28/16) Career 6 vs. Syracuse (1/28/16)

Steals

Season3 vs. Youngstown State (12/21/15)Career3 vs. Youngstown State (12/21/15)

Blocks

Season 2 vs. Duke (1/16/16) Career 2 vs. Duke (1/16/16)

Field Goals Made

Season 3 vs. Boston College (1/23/16) Career 3 vs. Boston College (1/23/16)

3-Point Field Goals Made

 Season
 2 vs. UMass Lowell (11/21/15)

 Career
 2 vs. UMass Lowell (11/21/15)

Free Throws Made

Season 4 vs. Boston College (1/23/16) Career 4 vs. Boston College (1/23/16)

Minutes

Season 32 vs. Boston College (1/23/16) Career 32 vs. Boston College (1/23/16)

2015-16 GAME-BY-GAME

6013-10 0		16-1	01-0		16						
Opponent	Min	FG-A	3FG-A	FT-A	0-D-R	PF	A	T0	B	S	<u>Pts</u>
11/13 St. Francis	9	0-2	0-0	0-0	0-1-1	1	2	0	0	0	0
11/17 Milwaukee	1	0-1	0-1	0-0	0-0-0	0	0	0	0	0	0
<u>11/21 UMass-Low</u>	ell 9	2-2	2-2	0-0	1-1-2	0	0	0	0	0	6
11/26 Monmouth			Did	l Not P	lay						
<u>11/27 Iowa</u>			Did	l Not P	lay						
<u>11/29 Alabama</u>			Did	l Not P	lay						
12/02 Illinois			Did	l Not P	lay						
12/08 Stony Brook	4	0-0	0-0	0-0	0-1-1	0	0	0	0	0	0
12/13 Loyola Chic	ago 8	1-1	0-0	0-0	0-1-1	0	2	0	0	0	2
<u>12/19 Indiana</u>			Did	l Not P	lay						
<u>12/21 YSU</u>	12	1-3	0-2	0-0	0-2-2	1	1	1	0	3	2
12/29 Liberty	2	0-1	0-0	0-0	1-0-1	0	0	0	0	0	0
01/02 Virginia			Did	l Not P	lay						
<u>01/07 BC</u>	9	0-1	0-0	0-0	0-0-0	1	1	1	0	0	0
01/09 Pittsburgh	9	1-1	0-0	0-0	0-0-0	1	0	0	0	0	2
01/13 Georgia Tec	<u>h 4</u>	0-0	0-0	0-0	0-0-0	4	0	0	0	0	0
01/16 Duke	23	2-5	1-2	2-2	0-1-1	4	2	0	2	0	7
<u>01/20 Virginia Tec</u>	<u>h 18</u>	1-3	0-2	0-0	2-1-3	2	0	0	0	2	2
<u>01/23 BC</u>	32	3-3	1-1	4-4	0-3-3	3	2	0	0	1	11
01/28 Syracuse	28	0-2	0-1	2-2	0-2-2	3	6	0	1	0	2
01/31 Wake Fores	t 16	2-3	0-1	1-1	1-1-2	0	0	0	1	1	5
02/03 Miami											
02/06 North Carol	ina										
02/08 Clemson											
02/13 Louisville											
02/20 Georgia Tec	h										
02/24 Wake Fores	t										
02/27 Florida Stat	e										
03/02 Miami											
03/05 NC State											

CAREER STATISTICS

LAREER	(21A115	21162																
Season	GP-GS	Min	Avg	FG-A	Pct	3FG-A	Pct	FT-A	Pct	O-D-TOT	Avg	PF-FO	Ast	то	Blk	Stl	Pts	Avg
2015-16	15-1	184	12.3	13-28	.464	4-12	.333	9-9	1.000	5-14-19	1.3	20-0	16	2	5	7	39	2.6
TOTAL	15-1	184	12.3	13-28	.464	4-12	.333	9-9	1.000	5-14-19	1.3	20-0	16	2	5	7	39	2.6

CONFER	ENCE S	TATIS	FICS															
Season	GP-GS	Min	Avg	FG-A	Pct	3FG-A	Pct	FT-A	Pct	O-D-TOT	Avg	PF-FO	Ast	TO	Blk	Stl	Pts	Avg
2015-16	8-1	139	17.4	9-18	.500	2-7	.286	9-9	1.000	3-8-11	1.4	18-0	11	1	5	4	29	3.6
TOTAL	8-1	139	17.4	9-18	.500	2-7	.286	9-9	1.000	3-8-11	1.4	18-0	11	1	5	4	29	3.6



AUSTIN TORRES

FORWARD | 6-7 / 234 | JUNIOR | GRANGER, IND. | PENN

GAMES WITH ...

	Season	Career
Double Figure Points	0	1
20-Plus Points	0	0
30-Plus Points	0	0
10-Plus Rebounds	0	0
10-Plus Assists	0	0
Double-Double	0	0

NOTABLES

2015-16 SEASON

- Recorded a career-high four steals vs. UMass Lowell
- Posted a career-high two blocks in seasonopener against St. Francis

LAST SEASON

- Played in 27 contests in second season with Irish program after not seeing action during his freshman season in 2013-14
- Averaged 2.1 ppg.(55 points) and 1.6 rebounds (28 rebounds) in 7.1 minutes per game
- Played in 14 ACC contests and averaged 5.4 minutes in those games
- Played 10-plus minutes in 10 contests
- Reached double figures for the first time in his career against Purdue at the Crossroads Classic in Indianapolis, as he finished with 11 points

PERSONAL

Full name is Austin Michael Torres ... born in South Bend, Indiana ... son of Rick and Brenda Torres ... mother Brenda is a Notre Dame graduate and played soccer for the Fighting Irish women's soccer team (1990-93) ... grandfather Bernie Gorski graduated from Notre Dame in 1964 ... oldest of three children ... has a younger brother Anthony and younger sister Alyssa ... represents men's basketball team on Notre Dame Student Athlete Advisory Council (SAAC) ... enrolled in the Mendoza College of Business as a management consulting major.

CAREER AND SEASON HIGHS

Points Season 5 vs. Youngstown State (12/21/15) Career 11 vs. Purdue (12/20/14)

	· · · ·
Rebou	nds
Season	4 vs. Stony Brook (12/8/15)
	4 vs. St. Francis (11/13/15)
Career	6 vs. Wake Forest (2/17/15)

Assists

Season	1 vs. Syracuse (1/28/16)
	1 vs. lowa (11/27/15)
Career	1 on six occasions

Steals

Season 4 vs. UMass Lowell (11/21/15) 4 vs. UMass Lowell (11/21/15) Career

Blocks

Season 2 vs. St. Francis (11/13/15) Career 2 vs. St. Francis (11/13/15)

Field Goals Made

Season 2 on three occasions 4 vs. Purdue (12/20/14) Career

3-Point Field Goals Made

Season -

Career

Free Throws Made

Season 2 vs. St. Francis (11/13/15) Career 3 vs. Purude (12/20/14)

Minutes

Season 14 vs. Virginia (1/2/16) Career 19 vs. Michigan State (12/3/14)

2015-16 GAME-BY-GAME

<u>Opponent</u>	Min	FG-A	3FG-A	FT-A	0-D-R	PF	A	T0	B	S	<u>Pts</u>
<u>11/13 St. Francis</u>	7	0-2	0-0	2-2	3-1-4	2	0	1	2	0	2
11/17 Milwaukee	1	0-0	0-0	0-0	0-0-0	0	0	0	0	0	0
11/21 UMass-Low	ell 8	0-1	0-0	0-0	1-0-1	1	0	1	0	4	0
<u>11/26 Monmouth</u>			Di	d Not	Play						
<u>11/27 lowa</u>	5	0-0	0-0	0-0	0-0-0	0	1	0	1	0	0
<u>11/29 Alabama</u>	2	0-0	0-0	0-0	0-0-0	0	0	0	0	0	0
12/02 Illinois	4	0-0	0-0	0-0	0-0-0	2	0	0	0	0	0
12/08 Stony Brook	<u> </u>	2-3	0-0	0-0	1-3-4	0	0	0	0	0	4
12/13 Loyola Chica	ago 5	2-2	0-0	0-1	0-0-0	2	0	1	1	0	4
12/19 Indiana	0+	0-0	0-0	0-0	0-0-0	1	0	0	0	0	0
<u>12/21 YSU</u>	8	2-2	0-0	1-2	1-1-2	0	0	0	1	1	5
12/29 Liberty	4	1-1	0-0	0-1	1-0-1	1	0	0	0	0	2
01/02 Virginia	14	1-2	0-0	0-0	1-1-2	5	0	0	0	0	2
<u>01/07 BC</u>	6	0-1	0-0	0-0	1-1-2	1	0	0	0	0	0
01/09 Pittsburgh	11	0-0	0-0	0-2	0-1-1	1	0	1	0	0	0
<u>01/13 Georgia Tec</u>	h		Dic	l Not P	lay						
01/16 Duke	0+	0-0	0-0	0-0	0-0-0	0	0	0	0	0	0
01/20 Virginia Tec	h 1	0-0	0-0	0-0	0-0-0	0	0	0	0	0	1
<u>01/23 BC</u>	3	0-0	0-0	0-0	0-0-0	0	0	0	0	0	0
01/28 Syracuse	3	0-0	0-0	0-0	0-0-0	1	1	0	0	0	0
01/31 Wake Fores	t 2	0-1	0-0	0-0	0-0-0	0	0	0	0	1	0
<u>02/03 Miami</u>											
02/06 North Carol	ina										
02/08 Clemson											
02/13 Louisville											
02/20 Georgia Tec	h										
02/24 Wake Fores	t										
02/27 Florida Stat	e										
03/02 Miami											
03/05 NC State											

CAREER	STATIS	STICS																
Season	GP-GS	Min	Avg	FG-A	Pct	3FG-A	Pct	FT-A	Pct	O-D-TOT	Avg	PF-FO	Ast	то	Blk	Stl	Pts	Avg
2013-14								Did Not Pla	ay									
2014-15	27-0	192	7.1	24-35	.686	0-0	.000	7-10	.700	17-27-44	1.6	21-0	4	6	1	3	55	2.0
2015-16	19-0	89	4.7	8-15	.533	0-0	.000	3-8	.375	9-8-17	0.9	17-1	2	4	5	6	19	1.0
TOTAL	46-0	281	6.1	32-50	.640	0-0	.000	10-18	.556	26-35-61	1.3	38-1	6	10	6	9	74	1.6
CONFER	ENCE S	TATIS	FICS															
CONFER Season		TATIS: Min	FICS Avg	FG-A	Pct	3FG-A	Pct	FT-A	Pct	O-D-TOT	Avg	PF-FO	Ast	то	Blk	Sti	Pts	Avg
				FG-A	Pct	3FG-A	Pct	FT-A Did Not Pla		O-D-TOT	Avg	PF-FO	Ast	то	Blk	Stl	Pts	Avg
Season				FG-A 10-15	Pct .667	3FG-A 0-0	Pct			O-D-TOT 5-8-13	Avg	PF-FO 13-0	Ast	то 0	Blk 0	Stl 2	Pts 21	Avg 1.5
Season 2013-14	GP-GS	Min	Avg					Did Not Pla	ау				Ast 2 1	-		Stl 2 1		



V.J. BEACHEM

FORWARD | 6-8 / 200 | JUNIOR | FORT WAYNE, IN | NEW HAVEN

GAMES WITH ..

Season	Career
14	25
1	1
0	0
0	0
0	0
0	0
	14 1 0 0 0

NOTABLES

2015-16 SEASON

- Averaging career bests of 11.7 points and 4.2 rebounds.
- On a run of three consecutive double-figure scoring games (14 vs. Boston College, 22 at Syracuse, 15 vs. Wake Forest), averaging 17.0 points per game in that stretch.
- Scored a career-high 22 points at Syracuse on Jan. 28, matching his career-high with five three point field goals.
- Ranks third in the ACC in three-point shooting (.441).

LAST SEASON

- Came off the bench for the Irish in the 31 contests he played
- Missed five consecutive games during the month of December - Michigan State, Fairleigh Dickinson, Mount St. Mary's, Florida State and Purdue, with a plantar fascia injury
- Scored in double figures in nine contests during the season
- Reached double figures in three of Notre Dame's
 first seven games

PERSONAL

Full name is Victor Eric Beachem . .. born in Fort Wayne, Indiana ... the only child of Victor and Berdonna Beachem ... served on the Notre Dame Student-Athlete Major Advisory Council during the 2014-15 school year ... a marketing major enrolled in

CAREER AND SEASON HIGHS

Points

Season 22 vs. Syracuse (1/28/16) Career 22 vs. Syracuse (1/28/16)

Rebounds

Season 9 vs. Monmouth (11/26/15) Career 9 vs. Monmouth (11/26/15)

Assists

Season 4 vs. Loyola Chicago (12/13/15) Career 4 vs. Loyola Chicago (12/13/15)

Steals

Season 3 vs. Indiana (12/19/15) Career 3 vs. Indiana (12/19/15)

Blocks

Season3 vs. Youngstown State (12/21/15)Career3 vs. Youngstown State (12/21/15)

Field Goals Made

Season 8 vs. Syracuse (1/28/16) Career 8 vs. Syracuse (1/28/16)

3-Point Field Goals Made

Season 5 vs. Syracuse (1/28/16) Career 5 vs. Syracuse (1/28/16) 5 vs. Coppin State (11/19/14)

Free Throws Made

Season 4 vs. Georgia Tech (1/13/16) Career 4 vs. Georgia Tech (1/13/16) 4 vs. Miami (3/12/15)

Minutes

 Season
 38 vs. Monmouth (11/26/15)

 Career
 38 vs. Monmouth (11/26/15)

2015-16 GAME-BY-GAME

2012-10 67	Ar	1E	BY-C	AP	16						
Opponent N	/in	FG-A	3FG-A	FT-A	0-D-R	PF	A	T0	B	S	<u>Pts</u>
11/13 St. Francis	28	2-7	2-6	0-0	1-5-6	2	1	1	0	1	6
11/17 Milwaukee	35	7-12	4-7	1-2	0-8-8	0	1	0	1	1	19
11/21 UMass-Lowel	129	3-9	1-3	0-2	1-3-4	0	2	1	0	1	7
11/26 Monmouth	38	5-12	4-10	0-0	2-7-9	2	2	1	0	1	14
<u>11/27 Iowa</u>	36	6-13	4-9	0-1	1-4-5	0	1	1	0	0	16
11/29Alabama	35	5-9	2-5	1-1	2-2-4	2	0	1	0	1	13
12/02 Illinois	23	3-8	3-6	0-0	0-1-1	2	0	0	1	0	9
12/08 Stony Brook	32	5-13	4-8	0-1	1-4-5	0	0	0	0	0	14
12/13 Loyola Chicag	1030	4-10	2-6	0-0	1-6-7	1	4	1	2	1	10
12/19 Indiana	32	7-10	4-6	0-0	2-1-3	4	1	1	0	3	18
<u>12/21 YSU</u>	29	6-9	4-6	0-0	0-2-2	0	0	0	3	2	16
12/29 Liberty	32	3-8	3-6	0-0	0-2-2	0	3	1	1	1	9
01/02 Virginia	29	5-8	0-3	0-1	0-2-2	2	0	0	0	1	10
<u>01/07 BC</u>	29	3-6	3-6	1-2	0-7-7	3	1	1	0	1	10
01/09 Pittsburgh	32	3-7	2-5	0-0	2-4-6	3	2	1	2	2	8
01/13 Georgia Tech	28	1-3	0-1	4-4	1-4-5	2	0	0	1	0	6
01/16 Duke	17	1-3	0-2	0-0	1-0-1	4	0	0	0	0	2
01/20 Virginia Tech	29	3-9	2-5	0-2	1-2-3	3	0	0	0	1	8
01/23 BC	31	6-12	0-4	2-2	0-4-4	1	1	2	2	0	14
01/28 Syracuse	34	8-13	5-8	1-1	2-2-4	2	0	1	2	0	22
01/31 Wake Forest	30	6-10	3-6	0-0	1-0-1	1	0	2	1	2	15
02/03 Miami											
02/06 North Carolin	а										
02/08 Clemson											
02/20 Georgia Tech											
02/24 Wake Forest											
02/27 Florida State											
03/02 Miami											
03/05 NC State											

CAREEF	STATIS	STICS																
Season	GP-GS	Min	Avg	FG-A	Pct	3FG-A	Pct	FT-A	Pct	O-D-TOT	Avg	PF-FO	Ast	то	Blk	Stl	Pts	Avg
2013-14	27-1	229	8.5	23-72	.319	11-42	.262	7-10	.700	7-12-19	0.7	14-0	7	7	2	5	64	2.4
2014-15	33-0	483	14.6	66-145	.455	42-101	.416	22-29	.759	10-37-47	1.4	28-0	15	18	8	8	196	5.9
2015-16	21-21	638	30.4	92-191	.482	52-118	.441	10-19	.526	19-70-89	4.2	34-0	19	15	16	19	246	11.7
TOTAL	81-22	1350	16.7	181-408	.444	105-261	.402	39-58	.672	36-119-155	1.9	76-0	41	40	26	32	506	6.2
CONFER	ENCE S	TATIS	FICS															
CONFER Season	GP-GS	TATIS: Min	FICS Avg	FG-A	Pct	3FG-A	Pct	FT-A	Pct	O-D-TOT	Avg	PF-FO	Ast	то	Blk	Stl	Pts	Avg
				FG-A 19-55	Pct .345	3FG-A 9-32	Pct .281	FT-A 6-9	Pct .667	O-D-TOT 5-9-14	Avg 0.8	PF-FO 12-0	Ast 4	TO	Blk 2	Stl 3	Pts 53	Avg 2.9
Season	GP-GS	Min	Avg	19-55								-		-	Blk 2 5			
Season 2013-14	GP-GS 18-1	Min 170	Avg 9.4	19-55	.345	9-32	.281	6-9	.667	5-9-14	0.8	12-0	4	6	2	3	53	2.9



MATT RYAN

FORWARD | 6-8 / 217 | FRESHMAN | CORTLANDT MANOR, NY | IONA PREP

GAMES WITH ...

	Season	Career	
Double Figure Points	3	3	
20-Plus Points			
30-Plus Points			
10-Plus Rebounds			
10-Plus Assists			
Double-Double			

NOTABLES

2015-16 SEASON

- Made his first career start vs. Georgia Tech, scoring 10 points and grabbing a career-best 7 rebounds. He also played a career-high 35 minutes.
- Best scoring outing of his career vs. Loyola Chicago on Dec. 13 with 14 points.

OUTLOOK & HIGH SCHOOL

- A true pure and skilled shooter who could become one of the special scorers in the history of the program
- Has the ability to stretch defenses along the perimeter
- Named Mr. New York Basketball in 2015 follow ing senior campaign at Iona Prep in which he averaged 20.0 ppg., 8.0 rpg. and 5.0 aspg.
- Led the Gaels to a 22-6 record en route to the program's first Class AA Archdiocesan championship
- Led squad to finish as the runner-up for New York Gatorade Player of the Year honors
- Scored more than 1,000 points during his prep career
- Two-time all-state earned team MVP honors

PERSONAL

Full name is Matthew Richard Ryan . . . born in White Plains, New York ... son of Richard and Laurie Ryan ... has an older sister, Devon. and younger brother. Michael . . . honors student all four years at lona Prep ... member of National Honor Society, National Latin Honor Society and National Italian Honor Society ... served as a Peer Leader (mentor to freshman) ... enrolled in the First Year of Studies.

CAREER AND SEASON HIGHS

Points

Season 14 vs. Loyola Chicago (12/13/15) Career 14 vs. Loyola Chicago (12/13/15)

Rebounds

Season 7 vs Georgia Tech (1/13/16) Career 7 vs Georgia Tech (1/13/16)

Assists

Season 2 on four occasions Career 2 on four occasions

Steals

Season 2 vs. Duke (1/16/16) Career 2 vs. Duke (1/16/16)

Blocks

Season 3 vs. Indiana (12/19/15) Career 3 vs. Indiana (12/19/15)

Field Goals Made

Season 5 vs. Loyola Chicago (12/13/15) Career 5 vs. Loyola Chicago (12/13/15)

3-Point Field Goals Made

Season4 vs. Loyola Chicago (12/13/15)Career4 vs. Loyola Chicago (12/13/15)

Free Throws Made

Season 3 vs Georgia Tech (1/13/16) 3 vs Iowa (11/27/15) Career 3 vs Georgia Tech (1/13/16) 3 vs Iowa (11/27/15)

Minutes

Season 35 vs Georgia Tech (1/13/16) Career 35 vs Georgia Tech (1/13/16)

2015-	16 G	AME-	·BY-G	AME

Opponent	Min	FG-A	3FG-A	FT-A	0-D-R	PF	A	T0	B	S	Pts
11/13 St. Francis	16	3-8	3-8	0-0	1-0-1	3	0	0	0	0	9
11/17 Milwaukee	17	2-4	1-3	0-0	0-1-1	2	1	0	0	0	5
11/21 UMass-Low	ell19	2-6	2-6	0-0	0-4-4	1	2	0	0	1	6
11/26 Monmouth	7	0-1	0-1	0-0	0-0-0	0	1	0	0	0	0
<u>11/27 Iowa</u>	26	3-5	2-4	3-4	0-2-2	2	1	1	0	1	11
<u>11/29 Alabama</u>	11	0-2	0-2	2-2	0-1-1	2	2	1	0	0	2
12/02 Illinois	11	1-2	1-2	0-0	0-2-2	0	0	0	0	0	3
12/08 Stony Brook	12	1-2	1-2	0-0	0-0-0	1	0	0	0	0	3
<u>12/13 Loyola Chica</u>	igo19	5-8	4-6	0-0	0-5-5	1	1	0	0	1	14
12/19 Indiana	15	1-5	1-4	0-0	0-0-0	1	1	0	3	0	3
<u>12/21 YSU</u>	22	2-7	1-6	2-2	0-2-2	2	2	0	0	0	7
12/29 Liberty	16	2-6	2-6	0-1	0-1-1	2	2	1	0	1	6
01/02 Virginia	17	3-6	1-4	0-0	1-1-2	1	0	0	0	1	7
<u>01/07 BC</u>	22	3-4	3-4	0-0	0-3-3	1	0	1	0	0	9
01/09 Pittsburgh	19	2-4	2-4	2-2	0-0-0	3	1	0	0	0	8
01/13 Georgia Tech	1 <u>35</u>	3-9	1-6	3-4	0-7-7	3	1	0	0	1	10
01/16 Duke	17	0-1	0-1	0-0	0-0-0	3	1	1	0	2	0
01/20 Virginia Tech	n 11	1-4	1-4	1-2	0-2-2	2	0	0	0	0	4
<u>01/23 BC</u>	23	2-4	2-4	0-0	0-2-2	2	1	0	0	0	6
01/28 Syracuse	22	2-9	2-9	1-2	0-1-1	2	0	0	0	1	7
01/31 Wake Forest	4	1-2	0-1	0-0	0-2-2	0	0	0	0	0	2
02/03 Miami											
02/06 North Caroli	na										
02/08 Clemson											
02/13 Louisville											
02/20 Georgia Tech	I										
02/24 Wake Forest											
02/27 Florida State	ć										
03/02 Miami											
03/05 NC State											

CAREEF	STATIS	STICS																
Season	GP-GS	Min	Avg	FG-A	Pct	3FG-A	Pct	FT-A	Pct	O-D-TOT	Avg	PF-FO	Ast	то	Blk	Stl	Pts	Avg
2015-16	21-4	361	17.2	39-99	.394	30-87	.345	14-19	.737	2-36-38	1.8	34-0	17	5	3	9	122	5.8
TOTAL	21-4	361	17.2	39-99	.394	30-87	.345	14-19	.737	2-36-38	1.8	34-0	17	5	3	9	122	5.8

CONFER	ENCE S	TATIS	rics															
Season	GP-GS	Min	Avg	FG-A	Pct	3FG-A	Pct	FT-A	Pct	O-D-TOT	Avg	PF-FO	Ast	то	Blk	Stl	Pts	Avg
2015-16	9-4	170	18.9	17-43	.395	12-37	.324	7-10	.700	1-18-19	2.1	17-0	4	2	0	5	53	5.9
TOTAL	9-4	170	18.9	17-43	.395	12-37	.324	7-10	.700	1-18-19	2.1	17-0	4	2	0	5	53	5.9





MATT FARRELL

GUARD | 6-1 / 175 | SOPHOMORE | BRIDGEWATER, NJ | POINT PLEASANT BEACH

GAMES WITH ..

Season Caree
Double Figure Points 1 1
20-Plus Points 0 0
30-Plus Points 0 0
10-Plus Rebounds 0 0
10-Plus Assists 0 0
Double-Double 0 0

NOTABLES

2015-16 SEASON

- Dished out a career-high four assists vs. Indiana Scored 10 points in the game against Illinois,
- which was his first time in double-figure points Secured a career-high four rebounds vs. Illinois

LAST SEASON

- Saw action in 15 games during his first year with the program and played in five ACC contests
- Scored first collegiate basket in Notre Dame's win over Navy in the second game of the season
- Tallied a career high three points in victories over Fairleigh Dickinson and Northern Illinois

PERSONAL

Full name is Matthew Thomas Farrell ... born in New Brunswick, New Jersey ... son of Robert and Michelle Farrell ... has an older brother, Robert III ... grandfather Robert Farrell Sr. is a 1954 Notre Dame graduate ... member of National Honor Society ... enrolled in the College of Arts and Letters.

CAREER AND SEASON HIGHS

Points

Season	10 vs. Illinois (12/2/15)
Career	10 vs. Illinois (12/2/15)

Rebounds

Season 4 vs. Illinois (12/2/15) Career 4 vs. Illinois (12/2/15)

Assists

Se

Season	4 vs. Indiana (12/19/15)
Career	4 vs. Indiana (12/19/15)

Steals

Season 1 on three occasions Career 1 on five occasions

Blocks

Season _

Career _

Field Goals Made

Season 3 vs. Liberty (12/29/15) Career 3 vs. Liberty (12/29/15)

3-Point Field Goals Made

Season 2 vs. Liberty (12/29/15) Career 2 vs. Liberty (12/29/15)

Free Throws Made

Season 6 vs. Illinois (12/2/15) Career 6 vs. Illinois (12/2/15)

Minutes


Season 23 vs. Illinois (12/2/15) Career 23 vs. Illinois (12/2/15)

2015-16 GAME-BY-GAME

Opponent Min FG-A 3FG-A FT-A O-D-R PF A TO B S Pts													
<u>Opponent</u>	Min	FG-A	3FG-A	FT-A	0-D-R	PF	A	T0	B	S	<u>Pts</u>		
11/13 St. Francis	17	2-6	1-4	2-2	1-2-3	2	1	2	0	0	7		
11/17 Milwaukee	17	0-1	0-0	0-0	0-1-1	1	2	1	0	0	0		
11/21 UMass-Lowe	ell14	0-2	0-2	0-0	1-2-3	1	1	1	0	0	0		
11/26 Monmouth	21	0-1	0-1	0-0	0-0-0	3	0	0	0	0	0		
<u>11/27 lowa</u>	16	1-3	1-2	0-0	0-1-1	0	2	0	0	0	3		
<u>11/29 Alabama</u>	6	1-1	0-0	0-0	0-0-0	1	1	0	0	0	2		
12/02 Illinois	23	2-5	0-2	6-7	0-4-4	2	1	1	0	0	10		
12/08 Stony Brook	20	1-5	1-3	0-0	2-0-2	3	2	0	0	1	3		
12/13 Loyola Chica	igo17	1-2	1-1	2-2	0-2-2	0	2	0	0	0	5		
<u>12/19 Indiana</u>	13	0-0	0-0	0-0	0-0-0	0	4	0	0	0	0		
<u>12/21 YSU</u>	14	1-5	0-4	0-0	0-0-0	1	2	1	0	1	2		
12/29 Liberty	13	3-3	2-2	0-0	0-0-0	1	1	1	0	0	8		
01/02 Virginia	4	0-0	0-0	0-0	0-0-0	0	0	1	0	0	0		
<u>01/07 BC</u>	7	0-0	0-0	0-0	0-0-0	0	1	0	0	0	0		
01/09 Pittsburgh			Did	Not P	lay								
01/13 Georgia Tech	n 4	0-2	0-0	0-0	0-0-0	0	0	0	0	0	0		
01/16 Duke			Did	Not P	lay								
01/20 Virginia Tech	n 2	0-0	0-0	0-0	0-0-0	0	0	0	0	0	0		
01/23 BC	4	1-1	1-1	0-0	0-0-0	1	0	0	0	0	3		
01/28 Syracuse	11	0-1	0-1	0-0	0-0-0	1	2	1	0	1	0		
01/31 Wake Forest	2	0-1	0-0	0-0	1-0-1	0	0	0	0	0	0		
02/03 Miami													
02/06 North Caroli	na												
02/08 Clemson													
02/13 Louisville													
02/20 Georgia Tech	۱												
02/24 Wake Forest													
02/27 Florida State	2												
03/02 Miami													
03/05 NC State													

CAREEF	STATIS	STICS																
Season	GP-GS	Min	Avg	FG-A	Pct	3FG-A	Pct	FT-A	Pct	O-D-TOT	Avg	PF-FO	Ast	то	Blk	Stl	Pts	Avg
2014-15	15-0	62	4.1	3-13	.231	1-6	.167	7-8	.875	0-6-6	0.4	3-0	7	3	0	2	14	0.9
2015-16	19-0	225	11.8	13-39	.333	7-23	.304	10-11	.909	5-12-17	0.9	17-0	22	9	0	3	43	2.3
TOTAL	34-0	287	8.4	16-52	.308	8-29	.276	17-19	.895	5-18-23	0.7	20-0	29	12	0	5	57	1.7

CONFER	ENCE S	TATIS	FICS															
Season	GP-GS	Min	Avg	FG-A	Pct	3FG-A	Pct	FT-A	Pct	O-D-TOT	Avg	PF-FO	Ast	то	Blk	Stl	Pts	Avg
2014-15	5-0	13	2.6	0-3	.000	0-2	.000	2-2	1.000	0-2-2	0.4	0-0	1	1	0	1	0	0.4
2015-16	7-0	34	4.9	1-5	.200	1-2	.500	0-0	.000	1-0-1	0.1	2-0	3	2	0	1	3	0.4
TOTAL	12-0	47	3.9	1-8	.125	1-4	.250	2-2	1.000	1-2-3	0.3	2-0	4	3	0	2	5	0.4



DEMETRIUS JACKSON



GUARD | 6-1 / 201 | JUNIOR | MISHAWAKA, IN | MARIAN

GAMES WITH ...

	Season	Career
Double Figure Points	17	54
20-Plus Points	6	10
30-Plus Points	0	0
10-Plus Rebounds	0	1
10-Plus Assists	1	1
Double-Double	1	1

NOTABLES

2015-16 SEASON

- Injured in first two minutes of the game vs. Boston College on Jan. 23 and missed the game at Syracuse on Jan. 28. Returned to the starting lineup vs. Wake Forest on Jan. 31.
- Over past seven full games played averaging 19.3 points, 6.7 assists, 3.5 rebounds and 2.3 steals per game.
- First career double-double in Notre Dame's win over Stony Brook on Dec. 8 with 19 points and a career-high 10 assists.
- Leads the team in scoring (16.5 ppg), assists (103; 5.2 pg), steals (29, 1.5 pg) and minutes played (34.5 pg).
- Flirted with a triple-double vs. Georgia Tech (18 pts, 9 rebs and 8 asts) and Wake Forest (14 pts, 8 asts, 7 rebs, 6 stls).

AWARDS & HONORS

- 2016 Bob Cousy Award Finalist
- Oscar Robertson Award (USBWA Player of the Year) Midseason Watchlist (2016)
- ACC All-Tournament Second Team (2015)
- Notre Dame Outstanding Playmaker Award (2015)

PERSONAL:

Full name is Demetrius Montell Jackson ... born in South Bend, Indiana ... his guardians and foster parents are David and Beth Whitfield ... son of Juanita Jones . . . participant in Notre Dame's Rosenthal Leadership Academy .. enrolled in the College of Arts and Letters and is majoring in sociology.

For complete bio please visit, UND.com

CAREER AND SEASON HIGHS

Points

Season 27 vs. St. Francis (11/13/15) Career 27 vs. St. Francis (11/13/15)

Rebounds

Season 9 vs. Georgia Tech (1/13/16) Career 10 vs. Boston College (2/4/15)

Assists

Season 10 vs. Stony Brook (12/8/15) Career 10 vs. Stony Brook (12/8/15)

Steals

Season 6 vs. Wake Forest (1/31/16) Career 6 vs. Wake Forest (1/31/16)

Blocks

Season 2 vs. Liberty (12/29/15) Career 2 on four occasions

Field Goals Made

Season 10 vs. Duke (1/16/16) 10 vs. St. Francis (11/13/15) Career 10 vs. Duke (1/16/16) 10 vs. St. Francis (11/13/15)

3-Point Field Goals Made

Season 5 vs. Pittsburgh (1/9/16) Career 5 vs. Pittsburgh (1/9/16)

Free Throws Made

Season 13 vs. Georgia Tech (1/13/16) Career 13 vs. Georgia Tech (1/13/16)

Minutes

Season 40 vs. Duke (1/16/16) 40 vs. Pittsburgh (1/9/16) 40 vs. Alabama (11/29/15) Career 45 vs. Georgia Tech (1/3/15)

2015-16 GAME-BY-GAME

Opponent Min FG-A 3FG-A FT-A O-D-R PF A TO B S Pt													
<u>Opponent</u>	Min	FG-A	3FG-A	FT-A	0-D-R	PF	A	TO	B	S	<u>Pts</u>		
11/13 St. Francis	34	10-14	3-5	4-6	1-7-8	1	3	2	0	0	27		
11/17 Milwaukee	39	8-15	0-4	4-4	1-2-3	1	7	1	1	0	20		
11/21 UMass-Low	ell28	6-11	3-6	0-1	0-1-1	0	5	1	0	3	15		
11/26 Monmouth	39	8-15	2-4	2-4	1-2-3	4	3	3	0	1	20		
<u>11/27 Iowa</u>	30	5-10	0-3	2-3	0-4-4	4	3	0	0	0	12		
11/29 Alabama	40	4-13	2-4	6-7	2-3-5	2	6	3	0	2	16		
12/02 Illinois	37	6-10	3-4	6-8	0-2-2	4	4	2	1	0	21		
12/08 Stony Brook	36	7-10	1-2	4-4	0-3-3	1	10	3	0	1	19		
<u>12/13 Loyola Chica</u>	igo29	4-7	1-3	1-2	2-1-3	1	4	1	0	3	10		
<u>12/19 Indiana</u>	39	4-17	0-3	1-2	5-2-7	1	6	3	1	1	9		
<u>12/21 YSU</u>	32	8-12	1-3	0-0	3-1-4	2	4	4	0	1	17		
12/29 Liberty	36	3-9	0-2	3-6	0-2-2	3	3	2	2	1	9		
01/02 Virginia	39	7-17	4-10	0-0	1-0-1	1	6	1	1	2	18		
<u>01/07 BC</u>	38	6-10	4-5	1-2	0-4-4	1	9	3	0	4	17		
01/09 Pittsburgh	40	9-18	5-10	3-4	0-0-0	2	6	0	1	1	26		
01/13 Georgia Tech	1 39	2-11	1-7	13-14	0-9-9	3	8	3	0	1	18		
01/16 Duke	40	10-16	0-2	4-5	0-2-2	4	4	2	1	0	24		
01/20 Virginia Tech	1 38	7-11	1-2	3-3	1-1-2	3	4	2	0	2	18		
<u>01/23 BC</u>	2	0-0	0-0	0-0	0-0-0	0	0	0	0	0	0		
01/28 Syracuse			Dio	l Not P	lay								
01/31 Wake Forest	34	5-13	1-6	3-4	1-6-7	2	8	5	0	6	14		
02/03 Miami													
02/06 North Caroli	na												
02/08 Clemson													
02/13 Louisville													
02/20 Georgia Tech	1												
02/24 Wake Forest	(
02/27 Florida State	e												
03/02 Miami													
03/05 NC State													

Avg 6.0

16.5

11.1

CAREEI	CAREER STATISTICS															
Season	GP-GS	Min	Avg FG-A	Pct	3FG-A	Pct	FT-A	Pct	O-D-TOT	Avg	PF-FO	Ast	то	Blk	Stl	Pts
2013-14	30-15	666	22.2 55-131	.420	25-60	.417	46-59	.780	15-49-64	2.1	58-0	55	37	1	12	181
2014-15	38-38	1318	34.7 167-329	.508	54-126	.429	82-110	.745	44-93-137	3.6	71-0	116	57	12	59	470
2015-16	20-20	689	34.5 119-239	.498	32-85	.376	60-79	.759	18-52-70	3.5	41-0	103	41	8	29	330
TOTAL	88-73	2673	30.4 341-699	.488	111-271	.410	188-248	.758	77-194-271	3.1	170-0	274	135	21	100	981
CONFE		mamrei														

CONLEK	CINCE 3	IWI 121	163															
Season	GP-GS	Min	Avg	FG-A	Pct	3FG-A	Pct	FT-A	Pct	O-D-TOT	Avg	PF-FO	Ast	то	Blk	Stl	Pts	Avg
2013-14	16-7	329	20.6	27-62	.435	10-21	.476	16-20	.800	8-19-27	1.7	33-0	28	23	0	6	80	5.0
2014-15	18-18	630	35.0	70-159	.440	25-63	.397	39-51	.765	28-56-84	4.7	36-0	46	26	4	23	204	11.3
2015-16	8-8	270	33.8	46-96	.479	16-42	.381	27-32	.844	3-22-25	3.1	16-0	45	16	3	16	135	16.9
TOTAL	42-33	1229	29.3	143-317	.451	51-126	.405	82-103	.796	39-97-136	3.2	85-0	119	65	7	45	419	10.0

20



ELIJAH BURNS

Points

Season – Career –

FORWARD | 6-9 / 234 | FRESHMAN | TROY, NY | BLAIR ACADEMY (NJ)

CAREER AND SEASON HIGHS

GAMES WITH ..

eason	Career
	eason - - - - -

NOTABLES

OUTLOOK & HIGH SCHOOL

- Fully recovered from ankle surgery in March 2015
- Unable to participate in postseason events following injury and did not participate in practices with the Irish team when he enrolled during the summer
- Physically gifted player who can both score and rebound
- Has the build of a college frontline player
- Spent three years at LaSalle Institute in his hometown of Troy, New York before transferring to Blair Academy in Blairstown, New Jersey where he played two years
- Averaged 14.0 ppg., 9.0 rpg. and 5.9 aspg., while leading Blair Academy to a 19-7 record and Mid-Atlantic Prep League (MAPL) championship

PERSONAL

Full name is Elijah Ross Burns ... born in Troy, New York ... son of Harold and Dolores Burns ... has an older brother, Jordan ... participated in a National Youth Leadership Conference ... enrolled in the First Year of Studies.

Rebou	nds
Season	-
Career	-
Assists	
Season	-
Career	-
Steals	
Season	-
Career	-
Blocks	
Season	-
Career	-

Field Goals Made

- Season –
- Career –
- **3-Point Field Goals Made** Season – Career –

Free Throws Made

- Season –
- Career –
- Minutes Season – Career –

11/21 UMass-Lowell	Did Not Play
11/26 Monmouth	Did Not Play
<u>11/27 Iowa</u>	Did Not Play
<u>11/29 Alabama</u>	Did Not Play
12/02 Illinois	
12/08 Stony Brook	Did Not Play
12/13 Loyola Chicago	Did Not Play
<u>12/19 Indiana</u>	Did Not Play
<u>12/21 YSU</u>	
12/29 Liberty	Did Not Play
01/02 Virginia	Did Not Play
<u>01/07 BC</u>	Did Not Play
01/09 Pittsburgh	Did Not Play
01/13 Georgia Tech	Did Not Play
01/16 Duke	Did Not Play
01/20 Virginia Tech	Did Not Play
<u>01/23 BC</u>	
01/28 Syracuse	
01/31 Wake Forest	
02/03 Miami	
02/06 North Carolina	
02/08 Clemson	
02/13 Louisville	
02/20 Georgia Tech	
02/24 Wake Forest	
02/27 Florida State	
03/02 Miami	
03/05 NC State	

2015-16 GAME-BY-GAME

Opponent

11/13 St. Francis

11/17 Milwaukee

CAREER STATISTICS

LAKEEL	(214119	31169																
Season	GP-GS	Min	Avg	FG-A	Pct	3FG-A	Pct	FT-A	Pct	O-D-TOT	Avg	PF-FO	Ast	то	Blk	Stl	Pts	Avg
2015-16	-	-	-	-	-	-	-	-	-	-	-	-	-	-	-	-	-	-

CONFERENCE STATISTICS

Season	GP-GS	Min	Avg	FG-A	Pct	3FG-A	Pct	FT-A	Pct	O-D-TOT	Avg	PF-FO	Ast	то	Blk	Stl	Pts	Avg
2015-16	_	-	_	_	_	_	_	_	_	_	_	_	_	_	_	_	_	_

12

Min FG-A 3FG-A FT-A O-D-R PF A TO B S Pts

Did Not Play

Did Not Play



CHAD HOLTZ

FORWARD | 6-5 / 198 | FRESHMAN | RUSTON, LA | JESUIT (FL)

15

GAMES WITH ...

	Season	Career
Double Figure Points		
20-Plus Points		
30-Plus Points		
10-Plus Rebounds		
10-Plus Assists		
Double-Double		

NOTABLES

OUTLOOK & HIGH SCHOOL

- Joins sophomore Matt Gregory as one of two walk-ons on the Irish roster
- Led Jesuit High School in Tampa, Florida to 22-7
 record in his senior season
- Served as team captain in his senior season
- Played first two seasons at Tampa Jesuit and then junior year at Ruston High School in Louisiana; later returned to Tampa Jesuit for his senior year
- Member of Jesuit High School squad that captured 2013 Florida 5A state championship and finished with a 31-1 record

PERSONAL

Full name is Chad Fitzgerald Holtz ... born in Rockville, Connecticut ... son of Skip and Jennifer Holtz ... has an older brother, Trey, and younger sister, Hailey ... father Skip is a 1986 Notre Dame graduate and played on Fighting Irish football team as special teams member and backup flanker ... brother Trey is a current member of Texas football team ... grandfather Lou Holtz coached football at Notre Dame for 11 seasons (1986-96) where he led Irish teams to a 100-30-2 record, including a national championship in 1988 ... uncle Kevin Holtz received both undergraduate (1989) and law (1992) degrees from Notre Dame, aunt Liz Holtz is a 1991 Notre Dame graduate and uncle Mike Massaglia earned his bachelor's degree in 1990 and law degree in 1993 ... enrolled in the First Year of Studies.

CAREER AND SEASON HIGHS

		<u>opponent</u> Mi
Points		11/13 St. Francis
Season	_	11/17 Milwaukee
Career	-	11/21 UMass-Lowell
		11/26 Monmouth
Rebou		11/27 Iowa
	1 vs. Boston College (1/23/16) 1 vs. Boston College (1/23/16)	11/29 Alabama
curcer	1 13. 203 toll concege (1, 23, 10)	12/02 Illinois
Assists		12/08 Stony Brook
Season	-	12/13 Loyola Chicago
Career	-	12/19 Indiana
Steals		
Season	-	<u>12/21 YSU</u>
Career	-	12/29 Liberty
		01/02 Virginia
Blocks		<u>01/07 BC</u>
Season Career	-	01/09 Pittsburgh
Caleel	-	01/13 Georgia Tech
Field G	ioals Made	01/16 Duke
Season	-	01/20 Virginia Tech
Career	-	01/23 BC
3-Poin	t Field Goals Made	01/28 Syracuse
Season	-	01/31 Wake Forest
Career	-	02/03 Miami
Euro Th	nrows Made	02/06 North Carolina
Season		02/08 Clemson
Career	-	02/13 Louisville
		02/20 Georgia Tech
Minute		02/24 Wake Forest
Season	1 vs. Boston College (1/23/16)	UZ/24 WAKE FUIESL

Season 1 vs. Boston College (1/23/16) Career 1 vs. Boston College (1/23/16)

2015-16 GAME-BY-GAME

6013-10 OAM	IL-DI-OAML					
Opponent Min I	FG-A 3FG-A FT-A O-D-R PF	A	T0	B	S P	ts
11/13 St. Francis	Did Not Play					
11/17 Milwaukee	Did Not Play					
11/21 UMass-Lowell	Did Not Play					
11/26 Monmouth	Did Not Play					_
11/27 Iowa	Did Not Play					
11/29 Alabama	Did Not Play					
12/02 Illinois	Did Not Play					
12/08 Stony Brook	Did Not Play					
12/13 Loyola Chicago	Did Not Play					
12/19 Indiana	Did Not Play					_
<u>12/21 YSU</u>	Did Not Play					
12/29 Liberty	Did Not Play					
01/02 Virginia	Did Not Play					_
01/07 BC	Did Not Play					
01/09 Pittsburgh	Did Not Play					
01/13 Georgia Tech	Did Not Play					
01/16 Duke	Did Not Play					
01/20 Virginia Tech	Did Not Play					
01/23 BC 1	0-0 0-0 0-0 0-1-1 0	0	0	0	0	0
01/28 Syracuse	Did Not Play					
01/31 Wake Forest	Did Not Play					
02/03 Miami						
02/06 North Carolina						
02/08 Clemson						
02/13 Louisville						
02/20 Georgia Tech						
02/24 Wake Forest						
02/27 Florida State						
03/02 Miami						
03/05 NC State						

CAREER	STATIS	STICS																
Season		Min	Avg	FG-A	Pct	3FG-A	Pct	FT-A	Pct	O-D-TOT	Avg	PF-FO	Ast	то	Blk	Stl	Pts	Avg
2015-16	1-0	1	1.0	0-0	.000	0-0	.000	0-0	.000	0-1-1	1.0	0-0	0	0	0	0	0	0.0
CONFER																		
Season	GP-GS	Min	Avg	FG-A	Pct	3FG-A	Pct	FT-A	Pct	O-D-TOT	Avg	PF-FO	Ast	то	Blk	Stl	Pts	Avg
2015-16	1-0	1	1.0	0-0	.000	0-0	.000	0-0	.000	0-1-1	1.0	0-0	0	0	0	0	0	0.0



A.J. BURGETT

FORWARD | 6-9 / 232 | SENIOR | AVON, IN | AVON

GAMES WITH ...

	Season	Career	
Double Figure Points	1	2	
20-Plus Points	0	0	
30-Plus Points	0	0	
10-Plus Rebounds	0	1	
10-Plus Assists	0	0	
Double-Double	0	0	

NOTABLES

2015-16 SEASON

Made first start since March 3, 2014 vs. Wake Forest on Jan. 31, scoring a career-best 14 points with four three-point field goals.

LAST SEASON

- Came off the bench to play in 20 contests in his third season with the program
- Averaged 1.7 ppg. (34 points) and 1.7 rpg. (28 rebounds) in 7.0 mpg. (139 minutes)
- Played in eight ACC regular-season contests

PERSONAL

Full name is Austin James Burgett ... born in Anderson, Indiana ... son of Terry and Jennifer Burgett ... has one older sister, Morgan ... represented the Notre Dame men's basketball program on the Student-Athlete Advisory Council (SAAC) ... a film, television and theater major in the College of Arts and Letters.

CAREER AND SEASON HIGHS

Points

 Season
 14 vs. Wake Forest (1/31/16)

 Career
 14 vs. Wake Forest (1/31/16)

Rebounds

Season 5 vs. Wake Forest (1/31/16) Career 10 vs. Santa Clara (11/22/13)

Assists

Season 1 vs. Wake Forest (1/31/16) 1 vs. Youngstown State (12/21/15) Career 2 on five occasions

Steals

Season 2 vs. Wake Forest (1/31/16) Career 2 on four ocassions

Blocks

Season 1 vs. Liberty (12/29/15) 1 vs. UMass Lowell (11/21/15) Career 5 vs. Duke (1/4/14)

Field Goals Made

Season 5 vs. Wake Forest (1/31/16) Career 5 vs. Georgia Tech (1/11/14)

3-Point Field Goals Made

Season 4 vs. Wake Forest (1/31/16) Career 4 vs. Wake Forest (1/31/16)

Free Throws Made

 Season
 2 vs. UMass Lowell (11/21/15)

 2 vs. St. Francis (11/13/15)

 Career
 5 vs. Pittsburgh (3/1/14)

Minutes

Season 25 vs. Wake Forest (1/31/16) Career 27 vs. Virginia (2/22/14)

2015-16 GAME-BY-GAME

COIS-IO OAME-DI-OAME												
Opponent	Min	FG-A	3FG-A	FT-A	0-D-R	PF	A	T0	B	S	<u>Pts</u>	
11/13 St. Francis	9	1-3	0-1	2-2	1-1-2	3	0	0	0	0	4	
11/17 Milwaukee	1	0-0	0-0	0-0	0-0-0	0	0	0	0	0	0	
11/21 UMass-Low	/ell 6	1-2	1-2	2-2	0-2-2	3	0	0	1	0	5	
11/26 Monmouth	1		Did	Not P	lay							
<u>11/27 Iowa</u>			Did	Not P	lay							
11/29 Alabama			Did	Not P	lay							
12/02 Illinois			Did	Not P	lay							
12/08 Stony Broo	<u>k 2</u>	0-0	0-0	0-0	0-0-0	0	0	0	0	0	0	
12/13 Loyola Chic	ago 7	0-0	0-0	0-0	0-0-0	0	0	1	0	0	0	
12/19 Indiana			Did	Not P	lay							
<u>12/21 YSU</u>	3	1-1	0-0	0-1	0-0-0	0	1	1	0	0	2	
12/29 Liberty	5	0-0	0-0	0-0	0-0-0	1	0	1	1	0	0	
01/02 Virginia	1	0-0	0-0	0-0	1-0-1	0	0	0	0	0	0	
<u>01/07 BC</u>	1	0-0	0-0	0-0	0-0-0	0	0	0	0	0	0	
01/09 Pittsburgh			Did	Not P	lay							
01/13 Georgia Teo	:h		Did	Not P	lay							
01/16 Duke			Did	Not P	lay							
01/20 Virginia Teo	:h		Did	Not P	lay							
01/23 BC	3	0-0	0-0	0-0	0-2-2	0	0	0	0	0	0	
01/28 Syracuse	3	0-0	0-0	0-0	0-0-0	0	0	0	0	0	0	
01/31 Wake Fores	st 25	5-7	4-6	0-1	0-5-5	4	1	1	1	2	14	
02/03 Miami												
02/06 North Caro	lina											
02/08 Clemson												
02/13 Louisville												
02/20 Georgia Teo	:h											
02/24 Wake Fores	st											
02/27 Florida Stat	te											
03/02 Miami												
03/05 NC State												

CAREER STATISTICS

LAKEEI	R STATIS	51162																
Season	GP-GS	Min	Avg	FG-A	Pct	3FG-A	Pct	FT-A	Pct	O-D-TOT	Avg	PF-FO	Ast	то	Blk	Stl	Pts	Avg
2012-13	18-0	60	3.3	3-9	.333	1-6	.167	4-4	1.000	1-9-10	0.6	4-0	1	1	0	0	11	0.6
2013-14	28-5	413	14.8	29-68	.426	8-37	.216	17-22	.773	12-39-51	1.8	60-3	18	19	16	12	83	3.0
2014-15	20-0	139	7.0	15-27	.556	1-11	.091	3-6	.500	7-21-28	1.4	21-1	7	7	1	6	34	1.7
2015-16	12-1	66	5.5	8-13	.615	5-9	.556	4-6	.667	2-10-12	1.0	11-0	2	4	3	2	25	2.1
TOTAL	78-6	678	8.7	55-117	.470	15-63	.238	28-38	.737	22-79-101	1.3	96-4	28	31	20	20	153	2.0
	CONFERENCE STATISTICS																	
CONFER	RENCE S	TATIS	rics															
CONFER Season	GP-GS	TATIS: Min	FICS Avg	FG-A	Pct	3FG-A	Pct	FT-A	Pct	O-D-TOT	Avg	PF-FO	Ast	то	Blk	Stl	Pts	Avg
				FG-A 0-3	Pct	3FG-A 0-2	Pct .000	FT-A 2-2	Pct 1.000	0-D-TOT 0-3-3	Avg 0.4	PF-FO 1-0	Ast	TO	Blk 0	Stl 0	Pts 2	Avg 0.3
Season	GP-GS	Min	Avg										Ast 1 8	-	-			
Season 2012-13	GP-GS 8-0	Min 27	Avg 3.4	0-3	.000	0-2	.000	2-2	1.000	0-3-3	0.4	1-0	1	0	0	0	2	0.3
Season 2012-13 2013-14	GP-GS 8-0 14-4	Min 27 231	Avg 3.4 16.5	0-3 16-36	.000 .444	0-2 6-22	.000 .273	2-2 10-14	1.000 .714	0-3-3 3-15-18	0.4 1.3	1-0 29-1	1 8	0	0 8	0	2 48	0.3 3.4

Notre Dame Men's Basketball • 2015 ACC Champions



MATT GREGORY

FORWARD | 6-6 / 200 | SOPHOMORE | AVON, IND | CATHEDRAL



A TO B S Pts

GAMES WITH ...

	Season	Career
Double Figure Points	0	0
20-Plus Points	0	0
30-Plus Points	0	0
10-Plus Rebounds	0	0
10-Plus Assists	0	0
Double-Double	0	0

NOTABLES

- LAST SEASON Joined the Irish basketball program in 2014-15 as a first-year walk-on
- Plaved in 11 contests

CAREER STATISTICS

Netted first career basket in win over Chicago State

PERSONAL

Full name is Matthew Robert Gregory ... born in Indianapolis, Indiana ... son of Kevin and Susan Gregory ... has a younger sister, Annie ... his father is chief meteorologist at WRTV 6 in Indianapolis and played tennis at Purdue where he earned all-Big Ten honors and received the Big Ten Medal of Honor ... valedictorian of Cathedral High School class of 2014 ... recipient of Joe Dezelan Award, given annually to male and female varsity top senior athlete at Cathedral ... named an Indiana City/County Boys Basketball Academic All-Star by the Kiwanis Club and was one of five Indianapolis area students to receive a \$1,000 scholarship ... participated in Cathedral High School peer mentor program ... member of National Honor Society . . . named an AP Scholar and biology student of the year ... a member of Glynn Family Honors Program ... represents men's basketball on Notre Dame Student-Athlete Advisory Council (SAAC) ... enrolled in the College of Arts and Letters as a pre-professional studies major and a minor in psychology.

CAREER AND SEASON HIGHS

Points Season

2 vs. Chicago State (11/29/14) Career

Rebounds

Season	-
Career	1 on two occasions

Assists

- Season -Career
- Steals
- Season -Career

Blocks

- Season
- Career

Field Goals Made

_

Season 1 vs. Chicago State (11/29/14) Career

3-Point Field Goals Made

Season –

Career _

Free Throws Made

Season

1 vs. Coppin State (11/19/14) Career 2 vs. Fairleigh Dickinson (12/6/14)

Minutes

Season 2 vs. Loyola Chicago (12/13/15) Career 5 vs. Mount St. Mary's (12/9/14)

2015-16	GAN	1E-]	BY-GAM	IE	
Opponent	Min	FG-A	3FG-A FT-A	0-D-R	PF

opponent	MIN	ru-A	SFU-A	F1-A	0-D-K	rr	A	10	D	2	rus
<u>11/13 St. Francis</u>	1	0-0	0-0	0-0	0-0-0	0	0	0	0	0	0
11/17 Milwaukee			Dic	l Not P	lay						
<u>11/21 UMass-Low</u>	rell 1	0-2	0-1	0-0	0-0-0	0	0	0	0	0	0
<u>11/26 Monmouth</u>			Dic	l Not P	lay						
<u>11/27 lowa</u>			Dic	l Not P	lay						
<u>11/29 Alabama</u>			Dic	l Not P	lay						
12/02 Illinois			Dic	l Not P	lay						
12/08 Stony Brook	(Dic	l Not P	lay						
<u>12/13 Loyola Ch</u>			Dic	l Not P	lay						
<u>12/21 YSU</u>			Dic	l Not P	lay						
12/29 Liberty			Dic	l Not P	lay						
01/02 Virginia			Dic	l Not P	lay						
<u>01/07 BC</u>			Dic	l Not P	lay						
01/09 Pittsburgh			Dic	l Not P	lay						
01/13 Georgia Tec	h		Dic	l Not P	lay						
01/16 Duke			Dic	l Not P	lay						
01/20 Virginia Tec	h		Dic	l Not P	lay						
<u>01/23 BC</u>	1	0-0	0-0	0-0	0-0-0	0	0	0	0	0	0
01/28 Syracuse			Dic	l Not P	lay						
01/31 Wake Fores	t 1	0-1	0-1	0-0	0-0-0	0	0	0	0	0	0
<u>02/03 Miami</u>											
02/06 North Carol	ina										
02/08 Clemson											
02/13 Louisville											
02/20 Georgia Tec	h										
02/24 Wake Fores	t										
02/27 Florida Stat	e										
03/02 Miami											
03/05 NC State											

Season	GP-GS	Min	Avg	FG-A	Pct	3FG-A	Pct	FT-A	Pct	O-D-TOT	Avg	PF-FO	Ast	то	Blk	Stl	Pts	Avg
2014-15	11-0	21	1.9	1-3	.333	0-0	.000	2-4	.500	1-2-3	0.3	0-0	0	1	0	0	4	0.4
2015-16	5-0	6	1.2	0-3	.000	0-2	.000	0-0	.000	0-0-0	0.0	0-0	0	0	0	0	0	0.0
TOTAL	16-0	27	1.7	1-6	.167	0-2	.000	2-4	.500	1-2-3	0.2	0-0	0	1	0	0	4	0.3
CONFER	RENCE S	TATIS	rics															
CONFER Season	RENCE S GP-GS	TATIS: Min	FICS Avg	FG-A	Pct	3FG-A	Pct	FT-A	Pct	O-D-TOT	Avg	PF-FO	Ast	то	Blk	Stl	Pts	Avg
				FG-A 0-0	Pct	3FG-A 0-0	Pct	FT-A 0-0	Pct	0-D-TOT 0-0-0	Avg	PF-FO 0-0	Ast 0	TO	Blk	Stl 0	Pts	Avg 0.0
Season	GP-GS		Avg	-								-		-	Blk 0 0	Stl 0 0	-	



MARTINAS GEBEN

FORWARD | 6-10 / 253 | SOPHOMORE | VINIUS, LITHUANIA | ST. MARIA GORETTI (MD)

GAMES WITH ...

	Season	Career	
Double Figure Points	0	1	
20-Plus Points	0	0	
30-Plus Points	0	0	
10-Plus Rebounds	0	0	
10-Plus Assists	0	0	
Double-Double	0	0	

NOTABLES

2015-16 SEASON

Has earned minutes in 10 games this season

LAST SEASON

- Played in 22 contests during his rookie season with the Irish and earned one start
- Made only start of the season in Notre Dame's win at Georgia Tech
- Played in nine ACC contests, averaging 1.6 points and 1.6 rebounds
- Shot 55.0 percent from the field as he connected on 11-20 shots from the field
- Registered career highs of 12 points and six rebounds in third game of the season versus Coppin State

PERSONAL

Full name is Martinas Geben . .. born in Vilnius, Lithuania . .. son of Artur and Elena Geben . .. has a younger sister, Karolina ... enrolled in the Mendoza College of Business.

CAREER AND SEASON HIGHS

Points

S

eason	4 vs. Loyola Chicago (12/13/15)
	4 vs. St. Francis (11/13/15)
areer	12 vs. Coppin State (11/19/14)

Rebounds

Season 2 on three occasions Career 6 vs. Coppin State (11/19/14)

Assists

Season – Career 2 on two occasions

Steals Season – Career 1 vs. Binghamton (11/14/14)

Blocks

Season 1 vs. St. Francis (11/13/15) Career 2 on two occasions

Field Goals Made

Season 1 on 5 occasions Career 3 on two occasions

3-Point Field Goals Made

Season – Career –

Free Throws Made

 Season
 4 vs. St. Francis (11/13/15)

 Career
 6 vs. Coppin State (11/19/14)

Minutes

 Season
 9 vs. St. Francis (11/13/15)

 Career
 20 vs. Coppin State (11/19/14)

2015-16 GAME-BY-GAME

6013-10 (יואנ	- E	01-0		16						
Opponent	Min	FG-A	3FG-A	FT-A	0-D-R	PF	A	T0	B	S	<u>Pts</u>
11/13 St. Francis	9	0-1	0-0	4-4	1-1-2	2	0	0	1	0	4
11/17 Milwaukee	1	0-0	0-0	0-0	0-0-0	0	0	0	0	0	0
<u>11/21 UMass-Lov</u>	vell 8	0-2	0-0	2-2	1-1-2	2	0	1	0	0	2
11/26 Monmouth	1		Did	Not P	lay						
<u>11/27 lowa</u>			Did	Not P	lay						
<u>11/29 Alabama</u>			Did	Not P	lay						
12/02 Illinois			Did	Not P	lay						
12/08 Stony Broo	k 2	0-0	0-0	0-0	0-1-1	1	0	1	0	0	0
12/13 Loyola Chic	ago 5	1-1	0-0	2-2	0-2-2	1	0	1	0	0	4
12/19 Indiana			Did	Not P	lay						
<u>12/21 YSU</u>	3	1-1	0-0	0-0	0-0-0	0	0	0	0	0	2
12/29 Liberty	1	1-1	0-0	0-0	1-0-1	0	0	0	0	0	2
01/02 Virginia			Did	Not P	lay						
<u>01/07 BC</u>	1	1-2	0-0	0-0	1-1-2	0	0	0	0	0	2
01/09 Pittsburgh			Did	Not P	lay						
01/13 Georgia Teo	:h		Did	Not P	lay						
01/16 Duke			Did	Not P	lay						
01/20 Virginia Teo	:h		Did	Not P	lay						
<u>01/23 BC</u>	3	0-1	0-0	0-0	0-1-1	1	0	0	0	0	0
01/28 Syracuse	2	1-1	0-0	0-0	0-0-0	0	0	0	0	0	2
01/31 Wake Fores	st 2	0-0	0-0	0-0	0-0-0	1	0	0	0	0	0
02/03 Miami											
02/06 North Caro	lina										
02/08 Clemson											
02/13 Louisville											
02/20 Georgia Teo	:h										
02/24 Wake Fores	st										
02/27 Florida Stat	te										
03/02 Miami											
03/05 NC State											

CAREEF	R STATIS	STICS																
Season	GP-GS	Min	Avg	FG-A	Pct	3FG-A	Pct	FT-A	Pct	O-D-TOT	Avg	PF-FO	Ast	то	Blk	Stl	Pts	Avg
2014-15	22-1	194	8.8	11-20	.550	0-0	.000	14-20	.700	9-26-35	1.6	23-1	9	13	8	1	36	1.6
2015-16	11-0	37	3.4	5-10	.500	0-0	.000	8-8	1.000	4-7-11	1.0	8-0	0	3	2	0	18	1.6
TOTAL	33-1	231	7.0	16-30	.533	0-0	.000	22-28	.786	13-33-46	1.4	31-1	9	16	10	1	54	1.6
CONFER	RENCES	TATIS	FICS															

		14110.	100															
Season	GP-GS	Min	Avg	FG-A	Pct	3FG-A	Pct	FT-A	Pct	O-D-TOT	Avg	PF-FO	Ast	то	Blk	Stl	Pts	Avg
2014-15	9-1	55	6.1	2-6	.333	0-0	.000	1-2	.500	1-8-9	1.0	8-0	3	1	1	0	5	0.6
2015-16	4-0	8	2.0	2-4	.500	0-0	.000	0-0	.000	1-2-3	0.8	2-0	0	0	1	0	4	1.0
TOTAL	13-1	63	4.8	4-10	.400	0-0	.000	1-2	.500	2-10-12	0.9	10-0	3	1	2	0	9	0.7

23



ZACH AUGUSTE

FORWARD | 6-10 / 245 | SENIOR | MARLBOROUGH, MA | NEW HAMPTON SCHOOL

GAMES WITH ...

	Season	Career
Double Figure Points	16	55
20-Plus Points	4	9
30-Plus Points	0	0
10-Plus Rebounds	15	21
10-Plus Assists	0	0
Double-Double	12	17

NOTABLES

2015-16 SEASON

- Averaging career-bests of 14.0 points and 10.1 rebounds
- rebounds. Became the 57th player in Notre Dame men's basketball history to surpass the 1,000 point milestone at Duke on Jan. 16. Double-double in 12 of 21 games. Scored in double figures in 16 of 21 games and grabbed 10-plus rebounds on 15 occasions. Ranks third in ACC in rebounding (10.1 pg) and fifth in field goal percentage (.542).

AWARDS & HONORS

- NCAA Championship Midwest Region All-Tournament Team (2015)
- Notre Dame Most Improved Player Award (2015)

PERSONAL

Full name is Zachary Elias Auguste ... born in Cambridge, Massachusetts ... son of Jean Bazile Auguste and Lea Tzimoulis ... awarded the community service award Tzimoulis ... awarded the community service award (bronze level) and earned the faculty award as an honor roll student at New Hampton High School ... active as a member of the St. Anargyroi Greek Orthodox Church, Boys and Girls Club of MetroWest and at the Togo Palazzi Basketball School ... enrolled in the College of Arts and Letters as a film, television and theatre major.

For complete bio please visit, UND.com

CAREER AND SEASON HIGHS

Points Season 24 vs. Georgia Tech (1/13/16)

Career 26 vs. Florida State (12/13/14)

Rebounds

Season 15 vs. Virginia Tech (1/20/16) Career 15 vs. Virginia Tech (1/20/16)

Assists

Season 4 vs. Illinois (12/2/15) Career 4 vs. Illinois (12/2/15)

Steals

Season 3 vs. UMass Lowell (11/21/15) 3 vs. Boston College (01/23/16) Career 4 vs. Virginia (1/28/14)

Blocks

Season 3 vs. Indiana (12/19/15) Career 3 vs. Indiana (12/19/15) 3 vs. Providence (2/16/13)

Field Goals Made

Season 10 vs. Georgia Tech (1/13/16) Career 11 vs. Florida State (12/13/14)

3-Point Field Goals Made Season ---

Career --

Free Throws Made

Season 10 vs. Youngstown State (12/21/15) Career 10 vs. Youngstown State (12/21/15)

Minutes

Season 39 vs. Alabama (11/29/15) Career 39 vs. Alabama (11/29/15)

2015-16 GAME-BY-GAME

2013-10 0	AME-I	JI-U	יואנ	16						
<u>Opponent</u>	Min FG-A	3FG-A	FT-A	0-D-R	PF	A	T0	B	SP	'ts
11/13 St. Francis	25 6-12	0-0	3-5	4-10-14	0	2	1	0	1	15
11/17 Milwaukee	27 8-11	0-0	1-2	3-3-6	3	3	2	1	2	17
11/21 UMass-Low	ell25 7-11	0-0	5-6	5-5-10	3	3	3	1	3	19
11/26 Monmouth	32 5-11	0-0	2-4	5-8-13	2	3	5	1	0	12
<u>11/27 Iowa</u>	26 2-6	0-0	0-1	3-8-11	4	2	2	2	0	4
<u>11/29 Alabama</u>	39 6-14	0-0	4-9	3-7-10	3	0	2	0	0	<u>16</u>
12/02 Illinois	33 6-13	0-0	4-7	3-11-14	1	4	3	2	1	16
12/08 Stony Brook	30 9-13	0-0	5-8	2-9-11	2	2	4	2	0	<u>23</u>
<u>12/13 Loyola Chica</u>	igo23 4-8	0-0	0-1	2-3-5	1	1	3	0	2	8
12/19 Indiana	29 6-8	0-0	0-0	1-6-7	5	1	5	3	0	12
<u>12/21 YSU</u>	28 3-5	0-0	10-12	2 1-9-10	4	3	1	2	1	<u>16</u>
12/29 Liberty	31 4-6	0-0	5-8	5-9-14	1	0	4	0	1	13
01/02 Virginia	22 0-2	0-0	1-2	0-2-2	1	1	3	0	0	1
<u>01/07 BC</u>	28 6-11	0-0	3-4	2-9-11	4	1	4	0	1	<u>15</u>
01/09 Pittsburgh	29 5-11	0-0	2-3	2-3-5	5	0	1	0	0	12
01/13 Georgia Tech	n 34 10-13	0-0	4-6	4-5-9	1	0	1	2	0	<u>24</u>
01/16 Duke	30 3-12	0-0	3-6	4-10-14	3	1	1	0	0	9
01/20 Virginia Tech	n 34 8-11	0-0	6-10	6-9-15	4	1	2	1	0	22
<u>01/23 BC</u>	30 2-7	0-0	6-7	1-9-10	2	0	2	0	3	10
01/28 Syracuse	28 3-8	0-0	2-6	5-5-10	2	0	1	0	1	8
01/31 Wake Forest	28 7-10	0-0	7-7	6-6-12	2	1	2	1	1	21
02/03 Miami										
02/06 North Caroli	na									
02/08 Clemson										
02/13 Louisville										
02/20 Georgia Tech	1									
02/24 Wake Forest										
02/27 Florida State	ġ									
03/02 Miami										_
03/05 NC State										

CAREEF	R STATIS	STICS																
Season	GP-GS	Min	Avg	FG-A	Pct	3FG-A	Pct	FT-A	Pct	O-D-TOT	Avg	PF-FO	Ast	то	Blk	Stl	Pts	Avg
2012-13	25-0	268	10.7	39-75	.520	0-0	.000	15-22	.682	26-42-68	2.7	41-1	5	22	12	10	93	3.7
2013-14	30-13	489	16.3	86-169	.509	0-1	.000	29-60	.483	55-74-129	4.3	58-1	8	23	11	11	201	6.7
2014-15	37-36	904	24.4	190-307	.619	0-0	.000	96-151	.636	82-157-239	6.5	94-2	29	61	25	25	476	12.9
2015-16	21-21	611	29.1	110-203	.542	0-0	.000	73-114	.640	67-146-213	10.1	53-2	29	52	18	17	293	14.0
TOTAL	113-70	2272	20.1	425-754	.564	0-1	.000	213-347	.614	230-419-649	5.7	246-6	71	158	66	63	1063	9.4
CONFEE																		
	LENCE S	TATIS	rics															
Season	GP-GS	TATIS: Min	CICS Avg	FG-A	Pct	3FG-A	Pct	FT-A	Pct	O-D-TOT	Avg	PF-FO	Ast	то	Blk	Stl	Pts	Avg
				FG-A 22-44	Pct .500	3FG-A 0-0	Pct	FT-A 7-9	Pct .778	0-D-TOT 19-22-41	Avg 3.2	PF-FO 26-1	Ast 5	TO 14	Blk 5	Stl 6	Pts 51	Avg 3.9
Season	GP-GS	Min	Avg												-			
Season 2012-13	GP-GS 13-0	Min 167	Avg 12.8	22-44	.500	0-0	.000	7-9	.778	19-22-41	3.2	26-1	5	14	5	6	51	3.9
Season 2012-13 2013-14	GP-GS 13-0 18-12	Min 167 333	Avg 12.8 18.5	22-44 51-104	.500 .490	0-0 0-1	.000 .000	7-9 17-36	.778 .472	19-22-41 35-42-77	3.2 4.3	26-1 40-1	5 3	14 13	5 6	6 8	51 119	3.9 6.6

Notre Dame Men's Basketball • 2015 ACC Champions



STEVE VASTURIA

GUARD | 6-5 / 212 | JUNIOR | MEDFORD, NJ | ST, JOSEPH'S PREP

GAMES WITH ...

	Season	Career
Double Figure Points	18	43
20-Plus Points	2	3
30-Plus Points	0	0
10-Plus Rebounds	0	0
10-Plus Assists	0	0
Double-Double	0	0

NOTABLES

2015-16 SEASON

- Scored a career-high 22 points in Notre Dame's victory at Duke on Jan. 16, while matching his career-best with four three-point field goals. Averaging career-bests of 12.8 ppg. and 3.0 rpg.
- Has made a team-high 65 consecutive starts.

- AWARDS & HONORS ACC All-Tournament First Team (2015)
- Notre Dame Defensive Player of the Year
- Notre Dame Newcomer of the Year (2014)
- ACC Rookie of the Week (Jan. 6, 2014)

PERSONAL

Full name is Stephen Paul Vasturia ... born in Philadelphia, Pennsylvania ... son of John and Kathleen Vasturia ... father John played baseball and football at Pennsylvania and mother Kathleen played basebal att Dickinson College ... has an older brother Patrick and younger brother Michael ... enrolled in the Mendoza College of Business.

For complete bio please visit, UND.com

CAREER AND SEASON HIGHS

Points

Season 22 vs. Duke (1/16/16) Career 22 vs. Duke (1/16/16)

Rebounds

Season 6 vs. Duke (1/16/16) Career 7 vs. UMass (11/22/14)

Assists

Season 8 vs. Youngstown State (12/21/15) Career 8 vs. Youngstown State (12/21/15)

Steals

Season 3 vs. St. Francis (11/13/15) Career 4 on four occasions

Blocks

Season 2 vs. Syracuse (1/28/16) Career 2 vs. Syracuse (1/28/16)

Field Goals Made

Season 9 vs. Illinois (12/2/15) Career 9 vs. Illinois (12/2/15)

3-Point Field Goals Made

Season 4 vs. Duke (1/16/16) Career 4 vs. Duke (1/16/16) 4 vs. Wake Forest (2/17/15)

Free Throws Made

Season 9 vs. Boston College (01/23/16) Career 9 vs. Boston College (01/23/16)

Minutes


Season 40 on three occasions Career 43 vs. Butler (3/21/15)

2015-16 GAME-BY-GAME

2013-10 0		- E	01-0		16						
<u>Opponent</u>	Min	FG-A	3FG-A	FT-A	0-D-R	PF	A	T0	B	S	<u>Pts</u>
11/13 St. Francis	30	4-9	1-4	1-2	4-0-4	2	1	1	0	3	10
11/17 Milwaukee	35	4-9	0-2	5-5	0-1-1	2	4	1	0	0	13
<u>11/21 UMass-Low</u>	ell28	4-8	3-5	1-2	0-5-5	1	1	2	0	0	12
11/26 Monmouth	34	5-9	2-4	0-3	1-3-4	4	1	4	0	1	12
11/27 Iowa	38	4-11	1-7	2-2	2-2-4	3	3	3	0	0	11
<u>11/29 Alabama</u>	39	6-10	3-3	3-4	2-3-5	2	3	1	0	1	18
12/02 Illinois	40	9-14	3-5	0-0	2-1-3	2	3	1	0	0	21
12/08 Stony Brook	35	4-6	1-2	1-2	1-0-1	3	3	1	0	0	10
<u>12/13 Loyola Chica</u>	ngo28	3-6	2-4	2-2	0-3-3	2	2	0	1	1	10
<u>12/19 Indiana</u>	37	3-9	0-5	1-1	0-2-2	2	3	1	1	2	7
<u>12/21 YSU</u>	28	1-7	0-3	2-2	1-0-1	1	8	1	0	0	4
12/29 Liberty	32	5-7	2-4	5-6	0-3-3	3	4	3	0	1	17
01/02 Virginia	38	6-11	2-4	0-0	1-1-2	4	1	1	0	2	14
<u>01/07 BC</u>	36	6-9	1-2	0-0	0-2-2	2	6	2	0	2	13
01/09 Pittsburgh	37	6-9	0-1	1-1	0-4-4	1	4	0	0	0	13
01/13 Georgia Tecl	n 39	3-9	0-1	0-0	1-3-4	0	2	1	0	0	6
01/16 Duke	40	8-16	4-6	2-2	0-6-6	3	4	2	0	1	22
01/20 Virginia Tech	n 40	4-11	1-4	5-5	0-2-2	2	5	2	1	0	14
<u>01/23 BC</u>	36	3-9	1-4	9-10	1-3-4	3	4	3	0	2	16
01/28 Syracuse	37	5-11	3-5	3-3	0-2-2	3	4	4	2	0	16
01/31 Wake Forest	36	4-9	1-5	1-1	0-2-2	3	4	2	0	0	10
<u>02/03 Miami</u>											
02/06 North Caroli	ina										
02/08 Clemson											
02/13 Louisville											
02/20 Georgia Tecl	1										
02/24 Wake Forest											
02/27 Florida State	e										
03/02 Miami											
03/05 NC State											

CAREER	STATIS	STICS																
Season	GP-GS	Min	Avg	FG-A	Pct	3FG-A	Pct	FT-A	Pct	O-D-TOT	Avg	PF-FO	Ast	то	Blk	Stl	Pts	Avg
2013-14	27-12	623	23.1	41-117	.350	27-82	.329	26-38	.684	15-54-69	2.6	35-0	32	20	3	17	135	5.0
2014-15	38-38	1235	32.5	133-271	.491	60-146	.411	57-66	.864	18-96-114	3.0	84-1	65	45	5	42	383	10.1
2015-16	21-21	743	35.4	97-199	.487	31-80	.388	44-53	.830	16-48-64	3.0	48-0	70	36	5	16	269	12.8
TOTAL	86-71	2601	30.2	271-587	.462	118-308	.383	127-157	.809	49-198-247	2.9	167-1	167	101	13	75	787	9.2
CONFER	ENCE S	TATIS	rics															
CONFER Season	ENCE S GP-GS	TATIS: Min	CICS Avg	FG-A	Pct	3FG-A	Pct	FT-A	Pct	O-D-TOT	Avg	PF-FO	Ast	то	Blk	Stl	Pts	Avg
				-	Pct .361	3FG-A 22-63	Pct .338	FT-A 22-33	Pct .667	O-D-TOT 13-44-57	Avg 3.2	PF-FO 29-0	Ast 24	TO 17	Blk 3	Sti 15	Pts 115	Avg 6.4
Season	GP-GS	Min	Avg	-								-		-				
Season 2013-14	GP-GS 18-11	Min 511	Avg 28.4	35-97	.361	22-63	.338	22-33	.667	13-44-57	3.2	29-0	24	17	3	15	115	6.4

22



BONZIE COLSON



FORWARD | 6-5 / 225 | SOPHOMORE | NEW BEDFORD, MA | ST. ANDREW'S SCHOOL (RI)

GAMES WITH..

	Season	Career
Double Figure Points	14	19
20-Plus Points	2	2
30-Plus Points	1	1
10-Plus Rebounds	3	3
10-Plus Assists	0	0
Double-Double	2	2

NOTABLES

2015-16 SEASON

- Registered his first career 30-point game with 31 points and 11 rebounds at Duke on Jan. 16. Also among his career-best numbers posted at Duke: three-point field goals (2) and made field
- goals (12). Averaging career-bests of 12.0 ppg and 7.0 rbpg.
- Leads the team in blocked shots with 23 (1.1 pg).

AWARDS & HONORS

- CollegeInsider.com Lute Olson "Player of the Week" (2016)
- Notre Dame Newcomer of the Year (2015)

PERSONAL

Full name is Bonzie Alexander Colson II ... born in Washington, D.C. ... son of Bonzie and Cynthia Colson ... has a younger sister Sydni ... hails from a basketball family ... his father was a four-year starting center at the University of Rhode Island and the Rams' career shot blocks leader ... during the 1987-88 campaign, the elder Colson helped Rhode Island to a school-best 28-7 record and an appearance in the NCAA Championship Sweet 16... he also spent time as an assistant coach on the George Washington and Boston College coaching staffs ... participated in St. Andrew's choir and theatre programs ... performed over 100 hours of community service and earned the Headmaster's Award.

For complete bio please visit, UND.com

CAREER AND SEASON HIGHS

Points

31 vs. Duke (1/16/16) Season 31 vs. Duke (1/16/16) Career

Rebounds

Season	12 vs. Monmouth (11/26/15)
Career	12 vs. Monmouth (11/26/15)

Assists	
Season	3 on three occasions
aroor	2 on three accessions

areer	3 on three occasions
Steals	

Season	2 on four occasions
Career	3 vs. Binghamton (11/14/1
	3 vs. Syracuse (2/24/15)

4)

Blocks

Se

4 vs. Boston College (1/7/16) Season 4 vs. Boston College (1/7/16) Career

Field Goals Made

Season 12 vs. Duke (1/16/16) 12 vs. Duke (1/16/16) Career

3-Point Field Goals Made

Season 2 vs. Duke (1/16/16) 2 vs. Duke (1/16/16) Career

Free Throws Made

Season 6 vs. Loyola Chicago (12/13/15) Career 8 vs. Syracuse (2/24/15)

Minutes

Season 36 vs. Virginia (1/2/16) Career 36 vs. Virginia (1/2/16)

2015-16 GAME-BY-GAME

<u>Opponent</u>	Min	FG-A	3FG-A	FT-A	O-D-R	PF	A	T0	B	S	<u>Pts</u>
11/13 St. Francis	15	1-4	0-1	1-2	2-0-2	5	2	1	0	1	3
11/17 Milwaukee	26	3-3	1-1	5-6	2-4-6	3	2	0	1	2	12
<u>11/21 UMass-Low</u>	ell25	4-6	1-2	2-2	2-7-9	1	0	1	2	0	11
11/26 Monmouth	29	3-12	0-2	4-6	4-8-12	1	2	1	1	1	10
<u>11/27 Iowa</u>	23	4-7	0-0	3-4	2-6-8	2	0	0	1	0	11
<u>11/29 Alabama</u>	28	3-7	0-0	0-0	1-4-5	2	0	0	3	1	6
12/02 Illinois	29	2-4	0-1	0-0	0-7-7	1	1	1	1	0	4
12/08 Stony Brook	22	4-8	0-0	2-2	2-7-9	2	2	2	0	1	10
12/13 Loyola Chica	ago27	4-5	0-0	6-9	1-6-7	0	3	1	1	1	14
<u>12/19 Indiana</u>	35	11-16	0-0	2-5	3-5-8	4	3	0	2	2	24
12/21 YSU	21	6-8	0-0	2-5	3-6-9	2	0	2	2	1	14
12/29 Liberty	28	3-6	0-0	1-2	1-5-6	1	1	0	0	2	7
01/02 Virginia	36	5-10	0-1	4-4	3-5-8	3	0	1	0	0	14
<u>01/07 BC</u>	23	8-9	0-0	0-0	3-1-4	0	0	2	4	1	16
01/09 Pittsburgh	23	6-9	0-0	1-2	3-3-6	4	1	0	3	0	13
01/13 Georgia Tec	h 17	2-7	0-0	4-4	2-2-4	3	0	1	0	1	8
01/16 Duke	33	12-19	2-3	5-5	8-3-11	2	1	0	0	2	31
01/20 Virginia Tecl	h 27	5-8	0-0	5-6	0-5-5	4	0	3	1	0	15
<u>01/23 BC</u>	31	6-11	0-0	4-4	1-6-7	2	3	1	0	1	16
01/28 Syracuse	32	4-10	0-0	1-2	5-5-10	2	2	3	1	1	9
01/31 Wake Forest	t 20	1-3	0-0	2-4	1-3-4	3	1	2	0	0	4
02/03 Miami											
02/06 North Carol	ina										
02/08 Clemson											
02/13 Louisville											
02/20 Georgia Tec	h										
02/24 Wake Forest	t										
02/27 Florida State	e										
03/02 Miami											
03/05 NC State											

CAREER STATISTICS

Season	GP-GS	Min	Ava	FG-A	Pct	3FG-A	Pct	FT-A	Pct	O-D-TOT	Ava	PF-FO	Ast	то	Blk	Stl	Pts	Ava
2014-15	32-1	386	12.1	66-111	.595	1-7	.143	46-61	.754	27-59-86	2.7	42-0	13	14	22	19	179	5.6
2015-16	21-16	550	26.2	97-172	.564	4-11	.364	54-74	.730	49-98-147	7.0	47-1	24	22	23	18	252	12.0
TOTAL	53-17	936	17.7	163-283	.576	5-18	.278	100-135	.741	76-157-233	4.4	89-1	37	36	45	37	431	8.1
CONFER	RENCE S	TATIS	TICS															
	RENCE S GP-GS	TATIS' Min	FICS Avg	FG-A	Pct	3FG-A	Pct	FT-A	Pct	O-D-TOT	Avg	PF-FO	Ast	то	Blk	Stl	Pts	Avg
	GP-GS			-	Pct .672	3FG-A 0-2	Pct .000	FT-A 26-33	Pct .788	0-D-TOT 16-38-54	Avg 3.6	PF-FO 25-0	Ast 6	TO 7	Blk 13	Sti 9	Pts	Avg 7.2
Season	GP-GS 15-1	Min	Avg	-									-	TO 7 13	-			7.2

Notre Dame 87, St. Francis (Pa.) 56 Game November 13, 2015 • Notre Dame, Ind. (Purcell Pavilion)

T-t-1 2 Db

St. Francis (PA) 56 • 0-1

#1

			Total	3-Ptr		Ret	oun	ds							
# #	Player		FG-FGA	FG-FGA	FT-FTA	Off	Def	Tot	PF	TP	А	то	Blk	Stl	Min
32	Josh Nebo	f	0-3	0-0	0-0	1	4	5	3	0	0	0	1	1	17
40	Ronnie Drinnon	f	2-8	0-1	3-6	2	5	7	4	7	0	2	0	1	22
01	Malik Harmon	g	2-4	2-4	0-1	0	2	2	1	6	1	4	0	0	33
11	Ben Millaud-Meunier	g	2-12	1-7	0-1	1	2	3	1	5	1	2	0	1	30
12	Greg Brown	g	6-9	1-1	2-2	1	1	2	2	15	4	1	0	1	35
00	Ifeanyi Umezurike		2-4	0-0	0-1	1	1	2	5	4	0	0	0	0	9
02	Scott Meredith		1-1	1-1	0-0	0	0	0	0	3	0	0	0	0	6
14	Andre Wolford		1-1	1-1	0-0	1	0	1	0	3	0	1	0	0	1
22	Michael Klebon		0-0	0-0	0-0	0	0	0	0	0	0	0	0	0	1
23	Georgios Angelou		0-2	0-2	0-0	0	1	1	1	0	0	1	0	0	12
33	Patrick Wrencher		1-1	0-0	2-2	0	0	0	1	4	0	0	0	0	10
35	Basil Thompson		0-7	0-1	9-10	0	5	5	1	9	1	1	0	1	24
	Team					1	2	3							
	Totals		17-52	6-18	16-23	8	23	31	19	56	7	12	1	5	200
FG	% 1st Half: 8-22 36.49	% 2n	d half: 9	30 30.0)% Gan	ne: 1	7-52	32	.7%					ſ	Deadhall
3FC	% 1st Half: 2-5 40.0			13 30.8	3% Gan	ne:	6-18	33	.3%					R	ebounds
FT	% 1st Half: 7-10 70.0	% 2n	d half: 9	13 69.2	2% Gan	ne: 1	6-23	69	.6%						2

Notre Dame 87 • 1-0

NO	tre Dame 87 • 1-0														
			Total	3-Ptr		Rel	ooun	ds							
	Player		FG-FGA	FG-FGA	FT-FTA	Off	Def	Tot	PF	TP	Α	то	Blk	Stl	Min
03	V.J. Beachem	f	2-7	2-6	0-0	1	5	6	2	6	1	1	0	1	28
30	Zach Auguste	f	6-12	0-0	3-5	4	10	14	0	15	2	1	0	1	25
35	Bonzie Colson	f	1-4	0-1	1-2	2	0	2	5	3	2	1	0	1	15
11	Demetrius Jackson	g	10-14	3-5	4-6	1	7	8	1	27	3	2	0	0	34
32	Steve Vasturia	g	4-9	1-4	1-2	4	0	4	2	10	1	1	0	3	30
00	Rex Pflueger		0-2	0-0	0-0	0	1	1	1	0	2	0	0	0	9
01	Austin Torres		0-2	0-0	2-2	3	1	4	2	2	0	1	2	0	7
04	Matt Ryan		3-8	3-8	0-0	1	0	1	3	9	0	0	0	0	16
05	Matt Farrell		2-6	1-4	2-2	1	2	3	2	7	1	2	0	0	17
20	Austin Burgett		1-3	0-1	2-2	1	1	2	3	4	0	0	0	0	9
21	Matt Gregory		0-0	0-0	0-0	0	0	0	0	0	0	0	0	0	1
23	Martinas Geben		0-1	0-0	4-4	1	1	2	2	4	0	0	1	0	9
	Team					2	4	6				1			
	Totals		29-68	10-29	19-25	21	32	53	23	87	12	10	3	6	200
3FG FT	% 1st Half: 15-32 46.9% % 1st Half: 4-14 28.6% % 1st Half: 4-6 66.7%	2nc 2nc	d half: 6 d half: 15	-36 38.9 -15 40.0 -19 78.9)% Gan	ne: 2 ne: 1 ne: 1	0-29	34	.5%						Deadball ebounds 1
	ials: Bill Covington Jr., Dway inical fouls: St. Francis (PA)-N				e.										

Attendance: 9149

ore by periods	1st	2nd	Total		In	Off	2nd	Fast
t, Francis (PA)	25	31	56	Points	Paint	T/O	Chance	Break
Notre Dame	38	49	87	SFU	14 26	11	7	0

Notes: Jackson, Steve Vasturia, Zach Auguste, V.J. Beachem and Bonzie Colson started the season-opening contest ... With his three-pointer at the 12:19 mark of the first half, Jackson extended the Irish streak to 548 consecutive games with a three-point field goal ... Jackson collected career-high 27 points in the game. Auguste recorded his sixth career double-double, scoring 15 points and graphing a career-high 14 boards against the Red Flash ... Matt Farrell's cored severe points in the game against 51. Francis, which was a career high ... Beachem collected six re-bounds, which was a career high for the junior forward ... Freshman Matt Ryan netted his first collegiate points with a three-point field goal with 11:40 left in the first half; Ryan ended the game with nine points

	ame #3 Novem	ber			• Not									II F	Pavil	lion)
UM	lass Lowell 57 • 1-2															
			Total	3-Ptr		Ret	ound	ls.								
	Player				FT-FTA		Def 1		PF	TP	Δ	то	Blk	Stl	Min	
01	Keith Hayes II	q	0-3	0-1	0-0	1	0	1	0	0	2	0	0	0	14	
01	Ryan Jones	q	1-5	1-2	0-0	0	0	0	1	3	1	2	0	2	13	
10	Jahad Thomas	q	3-7	0-1	1-2	2	5	7	2	7	0	3	0	1	26	
12	Josh Gantz	q	3-6	1-2	0-0	1	1	2	3	7	0	0	0	1	25	
22	Matt Harris	q	6-12	4-7	0-0	Ō	3	3	0	16	1	1	0	2	27	
02	Jordan Shea	y	0-12	0-0	0-0	0	1	1	1	0	2	0	0	0	5	
02	Dontavious Smith		2-6	0-0	2-4	0	8	8	2	6	0	0	1	ő	17	
11	Isaac White		1-5	1-4	0-0	1	2	3	3	3	3	1	0	0	29	
21	Dj Mlachnik		2-4	2-4	0-0	Ō	0	0	2	6	1	1	0	ŏ	11	
23	Logan Primerano		0-1	0-0	0-0	0	1	1	1	0	0	4	1	0	9	
24	Tyler Livingston		4-8	1-4	0-0	0	1	1	2	9	õ	1	0	ő	12	
30	Mark Cornelius		0-1	0-0	0-0	1	2	3	0	Ő	3	2	0	1	12	
50	Team		01		00	1	0	1	0	Ŭ	9	-		-		
	Totals		22-58	10-25	3-6	7		31	17	57	13	15	2	7	200	
	[™] 1st Half: 0-0 0.09 tre Dame 83 ● 3-0	% 2n	d half: 3 Total	-6 50.0 3-Ptr)% Gan		3-6 bound		.0%						1	
	Player		FG-FGA	FG-FGA	FT-FTA	Off	Def 1	Tot	PF	TP	А	то	Blk	Stil	Min	
03	V.J. Beachem	f	3-9	1-3	0-2	1	3	4	0	7	2	1	0	1	29	
30	Zach Auguste	f	7-11	0-0	5-6	5	5	10	3	19	3	3	1	3	25	
35	Bonzie Colson	f	4-6	1-2	2-2	2	7	9	1	11	0	1	2	0	25	
11	Demetrius Jackson	q	6-11	3-6	0-1	0	1	1	0	15	5	1	0	3	28	
32	Steve Vasturia	q	4-8	3-5	1-2	0	5	5	1	12	1	2	0	0	28	
00	Rex Pflueger		2-2	2-2	0-0	1	1	2	0	6	0	0	0	0	9	
01	Austin Torres		0-1	0-0	0-0	1	0	1	1	0	0	1	0	4	8	
04	Matt Ryan		2-6	2-6	0-0	0	4	4	1	6	2	0	0	1	19	
05	Matt Farrell		0-2	0-2	0-0	1	2	3	1	0	1	1	0	0	14	
20	Austin Burgett		1-2	1-2	2-2	0	2	2	3	5	0	0	1	0	6	
21	Matt Gregory		0-2	0-1	0-0	0	0	0	0	0	0	0	0	0	1	
23	Martinas Geben		0-2	0-0	2-2	1	1	2	2	2	0	1	0	0	8	
	Team					0	0	0								
	Totals		29-62	13-29	12-17	12	31 4	43	13	83	14	11	4	12	200	
3FG FT Offic Tech	% 1st Half: 15-32 46.99 % 1st Half: 5-12 41.79 % 1st Half: 5-7 71.49 cials: Lamar Simpson, Tim I 1 nical fouls: UMass Lowell* 1 nical set 8888 1	% 2nd % 2nd Nestor	d half: 7	-17 47.1 -10 70.0 ater	% Gan	ne: 1	9-62 3-29 2-17	44	.8%						eadball ebounds 2	
Ec.	ve by periode	1st	2nd Te	otal					Te	~		and				
	ore by periods ass Lowell	1st 26		57			Points	5	In Paint	01 T/		2nd hance	Fa Bre		Bench	
							UML		20	1		5				
	re Dame	40	43 8	33			ND		20	1		13	ē		24 19	

Notes: Notre Dame improved to 60-1 at home during the month of November under Mike Brey ... Colson, Vasturia, Auguste, Jackson and Bea-chem started the contest for Notre Dame, improving to 3-0 with that lineup ... Four players reached double figures for the Irish: Auguste (19), Jackson (15), Vasturia (12) and Colson (11) ... The Irish Duried a season-high 13 three-point field goals (13-29) against UMass Lowell ... Jackson opened the game on fire, as he scored 13 of his 15 points in the first half ... Jackson went 5-7 from the field - including 3-4 from three-point range - in the opening frame ... With 19 points & 10 rebounds, Auguste turned in his second double-double of the season and the seventh of his career ... Auguste tied his career high with three assists - he has dished out three assists on four occasions in his career ... Colson finished one have a diverted his fort ear of which he double. rebound shy of his first career double-double - he did tie his career high in rebounds with nine ... Pflueger (6 pts.) scored the first two baskets of his career late in the second half.

Notre Dame 86, Milwaukee 78 Game November 21, 2015 • Notre Dame, Ind. (Purcell Pavilion) #2

ukaa 78 a 2 1

Game

	waukee 78 • 3-1														
			Total	3-Ptr		Rel	boun	ds							
**	Player		FG-FGA	FG-FGA	FT-FTA	Off	Def	Tot	PF	TP	Α	то	Blk	Stl	Min
23	J.J. Panoske	f	3-6	2-3	0-0	1	1	2	4	8	2	1	1	0	19
31	Matt Tiby	f	5-12	1-1	5-9	2	11	13	3	16	3	3	0	0	32
34	Austin Arians	f	7-11	5-7	0-0	1	2	3	2	19	1	1	0	0	37
01	Jordan Johnson	g	4-10	1-4	2-2	0	0	0	2	11	10	3	0	0	34
02	Akeem Springs	g	7-12	4-4	3-3	1	2	3	2	21	1	2	0	0	38
03	Brock Stull		0-0	0-0	0-0	0	1	1	0	0	0	0	0	0	2
05	Cody Wichmann		1-1	1-1	0-0	0	0	0	2	3	1	0	0	0	10
13	Justin Jordan		0-1	0-0	0-0	0	1	1	0	0	1	0	0	0	15
20	Derek Rongstad		0-0	0-0	0-0	0	0	0	0	0	0	0	0	0	1
21	Dan Studer		0-0	0-0	0-0	0	0	0	0	0	1	1	0	0	2
30	J.R. Lyle		0-0	0-0	0-0	0	0	0	1	0	1	0	0	0	5
50	Brett Prahl		0-1	0-1	0-0	0	0	0	1	0	0	1	0	0	4
52	Alex Prahl		0-0	0-0	0-0	0	0	0	0	0	0	0	0	0	1
	Team					2	2	4							
	Totals		27-54	14-21	10-14	7	20	27	17	78	21	12	1	0	200
No	tre Dame 86 • 2-0														
			Total	2 Dtv		Del		de							
	Disust		Total	3-Ptr	CT CT 4		boun		DE	то		то	DIL	cul	Min
_	Player		FG-FGA	FG-FGA		Off	Def	Tot		TP		то			Min
03	V.J. Beachem	f	FG-FGA 7-12	FG-FGA 4-7	1-2	Off 0	Def 8	Tot 8	0	19	1	0	1	1	35
03 30	V.J. Beachem Zach Auguste	f	FG-FGA 7-12 8-11	FG-FGA 4-7 0-0	1-2 1-2	Off 0 3	Def 8 3	Tot 8 6	0 3	19 17	1 3	0	1 1	1 2	35 27
03 30 35	V.J. Beachem Zach Auguste Bonzie Colson	f f	FG-FGA 7-12 8-11 3-3	FG-FGA 4-7 0-0 1-1	1-2 1-2 5-6	0ff 0 3 2	Def 8 3 4	Tot 8 6 6	0 3 3	19 17 12	1 3 2	0 2 0	1 1 1	1 2 2	35 27 26
03 30 35 11	V.J. Beachem Zach Auguste Bonzie Colson Demetrius Jackson	f f g	FG-FGA 7-12 8-11 3-3 8-15	FG-FGA 4-7 0-0 1-1 0-4	1-2 1-2 5-6 4-4	Off 0 3 2 1	Def 8 3 4 2	Tot 8 6 6 3	0 3 3 1	19 17 12 20	1 3 2 7	0 2 0 1	1 1 1	1 2 2 0	35 27 26 39
03 30 35 11 32	V.J. Beachem Zach Auguste Bonzie Colson Demetrius Jackson Steve Vasturia	f f	FG-FGA 7-12 8-11 3-3 8-15 4-9	FG-FGA 4-7 0-0 1-1 0-4 0-2	1-2 1-2 5-6 4-4 5-5	Off 0 3 2 1 0	Def 8 3 4 2 1	Tot 8 6 3	0 3 3 1 2	19 17 12 20 13	1 3 2 7 4	0 2 0 1	1 1 1 0	1 2 2 0 0	35 27 26 39 35
03 30 35 11 32 00	V.J. Beachem Zach Auguste Bonzie Colson Demetrius Jackson Steve Vasturia Rex Pflueger	f f g	FG-FGA 7-12 8-11 3-3 8-15 4-9 0-1	FG-FGA 4-7 0-0 1-1 0-4 0-2 0-1	1-2 1-2 5-6 4-4 5-5 0-0	Off 0 3 2 1	Def 8 3 4 2 1 0	Tot 8 6 3 1 0	0 3 1 2 0	19 17 12 20 13 0	1 3 2 7	0 2 0 1	1 1 1 0 0	1 2 0 0 0	35 27 26 39 35 1
03 30 35 11 32 00 01	V.J. Beachem Zach Auguste Bonzie Colson Demetrius Jackson Steve Vasturia Rex Pflueger Austin Torres	f f g	FG-FGA 7-12 8-11 3-3 8-15 4-9	FG-FGA 4-7 0-0 1-1 0-4 0-2	1-2 1-2 5-6 4-4 5-5	Off 0 3 2 1 0 0	Def 8 3 4 2 1	Tot 8 6 3	0 3 3 1 2	19 17 12 20 13	1 3 2 7 4 0	0 2 0 1 1 0	1 1 1 0	1 2 2 0 0	35 27 26 39 35
03 30 35 11 32 00 01 04	V.J. Beachem Zach Auguste Bonzie Colson Demetrius Jackson Steve Vasturia Rex Pflueger	f f g	FG-FGA 7-12 8-11 3-3 8-15 4-9 0-1 0-0	FG-FGA 4-7 0-0 1-1 0-4 0-2 0-1 0-0	1-2 1-2 5-6 4-4 5-5 0-0 0-0	Off 0 3 2 1 0 0 0	Def 8 3 4 2 1 0 0	Tot 8 6 3 1 0 0	0 3 1 2 0	19 17 12 20 13 0 0	1 3 2 7 4 0	0 2 0 1 1 0 0	1 1 1 0 0 0	1 2 0 0 0 0	35 27 26 39 35 1 1
03 30 35 11 32 00 01 04 05	V.J. Beachem Zach Auguste Bonzie Colson Demetrius Jackson Steve Vasturia Rex Pflueger Austin Torres Matt Ryan Matt Farrell	f f g	FG-FGA 7-12 8-11 3-3 8-15 4-9 0-1 0-0 2-4 0-1	FG-FGA 4-7 0-0 1-1 0-4 0-2 0-1 0-0 1-3 0-0	1-2 1-2 5-6 4-4 5-5 0-0 0-0 0-0	Off 0 3 2 1 0 0 0 0	Def 8 3 4 2 1 0 0 1	Tot 8 6 3 1 0 0 1 1	0 3 1 2 0 0 2	19 17 12 20 13 0 0 5	1 3 2 7 4 0 0	0 2 0 1 1 0 0 0	1 1 1 0 0 0 0 0 0	1 2 0 0 0 0 0 0	35 27 26 39 35 1 1 17
03 30 35 11 32 00 01 04 05 20	V.J. Beachem Zach Auguste Bonzie Colson Demetrius Jackson Steve Vasturia Rex Pflueger Austin Torres Matt Ryan	f f g	FG-FGA 7-12 8-11 3-3 8-15 4-9 0-1 0-0 2-4	FG-FGA 4-7 0-0 1-1 0-4 0-2 0-1 0-0 1-3	1-2 1-2 5-6 4-4 5-5 0-0 0-0 0-0 0-0 0-0	Off 0 3 2 1 0 0 0 0 0 0	Def 8 3 4 2 1 0 0 1 1	Tot 8 6 3 1 0 0 1	0 3 1 2 0 0 2 1	19 17 12 20 13 0 0 5 0	1 3 2 7 4 0 0 1 2	0 2 0 1 1 0 0 0 0	1 1 1 0 0 0 0	1 2 0 0 0 0 0 0 0 0	35 27 26 39 35 1 1 17
03 30 35 11 32 00 01 04 05 20	V.J. Beachem Zach Auguste Bonzie Colson Demetrius Jackson Steve Vasturia Rex Pflueger Austin Torres Matt Ryan Matt Farrell Austin Burgett	f f g	FG-FGA 7-12 8-11 3-3 8-15 4-9 0-1 0-0 2-4 0-1 0-0	FG-FGA 4-7 0-0 1-1 0-4 0-2 0-1 0-0 1-3 0-0 0-0	1-2 5-6 4-4 5-5 0-0 0-0 0-0 0-0 0-0 0-0	Off 0 3 2 1 0 0 0 0 0 0 0 0 0	Def 8 3 4 2 1 0 0 1 1 0	Tot 8 6 3 1 0 0 1 1 1 0	0 3 1 2 0 0 2 1 0	19 17 12 20 13 0 0 5 0 0 0	1 3 2 7 4 0 0 1 2 0	0 2 0 1 1 0 0 0 0 1 0	1 1 1 0 0 0 0 0 0 0 0	1 2 0 0 0 0 0 0 0 0 0 0	35 27 26 39 35 1 1 17 17 17
03 30 35 11 32 00 01 04 05 20	V.J. Beachem Zach Auguste Bonzie Colson Demetrius Jackson Steve Vasturia Rex Pflueger Austin Torres Matt Ryan Matt Farrell Austin Burgett Martinas Geben	f f g	FG-FGA 7-12 8-11 3-3 8-15 4-9 0-1 0-0 2-4 0-1 0-0	FG-FGA 4-7 0-0 1-1 0-4 0-2 0-1 0-0 1-3 0-0 0-0	1-2 5-6 4-4 5-5 0-0 0-0 0-0 0-0 0-0 0-0	Off 0 3 2 1 0 0 0 0 0 0 0 0 0 0	Def 8 3 4 2 1 0 0 1 1 1 0 0 0	Tot 8 6 3 1 0 0 1 1 0 0	0 3 1 2 0 0 2 1 0 0	19 17 12 20 13 0 0 5 0 0 0 0	1 3 2 7 4 0 0 1 2 0	0 2 0 1 1 0 0 0 0 1 0	1 1 1 0 0 0 0 0 0 0 0	1 2 0 0 0 0 0 0 0 0 0 0	35 27 26 39 35 1 1 17 17 17
3FG FT Offic	V.J. Beachem Zach Auguste Bonzie Colson Demetrius Jackson Steve Vasturia Rex Pflueger Austin Torres Matt Ryan Matt Farrell Austin Burgett Martinas Geben Team Totals % 1st Half: 13-25 52.0% % 1st Half: 3-9 33.3%	f f g g 2nc 2nc 2nc 2nc	FG-FGA 7-12 8-11 3-3 8-15 4-9 0-1 0-0 2-4 0-1 0-0 0-0 32-56 half: 19 half: 3 half: 6 Sean Hull	FG-FGA 4-7 0-0 1-1 0-4 0-2 0-1 0-0 1-3 0-0 0-0 0-0 0-0 0-0 0-0 0-0 0-0 0-0 0	1-2 1-2 5-6 4-4 5-5 0-0 0-0 0-0 0-0 0-0 0-0 0-0 0-0 0-0	Off 0 3 2 1 0 0 0 0 0 0 0 0 0 0 0 0 0	Def 8 3 4 2 1 0 0 1 1 0 0 2 22 56 6-18	Tot 8 6 6 3 1 0 0 0 1 1 0 0 2 28 577 33	0 3 1 2 0 0 2 1 0 0 1 2 1 0 0 1 2 .1%	19 17 12 20 13 0 0 5 0 0 0 0	1 3 7 4 0 0 1 2 0 0	0 2 0 1 1 0 0 0 1 0 0	1 1 1 0 0 0 0 0 0 0 0 0	1 2 2 0 0 0 0 0 0 0 0 0 0 0 5	35 27 26 39 35 1 17 17 17 17

	In	In Off	In Off 2nd	In Off 2nd Fast
Points	Points Pair	Points Paint T/O	Points Paint T/O Chance	Points Paint T/O Chance Break
JWM	IWM 24	IWM 24 8	IWM 74 8 4	IWM 24 8 4 3
				44 13 9 8
	24	Paint T/O 24 8	Paint T/O Chance 24 8 4	Paint T/O Chance Break 24 8 4 3

Notes: With an 86-78 win over Milwaukee Tuesday evening at Purcell Pavilion, Notre Dame improved to 2-0 all-time against the Panthers and Notes with an or 7s with other minimate latest by evening at rules ratios, note by the inspine imported to 22 with 29 points, while all first enders and 49-6 against current members of the Horizon League... Demetricus Jackson led the link in scoring with 20 points, while all first starters - Jackson, VJ. Beachem (19), Zach Auguste (17), Steve Vasturia (13) and Bonzie Colson (12) – reached double figures in scoring, with east time Notre Dame registered five double-figures in scoring, with east the Notre Chame registered five double-figures corres was against the North Carolina Tar Heels in a 90-82 link victory at the 2015 ACC Tournament... Trailing by 22-5 in the first half. Notre Dame when on a 12-0 run spanning 346 of play to build a 37-29 lead.... Complementing his career-high 27-point performance against St. Francis (Pa.), the game Tuesday marked the first time Jackson has posted back-to-back 20-plus point efforts.

Monmouth 70, Notre Dame 68

2.9% 2n	5-12 5-11 3-12 8-15 5-9 0-1 0-1 26-61 thalf: 12 thalf: 2	3-Ptr FG-FGA 4-10 0-0 2-4 2-4 0-1 0-1 8-22 -31 38.: -8 25.0 -12 41.: 3-Ptr	0-0 2-4 4-6 2-4 0-3 0-0 0-0 8-17 7% Gar 0% Gar	Off 2 5 4 1 1 0 0 3 16 ne: 2 ne: 3	8 2 3 0 0 1 29 6-61	Tot 9 13 12 3 4 0 0 4 45 45 42 36	PF 2 2 1 4 4 0 3 16 .6% .4% .1%	TP 14 12 10 20 12 0 0 0	2 3 2 3 1 1 0	TO 1 5 1 3 4 0 0 14	Blk 0 1 1 0 0 0 0 2	Stl Min 1 38 0 32 1 29 1 34 0 7 0 21 4 200
6.7% 2n 0.0% 2n	5-12 5-11 3-12 8-15 5-9 0-1 0-1 26-61 d half: 12 d half: 2 d half: 5	4-10 0-0 0-2 2-4 2-4 0-1 0-1 8-22 -31 38.7 -8 25.0 -12 41.7	0-0 2-4 4-6 2-4 0-3 0-0 0-0 8-17 7% Gar 0% Gar	2 5 4 1 0 0 3 16 ne: 2 ne: 8	7 8 2 3 0 0 1 29 29 26-61 8-22	9 13 12 3 4 0 0 4 45 45 42 36	2 2 4 4 0 3 16 .6%	14 12 10 20 12 0 0	2 3 2 3 1 1 0	1 5 1 3 4 0 0	0 1 0 0 0 0	1 38 0 32 1 29 1 39 1 34 0 7 0 21 4 200 Deadball Rebounds
6.7% 2n 0.0% 2n	5-12 5-11 3-12 8-15 5-9 0-1 0-1 26-61 d half: 12 d half: 2 d half: 5	4-10 0-0 0-2 2-4 2-4 0-1 0-1 8-22 -31 38.7 -8 25.0 -12 41.7	0-0 2-4 4-6 2-4 0-3 0-0 0-0 8-17 7% Gar 0% Gar	2 5 4 1 0 0 3 16 ne: 2 ne: 8	7 8 2 3 0 0 1 29 29 26-61 8-22	9 13 12 3 4 0 0 4 45 45 42 36	2 2 4 4 0 3 16 .6%	14 12 10 20 12 0 0	2 3 2 3 1 1 0	1 5 1 3 4 0 0	0 1 0 0 0 0	1 38 0 32 1 29 1 39 1 34 0 7 0 21 4 200 Deadball Rebounds
6.7% 2n 0.0% 2n	5-11 3-12 8-15 5-9 0-1 0-1 26-61 thalf: 12 thalf: 2 thalf: 5	0-0 0-2 2-4 2-4 0-1 0-1 8-22 -31 38.: -8 25.0 -12 41.:	2-4 4-6 2-4 0-3 0-0 0-0 8-17 7% Gar 0% Gar	5 4 1 0 3 16 ne: 2 ne: 4	8 8 2 3 0 0 1 29 29 29 26-61 8-22	13 12 3 4 0 0 4 4 45 45 42 36	2 1 4 0 3 16 .6%	12 10 20 12 0 0	3 2 3 1 1 0	5 1 3 4 0 0	1 1 0 0 0 0	0 32 1 29 1 39 1 34 0 7 0 21 4 200 Deadball Rebounds
f 1 g 6.7% 2n 2.9% 2n 0.0% 2n	3-12 8-15 5-9 0-1 0-1 26-61 thalf: 12 thalf: 2 thalf: 5	0-2 2-4 0-1 0-1 8-22 2-31 38.7 2-8 25.0 -12 41.7	4-6 2-4 0-3 0-0 0-0 8-17 7% Gar 0% Gar	4 1 0 3 16 ne: 2 ne: 4	8 2 3 0 1 29 29 26-61 8-22	12 3 4 0 4 4 45 45 36	1 4 0 3 16 .6% .4%	10 20 12 0 0	2 3 1 1 0	1 3 4 0 0	1 0 0 0	1 29 1 39 1 34 0 7 0 21 4 200 Deadball Rebounds
1 g g 6.7% 2n 2.9% 2n 0.0% 2n	8-15 5-9 0-1 0-1 26-61 d half: 12 d half: 2 d half: 5	2-4 2-4 0-1 0-1 8-22 -31 38.7 -8 25.0 -12 41.7	2-4 0-3 0-0 0-0 8-17 7% Gar 0% Gar	1 1 0 3 16 ne: 2 ne: 8	2 3 0 1 29 6-61 8-22	3 4 0 4 45 45 36	4 4 0 3 16 .6% .4%	20 12 0 0	3 1 1 0	3 4 0 0	0 0 0	1 39 1 34 0 7 0 21 4 200 Deadball Rebounds
g 6.7% 2n 2.9% 2n 0.0% 2n	5-9 0-1 0-1 26-61 thalf: 12 thalf: 2 thalf: 5	2-4 0-1 0-1 8-22 -31 38.7 -8 25.0 -12 41.7	0-3 0-0 0-0 8-17 7% Gar 0% Gar	1 0 3 16 ne: 2 ne: 4	3 0 1 29 26-61 8-22	4 0 4 45 42 36	4 0 3 16 .6%	12 0 0	1 1 0	4 0 0	0 0 0	1 34 0 7 0 21 4 200 Deadball Rebounds
6.7% 2n 2.9% 2n 0.0% 2n	0-1 0-1 26-61 d half: 12 d half: 2 d half: 5	0-1 0-1 8-22 -31 38.3 -8 25.0 -12 41.3	0-0 0-0 8-17 7% Gar 0% Gar	0 0 3 16 ne: 2 ne: 4	0 0 29 26-61 8-22	0 0 4 45 42 36	0 3 16 .6%	0	1	0	0	0 7 0 21 4 200 Deadball Rebounds
2.9% 2n 0.0% 2n	0-1 26-61 half: 12 half: 2 half: 5	0-1 8-22 -31 38.7 -8 25.0 -12 41.7	0-0 8-17 7% Gar 0% Gar	0 3 16 ne: 2 ne: 8	0 1 29 6-61 8-22	0 4 45 42 36	3 16 .6% .4%	0	0	0	0	0 21 4 200 Deadball Rebounds
2.9% 2n 0.0% 2n	26-61 d half: 12 d half: 2 d half: 5	8-22 -31 38.7 -8 25.0 -12 41.7	8-17 7% Gar 0% Gar	3 16 ne: 2 ne: 8	1 29 6-61 8-22	4 45 42 36	16 .6% .4%					4 200 Deadball Rebounds
2.9% 2n 0.0% 2n	d half: 12 d half: 2 d half: 5	-31 38. -8 25.0 -12 41.3	7% Gar D% Gar	16 ne: 2 ne: 1 ne: 1	29 2-6-61 8-22	45 42 36	.6% .4%	68	12	14	2	Deadball Rebounds
2.9% 2n 0.0% 2n	d half: 12 d half: 2 d half: 5	-31 38. -8 25.0 -12 41.3	7% Gar D% Gar	ne: 2 ne: 1 ne: 1	6-61 8-22	42 36	.6% .4%	001	12	14	2	Deadball Rebounds
1	Total											
				Pok	oun	de						
							05	TO		то		cul Ma
												Stl Min
												0 6
-												1 20
												2 33
												1 27
g	1											2 33
												1 20
												1 7
												1 21
					•							0 8
	4-5	0-0	0-0				4	8	0	0	2	1 25
	00.57	6.15	10.22				24	70	~	_	-	10 200
	23-57	6-15	18-22	8	25	33	21	70	8	6	2	10 200
7.1% 2n	d half: 2	-8 25.0	0% Gar	ne: (6-15	40	.0%					Deadball Rebounds 1
e-None. M												
1st							In				Fa	
						s						
29	41 7	70			MON		28			4	13	
	7.1% 2nd 3.6% 2nd arrion, DJ (e-None. M e Three 1st 37 29 2nd-02:44. 59, MON by	c 0-2 g 1-7 g 6-11 g 5-11 g 4-11 0-1 0-1 0-1 0-2 3-9 0-0 4-5 23-57 4.6% 2nd half: 12 7.1% 2nd half: 12 3.6% 2nd half: 12 3.6% 2nd half: 12 12.75	c 0-2 0-0 g 1-7 0-0 g 1-1 3 g 5-11 2-6 g 4-11 0-1 g 5-11 2-6 g 4-11 0-1 g 0-1 0-0 0-3 9 3-5 0-0 0-0 3-9 3-5 0-0 0-0 23-57 6-15 4.6% 4.6% 204 half: 14-31 3.6% 204 half: 11-11 0 10-10 0-0 -0 4.5% 204 half: 12-8 25.3 3.6% 204 half: 11-11 10 arrion, DL Carstensen e-None. MONMOUTH-None. e e Three 11 137 31 68 29 41 70 22-53 25.9	c 0-2 0-0 0-0 g 1-7 0-0 0-0 g 6-11 1-3 2-2 g 5-11 2-6 0-0 g 4-11 0-1 14-15 0-1 0-0 0-0 0-2 3-9 3-5 0-1 0-0 0-0 0-2 4-5 0-0 0-0 23-57 6-15 18-22 4-55 0-0 0-0 23-57 6-15 18-22 4-55 0-0.00 3-3 3.5% 2nd haff: 1-11 10.00.0 arrion, DJ Carstensen e-None. e Three 1st 2nd 1st 2nd 70 2nd-02:44. 20 41	c 0-2 0-0 0-0 0 g 1-7 0-0 0-0 1 g 6-11 1-3 2-2 1 g 5-11 2-6 0-0 0 g 4-11 0-1 14-15 0 g 4-11 0-1 14-15 0 0 0-1 0-0 0-0 0 0-0 0-0 0-2 0 0 3-9 3-5 0-1 2 0 0-0 0-0 0-2 0 0 0 4-5 0-0 0-0 2 2 2 7.1% 23-57 6-15 18-22 8 4.6% 2nd half: 14-31 45.2% Game: 1 3 3.6% 2nd half: 14-31 10.0.0 Game: 1 3 3.6% 2nd half: 11 100.0 Game: 1 3 3.73 1 68 29 41 70	c 0-2 0-0 0-0 1 1 3 2 1 1 3 2 1 1 3 2 1 1 3 2 1 1 2 1 1 1 3 2 1 1 1 1 1 1 1 2 1 </td <td>c 0-2 0-0 0-0 2 2 1 1 2 2 1 1 2 2 1 1 2 2 1 1 2 2 1 1 2 2 1<!--</td--><td>$\begin{array}{c ccccccccccccccccccccccccccccccccccc$</td><td>$\begin{array}{c ccccccccccccccccccccccccccccccccccc$</td><td>$\begin{array}{c c c c c c c c c c c c c c c c c c c$</td><td>$\begin{array}{c c c c c c c c c c c c c c c c c c c$</td><td>$\begin{array}{c c c c c c c c c c c c c c c c c c c$</td></td>	c 0-2 0-0 0-0 2 2 1 1 2 2 1 1 2 2 1 1 2 2 1 1 2 2 1 1 2 2 1 </td <td>$\begin{array}{c ccccccccccccccccccccccccccccccccccc$</td> <td>$\begin{array}{c ccccccccccccccccccccccccccccccccccc$</td> <td>$\begin{array}{c c c c c c c c c c c c c c c c c c c$</td> <td>$\begin{array}{c c c c c c c c c c c c c c c c c c c$</td> <td>$\begin{array}{c c c c c c c c c c c c c c c c c c c$</td>	$\begin{array}{c ccccccccccccccccccccccccccccccccccc$	$\begin{array}{c ccccccccccccccccccccccccccccccccccc$	$\begin{array}{c c c c c c c c c c c c c c c c c c c $	$\begin{array}{c c c c c c c c c c c c c c c c c c c $	$\begin{array}{c c c c c c c c c c c c c c c c c c c $

Notes: Bonzie Colson (So,/F), Steve Vasturia (Jr./G), Zach Auguste (Sr./F), Demetrius Jackson (Jr./G) and V.J. Beachem (Jr./F) started the contest for Notre Dame for the fourth straight contest. The Irish are 3-1 this season with that starting lineup. ...This was the sixth meeting between the Irish and the Hawks. Notre Dame had won the previous five matchups between the two schools. This was the first meeting since Nov. 12, 2012 when the Irish beat Momouth 84-57 at Purcell Pavilion ... Notre Dame is now 49-8 all-time versus team from the Metro Atlantic Athletic Conference ... Notre Dame's 68 points were a season low. The 70 points scored by Monmouth marked the second time this season an opponent netted 70-plus points in a game ... Notre Dame 16 37-29 at the break. It marked the first time since a 76-71 loss at Pittburghon and. 31, 2015 that the Irish lead to how the date a season court be the cane the increase III were then sense to a be a season one point enter dors the increase III were the sector of the tax and the second time this second the previous the Irish season and point at the Irish lead to the Unit of the tax and the second time this second the second time this second the previous the the Irish and the Unit of the tax and the Irish and the Irish the Irish lead the Irish the Irish lead to the Irish and the tax and the Irish and Irish at halftime and lost a game ... For the second time this season all five starters were in double figures. The other game was against Milwaukee.

$\begin{array}{c ccccccccccccccccccccccccccccccccccc$	
Total 3-Ptr Rebounds # Player FG-FGA FG-FGA	de world of Sp
Total 3-Ptr Rebounds * Player FG-FGA FG-FGA	
p layer FG-FGA FG-FGA FT-FA Off Def Tot PF TP A T 3 V.J. Beachem r 6-13 4-9 0-1 1 4 5 0 16 1 3 V.J. Beachem r 6-13 4-9 0-1 1 4 5 0 16 1 2 Stonzie Colson r 4-7 0-0 3-4 2 6 8 2 11 0 1 Demetrius Jackson g 5-10 0-3 2-3 0.4 4 4 12 3 1 Austin Torres 0-0 0 0 0 0 1 1 3 1 4 Matt Farrell 1-3 1-2 0-0 0 1 1 0 3 2 Team	
3 J. Beachem r 6-13 4-9 0-1 1 4 5 0 16 1 0 Zach Auguste r 2-6 0-0 0-1 3 8 11 4 4 2 5 Bonzle Colson r 4-7 0-0 3-4 2 6 8 2 11 0 1 Demetrius Jackson g 5-10 0-3 2-3 0 4 4 12 3 2 Steve Vasturia g 4-11 1-7 2-2 2 4 3 13 4 Matt Ryan 3-5 2-4 3-4 0 2 2 11 1 4 Matt Farrell 1-3 1-2 0-0 0 1 1 0 3 2 Totals 25-55 8-25 10-15 8 28 36 15 68 13 F6% Ist Half: 6-15	
0 Zach Auguste f 2-6 0-0 0-1 3 8 11 4 4 2 5 Bonzie Colson f 4-7 0-0 3-4 2 6 8 2 11 0 1 Demetrius Jackson g 5-10 0-3 2-3 0 4 4 12 3 2 Steve Vasturia g 4-11 1-7 2-2 2 2 4 3 11 3 1 Austin Torres 0 0 0 0 0 1	TO Blk Stl Min
$ \begin{array}{c c c c c c c c c c c c c c c c c c c $	1 0 0 36
1 Demetrius Jackson g 5-10 0-3 2-3 0 4 4 1 12 3 2 Steve Vasturia g 4-11 1-7 2.2 2 2 4 3 11 3 2 Steve Vasturia g 4-11 1-7 2.2 2 2 4 3 11 3 1 Austin Torres 0 0 0 0 0 0 1 1 2.2 2 2 1 <td>2 2 0 26</td>	2 2 0 26
$\begin{array}{c ccccccccccccccccccccccccccccccccccc$	0 1 0 23
1 Austin Torres 0-0 0-0 0-0 0-0 1 1 1 1 1 1 1 1 1 1 <td></td>	
A Matt Ryan 3-5 2-4 3-4 0 2 2 1 1 5 Matt Ryan 1-3 1-2 0-0 0 1 1 0 3 2 Team 1-3 1-2 0-0 0 1 1 0 3 2 Totals 25-55 8-25 10-15 8 28 36 15 68 13 F6% is 14 Half: 6-15 40.0% 2nd half: 12-25 40.0% Game: 25-55 52.0% F7% 68 54.5% 54.5% 55.7 71.4% 2nd half: 2-10 20.0% Game: 2-55 52.0% F7% 54.5% 52.0%	3 0 0 38
s Matt Farrell 1-3 1-2 0-0 0 1 1 0 3 2 Team Totals 25-55 8-25 10-15 8 28 36 15 68 13 FG % 1st Half: 14-30 46.7% 2nd half: 11-25 40.0% Game: 25-55 45.5% FG % 1st Half: 6-15 40.0% 2nd half: 5-8 62.5% Game: 8-25 32.0% FG % 1st Half: 6-15 40.0% 2nd half: 5-8 62.5% Game: 8-25 32.0% FW 1st Half: 6-15 40.0% 2nd half: 5-8 62.5% Game: 8-25 32.0% COWA 62 • 3-2 Total 3-Ptr Rebounds	0 1 0 5 1 0 1 26
Team Inc. Inc. <th< td=""><td>0 0 0 16</td></th<>	0 0 0 16
Totals 25-55 8-25 10-15 8 28 36 15 68 13 F6 % 1st Half: 14-30 46.7% 2nd half: 11-25 44.0% Game: 52-55 5.5% 55.5% 55.5% 55.5% 57.5%	0 0 0 10
FG % 1st Half: 14-30 46.7% 2nd half: 11-25 44.0% Game: 25-55 45.5% FG % 1st Half: 6-15 40.0% 2nd half: 21-25 24.0% Game: 25-55 45.5% FG % 1st Half: 5-7 71.4% 2nd half: 21-25 24.0% Game: 10-15 66.7% Total 3-Ptr Rebounds FG-FGA FGC-FGA FGT-FGA TFTA Off Def Tot PF P A 1 0 0000 0 Stat Half: 1-25 2-3 2 6 8 1 20 0 Total 3-Ptr Rebounds FG-FGA FGC-FGA FGT-FGA TFTA Off Def Tot PF TP A T 0 0 0 0 5 5-15 0-3 4-6 2 1 1 1 0 0 0 1 1 3 0 0 1 1 1 0 0 0 1 1 0 0 1 1 0 0 0 1 1 <t< td=""><td>7 4 1 200</td></t<>	7 4 1 200
# Player FG-FGA FG-FGA FT-FA Off Def Tot PF TP A T 0 Uthoff, Jarrod r 8-16 2-5 2-3 2 6 8 1 20 0 0 10 4 14 0 0 Woodbury, Adam r 9 0-0 0 0 4 14 0 5 Clemmons, Anthony g 1-3 1-2 0-0 1 2 3 4 3 1 0 Gesell, Mike g 5-15 0-3 4-6 2 1 3 1 4 9 0 Wagner, Ahmad 0 1 0 <t< th=""><th>Rebounds 2</th></t<>	Rebounds 2
0 Uthoff, Jarrod r 8-16 2-5 2-3 2 6 8 1 20 0 4 Woodbury, Adam c 7-9 0-0 0-0 4 6 10 4 14 0 5 Clemmons, Anthony 1-3 1-2 0-0 1 2 3 4 3 1 0 Gesell, Mike g 5-15 0-3 4-6 2 1 3 1 14 9 0 Wagner, Ahmad 0 1 0-0 0 0 1 1 2 8 3 0 13 0 0 1 1 0 0 0 0 1 0 0 1 0 0 1 0 0 1 0 0 1 0 0 0 0 0 0 0 0 0 0 0 0 0 0 0 0	1
A Woodbury, Adam c 7-9 0-0 0-0 4 6 10 4 14 0 5 Clemmons, Anthony 9 1-3 1-2 0-0 1 2 3 4 1 1 0 Gesell, Mike 9 5-15 0-3 4-6 2 1 3 1 14 4 9 4 Jok, Peter 9 3-15 2-9 0-0 1 3 4 2 8 3 0 Wagner, Ahmad 0-1 0-0 0 0 1 1 4 0 2 Fleming, Andrew 1-1 1 0 0 0 0 3 0 2 Fleming, Andrew 1-1 1 0	TO Blk Stl Min
Sector Clemmons, Anthony g 1-3 1-2 0-0 1 2 3 4 3 1 0 Gesell, Mike g 5-15 0-3 4-6 2 1 3 1 14 9 4 Jok, Peter g 3-15 2-9 0-0 1 3 4 2 8 9 10 Joke, Peter g 3-15 2-9 0-0 1 3 4 2 8 9 10 Jones, Dale 0-2 0-1 0-0 0 0 1 1 3 0 0 1 Williams, Christian 0-1 0-0 0 0 0 0 0 0 0 0 0 0 0 1 1 0 0 0 0 0 0 0 0 0 0 0 0 0 0 0 0 0 0 0 <td>0 2 1 34</td>	0 2 1 34
0 Gesell, Mike 9 5-15 0-3 4-6 2 1 3 1 14 9 4 Jok, Peter 9 3-15 2-9 0-0 1 3 4 2 8 3 0 Wagner, Ahmad 0-1 0-0 0-0 0 1 1 3 0 10 Jones, Dale 0-2 0-1 0-0 0 0 1 1 3 0 12 Fleming, Andrew 1-1 1 1 0 0 0 0 3 0 14 <williams, christian<="" td=""> 0-1 0-0 0</williams,>	1 1 1 24
$ \begin{array}{c ccccccccccccccccccccccccccccccccccc$	2 0 1 28 1 0 1 37
0 Wagner, Ahmad 0-1 0-0 0-0 0 1 1 3 0 0 1 Jones, Dale 0-2 0-1 0-0 0 0 1 1 3 0 0 2 Fleming, Andrew 1-1 1-1 0-0 0	1 0 1 37
$ \begin{array}{ c c c c c c c c c c c c c c c c c c c$	0 1 0 5
$ \begin{array}{c c c c c c c c c c c c c c c c c c c $	
$ \begin{array}{ c c c c c c c c c c c c c c c c c c c$	0 0 0 5
4 Ellingson, Brady 0-2 0-2 0-0 0 2 2 1 0 0 5 Uhi, Dom 0-0 0-0 0-0 0 1 1 0 0 0 1 Baer, Nicholas 0-1 0-1 0-0 2 1 3 2 0 Totals 0-1 0-1 0-0 2 2 1 0 0 0 F6 % 1st Half: 1-3 3.3% 2nd half: 14-33 42.4% Game: 25-6 3.9% F6 % 1st Half: 1-3 3.3% 2nd half: 14-33 42.4% Game: 6-9 6.7% F7 % 1st Half: 1-3 3.3% 2nd half: 2-8 25.0% Game: 6-9 6.7% Ff6 % 1st Half: 1-3 3.3% 2nd half: 5-6 8.3% Game: 6-9 6.7% Ff6 % 1st Half: 1-3 3.3% 2nd half: 5-6 8.3% Game: 6-9 6.7% fficials: Tim Nestor, Lamont Simpson, John Hughes tendance: 4	
$ \begin{array}{c c c c c c c c c c c c c c c c c c c $	0 0 0 8
Image: Nicholas 0-1 0-1 0-0 2 1 3 2 0 0 Team Totals 25-66 6-24 6-9 15 25 40 19 62 13 FG % 1st Half: 11-33 33.3% 2nd half: 14-33 42.4% Game: 25-66 37.9% FG % 1st Half: 1-1 33.3% 2nd half: 28 25.0% Game: 6-24 25.0% 57.0% FG % 1st Half: 1-13 3.3% 2nd half: 28 25.0% Game: 6-24 25.0% 57.0% FfG % 1st Half: 1-13 3.3% 2nd half: 56 83.3% Game: 6-9 66.7% fficials: Tim Nestor, Lamont Simpson, John Hughes 25.0% Fficials: 10W-None. 10W-None.	1 0 0 9
Team 3 2 5 Totals 25-66 6-24 6-9 15 25 40 19 62 13 FG %1 st Half: 1-33 33.3% 2nd half: 14-33 42.4% Game: 25-66 6-74 6-9 15 25 40 19 62 13 FG %1 st Half: 4-16 25.0% 2nd half: 2-8 25.0% Game: 6-6.4 25.0% FG %1 st Half: 1-3 33.3% 2nd half: 5-6 83.3% Game: 6-9 66.7% Ff %1 st Half: 1-3 33.3% 2nd half: 5-6 83.3% Game: 6-9 66.7% Ff %1 st Half: 10.5% 50 <t< td=""><td>0 2 0 8</td></t<>	0 2 0 8
Totals 25-66 6-24 6-9 15 25 40 19 62 13 F6 % 1st Half: 11-33 33.3% 2nd half: 14-33 42.4% Game: 25-66 37.9% FG % 1st Half: 4-16 25.0% 25.0% antif: 2-8 25.0% Game: 6-24 25.0% Game: 6-24 25.0% F F F 11 1-3 33.3% Come: 6-24 25.0% F F F F 11 1-3 33.3% Come: 6-24 25.0% F F F F 11 1-3 33.2% Col Malt F 6-8 3.3% Game: 6-24 25.0% F F F F F F F F F F F 6-8 7.3% Game: 6-9 66.7% F F F F F F F F F F F F F	1
VFG %% 1st Half: 4-16 25.0% 2nd half: 2-8 25.0% Game: 6-24 25.0% FT % 1st Half: 1-3 33.3% 2nd half: 5-6 83.3% Game: 6-9 66.7% FT % 1st Half: 1-3 33.3% 2nd half: 5-6 83.3% Game: 6-9 66.7% FT % 1st Half: 1-3 33.3% 2nd half: 5-6 83.3% Game: 6-9 66.7% FT ficials: Tim Nestor, Lamont Simpson, John Hughes 1	7 6 4 200
dvocare invitational Game Seven	Deadball Rebounds 1
Score by periods 1st 2nd Total In Off 2nd	2nd Fast
	ance Break Bench

Last EG = ND 2nd=01:27 TOWA 2nd=00:11

Largest lead - ND by 17 1st-02:20, IOWA by 7 1st-17:51. ND led for 29:36. IOWA led for 09:25. Game was tied for 00:31.

Notes: Bonzie Colson (So./F), Steve Vasturia (Jr./G), Zach Auguste (Sr./F), Demetrius Jackson (Jr./G) and VJ. Beachem (Jr./F) started the contest for Notre Dame for the fifth straight contest. The Irish are 4-1 this season with that starting lineup ... Tonight's matchup marked the 15th meeting between the Irish and the Hawkeyes. With the victory, the Irish now lead the all-time series 9-6... Prior to Friday evening, the last meeting took place on Dec. 3, 2013 in Iowa City in the ACC/Big Ten Challenge. Iowa won the contest 98-93. Heading into the contest, the Hawkeyes had won five of the last six matchups ... The Irish are 267-232-1 all-time versus teams from the Big Ten Conference ... Notre Dame had five players in double figures for the second consecutive and third time this season.

Score tied - 0 times. Lead changed - 5 times.

	ame	Dece		Notre									C -	-	
÷	#7	Dece	mber	2, 201	5 • Cha	imp	aig	n,	III.(S	τατ	e Fa	irm	Ce	πτε	er)
No	tre Dame 84 • 5-	2													
			Total	3-Ptr		Re	ooun	ds							
	Player		FG-FGA	FG-FGA	FT-FTA	Off	Def	Tot	PF	TP	А	то	Blk	Stil	Min
03	V.J. Beachem	f	3-8	3-6	0-0	0	1	1	2	9	0	0	1	0	23
30	Zach Auguste	f	6-13	0-0	4-7	3	11	14	1	16	4	3	2	1	33
35	Bonzie Colson	f	2-4	0-1	0-0	Ő	7	7	1	4	1	1	1	Ô	29
11	Demetrius Jackson	1 q	6-10	3-4	6-8	0	2	2	4	21	4	2	1	0	37
32	Steve Vasturia	g	9-14	3-5	0-0	2	1	3	2	21	3	1	0	0	40-
01	Austin Torres		0-0	0-0	0-0	0	0	0	2	0	0	0	0	0	4
04	Matt Ryan		1-2	1-2	0-0	0	2	2	0	3	0	0	0	0	11
05	Matt Farrell		2-5	0-2	6-7	0	4	4	2	10	1	1	0	0	23
	Team					1	1	2				1			
_	Totals		29-56	10-20	16-22	6	29	35	14	84	13	9	5	1	200
3FC F1	6 % 1st Half: 4-10 40	0.0% 2n	d half: 16 d half: 6 d half: 13	-10 60.0	0% Gar	ne: 1 ne: 1 ne: 1	0-20	50	.0%						eadball ebounds 4,1
			Total	3-Ptr		Re	ooun	ds							
**	Player			FG-FGA	FT-FTA	1 î.	Def		PF	TP	А	то	Blk	Stil	Min
12	Black, Leron	f	1-7	0-0	0-0	2	5	7	3	2	1	0	1	0	20
22	Morgan, Maverick	c	3-6	0-0	0-0	1	0	1	2	6	1	1	0	Ő	13
03	Lewis, Khalid	g	3-6	1-1	0-0	3	ŏ	3	0	7	1	Ô	Ő	ŏ	16
21	Hill, Malcolm	g	6-10	2-3	5-5	1	2	3	4	19	3	1	0	4	30
25	Nunn, Kendrick	q	5-16	2-11	1-2	Ō	7	7	4	13	1	Ô	õ	1	37
01	Tate, Jaylon	,	0-1	0-0	0-0	0	1	1	1	0	6	0	0	0	15
05	Coleman-Lands, Ja	alen	5-11	4-10	0-0	1	1	2	2	14	1	1	Ō	õ	23
23	Jordan, Aaron		1-2	1-1	0-0	0	1	1	0	3	0	0	0	0	4
43	Finke, Michael		5-7	1-1	2-2	0	1	1	4	13	0	0	0	0	20
44	Austin, Alex		1-5	0-2	0-0	0	4	4	0	2	1	0	0	2	22
	Team					3	0	3							
	Totals		30-71	11-29	8-9	11	22	33	20	79	15	3	1	7	200
3FG FT Offic Tech	5 % 1st Half: 5-12 4: 7 % 1st Half: 2-2 1 cials: Lamont Simpson, nnical fouls: Notre Dame	1.7% 2n 100.0 2n Ted Valen	d half: 6 tine, Terry	-17 35.3 -7 85.7 / Oglesby	3% Gar	ne: 3 ne: 3 ne:		37	.3% .9% .9%						ebounds 1,1
Atte	ndance: 14953														
Sco	re by periods	1st		otal					In	0		2nd	Fa		
Not	re Dame	33	51 8	34			Point	ts	Paint	т/		hance			Bench
Illin	ois	41	38 7	79			ND ILL		32 28	4		6 14	1		13 32
Larg	FG - ND 2nd-01:54, ILL 2 est lead - ND by 14 2nd-0 ed for 17:59. ILL led for 19	0:32, ILL b										5 time d - 10		IS.	
chool	With the victory, the Figl to reach that milestone, j ies Previously, Notre Da	oining Ken	tucky, Kan	sas, North	Carolina, D	Juke,	ſemp	le, Sy	racuse	and l	JCLA	Illir	iois h	olds	a 26-14 advan

ision l tage in versus -1 record allthe senses. Previously, Notre Dames only with in Champaign (20-14) (ame on Feb. 6, 1520... Notre Dame Owns 206-252-1 Feoro all-inder Versous teams from the Big Ten Conference. The Irish have won four straight over Big Ten foes... Notre Dame's Steve Vasturia and Demetrius Jackson led all scores with a 21 points each... Notre Dame has shot 50 percent or better from behind the arc twice this season – vs. Illinois (50 percent; 10-20) and vs. Alabama (50 percent; 7-14) ... With five blocks in the matchup, Notre Dame totaled a season high.

ALABAMA 74 • 4-2 Total 3-Ptr Rebounds Player Taylor, Jimmie 10 11 Hale, Shannon Edwards, Arthur Ingram, Dazon 04 12 32 Obasohan, Retin Obasonan, Retin Norris, Riley Kessens, Michael Coleman, Justin Austin, Brandon Hall, Donta Team Totals 2 2 4 6-10 10 24 34 22 31-57 6-17 74 11 12 7 200 3 FG % 1st Half: 18-33 54.5% 2nd half: 13-24 54.2% 3FG % 1st Half: 4-9 44.4% 2nd half: 2-8 25.0% FT % 1st Half: 3-6 50.0% 2nd half: 3-4 75.0% Game: 31-57 54.4% Game: 6-17 35.3% Game: 6-10 60.0% Deadball Rebounds Notre Dame 73 • 4-2 Rebounds . Total 3-Ptr

Game

#6

Alabama 74, Notre Dame 73

November 29, 2015 • Lake Buena Vista, Fla. (ESPN Wide world of Sports)

88	Player		FG-FGA	FG-FGA	FT-FTA	Off	Def	Tot	PF	TP	Α	TO	Blk	Stl	Min
03	V.J. Beachem	f	5-9	2-5	1-1	2	2	4	2	13	0	1	0	1	35
30	Zach Auguste	f	6-14	0-0	4-9	3	7	10	3	16	0	2	0	0	39
35	Bonzie Colson	f	3-7	0-0	0-0	1	4	5	2	6	0	0	3	1	28
11	Demetrius Jackson	g	4-13	2-4	6-7	2	3	5	2	16	6	3	0	2	40
32	Steve Vasturia	g	6-10	3-3	3-4	2	3	5	2	18	3	1	0	1	39
01	Austin Torres		0-0	0-0	0-0	0	0	0	0	0	0	0	0	0	2
04	Matt Ryan		0-2	0-2	2-2	0	1	1	2	2	2	1	0	0	11
05	Matt Farrell		1-1	0-0	0-0	0	0	0	1	2	1	0	0	0	6
_	Team					2	0	2				1			
	Totals		25-56	7-14	16-23	12	20	32	14	73	12	9	3	5	200
3FG FT Offic Tech Atte	5 % 1st Half: 14-29 48.3% 5 % 1st Half: 5-8 62.5% 7 % 1st Half: 6-8 75.0% cials: Lamont Simpson, Rayı nical fouls: ALABAMA-None ndance: 4633 CCare Invitational Game 12	b 2nd b 2nd mie St	d half: 10 yons, DJ (-6 33.3 -15 66.7 Carstense	3% Gan 7% Gan	ne: 2 ne: 1 ne: 1	7-14	50	.6% .0% .6%						Deadball ebounds 2
Sco	re by periods	1st	2nd To	otal					In	0		2nd		st	
ALA	BAMA	43		74			Poin	ts	Paint 44	T/ 1		hancı 8		eak D	Bench 14
Not	re Dame	39	34 7	73			ND		30	1		6		2	4

Score by perious	151	Znu	TOLAI		111	UII	2110	rasi
ALABAMA	43	31	74	Points	Paint	T/0	Chance	Break
Notre Dame	39	34	73	UA ND	44 30	11 15	6	2
Last FG - UA 2nd-00:08, ND 2nd-0 Largest lead - UA by 13 1st-12:48, UA led for 21:17. ND led for 13:06.	ND by						- 8 times iged - 9 ti	

Notes: Bonzie Colson (So./F), Steve Vasturia (Jr./G), Zach Auguste (Sr./F), Demetrius Jackson (Jr./G) and V.J. Beachem (Jr./F) started the contest for Notre Dame for the sixth straight contest. The Irish are 4-2 this season with that starting lineup ... The matchup Sunday evening with Alabama was the fifth meeting between the two schools and the third on a neutral site. Notre Dame leads the series 3-2 ... Notre Dame recorded its only other loss to Alabama on the hardwood on Dec. 27, 2001 in New Orleans. The Crimson Tide defeated the Fighting Irish 79-76 ... Notre Dame moves to 46-72 against current members of the South Eastern Conference ... The last time Notre Dame registered a one-point loss was Nov. 23, 2014 against Providence College, 74-75.

#8 D			tre D											
	ece	mber	8, 201	5 • Not	re [Dan	۱e,	Ind.	(Pu	irce	ell P	avi	ilio	n)
tony Brook 61 • 4-3														
•		Total	3-Ptr		Rel	ooun	ds							
Player		FG-FGA	FG-FGA	FT-FTA	Off	Def	Tot	PF	TP	А	то	Blk	Stl	Min
Rayshaun McGrew	f	6-10	0-0	0-2	1	2	3	2	12	0	0	1	1	29
Jameel Warney	f	7-17	0-0	2-3	4	4	8	4	16	Ő	2	4	Ô	33
Ahmad Walker	q	2-5	0-1	1-2	0	3	3	2	5	7	3	0	0	22
Carson Puriefoy	q	6-13	3-8	2-2	Ő	1	1	3	17	1	Ő	0	Ő	37
2 Bryan Sekunda	q	2-3	2-3	0-0	0	1	1	2	6	1	2	0	0	22
DeShaun Thrower	9	1-5	0-2	0-0	0	1	1	0	2	1	0	0	1	14
Kameron Mitchell		0-0	0-0	0-0	Ő	Ô	Ō	õ	0	Ô	õ	0	Ô	3
2 Tyrell Sturdivant		1-3	0-0	0-0	1	2	3	1	2	0	0	0	1	9
Roland Nyama		0-1	0-0	1-2	Ô	0	0	1	1	Ő	Ő	0	0	9
2 Jakub Petras		0-1	0-0	0-0	0	0	0	0	Ô	0	0	0	0	3
Lucas Woodhouse		0-4	0-4	0-0	0	2	2	1	Ő	1	0	0	1	19
Team		04	0 4	00	2	0	2	-	0	-	1	0	1	15
Totals		25-62	5-18	6-11	8	16	24	16	61	11	8	5	4	200
lotre Dame 86 • 6-2		Total	3-Ptr		Rel	ooun	ds							
# Player			FG-FGA	FT-FTA		Def		PF	TP	А	то	Blk	Sti	Min
V.J. Beachem	f	5-13	4-8	0-1	1	4	5	0	14	0	0	0	0	32
Zach Auguste	f	9-13	0-0	5-8	2	9	11	2	23	2	4	2	0	30
Bonzie Colson	f	4-8	0-0	2-2	2	7	9	2	10	2	2	0	1	22
Demetrius Jackson	q	7-10	1-2	4-4	0	3	3	1	19	10	3	0	1	36
2 Steve Vasturia	q	4-6	1-2	1-2	1	0	1	3	10	3	1	0	0	35
Rex Pflueger		0-0	0-0	0-0	0	1	1	0	0	0	0	0	0	4
Austin Torres		2-3	0-0	0-0	1	3	4	0	4	0	0	0	0	5
		1-2	1-2	0-0	0	0	0	1	3	0	0	0	0	12
Addt Ryan			1.0					3	3	2	0	0	1	20
		1-5	1-3	0-0	2	0	2	3	2					2
Matt Ryan		1-5 0-0	0-0	0-0	2	0	2	0	0	0	0	0	0	
Matt Ryan Matt Farrell							0				0		0	2
Matt Ryan Matt Farrell Austin Burgett		0-0 0-0	0-0	0-0	0 0 4	0	0 1 6	0	0	0		0	0	2
Matt Ryan Matt Farrell Austin Burgett Martinas Geben		0-0	0-0	0-0	0	0	0	0	0	0		0		2
Matt Ryan Matt Farrell Austin Burgett Martinas Geben Team	2nc	0-0 0-0 33-60	0-0 0-0 8-17	0-0 0-0 12-17	0 0 4 13	0 1 2 30	0 1 6 43	0 1 13	0	0	ĩ	0	0	2 200
# Matt Ryan 5 Matt Farrell 0 Austin Burgett 3 Martinas Geben Team Totals FG % 1st Half: 17-33 51.5% FG % 1st Half: 3-7 42.9%	2nc	0-0 0-0 33-60 half: 16 half: 5	0-0 0-0 8-17 5-27 59.3 -10 50.0	0-0 0-0 12-17 3% Gan 0% Gan	0 0 4 13 ne: 3	0 1 2 30 3-60 8-17	0 1 6 43 55 47	0 1 13 .0% .1%	0	0	ĩ	0	3	2 200 Deadba
Matt Ryan Matt Farrell Matt Farrell Austin Burgett Martinas Geben Team Totals FG % 1st Half: 17-33 51.5%	2nc	0-0 0-0 33-60 half: 16 half: 5	0-0 0-0 8-17 5-27 59.3 -10 50.0	0-0 0-0 12-17 3% Gan 0% Gan	0 0 4 13 ne: 3	0 1 2 30 3-60 8-17	0 1 6 43 55 47	0 1 13 .0% .1%	0	0	ĩ	0	3	2 200 Deadba
4 Matt Ryan 5 Matt Farrell 0 Austin Burgett 3 Martinas Geben Team Totals FG % 1st Half: 17-33 51.5% FG % 1st Half: 3-4 25.0% FT % 1st Half: 3-4 75.0%	2nc 2nc	0-0 0-0 33-60 half: 10 half: 5 half: 9	0-0 0-0 8-17 5-27 59.3 -10 50.0 -13 69.2	0-0 0-0 12-17 3% Gan 2% Gan	0 0 4 13 ne: 3	0 1 2 30 3-60 8-17	0 1 6 43 55 47	0 1 13 .0% .1%	0	0	ĩ	0	3	2 200 Deadba
Matt Ryan Matt Ryan Matt Rarrell Austin Burgett Matrinas Geben Team Totals FG % 1st Half: 17-33 51.5% FG % 1st Half: 3-7 42.9% FT % 1st Half: 3-7 42.9% Ft % 1st Half: 3-7 45.0% ftcials: Bill Covington Jr., Louie chincial fouls: Stony Brook-Mong	2nc 2nc e Andi	0-0 0-0 33-60 half: 16 half: 5 half: 9 rakakos,	0-0 0-0 8-17 5-27 59.3 -10 50.0 -13 69.2 Lamont Si	0-0 0-0 12-17 3% Gan 2% Gan	0 0 4 13 ne: 3	0 1 2 30 3-60 8-17	0 1 6 43 55 47	0 1 13 .0% .1%	0	0	ĩ	0	3	2 200 Deadba
4 Matt Ryan 5 Matt Farrell 9 Austin Burgett 3 Martinas Geben Team Totals FG % 1st Half: 17-33 \$1.5% FG % 1st Half: 3-7 42.9% FT % 1st Half: 3-4 75.0% ftcials: Bill Covington Jr., Louie States Barteria	2nc 2nc e Andi	0-0 0-0 33-60 half: 16 half: 5 half: 9 rakakos,	0-0 0-0 8-17 5-27 59.3 -10 50.0 -13 69.2 Lamont Si	0-0 0-0 12-17 3% Gan 2% Gan	0 0 4 13 ne: 3	0 1 2 30 3-60 8-17	0 1 6 43 55 47	0 1 13 .0% .1%	0	0	ĩ	0	3	2 200 Deadba
Matt Ryan Matt Ryan Matt Rarrell Justin Burgett Martinas Geben Team Totals FG % 1st Half: 17-33 51.5% FG % 1st Half: 3-7 42.9% FG % 1st Half: 3-7 42.9% Finite Store Store Store Store Store Store Nortendance: 7537	2nd 2nd And ne. No	0-0 0-0 33-60 half: 16 half: 5 half: 9 rakakos, otre Dam	0-0 0-0 8-17 5-27 59.3 -10 50.0 -13 69.2 Lamont Si e-None.	0-0 0-0 12-17 3% Gan 2% Gan	0 0 4 13 ne: 3	0 1 2 30 3-60 8-17	0 1 6 43 55 47	0 1 13 .0% .1%	0 0 86	0019	1	2	0 3 R	2 200 Deadba
Matt Ryan Matt Ryan Matt Parrell Austin Burgett Matrinas Geben Team Totals FG %1 st Haft: 3-7 42.9% FT %1 st Haft: 3-4 75.0% ficials: Bill CongraphKongen-kongendence: 757 core by periods	2nd 2nd And ne. No 1st	0-0 0-0 33-60 half: 16 half: 5 half: 9 rakakos, otre Dam	0-0 0-0 8-17 5-27 59.3 -10 50.0 -13 69.2 Lamont Si e-None.	0-0 0-0 12-17 3% Gan 2% Gan	0 0 4 13 ne: 3	0 1 2 30 3-60 8-17	0 1 43 55 47 70	0 1 13 .0% .1%	0	0 0 19	ĩ	0 0 2	0 3 R	2 200 Deadba
Matt Ryan Matt Ryan Matt Rarrell Austin Burgett Mattinas Geben Team Totals FG % 1st Half: 17-33 51.5% FG % 1st Half: 3-7 42.9% FT % 1st Half: 3-4 75.0% Ficials: Bill Covington Jr., Louie tentianel fouls: Stomy Brook-Nor tendance: 7537 core by periods tony Brook	2nd 2nd And ne. No	0-0 0-0 33-60 half: 10 half: 5 half: 9 rakakos, otre Dam 2nd T 29	0-0 0-0 8-17 5-27 59.3 -10 50.0 -13 69.2 Lamont Si e-None.	0-0 0-0 12-17 3% Gan 2% Gan	0 0 4 13 ne: 3	0 1 30 33-60 8-17 12-17	0 1 43 55 47 70	0 1 13 .0% .1% .6%	0 86	0 0 19	1 11 2nd	0 0 2	0 3 R	2 200 Deadba ebound 3
Matt Ryan Matt Farrell Matt Farrell Austin Burge Martinas Gel Team Totals FG % 1st Half: 17 FG % 1st Half: 3 FT % 1st Half: 3 ficials: Bill Coving tchnical fouls: Stor	-33 51.5% -7 42.9% -4 75.0% ton Jr., Louie		0-0 0-0 0en 0-0 33-60 33-60 -33 51.5% 2nd half: 10 -7 42.9% 2nd half: 14 -4 75.0% 2nd half: 9 con Jr., Louie Andrakakos,	ett 0-0 0-0 0-0 33-60 8-17 -33 51.5% 2nd half: 16-27 59.2 -7 42.9% 2nd half: 51.0 50.0 -4 75.0% 2nd half: 9-13 69.2	Den 0-0 0-0 0-0 33-60 8-17 12-17 -33 51.5% 2nd half: 16-27 59.3% Gar -42.9% 2nd half: 5-10 50.9% Gar ton Jr., Louie Andrakakos, Lamont Simpson Camor Simpson Camor Simpson	ett 0-0 <td>ett 0-0 0-0 0-0 0-0 0-0 0-1 4 2 33-60 8-17 12-17 13 30 33-51.5% 2nd half: 16-27 9.3% Game: 33-60 3-7 42.9% 2nd half: 16-27 9.3% Game: 33-60 3-7 42.9% 2nd half: 5-10 50.0% Game: 33-60 3-7 42.9% 2nd half: 5-10 50.0% Game: 31-12 12-17 10 10 12-17 13 30 12-17 13 30 12-17 13 30 13 69.2% Game: 31-10 12-17 13 30 12-17 13 30 13 14 12 12 12 12 12 12 12 12 13 13 12 13</td> <td>$\begin{array}{c c c c c c c c c c c c c c c c c c c$</td> <td>$\begin{array}{c c c c c c c c c c c c c c c c c c c$</td> <td>$\begin{array}{c c c c c c c c c c c c c c c c c c c$</td> <td>$\begin{array}{c c c c c c c c c c c c c c c c c c c$</td> <td>$\begin{array}{c c c c c c c c c c c c c c c c c c c$</td> <td>$\begin{array}{c c c c c c c c c c c c c c c c c c c$</td> <td>Open O-O O-O O-O O-O O I I I O O I O O I I I O O I O O I I I O O I O O I O O I O O I O O I O O I O O I O O I O O I <tho< th=""> O I O O I O O I O O I O O I O O I O O I O O I O O I O O I O O I O O I I I I O O I I I I I I I I I I I I I <th< td=""></th<></tho<></td>	ett 0-0 0-0 0-0 0-0 0-0 0-1 4 2 33-60 8-17 12-17 13 30 33-51.5% 2nd half: 16-27 9.3% Game: 33-60 3-7 42.9% 2nd half: 16-27 9.3% Game: 33-60 3-7 42.9% 2nd half: 5-10 50.0% Game: 33-60 3-7 42.9% 2nd half: 5-10 50.0% Game: 31-12 12-17 10 10 12-17 13 30 12-17 13 30 12-17 13 30 13 69.2% Game: 31-10 12-17 13 30 12-17 13 30 13 14 12 12 12 12 12 12 12 12 13 13 12 13	$ \begin{array}{c c c c c c c c c c c c c c c c c c c $	$ \begin{array}{c c c c c c c c c c c c c c c c c c c $	$ \begin{array}{c c c c c c c c c c c c c c c c c c c $	$ \begin{array}{c c c c c c c c c c c c c c c c c c c $	$ \begin{array}{c c c c c c c c c c c c c c c c c c c $	$ \begin{array}{c c c c c c c c c c c c c c c c c c c $	Open O-O O-O O-O O-O O I I I O O I O O I I I O O I O O I I I O O I O O I O O I O O I O O I O O I O O I O O I O O I <tho< th=""> O I O O I O O I O O I O O I O O I O O I O O I O O I O O I O O I O O I I I I O O I I I I I I I I I I I I I <th< td=""></th<></tho<>

Notre Dame 81, Loyola Chicago 61 Game December 13, 2015 • Notre Dame, Ind. (Purcell Pavilion) **#9**

Lo	yola Chicago 61 • 5-4														
			Total	3-Ptr		Re	boun	ıds							
	Player		FG-FGA	FG-FGA	FT-FTA	Off	Def	Tot	PF	TP	Α	то	Blk	Stl	Min
31	Maurice Kirby	f	2-3	0-0	0-0	1	1	2	3	4	0	0	0	0	10
02	Earl Peterson	q	3-7	1-2	0-1	1	0	1	0	7	3	2	2	1	28
04	Devon Turk	g	2-7	1-5	0-0	0	2	2	2	5	0	2	0	0	21
14	Ben Richardson	g	3-6	1-1	0-0	0	2	2	2	7	3	0	0	1	24
35	Milton Doyle	g	3-12	2-6	0-0	0	2	2	1	8	9	2	0	1	30
00	Donte Ingram		5-10	2-3	0-0	1	4	5	2	12	0	0	0	1	22
05	Pernell Adgei		0-0	0-0	0-0	0	1	1	0	0	0	1	0	0	6
12	Julius Rajala		2-3	0-0	0-0	1	0	1	4	4	2	0	0	0	14
23	Jeff White		0-1	0-0	0-0	0	2	2	0	0	0	2	0	1	20
25	Tyson Smith		4-8	4-7	0-2	0	1	1	3	12	0	1	0	1	24
33	Cal Kennedy		1-1	0-0	0-0	0	0	0	0	2	0	0	0	0	1
	Team					2	2	4							
	Totals		25-58	11-24	0-3	6	17	23	17	61	17	10	2	6	200
FC	% 1st Half: 14-31 45.2%	2nc	half: 11	-27 40.7	7% Gan	ne: 3	25-58	3 43	.1%					ſ	Deadhall
3FC	% 1st Half: 6-12 50.0%	2nd	half: 5	12 41.7	7% Gan	ne:	11-24	45	.8%					R	ebound
FI	% 1st Half: 0-1 0.0%	2nc	i half: C	-2 0.0)% Gan	ne:	0-3	0	.0%						1
	tre Dame 81 ● 7-2														
NU	tre Danie 81 • 7-2		Total	3-Ptr		D -	boun								
										-		-			
##	Player			FG-FGA			Def			TP	A		Blk		
03	V.J. Beachem	f	4-10	2-6	0-0	1	6	7	1	10	4	1	2	1	30
30	Zach Auguste	f	4-8	0-0	0-1	2	3	5	1	8	1	3	0	2	23
35	Bonzie Colson	f	4-5	0-0	6-9	1	6	7	0	14	3	1	1	1	27
11	Demetrius Jackson	g	4-7	1-3	1-2	2	1	3	2	10	4	1	0	3	29
32	Steve Vasturia	g	3-6	2-4	2-2	0	3	3	2	10	2	0	1	1	28
00	Rex Pflueger		1-1	0-0	0-0	0	1	1	0	2	2	0	0	0	8
01	Austin Torres		2-2	0-0	0-1	0	0	0	2	4	0	1	1	0	5

01 Austin Torres		2-2	0-0	0-1	0	0	0	2	4	0	1	1	0	5
04 Matt Ryan		5-8	4-6	0-0	0	5	5	1	14	1	0	0	1	19
05 Matt Farrell		1-2	1-1	2-2	0	2	2	0	5	2	0	0	0	17
20 Austin Burgett		0-0	0-0	0-0	0	0	0	0	0	0	1	0	0	7
21 Matt Gregory		0-0	0-0	0-0	0	0	0	0	0	0	0	0	0	2
23 Martinas Geben		1-1	0-0	2-2	0	2	2	1	4	0	1	0	0	5
Team					1	0	1				1			
Totals		29-50	10-20	13-19	7	29	36	10	81	19	10	5	9	200
FG % 1st Half: 13-23 3FG % 1st Half: 5-10 FT % 1st Half: 9-9	50.0% 2nd	d half: 16 d half: 5- d half: 4-	10 50.0	0% Gan	ne: 2 ne: 1 ne: 1	0-20	50	.0%						eadball ebounds 3

Officials: Les Jones, Tim Kelly, Raymond E Jr. Styons Technical fouls: Loyola Chicago-TEAM. Notre Dame-None. Attendance: 8653

Score by periods	1st	2nd	Total
Loyola Chicago	34	27	61
Notre Dame	40	41	81

Last FG - LUC 2nd-01:01, ND 2nd-00:36. Score tied - 3 times. Notes: Bonzie Colson (So/F), Steve Vasturia (Ir/G), Zach Auguste (Sr/F), Demetrius Jackson (Ir/G) and VJ. Beachem (Ir/F) started the contest for Notre Dame: Initis are 7-2 this season with that starting quintet... Notre Dame leads the all-time series 30-2 versus Loyola Chicago... Notre Dame moves to 56-14 all-time versus teams from the Missouri Valley Conference ... Five players scored in double figures for the Irish: Ryan (14 points), Colson (14), Beachem (10), Jackson (10) and Vasturia (10) ... The Irish shot 58 percent (29-50) from the field and 50 percent (10-20) from three-point range. Notre Dame also converted 13-19 (68 percent) from the charity stripe ... Notre Dame's Bonzie Colson and Matt Ryan led all scorers with 14 points each ... Loyola Chicago did not connect on a free throw (0 percent; 0-3). During the Mike Brey era, Charleston Southern was the only other onnonent to finish 0 nerrent from the Line (11/26/du) was the only other opponent to finish 0 percent from the line (11/26/04).

The second secon	f f g g % 2nc % 2nc	Total FG-FGA 5-12 7-13 0-1 8-14 0-5 3-4 1-2 4-8 1-3 29-62 thalf: 15 thalf: 6- thalf: 9 Total FG-FGA 6-9 3-5 6-8 8-12	2-5 0-0 0-1 2-5 0-2 1-1 0-1 4-7 0-0 9-22 	9% Gar 2% Gar	Off 0 3 0 0 2 1 0 0 2 1 0 0 2 0 3 111 ne: 1 Ret	9-22 1-17 00un Def 2 9 6	Tot 4 11 0 1 4 3 2 4 0 4 3 3 3 4 6 40 64 ds	.9%	TP 14 15 0 22 0 11 2 12 2 2 78 78 TP 16 16	1 2 1 4 3 2 1 1 1 1 1 1 6 <i>A</i> 3	TO 0 4 0 2 3 2 2 2 1 0 14	Blk 0 1 0 0 0 0 0 0 0 0 1 1 Blk 3 2 2	R Stl 2 1	Min 40 30 3 36 18 22 14 22 15 200 Deadball kebounds 3 Min 29 28 21
Donlan ey Umude y Hain eron Morse isco Santiago Davis Isco Santiago Davis Prantz n Andrews Nickels N	f f g g % 2nc % 2nc % 2nc	FG-FGA 5-12 7-13 0-1 8-14 0-5 3-4 1-2 4-8 1-3 29-62 5 half: 15 5 half: 9 Total FG-FGA 6-9 3-5 6-8 8-12	FG-FGA 2-5 0-0 0-1 2-5 0-2 1-1 0-7 0-0 9-22 3-2 3-Ptr FG-FGA 4-6 0-0 1-3	2-2 1-4 0-0 4-5 0-0 4-4 0-0 0-2 11-17 9% Gar 9% Gar FT-FTA 0-0 10-12 2-5	Off 0 3 0 0 2 1 0 2 0 3 11 0 2 0 3 11 1 1 ne: 1 Ret Off 0 1 3	Def 4 8 0 1 2 2 2 2 2 2 0 1 22 9-62 9-62 9-62 9-62 9-62 9-62 9-62 9-62 9-62 9-62 9-62 9-62 9-62 9-66 9-76 9-66 9-7	Tot 4 11 0 1 4 3 2 4 0 4 3 3 4 6 4 0 4 3 3 3 4 6 4 5 4 0 4 5 4 5 6 4 1 1 1 1 1 4 3 2 4 5 6 4 1 1 1 1 1 1 1 1 1 1 1 1 1	3 4 0 1 1 1 1 0 4 4 4 8% .9% .7% PF 0 4	14 15 0 22 0 11 2 2 2 78 78	1 2 1 4 3 2 1 1 1 1 1 1 6 <i>A</i> 3	0 4 0 2 3 2 2 1 0 0 1 4	0 1 0 0 0 0 0 0 0 1 Blk 3 2	0 0 0 2 4 0 1 1 1 8 8 8 1 2 2 1 1	40 30 36 18 22 14 22 15 200 Deadball kebounds 3 Min 29 28 21
Donlan ey Umude y Hain eron Morse isco Santiago Davis Isco Santiago Davis Prantz n Andrews Nickels N	f f g g % 2nc % 2nc % 2nc	5-12 7-13 0-1 8-14 0-5 3-4 1-2 4-8 1-3 29-62 5 half: 15 5 half: 6- 6 half: 9- Total FG-FGA 6-9 3-5 6-8 8-12	2-5 0-0 0-1 2-5 0-2 1-1 0-1 4-7 0-0 9-22 	2-2 1-4 0-0 4-5 0-0 4-4 0-0 0-2 11-17 9% Gar 9% Gar FT-FTA 0-0 10-12 2-5	0 3 0 0 2 1 0 2 0 3 11 11 ne: 2 0 0 3 11 11 Ret 0 0 ff 0 1 3	4 8 0 1 2 2 2 2 0 1 22 9-62 9-62 9-62 9-62 9-62 9-62 9-62 9	4 11 0 1 4 3 2 4 0 4 3 3 3 3 3 3 3 3 4 6 4 0 6 4 5 7 0 6 4 5 7 0 6 4 5 6 4 0 6 4 0 6 4 0 6 4 0 6 4 0 6 4 0 1 1 1 1 1 1 1 1 1 1 1 1 1 1 1 1 1 1	3 4 0 1 1 1 1 0 4 4 4 8% .9% .7% PF 0 4	14 15 0 22 0 11 2 2 2 78 78	1 2 1 4 3 2 1 1 1 1 1 1 6 <i>A</i> 3	0 4 0 2 3 2 2 1 0 0 1 4	0 1 0 0 0 0 0 0 0 1 Blk 3 2	0 0 0 2 4 0 1 1 1 8 8 8 1 2 2 1 1	40 30 36 18 22 14 22 15 200 Deadball kebounds 3 Min 29 28 21
y Umude y Hain ron Morse isco Santiago Davis Frantz in Andrews Nickels Nickels Nickels Nickels Half: 14-30 46.79 Half: 3-8 37.59 Half: 3-8 37.59 Half: 3-8 37.59 Half: 2-4 50 ame 87 • 8-3 Geachem Auguste ie Colson	f f g g % 2nc % 2nc % 2nc	7-13 0-1 8-14 0-5 3-4 1-2 4-8 1-3 29-62 thalf: 15 thalf: 6- thalf: 9- Total FG-FGA 6-9 3-5 6-8 8-12	0-0 0-1 2-5 0-2 1-1 0-1 4-7 0-0 9-22 -32 46.5 -14 42.5 -13 69.2 3-Ptr FG-FGA 4-6 0-0 0-0 1-3	1-4 0-0 4-5 0-0 4-4 0-0 0-0 0-2 11-17 3% Gar 2% Gar 2% Gar FT-FTA 0-0 10-12 2-5	3 0 0 2 1 0 2 0 3 11 11 ne: 2 0 0 8 8 8 8 9 0 1 0 1 3	8 0 1 2 2 2 2 0 1 22 99-62 99-62 99-62 99-62 99-62 90-000 1 1 7 2 9 9 6	11 0 1 4 3 2 4 0 4 3 3 3 4 6 4 0 6 4 5 6 4 0 6 4 1 1 1 1 2 4 0 6 4 1 5 7 1 1 1 4 3 3 3 1 5 1 1 1 1 1 1 1 1 1 1 1 1 1 1 1	4 0 1 1 1 0 4 4 4 18 .8% .9% .7% PF 0 4	15 0 22 0 11 2 2 2 78 78	2 1 4 3 2 1 1 1 1 1 1 6 <i>A</i> 0 3	4 0 2 3 2 2 1 0 14	1 0 0 0 0 0 0 0 0 1 1 Blk 3 2	0 0 2 4 0 1 1 1 8 8 8 1 1 8 8 5 tl 2 1 1	30 36 18 22 14 22 15 200 Deadball debounds 3 Min 29 28 21
y Hain eron Morse isco Santiago Davis Frantz Nickels Nickels Haif: 14-30 46.7° Haif: 3-8 37.5° Haif: 3-8 37.5° Haif: 3-8 37.5° Haif: 2-4 50.0° anne 87 • 8-3 r 3eachem Auguste ie Colson	f 9 9 % 2nc % 2nc % 2nc f f	0-1 8-14 0-5 3-4 1-2 4-8 1-3 29-62 5 half: 15 5 half: 6- 5 half: 9- Total FG-FGA 6-9 3-5 6-8 8-12	0-1 2-5 0-2 1-1 0-1 4-7 0-0 9-22 5-32 46.5 -13 69.2 3-Ptr FG-FGA 4-6 0-0 0-0 1-3	0-0 4-5 0-0 4-4 0-0 0-0 0-2 11-17 9% Gar 2% Gar 2% Gar FT-FTA 0-0 10-12 2-5	0 0 2 1 0 2 0 3 1 11 ne: 2 ne: 1 0 ff 0 1 3	0 1 2 2 2 2 0 1 22 99-62 2 99-62 2 90-62 2 9 6	0 1 4 3 2 4 0 4 3 3 3 3 3 4 6 4 40 64 40 64 5 7 0 64 40 64 1 1 1 1 1 1 1 1 1 1 1 1 1 1 1 1 1 1	0 1 1 1 1 0 4 4 4 18 .8% .9% .7% PF 0 4	0 22 0 11 2 2 2 78 78 78	1 4 3 2 1 1 1 1 1 1 6 A 0 3	0 2 3 2 2 1 0 14 14	0 0 0 0 0 0 0 1 1 Blk 3 2	0 2 4 0 1 1 1 8 8 8 8 8 8 8 8 8 8 8 8 8 8 8 8	3 36 18 22 14 22 15 200 Deeadball kebounds 3 Min 29 28 21
ron Morse cisco Santiago Davis Frantz a Nickels Haif: 14-30 46.77 Haif: 3-8 37.54 Haif: 3-8 37.54 Haif: 2-4 50.03 ame 87 • 8-3 r Beachem Auguste ie Colson	9 9 % 2nc % 2nc f f f	8-14 0-5 3-4 1-2 4-8 1-3 29-62 5 half: 15 5 half: 6-6 5 half: 9- Total FG-FGA 6-9 3-5 6-8 8-12	2-5 0-2 1-1 4-7 0-0 9-22 5-32 46.9 14 42.9 14 42.9 14 42.9 14 42.9 14 42.9 14 42.9 14 4-7 0-0 7 7 7 7 8 9.7 14 4-7 14 6.9 14 4-7 14 4-7	4-5 0-0 4-4 0-0 0-0 0-2 111-17 2% Gar 2% Gar 2% Gar FT-FTA 0-0 10-12 2-5	0 2 1 0 2 0 3 111 ne: 2 ne: 1 0 ff 0 1 3	1 2 2 2 2 2 0 1 22 99-62 9-62 9-62 9-62 9 1-17 00un Def 2 9 6	1 4 3 2 4 0 4 3 3 3 3 4 6 4 0 6 4 3 3 3 5 4 6 4 0 6 4 0 6 4 1 0 6 4 1 0 6 4 1 0 6 4 1 0 6 4 1 0 6 4 1 0 6 4 1 0 1 0 1 0 1 0 1 0 1 1 1 1 1 1 1 1 1	1 1 0 4 4 18 .8% .9% .7% PF 0 4	22 0 11 2 2 2 78 78 TP 16 16	4 3 2 1 1 1 1 1 1 6 8 6 8 8 8 8 8 8 8 8 8 8 8	2 3 2 2 1 0 14	0 0 0 0 0 0 1 1 Blk 3 2	0 2 4 0 1 1 1 8 8 8 8 8 8 8 8 8 8 8 8 8 8 8 8	36 18 22 14 22 15 200 Deadball debounds 3 Min 29 28 21
isco Santiago Davis Frantz Nickels S Half: 14-30 46.79 Half: 3-8 37.59 Half: 3-8 37.59 Amer 87 • 8-3 r 3eachem Auguste ie Colson	g % 2nc % 2nc % 2nc f f	0-5 3-4 1-2 4-8 1-3 29-62 5 half: 15 5 half: 6- 6 half: 9- Total FG-FGA 6-9 3-5 6-8 8-12	0-2 1-1 0-1 4-7 0-0 9-22 	0-0 4-4 0-0 0-2 111-17 9% Gar 2% Gar 2% Gar FT-FTA 0-0 10-12 2-5	2 1 0 2 0 3 11 11 ne: 2 ne: 1 0ff 0 1 3	2 2 2 2 2 0 1 22 9-62 9-62 9-62 9-1-17 Def 2 9 6	4 3 2 4 0 4 3 3 3 4 6 4 0 6 4 3 3 3 5 4 6 4 0 6 4 3 3 5 7 10 7 10 10 10 10 10 10 10 10 10 10 10 10 10	1 0 4 4 4 18 .8% .9% .7% PF 0 4	0 11 2 12 2 78 78 TP 16 16	3 2 1 1 1 1 1 1 6 A 0 3	3 2 2 1 0 14	0 0 0 0 0 0 1 1 Blk 3 2	2 4 0 1 1 8 8 8 8 8 8 8 8 8 8 8 8 8 8 8 8 8	18 22 14 22 15 200 Deadball rebounds 3 Min 29 28 21
Davis Frantz In Andrews Nickels Half: 14-30 46.77 Half: 2-4 50.09 ame 87 • 8-3 Geachem Auguste Ie Colson	% 2nc % 2nc % 2nc f f	3-4 1-2 4-8 1-3 29-62 thalf: 15 thalf: 6- thalf: 9 Total FG-FGA 6-9 3-5 6-8 8-12	1-1 0-1 4-7 0-0 9-22 -32 46.9 -14 42.9 -13 69.2 3-Ptr FG-FGA 4-6 0-0 0-0 1-3	4-4 0-0 0-2 111-17 9% Gar 9% Gar 2% Gar FT-FTA 0-0 10-12 2-5	1 0 2 0 11 ne: 2 ne: 1 Ret Off 0 1 3	2 2 0 1 22 9-62 9-62 9-22 1-17 Def 2 9 6	3 2 4 0 4 33 33 46 40 64 ds Tot 2 10	1 0 4 18 .8% .9% .7% PF 0 4	11 2 2 78 78 TP 16 16	2 1 1 16 A 0 3	2 1 0 14 TO 0 1	0 0 0 1 1 <u>Blk</u> 3 2	4 0 1 1 8 8 Stl 2 1 1	22 14 22 15 200 Deadball tebounds 3 Min 29 28 21
Frantz in Andrews in Andrews is Nickels i s Half: 14-30 46.79 Half: 3-8 37.59 Half: 2-4 50.09 ame 87 • 8-3 r game 87 • 8-3 r Auguste le Colson	% 2nd % 2nd f f	1-2 4-8 1-3 29-62 half: 15 half: 6- half: 9- Total FG-FGA 6-9 3-5 6-8 8-12	0-1 4-7 0-0 9-22 	0-0 0-2 11-17 9% Gar 2% Gar 2% Gar FT-FTA 0-0 10-12 2-5	0 2 0 3 11 ne: 2 ne: 1 Ret Off 0 1 3	2 0 1 22 9-62 9-62 9-62 9-1-17 0000 Def 2 9 6	2 4 0 4 33 46 40 64 ds Tot 2 10	0 4 18 .8% .9% .7% PF 0 4	2 12 2 78 78 TP 16	1 1 16 A 0 3	2 1 0 14 TO 0 1	0 0 0 1 <u>Blk</u> 3 2	0 1 1 R R Stl 2 1 1	14 22 15 200 Deadball tebounds 3 Min 29 28 21
n Andrews P Nickels Half: 14-30 46.79 Half: 14-30 46.79 Half: 2-4 50.09 ame 87 • 8-3 r 	% 2nd % 2nd f f	4-8 1-3 29-62 t half: 15 t half: 6- t half: 9- Total FG-FGA 6-9 3-5 6-8 8-12	4-7 0-0 9-22 -32 46.9 -14 42.9 -13 69.2 3-Ptr FG-FGA 4-6 0-0 0-0 1-3	0-0 0-2 11-17 3% Gar 2% Gar 2% Gar FT-FTA 0-0 10-12 2-5	2 0 3 11 ne: 2 ne: 1 Ret Off 0 1 3	2 0 1 22 9-62 9-22 1-17 00un Def 2 9 6	4 0 4 33 46 40 64 ds Tot 2 10	4 4 18 .8% .9% .7% PF 0 4	12 2 78 TP 16 16	1 16 A 0 3	1 0 14 TO 0 1	0 0 1 1 Blk 3 2	1 1 8 8 8 8 8 8 8 8 8 8 8 8 8 8 8 8 8 8	22 15 200 Deadball tebounds 3 Min 29 28 21
A Nickels Nickels Nickels Half: 14-30 46.79 Half: 3-8 37.59 Half: 2-4 50.09 ame 87 • 8-3 r Beachem Auguste ie Colson	% 2nd % 2nd f f	1-3 29-62 half: 15 half: 6- half: 9- Total FG-FGA 6-9 3-5 6-8 8-12	0-0 9-22 -32 46.9 -14 42.9 -13 69.2 3-Ptr FG-FGA 4-6 0-0 0-0 1-3	0-2 11-17 9% Gar 9% Gar 2% Gar FT-FTA 0-0 10-12 2-5	0 3 11 ne: 2 ne: 1 Ret Off 0 1 3	0 1 22 9-62 9-22 1-17 00000 Def 2 9 6	0 4 33 46 40 64 ds Tot 2 10	4 18 .8% .9% .7% PF 0 4	2 78 TP 16 16	1 16 A 0 3	0 14 <u>TO</u> 0 1	0 1 Blk 3 2	1 8 8 Stl 2 1	15 200 Deadball tebounds 3 Min 29 28 21
n s Half: 14-30 46.79 Half: 3-8 37.59 Half: 2-4 50.09 ame 87 • 8-3 r - Beachem Auguste ie Colson	% 2nd % 2nd f f	29-62 d half: 15 d half: 6- d half: 9- Total FG-FGA 6-9 3-5 6-8 8-12	9-22 -32 46.9 -14 42.9 -13 69.2 3-Ptr FG-FGA 4-6 0-0 0-0 1-3	11-17 9% Gar 9% Gar 2% Gar 10-12 2-5	3 11 ne: 2 ne: 1 Ret Off 0 1 3	1 22 9-62 9-22 1-17 00un Def 2 9 6	4 33 46 40 64 ds Tot 2 10	18 .8% .9% .7% PF 0 4	78 TP 16 16	16 A 0 3	14 TO 0 1	1 Blk 3 2	8 R Stl 2 1	200 Deadball tebounds 3 Min 29 28 21
s Half: 14-30 46.79 Half: 3-8 37.59 Half: 2-4 50.9 ame 87 • 8-3 r Beachem Auguste ie Colson	% 2nd % 2nd f f	Total FG-FGA 6-9 3-5 6-8 8-12	-32 46.9 -14 42.9 -13 69.2 3-Ptr FG-FGA 4-6 0-0 0-0 1-3	FT-FTA 0-0 10-12 2-5	11 ne: 2 ne: 9 ne: 1 Ret Off 0 1 3	22 9-62 9-22 1-17 00un Def 2 9 6	33 46 40 64 ds Tot 2 10	.8% .9% .7% PF 0 4	TP 16 16	A 0 3	TO 0 1	Blk 3 2	1 R Stl 2 1	Min 29 28 21
s Half: 14-30 46.79 Half: 3-8 37.59 Half: 2-4 50.9 ame 87 • 8-3 r Beachem Auguste ie Colson	% 2nd % 2nd f f	Total FG-FGA 6-9 3-5 6-8 8-12	-32 46.9 -14 42.9 -13 69.2 3-Ptr FG-FGA 4-6 0-0 0-0 1-3	FT-FTA 0-0 10-12 2-5	ne: 2 ne: 1 ne: 1 Off 0 1 3	9-62 9-22 1-17 00un Def 2 9 6	46 40 64 ds Tot 2 10	.8% .9% .7% PF 0 4	TP 16 16	A 0 3	TO 0 1	Blk 3 2	1 R Stl 2 1	Min 29 28 21
Half: 3-8 37.59 Half: 2-4 50.09 ame 87 • 8-3 r Beachem Auguste ie Colson	% 2nd % 2nd f f	Total FG-FGA 6-9 3-5 6-8 8-12	-14 42.9 -13 69.2 FG-FGA 4-6 0-0 0-0 1-3	9% Gar 2% Gar FT-FTA 0-0 10-12 2-5	Ret Off 0 1 3	9-22 1-17 00un Def 2 9 6	46 40 64 ds Tot 2 10	.8% .9% .7% PF 0 4	TP 16 16	A 0 3	0 1	3 2	R Stl 2 1	Min 29 28 21
Beachem Auguste ie Colson	f	6-9 3-5 6-8 8-12	4-6 0-0 0-0 1-3	0-0 10-12 2-5	0 1 3	2 9 6	2 10	0 4	16 16	0 3	0 1	3 2	2 1 1	29 28 21
Auguste ie Colson	f	3-5 6-8 8-12	0-0 0-0 1-3	10-12 2-5	1	9 6	10	4	16	3	1	2	1	28 21
ie Colson	f	6-8 8-12	0-0 1-3	2-5	3	6				-			1	21
		8-12	1-3				_ Q				2	2		
	a			0-0	3				14	0				
etrius Jackson						1	4	2	17	4	4	0	1	32
e Vasturia	g	1-7	0-3	2-2	1	0	1	1	4	8	1	0	0	28
flueger		1-3	0-2	0-0	0	2	2	1	2	1	1	0	3	12
n Torres		2-2	0-0	1-2	1	1	2	0	5	0	0	1	1	8
Ryan		2-7	1-6	2-2	0	2	2	2	7	2	0	0	0	22
Farrell		1-5	0-4	0-0	0	0	0	1	2	2	1	0	1	14
n Burgett nas Geben		1-1	0-0	0-1	0	0	0	0	2	1	1	0	0	3
nas Geben 1		1-1	0-0	0-0	1	2	3	0	2	0	0	0	0	3
s		32-60	6-24	17-24	10	25	35	13	87	21	11	8	10	200
Half: 3-10 30.09 Half: 4-8 50.09 m Nestor, Lamont S	% 2nd % 2nd impsor	d half: 3- d half: 13 n, Wally R	-14 21.4 I-16 81.3 .uyecki	4% Gar 3% Gar	ne: (5-24	25	.0%						Deadball Lebounds 3
: 7313				une.				In	~	ff	and	F-	et	
						Point	s	In Paint						Bench
						YSU		24	í.	4	17		2	27
n State e						NĎ		48	2.	5	12	•	5	20
	Half: 3-10 30.09 Half: 4-8 50.09 n Nestor, Lamont S uls: Youngstown St : 7313 eriods	Half: 3-10 30.0% 2nc Half: 4-8 50.0% 2nc n Nestor, Lamont Simpsoi uls: Youngstown State-No 7313 eriods 1st 1st n State 33 3	Haif: 3-10 30.0% 2nd haif: 3 Haif: 4-8 50.0% 2nd haif: 13 n Nestor, Lamont Simpson, Wally R uls: Youngstown State-None. Notre 7313 veriods 1st 2nd Tri seriods 1st 2nd Tri	Haif: 3-10 30.0% 2nd haif: 3-14 21.4 Haif: 4-8 50.0% 2nd haif: 3-16 81.2 n Nestor, Lamon Simpson, Wally Ruyecki uls: Youngstown State-None. Notre Dame-No 7313 eriods 1st 2nd Total State 33 45 78	Half: 17-29 58.6% 2nd half: 15-31 48.4% Gar Half: 3-10 30.0% 2nd half: 3-14 21.4% Gar Half: 4-8 50.0% 2nd half: 13-16 81.3% Gar n Nestor, Lamont Simpson, Wally Ruyecki uls: Youngstown State-None. Notre Dame-None. 7313 eriods 1st 2nd Total i State 33 45 78	Half: 17-29 58.6% 2nd half: 15-31 48.4% Game: 3 Half: 3-10 30.0% 2nd half: 3-14 21.4% Game: 1 Half: 4-8 50.0% 2nd half: 13-16 81.3% Game: 1 n Nestor, Lamont Simpson, Walfk Ruyecki uls: Youngstown State-None. Notre Dame-None. 7313 eriods 1st 2nd Total i State 33 45 78	Half: 17-29 58.6% 2nd half: 15-31 48.4% Game: 32-60 Half: 3-10 30.0% 2nd half: 3-14 21.4% Game: 6-24 Half: 4-8 50.0% 2nd half: 13-16 81.3% Game: 7-24 n Nestor, Lamont Simpson, Walfy Ruyecki uls: Youngstown State-None. Notre Dame-None. 7313 eriods 1st 2nd Total i State 33 45 78 Point	Half: 17-29 58.6% 2nd half: 15-31 48.4% Game: 32-60 53 Half: 3-10 30.0% 2nd half: 3-14 21.4% Game: 6-24 25 Half: 4-8 50.0% 2nd half: 3-16 81.3% Game: 17-24 70 n Nestor, Lamont Simpson, Wally Ruyecki uls: Youngstown State-None. Notre Dame-None. 7313 eriods 1st 2nd Total 1 State 33 45 78 Points YSU	Half: 17-29 58.6% 2nd half: 15-31 48.4% Game: 32-60 53.3% Half: 3-10 30.0% 2nd half: 3-14 21.4% Game: 6-24 25.0% Half: 4-8 50.0% 2nd half: 13-16 81.3% Game: 17-24 70.8% Game: 17-24 70.8% Interventional state-None. Notre Dame-None. 7313	Half: 17-29 58.6% 2nd half: 15-31 48.4% Game: 32-60 53.3% Game: 32-60 53.3% Game: 5-24 25.0% Half: 3-10 30.0% 2nd half: 13-16 81.3% Game: 17-24 70.8% Near 17-2	Half: 17-29 58.6% 2nd half: 15-31 48.4% Game: 32-60 53.3% Half: 3-10 30.0% 2nd half: 3-14 21.4% Game: 6-24 25.0% Half: 4-8 50.0% 2nd half: 13-16 81.3% Game: 17-24 70.8% no Nestor; Lamont Simpson, Wally Ruyecki uls: Youngstown State-None. Notre Dame-None. 7313 Interval 2012 10 10 10 10 10 10 10 10 10 10 10 10 10	Half: 17-29 58.6% 2nd half: 15-31 48.4% Game: 32-60 53.3% Half: 31-0 30.0% 2nd half: 31-4 21.4% Game: 6-24 25.0% Game: 17-24 70.8% Nelson, Wally Ruyecki us: Youngstown State-None. Notre Dame-None. 7313	Half: 17-29 58.6% 2nd half: 15-31 48.4% Game: 32-60 53.3% Half: 3-10 30.0% 2nd half: 3-14 21.4% Game: 6-24 25.0% Half: 4-8 50.0% 2nd half: 13-16 81.3% Game: 17-24 70.8% n Nestor, Lamont Simpson, Wally Ruyecki uls: Youngstown State-None. Notre Dame-None. 7313 eriods 1st 2nd Total 1 State 33 45 78 Points Paint T/O Chance Br 751 20 20 20 20 20 20 20 20 20 20 20 20 20	Half: 17-29 58.6% 2nd half: 15-31 48.4% Game: 32-60 53.3% Half: 3-10 30.0% 2nd half: 3-14 21.4% Game: 6-24 25.0% Half: 4-8 50.0% 2nd half: 13-16 81.3% Game: 17-24 70.8% Notestor, Laronot Simpson, Wally Ruyecki uls: Youngstown State-None. Notre Dame-None. 7313

Notes: Notre Dame moves to 3-0 against Youngstown State, as well as 50-6 all-time versus current members of the Horizon League ... Bonzie Colson (So./F), Steve Vasturia (Jr./G), Zach Auguste (Sr./F), Demetrius Jackson (Jr./G) and VJ. Beachem (Jr./F) started the contest for Notre Dame. The Irish are 8-3 this season with that starting quintet ... The Irish shot 53 percent (32-60) from the field and 25 percent (6-24) from three-point range. Notre Dame converted 17-24 (71 percent) from the charity stripe ... Notre Dame converted 25 points off Youngstown State turnovers. Overall, the Penguins committed 14 turnovers.

	ame 10 Decen	hei			id ou ndiana	-							e Fi	eld	hous
#	10 5000	ibei	12,2	/1 5 · II	Tanana	por	13, 11							-14	nous
No	otre Dame 73 • 7-3														
			Total	3-Ptr			bound								
##	Player		FG-FGA	FG-FGA	FT-FTA	Off	Def T		PF	TP	Α	TO	Blk		Min
03	V.J. Beachem	*	7-10	4-6	0-0	2	1	3	4	18	1	1	0	3	32
11	Demetrius Jackson	*	4-17	0-3	1-2	5	2	7	1	9	6	3	1	1	39
30	Zach Auguste	*	6-8	0-0	0-0	1	6	7	5	12	1	5	3	0	29
32	Steve Vasturia	*	3-9	0-5	1-1	0	2	2	2	7	3	1	1	2	37
35	Bonzie Colson	*	11-16	0-0	2-5	3	5	8	4	24	3	0	2	2	35
01	Austin Torres		0-0	0-0	0-0	0	0	0	1	0	0	0	0	0	0+
04	Matt Ryan		1-5	1-4	0-0	0	0	0	1	3	1	0	3	0	15
05	Matt Farrell		0-0	0-0	0-0	0	0	0	0	0	4	0	0	0	13
	Team					3	3	6				1			
	Totals		32-65	5-18	4-8	14	19 3	33	18	73	19	11	10	8	200
	T % 1st Half: 4-6 66.7% DIANA 80 • 9-3			-2 0.0)% Gar		4-8		.0%						
			Total	3-Ptr	FT-FTA		oound Def T			Tal		-	~		
##	Player	*	3-11	3-5		3	5	0t 8	PF 2	TP 11		2	Blk		Min 29
01 04	Blackmon, Jr., James Johnson, Robert	*	6-9	3-5	2-2	1	2	3	2	17	1	0	0	1	32
04	Williams, Troy		6-14	0-1	6-9	5		10	1	18	2	4	2	3	25
11	Ferrell, Kevin Yogi	*	2-7	2-4	2-2	1	3	4	1	8	2	5	0	0	35
31	Bryant, Thomas	*	4-8	0-0	2-2	3	2	5	2	10	2	1	0	0	21
31	Bielfeldt, Max		1-3	0-0	0-0	1	1	2	2	2	0	0	0	1	15
02	Zeisloft, Nick		1-3	1-3	0-0	0	0	0	0	3	0	0	0	0	14
02	Anunoby, O.G.		1-3	0-0	0-2	3	1	4	0	2	0	0	0	0	7
15	Niego, Harrison		0-0	0-0	0-0	0	0	0	0	ō	Ő	ŏ	ŏ	ŏ	0+
	Hartman, Collin		3-5	1-2	2-2	2	2	4	2	9	3	0	1	0	22
	Team					1	0	1		-				-	
	Totals		27-63	10-20	16-23	20	21 4	41	11	80	13	12	3	5	200
3FC FT	G % 1st Half: 12-34 35.3% G % 1st Half: 4-9 44.4% T % 1st Half: 3-8 37.5% cials: Lamont Simpson, Ted	2nd 2nd	d half: 15 d half: 6 d half: 13 tine & Bria	-11 54.5 -15 86.7	5% Gan 7% Gan	ne: 1	7-63 .0-20 .6-23	50.	.0%						Deadball ebounds 4
Atte	hnical fouls: Notre Dame-No endance: 19156	-													
	ore by periods	1st		otal			Points		In Paint	Of T/		2nd	Fa e Bri	ast	Bench
	re Dame	41 31		73 30			ND	•	Paint 46	17		.nanc 11		еак В	Bench 3
	DIANA						IND		30	15		15		3	16

Indiana 80, Notre Dame 73

Last FG - ND 2nd-02:55, IND 2nd-04:13. Largest lead - ND by 16 2nd-16:42, IND by 7 2nd-00:18. ND led for 29:47. IND led for 04:36. Game was tied for 05:37.

Como

Notes: Notre Dame is 3-2 overall in five matchups Crossroads Classic – 1-2 vs. Indiana and 2-0 vs. Purdue ... The game versus Indiana marks the third time this season the Fighting Irish have faced a Big Ten foe. Notre Dame owns a 2-1 record against the Big Ten during the 2015-16 campaign ... Bonzie Colson (So.F), Steve Vasturia (*Ir*/G), Zach Auguste (*Sr*/F), Demetrus Jackson (*Ir*/G) and VJ. Beachem (*Ir*/F) started the contest for Notre Dame. The rish are 7-3 this season with that starting quintet. L. Notre Dame do not secure a free throw in the second half of play (0-2). There have been four occasions during the Mike Brey area when Notre Dame failed to make a free throw in the second half. The last time was March 18, 2004 against Ol Dominion ... Colson scored a career-high 24 points. His previous career mark of 17 points was set both versus Louisille (3/415) and Uke (3/315)...

Score tied - 4 times. Lead changed - 8 times.

#12 Decem														
Liberty 56 • 3-12														
		Total	3-Ptr			ooun								
# Player			FG-FGA			Def		PF	TP		TO		Stl	Min
5 Evan Maxwell	c	7-15	0-0	1-2	4	4	8	3	15	0	3	0	0	27
s Ryan Kemrite	g	2-7	2-7	4-4	3	5	8	1	10	3	1	0	0	34
3 Lovell Cabbil	g	3-7	1-3	0-0	0	1	1	4	7	2	1	0	3	26
2 John Dawson	g	1-8	0-3	1-2 0-0	0	2	2	2	3	4	4	0	0	28 18
 4 Ryan Hiepler 0 Anthony Fields 	g	0-0	0-0	0-0	1	0	1	2	0	1	1	0	1	22
 Anthony Fields Caleb Homesley 		8-12	1-2	1-1	2	3	5	4	18	2	1	0	1	22
2 A.C. Reid		0-12	0-3	0-0	1	1	2	0	0	1	0	0	0	13
4 Hansel Atencia		0-0	0-0	0-0	0	0	0	0	0	0	0	0	0	13
4 Ezra Talbert		1-4	0-2	1-1	0	0	0	5	3	0	0	0	0	6
Team			0.2		1	1	2	5	5	5	0	0	Ŭ	U
Totals		22-58	4-20	8-10	12	17	29	23	56	13	12	0	5	200
FG % 1st Half: 1-8 12.59 FT % 1st Half: 4-4 100.		d half: 3- d half: 4	-12 25.0 -6 66.7		ne: 4			.0%					Re	ebounds 2
lotre Dame 73 • 9-3				70 GBI				.0%						2
		Total	3-Ptr		Ret	ooun	ds						1	-
# Player		Total FG-FGA	3-Ptr FG-FGA	FT-FTA	Ret	ooun Def	ds Tot	PF	ТР	A	то		Stl	Min
 Player V.J. Beachem 	f	Total FG-FGA 3-8	3-Ptr FG-FGA 3-6	FT-FTA	Ret Off 0	ooun Def 2	ds Tot 2	PF 0	9	3	1	1	1	Min 32
 Player V.J. Beachem Zach Auguste 	f	Total FG-FGA 3-8 4-6	3-Ptr FG-FGA 3-6 0-0	FT-FTA 0-0 5-8	Ret Off 0 5	Doun Def 2 9	ds Tot 2 14	PF 0 1	9 13	3 0	1 4	1 0	1 1	Min 32 31
Player N.J. Beachem Zach Auguste Bonzie Colson	f f	Total FG-FGA 3-8 4-6 3-6	3-Ptr FG-FGA 3-6 0-0 0-0	FT-FTA 0-0 5-8 1-2	Ret Off 0 5 1	Doun Def 2 9 5	ds Tot 2 14 6	PF 0 1	9 13 7	3 0 1	1 4 0	1 0 0	1 1 2	Min 32 31 28
Player 13 V.J. Beachem 10 Zach Auguste 15 Bonzie Colson 11 Demetrius Jackson	f f g	Total FG-FGA 3-8 4-6 3-6 3-9	3-Ptr FG-FGA 3-6 0-0 0-0 0-2	FT-FTA 0-0 5-8 1-2 3-6	Ret Off 0 5 1 0	Doun Def 2 9 5 2	ds Tot 2 14 6 2	PF 0 1 1 3	9 13 7 9	3 0 1 3	1 4 0 2	1 0 0 2	1 1 2 1	Min 32 31 28 36
 Player V.J. Beachem Zach Auguste Bonzie Colson Demetrius Jackson Steve Vasturia 	f f	Total FG-FGA 3-8 4-6 3-6 3-9 5-7	3-Ptr FG-FGA 3-6 0-0 0-0 0-2 2-4	FT-FTA 0-0 5-8 1-2 3-6 5-6	Ret Off 0 5 1 0 0	00un Def 2 9 5 2 3	ds Tot 2 14 6 2 3	PF 0 1 1 3 3	9 13 7 9 17	3 0 1 3 4	1 4 0 2 3	1 0 2 0	1 1 2 1 1	Min 32 31 28 36 32
 Player V.J. Beachem Zach Auguste Bonzie Colson Demetrius Jackson Steve Vasturia Nex Pflueger 	f f g	Total FG-FGA 3-8 4-6 3-6 3-9 5-7 0-1	3-Ptr FG-FGA 3-6 0-0 0-0 0-2 2-4 0-0	FT-FTA 0-0 5-8 1-2 3-6 5-6 0-0	Ret Off 0 5 1 0 0 1	00000 20 9 5 2 3 0	ds Tot 14 6 2 3 1	PF 0 1 1 3 3 0	9 13 7 9 17 0	3 0 1 3 4 0	1 4 0 2 3 0	1 0 2 0	1 2 1 1 0	Min 32 31 28 36 32 2
 Player V.J. Beachem Zach Auguste Bonzie Colson Demetrius Jackson Steve Vasturia Rex Pflueger Austin Torres 	f f g	Total FG-FGA 3-8 4-6 3-6 3-9 5-7	3-Ptr FG-FGA 3-6 0-0 0-0 0-2 2-4	FT-FTA 0-0 5-8 1-2 3-6 5-6	Ret Off 0 5 1 0 0	00un Def 2 9 5 2 3	ds Tot 2 14 6 2 3	PF 0 1 1 3 3	9 13 7 9 17	3 0 1 3 4	1 4 0 2 3	1 0 2 0	1 1 2 1 1	Min 32 31 28 36 32
Player J. J. Beachem Zach Auguste Sonzie Colson Demetrius Jackson Steve Vasturia Rex Pflueger Austin Torres Matt Ryan	f f g	Total FG-FGA 3-8 4-6 3-6 3-9 5-7 0-1 1-1	3-Ptr FG-FGA 3-6 0-0 0-0 0-2 2-4 0-0 0-0	FT-FTA 0-0 5-8 1-2 3-6 5-6 0-0 0-1	Ret Off 0 5 1 0 0 1 1	Doun Def 2 9 5 2 3 0 0	ds Tot 2 14 6 2 3 1 1	PF 0 1 1 3 3 0 1	9 13 7 9 17 0 2	3 0 1 3 4 0 0	1 4 0 2 3 0 0	1 0 2 0 0 0	1 2 1 1 0 0	Min 32 31 28 36 32 2 4
Player V.J. Beachem Zach Auguste Sonzie Colson Demetrius Jackson Zetve Vasturia Nex Pflueger Austin Torres Matt Ryan S Matt Farrell	f f g	Total FG-FGA 3-8 4-6 3-6 3-9 5-7 0-1 1-1 2-6	3-Ptr FG-FGA 3-6 0-0 0-0 0-2 2-4 0-0 0-0 2-6	FT-FTA 0-0 5-8 1-2 3-6 5-6 0-0 0-1 0-1	Ret Off 0 5 1 0 0 1 1 1 0	Def 2 9 5 2 3 0 0 1	ds Tot 2 14 6 2 3 1 1 1	PF 0 1 3 3 0 1 2	9 13 7 9 17 0 2 6	3 0 1 3 4 0 0 2	1 4 0 2 3 0 0 0 1	1 0 2 0 0 0 0 0	1 2 1 1 0 0 1	Min 32 31 28 36 32 2 4 16
Player V.J. Beachem Zach Auguste Sonzie Colson Demetrius Jackson Steve Vasturia Rev Pflueger Austin Torres Matt Farrell Austin Burgett	f f g	Total FG-FGA 3-8 4-6 3-6 3-9 5-7 0-1 1-1 2-6 3-3	3-Ptr FG-FGA 3-6 0-0 0-0 0-2 2-4 0-0 0-0 2-6 2-2	FT-FTA 0-0 5-8 1-2 3-6 5-6 0-0 0-1 0-1 0-1	Ret Off 0 5 1 0 0 1 1 0 0 0 0 1	00000 Def 2 9 5 2 3 0 0 1 0 0 0 0 0 0 0	ds Tot 2 14 6 2 3 1 1 1 1 0 0 1	PF 0 1 3 3 0 1 2 1	9 13 7 9 17 0 2 6 8	3 0 1 3 4 0 0 2 1	1 4 0 2 3 0 0 1 1	1 0 2 0 0 0 0 0 0 0	1 1 1 1 0 0 1 0	Min 32 31 28 36 32 2 4 16 13
Player J. J. Beachem Zach Auguste Sonzie Colson Demetrius Jackson Steve Vasturia Rex Pflueger Austin Torres Matt Farrell Austin Burgett	f f g	Total <u>FG-FGA</u> 3-8 4-6 3-9 5-7 0-1 1-1 2-6 3-3 0-0	3-Ptr FG-FGA 3-6 0-0 0-2 2-4 0-0 0-0 2-6 2-2 0-0 0-0	FT-FTA 0-0 5-8 1-2 3-6 5-6 0-0 0-1 0-1 0-1 0-0 0-0 0-0	Ret Off 0 5 1 0 0 1 1 0 0 0 0 0	Doun Def 2 9 5 2 3 0 0 1 0 0	ds Tot 2 14 6 2 3 1 1 1 1 0 0 1 4	PF 0 1 3 3 0 1 2 1 1 0	9 13 7 9 17 0 2 6 8 0 2	3 0 1 3 4 0 0 2 1 0 0	1 4 0 2 3 0 0 1 1 1 1 0	1 0 2 0 0 0 0 0 0 0 1	1 2 1 1 0 0 1 0 0 0 0	Min 32 31 28 36 32 2 4 16 13 5 1
Player V.J. Beachem Zach Auguste Sonzie Colson Demetrius Jackson Demetrius Jackson Demetrius Jackson Rex Pflueger Austin Torres Matt Farrell Matt Farrell Mattnas Geben	f f g	Total <u>FG-FGA</u> 3-8 4-6 3-9 5-7 0-1 1-1 2-6 3-3 0-0	3-Ptr FG-FGA 3-6 0-0 0-2 2-4 0-0 0-0 0-0 2-6 2-2 0-0	FT-FTA 0-0 5-8 1-2 3-6 5-6 0-0 0-1 0-1 0-1 0-0 0-0	Ret Off 0 5 1 0 0 1 1 0 0 0 0 1	00000 Def 2 9 5 2 3 0 0 1 0 0 0 0 0 0 0	ds Tot 2 14 6 2 3 1 1 1 1 0 0 1	PF 0 1 3 3 0 1 2 1 1 0	9 13 7 9 17 0 2 6 8 0 2	3 0 1 3 4 0 0 2 1 0	1 4 0 2 3 0 0 1 1 1	1 0 2 0 0 0 0 0 0 0 1	1 2 1 1 0 0 1 0 0 0 0	Min 32 31 28 36 32 2 4 16 13 5
Player 33 V.J. Beachem 30 Zach Auguste 35 Bonzie Colson 11 Demetrius Jackson 32 Steve Vasturía 00 Rex Pflueger 11 Austin Torres 34 Matt Ryan 35 Matt Farrell 20 Austin Burgett 23 Austin Burgett 764 Statt Hair: 11-24 765 % 1st Haif: 3-12 25.00 FG % 1st Haif: 3-12 53.00 FT % 1st Haif: 7-11 63.65	f f g g % 2n0 % 2n0 % 2n0	Total FG-FGA 3-8 4-6 3-9 5-7 0-1 1-1 2-6 3-3 0-0 1-1 25-48 thalf: 14 thalf: 6 thalf: 7	3-Ptr FG-FGA 3-6 0-0 0-2 2-4 0-0 0-0 2-6 2-2 0-0 0-0 9-20 -24 58.3 -8 75.0 -13 53.8	FT-FTA 0-0 5-8 1-2 3-6 5-6 0-0 0-1 0-1 0-0 0-0 0-0 14-24 3% Gar	Ret Off 0 5 1 0 0 1 1 0 0 0 0 1 2	Doun Def 2 9 5 2 3 0 0 1 0 0 0 1 0 0 2 2 4 25 2 3 0 0 0 1 0 0 2 2 4 9 5 5 2 3 0 0 0 1 0 0 1 0 1 0 0 1 0 0 0 1 0	ds Tot 2 14 6 2 3 1 1 1 1 1 0 0 1 4 35 52 45	PF 0 1 1 3 3 0 1 2 1 1 0 1 3 .1% .0%	9 13 7 9 17 0 2 6 8 0 2	3 0 1 3 4 0 0 2 1 0 0	1 4 0 2 3 0 0 1 1 1 1 0	1 0 2 0 0 0 0 0 0 1 0	1 1 2 1 1 0 0 0 0 0 0 7	Min 32 31 28 36 32 2 4 16 13 5 1
*** Player 33 V.J. Beachem 80 Zach Auguste 80 Zach Auguste 80 Zach Auguste 91 Demetrius Jackson 92 Steve Vasturia 93 OR RX Pflueger 91 Austin Torres 94 Matt Ryan 95 Matt Farrell 90 Austin Burgett 93 Mattinas Geben Totals FG % 1st Half: 11-24 45.89 976 % 1st Half: 13-12 25.00 Ff § 1st Half: 3-12 25.00 976 % 1st Half: 7-11 63.65 Fff § 1st Half: 2-12 63.85 976 % 1st Half: Since Liberty-None Littendance: 8837 Fff § 1st Half: 3-12 50.00	f f g g % 2nd % 2nd % 2nd % 2nd % 2nd	Total FG-FGA 3-8 4-6 3-6 3-9 5-7 0-1 1-1 2-6 3-3 0-0 1-1 25-48 thalf: 14 thalf: 6 thalf: 7 Villiam Hu Dame-Non	3-Ptr FG-FGA 3-6 0-0 0-2 2-4 0-0 0-0 2-6 2-2 0-0 0-0 9-20 -24 58.3 -8 75.0 -13 53.8 mes e.	FT-FTA 0-0 5-8 1-2 3-6 5-6 0-0 0-1 0-1 0-0 0-0 0-0 14-24 3% Gar	Ret Off 0 5 1 0 0 0 1 1 0 0 0 1 1 2 11 ne: 2	Doun Def 2 9 5 2 3 0 0 1 0 0 0 1 0 0 2 2 4 25 2 3 0 0 0 1 0 0 2 2 4 9 5 5 2 3 0 0 0 1 0 0 1 0 1 0 0 1 0 0 0 1 0	ds Tot 2 14 6 2 3 1 1 1 1 1 0 0 1 4 35 52 45	PF 0 1 1 3 3 0 1 1 2 1 1 0 0 13 .1% .0% .3%	9 13 7 9 17 0 2 6 8 0 2 73	3 0 1 3 4 0 0 2 1 0 0 2 1 1 4	1 4 0 2 3 0 0 1 1 1 1 0 13	1 0 2 0 0 0 0 0 0 0 1 0 4	1 1 2 1 1 0 0 0 0 0 7 7	Min 32 31 28 36 32 2 4 16 13 5 1 200 eeadball
Player V.J. Beachem Zach Auguste Sonzie Colson Demetrius Jackson Demetrius Jackson Demetrius Jackson Rex Pflueger Austin Torres Matt Ryan Son Austin Burgett Austin Burgett Austin Burgett Austin Burgett Totals FG % ist Half: 11-24 45.8 FG % ist Half: 11-24 5.0 Sfr % list Half: 1-12 Son fficials: Tim Cloughtery, Tin H echnical fouls: Liberty-None. I tendance: 8837 Score by periods	f f g g % 2nd % 2nd % 2nd % 2nd % 2nd % 2nd % 2nd % 1st	Total FG-FGA 3-8 4-6 3-9 5-7 0-1 1-1 2-6 3-3 0-0 1-1 25-48 5 half: 14 6 half: 6 5 half: 7 Villiam Hu bame-Non	3-Ptr FG-FGA 3-6 0-0 0-2 2-4 0-0 0-0 2-6 2-2 0-0 0-0 9-20 -24 58.3 -8 75.0 -13 53.8 mes e.	FT-FTA 0-0 5-8 1-2 3-6 5-6 0-0 0-1 0-1 0-0 0-0 0-0 14-24 3% Gar	Ret Off 0 5 1 0 0 0 1 1 0 0 0 1 1 2 11 ne: 2	00000 Def 2 9 5 2 3 0 0 1 0 0 0 1 0 0 2 2 4 -24 -48 9 -20 4 -24	ds Tot 2 14 6 2 3 1 1 1 1 1 1 0 0 0 1 4 35 58	PF 0 1 1 3 3 0 1 2 1 1 1 0 13 .1% .0% .3%	9 13 7 9 17 0 2 6 8 0 2 73	3 0 1 3 4 0 0 2 1 1 0 0 1 4 14	1 4 0 2 3 0 0 1 1 1 1 0 1 3 2nd	1 0 2 0 0 0 0 0 0 1 0 0 4	1 1 2 1 1 0 0 0 0 0 0 0 0 7 0 Re	Min 32 31 28 36 32 2 4 16 13 5 1 200 eeadball boounds 5
33 J.J. Beachem 80 Zach Auguste 80 Zach Auguste 80 Zach Auguste 90 Zach Auguste 91 Demetrius Jackson 92 Steve Vasturia 90 Rex Pflueger 91 Austin Torres 94 Matt Ryan 95 Matt Farrell 90 Austin Burgett 103 Aurtinas Geben 104 Totals 105 Haft: 11-24 45.8% 105 Haft: 11-24 45.8%	f f g g % 2nd % 2nd % 2nd % 2nd % 2nd	Total FG-FGA 3-8 4-6 3-9 5-7 0-1 1-1 2-6 3-3 0-0 1-1 25-48 4 half: 14 4 half: 7 Villiam Hu Dame-Non 2nd TG	3-Ptr FG-FGA 3-6 0-0 0-2 2-4 0-0 0-0 2-6 2-2 0-0 0-0 9-20 -24 58.3 -8 75.0 -13 53.8 mes e.	FT-FTA 0-0 5-8 1-2 3-6 5-6 0-0 0-1 0-1 0-0 0-0 0-0 14-24 3% Gar	Ret Off 0 5 1 0 0 0 1 1 0 0 0 1 1 2 11 ne: 2	Doun Def 2 9 5 2 3 0 0 1 0 0 0 1 0 0 2 2 4 25 2 3 0 0 0 1 0 0 2 2 4 9 5 5 2 3 0 0 0 1 0 0 1 0 1 0 0 1 0 0 0 1 0	ds Tot 2 14 6 2 3 1 1 1 1 1 0 0 1 1 4 35 58	PF 0 1 1 3 3 0 1 1 2 1 1 0 0 13 .1% .0% .3%	9 13 7 9 17 0 2 6 8 0 2 73	3 0 1 3 4 0 0 2 1 0 0 1 4	1 4 0 2 3 0 0 1 1 1 1 0 13	1 0 2 0 0 0 0 0 0 1 0 0 4	1 1 2 1 1 0 0 0 1 0 0 0 0 7 7 D Re	Min 32 31 28 36 32 2 4 16 13 5 1 200 eeadball

Notes: Notre Dame moved to 3-0 against Liberty in series history, as well as 4-1 all-time versus current members of the Big South Conference The Irish are now 6-0 when they shoot 50 percent or better from the floor this season, including five of their past is games. Notre Dame held Liberty to 23 points on 9-of-28 attempts (32%) from the fled in the first half. The first half point total was the lowest allowed in the first half. The first half point total was the lowest allowed in the first half. The first half point total was the lowest allowed in the first half. The first half point total was the lowed in the first half. The first half point total was the lowest allowed in the first half. The first half point total was the lowest allowed in the first half. The first half point total was the lowest allowed in the first half. The first half point total was the lowest allowed in the first half. The first half point total was the lowest allowed in the first half. The first half point total was the lowest allowed in the first half. The first half point total was the lowest allowed in the first half. The first half point total was the lowest allowed in the first half. The first half point total was the lowest allowed in the first half point total was the lowest allowed in the first half. The first half point total total was the lowest allowed in the first half. The first half point total was the lowest allowed in the first half point total was the lowest allowed in the first half point total was the lowest allowed in the first half point total was the lowest allowed in the first half point total was the lowest allowed in the first half point total was the lowest allowed in the first half point here. to extend their lead to 17 points at the 13:35 mark.

Game

Virginia 77, Notre Dame 66 January 2, 2016 • Charlottesville, Va. (JPJ)

#	-13 ·	Jan	uary	2, 20	10.	CII	an	οι	les	VII	ie,	Vd	• (.	JP.	יי
No	tre Dame 66 • 9-4 (()-1 A	ACC)												
			Total	3-Ptr		Re	boun	ds							
18	Player		FG-FGA	FG-FGA	FT-FTA	Off	Def	Tot	PF	TP	А	то	Blk	Stl	Min
03	V.J. Beachem	f	5-8	0-3	0-1	0	2	2	2	10	0	0	0	1	29
30	Zach Auguste	f	0-2	0-0	1-2	0	2	2	1	1	1	3	0	0	22
35	Bonzie Colson	f	5-10	0-1	4-4	3	5	8	3	14	0	1	0	0	36
11	Demetrius Jackson	q	7-17	4-10	0-0	1	0	1	1	18	6	1	1	2	39
32	Steve Vasturia	q	6-11	2-4	0-0	1	1	2	4	14	1	1	0	2	38
01	Austin Torres		1-2	0-0	0-0	1	1	2	5	2	0	0	0	0	14
04	Matt Ryan		3-6	1-4	0-0	1	1	2	1	7	0	0	0	1	17
05	Matt Farrell		0-0	0-0	0-0	0	0	0	0	0	0	1	0	0	4
20	Austin Burgett		0-0	0-0	0-0	1	0	1	0	0	0	0	0	0	1
	Team					2	3	5				1			
	Totals		27-56	7-22	5-7	10	15	25	17	66	8	8	1	6	200
FT	i % 1st Half: 11-25 44.0% i % 1st Half: 1-7 14.3% i % 1st Half: 1-2 50.0% i % 1st Half: 1-2 50.0%	2 2 ni	d half: 4	-15 40.0 I-5 80.0	0% Gan	ne: ne:	27-56 7-22 5-7	31 71	.2% 8% 4%						Deadbal ebound 0
			Total	3-Ptr		Rel	boun	ds							
18	Player		FG-FGA	FG-FGA	FT-FTA	Off	Def	Tot	PF	TP	Α	то	Blk	Stl	Min
13	Anthony Gill	f	7-10	0-0	7-11	3	3	6	3	21	1	1	0	1	33
21	Isaiah Wilkins	f	1-3	0-0	0-0	0	2	2	3	2	4	0	2	0	32
15	Malcolm Brogdon	g	9-14	2-5	4-6	0	3	3	0	24	1	1	0	0	34
32	London Perrantes	g	1-5	1-3	0-0	0	5	5	2	3	5	2	0	0	35
51	Darius Thompson	g	3-4	0-1	1-2	0	2	2	1	7	1	1	0	2	29
00	Devon Hall		2-4	1-2	0-0	0	3	3	2	5	4	0	0	0	17
04	Marial Shayok		0-0	0-0	0-0	0	0	0	0	0	0	1	0	0	5
10	Mike Tobey		5-9	0-0	5-5	4	2	6	1	15	1	1	2	1	15
	Team					2	1	3							
	Totals		28-49	4-11	17-24	9	21	30	12	77	17	7	4	4	200
3FG FT Offic	6 % 1st Half: 15-26 57.7% 6 % 1st Half: 1-5 20.0% 7 % 1st Half: 5-10 50.0% 1 tials: Roger Ayers, Jamie Lu nnical fouls: Notre Dame-No	o 2no 2no ckie, l	d half: 12 Les Jones	-6 50.0 -14 85.7	0% Gan	ne:	28-49 4-11 17-24	36	.4%						Deadbal ebound 4
Atte ND:	ndance: 14389 Austin Torres fouled out at	5:21	(II)							_			_		
	re by periods re Dame	1st 24		otal 56			Point	s	In Paint	01 T/		2nd hanc		est eak	Bench
		36		77			ND	-	22	6		7		0	9
.ast	jinia FG - ND 2nd-00:26, VA 2nd-00 est lead - ND by 4 1st-17:14, V):36.					VA			8 ore ti ad ch	ed - ·		25.	D	20

Largest lead - ND by 4 1st-17:14, VA by 19 2nd-08:56. ND led for 01:34. VA led for 35:55. Game was tied for 02:31.

Notes: The game marked the first time Notre Dame has opened ACC conference play on the road __ Heading into the game vs. Virginia, Notre Dame had previously won nine straight conference openers dating back to its association as a member of the BIG EAST __ The contest was the 10th meeting between the two schools. The Cavaliers have won nine straight against the lirish and hold an 9-1 overall advantage __ Notre Dame is 0-3 against Wriginia in Charlottesville and 0-4 versus the Cavaliers in ACC play __ Notre Dame is 20-17 as a member of the ACC __ Bonzie Colson (So/F), Steve Vasturia (Jr/G), Zach Auguste (Sr/F), Demetrius Jackson (Jr/G) and VJ. Beachem (Jr/F) started the contest for Notre Dame. In this has exercised the starts and upintet __ Limited to eight tumovers against Wriginia, the lirish have recorded seven games this season with 10 or fewer turnovers ... With a team-high 18 points against the Cavaliers, Jackson has now scored in double figures in 11 of 13 outling the Sandow. outings this season

-		Dit	tchu	rgh 8	26	No	tr.	^ D	210	20	97			
Game #15 Janu	uary 9												a	vilio
nittsburgh 86 ● 14-1	3-0													
10000141		Total	3-Ptr		Reh	ound	is							
# Player				FT-FTA		Def 1		PF	TP	А	то в	Blk	Stil	Min
1 Jamel Artis		7-15	5-9	0-0	1	4	5	0	19	3	0	0	1	34
2 Michael Young		7-11	0-0	11-14	2	3	5	4	25	4	2	Ő	0	22
5 Rafael Maia	f	0-1	0-0	1-2	1	3	4	2	1	1	0	õ	1	22
James Robinson	q	2-10	0-2	2-2	0	3	3	3	6	6	0	0	0	34
5 Sterling Smith	9	3-5	3-4	0-0	1	4	5	õ	9	Õ	1	ō	1	26
B Damon Wilson		1-1	1-1	0-0	0	0	0	0	3	1	0	0	0	7
Rvan Luther		0-0	0-0	0-0	Ō	Ō	Õ	Ō	Õ	ō	Ō	ō	Ō	0+
2 Chris Jones		2-3	1-2	0-0	0	0	0	3	5	2	0	1	0	19
Sheldon Jeter		5-10	0-1	6-6	1	1	2	3	18	0	1	0	0	27
Cameron Johnson		0-0	0-0	0-0	1	0	1	0	0	0	1	0	0	3
Alonzo Nelson-Odo	da	0-0	0-0	0-0	1	2	3	2	0	0	1	1	0	6
Team					3	3	6				1			
Totals	2	8-56	10-19	20-24	11	23	34	17	86	17	7	2	3	200
otre Dame 82 • 10-		Total	3-Ptr		Ret	ound	15							
Player			FG-FGA	FT-FTA		Def 1		PF	ΤР	А	то в	RIF	Stil	Min
V.J. Beachem	f	3-7	2-5	0-0	2	4	6	3	8	2	1	2	2	32
Zach Auguste		5-11	0-0	2-3	2	3	5	5	12	0	1	0	0	29
Bonzie Colson		6-9	0-0	1-2	3	3	6	4	13	1	0	3	Ō	23
Demetrius Jackson	g 9	9-18	5-10	3-4	0	0	0	2	26	6	0	1	1	40
Steve Vasturia	q	6-9	0-1	1-1	0	4	4	1	13	4	0	0	0	37
Rex Pflueger		1-1	0-0	0-0	0	0	0	1	2	0	0	0	0	9
Austin Torres		0-0	0-0	0-2	0	1	1	1	0	0	1	0	0	11
Matt Ryan		2-4	2-4	2-2	0	0	0	3	8	1	0	0	0	19
Team					0	2	2							
Totals	3	2-59	9-20	9-14	7	17	24	20	82	14	3	6	3	200
	.8% 2nd h	alf: 15- alf: 2- alf: 7-	7 28.6	5% Gan	ne: 3 ne: 9 ne: 9	9-20	45	.2% .0% .3%						eadball ebounds 2
ficials: Tim Comer, Sean H Ichnical fouls: Pittsburgh-N tendance: 8298			one.											
core by periods	1st 2r	nd To	tal					In	O		2nd	Fas		
ittsburgh	49 3		6			Points	5	Paint	T/		hance			Bench
otre Dame	43 3	9 8	2			UP ND		24 40	5		11 6	4		26 10
ist FG - UP 2nd-01:29, ND 2nd										ed -				

Notes: The game marked the 61st meeting between Notre Dame and Pittsburgh, one of the longest-running series in Irish basketball history. Notes: Ine game marked the oist meeting pervisen Notre Jame and Pittsburgh, one of the longest-tunning series in Insh basketball history. Syracuse (48 meetings) and Louisville (32 meetings) the two other most-frequent Notre Dame ACC opponents.Nike Brey is 12-12 all-time versus Pittsburgh at Notre Dame... Notre Dame is 21-18 in ACC regular-season play after two-plus seasons in the conference... Notre Dame shot S4 percent (32-59) from the field, including 45 percent (9-20) from 3-point range. The game marked the eighth occasion the Irish have shot 50 percent or better from the field. The Irish were three one of the inclusion of the Irish have shot 50 Notre Dame's previous low of four turnovers was set versus Clemson (3/7/15).

Notre Dame 82, Boston College 54 Game January 7, 2016 • Chestnut Hill, Mass. (Conte Forum) #14

	tre Dame 82 • 10-4;		Total	3-Ph		n - 1	vain								
					I						-			_	
+	Player			FG-FGA					PF	TP		TO			Min
9	V.J. Beachem	f	3-6	3-6	1-2	0	7	7	3	10	1	1	0	1	29
0	Zach Auguste	f	6-11	0-0	3-4	2	9	11	4	15	1	4	0	1	28
s.	Bonzie Colson	- t	8-9	0-0	0-0	3	1	4	0	16	0	Z	4	1	23
1	Demetrius Jackson	g	6-10	4-5	1-2	0	4	4	1	17	9	3	0	4	38
Ż	Steve Vasturia		6-9	1-2	0-0	0	2	2	Z	13	6	Z	0	2	36
0	Rex Pflueger		0-1	0-0	0-0	0	0	0	1	0	1	1	0	0	9
1	Austin Torres		0-1	0-0	0-0	1	1	z	1	Ð	Q	0	0	Q	6
4	Matt Ryan		3-4	3-4	0-0	0	3	3	1	9	0	1	0	0	22
5	Matt Farrell		0-0	0-0	0-0	0	Ð	O	0	- 0	1	0	0	O	7
0	Austin Burgett		0-0	0-0	0-0	0	0	0	0	0	0	0	0	0	1
9	Martinas Geben		1-7	0-0	0-0	1	1	2	0	2	ō	0	ō	0	1
	Team					0	0	0		_					_
-	Totals		33-53	11-17	5-8	7	28	35	13	82	19	14	4	9	200
										021		**	-	-	200
	% 1st Half: 15-24 62.5%			-29 62.1		ne: 3									>eadbail
	1 1 st Half: 5-9 55.6%			HE 75.0		ne: 1			.7%						abounds D
	'% 1st Half: 2-4 50.0%	- 20	d half: 2	14 75.0	1% Gan		5-8								•
ho	ston College 54 « 7-1	1; O-	2 ACC												
			Tatal	3-Pbr			xan	ds							
•	Player			3-Pb-	FT-FTA				PF	TP	A	то	Bik	st	Min
-	Player Ervins Meznieks	,			FT-FTA				PF 1	TP O	A 1	<u>то</u> 0	Bilk	SH O	Min 19
Ô		f	FG-FGA	FG-FGA		Off	Def	Tat						_	
0	Ervins Meznieks		FG-FGA 0-3	FG-FGA 0-2	0-0	Off 1	Def 4	Teat 5	1	Ð	1	0	0	0	19
0 1 4	Ervins Meznieks A.J. Turner Dennis Clifford	f	FG-FGA 0-3 1-6 4-5	FG-FGA 0-2 1-4 0-0	0-0 0-0 5-5	0ff 1 0 1	Def 4 1 4	Tet 5 1 5	1 0 2	0 3 13	1 3 0	0 2 4	0	0 1 1	19 27 28
0 1 4 1	Ervins Meznieks A.J. Turner Dennis Clifford Jerome Robinson	f G	FG-FGA 0-3 1-6 4-5 3-11	FG-FGA 0-2 1-4 0-0 0-3	0-0 0-0 5-5 5-5	0ff 1 0 1 0	Def 4 1 4 2	Text 5 1 5 2	1 0 2 2	0 3 13 11	1 3 0 0	0 2 4 3	0 0 0	0 1 1 3	19 27 28 33
0 1 4 1 9	Ervins Meznieks A.J. Turner Dennis Clifford Jerome Robinson Eli Carter	f	FG-FGA 1-6 4-5 3-11 4-14	FG-FGA 0-2 1-4 0-0 0-3 3-8	0-0 0-0 5-5 5-5 2-2	0ff 1 0 1 0	Def 4 1 4 2 1	Tet 5 1 5 2 2 2	1 0 2 2 1	0 3 13 11 13	1 3 0 0 1	0 2 4 3 4	0 0 1	0 1 1 3 2	19 27 28 33 25
0 1 4 1 9 2	Ervins Meznieks A.J. Turner Dennis Clifford Jerome Robinson Eli Carter Darryl Hicks	f G	FG-FGA 0-3 1-6 4-5 3-11 4-14 2-6	FG-FGA 0-2 1-4 0-0 0-3 3-8 1-4	0-0 0-0 5-5 5-5 2-2 0-0	0ff 1 0 1 0 1 0	Def 4 1 4 2 1 1	Tek 5 1 5 2 2 1	1 0 2 2 1 0	0 3 13 11 13 5	1 3 0 0 1 1	0 2 4 3 4 0	0 0 1 0	0 1 1 3 2 2	19 27 28 33 25 22
0 1 4 1 9 2 4	Ervins Meznieks A.J. Turner Dennis Clifford Jerome Robinson Eli Carter Darryl Hicks Idy Diallo	f G	FG-FGA 0-3 1-6 4-5 3-11 4-14 2-6 0-0	FG-FGA 0-2 1-4 0-0 0-3 3-8 1-4 0-0	0-0 0-0 5-5 5-5 2-2 0-0 0-0	0ff 1 0 1 0 1 0 0 0 0 0 0	Def 4 1 2 1 1 0	Tek 5 2 2 2 1 0	1 0 2 1 0 0	0 3 13 11 13 5 0	1 3 0 1 1	0 2 4 3 4 0 1	0 0 1 0 0 0	0 1 1 3 2 2 0	19 27 28 33 25 22 13
0 1 4 1 2 4 5	Ervins Meznieks A.J. Turner Dennis Clifford Jerome Robinson Eli Carter Darryl Hicks Idy Diallo Garland Owens	f G	FG-FGA 0-3 1-6 4-5 3-11 4-14 2-6 0-0 0-0	FG-FGA 0-2 1-4 0-0 0-3 3-8 1-4 0-0 0-0	0-0 0-0 5-5 5-5 2-2 0-0 0-0 0-0	0ff 1 0 1 0 1 0 0 0 0 0 0 1	Def 4 1 4 2 1 1 1 0 1	Test 5 1 5 2 2 2 1 0 2	1 0 2 1 0 0 1	0 3 13 11 13 5 0 0	1 3 0 1 1 1 2	0 2 4 3 4 0 1	0 0 1 0 0 0 0	0 1 3 2 2 0 0	19 27 28 33 25 22 13 10
0 1 4 1 2 4 5	Ervins Meznieks A.J. Turner Dennis Clifford Jerome Robinson Eli Carter Darryl Hicks Ichy Diallo Garland Owens Matt Milon	f G	FG-FGA 0-3 1-6 4-5 3-11 4-14 2-6 0-0	FG-FGA 0-2 1-4 0-0 0-3 3-8 1-4 0-0	0-0 0-0 5-5 5-5 2-2 0-0 0-0	0ff 1 0 1 0 1 0 0 0 1 0 0 0 1 0 0	Def 4 1 4 2 1 1 0 1 1	Tet 5 2 2 1 0 2 1	1 0 2 1 0 0	0 3 13 11 13 5 0	1 3 0 1 1	0 2 4 3 4 0 1	0 0 1 0 0 0	0 1 1 3 2 2 0	19 27 28 33 25 22 13
0 1 4 1 2 4 5	Ervins Meznieks A.J. Turner Dennis Clifford Jerome Robinson Eli Carter Darryl Hicks Idy Diallo Garland Owens Matt Milon Team	f G	FG-FGA 0-3 1-6 4-5 3-11 4-14 2-6 0-0 0-0 3-6	FG-FGA 0-2 1-4 0-0 0-3 3-8 1-4 0-0 0-0 3-6	0-0 0-0 5-5 5-5 2-2 0-0 0-0 0-0 0-0	0ff 1 0 1 0 1 0 1 0 0 1 0 1 0 2	Def 4 1 4 2 1 1 0 1 1 1 1 1	Test 5 2 2 2 1 0 2 1 3	1 0 2 1 0 0 1 1	0 3 13 11 13 5 0 0 9	1 3 0 1 1 1 2 1	0 2 4 3 4 0 1 0 1	0 0 1 0 0 0 0 0 0	0 1 3 2 0 0 0 0	19 27 28 33 25 22 13 10 23
	Ervins Meznieks A.J. Turner Dennis Clifford Jerome Robinson Eli Carter Darryl Hicks Ichy Diallo Garland Owens Matt Milon	f G	FG-FGA 0-3 1-6 4-5 3-11 4-14 2-6 0-0 0-0	FG-FGA 0-2 1-4 0-0 0-3 3-8 1-4 0-0 0-0	0-0 0-0 5-5 5-5 2-2 0-0 0-0 0-0	0ff 1 0 1 0 1 0 1 0 0 1 0 1 0 2	Def 4 1 4 2 1 1 0 1 1	Tet 5 2 2 1 0 2 1	1 0 2 1 0 0 1	0 3 13 11 13 5 0 0	1 3 0 1 1 1 2 1	0 2 4 3 4 0 1	0 0 1 0 0 0 0	0 1 3 2 2 0 0	19 27 28 33 25 22 13 10
	Ervins Meznieks A.J. Turner Dennis Clifford Jerome Robinson Eli Carter Darryl Hicks Idy Diallo Garland Owens Matt Milon Team	f C 9 8	FG-FGA 0-3 1-6 4-5 3-11 4-14 2-6 0-0 0-0 3-6 17-51	FG-FGA 0-2 1-4 0-0 0-3 3-8 1-4 0-0 0-0 3-6	0-0 0-0 5-5 5-5 2-2 0-0 0-0 0-0 0-0 0-0 12-12	0ff 1 0 0 1 0 1 0 1 0 0 1 0 0 1 0 0 0 1 0 0 0 0 1 0 0 0 0 0 0 0 0 0 0 0 0 0	Def 4 1 2 1 1 1 1 1 1 1 5	Text 5 2 2 1 0 2 1 3 72	1 0 2 1 0 0 1 1	0 3 13 11 13 5 0 0 9	1 3 0 1 1 1 2 1	0 2 4 3 4 0 1 0 1	0 0 1 0 0 0 0 0 0	0 1 3 2 2 0 0 0 0 9	19 27 28 33 25 22 13 10 23 200
	Ervins Meznieks A.J. Turner Dennis Clifford Jerome Robinson Eli Cartar Daryl Hicks Idy Diallo Garland Owens Matt Nilon Team Totals % Ist Half: 8-26 30.8%	f G G C 2m 2m	FG-FGA 0-3 1-6 4-5 3-11 4-14 2-6 0-0 3-6 17-51 half: 9 dhalf: 6	FG-FGA 0-2 1-4 0-0 0-3 3-8 1-4 0-0 0-0 3-6 8-27 25 36.4 16 37.5	0-0 0-0 5-5 5-5 2-2 0-0 0-0 0-0 0-0 0-0 12-12	0 ff 1 0 0 1 0 0 1 0 0 1 0 0 1 0 0 0 0 0 0 0 0 0 0 0 0 0	Def 4 1 2 1 1 0 1 1 1 16 7-51 8-27	Tek 5 1 2 2 1 0 2 1 3 2 2 2 2 2 2 2 2 2 2 2 2 2 2 2 2 2	1 0 2 1 0 0 1 1 1 .3%	0 3 13 11 13 5 0 0 9	1 3 0 1 1 1 2 1	0 2 4 3 4 0 1 0 1	0 0 1 0 0 0 0 0 0	0 1 3 2 0 0 0 9	19 27 28 33 25 22 13 10 23 200 200
0 1 4 1 9 2 4 5 2 7	Ervins Meznieks A.J. Turner Dennis Clifford Jerome Robinson Eli Carbar Darryl Hicks Idy Dialko Garland Owens Matt Milon Team Totals % tst Half: 8-26 30.8%	f G G Z 2 2 2 2	FG-FGA 0-3 1-6 4-5 3-11 4-14 2-6 0-0 3-6 17-51 half: 9 dhalf: 6	FG-FGA 0-2 1-4 0-0 0-3 3-8 1-4 0-0 0-0 3-6 8-27 25 36.0	0-0 0-0 5-5 5-5 2-2 0-0 0-0 0-0 0-0 0-0 12-12	0/ff 1 0 1 0 0 1 0 0 1 0 0 1 0 0 1 0 0 1 0 0 1 0 0 1 0 0 1 0 0 1 0 0 1 0 0 1 0 0 1 0 0 1 0 0 1 0 0 1 0 0 1 0 0 0 1 0	Def 4 1 2 1 1 0 1 1 1 16 7-51 8-27	Tek 5 1 2 2 1 0 2 1 3 2 2 2 2 2 2 2 2 2 2 2 2 2 2 2 2 2	1 0 2 1 0 0 1 1 1 .3%	0 3 13 11 13 5 0 0 9	1 3 0 1 1 1 2 1	0 2 4 3 4 0 1 0 1	0 0 1 0 0 0 0 0 0	0 1 3 2 0 0 0 9	19 27 28 33 25 22 13 10 23 200
0 1 4 1 9 2 4 5 2 7 1 5 7 1 1 9 2 4 5 7 1 1 9 7 1 1 9 7 7 1 7 1 9 7 7 1 7 7 1 7 7 7 7	Ervins Meznieks A.J. Turner Dennis Clifford Jerome Robinson Eli Cartar Darryl Hicks Idy Diallo Garland Owens Matt Nilon Team Totals % Ist Haif: 8-26 30.8% % Ist Haif: 6-6 108.1	f 0 0 0 2 1 2 1 2 1 2 1	FG-FGA 0-3 1-6 4-5 3-11 4-14 2-6 0-0 3-6 17-51 d half: 9 d half: 6	FG-FGA 0-2 1-4 0-0 0-3 3-8 1-4 0-0 0-0 3-6 8-27 25 36.4 16 37.5	0-0 0-0 5-5 5-5 2-2 0-0 0-0 0-0 0-0 0-0 12-12	0 ff 1 0 0 1 0 0 1 0 0 1 0 0 1 0 0 0 0 0 0 0 0 0 0 0 0 0	Def 4 1 2 1 1 0 1 1 1 16 7-51 8-27	Tek 5 1 2 2 1 0 2 1 3 2 2 2 2 2 2 2 2 2 2 2 2 2 2 2 2 2	1 0 2 1 0 0 1 1 1 .3%	0 3 13 11 13 5 0 0 9	1 3 0 1 1 1 2 1	0 2 4 3 4 0 1 0 1	0 0 1 0 0 0 0 0 0	0 1 3 2 0 0 0 9	19 27 28 33 25 22 13 10 23 200 200
0 1 4 1 2 4 5 2 7 6	Ervins Meznieks A.J. Turner Dennis Clifford Jerome Robinson Eli Carter Daryl Hicks Idy Dialbo Garland Owens Matt Milon Totals % 1st Haif: 8-25 30.8% % 1st Haif: 2-11 18.2% % 1st Haif: 2-13 18.2% % 1st Haif: 2-13 18.2%	f g g znu znu y, Ed	FG-FGA 0-3 1-6 4-5 3-11 4-14 2-6 0-0 3-6 17-51 d half: 9 d half: 6 d half: 6 Corbett	FG-FGA 0-2 1-4 0-0 3-8 1-4 0-0 3-6 8-27 16 37.5 6	0-0 0-0 5-5 5-5 2-2 0-0 0-0 0-0 0-0 0-0 0-0 12-12 12-12 12-12 12-12 12-12 12-12	0 ff 1 0 0 1 0 0 1 0 0 1 0 0 0 0 0 0 0 0 0 0 0 0 0	Def 4 1 2 1 1 0 1 1 1 16 7-51 8-27	Tek 5 1 2 2 1 0 2 1 3 2 2 2 2 2 2 2 2 2 2 2 2 2 2 2 2 2	1 0 2 1 0 0 1 1 1 .3%	0 3 13 11 13 5 0 0 9	1 3 0 1 1 1 2 1	0 2 4 3 4 0 1 0 1	0 0 1 0 0 0 0 0 0	0 1 3 2 0 0 0 9	19 27 28 33 25 22 13 10 23 200 200
	Ervins Meznieks A.J. Turner Dennis Clifford Jerome Robinson Eli Carther Darryl Hicks Idy Diallo Garland Owens Matt Milon Team Totals % Ist Haif: 8-25 30.8% % Ist Haif: 6-6 100.1 jais: Tim Kelly, Bryan Kerse rical fouls Note Deme-More	f g g znu znu y, Ed	FG-FGA 0-3 1-6 4-5 3-11 4-14 2-6 0-0 3-6 17-51 d half: 9 d half: 6 d half: 6 Corbett	FG-FGA 0-2 1-4 0-0 3-8 1-4 0-0 3-6 8-27 16 37.5 6	0-0 0-0 5-5 5-5 2-2 0-0 0-0 0-0 0-0 0-0 0-0 12-12 12-12 12-12 12-12 12-12 12-12	0 ff 1 0 0 1 0 0 1 0 0 1 0 0 0 0 0 0 0 0 0 0 0 0 0	Def 4 1 2 1 1 0 1 1 1 16 7-51 8-27	Tek 5 1 2 2 1 0 2 1 3 2 2 2 2 2 2 2 2 2 2 2 2 2 2 2 2 2	1 0 2 1 0 0 1 1 1 .3%	0 3 13 11 13 5 0 0 9	1 3 0 1 1 1 2 1	0 2 4 3 4 0 1 0 1	0 0 1 0 0 0 0 0 0	0 1 3 2 0 0 0 9	19 27 28 33 25 22 13 10 23 200 200
0 1 4 2 4 5 2 1 1 5 2 1 1 1 5 2 1 1 1 5 2 1 1 5 1 1 1 5 2 1 1 5 1 1 1 5 1 1 1 5 1 1 1 1	Ervins Meznieks A.J. Turner Dennis Clifford Jerome Robinson Eli Carther Darryl Hicks Idy Diallo Garland Owens Matt Milon Team Totals % Ist Haif: 8-25 30.8% % Ist Haif: 6-6 108.1 jais: Tim Kelly, Bryan Kerse mical Fouls Note Deme-Non dance: 4155	f σ σ σ σ σ σ σ σ σ σ σ σ σ σ σ σ σ σ σ	FG-FGA 0-3 1-6 4-5 3-11 4-14 2-6 0-0 0-0 3-6 17-51 4-8 6 4 half: 6 d half: 6	FG-FGA 0-2 1-4 0-0 3-8 1-4 0-0 3-8 1-4 0-0 3-6 8-27 -25 -16 37.5 -6 100	0-0 0-0 5-5 5-5 2-2 0-0 0-0 0-0 0-0 0-0 0-0 12-12 12-12 12-12 12-12 12-12 12-12	0 ff 1 0 0 1 0 0 1 0 0 1 0 0 0 0 0 0 0 0 0 0 0 0 0	Def 4 1 2 1 1 0 1 1 1 16 7-51 8-27	Tek 5 1 2 2 1 0 2 1 3 2 2 2 2 2 2 2 2 2 2 2 2 2 2 2 2 2	1 0 2 1 0 0 0 1 1 1 8 .3%	0 3 13 11 13 5 0 0 9 9 54	1 3 0 1 1 1 2 1 1 1 0	0 2 4 3 4 0 1 0 1 15	0 0 0 1 0 0 0 0 0 0 0 0 0	0 1 1 3 2 2 0 0 0 0 0 0 0 9	19 27 28 33 25 22 13 10 23 200 200
	Ervins Meznieks A.J. Turner Dennis Clifford Jerome Robinson Eli Carter Darryl Hicks Idy Dialko Garland Owens Matt Milon Team Totals % Ist Half: 5-25 30.9% % Ist Half: 5-26 30.9% % Ist Half: 5-26 30.9% % Ist Half: 6-6 100.1 äist Tim Kelly, Bryan Korse mical Foulss Note Dame-Mediance: 4155 re by poriods	f c g g zn zn zn zn zn zn zn zn zn zn zn zn	FG-FGA 0-3 1-6 4-5 3-11 4-14 2-6 0-0 3-6 17-51 d half: 6 d half: 6 Corbett coston Coll 3-4 17-51	FG-FGA 0-2 1-4 0-0 3-8 1-4 0-0 3-8 1-4 0-0 3-6 8-27 -25 36.1 100 ege-None	0-0 0-0 5-5 5-5 2-2 0-0 0-0 0-0 0-0 0-0 0-0 12-12 12-12 12-12 12-12 12-12 12-12	0 ff 1 0 0 1 0 0 1 0 0 1 0 0 0 0 0 0 0 0 0 0 0 0 0	Def 4 1 2 1 1 0 1 1 1 6 7-51 8-27 2-12	Test 5 1 5 2 1 0 2 1 3 2 9 1 3 2 9 1 3 3 2 9 1 1 3 2 9 1 1 3 2 9 1 1 1 3 2 9 1 1 1 3 2 9 1 1 1 1 1 1 1 1 1 1 1 1 1 1 1 1 1 1	1 0 2 1 1 0 0 0 1 1 1 8 .3%. .6%. 00.0	0 3 13 11 13 5 0 0 9 9 54	1 3 0 1 1 1 1 2 1 1 0	0 2 4 3 4 0 1 0 1 15		0 1 1 3 2 2 0 0 0 0 0 0 0 0 0 0 0 0	19 27 28 33 25 22 13 10 23 200 200 200
0 1 4 1 9 2 4 5 2 FC F	Ervins Meznieks A.J. Turner Dennis Clifford Jerome Robinson Eli Carther Darryl Hicks Idy Diallo Garland Owens Matt Milon Team Totals % Ist Haif: 8-25 30.8% % Ist Haif: 6-6 108.1 jais: Tim Kelly, Bryan Kerse mical Fouls Note Deme-Non dance: 4155	f σ σ σ σ σ σ σ σ σ σ σ σ σ σ σ σ σ σ σ	FG-FGA 0-3 1-6 4-5 3-11 4-14 2-6 0-0 3-6 17-51 dhalf: 9 dhalf: 6 Corbett stand 3md 4mail 1	FG-FGA 0-2 1-4 0-0 3-8 1-4 0-0 3-8 1-4 0-0 3-6 8-27 -25 -16 37.5 -6 100	0-0 0-0 5-5 5-5 2-2 0-0 0-0 0-0 0-0 0-0 0-0 12-12 12-12 12-12 12-12 12-12 12-12	0 ff 1 0 0 1 0 0 1 0 0 1 0 0 0 0 0 0 0 0 0 0 0 0 0	Def 4 1 2 1 1 0 1 1 1 16 7-51 8-27	Test 5 1 5 2 1 0 2 1 3 2 9 1 3 2 9 1 3 3 2 9 1 1 3 2 9 1 1 3 2 9 1 1 1 3 2 9 1 1 1 3 2 9 1 1 1 1 1 1 1 1 1 1 1 1 1 1 1 1 1 1	1 0 2 1 0 0 0 1 1 1 8 .3%	0 3 13 11 13 5 0 0 9 9 54	1 3 0 1 1 1 1 1 2 1 1 0 1 1 1 0	0 2 4 3 4 0 1 0 1 15	0 0 0 1 0 0 0 0 0 0 0 0 0 0 0 0 0 0 0 0	0 1 1 3 2 2 0 0 0 0 0 0 0 9	19 27 28 33 25 22 13 10 23 200 200

Last FG - ND 2nd-01:09, BC 2nd-03:31, Lorgest lead - ND by 28 2nd-01:09, BC by 5 1st-16:37, ND led for 33:57, BC led for 12:55, Game, was lied for 03:08.

Notes: Notre Dame owns a 16-10 advantage in the series and has registered six consecutive wins versus the Eagles... Notre Dame is 5-0 against Boston College as a member of the Atlantic Coast Conference, as well as 5-6 all-time in Chestnut Hill ... In two-plus seasons as an ACC member, Notre Dame has compiled a record of 21-17... Brey has secured a 56-59 overall record against current members of the ACC, as well as an 8-1 standing against Boston College... Each of the starting five players score in double figures for the Inits'. Jackson (17 points), Goson (16), Auguste (15), Vasturia (13), Beachem (10) ... Notre Dame's defense held Boston College to 54 points overall, which was the lowest point total allowed by the lrish this season, as well as overall in ACC play ... The margin of victory, 28 points, was the largest earned by the Irish in an ACC matchup. The previous high was 25 points, which was recorded in an 85-60 win at Virginia Tech (1/22/15)... Notre Dame held Boston College to just 24 points in the first half, which set an all-time low for points scored against the Irish in the first half on the road in ACC play.

Game #16 Januar	y 1		tre Da 016 •					-					Pa	avilio
Georgia Tech 64 • 11-6,	1-3	3												
; ,		Total	3-Ptr		Ret	ooun	ds							
# Player		EG-EGA	FG-FGA	FT-FTA		Def		PF	TP	Δ	то	Blk	Sti	Min
0 Charles Mitchell	f	3-9	0-0	1-2	4	9	13	1	7	0	2	0	1	25
2 Quinton Stephens	f	1-8	0-3	0-2	3	2	5	Ô	2	Ő	0	Ő	Ô	23
3 James White	f	0-0	0-0	1-2	0	2	2	3	1	1	0	Õ	0	12
2 Adam Smith	q	4-14	4-11	3-4	0	2	2	3	15	2	0	Ō	0	31
3 Marcus Georges-Hunt	q	7-16	0-3	4-4	1	2	3	4	18	3	1	Ō	1	37
1 Tadric Jackson		2-5	1-2	2-2	1	0	1	1	7	0	0	0	0	12
0 Travis Jorgenson		0-0	0-0	0-0	0	0	0	0	0	0	0	0	0	4
1 Josh Heath		1-4	0-0	0-0	1	2	3	4	2	5	1	0	0	23
Nick Jacobs		5-14	0-0	0-0	2	2	4	3	10	0	1	0	0	15
4 Ben Lammers		1-2	0-0	0-1	4	3	7	2	2	0	0	3	0	18
Team					2	1	3							
Totals		24-72	5-19	11-17	18	25	43	21	64	11	5	3	2	200
		d half: 4			ne:			.3%					R	
FG % 1st Half: 1-8 12.5% FT % 1st Half: 8-12 66.7%	2n		-11 36.2 3-5 60.0		ne: 1									3
BFG % 1st Half: 1-8 12.5% FT % 1st Half: 8-12 66.7%	2n	d half: 3	3-5 60.0)% Gar	ne: 1 Ret	00un	64 ds	.7%						3
BFG % 1st Half: 1-8 12.5% FT % 1st Half: 8-12 66.7% Notre Dame 72 ● 11-5, 2 Player	2n	Total	3-5 60.0 3-Ptr FG-FGA	9% Gar	Ret	Doun	ds Tot	.7% PF	TP	А	то		Stl	Min
 IG % 1st Half: 1-8 12.5% FT % 1st Half: 8-12 66.7% Notre Dame 72 ● 11-5, 1 Image: Player Image: V.J. Beachem 	2n 2-2	Total FG-FGA	3-5 60.0 3-Ptr FG-FGA 0-1	FT-FTA	Ret Off	00000000000000000000000000000000000000	ds <u>Tot</u> 5	.7% PF 2	6	0	0	1	Stl 0	Min 28
#FG % 1st Half: 1-8 12.5% FT % 1st Half: 8-12 66.7% Notre Dame 72 • 11-5, 1 11-5, 1 # Player 13 V.J. Beachem 4 Matt Ryan	2nd 2-2	Total FG-FGA 1-3 3-9	3-5 60.0 3-Ptr FG-FGA 0-1 1-6	0% Gar FT-FTA 4-4 3-4	Ret Off 0	00000000000000000000000000000000000000	ds Tot 7	.7% PF 2 3	6 10	0	0	1 0	Stl 0 1	Min 28 35
FG % 1st Half: 1-8 12.5% FT % 1st Half: 8-12 66.7% Notre Dame 72 • 11-5, : # Player : 13 V.J. Beachem 4 Matt Ryan 0 Zach Auguste	2n 2-2	Total FG-FGA 1-3 3-9 10-13	3-5 60.0 3-Ptr FG-FGA 0-1 1-6 0-0	FT-FTA 4-4 3-4 4-6	Ret 0ff 1 0 4	00000 00000 0000 00000 00000 00000 00000	ds Tot 5 7 9	.7% PF 2 3	6 10 24	0 1 0	0 0 1	1 0 2	Stl 0 1 0	Min 28 35 34
9FG % 1st Half: 1-8 12.5% FT % 1st Half: 8-12 66.7% Notre Dame 72 • 11-5, :	2n 2-2 f f f g	Total FG-FGA 1-3 3-9 10-13 2-11	3-5 60.0 3-Ptr FG-FGA 0-1 1-6 0-0 1-7	FT-FTA 4-4 3-4 4-6 13-14	Ret Off 1 0 4 0	00000 00000 0000 0000 0000 0000 0000 0000	ds <u>Tot</u> 5 7 9	PF 2 3 1 3	6 10 24 18	0 1 0 8	0 0 1 3	1 0 2 0	Stl 0 1 0 1	Min 28 35 34 39
9FG % 1st Half: 1-8 12.5% FT % 1st Half: 8-12 66.7% Notre Dame 72 • 11-5, : : # Player : : 3 V.J. Beachem : : 4 Matt Ryan : : : 10 Zach Auguste : : Demetrius Jackson 2 Steve Vasturia : : : :	2nd 2-2 f f	Total FG-FGA 1-3 3-9 10-13 2-11 3-9	3-5 60.0 3-Ptr FG-FGA 0-1 1-6 0-0 1-7 0-1	FT-FTA 4-4 3-4 4-6 13-14 0-0	Ret Off 1 0 4 0	11-17 boun Def 4 7 5 9 3	ds Tot 5 7 9 9	PF 2 3 1 3 0	6 10 24 18 6	0 1 0 8 2	0 0 1 3 1	1 0 2 0	Stl 0 1 0 1 0	Min 28 35 34 39 39
9FG % 1 st Half: 1-8 12.5% FT % 1 st Half: 8-12 66.7% Worte Dame 72 • 11-5, ; # Player 3 V.J. Beachem 4 Matt Ryan 0 Zach Auguste 1 Demetrius Jackson 2 Steve Vasturia 0 Rex Pflueger	2n 2-2 f f f g	Total FG-FGA 1-3 3-9 10-13 2-11 3-9 0-0	3-5 60.0 3-Ptr FG-FGA 0-1 1-6 0-0 1-7 0-1 0-0	FT-FTA 4-4 3-4 13-14 0-0 0-0	Ret Off 1 0 4 0 1 0	00000 00000 0000 00000 00000 000000 0000	ds Tot 7 9 9 4	PF 2 3 1 3 0 4	6 10 24 18 6 0	0 1 0 8 2 0	0 0 1 3 1 0	1 0 2 0 0 0	Stl 0 1 0 1 0 0	Min 28 35 34 39 39 4
9FC % 1st Half: 1-8 12.5% FT % 1st Half: 8-12 66.7% Notre Dame 72 • 11-5, : : ** Player : : 13 V.J. Beachem : : 4 Matt Ryan : : : 10 Zach Xuguste : 1 Demetrius Jackson 2 Steve Vasturia : : : : 0 Rack Pflueger : : : : 5 Matt Farrell : : : :	2n 2-2 f f f g	Total FG-FGA 1-3 3-9 10-13 2-11 3-9 0-0 0-2	3-5 60.0 3-Ptr FG-FGA 0-1 1-6 0-0 1-7 0-1 0-0 0-0 0-0	FT-FTA 4-4 3-4 4-6 13-14 0-0 0-0 0-0	Ret Off 1 0 4 0 1 0 0	00000 00000 0000 00000 000000 00000000	ds <u>Tot</u> 5 7 9 4 0 0	PF 2 3 1 3 0 4 0	6 10 24 18 6 0 0	0 1 0 8 2 0 0	0 0 1 3 1 0 0	1 0 2 0 0 0 0	Stl 0 1 0 1 0 0 0	Min 28 35 34 39 39 4 4
966 % 13t Half: 1-8 12.5% FT % 13t Half: 8-12 66.7% Votre Dame 72 • 11-5, : Player 3 V.J. Beachem 4 Matt Ryan 0 Zach Auguste 1 Demetrius Jackson 2 Steve Vasturia 0 Rex Pflueger 5 Matt Farrell 5 Bonzie Colson	2n 2-2 f f f g	Total FG-FGA 1-3 3-9 10-13 2-11 3-9 0-0	3-5 60.0 3-Ptr FG-FGA 0-1 1-6 0-0 1-7 0-1 0-0	FT-FTA 4-4 3-4 13-14 0-0 0-0	Ret Off 1 0 4 0 1 0 0 2	00000 00000 00000 00000 000000 00000000	ds Tot 5 7 9 9 4 0 4	PF 2 3 1 3 0 4	6 10 24 18 6 0	0 1 0 8 2 0	0 0 1 3 1 0	1 0 2 0 0 0	Stl 0 1 0 1 0 0	Min 28 35 34 39 39 4
976 % 1st Half: 1-8 12.5% FT % 1st Half: 8-12 66.7% Wotre Dame 72 • 11-5, ; * * * Player 3 3.1 3 V.J. Beachem * * 4 Matt Ryan * 2 2kex Auguste 1 Demetrius Jackson 2 steve Vasturia 0 Rex Pflueger * * * Matt Farrell 5 Bonzie Colson Team * * *	2n 2-2 f f f g	Total FG-FGA 1-3 3-9 10-13 2-11 3-9 0-0 0-2 2-7	3-Ptr FG-FGA 0-1 1-6 0-0 1-7 0-1 0-0 0-0 0-0 0-0	FT-FTA 4-4 3-4 4-6 13-14 0-0 0-0 0-0 4-4	Ret Off 1 0 4 0 1 0 0 2 2 2	Def Def 4 7 5 9 3 0 0 2 3	ds Tot 5 7 9 9 9 4 0 0 4 5	PF 2 3 1 3 0 4 0 3	6 10 24 18 6 0 0 8	0 1 0 8 2 0 0 0	0 0 1 3 1 0 0 1	1 0 2 0 0 0 0 0	Stl 0 1 0 1 0 0 1 0 0 0	Min 28 35 34 39 39 4 4 17
9FC % 1st Half: 1-8 12.5% FT % 1st Half: 8-12 66.7% Notre Dame 72 • 11-5, : 9 9 # Player 13 V.J. Beachem 4 Matt Ryan 0 Zach Auguste 1 Demetrius Jackson 2 Steve Vasturia 0 Rex Pflueger 15 Matt Farrell 5 Bonzie Colson Team Totals	2nd 2-2 f f f g g	Total FG-FGA 1-3 3-9 10-13 2-11 3-9 0-0 0-2 2-7 21-54	3-5 60.0 3-Ptr FG-FGA 0-1 1-6 0-0 1-7 0-1 0-0 0-0 0-0 0-0 2-15	FT-FTA 4-4 3-4 4-6 13-14 0-0 0-0 0-0 4-4 28-32	Ret Off 1 0 4 0 1 0 2 2 10	Def 0 0 0 0 0 2 3 3 3 3 3 3 3 3 3 3 3 3 3	ds Tot 7 9 4 0 4 5 43	PF 2 3 1 3 0 4 0 3 16	6 10 24 18 6 0 0	0 1 0 8 2 0 0 0	0 0 1 3 1 0 0	1 0 2 0 0 0 0	Stil 0 1 0 1 0 0 1 3	Min 28 35 34 39 39 4 4 17 200
9FG % 1st Half: 1-8 12.5% PT % 1st Half: 8-12 66.7% Worte Dame Z2 • 11-5, ; 1 1 13 V.J. Beachem 1 4 Matt Ryan 0 Zach Auguste 1 Demetrius Jackson 2 Steve Vasturia 0 Zach Auguste 5 Bonzie Colson 55 Bonzie Colson Team Totals FG % 1st Half: 10-31 32.3%	2nd 2-2 f f f f g g 2nd 2nd 2nd 2nd	Total FG-FGA 1-3 3-9 10-13 2-11 3-9 0-0 0-2 2-7 21-54 d half: 11	3-5 60.0 3-Ptr FG-FGA 0-1 1-6 0-0 1-7 0-1 0-0 0-0 0-0 2-15 1-23 47.8	FT-FTA 4-4 3-4 4-6 13-14 0-0 0-0 0-0 0-0 4-4 28-32 3% Gar 3% Gar	Ret Off 1 0 4 0 1 0 0 2 2 2	00000 0000 000 000 000 0000 0000 00000 0000	ds Tot 5 7 9 9 4 0 4 5 43 38 13	PF 2 3 1 3 0 4 0 3 16 .3%	6 10 24 18 6 0 0 8	0 1 0 8 2 0 0 0	0 0 1 3 1 0 0 1	1 0 2 0 0 0 0 0	Stl 0 1 0 1 0 0 1 3	Min 28 35 34 39 39 4 4 17
9FG % 1st Half: 1-8 12.5% FT % 1st Half: 8-12 66.7% Notre Dame 72 11-5, 1 *** Player 3 37 V.J. Beachem 34 14 Matt Ryan 30 15 Zach Auguste 11 16 Demetrius Jackson 12 17 Stev Vasturia 30 18 Rex Pflueger 35 19 Matt Farrell 35 105 Matt Farrell 36 17 Totals 7143% 18 12 12.3% 17 15 14167 18 14167 1-7 19 9.0% 14167 19 9.10% 9.10% 19 15 14167 19 15 9.10%	2nd 2-2 f f f f g g 2nd 2nd 2nd 2nd 2nd 2nd 2nd 2nd 2nd 2nd	Total FG-FGA 1-3 3-9 10-13 2-11 3-9 0-0 0-2 2-7 21-54 d half: 11 d half: 19 d half: 19 d half: 19	3-5 60.0 3-Ptr FG-FGA 0-1 1-6 1-6 0-0 1-7 0-1 0-0 0-0 0-0 0-0 2-15 -2.15	FT-FTA 4-4 3-4 4-6 13-14 0-0 0-0 0-0 0-0 4-4 28-32 3% Gar 3% Gar	Reti Off 1 0 4 0 1 0 0 2 2 10 ne: 2	00000 0000 0000 0000 0000 00000 00000 0000	ds Tot 5 7 9 9 4 0 4 5 43 38 13	PF 2 3 1 3 0 4 0 3 16 .3%	6 10 24 18 6 0 0 8	0 1 0 8 2 0 0 0	0 0 1 3 1 0 0 1	1 0 2 0 0 0 0 0	Stl 0 1 0 1 0 0 1 3	Min 28 35 34 39 39 4 4 4 17 200 Deedball tebounds
9FG % 1st Half: 1-8 12.5% FT % 1st Half: 8-12 66.7% Notre Dame 72 11-5, 3 13 V.J. Beachem 14 Matt Ryan 15 Zach Auguste 11 Demetrius Jackson 12 Steve Vasturia 15 Bonzie Colson Team Totals FG % 1st Half: 1-31 32.3% FG % 1st Half: 1-7 14.3% FG % 1st Half: 9-10.0% 0.0% Mittakis Georgia Tech-Nottendance: 7795	2nd 2-2 f f f f g g 2nd 2nd 2nd 2nd 2nd 2nd 2nd 2nd 2nd 2nd	Total FG-FGA 1-3 3-9 10-13 2-11 3-9 0-0 0-2 2-7 21-54 d half: 11 d half: 15 d	3-5 60.0 3-Ptr <u>FG-FGA</u> 0-1 1-6 0-0 1-7 0-1 0-0 0-0 0-0 2-15 -23 47.€ -8 122 86.4 me-None. ■	FT-FTA 4-4 3-4 4-6 13-14 0-0 0-0 0-0 0-0 4-4 28-32 3% Gar 3% Gar	Reti Off 1 0 4 0 1 0 0 2 2 10 ne: 2	000000 00000 00000 00000 00000 00000 0000	ds <u>Tot</u> 5 7 9 9 4 0 4 5 43 13 87	PF 2 3 1 3 0 4 0 3 1 6 .9% .5%	6 10 24 18 6 0 0 8 72	0 1 0 8 2 0 0 0 0 1 1	0 0 1 3 1 0 0 1 1 6	1 0 0 0 0 0 0 3	Stl 0 1 0 0 1 0 0 1 1 3 8 F	Min 28 35 34 39 4 4 17 200 Deeadball sebounds 2
9FG % 1st Half: 1-8 12.5% FT % 1st Half: 8-12 66.7% Notre Dame 72 11-5, 3 13 V.J. Beachem 14 Matt Ryan 15 Zach Auguste 11 Demetrius Jackson 12 Steve Vasturia 12 Steve Vasturia 15 Bonzie Colson Team Totals FG % 1st Half: 1-7 96 % 1st Half: 1-7 97 % 1st Half: 1-7 96 % 1st Half: 1-7 97 % 1st Half: 1-7 90.0% 1st Half: 97 % 1st Half: 1-7 90.1st Half: 1-7 91 % 1st Half: 1-7 91 % 1st Half: 1-7 91 % 1st Half: 1-7 92 % 1st Half: 1-7 91 % 1st Half: 1-7 91 % 1st Half: 1-7 92 % 1st Half: 1-7 90 % 1st Half: 1-7 91 % 1st Half: 1-7	2nd 2-2 f f f f g g 2nd 2nd 2nd 2nd 2nd 2nd f f f f f f f f f f f f f f f f f f f	Total FG-FGA 1-3 3-9 10-13 2-11 3-9 0-0 0-2 2-7 21-54 d half: 11 d half: 11 d half: 15 d half: 15 d half: 15 d half: 15 d half: 10 d	3-5 60.0 3-Ptr FG-FGA 0-1 1-6 0-0 1-7 0-1 0-0 0-0 0-0 0-0 0-0 0-0 2-15 1-23 47.8 12.5 →22 86.4 me-None.	FT-FTA 4-4 3-4 4-6 13-14 0-0 0-0 0-0 0-0 4-4 28-32 3% Gar 3% Gar	Reti Off 1 0 4 0 1 0 0 2 2 10 ne: 2	00000 0000 0000 0000 0000 00000 00000 0000	ds <u>Tot</u> 5 7 9 9 4 0 4 5 43 13 87	PF 2 3 1 3 0 4 0 3 3 1 6 .3% 55%	6 10 24 18 6 0 0 8 72	0 1 0 8 2 0 0 0 0 0 1 1	0 0 1 3 1 0 0 1 1 6	1 0 2 0 0 0 0 0 0 0 3	Stl 0 1 0 0 1 0 0 1 1 3 8 F	Min 28 35 34 39 39 4 4 4 17 200 Deedball tebounds

Largest lead - GT by 2 1st-09:47, ND by 9 2nd-04:24. GT led for 00:42. ND led for 34:07. Game was tied for 05:11.

Notes: Steve Vasturia (Jr./G), Zach Auguste (Sr./F), Demetrius Jackson (Jr./G), V.J. Beachem (Jr./F) AND Matt Ryan (Fr./F) started the contest for Notes: steve Vastura (177), zach Auguste (577), Demetrus Jackson (177), V.b. Beachem (177) AND Watt Kynk (177) Staffed the Context for Note Dame. The lish are 1-0 this season with that starting quinter. The lish have not lost back-to-back ACC games (or any contests back-to-back) since the final games of the 2013-14 season (three straight losses to Pittsburgh, North Carolina and Make Forest in the ACC Tournament) ... During the 2015-16 campaign, Notre Dame has followed up each of its previous setbacks with a victory ... The lish held the Yellow Jackets to 25 percent (9-36) shooting from the field in the first half of the play. The stat is an opponent low Notre Dame in ACC play ... With one assist in the first half, Georgia Tech matched a Notre Dame opponent low in ACC play (Miami; 3/12/15) and the Mike Brey era (California; 11/16/10).

-				Matu			~		.		1				
	ame 17 Janua	ry 1	6, 20		'e Da Durh							lina	a ((Ca	merc
No	tre Dame 95 • 12-5	(3-2)												
		•	Total	3-Ptr		Rel	ooun	ds							
	Player		FG-FGA	FG-FGA	FT-FTA	Off	Def	Tot	PF	TP	А	TO E	Зlk	Stl	Min
03	V.J. Beachem	f	1-3	0-2	0-0	1	0	1	4	2	0	0	0	0	17
04	Matt Ryan	f	0-1	0-1	0-0	0	0	0	3	0	1	1	0	2	17
30	Zach Auguste	f	3-12	0-0	3-6	4	10	14	3	9	1	1	0	0	30
11		g	10-16	0-2	4-5	0	2	2	4	24	4	2	1	0	40
32	Steve Vasturia	g	8-16	4-6	2-2	0	6	6	3	22	4	2	0	1	40-
	Rex Pflueger		2-5	1-2	2-2	0	1	1	4	7	2	0	2	0	23
01	Austin Torres		0-0	0-0	0-0	0	0	0	0	0	0	0	0	0	0+
35	Bonzie Colson		12-19	2-3	5-5	8	-	11	2	31	1	0	0	2	33
	Team Totals		36-72	7-16	16-20	3	22	3 38	23	95	12	6	3	5	200
FG	5 % 1st Half: 19-36 52.89 5 % 1st Half: 2-7 28.69 7 % 1st Half: 5-6 83.39	% 2nd	i half: 17 i half: 5 i half: 11	-9 55.6	5% Gar	ne: 3 ne: ne: 1	7-16	43	.8%						Deadball ebounds 1
Du	ke 91 • 14-4 (3-2)		Total	3-Ptr		Re	ooun	ds							
	Player			FG-FGA	FT-FTA				PF	тр	А	TO E	Blk	Stl	Min
14	Brandon Ingram	f	7-14	4-7	7-9	0	4	4	4	25	2	2	3	0	29
10	Marshall Plumlee	с	4-6	0-0	0-1	6	3	9	2	8	2	1	2	1	39
)3	Grayson Allen	g	5-11	2-6	6-7	0	2	2	3	18	6	1	0	0	39
)5	Luke Kennard	g	10-15	4-6	6-7	1	7	8	4	30	1	4	0	1	37
.3	Matt Jones	g	3-8	2-5	0-2	1	2	3	1	8	3	2	0	0	40
)2	Chase Jeter		0-0	0-0	0-0	0	0	0	1	0	0	0	0	0	0+
2	Derryck Thornton		0-2	0-0	2-2	0	1	1	1	2	2	0	0	1	14
34			0-0	0-0	0-2	1	0	1	0	0	0	0	0	0	2
	Team Totals		29-56	12-24	21-30	2	3 22	5	16	0.1	16	10	5	2	200
BFG	5 % 1st Half: 17-29 58.6% 5 % 1st Half: 7-13 53.8% 7 % 1st Half: 9-14 64.3%	% 2nd	29-30 half: 12 half: 5 half: 12	-27 44.4 -11 45.5	4% Gar 5% Gar	ne: 2 ne: 2 ne: 2	29-56 2-24	51 50	.8% .0%	91	10	10	J	1	Deadball bebounds 3,1
ech	cials: Brian Dorsey, Michael nnical fouls: Notre Dame-No ndance: 9314		uke-None.		kos										
	re by periods	1st		otal					In	0		2nd	Fa		Burnt
	re Dame	45		95			Point ND	:5	Paint 50	T/ 9		hance 18	Bre		Bench 38
Duk	e	50	41 9	91			DU		26	1		4	5		2
	FG - ND 2nd-00:36, DU 2nd-0 est lead - ND by 6 2nd-07:11,		8 1st-18:0	9.								7 times d - 7 ti			

Largest lead - ND by 6 2nd-07:11, DU by 8 1st-18:09. ND led for 14:27. DU led for 22:14. Game was tied for 03:19.

Notes: The meeting was the 26th between the Irish and Blue Devils. Duke holds a 20-6 advantage in the series; however, Notre Dame has won four of the last five games between the pair ... Notre Dame secured its first win at Cameron Indoor Stadium. The Irish were previously 0-7 ... The game marked Notre Dame's first with three 20-plus point scorers as a member of the ACC ... Colson scored a game-high 31 points. The last Irish player to score 30-plus points in a game was Eric Atkins against Canisius (30 points, 12/29/13). Colson is Notre Dame's first 30-plus point earner as a member of the ACC ... The win was the sixth recorded by the Irish in the Mike Brey era over a defending national champion. The Irish previously faced Duke once in that scenario, falling to the Blue Devils 84-77 in the first round of the 2010 IACA championship in Greenville, why Coreline ... the bolen of the Miker Devergence mergers. Deverse and a scenario falling to the blue Devils 44-77 in the first round of the 2010 IACA championship in Greenville. South Carolina. ... At the helm of the Notre Dame program, Brey owns a 4-2 record over Duke ... 'Coach K' is 21-4 against his former assistants, with all four wins belonging to Mike Brey

lion)
,
_
all
ds
<u>L</u>
-
-
-
-
-
-
-
-
-
- -

Last FG - BC 2nd-01:16, ND 2nd-01:36 Score tied - 1 time

Last FG - BC 2nd-01:16, ND 2nd-01:36. Notes: Five players reached double figures in scoring for the Irish: Bonzie Colson (16 points). Vasturia (16), Beachem (14), Rex Pflueger (11) and Auguste (10). The last time five players reached double figures for the Irish was also against Boston College (1/7/16) ... The Notre Dame defense limited Boston College to 49 points in the game. The point total was the lowest amount allowed by the Irish in a ACC contest. The Eagle's field goal percentage. 29 percent (16-6), was also an all-time low allowed by the Irish in ACC play ... With 10 points and 10 rebounds, Auguste posted his 11th double-double performance this season and the 16th of his career ...Colson secured 14 points on 6-9 hooting in the first half alone. He has reached double figures in 19 games throughout his career, including 14 contests this season. He ultimately totaled 16 points.

Notre Dame 83, Virginia Tech 81 Game Notre Dame, Ind. • (Purcell Pavilion) #18

Virginia Tech 81 • 12-7, 4-2

$\begin{array}{c ccccccccccccccccccccccccccccccccccc$
$ \begin{array}{cccccccccccccccccccccccccccccccccccc$
32 Zach LeDay r 7-11 2-2 6-7 0 2 2 4 22 1 1 0 0 40 Seth Allen 9 5-14 1-5 9-11 0 2 2 2 2 2 2 2 2 2 2 3 3 3 1 12 1 0 0 0 3 3 1 12 1 0 0 0 2 3 3 1 12 1 0 0 0 0 0 2 2 3 3 1 12 1 0
o4 Seth Allen 9 5-14 1-5 9-11 0 2 3 1 1 2 0 0 0 2 2 3 1 1 1 0
$ \begin{array}{c c c c c c c c c c c c c c c c c c c $
$\begin{array}{c c c c c c c c c c c c c c c c c c c $
$ \begin{array}{c ccccccccccccccccccccccccccccccccccc$
$ \begin{array}{c c c c c c c c c c c c c c c c c c c $
$\begin{array}{c ccccccccccccccccccccccccccccccccccc$
$\begin{array}{c c c c c c c c c c c c c c c c c c c $
$\begin{tabular}{ c c c c c c c c c c c c c c c c c c c$
$ \begin{array}{ c c c c c c c c c c c c c c c c c c c$
$ \begin{array}{c ccccccccccccccccccccccccccccccccccc$
$\begin{array}{cccccccccccccccccccccccccccccccccccc$
FT % 1st Half: 9-13 69.2% 2nd half: 11-14 78.6% Game: 20-27 74.1% Notre Dame 83 • 13-5, 4-2 Total 3-Ptr Rebounds are Player FG-FGA FG-FGA FF-FTA Off Def Tot PF TP A TO Blk St 03 V.J. Beachem f 3-9 2-5 0-2 1 2 3 8 0 0 0 04 Matt Ryan f 1-4 1-4 1-2 0 2 2 4 0 </td
Notre Dame 83 • 13-5, 4-2 Total 3-Ptr Rebounds Reference FE-FGA [FE-FGA [FE-
Total 3-Ptr Rebounds r FG-FGA [FG-FA [G] Def Tot PT PT A O S O PT PT PT A O S O C O C O
Player FG-FGA FG-FGA FT-FTA Off Def Tot PF TP A TO Bik St 02 V.J. Beachem f 3-9 2-5 0-2 1 2 3 3 8 0 0 0 1 04 Matt Ryan f 1-4 1-4 1-2 0 2 2 4 0
03 V.J. Beachem f 3-9 2-5 0-2 1 2 3 3 8 0 0 0 1 04 Matt Ryan f 1-4 1-4 1-2 0 2 2 4 0
o4 Matt Ryan f 1-4 1-4 1-2 0 2 2 2 4 0 0 0 0 30 Zach Auguste r 8-11 0-0 6 9 15 4 22 1 2 1 2 1 1 2 3 18 4 2 0
30 Zach Auguste f 8-11 0-0 6-10 6 9 15 4 22 1 2 1 0 11 Demetrius Jackson g 7-11 1-2 3-3 1 1 2 3 1.8 4 2 0 2 32 Steve Vasturia g 4-11 1-4 5-5 0 2 2 2 1.4 5 2 1 0 0 Rex Pflueger 1-3 0-2 0-0 2 1 3 2 0 0 0 0
11 Demetrius Jackson 9 7-11 1-2 3-3 1 1 2 3 18 4 2 0 2 20 Steve Vasturia 9 4-11 1-4 5-5 0 2 2 2 14 5 2 1 4 2 0 2 20 Rex Pflueger 1-3 0-2 0 </td
32 Steve Vasturia 9 4-11 1-4 5-5 0 2 2 14 5 2 1 0 00 Rex Pflueger 1-3 0-2 0-0 2 1 3 2 2 0 0 0 2
00 Rex Pflueger 1-3 0-2 0-0 2 1 3 2 2 0 0 0 2
01 Austin Torres 0-0 0-0 0-0 0 0 0 0 0 0 0 0 0 0 0
os Matt Farrell 0-0 0-0 0-0 0 0 0 0 0 0 0 0 0 0 0
35 Bonzie Colson 5-8 0-0 5-6 0 5 5 4 15 0 3 1 0
Team 0 3 3
Totals 29-57 5-17 20-28 10 25 35 20 83 10 9 3 5

Last FG - VT 2nd-00:41, ND 2nd-00:57. Largest lead - VT by 9 1st-00:40, ND by 4 2nd-01:38. VT led for 25:36. ND led for 08:42. Game was tied for 05:42.

Score tied - 10 times. Lead changed - 14 times.

Notes: The game marked the seventh meeting between Virginia Tech and Notre Dame. The Irish lead the all-time series 6-1, including 3-0 at Purcell Pavilion. ... A back-and-forth affair, the lead changed 14 times over the course of the game. Notre Dame's largest lead was nine points. ... The Irish shot 51 percent (29-57) from the field. This season, Notre Dame has shot 50 percent or better in 10 games and holds a 9-1 record in those outings... With 22 points and a career-high 15 rebounds, Auguste registered the 15th double-double of his career and 10th this season. ... The game was Auguste's third 20-plus point performance this season and the eighth of his career.....Colson has totaled 46 points for the Irish in the last two games combined. He previously posted a career-high 31 points in a win vs. Duke (Jan. 16), as well as 15 points this evening against Virginia Tech......Steve Vasturia (Jr/G), Zach Auguste (Sir/F), Demetrus Jackson (Jr/G), VJ. Beachem (Jr/F) and Matt Ryan (Fr,F) started the contest for Notre Dame. The Irish are 3-0 this season with that starting quintet.

_	ame 20 Ja	anua		yracu , 201									er I	Do	me
No	tre Dame 66 • (14	4-6) (5-	-3)												
			Total	3-Ptr		Reb	oun	ds							
##	Player		FG-FGA	FG-FGA	FT-FTA	Off	Def	Tot	PF	TP	Α	то	Blk	Stl	Min
03	V.J. Beachem	f	8-13	5-8	1-1	2	2	4	2	22	0	1	2	0	34
30	Zach Auguste	f	3-8	0-0	2-6	5	5	10	2	8	0	1	0	1	28
35	Bonzie Colson	f	4-10	0-0	1-2	5	5	10	2	9	2	3	1	1	32
00	Rex Pflueger	g	0-2	0-1	2-2	0	2	2	3	2	6	0	1	0	
32	Steve Vasturia	g	5-11	3-5	3-3	0	2	2	3	16	4	4	2	0	37
01	Austin Torres		0-0	0-0	0-0	0	0	0	1	0	1	0	0	0	3
04	Matt Ryan		2-9	2-9	1-2	0	1	1	2	7	0	0	0	1	22
05	Matt Farrell		0-1	0-1	0-0	0	0	0	1	0	2	1	0	1	11
20	Austin Burgett		0-0	0-0	0-0	0	0	0	0	0	0	0	0	0	3
23	Martinas Geben		1-1	0-0	0-0	0	0	0	0	2	0	0	0	0	2
	Team			10-24		1	2 19	3 32			15	11	6		200
3FG FT	% 1st Half: 4-14 28	8.6% 2nd 2.9% 2nd	half: 6-	-26 50.0 -10 60.0 7-9 77.8	% Gan	ne: 2 ne: 1 ne: 1	0-24	41	.7%						Deadba Leboun 3
3FG FT	% 1st Half: 10-29 34 % 1st Half: 4-14 28 % 1st Half: 3-7 42	8.6% 2nd 2.9% 2nd	half: 6- half: 7	-10 60.0 7-9 77.8 3-Ptr	I% Gan I% Gan	ne: 1 ne: 1 Reb	0-24 0-16	41 62 ds	.7% .5%					R	eboun 3
3FG FT	% 1st Half: 10-29 34 % 1st Half: 4-14 28 % 1st Half: 3-7 42	8.6% 2nd 2.9% 2nd	half: 6- half: 7	-10 60.0 '-9 77.8	I% Gan I% Gan	ne: 1 ne: 1 Reb	0-24 0-16 00un	41 62 ds	.7% .5% PF	ТР		то	Blk	R	eboun 3 Min
3FG FT Sy	6 % 1st Half: 10-29 34 6 % 1st Half: 4-14 28 6 % 1st Half: 3-7 42 racuse 81 ● (14-8	8.6% 2nd 2.9% 2nd	half: 6- half: 7	-10 60.0 7-9 77.8 3-Ptr	% Gan % Gan <u>FT-FTA</u> 1-1	ne: 1 ne: 1 Reb	0-24 0-16 00un Def 5	41 62 ds Tot 9	.7% .5% PF 0	9	2	<u>T0</u> 0	1	R	eboun 3
3FG FT Sy	6 % 1st Half: 10-29 34 9 % 1st Half: 4-14 28 % 1st Half: 3-7 42 racuse 81 • (14-8 Player	8.6% 2nd 2.9% 2nd) (4-5)	half: 6- half: 7 Total FG-FGA	-10 60.0 -9 77.8 3-Ptr FG-FGA	% Gan % Gan FT-FTA	ne: 1 ne: 1 Reb	0-24 0-16 0000 Def 5 3	41 62 ds Tot 9 3	.7% .5% PF 0 3	9 15	2 1			R	Min 36 37
3FG FT Sy ## 21	% 1st Half: 10-29 34 % 1st Half: 4-14 28 % 1st Half: 3-7 42 racuse 81 • (14-8) 14-8 Player Tyler Roberson Malachi Richardson DaJuan Coleman	8.6% 2nd 2.9% 2nd) (4-5)	Total FG-FGA	-10 60.0 '-9 77.8 3-Ptr FG-FGA 0-0	6% Gan 6% Gan FT-FTA 1-1 4-5 1-1	Reb 0ff 4 0	0-24 0-16 00un Def 3 2	41 62 ds <u>Tot</u> 9 3	.7% .5% PF 0 3 3	9 15 5	2 1 0	0 0 1	1	R Stl 1 1 0	Min 36 37 15
3FG FT Sy ## 21 23	% 1st Half: 10-29 34 % 1st Half: 4-14 28 % 1st Half: 4-14 28 % 1st Half: 3-7 42 racuse 81 • (14-8 Player Tyler Roberson Malachi Richardson DaJuan Coleman Michael Gbinije	8.6% 2nd 2.9% 2nd) (4-5) f 1 f	Total FG-FGA 4-8 4-7 2-2 6-15	-10 60.0 7-9 77.8 3-Ptr FG-FGA 0-0 3-4 0-0 1-5	% Gan FT-FTA 1-1 4-5 1-1 2-2 2-2	Reb 0ff 4 0 1	0-24 0-16 0000 Def 5 3 2 3	41 62 ds Tot 9 3 4	.7% .5% PF 0 3 3 1	9 15 5 15	2 1 0 5	0 0 1 3	1 1 1 0	R Stl 1 1 0 0	Min 36 37 15 37
3FG FT Sy ## 21 23 32	% 1st Half: 10-29 34 % 1st Half: 4-14 28 % 1st Half: 4-14 28 % 1st Half: 3-7 42 racuse 81 • (14-8 Player Tyler Roberson Malachi Richardson DaJuan Coleman Michael Gbinije Trevor Cooney Trevor Cooney Tevor Soney	8.6% 2nd 2.9% 2nd) (4-5)	Total FG-FGA 4-8 4-7 2-2 6-15 7-17	-10 60.0 7-9 77.8 FG-FGA 0-0 3-4 0-0 1-5 3-8	Gan FT-FTA 1-1 4-5 1-1 2-2 5-5	Reb Off 4 0 1 1	0-24 0-16 00un Def 3 2 3 2 3 2	41 62 ds Tot 9 3 3 4 3	.7% .5% PF 0 3 3 1 1	9 15 5 15 22	2 1 0 5 3	0 0 1 3 1	1 1 1 0 1	R Stl 1 1 0 0 1	Min 36 37 15 37 39
3FG FT Sy ## 21 23 32 00	% 1st Half: 10-29 34 % 1st Half: 4-14 28 % 1st Half: 4-14 28 % 1st Half: 3-7 42 racuse 81 • (14-8 Player Tyler Roberson Malachi Richardson DaJuan Coleman Michael Gbinije Trevor Cooney Franklin Howard	8.6% 2nd 2.9% 2nd) (4-5) f 1 f c g	Total FG-FGA 4-8 4-7 2-2 6-15 7-17 0-2	-10 60.0 -9 77.8 3-Ptr FG-FGA 0-0 3-4 0-0 1-5 3-8 0-2	% Gan % Gan 1-1 4-5 1-1 2-2 5-5 0-0	ne: 1 ne: 1 Reb Off 4 0 1 1 1 1 0	0-24 0-16 00un Def 3 2 3 2 1	41 62 ds Tot 9 3 4 3 4 3	.7% .5% PF 0 3 3 1 1 1	9 15 5 15 22 0	2 1 0 5 3 0	0 0 1 3 1 0	1 1 0 1 0	Stl 1 1 0 0 1 0	Min 36 37 15 37 39 5
3FG FT Sy 21 23 32 00 10	% 1st Half: 10-29 34 % 1st Half: 4-14 28 % 1st Half: 3-7 42 racuse 81 • (14-8 Player Tyler Roberson Malachi Richardson DaJuan Coleman Michael Gbinije Trevor Cooney Franklin Howard Mike Sutton	8.6% 2nd 2.9% 2nd) (4-5) f 1 f c g	I half: 6- I half: 7 Total FG-FGA 4-8 4-7 2-2 6-15 7-17 0-2 0-0 0-0	-10 60.0 -9 77.8 -9 77.8 	K Gan 1% Gan 1-1 4-5 1-1 2-2 5-5 0-0 0-0 0-0	ne: 1 Reb Off 4 0 1 1 1 0 0	0-24 0-16 00000 0000 0000 0000 0000 0000 000	41 62 ds Tot 9 3 4 3 4 3 1 0	.7% .5% PF 0 3 1 1 1 1 0	9 15 5 15 22 0 0	2 1 5 3 0 0	0 1 3 1 0 0	1 1 0 1 0 0	R Sti 1 1 0 0 1 0 0	Min 36 37 15 37 39 5 1
3FG FT Sy 21 23 32 00 10 01 04 14	% 1st Half: 10-29 34 % 1st Half: 4-14 28 % 1st Half: 4-14 28 % 1st Half: 3-7 42 racuse 81 • (14-8 Player Tyler Roberson Malachi Richardson DaJuan Coleman Michael Gbinije Trevor Cooney Franklin Howard Mike Sutton Kaleb Joseph	8.6% 2nd 2.9% 2nd) (4-5) f 1 f c g	I half: 6- I half: 7 Total FG-FGA 4-8 4-7 2-2 6-15 7-17 0-2 0-0 0-0	-10 60.0 -9 77.8 -9 77.8 	K Gan 1% Gan 1-1 4-5 1-1 2-2 5-5 0-0 0-0 0-0	Reb Off 4 0 1 1 1 0 0 0 0	0-24 0-16 00000 00000 5 3 2 3 2 3 2 1 0 0	ds Tot 9 3 4 3 1 0 0	.7% .5% PF 0 3 3 1 1 1 0 0	9 15 5 15 22 0 0 0	2 1 5 3 0 0 0	0 1 3 1 0 0 0	1 1 0 1 0 0 0	R Stl 1 1 0 0 1 0 0 0 0 0	Min 36 37 15 37 39 5 1 1
3FG FT 21 23 32 00 10 01 04 14 20	% 1st Half: 10-29 34 % 1st Half: 4-14 28 % 1st Half: 3-7 42 racuse 81 • (14-8 Player Tyler Roberson Malachi Richardson DaJuan Coleman Michael Gbinije Trevor Cooney Franklin Howard Mike Sutton Kaleb Joseph Tyler Lydon	8.6% 2nc .9% 2nc) (4-5) f f f c g g	I half: 6-1 I half: 7 Total FG-FGA 4-8 4-7 2-2 6-15 7-17 0-2 0-0 0-0 5-10 -10	-10 60.0 -9 77.8 3-Ptr FG-FGA 0-0 3-4 0-0 1-5 3-8 0-2 0-0 0-0 3-6	FT-FTA 1-1 4-5 1-1 2-2 0-0 0-0 2-2	ne: 1 ne: 1 Reb Off 4 0 1 1 1 1 0 0 0 4	0-24 0-16 0000 0000 5 3 2 3 2 3 2 3 2 1 0 0 6	41 62 ds Tot 9 3 3 4 3 4 3 1 0 0 10	.7% .5% PF 0 3 3 1 1 1 1 0 0 3	9 15 5 15 22 0 0 0 15	2 1 5 3 0 0 0 2	0 0 1 3 1 0 0 0 0	1 1 0 1 0 0 0 1	R Stl 1 1 0 0 1 0 0 0 0 2	Min 36 37 15 37 39 5 1 1 28
3FG FT Sy 21 23 32 00 10 01 04 14	% 1st Half: 10-29 34 % 1st Half: 4-14 28 % 1st Half: 3-7 42 racuse 81 • (14-8 Player Tyler Roberson Malachi Richardson DaJuan Coleman Michael Gbinije Trevor Cooney Franklin Howard Mike Sutton Kaleb Joseph Tyler Lydon D. Akintobi-Adeyey	8.6% 2nc .9% 2nc) (4-5) f f f c g g	I half: 6- I half: 7 Total FG-FGA 4-8 4-7 2-2 6-15 7-17 0-2 0-0 0-0	-10 60.0 -9 77.8 -9 77.8 	K Gan 1% Gan 1-1 4-5 1-1 2-2 5-5 0-0 0-0 0-0	ne: 1 ne: 1 Reb Off 4 0 1 1 1 1 0 0 0 4 0	0-24 0-16 00000 00000 5 3 2 3 2 3 2 3 2 1 0 0 6 0 0	41 62 62 9 3 3 4 3 1 0 0 10 0 0	.7% .5% PF 0 3 3 1 1 1 0 0	9 15 5 15 22 0 0 0	2 1 5 3 0 0 0	0 0 1 3 1 0 0 0 0 1 0	1 1 0 1 0 0 0	R Stl 1 1 0 0 1 0 0 0 0 0	Min 36 37
3FG FT 21 23 32 00 10 01 04 14 20	% 1st Half: 10-29 34 % 1st Half: 4-14 28 % 1st Half: 4-14 28 % 1st Half: 3-7 42 racuse 81 • (14-8 Player Tyler Roberson Malachi Richardson DaJuan Coleman Michael Gbinije Trevor Cooney Franklin Howard Mike Sutton Kaleb Joseph Tyler Lydon D. Akintobi-Adeyey Team	8.6% 2nc .9% 2nc) (4-5) f f f c g g	I half: 6-1 half: 7 Total FG-FGA 4-8 4-7 2-2 6-15 7-17 0-2 0-0 0-0 5-10 0-0 0-0 0-0	-10 60.0 -9 77.8 3-Ptr FG-FGA 0-0 3-4 0-0 1-5 3-8 0-2 0-0 0-0 3-6 0-0	% Gan % Gan 1-1 4-5 1-1 2-2 5-5 0-0 0-0 0-0 0-0 2-2 0-0 2-2 0-0 0-0 2-2 0-0 0-0 0-0 0-0 0-0	ne: 1 ne: 1 Reb Off 4 0 1 1 1 0 0 0 4 0 3	0-24 0-16 0000 0000 0 0 0 0 0 0 0 0 0 0 0 0	41 62 ds Tot 9 3 3 4 3 1 0 0 10 0 3	.7% .5% PF 0 3 3 1 1 1 1 0 0 3 0	9 15 5 22 0 0 0 15 0	2 1 5 3 0 0 0 2 0	0 1 3 1 0 0 0 1 0 2	1 1 0 1 0 0 0 1 0	Stl 1 1 0 0 1 0 0 0 0 0 0 0 0	Min 36 37 15 37 39 5 1 1 28 1
3FG FT 21 23 32 00 10 01 04 14 20	% 1st Half: 10-29 34 % 1st Half: 4-14 28 % 1st Half: 3-7 42 racuse 81 • (14-8 Player Tyler Roberson Malachi Richardson DaJuan Coleman Michael Gbinije Trevor Cooney Franklin Howard Mike Sutton Kaleb Joseph Tyler Lydon D. Akintobi-Adeyey	8.6% 2nc .9% 2nc) (4-5) f f f c g g	I half: 6-1 half: 7 Total FG-FGA 4-8 4-7 2-2 6-15 7-17 0-2 0-0 0-0 5-10 0-0 0-0 0-0	-10 60.0 -9 77.8 3-Ptr FG-FGA 0-0 3-4 0-0 1-5 3-8 0-2 0-0 0-0 3-6	% Gan % Gan 1-1 4-5 1-1 2-2 5-5 0-0 0-0 0-0 0-0 2-2 0-0 2-2 0-0 0-0 2-2 0-0 0-0 0-0 0-0 0-0	ne: 1 ne: 1 Reb Off 4 0 1 1 1 0 0 0 4 0 3	0-24 0-16 00000 00000 5 3 2 3 2 3 2 3 2 1 0 0 6 0 0	41 62 62 9 3 3 4 3 1 0 0 10 0 0	.7% .5% PF 0 3 3 1 1 1 1 0 0 3 0	9 15 5 15 22 0 0 0 15	2 1 5 3 0 0 0 2 0	0 0 1 3 1 0 0 0 0 1 0	1 1 0 1 0 0 0 1	Stl 1 1 0 0 1 0 0 0 0 0 0 0 0	Min 36 37 15 37 39 5 1 1 28
3FG FT 21 23 32 00 10 01 04 14 20 34	% 1st Half: 10-29 34 % 1st Half: 4-14 28 % 1st Half: 3-7 42 racuse 81 • (14-8 Player Tyler Roberson Malachi Richardson DaJuan Coleman Michael Gbinije Trevor Cooney Franklin Howard Mike Sutton Kaleb Joseph Tyler Lydon D. Akintobi-Adeyey Team Totals % 1st Half: 16-35 45	8.6% 2nc. .9% 2nc) (4-5) f f c g g g g	I half: 6-1 half: 7 Total FG-FGA 4-8 4-7 2-2 6-15 7-17 0-2 0-0 5-10 0-0 5-10 2-20 28-61 half: 12	-10 60.0 -9 77.8 3-Ptr FG-FGA 0-0 3-4 0-0 1-5 3-8 0-2 0-0 0-0 3-6 0-0 10-25 2-26 46.2	% Gan FT-FTA 1-1 4-5 1-1 4-5 2-2 5-5 0-0 0-0 2-2 0-0 2-2 0-0 2-2 0-0 15-16 % Gan	ne: 1 ne: 1 Reb Off 4 0 1 1 1 0 0 0 4 0 3	0-24 0-16 000m Def 5 3 2 3 2 3 2 3 2 1 0 0 6 0 0 22	ds Tot 9 3 4 3 1 0 0 0 0 3 6	.7% .5% PF 0 3 3 1 1 1 1 0 0 3 0 12	9 15 5 22 0 0 0 15 0	2 1 5 3 0 0 0 2 0	0 1 3 1 0 0 0 1 0 2	1 1 0 1 0 0 0 1 0	Stl 1 1 0 0 1 0 0 2 0 5	Min 36 37 15 37 39 5 1 1 28 1 200 2000
3FG FT 21 23 32 00 10 01 04 14 20 34 FG 3FG	% 1st Half: 10-29 34 % 1st Half: 4-14 28 % 1st Half: 4-14 28 % 1st Half: 3-7 42 racuse 81 • (14-8 Player 1 Tyler Roberson Malachi Richardson Daluan Coleman Michael Gbinije Trevor Cooney Franklin Howard Mike Sutton Kaleb Joseph Tyler Lydon D. Akintobi-Adeyey Team Totals % 1st Half: 16-35 45	8.6% 2nc. .9% 2nc) (4-5) f f c g g g	I half: 6- FG-FGA 4-8 4-7 4-7 2-2 6-15 7-17 0-2 0-0 0-10 0-10 5-10 0-0 28-61 12 1 half: 12 1 half: 12	-10 60.0 -9 77.8 FG-FGA 0-0 3-4 0-0 1-5 3-8 0-2 0-0 0-0 3-6 0-0 10-25	% Gan FT-FTA 1-1 1-5 1-1 2-2 5-5 0-0 0-0 2-2 0-0 0-0 2-2 0-0 2-2 0-0 3-0 15-16 9% 6an 6an	ne: 1 Reb Off 4 0 1 1 1 1 0 0 0 0 4 0 3 14	0-24 0-16 00000 00000 22 8-61 0-25	ds Tot 9 3 3 4 3 1 0 0 0 10 0 3 6 4 5 4 0 0 10 0 3 6 5 4 0 0 10 0 0 3 6 5 10 10 10 10 10 10 10 10 10 10 10 10 10	.7% .5% PF 0 3 3 1 1 1 1 1 0 0 3 3 0 12 .9% .0%	9 15 5 22 0 0 0 15 0	2 1 5 3 0 0 0 2 0	0 1 3 1 0 0 0 1 0 2	1 1 0 1 0 0 0 1 0	Stl 1 1 0 0 1 0 0 2 0 5	Min 36 37 15 37 39 5 1 1 28 1 200

Attendance: 22861

Score by periods	1st	2nd	Total
Notre Dame	27	39	66
Syracuse	44	37	81

Notes: Steve Vasturia (Jr./G), Zach Auguste (Sr./F), Rex Pflueger (Fr./G), V.J. Beachem (Jr./F) and Bonzie Colson (So./F) started the contest for Notre Notes: Sieve Vasuna (Jr.K), Jach Auguste (SJr.F), nex Priveger (Fr.G), VJ. Beachem (Jr.F) and bonze Colson (Systeme United the Contest for Notes Dame. The links are 0-1 this season with that starting quintet __Syracuse led 27-44 a halfime. The links are 3-4 this season when trailing after the first 20-minute starza ... Syracuse outrebounded Notre Dame, 36-32. The Irish are 1-5 this season when trailing to hold an advantage on the boards ... Beachem set a career high with 22 points. He previously registered a career-best 19 points. Sk Milwaukee (11/17/15) and Coppin State (11/19/14) ... Beachem registered his 23rd career double-digits coring performance. He has reached the mark 12 times this season ... With 16 points vs. Syracuse, Vasturia has secured double digits in 17 of 20 games this season. His career total for double-digit performances is 42.

Game Notre Dame 85, Wake Forest 62 #21 February 1, 2016 • Notre Dame, Ind. (Purcell Pavilion)

Wake Forest 62 • 10-11, 1-8

	ake Forest 62 • 10-11,	•	0												
			Total	3-Ptr		Ret	ooun	ds							
**	Player		FG-FGA	FG-FGA	FT-FTA	Off	Def	Tot	PF	TP	A	то	Blk	Sti	Min
02	Devin Thomas	f	6-11	0-0	7-10	2	6	8	3	19	5	4	0	1	29
44	Dinos Mitoglou	f	3-5	0-2	0-0	0	2	2	2	6	Ő	1	Ő	Ó	20
00	Codi Miller-McIntyre	q	1-4	0-1	0-2	2	0	2	2	2	2	3	õ	2	24
10	Mitchell Wilbekin	q	0-2	0-2	0-0	1	1	2	3	0	1	1	Ő	0	18
13	Bryant Crawford	q	7-15	4-9	2-2	0	1	1	1	20	3	1	ŏ	ŏ	33
04	Doral Moore	9	2-5	0-0	0-0	Ő	2	2	1	4	0	1	2	Ő	12
11	Greg McClinton		0-0	0-0	2-2	0	1	1	0	2	Õ	0	0	õ	2
20	John Collins		2-4	0-0	0-1	1	1	2	1	4	0	1	0	1	17
23	Rondale Watson		1-1	0-0	0-0	1	2	3	1	2	1	2	õ	1	12
25	Cornelius Hudson		1-4	0-2	0-0	0	1	1	1	2	1	2	0	1	17
35	Stephen Prendergast		0-1	0-0	0-0	Ő	Ô	Ô	Ô	0	Ô	ĩ	õ	Ô	2
47	Gilbert McGregor		0-0	0-0	1-2	Ő	0	0	0	1	Ő	0	Ő	Ő	1
43	Trent VanHorn		0-0	0-0	0-0	Ő	3	3	ŏ	Ô	Ő	1	õ	2	10
45	Trov Rike		0-0	0-0	0-0	Ő	0	0	0	0	Ő	0	Ő	0	1
51	Grant O'Brien		0-0	0-0	0-0	Ő	Ő	õ	õ	Ő	Ő	ő	õ	ŏ	2
51	Team					1	0	1	Ŭ	Ŭ	Ŭ	0	Ŭ	Ĭ	-
	Totals		23-52	4-16	12-19	8	20	28	15	62	13	18	2	8	200
													-		
				-27 48.1		ne: 2			.2%						Deadball ebounds
			i nair: 1 I half: 6			ne: i								ĸ	ebounds 3
- F	% ISL Hall: 0-9 00.7%	2110	inali: 0	-10 60.0	J% Gan	ne: 1	2-19	, 02	.2%						5
No	tre Dame 85 • 15-6, 6-	3													
		-	Total	3-Ptr		D - I	ooun								
##															
03	Player			FG-FGA		Off	Def	Tot	PF	TP		то	Blk		Min
	V.J. Beachem	f	6-10	3-6	0-0	Off 1	Def 0	Tot 1	1	15	0	2	1	2	30
20		f f	6-10 5-7	3-6 4-6	0-0 0-1	0ff 1 0	Def 0 5	Tot 1 5	1 4	15 14	0	2 1	1	2	30 25
20 30	V.J. Beachem A.J. Burgett Zach Auguste		6-10 5-7 7-10	3-6 4-6 0-0	0-0 0-1 7-7	Off 1 0 6	Def 0 5 6	Tot 1 5 12	1 4 2	15 14 21	011	2 1 2	1 1 1	2 2 1	30 25 28
	V.J. Beachem A.J. Burgett	f	6-10 5-7	3-6 4-6 0-0 1-6	0-0 0-1	Off 1 0 6 1	Def 0 5 6 6	Tot 1 5 12 7	1 4 2 2	15 14 21 14	0 1 1 8	2 1 2 5	1 1 1 0	2 2 1 6	30 25 28 34
30	V.J. Beachem A.J. Burgett Zach Auguste	f f	6-10 5-7 7-10	3-6 4-6 0-0	0-0 0-1 7-7	Off 1 0 6	Def 0 5 6 6 2	Tot 1 5 12 7 2	1 4 2 2 3	15 14 21 14 10	0 1 1	2 1 2	1 1 1	2 2 1	30 25 28
30 11	V.J. Beachem A.J. Burgett Zach Auguste Demetrius Jackson	f f g	6-10 5-7 7-10 5-13	3-6 4-6 0-0 1-6	0-0 0-1 7-7 3-4	Off 1 0 6 1	Def 0 5 6 6	Tot 1 5 12 7	1 4 2 2	15 14 21 14	0 1 1 8	2 1 2 5	1 1 1 0	2 2 1 6	30 25 28 34
30 11 32	V.J. Beachem A.J. Burgett Zach Auguste Demetrius Jackson Steve Vasturia	f f g	6-10 5-7 7-10 5-13 4-9	3-6 4-6 0-0 1-6 1-5	0-0 0-1 7-7 3-4 1-1	Off 1 0 6 1 0 1 0	Def 0 5 6 2 1 0	Tot 1 5 12 7 2 2 0	1 4 2 2 3	15 14 21 14 10 5 0	0 1 1 8 4	2 1 2 5 2	1 1 0 0	2 2 1 6 0 1	30 25 28 34 36
30 11 32 00	V.J. Beachem A.J. Burgett Zach Auguste Demetrius Jackson Steve Vasturia Rex Pflueger	f f g	6-10 5-7 7-10 5-13 4-9 2-3	3-6 4-6 0-0 1-6 1-5 0-1	0-0 0-1 7-7 3-4 1-1 1-1	Off 1 0 6 1 0	Def 0 5 6 6 2 1	Tot 1 5 12 7 2 2	1 4 2 2 3 0	15 14 21 14 10 5	0 1 1 8 4 0	2 1 2 5 2 0	1 1 0 0 1	2 2 1 6 0 1	30 25 28 34 36 16
30 11 32 00 01	V.J. Beachem A.J. Burgett Zach Auguste Demetrius Jackson Steve Vasturia Rex Pflueger Austin Torres	f f g	6-10 5-7 7-10 5-13 4-9 2-3 0-1	3-6 4-6 0-0 1-6 1-5 0-1 0-0	0-0 0-1 7-7 3-4 1-1 1-1 0-0	Off 1 0 6 1 0 1 0	Def 0 5 6 2 1 0	Tot 1 5 12 7 2 2 0	1 4 2 3 0 0	15 14 21 14 10 5 0	0 1 1 8 4 0 0	2 1 2 5 2 0	1 1 0 0 1	2 2 1 6 0 1	30 25 28 34 36 16 2
30 11 32 00 01 04	V.J. Beachem A.J. Burgett Zach Auguste Demetrius Jackson Steve Vasturia Rex Pflueger Austin Torres Matt Ryan	f f g	6-10 5-7 7-10 5-13 4-9 2-3 0-1 1-2	3-6 4-6 0-0 1-6 1-5 0-1 0-0 0-1	0-0 0-1 7-7 3-4 1-1 1-1 0-0 0-0	Off 1 0 6 1 0 1 0 0	Def 0 5 6 2 1 0 2	Tot 1 5 12 7 2 2 0 2	1 4 2 3 0 0 0	15 14 21 14 10 5 0 2	0 1 1 8 4 0 0 0	2 1 2 5 2 0 0 0	1 1 0 0 1 0 0	2 2 1 6 0 1 1 0	30 25 28 34 36 16 2 4
30 11 32 00 01 04 05	V.J. Beachem A.J. Burgett Zach Auguste Demetrius Jackson Steve Vasturia Rex Pflueger Austin Torres Matt Ryan Matt Farrell	f f g	6-10 5-7 7-10 5-13 4-9 2-3 0-1 1-2 0-1	3-6 4-6 0-0 1-6 1-5 0-1 0-0 0-1 0-0	0-0 0-1 7-7 3-4 1-1 1-1 0-0 0-0 0-0	Off 1 0 6 1 0 1 0 0 1 0 0	Def 0 5 6 2 1 0 2 0	Tot 1 5 12 7 2 2 0 2 1	1 4 2 3 0 0 0 0	15 14 21 14 10 5 0 2 0	0 1 1 8 4 0 0 0 0	2 1 2 5 2 0 0 0 0 0	1 1 0 0 1 0 0 0 0	2 2 1 6 0 1 1 0 0	30 25 28 34 36 16 2 4 2
30 11 32 00 01 04 05 21	V.J. Beachem A.J. Burgett Zach Auguste Demetrius Jackson Steve Vasturia Rex Pflueger Austin Torres Matt Ryan Matt Farrell Matt Gregory	f f g	6-10 5-7 7-10 5-13 4-9 2-3 0-1 1-2 0-1 0-1	3-6 4-6 0-0 1-6 1-5 0-1 0-0 0-1 0-0 0-1	0-0 0-1 7-7 3-4 1-1 1-1 0-0 0-0 0-0 0-0 0-0	Off 1 0 6 1 0 1 0 0 1 0 0	Def 0 5 6 2 1 0 2 0 0 0	Tot 1 5 12 7 2 2 0 2 0 2 1 0	1 4 2 3 0 0 0 0 0 0	15 14 21 14 10 5 0 2 0 0 0	0 1 1 8 4 0 0 0 0 0 0	2 1 2 5 2 0 0 0 0 0 0	1 1 0 0 1 0 0 0 0 0	2 2 1 6 0 1 1 0 0 0	30 25 28 34 36 16 2 4 2 4 2 1
30 11 32 00 01 04 05 21 23	V.J. Beachem A.J. Burgett Zach Auguste Demetrius Jackson Steve Vasturia Rex Pflueger Austin Torres Matt Ryan Matt Farrell Matt Gregory Martinas Geben	f f g	6-10 5-7 7-10 5-13 4-9 2-3 0-1 1-2 0-1 0-1 0-0	3-6 4-6 0-0 1-6 1-5 0-1 0-0 0-1 0-0 0-1 0-0	0-0 0-1 7-7 3-4 1-1 1-1 0-0 0-0 0-0 0-0 0-0 0-0	Off 1 0 6 1 0 1 0 0 1 0 0 1 0 0	Def 0 5 6 2 1 0 2 0 0 0 0 0	Tot 1 5 12 7 2 2 0 2 0 2 1 0 0 2 1 0 0 0	1 4 2 3 0 0 0 0 0 0 1	15 14 21 14 10 5 0 2 0 0 0 0 0	0 1 1 8 4 0 0 0 0 0 0 0 0	2 1 2 5 2 0 0 0 0 0 0 0 0 0	1 1 0 0 1 0 0 0 0 0 0 0	2 2 1 6 0 1 1 0 0 0 0 0	30 25 28 34 36 16 2 4 2 4 2 1 2
30 11 32 00 01 04 05 21 23	V.J. Beachem A.J. Burgett Zach Auguste Demetrius Jackson Steve Vasturia Rex Pflueger Austin Torres Matt Ryan Matt Farrell Matt Gregory Martinas Geben Bonzie Colson	f f g	6-10 5-7 7-10 5-13 4-9 2-3 0-1 1-2 0-1 0-1 0-0	3-6 4-6 0-0 1-6 1-5 0-1 0-0 0-1 0-0 0-1 0-0	0-0 0-1 7-7 3-4 1-1 1-1 0-0 0-0 0-0 0-0 0-0 0-0	Off 1 0 6 1 0 1 0 0 1 0 0 1 0 0 1	Def 0 5 6 2 1 0 2 0 0 0 3	Tot 1 5 12 7 2 2 0 2 1 0 2 1 0 0 4	1 4 2 3 0 0 0 0 0 0 1 3	15 14 21 14 10 5 0 2 0 0 0 0 0	0 1 1 8 4 0 0 0 0 0 0 0 1	2 1 2 5 2 0 0 0 0 0 0 0 0 0	1 1 0 0 1 0 0 0 0 0 0 0	2 2 1 6 0 1 1 0 0 0 0 0	30 25 28 34 36 16 2 4 2 4 2 1 2
30 11 32 00 01 04 05 21 23 35	V.J. Beachem A.J. Burgett Zach Auguste Demetrius Jackson Steve Vasturia Rex Pflueger Austin Torres Matt Ryan Matt Farrell Matt Gregory Martinas Geben Bonzie Colson Team Totals	f g g	6-10 5-7 7-10 5-13 4-9 2-3 0-1 1-2 0-1 0-1 0-1 0-0 1-3 31-60	3-6 4-6 0-0 1-6 1-5 0-1 0-0 0-1 0-0 0-1 0-0 0-0 9-26	0-0 0-1 7-7 3-4 1-1 1-1 0-0 0-0 0-0 0-0 0-0 0-0 2-4 14-18	Off 1 0 6 1 0 1 0 0 1 0 0 1 0 0 1 0 1 0 1 0 1 0 0 1 0 0 1 0 0 1 0 0 1 0 0 1 0 0 1 0 0 1 0 0 1 0 0 1 0 0 1 0 0 1 0 0 1 0 0 1 0 0 1 0 0 1 0 0 1 0 0 0 1 0 0 0 1 0 0 0 1 0 0 1 0 0 1 0 0 0 1 1 0 0 0 1 0 0 1 1 0 0 0 1 0 0 0 1 0 0 0 1 0 0 0 1 0 0 0 0 0 0 0 0 0 0 0 0 0	Def 0 5 6 6 2 1 0 2 0 0 0 3 0 2 5	Tot 1 5 12 7 2 2 0 2 1 0 0 2 1 0 0 4 0 36	1 4 2 3 0 0 0 0 0 1 3 16	15 14 21 14 10 5 0 2 0 0 0 4	0 1 1 8 4 0 0 0 0 0 0 0 1	2 1 2 5 2 0 0 0 0 0 0 0 0 2	1 1 0 0 1 0 0 0 0 0 0 0 0	2 2 1 6 0 1 1 0 0 0 0 0 0 1 3	30 25 28 34 36 16 2 4 2 1 2 20 200
30 11 32 00 01 04 05 21 23 35	V.J. Beachem A.J. Burget Zach Auguste Demetrius Jackson Steve Vasturia Rex Pflueger Austin Torres Matt Rarrell Matt Gregory Matt Farrell Martinas Geben Bonzie Colson Team Totals % Ist Half: 16-28 57.1%	f f g g	6-10 5-7 7-10 5-13 4-9 2-3 0-1 1-2 0-1 0-1 0-1 0-0 1-3 31-60	3-6 4-6 0-0 1-6 1-5 0-1 0-0 0-1 0-0 0-1 0-0 0-0 9-26 -32 46.9	0-0 0-1 7-7 3-4 1-1 1-1 0-0 0-0 0-0 0-0 0-0 0-0 2-4 14-18	Off 1 0 6 1 0 1 0 1 0 0 1 0 1 0 1 0 1 0 1 0 1 0 1 0 1 0 1 0 1 0 1 0 1 0 1 0 1 0 1 0 1 0 1 0 1 0 1 0 0 1 0 0 1 0 0 1 0 0 1 0 0 1 0 0 1 0 0 1 0 0 1 0 0 1 0 0 1 0 0 1 0 0 1 0 0 0 1 0 0 0 1 0 0 0 1 0 0 0 0 0 0 0 0 0 0 0 0 0	Def 0 5 6 6 2 1 0 2 0 0 0 0 3 0 25 81-60	Tot 1 5 12 7 2 2 0 2 1 0 0 4 0 36 5 12	1 4 2 3 0 0 0 0 0 1 3 16 .7%	15 14 21 14 10 5 0 2 0 0 0 4	0 1 1 8 4 0 0 0 0 0 0 0 1	2 1 2 5 2 0 0 0 0 0 0 0 0 2	1 1 0 0 1 0 0 0 0 0 0 0	2 2 1 6 0 1 1 0 0 0 0 0 0 1 3	30 25 28 34 36 16 2 4 2 1 2 20 200
30 11 32 00 01 04 05 21 23 35 FG 3FG	V.J. Beachem A.J. Burgett Zach Auguste Zach Auguste Steve Vasturia Rex Pflueger Austin Torres Matt Ryan Matt Farrell Matt Gregory Matrinas Geben Bonzie Colson Team Totals % Ist Half: 16-28 57.1% : % Ist Half: 14.13 30.8% :	f g g	6-10 5-7 7-10 5-13 4-9 2-3 0-1 1-2 0-1 0-1 0-0 1-3 31-60 half: 15 half: 5-	3-6 4-6 0-0 1-6 1-5 0-1 0-0 0-1 0-0 0-0 0-0 9-26 -32 46.5 -13 38.5	0-0 0-1 7-7 3-4 1-1 1-1 1-1 0-0 0-0 0-0 0-0 0-0 0-0 2-4 14-18 19% Gan	Off 1 0 6 1 0 1 0 0 1 0 0 1 0 0 1 0 1 0 1 0 1 0 1 0 1 0 1 0 1 0 1 0 1 0 1 0 1 0 1 0 1 0 1 0 1 0 0 1 0 0 1 0 0 1 0 0 0 1 0 0 0 1 0 0 0 1 0 0 0 1 0 0 0 1 0 0 0 0 1 0 0 0 0 0 1 0 0 0 0 0 0 0 0 0 0 0 0 0	Def 0 5 6 6 2 1 0 2 0 0 0 3 0 0 3 3 1-60 9-26	Tot 1 5 12 7 2 2 0 2 1 0 0 2 1 0 0 4 0 36 51 34	1 4 2 3 0 0 0 0 0 0 1 3 16 .7% .6%	15 14 21 14 10 5 0 2 0 0 0 4	0 1 1 8 4 0 0 0 0 0 0 0 1	2 1 2 5 2 0 0 0 0 0 0 0 0 2	1 1 0 0 1 0 0 0 0 0 0 0	2 2 1 6 0 1 1 0 0 0 0 0 0 1 3	30 25 28 34 36 16 2 4 2 1 2 20 200 200 Deadball ebounds
30 11 32 00 01 04 05 21 23 35 FG 3FG	V.J. Beachem A.J. Burgett Zach August Demetrius Jackson Steve Vasturia Rex Pflueger Austin Torres Matt Ryan Matt Gregory Mattrians Geben Bonzie Colson Team Totals % Ist Half: 16-28 57.1% : % Ist Half: 16-28 57.1% :	f g g	6-10 5-7 7-10 5-13 4-9 2-3 0-1 1-2 0-1 0-1 0-0 1-3 31-60 half: 15 half: 5-	3-6 4-6 0-0 1-6 1-5 0-1 0-0 0-1 0-0 0-1 0-0 0-0 9-26 -32 46.9	0-0 0-1 7-7 3-4 1-1 1-1 1-1 0-0 0-0 0-0 0-0 0-0 2-4 14-18 19% Gan	Off 1 0 6 1 0 0 1 0 1 0 0 1 0 0 1 0 0 1 0 0 1 0 0 1 0 0 1 0 0 1 0 0 0 1 0 0 0 1 0 0 0 1 0 0 0 1 0 0 0 0 0 0 0 0 0 0 0 0 0	Def 0 5 6 6 2 1 0 2 0 0 0 3 0 0 3 3 1-60 9-26	Tot 1 5 12 7 2 2 0 2 1 0 0 2 1 0 0 4 0 36 51 34	1 4 2 3 0 0 0 0 0 0 1 3 16 .7% .6%	15 14 21 14 10 5 0 2 0 0 0 4	0 1 1 8 4 0 0 0 0 0 0 0 1	2 1 2 5 2 0 0 0 0 0 0 0 0 2	1 1 0 0 1 0 0 0 0 0 0 0	2 2 1 6 0 1 1 0 0 0 0 0 0 1 3	30 25 28 34 36 16 2 4 2 1 2 20 200
30 11 32 00 01 04 05 21 23 35 FC 3FC FT	V.J. Beachem A.J. Burgett Zach Auguste Zach Auguste Steve Vasturia Rex Pflueger Austin Torres Matt Ryan Matt Farrell Matt Gregory Matrinas Geben Bonzie Colson Team Totals % 1st Haif: 16-28 57.1% : % 1st Haif: 16-13 30.8% : % 1st Haif: 10-11 90.9% :	f g g	6-10 5-7 7-10 5-13 4-9 2-3 0-1 1-2 0-1 0-1 0-1 0-1 0-1 0-1 31-60 half: 15 half: 5- half: 4	3-6 4-6 0-0 1-6 1-5 0-1 0-0 0-1 0-0 0-1 0-0 0-0 9-26 5-32 46.9 -13 38.5 -7 57.1	0-0 0-1 7-7 3-4 1-1 1-1 1-1 0-0 0-0 0-0 0-0 0-0 2-4 14-18 19% Gan	Off 1 0 6 1 0 1 0 0 1 0 0 1 0 0 1 0 1 0 1 0 1 0 1 0 1 0 1 0 1 0 1 0 1 0 1 0 1 0 1 0 1 0 1 0 1 0 0 1 0 0 1 0 0 1 0 0 0 1 0 0 0 1 0 0 0 1 0 0 0 1 0 0 0 1 0 0 0 0 1 0 0 0 0 0 1 0 0 0 0 0 0 0 0 0 0 0 0 0	Def 0 5 6 6 2 1 0 2 0 0 0 3 0 0 3 3 1-60 9-26	Tot 1 5 12 7 2 2 0 2 1 0 0 2 1 0 0 4 0 36 51 34	1 4 2 3 0 0 0 0 0 0 1 3 16 .7% .6%	15 14 21 14 10 5 0 2 0 0 0 4	0 1 1 8 4 0 0 0 0 0 0 0 1	2 1 2 5 2 0 0 0 0 0 0 0 0 2	1 1 0 0 1 0 0 0 0 0 0 0	2 2 1 6 0 1 1 0 0 0 0 0 0 1 3	30 25 28 34 36 16 2 4 2 1 2 20 200 200 Deadball ebounds
30 11 32 00 01 04 05 21 23 35 70 70 70 70 0ffic	V.J. Beachem A.J. Burgett Zach Auguste Zach Auguste Steve Vasturia Rex Pflueger Austin Torres Matt Ryan Matt Farrell Matt Gregory Matrinas Geben Bonzie Colson Team Totals % Ist Half: 16-28 57.1% : % Ist Half: 14.13 30.8% :	f g g 2nc 2nc 2nc 2nc	6-10 5-7 7-10 5-13 4-9 2-3 0-1 1-2 0-1 0-1 0-1 0-1 0-1 0-1 31-60 half: 15 half: 5 half: 4 Tim Clou	3-6 4-6 0-0 1-6 1-5 0-1 0-0 0-1 0-0 0-1 0-0 0-0 9-26 -32 46.9 -13 38.5 -7 57.1 gherty	0-0 0-1 7-7 3-4 1-1 1-1 1-1 0-0 0-0 0-0 0-0 0-0 2-4 14-18 19% Gan	Off 1 0 6 1 0 1 0 0 1 0 0 1 0 0 1 0 1 0 1 0 1 0 1 0 1 0 1 0 1 0 1 0 1 0 1 0 1 0 1 0 1 0 1 0 1 0 0 1 0 0 1 0 0 1 0 0 0 1 0 0 0 1 0 0 0 1 0 0 0 1 0 0 0 1 0 0 0 0 1 0 0 0 0 0 1 0 0 0 0 0 0 0 0 0 0 0 0 0	Def 0 5 6 6 2 1 0 2 0 0 0 3 0 0 3 3 1-60 9-26	Tot 1 5 12 7 2 2 0 2 1 0 0 2 1 0 0 4 0 36 51 34	1 4 2 3 0 0 0 0 0 0 1 3 16 .7% .6%	15 14 21 14 10 5 0 2 0 0 0 4	0 1 1 8 4 0 0 0 0 0 0 0 1	2 1 2 5 2 0 0 0 0 0 0 0 0 2	1 1 0 0 1 0 0 0 0 0 0 0	2 2 1 6 0 1 1 0 0 0 0 0 0 1 3	30 25 28 34 36 16 2 4 2 1 2 20 200 200 Deadball ebounds
30 11 32 00 01 04 05 21 23 35 70 7FC 7FC 7FC	V.J. Beachem A.J. Burget Zach Auguste Demetrius Jackson Steve Vasturia Rex Pilueger Austin Torres Matt Ryan Matt Gregory Matt Farrell Matt Gregory Mattinas Geben Bonzie Colson Team Totals % 1st Haif: 16-28 57.1% % 1st Haif: 16-28 57.1% % 1st Haif: 10-30.0% % 1st Haif: 10.11 90.9%	f g g 2nc 2nc 2nc 2nc	6-10 5-7 7-10 5-13 4-9 2-3 0-1 1-2 0-1 0-1 0-1 0-1 0-1 0-1 31-60 half: 15 half: 5 half: 4 Tim Clou	3-6 4-6 0-0 1-6 1-5 0-1 0-0 0-1 0-0 0-1 0-0 0-0 9-26 -32 46.9 -13 38.5 -7 57.1 gherty	0-0 0-1 7-7 3-4 1-1 1-1 1-1 0-0 0-0 0-0 0-0 0-0 2-4 14-18 19% Gan	Off 1 0 6 1 0 1 0 0 1 0 0 1 0 0 1 0 1 0 1 0 1 0 1 0 1 0 1 0 1 0 1 0 1 0 1 0 1 0 1 0 1 0 1 0 1 0 0 1 0 0 1 0 0 1 0 0 0 1 0 0 0 1 0 0 0 1 0 0 0 1 0 0 0 1 0 0 0 0 1 0 0 0 0 0 1 0 0 0 0 0 0 0 0 0 0 0 0 0	Def 0 5 6 6 2 1 0 2 0 0 0 3 0 0 3 3 1-60 9-26	Tot 1 5 12 7 2 2 0 2 1 0 0 2 1 0 0 4 0 36 51 34	1 4 2 3 0 0 0 0 0 0 1 3 16 .7% .6%	15 14 21 14 10 5 0 2 0 0 0 4	0 1 1 8 4 0 0 0 0 0 0 0 1	2 1 2 5 2 0 0 0 0 0 0 0 0 2	1 1 0 0 1 0 0 0 0 0 0 0 0	2 2 1 6 0 1 1 0 0 0 0 0 0 1 3	30 25 28 34 36 16 2 4 2 1 2 20 200 200 Deadball ebounds

1st	2nd	Total		In	Off	2nd	Fast
29	33	62		Paint	T/O	Chance	Break
46	39	85		32	15	4	6
		29 33	29 33 62	29 33 62 Points	29 33 62 Points Paint WF 32	29 33 62 Points Paint T/O WF 32 15	29 33 62 Points Paint T/O Chance WF 32 15 4

Notes: Steve Vasturia (Jr./G), Zach Auguste (Sr./F), Austin Burgett (Sr./F), VJ. Beachem (Jr./F) and Demetrius Jackson (Sr./G) started the contest for Notre Dame. The Irish are 1-0 with that starting lineup. - Five players reached double figures for the Irish: Auguste (21 points), Beachem (15), Jackson (14), Burgett (14) and Vasturia (10). The last time Notre Dame has five double-figure scorers was against Boston College (1723/16). Notre Dame has won their last 10⁻bounce-back' games. The Irish have not lost back-to-back games since the end of the 2013-14 campaign. - Notre Dame has won their last 10⁻bounce-back' games. The Irish have not lost back-to-back games since the end of the 2013-14 campaign. - Notre Dame bas won their last 10⁻bounce-back' games. The Irish have not lost back-to-back games since the end of the 2013-14 campaign. - Notre Dame has won their last 10⁻bounce-back' games. The Irish have not lost back-to-back games since the end of the 2013-14 campaign. - Notre Dame has won their last 10⁻bounce-back' games. The Irish have not lost back-to-back games since the end of the 2013-14 campaign. - Notre Dame has won their last 10⁻bounce-back' games. The Irish have a program high for points registered in the first half of an ACC context. - Burgett earned his first start since March 3, 2014 and fifth overall at Notre Dame. - Burgett produced a career-high 14 points and a season-high fire rebounds. - Jackson returned to the starting lineup today after having been sidelined for the Jan. 28 game at Syracuse with a pulled hamstring, suffered in the opening minutes of Notre Dame's Jan. 23 victory over Boston College.

2015-16 Notre Dame Men's Basketball Notre Dame Combined Team Statistics (as of Jan 31, 2016) All games

RECORD:					OVERALL 15-6				HOME AWAY					NEU		۹L	_					
ALL GAMES							11-1 3-2			1-3												
CONFERENCE NON-CONFERENCE			6-3				4-1 2-2			0-0 1-3												
	NON-C	ONFE	REINC	E		9-3			7-0			1-0			1	-3						
					Total		3-Poir	nt	F-Thro	\ M /		Rebou	inds									
##	Player	gp-gs	min	avg	fg-fga	fg%	3fg-fga	3fg%	ft-fta	ft%	off	def	tot	avg	pf	dq	а	to	blk	ctl	pts	avg
<u>""</u> 11	Demetrius Jackson	20-20			119-239	.498	32-85	.376	60-79	.759	18	52	70	3.5	41	0	103	41		29	330	16.5
30	Zach Auguste	21-21			110-203	.542	0-0	.000	73-114	.640	67	146	213	10.1	53	2	29	52		17	293	14.0
32	Steve Vasturia	21-21			97-199	.487	31-80	.388	44-53	.830	16	48	64	3.0	48	0	70	36		16	269	12.8
35	Bonzie Colson	21-21			97-172	.564	4-11	.364	54-74	.730	49	98	147	7.0	40	1	24	22		18	252	12.0
03	V.J. Beachem	21-10			92-191		52-118	.441	10-19	.526	19	70	89	4.2	34	0	19	15		19	246	11.7
03	Matt Ryan	21-21		17.2		.394	30-87	.345	14-19	.737	2	36	38	1.8	34	0	17	5	3	9	122	5.8
04	Rex Pflueger	15-1		12.3	13-28	.464	4-12	.343	9-9	1.000	5	14	19	1.3	20	0	16	2	5	, 7	39	2.6
05	Matt Farrell	19-0		11.8	13-39	.333	7-23	.304	10-11	.909	5	12	17	0.9	17	0	22	9	0	3	43	2.3
20	A.J. Burgett	12-1	66	5.5	8-13	.615	5-9	.556	4-6	.667	2	10	12	1.0	11	0	22	4	3	2	25	2.3
23	Martinas Geben	11-0	37	3.4	5-10	.500	0-0	.000	8-8	1.000	4	7	11	1.0	8	0	0	3	2	0	18	1.6
23 01	Austin Torres	19-0	89	4.7	8-15	.533	0-0	.000	3-8	.375	9	8	17	0.9	17	1	2	4	5	6	10	1.0
15	Chad Holtz	1-0	1	1.0	0-0	.000	0-0	.000	0-0	.000	0	1	1	1.0	0	0	0	0	0	0	0	0.0
21	Matt Gregory	5-0	6	1.0	0-0	.000	0-0	.000	0-0	.000	0	0	0	0.0	0	0	0	0	0	0	0	0.0
21	Team	5-0	0	1.2	0-3	.000	0-2	.000	0-0	.000	27	33	60	0.0	0	0	0	7	0	0	0	0.0
	Total	21	4200		601-1211	106	165-427	206	289-400	.723	223	535		36.1	330	4	304	200	00	126	1656	78.9
	Opponents	21	4200		523-1225		166-430		245-340	.723		450		31.7		-	276	200				69.4
	Орропенкз	21	4200		525-1225	.427	100-430	.500	243-340	./21	215	430	005	51.7	304	-	270	210	55		1437	07.4
TF	AM STATISTICS			ND	OP	P			Date	0	ppone	nt							Scor	P		Att.
	CORING			656	145				11-13-15			ANCIS	(PA)				W		87-5			149
	oints per game			8.9	69	.4			11/17/15		ILWA		(,				W		86-7			464
	coring margin			9.5		-			11-21-15	U	MASS	LOW	ELL				W		83-5			888
	ELD GOALS-ATT		601-12		523-122				11/26/15			IMOU'	TH				L		68-7			871
	ield goal pct POINT FG-ATT		^ہ . 165-4	496 427	.42 166-43				11/27/15								W		68-6			508
	-point FG pct			386	.38				11/29/15 12/02/15		Illinoi	BAMA s					L		73-7- 84-7			633 953
	-pt FG made per game			7.9	7				12/8/15			BRO	ОК				W		86-6 [°]			537
	EE THROWS-ATT		289-4	400	245-34	10			12/13/15			A CHI)			W		81-6			653
	ree throw pct			723	.72			%	12/19/15	VS	INDI/	ANA					L		73-8	0	19	156
	Throws made per game			3.8	11				12/21/15			STO	WN ST	FATE			W		87-7			313
	BOUNDS Rebounds per game			758 6.1	66 31				12/29/15		BERT						W		73-5			837
	Rebounding margin			4.4	31	./			01/02/16 1/7/16		Virgin	na on Col	اممم				L		66-7 82-5			389 165
	SSISTS			304	27	'6		*	1/9/16			URGH					L		82-8			298
	ssists per game			4.5	13			*	1/13/16			SIA TE					Ŵ		72-6			795
	JRNOVERS			200	21				1/16/16		Duke						W		95-9	1		314
	urnovers per game			9.5	10	.3			1/20/16			IA TE					W		83-8			888
	urnover margin ssist/turnover ratio			0.8 1.5	1	.3			1/23/16			N CO	LLEG	E			W		76-4			149
	EALS			1.5	11				1/30/16 1/31/16		Syrac	cuse FORE	ст				L		66-8 85-6			861 149
	iteals per game			6.0		.3			1/31/10	vv	ANE I	TURE	31				W		00-0	Z	9	149
	.ocks			88		53		! =	AdvoCare	e Invita	tional	(Orlar	ndo, F	la.)								
	locks per game			4.2		.5		* =	Conferen	ce gan	ne											
	TENDANCE		100		9885			%	= Crossro	ads Cla	assic (Indiar	napolis	s, Ind.))							
	lome games-Avg/Game leutral site-Avg/Game		12-83	343	5-1313																	
IN	ieuliai sile-Avy/Game			-	4-829	2																
Sc	ore by Periods 1	st 2nd	d To	tals																		

Score by Periods	ISt	Zna	Totals
Notre Dame	782	874	1656
Opponents	708	749	1457

2015-16 Notre Dame Men's Basketball Notre Dame Combined Team Statistics (as of Jan 31, 2016) Conference games

RECORD:	OVERALL	HOME	AWAY	NEUTRAL
ALL GAMES	6-3	4-1	2-2	0-0
CONFERENCE	6-3	4-1	2-2	0-0
NON-CONFERENCE	0-0	0-0	0-0	0-0

					Total		3-Poir	nt	F-Thro	w		Rebou	nds									
##	Player	gp-gs	min	avg	fg-fga	fg%	3fg-fga	3fg%	ft-fta	ft%	off	def	tot	avg	pf	dq	а	to	blk	stl	pts	avg
11	Demetrius Jackson	8-8	270	33.8	46-96	.479	16-42	.381	27-32	.844	3	22	25	3.1	16	0	45	16	3	16	135	16.9
35	Bonzie Colson	9-4	242	26.9	49-86	.570	2-4	.500	26-31	.839	26	33	59	6.6	23	0	8	13	9	6	126	14.0
32	Steve Vasturia	9-9	339	37.7	45-94	.479	13-32	.406	21-22	.955	3	25	28	3.1	21	0	34	17	3	7	124	13.8
30	Zach Auguste	9-9	263	29.2	44-85	.518	0-0	.000	34-51	.667	30	58	88	9.8	24	1	5	17	4	6	122	13.6
03	V.J. Beachem	9-9	259	28.8	36-71	.507	15-40	.375	8-12	.667	8	25	33	3.7	21	0	4	7	8	7	95	10.6
04	Matt Ryan	9-4	170	18.9	17-43	.395	12-37	.324	7-10	.700	1	18	19	2.1	17	0	4	2	0	5	53	5.9
00	Rex Pflueger	8-1	139	17.4	9-18	.500	2-7	.286	9-9	1.000	3	8	11	1.4	18	0	11	1	5	4	29	3.6
20	A.J. Burgett	5-1	33	6.6	5-7	.714	4-6	.667	0-1	.000	1	7	8	1.6	4	0	1	1	1	2	14	2.8
23	Martinas Geben	4-0	8	2.0	2-4	.500	0-0	.000	0-0	.000	1	2	3	0.8	2	0	0	0	1	0	4	1.0
05	Matt Farrell	7-0	34	4.9	1-5	.200	1-2	.500	0-0	.000	1	0	1	0.1	2	0	3	2	0	1	3	0.4
01	Austin Torres	8-0	40	5.0	1-4	.250	0-0	.000	0-2	.000	2	3	5	0.6	8	1	1	1	0	1	2	0.3
15	Chad Holtz	1-0	1	1.0	0-0	.000	0-0	.000	0-0	.000	0	1	1	1.0	0	0	0	0	0	0	0	0.0
21	Matt Gregory	2-0	2	1.0	0-1	.000	0-1	.000	0-0	.000	0	0	0	0.0	0	0	0	0	0	0	0	0.0
	Team										8	15	23					2				
	Total	9	1800		255-514	.496	65-171	.380	132-170	.776	87	217	304	33.8	156	2	116	79	34	55	707	78.6
	Opponents	9	1800		220-507	.434	68-177	.384	137-183	.749	92	194	286	31.8	144	-	118	93	26	43	645	71.7

TEAM STATISTICS			ND	OPP
SCORING			707	645
Points per game			78.6	71.7
Scoring margin			+6.9	-
FIELD GOALS-ATT			255-514	220-507
Field goal pct			.496	.434
3 POINT FĠ-ATT			65-171	68-177
3-point FG pct			.380	.384
3-pt FG made per game			7.2	7.6
FREE THROWS-ATT			132-170	137-183
Free throw pct			.776	.749
F-Throws made per game	ò		14.7	15.2
REBOUNDS			304	286
Rebounds per game			33.8	31.8
Rebounding margin			+2.0	-
ASSISTS			116	118
Assists per game			12.9	13.1
TURNOVERŠ			79	93
Turnovers per game			8.8	10.3
Turnover margin			+1.6	-
Assist/turnover ratio			1.5	1.3
STEALS			55	43
Steals per game			6.1	4.8
BLOCKS			34	26
Blocks per game			3.8	2.9
ATTENDANČE			42279	50729
Home games-Avg/Game			5-8456	4-12682
Neutral site-Avg/Game			-	0-0
	1st	2nd	Totals	
	323	384	707	
Opponents 3	33	312	645	

	Date	Opponent		Score	Att.
*	01/02/16	at Virginia	L	66-77	14389
*	1/7/16	at Boston College	W	82-54	4165
*	1/9/16	PITTSBURGH	L	82-86	8298
*	1/13/16	GEORGIA TECH	W	72-64	7795
*	1/16/16	at Duke	W	95-91	9314
*	1/20/16	VIRGINIA TECH	W	83-81	7888
*	1/23/16	BOSTON COLLEGE	W	76-49	9149
*	1/30/16	at Syracuse	L	66-81	22861
*	1/31/16	WAKE FOREST	W	85-62	9149

! = AdvoCare Invitational (Orlando, Fla.) * = Conference game % = Crossroads Classic (Indianapolis, Ind.)