

## 2019-20 @CANESHOOPS GAME NOTES

Miami Athletics Communications • 5821 San Amaro Drive • Coral Gables, FL 33146 • HurricaneSports.com Associate Director of Communications: Alex Schwartz • Email: alexschwartz@miami.edu • Phone: 609-802-3674/305-284-3249 Twitter: @CanesHoops | Instagram: @CanesHoops | Facebook: /CanesHoops

#### STONE IS KEY

Miami is 11-4 this season when it has nine healthy scholarship players, including 7-1 when Keith Stone is part of that group.

#### STREAK SNAPPED

From 2014-15 to 2017-18, Miami, Duke, North Carolina and Virginia were the only teams with **10**-plus ACC wins each year. 10

#### **RARE AIR**

At Virginia Tech, Isaiah Wong became the first DI freshman in the last **10** seasons to post 25-plus points, 10-plus rebounds and 10-plus made free throws without a miss in a single game.

The Hurricanes' strength of schedule ranks No. 12 per ESPN, through Feb. 20, with no other ACC team listed in the top 22.

#### **BEAST ON THE BOARDS**

With 18 boards at Virginia Tech, Keith Stone set a program record in ACC play and tied for the second-most in the ACC this season.

#### STELLAR FROM THE STRIPE

Miami hit its first 25 free throws at Virginia Tech and finished 29-of-32 (90.6%), its third-best clip in ACC play with 20-plus tries.

#### WALKING WOUNDED

Six Hurricanes have combined to miss 41 total games due to injury this year, including nine from four primary starters.

#### **CENTURY MARK**

In the win at Virginia Tech, Miami scored **100**-plus against a DI foe for the fourth time since 2000 and first time in ACC action. 100

#### **WINNING WAYS**

With a 659-443 career record, Jim Larrañaga ranks No. 10 in victories among active DI coaches and places No. 38 all-time (min. 10 years at DI school). *More on pages 9-10* 

#### 2019-20 SCHEDULE

DATE	OPPONENT	TIME/SCORE (TV)
OCT. 30	FLAGLER (EXHIB.)	W, 86-65 (ACCNX)
NOV. 5	#5/5 LOUISVILLE*	L, 87-74 (ACCN)
NOV. 8	FLORIDA ATLANTIC	W, 74-60 (RSN)
Nov. 12	at UCF	W, 79-70 (CBSSN)
NOV. 16	QUINNIPIAC	W, 80-52 (ACCNX)
Nov. 21	vs. Missouri State^	W, 74-70 (ESPNU)
Nov. 22	vs. RV/RV Florida^	L, 78-58 (ESPN2)
Nov. 24	vs. RV/ UConn^	L, 80-55 (ESPN2)
Dec. 2	at Illinois+	W, 81-79 (ESPN2)
DEC. 14	ALABAMA A&M	W, 88-74 (ACCN)
Dec. 17	vs. Temple&	W, 78-77 (ESPNU)
DEC. 21	COPPIN STATE	W, 91-60 (ACCN)
Dec. 31	at Clemson*	W, 73-68 (OT) (ACCN)
JAN. 4	#2/2 DUKE*	L, 95-62 (ESPN)
Jan. 7	at #13/11 Louisville*	L, 74-58 (ESPN2)
JAN. 12	PITTSBURGH*	W, 66-58 (ACCN)
Jan. 15	at NC State*	L, 80-63 (RSN)
JAN. 18	#9/9 FLORIDA STATE*	L, 83-79 (OT) (ACCN)
Jan. 21	at #8 Duke*	L, 89-59 (ESPN)
Jan. 25	at North Carolina*	L, 94-71 (ESPN2)
JAN. 28	VIRGINIA TECH*	W, 71-61 (ACCN)
Feb. 2	at Pittsburgh*	L, 62-57 (ACCN)
FEB. 5	NC STATE*	L, 83-72 (ACCN)
Feb. 8	at #8/8 Florida State*	L, 99-81 (ACCN)
FEB. 12	BOSTON COLLEGE*	W, 85-58 (RSN)
FEB. 15	WAKE FOREST*	W, 71-54 (RSN)
Feb. 19	at Virginia Tech*	W, 102-95 (3OT) (RSN)
Feb. 23	at Notre Dame*	6 p.m. (ACCN)
Feb. 29	at Georgia Tech*	8 p.m. (ACCN)
MARCH 4	VIRGINIA*	9 p.m. (ACCN)
MARCH 7	SYRACUSE*	4 p.m. (ACCN)
March 10-14	ACC Tournament (Greensboro, N.C.)	TBD (ESPN/2/ACCN)

BOLD CAPS - home game, played at the Watsco Center in Coral Gables, Fla.

- ACC game
- ^ Charleston Classic (Charleston, S.C.)
- Big Ten/ACC Challenge (Champaign, III.)
- & Air Force Reserve Basketball Hall of Fame Invitational (Brooklyn, N.Y.)

All times Eastern and subject to change

### **GAME 27** | FEB. 23, 2020 • 6 P.M. ET • NOTRE DAME, IND.



## MIAMI HURRICANES (14-12, 6-10 ACC)

Head Coach: Jim Larrañaga (Providence, 1971)

Record at UM: 189-109 (ninth season), Career Record: 659-443 (36th season)



#### Notre Dame Fighting Irish (16-10, 7-8 ACC)

Head Coach: Mike Brey (George Washington, 1982)

Record at ND: 433-231 (20th season), Career Record: 532-283 (25th season)

All-Time: 12-11 (12-11 since rebirth) | Home: 6-5 | Away: 5-5 | Neutral: 1-1 | Coach L: 5-4 (5-3 at Miami) Streak: Won 2 | Last Meeting: 62-47 home win (Feb. 6, 2019) | First Meeting: 126-73 home loss (Feb. 22, 1986)

#### **BROADCAST INFORMATION**

ACC Network • Play-by-Play: Wes Durham • Color: Malcolm Huckaby | https://es.pn/2Paq8bY WQAM 560 AM • Joe Zagacki | WQAM.Radio.com

#### **NEWS & NOTES**

#### **WONDERFUL WIN**

In the first 3OT game in program history and first by any teams in ACC play since 12/20/03, Miami won at Virginia Tech, despite trailing in the final 17 seconds of regulation and the first two overtimes. Isaiah Wong became the first Power Five player to log at least 27 points, 12 rebounds and 14 made free throws without a miss since USC junior Nikola Vucevic on 12/29/10 and Miami had three 20-point scorers for the first time since 1/25/09, also versus the Hokies. The Hurricanes' 55 boards set the top mark in the ACC this year and tied the program record in ACC play.

The last time Miami played three straight road games was in January 2017 and it went 1-2. The Hurricanes won, 72-46, at Pittsburgh (Jan. 14) and then lost, 96-79, at Wake Forest (Jan. 18) and lost, 70-58, at No. 18 Duke (Jan. 21).

#### **HELPING HANDS**

On Jan. 2, DJ Vasiljevic created a GoFundMe account to raise money for the New South Wales Rural Fire Service to aid its bushfire crisis relief in his home country of Australia. It has already generated over \$9,500, including \$160 from Vasiljevic, who is donating \$5 for every 3-pointer he makes in ACC play (32 in 16 outings thus far).

#### THE U TO THE LEAGUE

Miami is one of nine schools-just two are in the ACC-with at least one player selected in the NBA Draft each of the last three years, along with Duke, Kentucky, Michigan, Oregon, Purdue, Texas, UCLA and Villanova. Miami is also one of 11 schools with at least four total players picked in the NBA Draft over the past three years, joining Duke, Florida State, Gonzaga, Kentucky, Michigan, North Carolina, Oregon, UCLA, Villanova and Virginia. The Hurricanes are one of only seven teams on both of those lists. More information can be found on page five.

#### **HURRICANE HERO**

Jim Larrañaga ranks second at Miami with 189 victories and third with a .634 winning percentage. His six 20-win seasons at The U are the most of any coach and a third of the program's total. Coach L has also led Miami to all three of its 25-win campaigns, two of its three Sweet 16 berths and half of its eight NCAA Tournament trips.

The Fighting Irish, 16-10 (7-8 ACC), are led by senior forward John Mooney's 16.2 points and 12.7 rebounds per game. Following a 14-19 (3-15) campaign in 2018-19, Notre Dame was picked seventh in the ACC preseason poll.

#### PROJECTED STARTERS

**CHRIS LYKES** Jr. | G | 5-7 | 165 Mitchellville, Md. 2019-20: 15.5 ppg, 1.9 rpg, 2.5 apg

**CAREER HIGHS** Pts: 28 Stl: 5 Reb: 6 Blk: 2 Ast: 9 Min: 42 **NOTES** ACC's second-leading returning scorer (16.2 ppg); Preseason Second Team All-ACC

**DEJAN "DJ" VASILJEVIC** Sr. | G | 6-3 | 190 Melbourne, Australia 2019-20: 13.5 ppg, 4.2 rpg, 1.1 apg

**CAREER HIGHS** Pts: 25 Stl: 4 Reb: 10 Blk: 1

Ast: 5

NOTES Led ACC in 3P% in 2017-18 (41.1%); Sits third all-time at Miami

in both 3PM and 3PA

ISAIAH WONG Fr. | G | 6-3 | 172 Piscataway, N.J. 2019-20: 7.5 ppg, 2.5 rpg, 1.0 apg

**CAREER HIGHS** Pts: 27 Stl: 3 Reb: 12 Blk: 1 Ast: 3 Min: 42

**CAREER HIGHS** 

Min: 44

NOTES Started the last eight games, averaging a team-high 17.5 points on 53.8 FG%

**KEITH STONE** RSr. | F | 6-8 | 244 Deerfield Beach, Fla. 2019-20: 4.5 ppg, 4.5 rpg, 0.6 apg

Stl: 3 Pts: 23 Blk: 3 Reb: 18 Ast: 3 Min: 47 CAREER HIGHS

Missed 13 games this vear with injuries: Set Miami record with 18 boards in ACC contest

RODNEY MILLER, JR. RJr. | C | 7-0 | 238 Laurelton, N.Y. 2019-20: 7.7 ppg, 5.8 rpg, 0.4 apg

Pts: 16 Stl: 2 Reb: 13 Blk: 2 Ast: 2 Min: 36 NOTES

Played 109 minutes in first three years; 10.7 ppg on 63.2 FG% in last 10 appearances

## ROSTER BREAKDOWN

NUMER	RICAL ROSTER					
NO.	NAME	POS	HT	WT	CL	HOMETOWN / LAST SCHOOL
0	Chris Lykes	G	5-7	165	Jr.	Mitchellville, Md. / Gonzaga College HS (D.C.)
1	Dejan "DJ" Vasiljevic	G	6-3	193	Sr.	Melbourne, Australia / Australian Institute of Sport
2	Isaiah Wong	G	6-3	170	Fr.	Piscataway, N.J. / Monsignor Bonner (Pa.)
3	Nysier Brooks	С	6-11	245	Sr.	Philadelphia, Pa. / Cincinnati / Advanced Prep International (Texas)
4	Keith Stone	F	6-8	244	RSr.	Deerfield Beach, Fla. / Florida / Zion Lutheran
5	Harlond Beverly	G	6-4	186	Fr.	Detroit, Mich. / Montverde Academy (Fla.)
11	Anthony Walker	F	6-9	208	Fr.	Baltimore, Md. / Brewster Academy (N.H.)
13	Filippos Gkogkos	G	6-3	190	Fr.	Athens, Greece / International School of Bucharest (Romania)
14	Rodney Miller, Jr.	С	7-0	238	RJr.	Laurelton, N.Y. / Oak Hill Academy (Va.)
15	Willie Herenton	G	6-1	173	Jr.	Lincolnshire, III. / Adlai Stevenson
21	Sam Waardenburg	F	6-10	215	RJr.	Auckland, New Zealand / Rangitoto College
22	Deng Gak	F	6-10	222	RSo.	Sydney, Australia / Blair Academy (N.J.)
23	Kameron McGusty	G	6-5	192	RJr.	Katy, Texas / Oklahoma / Sunrise Christian Academy (Kan.)
ALPHA	BETICAL ROSTER					
NO.	NAME	POS	HT	WT	CL	HOMETOWN / LAST SCHOOL
5	Harlond Beverly	G	6-4	186	Fr.	Detroit, Mich. / Montverde Academy (Fla.)
3	Nysier Brooks	С	6-11	245	Sr.	Philadelphia, Pa. / Cincinnati / Advanced Prep International (Texas)
22	Deng Gak	F	6-10	222	RSo.	Sydney, Australia / Blair Academy (N.J.)
13	Filippos Gkogkos	G	6-3	193	Fr.	Athens, Greece / International School of Bucharest (Romania)
15	Willie Herenton	G	6-1	173	Jr.	Lincolnshire, III. / Adlai Stevenson
^	01 1 1 1					
0	Chris Lykes	G	5-7	165	Jr.	Mitchellville, Md. / Gonzaga College HS (D.C.)
23	Chris Lykes Kameron McGusty	G G	5-7 6-5	165 192	Jr. RJr.	Mitchellville, Md. / Gonzaga College HS (D.C.) Katy, Texas / Oklahoma / Sunrise Christian Academy (Kan.)
	, ,					
23	Kameron McGusty	G	6-5	192	RJr.	Katy, Texas / Oklahoma / Sunrise Christian Academy (Kan.)
23	Kameron McGusty Rodney Miller, Jr.	G C	6-5 7-0	192 238	RJr. RJr.	Katy, Texas / Oklahoma / Sunrise Christian Academy (Kan.) Laurelton, N.Y. / Oak Hill Academy (Va.)
23	Kameron McGusty Rodney Miller, Jr. Keith Stone	G C F	6-5 7-0 6-8	192 238 244	RJr. RJr. RSr.	Katy, Texas / Oklahoma / Sunrise Christian Academy (Kan.) Laurelton, N.Y. / Oak Hill Academy (Va.) Deerfield Beach, Fla. / Florida / Zion Lutheran
23 14 4 1	Kameron McGusty Rodney Miller, Jr. Keith Stone Dejan "DJ" Vasiljevic	G C F G	6-5 7-0 6-8 6-3	192 238 244 190	RJr. RJr. RSr. Sr.	Katy, Texas / Oklahoma / Sunrise Christian Academy (Kan.) Laurelton, N.Y. / Oak Hill Academy (Va.) Deerfield Beach, Fla. / Florida / Zion Lutheran Melbourne, Australia / Australian Institute of Sport
23 14 4 1 21	Kameron McGusty Rodney Miller, Jr. Keith Stone Dejan "DJ" Vasiljevic Sam Waardenburg	G C F G	6-5 7-0 6-8 6-3 6-10	192 238 244 190 215	RJr. RJr. RSr. Sr. RJr.	Katy, Texas / Oklahoma / Sunrise Christian Academy (Kan.) Laurelton, N.Y. / Oak Hill Academy (Va.) Deerfield Beach, Fla. / Florida / Zion Lutheran Melbourne, Australia / Australian Institute of Sport Auckland, New Zealand / Rangitoto College

#### COACHES & STAFF

Head Coach: Jim Larrañaga (Providence '71, ninth season)

Associate Head Coach: Chris Caputo (Westfield State [Mass.] '02, ninth season) Assistant Coach: Adam Fisher (Penn State '06, seventh season, fifth as AC)

Assistant Coach: Bill Courtney (Bucknell '92, first season)

Director of Basketball Operations: Lamont Franklin (UNC Wilmington '97, third season) Associate Director of Basketball Operations: Jeff Dyer (Delaware '14, third season)

Athletic Trainer: Cory Kaplan (Florida '14, first season)

Strength & Conditioning Coach: Phil Baier (Springfield [Mass.] '13, first season)

### RETURNERS (7)

Chris Lykes\* Dejan "DJ" Vasiljevic\* No 1 Rodney Miller, Jr.+ No. 14 No 15 Willie Herenton No. 21 Sam Waardenburg No. 22 Deng Gak Kameron McGusty+ No. 23

## **NEWCOMERS (6)**

No. 2 Isaiah Wong No. 3 Nysier Brooks<sup>^</sup> No. 4 Keith Stone No. 5 Harlond Beverly No. 11 Anthony Walker No. 13 Filippos Gkogkos

## FRESHMEN (4)

Isaiah Wong Harlond Beverly No 5 No. 11 Anthony Walker No. 13 Filippos Gkogkos

## SOPHOMORES (1)

No. 22 Deng Gak (RS)

## JUNIORS (5)

Chris Lykes Rodney Miller, Jr. (RS) No. 14 Willie Herenton Sam Waardenburg (RS) No. 21 No. 23 Kameron McGusty (RS)

## SENIORS (3)

Dejan "DJ" Vasiljevic No 1 No. 3 Nysier Brooks<sup>^</sup> No. 4 Keith Stone (RS)

## PRONUNCIATION GUIDE

Jim Larrañaga: Lare-Uh-NAY-Guh Nysier Brooks: Nah-SEER Chris Caputo: Kuh-PEW-Toe Phil Baier: BUY-er

Deng Gak: GACK Filippos Gkogkos: Fili-EEP-Ose GO-Gose

## BY STATE/COUNTRY

#### MARYLAND (2) No. 0 Chris Lykes

No. 11 Anthony Walker

AUSTRALIA (2) No. 1 Dejan "DJ" Vasiljevic No. 22 Deng Gak

#### FLORIDA (1)

No. 4 Keith Stone

#### ILLINOIS (1)

No. 15 Willie Herenton

## MICHIGAN (1)

No. 5 Harlond Beverly

#### **NEW JERSEY (1)**

No. 2 Isaiah Wong

#### **NEW YORK (1)**

No. 14 Rodney Miller, Jr.

#### PENNSYLVANIA (1)

Nysier Brooks

#### TEXAS (1)

No. 23 Kameron McGusty

#### GREECE (1)

No. 13 Filippos Gkogkos

#### **NEW ZEALAND (1)**

No. 21 Sam Waardenburg

Willie Herenton: HEHR-In-Ton

Dejan Vasiljevic: DAY-On Vuh-SEE-Luh-Vitch Sam Waardenburg: WAR-Din-Berg

<sup>\*</sup> returning starter

<sup>+</sup> redshirted last season

<sup>^</sup> redshirting in 2019-20

## **PLAYER SPOTLIGHTS**



#0 CHRIS LYKES Jr. • G • 5-7 • 165 Mitchellville, Md.

	GP-GS	PPG	RPG	APG	MPG
2019-20	22-21	15.5	1.9	2.5	30.3
CAREER	86-63	13.6	1.9	2.7	28.3



#3 NYSIER BROOKS Sr. • C • 6-11 • 245 Philadelphia, Pa.

	GP-GS	PPG	RPG	APG	MPG
2019-20	-	-	-	-	-
CAREER	103-37	4.4	4.9	0.2	13.8



#11 ANTHONY WALKER
Fr. • F • 6-9 • 208
Baltimore, Md.

	GP-GS	PPG	RPG	APG	MPG
2019-20	22-0	3.5	2.3	0.2	13.1
CAREER	22-0	3.5	2.3	0.2	13.1



#15 WILLIE HERENTON
Jr. • G • 6-1 • 173
Lincolnshire, III.

	GP-GS	PPG	RPG	APG	MPG
2019-20	11-0	0.8	0.2	0.1	2.5
CAREER	27-0	0.9	0.1	0.0	2.1



#1 DEJAN "DJ" VASILJEVIC Sr. • G • 6-3 • 190 Melbourne, Australia

	GP-GS	PPG	RPG	APG	MPG
2019-20	26-26	13.5	4.2	1.1	34.3
CAREER	123-71	9.9	3.1	0.8	26.2



#4 KEITH STONE RSr. • F • 6-8 • 244 Deerfield Beach, Fla.

	GP-GS	PPG	RPG	APG	MPG
2019-20	13-4	4.5	4.5	0.6	20.9
CAREER	98-43	6.0	3.5	0.6	18.6



#13 FILIPPOS GKOGKOS
Fr. • G • 6-3 • 193
Athens, Greece

	GP-GS	PPG	RPG	APG	MPG
2019-20	7-0	0.0	0.4	0.0	2.0
CAREER	7-0	0.0	0.4	0.0	2.0



#21 SAM WAARDENBURG

RJr. • F • 6-10 • 215

Auckland, New Zealand

	GP-GS	PPG	RPG	APG	MPG
2019-20	25-23	6.4	6.1	1.1	28.8
CAREER	78-34	5.1	4.2	1.1	23.4



#22 DENG GAK RSo. • F • 6-10 • 222 Sydney, Australia

		GP-GS	PPG	RPG	APG	MPG
20	19-20	7-0	1.7	2.0	0.1	12.0
CA	REER	15-1	2.1	3.1	0.4	13.4



#2 ISAIAH WONG Fr. • G • 6-3 • 172 Piscataway, N.J.

		GP-GS	PPG	RPG	APG	MPG
:	2019-20	26-8	7.5	2.5	1.0	19.4
	CAREER	26-8	7.5	2.5	1.0	19.4



#5 HARLOND BEVERLY Fr. • G • 6-4 • 186 Detroit, Mich.

	GP-GS	PPG	RPG	APG	MPG
2019-20	26-5	7.5	2.3	2.5	20.9
CAREER	26-5	7.5	2.3	2.5	20.9



#14 RODNEY MILLER, JR. RJr. • C • 7-0 • 238 Laurelton, N.Y.

	GP-GS	PPG	RPG	APG	MPG
2019-20	25-24	7.7	5.8	0.4	25.0
CAREER	55-24	4.1	2.9	0.2	13.3



#23 KAMERON McGUSTY

RJr. • G • 6-5 • 192

Katy, Texas

	GP-GS	PPG	RPG	APG	MPG
2019-20	23-19	13.1	4.1	1.7	30.0
CAREER	86-44	10.5	2.6	0.9	23.9



Miami Darius Rice (43), vs. Connecticut, 1/20/03 Opponent Sean Singletary (41), vs. Virginia, 3/1/08

Player Scored 35+ Points

Jack McClinton (35), vs. North Carolina, 3/15/09 Opponent Xavier Rathan-Mayes (35), vs. Florida State, 2/25/15

Player Scored 30+ Points

Bruce Brown, Jr. (30), vs. North Carolina, 1/28/17 Miami Opponent Coby White (33), at North Carolina, 2/9/19

Two Players Scored 20 Points

Isaiah Wong (27), Chris Lykes (23), Kameron McGusty (21), at Virginia Tech, Miami

2/19/20 (three players)

Opponent Tyrece Raford (26), Jalen Cone (20), at Virginia Tech, 2/19/20

Three Players Scored 20+ Points

Isaiah Wong (27), Chris Lykes (23), Kameron McGusty (21), at Virginia Tech, Miami

2/19/20

Opponent Travis Mays (40), Alvin Heggs (22), Lance Blanks (21), Texas, 2/22/89

Five (not 5+) Players Scored in Double Figures

Isaiah Wong (27), Chris Lykes (23), Kameron McGusty (21), Keith Stone (12), Miami

Rodney Miller, Jr. (10), at Virginia Tech, 2/19/20

Opponent MJ Walker (14), Patrick Williams (14), Devin Vassell (13), Wyatt Wilkes (11),

Trent Forrest (10), at Florida State, 2/8/20

Six (not 6+) Players Scored in Double Figures

Chris Lykes (18), Ja'Quan Newton (15), Dewan Huell (14), Lonnie Walker IV Miami (13), Ebuka Izundu (12), DJ Vasiljevic (10), at North Carolina, 2/27/18

Opponent Phil Cofer (21), Braian Angola (18), CJ Walker (17), Terance Mann (14), MJ

Walker (13), Christ Koumadje (13), at Florida State, 1/27/18

Seven+ Players Scored in Double Figures

Sheldon McClellan (18), Ja'Quan Newton (15), James Palmer (14), Ebuka Miami

Izundu (11) Angel Rodriguez (11), Ivan Cruz Uceda (10), Anthony Lawrence II

(10), vs. Mississippi State 11/19/15

Player Grabbed 15+ Rebounds

Keith Stone (18), at Virginia Tech, 2/19/20 Miami Opponent Tulio Da Silva (17), vs. Missouri State, 11/21/19

Player Grabbed 20+ Rebounds

Reggie Johnson (20), vs. Florida Atlantic, 3/16/11

Opponent Kelly Wise (21), vs. Memphis, 12/21/00

Two Players Grabbed 10+ Rebounds

Keith Stone (18) & Isaiah Wong (12), at Virginia Tech, 2/19/20 Miami

Opponent Landers Nolley II (11) & Tyrece Radford (10), at Virginia Tech, 2/19/20

Three Players Grabbed 10+ Rebounds

Miami Mark Richardson (11), Eric Brown (10), Joe Wylie (10) vs. FIU, 3/6/89

Opponent Matt Harpring (12), Dion Glover (10), Michael Maddox (10), Georgia Tech, 12/27/97

Player Had 10+ Assists

Bruce Brown, Jr. (10), vs. Gardner-Webb, 11/10/17

Opponent Markell Johnson (12), NC State, 2/5/20

Player Had 10+ Blocks

Anthony King (10) vs. Florida Atlantic, 11/29/04 Miami

Opponent Jarvis Varnado (10), Mississippi State, 12/13/07

Player Had a Double-Double

Keith Stone (12 pts, 18 reb) & Isaiah Wong (27 pts, 12 reb), at Virginia Tech, Miami

Opponent Landers Nolley II (18 pts. 11 reb) & Tyrece Radford (26 pts. 10 reb), at Virginia

Tech, 2/19/20

Player Had a Triple-Double

Bruce Brown, Jr. (10 pts, 11 reb, 11 ast), vs. Gardner-Webb, 11/10/17

Opponent Brendan Haywood (18 pts, 14 reb, 10 blk), North Carolina, 12/4/00

Hit Last-Second Shot to Win

Zach Johnson, jumper with 0.4 secs remaining vs. Clemson to win, 65-64. 2/13/19

**Opponent** Donte Ingram, Loyola Chicago, 3-pointer with 0.3 secs remaining to win, 64-62,

in NCAA Tournament, 3/15/18

Two Plavers Had Double-Doubles

Keith Stone (12 pts, 18 reb) & Isaiah Wong (27 pts, 12 reb), at Virginia Tech, Miami

**Opponent** Landers Nolley II (18 pts. 11 reb) & Tyrece Radford (26 pts. 10 reb), at Virginia

Tech, 2/19/20

Team Scored 100+ Points

102, at Virginia Tech (3OT), 2/19/20 | In regulation: 105, vs. Mississippi State, Miami

Opponent 103, at Florida State (OT), 1/27/18 | In regulation: 105, at North Carolina,

Team Scored 90-99 Points

Miami 91. vs. Coppin State, 12/21/19 Opponent 99, at Florida State, 2/8/20

Team Scored 50 Points in a Half

Miami 50, first half, at Illinois, 12/2/19 Opponent 50, first half, at Florida State, 2/8/20

Team Shot 50 Percent in Both Halves

.556 (15-27) / .600 (15-25), vs. Boston College, 2/12/20 Miami **Opponent** .550 (22-40) / .621 (18-29), at North Carolina, 1/25/20

Team Shot 60 Percent in a Half

Miami .600 (15-25), second half, vs. Boston College, 2/12/20

**Opponent** 621 (18-29), at North Carolina, 1/25/20

Team Shot 70 Percent in a Half

Miami .720 (18-25), second half, vs. Middle Tennessee, 12/25/17

Team Shot 60 Percent in a Game

.600 (30-50), vs. Middle Tennessee, 12/25/17

**Opponent** .600 (33-55), at Florida State, 1/27/18

Team Shot Under 30 Percent in a Game

.279 (17-61), at Louisville, 1/7/20 Miami **Opponent** .288 (15-52), vs. La Salle, 11/22/17

Team Won by 50+ Points

Miami 50, vs. Nova Southeastern (108-58), 11/16/09

**Opponent** 53, vs. Notre Dame (126-73), 2/22/86

Team won by 40-49 Points

49, vs. Western Carolina (92-43), 11/11/16 **Opponent** 41, at North Carolina (105-64), 1/31/07

Team Won by 30-39 Points

31, vs. Coppin State (91-60), 12/21/19 Miami

**Opponent** 33, vs. Duke (95-62), 1/4/20

Miami won in overtime 102-95 (3OT), at Virginia Tech. 2/19/20

Miami lost in overtime 83-79 (OT), vs. Florida State, 1/18/20

Rankings

Miami defeated a ranked opponent 91-88, at No. 9 North Carolina, 2/27/18 Miami lost to a ranked opponent 99-81, at No. 8 Florida State, 2/8/20 Miami defeated a top-10 opponent 91-88, at No. 9 North Carolina, 2/27/18 Miami lost to a top-10 opponent 99-81, at No. 8 Florida State, 2/8/20

Miami defeated a top-five opponent 64-61, vs. No. 3 Virginia, 2/22/16 Miami lost to a top-five opponent 95-62, vs. No. 2 Duke, 1/4/20

THE LAST TIME A MIAMI FRESHMAN...

Scored 30 Points: Bruce Brown, Jr. (30), vs. North Carolina, 1/28/17

Scored 20+ Points: Isaiah Wong (27), at Virginia Tech, 2/19/20

Perfect from Field (5+ att): Reggie Johnson (RS), 8-of-8, vs. Wake Forest, 3/11/10 Perfect from 3-Pt (3+ att): Anthony Lawrence II, 4-of-4, vs. Notre Dame, 2/3/16

Perfect from FT Line (5+ att): Isaiah Wong, 14-of-14, at Virginia Tech, 2/19/20

10+ Rebounds: Isaiah Wong, 12, at Virginia Tech, 2/19/20

10+ Assists: Bruce Brown, Jr., 10, vs. South Carolina State, 12/6/16

5-9 Assists: Harlond Beverly, 6, vs. Boston College, 2/12/20 5+ Steals: Shane Larkin, 6, vs. North Carolina, 1/10/12

4+ Blocks: Raphael Akpejiori, 4, McNeese State, 11/24/10

Double-Double: Isaiah Wong (27 pts, 12 reb), at Virginia Tech, 2/19/20

Triple-Double: Bruce Brown, Jr. (11 pts, 11 reb, 10 ast), vs. South Carolina State, 12/6/16

#### **UPCOMING CAREER MILESTONES**

Harlond Beverly is five points away from 200 ... Rodney Miller, Jr., is 16 minutes away from 750 ... Keith Stone is three rebounds away from 350, four made field goals from 400 and 15 points from 600 ... DJ Vasiljevic is 26 minutes away from 3,250 ... Sam Waardenburg is one point away from 400 and five blocks from 50 ... Isaiah Wong is four points away from 200.

#### STARTING LINEUPS

Miami has used five opening lineups thus far, going with the same one in the first 18 games.

- ~ Lykes/McGusty/Miller/Vasiljevic/Waardenburg: 18x, 10-8 record, most recent: 1/21/20
- ~ Beverly/Miller/Vasiljevic/Waardenburg/Wong: 4x, 1-3 record, most recent: 2/5/20
- ~ Beverly/Stone/Vasiljevic/Waardenburg/Wong: 1x, 0-1 record, most recent: 2/8/20
- ~ Lykes/McGusty/Stone/Vasiljevic/Wong: 1x, 1-0 record, most recent: 2/12/20
- ~ Lykes/Stone/Miller/Vasiljevic/Wong: 2x, 2-0 record, most recent: 2/19/20

#### **EXCEEDING EXPECTATIONS**

In seven of Jim Larrañaga's eight seasons at Miami, the Hurricanes have finished higher in the final ACC standings than they were picked in the preseason poll.

Year	Pre	Final	Margin	Year	Pre	Final	Margin
2011-12	5th	t-4th	+1	2015-16	5th	t-2nd	+3
2012-13	5th	1st	+4	2016-17	9th	t-7th	+2
2013-14	12th	10th	+2	2017-18	4th	t-3rd	+1
2014-15	10th	t-6th	+4	2018-19	10th	t-11th	-1

#### BEATING THE BLUE BLOODS

During Jim Larrañaga's eight seasons at Miami, the Hurricanes have an 11-16 combined record against Duke (5-7) and North Carolina (6-9), good for the third-most wins—trailing only Duke (12) and Virginia's (13)—by any school against those two programs since 2011-12. They defeated at least one of the two in each of Coach L's first seven years, topping both in 2012-13 (four total wins) and 2016-17 (two). Prior to Jim Larrañaga's arrival, Miami was 4-31 all-time against the Blue Devils and Tar Heels. The Hurricanes are the only school with at least five victories over those teams by double digits, posting six. Miami and Duke are the only teams in the country with five road wins against those two schools since 2011-12. Additionally, Miami is the lone team with at least three triumphs by 15-plus, owning four, and joins Ohio State as the only schools with two decisions by 20-plus. Duke's most lopsided loss of the last eight years is to Miami (90-63 on 1/23/13) and North Carolina's second-most lopsided loss of that stretch is to the Hurricanes (87-61 on 2/9/13). In 2012-13, Miami became the first team to top both Duke and North Carolina by 20-plus since Maryland in 1974-75.

### **QUITE THE COACH**

Jim Larrañaga is one of 20 active coaches with 650 career wins, including one of 11 at the DI level. He is the 64th of 66 NCAA coaches all-time to reach 650, including the 39th of 40 with DI experience and the 38th of 39 with at least 10 years at that level. Coach L ranks No. 16 all-time in ACC victories (regular season and ACC Tournament) with 95, including fifth among active coaches. He is also No. 20 all-time in total victories while serving as an ACC coach with 189, good for fifth-most among active coaches. In addition, Larrañaga is one of 17 coaches with 100-plus wins at three DI schools and one of just four such active coaches, alongside Nevada's Steve Alford, Kentucky's John Calipari and Oklahoma's Lon Kruger.

#### HEART OVER HEIGHT

Chris Lykes is one of just 13 recruited scholarship players under 6'0 at a high-major program (Power Five and BIG EAST), five of whom are in the ACC. Only 11 of them are competing in 2019-20 and just nine began college at a high-major school. Standing 5'7, Lykes is the shortest of the bunch, with 5'9 Kihei Clark of Virginia the lone other one under 5'10. At 16.2 points per game, Lykes was the second-leading scorer in 2018-19 of high-major players under 6'0, trailing only 5'11 Markus Howard of Marquette (25.0), and No. 12 among all DI players under 6'0. Of the six high-major starters under 6'0 last season, Lykes and Howard are the lone returnees.

#### THE U TO THE LEAGUE (CONTINUED FROM PAGE 1).

Four Hurricanes have been selected in the NBA Draft over the past three years. In 2017, Davon Reed went No. 32 to the Suns. In 2018–the third time Miami has had two players picked (1968 and 1970)–Lonnie Walker IV went No. 18 to the Spurs and Bruce Brown, Jr., went No. 42 to the Pistons. Most recently, in 2019, Dewan Hernandez went No. 59 to the Raptors.

#### **MIAMI'S RECORD WHEN...**

	2019-2	0	Larrañ	aga
Record All games	<b>All</b> 14-12	<b>ACC</b> 6-10	<b>At UM</b> 189-109	<b>ACC</b> 86-72
Home Away	8-4 <b>4-6</b>	4-4 <b>2-6</b>	107-34 <b>52-52</b>	53-26 33-46
Neutral	2-2	_	31-23	-
November	4-3	0-1	44-14	0-1
December January	5-0 <b>2-6</b>	1-0 <b>2-6</b>	41-12 33-35	3-1 <b>31-35</b>
February	3-3	3-3	44-28	44-28
March April	_	_	<b>27-19</b> 0-1	9-7 0-0
Арііі	_	_	0-1	0-0
vs. Top-10 opponents	0-5	0-5	8-23	7-20
vs. Top-25 (includes Top-10) vs. RV opponents (either poll)	0-5 <b>0-2</b>	0-5 <del>-</del>	19-50 <b>15-10</b>	13-39 <b>8-4</b>
vs. Teams over .500 on gameday	8-10	4-8	117-97	62-63
vs. Teams under .500 on gameday vs. Teams at .500 on gameday	<b>4-1</b> 2-1	1-1 1-1	<b>44-9</b> 24-3	18-8 6-1
While UM in Top 25	_	_	58-25	29-17
While UM is RV (only)	-	-	50-18	20-9
Leading at halftime	13-0	5-0	144-21	61-17
Trailing at halftime	0-12	0-10	35-80	20-50
Tied at halftime In overtime games	1-0 2-1	<b>1-0</b> 2-1	<b>10-8</b> 10-9	<b>4-5</b> 7-5
Single overtime	1-1	1-1	6-8	4-4
Double overtime Triple overtime	- 1-0	- 1-0	3-1 <b>1-0</b>	2-1 <b>1-0</b>
Leading w/2:00 left in regulation	13-1	5-1	174-12	76-7
Trailing w/2:00 left in regulation	1-11	1-9	12-93	7-74
Tied w/2:00 left in regulation	-	-	3-2	1-1
UM shoots 50% or better from field	6-0	2-0	78-8	26-3
UM shoots 40-49% from field UM shoots under 40% from field	8-7 <b>0-5</b>	4-5 <b>0-5</b>	91-41 <b>21-60</b>	50-33 10-36
Opp. shoots 50% or better from field	2-8	0-6	16-42	9-26
Opp. shoots 40-49% from field	5-3	2-3	81-46	42-31
Opp. shoots under 40% from field UM shoots 70% or better from line	7-1 <b>9-7</b>	4-1 <b>4-7</b>	94-19 <b>118-59</b>	36-13 <b>55-41</b>
UM shoots under 70% from line	5-5	2-3	71-49	40-29
UM makes more 3-point FGs UM makes fewer 3-point FGs	9-3 5-9	<b>4-3</b> 2-7	104-41 54-52	<b>48-32</b> 27-34
3-point FGs are even	_	_	22-9	11-6
4+ Canes in double figures	10-2	3-2	102-29 66-40	42-21
3 Canes in double figures 2 or fewer Canes in double figures	<b>4-7</b> 0-3	<b>2-7</b> 0-1	21-40	<b>35-24</b> 9-27
Outrebounding opponent Opponent outrebounds UM	6-2 <b>7-10</b>	4-2 <b>1-8</b>	119-32 60-76	49-22 33-48
Tied in rebounds	1-0	1-0	8-1	4-1
UM records 10 or more steals UM records 15 or more assists	<b>0-1</b> 4-0	<b>0-1</b> 1-0	<b>25-10</b> 62-7	<b>9-7</b> 27-6
UM commits fewer than 15 turnovers	11-9	4-7	158-85	71-58
UM commits 15 or more turnovers	3-3	2-3	28-17	12-14
UM commits fewer turnovers than opp. UM commits more turnovers than opp.		<b>3-5</b> 3-5	109-43 62-47	<b>48-28</b> 29-32
Tied in turnovers	-	_	15-18	9-12
UM scores 59 points or fewer	0-5	0-3	13-49	7-31
UM scores 60-69 points	1-2	1-2	45-30	26-16
UM scores 70-79 points	7-4	3-4	76-24	33-20
UM scores 80-89 points UM scores 90-99 points	<b>4-1</b> 1-0	1-1 -	<b>39-5</b> 14-1	<b>14-4</b> 4-1
UM scores 100 or more points	1-0	1-0	2-0	1-0
Playing in morning Playing in afternoon (12-4:59 p.m.)	1-0 <b>5-6</b>	- 2-4	4-1 <b>63-40</b>	- 35-29
Playing in evening (5 p.m. or later)	8-6	4-6	120-67	51-43
Games decided by 3 points or fewer	2-0	_	26-19	15-12
Games decided by 4-10 points Games decided by 11-19 points	6-2 <b>3-5</b>	4-2 <b>1-5</b>	59-41 <b>61-33</b>	32-32 27-18
Games decided by 20+ points	3-5	1-3	43-14	12-9

#### HAPPY AT HOME

The Hurricanes are 107-34 (.759) at the Watsco Center in Jim Larrañaga's nine seasons at the helm, including 57-14 (.803) over their last 71 outings. As a whole, Miami is 202-78 (.721) at the Watsco Center, which opened as the BankUnited Center Jan. 4, 2003. Prior to Coach L's arrival, the Hurricanes were 95-44 (.683) there.

#### Miami at the Watsco Center under Jim Larrañaga

Year	Overall	Non-Conf	ACC
2011-12	14-4	8-2	6-2
2012-13	14-1	6-0	8-1
2013-14	8-8	5-2	3-6
2014-15	12-6	7-2	5-4
2015-16	15-1	6-1	9-0
2016-17	14-2	7-0	7-2
2017-18	11-3	5-0	6-3
2018-19	11-5	6-1	5-4
2019-20	8-4	4-0	4-4
Totals	107-34	54-8	53-26

#### **CURRENT PRO CANES (23)**

#### **NBA (3)**

Letter Years	Team
2016-18	Detroit Pistons
2016-18	Toronto Raptors (two-way contract)
2017-18	San Antonio Spurs
	2016-18 2016-18

#### **NFL (1)**

name	Letter rears	ream
Jimmy Graham	2005-09	Green Bay Packers

#### NBA G League (4)

Name	Letter Years	Team
Anthony Lawrence II	2015-19	Northern Arizona Suns
Sheldon Mac	2014-16	Canton Charge
Davon Reed	2015-18	Sioux Falls Skyforce
Angel Rodriguez	2014-16	Rio Grande Valley Vipers

#### International (15)

international (13)			
Name	Letter Years	Team	Country
Brian Asbury	2005-09	Naturtex-SZTE-Szedeak	Hungary
Rion Brown	2010-14	Panathinaikos BC OPAP	Greece
Ivan Cruz Uceda	2014-16	RETAbet Bilbao Basket	Spain
Guillermo Diaz	2003-06	Plateados de Fresnillo	Mexico
Julian Gamble	2008-11; 12-13	Virtus Pallacanestro Bologna	Italy
Malcolm Grant	2009-12	BC Pieno Žvaigždės	Lithuania
Gary Hamilton	2002-06	Saga Ballooners	Japan
Ebuka Izundu	2015-19	Real Betis	Spain
Tonye Jekiri	2012-16	ASVEL	France
DeQuan Jones	2008-12	Pallacanestro Trieste	Italy
Kenny Kadji	2011-13	Movistar Estudiantes	Spain
Anthony King	2003-08	Keravnos Strovolou B.C.	Cyprus
Shane Larkin	2011-13	Anadolu Efes	Turkey
Trey McKinney Jones	2011-13	Telekom Baskets Bonn	Germany
Kamari Murphy	2015-17	SC Rasta Vechta	Germany

#### TOP TOTALS

On Dec. 21, Hurricanes set program records in both 3-pointers made and attempted in their 91-60 victory over Coppin State at the Watsco Center. Miami went 18-of-38 from long range in the triumph, good for a stellar 47.4 shooting percentage.

#### PRIME PROGRAM

Through Jim Larrañaga's first eight seasons at Miami (2011-19), the Hurricanes had the fifth-most victories (175) of any team in the ACC for that full stretch. In addition, Miami matched Duke for the third-most road victories (47) and had the fourth-most wins away from home (97) of any such program. In ACC play only, the Hurricanes tied for the fourth-most victories (80) and registered the fourth-most road triumphs (31).

#### SHORT BENCH

With Deng Gak out for the remainder of the 2019-20 campaign, Miami has only nine available scholarship players. The Hurricanes had just eight to start the 2018-19 season and then played with only seven in the final 24 games, following Gak's previous injury. The last time Miami used double-digit scholarship players in the same game was Dec. 23, 2017, against New Mexico State in the Diamond Head Classic semifiinals in Honolulu. Miami had just six scholarship players for its game at North Carolina (Jan. 25), as Chris Lykes, Kameron McGusty and Keith Stone all sat out due to injury.

#### **MAJOR MINUTES**

In Miami's 73-68 overtime victory at Clemson Dec. 31, four Hurricanes played 40-plus minutes. It marked the first time since Miami joined the ACC (2004-05) that a quartet of Hurricanes reached that mark in the same game and the first time even three did so since Jan. 3, 2015, in an 89-80 double overtime loss at third-ranked Virginia. DJ Vasiljevic played a career-high 43 minutes in the victory, Chris Lykes logged a career-high-tying 41 minutes, Kameron McGusty posted a season-best 41 minutes and Sam Waardenburg notched a career-high 40 minutes.

Vasiljevic and Waardenburg played all 40 minutes Jan. 12 in Miami's 66-58 win over Pittsburgh. Prior to that, the last time even one Hurricane played a full game was McClellan's 50 minutes of action on Jan. 3, 2015. Two Hurricanes–Vasiljevic and Harlond Beverly–repeated the feat Feb. 5, 2020, in an 83-72 setback versus NC State.

From the final 7:51 of the first half at No. 13/11 Louisville (1/7) through the full 40 minutes against Pittsburgh (1/12) and the first 5:54 versus NC State (1/15), Vasiljevic played 73 minutes and 45 seconds of consecutive action across three games. In the contests against the Panthers and Wolfpack, he also became the first Hurricane to log 79 minutes in a two-game, non-overtime stretch since Shane Larkin did so March 16-17, 2013, against NC State and North Carolina in Miami's ACC Tournament semifinal and championship wins.

Miami again had four players go 40-plus minutes in its triple-overtime win at Virginia Tech (2/19), as Keith Stone (47), DJ Vasiljevic (44) and Isaiah Wong (42) all set career highs and Kameron McGusty (44) tied his top mark.

#### WELCOME TO THE CLUB

Two Hurricanes have eclipsed 1,000 points during the 2019-20 season. DJ Vasiljevic did so in Miami's 78-77 triumph over Temple Dec. 17 in Brooklyn, N.Y., while Chris Lykes did so Dec. 31 in the win at Clemson. They are the 40th and 41st quadruple-digit scorers in program history, including the ninth and 10th to reach 1,000 in Jim Larrañaga's nine-year tenure. Lykes is the 26th Hurricane to hit that mark in fewer than four seasons.

#### **BALLIN' ABROAD**

Former Miami star Shane Larkin set the EuroLeague scoring record Nov. 29, 2019, tallying 49 points in Anadolu Efes' 103-75 victory over FC Bayern Munich. Larkin took just 19 shots and went 10-of-12 from 3-point range. He also owns the EuroLeague championship game scoring record of 29 points, set May 19, 2019, in Anadolu Efes' 91-83 loss to CSKA Moscow. In addition, he holds the EuroLeague record for most points in a Final Four with 59 in 2019, as he tallied 30 in his team's 92-73 semifinal win over Lokomotiv Kuban Krasnodar two days before posting 29 in the title game, both in Spain.

## TRACKING VASILJEVIC

Below is DJ Vasiljevic's place on several Miami/ACC career leaderboards, as well as the all-time record-holder and those he is closing in on catching.

3-Pointers N	lade by an ACC Player		
Rank	Name	Years	Total
1.	JJ Redick, DU		457
	•	2002-06	
T20.	Bobby Hurley, DU	1989-93	264
T20.	Malcolm Delaney, VT	2007-11	264
22.	Joe Harris, VA	2010-14	262
23.	DJ Vasiljevic, UM	2016-pres.	260
	, , , ,		
3-Pointers N	lada		
Rank	Name	Vaara	Total
		Years	
1.	Jack McClinton	2006-09	286
2.	Steven Edwards	1992-96	265
T3.	DJ Vasiljevic	2016-pres.	260
T3.	Darius Rice	2000-04	260
3-Pointers A	ttemnted		
Rank	Name	Years	Total
1.	Steven Edwards	1992-96	766
2.	Darius Rice	2000-04	755
3.	DJ Vasiljevic	2016-pres.	704
3-Point Perc	centage (min. 75 3PA)		
Rank	Name	Years	Total
1.	Jack McClinton	2006-09	.440 (286-650)
15.	Doug Elliott	1989-91	.370 (50-135)
16.	Levertis Williams	1987-89	.3695 (68-184)
17.	DJ Vasiljevic	2016-pres.	.3693 (260-704)
ACC-Only S	coring		
ACC-Only S Rank	coring Name	Years	Total
-	Name		
Rank 1.	Name Jack McClinton	2006-09	888 (18.7)
<b>Rank</b> 15.	Name Jack McClinton Guillermo Diaz	2006-09 2004-06	888 (18.7) 629 (19.7)
Rank 1.	Name Jack McClinton	2006-09	888 (18.7)
Rank 1. 5. 6.	Name Jack McClinton Guillermo Diaz DJ Vasiljevic	2006-09 2004-06	888 (18.7) 629 (19.7)
Rank 15. 6. ACC-Only 3	Name Jack McClinton Guillermo Diaz DJ Vasiljevic -Pointers Made	2006-09 2004-06 <b>2016-pres</b> .	888 (18.7) 629 (19.7) <b>622 (8.9)</b>
Rank 1. 5. 6.	Name Jack McClinton Guillermo Diaz DJ Vasiljevic -Pointers Made Name	2006-09 2004-06 <b>2016-pres</b> .	888 (18.7) 629 (19.7) <b>622 (8.9)</b> Total
Rank 15. 6. ACC-Only 3	Name Jack McClinton Guillermo Diaz DJ Vasiljevic -Pointers Made	2006-09 2004-06 <b>2016-pres</b> .	888 (18.7) 629 (19.7) <b>622 (8.9)</b>
Rank 15. 6.  ACC-Only 3 Rank	Name Jack McClinton Guillermo Diaz DJ Vasiljevic -Pointers Made Name Jack McClinton	2006-09 2004-06 <b>2016-pres</b> .	888 (18.7) 629 (19.7) <b>622 (8.9)</b> Total
Rank 15. 6.  ACC-Only 3 Rank 1.	Name Jack McClinton Guillermo Diaz DJ Vasiljevic -Pointers Made Name	2006-09 2004-06 <b>2016-pres.</b> <b>Years</b> 2006-09	888 (18.7) 629 (19.7) <b>622 (8.9)</b> <b>Total</b> 150
Rank 15. 6.  ACC-Only 3 Rank 1. 2.	Name Jack McClinton Guillermo Diaz DJ Vasiljevic -Pointers Made Name Jack McClinton DJ Vasiljevic	2006-09 2004-06 <b>2016-pres.</b> <b>Years</b> 2006-09	888 (18.7) 629 (19.7) <b>622 (8.9)</b> <b>Total</b> 150
Rank 15. 6.  ACC-Only 3 Rank 1. 2.  ACC-Only 3	Name Jack McClinton Guillermo Diaz DJ Vasiljevic  -Pointers Made Name Jack McClinton DJ Vasiljevic  -Pointers Attempted	2006-09 2004-06 2016-pres. Years 2006-09 2016-pres.	888 (18.7) 629 (19.7) <b>622 (8.9)</b> Total 150 <b>130</b>
Rank 15. 6. ACC-Only 3 Rank 1. 2. ACC-Only 3 Rank	Name Jack McClinton Guillermo Diaz DJ Vasiljevic  -Pointers Made Name Jack McClinton DJ Vasiljevic  -Pointers Attempted Name	2006-09 2004-06 <b>2016-pres</b> . Years 2006-09 <b>2016-pres</b> .	888 (18.7) 629 (19.7) 622 (8.9) Total 150 130
Rank 15. 6.  ACC-Only 3 Rank 1. 2.  ACC-Only 3 Rank 1.	Name Jack McClinton Guillermo Diaz DJ Vasiljevic  -Pointers Made Name Jack McClinton DJ Vasiljevic  -Pointers Attempted Name DJ Vasiljevic	2006-09 2004-06 2016-pres. Years 2006-09 2016-pres. Years 2016-pres.	888 (18.7) 629 (19.7) 622 (8.9) Total 150 130
Rank 15. 6. ACC-Only 3 Rank 1. 2. ACC-Only 3 Rank	Name Jack McClinton Guillermo Diaz DJ Vasiljevic  -Pointers Made Name Jack McClinton DJ Vasiljevic  -Pointers Attempted Name	2006-09 2004-06 <b>2016-pres</b> . Years 2006-09 <b>2016-pres</b> .	888 (18.7) 629 (19.7) 622 (8.9) Total 150 130
Rank 15. 6.  ACC-Only 3 Rank 1. 2.  ACC-Only 3 Rank 1. 2.	Name Jack McClinton Guillermo Diaz DJ Vasiljevic  Pointers Made Name Jack McClinton DJ Vasiljevic  Pointers Attempted Name DJ Vasiljevic Jack McClinton	2006-09 2004-06 2016-pres. Years 2006-09 2016-pres. Years 2016-pres. 2006-09	888 (18.7) 629 (19.7) 622 (8.9) Total 150 130
Rank 15. 6.  ACC-Only 3 Rank 1. 2.  ACC-Only 3 Rank 1. 2.	Name Jack McClinton Guillermo Diaz DJ Vasiljevic  -Pointers Made Name Jack McClinton DJ Vasiljevic  -Pointers Attempted Name DJ Vasiljevic	2006-09 2004-06 2016-pres. Years 2006-09 2016-pres. Years 2016-pres. 2006-09	888 (18.7) 629 (19.7) 622 (8.9) Total 150 130
Rank 15. 6.  ACC-Only 3 Rank 1. 2.  ACC-Only 3 Rank 1. 2.	Name Jack McClinton Guillermo Diaz DJ Vasiljevic  Pointers Made Name Jack McClinton DJ Vasiljevic  Pointers Attempted Name DJ Vasiljevic Jack McClinton	2006-09 2004-06 2016-pres. Years 2006-09 2016-pres. Years 2016-pres. 2006-09	888 (18.7) 629 (19.7) 622 (8.9) Total 150 130
Rank 15. 6.  ACC-Only 3 Rank 1. 2.  ACC-Only 3 Rank 1. 2.  ACC-Only 3	Name Jack McClinton Guillermo Diaz DJ Vasiljevic  -Pointers Made Name Jack McClinton DJ Vasiljevic  -Pointers Attempted Name DJ Vasiljevic Jack McClinton	2006-09 2004-06 2016-pres. Years 2006-09 2016-pres. Years 2006-09 . 100 3PA)	888 (18.7) 629 (19.7) <b>622 (8.9)</b> <b>Total</b> 150 <b>130</b> <b>Total</b> 398 357
Rank 15. 6.  ACC-Only 3 Rank 1. 2.  ACC-Only 3 Rank 1. 2.  ACC-Only 3 Rank 1. 2.	Name Jack McClinton Guillermo Diaz DJ Vasiljevic  -Pointers Made Name Jack McClinton DJ Vasiljevic  -Pointers Attempted Name DJ Vasiljevic Jack McClinton -Point Percentage (min Name Kenny Kadji	2006-09 2004-06 2016-pres. Years 2006-09 2016-pres. Years 2006-09 . 100 3PA) Years 2011-13	888 (18.7) 629 (19.7) 622 (8.9) Total 150 130 Total 398 357
Rank 15. 6.  ACC-Only 3 Rank 1. 2.  ACC-Only 3 Rank 1. 2.  ACC-Only 3 Rank 111.	Name Jack McClinton Guillermo Diaz DJ Vasiljevic  -Pointers Made Name Jack McClinton DJ Vasiljevic  -Pointers Attempted Name DJ Vasiljevic Jack McClinton -Point Percentage (min Name Kenny Kadji Shane Larkin	2006-09 2004-06 2016-pres. Years 2006-09 2016-pres. Years 2016-pres. 2006-09 . 100 3PA) Years 2011-13 2011-13	888 (18.7) 629 (19.7) 622 (8.9) Total 150 130 Total 398 357 Total .437 (52-119) .3359 (43-128)
Rank 15. 6.  ACC-Only 3 Rank 1. 2.  ACC-Only 3 Rank 1. 2.  ACC-Only 3 Rank 1 111.	Name Jack McClinton Guillermo Diaz DJ Vasiljevic  -Pointers Made Name Jack McClinton DJ Vasiljevic  -Pointers Attempted Name DJ Vasiljevic Jack McClinton -Point Percentage (min Name Kenny Kadji Shane Larkin Rion Brown	2006-09 2004-06 2016-pres. Years 2006-09 2016-pres. Years 2016-pres. 2006-09 . 100 3PA) Years 2011-13 2011-13 2010-14	888 (18.7) 629 (19.7) 622 (8.9) Total 150 130 Total 398 357 Total .437 (52-119) .3359 (43-128) .3357 (91-271)
Rank 15. 6.  ACC-Only 3 Rank 1. 2.  ACC-Only 3 Rank 1. 2.  ACC-Only 3 Rank 111.	Name Jack McClinton Guillermo Diaz DJ Vasiljevic  -Pointers Made Name Jack McClinton DJ Vasiljevic  -Pointers Attempted Name DJ Vasiljevic Jack McClinton -Point Percentage (min Name Kenny Kadji Shane Larkin	2006-09 2004-06 2016-pres. Years 2006-09 2016-pres. Years 2016-pres. 2006-09 . 100 3PA) Years 2011-13 2011-13	888 (18.7) 629 (19.7) 622 (8.9) Total 150 130 Total 398 357 Total .437 (52-119) .3359 (43-128)
Rank 15. 6.  ACC-Only 3 Rank 1. 2.  ACC-Only 3 Rank 1. 2.  ACC-Only 3 Rank 1 1 12	Name Jack McClinton Guillermo Diaz DJ Vasiljevic  -Pointers Made Name Jack McClinton DJ Vasiljevic  -Pointers Attempted Name DJ Vasiljevic Jack McClinton -Point Percentage (min Name Kenny Kadji Shane Larkin Rion Brown DJ Vasiljevic	2006-09 2004-06 2016-pres. Years 2006-09 2016-pres. Years 2016-pres. 2006-09 . 100 3PA) Years 2011-13 2011-13 2010-14	888 (18.7) 629 (19.7) 622 (8.9) Total 150 130 Total 398 357 Total .437 (52-119) .3359 (43-128) .3357 (91-271)
Rank 15. 6.  ACC-Only 3 Rank 1. 2.  ACC-Only 3 Rank 1 ACC-Only N	Name Jack McClinton Guillermo Diaz DJ Vasiljevic  -Pointers Made Name Jack McClinton DJ Vasiljevic  -Pointers Attempted Name DJ Vasiljevic Jack McClinton -Point Percentage (min Name Kenny Kadji Shane Larkin Rion Brown DJ Vasiljevic	2006-09 2004-06 2016-pres. Years 2006-09 2016-pres. Years 2016-pres. 2006-09 . 100 3PA) Years 2011-13 2011-13 2010-14 2016-pres.	888 (18.7) 629 (19.7) 622 (8.9) Total 150 130 Total 398 357 Total .437 (52-119) .3359 (43-128) .3357 (91-271) .327 (130-398)
Rank 15. 6.  ACC-Only 3 Rank 1. 2.	Name Jack McClinton Guillermo Diaz DJ Vasiljevic  -Pointers Made Name Jack McClinton DJ Vasiljevic  -Pointers Attempted Name DJ Vasiljevic Jack McClinton -Point Percentage (min Name Kenny Kadji Shane Larkin Rion Brown DJ Vasiljevic linutes Played Name	2006-09 2004-06 2016-pres. Years 2006-09 2016-pres. Years 2016-pres. 2006-09 . 100 3PA) Years 2011-13 2011-13 2010-14 2016-pres.	888 (18.7) 629 (19.7) 622 (8.9) Total 150 130 Total 398 357 Total .437 (52-119) .3359 (43-128) .3357 (91-271) .327 (130-398)
Rank 15. 6.  ACC-Only 3 Rank 1. 2.  ACC-Only 3 Rank 1 ACC-Only N	Name Jack McClinton Guillermo Diaz DJ Vasiljevic  -Pointers Made Name Jack McClinton DJ Vasiljevic  -Pointers Attempted Name DJ Vasiljevic Jack McClinton -Point Percentage (min Name Kenny Kadji Shane Larkin Rion Brown DJ Vasiljevic	2006-09 2004-06 2016-pres. Years 2006-09 2016-pres. Years 2016-pres. 2006-09 . 100 3PA) Years 2011-13 2011-13 2010-14 2016-pres.	888 (18.7) 629 (19.7) 622 (8.9) Total 150 130 Total 398 357 Total .437 (52-119) .3359 (43-128) .3357 (91-271) .327 (130-398)
Rank 15. 6.  ACC-Only 3 Rank 1. 2.	Name Jack McClinton Guillermo Diaz DJ Vasiljevic  -Pointers Made Name Jack McClinton DJ Vasiljevic  -Pointers Attempted Name DJ Vasiljevic Jack McClinton -Point Percentage (min Name Kenny Kadji Shane Larkin Rion Brown DJ Vasiljevic linutes Played Name	2006-09 2004-06 2016-pres. Years 2006-09 2016-pres. Years 2016-pres. 2006-09 . 100 3PA) Years 2011-13 2011-13 2010-14 2016-pres.	888 (18.7) 629 (19.7) 622 (8.9) Total 150 130 Total 398 357 Total .437 (52-119) .3359 (43-128) .3357 (91-271) .327 (130-398)

#### STANDING ALONE

2016-pres.

1,802 (25.7)

Miami was home to the ACC's only candidate for the Senior CLASS Award in both men's (DJ Vasiljevic) and women's basketball (Beatrice Mompremier).

### TRACKING LYKES

Below is Chris Lykes' place on several Miami career leaderboards, as well as the all-time record-holder and those he is closing in on catching.

as the all-ti	me record-holder and tho	se he is closing in on	catching.
ACC 0-1-	Caradia a		
ACC-Only		V	T ( 1/4 )
Rank	Name	Years	Total (Avg.)
1.	Jack McClinton	2006-09	888 (18.7)
3.	Davon Reed	2013-17	752 (10.4)
4.	Chris Lykes	2017-pres.	697 (14.5)
ACC-Only	Field Goals Made		
Rank	Name	Years	Total
1.	Durand Scott	2009-13	293
4.	Dwayne Collins	2006-10	236
5.	Chris Lykes	2017-pres.	225
ACC-Only	Free Throws Made		
Rank	Name	Years	Total
T1.	Jack McClinton	2006-09	170
T1.	Durand Scott	2009-13	170
l			
3.	Chris Lykes	2017-pres.	157
	Free Throws Attempted		
Rank	Name	Years	Total
1.	Dwayne Collins	2006-10	249
2.	Durand Scott	2009-13	224
3.	Chris Lykes	2017-pres.	197
ACC-Only	Free Throw Percentage	(min. 1 FTM per ga	me)
Rank	Name	Years	Total
l <sub>1.</sub>	Jack McClinton	2006-09	.904 (170-188)
6.	Brian Asbury	2005-09	.806 (112-139)
7.	Davon Reed	2013-17	.805 (128-159)
8.	Malcolm Grant	2009-12	.804 (82-102)
9.	Chris Lykes	2017-pres.	.797 (157-197)
10.	Lance Hurdle	2007-09	.786 (77-98)
11.	Manu Lecomte	2013-15	.784 (58-74)
'''	Manu Leconne	2013-13	.704 (30-74)
	3-Pointers Made		
Rank	Name	Years	Total
1.	Jack McClinton	2006-09	170
6.		2000-03	
	Rion Brown	2010-14	91
7.			
7.	Rion Brown Chris Lykes	2010-14	91
7. ACC-Only	Rion Brown	2010-14 2017-pres.	91 <b>90</b>
7.	Rion Brown Chris Lykes  3-Pointers Attempted Name	2010-14 2017-pres.	91 <b>90</b> Total
7. ACC-Only Rank 1.	Rion Brown Chris Lykes  3-Pointers Attempted Name Jack McClinton	2010-14 2017-pres. Years 2006-09	91 <b>90</b> <b>Total</b> 357
7. ACC-Only Rank	Rion Brown Chris Lykes  3-Pointers Attempted Name	2010-14 2017-pres.	91 <b>90</b> Total
7. ACC-Only Rank 15. 6.	Rion Brown Chris Lykes  3-Pointers Attempted Name Jack McClinton Rion Brown Chris Lykes	2010-14 2017-pres. Years 2006-09 2010-14	91 <b>90</b> <b>Total</b> 357 271
7. ACC-Only Rank 15. 6. ACC-Only	Rion Brown Chris Lykes  3-Pointers Attempted Name Jack McClinton Rion Brown Chris Lykes  Assists	2010-14 2017-pres. Years 2006-09 2010-14 2017-pres.	91 90 Total 357 271 267
7.  ACC-Only Rank 15. 6.  ACC-Only Rank	Rion Brown Chris Lykes  3-Pointers Attempted Name Jack McClinton Rion Brown Chris Lykes  Assists Name	2010-14 2017-pres. Years 2006-09 2010-14 2017-pres.	91 90 Total 357 271 267
7. ACC-Only Rank 15. 6. ACC-Only Rank 1.	Rion Brown Chris Lykes  3-Pointers Attempted Name Jack McClinton Rion Brown Chris Lykes  Assists Name Anthony Harris	2010-14 2017-pres. Years 2006-09 2010-14 2017-pres. Years 2004-07	91 90 Total 357 271 267 Total (Avg.) 187 (3.9)
7.  ACC-Only Rank 15. 6.  ACC-Only Rank	Rion Brown Chris Lykes  3-Pointers Attempted Name Jack McClinton Rion Brown Chris Lykes  Assists Name	2010-14 2017-pres. Years 2006-09 2010-14 2017-pres.	91 90 Total 357 271 267

### **NEW AT THE U**

The Hurricanes have three scholarship freshmen on the roster in guard Harlond Beverly (No. 54 in 247Sports' Composite rankings), forward Anthony Walker (No. 225) and guard Isaiah Wong (No. 79). The group placed No. 30 nationally in 247Sports' Composite rankings, including third among threeplayer classes and sixth in the ACC.

DJ Vasiljevic

4.

### 10 COMMITMENTS OF MIAMI BASKETBALL

Prior to each practice, 10 poster boards are placed on the baseline, each featuring one commitment of Miami basketball. The 10 are as follows:

- ~ We will set our defense every time.
- ~ We will pressure the man with the ball.
- ~ We will pack the lane to prevent penetration.
- ~ We will contest all shots, hands high. Without fouling.
- ~ We will block out, rebound and run.
- ~ We will run for layups and open threes.
- ~ We will share the ball.
- ~ We will penetrate the defense.
- ~ We will create good shots both inside and outside.
- ~ We will attack the offensive boards.

#### PERFECTION

The Miami men's basketball team posted its first perfect Graduate Success Rate (GSR) in 2018 and then repeated the feat in 2019. The Hurricanes' 100 score was 12 points above the national average in 2019 (88) and 13 above it in 2018 (87). In addition, University of Miami studentathletes as a whole tallied a 92 in 2019, the top mark of any DI school in Florida and tied for No. 20 of all Football Bowl Subdivision (FBS) schools.

### **HURRICANES GO ABROAD**

Miami went on a 10-day, eight-night foreign tour to Italy this past summer. From Aug. 9-18, the Hurricanes spent time sightseeing and exploring in Rome, Florence and Como, while also stopping in cities such as Lucca and Pisa. The team went 3-0 on the court during the trip, winning by an average of 18.0 points per game. DJ Vasiljevic led Miami in scoring (16.3), while Sam Waardenburg paced Miami in rebounding (10.0), Kameron McGusty did so in assists (4.3) and Chris Lykes did so in steals (3.0).

#### COACHING CONTINUITY

Miami's three assistant coaches are in the 35th combined season working for Jim Larrañaga. Associate head coach Chris Caputo is in his 18th year (nine at Miami, nine at George Mason), Bill Courtney is in his 10th (one at Miami, eight at George Mason, one at Bowling Green) and Adam Fisher is in his seventh (all at Miami). That is the second-highest total in the ACC. behind only the 40-year tally from North Carolina's three assistants. Florida State (31) is the lone other ACC school at the three-decade mark.

### PRESEASON PICK

Chris Lykes earned 2019-20 Preseason Second Team All-ACC accolades. He is the fourth ACC preseason honoree in program history, joining fellow guards Jack McClinton (2008-09), Malcolm Grant (2011-12) and Bruce Brown, Jr., (2017-18) on the list.

#### ATTENDANCE INCREASE

Miami has sold over 5,400 season tickets at the Watsco Center in each of the past four years, fulling selling out the season ticket allotment in three of them (noted with asterisks). The 22,962 season tickets sold over the last four years (2015-19) is good for a 95.9 percent increase over the 11,724 sold in Coach L's first four seasons (2011-15).

**2018-19**: 5,461 **2017-18**: 5,986\* **2016-17**: 5,965\* **2015-16**: 5,550\* **2014-15**: 3.427 **2013-14**: 3.674 **2012-13**: 2.372 **2011-12**: 2.251

#### COACHING COORDINATORS

Jim Larrañaga's assistant coaching staff is set up in a coordinator system. Associate head coach Chris Captuo, in his ninth year with the Hurricanes, is the defensive coordinator. Adam Fisher, in his seventh season at Miami (fifth as a coach) is the offensive coordinator. Bill Courtney, in his first year with the Hurricanes, handles the scout for every opponent.

## **AP PRESEASON POLL**

The Hurricanes will play at least seven games this year against teams in the preseason Associated Press Poll, all of which started in the top 11. Below is the full poll with the Hurricanes' 2019-20 opponents in bold.

1. Michigan State 2. Kentucky 3. Kansas 4. Duke (2x) 5. Louisville (2x) 6. Florida 7. Maryland 8. Gonzaga 9. North Carolina 10. Villanova 11. Virginia 12. Seton Hall 13. Texas Tech 14. Memphis 15. Oregon

Baylor 17. **Utah State** 18. Ohio State 19. Xavier 20. St. Mary's 21. Arizona 22. LSU 23. Purdue 24. Auburn

VCU

16.

25.

Miami has also has seven games against teams that received votes in the preseason AP Poll: Florida State (twice), Illinois, NC State (twice), Notre Dame and Syracuse.

#### **FAMILIAR FACES**

Associate head coach Chris Caputo is in his 18th season as a member of Jim Larrañaga's coaching staff, dating back to the 2002-03 campaign at George Mason. Only three assistants in the ACC have worked for their current head coach longer: North Carolina's Steve Robinson (25), Florida State's Stan Jones (23) and Notre Dame's Rod Balanis (20). In addition, Caputo and Larrañaga are both New York natives and graduates of Archbishop Molloy High School, where they played for the legendary Jack Curran. The only other Division I staffs in the country with two coaches who attended the same high school are East Tennessee, Southern Illinois and St. Mary's. The Salukis, with brothers Bryan and Brendan Mullins, are the lone other team in which the head coach is a part of the duo.

#### ACC POLL

Miami was picked to finish ninth in the ACC this year, two positions above where it finished the 2018-19 season. Below is the predicted order of finish with each team's point total and number of first-place votes.

1. Duke (1564, 51)

2. North Carolina (1493, 19)

3. Louisville (1448, 29)

4. Virginia (1405, 12)

5. Florida State (1157)

6. NC State (1038)

7. Notre Dame (915)

8. Syracuse (910)

9. Miami (768)

10. Pittsburgh (577)

11. Clemson (564)

12. Georgia Tech (437) 13. Boston College (382)

14. Virginia Tech (334)

15. Wake Forest (328)

### **20-GAME SLATE**

This season, 2019-20, is the first of the 20-game ACC schedule. Miami still has the same two primary rivals (Florida State and Virginia Tech) it plays twice each year, while its other repeats are Duke, Louisville, NC State and Pittsburgh. Four of those six were picked top-six in the ACC preseason poll, including two in the top three. Next year, in 2020-21, the Hurricanes' repeat foes will be Boston College, Clemson, Florida State, North Carolina, Notre Dame and Virginia Tech.

### WELCOME TO THE U

The Hurricanes inked one recruit, Matt Cross, during the early signing period in November. A 6-foot-6, 225-pound forward from Beverly, Mass., Cross attends Brewster Academy in Wolfeboro, N.H., the alma mater of Miami freshman forward Anthony Walker. The consensus four-star, top-100 recruit checks in at No. 80 in the 247Sports Composite rankings for the class of 2020. Cross chose Miami over schools such as Butler, Florida. Indiana, Iowa and Texas A&M.

#### HALL CALL

In 2020, Johnny Hemsley (1996-00) will become the 22nd Miami men's basketball player in the UM Sports Hall of Fame, joining a group that includes standouts such as Rick Barry, James Jones and John Salmons.

### **QUICK FACTS**

Location         Coral Gables, Fla.           Enrollment         17,840           Founded         1925           Nickname         Hurricanes           Colors         Orange (PMS 1665), Green (PMS 3435) and White           President         Dr. Julio Frenk           Director of Athletics         Blake James           Faculty Athletics Representative         Dr. Marvin Dawkins           Conference         Atlantic Coast Conference (joined in 2004)           Arena / Capacity         Watsco Center / 7,972           Ticket Office Phone         1-800-GO-CANES           Press Row Phone         305-284-2111           Website         HurricaneSports.com           Mailing Address         5821 San Amaro Drive, Coral Gables, FL 33146           COACHING STAFF         Head Coach           Head Coach         Jim Larrañaga (Providence, 1971)           Record at Miami         189-109, 86-72 ACC (ninth season)           Career Record         659-443 (36th season)           Associate Head Coach         Chris Caputo (Westfield State [Mass.] '02, ninth season)           Assistant Coach         Adam Fisher (Penn State '06, seventh season, fifth as AC)           Director of Basketball Operations         Lamont Franklin (UNC Willmington '97, third season)           Associate Director of Bask	UNIVERSITY INFORMATION	
Founded         1925           Nickname         Hurricanes           Colors         Orange (PMS 1665), Green (PMS 3435) and White           President         Dr. Julio Frenk           Director of Athletics         Blake James           Faculty Athletics Representative         Dr. Marvin Dawkins           Conference         Atlantic Coast Conference (joined in 2004)           Arena / Capacity         Watsco Center / 7,972           Ticket Office Phone         1-80-0-GO-CANES           Press Row Phone         305-284-2111           Website         HurricaneSports.com           Mailing Address         5821 San Amaro Drive, Coral Gables, FL 33146           COACHING STAFF         Jim Larrañaga (Providence, 1971)           Record at Miami         189-109, 86-72 ACC (ninth season)           Rescord at Miami         189-109, 86-72 ACC (ninth season)           Associate Head Coach         Chris Caputo (Westfield State [Mass.] '02, ninth season)           Assistant Coach         Adam Fisher (Penn State '06, seventh season, fifth as AC)           Director of Basketball Operations         Lamont Franklin (UNC Wilmington '97, third season)           Associate Director of Basketball Operations         Jeff Dyer (Delaware '14, third season)           Athletic Trainer         Cory Kaplan (Florida '14, first season)	Location	Coral Gables, Fla.
Nickname Hurricanes Colors Orange (PMS 1665), Green (PMS 3435) and White President Dr. Julio Frenk Director of Athletics Balake James Faculty Athletics Representative Dr. Marvin Dawkins Conference Atlantic Coast Conference (joined in 2004) Arena / Capacity Watsco Center / 7,972 Ticket Office Phone 1-800-GO-CANES Press Row Phone 305-284-2111 Website HurricaneSports.com Mailing Address 5821 San Amaro Drive, Coral Gables, FL 33146 COACHING STAFF Head Coach Jim Larrañaga (Providence, 1971) Record at Miami 189-109, 86-72 ACC (ninth season) Career Record Sosciate Head Coach Chris Caputo (Westfield State [Mass.] '02, ninth season) Associate Head Coach Bill Courtney (Bucknell '92, first season) Assistant Coach Adam Fisher (Penn State '06, seventh season, fifth as AC) Director of Basketball Operations Lamont Frankliin (UNC Wilmington '97, third season) Associate Director of Basketball Operations Jeff Dyer (Delaware '14, third season) Athletic Trainer Cory Kaplan (Florida '14, first season)	Enrollment	17,840
Colors Orange (PMS 1665), Green (PMS 3435) and White President Dr. Julio Frenk Director of Athletics Blake James Faculty Athletics Representative Dr. Marvin Dawkins Conference Atlantic Coast Conference (pioned in 2004) Arena / Capacity Watsco Center / 7,972 Ticket Office Phone 1-800-GO-CANES Press Row Phone 305-284-2111 Website HurricaneSports.com Mailing Address 5821 San Amaro Drive, Coral Gables, FL 33146 COACHING STAFF Head Coach Jim Larrañaga (Providence, 1971) Record at Miami 189-109, 86-72 ACC (ninth season) Career Record 559-443 (36th season) Associate Head Coach Sill Courtney (Bucknell '92, first season) Assistant Coach Adam Fisher (Penn State '06, seventh season, fifth as AC) Director of Basketball Operations Lamont Frankliin (UNC Wilmington '97, third season) Associate Director of Basketball Operations Jeff Dyer (Delaware '14, third season) Athletic Trainer Cory Kaplan (Florida '14, first season)	Founded	1925
President         Dr. Julio Frenk           Director of Athletics         Blake James           Faculty Athletics Representative         Dr. Marvin Dawkins           Conference         Atlantic Coast Conference (gione in 2004)           Arena / Capacity         Watsco Center / 7,972           Ticket Offfice Phone         1-800-GO-CANES           Press Row Phone         305-284-2111           Website         HurricaneSports.com           Mailing Address         5821 San Amaro Drive, Coral Gables, FL 33146           COACHING STAFF         Head Coach           Record at Miami         189-109, 86-72 ACC (ninth season)           Career Record         659-443 (36th season)           Associate Head Coach         Chris Caputo (Westfield State [Mass.] '02, ninth season)           Assistant Coach         Bill Courtney (Bucknell '92, first season)           Assistant Coach         Adam Fisher (Penn State '06, seventh season, fifth as AC)           Director of Basketball Operations         Lamont Franklin (UNC Wilmington '97, third season)           Associate Director of Basketball Operations         Jeff Dyer (Delaware '14, third season)           Athletic Trainer         Cory Kaplan (Florida '14, first season)	Nickname	Hurricanes
Director of Athletics Blake James Faculty Athletics Representative Conference Atlantic Coast Conference (joined in 2004) Arena / Capacity Watsco Center / 7,972 Ticket Office Phone 1-800-GO-CANES Press Row Phone 305-284-2111 Website HurricaneSports.com Mailing Address 5821 San Amaro Drive, Coral Gables, FL 33146 COACHING STAFF Head Coach Jim Larrañaga (Providence, 1971) Record at Miami 189-109, 86-72 ACC (ninth season) Career Record 559-443 (36th season) Associate Head Coach Sill Courtney (Bucknell '92, first season) Assistant Coach Adam Fisher (Penn State '06, seventh season, fifth as AC) Director of Basketball Operations Lamont Franklin (UNC Wilmington '97, third season) Associate Director of Basketball Operations Jeff Dyer (Delaware '14, third season) Athletic Trainer Cory Kaplan (Florida '14, first season)	Colors	Orange (PMS 1665), Green (PMS 3435) and White
Faculty Athletics Representative Conference Atlantic Coast Conference (joined in 2004) Arena / Capacity Ticket Office Phone Ticket Office Phone Tess Row Phone Sobject Watsco Center / 7,972 Ticket Office Phone 1-800-GO-CANES Press Row Phone 305-284-2111 Website HurricaneSports.com Mailing Address 5821 San Amaro Drive, Coral Gables, FL 33146 COACHING STAFF Head Coach Ascord at Miami 189-109, 86-72 ACC (ninth season) Career Record Associate Head Coach Associate Head Coach Associate Head Coach Assistant Coach Assistant Coach Adam Fisher (Penn State '06, seventh season, fifth as AC) Director of Basketball Operations Associate Director of Basketball Operations Associate Director of Basketball Operations Athletic Trainer Cory Kaplan (Florida '14, first season)	President	Dr. Julio Frenk
Conference Atlantic Coast Conference (joined in 2004) Arena / Capacity Watsco Center / 7,972 Ticket Office Phone 1-800-GO-CANES Press Row Phone 305-284-2111 Website HurricaneSports.com Mailing Address 5821 San Amaro Drive, Coral Gables, FL 33146 COACHING STAFF Head Coach Jim Larrañaga (Providence, 1971) Record at Miami 189-109, 86-72 ACC (ninth season) Career Record 559-443 (36th season) Associate Head Coach Chris Caputo (Westfield State [Mass.] '02, ninth season) Assistant Coach Adam Fisher (Penn State '06, seventh season, fifth as AC) Director of Basketball Operations Lamont Frankliin (UNC Wilmington '97, third season) Associate Director of Basketball Operations Jeff Dyer (Delaware '14, third season) Athletic Trainer Cory Kaplan (Florida '14, first season)	Director of Athletics	Blake James
Arena / Capacity Ticket Office Phone Press Row Phone 1-800-GO-CANES Press Row Phone 305-284-2111 Website HurricaneSports.com Mailing Address COACHING STAFF Head Coach Record at Miami Career Record Associate Head Coach Assistant Coach Assistant Coach Director of Basketball Operations Associate Director of Basketball Operations Athletic Trainer  Watsco Center / 7,972 1-800-CANES Press Row Phone 1-800-GO-CANES	Faculty Athletics Representative	Dr. Marvin Dawkins
Ticket Office Phone Press Row Phone 305-284-2111 Website HurricaneSports.com Mailing Address 5821 San Amaro Drive, Coral Gables, FL 33146 COACHING STAFF Head Coach Jim Larrañaga (Providence, 1971) Record at Miami 189-109, 86-72 ACC (ninth season) Career Record 59-443 (36th season) Associate Head Coach Chris Caputo (Westfield State [Mass.] '02, ninth season) Assistant Coach Bill Courtney (Bucknell '92, first season) Assistant Coach Adam Fisher (Penn State '06, seventh season, fifth as AC) Director of Basketball Operations Lamont Franklin (UNC Wilmington '97, third season) Associate Director of Basketball Operations Jeff Dyer (Delaware '14, third season) Athletic Trainer Cory Kaplan (Florida '14, first season)	Conference	Atlantic Coast Conference (joined in 2004)
Press Row Phone  Website HurricaneSports.com Mailing Address 5821 San Amaro Drive, Coral Gables, FL 33146 COACHING STAFF  Head Coach Jim Larrañaga (Providence, 1971) Record at Miami 189-109, 86-72 ACC (ninth season) Career Record 659-443 (36th season) Associate Head Coach Chris Caputo (Westfield State [Mass.] '02, ninth season) Assistant Coach Bill Courtney (Bucknell '92, first season) Assistant Coach Adam Fisher (Penn State '06, seventh season, fifth as AC) Director of Basketball Operations Lamont Franklin (UNC Wilmington '97, third season) Associate Director of Basketball Operations Jeff Dyer (Delaware '14, third season) Athletic Trainer Cory Kaplan (Florida '14, first season)	Arena / Capacity	Watsco Center / 7,972
WebsiteHurricaneSports.comMailing Address5821 San Amaro Drive, Coral Gables, FL 33146COACHING STAFFJim Larrañaga (Providence, 1971)Head CoachJim Larrañaga (Providence, 1971)Record at Miami189-109, 86-72 ACC (ninth season)Career Record659-443 (36th season)Associate Head CoachChris Caputo (Westfield State [Mass.] '02, ninth season)Assistant CoachBill Courtney (Bucknell '92, first season)Assistant CoachAdam Fisher (Penn State '06, seventh season, essociate Director of Basketball OperationsLamont Franklin (UNC Wilmington '97, third season)Associate Director of Basketball OperationsJeff Dyer (Delaware '14, third season)Athletic TrainerCory Kaplan (Florida '14, first season)	Ticket Office Phone	1-800-GO-CANES
Mailing Address COACHING STAFF  Head Coach Record at Miami Career Record Associate Head Coach Assistant Coach Assistant Coach Assistant Coach Associate Director of Basketball Operations Associate Director of Basketball Operations Athletic Trainer  5821 San Amaro Drive, Coral Gables, FL 33146  3821 San Amaro Drive, Coral Gables, FL 33146  3822 Amaro Drive, Coral Gables, FL 33146  3824 Amaro D	Press Row Phone	305 <b>-</b> 284-2111
COACHING STAFF  Head Coach Record at Miami Career Record Associate Head Coach Assistant Coach Assistant Coach Director of Basketball Operations Associate Director of Basketball Operations Athletic Trainer  Lim Larrañaga (Providence, 1971) 189-109, 86-72 ACC (ninth season) 659-443 (36ft	Website	•
Head Coach  Record at Miami 189-109, 86-72 ACC (ninth season) Career Record Associate Head Coach Assistant Coach Adam Fisher (Penn State '06, seventh season, fifth as AC) Director of Basketball Operations Associate Director of Basketball Operations Associate Director of Basketball Operations Athletic Trainer  Cory Kaplan (Florida '14, first season)	•	5821 San Amaro Drive, Coral Gables, FL 33146
Record at Miami 189-109, 86-72 ACC (ninth season) Career Record 659-443 (36th season) Associate Head Coach Chris Caputo (Westfield State [Mass.] '02, ninth season) Assistant Coach Bill Courtney (Bucknell '92, first season) Assistant Coach Adam Fisher (Penn State '06, seventh season, fifth as AC) Director of Basketball Operations Lamont Franklin (UNC Wilmington '97, third season) Associate Director of Basketball Operations Jeff Dyer (Delaware '14, third season) Athletic Trainer Cory Kaplan (Florida '14, first season)		
Career Record 659-443 (36th season) Associate Head Coach Chris Caputo (Westfield State [Mass.] '02, ninth season) Assistant Coach Bill Courtney (Bucknell '92, first season) Assistant Coach Adam Fisher (Penn State '06, seventh season, fifth as AC) Director of Basketball Operations Lamont Franklin (UNC Wilmington '97, third season) Associate Director of Basketball Operations Jeff Dyer (Delaware '14, third season) Athletic Trainer Cory Kaplan (Florida '14, first season)		• · · · · · · · · · · · · · · · · · · ·
Associate Head Coach Assistant Coach Assistant Coach Assistant Coach Assistant Coach Assistant Coach Assistant Coach Adam Fisher (Penn State '06, seventh season, fifth as AC) Director of Basketball Operations Associate Director of Basketball Operations Athletic Trainer  Cory Kaplan (Florida '14, first season)		, ,
Assistant Coach Assistant Coach Assistant Coach Director of Basketball Operations Associate Director of Basketball Operations Athletic Trainer  Bill Courtney (Bucknell '92, first season) Adam Fisher (Penn State '06, seventh season, fifth as AC) Lamont Franklin (UNC Wilmington '97, third season) Jeff Dyer (Delaware '14, third season) Cory Kaplan (Florida '14, first season)	• • • • • • • • • • • • • • • • • • • •	,
Assistant Coach Adam Fisher (Penn State '06, seventh season, fifth as AC)  Director of Basketball Operations Lamont Franklin (UNC Wilmington '97, third season)  Associate Director of Basketball Operations Jeff Dyer (Delaware '14, third season)  Athletic Trainer Cory Kaplan (Florida '14, first season)		
Director of Basketball Operations Associate Director of Basketball Operations Athletic Trainer  Lamont Franklin (UNC Wilmington '97, third season)  Jeff Dyer (Delaware '14, third season)  Cory Kaplan (Florida '14, first season)		
Associate Director of Basketball Operations Athletic Trainer  Jeff Dyer (Delaware '14, third season) Cory Kaplan (Florida '14, first season)		
Athletic Trainer Cory Kaplan (Florida '14, first season)	•	
Strength & Conditioning Coach Phil Baier (Springfield [Mass.] '13, first season)		
	Strength & Conditioning Coach	Phil Baier (Springfield [Mass.] '13, first season)

## PROGRAM INFORMATION

First Year of Basketball All-Time Record All-Time ACC Record NCAA Tournament Appearance Last NCAA Tournament Oppon NIT Appearances Last NIT Opponent	ent	0, '98, '99, 2000,	, '02, '08, '13, '1 la Chicago, 201 '05, '06, '09, '11	129- 6, '17, '18 8- 8 (L, 64-62, Fir	779 (.576) 141 (.478) 10 record) rst Round) 12 record)
2018-19 Overall Record Home / Away / Neutral ACC Record / Finish Letter Winners Returning / Lost Starters Returning / Lost Newcomers			6		14-18 0-10 / 3-3 13 / T-11th 6 / 6 2 / 3 e transfer)
RETURNING STARTERS	CL	POS	PPG	RPG	APG
Chris Lykes	Jr.	G	16.2	2.7	3.2
Dejan "DJ" Vasiljevic	Sr.	G	11.8	4.5	1.2
KEY LOSSES (5.0+ PPG)		POS	PPG	RPG	APG
Ebuka Izundu (graduation)		C	10.9	8.3	1.0
Anthony Lawrence II (graduation)		G G	12.6	6.7	3.1
Zach Johnson (graduation)		-	11.8	2.8	2.4
RETURNING NUMBERS		AVG/NUM		PCT	
Points		34.3 11.8		.478 .387	
Rebounds (excludes team rebound Assists	ius)	5.7		.307	
Blocks		0.7		.220	
Steals		2.6		.387	
Starts		69 of 160		.431	
NEWCOMERS		POS	HT	WT	CL
Harlond Beverly		G	6-4	170	Fr.
Nysier Brooks (redshirting)		С	6-11	240	Sr.
Filippos Gkogkos (walk-on)		G	6-3	190	Fr.
Kameron McGusty (redshirted las	t year)	G	6-5	192	RJr.
Keith Stone		F	6-8	253	RSr.
Anthony Walker		F G	6-9 6-3	210	Fr. Fr.
Isaiah Wong		G	0-3	170	rr.

#### **ELITE EIGHT SEASONS**

In his first eight seasons, Jim Larrañaga has led Miami to 20 more wins (175) than it had in any prior eight-year stretch (155 from 1958-66). The six 20-win campaigns in Coach L's tenure are over half of the program's previous total (11) and match the full prior total since the reberth (1985-86). Miami's four NCAA Tournament trips under Larrañaga are two shy of its previous total and one short of its prior postreberth total. The Hurricanes' six postseason trips under Coach L are one shy of their record for an eightyear stretch (seven from 1994-02 and 2010-18), the latter of which features Coach L's first seven years.

2011-12: 20-13 (9-7 ACC; T4th); NIT Second Round 2012-13: 29-7 (15-3 ACC; 1st), NCAA Tournament Sweet 16

2013-14: 17-16 (7-11 ACC; 10th), no postseason 2014-15: 25-13 (10-8 ACC; T6th), NIT Final

2015-16: 27-8 (13-5 ACC; T2nd), NCAA Tournament Sweet 16 2016-17: 21-12 (10-8; T7th), NCAA Tournament First Round 2017-18: 22-10 (11-7; T3rd), NCAA Tournament First Round 2018-19: 14-18 (5-13 ACC; T11th), no postseason

### **WINNINGEST COACHES OF ALL-TIME**

			hing seasons in Division I	
			areer victories are listed; Coaches in bold are still ac	tive
			yed through Feb. 20, 2020	
		Name	Schools	Wins
1	-	•	Army West Point, Duke	1,154
2		Jim Boeheim	Syracuse	960
3		Jim Calhoun	Northeastern, UConn, St. Joseph (CT)	911
4		Bob Knight	Army West Point, Indiana, Texas Tech	902
5		Roy Williams	Kansas, North Carolina	881
6	j.	Bob Huggins	Walsh (OH), Akron, Cincinnati, Kansas St., West Virginia	
١,		Dean Smith	North Carolina	879
8		Adolph Rupp	Kentucky (2x)	876
9		Jim Phelan	Mount St. Mary's	830
1	0.		Stony Brook, Villanova, UNLV, Cleveland St., Keiser (FL)	
1	1.	Eddie Sutton	Creighton, Arkansas, Kentucky, Oklahoma St., San Francisco	
	2.	Rick Byrd	Maryville (TN), Lincoln Memorial, Belmont	805
	3.	Lefty Driesell	Davidson, Maryland, James Madison, Georgia State	
1	4.	Lute Olson	Long Beach State, Iowa, Arizona	781
	5.	Lou Henson	Hardin-Simmons (TX), New Mexico St. (2x), Illinois	
	6.	Cliff Ellis	South Alabama, Clemson, Auburn, Coastal Carolina	
	7.	Bo Ryan	Wisconsin-Platteville, Milwaukee, Wisconsin	762
	8.	Ed Diddle	Western Kentucky	759
	9.	Henry Iba	Northwest Missouri State, Colorado, Oklahoma State	
	20.	John Beilein	six schools	753
	21.	Phog Allen	Baker (KS) (2x), Kansas (3x), Haskell (KS), Central Missouri	
	2.	John Chaney	Cheyney (PA), Temple	741
2	23.	John Calipari	UMass, Memphis, Kentucky	729
		Norm Stewart	Northern Iowa, Missouri	729
	_	,	Long Beach State, UNLV, Fresno State	729
	26.	Ray Meyer	DePaul (T1) (T1) (T1) (T1) (T1) (T1) (T1) (T1)	724
	27.	Jerry Slocum	Nyack (NY), Geneva (PA), Gannon (PA), Youngstown St.	
_	28.	Don Haskins	UTEP	719
	9.	Rick Barnes	George Mason, Providence, Clemson, Texas, Tennessee	
1	0.	Bill Self	Oral Roberts, Tulsa, Illinois, Kansas	703
1	31.	Larry Hunter	Wittenberg, Ohio, Western Carolina	702
1	32.		Montana, Stanford, California	677
	3.	Denny Crum	Louisville	675
	34.	Gary Williams	American, Boston College, Ohio State, Maryland	668
1	5.	Dana Altman	Marshall, Kansas State, Creighton, Oregon	665
1	6.	John Wooden	Indiana State, UCLA	664
	7.		American Int'l (MA), Bowling Green, George Mason, Miami	
	8.	Ralph Miller	Wichita State, Iowa, Oregon State	657
1	9.	Lon Kruger	six schools (currently at Oklahoma)	655
	0.	Tom Penders	seven schools	649
4	1.	Gene Bartow	six schools	647
	0	Rick Pitino	Hawai'i, Boston U., Providence, Kentucky, Louisville	647
	3.	Billy Tubbs	Southwestern (TX), Lamar (2x), Oklahoma, TCU	641
	4	Homer Drew	Bethel (IN), Indiana-South Bend, Valparaiso	640
4	5.		Montana Tech, Washington St. Oklahoma, Indiana, Houston	
	_		Pacific Lutheran (WA), Washington St., Washington	
	7.	Hugh Durham	Florida State, Georgia, Jacksonville	633
	8.	Greg Kampe	Oakland	626
	9.	Tom Izzo	Michigan State	625
	0.	Norm Sloan	Presbyterian, The Citadel, Florida (2x), NC State	624
	1.	Tubby Smith	seven schools (currently at High Point)	622
	2.	Stew Morrill	Montana, Colorado State, Utah State	620
	3.	Ben Braun	Siena Heights (MI), Eastern Michigan, California, Rice	
5	4.	Steve Alford	six schools (currently at Nevada)	604

### ATHLETICS COMMUNICATIONS

Associate Director of Communications (MBB Primary) Phone Email Twitter Communications Assistant (MBB Co-Secondary) Phone / Email

Communications Assistant (MBB Co-Secondary)

Phone / Email Twitter

Instagram Facebook

Coach Larrañaga & Blake James Twitter

Alex Schwartz C: 609-802-3674 / O: 305-284-3249 alexschwartz@miami.edu @AlexJSchwartz Ashleigh Young C: 786-423-1320 / ashleigh.young@miami.edu Kevin Ivany C: 305-389-6612 / ksi9@miami.edu @CanesHoops | @MiamiHurricanes @CanesHoops | @Miami Hurricanes /CanesHoops | /MiamiHurricanes @CanesCoachL | @CanesAllAccess



# HEAD COACH JIM LARRAÑAGA

NINTH SEASON AT MIAMI | 36TH SEASON OVERALL

### Alma Mater: Providence, 1971 | Hometown: Bronx, N.Y.

#### LARRAÑAGA'S CAREER

1971-76	Davidson Assistant Coach
1976-77	Geronemo BC Player/Coach
1977-79	American Int'l Head Coach
1979-86	Virginia Assistant Coach
1986-97	Bowling Green Head Coach
1997-2011	George Mason Head Coach
2011-pres.	Miami Head Coach

#### **EDUCATION**

Archbishop Molloy High School, 1967 Providence College, 1971 (B.A. Economics)

#### **NCAA APPEARANCES**

1999 - George Mason - First Round 2001 - George Mason - First Round 2006 - George Mason - Final Four 2008 - George Mason - First Round 2011 - George Mason - Second Round 2013 - Miami - Sweet 16 2016 - Miami - Sweet 16 2017 - Miami - First Round

### NIT APPEARANCES

2018 - Miami - First Round

1990 - Bowling Green - First Round 1991 - Bowling Green - First Round 1997 - Bowling Green - First Round 2002 - George Mason - Opening Round 2004 - George Mason - Round of 16 2009 - George Mason - First Round 2012 - Miami - Round of 16 2015 - Miami - Final

#### **CIT APPEARANCES**

2010 - George Mason - First Round

#### **PLAYING CAREER**

Archbishop Molloy High School, 1963-67 Providence College, 1968-71 1971 NBA Draft sixth-round pick (Detroit) Geronemo BC (Belgium), 1976-77

#### NATIONAL COACHING HONORS

Associated Press - 2013 Naismith - 2013 Rupp - 2013 USBWA Henry Iba - 2013 Clair Bee - 2006

#### **REGION COACHING HONORS**

USBWA District IV - 2016, 2013 (2x) NABC All-District II - 2013

#### **CONFERENCE COACHING HONORS**

ACC - 2016, 2013 (2x) CAA - 2011, 1999 (2x) MAC - 1997

#### **TEAM SUCCESS**

18 postseason appearances (six at Miami) Nine NCAA Tournament beths (four at Miami) Eight NIT appearances (two at Miami) 12 20-win campaigns (six at Miami) 21 10-win conference seasons (six at Miami) In his eight seasons at the University of Miami, head coach Jim Larrañaga has led the Hurricanes to four NCAA Tournament appearances, including two trips to the Sweet 16, and won the 2013 ACC regular-season and tournament titles. He has been named the Associated Press, Naismith, USBWA and Henry Iba National Coach of the Year, twice was both the ACC and USBWA District Coach of the Year and was the 2013 NABC District Coach of the Year.

LARRAÑAGA'S School	Years	Overall	Conf.
American International	1977-79 (2)	27-26	n/a
Bowling Green	1986-97 (11)	170-144	101-85
George Mason	1997-2011 (14)	273-164	165-79
Miami	2011-pres. (9)	189-109	86-72
Overall	36	659-443	352-236

Larrañaga has posted three 25-win seasons at UM – the only Miami coach to do so – and five in his career. He also has recorded six 20-win campaigns at Miami and 12 in his career. In conference action, the Canes have won nine or more league games in six of eight seasons, while prior to Larrañaga's arrival, Miami had never won more than eight ACC games in a season. Larrañaga has helped the Canes to 18 postseason victories, including four in the NCAA Tournament (three appearances), nine in the ACC Tournament (eight) and five in the NIT (two).

Miami's 47 total road wins in the past seven seasons are tied for the third-most among league teams and in that time the Canes are tied for fourth in conference wins (80), fourth in ACC road victories (31) and fifth in ACC home victories (49). In the six years prior to Larrañaga's arrival, when the ACC had only 12 teams, Miami was tied for ninth in ACC victories (36) and won just 10 total ACC road games.

Miami has seen unprecedented fan interest in the program under Larrañaga. For the third straight season in 2017-18, Miami sold out its season-ticket allotment at the Watsco Center. The 2015-16 season marked the first time in Miami Hurricanes' history that any team sold out of season tickets.

Miami played in its fourth NCAA Tournament in the past six years in 2017-18, claiming a No. 6 seed in the South Region. The Hurricanes tied for third in the ACC and finished the season with a 22-10 mark, including an 11-7 record in conference play. The Canes were nationally ranked for 15 weeks, reaching as high as No. 6 in the polls.

Freshman Lonnie Walker IV was named Honorable Mention All-ACC, becoming the first freshman all-conference honoree in program history. He also was named to the ACC All-Freshman Team. Miami earned road wins over then-No. 12 Minnesota and then-No. 9 North Carolina, the fourth straight year and the sixth time in Larrañaga's seven seasons that the Canes defeated two or more top-15 teams.

The 2015-16 Hurricanes played their way into the NCAA Tournament's Sweet 16 for the second time in four seasons, and just the third time in school history.

In 2012-13, Larrañaga helped Miami to a No. 2 national ranking by both the AP and USA TODAY and a No. 2 seed in the NCAA tournament. At the time, he was the 10th coach in the last 10 years to lead two top-10 programs, as Miami was No. 2 on Feb. 18, 2013, and George Mason was No. 8 in the final Top 25 poll in 2006.

Individually, Shane Larkin earned the ACC Player of the Year and Lute Olson National Player of the Year awards, as well as All-American status and finalist nods for the Bob Cousy, John Wooden and James Naismith player of the year honors before declaring early for the 2013 NBA Draft. Larkin was also the ACC Tournament MVP, on the ACC All-Defensive Team and a Defensive All-American. Durand Scott was the ACC Defensive Player of the Year.

Larrañaga came to Miami after serving as the head coach at George Mason for 14 seasons. He guided the program to five NCAA Tournament appearances (1999, 2001, 2006, 2008, 2011), including an unprecedented run to the 2006 Final Four that captured the nation's attention, as the Patriots defeated Michigan State, North Carolina, Wichita State and UConn along the way. Following that run, Larrañaga was selected the 2006 Clair Bee National Coach of the Year.

Larrañaga built the George Mason program

## WINNINGEST ACTIVE COACHES AT MAJOR SCHOOLS (600+ VICTORIES)

Rank	Name	School	Wins				
1.	Mike Krzyzewski	Duke	1,154				
2.	Jim Boeheim	Syracuse	960				
3.	Roy Williams	North Carolina	881				
4.	Bob Huggins	West Virginia	879				
5.	Cliff Ellis	Coastal Carolina	778				
6.	John Calipari	Kentucky	729				
7.	Rick Barnes	Tennessee	707				
8.	Bill Self	Kansas	703				
9.	Dana Altman	Oregon	665				
10.	Jim Larrañaga	Miami	659				
11.	Lon Kruger	Oklahoma	655				
12.	Kelvin Sampson	Houston	637				
13.	Greg Kampe	Oakland	626				
14.	Tom Izzo	Michigan State	625				
15.	Tubby Smith	High Point	622				
16.	Steve Alford	Nevada	604				
List includes games played through Feb. 20, 2020							

into a perennial contender in the highly-regarded Colonial Athletic Association, winning more games than any other coach in program and conference history (273) en route to three conference titles (1999, 2001, 2008).

In 2006, Larrañaga became the first coach at a mid-major school to take his team to the Final Four in 27 years and earned the CAA's first NCAA tournament at-large berth in 20 years. Along the way, he led Mason to a school record in wins, its first-ever national ranking, its first-ever appearance in the Top 10 and its first wins over Top 10 teams.

Larrañaga served as the head coach at Bowling Green for 11 seasons (1986-1997) and at Division II American International for two seasons (1977-79).

At Bowling Green, he made an immediate impact in his first season. In 1986-87, the Falcons were the nation's most improved team under a first-year head coach that took over a program with a losing record, posting a 15-14 record for an eight-game improvement over the previous season. Larrañaga went on to record a 170-144 mark in 11 years at Bowling Green, earning 1997 Mid-American Conference Coach of the Year honors after leading Bowling Green to a 22-10 record, a conference regular season co-championship and a berth in the NIT. The 22 victories were the most by a Bowling Green team in 47 years and the 13 conference wins were the second- highest total in BGSU history.

Larrañaga's 170 victories at Bowling Green ranked second all-time on the Falcons' coaching list and he was only the second coach to record consecutive postseason appearances. Larrañaga led his squad to NIT berths in 1990 (18-11) and again in 1991 (17-13), the first time the Falcons enjoyed back-to-back postseason appearances since the early '60s. Bowling Green won better than 60 percent of its games in Larrañaga's last four years, recording a 70-44 mark during that stretch. The Falcons finished fourth or better in the MAC in five of Larrañaga's 11 seasons and he is among the winningest coaches in MAC history.

Larrañaga received his first head coaching position in 1977 when he was named to the post at American International, a Division II program in Springfield, Mass. Taking over a team that had suffered through five consecutive losing seasons prior to his arrival, Larrañaga turned AIC into a winning program in his first year and compiled a 28-25 mark in two seasons.

Larrañaga's first coaching opportunity came at Davidson College from 1971-76, serving as an assistant coach to Terry Holland. Davidson captured three Southern Conference regular-season championships and an NIT berth in his five years there, and he compiled a 47-12 record doubling as the freshman team coach. In 1976, he left Davidson and spent one season as player-coach for the Geronemo Basketball Club in Belgium.

After his two-year stint at American International, Larrañaga was reunited with Holland at the University of Virginia in April 1979. An assistant coach under Holland at UVA for seven seasons from 1979-86, he helped the Cavaliers reach the NCAA Final Four

on two occasions (1981 and 1984), finish in the top five of the AP and UPI polls and average more than 24 victories per season. The Cavaliers were 169-62, won three regular-season Atlantic Coast Conference championships and made four NCAA Tournament appearances in that span. Virginia also made a pair of NIT appearances.

## NOTABLE NBA PLAYERS COACHED

Name School Lee Blanks Virginia Frank Booker **Bowling Green** Bruce Brown, Jr. Miami Rick Carlisle Virginia Antonio Daniels **Bowling Green** Dewan Hernandez Miami DeQuan Jones Miami Jeff Jones Virginia Virginia Andrew Kennedy Jeff Lamp Virginia Shane Larkin Miami Lewis Latimore Virginia Sheldon Mac Miami Trey McKinney Jones Miami Jason Miskiri George Mason Olden Polynice Virginia Lee Raker Virginia Davon Reed Miami Ralph Sampson Virginia Tom Sheehey Virginia **Bowling Green** Clinton Venable Lonnie Walker IV Miami Othell Wilson Virginia

winning the NIT Championship in 1980. Larrañaga was on the staff during the careers of three-time National Player of the Year Ralph Sampson and NBA first-round draft choice Olden Polynice.

A 1971 graduate of Providence College with a degree in economics, Larrañaga was a four-year letterman for the Friars. As the team captain in his senior season, he led Providence to a 20-8 record and an NIT appearance. He graduated as the school's fifth all-time leading scorer with 1,258 points and was selected in the sixth round of the draft by the Detroit Pistons of the National Basketball Association. He was the team's top scorer as a sophomore and junior and was named New England's Division I Sophomore of the Year in 1969. He was inducted into the Providence College Hall of Fame in 1991.

Larrañaga and his wife, Liz, have two sons and four grandchildren. Their son, Jay, played for his father at Bowling Green, was the head coach of the NBDL's Erie Bayhawks and is now an assistant coach with the Boston Celtics. Jon was a member of his father's George Mason teams from 1999-2003, earning first team Academic All-America honors for NCAA Division I-AAA schools.

		Overall	Conf.		Post-		
Year	School	W-L	W-L	Finish	Season		
1977-78	American Int'l	14-13					
1978-79	American Int'l	13-13					
1986-87	Bowling Green	15-14	10-6	3			
1987-88	Bowling Green	12-16	7-9	t-5			
1988-89	Bowling Green	13-15	6-10	t-6			
1989-90	Bowling Green	18-11	9-7	t-3	NIT 0-1		
1990-91	Bowling Green	17-13	9-7	t-4	NIT 0-1		
1991-92	Bowling Green	14-15	8-8	5			
1992-93	Bowling Green	11-16	8-10	t-6			
1993-94	Bowling Green	18-10	12-6	t-2			
1994-95	Bowling Green	16-11	10-8	t-5			
1995-96	Bowling Green	14-13	9-9	t-6			
1996-97	Bowling Green	22-10	13-5	t-1	NIT 0-1		
1997-98	George Mason	9-18	6-10	6			
1998-99	George Mason	19-11	13-3	1	NCAA 0-		
1999-2000	George Mason	19-11	12-4	t-1			
2000-01	George Mason	18-12	11-5	3	NCAA 0-		
2001-02	George Mason	19-10	13-5	2	NIT 0-1		
2002-03	George Mason	16-12	11-7	4			
2003-04	George Mason	23-10	12-6	3	NIT 2-1		
2004-05	George Mason	16-13	10-8	6			
2005-06	George Mason	27-8	15-3	t-1	NCAA 4-		
2006-07	George Mason	18-15	9-9	5			
2007-08	George Mason	23-11	12-6	2	NCAA 0-		
2008-09	George Mason	22-11	13-5	2	NIT 0-1		
2009-10	George Mason	17-15	12-6	4	CIT 0-1		
2010-11	George Mason	27-7	16-2	1	NCAA 1-		
2011-12	Miami	20-13	9-7	t-4	NIT 1-1		
2012-13	Miami	29-7	15-3	1	NCAA 2-		
2013-14	Miami	17-16	7-11	10			
2014-15	Miami	25-13	10-8	t-6	NIT 4-1		
2015-16	Miami	27-8	13-5	t-2	NCAA 2-		
2016-17	Miami	21-12	10-8	t-7	NCAA 0-		
2017-18	Miami	22-10	11-7	t-3	NCAA 0-		
2018-19	Miami	14-18	5-13	t-11			
2019-20	Miami	14-12	6-10				
	Overall	659-443	352-2	36	16-18		

#### STUDENT-ATHLETE HONORS

#### AT MIAMI

One All-American One USBWA District IV selection One Basketball Times All-District honoree One ACC Player of the Year One ACC Defensive Player of the Year One ACC Skip Prosser Award winner One ACC Tournament MVP Two ACC All-Rookie Team selections Three NABC Honors Court designees Four Preseason All-ACC Team choices Five ACC All-Defensive Team honorees Five ACC Rookies of the Week Six ACC All-Tournament picks Seven ACC Players of the Week Eight NBA players (five drafted) 15 All-ACC Team selections

#### PRIOR TO MIAMI

Two All-Americans
Two MAC Freshman of the Year honorees
Three Dean Ehlers Award winners
Four MAC All-Freshman Team picks
Eight CAA All-Rookie Team choices
Nine CAA All-Defensive Team picks
12 All-MAC Team selections
28 All-CAA Team designees





## HARLOND BEVERLY

Freshman | Guard | 6-4 | 186

#### Detroit, Mich. | Montverde Academy (Fla.)

- 20-Point Games: One (one in 2019-20) - 10-Point Games: Eight (all in 2019-20)
- Five-Assist Games: Four (all in 2019-20)
- Size, skill and versatility give Miami the flexibility to play him at multiple positions on both offense and defense
- Brings a genuine, youthful enthusiam to the team and is fun for everyone to be around and play basketball with
- Logged 15 points on 6-of-11 shooting at UCF (11/12) in the first road game of his college career
- One of two players at the Charleston Classic to attempt six-plus free throws and make all of them, along with UConn's Christian Vital
- With six assists against Coppin State (12/21), became the first Miami freshman to tally at least five in a game since Chris Lykes did so against Pittsburgh on 1/31/18
- Limited to three minutes at No. 13/11 Louisville (1/7) due to upper back spasms
- Earned his first collegiate start at North Carolina (1/25) in place of the injured Chris Lykes
- In his first home start, scored six points in the final 42 seconds to help Miami to a win over Virginia Tech (1/28), tied his career highs in assists (six) and steals (three), plus set a new top mark in ACC points (13)
- Logged 20 points on 7-of-12 shooting in 40 minutes of action against NC State (2/5), becoming the first Miami freshman to tally 20 points in a game since 1/27/18 when Lonnie Walker IV had 23 versus Florida
- Became the fifth Miami true freshmen-then-11th total showing-with a 20-point game in the program's ACC era (2004-05 to present), joining Lonnie Walker IV (three), Bruce Brown, Jr., (three), Durand Scott (three) and Dwayne Collins (one)
- Including redshirt freshmen, was the seventh-then-13th total performance-rookie to post a 20-point game since Miami joined the ACC, as Deandre Burnett (one) and Reggie Johnson (one) also did so
- Stuffed the stat sheet in the win over Boston College (2/12), posting nine points, a career-high seven rebounds and career-high-tying six assists, while making all of his shots from the floor and the line

High School: Graduated from Montverde Academy (Fla.) ... Consensus four-star recruit ... Tabbed as the No. 42 recruit nationally by Rivals, including ninth among shooting guards ... Ranked No. 69 in the country by 247Sports and No. 55 by ESPN ... Averaged 14.0 points per game in his lone year at Montverde, aiding the team to a 22-3 record and a No. 4 spot in the USA TODAY Super 25 Expert Rankings ... Scored a team-high 23 points in the GEICO Nationals semifinals against national champion IMG Academy ... Led

2019-20			
Opposition	Р	R	<u>A</u>
Louisville	9	1	2
Florida Atlantic	14	3	4
at UCF	15	1	4
Quinnipiac	10	3	3
vs. Missouri State	6	1	1
vs. Florida	2	2	1
vs. UConn	7	3	3
at Illinois	2	0	0
Alabama A&M	12	4	3
vs. Temple	6	0	1
Coppin State	3	4	6
at Clemson	3	3	1
Duke	6	1	1
at Louisville	2	0	0
Pittsburgh	6	1	5
at NC State	6	0	0
Florida State	8	3	3
at Duke	0	2	3
at North Carolina	9	3	2
Virginia Tech	13	4	6
at Pittsburgh	11	5	2
NC State	20	3	3
at Florida State	14	2	1
Boston College	9	7	6
Wake Forest	2	2	3
at Virginia Tech	0	1	2
at Notre Dame	-	-	-
at Georgia Tech	-	-	-
Virginia	-	-	-
Syracuse	-	-	-

BEVE	RLY CA	REER / SE	ASON HIG	HS
Points	;			
_			0/-/00	

Career: 20, vs. NC State, 2/5/20 Season: 20, vs. NC State, 2/5/20 ACC: 20, vs. NC State, 2/5/20

Rebounds

Career: 7, vs. Boston College, 2/12/20 Season: 7, vs. Boston College, 2/12/20 7, vs. Boston College, 2/12/20

Career: 6\*, vs. Boston College, 2/12/20 Season: 6\*, vs. Boston College, 2/12/20 6\*, vs. Boston College, 2/12/20

Steals

Career: 3\*, vs. Virginia Tech, 1/28/20 Season: 3\*, vs. Virginia Tech, 1/28/20 3\*, vs. Virginia Tech, 1/28/20

Blocked Shots

Career: 2, vs. Pittsburgh, 1/12/20 Season: 2, vs. Pittsburgh, 1/12/20 ACC: 2, vs. Pittsburgh, 1/12/20 Field Goals Made

Career: 7, vs. NC State, 2/5/20 Season: 7, vs. NC State, 2/5/20 ACC: 7, vs. NC State, 2/5/20

Field Goal Attempts

Career: 13\*, at Florida State, 2/8/20 Season: 13\*, at Florida State, 2/8/20 ACC: 13, at Florida State, 2/8/20

Free Throws Made

Career: 8, at Florida State, 2/8/20 Season: 8, at Florida State, 2/8/20 ACC: 8, at Florida State, 2/8/20

Free Throw Attempts

Career: 10, at Florida State, 2/8/20 Season: 10, at Florida State, 2/8/20 10, at Florida State, 2/8/20

3-Point Field Goals Made

Career: 2\*, vs. Quinnipiac, 11/16/19 Season: 2\*, vs. Quinnipiac, 11/16/19 ACC: 1\*, vs. Boston College, 2/12/20
3-Point Field Goal Attempts

Career: 7, at Pittsburgh, 2/2/20 Season: 7, at Pittsburgh, 2/2/20 7, at Pittsburgh, 2/2/20

Minutes

Career: 40, vs. NC State, 2/5/20 Season: 40, vs. NC State, 2/5/20 40, vs. NC State, 2/5/20

\* Recorded more than once with most recent listed

Southfield Christian (Mich.) to the Class D state championship during his junior season, tallying 23 points, seven rebounds, four assists, eight blocks and six steals in the title game ... Earned Associated Press Class D Player of the Year honors after averaging 16 points, six rebounds, six assists and three steals per game ... Helped his team to the Class D semifinals as a sophomore .. Attended University of Detroit Jesuit as a freshman and scored 51 points in a junior varsity game... Former Montverde basketball players include RJ Barrett, Jordan Caroline, Joel Embiid, Dakari Johnson, Luc Richard Mbah a Moute, D'Angelo Russell and Ben Simmons.

Personal: Full name is Harlond Terrill Beverly ... Goes by "H" ... Born May 31, 2001 ... Parents are Clayton and Rebecca Holmes ... Father works for an energy company and mother works in a senior citizen community ... Has a younger sister, Madison ... Majoring in finance ... Favorite athlete is CJ McCollum ... Best sports memory is playing in the 2019 GEICO Nationals ... Committed to Miami over Georgia, Indiana, Kansas and Michigan State.

CAREER	STAT	ISTIC	cs		Tota			3-Po	int		Free	Throws	5		Rebo	unds							Sco	ring	
Year	GP	GS	Min	Avg	FG	FGA	Pct	FG	FGA	Pct	FT	FTA	Pct	Off	Def	Tot	Avg	PF	FO	Ast	TO	Blk	StI	Pts	Avg
2019-20	26	5	544	20.9	71	174	.408	14	54	.259	39	51	.765	9	50	59	2.3	45	0	66	66	5	19	195	7.5
TOTAL	26	5	544	20.9	71	174	.408	14	54	.259	39	51	.765	9	50	59	2.3	45	0	66	66	5	19	195	7.5





## Nysier Brooks

SENIOR | CENTER | 6-11 | 245



### Philadelphia, Pa. | Cincinnati | Advanced Prep International (Texas)

2017-18 (at Cincinnati

- 10-Point Games: 14 (13 in 2018-19 at Cincinnati)
- 10-Rebound Games: Six (six in 2018-19 at Cincinnati)
- to communicate and make teammates/team better
- once eligible
- 12/9/18 when Brooks was at Cincinnati and Stone was at

As a Junior at Cincinnati (2018-19): Started all 35 games, averaging 8.1 points, 6.3 rebounds and 1.5 blocks in 22.9 minutes ... Ranked among the AAC leaders in blocks (third at 1.5), offensive rebounds (fourth at 2.7) and rebounds (11th at 6.3) ... Posted three double-doubles ... Led the Bearcats in rebounds in 15 games ... Recorded at least two blocks in 17 games ... Scored 17 points on 5-of-8 shooting from the field and 7-of-8 shooting from the free throw line with eight rebounds against South Carolina State (12/22) ... Matched a career high, scoring 17 points on 6-of-8 shooting against UConn (1/12) ... Matched a career high with five blocks against Wichita State (2/17) ... Grabbed a careerhigh 12 rebounds against SMU (2/27) and Memphis (3/2) ... Tallied 16 points on 6-of-8 shooting with six rebounds and two blocks against Houston (3/10) ... Scored a team-high 13 points to go with a game-high nine rebounds against Wichita State (3/16) in the semifinals of the AAC Tournament ... Aided the Bearcats to a 28-7 (14-4 AAC) finish, including

2018-19 (at Cinc	inna	ti)	
Opposition	Р	R	1
Ohio State	7	6	(
North Carolina Central	5	7	•
Milwaukee	12	10	(
Western Michigan	15	10	
vs. George Mason	3	3	(
vs. Ole Miss	4	4	•
Arkansas-Pine Bluff	6	3	(
at UNLV	9	4	(
Northern Kentucky	10	2	(
Xavier	4	4	(
at Mississippi State	9	8	(
UCLA	14	6	1
South Carolina State	17	8	(
Tulane	0	2	
at East Carolina	15	5	(
at Tulsa	2	4	
UConn	17	6	
USF	10	6	
at Wichita State	8	10	(
Tulsa	8	7	(
at Temple	2	6	(
SMU	10	5	
at Memphis	0	5	
at Houston	7	10	(
Wichita State	3	6	(
UCF	9	7	(
at UConn	4	5	(
at SMU	8	12	(
Memphis	13	12	(
at UCF	2	3	(
Houston	16	6	
vs. SMU	7	8	
vs. Wichita State	13	9	(
vs. Houston	2	7	(
vs. Iowa	11	5	(

2011-10 (at 0111)	,,,,,,,,,,,	"_		2010-11 (at 0111	, <u></u>	u/_	
Opposition	P	R	<u>A</u>	Opposition	P	R	
Savannah State	3	7	0	Brown	1	1	
Western Carolina	4		2	Albany	1	1	
Coppin State	2	2	1	vs. Rhode Island	1	0	
vs. Buffalo	2	2	0	vs. Penn State	0	1	
vs. Richmond	2	1	0	Samford	10	4	
vs. Wyoming	2	2	0	Lipscomb	5	0	
Alabama State	9	1	0	at Iowa State	2	4	
at Xavier	0	0	0	Bowling Green	6	1	
vs. Florida	2	2	0	at Butler	0	0	
Mississippi State	0	1	0	Texas Southern	6	2	
at UCLA	2	1	0	Farleigh Dickinson	8	3	
Arkansas-Pine Bluff	7	1	0	Marshall	2	0	
Cleveland State	8	2	1	at Temple	0	2	
Memphis	6	3	0	Tulane	5	1	
at Temple	2	7	0	at Houston	0	1	
SMU	0	2	0	SMU	0	0	
at USF	6	2	0	at East Carolina	2	4	
at UCF	2	0	0	Temple	2	1	
East Carolina	8	5	1	at Tulane	0	3	
Temple	0	2	0	Xavier	4	3	
at Memphis	0	2	0	USF	-	-	
Houston	6	0	0	at Tulsa	-	-	
at UConn	0	0	0	UConn	-	-	
UCF	3	6	0	UCF	8	1	
at SMU	4	5	1	at SMU	0	0	
at Houston	0	5	0	at USF	1	1	
Wichita State	0	0	0	Tulsa	3	2	
UConn	2	3	1	Memphis	4	2	
Tulsa	0	0	0	at UCF	2	1	
at Tulane	4	3	0	Houston	0	2	
at Wichita State	0	3	0	at UConn	0	0	
vs. SMU	6	1	0	vs. Tulsa	0	3	
vs. Memphis	0	0	0	at UConn	3	5	
vs. Houston	0	1	0	vs. SMU	0	2	
vs. Georgia State	0	1	1	vs. Kansas State	1	1	
vs. Nevada	-	-	-	vs. UCLA	2	1	

	Brown	1	1	0	
	Albany	1	1	1	ı
	vs. Rhode Island	1	0	0	ı
	vs. Penn State	0	1	0	ı
	Samford	10	4	0	ı
	Lipscomb	5	0	0	ı
	at Iowa State	2	4	0	ı
	Bowling Green	6	1	0	ı
	at Butler	0	0	0	ı
	Texas Southern	6	2	0	ı
	Farleigh Dickinson	8	3	0	ı
	Marshall	2	0	0	ı
	at Temple	0	2	0	ı
	Tulane	5	1	0	ı
	at Houston	0	1	0	ı
	SMU	0	0	0	ı
	at East Carolina	2	4	0	ı
	Temple	2	1	0	ı
	at Tulane	0	3	1	ı
	Xavier	4	3	0	ı
	USF	-	-	-	ı
	at Tulsa	-	-	-	ı
	UConn	-	-	-	ı
	UCF	8	1	0	ı
	at SMU	0	0	0	ı
	at USF	1	1	0	ı
	Tulsa	3	2	0	ı
	Memphis	4	2	0	ı
	at UCF	2	1	0	ı
	Houston	0	2	0	ı
	at UConn	0	0	0	
	vs. Tulsa	0	3	0	
	at UConn	3	5	0	
	vs. SMU	0	2	0	
	ve Kaneae State	- 1	1	Λ	1

2016-17 (at Cincinnati)

**BROOKS CAREER / SEASON HIGHS** (Recorded at University of Cincinnati)

Career: 17\*, vs. UConn, 1/13/19

Season: N/A N/A Rebounds

Career: 12\*, vs. Memphis, 3/3/19

Season: N/A

Assists 3, vs. UCLA, 12/20/18 Career:

Season: N/A ACC: N/A Steals

Career: 3, at Tulsa, 1/10/19

Season: N/A ACC:

**Blocked Shots** Career: 5, vs. Wichita State, 2/17/19

Season: N/A N/A ACC: Field Goals Made

Career: 6\*, vs. Houston, 3/10/19

Season: N/A N/A Field Goal Attempts

Career: 12, at SMU, 2/27/19

Season: N/A ACC: N/A Free Throws Made

Career: 7, vs. South Carolina State, 12/22/18

Season: N/A ACC: N/A

Free Throw Attempts

Career: 9, at East Carolina, 1/5/19

Season: N/A

3-Point Field Goals Made

Career: N/A Season: N/A

3-Point Field Goal Attempts

Career: N/A Season: N/A ACC:

Minutes Career: 36<sup>^</sup>, vs. Houston, 3/17/19

Season: N/A ACC:

\* Recorded more than once with most recent listed

^ AAC Tournament

- As big and strong as he is, his greatest attribute is his ability - Expected to help elevate the Hurricanes on a national level

- Played against current Miami teammate Keith Stone on

winning the AAC Tournament and reaching the NCAA Tournament.

As a Sophomore at Cincinnati (2017-18): Started two of 35 games played, averaging 2.6 points, 2.3 rebounds and 0.6 blocks in 9.7 minutes . Pulled down three or more rebounds in 11 games ... Recorded at least one block in 10 conference games ... Blocked two shots each at No. 21 Xavier (12/2), at USF (1/13) and at Wichita State (3/4) ... Scored a season-high nine points on 3-of-3 shooting from the field in 13 minutes against Alabama State (11/27) ... Netted eight points on 4-of-5 shooting with two rebounds, a block and a steal in 12 minutes against Cleveland State (12/21) ... Tallied eight points with five rebounds in 11 minutes against ECU (1/20) ... Made his first collegiate start, pulling down a season-best eight rebounds with four points and two assists in 12 minutes against Western Carolina (11/13) ... Grabbed a team-high seven rebounds at Temple (1/4) ... Helped the Bearcats go 31-5 (16-2 AAC), sweep the AAC championships and make the NCAA Tournament Round of 32.

As a Freshman at Cincinnati (2016-17): Played in 33 games as a reserve, averaging 2.4 points, 1.6 rebounds and 0.7 blocks in 8.5 minutes ... Scored 10 points on 4-of-5 shooting with four rebounds and three blocks against Samford (11/23) ... Had eight points with three rebounds against Fairleigh Dickinson (12/17) ... Recorded a season-best five blocks with four rebounds at East Carolina (1/15) ... Tallied eight points in a season-high 16 minutes against USF (1/29) ... Grabbed a season-high five rebounds at UConn (3/5) ... Earned the Legion of Excellence award for the highest GPA (3.5) on the men's basketball team ... Cincinnati finished 30-6 (16-2 AAC) and advanced to the second round of the NCAA Tournament

High School: Graduated from Advanced Prep International (API) in Dallas ... Tabbed as a three-star prospect by 247Sports, ESPN and Rivals ... Considered the No. 207 recruit nationally by 247Sports, as well as No. 213 on its composite list ... Averaged eight points, eight rebounds and two blocks in his lone year at API, helping the team go 34-7 and win the league title ... Helped the team finish No. 24 in the USA TODAY Super 25 Expert Rankings, alongside teammate Terrance Ferguson, the No. 21 pick in the 2017 NBA Draft ... Attended Life Center Academy (N.J.) as a

junior, tallying 12 points and eight rebounds per game while playing for the No. 1 pick in the 1989 NBA Draft, Pervis Ellison ... Went to Archbishop Carroll (Pa.) as a sophomore and Imhotep Charter (Pa.) as a freshman, claiming the Class AAA state title at the latter.

Personal: Full name is Nysier Ta-Jhon Brooks ... Goes by Nas ... First name is pronounced Nah-SEER... Born Dec. 5, 1996 ... Parents are John Walter Mitchell and Monique Brooks ... Guardian is James Johns ... Has 10 siblings (two older sisters, three younger sisters and five younger brothers) ... Majoring in criminology with a minor in sociology ... Career goal is to be a children's psychologist ... Enjoys giving back to the youth in his community ... Made the Dean's List in two of his three years at Cincinnati ... Favorite athlete is Russell Westbrook because of his activity on the court and determination to be the best ... Best sports memory is getting a late-game stop at Wichita State in 2018 to clinch the AAC regular season title with the Bearcats ... Chose Miami because he felt it would help him get better on and off the court, as well as allow him to build a resume and gain the tools he needs for the workplace when he is done with basketball ... Committed to Miami over Baylor, Georgia, LSU, Texas Tech, UCLA, Virginia Tech and West Virginia.

CAREER STATISTICS					Total			3-Po	int		Free	Throws	s		Rebo	ounds							Sco	ring	
Year	GP	GS	Min	Avg	FG	FGA	Pct	FG	FGA	Pct	FT	FTA	Pct	Off	Def	Tot	Avg	PF	FO	Ast	TO	Blk	Stl	Pts	Avg
2016-17*	33	0	279	8.5	28	53	.528	0	0	.000	23	40	.575	20	33	53	1.6	55	1	2	19	22	4	79	2.4
2017-18*	35	2	340	9.7	38	77	.494	0	0	.000	16	29	.552	32	49	81	2.3	54	0	8	22	20	12	92	2.6
2018-19*	35	35	802	22.9	99	185	.535	0	0	.000	84	133	.632	94	127	221	6.3	114	6	14	31	51	13	282	8.1
2019-20																									
TOTAL	103	37	1421	13.8	165	315	.524	0	0	.000	123	202	.609	146	355	501	4.9	223	7	24	72	93	29	453	4.4
* - at Uni	- at University of Cincinnati																								



# DENG GAK

REDSHIRT SOPHOMORE | FORWARD | 6-10 | 222

Sydney, Australia | Blair Academy (N.J.)

- Suffered a season-ending injury to his right knee in practice the week before the Illinois (12/2) game and will miss the remainder of the 2019-20 season
- Missed the final 24 games of the 2018-19 season due to a serious left knee injury that needed surgery
- Height and length are exactly what Miami needs to protect the rim when the defense breaks down
- Offensive game is steadily improving
- Played against his brother, Gorjok, a redshirt junior center, in a competitive game for the first time in his life when Miami met Florida (11/22) in the Charleston Classic

As a Redshirt Freshman (2018-19): Played in eight games, including making one start ... Suffered season-

ending left knee injury on Dec. 1 against Yale ... Played at least 11 minutes

off the bench in each of his eight games ... Recorded six rebounds and three blocks in 14 minutes of action in his Miami debut against Lehigh (11/9) ... Scored first college points in win over Stephen F. Austin (11/13) ... Made first college start against Yale (12/1), scored five points in season-high 19 minutes.

As a Freshman (2017-18): Redshirted and did not compete.

High School: 2017 Jordan Brand Classic Regional Team ... Ranked No. 91 nationally by ESPN, including No. 16 among power forwards and first in New Jersey ... Joined current Hurricane Dejan Vasiljevic on the Australian U19 team, averaging 4.0 points, 4.1 rebounds and 0.7 blocks for the Emus at the 2015 FIBA World Championship ... Played high school basketball at Australia's Centre of Excellence before attending Blair Academy in New Jersey ... Other Blair grads include NBA players Luol Deng, Charlie Villanueva and Royal Ivey ... Played on the AAU circuit for the PSA Cardinals ... Pangos All-American Camp Top 30 Cream of the Crop Game ... A long shot blocker who protects the rim with his

7-foot-5-inch wingspan ... A versatile big man who can run the floor and hit the mid-range jump shot ... Chose Miami over Connecticut. Florida and Kansas.

**Personal:** Born in Cairo and moved to Australia at three months old ... Of Dinka descent ... Older brother, Gorjok, plays basketball at Florida ... Moved to New Jersey in the fall of 2015 to begin his career at Blair Academy ... Majoring in sociology with a minor in sport administration.

CAREER	STA	TISTI	cs		Tota	I		3-Pc	int		Free	Throws	5		Rebo	unds							Sco	ring	
Year	GP	GS	Min	Avg	FG	FGA	Pct	FG	FGA	Pct	FT	FTA	Pct	Off	Def	Tot	Avg	PF	F0	Ast	TO	Blk	StI	Pts	Avg
2017-18	DN	P																							
2018-19	8	1	117	14.6	8	24	.333	0	1	.000	4	10	.400	16	17	33	4.1	15	0	5	3	9	1	20	2.5
2019-20	7	0	84	12.0	5	8	.625	0	0	.000	2	6	.333	4	10	14	2.0	7	0	1	2	4	4	12	1.7
TOTAL	15	1	201	13.4	13	32	.406	0	1	.000	6	16	.375	20	27	47	3.1	22	0	6	5	13	5	32	2.1

2019-20	_	_		2018-19	
Opposition Louisville	2 2	2 2	_ <u>A</u>	Opposition P R Lehigh 0 6	_ <u>A</u>
	0		0		1
Florida Atlantic	4	0	0		
at UCF		2			0
Quinnipiac	4	4	0		1
vs. Missouri State	0	0	0	vs. Fresno State 2 1	1
vs. Florida	4	3	0	vs. Seton Hall 4 3	0
vs. UConn	0	3	1	Rutgers 1 6	1
at Illinois	-	-	-	vs. Yale 5 3	0
Alabama A&M	-	-	-	at Penn	-
vs. Temple	-	-	-	Houston Baptist	-
Coppin State	-	-	-	Florida Atlantic	-
at Clemson	-	-	-	Campbell	-
Duke	-	-	-	NC State	-
at Louisville	-	-	-	at Louisville	-
Pittsburgh	-	-	-	at Florida State	-
at NC State	-	-	-	Wake Forest	-
Florida State	-	-	-	North Carolina	-
at Duke	-	-	-	at Syracuse	-
at North Carolina	-	-	-	Florida State	-
Virginia Tech	-	-	-	Virginia Tech	-
at Pittsburgh	-	-	-	at Virginia	-
NC State	-	-	-	Notre Dame	-
at Florida State	-	-	-	at North Carolina	-
Boston College	-	-	-	Clemson	-
Wake Forest	-	-	-	at Boston College	-
at Virginia Tech	-	-	-	Georgia Tech	-
at Notre Dame	-	-	-	at Wake Forest	-
at Georgia Tech	-	-	-	at Duke	-
Virginia	-	-	-	Pittsburgh	-
Syracuse	-	-	-	at Virginia Tech	-
				va Waka Farant	

	GAK CAREER / SEASON HIGHS
6 1	Points
4 1	Career: 5~, vs. Yale, 12/1/18
3 0	Season: 4~*, vs. Florida, 11/22/19
7 1 1 1	ACC: 2, vs. Louisville, 11/5/19
3 0	Rebounds
6 1	Career: 7~, vs. La Salle, 11/25/18
3 0	Season: 4, vs. Quinnipiac, 11/16/19
	ACC: 2, vs. Louisville, 11/5/19
	Assists
	Career: 1~*, vs. UConn, 11/24/19
	Season: 1~, vs. UConn, 11/24/19
	ACC: N/A
	Steals
	Career: 2, vs. Louisville, 11/5/19
	Season: 2, vs. Louisville, 11/5/19
	ACC: 2, vs. Louisville, 11/5/19
	Blocked Shots
	Career: 3, vs. Lehigh, 11/9/18
	Season: 2*, vs. Quinnipiac, 11/16/
	ACC: 2, vs. Louisville, 11/5/19
	Field Goals Made
	Career: 2~*, vs. Florida, 11/22/19
	Season: 2~*, vs. Florida, 11/22/19
	ACC: N/A
	Field Goal Attempts

Season: 4~*, vs. Florida, 11/22/19
ACC: 2, vs. Louisville, 11/5/19
Rebounds
Career: 7~, vs. La Salle, 11/25/18
Season: 4, vs. Quinnipiac, 11/16/19
ACC: 2, vs. Louisville, 11/5/19
Assists
Career: 1~*, vs. UConn, 11/24/19
Season: 1~, vs. UConn, 11/24/19
ACC: N/A
Steals
Career: 2, vs. Louisville, 11/5/19
Season: 2, vs. Louisville, 11/5/19 ACC: 2, vs. Louisville, 11/5/19
ACC: 2, vs. Louisville, 11/5/19
Blocked Shots
Career: 3, vs. Lehigh, 11/9/18 Season: 2*, vs. Quinnipiac, 11/16/19
Season: 2*, vs. Quinnipiac, 11/16/19
ACC: 2, vs. Louisville, 11/5/19
Field Goals Made
Career: 2~*, vs. Florida, 11/22/19 Season: 2~*, vs. Florida, 11/22/19
Season: 2~*, vs. Florida, 11/22/19
ACC: N/A
Field Goal Attempts
Career: 6, vs. Stephen F. Austin, 1/13/18
Season: 3, vs. Quinnipiac, 11/16/19
ACC: N/A
Free Throws Made
Free Throws Made
Free Throws Made Career: 3~, vs. Yale, 12/1/18 Season: 2, at UCF, 11/12/19
Free Throws Made Career: 3~, vs. Yale, 12/1/18 Season: 2, at UCF, 11/12/19
Free Throws Made Career: 3~, vs. Yale, 12/1/18 Season: 2, at UCF, 11/12/19 ACC: N/A Free Throw Attempts
Free Throws Made Career: 3~, vs. Yale, 12/1/18 Season: 2, at UCF, 11/12/19 ACC: N/A Free Throw Attempts Career: 4~, vs. Yale, 12/1/18
Free Throws Made Career: 3~, vs. Yale, 12/1/18 Season: 2, at UCF, 11/12/19 ACC: N/A Free Throw Attempts
Free Throws Made Career: 3~, vs. Yale, 12/1/18 Season: 2, at UCF, 11/12/19 ACC: N/A Free Throw Attempts Career: 4~, vs. Yale, 12/1/18 Season: 3, at UCF, 11/12/19 ACC: 1, vs. Louisville, 11/5/19
Free Throws Made Career: 3~, vs. Yale, 12/1/18 Season: 2, at UCF, 11/12/19 ACC: N/A Free Throw Attempts Career: 4~, vs. Yale, 12/1/18 Season: 3, at UCF, 11/12/19 ACC: 1, vs. Louisville, 11/5/19 3-Point Field Goals Made
Free Throws Made Career: 3~, vs. Yale, 12/1/18 Season: 2, at UCF, 11/12/19 ACC: N/A Free Throw Attempts Career: 4~, vs. Yale, 12/1/18 Season: 3, at UCF, 11/12/19 ACC: 1, vs. Louisville, 11/5/19 3-Point Field Goals Made Career: N/A
Free Throws Made Career: 3~, vs. Yale, 12/1/18 Season: 2, at UCF, 11/12/19 ACC: N/A Free Throw Attempts Career: 4~, vs. Yale, 12/1/18 Season: 3, at UCF, 11/12/19 ACC: 1, vs. Louisville, 11/5/19 3-Point Field Goals Made
Free Throws Made Career: 3~, vs. Yale, 12/1/18 Season: 2, at UCF, 11/12/19 ACC: N/A Free Throw Attempts Career: 4~, vs. Yale, 12/1/18 Season: 3, at UCF, 11/12/19 ACC: 1, vs. Louisville, 11/5/19 3-Point Field Goals Made Career: N/A Season: N/A ACC: N/A 3-Point Field Goal Attempts
Free Throws Made Career: 3~, vs. Yale, 12/1/18 Season: 2, at UCF, 11/12/19 ACC: N/A Free Throw Attempts Career: 4~, vs. Yale, 12/1/18 Season: 3, at UCF, 11/12/19 ACC: 1, vs. Louisville, 11/5/19 3-Point Field Goals Made Career: N/A Season: N/A ACC: N/A 3-Point Field Goal Attempts
Free Throws Made Career: 3~, vs. Yale, 12/1/18 Season: 2, at UCF, 11/12/19 ACC: N/A Free Throw Attempts Career: 4~, vs. Yale, 12/1/18 Season: 3, at UCF, 11/12/19 ACC: 1, vs. Louisville, 11/5/19 3-Point Field Goals Made Career: N/A Season: N/A ACC: N/A
Free Throws Made Career: 3~, vs. Yale, 12/1/18 Season: 2, at UCF, 11/12/19 ACC: N/A Free Throw Attempts Career: 4~, vs. Yale, 12/1/18 Season: 3, at UCF, 11/12/19 ACC: 1, vs. Louisville, 11/5/19 3-Point Field Goals Made Career: N/A Season: N/A ACC: N/A 3-Point Field Goal Attempts Career: 1, vs. Lehigh, 11/9/18 Season: N/A
Free Throws Made Career: 3~, vs. Yale, 12/1/18 Season: 2, at UCF, 11/12/19 ACC: N/A Free Throw Attempts Career: 4~, vs. Yale, 12/1/18 Season: 3, at UCF, 11/12/19 ACC: 1, vs. Louisville, 11/5/19 3-Point Field Goals Made Career: N/A Season: N/A ACC: N/A 3-Point Field Goal Attempts Career: 1, vs. Lehigh, 11/9/18 Season: N/A ACC: N/A ACC: N/A
Free Throws Made Career: 3~, vs. Yale, 12/1/18 Season: 2, at UCF, 11/12/19 ACC: N/A Free Throw Attempts Career: 4~, vs. Yale, 12/1/18 Season: 3, at UCF, 11/12/19 ACC: 1, vs. Louisville, 11/5/19 3-Point Field Goals Made Career: N/A Season: N/A ACC: N/A 3-Point Field Goal Attempts Career: 1, vs. Lehigh, 11/9/18 Season: N/A

<sup>~</sup> Regular season game at neutral site





# FILIPPOS GKOGKOS

#13

Freshman | Guard | 6-3 | 193

## Athens, Greece | International School of Bucharest (Romania)

- A brilliant student who has added an energetic personality to the team
- Solid shooter and ball-handler
- After playing five total minutes in the first 18 games of his career, saw six minutes of action at North Carolina (1/25)

**High School:** Graduated from the International School of Bucharest in Romania ... Played for Ka Sam Basketball Club ... Aided his team to a third-place finish in the Romanian Basketball Federation tournament in 2019 ... Ranked as a top-five player in the league after averaging 23 points, 12 rebounds and four assists per game ... Helped his team finish second in 2018 after tallying 20 points, 11 boards and five assists per contest ... Finished in fourth place in Romania in 2017 and took second in 2016 ... Competed in national and international fencing tournaments, including winning the Romanian U16 title in 2017 and U17 crown in 2018, as well as the Greek U20 championship in 2018 ... High school prefect and high honors receipt for his academic success.

2019-20			
Opposition 2019-20	Р	R	Α
Louisville	-	-	
Florida Atlantic	_	_	-
at UCF	_	_	-
Quinnipiac	0	0	0
vs. Missouri State	-	-	Ĭ.
vs. Florida	-	-	
vs. UConn	-	-	
at Illinois	-	-	
Alabama A&M	-	-	
vs. Temple	-	-	
Coppin State	0	2	0
at Clemson	-	-	-
Duke	-	-	-
at Louisville	-	-	-
Pittsburgh	-	-	-
at NC State	0	0	0
Florida State	-	-	-
at Duke	0	0	0
at North Carolina	0	0	0
Virginia Tech	-	-	-
at Pittsburgh	-	-	-
NC State	-	-	-
at Florida State	0	1	0
Boston College	0	0	0
Wake Forest	-	-	-
at Virginia Tech	-	-	-
at Notre Dame	-	-	-
at Georgia Tech	-	-	-
Virginia	-	-	-
Syracuse	-	-	-

Personal: Full name is Filippos Gkogkos ... Name is pronounced Fill-EEP-Ose GO-Gose ... Goes by Filip ... Born June 16, 2001 ... Parents are Anargyros Gkogkos and Theano Milla ... Father is a business executive and mother owns a company ... Has an older brother, Alexandros ... Intends to major in finance ... Favorite athlete is LeBron James because of his athletic ability, accomplishments, community involvement and personality ... Best sports memory is winning the Romanian national title in 2015, the year before starting high school ... Chose Miami because of its great business school, receiving an academic scholarship and the opportunities the University provides ... Also considered attending Drexel, Hofstra, North Carolina and San Diego.

	GKOGKOS CAREER / SEASON HIGHS
	Points
	Career: N/A
	Season: N/A
	Rebounds
	Career: 2, vs. Coppin State, 12/21/19
	Season: 2, vs. Coppin State, 12/21/19
	ACC: 1, at Florida State, 2/8/20
	Assists
	Career: N/A
	Season: N/A
	ACC: N/A
	Steals
	Career: 1, at North Carolina, 1/25/20
	Season: 1, at North Carolina, 1/25/20
	ACC: 1, at North Carolina, 1/25/20
	Blocked Shots
	Career: N/A
	Season: N/A
	ACC: N/A
	Field Goals Made
	Career: N/A
	Season: N/A
	ACC: N/A
,	Field Goal Attempts
	Career: 2, at North Carolina, 1/25/20
	Season: 2, at North Carolina, 1/25/20
	ACC: 2, at North Carolina, 1/25/20
	Free Throws Made
	Career: N/A
٠	
а	Season: N/A
J	ACC: N/A
٠,	Free Throw Attempts
	Career: N/A
f	Season: N/A
	ACC: N/A
S	3-Point Field Goals Made
	Career: N/A
ol	Season: N/A
_	ACC: N/A
0	3-Point Field Goal Attempts
	Career: N/A
l,	Season: N/A
	ACC: N/A
	Minutes
	Career: 6, at North Carolina, 1/25/20
	Season: 6, at North Carolina, 1/25/20
	ACC: 6, at North Carolina, 1/25/20

CAF	REER	STAT	ISTIC	cs		Total 3				3-Point Free Throws						Rebo	unds							Scor	ring	
Year	r	GP	GS	Min	Avg	FG	FGA	Pct	FG	FGA	Pct	FT	FTA	Pct	Off	Def	Tot	Avg	PF	FO	Ast	TO	Blk	StI	Pts	Avg
2019	9-20	7	0	14	2.0	0	3	.000	0	0	.000	0	0	.000	1	2	3	0.4	1	0	0	0	0	1	0	0.0
TOT	ΓAL	7	0	14	2.0	0	3	.000	0	0	.000	0	0	.000	1	2	3	0.4	1	0	0	0	0	1	0	0.0





## WILLIE HERENTON

JUNIOR | GUARD | 6-1 | 173

#### Lincolnshire, III. | Adlai Stevenson

- Has created a solid role within the program
- Terrific practice player who may earn some playing time because of his tenacious defense and 3-point shooting ability
- Wore No. 2 as a sophomore in 2018-19

As a Sophomore (2018-19): Joined team as walkon, but was awarded scholarship for remainder of season on Jan. 18 ... Played in 16 games, including 11 in conference action ... Hit 3-pointers in ACC play at Syracuse (1/24), Boston College (2/17) and Duke (3/2) ... Saw his first playing time in final minute of season opener against Lehigh (11/9) ... Scored first five Miami points against La Salle (11/22) ... Played two minutes, including final minute of first half, at Louisville (1/6) ... Played season-high four minutes at Boston College (2/17).

Opposition Louisville Florida Atlantic Opposition at UCF Bethune-Cookman vs. La Salle
vs. Fresno State
vs. Seton Hall
Rutgers
vs. Yale
at Penn
Houston Bantist Quinnipiac vs. Missouri State vs. Florida vs. UConn at Illinois Alabama A&M vs. Temple Houston Baptist Coppin State at Clemson Duke Florida Atlantic Campbell NC State at Louisville at Louisville at Florida State Wake Forest North Carolina Florida State at Duke at Syracuse Florida State Virginia Tech at North Carolina Virginia Tech at Pittsburgh at Virginia NC State at Florida State Boston College Notre Dame at North Carolina Clemson at Boston College Wake Forest at Virginia Tech at Notre Dame at Georgia Tech Georgia Tech at Wake Forest at Duke Virginia Syracuse Pittsburgh 0 1 0 vs. Virginia Tech

0

0

0

0

HERENTON CAREER / SEASON HIGHS Career: 6, at North Carolina, 1/25/20 Season: 6, at North Carolina, 1/25/20 ACC: 6, at North Carolina, 1/25/20 Rebounds Career: 2, at North Carolina, 1/25/20 Season: 2, at North Carolina, 1/25/20 2, at North Carolina, 1/25/20 Assists Career: 1, at North Carolina, 1/25/20 Season: 1, at North Carolina, 1/25/20 1, at North Carolina, 1/25/20 Steals Career: 1\*, at North Carolina, 1/25/20 Season: 1\*, at North Carolina, 1/25/20 1, at North Carolina, 1/25/20 Blocked Shots Career: N/A Season: N/A ACC: N/A Field Goals Made Career: 2, at North Carolina, 1/25/20 Season: 2, at North Carolina, 1/25/20 ACC: 2, at North Carolina, 1/25/20 Field Goal Attempts Career: 3\*, at North Carolina, 1/25/20 Season: 3, at North Carolina, 1/25/20 ACC: 3, at North Carolina, 1/25/20 Free Throws Made Career: 2~, vs. La Salle, 11/22/18 Season: 1\*, at Florida State, 2/8/20 ACC: 1\*, at Florida State, 2/8/20 Free Throw Attempts Career: 2~, vs. La Salle, 11/22/18 Season: 1\*, at Florida State, 2/8/20 ACC: 1\*, at Florida State, 2/8/20 3-Point Field Goals Made Career: 1\*, at North Carolina, 1/25/20 Season: 1, at North Carolina, 1/25/20 1\*, at North Carolina, 1/25/20 3-Point Field Goal Attempts

High School: Graduated from Adlai Stevenson High School ... Named First Team All-Area and First Team All-Conference by the Daily Herald in 2017 ... Finished as one of the top 10 scorers in Stevenson history despite only playing one year as a full-time starter (2016-17) ... Averaged 17.2 ppg during his senior season, including 19.8 ppg during conference play ... Also averaged 1.8 spg ... Shot 51.0 percent from the field and 80.0 percent at the charity stripe during his senior campaign ... Went to Whitney Young Magnet High School in Chicago his first two years of high school ... Once named Prep Hoops Player of the Week for Illinois ... Played in every AAU Basketball National since the second grade ... Was home schooled up until high school.

Personal: Parents are Rodney and Andrea Herenton, both of whom attended Harvard University ... Has two brothers, Rodney and Samuel ... Rodney is a senior on the Stanford basketball team ... Named after his grandfather, Dr. Willie Herenton, who was a five-time Golden Glove Boxing Champion and whose jersey is retired at Lemoyne-Owen College

\* Recorded more than once with most recent listed ~ Regular season game at neutral site

Career: 2, vs. Coppin State, 12/21/19

Season: 2, vs. Coppin State, 12/21/19

Career: 10, at North Carolina, 1/25/20 Season: 10, at North Carolina, 1/25/20

Minutes

1\*, at North Carolina, 1/25/20

10, at North Carolina, 1/25/20

... His grandfather was also a five-term mayor of Memphis and the first African-American mayor in the state of Tennessee

... Enjoys international travel and entrepreneurialism ... Chose Miami because it was his dream school ... Majoring in economics with a minor in marketing.

CAREER	STAT	ISTIC	cs		Total			3-Po	int		Free	Throws	ŝ		Rebo	ounds							Sco	ring	
Year	GP	GS	Min	Avg	FG	FGA	Pct	FG	FGA	Pct	FT	FTA	Pct	Off	Def	Tot	Avg	PF	FO	Ast	TO	Blk	Stl	Pts	Avg
2018-19	16	0	30	1.9	4	11	.364	4	8	.500	2	2	1.000	1	1	2	0.1	2	0	0	0	0	0	14	0.9
2019-20	11	0	28	2.5	3	7	.429	1	4	.250	2	2	1.000	0	2	2	0.2	2	0	1	2	0	3	9	8.0
TOTAL	27	0	58	2.1	7	18	.389	5	12	.417	4	4	1.000	1	3	4	0.1	4	0	1	2	0	3	23	0.9



# CHRIS LYKES

JUNIOR | GUARD | 5-7 | 165



### Mitchellville, Md. | Gonzaga College HS (D.C.)

2019-20

Opposition

Louisville Florida Atlantic

at UCF Quinnipiac vs. Missouri State vs. Florida vs. UConn at Illinois Alabama A&M

vs. Temple Coppin State at Clemson Duke

at Louisville Pittsburgh at NC State Florida State

at Duke at North Carolina Virginia Tech at Pittsburgh

NC State at Florida State Boston College

Wake Forest

at Virginia Tech at Notre Dame at Georgia Tech

at UCF

- 20-Point Games: 15 (five in 2019-20)
- 10-Point Games: 61 (18 in 2019-20)
- Five-Assist Games: 15 (three in 2019-20)
- An offensive dynamo with the ability to get in the paint repeatedly against anybody
- Expected to be one of the top scorers in the ACC, but for the Hurricanes to excel, needs to distribute and make others better
- Wore No. 2 as a freshman in 2017-18
- Fourth player in Miami history to garner Preseason All-ACC honors, joining Jack McClinton (2008-09), Malcolm Grant (2011-12) and Bruce Brown, Jr. (2017-18)
- Second-leading returning scorer in the ACC (16.2 ppg)
- Placed No. 12 nationally in 2018-19 among players under
- 6-foot, including second among players in a high-major league (ACC, Big 12, BIG EAST, Big Ten, Pac-
- Shortest of the 13 recruited scholarship players at a high-major program this season
- Tied a career high with 28 points in Miami's win at Illinois (12/2), as well as set career bests in made field goals (11) and steals (four), finishing 11-of-15 from the floor after starting 9-of-11
- Scored 18 points on 7-of-9 shooting in the first half at Illinois, good for a career-best before the break the third-most of his career in any half, one shy of the 19 he posted twice in the second stanza against both Bethune-Cookman (11/17/18) and Wake Forest (1/12/19) last season
- Named MVP in Miami's victory over Temple (12/17) in the Air Force Reserve Basketball HOF Invitational at the Barclays Center after posting 17 points, a season-high six assists and a career-best five steals, as well as making the game-winning free throws with 4.4 seconds left
- Scored 27 points, one shy of his career best, in the overtime victory at Clemson (12/31), to eclipse 1,000 in his career, becoming the 41st Hurricane to reach quadruple digits, including the 26th in fewer than four years and the 10th under Jim Larrañaga
- Needed just 43 games to enter the top five on Miami's all-time ACC-only scoring list, doing so against Florida State (1/18) when he passed Dwayne Collins
- Tallied 24 points and set career highs in minutes (42) and blocks (two), plus tied his career high in made 3-pointers (six), in the Hurricanes' overtime setback versus ninth-ranked Florida State (1/18)
- After appearing in the first 82 contests of his career and making 52 consecutive starts, missed Miami's games versus North Carolina (1/25), Virginia Tech (1/28), Pittsburgh (2/2) and NC State (2/5) with a groin injury, then returned to action with 21 minutes off the bench at eighthranked Florida State (2/8)

As a Junior (2019-20): Preseason Second Team All-ACC ... Air Force Reserve Basketball HOF Invitational Game MVP (12/17)

#### As a Sophomore (2018-19): All-ACC Academic Team

Played and started in all 32 games ... Ranked ninth in ACC in overall scoring (16.2) and eighth in league play (15.9) ... was fifth in conference in free-throw shooting in ACC play at 80.8 percent (63-78) ... Racked up 10 games of 20 or more points, including six in conference action ... Scored in double figures in all but five games and 16 or more points in 20 games ... Upped his scoring average by 6.6 ppg (9.6 to 16.2), which was third highest among ACC players ... Played at least 30 minutes in 26 of 32 games ... Ranked No. 14 in ACC in minutes per game (33.8) and No. 16 in league-only action (34.8) ... Ranked fifth in ACC in free-throw shooting in conference games (63-78.

				2018-19					2017-18			
>	R	Α		Opposition	Ρ	R	Α		Opposition	Ρ	R	A
8				Lehigh					Gardner-Webb			1
5				Stephen F. Austin					Navy			2
1												4
2										•		0
1												4
				vs. Seton Hall								0
				Rutgers								2
												0
												1
												0
												0
												2
												0
												5
												2
												1
												2
9	1	0										5
	-	-										4
	-	-										5
	-	-										5
	-	-										0
												5
												2
												1
3	3	4										4
	-	-										1
	-	-										3
	-	-										4
	-	-										7
												1
				vs. Virginia Tech	19	2	1		vs. Loyola Chicago	10	6	2
	8 5 1 2	8 1 5 3 1 1 1 2 4 4 6 0 7 1 6 6 0 7 1 6 7 2 8 8 0 8 8 0 8 9 0 9 4 9 4 9 0 9 0 9 0 9 0 9 0 9 0 9 0 9 0	8 1 5 3 2 1 1 1 3 2 1 1 1 1 1 1 1 1 1 1 1 1 1	8 1 5 3 2 1 1 1 3 3 2 1 1 1 1 3 2 1 1 1 1 1 1	Part   Part	P. R. A   Opposition	P. R. All         Opposition         P. R. Lehigh           55 3 2 Stephen F. Austin         20 5           5 3 2 Stephen F. Austin         20 5           5 1 3 Bethune-Cookman         21 2           2 4 1 vs. La Salle         18 1           1 1 1 vs. Fresno State         17 5           6 0 2 vs. Seton Hall         18 4           7 1 1 Rutgers         8 2           8 0 2 vs. Yale         12 0           7 7 1 6 Houston Baptis         14 5           7 1 6 Houston Baptis         14 5           7 2 2 Campbell         21 2           2 3 1 4 NC State         22 2           2 4 Tiorida Atlantic         12 1           2 2 4 at Florida State         17 3           3 1 4 NC State         25 2           4 0 2 Valva At Florida State         17 3           4 0 2 North Carolina         20 3           3 1 0 at Syracuse         8 3           3 1 0 at Virginia Tech         19 0           4 1 Virginia Tech         19 0           4 2 3 Clemson         21 2           2 3 3 at Boston College         10 2           3 2 3 4 Georgia Tech         11 2           4 Toda State         1 2           5 Virginia Tech         10 2	P. R. A         A Lehigh         22 5 4         A           45 5 3 2         Lehigh         22 5 6         3 2         6           5 3 2 3 2         Stephen F. Austin         20 2 6         2 6         6         1 2 2 6         1 2 2 6         1 2 2 6         1 2 2 6         1 2 2 6         1 2 2 6         1 2 2 6         1 2 2 6         1 2 2 6         1 2 2 6         1 2 2 6         1 2 2 6         1 2 2 6         1 2 2 6         1 2 2 6         1 2 2 2 6         1 2 2 2 6         1 1 1 7 5 2 2         1 2 2 2 4         1 2 2 2 4         1 2 2 2 4         1 2 2 2 4         1 2 2 4 2 4         1 2 2 2 4         1 2 2 2 4         1 2 2 2 3 3 3 5 3 5 4         1 4 9 4 1 2 1 2 1 2 2 3 3 4         2 3 4 4 2 3 3 4         1 4 5 4 4 5 4 4 4 5 4 4 4 5 4 4 4 5 4 4 4 5 4 4 4 5 4 4 4 5 4 4 4 5 4 4 4 5 4 4 4 5 4 4 4 5 4 4 4 5 4 4 4 5 4 4 4 4 5 4 4 4 5 4 4 4 5 4 4 4 5 4 4 4 5 4 4 4 4 5 4 4 4 5 4 4 4 5 4 4 4 5 4 4 4 4 5 4 4 4 5 4 4 4 4 5 4 4 4 5 4 4 4 4 5 4 4 4 4 5 4 4 4 4 5 4 4 4 4 5 4 4 4 4 5 4 4 4 4 4 5 4 4 4 4 4 5 4 4 4 4 4 5 4 4 4 4 4 4 5 4	P. R. Al         Opposition         P. R. Al           45 3 2         Lehigh         22 5 4           5 3 2         Stephen F. Austin         20 2 6           1 1 3         Bethune-Cookman         21 2 6           1 1 1         Vs. La Salle         18 1 0           1 1 1         Vs. Fresno State         17 5 2           Vs. Seton Hall         18 4 2           Rutgers         8 2 4           Vs. Vale         12 0 3           3 3 5 4 Penn         16 4 5           Houston Baptist         14 5 4           7 1 6 Houston Baptist         14 5 4           7 2 2 Campbell         21 2 2           8 1 4 NC State         28 0 2           8 4 2 at Louisville         18 4 4           4 1 Florida State         17 3 2           Wake Forest         25 2 4           North Carolina         20 3 6           1 1 0 at Syracuse         8 3 2           2 2 - Virginia Tech         1 2 2           1 1 0 at North Carolina         20 2 2           1 2 3 3 3 4         3 4 Boston College         10 2 4           2 3 2 3 at Boston College         10 2 4           3 3 4 Virginia Tech         1 2 2           1 2 3 4 Virginia Tech	P. R. Al         Opposition         P. R. Al         Opposition           8 1 5         Lehigh         22 5 4         Gardner-Webb           5 3 2         Stephen F. Austin         20 2 6         Navy           1 1 3         Bethune-Cookman         21 2 6         Navy           1 1 1 vs. La Salle         18 1 0 vs. La Salle         North Florida A&M           1 1 1 vs. Seton Hall         18 4 2 at Minnesota         vs. Princeton           1 1 1 Rutgers         8 2 4 vs. Princeton         vs. Princeton           3 3 5 at Penn         16 4 5 at George Washington         at Hawaii           7 1 6 Houston Baptist         14 5 4 at George Washington         at Hawaii           7 2 2 2 Campbell         21 2 2 vs. Middle Tennessee           8 4 2 at Louisville         18 4 at Georgia Tech           8 4 2 at Louisville         18 4 at Georgia Tech           8 4 2 at Syracuse         8 3 2 at Arc Princida State           9 1 0 at Syracuse         8 3 2 at Arc Virginia           1 - Virginia Tech         19 0 at Virginia Tech           1 - Virginia Tech         19 0 at Werk-Forest           2 - Virginia Tech         19 0 at Werk-Forest           3 1 0 at Boston College         2 2 4 at Clemson           4 0 2 3 at Boston College         2 5 4 at Clemson <td>P. R. Al         Opposition         P. R. Al         Opposition         P. R. Al           8 1 5         Lehigh         22 5         4         Gardner-Webb         3           5 3 2         Stephen F. Austin         20 2         6         Navy         8           1 1 3         Bethune-Cookman         21 2         6         Florida A&amp;M         13           11 1 1         vs. La Salle         18 0         vs. La Salle         0           1 1 1 7         vs. Seton Hall         18 2         4         at Morth Florida         10           1 1 1 7         Rutgers         8 2         4         vs. Princeton         5           2 0 2 8         vs. Yale         12 0         3         Boston University         8           3 3 5 at Penn         16 4 5 at George Washington         3         at Hawaii         7           7 1 6 Houston Baptist         14 5 4         at Hawaii         7           7 2 2 Campbell         21 2 2         vs. Middle Tennessee         8           3 1 4 No'State         18 4 4         at Ceorge Washington         3           4 2 2 2 4 at Erlorida State         17 3 2         Florida State         18 4 4 at Georgia Fech         8           4 0 2 1 4 4 8 Kapracu</td> <td>P. R. Al.         Opposition         P. R. Al.         Opposition         P. R. Al.           15 3 2 Stephen F. Austin         20 2 6 Bethune-Cookman 21 2 Bethune</td>	P. R. Al         Opposition         P. R. Al         Opposition         P. R. Al           8 1 5         Lehigh         22 5         4         Gardner-Webb         3           5 3 2         Stephen F. Austin         20 2         6         Navy         8           1 1 3         Bethune-Cookman         21 2         6         Florida A&M         13           11 1 1         vs. La Salle         18 0         vs. La Salle         0           1 1 1 7         vs. Seton Hall         18 2         4         at Morth Florida         10           1 1 1 7         Rutgers         8 2         4         vs. Princeton         5           2 0 2 8         vs. Yale         12 0         3         Boston University         8           3 3 5 at Penn         16 4 5 at George Washington         3         at Hawaii         7           7 1 6 Houston Baptist         14 5 4         at Hawaii         7           7 2 2 Campbell         21 2 2         vs. Middle Tennessee         8           3 1 4 No'State         18 4 4         at Ceorge Washington         3           4 2 2 2 4 at Erlorida State         17 3 2         Florida State         18 4 4 at Georgia Fech         8           4 0 2 1 4 4 8 Kapracu	P. R. Al.         Opposition         P. R. Al.         Opposition         P. R. Al.           15 3 2 Stephen F. Austin         20 2 6 Bethune-Cookman 21 2 Bethune

	1 1				
		2017-18 Opposition	Р	R	
4 6		Gardner-Webb	3	1	_ <u>A</u>
4		Navy	8	i	2
6		Florida A&M	13	i	4
		vs. La Salle	0	1	0
0 2 2 4 3 5 4 7 2 2 4 2 4		North Florida	10	0	4
2		at Minnesota	10	1	0
4		vs. Princeton	5	1	2
2		Boston University	8	0	0
5		at George Washington		0	1
J		at Hawai'i	7	5	0
7		vs. New Mexico State	1	1	0
2		vs. Middle Tennessee		0	2
2		at Pittsburgh	10	1	0
4		at Georgia Tech	8	0	5
4		Florida State	18	1	2
4		at Clemson	13	1	1
4		Duke	13	1	2
0		at NC State	6	2	5
2		Louisville	9	0	4
4		at Florida State	0	0	5
6 2 2 4 1			13	3	5
1		Pittsburgh	6	2	0
1		at Virginia Tech Wake Forest	13	2	5
1 4 2			16	3	2
4		at Boston College		1	1
0		Virginia	19 14	0	4
0		Syracuse			
1 2 3 9		at Notre Dame	9	1	1
2		Boston College	15		3
3		at North Carolina	18		4
4		Virginia Tech	15	1	7
4	ıl	vs. North Carolina	6	1	1

LYKES CAREER / SEASON HIGHS

**Points** 

Career: 28\*, at Illinois, 12/2/19 Season: 28, at Illinois, 12/2/19 ACC: 28, vs. NC State, 1/3/19

Rebounds

Career: 6!, vs. Loyola Chicago, 3/15/18 Season: 4\*, at NC State, 1/15/20 4\*, at NC State, 1/15/20

Assists

Career: 9, at Virginia Tech, 3/8/19 Season: 6~, vs. Temple, 12/17/19 9, at Virginia Tech, 3/8/19

Steals

Career: 5~, vs. Temple, 12/17/19 Season: 5~, vs. Temple, 12/17/19 3, at Virginia Tech, 3/8/19

Blocked Shots

Career: 2, vs. Florida State, 1/18/20 Season: 2, vs. Florida State, 1/18/20 2, vs. Florida State, 1/18/20

Field Goals Made

Career: 11, at Illinois, 12/2/19 Season: 11, at Illinois, 12/2/19 ACC: 10\*, at Clemson, 12/31/19

Field Goal Attempts

Career: 23, at North Carolina, 2/9/19 Season: 18, vs. Florida State, 1/18/20 ACC: 23, at North Carolina, 2/9/19

Free Throws Made

Career: 14, vs. Wake Forest, 1/12/19 Season: 8, at Louisville, 1/7/20 ACC: 14, vs. Wake Forest, 1/12/19

Free Throw Attempts

Career: 14, vs. Wake Forest, 1/12/19 Season: 9, at Illinois, 12/2/19 14, vs. Wake Forest, 1/12/19

3-Point Field Goals Made

Career: 6\*, vs. Florida State, 1/18/20 Season: 6, vs. Florida State, 1/18/20 6\*, vs. Florida State, 1/18/20

3-Point Field Goal Attempts Career: 11, at North Carolina, 2/9/19 Season: 10, vs. Florida State, 1/18/20 11, at North Carolina, 2/9/19

Minutes

Career: 42, vs. Florida State, 1/18/20 Season: 42, vs. Florida State, 1/18/20 42, vs. Florida State, 1/18/20 ACC:

Recorded more than once with most recent listed ! NCAA Tournament

~ Regular season game at neutral site

## CHRIS LYKES



80.8 percent) ... First Miami player to record three straight 20-point efforts since Shane Larkin in March 2013 ... Scored 20 or more points in each of the first three games this season, becoming first UM player since Joe Wylie in 1989 to do so ... Scored 22 points and also played then-career-best 39 minutes in season opener against Lehigh (11/9) ... Averaged 17.7 ppg in three games at Wooden Legacy ... Scored career-high 28 points on 10-of-15 shooting in ACC opener against NC State (1/3) ... Scored 25 points against Wake Forest (1/12), including 14-of-14 from free-throw line which is second-best FT performance in program history (Jack McClinton, 16-16 vs. NC State, March 7, 2009) ... Recorded 27 points in career-high 41 minutes at North Carolina (2/9), including 19 points in second half and overtime ... Scored 21 points in win over Clemson (2/13) ... Scored 26 points and hit career-high six 3-pointers at Wake Forest (2/26) ... Had streak of 21 straight made free throws snapped against Florida State (1/27) ... Scored 16 points and dished out career-high nine assists at Virginia Tech (3/8) ... Totaled 19 points and hit 3-pointers against Virginia Tech in ACC Tournament (3/13).

#### As a Freshman (2017-18): All-ACC Academic Team ... ACC Rookie of the Week (1/8)

Played in all 32 games, with 10 starts ... Averaged 9.6 points and 2.3 assists per game ... Shot 72 percent (59-82) from free-throw line ... Averaged 11.9 points per game in ACC play (second on team) ... Scored in double figures in 12 ACC games, including eight of last 10 in regular season ... Averaged team-high 12.8 points per game in the 12 games after Bruce Brown Jr.'s injury ... Averaged 12.1 ppg in his 10 starts ... Hit at least one 3-pointer in 26 of 32 games, including two or more in 17 contests ... Hit a 3-pointer and played 18 minutes in college debut against Gardner-Webb (11/10) ... Scored 13 points and dished out four assists in win over Florida A&M (11/16) ... Scored 10 points and added three steals in win at No. 12 Minnesota (11/29) ... Recorded 10 points (2-3 3FG) in ACC opener at Pitt (12/30) ... Scored eight points and handed out five assists at Georgia Tech (1/3) ... Recorded 18 points on 6-of-10 shooting in 25 minutes in win over Florida State (1/7) ... Named ACC Rookie of Week on Jan. 8 after GT/FSU performances ... Scored 13 points (3-5 3FG) at Clemson (1/13) ... Made first college start at NC State (1/21) ... Started and played season-high 33 minutes against Pitt, scoring 13 points and dishing out five assists (1/31) ... Scored 16 points at Boston College (2/10) ... Scored career-high 19 points (17 in second half) against Virginia (2/13) ... Scored 15 points, including 11 in the game's final four minutes, in comeback win over Boston College (2/24) ... Recorded team-high 18 points, including four 3-pointers, in victory at UNC (2/27) ... Scored 15 points and dished out season-high seven assists against Virginia Tech (3/3); hit goahead free throw with three seconds remaining.

High School: 2017 Jordan Brand Classic Regional Team ... Ranked No. 45 in the ESPN Top 100, No. 12 at his position and first in Maryland ... 2017 All-Met Player of the Year ... 2017 DC State Athletic Association MVP... 2016 Washington, D.C. Gatorade Player of the Year ... 2017 American Family Insurance third team ALL-USA Boys Basketball Team ... 2017 Max Preps All-American, fifth team ... Two-time Washington Catholic Athletic Conference (WCAC) Player of the Year ... As a senior, set school's career scoring record with 2,266 points ... Won 2017 Triple Crown of WCAC Championship, DC State Athletic Association (DCSAA) Championship and Alhambra Catholic Invitational Tournament ... Also won Gonzaga D.C. Classic and took third at Les Schwab Invitational (Ore.) ... Eagles finished No. 1 in D.C. area, according to *The Washington Post final* rankings ... Averaged 17.6 points, 4.2 assists and 2.9 rebounds while leading Gonzaga to a 32-5 overall and 15-3 region record ... As a junior, averaged 22.0 points, 4.3 assists, 3.7 rebounds and 2.7 steals. Knocked down 47.3 percent of shots from three and hit 74.9 percent at the line ... Led Eagles (24-10) to the semifinals in both the WCAC and DCSAA ... As a sophomore won the WCAC Championship ... Skilled ball-handler with a dynamic combination of quickness and shooting ability who can finish in traffic with contact or hit long-range threes ... Played AAU ball for Team Takeover on the EYBL circuit ... Chose Miami over offers from Villanova, Georgetown, Notre Dame and Stanford.

**Personal:** Born July 22, 1998, in Mitchellville, Md. ... Parents are Marvin and Vanessa Lykes ... Sport administration major with a marketing minor ... Has donated his time as a youth basketball instructor, as well as volunteering both at his church and the National Foundation for Cancer Research as a peer tutor.

CAREE	R STAT	ISTIC	cs		Total			3-Po	int		Free	Throws	s		Rebo	unds							Scor	ring	
Year	GP	GS	Min	Avg	FG	FGA	Pct	FG	FGA	Pct	FT	FTA	Pct	Off	Def	Tot	Avg	PF	FO	Ast	TO	Blk	StI	Pts	Avg
2017-18	32	10	690	21.6	100	249	.402	48	139	.345	59	82	.720	3	36	39	1.2	70	0	75	58	1	25	307	9.6
2018-19	32	32	1082	33.8	171	421	.406	61	192	.318	114	146	.781	14	72	86	2.7	72	0	103	93	1	43	517	16.2
2019-20	22	21	666	30.3	117	272	.430	42	107	.393	66	80	.825	5	36	41	1.9	56	1	56	45	7	24	342	15.5
TOTAL	86	63	2438	28.3	388	942	.412	151	438	.345	239	308	.776	22	144	166	1.9	198	1	234	196	9	92	1166	13.6





# KAMERON McGusty

REDSHIRT JUNIOR | GUARD | 6-5 | 192

2 3 10

8 17

vs. Rhode Island

Katy, Texas | Oklahoma | Sunrise Christian Academy (Kan.)

- 20-Point Games: 10 (four in 2019-20)
- 10-Point Games: 46 (18 in 2019-20)
- 10-Rebound Games: Two (both in 2019-
- Double-Doubles: Two (both in 2019-20)
- Multi-dimensional offensive player adds experience to the backcourt
- Improved his strength, ball handling and 3-point shooting while redshirting in 2018-19
- A quality complement to Chris Lykes and DJ Vasiljevic with the ability to help bring out the best in them
- Wore No. 20 both years at Oklahoma
- Played against current Miami teammate Keith Stone on 1/28/17 when McGusty was at Oklahoma and Stone was at Florida
- Recorded the first double-digit rebounding output (10) and first double-double of his

career in his first road game at Miami, a victory at UCF (11/12) in

- which he also paced the team in scoring (17) and tied his career best in assists (three)
- Scored exactly 22 points for the fifth time in his career in Miami's win over Quinnipiac (11/16) - Recorded three-plus assists in six of his first nine games as a Hurricane after doing so twice in two seasons at Oklahoma

Opposition

Louisville Florida Atlantic

Quinnipiac vs. Missouri State vs. Florida

vs. UConn at Illinois Alabama A&M

vs. Temple Coppin State at Clemson Duke

at Louisville

Pittsburgh at NC State Florida State

Virginia Tech at Pittsburgh

at Florida State Boston College

Wake Forest at Virginia Tech at Notre Dame at Georgia Tech

NC State

at North Carolina

at Duke

at UCF

- Tallied five-plus rebounds in eight of his first 17 games at Miami after doing so three times in two years as
- Twice connected on buzzer-beating jump-shots to end the first half this season, doing so both at UCF (11/12/19) and against Florida (11/22/19)
- Set career highs in points (28) and made 3-pointers (nine) versus Coppin State (12/23), tied his top career mark in made field goals (nine) and set a season high in steals (three), plus equaled his best marks of the year in free throws made (five) and attempted (six)
- Earned Co-ACC Player of the Week distinction on 12/23 after averaging 20.0 points on 58.3 percent shooting to go along with 7.5 boards in Miami's wins over Temple (12/17) and Coppin State (12/23), becoming the 10th Hurricane—13th total honor—to claim the award, including the first since Tonye Jekiri on 11/23/15
- After totaling five assists in his first six ACC games, amassed six, to go along with 15 points, in the overtime setback versus ninth-ranked Florida State (1/18)
- Did not play in the Hurricanes' game at North Carolina (1/25) due to back spasms, came off the bench for the first time against Virginia Tech (1/28) and then missed the contests versus Pittsburgh (2/2) and NC State (2/5) again due to back spasms, before returning at eighth-ranked Florida State (2/8) with eight minutes of play off the bench
- Set a new ACC high with 21 points in a career-high-tying 44 minutes in the triple-overtime win at Virginia Tech (2/19), including notching the game-tying three-point play with five seconds left in regulation

As a Redshirt Junior (2019-20): Co-ACC Player of the Week (12/23)

As a Junior (2018-19): Transferred from the University of Oklahoma ... Sat out season in accordance with NCAA transfer rules.

#### As a Sophomore at the University of Oklahoma (2017-18): Preseason All-Big 12 Team Honorable Mention

Played in 32 games, making eight starts ... Averaged 8.0 points per game in 18.5 minutes per game ... Shot 42.3 percent from field, 33.3 percent from 3-point range and 75.0 percent from free-throw line ... Averaged 8.1 points and shot 40.0 percent (20-50) from 3-point range in Big 12 play ... Had nine games of double-digit scoring, including two games with 20-plus points ... Shot 4-of-6 from the field to score nine points against Omaha

2017-18 (at Ok	lahom	a)		2016-17 (at Oklahoma)	
Opposition	Р	Ŕ	Α	Opposition P R	<u> </u>
Omaha	9	3	0	Northwestern State 3 1	0
Ball State	8	3	1	vs. Tulane 4 2	
vs. Arkansas	7	2	1	vs. Northern Iowa 3 1	0
vs. Portland	7	2	2	vs. Clemson 14 1	0
vs. Oregon	5	0	0	Abilene Christian 6 2	
North Texas	6	2	1	Northern Colorado 6 3	
UTSA	3	4	0	at Wisconsin 11 1	0
vs. USC	8	1	1	Oral Roberts 8 3	2
at Wichita State	13	1	0	Wichita State 0 0	0
Northwestern State	15	6	0	Memphis 0 0	
Northwestern	11	2	0	vs. Auburn 4 2	
at TCU	22	2	0	Baylor 9 2	0
Oklahoma State	15	2	1	at TCU 11 3	
at West Virginia	10	4	1	at Kansas State 20 1	0
Texas Tech	5	4	0	Kansas 13 1	- 1
TCU	3	0	0	Texas Tech 10 2	- 1
at Kansas State	0	1	0	at West Virginia 17 5	1
at Oklahoma State	5	2	0	Iowa State 19 2	
Kansas	5	1	0	at Texas 21 1	1
at Alabama	3	2	0	Florida 10 2	0
Baylor	5	2	0	Oklahoma State 22 4	
at Texas	4	1	0	at Texas Tech 16 3	1
West Virginia	0	0	0	West Virginia 11 3	
at Iowa State	0	0	0	at Iowa State 13 3	
at Texas Tech	13	1	0	Texas 11 2	1
Texas	9	0	0	at Oklahoma State 10 2	
at Kansas	22	3	0	at Baylor 13 1	2
Kansas State	4	2	0	Kansas State 7 4	
at Baylor	6	4	1	at Kansas 14 2	0
Iowa State	18	2	0	TCU 22 1	0
vs. Oklahoma State	6	2	0	vs. TCU 9 7	- 1

2016-17 (at Ok Opposition	lahom P	a)_	Λ
Northwestern State	3	1	_ <u>A</u>
vs. Tulane	4	2	2
vs. Northern Iowa	3	1	0
vs. Clemson	14		0
Abilene Christian	6	2	3
Northern Colorado	6	3	1
at Wisconsin	11		0
Oral Roberts	8	3	2
Wichita State	0	0	0
Memphis	0		1
vs. Auburn	4	2	1
Baylor	9	2	0
at TCU	11		
at Kansas State	20		0
Kansas	13		1
Texas Tech	10		1
at West Virginia	17		1
Iowa State	19	2	0
at Texas	21	1	1
Florida	10	2	0
Oklahoma State	22	4	2
at Texas Tech	16	3	1
West Virginia	11	3	1
at Iowa State	13	3	0
Texas	11	2	1
at Oklahoma State	10	2	1
at Baylor	13	1	2
Kansas State	7	4	0
at Kansas	14	2	0
TCU	22	1	0

McGUSTY CAREER / SEASON HIGHS (Includes two years at University of Oklahoma)

Career: 28, vs. Coppin State, 12/21/19 Season: 28, vs. Coppin State, 12/21/19 21, at Virginia Tech, 2/19/20

Rebounds Career: 10~\*, vs. Temple, 12/17/19 Season: 10~\*, vs. Temple, 12/17/19 8, at NC State, 1/15/20 ACC:

Assists Career: 6, vs. Florida State, 1/18/20 Season: 6 vs. Florida State, 1/18/20 6, vs. Florida State, 1/18/20

Steals Career: 5, vs. Texas, 2/14/17 Season: 3, vs. Coppin State, 12/21/19 ACC: 1\*, at Louisville, 1/7/20

**Blocked Shots** 

Career: 2, vs. Northern Colorado, 11/29/16 Season: 1\*, at Virginia Tech, 2/19/20 ACC: 1\*, at Virginia Tech, 2/19/20 Field Goals Made

Career: 9\*, vs. Coppin State, 12/21/19 Season: 9\*, vs. Coppin State, 12/21/19 8, vs. Pittsburgh, 1/12/20

Field Goal Attempts Career: 18, at Clemson, 12/31/19 Season: 18, at Clemson, 12/31/19 18, at Clemson, 12/31/19

Free Throws Made Career: 8, at Kansas State, 1/7/17 Season: 6, at Virginia Tech, 2/19/20 6, at Virginia Tech, 2/19/20

Free Throw Attempts Career: 9, at Kansas State, 1/7/17 Season: 8, at Virginia Tech, 2/19/20

8, at Virginia Tech, 2/19/20 3-Point Field Goals Made Career: 5, vs. Coppin State, 12/21/19

Season: 5, vs. Coppin State, 12/21/19 ACC: 3, at Louisville, 1/7/20 3-Point Field Goal Attempts

Career: 8. at Kansas. 2/9/18 Season: 7\*, vs. Coppin State, 12/21/19 7, at Louisville, 1/7/20

Minutes Career: 44\*, at Virginia Tech, 2/19/20 Season: 44, at Virginia Tech, 2/19/20

44, at Virginia Tech, 2/19/20

~ Regular season game at neutral site

ACC:

<sup>\*</sup> Recorded more than once with most recent listed

## KAMERON McGusty

(11/12) ... Sunk a pair of 3-pointers and scored eight points against USC (12/8) ... Led Oklahoma reserves with a then-season-high 13 points at Wichita State (12/16), making 3-of-6 attempts from behind the arc ... Produced a career-high-tying 22 points against TCU (12/30) ... Came off bench to shoot 3-of-3 from deep and score 13 points at Texas Tech (2/13) ... Tied his career high with 22 points at Kansas (2/19) ... Scored 18 points with 4-of-7 3-point shooting against lowa State (3/2) Started and scored nine points in the NCAA Tournament Round of 64 against Rhode Island (3/15).

## As a Freshman at the University of Oklahoma (2016-17): All Big-12 Team Honorable Mention ... Big 12 All-Newcomer Team ... Big 12 Newcomer of the Week (3/5)

Played in all 31 games with 17 starts ... Averaged 10.9 points and 2.2 rebounds in 24.9 minutes ... Shot 43.0 percent from the field, 35.2 percent from 3-point range and 77.8 percent from the line ... During conference play, led the Sooners with 14.4 points (No. 12 in Big 12), 2.3 rebounds and 1.0 steal in 30.7 minutes per game ... Shot 30-of-79 (38.0 percent) from 3-point range in Big 12 games (No. 11 in Big 12) ... First Oklahoma freshman to earn All-Big 12 honors and All-Newcomer status since Tommy Mason-Griffin in 2009-10 ... Finished third in conference scoring among freshmen ... Had a double-figure scoring streak of 15 consecutive outings (Jan. 3-Feb. 21), the longest streak by a Sooner freshman since Jeff Webster (22) in 1990-91 and longest by any Big 12 freshman on the season ... Shot 4-of-4 from the field to score 11 points in first true road game at Wisconsin (12/3) ... Logged 20 points, shooting 5-of-9 from the field and 2-of-3 from 3-point range while making 8-of-9 foul shots, against Kansas State (1/7) ... Made his starting debut versus Kansas (1/10), scoring a team-best 13 points ... Notched 17 points at seventh-ranked West Virginia (1/18) ... Tallied 21 points at Texas (1/23) ... Posted 19 points against lowa State (1/21) ... Recorded a career-high 22 points against Oklahoma State (1/30) ... Scored 14 points against Kansas (2/27) ... Tied a career best with 22 points versus TCU (3/4).

High School: Graduated from Sunrise Christian Academy (Kan.) ... Consensus four-star, top-55 recruit ... Ranked as the No. 46 prospect, including the No. 10 shooting guard, by ESPN ... Tabbed as the No. 47 overall player, including seventh among shooting guards, by 247Sports, which placed him No. 41 on its composite list ... Listed as the nation's No. 51 recruit by Rivals ... Attended Seven Lakes High School (Texas) the first three years of his high school tenure ... Averaging 22 points, five rebounds and three rebounds as a junior, winning district offensive player of the year honors and helping team reach the third round of the state playoffs ... Became the first player in his district to win MVP as a sophomore after leading Seven Lakes to a perfect 14-0 mark in district play ... NBA standout Buddy Hield and former Miami basketball player Raphael Akpieiori also attended Sunrise Christian Academy.

Personal: Full name is Kameron Alexander McGusty ... Goes by Kam ... Born Sept. 9, 1997 ... Parents are Kerol McGusty and Julie Winn ... Father played basketball at Stephen F. Austin ... Mother is a talent acquisition manager ... Has a younger half-sister, Kylie, a younger stepsister, Jayden, and a younger stepbrother, Jackson ... Majoring in sport administration with a minor in sociology ... Favorite athlete is LeBron James because of his influence ... Chose Miami because of the opportunity to play and accomplish his goals ... Committed to Miami over Houston and Virginia Tech.

CAREER	STAT	ISTIC	cs		Total			3-Po	int		Free	Throws	6		Rebo	unds							Sco	ring	
Year	GP	GS	Min	Avg	FG	FGA	Pct	FG	FGA	Pct	FT	FTA	Pct	Off	Def	Tot	Avg	PF	FO	Ast	TO	Blk	Stl	Pts	Avg
2016-17*	31	17	771	24.9	125	291	.430	38	108	.352	49	63	.778	12	55	67	2.2	41	0	27	48	8	24	337	10.9
2017-18*	32	8	592	18.5	90	213	.423	34	102	.333	42	56	.750	12	50	62	1.9	34	0	11	26	1	11	256	8.0
2018-19	DNF	)																							
2019-20	23	19	691	30.0	114	255	.447	33	98	.337	47	63	.746	9	86	95	4.1	28	0	40	54	3	16	308	13.4
TOTAL	86	44	2054	23.9	329	759	.433	105	308	.341	138	182	.758	33	191	224	2.6	103	0	78	125	12	51	901	10.5
* - at Univ	ersity	y of C	Oklahor	na																					





# RODNEY MILLER, JR.

#14

REDSHIRT JUNIOR | CENTER | 7-0 | 238

## Laurelton, N.Y. | Oak Hill Academy (Va.)

- 10-Point Games: Ten (all in 2019-20)
- 10-Rebound Games: Two (both in 2019-20)
- Double-Doubles: One (one in 2019-20)
- Expected to have a strong season as one of the most improved players in the ACC
- Back-to-the-basket game is extremely fundamental
- Both left and right jump hooks are very difficult to
- In Miami's season opener against No. 5 Louisville (11/5), earned his first collegiate start and set thencareer highs in points (six), rebounds (nine) and minutes (20), as well as field goals made (three) and attempted (five)
- In the next game, against Florida Atlantic (11/8), logged his first double-digit point total, first two assists and first two steals as a Hurricane, while also setting new highs in field goals made (five) and attempted (six), plus minutes (32)
- Placed ninth in field goal percentage at the Charleston Classic with a 55.0 percent clip (11-of-20)
- Playing in his home state of New York, logged 11 points, a career-high-tying nine boards and a careerhigh-tying five made field goals in the Hurricanes' victory over Temple (12/17) at the Barclays Center
- Florida Atlantic at UCF Quinnipiac vs. Missouri State vs. Florida vs. UConn at Illinois Alabama A&M vs. Temple Coppin State at Clemson at Louisville 3 6 7 8 13 4 8 4 3 Pittsburgh 0 0 0 0 0 0 1 at NC State at Duke at North Carolina Virginia Tech at Pittsburgh NC State at Florida State Boston College Wake Forest 8 10 at Virginia Tech at Notre Dame at Georgia Tech 5

2017-18			
Opposition	Ρ	R	
Gardner-Webb	0	1	
Navy	4	0	
Florida A&M	2	1	
vs. La Salle	0	0	
North Florida	-	-	
at Minnesota	-	-	
vs. Princeton	2	0	
Boston University	-	-	
at George Washington	-	-	
at Hawai'i	-	-	
vs. New Mexico State	0	1	
vs. Middle Tennessee	2	0	
at Pittsburgh	0	0	
at Georgia Tech	0	0	
Florida State	-	-	
at Clemson	-	-	
Duke	-	-	
at NC State	-	-	
Louisville	-	-	
at Florida State	-	-	
Pittsburgh	-	-	
at Virginia Tech	2	3	
Wake Forest	1	0	
at Boston College	0	0	
Virginia	-	-	
Syracuse	-	-	
at Notre Dame	0	0	
Boston College	-	-	
at North Carolina	-	-	
Virginia Tech	2	0	
vs. North Carolina	3	1	
vs. Loyola Chicago	-	-	

2016-17 Opposition	Р	R	<u>A</u>
Western Carolina	5	2	0
at North Florida	4	3	0
Penn	2	0	0
vs. Stanford	-	-	-
vs. Iowa State	-	-	-
vs. Florida	0	0	0
Rutgers	0	0	0
vs. Wofford	-	-	-
South Carolina State	0	2	0
Florida Atlantic	0	0	0
George Washington	-	-	-
Columbia	-	-	-
NC State	0	0	0
at Syracuse	0	0	0
Notre Dame	-	-	-
at Pittsburgh	0	0	0
at Wake Forest	1	0	0
at Duke	-	-	-
Boston College	-	-	-
North Carolina	-	-	-
Florida State	0	0	0
at NC State	-	-	-
Virginia Tech	-	-	-
at Louisville	0	0	0
Georgia Tech	-	-	-
Clemson	-	-	-
at Virginia	-	-	-
Duke	-	-	-
at Virginia Tech	-	-	-
at Florida State	-	-	-
vs. Syracuse	-	-	-
vs. North Carolina	2	1	0
vs. Michigan State	0	1	0

MILLER, JR. CAREER / SEASON HIGHS
Points
Career: 16*, at Pittsburgh, 2/2/20
Season: 16*, at Pittsburgh, 2/2/20
ACC: 16*, at Pittsburgh, 2/2/20
Rebounds
Career: 13, at Duke, 1/21/20
Season: 13, at Duke, 1/21/20
ACC: 13, at Duke, 1/21/20
Assists
Career: 2*, at Illinois, 12/2/19
Season: 2*, at Illinois, 12/2/19
ACC: 1*, at Pittsburgh, 2/2/20
Steals
Career: 2*, vs. NC State, 2/5/20
Season: 2*, vs. NC State, 2/5/20
ACC: 2*, vs. NC State, 2/5/20
Blocked Shots
Career: 2*, at North Carolina, 1/25/20
Season: 2*, at North Carolina, 1/25/20
ACC: 2*, at North Carolina, 1/25/20
Field Goals Made
Career: 6*, at Pittsburgh, 2/2/20
Season: 6*, at Pittsburgh, 2/2/20
Season: 6*, at Pittsburgh, 2/2/20 ACC: 6*, at Pittsburgh, 2/2/20
Field Goal Attempts
Career: 9*, at Pittsburgh, 2/2/20
Season: 9*, at Pittsburgh, 2/2/20
ACC: 9, at Pittsburgh, 2/2/20
Free Throws Made
Career: 5, at Duke, 1/21/20
Season: 5, at Duke, 1/21/20
ACC: 5, at Duke, 1/21/20
Free Throw Attempts

- Set career highs in points (16), made field goals (six) and made free throws (four), the latter since surpassed, at NC State (1/15) - In his first game action at Cameron Indoor Stadium, logged his first double-digit rebounding game and first double-double,

finishing with 13 points and 13 rebounds, the latter the most by a Hurricane in 2019-20, in the setback versus eighth-ranked Duke (1/21)

- After notching double-digit points three previous times in his career, did so five times in a six-game span from 1/15/20 to 2/2/20, including hitting that mark in four consecutive outings
- Suffered a left ankle injury versus NC State (2/5) that limited him to just 21 minutes and, after starting the first 22 games, then kept him out of action at eighth-ranked Florida State (2/8) and had him come off the bench against Boston College (2/12)
- In the win over Wake Forest (2/15), logged double-digit rebounds for the second time as a collegian, finishing with 10

Syracuse

As a Junior (2018-19): Redshirted and did not compete.

As a Sophomore (2017-18): Played in 15 games off bench, including seven in ACC play ... Averaged 1.1 points and 0.5 rebounds per game ... Scored four points in five minutes of action against Navy (11/12) ... Played season-high six minutes against Middle Tennessee (12/25) ... Scored two points and matched career high with three rebounds at Virginia Tech (2/3) ... Recorded three points in five minutes of action in ACC tournament against North Carolina (3/8).

As a Freshman (2016-17): Played 15 games ... Averaged 0.9 points, 0.6 rebounds, 0.1 blocks in 3.8 minutes per game ... Totaled 14 points, nine rebounds and one block in 57 minutes ... Hit 45.5 percent (5-of-11) from the field, and 44.4 percent (4-of-9) at the line ... Season highs: 5 points vs. Western Carolina (11/11); 3 rebounds at North Florida (11/16); 1 blocked shot vs. NC State (12/31); 11 minutes at North Florida (11/16) ... Played in six ACC games ... In ACC play, totaled one point in 10 minutes.

High School: Consensus four-star recruit, ranked No. 90 overall by Scout.com and No. 96 by 247.com ... As a center, was ranked No. 15 by ESPN and No. 17 by Scout.com ... Has a 7-foot-1-inch wingspan ... In 2014 participated in the Nike Elite 100 ... Played AAU ball for the NY Lightning ... Played freshman season at St. Benedict's (N.J.) ... On Oak Hill's Honor Court, a leadership committee where student members are chosen by the administration for their citizenship and sound ethical and moral judgment.

Personal: Born Dec. 29, 1996 ... Parents are Rodney, Sr., and Maria ... Has a sister, Sasha ... Majoring in sport administration ... Started playing basketball at age 11 and first dunk was at age 12, in the Rucker League ... While attending Eaglebrook School (Mass.) in seventh and eighth grade, also competed in middle school baseball and water polo.

CAREER	STAT	ISTIC	s		Total			3-Po	int		Free	Throws	s		Rebo	unds							Scor	ring	
Year	GP	GS	Min	Avg	FG	FGA	Pct	FG	FGA	Pct	FT	FTA	Pct	Off	Def	Tot	Avg	PF	FO	Ast	TO	Blk	StI	Pts	Avg
2016-17	15	0	57	3.8	5	11	.455	0	0	.000	4	9	.444	4	5	9	0.6	6	0	0	1	1	0	14	0.9
2017-18	15	0	52	3.5	8	14	.571	0	0	.000	2	12	.167	3	4	7	0.5	7	0	0	3	1	0	18	1.2
2018-19	DNF	)																							
2019-20	25	24	625	25.0	83	140	.593	0	1	.000	27	47	.574	50	96	146	5.8	60	0	10	19	20	13	193	7.7
TOTAL	55	24	734	13.3	96	165	.582	0	1	.000	33	68	.485	57	105	162	2.9	73	0	10	23	22	13	225	4.1

Reboun	as
Career:	13, at Duke, 1/21/20
Season:	13, at Duke, 1/21/20
ACC:	13, at Duke, 1/21/20
Assists	-,,
Career:	2*, at Illinois, 12/2/19
Season:	2* at Illinois 12/2/19
ACC:	2*, at Illinois, 12/2/19 1*, at Pittsburgh, 2/2/20
Steals	i , at i ittobargii, <i>Li Li Lo</i>
Career:	2*, vs. NC State, 2/5/20
Season.	2* vs. NC State 2/5/20
ΔCC·	2*, vs. NC State, 2/5/20 2*, vs. NC State, 2/5/20
Blocked	Choto
Career.	2*, at North Carolina, 1/25/20 2*, at North Carolina, 1/25/20
ACC:	2 , at North Carolina, 1/25/20
ACC:	2*, at North Carolina, 1/25/20
Caracii	Ot at Dittaburah 0/0/00
Career:	o , at Pittsburgh, 2/2/20
season:	o , at Pittsburgh, 2/2/20
AUU:	6*, at Pittsburgh, 2/2/20 6*, at Pittsburgh, 2/2/20 6*, at Pittsburgh, 2/2/20
rieia Go	oai Attempts
Career:	9*, at Pittsburgh, 2/2/20
Season:	9*, at Pittsburgh, 2/2/20
	9, at Pittsburgh, 2/2/20
	rows Made
Career:	5, at Duke, 1/21/20 5, at Duke, 1/21/20
Season:	5, at Duke, 1/21/20
ACC:	5, at Duke, 1/21/20
Free Th	row Attempts
Career:	6*, at Duke, 1/21/20 6, at Duke, 1/21/20 6, at Duke, 1/21/20
Season:	6, at Duke, 1/21/20
ACC:	6, at Duke, 1/21/20
3-Point	Field Goals Made
Career:	
Season:	N/A
ACC:	N/A
	Field Goal Attempts
Career:	
Season:	
ACC:	
Minutes	
	36, vs. Pittsburgh, 1/12/20
Season.	36 vs Pittshurgh 1/12/20
ACC:	36, vs. Pittsburgh, 1/12/20 36, vs. Pittsburgh, 1/12/20
100.	00, vo. 1 mobulgii, 1/ 12/20
* Recorde	d more than once with most recent listed
. 1000, 40	



## Keith Stone



REDSHIRT SENIOR | FORWARD | 6-8 | 244

Opposition

Iner-Webb

New Hampshire

North Florida

vs. Stanford vs. Gonzaga vs. Duke Florida State

Loyola Chicago vs. Cincinnati

vs. Clemson

James Madison Incarnate Word Vanderbilt

at Texas A&M

Mississippi State at Ole Miss

at Missouri

at Kentucky

at Georgia Alabama LSU

at South Carolina

Georgia at Vanderbilt at Tennessee

at Alabama Kentucky

vs. Arkansas

vs. St. Bonaventure

0

### Deerfield Beach, Fla. | Florida | Zion Lutheran

2018-19 (at Florida

Opposition
at Florida State
Charleston Southern

vs. Oklahoma
vs. Stanford
vs. Butler
North Florida
vs. West Virginia
Michigan State

La Salle

Mercer

vs. FGCU

at Arkansas

at Georgia

at TCU

Ole Miss

at Auburn

at Tennessee Vanderbilt

at Alabama

at LSU Missouri at Vanderbilt

vs. Arkansas vs. LSU vs. Auburn vs. Nevada

vs. Michigan

Georgia LSU

Texas A&M

Tennessee at Mississippi State

PRA

12 18

Opposition

Louisville Florida Atlantic

at UCF Quinnipiac vs. Missouri State vs. Florida vs. UConn at Illinois Alabama A&M

vs. Temple

Coppin State at Clemson Duke

at Louisville

Pittsburgh at NC State Florida State

at Pittsburgh

at Florida State Boston College

at Georgia Tech

Virginia Syracuse

Wake Forest

NC State

at North Carolina

at Duke

at UCF

- 20-Point Games: Three (zero in 2019-20)
- 10-Point Games: 21 (two in 2019-201
- 10-Rebound Games: Two (one in 2019-20)
- Double-Doubles: One (one in 2019-20)
- A consistent threat from 3-point line
- Has the ability to switch all
- screens and guard smaller players - Wore No. 25 his final three years at Florida after donning No. 23 during his redshirt season in 2015-16
- On 1/28/17, helped Florida to an 84-52 road win over current Miami teammate Kameron McGusty when he was at Oklahoma
- Also helped the Gators to a 66-60 victory in Newark, N.J., over current Miami teammate Nysier Brooks on 12/9/18 when Brooks was at Cincinnati
- Twice competed against Miami while at Florida, the first during his redshirt year when the Gators lost,

66-55, on 12/8/15 and the second in a 65-56 victory on 11/27/16 in Orlando, Fla., a game in which he logged his first double-digit point total (15)

- Played 14 minutes in his Miami debut in the victory at Illinois

- (12/2/19), his first action in 317 days after missing 26 games (19 at Florida and seven at Miami) due to a right knee injury suffered on 1/19/19 while with the Gators - In just his third game playing for Miami, scored 13 points on 4-of-5 shooting from the field and 5-of-7 shooting from the line to help the team defeat Temple (12/17) at the
- Logged six points, a game-high nine rebounds and two assists in 27 minutes of action—the latter three marks all then-season highs—at Clemson (12/31) in his first appearance in an ACC contest
- Suffered a left knee injury in advance of Miami's game at No. 13/11 Louisville (1/7) and missed six games before returning to action against Virginia Tech (1/28)
- Earned his first start as a Hurricane, in place of the injured Rodney Miller, Jr., at eighth-ranked Florida State (2/8)
- In a career-high 47 of action in the triple-overtime victory at Virginia Tech (2/19), logged his first-career double-double, finishing with 12 points and a career-high 18 rebounds, the latter mark setting a new program record for ACC competition and tying for the second-most in a game by an ACC player in 2019-20

As a Redshirt Junior at Florida (2018-19): Averaged 6.1 points and 3.9 rebounds in 17 games with 13 starts ... Suffered a season-ending left knee injury at Georgia (1/19) ... Scored in double figures three times in non-conference play ... Posted nine points and eight boards in the victory over West Virginia (12/4) in the Jimmy V Classic at Madison Square Garden ... Logged a season-high 12 points in a win at Butler (12/29) ... Scored eight points in nine minutes in the aforementioned game against Georgia ... Gators went 20-16 (9-9 SEC) and advanced to the NCAA Tournament Round of 32.

As a Redshirt Sophomore at Florida (2017-18): Averaged 8.8 points and 4.3 rebounds per game, starting 26 games and appearing in all 34 ... Scored 20-plus points three times ... Scored a then-career-high 18 points and set new career highs in made field goals (seven) and 3-pointers (four) in a win at No. 11 Texas A&M (1/2) ... Tallied a career-high 23 points at Ole Miss (1/13) and shot 13-of-18 from the line, good for the most attempts by a Gator since Joakim Noah (22) in 2006 ... Led the team with 22 points in the SEC Tournament game against Arkansas (3/9) ... Posted his first 10-rebound game versus Texas Tech (3/17) in the NCAA Tournament Round of 32 ... Helped the team finish 21-13 (11-7) and make the second round of the NCAA Tournament.

As a Redshirt Freshman at Florida (2016-17): Averaged 3.6 points and 2.2 rebounds in 34 appearances, all off the bench ... Tallied 15 points and eight rebounds against Miami (11/27) at the AdvoCare Invitational ... Led the team with 14 points in a win at Alabama (1/10) ... Scored 17 points in a victory at Georgia (1/14), including making a go-ahead 3-pointer in overtime to give Florida the lead for good ... Helped the Gators go 27-9 (14-4 SEC) and reach the NCAA Tournament Elite Eight.

As a Freshman at Florida (2015-16): Redshirted and did not compete ... Gators finished 21-15 (9-9 SEC) and made the NIT quarterfinals.

2017-18 (at Florida) 2016-17 (at Florida) STONE CAREER / SEASON HIGHS Opposition
vs. FGCU
vs. Mercer
vs. St. Bonaventure (includes three years at University of Florida) Career: 23, at Ole Miss, 1/13/18 vs. Belmont vs. Seton Hall vs. Gonzaga Season: 13~, vs. Temple, 12/17/19 12, at Virginia Tech, 2/19/20 vs. Miami Rebounds at North Florida vs. Duke Career: 18, at Virginia Tech, 2/19/20 Season: 18, at Virginia Tech, 2/19/20 at Florida State vs. Charlotte 18m at Virginia Tech, 2/19/20 Arkansas-Little Rock at Arkansas Assists Career: 3\*, vs. Gardner-Webb, 11/3/17 Ole Miss Season: 2, at Clemson, 12/31/19 13 10 23 7 ACC: 2, at Clemson, 12/31/19 Georgia at South Carolina Steals Career: 3\*, vs. Duke, 1/4/20

at Oklahoma Missouri Kentucky at Georgia

Texas A&M

at Auburn at Mississippi State

South Carolina

at Kentucky

Arkansas at Vanderbilt

vs. Vanderbilt

vs. Virginia vs. Wisconsir

vs. East Tenn. State

vs. South Carolina

Season: 3, vs. Duke, 1/4/20 ACC: 3, vs. Duke, 1/4/20

Blocked Shots

Career: 3!\*, vs. St. Bonaventure, 3/15/18 Season: 2, at Virginia Tech, 2/19/20 ACC: 2, at Virginia Tech, 2/19/20

Field Goals Made

Career: 8<sup>^</sup>, vs. Arkansas, 3/9/18 Season: 5, at Virginia Tech, 2/19/20 5, at Virginia Tech, 2/19/20

Field Goal Attempts

Career: 14, at Texas A&M, 1/2/18 Season: 10, at Virginia Tech, 2/19/20 10, at Virginia Tech, 2/19/20

Free Throws Made

Career: 13, at Ole Miss, 1/13/18 Season: 5~, vs. Temple, 12/17/19 ACC: 4, vs. NC State, 2/5/20

Free Throw Attempts

Career: 18, at Ole Miss, 1/13/18 Season: 7~, vs. Temple, 12/17/19 4, vs. NC State, 2/5/20

3-Point Field Goals Made

Career: 8<sup>\*</sup>, vs. Arkansas, 3/9/18 Season: 1\*, at Virginia Tech, 2/19/20 ACC: 1\*, at Virginia Tech, 2/19/20

3-Point Field Goal Attempts

Career: 6\*, vs. Tennessee, 2/21/18 Season: 4, at Pittsburgh, 2/2/20 4, at Pittsburgh, 2/2/20

Minutes

Career: 47, at Virginia Tech, 2/19/20 Season: 47, at Virginia Tech, 2/19/20 47, at Virginia Tech, 2/19/20

- \* Recorded more than once with most recent listed
- ~ Regular season game at neutral site
- I NCAA Tournament
- SEC Tournament

High School: Graduated from Zion Lutheran ... Considered a four-star recruit by both ESPN and Rivals, as well as a three-star prospect by 247Sports ... Ranked No. 82 nationally, including seventh in the state and No. 13 nationally by ESPN ... Tabbed No. 94 overall by Rivals and No. 148 by 247Sports, placing No. 82 on the latter's composite list ... Named an FACA 2A All-State honoree as a senior ... Led his team to a 20-8 mark and an appearance in the 2A regional semifinals that year.

Personal: Full name is Keith Martin Stone ... Nicknames are K-Stone and K-Smooth ... Born Aug. 25, 1997 ... Parents are William Stone and Julia Nero ... Has an older brother, Jeremy, and a older sister, Kira ... Wears No. 4 because it was his number his last year of AAU basketball and as a dedication to someone close to him ... Graduated from the University of Florida in May 2018 and pursuing a master's degree in liberal arts at Miami ... Favorite athletes are Carmelo Anthony and Jamal Mashburn ... Best sports memory is hitting a game winner against Ocala High School ... Chose Miami because it is close to home and he loved both the staff and the players ... Committed to Miami over Arizona, Arkansas, Maryland, Nevada, USC and others.

CAREER	STAT	ISTIC	cs		Total			3-Po	int		Free	Throws	5		Rebo	unds							Sco	ing	
Year	GP	GS	Min	Avg	FG	FGA	Pct	FG	FGA	Pct	FT	FTA	Pct	Off	Def	Tot	Avg	PF	FO	Ast	TO	Blk	StI	Pts	Avg
2015-16*	DNI	)																							
2016-17*	34	0	410	12.1	44	104	.423	15	46	.326	20	31	.645	29	45	74	2.2	46	1	18	23	7	11	123	3.6
2017-18*	34	26	817	24.0	98	224	.438	39	92	.424	65	90	.722	53	94	147	4.3	91	1	24	46	29	20	300	8.8
2018-19*	17	13	326	19.2	34	87	.391	15	37	.405	20	33	.606	21	46	67	3.9	34	0	10	24	9	14	103	6.1
2019-20	13	4	272	20.9	20	57	.351	3	22	.136	16	22	.727	20	39	59	4.5	38	2	8	10	7	12	59	4.5
TOTAL	98	43	1825	18.6	196	472	.415	72	197	.365	121	176	.688	123	224	347	3.5	209	4	60	103	52	57	585	6.0
* - at Uni	versit	y of F	lorida																						





## DEJAN "DJ" VASILJEVIC

SENIOR | GUARD | 6-3 | 190

### Melbourne, Australia | Australian Institute of Sport

- 20-Point Games: Nine (three in 2019-20) - 10-Point Games: 62 (20 in 2019-20)
- 10-Rebound Games: Two (one in 2019-20)
- Five-Assist Games: One (zero in 2019-20)
- Double-Doubles: Two (one in 2019-20)
- Considered by Jim Larrañaga to be one of the best 3-point shooters he has coached
- Long-range shooting ability is his most consistent asset, but

Opposition Louisville Florida Atlantic 4 10 2 at UCF 8 11 20 17 11 15 9 12 13 16 19 12 8 18 10 18 12 7 at Louisville Pittsburgh at NC State Florida State at Duke at North Carolina Virginia Tech at Pittsburgh NC State at Florida State Boston College Wake Forest at Georgia Tech

Opposition
Lehigh
Stephen F. Austin Bethune-Cookman 20 vs. La Salle
vs. Fresno State
vs. Seton Hall
Rutgers
vs. Yale
at Penn
Houston Bantist 17 10 13 Houston Baptist Florida Atlantic Campbell NC State 6 19 at Louisville at Florida State Wake Forest North Carolina at Syracuse Florida State Virginia Tech at Virginia Notre Dame at North Carolina Clemson 10 7 3 1 at Boston College Georgia Tech at Wake Forest at Duke 5 6 5 4 6 6 3 13 Pittsburgh at Virginia Tech vs. Wake Forest vs. Virginia Tech

2017-18 Opposition Gardner-Webb Navy Florida A&M 15 vs. La Salle North Florida at Minnesota vs. Princeton
Boston University
at George Washington
at Hawai'i 20 vs. New Mexico State vs. Middle Tennessee at Pittsburgh at Georgia Tech Florida State at Clemson Duke at NC State Louisville at Florida State Pittsburgh at Virginia Tech Wake Forest at Boston College 8 14 Virginia Syracuse at Notre Dame 10 16 at North Carolina

2016-17 Opposition Western Carolina at North Florida Penn s. Stanford vs. Iowa State vs. Florida Rutgers vs. Wofford South Carolina State Florida Atlantic George Washington Columbia NC State at Syracuse Notre Dame at Pittsburgh at Wake Forest at Duke Boston College North Carolina Florida State at NC State Virginia Tech at Louisville Georgia Tech at Virginia Duke at Virginia Tech

VASILJEVIC CAREER / SEASON HIGHS

25~, vs. Missouri State, 11/21/19 Career: Season: 25~, vs. Missouri State, 11/21/19 ACC: 22, vs. Clemson, 2/13/19

Rebounds

Career: 10\*, vs. Quinnipiac, 11/16/19 Season: 10, vs. Quinnipiac, 11/16/19 10, vs. Notre Dame, 2/6/19

Assists

Career: 5~, vs. Seton Hall, 11/25/18 Season: 4, at UCF, 11/12/19 4\*, vs. Georgia Tech, 2/23/19

Steals

Career: 4, vs. Pittsburgh, 3/5/19 Season: 2\*, vs. Florida State, 1/18/20 4, vs. Pittsburgh, 3/5/19

Blocked Shots

Career: 1\*, vs. Clemson, 2/13/19

Season: N/A

1, vs. Clemson, 2/13/19

Field Goals Made

Career: 9,~ vs. Missouri State, 11/21/19 Season: 9~, vs. Missouri State, 11/21/19 ACC: 7\*, vs. Virginia Tech, 1/28/20

Field Goal Attempts

Career: 22, vs. NC State, 2/5/20 Season: 22, vs. NC State, 2/5/20 ACC: 22, vs. NC State, 2/5/20

Free Throws Made

Career: 8, vs. Coppin State, 12/21/19 Season: 8, vs. Coppin State, 12/21/19 ACC: 6, at NC State, 1/15/20

Free Throw Attempts

Career: 8, vs. Coppin State, 12/21/19 Season: 8, vs. Coppin State, 12/21/19 5, at Clemson, 12/31/19

3-Point Field Goals Made

Career: 6\*, at Illinois, 12/2/19 Season: 6, at Illinois, 12/2/19 6\*, at Florida State, 1/27/18 3-Point Field Goal Attempts

Career: 14, vs. NC State, 2/5/20 Season: 14, vs. NC State, 2/5/20 ACC: 14, vs. NC State, 2/5/20

Minutes

Career: 44, at Virginia Tech, 2/19/20 Season: 44, at Virginia Tech, 2/19/20 44, at Virginia Tech, 2/19/20

\* Recorded more than once with most recent listed

~ Regular season game at neutral site

at UCF Quinnipiac vs. Missouri State vs. Florida vs. UConn at Illinois Alabama A&M vs. Temple Coppin State at Clemson Duke

at Florida State vs. Syracuse vs. North Carolina vs. Loyola Chicago vs. Michigan State

is also very effective getting in the paint and then making runners, floaters and a variety of layups

- Wore No. 4 as a freshman in 2016-17
- Led the ACC with a 41.1 percent 3-point mark in 2017-18, becoming the fifth Hurricane to pace the league and the first since Malcolm Grant in 2010-11
- Set new career highs in points (25) and made field goals (nine) in the win over Missouri State (11/21), starting 9-of-11 from the floor before finishing 9-of-13
- Finished tied for first at the Charleston Classic in 3-point percentage (50.0, 7-of-14), as well as eighth in scoring (14.7) and No. 10 in field goal percentage (54.8, 17-of-31)
- In the Hurricanes' win over Temple (12/17) at the Barclays Center, became the 40th player in program history to reach 1,000 career points, including the ninth under Jim Larrañaga
- Went 8-of-8 from the line against Coppin State (12/21), setting career highs in both makes and attempts
- Connected on at least one 3-pointer in the first 20 contests of both his junior and senior campaigns before going without a make in the 21st-snapping 33- and 22-game streaks-both years
- Selected as one of 30 Senior CLASS Award candidates in the country, including the only representative from the ACC
- Tabbed as one of 10 ACC players on the Dos Equis 3X3U National Championship Watch List
- One of two men's basketball players to be selected as a 2020 ACC Postgraduate Scholarship recipient
- One of four Hurricanes with at least 250 made 3-pointers and one of four with at least 100 makes in ACC play, joining Jack McClinton as the lone players in both groups
- Ranks third all-time at Miami in 3-pointers attempted (704), tied for third in 3-pointers made (260) and No. 17 in 3-point percentage (36.9)
- Currently sits No. 23 on the ACC's all-time made 3-pointers leaderboard
- Started a GoFundMe page on 1/2 to raise money for the New South Wales Fire Service for its bushfire crisis relief efforts in his home country of Australia and is donating \$5 for every 3-pointer he makes in ACC play-currently at \$160 from 32 makes in 16 games-in a pledge that ESPN's Jay Bilas, Holly Rowe and Dan Shulman all matched on 1/4 before Miami's game against Duke

As a Senior (2019-20): Senior CLASS Award candidate ... Dos Equis 3X3U National Championship Watch List ... ACC Postgraduate Scholarship recipient

As a Junior (2018-19): Played in all 32 games, with 25 starts ... Finished sixth in ACC in 3-point field goals made (2.53/game) ... Hit three or more 3-pointers in 16 games ... Had streak of 33 consecutive games with at least one 3-pointer made snapped on Feb. 2 at Virginia (at the time, was longest active streak in ACC, third-longest in program history and 20th-longest in ACC history) ... Placed No. 21 in the ACC in minutes per game (32.0) ... Hit four 3-pointers and scored 16 points in season opener against Lehigh (11/9) ... Averaged 11.7 ppg and 5.7 rpg in three games at Wooden

## DEJAN "DJ" VASILJEVIC



Legacy ... Hit season-high five 3-pointers and scored 19 points at Louisville (1/6) ... Recorded first-career double-double with 15 points and 10 rebounds against Notre Dame (2/6) ... Scored career-high 22 points in win over Clemson (2/13) and hit his first five 3-point attempts to start the second half ... Posted 21 points, including five 3-pointers, against Georgia Tech (2/23) ... Scored 21 points against Wake Forest (3/12) and 17 versus Virginia Tech (3/13) in ACC Tournament, finishing 8-of-17 overall from 3-point range ... Played all 40 minutes for first time in career in the contest against the Hokies.

#### As a Sophomore (2017-18): All-ACC Academic Team

Played in all 32 games, with 20 starts ... Averaged 9.0 points and 2.5 rebounds per game ... Led ACC in 3-point FG percentage at 41.1 percent (67-163) ... Led team in 3-point field goals (67) ... Hit at least one 3-pointer in 29 of 32 games, including 20 games with two or more ... Hit at least one 3-pointer in 13 straight games to end season ... Connected 32-of-66 3-point attempts over last 11 games of season (.485) ... Made first college start in 2017-18 season opener against Gardner-Webb after coming off bench in all 33 games his freshman year ... After tough shooting night in opener, bounced back to score 16 points against Navy and 15 against Florida A&M ... Hit 3-of-5 from 3-point range and scored 11 points in win at No. 12 Minnesota (11/29) ... Scored career-high 20 points and hit 5-of-7 3-pointers in win over Princeton (12/2) ... Recorded 15 points and hit 3-of-6 3-pointers in win over Boston U. (12/5) ... Averaged 11.3 points and 4.3 rebounds in three games at Diamond Head Classic ... Hit six 3-pointers (five in second half) and matched career high with 20 points at Florida State (1/27) ... Scored 14 points, including nine in the first 5:26, in win at Virginia Tech (2/3) ... Scored 17 points at Boston College, including 11 of Miami's first 16 points (2/10) ... Perfect from field in win at UNC: 4-4 FG, 2-2 3FG, 10 points (2/27) ... Scored team-high 16 points, including 4-6 from 3-point range, in win over Virginia Tech (3/3) ... Hit 4-of-5 field-goal attempts and scored nine points with five rebounds in NCAA Tournament against Loyola Chicago (3/15).

#### As a Freshman (2016-17):

*Miami Record Book Listings:* Freshman – Season (since 2004-05): No. 1 3-point field goals made (51), No. 1 3-point field goals attempted (146), No. 5 3-point field goal percentage (34.9% / 51-146).

Freshman – Game (since 2004-05): T-No. 1 3-point field goals made (6), T-No. 1 3-point field goal attempts (12), No. 3 3-point field goal attempts (11).

Season: Played in all 33 games ... Averaged 6.0 points, 1.3 rebounds, 0.5 assists, 0.3 steals in 17.5 minutes per game ... Totaled 197 points, 44 rebounds, 15 assists, 11 steals in 577 minutes ... Hit 35.7 percent (65-182) from the field, 34.9 percent (51-146) from three and 80.0 percent (16-20) at the line ... Led or tied for team high in scoring once and steals twice ... Scored in double digits in eight games ... Notched 3-pointer in 26 outings ... Hit multiple 3-pointers in 13 games ... Multiple assists twice ... Season highs: 18 points at Syracuse, 1/4; 4 rebounds at Virginia, 2/20; 2 assists, twice; 1 steal, 10 times; 1 blocked shot vs. Stanford, 11/24; 29 minutes at Virginia, 2/20 ... Played in all 18 ACC games ... In ACC play averaged 5.3 points, 1.4 rebounds, 0.2 assists, 0.2 steals in 16.7 minutes ... In ACC play totaled 96 points, 25 rebounds, 4 assists and 4 steals in 301 minutes ... Connected on 34.4 percent (32-93) from the field, 33.3 percent (26-78) from three and 60.0 percent (6-10) at the line ... In two ACC Tournament games, averaged 9.5 points, 1.0 rebounds, 1.0 assists and 1.0 steals in 20.5 minutes per game ... Shot 6-18 from the field, 4-14 from three and 3-3 at the line ... In one NCAA Tournament game, had two points, two rebounds, one assist and one steal in 16 minutes ... Hit 1-3 from the field.

High School: Experience of playing in FIBA World Championships ... At 2015 FIBA U19 World Championships in Greece, averaged 13.3 points, 3.1 rebounds and 1.0 assists per game ... At 2014 FIBA U18 Oceania Championships, averaged of 12.6 points, 4.6 rebounds and 4.2 assists per game ... All-tournament team at the 2014 U17s, where he averaged 17.4 points, 6.6 rebounds and 1.3 assists per game and led team to silver medal ... Leading scorer at the 2013 FIBA Oceania U16 Championships, putting up 19.3 points, 3.7 rebounds and 1.0 assists per game ... Won national title with Victorian U18s team ... Captain of the U17 Australian team ... Played in the 2015 Basketball Without Borders Camp ... Participated in adidas Nations Tournament in Los Angeles ... Played at the Australian Institute of Sport (AIS) ... Played in U20 National Championships in Ipswich, averaging 16.3 points, 3.9 rebounds and 1.9 assists, hitting 48 percent of his shots, while notching 20-plus points in three games, with a high of 25 in his first outing.

Personal: Name is pronounced DAY-On Vuh-SEE-Luh-Vitch ... Goes by DJ ... Born April 26, 1997 in Calgary, Alberta, Canada, but moved to Melbourne, Australia, at age six ... Of Serbian descent ... Parents are Todor and Danijela Vasiljevic ... Both parents played semi-pro handball ... Has a younger sister, Ivana ... Started playing basketball at age 12 ... Shaping his game into the mold of Croatian scoring legend, Drazen Petrovic ... Chose to attend Miami over offers from LSU, Louisville and Stanford, among others ... Graduated in May 2019 after majoring in management and minoring in economics ... Enrolled in Miami's graduate sport administration program.

CAREER	STAT	ISTIC	cs		Total			3-Po	int		Free	Throws	6		Rebo	ounds							Sco	ring
Year	GP	GS	Min	Avg	FG	FGA	Pct	FG	FGA	Pct	FT	FTA	Pct	Off	Def	Tot	Avg	PF	FO	Ast	TO	Blk	StI	Pts Avg
2016-17	33	0	577	17.5	65	182	.357	51	146	.349	16	20	.800	5	39	44	1.3	31	0	15	13	1	11	197 6.0
2017-18	32	20	731	22.8	104	231	.450	67	163	.411	14	16	.875	15	65	80	2.5	49	0	14	16	2	13	289 9.0
2018-19	32	25	1024	32.0	125	312	.401	81	221	.367	45	49	.918	33	111	144	4.5	50	0	37	27	1	22	376 11.8
2019-20	26	26	892	34.3	120	289	.415	61	174	.351	51	58	.879	8	102	110	4.2	33	0	28	26	2	16	352 13.5
TOTAL	123	71	3224	26.2	414	1014	.408	260	704	.369	126	143	.881	61	317	378	3.1	163	0	94	82	6	62	1214 9.9





## SAM WAARDENBURG

#21

REDSHIRT JUNIOR | FORWARD | 6-10 | 215

## Auckland, New Zealand | Rangitoto College

- 10-Point Games: 12 (five in 2019-20)
- 10-Rebound Games: Five (all in 2019-20)
- Has the potential to be Miami's best defender and is both bigger and stronger than he was the past two
- A quality 3-point shooter who can also drive to the rim and finish strong
- One of four players, just three of whom are on scholarship, from New Zealand in a high-major league (ACC, Big 12, BIG EAST, Big Ten, Pac-12 and SEC), along with DePaul's Flynn Cameron (Auckland), Washington's Sam Timmins (Dunedin) and TCU walk-on Harrison Young (Auckland)
- Logged his first-career double-digit rebounding game by tallying 11 against Florida Atlantic (11/8) and finished one point shy of a double-double
- In the win over Alabama A&M (12/14), recorded a second straight double-digit scoring game for the first time in his career, as well as set career bests in both free throws made (five) and attempted (nine)
- Notched his first-career double-double in the win over Coppin State (12/23), posting a career-high 15 points and co-career-best 11 rebounds, as well as setting new top

marks in made field goals (six) and 3-point attempts (five), plus matching his top total in made 3-pointers (three)

Opposition Louisville Florida Atlantic at UCF Quinnipiac vs. Missouri State vs. Florida 5 5 5 5 8 9 5 11 6 6 10 vs. UConn at Illinois Alabama A&M vs. Temple Coppin State at Clemson Duke at Louisville 10 3 11 Pittsburgh at NC State Florida State at Duke at North Carolina Virginia Tech at Pittsburgh NC State at Florida State Boston College Wake Forest at Virginia Tech at Notre Dame at Georgia Tech

2018-19				
Opposition	P	R	Α	0
Lehigh	11	5	<u>A</u>	G
Stephen F. Austin	2	4	5	Na
Bethune-Cookman	8	4	1	FI
vs. La Salle	10	4	2	VS
vs. Fresno State	6	4	0	N
vs. Seton Hall	5	5	0	at
Rutgers	2	3	0	VS
vs. Yale	0	0	0	В
at Penn	14	3	0	at
Houston Baptist	6	3	1	at
Florida Atlantic	4	2	1	VS
Campbell	2	4	1	VS
NC State	0	0	0	at
at Louisville	2		1	at
at Florida State	4	0	0	FI
Wake Forest	6	9	3	at
North Carolina	5	3	3	Di
at Syracuse	0	3	1	at
Florida State	13	2	1	Lo
Virginia Tech	9	6	3	at
at Virginia	10	3	0	Pi
Notre Dame	2	5	0	at
at North Carolina	8	3	1	W
Clemson	6	2	0	at
at Boston College	10	5	2	Vi
Georgia Tech	7	2	1	S
at Wake Forest	4	1	3	at
at Duke	6	3	2	В
Pittsburgh	0	1	2	at
at Virginia Tech	0	5	0	Vi
vs. Wake Forest	6	5	1	VS
vs. Virginia Tech	2	6	1	VS

	2017-18			
I	Opposition	Р	R	<u>A</u>
	Gardner-Webb	-	-	-
,	Navy	-	-	-
	Florida A&M	-	-	-
2	vs. La Salle	7	2	0
)	North Florida	9	6	1
)	at Minnesota	0	1	0
)	vs. Princeton	0	4	0
)	Boston University	0	2	0
)	at George Washington	-	-	-
П	at Hawai'i	-	-	-
	vs. New Mexico State	0	0	0
П	vs. Middle Tennessee	-	-	-
)	at Pittsburgh	-	-	-
	at Georgia Tech	-	-	-
)	Florida State	-	-	-
3	at Clemson	-	-	-
3	Duke	-	-	-
П	at NC State	0	0	0
П	Louisville	0	7	1
3	at Florida State	5	1	0
)	Pittsburgh	4	4	1
)	at Virginia Tech	3	5	0
П	Wake Forest	12	3	1
)	at Boston College	6	0	0
2	Virginia	6	0	0
П	Syracuse	2	4	0
3	at Notre Dame	6	2	0
2	Boston College	4	6	1
)	at North Carolina	3	2	4
)	Virginia Tech	0	5	1
	vs. North Carolina	2	3	3
	vs. Loyola Chicago	0	2	4

- Tied his career best and set a new ACC high with 15 points at eighth-ranked Florida State (2/8), making all four of his field goals, his lone 3-pointer and all six of his free throws

- After starting the first 23 contests of the year, did not play against Boston College (2/12) due to an injury sustained from getting elbowed in the face in practice the day before the game

As a Redshirt Sophomore (2018-19): Played in all 32 games, with 11 starts ... Scored 10 points on perfect shooting (3-3 FG, 2-2 3FG, 2-2 FT) at Boston College (2/17) ... Scored 10 points in 36 minutes at Virginia (2/2) ... Recorded nine points in 30 minutes against Virginia Tech (1/30) ... Scored 13 points on 4-for-4 shooting against Florida State (1/27) ... Grabbed career-high nine rebounds and added six points and three assists in 26 minutes against Wake Forest (1/12) ... Recorded eight rebounds at Louisville (1/6) ... Scored career-high 14 points in 37 minutes at Penn (12/4) ... Averaged 7.0 ppg and 4.3 rpg in three games at Wooden Legacy ... Made first-career start and scored 11 points with career-high five rebounds in career-high 28 minutes in season opener against Lehigh (11/9).

As a Redshirt Freshman (2017-18): Played in 21 games off bench, including each of last 15 contests ... Averaged 3.3 points and 2.8 rebounds per game ... Shot 43.8 percent (14-32) from 3-point range ... Averaged 16.7 minutes per game in conference play ... Did not play in first three games of season (back) ... Made solid Miami debut with seven points and two rebounds in 12 minutes of action vs. La Salle (11/22) ... Scored nine points and added six rebounds against North Florida (11/25) ... Saw first action in ACC play in final minute of first half at NC State (1/21) ... Played 13 minutes off bench against Louisville and recorded career-high seven rebounds (1/24) ... Hit three straight 3-pointers in second half and scored career-high 12 points in win over Wake Forest (2/7) ... Nailed pair of 3-pointers and racked up three steals at Boston College (2/10) ... Played season-high 23 minutes and pulled down six rebounds in comeback win over Boston College (2/24).

As a Freshman (2016-17): Enrolled at Miami at the semester break ... Did not compete and redshirted.

WAARDENBURG CAREER / SEASON HIGHS Career: 15\*, at Florida State, 2/8/20 Season: 15\*, at Florida State, 2/8/20 ACC: 15, at Florida State, 2/8/20 Rebounds Career: 11\*, vs. Florida State, 1/18/20 Season: 11\*, vs. Florida State, 1/18/20 11, vs. Florida State, 1/18/20 Career: 5, vs. Stephen F. Austin, 11/13/18

Season: 2\*, at Pittsburgh, 2/2/20 4, at North Carolina, 2/27/18

Steals

Career: 3, at Boston College, 2/10/18 Season: 2\*, at Duke, 1/21/20 3, at Boston College, 2/10/18

Blocked Shots

Career: 3~, vs. Temple, 12/17/19 Season: 3~, vs. Temple, 12/17/19 ACC: 2\*, vs. Pittsburgh, 1/12/20

Field Goals Made

Career: 6, vs. Coppin State, 12/21/19 Season: 6, vs. Coppin State, 12/21/19 ACC: 4\*, at Florida State, 2/8/20

Field Goal Attempts

Career: 10~, vs. La Salle, 11/22/18 Season: 9\*, vs. Pittsburgh, 1/12/20 9\*, vs. Pittsburgh, 1/12/20 ACC:

Free Throws Made

Career: 6, at Florida State, 2/8/20 Season: 6, at Florida State, 2/8/20 ACC: 6, at Florida State, 2/8/20

Free Throw Attempts

Career: 9, vs. Alabama A&M, 12/14/19 Season: 9, vs. Alabama A&M, 12/14/19 6, at Florida State, 2/8/20

3-Point Field Goals Made

Career: 3\*, vs. Coppin State, 12/21/19 Season: 3, vs. Coppin State, 12/21/19 3, vs. Wake Forest, 2/7/18

3-Point Field Goal Attempts Career: 5\*, at Clemson, 12/31/19 Season: 5\*, at Clemson, 12/31/19

5, at Clemson, 12/31/19

Minutes Career: 41, vs. Florida State, 1/18/20 Season: 41, vs. Florida State, 1/18/20 41, vs. Florida State, 1/18/20

\* Recorded more than once with most recent listed

~ Regular season game at neutral site

High School: Won tournament MVP honors when he helped Rangitoto College win the SAS Secondary Schools National Championship. In the final game, he had 18 points, eight rebounds and four blocks ... Internationally, has represented New Zealand in the FIBA 3x3 U18 World Championship in Kazakhstan ... On the U17 team that won silver at the age-groups FIBA Oceania Championships ... Member of the U16 team that won bronze at the Australian State Championships ... Played in adidas Nations Tournament in Los Angeles, averaging 13.4 points and 6.4 rebounds in five outings, finishing 7-of-11 from long range in the event and to be named one of the top 10 players of the camp ... Played in the National Basketball Players Association (NBPA) Top 100 High School Basketball Camp in Charlottesville, Va. ... Named the most outstanding player at both the Nike All Asia Camp in Beijing and the Basketball Without Borders Camp in Australia ... Spent time with the Supercity Rangers and the Breakers Academy, which led him to a role as a development player for the SKYCITY Breakers ... Played games in the United States with Harbour Basketball.

Personal: Joins Hurricanes DJ Vasiljevic and Deng Gak, both of Australia, as the third player from the Australasia region of the South Pacific ... Majoring in geography with a minor in sociology ... Chose Miami over offers from Virginia, SMU and Utah.

CAREER	STAT	ISTIC	cs		Total			3-Po	int		Free	Throws	5		Rebo	unds							Scor	ing	
Year	GP	GS	Min	Avg	FG	FGA	Pct	FG	FGA	Pct	FT	FTA	Pct	Off	Def	Tot	Avg	PF	FΟ	Ast	TO	Blk	StI	Pts	Avg
2016-17	DNI	)																							
2017-18	21	0	310	14.8	24	58	.414	14	32	.438	7	8	.875	26	33	59	2.8	31	0	17	14	9	10	69	3.3
2018-19	32	11	798	24.9	56	134	.418	19	54	.352	39	52	.750	35	78	113	3.5	71	0	38	37	11	16	170	5.3
2019-20	25	23	720	28.8	56	127	.441	12	44	.273	36	53	.679	41	111	152	6.1	45	1	27	28	25	19	160	6.4
TOTAL	78	34	1828	23.4	136	319	.426	45	130	.346	82	113	.726	102	222	324	4.2	147	1	82	79	45	45	399	5.1





## ANTHONY WALKER

Freshman | Forward | 6-9 | 208

Baltimore, Md. | Brewster Academy (N.H.)

- 10-Point Games: One (one in 2019-20)
- Possesses tremendous long-term potential
- Expected to make an impact as a freshman, but will improve as he gains valuable experience
- Logged nine points and five rebounds versus fifth-ranked Louisville (11/5) in the first game of his career
- After playing 11 total minutes and logging three "DNPs" in the prior five games, saw 13 minutes of action in the game against Florida State (1/18) and followed that with a then-career-high 24 at Duke (1/21) in the Hurricanes' next outing
- Set career highs in points (14), field goals made (four) and attempted (eight), free throws made (five) and attempted (five), 3-point attempts (four) and minutes (25) at North Carolina (1/25), plus tied his high in made 3-pointers (one)
- In the win over Boston College (2/12), finished with nine points, tying his second-highest mark in a game, on 4-of-7 shooting, matching his most makes in a contest

High School: Graduated from Brewster Academy (N.H.) ... Listed as a four-star prospect by ESPN, as well as a three-star recruit by 247Sports and Rivals ... Tabbed as the No. 33 power forward in the country by both 247Sports and Rivals ... McDonald's All-American Game nominee ... Helped Brewster win the National Prep Championships and a region championship, as well as reach the NEPSAC AAA title game, during his lone year with the team ... Led Perry Hall (Md.) to 4A state crowns, the first two in school history, as a junior and sophomore ... Attended Hope Academy (Ga.) as a freshman and did not play basketball ... Member of multiple high schools honor rolls ... Numerous NBA players have attended Brewster, including Will Barton, Donovan Mitchell, Thomas Robinson and TJ Warren.

Personal: Full name is Anthony Edward Walker III ... Born Feb. 9, 2001 ... Parents are Anthony Walker, Jr., and Towanda Hayes ... Has a younger brother, Darius ... Majoring in sociology ... Started playing competitive basketball as a 15-year-old sophomore ... Favorite athlete is Giannis Antetokounmpo ... Best sports memory is making a game-winning shot

Opposition at UCF vs. UConn at Illinois Alabama A&M vs. Temple Coppin State at Clemson Duke at Louisville Pittsburgh at NC State Florida State at Duke at North Carolina Virginia Tech at Pittsburgh NC State at Florida State Boston College Wake Forest at Virginia Tech at Notre Dame at Georgia Tech

WALKER CAREER / SEASON HIGHS

Career: 14, at North Carolina, 1/25/20 Season: 14, at North Carolina, 1/25/20 ACC: 14, at North Carolina, 1/25/20

Career: 7, vs. NC State, 2/5/20 Season: 7, vs. NC State, 2/5/20 7, vs. NC State, 2/5/20

Career: 2, at Florida State, 2/8/20 Season: 2, at Florida State, 2/8/20 ACC: 2, at Florida State, 2/8/20

Steals

Career: 2, at UCF, 11/12/19 Season: 2, at UCF, 11/12/19

1\*, vs. Boston College, 2/12/20

Blocked Shots

Career: 3~, vs. UConn, 11/24/19 Season: 3~, vs. UConn, 11/24/19 ACC: 2, vs. Virginia Tech, 1/28/20

Field Goals Made

Career: 4\*, vs. Boston College, 2/12/20 Season: 4\*, vs. Boston College, 2/12/20 ACC: 4\*, vs. Boston College, 2/12/20

Field Goal Attempts

Career: 8, at North Carolina, 1/25/20 Season: 8, at North Carolina, 1/25/20 ACC: 8, at North Carolina, 1/25/20

Free Throws Made

Career: 5, at North Carolina, 1/25/20 Season: 5, at North Carolina, 1/25/20 ACC: 5, at North Carolina, 1/25/20

Free Throw Attempts

Career: 5, at North Carolina, 1/25/20 Season: 5, at North Carolina, 1/25/20 5, at North Carolina, 1/25/20

3-Point Field Goals Made

Career: 1\*, at North Carolina, 1/25/20 Season: 1\*, at North Carolina, 1/25/20 1\*, at North Carolina, 1/25/20

3-Point Field Goal Attempts Career: 4, at North Carolina, 1/25/20 Season: 4, at North Carolina, 1/25/20 4, at North Carolina, 1/25/20

Minutes

Career: 25, at North Carolina, 1/25/20 Season: 25, at North Carolina, 1/25/20 25, at North Carolina, 1/25/20

\* Recorded more than once with most recent listed

~ Regular season game at neutral site

in the state playoffs as a junior ... Chose Miami because he felt was a great fit both basketball-wise and academically ... Committed to Miami over Kansas, Maryland, Pittsburgh, Seton Hall and VCU.

CAREER	STAT	ISTIC	CS		Tota			3-Po	int		Free	Throws	S		Rebo	ounds							Scor	ring	
Year	GP	GS	Min	Avg	FG	FGA	Pct	FG	FGA	Pct	FT	FTA	Pct	Off	Def	Tot	Avg	PF	FO	Ast	TO	Blk	StI	Pts	Avg
2019-20	22	0	288	13.1	29	72	.403	3	18	.167	15	21	.714	23	28	51	2.3	31	0	5	14	15	13	76	3.5
TOTAL	22	0	288	13.1	29	72	.403	3	18	.167	15	21	.714	23	28	51	2.3	31	0	5	14	15	13	76	3.5



## ISAIAH WONG

Freshman | Guard | 6-3 | 172



### Piscataway, N.J. | Monsignor Bonner (Pa.)

- 20-Point Games: Three (all in 2019-20)
- 10-Point Games: Eight (all in 2019-20)
- 10-Rebound Games: One (one in 2019-20)
- Double-Doubles: One (one in 2019-20)
- High-octane scorer who is consistently in attack mode
- Aggressive player at both ends of the court
- At North Carolina (1/25), after scoring 20 points in the prior nine games combined, finished with then-career highs in points (19), field goals made (six) and attempted (11), 3-pointers made (two) and attempted (six), made free throws (five) and minutes (35), plus tied his top marks in assists (three)
- His 19 points versus the Tar Heels, which came in his first collegiate start in place of the injured Kameron McGusty, were the most by a Miami freshman since Lonnie Walker IV had the same total on 2/19/18 versus
- Scored in double figures in each of his first eight starts after not tallying even nine points in a game through the first 18 outings of his career
- Set career highs in points (23), made field goals (eight) and field goals attempted (12), as well as tied his top mark in made free throws (five), at eighth-ranked Florida State (2/8)
- Against the Seminoles, became the eighth Miami freshman, including the sixth true freshman, to record a 20-point performance in the ACC era (2004-05) and just the third of that group to do so on the road
- Posted 21 points, five rebounds, three assists and zero turnovers in the win over Boston College (2/12), finishing 7-of-10 from the floor, 2-of-2 on 3-pointers and 5-of-6 at the line
- Named ACC Freshman of the Week-seventh individual and 13th total honor-on 2/17, becoming the first Hurricane to claim the award since Lonnie Walker IV on 2/5/18, after averaging 17.0 points on 60.0 percent shooting in wins over Boston College (2/12) and Wake Forest (2/15), adding 4.5 rebounds and 3.0 assists per
- One of six Miami freshmen-fifth true freshman-with back-to-back 20-point games since the program rebirth in 1985-86, including the second in the ACC era fourth to do so in league action
- Finished with career highs in points (27) and rebounds (12) in the triple-overtime win at Virginia Tech (2/19), logging his first double-double, the first by a Miami freshman since Bruce Brown, Jr., against George Washington on 12/22/16
- With Miami down by seven in the closing minutes of regulation against the Hokies, went on a personal 11-2 run to help force overtime, then hit a game-tying jump-shot with six seconds left in the first overtime and another with 16 seconds left in the second overtime
- Went 14-of-14 at the line versus the Hokies, tying Chris Lykes for the second-most makes without a miss in program history and matching the best such mark in the ACC in 2019-20
- His 27 points are the 10th-most by a Miami freshman-ninth-most by a true freshman-since the program rebirth and he is the ninth freshmaneighth true freshman-since then to log a 25-point outing, including the fifth-fourth true freshman-to do so on the road
- One of four Division I players in the last 10 seasons to post 27-plus points, 12-plus rebounds and 14-plus made free throws in a game, along with South Dakota State's Mike Daum (1/3/18 at North Dakota State), High Point's John Brown (2/15/14 at Radford) and USC's Nikola Vucevic (12/29/10 vs. Washington), the latter of whom was the last high-major player to do so, over nine yearss ago

The last high-major conference play with 27-plus points, 12-plus rebounds and 14 made free throws without a miss in a game was USC junior Nikola Vucevic, who did so on Dec. 29, 2010, at home against Washington

- The only DI freshman in the last 10 seasons with 25-plus points, 10-plus rebounds and 10-plus made free throws without a miss in a game, as well as one of just two players, regardless of class-along with Washington State sophomore CJ Elleby-to do so in 2019-20
- The only other Miami freshman with multiple 20-point outings in conference road action is Darius Rice, who did so three times in BIG EAST play in 2000-01, while Rice (twice) and Durand Scott (2009-10) are the only other with a 25-point performance in a conference road contest
- Fifth Miami freshman-fourth true freshman-since the rebirth with multiple 20-point games on the road, including the first of the ACC era, and the 13th-11th true freshman-with at least three total 20-point performances, including the fourth of the ACC era, joining Lonnie Walker IV (2017-18), Bruce Brown, Jr. (2016-17) and Durand Scott (2009-10)

_	_	
		<u>A</u>
		0
		0
		2
		2
5		1
		3
		0
		1
		0
		2
		0
		0
		0
		0
		0
		0
8	1	0
19	2	3
10	1	1
15	2	0
12	7	2
23	1	1
21	5	3
13	4	3
27	12	1
-	-	-
-	-	-
-	-	-
	10 15 12 23 21 13	2 2 4 1 7 1 5 0 5 3 7 1 2 2 4 2 0 0 0 1 2 1 2 2 3 2 2 6 0 0 8 1 19 2 10 1 15 2 12 7 23 1 12 1 24 2 10 1 10 1 10 1 10 1 10 1 10 1 10 1 10

#### WONG CAREER / SEASON HIGHS

**Points** 

Career: 27, at Virginia Tech, 2/19/20 Season: 27, at Virginia Tech, 2/19/20 ACC: 27, at Virginia Tech, 2/19/20

Rebounds

Career: 12, at Virginia Tech, 2/19/20 Season: 12, at Virginia Tech, 2/19/20 12, at Virginia Tech, 2/19/20

Career: 3\*, vs. Wake Forest, 2/15/20 Season: 3\*, vs. Wake Forest, 2/15/20 3\*, vs. Wake Forest, 2/15/20

Steals

Career: 3, vs. NC State, 2/5/20 Season: 3, vs. NC State, 2/5/20 3, vs. NC State, 2/5/20

Blocked Shots

Career: 1\*, at Virginia Tech, 2/19/20 Season: 1\*, at Virginia Tech, 2/19/20 ACC: 1\*, at Virginia Tech, 2/19/20 Field Goals Made

Career: 8, at Florida State, 2/8/20 Season: 8, at Florida State, 2/8/20 8, at Florida State, 2/8/20

Field Goal Attempts

Career: 16, at Virginia Tech, 2/19/20 Season: 16, at Virginia Tech, 2/19/20 ACC: 16, at Virginia Tech, 2/19/20

Free Throws Made

Career: 14, at Virginia Tech, 2/19/20 Season: 14, at Virginia Tech, 2/19/20 ACC: 14, at Virginia Tech, 2/19/20

Free Throw Attempts

Career: 14, at Virginia Tech, 2/19/20 Season: 14, at Virginia Tech, 2/19/20 14, at Virginia Tech, 2/19/20

3-Point Field Goals Made

Career: 2\*, at Florida State, 2/8/20 Season: 2\*, at Florida State, 2/8/20 2\*, at Florida State, 2/8/20

3-Point Field Goal Attempts

Career: 6, at North Carolina, 1/25/20 Season: 6, at North Carolina, 1/25/20 6, at North Carolina, 1/25/20

Minutes

Career: 42, at Virginia Tech, 2/19/20 Season: 42, at Virginia Tech, 2/19/20 42, at Virginia Tech, 2/19/20

\* Recorded more than once with most recent listed

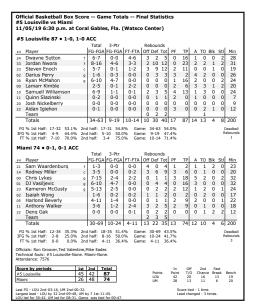
#### As a Freshman (2019-20): ACC Freshman of the Week (2/17) ... College Sports Madness ACC Player of the Week (2/17)

High School: Graduated from Monsignor Bonner (Pa.) ... Consensus top-90, four-star recruit ... Ranked No. 78 nationally, including No. 12 among point guards, by Rivals ... Tabbed No. 83 in the country and No. 16 among shooting guards by ESPN ... Listed No. 87 overall, including No. 13 among combo guards, by 247Sports, as well as No. 79 nationally in its composite rankings ... McDonald's All-American Game nominee ... Helped Bonner go 22-6 and reach the 4A state finals his senior season, logging 29 points and eight rebounds in the title game ... Averaged 22.0 points and 7.4 rebounds per game, claiming a second straight Philadelphia Catholic League MVP distinction ... Posted 22.3 points and 6.9 boards per game as a junior, winning his first PCL MVP award ... Attended Notre Dame (N.J.) the first two years of his high school tenure ... Won the Mercer County Tournament title as a freshman ... Notable Bonner alums include former NBA general managers John Nash and Ed Stafanski, La Salle head men's basketball coach Ashley Howard, Villanova head women's basketball coach Harry Perretta, 1973 Heisman Trophy winner John Cappelletti and 12-year NFL veteran Anthony Becht.

Personal: Full name is Isaiah Robert-Johan Wong ... Nickname is Zay ... Born Jan. 28, 2001 ... Parents are Terrence and Lachelle Wong ... Has two older brothers, Brian and Tyler, and a younger brother, Elijah ... Majoring in sport administration ... Favorite athlete is Kobe Bryant ... Best sports memory is making a game-winning shot against Roman Catholic in a league game as a senior ... Chose Miami because he felt it was a great opportunity and he could have a big role ... Committed to Miami over Clemson, Connecticut, Pittsburgh and Villanova.

CAREER	STAT	risti	cs		Tota			3-Po	int		Free	Throws	3		Rebo	ounds							Sco	ring	
Year	GP	GS	Min	Avg	FG	FGA	Pct	FG	FGA	Pct	FT	FTA	Pct	Off	Def	Tot	Avg	PF	FO	Ast	TO	Blk	StI	Pts	Avg
2019-20	26	8	504	19.4	62	144	.431	16	37	.432	56	69	.812	20	45	65	2.5	33	0	25	38	8	9	196	7.5
TOTAL	26	8	504	19.4	62	144	.431	16	37	.432	56	69	.812	20	45	65	2.5	33	0	25	38	8	9	196	7.5

## **BOX SCORES**



1/08/19 7:00 p.m. at														
lorida Atlantic 60 • 1-	1, 0-	O C-US Total	A 3-Ptr		Dok	nounc	to.							
# Player			JEG-EGA	   ET ETA		Def 1		PF	тр	А	то	DII.	Stil	Mir
Madiaw Niang	-	2-7	0-2	3-4	4		12	2	7	0	1	3	1	2
3 Javlen Sebree		1-10	0-6	1-2	1	3	4	0	3	1	0	1	0	24
s Karlis Silins	- 7	4-8	2-4	2-2	2	3	5	4	12	0	1	0	0	14
Michael Forrest		1-4	1-3	0-0	2	0	2	1	3	2	3	0	1	2
Richardson Maitre	9	1-4	0-0	0-0	ñ	2	2	ô	2	3	1	1	î	11
Cornelius Taylor		4-9	2-4	0-0	1	1	2	1	10	1	2	0	0	21
Everett Winchester		1-4	0-1	1-2	Ô	ô	ō	ô	3	1	1	0	1	10
D.J. Robertson		0-2	0-0	0-0	0	1	1	1	0	2	1	1	0	
Carrington McCaskill		2-2	0-0	1-2	0	0	0	0	5	0	0	0	Ö	
Aleksandar Zecevic		3-5	0-1	0-0	1	3	4	1	6	1	1	1	0	19
Kenan Blackshear		1-3	0-0	0-0	1	1	2	1	2	0	2	0	0	1
Jailyn Ingram		3-7	1-1	0-0	2	4	6	1	7	0	1	0	0	1
Dardan Kapiti		0-1	0-0	0-0	1	0	1	2	0	0	0	0	0	- 4
Team Totals		23-66	6-22	8-12	17	27	3 44	14	60	11	1	7	4	201
FG % 1st Half: 3-12 25.09 FT % 1st Half: 1-2 50.09	% 2nd		2-31 38.7 -10 30.0 -10 70.0	1% Gar	ne: 2 ne: 4 ne: 4	3-66 5-22	34. 27. 66.	3%			15			
FG % 1st Half: 3-12 25.0% FT % 1st Half: 1-2 50.0% liami 74 • 1-1, 0-1 AC	% 2nd % 2nd	half: 3 half: 7 Total FG-FGA	-10 30.0 -10 70.0 3-Ptr	1% Gar 1% Gar FT-FTA	ne: 2 ne: 1 ne: 1 Ret	3-66 5-22 3-12 sound	34. 27. 66. is	3% 7% PF	TP	A	то		Sti	ebour 2
FG % 1st Half: 3-12 25.08 FT % 1st Half: 1-2 50.09 liami 74 • 1-1, 0-1 AC Player Sam Waardenburg	% 2nd	half: 3 half: 7	-10 30.0 -10 70.0	1% Gar 1% Gar	ne: 2 ne: 4 ne: 4	3-66 5-22 3-12 sound	34. 27. 66.	3% 7%				Blk 1 0	R	Min 29
FG % 1st Half: 3-12 25.0% FT % 1st Half: 1-2 50.0% Iliami 74 • 1-1, 0-1 AC Player  Sam Waardenburg Rodney Miller	% 2nd % 2nd	half: 3 half: 7 Total FG-FGA 4-9	3-Ptr FG-FGA 0-1	9% Gar 1% Gar FT-FTA 1-2	ne: 2 ne: 1 ne: 1 Ret	3-66 5-22 3-12 sound Def 1	34. 27. 66. is	3% 7% PF 4	TP 9	A 2	TO 1	1	Sti 1	Min 29
FG % 1st Half: 3-12 25.08 FT % 1st Half: 1-2 50.09 liami 74 • 1-1, 0-1 AC Player  Sam Waardenburg  Rodney Miller  Chris Lykes	% 2nd % 2nd CC	Total FG-FGA 4-9 5-6	3-Ptr FG-FGA 0-1 0-0	6 Gar 6 Gar FT-FTA 1-2 2-2	ne: 2 ne: 4	3-66 5-22 3-12 sound Def 1 6	34. 27. 66. is Tot 11.	2 PF 4 2	TP 9 12	A 2 2 2	TO 1 1 1	1	Sti 1 2	Min 29 32 28
FG % 1st Half: 3-12 25.08 FT % 1st Half: 1-2 50.09 Iliami 74 • 1-1, 0-1 AC Player Sam Waardenburq Rodney Miller Chris Lykes DJ Vasiljevic	% 2nd	Total FG-FGA 4-9 5-6 6-14 3-8 4-12	3-Ptr FG-FGA 0-1 0-0 1-6	FT-FTA 1-2 2-2 2-2 0-0 0-0	Ret Off 5 1 0 0 0	3-66 5-22 3-12 sound Def 1 6 4 3 3	34. 27. 66. is Tot 11. 5. 3. 3.	9% 7% PF 4 2 3 0	TP 9 12 15 8 8	A 2 2 2 1 1	TO 1 1 0	1 0 0 0	Stl 1 2 2 0 1	Min 29 32 28 27 28
FG % 1st Half: 3-12 25.08 FT % 1st Half: 1-2 50.08 Iliami 74 ● 1-1, 0-1 AC Player  Samu Waardenburq  Rodney Miller  Chris Lykes  DJ Vasiljevic  Kameron McGusty	% 2nd % 2nd CC	Total FG-FGA 4-9 5-6 6-14 3-8 4-12 1-3	3-Ptr FG-FGA 0-1 0-0 1-6 2-4	9% Gar 9% Gar 1-2 2-2 2-2 0-0	Ret Off 5 1 0 0 1 1	3-66 5-22 3-12 00und Def 1 6 4 3 3 3	34. 27. 66. is Fot 11. 5. 3. 3. 3.	9% 7% PF 4 2 3 0	TP 9 12 15 8 8	A 2 2 2 1 1 0	TO 1 1 0 0 0	1 0 0 0 1	Stl 1 2 2 0 1 0	Mir 21 21 21 21 11
FG % 1 at Half: 3-12 25.08 FW 1st Half: 1-2 50.09 Iliami 74 • 1-1, 0-1 AC Player  Sam Waardenburq  Rodney Miller  Othris Lykes  DJ Vasiljevic  I Sameron McGusty  I Saiah Wong  I Harlond Beverly	% 2nd % 2nd CC	Total FG-FGA 4-9 5-6 6-14 3-8 4-12 1-3 6-9	3-Ptr FG-FGA 0-1 0-0 1-6 2-4 0-0 2-3	FT-FTA 1-2 2-2 2-2 0-0 0-0 2-2 0-2	Ret Off 5 1 0 0 1	3-66 5-22 3-12 bound Def 1 6 4 3 3 0	34. 27. 66. Is Tot 11 5 3 3 3 1	PF 4 2 3 0 0 0 1	TP 9 12 15 8 8 4 14	A 2 2 2 1 1 0 4	TO 1 1 0 0 0 1 2	1 0 0 0 1 0	Stl 1 2 2 0 1 0 1	Min 29 32 28 21 28 13
FG % 1st Half: 3-12 25.08 FF % 1st Half: 1-2 50.08  Iliami 74 • 1-1, 0-1 AC  Player Sam Waardenburg Rodney Miller Chris Lykes DJ Vasiljevic Kameron McGusty Isalah Wong Harlond Beverly Anthony Walker	% 2nd % 2nd CC	Total FG-FGA 4-9 5-6 6-14 3-8 4-12 1-3 6-9 1-5	3-Ptr FG-FGA 0-1 0-0 1-6 2-4 0-0 2-3 0-0	7% Gar 7% Gar FT-FTA 1-2 2-2 2-2 0-0 0-0 2-2 0-2 2-4	Ret Off 5 1 0 0 1	3-66 5-22 3-12 bound Def 1 6 4 3 3 3 0 3	34. 27. 66. is Fot 11. 5 3 3 3 1 3 2	PF 4 2 3 0 0 0 1 0 0	TP 9 12 15 8 8 4 14 4	A 2 2 2 1 1 0 4 1	TO 1 1 0 0 0 1 2 0	1 0 0 0 1 0 0	Sti 1 2 2 0 1 0 1 1 1	Min 29 32 28 27 28 13
16% sit Half: 3-12 25.0%  Jeff Sit Half: 1-2 50.0%  Jeff Sit Half: 1-2	% 2nd % 2nd CC	Total FG-FGA 4-9 5-6 6-14 3-8 4-12 1-3 6-9	3-Ptr FG-FGA 0-1 0-0 1-6 2-4 0-0 2-3	FT-FTA 1-2 2-2 2-2 0-0 0-0 2-2 0-2	Ret Off 5 1 0 0 1 0 1 0 0 1 0 0 1 0 0 1 0 0 0 1 0 0 0 0 1 0	3-66 5-22 3-12 bound Def 1 6 4 3 3 3 0 3	34. 27. 66. ds Fot 11 5 3 3 1 3 2	PF 4 2 3 0 0 0 1	TP 9 12 15 8 8 4 14	A 2 2 2 1 1 0 4	TO 1 1 0 0 0 1 2 0	1 0 0 0 1 0	Stl 1 2 2 0 1 0 1	Min 29 32 28 27 28 13
FG % 1st Half: 3-12 25.08 FF % 1st Half: 1-2 50.08  Iliami 74 • 1-1, 0-1 AC  Player Sam Waardenburg Rodney Miller Chris Lykes DJ Vasiljevic Kameron McGusty Isalah Wong Harlond Beverly Anthony Walker	% 2nd % 2nd CC	Total FG-FGA 4-9 5-6 6-14 3-8 4-12 1-3 6-9 1-5	3-Ptr FG-FGA 0-1 0-0 1-6 2-4 0-0 2-3 0-0 0-0	7% Gar 7% Gar FT-FTA 1-2 2-2 2-2 0-0 0-0 2-2 0-2 2-4	Ret Off 5 1 0 0 1	3-66 5-22 3-12 Def 1 6 4 3 3 0 3	34. 27. 66. ds Fot 11. 5 3 3 3 1 3 2 0 8	PF 4 2 3 0 0 0 1 0 0	TP 9 12 15 8 8 4 14 4	A 2 2 2 1 1 0 4 1 0	TO 1 1 0 0 0 1 2 0	1 0 0 0 1 0 0	Stil 1 2 2 0 1 0 1 1 0 0	Min 29 32 28 27 28 13 28 15 28
FG % Izt Half: 3-12 25.0%  fliami 74 • 1-1, 0-1 AC  Player  1 Sam Waardenburg  Rodney Miller  0 Chris Lykes  10 JU Asiljevic  3 Kameron McGusty  1 Said Wong  1 Harlond Beverly  1 Anthony Walker  2 Deng Gak  Team	r c g g g q 0	Total FG-FGA 4-9 5-6 6-14 3-8 4-12 1-3 6-9 1-5 0-0 30-66 half: 16 half: 16 half: 17 half: 18	3-Ptr FG-FGA 0-1 0-0 1-6 2-4 0-0 0-0 0-0 5-18 5-33 48.5 -10 40.6 0-1 Henderso	FT-FTA 1-2 2-2 2-2 0-0 0-0 2-2 0-2 2-4 0-0 9-14 5% Gar 9% Gar	Ret Off 5 1 0 0 1 1 0 3	3-66 5-22 3-12 00unc Def 1 6 4 3 3 3 0 5 28	34. 27. 66. is Fot 11. 5 3 3 3 1 3 2 0 8	3% 7% PF 4 2 3 0 0 0 0 1 0 0 0	TP 9 12 15 8 8 4 14 4 0	A 2 2 2 1 1 0 4 1 0	TO 1 1 0 0 0 1 2 0 0 1 1	1 0 0 0 1 0 0 1	Stl 1 2 2 0 1 0 1 1 1 0 8	Min 29 32 28 27 28 12 28 12 200 Deadh
FG % 1st beth. 3-12 25.00  The State int. 2-17. 0-1 AC  Islami 74 - 1-1, 0-1 AC  Bam Vaardenburd  Rodney Miller  DU Vasard  Rodney Miller  DU Vasard  Rodney Miller  DU Vasard  Anthony Walker  Den Gak  FG % 1st beth. 1-63  FG % 1st beth. 1-65  FG % 1st beth. 1-6	6 2nc	Total FG-FGA 4-9 5-6 6-14 3-8 4-12 1-3 6-9 1-5 0-0 30-66 half: 10 half: 4 half: 3 half: 10 ha	3-Ptr FG-FGA 0-1 0-0 1-6 2-4 0-0 2-3 0-0 0-0 5-18 6-33 48.5-10 40.6 3-4 75.6	FT-FTA 1-2 2-2 2-2 0-0 0-0 2-2 0-2 2-4 0-0 9-14 5% Gar 9% Gar	Ret Off 5 1 0 0 0 1 0 0 3 11 1 nne: 3	3-66 5-22 3-12 00unc Def 1 6 4 3 3 3 0 5 28	34. 27. 66. ds Fot 11 5 3 3 1 3 2 0 8 3 9	9FF 4 2 3 0 0 0 1 0 0 0 1 0 0 0 1 0 0 0 0 0 0 0	TP 9 12 15 8 8 4 14 4 0 74	A 2 2 2 2 1 1 0 4 1 0	TO 1 1 0 0 0 1 2 0 0 1 6	1 0 0 0 0 1 0 0 1 0 3	Stl 1 2 2 0 1 0 1 1 1 0 8 R	Min 29 32 28 27 28 12 28 12 200 Deadh
FG % is the fair 3-12 25.00  **In the fair 1-17 25.00  **In the fair 1	% 2nc	Total FG-FGA 4-9 5-6 6-14 3-8 4-12 1-3 6-9 1-5 0-0 30-66 6 half: 10 half: 10 half: 11 half: 12 half: 13 half: 13 half: 13 half: 13 half: 12 half: 13 half: 14 half: 13 half: 15 half: 1	3-Ptr FG-FGA 0-1 0-0 1-6 2-4 0-0 0-0 0-0 5-18 6-33 48.5 6-33 48.5 6-30 one.	FT-FTA 1-2 2-2 2-2 0-0 0-0 2-2 0-2 2-4 0-0 9-14 5% Gar 9% Gar	Ret Off 5 1 0 0 0 1 0 0 3 11 1 nne: 3	3-66 5-22 3-12 00unc Def 1 6 4 3 3 3 0 5 28	34. 27. 66. Is Fot 11 5 3 3 3 1 3 2 0 8 3 9 45. 27. 64.	3% 7% PF 4 2 3 0 0 0 0 1 0 0 0	TP 9 12 15 8 8 4 4 4 0 74	A 2 2 2 1 1 0 4 1 0	TO 1 1 0 0 0 1 2 0 0 1 1	1 0 0 0 1 0 0 1 0 3	Stil 1 2 2 0 1 1 0 0 8 E R	Min 29 32 28 27 28 12 28 12 200 Deadb
FG% is terkini 3-12 25.00  **Time is terkini 3-12 25.00  **Isami 74 - 1-1, 0-1 AC  **Sami Vavardenburd  **Rother Miller  **Ro	6 2nc	Total FG-FGA 4-9 5-6 6-14 3-8 4-12 1-3 6-9 1-5 0-0 30-66 half: 16 half: 4 1 half: 3 sey,Tony Miami-N 2nd T. 34 34 34 34 34 34 34 34 34 34 34 34 34	3-Ptr FG-FGA 0-1 0-0 1-6 2-4 0-0 2-3 0-0 0-0 5-18 6-33 48.5-10 40.6 3-4 75.6	FT-FTA 1-2 2-2 2-2 0-0 0-0 2-2 0-2 2-4 0-0 9-14 5% Gar 9% Gar	Ret Off 5 1 0 0 0 1 0 0 3 11 1 nne: 3	3-66 5-22 3-12 000und Def 1 6 4 3 3 3 0 5 5 28 0-68 9-14	34. 27. 66. Is Fot 11 5 3 3 3 1 3 2 0 8 3 9 45. 27. 64.	3% 7% 4 2 3 0 0 0 1 0 0 1 0 0 1 0	TP 9 12 15 8 8 4 14 4 0 74	A 2 2 2 2 1 1 0 4 1 0	TO 1 1 0 0 0 1 2 0 0 1 6	1 0 0 0 1 0 0 1 0 3	Stil 1 2 2 0 1 1 0 0 8 8 If Results	Min 29 32 28 27 28 12 28 12 3 3 3 3 3 3 3 3 3 3 3 3 3 3 3 3 3 3

Official Basketball Box Miami vs UCF														
11/12/19 9:00 p.m. at	Orla	ndo, Fla	ı. (Add	ition Fi	nanc	ial.	Are	na)						
Miami 79 • 2-1, 0-1 AC	С													
		Total	3-Ptr			oun								
## Player			FG-FGA			Def			TP		TO		Stl	Min
21 Sam Waardenburg	f	1-4	0-1	0-1	1	1	2	3	2	1	1	0	0	18
14 Rodney Miller	С	4-5	0-0	0-0	3	3	6	4	8	0	0	0	0	21
oo Chris Lykes	9	2-6	1-2	6-7	0	1	1	4	11	3	5	0	1	30
01 DJ Vasiljevic	9	6-12	2-7	2-2	1	3	4	2	16	4	1	0	2	34
23 Kameron McGusty	9	6-17	1-7	4-5	1	9	10	0	17	3	0	0	1	35
02 Isaiah Wong		0-0	0-0	0-0	1	0	1	0	0	0	0	0	0	7
os Harlond Beverly		6-11	1-2	2-4	0	1	1	0	15	4	2	0	0	25
11 Anthony Walker		3-6	0-1	0-0	1	1	2	1	6	1	0	2	2	18
22 Deng Gak		1-1	0-0	2-3	1	1	2	2	4	0	0	0	1	12
Team					3	1	4				_	_	_	
Totals		29-62	5-20	16-22	12	21	33	16	79	16	9	2	7	200
FG % 1st Half: 12-32 37.59		i half: 17			ne: 2									Deadball
3FG % 1st Half: 2-13 15.49			-7 42.9		ne:			.0%					F	ebounds
FT % 1st Half: 4-6 66.79	6 2nd	i half: 12	-16 75.0	0% Gan	ne: 1	6-22	72	.7%						3,1
UCF 70 • 1-1, 0-0 AAC														
		Total	3-Ptr			oun								
## Player			FG-FGA						TP			Blk		Min
35 Collin Smith	f	4-6	0-0	0-2	1	2	3	5	8	1	2	0	0	22
02 Matt Milon	9	2-10	1-7	1-2	3	2	5	0	6	0	1	0	3	23
04 Ceasar DeJesus	9	4-12	0-3	3-4	0	3	3	3	11	2	4	0	0	31
12 Dazon Ingram	9	4-6	0-0	1-3	2	4	6	4	9	4	4	1	0	30
20 Frank Bertz	9	5-7	3-5	0-0	3	2	5	0	13	4	0	0	0	30
03 Dre Fuller Jr.		0-0	0-0	0-0	0	1	1	0	0	1	0	0	0	4
os Avery Diggs		3-5	0-0	0-0	1	4	5	2	6	1	3	0	0	23
13 Brandon Mahan		1-4	0-2	0-0	1	0	1	0	2	0	1	1	0	8
14 Ibrahim Famo Doumb	ia	1-3	0-0	0-0	3	4	7	2	2	1	2	1	0	9
22 Darin Green Jr.		5-9	3-7	0-1	1	2	3	2	13	0	0	0	1	20
Team					1	0	1							
Totals		29-62	7-24	5-12	16	24	40	18	70	14	17	3	4	200
FG % 1st Half: 11-26 42.39	6 2nd	half: 18	-36 50.0	0% Gan	ne: 2	9-62	46	.8%						Deadball
3FG % 1st Half: 4-10 40.09		half: 3			ne:			.2%					F	ebounds
FT % 1st Half: 3-5 60.09	6 2nd	f half: 2	-7 28.6	5% Gan	ne:	5-12	41	.7%						2
Officials: William Covington.Chu	ick lor	nes Pat Ac	ams											
Technical fouls: Miami-Chris Lvi														
Attendance: 7514														
In to		2nd T	otal						Of					
Score by periods	1st 30		79			Point		In Paint			2nd	Fa Bro		Bench
Miami	29		70			UM		38	21		8	1	3	25
UCF	29	41 7	U			UCF		42	11		17	- 8	3	23
Last FG - UM 2nd-03:15, UCF 2nd-	20-00								core ti	nd - :	time			
Largest lead - UM by 15 2nd-06:06	, UCF b								ead ch					
UM led for 34:33. UCF led for 04:30	5. Gam	e was tied	for 00:51											

Official Basketball Box Quinnipiac vs Miami 11/16/19 2:00 p.m. at								cs						
Quinnipiac 52 • 0-2, 0-	0 M	AC												
		Total	3-Ptr		Rel	ooun	ds							
## Player		FG-FGA	FG-FGA	FT-FTA	Off	Def	Tot	PF	TP	Α	то	Blk	Stil	Min
13 Aaron Falzon	f	1-6	1-6	0-0	0	0	0	2	3	1	3	0	1	25
25 Jacob Rigoni	f	5-12	3-8	0-0	0	3	3	1	13	1	1	0	Ô	27
45 Kevin Marfo	÷	2-6	0-0	5-8	3	10	13	1	9	î	î	3	1	30
05 Tyrese Williams	9	2-7	0-4	0-0	1	4	5	3	4	2	2	1	1	26
22 Rich Kelly	g	2-12	1-8	2-2	1	3	4	1	7	ñ	3	Ô	ô	32
02 Matt Balanc	9	0-6	0-4	0-0	0	4	4	1	ó	2	1	0	0	24
na Savion Lewis		8-13	0-0	0-0	0	3	3	2	16	1	1	0	0	26
04 Seth Pinkney		0-13	0-0	0-0	2	4	6	1	0	1	Ô	0	0	10
Team			- 0	- 0	1	2	3	-	- 0	-			-	
Totals		20-63	5-30	7-10	8	33	41	12	52	9	12	4	3	200
FG % 1st Half: 9-30 30.09 3FG % 1st Half: 2-15 13.39 FT % 1st Half: 4-6 66.79 Miami 80 • 3-1, 0-1 AC	2ni	d half: 3	-15 20.0 I-4 75.0	0% Gan	ne: ne:	20-63 5-30 7-10	70	.7% i.7% i.0%						Deadball ebounds 2
		Total	3-Ptr			ooun								
## Player		FG-FGA	FG-FGA	FT-FTA	Off	Def	Tot	PF	TP	Α	TO	Blk	Stl	Min
21 Sam Waardenburg	f	2-6	0-0	0-0	5	0	5	0	4	1	1	1	1	21
14 Rodney Miller	c	2-5	0-0	0-0	3	4	7	3	4	0	1	1	0	21
oo Chris Lykes	q	5-12	2-6	0-0	0	4	4	2	12	1	0	1	1	28
01 DJ Vasiljevic	9	4-11	3-9	2-2	0	10	10	1	13	1	1	0	0	28
23 Kameron McGusty	9	7-11	4-6	4-4	0	3	3	0	22	3	2	0	1	33
02 Isaiah Wong		2-8	1-1	2-2	1	0	1	0	7	2	0	0	0	15
os Harlond Beverly		4-13	2-4	0-1	0	3	3	3	10	3	2	0	2	21
11 Anthony Walker		2-3	0-0	0-0	1	2	3	1	4	1	0	0	0	15
13 Filippos Gkogkos		0-0	0-0	0-0	0	0	0	0	0	0	0	0	0	1
15 Willie Herenton		0-0	0-0	0-0	0	0	0	1	0	0	1	0	1	2
22 Deng Gak		2-3	0-0	0-0	0	4	4	1	4	0	0	2	0	15
Team					0	5	5				1			
Totals  FG % 1st Half: 12-37 32.49 3FG % 1st Half: 1-11 9.19 FT % 1st Half: 4-4 100.	2n	30-72 1 half: 18 1 half: 11 1 half: 4		3% Gan	ne: 1	35 80-72 12-26 8-9	46		80	12	9	5		200 Deadball ebounds 0,1
Officials: Kellen Miliner,Kipp Kis Technical fouls: Quinnipiac-TEA Attendance: 4882	M. Mia	mi-None.	_											
Score by periods	1st		otal			Point		In Paint	OI T/		2nd hance	Fa		Rench
Quinnipiac Miami	24 29		52 30			QU UM	ts	Paint 30 30	T/ 4		hance 4 12	Bri 6	5	Bench 16 25
Last FG - QU 2nd-02:19, UM 2nd-0 Largest lead - QU by 4 1st-18:00, I DU led for 06:08. UM led for 32:33	IM by :								core ti ead ch					

Mi	ssouri State 70 • 2-3	. 0-0	MVC												
			Total	3-Ptr		Ret	bound	5							
	Player		FG-FGA	FG-FGA	FT-FTA	Off	Def T	ot	PF	TP	Α	TO	Blk	StI	Min
15	Lamont West	f	4-9	1-5	4-4	3	4	7	1	13	1	1	0	0	27
23	Kabir Mohammed	f	2-3	0-0	0-1	3	0	3	2	4	3	1	0	1	17
30	Tulio Da Silva	f	5-15	0-2	2-2	7	10 1	.7	0	12	1	5	0	0	38
00	Tyrik Dixon	g	2-4	0-0	0-0	2	2	4	3	4	4	2	0	0	30
01	Keandre Cook	9	4-13	2-6	2-3	1	6	7	3	12	1	3	0	1	38
04	Ja'Monta Black		0-0	0-0	0-0	0	0	0	0	0	0	0	0	0	2
11	Isiaih Mosley		1-1	0-0	0-0	0	0	0	0	2	0	0	0	0	2
24	Ford Cooper.Jr.		1-1	1-1	0-0	0	0	0	2	3	0	2	0	0	9
33	Josh Hall		1-4	0-1	0-0	1	0	1	2	2	1	0	0	0	14
44	Gaige Prim		8-15	0-0	2-3	1	2	3	3	18	2	2	2	0	23
	Team					2	1	3							
	Totals		28-65	4-15	10-13	20	25 4	5	16	70	13	16	2	2	200
	ami 74 • 4-1, 0-1 AC		Total	3-Ptr	FT-FTA		bound:		PF	ТР	А	то	DII	Sti	M-
00	Player														Min
21	Sam Waardenburg	f	0-1 4-8	0-0	0-0	1	4	5	4	0	1	2	2	2	29 31
14	Rodney Miller Chris Lykes	С	3-14	2-6	3-4	0	1	1	3	11	1	0	0	1	30
01	DJ Vasilievic	9	9-13	4-7	3-3	0	2	2	3	25	1	1	0	1	36
		9	6-14	2-7	5-6	0	5	5	1	19	1	1	0	1	32
23	Kameron McGusty Isaiah Wong	q	2-3	1-1	0-0	0		0	1	5	2	1	0	0	11
02	Harlond Beverly		1-4	0-1	4-4	0	1	1	1	6	1	2	0	0	13
11			0-0	0-0	0-0	1	0	1	1	0	0	1	1	0	7
22	Deng Gak		0-0	0-0	0-0	0	0	Ô	1	0	0	0	0	0	11
22	Team		0-0	0-0	0-0	2	0	2		۰	0	0	0	۰	11
	Totals		25-57	9-22	15-17	+			18	74	7	9	4	-	200
			23-37	9-22	13-17	1 /	10 2		10	/4	,	9	*	ol	200
	G % 1st Half: 12-25 48.09 G % 1st Half: 5-10 50.09 T % 1st Half: 9-9 100.0	5 2nd		12 33.3 -8 75.0	1% Gan	ne:	25-57 9-22 15-17	40.	9%						Deadba Seboun 0
3F0			Antinio P Miami-An	etty :hony Wa	lker.										
Offi Tec Atte	cials: Ray Natili, Jeffrey And hnical fouls: Missouri State- endance: 2914 rleston Classic Game 1	None.												ist	
3F0 F Offi Tec Atte Cha	hnical fouls: Missouri State- endance: 2914 irleston Classic Game 1 ore by periods	None.		otal					In	01		2nd			Bench
Offi Tec Atte Cha Sco Mis	hnical fouls: Missouri State- indance: 2914 irleston Classic Game 1 ore by periods souri State	1st 30	40 7	0			Points		Paint	T/	0 0	hano	e Bn		
3F0 F Offi Tec Atte Cha	hnical fouls: Missouri State- indance: 2914 irleston Classic Game 1 ore by periods souri State	None.	40 7				Points MSU UM				0 0		e Bn		25 11

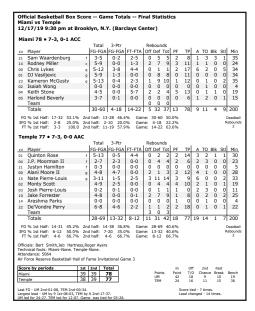
Official Basketball Box So Miami vs Florida 11/22/19 12:00 p.m. at					tati	stics					
Miami 58 • 4-2, 0-1 ACC	Total	3-Ptr			nunc						
21 Sam Waardenburg 21 Sam Waardenburg 41 Rodney Miller 52 Chris Lykes 53 D J Vasiljevic 52 Kameron McGusty 53 Isaiah Wong 55 Harlond Beverly 56 Lykes 57 Lykes 58 Player 59 Player 50 Play		FG-FGA 1-2 0-0 2-4 2-5 2-3 0-2 0-2 0-1	FT-FTA 0-0 0-4 0-0 0-0 2-2 1-1 2-2 0-0				TP 5 4 16 8 10 5 2	1 1 2 1 3 1 1	TO 1 1 6 1 1 1 2	1 2 0 0 0 0 0	Sti Min 0 22 2 28 1 30 0 34 1 30 0 11 0 13 1 19
15 Willie Herenton 22 Deng Gak Team Totals	0-0 2-2 23-55	0-0 0-0 7-19	0-0 0-2 5-11	0 2 1	0 1 3	0 0 3 1 4 28 13	0 4 58	0 0	1 14	0 0	0 2 1 11 6 200
FG % 1st Half: 14-28 50.0% 3FG % 1st Half: 5-10 50.0% FT % 1st Half: 0-2 0.0% Florida 78 • 4-2, 0-0 SEC	2nd half: 2 2nd half:	1-27 33.3 2-9 22.2 5-9 55.6 3-Ptr	2% Gan	ne: 7 ne: 5	-19	45.5%					Deadball Rebounds 3
## Player  1 Johnson, Keyontae  28 Blackshear, Kerry  20 Nembhard, Andrew  10 Locke, Noah  21 Lewis, Scottie  30 Glover, Ques  50 Payne, Omar  21 Bassett, Dontay  31 Jikbobn, Jason  Team  Totals	f 5-8 f 6-12 g 3-8 g 2-4 q 5-10 5-6 3-6 0-0 1-2		1-1 5-6 0-1 0-0 2-2 0-0 0-1 0-0 0-2	1 3 0 0 4 0 1 0 0 0	6 8 3 2 4 1 4 0 0	7 4 11 1 3 2 2 0 8 1 1 2 5 2 0 2 0 0 0 37 14	TP 12 20 8 6 13 11 6 0 2	A 2 5 9 0 0 2 0 0	TO 2 2 4 0 0 3 0 0 0 1 12	Blk : 0 1 0 0 3 0 1 0 0 0 5	Sti Min  1 29 1 35 4 32 0 29 2 36 0 17 0 14 0 3 0 5
Miami	2nd half: 7 er, John Gaff da-None.  st 2nd T 83 25 88 40 33.	3-7 42.9 -12 58.3 ney	9% Gan	ne: 10 ne: 8	)-19	In Pain 26 30	O: T// 1 2	0 0 1 led -	10 11 3 time		

	icial Basketball Box S ami vs UConn	cor	e Gar	me Tota	als Fi	nal S	Stat	isti							
11,	/24/19 1:00 p.m. at (	Char	leston,	S.C. (1	D Aren	a)									
Mi	ami 55 • 4-3, 0-1 ACC	2													
			Total	3-Ptr			ound							1	
••	Player				FT-FTA		Def '			TP		TO		Stl	Min
21	Sam Waardenburg	f	3-6 5-8	0-0	0-0	2	3	5	2	10	0	2	0	1	17
14	Rodney Miller Chris Lykes	c	3-6	0-0	0-0 1-1	0	1	1	3	7	0	1	0	0	22
00	DJ Vasilievic	9	5-9	1-2	0-0	0	3	3	1	11	1	0	0	0	32
23	Kameron McGustv	9	2-8	1-2	0-0	0	3	3	0	5	4	0	0	2	28
02		9	3-5	1-2	0-0	0	1	1	1	7	3	1	1	0	20
	Harlond Beverly		3-6	1-1	0-0	0	3	3	4	- 7	3	3	0	0	17
11			1-4	0-1	0-0	1	1	2	0	2	0	3	3	1	20
15	Willie Herenton		0-0	0-0	0-0	n	Ô	0	0	õ	0	0	0	ô	1
	Deng Gak		0-2	0-0	0-0	1	2	3	2	0	1	0	0	0	20
	Team					3	1	4	_	-	-	1	_	-	
	Totals		25-54	4-10	1-2	7	19	26	14	55	13	12	4	4	200
		_													
UC	onn 80 • 4-2, 0-0 AA		Total	3-Ptr			oune								
	Player	_	FG-FGA	FG-FGA	FT-FTA	Off	Def '	Tot		TP		то		Stl	Min
12	Player Tyler Polley	f	FG-FGA 2-4	FG-FGA 0-2	0-0	Off	Def	Tot	2	4	1	1	0	0	15
## 12 23	Player Tyler Polley Akok Akok	f	FG-FGA 2-4 2-6	FG-FGA 0-2 1-2	0-0 0-0	0 1	Def 1 6	Tot 1 7	0	4 5	1	1	0	0	15 25
## 12 23 25	Player Tyler Polley Akok Akok Josh Carlton	f f c	FG-FGA 2-4 2-6 7-8	0-2 1-2 0-0	0-0 0-0 2-4	Off 0 1 3	Def 1 6 2	Tot 1 7 5	0	4 5 16	0 3	1 0	6	0 2	15 25 29
## 12 23 25 01	Player Tyler Polley Akok Akok Josh Carlton Christian Vital	f f c	2-4 2-6 7-8 5-10	0-2 1-2 0-0 2-4	0-0 0-0 2-4 2-2	0 1 3 0	Def 1 6 2 5	Tot 1 7 5	2 0 1	4 5 16 14	1 0 3 0	1 1 0	0 6 0	0 0 2	15 25 29 24
## 12 23 25 01 03	Player Tyler Polley Akok Akok Josh Carlton Christian Vital Alterique Gilbert	f f c	2-4 2-6 7-8 5-10 2-5	0-2 1-2 0-0 2-4 0-3	0-0 0-0 2-4 2-2 0-1	0 1 3 0 0	Def 1 6 2 5 3	Tot 1 7 5 5	2 0 1 1	4 5 16 14 4	1 0 3 0 7	1 0 0 2	0 6 0 0	0 2 1	15 25 29 24 27
## 12 23 25 01 03	Player Tyler Polley Akok Akok Josh Carlton Christian Vital Alterique Gilbert Jalen Gaffney	f f c	7-8 5-10 2-5 1-4	FG-FGA 0-2 1-2 0-0 2-4 0-3 1-2	0-0 0-0 2-4 2-2 0-1 0-0	0 1 3 0 0	Def 1 6 2 5 3	Tot 7 5 5 3	2 0 1 1 1 0	4 5 16 14 4 3	1 0 3 0 7	1 0 0 2 0	0 0 0 0	0 2 1 0	15 25 29 24 27 13
## 12 23 25 01 03 00 02	Player Tyler Polley Akok Akok Josh Carlton Christian Vital Alterique Gilbert Jalen Gaffney James Bouknight	f f c	FG-FGA 2-4 2-6 7-8 5-10 2-5 1-4 6-7	FG-FGA 0-2 1-2 0-0 2-4 0-3 1-2 1-1	0-0 0-0 2-4 2-2 0-1 0-0 0-0	0 1 3 0 0 0	Def 1 6 2 5 3 1 2	Tot 7 5 5 3	2 0 1 1 1 0	4 5 16 14 4 3 13	1 0 3 0 7 1 2	1 0 0 2 0	0 6 0 0 0	0 0 2 1 0 0	15 25 29 24 27 13 19
12 23 25 01 03 00 02 05	Player Tyler Polley Akok Akok Josh Carlton Christian Vital Alterique Gilbert Jalen Gaffney James Bouknight Isalah Whaley	f f c	FG-FGA 2-4 2-6 7-8 5-10 2-5 1-4 6-7 2-5	FG-FGA 0-2 1-2 0-0 2-4 0-3 1-2 1-1 0-0	0-0 0-0 2-4 2-2 0-1 0-0 0-0	0 1 3 0 0 0 1 1 2	Def 1 6 2 5 3 1 2 1	Tot 1 7 5 5 3 1 3	2 0 1 1 1 0 1 2	4 5 16 14 4 3 13	1 0 3 0 7 1 2	1 0 0 2 0 1	0 6 0 0 0 0 0	0 0 2 1 0 0 1	15 25 29 24 27 13 19
## 12 23 25 01 03 00 02 05 10	Player Tyler Polley Akok Akok Josh Carlton Christian Vital Alterique Gilbert Jalen Gaffney James Bouknight Isalah Whaley Brendan Adams	f f c	FG-FGA 2-4 2-6 7-8 5-10 2-5 1-4 6-7 2-5 4-9	FG-FGA 0-2 1-2 0-0 2-4 0-3 1-2 1-1	0-0 0-0 2-4 2-2 0-1 0-0 0-0 0-0 3-3	0 1 3 0 0 0	Def 1 6 2 5 3 1 2 1 0	Tot 7 5 5 3	2 0 1 1 1 0	4 5 16 14 4 3 13	1 0 3 0 7 1 2 0 2	1 0 0 2 0	0 6 0 0 0	0 0 2 1 0 0	15 25 29 24 27 13 19
12 23 25 01 03 00 02 05 10	Player Tyler Polley Akok Akok Josh Carlton Christian Vital Alterique Gilbert Jalen Gaffney James Bouknight Isalah Whaley Brendan Adams	f f c	FG-FGA 2-4 2-6 7-8 5-10 2-5 1-4 6-7 2-5	FG-FGA 0-2 1-2 0-0 2-4 0-3 1-2 1-1 0-0 2-5	0-0 0-0 2-4 2-2 0-1 0-0 0-0	Off 0 1 3 0 0 0 1 2 1	Def 1 6 2 5 3 1 2 1	Tot 1 7 5 5 3 1 3	2 0 1 1 1 0 1 2	4 5 16 14 4 3 13 4 13	1 0 3 0 7 1 2	1 0 0 2 0 1 0	0 6 0 0 0 0 0	0 0 2 1 0 0 1 0	15 25 29 24 27 13 19 11
112 223 225 001 003 000 002 005 110 115 41	Player Tyler Polley Akok Akok Josh Carlton Christian Vital Alterique Gilbert Jalen Gaffney James Bouknight Isaiah Whaley Brendan Adams Sidney Wilson Matt Garry	f f c	FG-FGA 2-4 2-6 7-8 5-10 2-5 1-4 6-7 2-5 4-9 1-2	FG-FGA 0-2 1-2 0-0 2-4 0-3 1-2 1-1 0-0 2-5 0-0	0-0 0-0 2-4 2-2 0-1 0-0 0-0 0-0 3-3 2-2	Off 0 1 3 0 0 0 1 2 1 2	Def 1 6 2 5 3 1 2 1 0 2	Tot 7 5 5 3 1 3 4	2 0 1 1 1 0 1 2 1	4 5 16 14 4 3 13 4 13 4	1 0 3 0 7 1 2 0 2	1 0 0 2 0 1 0 0	0 6 0 0 0 0 0 1 0 2	0 0 2 1 0 0 1 0 0	15 25 29 24 27 13 19 11 21
112 223 225 001 003 000 002 005 110 115 41	Player Tyler Polley Akok Akok Josh Carlton Christian Vital Alterique Gilbert Jalen Gaffney James Bouknight Isaiah Whaley Brendan Adams Sidney Wilson Matt Garry	f f c	FG-FGA 2-4 2-6 7-8 5-10 2-5 1-4 6-7 2-5 4-9 1-2 0-0	FG-FGA 0-2 1-2 0-0 2-4 0-3 1-2 1-1 0-0 2-5 0-0 0-0	0-0 0-0 2-4 2-2 0-1 0-0 0-0 0-0 3-3 2-2 0-0	Off 0 1 3 0 0 0 1 2 1 2	Def 1 6 2 5 3 1 2 1 0 2 0	Tot 7 5 5 3 1 3 1 4 0	2 0 1 1 1 0 1 2 1 1	4 5 16 14 4 3 13 4 13 4	1 0 3 0 7 1 2 0 2 1 0	1 0 0 2 0 1 0 0	0 6 0 0 0 0 0 1 0 2	0 0 2 1 0 0 1 0 0	15 25 29 24 27 13 19 11 21 14
98 12 23 25 01 03 00 02 05 10 15	Player Tyler Polley Akok Akok Josh Carlton Christian Vital Alterique Gilbert Jalen Gaffney James Bouknight Isaiah Whaley Brendan Adams Sidney Wilson Matt Garry Teml Alyegbusi	f f c	FG-FGA 2-4 2-6 7-8 5-10 2-5 1-4 6-7 2-5 4-9 1-2 0-0	FG-FGA 0-2 1-2 0-0 2-4 0-3 1-2 1-1 0-0 2-5 0-0 0-0	0-0 0-0 2-4 2-2 0-1 0-0 0-0 0-0 3-3 2-2 0-0	Off 0 1 3 0 0 0 1 2 1 2 0	Def 1 6 2 5 3 1 2 1 0 2 0 0 0 0	Tot 7 5 5 3 1 3 1 4 0	2 0 1 1 1 0 1 2 1 1 0 0	4 5 16 14 4 3 13 4 13 4	1 0 3 0 7 1 2 0 2 1 0	1 0 0 2 0 1 0 0	0 6 0 0 0 0 0 1 0 2	0 0 2 1 0 0 1 0 0 1 0	15 25 29 24 27 13 19 11 21 14
98 12 23 25 01 03 00 02 05 10 15 41 45 FC 3FC FC	Player Tyler Polley Akok Akok Akok Akok Akok Akok Akok Akok Christian Wital Alterique Gilbert Jalen Gaffney James Bouknight James Bouknight Brendan Adams Sidney Wilson Matt Garry Temil Alyegbus Totals (%) Let Half: 5-29 51.7% %) 1st Half: 3-10 30.0% %) 1st Half: 3-5 50.0% Lisk: Kipp Kissinger, Ron Gr Lisk	f f c g g g g g g g g g g g g g g g g g	FG-FGA 2-4 2-6 7-8 5-10 2-5 1-4 6-7 2-5 4-9 1-2 0-0 0-0 32-60 half: 17 half: 4 half: 4	FG-FGA 0-2 1-2 0-0 2-4 0-3 1-2 1-1 0-0 2-5 0-0 0-0 7-19 7-19 1-31 1-44.6 1-9 1-6 101 101 101 101 101 101 101 101 101 10	0-0 0-0 2-4 2-2 0-1 0-0 0-0 0-0 3-3 2-2 0-0 0-0 9-12	Off 0 1 3 0 0 0 1 2 1 2 0 0	Def 1 6 2 5 3 1 2 1 0 2 0 0 0 23	Tot 1 7 5 5 3 1 3 3 3 1 4 0 0 0 1 3 3 4 5 3 3 6	2 0 1 1 1 0 1 2 1 1 0 0 0	4 5 16 14 4 3 13 4 13 4 0 0	1 0 3 0 7 1 2 0 2 1 0	1 0 0 2 0 1 0 0 1	0 6 0 0 0 0 0 1 0 2 0	0 0 2 1 0 0 1 0 0 1 0 0	15 25 29 24 27 13 19 11 21 14
12 23 25 01 03 00 02 05 10 15 41 45 FC 3FC FI	Player Tyler Polley Akok Akok Akok Akok Josh Carlton Josh Carlton Alterique Gilbert Jalen Gaffrey James Bouknight Isaiah Whaley Brendan Adams Matt Garry Temi Alyegbusi Team % 1st Half: 15-20 51.7% % 1st Half: 15-20 51.00 White Half: 15-20 51.00 Lake Kigg Missinger, Ren Grendeller (her kight) Lake Kigg Missinger, Ren Grendeller (her kight)	f f c g g g g s 2ncc 2ncc 2ncc 2ncc 2ncc 2ncc 2ncc 2n	FG-FGA 2-4 2-6 7-8 5-10 2-5 1-4 6-7 2-5 4-9 1-2 0-0 32-60 8 half: 17 half: 4 half: 6 John Gaf	FG-FGA 0-2 1-2 0-0 2-4 0-3 1-2 1-1 0-0 2-5 0-0 0-0 7-19 7-19 1-31 1-44.6 1-9 1-6 101 101 101 101 101 101 101 101 101 10	0-0 0-0 2-4 2-2 0-1 0-0 0-0 0-0 3-3 2-2 0-0 0-0 9-12	Off 0 1 3 0 0 0 1 2 1 2 0 0 1 1 2 1 1 1 1 1 1 1 1	Def 1 6 2 5 3 1 2 1 0 0 0 0 0 23 12-600 7-19 9-12	Tot 1 7 5 5 3 1 3 3 1 4 0 0 0 1 34 3 3 3 3 3 3 6 7 5	2 0 1 1 1 1 0 1 2 1 1 1 0 0 1 1 2 1 1 1 0 0 0 0	4 5 16 14 4 3 13 4 13 4 0 0	1 0 3 0 7 1 2 0 2 1 0 0	1 1 0 0 2 0 1 0 0 0 1 0 0 6	0 6 0 0 0 0 0 0 1 0 2 0 0	0 0 2 1 0 0 0 1 0 0 0 5 R	15 25 29 24 27 13 19 11 21 14 1 1 200 Decadball ebounds
12 23 25 01 03 00 02 05 10 15 41 45 FC 3FC FI	Player Tyler Polley Akok	f f c g g g g g g g g g g g g g g g g g	FG-FGA 2-4 2-6 7-8 5-10 2-5 1-4 6-7 2-5 4-9 1-2 0-0 0-0 32-60 8 half: 17 8 half: 4 9 half: 6 1 John Gaf John Gaf John Gaf John Gaf	FG-FGA 0-2 1-2 0-0 2-4 0-3 1-2 1-1 0-0 2-5 0-0 0-0 7-19 7-19 1-3 54.8 6-6 10  fffney e.	0-0 0-0 2-4 2-2 0-1 0-0 0-0 0-0 3-3 2-2 0-0 0-0 9-12	Off 0 1 3 0 0 0 1 2 1 2 0 0 1 1 2 1 1 1 1 1 1 1 1	Def 1 6 2 5 3 1 2 1 0 2 0 0 0 23	Tot 1 7 5 5 3 1 3 3 1 4 0 0 0 1 34 3 3 3 3 3 3 6 7 5	2 0 1 1 1 0 1 2 1 1 0 0 0 0	4 5 16 14 4 3 13 4 13 4 0 0	1 0 3 0 7 1 2 0 0 2 1 0 0 0 17	1 1 0 0 2 0 1 0 0 0 1 0 0 0 0 0 0 0 0 0	0 6 0 0 0 0 0 0 1 0 2 0 0	0 0 2 1 0 0 0 1 0 0 0 5 R	15 25 29 24 27 13 19 11 21 14 1 1

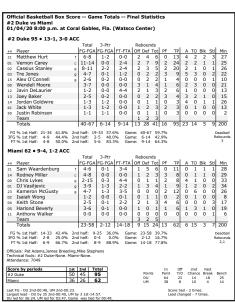
Mia	icial Basketball Box S mi vs Illinois (02/19 7:00 p.m. at								cs						
Mia	ami 81 • 5-3, 0-1 AC	0													
			Total	3-Ptr			ound								
22	Player				FT-FTA				PF	TP		TO		Stl	Min
21	Sam Waardenburg	f	4-7	2-4	2-2	1	7	8	2	12	1	1	0	1	34
14	Rodney Miller	с	1-2	0-0	0-0	1	1	2	3	28	2	0	1	0	25
00	Chris Lykes	9	11-17 7-11	1-3	5-9 0-0	0	0	0	2	28	0	0	0	4	27
23	DJ Vasiljevic Kameron McGustv	9	6-13	1-2	0-0	1	2	3	1	13	3	3	0	0	35
02	Isaiah Wong	9	1-2	0-0	0-2	0	2	2	3	2	0	2	1	0	18
02	Keith Stone		1-2	0-0	0-0	1	2	3	3	2	1	0	0	1	15
05	Harlond Beverly		1-1	0-0	0-0	0	0	0	3	2	0	3	0	0	5
11	Anthony Walker		0-0	0-0	0-0	0	0	0	0	0	0	0	0	1	4
	Team		- 0	- 0	- 0	0	2	2	_	ŭ		1		1	-
_	Totals		32-54	10-18	7-13			23	21	81	9	11	2	7	200
	nois 79 • 6-2, 0-0 B1	G	Total	3-Ptr	l		ound							1	
22	Player				FT-FTA				PF	TP		TO			Min
15 21	Giorgi Bezhanishvili Kofi Cockhurn	f	3-5 8-8	0-0	0-2 7-8	2	4	8	3	6 23	5	1	2	0	32 23
01	Trent Frazier	c	4-7	4-5	7-8	0	2	2	2	14	2	2	0	0	34
	Andres Feliz	9	4-8	0-1	3-5	0	6	6	1	11	3	3	0	0	25
11	Avo Dosunmu	9	5-14	0-4	2-2	0	0	0	3	12	4	2	0	2	36
	Alan Griffin	9	2-4	2-4	2-2	1	2	3	3	8	o	1	2	0	15
02	Kipper Nichols		0-1	0-1	0-0	0	0	0	1	0	0	1	0	0	4
13	Benjamin Bosmans-Ve	er	0-0	0-0	0-0	0	0	0	0	0	0	0	0	0	4
20	Da'Monte Williams		2-6	0-2	1-2	1	6	7	1	5	2	0	0	2	27
	Team					2	0	2						_	
	Totals		28-53	6-17	17-23	10	22 3	32	17	79	16	13	4	4	200
3FG FT Office	% 1st Half: 11-25 44.0% % 1st Half: 3-8 37.5% % 1st Half: 6-8 75.0% ials: Chris Beaver, Larry Scir inical fouls: Miami-Chris Lyk	2nd 2nd otto,E	i half: 11 3o Borosk	-9 33.3 -15 73.3	1% Gan	ne: 2 ne: 6 ne: 1	-17	35	.8% .3% .9%						Deadbal ebound 2
	ndance: 11819	1st	2nd T	otal					In	0		2nd	Fa		
Miar		50		tai			Points		Paint	T/	0 0	hance	Bro	ak	Bench
Illin		31		79			UM		28	2		5	- 1		6
Last I	FG - UM 2nd-03:17, ILLINOIS : est lead - UM by 27 1st-04:33, ed for 38:08. ILLINOIS led for 0	ILLING	1:46. DIS by 3 1:	t-19:22.			TLLING	л	s	core t	- led - 1	1 time		3	13

	14/19 2:00 p.m. at (				als Fi				S						
Alac				s, r.a.	watsc	Ce	iitei	,							
	bama A&M 74 • 2-6,	0-0	Total	3-Ptr		Reh	noune	15							
	Plaver				FT-FTA				PF	TP	A	то	Blk	Sti	Min
	T1 Parham	f	4-13	1-6	2-2	1	4	5	4	11	4	0	0	1	27
15 F	F1 Williams	c	4-6	0-0	1-2	0	4	4	1	9	0	0	0	2	18
03 (	Cameron Tucker	0	3-6	1-3	0-0	1	4	5	3	7	5	3	0	0	33
	Garrett Hicks	9	5-12	2-6	0-0	0	5	5	4	12	2	1	0	1	28
13 (	Cameron Alford	9	4-8	2-4	0-0	ō	2	2	4	10	4	3	Ö	ō	26
12 F	Brandon Miller	-	1-3	1-2	0-0	0	1	1	2	3	4	1	0	1	18
15	Talen Tohnson		7-9	0-0	0-2	1	0	1	1	14	0	0	0	0	24
22 (	Gerron Scisssum		1-1	0-0	0-0	1	1	2	2	2	0	2	2	0	6
24 F	Evan Wilev		0-0	0-0	0-0	0	0	0	0	0	0	0	0	0	3
	Brandon Houston		1-1	0-0	0-0	0	0	ol	1	2	0	1	0	0	6
	Walter Jones Jr.		1-1	0-0	2-2	ō	1	1	1	4	1	ō	Ö	ő	11
1	Team					3	0	3							
	Totals		31-60	7-21	5-8	7	22	29	23	74	20	11	2	5	200
	Plaver		Total FG-FGA	3-Ptr FG-FGA	FT-FTA		ound Def		PF	TP	А	то	Blk	Sti	Min
	Sam Waardenburg	f	3-5	0-0	5-9	1	8	9	0	11	1	0	2	0	29
	Rodnev Miller	c	2-2	0-0	2-2	2	1	3	1	6	1	0	2	1	16
			5-12	1-3	2-2	0	3	3	2	13	5	1	1		
00 (	Chris Lvkes													1	33
		9	5-6	5-6	2-2	0	1	1	3	17	1	1	1	0	33
1 [	Chris Lykes DJ Vasiljevic Kameron McGustv	9	5-6 9-15	5-6 1-6	2-2 2-3				3	17 21	1 3	1 5			
01 E	DJ Vasiljevic	9				0	1	1					1	0	34
01 E 23 E 02 I	DJ Vasiljevic Kameron McGusty	9	9-15	1-6	2-3	0	1 5	1	2	21 4 4	3	5	1	0	34 30
01 E 23 H 02 I 04 H	DJ Vasiljevic Kameron McGusty Isaiah Wong	9	9-15 1-7	1-6 0-1	2-3 2-2	0 1 1	1 5 1	1 6 2	2	21	3	5	0 0	0	34 30 16
01 E 23 H 02 I 04 H 05 H	DJ Vasiljevic Kameron McGusty Isaiah Wong Keith Stone	9	9-15 1-7 1-3	1-6 0-1 1-2	2-3 2-2 1-2	0 1 1 1 2 0	1 5 1 2 2 0	1 6 2 3 4 0	0 2	21 4 4	3 1 1	0 2	0 0 0	0 0 1 0	34 30 16 13
11 I 12 I 14 H 15 H	DJ Vasiljevic Kameron McGusty Isaiah Wong Keith Stone Harlond Beverly Anthony Walker Team	9	9-15 1-7 1-3 3-6 0-0	1-6 0-1 1-2 0-1 0-0	2-3 2-2 1-2 6-8 0-0	0 1 1 2 0 2	1 5 1 2 2 0 0	1 6 2 3 4 0 2	2 0 2 2 0	21 4 4 12 0	3 1 1 3 0	5 0 2 1 0	1 0 0 0 1	0 0 1 0 0 0	34 30 16 13 26
01 E 23 H 02 I 04 H 05 H	DJ VasiÍjevic Kameron McGusty Isaiah Wong Keith Stone Harlond Beverly Anthony Walker	9	9-15 1-7 1-3 3-6	1-6 0-1 1-2 0-1	2-3 2-2 1-2 6-8	0 1 1 1 2 0	1 5 1 2 2 0 0	1 6 2 3 4 0 2	0 2 2	21 4 4 12 0	3 1 1 3	5 0 2 1 0	1 0 0 0	0 0 1 0 0	34 30 16 13 26
102 I 102 I 104 I 105 I 11 / 105 I 11 / 105 I 107 I 10	DJ Vasiljevic Kameron McGusty Isaiah Wong Keith Stone Harlond Beverly Anthony Walker Team Totals % 1st Half: 16-31 51.6% % 1st Half: 4-10 40.0% % 1st Half: 8-11 72.7%	g q 2no 2no 2no	9-15 1-7 1-3 3-6 0-0 29-56 thalf: 13 thalf: 4 thalf: 14	1-6 0-1 1-2 0-1 0-0 8-19 8-19 -25 52.0 -9 44.4	2-3 2-2 1-2 6-8 0-0 22-30	0 1 1 2 0 2 10	1 5 1 2 2 0 0	1 6 2 3 4 0 2 33 51.	2 0 2 2 2 0	21 4 4 12 0	3 1 1 3 0	5 0 2 1 0	1 0 0 0 1	0 0 1 0 0 0	34 30 16 13 26 3 200
01 E 23 E 02 I 04 E 05 E 11 / FG 3 FG 5 FT 6	DJ Vasiljevic Kameron McGusty Isaiah Wong Keith Stone Harlond Beverly Anthony Walker Team Totals W 1st Helf: 16-31 51.6% % 1st Helf: 4-10 40.0% sis: Tery Skyons Tony Hendical Fouls fouls Albama A&M-N dance: 4649	g q 2nd 2nd 2nd lersor	9-15 1-7 1-3 3-6 0-0 29-56 1 half: 13 1 half: 4 1 half: 14 h,Ted Vale	1-6 0-1 1-2 0-1 0-0 8-19 -25 52.0 -9 44.6 -19 73.7	2-3 2-2 1-2 6-8 0-0 22-30	0 1 1 2 0 2 10	1 5 1 2 2 0 0 0 23 9-56 8-19	1 6 2 3 4 0 2 33 51.	2 0 2 2 2 0	21 4 4 12 0	3 1 1 3 0	5 0 2 1 0	1 0 0 0 1	0 0 1 0 0 0	34 30 16 13 26 3 200 Deadball ebounds
O1 II 23 II 02 II 04 II 05 II 11 / 11 / FG 3FG 6 FT 0 Official	DJ Vasiljevic Kameron McGusty Isaiah Wong Keith Stone Harlond Beverly Anthony Walker Team Totals W 1st Helf: 16-31 51.6% % 1st Helf: 4-10 40.0% sis: Tery Skyons Tony Hendical Fouls fouls Albama A&M-N dance: 4649	g q 2no 2no 2no	9-15 1-7 1-3 3-6 0-0 29-56 1 half: 13 1 half: 14 1 half: 14 1 half: 14	1-6 0-1 1-2 0-1 0-0 8-19 -25 52.0 -9 44.6 -19 73.7	2-3 2-2 1-2 6-8 0-0 22-30	0 1 1 2 0 2 10	1 5 1 2 2 0 0 0 23 9-56 8-19	1 6 2 3 4 0 2 33 51. 42. 73.	2 0 2 2 2 0	21 4 4 12 0	3 1 1 3 0	5 0 2 1 0	1 0 0 0 0 1 0	0 0 1 0 0 0 0	34 30 16 13 26 3 200 Deadball ebounds

## **BOX SCORES**



		ison, S.	.c. (Litt	iejohn	Colis	seun	п)						
Miami 73 • 9-3, 1-1 A	cc	Total	3-Ptr			nund							
				ı				PF TP	١.				٠
## Player				FT-FTA		Def T					Blk		
21 Sam Waardenburg	f	3-8	1-5	0-0	1	5	6	0 7	2	1	1	1	40
14 Rodney Miller	С	0-0	0-0	0-0	0	2	2	1 0	0	0	0	0	12
00 Chris Lykes	q	10-16	3-6	4-5	0	2	2	2 27	2	1	1	1	41
01 DJ Vasiljevic	g	4-11	2-5	5-5	1	6	7	3 15	1	1	0	1	43
23 Kameron McGusty	g	7-18	1-4	0-0	0	3	3	1 15	1	2	0	0	41
02 Isaiah Wong		0-0	0-0	0-0	0	1	1	2 0		2	0	0	5
04 Keith Stone		3-6	0-2	0-0	6	3	9	5 6	2	0	0	1	27
os Harlond Beverly		1-5	1-3	0-0	0	3	3	2 3	1	5	0	3	16
Team					0	3	3		ļ.,		_	_	
Totals FG % 1st Half: 11-28 39.3	% 2n/	28-64	8-25	9-10	3-4		36 1	16 73		12 4 4	2	7	225 Deadha
3FG % 1st Half: 3-12 25.0 FT % 1st Half: 1-1 100		half: 4-			1-1		00.0	Game:			2.09		lebound 0
Clemson 68 • 6-7, 0-3	ACC												
		Total	3-Ptr			ound	is .						
## Player		FG-FGA	FG-FGA	FT-FTA	Off	Def T	Tot I	PF TP	A	TO	Blk	Stl	Min
		8-14							4				41
25 Aamir Simms	f		1-2	4-5	4	4	8	0 21	14	1	2	2	
25 Aamir Simms 00 Clyde Trapp	f q	4-8	1-2 3-5	4-5 2-3	0	5	5	0 21 3 13	1	2	0	1	35
00 Clyde Trapp	g	4-8	3-5	2-3	0	5	5	3 13	1 2	2	0	1	35
00 Clyde Trapp 10 Curran Scott	9	4-8 5-9	3-5 0-3	2-3 0-0	0	5	5	3 13 3 10	1 2	2	0	1 2	35 42
00 Clyde Trapp 10 Curran Scott 13 Tevin Mack	9 9	4-8 5-9 4-11	3-5 0-3 0-3	2-3 0-0 0-0	0 1 0	5 2 4	5 3 4	3 13 3 10 2 8	1 2 1 2	2 2	0	1 2 0	35 42 26
00 Clyde Trapp 10 Curran Scott 13 Tevin Mack 15 John Newman III	9 9	4-8 5-9 4-11 3-9	3-5 0-3 0-3 0-2	2-3 0-0 0-0 1-1	0 1 0 1	5 2 4 6	5 3 4 7	3 13 3 10 2 8 0 7	1 2 1 2	2 1 2	0 0 0	1 2 0 1	35 42 26 29
00 Clyde Trapp 10 Curran Scott 13 Tevin Mack 15 John Newman III 02 Al-Amir Dawes 05 Hunter Tyson	9 9	4-8 5-9 4-11 3-9 2-7	3-5 0-3 0-3 0-2 2-4	2-3 0-0 0-0 1-1 0-0	0 1 0 1 0	5 2 4 6	5 3 4 7	3 13 3 10 2 8 0 7 4 6	1 2 1 2 4	2 2 1 2 4	0 0 0 0	1 2 0 1	35 42 26 29 32
00 Clyde Trapp 10 Curran Scott 13 Tevin Mack 15 John Newman III 02 Al-Amir Dawes	9 9	4-8 5-9 4-11 3-9 2-7 1-4	3-5 0-3 0-3 0-2 2-4 0-3	2-3 0-0 0-0 1-1 0-0 1-1	0 1 0 1 0 0	5 2 4 6 1 3	5 3 4 7 1	3 13 3 10 2 8 0 7 4 6 0 3	1 2 1 2 4 1	2 2 1 2 4 0	0 0 0 0 0 0	1 2 0 1 1	35 42 26 29 32 16
00 Clyde Trapp 10 Curran Scott 13 Tevin Mack 15 John Newman III 2 Al-Amir Dawes 05 Hunter Tyson 15 Trey Jemison	9 9	4-8 5-9 4-11 3-9 2-7 1-4	3-5 0-3 0-3 0-2 2-4 0-3	2-3 0-0 0-0 1-1 0-0 1-1	0 1 0 1 0 0 0	5 2 4 6 1 3 0 3	5 3 4 7 1 3 2	3 13 3 10 2 8 0 7 4 6 0 3 2 0	1 2 1 2 4 1	2 2 1 2 4 0	0 0 0 0 0 0	1 2 0 1 1	35 42 26 29 32 16
Clyde Trapp Curran Scott Tevin Mack John Newman III Al-Amir Dawes Hunter Tyson Team Totals	g g g	4-8 5-9 4-11 3-9 2-7 1-4 0-0	3-5 0-3 0-3 0-2 2-4 0-3 0-0	2-3 0-0 0-0 1-1 0-0 1-1 0-2	0 1 0 1 0 0 2 2	5 2 4 6 1 3 0 3	5 3 4 7 1 3 2 5	3 13 3 10 2 8 0 7 4 6 0 3 2 0	1 2 1 2 4 1 0	2 2 1 2 4 0 0 1	0 0 0 0 0 0	1 2 0 1 1 0 0	35 42 26 29 32 16 4
00 Clyde Trapp 10 Curran Scott 13 Tevin Mack 15 John Newman III 10 Al-Amir Dawes 15 Trey Jemison 16 Team	g g g g	4-8 5-9 4-11 3-9 2-7 1-4 0-0 27-62	3-5 0-3 0-3 0-2 2-4 0-3 0-0	2-3 0-0 0-0 1-1 0-0 1-1 0-2 8-12	0 1 0 1 0 0 2 2	5 2 4 6 1 3 0 3 28	5 3 4 7 1 3 2	3 13 3 10 2 8 0 7 4 6 0 3 2 0	1 2 1 2 4 1 0	2 2 1 2 4 0 0 1 13	0 0 0 0 0 0	1 2 0 1 1 0 0	35 42 26 29 32 16 4 225 Deadbatebound
Clyde Trapp     Curran Scott     Tevin Mack     John Newman III     Al-Amir Dawes     Hunter Tyson     Trey Jemison     Team     Totals     F6 % 1st Half: 11-26 42.3*	9 9 9 9 9 9	4-8 5-9 4-11 3-9 2-7 1-4 0-0 27-62	3-5 0-3 0-3 0-2 2-4 0-3 0-0 6-22	2-3 0-0 0-0 1-1 0-0 1-1 0-2 8-12 0% OT:	0 1 0 1 0 0 2 2 10	5 2 4 6 1 3 0 3 28 3	5 3 4 7 1 3 2 5 38 1	3 13 3 10 2 8 0 7 4 6 0 3 2 0	1 2 1 2 4 1 0	2 2 1 2 4 0 0 1 13	0 0 0 0 0 0	1 2 0 1 1 0 0	35 42 26 29 32 16 4 225
OCIyde Trapp OCUrran Scott Tevin Mack Ja Tevin Mack Ja Al-Amir Dawes Hunter Tyson Team Totals FG % Ist Half: 11-26 42.3 FG % Ist Half: 4-11 36.4 FT % Ist Half: 0-2 0.00	9 9 9 9 q q	4-8 5-9 4-11 3-9 2-7 1-4 0-0 27-62 thalf: 14 thalf: 2 thalf: 6	3-5 0-3 0-3 0-2 2-4 0-3 0-0 6-22 6-22 50.0 6-22	2-3 0-0 0-0 1-1 0-0 1-1 0-2 8-12 0% OT:	0 1 0 1 0 0 2 2 10	5 2 4 6 1 3 0 3 28 3	5 3 4 7 1 3 2 5 38 1	3 13 3 10 2 8 0 7 4 6 0 3 2 0	1 2 1 2 4 1 0	2 2 1 2 4 0 0 1 13	0 0 0 0 0 0 0	1 2 0 1 1 0 0	35 42 26 29 32 16 4 225 Deadbatebound
Clyde Trapp 10 Curran Scott 13 Tevin Mack 15 John Newman III 2 Al-Amir Dawes 15 Hunter Tyson 15 Trey Jemison 16 Team 17 Totals 17 FG % Ist Half: 11-26 42.3	9 9 9 q q 186 2no 86 2no 86 2no apton Jr.	4-8 5-9 4-11 3-9 2-7 1-4 0-0 27-62 d half: 14 d half: 2 d half: 6	3-5 0-3 0-3 0-2 2-4 0-3 0-0 6-22 6-22 50.0 6-22	2-3 0-0 0-0 1-1 0-0 1-1 0-2 8-12 0% OT:	0 1 0 1 0 0 2 2 10	5 2 4 6 1 3 0 3 28 3	5 3 4 7 1 3 2 5 38 1	3 13 3 10 2 8 0 7 4 6 0 3 2 0	1 2 1 2 4 1 0	2 2 1 2 4 0 0 1 13	0 0 0 0 0 0 0	1 2 0 1 1 0 0	35 42 26 29 32 16 4 225 Deadbatebound
Clyde Trapp Curan Scott Tevin Mack John Newman III Al-Amir Dawes Hunter Tyson Team Totals Tes % 1st Half: 11-26 42.23 Tes % 1st Half: 4-11 36.4	9 9 9 q q 186 2no 86 2no 86 2no apton Jr.	4-8 5-9 4-11 3-9 2-7 1-4 0-0 27-62 d half: 14 d half: 2 d half: 6	3-5 0-3 0-3 0-2 2-4 0-3 0-0 6-22 6-22 50.0 6-22	2-3 0-0 0-0 1-1 0-0 1-1 0-2 8-12 0% OT:	0 1 0 1 0 0 2 2 10	5 2 4 6 1 3 0 3 28 3	5 3 4 7 1 3 2 5 38 1	3 13 3 10 2 8 0 7 4 6 0 3 2 0	1 2 1 2 4 1 0	2 2 1 2 4 0 0 1 13	0 0 0 0 0 0 0	1 2 0 1 1 0 0	35 42 26 29 32 16 4 225 Deadbatebound
00 Clyde Trapp 00 Curan Scott 13 Tevin Mack 13 Tevin Mack 13 John Newman III 02 Al-Amir Dawes 05 Hunter Tyson 15 Trey Jemison Team Totals FC % 1st Half: 11-26 42-3 376° % 1st Half: 1-12 64-3 376° % 1st Half: 10-2 0.00 00ffclads: Bert Smith, Bill Coving Technical Folia: Mann-Mone. C	g g g g q % 2no % 2no gton Jr.	4-8 5-9 4-11 3-9 2-7 1-4 0-0 27-62 d half: 14 d half: 2 d half: 6 , Ted Valei-None.	3-5 0-3 0-3 0-2 2-4 0-3 0-0 6-22 1-28 50.0 1-7 28.6 1-8 75.0 ntine	2-3 0-0 0-0 1-1 0-0 1-1 0-2 8-12 0% OT: 5% OT:	0 1 0 1 0 0 2 2 10	5 2 4 6 1 3 0 3 28 3	5 3 4 7 1 3 2 5 38 1	3 13 3 10 2 8 0 7 4 6 0 3 2 0 14 68 Game: Game:	1 2 1 2 4 1 0 15 27-4 6-2 8-1	2 2 1 2 4 0 0 1 13	0 0 0 0 0 0 0 0 2 3.59	1 2 0 1 1 0 0 7	35 42 26 29 32 16 4 225 Deadbatebound
00 Clyde Trapp 00 Clyde Trapp 00 Curan Scott 13 Tevin Mack 15 John Newman III 02 Al-Amir Dawes 05 Hunter Tyson 05 Trey Jemison 05 Team 07 Totals 07 % 1st Haif: 11-26 42-3 07 % 1st Haif: 0-2 0.0 07 Michael: Bet Smith, Bill Covintination for technical fouls: Mami-None. C	g g g g q % 2no % 2no gton Jr.	4-8 5-9 4-11 3-9 2-7 1-4 0-0 27-62 1 half: 14 1 half: 2 1 half: 6 , Ted Vales 1-None.	3-5 0-3 0-3 0-2 2-4 0-3 0-0 6-22 1-28 50.0 1-7 28.6 1-8 75.0 ntine	2-3 0-0 0-0 1-1 0-0 1-1 0-2 8-12 0% OT: 5% OT:	0 1 0 1 0 0 2 2 10	5 2 4 6 1 3 0 3 28 25 0 10	5 3 4 7 1 3 2 5 38 1 1.0%	3 13 3 10 2 8 0 7 4 6 0 3 2 0 14 68 Game: Game:	1 2 1 2 4 1 0	2 2 1 2 4 0 0 1 13 52 4 2 2 6	0 0 0 0 0 0 0 0 2 3.59 7.39 6.79	1 2 0 1 1 0 0 7	35 42 26 29 32 16 4 225 Deadbatebound
00 Clyde Trapp 00 Curan Scott 13 Tevin Mack 13 Tevin Mack 13 John Newman III 02 Al-Amir Dawes 05 Hunter Tyson 15 Trey Jemison Team Totals FG % 1st Half: 11.76 42.3 376 % 1st Half: 1-1.26 4.7 376 % 1st Half: 1-2 0.0 00 00 00 00 00 00 00 00 00 00 00 00	g g g g q q s s s s s s s s s s s s s s	4-8 5-9 4-11 3-9 2-7 1-4 0-0 27-62 1 half: 14 1 half: 2 1 half: 6 , Ted Valee -None.	3-5 0-3 0-3 0-2 2-4 0-3 0-0 6-22 1-28 50.0 1-7 28.6 1-8 75.0 ntine	2-3 0-0 0-0 1-1 0-0 1-1 0-2 8-12 0% OT: 5% OT:	0 1 0 1 0 0 2 2 10	5 2 4 6 1 3 0 3 28 3 28 25 0 10	5 3 4 7 1 1 3 2 5 38 1	3 13 3 10 2 8 0 7 4 6 0 3 2 0 14 68 Game: Game:	1 2 1 2 4 1 0 15 : 27-4 : 6-2 : 8-1	2 2 1 2 4 0 0 1 13 52 4 2 2 2 6	0 0 0 0 0 0 0 0 0 0 7.399 66.79	1 2 0 1 1 0 0 7	35 42 26 29 32 16 4 225 Deadbatebound 1,1
00 Clyde Trapp 00 Clyde Trapp 00 Curan Scott 13 Tevin Mack 15 John Newman III 02 Al-Amir Dawes 05 Hunter Tyson 05 Trey Jemison 05 Team 07 Totals 07 % 1st Haif: 11-26 42-3 07 % 1st Haif: 0-2 0.0 07 Michael: Bet Smith, Bill Covintination for technical fouls: Mami-None. C	g g g g q % 2no % 2no gton Jr.	4-8 5-9 4-11 3-9 2-7 1-4 0-0 27-62 1 half: 14 1 half: 2 1 half: 6 , Ted Vales 1-None.	3-5 0-3 0-3 0-2 2-4 0-3 0-0 6-22 1-28 50.0 1-7 28.6 1-8 75.0 ntine	2-3 0-0 0-0 1-1 0-0 1-1 0-2 8-12 0% OT: 5% OT:	0 1 0 1 0 0 2 2 10	5 2 4 6 1 3 0 3 28 3 28 10	5 3 4 7 1 1 3 2 5 38 1	3 13 3 10 2 8 0 7 4 6 0 3 2 0 14 68 Game: Game:	1 2 1 2 4 1 0 15 : 27-4 : 6-2 : 8-1	2 2 1 2 4 0 0 1 13 52 4 2 2 2 6	0 0 0 0 0 0 0 0 0 2 3.59 6.79	1 2 0 1 1 0 0 7	35 42 26 29 32 16 4 225 Deadbatebound 1,1



	/07/20 7:00 p.m. at		sville, I	Ky. (KF	Yum!	Cen	ter)	)							
Mi	ami 58 • 9-5, 1-3 AC	С													
	es.		Total	3-Ptr FG-FGA			oun		0.5	-mal				اسم	
: :	Player							Tot	PF	TP		TO		Stl	Mir
21	Sam Waardenburg	f	1-4	1-3	2-2	2	8	10	4	5	2	2	1	1	30
14	Rodney Miller	c	0-3 4-16	0-0 2-6	0-1 8-8	0	6	6	3	0	0	0	0	1	21
00	Chris Lykes	9	4-16	2-6	2-2	1	5	5	1	18	2	1	0	1	38
)1	DJ Vasiljevic Kameron McGusty	9	6-13	3-7	3-5	2	5	7	2	18	1	1	0	1	37
23		q	1-6	0-2	1-1	1	1	2	3	3	0	0	0	0	26
15	Isaiah Wong Harlond Beverly		1-6	0-2	0-0	0	0	0	0	2	0	1	0	0	20
11	Anthony Walker		0-1	0-1	0-0	0	0	0	1	0	0	0	0	1	5
15	Willie Herenton		0-0	0-0	0-0	0	0	0	0	0	0	0	0	0	2
13	Team		0.0	0.0	0.0	1	2	3	J	U	U	U	J	۷	- 4
-	Totals		17-61	8-31	16-19	7	30	37	16	58	5	5	2	5	200
	% 1st Half: 6-6 100.0 3/11 Louisville 74 •			0-13 76.9 ACC 3-Ptr		ne: 1	oun								
	Player			IFG-FGA	FT-FTA				PF	TP	Α	то	Blk	Stil	Mir
24	Dwavne Sutton	f	4-9	0-2	1-2		13	13	2	9	3	2	2	1	35
33	Jordan Nwora	f	6-12	3-5	4-4	1	11	12	3	19	4	1	0	1	37
23	Steven Enoch	c	4-12	0-1	4-6	3	7	10	1	12	1	0	1	0	22
00	Lamarr Kimble	9	0-4	0-0	0-0	1	1	2	1	0	0	0	0	0	21
)2	Darius Perry	9	4-7	1-2	1-1	0	2	2	3	10	3	0	0	0	25
)5	Malik Williams		4-8	0-1	2-4	2	4	6	2	10	1	0	2	0	18
10	Samuell Williamson		3-3	0-0	0-1	1	0	1	3	6	0	2	0	0	9
13	David Johnson		1-2	0-0	0-0	0	0	0	0	2	0	2	1	0	11
30	Ryan McMahon		2-5	2-4	0-0	0	1	1	1	6	1	0	0	0	22
	Team Totals			6-15		9	39	1				_	_		
FC	% 1st Half: 16-33 48.59 % 1st Half: 5-10 50.09 % 1st Half: 6-9 66.79	6 2ni	d half: 6	2-29 41.4 1-5 20.0 3-9 66.7	% Gan	ne: 2 ne: 0 ne: 1	8-62 5-15	40	.0%	74	13	7	6		200 eadb ebour 1
FI	cials: Matt Potter, Brent Han			-None.					In	Of	4	2nd	Fa	et	
offic ech atte	nnical fouls: Miami-None. #: ndance: 14980	1st	2nd T												Rench
offic ech atte	ndance: 14980 re by periods	1st 32		otal 58			Point	ts	Paint			hance			
officech tte	ndance: 14980 re by periods		26				Point UM	ts	Paint 12 42	T/0 7 6		hance 12 11	Bre 2		5

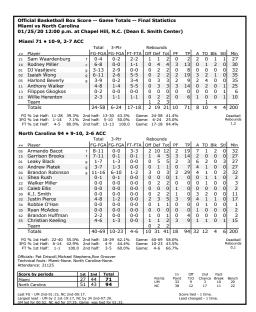
Official Basketball Box Pittsburgh vs Miami 01/12/20 6:00 p.m. at													
Pittsburgh 58 • 11-5, 2	-3 A	cc											
		Total	3-Ptr		Reb	ounds							
## Plaver		FG-FGA	FG-FGA	FT-FTA	Off	Def To	nt PF	TP	Δ	то	RIV	SH	Min
00 Eric Hamilton	f	0-2	0-0	0-0	1		3 1	0	0	0	0	0	14
11 Justin Champagnie	f	3-16	0-4	2-2	6	5 1		8	0	1	1	3	38
		1-5	0-4	2-2	1		2 3	4	3	4	0	1	24
	9		1-3	5-5	0		3 2	18	7	3	0	1	39
02 Trey McGowens	9	6-16											
24 Ryan Murphy	9	4-12	1-5	0-0	1		4 2	9	0	1	0	0	36
os Au'Diese Toney		4-7	1-2	0-2	3		5 0	9	1	0	0	0	23
21 Terrell Brown		5-6	0-0	0-0	2		4 3	10	0	0	1	0	26
Team					2	0	2			2			
Totals		23-64	3-16	9-11	16	18 3	4 13	58	11	11	2	5	200
FG % 1st Half: 8-27 29.69 3FG % 1st Half: 1-8 12.59 FT % 1st Half: 5-5 100.0 Miami 66 • 10-5, 2-3 A	2nd		-37 40.5 -8 25.0 -6 66.7	1% Gan	ne: 3	3-64 3-16 9-11	18.8%						Deadball ebounds 2
Miami 66 • 10-5, 2-3 A		Total	3-Ptr		Reb	ounds							
## Plaver		FG-FGA	FG-FGA	FT-FTA	Off	Def To	nt PF	TP	Α	TO	Blk	SH	Min
21 Sam Waardenburg	f	3-9	0-4	1-1	2	8 1	0 1	7	3	2	2	0	40
14 Rodnev Miller	c	3-6	0-0	1-3	1		7 0	7	0	0	2	1	36
00 Chris Lykes		5-7	0-2	2-2	0		2 5	12	4	4	0	0	19
01 DJ Vasilievic	9	4-10	3-9	2-2	0		1 1	13	1	1	0	1	40
	9			0-0	0		3 1	19		3		0	37
23 Kameron McGusty	9	8-12	3-7						1		1		
02 Isaiah Wong		1-2	0-0	0-2	2		3 1	2	0	1	0	0	10
os Harlond Beverly		3-5	0-2	0-0	0		1 3	6	5	3	2	1	18
Team					4		7			2			
Totals		27-51	6-24	6-10	9	25 3	4 12	66	14	16	7	3	200
FG % 1st Half: 13-25 52.09 3FG % 1st Half: 4-12 33.39 FT % 1st Half: 1-3 33.39	2no	i half: 14 i half: 2- i half: 5		% Gan	ne: 6	7-51 5-24 5-10	25.0%						Deadball ebounds 1
Officials: Jeffrey Anderson,Pat E	triscol	I. Tamie I u	rkie										
Technical fouls: Pittsburgh-Non Attendance: 6387	e. Miai												
Technical fouls: Pittsburgh-Non-	1st	2nd To	otal				In	O		2nd	Fa	ıst	
Technical fouls: Pittsburgh-Non Attendance: 6387			otal 58			Points	Paint	T/	o c	hance	Bre	tak	Bench
Technical fouls: Pittsburgh-Non- Attendance: 6387 Score by periods	1st	36				Points UP UM			0 0			tak	Bench 19 8
Technical fouls: Pittsburgh-Non- Attendance: 6387  Score by periods  Pittsburgh	1st 22 31 ::09.	36 5 35 6	58 56			UP	Paint 28 32 S	T/	o o	hance 10 7 I time	Bre	tak 9	19

м:	ami 63 • 10-6, 2-4	۸۲۲													
	aiiii 03 • 10-0, 2-4 i	400	Total	3-Ptr		Dob	nun	de							
	Player			FG-FGA	ET ETA				DE	TP		то	DII	CHI	Min
21	Sam Waardenburg	f	0-2	0-0	1-2	1	2	3	3	1	0	0	1	1	27
14				0-0	4-5	4	3	7	4	16	0	1	0	1	31
	Chris Lykes	0	6-14	1-5	7-7	3	1	4	3	20	1	5	0	Ô	35
01		9		2-5	6-7	1	6	7	2	16	1	1	0	0	39
	Kameron McGustv	9	1-9	0-4	0-0	Ô	8	8	0	2	1	5	0	0	30
	Isaiah Wong	9	0-6	0-0	2-4	4	2	6	2	2	0	0	0	1	20
	Harlond Beverly		3-7	0-0	0-0	0	0	0	2	6	0	3	1	Ô	18
	Filippos Gkogkos		0-0	0-0	0-0	0	0	0	0	0	0	0	0	0	0+
	Willie Herenton		0-0	0-0	0-0	0	0	0	0	0	0	0	0	0	0+
13	Team		0-0	0-0	0-0	4	1	5	0			0			0+
_	Totals		20-55	3-16	20-25			40	16	63	3	15	-	3	200
	G % 1st Half: 8-27 29.6			-28 42.9		ne: 2								-	
NC	State 80 • 12-5, 3-	-3 AC	C Total	3-Ptr	3% Gar	Reb	oun		.0%						2,1
NC		-3 AC	Total	3-Ptr FG-FGA				ds .		TP	A	то	Blk	Sti	Z,1
NC	Player DJ Funderburk	-3 AC	Total FG-FGA 5-12	FG-FGA 1-2	FT-FTA 8-11	Off 4	Def 4	ds Tot	PF 3	19	1	2	1	0	Min 32
00 15	Player DJ Funderburk Manny Bates		Total FG-FGA 5-12 1-1	FG-FGA 1-2 0-0	FT-FTA 8-11 2-2	Off 4 1	Def 4 2	ds Tot 8	PF 3 1	19	1 0	2	1 3	0	Min 32 21
00 15	Player DJ Funderburk Manny Bates Braxton Beverly	f	Total FG-FGA 5-12 1-1 2-10	1-2 0-0 2-8	FT-FTA 8-11 2-2 0-0	0ff 4 1 0	9 4 2 2	ds Tot 8 3	PF 3 1	19 4 6	1 0 1	0 0	1 3 0	0	Min 32 21 29
00 15 10	Player DJ Funderburk Manny Bates Braxton Beverly Markell Johnson	f f g	Total FG-FGA 5-12 1-1 2-10 4-10	1-2 0-0 2-8 1-1	8-11 2-2 0-0 1-1	Off 4 1 0	Def 4 2 2 4	ds Tot 8 3 2 4	PF 3 1 1 1 1	19 4 6 10	1 0 1 4	2 0 0	1 3 0 1	0 0 4	Min 32 21 29 35
00 15 10 11 24	Player DJ Funderburk Manny Bates Braxton Beverly Markell Johnson Devon Daniels	f f	Total FG-FGA 5-12 1-1 2-10 4-10 7-11	1-2 0-0 2-8 1-1 1-2	8-11 2-2 0-0 1-1 0-0	Off 4 1 0 0	9 4 2 2 4 4	ds Tot 8 3 2 4 2	PF 3 1 1 1 4	19 4 6 10 15	1 0 1 4	2 0 0 1	1 3 0 1	0 0 0 4 2	Min 32 21 29 35 29
00 15 10 11 24 02	Player DJ Funderburk Manny Bates Braxton Beverly Markell Johnson Devon Daniels Chase Graham	f f g	Total FG-FGA 5-12 1-1 2-10 4-10 7-11 0-0	FG-FGA 1-2 0-0 2-8 1-1 1-2 0-0	8-11 2-2 0-0 1-1 0-0 0-0	Off 4 1 0 0 0	Def 4 2 2 4 2 0	ds Tot 8 3 2 4 2	PF 3 1 1 1 4 0	19 4 6 10 15	1 0 1 4 1	2 0 0 1 1	1 3 0 1 0	0 0 4 2	Min 32 21 29 35 29 0+
00 15 10 11 24 02	Player DJ Funderburk Manny Bates Braxton Beverly Markell Johnson Devon Daniels Chase Graham Jericole Hellems	f f g	Total FG-FGA 5-12 1-1 2-10 4-10 7-11 0-0 4-7	FG-FGA 1-2 0-0 2-8 1-1 1-2 0-0 2-3	8-11 2-2 0-0 1-1 0-0 0-0 1-3	0 0 0 0 1	Def 4 2 2 4 2 0 2	ds Tot 8 3 2 4 2 0 3	PF 3 1 1 1 4 0 4	19 4 6 10 15 0	1 0 1 4 1 0 2	2 0 0 1 1 0 2	1 3 0 1 0 0	0 0 0 4 2 0	Min 32 21 29 35 29 0+ 22
88 00 15 10 11 24 02 04 13	Player DJ Funderburk Manny Bates Braxton Beverly Markell Johnson Devon Daniels Chase Graham Jericole Hellems C.J. Bryce	f f g	Total FG-FGA 5-12 1-1 2-10 4-10 7-11 0-0 4-7 3-5	FG-FGA 1-2 0-0 2-8 1-1 1-2 0-0 2-3 0-2	8-11 2-2 0-0 1-1 0-0 0-0 1-3 0-0	0 0 0 0 0 1 1 1	Def 4 2 2 4 2 0 2	ds Tot 8 3 2 4 2 0 3	PF 3 1 1 1 4 0 4 3	19 4 6 10 15 0 11 6	1 0 1 4 1 0 2 5	2 0 0 1 1 0 2	1 3 0 1 0 0 1	0 0 0 4 2 0 0	Min 32 21 29 35 29 0+ 22 21
00 15 10 11 24 02 04 13 21	Player DJ Funderburk Manny Bates Braxton Beverly Markell Johnson Devon Daniels Chase Graham Jericole Hellems C.J. Bryce Danny Dixon	f f g	Total FG-FGA 5-12 1-1 2-10 4-10 7-11 0-0 4-7 3-5 1-1	FG-FGA 1-2 0-0 2-8 1-1 1-2 0-0 2-3 0-2 0-0	8-11 2-2 0-0 1-1 0-0 0-0 1-3 0-0 0-0	Off 4 1 0 0 0 0 1 1 1	Def 4 2 2 4 2 0 2 1	ds Tot 8 3 2 4 2 0 3 2	PF 3 1 1 1 4 0 4 3 3 3	19 4 6 10 15 0 11 6 2	1 0 1 4 1 0 2 5	2 0 0 1 1 0 2 1 0	1 3 0 1 0 0 1 1 0	0 0 0 4 2 0 0 2	Min 32 21 29 35 29 0+ 22 21 4
88 00 15 10 11 24 02 04 13 21 22	Player DJ Funderburk Manny Bates Braxton Beverly Markell Johnson Devon Daniels Chase Graham Jericole Hellems C.J. Bryce Danny Dixon Max Farthing	f f g	Total FG-FGA 5-12 1-1 2-10 4-10 7-11 0-0 4-7 3-5 1-1 1-1	FG-FGA 1-2 0-0 2-8 1-1 1-2 0-0 2-3 0-2 0-0 1-1	8-11 2-2 0-0 1-1 0-0 0-0 1-3 0-0 0-0 0-0	Off 4 1 0 0 0 0 1 1 1	Def 4 2 2 4 2 0 2 1 0	ds Tot 8 3 2 4 2 0 3 2 1 0	PF 3 1 1 1 4 0 4 3 3 0	19 4 6 10 15 0 11 6 2	1 0 1 4 1 0 2 5 0	2 0 0 1 1 0 2 1 0	1 3 0 1 0 0 1 1 1 0	0 0 0 4 2 0 0 2 0	Min 32 21 29 35 29 0+ 22 21 4 0+
88 00 15 10 11 24 02 04 13 21 22	Player DJ Funderburk Manny Bates Braxton Beverly Markell Johnson Devon Daniels Chase Graham Jericole Hellems C.J. Bryce Danny Dixon Max Farthing Pat Andree	f f g	Total FG-FGA 5-12 1-1 2-10 4-10 7-11 0-0 4-7 3-5 1-1	FG-FGA 1-2 0-0 2-8 1-1 1-2 0-0 2-3 0-2 0-0	8-11 2-2 0-0 1-1 0-0 0-0 1-3 0-0 0-0	Off 4 1 0 0 0 0 1 1 1 1 0	Def 4 2 2 4 2 0 2 1 0 2	ds Tot 8 3 2 4 2 0 3 2 1 0 3	PF 3 1 1 1 4 0 4 3 3 3	19 4 6 10 15 0 11 6 2	1 0 1 4 1 0 2 5	2 0 0 1 1 0 2 1 0	1 3 0 1 0 0 1 1 0	0 0 0 4 2 0 0 2	Min 32 21 29 35 29 0+ 22 21 4
88 00 15 10 11 24 02 04 13 21 22	Player DJ Funderburk Manny Bates Braxton Beverly Markell Johnson Devon Daniels Chase Graham Jericole Hellems C.J. Bryce Danny Dixon Max Farthing Pat Andree Team	f f g	Total FG-FGA 5-12 1-1 2-10 4-10 7-11 0-0 4-7 3-5 1-1 1-1 1-3	FG-FGA 1-2 0-0 2-8 1-1 1-2 0-0 2-3 0-2 0-0 1-1 1-1	8-11 2-2 0-0 1-1 0-0 0-0 1-3 0-0 0-0 0-0 1-2	Off 4 1 0 0 0 1 1 1 1 4	Def 4 2 2 4 2 0 2 1 0 0 2 2	ds Tot 8 3 2 4 2 0 3 2 1 0 3 6	PF 3 1 1 1 4 0 4 3 3 0 0	19 4 6 10 15 0 11 6 2 3 4	1 0 1 4 1 0 2 5 0 0	2 0 0 1 1 0 2 1 0 0	1 3 0 1 0 0 1 1 0 0	0 0 0 4 2 0 0 2 0	Min 32 21 29 35 29 0+ 22 21 4 0+ 7
88 00 15 10 11 24 02 04 13 21 22	Player DJ Funderburk Manny Bates Braxton Beverly Markell Johnson Devon Daniels Chase Graham Jericole Hellems C.J. Bryce Danny Dixon Max Farthing Pat Andree	f f g	Total FG-FGA 5-12 1-1 2-10 4-10 7-11 0-0 4-7 3-5 1-1 1-1	FG-FGA 1-2 0-0 2-8 1-1 1-2 0-0 2-3 0-2 0-0 1-1 1-1	8-11 2-2 0-0 1-1 0-0 0-0 1-3 0-0 0-0 0-0	Off 4 1 0 0 0 1 1 1 1 4	Def 4 2 2 4 2 0 2 1 0 2	ds Tot 8 3 2 4 2 0 3 2 1 0 3	PF 3 1 1 1 4 0 4 3 3 0	19 4 6 10 15 0 11 6 2 3 4	1 0 1 4 1 0 2 5 0	2 0 0 1 1 0 2 1 0	1 3 0 1 0 0 1 1 1 0	0 0 0 4 2 0 0 2 0	Min 32 21 29 35 29 0+ 22 21 4 0+
00 15 10 11 24 02 04 13 21 22 31	Player DJ Funderburk Manny Bates Braxton Beverly Markell Johnson Devon Daniels Chase Graham Jericole Hellems C.J. Bryce Danny Dixon Max Farthing Pat Andree Team Totals % % 1st Helf: 11-33 33.3	f f g g g g g g	Total FG-FGA 5-12 1-1 2-10 4-10 7-11 0-0 4-7 3-5 1-1 1-3 29-61 d helf: 18	FG-FGA 1-2 0-0 2-8 1-1 1-2 0-0 2-3 0-2 0-0 1-1 1-1 9-20	FT-FTA 8-11 2-2 0-0 1-1 0-0 0-0 1-3 0-0 0-0 1-2 13-19	Off 4 1 0 0 0 0 1 1 1 1 0 1 4 13	Def 4 2 2 4 2 0 2 1 0 0 2 2 1 0 2 2 2 1 9 9 9 9 9 9 9 9 9 9 9 9 9 9 9 9	ds Tot 8 3 2 4 2 0 3 2 1 0 3 6 34	PF 3 1 1 1 4 4 0 4 3 3 3 0 0 0 20 55%	19 4 6 10 15 0 11 6 2 3 4	1 0 1 4 1 0 2 5 0 0	2 0 0 1 1 0 2 1 0 0	1 3 0 1 0 0 1 1 0 0	0 0 0 4 2 0 0 2 0 0 1	Min 32 21 29 35 29 0+ 22 21 4 0+ 7
00 15 10 11 24 02 04 13 21 22 31	Player D) Funderburk Manny Bates Braxton Beverly Markell Johnson Devon Daniels Chase Graham Jericole Hellems C.J. Bryce Danny Dixon Max Farthing Pat Andree Team Totals 5% 1st Helf: 11-33 33.3 5% 1st Helf: 3-10 30.0	f f g g g g g g	Total FG-FGA 5-12 1-1 2-10 4-10 7-11 0-0 4-7 3-5 1-1 1-1 1-3 29-61 d half: 18	FG-FGA  1-2 0-0 2-8 1-1 1-2 0-0 2-3 0-2 0-0 1-1 1-1	8-11 2-2 0-0 1-1 0-0 0-0 1-3 0-0 0-0 1-2 13-19	Off 4 1 0 0 0 0 1 1 1 1 0 1 4 1 3	Def 4 2 2 4 2 0 2 1 0 0 2 2 1 9-61 9-61 9-61	ds Tot 8 3 2 4 2 0 3 2 1 0 3 6 3 4 4 7 4 7 8 8 8 8 8 8 8 8 8 8 8 8 8 8 8	PF 3 1 1 1 4 4 0 4 3 3 0 0 0 20 5% 0%	19 4 6 10 15 0 11 6 2 3 4	1 0 1 4 1 0 2 5 0 0	2 0 0 1 1 0 2 1 0 0	1 3 0 1 0 0 1 1 0 0	0 0 0 4 2 0 0 2 0 0 1	Min 32 21 29 35 29 0+ 22 21 4 0+ 7
00 15 10 11 24 02 04 13 21 22 31	Player DI Funderburk Manny Bates Braxton Beverly Markell Johnson Devon Daniels Chase Graham Jericole Hellems C.J. Bryce Danny Dixon Max Farthing Pat Andree Team Totals 3 48 1st Half: 11-33 33.3 5 % 1st Half: 3-10 30.6	f f f g g g g g g g g g g g g g g g g g	Total FG-FGA 5-12 1-1 2-10 4-10 7-11 0-0 4-7 3-5 1-1 1-1 1-3 29-61 d half: 16 d half: 16 d half: 18	FG-FGA  1-2 0-0 2-8 1-1 1-2 0-0 2-3 0-2 0-0 1-1 1-1 9-20 1-28 64.3 1-10 60.6 1-8 62.5	8-11 2-2 0-0 1-1 0-0 0-0 1-3 0-0 0-0 1-2 13-19	Off 4 1 0 0 0 0 1 1 1 1 0 1 4 13	Def 4 2 2 4 2 0 2 1 0 0 2 2 1 9-61 9-61 9-61	ds Tot 8 3 2 4 2 0 3 2 1 0 3 6 3 4 4 7 4 7 8 8 8 8 8 8 8 8 8 8 8 8 8 8 8	PF 3 1 1 1 4 4 0 4 3 3 0 0 0 20 5% 0%	19 4 6 10 15 0 11 6 2 3 4	1 0 1 4 1 0 2 5 0 0	2 0 0 1 1 0 2 1 0 0	1 3 0 1 0 0 1 1 0 0	0 0 0 4 2 0 0 2 0 0 1	Min 32 21 29 35 29 0+ 22 21 4 0+ 7
00 15 10 11 24 02 04 13 21 22 31	Player DJ Funderburk Manny Bates Braxton Beverly Markell Johnson Devon Daniels Chase Graham Jericole Hellems CJ. Brycen Max Farthing Pat Andree Team Totals 3% 1st Helf: 11-33 333.3 5% 1st Helf: 3-10 30.0 7% 1st Helf: 8-11 72.7	f f g g g g	Total FG-FGA 5-12 1-1 2-10 4-10 7-11 0-0 4-7 3-5 1-1 1-1 1-3 29-61 d half: 14 d half: 6 d half: 6	FG-FGA  1-2 0-0 2-8 1-1 1-2 0-0 2-3 0-2 0-0 1-1 1-1 9-20 1-28 64.3 1-10 60.6 1-8 62.5	8-11 2-2 0-0 1-1 0-0 0-0 1-3 0-0 0-0 1-2 13-19	Off 4 1 0 0 0 0 1 1 1 1 0 1 4 1 3	Def 4 2 2 4 2 0 2 1 0 0 2 2 1 9-61 9-61 9-61	ds Tot 8 3 2 4 2 0 3 2 1 0 3 6 3 4 4 7 4 7 8 8 8 8 8 8 8 8 8 8 8 8 8 8 8	PF 3 1 1 1 4 4 0 4 3 3 0 0 0 20 5% 0%	19 4 6 10 15 0 11 6 2 3 4	1 0 1 4 1 0 2 5 0 0	2 0 0 1 1 0 2 1 0 0	1 3 0 1 0 0 1 1 0 0	0 0 0 4 2 0 0 2 0 0 1	Min 32 21 29 35 29 0+ 22 21 4 0+ 7
00 15 10 11 24 02 04 13 21 22 31	Player  Di Funderburk Manny Bates Braxton Beverly Markell Johnson Devon Daniels Chase Graham Jericole Hellems C.J. Bryce Danny Dixon Max Farthing Pat Andree Team Totals % size Helf: 3-10 30.0 % size Helf: 3-10 30.0 class: Jeffery Clark, Tim Clo	f f g g g g	Total FG-FGA 5-12 1-1 2-10 4-10 7-11 0-0 4-7 3-5 1-1 1-1 1-3 29-61 d half: 14 d half: 6 d half: 6	FG-FGA  1-2 0-0 2-8 1-1 1-2 0-0 2-3 0-2 0-0 1-1 1-1 9-20 1-28 64.3 1-10 60.6 1-8 62.5	8-11 2-2 0-0 1-1 0-0 0-0 1-3 0-0 0-0 1-2 13-19	Off 4 1 0 0 0 0 1 1 1 1 0 1 4 1 3	Def 4 2 2 4 2 0 2 1 0 0 2 2 1 9-61 9-61 9-61	ds Tot 8 3 2 4 2 0 3 2 1 0 3 6 3 4 4 7 4 7 8 8 8 8 8 8 8 8 8 8 8 8 8 8 8	PF 3 1 1 1 4 4 0 4 3 3 0 0 0 20 5% 0%	19 4 6 10 15 0 11 6 2 3 4	1 0 1 4 1 0 2 5 0 0	2 0 0 1 1 0 2 1 0 0	1 3 0 1 0 0 1 1 0 0	0 0 0 4 2 0 0 2 0 0 1	Min 32 21 29 35 29 0+ 22 21 4 0+ 7
00 15 10 11 24 02 04 13 21 22 31	Player DJ Funderburk Manny Bates Braxton Beverly Markell Johnson Devon Daniels Chase Graham Jericole Hellems CJ. Brycen Max Farthing Pat Andree Team Totals 3% 1st Helf: 11-33 333.3 5% 1st Helf: 3-10 30.0 7% 1st Helf: 8-11 72.7	f f g g g g	Total FG-FGA 5-12 1-1 2-10 4-10 7-11 0-0 4-7 3-5 1-1 1-1 1-3 29-61 d half: 14 d half: 6 d half: 6	FG-FGA  1-2 0-0 2-8 1-1 1-2 0-0 2-3 0-2 0-0 1-1 1-1 9-20 1-28 64.3 1-10 60.6 1-8 62.5	8-11 2-2 0-0 1-1 0-0 0-0 1-3 0-0 0-0 1-2 13-19	Off 4 1 0 0 0 0 1 1 1 1 0 1 4 1 3	Def 4 2 2 4 2 0 2 1 0 0 2 2 1 9-61 9-61 9-61	ds Tot 8 3 2 4 2 0 3 2 1 0 3 6 3 4 4 7 4 7 8 8 8 8 8 8 8 8 8 8 8 8 8 8 8	PF 3 1 1 1 4 4 0 4 3 3 0 0 0 20 5% 0%	19 4 6 10 15 0 11 6 2 3 4	1 0 1 4 1 0 2 5 0 0	2 0 0 1 1 0 2 1 0 0	1 3 0 1 0 0 1 1 0 0	0 0 0 4 2 0 0 2 0 0 1	Min 32 21 29 35 29 0+ 22 21 4 0+ 7
00 15 10 11 24 02 04 13 21 22 31 FO FO Office Atte	Player  Di Funderburk Manny Bates Braxton Beverly Markell Johnson Devon Daniels Chase Graham Jericole Hellems C.J. Bryce Danny Dixon Max Farthing Pat Andree Team Totals % size Helf: 3-10 30.0 % size Helf: 3-10 30.0 class: Jeffery Clark, Tim Clo	f f f g g g g g g g g g g g g g g g g g	Total FG-FGA 5-12 1-1 2-10 4-10 7-11 0-0 4-7 3-5 1-1 1-3 29-61 d half: 18 d half: 18 d half: 9 y,Mike Eate-None.	FG-FGA 1-2 0-0 2-8 1-1 1-2 0-0 2-3 0-2 0-0 1-1 1-1 9-20 3-28 64.3 -10 60.6 62.5 des	8-11 2-2 0-0 1-1 0-0 0-0 1-3 0-0 0-0 1-2 13-19	Off 4 1 0 0 0 0 0 1 1 1 1 0 1 1 4 4 1 1 3 ne: 2 ne: 1	Def 4 2 2 4 2 0 2 1 0 0 2 2 1 0 2 2 2 1 9-61 3-19 9-61 3-19 9-19 9-19 9-19 9-19 9-19 9-19 9-1	ds Tot 8 3 2 4 2 0 3 2 1 1 0 3 6 3 4 4 4 7 4 6 8 8 8 8 8 8 8 8 8 8 8 8 8 8 8 8 8 8	PF 3 1 1 1 4 4 0 4 3 3 3 0 0 0 20 20 55% 4%	19 4 6 10 15 0 11 6 2 3 4	1 0 1 4 1 0 2 5 0 0 0 0	2 0 0 1 1 0 2 1 0 0 0 7	1 3 0 1 0 0 0 1 1 0 0 0 7	0 0 0 4 2 0 0 2 0 0 1	Min 32 21 29 35 29 0+ 22 21 4 0+ 7 200 Deeadball ebounds
00 15 10 11 24 02 04 13 21 22 31 FG 3FG F Offic Tect Atte	Player DJ Funderburk Manny Bates Braxton Beverly Markell Johnson Markell Johnson Chase Graham Jericole Hellems C.J. Bryce Danny Dixon Max Farthing Pat Andree Totals Totals 4% sat Helf: 3-10 30, 5% s	f f g g g g g g g g g g g g g g g g g g	Total FG-FGA 5-12 1-1 2-10 4-10 7-11 0-0 4-7 3-5 1-1 1-1 1-3 29-61 d half: 18 d half: 6 d half: 6 d half: 6 y,,Mike Eate-None.	FG-FGA 1-2 0-0 2-8 1-1 1-2 0-0 2-3 0-2 0-0 1-1 1-1 9-20 3-28 64.3 60.6 6-8 62.5	8-11 2-2 0-0 1-1 0-0 0-0 1-3 0-0 0-0 1-2 13-19	0ff 4 1 0 0 0 0 0 1 1 1 1 0 1 1 4 1 1 3 ne: 2 ne: 1	Def 4 2 2 4 2 0 2 1 0 0 2 2 1 9-61 9-61 9-61	ds Tot 8 3 2 4 2 0 3 2 1 1 0 3 6 3 4 4 4 7 4 6 8 8 8 8 8 8 8 8 8 8 8 8 8 8 8 8 8 8	PF 3 1 1 1 4 4 0 4 3 3 3 0 0 0	19 4 6 10 15 0 11 6 2 3 4	1 0 1 4 1 0 2 5 0 0 0	2 0 0 1 1 0 2 1 0 0 0	1 3 0 1 0 0 0 1 1 0 0 0 7	0 0 0 4 2 0 0 2 0 0 1 1 8	Min 32 21 29 35 29 0+ 22 21 4 0+ 7

	icial Basketball Box		e Ga	ne Tota	ıls Fi	nal S	Statist	ics						
	Florida State vs Miai				/ser									
01/	/18/20 12:00 p.m. a	t Co	ral Gab	es, Fla.	(Wats	co C	enter)							
#9	Florida State 83 • 1	6-2,	6-1 AC	С										
			Total	3-Ptr		Reh	ounds							
	Player		FG-FGA	FG-FGA	FT-FTA	off I	Def Tot	PF	TP	Α	то	Blk	Stil	Min
01	RaiOuan Grav	f	1-2	0-0	0-0	1	2 3	4	2	0	2	Ω	2	14
10	Malik Osborne	f	2-4	0-1	2-3	1	4 5	3	6	0	0	1	1	31
03	Trent Forrest	q	4-9	0-0	4-4	2	1 3	1	12	5	3	1	2	39
23	M.J. Walker	9	6-15	4-9	3-3	0	0 0	3	19	2	1	1	1	23
24	Devin Vassell	9	9-16	2-5	3-4	3	8 11	1	23	5	4	2	3	37
00	RayQuan Evans		1-4	1-2	1-2	1	0 1	2	4	4	0	0	0	12
02	Anthony Polite		4-9	2-6	0-0	2	3 5	1	10	3	2	0	5	31
04	Patrick Williams		0-4	0-2	2-2	0	2 2	3	2	1	2	4	1	17
11	Nathanael Jack		0-0	0-0	0-0	0	0 0	1	0	0	1	0	0	1
15			1-2	0-0	0-0	0	0 0	0	2	0	0	1	0	9
31	Wyatt Wilkes		1-4	1-3	0-0	3	2 5	1	- 5	1	1	U	U	11
_	Team Totals		29-69	10-28	15-10		23 36	20	83	21		10	15	225
														223
	% 1st Half: 12-30 40.0%		d half: 13			4-6	66.79		ame:					leadball
	6 % 1st Half: 4-11 36.4% 7 % 1st Half: 3-6 50.0%	20	d half: 5	-14 35.7 -7 100		1-3	33.39		ame:					ebounds 3
	70 13c Hull. 5 0 30.07	, 2.111		, 100	01.	,,,	100.		umc.		-0 0	.J.J		
Mia	ami 79 • 10-7, 2-5 A	CC												
			Total	3-Ptr			ounds							
	Player		FG-FGA	FG-FGA	FT-FTA	Off I	Def Tot	PF	TP	Α	TO	Blk	SHI	
21	Sam Waardenburg	f	3-9	0-2	1-2	1 3		4						Min
14	Rodney Miller	c	2-4	0-0			8 11		7	1	0	1	1	41
nn					0-0	3	5 8	4	4	0	1	0	1	41 25
	Chris Lykes	9	9-18	6-10	0-3	3	5 8	4	4 24	0	1	0	1 0 1	41 25 42
01	DJ Vasiljevic	9	6-11	6-10 4-6	0-3 3-3	0 0	5 8 0 0 3 3	1 1	4 24 19	2	6 2	0 2 0	1 0 1 2	41 25 42 40
01 23	DJ Vasiljevic Kameron McGusty		6-11 6-10	6-10 4-6 0-2	0-3 3-3 3-5	0 0	5 8 0 0 3 3 1 1	4 1 1 2	4 24 19 15	0 2 1 6	1 6 2 4	0 2 0 0	1 0 1 2	41 25 42 40 36
01 23 02	DJ Vasiljevic Kameron McGusty Isaiah Wong	9	6-11 6-10 0-0	6-10 4-6 0-2 0-0	0-3 3-3 3-5 0-0	3 0 0 0	5 8 0 0 3 3 1 1 2 2	4 1 1 2 0	4 24 19 15 0	0 2 1 6 0	1 6 2 4 2	0 2 0 0 0	1 0 1 2 1 0	41 25 42 40 36 2
01 23 02 05	DJ Vasiljevic Kameron McGusty Isaiah Wong Harlond Beverly	9	6-11 6-10 0-0 3-7	6-10 4-6 0-2 0-0 1-2	0-3 3-3 3-5 0-0 1-2	3 0 0 0 0	5 8 0 0 3 3 1 1 2 2 2 3	4 1 1 2 0 4	4 24 19 15 0 8	0 2 1 6 0 3	1 6 2 4 2 5	0 2 0 0 0	1 0 1 2 1 0 2	41 25 42 40 36 2 26
01 23 02 05	DJ Vasiljevic Kameron McGusty Isaiah Wong Harlond Beverly Anthony Walker	9	6-11 6-10 0-0	6-10 4-6 0-2 0-0	0-3 3-3 3-5 0-0	3 0 0 0 0 1 2	5 8 0 0 3 3 1 1 2 2 2 3 1 3	4 1 1 2 0	4 24 19 15 0	0 2 1 6 0	1 6 2 4 2 5	0 2 0 0 0	1 0 1 2 1 0	41 25 42 40 36 2
01 23 02 05	DJ Vasiljevic Kameron McGusty Isaiah Wong Harlond Beverly Anthony Walker Team	9	6-11 6-10 0-0 3-7 0-3	6-10 4-6 0-2 0-0 1-2 0-2	0-3 3-3 3-5 0-0 1-2 2-2	3 0 0 0 0 1 2 5	5 8 0 0 3 3 1 1 2 2 2 3 1 3 5 10	4 1 1 2 0 4 2	4 24 19 15 0 8 2	0 2 1 6 0 3	1 6 2 4 2 5 1 3	0 2 0 0 0 0	1 0 1 2 1 0 2	41 25 42 40 36 2 26 13
01 23 02 05 11	DJ Vasiljevic Kameron McGusty Isaiah Wong Harlond Beverly Anthony Walker Team Totals	g	6-11 6-10 0-0 3-7 0-3	6-10 4-6 0-2 0-0 1-2 0-2	0-3 3-3 3-5 0-0 1-2 2-2	3 0 0 0 0 1 2 5	5 8 0 0 3 3 1 1 2 2 2 3 1 3 5 10 27 41	4 1 1 2 0 4 2	4 24 19 15 0 8 2	0 2 1 6 0 3 0	1 6 2 4 2 5 1 3	0 2 0 0 0 0 1	1 0 1 2 1 0 2 0	41 25 42 40 36 2 26 13
01 23 02 05 11	DJ Vasiljevic Kameron McGusty Isaiah Wong Harlond Beverly Anthony Walker Team Totals 1% 1st Half: 11-29 37.9%	g q	6-11 6-10 0-0 3-7 0-3 29-62 half: 14	6-10 4-6 0-2 0-0 1-2 0-2 11-24	0-3 3-3 3-5 0-0 1-2 2-2 10-17	3 0 0 0 0 1 2 5	5 8 0 0 3 3 1 1 2 2 2 3 1 3 5 10 27 41 66.75	4 1 1 2 0 4 2	4 24 19 15 0 8 2 79	0 2 1 6 0 3 0	1 6 2 4 2 5 1 3 24	0 2 0 0 0 0 1 4	1 0 1 2 1 0 2 0	41 25 42 40 36 2 26 13
01 23 02 05 11 FG 3FG	DJ Vasiljevic Kameron McGusty Isaiah Wong Harlond Beverly Anthony Walker Team Totals % 1st Half: 11-29 37.9% % 1st Half: 4-11 36.4%	g q 2ni 2ni	6-11 6-10 0-0 3-7 0-3 29-62 thalf: 14 thalf: 5	6-10 4-6 0-2 0-0 1-2 0-2 11-24 -27 51.9	0-3 3-3 3-5 0-0 1-2 2-2 10-17 1% OT:	3 0 0 0 0 1 2 5 14 4-6 2-3	5 8 0 0 0 3 3 1 1 2 2 2 3 1 3 5 10 27 41 66.75 66.75	4 1 1 2 0 4 2	4 24 19 15 0 8 2 79	0 2 1 6 0 3 0	1 6 2 4 2 5 1 3 24	0 2 0 0 0 0 1 4	1 0 1 2 1 0 2 0	41 25 42 40 36 2 26 13
01 23 02 05 11 FG 3FG FT	DJ Vasiljevic Kameron McGusty Isaiah Wong Harlond Beverly Anthony Walker Team Totals % 1st Half: 11-29 37.9% % 1st Half: 4-11 36.4% % 1st Half: 4-8 50.0%	g q 2ni 2ni 2ni	6-11 6-10 0-0 3-7 0-3 29-62 1 half: 14 1 half: 5	6-10 4-6 0-2 0-0 1-2 0-2 11-24 11-24 10 50.0 1-9 66.7	0-3 3-3 3-5 0-0 1-2 2-2 10-17 1% OT: 1% OT:	3 0 0 0 0 1 2 5	5 8 0 0 0 3 3 3 1 1 2 2 2 2 3 1 3 5 10 27 41 66.75 66.75	4 1 1 2 0 4 2	4 24 19 15 0 8 2 79	0 2 1 6 0 3 0	1 6 2 4 2 5 1 3 24	0 2 0 0 0 0 1 4	1 0 1 2 1 0 2 0	41 25 42 40 36 2 26 13 225
01 23 02 05 11 FG 3FG FT	DJ Vasiljevic Kameron McGusty Isaiah Wong Harlond Beverly Anthony Walker Team Totals % 1st Half: 11-29 37.9% % 1st Half: 4-11 36.4% % 1st Half: 4-8 50.0% ials: Mike Roberts, Tony Her	g 2ni 2ni 2ni aderso	6-11 6-10 0-0 3-7 0-3 29-62 d half: 14 d half: 5 d half: 6 on,Bill Cov	6-10 4-6 0-2 0-0 1-2 0-2 11-24 -27 51.9 10 50.0 -9 66.7 ington, Jr	0-3 3-3 3-5 0-0 1-2 2-2 10-17 1% OT: 1% OT:	3 0 0 0 0 1 2 5 14 4-6 2-3	5 8 0 0 0 3 3 1 1 2 2 2 3 1 3 5 10 27 41 66.75 66.75	4 1 1 2 0 4 2	4 24 19 15 0 8 2 79	0 2 1 6 0 3 0	1 6 2 4 2 5 1 3 24	0 2 0 0 0 0 1 4	1 0 1 2 1 0 2 0	41 25 42 40 36 2 26 13 225
01 23 02 05 11 FG 3FG FT	DJ Vasiljevic Kameron McGusty Isaiah Wong Harlond Beverly Anthony Walker Team Totals  % 1st Half: 11-29 37.9% % 1st Half: 4-8 50.0% ials: Mike Roberts, Tony Her inical fouls: #9 Florida Stake	g 2ni 2ni 2ni aderso	6-11 6-10 0-0 3-7 0-3 29-62 d half: 14 d half: 5 d half: 6 on,Bill Cov	6-10 4-6 0-2 0-0 1-2 0-2 11-24 -27 51.9 10 50.0 -9 66.7 ington, Jr	0-3 3-3 3-5 0-0 1-2 2-2 10-17 1% OT: 1% OT:	3 0 0 0 0 1 2 5 14 4-6 2-3	5 8 0 0 0 3 3 1 1 2 2 2 3 1 3 5 10 27 41 66.75 66.75	4 1 1 2 0 4 2	4 24 19 15 0 8 2 79	0 2 1 6 0 3 0	1 6 2 4 2 5 1 3 24	0 2 0 0 0 0 1 4	1 0 1 2 1 0 2 0	41 25 42 40 36 2 26 13 225
01 23 02 05 11 FG 3FG FT Office Atte	DJ Vasifjevic Kameron McGusty Isaiah Wong Harlond Beverly Anthony Walker Team Totals % 1st Half: 11-29 37-9% % 1st Half: 41-1 36-4% % 1st Half: 48-50.0% Lals: Mike Roberts, Tony Hernical fools: \$9 Florida Stat- ndance: 6212	g 2ni 2ni 2ni 2ni 2ni	6-11 6-10 0-0 3-7 0-3 29-62 d half: 14 d half: 5 d half: 6 on,Bill Cov.	6-10 4-6 0-2 0-0 1-2 0-2 11-24 11-24 10 50.0 1-9 66.7 ington, Jr	0-3 3-3 3-5 0-0 1-2 2-2 10-17 1% OT:	3 0 0 0 0 1 2 5 14 4-6 2-3	5 8 0 0 0 3 3 1 1 2 2 2 3 1 3 5 10 27 41 66.75 66.75	4 1 1 2 0 4 2 18	4 24 19 15 0 8 2 79 ame: ame:	0 2 1 6 0 3 0 13 29-1	1 6 2 4 2 5 1 3 24 24 24 24 4 24 4 27 5 1 3 24 17 5 5 5 6 7 7 7 8 7 8 7 8 7 8 7 8 7 8 7 8 7 8 7	0 2 0 0 0 0 1 4 4 16.8%	1 0 1 2 1 0 2 0	41 25 42 40 36 2 26 13 225 leadball abounds
01 23 02 05 11 FG 3FG FT Offic Tech Atte	DJ Vasifjevic Kameron McGusty Isaiah Wong Harlond Beverly Anthony Walker Team 70 totals % 1st Half: 11-29 37.9% % 1st Half: 4-11 36.4% % 1st Half: 4-8 50.0% inical foxis: #9 Florida State Indiance: 6212	g 2ni	6-11 6-10 0-0 3-7 0-3 29-62 d half: 14 d half: 5 d half: 6 on, Bill Cov. e. Miami-	6-10 4-6 0-2 0-0 1-2 0-2 11-24 11-24 10 50.0 1-9 66.7 ington, Jr	0-3 3-3 3-5 0-0 1-2 2-2 10-17 1% OT:	3 0 0 0 0 1 2 5 14 4-6 2-3 0-0	5 8 0 0 0 3 3 3 1 1 2 2 2 3 1 3 5 10 27 41 66.76 66.76 66.76 0.06	4 1 1 2 0 4 2 18	4 24 19 15 0 8 2 79 same: ame:	0 2 1 6 0 3 0 13 29-1 11-1 10-1	1 6 2 4 2 5 1 3 24 24 24 4 24 4 27 5 1 3 24 24 25 24 24 26 26 27 27 27 27 27 27 27 27 27 27 27 27 27	0 2 0 0 0 0 0 1 1 4 46.8% 8.8%	1 0 1 2 1 0 2 0 7	41 25 42 40 36 2 26 13 225 leadball abounds 3
01 23 02 05 11 FG 3FG FT Offic Tech Atte	DJ Vasifjevic Kameron McGusty Isaiah Wong Harlond Beverly Anthony Walker Team Totals (%) Let Half: 11.29 37.9% (%) Let Half: 4-11 36.4% (%) Let Half: 4-41 36.4% Late Half: 4-41 36.4% Late Half: 4-6 50.0% Late Half: 4-6	g 2nd	6-11 6-10 0-0 3-7 0-3 29-62 d half: 14 d half: 5 d half: 5 d half: 6 on,Bill Cov.	6-10 4-6 0-2 0-2 1-2 0-2 11-24 11-27 51.9 66.7 ington, Jr None.	0-3 3-3 3-5 0-0 1-2 2-2 10-17 1% OT:	3 0 0 0 1 2 5 14 4-6 2-3 0-0	5 8 0 0 0 3 3 1 1 2 2 2 3 1 3 5 10 27 41 66.75 66.75	4 1 1 2 0 4 2 18	4 24 19 15 0 8 2 79 same: ame:	0 2 1 6 0 3 0 13 29-1	1 6 2 4 2 5 1 3 24 24 24 24 4 24 4 27 5 1 3 24 17 5 5 5 6 7 7 7 8 7 8 7 8 7 8 7 8 7 8 7 8 7 8 7	0 2 0 0 0 0 0 1 1 4 46.8% 8.8%	1 0 1 2 1 0 2 0 7	41 25 42 40 36 2 26 13 225 leadball abounds
01 23 02 05 11 FG 3FG FT Offic Tech Atte	DJ Vasifjevic Kameron McGusty Isaiah Wong Harlond Beverly Anthony Walker Team Totals (%) Let Half: 11.29 37.9% (%) Let Half: 4-11 36.4% (%) Let Half: 4-41 36.4% Late Half: 4-41 36.4% Late Half: 4-6 50.0% Late Half: 4-6	g 2ni	6-11 6-10 0-0 3-7 0-3 29-62 d half: 14 d half: 5 d half: 6 on, Bill Cov. e. Miami-	6-10 4-6 0-2 0-2 1-2 0-2 11-24 11-27 51.9 66.7 ington, Jr None.	0-3 3-3 3-5 0-0 1-2 2-2 10-17 1% OT:	3 0 0 0 0 1 2 5 14 4-6 2-3 0-0	5 8 0 0 0 3 3 1 1 2 2 2 3 1 3 5 10 27 41 66.75 66.75 0.05	1 1 1 2 0 4 4 2 18 % G	4 24 19 15 0 8 2 79 ame: ame: ame:	0 2 1 6 0 3 0 13 29-1 11-1 10-1	1 6 2 4 2 5 1 3 24 5 24 17 5 5 24 17 5 5	0 2 0 0 0 0 0 1 1 4 4 16.8% 15.8%	1 0 1 2 1 0 2 0 7	41 25 42 40 36 2 26 13 225 leadball abounds 3
01 23 02 05 11 FG 3FG FT Offic Tech Atte	DJ Vasifjevic Kameron McGusty Isaiah Wong Harlond Beverly Anthony Walker Team Totals (%) Let Half: 11.29 37.9% (%) Let Half: 4-11 36.4% (%) Let Half: 4-41 36.4% Late Half: 4-41 36.4% Late Half: 4-6 50.0% Late Half: 4-6	9 9 9 2nn 2nn 2nn 2nn 2nn 2nn 2nn 2nn 2n	6-11 6-10 0-0 3-7 0-3 29-62 d half: 14 d half: 5 d half: 5 d half: 6 on,Bill Cov.	6-10 4-6 0-2 0-2 1-2 0-2 11-24 11-27 51.9 66.7 ington, Jr None.	0-3 3-3 3-5 0-0 1-2 2-2 10-17 1% OT:	3 0 0 0 0 1 2 5 14 4-6 2-3 0-0	5 8 0 0 0 3 3 3 1 1 1 2 2 2 3 5 10 27 41 66.75 66.75 0.05	1 1 2 0 4 2 18 No. G	4 24 19 15 0 8 2 79 ame: ame: ame:	0 2 1 6 0 3 0 13 29-11-10-11-11-11-11-11-11-11-11-11-11-11-	1 6 2 4 2 5 1 3 24 4 17 5 5 2 1 4 17 5 5 2 1 4 1 1 7 5 5 2 1 4 1 7 5 5 2 1 1 1 1 1 1 1 1 1 1 1 1 1 1 1 1 1	0 2 0 0 0 0 0 1 4 4 66.8% 88.8%	1 0 1 2 1 0 2 0 7	41 25 42 40 36 2 26 13 225 leadball abounds 3

1/21/20 9:00 p.m. at		,												
liami 59 • 10-8, 2-6 A	cc	Total	3-Ptr			nunc								
			3-Ptr FG-FGA	I — — .		ounc								
Player								PF	TP		TO		Stl	Min
Sam Waardenburg	r	0-2 4-8	0-1	0-0 5-6	2	3	13	0	13	0	0	0	0	29
Rodney Miller	с			2-2		1		1	13	0	1	0	1	26
Chris Lykes	9	3-13 5-11	1-4 2-6	0-0	0	3	1	0	12	0	3	0	0	28
1 DJ Vasiljevic	9	3-10	1-3	6-6	0	4	4	1	13	1	3	0	1	28
Kameron McGusty	9	2-7	0-0	4-6	1	0	1	1	13	0	1	0	2	15
2 Isaiah Wong		0-6	0-0	0-0	1	1	2	2	0	3	3	0	0	21
Harlond Beverly Anthony Walker		1-3	0-3	2-2	3	1	4	2	4	0	0	1	1	24
Anthony Walker Filippos Gkogkos		0-0	0-0	0-0	0	0	0	0	0	0	0	0	0	1
Willie Herenton		0-0	0-0	0-0	0	0	0	0	0	0	1	0	0	2
Team		0-0	0-0	0-0	1	1	2	U	۷	U	1	U	U	
Totals		18-60	4-18	19-22				10	59	-	13	1	7	200
									291	0	13	1		
FG % 1st Half: 10-36 27.89 FG % 1st Half: 1-10 10.09 FT % 1st Half: 3-4 75.09	6 2nd	i half: 8- i half: 3 i half: 16	-8 37.5	% Gan	ne: 1 ne: 4 ne: 1	1-18	22.	2%						Deadball ebounds
			10 00	770 Gai	ne: 1	9-22	86.	4%						-
8 Duke 89 • 16-3, 6-2	2 AC	=		710 Gai				4%						,
	2 ACC	Total	3-Ptr		Reb	ounc	ıls .		трІ	Δ.	TO	RIV	SH	Min
Player	2 ACC	Total FG-FGA	3-Ptr FG-FGA	FT-FTA	Reb	ound	ds Tot	PF	TP 22		TO 0			Min 24
Player  Matthew Hurt	f	Total FG-FGA 8-11	3-Ptr FG-FGA 4-7	FT-FTA 2-3	Reb Off	ound Def 1	is Tot	PF 3	22	1	0	3	0	24
Player Matthew Hurt Vernon Carey	f	Total FG-FGA 8-11 3-9	3-Ptr FG-FGA 4-7 0-1	FT-FTA 2-3 5-7	Reb Off	Def 1	fot 6 6	PF 3 3	22 11	1 3	0	3	0	24 24
Player Matthew Hurt Vernon Carey Cassius Stanley	f c g	Total FG-FGA 8-11	3-Ptr FG-FGA 4-7	FT-FTA 2-3	Reb Off	Def 1	fot 6 6	PF 3	22	1	0	3	0 0	24
Player  Matthew Hurt  Vernon Carey  Cassius Stanley  Tre Jones	f c g	Total FG-FGA 8-11 3-9 4-10 6-13	3-Ptr FG-FGA 4-7 0-1 1-4	FT-FTA 2-3 5-7 0-0	Reb Off 1 1 1	Def 1	fot 6 6 1 6	PF 3 3 3 1	22 11 9	1 3 2 6	0 1 3	3 0 0	0 0 0 1	24 24 31
Player Matthew Hurt Vernon Carey Cassius Stanley Tre Jones Jordan Goldwire	f c g	Total FG-FGA 8-11 3-9 4-10	3-Ptr FG-FGA 4-7 0-1 1-4 2-4	FT-FTA 2-3 5-7 0-0 2-2	Reb Off 1 1	Def 1	fot 6 6	PF 3 3 3	22 11 9 16 4	1 3 2	0 1 3	3 0 0	0 0	24 24 31 35
Player Matthew Hurt Vernon Carey Cassius Stanley Tre Jones Jordan Goldwire Javin DeLaurier	f c g	Total FG-FGA 8-11 3-9 4-10 6-13 2-3	3-Ptr FG-FGA 4-7 0-1 1-4 2-4 0-1	FT-FTA 2-3 5-7 0-0 2-2 0-0	Reb Off 1 1 1 0 3	Def 1 5 5 0 6	fs Tot 6 6 1 6 5	PF 3 3 3 1 1 3	22 11 9 16	1 3 2 6 5	0 1 3 1 0	3 0 0 0	0 0 0 1 2	24 24 31 35 34 14
Player  Matthew Hurt Vernon Carey Cassius Stanley Tre Jones Jordan Goldwire Javin DeLaurier Joey Baker	f c g	Total FG-FGA 8-11 3-9 4-10 6-13 2-3 2-2	3-Ptr FG-FGA 4-7 0-1 1-4 2-4 0-1 0-0	FT-FTA 2-3 5-7 0-0 2-2 0-0 1-1	Reb Off 1 1 1 0 3 2	5 5 0 6 2	fs Tot 6 6 1 6	PF 3 3 3 1 1 3 3 3	22 11 9 16 4 5	1 3 2 6 5	0 1 3 1 0 4	3 0 0 0 0 0	0 0 1 2	24 24 31 35 34
Player  Matthew Hurt  Vernon Carey  Cassius Stanley  Tre Jones  Jordan Goldwire  Javin DeLaurier  Joep Baker  Alex O'Connell	f c g	Total FG-FGA 8-11 3-9 4-10 6-13 2-3 2-2 3-8	3-Ptr FG-FGA 4-7 0-1 1-4 2-4 0-1 0-0 3-5	FT-FTA 2-3 5-7 0-0 2-2 0-0 1-1 0-0	Reb Off 1 1 1 0 3 2	5 5 0 6 2 7	fs Fot 6 6 1 6 5 9	PF 3 3 3 1 3 3 2	22 11 9 16 4 5	1 3 2 6 5 0	0 1 3 1 0 4 0	3 0 0 0 0 2	0 0 0 1 2 0	24 24 31 35 34 14
Player  Matthew Hurt Vernon Carey Cassius Stanley Tre Jones Jordan Goldwire Jordan Goldwire Joey Baker Alex O'Connell Jack White	f c g	Total FG-FGA 8-11 3-9 4-10 6-13 2-3 2-2 3-8 4-5	3-Ptr FG-FGA 4-7 0-1 1-4 2-4 0-1 0-0 3-5 0-1	FT-FTA 2-3 5-7 0-0 2-2 0-0 1-1 0-0 0-0	Reb Off 1 1 1 0 3 2 1	Def 1 5 5 0 6 2 7 1	fs Fot 6 6 1 6 5 9 2	PF 3 3 3 1 3 3 2 0	22 11 9 16 4 5 9	1 3 2 6 5 0 0	0 1 3 1 0 4 0	3 0 0 0 0 2 0	0 0 0 1 2 0 0	24 24 31 35 34 14 12 5
# Player  Matthew Hurt Vernon Carey Cassius Stanley Tre Jones Jordan Goldwire Javin DeLaurier Joey Baker Alex O'Connell Jack White Justin Robinson	f c g	Total FG-FGA 8-11 3-9 4-10 6-13 2-3 2-2 3-8 4-5 2-3	3-Ptr FG-FGA 4-7 0-1 1-4 2-4 0-1 0-0 3-5 0-1 1-2	2-3 5-7 0-0 2-2 0-0 1-1 0-0 0-0	Ret: Off 1 1 1 0 3 2 1 0 0	5 5 0 6 2 7 1	fs Fot 6 6 1 6 5 9 2 0	PF 3 3 3 1 3 3 2 0 2	22 11 9 16 4 5 9 8 5	1 3 2 6 5 0 0	0 1 3 1 0 4 0 1	3 0 0 0 0 2 0 0 2	0 0 0 1 2 0 0 1 1	24 24 31 35 34 14 12 5
# Player  Matthew Hurt Vernon Carey Cassius Stanley Tre Jones Jordan Goldwire Javin DeLaurier Joey Baker Alex O'Connell Jack White Justin Robinson	f c g	Total FG-FGA 8-11 3-9 4-10 6-13 2-3 2-2 3-8 4-5 2-3 0-0	3-Ptr FG-FGA 4-7 0-1 1-4 2-4 0-1 0-0 3-5 0-1 1-2 0-0	2-3 5-7 0-0 2-2 0-0 1-1 0-0 0-0 0-0	Reb Off 1 1 1 0 3 2 1 0 0 0	Def 1 5 5 0 6 2 7 1 0 1 1 0 2	ds Tot 6 6 6 1 6 5 9 2 0 1 1 0 2	PF 3 3 3 1 3 2 0 2 0 0	22 11 9 16 4 5 9 8 5 0	1 3 2 6 5 0 0 0	0 1 3 1 0 4 0 1 0	3 0 0 0 0 2 0 0 2	0 0 0 1 2 0 0 1 1	24 24 31 35 34 14 12 5 18
# Player  Matthew Hurt  Vermon Carey  Cassius Stanley  Tre Jones  Jordan Goldwire  Javin DeLaurier  Joey Baker  Alex O'Connell  Jack White  Justin Robinson  Mike Buckmire	f c g	Total FG-FGA 8-11 3-9 4-10 6-13 2-3 2-2 3-8 4-5 2-3 0-0	3-Ptr FG-FGA 4-7 0-1 1-4 2-4 0-1 0-0 3-5 0-1 1-2 0-0	2-3 5-7 0-0 2-2 0-0 1-1 0-0 0-0 0-0	Reb Off 1 1 1 0 3 2 1 0 0 0 0	Def 1 5 5 0 6 2 7 1 0 1 1 0 2	ds Tot 6 6 6 1 6 5 9 2 0 1 1 0 2	PF 3 3 3 1 3 2 0 2 0 0	22 11 9 16 4 5 9 8 5 0	1 3 2 6 5 0 0 0	0 1 3 1 0 4 0 1 0	3 0 0 0 0 2 0 0 2	0 0 0 1 2 0 0 1 1	24 24 31 35 34 14 12 5 18
Player  Matthew Hurt  Matthew Hurt  Verson Carey  Cassius Stanley  Tre Jones  Jordan Goldwire  Javin DeLaurier  Joey Baker  Alex O'Connell  Jasch Robinson  Mike Budcmire  Team  Totalis	f c g g g	Total FG-FGA 8-11 3-9 4-10 6-13 2-3 2-2 3-8 4-5 2-3 0-0	3-Ptr FG-FGA 4-7 0-1 1-4 2-4 0-1 0-0 3-5 0-1 1-2 0-0	FT-FTA 2-3 5-7 0-0 2-2 0-0 1-1 0-0 0-0 0-0 0-0 10-13	Reb Off 1 1 1 0 3 2 1 0 0 0 0	5 5 0 6 2 7 1 0 1 1 0 2	ds Fot 6 6 6 6 5 9 2 0 1 1 0 2	PF 3 3 3 1 3 3 2 0 0 2 0 0 0	22 11 9 16 4 5 9 8 5 0	1 3 2 6 5 0 0 0 0	0 1 3 1 0 4 0 1 0 0	3 0 0 0 0 2 0 0 2 0	0 0 0 1 2 0 0 1 1 0 0	24 24 31 35 34 14 12 5 18 2
Jelayer  Jelayer  Matthew Hurt  Vernon Carey  Cassius Stanley  Tre Jones  Jordan Goldwire  Jordan Goldwire  Jordan Goldwire  Jordan Goldwire  Jordan Goldwire  Joshin Robinson  Mike Buckmire  Team  Totals  FG % 1st Half: 17-33 51.58  FG % 1st Half: 17-37 51.98	f c g g g g g	Total FG-FGA 8-11 3-9 4-10 6-13 2-3 2-2 3-8 4-5 2-3 0-0 0-0	3-Ptr FG-FGA 4-7 0-1 1-4 2-4 0-1 0-0 3-5 0-1 1-2 0-0 0-0	2-3 5-7 0-0 2-2 0-0 1-1 0-0 0-0 0-0 0-0 10-13	Reb Off 1 1 1 1 0 3 2 1 0 0 0 0 0 0 0	Def 1 5 5 0 6 2 7 1 0 1 1 0 2 30 4-64	ds Tot 6 6 1 6 5 9 2 0 1 1 0 2 39 53.	PF 3 3 3 3 1 1 3 3 2 0 0 2 0 0 0 0 0 0 0 0 0 0 0 0 0 0	22 11 9 16 4 5 9 8 5 0	1 3 2 6 5 0 0 0 0	0 1 3 1 0 4 0 1 0 0	3 0 0 0 0 2 0 0 2 0	0 0 0 1 2 0 0 1 1 0 0	24 24 31 35 34 14 12 5 18 2 1
Jelayer  Jelayer  Matthew Hurt  Vernon Carey  Cassius Stanley  Tre Jones  Jordan Goldwire  Jordan Goldwire  Jordan Goldwire  Jordan Goldwire  Jordan Goldwire  Joshin Robinson  Mike Buckmire  Team  Totals  FG % 1st Half: 17-33 51.58  FG % 1st Half: 17-37 51.98	f c g g g g g	Total FG-FGA 8-11 3-9 4-10 6-13 2-3 2-2 3-8 4-5 2-3 0-0 0-0	3-Ptr FG-FGA 4-7 0-1 1-4 2-4 0-1 0-0 3-5 0-1 1-2 0-0 0-0	2-3 5-7 0-0 2-2 0-0 1-1 0-0 0-0 0-0 0-0 10-13	Reb Off 1 1 1 0 3 2 1 0 0 0 0 0 0 0	Def 1 5 5 0 6 2 7 1 0 1 1 0 2 30 4-64	ds Tot 6 6 1 6 5 9 2 0 1 1 0 2 39 53.	PF 3 3 3 3 1 1 3 3 2 0 0 2 0 0 0 0 0 0 0 0 0 0 0 0 0 0	22 11 9 16 4 5 9 8 5 0	1 3 2 6 5 0 0 0 0	0 1 3 1 0 4 0 1 0 0	3 0 0 0 0 2 0 0 2 0	0 0 0 1 2 0 0 1 1 0 0	24 24 31 35 34 14 12 5 18 2 1
Jegyer  Matthew Hurt  Wernon Carey  Cassius Stanley  Tre Jones  Jordan Goldwire  Javin DeLaurier  Joey Baker  Joey Baker  Jes Alex O'Connell  Jack White  Justin Robinson  Mike Buckmire  Team  Totalis  Gw 1st Hulf: 17-33 51.59  Gw 1st Hulf: 17-37 57,74	f c g g g g g g g G G 2nc 6 2n	Total FG-FGA 8-11 3-9 4-10 6-13 2-3 2-3 3-8 4-5 2-3 0-0 0-0 34-64 d half: 17 d half: 2 d half: 5	3-Ptr FG-FGA 4-7 0-1 1-4 2-4 0-1 0-0 3-5 0-1 1-2 0-0 0-0 11-25 -31 54.8 -8 25.0 -6 83.3	2-3 5-7 0-0 2-2 0-0 1-1 0-0 0-0 0-0 0-0 10-13	Reb Off 1 1 1 1 0 3 2 1 0 0 0 0 0 0 0	Def 1 5 5 0 6 2 7 1 0 1 1 0 2 30 4-64	ds Tot 6 6 1 6 5 9 2 0 1 1 0 2 39 53.	PF 3 3 3 3 1 1 3 3 2 0 0 2 0 0 0 0 0 0 0 0 0 0 0 0 0 0	22 11 9 16 4 5 9 8 5 0	1 3 2 6 5 0 0 0 0	0 1 3 1 0 4 0 1 0 0	3 0 0 0 0 2 0 0 2 0	0 0 0 1 2 0 0 1 1 0 0	24 24 31 35 34 14 12 5 18 2 1
Je Player  Matthew Hurt  Vernon Carey  Cassius Stanley  Tre Jones  Jordan Goldwire  Jordan Goldwire  Jordan Goldwire  Jordan Goldwire  Joey Baker  Jake Withe  Justin Robinson  Mike Buckmire  Team  Totals  T	f c c g g g g g g g g g g g g g g g g g	Total FG-FGA 8-11 3-9 4-10 6-13 2-3 2-2 3-8 4-5 2-3 0-0 0-0 34-64 d half: 17 i half: 2 i half: 3	3-Ptr FG-FGA 4-7 0-1 1-4 2-4 0-1 0-0 3-5 0-1 1-2 0-0 0-0 11-25 -31 54.8 -8 25.0 -6 83.3	2-3 5-7 0-0 2-2 0-0 1-1 0-0 0-0 0-0 0-0 10-13	Reb Off 1 1 1 1 0 3 2 1 0 0 0 0 0 0 0	Def 1 5 5 0 6 2 7 1 0 1 1 0 2 30 4-64	ds Tot 6 6 1 6 5 9 2 0 1 1 0 2 39 53.	PF 3 3 3 3 1 1 3 3 2 0 0 2 0 0 0 0 0 0 0 0 0 0 0 0 0 0	22 11 9 16 4 5 9 8 5 0	1 3 2 6 5 0 0 0 0	0 1 3 1 0 4 0 1 0 0	3 0 0 0 0 2 0 0 2 0	0 0 0 1 2 0 0 1 1 0 0	24 24 31 35 34 14 12 5 18 2 1
# Pilayer  I Matthew Hurt  I Vernon Carey  2 Cassius Stanley  3 Tre Jones  3 Tre Jones  3 Tre Jones  3 Javin DeLaurier  3 Joye Baker  5 Alex O'Connell  1 Jack White  1 Javin Robinson  1 Mike Buckmire  Totals  Total	f c 9 9 9 9 9 9 9 1 1 1 1 1 1 1 1 1 1 1 1	Total FG-FGA 8-11 3-9 4-10 6-13 2-3 2-2 3-8 4-5 2-3 0-0 0-0 34-64 I half: 17 I half: 5 Roger Ays-None.	3-Ptr FG-FGA 4-7 0-1 1-4 2-4 0-0 3-5 0-1 1-2 0-0 0-0 11-25 -31 54.8 -8 25.6 -6 83.3	2-3 5-7 0-0 2-2 0-0 1-1 0-0 0-0 0-0 0-0 10-13	Reb Off 1 1 1 1 0 3 2 2 1 0 0 0 0 0 0 0 0 0 0 0 0 0 0 0 0 0	Def 1 5 5 0 6 2 7 1 0 1 1 0 2 30 4-64 1-25 0-13	15 Tot 6 6 6 1 6 5 9 2 0 1 1 1 0 2 3 3 9 5 3 . 4 4 . 7 6 . 6	PF 3 3 3 1 3 3 2 0 2 0 0 0 20 19% In	22 11 9 16 4 5 9 8 5 0 0	1 3 2 6 5 0 0 0 0 1 0	0 1 3 1 0 4 0 0 1 0 0 0	3 0 0 0 0 2 0 0 2 0 0 7	0 0 0 1 2 0 0 0 1 1 0 0 0 5 ER	24 24 31 35 34 14 12 5 18 2 1 200 Deadball ebounds
1 Matthew Hurt 1 Vernon Carrey 2 Cassius Stanley 3 Tre Jones 4 Jordan Goldwire 2 Javin DeLaurier 3 Joey Baker 5 Alex O'Connell 1 Jack White 0 Justin Robinson 1 Mike Buckmire Team Totals FG % 1st Half: 17-33 51.58 FG % 1st Half: 9-17 52.99	f c g g g g g g g g g g g g g g g g g g	Total FG-FGA 8-11 3-9 4-10 6-13 2-3 2-2 3-8 4-5 2-3 0-0 0-0 34-64 I half: 17 I half: 5 Roger Ays:-None.	3-Ptr FG-FGA 4-7 0-1 1-4 2-4 0-1 1-2 0-0 0-0 11-25 -31 54.8 -8 25.6 -6 83.3	2-3 5-7 0-0 2-2 0-0 1-1 0-0 0-0 0-0 0-0 10-13	Reb Off 1 1 1 1 0 3 2 1 1 0 0 0 0 0 0 9 ne: 3 ne: 1 1	Def 1 5 5 0 6 2 7 1 0 1 1 0 2 30 4-64	15 Tot 6 6 6 1 6 5 9 2 0 1 1 1 0 2 3 3 9 5 3 . 4 4 . 7 6 . 6	PF 3 3 3 1 1 3 3 2 0 0 2 0 0 0 1 1 1 1 1 1 1 1 1 1 1 1 1	22 11 9 16 4 5 9 8 5 0 0	1 3 2 6 5 0 0 0 0 1 0	0 1 3 1 0 4 0 1 0 0 0	3 0 0 0 0 2 0 0 0 2 0 0 7	0 0 0 1 2 0 0 0 1 1 0 0 0 5 ER	24 24 31 35 34 14 12 5 18 2 1

## **BOX SCORES**



1/28/20 8:00 pm at C	Coral	Gables	, Fla. (\	Watsco	Cen	ter)								
/irginia Tech 61 • 14-7	7, 5-!	5 ACC												
		Total	3-Ptr		Rel	oounc	İs							
# Plaver		FG-FGA	FG-FGA	FT-FTA	Off	Def 1	Tot	PF	TP	Α	TO	Blk	StI	Min
2 Landers Nolley II	f	6-15	2-6	0-0	1	4	5	3	14	2	1	0	1	27
4 P.1. Horne	f	2-7	2-3	0-0	1	3	4	2	6	1	1	2	1	37
3 Wahissa Bede	9	0-5	0-1	1-4	1	1	2	ĩ	1	8	6	2	2	37
Nahiem Allevne	9	3-4	1-2	0-0	0	2	2	2	7	0	0	0	1	17
3 Tyrece Radford	9	10-13	0-0	4-5	3	5	8	4	24	1	1	0	3	27
Hunter Cattoor	9	2-3	2-3	0-0	1	3	4	3	6	1	0	1	1	24
1 Isaiah Wilkins		1-8	1-5	0-0	0	1	1	0	3	1	0	0	2	13
s Talen Cone		0-2	0-2	0-0	0	2	2	3	0	0	1	0	0	15
John Otiako		0-2	0-2	0-0	0	1	1	1	0	0	1	0	0	13
Team		0.2	0.0	0.0	0	2	2	1	U		1	0	U	٥
Totals		24-59	8-22	5-9	7		31	19	61	14	12	5	11	200
FG % 1st Half: 4-9 44.49 FT % 1st Half: 3-3 100. liami 71 • 11-9, 3-7 A	0 2n	d half: 2	-13 30.8 2-6 33.3			5-9	55	.4% .6%					К	eboun 2
		Total	3-Ptr			oounc								
# Player		FG-FGA	FG-FGA	FT-FTA	Off	Def 1		PF	TP	Α	TO	Blk	Stl	Min
Sam Waardenburg	f	3-4	1-1	2-3	0	6	6	2	9	1	2	0	1	33
4 Rodney Miller	c	5-6	0-0	1-1	1	7	8	3	11	0	2	1	0	26
	q	7-16	2-8	2-4		7	7	1	18	- 1	2	0	1	37
					0									
2 Isaiah Wong	9	3-7	1-2	3-3	1	0	1	1	10	1	1	1	0	29
2 Isaiah Wong 5 Harlond Beverly	g 9	4-8	1-1	4-4	1	0	4	2	13	6	1	0	3	31
2 Isaiah Wong 5 Harlond Beverly 4 Keith Stone		4-8 0-3	1-1	4-4 0-0	0 0	0 4 1	4	2	13	6	1 4 0	0	3	31
Isaiah Wong Harlond Beverly Keith Stone Anthony Walker		4-8 0-3 3-6	1-1 0-1 0-0	4-4 0-0 1-1	1 0 0 2	0 4 1 2	4 1 4	1	13 0 7	6 0	1 4 0 0	0 0 2	0 0	31 9 13
Isaiah Wong Harlond Beverly Keith Stone Anthony Walker Kameron McGusty		4-8 0-3	1-1	4-4 0-0	1 0 0 2 1	0 4 1 2	4 1 4 2	2	13	6	1 4 0	0	3	31
Isaiah Wong Harlond Beverly Keith Stone Anthony Walker Kameron McGusty Team		4-8 0-3 3-6 1-3	1-1 0-1 0-0 1-2	4-4 0-0 1-1 0-0	1 0 0 2 1 1	0 4 1 2 1 2	4 1 4 2 3	1 1 1	13 0 7 3	6 0 0	1 4 0 0 4 1	0 0 2 0	0 0	31 9 13 22
Isaiah Wong Harlond Beverly Keith Stone Anthony Walker Kameron McGusty		4-8 0-3 3-6	1-1 0-1 0-0	4-4 0-0 1-1	1 0 0 2 1	0 4 1 2 1 2	4 1 4 2	1 1 1	13 0 7	6 0 0	1 4 0 0 4	0 0 2	0 0	31 9 13 22
2 Isaiah Wong 5 Harlond Beverly 4 Keith Stone 1 Anthony Walker 3 Kameron McGusty Team Totals FG % 1st Half: 16-28 57.19	9 % 2nm % 2nm	4-8 0-3 3-6 1-3 26-53 half: 10 half: 2	1-1 0-1 0-0 1-2	4-4 0-0 1-1 0-0 13-16 0% Gan	1 0 0 2 1 1 6	0 4 1 2 1 2 30	4 1 4 2 3 36 49 40	2 1 1 1 12 .1%	13 0 7 3	6 0 0	1 4 0 0 4 1	0 0 2 0	3 0 0 0	31 9 13 22 200
2 Isalah Wong 5 Harlond Beverly 4 Keith Stone 1 Anthony Walker 3 Kameron McGusty Team Totals FG % 1st Half: 16-28 57.19 FG % 1st Half: 4-8 50.01 ff(sials: Clarence Armstrong A chemical fouls: Virginia Tech-N ttendance: 5197	9 % 2ni % 2ni % 2ni % 2ni % 2ni	4-8 0-3 3-6 1-3 26-53 d half: 10 d half: 2 d half: 5 sai,Brian E diami-Non	1-1 0-1 0-0 1-2 6-15 0-25 40.0 2-7 28.6 5-7 71.4 Corsey se.	4-4 0-0 1-1 0-0 13-16 0% Gan	1 0 0 2 1 1 6	0 4 1 2 1 2 30 6-53 6-15	4 1 4 2 3 36 49 40	2 1 1 1 12 .1%	13 0 7 3 71	6 0 0 1	1 4 0 0 4 1	0 0 2 0	3 0 0 0	31 9 13 22 200 Deadba
2 Isalah Wong 5 Harlond Beverty 4 Keith Stone 1 Anthony Walker 3 Kameron McGusty 16am 1 Totals 1 Totals 1 Totals 6 % 1st Half: 16-28 57.19 6 % 1st Half: 8-9 88.99 6 Kehneal Fous: Virginia Tech-N tendance: 5197 Core by periods	g % 2nn % 2nn % 2nn i.J. Des	4-8 0-3 3-6 1-3 26-53 d half: 10 d half: 2 d half: 5 sai,Brian E diami-Non	1-1 0-1 0-0 1-2 6-15 0-25 40.0 2-7 28.6 5-7 71.4 Corsey ie.	4-4 0-0 1-1 0-0 13-16 0% Gan	1 0 0 2 1 1 6	0 4 1 2 1 2 30 86-53 6-15 3-16	4 1 4 2 3 36 49 40 81	2 1 1 1 12 .1% .0% .3%	13 0 7 3 71	6 0 0 1	1 4 0 0 4 1 16	0 0 2 0 4	3 0 0 0 5	31 9 13 22 200 Deadba ebound 0
2 Isaiah Wong 5 Hariond Beverty 4 Keith Stone 1 Anthony Walker 3 Kameron McGusty Team Totals 150 % 1st Half 16-28 57.19 150 % 1st Half 4-8 50.09 175 % 1st Half 4-8 50.09 175 % 1st Half 16-9 88.99 175 % 1st Half 8-9 88.99	9 % 2nn % 2n	4-8 0-3 3-6 1-3 26-53 d half: 10 d half: 2 d half: 5 sai,Brian E diami-Non	1-1 0-1 0-0 1-2 6-15 0-25 40.0 2-7 28.6 5-7 71.4 Corsey	4-4 0-0 1-1 0-0 13-16 0% Gan	1 0 0 2 1 1 6	0 4 1 2 1 2 30 6-53 6-15	4 1 4 2 3 36 49 40 81	2 1 1 1 12 .1% .0% .3%	13 0 7 3 71	6 0 0 1 1	1 4 0 0 4 1 16	0 0 2 0 4	3 0 0 0 0 5 R	31 9 13 22 200 Deadba ebouni 0
2 Isalah Wong 5 Harlond Beverty 4 Keith Stone 1 Anthony Walker 3 Kameron McGusty 16am 1 Totals 1 Totals 1 Totals 6 % 1st Half: 16-28 57.19 6 % 1st Half: 8-9 88.99 6 Kehneal Fous: Virginia Tech-N tendance: 5197 Core by periods	g % 2nn % 2nn % 2nn i.J. Des	4-8 0-3 3-6 1-3 26-53 d half: 10 d half: 2 d half: 5 sai,Brian E diami-Non	1-1 0-1 0-0 1-2 6-15 0-25 40.0 2-7 28.6 5-7 71.4 Corsey ie.	4-4 0-0 1-1 0-0 13-16 0% Gan	1 0 0 2 1 1 6	0 4 1 2 1 2 30 86-53 6-15 3-16	4 1 4 2 3 36 49 40 81	2 1 1 1 12 .1% .0% .3%	13 0 7 3 71	6 0 0 1 10	1 4 0 0 4 1 16	0 0 2 0 4	3 0 0 0 0 5 R	31 9 13 22 200 Deadba ebouni 0

Official Basketball Box Scor Miami vs Pittsburgh 02/02/20 12:00 p.m. at Pit													
Miami 57 • 11-10, 3-8 ACC													
	Total	3-Ptr			ounc								
## Player	FG-FGA	FG-FGA	FT-FTA	Off	Def 1	Tot	PF	TP	Α	TO	Blk	StI	Min
21 Sam Waardenburg f	1-6	0-4	3-4	1	4	5	0	5	2	2	1	0	37
14 Rodney Miller c	6-9	0-0	4-4	2	2	4	3	16	1	2	1	2	33
01 DJ Vasiljevic g	3-11	0-4	4-5	1	8	9	1	10	1	2	0	0	39
02 Isaiah Wong g	5-6	2-2	3-4	1	1	2	4	15	0	3	1	1	39
os Harlond Beverly g	4-12	1-7	2-2	0	5	5	4	11	2	2	0	0	35
04 Keith Stone	0-4	0-4	0-0	1	2	3	1	0	1	1	1	1	14
11 Anthony Walker	0-1	0-1	0-0	1	1	2	1	0	0	1	0	0	6
15 Willie Herenton	0-0	0-0	0-0	0	0	0	1	0	0	0	0	0	0+
Team				0	1	1			_			_	
Totals	19-49	3-22	16-19	7	24	31	15	57	7	13	4	4	203
3FG % 1st Half: 2-10 20.0% 2n	i half: 1 i half: 14	l-15 93.3	% Gan	ne: 1 ne: : ne: 1	3-22 6-19	13.	6%						Neadba ebound 2
	Total	3-Ptr		Reb	ounc	ds							
## Player	FG-FGA	FG-FGA	FT-FTA	Off	Def 1	Tot	PF	TP	Α	TO	Blk	Stl	Min
00 Eric Hamilton f	2-2	0-0	0-0	0	1	1	1	4	1	0	0	0	14
11 Justin Champagnie f	3-9	0-1	3-4	5	4	9	4	9	2	1	0	1	37
01 Xavier Johnson g	6-18	1-7	0-0	1	1	2	1	13	6	2	0	3	39
02 Trey McGowens g	5-16	3-10	4-4	0	4	4	2	17	4	4	0	0	34
os Au'Diese Toney g	6-15	1-5	2-3	5		10	2	15	0	0	0	2	40
04 Gerald Drumgoole Jr.	0-0	0-0	0-0	0	1	1	0	0	0	0	0	0	3
12 Abdoul Karim Couliba	1-3	0-0	0-0	1	0	1	0	2	0	0	0	0	10
21 Terrell Brown	1-3	0-0	0-0	3	3	6	3	2	0	1	1	0	16
31 Onyebuchi Ezeakudo Team	0-0	0-0	0-0	0	2	2	0	0	2	1	0	0	7
Totals	24-66	5-23	9-11	17	23	40	13	62	15	11	1	6	200
3FG % 1st Half: 2-7 28.6% 2n	lames Bre	-16 18.8 I-4 100 eding	1% Gan 0.0 Gan	ne: 2 ne: ! ne: 9	5-23	21.							eboun 3,1
Attendance: 9759 Score by periods 1st	2nd To	otal	Challipa		Points		In	Of	ır.	2nd	Fa		
Miami 24		57			Points	5	Paint 28	T/		hance 12	Bre 6		Bench 0
	29 6	52			PIT		34	2		8	11		4
Pittsburgh 33													

02/05/20 8:30 p.m. at Co	ora	Gable												
NC State 83 • 15-8, 6-6	ACC	:												
		Total	3-Ptr			oun								
## Player		FG-FGA	FG-FGA	FT-FTA	Off			PF	TP	Α	TO	Blk		Min
00 DJ Funderburk	f	1-3	0-1	0-0	0	2	2	2	2	0	1	0	1	14
15 Manny Bates	f	5-5	0-0	0-2	4	3	7	3	10	1	1	4	2	29
11 Markell Johnson	9	6-12	0-0	7-8	1	4	5	1	19	12	4	0	0	36
13 C.J. Bryce	9	8-16	2-6	4-5	1	10	11	4	22	0	4	1	1	39
24 Devon Daniels	9	5-14	3-6	1-1	1	3	4	3	14	2	4	0	1	36
2 Chase Graham		0-0	0-0	0-0	0	0	0	0	0	0	0	0	1	1
10 Braxton Beverly		5-9	4-7	0-0	0	2	2	2	14	1	2	0	2	29
21 Danny Dixon		1-1	0-0	0-1	0	0	0	3	2	0	0	0	0	3
31 Pat Andree		0-2	0-2	0-0	0	1	1	2	0	0	0	0	0	13
Team	_				2	1	3				1			
Totals	- 1	31-62	9-22	12-17	9	26	35	20	83	16	17	5	8	200
	2nd	half: 3-	10 30.0	1% Gan	ne: 0		40							ebounds
			-7 85.7	7% Gan	ne: 1									2
	сс	half: 6	3-Ptr		ne: 1	2-17 ooun	70. ds	6%						2
Miami 72 • 11-11, 3-9 AC	сс	Total FG-FGA	3-Ptr FG-FGA	FT-FTA	Reb Off	2-17 oun Def	ds Tot	6% PF	TP		то		Stl	Min
Miami 72 • 11-11, 3-9 AC	сс	Total FG-FGA	3-Ptr FG-FGA 0-0	FT-FTA 3-6	Reb Off	2-17 oun Def 6	ds Tot	6% PF 3	5	0	1	0	Stl 0	Min 23
Miami 72 • 11-11, 3-9 AC	сс	Total FG-FGA 1-2 2-6	3-Ptr FG-FGA 0-0 0-0	FT-FTA 3-6 1-4	Reb Off	2-17 ooun Def 6 0	ds Tot 7	PF 3 0	5 5	0	1	0	Stl 0 2	Min 23 21
Miami 72 • 11-11, 3-9 AC  ### Player 21 Sam Waardenburg 14 Rodney Miller 01 DJ Vasiljevic	cc f	Total FG-FGA 1-2 2-6 7-22	3-Ptr FG-FGA 0-0 0-0 3-14	FT-FTA 3-6 1-4 1-2	Reb Off 1 3	2-17 ooun Def 6 0 6	70. ds Tot 7	PF 3 0 4	5 5 18	0 0 1	1 2	0 1 0	Stl 0 2	Min 23 21 40
Miami 72 • 11-11, 3-9 AC  ## Player  Sam Waardenburg  Rodney Miller  DJ Vasiljevic  Isalah Wong	f c	Total FG-FGA 1-2 2-6 7-22 3-8	3-Ptr FG-FGA 0-0 0-0 3-14 1-2	FT-FTA 3-6 1-4 1-2 5-6	Reb Off 1 3 0	2-17 Def 6 0 6	70. ds Tot 7 3 6 7	PF 3 0 4 3	5 5 18 12	0 0 1 2	1 2 2	0 1 0	Stl 0 2 1 3	Min 23 21 40 39
Miami 72 • 11-11, 3-9 AC  ### Player 21 Sam Waardenburg 14 Rodney Miller 10 DJ Vasiljevic 22 Isaiah Wong 15 Harlond Beverly	f c g	Total FG-FGA 1-2 2-6 7-22 3-8 7-12	3-Ptr FG-FGA 0-0 0-0 3-14 1-2 1-6	FT-FTA 3-6 1-4 1-2 5-6 5-6	Reb Off 1 3 0 1 2	2-17 Def 6 0 6 6	70. ds Tot 7 3 6 7 3	PF 3 0 4 3 1	5 18 12 20	0 1 2 3	1 1 2 2 5	0 1 0 0	Stl 0 2 1 3 1	Min 23 21 40 39 40
Miami 72 • 11-11, 3-9 AC  zz Player 21 Sam Waardenburg 14 Rodney Miller 15 DJ Vasiljevic 15 Isalah Wong 15 Harlond Beverly 16 Kelth Stone	f c g	Total FG-FGA 1-2 2-6 7-22 3-8 7-12 1-5	3-Ptr FG-FGA 0-0 0-0 3-14 1-2 1-6 0-1	FT-FTA 3-6 1-4 1-2 5-6 5-6 4-4	Reb Off 1 3 0 1 2	2-17 bound Def 6 0 6 6 1	70. ds Tot 7 3 6 7 3	PF 3 0 4 3 1 3	5 18 12 20 6	0 0 1 2 3	1 1 2 2 5	0 1 0 0 0	Stl 0 2 1 3 1 2	Min 23 21 40 39 40 15
Miami 72 • 11-11, 3-9 AC  ### Player  ### Rodney Miller  ### DJ Vasiljevic  ### Di Isaila Wong  ### Start Stone  #### Arthony Walker	f c g	Total FG-FGA 1-2 2-6 7-22 3-8 7-12 1-5 3-5	3-Ptr FG-FGA 0-0 0-0 3-14 1-2 1-6 0-1 0-0	FT-FTA 3-6 1-4 1-2 5-6 5-6 4-4 0-0	Reb Off 1 3 0 1 2 0 3	2-17 Def 6 0 6 6 1 1	70. ds Tot 7 3 6 7 3 1	PF 3 0 4 3 1 3 3 3	5 18 12 20 6 6	0 0 1 2 3 1 0	1 1 2 2 5 1	0 1 0 0 0 0	Stl 0 2 1 3 1 2 1	Min 23 21 40 39 40 15 21
Miami 72 • 11-11, 3-9 AC  ### Player  21 Sam Waardenburg  14 Rodney Miller  10 D) Vasiljevic  12 Isalah Wong  15 Harlond Beverly  14 Kelth Stone  11 Anthony Walker  15 Willie Herenton	f c g	Total FG-FGA 1-2 2-6 7-22 3-8 7-12 1-5	3-Ptr FG-FGA 0-0 0-0 3-14 1-2 1-6 0-1	FT-FTA 3-6 1-4 1-2 5-6 5-6 4-4	Reb Off 1 3 0 1 2 0 3	2-17 Def 6 0 6 6 1 1 4	70. ds Tot 7 3 6 7 3 1 7	PF 3 0 4 3 1 3	5 18 12 20 6	0 0 1 2 3	1 1 2 2 5 1 1	0 1 0 0 0	Stl 0 2 1 3 1 2	Min 23 21 40 39 40 15
Miami 72 • 11-11, 3-9 AC  zz Player  Sam Waardenburg  Rodney Miller  D Vasiljevic  Isasiah Wong  Harlond Beverly  Keith Stone  Anthony Walker  Willie Herenton  Team	f c g	Total FG-FGA 1-2 2-6 7-22 3-8 7-12 1-5 3-5 0-0	3-Ptr FG-FGA 0-0 0-0 3-14 1-2 1-6 0-1 0-0	5-6 1-4 1-2 5-6 5-6 4-4 0-0 0-0	Reb Off 1 3 0 1 2 0 3 0 5	2-17 Def 6 0 6 6 1 1 4 0	70. ds Tot 7 3 6 7 3 1 7 0 6	PF 3 0 4 3 1 3 3 0	5 18 12 20 6 6	0 0 1 2 3 1 0	1 1 2 2 5 1 1 0	0 1 0 0 0 0 1	Stl 0 2 1 3 1 2 1 0	Min 23 21 40 39 40 15 21
Miami 72 • 11-11, 3-9 AC  ###################################	f c g	Total FG-FGA 1-2 2-6 7-22 3-8 7-12 1-5 3-5	3-Ptr FG-FGA 0-0 0-0 3-14 1-2 1-6 0-1 0-0	FT-FTA 3-6 1-4 1-2 5-6 5-6 4-4 0-0	Reb Off 1 3 0 1 2 0 3	2-17 Def 6 0 6 6 1 1 4	70. ds Tot 7 3 6 7 3 1 7 0 6	PF 3 0 4 3 1 3 3 3	5 18 12 20 6 6	0 0 1 2 3 1 0	1 1 2 2 5 1 1	0 1 0 0 0 0	Stl 0 2 1 3 1 2 1 0	Min 23 21 40 39 40 15 21
Miami 72 * 11-11, 3-9 AC  *** Player 21: Sam Waardenburg 31: Rodney Miller 61: D1 Vasiljevic 62: Isalah Wong 65: Harlond Beverly 60: Keith Stone 11: Anthony Walker 15: Willie Herenton Team 70 tols 18: Half: 13-30 43.3% 67: % 18: Half: 15: 16: 16: 7%	f c g g g g	Total FG-FGA 1-2 2-6 7-22 3-8 7-12 1-5 3-5 0-0 24-60 half: 11 half: 4	3-Ptr FG-FGA 0-0 0-0 3-14 1-2 1-6 0-1 0-0 0-0 5-23	5-6 1-4 1-2 5-6 5-6 4-4 0-0 0-0 19-28	Reb Off 1 3 0 1 2 0 3 0 5	2-17 00un Def 6 0 6 6 1 1 4 0 1 25 4-60 5-23	70. ds Tot 7 3 6 7 3 1 7 0 6 40 21	PF 3 0 4 3 1 3 3 0 0 17 0% 7%	5 18 12 20 6 6	0 0 1 2 3 1 0	1 1 2 2 5 1 1 0	0 1 0 0 0 0 1	Sti 0 2 1 3 1 2 1 0 10 10	Min 23 21 40 39 40 15 21
Miami 72 • 11-11, 3-9 AC  ### Player 21 Sam Waardenburg 31 Rodney Miller 31 D I Vasiljevic 31 D I Vasiljevic 32 I Salah Woerel 35 Harlond Beverly 36 Harlond Beverly 36 Harlond Beverly 36 Harlond Beverly 37 William Harlond 38 William Harlond 38 William Harlond 38 William Harlond 39 William Harlond 30 William Harlond	f c g g g g 2nd 2nd 2nd lerso	Total FG-FGA 1-2 2-6 7-22 3-8 7-12 1-5 3-5 0-0 24-60 half: 14 half	3-Ptr FG-FGA 0-0 0-0 3-14 1-2 1-6 0-1 0-0 0-0 5-23 -30 36.7 17 23.9 -16 87.9	FT-FTA  3-6 1-4 1-2 5-6 5-6 4-4 0-0 0-0  19-28	Reb Off 1 3 0 1 2 0 3 0 5 15	2-17 00uni Def 6 0 6 6 1 1 4 0 1 25 4-60 5-23 9-28	70. ds Tot 7 3 6 7 3 1 7 0 6 40 21	PF 3 0 4 3 1 3 3 0 0 17 0% 7%	5 18 12 20 6 6	0 0 1 2 3 1 0	1 1 2 2 5 1 1 0	0 1 0 0 0 0 1	Sti 0 2 1 3 1 2 1 0 10 10	Min 23 21 40 39 40 15 21 1 200 Deadball ebounds
Miami 72 • 11-11, 3-9 AC  ### Player 21 Sam Waardenburg 31 Rodney Miller 20 DI Vasiljevic 20 Eslaish Wongerly 20 Eslaish Wongerly 20 Eslaish Wongerly 20 Keith Stone 11 Anthony Walker 55 Willie Herenton Team Totals 76 % 1st Haif: 13-20 43.3% 76 % 1st Haif: 1-6 16.7% 15 Haif: 1-6 16.7% 15 Haif: 1-6 16.7% 15 Haif: 1.5	f c g g g g 2nd 2nd 2nd 2nd 2nd 2nd 2nd 2nd 2nd 3nd 3nd 3nd 3nd 3nd 3nd 3nd 3nd 3nd 3	Total FG-FGA 1-2 2-6 7-22 3-8 7-12 1-5 3-5 0-0 24-60 half: 11 half: 4- half: 14 yn, Ron Grerly. Miar	3-Ptr FG-FGA 0-0 0-0 3-14 1-2 1-6 0-1 0-0 0-0 5-23 -30 36.: 17 23.5 -16 87.5 oover ni-Sam W	FT-FTA  3-6 1-4 1-2 5-6 5-6 4-4 0-0 0-0  19-28  7% Gam 5% Gam	Reb Off 1 3 0 1 2 0 3 0 5 15 ne: 2 ne: 1	2-17 00um Def 6 0 6 6 1 1 4 0 1 25 24-60 5-23 9-28	ds Tot 7 3 6 7 3 1 7 0 6 40 40 21 67	PF 3 0 4 3 1 3 3 0 0 17 0% 7% 9%	5 5 18 12 20 6 6 6 0	0 0 1 2 3 1 0 0	1 1 2 2 5 1 1 0 1 14	0 0 0 0 0 1 0	Stil 0 2 1 3 1 2 1 0 10   R	Min 23 21 40 39 40 15 21 1 200 20eadball ebounds 4
Miami 72 • 11-11, 3-9 AC  ### Player 21 Sam Waardenburg 32 Rodney Miller 4 Rodney Miller 4 Rodney Miller 4 Rodney Miller 5 Rodney Miller 5 Harlond Beverly 5 Harlond Beverly 5 Keith Stone 1 Anthony Walker 1 Anthony Walker 1 Totalis 5 Willie Herenton 1 Totalis 6 Harlond 13-30 43-3% 6 Har	f c g g g g 2nd 2nd 2nd 2nd 2nd 2nd 2nd 2nd 2nd 3nd 3nd 3nd 3nd 3nd 3nd 3nd 3nd 3nd 3	Total FG-FGA 1-2 2-6 7-22 3-8 7-12 1-5 3-5 0-0 24-60 half: 11 half: 4-1 half: 14 hal	3-Ptr FG-FGA 0-0 0-0 3-14 1-2 1-6 0-1 0-0 0-0 5-23 -30 36.: -17 23.: -16 87.: oover ni-Sam W	FT-FTA  3-6 1-4 1-2 5-6 5-6 4-4 0-0 0-0  19-28  7% Gam 5% Gam	Reb Off 1 3 0 1 2 0 3 0 5 15 15 ne: 1	2-17 00uni Def 6 0 6 6 1 1 4 0 1 25 4-60 5-23 9-28	ds Tot 7 3 6 7 3 1 7 0 6 40 40 21 67	PF 3 0 4 3 1 3 3 3 0 0 17 0% 9%	5 5 18 12 20 6 6 6 0	0 0 1 2 3 1 0 0	1 1 2 2 5 1 1 0 1 14	0 1 0 0 0 0 0 1 0	Stil 0 2 1 3 1 2 1 0 10   R	Min 23 21 40 39 40 15 21 1

2 6 ( 2 15 3 12 3 23 1 14 4 8 ( 2 0 0 0 0 0	6 0 15 1 12 2 23 1 14 1 8 0 0 2 0 0 3 0	0 0 0 0 0 0 0 0 0 0 0 0 0 0 0 0 0 0 0	0 2 0 1 0 0 0 0 0 1	29 30
2 6 0 2 15 3 12 3 23 1 14 4 8 0 2 0 0 0 0 0	6 0 15 1 12 2 23 1 14 1 8 0 0 2 0 0 3 0	2 0 0 0 0 0 6 0 3 0 1 0 1 0 0	0 2 0 1 0 0 0 0 0 1	29 30
2 15 3 12 3 23 1 14 4 8 0 2 0 0 0 0 0	15 1 12 2 23 1 14 1 8 0 0 2 0 0 3 0	0 0 0 0 0 0 0 0 0 0 0 0 0 0 0 0 0 0 0	0 1 0 0 0 0 0 1	30
3 12 3 23 1 14 4 8 0 2 0 0 0 0 0	12 2 23 1 14 1 8 0 0 2 0 0 3 0	0 0 6 0 3 0 1 0 1 0 1	0 0 0 0 0 1	
3 23 1 14 4 8 0 2 0 2 0 0 0 0 3	23 1 14 1 8 0 0 2 0 0 3 0	6 0 3 0 1 0 1 0 0 1	0 0	
1 14 3 4 8 0 2 0 3 0 0 0	14 1 8 0 0 2 0 0 3 0	3 0 1 0 0 1 0 0	0 1	
4 8 0 2 0 2 0 0 0 0 3 0	8 0 0 2 0 0 3 0	1 0 0 1		
2 0 2 0 0 0 0 3 0	0 2 0 0 3 0	0 1		
0 0 0	0 0	0 0		
0 3 (	3 0			
			0 0	
0 0 :				
	- 1	. 1 0	0 0	8
7 04 4	04 0			200
			k Stl	Min
F TP /	TP A 1	TO BIK	0 0	
				12
1 2 2	2 1 6 0	0 0	0 0	
1 2 2 6 0 1 10 0	2 1 6 0 10 6	0 0	0 0	
1 2 2 2 6 0 1 10 6 4 14	2 1 6 0 10 6 14 2	0 0 0 0 3 0 2 0	0 0 0 2 0 1	30
1 2 2 6 0 1 10 0 4 14 1 13	2 1 6 0 10 6 14 2 13 3	0 0 0 0 3 0 2 0	0 0 0 2 0 1 1 0	30 24
1 2 2 6 0 1 10 6 4 14 1 13 0 8	2 1 6 0 10 6 14 2 13 3 8 3	0 0 0 0 3 0 2 0 1 1	0 0 0 2 0 1 1 0 0 0	30 24 17
1 2 2 2 6 0 1 10 0 4 14 1 13 0 8 1 2 0	2 1 6 0 10 6 14 2 13 3 8 3 2 0	0 0 0 0 3 0 2 0 1 1 1 0 0	0 0 0 2 0 1 1 0 0 0	30 24 17 17
1 2 2 6 1 10 4 14 1 13 0 8 1 2 4 14	2 1 6 0 10 6 14 2 13 3 8 3 2 0 14 1	0 0 0 0 0 3 0 1 1 1 1 0 0 0 3 0 3 1 3 1	0 0 0 2 0 1 1 0 0 0 0 1 1 1	30 24 17 17 20
1 2 2 6 0 1 10 0 4 14 1 1 13 0 8 1 2 0 4 14 1 1 3 0	2 1 6 0 10 6 14 2 13 3 8 3 2 0 14 1 3 0	0 0 0 0 0 3 0 0 1 1 1 1 0 0 0 1 3 0 1 3 1 1 2 0 0	0 0 0 2 0 1 1 0 0 0 0 1 1 1 0 0	30 24 17 17 20 9
2 2 6 6 6 6 7 1 1 1 1 1 1 1 1 1 1 1 1 1 1 1	2 1 6 0 10 6 14 2 13 3 8 3 2 0 14 1 3 0 0 0	0 0 0 0 0 0 0 0 0 0 0 0 0 0 0 0 0 0 0	0 0 0 2 0 1 1 0 0 0 0 1 1 1 0 0	30 24 17 17 20 9
2 2 6 0 1 10 4 14 1 1 13 0 8 1 1 2 4 4 14 1 1 3 0 1 1 1 1 1 1 1 1 1 1 1 1 1 1 1 1 1	2 1 6 0 10 6 14 2 13 3 8 3 2 0 14 1 3 0 0 0	0 0 0 0 0 0 0 0 0 0 0 0 0 0 0 0 0 0 0	0 0 0 0 0 1 1 0 0 0 0 0 0 0 0 0 0 0 0 0	30 24 17 17 20 9 3
1 2 2 6 1 10 4 14 1 1 13 0 1 1 2 4 14 1 1 3 1 1 1 1 1 1 1 1 1 1 1 1 1 1	2 1 6 0 10 6 14 2 13 3 8 3 2 0 14 1 3 0 0 0 0 2 8 0	0 0 0 0 0 0 0 0 0 0 0 0 0 0 0 0 0 0 0	0 0 0 0 0 0 1 1 1 1 1 0 0 0 0 0 0 0 0 0	30 24 17 17 20 9 3 2 13
1 2 2 6 1 10 4 14 1 1 13 0 8 1 1 2 1 4 14 1 1 3 1 1 0 1 1 1 0 1 1 1 1 0 1 1 1 1 0 1 1 1 0 1 1 1 0 1 1 1 0 1 1 1 0 1 1 1 0 1 1 1 0 1 1 1 0 1 1 1 0 1 1 1 0 1 1 1 0 1 1 1 0 1 1 1 0 1 1 1 0 1 1 1 1 0 1 1 1 1 0 1 1 1 1 0 1 1 1 1 0 1 1 1 1 0 1 1 1 1 0 1 1 1 1 0 1 1 1 1 1 0 1 1 1 1 1 0 1 1 1 1 1 1 1 1 1 1 1 1 1	2 1 6 0 10 6 14 2 13 3 8 3 2 0 14 1 3 0 0 0 0 0 0 2 8 0 6 0	0 0 0 0 0 0 0 0 0 0 0 0 0 0 0 0 0 0 0	0 0 0 0 0 0 1 1 1 1 0 0 0 0 0 0 0 0 0 0	30 24 17 17 20 9 3 2 13
1 2 2 6 1 10 4 14 1 1 13 0 8 1 2 4 14 1 1 3 1 0 1 1 0 1 1 8 1 0 0 6 0 0 2 0 0 2	2 1 6 0 10 6 14 2 13 3 8 3 2 0 14 1 3 0 0 0 0 2 8 0 6 0 2 0	0 0 0 0 0 0 0 0 0 0 0 0 0 0 0 0 0 0 0	0 0 0 2 0 1 1 0 0 0 0 0 0 0 0 0 0 0 0 0	30 24 17 17 20 9 3 2 13
1 2 2 6 1 1 10 4 4 14 1 13 0 8 1 1 2 1 1 3 1 1 0 1 1 1 3 1 1 0 1 1 1 1 1 1 1	2 1 6 0 10 6 14 2 13 3 8 3 2 0 14 1 3 0 0 0 0 2 8 0 6 0 2 0 11 0	0 0 0 0 0 0 0 0 0 0 0 0 0 0 0 0 0 0 0	0 0 0 2 0 1 1 0 0 0 0 0 0 0 0 0 0 0 0 0	30 24 17 17 20 9 3 2 13 1 2
1 2 2 6 1 10 4 4 14 1 13 0 8 1 1 2 4 14 1 1 3 1 0 1 1 0 1 1 0 1 1 0 1 1 8 0 0 6 0 0 2 0 1 1 0 0 0 0 0 0 0 0 0 0 0 0 0 0	2 1 6 0 10 6 14 2 13 3 8 3 2 0 14 1 3 0 0 0 0 2 8 0 6 0 2 0 11 0	0 0 0 0 0 0 0 0 0 0 0 0 0 0 0 0 0 0 0	0 0 0 0 0 0 0 0 0 0 0 0 0 0 0 0 0 0 0	30 24 17 17 20 9 3 2 13 1 2
7 81 % %	_		8 13 A TO BI	8 13 1 6

Bos	icial Basketball Box S iton College vs Miami 12/20 7:00 p.m. at C								cs						
Bos	ston College 58 • 12-	13,	6-8 AC	c											
			Total	3-Ptr			oun								
**	Player		FG-FGA	FG-FGA	FT-FTA	Off	Def '	Tot	PF	TP	A	TO	Blk	Stl	Min
00	CJ Felder	f	2-3	0-0	1-2	1	0	1	4	5	0	0	0	0	20
01	Jairus Hamilton	f	1-5	0-1	2-3	1	3	4	1	4	1	1	0	0	24
41	Steffon Mitchell	f	4-6	0-1	1-1	3	3	6	1	9	1	0	0	2	31
05	Jay Heath	g	4-17	2-8	0-0	0	3	3	5	10	0	5	1	0	30
11	Derryck Thornton	g	2-11	0-3	2-3	1	1	2	1	6	4	2	0	0	31
02	Julian Rishwain		0-4	0-3	0-0	0	1	1	0	0	4	1	0	0	17
14	Kamari Williams		6-10	2-3	0-0	1	0	1	2	14	0	0	0	0	22
21	Nik Popovic		4-6	0-0	2-5	3	3	6	2	10	6	3	0	3	25
	Team					5	1	6							
	Totals		23-62	4-19	8-14	15	15	30	16	58	16	12	1	5	200
3FG	% 1st Half: 10-34 29.4% % 1st Half: 1-10 10.0% % 1st Half: 2-4 50.0%	2n		I-28 46.4 I-9 33.3 -10 60.0	3% Gan	ne: 2 ne: 4 ne: 1	4-19	21	.1% .1% .1%						Deadball ebounds 2
Mia	nmi 85 • 12-12, 4-10	AC	Total	3-Ptr		Pol	noun	de							
	Plaver			FG-FGA	FT-FTA				PF	TP	A	то	Blk	Sti	Min
04	Keith Stone	f	0-2	0-1	0-0	1	4	5	3		1	1	1	0	25
00	Chris Lykes	q	5-10	3-8	3-4	0	2	2	2	16	3	0	1	0	29
01	DJ Vasilievic	9	2-7	1-5	2-2	0	3	3	1	7	2	3	1	1	27
02	Isaiah Wong		7-10	2-2	5-6	0	5	5	2	21	3	0	1	0	30
23	Kameron McGustv	9	5-9	1-3	1-1	0	1	1	4	12	2	1	0	0	22
05	Harlond Beverly	9	3-3	1-3	2-2	0	7	7	1	9	6	5	0	2	26
	Anthony Walker		4-7	0-0	1-2	3	0	3	4	9	0	1	0	1	16
11	Filippos Gkogkos		0-0	0-0	0-0	0	0	0	0	0	0	0	0	0	16
	Rodnev Miller		4-4	0-0	3-4	3	4	7	2	11	0	0	1	0	24
14			4-4	0-0	3-4	0	2	2	- 2	11	U	U	1	U	24
	Team Totals		30-52	8-20	17-21	7	28	35	19	85	17	11	5	4	200
	% 1st Half: 15-27 55.6%		half: 15			ne: 3									Deadball
	% 1st Half: 4-10 40.0% % 1st Half: 4-7 57.1%		i half: 4 i half: 13			ne: 1			.0%					R	ebounds 4
oe.	ials: Doug Shows,Tony Hend														
Tech	nical fouls: Boston College-J ndance: 5465				ykes.										
Sco	re by periods	1st	2nd T	otal					In	0	ff	2nd	Fa	et	- 1
		23		58			Point	s	Paint	: T/	o c	hano	e Bro	sak	Bench
		38		35			BC		38	1	0	12	1		24
Large	Miami 38 47 85 UM 38 13 13 13 29  Last FG - BC 2nd-00:21, UM 2nd-00:32  Last FG - BC 2nd-00:21, UM 2nd-00:32  Score teled - 3 times.  Last Grade - BC by 5 1st-17:32 UM by 29 2nd-00:32.														
BC le	d for 05:37. UM led for 31:20.	Game	was tied	for 03:03.				_							

333 Ody Oquama	Ody Oquama			3-Ptr											
333 Ody Oquama	Ody Oquama		FC FCA			Ret	oun	ds							
00 Brandon Childress         9         51-12         2-4         3-5         0         4         2         15         1         1         0         0         2         3         2         2         15         1         1         0         0         3         3         1         0         0         2         3         3         2         2         3         3         2         2         2         2         3         3         1         0         1         1         0         0         2         3         3         1         0         1         0         0         0         0         0         3         3         1         0 <td< th=""><th></th><th></th><th></th><th>FG-FGA</th><th>FT-FTA</th><th>Off</th><th>Def</th><th>Tot</th><th>PF</th><th>TP</th><th>A</th><th>TO</th><th>Blk</th><th>Sti</th><th>Min</th></td<>				FG-FGA	FT-FTA	Off	Def	Tot	PF	TP	A	TO	Blk	Sti	Min
11 Torry Johnson   1-4	Brandon Childress		1-4	0-0	0-0	2	4	6	3	2	0	2	0	0	14
11 Torry Johnson   9		a	5-12	2-4	3-5	0	4	4	2	15	1	1	0	ol	31
33 Andrien White   0	Forry Johnson		1-4	0-1	1-2	0	3	3	2	3	1	2	0	2	30
22   Sainh Muclus   2-3   0-0   0-0   1   3   4   1   4   0   2   0   0   1   3	Andrien White		0-4	0-3	0-0	0	3	3	1	0	0	1	0	0	18
01 Issiali Muclus   2-3   0-0   0-0   1   3   4   1   4   0   2   0   0   1   2   2   2   2   2   2   2   2   2	Chaundee Brown	0	2-7	0-2	0-0	1	5	6	3	4	1	1	0	ol	23
os Jahcobi Neath  3-6 1-3 0-0 0 1 1 1 7 6 2 0 0 2  52 Ismael Massoud  57 3-3 0-0 0 3 3 2 1 3 0 1 2 0 2  53 Ismael Massoud  57 3-3 0-0 0 3 3 2 1 3 0 1 2 0 2  53 Olivier Sarr  2-7 0 0-0 2-6 0 5 5 5 6 0 2 3 0 2  50 Olivier Sarr  10 Olivier Sarr  10 Olivier Sarr  10 0 0 0 0 0 0 0 0 0 0 0 0 0 0 0 0  10 0 0 0	Isaiah Mucius	-	2-3	0-0	0-0	1	3	4	1	4	0	2	0	0	18
23 I Smell Massoud   5-7   3-3   0-0   0   3   3   2   13   0   1   2   0   15    30 Olivier Sarra   2-7   0-0   2-6   0   5   5   6   0   2   3   0   1    31 I Blake Buchanna   0-0   0   0-0   0   0   0   0   0   0	Sharone Wright, Ir.		0-0	0-0	0-0	0	0	ó	1	0	0	0	0	ō	- 1
22   7   0   0   2   6   0   5   5   5   6   0   2   5   5   5	lahcohi Neath		3-6	1-3	0-0	0	1	1	1	7	6	2	0	0	24
20	smael Massoud		5-7	3-3	0-0	ō	3	3	2	13	0	1	2	ō	19
Team     21-54   6-16   6-13   5-32   32   15-4   9-14   5-2   200   70   70   70   70   70   70	Olivier Sarr		2-7	0-0	2-6	0	5		5		0	2	3	o	21
Totals   21-54   6-16   6-13   5-32   37   21   54   9-14   5-2   200   100	Blake Buchanan		0-0	0-0	0-0	0	0	0	0	0	0	0	0	ol	- 1
FG % 11 Heff: 11-26 4-23%   2nd 148f: 10-28 35.7%   Centre 21-58 35.0%   Centre 21-58 35.0%	Team					1	1	2							
FG % 11 Heff: 11-26 4-23%   2nd 148f: 10-28 35.7%   Centre 21-58 35.0%   Centre 21-58 35.0%	Totals	$\neg$	21-54	6-16	6-13	5	32	37	71	54	a	14	5	- 2	200
os Keith Stone r 1-6 0-3 0-1 0 5 5 4 2 0 0 1 1 2 2 1 8 Rodney Miller c 3-5 0-0 2-5 5 5 5 10 2 8 1 2 1 0 1 1 2 1 0 1 1 1 1 1 1 0 0 1 2 2 1 1 1 1															
1.4 Rodney Miller     c     3-5     0-0     2-5     5     5     10     2     8     1     2     1     0     15       00 Chris Lykes     9     3-10     2-2     5-6     0     2     2     1     13     3     2     0     1       20 D) Vassiljevic     9     4-8     2-5     1-3     0     5     5     1     11     1     0     0     1     26       20 Isaiah Wonq     9     5-10     1-4     2-2     1     3     4     1     3     1     0     1     26															
00 Chris Lykes 9 3-10 2-2 5-6 0 2 2 1 13 3 2 0 1 26 2 2 1 2 2 2 2 2 2 2 2 2 2 2 2 2 2						10		- 5	4	21	0	0			
or DJ Vasiljevic 9 4-8 2-5 1-3 0 5 5 1 11 1 0 0 1 26 1 1 1 1 1 1 1 2 1 2 1 2 1 2 1 2 1															
oz Isaiah Wong g 5-10 1-4 2-2 1 3 4 1 13 3 1 0 1 29													1	0	19
	Chris Lykes	9	3-10	2-2	5-6	0	2	2	1	13	3	2	1	0	19
	Chris Lykes DJ Vasiljevic	9	3-10 4-8	2-2	5-6 1-3	0	5	2	1	13 11	3	2	0 0	1	19 28 26
os Harlond Beverly	Chris Lykes DJ Vasiljevic Isaiah Wong	9	3-10 4-8 5-10	2-2 2-5 1-4	5-6 1-3 2-2	0 0 1	5	2 5 4	1 1 1	13 11 13	1 3	0	0 0	0 1 1	19 28 26 29
	Chris Lykes DJ Vasiljevic Isaiah Wong Harlond Beverly	9	3-10 4-8 5-10 1-5	2-2 2-5 1-4 0-1	5-6 1-3 2-2 0-0	0 0 1 0	2 5 3 2	2 5 4 2	1 1 1 1	13 11 13 2	3 1 3 3	0 1 0	0 0 0	0 1 1 1 0	19 28 26 29 14
	Chris Lykes DJ Vasiljevic Isaiah Wong Harlond Beverly Anthony Walker	9	3-10 4-8 5-10 1-5 1-4	2-2 2-5 1-4 0-1 0-0	5-6 1-3 2-2 0-0 0-0	0 0 1 0	2 5 3 2	2 5 4 2	1 1 1 1 2	13 11 13 2 2	3 1 3 3 0	2 0 1 0 0	1 0 0 0 0	0 1 1 1 0 0	19 28 26 29 14
21 Sam Waardenburg 3-5 1-3 2-2 1 6 7 1 9 0 2 0 2 26	Chris Lykes DJ Vasiljevic Isaiah Wonq Harlond Beverly Anthony Walker Sam Waardenburg	9	3-10 4-8 5-10 1-5 1-4 3-5	2-2 2-5 1-4 0-1 0-0 1-3	5-6 1-3 2-2 0-0 0-0 2-2	0 0 1 0 0	2 5 3 2 1 6	2 5 4 2 1 7	1 1 1 2 1	13 11 13 2 2 9	3 1 3 0 0	2 0 1 0 0 2	1 0 0 0 0 0 0	0 1 1 1 0 0 2	19 28 26 29 14 11 26
21 Sam Waardenburg 3-5 1-3 2-2 1 6 7 1 9 0 2 0 2 26 23 Kameron McGusty 4-9 2-3 1-2 2 3 5 1 11 0 1 0 0 22	Chris Lykes DJ Vasiljevic Isaiah Wonq Harlond Beverly Anthony Walker Sam Waardenburg Kameron McGusty	9	3-10 4-8 5-10 1-5 1-4 3-5	2-2 2-5 1-4 0-1 0-0 1-3	5-6 1-3 2-2 0-0 0-0 2-2	0 0 1 0 0 1 2	2 5 3 2 1 6 3	2 5 4 2 1 7 5	1 1 1 2 1	13 11 13 2 2 9	3 1 3 0 0	2 0 1 0 0 2	1 0 0 0 0 0 0	0 1 1 1 0 0 2	19 28 26 29 14
						0		5	4	2	0	0	1	4	
1 Anthony Walker 1-4 0-0 0-0 0 1 1 3 3 0 0 0 0 11	Chris Lykes DJ Vasiljevic Isaiah Wong Harlond Beverly	9	3-10 4-8 5-10 1-5	2-2 2-5 1-4 0-1	5-6 1-3 2-2 0-0	0 0 1 0	2 5 3 2	2 5 4 2	1 1 1 1	13 11 13 2	3 1 3 3	0 1 0	0 0 0	0 1 1 1 0	19 28 26 29 14
	Chris Lykes DJ Vasiljevic Isaiah Wong Harlond Beverly Anthony Walker	9	3-10 4-8 5-10 1-5 1-4	2-2 2-5 1-4 0-1 0-0	5-6 1-3 2-2 0-0 0-0	0 0 1 0	2 5 3 2	2 5 4 2	1 1 1 1 2	13 11 13 2 2	3 1 3 3 0	2 0 1 0 0	1 0 0 0 0	0 1 1 1 0 0	19 28 26 29 14
21 Sam Waardenburg 3-5 1-3 2-2 1 6 7 1 9 0 2 0 2 26	Chris Lykes DJ Vasiljevic Isaiah Wonq Harlond Beverly Anthony Walker Sam Waardenburg	9	3-10 4-8 5-10 1-5 1-4 3-5	2-2 2-5 1-4 0-1 0-0 1-3	5-6 1-3 2-2 0-0 0-0 2-2	0 0 1 0 0	2 5 3 2 1 6	2 5 4 2 1 7	1 1 1 2 1	13 11 13 2 2 9	3 1 3 0 0	2 0 1 0 0 2	1 0 0 0 0 0 0	0 1 1 1 0 0 2	19 28 26 29 14 11 26
21 Sam Waardenburg 3-5 1-3 2-2 1 6 7 1 9 0 2 0 2 26 23 Kameron McGusty 4-9 2-3 1-2 2 3 5 1 11 0 1 0 0 22	Chris Lykes DJ Vasiljevic Isaiah Wonq Harlond Beverly Anthony Walker Sam Waardenburg Kameron McGusty	9	3-10 4-8 5-10 1-5 1-4 3-5	2-2 2-5 1-4 0-1 0-0 1-3	5-6 1-3 2-2 0-0 0-0 2-2	0 0 1 0 0 1 2	2 5 3 2 1 6 3	2 5 4 2 1 7 5	1 1 1 2 1	13 11 13 2 2 9	3 1 3 0 0	2 0 1 0 0 2	1 0 0 0 0 0 0	0 1 1 1 0 0 2	19 28 26 29 14 11 26
21 Sam Waardenburg 3-5 1-3 2-2 1 6 7 1 9 0 2 0 2 26	Chris Lykes DJ Vasiljevic Isaiah Wonq Harlond Beverly Anthony Walker Sam Waardenburg Kameron McGusty	9	3-10 4-8 5-10 1-5 1-4 3-5	2-2 2-5 1-4 0-1 0-0 1-3	5-6 1-3 2-2 0-0 0-0 2-2	0 0 1 0 0 1 2	2 5 3 2 1 6 3	2 5 4 2 1 7 5	1 1 1 2 1	13 11 13 2 2 9	3 1 3 0 0	2 0 1 0 0 2	1 0 0 0 0 0 0	0 1 1 1 0 0 2	19 28 26 29 14 11 26
00 C		saiah Mucius harone Wright, Jr. ahcobi Neath smael Massoud blivier Sarr lake Buchanan eam otals 6 1st Helf: 11-26 42-3% 6 1st Helf: 12-2 50.0% ni 71 + 13-12, 5-10 / layer cieth Stone	saiah Mucius inarne Wiright, Jr. ahcobi Neath smael Massoud livier Sarr slake Buchanan eam o'otals is teltair: 11-26 42-3% - 27x is telt telt: 12-2 28-6% - 27x is telt telt: 12-2 50-0% - 27x dayer clearer	2-3	salah Muclus 2-3 0-0 harone Windh, Jr. 0-0 0-0 hacobi Neath 3-6 1-3 manel Massoud 5-7 3-6 hace Service 2-7 0-0 house Service 2-7 0-0 house Service 2-7 0-0 house Service 2-7 0-0 house Service 3-7 0-0 house 3-7	saiah Mucius	salah Muclus 2-3 0-0 0-0 1 harborne Windh, Jr. 0-0 0-0 0-0 1 harborne Windh, Jr. 0-0 0-0 0-0 0-0 ahcobi Neath 3-6 1-3 0-0 0 maneel Massoud 5-7 3-3 0-0 0 maneel Massoud 5-7 3-3 0-0 0 maneel Massoud 5-7 0-0 0-0 0-0 0-0 0-0 0-0 0-0 0-0 0-0 0	saiah Mucius         2-3         0-0         0-0         1         3           Jahrone Windth, Jr.         0-0         0-0         0-0         0	salah Muclus 2-3 0-0 0-0 1 3 4 4 1 1 1 1 1 1 1 1 1 1 1 1 1 1 1 1	saiah Muclus	saish Muclus 2-3 0-0 0-0 1 3 4 1 4 A Inharone Windh Jr. 0-0 0-0 0-0 0-0 1 3 4 1 4 A Inharone Windh Jr. 0-0 0-0 0-0 0-0 0 0 1 1 3 4 1 A Inharone Windh Jr. 0-0 0 0-0 0-0 0 0 1 1 1 7 Fixed Massoud 5-7 3-3 0-0 0 1 1 1 7 Fixed Massoud 5-7 3-3 0-0 0 3 3 2 13 0 3 1 1 1 7 Fixed Massoud 5-7 0-0 0-0 0-0 0 1 5 5 5 6 6 A Inharone Windh Jr. 0-0 0-0 0-0 0 1 1 1 7 7 Fixed Massoud 5-7 0-0 0-0 0-0 0 1 1 7 7 Fixed Massoud 5-7 0-0 0-0 0-0 0 1 1 7 7 Fixed Massoud 5-7 0-0 0-0 0-0 0 1 1 7 7 Fixed Massoud 5-7 0-0 0-0 0-0 0-0 0-0 0 1 1 7 7 Fixed Massoud 5-7 0-0 0-0 0-0 0-0 0-0 0-0 0-0 0-0 0-0 0	saiah Muclus	saish Muclus 2-3 0-0 0-0 1 3 4 1 4 0 2 and the form Windly Jr. 0-0 0 0 1 0 0 0 1 0 0 0 and the form Windly Jr. 0-0 0 0 0 0 0 0 1 0 0 0 1 0 0 and the form Windle Start S	saiah Muclus 2-3 0-0 0-0 1 3 4 1 4 0 2 0 0 and a 1 4 4 0 2 1 0 4 0 2 1 1 4 4 0 2 2 0 4 0 4 0 4 1 4 4 0 2 2 0 4 0 4 0 4 1 4 4 0 2 2 0 4 0 4 0 4 1 4 4 0 2 1 0 4 0 4 1 4 4 1 4 4 0 2 2 0 4 1 4 1 4 4 0 2 2 0 4 1 4 1 4 4 1 4 1 4 1 4 1 4 1 4 1 4 1	saiah Muclus

Official Basketball Box S Miami vs Virginia Tech	cor	e Gai	ne Tota	als Fi	nal S	Statist	ics						
02/19/20 9:00 p.m. at I	Blac	ksburg,	Va. (C	assell (	Colis	eum)							
Miami 102 • 14-12, 6-1	0 A 0	cc											
		Total	3-Ptr		Reb	ounds							
## Player		FG-FGA	FG-FGA	FT-FTA	Off I	Def Tot		TP	Α	TO	Blk 5	Stl	Min
04 Keith Stone	f	5-10	1-3	1-2		14 18	3	12	1	2	2	0	47
14 Rodney Miller	С	5-10	0-1	0-0	2	3 5	2	10	0	0	2	0	35
00 Chris Lykes	g	8-16	3-7	4-4	1	2 3	4	23	4	2	0	2	34
01 DJ Vasiljevic	9	1-9	0-6	4-4	1	4 5	0	6	1	0	0	0	44
02 Isaiah Wong	9	6-16	1-4	14-14	3	9 12	2	27	1	5	1	0	42
os Harlond Beverly		0-0	0-0	0-0	0	1 1	0	0	2	0	0	0	9
11 Anthony Walker 21 Sam Waardenburg		1-4	1-2	0-0	0	1 1	5	3	0	0	2	0	17
23 Kameron McGustv		7-14	1-5	6-8	0	4 4	1	21	1	4	1	0	44
Team		7-14	1-3	0-0	4	1 5	-	21	-	7	-	ď	77
Totals		33-79	7-28	29-32		40 55	19	102	10	13	8	2	275
FG % 1st Half: 14-31 45.2% 3FG % 1st Half: 3-9 33.3% FT % 1st Half: 10-10 100.0	2ni 2ni	d half: 11 d half: 3 d half: 11	12 25.0	0% OT:	1-7	14.39	% G	ame: ame: ame:	7-2	8 2	5.0%		eadball bounds 1,1
Virginia Tech 95 • 15-1	1, 6		3-Ptr										
		Total		FT-FTA		ounds	PF	TP		TO		1	
## Player 02 Landers Nolley II	-	4-21	1-8	9-10	2	9 11	4	18	1 1	2	1 1	Stl	Min 40
14 P.1. Horne	f	1-4	0-3	0-0	0	4 4	5	2	0	1	0	0	30
na Wahissa Bede		3-9	1-4	1-3	0	5 5	1	8	6	1	1	2	48
04 Nahiem Allevne	q	4-8	1-3	0-0	0	3 3	1	9	0	0	Ô	1	29
23 Tyrece Radford	9	10-21	0-0	6-6	5	5 10	4	26	2	1	1	3	50
00 Hunter Cattoor	,	2-5	2-3	0-0	0	1 1	0	6	0	1	0	0	11
01 Isaiah Wilkins		0-0	0-0	0-0	0	0 0	2	0	0	0	0	0	8
15 Jalen Cone		5-14	4-9	6-7	0	0 0	2	20	2	1	0	0	36
21 John Ojiako		2-4	0-0	2-2	2	4 6	4	6	0	1	5	0	23
Team					4	1 5						_	
Totals		31-86	9-30	24-28	13	32 45	23	95	11	8	8	6	275
FG % 1st Half: 10-27 37.0% 3FG % 1st Half: 4-10 40.0% FT % 1st Half: 8-11 72.7%	2ni	d half: 13 d half: 3 d half: 16	10 30.0	0% OT:			% G	ame: ame: ame:	9-3	0 3	0.0%		eadball sbounds 5,1
Officials: Keith Kimble,Earl Wats Technical fouls: Miami-Sam Waa Attendance: 8428				TEAM.									
Score by periods	1st	2nd OT		Tot			In	0		2nd	Fas		
Miami	41	36 7		12 10	4	Points UM	Paint 36	T/		hance 19	Brea 6	ik l	Bench 24
Virginia Tech	32	45 7	6	5 <b>9</b> !	5	VT	38	1	2	15	15		32
Last FG - UM 0T3-00:20, VT 0T3-00:49. Score tied - 10 times. Largest lead - UM by 12 1st-01:04, VT by 7 2nd-04:35. Lead changed - 8 times. UM led for 37:50x VT led for 11:32. Game was tied for 08:20.													



#### Miami Player High/Low Analysis (as of Feb 19, 2020) All games

#### **Miami - INDIVIDUAL GAME HIGHS**

Delate			Manager McCorbook Co. 1. Ct. 1. (42/24/42)
Points	28		Kameron McGusty vs Coppin State (12/21/19)
	28		Chris Lykes at Illinois (12/02/19)
	27		Isaiah Wong at Virginia Tech (02/19/20)
	27		Chris Lykes at Clemson (12/31/19)
Field Cools Made	25		DJ Vasiljevic vs Missouri State (11/21/19)
Field Goals Made	11		Chris Lykes at Illinois (12/02/19)
Field Cool Att	10		Chris Lykes at Clemson (12/31/19)
Field Goal Att.	22		DJ Vasiljevic vs NC State (02/05/20)
	18 18		Chris Lykes vs #9 Florida State (01/18/20)
EC Det (min E made)	.833	(5-6)	Kameron McGusty at Clemson (12/31/19)
FG Pct (min 5 made)	.833	(5-6)	Isaiah Wong at Pittsburgh (02/02/20) Rodney Miller vs Virginia Tech (01/28/20)
	.833	(5-6)	DJ Vasiljevic vs Alabama A&M (12/14/19)
	.833	(5-6)	Rodney Miller vs Florida Atlantic (11/08/19)
3-Point FG Made	.055	(3-0)	Chris Lykes vs #9 Florida State (01/18/20)
3-Follic FG Made	6		DJ Vasiljevic at Illinois (12/02/19)
3-Point FG Att.	14		DJ Vasiljevic vs NC State (02/05/20)
3-FOILLE GALL.	11		DJ Vasiljevic vs Ne State (02/05/20)  DJ Vasiljevic at #13/11 Louisville (01/07/20)
	11		DJ Vasiljevic vs Coppin State (12/21/19)
3-Pt FG Pct (min 2 made)	1.000	(2-2)	Chris Lykes vs Wake Forest (02/15/20)
3 Ter Gree (min 2 made)	1.000	(2-2)	Isaiah Wong vs Boston College (02/12/20)
	1.000	(2-2)	Isaiah Wong at #8 Florida State (02/08/20)
	1.000	(2-2)	Isaiah Wong at Pittsburgh (02/02/20)
Free Throws Made	1.000	(2 2)	Isaiah Wong at Virginia Tech (02/19/20)
rice illiows ridde	8		Harlond Beverly at #8 Florida State (02/08/20)
	8		Chris Lykes at #13/11 Louisville (01/07/20)
	8		DJ Vasiljevic vs Coppin State (12/21/19)
Free Throw Att.	14		Isaiah Wong at Virginia Tech (02/19/20)
rice illiow /tet.	10		Harlond Beverly at #8 Florida State (02/08/20)
FT Pct (min 5 made)	1.000	(14-14)	Isaiah Wong at Virginia Tech (02/19/20)
	1.000	(8-8)	Chris Lykes at #13/11 Louisville (01/07/20)
	1.000	(8-8)	DJ Vasiljevic vs Coppin State (12/21/19)
	1.000	(7-7)	Chris Lykes at NC State (01/15/20)
	1.000	(6-6)	Sam Waardenburg at #8 Florida State (02/08/20)
	1.000	(6-6)	Kameron McGusty at #8 Duke (01/21/20)
	1.000	(5-5)	Isaiah Wong at North Carolina (01/25/20)
	1.000	(5-5)	Anthony Walker at North Carolina (01/25/20)
	1.000	(5-5)	DJ Vasiljevic at Clemson (12/31/19)
Rebounds	18	, ,	Keith Stone at Virginia Tech (02/19/20)
	13		Rodney Miller at #8 Duke (01/21/20)
Assists	6		Harlond Beverly vs Boston College (02/12/20)
	6		Harlond Beverly vs Virginia Tech (01/28/20)
	6		Kameron McGusty vs #9 Florida State (01/18/20)
	6		Harlond Beverly vs Coppin State (12/21/19)
	6		Chris Lykes vs Temple (12/17/19)
Steals	5		Chris Lykes vs Temple (12/17/19)
	4		Chris Lykes at Illinois (12/02/19)
Blocked Shots	3		Sam Waardenburg vs Temple (12/17/19)
	3		Anthony Walker vs UConn (11/24/19)
Turnovers	6		Isaiah Wong at #8 Florida State (02/08/20)
	6		Chris Lykes vs #9 Florida State (01/18/20)
	6		Kameron McGusty vs #2 Duke (01/04/20)
	6		Chris Lykes vs Florida (11/22/19)

Fouls	5	Sam Waardenburg at Virginia Tech (02/19/20)
	5	Chris Lykes vs Pittsburgh (01/12/20)
	5	Keith Stone at Clemson (12/31/19)
	5	Keith Stone vs Temple (12/17/19)
Minutes	47	Keith Stone at Virginia Tech (02/19/20)
	44	Kameron McGusty at Virginia Tech (02/19/20)
	44	DJ Vasiljevic at Virginia Tech (02/19/20)
	43	DJ Vasiljevic at Clemson (12/31/19)
	42	Isaiah Wong at Virginia Tech (02/19/20)
	42	Chris Lykes vs #9 Florida State (01/18/20)

## Miami Team High/Low Analysis (as of Feb 19, 2020) All games

#### **Miami - TEAM GAME HIGHS**

POINTS	102		at Virginia Tech (02/19/20)
	91		COPPIN STATE (12/21/19)
	88		ALABAMA A&M (12/14/19)
	85		BOSTON COLLEGE (02/12/20)
	81		at #8 Florida State (02/08/20)
	81		at Illinois (12/02/19)
FIELD GOALS MADE	33		at Virginia Tech (02/19/20)
	32		at Illinois (12/02/19)
FIELD GOAL ATTEMPTS	79		at Virginia Tech (02/19/20)
	72		QUINNIPIAC (11/16/19)
FIELD GOAL PERCENTAGE	.593	(32-54)	at Illinois (12/02/19)
	.577	(30-52)	BOSTON COLLEGE (02/12/20)
3 PT FIELD GOALS MADE	18	(00 0-)	COPPIN STATE (12/21/19)
	12		QUINNIPIAC (11/16/19)
3 PT FG ATTEMPTS	38		COPPIN STATE (12/21/19)
	31		at #13/11 Louisville (01/07/20)
3 PT FG PERCENTAGE	.556	(10-18)	at Illinois (12/02/19)
	.474		COPPIN STATE (12/21/19)
	.462	(12-26)	QUINNIPIAC (11/16/19)
FREE THROWS MADE	29	()	at Virginia Tech (02/19/20)
	22		ALABAMA A&M (12/14/19)
FREE THROW ATTEMPTS	32		at Virginia Tech (02/19/20)
	30		ALABAMA A&M (12/14/19)
FREE THROW PERCENTAGE	.944	(17-18)	at North Carolina (01/25/20)
	.906	(29-32)	at Virginia Tech (02/19/20)
REBOUNDS	55	(== ==)	at Virginia Tech (02/19/20)
	45		QUINNIPIAC (11/16/19)
ASSISTS	17		BOSTON COLLEGE (02/12/20)
	16		COPPIN STATE (12/21/19)
	16		ALABAMA A&M (12/14/19)
	16		at UCF (11/12/19)
STEALS	10		NC STATE (02/05/20)
	9		vs Temple (12/17/19)
BLOCKED SHOTS	8		at Virginia Tech (02/19/20)
2200.122 0.1010	7		PITTSBURGH (01/12/20)
	7		ALABAMA A&M (12/14/19)
TURNOVERS	24		#9 FLORIDA STATE (01/18/20)
	17		COPPIN STATE (12/21/19)
FOULS	21		at Illinois (12/02/19)
	19		at Virginia Tech (02/19/20)
	19		BOSTON COLLEGE (02/12/20)
			(,,)



#### Miami Season Schedule/Results & Leaders (as of Feb 19, 2020) All games

RECORD:	OVERALL	HOME	AWAY	NEUTRAL
ALL GAMES	14-12	8-4	4-6	2-2
CONFERENCE	6-10	4-4	2-6	0-0
NON-CONFERENCE	8-2	4-0	2-0	2-2

Date	Opponent		Score		Att.	High Points	High Rebounds
11/05/19	*#5 LOUISVILLE		74-87	L	7576	(18)Chris Lykes	(9)Rodney Miller
11/08/19	FLORIDA ATLANTIC	W	74-60		5168	(15)Chris Lykes	(11)Sam Waardenburg
11/12/19	at UCF	W	79-70		7514	(17)Kameron McGusty	(10)Kameron McGusty
11/16/19	QUINNIPIAC	W	80-52		4882	(22)Kameron McGusty	(10)DJ Vasiljevic
11/21/19	#vs Missouri State	W	74-70		2914	(25)DJ Vasiljevic	(8)Rodney Miller
11/22/19	#vs Florida		58-78	L	3245	(16)Chris Lykes	(5)Sam Waardenburg
							(5)Kameron McGusty
11/24/19	#vs UConn		55-80	L	3122	(11)DJ Vasiljevic	(5)Sam Waardenburg
12/02/19	+at Illinois	W	81-79		11819	(28)Chris Lykes	(8)Sam Waardenburg
12/14/19	ALABAMA A&M	W	88-74		4649	(21)Kameron McGusty	(9)Sam Waardenburg
12/17/19	&vs Temple	W	78-77		5064	(17)Chris Lykes	(10)Kameron McGusty
12/21/19	COPPIN STATE	W	91-60		4963	(28)Kameron McGusty	(11)Sam Waardenburg
12/31/19	*at Clemson	Wot	73-68		5549	(27)Chris Lykes	(9)Keith Stone
01/04/20	*#2 DUKE		62-95	L	7049	(12)Kameron McGusty	(6)Sam Waardenburg
01/07/20	*at #13/11 Louisville		58-74	L	14980	(18)Kameron McGusty	(10)Sam Waardenburg
						(18)Chris Lykes	
01/12/20	*PITTSBURGH	W	66-58		6387	(19)Kameron McGusty	(10)Sam Waardenburg
01/15/20	*at NC State		63-80	L	15801	(20)Chris Lykes	(8)Kameron McGusty
01/18/20	*#9 FLORIDA STATE		79-83	Lot	6212	(24)Chris Lykes	(11)Sam Waardenburg
01/21/20	*at #8 Duke		59-89	L	9314	(13)Rodney Miller	(13)Rodney Miller
						(13)Kameron McGusty	
01/25/20	*at North Carolina		71-94	L	21125	(19)Isaiah Wong	(4)Rodney Miller
01/28/20	*VIRGINIA TECH	W	71-61		5197	(18)DJ Vasiljevic	(8)Rodney Miller
02/02/20	*at Pittsburgh		57-62	L	9759	(16)Rodney Miller	(9)DJ Vasiljevic
02/05/20	*NC STATE		72-83	L	5164	(20)Harlond Beverly	(7)Anthony Walker
							(7)Isaiah Wong
							(7)Sam Waardenburg
02/08/20	*at #8 Florida State		81-99	L	11500	(23)Isaiah Wong	(5)Anthony Walker
02/12/20	*BOSTON COLLEGE	W	85-58		5465	(21)Isaiah Wong	(7)Harlond Beverly
							(7)Rodney Miller
02/15/20	*WAKE FOREST	W	71-54		5360	(13)Chris Lykes	(10)Rodney Miller
						(13)Isaiah Wong	
02/19/20	*at Virginia Tech	Wo3	102-95		8428	(27)Isaiah Wong	(18)Keith Stone

<sup>\* =</sup> Conference game

<sup># =</sup> Charleston Classic (Charleston, S.C.)
+ = Big Ten/ACC Challenge (Champaign, Ill.)
& = Air Force Reserve Basketball Hall of Fame Invitational (Brooklyn, N.Y.)

Attendance Summary	Games	Attend	Avg/Game
Home	12	68072	5673
Away	10	115789	11579
Neutral	4	14345	3586
Total	26	198206	7623

#### Miami Individual Double-Doubles (as of Feb 19, 2020) All games

Kameron McGusty	17 pts, 10 reb; at UCF, 11/12/19
Kameron McGusty	12 pts, 10 reb; vs Temple, 12/17/19
Rodney Miller	13 pts, 13 reb; at #8 Duke, 01/21/20
Keith Stone	12 pts, 18 reb; at Virginia Tech, 02/19/20
DJ Vasiljevic	13 pts, 10 reb; QUINNIPIAC, 11/16/19
Sam Waardenburg	15 pts, 11 reb; COPPIN STATE, 12/21/19
Isaiah Wong	27 pts. 12 reb: at Virginia Tech. 02/19/20



## Miami Team Game-by-Game (as of Feb 19, 2020) All games

#### TEAM STATISTICS

				Total		3-Point	ers	Free thr	ows		Rebou	nds								
Opponent	Date	Score		fg-fga	pct	3fg-fga	pct	ft-fta	pct	off	def	tot	avg	pf	а	t/o	blk	stl	pts	avg
#5 LOUISVILLE	11/05/19	74-87	L	30-69	.435	10-24	.417	4-11	.364	13	22	35	35.0	13	12	10	4	6	74	74.0
FLORIDA ATLANTIC	11/08/19	74-60	W	30-66	.455	5-18	.278	9-14	.643	11	28	39	37.0	10	13	6	3	8	74	74.0
at UCF	11/12/19	79-70	W	29-62	.468	5-20	.250	16-22	.727	12	21	33	35.7	16	16	9	2	7	79	75.7
QUINNIPIAC	11/16/19	80-52	W	30-72	.417	12-26	.462	8-9	.889	10	35	45	38.0	12	12	9	5	6	80	76.8
vs Missouri State	11/21/19	74-70	W	25-57	.439	9-22	.409	15-17	.882	7	18	25	35.4	18	7	9	4	6	74	76.2
vs Florida	11/22/19	58-78	L	23-55	.418	7-19	.368	5-11	.455	7	21	28	34.2	13	10	14	4	6	58	73.2
vs UConn	11/24/19	55-80	L	25-54	.463	4-10	.400	1-2	.500	7	19	26	33.0	14	13	12	4	4	55	70.6
at Illinois	12/02/19	81-79	W	32-54	.593	10-18	.556	7-13	.538	4	19	23	31.8	21	9	11	2	7	81	71.9
ALABAMA A&M	12/14/19	88-74	W	29-56	.518	8-19	.421	22-30	.733	10	23	33	31.9	12	16	10	7	3	88	73.7
vs Temple	12/17/19	78-77	W	30-60	.500	4-18	.222	14-22	.636	5	32	37	32.4	13	9	11	4	9	78	74.1
COPPIN STATE	12/21/19	91-60	W	28-55	.509	18-38	.474	17-20	.850	4	34	38	32.9	13	16	17	6	7	91	75.6
at Clemson	12/31/19	73-68	Wot	28-64	.438	8-25	.320	9-10	.900	8	28	36	33.2	16	9	12	2	7	73	75.4
#2 DUKE	01/04/20	62-95	L	23-58	.397	2-12	.167	14-18	.778	9	15	24	32.5	13	6	15	3	7	62	74.4
at #13/11 Louisville	01/07/20	58-74	L	17-61	.279	8-31	.258	16-19	.842	7	30	37	32.8	16	5	5	2	5	58	73.2
PITTSBURGH	01/12/20	66-58	W	27-51	.529	6-24	.250	6-10	.600	9	25	34	32.9	12	14	16	7	3	66	72.7
at NC State	01/15/20	63-80	L	20-55	.364	3-16	.188	20-25	.800	17	23	40	33.3	16	3	15	2	3	63	72.1
#9 FLORIDA STATE	01/18/20	79-83	Lot	29-62	.468	11-24	.458	10-17	.588	14	27	41	33.8	18	13	24	4	7	79	72.5
at #8 Duke	01/21/20	59-89	L	18-60	.300	4-18	.222	19-22	.864	12	23	35	33.8	10	6	13	1	7	59	71.8
at North Carolina	01/25/20	71-94	L	24-58	.414	6-24	.250	17-18	.944	2	19	21	33.2	10	8	10	4	4	71	71.7
VIRGINIA TECH	01/28/20	71-61	W	26-53	.491	6-15	.400	13-16	.813	6	30	36	33.3	12	10	16	4	5	71	71.7
at Pittsburgh	02/02/20	57-62	L	19-49	.388	3-22	.136	16-19	.842	7	24	31	33.2	15	7	13	4	4	57	71.0
NC STATE	02/05/20	72-83	L	24-60	.400	5-23	.217	19-28	.679	15	25	40	33.5	17	7	14	2	10	72	71.0
at #8 Florida State	02/08/20	81-99	L	26-64	.406	8-24	.333	21-25	.840	9	15	24	33.1	17	8	13	1	6	81	71.5
BOSTON COLLEGE	02/12/20	85-58	W	30-52	.577	8-20	.400	17-21	.810	7	28	35	33.2	19	17	11	5	4	85	72.0
WAKE FOREST	02/15/20	71-54	W	25-62	.403	8-21	.381	13-21	.619	9	33	42	33.5	14	11	8	2	6	71	72.0
at Virginia Tech	02/19/20	102-95	Wot	33-79	.418	7-28	.250	29-32	.906	15	40	55	34.3	19	10	13	8	2	102	73.2
Miami		1902		680-1548	.439	185-559	.331	357-472	.756	236	657	893	34.3	379	267	316	96	149	1902	73.2
Opponents		1940		742-1656	.448	196-569	.344	260-368	.707	309	690	999	38.4	442	408	326	114	159	1940	74.6

Games played: 26 Points/game: 73.2 FG Pct: 43.9 3FG Pct: 33.1 FT Pct: 75.6 Rebounds/game: 34.3 Assists/game: 10.3 Turnovers/game: 12.2 Assist/turnover ratio: 0.8 Steals/game: 5.7 Blocks/game: 3.7



## Miami Combined Team Statistics (as of Feb 19, 2020) Conference games only

RECORD:	OVERALL	HOME	AWAY	NEUTRAL
ALL GAMES	6-10	4-4	2-6	0-0
CONFERENCE	6-10	4-4	2-6	0-0
NON-CONFERENCE	0-0	0-0	0-0	0-0

					Total		3-Poir	nt	F-Thro	W		Rebou	ınds									
##	Player	gp-gs	min	avg	fg-fga	fg%	3fg-fga	3fg%	ft-fta	ft%	off	def	tot	avg	pf	dq	а	to	blk	stl	pts	avg
00	Chris Lykes	12-11	378	31.5	65-159	.409	25-60	.417	41-47	.872	5	18	23	1.9	30	1	30	26	5	8	196	16.3
01	DJ Vasiljevic	16-16	569	35.6	68-186	.366	32-111	.288	34-41	.829	7	67	74	4.6	20	0	17	19	1	11	202	12.6
23	Kameron McGusty	13-9	376	28.9	57-129	.442	16-50	.320	23-32	.719	5	37	42	3.2	18	0	17	37	2	4	153	11.8
02	Isaiah Wong	16-8	375	23.4	49-109	.450	12-28	.429	49-62	.790	16	36	52	3.3	27	0	14	29	5	8	159	9.9
14	Rodney Miller	15-14	389	25.9	53-90	.589	0-1	.000	22-36	.611	32	65	97	6.5	36	0	2	13	12	7	128	8.5
05	Harlond Beverly	16-5	361	22.6	43-111	.387	7-38	.184	25-30	.833	6	31	37	2.3	28	0	40	46	4	14	118	7.4
21	Sam Waardenburg	15-13	451	30.1	28-72	.389	6-29	.207	26-34	.765	21	65	86	5.7	26	1	17	14	13	12	88	5.9
04	Keith Stone	9-4	208	23.1	14-46	.304	2-19	.105	8-11	.727	16	32	48	5.3	26	1	6	7	5	10	38	4.2
11	Anthony Walker	13-0	182	14.0	19-47	.404	2-13	.154	13-16	.813	18	20	38	2.9	25	0	2	7	6	7	53	4.1
15	Willie Herenton	7-0	17	2.4	3-5	.600	1-2	.500	2-2	1.000	0	2	2	0.3	1	0	1	1	0	2	9	1.3
13	Filippos Gkogkos	5-0	10	2.0	0-3	.000	0-0	.000	0-0	.000	1	0	1	0.2	0	0	0	0	0	1	0	0.0
22	Deng Gak	1-0	12	12.0	0-0	.000	0-0	.000	0-1	.000	0	2	2	2.0	0	0	0	1	2	2	0	0.0
	Team										32	32	64					8				
	Total	16	3328		399-957	.417	103-351	.293	243-312	.779	159	407	566	35.4	237	3	146	208	55	86	1144	71.5
	Opponents	16	3325		473-1036	.457	124-340	.365	170-234	.726	185	430	615	38.4	286	3	260	196	76	109	1240	77.5

TEAM STATISTICS	UM	OPP
SCORING	1144	1240
Points per game	71.5	77.5
Scoring margin	-6.0	-
FIELD GOALS-ATT	399-957	473-1036
Field goal pct	.417	.457
3 POINT FG-ATT	103-351	124-340
3-point FG pct	.293	.365
3-pt FG made per game	6.4	7.8
FREE THROWS-ATT	243-312	170-234
Free throw pct	.779	.726
F-Throws made per game	15.2	10.6
REBOUNDS	566	615
Rebounds per game	35.4	38.4
Rebounding margin	-3.1	-
ASSISTS	146	260
Assists per game	9.1	16.3
TURNOVERS	208	196
Turnovers per game	13.0	12.3
Turnover margin	-0.7	-
Assist/turnover ratio	0.7	1.3
STEALS	86	109
Steals per game	5.4	6.8
BLOCKS	55	76
Blocks per game	3.4	4.8
ATTENDANCE	48410	96456
Home games-Avg/Game	8-6051	8-12057
Neutral site-Avg/Game	-	0-0

Score by Periods	1st	2nd	OT	OT2	OT3	Totals
Miami	520	578	28	6	12	1144
Opponents	581	621	27	6	5	1240

	Date	Opponent		Score	Att.
*	11/05/19	#5 LOUISVILLE	L	74-87	7576
*	12/31/19	at Clemson	Wot	73-68	5549
*	01/04/20	#2 DUKE	L	62-95	7049
*	01/07/20	at #13/11 Louisville	L	58-74	14980
*	01/12/20	PITTSBURGH	W	66-58	6387
*	01/15/20	at NC State	L	63-80	15801
*	01/18/20	#9 FLORIDA STATE	Lot	79-83	6212
*	01/21/20	at #8 Duke	L	59-89	9314
*	01/25/20	at North Carolina	L	71-94	21125
*	01/28/20	VIRGINIA TECH	W	71-61	5197
*	02/02/20	at Pittsburgh	L	57-62	9759
*	02/05/20	NC STATE	L	72-83	5164
*	02/08/20	at #8 Florida State	L	81-99	11500
*	02/12/20	BOSTON COLLEGE	W	85-58	5465
*	02/15/20	WAKE FOREST	W	71-54	5360
*	02/19/20	at Virginia Tech	Wo3	102-95	8428



#### Miami Combined Team Statistics (as of Feb 19, 2020) All games

RECORD:	OVERALL	HOME	AWAY	NEUTRAL
ALL GAMES	14-12	8-4	4-6	2-2
CONFERENCE	6-10	4-4	2-6	0-0
NON-CONFERENCE	8-2	4-0	2-0	2-2

					Total		3-Poir	nt	F-Thro	W		Rebou	ınds									
##	Player	gp-gs	min	avg	fg-fga	fg%	3fg-fga	3fg%	ft-fta	ft%	off	def	tot	avg	pf	dq	а	to	blk	stl	pts	avg
00	Chris Lykes	22-21	666	30.3	117-272	.430	42-107	.393	66-80	.825	5	36	41	1.9	56	1	56	45	7	24	342	15.5
01	DJ Vasiljevic	26-26	892	34.3	120-289	.415	61-174	.351	51-58	.879	8	102	110	4.2	33	0	28	26	2	16	352	13.5
23	Kameron McGusty	23-19	691	30.0	114-255	.447	33-98	.337	47-63	.746	9	86	95	4.1	28	0	40	54	3	16	308	13.4
14	Rodney Miller	25-24	625	25.0	83-140	.593	0-1	.000	27-47	.574	50	97	147	5.9	60	0	10	19	20	13	193	7.7
02	Isaiah Wong	26-8	504	19.4	62-144	.431	16-37	.432	56-69	.812	20	45	65	2.5	33	0	25	38	8	9	196	7.5
05	Harlond Beverly	26-5	544	20.9	71-174	.408	14-54	.259	39-51	.765	9	49	58	2.2	45	0	66	66	5	19	195	7.5
21	Sam Waardenburg	25-23	720	28.8	56-127	.441	12-44	.273	36-53	.679	41	111	152	6.1	45	1	27	28	25	19	160	6.4
04	Keith Stone	13-4	272	20.9	20-57	.351	3-22	.136	16-22	.727	20	39	59	4.5	38	2	8	10	7	12	59	4.5
11	Anthony Walker	22-0	288	13.1	29-72	.403	3-18	.167	15-21	.714	23	28	51	2.3	31	0	5	14	15	13	76	3.5
22	Deng Gak	7-0	84	12.0	5-8	.625	0-0	.000	2-6	.333	4	10	14	2.0	7	0	1	2	4	4	12	1.7
15	Willie Herenton	11-0	28	2.5	3-7	.429	1-4	.250	2-2	1.000	0	2	2	0.2	2	0	1	2	0	3	9	8.0
13	Filippos Gkogkos	7-0	14	2.0	0-3	.000	0-0	.000	0-0	.000	1	2	3	0.4	1	0	0	0	0	1	0	0.0
	Team										46	50	96					12				
	Total	26	5328		680-1548	.439	185-559	.331	357-472	.756	236	657	893	34.3	379	4	267	316	96	149	1902	73.2
	Opponents	26	5325		742-1656	.448	196-569	.344	260-368	.707	309	690	999	38.4	442	4	408	326	114	159	1940	74.6

TEAM STATISTICS	UM	OPP
SCORING	1902	1940
Points per game	73.2	74.6
Scoring margin	-1.5	-
FIELD GOALS-ATT	680-1548	742-1656
Field goal pct	.439	.448
3 POINT FG-ATT	185-559	196-569
3-point FG pct	.331	.344
3-pt FG made per game	7.1	7.5
FREE THROWS-ATT	357-472	260-368
Free throw pct	.756	.707
F-Throws made per game	13.7	10.0
REBOUNDS	893	999
Rebounds per game	34.3	38.4
Rebounding margin	-4.1	-
ASSISTS	267	408
Assists per game	10.3	15.7
TURNOVERS	316	326
Turnovers per game	12.2	12.5
Turnover margin	+0.4	-
Assist/turnover ratio	0.8	1.3
STEALS	149	159
Steals per game	5.7	6.1
BLOCKS	96	114
Blocks per game	3.7	4.4
ATTENDANCE	68072	130134
Home games-Avg/Game	12-5673	10-11579
Neutral site-Avg/Game	_	4-3586
· ·		

Score by Periods	1st	2nd	OT	OT2	OT3	Totals
Miami	879	977	28	6	12	1902
Opponents	888	1014	27	6	5	1940

_	Date	Opponent		Score	Att.
*	11/05/19	#5 LOUISVILLE	L	74-87	7576
	11/08/19	FLORIDA ATLANTIC	W	74-60	5168
	11/12/19	at UCF	W	79-70	7514
	11/16/19	QUINNIPIAC	W	80-52	4882
#	11/21/19	vs Missouri State	W	74-70	2914
#	11/22/19	vs Florida	L	58-78	3245
#	11/24/19	vs UConn	L	55-80	3122
+	12/02/19	at Illinois	W	81-79	11819
	12/14/19	ALABAMA A&M	W	88-74	4649
&	12/17/19	vs Temple	W	78-77	5064
	12/21/19	COPPIN STATE	W	91-60	4963
*	12/31/19	at Clemson	Wot	73-68	5549
*	01/04/20	#2 DUKE	L	62-95	7049
*	01/07/20	at #13/11 Louisville	L	58-74	14980
*	01/12/20	PITTSBURGH	W	66-58	6387
*	01/15/20	at NC State	L	63-80	15801
*	01/18/20	#9 FLORIDA STATE	Lot	79-83	6212
*	01/21/20	at #8 Duke	L	59-89	9314
*	01/25/20	at North Carolina	L	71-94	21125
*	01/28/20	VIRGINIA TECH	W	71-61	5197
*	02/02/20	at Pittsburgh	L	57-62	9759
*	02/05/20	NC STATE	L	72-83	5164
*	02/08/20	at #8 Florida State	L	81-99	11500
*	02/12/20	BOSTON COLLEGE	W	85-58	5465
*	02/15/20	WAKE FOREST	W	71-54	5360
*	02/19/20	at Virginia Tech	Wo3	102-95	8428

<sup>\* =</sup> Conference game

<sup># =</sup> Charleston Classic (Charleston, S.C.)
+ = Big Ten/ACC Challenge (Champaign, Ill.)
& = Air Force Reserve Basketball Hall of Fame Invitational (Brooklyn, N.Y.)`