

FIVE NATIONAL CHAMPIONSHIPS • 64 FIRST-ROUND DRAFT PICKS • 35 CONSENSUS ALL-AMERICANS • IT'S ALL ABOUT THE U

Saturday, September 8, 2018 6 p.m. ET | ACC Network Extra Miami Gardens, Fla. Hard Rock Stadium (64,767)

SCHEDULES

MIAMI (0-1)

SEPTEMBER (0-0)

S 2	LSU	Arlington, Texas	17-33, L
8 2	Savannah State	Hard Rock Stadium	6 p.m. ET
S 15	at Toledo	Toledo, Ohio	12 p.m. ET
S 22	FIU	Hard Rock Stadium	TBA
S 27	North Carolina*	Hard Rock Stadium	8 p.m. ET

OCTOBER (0-0)

06	Florida State*	Hard Rock Stadium	TBA
0 13	at Virginia*	Charlottesville, Va.	TBA
0.26	at Boston College*	Chestnut Hill Mass	7 n m F1

NOVEMBER (0-0)

N 3	Duke*	Hard Rock Stadium	TBA
N 10	at Georgia Tech*	Atlanta, Ga.	TBA
N 17	at Virginia Tech*	Blacksburg, Va.	TBA
N 24	Pittsburgh*	Hard Rock Stadium	TBA

SAVANNAH STATE (0-1)

AUGUST (0-1) A30 at UAB

SEPTEMBER (0-0)					
S 8	at Miami	Miami Gardens, Fla.	6 p.m.		
S 15	at Howard	Washington, D.C.	1 p.m.		
S 22	at Florida A&M	Tallahassee, Fla.	4 p.m.		
S 29	Bethune-Cookman	Savannah, Ga.	6 p.m.		

Birmingham Ala

1 0-52

OCTOBER (0-0)

06	Charleston Southern	Savannah, Ga.	6 p.m.
0 13	Morgan State	Savannah, Ga.	6 p.m.
0 27	Norfolk State	Savannah, Ga.	3 p.m.

NOVEMBER (0-0)

N 3	at Delaware State	Dover, Del.	2 p.m.
N 10	North Carolina A&T	Savannah, Ga.	1 p.m.
N 17	at South Carolina State	Orangeburg, S.C.	1:30 p.m.

airwaves



Television (ACC Network Extra)

- Drew Fellios (play-by-play)
- Forrest Conoly (color)



Flagship Radio (560 WQAM)

- . Joe Zagacki (play-by-play)
- Don Bailey, Jr. (color)
- . Josh Darrow (sidelines)



Spanish Radio (990 ESPN Deportes)

- . "Chamby" Campos (play-by-play)
- Jose Martinez (color)



Student Radio (WVUM 90.5 FM)

- Evan Siegel
- Max Trink

Game Two



#22/#21 MIAMI HURRICANES (0-1, 0-0 ACC)

HEAD COACH: Mark Richt (Miami, 1982) | CAREER: 164-59 (18th season) | AT MIAMI: 19-8 (third)



SAVANNAH STATE **TIGERS** (0-1, 0-0 MEAC)

HEAD COACH: Erik Raeburn (Mount Union, 1994) | CAREER: 6-16 (third season) | AT SSU: 6-16 (third)

THE GAME

- Coming off a 33-17 defeat to No. 25/24 LSU in the AdvoCare Classic in Arlington, Texas on Sept. 2, No. 22/21 Miami Hurricanes open their 2018 home schedule with a matchup vs. Savannah State at Hard Rock Stadium on Saturday, Sept. 8. Kickoff is set for 6 p.m. ET on ACC Network Extra
- The Hurricanes open their 11th season at Hard Rock Stadium this fall; Miami holds a perfect 10-0 all-time mark in home openers at the stadium, having outscored opponents 423-69 for an average margin of victory of 35.4 points. UM won last year's home opener, 41-13, vs. Bethune-Cookman.
- The game will be broadcast on ACC Network Extra with Drew Fellios (play by play) and Forrest Conoly (color) on the call. Joe Zagacki (pxp) and Don Bailey, Jr. (color) are in the 560 WQAM radio booth for their 17th season together, while Josh Darrow will handle the sideline duty on the flagship station. Jose "Chamby" Campos (pxp) and Joe Martinez (color) are on 990AM ESPN Deportes. WVUM 90.5 FM will also carry the game.

THE SERIES

- The Hurricanes have only played Savannah State once in history, emerging with a 77-7 win over the Tigers on Sept. 21, 2013 at Sun Life Stadium.
- Miami's 77 points scored against Savannah State were the most in a single game in program history; the Hurricanes piled up 637 yards in the win.

THE HURRICANES

- Miami returns 14 starters and 44 letterwinners from a 2017 group that won 10 games (10-3) for the first time since 2003 and advanced to the ACC Championship Game for the first time in history. The Hurricanes ended the year in the Capital One Orange Bowl for the first time since 2003.
- The Hurricanes are coming off a 33-17 loss to #25/#24 LSU in the Advocare Classic hosted at AT&T Stadium in Arlington, Texas on Sept. 2.
- Miami outgained the Tigers, 342-296, but struggled with penalties and committed two turnovers. QB Malik Rosier threw for 259 yards and one TD and WR Jeff Thomas came up with a career-high 132 yards. DL Gerald Willis III had a career-high eight tackles, including four for loss (4.0).
- Miami's seven wins in ACC play (7-1) in 2017 were the most in program history, as the Hurricanes captured the ACC's Coastal Division title for the first time. Mark Richt was named ACC Coach of the Year in a year where UM finished with a perfect 7-0 home record during the regular season.
- Rosier returns for his redshirt senior year after setting the single-season "touchdowns responsible for" record at UM with 31 besting Vinny Testayerde's record (30), set in his 1986 Heisman Trophy year. He added 468 rushing yards to help set the single-season total offense record at Miami (3,588) in his first year as a starter. Miami also returns its leading rusher, junior RB Travis Homer, who rushed for 966 yards in 2017.
- Miami's top five tacklers (total tackles) on the defensive side of the ball are returning in 2018, including safety Jaquan Johnson (96), linebacker Shaquille Quarterman (83), linebacker Michael Pinckney (68), safety Sheldrick Redwine (59) and defensive end Joe Jackson (59).

THE OPPONENT

- Savannah State is under the direction of third-year coach Erik Raeburn, who is 6-16 in his first two-plus seasons at the helm of the Tigers.
- in their season opener on Friday, Aug. 30 in Birmingham, Ala., the Tigers fell to host UAB, 52-0. The Tigers piled up 155 rushing yards against the Blazers' defense, led by Rashad Saxton's 46 yards. SSU's Isaiah Bennett finished with nine tackles, 1.5 tackles for loss and one fumble recovery.

QUICH HITS

MIAMI OPENS ITS HOME SLATE WITH SSU

- The No. 22/21 Hurricanes kick off their 2018 home schedule against **Savannah** State at Hard Rock Stadium on Saturday. Sept. 8, 2018 at 6 p.m.
- Miami has not lost a home opener since 2006, and have won its last 11 home openers - including a 41-13 victory in 2017.
- The Hurricanes finished 7-1 at home during the 2017 season, including a perfect 7-0 mark during the regular season. Miami's lone loss in its home stadium came during the Capital One Orange Bowl.
- Miami has a 11-3 record at Hard Rock Stadium in Mark Richt's tenure, and has not lost a regular season game at Hard Rock since Oct. 15, 2016 - having won nine straight regular season games there.

THOMAS IMPRESSES IN LOSS TO LSU

- WR Jeff Thomas had one of the best performances of his career in Miami's 33-17 defeat to LSU in the opener on Sept. 2.
- Thomas hauled in a career-high five catches and set a career mark with 132 receiving yards - including a long reception of 50 yards
- . Thomas, who recorded his second career 100-yard receiving game in the loss, made the third catch of at least 50 receiving yards of his Miami career.
- The East St. Louis, III., native, who was on the receiving end of the two longest pass plays for Miami in 2017, started against LSU and made several acrobatic catches. He led the Hurricanes with 182 all-purpose vards vs. LSU.

WILLIS PUTS ON A SHOW VS. HOMETOWN

- . Miami defensive lineman and New Orleans native Gerald Willis III impressed in the Hurricanes' 33-17 defeat to his hometown LSU Tigers.
- Making the first start of his college career, Willis totaled a career-best eight tackles and added four (4.0) tackles for loss vs. LSU. Willis, who missed all of 2017 while taking a leave of absence from the team, also added Miami's first sack of the year.
- . Willis transferred to Miami in 2015 but missed two full seasons due to NCAA transfer rules and his leave of absence.
- Sophomore defensive lineman Jonathan Garvin also performed well on the defensive line, recording a career-high 3.0 tackles for loss including his first sack of the season.

TENTATIVE MIAMI WEEKTWO MEDIA SCHEDULE							
SUNDAY	MONDAY	TUESDAY	WEDNESDAY	THURSDAY	FRIDAY	SATURDAY	
Miami vs. LSU - Advocare Classic - Arlington, Texas - 7:30 p.m. ET	No practice / designated period of access or availability	6:40 a.m.: Head coach Mark Richt on WQAM's "The Joe Rose Show" 11:30 a.m.: OC Thomas Brown and studenathletes post-practice 12:30 p.m.: Mark Richt's press conference in the Mann Auditorium 6-8 p.m.: Richt, assistant coaches & players on WQAM's "Hurricane Hotline"	9:20-11:30 a.m.: Practice 11:30 a.m.: DC Manny Diaz and student-athletes post-practice 12:50 p.m: Head coach Mark Richt on ACC coaches teleconference	No designated period of practice viewing 12:30 p.m.: Head coach Mark Richt's teleconference	No designated period of access or availability	Miami vs. Savannah State - Miami Gardens, Fla 6 p.m. ET	

athletics communications

MIAMI ATHLETICS COMMUNICATIONS STAFF

Carter Toole (Mark Richt requests) Cell: 615-598-8540 Email: carter.toole@miami.edu Twitter: @CanesCarter

Camron Ghorbi (primary media relations contact)

786-877-7329 Cell: Email: c.ghorbi@miami.edu Twitter: @CamronGhorbi

David Villavicencio (secondary contact / credentials)

Cell: 786-999-3739 Email: davidv@miami.edu Twitter: @dvillavicencio6

(R)

Website: www.HurricaneSports.com

Twitter: @MiamiHurricanes | @CanesFootball

Mailing Address: 5821 San Amaro Drive, Coral Gables, FL

Credentials: www.sportsystems.com/miami

Game day experience



- Media will call is located at the Southwest Gate of Hard Rock Stadium.
- All media credential requests should be made through David Villavicencio, associate director of communications.
 - Written media attending games at Hard Rock Stadium should take the press elevator to the "2M" level.
 - Photographers will be provided bright yellow vests, which serve as a credential for the game.
 - There is a photo work room for photographers and video located at field level.
 - Meal service will begin roughly 90 minutes before kickoff in the main press dining area of the "2M" level.
- The Miami postgame press conferences awill occur in the press conference room at field level near the SW Gate. • Visiting postgame press conferences will occur in the room directly across the hall opposite the visiting locker room.
- The University of Miami athletics communications staff reserves the right to revoke any and all media credentials.

QUICHFACTS

Location Coral Gables, Fla. **Enrollment** 17,021 **Founded** 1925 First Year of Football 1926 Nickname Hurricanes Colors Orange (PMS 1665), Green (PMS 3435) and White President Dr. Julio Frenk **Director of Athletics** Blake James **Faculty Athletics Representative** Dr. Marvin Dawkins Conference / Division Atlantic Coast Conference / Coastal Stadium / Capacity Hard Rock Stadium / 64,767 **Ticket Office Phone** 1-800-GO-CANES

COACHING STAFF

Head Coach Mark Richt Record at Miami 19-8 (third season) **Career Record** 164-59 (18th season) **Defensive Coordinator / Linebackers** Manny Diaz Offensive Coordinator / Running Backs Thomas Brown Co-Offensive Coordinator / Wide Receivers Ron Dugans Assistant Coach / Offensive Line Stacy Searels Special Teams Coordinator / Tight Ends Todd Hartley **Assistant Coach / Safeties** Ephraim Banda Assistant Coach / Outside Linebackers Jonathan Patke Assistant Coach / Quarterbacks Jon Richt Assistant Coach / Cornerbacks Mike Rumph Assistant Coach / Defensive Line Jess Simpson **Graduate Assistant / Defense** Alex Devine **Graduate Assistant / Defense** Matthew Gazzillo **Graduate Assistant / Special Teams** Danny Kalter **Graduate Assistant / Offense** Tyler Pearson Quality Control Analyst / Offense **David Cooney** Quality Control Analyst / Offense Brandon Lumish Quality Control Analyst / Offense **Greg Nosal** Quality Control Analyst / Defense Demarcus Van Dyke **Quality Control Analyst / Defense** Michael Zuckerman

FIELD

Pressbo

Mark Richt Manny Diaz Thomas Brown Todd Hartley Ephraim Banda Ron Dugans Jonathan Patke Stacy Searels Jess Simpson

Mike Rumph Jon Richt



B4THE NUMBERS

1

Miami's 2018 recruiting class, dubbed #Storm18, was ranked No. 1 in the state of Florida by every major scouting service.

3.38

Miami ranked first in the nation in team sacks in 2017, averaging 3.38 sacks per game (44 total sacks).

4.0

In the season opener vs. LSU, Gerald Willis III became the first Cane since Marcus Robinson in 2008 to record at least 4.0 tackles for loss in a single game.

7

Miami finished the 2017 season with a 7-1 record in ACC play; the Hurricanes had never won seven ACC games prior to this year, with its previous best (six) coming in 2005.

10

Head coach Mark Richt has won 10-or-more games in 10 seasons throughout his career.

30

Miami's 30 NFL Draft first-round selections since 2000 are the most in the NCAA; David Njoku was drafted by Cleveland in the first round in 2016 (29th overall).

123

WR Jeff Thomas recorded the second 100yard receiving game of his career in the opener, totaling a career-best 123 yards on five catches in the loss.

164

Head coach Mark Richt has totaled 164 career victories as an FBS head coach, which ranks fourth-most among active head coaches.

#22/#21 MIAMI OPENS HOME SCHEDULE WITH SAVANNAH STATE

- No. 22/21 Miami will be opening its 2018 home schedule with a matchup against Savannah State on Saturday, Sept. 8 at Hard Rock Stadium. Kickoff for the matchup is slated for 6 p.m. ET.
- The Hurricanes have won nine straight regular season games at home, and have not lost a regularseason game at Hard Rock Stadium since falling, 20-13, on Oct. 15, 2016 to North Carolina.
- The Hurricanes checked in at No. 8 in the preseason coaches' poll and were ranked No. 8 in the preseason Associated Press poll its first time in the top 10 of both preseason polls since 2005.
- Miami was projected to repeat as ACC Coastal Division in 2018 in the preseason ACC media poll, capturing 122 of 148 first-place votes for the division. Miami won its first Coastal Division title in 2017.
- Miami has played Savannah State only once in history, setting the record for points in a game with 77 in a 77-7 win over the Tigers on Sept. 21, 2013. The Hurricanes totaled 637 yards of offense in the win.

HOME, SWEET HOME OPENERS

- The Miami Hurricanes open their 11th season at world-class Hard Rock Stadium on Sept. 8 vs. Savannah State; Miami holds a 10-0 all-time mark in home openers at the stadium, having outscored opponents 423-69 for an average margin of victory of 35.4 points in those 10 games.
- The Hurricanes have not lost a home opener since 2006, when they fell to Florida State 13-10 at the Orange Bowl on Sept. 4, 2006. Miami has won 11 straight home openers since - each one since 2007.
- Since the start of the 2001 season, Miami has opened the season 10 times at home and seven times on the road; the Hurricanes are 9-1 in those home games. Miami opened 2018 in a neutral-site game.
- Since joining the ACC prior to the 2004 season, Miami has played a conference opponent in only three of its 15 home openers: Florida State twice (2004, 2006) and Georgia Tech once (2009).
- In the modern era of Miami Hurricanes football (since 1979), UM has opened the season at home 17 times and is 15-2 in those games. Miami is 29-10 in regular season openers dating to 1979.

MIAMI BATTLES BACK, FALLS TO #25/#24 LSU IN ADVOCARE CLASSIC

- Trailing #25/#24 LSU by a sizable margin at halftime, the Hurricanes could not complete a comeback in their 33-17 loss to the Tigers in the AdvoCare Classic hosted at AT&T Stadium in Arlington, Texas.
- Miami outgained the Tigers, 342-296, but committed 11 penalties and two turnovers in the defeat.
- QB Malik Rosier finished with 259 passing yards, one rushing touchdown and another passing score.
 Rosier, making his 15th career start for Miami, threw two interceptions; one was returned for a TD.
- WR **Jeff Thomas** had one of the best performances of his career against the Tigers, starting and finishing with a career-best five catches for a career-high 132 yards with a long catch of 50 yards.
- DL **Gerald Willis III** delivered the best performance of his career against his hometown team, finishing with a career-high eight tackles, including four (4.0) tackles for loss and one (1.0) sack.
- DB **Jaquan Johnson** led UM with 11 total tackles while DL **Jon Garvin** added 3.0 tackles for loss.

WILLIS DELIVERS DOMINANT PERFORMANCE IN RETURN TO THE FIELD

- DL Gerald Willis III, playing in his first game since Nov. 26, 2016, delivered an overpowering
 performance in the trenches against a talented LSU offensive line in the AdvoCare Classic on Sept. 2.
- Willis III posted a career-high eight tackles in his first career collegiate start (four solo), and recorded an eye-popping 4.0 tackles for loss the first such performance by a Hurricane since 2008.
- Playing against his hometown team, Willis III a New Orleans native had one sack, one pass breakup and one quarterback hurry in a dominant effort against the Tigers.
- The last Cane to have 4.0 tackles for loss in a game was Marcus Robinson vs. Virginia Tech in 2008.
- Willis' performance was the eighth game of at least 3.0 TFLs since Manny Diaz' arrival in 2016.
- Willis III and DL **Jonathan Garvin**, who posted 3.0 TFLs of his own in the loss, became the first Hurricane tandem to each record at least 3.0 TFLs in a game since DL **Demetrius Jackson** (3.0) and DL **Courtel Jenkins** (3.0) did it in the 2016 season opener against Florida A&M on Sept. 3, 2016.

Performances Of At Least 3.0 TFLs Since Arrival of Manny Diaz & Current Coaching Staff (2016)

Date	Player	Opponent	Location	TFLs
Sept. 2, 2018	Gerald Willis III	LSU	Arlington, Texas	4.0
Sept. 2, 2018	Jonathan Garvin	LSU	Arlington, Texas	3.0
Nov. 18, 2017	RJ McIntosh	Virginia	Miami Gardens, Fla.	3.0
Oct. 21, 2017	Michael Pinckney	Syracuse	Miami Gardens, Fla.	3.5
Oct. 1, 2016	Trent Harris	at Georgia Tech	Atlanta, Ga.	3.0
Sept. 17, 2016	Chad Thomas	at Appalachian State	Boone, N.C.	3.0
Sept. 3, 2016	Demetrius Jackson	Florida A&M	Miami Gardens, Fla.	3.0
Sept. 3, 2016	Courtel Jenkins	Florida A&M	Miami Gardens, Fla.	3.0



THOMAS ENJOYS CAREER GAME IN SEASON OPENER AT AT&T STADIUM

- Sophomore WR **Jeff Thomas** showed off his skillset in a dominant all-around performance vs. LSU.
- Thomas started and made a number of acrobatic catches, hauling in a career-high five passes for a
 career-high 132 yards vs. the Tigers. His previous highs were three receptions and 101 yards receiving.
- The East St. Louis, Ill., native added a 50-yard reception at AT&T Stadium the third catch of at least 50 yards in his career. Thomas was on the receiving end of the two longest pass plays for UM in 2017.
- Thomas' 132 yards were the most in a game by a Miami Hurricane wide receiver since WR **Ahmmon Richards** totaled 144 yards against Pittsburgh on Nov. 5, 2016.

Most Receiving Yards in One Game by Offensive Player in Mark Richt Era at Miami Yards (Catches) Date Opponent Location Plaver Sept. 17, 2016 Ahmmon Richards Miami Gardens, Fla. Pittsburgh 144 (8) Sept. 17, 2016 Ahmmon Richards Appalachian State Boone, N.C. 142 (4) Nov. 26, 2016 David Nioku Duke Miami Gardens, Fla. 134 (2) Sept. 2, 2018 **Jeff Thomas** LSU **Arlington, Texas** 132 (5) Nov. 26, 2016 Stacy Coley Duke Miami Gardens, Fla. 118 (9) Nov. 19, 2016 Ahmmon Richards NC State Raleigh, N.C. 117 (9)

10 TRUE FRESHMEN, 13 HURRICANES MAKE THEIR DEBUTS VS. LSU

- 10 true freshmen suited up for the first time in the season opener vs. LSU, while three others redshirt freshman WR Evidence Njoku, DL Tito Odenigbo and OL Venzell Boulware - also debuted.
- 10 true freshmen made their debuts against LSU in the AdvoCare Classic: RB Lorenzo Lingard, WR Brian Hightower, DB Al Blades, Jr., DB DJ Ivey, WR Dee Wiggins, TE Brevin Jordan, DL Gregory Rousseau, K Bubba Baxa, OL DJ Scaife, Jr. and TE Will Mallory.
- Hightower recorded a receiving touchdown, while Baxa kicked a 38-yard field goal in the first quarter.

HIGHTOWER WOWS IN FIRST COLLEGIATE GAME, SCORES TOUCHDOWN

- Among Miami's most impressive freshman performers Sunday was WR **Brian Hightower**, who hauled in a 32-yard touchdown reception on a connection with QB **Malik Rosier** in the fourth quarter.
- Hightower, who saw signification action in the game vs. LSU, became the first Hurricane wide receiver to record a touchdown for his first collegiate catch since Tyre Brady vs. Nebraska in 2015.
- The last Hurricane, regardless of position, to have his first catch end up in a touchdown was FB
 Marquez Williams in 2016, who scored Miami's first touchdown of the season on a 4-yard reception.
- Hightower was a consensus four-star recruit ranked the No. 141 overall player in his class by ESPN.

HURRICANES LOOKING TO GAIN STRENGTH IN YEAR 3 UNDER RICHT

- Miami enjoyed an impressive 2017 season under the direction of second-year head coach Mark Richt, who guided the Hurricanes to 10 wins and a College Football Playoff ranking as high as No. 2.
- The Hurricanes, who captured the ACC's Coastal Division for the first time in its history for a spot in the ACC Championship, earned an invite to the Capital One Orange Bowl for the first time in 13 years.
- Richt was named 2017 ACC Coach of the Year and was also named Walter Camp Coach of the Year.
- Miami had three players selected to the Preseason All-ACC Football Team: DB Michael Jackson, DB Jaquan Johnson and LB Shaquille Quarterman. In addition to his recognition by the conference, Johnson was selected to the Associated Press Preseason All-America First Team at safety.
- The Hurricanes return 3,120 of their 3,153 passing yards from 2017 (98.9%) and 1,697 of 2,090 rushing yards (81.2%), which accounts for a combined 91.8% of total offense returning heading into 2018.
- On the defensive side of the ball, Miami returns its top-five tacklers by total tackles entering the year.

DEFENSE, TURNOVER CHAIN HAS DAZZLED UNDER DIAZ' DIRECTION

- Defensive coordinator **Manny Diaz** has directed the UM defense into one of the nation's top groups in his two seasons at The U, and his 2017 unit ranked among the nation's elite in several categories.
- Miami got off to a good start in 2018, holding LSU to 296 total yards and just 140 passing yards. The Tigers averaged just 4.6 yards per play in the season opener and were just 3 of 16 on third downs.
- Miami's defense ranked ninth nationally in opponent yards per play (4.5), one of the most important modern metrics when measuring a college football defense. In 2016, UM ranked No. 16 in OYPP (4.7).
- The Hurricanes led the nation in team sacks (3.38) and ranked third in team tackles for loss (8.8).
- One of college football's biggest storylines in 2017 was the emergence of Miami's "turnover chain," and after the Canes posted the ACC's best turnover margin in 2017, the chain will be back in 2018.
- Miami's 31 turnovers gained were the third-most in the nation and most in the ACC, while its +1.00 average turnover margin (+13 for the season) was tied for the fifth-best mark in the nation.

LIFEINTHEACC

2018 STANDINGS

ATLANTIC DIVISION

Team	Co	onf.	Overall
Clemson	0-0	.000	1-0 .000
NC State	0-0	.000	1-0 .000
Wake Forest	0-0	.000	1-0 .000
Boston College	0-0	.000	1-0 .000
Syracuse	0-0	.000	1-0 .000
Louisville	0-0	.000	0-1 .000
Florida State	0-1	.000	0-1 .000

COASTAL STANDINGS

Team	Conf.		Overall
Virginia Tech	1-0	.000	1-0 .000
Georgia Tech	0-0	.000	1-0 .000
Duke	0-0	.000	1-0 .000
Virginia	0-0	.000	1-0 .000
Pittsburgh	0-0	.000	1-0 .000
Miami	0-0	.000	0-1 .000
North Carolina	0-0	.000	0-1 .000

2018 ACC PRESEASON POLL

Coastal Division

(First place votes in parenthesis)

- 1. Miami (122) 998
- 2. Virginia Tech (16) 838
- 3. Georgia Tech (8) 654
- 4. Duke (1) 607
- 5. Pitt 420
- 6. North Carolina (1) 370
- 7. Virginia 257

Atlantic Division

(First place votes in parenthesis)

- 1. Clemson (144) 1,030
- 2. Florida State 789
- 3. NC State 712
- 4 Boston College 545
- 5. Louisville 422
- 6. Wake Forest 414
- 7. Syracuse 232



associatedpress

SEPT. 4

Team	Points	Record	Previous Rank
1) Alabama (48)	1,511	1-0	1
2) Clemson (12)	1,467	1-0	2
3) Georgia	1,350	1-0	3
4) Ohio State	1,262	1-0	5
5) Wisconsin (1)	1,258	1-0	4
6) Oklahoma	1,251	1-0	7
7) Auburn	1,236	1-0	9
8) Notre Dame	1,080	1-0	12
9) Washington	870	0-1	6
10) Stanford	865	1-0	13
11) LSU*	801	1-0	25
12) Virginia Tech*	777	1-0	20
13) Penn State	768	1-0	10
14) West Virginia	762	1-0	17
15) Michigan State	684	1-0	11
16) TCU	632	1-0	16
17) Southern Cal	628	1-0	15
18) Mississippi State	538	1-0	18
19) UCF	407	1-0	21
20) Boise State	391	1-0	22
21) Michigan	318	0-1	14
22) Miami	241	0-1	8
23) Oregon	217	1-0	24
24) South Carolina	125	1-0	24
25) Florida	89	1-0	25

^{*}indicates 2018 opponent

amwa4coaches poll

SEPT. 4

Team	Points	Record	Previous Rank
1) Alabama (59)	1,511	1-0	1
2) Clemson (3)	1,498	1-0	2
3) Georgia	1,414	1-0	4
4) Ohio State (1)	1,398	1-0	3
5) Oklahoma	1,312	1-0	5
6) Wisconsin	1,249	1-0	7
7) Auburn	1,219	1-0	10
8) Notre Dame	1,077	1-0	11
9) Stanford	909	0-1	13
10) Penn State	893	1-0	9
11) Washington	800	1-0	6
12) Southern Cal	766	1-0	15
13) Michigan State	733	1-0	12
14) Virginia Tech*	730	1-0	17
15) LSU*	724	1-0	24
16) TCU	699	1-0	16
17) West Virginia	612	1-0	20
18) Mississippi State	531	1-0	18
19) Boise State	362	1-0	22
20) UCF	339	1-0	23
21) Miami	277	0-1	8
22) Michigan	227	0-1	14
23) Oklahoma State	225	1-0	25
24) South Carolina	189	1-0	NR
25) Florida	138	1-0	NR

^{*}indicates 2018 opponent

SEVERAL HURRICANES EARN MAJOR PRESEASON RECOGNITION

 Several Hurricanes on both sides of the ball were selected as players to watch for major awards entering 2018, including some who earned preseason All-America and all-conference recognition.

Player	Award	Description
C Tyler Gauthier	Outland Trophy Rimington Trophy	top interior lineman top center
RB Travis Homer	Maxwell Award Doak Walker Award	college football's player of the year top running back
DL Demetrius Jackson	Wuerffel Trophy	top commitment to community service
DL Joe Jackson	Ted Hendricks Award	top defensive end
CB Michael Jackson	Thorpe Award Nagurski Award Preseason All-ACC Te	top defensive back college football's defensive player of the year am
S Jaquan Johnson	Thorpe Award Nagurski Award Bednarik Award Associated Press Pres Preseason All-ACC Te	top defensive back college football's defensive player of the year top defensive player season All-American (first team) am
LB Shaquille Quarterman	Butkus Award Nagurski Award Bednarik Award Preseason All-ACC Te	top linebacker college football's defensive player of the year top defensive player am
WR Ahmmon Richards	Maxwell Award Bilentikoff Award	college football's player of the year top receiver / pass catcher
QB Malik Rosier	Manning Award	top quarterback

ROSIER RETURNS AFTER SETTING SINGLE-SEASON MIAMI TD RECORD

- In his first season as Miami's starting quarterback in 2017, Malik Rosier set UM's single-season
 "touchdowns responsible for" record with 31 besting Vinny Testaverde's previous record of 30 set
 during Testaverde's 1986 Heisman Trophy campaign. He threw for 26 TDs and rushed for five scores.
- The Mobile, Ala., native, slated for his 16th career start on Sept. 8, threw for 3,120 yards, which were tenth-most in a single season in Miami history, compiling 26 touchdown passes and 14 interceptions.
- Rosier added 468 rushing yards to help set the single-season total offense record at Miami (3,588) in
 his first year as starter. In addition to his five rushing scores, Rosier's 26 touchdown passes were tied
 with Testaverde (1986) and Brad Kaaya (2014) for fourth-most in single season in Miami history.
- Rosier was named to the watch list for the 2018 Manning Award, honoring the nation's top QB.
- In 15 career starts at Miami, Rosier has compiled an 11-4 record; he made one start in the 2015 season.

JOHNSON RETURNS FOR SENIOR YEAR AFTER CONSULTING ED REED

- After discussing his future with legendary Miami safety Ed Reed, Jaquan Johnson turned down the
 opportunity to enter the NFL Draft, choosing to return for his senior season with the Hurricanes.
- The Hurricanes are undoubtedly happy with his decision, as Johnson a Preseason All-America firstteam selection by the Associated Press, a Preseason All-ACC selection and a watch list member for three major defensive awards - led Miami with 96 tackles and tied for the team lead with four picks.
- In his first game of 2018, Johnson served as one of four captains and totaled a game-high 11 tackles.
- As a junior, Johnson was of four defensive semifinalists for the Walter Camp Player of the Year.
- Johnson was named ACC Defensive of the Back three weeks in a row in 2017 (Nov. 6, Nov. 13, Nov. 20), becoming the first Hurricane player to ever be honored by the ACC in three consecutive weeks.
- The last ACC player to earn honors in three straight weeks was Deshaun Watson of Clemson in 2014.
- Johnson has totaled 160 tackles, four forced fumbles, three fumble recoveries and six interceptions in 39 career games at Miami he has not missed a game since arriving to Coral Gables in January 2015.



THREE-HEADED MONSTER AT LINEBACKER BEGIN JUNIOR CAMPAIGNS

- Miami's three-headed monster junior linebacker trio Zach McCloud, Michael Pinckney and Shaq Quarterman - has started nearly every game together since arriving to UM as early enrollees in 2016.
- McCloud has started 22 of 27 games through the first week of 2018. McCloud finished with 48 total tackles (29 solo), 4.5 tackles for loss and 2.0 sacks as a sophomore in 2017. He had one tackle vs. LSU.
- One of Miami's most instinctive players, Pinckney started 11 of 13 games last season and ended up
 with 68 total tackles, 11.0 tackles for loss and 3.5 sacks. He had four tackles and 0.5 TFLs against LSU.
- Quarterman, who has started all 27 games for the Hurricanes in two seasons at The U, ranked second
 on the team with 83 tackles a sophomore in 2017. Quarterman had seven total tackles vs. LSU.

TRUE FRESHMEN WILL MAKE AN EARLY IMPACT FOR MIAMI IN 2018

- Miami's recruiting class, nicknamed #Storm18, was ranked the consensus No. 1 class in Florida and a
 consensus top-eight class overall for the first time since 2012. It was ranked No. 6 nationally by Rivals.
- UM's recruiting class included 14 players ranked in the ESPN300, 12 in 247Sports' national rankings, 12 ranked in the Rivals 250, and 10 players who were either U.S. Army or Under Armour All-Americans.
- Miami's class was ranked No. 8 nationally by both 247Sports and ESPN and ranked the second-best class in the ACC by both organizations. 247Sports, ESPN and Rivals all had UM's class No. 1 in Florida.
- 10 members of the signing class enrolled early and took part in spring practice: QB Jarren Williams, RB Lorenzo Lingard, WR Brian Hightower, WR Dee Wiggins, DL Greg Rousseau, OL John Campbell, Jr., OL DJ Scaife, Jr., DB Gurvan Hall, Jr., DB DJ Ivey and DB Gilbert Frierson.

RICHT OFF TO STRONG START IN COACHING CAREER AT ALMA MATER

• Head coach Mark Richt's 19-8 start to his head coaching career at Miami is the fourth-best mark through 27 games in the modern era of Hurricanes football (since 1979).

Head Coaching Record at Miami Through First 27 Games:

- Larry Coker (2001-2003) 26-1 (.963)
- Dennis Erickson (1989-1991) 24-3 (.888)
- Jimmy Johnson (1984-1986) 20-7 (.740)
- Mark Richt (2016-17) 19-8 (.704)
- Butch Davis (1995-1997) 18-9 (.666)
- Howard Schnellenberger (1979-1981) 17-10 (.629)
- Al Golden (2011-2012) 16-11 (.593)
- Randy Shannon (2007-2009) 14-13 (.519)

HOMER IMPRESSED IN FIRST SEASON AS STARTING RUNNING BACK

- After a season-ending injury to Mark Walton, RB Travis Homer stepped up and saw action in all 13
 games last year. He took over starting duties four games into the year and shined in his primary role.
- Homer had 31 yards on seven carries in the season opener vs. LSU, with a team-long rush of 17 yards.
- Homer rushed for 966 yards on 163 attempts (5.9 yards per carry) with eight rushing touchdowns.
- The West Palm Beach native, who was selected to the All-ACC Second Team in 2017, compiled 1,203 all-purpose yards and three 100-yard rushing games including 170 in his first start vs. Georgia Tech.
- The Palm Beach native became the eighth Miami tailback to have recorded a 100-yard game in his first career start since 2000, and the fourth to do it in an Atlantic Coast Conference game.
- Homer's performance was just the 22nd game of 170 yards or more by a Miami back since 1980.
- Homer had the third 100-yard rushing game of his career vs. Notre Dame (Nov. 11) with 146 yards.
- The only offensive player to wear the turnover chain last year, Homer recovered a muffed fumble against Virginia on special teams. He played in 12 of 13 games as a true freshman in 2016.

THOMAS SHOWCASED SPEED, BIG PLAY ABILITY IN FRESHMAN YEAR

- WR Jeff Thomas was a key contributor in his first season at Miami and was responsible for two of the three longest offensive plays of the season and four of the top-11 longest plays of the year.
- Thomas was Miami's best offensive weapon in the season opener, recording the second 100-yard game of his career on a career-high 132 yards. He finished with a career-best five receptions vs. LSU.
- Thomas had the two longest receptions of the season a 78-yard touchdown against North Carolina and a 70-yard reception against Georgia Tech. He also had a 48-yard reception vs. Wisconsin in the Capital One Orange Bowl and a 48-yard touchdown reception against Syracuse.
- Thomas, who totaled 374 receiving yards on 17 receptions, averaged a team-high 22.0-yards per catch and 28.8 receiving yards per game. He played in all 13 games and made four starts.

LECOLD BLESHDOMU

Current Streak	Lost 4
Current Home Streak	Lost 1
Current Road Streak	Lost 1
Current Neutral Streak	Lost 2
Last Win	44-28 vs. Virginia (11/18/17)
Last Home Win	44-28 vs. Virginia (11/18/17)
Last Road Win	.24-19 at North Carolina (10/28/17)
Last Neutral Win	31-14 vs. West Virginia (12/28/16)
Last Loss	33-17 vs. LSU (9/2/2018)
Last Home Loss	24-34 vs. Wisconsin (12/30/17)
Last Road Loss	14-24 at Pittsburgh (11/24/17)
Last Neutral Loss	33-17 vs. LSU (9/2/2018)

2018	Last Neutral Loss33-17	7 vs. LSU (9/2/2018)
Away		
Neutral 0-1 Natural Grass 0-0 Artificial Turf 0-1 vs. Ranked Opponents 0-1 Leading at Halftime 0-0 Trailing at Halftime 0-1 Tired at Halftime 0-0 Ocoring First 0-1 Score 20 Points 0-1 Score 20+ Points 0-1 Score 20+ Points 0-0 Score 30+ Points 0-0 Opponent Scores 20+ Points 0-0 Opponent Scores 20+ Points 0-1 Opponent Scores 30+ Points 0-1 Opponent Scores 30+ Points 0-1 Opponent Scores 40+ Points 0-0 Opponent Scores 30+ Points 0-1 Opponent Scores 40+ Points 0-0 Gain <20 First Downs		
Natural Grass 0-0 Artificial Turf 0-1 vs. Ranked Opponents 0-1 Leading at Halftime 0-0 Trailing at Halftime 0-1 Tied at Halftime 0-0 Opponent Scoring First 0-1 Score 20 Points 0-1 Score 20+ Points 0-0 Score 30+ Points 0-0 Score 40+ Points 0-0 Opponent Scores < 20 Points	•	
Artificial Turf		
vs. Ranked Opponents 0-1 Leading at Halftime 0-0 Trailing at Halftime 0-1 Tied at Halftime 0-0 Scoring First 0-1 Score 20 Points 0-1 Score 20+ Points 0-0 Score 30+ Points 0-0 Score 40+ Points 0-0 Opponent Scores 20+ Points 0-0 Opponent Scores 20+ Points 0-1 Opponent Scores 40+ Points 0-1 Opponent Scores 40+ Points 0-0 Opponent Scores 40+ Points 0-0 Gain 20+ First Downs 0-1 Opponent Scores 40+ Points 0-0 Gain 20+ First Downs 0-0 Opponent Gains 20+ First Downs 0-0 Opponent Gains 20+ First Downs 0-1 Opponent Gains 20+ First Downs 0-0 Opponent Gains 20+ First Downs 0-0 Opponent Gains 20+ First Downs 0-0 Opponent Rushing Yards Than Opponent 0-1 Rush For 100 Yards 0-1 Rush For 100 Yards 0-0 Oppo	Natural Grass	0-0
Leading at Halftime 0-0 Trailing at Halftime 0-1 Tied at Halftime 0-0 Scoring First 0-1 Score 20 Points 0-1 Score 20+ Points 0-0 Score 30+ Points 0-0 Score 40+ Points 0-0 Opponent Scores 20 Points 0-0 Opponent Scores 20+ Points 0-1 Opponent Scores 30+ Points 0-1 Opponent Scores 40+ Points 0-0 Gain 20 First Downs 0-1 Gain 20+ First Downs 0-0 Opponent Gains 20+ First Downs 0-1 Opponent Gains 20+ First Downs 0-0 Opponent Rushing Yards Than Opponent 0-0 Fewer Rushing Yards Than Opponent 0-1 Rush For 100 Yards 0-0 Opponent Rushes For 100 Yards 0-0 Opponent Rushes For 200 Yards 0-1 Opponent Passing Yards Than Opponent 0-1		
Trailing at Halftime 0-1 Tied at Halftime 0-0 Scoring First 0-0 Opponent Scoring First 0-1 Score 20+ Points 0-0 Score 30+ Points 0-0 Opponent Scores < 20 Points	vs. Ranked Opponents	0-1
Tied at Halftime 0-0 Scoring First 0-0 Opponent Scoring First 0-1 Score 20+ Points 0-1 Score 30+ Points 0-0 Opponent Scores < 20 Points	Leading at Halftime	0-0
Scoring First 0-0 Opponent Scoring First 0-1 Score 20 Points 0-1 Score 20+ Points 0-0 Score 30+ Points 0-0 Opponent Scores < 20 Points	Trailing at Halftime	0-1
Opponent Scoring First. 0-1 Score < 20 Points.	Tied at Halftime	0-0
Score < 20 Points		
Score 20+ Points 0-0 Score 30+ Points 0-0 Score 40+ Points 0-0 Opponent Scores < 20 Points	Opponent Scoring First	0-1
Score 30+ Points 0-0 Score 40+ Points 0-0 Opponent Scores < 20 Points	Score < 20 Points	0-1
Score 40+ Points	Score 20+ Points	0-0
Opponent Scores < 20 Points	Score 30+ Points	0-0
Opponent Scores < 20 Points	Score 40+ Points	0-0
Opponent Scores 30+ Points 0-1 Opponent Scores 40+ Points 0-0 Gain < 20 First Downs		
Opponent Scores 30+ Points 0-1 Opponent Scores 40+ Points 0-0 Gain < 20 First Downs	Opponent Scores 20+ Points	0-1
Opponent Scores 40+ Points		
Gain 20+ First Downs 0-0 Opponent Gains < 20 First Downs		
Opponent Gains < 20 First Downs	Gain <20 First Downs	0-1
Opponent Gains 20+ First Downs 0-0 More Rushing Yards Than Opponent 0-1 Rush For < 100 Yards	Gain 20+ First Downs	0-0
More Rushing Yards Than Opponent. 0-0 Fewer Rushing Yards Than Opponent. 0-1 Rush For < 100 Yards.	Opponent Gains < 20 First Downs	0-1
More Rushing Yards Than Opponent. 0-0 Fewer Rushing Yards Than Opponent. 0-1 Rush For < 100 Yards.	Opponent Gains 20+ First Downs	0-0
Rush For < 100 Yards		
Rush For < 100 Yards	Fewer Rushing Yards Than Opponent	0-1
Rush For 100+ Yards 0-0 Opponent Rushes For < 100 Yards		
Opponent Rushes For < 100 Yards		
More Passing Yards Than Opponent. 0-1 Fewer Passing Yards Than Opponent. 0-0 Equal Passing Yards 0-0 Pass For < 200 Yards.		
Fewer Passing Yards Than Opponent. 0-0 Equal Passing Yards 0-0 Pass For < 200 Yards.	Opponent Rushes For 100+ Yards	0-1
Equal Passing Yards 0-0 Pass For < 200 Yards	More Passing Yards Than Opponent	0-1
Equal Passing Yards 0-0 Pass For < 200 Yards	Fewer Passing Yards Than Opponent	0-0
Pass For < 200 Yards	Equal Passing Yards	0-0
Opponent Passes For < 200 Yards	Pass For < 200 Yards	0-0
Opponent Passes For 200+ Yards 0-0 More Total Yards Than Opponent 0-1 Fewer Total Yards Than Opponent 0-0 Gain < 300 Total Yards	Pass For 200+ Yards	0-1
More Total Yards Than Opponent. 0-1 Fewer Total Yards Than Opponent. 0-0 Gain < 300 Total Yards.	Opponent Passes For < 200 Yards	0-1
Fewer Total Yards Than Opponent. 0-0 Gain < 300 Total Yards.	Opponent Passes For 200+ Yards	0-0
Gain < 300 Total Yards		
Gain 300+ Total Yards 0-1 Opponent Gains < 300 Total Yards	Fewer Total Yards Than Opponent	0-0
Opponent Gains < 300 Total Yards.	Gain < 300 Total Yards	0-0
Opponent Gains 300+ Total Yards 0-0 Commit < 3 Turnovers	Gain 300+ Total Yards	0-1
Commit < 3 Turnovers		
Commit 3+ Turnovers 0-0 Force < 3 Turnovers	Opponent Gains 300+ Total Yards	0-0
Force < 3 Turnovers		
Force 3+ Turnovers 0-0 Commit < 6 Penalties	Commit 3+ Turnovers	0-0
Commit < 6 Penalties	Force < 3 Turnovers	0-1
Commit 6+ Penalties 0-1 3rd Down % < 25	Force 3+ Turnovers	0-0
3rd Down % < 25	Commit < 6 Penalties	0-0
3rd Down % 25-49	Commit 6+ Penalties	0-1
3rd Down % 50+ 0-0 Opponent 3rd Down % < 250-1	3rd Down % < 25	0-0
Opponent 3rd Down % < 250-1	3rd Down % 25-49	0-1
	3rd Down % 50+	0-0
Opponent 3rd Down % 25-49 0-0		
	Opponent 3rd Down % 25-49	0-0

Opponent 3rd Down % 50+

Trail Time of Possession.....



KEEPING IT IN THE "U FAMILY"

- As is often the case at the University of Miami, a number of Canes have family ties to 'The U'
- Five Canes had fathers who suited up in orange and green: TE Michael Irvin II (father is Michael) II,
 DL Scott Patchan (Matt), DL Pat Bethel (Randy), P Zach Feagles (Jeff) & DB Al Blades, Jr. (Al, Sr.)
- WR **Evidence Njoku** is the brother of David, who was taken by Cleveland in the 2017 NFL Draft.

OFFENSIVE RETURNERS - CAREER STARTS (AT LEAST FIVE STARTS)

OFFE	NSE						
Pos.	Name	2014	2015	2016	2017	2018	Career
WR	Lawrence Cager, R-Jr.	-	1	0	5	1	7
WR	Ahmmon Richards, Jr.	-	-	11	7	1	19
RB	Travis Homer, Jr.	-	-	-	9	1	10
OL	Navaughn Donaldson, So.	-	-	-	10	1	11
OL	Tyler Gauthier, Sr.	-	0	4	13	1	18
OL	Tyree St. Louis, Sr.	-	0	8	13	1	22
QB	Malik Rosier, R-Sr.	0	1	0	13	1	15

DEFENSIVE RETURNERS - CAREER STARTS (AT LEAST FIVE STARTS)

DEFE	NSE						
Pos.	Name	2014	2015	2016	2017	2018	Career
DL	Demetrius Jackson, R-Sr.	0	0	6	0	0	6
DL	Joe Jackson, Jr.	-	-	2	12	1	15
LB	Shaquille Quarterman, Jr.	-	-	13	13	1	27
LB	Michael Pinckney, Jr.	-	-	13	11	1	25
LB	Zach McCloud, Jr.	-	-	11	11	0	22
DB	Jaquan Johnson, Sr.	-	0	5	13	1	19
DB	Sheldrick Redwine, Sr.	-	0	5	12	1	18

RICHARDS WAS A RECORD RECEIVER IN FRESHMAN SEASON

- Wide receiver Ahmmon Richards led the Hurricanes in 2016 with 934 yards receiving the most ever by a freshman wide receiver at Miami and the sixth-most by any Hurricane ever.
- Richards' 934 yards broke Michael Irvin's 31-year-old record of 840, set in 1985.
- Richards' 19.06 yards per reception were tops among all FBS freshman nationally. Richards' 19.06
 yards per reception ranked 18th nationally overall, while his 934 receiving yards led all FBS freshmen
 nationally. Richards was honored as the ACC Rookie of the Week twice in 2016.
- After the year, Richards was named to the All-ACC Second Team and a Freshman All-American.

Most Receiving Yards By A Freshman

1. Ahmmon Richards, 2016*	934
2. Michael Irvin, 1985	840
3. Reggie Wayne, 1997*	640
4. Ryan Moore, 2003	637
5. Stacy Coley, 2013*	591

^{*} indicates true freshman season

TRUE FROSH TIGHT END DUO TO MAKE EARLY IMPACT FOR MIAMI

- Two key members of Miami's #Storm18 signing class will need to play a bigger role than already was anticipated after junior tight end Michael Irvin II suffered an MCL injury during fall camp.
- Freshman tight end duo Brevin Jordan and Will Mallory, who became friends through the recruiting process and were ranked among the nation's best at their position, will be counted on in 2018.
- Jordan was ranked the No. 1 tight end in the country by ESPN.com and 247Sports and No. 2 by Rivals, while Mallory was ranked the third-best tight end by ESPN.com. The two are roommates at The U.
- Both players made their debut against LSU, but neither recorded a stat; Jordan made the first start of his career against the Tigers.

SECIES HISTOCY

MIAMI LEADS, 1-0

 YEAR
 UM OPP
 SITE
 W/L
 SCORE

 2013
 16
 —
 Miami Gardens
 W
 77-7

Miami: Miami leads, 1-0

Tale of the tape

MIAMI		SAVANNAH STATE
17.0	scoring	0.0
18	first downs	12
83.0	rushing per game	155.0
259.0	passing per game	23.0
342.0	total offense per game	178.0
28:11	time of posesssion	22:59
38%	3rd down conversions	8%
33%	4th down conversions	N/A
100%	red zone scores	N/A

accplayers of the week

WEEK 1: LSU

DL Gerald Willis III

WEEK 2: SAVANNAH STATE

WEEK 3: TOLEDO

WEEK 4: FIU

WEEK 5: NORTH CAROLINA

WEEK 6: FLORIDA STATE

WEEK 7: AT VIRGINIA

WEEK 8: AT BOSTON COLLEGE

WEEK 9: DUKE

WEEK 10: GEORGIA TECH

WEEK 11: AT VIRGINIA TECH

WEEK 12: PITTSBURGH



- On August 17, 2018, history was made at the University of Miami, as the Miami Hurricanes practiced inside the Carol Soffer Indoor Practice Facility for the very first time during fall camp.
- In September 2016, Miami announced the largest donation in the history of the athletics department as the lead gift for a state-of-the-art football indoor practice facility. In honor of their mother Carol, Jeffrey Soffer and Carol's other children made a \$14 million commitment towards the facility.
- Head coach Mark Richt pledged \$1 million towards the facility and football alumnus and linebacker great Jon Beason was among those alumni to give to the project. Beason's gift was \$250,000, as Miami alumni and former players teamed up to contribute more than \$2 million for the project.
- Miami had its groundbreaking ceremony for the \$34-plus million facility in May 2017.
- The 81,800-square-foot facility features two field-turf fields one 90 yards long and an additional 40-yard field directly connecting to the Squillante Strength and Conditioning Center. The facility features interconnectivity to the Hecht Athletic Center and Schwartz Center for Athletic Excellence.

MIAMI DEBUTED SPECIAL PARLEY UNIFORMS FOR OPENER VS. LSU

- Miami and adidas revealed environmentally-conscious alternate uniforms on Aug. 18 the first-ever football unis featuring repurposed and upcycled materials, in partnership with Parley For The Oceans.
- Creating a unique look for the Canes, the Miami x Parley A1 uniform features "The U's" home jersey orange colorway that is accompanied by accents that are an ode to the cause to end plastic pollution.
- The jersey sleeve caps and the stripes white pants feature a wave print that fuses Miami's signature dark green with the EQT green colorway that adidas x Parley has become synonymous with.
- Subliminal tonal palm trees on the sides of the jersey pay homage to South Floridian landscapes
 and the environment that enriches the biodiverse local ecosystem. The literal thread tying the Miami
 jersey to Parley is continued in a green stitched pattern within the white block numbers.
- Starting August 27, the Miami x Parley A1 uniforms will be auctioned off with the proceeds going to the Rosenstiel School of Marine and Atmospheric Science to launch a fund for educational research.

RICHT RECOGNIZES MIAMI PAST, INVITES HONORARY CAPTAINS

- After his return to his alma mater, head coach Mark Richt instituted honorary captains all of whom are Miami Football alumni to speak to the team on the Fridays before home games in-season.
- In 2017, the list of honorary captain list included all-time Miami greats like QB George Mira, DB Bennie Blades, WR Reggie Wayne, DB Ed Reed and DB Antrel Rolle, among others.
- Richt's invitation to honorary captains further extends his dedication to his alma mater and the
 alumni who have passed through the program; in August of 2017, Richt hosted his first "The U
 Network" event dedicated to helping Miami Football alumni find jobs in their post-football lives.
- The job fair held on-campus, and added networking, has helped at least four players find work.
- Richt and his wife Katharyn donated \$1 million to the Carol Soffer Football Indoor Practice Facility.

MIAMI IN YEAR 3 OF 12-YEAR DEAL WITH ADIDAS

- In January of 2015, adidas & the University of Miami announced a landmark 12-year partnership making adidas the official footwear, apparel and accessory brand of UM through June 2027.
- The partnership, which made Miami one of adidas' 13 licensed NCAA programs at the time, began on Sept. 1, 2016 and includes investment, product and uniform development for all 18 UM programs.
- adidas unveiled Miami's 2015 new Primeknit football uniforms at the Fountainbleau Hotel.
- adidas partners hailing from the Miami football include NFL stars David Njoku of the Cleveland Browns, Jimmy Graham of the Seattle Seahawks, as well as Frank Gore of the Miami Dolphins.

ZAGACKI AND BAILEY RETURN TO THE BOOTH FOR YEAR 17

• "Voice of the Hurricanes" Joe Zagacki and color commentator Don Bailey, Jr. are in the booth for their 17th year on the radio - the duo has broadcast 240 straight games together.

TEAM CAPTAINS

WEEK 1: LSU

OL Tyler Gauthier DB Jaquan Johnson LB Shaq Quarterman QB Malik Rosier

WEEK 2: SAVANNAH STATE

RB Travis Homer WR Jeff Thomas DL Gerald Willis III LB Mike Smith

WEEK 3: AT TOLEDO

WEEK 4: FIU

WEEK 5: NORTH CAROLINA

WEEK 6: FLORIDA STATE

WEEK 7: AT VIRGINIA

WEEK 8: AT BOSTON COLLEGE

WEEK 9: DUKE

WEEK 10: AT GEORGIA TECH

WEEK 11: AT VIRGINIA TECH

WEEK 12: PITTSBURGH

SCOUT TEAMPOTW

WEEK 1: LSU

WR Elias Lugo-Fagundo (offense) DB Jimmy Murphy (defense) DB Colvin Alford (special teams)

WEEK 2: SAVANNAH STATE

WEEK 3: AT TOLEDO

WEEK 4: FIU

WEEK 5: NORTH CAROLINA

WEEK 6: FLORIDA STATE

WEEK 7: AT VIRGINIA

WEEK 8: AT BOSTON COLLEGE

WEEK 9: DUKE

WEEK 10: AT GEORGIA TECH

WEEK 11: AT VIRGINIA TECH

WEEK 12: PITTSBURGH





MARK RICHT

HEAD COACH | THIRD SEASON AT MIAMI (18th OVERALL) | 164-59 (.735)

In just two seasons as head coach, Mark Richt has made an indelible impact on his alma mater's football program -- both on and off the field.

Richt posted a 19-7 record over his two seasons, the third best start in Miami history, and a stretch that included a 15-game winning streak -- UM's longest since 2002. The Hurricanes won 10 games in 2017, climbing as high as second in the College Football Playoff rankings. Miami captured the Atlantic Coast Conference's Coastal Division for the first time in its history and earned an invitation to the Capital One Orange Bowl for the first time in 13 years. Richt won 2017 ACC Coach of the Year honors and was also named the 2017 Walter Camp Coach of the Year.

The Hurricanes ranked first in team sacks per game (3.38), and ranked third the nation in turnovers forced in 2017 (31). Junior quarterback Malik Rosier accounted for 31 total touchdowns, breaking Vinny Testaverde's single-season school record, and helping Miami rank 15th in the nation in red zone offense (90.7 percent). Junior defensive back Jaquan Johnson had a breakout season, leading the team with 96 tackles, picking off four passes and earning ACC Defensive Back of the Week honors three times. Overall, 10 Hurricanes earned All-ACC honors, including kicker Michael Badgley, who was named first-team All-ACC.

Off the field, Richt has energized the program, from supporting the fundraising efforts for the Carol Soffer Football Indoor Practice Facility to launching The U Network, which assists former Hurricanes in networking and career placement after their playing careers have concluded. Miami was one of three schools, along with Stanford and Northwestern, to earn the 2016 American Football Coaches Association (AFCA) Academic Achievement Award. In addition, the Hurricanes ranked first among all FBS programs in 2016 in the NCAA Team Works Helper Helper Community Service Competition, and helped Miami finish first among Division I schools overall in 2018.

Richt was named the University of Miami's 24th head football coach on Dec. 4, 2015. His hiring provided immediate dividends as the Hurricanes posted a 9-4 record in his first season in Coral Gables. Miami then defeated West Virginia, 31-14, in the Russell Athletic Bowl for the program's first bowl victory in 10 years. The Hurricanes were ranked No. 20 in

the final Associated Press poll and No. 23 in the final Amway Coaches Poll – the program's first season-ending rankings since 2009.

Miami had 10 players earned ACSMA All-ACC honors in 2016, while quarterback Brad Kaaya became Miami's all-time passing yards leader. Freshman wide receiver Ahmmon Richards broke the 31-year-old freshman receiving record at Miami originally set by Michael Irvin, while sophomore running back Mark Walton became the 11th 1,000-yard rusher in program history.

Six Hurricanes were selected in the 2018 NFL Draft. Nine Hurricanes were selected in the 2017 NFL Draft, the most for Miami since 2006, including first-round pick David Njoku to the Cleveland Browns. Richt has had 99 of his players drafted as a head coach, including 14 first-round picks.

Richt, born in Omaha, Neb., and raised in Boca Raton, Fla., returned to his alma mater after leading the University of Georgia football program for the previous 15 years. He compiled a 145-51 overall record and an 85-40 mark in Southeastern Conference play. Georgia won two SEC championships, six SEC East titles and nine bowl games under Richt, and finished the season in the Associated Press Top-10 rankings seven times.

Richt's 164 career wins rank fourth among active FBS head coaches and his .744 winning percentage ranks as the seventh best among current FBS coaches with at least five years of experience. Richt is one of only seven head coaches in SEC history to record four straight 10-win seasons (2002-05).

Richt coached some of the greatest quarterbacks in Georgia history, including David Greene, a four-year starter who left Athens as the then-winningest quarterback in NCAA history with 42 career wins. Aaron Murray, also a four-year starter, is the SEC's all-time leader in passing yards (13,166) and touchdown passes (121). Matthew Stafford threw for 3,459 yards and 25 touchdowns (then a school record) as a junior for the Bulldogs.

Richt is married to the former Katharyn Francis of Tallahassee. The couple has four children – Jonathan, David, Zach, and Anya. Jon, the Miami quarterbacks coach, was married to the former Anna Cearley in May 2010. They have two daughters, Jadyn and Zoe.

THE RICHT FILE


Hometown: Boca Raton, Fla. College: University of Miami, '82 Birthdate: Feb. 18, 1960 Wife: Katharyn Francis

Children: Jon, David, Zach, Anya

Coaching Career

Florida State (Graduate Assistant), 1985-88
East Carolina (Offensive Coordinator), 1989
Florida State (QBs), 1990-93
Florida State (Offensive Coordinator/QBs), 1994-2000
Georgia (Head Coach), 2001-2015
Miami (Head Coach), 2016-

- -One of only four men in NCAA Division I-A history to record 135-or-more wins in his first 14 seasons
- -Has coached in four national championship games
- -Has coached two Heisman Trophy winners
- -Has coached more than 40 All-Americans and two Heisman Trophy winning quarterbacks
- -Has coached more than 100 players that have been selected in the NFL Draft, including eight quarterbacks
- -Has coached 15 NFL First Round Draft picks and one Hall of Famer
- -Ten of Richt's players have been honored by the AllState AFCA Good Works Team



RICHT'S YEAR-BY-YEAR HEAD COACHING RECORD

	0\	/ERALL		(ONFEREN	CE		
Year	W	L	PCT.	W	L	.PCT	Finish	BOWL
2001	8	4	.667	5	3	.625	T3rd/East	Music City (L)
2002	13	1	.929	7	1	.875	1st/Champs	Sugar (W)
2003	11	3	.786	6	2	.750	T1st/East	Capital One (W)
2004	10	2	.833	6	2	.750	2nd/East	Outback (W)
2005	10	3	.769	6	2	.750	1st/Champs	Sugar (L)
2006	9	4	.692	4	4	.500	T3rd/East	Chick-fil-A (W)
2007	11	2	.846	6	2	.750	T1st/East	Sugar (W)
2008	10	3	.769	6	2	.750	2nd/East	Capital One (W)
2009	8	5	.615	4	4	.500	T2nd/East	Independence (W)
2010	6	7	.462	3	5	.375	3rd/East	Liberty (L)
2011	10	4	.714	7	1	.875	1st/East	Outback (L)
2012	12	2	.857	7	1	.875	T1st/East	Capital One (W)
2013	8	5	.615	5	3	.625	3rd/East	Gator (L)
2014	10	3	.769	6	2	.750	2nd/East	Belk (W)
2015	9	3	.750	5	3	.625	2nd/East	<u></u>
2016	9	4	.666	5	3	.625	T2nd/Coastal	Russell Athletic (W)
2017	10	3	.833	7	1	.875	1st/Coastal	Capital One Orange Bowl (L)
2018	0	1	.000	0	0	.000		<u></u>
Total	164	59	.735	95	41	.699		

RICHT'S YEAR-BY-YEAR RECORD

2001 (8-4	l; 5-3 SEC)			N 11	at Auburn	W	37-15	06	at South Carolina	1	7-35
DATE	OPPONENT	W/L	SCORE	N 25	Georgia Tech	W	15-12	0 20	at Kentucky	W	29-24
S1	Arkansas State	W	45-17	D 30	vs. Virginia Tech	W	31-24	0 27	vs. Florida	W	17-9
S 8	South Carolina	,, L	9-14					N 3	Ole Miss	W	37-10
S 29 O 6	Arkansas at Tennessee	W W	34-23 26-24		2, 6-2 SEC)			N 10	at Auburn	W	38-0
0 13	at Vanderbilt	W	30-14	DATE	OPPONENT Oklahama State	W/L	SCORE	N 17	Georgia Southern	W	45-14
0 20	Kentucky	w	43-29	S1 S8	Oklahoma State South Carolina	W L	35-14 12-16	N 24	Georgia Tech	W .	42-10
0 27	vs. Florida	L	10-24	S 15	West Carolina	w	45-16	D1 J1	vs. Alabama	W L	28-32 45-31
N 10	Auburn	Ĺ	17-24	S 22	at Alabama	W	26-23 (OT)	JΙ	vs. Nebraska	VV	45-31
N 17	at Ole Miss	W	35-15	S 29	Ole Miss	W	45-17	2013 (8-5	5-3 SEC)		
N 24	at Georgia Tech	W	31-17	0 6	at Tennessee	L	14-35	DATE	OPPONENT	W/L	SCORE
D1	Houston	W .	35-7	0 13	at Vanderbilt	W	20-17	A 31	at Clemson	, <u>-</u>	35-38
D 28	vs. Boston College	L	16-20	0 27	vs. Florida	W	42-30	S 7	South Carolina	W	41-30
2002 (13-	1 7-1 SEC)			N 3	Troy	W	44-34	S 21	North Texas	W	45-21
DATE	OPPONENT	W/L	SCORE	N 10 N 17	Auburn Kentucky	W W	45-20 24-13	S 28	LSU	W	44-41
A 31	Clemson	W	31-28	N 17 N 24	at Georgia Tech	W	31-17	0 5 0 12	at Tennessee	W	34-31(OT)
S 14	at South Carolina	W	13-7	J1	Hawai'i	W	41-10	0 12	Missouri at Vanderbilt	L L	26-41 27-31
S 21	Northwestern State	W	45-7			•		N 2	vs. Florida	W	23-20
S 28	New Mexico State	W	41-10		3, 6-2 SEC)			N 9	Appalachian State	W	45-6
05	at Alabama	W	27-25	DATE	OPPONENT	W/L	SCORE	N 16	at Auburn	L	38-43
0 12 0 19	Tennessee Vanderbilt	W W	18-13 48-17	A 30	Georgia Southern	W	45-21	N 23	Kentucky	W	59-17
0 26	at Kentucky	W	52-24	S 6	Central Michigan	W	56-17	N 30	at Georgia Tech	W	41-34 (OT)
N 2	vs. Florida	**	13-20	S 13 S 20	at South Carolina at Arizona State	W W	14-7 27-10	J1	vs. Nebraska	L	19-24
N 9	Ole Miss	W	31-17	S 27	Alabama	VV L	30-41	2014 (10	7 6 3 6 5 6 6		
N 16	at Auburn	W	24-21	011	Tennessee	W	26-14	DATE	3, 6-2 SEC) OPPONENT	W/L	SCORE
N 30	Georgia Tech	W	51-7	0 18	Vanderbilt	W	24-14	A 30	Clemson	W	45-21
D 7	vs. Arkansas	W	30-3	0 25	at LSU	W	52-38	S 13	at South Carolina	** L	35-38
J1	vs. Florida State	W	26-13	N 1	vs. Florida	L	10-49	S 20	Troy	W	66-0
2007 (11 7	7 (2000)			N 8	at Kentucky	W	42-38	S 27	Tennessee	W	35-32
2003 (11-3 DATE	3, 6-2 SEC) OPPONENT	W/L	SCORE	N 15	at Auburn	W .	17-13	0 4	Vanderbilt	W	44-17
A 30	at Clemson	W	30-0	N 29	Georgia Tech	. L	42-45 24-12	0 11	at Missouri	W	34-0
S 6	Middle Tennessee St.	w	29-10	J1	vs. Michigan State	W	24-12	0 18	at Arkansas	W .	45-32
S 13	South Carolina	W	31-7	2009 (8-	5. 4-4 SEC)			N1	vs. Florida	W L	20-38
S 20	at LSU	L	10-17	DATE	OPPONENT	W/L	SCORE	N 8 N 15	at Kentucky Auburn	W	63-31 34-7
0 4	Alabama	W	37-23	S 5	at Oklahoma State	, <u>.</u>	10-24	N 22	Charleston	W	55-9
0 11	at Tennessee	W	41-14	S 12	South Carolina	W	41-37	N 29	Georgia Tech		24-30 (OT)
0 18	at Vanderbilt	W	27-8	S 19	at Arkansas	W	52-41	D 30	vs. Louisville	W	37-14
O 25 N 1	UAB vs. Florida	W	16-13 13-16	S 26	Arizona State	W .	20-17				
N 15	Auburn	W	26-7	03	LSU	Ļ	13-20	2015 (9-3,			
N 22	Kentucky	W	30-10	O 10 O 17	at Tennessee	. L	19-45	DATE	OPPONENT	W/L	SCORE
N 29	at Georgia Tech	W	34-17	0 17	at Vanderbilt vs. Florida	W	34-10 17-41	S 5	ULM	W	51-14
D 6	vs. LSU	L	13-34	N 7	Tennessee Tech	w	38-0	S 12 S 19	at Vanderbilt South Carolina	W	31-14 52-20
J1	vs. Purdue	W	34-27	N 14	Auburn	w	31-24	S 26	Southern University	W	48-6
				N 21	Kentucky	L	27-34	03	Alabama	**	10-38
	-2, 6-2 SEC)			N 28	at Georgia Tech	W	30-24	0 10	at Tennessee	Ĺ	31-38
DATE	OPPONENT	W/L	SCORE	D 28	vs. Texas A&M	W	44-20	0 17	Missouri	W	9-6
S 4 S 11	Ga. Southern at South Carolina	W W	48-28 20-16					0 31	vs. Florida	L	3-27
S 18	Marshall	W	13-3	2010 (6-7	, 3-5 SEC) OPPONENT	W/L	CCODE	N 7	Kentucky	W	27-3
02	LSU	w	45-16	DATE S 4	LaLafayette	W	SCORE 55-7	N 14	at Auburn	W	20-13
09	Tennessee	L	14-19	S 11	at South Carolina	۷۷ ا	6-16	N 21 N 28	Georgia Southern	W	23-17 13-7
0 16	Vanderbilt	W	33-3	S 18	Arkansas	Ĺ	24-31	IN ZO	at Georgia Tech	VV	15-7
0 23	at Arkansas	W	20-14	S 25	at Mississippi State	Ĺ	12-24	2016 (9-4	5-3 ACC)		
0 30	vs. Florida	W	31-24	02	at Colorado	L	27-29	DATE	OPPONENT	W/L	SCORE
N 6	at Kentucky	W	62-17	0 9	Tennessee	W	41-14	S 3	FAMU	W	70-3
N 13	at Auburn	W L	6-24 19-13	0 16	Vanderbilt	W	43-0	S 10	FAU	W	38-10
N 27 J 1	Georgia Tech vs. Wisconsin	W	24-21	0 23	at Kentucky	w .	44-31	S 17	at Appalachian State	W	45-10
31	V3. VVISCOTISITI	VV	24 21	O 30 N 6	vs. Florida Idaho State	W L	31-34 55-7	01	at Georgia Tech	W .	35-10
2005 (10-	-3, 6-2 SEC)			N 13	at Auburn	** L	31-49	0 8 0 15	Florida State North Carolina	L	19-20 13-20
DATE	OPPONENT	W/L	SCORE	N 27	Georgia Tech	W	42-34	0 20	at Virginia Tech	i	16-37
S 3	Boise State	W	48-13	D 28	UCF	L	6-10	0 29	at Notre Dame	ī	27-30
S 10	South Carolina	W	17-15					N 5	Pittsburgh	W	51-28
S 17	ULM	W	44-7	2011 (10-4				N 12	at Virginia	W	34-14
S 24 O 8	at Mississippi State at Tennessee	W W	23-10 27-14	DATE	OPPONENT	W/L	SCORE	N 19	at NC State	W	27-13
0 15	at Vanderbilt	W	34-17	S 3	vs. Boise State	L	21-34	N 26	Duke	W	40-21
0 22	Arkansas	W	23-20	S 10 S 17	South Carolina Coastal Carolina	W	42-45 59-0	D 28	vs. West Virginia	W	31-14
0 29	vs. Florida	L	10-14	S 24	at Ole Miss	W	27-13	2017 (10	7 1 4 6 6 7		
N 12	Auburn	Ĺ	30-31	01	Mississippi State	W	24-10	2017 (10-2 DATE	2, 7-1 ACC) OPPONENT	W/L	SCORE
N 19	Kentucky	W	45-13	0.8	at Tennessee	W	24-12	S 2	Bethune-Cookman	W	41-13
N 26	at Georgia Tech	W	14-7	0 15	at Vanderbilt	W	33-28	S 23	Toledo	W	52-30
D 3	vs. LSU	W	34-14	0 29	vs. Florida	W	24-20	S 29	at Duke	W	31-6
J2	vs. West Virginia	L	35-38	N 5	New Mexico State	W	63-16	07	at Florida State	W	24-20
2006 (0.4	4, 4-4 SEC)			N 12	Auburn	W	45-7	0 14	Georgia Tech	W	25-24
2006 (9-4 DATE	OPPONENT	W/L	SCORE	N 19	Kentucky	W	19-10 71-17	0 21	Syracuse	W	27-19
S 2	Western Kentucky	W	48-12	N 26 D 3	at Georgia Tech vs. LSU	VV I	31-17 10-42	0 28	at North Carolina	W	24-19
S 9	at South Carolina	W	18-0	J2	vs. LSU vs. Michigan State	Ĺ	30-33	N 4	Virginia Tech	W	28-10
S 16	UAB	W	34-0	J 2	ro. mangan state	L	30 33	N 11 N 18	Notre Dame Virginia	W	41-8 44-28
S 23	Colorado	W	14-13	2012 (12-2	2, 7-1 SEC)			N 24	at Pittsburgh	v v	14-24
S 30	at Ole Miss	W .	14-9	DATE	OPPONENT	W/L	SCORE	D 2	vs. Clemson	Ĺ	3-38
07	Tennessee	Ļ	33-51	S1	vs. Buffalo	W	45-23	D 30	Wisconsin	Ĺ	24-34
0 14 0 21	Vanderbilt	L	22-24	S 8	at Missouri	W	41-20				
		\\/	27 24		EALL		F C C C				
	Mississippi State	W	27-24 14-21	S 15	FAU	W	56-20	2018 (0-1,	0-0 ACC)		
0 28	Mississippi State vs. Florida	W L L	14-21	S 15 S 22	Vanderbilt	W	48-3	DATE	OPPONENT	W/L	SCORE
	Mississippi State	L		S 15					O-O ACC) OPPONENT vs. LSU	W/L	SCORE 17-33

THE LAST TIME...

Score 40+ Points: 44, vs. Virginia, 11/18/17, UM 44-28 Score 50+ Points: 52, vs. Toledo, 9/23/17, UM 52-30 Score 60+ Points: 70, vs. Florida A&M, 9/3/16, UM 70-3 Score 70+ Points: 70, vs. Florida A&M, 9/3/16, UM 70-3 200+ Rushing Yards: 237, vs. Notre Dame, 11/11/17, UM 41-8 400+ Passing Yards: 405 at Florida State, 10/10/15, FS 29-24 500+ Total Yards: 587, vs. Toledo, 9/23/17, UM 52-30 Force Five Turnovers: at Florida Atlantic, 9/11/15, UM 44-20 Force Three Lost Fumbles: at Virginia, 11/12/16, UM 34-14 Force Four Lost Fumbles: at Virginia, 11/12/16, UM 34-14

Hold Opponent Under 100 Yards Rushing: 77 vs. Clemson, 12/2/17, CU 38-3 Hold Opponent Under 100 Yards Passing: 55 vs. Georgia Tech, 10/14/17, UM 25-24 Hold Opponent Under 100 Total Yards: 79 vs. Bethune-Cookman, 9/5/15, UM 45-0

Play An Overtime Game: vs. Nebraska, 9/19/15, UM 36-33 (OT) Win On Final Play Of Game: at Duke, 10/31/15, UM 30-27

SPECIAL TEAMS

Kickoff Return For TD By Hurricane: Corn Elder at Duke, 10/31/15, 91 yards, eight laterals, UM 30-27

By Opponent: Lamont Simmons, vs. Georgia Tech, 10/14/17, 42 yards, UM 25-24

Punt Return For TD By Hurricane: Braxton Berrios vs. Florida A&M, 9/3/16, 41 yards, UM 70-3

By Opponent: Ryan Switzer, North Carolina,11/14/15, 78 yards, NC 59-21

Missed Extra Point By Hurricane: Michael Badgley, vs. Virginia, 11/18/17, UM 44-28

By Opponent: Greg Huegel, Clemson, 10/24/15, CU 58-0

Blocked Punt Return For TD By Hurricane: Hugo Delapenha, Jr. at Virginia, 11/22/14, recovered in end zone, blocked by Garrett Kidd, VA 30-13

By Opponent: Bill Schautz, Virginia, 11/07/09, 20-yard return, blocked by Trey Womack, UM 52-17

Blocked Field Goal By Hurricane: Jaquan Johnson, at Virginia Tech, 10/20/16, VT 37-16 By Opponent: Jalen Daltom, North Carolina, vs North Carolina, 10/15/16, UNC 20-13

Blocked Punt By Hurricane: Jonathan Garvin at North Carolina, 10/28/17, UM 24-19

By Opponent: Charles Snowden, vs. Virginia, 11/18/17, UM 44-28

60+ Yard Punt By Hurricane: Justin Vogel vs. Florida State, 10/8/16, 63 yards, FSU 20-19 By Opponent: Pressley Harvin III vs. Georgia Tech, 10/14/17, 62 yards, UM 25-24

70+Yard Punt By Hurricane: Justin Vogel vs. Clemson, 10/24/15, 73 yards, CU 58-0

By Opponent: Ben Arndt, Georgia Tech, 11/19/05, 78 yards, GT 14-10

50+Yard Field Goal By Hurricane: Michael Badgley vs. Bethune-Cookman, 9/2/17, 50 yards, UM 41-13

By Opponent: Cole Tracy, LSU, 9/2/18, 54 yards, LSU 33-17

Four Field Goals-Game By Hurricane: Michael Badgley vs. Georgia Tech, 10/14/17, (33, 32, 21, 24), UM 25-24

By Opponent: Ian Frye, Virginia, 11/7/15, (25, 48, 36, 47), UM 27-21

Five Field Goals-Game By Hurricane: Michael Badgley at Pittsburgh, 11/27/15, (33, 48, 23, 45, 29), UM 29-24

By Opponent: Devin Barclay, Ohio State, 9/11/10, (24, 41, 21, 24, 24), OS 36-24

DEFENSE

Interception Return For TD By Hurricane: Jaquan Johnson vs. Virginia, 11/18/17, 30 yards, UM 44-28

By Opponent: Jacob Phillips, LSU, 9/2/18, 45 yards, LSU 33-17

Fumble Return For TD By Hurricane: Michael Jackson, at Notre Dame, 10/29/16, 0 yards, ND 30-27

By Opponent: Cayson Collins, North Carolina, 11/1/14, 39 yards, UM 47-20 Safety Recorded By Hurricanes: vs. North Carolina, 11/11/14, UM 47-20 **By Opponent:** vs. Virginia, 11/7/15, UM 27-21

Shutout at Home By Hurricanes: vs. Bethune-Cookman, 9/6/15, UM 45-0

By Opponent: vs. Clemson, 10/24/15, CU 58-0

Shutout On Road By Hurricanes: at Syracuse, 11/18/00, UM 26-0

By Opponent: at Florida State, 10/4/97, FSU 47-0

100-Yard Rushing-Game By Hurricane: Travis Homer (146, 18 carries), vs. Notre Dame, 11/11/17, UM 41-8

By Opponent: Nick Brossette (125 yards, 22 carries), LSU, 9/2/18, LSU 33-17

200-Yard Rushing-Game By Hurricane: Mark Walton (204, 11 carries), vs. Toledo, 9/23/17, UM 52-30

By Opponent: Dalvin Cook, Florida State, 10/10/15, 228 yards, 22 carries, FS 29-24

300-Yard Passing-Game By Hurricane: Malik Rosier at North Carolina, 10/28/17, 356 yards, 16-of-38, UM 24-19

By Opponent: Kurt Benkert, 11/18/17, 384 yards, 28-of-37, UM 44-28

400-Yard Passing-Game By Hurricane: Brad Kaaya at Florida State, 10/10/15, 405 yards, 29-of-49, FS 29-24

By Opponent: Teddy Bridgewater, Louisville, 12/28/13 (Russell Athletic Bowl in Orlando, Fla.), 447 yards, 35-of-45, UL 36-9

500-Yard Passing-Game By Hurricane: Stephen Morris vs. NC State, 9/29/12, 26-of-49, UM 44-37

By Opponent: Cade McNown, UCLA, 12/5/98, 513 yards, 26-of-35, UM 49-45

100-Yard Receiving-Game By Hurricane: Jeff Thomas vs. LSU, 9/2/18, 5 catches, 132 yards, LSU 33-17

By Opponent: Cam Phillips vs. Virginia Tech, 11/4/17, 7 catches, 101 yards, UM 28-10

200-Yard Receiving-Game By Hurricane: Phillip Dorsett vs. Arkansas State, 9/13/14, 201 yards, 4 receptions, UM 41-20

By Opponent: Jamison Crowder, Duke, 11/24/12, 203 yards, 8 receptions, UM 52-45 Three TDs-Game By Hurricane: Mark Walton at NC State, 11/19/16, (30, 1, 22), UM 27-13

By Opponent: Marquise Williams, North Carolina, 11/14/15, (10, 14, 3), NC 59-21 Three Rushing TDs-Game By Hurricane: Mark Walton at NC State, 11/19/16, (30, 1, 22), UM 27-13

By Opponent: (4) Brandon Connette, Duke, 11/16/13, (2, 3, 1, 4), DU 48-30 (Last with Exactly Three: Tevin Washington, Georgia Tech, 9/22/12, [2,

10. 21. UM 42-36 [OT1)

Four Rushing TDs-Game By Hurricane: Mark Walton vs Florida Atlantic, 9/10/16, (7, 3, 16, 30), UM 38-10

By Opponent: Brandon Connette, Duke, 11/16/13, (2, 3, 1, 4), DU 48-30

Three Passing TDs-Game By Hurricane: (3) Malik Rosier vs. Virginia. (10, 36, 9), 11/18/17, UM 44-28

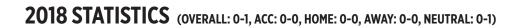
By Opponent: (4) Alex Hornibrook vs. Wisconsin, 12/30/18, (20, 16, 5, 6), UW 34-24

Five Passing TDs-Game By Hurricane: Stephen Morris vs. NC State, 9/29/12, (14, 24, 76, 13, 62), UM 44-37

By Opponent: Sam Bradford, Oklahoma, 9/8/07, (23, 24, 6, 30, 9), OU 51-13

Three Receiving TDs-Game By Hurricane: Leonard Hankerson at Clemson, 10/2/10, (22, 65, 7), UM 30-21

By Opponent: Malcolm Kelly, Oklahoma, 9/8/07, (23, 24, 30), OU 51-13



Date	Opponent		Score	Overall	Conference	Time	Attend
Sep 02, 2018	vs #25 LSU	L	17-33	0-1	0-0	3:45	68841

Team Statistics	UM	OPP
SCORING	17	33
Points Per Game	17.0	33.0
Points Off Turnovers	0	10
FIRST DOWNS	18	17
Rushing	6	8
Passing	9	5
Penalty	3	4
RUSHING YARDAGE	83	156
Yards gained rushing	124	179
Yards lost rushing	41	23
Rushing Attempts	34	41
Average Per Rush	2.4	3.8
Average Per Game	83.0	156.0
TDs Rushing	1	2
PASSING YARDAGE	259	140
Comp-Att-Int	15-35-2	11-24-0
Average Per Pass	7.4	5.8
Average Per Catch	17.3	12.7
Average Per Game	259.0	140.0
TDs Passing	1	0
TOTAL OFFENSE	342	296
Total Plays	69	65
Average Per Play	5.0	4.6
Average Per Game	342.0	296.0
KICK RETURNS: #-Yards	2-50	2-38
PUNT RETURNS: #-Yards	0-0	1-22
INT RETURNS: #-Yards	0-0	2-74
KICK RETURN AVERAGE	25.0	19.0
PUNT RETURN AVERAGE	0.0	22.0
INT RETURN AVERAGE	0.0	37.0
FUMBLES-LOST	0-0	0-0
PENALTIES-Yards	11-85	6-62
Average Per Game	85.0	62.0
PUNTS-Yards	5-182	5-203
Average Per Punt	36.4	40.6
Net punt average	32.0	36.6
KICKOFFS-Yards	4-236	8-517
Average Per Kick	59.0	64.6
Net kick average	43.2 28:11	39.6 31:49
TIME OF POSSESSION/Game 3RD-DOWN Conversions		
3rd-Down Pct	6/16 38%	3/16 19%
4TH-DOWN Conversions	1/3	1/1
4.1 5 5 .	2001	40004
4th-Down Pct SACKS BY-Yards	33% 2-2	100% 4-36
MISC YARDS	0	0
TOUCHDOWNS SCORED	2	3
FIELD GOALS-ATTEMPTS	1-2	4-4
ON-SIDE KICKS	0-0	0-0
RED-ZONE SCORES	(2-2) 100%	(4-4) 100%
RED-ZONE TOUCHDOWNS	(1-2) 50%	(1-4) 25%
PAT-ATTEMPTS	(2-2) 100%	(3-3) 100%
ATTENDANCE	(2-2) 100 %	(3-3) 100 /0
Games/Avg Per Game	0/0	0/0
Neutral Site Games	0,0	1/68841

Score by Quarters	1st	2nd	3rd	4th	ОТ	Total
Miami (FL)	3	0	0	14	0	17
Opponents	10	17	6	0	0	33

Date Opponent Sep 02, 2018 vs #25 LSU Rushing gp att	Score Att. L 17-33 68841 gain loss net avg td lg avg/g	Record: Overall All games 0-1 Conference 0-0 Non-Conference 0-1	Home Away Neutral 0-0 0-0 0-1 0-0 0-0 0-0 0-0 0-0 0-1
DeeJay Dallas 1 8 Travis Homer 1 7 Trayone Gray 1 3 Malik Rosier 1 16 Total 1 34 Opponents 1 41	38 0 38 4.8 0 9 38.0 31 1 30 4.3 0 17 30.0 8 0 8 2.7 0 4 8.0 47 40 7 0.4 1 11 7.0 124 41 83 2.4 1 17 83.0 179 23 156 3.8 2 50 156.0	Team Statistics FIRST DOWNS Rushing Passing Penalty RUSHING YARDAGE Rushing Attempts	UM OPP 18 17 6 8 9 5 3 4 83 156 34 41
Passing gp eff Malik Rosier 1 103.0 Total 1 103.0 Opponents 1 94.8	comp-att-int pct yds td lg avg/g 15-35-2 42.9 259 1 50 259.0 15-35-2 42.9 259 1 50 259.0 11-24-0 45.8 140 0 37 140.0	Average Per Rush Average Per Game TDs Rushing PASSING YARDAGE	2.4 3.8 83.0 156.0 1 2 259 140
Receiving gp no. Jeff Thomas 1 5 Lawrence Cager 1 2 Darrell Langham 1 2 Mike Harley 1 2 Brian Hightower 1 1 DeeJay Dallas 1 1 Ahmmon Richards 1 1 Travis Homer 1 1 Total 1 15 Opponents 1 11	yds avg td lg avg/g 132 26.4 0 50 132.0 42 21.0 0 36 42.0 14 7.0 0 8 14.0 13 6.5 0 8 13.0 32 32.0 1 32 32.0 13 13.0 0 13 13.0 9 9.0 0 9 9.0 4 4.0 0 4 4.0 259 17.3 1 50 259.0 140 12.7 0 37 140.0	Comp-Att-Int Average Per Pass Average Per Catch Average Per Game TDs Passing TOTAL OFFENSE Average Per Play Average Per Game KICK RETURNS: #-Yards PUNT RETURNS: #-Yards INT RETURNS: #-Yards FUMBLES-LOST	15-35-2 11-24-0 7.4 5.8 17.3 12.7 259.0 140.0 1 0 342 296 5.0 4.6 342.0 296.0 2-50 2-38 0-0 1-22 0-0 2-74 0-0 0-0
Bubba Baxa 1-2 50	PAT	PENALTIES-Yards PUNTS-AVG TIME OF POSSESSION/Game 3RD-DOWN Conversions	11-85 6-62 5-36.4 5-40.6 28:11 31:49 6/16 3/16
Scoring td fg Malik Rosier 1 - Brian Hightower 1 - Bubba Baxa - 1-2 Total 2 1-2 Opponents 3 4-4	kick rush rcv pass dxp saf pts 6 6		1/3 1/1 yds avg td lg rds avg lg tb fc i20 50+ blk 82 36.4 54 0 0 1 2 0
Score by Quarters1stMiami (FL)3Opponents10	2nd 3rd 4th OT Total 0 0 14 0 17 17 6 0 0 33	Punt Returns no. Total 0 Opponents 1	yds avg td lg 0 0.0 0 0 22 22.0 0 22
		Kick Returnsno.Jeff Thomas2Total2Opponents2	yds avg td lg 50 25.0 0 27 50 25.0 0 27 38 19.0 0 27
		All Purpose g rush Jeff Thomas 1 0 DeeJay Dallas 1 38 Lawrence Cager 1 0 Travis Homer 1 30 Brian Hightower 1 0 Total 1 83 Opponents 1 156	rcv pr kr ir total avg/g 132 0 50 0 182 182.0 13 0 0 0 51 51.0 42 0 0 0 42.0 42.0 4 0 0 0 34 34.0 32 0 0 0 32 32.0 259 0 50 0 392 392.0 140 22 38 74 430 430.0
		Total Offense g r Malik Rosier 1 DeeJay Dallas 1 Travis Homer 1 Trayone Gray 1 Total 1 Opponents 1	blays rush pass total avg/g 51 7 259 266 266.0 8 38 0 38 38.0 7 30 0 30 30.0 3 8 0 8 8.0 69 83 259 342 342.0 65 156 140 296 296.0
## Defensive Leaders 4 Jaquan Johnson 9 Gerald Willis III 97 Jonathan Garvin 55 Shaquille Quarterman 22 Sheldrick Redwine Total Opponents	Tackles gp	Sacks no-yds Pass defense int-yds defense brup qbh 1.0-1 . . . 1.0-1 2-2 .	

Rushing	gp	att	gain	loss	net	avg	td	lg	avç	<u>1/g</u>
DeeJay Dallas	1	8	38	0	38	4.8	0	9	38	3.0
Travis Homer	1	7	31	1	30	4.3	0	17	30	0.0
Trayone Gray	1	3	8	0	8	2.7	0	4	8	3.0
Malik Rosier	1	16	47	40	7	0.4	1	11	7	<u>'.0</u>
Total	1	34	124	41	83	2.4	1	17	83	3.0
Opponents	1	41	179	23	156	3.8	2	50	156	5.0
Passing	gp	effic	c com	ıp-att-ir	nt p	ct	yds	td	lg	avg/g
Malik Rosier	1	103.02	2 1	5-35-2	42	.9	259	1	50	259.0
Total	1	103.02	2 1	5-35-2	42	.9	259	1	50	259.0
Opponents	1	94.83	3 1	1-24-0	45	.8	140	0	37	140.0
Receiving	gp	no.	yds	avg	td	lg	avg/	′g		
Jeff Thomas	1	5	132	26.4	0	50	132.	0		
Lawrence Cager	1	2	42	21.0	0	36	42.	0		
Darrell Langham	1	2	14	7.0	0	8	14.	0		
Mike Harley	1	2	13	6.5	0	8	13.	0		
Brian Hightower	1	1	32	32.0	1	32	32.	0		
DeeJay Dallas	1	1	13	13.0	0	13	13.	0		
Ahmmon Richards	1	1	9	9.0	0	9	9.	0		
Travis Homer	1	1	4	4.0	0	4	4.	0		
Total	1	15	259	17.3	1	50	259.	0		
Opponents	1	11	140	12.7	0	37	140.	0		

Punt Returns	no.	yds	avg	td	lg
Total	0	0	0.0	0	0
Opponents	1	22	22.0	0	22
Interceptions	no.	yds	avg	td	Ig
Total	0	0	0.0	0	0
Opponents	2	74	37.0	1	45
Kick Returns	no.	yds	avg	td	lg
Kick Returns Jeff Thomas	no.		25.0	td 0	lg 27
		50	- 3		
Jeff Thomas Total	2	50 50	25.0	0	27
Jeff Thomas	2	50 50	25.0 25.0	0	27 27
Jeff Thomas Total	2	50 50	25.0 25.0	0	27 27
Jeff Thomas Total Opponents	2 2 2	50 50 38	25.0 25.0 19.0	0 0 0	27 27 27
Jeff Thomas Total Opponents Fumble Returns	2 2 2	50 50 38 yds	25.0 25.0 19.0	0 0 0 td	27 27 27



				PAT				
Scoring	td	fg	kick	rush	rcv pass	dxp	saf	pts
Malik Rosier	1	-	-	-		-	-	6
Brian Hightower	1	-	-	-		-	-	6
Bubba Baxa	-	1-2	2-2	-		-	-	5
Total	2	1-2	2-2	-		-	-	17
Opponents	3	4-4	3-3	-		-	-	33

Total Offense	g	plays	rush	pass	total	avg/g
Malik Rosier	1	51	7	259	266	266.0
DeeJay Dallas	1	8	38	0	38	38.0
Travis Homer	1	7	30	0	30	30.0
Trayone Gray	1	3	8	0	8	8.0
Total	1	69	83	259	342	342.0
Opponents	1	65	156	140	296	296.0

LSU	(38),45			(43),(21),(21),(54)		
FG Sequence	Miami (FL)		Oppoi	nents			
Bubba Baxa	1-2	50.0 0-0	0-0	1-1	0-1	0-0	38	0
Field Goals	fg	pct. 01-19	20-29	30-39	40-49	50-99	lg	blk

Punting	no.	yds	avg	lg	tb	fc	20 50	+ blk
Zach Feagles	5	182	36.4	54	0	0	1 :	2 0
Total	5	182	36.4	54	0	0	1 :	2 0
Opponents	5	203	40.6	51	1	3	1	1 0
Kickoffs	no.	yds	avg	tb	ob	retn	net	ydln
Bubba Baxa	4	236	59.0	1	1			
Total	4	236	59.0	1	1	19.0	43.2	21

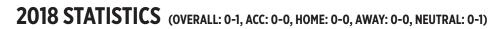
8 517 64.6 6 0 25.0 39.6 25

Opponents

Numbers in (parentheses) indicate field goal was made.

All Purpose	g	rush	rcv	pr	kr	ir	total	avg/g
Jeff Thomas	1	0	132	0	50	0	182	182.0
DeeJay Dallas	1	38	13	0	0	0	51	51.0
Lawrence Cager	1	0	42	0	0	0	42	42.0
Travis Homer	1	30	4	0	0	0	34	34.0
Brian Hightower	1	0	32	0	0	0	32	32.0
Darrell Langham	1	0	14	0	0	0	14	14.0
Mike Harley	1	0	13	0	0	0	13	13.0
Ahmmon Richar	1	0	9	0	0	0	9	9.0
Trayone Gray	1	8	0	0	0	0	8	8.0
Malik Rosier	1	7	0	0	0	0	7	7.0
Total	1	83	259	0	50	0	392	392.0
Opponents	1	156	140	22	38	74	430	430.0

				Ta	ckles		Sacks	Pass	defens	e	Fumbles		blkd	
#	Defensive Leaders	gр	ua	a	tot	tfl/yds	no-yds	int-yds	brup	qbh	rcv-yds	ff	kick	saf
4	Jaquan Johnson	1	3	8	11									
9	Gerald Willis III	1	4	4	8	4.0-9	1.0-1		1	1				
97	Jonathan Garvin	1	3	5	8	3.0-7	1.0-1		1	1				
55	Shaquille Quarterman	1	2	5	7					2				
22	Sheldrick Redwine	1	2	4	6									
28	Michael Jackson, Sr.	1	2	3	5									
6	Jhavonte Dean	1		4	4				1					
93	Pat Bethel	1	1	3	4									
56	Michael Pinckney	1	1	3	4	0.5-1				1				
25	Derrick Smith	1	1	2	3									
35	Mike Smith	1		3	3	0.5-0								
99	Joe Jackson	1		3	3				1					
24	Travis Homer	1	2		2									
7B	Al Blades, Jr.	1	2		2									
2	Trajan Bandy	1	1		1									
53	Zach McCloud	1		1	1									
94	Tito Odenigbo	1		1	1									
13	DeeJay Dallas	1		1	1									
30	Romeo Finley	1							1					
	Total	1	24	50	74	8-17	2-2		5	5				
	Opponents	1	27	32	59	6-41	4-36	2-74	4	5				



#12 Rosier, M	Comp	Att	Int	Pct	Yards	TD I	Long	Sacked	Effic
LSU	15	35	2	42.9	259	1	50	4-36	103.02
TOTALS	15	35	2	42.9	259	1	50	4-36	103.02

RUSHING	No-Yds/TD	LSU
Dallas, D RB	8-38/0	8-38/0
Homer, T RB	7-30/0	7-30/0
Gray, T RB	3-8/0	3-8/0
Rosier, M QB	16-7/1	16-7/1

RECEIVING	No-Yds/TD	LSU
Thomas, J WR	5-132/0	5-132/0
Cager, L WR	2-42/0	2-42/0
Hightower, B WR	1-32/1	1-32/1
Langham, D WR	2-14/0	2-14/0
Dallas, D RB	1-13/0	1-13/0
Harley, M WR	2-13/0	2-13/0
Richards, A WR	1-9/0	1-9/0
Homer, T RB	1-4/0	1-4/0

Total Tackles	UA-A	Total	LSU
Johnson, J DB	3-8	11	3-8
Garvin, J DL	3-5	8	3-5
Willis, G DL	4-4	8	4-4
Quarterman, S LB	2-5	7	2-5
Redwine, S DB	2-4	6	2-4
Jackson, M DB	2-3	5	2-3
Dean, J DB	0-4	4	0-4
Bethel, P DL	1-3	4	1-3
Pinckney, M LB	1-3	4	1-3
Jackson, J DL	0-3	3	0-3
Smith, M LB	0-3	3	0-3
Smith, D DB	1-2	3	1-2
Homer, T	2-0	2	2-0
Blades, A DB	2-0	2	2-0
Bandy, T DB	1-0	1	1-0
Odenigbo, T DL	0-1	1	0-1
McCloud, Z LB	0-1	1	0-1
Dallas, D	0-1	1	0-1



TEAM STATISTICS

			Rushing	3		Receiving Passing		Kic	k Reti	urns		Pui	nt Reti	urns		tot						
Date	Opponent	no.	yds	td	lg	no.	yds	td	lg	cmp-att-int	yds	td	lg	no.	yds	td	lg	no.	yds	td	lg	off
Sep 02	vs LSU	34	83	1	17	15	259	1	50	15-35-2	259	1	50	2	50	0	27	0	0	0	0	342
		34	83	1	17	15	259	1	50	15-35-2	259	1	50	2	50	0	27	0	0	0	0	342
Opponent	S	41	156	2	50	11	140	0	37	11-24-0	140	0	37	2	38	0	27	1	22	0	22	296

Games: 1 • Avg/rush: 2.4 • Avg/catch: 17.3 • Pass effic: 103.02 • KR avg: 25.0 • All purpose avg/game: 392.0 • Total offense avg/gm: 342.0

		Ta	ckles		Sacks	Fur	nble	Pass	Defens	e	blkd	PAT A	Attempt	ts		off	
Date Opponent	ua	а	total	tfl-yds	no-yds	ff	fr-yds	int-yds	qbh	brup	kick	kick	rush	rcv	saf	t/o	pts
Sep 02 vs LSU	24	50	74	8.0-17	2.0-2	0	0-0	0-0	5	5	0	2-2	0	0	0	0	17
	24	50	74	8.0-17	2.0-2	0	0-0	0-0	5	5	0	2-2	0	0	0	0	17
Opponents	27	32	59	6.0-41	4.0-36	0	0-0	2-74	5	4	0	3-3	0	0	0	10	33

				Pun	iting					Field	Goals			Ki	ckoffs		
Date Opponent	no.	yds	avg	long	blkd	tb	fc	50+	i20	md-att	long blk	cd	no.	yds	avg	tb	ob
Sep 02 vs LSU	5	182	36.4	54	0	0	0	2	1	1-2	38	0	4	236	59.0	1	1
	5	182	36.4	54	0	0	0	2	1	1-2	38	0	4	236	59.0	1	1
Opponents	5	203	40.6	51	0	1	3	1	1	4-4	54	0	8	517	64.6	6	0

OPPONENT STATISTICS

	1	Rushin	g		Receivi	ng		Pas	sing		Ki	ck Ret	urns	-	Pu	nt Reti	urns		tot
Date Opponent	no.	yds	td I	g no	. yds	td	lg	cmp-att-int	yds	td l	no.	yds	td	lg	no.	yds	td	lg	off
Sep 02 vs LSU	41	156	2 5) 11	140	0 3	37	11-24-0	140	0 3	7 2	38	0	27	1	22	0	22	296
	41	156	2 5) 11	140	0 3	37	11-24-0	140	0 3	7 2	38	0	27	1	22	0	22	296
Miami (FL)	34	83	1 1	7 15	259	1 5	50	15-35-2	259	1 50	2	50	0	27	0	0	0	0	342

Games: 1 • Avg/rush: 3.8 • Avg/catch: 12.7 • Pass effic: 94.83 • KR avg: 19.0 • PR avg: 22.0 • All purpose avg/game: 430.0 • Total offense avg/gm: 296.0

		Ta	ckles		Sacks	Fur	nble	Pass I	Defens	e	blkd	PAT A	Attempt	İs		off	
Date Opponent	ua	а	total	tfl-yds	no-yds	ff	fr-yds	int-yds	qbh	brup	kick	kick	rush	rcv	saf	t/o	pts
Sep 02 vs LSU	27	32	59	6.0-41	4.0-36	0	0-0	2-74	5	4	0	3-3	0	0	0	10	33
	27	32	59	6.0-41	4.0-36	0	0-0	2-74	5	4	0	3-3	0	0	0	10	33
Miami (FL)	24	50	74	8.0-17	2.0-2	0	0-0	0-0	5	5	0	2-2	0	0	0	0	17

				Pur	nting				- 1	Field	Goals		Ki	ckoffs		
Date Opponent	no.	yds	avg	long	blkd	tb	fc	50+	i20	md-att	long blkd	no.	yds	avg	tb	ob
Sep 02 vs LSU	5	203	40.6	51	0	1	3	1	1	4-4	54 0	8	517	64.6	6	0
	5	203	40.6	51	0	1	3	1	1	4-4	54 0	8	517	64.6	6	0
Miami (FL)	5	182	36.4	54	0	0	0	2	1	1-2	38 0	4	236	59.0	1	1

			First [Downs		Rushing	Passing		Total Offense	Return	Turn-
Opponent	Score	Total	Rush	Pass	Pen	Number-Yards	Comp-Att-Int	Yards	Plays-Yards	Yards	Overs
LSU	17 - 33	18 / 17	6 / 8	9 / 5	3 / 4	34-83 / 41-156	15-35-2 / 11-24-0	259 / 140	69-342 / 65-296	50 / 134	2 / 0
Totals	17 - 33	18 / 17	6 / 8	9 / 5	3 / 4	34-83 / 41-156	15-35-2 / 11-24-0	259 / 140	69-342 / 65-296	50 / 134	2 / 0

	3rd Down	4th Down	Time of	TOP	Avg	Avg	Avg	Punting	Penalties	
Opponent	Conversions	Conversions	Possession	Margin	Yds/Rush	Yds/Pass	Yds/Play	Number-Avg	Number-Yards	Sacks
LSU	6-16 / 3-16	1-3 / 1-1	28:11 / 31:49	-3:38	2.4 / 3.8	7.4 / 5.8	5.0 / 4.6	5-36.4 / 5-40.6	11-85 / 6-62	2 / 4
Totals	6-16 / 3-16	1-3 / 1-1	28:11 / 31:49	-3:38	2.4 / 3.8	7.4 / 5.8	5.0 / 4.6	5-36.4 / 5-40.6	11-85 / 6-62	2 / 4

Note: Game totals are displayed in the format TEAM/OPPONENT for each category

SACKS	UA-A	Total	LSU
Willis, G DL	1-0	1.0	1.0-1
Garvin, J DL	1-0	1.0	1.0-1

TACKLES FOR LOSS	UA-A	Total	LSU
Willis, G DL	3-2	4.0	4.0-9
Garvin, J DL	2-2	3.0	3.0-7
Pinckney, M LB	0-1	0.5	0.5-1
Smith, M LB	0-1	0.5	0.5-0



	•	,	,
##	PLAYER	GP-GS	LSU
2	Bandy, T	1/1	START
21	Baxa, B	1/-	XXX
93	Bethel, P	1/1	START
7B	Blades, A	1/-	XXX
50	Boulware, V	1/-	XXX
39	Butler, J	1/-	XXX
18	Cager, L	1/1	START
5	Carter, A	1/-	XXX
13	Dallas, D	1/-	XXX
6	Dean, J	1/-	XXX
5D	Donaldson, N	1/1	START
8F	Feagles, Z	1/-	XXX
30	Finley, R	1/1	START
96	Ford, J	1/-	XXX
97	Garvin, J	1/1	START
74	Gauthier, T	1/1	START
32	Gray, T	1/-	XXX
3	Harley, M	1/-	XXX
7	Hightower, B	1/-	XXX
24	Homer, T	1/1	START
8	Ivey, D	1/-	XXX
31	Jackson, D	1/-	XXX
99	Jackson, J	1/1 1/1	START
28 44	Jackson, M		START
44	Jennings, B	1/- 1/1	XXX START
4 77	Johnson, J	1/1	
9J	Jones, J	1/1	START START
20	Jordan, B	1/-	XXX
81	Knowles, R	1/-	XXX
1	Langham, D Lingard, L	1/-	XXX
62	Mahoney, H	1/1	START
85	Mallory, W	1/-	XXX
53	McCloud, Z	1/-	XXX
83	Njoku, E	1/-	XXX
94	Odenigbo, T	1/-	XXX
19	Patchan, S	1/-	XXX
56	Pinckney, M	1/1	START
88	Polendey, B	1/-	XXX
55	Quarterman, S	1/1	START
22	Redwine, S	1/1	START
82	Richards, A	1/1	START
12	Rosier, M	1/1	START
15	Rousseau, G	1/-	XXX
51	Scaife, D	1/-	XXX
25	Smith, D	1/-	XXX
35	Smith, M	1/-	XXX
	- ***; ***		

##	PLAYER	GP-GS	LSU
43	Spicer, J	1/-	XXX
78	St. Louis, T	1/1	START
4T	Thomas, J	1/1	START
W8	Wiggins, D	1/-	XXX
9	Willis, G	1/1	START



20-YARD PLUS PLAYS								
Yds Type	Player(s)	Opponent						
36 Pass 32 Pass 32* Pass 27 KR 23 KR	Jeff Thomas from Malik Rosier Lawrence Cager from Malik Rosier Jeff Thomas from Malik Rosier Brian Hightower from Malik Rosier Jeff Thomas Jeff Thomas from Malik Rosier	LSU LSU LSU LSU LSU LSU LSU						

^{*} touchdown scored on play

LONG PLAYS BY THE N Long Plays By Yards 100+ 90-99 80-89 70-79 60-69 50-59 40-49 30-39 20-29	NO. 0 0 0 0 0 0 0 1 0 0 3 3 3	0 0 0 0 0 0 0
Long Plays By Type Rushing Passing Punt returns Kick returns Interceptions Fumble returns Other TOTAL	No. 0 5 0 2 0 0 7	0 1 0 0 0 0 0

20-YARD PLUS BY PLAYER

Player	No.	TD	R	Р	KR	PR	IR	FR
Jeff Thomas Brian Hightower Lawrence Cager	5 1 1	0 1 0	0 0 0	3 1 1	2 0 0	0 0	0 0	0 0
TOTAL	7	1	0	5	2	0	0	0

LONGEST PLAYS OF THE YEAR

Rushing

17 Travis Homer vs LSU (9/2/2018)

Rushing Touchdown
3 Malik Rosier vs LSU (9/2/2018)

Passing 50 Jeff Thomas from Malik Rosier vs LSU (9/2/2018)

Passing Touchdown
32 Brian Hightower from Malik Rosier vs LSU (9/2/2018)

Punt Return

None

Kick Return 27 Jeff Thomas vs LSU (9/2/2018)

Interception Return

None

Fumble Return

None

Punt

54 Zach Feagles vs LSU (9/2/2018)

Field Goal

38 Bubba Baxa vs LSU (9/2/2018)

SINGLE-GAME CAREER HIGHS



#2 TRAJAN BANDY

Solo Tackles: 3 at Duke (Sept. 29, 2017) Asst Tackles: 1 (2x), last vs. Toledo (Sept. 23, 2017) Total Tackles: 4 vs. Virginia (Nov. 18, 2017) Interceptions: 1 vs. Notre Dame (Nov. 11, 2017)

#3 MIKE HARLEY

Receptions: 3 vs. Toledo (Sept. 23, 2017) Receiving Yards: 34 vs. Toledo (Sept. 23, 2017) Long Reception: 19 vs. Toledo (Sept. 23, 2017)

#4 JAQUAN JOHNSON

Solo Tackles: 10 at North Carolina (Oct. 28, 2017) Asst Tackles: 5 (2x), last vs. Virginia (Nov. 18, 2017) **Total Tackles**: 12 at Florida State (Oct. 7, 2017) **Sacks**: 1 (2x), last vs. Virginia (Nov. 18, 2017) **TFL**: 1.0 (4x), last vs. Notre Dame (Nov. 11, 2017) Interceptions: 1 (6x), last vs. Virginia (Nov. 18, 2017) **Fumble Recovery**: 1 (3x), last at Pittsburgh (Nov. 24,

#4 JEFF THOMAS

Receptions: 5 vs. LSU (Sept. 2, 2018) Receiving Yards: 132 vs. LSU (Sept. 2, 2018) Long Reception: 78T at North Carolina (Oct. 28, 2017) **Receiving Touchdowns**: 1 (2x), last at North Carolina (Oct. 28, 2017)

#5 AMARI CARTER

Solo Tackles: 4 vs. Bethune-Cookman (Sept. 2, 2017) Asst Tackles: 3 vs. Virginia (Nov. 18, 2017) **Total Tackles**: 4 (2x), last vs. Virginia (Nov. 18, 2017) Forced Fumbles: 1 vs. Bethune-Cookman (Sept. 2, 2017) Sacks: 1.0 vs. Virginia Tech (Nov. 4, 2017)

#6 JHAVONTE DEAN

Solo Tackles: 2 (4x), last vs. Wisconsin (Dec. 30, 2017) **Asst Tackles**: 1 (3x), last vs. Notre Dame (Oct. 11, 2017) Total Tackles: 4 vs. LSU (Sept. 2, 2018) **PBU**: 1 at Duke (Sept. 29, 2017)

#7 BRIAN HIGHTOWER

Receptions: 5 vs. LSU (Sept. 2, 2018) Receiving Yards: 132 vs. LSU (Sept. 2, 2018) Long Reception: 78T at North Carolina (Oct. 28, 2017) **Receiving Touchdowns**: 1 (2x), last at North Carolina (Oct. 28, 2017)

#9 GERALD WILLIS III

Solo Tackles: 4 (2x), last vs. LSU (Sept. 2, 2018) Asst Tackles: 4 vs. LSU (Sept. 2, 2018) Total Tackles: 8 vs. LSU (Sept. 2, 2018) TFL: 4.0 vs. LSU (Sept. 2, 2018) **Sacks**: 1.0 (2x), last vs. LSU (Sept. 2, 2018) **PBU**: 2 vs. Duke (Nov. 26, 2016)

#12 MALIK ROSIER

Pass Completions: 27 vs. Toledo (Sept. 23, 2017) Pass Attempts: 44 at Florida State (Oct. 7, 2017) Passing Yards: 356 at North Carolina (Oct. 28, 2017) Long Pass: 78T at North Carolina (Oct. 28, 2017) Passing TDs: 3 (5x), last vs. Virginia (Nov. 18, 2017) **Carries**: 16 vs. LSU (Sept. 2, 2018) Rush Yards: 84 vs. Virginia Tech (Nov. 4, 2017) Long Run: 46 vs. Duke (Nov. 26, 2016) Rushing TDs: 1 (5x), last vs. Virginia (Nov. 18, 2017)

#13 DEEJAY DALLAS

Carries: 12 vs. Notre Dame (Nov. 11, 2017) Rushing Yards: 69 vs. Wisconsin (Dec. 30, 2017) Long Rush: 39 vs. Wisconsin (Dec. 30, 2017) Rushing TDs: 2 vs. Notre Dame (Nov. 11, 2017) **Receptions**: 1 (4x), last vs. Wisconsin (Dec. 30, 2017) Receiving Yards: 49 at North Carolina (Oct. 28, 2017)

#18 LAWRENCE CAGER

Receptions: 4 vs. Wisconsin (Dec. 30, 2017) Receiving Yards: 76 vs. Wisconsin (Dec. 30, 2017) Long Reception: 38T vs. Wisconsin (Dec. 30, 2017) **Receiving Touchdowns**: 1 (4x), last vs. Wisconsin (Dec. 30, 2017)

#22 SHELDRICK REDWINE

Solo Tackles: 8 at Pitt (Nov. 24, 2017) **Asst. Tackles**: 3 at Duke (Sept. 29, 2017) Total Tackles: 12 at Pitt (Nov. 24, 2017) Forced Fumble: 1 (2x), last at Pitt (Nov. 24, 2017) Fumble Recoveries: 1, vs. Toledo (Sept. 23, 2017) **Interceptions**: 1 (2x), last vs. Virginia Tech (Nov. 4, 2017)

PBUs: 1 at App. St. (Sept. 17, 2016)

#24 TRAVIS HOMER

Carries: 20 (2x), last vs. Syracuse (Oct. 21, 2017) Rushing Yards: 170 vs. Georgia Tech (Oct. 14, 2017) **Long Rush**: 40T at Duke (Sept. 29, 2017) Receptions: 4 vs. Syracuse (Oct. 21, 2017) Receiving Yards: 57 at North Carolina (Oct. 28, 2017)

#28 MICHAEL JACKSON

Solo Tackles: 5 vs. Virginia Tech (Nov. 4, 2017) Asst. Tackles: 2 at North Carolina (Oct. 28, 2017) **Total Tackles**: 6 (2x), last vs. Virginia Tech (Nov. 4, 2017)

PBUs: 1 (5x), last vs. Virginia Tech (Nov. 4, 2017) Interceptions: 2 vs. Syracuse, Oct. 21, 2017 **Fumble Recovery**: 1, at Notre Dame (Oct. 29, 2016) **Touchdowns**: 1, at Notre Dame (Oct. 29, 2016)

#30 ROMEO FINLEY

Solo Tackles: 4 vs. Toledo (Sept. 23, 2017) Total Tackles: 4 vs. Toledo (Sept. 23, 2017)

#53 ZACH McCLOUD

Solo Tackles: 8 at Pitt (Nov. 24, 2017) Asst. Tackles: 5 vs. West Virginia (Dec. 28, 2016) Total Tackles: 10 at Pitt (Nov. 24, 2017) **Sacks**: 1 (2x), last vs. Notre Dame (Nov. 11, 2017) **TFL**: 1.5, vs. Notre Dame, Nov. 11, 2017

#55 SHAQ QUARTERMAN

Solo Tackles: 7 at NC State (Nov. 19, 2016) **Asst. Tackles**: 6 (2x), last vs. Duke (Nov. 26, 2016) **Total Tackles**: 11 vs North Carolina (Oct. 15, 2016) **Sacks**: 1.0 (4x), last at North Carolina (Oct. 28, 2017) **TFL**: 2.5 vs FAMU (Sept. 3, 2016)

Fumble Recoveries: 1 at Ga. Tech (Oct. 1, 2016) Touchdowns: 1 at Ga. Tech (Oct. 1, 2016)

#56 MICHAEL PINCKNEY

Solo Tackles: 6 (2x), last vs. Syracuse (Oct. 21, 2017) **Asst. Tackles**: 6 vs. Duke (Nov. 26, 2016) **Total Tackles**: 10 at Duke (Sept. 29, 2017) **Sacks**: 2.5 vs. Syracuse (Oct. 21, 2017) **TFL**: 3.5 vs. Syracuse (Oct. 21, 2017)

Interceptions: 1 (2x), last at Duke (Sept. 29, 2017)

#81 DARRELL LANGHAM

Receptions: 5 vs. Georgia Tech (Oct. 14, 2017) Receiving Yards: 100 vs. Georgia Tech (Oct. 14, 2017) **Long Reception**: 46 vs. Bethune-Cookman (Sept. 2, 2017) **Receiving Touchdowns**: 1 (2x), last at Florida State (Oct. 7, 2017)

#82 AHMMON RICHARDS

Receptions: 9 at NC State (Nov. 19, 2016) Receiving Yards: 144 vs. Pittsburgh (Nov. 5, 2016) **Long Reception**: 77 at Virginia (Nov. 12, 2016) Receiving Touchdowns: 1 (6x), last vs. Pittsburgh (Nov. 24, 2017)

#93 PAT BETHEL

Solo Tackles: 2, last vs. Syracuse (Oct. 21, 2017) Asst Tackles: 3 vs. LSU (Sept. 2, 2018)

Total Tackles: 4 (2x), last vs. LSU (Sept. 2, 2018) **TFLs**: 1.0 vs. Duke (Sept. 29, 2017)

Sacks: 1.0 vs. Duke (Sept. 29, 2017) Forced Fumbles: 1 vs. Duke (Sept. 29, 2017)

#97 JONATHAN GARVIN

Solo Tackles: 3 vs. LSU (Sept. 2, 2018) Asst Tackles: 5 vs. LSU (Sept. 2, 2018) Total Tackles: 8 vs. LSU (Sept. 2, 2018) TFLs: 3.0 vs. LSU (Sept. 2, 2018)

Sacks: 1.0 (3x), last vs. LSU (Sept. 2, 2018)

Forced Fumbles: 1 (2x), last vs. Notre Dame (Nov. 9, 2017)

#99 JOE JACKSON

Solo Tackles: 7 vs. Toledo (Sept. 23, 2017) Asst. Tackles: 4 (3x), last vs. Virginia (Nov. 28, 2017) **Total Tackles**: 8 at North Carolina (Oct. 28, 2017) **TFL**: 2.0 (5x), last vs. Virginia Tech (Nov. 4, 2017) Sacks: 2.0 (2x), last vs. Duke (Nov. 26, 2016) Forced Fumbles: 1 (2x), last at Virginia (Nov. 12, 2016)

Fumble Recoveries: 1 (2x), last at Virginia (Nov. 12, 2016)

Touchdowns: 1 at Ga. Tech (Oct. 1, 2016)

GAME 1 | SEPT. 2 | MIAMI GARDENS, FLA.

BETHUNE-COOKMAN	13
#18/#18 MIAMI	41

Score by Quarters	1	2	3	4	Score
Bethune-Cookman (0-1)	3	3	7	0	13
Miami (1-0)	3	21	14	3	41

Scori	ng Sumn	nary	
1st	07:25	BCU	Uriel Hernandez 36 yd field goal,
			12-54 7:35, BCU 3 - UM 0
	03:19	UM	Badgley 27 yd field goal,
			11-55 4:06, BCU 3 - UM 3
2nd	13:31	UM	Walton, M 5 yd run (Badgley, M. kick)
			9-48 2:44, BCU 3 - UM 10
	08:31	UM	Cager, L. 5 yd pass from Rosier, M.
	0571		(Badgley, M. kick) 8-92 3:08, BCU 3 - UM 17
	05:34	UM	Langham, D. 5 yd pass from Rosier, M.
	00.53	D 61.1	(Badgley, M. kick) 4-78 1:56, BCU 3 - UM24
	00:53	BCU	
	10.70		14-59 4:41, BCU 6 - UM 24
3rd	12:30	UM	Walton, M 6 yd run (Badgley, M. kick)
	00.40	D 61.1	7-72 2:30, BCU 6 - UM 31
	06:16	BCU	Michael Jones 1 yd run (Uriel Hernandez kick)
			11-75 6:14, BCU 13 - UM 31
	01:08	UM	Berrios, B. 22 yd pass from Rosier, M.
			(Badgley, M. kick) 4-52 1:14, BCU 13 - UM 38
4th	05:14	UM	Badgley 50 yd field goal,
			8-32 3:27, BCU 13 - UM 41

	B-CU	UM
FIRST DOWNS	20	28
RUSHES-YARDS (NET)	30-121	34-317
PASSING YDS (NET)	229	233
Passes Att-Comp-Int	25-39-1	18-31-0
TOTAL OFFENSE PLAYS-YARDS	69-350	65-550
Fumbles: Number-Lost	1-1	1-0
Punt Returns-Yards	0-0	1-12
Kickoff Returns-Yards	4-100	3-65
Interception Returns-Yards	0-0	1-24
Punts (Number-Avg)	5-39.8	2-49.0
Penalties-Yards	13-101	8-83
Possession Time	34:29	25:31
Third-Down Conversions	8 of 17	4 of 8
Fourth-Down Conversions	2 of 2	0 of 0
Red-Zone Scores-Chances	3-3	6-7
Sacks By: Number-Yards	0-0	1-6

RUSHING: Miami: Walton,M. 16-148; Homer, T. 11-103; Rosier, M. 4-43; Gray, T. 3-25

BCU: Tupac Isme 7-47; Michael D. Jones 12-53; Keavon Mitchell 2-18; Larry Brihm, Jr. 5-15; Frank Brown 1--1; Jamaruz Thompkins 3--1

PASSING: Miami: Rosier, M. 17-28-0-217; Shirreffs, E. 1-2-0-16; BCU: Larry Brihm Jr. 22-35-1-212, Jabari Dunham 3-4-0-17

RECEIVING: Miami: Langham, D. 3-65; Cager, L. 3-47; Berrios, B. 3-35; Homer, T. 2-25; Walton, M. 2-8; Harley, M. 1-18; Dallas, D. 1-16; Irvin, M. 1-11; Herndon, C. 1-10; Thomas, J. 1--2 BCU: Michael D. Jones 7-51; Jawill Davis 5-48; Keavon Mitchell 4-23; Frank Brown 2-23; Ja-Quan Lumas 2-14; Jamaruz Thompkins 1-41; Jonathan Thomas 1-19; Donald Johnson IV 1-13; Tupac Isme 1-2; Demetrius Weaver- 1--5

GAME 2 | SEPT. 23 | MIAMI GARDENS, FLA.

TOLEDO	30
#14/#14 MIAMI	52

Score by Quarters

Toledo (3-1)			0	16	0	14	30
Miami (2-0)		10	0	14	28	52	
	ing Sumn						
1st	08:57	UM	Walton, M				kick)
			5-85 2:08				
	03:40	UM	Badgley, N				
			6-83 2:37,			M 10	
2nd	14:08	TU	Vest, J. 24				
			11-68 4:32			M 10	
	07:48	TU	Vest, J. 49				
			12-31 5:05				
	03:30	TU	Johnson,				
	00.00	T 11	(Vest, J. ki			IOLEDO 13	5 - UM 10
	00:00	TU	Vest, J. 32			11410	
71	05.76	1.054	10-67 1:51,				-1.5
3rd	05:36	UM	Homer, T.				CK)
	00:20	UM	8-91 2:54, Harris. D.				
	00.20	Ulil					O 16 - UM 24
4th	11:44	UM	Berrios, B.				
401	11.44	Ulil					71. DO 16-UM 31
	11:23	UM	Herndon I				
	11.23	Uli					00 16-UM 38
	09:21	TU	Johnson, I				
	03.21	10	(pass faile				
	07:37	TU	Johnson, I				
	07.57	10					30 - UM 38
	06:01	UM	Rosier, M.				
			5-75 1:36.				,
	02:30	UM	Homer, T.				ck)
			5-42 1:48,				•

	TOLEDO	UM
FIRST DOWNS	23	27
RUSHES-YARDS (NET)	35-85	26-254
PASSING YDS (NET)	344	333
Passes Att-Comp-Int	50-29-0	36-27-1
TOTAL OFFENSE PLAYS-YARDS	85-429	62-587
Fumble Returns-Yards	0-0	1-7
Punt Returns-Yards	0-0	0-0
Kickoff Returns-Yards	5-94	3-69
Interception Returns-Yards	1-35	0-0
Punts (Number-Avg)	7-37.1	4-36.2
Fumbles-Lost	2-1	0-0
Penalties-Yards	10-77	8-75
Possession Time	35:31	24:29
Third-Down Conversions	13 of 23	3 of 9
Fourth-Down Conversions	0 of 0	0 of 0
Red-Zone Scores-Chances	5-5	6-6
Sacks By: Number-Yards	2-14	4-18

RUSHING: TOLEDO-SWANSON, Terry 20-79; WOODSIDE, Logan 8-16; THOMPKINS, Art 5-7; SEYMOUR, Shakif 1-0; Miami (FL)-Walton,M. 11-204; Homer, T. 8-32; Rosier, M. 4-11; Gray, T. 1-9

PASSING: TOLEDO-WOODSIDE, Logan 28-48-0-342; JULIAN, Michael 1-2-0-2; Miami (FL)-Rosier, M. 27-36-1-333

RECEIVING: TOLEDO-JOHNSON, Diontae 8-66; THOMPSON, Cody 4-114; JOHNSON, Jon'Vea 5-79; McKINLEY-LEWIS, D. 5-46; THOMPKINS, Art 3-15; SWANSON, Terry 1-11; GILLIAM, Reggie 1-11; N'SHAKA, Neru 1-2; Miami (FL)- Herndon, C. 8-65; Berrios, B. 5-105; Homer, T. 3-46; Harley, M. 3-34; Irvin II., M 2-28; Harris, D. 2-16; Cager, L. 1-15; Mullins, D. 1-14; Gray, T. 1-6; Walton, M. 1-4

GAME 3 | SEPT. 29 | DURHAM, N.C.

#14/#13 MIAMI	31
DUKE	6

Score by Quarters	1	2	3	4	Score
Miami (3-0, 1-0)	14	3	0	14	31
Duke (4-1, 1-1)	3	3	0	0	6

Scori	ng Sumn	nary	
1st	08:25	UM	Berrios, B. 27 yd pass from Rosier, M. (Badgley, M. kick), 5-76 1:59, UM 7 - Duke 0
	03:40	UM	Rosier, M. 1 yd run (Badgley, M. kick) 7-68 2:27. UM 14 - Duke 0
	01:13	DU	Parker. A. 27 yd field goal 10-48 3:30. UM 14-3
2nd	03:13	UM	Badgley, M. 20 yd field goal 8-37 3:29. UM 17-3
	00:03	DU	Parker, A. 36 yd field goal 10-57 3:10. UM 17-6
4th	08:25	UM	Richards, A. 49 yd pass from Rosier, M. (Badgley, M. kick), 4-62 1:53, UM 24 - Duke 6
	04:48	UM	Homer, T. 40 yd run (Badgley, M. kick) 1-40 0:07, UM 31 - Duke 6

	UM	DUKE
FIRST DOWNS	19	24
RUSHES-YARDS (NET)	35-139	46-183
PASSING YDS (NET)	270	166
Passes Att-Comp-Int	26-15-1	42-21-1
TOTAL OFFENSE PLAYS-YARDS	61-409	88-349
Fumble Returns-Yards	0-0	0-0
Punt Returns-Yards	2-34	0-0
Kickoff Returns-Yards	2-37	4-104
Interceptions-Yards	1-0	18
Punts (Number-Avg)	5-28.8	6-38.2
Fumbles-Lost	0-0	1-1
Penalties-Yards	5-59	7-82
Possession Time	26:29	33:31
Third-Down Conversions	4 of 12	5 of 19
Fourth-Down Conversions	1 of 1	1 of 3
Red-Zone Scores-Chances	2-2	2-3
Sacks By: Number-Yards	6-36	3-15

RUSHING: DUKE-Wilson, S. 9-63; Grier, B. 10-48; Jones, D. 18-31; Harris, Q. 2-22; Duncan, J. 4-14; Pierre, N. 2-3; Rahming, T. 1-2; Miami (FL)-Walton, M. 17-51; Rosier, M. 15-45; Homer, T. 3-43.

PASSING: DUKE-Jones, D. 21-41-1-166; Harris, Q. 0-1-0-0; Miami (FL) - Rosier, M. 15-26-1-270

RECEIVING: DUKE- Lloyd, J. 9-82; Taylor, C. 4-33; Wilson, S. 4-14; Rahming, T. 2-27; Koppenhaver, D. 1-6; Reeves, D. 1-4; Miami (FL) - Walton, M. 4-79; Richards, A. 3-106; Cager, L. 3-27; Berrios, B. 2-52; Herndon IV, C. 1-4; Harley, M. 1-2; Thomas, J. 1-0

GAME 4 | OCT. 7 | TALLAHASSEE, FLA.

#13/#12 MIAMI	24
FLORIDA STATE	20

Score by Quarters	1	2	3	4	Score
Miami (4-0, 2-0)	0	0	10	14	24
Florida State (1-3, 1-2)	3	0	0	17	20

Scori	ng Sumn	nary	
1st	07:25	FSU	Aguayo, R. 36 yd field goal, 10-71 4:16, UM 0 - FSU 3
3rd	11:08	UM	Badgley, M. 31 yd field goal, 12-62 3:52. UM 3 - FSU 3
	06:57	UM	Berrios, B. 21 yd pass from Rosier, M. (Badglev, M. kick) 1-21 0:05. UM 10 - FSU 3
4th	12:17	FS	Izzo, R. 15 yd pass from Blackman, J. (Aguayo, R. kick) 6-77 2:30, UM 10 - FSU 10
	06:55	FS	Aguayo, R. 38 yd field goal, 8-44 4:22. UM 10 - FSU 13
	05:09	UM	Berrios, B. 6 yd pass from Rosier, M. (Badglev, M. kick) 6-75 1:46. UM 17 - FSU 13
	01:24	FS	Tate, A. 20 yd pass from Blackman, J. (Aguayo, R. kick) 9-75 3:45. UM 17 - FSU 20
	00:06	UM	Langham, D. 23 yd pass from Rosier, M. (Badgley, M. kick) 9-75 1:18, UM 24 - FSU 20

	UM	FS
FIRST DOWNS	20	22
RUSHES-YARDS (NET)	29-83	43-203
PASSING YDS (NET)	254	203
Passes Att-Comp-Int	19-44-1	17-28-2
TOTAL OFFENSE PLAYS-YARDS	73-337	71-406
Fumbles: Number-Lost	0-0	1-0
Punt Returns-Yards	2-38	14
Kickoff Returns-Yards	1-18	3-70
Interception Returns-Yards	2-4	1-0
Punts (Number-Avg)	9-43.7	7-33.7
Penalties-Yards	6-79	7-65
Possession Time	25:01	34:59
Third-Down Conversions	7 of 17	5 of 15
Fourth-Down Conversions	0 of 0	0 of 0
Red-Zone Scores-Chances	2-	3-3
Sacks By: Number-Yards	4-23	3-12

RUSHING: Miami: Homer, T. 3-29; Rosier, M. 14-29; Walton, M. 12-25; FSU: Akers, C. 20-121; Patrick, J. 11-91; Murray, N. 1-3; Taylor, L. 1--4; Blackman, J. 9--6

PASSING: Miami: Rosier, M. 19-44-1-254; FSU: Blackman, J. 17-28-2-203

RECEIVING: Miami: Berrios, B. 8-90; Richards, A. 4-68; Herndon, C. 3-55; Thomas, J. 2-11; Langham, D. 1-23; Cager, L. 1-7; FSU: Izzo, R. 4-54; Tate, A. 3-56; Murray, N. 3-39; Gavin, K. 3-24; Patrick, J. 3-15; Campbell, G. 1-15

GAME 5 | OCT. 14 | MIAMI GARDENS, FLA.

GEORGIA TECH	24
#11/#10 MIAMI	25

Score by Quarters	1	2	3	4	Score
Georgia Tech (3-2, 2-1)	7	7	10	0	24
Miami (5-0, 3-0)	3	10	3	9	25

l			
Scori	ng Sumn	nary	
1st	08:10	UM	Badgley, M. 33 yd field goal
l			8-29 2:41; GT 0 - UM 3
	04:27	GT	Green, J. 5 yd run (Davis, S. kick) 7-76 3:43: GT 7 - UM 3
2nd	14:28	GT	Green, J. 3 yd pass from Marshall, T.
			(Davis, S. kick) 8-70 3:41: GT 14 - UM 3
l	08:10	UM	Badgley, M. 32 vd field goal
	000	0	11-72 4:17; GT 14 - UM 6
l	00:04	UM	Homer, T. 17 yd pass from Rosier, M.
l			(Badgley, M. kick) 9-77 1:47; GT 14 - UM 13
3rd	14:53	GT	Simmons, L. 42 yd kickoff return (Davis, S. kick)
			GT 21 - UM 13
	05:52	GT	King, B. 31 yd field goal 13-68 6:34;
			GT 24 - UM 13
	03:33	UM	Badgley, M. 21 yd field goal
			6-71 2:19: GT 24 - UM 16
4th	13:36	UM	Homer, T. 27 yd. run (Rosier, M. pass failed)
			6-75 1:57: GT 24 - UM 22
	00:04	UM	Badgley, M. 24 vd field goal
l			15-85 2:30: GT 24 - UM 25
ı			

	GT	UM
FIRST DOWNS	16	24
RUSHES-YARDS (NET)	53-226	36-184
PASSING YDS (NET)	55	297
Passes Att-Comp-Int	8-3-0	38-23-0
TOTAL OFFENSE PLAYS-YARDS	61-281	74-481
Fumble Returns-Yards	0-0	0-0
Punt Returns-Yards	1-4	2-36
Kickoff Returns-Yards	7-193	4-96
Interception Returns-Yards	0-0	0-0
Punts (Number-Avg)	6-45.3	6-37.8
Fumbles-Lost	2-1	0-0
Penalties-Yards	1-6	6-45
Possession Time	27:15	32:45
Third-Down Conversions	4 of 13	2 of 12
Fourth-Down Conversions	1 of 2	1 of 1
Red-Zone Scores-Chances	3-3	5-5
Sacks By: Number-Yards	3-27	2-14

RUSHING: GT - Lynch, C. 5-71; Searcy, Q. 7-42; Benson, K. 7-40; Cottrell, N. 3-24; Marshall, T. 19-18; Weimerskirch 6-17; Green, J. 6-14; Miami (FL) - Homer, T. 20-170; Rosier, M. 11-20; Gray, T. 2-7; Thomas, J. 1-4

PASSING: GT - Marshall, T. 3-7-0-55; Miami (FL) - Rosier, M. 23-37-0-297

RECEIVING: GT- Jeune, R. 2-52; Green, J. 1-3; Miami (FL) - Berrios, B. 6-44; Langham, D. 5-100; Herndon, C. 5-41; Thomas, J. 2-78; Homer, T. 2-18; Mullins, D. 2-17; Gauthier, T. 1--1

GAME 6 | OCT. 21 | MIAMI GARDENS, FLA.

SYRACUSE	19
#8/#7 MIAMI	27

Score by Quarters	1	2	3	4	Score
Syracuse (4-4, 2-2)	0	3	10	6	19
Miami (6-0, 4-0)	3	10	7	7	27

Scori	Scoring Summary						
1st	07:25	UM	Badgley, M. 18 yd field goal				
			13-74 5:31; SU 0 - UM 3				
2nd	14:22	UM	Herndon, C. 10 yd pass from Rosier, M.				
			(Badgley, M. kick) 8-84 2:42; SU 0 - UM 10				
	10:41	UM	Badgley, M. 39 yd field goal				
	0010		7-40 2:50; SU 0 - UM 13				
	06:19	SU	Murphy, C. 22 yd field goal				
	00.55		17-71 4:22; SU 3 - UM 13				
3rd	08:55	SU	Murphy, C. 40 yd field goal				
	Λ2,Γ1	LIM	12-70 2:42; SU 6 - UM 13				
	02:51	UM	Thomas, J. 40 pass from Rosier, M.				
	01:08	SU	(Badgley, M. kick) 3-53 0:48; SU 6 - UM 20 Neal. M. 15 run (Murphy, C. kick)				
	01.00	30	6-65 1:43; SU 13 - UM 20				
4th	09:52	SU	Murphy. C. 45 vd field goal				
4111	09.32	30	11-29 4:59: SU 16 - UM 20				
	05:23	SU	Murphy. C. 53 vd field goal				
	03.23	50	6-34 1:54: SU 19 - UM 20				
	02:48	UM	Homer, T. 33 yd run (Badgley, M. kick)				
	12/10		9-85 2:35; SU 19 - UM 27				

	SU	UM
FIRST DOWNS	23	22
RUSHES-YARDS (NET)	51-264	32-136
PASSING YDS (NET)	135	344
Passes Att-Comp-Int	14-42-4	26-43-0
TOTAL OFFENSE PLAYS-YARDS	93-399	75-480
Fumble Returns-Yards	0-0	0-0
Punt Returns-Yards	0-0	1-12
Kickoff Returns-Yards	2-28	5-122
Interception Returns-Yards	0-0	4-4
Punts (Number-Avg)	3-35.0	6-38.5
Fumbles-Lost	0-0	1-1
Penalties-Yards	3-22	5-42
Possession Time	29:19	30:41
Third-Down Conversions	9 of 22	3 of 13
Fourth-Down Conversions	1 of 2	0 of 1
Red-Zone Scores-Chances	3-3	2-2
Sacks By: Number-Yards	0-0	4-26

RUSHING: SU - Strickland, D. 14-105; Dungey, E. 20-100; Neal, M. 14-46; Philips, E. 1-14; Butler, D. 1-8; UM - Homer, T. 20-95; Rosier, M. 9-45

PASSING: SU - Dungey, E. 27-43-4-137; Butler, D. 1-1-0--2; UM - Rosier, M. 26-43-0-344;

RECEIVING: SU - Philips, E. 5-57; Ishmael, S. 4-41; Butler, D. 3-39; Strickland, D. 1-0; Dungey, E. 1--2; UM - Herndon, C. 10-96; Richards, A. 6-99; Homer, T. 4-27; Thomas, J. 2-61; Mullins, D. 1-22; Langham, D. 1-19; Berrios, B. 1-11; Harley, M. 1-9

GAME 7 | OCT. 28 | CHAPEL HILL, N.C.

#8/#8 MIAMI	24
NORTH CAROLINA	19

Score by Quarters	1	2	3	4	Score
Miami (7-0, 5-0)	0	7	10	7	24
North Carolina (1-8, 0-6)	3	3	7	6	19

Scori	ng Sumn	nary	
1st	04:52	NC	Jones, F. 24 yd field goal
			7-57 1:56; UM 0 - UNC 3
2nd	03:48	NC	Jones, F. 45 yd field goal
			9-53 3:10; UM 0 - UNC 6
	01:58	UM	Herndon, C. 51 yd pass from Rosier, M.
			(Badgley, M. kick) 6-75 1:50; UM 7 - UNC 6
3rd	14:43	UM	Thomas, J. 78 yd pass from Rosier, M.
			(Badgley, M. kick) 1-78 0:11; UM 14 - UNC 6
	09:52	UM	Badgley, M. 21 yd field goal
			4-9 1:11; UM 17 - UNC 6
	07:59	NC	Corrales, B. 18 yd pass from Ratliff, A.
			(Jones, F. kick) 4-53 1:44; UM 17 - UNC 13
4th	09:26	UM	Berrios, B. 5 yd pass from Rosier, M.
			(Badgley, M. kick) 6-85 2:02; UM 24 - UNC 13
	03:03	NC	Corrales, B. 9 yd pass from Elliott, N.
			(Elliott, N. pass failed); 9-57 1:40, UM 24-UNC 19

	UM	UNC
FIRST DOWNS	16	27
RUSHES-YARDS (NET)	32-59	46-176
PASSING YDS (NET)	356	252
Passes Att-Comp-Int	17-41-1	20-46-3
TOTAL OFFENSE PLAYS-YARDS	73-415	92-428
Fumbles: Number-Lost	3-1	1-1
Punt Returns-Yards	2-28	0-0
Kickoff Returns-Yards	2-30	2-52
Interception Returns-Yards	3-16	1-8
Punts (Number-Avg)	8-38.1	6-40.0
Penalties-Yards	5-60	7-56
Possession Time	26:09	32:51
Third-Down Conversions	4 of 17	6 of 18
Fourth-Down Conversions	1 of 2	2 of 4
Red-Zone Scores-Chances	2-3	3-5
Sacks By: Number-Yards	3-24	2-12

RUSHING: UNC: Brown, J. 19-88; Elliot, N. 21-79; Newsome, D. 3-10; Surratt, C. 3--1; Miami: Homer, T. 16-40; Rosier, M. 12-20; Gray, T. 1-2; Dallas, D. 1-0

PASSING: UNC: Elliott, N. 16-39-3-173; Ratliff, A. 2-3-0-51; Surratt, C. 1-3-0-23; Miles, M. 1-1-0-5 Miami: Rosier, M. 16-38-1-356; Shirreffs, E. 1-3-0-0;

RECEIVING: UNC: Corrales, B. 4-64; Brown, J. 4-51; Elliott, N. 1-33; Newsome, D. 2-29; Ratlif, A. 2-25; Fritts, B. 2-15; Cunningham, J. 1-14; Bargas, J. 1-14; Johnson, R. 2-8; Sutton, J. 1-1; Miami: Thomas, J. 3-101; Berrios, B. 7-78; Herndon, C. 2-60; Homer, Tr. 3-57; Dallas, D. 1-49; Richards, A. 1-11

GAME 8 | NOV. 4 | MIAMI GARDENS, FLA.

#13/#13 VIRGINIA TECH	10
#9/#6 MIAMI	28

Score by Quarters	1	2	3	4	Score
Virginia Tech (7-2, 3-2)	0	3	7	0	10
Miami (8-0, 6-0)	0	14	7	7	28

Scori	ng Sumn	nary	
2nd	09:41	UM	Berrios, B. 8 yd pass from Rosier, M.
			(Badgley, M. kick) 9-87 4:42 VT 0 - UM 7
	07:07	UM	Homer, T. 64 yd run (Badgley, M. kick)
			2-69 1:05; VT 0 - UM 14
	02:03	VT	Slye, J. 50 yd field goal; 5-17 2:16
			VT 3 - UM 14
3rd	11:39	VT	Jackson, J. 1 yd run (Slye, J. kick)
			5-17 2:16; VT 10 - UM 14
	07:00	UM	Herndon, C. 43 yd pass (Badgley, M. kick)
			2-61 0:59; VT 10 - UM 21
4th	14:34	UM	Rosier, M. 13 yd run (Badgley, M. kick)
			3-56 1:04; VT 10 - UM 28

	VT	UM
FIRST DOWNS	16	27
RUSHES-YARDS (NET)	32-59	46-176
PASSING YDS (NET)	356	252
Passes Att-Comp-Int	17-41-1	20-46-3
TOTAL OFFENSE PLAYS-YARDS	73-415	92-428
Fumbles: Number-Lost	3-1	1-1
Punt Returns-Yards	2-28	0-0
Kickoff Returns-Yards	2-30	2-52
Interception Returns-Yards	3-16	1-8
Punts (Number-Avg)	8-38.1	6-40.0
Penalties-Yards	5-60	7-56
Possession Time	26:09	32:51
Third-Down Conversions	4 of 17	6 of 18
Fourth-Down Conversions	1 of 2	2 of 4
Red-Zone Scores-Chances	2-3	3-5
Sacks By: Number-Yards	3-24	2-12

RUSHING: VT: McMillian, T. 15-52; McClease, D. 9-29; Jackson, J. 15-40; Savoy, S. 4-9; UM: Homer, T. 14-9; Rosier, M. 13-84; Dallas, D. 6-32

PASSING: VT: Jackson, J. 20-32-2-197; UM: Rosier, M. 11-22-3-202; Berrios, B. 1-1-0-17; Dallas, D. 0-1-0-0

RECEIVING: VT: Phillips, C. 7-101; Savoy, S. 4-39; Kumah, E. 2-22; Cunningham, C. 2-17; Clark, J. 2-16; McClease 2-4; McMillian, T. 1--2; UM: Berrios, B. 4-59; Richards, A. 3-57; Herndon, C. 2-61; Homer, T. 1-20; Rosier, M. 1-17; Dallas, D. 1-5

GAME 9 | NOV. 11 | MIAMI GARDENS, FLA.

#3/#5 NOTRE DAME	8
#7/#6 MIAMI	41

Score by Quarters	1	2	3	4	Score
Notre Dame (8-2)	0	3	7	0	10
Miami (9-0)	0	14	7	7	28

Scori	ng Sumn	nary	
1st	04:01	UM	Berrios, B. 7 yd pass from Rosier, M.
			(Badgley, M. kick) 8-58 3:04; ND 0 - UM 7
	02:33	UM	Rosier, M. 16 yd run (Badgley, M. kick)
			2-32 0:36; ND 0 - UM 14
2nd	13:27	UM	Badgley, M. 23 yd field goal
			9-48 2:37; ND 0 - UM 17
	05:56	UM	Badgley, M. 30 yd field goal
			44 1:24; ND 0 - UM 20
2nd	00:22	UM	Bandy, T. 65 yd INT return (Badgley, M. kick)
			ND 0 - UM 27
3rd	10:30	UM	Dallas, D. 4 yd run (Badgley, M. Kick)
			9-90 4:30; ND 0 - UM 34
	00:12	ND	Mack, A. 14 yd pass from Wimbush, B.
			(rush by Wimbush, B.) 10-80 4:47 ND 8 - UM 34
4th	04:00	UM	Dallas, D. 4 yd run (Badgley, M. kick)
			8-30 4:50; ND 8 - UM 41

	ND	UM
FIRST DOWNS	13	18
RUSHES-YARDS (NET)	36-109	42-237
PASSING YDS (NET)	152	137
Passes Att-Comp-Int	13-27-3	15-24-0
TOTAL OFFENSE PLAYS-YARDS	63-261	66-374
Fumbles: Number-Lost	1-1	0-0
Punt Returns-Yards	13	2-28
Kickoff Returns-Yards	4-82	2-28
Interception Returns-Yards-TDs	0-0	3-85-1
Punts (Number-Avg)	6-39.2	4-38.5
Penalties-Yards	6-49	1-5
Possession Time	26:01	33:59
Third-Down Conversions	6 of 16	2 of 13
Fourth-Down Conversions	1 of 2	3 of 3
Red-Zone Scores-Chances	1-1	6-6
Sacks By: Number-Yards	0-0	5-21

RUSHING: ND: Adams, J. 16-40; Wimbush 11;24; Williams, D. 3-23; Jones Jr., T. 2-12; Book, I. 2-10; McIntosh 1-1; Claypool, C. 1-1; UM: Homer, T. 18-146; Dallas, D. 12-53; Rosier, M. 9-44; TM 3--6

PASSING: ND: Wimbush, B. 10-21-2-119; Book, I. 3-6-1-33; UM: Rosier, M. 15-24-0-137

RECEIVING: ND: St. Brown, E. 4-68; Stepherson, K. 3-43; Mack, A. 2-12; Claypool, C. 2-9; Smythe, D. 1-16; Jones, Jr. T. 1-4; UM: Herndon, C. 4-30; Harris, D. 3-4; Cager, L. 2-45; Thomas, J. 2-24; Homer, T. 2-24; Berrios, B. 2-10

GAME 10 | NOV. 18 | MIAMI GARDENS, FLA.

VIRGINIA	28
#2/#2 MIAMI	44

Score by Quarters	1	2	3	4	Score
Virginia (6-5, 3-4)	14	7	7	0	28
Miami (10-0, 7-0)	7	7	17	13	44

Scori	ng Sumn	nary	
1st	09:49	VA	Zacchaeaus, O. 33 pass from Benkert, K.
	02:12	VA	(Mejia, A.J. kick) 9-75 5;11; VA 7 - UM 0 Reed, J. 75 pass from Benkert, K. (Mejia, A.J. kick) 4-92 2:25: VA 14 - UM 0
	00:14	UM	Richards, A. 10 pass from Rosier, M. (Badgley, M. kick) 5-40 1:48; VA 14 - UM 7
2nd	00:14	UM	Harris, D. 36 pass from Rosier, M. (Badgley, M. kick) 1-36 0:06; VA 14 - UM 14
	00:30	VA	Levrone, A. 33 pass from Benkert, K. (Mejia, A.J. kick) 6-81 2:59: VA 21 - UM 14
3rd	12:21	VA	Hamm, D. 26 pass from Benkert, K. (Mejia, A.J. kick) 2-21 0:52; VA 28 - UM 14
	10:04	UM	Cager, L. 9 pass from Rosier, M. (Badgley, M. kick) 7-63 2:17: VA 28 - UM 21
	09:57	UM	Johnson, J. 30 yd interception (Badgley, M. kick) VA 28 - UM 28
	00:21	UM	Badgley, M. 44 field goal 4-8 2:03; VA 28 - UM 3
4th	04:03	UM	Rosier, M. 8 run (Badgley, M. kick failed) 5-47 2:42: VA 28 - UM 37
	01:16	UM	Homer, T. 19 run (Badgley, M. kick) 3-29 1:34

	UVA	UM
FIRST DOWNS	18	15
RUSHES-YARDS (NET)	28-55	32-148
PASSING YDS (NET)	384	210
Passes Att-Comp-Int	28-37-1	15-28-2
TOTAL OFFENSE PLAYS-YARDS	65-439	60-358
Fumbles: Number-Lost	2-2	0-0
Punt Returns-Yards	1-2	0-0
Kickoff Returns-Yards	1-20	1-33
Interception Returns-Yards-TD	2-0	1-30-1
Punts (Number-Avg)	4-37.0	5-30.8
Penalties-Yards	6-40	4-40
Possession Time	32:27	27:33
Third-Down Conversions	4 of 13	6 of 13
Fourth-Down Conversions	0 of 3	0 of 0
Red-Zone Scores-Chances	0 of 0	4 of 4
Sacks By: Number-Yards	3-14	5-34

RUSHING: VA: Zaccheaus, O. 5-29; Reed, J. 5-27; Ellis, J. 11-24; Benkert, K. 7--25; UM: Homer, T. 7-96; Rosier, M. 9-38; Dallas, D. 5-15

PASSING: VA: Benkert, K. 28-37-1-384; UM: Rosier, M. 15-28-2-210

RECEIVING: VA: Reed, J. 2-81; Dowling, D. 7-70; Zaccheaus, O. 6-67; Ellis, J. 6-57; Levrone, A. 2-37; Hamm, D. 1-26; Butts, E. 2-21; Dubois, H. 1-14; Atkins, L. 1-11; UM: Ricahrds, A. 4-51; Harris, D. 2-43; Berrios, B. 3-38; Thomas, J. 1-33; Herndon, C. 1-14; Harley, M. 1-10; Irvin, M. 1-10; Cager, L. 1-0; Langham, D. 1-2

GAME 11 | NOV. 24 | PITTSBURGH, PA.

#2/#2 MIAMI	14
PITTSBURGH	24

Score by Quarters	1	2	3	4	Score
Miami (10-1, 7-1)	0	7	0	7	14
Pittsburgh (5-7, 3-5)	3	7	7	7	24

Scori	ng Sumn	nary	
1st	06:45	UP	Kessman. A. 46 yd field goal
			5-17 1:44; UM 0 - UP 3
2nd	07:03	UM	Richards, A. 23 yd pass from Rosier, M.
			(Badgley, M. kick) 9-80 3:51; UM 7 - UP 3
	00:35	UP	Pickett, K. 6 yd run (Kessman, A. kick)
			11-68 4:23; UM 7 - UP 10
3rd	01:47	UP	Ollison, Q. 5 yd pass from Pickett, K.
			(Kessman, A. kick) 9-65 4:24; UM 7 - UP 17
4th	02:54	UP	Pickett, K. 22 yd run (Kessman, A. kick)
			12-90 6:10; UM 7 - UP 24
	02:16	UM	Berrios, B. 39 yd pass from Rosier, M.
			(Badgley, M. kick) 2-66 0:38; UM 14 - UP 24

	UM	UP
FIRST DOWNS	14	20
RUSHES-YARDS (NET)	23-45	45-152
PASSING YDS (NET)	187	193
Passes Att-Comp-Int	15-36-0	18-29-0
TOTAL OFFENSE PLAYS-YARDS	59-232	74-345
Fumbles: Number-Lost	1-1	3-2
Punt Returns-Yards	1-19	3-11
Kickoff Returns-Yards	4-90	1-30
Interception Returns-Yards-TDs	0-0	0-0
Punts (Number-Avg)	10-36.7	6-43.8
Penalties-Yards	6-52	5-54
Possession Time	23:30	36:30
Third-Down Conversions	4 of 15	8 of 17
Fourth-Down Conversions	0 of 0	1 of 1
Red-Zone Scores-Chances	0-0	2-2
Sacks By: Number-Yards	1-3	4-16

RUSHING: UM: Rosier, M. 12-31; Homer, T. 7-12; Dallas, D. 3-4; Shirreffs, E. 1--2; UP: Ollison, Q. 14-62; Pickett, K. 13-60; Hall, D. 10-30; Henderson, Q. 4-23; Team: 4--23

PASSING: UM: Rosier, M. 15-34-0-187; Shirreffs, E. 0-2-0-0; UP: Pickett. K. 18-29-0-193

RECEIVING: UM: Berrios, B. 4-61; Richards, A. 3-47; Herndon, C. 3-41; Harris, D. 3-29; Irvin II, M. 1-7; Homer, T. 1-2; UP: Weah, J. 6-80; Henderson, Q. 3-36; Clark, C. 2-25; Araujo Lopes, R. 2-21; Ollison, Q. 3-17; Mathews, A. 1-9; Hall, D. 1-5

GAME 12 | DEC. 2 | CHARLOTTE, N.C.

#7/#7 MIAMI	3
#1/#1 CLEMSON	38

Score by Quarters	1	2	3	4	Score
Miami (10-2)	0	0	0	3	3
Clemson (12-1)	14	7	17	0	38

	ng Sumn		FI: 4 1 (C 1:1)
1st	06:45	CU	Etienne 4 yd. run (Spence kick) 10-68 4:24; UM 0 - CU 7
	03:02	CU	Bryant, K. 11 yd run (Spence kick)
2	12.40	CLI	7-71 3:07; UM 0 - CU 14
2nd	12:49	CU	Choice 1 yd run (Spence kick) 9-41 3:46; UM 0 - CU 21
3rd	10:14	CU	Spence 46 yd field goal 6-16 2:36 LIM 0 - CLI 24
	03:17	CU	Feaster 11 yd. run (Spence kick)
			6-43 3:13; UM 0 - CU 31
	01:01	CU	Cain 27 yd. pass from Bryant
			(Spence kick) 2-13 0:55; UM 0 - CU 38
4th	3:29	UM	Badgley, M. 22 yd field goal 9-54 4:05; UM 3 - CU 38

	UM	CU
FIRST DOWNS	10	18
RUSHES-YARDS (NET)	30-104	41-77
PASSING YDS (NET)	110	254
Passes Att-Comp-Int	14-29-2	25-34-0
TOTAL OFFENSE PLAYS-YARDS	59-214	75-331
Fumbles: Number-Lost	2-1	3-1
Punt Returns-Yards	0-0	2-19
Kickoff Returns-Yards	5-110	2-45
Interception Returns-Yards-TDs	0-0	2-37
Punts (Number-Avg)	9-38.4	6-31.3
Penalties-Yards	4-30	2-13
Possession Time	25:54	34:06
Third-Down Conversions	3 of 16	9 of 18
Fourth-Down Conversions	0 of 0	0 of 1
Red-Zone Scores-Chances	1-1	5-5
Sacks By: Number-Yards	4-18	4-23

RUSHING: UM: Dallas, D. 6-44; Homer, T. 14-41; Rosier, M. 10-19; CU: Etienne, T. 6-24; Feaster, T. 4-22; Choice, A. 7-21; Bryant, K. 9-7; mcCloud, R. 3-6: Fuller. C. 11-5: Johnson, H. 1--8

PASSING: UM: Rosier, M. 14-29-2-110; CU: Bryant, K. 23-29-0-252; Cooper, Z. 1-2-0-6; Johnson, H. 1-3-0--4

RECEIVING: UM: Berrios, B. 7-51; Thomas, J. 2-20; Irvin II, M. 3-18; Cager, L. 1-11; Harley, M. 1-10; CU: McCloud, R. 6-100; Renfrow, H. 5-45; Cain, D. 3-39; Overton, D. 1-15; Rodgers, A. 3-11; Choice, A. 1-11; Etienne, T. 2-8; Feaster, T. 1-8; Richard, M. 1-7; Chase, T. 1-6; Fuller, C. 1-4

No NAME	2018 MIAMI HURRICANES - NUMERICAL ROSTER						
1 Nesta Jade Šilvera DL 6-2 305 Fr. Pembroke Pines, Fia. (Plantaion American Heritage) 3 Gilbert Frierson DB 6-1 192 Fr. Coral Gables, Fia. (Coral Gables Senior) 3 Michael Harley WR 5-9 175 So. Fort Lauderdale, Fia. (St. Thomas Aquinas) 4 Jaquan Johnson WR 5-10 180 So. East St. Louis, III. (East	NO	NAME	POS	НТ	WT	CL.	HOMETOWN (PREVIOUS SCHOOL) (HIGH SCHOOL)
2 Trajan Bandy DB 5-9 188 So. Migmir, Fla. (Columbus) 3 Gilber Firerson DB 6-1 192 Fr. Coral Gabbes, Fla. (Coral Gabbes, Fla. (Coral Gabbes, Fla. (Coral Gabbes, Fla. Coral Gabbes, Fla. (Pain Beach Gardens) 4 Jaquan Johnson DB 5-11 195 Sr. Fort Lauderdale, Fla. (St. Thomas Aquinas) 5 Amari Carter DB 6-2 200 So. Palm Beach Gardens), Fla. (Pain Beach Gardens) 6 Jhavonte Dean DB 6-2 192 Sr. Homestead, Fla. (Blinn College) (South Dade) 7 Al Blades, Jr. DB 6-1 180 Fr. Homestead, Fla. (Blinn College) (South Dade) 8 De Wingins WR 6-1 194 Fr. Fort Lauderdale, Fla. (St. Thomas Aquinas) 9 Brevin Jordan TE 6-3 245 Fr. Fort Lauderdale, Fla. (St. Thomas Aquinas) 9 Brevin Jordan TE 6-3 245 Fr. Homestead, Fla. (St. Thomas Aquinas) 9 De All Yell De Gerald Willia							
3 Gilbert Frierson DB 6-1 192 Fr. Coral Gables Senior) 4 Jaquan Johnson DB 5-11 195 Sr. Fort Lauderdale, Fla. (Crarl Gables Senior) 4 Jaquan Johnson DB 5-11 195 Sr. Miami, Fla. (Killian) 5 Armari Carter DB 6-2 200 So. Palm Beach Gardens, Fla. (Palm Beach Gardens) 5 NYKosi Perry QB 6-4 195 Sr. Homestead, Fla. (Blinn College) South Dade of Mark Pope 6 Mark Pope WR 6-1 180 Fr. Homestead, Fla. (Blinn College) South Dade of Marmi, Fla. (South Dade) 7 Brian Hightower WR 6-3 210 Fr. Fort Lauderdale, Fla. (St. (MIA Cademy) 8 Dal Vey DB 6-1 194 Fr. Homestead, Fla. (Blinn College) South Dade of Marmi, Fla. (South) Gade 9 Brevin Jordan TE 6-3 295 Fr. Leimert Park, Calf. (IMG Academy) 11 Marquez Ezzard WR 6-2 210 Fr. Las Vegas, Nev. (Bishop Gomman) 12 De Almé Wilder LB 6-3							
3 Michael Harley WR 5-9 175 So. Fort Lauderdale, Fla. (St. Thomas Aquinas) 4 Jaquan Johnson DB 5-11 195 Sr. Homman, Fla. (Sillan) 4 Jeff Thomas WR 5-10 180 So. Palm Beach Gardens, Fla. (Palm Beach Gardens) 5 NKosi Perry QB 6-4 195 R-Fr. Homestead, Fla. (Billin College) (South Dade) 6 Mark Pope WR 6-1 180 Fr. Homestead, Fla. (Billin College) (South Dade) 7 Al Blades, Jr. DB 6-1 185 Fr. Fort Lauderdale, Fla. (St. Thomas Aquinas) 8 Dae Wiggins WR 6-3 210 Fr. Homestead, Fla. (South Dade) 9 Dee Wiggins WR 6-3 245 Fr. Homestead, Fla. (South Dade) 9 Gerald Willis III DL 6-4 300 R-Sr. New Orleans, La. (Florda) (Edna Karr) 10 De Andre Wilder LB 6-3 212 So. Malman, Fla. (Carol City) 11 Marquez Ezzard WR 6-2 210 Fr. Stockbridge,	2						
Jaquan Johnson DB 5-11 195 Sr. Miami, Fla. (Killian)	ა ე						,
4		•					
5 Amari Carter DB 6-2 200 So. Palm Beach Gardens, Fia. (Palm Beach Cardens, Fia.) Changuard Ocala, Fia. (Vanguard) 6 Jhavonle Dean DB 6-2 192 Sr. Homestead, Fia. (Blinn College) (South Dade) 6 Mark Pope WR 6-1 185 Fr. Homestead, Fia. (Blinn College) (South Dade) 7 Al Blades, Jr. DB 6-1 185 Fr. Fort Lauderdie, Fia. (South Dade) 8 Di Ivey DB 6-1 194 Fr. Homestead, Fia. (South Dade) 8 Dee Wiggins WR 6-3 195 Fr. Marin, Fia. (South Dade) 8 Dee Wiggins WR 6-3 195 Fr. Las Vegas, Nev. (Bishop Gorman) 9 Brevin Jordan TE 6-3 245 Fr. Las Vegas, Nev. (Bishop Gorman) 11 Marquez Ezzard WR 6-2 210 Fr. Stockbridge, Ga. (Stockbridge) 12 Deal Andre Wilder LB 6-3 212 RS. M							
5 Nixosi Petry QB 6-4 195 R-Fr. Ocala, Fla. (Vanguard) 6 Mark Pope WR 6-1 180 Fr. Homestead, Fla. (Binn College) (South Dade) 7 Al Blades, Jr. DB 6-1 180 Fr. For Lauderdale, Fla. (St. Thomas Aquinas) 8 DJ Ivey DB 6-1 194 Fr. Homestead, Fla. (South Dade) 8 De Wingins WR 6-3 210 Fr. Homestead, Fla. (South Dade) 9 Brevin Jordan TE 6-3 245 Fr. Las Vegas, Nev. (Bishop Gorman) 9 Gerald Willis III DL 6-4 300 R-Sr. New Orleans, La. (Florida) (Edna Karr) 11 Marquez Ezzard WR 6-2 210 Fr. Las Vegas, Nev. (Bishop Gorman) 12 Malik Rosier QB 6-1 212 So. Milami, Fla. (Suthridge) 15 Jarren Williams QB 6-1 212 So. Brunswick, Ga. (Glynn Academy) 15 Gregory Rousseau DL 6-6 250 Fr. Cocornut Creek, Fla. (Champagnat Catholic)	5						
6 Mark Pope WR 6-1 180 Fr. Fr. Fort Lauderdale, Fla. (St. Thomas Aquinas) 7 Al Blades, Jr. DB 6-1 185 Fr. Fort Lauderdale, Fla. (St. Thomas Aquinas) 8 DJ Ivey DB 6-1 194 Fr. Homestead, Fla. (South Dade) 9 Dee Wiggins WR 6-3 245 Fr. Leimert Park, Calif. (MR Academy) 9 Brevin Jordan TE 6-3 245 Fr. Las Vegas, Nev. (Bishop Gorman) 10 Gerald Willis III DL 6-4 300 R.Sr. New Orleans, L. (Florida) (Edna Karr) 11 Marquez Ezzard WR 6-2 210 Fr. Stockbridge, Ga. (Stockbridge) 11 De Andre Wilder LB 6-3 212 So. Miami, Fla. (Carol City) 13 DeeJay Dallas ATH 5-10 220 So. Brunswick, Ga. (Glynn Academy) 15 Gregory Rousseau DL 6-6 250 Fr. Coconut Creek, Fla. (Iramegantal C	5						,
7 Al Blades, Jr. DB 6-1 185 Fr. Fort Lauderdale, Fla. (St. Thomas Aquinas) 8 DJ Ivey DB 6-1 194 Fr. Leimert Park, Calif. (IMG Academy) 8 DJ Ivey DB 6-1 194 Fr. Homestead, Fla. (South Dade) 8 Dee Wiggins WR 6-3 195 Fr. Maint Inc. (Suth Dade) 9 Brevin Jordan TE 6-3 245 Fr. La Vegas, Nev. (Bishop Gorman) 9 Gerald Willis III DL 6-4 300 R-Sr. New Orleans, La. (Florida) (Edna Karr) 11 Marquez Ezzard WR 6-2 210 Fr. Stockbridge, Ga. (Stockbridge) 10 De Andre Wilder LB 6-3 212 So. Maimin, Fla. (Carcor City) 11 Marquez Ezzard WR 6-2 250 Fr. Coconut Creek, Fla. (Mamin, Fla. (Carcor City) 12 Maink Rosier DB 6-1 16 Fr. Coconut Creek, Fla. (Macrocademy)	6	Jhavonte Dean					
7 Brian Hightower WR 6-3 210 Fr. Leimert Park, Calif. (IMG Academy) 8 DJ Ivey DB 6-1 194 Fr. Homestead, Fla. (South Dade) 9 Brewin Jordan TE 6-3 245 Fr. Las Vegas, Nev. (Bishop Gorman) 9 Gerald Willis III DL 6-4 300 R-Sr. New Orleans, La. (Florida) (Edna Karr) 11 De Andre Wilder LB 6-3 212 So. Milami, Fla. (Carl City) 11 De Andre Wilder LB 6-3 212 So. Milami, Fla. (Carl City) 13 DeeJay Dallas ATH 5-10 220 So. Brunswick, Ga. (Glynn Academy) 13 DeeJay Dallas ATH 5-10 220 So. Brunswick, Ga. (Glynn Academy) 14 Marinan QB 6-2 210 Fr. Coconut Creek, Fla. (Champagnat Catholic) 15 Jarren Williams QB 6-1 166 Fr. Boynton Beach, Fla. (Anmerican Heritage - Delray)		•					
8 DJ lvey DB 6-1 194 Fr. Homestead, Fia. (South Dade) 8 Dee Wiggins WR 6-3 195 Fr. Las Vegas, Nev. (Bishop Corman) 9 Brevin Jordan TE 6-3 245 Fr. Las Vegas, Nev. (Bishop Corman) 9 Gerald Willis III DL 6-4 300 R-Sr. New Orleans, La. (Florida) (Edna Karn) 11 Dardare Wilder LB 6-3 212 So. Miami, Fla. (Carol City) 12 Malik Rosier QB 6-1 212 R-Sr. Mobile, Ala. (Faith Academy) 15 Dealya Dallas ATH 5-10 220 So. Brunswick, Ga. (Glynn Academy) 15 Jarren Williams QB 6-2 210 Fr. Coconut Creek, Fla. (Champagnat Catholic) 16 Ryar Rizk QB 6-1 166 Fr. Boynton Beach, Fla. (American Heritage - Delray) 17 Waymmon Steed LB 5-11 220 R-Fr. Tampa, Fla. (Thomas)							• ,
8 Dee Wiggins WR 6-3 195 Fr. Miami, Fla. (Southridge) 9 Brevin Jordan TE 6-3 245 Fr. Las Vegas, Nev. (Bishop Gorman) 9 Gerald Willis III DL 6-4 300 R-Sr. New Orleans, La. (Florida) (Edna Karr) 11 De Andro Wilder LB 6-3 212 So. Mobile, Ala. (Faith Academy) 12 Malik Rosier QB 6-1 212 R-Sr. Mobile, Ala. (Faith Academy) 13 DeeJay Dallas ATH 5-10 220 So. Brunswick, Ga. (Glynn Academy) 15 Gregory Rousseau DL 6-6 250 Fr. Coconut Creek Ia. (Champagnat Catholic) 16 Ryan Rizk QB 6-1 166 Fr. Boynton Beach, Fla. (American Heritage - Delray) 17 Waymonn Steed LB 5-11 220 R-Fr. Boynton Beach, Fla. (Ale Merican Heritage - Delray) 17 Waymonn Steed LB 5-11 120 R-Fr. Boynton Beach, Fla. (M							` ,
9 Brevin Jordan TE 6-3 245 Fr. Las Vegas, Nev. (Bishop Gormán) 9 Gerald Willis III DL 6-4 300 R-Sr. New Orleans, La. (Florida) (Edna Karr) 11 Marquez Ezzard WR 6-2 210 Fr. Stockbridge, Ga. (Stockbridge, Ga. (Stockbridge, Ga. (Stockbridge, Ga. (Stockbridge, Ga. (Stockbridge, Ga. (Galyna Roderny)) 13 DeeJay Dallas ATH 5-10 220 So. Brunswick, Ga. (Glynn Academy) 15 Gregory Rousseau DL 6-6 250 Fr. Coconut Creek, Fla. (Champagnat Catholic) 16 Barren Williams QB 6-1 166 Fr. Coconut Creek, Fla. (Champagnat Catholic) 16 Barren Williams QB 6-2 210 Fr. Coconut Creek, Fla. (Champagnat Catholic) 17 Waynmon Steed LB 5-11 220 R-Fr. Boynton Beach, Fla. (American Heritage - Delray) 18 Lawrence Cager WR 6-5 220 R-Jr. Tampa, Fla. (Tomas Jefferson) 18 Zach Feagles		•					
9 Gerald Willis III DL 6-4 300 R-Sr. New Orleans, La. (Florida) (Edna Karr) 11 Marquez Ezzard WR 6-2 210 Fr. Stockbridge, Ga. (Stockbridge, Ga. (Stockbridge, Ga. (Stockbridge, Ga. Pr.) 12 Malik Rosier QB 6-1 212 R-Sr. Mobile, Ala. (Faith Academy) 13 DeeJay Dallas ATH 5-10 220 So. Brunswick, Ga. (Glynn Academy) 15 Gregory Rousseau DL 6-6 250 Fr. Coconut Creek, Fla. (Champagnat Catholic) 16 Ryan Rizk QB 6-2 210 Fr. Lawrenceville, Ga. (Central Gwinnett) 17 Waynmon Steed LB 5-11 220 R-Fr. Boynton Beach, Fla. (American Heritage - Delray) 17 Waynmon Steed LB 5-11 220 R-Fr. Tampa, Fla. (Thomas Jefferson) 17 Cade Weldon QB 6-3 220 R-Fr. Tampa, Fla. (Thomas Jefferson) 18 Zavrence Cager WR 6-5 250 <td< td=""><td></td><td></td><td></td><td></td><td></td><td></td><td></td></td<>							
11 Marquez Ezzard WR 6-2 210 Fr. Stockbridge, Ga. (Stockbridge) 11 De'Andre Wilder LB 6-3 212 So. Miami, Fla. (Carol City) 12 Malik Rosier QB 6-1 212 R-Sr. Mobile, Ala. (Faith Academy) 15 Gregory Rousseau DL 6-6 250 Fr. Coconut Creek, Fla. (Champagnat Catholic) 16 Rayan Rizk QB 6-2 210 Fr. Lawrenceville, Ga. (Central Gwinnett) 17 Waynmon Steed LB 5-11 220 R-Fr. Miami, Fla. (American Heritage - Delray) 18 Lawrence Cager WR 6-5 220 R-Fr. Tampa, Fla. (Thomas Jefferson) 18 Zach Feagles P 6-2 220 R-Fr. Tampa, Fla. (Thomas Jefferson) 18 Zach Feagles P 6-2 220 R-Jr. Browson, Md. (Calvert Hall) 18 Zach Feagles P 6-2 220 So. Ridgewood, N.J. (Ridgewood)							
12 Malik Rosier QB 6-1 212 R.Sr. Mobile, Ala. (Faith Academy) 13 DeoJay Dallas ATH 5-10 220 So. Brunswick, Ga. (Glynn Academy) 15 Gregory Rousseau DL 6-6 250 Fr. Coconut Creek, Fla. (Champagnat Catholic) 15 Jarren Williams QB 6-2 210 Fr. Lawrenceville, Ga. (Central Gwinnet) 16 Ryan Rizk QB 6-1 166 Fr. Boynton Beach, Fla. (American Heritage - Delray) 17 Waymon Steed LB 5-11 220 R-Fr. Miami, Fla. (Central) 17 Cade Weldon QB 6-3 220 R-Fr. Tampa, Fla. (Thomas Jefferson) 18 Lawrence Cager WR 6-5 220 R-Fr. Tampa, Fla. (Thomas Jefferson) 18 Zach Feagles P 6-2 220 So. Ridgewood, N.J. (Ridgewood) 19 Scott Patchan DL 6-6 255 R-Jr. Bradenton, Fla. (IMG Academy) <							
13 DeeJay Dallas							Miami, Fla. (Carol City)
Transport Tran							• • • • • • • • • • • • • • • • • • • •
15 Jarren Williams QB 6-2 210 Fr. Lawrenceville, Ga. (Čentral Gwinnett) 16 Ryan Rizk QB 6-1 166 Fr. Boynton Beach, Fla. (American Heritage - Delray) 17 Waymon Steed LB 5-11 220 R-Fr. Miami, Fla. (Central) 17 Cade Weldon QB 6-3 220 R-Fr. Tampa, Fla. (Thomas Jefferson) 18 Lawrence Cager WR 6-5 220 R-Jr. Towson, Md. (Calvert Hall) 18 Zach Feagles P 6-2 220 So. Ridgewood, N.J. (Ridgewood) 19 Scott Patchan DL 6-6 255 R-Jr. Bradenton, Fla. (MG Academy) 20 Robert Knowles DB 6-1 205 Fr. Pasadena, Texas (Pasadena Memorial) 21 Bubba Baxa PK 6-0 205 Fr. Pasadena, Texas (Pasadena Memorial) 22 Sheldrick Redwine DB 6-1 205 Sr. Fe.Fr. Miami, Fla. (Callitiver Prep.							
16 Ryan Rizk QB 6-1 166 Fr. Boynton Beach, Fla. (American Heritage - Delray) 17 Waynmon Steed LB 5-11 220 R-Fr. Miami, Fla. (Central) 17 Cade Weldon QB 6-3 220 R-Fr. Tampa, Fla. (Thomas Jefferson) 18 Lawrence Cager WR 6-5 220 R-Jr. Towson, Md. (Calvert Hall) 18 Zach Feagles P 6-2 220 So. Ridgewood, N.J. (Ridgewood) 19 Scott Patchan DL 6-6 255 R-Jr. Bradenton, Fla. (MG Academy) 20 Robert Knowles DB 6-1 200 R-Jr. Bradenton, Fla. (MG Academy) 21 Bubba Baxa PK 6-0 205 Fr. Pasadena, Texas (Pasadena Memorial) 22 Sheldrick Redwine DB 6-1 205 Sr. Miami, Fla. (Callider) 22 Sheldrick Redwine DB 6-1 205 Sr. Pompano Beach, Fla. (Marchader) 23							,
17 Waynmon Steed LB 5-11 220 R-Fr. Miami, Fla. (Central) 17 Cade Weldon QB 6-3 220 R-Fr. Tampa, Fla. (Thomas) Jefferson) 18 Lawrence Cager WR 6-5 220 R-Jr. Towson, Md. (Calvert Hall) 18 Zach Feagles P 6-2 220 So. Ridgewood, N.J. (Ridgewood) 19 Scott Patchan DL 6-6 255 R-Jr. Bradenton, Fla. ([MG Academy) 20 Robert Knowles DB 6-1 200 R-Jr. Miami, Fla. (Edison) 21 Bubba Baxa PK 6-0 205 Fr. Pasadena, Texas (Pasadena Memorial) 22 Robert Burns RB 5-11 225 R-Fr. Pasadena, Texas (Pasadena Memorial) 22 Robert Burns RB 5-10 190 Fr. Pasadena, Texas (Pasadena Memorial) 22 Robert Burns RB 5-10 190 Fr. Fr. Popadadena, Memorial 23 <td></td> <td></td> <td></td> <td></td> <td></td> <td></td> <td></td>							
17 Cade Weldon QB 6-3 220 R-Fr. Tampa, Fla. (Thomas Jefferson) 18 Lawrence Cager WR 6-5 220 R-Jr. Towson, Md. (Calvert Hall) 18 Zach Feagles P 6-2 220 So. Ridgewood, N.J. (Ridgewood) 19 Scott Patchan DL 6-6 255 R-Jr. Bradenton, Fla. (IMG Academy) 20 Robert Knowles DB 6-1 200 R-Jr. Miami, Fla. (IMG Academy) 21 Bubba Baxa PK 6-0 205 Fr. Pasadena, Texas (Pasadena Memorial) 22 Robert Burns RB 5-11 225 R-Fr. Pasadena, Texas (Pasadena Memorial) 22 Sheldrick Redwine DB 6-1 205 Sr. Miami, Fla. (Gulliver Prep) 23 Terry McCray LB 6-3 245 R-Sr. Pompano Beach, Fla. (Blanche Ely 24 Travis Homer RB 5-10 190 Fr. Pompano Beach, Fla. (Oxbridge Academy) <td< td=""><td></td><td></td><td></td><td></td><td></td><td></td><td></td></td<>							
18 Lawrence Cager WR 6-5 220 R-Jr. Towson, Md. (Calvert Hall) 18 Zach Feagles P 6-2 220 So. Ridgewood, N.J. (Ridgewood) 19 Scott Patchan DL 6-6 255 R-Jr. Bradenton, Fla. (IMG Academy) 20 Robert Knowles DB 6-1 200 R-Jr. Bradenton, Fla. (IMG Academy) 21 Bubba Baxa PK 6-0 205 Fr. Pasadena, Texas (Pasadena Memorial) 22 Robert Burns RB 5-11 225 R-Fr. Miami, Fla. (Gulliver Prep) 22 Sheldrick Redwine DB 6-1 205 Sr. Miami, Fla. (Gulliver Prep) 23 Carm'Ron Davis RB 5-10 190 Fr. Opa Locka, Fla. (Carol City) 23 Terry McCray LB 6-3 245 R-Sr. Pompano Beach, Fla. (Blanche Ely) 24 Travis Homer RB 5-11 205 Jr. West Palm Beach, Fla. (Oxbridge Academy)							
18 Zach Feagles P 6-2 220 So. Ridgewood, N.J. (Ridgewood) 19 Scott Patchan DL 6-6 255 R-Jr. Bradenton, Fla. (IMG Academy) 20 Robert Knowles DB 6-1 200 R-Jr. Pasadenaton, Fla. (IMG Academy) 21 Bubba Baxa PK 6-0 205 Fr. Pasadena, Texas (Pasadena Memorial) 22 Robert Burns RB 5-11 225 R-Fr. Miami, Fla. (Gulliver Prep) 23 Cam'Ron Davis RB 5-10 190 Fr. Opa Locka, Fla. (Carol City) 23 Terry McCray LB 6-3 245 R-Sr. Pompano Beach, Fla. (Blanche Ely) 24 Travis Homer RB 5-11 205 Jr. West Palm Beach, Fla. (Oxbridge Academy) 25 Derrick Smith DB 6-2 230 So. Jacksonville, Fla. (Trinity Christian Academy) 26 Gurvan Hall, Jr. DB 6-0 200 Fr. West Palm Beach, Fla. (Northwestern) <							
20 Robert Knowles DB 6-1 200 R-Jr. Miami, Fla. (Edison) 21 Bubba Baxa PK 6-0 205 Fr. Pasadena, Texas (Pasadena Memorial) 22 Robert Burns RB 5-11 225 R-Fr. Miami, Fla. (Gulliver Prep) 22 Sheldrick Redwine DB 6-1 205 Sr. Miami, Fla. (Gulliver Prep) 23 Cam'Ron Davis RB 5-10 190 Fr. Opa Locka, Fla. (Carol City) 23 Terry McCray LB 6-3 245 R-Sr. Pompano Beach, Fla. (Blanche Ely) 24 Travis Homer RB 5-11 205 Jr. West Palm Beach, Fla. (Oxbridge Academy) 25 Derrick Smith DB 6-2 230 So. Jacksonville, Fla. (Trinity Christian Academy) 26 Gurvan Hall, Jr. DB 6-0 200 Fr. West Palm Beach, Fla. (Polm Beach Gardens) 27 Nigel Bethel, Jr. DB 6-0 170 Fr. West Palm Beach, Fla. (Northwestern)<				6-2	220	So.	
21 Bubba Baxa PK 6-0 205 Fr. Pasadena, Texas (Pasadena Memorial) 22 Robert Burns RB 5-11 225 R-Fr. Miami, Fla. (Gulliver Prep) 22 Sheldrick Redwine DB 6-1 205 Sr. Miami, Fla. (Gulliver Prep) 23 Cam'Ron Davis RB 5-10 190 Fr. Opa Locka, Fla. (Carol City) 23 Terry McCray LB 6-3 245 R-Sr. Pompano Beach, Fla. (Carol City) 24 Travis Homer RB 5-11 205 Jr. West Palm Beach, Fla. (Oxbridge Academy) 25 Derrick Smith DB 6-2 230 So. Jacksonville, Fla. (Trinity Christian Academy) 26 Gurvan Hall, Jr. DB 6-0 200 Fr. West Palm Beach, Fla. (Palm Beach, Fla. (Northwestern) 27 Nigel Bethel, Jr. DB 6-0 170 Fr. West Palm Beach, Fla. (Northwestern) 28 Crispian Atkins RB 5-9 195 R-Jr. Plant Cit							` ,
22 Robert Burns RB 5-11 225 R-Fr. Miami, Fla. (Gulliver Prep) 22 Sheldrick Redwine DB 6-1 205 Sr. Miami, Fla. (Killian) 23 Cam'Ron Davis RB 5-10 190 Fr. Opa Locka, Fla. (Carol City) 23 Terry McCray LB 6-3 245 R-Sr. Pompano Beach, Fla. (Blanche Ely) 24 Travis Homer RB 5-11 205 Jr. West Palm Beach, Fla. (Oxbridge Academy) 25 Derrick Smith DB 6-2 230 So. Jacksonville, Fla. (Trinity Christian Academy) 26 Gurvan Hall, Jr. DB 6-0 200 Fr. West Palm Beach, Fla. (Palm Beach Gardens) 27 Nigel Bethel, Jr. DB 6-0 170 Fr. West Palm Beach, Fla. (Nichiely Palm Beach, Fla. (Nichiely) 28 Crispian Atkins RB 5-9 195 R-Jr. Plant City, Fla. (ASA College [Fla.]) (Durant) 29 Michael Jackson DB 6-1 205 Sr.							
22 Sheldrick Redwine DB 6-1 205 Sr. Miamit, Fla. (Killian) 23 Cam'Ron Davis RB 5-10 190 Fr. Opa Locka, Fla. (Carol City) 23 Terry McCray LB 6-3 245 R-Sr. Pompano Beach, Fla. (Coxbridge Academy) 24 Travis Homer RB 5-11 205 Jr. West Palm Beach, Fla. (Oxbridge Academy) 25 Derrick Smith DB 6-2 230 So. Jacksonville, Fla. (Trinity Christian Academy) 26 Gurvan Hall, Jr. DB 6-0 200 Fr. West Palm Beach, Fla. (Palm Beach Gardens) 27 Nigel Bethel, Jr. DB 6-0 170 Fr. Mismin, Fla. (Northwestern) 28 Crispian Atkins RB 5-9 195 R-Jr. Plant City, Fla. (ASA College [Fla.]) (Durant) 28 Michael Jackson DB 6-1 205 Sr. Birmingham, Ala. (Spain Park) 29 James Murphy DB 6-1 215 Jr. Fort Walton B							
23 Cam'Ron Davis RB 5-10 190 Fr. Opa Locka, Fla. (Carol City) 23 Terry McCray LB 6-3 245 R-Sr. Pompano Beach, Fla. (Blanche Ely) 24 Travis Homer RB 5-11 205 Jr. West Palm Beach, Fla. (Oxbridge Academy) 25 Derrick Smith DB 6-2 230 So. Jacksonville, Fla. (Trinity Christian Academy) 26 Gurvan Hall, Jr. DB 6-0 200 Fr. West Palm Beach, Fla. (Palm Beach Gardens) 27 Nigel Bethel, Jr. DB 6-0 170 Fr. West Palm Beach, Fla. (Northwestern) 28 Crispian Atkins RB 5-9 195 R-Jr. Plant City, Fla. (ASA College [Fla.]) (Durant) 28 Michael Jackson DB 6-1 205 Sr. Plant City, Fla. (ASA College [Fla.]) (Durant) 29 Chad Allen WR 5-10 175 R-Sr. Menlo Park, Calif. (Menlo-Atherton) 29 James Murphy DB 5-7 195 R-Jr.							
Terry McCray LB G-3 Z45 R-Sr. Pompano Beach, Fla. (Blanche Ely) Jr. West Palm Beach, Fla. (Oxbridge Academy) Derrick Smith DB G-2 Z30 So. Jacksonville, Fla. (Trinity Christian Academy) Gurvan Hall, Jr. DB G-0 Z00 Fr. West Palm Beach, Fla. (Palm Beach Gardens) Nigel Bethel, Jr. Nigel Bethel, Jr. DB G-0 T70 Fr. West Palm Beach, Fla. (Palm Beach Gardens) Miami, Fla. (Northwestern) RB S-9 195 R-Jr. Plant City, Fla. (ASA College [Fla.]) (Durant) Resident Spain Park) Plant City, Fla. (ASA College [Fla.]) (Durant) Resident Spain Park) Derrick Smith RB S-9 195 R-Jr. R-Sr. Menlo Park, Calif. (Menlo-Atherton) Avon, Conn. (Avon) Romeo Finley DB G-1 Z15 Jr. Fort Walton Beach, Fla. (Niceville) Trayone Gray RB G-2 Z40 R-Sr. Miami, Fla. (Booker T. Washington) Trayone Gray RB G-2 Z40 R-Sr. Miami, Fla. (Carol City) RB G-2 Z40 R-Sr. Lawrenceville, Ga. (Peachtree Ridge) Marshall Few WR S-11 RB S-11 RB S-12 R-Fr. Cabo Rojo, Puerto Ricc (IMG Academy) West Palm Beach, Fla. (Royal Palm Beach) Miami, Fla. (Royal Palm Beach) Mike Smith LB G-1 Z30 R-Sr. Miami, Fla. (Royal Palm Beach) Mike Smith LB G-1 Z30 R-Sr. Miami, Fla. (Coral Reef Senior)							
24Travis HomerRB5-11205Jr.West Palm Beach, Fla. (Oxbridge Academy)25Derrick SmithDB6-2230So.Jacksonville, Fla. (Trinity Christian Academy)26Gurvan Hall, Jr.DB6-0200Fr.West Palm Beach, Fla. (Palm Beach Gardens)27Nigel Bethel, Jr.DB6-0170Fr.Miami, Fla. (Northwestern)28Crispian AtkinsRB5-9195R-Jr.Plant City, Fla. (ASA College [Fla.]) (Durant)28Michael JacksonDB6-1205Sr.Birmingham, Ala. (Spain Park)29Chad AllenWR5-10175R-Sr.Menlo Park, Calif. (Menlo-Atherton)29James MurphyDB5-7195R-Jr.Avon, Conn. (Avon)30Romeo FinleyDB5-7195R-Sr.Miami, Fla. (Booker T. Washington)31Demetrius JacksonDL6-3260R-Sr.Miami, Fla. (Booker T. Washington)32Trayone GrayRB6-2240R-Sr.Miami, Fla. (Booker T. Washington)32Tyler MurphyDB5-8175R-Jr.Lawrenceville, Ga. (Peachtree Ridge)33Marshall FewWR5-11180So.Ponte Vedra Beach, Fla. (Ponte Vedra)34Elias Lugo-FagundoWR6-0194R-Fr.Cabo Rojo, Puerto Rico (IMG Academy)34Charles PerryLB6-1230R-Sr.Miami, Fla. (Royal Palm Beach)35 <td></td> <td></td> <td></td> <td></td> <td></td> <td></td> <td></td>							
Gurvan Hall, Jr. DB 6-0 200 Fr. Nigel Bethel, Jr. DB 6-0 170 Fr. Nigel Bethel, Jr. DB 6-0 170 Fr. Nigel Bethel, Jr. DB 6-0 170 Fr. Nigel Bethel, Jr. Nigel Bethel, Jr. DB 6-0 170 Fr. Nigel Bethel, Jr. Nigel Bethel, Jr. DB 6-0 170 Fr. Nigel Bethel, Jr. Nigel Bethel, Jr. DB 6-0 170 Fr. Nigel Bethel, Jr. Nigel Bethel, Jr. DB 6-0 170 Fr. Nigel Bethel, Jr. Nigel Bethel, Jr. Nigel Bethel, Jr. Nigel Bethel, Jr. DB 6-0 170 Fr. Nigel Bethel, Jr. Nigel Beach Gardens) Nigel, Northwestern) Nigel, Nary Carlor City, Apopka, Fla. (Northwestern) Nigel Palm Beach, Fla. Nigel Palm Beach, Fla. Nigel Palm Beach, Fla. Nigel							1 ' ' '
27Nigel Bethel, Jr.DB6-0170Fr.Miami, Fla. (Northwestern)28Crispian AtkinsRB5-9195R-Jr.Plant City, Fla. (ASA College [Fla.]) (Durant)28Michael JacksonDB6-1205Sr.Birmingham, Ala. (Spain Park)29Chad AllenWR5-10175R-Sr.Menlo Park, Calif. (Menlo-Atherton)29James MurphyDB5-7195R-Jr.Avon, Conn. (Avon)30Romeo FinleyDB6-1215Jr.Fort Walton Beach, Fla. (Niceville)31Demetrius JacksonDL6-3260R-Sr.Miami, Fla. (Booker T. Washington)32Trayone GrayRB6-2240R-Sr.Miami, Fla. (Booker T. Washington)32Tyler MurphyDB5-8175R-Jr.Lawrenceville, Ga. (Peachtree Ridge)33Marshall FewWR5-11180So.Ponte Vedra Beach, Fla. (Ponte Vedra)34Elias Lugo-FagundoWR6-0194R-Fr.Cabo Rojo, Puerto Rico (IMG Academy)34Charles PerryLB6-1230Sr.West Palm Beach, Fla. (Royal Palm Beach)35Mike SmithLB6-1230R-Sr.Miami, Fla. (Northwestern)36Steven Billings-Larson, Jr.RB5-6172Fr.Apopka, Fla. (Apopka)37Colvin AlfordDB6-0195R-Fr.Miami, Fla. (Coral Reef Senior)		Derrick Smith	DB	6-2	230	So.	Jacksonville, Fla. (Trinity Christian Academy)
Crispian Atkins RB 5-9 195 R-Jr. Plant City, Fla. (ASA College [Fla.]) (Durant) RB Michael Jackson DB 6-1 205 Sr. Birmingham, Ala. (Spain Park) Plant City, Fla. (ASA College [Fla.]) (Durant) Plant City, Fla. (ASA College [Fla.]) (Durant) Romeo Finley DB 6-1 205 Sr. Birmingham, Ala. (Spain Park) R-Sr. Menlo Park, Calif. (Menlo-Atherton) Avon, Conn. (Avon) Romeo Finley DB 6-1 215 Jr. Fort Walton Beach, Fla. (Niceville) Trayone Gray RB 6-2 240 R-Sr. Miami, Fla. (Booker T. Washington) Trayone Gray Tyler Murphy DB 5-8 175 R-Jr. Lawrenceville, Ga. (Peachtree Ridge) Marshall Few WR 5-11 180 So. Ponte Vedra Beach, Fla. (Ponte Vedra) Elias Lugo-Fagundo WR 6-0 194 R-Fr. Cabo Rojo, Puerto Rico (IMG Academy) Charles Perry LB 6-1 230 Sr. West Palm Beach, Fla. (Royal Palm Beach) Miami, Fla. (Northwestern) Miami, Fla. (Northwestern) Steven Billings-Larson, Jr. RB 5-6 172 Fr. Apopka, Fla. (ASA College [Fla.]) (Durant) Plant City, Fla. (ASA College [Fla.]) (Durant) Birmingham, Ala. (Spain Park) R-Sr. Miami, Fla. (ASA College [Fla.]) (Durant) Birmingham, Ala. (Spain Park) R-Sr. Miami, Fla. (Coral Reef Senior)							
28Michael JacksonDB6-1205Sr.Birmingham, Ala. (Spain Park)29Chad AllenWR5-10175R-Sr.Menlo Park, Calif. (Menlo-Atherton)29James MurphyDB5-7195R-Jr.Avon, Conn. (Avon)30Romeo FinleyDB6-1215Jr.Fort Walton Beach, Fla. (Niceville)31Demetrius JacksonDL6-3260R-Sr.Miami, Fla. (Booker T. Washington)32Trayone GrayRB6-2240R-Sr.Miami, Fla. (Carol City)32Tyler MurphyDB5-8175R-Jr.Lawrenceville, Ga. (Peachtree Ridge)33Marshall FewWR5-11180So.Ponte Vedra Beach, Fla. (Ponte Vedra)34Elias Lugo-FagundoWR6-0194R-Fr.Cabo Rojo, Puerto Rico (IMG Academy)34Charles PerryLB6-1230Sr.West Palm Beach, Fla. (Royal Palm Beach)35Mike SmithLB6-1230R-Sr.Miami, Fla. (Northwestern)36Steven Billings-Larson, Jr.RB5-6172Fr.Apopka, Fla. (Apopka)37Colvin AlfordDB6-0195R-Fr.Miami, Fla. (Coral Reef Senior)		•					,
29 Chad Allen WR 5-10 175 R-Sr. Menlo Park, Calif. (Menlo-Atherton) 29 James Murphy DB 5-7 195 R-Jr. Avon, Conn. (Avon) 30 Romeo Finley DB 6-1 215 Jr. Fort Walton Beach, Fla. (Niceville) 31 Demetrius Jackson DL 6-3 260 R-Sr. Miami, Fla. (Booker T. Washington) 32 Trayone Gray RB 6-2 240 R-Sr. Miami, Fla. (Carol City) 32 Tyler Murphy DB 5-8 175 R-Jr. Lawrenceville, Ga. (Peachtree Ridge) 33 Marshall Few WR 5-11 180 So. Ponte Vedra Beach, Fla. (Ponte Vedra) 34 Elias Lugo-Fagundo WR 6-0 194 R-Fr. Cabo Rojo, Puerto Rico (IMG Academy) 34 Charles Perry LB 6-1 230 Sr. West Palm Beach, Fla. (Royal Palm Beach) 35 Mike Smith LB 6-1 230 R-Sr. Miami, Fla. (Northwestern) 36 Steven Billings-Larson, Jr. RB 5-6 172 Fr. Apopka, Fla. (Apopka) 37 Colvin Alford DB 6-0 195 R-Fr. Miami, Fla. (Coral Reef Senior)							
29James MurphyDB5-7195R-Jr.Avon, Conn. (Avon)30Romeo FinleyDB6-1215Jr.Fort Walton Beach, Fla. (Niceville)31Demetrius JacksonDL6-3260R-Sr.Miami, Fla. (Booker T. Washington)32Trayone GrayRB6-2240R-Sr.Miami, Fla. (Carol City)32Tyler MurphyDB5-8175R-Jr.Lawrenceville, Ga. (Peachtree Ridge)33Marshall FewWR5-11180So.Ponte Vedra Beach, Fla. (Ponte Vedra)34Elias Lugo-FagundoWR6-0194R-Fr.Cabo Rojo, Puerto Rico (IMG Academy)34Charles PerryLB6-1230Sr.West Palm Beach, Fla. (Royal Palm Beach)35Mike SmithLB6-1230R-Sr.Miami, Fla. (Northwestern)36Steven Billings-Larson, Jr.RB5-6172Fr.Apopka, Fla. (Apopka)37Colvin AlfordDB6-0195R-Fr.Miami, Fla. (Coral Reef Senior)							
30Romeo FinleyDB6-1215Jr.Fort Walton Beach, Fla. (Niceville)31Demetrius JacksonDL6-3260R-Sr.Miami, Fla. (Booker T. Washington)32Trayone GrayRB6-2240R-Sr.Miami, Fla. (Carol City)32Tyler MurphyDB5-8175R-Jr.Lawrenceville, Ga. (Peachtree Ridge)33Marshall FewWR5-11180So.Ponte Vedra Beach, Fla. (Ponte Vedra)34Elias Lugo-FagundoWR6-0194R-Fr.Cabo Rojo, Puerto Rico (IMG Academy)34Charles PerryLB6-1230Sr.West Palm Beach, Fla. (Royal Palm Beach)35Mike SmithLB6-1230R-Sr.Miami, Fla. (Northwestern)36Steven Billings-Larson, Jr.RB5-6172Fr.Apopka, Fla. (Apopka)37Colvin AlfordDB6-0195R-Fr.Miami, Fla. (Coral Reef Senior)							,
31Demetrius JacksonDL6-3260R-Sr.Miami, Fla. (Booker T. Washington)32Trayone GrayRB6-2240R-Sr.Miami, Fla. (Carol City)32Tyler MurphyDB5-8175R-Jr.Lawrenceville, Ga. (Peachtree Ridge)33Marshall FewWR5-11180So.Ponte Vedra Beach, Fla. (Ponte Vedra)34Elias Lugo-FagundoWR6-0194R-Fr.Cabo Rojo, Puerto Rico (IMG Academy)34Charles PerryLB6-1230Sr.West Palm Beach, Fla. (Royal Palm Beach)35Mike SmithLB6-1230R-Sr.Miami, Fla. (Northwestern)36Steven Billings-Larson, Jr.RB5-6172Fr.Apopka, Fla. (Apopka)37Colvin AlfordDB6-0195R-Fr.Miami, Fla. (Coral Reef Senior)							
32Tyler MurphyDB5-8175R-Jr.Lawrenceville, Ga. (Peachtree Ridge)33Marshall FewWR5-11180So.Ponte Vedra Beach, Fla. (Ponte Vedra)34Elias Lugo-FagundoWR6-0194R-Fr.Cabo Rojo, Puerto Rico (IMG Academy)34Charles PerryLB6-1230Sr.West Palm Beach, Fla. (Royal Palm Beach)35Mike SmithLB6-1230R-Sr.Miami, Fla. (Northwestern)36Steven Billings-Larson, Jr.RB5-6172Fr.Apopka, Fla. (Apopka)37Colvin AlfordDB6-0195R-Fr.Miami, Fla. (Coral Reef Senior)		•					
33Marshall FewWR5-11180So.Ponte Vedra Beach, Fla. (Ponte Vedra)34Elias Lugo-FagundoWR6-0194R-Fr.Cabo Rojo, Puerto Rico (IMG Academy)34Charles PerryLB6-1230Sr.West Palm Beach, Fla. (Royal Palm Beach)35Mike SmithLB6-1230R-Sr.Miami, Fla. (Northwestern)36Steven Billings-Larson, Jr.RB5-6172Fr.Apopka, Fla. (Apopka)37Colvin AlfordDB6-0195R-Fr.Miami, Fla. (Coral Reef Senior)		Trayone Gray					Miami, Fla. (Carol City)
34Elias Lugo-FagundoWR6-0194R-Fr.Cabo Rojo, Puerto Rico (IMG Academy)34Charles PerryLB6-1230Sr.West Palm Beach, Fla. (Royal Palm Beach)35Mike SmithLB6-1230R-Sr.Miami, Fla. (Northwestern)36Steven Billings-Larson, Jr.RB5-6172Fr.Apopka, Fla. (Apopka)37Colvin AlfordDB6-0195R-Fr.Miami, Fla. (Coral Reef Senior)							• • • • • • • • • • • • • • • • • • • •
34Charles PerryLB6-1230Sr.West Palm Beach, Fla. (Royal Palm Beach)35Mike SmithLB6-1230R-Sr.Miami, Fla. (Northwestern)36Steven Billings-Larson, Jr.RB5-6172Fr.Apopka, Fla. (Apopka)37Colvin AlfordDB6-0195R-Fr.Miami, Fla. (Coral Reef Senior)							,
35Mike SmithLB6-1230R-Sr.Miami, Fla. (Northwestern)36Steven Billings-Larson, Jr.RB5-6172Fr.Apopka, Fla. (Apopka)37Colvin AlfordDB6-0195R-Fr.Miami, Fla. (Coral Reef Senior)							•
36 Steven Billings-Larson, Jr. RB 5-6 172 Fr. Apopka, Fla. (Apopka) 37 Colvin Alford DB 6-0 195 R-Fr. Miami, Fla. (Coral Reef Senior)							
37 Colvin Alford DB 6-0 195 R-Fr. Miami, Fla. (Coral Reef Senior)							
, (
	38	Danny Dominguez	FB	5-10	220	R-Sr.	Miami, Fla. (Endicott) (Gulliver Prep)
39 Jordan Butler LS 5-9 205 Sr. Scottsdale, Ariz. (Saguaro)	39	Jordan Butler	LS	5-9	205	Sr.	Scottsdale, Ariz. (Saguaro)

2018 MIAMI HURRICANES - NUMERICAL ROSTER						
NO	NAME	POS	HT	WT	CL.	HOMETOWN (PREVIOUS SCHOOL) (HIGH SCHOOL)
40	Will Huggins	WR	6-2	197	Fr.	Richland, Wash. (IMG Academy)
41	Michael Parrott	FB	5-11	240	So.	Canton, N.C. (Alabama) (Pisgah)
41	Darian Stephenson	LB	6-1	203	R-Fr.	Miami, Fla. (Westminster Christian)
43	Brian Miller	WR	5-8	170	Fr.	Clermont, Fla. (IMG Academy)
43	Jack Spicer	Р	6-3	220	R-Jr.	Estero, Fla. (Florida) (Estero)
44	Realus George, Jr.	FB	6-2	255	Fr.	Atlanta, Ga. (Pace Academy)
44	Bradley Jennings, Jr.	LB	6-1	230	So.	Jacksonville, Fla. (Sandalwood)
45	Camden Price	K	6-1	170	Fr.	Severn, Md. (Archbishop Spalding)
46	Nicholas Ducheine	TE	6-3	210	R-So.	Pembroke Pines, Fla. (Dade Christian)
47	Turner Davidson	K	5-9	155	R-Fr.	San Antonio, Texas (Ronald Reagan)
48	Evan Brunelle	WR	6-1	180	Fr.	Worcester, Mass. (Doherty Memorial)
48	Thomas Burns	LB	5-11	175	R-Fr.	New York, N.Y. (Xavier)
49	Shawn Walker	LB	6-2	217	R-So.	Ft. Lauderdale, Fla. (Cardinal Gibbons)
50	Venzell Boulware	OL	6-3	306	R-Jr.	Union City, Ga. (Tennessee) (Creekside)
51	DJ Scaife, Jr.	OL	6-3	300	Fr.	Miami, Fla. (Southridge)
52	Patrick Joyner, Jr.	LB	6-2	235	Fr.	Homestead, Fla. (South Dade)
52	Cleveland Reed, Jr.	OL	6-3	325	Fr.	Fort Meade, Fla. (Fort Meade)
53	Zach McCloud	LB	6-2	235	Jr.	Lantana, Fla. (Santaluces)
54	Devin Golden	OL	6-2	280	Fr.	Miami, Fla. (Gulliver Prep)
55	Navaughn Donaldson	OL	6-6	340	So.	Miami, Fla. (Central)
55 56	Shaquille Quarterman	LB	6-1	235	Jr.	Orange Park, Fla. (Oakleaf)
56 57	Michael Pinckney	LB	6-1	220	Jr.	Jacksonville, Fla. (Raines)
5 <i>1</i>	Kai-Leon Herbert	OL LS	6-5 5-9	302 206	R-Fr. Fr.	Plantation, Fla. (Plantation American Heritage)
59	Clay James Sam York	LS	6-1	208	R-Sr.	Cocoa, Fla. (Cocoa) Marblohood, Mass. (Objec State) (Marblohood)
61	Jacob Munoz	LS	5-11	200	R-So.	Marblehead, Mass. (Ohio State) (Marblehead) Atlanta, Ga. (Mount Vernon)
62	Hayden Mahoney	OL	6-5	305	R-Jr.	Malvern, Pa. (Malvern Prep)
65	Corey Gaynor	OL	6-4	305	So.	Parkland, Fla. (Douglas)
67	Zach Dykstra	OL	6-6	305	R-Fr.	Spirit Lake, Iowa (Spirit Lake)
68	Michael Scibelli	DL	6-1	292	Fr.	Oceanside, N.Y. (Oceanside)
70	George Brown, Jr.	OL	6-7	310	R-Jr.	Cincinnati, Ohio (LSU) (Winton Woods)
71	Jared Griffith	OL	6-3	305	Fr.	Sarasota, Fla. (Riverview)
72	John Campbell, Jr.	OL	6-5	310	Fr.	Orlando, Fla. (Dr. Phillips)
74	Tyler Gauthier	OL	6-5	300	Sr.	Venice, Fla. (Venice)
75	Zalon'tae Hillery	OL	6-6	304	R-Fr.	Brunswick, Ga. (Glynn Academy)
77	Jahair Jones	OL	6-4	316	R-Sr.	Brooklyn, N.Y. (ASA College [N.Y.]) (South River)
78	Tyree St. Louis	OL	6-5	315	Sr.	Bradenton, Fla. (IMG Academy)
79	Zachary Lerman	OL	6-2	296	R-Fr.	Virginia Beach, Va. (IMG Academy)
79	Bar Milo	OL	6-6	305	R-Jr.	West Hills, Calif. (Chaminade College Prep)
81	Darrell Langham	WR	6-4	235	R-Sr.	Lantana, Fla. (Santaluces)
82	Ahmmon Richards	WR	6-1	205	Jr.	Wellington, Fla. (Wellington)
83	Evidence Njoku	WR	6-6	225	R-Fr.	Wayne Hills, N.J. (Wayne Hills)
85	Marco Baeza	K	6-3	220	R-Jr.	Charlotte, N.C. (Charlotte Catholic)
85	Will Mallory	TE	6-5	230	Fr.	Jacksonville, Fla. (Providence School)
87	Michael Irvin II	TE	6-3	240	Jr.	Ft. Lauderdale, Fla. (St. Thomas Aquinas)
88	Brian Polendey	TE	6-6	245	So.	Denton, Texas (Guyer)
90	Tyreic Martin	DL	6-3	295	R-So.	Lanett, Ala. (Valley)
91	Jordan Miller	DL	6-4	325	Fr.	Jacksonville, Fla. (Sandalwood)
92	Alejandro Cardenas	K	5-10	190	R-Sr.	Miami Beach, Fla. (Fordham) (Immaculata-La Salle)
93	Pat Bethel	DL	6-3	285	Jr.	Vero Beach, Fla. (Vero Beach)
94	Tito Odenigbo	DL	6-3	300	R-Sr.	Centerville, Ohio (Illinois) (Centerville)
95	John O'Boyle	DL	6-2	252	R-Sr.	Scranton, Pa. (Fordham) (Scranton Prep)
96	Jonathan Ford	DL	6-5	300	So.	Ft. Lauderdale, Fla. (Dillard)
97	Jonathan Garvin	DL	6-4	250	So.	Lake Worth, Fla. (Lake Worth Community)
98	Suleman Burrows	K	5-9	170	Fr.	St. Louis, Mo. (John Burroughs School)
99	Joe Jackson	DL	6-5	265	Jr.	Homestead, Fla. (Gulliver Prep)



2018 DEPTH CHART - GAME 2 (SAVANNAH STATE)

OFFENSE

QUARTERBACK

12 Malik Rosier (6-1, 212, R-Sr.) 17 Cade Weldon (6-3, 220, R-Fr.) - OR-5 N'Kosi Perry (6-4, 195, R-Fr.)

RUNNING BACK

24 Travis Homer (5-11, 205, Jr.)13 DeeJay Dallas (5-10, 220, So.)
32 Trayone Gray (6-2, 240, R-Sr.)

X-RECEIVER

Ahmmon Richards (6-1, 205, Jr.)81 Darrell Langham (6-4, 235, R-Sr.)

Z-RECEIVER

Lawrence Cager (6-5, 220, R-Jr.)Rrian Hightower (6-3, 210, Fr.)

SLOT RECEIVER

Jeff Thomas (5-10, 180, So.)Mike Harley (5-9, 175, So.)

TIGHT END

9 Brevin Jordan (6-3, 245, Fr.) 88 Brian Polendey (6-6, 245, So.) - OR-85 Will Mallory (6-5, 230, Fr.)

LEFT TACKLE

Tyree St. Louis (6-5, 315, Sr.)51 DJ Scaife, Jr. (6-3, 300, Fr.)

LEFT GUARD

77 Jahair Jones (6-4, 316, R-Sr.) 50 Venzell Boulware (6-3, 305, R-Jr.)

CENTER

Tyler Gauthier (6-5, 300, Sr.)65 Corey Gaynor (6-4, 305, So.)

RIGHT GUARD

Hayden Mahoney (6-5, 305, R-Jr.)Cleveland Reed (6-3, 325, Fr.)

RIGHT TACKLE

55 Navaughn Donaldson (6-6, 340, So.) 72 John Campbell, Jr. (6-5, 310, Fr.)

DEFENSE

DEFENSIVE END

97 Jon Garvin (6-4, 250, So.) 15 Gregory Rousseau (6-6, 250, Fr.) - OR-31 Demetrius Jackson (6-3, 260, R-Sr.)

DEFENSIVE TACKLE

9 Gerald Willis III (6-4, 300, R-Sr.) 94 Tito Odenigbo (6-3, 300, R-Sr.) 1 Nesta Jade Silvera (6-2, 305, Fr.)

DEFENSIVE TACKLE

93 Pat Bethel (6-3, 285, Jr.) 96 Jonathan Ford (6-5, 300, So.)

DEFENSIVE END

99 Joe Jackson (6-5, 265, Jr.) 19 Scott Patchan (6-6, 255, R-Jr.)

STRIKER

Romeo Finley (6-1, 215, Jr.)25 Derrick Smith (6-2, 230, So.)

STRONGSIDE LINEBACKER

Zach McCloud (6-2, 235, Jr.)34 Charles Perry (6-1, 230, Sr.)

MIDDLE LINEBACKER

55 Shaq Quarterman (6-1, 235, Jr.)
35 Mike Smith (6-1, 230, R-Sr.)
44 Bradley Jennings, Jr. (6-1, 230, So.)

WEAKSIDE LINEBACKER

Michael Pinckney (6-1, 220, Jr.)Mike Smith (6-1, 230, R-Sr.) - ORWaynmon Steed (5-11, 220, R-Fr.)

CORNERBACK

Michael Jackson (6-1, 205, Sr.)5 Jhavonte Dean (6-2, 192, Sr.)

SAFETY

4 Jaquan Johnson (5-11, 195, Sr.) 5 Amari Carter (6-2, 200, So.)

SAFETY

22 Sheldrick Redwine (6-1, 205, Sr.) 20 Robert Knowles (6-1, 200, R-Jr.)

CORNERBACK

Trajan Bandy (5-9, 188, So.)8 DJ Ivey (6-1, 194, Fr.)

SPECIAL TEAMS

KICKOFFS/FIELD GOALS

21 Bubba Baxa (6-0, 205, Fr.) 92 Alejandro Cardenas (5-10, 190, R-Sr.) -OR-45 Camden Price (6-1, 170, Fr.)

PUNTER

Tach Feagles (6-2, 220, So.)43 Jack Spicer (6-3, 220, R-Jr.)

LONG SNAPPER

Jordan Butler (5-9, 205, Sr.)59 Sam York (6-1, 208, R-Sr.)

HOLDER

Jack Spicer (6-3, 220, R-Jr.)Rach Feagles (6-1, 220, So.)

PUNT RETURNER

4 Jeff Thomas (5-10, 180, So.) -OR-13 DeeJay Dallas (5-10, 220, So.)

KICK RETURNER

#37

#28

4 Jeff Thomas (5-10, 180, So.) -OR-24 Travis Homer (5-11, 205, Jr.) -OR-13 DeeJay Dallas (5-10, 220, So.)

PRONUNCIATION GUIDE

Colvin Alford

Crispian Atkins

#2 Trajan Bandy TRAY-jinn juh-VONN-tay #6 Jhavonte Dean #55 Navaughn Donaldson nuh-VONN #74 GAW-thee-air Tyler Gauthier #57 Kai-Leon Herbert rhymes with "bye" #77 Jahair Jones JAI-yare #34 LOO-go fuh-GOON-doh Elias Lugo-Fagundo #79 Bar Milo MY-low #83 Evidence Njoku nuh-JOKE-oo #94 Tito Odenigbo oh-deh-NEEG-bo #5 N'Kosi Perry nuh-KOS-ee #82 Ahmmon Richards AH-mawn #12 Malik Rosier ROW-zhur #78 like the city Tyree St. Louis

CALL-vin

KRISS-pee-in