

2014-15 @MIAMIWBB GAME NOTES

Miami Athletic Communications • 5821 San Amaro Drive • Coral Gables, FL 33146 • HurricaneSports.com Assistant Director of Communications: Alex Schwartz • Email: alexschwartz@miami.edu • Phone: 609-802-3674/305-284-3249 Twitter: @MiamiWBB | Instagram: @MiamiWBB | Facebook: /MiamiWBB | Tumblr: uwomenshoops.tumblr.com

#WHYNOTUs

Miami is one of just two (2) teams to defeat the No. 1 team in the RPI, Notre Dame. The other is top overall seed UConn.

DANCING YET AGAIN

Miami has now made four (4) NCAA Tournament appearances in the last five years, after making three in the previous 17.

CRASHING THE GLASS

Jessica Thomas has five (5) or more rebounds four times in 5 the last six games after doing so twice in her first 57 games.

HALF DOZEN STRAIGHT

The Hurricanes have made the postseason six (6) years in a 6 row. The prior longest streak in school history was three, and Miami had six trips in the previous 16 years before 2009-10.

MORE THAN DOUBLE

In the first 10 games of the season, Necole Sterling averaged 4.1 points per game. In the last 22, she posted **8.3** per game.

MONEY MOT

49.2 Adrienne Motley's 49.2 FG% is eighth in the nation among guards and 13th among players under 6'0 (through 3/20).

BIG-TIME BACKCOURT

Guards Adrienne Motley, Jessica Thomas and Michelle Woods combined for 66 points in Miami's win over Washington. 66

GAMES PLAYED

Suriya McGuire has played in 126 games in her career as a 126 Suriya McGuire has piayeu iii 120 gaines iii no. 3335. A Hurricane, one shy of the third most in program history.

ACC SUCCESS

.663 In the last five years, Miami is 53-27 (.663) in ACC play, the second best mark of the 11 schools in the league since then.

2014-15 SCHEDULE

denotes Miami Holiday Tournament (Coral Gables, Fla.)

* denotes ACC game % denotes ACC Tournament (Greensboro, N.C.)

+ denotes NCAA Tournament (Iowa City, Iowa)

DATE	OPPONENT	TIME/SCORE (TV)
Nov. 6	NOVA SOUTHEASTERN (exh.)	W, 69-42
Nov. 14	OAKLAND	W, 66-53
Nov. 17	at Middle Tennessee	L, 53-48 (ASN)
Nov. 21	UNF	W, 81-53
Nov. 25	ARIZONA STATE (RV/RV)	L, 65-61
Nov. 28	ILLINOIS STATE #	W, 95-44
Nov. 29	TULSA#	W, 69-57
Dec. 4	WISCONSIN!	W, 66-54
Dec. 6	JACKSONVILLE	W, 65-36
Dec. 13	COPPIN STATE	W, 70-54
Dec. 18	vs. UCLA ^	W, 74-67
Dec. 19	at Tulane ^ (/RV)	L, 70-65
Dec. 28	FLORIDA A&M ~	W, 83-47
Dec. 29	LSU ~	W, 76-71
Jan. 4	BOSTON COLLEGE *	W, 74-53
Jan. 8	NOTRE DAME * (4/4)	W, 78-63 (ESPN3)
Jan. 11	at Virginia Tech *	W, 62-45
Jan. 15	CLEMSON *	W, 79-42 (ESPN3)
Jan. 18	at Duke * (16/14)	L, 68-53 <i>(RSN)</i>
Jan. 21	VIRGINIA *	W, 67-58 (ESPN3)
Jan. 25	at Louisville * (4/4)	L, 68-55 (RSN)
Feb. 1	at Pittsburgh *	L, 81-66 (ESPN3)
Feb. 5	VIRGINIA TECH *	W, 42-39
Feb. 8	at Florida State * (9/8)	L, 80-60 <i>(ESPN3)</i>
Feb. 12	at Syracuse * (23/22)	W, 85-71
Feb. 15	GEORGIA TECH *	W, 64-59 (RSN)
Feb. 19	at NC State *	L, 68-65
Feb. 22	NORTH CAROLINA * (17/14)	L, 66-65 (RSN)
Feb. 26	at Wake Forest *	L, 60-59
March 1	FLORIDA STATE * (9/8)	L, 69-55 (RSN)
March 5	vs. Virginia %	W, 62-52 (RSN)
March 6	vs. Notre Dame % (2/2)	L, 77-61 (RSN)
March 20	vs. Washington +	W, 86-80 (ESPN2)
March 22	at lowa + (18/15)	12:00 p.m. <i>(ESPN2)</i>
# denotes Miami Thar ! denotes ACC/Big Ten ^ denotes Tulane/Do	home game, played at the BankUnited Center in Coral Ga nksgiving Tournament (Coral Gables, Fla.) Challenge ubleTree Classic (New Orleans, La.)	bles, Fla.

GAME 33 MARCH 22, 2015 • 12 PM ET • IOWA CITY, IOWA (NCAA 2nd Rd.)



11-SEED MIAMI HURRICANES (20-12, 8-8 ACC)

Head Coach: Katie Meier (Duke, 1990)

Record at UM: 183-133 (10th season), Career Record: 259-178 (14th season)



2015 BASKETBALL CHAMPIONSHIP



VS

3-SEED, 18/15 OWA HAWKEYES (25-7, 14-4 Big Ten)

Head Coach: Lisa Bluder (Northern Iowa, 1983)

Record at lowa: 303-173 (15th season), Career Record: 659-315 (31st season)

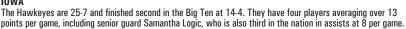
SERIES HISTORY

The Hurricanes and Hawkeys have met three times, with Iowa winning all three meetings. The most recent matchup came in the 2013 NCAA Tournament when Iowa won 69-53 on its home court on March 24, 2013.

BROADCAST INFORMATION

ESPN2 ● Play-by-Play: Clay Matvick ● Color: Katie Smith | http://es.pn/1ABWITI WVUM 90.5 FM • Sam Lubman | WVUM.org

#8THINGS



In Miami's first round win over Washington, the Hurricanes had a season-low four turnovers and shot a season

high 58.3 percent from three-point range. The 86 points was the second most the team scored in 2014-15. MEIER HAS MIAMI MARCHING ON . . . AGAIN

Katie Meier is the first coach in Miami history to lead the Hurricanes to a victory in three different NCAA Tournaments. She has now guided Miami past the first round three times in the last five years alone.

ACC LEADS THE WAY

The ACC placed eight teams in the 2015 NCAA Tournament, the most of any conference in the country. The average seed of the eight is 5.4 and five are top four seeds. This is the second straight year that the ACC has received eight bids to the NCAA Tournament, tied for the most in league history. All eight won in the first round.

In 28 of 32 games, Adrienne Motley has scored double digits, with 15-plus points in 23. She has scored fewer than eight points twice and she has shot below 42 percent just eight times. Motley's 16.8 points per game is fifth in the ACC and she is the only player who ranks in the top 15 in the conference in PPG, FG% and FT%

BACK IN THE GROOVE

After missing last season due to injury, Michelle Woods averaged 4.6 points and 1.4 assists in the first nine games this year. Over the last 23, she is posting 10.1 points, second on the team, plus a team-high 2.5 assists.

FRESHMAN FOCUS

3

All Times Fastern and Subject to Change

In the last 15 games, forward Erykah Davenport is second on the team at 4.9 rebounds per game, after posting 2.6 per game in the first 17. Her 13 boards in the win over Washington were the most by a Hurricane this year.

MIAMI 78, #4/4 NOTRE DAME 63

On Jan. 8, Miami beat fourth-ranked Notre Dame 78-63 for the program's first victory over a team in the top four of the AP Poll. The Hurricanes ended Notre Dame's 61 game winning streak over unranked opponents and its NCAA record-tying 30-game road winning streak. Miami is the only team to defeat Notre Dame in ACC play. Adrienne Motley had a career-high 32 points in the win and Jassany Williams set a UM record with nine blocks.

PROJECTED STARTERS

S	5-6 G So. Gainesville, Fla.	
0	Michelle Woods 5-8 G RJr. Naples, Fla.	

Jessica Thomas

CAREER HIGHS Points: 24 Rebounds: 9 Assists: 7

Steals: 5 Blocks: 1 Minutes: 36

CAREER HIGHS Points: 20 Rebounds: 8 Assists: 6

Steals: 6 Blocks: 2 Minutes: 36

Jassany Williams 6-2 | F | RSr. Davie, Fla.

CAREER HIGHS Points: 13 Rebounds: 16 Assists: 3

CAREER HIGHS

Steals: 4 Blocks: 9 Minutes: 33

Adrienne Motley 5-9 | G | So. Newport News, Va.

Points: 32 Rebounds: 8 Assists: 8

Steals: 5 Blocks: 1 Minutes: 37

Suriya McGuire 5-11 | G | Sr. Minneapolis, Minn.



CAREER HIGHS Points: 23 Rebounds: 13 Assists: 6

Steals: 5 Blocks: 3 Minutes: 35

ROSTER BREAKDOWN

NUMER	ICAL ROSTER				
NO.	NAME	POS	HT	CL	HOMETOWN / LAST SCHOOL
0	Keyanna Harris	F	6-0	Fr.	Riviera Beach, Fla. / William T. Dwyer
3	Jessica Thomas	G	5-6	So.	Gainesville, Fla. / Buchholz
5	Nigia Greene	G	5-10	RFr.	Atlanta, Ga. / St. Francis
10	Michelle Woods	G	5-8	RJr.	Naples, Fla. / Community
14	Aisha Edwards	G	5-8	Fr.	Boca Raton, Fla. / West Boca Raton
15	Necole Sterling	F	5-10	Sr.	Los Angeles, Calif. / Gulf Coast State College (Fla.) / Stonewall Jackson (Va.)
20	Keyona Hayes	F	6-1	Jr.	Marietta, Ga. / St. Francis
21	Jassany Williams	F	6-2	RSr.	Davie, Fla. / Auburn / Nova
23	Adrienne Motley	G	5-9	So.	Newport News, Va. / Woodside
25	Khaila Prather	F	6-1	Fr.	Upper Marlboro, Md. / Riverdale Baptist
30	Erykah Davenport	F	6-2	Fr.	Tucker, Ga. / Tucker
33	Suriya McGuire	G	5-11	Sr.	Minneapolis, Minn. / Roosevelt
ALPHAB	BETICAL ROSTER				
NO.	NAME	POS	HT	CL	HOMETOWN / LAST SCHOOL
30	Erykah Davenport	F	6-2	Fr.	Tucker, Ga. / Tucker
14	Aisha Edwards	G	5-8	Fr.	Boca Raton, Fla. / West Boca Raton
5	Nigia Greene	G	5-10	RFr.	Atlanta, Ga. / St. Francis
0	Keyanna Harris	F	6-0	Fr.	Riviera Beach, Fla. / William T. Dwyer
20	Keyona Hayes	F	6-1	Jr.	Marietta, Ga. / St. Francis
33	Suriya McGuire	G	5-11	Sr.	Minneapolis, Minn. / Roosevelt
23	Adrienne Motley	G	5-9	So.	Newport News, Va. / Woodside
25	Khaila Prather	F	6-1	Fr.	Upper Marlboro, Md. / Riverdale Baptist
15	Necole Sterling	F	5-10	Sr.	Los Angeles, Calif. / Gulf Coast State College (Fla.) / Stonewall Jackson (Va.)
3	Jessica Thomas	G	5-6	So.	Gainesville, Fla. / Buchholz
21	Innanau Williama	F	6-2	RSr.	Davie, Fla. / Auburn / Nova
21	Jassany Williams Michelle Woods	G	5-8	RJr.	Naples, Fla. / Community

RETURNING PLAYERS

No. 3 Jessica Thomas

No. 5 Nigia Greene

No. 10 Michelle Woods

No. 15 Necole Sterling

No. 20 Keyona Hayes

No. 21 Jassany Williams

No. 23 Adrienne Motley

No. 33 Suriya McGuire

FRESHMEN

No. O Keyanna Harris

No. 5 Nigia Greene (redshirt)

No. 14 Aisha Edwards

No. 25 Khaila Prather

No. 30 Erykah Davenport

JUNIORS

No. 10 Michelle Woods (redshirt)

No. 20 Keyona Hayes

NEWCOMERS

No. O Keyanna Harris

No. 14 Aisha Edwards

No. 25 Khaila Prather

No. 30 Erykah Davenport

SOPHOMORES

No. 3 Jessica Thomas

No. 23 Adrienne Motley

SENIORS

No. 15 Necole Sterling

No. 21 Jassany Williams (redshirt)

No. 33 Suriya McGuire

GEOGRAPHIC BREAKDOWN

FLORIDA

No. O Keyanna Harris

No. 3 Jessica Thomas

No. 10 Michelle Woods

No. 14 Aisha Edwards

No. 21 Jassany Williams

GEORGIA

No. 5 Nigia Greene

No. 20 Keyona Hayes

No. 30 Erykah Davenport

CALIFORNIA

No. 15 Necole Sterling

MARYLAND

No. 25 Khaila Prather

MINNESOTA

No. 33 Suriya McGuire

VIRGINIA

No. 23 Adrienne Motley

PRONUNCIATION GUIDE

Coach Katie **Meier**: Meyer No. 0 **Keyanna** Harris: Key-AH-nuh No. 5 **Nigia** Greene: Nye-ZHEE-uh No. 14 **Aisha** Edwards: Eye-EE-shuh No. 20 **Keyona** Hayes: Key-AH-nuh No. 21 **Jassany** Williams: JASS-uh-nee No. 25 **Khaila Prather**: KAY-luh PRAY-thur No. 33 **Suriya** McGuire: Sir-RAY-uh

PLAYER SPOTLIGHTS



0 • KEYANNA HARRIS• FR • F

YEAR	GP-GS	PPG	RPG	MIN
2014-15	23-0	1.1	0.7	6.4



3 • JESSICA THOMAS • SO • G

1	YEAR	GP-GS	PPG	RPG	MIN
2	2014-15	32-31	9.0	2.7	26.0



5 • NIGIA GREENE • RFR • G

YEAR	GP-GS	PPG	RPG	MIN
2014-15	32-4	5.1	1.4	15.2



10 • MICHELLE WOODS • RJR • G

YEAR	GP-GS	PPG	RPG	MIN
2014-15	32-14	8.5	3.9	25.7



14 • AISHA EDWARDS • FR • G

YEAR	GP-GS	PPG	RPG	MIN	
2014-15	0-0	0.0	0.0	0.0	



15 • NECOLE STERLING • SR • F

YEAR	GP-GS	PPG	RPG	MIN
2014-15	31-8	7.0	2.5	20.2



20 • KEYONA HAYES • JR • F

YEAR	GP-GS	PPG	RPG	MIN
2014-15	0-0	0.0	0.0	0.0



21 • JASSANY WILLIAMS • RSR • F

YEAR	GP-GS	PPG	RPG	MIN
2014-15	32-32	5.5	6.1	21.0



23 • ADRIENNE MOTLEY • SO • G

YEAR	GP-GS	PPG	RPG	MIN
2014-15	32-32	16.8	4.3	31.3



25 • KHAILA PRATHER • FR • F

YEAR	GP-GS	PPG	RPG	MIN
2014-15	32-0	1.8	3.2	12.0



30 • ERYKAH DAVENPORT • FR • F

YEAR	GP-GS	PPG	RPG	MIN
2014-15	32-0	3.6	3.7	12.4



33 • SURIYA McGUIRE • SR • G

YEAR	GP-GS	PPG	RPG	MIN
2014-15	32-26	6.7	4.4	21.8

QUICK FACTS

 UNIVERSITY INFORMATION

 Location
 Coral Gables, Fla.

 Enrollment
 15,629

 Founded
 1925

 Nickname
 Hurricanes

 Colors
 Orange (PMS 1665), Green (PMS 3435) and White

President Donna E. Shalala
Athletics Director Blake James
Conference Atlantic Coast Conference

Conference Atlantic Coast Conference
Arena / Capacity BankUnited Center/ 7,900
Ticket Office Phone 305-284-2263

Press Row

COACHING STAFF Katie Meier (Duke, 1990) **Head Coach** 183-133 (10th season) **Record at Miami Career Record** 259-178 (14th season) Darrick Gibbs (Wofford, 2000) **Assistant Coach Assistant Coach** Octavia Blue (Miami, 1998) **Assistant Coach** Zach Kancher (George Washington, 2003) Director of Operations / Assistant to HC Margie Gill **Director of Operations / Recruiting** Lonnette Hall

 Strength Coach
 Jasman Marks

 Athletic Trainer
 Alana Brown

 Associate Director of Basketball Operations
 Yoni Dagan

 Coordinator of Player Development
 Krystal Saunders

PROGRAM INFORMATION

 2013-14 Overall Record
 16-15

 Home | Away | Neutral
 10-9 / 6-5/ 0-1

 ACC Record | Finish
 8-8 / 8th

Letterwinners Returning / Lost: 7/3

RETURNING STARTERS	YEAR	POS	PPG	RPG
Adrienne Motley	So.	G	11.1	3.9
Keyona Hayes (injured; has not played in '14-'15)	Jr.	F	10.5	6.5
Suriya McGuire	Sr.	G	9.2	4.5

KEY LOSSES	POS	PPG	RPG	
Krystal Saunders	G	9.0	2.9	
Maria Brown	F	5.8	5.0	

PROGRAM HISTORY

Mailing Address

First Year of Basketball 1972
All-Time Record 689-507
All-Time ACC Record 73-91

NCAA Tourn. Appearances
Last NCAA Tourn. Opponent

Ten (1989, '92, '93, '98, 2003, '04, '11, '12, '13, '15)
Washington (2015)

| Result: W, 86-80 (First Round)
| NIT Appearances | Six (1990, '99, 2002, '06, '10, '14)
| Last NIT Opponent | Stetson (2014)
| Result: L, 70-63 (First Round)

ATHLETIC COMMUNICATIONS

Assistant Director of Communications (Women's Basketball) Alex Schwartz Cell 609-802-3674 **Email** alexschwartz@miami.edu @AlexJSchwartz Twitter Website www.HurricaneSports.com www.MiamiWBB.com Bloa @MiamiWBB Twitter **Coach Meier Twitter** @CoachKatieMeier Facebook Facebook.com/MiamiWBB Instagram.com/MiamiWBB Instagram

5821 San Amaro Drive, Coral Gables, FL 3314

THE LAST TIME IT HAPPENED

TEAM SCORING

Miami scored 100 + points 103 vs. Louisiana-Monroe (12/16/11)

An opponent scored 100 + points 111 by (1/1) Maryland (1/10/07)

Miami scored 90-99 points 95 vs. Illinois State (11/28/14)

An opponent scored 90-99 points 93 by (19/20) Florida State (2/10/13)

Miami scored 80-89 points 86 vs. Washington (3/20/15)

An opponent scored 80-89 points 80 by Washington (3/20/15)

MARGIN OF VICTORY

Miami won by 50 + points
An opponent won by 50 + points
An opponent won by 40-49 points
An opponent won by 40-49 points
An opponent won by 40-49 points
An opponent won by 30-39 points
An opponent won by 30-39 points
An opponent won by 30-39 points
37 vs. Clemson (1/25/15)
39 by (5/4) Duke (1/31/13)

OVERTIME

305-284-2111

Miami won in overtime 91-82 (20T) vs. (11/11) Rutgers (12/5/11)
Miami lost in overtime 72-67 (0T) vs. Florida State (3/6/14)

RANKINGS

Miami defeated a ranked opponent
Miami lost to a ranked opponent
77-61 vs. (2/2) Notre Dame (3/6/15)
Miami defeated a top 11-15 opponent
92-81 vs. (11/11) Rutgers (12/15/11)
Miami lost to a top 11-15 opponent
66-65 vs. (17/14) North Carolina (2/22/15)
Miami defeated a top 6-10 opponent
83-80 at (6/6) North Carolina (2/2/14)
Miami lost to a top 6-10 opponent
69-55 vs. (9/8) Florida State (3/1/15)
Miami defeated a top 5 opponent
78-63 vs. (4/4) Notre Dame (1/8/15)
Miami lost to a top 5 opponent
77-61 vs. (2/2) Notre Dame (3/6/15)

POINTS

A UM player scored 40+ points 42 by Renee Taylor at Houston (12/19/05)

An opponent scored 40+ points 43 by Monique Currie of Duke (2/19/06)

A UM player scored 30-39 points 30 by Adrienne Motley vs. Washington (3/20/15)

An opponent scored 30-39 points 37 by Ty Marshall of Georgia Tech (2/24/13)

REBOUNDS

A UM player had 20+ rebounds 21 by Tamara James vs. USF (11/22/02)
An opponent had 20+ rebounds 22 by Crystal Langhorne of Maryland (2/17/05)
A UM player had 15-19 rebounds 15 by Keyona Hayes vs. Stetson (3/20/14)
An opponent 15-19 rebounds 17 by Adut Bulgak of Florida State (2/8/15)

ASSISTS

A UM player had 10 + assists 10 by Riquna Williams at Cornell (12/21/09)

An opponent had 10 + assists 11 by Emily Pollock of Austin Peay (11/28/08)

STEALS

A UM player had 5+ steals 5 by Adrienne Motley vs. Boston College (1/4/15) An opponent had 5+ steals 5 by Brianna Kiesel of Pitt (2/2/15)

BLOCKED SHOTS

A UM player had 5+ blocks 5 by Jassany Williams vs. Virginia (3/5/15)

An opponent had 5+ blocks 5 by Monica Wignot & Stasha Carey of Pitt (2/1/15)

SIX STRAIGHT YEARS OF POSTSEASON PLAY

Miami has now been selected for a postseason tournament six years in a row. Below are the results from the five previous tournaments, plus the team's season records.

2009-10: WNIT Finals (22-14)

2010-11: NCAA Tournament Second Round (28-5) 2011-12: NCAA Tournament Second Round (26-6) 2012-13: NCAA Tournament First Round (21-11)

2013-14: WNIT First Round (16-15)

RECORD AGAINST 2014-15 OPPONENTS

Prior to the start of the season, the Hurricanes were 152-175 all-time against their 2014-15 opponents. Below are Miami's all-time records against those teams, as well as the result of their last meetings. Games this season are not included in records.

Oakland: 2-0 (1/9/13, W 86-68, away) Middle Tennessee: 1-1 (11/15/13, L 61-55, home) North Florida: 3-0 (11/8/13, W 79-39, home) Arizona State: 0-2 (12/21/13, L 75-73, away) Illinois State: 1-0 (3/22/90, W 85-83, neutral site) Tulsa: no prior meetings

Wisconsin: 1-0 (12/29/12, W 67-44, home) Jacksonville: 0-1 (11/13/07, L 72-64, home) Coppin State: 1-0 (12/15/13, W 63-58, home)

UCLA: no prior meetings

Tulane: 1-2 (11/28/99, L 75-66, home) Florda A&M: 11-9 (12/1/09, W 83-69, home) LSU: 0-3 (12/19/07, L 63-52, neutral) Boston College: 23-17 (1/16/14, L 63-62, away) Notre Dame: 3-14 (1/23/14, L 79-52, away) Virginia Tech: 12-6 (1/12/14, W 64-62, away) Clemson: 7-6 (1/26/14, L 60-52, away) Duke: 1-11 (1/30/14, L 76-75, home) Virginia: 5-8 (2/27/14, W 83-63, away) Louisville: 1-0 (1/11/89, W 59-58, away)

Pittsburgh: 17-8 (3/2/14, W 67-54, away) Florida State: 12-35 (3/6/14, L 72-67 (OT), neutral site)

Syracuse: 17-7 (2/20/14, L 69-48, home) Georgia Tech: 11-13 (2/9/14, L 89-87, home) NC State: 8-9 (1/9/14, W 80-71, home) North Carolina: 6-12 (2/2/14, W 83-80, away) Wake Forest: 8-7 (1/24/13, W 79-78, away) Washington: 0-1 (12/29/89, L 85-68, home) lowa: 0-3 (3/24/13, L 69-53, away)

MIAMI 2013-2014 SEASON RESULTS

DATE	OPPONENT	RESULT
Nov. 8	NORTH FLORIDA	W. 79-39
Nov. 10	RICHMOND	L. 57-50
Nov. 15	MIDDLE TENNESSEE	L, 61-55
Nov. 19	at Oakland	W. 86-68
Nov. 25	YALE	W, 91-67
Nov. 29	ST. FRANCIS BROOKLYN	W. 78-56
Nov. 30	MISSOURI	W. 74-68
Dec. 5	at Minnesota (ACC/Big Ten Challenge)	L. 74-67
Dec. 15	COPPIN STATE	W. 63-58
Dec. 21	at Arizona State	L, 75-73
Dec. 28	MORGAN STATE	W. 80-42
Dec. 29	NEW MEXICO	W. 67-50
Jan. 1	PENN	L, 67-66
Jan. 4	at Wake Forest*	W, 84-53
Jan. 9	18/17 FLORIDA STATE*	L, 68-63
Jan. 12	at Virginia Tech*	W, 64-62
Jan. 16	at Boston College*	L, 63-62
Jan. 19	20/21 NC STATE*	W, 80-71
Jan. 23	at 2/2 Notre Dame*	L, 79-52
Jan. 26	at Clemson*	L, 60-52
Jan. 30	3/3 DUKE*	L, 76-75
Feb. 2	at 6/6 North Carolina*	W, 83-80
Feb. 9	GEORGIA TECH*	L, 89-87
Feb. 13	9/9 MARYLAND*	L, 67-52
Feb. 16	at RV/RV Florida State*	W, 76-73
Feb. 20	SYRACUSE*	L, 69-48
Feb. 23	WAKE FOREST*	W, 72-64
Feb. 27	at Virginia*	W, 83-63
Mar. 2	PITTSBURGH*	W, 67-54
Mar. 6	Florida State (ACC Tournament Second Round)	L, 72-67 (OT)
Mar. 20	STETSON (WNIT First Round)	L, 70-63

^{*} denotes ACC game

CAREER MILESTONES

Suriya McGuire is one game played away from reaching third place on the participation list at Miami with 127, plus one rebound from 450, three assists from 200 and four steals from 150. Adrienne Motley needs one more assist to get to 150 in her career and 18 points for 900. Jessica Thomas is five points from 450 as a collegian and five rebounds away from 150. Michelle Woods needs six steals to reach 100 in her career at Miami. Jassany Williams is eight rebounds away from getting to 600 in her college career.

AP TOP 25 POLL

Miami's game against lowa will be its ninth against a team in the pre-NCAA Tournament AP Top 25 poll. The opponents are in bold.

- 1. Connecticut
- 2. Notre Dame (two meetings)
- 3. South Carolina
- 4. Maryland
- 5. **Baylor**
- 6. Tennessee
- 7. Florida State (two meetings)
- 8. Louisville
- **Arizona State** 9. 10. Oregon State
- Kentucky 11.
- 12. Mississippi State
- 13. Princeton
- 14 Stanford
- **North Carolina** 15.
- 16. Duke
- 17. Chattanooga
- 18. Iowa
- 19. George Washington
- 20. **FGCU**
- 21. Texas A&M
- 22. Northwestern
- 23. Ohio State
- 24. California
- 25. South Florida

Additionally, the Hurricanes played two games against teams that are receiving votes in the AP Poll: LSU and Syracuse. Miami defeated both teams.

EXTENSION, DONATION, CHALLENGE

On Oct. 13, 2014, Katie Meier received a contract extention from the University of Miami that runs through the 2021 season.

Upon signing the deal, Meier announced plans to contribute \$75,000 back to the school, to go towards women's athletics. Meier also issued a challenge to the UM and South Florida communities to donate as well.

#WELCOMETOTHEU

On Nov. 12, the first day of the early signing period, the University of Miami inked 6-2 forward Zada Williams of Lake Wales (Fla.) High School to a National Letter of Intent. The future Hurricane is a native of Babson Park, Fla. and was selected to the PolkPreps.com First Team All-County squad as a junior, after averaging 16.2 points, 10 rebounds and four assists per game.

FINAL ACC STANDINGS

Miami finished the season in eighth place in the ACC, the same spot it was picked in the preseason poll by both the Blue Ribbon Panel and the Coaches. This is the fifth year in a row that the Hurricanes went at least .500 in ACC play and ended the year top eight in the standings.

- 1. Notre Dame (15-1)
- 2. Florida State (14-2)
- 3. Louisville (12-4)
- 4. Duke (11-5)
- 5. Syracuse (11-5)
- 6. North Carolina (10-6)
- 7. Pittsburgh (9-7)
- 8. Miami (8-8)
- 9. Virginia (7-9)
- 10. NC State (7-9)
- 11. Georgia Tech (7-9) 12. Boston College (5-11)
- 13. Wake Forest (2-14)
- 14. Clemson (1-15)
- 15. Virginia Tech (1-15)

MAKING HER MARK

Despite spending just two seasons playing for Miami after opening her career at Auburn, redshirt senior forward Jassanv Williams is one of the most accomplished shot blockers in school history. In her 63 games as a Hurricane. Williams has blocked 132 shots, which is tied for third all-time at Miami along with Chanivia Broussard (2000-04), Williams' 74 blocks this year place her second on the single season list, just six shy of Sylvia Wilson's 80 in 1979-80. Williams is also tied for fifth on the single season list after blocking 57 shots in 2013-14. In addition, Williams has two of the top three single game shot blocking performances in program history. The Davie, Fla. native set a school record when she posted nine blocks in a win over fourth-ranked Notre Dame this season. In the very next name, a victory at Virginia Tech. Williams swatted eight more shots, tying Sylvia Bullock for second on the single season list and setting a school record with 17 blocks in a two-game stretch.

FIRST TEAM ALL-ACC

Adrienne Motley was named First Team All-ACC by both the Blue Ribbon Panel and the ACC Coaches. She is the sixth player to be tabbed as a First Team All-ACC pick in Miami's 11 years in the league, and it is the 10th total First Team All-ACC selection for a Hurricane. Motley is the second Miami sophomore to receive the honor, along with Shenise Johnson (2009-10). Motley was also named to College Sports Madness' five-player First Team All-ACC this season.

MIAMI HURRICANES IN THE NCAA TOURNAMENT

1988-89 (#8 seed, 1st Round) L, 93-69 vs. #9 Oklahoma State

1991-92 (#2 seed, Sweet 16) W. 86-72 vs. #7 North Carolina L, 77-67 vs. #3 Vanderbilt

1992-93 (#5 seed, 2nd Round) W, 61-44 vs. #12 St. Peter's L, 78-63 vs. #4 Western Kentucky

1997-98 (#11 seed, 1st Round)

L, 60-49 vs. #6 Clemson

2002-03 (#11 seed, 1st Round) L, 91-85 (OT) vs. #6 New Mexico

2003-04 (#5 seed, 1st Round)

L, 86-85 vs. #12 Maryland

*2010-11 (#3 seed, 2nd Round) W, 80-62 vs. #14 Gardner-Webb L, 88-83 vs. #6 Oklahoma

*2011-12 (#3 seed, 2nd Round) W, 70-41 vs. #14 Idaho State L. 65-54 vs. #11 Gonzaga

*2012-13 (#8 seed, 1st Round) L, 69-53 vs. #9 Iowa

*2014-15 (#11 seed) W, 86-80 vs. #6 Washington

indicates team was coached by

THE MOTLEY FILE



Stats and rankings are through games played on 3/20



HEAD COACH KATIE MEIER

10th Season | Duke, 1990

Hometown: Wheaton, III. | Head Coach: Charlotte, 2001-05 | Miami, 2005-present

MEIER'S CAREER

Assistant

1994-99 Tulane

1993-94 **UNC** Asheville

Associate Head Coach

1999-2001 Tulane

Head Coach

2005-pres. Miami

Charlotte 2001-05

EDUCATION

Wheaton High School, 1985

Duke University, 1990

M.A. English (Teaching English)

Duke University, 1989 B.A. English (Literature)

NCAA APPEARANCES

2003 - Charlotte

2011 - Miami

2012 - Miami

2013 - Miami

WNIT APPEARANCES

2004 - Charlotte

2005 - Charlotte

2006 - Miami

2010 - Miami

2014 - Miami

PLAYING CAREER

Wheaton High School, 1981-85 Duke University, 1985-90 BBC Mini-Flat Waregem (Belgium), 1990-93

MISCELLANEOUS

ACC Rookie of the Year, 1986 GTE Academic All-American, 1988 First Team All-ACC, 1990 Kodak/WBCA District All-American, 1990 Duke Hall of Honor Inductee, 2002 ACC Tournament Legend, 2006 ACC Coach of the Year, 2011 AP National Coach of the Year, 2011

PERSONAL

Hometown: Wheaton, III.

Katie Meier completed her ninth season as the head coach of the Hurricanes' women's basketball program in 2013-14. A well known and respected figure in women's basketball, Meier has worked tirelessly to put her mark on Miami's program and to build a winning tradition.

In 2013-14, Meier guided her team to a fifth-consecutive postseason, earning an automatic bid to the WNIT.

In January 2014, Meier was named a co-recipient of the 2013 USA Basketball National Coach of the Year award after leading the USA U19 team to a gold medal and perfect 9-0 record at the 2013 FIBA U19 World Championships.

All of her hard work was rewarded after the 2010-11 season when she was named the Associated Press National Coach of the Year - sharing the award with Connecticut's Geno Auriemma and Stanford's Tara VanDerveer.

Meier led the Hurricanes into the NCAA tournament for the first time since 2004 and its win over Gardner-Webb in the first round was the first tournament win for the 'Canes since 1993. Miami entered the 2010-11 season with high internal expectations, but was picked eighth in the Preseason ACC Poll and coming off a season in which it was the No. 12 seed in the ACC Tournament.

However, the Hurricanes exceeded all of the outside expectations and, at one point, won 17 straight games. They were a perfect 20-0 inside the BankUnited Center and finished 12-2 in ACC play - earning their first regular season conference title since joining the league in 2004. As a reward, Meier was named the ACC Coach of the Year and later would be selected as the WBCA/RUSSELL ATHLETIC Region 2 Coach of the Year, as voted on by her peers.

Meier continued that success into the 2011-12 season, a year in which the Canes accomplished many firsts for the program.

Miami defeated Maryland - the eventual ACC Tournament champ - twice during the regular season, the first when they were ranked No. 5 in the nation. It was the first time in program history that the Hurricanes had defeated a Top 5 team. Later in the year, UM ascended to its highest ranking ever, also at No. 5.

The Hurricanes have proved to be formidable on the court inside the BankUnited Center, as the 2011-12 season saw Miami go undefeated at home for the second consecutive season. Their 16-0 mark on the year pushed the Canes record home win streak to 40 consecutive games. Only Stanford ended the season with a longer active streak.

For her dedication to the University of Miami and the athletic department, Meier was signed to a two-year contract extension, securing the Wheaton, III., native through the 2017-18 season.

A New Era

Hired April 19, 2005, Meier was appointed by then Miami AD Paul Dee in front of national and local media, fans, alumni and support staff, signifying the beginning of a new era.

Following an unprecedented career as one of the greatest athletes to ever play in the Atlantic Coast Conference, Meier quickly established herself in the coaching ranks. Following an impressive four-year tenure as the head coach at Charlotte where she helped bring the 49er program into national prominence, Meier made it clear that her goal was to make Miami one of the premier women's basketball programs in the country.

MEIER'S CAREER RECORDS											
School Years Overall Conference											
Charlotte	2001-05	76-45	36-20								
Miami	2005-pres.	183-133	69-81								
Overall	14	259-178	105-101								

Creating a Winning Program

In her first season, Meier wasted little time in making the first steps towards those goals. After receiving little attention in the ACC preseason polls, the Hurricanes posted an impressive overall record of 17-13. Fighting through a conference that would send nine teams to the postseason, including three to the NCAA Final Four. Miami finished with a sixth-place, 6-8 record in ACC play en route to earning a berth into the second round of the 2006 Women's National Invitation Tournament.

Throughout the season Miami posted wins over ranked teams such as Mississippi (No. 25), Boston College (No. 21) and Virginia Tech (No. 25) and nearly knocked off then No. 1 Duke in double-overtime. The Hurricanes also recorded wins over two eventual conference champions in Hartford (America East) and Oakland (Mid-Continent). Under her direction, standout Tamara James produced one of the greatest seasons ever seen by a UM player in 2005-06 becoming the Miami's all-time leading scorer and selected as the No. 8 overall pick in the 2006 WNBA Draft by the Washington Mystics.

In Meier's second season in 2006-07, the Hurricanes got off to a strong start, winning seven of their first eight games-including a 79-70 win over Indiana to claim the UM Thanksgiving Tournament title. On Dec. 1, Meier picked up her 100th career victory as the Hurricanes defeated Jackson State, 77-50. However, with only eight healthy players to call upon by the start of the ACC schedule, Miami faced challenge after challenge competing in a league that ranked among the top-three strongest women's basketball conferences nationally and produced two of the NCAA Tournament's four No. 1 seeds in 2006-07.

Renee Taylor emerged as the ACC's leading scorer-upholding Miami's streak of producing the league's leading scorer in all three years it had been a member. The All-ACC Second Team selection set school records in single-game scoring with 42 points at Houston and becoming the 19th Hurricane to score at least 1,000 points-and just the sixth to do so in her first two seasons. In addition,

transfer Maurita Reid emerged as a defensive threat, tying the school record with 10 steals versus Wake Forest and finishing among the ACC's leaders and NCAA's top 10 in steals per game.

The 2007-08 season, Meier's third with the Hurricanes, saw Maurita Reid continue her rise among the ACC elite. The senior was nothing short of impressive shooting beyond the arc and picking opponent's pockets. She hit four or more three-pointers on 10 different occasions and finished the season with 110 steals, good for second in the conference and fifth in the NCAA.

The Queens, N.Y. native led the team in points (15.3 ppg) and rebounding (5.6 rpg) and was also named to the ACC All-Defensive Team.

With a No. 21 incoming recruiting class, Meier and the Hurricanes saw significant improvement during the 2008-09 season. The freshman class was highlighted by McDonald's All-American Shenise Johnson - out of Henrietta, N.Y. - and Riquna Williams - from nearby Pahokee, Fla.

Johnson lived up to the hype as she was the team leader on the season in points, rebounds, assists and steals. Under Meier's guidance, Johnson was named the ACC Rookie of the Week on three occasions and was named to the ACC All-Freshmen team as well as ACC Honorable Mention. The versatile guard/forward also led the U19 USA team to a gold medal finish in the 2009 World Championships in Bangkok, Thailand.

The 2009-10 season was one of the most successful in program history. Under Meier's vision, the Hurricanes advanced to the WNIT Championship game. Miami posted a 22-14 overall record - the first 20-win campaign since the 2002-03 season and just the eighth all-time in history.

In her sophomore season, Johnson was joined by a healthy Riquna Williams and the duo racked up accolades throughout the season. Johnson was named first team All-ACC, while Williams garnered second-

team honors. The tandem led Miami to a 5-1 WNIT record - the deepest postseason run in team history - with both earning all-tournament honors along the way.

Following the 2009-10 campaign, then University of Miami Director of Athletics Kirby Hocutt announced that Meier signed a contract extension through 2015.

"We are excited about the tremendous progress our women's basketball team achieved this past season," said Hocutt. "Coach Meier continues to assemble a special group of talented young women at the University of Miami and we look forward to the future success of our program."

Miami's success proved to be immediate, as it earned a conference regular season title in 2010-11 and returned to the NCAA Tournament for the first time in seven seasons.

Johnson and Williams proved to be the All-America candidates that they were expect to come. In fact, Johnson was named to four different All-America squads, including the prestigious WBCA/State Farm Coaches' All-America Team. She also earned AP, USBWA and Full Court Press honors and became the second player in program history to be named the conference player of the year (Frances Savage - BIG EAST - 1992). Johnson also garnered All-ACC Defensive Team honors for the second straight season and was named to the ACC Tournament Team. Williams, along with Johnson, was named first team All-ACC and was the conference scoring champion, pouring in 21.7 points per game.

The duo combined for seven ACC Player of the Week accolades on the season as Williams took home the award on four occasions. No other team in the league was recognized more than twice for the weekly honor.

The season also saw the emergence of sophomore forward Morgan Stroman. The 6-1, 2009 McDonald's All-American matched Johnson for the team lead with 11 double-doubles on the season, as she scored 13.6 points and grabbed 8.2 rebounds per game. For her efforts she was named third team All-ACC.

Miami's success continued into the 2011-12 season. The Canes finished second in the conference standings with a record of 14-2 and were 26-6 overall. UM also defeated the eventual conference tournament champion - Maryland - both times they battled in the regular season.

Seniors Shenise Johnson and Riquna Williams continued to live up to the hype of being the nation's top backcourt duo as they were second and third in the league in scoring and each were again named first team All-ACC. The accolade was the third straight honor for Johnson and the second for Williams. Johnson was also named to the All-ACC Defensive Team for the third consecutive season. Johnson earned a place on five different All-America teams, including the WBCA squad for the second straight year. Williams earned AP All-America third team recognition in her final collegiate campaign as well.

Unfortunately, Morgan Stroman suffered a season-ending injury midway through the conference schedule, leaving a seemingly insurmountable void in the lineup. However, junior guard Stefanie Yderstrom stepped up to the occasion. The native of Sweden ended the season with more three-pointers than any other player in the league as was rewarded with a Third Team All-ACC selection.

Miami once again advanced to the NCAA tournament as a No. 3 seed. The Canes traveled to Spokane, Wash., and defeated the No. 14 seed, Idaho State in the first round but fell to host Gonzaga in the second.

Establishing Her Legacy as a Player

Meier's success as a coach is a direct reflection of her playing career as a standout at Duke University. A four-year letterwinner for the Blue Devils under head coach Debbie Leonard from 1986-90, Meier's name is scattered throughout the Duke record books.

She currently ranks among the school's all-time career leaders in scoring average (16.2 points per game), steals (232), free throws made (447) and free throws attempted (624). She is also listed among Duke's leaders in career points (1,761), field goals made (653), field goals attempted (1,283), assists (409) and rebounding average (6.1 rebounds per game).

Meier wasted no time making her mark at Duke, earning ACC Rookie of the Year and Basketball Yearbook Freshman All-America honors 1986. Meier injured her knee in 1988 during her junior season and ultimately missed the entire 1989 campaign while recovering.

Meier returned to Duke for her senior season in 1990 without missing a beat, earning Kodak/WBCA District 2 All-America and All-ACC first team accolades while being named the Blue Devils' most valuable player.

In 2002, Meier was honored by Duke for her efforts as a player when she was named to the inaugural induction class in the Blue Devils' Hall of Honor. That same year Meier was named to the Atlantic Coast Conference's 50th Anniversary Team. In 2006, she was once again honored by the conference when she was named one of 12 ACC Tournament Legends at the 2006 ACC Women's Basketball Tournament.

Meier's success on the court was only outdone by her accomplishments in the classroom. She was named to the Dean's List from 1986-88. In 1988 she also earned GTE Academic All-America Second Team honors.

After earning a bachelor's degree in English literature with cum laude honors in 1989, Meier went on to earn a master's in Teaching English from Duke in 1990.

Following her playing career at Duke, Meier moved overseas to play three seasons with BBC Mini-Flat Waregem in Belgium from 1990-93. There, she helped lead her team to three First Division regular season titles and one Belgian Cup Championship.

While in Belgium, Meier also spent time teaching classes of conversational English while coaching teams of 15- to 17-year-olds.

A native of Wheaton, Ill., Meier graduated from Wheaton High School in 1985 and in October 2009 was inducted into her high school hall of fame.

MEIER Y	EAR-BY-YEAR				
		Overall	Confe	rence	Post-
Year	School	W-L	W-L	Finish	Season
2001-02	Charlotte	16-13	7-7	t-7	
2002-03	Charlotte	21-9	12-2	1	NCAA 0-1
2003-04	Charlotte	17-14	8-6	7	WNIT 1-1
2004-05	Charlotte	22-9	9-5	t-5	WNIT 0-1
2005-06	Miami	17-13	6-8	6	WNIT 1-1
2006-07	Miami	11-19	2-12	11	
2007-08	Miami	9-21	2-12	12	
2008-09	Miami	13-17	2-12	t-10	
2009-10	Miami	22-14	4-10	t-10	WNIT 5-1
2010-11	Miami	28-5	12-2	t-1	NCAA 1-1
2011-12	Miami	26-6	14-2	2	NCAA 1-1
2012-13	Miami	21-11	11-7	t-4	NCAA 0-1
2013-14	Miami	16-15	8-8	8	WNIT 0-1
2014-15	Miami	20-12	8-8	8	NCAA 1-0
	Overall	259-178	105-1	01	



KEYANNA HARRIS



Freshman | Forward | 6-0

Riviera Beach, Fla. | William T. Dwyer

2014-15 (Freshman): Made her Hurricane debut against Oakland (11/14), recording two steals . . . Posted the first points, rebound and assist of her career in the win over UNF (11/21) . . Set several career highs against Illinois State (11/28), including minutes (17), points (nine), assists (three), field goals (four), and field goal attempts (five), as well recorded her first block and made three-pointer . . . Scored her first career points in ACC play at No. 9/8 Florida State (2/8) . . . Scored five points, the second most of her career, to help Miami to a win at No. 23/22 Syracuse (2/12) . . . Had three assists at Wake Forest (2/26), tying for the team lead and matching her career high, while also setting career bests in free throws made (three) and attempted (three).

High School: Graduated from William T. Dwyer High School in 2014 . . . Averaged 20.4 points, 9.3 rebounds, 4.1 assists, and 5.3 steals as a senior . . . McDonald's All-American Game nominee . . . Named the Palm Beach Post Large Schools Player of the Year as a junior, as well as the *Sun Sentinel* 8A Player of the Year . . . Palm Beach County Athletic Association First Team selection as a junior . . . Won a district title and finished as the state runner-up her junior year . . . First team all-conference as a sophomore . . . Second team all-county and Outstanding Rookie of the Year as a freshman . . . Member of the track & field team . . . Set the school record in the high jump and made Regionals . . . Named to the Honor Roll . . . Notable Dwyer alumni in athletics include Alonzo Gee of the Denver Nuggets and Matt Elam of the Baltimore Ravens.

Personal: Full name is Keyanna Renika Harris... Nickname is Keke... Born Feb. 14, 1995... Parents are Lamar and Beverly Harris... Has an older sister, Shamar, and an older brother, Chris... Sister plays basketball at Lynn University... Intends to major in journalism and broadcasting... Loves to dance... Lists former Miami All-American Shenise Johnson as her role model and favorite athlete... Cousin, Jumaine Jones, played in the NBA.

2014-15	_		
Opposition	P	R	
Oakland	0	0	
at Middle Tennessee	0	0	
UNF	2	1	
Arizona State			
Illinois State	9	2	
Tulsa	0	1	
Wisconsin	0	0	
Jacksonville	2	2	
Coppin State	2	0	
vs. UCLA	-		
at Tulane	0	0	
Florida A&M	0	2	
LSU			
Boston College	0	0	
Notre Dame			
at Virginia Tech	0	0	
Clemson	0	1	
at Duke	0	1	
Virginia	0	0	
at Louisville			
at Pittsburgh	0	1	
Virginia Tech	0	1	
at Florida State	2	1	
at Syracuse	5	0	
Georgia Tech	0	0	
at NC State	0	1	
North Carolina			
at Wake Forest	3	0	
Florida State	ō	ō	
vs. Virginia		Ĭ.	
vs. Notre Dame			
vs. Washington			

Harris Season / Career Highs

Points

Season: 9, vs. Illinois State, 11/28/14 Career: 9, vs. Illinois State, 11/28/14

Rebounds

Season: 2*, vs. Florida A&M, 12/28/14 Career: 2*, vs. Florida A&M, 12/28/14

Assists

Season: 3*, at Wake Forest, 2/26/15

Career: 3*, at Wake Forest, 2/26/15

Season: 2*, vs. Wisconsin, 12/4/14 Career: 2*, vs. Wisconsin, 12/4/14

Blocked Shots

Season: 1*, vs. Florida A&M, 12/28/14 Career: 1*, vs. Florida A&M, 12/28/14

Field Goals

Season: 4, vs. Illinois State, 11/28/14 Career: 4, vs. Illinois State, 11/28/14

Field Goal Attempts

Season: 5*, at Syracuse, 2/12/15

Career: 5*, at Syracuse, 2/12/15

Free Throws

Season: 3, at Wake Forest, 2/26/15 Career: 3, at Wake Forest, 2/26/15

Free Throw Attempts

Season: 4, at Wake Forest, 2/26/15 Career: 4, at Wake Forest, 2/26/15

3-Point Field Goals

Season: 1, vs. Illinois State, 11/28/14

Career: 1, vs. Illinois State, 11/28/14 3-Point Field Goal Attempts

Season: 2, vs. Illinois State, 11/28/14 Career: 2, vs. Illinois State, 11/28/14

Minutes

Season: 17, vs. Illinois State, 11/28/14 Career: 17, vs. Illinois State, 11/28/14

*Recorded more than once with most recent listed

CAREE						Total			3-Point			ree Thr			unds						Scoring
Season	GP	GS	Min.	Avg.	FG	FGA	Pct.	FG	FGA	Pct.	FT	FTA	Pct.	REB	Avg.	Ast.	TO	Blk	Stl	Pts.	Avg.
2014-15	23	0	148	6.4	8	23	.343	1	5	.200	8	11	.727	15	0.7	8	14	2	14	25	1.1
CAREER	23	0	148	6.4	8	23	.343	1	5	.200	8	11	.727	15	0.7	8	14	2	14	25	1.1



Jessica Thomas



Sophomore | Guard | 5-6

Gainesville, Fla. | Buchholz

As a Sophomore (2014-15): Recorded seven points and a game-high four assists in the season opener against Oakland (11/14) . . . Led the team with a career-high 17 points and three made three-pointers at Middle Tennessee (11/17) . . . Scored 11 points and had a game-high five assists in the win over UNF (11/21) . . . Had 14 points on 6-of-10 shooting and a game-high five assists against Illinois State (11/28) . . . Posted 10 points and and tied for a game-high three assists in the Miami Thanksgiving Tournament championship win over Tulsa (11/29) ... Scored 13 points. hit three shots from three-point range and tied for a game-high five rebounds against Jacksonville (12/6) . . . Had eight points in the win over Coppin State (12/13) and tied game highs with five assists, matching her season best, and three steals, equaling her career high . . . Set a career high with four steals at Tulane (12/19) . . . Scored 11 points in the win over Florida A&M (12/28) and set another new career high in steals with five . . . Scored nine points in a career-high 31 minutes in the Miami Holiday Tournament championship game win over LSU (12/29), tying for a game-high three steals . . . Finished with 12 points, four rebounds and three assists against Boston College (1/4) . . . Scored nine points in Miami's win at Virginia Tech (1/11) . . . Posted nine points against Clemson (1/15) . . . Netted a career-high 18 points and matched her career best with six made field goals in the victory over Virginia (1/21), while also committing just one turnover in 25 minutes and making all four of her free throw attempts . . . Scored eight points and had zero turnovers in a career-high 35 minutes at fourth-ranked Louisville (1/25), while tying for the team lead in assists and steals with three each . . . Posted 14 points at No. 9/8 Florida State (2/8) to tie for the team lead . . . Had eight points, a career-high seven assists, four rebounds, and just two tunrovers in a career-high-tying 35 minutes of play in the win at No. 23/22 Syracuse (2/12) . . . Dished out a game-high-tying five assists at NC State (2/19), her fifth game

1									
1	2013-14	_	_			2014-15	_	_	
ı	Opposition UNF	P 13	2 2	_ <u>A</u>		Opposition Oakland	7 7	2 2	_ <u>A</u>
1	Richmond	10	4	1		at Middle Tennessee	17	2	4 n
1	Middle Tennessee	11	4	2		TINF	11	3	υ 5
1	at Oakland	15	5	6		Arizona State	5	O.	2
1	Yale	10	2	3		Illinois State	14	1	5
1	St. Francis Brooklyn	9	4	2		Tulsa	10	4	3
1		3	1	L U		Tulou	5	1	1
1	Missouri at Minnesota	3	1	U N		Wisconsin Jacksonville	-	5	1
1		•	2	•			13	•	5
1	Coppin State	4	-	0		Coppin State	8	2	5 1
1	at Arizona State	10	2	1		vs. UCLA	0	2	1
1	Morgan State	2		3		at Tulane	5	3	
1	New Mexico	2	1	2		Florida A&M	11	0	3
1	Penn	3	1	2		LSU	9	1	2
1	at Wake Forest	4	4	0		Boston College	12	4	3
1	Florida State	0	1	1		Notre Dame	2	2	0
1	at Virginia Tech	9	3	2		at Virginia Tech	9	1	1
1	at Boston College	4	0	1		Clemson	9	2	2
1	NC State	5	0	1		at Duke	8	2	3
1	at Notre Dame	7	2	3		Virginia	18	0	2
1	at Clemson	11	3	2		at Louisville	8	3	4
1	Duke	0	2	2		at Pittsburgh	7	3	0
1	at North Carolina	4	3	5		Virginia Tech	2	3	0
1	Georgia Tech	11	3	4		at Florida State	14	3	1
1	Maryland	0	0	0		at Syracuse	8	4	7
1	at Florida State	0	1	0		Georgia Tech	5	3	2
1	Syracuse	2	0	0		at NC State	0	2	5
1	Wake Forest	0	0	0		North Carolina	12	9	-1
1	at Virginia	3	2	0		at Wake Forest	4	5	3
1	Pittsburgh	0	0	1		Florida State	3	0	0
ı	vs. Florida State	6	1	2	ı	vs. Virginia	8	5	3
1	Stetson	2	2	3	l	vs. Notre Dame	24	3	1
ı					ı	vs. Washington	19	6	1
ı									

Thomas Season / Career Highs

Points

Season: 24!, vs. Notre Dame, 3/6/15 Career: 24!, vs. Notre Dame, 3/6/15

Rebounds

Season: 9. vs. North Carolina, 2/22/15 Career: 9, vs. North Carolina, 2/22/15

Assists

Season: 7, at Syracuse, 2/12/15 Career: 7, at Syracuse, 2/12/15

Steals

Season: 5, vs. Florida A&M, 12/28/14 Career: 5, vs. Florida A&M, 12/28/14

Blocked Shots

Season: 1*, vs. North Carolina, 2/22/15 Career: 1*, vs. North Carolina, 2/22/15

Field Goals

Season: 9!, vs. Notre Dame, 3/6/15 Career: 9!, vs. Notre Dame, 3/6/15

Field Goal Attempts

Season: 16, at Middle Tenn., 11/17/14 Career: 16, at Middle Tenn., 11/17/14

Free Throws

Season: 5, vs. LSU, 12/29/14 Career: 5, vs. LSU, 12/29/14

Free Throw Attempts

Season: 6, vs. LSU, 12/29/14 Career: 7. at Oakland. 11/19/13

3-Point Field Goals

Season: 3!*, vs. Notre Dame, 3/6/15 Career: 4, at Oakland, 11/19/13

3-Point Field Goal Attempts Season: 9, at Duke, 1/18/15 Career: 9, at Duke, 1/18/15

Minutes

Season: 36! vs. Notre Dame 3/6/15 Career: 36!, vs. Notre Dame, 3/6/15

*Recorded more than once with most recent listed

! ACC Tournament game

of the season with five-plus assists . . . Scored 12 points and tied for the team lead with a career-high nine rebounds against No. 17/14 North Carolina (2/22) . . . Posted eight points, five rebounds and tied for the game high with three assists in the win over Virginia (3/5) in the second round of the ACC Tournament . . . Scored a career-high 24 points on 9-of-14 shooting to lead all players in scoring against second-ranked Notre Dame (3/6) in the ACC Tournament quarterfinals, while also setting career bests in field goals made and minutes played (36) ... Posted 19 points and six rebounds in Miami's win over No. 6 seed Washington (3/20) in the first round of the NCAA Tournament and also set career highs in free throws made (six) and attempted (10).

As a Freshman (2013-14): Played in all 31 games, starting two ... Averaged 5.1 points, 1.9 rebounds and 1.6 assists in 17.2 minutes per game ...Totaled 158 points, 58 rebounds and 50 assists in 533 minutes ... Hit 34.2 percent (52-152) of shots from field, 26.1 percent (24-92) from free and 73.2 percent (30-41) at free throw line ... Appeared in every ACC game where she averaged 3.8 points and 1.5 rebounds in 14.7 minutes ... Totaled 60 points, 22 assists and 24 rebounds... Hit 29.9 percent (20-67) shots from field, 17.5 percent (7-40) from three and 92.9 percent (13-14) at free throw line ... Scored in double-figures in first five games of career ... Finished the year with eight double-figure scoring games ... Season highs: 15 points at Oakland, 11/19/13; 5 rebounds at Oakland, 11/19/13; 6 assists at Oakland, 11/19/13; 3 steals vs. Yale, 11/25/13; 29 minutes played vs. UNF, 11/8/13.

High School: Graduated from Buchholz High School in 2013 ... Named 2013 Florida Miss Basketball ... Was named all-state, first team all-area, 7A MVP, and Father Lopez Christmas Tournament MVP ... Was named team captain and Queen of the Court ... Averaged 32 points, six assists and three steals in senior season ... Team won class 7A State Championship ... Was also member of women's golf team ... Member of National Honor Society and was named Scholar Athlete of the Year.

Personal: Full name is Jessica Lauren Thomas ... Goes by JT ... Born on Oct. 27, 1994, in Gainesville, Fla... Majoring in communications ... Daughter of Tara and Larone Thomas.

CAREE	CAREER STATISTICS					Total			3-Point			ree Thr	ows	Rebo	unds						Scoring
Season	GP	GS	Min.	Avg.	FG	FGA	Pct.	FG	FGA	Pct.	FT	FTA	Pct.	REB	Avg.	Ast.	TO	Blk	Stl	Pts.	Avg.
2013-14	31	2	533	17.2	52	152	.342	24	92	.261	30	41	.732	58	1.9	50	57	3	27	158	5.1
2014-15	32	31	831	26.0	98	287	.341	42	144	.292	49	67	.731	87	2.7	71	66	2	40	287	9.0
TOTAL	63	33	1364	21.7	150	439	.342	66	236	.280	79	108	.731	145	2.3	121	123	5	67	445	7.1



NIGIA GREENE





Atlanta, Ga. | St. Francis

As a Redshirt Freshman (2014-15): Scored eight points and shot 2-of-3 from three-point range in her Miami debut against Oakland (11/14) . . . Scored 10 points in her first career road game at Middle Tennessee (11/17) . . . Posted seven points in the first start of her career in Miami's win over UNF (11/21) . . . Tied for the team lead with a career-high 16 points against Illinois State (11/28) and also posted multiple steals for third straight game, at least tying for the team lead each time . . . Had 12 points in the Hurricanes' win over Jacksonville (12/6) . . . Scored a game-high 11 points against Coppin State (12/13), giving her double digits for the fourth time in her first nine career games . . . Had eight points and hit two three-pointers in Miami's win over UCLA (12/18) . . . Posted 14 points and set career highs in made three-pointers (three) and minutes played (27) against Florida A&M (12/28) . . . Recorded 12 points, the second most on the team, in a victory at Virginia Tech (1/11) . . . Scored 11 points, tied a career best with a team-high three steals and set career highs in free throws made (three) and attempted (four) against Georgia Tech (2/15).

As a Freshman (2013-14): Redshirted due to knee injury.

High School: Graduated from St. Francis High School in 2013 ... Was ranked No. 41 overall in the nation and eighth at position according to ESPN HoopGurlz ... Averaged 18 points per game while leading St. Francis to a 25-6 record ... Played for Peak Performance National ... Named to North Fulton All-Metro Honorable Mention ... As a sophomore was named Georgia All-State Class A Second Team.

Personal: Full name is Nigia Greene ... Goes by Gia ... Born on Oct. 5, 1994, in Chesapeake, Va. ... Majoring in computer science ... Hobbies include shopping and listening to music ... Daughter of Shikena Greene.

Opposition	Р	R	
Oakland	8	1	
at Middle Tennessee	10	3	
UNF	7	2	
Arizona State	0	1	
Illinois State	16	2	
Tulsa	3	2	
Wisconsin	3	0	
Jacksonville	12	1	
Coppin State	11	3	
vs. UCLA	8	1	
at Tulane	0	0	
Florida A&M	14	3	
LSU	7	1	
Boston College	2	3	
Notre Dame	2	0	
at Virginia Tech	12	2	
Clemson	4	3	
at Duke	6	0	
Virginia	7	0	
at Louisville	0	1	
at Pittsburgh	0	0	
Virginia Tech	0	1	
at Florida State	2	0	
at Syracuse	5	4	
Georgia Tech	11	2	
at NC State	0	0	
North Carolina	0	0	
at Wake Forest	4	1	
Florida State	4	2	
vs. Virginia	4	3	
vs. Notre Dame	2	2	
vs. Washington	0	0	

Greene Season / Career Highs Points

Season: 16, vs. Illinois State, 11/28/14 Career: 16, vs. Illinois State, 11/28/14

Rebounds

Season: 4, at Syracuse, 2/12/15 Career: 4, at Syracuse, 2/12/15

Assists

Season: 2*, vs. Florida A&M, 12/28/14 Career: 2*, vs. Florida A&M, 12/28/14

Steals

Season: 3*, vs. Georgia Tech, 2/15/15 Career: 3*, vs. Georgia Tech, 2/15/15

Blocked Shots

Season: N/A Career: N/A

Field Goals

Season: 6, vs. Illinois State, 11/28/14 Career: 6, vs. Illinois State, 11/28/14

Field Goal Attempts

Season: 15, vs. Illinois State, 11/28/14 Career: 15, vs. Illinois State, 11/28/14

Free Throws

Season: 3, vs. Georgia Tech, 2/15/15 Career: 3, vs. Georgia Tech, 2/15/15

Free Throw Attempts

Season: 4, vs. Georgia Tech, 2/15/15

Career: 4, vs. Georgia Tech, 2/15/15

3-Point Field Goals

Season: 3, vs. Florida A&M, 12/28/14 Career: 3, vs. Florida A&M, 12/28/14

3-Point Field Goal Attempts

Season: 8, vs. Coppin State, 12/13/14

Career: 8, vs. Coppin State, 12/13/14

Minutes

Season: 27, vs. Florida A&M, 12/28/14 Career: 27, vs. Florida A&M, 12/28/14

*Recorded more than once with most recent listed

CAREER STATISTICS							Total			3-Point			Free Throws			Rebounds						Scoring
Seas	on	GP	GS	Min.	Avg.	FG	FGA	Pct.	FG	FGA	Pct.	FT	FTA	Pct.	REB	Avg.	Ast.	T0	Blk	Stl	Pts.	Avg.
2014	l-15	32	4	486	15.2	59	152	.388	28	100	.280	18	22	.818	44	1.4	14	26	0	35	164	5.1
CARE	ER	32	4	486	15.2	59	152	.388	28	100	.280	18	22	.818	44	1.4	14	26	0	35	164	5.1



MICHELLE WOODS



RS Junior | Guard | 5-8

Naples, Fla. | Community

As a Redshirt Junior (2014-15): Started the season opener against Oakland (11/14) in her return to the court, posting five points, four rebounds and two assists . . . Scored 11 points in the road opener at Middle Tennessee (11/17), setting career highs in free throws made (seven) and attempted (13) . . . Had nine points against Arizona State (11/25) . . . Recorded eight points and six rebounds in the win over Illinois State (11/25) . . . Recorded eight points and six rebounds in the win over Illinois State (11/28) . . . Scored a season-high 17 points against UCLA (12/18), connecting on three shots from three-point range to also set a new season best and dishing out three assists to tie her then season high . . . Led all scorers by tying her season best with 17 points in Miami's victory over Florida A&M (12/28) and also set new season bests in assists (four) and made field goals six) . . . Matched her season high with a game-high four assists in the Miami Holiday Tournament championship game win over LSU (12/29) . . . Recorded a season high four assists for the third straight game and also set a season best with seven rebounds against Boston College (1/4) . . . Scored nine points in the victory over fourth-ranked Notre Dame (1/8) . . . Netted 12 points and grabbed four rebounds against Clemson (1/15) . . . Scored 12 points and dished out a game-high five as-

0044.40				
2011-12 Opposition	Р	R		Орро
Texas Pan-American	7	n 1	_ <u>A</u>	UNF
at Tennessee	0	1	0	at Ri
Prairie View A&M	5	1	3	Tenn
at Alaska-Anchorage	4	0	ა 1	Florid
at Alaska-Anchorage vs. USF	7	-	2	Radf
	2	2	1	Penn
Longwood			0	
at Michigan State	5	2	-	Alco
Rutgers	0	2	0	David
Ole Miss	3	2	0	at Ru
Lousiana-Monroe	13	3	5	NC S
at Georgetown	9	1	0	Cent
Holy Cross	2	4	0	Wisc
VCU	0	0	3	Clem
at North Carolina	0	0	-1	Virgi
NC State	0	0	0	at M
at Georgia Tech	2	0	-1	at Flo
Maryland				Geor
at Florida State	0	0	0	at Vi
at Virginia	0	0	- 1	at W
Virginia Tech	1	2	-1	North
Wake Forest	9	3	0	at Du
at Boston College	0	0	4	Virgi
Clemson	8	4	3	at CI
North Carolina	1	5	2	Florid
at Maryland	1	2	0	Bost
at NC State	3	1	-1	at No
Florida State	0	0	0	at Ge
at Duke	2	0	-1	Duke
Boston College	2	2	0	at Vi
vs. Wake Forest	2	1	0	vs. V
vs. Idaho State	7	1	0	vs.Fl
at Gonzaga	2	1	0	at lo
			Ť	,

2012-13		_		2014-15	
Opposition	P	R	_ <u>A</u>	Opposition P R	<u>A</u>
UNF	19	4	•	Oakland 5 4	_
at Richmond	20	2	1	at Middle Tennessee 11 4	0
Tennessee	17	4	2	UNF 2 3	3
Florida Atlantic	4	4	4	Arizona State 9 3	2
Radford	4	1	2	Illinois State 8 6	1
Penn State	11	5	1	Tulsa 3 5	2
Alcorn State	9	3	6	Wisconsin 0 4	0
Davidson	5	4	1	Jacksonville 3 4	2
at Rutgers	1	1	0	Coppin State 0 2	1
NC State	15	5	4	vs. UCLA 17 5	3
Central Conn. State	0	2	4	at Tulane 5 2	1
Wisconsin	6	3	4	Florida A&M 17 5	4
Clemson	8	2	4	LSU 5 4	4
Virginia	2	3	2	Boston College 3 7	4
at Maryland	1	2	2	Notre Dame 9 2	2
at Florida State	0	0	-1	at Virginia Tech 3 3	2
Georgia Tech				Clemson 12 4	2
at Virginia	0	0	0	at Duke 2 3	3
at Wake Forest	7	1	- 1	Virginia 12 1	5
North Carolina	4	1	0	at Louisville 10 4	3
at Duke	6	3	4	at Pittsburgh 11 3	3
Virginia Tech	15	5	6	Virginia Tech 8 8	0
at Clemson	0	2	-1	at Florida State 5 1	3
Florida State	9	2	2	at Syracuse 15 6	3
Boston College	3	4	4	Georgia Tech 13 6	1
at NC State	2	1	-1	at NC State 20 5	1
at Georgia Tech	3	3	1	North Carolina 18 6	1
Duke	2	3	2	at Wake Forest 9 0	2
at Virginia Tech	3	1	4	Florida State 12 3	6
vs. Virginia Tech	4	8	1	vs. Virginia 5 4	1
vs.Florida State	2	2	0	vs. Notre Dame 4 3	1
at lowa	2	7	1	vs. Washington 17 4	2

2014-15			
Opposition	Р	R	A
Oakland	5	4	2
at Middle Tennessee	11	4	0
UNF	2	3	
Arizona State	9	3	
Illinois State	8	6	- 1
Tulsa	3	5	2
Wisconsin	0	4	0
Jacksonville	3	4	2
Coppin State	0	2	- 1
vs. UCLA	17	5	3
at Tulane	5	2	- 1
Florida A&M	17	5	4
LSU	5	4	4
Boston College	3	7	4
Notre Dame	9	2	2
at Virginia Tech	3	3	2
Clemson	12	4	2
at Duke	2	3	3
Virginia	12	1	5
at Louisville	10	4	3
at Pittsburgh	-11	3	3
Virginia Tech	8	8	0
at Florida State	5	1	3
at Syracuse	15	6	3
Georgia Tech	13	6	- 1
at NC State	20	5	- 1
North Carolina	18	6	- 1
at Wake Forest	9	0	2
Florida State	12	3	6
vs. Virginia	5	4	-1
vs. Notre Dame	4	3	1

Woods Season / Career Highs

Points

Season: 20, at NC State, 2/19/15 Career: 20*, at NC State, 2/19/15

Rehounds

Season: 8, vs. Virginia Tech, 2/5/15 Career: 8*, vs. Virginia Tech, 2/5/15

Season: 6, vs. Florida State, 3/1/15 Career: 6*, vs. Florida State, 3/1/15

Season: 3. at Tulane. 12/19/14

Career: 6, vs. Prairie View A&M, 11/17/11

Blocked Shots

Season: 2, at Wake Forest, 2/26/15 Career: 2*, at Wake Forest, 2/26/15

Field Goals

Season: 7, at NC State, 2/19/15 Career: 7*, at NC State, 2/19/15

Field Goal Attempts

Season: 14, at NC State, 2/19/15 Career: 14, at NC State, 2/19/15

Free Throws

Season: 13, at Syracuse, 2/12/15 Career: 13, at Syracuse, 2/12/15

Free Throw Attempts

Season: 15, at Syracuse, 2/12/15 Career: 15, at Syracuse, 2/12/15

3-Point Field Goals

Season: 4*, at NC State, 2/19/15 Career: 5, vs. North Florida, 11/9/12

3-Point Field Goal Attempts Season: 9, at NC State, 2/19/15 Career: 9, at NC State, 2/19/15

Season: 36. vs. Florida State. 3/1/15 Career: 36, vs. Florida State, 3/1/15

*Recorded more than once with most recent listed

(3/20) in the first round of the NCAA Tournament. As a Junior (2013-14): Redshirted due to injury.

As a Sophomore (2012-13): Grabbed a career-best eight rebounds vs. Virginia Tech in the first round of the ACC Tournament (3/7)... Scored nine points vs. Florida State (2/10)... Poured in 15 points, grabbed five rebounds and dished out six assists vs. Virginia Tech (2/3)... Scored 15 points to go with five rebounds and four assists vs. NC State (12/20)... Dished out a career-best six assists to go with nine points vs. Alcorn State (12/3)...

sists, good for a new season best, in Miami's win against Virginia (1/21) . . . Posted 10 points in a season-high 30 minutes at fourth-ranked

Louisville (1/25) and also tied for the team lead in assists (three) and steals (three) . . . Scored double digits for the third straight game, recording

11 points at Pittsburgh (2/1) and also tied for the team lead with three assists . . . Had eight points and matched her career best with a team-high

eight rebounds in the win over Virginia Tech (2/5) ... Scored 15 points and grabbed a team-high six rebounds in the victory at No. 23/22 Syracuse

(2/12), while setting career highs in free throws made (13) and attempted (15) . . . Had 13 points, with 10 in the final four minutes, including the

go-ahead three-pointer with 33 seconds left, against Georgia Tech (2/15) and also tied for the team lead with six rebounds . . . Tied career highs

in points (20), minutes (33) and field goals made (seven) at NC State (2/19), as well as matched her season high in three-pointers made (four) . . .

Poured in a game-high 18 points and grabbed six rebounds against No. 17/14 North Carolina (2/22), her fourth straight game with 13-plus points

and five plus rebounds . . . Played a career-high 36 minutes, scored 12 points and matched a career best with six assists to tie for the game high

against No. 9/8 Florida State (3/1) . . . Recorded 17 points and shot 7-of-11 at the free throw line in the victory over sixth-seeded Washington

Scored 11 points and grabbed five rebounds in Miami's win over No. 6 Penn State (11/29)... For second straight game, scored a new career best, pouring in 20 at Richmond (11/12)... Scored career-best 19 points while hitting 5-of-7 3-pointers, also added four rebounds vs. UNF (11/9).

As a Freshman (2011-12): Grabbed season-best five rebounds vs. North Carolina (2/8)... Scored eight points to go with three assists vs. Clemson (2/5)... Dished out team-high four assists at Boston College (1/29)... Scored nine rebounds and grabbed three rebounds vs. Wake Forest (1/26)... Grabbed season-best four rebounds vs. Holy Cross (12/28)... In only 11 minutes at Georgetown (12/21), hit three 3-pointers in seven attempts, for all nine points... Scored freshman season-high 13 points vs. ULM (12/16) to go along with five assists and three steals... Scored seven points with pair of assists vs. USF (11/24)... Had hand in on six steals to go with five points and three assists against Prairie View A&M (11/17)... In collegiate debut against Texas-Pan American (11/11), scored seven points and hit one of three UM 3-pointers, to go along with three steals.

High School: Ranked as high as No. 44 overall prospect by ESPN HoopGurlz.com and No. 10 best shooting guard by AllStarGirlsReport.com... Finished high school with 2,365 career points... Averaged 18 points, 5.5 rebounds, and 4.0 assists per game at Naples Community School... Named 2A State Player of the Year during sophomore and senior years... Led team to two state championships and five district championships.

CAREER Season	STAT GP	ISTI GS	CS Min.	Avg.	FG	Total FGA	Pct.	FG	3-Point FGA	Pct.	FT FI	ree Thr FTA	ows Pct.	Rebo REB	ounds Avg.	Ast.	T0	Blk	Stl	Pts.	Scoring Avg.
2011-12	31	0	350	11.3	29	92	.315	15	58	.259	24	33	.727	44	1.4	30	31	0	31	97	3.1
2012-13	31	15	698	22.5	62	183	.339	24	83	.289	36	62	.581	88	2.8	67	85	7	35	184	5.9
2013-14	0	0	0	0.0	0	0	.000	0	0	.000	0	0	.000	0	0.0	0	0	0	0	0	0.0
2014-15	32	14	822	25.7	80	230	.348	36	112	.321	77	112	.688	124	3.9	70	65	5	28	273	8.5
TOTAL	94	29	1870	19.9	171	505	.339	75	253	.296	137	207	.662	256	2.7	167	181	12	94	554	5.9



AISHA EDWARDS

Freshman | Guard | 5-8



Boca Raton, Fla. | West Boca Raton

As a Freshman (2014-15): Redshirting due to knee injury.

High School: Graduated from West Boca Raton High School . . . Ranked as the No. 54 player in the class of 2014 by ESPN Hoop Gurlz . . . Also listed as the 10th best player at her position . . . McDonald's All-American Game nominee . . . Named to the 2012 Fab Five by the *Sun Sentinel* . . . As a sophmore at Coral Springs Charter, helped lead the school to its first ever state tournament appearance . . . Named First Team All-County by the *Sun Sentinel* as a sophmore.

Personal: Full name is Aisha Ivorna Edwards . . . Born June 4, 1996 . . . Mother is Juliette Anthony . . . Has two brothers, Fitzroy Anthony and IJ Edwards, as well as a sister, Ivorlyn Edwards . . . Intends to major in psychology and minor in business . . . Favorite athlete is LeBron James . . . Chose Miami in part because it has been her dream school since her freshman year of high school.

2014-15			
Opposition 2014-15	Р	R	А
Dakland	÷	-:-	
at Middle Tennessee			
UNF			
Arizona State			
Illinois State			
Tulsa			
Wisconsin			
Jacksonville			
Coppin State			
vs. UCLA			
at Tulane			
Florida A&M			
LSU			
Boston College			
Notre Dame			
at Virginia Tech		-	
Clemson	٠		
at Duke	٠		
Virginia	٠	-	
at Louisville	٠	-	
at Pittsburgh			
Virginia Tech			
at Florida State		-	
at Syracuse			
Georgia Tech			
at NC State			
North Carolina			
at Wake Forest			
Florida State			
vs. Virginia			
vs. Notre Dame		-	
vs. Washington		-	

Edwards Season / Career Highs
Points
Season: N/A
Career: N/A
Rebounds
Season: N/A
Career: N/A
Assists
Season: N/A
Career: N/A
Steals
Season: N/A
Career: N/A
Blocked Shots
Season: N/A
Career: N/A
Field Goals
Season: N/A
Career: N/A
Field Goal Attempts
Season: N/A
Career: N/A
Free Throws
Season: N/A
Career: N/A
Free Throw Attempts
Season: N/A
Career: N/A
3-Point Field Goals
Season: N/A
Career: N/A
3-Point Field Goal Attempts
Season: N/A
Career: N/A
Minutes
Season: N/A
Career: N/A

CAREER STATISTICS Total									3-Point	ows	Rebounds							Scoring			
Season	GP	GS	Min.	Avg.	FG	FGA	Pct.	FG	FGA	Pct.	FT	FTA	Pct.	REB	Avg.	Ast.	TO	Blk	Stl	Pts.	Avg.
2014-15	0	0	0	0.0	0	0	.000	0	0	.000	0	0	.000	0	0.0	0	0	0	0	0	0.0
CAREER	0	0	0	0.0	0	0	.000	0	0	.000	0	0	.000	0	0.0	0	0	0	0	0	0.0



Necole Sterling

Senior | Forward | 5-10

Los Angeles, Calif. | Gulf Coast State College (Fla.) | Stonewall Jackson (Va.)

As a Senior (2014-15): Scored five points and grabbed five rebounds against UNF (11/21) . . . Recorded seven points, three rebounds and tied for a game-high with a career best three steals in the win over Illinois State (11/28) . . . Posted 10 points and tied for a team-high two steals in the Miami Thanksgiving Tournament championship game win against Tulsa (11/29) . . . Recorded eight points and made two three-pointers for the second time in her Miami career against Coppin State (12/13) ... Set career highs in points (20), field goals made (eight), field goal attempts (13), and three-point field goals made (four) in the game at Tulane (12/19) and also had season highs in rebounds (six) and minutes played 27) . . . Scored 15 points and shot 3-of-4 from three-point range in the Miami Holiday Tournament championship game against LSU (12/29) . . . Named to the Miami Holiday Tournament all-tournament team . . . Scored eight points and shot 2-of-2 from three-point range in the win over fourth-ranked Notre Dame (1/8) . . . Poured in a game-high 17 points and matched a career high with four made three-pointers against Clemson (1/15) . . . Scored a teamhigh 17 points and set a new career best with five made three-pointers at No. 16/14 Duke (1/18), also matching her season high with six rebounds . . . Had eight points and equaled her season high with six rebounds at fourth-ranked Louisville (1/25) . . . Scored eight points and set career bests in free throws made (six) and attempted (seven) in Miami's win over Georgia ech (2/15) . . . Recorded eight points against No. 17/14 North Carolina (2/22) . . . Posted nine points and five rebounds in her eighth start of the season on senior day against No. 9/8 Florida State (3/1) . . . Scored 13 points and made a trio of three-pointers in the ACC Tournament second round victory over Virginia (3/5) . . . Posted seven points and four rebounds against second-ranked Notre Dame (3/6) in the ACC Tournament quarterfinals . . . Scored 11 points, grabbed four rebounds and tied her season best with a team-high three assists in the NCAA Tournament first round win over No. 6 seed Washington (3/20).

0040.44				2011.15	
2013-14 Opposition	P	R	Α	2014-15 Opposition P	R /
UNF	3	7	1	Oakland O	
Richmond	14	4	2	at Middle Tennessee 0	1 (
Middle Tennessee	9	2	2	UNF 5	5 1
at Oakland	6	9	4	Arizona State 5	2 1
Yale	5	2	1	Illinois State 7	3 3
St. Francis Brooklyn	0	1	-1	Tulsa 10	3 1
Missouri				Wisconsin 3 0) (
at Minnesota	2	2	3	Jacksonville 3 () (
Coppin State	2	2	0	Coppin State 8	2 (
at Arizona State	7	3	0	vs. UCLA 0 () 1
Morgan State	3	5	-1	at Tulane 20 (3 1
New Mexico	0	1	0	Florida A&M 3 () 1
Penn	10	3	0	LSU 15 :	3 1
at Wake Forest	15	2	4	Boston College 4	1 1
Florida State	2	0	0	Notre Dame 8	2 1
at Virginia Tech	0	0	0	at Virginia Tech 2	1 1
at Boston College	0	0	0	Clemson 17	1 1
NC State	0	1	0	at Duke 17	3 1
at Notre Dame	6	4	-1	Virginia 2	1 (
at Clemson	4	6	-1	at Louisville 8	3 1
Duke				at Pittsburgh 4	1 3
at North Carolina				Virginia Tech 5	1 (
Georgia Tech				at Florida State -	
Maryland	0	2	0	at Syracuse 2	2 (
at Florida State	14	7	0	Georgia Tech 8	2 2
Syracuse	8	1	0	at NC State 7	1 1
Wake Forest	9	2	0	North Carolina 8 () (
at Virginia	5	3	2	at Wake Forest 5	2 1
Pittsburgh	16	5	5	Florida State 9	5 (
vs. Florida State	14	3	2	vs. Virginia 13	3 1
Stetson	0	2	2	vs. Notre Dame 7	1 (
				vs. Washington 11	1 3

As a Junior (2013-14): Appeared in 27 games ... Averaged 5.3 points, 3.0 rebounds and 1.1 assists in 14.6 minutes per game ... Totaled 142 points, 80 rebounds and 29 assists in 394 minutes ... Hit 36.9 percent (52-141) of shots from field, 35.6 percent (16-45) from three and 68.8 percent (22-32) at free throw line ... Played in 13 ACC games ... In ACC play averaged 5.2 points and 2.6 rebounds in 11.5 minutes ... Totaled 67 points, 10 assists and 34 rebounds ... Hit 41.5 percent (22-53) of shots from field, 37.5 percent (6-16) from three and 77.3 percent (17-22) at free throw line ... Provided huge offensive spark down stretch, averaging 9.4 ppg over final seven games ... Reached double-figures in scoring in five games ... Season highs: 16 points vs. Pittsburgh, 3/2/14; 9 rebounds at Oakland, 11/19/13; 5 assists vs. Pittsburgh, 3/2/14; 28 minutes vs. Richmond 11/10/13.

Junior College: Sterling comes to Miami by way of Gulf Coast State College ... Was named all-conference and to the All-National Tournament

High School: Graduated from Stonewall Jackson High School in 2011 ... Earned four varsity letters ... Played for AAU team Horizon Sandstorms.

Personal: Born on Aug. 21, 1993 in Los Angeles, Calif. ... Majoring in liberal arts ... Hobbies include watching movies and watching basketball ... Daughter of Zenetta Looper-Scott ... Has one brother, Nicholie Scott.

2014-15			
n	Р	R	Α
	0	1	1
Tennessee	0	4	0
	5	5	-1
tate	5	2	-1
ate	7	3	3
	10	3	-1
1	3	0	0
ille	3	0	0
ate	8	2	0
	0	0	-1
	20	6	-1
8₁M	3	0	-1
	15	3	-1
ollege	4	1	-1
ne	8	2	-1
a Tech	2	1	-1
	17	4	-1
	17	6	-1
	2	1	0
lle	8	6	-1
ırgh	4	1	3
ech	5	4	0
State			
se	2	2	0
ech	8	2	2
ite	7	1	1
rolina	8	0	0
orest	5	2	1
ate	9	5	0
ia	13	3	1
n	-		_

Sterling Season / Career Highs

Points

Season: 20, at Tulane, 12/19/14 Career: 20, at Tulane, 12/19/14

Season: 6*, at Louisville, 1/25/15 Career: 9, at Oakland, 11/19/13

Assists

Season: 3+*, vs. Washington, 3/20/15 Career: 5, vs. Pittsburgh, 3/2/14

Steals

Season: 3, vs. Illinois State, 11/28/14

Career: 3, vs. Illinois State, 11/28/14

Blocked Shots

Season: 1*, at Wake Forest, 2/26/15 Career: 1*, at Wake Forest, 2/26/15

Field Goals

Season: 8, at Tulane, 12/19/14 Career: 8, at Tulane, 12/19/14

Field Goal Attempts

Season: 13*, vs. Florida State, 3/1/15 Career: 14, vs. Richmond, 11/10/13

Free Throws

Season: 6, vs. Georgia Tech, 2/15/15 Career: 6, vs. Georgia Tech, 2/15/15

Free Throw Attempts

Season: 7, vs. Georgia Tech, 2/15/15 Career: 7, vs. Georgia Tech, 2/15/15

3-Point Field Goals

Season: 5, at Duke, 1/18/15 Career: 5, at Duke, 1/18/15

3-Point Field Goal Attempts Season: 11, at Duke, 1/18/15 Career: 11, at Duke, 1/18/15

Minutes

Season: 31, at Duke, 1/18/15 Career: 31, at Duke, 1/18/15

*Recorded more than once with most recent listed

+ NCAA Tournament game

CAREER	TIST	ICS		Total			3-Point			Free Throws			Rebounds							Scoring	
Season	GP	GS	Min.	Avg.	FG	FGA	Pct.	FG	FGA	Pct.	FT	FTA	Pct.	REB	Avg.	Ast.	TO	Blk	Stl	Pts.	Avg.
2013-14	27	2	394	14.6	52	141	.369	16	45	.356	22	32	.688	80	3.0	29	40	3	13	142	5.3
2014-15	31	8	627	20.2	78	217	.359	41	115	.357	19	34	.559	78	2.5	29	33	4	22	216	7.0
TOTAL	58	10	1021	17.6	130	358	.363	57	160	.356	41	66	.621	158	2.7	58	73	7	35	358	6.2



Keyona Hayes

Junior | Forward | 6-1

Marietta, Ga. | St. Francis

As a Sophomore (2013-14): Started 28 of 31 games ... Averaged 10.5 points, 6.5 rebounds, 1.1 assists in 23.7 minutes per game ... Totaled 327 points, 203 rebounds, 34 assists and 734 minutes ... Hit 50.6 percent (127-251) shots from field, 27.3 (38-115) shots from three and 67.3 (70-104) of shots at free throw line ... Started 11 of 16 ACC games ... In ACC play averaged 9.7 points and 6.1 rebounds in 22.1 minutes ... Totaled 155 points, 12 assists and 97 rebounds ... Connected on 51.7 percent (60-116) from field, 33.3 percent (33-46) from three and 71.7 percent (33-46) at free throw line ... Scored in double-figures in 19 games ... Led Canes in scoring in seven games ... Averaged team-high 14 ppg over last three games while shooting team-best 58 percent ... Finished season with team-high three double-doubles (12/28/13 vs Morgan State, 1/16/14 at Boston College, 3/20/14 vs. Stetson) ... Season highs: 22 points at Virginia, 02/27/14; 13 rebounds at Boston College, 01/16/14; 4 assists vs. Morgan State, 12/28/13; 32 minutes vs. Wake Forest, 02/23/14.

11 at Richmond 10 Florida Atlantic Penn State Alcorn State at Rutgers NC State Central Conn. State Clemson at Maryland at Florida State Georgia Tech North Carolina at Duke Virginia Tech at Clemson Florida State 10 Roston College at NC State at Georgia Tech at Virginia Tech

Richmond Middle Tenn at Oakland St. Francis Brooklyn 15 Missouri at Minnesota 6 Coppin State at Arizona State 6 10 8 Morgan State New Mexico at Wake Forest Florida State at Virginia Tech at Boston College 13 NC State at Notre Dame at Clemson at North Carolina 14 14 2 22 Georgia Tech Maryland at Florida State Syracuse Wake Forest at Virginia Pittsburgh vs. Florida State Stetson 22 19 7 10 7 13 15

at Middle Ten Arizona State Illinois State Tulsa Wisconsin Jacksonville Coppin State vs. UCLA at Tulane Florida A&M Boston College at Virginia Tech at Duke Virginia at Louisville at Pittsburgh Virginia Tech at Florida State North Carolina at Wake Fores vs. Virginia vs. Notre Dame vs. Washington

Hayes Season / Career Highs

Season: N/A

Career: 22*, at Virginia, 2/27/14

Rebounds Season: N/A

Career: 15#*, vs. Stetson, 3/20/14

Assists

Season: N/A

Career: 4, vs. Morgan State, 12/28/13

Steals Season: N/A

Career: 3*, at Florida State, 2/16/14

Blocked Shots Season: N/A

Career: 4, vs. Davidson, 12/8/12

Field Goals Season: N/A

Career: 10, at Virginia, 2/27/14

Field Goal Attempts

Season: N/A Career: 16, at Florida State, 2/16/14

Free Throws Season: N/A

Career: 7, vs. Yale, 11/25/13

Free Throw Attempts

Season: N/A

Career: 13, vs. Yale, 11/25/13

3-Point Field Goals

Season: N/A

Career: 1, at Oakland, 11/19/13

3-Point Field Goal Attempts

Season: N/A

Career: 1*, vs. St. Francis BKN, 11/29/13

Minutes

Season: N/A

Career: 32*, vs. Wake Forest, 2/23/14

*Recorded more than once with most recent listed

WNIT game

As a	Freshman	(201	12-13):	
1100	Dookin of	tha	Wook	1/11/19

Recorded her fifth double-double of the season with

14 points and 11 rebounds at Georgia Tech (2/24)... Pulled down nine rebounds and scored seven points vs. Boston College (2/17)... Netted fourth double-double of season with 12 points and 10 rebounds at Clemson (2/7)... Led Miami with 11 rebounds vs. Virginia Tech (2/3), also scored eight points... Scored seven points at Florida State (1/13)... Named to the UM Holiday All-Tournament Team... Third double-double came with 11 points and 15 rebounds vs. Central Connecticut State (12/28)... Poured in 10 points in ACC opener against NC State (12/20)... Scored 12 points to go with four rebounds and a season-best four block vs. Davidson (12/8)... Pulled down six rebounds in win over No. 6 Penn State (11/29)... Second double-double came vs. FAU, scored new career-high 14 points and grabbed 14 boards (11/23)... Recorded first double-double of collegiate career with 10 points and 11 rebounds at Richmond (11/12)... Scored four points and grabbed two rebounds in collegiate debut vs. UNF (11/9).

High School: Ranked as high as No. 31 overall prospect by Blue Star Basketball... ESPN HoopGurlz ranked as No. 11 forward in nation... Named to 2012 GSWA Class A All-State First Team and 2012 Atlanta Journal-Constitution Class A All-State First Team averaging 16 points and 6 rebounds as a senior... Averaged 18 points, 12 rebounds, six assists and five blocks per game as junior and 19 points and 13 rebounds as sonhomore.

CAREER Season				Avg.	FG	Total FGA	Pct.	FG	3-Point FGA	Pct.	FI FT	ree Thr FTA	ows Pct.		unds Avg.	Ast.	TO	Blk	Stl	Pts.	Scoring Avg.
2012-13	32	0	458	14.3	67	154	.435	0	1	.000	40	59	.678	166	5.2	12	41	18	25	174	5.4
2013-14	31	23	734	23.7	127	251	.506	3	11	.273	70	104	.673	203	6.5	34	68	18	39	327	10.5
2014-15	0	0	0	0.0	0	0	.000	0	0	.000	0	0	.000	0	0.0	0	0	0	0	0	0.0
CAREER	63	23	1192	18.9	194	405	.479	3	12	.250	110	163	.675	369	5.9	46	109	36	64	501	8.0



JASSANY WILLIAMS

RS Senior | Forward | 6-2

Davie, Fla. | Auburn | Nova

As a Redshirt Senior (2014-15): 2014-15 All-ACC Academic Team

Lone player on either team to block multiple shots in the season opener against Oakland (11/14) . . . Had a game-high three steals at Middle Tennessee (11/17) to match a then career high and also tied for a game best two blocks, while leading co-leading the team with six rebounds . . . Recorded eight rebounds against Arizona State (11/25) . . . Tied for a team-best seven rebounds in the win over Illinois State (11/28) . . . Posted the second double-double of her career with 12 points and a game-high 12 rebounds in the Miami Thanksgiving Tournament championship game victory over Tulsa (11/29) . . . Named to the Miami Thanksgiving Tournament all-tournament team . . . Led all players with two blocks and a career-high four steals against Jacksonville (12/6) . . . Tied for a game-high nine rebounds and set a season best with three blocks while also recording the 150th block of her career in the win over UCLA (12/18) . . . Recorded 10 points and a game-high nine rebounds at Tulane (12/19) . . . Named to the Tulane/DoubleTree Classic all-tournament team . . . Recorded 10 points and tied for a team-high six rebounds against Florida A&M (12/28) . . . Had a season-high and four blocks as well as seven rebounds in the win over Boston College (1/4) . . . Set a school record and a career high with nine blocks, including six in the final six minutes, in Miami's victory against fourth-ranked Notre Dame (1/8) and also tied for the team high with eight rebounds Led all players with eight blocks, including seven in the first half, and 12 rebounds, tying a season high, at Virginia Tech (1/11)... Recorded her second double-double of the season and her third as a Hurricane with 10 points and 10 rebounds in the win over Clemson (1/15) . . . Grabbed nine rebounds against Virginia (1/21) . . . Blocked four shots in Miami's defeat of Virginia Tech (2/5) to give her 109 as a Hurricane, good for fifth most in school history . . . Scored 10 points on the road at No. 9/8 Florida State (2/8) . . . Recorded nine points and five rebounds in Miami's win at No. 23/22 Syracuse (2/12) . . . In the victory over Georgia Tech (2/15), she grabbed three offensive rebounds on one possession in the final minute and then hit Michelle Woods for a go-ahead three-pointer

possession in the infall filling and then fill witched woods for a graneau time-points.

Tied for the team lead with eight rebounds at NC State (2/19)... Posted a game-high four blocks and tied for the team lead with nine rebounds against No. 17/14 North Carolina (2/22)... Scored nine points and tied for the team high with five rebounds at Wake Forest (2/26)... Recorded a team-high six rebounds and a game-high five blocks on senior day against No. 9/8 Florida State (3/1), surpassing 200 blocks as a collegian as well as moving up to fourth on the career blocks list at Miami and into second on the single season list . . . Scored eight points, tied for the game high with eight rebounds and led all players with five blocks in the ACC Tournament second round win over Virginia (3/5) . . . Set career highs with 16 points and seven made field goals against Notre Dame (3/6) in the second round of the ACC Tournament, plus posted a team-high six rebounds.

As a Redshirt Junior (2013-14): Started 11 of 31 games ... Averaged 5.5 points, 5.4 rebounds and 0.8 assists in 19.1 minutes per game ... Totaled 169 points, 167 rebounds, 26 assists in 592 minutes ... Finished fourth in ACC with 57 blocked shots (1.4 per game) ... Hit 45.5 percent (71-156) of shots from field and 55.1 percent (27-49) at free throw line ... Started 4 of 16 ACC games ... In ACC play averaged 4.7 points and 4.1 rebounds ... Totaled 75 points, 10 assists and 66 rebounds ... Hit 49.3 percent (35-71) of shots from field and 33.3 percent (5-15) at free throw line ... Recorded two double-doubles (12/28/13 vs. Morgan State, 1/9/14 vs. Florida State) ... Led team in rebounding in 10 games ... Season highs: 12 points vs. Florida State, 1/9/14; 16 rebounds vs. Middle Tennessee, 11/15/13; 6 blocked shots vs. New Mexico, 12/29/13; 33 minutes played vs. Florida State 1/9/14.

As a Junior (2012-13): Transferred from Auburn University . . . Sat out season due to NCAA transfer rules.

As a Sophomore at Auburn (2011-12): Played in all 30 games, starting nine... Scored 105 points, averaging 3.5 per game... Had season high of 12 points and neared double-double with eight rebounds against Troy... Started and logged nine points, five rebounds, and two blocks in season opener at Mercer... Tied season-high of eight rebounds at FIU... Pulled down 111 rebounds averaging 3.7... Blocked career-high seven shots at Duke, tying for 13th all-time at Auburn in single-game blocks... 57 blocks rank in tie for third all-time among Auburn sophomores in single-season blocks... Finished season ranked fourth in SEC, 47th in country, in blocks with 1.9 per game... Had five games with four or more blocks during 2011-12 season... Transferred from Auburn to Miami (Fla.) following season.

2013-14 at Middle Ten UNF Middle Tennesse at Oakland Arizona State Illinois State Tulsa Yale St. Francis Brooklyn Missouri Wisconsin at Minnesota Coppin State Jacksonville Coppin State vs. UCLA at Tulane at Arizona State Morgan State 10 8 8 4 13 9 8 10 Florida A&M at Wake Forest Boston College Florida State at Virginia Tech at Boston College 11 3 Notre Dame 12 10 at Virginia Tech at Duke NC State at Notre Dame at Clemson Virginia at Louisville at Pittsburgh at North Carolina Virginia Tech at Florida State at Syracuse Georgia Tech at NC State at Florida State North Carolina at Wake Forest at Virginia Florida State vs. Florida State Stetson

Williams Season / Career Highs (Career includes two years at Auburn University)

Season: 16!, vs. Notre Dame, 3/6/15 Career: 16!, vs. Notre Dame, 3/6/15

Rebounds

Season: 12, at Virginia Tech, 1/11/15 Career: 16, vs. Middle Tenn., 11/15/13

Assists

Season: 1*, vs. Georgia Tech, 2/15/15 Career: 3, at Minnesota, 12/5/13

Steals

Season: 4, vs. Jacksonville, 12/6/14 Career: 4, vs. Jacksonville, 12/6/14

Blocked Shots

Season: 9[^], vs. Notre Dame, 1/8/15 Career: 9[^], vs. Notre Dame, 1/8/15

Season: 7!, vs. Notre Dame, 3/6/15 Career: 7!, vs. Notre Dame, 3/6/15

Field Goal Attempts

Season: 14!, vs. Notre Dame, 3/6/15 Career: 14!, vs. Notre Dame, 3/6/15

Free Throws

Season: 4*, vs. Clemson, 1/15/15 Career: 4*, vs. Clemson, 1/15/15

Free Throw Attempts

Season: 6*, vs. Clemson, 1/15/15 Career: 9, vs. Florida State, 2/26/12

3-Point Field Goals Season: N/A

Career: N/A 3-Point Field Goal Attempts

Season: N/A Career: N/A

Minutes

Season: 30, vs. Tulsa, 11/29/14 Career: 33, vs. Florida State, 1/9/14

*Recorded more than once with most recent listed

^School record

As a Freshman at Auburn (2010-11): Played in all 32 games, starting nine... All nine starts came in the final nine games of the season... Scored 118 points, averaging 3.7 per game; also pulled down 120 rebounds for 3.8 per game... Blocked 23 shots on season, ranking 10th all-time at Auburn in single-season blocks by freshman... Made collegiate debut in season-opener against Mercer, scoring nine points with six rebounds, two blocks and two steals... Earned first collegiate start at LSU, scoring six points with two rebounds and two blocks in 19 minutes... Came off bench to score season-high 13 points against South Alabama... Pulled down season-high 12 rebounds against Alabama... Dished out season-high two assists at Tennessee Tech in WNIT... Blocked two shots in eight different games and tallied three steals each against Florida State, Ole Miss and South Carolina... Named to SEC First-Year Academic Honor Roll and Auburn Academic Top Tiger.

High School: Ranked as No. 59 overall prospect in the country by ESPN.com's HoopGurlz and is seventh-best post prospect in nation... Also received top-100 ranking from All-Star Girls Report, coming in at 83rd... Recognized as ESPN Rise Magazine Player to Watch, led team to state runner-up finish as junior... The state championship appearance was first for any team, boys or girls, at high school... Named All-Sun-Sentine/ First Team and Miami Herald First Team... Also been recognized as part of FAB 5 of Broward County... Averaged 18.9 points, 10.0 rebounds and 3.0 blocks per game as senior... Was runner-up for Florida Class 5A Player of the Year... All-State first team selection... Three-time All-Big 8 Tournament Team selection... Played for South Florida Lady Jaguars club team... Led team to a runner-up finish at the 2005 USSA Girls National Invitational Tournament and was MVP the next year at USSA Treasure Coast State Qualifier... Named MVP of South Florida Lady Jaguar Tournament and Big Orange Classic in 2009.

CAREER	STA	TIST	rics		Tota			3-Pc	int		Free	Throws		Rebo	unds					Scori	
Season	GP	GS	Min.	Avg.	FG	FGA	Pct.	FG	FGA	Pct.	FT	FTA	Pct.	REB	Avg.	Ast.	TO	Blk	Stl	Pts.	Avg.
At Auburn																					
2010-11	32	9	481	15.0	45	113	.398	0	0	.000	28	52	.538	120	3.8	7	39	23	26	118	3.7
2011-12	30	9	451	15.0	42	106	.396	0	0	.000	21	34	.618	111	3.7	7	29	57	20	105	3.5
At Miami																					
2013-14	31	11	592	19.3	71	156	.455	0	0	.000	27	49	.551	167	5.4	26	26	57	13	169	5.5
2014-15	32	32	673	21.0	69	169	.408	0	0	.000	37	50	.740	194	6.1	4	28	74	31	175	5.5
CAREER	125	61	2197	17.6	227	544	.417	0	0	.000	113	185	.611	592	4.7	44	122	211	90	567	4.5



ADRIENNE MOTLEY

Sophomore | Guard | 5-9

Newport News, Va. | Woodside

As a Sophomore (2014-15): 2014-15 Blue Ribbon Panel First Team All-ACC & Coaches First Team All-ACC 2014-15 College Sports Madness First Team All-ACC espnW National Player of the Week, 1/12/15 ACC Player of the Week, 1/12/15

Scored a team-high 21 points on 9-of-15 shooting, grabbed six rebounds, had three assists, and tied for a game-best three steals in the season-opening win over Oakland (11/14) . . . Led all players with 21 points in just 22 minutes on 8-of-10 shooting, including 2-of-2 from three-point range, against UNF (11/21) . . . Scored a game-high 21 points on 9-of-16 shooting against Arizona State (11/25) . . . Tied for the game lead with 16 points in only 18 minutes on 7-of-9 shooting in Miami's victory over Illinois State (11/28) . . . Tied for a game-high 17 points and pulled down five rebounds in the Miami Thanksgiving Tournament championship game win against Tulsa (11/29) . . Named the MVP of the Miami Thanksgiving Tournament . . . Shot 9-of-18 and led all players in points (21), rebounds (seven) and assists (six) in the ACC/Big Ten Challenge win over Wisconsin (12/4) . . . Posted game highs in points (17) and assists (three) against Jacksonville (12/6) . . . Scored in double digits for the eighth straight game with 10 points in the win over Coppin State (12/13) and also tied for game highs with five assists and three steals . . . Set season highs in points (23), made free throws (seven) and free throw attempts (seven), the last of which was also a career best, in Miami's victory against UCLA (12/18) ... Posted 17 points at Tulane (12/19), scoring in double digits for the 10th straight game . . . Named MVP of the Tulane/DoubleTree Classic . . . Had 12 points, five assists and four rebounds in the win over Florida A&M (12/28) . . . Posted a team-high 16 points and grabbed five rebounds in a seasonhigh 34 minutes in the Miami Holiday Tournament championship game win over LSU (12/29) . . . Named MVP of the Miami Holiday Tournament, her third tournament MVP honor of the season . . . Recorded 16 points on 6-of-9 shooting along with a career-high five steals against Boston College (1/4)... Set career highs in points (32), field goals made (13), field goals attempted (19), and free throws attempted (10) in Miami's win over fourth-ranked Notre Dame (1/8) and also matched her

2013-1	14			2014-15		
Opposition	Р	R	Α	Opposition	Р	R
JNF	9	8	2	Oakland	21	6
Richmond	0	3	3	at Middle Tennessee	0	3
Middle Tennessee	2	3	4	UNF	21	4
nt Oakland	8	3	3	Arizona State	21	3
/ale	4	4	2	Illinois State	16	4
St. Francis Brooklyn	9	4	2	Tulsa	17	5
Missouri	12	4	3	Wisconsin	21	7
at Minnesota	2	0	1	Jacksonville	17	1
Coppin State	8	1	5	Coppin State	10	3
at Arizona State	6	1	2	vs. UCLA	23	3
Morgan State	10	4	2	at Tulane	17	3
New Mexico	18	3	1	Florida A&M	12	4
enn	17	6	2	LSU	16	5
at Wake Forest	10	6	1	Boston College	16	4
Florida State	8	4	5	Notre Dame	32	7
at Virginia Tech	11	3	3	at Virginia Tech	22	8
rt Boston College	11	5	0	Clemson	15	4
VC State	14	2	3	at Duke	8	3
at Notre Dame	10	5	1	Virginia	8	3
at Clemson	14	3	1	at Louisville	18	4
Duke	15	7	6	at Pittsburgh	17	7
at North Carolina	27	8	2	Virginia Tech	16	5
Georgia Tech	26	3	8	at Florida State	14	3
Maryland	12	2	0	at Syracuse	14	3
at Florida State	10	3	0	Georgia Tech	18	6
Syracuse	5	1	3	at NC State	27	8
Vake Forest	15	3	4	North Carolina	13	2
at Virginia	21	7	4	at Wake Forest	19	3
Pittsburgh	2	6	2	Florida State	20	5
rs. Florida State	11	5	3	vs. Virginia	15	5
Stetson	16	5	3	vs. Notre Dame	5	2
				vs. Washington	30	4

Motley Season / Career Highs

Points

Season: 32, vs. Notre Dame, 1/8/15 Career: 32, vs. Notre Dame, 1/8/15

Rebounds

Season: 8*, at NC State, 2/19/15 Career: 8*, at NC State, 2/19/15

Season: 6, vs. Wisconsin, 12/4/14 Career: 8, vs. Georgia Tech, 2/9/14

Steals

Season: 5, vs. Boston College, 1/4/15 Career: 5, vs. Boston College, 1/4/15

Blocked Shots

Season: 1*, at Wake Forest, 2/26/15 Career: 1*, at Wake Forest, 2/26/15

Field Goals

Season: 13, vs. Notre Dame, 1/8/15 Career: 13, vs. Notre Dame, 1/8/15

Field Goal Attempts

Season: 19, vs. Notre Dame, 1/8/15 Career: 19, vs. Notre Dame, 1/8/15

Free Throws

Season: 8 + *, vs. Washington, 3/20/15 Career: 8 + *, vs. Washington, 3/20/15

Free Throw Attempts

Season: 10+*, vs. Washington, 3/20/15 Career: 10+*, vs. Washington, 3/20/15

3-Point Field Goals

Season: 4, at Wake Forest, 2/26/15 Career: 4, at Wake Forest, 2/26/15

3-Point Field Goal Attempts

Season: 8, at Wake Forest, 2/26/15 Career: 8, at Wake Forest, 2/26/15

Minutes

Season: 37* vs. North Carolina 2/22/15 Career: 37*, vs. North Carolina, 2/22/15

*Recorded more than once with most recent listed

+ NCAA Tournament game

in Miami's win over Clemson (1/15), her fifth straight game with 15-plus points . . . Led the team with 18 points on 8-of-12 shooting at fourth-ranked Louisville (1/25) and equaled her season high with 36 minutes played . . . Netted 17 points and grabbed seven rebounds at Pittsburgh (2/1) . . Scored a game-high 16 points and pulled down five rebounds in the win over Virginia Tech (2/5) . . . Recorded double-digit points for the 20th time on the season when she had 14 points, plus a team-high four assists and a game-high three steals, at No. 9/8 Florida Štate (2/8) . . . Posted 14 points in the victory at No. 23/22 Syracuse (2/12) . . . Led all players with 18 points against Georgia Tech (2/15) and tied for the team high with six rebounds . . . Scored a game-high 27 points, including 17 in the first half, on 11-of-16 shooting at NC State (2/19) and equaled her career bests with three made three-pointers, 37 minutes played and a team-high-tying eight rebounds . . . Scored eight-plus points for the 25th straight game with 13 on 6 of 12 shooting against No. 17/14 North Carolina (2/22) and also tied her career high with 37 minutes played for the third game in a row . . . Poured in a game-high 19 points at Wake Forest (2/26), plus set a career high with four made three-pointers and tied for the team lead with three assists . . . Led all scorers with 20 points against No. 9/8 Florida State (3/1), her 10th game with 20 plus points on the season . . Scored a game-high 15 points, pulled down five rebounds and tied for the game lead with three assists in the victory over Virginia (3/5) in the ACC Tournament . . . Garnered "Performance of the Day" honors from espnW on the first day of the NCAA Tournament after scoring 30 points in Miami's first round victory against sixth-seeded Washington (3/20) to lead all scorers across all games on the day, and also shot 8-of-10 at the free throw line, both marks tying career highs.

career high in minutes (36) and season high in rebounds (seven) as well as led the team with four assists . . . Scored a game-high 22 points and equaled a career high with eight rebounds at Virginia Tech (1/11) . . . Named espnW National Player of the Week and ACC Player of the Week after

averaging 27 points, 7.5 rebounds, 35.5 minutes, and shooting 57.1 percent in the wins over Notre Dame and Virginia Tech... Scored 15 points

As a Freshman (2013-14): 2013-14 Blue Ribbon Panel ACC All-Freshman Team & Coaches ACC All-Freshman Team 2013-14 All-ACC Academic Team ACC Rookie of the Week. 2/3/14

Started 28 of 31 games played ... Averaged team-leading 11.1 points, 3.9 rebounds, 2.6 assists in 29.3 minutes per game ... Totaled 343 points, 122 rebounds, 82 assists and 908 minutes ... Hit 44.4 percent of shots from field, 30.0 percent (21-70) of shots from three and 72.5 percent (66-91) of shots at free throw line ... Started all 16 ACC games ... In ACC play averaged team-best 13.2 points and 4.3 rebounds in 31.1 minutes ... Totaled 211 points, team-high 43 assists and 68 rebounds ... Connected on 48.5 percent (79-163) from field, 38.9 percent (14-36) from three and 0.9 percent (39-55) at free throw line ... Reached double-figures in 10-straight ACC games from 1/9/14 to 1/16/14 ... Reached double-figures scoring in all but three ACC games ... Led the team in scoring in nine games ... Finished fifth among freshman in ACC play with 13.2 ppg ... Averaged impressive 15.8 ppg against Top-10 opponents (Notre Dame, Duke, UNC, Maryland) ... Season highs: 26 points at No. 6 North Carolina, 2/2/14; 8 rebounds at No. 6 North Carolina, 2/2/14; 4 steals vs. Wake Forest 2/23/14; 36 minutes vs. Georgia Tech, 2/9/14.

High School: Graduated from Woodside High School in 2013 ... Was ranked as the No. 27 overall player in the nation and seventh at her position by ESPN HoopGurlz ... TCIS Player of the Year ... Named TCIS first-team All-Conference ... Named 2011, 2012, and 2013 Peninsula District Player of the Year ... 2012 and 2013 Gatorade Player of the Year Finalist ... 2012 and 2013 first team all-state ... Nominee for 2013 McDonalds All-American Game ... Rated No. 27 overall and No. 7 guard in 2013 ESPN HoopGurlz Recruiting Rankings ... Recipient of 2013 Peninsula Sports Club Award, Outstanding High School Female Athlete of the Year ... 2012 Virginia Co-Player of the Year ... 2011-12 Eastern Region Player of the Year.

Personal: Born on Sept. 27, 1995, in Amsterdam, Netherlands ... Hobbies include listening to music ... Majoring in communications/broadcast journalism ... Held summer jobs at Hampton University communications program and as youth league coach ... Names Rajon Rondo as athletic role model ... Her uncle, Kenny Harris, played basketball at VCU ... Daughter of Adrian and Norma Motley ... Has two sisters, Nikesha Williams and Dominique Mason.

CAREER	R STA	TIST	ICS			Total			3-Point		Fi	ree Thr	ows	Rebo	unds						Scoring
Season	GP	GS	Min.	Avg.	FG	FGA	Pct.	FG	FGA	Pct.	FT	FTA	Pct.	REB	Avg.	Ast.	TO	Blk	Stl	Pts.	Avg.
2013-14	31	28	908	29.3	128	288	.444	21	70	.300	66	91	.725	122	3.9	82	64	5	39	343	11.1
2014-15	32	32	1003	31.3	206	419	.492	35	97	.361	92	120	.767	137	4.3	67	52	3	45	539	16.8
TOTAL	63	60	1911	30.3	334	707	.472	56	167	.335	158	211	.749	259	4.1	149	116	8	84	882	14.0



KHAILA PRATHER

#25

Freshman | Forward | 6-1

Upper Marlboro, Md. | Riverdale Baptist

As a Freshman (2014-15): Made her Miami debut against Oakland (11/14), scoring four points in the game . . . Had a career-best six rebounds in 13 minutes in the win over UNF (11/21) to tie for the game high . . . Grabbed five rebounds against Illinois State (11/28) . . . Her five rebounds in 11 minutes against Jacksonville (12/6) tied for the game high . . . Set a career high with five points in the win over Coppin State (12/13) in 12 minutes of action . . . Set new career highs with six points, three made field goals and 21 minutes played against Florida A&M (12/28), also grabbing five rebounds in the game . . . Matched career highs with six points, a team-high six rebounds, three made field goals, and two steals in the Miami Holiday Tournament championship game against LSU (12/29) . . . Blocked multiple shots for the first time in her career in the win over Boston College (1/4) . . . Matched a career high with six rebounds in 20 minutes of action at Virginia Tech (1/11) Set a new career high with 23 minutes played against Virginia (1/21) and also equaled her career best with six six rebounds . . . Blocked two shots at fourth-ranked Louisville (1/25), tying her career best . . . Recorded multiple assists for the first time in her career against Virginia Tech (2/5) and also equaled her career high with two blocks . . . Grabbed a team-leading, career-high 10 rebounds at No. 9/8 Florida State (2/8) and also played a career-high 27 minutes in the game.

High School: Graduated from Riverdale Baptist School . . . Won the Dick's Sporting Goods High School National Tournament at Madison Square Garden as a senior and the National Association of Christian Athletes championship . . . Averaged 12 points, 12 rebounds and 2.5 blocks as a senior and her team was ranked No. 10 by ESPN . . . McDonald's All-American Game nominee and MVP of the 2014 Roundball Classic . . . Selected to the All-Gazette Second Team as a senior . . . As a junior at North Point High School, helped the team to a 4A state title and the first undefeated season in school history at 27-0, finishing No. 25 in the ESPN rankings . . . Started every game of her high school basketball career . . . Received two varisty letters in cross country and two in track & field . . Won the Minds in Motion Scholar Award and the Scholar Athlete Award at North Point . . . Riverdale Baptist Distinguished Honor Roll as a senior, North Point Highest Honors and Honor Roll the prior three years . . . Member of the National Honor Society . . . Tianna Hawkins of the Washington Mystics also attended Riverdale Baptist.

Personal: Full name is Khaila Alese Prather . . . Nicknames are KP and KK . . . Born June 21, 1996 . . . Parents are Craig and Susan Prather . . . Has an older brother, Craig, Jr. . . . Father is a captain in the US Navy and played basketball at the US Naval Academy, where he was a teammate of eventual NBA Hall of Famer David Robinson on the 1986-87 team that went 30-5 . . . Intends to take a pre-med track academically . . . Career goal is to be a pediatrician . . . Enjoys writing poetry and reading . . . Athletic role models are Elena Delle Donne of the Chicago Sky and Candace Parker of the Los Angeles Sparks.

2014-15			
Opposition	Р	R	Α
Oakland	4	1	0
at Middle Tennessee	0	3	0
UNF	3	6	0
Arizona State	0	0	0
Illinois State	2	5	0
Tulsa	2	4	-1
Wisconsin	0	2	0
Jacksonville	2	5	0
Coppin State	5	4	-1
vs. UCLA	0	0	0
at Tulane	0	0	0
Florida A&M	6	5	- 1
LSU	6	6	0
Boston College	4	2	0
Notre Dame	2	3	0
at Virginia Tech	4	6	- 1
Clemson	2	5	0
at Duke	2	3	0
Virginia	2	6	- 1
at Louisville	2	3	0
at Pittsburgh	0	6	0
Virginia Tech	0	2	2
at Florida State	2	10	0
at Syracuse	2	3	0
Georgia Tech	- 1	1	0
at NC State	0	1	0
North Carolina	- 1	2	0
at Wake Forest	0	2	0
Florida State	2	2	0
vs. Virginia	0	0	0
vs. Notre Dame	2	3	0
vs. Washington	- 1	1	0

Prather Season / Career Highs

Points

Season: 6*, vs. LSU, 12/29/14 Career: 6*, vs. LSU, 12/29/14

Rebounds

Season: 10, at Florida State, 2/8/15 Career: 10, at Florida State, 2/8/15

Assists

Season: 2, vs. Virginia Tech, 2/5/15 Career: 2, vs. Virginia Tech, 2/5/15

Steals

Season: 2*, vs. LSU, 12/29/14 Career: 2*, vs. LSU, 12/29/14

Blocked Shots

Season: 2*, vs. Virginia Tech, 2/5/15 Career: 2*, vs. Virginia Tech, 2/5/15

Field Goals

Season: 3*, vs. LSU, 12/29/14 Career: 3*, vs. LSU, 12/29/14

Field Goal Attempts

Season: 6, vs. Florida A&M, 12/28/14 Career: 6, vs. Florida A&M, 12/28/14

Free Throws

Season: 3, vs. UNF, 11/21/14 Career: 3, vs. UNF, 11/21/14

Free Throw Attempts

Season: 4+*, vs. Washington, 3/20/15 Career: 4+*, vs. Washington, 3/20/15

3-Point Field Goals

Season: N/A Career: N/A

3-Point Field Goal Attempts

Season: N/A
Career: N/A
Minutes

Season: 27, at Florida State, 2/8/15 Career: 27, at Florida State, 2/8/15

*Recorded more than once with most recent listed

+ NCAA Tournament game

CAREEF						Total			3-Point			ree Thr		Rebo							Scoring
Season	GP	GS	Min.	Avg.	FG	FGA	Pct.	FG	FGA	Pct.	FT	FTA	Pct.	REB	Avg.	Ast.	TO	Blk	Stl	Pts.	Avg.
2014-15	32	0	385	12.0	21	67	.313	0	0	.000	17	36	.472	102	3.2	7	30	15	11	59	1.8
CAREER	32	0	385	12.0	21	67	.313	0	0	.000	17	36	.472	102	3.2	7	30	15	11	59	1.8



ERYKAH DAVENPORT



Freshman | Forward | 6-2

Tucker, Ga. | Tucker

As a Freshman (2014-15): Had six points, two rebounds and one block in her Hurricane debut against Oakland (11/14) . . . Had five points, two rebounds, one block, and shot 3-of-4 at the line against Illinois State (11/28) . . . Recorded a block in each of the first five games of her career . . . Set career bests in points (nine), rebounds (five), field goals (four), and field goal attempts (six) in the win over Jacksonville (12/6), with her five boards tying for the team lead . . . Matched her career top mark with five rebounds against Coppin Sate (12/13) and also set a new career best with 16 minutes played . . . Scored seven points, pulled down four rebounds and recorded multiple blocks for the first time in her career in Miami's win over Boston College (1/4) . . . Set a career high with three steals at Virginia Tech (1/11) and also equaled her then career best with five rebounds . . . Set a new career best with a team-high seven rebounds and also played a career-high 24 minutes at fourth-ranked Duke (1/18) . . . Set a new career high in rebounds for the second straight game, this time grabbing nine to tie for the game's top mark in the win over Virginia (1/21) . . . Recorded a career-high 13 points and pulled down eight rebounds, including a career-high six on the offensive end, at Pittsburgh (2/1), while also equaling her career best with two blocks . . . Had seven rebounds in the win over Virginia Tech (2/5), the fourth time in a five-game stretch she had seven-plus boards . . . Posted eight points, five rebounds and a career-high-tying three steals in the victory at No. 23/22 Syracuse (2/12) . . . Scored in double figures for the second time in her career with 10 points against No. 17/14 North Carolina (2/22), giving her 100 points as a Hurricane . . . Scored six points and led all players with a career-high 13 rebounds in the win over No. 6 seed Washington (3/20) in the first round of the NCAA Tournament.

High School: Graduated from Tucker High School . . . Selected as the 5A Georgia Player of the Year as a senior . . . Team captain and team MVP as both a junior and senior . . . Averaged 15 points, 10 rebounds, six assists and four steals as senior, leading her team in scoring, rebounding and steals . . . Won the first state title in school history as a senior, finishing the season with a 27-4 record . . . Averaged 16 points and nine rebounds as a junior . . . Named all-state as a sophomore and junior . . Received a varsity letter in basketball all four years of high school . . . Played on the volleyball team as a junior and senior . . . Junior class president . . . Graduated with honors distinction . . . Member of the beta club . . . Part of the Cupcake Kids, a volunteer organization . . . High school prom queen . . . Notable Tucker alumni in athletics include Dwayne Harris of the Dallas Cowboys and former NBA player MarShon Brooks, who now plays in Italy.

Personal: Full name is Erykah Joyn'e Davenport . . . Nickname is "E" . . . Born July 24, 1996 . . . Mother is Quovadis Davenport . . . Has an older brother, Erus . . . Intends to major in public health . . . Enjoys singing and taking pictures . . . Favorite athlete is Érika de Souza of the Atlanta Dream.

2014-15			
Opposition	Р	R	<u>A</u>
Oakland	6	2	0
at Middle Tennessee	0	2	0
UNF	2	4	0
Arizona State	4	2	0
Illinois State	5	2	0
Tulsa	0	0	0
Wisconsin	0	2	0
Jacksonville	9	5	-1
Coppin State	5	5	0
vs. UCLA	4	4	0
at Tulane	4	0	0
Florida A&M	1	5	0
LSU	0	-1	0
Boston College	7	4	0
Notre Dame	0	0	0
at Virginia Tech	2	5	0
Clemson	2	2	0
at Duke	4	7	-1
Virginia	3	9	0
at Louisville	0	2	0
at Pittsburgh	13	8	0
Virginia Tech	5	7	0
at Florida State	2	3	0
at Syracuse	8	5	0
Georgia Tech	0	3	0
at NC State	4	3	-1
North Carolina	10	3	0
at Wake Forest	4	2	0
Florida State	5	3	0
vs. Virginia	0	2	0
vs. Notre Dame	1	3	0
vs. Washington	6	13	-1

Davenport Season / Career Highs

Points

Season: 13, at Pittsburgh, 2/1/15 Career: 13, at Pittsburgh, 2/1/15

Rebounds

Season: 13+, vs. Washington, 3/20/15 Career: 13+, vs. Washington, 3/20/15

Assists

Season: 1+*, vs. Washington, 3/20/15 Career: 1+*, vs. Washington, 3/20/15

Steats

Season: 3*, at Syracuse, 2/12/15 Career: 3*, at Syracuse, 2/12/15

Blocked Shots

Season: 2*, at Pittsburgh, 2/1/15 Career: 2*, at Pittsburgh, 2/1/15

Field Goals

Season: 6, at Pittsburgh, 2/1/15 Career: 6, at Pittsburgh, 2/1/15

Field Goal Attempts

Season: 10, at Pittsburgh, 2/1/15

Career: 10, at Pittsburgh, 2/1/15

Free Throws Season: 3, vs. Illinois State, 11/28/14

Career: 3, vs. Illinois State, 11/28/14

Free Throw Attempts
Season: 4*, vs. Coppin State, 12/13/14

Career: 4*, vs. Coppin State, 12/13/14

3-Point Field Goals Season: N/A

Career: N/A 3-Point Field Goal Attempts

Season: N/A Career: N/A Minutes

Season: 24, at Duke, 1/18/15

Career: 24, at Duke, 1/18/15

+ NCAA Tournament game

CAREER						Total			3-Point			ree Thr		Rebo							Scoring
Season	GP	GS	Min.	Avg.	FG	FGA	Pct.	FG	FGA	Pct.	FT	FTA	Pct.	REB	Avg.	Ast.	TO	Blk	Stl	Pts.	Avg.
2014-15	32	0	396	12.4	50	112	.446	0	0	.000	16	37	.432	118	3.7	4	46	17	21	116	3.6
CAREER	32	0	396	12.4	50	112	.446	0	0	.000	16	37	.432	118	3.7	4	46	17	21	116	3.6

^{*}Recorded more than once with most recent listed



SURIYA McGuire

Senior | Guard | 5-11

Minneapolis, Minn. | Roosevelt

As a Senior (2014-15): Recorded the second double-double of her career with 12 points a gamehigh 10 rebounds in the season-opening win over Oakland (11/14), also tying for a game-high three steals . . . Led the team in assists (three), tied for the team lead in rebounds (six) and tied for a game-high in blocks (two) at Middle Tennessee (11/17) . . . Had 10 points and five rebounds in the Miami Thanksgiving Tournament chamnionship game win against Tulsa (11/29) . . . Scored 19 points and matched a career high with a game-high five steals in Miami's ACC/Big Ten Challenge victory over Wisconsin (12/4) . . . Had 10 points, five rebounds and tied a game high with three

steals against Coppin State

Р	R	Α		Opposit
4	5	2		UNF
4	0	0		at Rich
9	0	0		Tennes
0	0	2		Florida
7	5	0		Radford
5	4	1		Penn S
2	2	2		Alcorn
0	0	0		Davidso
4	1	1		at Rutg
1	4	6		NC Sta
3	3	0		Central
6	2	0		Wiscon
10	3	0		Clemso
5	3	1		Virginia
1	0	1		at Mar
0	1	1		at Flori
0	0	0		Georgia
0	0	0		at Virgi
0	1	0		at Wak
0	0	1		North C
0	0	1		at Duke
9	2	1		Virginia
4	4	0		at Clem
0	2	0		Florida
				Boston
6	0	0		at NC S
2	2	1		at Geor
	3	1		Duke
3	1	1		at Virgi
0	2	0		vs. Virg
9	1	0		vs. Flor
6	2	1		at lowa
			l	
	4 4 9 0 7 5 2 0 4 1 3 6 10 5 1 0 0 0 0 0 0 0 0 0 0 0 0 0 0 0 0	4 5 0 0 0 0 0 0 7 5 5 5 0 0 0 0 1 1 1 4 3 3 3 3 6 5 3 0 0 1 0 0 0 0 0 0 0 0 0 0 0 0 0 0 0 0	4 5 2 4 0 0 9 0 0 0 0 2 7 5 4 1 2 0 0 5 4 1 1 1 1 3 3 3 0 10	4 5 2 4 0 0 0 9 0 0 0 0 0 2 7 5 0 5 4 1 1 1 4 6 3 3 0 10 3 0 10 3 0 11 0 1 1 0 1 1 0 0 0 0 0 0 0 0 0 0 0 0 0 0 1 0

2012-13	_	_	
Opposition	P	R	<u>A</u>
UNF	4	4	5
at Richmond	6	1	1
Tennessee	2	5	1
Florida Atlantic	6	4	4
Radford	8	5	1
Penn State	8	1	2
Alcorn State	13	0	1
Davidson	5	2	1
at Rutgers	2	3	1
NC State	5	4	3
Central Conn. State	5	4	2
Wisconsin	2	6	2
Clemson	5	4	3
Virginia	9	4	2
at Maryland	13	5	1
at Florida State	4	1	4
Georgia Tech	11	4	4
at Virginia	6	5	3
at Wake Forest	17	2	2
North Carolina	8	3	2
at Duke	3	1	1
Virginia Tech	10	3	4
at Clemson	4	2	4
Florida State	10	5	4
Boston College	12	4	2
at NC State	8	6	-1
at Georgia Tech	4	4	2
Duke	7	3	3
at Virginia Tech	12	4	2
vs. Virginia Tech	0	4	0
vs. Florida State	13	7	1
at Iowa	8	6	3

2013-14					2014-15			
Opposition	Р	R	Α	Oppos		Р	R	A
UNF	15	0	0	Oaklar		12	10	0
Richmond	11	5	4		dle Tennessee	6	6	3
Middle Tennessee	10	3	0	UNF		7	3	2
at Oakland	3	3	3		a State	8	2	0
Yale	12	4	1	Illinois	State	7	4	1
St. Francis Brooklyn	5	3	2	Tulsa		10	5	2
Missouri	16	8	3	Wisco		19	2	0
at Minnesota	11	9	5	Jacks	onville	0	-1	2
Coppin State	6	8	3		State	10	5	0
at Arizona State	17	5	1	vs. UC	LA	13	4	2
Morgan State	8	2	3	at Tula	ane	4	8	5
New Mexico	13	2	1	Florida	ı A&M	0	1	1
Penn	8	5	0	LSU		10	3	3
at Wake Forest	22	4	0	Bosto	n College	10	7	1
Florida State	4	5	1	Notre	Dame	11	8	2
at Virginia Tech	7	4	0	at Virg	inia Tech	5	3	0
at Boston College	0	2	1	Clems	on	8	6	5
NC State	12	10	5	at Duk	e	1	4	1
at Notre Dame	6	2	1	Virgini	a	11	7	-1
at Clemson	8	5	0	at Lou	isville	3	8	1
Duke	23	3	0	at Pitt	sburgh	10	9	1
at North Carolina	5	4	3	Virgini	a Tech	3	3	2
Georgia Tech	2	2	1	at Flor	ida State	9	5	0
Maryland	8	2	1	at Syr	acuse	17	0	3
at Florida State	8	13	2	Georgi	a Tech	2	2	2
Syracuse	6	7	0	at NC	State	5	7	5
Wake Forest	11	4	0	North	Carolina	0	2	1
at Virginia	13	4	4	at Wal	ke Forest	2	3	2
Pittsburgh	4	2	3	Florida	State	0	1	0
vs. Florida State	10	3	1	vs. Vir	ginia	9	6	1
Stetson	2	4	3	vs. No	tre Dame	0	0	1
				vs. Wa	shington	2	5	0

(12/13), while also matching a career best with eight made free throws . . . Scored 13 points in the win over UCLA (12/18) and also attempted 10 free throws for the second straight game, making seven . . . Had a team-high five assists at Tulane (12/19), setting a new season best, and also pulled down eight rebounds . . . Scored 10 points and had three assists in the Miami Holiday Tournament championship game victory over LSU (12/29) ... Posted 10 points and seven rebounds against Boston College (1/4) ... Scored 11 points and tied for the team lead with eight rebounds in the win over fourth-ranked Notre Dame (1/8) ... Recorded eight points, six rebounds and a game-high five assists to equal her season best in Miami's victory against Clemson (1/15) ... Posted 11 points and seven rebounds against Virginia (1/21) ... Had eight rebounds at fourthranked Louisville (1/25) to tie for the game lead . . . Scored 10 points, tied a career high with eight made free throws and grabbed a game-high nine rebounds at Pittsburgh (2/1) . . . Recorded nine points and five rebounds at No. 9/8 Florida State (2/8) . . . Scored a team-high 17 points on 7-of-11 shooting from the field in Miami's win at No. 23/22 Syracuse (2/12) . . . Grabbed seven rebounds at NC State (2/19) and tied for the

As a Junior (2013-14): Started 21 of 31 games ... Averaged 9.2 points, 4.5 rebounds, 1.6 assists in 24.8 minutes per game ... Totaled 286 points, 140 rebounds, 51 assists and 768 minutes ... Hit 42.8 percent (115-269) shots from field, 14.8 percent (4-27) from three and 56.5 percent (52-92) at free throw line ... Started 9 of 16 ACC games ... In ACC play averaged 8.7 points and 4.6 rebounds in 25.0 minutes ... Totaled 139 points, 22 assists and 73 rebounds ... Hit 39.9 percent (57-145) from field, 11.8 percent (2-17) from three and 54.8 percent (23-42) at free throw line ... Notched 14 double-figure scoring games ... Started season with three straight double-figure scoring games and four of first five .. Led the Canes in scoring in two games ... Season highs: 23 points vs. Duke, 01/30/14; 13 rebounds at Florida State, 2/16/14; 5 assists vs. NC State, 1/19/14; 4 steals vs. UNF, 11/8/13; 35 minutes vs. Richmond, 11/10/13.

game high with five assists, matching her season best ... Recorded nine points and six rebounds in the ACC Tournament win over Virginia (3/5).

McGuire Season / Career Highs

Season: 19, vs. Wisconsin, 12/4/14 Career: 23, vs. Duke, 1/30/14

Rehounds

Season: 10, vs. Oakland, 11/14/14 Career: 13, at Florida State, 2/16/14

Assists

Season: 5*, at NC State, 2/19/15 Career: 6, vs. Louisiana-Monroe, 2/16/11

Season: 5, vs. Wisconsin, 12/4/14 Career: 5*, vs. Wisconsin, 12/4/14

Blocked Shots

Season: 2!*, vs. Notre Dame, 3/6/15 Career: 3*, vs. NC State, 1/19/14

Field Goals

Season: 7*, at Syracuse, 2/12/15 Career: 10, at Wake Forest, 1/4/14

Field Goal Attemnts

Season: 16, vs. Wisconsin, 12/4/14 Career: 16*, vs. Wisconsin, 12/4/14 Free Throws

Season: 8*, at Pittsburgh, 2/1/15 Career: 8*, at Pittsburgh, 2/1/15

Free Throw Attempts

Season: 10*, at Pittsburgh, 2/1/15 Career: 13, vs. Missouri, 11/30/13

3-Point Field Goals

Season: 2*, at Syracuse, 2/12/15 Career: 2*, at Syracuse, 2/12/15

3-Point Field Goal Attempts

Season: 4*, at Syracuse, 2/12/15 Career: 4*, at Syracuse, 2/12/15

Minutes

Season: 34, at Middle Tenn., 11/17/14 Career: 35 vs. Richmond 11/10/13

*Recorded more than once with most recent listed

As a Sophomore (2012-13): Scored 13 points and pulled down a career-best seven rebounds vs. Florida State (3/8)... Scored 12 points and grabbed four rebounds at Virginia Tech (3/3)... Tied a career-best with six rebounds at NC State (2/21), also added eight points... Scored 12 points and grabbed five rebounds vs. Boston College (2/17)... Scored 10 points vs. Florida State (2/10) to go with five rebounds and four assists... Scored 10 first-half points and had four assists vs. Virginia Tech (2/3)... Scored a career best of 17 points at Wake Forest (1/24), for the second time this season, made game-winning basket in final seconds... Scored 11 points, including reaching a career-best with five made free throws vs. Georgia Tech (1/17), added team-best four assists and four rebounds... Matched a career-high 13 points at No. 10 Maryland (1/10), also added five rebounds... Grabbed a career-best six rebounds vs. Wisconsin (12/29)... Poured in a new career-best 13 points to go with five steals vs. Alcorn State (12/3)... Scored eight points, including the game-winner on a layup agaisnt No. 6 Penn State (11/29)... Matched a career-best with five rebounds vs. Radford, also scored eight points (11/24)... Dished out five assists and scored four points to go with three steals vs. UNF (11/9).

As a Freshman (2011-12): Scored nine points at Boston College (1/29)... In just 11 minutes, scored season-best 10 points, to go with three rebounds and three blocks (12/29)... Scored six points with two boards vs. Holy Cross (12/28)... Dished out six assists to go with four rebounds vs. ULM (12/16)... Had four steals in just 11 minutes vs. Ole Miss (12/10)... Recorded careerfirst block vs. Longwood (11/27), while scoring five points and pulling down four rebounds... Had seven points with five rebounds vs. USF (11/24)... Scored nine points to go with four steals in 13 minutes vs. Prairie View A&M... Was defensive catalyst for Canes at No. 3 Tennessee (11/15), recording pair of steals to go with four points... Scored four points, grabbed five boards and handed out pair of assists in collegiate debut, win over Texas-Pan American (11/11).

High School: Was ranked as No. 7 overall player in nation by Collegiate Girls Basketball Report and fifth-best point guard by Hoopgurlz.com... Scored 13 points per game season ago and was one of five players to be named to Nike Nationals All-Tournament Team while playing for North Tartan AAU squad.

CAREE	R STA	TIST	ICS			Total			3-Point		F	ree Thr	ows	Rebo	unds						Scoring
Season	GP	GS	Min.	Avg.	FG	FGA	Pct.	FG	FGA	Pct.	FT	FTA	Pct.	REB	Avg.	Ast.	TO	Blk	Stl	Pts.	Avg.
2011-12	31	0	321	10.4	39	92	.424	3	8	.375	19	32	.594	53	1.7	24	43	11	26	100	3.2
2012-13	32	21	772	24.1	92	250	.368	6	29	.207	40	72	.556	116	3.6	72	84	22	44	230	7.2
2013-14	31	21	768	24.8	115	269	.428	4	27	.148	52	92	.565	140	4.5	51	69	31	43	286	9.2
2014-15	32	26	699	21.8	71	204	.348	11	42	.262	61	103	.592	140	4.4	50	55	12	33	214	6.7
TOTAL	126	68	2560	20.3	317	815	.389	24	106	.226	172	299	.575	449	3.6	197	251	76	146	830	6.6

OAKLAND 53 • 0-1 ### Player Total 3-Ptr Reboun F6-FGA F7-FGA F1-F1A Off Def F7-FGA F1-FGA F1-F1A Off Def F7-FGA F1-FGA F1-F1A Off Def F7-FGA F1-FGA F1-FGA F1-FGA F7-FGA F1-FGA F1-FGA F1-FGA F7-FGA F1-FGA F1-FGA F1-FGA F1-FGA F1-FTA F1-FGA F1-FGA F1-FGA F1-FGA F1-FGA F1-FGA		PF TF		то			
sz Player FG-FGA FG-FGA FT-FTA Off Def 3 RUSSELL, Sindair f 2-9 0-1 0-1 2-3 44 NASH, Olivia f 10-17 3-8 1-1 10 4 00 POPKEY, Elena g 2-11 1-4 2-2 1 2 1 5 0 6 9 2-11 1-4 2-2 1 2 1 5 0 6 9 2-4 1-4 0-0 1 0 0 0 1-2 0 0 0 1-2 0 0 0 1-2 0 0 0 1-2 0 0 0 1-2 0 0 0 0 1-2 0	Tot 5 14 3	3 4		то			
33 RUSSELL, Sindair f 2-9 0-1 0-1 2 3 44 NASH, Olivia f 10-17 3-8 1-1 10 4 30 POPKEY, Elena g 2-11 1-4 2-2 1 2-2 1 2-2 1 0-1 4-5 0 6 0 0 1 9 0-1 4-5 0 6 0 0 1 3 0 1 3 0 1 3 0 1 3 0 1 2 4 0 0 1 3 0 0 0 0 0 0 1 2 0 <th>5 14 3</th> <th>3 4</th> <th></th> <th></th> <th></th> <th></th> <th></th>	5 14 3	3 4					
44 NASH, Olivia f 10-17 3-8 1-1 10 4 3 POPKEY, Elena g 2-11 1-4 2-2 1 2 21 ANDERSON, Nola g 1-9 0-1 4-5 0 6 22 APSEY, Peyton g 2-4 2-4 0-0 1 3 0 TAYLOR, Korrin 0-4 0-0 1-2 0 0	14						Min
03 POPKEY, Elena g 2-11 1-4 2-2 1 2 21 ANDERSON, Nola g 1-9 0-1 4-5 0 6 22 APSEY, Peyton g 2-4 2-4 0-0 1 3 02 TAYLOR, Korrin 0-4 0-0 1-2 0 0	3			4	1	0	16
21 ANDERSON, Nola g 1-9 0-1 4-5 0 6 22 APSEY, Peyton g 2-4 2-4 0-0 1 3 02 TAYLOR, Korrin 0-4 0-0 1-2 0 0		1 24		1	0	2	34
22 APSEY, Peyton g 2-4 2-4 0-0 1 3 02 TAYLOR, Korrin 0-4 0-0 1-2 0 0	61	1 7		5	0	2	30
02 TAYLOR, Korrin 0-4 0-0 1-2 0 0		3 6		2		1	35
	4	1 6		1	0	3	32
	0	1 1		3	0	0	15
	3	1 1		2	0	3	16
23 SOMERFIELD, Leah 2-5 0-0 0-1 0 4 32 CARLTON, Amy 0-1 0-1 0-0 0 2	2	5 4		0	0	0	13
		0 0	U	U	U	U	9
Team 1 2 Totals 19-62 6-19 9-14 17 27	44	16 53	12	40	_		200
FG % 1st Half: 7-26 26.9% 2nd half: 12-36 33.3% Game: 19-62			11 12	19	-	111	200
MIAMI 66 • 1-0 Total 3-Ptr Reboun ###################################			1 .				
		PF TF		TO			
21 Jassany Williams f 0-5 0-0 0-0 2 3	5	0 0		0	2	0	14
03 Jessica Thomas g 3-9 1-6 0-0 0 2	2	3 7		2	0	1	29
10 Michelle Woods a 1-5 1-3 2-2 1 3		3 5	2				
			-			1	
23 Adrienne Motley g 9-15 1-2 2-3 1 5	6	3 21		0	0	3	33
23 Adrienne Motley g 9-15 1-2 2-3 1 5 33 Suriya McGuire g 4-10 1-2 3-7 4 6	6	0 12	0	0	0	3	33 29
23 Adrienne Motley g 9-15 1-2 2-3 1 5 33 Suriya McGuire g 4-10 1-2 3-7 4 6 00 Keyanna Harris 0-1 0-1 0-0 0 0	6 10 0	0 12	0	2	0 1 0	3 2	33 29 3
23 Adrienne Motley g 9-15 1-2 2-3 1 5 33 Suriya McGuire g 4-10 1-2 3-7 4 6 00 Keyanna Harris 0-1 0-1 0-0 0 0 0s Niqia Greene 2-3 2-3 2-2 1 0	6 10 0	0 12 1 0 1 8	0 0	0 2 1	0 1 0 0	3 3 2 1	33 29 3 15
22 Adrienne Motley g 9-15 1-2 2-3 1 5 33 Suriya McGuire g 4-10 1-2 3-7 4 6 00 Keyanna Harris 0-1 0-1 0-0 0 0 05 Nigia Greene 2-3 2-3 2-2 1 0 12 Laura Quevedo 1-4 1-3 0-0 2 5	6 10 0	0 12	0 0 0 0 1	2	0 1 0 0	3 2	33 29 3
23 Adrienne Motley g 9-15 1-2 2-3 1 5 30 Suriya McGuire g 4-10 1-2 3-7 4 6 06 Keyanna Harris 0-1 0-1 0-0 0 0 0 05 Nigia Greene 2-3 2-3 2-2 1 0-1 0-0 0 0 12 Laura Quevedo 1-4 1-3 0-0 2 5 15 Necole Sterling 0-1 0-1 0-1 0-0 0	6 10 0 1 7	0 12 1 0 1 8 1 3	0 0 0 0 0 0 1 1	0 2 1 1	0 1 0 0 0	3 2 1	33 29 3 15 20
32 Adrienne Motley 9 9-15 1-2 2-3 1 5 31 Suriya McGuire 9 4-10 1-2 3-7 4 6 06 Keyanna Harris 0-1 0-1 0-0 0 0 0 08 Niqia Greene 2-3 2-3 2-2 1 0 12 Laura Quewedo 1-4 1-3 0-0 2 5 15 Necole Sterling 0-1 0-1 0-0 0 1 25 Khalla Prather 1-1 0-0 2-2 0 1	6 10 0 1 7	0 12 1 0 1 8 1 3 2 0	0 0 0 0 0 0 0 0 0 0 0 0 0 0 0 0 0 0 0 0	0 2 1 1 2 0	0 1 0 0 0	3 2 1 0	33 29 3 15 20 9
23. Addrenne Motley g 9-15 1.2 2.3 1 5 33. Suriya McGuire g 4-10 1.2 3.7 4 6 06 Keyanna Harris 0-1 0-1 0-0 0 0 0 0 05 Niqia Greene 2-3 2-3 2-2 1 0 12 Laura Quevedo 1-4 1-3 0-0 2 5 15 Necole Sterling 0-1 0-1 0-0 0 1 25 Khalia Prather 1-1 0-0 2-2 0 1	6 10 0 1 7 1	0 12 1 0 1 8 1 3 2 0 4 4	0 0 0 0 0 0 0 0 0 0 0 0 0 0 0 0 0 0 0 0	0 2 1 1 2 0 2	0 1 0 0 0 0	3 2 1 0 0	33 29 3 15 20 9

,, - · · · · · · · · · · · · · · ·	Banl	United		als Fi r Cora				-						
Arizona State 65 • 3-0														
		Total	3-Ptr		Ret	ound	s							
## Plaver		FG-FGA	FG-FGA	FT-FTA	Off	Def T	ot	PF	TP	Α	TO	Blk	Stl	Min
21 Brunner, Sophie	f	2-2	0-0	0-0	2	4	6	3	4	2	4	0	0	35
24 Moos, Kelsev	f	3-5	2-3	2-2	2	2	4	3	10	1	2	0	0	28
oo Hempen, Katie	q	6-13	3-8	2-2	1	1	2	4	17	2	2	0	1	24
10 Amukamara, Promise	q	4-9	1-1	4-8	2	1	3	4	13	2	1	0	0	22
23 Davis, Elisha	g	4-11	2-5	1-2	1	1	2	1	11	2	1	0	1	38
1 Hawkins, Arnecia		1-5	1-2	1-2	0	3	3	1	4	0	2	0	0	22
11 Amukamara, Peace		0-3	0-0	0-0	0	0	0	1	0	2	1	0	0	8
22 Dornstauder, Quinn		2-3	0-0	0-0	1	3	4	1	4	0	2	2	0	14
43 Normen, Eliza		0-1	0-0	2-4	0	2	2	0	2	0	0	0	0	9
Team					3	2	5				2			
Totals		22-52	9-19	12-20	12	19 3	31	18	65	11	17	2	2	200
3FG % 1st Half: 4-10 40.0% FT % 1st Half: 5-10 50.0% MIAMI 61 • 2-2		half: 5				9-19 .2-20								lebour 1
		Total	3-Ptr			oound	s.							
## Player		FG-FGA	FG-FGA	FT-FTA	Off	Def T	ot	PF	TP	Α	TO	Blk	Stl	Min
1 Jassany Williams	f	1-2	0-0	1-1	3	5	8	3	3	0	4	1	1	25
3 Jessica Thomas	g	2-4	0-1	1-2	0	0	0	3	5	2	5	0	1	18
5 Nigia Greene	g	0-3	0-1	0-0	0	1	1	0	0	0	0	0	2	16
12 Laura Quevedo	g	1-3	1-2	3-4	2	7	9	3	6	1	1	1	0	27
23 Adrienne Motley	g	9-16	1-3	2-2	1	2	3	4	21	0	1	1	0	3:
10 Michelle Woods		3-7 2-6	0-0 1-4	3-3 0-0	0	3	3	3	9	2	0	0	0	2:
15 Necole Sterling					0	0	0		0					2.
		0-2 2-2	0-0	0-0	1	1	2	2	4	0	1	0	1	-
30 Erykah Davenport			0.0	0.0	- 1	- 1		1	0					
Erykah Davenport Suriya McGuire		4-7	0-0	0-0	1	1	2	1	8	0	0	0	0	23
30 Erykah Davenport			0-0	0-0	2	3	2	1 21	61	6	0 1	0	7	
30 Erykah Davenport 33 Suriya McGuire Team Totals FG % 1st Half: 8-24 33.3% FG % 1st Half: 2-5 40.0% FT % 1st Half: 6-8 75.0% Officials: Mark McClenney, Roy G Fechnical fouls: Arizona State-Nc	2nd 2nd	4-7 24-52 half: 16 half: 4	3-11 -28 57.1 -6 16.7 -5 80.0	10-13 % Gan	10 ne: 2	3 25 3 4-52	2 5 35 46. 27.	21 2% 3%	-		1	_	7	20i
30 Erykah Davenport 33 Suriya McGuire Team Totals FG % 1st Half: 8-24 33.3% FG % 1st Half: 2-5 40.0% FT % 1st Half: 6-8 75.0% Officials: Mark McClenney, Roy G Fechnical fouls: Arizona State-Nc	2nd 2nd	4-7 24-52 half: 16 half: 4	3-11 -28 57.1 -6 16.7 -5 80.0	10-13 % Gan	10 ne: 2	3 25 3 4-52 3-11	2 5 35 46. 27.	21 2% 3%	-		1	_	7	200 Deadb
Serykah Davenport Suriya McGuire Team Totals FG % 1st Half: 8-24 33.3% SFG % 1st Half: 2-5 40.0% Ff % 1st Half: 6-8 75.0% Orichnical Foliation Foliation Cerchnical Foliation Service	2nd 2nd iulber one. I	4-7 24-52 half: 16 half: 1 half: 4 ran, Kevir	3-11 -28 57.1 -6 16.7 -5 80.0	10-13 % Gan	10 ne: 2	3 25 25 24-52 3-11 0-13	2 5 35 46. 27. 76.	21 2% 3% 9%	61 or	6	1 15	4	7	200 Deadb sebour 2
Service Service Service	2nd 2nd sulbeyone. N	4-7 24-52 half: 16 half: 1 half: 4 ran, Kevir tIAMI-No	3-11 -28 57.1 -6 16.7 -5 80.0 n Dillard ne.	10-13 % Gan	10 ne: 2	3 25 3 4-52 3-11 0-13	2 5 35 46. 27. 76.	21 2% 3% 9% In Paint	61 of	6	1 15	4	7	200 Deadb sebour 2
30 Erykah Davenport 33 Suriya McGuire Team Totals FG % 1st Half: 8-24 33.3% FG % 1st Half: 2-5 40.0% FT % 1st Half: 6-8 75.0% Officials: Mark McClenney, Roy Crechnical Fouls: Arizona State-Nottendance: 584 Score by periods	2nd 2nd iulber one. I	4-7 24-52 half: 16 half: 1 half: 4 ran, Kevir tIAMI-No	3-11 -28 57.1 -6 16.7 -5 80.0 n Dillard ne.	10-13 % Gan	10 ne: 2	3 25 25 24-52 3-11 0-13	2 5 35 46. 27. 76.	21 2% 3% 9%	61 or	6	1 15	4	7	20l Deadb sebou 2

Last FG - ASU 2nd-02:39, UM 2nd-00:02. Largest lead - ASU by 6 2nd-14:04, UM by	10 1st-11	:24.					core ti					
Official Basketball Box Scor Wisconsin vs MIAMI	e Ga	me Tota	als Fi	nal	Statis	tics						
12/04/14 7:05 p.m. at Banl	c United	Cente	r Cora	l Ga	bles,	Fla.						
Wisconsin 54 • 1-5		3-Ptr										
## Plaver	Total	S-Ptr FG-FGA	l		ounds	PF	TP			Blk		Min
## Player 25 Johnson, Michala f	0-0	0-0	0-0	1	1 2		0	0	10	U BIK	Sti O	MIN
35 Gulczynski, Jacki f	6-7	2-2	4-4	0	2 2		18	1	3	0	1	31
01 Whyte, Dakota q	2-5	0-0	0-0	0	3 3		4	1	6	1	1	29
04 Bauman, Nicole q	6-13	2-6	4-4	0	2 2		18	4	4	0	3	40
22 Cichy, Tessa q	2-3	0-0	3-4	1	4 5		7	3	3	0	1	26
03 Brown, AnnMarie	0-0	0-0	0-0	1	3 4		0	1	1	0	0	14
23 McMorris, Cayla	0-2	0-1	0-0	Ô	4 4		ő	1	2	1	0	23
24 Johnson, Malayna	3-5	0-0	1-2	0	4 4	3	7	0	6	1	0	28
Team				0	4 4		-		2			
Totals	19-35	4-9	12-14	3	27 30	16	54	11	28	3	6	200
FG % 1st Half: 11-19 57.9% 2nd	I half: 8-	-16 50.0	10/ Can		9-35 5	4.3%						Deadball
		-3 33.3				4.4%						ebounds
FT % 1st Half: 2-2 100.0 2nd	half: 10	-12 83.3	% Gan	ne: 1	2-14 8	5.7%						2
MIAMI 66 • 5-2	Total	3-Ptr			nounds							
Dieves		3-Ptr FG-FGA				PF	wal					
## Player 21 Jassany Williams f	4-8	n-n	0-0	3			TP 8	0 0	10	Blk 1		Min 29
	1-11	1-6	2-2	1	0 1		5	1	2	0	2	26
03 Jessica Thomas g	2-5	1-6	2-2	4	0 4		7	2	1	0	2	25
12 Laura Quevedo g 23 Adrienne Motlev g	9-17	1-3	2-2	4	3 7		21	6	3	0	2	31
	7-16	2-4	3-6	1	1 7		19	0	0	0	5	27
33 Suriya McGuire q 00 Kevanna Harris	0-0	0-0	0-0	0	0 0		0	0	1	0	2	6
os Nigia Greene	1-3	1-3	0-0	0	0 0		3	0	0	0	0	11
10 Michelle Woods	0-5	0-3	0-0	2	2 4		0	0	2	1	2	16
15 Necole Sterling	1-6	1-5	0-0	0	0 0		3	0	1	0	0	16
25 Khaila Prather	0-1	0-0	0-0	1	1 2		0	0	0	0	0	8
30 Erykah Davenport	0-0	0-0	0-0	0	2 2		0	0	0	0	1	5
Team	0-0	0-0	0-0	5	3 8		۰					,
Totals	25-72	7-27	9-12	21	13 34		66	9	11	2	18	200
							001	_		-		
	half: 10 half: 2	-31 32.3 -12 16.7		ne: 2	5-72 3	4.7%						Deadball
	i haif: 2- I haif: 8-			ne: ne: '		5.9%					н	2
Officials: Kathleen Lynch, Denise Broo Technical fouls: Wisconsin-None, MIAI	ks, Josep	h Vaszily										
Attendance: 593	rii-ivone.											
Score by periods 1st		otal			Delete	In	01		2nd	Fa		Daniel .
Wisconsin 27 MIAMI 36		56			Points WIS	Paint 24	T/ 1		hanc 3	e Br	sak 5	Bench 7
								3	19			

11/17/14 7:00 at Murf														
MIAMI 48 • 1-1														
		Total	3-Ptr			oun								
## Player			FG-FGA						TP			Blk		
21 Jassany Williams	f	1-4	0-0	2-2	2	4	6	2	4	0	1	2	3	25
03 Jessica Thomas	g	6-16	3-6	2-3	0	2	2	2	17	0	3	0	0	29
10 Michelle Woods	g	2-8	0-2	7-13	1	3	4	4	11	0	3	0	1	28
23 Adrienne Motley	g	0-5	0-0	0-0	2	1	3	2	0	0	1	0	1	20
33 Suriya McGuire	g	2-7	0-2	2-2	1	5	6	2	6	3	1	2	1	34
oo Keyanna Harris		0-0	0-0	0-0	0	0	0	1	0	0	1	0	0	
os Nigia Greene		3-7 0-3	2-5 0-2	2-2	0	3	3	2	10	0	2	0	1	19
12 Laura Quevedo						3							2	
15 Necole Sterling		0-3	0-2	0-0	1		4	4	0	0	0	0		15
25 Khaila Prather 30 Erykah Davenport		0-0	0-0	0-0	0	3	3	1	0	0	0	0	0	6
		0-0	0-0	0-0	0	1	1	1	U	U	2	1	٥	
Team Totals		14-53	5-19	15-22		28	37	24	48	5	20	5	9	200
			1-30 36.7		ne: 1									
3FG % 1st Half: 0-8 0.09 FT % 1st Half: 6-11 54.59 Middle Tennessee 53 •	6 2nd	half: 5		5% Gan	ne: 1 ne: !	5-19	26	3%						
FT % 1st Half: 6-11 54.59	6 2nd	i half: 5 i half: 9	-11 45.5 -11 81.8	5% Gan	ne: !	5-19 5-22	26 68	3%						tebour
FT % 1st Half: 6-11 54.59 Middle Tennessee 53 •	6 2nd	half: 5 half: 9	-11 45.5 -11 81.6	5% Gan 3% Gan	ne: 1	5-19 5-22 ooun	26 68 ds	.3% .2%	трІ		TO	RIL	R	4
FT % 1st Half: 6-11 54.59 Middle Tennessee 53 • ## Player	1-1	half: 5 half: 9 Total	3-Ptr	5% Gan 8% Gan	ne: 1	5-19 5-22 ooun Def	26 68 ds Tot	.3% .2% PF	TP		TO 2		StI	Mir
FT % 1st Half: 6-11 54.59 Middle Tennessee 53 • ## Player 22 REUTER, Rebecca	1-1 f	half: 5 half: 9	-11 45.5 -11 81.6	5% Gan 3% Gan	ne: 1	5-19 5-22 ooun	26 68 ds	.3% .2%	TP 5	A 1 3	TO 3 2	Blk 0	R	Min
FT % 1st Half: 6-11 54.59 Middle Tennessee 53 ◆ ## Player 22 REUTER, Rebecca 05 CASON, Shanice	1-1 f	Total FG-FG/ 2-6 0-3	3-Ptr FG-FGA	FT-FTA	Ret Off	5-19 5-22 oouni Def	26 68 ds Tot 4 1	.3% .2% PF 4	5	1	3	0	Stl 1	Mir 19
FT % 1st Half: 6-11 54.59 Middle Tennessee 53 • ## Player 22 REUTER, Rebecca 05 CASON, Shanice 10 SELLS, MacKenzie	1-1 f g	Total FG-FG/	3-Ptr FG-FGA 1-3 0-2	5% Gan 3% Gan FT-FTA 0-0 0-2	Ret Off	5-19 5-22 oouni Def 3	26 68 ds Tot	.3% .2% PF 4	5 0	1	3	0	Stl 1	Mir 19
FT % 1st Half: 6-11 54.59 Middle Tennessee 53 ◆ ## Player 22 REUTER, Rebecca 05 CASON, Shanice	1-1 f	Total FG-FG/ 2-6 0-3 1-2	3-Ptr FG-FGA 1-3 0-2 1-2	FT-FTA 0-0 0-2 0-0	Ret Off	5-19 5-22 sound Def 3 1 2	26 68 ds Tot 4 1	2% PF 4 4 2	5 0 3	1 3 0	2 2	0	Stl 1 0 0	Min 19 19 24
FT % 1st Half: 6-11 54.59 Middle Tennessee 53 • ### Player 22 REUTER, Rebecca 05 CASON, Shanice 10 SELLS, MacKenzie 24 DOW, China	f g g g	Total FG-FG/ 2-6 0-3 1-2 5-13	3-Ptr FG-FGA 1-3 0-2 1-2 1-6	FT-FTA 0-0 0-2 0-0 7-12	Ret Off 1 0 1 2	5-19 5-22 sound Def 3 1 2	26 68 ds Tot 4 1 3 7	2% PF 4 4 2 2	5 0 3 18	1 3 0	3 2 2 1	0 0 0	Stl 1 0 0 2	Min 19 19 24 40
FT % 1st Half: 6-11 54.59 Middle Tennessee 53 • ## Player 22 REUTER, Rebecca 5 CASON, Shanice 10 SELLS, MacKenzie 24 DOW, China 24 JONES, Olivia	f g g g	Total FG-FG/ 2-6 0-3 1-2 5-13 5-7	3-Ptr FG-FGA 1-3 0-2 1-2 1-6 2-4	FT-FTA 0-0 0-2 0-0 7-12 5-6	Ret Off 1 0 1 2 1	5-19 5-22 sound Def 3 1 2 5	26 68 Tot 4 1 3 7	2% PF 4 4 2 2 2	5 0 3 18 17	1 3 0 1	3 2 2 1 4	0 0 0 0	Stl 1 0 0 2 1	Mir 19 19 19 24 40
FT % 1st Half: 6-11 54.59 Middle Tennessee 53 • ### Player ### Player ### SELLS, Rebecca ### SELLS, MacKenzie ### JONES, Olivia ### JONES, Olivia ### SISSOM, Abbey	f g g g	Total FG-FG/ 2-6 0-3 1-2 5-13 5-7 0-1	3-Ptr FG-FGA 1-3 0-2 1-6 2-4 0-1	FT-FTA 0-0 0-2 0-0 7-12 5-6 0-0	Ret Off 1 0 1 2 1 0 0	5-19 5-22 bound Def 3 1 2 5 10 0	26 68 ds Tot 4 1 3 7 11	2% PF 4 4 2 2 2 0	5 0 3 18 17 0	1 3 0 1 1	3 2 2 1 4	0 0 0 0 0	Stl 1 0 0 2 1 1 1	Min 19 19 24 40 8 20
FT % 1st Half: 6-11 54.59 Middle Tennessee 53 • ## Player 22 REUTER, Rebecca 5 CASON, Shanice 10 SELLS, MacKenzie 24 DOW, China 31 JONES, Olivia 33 SISSOM, Abbey 25 EDWARDS, Brea	f g g g	Total FG-FG/I 2-6 0-3 1-2 5-13 5-7 0-1 2-6	3-Ptr FG-FGA 1-3 0-2 1-6 2-4 0-1 2-6	FT-FTA 0-0 0-2 0-0 7-12 5-6 0-0 0-0	Ret Off 1 0 1 2 1 0 0 0	5-19 5-22 bound Def 3 1 2 5 10 0 4	26 68 Tot 4 1 3 7 11 0 4	PF 4 4 2 2 2 0 2	5 0 3 18 17 0 6	1 3 0 1 1 0 0	3 2 2 1 4 1 0	0 0 0 0 0	Stl 1 0 0 2 1 1 0 0	Mir 19 19 19 24 40 8 20
FT % 1st Half: 6-11 54.59 Middle Tennessee 53 • ### Player ### CASON, Shanice ### CASON, Shanice #### CASON, Shanice #### DOW, China #### DOW, China ##### DOW, China ###################################	f g g g	Total FG-FG/ 2-6 0-3 1-2 5-13 5-7 0-1 2-6 0-3	3-Ptr FG-FGA 1-3 0-2 1-2 1-6 2-4 0-1 2-6 0-2	FT-FTA 0-0 0-2 0-0 7-12 5-6 0-0 0-0	Ret Off 1 0 1 2 1 0 0 0 0	5-19 5-22 5-22 5-22 5-22 3 1 2 5 10 0 4 1	26 68 Tot 4 1 3 7 11 0 4	PF 4 4 2 2 2 0 2 1	5 0 3 18 17 0 6	1 3 0 1 1 0 0 4	3 2 2 1 4 1 0 2	0 0 0 0 0 0	Stl 1 0 0 2 1 1 0 0 0	Mir 19 19 19 40 8 20 17
FT % 1st Half: 6-11 54.59 Middle Tennessee 53 • ### Player ### Player ### SEUTER, Rebecca ### SEULS, MacKenzle ### DOW, China ### JONES, Olivia ### SISSOM, Abbey ### SEUSM, Abbey ###	f g g g	Total FG-FG/6 0-3 1-2 5-13 5-7 0-1 2-6 0-3 0-1 1-1 1-1	3-Ptr FG-FGA 1-3 0-2 1-2 1-6 2-4 0-1 2-6 0-2 0-0	FT-FTA 0-0 0-2 0-0 7-12 5-6 0-0 0-0 0-0 2-2	Ret Off 1 0 1 2 1 0 0 0 1 0 1 0 1	5-19 5-22 5-22 5-22 5-22 10 2 5 10 4 1 0	26 68 Tot 4 1 3 7 11 0 4 1 1 1 1	PF 4 4 2 2 2 0 2 1 1	5 0 3 18 17 0 6 0 2	1 3 0 1 1 0 0 4 0	3 2 2 1 4 1 0 2 1 2	0 0 0 0 0 0 0 0	Sti 1 0 0 2 1 1 0 0 0 1	Mir 19 19 19 24 40 8 20 17
FT % is Half: 6-11 54.5% Middle Tennessee S3 • \$\frac{\pmax}{22}\$ Player 22 REUTER, Rebecca 55 CASON, Shanker 55 CASON, Shanker 56 CASON, Shanker 56 CASON, Shanker 57 CASON, Shanker 57 CASON, Shanker 58 SON, Albay 58 SSON, Albay 59 SSON, Albay 59 SSON, Albay 50 SSON, Albay	f g g g	Total FG-FG/0-3 1-2 5-13 5-7 0-1 2-6 0-3 0-1 0-1	3-Ptr FG-FGA 1-3 0-2 1-2 1-6 2-4 0-1 2-6 0-2 0-0 0-0	5% Gars FT-FTA 0-0 0-2 0-0 7-12 5-6 0-0 0-0 0-0 2-2 0-0	Ret Off 1 0 1 2 1 0 0 0 1 0 1 0 0 1 0 0 1 0 0 0 1 0 0 0 0 1 0	5-19 5-22 bounn Def 3 1 2 5 10 0 4 1 0 1 1	26 68 Tot 4 1 3 7 11 0 4 1 1 1 1 2	PF 4 4 2 2 2 0 2 1 1 3	5 0 3 18 17 0 6 0 2	1 3 0 1 1 0 0 4 0	3 2 2 1 4 1 0 2 1	0 0 0 0 0 0 0 0 0	Sti 1 0 0 2 1 1 0 0 1 0 0 1 0 0	Min 19 19 19 19 19 19 19 19 19 19 19 19 19
iri vist Half: 6-11 S4.59 Middle Tennesses 53 • x Player 22 REUTER, Rebecca CASON, Shanice 10 SELIS, MacKenzie 10 SELIS, MacKenzie 25 DOW, China 24 JONES, Olivia 25 JONES, Olivia 26 JONARDS, Brea 27 JONARDS, Brea 27 JONARDS, Brea 28 PETTY, Tuby 29 WILLIAMS, Caya 29 PORTER, Tianna 21 WARDEN, Caroline Team 20 Team 21 Team 22 Team 23 Team 24 Team 25 Team 26 Team 26 Team 26 Team 27 Team 27 Team 28 Team 28 Team 28 Team 28 Team 28 Team 29 Team 29 Team 29 Team 20	f g g g	Total FG-FG/ 2-6 0-3 1-2 5-13 5-7 0-1 0-1 1-1 0-1	3-Ptr FG-FGA 1-3 0-2 1-6 1-7 1-8 1-8 1-9 1-9 1-9 1-9 1-9 1-9 1-9 1-9 1-9 1-9	5% Gar 3% Gar 0-0 0-2 0-0 7-12 5-6 0-0 0-0 2-2 0-0 0-1 0-0	Ret Off 1 0 1 2 1 0 0 0 1 1 0 0 0 0 0 0 0 0 0 0	5-19 5-22 00unn Def 3 1 2 5 10 0 4 1 0 1 1 1 4	26 68 ds Tot 4 1 3 7 11 0 4 1 1 1 2 1 4	PF 4 4 2 2 2 1 1 3 2 1 1	5 0 3 18 17 0 6 0 2 0 2	1 3 0 1 1 0 0 4 0 0 0	3 2 2 1 4 1 0 2 1 2 1 2 4	0 0 0 0 0 0 0 0 0	Sti 1 0 0 2 1 1 0 0 1 1 1 1	Mir 19 19 19 24 40 8 20 17 15 6
FIT's 1st Half: 6-11 S4.59 Middle Tennessee 53 • 22 Player 22 REUTER, Rebecca 05 CASON, Shanice 13 EUS, MACKENIE 14 DOWN, China 15 EUS, MACKENIE 15 EUWARDS, Brea 16 PETTY, TY 12 LYON, Gabby WILLIAMS, Caya 19 PORTER, Tianna WARDEN, Caroline	f g g g	Total FG-FG/6 0-3 1-2 5-13 5-7 0-1 2-6 0-3 0-1 1-1 1-1	3-Ptr FG-FGA 1-3 0-2 1-6 1-7 1-8 1-8 1-9 1-9 1-9 1-9 1-9 1-9 1-9 1-9 1-9 1-9	5% Gar 3% Gar 9% Gar 10-0 0-0 0-2 0-0 7-12 5-6 0-0 0-0 0-0 2-2 0-0 0-1	Ret Off 1 0 1 2 1 0 0 0 1 1 0 0 0 0 0 0 0 0 0 0	5-19 5-22 00unn Def 3 1 2 5 10 0 4 1 0 1 1 1 4	26 68 Tot 4 1 3 7 11 0 4 1 1 1 1 2	PF 4 4 2 2 2 0 0 2 1 1 3 2 1	5 0 3 18 17 0 6 0 2 0 2	1 3 0 1 1 0 0 4 0 0 0	3 2 2 1 4 1 0 2 1 2 1 2	0 0 0 0 0 0 0 0 0	Sti 1 0 0 2 1 1 0 0 1 1 1 1	Min 19 19 19 19 19 19 19 19 19 19 19 19 19
Middle Tennessee 53 • ### Player #### Player ##### Player #### Player ##### Player ##### Player ##### Player ##### Player ###################################	f 9 9 9 9 9	Total FG-FGA 2-6 0-3 1-2 5-13 5-7 0-1 1-1 0-1 16-45 d half: 6 d ha	3-Ptr FG-FGA 1-3 0-2 1-2 1-6 2-4 0-1 2-6 0-0 0-0 0-0 0-0 7-26	FT-FTA 0-0 0-2 0-0 7-12 5-6 0-0 0-0 2-2 0-0 14-23 3% Gara	Ret Off 1 0 1 2 1 0 0 0 1 1 0 0 0 0 0 0 0 0 0 0	5-19 5-22 5-22 5-22 5-26 3 1 2 5 10 0 4 1 1 0 1 1 1 4 3 3 6-45 7-26	26 68 ds Tot 4 1 3 7 11 0 4 1 1 1 1 2 1 4 40 35 26	PF 4 4 2 2 2 0 0 2 1 1 3 2 1 1 25 6% 9%	5 0 3 18 17 0 6 0 2 0 2	1 3 0 1 1 0 0 4 0 0 0	3 2 2 1 4 1 0 2 1 2 1 2 4	0 0 0 0 0 0 0 0 0	Sti 1 0 0 2 1 1 1 0 0 1 1 1 8	Mir 19 19 19 19 19 19 19 19 19 19 19 19 19
"Tr us trial": 6-11 5-45 Widdle Tennesses 53 • ## Player 22 REUTER, Rebecca 6500, Shanice 6500, Shanice 6500, Shanice 12 Down, China 13 DNES, Olivia 13 SISSOM, Abbey 14 Down, China 15 Down, China 16 Down, China 17 Down, China 18 D	f g g g g g g g g g g g g g g g g g g g	Total FG-FG/FG/FG/FG/FG/FG/FG/FG/FG/FG/FG/FG/FG/F	3-Ptr FG-FGA 1-3 0-2 1-6 2-4 0-1 2-6 0-2 0-0 0-0 0-0 7-26 1-4 21-4 2-5 46.2 2-3 34.8 1-4 21-4 2-6 6-23 34.8 1-15 46.2 0-8	FT-FTA 0-0 0-2 0-0 7-12 5-6 0-0 0-0 2-2 0-0 14-23 3% Gara	Ret Off 1 0 0 0 1 0 0 7 7 ne: 1 ne: 1	5-19 5-22 5-22 5-22 5-26 3 1 2 5 10 0 4 1 1 0 1 1 1 4 3 3 6-45 7-26	26 68 ds Tot 4 1 3 7 11 0 4 1 1 1 1 2 1 4 40 35 26	PF 4 4 2 2 2 0 0 2 1 1 3 2 1 1 25 6% 9%	5 0 3 18 17 0 6 0 2 0 2	1 3 0 1 1 1 0 0 4 0 0 0 0	3 2 2 1 4 1 0 2 1 2 1 2 4	0 0 0 0 0 0 0 0 0	Sti 1 0 0 2 1 1 0 0 1 1 1 1 8 E R	Min 19 11 12 4 40 8 20 11 11 11 11 11 11 11 11 11 11 11 11 11
Middle Tennessee 53 • Middle Tennessee 53 • Player 22 REUTER, Rebecca CASON, Shanice 10 SELLS, MacKenzie 10 SELS, MacKenzie	f g g g g g g g g g g g g g g g g g g g	Total FG-FG/I 2-6 0-3 1-2 5-13 5-7 0-1 1-1 0-1 16-45 i half: 6 i half: 7 i half: 8 i h	3-Ptr FG-FGA 1-3 0-2 1-2 1-6 2-4 0-1 2-6 0-0 0-0 0-0 0-0 7-26	FT-FTA 0-0 0-2 0-0 7-12 5-6 0-0 0-0 2-2 0-0 14-23 3% Gara	Ret Off 1 0 0 0 1 0 0 7 7 ne: 1 ne: 1	5-19 5-22 5-22 5-22 5-26 3 1 2 5 10 0 4 1 1 0 1 1 1 4 3 3 6-45 7-26	26 68 ds Tot 4 1 3 7 11 0 4 1 1 1 1 2 1 4 4 4 0 0 6 0 0 0 0 0 0 0 0 0 0 0 0 0 0	2% PF 4 4 2 2 2 2 0 2 1 1 1 25 6% 9%	5 0 3 18 17 0 6 0 2 0 2 0 5 3	1 3 0 1 1 1 0 0 4 0 0 0 0	3 2 2 1 4 1 0 0 2 1 2 1 2 2 4 2 2 2 2 2 2 2 2 2 2 2 2 2	0 0 0 0 0 0 0 0 0 0 0 1 1 1	Stil 1 0 0 0 2 1 1 1 0 0 0 1 1 1 1 8 E R	Mirror 19 19 19 19 19 19 19 19 19 19 19 19 19

Illinois State 44 • 0 • 5	0-3 6-8 0-0	1 2 2 3 0 2 2 6 0 1	ot PF 3 1 5 1 2 1 8 2 1 2	TP 6 10 6 16 0	0 1 0	O BIK 3 3 7 0 3 0 5 0	0 1 0	Min 25 24
za Player FG-FGA FG-FG o CRUMP, Octavia f 3-6 0-0 11 HALL, Stekara g 2-12 0-3 2a WINGE, Katy g 3-9 0-2 25 STEWART, Taylor g 6-11 0-2 45 FREEMAN, Mackenzie g 0-6 0-3 SMTH, Colleene 0-4 0-0 21 BESS, Zenobia 1-1 0-0 31 TOLAR, Kelii 1-3 0-1	0-3 6-8 0-0 4-5 0-2 2-4	Off Def T 1 2 2 3 0 2 2 6 0 1	ot PF 3 1 5 1 2 1 8 2 1 2	6 10 6 16	0 1 0	3 3 7 0 3 0	0 1 0	25
03 CRUMP, Octavia f 3-6 0-0 11 HALL, Stekara g 2-12 0-3 24 WINGE, Katyor g 3-9 0-2 25 STEWART, Taylor g 6-11 0-2 45 FREEMAN, Mackenzie g 0-6 0-3 01 SMITH, Colleene 0-4 0-0 21 BESS, Zenobia 1-1 0-0 31 TOLAR, Kelii 1-3 0-1	0-3 6-8 0-0 4-5 0-2 2-4	1 2 2 3 0 2 2 6 0 1	3 1 5 1 2 1 8 2 1 2	6 10 6 16	0 1 0	3 3 7 0 3 0	0 1 0	25
11 HALL, Stekara 9 2-12 0-3 22 WINGE, Katy 9 3-9 0-2 23 STEWART, Taylor 9 6-11 0-2 45 FREEMAN, Mackenzie 9 0-6 0-3 5 SMITH, Colleene 0-4 0-0 21 BESS, Zenobia 1-1 0-0 3 TOLAR, Kelli 1-3 0-1	6-8 0-0 4-5 0-2 2-4	2 3 0 2 2 6 0 1	5 1 2 1 8 2 1 2	10 6 16	0 0	7 0 3 0	1	
24 WINGE, Katy 9 3-9 0-2 32 STEWART, Taylor 9 6-11 0-2 45 FREEMAN, Mackenzie 9 0-6 0-3 01 SMITH, Colleene 0-4 0-0 21 BESS, Zenobia 1-1 0-0 31 TOLAR, Kelli 1-3 0-1	0-0 4-5 0-2 2-4	0 2 2 6 0 1	2 1 8 2 1 2	6 16	0	3 0	0	24
32 STEWART, Taylor g 6-11 0-2 45 FREEMAN, Mackenzie g 0-6 0-3 01 SMITH, Colleene 0-4 0-0 21 BESS, Zenobia 1-1 0-0 31 TOLAR, Kelli 1-3 0-1	4-5 0-2 2-4	2 6	8 2	16	0			
45 FREEMAN, Mackenzie g 0-6 0-3 01 SMITH, Colleene 0-4 0-0 21 BESS, Zenobia 1-1 0-0 31 TOLAR, Kelli 1-3 0-1	0-2 2-4	0 1	1 2			5 0		3:
01 SMITH, Colleene 0-4 0-0 21 BESS, Zenobia 1-1 0-0 31 TOLAR, Kelli 1-3 0-1	2-4			01			2	30
21 BESS, Zenobia 1-1 0-0 31 TOLAR, Kelli 1-3 0-1		113				2 0	0	3!
31 TOLAR, Kelli 1-3 0-1	0-0		4 2	2	1	2 0	2	2:
		2 0		2	1	2 1	0	13
	0-0	0 1	1 0	2	0	2 0	0	19
Team Totals 16-52 0-11	42.22			44			-	200
Totals 16-52 0-11	12-22	10 24 3	14 13	44	5 2	/ 4	5	200
FT % 1st Half: 8-11 72.7% 2nd half: 4-11 36 MIAMI 95 • 3-2 Total 3-Ptr		ne: 12-22						
## Player FG-FGA FG-FG				TP	АТ	O Blk	Stil	Mi
21 Jassany Williams f 2-7 0-0	0-0	5 2	7 1	4	0	2 1	2	18
03 Jessica Thomas q 6-10 2-6	0-0	0 1	1 2	14		3 0	1	23
os Nigia Greene g 6-15 2-7	2-2	1 1	2 2	16	0	2 0	3	2:
12 Laura Quevedo q 2-5 1-4	2-2	1 6	7 1	7	1	1 0	2	2:
23 Adrienne Motley q 7-9 1-1	1-3	2 2	4 1	16	2	0 0	1	18
oo Keyanna Harris 4-5 1-2		0 2	2 2	9	3	2 1	2	17
10 Michelle Woods 4-11 0-3	0-0	2 4	6 3	8	1	2 0	1	20
15 Necole Sterling 3-4 1-2		2 1	3 0	7		1 0	3	19
25 Khaila Prather 1-5 0-0	0-1	2 3	5 2	2	0	2 1	0	15
30 Erykah Davenport 1-3 0-0	3-4	0 2	2 5	5		1 1	0	15
33 Suriya McGuire 3-6 1-2 Team	0-0	2 2	4 2	7	1	0 0	2	1:
			8					

Official Basketball Box 9 Jacksonville vs MIAMI 12/06/14 4:23 p.m. at		e Ga	me Tota	als Fi	nal:	Stati	isti	cs						
	Banl	kUnited	Cente	r Cora	l Ga	bles	, FI	a.						
Jacksonville 36 • 2-5														
		Total	3-Ptr			ounc								
## Player				FT-FTA					TP		TO		StI	Min
01 BRIGGS, Loliya	*	1-6	1-1	4-4	0	2	2	1	7	1	4	0	1	26
13 DAWKINS, Kimberly 22 REDDICK, Sherranda	*	2-5 1-6	0-0	1-2	5	8	13	1 2	5	1 2	7	0	1	29
24 BROWN, Briona	*	3-9	2-3	6-7	1	5	6	4	14	1	5	0	1	34
42 VERNET, Jenny	*	0-2	0-0	0-0	2	1	3	2	0	0	1	1	ô	21
02 FORTE', LaDeyah		0-1	0-0	0-0	0	Ô	0	0	0	0	3	Ô	0	8
04 BUIE, Brandi		0-0	0-0	0-0	0	0	0	0	0	0	1	0	0	2
05 KYSER, Imani		0-0	0-0	0-0	0	0	0	1	0	0	0	0	0	1
10 ROLLINS, Jazlynd		0-3	0-0	0-0	0	0	0	2	0	0	2	0	0	16
12 WILLIAMS, Keanua		0-3	0-2	0-0	0	1	1	1	0	1	1	0	0	6
15 GORDON, Kayla 34 SULTON, Shaleighya		2-5 0-2	0-0	0-0	2	2	4	1	4	0	0	0	0	17
Team		0-2	0-0	2-2	2	5	7	U	- 2	0	1	U	-0	15
Totals		9-42	3-9	15-17	14			15	36	6	31	2	4	200
			-21 333			9-42		4%	501		-	-	- 1	leadhall
FG % 1st Half: 2-21 9.5% 3FG % 1st Half: 0-3 0.0%			-21 33.3 -6 50.0			9-42 3-9		3%						ehounds
FT % 1st Half: 8-8 100.0	2nd	half: 7	-9 77.8	% Gan	ne: 1	5-17		2%						2
MIAMI 65 • 6-2			3-Ptr											
## Plaver		Total		FT-FTA		ound Def 1		PF	TP		то	nu.	Stil	Min
na lessica Thomas	-	4-10	3-7	2-2	1	4	5	0	13	1 1	1	0	1	24
12 Laura Ouevedo	*	1-6	0-5	0-0	2	2	4	3	2	2	1	0	2	23
21 Jassany Williams	*	1-3	0-0	0-0	3	0	3	2	2	0	ô	2	4	18
23 Adrienne Motley	*	6-14	1-3	4-4	1	0	1	1	17	3	2	0	1	24
33 Suriya McGuire	*	0-4	0-2	0-0	0	1	1	2	0	2	0	0	2	17
oo Keyanna Harris		0-0	0-0	2-2	2	0	2	1	2	0	3	0	0	13
os Nigia Greene		4-8	2-4	2-2	0	1	1	1	12	1	0	0	2	19
10 Michelle Woods		1-5	0-3	1-2	1	3	4	3	3	2	1	0	2	20
15 Necole Sterling 25 Khaila Prather		1-4	1-3	0-0	3	2	5	1	2	0	3	0	2	19
30 Ervkah Davenport		4-6	0-0	1-2	1	4	5	2	9	1	2	0	1	12
Team			0.0	1.	3	2	5	-		ů	1		Î	
Totals		23-64	7-27	12-14	17	19	36	18	65	12	14	2	17	200
FG % 1st Half: 10-36 27.8%	200	l balf: 13	-28 46 4	1% Gan	ne- 2	3-64	35	9%						leadhall
3FG % 1st Half: 3-16 18.8%	2no	half: 4	11 36.4	% Gan	1e:	7-27	25	9%						ebounds
FT % 1st Half: 5-6 83.3%	2nd	half: 7	-8 87.5	% Gan	ne: 1	2-14	85	.7%						1
Officials: Ecitrym Lamarr, Karen														
Technical fouls: Jacksonville-Nor Attendance: 638	ie. Ml	AMI-None	2.											
Score by periods			otal			Points		In Paint	Of T/		2nd	Fa		Rench
Jacksonville			36			JU		12	13	2	9	0		6
MIAMI	28	37 6	55			UM		24	3		10	6		31
PIAPII														
Last FG - JU 2nd-01:24, UM 2nd-00	25.							St	ore ti	ed - :	L time			

orth Florida vs MIAMI 1/21/14 8:00 p.m. at E		e Gai «United												
orth Florida 53 • 1-2														
		Total	3-Ptr	i		oun								
≠ Player				FT-FTA				PF	TP		TO			
ZAVECKAITE, Paulina	f	4-7	0-0	2-4	2	3	5	2	10	0	0	1	0	31
RUMPH, Maiya	f	0-0	0-0	0-0	0	1	1	1	0	0	3	1	0	11
ROBINSON, Amber	f	0-3	0-0	2-4	0	4	4	1	2	1	1	0	3	27
WRIGHT, Brittney	g	3-8	0-0	0-0 6-6	0	1	1	3	13	3	1 2	0	0	32 27
SMITH, Destinee SHEPHERD, Sierra	9	1-2	0-0	0-0	0	0	U	1	2	3	1	0	0	12
		3-7	2-5			3	3	2	9	2	3		0	27
FLORIN, Bailey WARD, Flo		0-0	0-0	1-3	0	1	1	1	0	1	1	0	0	3
		3-5	1-3	0-0	0	1	1	1	7	0	0	0	0	8
LEVINGS, Lindsey		1-3	0-0	0-0	0	2	2	1	2	0	1	1	0	9
WILLIAMS, Janea JOHNSON, Kadesia		0-0	0-0	2-2	0	1	1	2	2	0	2	0	0	6
SPANE, Caitlyn		0-0	0-0	0-0	0	1	1	0	0	0	1	0	0	7
Team		0-0	0-0	0-0	3	2	5	U	U	U	1	U	U	/
Totals		18-48	4-12	13-19	6	20	26	17	53	12	17	3	4	200
IAMI 81 • 2-1														
		Total	3-Ptr		Reb	oun	is .							
		FG-FGA	FG-FGA	FT-FTA	Off	Def	Tot	PF	TP	А	то		Sti	Min
Jassany Williams	f	FG-FGA 2-5	FG-FGA 0-0	2-2	Off 1	Def 0	Tot 1	2	6	0	3	0	2	19
Jassany Williams Jessica Thomas	f	FG-FGA 2-5 4-7	FG-FGA 0-0 2-3	2-2 1-1	Off 1 0	Def 0 3	Tot 1 3	2	6	0	3	0	2	19
Jassany Williams Jessica Thomas Nigia Greene	g g	FG-FGA 2-5 4-7 2-6	FG-FGA 0-0 2-3 1-5	2-2 1-1 2-2	0 0 0	0 3 2	Tot 1 3 2	1 0	6 11 7	0 5 2	3 3 0	0	2 1 2	19 20 22
Jassany Williams Jessica Thomas Nigia Greene Laura Quevedo	9	2-5 4-7 2-6 6-9	0-0 2-3 1-5 3-6	2-2 1-1 2-2 0-0	Off 1 0 0 2	0 3 2 4	1 3 2 6	2 1 0 3	6 11 7 15	0 5 2 1	3 0 2	0 0 0	2 1 2 0	19 20 22 25
Jassany Williams Jessica Thomas Nigia Greene Laura Quevedo Adrienne Motley	g g	FG-FGA 2-5 4-7 2-6 6-9 8-10	FG-FGA 0-0 2-3 1-5 3-6 2-2	2-2 1-1 2-2 0-0 3-3	Off 1 0 0 2 3	0 3 2 4	Tot 1 3 2 6 4	2 1 0 3 0	6 11 7 15 21	0 5 2 1	3 0 2 0	0 0 0	2 1 2 0	19 20 22 25 22
Jassany Williams Jessica Thomas Nigla Greene Laura Quevedo Adrienne Motley Keyanna Harris	9	FG-FGA 2-5 4-7 2-6 6-9 8-10 0-2	FG-FGA 0-0 2-3 1-5 3-6 2-2 0-0	2-2 1-1 2-2 0-0 3-3 2-2	Off 1 0 0 2 3 1	0 3 2 4 1	Tot 1 3 2 6 4	2 1 0 3 0 3	6 11 7 15 21 2	0 5 2 1 1	3 0 2 0	0 0 0 0	2 1 2 0 0	19 20 22 25 22 15
Jassany Williams Jessica Thomas Nigla Greene Laura Quevedo Adrienne Motley Keyanna Harris Michelle Woods	9	FG-FGA 2-5 4-7 2-6 6-9 8-10 0-2 1-2	FG-FGA 0-0 2-3 1-5 3-6 2-2 0-0 0-1	2-2 1-1 2-2 0-0 3-3 2-2 0-0	0 0 0 2 3 1 1	0 3 2 4 1 0 2	Tot 1 3 2 6 4 1	2 1 0 3 0 3 2	6 11 7 15 21 2	0 5 2 1 1 1 3	3 0 2 0 0	0 0 0 0 0	2 1 2 0 0 0	19 20 22 25 22 15 21
Jassany Williams Jessica Thomas Nigia Greene Laura Quevedo Adrienne Motley Keyanna Harris Michelle Woods Necole Sterling	9	FG-FGA 2-5 4-7 2-6 6-9 8-10 0-2 1-2 2-8	FG-FGA 0-0 2-3 1-5 3-6 2-2 0-0 0-1 1-3	2-2 1-1 2-2 0-0 3-3 2-2 0-0 0-0	Off 1 0 0 2 3 1 1	0 3 2 4 1 0 2	Tot 1 3 2 6 4 1 3	2 1 0 3 0 3 2	6 11 7 15 21 2 2 5	0 5 2 1 1 1 3	3 0 2 0 0 0 0	0 0 0 0 0 0	2 1 2 0 0 0 0	19 20 22 25 22 15 21 14
Jassany Williams Jassica Thomas Singia Greene Laura Quevedo Adrienne Motley Keyanna Harris Michelle Woods Necole Sterling Khalla Prather	9	FG-FGA 2-5 4-7 2-6 6-9 8-10 0-2 1-2 2-8 0-5	FG-FGA 0-0 2-3 1-5 3-6 2-2 0-0 0-1 1-3 0-0	2-2 1-1 2-2 0-0 3-3 2-2 0-0 0-0 3-4	Off 1 0 0 2 3 1 1 1 4	0 3 2 4 1 0 2 4	Tot 1 3 2 6 4 1 3 5	2 1 0 3 0 3 2 1 3	6 11 7 15 21 2 2 5	0 5 2 1 1 1 3 1 0	3 3 0 2 0 0 0 0 3 1	0 0 0 0 0 0 0	2 1 2 0 0 0 0 0	19 20 22 25 22 15 21 14 13
Jassany Williams Jassica Thomas Nigia Greene Laura Quevedo Adrienne Motley Keyanna Harris Michelle Woods Necole Sterling Khalla Prather Erykah Davenport	9	FG-FGA 2-5 4-7 2-6 6-9 8-10 0-2 1-2 2-8 0-5 1-5	FG-FGA 0-0 2-3 1-5 3-6 2-2 0-0 0-1 1-3 0-0 0-0	2-2 1-1 2-2 0-0 3-3 2-2 0-0 0-0 3-4 0-0	Off 1 0 0 2 3 1 1 1 4	0 3 2 4 1 0 2 4 2 3	Tot 1 3 2 6 4 1 3 5 6	2 1 0 3 0 3 2 1 3 3	6 11 7 15 21 2 2 2 5 3	0 5 2 1 1 1 3 1 0	3 3 0 2 0 0 0 3 1	0 0 0 0 0 0 0 0	2 1 2 0 0 0 0 0 0	19 20 22 25 22 15 21 14 13
Jassany Williams Jessica Thomas Silgia Greene Laura Quevedo Adrienne Motley Keyanna Harris Michelle Woods Silgia Prather Khalla Prather Silgia Prather Silgia McGuire	9	FG-FGA 2-5 4-7 2-6 6-9 8-10 0-2 1-2 2-8 0-5	FG-FGA 0-0 2-3 1-5 3-6 2-2 0-0 0-1 1-3 0-0	2-2 1-1 2-2 0-0 3-3 2-2 0-0 0-0 3-4	Off 1 0 0 2 3 1 1 1 4 1 0	0 3 2 4 1 0 2 4 2 3 3	Tot 1 3 2 6 4 1 3 5 6 4 3	2 1 0 3 0 3 2 1 3	6 11 7 15 21 2 2 5	0 5 2 1 1 1 3 1 0	3 3 0 2 0 0 0 0 3 1	0 0 0 0 0 0 0	2 1 2 0 0 0 0 0	19 20 22 25 22 15 21 14 13
Jassany Williams Jassica Thomas Nigia Greene Laura Quevedo Adrienne Motley Keyanna Harris Michelle Woods Necole Sterling Khalla Prather Erykah Davenport	9	FG-FGA 2-5 4-7 2-6 6-9 8-10 0-2 1-2 2-8 0-5 1-5 2-6	FG-FGA 0-0 2-3 1-5 3-6 2-2 0-0 0-1 1-3 0-0 0-0	2-2 1-1 2-2 0-0 3-3 2-2 0-0 0-0 3-4 0-0 2-4	Off 1 0 0 2 3 1 1 1 4	0 3 2 4 1 0 2 4 2 3 3 3	Tot 1 3 2 6 4 1 3 5 6	2 1 0 3 0 3 2 1 3 3	6 11 7 15 21 2 2 2 5 3	0 5 2 1 1 1 3 1 0	3 3 0 2 0 0 0 3 1	0 0 0 0 0 0 0 0	2 1 2 0 0 0 0 0 0	19 20 22 25 22 15 21 14 13 11 18
Jassany Williams Jessica Thomas Nigla Greene Laura Quewedo Adrienne Motley Keyanna Harris Keyanna Harris Nela Maris Nela Maris Necole Sterling Khalla Parther Erykah Davenport Totals Go is List Hall: 15-31 48.4% Totals Totals Go is List Hall: 15-31 48.4% Finish: Lauren Newton, Stammer	g g g g g g	FG-FGA 2-5 4-7 2-6 6-9 8-10 0-2 1-2 2-8 0-5 1-5 2-6 28-65 8 half: 13 8 half: 4 9 half: 9	FG-FGA 0-0 2-3 1-5 3-6 2-2 0-0 0-1 1-3 0-0 1-3 10-23 13-4 38.2 12-3 38.2 12-3 13-6 1	2-2 1-1 2-2 0-0 3-3 2-2 0-0 0-0 3-4 0-0 2-4	Off 1 0 0 2 3 1 1 1 4 1 0 5	0 3 2 4 1 0 2 4 2 3 3 3 2 7 8-65 0-23	Tot 1 3 2 6 4 1 3 5 6 4 3 8 4 6 4 3 4 3 4 3	2 1 0 3 0 3 2 1 3 3 3 3 3	6 11 7 15 21 2 2 5 3 2 7	0 5 2 1 1 1 3 1 0 0	3 0 2 0 0 0 3 1 2	0 0 0 0 0 0 0 0 1 1	2 1 2 0 0 0 0 0 0 0 0 1	19 20 22 25 22 15 21 14 13 11 18
Jassany Williams Jessica Thomas Nipja Greene Laura Quevedo Adrienne Motley Keyanna Harris Michelle Woods Hecole Szerlin Hichelle Woods Hecole Szerlin Surrya McGuire Team Totals Fi % 114 Half: 15-11 48.4% Fi % 114 Half: 15-11 48.6%	g g g g g g	FG-FGA 2-5 4-7 2-6 6-9 8-10 0-2 1-2 2-8 0-5 1-5 2-6 28-65 8 half: 13 8 half: 4 9 half: 9	FG-FGA 0-0 2-3 1-5 3-6 2-2 0-0 0-1 1-3 0-0 1-3 10-23 13-4 38.2 12-3 38.2 12-3 13-6 1	2-2 1-1 2-2 0-0 3-3 2-2 0-0 0-0 3-4 0-0 2-4	Off 1 0 0 2 3 1 1 1 4 1 0 5	0 3 2 4 1 0 2 4 2 3 3 3 2 7 8-65 0-23	Tot 1 3 2 6 4 1 3 5 6 4 3 8 4 6 4 3 4 3 4 3	2 1 0 3 0 3 2 1 3 3 3 3 3	6 11 7 15 21 2 2 5 3 2 7	0 5 2 1 1 1 3 1 0 0	3 0 2 0 0 0 3 1 2	0 0 0 0 0 0 0 0 1 1	2 1 2 0 0 0 0 0 0 0 0 1	19 20 22 25 22 15 21 14 13 11 18
Jassany Williams Jessica Thomas Nigia Greene Laura Quevedo Adrienne Motley Keyanna Harris Keyann	g g g g g g	FG-FGA 2-5 4-7 2-6 6-9 8-10 0-2 1-2 2-8 0-5 1-5 2-6 28-65 i half: 13 i half: 4 i half: 9 i half: 9	FG-FGA 0-0 2-3 1-5 3-6 2-2 0-0 0-1 1-3 0-0 1-3 10-23 13-4 38.2 12-3 38.2 12-3 13-6 1	2-2 1-1 2-2 0-0 3-3 2-2 0-0 0-0 3-4 0-0 2-4	Off 1 0 0 2 3 1 1 1 4 1 0 5	0 3 2 4 1 0 2 4 2 3 3 3 2 7 8-65 0-23	Tot 1 3 2 6 4 1 3 5 6 4 3 8 4 6 4 3 4 3 4 3	2 1 0 3 0 3 2 1 3 3 3 3 3	6 11 7 15 21 2 2 5 3 2 7	0 5 2 1 1 1 3 1 0 0 2	3 0 2 0 0 0 3 1 2	0 0 0 0 0 0 0 0 1 1	2 1 2 0 0 0 0 0 0 0 1	19 20 22 25 22 15 21 14 13 11 18
Jassany Williams Jessica Thomas Nigla Greene Laura Quevedo Adrienne Motley Adrienne Motley Adrienne Motley Michelle Woods Necole Sterling Sthalla Prather Erykah Davenport Totals Sturrya McGuire Team Totals Totals Totals Totals Sturrya McGuire Team Totals Sturrya McGuire Totals Sturrya McGuire Totals Totals Sturrya McGuire Totals Sturrya McGuire Totals Total	g g g g g g	FG-FGA 2-5 4-7 2-6 6-9 8-10 0-2 1-2 2-8 0-5 1-5 2-6 28-65 half: 13 half: 9 half: 9	FG-FGA 0-0 2-3 1-5 3-6 2-2 0-0 0-1 1-3 0-0 0-0 1-3 10-23 1-34 38.2 1-2 33.3 1-34 38.2 1-2 33.3 1-34 38.2	2-2 1-1 2-2 0-0 3-3 2-2 0-0 0-0 3-4 0-0 2-4	Off 1 0 0 2 3 1 1 1 4 1 0 5	Def 0 3 2 4 1 0 2 4 2 3 3 3 27 8-65 0-23 5-18	Tot 1 3 2 6 4 1 3 5 6 4 1 3 8 4 4 4 4 8 3 8 3 8 3 8 4 8 8 8 8 8 8	2 1 0 3 0 3 2 1 3 3 3 3 3 2 1 1 1% 5% 5% 5% 5% 5% 5% 5% 5% 5% 5% 5% 5% 5%	6 11 7 15 21 2 2 2 5 3 2 7	0 5 2 1 1 1 3 1 0 0 2 1 16	3 3 0 2 0 0 0 3 1 2 1	0 0 0 0 0 0 0 0 0 0 0 1 1 0	2 1 2 0 0 0 0 0 0 0 0 1 1	19 20 22 25 22 15 21 14 13 11 18 200 Deadball sebounds
Jassany Williams Jessica Thomas Nipja Greene Laura Quevedo Laura Quevedo Laura Quevedo Laura Quevedo Michelle Woods Necole Sterling Nichelle Woods Necole Sterling Necole Sterling Necole Sterling Necole Sterling Totals Surrya McGuire Team Totals Gw 1st Half: 15-31 48.4% FG % 1st Half: 15-31 48.4% FG % 1st Half: 67-31 54.5% FG % 1st Half: 15-31 48.4% FG % 1st Half: 15-31	g g g g g g	FG-FGA 2-5 4-7 2-6 6-9 8-10 0-2 1-2 2-8 0-5 1-5 2-6 28-65 8 half: 13 8 half: 4 8 half: 9 8 half: 4 8 half: 9 8 half:	FG-FGA 0-0 2-3 1-5 3-6 2-2 0-0 0-1 1-3 0-0 0-0 1-3 10-23 38.2 12-34 38.2 10-90.0 ichreiber ne.	2-2 1-1 2-2 0-0 3-3 2-2 0-0 0-0 3-4 0-0 2-4	Off 1 0 0 2 3 1 1 1 4 1 0 5	Def 0 3 2 4 1 0 2 4 2 3 3 3 27 8-65 0-23 5-18	Tot 1 3 2 6 4 1 3 5 6 4 1 3 8 4 4 4 4 8 3 8 3 8 3 8 4 8 8 8 8 8 8	2 1 0 3 0 3 2 1 1 3 3 3 3 3 2 1 1 3 3 3 3 1 1 1 1	6 11 7 15 21 2 2 2 5 3 2 7	0 5 2 1 1 1 3 1 0 0 2 2	3 3 0 2 0 0 0 3 1 2 1	0 0 0 0 0 0 0 0 0 1 1 0	2 1 2 0 0 0 0 0 0 0 0 0 1 1 6	19 20 22 25 22 15 21 14 13 11 18 200 Deadball ebounds

Fulsa vs MIAMI L1/29/14 1:04 p.m. a		e Gai kUnited												
Tulsa 57 • 3-3														
		Total	3-Ptr		Rel	ooune	1s							
## Plaver		FG-FGA	FG-FGA	FT-FTA	Off	Def :	Tot	PF	TP	Δ	TO	RIV	Sti	Min
3 WAKEFIELD, Erika	*	3-12	0-1	2-3	1	0	1	1	8	1	0	0	2	28
15 WEBSTER, Antoinet	*	0-2	0-2	0-0	0	1	1	0	0	1	0	0	0	9
3 CLARK, Ashlev	*	6-9	0-2	5-5	2	6	8	4	17	2	7	0	0	28
2 TURNER, Mariah	*	2-5	0-0	6-6	0	1	1	3	10	0	3	0	0	26
BRADY, Kadan	*	1-6	1-2	0-0	0	5	5	3	3	3	1	0	3	37
o GROVEY, Kelsee		4-6	3-5	0-0	1	2	3	5	11	2	1	0	2	26
HOLMES, Jordyn		2-3	0-1	2-3	0	2	2	3	6	0	1	0	0	11
4 REID, Teanna		0-3	0-1	2-3	0	2	2	1	2	2	0	0	2	23
ı JINKS, Rickae		0-1	0-0	0-1	0	ñ	0	1	õ	o.	0	0	0	4
3 HUGHES, Ashlev		0-0	0-0	0-0	0	0	0	0	0	0	0	0	0	1
4 CAMPBELL, Autura		0-0	0-0	0-0	0	1	1	3	0	0	1	0	0	7
Team				0.2	1	3	4	_	·		-		_	l í
Totals		18-47	4-13	17-25	5		28	24	57	11	14	0	9	200
FG % 1st Half: 8-24 33.3 FG % 1st Half: 3-11 27.3 FT % 1st Half: 11-15 73.3	1% 2nd		-23 43.5 -2 50.0 -10 60.0	1% Gar	ne:	.8-47 4-13 .7-25	30	.3% .8% .0%						Deadball tebounds 2
11AN1 09 4 4-2		Total	3-Ptr		Dal	noun	10							
## Player				FT-FTA		Def		PF	TP	Α	то	RIV	Sti	Min
3 Jessica Thomas	*	4-11	2-6	0-2	0	4	4	1	10	3	4	1	1	24
s Nigia Greene	*	1-2	1-2	0-0	1	1	2	0	3	0	0	0	1	11
2 Laura Quevedo	*	1-2	0-0	0-0	Ô	2	2	2	2	1	1	0	Ô	16
Jassany Williams	*	5-9	0-0	2-2	6	6	12	2	12	0	0	1	0	30
3 Adrienne Motlev	*	6-13	0-3					3	17	0	2	Ô	0	30
					0	5								
				5-6	0	5	5			0				5
o Keyanna Harris		0-0	0-0 0-1	0-0	1 2	0	1 5	2	0	0	0	0	0	21
o Keyanna Harris o Michelle Woods		0-0	0-0	0-0	1	0	1	2	0		0	0	0	
o Keyanna Harris o Michelle Woods s Necole Sterling		0-0 1-4	0-0 0-1	0-0 1-2	1 2	0	1 5	2	0	2	0	0	0	21
Keyanna Harris Michelle Woods Necole Sterling Khaila Prather		0-0 1-4 3-10	0-0 0-1 0-3	0-0 1-2 4-5 2-4	1 2 2	0 3	5 3	0 4	0 3 10	2	0 3 1	0	2 2	21 26 10
Keyanna Harris Michelle Woods Necole Sterling Khaila Prather Erykah Davenport		0-0 1-4 3-10 0-0	0-0 0-1 0-3 0-0	0-0 1-2 4-5	1 2 2	0 3 1 3	1 5 3 4	2 0 4 2	0 3 10 2	1	0 3 1	0 1 0 0	2 2	21 26
Keyanna Harris Michelle Woods Necole Sterling Khaila Prather Erykah Davenport		0-0 1-4 3-10 0-0 0-0 4-9	0-0 0-1 0-3 0-0 0-0	0-0 1-2 4-5 2-4 0-1 2-6	1 2 2 1 0 3 4	0 3 1 3 0 2	1 5 3 4 0 5 7	2 0 4 2 1 3	0 3 10 2 0 10	1 1 0 2	0 3 1 1 0	0 1 0 0 0 0 0	2 0 0	21 26 10 3 24
Keyanna Harris Michelle Woods Necole Sterling Khaila Prather Erykah Davenport Suriya McGuire		0-0 1-4 3-10 0-0 0-0	0-0 0-1 0-3 0-0 0-0	0-0 1-2 4-5 2-4 0-1	1 2 2 1 0 3	0 3 1 3 0 2	1 5 3 4 0 5	2 0 4 2 1	0 3 10 2 0	1 1 0 2	0 3 1 1 0	0 1 0 0 0	2 0 0	21 26 10 3 24
202 Keyanna Harris 203 Michelle Woods 205 Necole Sterling 205 Khalla Prather 206 Erykah Davenport 207 McGuire 207 Team 208 Team 2	196 2nd 196 2nd 196 2nd 196 2nd	0-0 1-4 3-10 0-0 0-0 4-9 25-60 d half: 11 d half: 5 Mark Bet	0-0 0-1 0-3 0-0 0-0 0-1 3-16 -29 37.9 -7 14.3 -10 50.0	0-0 1-2 4-5 2-4 0-1 2-6 16-28	1 2 2 1 0 3 4 20	0 3 1 3 0 2 3 30 25-60	1 5 3 4 0 5 7 50	2 0 4 2 1 3 20 .7%	0 3 10 2 0 10	1 1 0 2	0 3 1 1 0	0 1 0 0 0 0 0	0 2 2 0 0 0	21 26 10 3 24
00 Keyanna Harris 00 Michelle Woods 15 Necole Sterling 15 Khaila Prather 16 Erykah Davenport 17 Erykah Davenport 18 Wirlya McGuire 18 Team 18 Totals 18 FG % 1st Half: 14-31 45.2 18 FG % 1st Half: 2-9 22.2	196 2nd 196 2nd 196 2nd 196 2nd	0-0 1-4 3-10 0-0 0-0 4-9 25-60 d half: 11 d half: 5 Mark Bet	0-0 0-1 0-3 0-0 0-0 0-1 3-16 -29 37.9 -7 14.3 -10 50.0	0-0 1-2 4-5 2-4 0-1 2-6 16-28	1 2 2 1 0 3 4 20	0 3 1 3 0 2 3 30 25-60 3-16	1 5 3 4 0 5 7 50	2 0 4 2 1 3 20 .7%	0 3 10 2 0 10	1 1 0 2	0 3 1 1 0	0 1 0 0 0 0 0	0 2 2 0 0 0	21 26 10 3 24 200 Deadball tebounds
00 Keyanna Harris 10 Michelle Woods 15 Necole Sterling 15 Necole Sterling 16 Necole Sterling 16 Erykah Davenport Totals 17 Totals 17 Totals 17 Totals 17 Totals 17 Totals 18 Tot	1% 2nd 1% 2nd 1% 2nd 1% 2nd nterline, 1IAMI-N	0-0 1-4 3-10 0-0 0-0 4-9 25-60 d half: 11 d half: 5 Mark Betone.	0-0 0-1 0-3 0-0 0-0 0-1 3-16 -29 37.9 -7 14.3 -10 50.0	0-0 1-2 4-5 2-4 0-1 2-6 16-28	1 2 2 1 0 3 4 20	0 3 1 3 0 2 3 30 25-60 3-16 6-28	1 5 3 4 0 5 7 50 41 18 57	2 0 4 2 1 3 20 .7% .8% .1%	0 3 10 2 0 10	2 1 1 0 2 10	0 3 1 1 0 1	0 1 0 0 0 0 0	0 2 2 0 0 0 6	21 26 10 3 24 200 Deadball tebounds 4
Keyanna Harris Michelle Woods Necole Sterling Khalia Prather Khalia Prather Erykäh Davenport Totals Totals FG % 1st Half: 14-31 45.2 FG % 1st Half: 14-31 145.2 FG with Michelle Woods FG % 1st Half: 13-3 15.2 FG with Michelle Woods FG % 1st Half: 13-3 15.8 FG with Michelle Woods	196 2nd 196 2nd 196 2nd nterline,	0-0 1-4 3-10 0-0 0-0 4-9 25-60 d half: 11 d half: 5 Mark Betone.	0-0 0-1 0-3 0-0 0-0 0-1 3-16 -29 37.5 -7 14.3 -10 50.0	0-0 1-2 4-5 2-4 0-1 2-6 16-28	1 2 2 1 0 3 4 20	0 3 1 3 0 2 3 3 30 5-60 3-16 6-28	1 5 3 4 0 5 7 50 41 18 57	2 0 4 2 1 3 20 .7% .8% .1%	0 3 10 2 0 10	2 1 1 0 2	0 3 1 1 1 0 1 1 1 3 2nd Chance	0 1 0 0 0 0 0	0 2 2 0 0 0 6	21 26 10 3 24 200 Deadball tebounds 4
os Keyanna Harris os Michelle Woods 5 Necole Sterling 5 Khaila Prather Der Straher Office 10 Erykäh Davenport Totals Totals 14-31 45.2 FF % 1st Half: 14-31 45.2 FF % 1st Half: 13-18 6.11 Ff ficials: Maj Forder, gob Er echnical Fouis: Tulsa-None. Michael Course William Course by periods	1% 2nd 1% 2nd 1% 2nd 1% 2nd nterline, 1IAMI-N	0-0 1-4 3-10 0-0 0-0 4-9 25-60 4 half: 11 1 half: 5 Mark Belone.	0-0 0-1 0-3 0-0 0-0 0-1 3-16 -29 37.9 -7 14.3 -10 50.0	0-0 1-2 4-5 2-4 0-1 2-6 16-28	1 2 2 1 0 3 4 20	0 3 1 3 0 2 3 30 25-60 3-16 6-28	1 5 3 4 0 5 7 50 41 18 57	2 0 4 2 1 3 20 .7% .8% .1%	0 3 10 2 0 10	10 2 10	0 3 1 1 0 1	0 1 0 0 0 0 0	0 2 2 0 0 0 0	21 26 10 3 24 200 Deadball tebounds 4

Largest lead - TLS None, UM by 14 2		:09.							ead ch					
														_
Official Basketball Box	Scor	e Ga	me Tota	als Fi	nal	Stat	isti	cs						
Coppin State vs MIAMI 12/13/14 1:00 p.m. at	n							-						
12/13/14 1:00 p.m. at	Daiii	Komitet	Cente	Cora	ii Ga	bies	, г	id.						
Coppin State 54 • 1-8														
		Total	3-Ptr		Ret	oune	ds							
## Player		FG-FGA	FG-FGA	FT-FTA	Off	Def '	Tot	PF	TP	Α	то	Blk	Stl	Min
03 HENDERSON, Tanaysa	*	3-7	0-2	1-4	1	5	6	1	7	3	3	0	0	31
10 GRIFFIN, Amber	*	3-10	1-3	2-2	0	3	3	2	9	5	6	0	1	37
21 SAMUELS, Keena	*	4-9	1-1	2-3	1	3	4	2	11	3	7	0	3	33
23 SWAILS, Jordan	*	3-7	1-2	0-0	1	2	3	3	7	3	5	0	1	27
24 HARRIS,Bria	*	5-9	0-0	2-2	0	2	2	4	12	1	3	0	0	20
04 SMITH,D'Ajahnae		0-1	0-1	0-0	1	1	2	3	0	0	1	0	0	9
11 BEVERLY, Candice		1-4	0-1	0-0	0	2	2	1	2	0	1	0	0	21
32 TAYONG,Omaah		3-4	0-0	0-1	0	3	3	4	6	0	0	0	0	19
34 ADEJINI,Oluwaseun Team		0-0	0-0	0-0	4		10	U	0	0	0	0	U	3
Totals		22-51	3-10	7-12	8		35	20	54	15	26	0	5	200
									24	13	20	U		
FG % 1st Half: 8-23 34.8% 3FG % 1st Half: 1-3 33.3%		d half: 14	1-28 50.0 1-7 28.6		ne: 2									Deadball ebounds
3FG % 1st Half: 1-3 33.3% FT % 1st Half: 1-4 25.0%			i-7 28.0 i-8 75.0		ne:			.0%						0
MIAMI 70 • 7-2														
		Total	3-Ptr			oune								
## Player				FT-FTA	Off			PF	TP	Α		Blk	Stl	Min
03 Jessica Thomas	*	2-8	2-6	2-2	0	2	2	1	8	5	1	0	3	24
12 Laura Quevedo	*	2-8	1-5	2-2	3	4	7	1	7	0	1	0	0	25
21 Jassany Williams	*	2-3	0-0	0-1	3	2	5	3	4	0	1	2	2	16
23 Adrienne Motley		4-7	0-1	2-2 8-10	1	2	3	0	10	5	1 2	0	3	30 22
33 Suriya McGuire	-	1-3	0-0	8-10	2	3	5	0	2	1	1	0	3	6
oo Keyanna Harris os Nigia Greene		5-12	1-8	0-0	0	3	3	1	11	0	2	0	3	17
10 Michelle Woods		0-2	0-1	0-0	1	1	2	3	0	1	0	0	2	18
15 Necole Sterling		2-7	2-6	2-2	0	2	2	2	8	0	1	1	1	14
25 Khaila Prather		2-4	0-0	1-2	1	3	4	0	5	1	4	1	0	12
30 Erykah Davenport		2-4	0-0	1-4	1	4	5	3	5	Ô	2	1	1	16
Team					2	0	2		_				ī	
Totals		23-60	6-28	18-27	15	26	41	14	70	13	16	5	19	200
FG % 1st Half: 11-34 32.4%	200	d half: 12	-26 46 3	2% Gar	ne: 2	3-60	38	396						neadball
3FG % 1st Half: 3-16 18.8%		i hair: 12 i haif: 3			ne: 2									ebounds
FT % 1st Half: 8-12 66.7%	2no	half: 10	-15 66.7	7% Gar	ne: 1	8-27	66	.7%						4
Officials: Luis Gonzalez, Camero	n Ino	ne John	Akine											
Technical fouls: Coppin State-No														
Attendance: 1546														
Score by periods	1st	2nd Te	otal					In	0		2nd	Fa	-+	
Coppin State	18		54			Point	5	Paint	T/	0 0	hano	e Bro	ak	Bench
MIAMI	33		70			CSUV	V	28	1		10	1	2	8
-						JITI		34	2		11	-	•	J1
Last FG - CSUW 2nd-01:16, UM 2nd									core t					
Largest lead - CSUW by 2 1st-17:34	, uM t	by 21 2nd-	Jb:46.					L	ead ch	ange	a - 2	times	_	

Official Basketball Box 9 UCLA vs MIAMI 12/18/14 5:00 pm at N							ics						
UCLA 67 • 3-5													
		Total	3-Ptr		Rebo	ounds							
## Plaver		FG-FGA	FG-FGA	FT-FTA	Off D	ef Tot	PF	TP	Α	то	Blk	StI	Min
10 Swain, Kacy	f	1-3	0-0	0-0	1	2 3	4	2	0	2	0	0	7
34 Costa, Corinne	c	3-6	0-0	1-4	0	3 3	4	7	1	2	0	0	30
02 Korver, Kari	q	3-9	2-6	2-2	3	3 6	2	10	2	2	0	0	30
os Caldwell, Recee'	q	1-6	1-5	0-1	0	2 2	3	3	0	4	0	1	31
21 Fields, Nirra	q	6-19	0-6	3-4	4	4 8		15	0	3	1	1	35
03 Canada, Jordin		1-7	0-2	0-1	2	3 5		2	3	3	0	2	21
11 Drummer, Lajahna		6-11	0-0	0-0	5	4 9		12	0	3	1	1	21
13 Livulo, Luiana		2-2	0-0	2-2	0	5 5		6	0	2	0	0	11
25 Billings, Monique		3-7	0-0	4-5	5	4 9		10	0	0	0	0	14
Team Totals		26-70	3-19	12-19	21	1 2		67	6	21	2	5	200
FG % 1st Half: 10-33 30.3% 3FG % 1st Half: 0-7 0.0% FT % 1st Half: 7-10 70.0%	2nd		-37 43.2 -12 25.0 -9 55.0	0% Gan	ne: 3	5-70 3 -19 1 2-19 6	5.8%						Deadball ebounds 2
MIAMI 74 • 8-2			3-Ptr										
Discourse		Total		l		ounds	Lac					ا	
## Player	f	1-6	1-3	FT-FTA	Off L	9er 10t	PF 3	TP 4	A 1	TO O	U BIK	Stl	Min 25
12 Laura Quevedo 21 Jassany Williams	f	2-4	0-0	1-2	1	8 9		5	0	2	3	2	25
na Jessica Thomas	q	0-6	0-0	0-0	0	2 2		0	1	3	0	1	25
23 Adrienne Motlev	q	7-12	2-3	7-7	0	3 3		23	3	4	1	1	29
33 Suriva McGuire	a	3-5	0-1	7-10	1	3 4		13	2	- 1	0	0	23
os Nigia Greene	,	3-7	2-4	0-0	0	1 1	1	8	1	3	0	1	18
10 Michelle Woods		4-9	3-5	6-6	3	2 5	2	17	3	3	0	2	27
15 Necole Sterling		0-3	0-2	0-0	0	0 0	2	0	1	1	0	0	14
25 Khaila Prather		0-0	0-0	0-0	0	0 0	1	0	0	0	0	0	3
30 Erykah Davenport		2-4	0-0	0-1	2	2 4	0	4	0	1	0	0	12
Team					1	3 4						_	
Totals FG % 1st Half: 15-30 50.0% 3FG % 1st Half: 5-13 38.5% FT % 1st Half: 4-6 66.7% Officials: Scott Yarbrough, Karer	2nd	half: 18	-7 42.9 -22 81.8	9% Gan 3% Gan	ne: 22 ne: 8		9.3%	74	12	18	4		200 Deadball ebounds 1
Technical fouls: UCLA-None. MIA Attendance: 213	AMI-N	one.		ren					_				
Score by periods	1st 27		otal 57			Points	In Paint	O T/		2nd hance	Fa Bro		Bench
MIAMI	39		74		i i	UCLA	36	9		20)	30
Last FG - UCLA 2nd-00:00, UM 2nd- Largest lead - UCLA by 3 1st-19:01,	01:57					un	9	core t	- led - 1	L time			29

LSU 71 • 6-6														
		Total	3-Ptr		Reb	ound	s							
## Plaver	- 1	FG-FGA	FG-FGA	FT-FTA	Off	Def T	ot	PF	TP	Α	то	Blk	Stl	Mi
03 BETHEL, Akilah	*	2-2	0-0	0-1	1	5	6	4	4	- 2	4	0	1	1
11 MONCRIEF, Raigyne	*	7-13	0-0	0-0	2	5	7	4	14	3	5	0	1	2
13 HILL, Rina		2-2	0-0	0-0	õ	1	1	2	4	2	2	0	Ô	2
24 HARDEN, DaSHAWN	*	7-18	4-8	0-0	0	2	2	2	18	1	1	0	3	3
42 BOYKIN, Sheila		4-8	0-0	1-2	3	0	3	4	9	1	4	0	2	3
oi DEEMER, Jenna		6-7	4-5	1-2	0	0	0	3	17	0	1	0	1	2
04 PEDERSEN, Anne		0-0	0-0	0-0	0	0	o	1	0	0	0	0	0	
10 RHODES, Jasmine		1-2	0-0	0-0	0	0	0	1	2	0	0	0	1	
23 AMICHIA, Stephanie		0-0	0-0	1-2	0	1	1	0	1	0	- 1	0	0	1
31 JONES, Ann		1-4	0-0	0-0	0	2	2	0	2	0	2	1	0	1
Team			- 0	- 0	ő	3	3	-	-	-	1	-	-	_
Totals	\neg	30-56	8-13	3-7	6		25	21	71	9	21	1	9	20
	1	Total	3-Ptr	ler era		ound		ne	Tol	^	то.	DIL	CHI	l M
## Player		FG-FGA	FG-FGA	FT-FTA	Off	Def T	ot		TP		TO 1			
## Player 03 Jessica Thomas	*	FG-FGA 2-8	FG-FGA 0-4	5-6	Off 0	Def T	ot 1	1	9	2	1	0	3	3
## Player DI Jessica Thomas DI Michelle Woods		FG-FGA 2-8 1-6	0-4 1-4	5-6 2-2	Off 0	Def T	ot 1 4	1	9	2	1 5	0	3	3
## Player 03 Jessica Thomas 10 Michelle Woods 12 Laura Quevedo	*	FG-FGA 2-8 1-6 3-7	FG-FGA 0-4 1-4 2-4	5-6 2-2 0-0	Off 0 0 2	Def T 1 4 1	ot 1 4 3	1 4 1	9 5 8	4	1 5 2	0	3 1 2	2 2
## Player	*	FG-FGA 2-8 1-6 3-7 0-3	FG-FGA 0-4 1-4 2-4 0-0	5-6 2-2 0-0 0-0	Off 0 0 2 2	Def T 1 4 1 1	ot 1 4 3	1 4 1 3	9 5 8 0	2 4 0 0	1 5 2 0	0 0 0	3 1 2 0	2 2 1
## Player 3 Jessica Thomas Michelle Woods 12 Laura Quevedo 21 Jassany Williams 23 Adrienne Motley	*	FG-FGA 2-8 1-6 3-7 0-3 5-11	FG-FGA 0-4 1-4 2-4 0-0 0-0	5-6 2-2 0-0 0-0 6-6	Off 0 0 2 2 2	Def T 1 4 1 1 2	ot 1 4 3 3 5	1 4 1 3	9 5 8 0	2 4 0 0	1 5 2 0 3	0 0 0 1	3 1 2 0 2	2 2 1 3
Player Jessica Thomas Michelle Woods Laura Quevedo Jassany Williams Arienne Motley Nigia Greene	*	FG-FGA 2-8 1-6 3-7 0-3	FG-FGA 0-4 1-4 2-4 0-0	5-6 2-2 0-0 0-0	Off 0 0 2 2	Def T 1 4 1 1	ot 1 4 3	1 4 1 3 1	9 5 8 0	2 4 0 0	1 5 2 0	0 0 0	3 1 2 0	2 2 1 3
## Player 3 Jessica Thomas	*	2-8 1-6 3-7 0-3 5-11 3-5	FG-FGA 0-4 1-4 2-4 0-0 0-0 1-2	5-6 2-2 0-0 0-0 6-6 0-0	Off 0 0 2 2 2 3	Def T 1 4 1 1 2	ot 1 4 3 3 5	1 4 1 3 1	9 5 8 0 16 7	2 4 0 0 1	1 5 2 0 3	0 0 0 1 0	3 1 2 0 2 1	3 2 2 1 3
## Player 33 Jessica Thomas 36 Michelle Woods 21 Jassany Williams 23 Adrienne Motley 35 Nigia Greene 35 Necole Sterling 36 Khaila Prather	*	2-8 1-6 3-7 0-3 5-11 3-5 5-8	FG-FGA 0-4 1-4 2-4 0-0 0-0 1-2 3-4	5-6 2-2 0-0 0-0 6-6 0-0 2-2	Off 0 0 2 2 2 3 0 2	Def T 1 4 1 1 2 1	ot 1 4 3 3 5 1	1 4 1 3 1 0 2	9 5 8 0 16 7 15	2 4 0 0 1 0 1	1 5 2 0 3 1	0 0 0 1 0 0	3 1 2 0 2 1	Mi 3 2 2 1 3
22 Player 23 Jessica Thomas 24 Michelle Woods 25 Laura Quevedo 27 Jassany Williams 28 Adrienne Motley 28 Nigia Greene 29 Necole Sterling 25 Khaila Prather 26 Erykah Davenport	*	FG-FGA 2-8 1-6 3-7 0-3 5-11 3-5 5-8 3-4	FG-FGA 0-4 1-4 2-4 0-0 0-0 1-2 3-4 0-0	5-6 2-2 0-0 0-0 6-6 0-0 2-2 0-0	Off 0 2 2 3 0 2 2	Def T 1 4 1 1 2 1 4	ot 1 4 3 3 5 1 3 6	1 4 1 3 1 0 2 2 2	9 5 8 0 16 7 15 6	2 4 0 0 1 0 1 0	1 5 2 0 3 1 1	0 0 0 1 0 0	3 1 2 0 2 1 1 2	3 2 2 1 3
Player Jessica Thomas Michelle Woods Laura Quevedo Jassany Williams Middelne Motley Nigia Greene Necole Sterling Khalia Prather Jessica Aparenper	*	FG-FGA 2-8 1-6 3-7 0-3 5-11 3-5 5-8 3-4 0-0	FG-FGA 0-4 1-4 2-4 0-0 0-0 1-2 3-4 0-0 0-0	5-6 2-2 0-0 0-0 6-6 0-0 2-2 0-0	Off 0 2 2 3 0 2 2 0	Def T 1 4 1 1 2 1 1 4 1	ot 1 4 3 3 5 1 3 6	1 4 1 3 1 0 2 2 2	9 5 8 0 16 7 15 6	2 4 0 0 1 0 1 0 0	1 5 2 0 3 1 1 0	0 0 0 1 0 0 0	3 1 2 0 2 1 1 2 0	3 2 2 1 3
22 Player 23 Jessica Thomas 24 Michelle Woods 25 Laura Quevedo 26 Jassany Williams 26 Adrienne Motley 27 Nigia Greene 28 Neocle Sterling 28 Khaila Pratther 29 Erykah Davenport 38 Suriya McGuire	*	FG-FGA 2-8 1-6 3-7 0-3 5-11 3-5 5-8 3-4 0-0	FG-FGA 0-4 1-4 2-4 0-0 0-0 1-2 3-4 0-0 0-0	5-6 2-2 0-0 0-0 6-6 0-0 2-2 0-0	Off 0 0 2 2 3 0 2 2 2 0 0 6	Def T 1 4 1 2 1 4 1 3 2	ot 1 4 3 5 1 3 6 1 3 8	1 4 1 3 1 0 2 2 2 2	9 5 8 0 16 7 15 6	2 4 0 0 1 0 1 0 3	1 5 2 0 3 1 1 0 1 4	0 0 0 1 0 0 0	3 1 2 0 2 1 1 2 0	3 2 2 1 3 1 1
## Player 32 Jessica Thomas 32 Jessica Thomas 30 Michelle Woods 12 Laura Quevedo 12 Jassany Williams 22 Adrienne Motley 35 Niglia Greene 15 Negole Sterling 15 Negole Sterling 35 Khalia Prather 16 Pixkh Davenport 17 Totals 17 Totals 17 G% 18 Helf: 19-35 54.3% 17 Sterling 19-35 54.3%	* * * * * * * * * * * * * * * * * * *	FG-FGA 2-8 1-6 3-7 0-3 5-11 3-5 5-8 3-4 0-0 4-7 26-59 half: 7- half: 7-	FG-FGA 0-4 1-4 2-4 0-0 0-0 1-2 3-4 0-0 0-0 0-2	5-6 2-2 0-0 0-0 6-6 0+0 2-2 0-0 0-0 2-6 17-22	Off 0 2 2 3 0 2 2 0 0 6	Def T 1 4 1 2 1 4 1 2 1 6-59	ot 1 4 3 3 3 5 1 3 6 1 3 8 8 8 3 5 . 44.1 35.0	1 4 1 3 1 0 2 2 2 2 2 2 2 18	9 5 8 0 16 7 15 6 0	2 4 0 0 1 0 1 0 3	1 5 2 0 3 1 1 0 1 4 2	0 0 0 1 0 0 0 0	3 1 2 0 2 1 1 2 0 1	3 2 2 1 3 1 1 1 2 20 20 20 20 20 20 20 20 20 20 20 20 2
## Player 30 Jessica Thomas 30 Jessica Thomas 30 Michelle Woods 12 Laura Quevelin 12 Laura Quevelin 13 Adrienne Modley 50 Niglia Greene 50 Niglia Greene 50 Kinalia Prather 50 Kinalia Prather Team Totals 50 Niglia Half: 19-35 54.3% 67 Niglia Half: 19-32 44.7% 67 Niglia Half: 19-32 54.3% 67 Niglia Half: 19-32 54.3% 67 Niglia Half: 19-32 54.3% 67 Niglia Half: 19-35 54.3% 67 Niglia Half: 19-35 54.3% 67 Niglia Half: 19-35 54.3% 67 Niglia Half: 19-36 54.3% 67	* * * * * 2nd 2nd 2nd 2nd 2nd	FG-FGA 2-8 1-6 3-7 0-3 5-11 3-5 5-8 3-4 0-0 4-7 26-59 half: 7- half: 7- half: 14 ffren, Sh	FG-FGA 0-4 1-4 2-4 0-0 0-0 1-2 3-4 0-0 0-0 0-2 7-20 24 29.2 8 25.6 -18 77.8	5-6 2-2 0-0 0-0 6-6 0-0 2-2 0-0 2-6 17-22	Off 0 2 2 3 0 2 2 0 0 6	Def T 1 4 1 2 1 4 1 2 1 4 6-59 7-20	ot 1 4 3 3 3 5 1 3 6 1 3 8 8 8 3 5 . 44.1 35.0	1 4 1 3 1 0 2 2 2 2 2 2 2 18	9 5 8 0 16 7 15 6 0	2 4 0 0 1 0 1 0 3	1 5 2 0 3 1 1 0 1 4 2	0 0 0 1 0 0 0 0	3 1 2 0 2 1 1 2 0 1	3 2 2 1 3 1 1 1 2 20 20 20 20 20 20 20 20 20 20 20 20 2
Michelle Woods 12 Laura Quevedo 22 Jassany Williams 22 Jassany Williams 23 Adrienne Modey 24 Adrienne Modey 25 Adrienne Modey 25 Mails Parther 25 M	* * * * * * * * * * * * * * * * * * *	FG-FGA 2-8 1-6 3-7 0-3 5-11 3-5 5-8 3-4 0-0 4-7 26-59 half: 7- half: 14 ffren, Sh e.	FG-FGA 0-4 1-4 2-4 0-0 0-0 1-2 3-4 0-0 0-0 0-2 7-20 24 29.2 -8 25.6 -18 77.8 annon Fe	5-6 2-2 0-0 0-0 6-6 0-0 2-2 0-0 2-6 17-22	Off 0 2 2 3 0 2 2 0 0 6	Def T 1 4 1 1 2 1 1 4 1 3 2 21 7 -20 7 -22	ot 1 4 3 3 3 5 1 3 6 1 3 8 8 3 5 77.3	1 4 1 3 1 0 2 2 2 2 2 2 2 2 1 18 19%	9 5 8 0 16 7 15 6 0 10 76	2 4 0 0 1 0 1 0 0 3	1 5 2 0 3 1 1 0 1 4 2 20	0 0 0 1 0 0 0 0 0 0 1 2	3 1 2 0 2 1 1 2 0 1 1 13	3 2 2 1 3 1 1 1 2 20 20 20 20 20 20 20 20 20 20 20 20 2
### Player 30 Jessica Thomas 30 Jessica Thomas 30 Michelle Woods 12 Laura Quevedo 12 Laura Quevedo 12 Jassany Williams 23 Adrienne Moldey 24 Adrienne Moldey 25 Michael Pather 26 Khalia Prather 26 Khalia Prather 37 Suriya McGuire Team Totals 70 Lais 76 % 1st Half: 19-35 54-3% 77 % 1st Half: 34-7 5.0% 77 % 1st Half: 34-7 5.0% 76 Michael Edmark Saladay, Angelication Michael Candidate, Angelication Score by periods 150 1	2nd 2nd 2nd 2nd 2nd 2nd 30 Sut 1-Non	FG-FGA 2-8 1-6 3-7 0-3 5-11 3-5 5-8 3-4 0-0 4-7 26-59 half: 7- half: 14 ffren, She.	FG-FGA 0-4 1-4 2-4 0-0 0-0 1-2 3-4 0-0 0-2 7-20 24 29.2 -18 77.8 annon Fe	5-6 2-2 0-0 0-0 6-6 0-0 2-2 0-0 2-6 17-22	Off 0 2 2 3 0 2 2 0 0 6	Def T 1 4 1 2 1 4 1 2 1 4 6-59 7-20	ot 1 4 3 3 3 5 1 3 6 1 3 8 8 3 5 77.3	1 4 1 3 1 0 2 2 2 2 2 2 2 2 2 3 1 1 9 1 9 1 9 1 9 1 9 1 9 1 9 1 9 1 9	9 5 8 0 16 7 15 6 0 10	2 4 0 0 1 0 1 0 0 3 3	1 5 2 0 3 1 1 0 1 4 2	0 0 0 1 0 0 0 0 0 0 1 2	3 1 2 0 2 1 1 2 0 1 1 13	3 2 2 1 3 1 1 1 2 20 20 20 20 20 20 20 20 20 20 20 20 2

	AMI vs Virginia Tech		e Gai	me Tota	als Fi	nal :	Stat	isti	cs						
	AMI VS VIRGINIA TECN /11/15 2:00 PM at C		II Colis	eum, Bl	acksbu	rg, \	۷a.								
	AMI 62 • 13-3, 3-0 A														
MI.	AMI 62 • 13-3, 3-0 A	•••	Total	3-Ptr		Dok	noun	de							
	Player			FG-FGA	l				PF	TP		то	nu.	Stil	Min
15	Necole Sterling	f	1-7	0-2	0-2	1	0 Del	1	0	2	1	0	O IK	0	12
21	Jassany Williams	f	1-6	0-2	1-2	5	7	12	2	3	0	0	8	1	28
	Jessica Thomas	a	3-11	0-0	3-4	0	1	1	2	9	1	2	0	0	25
03	Adrienne Motlev	q	7-16	0-3	8-9	5	3	8	1	22	0	1	0	1	35
33	Suriya McGuire	g q	1-6	0-3	3-4	1	2	3	1	5	0	0	0	0	24
33	Kevanna Harris	g	0-0	0-2	0-0	0	0	0	0	0	0	0	0	0	1
00	Nigia Greene		4-6	2-3	2-2	2	0	2	0	12	0	1	0	1	2:
10	Michelle Woods		1-6	1-5	0-0	0	3	3	3	3	2	1	0	1	20
25	Khaila Prather		2-5	0-0	0-0	3	3	6	2	4	1	0	0	1	20
30			1-4	0-0	0-0	2	3	5	3	2	0	2	1	3	17
20	Team		174	0.0	0.0	5	3	5	- 3	- 4	U	1	1	- 3	12
_	Totals	_	21-67	3-18	17-23	21	25	46	14	62	5	8	q	8	200
Vir	ginia Tech 45 • 9-8,	0-4	ACC Total	3-Ptr		Reh	nun	ds							
	Player			FG-FGA	FT-FTA				PF	TP	Δ	то	RIV	SH	Mir
02	Sidney Cook	f	1-3	0-0					0						
					0-1	1	- 5	6			Ω	Ω	Ω	O.	14
24		f	3-4	0-0	1-2	1				7	0	4		0	
24 05	Taijah Campbell Vanessa Panousis	f					2	3	5	7 11			5		22
05	Taijah Campbell	g	3-4	0-0	1-2	1	2	3	5	7	0	4	5	0	22
05	Taijah Campbell Vanessa Panousis		3-4 5-10	0-0 1-5	1-2 0-0	1 0	2	3	5	7 11	0	4	5	0	22 34 38
05 23 33	Taijah Campbell Vanessa Panousis Rachel Camp	g	3-4 5-10 5-18	0-0 1-5 1-5	1-2 0-0 3-5	1 0 4	2 5 4	3 5 8	5	7 11 14	3	4 4 4	0	0 1 0	22 34 38 21
05 23 33	Taijah Campbell Vanessa Panousis Rachel Camp Kelsey Conyers	g	3-4 5-10 5-18 0-3	0-0 1-5 1-5 0-3	1-2 0-0 3-5 0-1	1 0 4 0	2 5 4 2	3 5 8 2 6 2	5 1 2 3	7 11 14 0 2	0 3 3	4 4 4 1	5 0 0	0 1 0	22 34 38 21 24
05 23 33 04 22	Taijah Campbell Vanessa Panousis Rachel Camp Kelsey Conyers Hannah Young	g	3-4 5-10 5-18 0-3 1-4	0-0 1-5 1-5 0-3 0-2	1-2 0-0 3-5 0-1 0-0	1 0 4 0	2 5 4 2 6	3 5 8 2 6	5 1 2 3 1	7 11 14 0 2	0 3 3 1	4 4 4 1 3	5 0 0 0	0 1 0 1	22 34 38 21 24
05 23 33 04 22 25 35	Taijah Campbell Vanessa Panousis Rachel Camp Kelsey Conyers Hannah Young Lindsey Oblitey Samantha Hill Tara Nahodil	g	3-4 5-10 5-18 0-3 1-4 0-2 2-4 2-3	0-0 1-5 1-5 0-3 0-2 0-2 1-2 0-0	1-2 0-0 3-5 0-1 0-0 0-0 0-0	1 0 4 0 0 0 2	2 5 4 2 6 2 0	3 5 8 2 6 2 2	5 1 2 3 1 1 1	7 11 14 0 2 0 5	0 3 3 1 1 1 0 0	4 4 4 1 3 1 1 0	5 0 0 0 0 0	0 1 0 1 0 0 0	22 34 38 21 24 19 8
05 23 33 04 22 25 35	Taijah Campbell Vanessa Panousis Rachel Camp Kelsey Conyers Hannah Young Lindsey Oblitey Samantha Hill	g	3-4 5-10 5-18 0-3 1-4 0-2 2-4	0-0 1-5 1-5 0-3 0-2 0-2 1-2	1-2 0-0 3-5 0-1 0-0 0-0	1 0 4 0 0 0 2 1	2 5 4 2 6 2 0	3 5 8 2 6 2 2 1 0	5 1 2 3 1 1	7 11 14 0 2 0 5	0 3 3 1 1 1 0	4 4 4 1 3 1 1 0 0	5 0 0 0 0	0 1 0 1 0 0 0	22 34 38 21 24 19 8
05 23 33 04 22 25 35	Taijah Campbell Vanessa Panousis Rachel Camp Kelsey Conyers Hannah Young Lindsey Oblitey Samantha Hill Tara Nahodil Dominique Powell Team	g	3-4 5-10 5-18 0-3 1-4 0-2 2-4 2-3 0-1	0-0 1-5 1-5 0-3 0-2 0-2 1-2 0-0 0-0	1-2 0-0 3-5 0-1 0-0 0-0 0-0 0-0	1 0 4 0 0 0 0 2 1 0 3	2 5 4 2 6 2 0 0 0	3 5 8 2 6 2 2 1 0 4	5 1 2 3 1 1 1 2 0	7 11 14 0 2 0 5 4	0 3 3 1 1 1 0 0	4 4 4 1 3 1 1 0 0 2	5 0 0 0 0 0 0	0 1 0 1 0 0 0 0	22 34 38 21 24 19 8
05 23 33 04 22 25 35	Taijah Campbell Vanessa Panousis Rachel Camp Kelsey Conyers Hannah Young Lindsey Oblitey Samantha Hill Tara Nahodil Dominique Powell	g	3-4 5-10 5-18 0-3 1-4 0-2 2-4 2-3	0-0 1-5 1-5 0-3 0-2 0-2 1-2 0-0	1-2 0-0 3-5 0-1 0-0 0-0 0-0	1 0 4 0 0 0 2 1	2 5 4 2 6 2 0 0	3 5 8 2 6 2 2 1 0	5 1 2 3 1 1 1	7 11 14 0 2 0 5	0 3 3 1 1 1 0 0	4 4 4 1 3 1 1 0 0	5 0 0 0 0 0	0 1 0 1 0 0 0 0	22 34 38 21 24 19 8
05 23 33 04 22 25 35 40 FG 3FG FT	Taijah Campbell Vanessa Panousis Rachel Camp Kelsey Conyers Hannah Young Lindsey Oblitey Samantha Hill Dominique Powell Team Totals We 1st Half: 8-28 28.6% We 1st Half: 2-12 16.7% We 1st Half: 2-3 66.7%	g g g g	3-4 5-10 5-18 0-3 1-4 0-2 2-4 2-3 0-1 19-52 5 half: 11 6 half: 11 6 half: 2	0+0 1-5 1-5 0-3 0-2 0-2 1-2 0-0 0-0 3-19 -24 45.8 -7 14.3 -6 33.3 Spurlock	1=2 0=0 3=5 0=1 0=0 0=0 0=0 0=0 4=9	1 0 4 0 0 0 2 1 0 3 12	2 5 4 2 6 2 0 0 1	3 5 8 2 6 2 2 1 0 4 39	5 1 2 3 1 1 1 2 0	7 11 14 0 2 0 5 4	0 3 3 1 1 1 0 0	4 4 4 1 3 1 1 0 0 2	5 0 0 0 0 0 0	0 1 0 1 0 0 0 0	22 34 38 21 24 19 8 14 6
23 33 04 22 25 35 40 FG 3FG FT Offic Tech	Taijah Campbell Vanessa Panousis Rachel Camp Kelsey Conyers Hannah Young Lindsey Oblitey Samantha Hill Tara Nahodil Dominique Powell Team Totals (% 1st Half: 8-28 28.6%) % 1st Half: 2-12 16.7% % 1st Half: 2-3 66.7% cials: Angela Lewis, Joanne I	g g g g	3-4 5-10 5-18 0-3 1-4 0-2 2-4 2-3 0-1 19-52 1 half: 11 1 half: 11 1 half: 2	0+0 1-5 1-5 0-3 0-2 1-2 0-0 0+0 3-19 -24 45.8 -7 14.3 -6 33.3 Spurlockie.	1=2 0=0 3=5 0=1 0=0 0=0 0=0 0=0 4=9	1 0 4 0 0 0 2 1 0 3 12	2 5 4 2 6 2 0 0 1 27 9-52 3-19	3 5 8 2 6 2 2 1 0 4 39	5 1 2 3 1 1 1 1 2 0	7 11 14 0 2 0 5 4 0	0 3 3 1 1 1 0 0 1	4 4 4 4 1 3 1 1 0 0 2 20	5 0 0 0 0 0 0 0 1	0 1 0 1 0 0 0 0 0	22 34 38 21 24 19 8 14 6
05 23 33 04 22 25 35 40 FG FT Offic Tech	Taijah Campbell Vanessa Panousis Rachel Camp Kelsey Conyers Hannah Young Lindsey Oblitey Samantha Hill Dominique Powell Tearn Totals We 1st Half: 8-28 28.6% We 1st Half: 2-12 16.7% We 1st Half: 3-3 66.7% iabs: Angels Lewis, Joanne Jondence: 1627 re by periods	g g g g	3-4 5-10 5-18 0-3 1-4 0-2 2-4 2-3 0-1 19-52 8 half: 11 half: 2 1 half: 2 1, Pualani Tech-Nor	0-0 1-5 1-5 0-3 0-2 0-2 1-2 0-0 0-0 3-19 -24 45.8 -7 14.3 -6 33.3 Spurlock ie.	1=2 0=0 3=5 0=1 0=0 0=0 0=0 0=0 4=9	1 0 4 0 0 0 2 1 0 3 12	2 5 4 2 6 2 0 0 1 27 9-52 3-19	3 5 8 2 6 2 2 1 0 4 39	5 1 2 3 1 1 1 2 0	7 11 14 0 2 0 5 4 0	0 3 3 1 1 1 0 0 1	4 4 4 1 3 1 1 0 0 2	5 0 0 0 0 0 0 0 0 1	0 1 0 1 0 0 0 0 0 0	
05 23 33 04 22 25 35 40 FG 3FG FT Offic Tech Atter	Taijah Campbell Vanessa Panousis Rachel Camp Kelsey Conyers Hannah Young Lindsey Oblitey Samantha Hill Dominique Powell Tearn Totals We 1st Half: 8-28 28.6% We 1st Half: 2-12 16.7% We 1st Half: 3-3 66.7% iabs: Angels Lewis, Joanne Jondence: 1627 re by periods	g g g g	3-4 5-10 5-18 0-3 1-4 0-2 2-4 2-3 0-1 19-52 Half: 11 Half: 1 half: 2 , Pualani Tech-Nor	0+0 1-5 1-5 0-3 0-2 1-2 0-0 0+0 3-19 -24 45.8 -7 14.3 -6 33.3 Spurlockie.	1=2 0=0 3=5 0=1 0=0 0=0 0=0 0=0 4=9	1 0 4 0 0 0 2 1 0 3 12	2 5 4 2 6 2 0 0 0 1 27 9-52 3-19 4-9	3 5 8 2 6 2 2 1 0 4 39	5 1 2 3 1 1 1 1 2 0	7 11 14 0 2 0 5 4 0	0 3 3 1 1 1 0 0 1	4 4 4 4 1 3 1 1 0 0 2 2 20	5 0 0 0 0 0 0 0 0 1	0 1 0 1 0 0 0 0 0 0 0 0 0 0 0 0 0 0 0 0	22 34 38 21 24 19 8 14 6 200 200 200 1,1

MIAMI 65 • 8-3														
		Total	3-Ptr			ound								
## Player		FG-FGA	FG-FGA	FT-FTA	Off	Def '	Tot	PF	TP	Α	TO	Blk	Stl	Min
03 Jessica Thomas	*	2-6	0-3	1-3	1	2	3	2	5	1	5	0	4	24
12 Laura Quevedo	*	0-1	0-0	0-0	0	0	0	3	0	0	1	0	1	13
21 Jassany Williams	*	3-6	0-0	4-6	5	4	9	3	10	1	2	2	2	29
23 Adrienne Motley	*	6-13	3-6	2-2	1	2	3	1	17	1	0	0	2	33
33 Suriya McGuire	*	1-6	0-0	2-4	1	7	8	3	4	5	5	0	1	29
oo Keyanna Harris		0-0	0-0	0-0	0	0	0	1	0	0	1	0	0	2
os Nigia Greene		0-5	0-4	0-0	0	0	0	2	0	0	1	0	0	10
10 Michelle Woods		1-3	0-1	3-6	0	2	2	5	5	1	2	0	3	21
15 Necole Sterling		8-13	4-5	0-2	4	2	6	4	20	1	2	1	2	27
25 Khaila Prather		0-0	0-0	0-0	0	0	0	1	0	0	1	0	0	1
30 Erykah Davenport		2-4	0-0	0-2	0	0	0	1	4	0	2	0	2	11
Team Totals		23-57		12-25	2	19	2 33		_	10			_	200
FG % 1st Half: 11-26 42.3% 3FG % 1st Half: 2-8 25.0%		half: 12				3-57 7-19		4%						ebounds
							40.	.0%						8
Tulane 70 • 9-1		Total	3-Ptr		Ret	ounc	is .						1	
## Player		FG-FGA	FG-FGA	FT-FTA	Ret	ound Def	is Tot	PF	TP		то			Min
## Player 03 MORGAN, Kolby	•	FG-FGA 5-7	FG-FGA 0-1	8-8	Ret Off	oound Def	is Tot	PF 1	18	4	4	0	4	Min 30
## Player 03 MORGAN, Kolby 20 BLAGG, Danielle	*	FG-FGA 5-7 2-9	FG-FGA 0-1 2-4	8-8 1-2	Ret Off 3	Def 4	is Tot 7	PF 1 1	18	4	4	0	4	Min 30 23
## Player 03 MORGAN, Kolby 20 BLAGG, Danielle 22 DALE, Tiffany	*	FG-FGA 5-7 2-9 3-4	FG-FGA 0-1 2-4 0-0	8-8 1-2 3-4	Ret Off 3 1	Def 4	is Tot 7 3	PF 1 1 4	18 7 9	4 1 0	1 3	0 2	1 2	Min 30 23 23
## Player 03 MORGAN, Kolby 08 BLAGG, Danielle 22 DALE, Tiffany 23 KAPLAN, Jamie	*	FG-FGA 5-7 2-9 3-4 2-7	FG-FGA 0-1 2-4 0-0 2-4	8-8 1-2 3-4 1-2	Ret Off 3 1 0	Def 4 2 2 4	1s Tot 7 3 2	PF 1 1 4 0	18 7 9 7	4 1 0 1	4 1 3 4	0 0 2 0	4 1 2 2	Min 30 23 23 26
## Player 3 MORGAN, Kolby BLAGG, Danielle DALE, Tiffany KPLAN, Jamie JONES, Tierra	*	5-7 2-9 3-4 2-7 2-7	0-1 2-4 0-0 2-4 0-0	8-8 1-2 3-4 1-2 2-8	Ret Off 3 1 0 1 2	Def 2 2 2 4	1s 7 3 2 5 6	PF 1 1 4 0 4	18 7 9 7 6	4 1 0 1 2	4 1 3 4 2	0 0 2 0	4 1 2 2 3	Min 30 23 23 26 21
## Player MORGAN, Kolby BLAGG, Danielle DALE, Tiffany KAPLAN, Jamie JONES, Tierra VORPAHL, Leslie	:	FG-FGA 5-7 2-9 3-4 2-7 2-7 1-1	FG-FGA 0-1 2-4 0-0 2-4 0-0 0-0	8-8 1-2 3-4 1-2 2-8 2-4	Ret Off 3 1 0 1 2	Def 2 2 4 4 2 2	1s Tot 7 3 2 5 6	PF 1 1 4 0 4 3	18 7 9 7 6 4	4 1 0 1 2 2	4 1 3 4 2 4	0 0 2 0 0	4 1 2 2 3 0	Min 30 23 23 26 21 16
## Player MORGAN, Kolby BLAGG, Danielle DALE, Tiffany KAPLAN, Jamie JONES, Tierra VORPAHL, Leslie EBOMWONYI, Adesuwa	:	FG-FGA 5-7 2-9 3-4 2-7 2-7 1-1 3-5	FG-FGA 0-1 2-4 0-0 2-4 0-0 0-0 2-2	8-8 1-2 3-4 1-2 2-8 2-4 0-0	Ret Off 3 1 0 1 2 0	Def 2 2 2 4 4 2 3	1s 7 3 2 5 6 2	PF 1 1 4 0 4 3 1	18 7 9 7 6 4 8	4 1 0 1 2 2	4 1 3 4 2 4	0 0 2 0 0 0	4 1 2 2 3 0	Min 30 23 23 26 21 16 15
### Player MORGAN, Kolby	:	FG-FGA 5-7 2-9 3-4 2-7 2-7 1-1 3-5 2-4	FG-FGA 0-1 2-4 0-0 2-4 0-0 0-0 2-2 0-1	8-8 1-2 3-4 1-2 2-8 2-4 0-0 2-3	Ret Off 3 1 0 1 2 0 0	Def 2 2 4 4 2 4 4 2 3	7 3 2 5 6 2 3	PF 1 1 4 0 4 3 1 2	18 7 9 7 6 4 8	4 1 0 1 2 2 0 6	4 1 3 4 2 4 1 4	0 0 2 0 0 0 0	4 1 2 2 3 0 1	Min 30 23 23 26 21 16 15 26
### Player MORGAN, Kolby	:	FG-FGA 5-7 2-9 3-4 2-7 2-7 1-1 3-5 2-4 1-1	FG-FGA 0-1 2-4 0-0 2-4 0-0 0-0 2-2 0-1 0-0	8-8 1-2 3-4 1-2 2-8 2-4 0-0 2-3 0-0	Ret Off 3 1 0 1 2 0 0 0	Def 2 2 4 4 2 2 4 4 2 3 1	7 3 2 5 6 2 3 1	PF 1 1 4 0 4 3 1 2 2 2	18 7 9 7 6 4 8 6 2	4 1 0 1 2 2 0 6	4 1 3 4 2 4 1 4 0	0 0 2 0 0 0 0	4 1 2 2 3 0 1 0	Min 30 23 23 26 21 16 15 26 7
### Player MORGAN, Kolby	:	FG-FGA 5-7 2-9 3-4 2-7 2-7 1-1 3-5 2-4	FG-FGA 0-1 2-4 0-0 2-4 0-0 0-0 2-2 0-1	8-8 1-2 3-4 1-2 2-8 2-4 0-0 2-3	Ret Off 3 1 0 1 2 0 0 0 1	Def 4 2 2 4 4 2 3 1 0	is Tot 7 3 2 5 6 2 3 1 1	PF 1 1 4 0 4 3 1 2	18 7 9 7 6 4 8	4 1 0 1 2 2 0 6	4 1 3 4 2 4 1 4	0 0 2 0 0 0 0	4 1 2 2 3 0 1	Min 30 23 23 26 21 16 15 26
zz Player MORGAN, Kolby BLAGG, Danielle DALE, Tiffany KAPLAN, Jamie JONES, Tierra VORPAHL, Leslie EBOMWONT, Adesuw: ALTHAM, Courtnie ROGERS, Morqan URU, Chinwe Team	:	FG-FGA 5-7 2-9 3-4 2-7 2-7 1-1 3-5 2-4 1-1 0-2	FG-FGA 0-1 2-4 0-0 2-4 0-0 0-0 2-2 0-1 0-0 0-0	8-8 1-2 3-4 1-2 2-8 2-4 0-0 2-3 0-0 3-4	Ret Off 3 1 0 1 2 0 0 0 1 0 4	Def 4 2 2 4 4 2 3 1 0 1 2	7 3 2 5 6 2 3 1 1 1 6	PF 1 1 4 0 4 3 1 2 2 1	18 7 9 7 6 4 8 6 2 3	4 1 0 1 2 2 0 6 0	4 1 3 4 2 4 1 4 0 3	0 0 2 0 0 0 0 0	4 1 2 2 3 0 1 0 0	Min 30 23 23 26 21 16 15 26 7
ss Player MRGAN, Kolby BLAGG, Danielle DALE, Tiffany KAPLAN, Jamie JONES, Tierra JONES, Tierra HORDEN, Courtnie EDOMWONYI, Adesuw: ATHAM, Courtnie ROGERS, Morqan DURU, Chinwe Team Totals	* * *	FG-FGA 5-7 2-9 3-4 2-7 2-7 1-1 3-5 2-4 1-1 0-2	FG-FGA 0-1 2-4 0-0 2-4 0-0 0-0 2-2 0-1 0-0 0-0	8-8 1-2 3-4 1-2 2-8 2-4 0-0 2-3 0-0 3-4	Ret Off 3 1 0 1 2 0 0 0 0 1 0 4 12	Def 4 2 2 4 4 2 3 1 0 1 2 25	1s 7 3 2 5 6 2 3 1 1 1 6	PF 1 1 4 0 4 3 1 2 2 1 1 19	18 7 9 7 6 4 8 6 2 3	4 1 0 1 2 2 0 6	4 1 3 4 2 4 1 4 0 3	0 0 2 0 0 0 0 0	4 1 2 2 3 0 1 0 0 0	Min 30 23 26 21 16 15 26 7 13
sz Player MORGAN, Kolby BLAGG, Danielle DALE, Tiffany KAPLAN, Jamie JONES, Tierra TUORPÄHL, Leslie EBOMWONYI, Adesuwi ALTHAM, Courtnie ROGERS, Morqan Spury, Chinwe Team	* * * * * * * * * * * * * * * * * * *	FG-FGA 5-7 2-9 3-4 2-7 2-7 1-1 3-5 2-4 1-1 0-2 21-47 half: 11	FG-FGA 0-1 2-4 0-0 2-4 0-0 0-0 2-2 0-1 0-0 0-0	8-8 1-2 3-4 1-2 2-8 2-4 0-0 2-3 0-0 3-4 22-35	Ret Off 3 1 0 1 2 0 0 0 1 0 4 12	Def 4 2 2 4 4 2 3 1 0 1 2	1s Tot 7 3 2 5 6 2 3 1 1 1 6 37	PF 1 1 4 0 4 3 1 2 2 1 1 19 7%	18 7 9 7 6 4 8 6 2 3	4 1 0 1 2 2 0 6 0	4 1 3 4 2 4 1 4 0 3	0 0 2 0 0 0 0 0	4 1 2 2 3 0 1 0 0 0	Min 30 23 23 26 21 16 15 26 7
sz Player om MORGAN, Kolby BLAGG, Danielle 22 DALE, Tiffany 23 KAPLAN, Jamie om JONES, Tierra 15 VORPAHL, Lesiis 15 EBOMWONYI, Adesuny LATHAM, COERS, Morgan DURU, Chinwe Team Totals 64 % 1st Half 10-27 37.0% 65 % 1st Half - 10-27 37.0%	* * * * * * * * * * * * * * * * * * *	FG-FGA 5-7 2-9 3-4 2-7 2-7 1-1 3-5 2-4 1-1 0-2 21-47 half: 11 half: 2	FG-FGA 0-1 2-4 0-0 2-4 0-0 0-0 2-2 0-1 0-0 0-0 6-12 -20 55.6 -5	8-8 1-2 3-4 1-2 2-8 2-4 0-0 2-3 0-0 3-4 22-35	Ret Off 3 1 0 1 2 0 0 0 1 0 4 1 1 2 ne: 2 ne: 2	Def 4 2 2 4 4 2 3 1 0 1 2 25 1:1-47 5-12	1s Tot 7 3 2 5 6 2 3 1 1 1 6 37 44 50	PF 1 1 4 0 4 3 1 2 2 1 19 7%	18 7 9 7 6 4 8 6 2 3	4 1 0 1 2 2 0 6 0	4 1 3 4 2 4 1 4 0 3	0 0 2 0 0 0 0 0	4 1 2 2 3 0 1 0 0 0	Min 30 23 26 21 16 15 26 7 13
## Player 10 MORGAN, Kolby 20 BLAGG, Danielle 22 DALE, Tiffany 22 KAPLAN, Jamie 23 JONES, Tierra 24 YORDYNL, Lesslie 25 YORDYNL, Lesslie 26 HORDYN ARESUNG 26 ALTHAM, Courtnie 27 ROSEN, Morcan 30 LATHAM, Courtnie 30 LOUIS (Proposition of the Courtnie) 40 WILLIAM (Proposition of the Courtnie) 41 April 10-27 37.0% 42 Hordyn Arthad (Proposition of the Courtnie) 43 February (Proposition of the Courtnie) 44 Proposition of the Courtnie of the Court	* * * * * * * * * * * * * * * * * * *	FG-FGA 5-7 2-9 3-4 2-7 1-1 3-5 2-4 1-1 0-2 21-47 half: 11 half: 2 half: 17	FG-FGA 0-1 2-4 0-0 2-4 0-0 0-0 2-2 0-1 0-0 0-0 6-12 -20 55.(-5 40.(-29 58.6	8-8 1-2 3-4 1-2 2-8 2-4 0-0 2-3 0-0 3-4 22-35	Ret Off 3 1 0 1 2 0 0 0 1 0 4 1 1 2 ne: 2 ne: 2	Def 4 2 2 4 4 2 3 1 0 1 2 25 1:1-47 5-12	1s Tot 7 3 2 5 6 2 3 1 1 1 6 37 44 50	PF 1 1 4 0 4 3 1 2 2 1 19 7%	18 7 9 7 6 4 8 6 2 3	4 1 0 1 2 2 0 6 0	4 1 3 4 2 4 1 4 0 3	0 0 2 0 0 0 0 0	4 1 2 2 3 0 1 0 0 0	Min 30 23 23 26 21 16 15 26 7 13
## Player MORGAN, Kolby BLAGG, Danielle DALE, Tiffany DALE, Tiffany JONES, Tierra JONES, Tierra LORPAHL, Leslie EBOWNOVIN, Adesuw, LATHAN, Courtnie Team Totals F6 % 1st Helf: 10-27 37.0% Totals Griden 47 57.1% Griden 48 February F6 % 18 Helf: 47 57.1% Griden 48 February Griden 48 Februar	* * * 2nd 2nd 2nd 2nd 2nd 2nd	FG-FGA 5-7 2-9 3-4 2-7 2-7 1-1 3-5 2-4 1-1 0-2 21-47 half: 11 half: 12 half: 17	FG-FGA 0-1 2-4 0-0 2-4 0-0 0-0 2-2 0-1 0-0 0-0 6-12 -20 55.(-5 40.(-29 58.6	8-8 1-2 3-4 1-2 2-8 2-4 0-0 2-3 0-0 3-4 22-35	Ret Off 3 1 0 1 2 0 0 0 1 0 4 1 1 2 ne: 2 ne: 2	Def 4 2 2 4 4 2 3 1 0 1 2 25 1:1-47 5-12	1s Tot 7 3 2 5 6 2 3 1 1 1 6 37 44 50	PF 1 1 4 0 4 3 1 2 2 1 19 7%	18 7 9 7 6 4 8 6 2 3	4 1 0 1 2 2 0 6 0	4 1 3 4 2 4 1 4 0 3	0 0 2 0 0 0 0 0	4 1 2 2 3 0 1 0 0 0	Min 30 23 23 26 21 16 15 26 7 13 200
## Player 30 MORGAN, Kolby 30 BLAGG, Danielle 22 DALE, Tiffany 50 KAPLAN, Jamie 31 VORPAHL, Leslie 31 VORPAHL, Leslie 32 KORPAHL, Leslie 33 LATHAM, Courtnie 45 ROCHEN, Morcan 55 DIRW, Chinwe Totals 76 % 1st Half: 10-27 37,0% 77 % 1st Half: 5-6 83,3% 76 % 1st Half: 5-6 83,3% 76 Kindel, Julies Gall 76 Kindel, Julies Gall 76 Kindel, Julies Gall 77 Tiff in Leslie Julies Gall 78 Kindel, Julies Gal	* * * * * * * * * * * * * * * * * * *	FG-FGA 5-7 2-9 3-4 2-7 1-1 3-5 2-4 1-1 0-2 21-47 lhalf: 11 lhalf: 12 lhalf: RNone.	FG-FGA 0-1 2-4 0-0 2-4 0-0 0-0 2-2 0-1 0-0 0-0 6-12 -20 55.6 -29 58.6 ezac	8-8 1-2 3-4 1-2 2-8 2-4 0-0 2-3 0-0 3-4 22-35	Ret Off 3 1 0 1 2 0 0 0 1 0 4 1 1 2 ne: 2 ne: 2	Def 4 2 2 4 4 2 3 1 0 1 2 25 1:1-47 5-12	1s Tot 7 3 2 5 6 2 3 1 1 1 6 37 44 50	PF 1 1 4 0 4 3 1 1 2 2 1 19 7% 9%	18 7 9 7 6 4 4 8 6 2 3	4 1 0 1 2 2 0 6 0 0 0	4 1 3 4 2 4 1 4 0 3	0 0 2 0 0 0 0 0 0 0	4 1 2 2 3 0 0 1 0 0 0 0	Min 30 23 23 26 21 16 15 26 7 13 200
FI Player MORGAN, Kolby BLAGG, Danielle DALL: Tiffany DALL: Tiffany JONES, Tierra JONES, Tierra JORPAHL, Leslie EBOMWONTY, Adesuw. LATHAN, Courtnie DURU, Chinwe Team Totals FG % 1st Helf: 10-27 37.0% FG % 1st Helf: 47 57.1% Officials: Kean Phasto, Jude Ga Attendance: 1022 Attendance: 1022	* * * * * * * * * * * * * * * * * * *	FG-FGA 5-7 2-9 3-4 2-7 2-7 1-1 3-5 2-4 1-1 0-2 21-47 thalf: 11 half: 2 thalf: 17 lennifer R None.	FG-FGA 0-1 2-4 0-0 2-4 0-0 0-0 0-0 2-2 0-1 0-0 0-0 6-12 -20 55.0 -29 58.6 ezac	8-8 1-2 3-4 1-2 2-8 2-4 0-0 2-3 0-0 3-4 22-35	Ret Off 3 1 0 1 2 0 0 0 1 0 4 1 1 2 ne: 2 ne: 2	Def 4 2 2 4 4 2 3 1 0 1 2 25 11-47 5-12 2-35	1s Tot 7 3 2 5 6 2 3 1 1 6 37 44 50 62	PF 1 1 4 0 4 3 1 2 2 1 1 19 7% 00% 9%	18 7 9 7 6 4 8 6 6 2 3	4 1 0 1 2 2 0 6 0 0 0	4 1 3 4 2 4 1 4 0 3	0 0 2 0 0 0 0 0 0 0 0	4 1 2 2 3 0 0 1 0 0 0 0	Min 30 23 23 26 21 16 15 26 7 13 200 200 200 200 200 200 200 200 200 20
## Player 10 MORGAN, Kolby 10 MORGAN, Kolby 10 BLAGG, Danielle 21 DALE, Tiffany 22 DALE, Tiffany 23 MOREN, Incelle 30 JONES, Herel 30 JONES, Herel 30 JONES, Herel 30 JONES, Herel 31 LATHAM, Courtnie 42 ROSERS, Morcan 43 DURU, Chinwe Team Total 45 PLAN FORMAN 46 Hat Half: 10-27 \$27.06 47 15 Half: 10-27 \$27.06 47 15 Half: 10-27 \$27.06 48 Lat Half: 56 83.39 48 CONTROL JOHE CARL 48 LATHAM 48 LATHAM 49 JONES AND LONG CARL 48 LATHAM 49 LATHAM 49 LATHAM 40 LA	* * * * * * * * * * * * * * * * * * *	FG-FGA 5-7 2-9 3-4 2-7 2-7 1-1 3-5 2-4 1-1 0-2 21-47 half: 11 half: 12 half: 17 Rennifer R None.	FG-FGA 0-1 2-4 0-0 2-4 0-0 0-0 2-2 0-1 0-0 0-0 6-12 -20 55.6 -29 58.6 ezac	8-8 1-2 3-4 1-2 2-8 2-4 0-0 2-3 0-0 3-4 22-35	Ret Off 3 1 0 1 2 0 0 0 1 0 4 1 1 2 ne: 2 ne: 2	Def 4 2 2 4 4 2 3 1 0 1 2 25 1:1-47 5-12	1s Tot 7 3 2 5 6 2 3 1 1 6 37 44 50 62	PF 1 1 4 0 4 3 1 1 2 2 1 19 7% 9%	18 7 9 7 6 4 8 6 6 2 3	4 1 0 1 2 2 0 6 0 0 0	4 1 3 4 2 4 1 4 0 3	0 0 2 0 0 0 0 0 0 0 0 0	4 1 2 2 3 0 0 1 0 0 0 1 1 3 E R	Min 30 23 23 26 21 16 15 26 7 13 200

Bο	/04/15 1:00 p.m. at ston College 53 • 8	-6, 1-	0 ACC												
			Total	3-Ptr		Ret	ound:	s							
	Plaver		FG-FGA	FG-FGA	FT-FTA	Off	Def T	ot	PF	TP	A	TO	Blk	Stl	Mi
00	Ashlev Kelsick	*	5-13	2-5	0-0	5	0	5	4	12	1	6	0	0	2
11	Nicole Boudreau	*	2-8	0-4	0-0	0	6	6	1	4	3	0	0	1	3
15	Lauren Engeln	*	1-7	0-0	0-0	1	1	2	3	2	1	2	0	0	1
23	Kelly Hughes	*	2-10	1-4	4-5	0	1	1	1	9	0	1	0	2	2
42	Katie Quandt	*	1-3	0-0	0-0	0	0	0	2	2	0	1	0	0	1
13	Alexa Coulombe		1-1	0-0	0-0	1	1	2	2	2	1	1	0	1	1
20	Shayra Brown		0-4	0-0	5-6	1	3	4	1	5	0	1	0	1	1
21	Martina Mosetti		2-4	1-1	2-2	0		0	0	7	0	4	0	1	1
22	Emilee Daley		1-1	0-0	2-2	0	2	2	0	4	0	1	0	0	1
25			1-6	0-0	0-1	3	4	7	3	2	0	0	3	2	1
44			1-5	0-1	2-2	0	3	3	0	4	2	0	0	1	1
	Team					4	5	9							
	Totals		17-62	4-15	15-18	15	26 4	11	17	53	8	17	3	9	20
MI	IAMI 74 • 11-3, 1-0	ACC	Total	3-Ptr			ound:								
M1	Player	ACC	FG-FGA	FG-FGA	FT-FTA			ot	PF	TP		то	Blk	StI	
	Player Jessica Thomas	*	FG-FGA 4-11	FG-FGA 3-8	1-2	Off 0	Def T	ot 4	1	12	3	1	0	0	2
## 03 12	Player Jessica Thomas Laura Quevedo	*	FG-FGA 4-11 4-6	FG-FGA 3-8 4-6	1-2 1-2	Off 0 1	Def T 4 7	ot 4 8	1	12 13	3	1 2	0	0	2
## 03 12 21	Player Jessica Thomas Laura Quevedo Jassany Williams	*	FG-FGA 4-11 4-6 1-3	3-8 4-6 0-0	1-2 1-2 1-2	0 1 4	Def T 4 7 3	ot 4 8 7	1 0 2	12 13 3	3 2 0	1 2 2	0 4	0 1 2	1
## 03 12 21 23	Player Jessica Thomas Laura Quevedo Jassany Williams Adrienne Motley	* *	FG-FGA 4-11 4-6 1-3 6-9	3-8 4-6 0-0 1-2	1-2 1-2 1-2 3-3	0 1 4 1	Def T 4 7 3 3	4 8 7 4	1 0 2 3	12 13 3 16	3 2 0 3	1 2 2 2	0 0 4 0	0 1 2 5	1 1 2
## 03 12 21 23 33	Player Jessica Thomas Laura Quevedo Jassany Williams Adrienne Motley Suriya McGuire	*	FG-FGA 4-11 4-6 1-3 6-9 4-11	3-8 4-6 0-0 1-2 1-2	1-2 1-2 1-2 3-3 1-3	0 1 4 1 4	Def T 4 7 3 3	ot 4 8 7 4 7	1 0 2 3 2	12 13 3 16 10	3 2 0 3	1 2 2 2 2	0 0 4 0	0 1 2 5 0	1 1 2
## 03 12 21 23 33 00	Player Jessica Thomas Laura Quevedo Jassany Williams Adrienne Motley Suriya McGuire Keyanna Harris	* *	FG-FGA 4-11 4-6 1-3 6-9 4-11 0-0	FG-FGA 3-8 4-6 0-0 1-2 1-2 0-0	1-2 1-2 1-2 3-3 1-3 0-0	0 1 4 1 4 0	Def T 4 7 3 3 3	ot 4 8 7 4 7	1 0 2 3 2 2	12 13 3 16 10 0	3 2 0 3 1	1 2 2 2 2 1 0	0 0 4 0 0	0 1 2 5 0	1 1 2 1
## 03 12 21 23 33 00 05	Player Jessica Thomas Laura Quevedo Jassany Williams Adrienne Motley Suriya McGuire Keyanna Harris Nigia Greene	* *	FG-FGA 4-11 4-6 1-3 6-9 4-11 0-0 1-8	FG-FGA 3-8 4-6 0-0 1-2 1-2 0-0 0-4	1-2 1-2 1-2 3-3 1-3 0-0 0-0	0 1 4 1 4 0 1	Def T 4 7 3 3 3 0 2	ot 4 8 7 4 7 0	1 0 2 3 2 2	12 13 3 16 10 0 2	3 2 0 3 1 0 0	1 2 2 2 2 1 0	0 0 4 0 0 0	0 1 2 5 0 0	2 1 1 2 1
## 03 12 21 23 33 00 05 10	Player Jessica Thomas Laura Quevedo Jassany Williams Adrienne Motley Suriya McGuire Keyanna Harris Nigia Greene Michelle Woods	* *	FG-FGA 4-11 4-6 1-3 6-9 4-11 0-0 1-8 1-5	FG-FGA 3-8 4-6 0-0 1-2 1-2 0-0 0-4 1-3	1-2 1-2 1-2 3-3 1-3 0-0 0-0	0 1 4 1 4 0 1 1 1	Def T 4 7 3 3 3 0 2 6	ot 4 8 7 4 7 0 3 7	1 0 2 3 2 2 1 3	12 13 3 16 10 0 2	3 2 0 3 1 0 4	1 2 2 2 2 1 0 0	0 0 4 0 0 0 0	0 1 2 5 0 0 1	1 1 2 1 2 2 2
## 03 12 21 23 33 00 05 10	Player Jessica Thomas Laura Quevedo Jassany Williams Adrienne Motley Suriya McGuire Keyanna Harris Nigia Greene Michelle Woods Necole Sterling	* *	FG-FGA 4-11 4-6 1-3 6-9 4-11 0-0 1-8 1-5 2-6	FG-FGA 3-8 4-6 0-0 1-2 1-2 0-0 0-4 1-3 0-1	1-2 1-2 1-2 3-3 1-3 0-0 0-0 0-1 0-0	0ff 0 1 4 1 4 0 1 1 0	Def T 4 7 3 3 3 0 2 6	ot 4 8 7 4 7 0 3 7	1 0 2 3 2 2 1 3	12 13 3 16 10 0 2 3 4	3 2 0 3 1 0 0 4 1	1 2 2 2 1 0 0 3 1	0 0 4 0 0 0 0	0 1 2 5 0 0 1	1 1 1 2 1 2 2 2 2
## 03 12 21 23 33 00 05 10 15 25	Player Jessica Thomas Laura Quevedo Jassany Williams Adrienne Motley Suriya McGuire Keyanna Harris Nigia Greene Michelle Woods Necole Sterling Khaila Prather	* *	FG-FGA 4-11 4-6 1-3 6-9 4-11 0-0 1-8 1-5 2-6 2-3	FG-FGA 3-8 4-6 0-0 1-2 1-2 0-0 0-4 1-3 0-1 0-0	1-2 1-2 1-2 3-3 1-3 0-0 0-0 0-1 0-0	Off 0 1 4 1 4 0 1 1 1 0	Def T 4 7 3 3 3 0 2 6 1	ot 4 8 7 4 7 0 3 7 1 2	1 0 2 3 2 2 1 3 1 2	12 13 3 16 10 0 2 3 4 4	3 2 0 3 1 0 0 4 1	1 2 2 2 2 1 0 0 3 1	0 0 4 0 0 0 0 0	0 1 2 5 0 0 1 0	2 1 1 2 2 2 2 2 1
## 03 12 21 23 33 00 05 10	Player Jessica Thomas Laura Quevedo Jassany Williams Adrienne Motley Suriya McGuire Keyanna Harris Nigia Greene Michelle Woods Necole Sterling Khaila Prather Erykah Davenport	* *	FG-FGA 4-11 4-6 1-3 6-9 4-11 0-0 1-8 1-5 2-6	FG-FGA 3-8 4-6 0-0 1-2 1-2 0-0 0-4 1-3 0-1	1-2 1-2 1-2 3-3 1-3 0-0 0-0 0-1 0-0	Off 0 1 4 1 4 0 1 1 0 1 2	Def T 4 7 3 3 3 0 2 6 1 1 2	ot 4 8 7 4 7 0 3 7 1 2 4	1 0 2 3 2 2 1 3	12 13 3 16 10 0 2 3 4	3 2 0 3 1 0 0 4 1	1 2 2 2 2 1 0 0 3 1 0 3	0 0 4 0 0 0 0	0 1 2 5 0 0 1	1 1 2 1 2 2 2
## 03 12 21 23 33 00 05 10 15 25	Player Jessica Thomas Laura Quevedo Jassany Williams Adrienne Motley Suriya McGuire Keyanna Harris Nigia Greene Michelle Woods Necole Sterling Khaila Prather	* *	FG-FGA 4-11 4-6 1-3 6-9 4-11 0-0 1-8 1-5 2-6 2-3 3-6	FG-FGA 3-8 4-6 0-0 1-2 1-2 0-0 0-4 1-3 0-1 0-0	1-2 1-2 1-2 3-3 1-3 0-0 0-0 0-1 0-0 0-0 1-2	Off 0 1 4 1 4 0 1 1 1 0	Def T 4 7 3 3 3 0 2 6 1 1 2	ot 4 8 7 4 7 0 3 7 1 2 4 3	1 0 2 3 2 2 1 3 1 2	12 13 3 16 10 0 2 3 4 4 7	3 2 0 3 1 0 0 4 1	1 2 2 2 1 0 0 3 1 0 3 1	0 0 4 0 0 0 0 0	0 1 2 5 0 0 1 0 1 0	2 1 1 2 2 2 2 2 1
## 03 12 21 23 33 00 05 10 15 25 30	Player Jessica Thomas Laura Quevedo Jassany Williams Adrienne Motley Suriya McGuire Keyanna Harris Nigia Greene Michelle Woods Necole Sterling Keyah Davenport Team	* * * * * * * * * * * * * * * * * * *	FG-FGA 4-11 4-6 1-3 6-9 4-11 0-0 1-8 1-5 2-6 2-3 3-6	FG-FGA 3-8 4-6 0-0 1-2 1-2 0-0 0-4 1-3 0-1 0-0 0-0 10-26	1-2 1-2 1-2 3-3 1-3 0-0 0-0 0-1 0-0 1-2 8-15	Off 0 1 4 1 4 0 1 1 0 1 2 3	Def T 4 7 3 3 3 0 2 6 1 1 2 0 32 5 8-68 0-26	ot 4 8 7 4 7 0 3 7 1 2 4 3 50 41.38	1 0 2 3 2 2 1 3 1 2 1	12 13 3 16 10 0 2 3 4 4 7	3 2 0 3 1 0 0 4 1 0	1 2 2 2 1 0 0 3 1 0 3	0 0 4 0 0 0 0 0 0 2 2	0 1 2 5 0 0 1 0 1 0 0	2 1 1 2 2 2 2 1 1 2 2 2 2 2 2 2 2 2 2 2
## 03 12 21 23 33 00 05 10 15 25 30 FC 3FC F	Player Jessica Thomas Laura Quevedo Jassany Williams Adrienne Motiey Suriya McGuire Keyanna Harris Nigia Greene Michelle Woods Necole Sterling Khaila Prather Erykah Davenport Team Totals % 1st Helf: 12-32 37.5 % 1st Helf: 5-16 31.3	* * * * * * * * * * * * * * * * * * *	FG-FGA 4-11 4-6 1-3 6-9 4-11 0-0 1-8 1-5 2-6 2-3 3-6 28-68 d half: 16 d half: 5 d half: 5	FG-FGA 3-8 4-6 0-0 1-2 1-2 0-0 0-4 1-3 0-1 0-0 0-0 10-26 36 44.4 10 50.6 -5 60.6 McClenn	1-2 1-2 1-2 3-3 1-3 0-0 0-0 0-1 0-0 0-1 1-2 8-15	Off 0 1 4 1 4 0 1 1 1 2 3 18	Def T 4 7 3 3 3 0 2 6 1 1 2 0 32 5 8-68 0-26	ot 4 8 7 4 7 0 3 7 1 2 4 3 50 41.38	1 0 2 3 2 2 1 3 1 2 1 1 1 8	12 13 3 16 10 0 2 3 4 4 7	3 2 0 3 1 0 0 4 1 0	1 2 2 2 1 0 0 3 1 0 3	0 0 4 0 0 0 0 0 0 2 2	0 1 2 5 0 0 1 0 1 0 0	22 11 22 11 22 22 22 11
## 03 12 21 23 33 00 05 10 15 25 30 FC Offii Fecil	Player Jessica Thomas Laura Quevedo Jassany Williams Adrienne Mottley Stephyn Court St	* * * * * * * * * * * * * * * * * * *	FG-FGA 4-11 4-6 1-3 6-9 4-11 0-0 1-8 1-5 2-6 2-3 3-6 28-68 8 half: 16 8 half: 3 stle, Mark MIAMI-N	FG-FGA 3-8 4-6 0-0 1-2 1-2 0-0 0-4 1-3 0-1 0-0 0-0 10-26 -36 44.4 10 50.6 -5 60.0 McClennone.	1-2 1-2 1-2 3-3 1-3 0-0 0-0 0-1 0-0 0-1 1-2 8-15	Off 0 1 4 1 4 0 1 1 1 2 3 18	Def T 4 7 3 3 3 3 0 2 6 1 1 2 0 33 32 5 8 8 8 8 8 8 8 8 8 8 8 8 8	ot 4 8 7 4 7 0 3 7 1 2 4 3 38. 53.	1 0 2 3 2 2 2 1 3 1 2 1 1 8 8 8 9 8 9 8 9 8 9 8 9 8 9 8 9 8 9	12 13 3 16 10 0 2 3 4 4 7 74	3 2 0 3 1 0 0 4 1 0 0 1 1 4 1 1	1 2 2 2 2 1 0 0 3 1 0 3 1 1 16	0 0 4 0 0 0 0 0 0 0 2 2	0 1 2 5 0 0 1 0 0 1 0 0	20 1 1 2 2 2 2 1 1 20 20 20 20 20 20 20 30 30 30 30 30 30 30 30 30 30 30 30 30
## 03 12 21 23 33 00 05 10 15 25 30 FC 3FC FC Offiin	Player Jessica Thomas Laura Quevedo Laura Quevedo Jedeny Moltey Suriya McGure Keyanna Harris Nigla Greene Michaele Woods Micha	* * * * * * * * Hardca e-None.	FG-FGA 4-11 4-6 1-3 6-9 4-11 0-0 1-8 1-5 2-6 2-3 3-6 28-68 Half: 16 Half: 5 Half: 5 Half: 5 Half: 5 Half: 5 Half: 7 H	FG-FGA 3-8 4-6 0-0 1-2 1-2 0-0 0-4 1-3 0-1 0-0 0-0 10-26 -36 44.4 10 50.6 -5 60.6 McClennone.	1-2 1-2 1-2 3-3 1-3 0-0 0-0 0-1 0-0 0-1 1-2 8-15	Off 0 1 4 1 4 0 1 1 1 2 3 18	Def T 4 7 3 3 3 0 2 6 1 1 2 0 32 5 8-68 0-26	ot 4 8 7 4 7 0 3 7 1 2 4 3 38. 53.	1 0 2 3 2 2 2 1 3 1 2 1 1 1 1 8 2 8 1 1 1 1 1 1 1 1 1 1 1	12 13 3 16 10 0 2 3 4 4 7	3 2 0 3 1 0 0 4 1 0 0 1	1 2 2 2 2 1 0 0 3 1 0 3 1 1 16	0 0 4 0 0 0 0 0 0 0 2 2 8	0 1 2 5 0 0 1 0 0 1 0 0	2 1 1 2 2 2 2 2 1 1 2 2 2 2 2 2 2 2 2 2

01-	15-15 7:02 p.m. at E	Bank	United	Center	Coral	Gab	les	, Fl	a.						
Cle	mson 42 • 9-9, 1-4	ACC													
			Total	3-Ptr			oun								
22	Player		FG-FGA	FG-FGA	FT-FTA	Off	Def '	Tot	PF	TP	A	TO	Blk	Stl	Min
01	LEWIS, TIFFANY	*	0-5	0-3	2-3	0	0	0	2	2	1	1	0	1	26
02	LINDSAY,CHELSEA	*	3-5	3-3	0-0	0	2	2	0	9	0	2	0	0	31
10	TAGLIAPIETRA,FRAN	*	1-4	0-1	3-4	0	0	0	2	5	0	1	0	1	20
21	DIXON,NIKKI	*	3-12	0-5	4-6	2	4	6	2	10	1	2	3	1	34
24	ATKISM,IVY	*	1-1	0-0	0-0	1	1	2	0	2	0	4	1	0	9
00	DAVENPORT, SHELBIE		1-1	0-0	0-0	0	1	1	4	2	0	1	0	0	17
03	CARDACI, VICTORIA		1-1	1-1	0-0	0	0	0	0	3	0	0	0	0	3
05	CARTER, ALEXIS		1-3	0-2	0-0	0	0	0	0	2	1	0	0	0	13
14	MOSLEY,PAIGE		1-2	0-0	0-2	0	0	0	3	2	0	1	0	1	15
25	PERRY,CHA'NELLE		1-4	0-0	1-2	1	4	5	2	3	0	3	0	0	23
34	WRIGHT, JUSTICE		1-4	0-0	0-0	0	0	0	2	2	0	0	0	0	9
_	Team					1	5	6			_	2	_		
	Totals		14-42	4-15	10-17	5	17	22	17	42	3	17	4	4	200
	% 1st Half: 7-19 36.8%			-23 30.4		ne: 1			.3%						Deadball ebounds
	% 1st Half: 2-7 28.6% % 1st Half: 6-9 66.7%			-8 25.0 -8 50.0		ne: 4			.7%					N	ebounas 4
	16 ISCHall. 0-9 00.71	2110	iliali. 4	-0 30.0	170 Gail	ne. I	0-17	36	.070						
MI	AMI 79 • 14-3, 4-0 A	CC													
			Total	3-Ptr			oun			1					
22	Player			FG-FGA					PF	TP	A		Blk	Stl	Min
03	Jessica Thomas	*	3-8	1-3	2-2	1	1	2	1	9	2	0	0	0	26
15	Necole Sterling	*	6-9	4-6	1-1	2	2	4	3	17	1	1	0	0	23
21	Jassany Williams		3-6	0-0	4-6	5		10	2	10	1	0	2	1	22
23	Adrienne Motley	- 7	5-8	2-3	3-5	3	1	4	2	15	0	1	0	1	26
33	Suriya McGuire	_	3-8	0-1	2-2	1	5	6	1	8	5	1	0	2	20
00	Keyanna Harris		0-1	0-0 1-5	0-0 1-2	0	1	1	2	0	0	1	0	1 2	11 21
05	Nigia Greene		1-6 4-6			1	3	4	2	12	2	2	1	0	23
10	Michelle Woods			2-3	2-2	3	2	5			0	1		0	
25	Khaila Prather		1-5	0-0	0-2	1	1	2	1	2	0	0	0	0	14
30	Erykah Davenport		1-2	0-0	0-0	1	2	3	3	- 4	U	3	U	U	14
_	Team Totals		27-59	10-21	15-22	18		44	17	79	12	11	3	- 7	200
	lotals		27-59	10-21	15-22	118	26	44	1/	79	12	11	3	/	200
	% 1st Half: 15-35 42.9%		half: 12			ne: 2									Deadball
	% 1st Half: 5-11 45.5%			-10 50.0		ne: 1								R	ebounds 4
FT	% 1st Half: 10-14 71.4%	2nd	half: 5	-8 62.5	% Gan	ne: 1	5-22	68	.2%						4
Offic	ials: Joseph Vaszily, Maj Fo	rsbero	. Darvi H	umphrev											
Tech	nical fouls: Clemson-None.	MIAM	I-None.												
Atte	ndance: 1248														
6	re by periods	1st	2-4 7	otal					In	0		2nd	-	ect	
	nson	22		12			Point	s	Paint	T/			e Br		Bench
MIA		45		79			CU		14	11		5		1	14
PILA	PII	43	34 .				UM		22	2	5	22		9	20
	FG - CU 2nd-01:24, UM 2nd-03 est lead - CU by 4 1st-16:22. U		0.754-061	20						core ti					
Large	an man - Co by 4 150*10:22, 0	1-1 JY 4	O AIND UD.				_	_		uu Ci	ge	u - 3	c=+165	_	

	icial Baskethall Box Sc	_										_			
	ıcıaı Basketbali Box So rida A&M vs MTAMT	or	e Gai	ne rota	ais Fi	nai	Stat	ist	ics						
	/28/14 1:00 p.m. at B	anl	United	Cente	r I Cora	l Ga	bles	s. F	la.						
Flo	rida A&M 47 • 3-7														
			Total	3-Ptr			oune								
22					FT-FTA		Def '			TP				Sti	Min
02	KING,Dawn	*	0-5	0-2	0-1	0	1	1	2	0	2	4	0	1	24
11	YOUNG,Khaderja	*	1-5	0-0	5-7	1	3	4	2	7	2	5	0	2	38
32	RUBIN, Taneka	*	4-11	2-2	4-4	0	3	3	2	14	3	4	0	2	30
35	HUBBARD,Lorena	*	0-0	0-0	0-0	1	1	2	3	0	0	1	0	0	17
40	BURNEY-ROBINSON,Sh	•	2-3	0-0	0-0	3	1	4	3	4	0	2	0	0	14
01	JONES, Alicia		2-2	1-1	0-0	0	1	1	0	0	0	0	0	0	7
22	BLUE, Jaleesa		0-2	0-0	0-0		2	2	2		0	0	0		12
24	McGRAW,Brooksie		2-4	0-0		3		7	2	5		0	1	0	22
31	ANTILLA,Olivia		3-13 0-1	3-9	3-6	2	1	3	3	12	0	5	0	0	33
33	DAWODU,Adenike		0-1	0-0	0-0	3	4	7	0	0	0		0	- 0	3
_	Team Totals		14-46	6-14	13-22	13		34	19	47	7	22	1	5	200
	lotais		14-46	6-14	13-22	13	21	34	19	47	/	22	1	2	200
				25 28.0		ne: 1			1.4%						Deadball
			half: 3	-7 42.9 -13 53.8		ne: i								R	ebounds 4
	% 15t Hair: 6-9 66.7%	zno	nair: /-	13 53.0	s% Gan	ne: 1	3-22	55	.1%						-
MI	AMI 83 • 9-3														
			Total	3-Ptr		Rel	oune	ds							
	Player		FG-FGA	FG-FGA	FT-FTA		Def '		PF	TP	Α	то	Blk	Stil	Min
03	Jessica Thomas	*	3-6	3-6	2-2	0	0	0	1	11	3	1	0	5	22
12	Laura Ouevedo	*	1-4	1-4	6-6	2	4	6	3	9	3	4	0	1	20
21	Jassany Williams	*	5-8	0-0	0-0	3	3	6	1	10	0	0	1	0	17
23	Adrienne Motley	*	4-9	1-5	3-4	0	4	4	0	12	5	1	0	- 1	22
33	Suriva McGuire	*	0-2	0-0	0-0	1	0	1	0	0	1	1	0	1	3
00	Kevanna Harris		0-1	0-0	0-0	0	2	2	3	0	0	1	1	0	13
05	Nigia Greene		5-7	3-5	1-2	1	2	3	2	14	2	0	0	3	27
10	Michelle Woods		6-9	4-5	1-1	1	4	5	2	17	4	2	0	1	23
15	Necole Sterling		1-6	1-4	0-0	0	0	0	5	3	1	0	0	0	14
25	Khaila Prather		3-6	0-0	0-3	4	1	5	2	6	1	0	1	1	21
30	Erykah Davenport		0-4	0-0	1-2	3	2	5	4	1	0	1	0	1	18
	Team					2	2	4				1			
	Totals		28-62	13-29	14-20	17	24	41	23	83	20	12	3	14	200
EG	% 1st Half: 14-34 41 2%	200	half- 14	-28 50 (104 Gan	ne: 2	8.62	45	204						neadhall
			half: 7-			ne: 1									ebounds
FT	% 1st Half: 7-10 70.0%	2nd	half: 7-	10 70.0	0% Gan	ne: 1	4-20	70	1.0%						2
066	ials: Edward Sidlasky, Will Sci		has Tim f	Salau.											
Tech	nical fouls: Florida A&M-None	MI	AMI-None	Jaiey											
	ndance: 1167		140110	-											
le:															
		st 3		tal 17			Point		In Paint	O T/		2nd banc	Fa e Pro		Rench
MIA		1		33			FAML		12	1	2	9		3	22
MIA	MI 4	1	42 8				UM		26	3	1	9	9	9	41
Last	FG - FAMUW 2nd-03:39. UM 2nd-	02:	14.						s	core ti	ed - 2	time	25.		
	est lead - FAMUW by 5 1st-12:24,			-03:48.					Ď	ead ch	ange	1 - 4	times		

Official Basketball Box			ne Tota	als Fi	nal:	Stat	tist	ics						
#4/4 Notre Dame vs ! 01/08/15 7:00 p.m. a			Conto	- I Cora		hla		1-						
01/00/13 7.00 p.m. a	C Dain	Konnea	Cente	Cora	ı Ga	ibie	٠, ٠	ıa.						
#4/4 Notre Dame 63	• 14-													
		Total	3-Ptr			boun								
## Player				FT-FTA		Def			TP			Blk		
11 Brianna Turner	f	7-12	0-0	3-7	4	6	10	4	17	0	4	2	0	26
15 Lindsay Allen	g	2-5	0-1	4-4	0	2	2	2	8	6	2	0	0	33
22 Madison Cable	g	2-7	0-1	0-0	2	3	5	4	4	0	1	0	0	32
23 Michaela Mabrey	g	0-5	0-3	0-0	0	0	0	3	0	0	0	0	0	18
32 Jewell Loyd	g	9-20	1-4	8-10	0	7	7	4	27	1	3	0	2	35
14 Mychal Johnson		1-4	0-2	0-0	0	1	1	3	2	0	0	0	0	16
24 Hannah Huffman		0-1	0-0	0-0	0	0	0	2	0	0	0	0	0	9
33 Kathryn Westbeld		2-10	0-1	1-1	3	5	8		5	4		0	1	24
34 Markisha Wright		0-0	0-0	0-0	0	1	1	0	0	0	0	0	1	7
Team		23-64	4.43	46.33	5	28	8	25	- 63			2	4	200
Totals		23-64	1-12	16-22	14	28	42	25	63	11	13	2	4	200
FG % 1st Half: 6-25 24.0		half: 17			ne: 2			.9%						Deadball
3FG % 1st Half: 0-6 0.0			-6 16.7		ne:			.3%					R	ebounds 2
FT % 1st Half: 8-11 72.7	% 2nd	d half: 8-	11 72.7	7% Gan	ne: 1	16-22	72	.7%						2
MIAMI 78 • 12-3, 2-0	ACC													
	~~~	Total	3-Ptr		Rel	houn	ds							
## Plaver		FG-FGA	FG-FGA	FT-FTA	Off	Def	Tot	PF	TP	Δ	то	Blk	Stl	Min
12 Laura Ouevedo	f	2-4	1-3	1-3	0	2	2	2	6	2	0	0	1	36
21 Jassany Williams	f	2-4	0-0	2-2	1	7	8	4	6	0	2	9	0	27
na lessica Thomas	a	1-4	0-0	0-0	Ô	ź	2	3	2	0	3	0	0	14
23 Adrienne Motley	a	13-19	0-0	6-10	0	7	7	0	32	4	1	0	1	36
33 Suriva McGuire	a	4-7	0-1	3-7	3	5	8	3	11	2	1	1	1	23
os Nigia Greene		1-2	0-1	0-0	0	0	0	2	2	0	2	0	1	12
10 Michelle Woods		2-7	1-5	4-5	0	2	2	4	9	2	1	0	0	25
15 Necole Sterling		3-7	2-2	0-1	1	1	2	0	8	1	0	0	0	14
25 Khaila Prather		1-1	0-0	0-0	1	2	3	4	2	0	0	0	0	6
30 Erykah Davenport		0-0	0-0	0-0	0	0	0	2	0	0	0	0	0	7
Team					2	3	5							
Totals		29-55	4-12	16-28	8	31	39	24	78	11	10	10	4	200
FG % 1st Half: 15-29 51.7	10/ 20/	1 half: 14	26 62 6		ne: 2	00 55	-	706						Deadball
3FG % 1st Half: 3-10 30.0			-20 53.0 -2 50.0		ne: 2			1.3%						ebounds
FT % 1st Half: 7-12 58.3	1% 2nd	half: 9	16 56.3	3% Gan	ne: 1	16-28	57	.1%						2
Officials: Eric Brewton, Dan O	utlaw M	orio Cons	en els											
Technical fouls: #4/4 Notre D.														
Attendance: 1836														
Score by periods	1st 20		otal 53			Point		In Paint	O T/		2nd	F2	st	Bench
#4/4 Notre Dame						ND		42	9		12	1	1	7
MIAMI	40	38 7	78			UM		30	1	3	5	1	4	21
Last FG - ND 2nd-00:33, UM 2nd-	02:07							9	core ti	led - :	2 tim			
Largest lead - ND by 3 1st-13:16,		22 2nd-17:	00.						ead ch				_	

Official Basketball Box Score Game Totals Final Statistics MIAMI vs #16/14 Duke														
MIAMI VS #16/14 DUKE 01/18/15 1:00 PM at Du	rha	m, N.C	. (Cam	eron In	doo	r St	adiu	ım)						
MIAMI 53 • 14-4, 4-1 AC		,	•					•						
		Total	3-Ptr		Dat	nun	de							
## Plaver		FG-FGA		FT-FTA				PF	TP	Ι Δ	то	RIV	StI	Min
15 Necole Sterling	f	6-13	5-11	0-0	0	6	6	3	17	1	2	0	1	31
21 Jassanv Williams	f	2-3	0-0	1-1	1	2	3	4	5	0	1	2	1	12
3 Jessica Thomas	q	3-12	1-9	1-1	î	ĩ	2	1	8	3	î	ñ	Ô	24
23 Adrienne Motlev	a	3-16	0-5	2-2	2	1	3	0	8	1	2	0	3	36
33 Suriya McGuire	a	0-4	0-1	1-2	2	2	4	1	1	1	2	0	1	24
oo Kevanna Harris		0-0	0-0	0-0	0	1	1	0	0	0	0	0	0	1
os Nigia Greene		2-6	2-6	0-0	0	0	0	0	6	0	0	0	0	18
10 Michelle Woods		0-8	0-5	2-4	2	1	3	2	2	3	1	0	0	19
25 Khaila Prather		0-2	0-0	2-2	3	0	3	3	2	0	1	0	0	11
30 Erykah Davenport Team		2-5	0-0	0-0	4	3	7	4	4	1	0	0	1	24
Totals	_	18-69	8-37	9-12	16	17	33	18	53	10	11	2	7	200
FT % 1st Half: 4-5 80.0% #16/14 Duke 68 • 13-5,		half: 5	-7 71.4	, o Gu	ne: !	00110		.0%						
## Plaver				FT-FTA				PF	TP		то	DII	StI	Min
11 Azura Stevens	f	9-13	0-0	2-5	2	5	7	1	20	3	4	1	1	35
an Amber Henson	f	1-3	0-1	1-2	1	9	10	2	3	2	5	3	0	32
01 Elizabeth Williams	c	12-18	0-0	0-1	6	5	11	3	24	2	3	1	1	36
14 Ka'lia Johnson	a	4-6	1-2	0-1	1	6	7	3	9	4	1	0	2	29
23 Rebecca Greenwell	q	2-9	1-4	0-0	2	0	2	3	5	0	4	0	0	27
12 Mercedes Riggs		0-1	0-1	0-0	0	2	2	0	0	0	1	0	0	18
		2-5	0-0	3-4	1	2	3	4	7	1	0	2	0	15
21 Kendall Cooper		0-0	0-0				3	0	0	1	0	0	0	8
32 Erin Mathias				0-0	0	3								
32 Erin Mathias 35 Jenna Frush		0-0	0-0	0-0	0	0	0	ō	0	0	0	0	0	0+
32 Erin Mathias 35 Jenna Frush Team		0-0	0-0	0-0	0	0	0	ō		Ť	1	Ĭ	Ĭ	
32 Erin Mathias 35 Jenna Frush Team Totals FG % 1st Half: 13-23 56.5% 3FG % 1st Half: 0-2 0.0%	2nd	0-0 30-55 half: 17 half: 2	0-0 2-8 -32 53.1 -6 33.3	0-0 6-13 % Gar % Gar	0 0 13 ne: 3	0 2 34 80-55 2-8	0 2 47 54 25	0 16 .5%		13		7	4	200 Deadball ebounds
22 Erin Mathias 23 Jenna Frush Team Totals FG % 1st Half: 13-23 56.5% 3FG % 1st Half: 0-2 0.0% FT % 1st Half: 4-6 66.7% Officials: Jennifer Rezac, Roy Gult Technical fouls: MIAMI-None. #16 Attendance: 4564	2nd 2nd beya 5/14	0-0 30-55 I half: 17 I half: 2 I half: 2 n, Kevin E Duke-Nor	0-0 2-8 -32 53.1 -6 33.3 -7 28.6	0-0 6-13 % Gar % Gar	0 0 13 ne: 3	0 2 34 80-55 2-8	0 2 47 54 25	0 16 .5%		13	1	Ĭ	4 R	200
22 Erin Mathias 32 Jenna Frush Team Totals FG % 1st Half: 13-23 56.5% 3FG % 1st Half: 0-2 0.0% FT % 1st Half: 0-4-6 66.7% Officials: Jennifer Rezac, Roy Guilterdance: 456.6% Witherdance: 456.6% Score by periods [1]	2nd 2nd beya 5/14	0-0 30-55   half: 17   half: 2   half: 2   n, Kevin E   Duke-Noi	0-0 2-8 -32 53.1 -6 33.3 -7 28.6 Dillard ne.	0-0 6-13 % Gar % Gar	0 0 13 ne: 3	0 2 34 80-55 2-8 6-13	0 2 47 54 25 46	0 16 .5% .0% .2%	68	13	1 19	7	4 E	200 Deadball ebounds 2,1
122	2nd 2nd beya 5/14	0-0 30-55 half: 17 half: 2 half: 2 n, Kevin E Duke-Nor	0-0 2-8 -32 53.1 -6 33.3 -7 28.6 Dillard ne.	0-0 6-13 % Gar % Gar	0 0 13 ne: 3	0 2 34 80-55 2-8 6-13	0 2 47 54 25 46	0 16 .5% .0% .2%	68	13	1 19	7	4 E	200 Deadball ebounds 2,1

01,	ginia vs MIAMI /21/15 7:00 p.m. at	Bani	<b>c</b> United	Cente	r   Cora	ıl Ga	ble	s, F	la.						
Vir	ginia 58 • 13-6, 3-3	ACC													
	Diaman		Total	3-Ptr	FT-FTA		oun		PF	TP		то		٠١	
22	Player	_	7-4												Min
21	Lauren Moses	f	3-5	0-0	0-1 8-12	1	4	5	5	4	0	1	0	0	20 35
42	Sarah Imovbioh Mikavla Venson	С	3-5 4-8	2-4	1-2	0	5	8	4	14	2	2	0	0	29
12	Brevana Mason	g	4-8	1-2	2-3	1	3	4	1	11	4	2	0	1	39
20	Faith Randolph	q	5-15	2-4	2-3	0	3	3	4	14	3	4	0	2	36
03	Sarah Beth Barnette	9	0-1	0-1	2-3	0	0	0	1	2	0	0	0	0	3
13	Tiffany Suarez		0-2	0-0	0-0	0	2	2	1	0	0	1	0	0	9
23	Alivah Huland El		0-1	0-0	0-0	0	1	1	2	o	0	1	0	0	7
	Sydney Umeri		1-2	0-0	0-0	1	4	5	3	2	0	2	0	0	22
	Team		1.	- 0	- 0	2	4	6		- î	ŭ	1	_	ŭ	
	Totals		19-49	5-11	15-23	8	27	35	23	58	11	16	1	4	200
ΜI	AMI 67 • 15-4, 5-1	ACC	Total	3-Ptr			oun								
	Player		FG-FGA	FG-FGA	FT-FTA	Off	Def	Tot	PF	TP	Α	TO	Blk	Stl	Min
		f	1-7	0-2					4						18
15	Necole Sterling				0-0	1	0	1		2	0	1	0	0	
15 21	Necole Sterling Jassany Williams	f	1-7	0-0	2-2	3	6	9	5	4	0	0	1	0	23
	Jassany Williams Jessica Thomas	f	1-7 6-10	0-0 2-4	2-2 4-4	3	6	9	5	4 18	0	0	1	0	23
21 03 23	Jassany Williams Jessica Thomas Adrienne Motley	f q g	1-7 6-10 4-11	0-0 2-4 0-3	2-2 4-4 0-0	0 2	6 0 1	9	5 2 2	4 18 8	2 2	1	0 0	0 4 0	23 25 31
21 03 23 33	Jassany Williams Jessica Thomas Adrienne Motley Suriya McGuire	f	1-7 6-10 4-11 3-8	0-0 2-4 0-3 1-2	2-2 4-4 0-0 4-7	3 0 2 2	6 0 1 5	9 0 3 7	5 2 2 4	18 8 11	0 2 2	0 1 1 3	0 0 1	0 4 0 1	23 25 31 19
21 03 23 33 00	Jassany Williams Jessica Thomas Adrienne Motley Suriya McGuire Keyanna Harris	f q g	1-7 6-10 4-11 3-8 0-0	0-0 2-4 0-3 1-2 0-0	2-2 4-4 0-0 4-7 0-0	3 0 2 2 0	6 0 1 5	9 0 3 7 0	5 2 2 4 0	4 18 8 11 0	0 2 2 1	0 1 1 3 0	1 0 0 1	0 4 0 1	23 25 31 19
21 03 23 33 00 05	Jassany Williams Jessica Thomas Adrienne Motley Suriya McGuire Keyanna Harris Nigia Greene	f q g	1-7 6-10 4-11 3-8 0-0 3-7	0-0 2-4 0-3 1-2 0-0 1-5	2-2 4-4 0-0 4-7 0-0 0-0	3 0 2 2 0 0	6 0 1 5 0	9 0 3 7 0	5 2 2 4 0	4 18 8 11 0 7	0 2 2 1 0	0 1 1 3 0	1 0 0 1 0	0 4 0 1 0	23 25 31 19 1
21 03 23 33 00 05	Jassany Williams Jessica Thomas Adrienne Motley Suriya McGuire Keyanna Harris Nigia Greene Michelle Woods	f q g	1-7 6-10 4-11 3-8 0-0 3-7 5-9	0-0 2-4 0-3 1-2 0-0 1-5 0-3	2-2 4-4 0-0 4-7 0-0 0-0 2-4	3 0 2 2 0 0	6 0 1 5 0 0	9 0 3 7 0 0	5 2 2 4 0 0	4 18 8 11 0 7 12	0 2 2 1 0 1 5	0 1 1 3 0 0	1 0 0 1 0 0 0	0 4 0 1 0 1	23 25 31 19 1 18 25
21 03 23 33 00 05 10 25	Jassany Williams Jessica Thomas Adrienne Motley Suriya McGuire Keyanna Harris Nigia Greene Michelle Woods Khaila Prather	f q g	1-7 6-10 4-11 3-8 0-0 3-7 5-9 1-2	0-0 2-4 0-3 1-2 0-0 1-5 0-3	2-2 4-4 0-0 4-7 0-0 0-0 2-4 0-0	3 0 2 2 0 0 0	6 0 1 5 0 0 1 5	9 0 3 7 0 0 1 6	5 2 2 4 0 0 2 1	4 18 8 11 0 7 12 2	0 2 2 1 0 1 5	0 1 1 3 0 0 1 2	1 0 0 1 0 0 0	0 4 0 1 0 1 0	23 25 31 19 1 18 25 23
21 03 23 33 00 05	Jassany Williams Jessica Thomas Adrienne Motley Suriya McGuire Keyanna Harris Nigia Greene Michelle Woods Khaila Prather Erykah Davenport	f q g	1-7 6-10 4-11 3-8 0-0 3-7 5-9	0-0 2-4 0-3 1-2 0-0 1-5 0-3	2-2 4-4 0-0 4-7 0-0 0-0 2-4	3 0 2 2 0 0 0	6 0 1 5 0 0 1 5 6	9 0 3 7 0 0 1 6 9	5 2 2 4 0 0	4 18 8 11 0 7 12	0 2 2 1 0 1 5	0 1 1 3 0 0 1 2	1 0 0 1 0 0 0	0 4 0 1 0 1	23 25 31 19 1 18 25 23
21 03 23 33 00 05 10 25	Jassany Williams Jessica Thomas Adrienne Motley Suriya McGuire Keyanna Harris Nigia Greene Michelle Woods Khaila Prather	f q g	1-7 6-10 4-11 3-8 0-0 3-7 5-9 1-2	0-0 2-4 0-3 1-2 0-0 1-5 0-3	2-2 4-4 0-0 4-7 0-0 0-0 2-4 0-0	3 0 2 2 0 0 0	6 0 1 5 0 0 1 5	9 0 3 7 0 0 1 6	5 2 2 4 0 0 2 1	4 18 8 11 0 7 12 2	0 2 2 1 0 1 5	0 1 1 3 0 0 1 2	1 0 0 1 0 0 0	0 4 0 1 0 1 0 0 0	23 25 31 19 1 18 25 23 17
21 03 23 33 00 05 10 25 30 FI Office Tech	Jassany Williams Jessica Thomas Adrienne Motley Suriya McGuire Keyanna Harris Nigia Greene Michelle Woods Khaila Prather Erykah Davenport Team	f q g g g g g g g g g g g g g g g g g g	1-7 6-10 4-11 3-8 0-0 3-7 5-9 1-2 1-3 25-64 8 half: 15 8 half: 3 8 half: 9- elicia Grir-None.	0-0 2-4 0-3 1-2 0-0 1-5 0-3 0-0 0-0 4-19 i-34 44.1 i-7 42.9 i-12 75.0 other	2-2 4-4 0-0 4-7 0-0 0-0 2-4 0-0 1-2 13-19 % Gan	3 0 2 2 0 0 0 1 3 4	6 0 1 5 0 0 1 5 6 0 24	9 0 3 7 0 0 1 6 9 4 40 21	5 2 2 4 0 0 2 1 3	4 18 8 11 0 7 12 2 3	0 2 2 1 0 1 5	0 1 1 3 0 0 1 2 1	1 0 0 1 0 0 0 0	0 4 0 1 0 1 0 0 0	23 25 31 19 1 18 25 23 17 200 eadbs: eboun 2
21 03 23 33 00 05 10 25 30 FG 3FG Tech Atte Virg Miar	Jassany Williams Jessica Thomas Adrienne Motley Suriya McGuire Keyanna Harris Nigia Greene Michelle Woods Khaila Prather Erykah Davenport Team Totals % 1st Helf: 10-30 33.3' % 1st Helf: 11-2 8.3' % 1st Helf: 4-7 57.1' ials: Susan Blauch, Mark Z mical fools: Virginia-None.	f q g g g g g g g g g g g g g g g g g g	1-7 6-10 4-11 3-8 0-0 3-7 5-9 1-2 1-3 25-64 8 half: 15 8 half: 9- elicia Grir-None.	0-0 2-4 0-3 1-2 0-0 1-5 0-3 0-0 0-0 4-19 i-34 44.1 i-7 42.9 i-12 75.0 other	2-2 4-4 0-0 4-7 0-0 0-0 2-4 0-0 1-2 13-19 % Gan	3 0 2 2 0 0 0 1 3 4 16	6 0 1 5 0 0 1 5 6 0 24 25-64 4-19 3-19	9 0 3 7 0 0 1 6 9 4 40 39 21 68	5 2 2 4 0 0 2 1 3 23 .1% .4%	4 18 8 11 0 7 12 2 3 67	0 2 2 1 0 1 5 1 0	0 1 1 3 0 0 1 2 1 1 1 1 1	1 0 0 0 1 0 0 0 0 1 3	0 4 0 1 1 0 0 0 0 0	23 25 31 19 1 18 25 23 17 200 eadbs: eboun 2
21 03 23 33 00 05 10 25 30 FG 3FG FT Office Atte Virg Miar	Jassany Williams Jessica Thomas Adrienne Motley Suriya McGuire Keyanna Harris Nigia Greene Michelle Woods Khaila Prather Totals 94, 1st Helf: 10-30 33,** 94, 1st Helf: 11-2 8,3* 95, 1st Helf: 11-2 8,3* 1st Helf: 14-7 57,1* initial Sould Surian Sur	f q g g g g g g g g g g g g g g g g g g	1-7 6-10 4-11 3-8 0-0 3-7 5-9 1-2 1-3 25-64 8 half: 15 half: 3 thalf: 9 thalf: 9 thalf: 9 thalf: 9 thalf: 9	0-0 2-4 0-3 1-2 0-0 1-5 0-0 0-0 4-19 4-19 7-7 42.5 12 75.0 htter	2-2 4-4 0-0 4-7 0-0 0-0 2-4 0-0 1-2 13-19 % Gan	3 0 2 2 0 0 0 1 3 4 16 ne: 2 ne: 4	6 0 1 5 0 0 1 5 6 0 24	9 0 3 7 0 0 1 6 9 4 40 39 21 68	5 2 2 4 0 0 2 1 3 23	4 18 8 11 0 7 12 2 3 67	0 2 2 1 0 1 5 1 0	0 1 1 3 0 0 1 2 1 1 1	1 0 0 0 1 0 0 0 0 1 3	0 4 0 1 1 0 0 0 0 0 0 0 0 0 0 0 0 0 0 0	23 25 31 19 1 18 25 23 17 200 Deadba

/irginia Tech vs MIAMI 02/05/15 7:00 p.m. at i	Banl	<b>c</b> United	Cente	r   Cora	ıl Ga	bles	s, F	la.						
Virginia Tech 39 • 10-1	3, 1	-9 ACC												
-		Total	3-Ptr		Rel	oune	ds							
## Plaver		FG-FGA	FG-FGA	FT-FTA	Off	Def '	Tot	PF	TP	Α	то	Blk	Stl	Min
2 Sidney Cook	*	0-4	0-0	0-0	6	3	9	2	0	1	1	0	0	13
14 Hannah Young	*	0-2	0-2	0-0	0	4	4	0	0	Ô	2	0	1	16
s Vanessa Panousis		4-19	1-13	3-4	1	6	7	5	12	3	4	0	2	30
24 Taiiah Campbell	*	4-8	0-0	2-2	2	5	7	5	10	0	2	1	0	26
25 Samantha Hill		2-5	1-2	0-0	ñ	ő	ó	3	5	1	ĩ	ô	0	2
22 Lindsey Oblitey		0-2	0-1	0-0	1	0	1	0	0	0	3	0	0	- 4
23 Rachel Camp		0-3	0-2	0-0	0	3	3	3	0	0	2	1	0	15
33 Kelsev Convers		1-6	0-4	0-1	2	1	3	3	2	1	2	0	1	26
35 Tara Nahodil		1-8	0-0	0-0	o o	4	4	0	2	Ô	ī	1	Ô	18
40 Dominique Powell		3-5	0-0	2-4	2	2	4	4	8	0	0	0	0	15
s Khadedra Croker		0-0	0-0	0-0	o o	2	2	0	0	0	ō	0	0	-
Team					3	4	7		ŭ	_	1	_		ĺ
Totals		15-62	2-24	7-11	17	34	51	25	39	6	19	3	4	200
	cc	Total	3-Ptr			oun								
≠ Player		FG-FGA	FG-FGA		Off	Def	Tot		TP			Blk		
## Player  13 Jessica Thomas		FG-FGA 0-7	FG-FGA 0-3	2-2	Off 0	Def 3	Tot 3	1	2	0	2	0	0	25
## Player  13 Jessica Thomas  10 Michelle Woods		FG-FGA 0-7 3-7	FG-FGA 0-3 1-5	2-2 1-5	Off 0 3	Def 3 5	Tot 3	1	2	0	2	0	0	2:
Player Jessica Thomas Michelle Woods Necole Sterling		FG-FGA 0-7 3-7 2-8	FG-FGA 0-3 1-5 0-4	2-2 1-5 1-5	0 3 1	Def 3 5 3	Tot 3 8 4	1 1 2	2 8 5	0	2 2	0	0 0 1	2:
Player pl		0-7 3-7 2-8 1-5	0-3 1-5 0-4 0-0	2-2 1-5 1-5 1-2	Off 0 3 1	Def 3 5 3 2	3 8 4 3	1 1 2 3	2 8 5	0 0 0	2 0 0	0 0 0 4	0 0 1 0	2: 2: 2: 2:
print Player print		FG-FGA 0-7 3-7 2-8 1-5 6-13	FG-FGA 0-3 1-5 0-4 0-0 1-4	2-2 1-5 1-5 1-2 3-5	0 3 1 1	Def 3 5 3 2 5	Tot 3 8 4 3 5	1 1 2 3 3	2 8 5 3	0 0 0 0 1	2 2 0 0 2	0 0 0 4 0	0 0 1 0 2	2: 2: 2: 2: 2: 3:
Player Jessica Thomas Michelle Woods Necole Sterlinq Jessany Williams Adrienne Motley Keyanna Harris		FG-FGA 0-7 3-7 2-8 1-5 6-13 0-1	FG-FGA 0-3 1-5 0-4 0-0 1-4 0-1	2-2 1-5 1-5 1-2 3-5 0-0	Off 0 3 1 1 0	Def 3 5 3 2 5 1	Tot 3 8 4 3 5	1 1 2 3 3	2 8 5 3 16 0	0 0 0 0 1 0	2 0 0 2	0 0 0 4 0	0 0 1 0 2	2: 2: 2: 2: 2: 3:
Player Jessica Thomas Michelle Woods Necole Sterling Jassany Williams Adrienne Motley Keyanna Harris Nigia Greene		FG-FGA 0-7 3-7 2-8 1-5 6-13 0-1 0-0	FG-FGA 0-3 1-5 0-4 0-0 1-4 0-1 0-0	2-2 1-5 1-5 1-2 3-5 0-0 0-0	0 3 1 1 0 0 0 0 0	Def 3 5 3 2 5 1 1	Tot 3 8 4 3 5 1	1 1 2 3 3 1	2 8 5 3 16 0	0 0 0 0 1 0	2 2 0 0 2 0 2	0 0 0 4 0 0	0 0 1 0 2 1 0	25 25 25 25 35 4
Player Jessica Thomas Commission		FG-FGA 0-7 3-7 2-8 1-5 6-13 0-1 0-0 0-1	FG-FGA 0-3 1-5 0-4 0-0 1-4 0-1 0-0 0-0	2-2 1-5 1-5 1-2 3-5 0-0 0-0	0 3 1 1 0 0 0	Def 3 5 3 2 5 1 1 2	Tot 3 8 4 3 5 1 1	1 1 2 3 3 1 0	2 8 5 3 16 0 0	0 0 0 0 1 0 0 2	2 0 0 2 0 2	0 0 0 4 0 0 0	0 0 1 0 2 1 0	25 25 25 25 25 35 4 10
Player Jessica Thomas Michelle Woods Necole Sterling Jassany Williams Adrienne Motley Keyanna Harris Nigia Greene Khaila Prather Erykah Davenport		FG-FGA 0-7 3-7 2-8 1-5 6-13 0-1 0-0 0-1 2-3	FG-FGA 0-3 1-5 0-4 0-0 1-4 0-1 0-0 0-0 0-0	2-2 1-5 1-5 1-2 3-5 0-0 0-0 1-2	0 3 1 1 0 0 0 0	Def 3 5 3 2 5 1 1 2 6	Tot 3 8 4 3 5 1 1 2	1 1 2 3 3 1 0 0	2 8 5 3 16 0 0 0	0 0 0 0 1 0 0 2	2 2 0 0 2 0 2 0 2	0 0 0 4 0 0 0 2	0 0 1 0 2 1 0 1	2! 2: 2: 2: 3: 4 10
player Jassica Thomas Jassica Thomas Michelle Woods Necole Sterling Jassany Williams Adrienne Motley Keyanna Harris Kijaia Greene Khaila Pratther Fryskah Davenport Suryakh Davenport		FG-FGA 0-7 3-7 2-8 1-5 6-13 0-1 0-0 0-1	FG-FGA 0-3 1-5 0-4 0-0 1-4 0-1 0-0 0-0	2-2 1-5 1-5 1-2 3-5 0-0 0-0	0ff 0 3 1 1 0 0 0 0	Def 3 5 3 2 5 1 1 2 6 3	Tot 3 8 4 3 5 1 1 2 7	1 1 2 3 3 1 0	2 8 5 3 16 0 0	0 0 0 0 1 0 0 2	2 0 0 2 0 2	0 0 0 4 0 0 0	0 0 1 0 2 1 0	2: 2: 2: 2: 3: 4: 1:
player Jessica Thomas Michelle Woods Necole Sterling Jassany Williams Adrienne Motley Keyanna Harris Nigia Greene St Khaila Prather Erykah Davenport Jorya McGuire Team		FG-FGA 0-7 3-7 2-8 1-5 6-13 0-1 0-0 0-1 2-3 1-6	FG-FGA 0-3 1-5 0-4 0-0 1-4 0-1 0-0 0-0 0-0 0-1	2-2 1-5 1-5 1-2 3-5 0-0 0-0 0-0 1-2 1-4	0ff 0 3 1 1 0 0 0 0 1 0 3	Def 3 5 3 2 5 1 1 2 6 3 2	Tot 3 8 4 3 5 1 1 2 7 3	1 1 2 3 3 1 0 0 1 3	2 8 5 3 16 0 0 5 3	0 0 0 0 1 0 0 2	2 0 0 2 0 2 0 2 4	0 0 0 4 0 0 0 2 0	0 0 1 0 2 1 0 1 0	2 2 2 2 3 1 1 1
Player Jessica Thomas Michelle Woods Michelle Woods Jessica Thomas Michelle Woods Michelle Woods Jessica Adrienne Motley Milliams	:	FG-FGA 0-7 3-7 2-8 1-5 6-13 0-1 0-0 0-1 2-3 1-6	FG-FGA 0-3 1-5 0-4 0-0 1-4 0-1 0-0 0-0 0-0 0-1 2-18	2-2 1-5 1-5 1-2 3-5 0-0 0-0 0-0 1-2 1-4	Off 0 3 1 1 0 0 0 0 1 0 3	Def 3 5 3 2 5 1 1 2 6 3 2 33	Tot 3 8 4 3 5 1 1 2 7 3 5	1 1 2 3 3 1 0 0 1 3	2 8 5 3 16 0 0 0	0 0 0 0 1 0 0 2	2 2 0 0 2 0 2 0 2	0 0 0 4 0 0 0 2	0 0 1 0 2 1 0 1	2: 2: 2: 2: 3: 1: 1: 1: 2:
sz Player 33 Jessica Thomas 33 Jessica Thomas 34 Sessica Thomas 45 Necole Sterling 46 Sessany Williams 47 Sessany Williams 47 Sessany Williams 48	* * * * * * * * * * * * * * * * * * *	FG-FGA 0-7 3-7 2-8 1-5 6-13 0-1 0-0 0-1 2-3 1-6 15-51	FG-FGA 0-3 1-5 0-4 0-0 1-4 0-1 0-0 0-0 0-0 0-1 2-18	2-2 1-5 1-5 1-2 3-5 0-0 0-0 1-2 1-4 10-25	Off 0 3 1 1 0 0 0 0 1 0 3 9 ne: 1	Def 3 5 3 2 5 1 1 2 6 3 2 33 .5-51	Tot 3 8 4 3 5 1 1 2 7 3 5 4 2 7	1 2 3 3 1 0 0 1 3	2 8 5 3 16 0 0 5 3	0 0 0 0 1 0 0 2	2 0 0 2 0 2 0 2 4	0 0 0 4 0 0 0 2 0	0 0 1 0 2 1 0 1 0 0 0 0 5	2: 2: 2: 2: 3: 1: 1: 1: 2: 2: 2: 2: 2: 3: 3: 4: 4: 4: 4: 4: 4: 4: 4: 4: 4: 4: 4: 4:
Player 33 Jessica Thomas 34 Jessica Thomas 35 Jessica Thomas 36 Michelle Woods 15 Necole Sterling 36 Adrenne Motley 36 Keyanna Harris 36 Kiglia Greene 36 Khaila Prather 36 Urriya McGuire Team Totals 57 Wis Half: 7-29 24.1%	* * * * * * * * * * * * * * * * * * *	FG-FGA 0-7 3-7 2-8 1-5 6-13 0-1 0-0 0-1 2-3 1-6 15-51 I half: 8-1	FG-FGA 0-3 1-5 0-4 0-0 1-4 0-1 0-0 0-0 0-0 0-1 2-18	2-2 1-5 1-5 1-2 3-5 0-0 0-0 1-2 1-4 10-25	Off 0 3 1 1 0 0 0 0 1 0 3 9	Def 3 5 3 2 5 1 1 2 6 3 2 33 3.5-51 2-18	Tot 3 8 4 3 5 1 1 2 7 3 5 42 29	1 1 2 3 3 1 0 0 1 3 15 .4%	2 8 5 3 16 0 0 5 3	0 0 0 0 1 0 0 2	2 0 0 2 0 2 0 2 4	0 0 0 4 0 0 0 2 0	0 0 1 0 2 1 0 1 0 0 0 0 5	2 2 2 2 2 2 3 3 1 1 1 1 2 2 2 2 2 2 2 3 2 2 2 2
Player  Player	* * * * * * * * * * * * * * * * * * *	FG-FGA 0-7 3-7 2-8 1-5 6-13 0-1 0-0 0-1 2-3 1-6 15-51 I half: 8-1	FG-FGA 0-3 1-5 0-4 0-0 1-4 0-1 0-0 0-0 0-0 0-1 2-18	2-2 1-5 1-5 1-2 3-5 0-0 0-0 1-2 1-4 10-25	Off 0 3 1 1 0 0 0 0 1 0 3 9 ne: 1	Def 3 5 3 2 5 1 1 2 6 3 2 33 3.5-51 2-18	Tot 3 8 4 3 5 1 1 2 7 3 5 42 29	1 1 2 3 3 1 0 0 1 3 15 .4%	2 8 5 3 16 0 0 5 3	0 0 0 0 1 0 0 2	2 0 0 2 0 2 0 2 4	0 0 0 4 0 0 0 2 0	0 0 1 0 2 1 0 1 0 0 0 0 5	2: 2: 2: 2: 3: 1: 1: 1: 2: 2: 2: 2: 2: 3: 3: 4: 4: 4: 4: 4: 4: 4: 4: 4: 4: 4: 4: 4:
se Player 33 Jessica Thomas 33 Jessica Thomas 34 Serica Thomas 35 Necole Sterlind 35 Necole Sterlind 36 Necole Sterlind 36 Necole Sterlind 36 Necole 36 Necole 37 Nigla Greene 37 Nigla Greene 37 Nigla Greene 38 Suriya McGuire 37 Totals 37 Cortis Helf: 7-29 24,15 37 Nigla Greene 38 Suriya McGuire 39 Nigla Greene 39 Suriya McGuire 39 Nigla Greene 30 N	2nc 2nc 2nc 2nc	FG-FGA 0-7 3-7 2-8 1-5 6-13 0-1 0-0 0-1 2-3 1-6 15-51 half: 8- half: 8- hal	FG-FGA 0-3 1-5 0-4 0-0 1-4 0-1 0-0 0-0 0-0 0-1 2-18 -22 36.4 -9 22.2 -21 38.1 coberts	2-2 1-5 1-5 1-2 3-5 0-0 0-0 1-2 1-4 10-25	Off 0 3 1 1 0 0 0 0 1 0 3 9	Def 3 5 3 2 5 1 1 2 6 3 2 33 3.5-51 2-18	Tot 3 8 4 3 5 1 1 2 7 3 5 42 29	1 1 2 3 3 1 0 0 1 3 15 .4%	2 8 5 3 16 0 0 5 3	0 0 0 0 1 0 0 2	2 0 0 2 0 2 0 2 4	0 0 0 4 0 0 0 2 0	0 0 1 0 2 1 0 1 0 0 0 0 5	2: 2: 2: 2: 3: 1: 1: 2: 2: 2: 2: 2: 2: 2: 3: 2: 2: 2: 2: 2: 2: 2: 2: 2: 2: 2: 2: 2:
22 Player 23 Jessica Thomas 23 Jessica Thomas 24 Schelle Woods 25 Necole Sterling 22 Adrienne Motley 23 Adrienne Motley 26 Keyanna Harris 26 Nigla Greene 27 Khalia Prather 27 Adrien Prather 27 Adrien Prather 27 Adrien Prather 27 Adrien Prather 28 Jurya McGuire 28 Team 29 Team 20 Totals 26 Nigla Half: 0-9 0,0% 21 Officials: Eryen Burnette, Norma	2nc 2nc 2nc 2nc	FG-FGA 0-7 3-7 2-8 1-5 6-13 0-1 0-0 0-1 2-3 1-6 15-51 half: 8- half: 8- hal	FG-FGA 0-3 1-5 0-4 0-0 1-4 0-1 0-0 0-0 0-0 0-1 2-18 -22 36.4 -9 22.2 -21 38.1 coberts	2-2 1-5 1-5 1-2 3-5 0-0 0-0 1-2 1-4 10-25	Off 0 3 1 1 0 0 0 0 1 0 3 9	Def 3 5 3 2 5 1 1 2 6 3 2 33 3.5-51 2-18	Tot 3 8 4 3 5 1 1 2 7 3 5 42 29	1 1 2 3 3 1 0 0 1 3 15 .4%	2 8 5 3 16 0 0 5 3	0 0 0 0 1 0 0 2	2 0 0 2 0 2 0 2 4	0 0 0 4 0 0 0 2 0	0 0 1 0 2 1 0 1 0 0 0 0 5	2: 2: 2: 2: 3: 1: 1: 2: 2: 2: 2: 2: 2: 2: 3: 2: 2: 2: 2: 2: 2: 2: 2: 2: 2: 2: 2: 2:
22 Player 23 Jessica Thomas 23 Jessica Thomas 24 Schelle Woods 25 Necole Sterling 22 Adrienne Motley 23 Adrienne Motley 26 Keyanna Harris 26 Nigla Greene 27 Khalia Prather 27 Adrien Prather 27 Adrien Prather 27 Adrien Prather 27 Adrien Prather 28 Jurya McGuire 28 Team 29 Team 20 Totals 26 Nigla Half: 0-9 0,0% 21 Officials: Eryen Burnette, Norma	2nc 2nc 2nc 2nc	FG-FGA 0-7 3-7 2-8 1-5 6-13 0-1 0-0 0-1 2-3 1-6 15-51 half: 8- half: 8- hal	FG-FGA 0-3 1-5 0-4 0-0 1-4 0-1 0-0 0-0 0-0 0-1 2-18 -22 36.4 -9 22.2 -21 38.1 coberts	2-2 1-5 1-5 1-2 3-5 0-0 0-0 1-2 1-4 10-25	Off 0 3 1 1 0 0 0 0 1 0 3 9	Def 3 5 3 2 5 1 1 2 6 3 2 33 3.5-51 2-18	Tot 3 8 4 3 5 1 1 2 7 3 5 42 29	1 1 2 3 3 1 0 0 1 3 15 .4%	2 8 5 3 16 0 0 5 3	0 0 0 0 1 0 0 2	2 0 0 2 0 2 0 2 4	0 0 0 4 0 0 0 2 0	0 0 1 0 2 1 0 1 0 0 0 0 5	2: 2: 2: 2: 3: 1: 1: 2: 2: 2: 2: 2: 2: 2: 3: 2: 2: 2: 2: 2: 2: 2: 2: 2: 2: 2: 2: 2:
23 Jessica Thomas 20 Jessica Thomas 21 Necole Sterling 21 Necole Sterling 21 Necole Sterling 22 Necole Sterling 23 Necole Sterling 24 Necole Sterling 25 Niglia Greene 25 Khalia Prather 25 Khalia Prather 25 Khalia Prather 26 Niglia Greene 25 Khalia Prather 26 Niglia Greene 26 Niglia Greene 27 Niglia Prather 27 Totals 27 Totals 27 Niglia Sterling 24 Niglia Niglia 27 Niglia Niglia 27 Niglia Niglia 28 Niglia Niglia 28 Niglia Niglia 28 Niglia Niglia 28 Nigl	2nd 2nd 2nd 2nd	FG-FGA 0-7 3-7 2-8 1-5 6-13 0-1 0-0 0-1 2-3 1-6 15-51 half: 8 half: 8 s, Metta F	FG-FGA 0-3 1-5 0-4 0-0 1-4 0-1 0-0 0-0 0-0 0-1 2-18 -22 36.4 -9 22.2 -21 38.1 coberts	2-2 1-5 1-5 1-2 3-5 0-0 0-0 1-2 1-4 10-25	Off 0 3 1 1 0 0 0 0 1 0 3 9	Def 3 5 3 2 5 1 1 2 6 3 2 33 3.5-51 2-18	Tot 3 8 4 3 5 1 1 2 7 3 5 42 29	1 1 2 3 3 1 0 0 1 3 15 .4%	2 8 5 3 16 0 0 5 3	0 0 0 0 0 1 0 0 0 2 0 2 5	2 2 0 0 2 0 2 0 2 4	0 0 0 4 0 0 0 0 2 0 0	0 0 1 0 2 1 0 1 0 0 5	25 21 21 22 33 4 10 14 16 27
28 Player 20 Jessica Thomas 20 Jessica Thomas 21 Jessica Thomas 21 Jassany Williams 21 Jassany Williams 22 Adrienne Motey 20 Keyanna Harris 21 Jassany Williams 21 Adrienne Motey 21 Jessica Harris 22 Adrienne Motey 23 Keyanna Harris 24 Company Motey 24 Company Motey 25 Company Motey 26 Company Motey 26 Company Motey 26 Company Motey 27 Company 27 Company 28 Company 2	2nd 2nd 2nd 2nd	FG-FGA 0-7 3-7 2-8 1-5 6-13 0-1 0-0 0-1 2-3 1-6 15-51 half: 8 half: 2 half: 8 s, Metta FiliaMI-Nor	FG-FGA 0-3 1-5 0-4 0-0 1-4 0-1 0-0 0-0 0-0 0-1 2-18 22 36.4 -9 22.2 221 38.1	2-2 1-5 1-5 1-2 3-5 0-0 0-0 1-2 1-4 10-25	Off 0 3 1 1 0 0 0 0 1 0 3 9	Def 3 5 3 2 5 1 1 2 6 3 2 3 3 3 5-51 2-18 0-25	Tot 3 8 4 3 5 1 1 2 7 3 5 42 29 11 40	1 1 2 3 3 1 0 0 1 1 3 15 4% .1%	2 8 5 3 16 0 0 0 5 3 3 42	0 0 0 0 0 1 0 0 0 2 0 2 5	2 2 0 0 2 0 2 0 2 4	0 0 0 4 0 0 0 0 2 0 0	0 0 1 0 2 1 0 0 1 0 0 5	25 22 27 27 27 27 27 27 27 20 20 20 20 20 20 20 20 20 20 20 20 20
se Player 33 Jessica Thomas 33 Jessica Thomas 34 Michele Woods 35 Necole Sterlind 35 Necole Sterlind 36 Necole Sterlind 36 Necole Sterlind 36 Necole 36 Necole 36 Necole 36 Necole 37 Necole 37 Necole 37 Necole 37 Necole 37 Necole 37 Necole 38 Neco	2nc 2nc 2nc 2nc 3one	FG-FGA 0-7 3-7 2-8 1-5 6-13 0-1 0-0 0-1 2-3 1-6 15-51 lhalf: 8	FG-FGA 0-3 1-5 0-4 0-0 1-4 0-1 0-0 0-0 0-1 2-18 -22 36.4 -9 22.2 21 38.1 coberts ie.	2-2 1-5 1-5 1-2 3-5 0-0 0-0 1-2 1-4 10-25	Off 0 3 1 1 0 0 0 0 1 0 3 9	Def 3 3 5 5 1 1 2 6 3 2 2 33 3 5 5 5 1 2 2 - 18 0 - 25	Tot 3 8 4 3 5 1 1 2 7 3 5 42 29 11 40	1 1 2 3 3 1 0 0 1 3 3 1 1 0 0 1 3 3 1 1 0 0 0 1 1 0 0 0 0	2 8 5 3 16 0 0 0 0 5 3 3	0 0 0 0 1 0 0 0 2 0 2 5	2 2 0 0 2 0 2 0 2 4	0 0 0 4 0 0 0 0 2 0 0	0 0 1 0 2 1 0 0 0 5	2! 2: 2: 2: 3: 4: 10: 2: 2: 2: 2: 2: 3: 4: 4: 4: 4: 4: 4: 4: 5: 4: 4: 4: 4: 4: 4: 4: 5: 5: 5: 5: 5: 5: 5: 5: 5: 5: 5: 5: 5:

Ge	orgia Tech 59 • 14-12	, 4	Total	3-Ptr			nun								
	Die				FT-FTA					well					
	Player	-								TP		TO			
00	Imani Tilford	*	1-3	0-0	0-0	5	3	8	5	2	0	5	0	2	25
02	Aaliyah Whiteside		2-8	0-2	4-4	0	6	6	2	8	1	1	1	0	36
03	Kaela Davis	*	6-18	1-4	0-0	0	5	5	3	13	2	4	0	4	39
21	Zaire O'Neil		6-11	0-0	1-3	2	3	5 7	5	13	1	4	3	0	22
54	Roddreka Rogers	•	4-6	0-0	2-2	2	5		3	10	0	3	1	1	3:
	Katarina Vuckovic		3-7	1-3	0-2	2	3	5	2	7	2	2	2	0	29
24	De'Ashia Jones		1-2	1-2	0-1	0	2	2	4	3	2	2	1	0	7
55	Antonia Peresson		1-2	1-2	0-0	0	1	1	3	3	1	1	0	0	11
	Team					4	2	6				1	_	_	١
	Totals		24-57	4-13	7-12	15	30	45	27	59	9	23	8	/	200
**	AMI 64 • 18-7, 8-4 AC		Total FG-FGA	3-Ptr FG-FGA	FT-FTA		ouni Def		PF	TP	А	то	Blk	Stl	Lмі
03	lessica Thomas	*	1-5	1-1	2-2	1	2	3	1	5	2	3	0	0	26
	Michelle Woods	*	3-9	3-5	4-4	1	5	6				1			76
10		*	3-9	3-5	4-4 0-0	1	5	6	3	13	1	1	0	1	
10	Jassany Williams		3-8	0-0	4-4 0-0 3-4	1 4 1	5	5	3	13	1	0		1	19
10	Jassany Williams	*			0-0	4	1		3	13	1	0	0	1	19
10 21 23 33	Jassany Williams Adrienne Motley Suriya McGuire	*	3-8 7-18	0-0 1-3	0-0 3-4	4	1 5	5	2 2	13 6 18	1 1	0	0 1 0	1 1 0	19 37 17
10 21 23	Jassany Williams Adrienne Motley Suriya McGuire	*	3-8 7-18 1-5	0-0 1-3 0-0	0-0 3-4 0-0	1	1 5 1	5 6 2	2 2 3	13 6 18 2	1 1 2	0 3 1	0 1 0 1	1 1	19 37 17
10 21 23 33	Jassany Williams Adrienne Motley Suriya McGuire Keyanna Harris Nigia Greene	*	3-8 7-18 1-5 0-1	0-0 1-3 0-0 0-0	0-0 3-4 0-0 0-0	4 1 1 0	1 5 1 0	5 6 2 0	3 2 2 3 0	13 6 18 2 0	1 1 2 0	0 3 1 0	0 1 0 1	1 1 0 1	19 37 17 4
10 21 23 33 00 05	Jassany Williams Adrienne Motley Suriya McGuire Keyanna Harris Nigia Greene	*	3-8 7-18 1-5 0-1 3-6	0-0 1-3 0-0 0-0 2-5	0-0 3-4 0-0 0-0 3-4	4 1 1 0	1 5 1 0	5 6 2 0 2	3 2 2 3 0	13 6 18 2 0 11	1 1 2 0	0 3 1 0 0	0 1 0 1 0 0	1 1 0 1 3	19 37 17 19 29
10 21 23 33 00 05	Jassany Williams Adrienne Motley Suriya McGuire Keyanna Harris Nigia Greene Necole Sterling Khaila Prather	*	3-8 7-18 1-5 0-1 3-6 1-7	0-0 1-3 0-0 0-0 2-5 0-4	0-0 3-4 0-0 0-0 3-4 6-7	4 1 1 0 1 0	1 5 1 0 1 2	5 6 2 0 2	3 2 2 3 0 0	13 6 18 2 0 11 8	1 1 2 0 1 2	0 3 1 0 0 2	0 1 0 1 0 0	1 1 0 1 3 2	19 37 17 4 19 29
10 21 23 33 00 05 15	Jassany Williams Adrienne Motley Suriya McGuire Keyanna Harris Nigia Greene Necole Sterling Khaila Prather Erykah Davenport Team	*	3-8 7-18 1-5 0-1 3-6 1-7 0-1 0-3	0-0 1-3 0-0 0-0 2-5 0-4 0-0	0-0 3-4 0-0 0-0 3-4 6-7 1-2 0-0	4 1 0 1 0 0 2 5	1 5 1 0 1 2 1 1 2	5 6 2 0 2 2 1 3	3 2 2 3 0 0 1 3 1	13 6 18 2 0 11 8 1	1 1 1 2 0 1 2 0	0 3 1 0 0 2 2 1	0 1 0 1 0 0 1 0 0	1 1 0 1 3 2 0 2	19 37 17 4 19 29 9
10 21 23 33 00 05 15	Jassany Williams Adrienne Motley Suriya McGuire Keyanna Harris Nigia Greene Necole Sterling Khaila Prather Erykah Davenport	*	3-8 7-18 1-5 0-1 3-6 1-7 0-1	0-0 1-3 0-0 0-0 2-5 0-4 0-0	0-0 3-4 0-0 0-0 3-4 6-7 1-2	4 1 0 1 0 0 2 5	1 5 1 0 1 2 1 1 2	5 6 2 0 2 2 1 3	3 2 2 3 0 0 1 3 1	13 6 18 2 0 11 8 1	1 1 1 2 0 1 2 0	0 3 1 0 0 2 2	0 1 0 1 0 0 1	1 1 0 1 3 2 0 2	19 37 17 4 19 29 9
10 21 23 33 00 05 15 25 30	Jassany Williams Adrienne Motley Suriya McGuire Keyanna Harris Nigia Greene Necole Sterling Khaila Prather Erykah Davenport Team Totals	*	3-8 7-18 1-5 0-1 3-6 1-7 0-1 0-3	0-0 1-3 0-0 0-0 2-5 0-4 0-0 0-0 7-18	0-0 3-4 0-0 0-0 3-4 6-7 1-2 0-0	4 1 0 1 0 0 2 5	1 5 1 0 1 2 1 1 2 2	5 6 2 0 2 2 1 3 7	3 2 2 3 0 0 1 3 1	13 6 18 2 0 11 8 1	1 1 1 2 0 1 2 0	0 3 1 0 0 2 2 1	0 1 0 1 0 0 1 0 0	1 1 0 1 3 2 0 2	19 37 17 29 29 14
10 21 23 33 00 05 15 25 30	Jassany Williams Adrienne Motley Suriya McGuire Keyanna Harris Nigia Greene Necole Sterling Khaila Prather Erykah Davenport Team Totals % 1st Half: 12-32 37.5% % 1st Half: 5-9 55.6%	* * * * * * * * * * * * * * * * * * *	3-8 7-18 1-5 0-1 3-6 1-7 0-1 0-3 19-63 half: 7-	0-0 1-3 0-0 0-0 2-5 0-4 0-0 0-0 7-18	0-0 3-4 0-0 0-0 3-4 6-7 1-2 0-0 19-23	4 1 1 0 1 0 0 2 5 16	1 5 1 0 1 2 1 1 2 21 9-63 7-18	5 6 2 0 2 2 1 3 7 37	3 2 2 3 0 0 1 3 1	13 6 18 2 0 11 8 1	1 1 1 2 0 1 2 0	0 3 1 0 0 2 2 1	0 1 0 1 0 0 1 0 0	1 1 0 1 3 2 0 2	19 37 17 29 29 14 200 Deadb
10 21 23 33 00 05 15 25 30	Jassany Williams Adrienne Motley Suriya McGuire Keyanna Harris Nigia Greene Necole Sterling Khaila Prather Erykah Davenport Team Totals % 1st Half: 12-32 37.5% % 1st Half: 5-9 55.6%	* * * * * * * * * * * * * * * * * * *	3-8 7-18 1-5 0-1 3-6 1-7 0-1 0-3 19-63	0-0 1-3 0-0 0-0 2-5 0-4 0-0 0-0 7-18	0-0 3-4 0-0 0-0 3-4 6-7 1-2 0-0 19-23	4 1 1 0 1 0 0 2 5	1 5 1 0 1 2 1 1 2 21 9-63 7-18	5 6 2 0 2 2 1 3 7 37	3 2 2 3 0 0 1 3 1	13 6 18 2 0 11 8 1	1 1 1 2 0 1 2 0	0 3 1 0 0 2 2 1	0 1 0 1 0 0 1 0 0	1 1 0 1 3 2 0 2	19 3 1 19 29 14 200 Deadt
10 21 23 33 00 05 15 25 30 FG	Jassany Williams Addrienne Motley Suriya McGuire Keyanna Harris Nigja Greene Necole Sterling Khaila Pather Erykah Davenport Team Totals % 1st Helf: 12-32 37.5% 6% 1st Helf: 7-8 87.5% 6% 1st Helf: 7-8 87.5%	2nc 2nc 2nc 2nc	3-8 7-18 1-5 0-1 3-6 1-7 0-1 0-3 19-63 1 half: 7-1 balf: 2 1 half: 12	0-0 1-3 0-0 0-0 2-5 0-4 0-0 0-0 7-18 31 22.6 9 22.2 1-15 80.0	0-0 3-4 0-0 0-0 3-4 6-7 1-2 0-0 19-23	4 1 1 0 1 0 0 2 5 16	1 5 1 0 1 2 1 1 2 21 9-63 7-18	5 6 2 0 2 2 1 3 7 37	3 2 2 3 0 0 1 3 1	13 6 18 2 0 11 8 1	1 1 1 2 0 1 2 0	0 3 1 0 0 2 2 1	0 1 0 1 0 0 1 0 0	1 1 0 1 3 2 0 2	19 37 17 29 29 14 200 Deadb
10 21 23 33 00 05 15 25 30 FC 3FC	Jassany Williams Adrienne Motley Suriya McGuire Keyanna Harris Nigia Greene Necole Sterling Khaila Prather Erykah Davenport Team Totals % 1st Half: 12-32 37.5% % 1st Half: 5-9 55.6%	2nc 2nc 2nc 2nc y, M	3-8 7-18 1-5 0-1 3-6 1-7 0-3 19-63 1 half: 7-1 1 half: 2 1 half: 12 etta Robe	0-0 1-3 0-0 0-0 2-5 0-4 0-0 0-0 7-18 31 22.6 9-9 22.2 15 80.0	0-0 3-4 0-0 0-0 3-4 6-7 1-2 0-0 19-23	4 1 1 0 1 0 0 2 5 16	1 5 1 0 1 2 1 1 2 21 9-63 7-18	5 6 2 0 2 2 1 3 7 37	3 2 2 3 0 0 1 3 1	13 6 18 2 0 11 8 1	1 1 1 2 0 1 2 0	0 3 1 0 0 2 2 1	0 1 0 1 0 0 1 0 0	1 1 0 1 3 2 0 2	19 37 17 29 29 14 200 Deadb
10 21 23 33 00 05 15 25 30 FC 3FC FC	Jassany Williams Adrienne Motley Suriya McGuire Keyanna Harris Nigia Greene Necole Sterling Khaila Prather Erykah Davenport Team 76 % 1st Half: 12-32 37.5% % 1st Half: 12-32 37.5% % 1st Half: 12-38 37.5% % 1st Half: 12-8 35.5% included the start of the	2nc 2nc 2nc 2nc y, M	3-8 7-18 1-5 0-1 3-6 1-7 0-3 19-63 1 half: 7-1 1 half: 2 1 half: 12 etta Robe	0-0 1-3 0-0 0-0 2-5 0-4 0-0 0-0 7-18 31 22.6 9-9 22.2 15 80.0	0-0 3-4 0-0 0-0 3-4 6-7 1-2 0-0 19-23	4 1 1 0 1 0 0 2 5 16	1 5 1 0 1 2 1 1 2 21 9-63 7-18	5 6 2 0 2 2 1 3 7 37	3 2 2 3 0 0 1 3 1	13 6 18 2 0 11 8 1	1 1 1 2 0 1 2 0	0 3 1 0 0 2 2 1	0 1 0 1 0 0 1 0 0	1 1 0 1 3 2 0 2	19 37 17 29 29 14 200 Deadb
10 21 23 33 00 05 15 25 37 25 37 7 7 7 7	Jassany Williams Adrienne Motley Suriya McGuire Keyanna Harris Nigia Greene Necole Sterling Khaila Prather Erykah Davenport Team 70 tal Haff: 12-32 37.5% % 1st Haff: 12-32 37.5% % 1st Haff: 7-8 07.5% No 1st Haff: 7-8 07.5% Inches Georgia Tech-Non Losses Georgia Tech-Non 28' 21.2 NOEL FOULED OUT	2nc 2nc 2nc 2nc y, M	3-8 7-18 1-5 0-1 3-6 1-7 0-3 19-63 1 half: 7-1 1 half: 2 1 half: 12 etta Robe	0-0 1-3 0-0 0-0 2-5 0-4 0-0 0-0 7-18 31 22.6 9-9 22.2 15 80.0	0-0 3-4 0-0 0-0 3-4 6-7 1-2 0-0 19-23	4 1 1 0 1 0 0 2 5 16	1 5 1 0 1 2 1 1 2 21 9-63 7-18	5 6 2 0 2 2 1 3 7 37	3 2 2 3 0 0 1 3 1	13 6 18 2 0 11 8 1	1 1 1 2 0 1 2 0	0 3 1 0 0 2 2 1	0 1 0 1 0 0 1 0 0	1 1 0 1 3 2 0 2	19 37 17 29 29 14 200 Deadb
10 21 23 33 00 05 15 25 37 25 37 7 7 7 7	Jassany Williams Adrienne Motley Suriya McGuire Keyanna Harris Nigia Greene Necole Sterling Khaila Prather Erykah Davenport Team % 1st Half: 12-32 37.5% % 1st Half: 12-32 37.5% % 1st Half: 12-38 37.5% % 1st Half: 12-8 35.5% included the start of the start of the start included the start of	2nc 2nc 2nc 2nc y, M	3-8 7-18 1-5 0-1 3-6 1-7 0-3 19-63 1 half: 7-1 1 half: 2 1 half: 12 etta Robe	0-0 1-3 0-0 0-0 2-5 0-4 0-0 0-0 7-18 31 22.6 9-9 22.2 15 80.0	0-0 3-4 0-0 0-0 3-4 6-7 1-2 0-0 19-23	4 1 1 0 1 0 0 2 5 16	1 5 1 0 1 2 1 1 2 21 9-63 7-18	5 6 2 0 2 2 1 3 7 37	3 2 2 3 0 0 1 3 1	13 6 18 2 0 11 8 1	1 1 1 2 0 1 2 0	0 3 1 0 0 2 2 1	0 1 0 1 0 0 1 0 0	1 1 0 1 3 2 0 2	19 37 17 4 19 29 9 14 200 Deadb
10 21 23 33 00 05 15 25 30 Final Post of the contract of the c	Jassany Williams Adrienne Motley Suriya McGuire Suriya McGuire Keyanna Harris Nigia Greene Necole Sterfing Khalla Prather Team Totals 12-32 37-5% 18-18 118-12-32 37-5% 18-18 118-12-33 37-5% 18-18 118-12-33 37-5% 18-18 118-12-33 37-5% 18-18 118-12-33 37-5% 18-18 118-12-33 37-5% 18-18 118-12-33 37-5% 18-18 118-12-33 37-5% 18-18 118-12-33 37-5% 18-18 118-12-33 37-5% 18-18 118-12-33 37-5% 18-18 118-18-18-18-18-18-18-18-18-18-18-18-18-	2nc 2nc 2nc 2nc y, M	3-8 7-18 1-5 0-1 3-6 1-7 0-1 0-3 19-63 1 half: 7- 1 half: 2 1 half: 12 etta Robe	0-0 1-3 0-0 0-0 2-5 0-4 0-0 0-0 7-18 31 22.6 9-9 22.2 15 80.0	0-0 3-4 0-0 0-0 3-4 6-7 1-2 0-0 19-23	4 1 1 0 0 0 2 5 16 ne: 1	1 5 1 0 1 2 1 1 2 21 2 21 9-63 7-18 9-23	5 6 2 0 2 2 1 3 7 37 37 30 388 82	3 2 2 3 0 0 1 3 1 1 16 .2% .6%	13 6 18 2 0 11 8 1 0	1 1 1 2 0 1 2 0 0	0 3 1 0 0 2 2 1 1 14	0 1 0 1 0 0 0 1 0 0 0	1 1 1 0 1 3 2 0 2 11	19 37 17 4 19 29 9 14 200 Deadb
10 21 23 33 00 05 15 25 30 FC 3FC FI Offici Katte ST	Jassany Williams Adrienne Motey Suriya McGuire Suriya McGuire Keyanna Harris Nigla Greene Necole Steelen Nigla Greene Nigla Greene Frykah Davenport Team Totals Nigla Harli: 12-22 37.5% No 1st Haff: 12-9 55.6% No 1st Haff: 59-9 55.6% No 1st Haff:	2nc 2nc 2nc 2nc y, M	3-8 7-18 1-5 0-1 3-6 1-7 0-1 0-3 19-63 1 half: 7-1 half: 2 thalf: 2 thalf: 2 thalf: 2	0-0 1-3 0-0 0-0 2-5 0-4 0-0 0-0 7-18 31 22.6 -9 22.2 -15 80.0	0-0 3-4 0-0 0-0 3-4 6-7 1-2 0-0 19-23	4 1 1 0 0 0 2 5 16 ne: 1	1 5 1 0 1 2 1 1 2 21 9-63 7-18	5 6 2 0 2 2 1 3 7 37 37 30 388 82	3 2 2 3 0 0 1 3 1 1 16 .2% .9% .6%	13 6 18 2 0 11 8 1 0	1 1 1 2 0 1 2 0 0	0 3 1 0 0 2 2 1 1 14	0 1 0 1 0 0 0 1 0 0 0 3	1 1 1 0 1 3 2 0 2 11	26 19 37 17 4 19 29 9 14 200 Deadb Rebour 2

01/25/15 5:04PM at KF MIAMI 55 • 15-5, 5-2 A			-										
		Total	3-Ptr			oound							
## Player		FG-FGA	FG-FGA	FT-FTA	Off	Def T			A	TO	Blk	Stl	Mi
15 Necole Sterling	f	3-8	2-6	0-0	0	6	6 2		1	1	0	1	2
21 Jassany Williams	f	2-4	0-0	2-2	1	1	2 4		0	1	1	0	2
03 Jessica Thomas	g	3-14	1-7	1-2	1	3	4 4		3	0	0	3	3
23 Adrienne Motley	g	8-12	1-3	1-4	1	3	4 3		2	4	0	2	3
33 Suriya McGuire	q	1-3	0-0	1-2	2	6	8 2	3	1	6	1	1	2
os Nigia Greene		0-2	0-1	0-0	0	1	1 1	0	1	1	0	0	
10 Michelle Woods		4-12	2-4	0-1	1	3	4 3	10	3	2	0	3	3
25 Khaila Prather		1-3	0-0	0-0	1	2	3 2	2	0	0	2	1	1
30 Erykah Davenport		0-1	0-0	0-1	1	1	2 2	0	0	0	0	0	
Team					0	0	0	_	Ť	2		Ť	
Totals		22-59	6-21	5-12	8	26 3	34 23	55	11	17	4	11	20
FG % 1st Half: 13-28 46.4% 3FG % 1st Half: 2-9 22.2% FT % 1st Half: 3-8 37.5%	2nd		-31 29.0 -12 33.3 -4 50.0	8% Gan	ne: 2 ne: 1 ne: !	5-21	37.3% 28.6% 41.7%						Dead tebou 3
#4/4 Louisville 68 • 18	-2, 6												
,	-2, 6	Total	3-Ptr			oound							
## Player		Total FG-FGA	3-Ptr FG-FGA	FT-FTA	Off	Def T	ot PF		A	то		StI	
## Player 00 HAMMOND, Sara	f	Total FG-FGA 0-3	3-Ptr FG-FGA 0-1	0-2	Off 0	Def T	ot PF	0	0	3	1	2	2
## Player  MAMMOND, Sara MOORE, Mariya	f	Total FG-FGA 0-3 3-10	3-Ptr FG-FGA 0-1 1-5	0-2 6-7	Off 0	Def T 4 4	ot PF 4 2 4 3	0 13	0 7	3	1	2	2
00 HAMMOND, Sara 04 MOORE, Mariya 12 DYER, Shawnta'	f	Total FG-FGA 0-3 3-10 3-6	3-Ptr FG-FGA 0-1 1-5 0-0	0-2 6-7 4-6	Off 0 0 3	Def T 4 4 5	ot PF 4 2 4 3 8 1	0 13 10	0 7 0	3 3	0	1	3 2
## Player  00 HAMMOND, Sara  04 MOORE, Mariya  12 DYER, Shawnta'	f	Total FG-FGA 0-3 3-10	3-Ptr FG-FGA 0-1 1-5	0-2 6-7	Off 0	Def T 4 4 5 0	ot PF 4 2 4 3 8 1 0 2	13 10 0	0 7	3 3 3	1 0 1 0	1 1 1	3 2
## Player  OHAMMOND, Sara  MOORE, Mariya  DYER, Shawnta'  CARTER, Arica	f f f	Total FG-FGA 0-3 3-10 3-6	3-Ptr FG-FGA 0-1 1-5 0-0	0-2 6-7 4-6	0 0 0 3 0	Def T 4 4 5 0 2	ot PF 4 2 4 3 8 1 0 2 3 0	0 13 10 0 3	0 7 0	3 3	1 0 1 0 0	1 1 1 0	2 3 2 1 3
## Player  HAMMOND, Sara  MOORE, Mariya  DYER, Shawnta'  CARTER, Arica  SCHIMMEL, Jude	f f f	Total FG-FGA 0-3 3-10 3-6 0-2	3-Ptr FG-FGA 0-1 1-5 0-0 0-0 1-2	0-2 6-7 4-6 0-0	Off 0 0 3	Def T 4 4 5 0	ot PF 4 2 4 3 8 1 0 2	0 13 10 0 3	0 7 0	3 3 3	1 0 1 0	1 1 1	2 3 2 1 3
## Player  HAMMOND, Sara  MOORE, Mariya  PYER, Shawnta'  ARTER, Arica  SCHIMMEL, Jude  HINES-ALLEN, Myisha	f f f	Total FG-FGA 0-3 3-10 3-6 0-2 1-4	3-Ptr FG-FGA 0-1 1-5 0-0 0-0 1-2	0-2 6-7 4-6 0-0 0-0	Off 0 0 3 0 1 0	Def T 4 4 5 0 2 8 0	ot PF 4 2 4 3 8 1 0 2 3 0 8 1 0 0	0 13 10 0 3 23	0 7 0 1 4 1	3 3 1 3	1 0 1 0 0 0	1 1 1 0	2 3 2 1 3 2
## Player  OHAMMOND, Sara  MOORE, Mariya  DEVER, Shawnta'  CARTER, Arica  SCHIMMEL, Jude  HINES-ALLEN, Myisha  DEINES, Megan	f f f	Total FG-FGA 0-3 3-10 3-6 0-2 1-4 10-11	3-Ptr FG-FGA 0-1 1-5 0-0 0-0 1-2 0-0	0-2 6-7 4-6 0-0 0-0 3-5	Off 0 0 3 0 1	Def T 4 4 5 0 2 8 0 5	ot PF 4 2 4 3 8 1 0 2 3 0 8 1 0 0 7 2	0 13 10 0 3 23 0 13	0 7 0 1 4	3 3 1 3 1 0	1 0 1 0 0 0 0	1 1 1 0 0 4	2 3 2 1 3 2
## Player  MONE, Mariya  Player, Mones, Mariya  Player, Shawnta'  CARTER, Arica  SCHIMMEL, Jude  HINES-ALLEN, Myisha  DEINES, Megan  MITH, Bria	f f g g	Total FG-FGA 0-3 3-10 3-6 0-2 1-4 10-11 0-1	3-Ptr FG-FGA 0-1 1-5 0-0 0-0 1-2 0-0 0-0	0-2 6-7 4-6 0-0 0-0 3-5 0-0	Off 0 0 3 0 1 0	Def T 4 4 5 0 2 8 0	ot PF 4 2 4 3 8 1 0 2 3 0 8 1 0 0	0 13 10 0 3 23	0 7 0 1 4 1	3 3 1 3 1 0	1 0 1 0 0 0	1 1 1 0 0	2 3 2 1 3 2
Player  MOORE, Mariya  Player, Shawnta'  CARTER, Arica  SCHIMMEL, Jude  HINES-ALLEN, Myisha  SMITH, Bria	f f g g	Total FG-FGA 0-3 3-10 3-6 0-2 1-4 10-11 0-1 4-10	3-Ptr FG-FGA 0-1 1-5 0-0 0-0 1-2 0-0 0-0 0-0	0-2 6-7 4-6 0-0 0-0 3-5 0-0 5-8	0 0 3 0 1 0 0 2	Def T 4 4 5 0 2 8 0 5	ot PF 4 2 4 3 8 1 0 2 3 0 8 1 0 0 7 2	0 13 10 0 3 23 0 13	0 7 0 1 4 1 0 6	3 3 1 3 1 0	1 0 1 0 0 0 0	1 1 1 0 0 4	2 3 2 1 3 2
## Player	f f g g	Total FG-FGA 0-3 3-10 3-6 0-2 1-4 10-11 0-1 4-10	3-Ptr FG-FGA 0-1 1-5 0-0 0-0 1-2 0-0 0-0 0-0	0-2 6-7 4-6 0-0 0-0 3-5 0-0 5-8	Off 0 0 3 0 1 0 0 2 1 2	Def T 4 4 5 0 2 8 0 5 5 0	ot PF 4 2 4 3 8 1 0 2 3 0 8 1 0 0 7 2 6 1	0 13 10 0 3 23 0 13 6	0 7 0 1 4 1 0 6	3 3 1 3 1 0 1 0	1 0 1 0 0 0 0	1 1 0 0 4 0	2 3 2 1 3 2
## Player  MAMMOND, Sara  MOORE, Mariya  DYER, Shawnta'  ARTER, Arica  SCHIMBEL, Jude  HINES-ALLEN, Myisha  DEINES, Megan  MITH, Bria  HENDERSON, Emmonr  Team	f f g g	Total FG-FGA 0-3 3-10 3-6 0-2 1-4 10-11 0-1 4-10 3-7	3-Ptr FG-FGA 0-1 1-5 0-0 0-0 1-2 0-0 0-0 0-0 0-0	0-2 6-7 4-6 0-0 0-0 3-5 0-0 5-8 0-0	Off 0 0 3 0 1 0 0 2 1 2	Def T 4 4 5 0 2 8 0 5 5 0 33 4	Ot PF 4 2 4 3 8 1 0 2 3 0 8 1 0 0 7 2 6 1 2 1	0 13 10 0 3 23 0 13 6	0 7 0 1 4 1 0 6	3 3 1 3 1 0 1 0	1 0 1 0 0 0 0 0	2 1 1 0 0 0 4 0	2 3 2 1 3 2
## Player  ### Player  #### Player  ###################################	f f f g g	Total FG-FGA 0-3 3-10 3-6 0-2 1-4 10-11 0-1 4-10 3-7 24-54	3-Ptr FG-FGA 0-1 1-5 0-0 0-0 1-2 0-0 0-0 0-0 0-0 2-8	0-2 6-7 4-6 0-0 0-0 3-5 0-0 5-8 0-0	Off 0 0 3 0 1 0 0 2 1 2 9	Def T 4 4 5 0 2 8 0 5 5 0 5 5 0 33 4 4-54 2-8	ot PF 4 2 4 3 8 1 0 2 3 0 8 1 0 0 7 2 6 1 2 1 12 13 44.4% 25.0%	0 13 10 0 3 23 0 13 6	0 7 0 1 4 1 0 6	3 3 1 3 1 0 1 0	1 0 1 0 0 0 0 0	2 1 1 0 0 4 0	2 3 2 1 3 2 3 2 3 2 3 2 2 3 2 2 3 2 2 3 2 2 3 2 3 3 2 3 3 2 3 3 3 3 3 3 3 3 3 3 3 3 3 3 3 3 3 3 3 3
## Player  ### Player  #### Player  ###################################	f f f g g	Total FG-FGA 0-3 3-10 3-6 0-2 1-4 10-11 0-1 4-10 3-7 24-54	3-Ptr FG-FGA 0-1 1-5 0-0 0-0 1-2 0-0 0-0 0-0 0-0 2-8	0-2 6-7 4-6 0-0 0-0 3-5 0-0 5-8 0-0	Off 0 0 3 0 1 0 0 2 1 2 9	Def T 4 4 5 0 2 8 0 5 5 0 5 5 0 33 4 4-54 2-8	ot PF 4 2 4 3 8 1 0 2 3 0 8 1 0 0 7 2 6 1 2 1 12 13	0 13 10 0 3 23 0 13 6	0 7 0 1 4 1 0 6	3 3 1 3 1 0 1 0	1 0 1 0 0 0 0 0	2 1 1 0 0 4 0	2 3 2 1 3 2 3 2 3 2 2 3 2 2 3 2 2 2 3 2 2 3 2 3 2 3 3 2 3 3 3 3 3 3 3 3 3 3 3 3 3 3 3 3 3 3 3 3
## Player  00 HAMMOND, Sara  00 HAMMOND, Sara  00 MOORE, Mariya  12 DYER, Shawnta'  12 CARTER, Arica  22 SCHIMMEL, Jude  23 SCHIMMEL, Jude  24 HINES-ALEN, Myisha  15 DEINES, Megan  23 HENDERSON, Emmonr  Team  Totals  76 % 1st Half: 13-34 38.2%  76 % 1st Half: 13-30 0.0%	f f f g g g	Total FG-FGA 0-3 3-10 3-6 0-2 1-4 10-11 0-1 4-10 3-7 24-54 thalf: 11 half: 18 half: 18	3-Ptr FG-FGA 0-1 1-5 0-0 0-0 1-2 0-0 0-0 0-0 2-8 -20 55.0 -3 33.3 1-28 64.3	0-2 6-7 4-6 0-0 0-0 3-5 0-0 5-8 0-0	Off 0 0 3 0 1 0 0 2 1 2 9	Def T 4 4 5 0 2 8 0 5 5 0 5 5 0 33 4 4-54 2-8	ot PF 4 2 4 3 8 1 0 2 3 0 8 1 0 0 7 2 6 1 2 1 12 13 44.4% 25.0%	0 13 10 0 3 23 0 13 6	0 7 0 1 4 1 0 6	3 3 1 3 1 0 1 0	1 0 1 0 0 0 0 0	2 1 1 0 0 4 0	2 3 2 1 3 2 3 2 3 2 3 2 2 3 2 2 3 2 2 3 2 2 3 2 3 2 3 3 2 3 3 3 3 3 3 3 3 3 3 3 3 3 3 3 3 3 3 3 3
## Player  ### Player  #### Player  ###################################	f f f f g g g	Total FG-FGA 0-3 3-10 3-6 0-2 1-4 10-11 0-1 4-10 3-7 24-54 1 half: 11 1 half: 18	3-Ptr FG-FGA 0-1 1-5 0-0 0-0 1-2 0-0 0-0 0-0 0-0 2-8 -20 55.0 -3 33.3 1-28 64.3	0-2 6-7 4-6 0-0 0-0 3-5 0-0 5-8 0-0	Off 0 0 3 0 1 0 0 2 1 2 9	Def T 4 4 5 0 2 8 0 5 5 0 5 5 0 33 4 4-54 2-8	ot PF 4 2 4 3 8 1 0 2 3 0 8 1 0 0 7 2 6 1 2 1 12 13 44.4% 25.0%	0 13 10 0 3 23 0 13 6	0 7 0 1 4 1 0 6	3 3 1 3 1 0 1 0	1 0 1 0 0 0 0 0	2 1 1 0 0 4 0	2 3 2 1 3 2 3 2 3 2 3 2 2 3 2 2 3 2 2 3 2 2 3 2 3 2 3 3 2 3 3 3 3 3 3 3 3 3 3 3 3 3 3 3 3 3 3 3 3
## Player  ### Pla	f f f f g g g s nni	Total FG-FGA 0-3 3-10 3-6 0-2 1-4 10-11 0-1 4-10 3-7 24-54 d half: 11 half: 18 half:	3-Ptr FG-FGA 0-1 1-5 0-0 0-0 1-2 0-0 0-0 0-0 0-0 0-0 2-8 -20 55.0 -3 33.3 -28 64.3 an Outlaweam.	0-2 6-7 4-6 0-0 0-0 3-5 0-0 5-8 0-0	Off 0 0 3 0 1 0 0 2 1 2 9	Def T 4 4 5 0 2 8 0 5 5 5 5 0 0 33 4 4-54 2-8 8-28	ot PF 4 2 4 3 8 1 0 2 3 0 8 1 0 0 7 2 6 1 2 13 44.4% 64.3%	0 13 10 0 3 23 0 13 6	0 7 0 1 4 1 0 6 0	3 3 3 1 3 1 0 1 0 1 1 16	1 0 1 0 0 0 0 0 0 0	2 1 1 1 0 0 0 4 0	2 3 2 1 3 2 3 2 3 2 0 Deadl tebou 5
## Player  ### Player  #### Player  ##### Player  ##### Player  ##### Player  ######  #############  ############	f f f f g g g	Total FG-FGA 0-3 3-10 3-6 0-2 1-4 10-11 0-1 4-10 3-7 24-54 I half: 11 I half: 18 Indian District Signam, Dis	3-Ptr FG-FGA 0-1 1-5 0-0 0-0 1-2 0-0 0-0 0-0 2-8 -20 55.(-3 33.3 1-28 64.3 eam.	0-2 6-7 4-6 0-0 0-0 3-5 0-0 5-8 0-0	Off 0 0 3 0 1 0 0 2 1 2 9	Def T 4 4 5 0 2 8 0 5 5 0 5 5 0 33 4 4-54 2-8	ot PF 4 2 4 3 8 1 0 2 3 0 8 1 0 0 7 2 6 1 2 1 42 13 44.4% 65.0% 64.3%	0 133 100 0 0 3 3 233 0 133 6 68	0 7 0 1 4 1 0 6 0	3 3 3 1 3 1 0 1 0 1 16	1 0 1 0 0 0 0 0 0 0	2 1 1 1 0 0 0 4 0 9	Mii 2 30 22 11 3 3 20 20 20 20 20 20 20 20 20 20 20 20 20

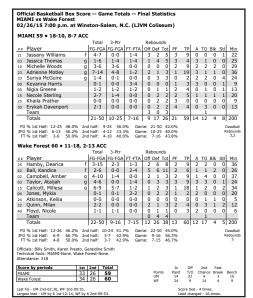
	l Basketball Box 5			me Tota	als Fi	nal:	Stat	isti	ics						
	vs #9/8 Florida /15 2:00 pm at D														
02/08	/15 2:00 pm at D	ona	a L. Iu	cker Ce	nter, i	allal	nass	see	, FL						
МТАМ	I 60 • 16-7, 6-4 A	cc													
1-12-11-1	1 00 - 10 7, 0 -7		Total	3-Ptr		Dal	noun	de							
## Pla	iver				FT-FTA				PF	TP	Δ.	то	Blk	StI	Min
	sany Williams	f	5-11	0.0	0.0	1	0	1	4	10	1	1	1	0	20
	sica Thomas	q	5-15	2-7	2-2	Ô	3	3	3	14	1	4	Ô	1	33
	helle Woods	q	1-1	1-1	2-2	0	1	1	3	5	3	3	0	0	27
23 Adı	rienne Motlev	a	5-17	0-3	4-4	0	3	3	0	14	4	2	0	3	37
	riva McGuire	a	3-9	0-1	3-4	2	3	5	4	9	0	2	0	1	29
	yanna Harris	,	1-2	0-0	0-1	0	1	1	1	2	0	0	0	0	8
os Nig	ia Greene		1-1	0-0	0-0	0	0	0	0	2	0	2	0	0	8
25 Kh	aila Prather		0-3	0-0	2-3	3	7	10	3	2	0	3	1	1	27
30 Ery	kah Davenport		1-3	0-0	0-0	1	2	3	5	2	0	2	1	0	11
Tea						3	0	3							
Tot	tals		22-62	3-12	13-16	10	20	30	23	60	9	19	3	6	200
EC N 1	Lst Half: 13-26 50.0%	2	half: 9	-36 25.0	· ·	ne: 2	2 62	25	5%						Deadball
3FG % 1	1st Half: 2-3 66.7%	200	half: 1	-9 11.1	1% Gan	ne: 2	3-12	25	.0%						tebounds
	1st Half: 5-8 62.5%	2no	half: 8	-8 100		ne: 1		81	.3%						3,1
#9/8	Florida State 80 •	22.													
			Total	3-Ptr			oun								
	iyer				FT-FTA					TP		TO		Stl	Min
	ughter, Ivey	f	4-9	0-0	0-1	1	1	2	5	8	1	1	0	2	17
	lgak, Adut	C	6-15	1-4	6-6	8	9	17	3	19	0	3	4	0	34
	nes, Morgan	g	2-4	0-0	0-0	1	3	4	2	4	2	1	0	2	16
	mero, Leticia	g	5-6	1-2	1-3	2	3	5	0	12	5	6	0	2	29
	nwright, Maegan	q	6-15	1-3	0-0	0	1	1	0	13	1	3	2	0	34
	igley, Emiah		1-5	1-3	2-6	1	2	3	1	5	2	2	0	1	15
	own, Brittany		2-5	1-1	0-2	4	4	8	1	5	2	1	0	1	15
	omas, Shakayla		4-9	0-0	4-5	4	2	6	4	12	1	2	0	0	23
	hardson, Shakena		1-2	0-1	0-0	0	1	1	1	2	3	0	0	1	10
	gbeon, Ama		0-0	0-0	0-0	0	0	0	0	0	0	0	0	0	1
	leman, Lauren		0-0	0-0	0-0	0	0	0	0	0	0	0	0	0	2
	nes, Kai		0-1	0-0	0-0	1	1	2	2	0	0	1	0	0	4
Tea						2	2	4							
Tot	tals		31-71	5-14	13-23	24	29	53	19	80	17	20	6	9	200
FG % 1	Ist Half: 18-43 41.9%	200	half: 13	-28 46 4	1% Gar	ne: 3	1-71	43	7%						Deadhall
3FG % 1	1st Half: 1-5 20.0%	2nd		-9 44.4	1% Gan	ne:	5-14	35	.7%					F	tebounds
FT % 1	1st Half: 1-2 50.0%	2no	half: 12	-21 57.1	1% Gan	ne: 1	3-23	56	.5%						5,1
Officiale	Billy Smith, Timothy Br	ncant	Entou Cir	roko-Sta	nhane										
Technica	I fouls: MIAMI-None, #5	9/8 FI	orida Stat	e-None.											
Attendan	ice: 3435														
	ut for Miami: #30-Dave ut for FSU: #23-Slaugh														
Fouled of	ut for FSU: #23-Slaugh	ter at	4:U4 (Zn	a).											
Score b	y periods			otal					In	O		2nd		st	
MIAMI		33		50			Point	S	Paint 76	T/		hanc 6	e Bre		Bench 8
#9/8 Flo	orida State	38	42 8	30			UM FS		26 40	11		24	- 1		8 24
	•														
	UM 2nd-04:57, FS 2nd-00 ad - UM by 2 1st-19:48, F		0.7-4.00-1	-						core ti					
Largest le	au - on by z 1st-19:48, F	o uy Z	o znd-00:	17.					L	eau Ch	ange	u - 1	ume.		

MI	icial Basketball Box S AMI vs NC State /19/15 7:00 pm at R							isti	cs						
02/	19/15 7:00 pili at K	eyno	Jius Co	iiseuiii	(Raieig	п, н	.c.,								
ΜI	AMI 65 • 18-8, 8-5 A	CC													
			Total	3-Ptr			ound								
**	Player	*			FT-FTA				PF	TP	A		Blk	Stl	
03	Jessica Thomas	*	0-5	0-4	0-0	0	2	5	4	0	5	1	0	0	20
10	Michelle Woods	*	7-14	4-9	2-2	0	5		2	20	1	6	0	1	34
21	Jassany Williams Adrienne Motley	*	1-3	0-0	0-0 2-2	3	5 7	8	1	27	2	1	0	0	20 37
33	Suriva McGuire	*	2-4	1-1	0-0	1	6	7	2	5	5	1	0	1	30
00	Kevanna Harris		0-0	0-0	0-0	0	1	1	1	0	0	1	0	1	4
05	Nigia Greene		0-1	0-1	0-0	0	0	0	Ô	0	0	1	0	0	6
15	Necole Sterling		3-9	1-5	0-0	0	1	1	1	7	1	3	0	1	25
25	Khaila Prather		0-1	0-0	0-0	0	1	1	1	0	0	2	1	0	10
30	Erykah Davenport		2-5	0-0	0-2	2	1	3	1	4	1	1	0	1	14
	Team					0	1	1							
	Totals		26-58	9-24	4-6	7	30 :	37	14	65	15	18	3	5	200
FG	% 1st Half: 17-32 53.1%	2nr	1 half: 9	-26 34.6	% Gar	ne: 2	6-58	44	8%						Deadball
3FG	% 1st Half: 8-15 53.3%			-9 11.1	% Gan	ne: !	9-24		5%					8	lebounds
FT	% 1st Half: 0-0 0.0%	2nd	half: 4	-6 66.7	% Gan	ne:	4-6	66.	.7%						2
NC	State 68 • 15-11, 6-	7 A	rc r												
	5446 00 - 15 11, 0		Total	3-Ptr		Ret	nound	ls							
**	Player		FG-FGA	FG-FGA	FT-FTA	Off	Def 1	Tot	PF	TP	А	то	Blk	Stl	Min
02	Len'Nique Brown	*	6-13	2-6	6-7	1	4	5	1	20	4	1	0	3	39
03	Miah Spencer	*	8-14	2-3	1-3	0	2	2	3	19	1	3	0	1	32
11	Jennifer Mathurin	*	3-7	1-4	0-0	1	8	9	1	7	1	3	1	0	31
22	Dominique Wilson	*	3-16	0-8	2-2	1	6	7	1	8	3	3	0	3	37
25	Carlee Schuhmacher	*	3-6	1-1	0-0	0	0	0	3	7	1	1	0	0	22
04	Ashley Williams		0-2	0-2	0-0	0	1	1	0	0	0	0	0	0	12
05	Chelsea Nelson		2-3	1-1	2-3	0	4	4	1	7	0	2	0	3	27
_	Team					6	0	6							
	Totals		25-61	7-25	11-15	9	25	34	10	68	10	13	1	10	200
	% 1st Half: 10-30 33.3%			-31 48.4			5-61								Deadball
	% 1st Half: 2-13 15.4%			12 41.7			7-25							F	lebounds 1
FI	% 1st Half: 2-2 100.0	Zno	nair: 9	-13 69.2	5% Gan	ne: 1	1-15	/3.	.3%						1
	ials: Bryan Brunette, Joseph			Gallien											
	nical fouls: MIAMI-None. NO	Stat	e-None.												
	ndance: 1570 rant Foul: Miami: #15 Sterli	nn. N	@ 11::30	in secon	d half										
	re by periods			otal			Points		In Paint	Of T/		2nd	Fa e Bro	st	Rench
MIA		42		55			UM		26	1	1	2	1	4	11
INC :	State	24	44 (	58			ST		30	2	5	6	9	9	7
	FG - UM 2nd-04:37, ST 2nd-00								Si	ore ti	ed -	3 time	25.		
Large	est lead - UM by 20 2nd-19:28,	ST by	3 2nd-00:	03.					Le	ad ch	ange	d - 3	times		

2/01/15 1:00 PM at	t Peter	sen Eve	nts Ce	nter, Pi	ttsb	urgh	1, P	A						
MIAMI 66 • 15-6, 5-	з асс													
		Total	3-Ptr			ounc								
# Player		FG-FGA	FG-FGA	FT-FTA	Off	Def 1	Tot	PF	TP	Α	TO	Blk	Stl	Min
Necole Sterling	f	1-6	1-3	1-2	1	0	1	2	4	3	1	0	0	20
Jassany Williams	f	1-3	0-0	2-2	2	2	4	1	4	0	2	2	1	16
Jessica Thomas	g	3-11	1-3	0-0	1	2	3	4	7	0	0	0	0	19
Adrienne Motley	g	7-17	1-2	2-2	1	6	7	3	17	2	0	0	0	32
Suriya McGuire	g	1-6	0-0	8-10	5	4	9	2	10	1	3	0	1	27
Keyanna Harris		0-0	0-0	0-0	1	0	1	1	0	0	0	0	1	4
Nigia Greene		0-3	0-2	0-0	0	0	0	0	0	0	2	0	0	12
Michelle Woods		4-13	3-5	0-0	1	2	3	1	11	3	2	0	1	30
Khaila Prather		0-1	0-0	0-0	1	5	6	3	0	0	1	1	0	20
Erykah Davenport		6-10	0-0	1-2	6	2	8	2	13	0	2	2	0	20
Team					4	2	6							
Totals		23-70	6-15	14-18	23	25	48	19	66	9	13	5	4	200
FG % 1st Half: 3-8 37 FT % 1st Half: 7-10 70			-7 42.9 -8 87.5		ne: I	5-15 4-18	40.						R	ebound 1
ittsburgh 81 • 14-7	, 4-4 A			7,0 Guil	-			876						
	, 4-4 A	Total	3-Ptr		Ret	ounc	ds .							-
# Player		Total FG-FGA	FG-FGA	FT-FTA	Ret	Def 1	ds Tot	PF	TP		то			Min
# Player 2 Yacine Diop	f	Total FG-FGA 3-7	FG-FGA 0-0	FT-FTA 2-2	Ret Off	Def 1	is Tot	PF 5	8	0	2	0	1	14
# Player 2 Yacine Diop 4 Monica Wignot	f f	Total FG-FGA 3-7 4-10	FG-FGA 0-0 2-5	FT-FTA 2-2 5-5	Ret Off 1	Def 1 3 5	is Tot 4	PF 5 1	8 15	0	2	0	1	14 32
# Player 2 Yacine Diop 4 Monica Wignot 5 Stasha Carey	f f f	Total FG-FGA 3-7 4-10 6-11	FG-FGA 0-0 2-5 2-6	FT-FTA 2-2 5-5 0-1	Ret Off 1 2 2	Def 1 3 5 4	fs Tot 4 7 6	PF 5 1 4	8 15 14	0 2 1	1 2	0 5 5	1 0 2	14 32 30
# Player 2 Yacine Diop 4 Monica Wignot 5 Stasha Carey 2 Aysia Bugg	f f f	Total FG-FGA 3-7 4-10 6-11 1-4	FG-FGA 0-0 2-5 2-6 0-0	FT-FTA 2-2 5-5 0-1 4-6	Ret Off 1 2 2	Def 1 3 5 4 3	fs Tot 4 7 6	PF 5 1 4 2	8 15 14 6	0 2 1 3	2 1 2 0	0 5 5 0	1 0 2	14 32 30 28
# Player 2 Yacine Diop 4 Monica Wignot 5 Stasha Carey 2 Aysia Bugg 3 Brianna Kiesel	f f f	Total FG-FGA 3-7 4-10 6-11 1-4 6-14	FG-FGA 0-0 2-5 2-6 0-0 1-5	FT-FTA 2-2 5-5 0-1 4-6 10-10	Ret Off 1 2 2 0	Def 1 3 5 4 3 5	1s Tot 4 7 6 3	PF 5 1 4 2 1	8 15 14 6 23	0 2 1 3 7	2 1 2 0 3	0 5 5 0 0	1 0 2 0 5	14 32 30 28 36
# Player Yacine Diop Monica Wignot Stasha Carey Aysia Bugg Brianna Kiesel Fred Potvin	f f f	Total FG-FGA 3-7 4-10 6-11 1-4 6-14 1-7	FG-FGA 0-0 2-5 2-6 0-0 1-5 1-5	FT-FTA 2-2 5-5 0-1 4-6 10-10 0-0	Ret Off 1 2 2 0 1	Def 1 3 5 4 3 5	1s Tot 4 7 6 3 6	PF 5 1 4 2 1 1	8 15 14 6 23 3	0 2 1 3 7 3	2 1 2 0 3 0	0 5 5 0 0	1 0 2 0 5	14 32 30 28 36 21
# Player 2 Yacine Diop 4 Monica Wignot 5 Stasha Carey 2 Aysia Bugg 3 Brianna Kiesel 4 Fred Potvin 2 Chelsea Welch	f f f	Total FG-FGA 3-7 4-10 6-11 1-4 6-14 1-7 3-5	FG-FGA 0-0 2-5 2-6 0-0 1-5 1-5 3-3	FT-FTA 2-2 5-5 0-1 4-6 10-10 0-0 3-4	Ret Off 1 2 2 0 1 1	Def 1 3 5 4 3 5 1 3	1s Tot 4 7 6 3 6 2	PF 5 1 4 2 1 1 0	8 15 14 6 23 3 12	0 2 1 3 7 3	2 1 2 0 3 0	0 5 5 0 0 0	1 0 2 0 5 2	14 32 30 28 36 21 26
# Player 2 Yacine Diop 4 Monica Wignot 5 Stasha Carey 2 Aysia Bugg 3 Brianna Kiesel 4 Fred Potvin Chelsea Welch 1 Cora McManus	f f f	Total FG-FGA 3-7 4-10 6-11 1-4 6-14 1-7	FG-FGA 0-0 2-5 2-6 0-0 1-5 1-5	FT-FTA 2-2 5-5 0-1 4-6 10-10 0-0	Ret Off 1 2 2 0 1 1 1	Def 1 3 5 4 3 5 1 3	ds Tot 4 7 6 3 6 2 4	PF 5 1 4 2 1 1	8 15 14 6 23 3	0 2 1 3 7 3	2 1 2 0 3 0	0 5 5 0 0	1 0 2 0 5	14 32 30 28 36 21
# Player 2 Yacine Diop 4 Monica Wignot 5 Stasha Carey 2 Aysia Bugg 3 Brianna Kiesel 4 Fred Potvin 2 Chelsea Welch Cora McManus Team	f f f	Total FG-FGA 3-7 4-10 6-11 1-4 6-14 1-7 3-5 0-0	FG-FGA 0-0 2-5 2-6 0-0 1-5 1-5 3-3 0-0	FT-FTA 2-2 5-5 0-1 4-6 10-10 0-0 3-4 0-0	Ret Off 1 2 2 0 1 1 1 0 3	Def 3 5 4 3 5 1 3 2	ds Tot 4 7 6 3 6 2 4 2 4	PF 5 1 4 2 1 1 0 2	8 15 14 6 23 3 12 0	0 2 1 3 7 3 1 0	2 1 2 0 3 0 0 0	0 5 5 0 0 0 0	1 0 2 0 5 2 0	14 32 30 28 36 21 26 13
4 Monica Wignot 5 Assha Carey 2 Aysia Bugg 3 Brianna Kiesel 4 Fred Potvin 2 Chelsea Welch 1 Cora McManus Team Totals FG % 1st Half: 10-29 4 Kiesen FG % 1st Half: 5-13 5 FT % 1st Half: 12-13 5 FT % 1st Half: 12-13	f f f f g g g	Total FG-FGA 3-7 4-10 6-11 1-4 6-14 1-7 3-5 0-0 24-58 d half: 14 d half: 4-4 d half: 12	FG-FGA 0-0 2-5 2-6 0-0 1-5 1-5 3-3 0-0 9-24 1-29 48.3 1-1 36.4 1-15 80.0	FT-FTA 2-2 5-5 0-1 4-6 10-10 0-0 3-4 0-0 24-28	Ret Off 1 2 2 0 1 1 1 0 3	Def 1 3 5 4 3 5 1 3 2 1 27 4-58 9-24	7 6 3 6 2 4 2 4 38 41. 37.	PF 5 1 4 2 1 1 0 0 2 16 4% 5%	8 15 14 6 23 3 12	0 2 1 3 7 3 1 0	2 1 2 0 3 0 0 0	0 5 5 0 0 0	1 0 2 0 5 2 0 0	14 32 30 28 36 21 26
s Player 2 Yacine Diop 4 Monica Wignot 5 Stasha Carey 2 Aysia Bugg Brianna Kisesl 4 Fred Potvin 1 Cora McManus Team Totals 7 6% 1st Half: 10-29 34 76 % 1st Half: 12-13 92 76 fifesiat; Dac Vassily (8), Ka	f f f f g g g g s s s s s s s s s s s s	Total FG-FGA 3-7 4-10 6-11 1-4 6-14 1-7 3-5 0-0 24-58 d half: 14 d half: 12 o, Bob Entroph-None.	FG-FGA 0-0 2-5 2-6 0-0 1-5 1-5 1-5 3-3 0-0 9-24 1-29 48.3 1-11 36.4 1-15 80.0 terline	FT-FTA 2-2 5-5 0-1 4-6 10-10 0-0 3-4 0-0 24-28	Ret Off 1 2 2 0 1 1 1 0 3 11	Def 1 3 5 4 3 5 1 3 2 1 27 4-58 9-24	7 6 3 6 2 4 2 4 38 41. 37.	PF 5 1 4 2 1 1 1 0 2 2 16 4% 5% 7%	8 15 14 6 23 3 12 0	0 2 1 3 7 3 1 0	2 1 2 0 3 0 0 0	0 5 5 0 0 0 0 0	1 0 2 0 5 2 0 0 0	14 32 30 28 36 21 26 13 200 Deadball ebounds
# Player 2 Yacine Diop 2 Yacine Diop 2 Yacine Diop 4 Monica Wignot 5 Stasha Carey 5 Stasha Carey 2 Aysia Bugg 3 Brianna Kiesel 6 Fred Patvin 2 Chelsea Welch 1 Cora McManus 1 Eam 1 Cotal Stash 1 Cota	f f f g g g s s s s s s s s s s s s s s	Total FG-FGA 3-7 4-10 6-11 1-4 6-14 1-7 3-5 0-0 24-58 d half: 14 d half: 4-d half: 12 o, Bob Entryph-None.	FG-FGA 0-0 2-5 2-6 0-0 1-5 1-5 3-3 0-0 9-24 1-29 48.3 1-11 36.4 1-15 80.0 terline	FT-FTA 2-2 5-5 0-1 4-6 10-10 0-0 3-4 0-0 24-28	Ret Off 1 2 2 0 1 1 1 0 3 11	Def 1 3 5 4 3 5 1 3 2 1 27 4-58 9-24 4-28	1s Tot 4 7 6 3 6 2 4 2 4 2 4 38 41.37.85.	PF 5 1 4 2 1 1 0 2 2 16 4% 5% 7%	8 15 14 6 23 3 12 0	0 2 1 3 7 3 1 0	2 1 2 0 3 0 0 0	0 5 5 0 0 0 0 0	1 0 2 0 5 2 0 0 0	14 32 30 28 36 21 26 13 200 Desadball ebounds 2
# Player 2 Yacine Diop 4 Monica Wignot 5 Stasha Carey 2 Aysia Bugg 3 Brianna Kiesel 4 Fred Potvin C Chelsea Welch 1 Cora McManus Team Totals FG % 1st Half: 10-29 4 KFG % 1st Half: 5-13 7 S8	f f f f g g g g s s s s s s s s s s s s	Total FG-FGA 3-7 4-10 6-11 1-4 6-14 1-7 3-5 0-0 24-58 dhalf: 14 dhalf: 12 0, Bob Entigh-None.	FG-FGA 0-0 2-5 2-6 0-0 1-5 1-5 1-5 3-3 0-0 9-24 1-29 48.3 1-11 36.4 1-15 80.0 terline	FT-FTA 2-2 5-5 0-1 4-6 10-10 0-0 3-4 0-0 24-28	Ret Off 1 2 2 0 1 1 1 0 3 11	Def 1 3 5 4 3 5 1 3 2 1 27 4-58 9-24	1s Tot 4 7 6 3 6 2 4 2 4 2 4 38 41.37.85.	PF 5 1 4 2 1 1 1 0 2 2 16 4% 5% 7%	8 15 14 6 23 3 12 0	0 2 1 3 7 3 1 0	2 1 2 0 3 0 0 0	0 5 5 0 0 0 0 0	1 0 2 0 5 2 0 0 0	14 32 30 28 36 21 26 13 200 Deadball ebounds

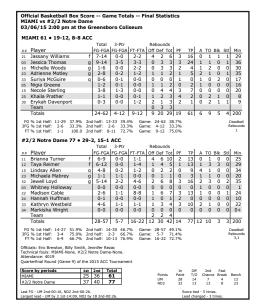
Official Basketball Box 5 MIAMI vs #23/22 Syrac D2/12/15 7:00 p.m. at	cuse						isti	ics						
MIAMI 85 • 17-7, 7-4 A						•								
MIAMI 65 • 17-7, 7-4 P		Total	3-Ptr		Re	houn	ds							
## Plaver		FG-FGA	FG-FGA	FT-FTA	Off	Def	Tot	PF	TP	Δ.	то	RIV	Stl	Min
21 Jassany Williams	f	3-5	0-0	3-3	0	5	5	4	9	0	1	1	0	14
3 Jessica Thomas	a	2-5	2-4	2-2	0	4	4	1	8	7	2	0	2	35
n Michelle Woods	a	1-5	0-3	13-15	2	4	6	2	15	3	3	0	1	30
3 Adrienne Motley	a	5-11	0-2	4-9	1	2	3	3	14	3	2	0	1	31
3 Suriva McGuire	0	7-11	2-4	1-1	0	0	0	1	17	3	3	1	0	30
o Kevanna Harris		2-5	0-0	1-1	0	0	0	1	5	0	1	0	1	9
s Nigia Greene		2-4	1-3	0-0	1	3	4	1	5	1	0	0	1	12
s Necole Sterling		1-3	0-1	0-0	2	0	2	0	2	1	2	0	0	10
s Khaila Prather		1-2	0-0	0-0	0	3	3	2	2	0	0	0	0	16
Erykah Davenport		4-6	0-0	0-0	1	4	5	1	8	0	2	0	3	13
Team					2	5	7							
Totals		28-57	5-17	24-31	9	30	39	16	85	18	16	2	9	200
FT % 1st Half: 2-4 50.0% \$23/22 Syracuse 71 •				5% Gan		24-31		.4%						4
		Total				boun								
# Player	_			FT-FTA					TP		TO		Stl	
o Isabella Slim	f	0-1	0-1	0-0	0	0	0	3	0	0	0	0	0	10
o Briana Day	С	3-6 8-20	0-0 2-4	5-6 3-4	3	6	9	2	11 21	0	5	0	1	24 39
Alexis Peterson     Cornelia Fondren	q	0-5	0-1	2-2	0	2	2	4	21	1	2	1	1	25
Cornelia Fondren     Brianna Butler	g	8-20	3-12	0-0	0	4	4	4	19	4	2	0	3	40-
Diamond Henderson	ч	2-4	2-4	4-4	0	1	1	2	10	0	2	0	0	15
Maggie Morrison		1-5	1-3	0-0	1	0	1	5	3	1	1	0	0	11
Danielle Minott		0-0	0-0	0-0	0	0	0	0	0	0	0	0	0	0+
2 Taylor Ford		1-5	0-3	1-2	3	5	8	1	3	0	2	0	1	22
4 Amber Witherspoon		0-0	0-0	0-0	0	1	1	0	0	0	0	1	0	3
s Bria Day		1-2	0-0	0-0	4	1	5	1	2	0	2	2	1	11
Team					4	2	6	-					ū	
Totals		24-68	8-28	15-18	16	23	39	26	71	10	16	4	8	200
FG % 1st Half: 10-29 34.5% IFG % 1st Half: 3-12 25.0% FT % 1st Half: 2-2 100.0	2ni 2ni	d half: 14 d half: 5 d half: 13	-16 31.3 -16 81.3	8% Gan	ne:	24-68 8-28 15-18	28	.6%						Deadball tebounds 1
officials: Maj Forsberg, Lawson echnical fouls: MIAMI-None. #2 ttendance: 435	23/22	Syracuse	-None.											
Score by periods	35		stal 35			Point		In Paint	O T/		2nd hanc		ist ook	Rench
#1AMI #23/22 Syracuse	25		71			UM	-	44	1 2	4	5 13		2	22
ast FG - UM 2nd-02:44, SU 2nd-00 argest lead - UM by 17 2nd-10:15,		/ 1 1st-15:	32.						core t					

Largest lead - UM by 17 2nd-10:15, SU by	/ 1 1st-15:	32.		_	_	_	Le	ead ch	ange	a - 2 t	imes	_	
Official Basketball Box Scor #17/14 North Carolina vs N		me Tota	ıls Fi	nal	Stat	isti	ics						
2/22/15 3:04 p.m. at Ban		Cente	Cora	ıl Ga	ble	s, F	la.						
#17/14 North Carolina 66	22-6,		С										
# Plaver	Total	3-Ptr FG-FGA			ooun		PF	TP		то		Sti	
													Min
ii Stephanie mavunga	6-18	0-0	2-2	8	6	14	4	14	1	2	2	1	31
z Latilali Colelliali	3-14 4-7	0-3 2-4	0-0	0	3	3	2	10	2	0	0	1	34 33
Brittany Rountree *     Allisha Grav *	5-11	2-4	3-5	2	4	6	0	15	3	2	1	2	32
2 N'Dea Brvant *	4-7	0-0	3-4	3	6	9	2	11	0	2	1	2	32
o Jamie Cherry	0-1	0-0	2-2	0	1	1	1	2	2	0	0	0	6
Danielle Butts	0-1	0-0	0-0	1	1	2	0	6	0	5	0	2	8
3 Hillary Fuller	0-3	0-0	0-0	1	2	3	1	0	0	1	0	1	3
3 Jessica Washington	3-4	1-2	1-1	0	1	1	1	8	0	1	0	2	14
no Hillary Summers	0-1	0-0	0-0	0	1	1	0	0	0	1	1	0	7
Team	0-1	0.0	0.0	2	1	3	,	-	0	-	-	- 0	,
Totals	25-67	5-14	11-14			44	12	66	9	15	5	11	200
		-5 0.0	% Gan	ne: 2 ne: ne: 1	5-14	35	.7%						Readball ebounds 1
	Total	3-Ptr		Rel	ooun	ds							
# Player	FG-FGA	FG-FGA	FT-FTA	Off	Def	Tot	PF	TP	Α	TO	Blk	Stl	Min
3 Jessica Thomas *	5-11	2-5	0-0	0	9	9	4	12	1	2	1	1	32
<ul> <li>Michelle Woods *</li> </ul>	6-13	2-5	4-8	1	5	6	1	18	1	1	0	0	34
n Jassany Williams *	1-5	0-0	1-2	4	5	9	0	3	0	0	4	0	20
3 Adrienne Motley *	6-12	1-3	0-0	0	2	2	1	13	1	4	0	2	37
3 Suriya McGuire *	0-2	0-0	0-0	0	2	2	3	0	1	4	1	0	17
s Nigia Greene	0-3	0-3	0-0	0	0	0	0	0	1	0	0	1	15
5 Necole Sterling	3-7	2-4	0-0	0	0	0	0	8	0	2	0	1	24
25 Khaila Prather	0-1	0-0	1-2	2	0	2	1	1	0	1	0	0	4
Erykah Davenport Team	4-7	0-0	2-2	1 4	2	3 6	4	10	0	2	1	1	17
Totals	25-61	7-20	8-14	12			14	65	5	17	7	6	200
FG % 1st Half: 13-32 40.6% 2nd 3FG % 1st Half: 4-9 44.4% 2nd	d half: 12 d half: 3	-29 41.4 -11 27.3	% Gar	ne: 2 ne:	5-61 7-20	41	.0%	1					eadball ebounds
FT % 1st Half: 4-8 50.0% 2ni Officials: Wesley Dean, Denise Brooks echnical fouls: #17/14 North Carolin titendance: 2132	d half: 4	l-6 66.7 Iorris	% Gan	ne:									3
Score by periods 1st	2nd Te	otal					In	Of		2nd	Fa		
#17/14 North Carolina 33	33 6	56			Point	5	Paint	T/C					Bench
#17/14 North Carolina 33 MIAMI 34		56 55			Point NC UM	s	Paint 24 28	T/0 19		6 13		7	Bench 10 19



#9	/8 Florida State 69 •	27-													
			Total	3-Ptr			ound								
22	Player				FT-FTA				PF	TP			Blk		
02	Bulgak, Adut	*	3-7	0-2	0-0	0	5	5	4	6	0	1	0	1	16
10	Romero, Leticia	*	4-7	0-0	4-4	5		12	1	12	6	5	0	2	3:
12	Brown, Brittany	*	0-5	0-1	0-0	2	3	5	0	0	1	2	0	1	14
15		*	7-19	1-7	2-2	1	3	4	1	17	2	3	0	2	34
23	Slaughter, Ivey	*	3-6	0-0	7-10	3	6	9	1	13	1	4	1	0	3
01	Jones, Morgan		2-3	1-1	2-2	2	2	4	1	7	2	0	0	0	
	Bingley, Emiah		1-2	1-1	0-0	0	2	2	1	3	0	1	0	0	2
20			5-7	0-0	1-2 0-0	1	1	2	3	11	2	0	1	0	11
	Richardson, Shakena		0-2	0-0	0-0	0	1	1	1	0		0	0	0	
	Coleman, Lauren James, Kai		0-0	0-0	0-0	0	0	0	U T	0	0	0	0	0	
42	Team		0-2	0-0	0-0	4	3	7	U	U	U	U	U	U	
	Totals		25-60	3-13	16-20			51	15	60	14	10	2	8	20
3FG FT	6 % 1st Half: 15-32 46.9% 6 % 1st Half: 2-7 28.6% 7 % 1st Half: 6-8 75.0% AMI 55 • 18-11, 8-8 A	2nd 2nd	Total	-6 16.7 -12 83.3 3-Ptr	P% Gan	ne: 2 ne: 1 ne: 1	5-60 3-13 6-20	41. 23. 80.	.7% .1% .0%			10			
SFG FT MI	6 % 1st Half: 2-7 28.6% 6 % 1st Half: 6-8 75.0% AMI 55 • 18-11, 8-8 A	2nd 2nd	half: 10 half: 10 Total FG-FGA	-6 16.7 -12 83.3 3-Ptr FG-FGA	6% Gan 6% Gan	ne: 2 ne: 1 ne: 1 Ret	5-60 3-13 6-20 oound Def T	41 23 80 Is	.7% .1% .0%	TP	A	то	Blk	Sti	ebou 2
3FG FI <b>MI</b> ##	3 % 1st Half: 2-7 28.6% F % 1st Half: 6-8 75.0% AMI 55 • 18-11, 8-8 A Player Michelle Woods	2nd 2nd	half: 10 half: 10 Total FG-FGA 3-9	-6 16.7 -12 83.3 3-Ptr FG-FGA 0-3	FT-FTA	ne: 2 ne: 1 Ret Off	5-60 3-13 6-20 bound Def 1	41 23 80 Is	.7% .1% .0% PF	12	A 6	TO 4	0	Sti 1	Mi 3
## 10 15	3 % 1st Half: 2-7 28.6% 1 % 1st Half: 6-8 75.0% AMI 55 • 18-11, 8-8 A Player Michelle Woods Necole Sterling	2nd 2nd ACC	Total FG-FGA 3-9 3-13	3-Ptr FG-FGA 0-3 2-6	FT-FTA 6-7 1-3	ne: 2 ne: 1 Ret Off 1	5-60 3-13 6-20 bound Def 1 2	41. 23. 80. Is Tot	.7% .1% .0% PF 4	12 9	A 6 0	TO 4 2	0	Sti 1 0	Mil 3
## 10 15 21	3 % 1st Half: 2-7 28.6% 7 % 1st Half: 6-8 75.0% AMI 55 • 18-11, 8-8 A Player Michelle Woods Necole Sterling Jassany Williams	2nd 2nd ACC	Total FG-FGA 3-9 3-13 0-1	3-Ptr FG-FGA 0-3 2-6 0-0	FT-FTA 6-7 1-3 0-0	ne: 2 ne: 1 Ret Off 1 3 2	5-60 3-13 6-20 bound Def 1 2 2	41. 23. 80. Is Tot 3	.7% .1% .0% PF 4 3 4	12 9 0	A 6 0	TO 4 2 0	0	Sti 1 0 1	Mi 30
## 10 15 21 23	3 % 1st Half: 2-7 28.6% 75.0%  AMI 55 ◆ 18-11, 8-8 A  Player  Michelle Woods  Necole Sterling  Jassany Williams  Adrienne Motley	2nd 2nd ACC	Total FG-FGA 3-9 3-13 0-1 8-18	3-Ptr FG-FGA 0-3 2-6 0-0 3-7	FT-FTA 6-7 1-3 0-0 1-1	Ret Off 1 3 2 2	5-60 3-13 6-20 bound Def 1 2 2 4	41 23 80 Is Tot 3 5	.7% .1% .0% PF 4 3 4 2	12 9 0 20	A 6 0 0 2	TO 4 2 0 3	0 0 5 0	Sti 1 0 1 2	Mi 3: 2: 3:
## 10 15 21 23 33	96 1st Half: 2-7 28.6% First Half: 6-8 75.0% AMI 55 • 18-11, 8-8 A Player Michelle Woods Necole Sterling Jassany Williams Adrienne Motley Suriya McGuire	2nd 2nd ACC	Total FG-FGA 3-9 3-13 0-1 8-18 0-4	3-Ptr FG-FGA 0-3 2-6 0-0 3-7 0-1	FT-FTA 6-7 1-3 0-0 1-1 0-0	Ret Off 1 3 2 2 0	5-60 3-13 6-20 bound Def 1 2 2 4 3	41 23 80 Is Fot 3 5 6 5	.7% .1% .0% PF 4 3 4 2 0	12 9 0 20 0	A 6 0 0 2 0	TO 4 2 0 3 1	0 0 5 0	Sti 1 0 1 2 0	Mi 3 2 2 3
## 10 15 21 23 33 00	3 % 1st Half: 2-7 28.6% 76 1st Half: 6-8 75.0% AMI 55 ● 18-11, 8-8 Å Player Michelle Woods Necole Sterling Jassany Williams Adrienne Motley Suriya McGuire Keyanna Harris	2nd 2nd ACC	Total FG-FGA 3-9 3-13 0-1 8-18 0-4 0-1	3-Ptr FG-FGA 0-3 2-6 0-0 3-7 0-1 0-0	FT-FTA 6-7 1-3 0-0 1-1 0-0 0-0	Ret Off 1 3 2 2 0 0	5-60 3-13 6-20 bound Def 1 2 2 4 3 1	41 23 80 80 80 5 6 5 1 0	.7% .1% .0% PF 4 3 4 2 0 0	12 9 0 20 0	A 6 0 0 2 0	TO 4 2 0 3 1 0	0 5 0 0	Stl 1 0 1 2 0 0 0	Mi 3: 2: 2: 3: 1:
## 10 15 21 23 33 00 03	3% 1st Half: 2-7 28.6% 7% 1st Half: 6-8 75.0% AMI 55 • 18-11, 8-8 A Player Michelle Woods Necole Sterling Jassany Williams Adrienne Motley Suriya McGuire Keyanna Harris Jessica Thomas	2nd 2nd ACC	Total FG-FGA 3-9 3-13 0-1 8-18 0-4 0-1 1-6	3-Ptr FG-FGA 0-3 2-6 0-0 3-7 0-1 0-0 1-4	FT-FTA 6-7 1-3 0-0 1-1 0-0 0-0	Ret Off 1 3 2 2 0 0 0	5-60 3-13 6-20 bound Def 1 2 2 4 3 1 0	41 23 80 80 5 6 5 1 0 0	.7% .1% .0% PF 4 3 4 2 0 0	12 9 0 20 0 0 3	A 6 0 0 2 0 0	TO 4 2 0 3 1 0 1	0 0 5 0 0 0	Sti 1 0 1 2 0 0 3	Mi 30 21 21 31
## 10 15 21 23 33 00 03	3 % 1st Half: 2-7 28.6% (7 % 1st Half: 6-8 75.0% (AMI 55 * 18-11, 8-8 A Player Michelle Woods Necole Sterling Jassany Williams Adrienne Motley Suriya McGuire Keyanna Harris Jessica Thomas Nigja Greene	2nd 2nd ACC	Total FG-FGA 3-9 3-13 0-1 8-18 0-4 0-1 1-6 2-3	3-Ptr FG-FGA 0-3 2-6 0-0 3-7 0-1 0-0 1-4 0-1	FT-FTA 6-7 1-3 0-0 1-1 0-0 0-0 0-0 0-0	Ret Off 1 3 2 2 0 0 0 0 0	5-60 3-13 6-20 bound Def 1 2 2 4 3 1 0 0	41 23 80 80 5 6 5 1 0 0 2	7% .1% .0% PF 4 3 4 2 0 0 0	12 9 0 20 0 0 3 4	A 6 0 0 2 0 0 0 0	TO 4 2 0 3 1 0 1 0 0	0 0 5 0 0 0	Stil 1 0 1 2 0 0 0 3 2 2	Mi 30 21 21 31 11
## 10 15 21 23 33 00 03 05 25	"% is thaff: 2-7 28.6% "N is thaff: 6-8 75.0% AMI 55 • 18-11, 8-8 A Player Michelle Woods Necole Sterling Jassany Williams Adrienne Mottley Suriva McGuire Keyanna Harris Jessica Thomas Nigia Greene Khaila Prather	2nd 2nd ACC	Total FG-FGA 3-9 3-13 0-1 8-18 0-4 0-4 0-1 1-6 2-3 0-1	3-Ptr FG-FGA 0-3 2-6 0-0 3-7 0-1 0-0 1-4 0-0	FT-FTA 6-7 1-3 0-0 1-1 0-0 0-0 0-0 2-4	Ret Off 1 3 2 2 0 0 0 0 0 0	5-60 3-13 6-20 bound Def 1 2 2 4 3 1 0 0 2 2	411 233 800 800 81s Fot 3 5 6 5 1 0 0 0 2 2	.7% .1% .0% PF 4 3 4 2 0 0	12 9 0 20 0 0 3 4 2	A 6 0 0 2 0 0	TO 4 2 0 3 1 0 1 0 0 0 0	0 0 5 0 0 0 0	Stl 1 0 1 2 0 0 0 3 2 1	Mii 30 22 2. 30 1. 1.
## 10 15 21 23 33 00 03 05 25	, % 1st Haff: 2-7 28.6% MI 55 • 18-11, 8-8 A Player Michelle Woods Necole Sterling Jassany Williams Adrienne Motley Suriya McGuire Keyanna Harris Jessica Thomas Nigia Greene Khalla Prather Erykah Davenport	2nd 2nd ACC	Total FG-FGA 3-9 3-13 0-1 8-18 0-4 0-1 1-6 2-3	3-Ptr FG-FGA 0-3 2-6 0-0 3-7 0-1 0-0 1-4 0-1	FT-FTA 6-7 1-3 0-0 1-1 0-0 0-0 0-0 0-0	Ret Off 1 3 2 2 0 0 0 0 0	5-60 3-13 6-20 bound Def 1 2 2 4 3 1 0 0	41 23 80 80 5 6 5 1 0 0 2	7% 1% 0% PF 4 3 4 2 0 0 0 0	12 9 0 20 0 0 3 4	A 6 0 0 2 0 0 0 0 0 0 0	TO 4 2 0 3 1 0 1 0 0	0 0 5 0 0 0	Stil 1 0 1 2 0 0 0 3 2 2	Mi 3 2 2 3 1 2 1
## 10 15 21 23 33 00 03 05 25	"% is thaff: 2-7 28.6% "N is thaff: 6-8 75.0% AMI 55 • 18-11, 8-8 A Player Michelle Woods Necole Sterling Jassany Williams Adrienne Mottley Suriva McGuire Keyanna Harris Jessica Thomas Nigia Greene Khaila Prather	2nd 2nd ACC	Total FG-FGA 3-9 3-13 0-1 8-18 0-4 0-4 0-1 1-6 2-3 0-1	3-Ptr FG-FGA 0-3 2-6 0-0 3-7 0-1 0-0 1-4 0-0	FT-FTA 6-7 1-3 0-0 1-1 0-0 0-0 0-0 2-4	Ret Off 1 3 2 2 0 0 0 0 0 0 2 2	5-60 3-13 6-20 cound Def 1 2 2 4 3 1 0 0 2 2 1 2	41. 23. 80. Is Fot 3. 5. 6. 5. 1. 0. 0. 2. 2. 3.	7% 1% 0% PF 4 3 4 2 0 0 0 0	12 9 0 20 0 0 3 4 2	A 6 0 0 2 0 0 0 0 0 0 0 0	TO 4 2 0 3 1 0 1 0 0 0 0	0 0 5 0 0 0 0 0	Stl 1 0 1 2 0 0 0 3 2 1	Mi 3 2 2 3 3 1 1 1 1 1 1
## 10 15 21 23 33 00 03 05 25 30 FG	% is t Haff: 2-7 28.6% % is t Haff: 6-8 75.0% AMI 55 • 18-11, 8-8 A Player Michelle Woods Necole Sterling Necole Sterling Adrienne Motley Surrya McGuire Keyanna Harris Jessica Thomas Nigia Greene Khalia Prather Erykah Davenport Team	2nd 2nd * * * * 2nd 2nd 2nd	Total FG-FGA 3-9 3-13 0-1 8-18 0-4 0-1 1-6 2-3 0-1 2-5 19-61 half: 11 half: 4- half: 7	-6 16.7 -12 83.3 3-Ptr FG-FGA 0-3 2-6 0-0 3-7 0-1 0-0 1-4 0-1 0-0 0-0 6-22 -27 40.7 11 63.6	FT-FTA 6-7 1-3 0-0 1-1 0-0 0-0 0-0 1-2-4 1-2 11-17	Ret 2 0 0 0 0 0 0 2 3 13	5-60 3-13 6-20 00und Def 1 2 2 4 3 1 0 0 2 2 1 2 1 9-61	41 23 80 80 80 5 6 5 1 0 0 2 2 3 5 3 3 3 3 3 3 3 3 3 3 3 3 3 3 3 3	7% 1% 00% PF 4 3 4 2 0 0 0 0 2 3	12 9 0 20 0 3 4 2 5	A 6 0 0 2 0 0 0 0 0 0 0 0	TO 4 2 0 3 1 0 1 0 0 0 2	0 0 5 0 0 0 0 0	Sti 1 0 1 2 0 0 3 3 2 1 1 1 1 1 1 1 1 1 1 1 1 1 1 1 1 1	Mi 3 2 2 3 1 1 1 1 1

Official Basketball Box Sco Virginia vs MIAMI 03/05/15 2:00 pm at the					nal :	Stat	isti	cs						
Virginia 52 • 17-13, 7-9 A	r	-												
Virginia 32 V 17-13, 7-9 K	٠,	Total	3-Ptr		Rel	oun	ds							
## Plaver	1		FG-FGA	FT-FTA		Def		PF	TP	А	то	Blk	SH	Min
	f	5-13	0-0	1-2	4	4	8	1	11	0	3	1	1	33
42 Sarah Imovbioh	f	3-8	0-0	0-2	3	4	7	3	6	0	1	0	0	22
	۹	4-11	2-4	1-1	1	1	2	0	11	1	3	0	1	37
	اه	6-12	1-1	0-0	0	5	5	0	13	2	1	0	1	34
20 Faith Randolph	٥١	1-13	0-2	4-4	1	6	7	1	6	2	3	0	1	30
03 Sarah Beth Barnette	1	0-0	0-0	0-0	0	0	0	1	0	0	0	0	0	3
23 Aliyah Huland El	П	2-5	1-4	0-0	0	1	1	1	5	1	3	0	3	19
44 Sydney Umeri		0-4	0-0	0-0	3	3	6	4	0	3	0	0	2	22
Team					2	2	4							
Totals	П	21-66	4-11	6-9	14	26	40	11	52	9	14	1	9	200
3FG % 1st Half: 3-6 50.0% 2	nd	half: 1 half: 3	-34 26.5 -5 20.0 -6 50.0	% Gan	ne:	4-11 6-9	36 66	.8% .4% .7%						leadball ebounds 1,1
		Total	3-Ptr		Ret	oun	ds							
## Player	1	FG-FGA	FG-FGA	FT-FTA	Off	Def	Tot	PF	TP	Α	TO	Blk	Stl	Min
21 Jassany Williams	f	3-4	0-0	2-2	1	7	8	1	8	0	0	5	0	24
03 Jessica Thomas	٩l	3-8	1-6	1-2	0	5	5	1	8	3	6	0	0	32
10 Michelle Woods	9 l	2-7	1-6	0-0	0	4	4	3	5	1	3	0	0	31
23 Adrienne Motley	ا و	6-15	2-6	1-2	0	5	5	2	15	3	2	0	1	35
	9	3-9	1-4	2-2	2	4	6	0	9	1	1	0	0	20
os Nigia Greene	П	2-4	0-2	0-0	2	1	3	1	4	0	1	0	1	15
15 Necole Sterling	_	5-8	3-5	0-0	0	3	3	1	13	1	2	0	1	27
25 Khaila Prather	ч	0-1	0-0	0-0	0	0	0	0	0	0	0	0	0	3
30 Erykah Davenport	_	0-1	0-0	0-0	0	2	2	1	0	0	2	1	0	13
Team	4	0.4.53		4.0	2	2	4		- 10	-	4.00	_		000
Totals	ı	24-57	8-29	6-8	/	33	40	10	62	9	17	6	3	200
3FG % 1st Half: 4-13 30.8% 2 FT % 1st Half: 0-0 0.0% 2	nd	half: 4- half: 6	-8 75.0	% Gan	ne: 2 ne: i		27	.1% .6% .0%						leadbal ebound 1
Officials: Bryan Brunette, Maj Forsb Technical fouls: Virginia-None. MIAN Attendance: 3688 Second Round (Game 5) of the 201:	II-	None.												
Score by periods 1st	1	2nd To	otal					In	Off		2nd	Fas	st	
Virginia 30			52			Point	s	Paint	T/0		hance	Bre	ak	Bench
MIAMI 34			52			VA		18	9		11	0		5
Last FG - VA 2nd-00:49, UM 2nd-01:53. Largest lead - VA by 2 1st-19:31, UM by	1:	2 2nd-03:	33.			U.1		Si	ore tie		7 time	s		



3/20/15 11:15 am at (		e Gar er-Haw												
1IAMI 86 • 20-12, 8-8			,				-,,							
114111 00 4 20-12, 0-0	ACC	Total	3-Ptr		Dob	oun	de							
# Player			FG-FGA					PF	TP		то	DII.	Sti	Min
	f	0-3	0-0	0-0	3	2	5	0	0	0	0	2 2	O.	15
Jassany Williams	a a	6-12	1-2	6-10	0	6	6	3	19	1	1	0	1	32
Michelle Woods	q	4-11	7-4	7-11	1	3	4	3	17	2	0	0	1	34
Adrienne Motlev	a	10-18	2-4	8-10	0	4	4	3	30	1	1	0	2	36
S Suriva McGuire	g q	1-3	0-0	0-10	0	5	5	2	20	0	1	0	0	21
Nigia Greene	9	0-3	0-0	0-0	0	0	0	3	0	1	0	0	0	8
Necole Sterling		4-5	2-2	1-2	0	4	4	0	11	3	0	0	0	27
Khaila Prather		0-1	0-0	1-4	1	0	1	1	1	0	0	0	0	6
Frykah Davennort		2-5	0-0	2-3	5	8	13	4	6	1	1	1	0	21
Team		- 3	0.0		2	2	4		Ŭ	ı	-	-	Ŭ	
Totals	_	27-61	7-12	25-40	12	34	46	19	86	9	4	3	4	200
FT % 1st Half: 6-8 75.0% /ashington 80 • 23-10		half: 19 -7 P12 Total	3-Ptr	-	ne: 2	oun								
# Plaver			FG-FGA	ET.ETA				PF	TP		TO	DII	Sti	Min
Walton, Talia	f	6-14	2-5	3-4	011	4	4	4	17	1	0	0	0	31
Williams, Aminah	f	5-12	0-1	3-5	5	5	10	5	13	1	1	0	0	38
Plum, Kelsev	q	5-14	3-7	4-4	1	3	4	4	17	3	1	0	1	40-
Ruiz, Brianna	q	1-3	0-2	0-0	Ô	2	2	2	2	0	1	0	Ô	19
Davis, Jazmine	a	5-16	2-9	4-6	1	3	4	4	16	8	2	0	0	40
Oshahor, Chantel		5-9	3-5	0-0	1	4	5	1	13	4	1	1	1	26
		1-1	0-0	0-0	1	2	3	2	2	0	0	0	0	6
		0-0	0-0	0-0				1	0	0	0	0	0	0+
Collier, Katie					10	0	0							
Collier, Katie Lark, Khalia		0-0	0-0	0-0	0	0	0	0	0	0	0	0	0	0+
Collier, Katie Lark, Khalia Atchley, Alexus Team		0-0	0-0	0-0	0	0 7	0	Õ	Ō	ŭ	Ť		Ĭ	
Collier, Katie Lark, Khalia Atchley, Alexus		0-0		0-0	0	0	0	Õ		ŭ	6	0	2	200
3 Collier, Katie 5 Lark, Khalia 2 Atchley, Alexus Team Totals FG % 1st Half: 13-39 33.3% FG % 1st Half: 5-18 27.8%	2nd	0-0	0-0 10-29 -30 50.0 11 45.5	0-0 14-19 % Gar % Gar	0	7 30 8-69 0-29	40 40 34	0 23 .6%	Ō	ŭ	Ť		2	
3 Collier, Katie 5 Lark, Khalia 2 Atchley, Alexus Team Totals FG % 1st Half: 13-39 33.3% FG % 1st Half: 5-18 27.8%	2nd 2nd Gonz ashini	0-0 28-69 I half: 15 I half: 5- I half: 12 alez, Gera	0-0 10-29 -30 50.0 -11 45.5 -17 70.6	0-0 14-19 % Gar % Gar % Gar	0 1 10 ne: 2 ne: 1	7 30 8-69 0-29	40 40 34	0 23 .6%	Ō	ŭ	Ť		2	200 Deadball ebounds
3 Collier, Katie 5 Lark, Khalia 2 Atchley, Alexus Team Totals FG % 1st Half: 13-39 33.3% FG % 1st Half: 5-18 22.8% FF % 1st Half: 5-2 100.0 FfGdals: Charles Gonzalez, Luis chnical fouls: MIAMI-None. Witendance: 479 bated Out: #23 W. 95 2ND	2nd 2nd Gonz ashini	0-0 28-69 I half: 15 I half: 5- I half: 12 alez, Gera gton-None	0-0 10-29 -30 50.0 -11 45.5 -17 70.6	0-0 14-19 % Gar % Gar % Gar	0 1 10 ne: 2 ne: 1	0 7 30 8-69 0-29 4-19	0 8 40 40 34 73	0 23 .6% .5% .7%	80	17	6 2nd	1	2 R	200 Deadball ebounds 2
3 Collier, Katie 5 Lark, Khalia 2 Atchley, Alexus Team Totals FG % 1st Half: 13-39 33.3% FG % 1st Half: 5-18 27.8% FF % 1st Half: 2-2 100.0 FF % 1st Half: 2-2 100.0 FF % 1st Half: 2-2 100.0 Atching fouls, MIAMI-None. W.	Gonz Gonz ashini	28-69 I half: 15 I half: 5- I half: 12 alez, Gera gton-None	0-0 10-29 -30 50.0 -11 45.5 -17 70.6 Idine Smi	0-0 14-19 % Gar % Gar % Gar	0 1 10 ne: 2 ne: 1	0 7 30 8-69 0-29 4-19	0 8 40 40 34 73	0 23 .6% .5% .7%	80	17	6 2nd hanco	1	2 R	200 Deadball ebounds 2
3 Collier, Katie 5 Lark, Khalia 2 Atchley, Alexus Team Totals FG % 1st Half: 13-39 33.3% FG % 1st Half: 5-18 27.8% FF % 1st Half: 2-2 100.0 FF % 1st Half: 2-2 100.0 FF % 1st Half: 2-2 100.0 Atching fouls, MIAMI-None. W.	2nd 2nd Gonz ashini ame	28-69 I half: 15 I half: 5- I half: 12 I half: 13 I half: 14 I half: 15 I hal	0-0 10-29 -30 50.0 11 45.5 -17 70.6 Idine Smi	0-0 14-19 % Gar % Gar % Gar	0 1 10 ne: 2 ne: 1 ne: 1	0 7 30 8-69 0-29 4-19	0 8 40 40 34 73	0 23 .6% .5% .7%	80	17	6 2nd	1	2 R	200 Deadball ebounds 2

# MIAMI Combined Team Statistics (as of Mar 21, 2015) All games

	RECO	ORD:			٥٧	'ERA	LL		IOME		A	WAY	,		NEU.	TR	۸L	_				
	ALL C	GAMES			2	20-12	<u>)</u>		15-3			2-8			3.	-1		_				
	CONF	FERENC	E			8-8			6-2			2-6			0-	-0						
	NON-	-CONFE	RENC	Œ		12-4			9-1			0-2			3.	-1						
					Total		3-Poir	nt	F-Thro	W		Rebou	ınds									
##	Player	ap-as	min	avg	fg-fga	fg%	3fg-fga	3fg%	ft-fta	ft%	off	def	tot	avg	pf	da	а	to	blk	stl	pts	avq
23	Adrienne Motley		1003		206-419	.492				.767	42	95	137	4.3	52	0	67	52		45	539	16.8
03	Jessica Thomas	32-31			98-287		42-144		49-67	.731	9	78	87	2.7	62	0	71	66		40	287	9.0
10	Michelle Woods	32-14			80-230	.348			77-112	.688	30	94	124	3.9	85	2	70	65	5		273	8.5
15	Necole Sterling	31-8			78-217	.359		.357		.559	24	54	78	2.5	59	1	29	33			216	7.0
33	Suriya McGuire	32-26			71-204	.348			61-103	.592	43	97	140	4.4	56	0	50	55		33	214	6.7
12	Laura Quevedo	15-13		22.0		.370		.340		.783	23	49	72	4.8	30	0	19	23		14	89	5.9
21	Jassany Williams	32-32			69-169	.408	0-0	.000		.740	87	107	194	6.1	77	1	4	28	74	31	175	5.5
	· ·	32-32			59-152	.388		.280		.818	12	32	44	1.4	24	0	14	26	0	35	164	5.1
05	Nigia Greene	32-4				.300	0-0		16-22	.432	46	72		3.7	73	2	4	46	-	21	116	3.6
30	Erykah Davenport				50-112			.000					118				-					
25	Khaila Prather	32-0		12.0		.313	0-0	.000	17-36	.472	39	63	102	3.2	60	0	7	30		11	59	1.8
00	Keyanna Harris	23-0	148	6.4	8-23	.348	1-5	.200	8-11	.727	6	9	15	0.7	24	0	8	14	2	14	25	1.1
_	Team										81	61	142					20				
	Total	32	6400		767-1953		211-665		412-615	.670	442			39.2		6	343	458				67.4
	Opponents	32	6400		688-1777	.387	155-492	.315	392-585	.670	385	853	1238	38.7	585	-	348	591	95	208	1923	60.1
TE	AM STATISTICS			UM	OF	)D			Date	$\cap$	ppone	nnt							Scoi	ro		Att.
	ORING			2157	19:			_	11/14/14		AKLA						W		66-5			726
	oints per game			67.4	60				11/17/14		: Middl		nesse				VV L		48-5			806
	coring margin			+7.3		-			11/21/14		ORTH						W		81-5			674
FIE	ELD ĞOALS-ATT		767-1	953	688-17	77			11/25/14		RIZON						L		61-6			584
	eld goal pct			.393	.38				11/28/14		LINOI						W		95-4	4		600
	POINT FG-ATT		211-		155-49				11/29/14		ULSA						W		69-5			558
	point FG pct			317	.3				12/04/14		/ISCO						W		66-5			593
	pt FG made per game EE THROWS-ATT		412-	6.6	4 392-58	.8			12/06/14		ACKS(						W		65-3			638
	ree throw pct			670	.6:				12/13/14		OPPIN	-	ΙĖ				W		70-5			546
	Throws made per gam	ne		12.9	12				12/18/14 12/19/14		: UCL/ : Tulan						W L		74-6 65-7			213 022
	BOUNDS	.0		253	123				12/13/14		LORID		М				W		83-4			167
R	ebounds per game			39.2	38				12/29/14		SU	,, , , , , , , , , , , , , , , , , , ,	•••				W		76-7			134
	ebounding margin			+0.5		-		*	01/04/15		OSTO	N CO	LLEG	E			W		74-5		1	095
_	SISTS			343		<del>1</del> 8		*	01/08/15	#4	4/4 NC	TRE I	DAME	Ē			W		78-6	3	1	836
	ssists per game			10.7	10				01/11/15		: Virgir		ch				W		62-4			627
_	RNOVERS			458		91			01/15/15		LEMS						W		79-4			248
	urnovers per game urnover margin			14.3 +4.2	18	.5			01/18/15		#16/1		е				L		53-6			564
	ssist/turnover ratio		7	0.7	0	.6			01/21/15 01/25/15		IRGIN : #4/4 I		illo				W		67-5 55-6			406 887
	EALS			294		08			02/01/15		Pittsb		IIIE				L L		55-0 66-8			401
	teals per game			9.2		.5			02/05/15		IRGIN		СН				W		42-3			109
	OCKS			135		95			02/08/15		#9/8			е			L		60-8			435
	locks per game			4.2		.0			02/12/15		#23/2						W		85-7			435
	TENDANCE			565	407				02/15/15	G	<b>EORG</b>	SIA ŤE					W		64-5		1	442
	ome games-Avg/Game	9	18-1	254	10-280				02/19/15		NC S						L		65-6			570
N	eutral site-Avg/Game			-	4-31	78			02/22/15		17/14			ROLIN	NA		L		65-6			132
Car	ara by Dariada	1ct 2n	d Ta	talc					02/26/15		Wake						L		59-6			318
MIA	ore by Periods  MI 1	1st 2n 058 109		otals 2157				*	03/01/15 03/05/15		9/8 FL		4 814	ΙL			L		55-6			077
		859 106		1923					03/05/15		s Virgir s #2/2		Dame	2			W L		62-5 61-7			688 019
~ [									03/20/15		s #2/2 s Wasl			,			W		86-8			791
																	••			-		÷ ·

^{* =} Conference game

# MIAMI Combined Team Statistics (as of Mar 21, 2015) Conference games

RECORD:	OVERALL	HOME	AWAY	NEUTRAL
ALL GAMES	8-8	6-2	2-6	0-0
CONFERENCE	8-8	6-2	2-6	0-0
NON-CONFERENCE	0-0	0-0	0-0	0-0

					Total		3-Poir	nt	F-Thro	W		Rebou	ınds									
##	Player	gp-gs	min	avg	fg-fga	fg%	3fg-fga	3fg%	ft-fta	ft%	off	def	tot	avg	pf	dq	а	to	blk	stl	pts	avg
23	Adrienne Motley	16-16	540	33.8	108-227	.476	18-55	.327	43-62	.694	22	53	75	4.7	27	0	31	30	1	24	277	17.3
10	Michelle Woods	16-8	434	27.1	48-130	.369	24-70	.343	42-60	.700	14	48	62	3.9	38	0	41	35	3	9	162	10.1
12	Laura Quevedo	2-2	52	26.0	6-10	.600	5-9	.556	2-5	.400	1	9	10	5.0	2	0	4	2	0	2	19	9.5
03	Jessica Thomas	16-15	412	25.8	41-141	.291	18-69	.261	21-27	.778	6	41	47	2.9	35	0	33	24	1	14	121	7.6
15	Necole Sterling	15-8	327	21.8	38-117	.325	20-61	.328	10-21	.476	12	26	38	2.5	24	0	14	19	2	9	106	7.1
33	Suriya McGuire	16-15	361	22.6	32-98	.327	5-18	.278	28-46	.609	24	51	75	4.7	32	0	27	35	6	13	97	6.1
21	Jassany Williams	16-16	325	20.3	31-81	.383	0-0	.000	21-30	.700	40	57	97	6.1	45	1	3	11	47	9	83	5.2
30	Erykah Davenport	16-0	224	14.0	31-66	.470	0-0	.000	7-15	.467	29	37	66	4.1	40	1	2	22	8	12	69	4.3
05	Nigia Greene	16-0	230	14.4	21-60	.350	10-42	.238	7-10	.700	5	14	19	1.2	7	0	6	13	0	14	59	3.7
25	Khaila Prather	16-0	229	14.3	9-32	.281	0-0	.000	8-15	.533	19	38	57	3.6	33	0	4	13	9	5	26	1.6
00	Keyanna Harris	13-0	66	5.1	3-12	.250	0-1	.000	4-6	.667	1	5	6	0.5	10	0	3	3	0	7	10	8.0
	Team										40	24	64					13				
	Total	16	3200		368-974	.378	100-325	.308	193-297	.650	213	403	616	38.5	293	2	168	220	77	118	1029	64.3
	Opponents	16	3200		361-932	.387	73-259	.282	195-286	.682	215	446	661	41.3	290	-	179	267	68	108	990	61.9

TEAM STATISTICS	UM	OPP
SCORING	1029	990
Points per game	64.3	61.9
Scoring margin	+2.4	-
FIELD GOALS-ATT	368-974	361-932
Field goal pct	.378	.387
3 POINT FG-ATT	100-325	73-259
3-point FG pct	.308	.282
3-pt FG made per game	6.3	4.6
FREE THROWS-ATT	193-297	195-286
Free throw pct	.650	.682
F-Throws made per game	12.1	12.2
REBOUNDS	616	661
Rebounds per game	38.5	41.3
Rebounding margin	-2.8	-
ASSISTS	168	179
Assists per game	10.5	11.2
TURNOVERS	220	267
Turnovers per game	13.8	16.7
Turnover margin	+2.9	-
Assist/turnover ratio	0.8	0.7
STEALS	118	108
Steals per game	7.4	6.8
BLOCKS	77	68
Blocks per game	4.8	4.3
ATTENDANCE	12345	23237
Home games-Avg/Game	8-1543	8-2905
Neutral site-Avg/Game	-	0-0

OCKS	77	68
locks per game	4.8	4.3
TENDANCE	12345	23237
ome games-Avg/Game	8-1543	8-2905

Score by Periods	ISt	2nd	lotals
MIAMI	506	523	1029
Opponents	441	549	990

	Date	Opponent		Score	Att.
*	01/04/15	BOSTON COLLEGE	W	74-53	1095
*	01/08/15	#4/4 NOTRE DAME	W	78-63	1836
*	01/11/15	at Virginia Tech	W	62-45	1627
*	01/15/15	CLEMSON	W	79-42	1248
*	01/18/15	at #16/14 Duke	L	53-68	4564
*	01/21/15	VIRGINIA	W	67-58	1406
*	01/25/15	at #4/4 Louisville	L	55-68	9887
*	02/01/15	at Pittsburgh	L	66-81	1401
*	02/05/15	VIRGINIA TECH	W	42-39	1109
*	02/08/15	at #9/8 Florida State	L	60-80	3435
*	02/12/15	at #23/22 Syracuse	W	85-71	435
*	02/15/15	GEORGIA TECH	W	64-59	1442
*	02/19/15	at NC State	L	65-68	1570
*	02/22/15	#17/14 NORTH CAROLINA	L	65-66	2132
*	02/26/15	at Wake Forest	L	59-60	318
*	03/01/15	#9/8 FLORIDA STATE	L	55-69	2077

^{* =} Conference game

# MIAMI Team Game-by-Game (as of Mar 21, 2015) All games

## TEAM STATISTICS

				Total	- 1	3-Point	ers	Free thre	ows		Rebou	ınds								
Opponent	Date	Score		fg-fga	pct	3fg-fga	pct	ft-fta	pct	off	def	tot	avg	pf	а	t/o	blk	stl	pts	avg
OAKLAND	11/14/14	66-53	W	24-59	.407	7-21	.333	11-16	.688	13	31	44	44.0	20	11	16	5	12	66	66.0
at Middle Tennessee	11/17/14	48-53	L	14-53	.264	5-19	.263	15-22	.682	9	28	37	40.5	24	5	20	5	9	48	57.0
NORTH FLORIDA	11/21/14	81-53	W	28-65	.431	10-23	.435	15-18	.833	19	27	46	42.3	21	16	15	2	6	81	65.0
ARIZONA STATE	11/25/14	61-65	L	24-52	.462	3-11	.273	10-13	.769	10	25	35	40.5	21	6	15	4	7	61	64.0
ILLINOIS STATE	11/28/14	95-44	W	39-80	.488	9-27	.333	8-13	.615	21	30	51	42.6	21	16	16	4	17	95	70.2
TULSA	11/29/14	69-57	W	25-60	.417	3-16	.188	16-28	.571	20	30	50	43.8	20	10	13	3	6	69	70.0
WISCONSIN	12/04/14	66-54	W	25-72	.347	7-27	.259	9-12	.750	21	13	34	42.4	17	9	11	2	18	66	69.4
JACKSONVILLE	12/06/14	65-36	W	23-64	.359	7-27	.259	12-14	.857	17	19	36	41.6	18	12	14	2	17	65	68.9
COPPIN STATE	12/13/14	70-54	W	23-60	.383	6-28	.214	18-27	.667	15	26	41	41.6	14	13	16	5	19	70	69.0
vs UCLA	12/18/14	74-67	W	22-56	.393	8-20	.400	22-28	.786	8	28	36	41.0	18	12	18	4	10	74	69.5
at Tulane	12/19/14	65-70	L	23-57	.404	7-19	.368	12-25	.480	14	19	33	40.3	26	10	22	3	17	65	69.1
FLORIDA A&M	12/28/14	83-47	W	28-62	.452	13-29	.448	14-20	.700	17	24	41	40.3	23	20	12	3	14	83	70.2
LSU	12/29/14	76-71	W	26-59	.441	7-20	.350	17-22	.773	17	21	38	40.2	18	11	20	2	13	76	70.7
BOSTON COLLEGE	01/04/15	74-53	W	28-68	.412	10-26	.385	8-15	.533	18	32	50	40.9	18	14	16	8	10	74	70.9
#4/4 NOTRE DAME	01/08/15	78-63	W	29-55	.527	4-12	.333	16-28	.571	8	31	39	40.7	24	11	10	10	4	78	71.4
at Virginia Tech	01/11/15	62-45	W	21-67	.313	3-18	.167	17-23	.739	21	25	46	41.1	14	5	8	9	8	62	70.8
CLEMSON	01/15/15	79-42	W	27-59	.458	10-21	.476	15-22	.682	18	26	44	41.2	17	12	11	3	7	79	71.3
at #16/14 Duke	01/18/15	53-68	L	18-69	.261	8-37	.216	9-12	.750	16	17	33	40.8	18	10	11	2	7	53	70.3
VIRGINIA	01/21/15	67-58	W	25-64	.391	4-19	.211	13-19	.684	16	24	40	40.7	23	12	11	3	6	67	70.1
at #4/4 Louisville	01/25/15	55-68	L	22-59	.373	6-21	.286	5-12	.417	8	26	34	40.4	23	11	17	4	11	55	69.3
at Pittsburgh	02/01/15	66-81	L	23-70	.329	6-15	.400	14-18	.778	23	25	48	40.8	19	9	13	5	4	66	69.2
VIRGINIA TECH	02/05/15	42-39	W	15-51	.294	2-18	.111	10-25	.400	9	33	42	40.8	15	5	14	6	5	42	68.0
at #9/8 Florida State	02/08/15	60-80	L	22-62	.355	3-12	.250	13-16	.813	10	20	30	40.3	23	9	19	3	6	60	67.6
at #23/22 Syracuse	02/12/15	85-71	W	28-57	.491	5-17	.294	24-31	.774	9	30	39	40.3	16	18	16	2	9	85	68.3
GEORGIA TECH	02/15/15	64-59	W	19-63	.302	7-18	.389	19-23	.826	16	21	37	40.2	16	10	14	3	11	64	68.2
at NC State	02/19/15	65-68	L	26-58	.448	9-24	.375	4-6	.667	7	30	37	40.0	14	15	18	3	5	65	68.0
#17/14 NORTH CAROLINA	A 02/22/15	65-66	L	25-61	.410	7-20	.350	8-14	.571	12	27	39	40.0	14	5	17	7	6	65	67.9
at Wake Forest	02/26/15	59-60	L	21-50	.420	10-25	.400	7-16	.438	9	17	26	39.5	21	14	12	4	8	59	67.6
#9/8 FLORIDA STATE	03/01/15	55-69	L	19-61	.311	6-22	.273	11-17	.647	13	19	32	39.2	18	8	13	5	11	55	67.2
vs Virginia	03/05/15	62-52	W	24-57	.421	8-29	.276	6-8	.750	7	33	40	39.3	10	9	17	6	3	62	67.0
vs #2/2 Notre Dame	03/06/15	61-77	L	24-62	.387	4-12	.333	9-12	.750	9	20	29	38.9	19	6	9	5	4	61	66.8
vs Washington	03/20/15	86-80	W	27-61	.443	7-12	.583	25-40	.625	12	34	46	39.2	19	9	4	3	4	86	67.4
MIAMI		2157		767-1953	.393	211-665	.317	412-615	.670	442	811	1253	39.2	602	343	458	135	294	2157	67.4
Opponents		1923		688-1777	.387	155-492	.315	392-585	.670	385	853	1238	38.7	585	348	591	95	208	1923	60.1

Games played: 32 Points/game: 67.4 FG Pct: 39.3 3FG Pct: 31.7 FT Pct: 67.0 Rebounds/game: 39.2 Assists/game: 10.7 Turnovers/game: 14.3 Assist/turnover ratio: 0.7 Steals/game: 9.2 Blocks/game: 4.2

# MIAMI Team High/Low Analysis (as of Mar 21, 2015) All games

# **MIAMI - TEAM GAME HIGHS**

POINTS	95		ILLINOIS STATE (11/28/14)
	86		vs Washington (03/20/15)
	85		at #23/22 Syracuse (02/12/15)
	83		FLORIDA A&M (12/28/14)
	81		NORTH FLORIDA (11/21/14)
FIELD GOALS MADE	39		ILLINOIS STATE (11/28/14)
	29		#4/4 NOTRE DAME (01/08/15)
FIELD GOAL ATTEMPTS	80		ILLINOIS STATE (11/28/14)
	72		WISCONSIN (12/04/14)
FIELD GOAL PERCENTAGE	.527	(29-55)	
	.491	(28-57)	, , , ,
3 PT FIELD GOALS MADE	13	(====,	FLORIDA A&M (12/28/14)
5	10		at Wake Forest (02/26/15)
	10		CLEMSON (01/15/15)
	10		BOSTON COLLEGE (01/04/15)
	10		NORTH FLORIDA (11/21/14)
3 PT FG ATTEMPTS	37		at #16/14 Duke (01/18/15)
	29		vs Virginia (03/05/15)
	29		FLORIDA A&M (12/28/14)
3 PT FG PERCENTAGE	.583	(7-12)	vs Washington (03/20/15)
	.476	(10-21)	CLEMSON (01/15/15)
FREE THROWS MADE	25		vs Washington (03/20/15)
	24		at #23/22 Syracuse (02/12/15)
FREE THROW ATTEMPTS	40		vs Washington (03/20/15)
	31		at #23/22 Syracuse (02/12/15)
FREE THROW PERCENTAGE	.857	(12-14)	JACKSONVILLE (12/06/14)
	.833	(15-18)	NORTH FLORIDÀ (11/21/14)
REBOUNDS	51		ILLINOIS STATE (11/28/14)
	50		BOSTON COLLEGE (01/04/15)
	50		TULSA (11/29/14)
ASSISTS	20		FLORIDA A&M (12/28/14)
	18		at #23/22 Syracuse (02/12/15)
STEALS	19		COPPIN STATE (12/13/14)
	18		WISCONSIN (12/04/14)
BLOCKED SHOTS	10		#4/4 NOTRE DAME (01/08/15)
	9		at Virginia Tech (01/11/15)
TURNOVERS	22		at Tulane (12/19/14)
	20		LSU (12/29/14)
	20		at Middle Tennessee (11/17/14)
FOULS	26		at Tulane (12/19/14)
	24		#4/4 NOTRE DAME (01/08/15)
	24		at Middle Tennessee (11/17/14)

# MIAMI Category Leaders (as of Mar 21, 2015) All games

Points	G	Pts	Pts/G	Scoring Average	G	Pts	Avg/G
Adrienne Motley	32	539	16.8	Adrienne Motley	32	539	16.8
Jessica Thomas	32	287	9.0	Jessica Thomas	32	287	9.0
Michelle Woods	32	273	8.5	Michelle Woods	32	273	8.5
Necole Sterling	31	216	7.0	Necole Sterling	31	216	7.0
Suriya McGuire	32	214	6.7	Suriya McGuire	32	214	6.7
Jassany Williams	32	175	5.5	Laura Quevedo	15	89	5.9
Nigia Greene	32	164	5.1	Jassany Williams	32	175	5.5
Erykah Davenport	32	116	3.6	Nigia Greene	32	164	5.1
Laura Quevedo	15	89	5.9	Erykah Davenport	32	116	3.6
Khaila Prather	32	59	1.8	Khaila Prather	32	59	1.8
Keyanna Harris	23	25	1.1	Keyanna Harris	23	25	1.1
•				,			
FG Percentage	FG	Att	Pct	Field Goal Attempts	G	Att	Att/G
Adrienne Motley	206	419	.492	Adrienne Motley	32	419	13.1
Erykah Davenport	50	112	.446	Jessica Thomas	32	287	9.0
Jassany Williams	69	169	.408	Michelle Woods	32	230	7.2
Nigia Greene	59	152	.388	Necole Sterling	31	217	7.0
Laura Quevedo	27	73	.370	Suriya McGuire	32	204	6.4
Necole Sterling	78	217	.359	·			
Suriya McGuire	71	204	.348	Field Goals Made	G	Made	Made/G
Michelle Woods	80	230	.348	Adrienne Motley	32	206	6.4
Keyanna Harris	8	23	.348	Jessica Thomas	32	98	3.1
Jessica Thomas	98	287	.341	Michelle Woods	32	80	2.5
Khaila Prather	21	67	.313	Necole Sterling	31	78	2.5
				Suriya McGuire	32	71	2.2
				,			
3-Point Percentage	3FG	Att	Pct	3-Point FG Attempts	G	Att	Att/G
Adrienne Motley	35	97	.361	Jessica Thomas	32	144	4.5
Necole Sterling	41	115	.357	Necole Sterling	31	115	3.7
Laura Quevedo	17	50	.340	Michelle Woods	32	112	3.5
Michelle Woods	36	112	.321	Nigia Greene	32	100	3.1
Jessica Thomas	42	144	.292	Adrienne Motley	32	97	3.0
Nigia Greene	28	100	.280				
Suriya McGuire	11	42	.262	3-Point FG Made	G	Made	Made/G
Keyanna Harris	1	5	.200	Jessica Thomas	32	42	1.3
				Necole Sterling	31	41	1.3
				Michelle Woods	32	36	1.1
				Adrienne Motley	32	35	1.1
				Nigia Greene	32	28	0.9
Free Throw Percent	FG	Att	Pct	Free Throw Attempts	G	Att	Att/G
Nigia Greene	18	22	.818	Adrienne Motley	32	120	3.8
Laura Quevedo	18	23	.783	Michelle Woods	32	112	3.5
Adrienne Motley	92	120	.767	Suriya McGuire	32	103	3.2
Jassany Williams	37	50	.740	Jessica Thomas	32	67	2.1
Jessica Thomas	49	67	.731	Jassany Williams	32	50	1.6
Keyanna Harris	8	11	.727				
Michelle Woods	77	112	.688	Free Throws Made	G	Made	Made/G
Suriya McGuire	61	103	.592	Adrienne Motley	32	92	2.9
Necole Sterling	19	34	.559	Michelle Woods	32	77	2.4
Khaila Prather	17	36	.472	Suriya McGuire	32	61	1.9
Erykah Davenport	16	37	.432	Jessica Thomas	32	49	1.5
-				Jassany Williams	32	37	1.2
				-			

# MIAMI Category Leaders (as of Mar 21, 2015) All games

Rebounds	G	Reb	Reb/G	Assists	G	No.	Ast/G
Jassany Williams	32	194	6.1	Jessica Thomas	32	71	2.2
Suriya McGuire	32	140	4.4	Michelle Woods	32	70	2.2
Adrienne Motley	32	137	4.3	Adrienne Motley	32	67	2.1
Michelle Woods	32	124	3.9	Suriya McGuire	32	50	1.6
Erykah Davenport	32	118	3.7	Necole Sterling	31	29	0.9
Rebound Average	G	Reb	Avg/G	Steals	G	No.	StI/G
Jassany Williams	32	194	6.1	Adrienne Motley	32	45	1.4
Laura Quevedo	15	72	4.8	Jessica Thomas	32	40	1.3
Suriya McGuire	32	140	4.4	Nigia Greene	32	35	1.1
Adrienne Motley	32	137	4.3	Suriya McGuire	32	33	1.0
Michelle Woods	32	124	3.9	Jassany Williams	32	31	1.0
Offensive Rebounds	G	No.	Avg/G	Blocked Shots	G	No.	Blk/G
Jassany Williams	32	87	2.7	Jassany Williams	32	74	2.3
Erykah Davenport	32	46	1.4	Erykah Davenport	32	17	0.5
Suriya McGuire	32	43	1.3	, Khaila Prather	32	15	0.5
Adrienne Motley	32	42	1.3	Suriya McGuire	32	12	0.4
Khaila Prather	32	39	1.2	Michelle Woods	32	5	0.2
Defensive Deheunde	•	N.a	A / C	Minutes	6	Na	Min /C
Defensive Rebounds	<u>G</u>	No.	Avg/G	Minutes	G	No.	Min/G
Jassany Williams	32	107	3.3	Adrienne Motley	32	1003	31.3
Suriya McGuire	32	97	3.0	Jessica Thomas	32	831	26.0
Adrienne Motley	32	95	3.0	Michelle Woods	32	822	25.7
Michelle Woods	32	94	2.9	Suriya McGuire	32	699	21.8
Jessica Thomas	32	78	2.4	Jassany Williams	32	673	21.0
Fouls	G	No.	Per/G	Turnovers	G	No.	TO/G
Michelle Woods	32	85	2.7	Jessica Thomas	32	66	2.1
Jassany Williams	32	77	2.4	Michelle Woods	32	65	2.0
Erykah Davenport	32	73	2.3	Suriya McGuire	32	55	1.7
Jessica Thomas	32	62	1.9	Adrienne Motley	32	52	1.6
Khaila Prather	32	60	1.9	Erykah Davenport	32	46	1.4
Foulouts	G	No.					
Michelle Woods	32	2					
Erykah Davenport	32	2					
Necole Sterling	31	1					
Jassany Williams	32	1					

# MIAMI Player High/Low Analysis (as of Mar 21, 2015) All games

# **MIAMI - INDIVIDUAL GAME HIGHS**

Points	32		Adrienne Motley vs #4/4 Notre Dame (01/08/15)
	30		Adrienne Motley vs Washington (03/20/15)
	27		Adrienne Motley at NC State (02/19/15)
	24		Jessica Thomas vs #2/2 Notre Dame (03/06/15)
	23		Adrienne Motley vs UCLA (12/18/14)
Field Goals Made	13		Adrienne Motley vs #4/4 Notre Dame (01/08/15)
	11		Adrienne Motley at NC State (02/19/15)
Field Goal Att.	19		Adrienne Motley vs #4/4 Notre Dame (01/08/15)
	18		Adrienne Motley vs Washington (03/20/15)
	18		Adrienne Motley vs #9/8 Florida State (03/01/15)
	18		Adrienne Motley vs Georgia Tech (02/15/15)
FG Pct (min 5 made)	.800	(8-10)	Adrienne Motley vs North Florida (11/21/14)
	.778	(7-9)	Adrienne Motley vs Illinois State (11/28/14)
3-Point FG Made	5		Necole Sterling at #16/14 Duke (01/18/15)
	4		Adrienne Motley at Wake Forest (02/26/15)
	4		Michelle Woods at NC State (02/19/15)
	4		Necole Sterling vs Clemson (01/15/15)
	4		Laura Quevedo vs Boston College (01/04/15)
	4		Michelle Woods vs Florida A&M (12/28/14)
	4		Necole Sterling at Tulane (12/19/14)
3-Point FG Att.	11		Necole Sterling at #16/14 Duke (01/18/15)
	9		Michelle Woods at NC State (02/19/15)
	9		Jessica Thomas at #16/14 Duke (01/18/15)
3-Pt FG Pct (min 2 made)	1.000	(2-2)	Necole Sterling vs Washington (03/20/15)
	1.000	(2-2)	Adrienne Motley vs Washington (03/20/15)
	1.000	(2-2)	Necole Sterling vs #4/4 Notre Dame (01/08/15)
	1.000	(2-2)	Adrienne Motley vs North Florida (11/21/14)
Free Throws Made	13	(= =)	Michelle Woods at #23/22 Syracuse (02/12/15)
	8		Adrienne Motley vs Washington (03/20/15)
	8		Suriya McGuire at Pittsburgh (02/01/15)
	8		Adrienne Motley at Virginia Tech (01/11/15)
	8		Suriya McGuire vs Coppin State (12/13/14)
Free Throw Att.	15		Michelle Woods at #23/22 Syracuse (02/12/15)
7.66 7.11.611 7.661	13		Michelle Woods at Middle Tennessee (11/17/14)
FT Pct (min 3 made)	1.000	(7-7)	Adrienne Motley vs UCLA (12/18/14)
r r cc (mm 5 made)	1.000	(6-6)	Adrienne Motley vs LSU (12/29/14)
	1.000	(6-6)	Laura Quevedo vs Florida A&M (12/28/14)
	1.000	(6-6)	Michelle Woods vs UCLA (12/18/14)
	1.000	(4-4)	Michelle Woods vs Georgia Tech (02/15/15)
	1.000	(4-4)	Adrienne Motley at #9/8 Florida State (02/08/15)
	1.000	(4-4)	Jessica Thomas vs Virginia (01/21/15)
	1.000	(4-4)	Adrienne Motley vs Jacksonville (12/06/14)
	1.000	(3-3)	Jessica Thomas vs #2/2 Notre Dame (03/06/15)
	1.000	(3-3)	Jassany Williams at #23/22 Syracuse (02/12/15)
	1.000	(3-3)	Adrienne Motley vs Boston College (01/04/15)
	1.000	(3-3)	Michelle Woods vs Arizona State (11/25/14)
	1.000	(3-3)	Adrienne Motley vs North Florida (11/21/14)
Rebounds	13	(3 3)	Erykah Davenport vs Washington (03/20/15)
Resouries	12		Jassany Williams at Virginia Tech (01/11/15)
	12		Jassany Williams vs Tulsa (11/29/14)
Assists	7		Jessica Thomas at #23/22 Syracuse (02/12/15)
100100	6		Michelle Woods vs #9/8 Florida State (03/01/15)
	6		Adrienne Motley vs Wisconsin (12/04/14)
	U		Manania Pioney vs vviscolisili (12/07/17)

Steals	5	Adrienne Motley vs Boston College (01/04/15)
	5	Jessica Thomas vs Florida A&M (12/28/14)
	5	Suriya McGuire vs Wisconsin (12/04/14)
Blocked Shots	9	Jassany Williams vs #4/4 Notre Dame (01/08/15)
	8	Jassany Williams at Virginia Tech (01/11/15)
Turnovers	6	Jessica Thomas vs Virginia (03/05/15)
	6	Michelle Woods at NC State (02/19/15)
	6	Suriya McGuire at #4/4 Louisville (01/25/15)
Fouls	5	Erykah Davenport at #9/8 Florida State (02/08/15)
	5	Jassany Williams vs Virginia (01/21/15)
	5	Necole Sterling vs Florida A&M (12/28/14)
	5	Michelle Woods at Tulane (12/19/14)
	5	Michelle Woods vs Wisconsin (12/04/14)
	5	Erykah Davenport vs Illinois State (11/28/14)

# MIAMI Season Schedule/Results & Leaders (as of Mar 21, 2015) All games

RECORD:	OVERALL	номе		AWAY	NEUTRAL	
ALL GAMES	20-12	15-3		2-8	3-1	
CONFERENC		6-2		2-6	0-0	
NON-CONFE	RENCE 12-4	9-1		0-2	3-1	
Date	Opponent		Score	Att.	. High Points	High Rebounds
11/14/14	OAKLAND	W	66-53	2726	(21)Adrienne Motley	(10)Suriya McGuire
1/17/14	at Middle Tennessee		48-53	L 3806	(17)Jessica Thomas	(6)Jassany Williams
					,	(6)Suriya McGuire
1/21/14	NORTH FLORIDA	W	81-53	674	(21)Adrienne Motley	(6)Laura Quevedo
, ,					, , , , , , , , , , , , , , , , , , , ,	(6)Khaila Prather
1/25/14	ARIZONA STATE		61-65	L 584	(21)Adrienne Motley	(9)Laura Quevedo
1/28/14	ILLINOIS STATE	W	95-44		(16)Adrienne Motley	(7)Jassany Williams
, -,					(16)Nigia Greene	(7)Laura Quevedo
1/29/14	TULSA	W	69-57	558	3 (17)Adrienne Motley	(12)Jassany Williams
2/04/14	WISCONSIN	W	66-54		(21)Adrienne Motley	(7)Adrienne Motley
2/06/14	JACKSONVILLE	W	65-36		(17)Adrienne Motley	(5)Khaila Prather
					,	(5)Erykah Davenport
						(5)Jessica Thomas
2/13/14	COPPIN STATE	W	70-54	1546	(11)Nigia Greene	(7)Laura Quevedo
2/18/14	vs UCLA	W	74-67		3 (23)Adrienne Motley	(9)Jassany Williams
2/19/14	at Tulane		65-70		2 (20)Necole Sterling	(9)Jassany Williams
2/28/14	FLORIDA A&M	W	83-47		' (17)Michelle Woods	(6)Jassany Williams
_, ,	. 201127171611	• •	00 .,	1107	(17)	(6)Laura Quevedo
2/29/14	LSU	W	76-71	1134	(16)Adrienne Motley	(6)Khaila Prather
1/04/15	*BOSTON COLLEGE	W	74-53		(16)Adrienne Motley	(8)Laura Quevedo
1/08/15	*#4/4 NOTRE DAME	W	78-63		(32)Adrienne Motley	(8)Jassany Williams
1,00,10	,	• •	, 0 00	1000	(32). (31).	(8)Suriya McGuire
1/11/15	*at Virginia Tech	W	62-45	1627	(22)Adrienne Motley	(12)Jassany Williams
1/15/15	*CLEMSON	W	79-42		3 (17)Necole Sterling	(10)Jassany Williams
1/18/15	*at #16/14 Duke	••	53-68		(17)Necole Sterling	(7)Erykah Davenport
1/21/15	*VIRGINIA	W	67-58		(18)Jessica Thomas	(9)Erykah Davenport
1,21,13	VIICOINIA	••	0, 30	1100	(10)3633164 111011143	(9)Jassany Williams
1/25/15	*at #4/4 Louisville		55-68	L 9887	' (18)Adrienne Motley	(8)Suriya McGuire
2/01/15	*at Pittsburgh		66-81		(17)Adrienne Motley	(9)Suriya McGuire
2/05/15	*VIRGINIA TECH	W	42-39		(16)Adrienne Motley	(8)Michelle Woods
2/08/15	*at #9/8 Florida State	• • • • • • • • • • • • • • • • • • • •	60-80		5 (14)Adrienne Motley	(10)Khaila Prather
2,00,13	at " 37 o i iorida State		00 00	_ 5155	(14)Jessica Thomas	(10)Itilalia i i atilei
2/12/15	*at #23/22 Syracuse	W	85-71	435	5 (17)Suriya McGuire	(6)Michelle Woods
2/15/15	*GEORGIA TECH	W	64-59		(18)Adrienne Motley	(6)Michelle Woods
/2/13/13	GEORGIA TECH	• • • • • • • • • • • • • • • • • • • •	04 33	1772	(10)Adriente Hoticy	(6)Adrienne Motley
2/19/15	*at NC State		65-68	L 1570	(27)Adrienne Motley	(8)Adrienne Motley
72/13/13	at Ne State		05 00	L 1570	(2) Adriente Hoticy	(8)Jassany Williams
2/22/15	*#17/14 NORTH CAROLINA		65-66	L 2132	(18)Michelle Woods	(9)Jessica Thomas
12/22/13	#17/14 NORTH CAROLINA		05 00	L 2132	(10)Menene Woods	(9)Jassany Williams
2/26/15	*at Wake Forest		59-60	L 318	3 (19)Adrienne Motley	(5)Jassany Williams
2/20/13	at wake rolest		39-00	_ 510	(15)Adrientie Hotley	(5)Jessica Thomas
3/01/15	*#9/8 FLORIDA STATE		55-69	L 2077	' (20)Adrienne Motley	(6)Jassany Williams
3/05/15	vs Virginia	W	62-52		3 (15)Adrienne Motley	(8)Jassany Williams
		vv	61-77			
		144	-		` ,	
03/06/15 03/20/15	vs #2/2 Notre Dame vs Washington	W	61-77 86-80		(24)Jessica Thomas (30)Adrienne Motley	(6)Jassany Williar (13)Erykah Davei

## * = Conference game

Attendance Summary	Games	Attend	Avg/Game
Home	18	22565	1254
Away	10	28065	2806
Neutral	4	12711	3178
Total	32	63341	1979