

# 2018-19 @CANESWBB GAME NOTES

Miami Athletics Communications • 5821 San Amaro Drive • Coral Gables, FL 33146 • HurricaneSports.com Associate Director of Communications: Alex Schwartz • Email: alexschwartz@miami.edu • Phone: 609-802-3674/305-284-3249 Twitter: @CanesWBB | Instagram: @CanesWBB | Facebook: /CanesWBB

#### **INTO THE QUARTERS**

The Hurricanes have a top-four (4) seed and a double-bye in the ACC Tournament for the third time and first since 2012.

#### HOF'S HOUSE

The third Hurricane in three years to reach 700 career boards, Emese Hof currently has 716, six (6) shy of top-10 at Miami. 6

### **DOUBLE-DIGIT W'S**

Through March 1, Miami and Duke are the only ACC teams with 10-plus league victories in seven of the past nine years.

The Hurricanes have recorded 20-plus wins in nine of the 20 past 10 seasons after doing so once in the prior 16 years.

### **STELLAR SEASON**

Miami's 24 wins are tied for the fifth-most in program history and its 12 ACC victories are tied for its second-most ever.

#### **SPREADING THE WEALTH**

Five different Hurricanes have combined for a total of 25 20-point performances across 23 of Miami's 30 games so far.

### **DYNAMIC DUO**

Emese Hof and Beatrice Mompremier co-lead NCAA pairs with 31 double-doubles, coming across 26 of Miami's 30 outings.

#### **DOMINANT DOWN LOW**

In the paint, the Hurricanes have outscored their opponents by **331** points this season (1,003 to 672), good for an average by 331 points tills season ( ), of just over 11.0 points per game.

### **CONSISTENT CANES**

With a 204-85 record since the start of the 2010-11 season, .706 Miami's .706 winning percentage is the third-best of any team that has been in the ACC for that entire stretch.

# 2018-19 SCHEDULE

DATE	OPPONENT TIM	ME/SCORE (TV)
OCT. 29	NOVA SOUTHEASTERN (EXH.)	W, 91-67 (ACCNÉ)
	[25/24] at FIU	W, 94-43 (ESPN+)
NOV. 9	[25/24] STEPHEN F. AUSTIN&	W, 81-60 (ACCNE)
	[25/24] HARTFORD&	W, 75-62 (ACCNE)
	[24/24] 19/19 MARQUETTE&	W, 63-55 (ACCNE)
	[24/24] at Iowa State\$	L, 75-52 (CBSSN)
	[24/22] NEBRASKA#	W, 82-68 (ACCNE)
	[24/22] TEMPLE#	W, 73-61 (ACCNE)
Nov. 29	[21/20] at Purdue+	L, 74-63 (BTN Plus)
DEC. 2	[21/20] COLORADO	W, 73-58 (ACCNE)
	[25/23] NEW ORLEANS	W, 78-38 (ACCNE)
	[24/22] MD EASTERN SHORE	W, 71-53 (ACCNE)
Dec. 20	[24/23] vs. Vanderbilt@	W, 90-65 (FloSports)
	[24/23] vs. Alabama@	W, 101-74 (FloSports)
	[24/23] FLORIDA A&M%	W, 103-54 (ACCNE)
	[24/23] CENTRAL MICHIGAN%	L, 90-80 (ACCNE)
JAN. 3	[RV/RV] RV/25 VIRGINIA TECH*	W, 68-61 (ACCNE)
Jan. 6	[RV/RV] at Wake Forest*	W, 72-57 (ACCNE)
	[RV/23] CLEMSON*	L, 76-67 (ACCNE)
Jan. 17	[/RV] at Duke*	W, 58-50 (ACCNE)
	[/RV] NORTH CAROLINA* [RV/23] at 13/14 Syracuse*	W, 76-68 (RSN)
Jan. 23	[RV/23] BOSTON COLLEGE*	W, 84-71 (ACCNE)
Jan. 31		W, 76-73 (ACCNE) L, 62-58 (ACCNE)
	[RV/23] VIRGINIA*	W, 72-59 (ACCNE)
	[25/25] 4/4 NOTRE DAME*	W, 72-65 (ACCNE)
	[25/25] 4/4 NOTKE DAME	W, 65-51 (ACCNE)
	[20/20] at 2/2 Louisville*	W, 79-73 (ESPN2)
	[14/14] at Virginia Tech*	L, 73-65 (ACCNE)
	[14/14] 22/20 FLORIDA STATE*	W, 64-54 (ESPN2)
	[15/15] GEORGIA TECH*	W, 69-56 (RSN)
	[15/15] at 10/10 NC State*	2:30 p.m. (RSN)
	ACC Tournament (Greensboro, N.C.)	TBD (multiple)
BOLD CAF	PS - home game, played at the Watsco Center in Co	ral Gables, Fla.

[#/#] - Miami's Associated Press Poll/USA TODAY Coaches Poll rankings

- ACC game & - Preseason WNIT (Coral Gables, Fla.)
- Preseason WNIT Championship (Ames, Iowa)
- # Miami Thanksgiving Classic (Coral Gables, Fla.)
- + ACC/Big Ten Challenge (Coral Gables, Fla.)
- @ Florida Sunshine Classic (Winter Park, Fla.)
- % Miami Holiday Classic (Coral Gables, Fla.) All times Eastern and subject to change

# GAME 31 | MARCH 3, 2019 • 2:30 P.M. ET • RALEIGH, N.C.



# 15 MIAMI HURRICANES (24-6, 12-3 ACC)

Head Coach: Katie Meier (Duke, 1989 [B.A.], 1990 [M.A.]) Record at UM: 276-169 (14th season), Career Record: 352-214 (18th season)



10 NC STATE WOLFPACK (24-4, 11-4 ACC)

Head Coach: Wes Moore (Johnson Bible College, 1984)

Record at NCSU: 136-56 (sixth season), Career Record: 694-225 (30th season)

After starting the series 0-8, Miami now owns an 11-10 all-time mark against NC State after taking 10 of the past 11 meetings, including three straight. Most recently, the Hurricanes recorded a 52-48 home win on Feb. 8, 2018.

#### **BROADCAST INFORMATION**

RSN/ACCN EXTRA • Play-by-Play: Tom Werme • Color: Chelsea Shine | FOX Sports Sun | https://es.pn/2EFV1QA WVUM 90.5 FM • Brendan Reilly | WVUM.org

## **NEWS & NOTES**

#### **TOP-25 TRIUMPHS**

The Hurricanes are 6-1 this season against ranked teams, including 5-1 in ACC games, 2-1 on the road and 3-0 against top-15 foes. The six top-25 wins have come by an average of 8.5 points per game, with two by 10-plus.

#### SHOOK UP THE WORLD

Miami is the only team with two top-six RPI wins this season, each over a top-three foe. On 2/7/19, the Hurricanes beat No. 4 Notre Dame, 72-65, for their first victory over a reigning NCAA champion. Miami became the only team to top the Irish twice in ACC play and one of four to down them twice since 2012-13. Notre Dame posted its lowest point total of the year and lowest field goal clip (37.3) since 11/17/16. On 2/17/19, Miami logged its first top-three triumph with a 79-73 road result at No. 2 Louisville. In Katie Meier's 350th win, the Hurricanes came back from a season-high 14-point deficit, the largest blown lead for the Cardinals since 1/28/18, also their last home loss.

Emese Hof tied Miami's single-game free throw percentage record with an 11-of-11 outing in the win at No. 13/14 Syracuse. She is the third Hurricane to hit that mark-fourth time-and the first since Tamara James on 12/2/05.

Sarah Mortensen tied the school record with eight made 3-pointers at FIU. She is the second Hurricane to hit eight shots from long range in a game, joining Riquna Williams, an eventual WNBA All-Star, who did so twice. Williams needed 14 attempts both times, while Mortensen, who had a career-high 24 points, made eight of her nine tries.

Beatrice Mompremier tallied then-career highs in points (24), rebounds (21) and field goals (10) versus Marquette. She became the sixth Hurricane—ninth time—with 20 boards in a game and tied for fourth on Miami's single-game list. Mompremier set the Preseason WNIT rebounding mark and had the most boards by an ACC player since NC State's Chelsea Nelson on 3/2/18. It was the first 20-20 game by a Hurricane since Tamara James on 11/22/02.

#### **POSTSEASON PLAY**

Miami has reached the postseason nine straight seasons, tripling the previous program record (2002-04), and has made the NCAA Tournament seven times in the last eight years after making three trips in the prior 17 seasons.

The Wolfpack, 24-4 (11-4 ACC) so far, is led by graduate student guard Kiara Leslie's 16.0 points per game. NC State, picked fourth in the ACC preseason polling, finished 26-9 (11-5 ACC) and reached the NCAA Sweet 16 last year.

#### ED STARTERS PROJECT

**LAURA CORNELIUS** 5-8 | G | RJr. Groningen, Netherlands



CAREER HIGHS Points: 26 Rebounds: 10 Assists: 10

Steals: 6 Blocks: 2 Minutes: 37

**ENDIA BANKS** 5-9 | G | So. Duluth, Ga.



**CAREER HIGHS** Points: 15 Rebounds: 10

Steals: 3 Blocks: 1 Assists: 8 Minutes: 36

**MYKEA GRAY** 5-4 | G | So. Upper Marlboro, Md.

**CAREER HIGHS** Points: 27 Rebounds: 7 Assists: 6

**CAREER HIGHS** 

Points: 26

Assists: 4

Steals: 4 Blocks: 0 Minutes: 37

**EMESE HOF** 6-3 | F/C | Sr. Utrecht, Netherlands

Assists: 6 **CAREER HIGHS** Points: 24 Rebounds: 21

Rebounds: 15

Steals: 5 Blocks: 5 Minutes: 38

Steals: 4

Blocks: 5

Minutes: 36

**BEATRICE MOMPREMIER** 6-4 | F | RJr. Miami, Fla.

# ROSTER BREAKDOWN

NUMERICAL ROSTER							
NO.	NAME	POS	HT	CL	HOMETOWN / LAST SCHOOL		
1	Laura Cornelius	G	5-8	RJr.	Groningen, Netherlands / Caland Lyceum		
3	Endia Banks	G	5-9	So.	Duluth, Ga. / Duluth		
4	Jacaira Allen*	G	5-10	RSo.	Pompano Beach, Fla. / Mississippi State / Dillard		
5	Mykea Gray	G	5-4	So.	Upper Marlboro, Md. / National Christian Academy		
12	Sarah Mortensen	G/F	6-1	Jr.	Copenhagen, Denmark / Long Island Luthern (N.Y.)		
13	Taylor Mason	G	5-9	So.	Decatur, Ga. / Norcross		
15	Jamir Huston	F	6-0	Fr.	Cleveland, Ohio / John Hay		
20	Kelsey Marshall	G	5-9	So.	Davie, Fla. / Miami Country Day School		
21	Emese Hof	F/C	6-3	Sr.	Utrecht, Netherlands / Caland Lyceum		
23	Rebecca Ripley	G/F	6-0	RFr.	Stratham, N.H. / New Hampton School		
25	Khaila Prather	F	6-1	RSr.	Upper Marlboro, Md. / Riverdale Baptist		
32	Beatrice Mompremier	F	6-4	RJr.	Miami, Fla. / Baylor / Miami Senior		
33	Destiny Harden*	F	6-0	So.	Chicago, III. / West Virginia / Morgan Park		

ALPHAE	ETICAL ROSTER				
NO.	NAME	POS	HT	CL	HOMETOWN / LAST SCHOOL
4	Jacaira Allen*	G	5-10	RSo.	Pompano Beach, Fla. / Mississippi State / Dillard
3	Endia Banks	G	5-9	So.	Duluth, Ga. / Duluth
1	Laura Cornelius	G	5-8	RJr.	Groningen, Netherlands / Caland Lycecum
5	Mykea Gray	G	5-4	So.	Upper Marlboro, Md. / National Christian Academy
33	Destiny Harden*	F	6-0	So.	Chicago, III. / West Virginia / Morgan Park
21	Emese Hof	F/C	6-3	Sr.	Utrecht, Netherlands / Caland Lyceum
15	Jamir Huston	F	6-0	Fr.	Cleveland, Ohio / John Hay
20	Kelsey Marshall	G	5-9	So.	Davie, Fla. / Miami Country Day School
13	Taylor Mason	G	5-9	So.	Decatur, Ga. / Norcross
32	Beatrice Mompremier	F	6-4	RJr.	Miami, Fla. / Baylor / Miami Senior
12	Sarah Mortensen	G/F	6-1	Jr.	Copenhagen, Denmark / Long Island Luthern (N.Y.)
25	Khaila Prather	F	6-1	RSr.	Upper Marlboro, Md. / Riverdale Baptist
23	Rebecca Ripley	G/F	6-0	RFr.	Stratham, N.H. / New Hampton School

<sup>\*</sup> Sitting out the 2018-19 season in accordance with NCAA transfer rules

#### COACHES & STAFF

Head Coach: Katie Meier (Duke '89 [B.A] & '90 [M.A.], 14th season) Assistant Coach: Octavia Blue (Miami '98, seventh season) Assistant Coach: Tia Jackson (Iowa '95, fourth season)

Assistant Coach: Fitzroy Anthony (Palm Beach Atlantic '08, fourth season))

Director of Basketball Operations & Special Projects: Margie Gill (Florida '03, fifth season)

Director of Basketball Operations / Coordinator of Recruiting: Lonnette Hall (Cal State Northridge '94, 12th season)
Associate Director of Video Coaching Operations & Creative Content: Michael Whalen (Ohio State '16, third season)

Assistant Video Coordinator / Analytics: Jay Carroll (North Carolina '16, second season)

Coordinator of Program & Player Development: Sakellie Daniels (Charlotte '06, second season)

Athletic Trainer: Natalie Fontela (Miami '13, fourth season)

Strength & Conditioning Coach: Brandi Walker (Towson '08, first season)

# RETURNEES (10)

No. 1 Laura Cornelius No. 3 Endia Banks No. 5 Mykea Gray No. 12 Sarah Mortensen No. 13 Taylor Mason No. 20 Kelsey Marshall No. 21 Emese Hof

No. 23 Rebecca Ripley No. 25 Khaila Prather

No. 32 **Beatrice Mompremier** 

# FRESHMEN (2)

No. 15 Jamir Huston Rebecca Ripley (redshirt) No. 23

# SOPHOMORES (6)

No. 3 Endia Banks No. 5 Mykea Gray

No. 4 Jacaira Allen (redshirt & redshirting as transfer)

Taylor Mason No. 13 Kelsey Marshall

Destiny Harden (redshirting as a transfer)

# JUNIORS (3)

Laura Cornelius (redshirt) No. 1 No. 12 Sarah Mortensen Beatrice Mompremier (redshirt) No. 32

# SENIORS (2)

No. 21 Emese Hof Khaila Prather (redshirt)

# **GEOGRAPHIC BREAKDOWN**

### FLORIDA (3)

No. 4 Jacaira Allen No. 20 Kelsey Marshall No. 32 Beatrice Mompremier

### GEORGIA (2)

No. 3 Endia Banks No. 13 Taylor Mason

### MARYLAND (2)

No. 5 Mykea Gray No. 25 Khaila Prather

#### **NETHERLANDS (2)**

Laura Cornelius No. 21 Emese Hof

### **DENMARK (1)**

No. 12 Sarah Mortensen

# ILLINOIS (1)

No. 33 Destiny Harden

### **NEW HAMPSHIRE (1)**

No. 23 Rebecca Ripley

### OHIO (1)

No. 15 Jamir Huston

# **NEWCOMERS (3)**

No. 4 Jacaira Allen (redshirt & redshirting as transfer) No. 15 Jamir Huston

Katie **Meier**: MY-Urr

No. 33

Destiny Harden (redshirting as a transfer)

# PRONUNCIATION GUIDE

No. 3 **Endia** Banks: IN-Dee-Uh (like the country) No. 4 Jacaira Allen: Juh-KYE-Ruh

Mykea Gray: My-KEY-Uh

No. 15 **Jamir Huston**: Juh-MEER HUE-Stin (last name like the city)

No. 21 Emese Hof: Uh-MASE-Uh HOFF

No. 25 Khaila Prather: KAY-Luh PRAY-Thur

No. 32 **Beatrice Mompremier:** BEE-Uh-Triss MOM-Prih-Meer

HC

# **PLAYER SPOTLIGHTS**



#1 LAURA CORNELIUS RJr. • G • 5-8 Groningen, Netherlands

	_				
	GP-GS	PPG	RPG	APG	MPG
2018-19	30-30	10.0	3.5	4.2	30.6
CAREER	94-36	7.8	2.9	3.2	26.1



#3 ENDIA BANKS So. • G • 5-9 Duluth, Ga.

	GP-GS	PPG	RPG	APG	MPG
2018-19	30-10	3.5	3.5	2.1	20.9
CAREER	62-42	5.7	4.0	2.4	23.7



#4 JACAIRA ALLEN RSo. • G • 5-10 Pompano Beach, Fla.

	GP-GS	PPG	RPG	APG	MPG
2018-19	-	-	-	-	-
CAREER	20-0	2.7	0.9	0.5	5.6



#5 MYKEA GRAY So. • G • 5-4 Upper Marlboro, Md.

	GP-GS	PPG	RPG	APG	MPG
2018-19	30-30	13.0	2.0	2.3	27.6
CAREER	62-62	12.3	1.8	2.3	26.8



#12 SARAH MORTENSEN

Jr. • G/F • 6-1

Copenhagen, Denmark

	GP-GS	PPG	RPG	APG	MPG
2018-19	30-1	3.3	1.4	0.5	10.9
CAREER	86-6	3.1	1.7	0.4	10.3



#13 TAYLOR MASON So. • G • 5-9 Decatur, Ga.

	GP-GS	PPG	RPG	APG	MPG
2018-19	30-0	3.1	2.0	1.3	16.7
CAREER	62-0	2.8	1.7	1.0	14.5



#15 JAMIR HUSTON
Fr. • F • 6-0
Cleveland, Ohio

	GP-GS	PPG	RPG	APG	MPG
2018-19	22-0	1.9	2.0	0.4	8.0
CAREER	22-0	1.9	2.0	0.4	8.0



#20 KELSEY MARSHALL So. • G • 5-9 Davie, Fla.

	GP-GS	PPG	RPG	APG	MPG
2018-19	30-20	8.2	2.3	1.8	23.7
CAREER	61-20	8.1	2.2	1.5	21.5



#21 EMESE HOF Sr. • F/C • 6-3 Utrecht, Netherlands

	GP-GS	PPG	RPG	APG	MPG
2018-19	30-30	13.9	8.3	1.8	28.0
CAREER	123-70	9.5	5.8	1.1	21.4



#23 REBECCA RIPLEY

RFr. • G/F • 6-0

Stratham, N.H.

	GP-GS	PPG	RPG	APG	MPG
2018-19	15-0	1.0	0.4	0.1	3.3
CAREER	15-0	1.0	0.4	0.1	3.3



#25 KHAILA PRATHER

RSr. • F • 6-1

Upper Marlboro, Md.

	GP-GS	PPG	RPG	APG	MPG
2018-19	17-1	2.1	2.3	0.3	10.7
CAREER	110-3	1.7	2.7	0.2	10.4



#32 BEATRICE MOMPREMIER
RJr. • F • 6-4
Miami, Fla.

	GP-GS	PPG	RPG	APG	MPG
2018-19	29-28	16.6	11.8	0.9	29.0
CAREER	99-64	10.3	7.9	0.7	18.9



#33 DESTINY HARDEN
So. • F • 6-0
Chicago, III.

	GP-GS	PPG	RPG	APG	MPG
2018-19	-	-	-	-	-
CAREER	35-0	2.5	1.5	0.3	8.2



# HAS MADE THE POSTSEASON NINE YEARS IN A ROW

THE HURRICANES
HAVE REACHED THE
NCAA TOURNAMENT
SEVEN TIMES IN THE LAST EIGHT YEARS

# MIAMI

HAS RECORDED

20-PLUS VICTORIES

IN NUMBER OF THE LAST 10 SEASONS

# THE HURRICANES

132-27 HOME RECORD (.830) SINCE THE START OF THE 2010-11 SEASON

HAD AN ALUM IN THE

2015 WNBA ALL-STAR GAME (RIQUNA WILLIAMS), 2015 WNBA FINALS (SHENISE JOHNSON) AND THE 2017 WNBA FINALS (RIDUNA WILLIAMS)

# WON 2013 USA BASKETBALL NATIONAL

COACH OF THE YEAR,

2010-11 AP NATIONAL COACH OF THE YEAR 2010-11 ACC COACH OF THE YEAR



# **UPCOMING CAREER MILESTONES**

Endia Banks is two free throws from 50 and three boards from 250 . . . Laura Cornelius is one assist from 300 and three steals from 100 . . . Mykea Gray is five field goals from 250 and six assists from 150 . . . Emese Hof is six boards from top-10 at Miami . . . Kelsey Marshall is two free throws from 50 and six points from 500 . . . Beatrice Mompremier is one game from 100 . . . Sarah Mortensen is one board from 150 . . . Khaila Prather is one made free throw from 50 and one board from 300.

# STARTING LINEUPS

The Hurricanes have used four starting fives thus far in 2018-19.

- ~ Cornelius/Gray/Hof/Marshall/Mompremier: 15-3 (most recent: 1/20/19)
- ~ Cornelius/Gray/Hof/Marshall/Mortensen: 1-0 (most recent: 12/16/18)
- ~ Cornelius/Gray/Hof/Marshall/Prather: 0-1 (most recent: 1/10/19)
- ~ Cornelius/Banks/Gray/Hof/Mompremier: 8-2 (most recent: 2/28/19)

# **JUST KEEP DANCING**

Miami is one of just 21 teams in the nation to reach the NCAA Tournament each of the last four seasons. Additionally, 2015-18 marked the first time in school history a Miami basketball team, male or female, made the NCAA Tournament four straight years. Redshirt senior Khaila Prather is looking to become the first Hurricane to be on five NCAA Tournament rosters.

# ALL IN THE FAMILY

Four Hurricanes have older brothers who play(ed) college basketball. Kelsey Marshall's brother, Khyle, was a three-year starter at Butler and made the 2011 NCAA title game. Taylor Mason's brother, Nate, was a First Team All-Big Ten pick at Minnesota in 2016-17. Beatrice Mompremier's brother, Wadly, played at Ohio for three years and at Arkansas-Little Rock for one. Sarah Mortensen's brother, Daniel, was a CoSIDA Academic All-District pick as a junior at Barry last season and played his freshman year at Wright State. Both of Mortensen's parents also played basketball growing up. In addition, four other Miami players have direct relatives who play(ed) basketball. Jacaira Allen's sister, Alicia Mardis, is on the team at Arkansas Tech after spending two years at Kilgore College. Emese Hof's parents both played and her sister, Roos, is a professional player in the Netherlands. Khaila Prather's father, Craig, was a teammate of David Robinson at Navy and was on the 1986-87 team that went 30-5. Rebecca Ripley's mother, Jen, played at UMass Dartmouth. Eight of Miami's 13 players have a sibling and/or parent who play(ed) in college and/or professionally.

# "BEA" AWARE

Beatrice Mompremier was one of four players—the lone transfer—named to both the ACC Coaches' and Blue Ribbon Panel's ACC Newcomer Watch List in October. Since the honor started in 2010-11, Mompremier is the first Hurricane to garner the reocognition. The redshirt junior was also one of 11 ACC players picked to the Citizen Naismtih Trophy Watch List.

# FAMILIAR WITH FIBA

Four Hurricanes—Laura Cornelius, Emese Hof, Beatrice Mompremier and Sarah Mortensen—have represented their home nations at the youth level in FIBA continental and/or world championships. Cornelius and Hof have also played for the Netherlands' senior national team. Additionally, Katie Meier has served as a head coach for the United States at the youth level, guiding the U19 team to the 2013 FIBA world title in Lithuania.

# **MAYOR JAMES**

Miami's all-time leading scorer, Tamara James, was elected as the mayor of Dania Beach, Fla., on Nov. 6, 2016. A three-time conference scoring champion and four-time all-conference pick, James scored 2,406 points from 2002-06. The UMSHoF member and ACC Legend was a 2006 WBNS Second Team All-American and went eighth in the 2006 WNBA Draft.

# **RECORDS VS. 2018-19 OPPONENTS**

OPPONENT	REC.	STREAK	LAST MEETING
FIU	36-22	W4	11/10/17, W, 77-69, home
Stephen F. Austin	0-1	L1	1/5/90, L, 69-62, neutral
Hartford	1-1	W1	12/10/05, W, 82-62, home
Marquette	n/a		
Iowa State	n/a		
Nebraska	0-3	L3	11/17/10, L, 99-85, away
Temple	3-1	W3	1/2/00, W, 64-44, home
Purdue	2-3	W1	12/19/91, W, 65-63, home
Colorado	0-1	L1	11/18/17, L, 67-61, away
New Orleans	1-0	W1	11/26/84, W, 77-57, neutral
MD Eastern Shore	2-0	W2	11/27/04, W, 88-64, neutral
Vanderbilt	1-1	W1	12/29/03, W, 79-57, home
Alabama	0-2	L2	12/29/96, L, 73-43, home
Florida A&M	12-9	W4	12/29/14, W, 83-47, home
Central Michigan	n/a		
Virginia Tech	20-6	W14	2/25/18, W, 76-46, home
Wake Forest	11-9	W1	3/1/18, W, 68-60, neutral (ACCT)
Clemson	11-6	W4	1/14/18, W, 72-60, away
Duke	3-14	W1	12/31/17, W, 51-48, home
North Carolina	9-13	W3	2/4/18, W, 92-72, away
Syracuse	19-9	W1	1/18/18, W, 72-60, home
Boston College	27-17	W4	1/21/18, W, 65-43, away
Florida State	14-44	L3	3/2/18, L, 73-69, neutral (ACCT)
Virginia	9-9	W2	2/18/18, W, 77-62, away
Notre Dame	4-19	L5	1/4/18, L, 83-76, away
Pittsburgh	21-9	W4	2/15/18, W, 82-58, home
Louisville	1-4	L4	1/25/18, L, 84-74, home
Georgia Tech	15-14	L1	2/22/18, L, 70-51, away
NC State	11-10	W3	2/8/18, W, 52-48, home
Stephen F. Austin Hartford Marquette Iowa State Nebraska Temple Purdue Colorado New Orleans MD Eastern Shore Vanderbilt Alabama Florida A&M Central Michigan Virginia Tech Wake Forest Clemson Duke North Carolina Syracuse Boston College Florida State Virginia Notre Dame Pittsburgh Louisville Georgia Tech	0-1 1-1 n/a n/a 0-3 3-1 2-3 0-1 1-0 2-0 1-1 0-2 12-9 n/a 20-6 11-9 11-6 3-14 9-13 19-9 27-17 14-44 9-9 4-19 21-9 1-4 15-14 11-10	L1 W1 L3 W3 W1 L1 W1 W2 W1 L2 W4 W14 W1 W4 W1 W3 W1 W4 L3 W2 L5 W4 L4 L1 W3	1/5/90, L, 69-62, neutral 12/10/05, W, 82-62, home 12/10/05, W, 82-62, home 11/17/10, L, 99-85, away 1/2/00, W, 64-44, home 12/19/91, W, 65-63, home 11/18/17, L, 67-61, away 11/26/84, W, 77-57, neutral 11/27/04, W, 88-64, neutral 12/29/03, W, 79-57, home 12/29/96, L, 73-43, home 12/29/14, W, 83-47, home 12/29/14, W, 83-47, home 12/29/14, W, 68-60, neutral (ACCT 1/14/18, W, 72-60, away 12/31/17, W, 51-48, home 1/21/18, W, 92-72, away 1/18/18, W, 72-60, home 1/21/18, W, 65-43, away 3/2/18, L, 73-69, neutral (ACCT 2/18/18, W, 82-58, home 1/25/18, L, 84-74, home 2/22/18, L, 70-51, away 2/8/18, W, 52-48, home

All information is as of the start of the 2018-19 season

### MEIER AT MIAMI

One of two coaches with over 250 wins at Miami, Katie Meier has led the team to a 226-99 (.695) mark since 2009-10, including 204-85 (.706) since 2010-11. Her 10 postseason appearances in 13 full seasons with the Hurricanes are just one fewer than the program's six other coaches combined for in 33 years.

# **HOME IN THE HALL**

Katie Meier was a part of the University of Miami Sports Hall of Fame's Class of 2017. The fourth Miami basketball coach, male or female, to be in inducted, Meier was joined by Ryan Braun, Jeremy Shockey and six others in the class. She is one of five female coaches in the UMSHoF, three of whom are still at Miami. Most recently, Chanivia Broussard (2000-04) became the 10th ex-Miami women's basketball player to make the UMSHoF, as one of nine Class of 2018 honorees, alongside Frank Gore, Devin Hester, John Salmons and five others.

# **MEIER'S PROCANES**

Twenty-two of Katie Meier's players at Miami have played professionally: Diane Barnes, Maria Brown, Charmaine Clark, LaToya Drake, Serena-Lynn Geldof, Keyona Hayes, Tamara James, Shenise Johnson, Suriya McGuire, Adrienne Motley, Laura Quevedo, Maurita Reid, Hannah Shaw, Necole Sterling, Morgan Stroman, Renee Taylor, Jessica Thomas, Carla Williams, Jassany Williams, Riquna Williams, Shawnice Wilson and Stefanie Yderstrom. Three have played in official WNBA games, while a fourth was drafted and three others signed WNBA contracts.

# ONE OF THREE

Miami, Notre Dame and Louisville are the lone teams in the ACC picked in the top five of the conference's preseason poll by the Blue Ribbon Panel and/or ACC Coaches in each of the past three years (2016-18).

# **GREAT EXPECTATIONS**

Miami earned preseason top-25 rankings from four major outlets, checking in at No. 22 according to Athlon, No. 24 in the USA TODAY Coaches Poll, No. 25 in the Associated Press Poll and No. 25 per Lindy's.

# THREE YEARS TO REMEMBER

During the 2015-16, 2016-17 and 2017-18 seasons, the Miami men's and women's basketball teams combined to go 139-59, good for a .702 winning percentage. The only better three-year span from a wins perspective between the two programs was 2010-13, when they combined to go 145-57 (.718). The stretch from 2015-18, which included a combined program record of 51 wins in 2015-16, also marked the first time in school history both teams made the NCAA Tournament in three consecutive years.

# SWEDISH SUCCESS

In 2017-18, their first season as professionals, former Miami standout guards Adrienne Motley and Jessica Thomas teamed up to win a title with Luleå Basket in Sweden's top division, Basketligan dam. Motley and Thomas, who graduated together in 2018, combined for 3,125 collegiate points across their four overlapping seasons. Motley, a three-time All-ACC honoree, is now with RC Celta de Vigo in Spain, while Thomas, an All-ACC pick as a senior, now plays for Olympiacos BC in Greece.

# WATSCO CENTER

After 13-plus years as the BankUnited Center, Miami's on-campus arena was renamed the Watsco Center prior to the 2016-17 season. Watsco. Inc., based in Miami, is traded on the NYSE and is the largest distributor of air conditioning, heating and refrigeration products with annual sales of over \$4 billion, 5,000 employees and nearly 600 locations in North America. Watsco has provided funding to Miami since the 1990s through its "Watsco's Kids" program, giving children in the community free access to performance arts, sports and other events at UM.

# FACILITY UPGRADES

The Miami basketball facility has undergone a multimillion-dollar renovation over the past two-plus years. The project featured upgrades to the locker rooms, student-athlete lounges, office spaces, weight room, practice facility hallways and concourse. The coaches' offices and hallways of the facility now showcase highlights from great moments in program history, plus photos of select stars from both teams. Also on display are large-scale images of UM's ProCanes, as well as the newest Miami adidas gear. The players' lounge has a gaming center with couches and televisions. The walls of the practice facility show photos of celebrity Canes fans throwing up the U. Student-athletes have custom lockers and the sound system in the locker room, film room, lounges and coaches' offices were upgraded, too. The concourse features a variety of changes and new displays.

# HERE TO STAY

On April 10, 2017, Miami Director of Athletics Blake James announced a three-year contract extension for Katie Meier through the 2023-24 season. In conjunction with her prior contract extension—released on Oct. 13, 2014—Meier announced plans to donate \$75,000 back to the school to go toward women's athletics, as well as challenged others to also donate.

# PRESEASON POLL

The Hurricanes will play five games this Miami tied for sixth in the ACC last year against teams in the preseason Associated Press Poll. Below is the full poll, in which Miami placed No. 25, with the Hurricanes' 2018-19 opponents listed in bold.

1.	Notre Dame
2.	Connecticut
3.	Oregon
4.	Baylor
5.	Louisville
6.	Mississippi State
7.	Stanford
8.	Oregon State
9.	Maryland
10.	South Carolina
11.	Tennessee
12.	Texas
13.	lowa
14.	Georgia
15.	DePaul
16.	Missouri
17.	NC State
18.	Syracuse
19.	Marquette
20.	Texas A&M
21.	Duke
22.	USF
23.	Arizona State
24.	California
25.	Miami

Miami also has six games against teams that received votes in the preseason Associated Press Poll: Central Michigan, Florida State (twice), Virginia Tech (twice) and Virginia.

# TWO OF A KIND

A pair of ACC schools, Miami and Notre Dame, are the only programs to defeat each of the two top scorers in women's college basketball history, Kelsey Plum (Washington, 2013-17) and Kelsey Mitchell (Ohio State, 2014-18). The Hurricanes upset Plum's Washington team, 86-80, on March 20, 2015, in the first round of the NCAA Tournament in Iowa City, Iowa. Two seasons later, Miami defeated Mitchell's Ohio State team, 94-89, in overtime on Dec. 1, 2016 in the ACC/Big Ten Challenge in Columbus, Ohio.

# **ACC STANDINGS**

season. It marked the eighth straight year the Hurricanes ended top-eight in the standings and went at least .500 in ACC play and. It was also the sixth time in the last eight seasons Katie Meier led Miami to 10-plus ACC wins.

1.	Louisville	15-1
2.	Notre Dame	15-1
3.	Florida State	12-4
4.	Duke	11-5
5.	NC State	11-5
6.	Miami	10-6
7.	Virginia	10-6
8.	Syracuse	10-6
9.	Virginia Tech	6-10
10.	Georgia Tech	6-10
11.	Wake Forest	5-11
12.	North Carolina	4-12
13.	Boston College	2-14
14.	Pittsburgh	2-14
15.	Clemson	1-15

# ACC POLL

Miami was picked to finish fifth in the ACC this year by the ACC Coaches and sixth by the Blue Ribbon Panel. It marked the third straight year the Hurricanes were picked top-five by at least one of the two groups and the third time in four years they made the top six on both lists. Below are the preseason polls from both outlets, with the number of points and first place votes received.

#	COACH	BRP
1.	ND (225, 15)	ND (927, 59)
2.	UL (210)	UL (870, 3)
3.	SU (178)	SU (730)
4.	ST (165)	ST (671)
5.	UM (160)	DU (652)
6.	DU (141)	UM (577)
7.	NC (127)	FS (572)
8.	FS (124)	NC (462)
9.	GT (112)	VA (450)
10.	VT (108)	GT (432)
11.	VA (95)	VT (424)
12.	WF (57)	WF (269)
13.	UP (41)	UP (157)
14.	CU (32)	BC (126)
15.	BC (25)	CU (121)

# MIAMI CAREER SHOOTING PERCENTAGE LISTS

FIELD GOAL PERCENTAGE (min. 500 FGA) 3-POINT PERCENTAGE (min. 100 3PA)

- 1. Emese Hof (2015-pres.), 479-of-877, 54.6%
- 2. Cordelia Fulmore (1983-85), 486-of-895, 54.3%
- 3. Erykah Davenport (2014-18), 380-of-721, 52.7%
- 4. Kym Hope (1995-99), 362-of-691, 52.6%
- 5. Frances Savage (1988-92), 830-of-1,590, 52.1%
- 1. Laura Cornelius (2015-pres.), 136-of-348, 39.1%
- 2. Elaine Harlow (1987-90), 92-of-243, 37.9%
- 3. Frances Savage (1988-92), 43-of-114, 37.7%
- 4. Sarah Mortensen (2016-pres.), 60-of-160, 37.5%
- 5. Maria Rivera (1984-88), 66-of-177, 37.3%

# **MIAMI CAREER BLOCKS LIST**

- 1. Sylvia Wilson (1979-82), 198
- 2. Emese Hof (2015-pres.), 176
- 3. Kym Hope (1995-99), 164
- 4. Jassany Williams (2013-15), 133
- 5. Chanivia Broussard (2000-04), 132
- 6. Sylvia Bullock (2008-12), 120

# **QUICK FACTS**

UNIVERSITY INFORMATION	
Location	Coral Gables, Fla.
Enrollment	17,348
Founded	1925
Nickname	Hurricanes
Colors	Orange (PMS 1665), Green (PMS 3435) and White
President	Dr. Julio Frenk
Director of Athletics	Blake James
Faculty Athletics Representative	Dr. Marvin Dawkins
Conference	Atlantic Coast Conference
Arena / Capacity	Watsco Center / 7,972
Ticket Office Phone	1-800-GO-CANES
Press Row Phone	305 <b>-</b> 284-2111
Website	HurricaneSports.com
Mailing Address	5821 San Amaro Drive, Coral Gables, FL 33146
COACHING STAFF	
Head Coach	Katie Meier (Duke, 1989 [B.A.], 1990 [M.A.])
Record at Miami	276-169 (14th season)

Assistant Coach
Assistant Coach
Fitzroy Anthony (Palm Beach Atlantic '08, fourth season)
Director of Ops / Coord. of Recruiting Lonnette Hall (Cal State Northridge '94, 12th season)
Director of Ops & Special Projects

Margie Gill (Florida '03, 16th season)

Career Record

Assistant Coach

Assoc. Director of Video Coaching Ops & Creative Content Michael Whalen (Chio Stale '16, third season)
Assistant Video Coordinator / Analytics
Coord. of Program & Player Development
Athletic Trainer
Strength & Conditioning Coach
Strength & Conditioning Coach
Strength & Conditioning Coach
Strength & Conditioning Coach

# PROGRAM INFORMATION

First Year of Basketball					1972-73
All-Time Record				782-	-543 (.590)
All-Time ACC Record				115-	-112 (.507)
NCAA Tournament Apps.	13 (19	39, '92, '93,	'98, 2003, '04, '1	1, '12, '13, '15, '1	6, '17, '18)
Last NCAA Tournament Opp	onent		Quinnipiac, 2	018 (L, 86-72, Fi	rst Round)
WNIT Appearances			Six (1:	990, '99, 2002, '0	6, '10, '14)
Last WNIT Opponent			Stetson, 2	2014 (L, 70-63, Fi	rst Round)
2017-18 Overall Record					21-11
Home / Away / Neutral				13-5	5 / 5-4 / 3-2
ACC Record / Finish					10-6 / T-6th
Letter Winners Returning / L	.ost				8/5
Starters Returning / Lost					3/2
Newcomers				2 (plus an eligib	le transfer)
RETURNING STARTERS	CL	POS	PPG	RPG	APG

Endia Banks	So.	G	7.7	4.4	2.7
Mykea Gray	So.	G	11.7	1.6	2.3
Emese Hof	Sr.	F/C	9.0	5.4	1.0
KEY LOSSES (5.0+ PPG)		POS	PPG	RPG	APG
Shaneese Bailey (graduation)		G/F	7.4	3.5	1.0
Erykah Davenport (graduation)		F/C	12.5	8.6	1.0
Keyanna Harris (graduation)		F	6.9	4.5	2.5
RETURNING NUMBERS		AVG/NU	IM	PCT	
Points		40.7		.572	
Rebounds (includes team rebound	ls)	20.4		.518	
Assists		8.2		.592	
Blocks		1.5		.445	
Steals		4.7		.484	
Starts		94 of 160		.588	
NEWCOMERS		POS	HT	CL	
Destiny Harden (redshirting as a tr	ansfer)	F	6-0	So.	
Jamir Huston		F	6-0	Fr.	
Beatrice Mompremier (redshirted la	ast year)	F	6-4	Jr.	

# NINE STRAIGHT POSTSEASON BERTHS

Miami has now made the postseason in each of the last nine years, tripling the program's prior top streak of three, which was set from 2002 to 2004.

2009-10: WNIT Finals (22-14, 4-10 ACC)

2010-11: NCAA Tournament Second Round (28-5, 12-2 ACC)

2011-12: NCAA Tournament Second Round (26-6, 14-2 ACC)

**2012-13:** NCAA Tournament First Round (21-11, 11-7 ACC)

2013-14: WNIT First Round (16-15, 8-8 ACC)

**2014-15:** NCAA Tournament Second Round (20-13, 8-8 ACC) **2015-16:** NCAA Tournament First Round (24-9, 10-6 ACC) **2016-17:** NCAA Tournament Second Round (24-9, 10-6 ACC)

2017-18: NCAA Tournament First Round (21-11, 10-6 ACC)

# THE LAST TIME IT HAPPENED...

#### **TEAM SCORING**

 Miami scored 100+ points
 103 vs. Florida A&M (12/28/18)

 An opponent scored 100+ points
 105 by [13/12] Florida State (1/11/18)

 Miami scored 90-99 points
 90 vs. Vanderbilt (12/20/18)

 An opponent scored 90-99 points
 90 by Central Michigan (12/30/18)

 Miami scored 80-89 points
 84 at [13/14] Syracuse (1/23/19)

 An opponent scored 80-89 points
 84 by [4/4] Louisville (1/25/18)

#### **MARGIN OF VICTORY**

 Miami won by 50+ points
 51 at FIU (11/6/18)

 An opponent won by 50+ points
 58 by [1/1] Maryland (1/10/07)

 Miami won by 40-49 points
 49 vs. Florida A&M (12/28/18)

 An opponent won by 40-49 points
 40 by [5/5] Maryland (1/31/08)

 Miami won by 30-39 points
 30 vs. Virginia Tech (2/25/18)

 An opponent won by 30-39 points
 38 by [13/12] Florida State (1/11/18)

#### **OVERTIME**

352-214 (18th season)

Octavia Blue (Miami '98, seventh season)

Miami won in overtime 94-89 (OT) at [9/10] Ohio State (12/1/16)

Miami lost in overtime 72-67 (OT) vs. Florida State (3/6/14)

#### **RANKINGS**

64-54 vs. [20/22] Florida State (2/24/19) Miami defeated a ranked opponent 62-58 at [24/21] Florida State (1/31/19) Miami lost to a ranked opponent 84-71 at [13/14] Syracuse (1/23/19) Miami defeated a top 11-15 opponent Miami lost to a top 11-15 opponent 73-69 vs. [11/11] Florida State (3/2/18) Miami defeated a top 6-10 opponent 56-54 vs. [8/12] Florida State (3/3/17) Miami lost to a top 6-10 opponent 63-59 at [9/8] Louisville (1/15/17) Miami defeated a top 5 opponent 79-73 at [2/2] Louisville (2/17/19) Miami lost to a top 5 opponent 84-74 vs. [4/4] Louisville (1/25/18)

#### **POINTS**

A UM player scored 40+ points
An opponent scored 40+ points
A UM player scored 30-39 points
A UM player scored 30-39 points
An opponent scored 30-39 points
42 by Renee Taylor at Houston (12/19/05)
43 by Monique Currie of Duke (2/19/06)
43 by Adrienne Motley vs. Washington (3/20/15)
43 by Paris Kea of North Carolina (2/4/18)

# REBOUNDS

A UM player had 20+ rebounds 21 by Beatrice Mompremier vs. Marquette (11/15/18) An opponent had 20+ rebounds 22 by Crystal Langhorne of Maryland (2/17/05) A UM player had 15-19 rebounds 15 by Beatrice Mompremier vs. Georgia Tech (2/28/19) An opponent 15-19 rebounds 15 by Kiah Gillespie of Florida State (2/24/19)

#### **Assists**

A UM player had 10+ assists 10 by Laura Cornelius at [13/14] Syracuse (1/23/19) An opponent had 10+ assists 13 by Kennedy Leonard of Colorado (12/2/18)

#### STEALS

A UM player had 5+ steals 6 by Laura Cornelius vs. Nebraska (11/23/18) An opponent had 5+ steals 7 by Kierra Fletcher of Georgia Tech (2/22/18)

#### **BLOCKED SHOTS**

A UM player had 5+ blocks 5 by Emese Hof vs. Clemson (1/10/19) An opponent had 5+ blocks 5 by Brianna Turner of Notre Dame (2/7/19)

# ATHLETICS COMMUNICATIONS

Associate Director of Communications (WBB Primary)

Phone
C: 609-802-3674 / O: 305-284-3249
Email
Twitter
Ashleigh Young
Phone / Email
C: 786-423-1320 / ashleigh.young@miami.edu
C: 786-423-1320 / ashleigh.young@miami.edu

Communications Assistant (WBB Co-Secondary)
Phone / Email C: 3

Twitter
Instagram
Facebook
Coach Meier & Blake James Twitter

C: 786-423-1320 / ashleigh.young@miami.edu
ndary) Kevin Ivany
C: 305-389-6612 / ksi9@miami.edu
@CanesWBB | @Miami Hurricanes
@CanesWBB | @Miami Hurricanes
/CanesWBB | /MiamiHurricanes
@CoachKatieMeier | @CanesAllAccess



# HEAD COACH KATIE MEIER

14TH SEASON | DUKE, 1989 (B.A.) | DUKE, 1990 (M.A.)

Hometown: Wheaton, III. | Head Coach: Charlotte, 2001-05 | Miami, 2005-pres.

### **MEIER'S CAREER**

**Assistant Coach** 

1993-94 **UNC** Asheville 1994-99 Tulane

Associate Head Coach 1999-2001 Tulane

**Head Coach** 

2001-05 Charlotte 2005-pres. Miami

### **EDUCATION**

Wheaton Central High School, 1985 Duke University, 1989 B.A. English (Literature)

Duke University, 1990

M.A. English (Teaching English)

### **NCAA APPEARANCES**

2003 - Charlotte - First Round

2011 - Miami - Second Round

2012 - Miami - Second Round

2013 - Miami - First Round

2015 - Miami - Second Round

2016 - Miami - First Round

2017 - Miami - Second Round

2018 - Miami - First Round

### **WNIT APPEARANCES**

2004 - Charlotte - Second Round

2005 - Charlotte - First Round

2006 - Miami - Second Round

2010 - Miami - Finals

2014 - Miami - First Round

## **PLAYING CAREER**

Wheaton Central High School, 1981-85 Duke University, 1985-90 BBC Mini-Flat Waregem (Belgium), 1990-93

### **MISCELLANEOUS**

ACC Rookie of the Year, 1986 GTE Academic All-American, 1988 First Team All-ACC, 1990 Kodak/WBCA District All-American, 1990 Duke Hall of Honor Inductee, 2002 ACC 50th Anniversary Team, 2002 C-USA Coach of the Year, 2003 WBCA Region 4 Coach of the Year, 2003 ACC Legend, 2006 Wheaton Central HS HOF Inductee, 2009 ACC Coach of the Year, 2011 WBCA Region 2 Coach of the Year, 2011 AP National Coach of the Year, 2011 USA Basketball Coach of the Year, 2013 UM Sports HOF Inductee, 2017

Katie Meier completed her 13th season at the helm of the Hurricanes' women's basketball program in 2017-18. A well-known and respected figure in women's basketball with 17 years of head coaching experience, Meier has worked tirelessly to put her mark on Miami's program and to build a winning tradition.

In 2017-18, Meier guided her team to a ninth consecutive postseason, including a seventh trip to the NCAA Tournament in the last eight years and fourth straight trip to the NCAA Tournament for the first time ever. Miami also reached 20-plus wins for the eighth time in nine years and double-digit ACC victories for the sixth time in eight seasons, both program firsts.

Following the 2016-17 season, Meier was inducted into the University of Miami Sports Hall of Fame, becoming the fourth basketball coach, male or female, to garner the prestigious honor.

In January 2014, Meier was named a co-recipient of the 2013 USA Basketball National Coach of the Year award after leading the USA U19 team to a gold medal and perfect 9-0 record at the 2013 FIBA U19 World Championship.

All of her hard work was rewarded after the 2010-11 season when she was named the Associated Press National Coach of

the Year - sharing the award with Connecticut's Geno Auriemma and Stanford's Tara VanDerveer.

That season, Meier led the Hurricanes into the NCAA tournament for the first time since 2004 and their win over Gardner-Webb in the first round was the first tournament win for Miami since 1993. The Canes entered the 2010-11 season with high internal expectations, but were picked eighth in the Preseason ACC Poll after a season in which they were the No. 12 seed in the Atlantic Coast Conference Tournament.

However, the Hurricanes exceeded all of the outside expectations and, at one point, won 17 straight games. They were a perfect 20-0 inside the BankUnited Center and finished 12-2 in ACC play - earning their first regular season conference title since joining the league in 2004. As a reward, Meier was named the ACC Coach of the Year and later would be selected as the WBCA/RUSSELL ATHLETIC Region 2 Coach of the Year, as voted on by her peers.

Meier continued that success into the 2011-12 season, a year in which the Canes accomplished many firsts for the program.

Miami defeated Maryland - the eventual ACC Tournament champ - twice during the regular season, the first when the Terrapins were ranked fifth in the nation. It was the first time in program history that the Hurricanes had defeated a top-five

team. Later in the year, UM ascended to its highest ranking ever, also at No. 5.

The Hurricanes have proved to be formidable on the court in the BankUnited Center, as the 2011-12 season saw Miami go undefeated at home for the second consecutive season. Their 16-0 mark on the year pushed the Canes record home win streak to 40 straight games. Only Stanford ended the season with a longer active streak.

For her dedication to the University of Miami and the athletic department, Meier was signed to a two-year contract extension, securing the Wheaton, Ill., native through the 2017-18 season. Prior to the 2014-15 season, Meier received another extension, through the 2020-21 campaign, and donated \$75,000 back to the school to go towards women's athletics as well as challenged to community to contribute as well.

Meier earned another well-deserved extension after a 2016-17 season that included the Hurricanes hosting NCAA Tournament play for the first time since 1993. The new deal added three years to her contract, which now runs through the

Five people who have been assistants for Meier during her head coaching career have gone on to earn Division I head coaching positions: Lynn Bria (Stetson), Amanda Butler (Florida and Clemson), Darrick Gibbs (North Florida), Carolyn Kieger (Marquette) and Stephanie McCormick (Western Carolina). Additionally, 22 of Meier's players at Miami have gone on to play

professionally after their college careers.

Through the 2017-18 campaign, Meier has a career record of 321-208, including a 252-163 mark at Miami.

Hired April 19, 2005, Meier was appointed by then-Miami AD Paul Dee in front of national and local media, fans, alumni and support staff, signifying the beginning of a new era.

Following an unprecedented career as one of the greatest athletes to ever play in the Atlantic Coast Conference, Meier quickly established herself in the

MEIER'S CAREER RECORDS						
School	Years	Overall	Conf.			
Charlotte	2001-05	76-45	36-20			
Miami	2005-pres.	276-169	110-102			
Overall	18	352-214	146-122			

coaching ranks. Following an impressive four-year tenure as the head coach at Charlotte where she helped bring the 49er program into national prominence, Meier made it clear that her goal was to make Miami one of the premier women's basketball programs in the country.

Creating a Winning Program
In her first season, Meier wasted little time in making the first steps towards those goals. After receiving little attention in the ACC preseason polls, the Hurricanes posted an impressive overall record of 17-13. They fought through a conference that would send nine teams to the postseason, including three to the NCAA Final Four. Miami finished with a sixth-place, 6-8 record in ACC play en route to earning a berth into the second round of the 2006 Women's National Invitation Tournament.

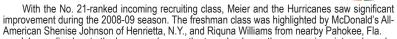
During the season, Miami posted wins over ranked teams such as No. 25 Mississippi, No. 21 Boston College and No. 25 Virginia Tech, and nearly knocked off then-No. 1 Duke in double overtime. The Hurricanes also recorded wins over two eventual conference champions in Hartford (America East) and Oakland (Mid-Continent). Under Meier's direction, in 2005-06, standout Tamara James produced one of the greatest seasons ever seen by a UM player, becoming the Miami's all-time leading scorer. James was selected with the eighth overall pick in the 2006 WNBA Draft by the Washington Mystics.

In Meier's second season in 2006-07, the Hurricanes got off to a strong start, winning seven of their first eight games-including a 79-70 win over Indiana to claim the UM Thanksgiving Tournament title. On Dec. 1, Meier picked up her 100th career victory as the Nurricanes defeated, leaken State, 77.50.

victory as the Hurricanes defeated Jackson State, 77-50.

Renee Taylor emerged as the ACC's leading scorer, upholding Miami's streak of producing the league's leading scorer in all three years it had been a member. The All-ACC Second Team selection a set school records in single-game scoring with 42 points at Houston. In addition, transfer Maurita Reid emerged as a defensive threat, tying the school record with 10 steals versus Wake Forest and finishing among the ACC's leaders and NCAA's top 10 in steals per game.

The 2007-08 season, Meier's third with the Hurricanes, saw Maurita Reid continue her rise among the ACC elite. The senior was nothing short of impressive shooting beyond the arc and picking opponent's pockets. She hit four or more 3-pointers on 10 different occasions and finished the season with 110 steals, good for second in the conference and fifth in the NCAA. The Queens, N.Y. native led the team in points (15.3 ppg) and rebounding (5.6 rpg) and was named to the All-ACC Defensive Team.



Johnson lived up to the hype, as she was the team leader on the season in points, rebounds, assists and steals. Under Meier's guidance, Johnson was named the ACC Rookie of the Week on three occasions and was named to the ACC All-Freshmen team as well as ACC Honorable Mention. The versatile guard/forward also led the U19 USA team to a gold medal finish in the 2009 World Championships in Bangkok, Thailand.

The 2009-10 season was one of the most successful in program history. Under Meier's vision, the Hurricanes advanced to the WNIT Championship game. Miami posted a 22-14 overall record the first 20-win campaign since the 2002-03 season and just the eighth all-time in history.

In her sophomore season, Johnson was joined by a healthy Riquna Williams and the duo racked up accolades throughout the season. Johnson was named first team All-ACC, while Williams garnered second-team honors. The tandem led Miami to a 5-1 WNIT record - the deepest postseason run in team history, with both earning all-tournament honors along the way.

Following the 2009-10 campaign, then-Miami AD Kirby Hocutt announced that Meier signed a

contract extension through 2015.

Miami's success proved to be immediate, as it earned a conference regular season title in 2010and returned to the NCAA Tournament for the first time in seven seasons.

Johnson and Williams turned out to be the All-America candidates that they were expected to become. In fact, Johnson was named to four different All-America squads and became the second player in program history to be named the conference player of the year (Frances Savage - BIG EAST - 1992). Johnson also garnered All-ACC Defensive Team honors for the second straight season and was named to the ACC All-Tournament Team. Williams, along with Johnson, was named First Team All-ACC and was the conference scoring leader, posting 21.7 points per game.

The duo combined for seven ACC Player of the Week accolades on the season as Williams

took home the award on four occasions. No other team in the league was recognized more than twice for the weekly honor.

Miami's success continued into the 2011-12 season. The Canes finished second in the conference standings with a record of 14-2 and were 26-6 overall. UM also defeated the eventual conference tournament champion, Maryland, both times they played in the regular season.

Seniors Shenise Johnson and Riquna Williams continued to live up to the hype of being the

nation's top backcourt duo as they were second and third in the league in scoring and each were again named First Team All-ACC. The accolade was the third straight honor for Johnson and the second for Williams. Johnson was also named to the All-ACC Defensive Team for the third consecutive season. Johnson earned a place on five different All-America teams, including the WBCA squad for the second straight year. Williams eanred AP All-America third team recognition in her final collegiate campaign as well.

Unfortunately, junior forward Morgan Stroman, a former McDonald's All-American who was a Third Team All-ACC pick in 2010-11 after posting a team-best 11 double-doubles, suffered a season-ending injury midway through the conference schedule. However, junior guard Stefanie Yderstrom stepped up and ended the season with more 3-pointers than any other player in the league and was rewarded with a Third Team All-ACC nod.

Miami once again advanced to the NCAA Tournament as a No. 3 seed. The Canes traveled to Spokane, Wash., and defeated the No. 14 seed, Idaho State in the first round, but fell to host Gonzaga in the second.

The Hurricanes went to a school record third straight NCAA Tournament in 2012-13, earning a No. 8 seed. Miami dropped its first round contest to ninth-seeded lowa, the host school, but picked up two top-10 wins during the season. Meier's Hurricanes defeated No. 6/7 Penn State and knocked off No. 5/4 Duke on senior day, marking the first win over a team in the top four of either poll in program history and the school's first win over the Blue Devils, who went 20-1 against ACC opponents that season, including winning the ACC Tournament. Stroman averaged 12.9 points and 8.8 rebounds, while Ydestrom posted 11.7 points per game, and both received First Team All-ACC honors.

After reaching the WNIT in 2014, Meier guided the Hurricanes back to the NCAA Tournament in 2015 and the 11th-seeded Hurricanes defeated No. 6 seed Washington in the first

round, before dropping their second round matchup against third-seeded lowa, the host school. The victory over the Huskies made Meier the first coach in program history to win an NCAA Tournament game in three different years.

Earlier in the 2014-15 season, Meier also led the Hurricanes to the program's first win over a team in the top four of the AP Poll. They defeated No. 4/4 Notre Dame, 78-63, the Fighting Irish's only loss in their first two years in the ACC. Sophomore guard Adrienne Motley went on to be named a consensus First Team All-ACC pick after averaging 16.9 points on 49.2 percent shooting. Meier also earned her 250th career win during the season.

In 2015-16, Meier led Miami to a 24-9 record to tie for the fifth-most wins in a season in program history. The Hurricanes defeated No. 14/10 Florida State, 74-56, to reach the ACC Tournament semifinals for the second time. Miami received a No. 5 seed the NCAA Tournament and made its fifth appearance in the field in the past six years.

The 2015-16 campaign also saw the Hurricanes beat both Duke and North Carolina in the same year for the first time. The victory at North Carolina was good for the 200th of Meier's tenure at Miami. Adrienne Motley was also tabbed as a consensus First Team All-ACC honoree for the second straight year, in addition to garnering WBCA All-America Team Honorable Mention recognition.

In 2016-17, Meier guided the Hurricanes to a second straight 24-9 record. In the quarterfinals of the ACC Tournament, Miami again defeated a Florida State team ranked in the top 10, downing the No. 8/12 Seminoles, 56-54, to earn back-to-back semifinal appearances for the first time. The Hurricanes beat four top-25 teams, defeating three ranked teams – two of which were in the top 10 - away from home for the first time in the ACC era. Miami earned a No. 4 seed in the NCAA Tournament, hosting the first two rounds of play, and reached the second round for the fourth time in seven years.

Adrienne Motley and Jessica Thomas were both Second Team All-ACC picks in 2016-17, with Motley becoming Miami's fifth WNBA Draft pick. In addition, Motley, Thomas and Keyona Hayes formed the second Miami teammate trio to all reach 1,000 points and each signed a WNBA contract, the first time three Hurricanes in the same class did so.

Despite losing so many talented players to graduation and others to injury, Meier led the Hurricanes to a 21-11 finish in 2017-18 and surpassed 250 wins in her tenure with the program. Erykah Davenport, a Second Team All-ACC honoree, and Keyanna Harris became the first Miami seniors to make four straight NCAA Tournaments. Miami had two freshman all-league honorees for the first time since 1992-93 in the BIG EAST, as Mykea Gray and Kelsey Marshall both made the cut. The Hurricanes upended three top-25 foes, including a pair that reached the Sweet 16 in No. 14/15 Duke and No. 23/23 NC State.

### Establishing Her Legacy as a Player

Meier's success as a coach is a direct reflection of her playing career as a standout at Duke University. A four-year letter winner for the Blue Devils under head coach Debbie Leonard from 1986-90, Meier's name is scattered throughout the Duke record books.

She currently ranks among the school's all-time career leaders in scoring average (16.2 points per game), steals (232), free throws made (447) and free throws attempted (624). She is also listed among Duke's leaders in career points (1,761), field goals made (653), field goals attempted (1,283), assists (409) and rebounding average (6.1 rebounds per

Méier wasted no time making her mark at Duke, earning ACC Rookie of the Year and Basketball Yearbook Freshman All-America honors in 1986. Meier injured her knee in 1988 during her junior season and ultimately missed the entire 1988-89 campaign while recovering.

Meier returned to Duke for her senior season in 1990 without missing a beat, earning Kodak/WBCA District 2 All-America and All-ACC first team accolades while being named the Blue Devils' most valuable player.

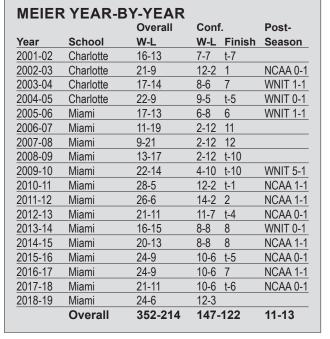
In 2002, Meier was honored by Duke for her efforts as a player when she was named to the inaugural induction class in the Blue Devils' Hall of Honor. That same year, Meier was named to the ACC's 50th Anniversary Team. In 2006, she was once again honored by the conference when she was named an ACC Legend at the 2006 ACC Women's Basketball Tournament.

Meier's success on the court was only outdone by her accomplishments in the classroom. She was named to the Dean's List from 1986-88. In 1988 she also earned GTE Academic All-America Second Team honors.

After receiving a bachelor's degree in English literature with cum laude honors in 1989, Meier went on to earn a master's degree in teaching English from Duke in 1990.

Following her career at Duke, Meier moved overseas to play three seasons with BBC Mini-Flat Waregem in Belgium from 1990-93. There, she helped lead her team to three First Division regular season titles and one Belgian Cup Championship. While in Belgium, Meier also spent time teaching classes of conversational English while coaching teams of

A native of Wheaton, Ill., Meier graduated from Wheaton Central High School in 1985 and in October 2009 was inducted into her high school's athletic hall of fame.







# JACAIRA ALLEN

#4

REDSHIRT SOPHOMORE | GUARD | 5-10

# Pompano Beach, Fla. | Mississippi State | Dillard

- Joined the Hurricanes in January as a midyear transfer and will be eligible to begin competing after the 2019 fall semester
- Mississippi State posted a 71-7 record during her two seasons on the team and reached the NCAA championship game both years
- One of three South Florida natives on the Hurricanes' roster, along with Kelsey Marshall (Davie) and Beatrice Mompremier (Miami)

As a Sophomore at Mississippi State (2017-18): Redshirted due to injury suffered in preseason practice.

As a Freshman at Mississippi State (2016-17): Played in 20 games and helped the Bulldogs reach the NCAA finals ... Averaged 2.7 points in 5.6 minutes per game, shooting 47.8 percent from the field ... Scored in double figures twice ... Opened her collegiate career with 10 points and a season-high six rebounds against Villanova (11/11), connecting on both her free throws ... Scored a season-best 14 points on 7-of-9 shooting, adding two assists in a season-high 15 minutes, versus San Jose State (11/26) ... Tallied four points and two rebounds at Southern Miss (12/9) ... Notched five points, three rebounds, a season-best three steals and one assist against Northwestern State (12/28), finishing 3-of-4 at the line ... Scored one point versus LSU (1/1) in her first SEC action ... Posted two points in the NCAA Tournament opener against Troy (3/17) ... Appeared in the national championship game versus South Carolina (4/2), logging one point.

2016-17 (at Missis: Opposition	sippi P	i Sta R	ite) A
vs. Villanova	10	6	0
at Maine	2	1	0
vs. Tulane	0	0	0
Texas	-	-	-
vs. Oregon	2	0	1
vs. San Jose State	14	2	2
at Hawaii	2	0	0
at Iowa State	0	0	1
at Southern Miss	4	2	0
at Arkansas-Little Rock	0	1	1
vs. SMU	4	1	1
vs. USC	0	0	0
Alabama State	4	0	0
Northwestern State	5	3	3
LSU	1	0	0
at Arkansas	-	-	-
at Tennessee	-	-	-
Florida	-	-	-
Ole Miss	-	-	-
at Alabama	-	-	-
at South Carolina	-	-	-
Texas A&M	-	-	-
at Auburn	-	-	-
Missouri	-	-	-
Vanderbilt	2	1	0
at Ole Miss	0	0	0
Georgia	-	-	-
at Texas A&M	-	-	-
at Kentucky	-	-	-
Tennessee	-	-	-
vs. LSU	-	-	-
vs. Texas A&M	0	0	0
vs. South Carolina	-	-	-
Troy	2	0	0
DePaul	0	0	0
vs. Washington	-	-	-
vs. Baylor	-	-	-
vs. UConn	-	-	-
vs. South Carolina	1	0	0

Allen Career Highs
(Recorded at Mississippi State University)
Points
Career: 14, vs. San Jose State, 11/26/16
Rebounds
Career: 6, vs. Villanova, 11/11/16
Assists
Career: 3, vs. Northwestern State, 12/28/16
Steals
Career: 3, vs. Northwestern State, 12/28/16
Blocked Shots
Career: N/A
Field Goals Made
Career: 7, vs. San Jose State, 11/26/16
Field Goal Attempts
Career: 9, vs. San Jose State, 11/26/16
Free Throws Made
Career: 3, vs. Northwestern State, 12/28/16
Free Throw Attempts
Career: 4, vs. Northwestern State, 12/28/16
3-Point Field Goals Made
Career: N/A
3-Point Field Goal Attempts
Career: 1, at Hawaii, 11/27/16
Minutes
Career: 15, vs. San Jose State, 11/26/16
* Recorded more than once with most recent listed

**High School:** Graduated from Dillard High School ... Ranked by ProspectsNation.com as a four-star recruit, as well as the No. 43 overall player in the class, including the ninth-best guard and fourth-best Floridian ... Tabbed by espnW HoopGurlz as a three-star prospect ... McDonald's All-American Game nominee ... Finished as a Florida Dairy Farmers 6A Player of the Year finalist as a senior ... Averaged 15.1 points, 12.4 rebounds and 3.2 assists as a junior ... Aided her team to a 31-2 record, a 5A state title and an appearance in the Dick's Sporting Goods High School Nationals title game at Madison Square Garden ... Earned both Florida Dairy Farmers 5A Player of the Year and Sun Sentinel 5A-2A Broward County Player of the Year ... Garnered BCAA Big 8 Tournament MVP FABC/SourceHoops 5A First Team All-State honors.

**Personal:** Nickname is Iggy ... Born May 31, 1998 ... Mother is Susan Anthony ... Has a sister, Alicia Mardis, who plays basketball at Arkansas Tech.

CARE	EF	R ST	ATI	STIC	_		Total			3-Po				Throw				ounds								ring
Year		GP	GS	Min	Avg	FG	FGA	Pct	FG	FGA	Pct	FT	FTA	Pct	Off	Def	Tot	Avg	PF	FO	Ast	TO	Blk	Stl	Pts	Avg
2016-17	7*	20	0	111	5.6	22	46	.478	0	1	.000	9	14	.643	8	9	17	0.9	13	0	9	16	0	8	53	2.7
2017-18	8*	DNP																								
2018-19	9																									
TOTAL		20	0	111	5.6	22	46	.478	0	1	.000	9	14	.643	8	9	17	0.9	13	0	9	16	0	8	53	2.7
* - at M	lissi	issipį	oi Sta	ate Uni	versity																					



# ENDIA BANKS

2018-19

Opposition at FIU

Hartford

Nebraska

Temple at Purdue

Stephen F. Austi

at Purdue Colorado New Orleans MD Eastern Shore vs. Vanderbilt vs. Alabama

Florida A&M

Clemson

at Duke

Central Michigan Virginia Tech at Wake Forest

North Carolina

Boston College at Florida State

at Syracuse

√irginia Notre Dame

SOPHOMORE | GUARD | 5-9

# Duluth, Ga. | Duluth

- Joined teammate Kelsey Marshall and Syracuse's Digna Strautmane as the lone freshmen on the 2017-18 All-ACC Academic Team
- In the ninth game of her career, against No. 20/23 Kentucky (12/10/17), became the first Hurricane in over a year to record eight assists in an outing - After starting every game as a freshman, earned her first start of 2018-19 in the Hurricanes' victory at No. 13/14 Syracuse (1/23/19)
- Possesses a high basketball IQ, has great command on the court and knows where everyone should be
- Made a very smooth transition to the college game, can be a go-to scorer when needed and made a lot of big shots as a freshman

#### As a Freshman (2017-18): All-ACC Academic Team

One of four Hurricanes to play in all 32 games and one of two to start each of them ... Posted one double-double ... Registered double-digit points on 10 occasions, including eight times in 16 non-conference games and four in a row, logging 15 twice to bookend the season ... Grabbed five-plus rebounds on 11 occasions, with eight-plus four times and 10 twice ... Tallied five-plus assists a team-high nine times, with six-plus in four outings ... Paced the Hurricanes in assists (2.7) and minutes (26.4) ... Finished third on the team in rebounding (4.4) and field goal percentage (min. 2 FGM per game, 44.6) ... Placed fourth in made field goals (99) and steals (1.1), as well as fifth in scoring (7.7) and offensive rebounding (1.1) ... Led or co-led the Hurricanes in assists 11 times, scoring five times, steals five times and rebounding three times ... Tied for the team lead in most assists (eight) and minutes (36) in a single game ... One of two Hurricanes to make six free throws in a game

at Pittsburgh at Louisville at Virginia Tech Florida State Georgia Tech at NC State without a miss and one of three to connect on multiple 3-pointers in an outing without a miss ... Posted

the fourth-best field goal percentage (70.0, 7-of-10) in an NCAA Tournament game in program history ... Ranked third among ACC freshmen in assists, fourth in field goal percentage (min. 2 FGM per game) and fifth in steals (min. 15 GP), as well as seventh in scoring (min. 15 GP) and eighth in rebounding ... In ACC-only action, placed second among league freshmen in assists (2.5) and fourth in field goal percentage (min. 2 FGM per game, 44.4), plus sixth in rebounding (4.1) and ninth in scoring (6.8) ... Joined classmate Mykea Gray as the first Miami freshmen to start every game since Shenise Johnson in 2008-09 ... One of three freshmen to earn All-ACC Academic Team recognition ... In her first collegiate game, totaled a season-high 15 points on 7-of-13 shooting, the former a season best in makes, to go along with eight rebounds and four assists in 34 minutes versus FIU (11/10) ... Notched a game-high five assists against Vermont (11/12) ... Led Miami in points (11) and assists (five) at Colorado (11/18) ... Scored 10 points on 5-of-8 shooting while notching a season- and co-game-high three steals against No. 15/15 Maryland (11/26) ... Totaled 10 points in the triumph over Michigan State (11/30), connecting on all six of her free throws to set a season high in makes ... Had a team-high 10 points along with six rebounds and her first made 3-pointer versus St. John's (12/3) ... Compiled a team-high 13 points with a season- and game-high eight assists in the win over No. 20/23 Kentucky (12/10) ... Co-led Miami with three steals, tying a season high, against Alabama State (12/15), adding six boards ... Pulled down a season- and co-game-high 10 boards and added five assists versus Sacramento State (12/18) ... Recorded a co-game-high 14 points, co-team-high six rebounds and game-high five assists in a season- and game-high 36 minutes, adding a seasonhigh-tying three steals and season-best eight free-throw attempts, against Southern Illinois (12/20) ... Notched a game-high four assists and season-high-tying three steals in the victory over No. 14/15 Duke (12/31) ... At second-ranked Notre Dame (1/4), totaled eight points, six rebounds and a team-high six assists ... Scored a team-high 14 points, her most in ACC play, on 6-of-10 shooting and dished out a team-best six assists at No. 13/12 Florida State (1/11) ... Stuffed the stat sheet at North Carolina (2/4), compiling nine points, eight rebounds and a game-high six assists in a team-best 32 minutes ... Had four assists and seven boards versus Pittsburgh (2/15) ... Tallied a game-leading six assists in her homecoming outing at Georgia Tech (2/22) ... Posted 12 points on 5-of-7 shooting, including making both her 3-pointers, and added a co-game-high three steals in the home finale against Virginia Tech (2/25) ... Led all players with five assists in 34 minutes versus No. 11/11 Florida State in the ACC Tournament quarterfinals (3/2) ... Earned her first double-double by tying her season highs in points (15) and rebounds (game-high 10) in the first round of NCAA Tournament against Quinnipiac (3/17), playing 33 minutes and finishing 7-of-10 from the floor to tie her top mark in makes.

2017-18 Opposition FIU at Colorado New Orleans Maine Maryland Michigan State St. John's Kentucky Alabama State vs. Sacramento State vs. Southern Illinois Bethune-Cookman Duke at Notre Dame Wake Forest at Florida State at Clemson Louisville at Virginia Tech at North Carolina NC State Florida State Pittsburgh at Virginia at Georgia Tech 5 4 0 3 Virginia Tech vs. Wake Forest vs. Florida State 12

7 15

Banks Season / Career Highs

Points Season: 11, vs. Hartford, 11/11/18 15+\*, vs. Quinnipiac, 3/17/18 Career: 14, at Florida State, 1/11/18

Rebounds

Season: 8\*, at Pittsburgh, 2/10/19 Career: 10+\*, vs. Quinnipiac, 3/17/18 8\*, at Pittsburgh, 2/10/19

Assists

Season: 5\*, vs. Vanderbilt, 12/20/18 8, vs. Kentucky, 12/10/17 6\*, at Georgia Tech, 2/22/18 Career:

Steals

Season: 3, vs. Colorado, 12/2/18 Career: 3\*, vs. Colorado, 12/2/18 3\*, vs. Virginia Tech, 2/25/18

Blocked Shots

Season: 1\*, vs. Florida A&M, 12/28/18 Career: 1\*, vs. Florida A&M, 12/28/18 ACC: 1\*, vs. Florida A&M, 12/28/18

Field Goals Made

Season: 4, vs. Hartford, 11/11/18 Career: 7+\*, vs. Quinnipiac, 3/17/18 ACC: 6, at Florida State, 1/11/18

Field Goal Attempts
Season: 7\*, at Florida State, 1/31/19
Career: 13, vs. FIU, 11/10/17 ACC: 10, at Florida State, 1/11/18

Free Throws Made

Season: 3, vs. Hartford, 11/11/18 Career: 6, vs. Michigan State, 11/30/17 2\*, at Pittsburgh, 2/10/19

Free Throw Attempts

Season: 4, vs. Hartford, 11/11/18 Career: 8, vs. Southern Illinois, 12/20/17 ACC: 2\*, at Pittsburgh, 2/10/19

3-Point Field Goals Made

Season: 2\*, vs. Georgia Tech, 2/28/19 Career: 2\*, vs. Georgia Tech, 2/28/19 ACC: 2\*, vs. Georgia Tech, 2/28/19
3-Point Field Goal Attempts

Season: 4, vs. Georgia Tech, 2/28/19 Career: 4, vs. Georgia Tech, 2/28/19 4, vs. Georgia Tech, 2/28/19

Minutes

Season: 28, vs. Virginia, 2/3/19 36, vs. Southern Illinois, 12/20/17 Career: 32, at North Carolina, 2/4/18

Recorded more than once with most recent listed + NCAA Tournament game

**High School:** Graduated from Duluth High School ... Listed by ProspectsNation.com as a four-star recruit and the No. 53 player in the country, including the No. 13 guard and the eighth-best player in Georgia ... McDonald's All-American Game nominee ... As a senior, named the Region 6-7A Player of the Year by the league's coaches and a Gwinnett Daily Post Super Six selection ... Helped lead her team to the state Sweet 16 while serving as a captain ... Tabbed as a Second Team All-Region 7-6A pick following a junior year in which she averaged 13.6 points, 7.0 rebounds, 3.9 assists, 2.4 steals and 1.3 blocks per game ... Also chosen as a Second Team All-Region 6-7A pick as a sophomore ... George Rogers, the 1980 Heisman Trophy winner and first pick in the 1981 NFL Draft, also attended Duluth, as did Brian McCann of the Atlanta Braves and former MLB player Nick Green.

Personal: Full name is Endia Nakyra Banks ... First name is pronounced IN-Dee-Uh, like the country ... Born Feb. 9, 1999 in Starkville, Miss. ... Parents are Dewitt Banks and Yalunda Winters ... Has two younger sisters, Olivia and London ... Intends to major in physical therapy ... Enjoys playing the piano and drawing ... Favorite athlete is LeBron James because he is a champion and it is so rare to find a player with his size and athleticism ... Best sports memory is defeating her top rival, Norcross High School, as a freshman ... Chose Miami because of the way the coaches treated her and the family-oriented nature of the program ... Committed to Miami over Auburn, Cincinnati and Georgia Tech.

CAREE	R S	TAT	ISTIC	s		Tota			3-Po	int		Free	Throv	vs		Reb	ounds	•						Scoring
Year	GP	GS	Min	Avg	FG	FGA	Pct	FG	FGA	Pct	FT	FTA	Pct	Off	Def	Tot	Avg	PF	FC	) Ast	TO	BIŁ	Stl	Pts Avg
2017-18	32	32	845	26.4	99	222	.446	12	48	.250	37	55	.673	36	105	141	4.4	55	0	87	90	3	34	247 7.7
2018-19	30	10	626	20.9	42	127	.331	11	39	.282	11	19	.579	26	80	106	3.5	40	0	64	39	3	16	106 3.5
TOTAL	62	42	1471	23.7	141	349	.404	23	87	.264	48	74	.649	62	185	247	4.0	95	0	151	129	6	50	353 5.7





# LAURA CORNELIUS

REDSHIRT JUNIOR | GUARD | 5-8

Opposition at FIU

Hartford Marquette

at Iowa State

Nehraska Temple at Purdue

Colorado New Orleans MD Eastern Shore vs. Vanderbilt

vs. Alabama

Virginia Tech at Wake Forest Clemson at Duke

North Carolina

at Syracuse Boston College at Florida State

Virginia Notre Dame at Pittsburgh

at Louisville at Virginia Tech Florida State Georgia Tech at NC State

Florida A&M Central Michigan

Stephen F. Austin

# Groningen, Netherlands | Caland Lyceum

10 4 4

Owns four of the 20 occurrences in program history of a player making at least six 3-pointers

- Has twice shot 6-of-6 from 3-point range, something no other Hurricane has accomplished once, doing so against NC State (12/30/15) in her first-career ACC game and at Pittsburgh (1/2/17)

 Made 23 consecutive free throws from 11/15/18 through 12/28/18

- In Miami's win at No. 13/14 Syracuse (1/23/19), logged the first double-double of her career and notched a career-high 10 assists, becoming the first Hurricane to log double-digit assists since Riguna Williams on 12/21/09 at Cornell

- Moved into the top 10 on Miami's all-time made 3-pointers list in the victory over No. 22/20 Florida State (2/24/19)

Garnered Miami Thanksgiving Classic All-Tournament Team distinction after

averaging 15.5 points, 5.5 rebounds, 6.0 assists and 3.0 steals

- Posted a then-career-high eight assists against Stephen F. Austin (11/9/18) to become the first Hurricane to reach that mark since Endia Banks against No. 20/23 Kentucky on 12/10/17

- Tallied 23 points, seven rebounds, a game-high seven assists and a career-high six steals against Nebraska (11/23/18), doubling her career high in steals and becoming the first Hurricane with six since Erykah Davenport versus fourth-ranked Louisville on 1/25/18

 Recorded career highs in points (26) and matched her top mark in made field goals (eight) against Colorado (12/2/18), while setting or tying then-career highs in free throws made (six) and attempted (six)

- Set career highs in free throws made (nine) and attempted (10) versus Boston College (1/27/19), connecting on her first nine tries of the game, while playing a career-high 37 minutes

- Notched 16 points and a game-high six assists in the victory at second-ranked Louisville (2/17/19), finishing 4-of-6 from the floor, 2-of-2 on 3-pointers and 5-of-6 at the line

 Missed Miami's game at St. John's as a sophomore due her to participation in the 2017 FIBA EuroBasket Qualifiers with the Dutch National Team and then did not play in the next game versus Grambling State as a coach's decision

Verbally committed to Gonzaga as a class of 2014 prospect, but reopened her recruitment after a right

- While injured last season, served phenomenally on the sidelines helping the coaches, as well as taking the other guards under her wing and aiding in the film room

- Second-year team captain is true court leader who excels in the pick-and-roll game and possesses both a world-class basketball mind and court vision

2016-1		_		2015-16		_	
Opposition at Kentucky	<u>P</u> 5	<u>R</u>	_ <u>A</u>	Opposition	P 6	<u>R</u>	4
at Kentucky vs. Albany	12	4	2	Wright State Bethune-Cookman	6	1	2
vs. Albany Charlotte	6	4	4	at Old Dominion	8	4	- 4
chanotte at St. John's	О		4		5	0	4
Grambling State	-	-	-	at Loyola Chicago at Charlotte	2	1	2
Grambling State Texas Tech	22	1	0	Milwaukee	10	3	2
at Ohio State	11	5	3	La Salle	2	1	3
Old Dominion	3	0	0	Illinois	0	2	2
Loyola Chicago	13	0	2	Coppin State	3	2	3
at FIU	4	6	1	UMass Lowell	3	4	5
Coppin State	5	4	3	vs. Baylor	7	1	2
Maine	6	2	2	vs. Indiana	12	1	3
Florida State	2	5	2	FIU	6	1	1
at Pittsburgh	24	2	3	NC State	20	1	(
at NC State	9	4	5	at Virginia	7	4	2
Notre Dame	2	3	6	Pittsburgh	4	2	5
Virginia Tech	13	6	2	at Clemson	17	1	2
at Louisville	8	3	1	Wake Forest	0	3	5
at Syracuse	0	0	2	at North Carolina	13	8	7
North Carolina	19	6	4	Florida State	0	2	1
Boston College	15	3	1	at Virginia Tech	3	2	2
at Wake Forest	8	4	5	Syracuse	8	2	2
at Florida State	0	3	2	at Boston College	6	0	1
Virginia	0	2	2	Duke	3	5	3
Clemson	14	4	3	at Georgia Tech	3	1	2
at Duke	10	4	5	at Notre Dame	0	2	0
at Virginia Tech	6	6	2	Virginia Tech	3	2	1
Georgia Tech	0	0	4	Louisville	3	1	5
vs. Georgia Tech	8	5	3	at Florida State	3	i	2
vs. Florida State	9	1	4	vs. Pittsburgh	4	2	3
vs Duke	6	1	3	vs. Florida State	'n	2	1

vs. Notre Dame 2 1 vs. South Dakota State 18 0

Cornelius Season / Career Highs **Points** Season: 26, vs. Colorado, 12/2/18 Career: 26, vs. Colorado, 12/2/18

ACC: 24, at Pittsburgh, 1/2/17 Rebounds

Season: 10, vs. North Carolina, 1/20/19 Career: 10, vs. North Carolina, 1/20/19 ACC: 10, vs. North Carolina, 1/20/19

Assists

Season: 10, at Syracuse, 1/23/19 Career: 10, at Syracuse, 1/23/19 ACC: 10, at Syracuse, 1/23/19

Season: 6, vs. Nebraska, 11/23/18 Career: 6, vs. Nebraska, 11/23/18 4, vs. Georgia Tech, 2/28/19

**Blocked Shots** 

Season: 2, at Syracuse, 1/23/19 Career: 2, at Syracuse, 1/23/19 ACC: 2, at Syracuse, 1/23/19

Field Goals Made

Season: 8, vs. Colorado, 12/2/18 Career: 8\*, vs. Colorado, 12/2/18 8, at Pittsburgh, 1/2/17

Field Goal Attempts

Season: 15, vs. Nebraska, 11/23/18 Career: 15, vs. Nebraska, 11/23/18 14, vs. North Carolina, 1/26/17

Free Throws Made

Season: 9, vs. Boston College, 1/27/19 Career: 9. vs. Boston College, 1/27/19 ACC: 9, vs. Boston College, 1/27/19

Free Throw Attempts

Season: 10, vs. Boston College, 1/27/19 Career: 10, vs. Boston College, 1/27/19 ACC: 10, vs. Boston College, 1/27/19

3-Point Field Goals Made Season: 6, vs. Alabama, 12/21/18 Career: 6\*, vs. Alabama, 12/21/18 ACC: 6\*, at Pittsburgh, 1/2/17

ACC: 6\*, at Pittsburgh, 1/2/17 **3-Point Field Goal Attempts** Season: 9, vs. Nebraska, 11/23/18 Career: 10, vs. Texas Tech, 11/27/16 8\*, vs. North Carolina, 1/26/17

Minutes

Season: 37\*, vs. Florida State, 2/24/19 Career: 37\*, vs. Florida State, 2/24/19 ACC: 37\*, vs. Florida State, 2/24/19

\* Recorded more than once with most recent listed

As a Redshirt Junior (2018-19): Florida Sunshine Classic All-Tournament Team ... Miami Thanksgiving Classic All-Tournament Team

As a Junior (2017-18): Team co-captain redshirted due to left leg injury.

# As a Sophomore (2016-17): All-ACC Academic Team ... Miami Thanksgiving Tournament All-Tournament

Played in 31 of 33 games and earned six starts ... Scored in double figures 10 times, including posting 20-plus twice ... Led Miami in 3-point percentage (min. 1 3PM per game, 37.3) and placed second in assists (2.8) ... Ranked third on the team in minutes (25.8) and 3-pointers made (44) ... Finished fourth among Hurricanes in scoring (8.0), steals (1.2) and defensive rebounding (2.5), as well as tied for fifth in field goals made (87) ... Recorded the most 3-pointers made (six), 3-pointers made without a miss (six) and field goals made without a miss (eight) by a Hurricane all season ... Led or co-led Miami in scoring four times, in rebounding twice and in assists eight times ... Posted a top-10 singleseason 3-point percentage for the second year in a row, tying for No. 10 in the Miami record book ... Connected on six 3-pointers in a game without a miss for the second straight season, something no other Hurricane has done even once ... Logged the 17th and 18th occurences in

# LAURA CORNELIUS

program history of a Miami player making at least six 3-pointers in a game ... Lone player in the ACC all season to make eight field goals in a game without a miss and to make six 3-pointers without a miss ... Ranked No. 14 in the conference in 3-point percentage and placed No. 10 in ACC-only play (39.1) ... In conference action only, also finished No. 11 in assist/turnover ratio (1.26:1) and No. 13 in assists (3.1) ... Making her first start as a collegian, logged a career-high-tying seven assists, good for a game best, at No. 19/19 Kentucky (11/11) in the season opener ... Had a team-best 12 points on 5-of-7 shooting, plus a co-season-high three steals, tying for the game lead, in a team-high 27 minutes versus Albany (11/13) ... Missed Miami's game at St. John's (11/20) due to her participation in the 2017 FIBA EuroBasket Qualifiers with the Dutch National Team and then did not play in the following game versus Grambling State (11/25) due to a coach's decision ... Upon returning to the court, scored a game-high 22 points, then a career best, against Texas Tech (11/27), shooting 8-of-13 from the field, including 6-of-10 from long range, with both marks co-career-highs in makes ... Logged 11 points and three assists in the overtime triumph at No. 9/10 Ohio State (12/1) ... Scored 13 points versus Loyola Chicago (12/6) ... Pulled down a team-best six boards at FIU (12/16) ... Tallied a season- and game-high 24 points in just 21 minutes at Pittsburgh (1/2), hitting all eight of her field goal attempts, including finishing 6-of-6 from beyond the arc ... Scored nine points and dished out a co-game-high five assists, with just one turnover, in 34 minutes in the win at RV/No. 23 NC State (1/5) ... Posted eight points at No. 9/8 Louisville (1/15) ... Recorded a team-best six assists versus No. 7/6 Notre Dame (2/8) ... Finished with 13 points and six rebounds against No. 15/16 Virginia Tech (1/11) ... Playing a career- and game-high 36 minutes, registered 19 points, shooting 5-of-8 from 3-point range, and grabbed six boards versus North Carolina (1/26) ... Notched 15 points, tying for the team lead, against Boston College (1/29), shooting 5-of-6 from the floor, including 3-of-4 from beyond the arc ... At Wake Forest (2/2), logged eight points, a co-team-best five assists and a season-high-tying three steals ... Scored 14 points against Clemson (2/12) ... Had 10 points and a game-leading five assists at No. 13/14 Duke ... Tallied six boards at Virginia Tech (2/23) ... Scored eight points, grabbed a co-game-best five boards and tied her career high in free throws made by finishing 4-of-4 at the line versus Georgia Tech (3/2) in the ACC Tournament opener ... Logged nine points and a team-high four assists in the ACC Tournament quarterfinal win over No. 8/12 Florida State (3/3) ... Pulled down a season-best seven rebounds against FGCU (3/18) in the first round of the NCAA Tournament.

As a Freshman (2015-16): Played in all 33 games, logging double-digit points in six of them ... Led the team in 3-point percentage (42.3) and finished third in 3-pointers made (47) ... Also tied for third on the team in assists (2.5) and ranked fifth in minutes (22.4) ... Posted the third-best 3-point percentage in a single season in program history ... Tied the school record with four 3-pointers made in an NCAA Tournament game ... Became the first Hurricane to make six 3-pointers in a game without a miss and was the eighth (16th occurrence) with at least a half-dozen 3-pointers in a contest ... Finished third in the ACC in 3-point percentage and also ranked third in conference-only games with a 43.6 percent clip ... Ranked fourth among ACC freshmen in assists ... One of two ACC players to make six 3-pointers in game without a miss and the only one to do so in an ACC contest ... Made her Hurricane debut against Wright State (11/13), finishing with six points and four assists in 24 minutes ... Scored eight points and dished out a game-high five assists at Old Dominion (11/17) ... Logged her first double-digit scoring game with 10 points against Milwaukee (11/27), shooting 4-of-4 from the floor and 2-of-2 at the stripe ... Tallied a co-game-high five assists to go along with two assists, her first-career multi-steal game, versus UMass Lowell (12/6) ... Scored 12 points in the win over Indiana (12/20) ... In the first ACC game of her career, shot 6-of-6 from 3-point range and 2-of-2 at the line to tally a season-high 20 points in the victory against NC State (12/30) ... Posted five assists and a season-high three steals versus Pittsburgh (1/7) ... Poured in 17 points and shot 5-of-8 from 3-point range at Clemson (1/10) ... Filled the stat sheet in Miami's win at North Carolina (1/17), tallying 13 points, a team-best eight rebounds and a season-and game-high seven assists in a season-high 34 minutes ... Registered co-game-high five assists versus No. 10/10 Louisville (2/25) ... Scored 18 points on 7-of-11 shooting

High School/Prior to Miami: Graduated from Caland Lyceum ... Played for CTO Amsterdam in Women's First Division in the Netherlands ... Averaged 15.8 points, 6.1 rebounds, 3.3 assists and 2.7 steals per game in 2013-14 ... Listed by ProspectsNation.com as a five-star prospect and the third-best international prospect in her class, including the top point guard ... Named to the Women's First Division All-Star Team in 2014 and helped her team reach the playoff semifinals ... Set the CTO Amsterdam career records for points, assists and steals, as well as ranked third in rebounds ... Named the Rookie of the Year in the Dutch Eredivisie in 2012-13 after posting 12.0 points, 4.3 rebounds, 4.0 assists and 1.6 steals per game ... Helped her team advance to the playoff semifinals that season ... Recorded 6.7 points, 3.3 rebounds, 2.8 assists and 1.0 steal per game in 2011-12 ... In July 2015, led the FIBA U19 World Championship in assists (6.7) and ranked fifth in average efficiency rating (18.1) ... Part of the first Dutch team regardless of age or gender to win a top-flight medal at a European Championship, earning bronze at the FIBA U20 European Championship in July 2015 ... Ranked eighth in the tournament in 3-point percentage (42.9) and ninth in assists (2.9) ... Averaged 11.4 points per game at the FIBA U19 World Championship in July 2013 ... Selected to the All-Star Five at the FIBA U18 European Championship Division A in July 2013 after finishing first in free throw percentage (85.2), seventh in 3-point percentage (40.0), eighth in field goal percentage (42.7) and ninth in assists (3.0) ... Also played in four other FIBA competitions from 2010-15, for a total of eight.

**Personal:** Full name is Laura Cornelius ... Born Feb. 8, 1996 ... Parents are Ernst-Jan Cornelius and Marie-Louise Cornelius-DeJonge ... Father is an agriculture official and mother works at a law firm ... Has a younger brother, Stefan ... Majoring in public health ... Favorite athletes are Stephen Curry because of his shooting ability and great skills, and LeBron James because of his strong mentality and athleticism ... Best sports memory is winning the bronze medal at the 2015 U20 FIBA European Championship Division A ... Chose Miami because of its basketball program and high-level academics ... Committed to Miami over Duke, Gonzaga, Iowa State and Kansas State.

CAREE	R S	ΓΑΤΙ	STIC	s		Total			3-Po	int		Free	Throw	ıs		Reb	ounds	;						Sco	ring
Year	GP	GS	Min	Avg	FG	FGA	Pct	FG	FGA	Pct	FT	FTA	Pct	Off	Def	Tot	Avg	PF	FO	Ast	TO	Blk	Stl	Pts	Avg
2015-16	33	0	738	22.4	66	167	.395	47	111	.423	8	10	.800	14	53	67	2.0	55	1	84	56	1	23	187	5.7
2016-17	31	6	799	25.8	87	215	.405	44	118	.373	31	41	.756	25	77	102	3.3	59	1	88	77	0	38	249	8.0
2017-18	DNF	)																							
2018-19	30	30	917	30.6	91	221	.412	45	119	.378	72	83	.867	13	91	104	3.5	59	0	127	77	3	36	299	10.0
TOTAL	94	36	2454	26.1	244	603	.405	136	348	.391	111	134	.828	52	221	273	2.9	173	2	299	210	4	97	735	7.8



# MYKEA GRAY

SOPHOMORE | GUARD | 5-4

# Upper Marlboro, Md. | National Christian Academy

- One of Miami's four ACC All-Freshman Team honorees, along with Kelsey Marshall (2017-18), Adrienne Motley (2013-14) and Shenise Johnson (2008-09)

- One of two players in program history to win multiple ACC Rookie of the Week honors, along with Shenise Johnson (three in 2008-09)

- Tallied double-digit points 37 times as a Hurricane, logging 20-plus in 10 outings

- Scored double-digit points in each of her first six collegiate games, posting over 20 in

In the victory at Wake Forest (1/6/19), set then-ACC highs in points (20), minutes (37), field-goal attempts (18), made free throws (eight), free-throw attempts (11) and steals (four), tying or setting overall career highs in all of those categories but points - Against Clemson (1/10/19), set ACC highs in points (24) and made free throws (10),

tying her top marks in steals (four), free-throw attempts (11) and 3-point attempts (seven), tying or setting overall career highs in all but points and 3-point attempts

-Logged her fifth 20-point game of the season in the win over Boston College (1/27/19)

and tied career bests in free throws made (10) and attempted (11)
- Notched her sixth 20-point outing in the game at Virginia Tech (2/21/19) and set a career high with six made 3-pointers, with four in the third quarter and two in the fourth period - Meier's second recruit at Miami from Maryland, following teammate Khaila Prather, who is also from Upper Marlboro

- Fourth player 5-foot-4 or shorter whom Katie Meier has coached at Miami, along with 5-foot-2-inch Renee Taylor (2005-07), 5-foot-3-inch Lee Anna Osei (2009-10) and 5-foot-4-inch Tara Schwitter (2013-14)

 Electrifying, attacking point guard who reminds Katie Meier of Renee Taylor, a 2006-07 First Team All-ACC selection at Miami

- Plays downhill all the time offensively and is also a deceptively good, smart defender

#### As a Sophomore (2018-19): Florida Sunshine Classic All-Tournament Team

#### As a Freshman (2017-18): Blue Ribbon Panel ACC All-Freshman Team & ACC Coaches ACC All-Freshman Team ... Two-time ACC Rookie of the Week (11/13, 11/27) ... Miami Thanksgiving Tournament All-Tournament Team

One of four Hurricanes to play in all 32 games and one of two to start all of them ... Scored in double figures 18 times, including each of her first One of four Hurricanes to play in all 32 games and one of two to start all of them ... Scored in double figures 18 times, including each of her first six outings, with 15-plus 10 times and 20-plus four times, including three of her first six and each of her first two appearances ... Dished out five assists on four occasions ... Paced Miami in free throw percentage (min. 1 FTM per game, 74.8) ... Ranked second on the team in scoring (11.7), made field goals (121), made 3-pointers (48), 3-point percentage (min. 1 FTM per game, 31.6), made free throws (83), free-throw attempts (111), steals (1.4) and minutes (25.9) ... Also finished third in assists (2.3) ... Led or co-led the Hurricanes in assists eight times, steals eight times and scoring six times ... Had the highest single-game scoring total (27) by a Hurricane ... Logged four of the six occurrences of a Miami player making four 3-pointers in a contest ... Placed No. 26 in the ACC in scoring ... Tied for No. 13 in ACC-only free throw percentage (78.6) ... Among ACC freshmen, tied for first in made free throws, ranked second in steals, free throw percentage (min. 1 FTM per game) and free-throw attempts, as well as third in scoring, fourth in made field goals and 3-pointers, plus fifth in assists ... In ACC-only action, finished second among league freshmen in free throw percentage (min. 1 FTM per game) and made free throws (33), third in steals (1.1) and free-throw attempts (42), fourth in scoring (9.3) and made 3-pointers (22), fifth in assists (1.9) and tied for fifth in made field goals (47) ... Joined classmate Endia Banks as the first Miami freshmen to start every game since Shenise Johnson in 2008-09 ... Second player in program nultiple ACC Freshman Team honorees in program history ... Facing FIU (11/10) in her first-career outing, tallied season highs in points (game-high 27), assists (co-game-high five), made field goals (eight), made free FIU (11/10) in her first-career outing, tallied season highs in points (game-high 27), assists (co-game-high five), made field goals (eight), made free throws (eight), free-throw attempts (11) and minutes (team-high 35), adding a co-game-high three steals ... Scored a game-best 21 points and shot throws (eignt), free-throw attempts (11) and minutes (team-nigh 35), adding a co-game-nigh firree steals ... Scored a game-best 21 points and shot 4-of-8 from 3-point range against Vermont (11/12) ... Had 10 points and went 5-of-5 at the line at Colorado (11/18) ... Notched 13 points and four assists versus New Orleans (11/21) ... Posted 16 points, shooting 6-of-11 from the floor and 3-of-6 beyond the arc, to go along with a team-leading four assists against Maine (11/24) ... Registered a team-high 21 points, shooting 8-of-15 from the field and 3-of-4 from deep, versus No. 15/15 Maryland (11/26) to cap her double-digit scoring streak ... Notched 12 points and shot 6-of-8 from the stripe in the win over No. 20/23 Kentucky (12/10) ... Scored a game-best 18 points on 8-of-13 shooting and had a co-game-high five assists, tying her top mark, against Alabama State (12/15) ... Tallied 10 points, four assists and a season- and team-high four steals versus Sacramento State (12/18) ... Amassed 24 points, a thenbeyond the arc and 4-of-4 at the line ... Had 11 points and went 6-of-7 at the line at No. 13/12 Florida State (1/11) ... Turned in a 14-point performance at Clemson (1/14) ... Posted a game-high three

2018-19 Opposition at FIU R FIU 27 21 10 13 25 0 Vermont at Colorado New Orleans Marquette at Iowa State Nebraska Maine Maryland Michigan State 21 Temple at Purdue St. John's Colorado New Orleans MD Eastern Shore Kentucky Alabama State vs. Sacramento State vs. Vanderbilt vs. Southern Illinois vs. Alabama 21 Bethune-Cookman Florida A&M Central Michigan Duke at Notre Dame Virginia Tech at Wake Forest Clemson 13 Wake Forest at Florida State at Clemson 20 24 12 17 17 21 14 7 at Duke Syracuse North Carolina at Syracuse Boston College at Boston College Louisville at Virginia Tech at Florida State at North Carolina Virginia Notre Dame at Pittsburgh NC State Florida State Pittsburgh at Virginia at Georgia Tech Virginia Tech at Louisville 10 at Virginia Tech Florida State Georgia Tech 18 vs. Wake Forest at NC State vs. Florida State vs. Quinnipiac

Gray Season / Career Highs Points

Season: 25, vs. Stephen F. Austin, 11/9/18 Career: 27, vs. FIU, 11/10/17 24, vs. Clemson, 11/10/19 ACC:

Rebounds

Season: 6, vs. Alabama, 12/21/18 Career: 7, vs. NC State, 2/8/18 7, vs. NC State, 2/8/18 ACC:

Assists

Season: 6\*, vs. North Carolina, 1/20/19 Career: 6\*, vs. North Carolina, 1/20/19 ACC: 6, vs. North Carolina, 1/20/19

Steals

Season: 4\*, vs. Florida State, 2/24/19 Career: 4\*, vs. Florida State, 2/24/19 ACC: 4\*, vs. Florida State, 2/24/19

Blocks Career: N/A

Field Goals Made

Season: 9, vs. Stephen F. Austin, 11/9/18 Career: 9, vs. Stephen F. Austin, 11/9/18 ACC: 7\*, vs. Georgia Tech, 2/28/19

Field Goal Attempts

Season: 18\*, at Florida State, 1/31/19 Career: 18\*, at Florida State, 1/31/19 18\*, at Florida State, 1/31/19

Free Throws Made

Season: 10\*, vs. Boston College, 1/27/19 Career: 10\*, vs. Boston College, 1/27/19 10\*, vs. Boston College, 1/27/19

Free Throw Attempts

Season: 11\*, vs. Boston College, 1/27/19 Career: 11\*, vs. Boston College, 1/27/19 ACC: 11\*, vs. Boston College, 1/27/19

3-Point Field Goals Made

Season: 6, at Virginia Tech, 2/21/19 Career: 6, at Virginia Tech, 2/21/19 ACC: 6, at Virginia Tech, 2/21/19
3-Point Field Goal Attempts

Season: 10, at Virginia Tech, 2/21/19

Career: 10, at Virginia Tech, 2/21/19 10, at Virginia Tech, 2/21/19

**Minutes** 

Season: 37\*, at Florida State, 1/31/19 Career: 37\*, at Florida State, 1/31/19 ACC: 37\*, at Florida State, 1/31/19

\* Recorded more than once with most recent listed

beyond the arc and 4-of-4 at the line ... Had 11 points and with 0-of-7 at the line at No. 1512 Plotted a state (1717) ... Tortled of a tream-leading four assists in a game-high 34 minutes against fourth-ranked Louisville (1/25) ... Logged 14 points at North Carolina (2/4) ... Tied for the team lead with a season-high seven rebounds in the victory over No. 23/23 NC State (2/8) ... Turned in a team-leading and season-high-tying five assists in a team-best 30 minutes, adding a trio of steals, against No. 12/12 Florida State (2/11) ... Compiled 17 points on 6-of-10 shooting, including a 4-of-6 mark from 3-point range, and dished out a season-high-tying five assists versus Pittsburgh (2/15) ... At Georgia Tech (2/22), notched team highs in points (18), steals (three) and minutes (33), connecting on 4-of-7 3-pointers ... Recorded 15 points in a team-best and season-high-typing five assists and season-high-typing five assists to the control of the following and the first of the first tying 35 minutes against No. 11/11 Florida State (3/2) in the ACC Tournament quarterfinals ... In the season finale, scored 10 points versus Quinnipiac (3/17) in the NCAA Tournament opening round.

High School: Graduated from SHABACH! Christian Academy Homeschool and played basketball for National Christian Academy ... Listed by ProspectsNation.com as a four-star recruit, the No. 60 overall player and the No. 16 point guard ... Ranked as a four star prospect and the No. 69 prospect in the country by espnW HoopGurlz, as well as the No. 14 point guard and third-best player in Maryland ... Two-time Washington Post First Team All-Met selection and a McDonald's All-American Game nominee ... Averaged 18.9 points per game as a senior, helping her team to a 25-7 record and a No. 3 finish in the Washington Post's area rankings ... Tabbed as the Maryland Gatorade Player of the Year and a USA TODAY First Team All-State pick as a junior ... Logged 18.1 points, 4.2 assists, as her team finished a perfect 30-0 ... Attended Capital Christian Academy as a freshman ... Member of the honor society ... Played on the AAU circuit with the Fairfax Stars and won the Nike EYBL championship in 2015 ... Dante Taylor, a 2013 McDonald's All-American, also played for National Christian Academy, as did Kevin Durant for his first two years of high school.

Personal: Full name is Mykea Denise Gray ... First name is pronounced My-KEY-Uh ... Nickname is Kea ... Born May 19, 1998 ... Parents are Michael II and Nakia Gray ... Father is a realtor and mother is a lawyer ... Has a younger brother, Michael III ... Intends to major in criminal justice ... Career goal is to be an FBI agent ... Enjoys dancing and listening to music ... Favorite athlete is Kyrie Irving because of how difficult he is to guard ... Best sports memory is hitting a gamé-winning shot at the buzzer while playing up in age as a seventh grader and hugging her dad afterwards ... Chose Miami because it was the best school she visited in terms of the combination of academics and basketball ... Committed to Miami over DePaul, George Washington, Georgia, Penn State, Rhode Island, Seton Hall, USF and Temple.

CAREE	R S	TAT	STIC	s		Total			3-Po	int		Free	Throw	vs		Reb	ounds	;						Sco	ring
Year	GP	GS	Min	Avg	FG	FGA	Pct	FG	FGA	Pct	FT	FTA	Pct	Off	Def	Tot	Avg	PF	FO	Ast	то	Blk	Stl	Pts	Avg
2017-18	32	32	830	25.9	121	335	.361	48	152	.316	83	111	.748	8	44	52	1.6	74	0	74	86	0	45	373	11.7
2018-19	30	30	829	27.6	124	298	.416	58	156	.372	83	109	.761	6	55	61	2.0	62	0	70	84	0	39	389	13.0
TOTAL	62	62	1659	26.8	245	633	.387	106	308	.344	166	220	.755	14	99	113	1.8	136	0	144	170	0	84	762	12.3





# **DESTINY HARDEN**

#33

SOPHOMORE | FORWARD | 6-0

# Chicago, III. | West Virginia | Morgan Park

- Sitting out the 2018-19 season in accordance with NCAA transfer rules after joining the Hurricanes following one season at West Virginia University
- Shot 50 percent over five 2018 WNIT games, helping the Mountaineers reach the tournament semifinals
- The first player Katie Meier has signed at Miami who hails from her home state of Illinois
- Versatile, threatening player who will almost always mimic the opponent's best player as Miami prepares for games
- One of the Hurricanes' best one-one-one players and isolation scorers

As a Freshman at West Virginia (2017-18): Played in 35 of 37 games ... Averaged 2.5 points and 1.5 rebounds in 8.2 minutes per game, shooting 44.3 percent from the floor ... Made her collegiate debut against Central Connecticut State (11/10), notching seven points and a season-high four steals in 18 minutes ... Tallied co-season-highs in points (eight), rebounds (six), blocks (two) and free throws made (four) in 18 minutes of action versus Sacramento State (11/14) ... Totaled six points on 3-of-3 shooting against North Florida (11/19), adding two steals and tying her season highs in rebounds (six) and blocks (two) ... Logged six points and two steals in a season-high 20 minutes versus Coppin State (12/10) ... Posted a season-high-tying eight points against Radford (12/16), finishing 4-of-4 at the line and notching two assists in 18 minutes ... Tallied a season-best three

2017-18 (at West Virginia) Opposition
Central Connecticut State
Sacramento State North Florida vs. Butler vs. Drexel vs. Virginia Tech at Texas A&M Pittsburgh Coppin State vs. Radford Morgan State Morehead State at TCU at Texas Kansas State Iowa State at Kansas TCU at Oklahoma State at Iowa State Texas Tech Baylor at Oklahoma Texas at Texas Tech at Kansas State Oklahoma State vs. Texas Bucknell St. Joseph's James Madison

Harden Career Highs (Recorded at West Virginia University)
Points Career: 8#\*, vs. St. Joseph's, 3/18/18 Rebounds Career: 6\*, vs. North Florida, 11/19/17 Career: 3, vs. Morgan State, 12/18/17 Career: 4#\*, vs. Bucknell, 3/15/18 **Blocked Shots** Career: 2\*, vs. Morehead State, 12/21/17 Field Goals Made Career: 4#\*, vs. St. Joseph's, 3/18/18 **Field Goal Attempts** Career: 7#\*, vs. Bucknell, 3/15/18
Free Throws Made Career: 4\*, vs. Kansas, 2/14/18 Free Throw Attempts Career: 9, vs. Kansas, 2/14/18

3-Point Field Goals Made Career: N/A 3-Point Field Goal Attempts Career: N/A Minutes Career: 20, vs. Coppin State, 12/10/17 Recorded more than once with most recent listed

steals in 18 minutes of action versus Morgan State (12/18) ... Recorded two assists and a co-season-high two blocks against Morehead State (12/21) ... Scored six points on 3-of-3 shooting and added two steals at eighth-ranked Texas (12/31) ... Scored five points at Oklahoma (2/3) ... At Kansas (2/14), scored six points and shot 4-of-9 at the stripe, tying her season high in makes and setting a top mark in attempts ... In the WNIT Round of 64 against Bucknell, equaled her season bests in points (eight), made field goals (four) and steals (four) ... Again scored eight points and made four field goals, this time on five attempts, in the WNIT Round of 32 versus St. Joseph's (3/18) ... Made her final appearance for the Mountaineers against Virginia Tech (3/28) in the WNIT semifinals.

High School: Graduated from Morgan Park High School ... Listed by ProspectsNation.com as a four-star recruit ... Ranked by espnW HoopGurlz as a three-star prospect and the No. 19 wing player in the class ... McDonald's All-American Game nominee ... Averaged 18.0 points, 8.0 rebounds and 4.0 assists as a senior, leading her team to a regional title ... Finished No. 11 in Illinois Ms. Basketball voting ... Earned Champaign-Urbana News-Gazette First Team All-State, Chicago Tribune Second Team All-State and USA TODAY All-USA Illinois Second Team honors ... Also garnered IBCA 3A/4A Third Team All-State and Daily Southtown First Team All-Area distinction ... As a junior, averaged 13.2 points and 11.4 rebounds per game ... Received Champaign-Urbana News-Gazette Second Team All-State, IBCA 3A/4A Second Team All-State and USA TODAY All-USA Illinois Second Team accolades... Also logged Chicago Tribune All-State Special Mention and Daily Southtown Second Team All-Area honors ... Played varsity all four years of high school, including at Christ the King Jesuit College Prep as a freshman ... Played on the Nike EYBL circuit with the Mac Irvin Fire ... Multiple NFL and MLB players also attended Morgan Park, as did Mae Jemison, the first African-American woman to go to space, and musician Jermih.

**Personal:** Full name is Lorraine Harden ... Nickname is Des ... Born Sept. 24, 1998 ... Parents are Lamar Harden and Tyesa Chambers ... Has an older sister (Daija), an older brother (Daijon), two younger sisters (Dovion and Demaria) and a younger brother (Darius) ... Favorite athlete is Dwyane Wade ... Best sports memory is scoring a game-winning basket in overtime of an AAU game in North Carolina in 2016 with Katie Meier watching ... Chose Miami because the coaches made her feel comfortable and she felt it would help her go far as a basketball player ... Committed to Miami over Marquette, among many others.

CA	REE	RS	ΤΑΤΙ	STIC	s		Total			3-Poi	nt		Free	Throw	s		Reb	ounds							Sco	oring
Yea	ır	GP	GS	Min	Avg	FG	FGA	Pct	FG	FGA	Pct	FT	FTA	Pct	Off	Def	Tot	Avg	PF	FO	Ast	TO	Blk	Stl	Pts	Avg
2017	7-18*	35	0	286	8.2	35	79	.443	0	0	.000	18	41	.439	25	26	51	1.5	34	0	12	23	10	19	88	2.5
2018	3-19																									
TOT	AL	35	0	286	8.2	35	79	.443	0	0	.000	18	41	.439	25	26	51	1.5	34	0	12	23	10	19	88	2.5
* - a	t Wes	t Virg	ginia	Univers	sity																					





# **EMESE HOF**

SENIOR | FORWARD/CENTER | 6-3

#21

# Utrecht, Netherlands | Caland Lyceum

One of two three-time All-ACC Academic Team program honorees in history, along with Stefanie Yderstrom (2011-13)

- Has logged 13 20-point outings, 14 double-doubles 16 and double-digit rebounding games in her career

- This season alone, has totaled nine 20-point showings, nine doubledoubles and 10 double-digit rebounding outings

 In Miami's victory at No. 13/14 Syracuse (1/23/19). tied the school record with an 11-of-11 ledger at the free throw line, becoming the third Hurricane-fourth occurrence-to reach that mark and the first since Tamara James on 12/2/05

Set ACC career highs in points (25), made field

goals (10) and assists (five), while tying her top mark in steals (three) in the Hurricanes' victory at secondranked Louisville (2/17/19)

2018-19 2017-18 Opposition FIU 7 7 7 10 9 8 14 10 10 at Colorado New Orleans Maine 10 2 5 9 5 7 10 10 6 5 Maryland Michigan State St. John's Kentucky Alabama State Temple 25 7 10 vs. Sacramento State vs. Southern Illinois Bethune-Cookman 8 11 7 10 6 5 1 11 4 at Notre Dame 10 6 7 2 11 7 6 5 9 9 13 13 11 7 3 8 23 3 11 Wake Forest at Florida State at Clemson Syracuse at Boston College North Carolina at Syracuse Boston College 20 Louisville at Virginia Tech at North Carolina NC State at Florida State Virginia Notre Dame Florida State at Pittsburgh at Louisville at Virginia Tech Pittsburgh at Virginia at Georgia Tech Florida State Georgia Tech at NC State 6

Opposition vs. Albany Charlotte at St. John's at Ohio State Old Dominion Loyola Chicago at FIU Coppin State Maine Florida State at Pittsburgh at NC State Notre Dame Virginia Tech at Louisville at Syracuse North Carolina Boston College at Wake Forest at Florida State Virginia Clemson at Duke at Virginia Tech Georgia Tech vs. Georgia Tech

Wright State Bethune-Cookmar at Old Dominion 8 7 15 7 6 6 5 3 4 14 2 at Loyola Chicago at Charlotte Milwaukee La Salle Illinois Coppin State UMass Lowell vs. Baylor vs. Indiana FIU NC State at Virginia Pittsburgh at Clemson Wake Forest at North Carolina Florida State at Virginia Tech Syracuse at Boston College Duke at Georgia Tech at Notre Dame Virginia Tech Louisville at Florida State vs. South Dakota State 17

Opposition

Hof Season / Career Highs **Points** 

Season: 25\*, at Louisville, 2/17/19 26, vs. Indiana, 12/20/15 Career: 25, at Louisville, 2/17/19

ACC: Rebounds

Season: 14, at Purdue, 11/29/18 15, at Charlotte, 11/23/15 13\*, vs. Notre Dame, 2/7/19

Season: 6, vs. Central Michigan, 12/30/18 Career: 6, vs. Central Michigan, 12/30/18 5, at Louisville, 2/17/19

Steals

Season: 3\*, at Louisville, 2/17/19 Career: 4, vs. La Salle, 11/29/15 ACC: 3\*, at Louisville, 2/17/19

**Blocked Shots** 

Season: 5\*, vs. Clemson, 11/10/19 Career: 5\*, vs. Clemson, 11/10/19 5, vs. Clemson, 11/10/19

Field Goals Made

Season: 11\*, vs. Vanderbilt, 12/20/18 Career: 11\*, vs. Vanderbilt, 12/20/18 ACC: 10, at Louisville, 2/17/19

Field Goal Attempts

Season: 17, at Purdue, 11/29/18 Career: 17, at Purdue, 11/29/18 16, at Louisville, 2/17/19 ACC:

Free Throws Made

Season: 11, at Syracuse, 1/23/19 Career: 11, at Syracuse, 1/23/19 11, at Syracuse, 1/23/19

Free Throw Attempts

Season: 11, at Syracuse, 1/23/19 Career: 11\*, at Syracuse, 1/23/19 ACC: 11\*, at Syracuse, 1/23/19

3-Point Field Goals Made Career: N/A

3-Point Field Goals Attempts

Career: 1!\*, vs. Florida State, 3/2/18

Minutes

Season: 36\*, vs. Notre Dame, 2/7/19 Career: 36\*, vs. Notre Dame, 2/7/19 36, vs. Notre Dame, 2/7/19

\* Recorded more than once with most recent listed

Opposition at FIU Stephen F. Austin Hartford Marquette at Iowa State Nebraska at Purdue Colorado New Orleans MD Eastern Shore vs. Vanderbilt vs. Alabama Florida A&M Central Michigan Virginia Tech at Wake Forest at Duke

vs. Florida State vs. Duke FGCU Quinnipiac

on 2/18/19 for her performance against the Cardinals, which also featured a co-team-high seven rebounds, zero turnovers and 12 fourth-quarter points - Named to the six-player Preseason WNIT All-Tournament Team after shooting 62.9 percent and averaging 12.8 points, 8.3 rebounds and 3.3 blocks over four games

- Lone Hurricane to shoot over 81 percent in a game on 10-plus attempts four times and only one to shoot greater than 83 percent on 10-plus attempts three times

- Earned espnW National Player of the Week, College Sport Madness National Player of the Week and ACC Player of the Week

- After becoming the 27th Hurricane to eclipse 1,000 career points in Miami's victory at Duke (1/17/19), currently sits No. 19 on the program's all-time list

- Currently sits in second place on Miami's career blocks leaderboard and is one of eight Hurricanes to reach triple digits

- In the triumph at second-ranked Louisville (2/17/19) moved into the top five on the Hurricanes' single-season blocks list and now

- Registered a career-high five blocked shots against Stephen F. Austin (11/9/18) to become the first Hurricane with five in a game since Erykah Davenport at Loyola Chicago on 11/21/15, then repeated the feat nine days later at lowa State (11/18/18)

- At Purdue (11/29/18), posted career highs in field goals made (11) and attempted (17), as well as minutes (36), while finishing one shy of her top total in points and rebounds, with 25 and 14, respectively

- Tallied a game-best 21 points on 9-of-15 shooting to go along with 13 rebounds and four blocks in a career-high-tying 36 minutes to help Miami defeat fourth-ranked Notre Dame (2/7/19)

- Tied for fifth in field goal percentage (60.0 percent, 15-of-25) and ninth in scoring (17.0) at the 2018 ACC Tournament - Tied for third in field goal percentage (71.4 percent, 15-of-21) at the 2016 ACC Tournament

- Logged 15 rebounds in the fifth game of her career, the most by a Miami freshman in a game away from home during the Katie Meier era

- Although she played with fellow Hurricane freshman Laura Cornelius in the Netherlands, the two made independent decisions to attend Miami

- Played through a significant ankle injury in 2016-17 and then served as a point forward in 2017-18 due to the team's youth at the point guard position

- Has tremendous touch for a post player, shares the ball as well as any Hurricane and plays with great flow to her game

- Experienced player has extended her offensive game to 15 feet and is a high-level defender

As a Senior (2018-19): espnW National Player of the Week (2/18) ... College Sports Madness National Player of the Week (2/18) ... ACC Player of the Week (2/18) ... Preseason WNIT All-Tournament Team ... Florida Sunshine Classic All-Tournament Team ... NCAA.com Starting Five (2/20)

As a Junior (2017-18): All-ACC Academic Team

Team co-captain played in 29 of 32 games, missing two due to injury and one with a fever ... Started 25 contests, including each of the final 11 ... Tallied three double-doubles, second-most on the team ... Recorded double-digit points 11 times, with 16-plus four times and 20-plus three times ... Logged seven-plus rebounds on nine occasions, reaching double figures in four outings ... Notched multiple blocks 10 times, with three-plus in five contests ... Led Miami in blocks (1.4) and ranked second in rebounding (5.4), offensive rebounding (2.1) and field goal percentage (52.5) ... Placed third on the team in scoring (9.0) and made field goals (106), as well as fourth in both free throws made (49) and attempted (72) ... Led or co-led the team in blocks 15 times, rebounding eight times and scoring four times ... Tied for the best single-game field goal percentage among Hurricanes at 83.3 (10-of-12) and was one of two Miami players to make six free throws in a game without a miss ... Recorded two of the three four-block games by a Hurricane ... Tied for the third-most made field goals (nine) in ACC Tournament game in program history ... Ranked eighth in the ACC in field goal percentage and ninth in blocked shots ... Placed sixth in the league in ACC-only blocks (1.5) and tied for eighth in ACC-only field goal percentage (50.0) ... Ranked fifth in field goal percentage (60.0, 15-of-25) and ninth in scoring (17.0) at the ACC Tournament ... Became the eighth Hurricane with over 100 career blocks and ended the season in sixth place with 113 ... Became the second three-time All-ACC Academic Team honoree in program history ... Missed two of the first four games with an injury ... Pulled down a game-high nine rebounds in the victory over Michigan State (11/30) ... Notched a double-double with 13 points and a co-game-high 10 rebounds against Alabama State (12/15), also setting season highs in assists (three) and free-throw attempts (eight) ... Registered her second consecutive double-double with a game-high 21 points and co-game-high 10 rebounds versus Sacramento State (12/18),

# **EMESE HOF**



adding a season- and game-high four blocks while shooting 10-of-12, setting a career high in makes ... Finished with nine points, a co-team-leading six boards and a game-high two blocks against Southern Illinois (12/20) ... Tied for the team lead with a season-best three steals in the triumph over No. 14/15 Duke (12/31) ... In a career-high 33 minutes at second-ranked Notre Dame (1/4), totaled 14 points, a game- and season-high-tying three steals and a team-best two blocks ... Scored a team-best 14 points on 7-of-9 shooting, adding a co-team-high five boards and game-leading four blocked shots in a team-leading 31 minutes at Clemson (1/14) ... Co-led the team with a season-high-tying three assists in the victory over Syracuse (1/18) ... Did not play at Boston College (1/21) due to a fever ... Returned to the court with a team-high 20 points against fourth-ranked Louisville (1/25), shooting 7-of-9 from the floor and 6-of-6 at the line, setting a season high in made free throws ... Matched her season high with three assists at North Carolina (2/4) ... In a career-high-tying and team-leading 33 minutes in the triumph over No. 23/23 NC made free throws ... Matched her season high with three assists at North Carolina (2/4) ... In a career-ingn-tying and team-leading 33 minutes in the triumph over No. 23/23 No. State (2/8), scored 13 points and led all players with three blocks ... Registered 11 points and a game-best eight boards to go along with a co-game-high two blocked shots versus Pittsburgh (2/15) ... Recorded a double-double with 13 points and a season-best 12 rebounds at Virginia (2/18), adding a game-high three blocks ... Tied for the game lead with three blocks at Georgia Tech (2/22) ... Pulled down a co-team-high eight boards in the home finale against Virginia Tech (2/25) ... Scored 13 points and shot 6-of-9 in 30 minutes of action in the win over Wake Forest (3/1) in the ACC Tournament second round ... Logged a game-high 21 points on 9-of-16 shooting and a team-best two blocks versus No. 11/11 Florida State (3/2) in the ACC Tournament quarterfinals ... Posted 16 points on 6-of-11 shooting and seven boards to go along with a co-season- and co-game-high three steals in a career-high-tying 33 minutes in the NCAA Tournament Round of 64 against Quinnipiac (3/17).

### As a Sophomore (2016-17): All-ACC Academic Team

Played in 31 of 33 games, making three starts ... Registered double-digit points eight times ... Led Miami in blocked shots (31) ... Placed third in field goal percentage (min. 1 FGM per game, 51.5), rebounding (4.1) and defensive rebounding (2.8) ... Also ranked fifth on the team in offensive rebounding (1.4) and free throws attempted (45), plus tied for fifth per garne, 51.3), rebounding (4.1) and detensive rebounding (2.5). ... Also ranked littri of the team in offensive rebounding (1.4) and free throws attempted (43), plus tied for littri in field goals made (87) ... Topped Miami in scoring once, led or co-led the Hurricanes in rebounding seven times and tied for the lead in assists once ... Tied for No. 13 in the ACC in blocks per game (1.0) ... In ACC play only, shot 53.8 percent, good for the seventh-best mark in the conference ... Also tied for No. 13 in ACC-only acion with 1.1 blocks per outing ... Logged eight points and five rebounds in the home opener against Charlotte (11/16) ... Missed Miami's game at St. John's (11/20) due to her participation in the 2017 FIBA EuroBasket Qualifiers with the Dutch National Team and then did not play in the following game versus Grambling State (11/25) due to injury ... Recorded a co-season-high three blocked shots, good for the game lead, against Loyola Chicago (12/6) ... Had eight points and six rebounds versus Coppin State (12/19) ... Registered 12 points on 5-of-7 shooting to go along with six rebounds and a game-best two blocks against seventh-ranked Florida State (12/29) ... Notched eight points and a career-high-tying four assists, matching the team high, at Pittsburgh (1/2) ... Posted 11 points and a team-leading six rebounds in a co-season-best 26 minutes versus No. 7/6 Notre Dame (1/8) ... Logged a co-season-best 14 points to go along with a team- and season-high seven rebounds against No. 15/16 Virginia Tech (1/11), connecing on a season-high seven field goals ... Totaled 10 points on 5-of-7 shooting, plus five rebounds, in a season-high-tying 26 minutes of action at No. 9/8 Louisville (1/15) ... Scored in double figures for the fourth straight game with a co-team-best 12 points at RV/No. 24 Syracuse (1/22) in her first start of the year ... Started against North Carolina (1/26) and finished with eight points, five rebounds and a game-high two blocked shots ... Pulled down a season-best nine rebounds at Wake Forest (2/2) to lead all Hurricanes ... Tied for the team lead with five boards at fifth-ranked a gaine-high two blocked shots. ... Fulled own a season-best filler lebounds and twake Folest (2/2) to lead all Full clauses. ... Fulled own a season-best filler lebounds and season-best three steals, tied for the game lead, at No. 13/14 Duke (2/19) ... Recorded 12 points, six rebounds and a co-game-high two blocks at Virginia Tech (2/23) ... Blocked a co-season-high three shots, good for the game lead, and grabbed six boards against Georgia Tech (2/26) ... Shot 7-of-11 in the ACC Tournament opener versus Georgia Tech (3/2), tying season bests in field goals made, points (14) and blocked shots (three), leading all players in blocks ... Tallied a season-high-tying 14 points against FGCU (3/18) in the opening round of the NCAA Tournament.

As a Freshman (2015-16): All-ACC Academic Team
Played in all 33 games, starting 12 of them ... Scored in double figures 12 times and tallied a pair of double-doubles ... Led the Hurricanes in field goal percentage (54.2), offensive rebounding (2.2) blocked shots (42) ... Ranked second on the team in rebounding (5.5), free throws made (50) and free throws attempted (81) ... Fourth on Miami in scoring (8.6) and field goals made (117) ... Scored the most points (26) and tied for the most rebounds (15) by a Hurricane all season ... Recorded the fourth-best single-season field goal percentage in program history, as well as the No. 10 single-season blocks total ... Tied the program record with four blocked shots in an NCAA Tournament game ... Became the first Hurricane in the Katie Meier era to log 15 rebounds in a game away from home ... Ranked fifth in the ACC in field goal percentage ... Also finished No. 11 in the ACC in blocked shots (1.3) and tied for No. 12 in conference-only games (1.1) ... Ranked second among ACC freshmen in both field goal percentage and blocked shots ... Also finished sixth among ACC freshmen in rebounding and No. 12 (min. 10 games played) in scoring ... Tied for the third-best field goal percentage at the 2016 ACC Tournament (71.4, 15-of-21) ... Made her Miami debut with six points and eight rebounds versus Wright State (11/13) ... Recorded eight points, the first three steals of her career and her first multi-block game at Old Dominion (11/17) ... Tallied her first double-digit scoring game with 14 points at Loyola Chicago (11/21), shooting 6-of-6 from the floor and 2-of-2 at the line, to go along with seven rebounds ... Registered her first double-double with 11 points and a season- and game-high 15 rebounds at Charlotte (11/23) ... Against La Salle (11/29), scored 12 points, shot 4-of-4 at the stripe and set season highs in assists (four) and steals (four) ... Logged 13 points on 6-of-10 shooting in the win over Illinois (12/2) ... Posted 11 points versus UMass Lowell (12/6) ... In the first start of her career, against Indiana (12/20), poured in a team-high 26 points and a game-high 14 rebounds for her second-career double-double, while shooting 10-of-13 from the floor and 6-of-7 from the line ... Recorded eight points, eight rebounds and a game-high four steals against Pittsburgh (1/7) ... Shot 5-of-5 in the victory at North Carolina (1/17) to finish with 10 points ... Tallied 12 poin and field goals made (117) ... Scored the most points (26) and tied for the most rebounds (15) by a Hurricane all season ... Recorded the fourth-best single-season field goal the NCAA Tournament against South Dakota State (3/19).

High School/Prior to Miami: Graduated from Caland Lyceum ... Played for CTO Amsterdam in the Women's First Division in the Netherlands ... Listed by ProspectsNation. High School/Prior to Miami: Graduated from Caland Lyceum ... Played for CTO Amsterdam in the Women's First Division in the Netherlands ... Listed by ProspectsNation. com as a four-star recruit and the No. 14 international prospect in her class, including fifth among post players ... Named to the Women's First Division All-Star Team in 2015 and helped lead the team to the playoff semifinals ... Set the CTO Amsterdam career records for rebound and blocks, while ranking second in points and steals, as well as fourth in assists ... At the FIBA U19 World Championship in July 2015, ranked in the top five of the tournament in six different categories, finishing second in average efficiency rating (24.4) and free throw percentage (83.3), third in field goal percentage (51.8), fourth in both scoring (16.9) and rebounding (10.0) and fifth in blocks (2.1) ... Selected to the All-Star Five at the FIBA U20 European Championship Division A in July 2015 after helping the Netherlands win the bronze medal, the nation's first top-flight medal at the European Championship, regardless of age or gender ... Led all players in the tournament in field goal percentage (55.0), tied for third in double-doubles (three), ranked fourth in scoring (14.8) and finished fifth in both rebounding (7.9) and blocks (1.4) ... Finished fifth in blocks (1.1) and sixth in rebounding (7.9) at the FIBA U18 European Championship Division A in July 2014 ... Ranked fourth in field goal percentage (43.2), sixth in blocks (1.2) and seventh in offensive rebounds (3.0) at the FIBA U18 European Championship Division A in July 2013 ... Averaged a double-double with 13.7 points and 11.7 rebounds in the FIBA U16 European Championship in July 2012 ... Also participated in four other FIBA competitions from 2011-15 for a total of pipe. competitions from 2011-15, for a total of nine.

Personal: Full name is Emese Eva Hof ... Name is pronounced Uh-MASE-Uh HOFF ... Nickname is Mese ... Born May 29, 1996 ... Parents are Ed Hof and Lia Mourits ... Father is an ICT system analyst and mother runs a physiotherapy practice ... Has an older sister, Roos, and a younger brother, Rik ... Parents both played basketball and sister plays professionally in the Netherlands ... Major is undecided ... Favorite athlete is Elena Delle Donne of the Chicago Sky ... Best sports memory is winning the bronze medal at the 2015 U20 FIBA European Championship Division A ... Chose Miami because she felt it would help her grow on and off the court, as well as its academic quality and scenic campus ... Committed to Miami over Syracuse and Vanderbilt.

CAREE	R ST	ΙΤΑΤΙ	STIC	s		Total			3-Poi	int		Free	Throw	ıs		Reb	ounds	;						Sco	ring
Year	GP	GS	Min	Avg	FG	FGA	Pct	FG	FGA	Pct	FT	FTA	Pct	Off	Def	Tot	Avg	PF	FO	Ast	то	Blk	StI	Pts	Avg
2015-16	33	12	631	19.1	117	216	.542	0	1	.000	50	81	.617	73	107	180	5.5	88	1	24	57	42	25	284	8.6
2016-17	31	3	510	16.5	87	169	.515	0	1	.000	27	45	.600	42	86	128	4.1	84	4	26	41	31	15	201	6.5
2017-18	29	25	649	22.4	106	202	.525	0	1	.000	49	72	.681	52	106	158	5.4	80	1	30	49	40	23	261	9.0
2018-19	30	30	840	28.0	169	290	.583	0	0	.000	80	116	.690	100	150	250	8.3	75	0	55	68	63	22	418	13.9
TOTAL	123	70	2630	21.4	479	877	.546	0	3	.000	206	314	.656	267	449	716	5.8	327	6	135	215	176	85	1164	9.5





# **JAMIR HUSTON**

#15

FRESHMAN | FORWARD | 6-0

# Cleveland, Ohio | John Hay

- Pulled down nine rebounds in 17 minutes at FIU (11/6/18) in the first game of her collegiate career
- Scored double-digit points for the first time in the Hurricanes' victory over Florida A&M (12/28/18)
- The first player from Ohio whom Katie Meier has signed at Miami and the second she has coached, joining Selena Eskinazi-Budge, a member of her first team in 2005-06
- The lone true freshman on Miami's roster and one of two newcomers, along with transfer Destiny Harden
- A versatile player and tremendous offensive rebounder with a strong lower body who brings similar energy to Morgan Stroman, a two-time All-ACC honoree at Miami
- Possesses the ability to fit at multiple spots in Miami's press defensively and can play in the team's up-tempo system

**High School:** Graduated from John Hay High School ... Tabbed as a three-star recruit and the No. 14 wing prospect in the nation by espnW HoopGurlz ... One of just 11 McDonald's All-American Game nominees from Ohio ... Averaged 20.4 points, 11.5 rebounds, 2.2 assists and 4.1

steals as a senior ... Won league MVP, as well as earned Cleveland.com First Team All-Star, OPSWA DI First Team All-District and OPSWA Second Team All-Ohio accolades ... Aided her team to an 18-3 record and a conference championship, district semifinal berth and its first city title ... Attended Shaker Heights High School her first three years at the prep level ... Averaged 13.8 points and 12.7 rebounds as a junior, serving as team captain and garnering team MVP distinction ... Tallied 14.9 points per game as a sophomore, receiving OPSWA DI Third Team All-District honors ... Amassed 10.0 points and 9.0 rebounds per game as a freshman ... Helped lead her AAU team, Sports City U, to the championship game of the U.S. Junior Nationals U17 National Championship in National Harbor, Md., in July 2018 ... Served as the NAACP treasurer at Shaker Heights, where she was also a MAC Sister Scholar and mentored local youth through the Student Group on Race Relations ... Four-year honor roll student ... Charles Oakley and Ruben Patterson also attended John Hay, as did multiple ex-NFL players, including Wesley Carroll, a two-time national champion at Miami, and College Football Hall of Famer, John Hicks.

2018-1		_	
Opposition	P	R	<u>A</u>
at FIU	2	9	1
Stephen F. Austin	3	0	1
Hartford	1	2	0
Marquette	0	0	0
at Iowa State	3	3	0
Nebraska	0	3	0
Temple	0	1	0
at Purdue	0	0	0
Colorado	0	1	0
New Orleans	7	6	0
MD Eastern Shore	0	5	2
vs. Vanderbilt	6	1	0
vs. Alabama	8	2	4
Florida A&M	10	4	0
Central Michigan	-	-	-
Virginia Tech	0	1	0
at Wake Forest	0	4	1
Clemson	0	0	0
at Duke	-	-	-
North Carolina	0	0	0
at Syracuse	-	-	-
Boston College	0	1	0
at Florida State	-	-	-
Virginia	0	1	0
Notre Dame	-	-	-
at Pittsburgh	2	2	0
at Louisville	-	-	-
at Virginia Tech	-	-	-
Florida State	-	-	-
Georgia Tech	0	0	0
at NC State	-	-	-

Huston Season / Career Highs Points

Season: 10, vs. Florida A&M, 12/28/18 Career: 10, vs. Florida A&M, 12/28/18

ACC: 2, at Pittsburgh, 2/10/19 **Rebounds** 

Season: 9, at FIU, 11/6/18 Career: 9, at FIU, 11/6/18 ACC: 4, at Wake Forest, 1/6/19

Assists Season: 4, vs. Alabama, 12/21/18 Career: 4, vs. Alabama, 12/21/18

ACC: 1, at Wake Forest, 1/6/19
Steals
Season: 3, vs. Florida A&M, 12/28/18

Season: 3, vs. Florida A&M, 12/28/18 Career: 3, vs. Florida A&M, 12/28/18 ACC: N/A

Blocked Shots
Season: 3, vs. MD Eastern Shore, 12/16/18
Career: 3, vs. MD Eastern Shore, 12/16/18
ACC: N/A

Field Goals Made Season: 4, vs. Alabama, 12/21/18

Season: 4, vs. Alabama, 12/21/18 Career: 4, vs. Alabama, 12/21/18 ACC: N/A

Field Goal Attempts Season: 6, at FIU, 11/6/18 Career: 6, at FIU, 11/6/18 ACC: 2, at Wake Forest, 1/6/19

Free Throws Made
Season: 4, vs. Florida A&M, 12/28/18
Career: 4, vs. Florida A&M, 12/28/18

ACC: 2, at Pittsburgh, 2/10/19
Free Throw Attempts
Season: 6\*, vs. Florida A&M, 12/28/18

Season: 6\*, vs. Florida A&M, 12/28/18 Career: 6\*, vs. Florida A&M, 12/28/18 ACC: 2\*, at Pittsburgh, 2/10/19 **3-Point Field Goals Made** 

Career: N/A
3-Point Field Goals Attempts

Career: N/A Minutes

Season: 19\*, vs. Alabama, 12/21/18 Career: 19\*, vs. Alabama, 12/21/18 ACC: 9, at Wake Forest, 1/6/19

\* Recorded more than once with most recent listed

**Personal:** Full name is Jamir Carolyn Huston ... First name is pronounced Juh-MEER and last name is pronounced HUE-Stin, like the city ... Born Feb. 16, 2000 ... Parents are Monté Driscal and Jacquelyn Huston ... Father is a correctional officer and mother is self-employed ... Has two older brothers, Jacqueri and Jalen, as well as a younger brother, Mason ... Intends to major in business ... Cousin, Denzel Ward, plays for the Cleveland Browns and was the fourth pick in the 2018 NFL Draft ... Has two cousins who are current college athletes; Mike Davis plays basketball at Alderson Broaddus and Asim Rose plays football at Kentucky ... Favorite athlete and role model is LeBron James ... Best sports memory is making a game-winning shot in the district playoffs as a senior ... Committed to Miami over Florida State, Michigan, Michigan State and Purdue.

CAREE	R S	TAT	ISTIC	s		Total			3-Po	int		Free	Throw	/S		Reb	ounds	;						Sco	oring
Year	GP	GS	Min	Avg	FG	FGA	Pct	FG	FGA	Pct	FT	FTA	Pct	Off	Def	Tot	Avg	PF	FO	) Ast	то	Blk	Stl	Pts	Avg
2018-19	22	0	175	8.0	15	37	.405	0	0	.000	12	25	.480	20	25	45	2.0	30	0	9	15	7	13	42	1.9
TOTAL	22	0	175	8.0	15	37	.405	0	0	.000	12	25	.480	20	25	45	2.0	30	0	9	15	7	13	42	1.9





# KELSEY MARSHALL #2

SOPHOMORE | GUARD | 5-9

# Davie, Fla. | Miami Country Day School

- One of four ACC All-Freshman Team honorees in program history, along with Mykea Gray (2017-18), Adrienne Motley (2013-14) and Shenise Johnson (2008-
- Joined teammate Endia Banks and Syracuse's Digna Strautmane as the lone
- freshmen on the 2017-18 All-ACC Academic Team
   Shot 5-of-5 from deep against Virginia, setting a career high in makes and tying for the third-best single-game mark in program history, becoming the third
- Hurricane-fourth occurrence-to make five 3-pointers without a miss First player in the ACC in 2018-19 to connect on five 3-pointers in a game
- Has connected on at least four 3-pointers in six outings so far this season
- Set career highs field-goal attempts (14) and minutes played (31) against Nebraska (11/23/18), as well as tied her career best in in made field goals (six)
- and made 3-pointers (four), finishing with a then-season-high 16 points

   After starting the first 20 games of her sophomore season, came off the bench in Miami's victory at No. 13/14 Syracuse (1/23/19)
- Season highs as a freshman in points (19), rebounds (eight), assists (six), field goals made (six), free throws made (five), free throw attempts (six), 3-point field goals made (four) and minutes (28) all came either at Clemson (1/14/18) or against Virginia Tech (1/28/18)
- Did not play in the 2017-18 season opener due to a family matter
   Miami's first player from Broward County since fellow Davie native Jassany Williams (2013-15)
- Has a winning pédigree, a scorer's mentality and great shooting range, as well as a very high basketball IQ that translates into her ability to find shots
- A confident player who believes she is ready for any challenge and is adaptive to whatever is needed on the floor

2018-19	,			Ш	2017-18			
Opposition	, P	R	Α	Ш	Opposition 2017-10	P	R	Α
at FIU	13	3	2	Ш	FIU		-	<del></del> _
Stephen F. Austin	8	4	3	Ш	Vermont	5	2	3
Hartford	3	2	2	Ш	at Colorado	3	2	2
Marquette	8	8	3	Ш	New Orleans	7	0	1
at Iowa State	6	4	0	Ш	Maine	5	1	0
Nebraska	16	1	1	Ш	Maryland	11	2	0
Temple	17	1	3	Ш	Michigan State	11	2	0
at Purdue	6	2	4	Ш	St. John's	8	1	2
Colorado	9	4	2	Ш	Kentucky	9	4	1
New Orleans	14	2	4	Ш	Alabama State	5	2	0
MD Eastern Shore	3	1	4	Ш	vs. Sacramento State	8	2	0
vs. Vanderbilt	7	1	2	Ш	vs. Southern Illinois	10	5	1
vs. Alabama	13	3	5	Ш	Bethune-Cookman	14	1	3
Florida A&M	17	2	0	Ш	Duke	0	2	0
Central Michigan	12	4	1	Ш	at Notre Dame	2	3	2
Virginia Tech	7	3	3	Ш	Wake Forest	5	3	2
at Wake Forest	6	0	0	Ш	at Florida State	11	1	0
Clemson	9	5	2	Ш	at Clemson	19	3	4
at Duke	0	1	2	Ш	Syracuse	3	1	0
North Carolina	6	2	2	Ш	at Boston College	7	1	2
at Syracuse	9	2	0	Ш	Louisville	11	2	0
Boston College	3	3	0	Ш	at Virginia Tech	14	3	1
at Florida State	6	2	2	Ш	at North Carolina	10	4	2
Virginia	17	1	2	Ш	NC State	14	2	0
Notre Dame	0	1	0	Ш	Florida State	10	1	2
at Pittsburgh	8	0	1	Ш	Pittsburgh	6	3	3
at Louisville	8	5	0	Ш	at Virginia	12	1	0
at Virginia Tech	3	0	0		at Georgia Tech	2	3	0
Florida State	3	1	3		Virginia Tech	17	8	6
Georgia Tech	9	1	0		vs. Wake Forest	3	1	0
at NC State	-	-	-		vs. Florida State	6	1	2

Marshall Season / Career Highs

**Points** 

Season: 17\*, vs. Virginia, 2/3/19 Career: 19, at Clemson, 1/14/18 19, at Clemson, 1/14/18

Rebounds

Season: 8, vs. Marquette, 11/15/18 Career: 8\*, vs. Marquette, 11/15/18 8, vs. Virginia Tech, 2/25/18

Season: 5\*, at Louisville, 2/17/19 Career: 6, vs. Virginia Tech, 2/25/18 6, vs. Virginia Tech, 2/25/18

Steals

Season: 4, at Wake Forest, 1/6/19 Career: 4\*, at Wake Forest, 1/6/19 4, at Wake Forest, 1/6/19

Blocked Shots

Season: 2, vs. Virginia Tech, 1/3/19 Career: 2, vs. Virginia Tech, 1/3/19 ACC: 2, vs. Virginia Tech, 1/3/19

Field Goals Made

Season: 6\*, vs. Florida A&M, 12/28/18
Career: 6\*, vs. Florida A&M, 12/28/18
ACC: 6, vs. Virginia Tech, 2/25/18
Field Goal Attempts

Season: 14, vs. Nebraska, 11/23/18 Career: 14, vs. Nebraska, 11/23/18

ACC: 10\*, vs. Virginia Tech, 2/25/18
Free Throws Made
Season: 2\*, vs. Virginia, 2/3/19 Career: 5, at Clemson, 1/14/18 5, at Clemson, 1/14/18

Free Throw Attempts
Season: 2\*, vs. Virginia, 2/3/19
Career: 6\*, at Clemson, 1/14/18

6, at Clemson, 1/14/18 3-Point Field Goals Made Season: 5, vs. Virginia, 2/3/19

Career: 5, vs. Virginia, 2/3/19 ACC: 5, vs. Virginia, 2/3/19
3-Point Field Goal Attempts

Season: 10, vs. Nebraska, 11/23/18 Career: 10, vs. Nebraska, 11/23/18 7\*, at Florida State, 1/31/19

Minutes

Season: 34, vs. Virginia Tech, 1/3/19 34, vs. Virginia Tech, 1/3/19 34, vs. Virginia Tech, 1/3/19 Career:

As a Freshman (2017-18): Blue Ribbon Panel ACC All-Freshman Team ... All-ACC Academic Team
Played in 31 of 32 games, missing only the opener due to a family matter ... Scored double-digit points 10 times, with nine in a span of
13 ACC games and five coming consecutively, reaching 14 in five outings and 17-plus twice ... Paced Miami in made 3-pointers (51)
and 3-point percentage (min. 1 3PM per game, 32.9) ... Finished third among Hurricanes in free throw percentage (min. 1 FTM per
game, 74.0), as well as fourth in scoring (8.0) and fifth in assists (1.3) ... Led or co-led the team in assists three and in scoring twice
... Logged two of the six occurrences of a Hurricane making four 3-pointers in a game and had the most 3-point attempts (nine) in a game on the season ... Placed seventh in ACC-only action with a 39.4 percent clip from 3-point range ... Finished second among ACC freshmen in made 3-pointers, third in free throw percentage (min. 1 FTM per game) and fifth in 3-point percentage (min. 1 3PM per game), plus sixth in scoring ... In ACC-only action, ranked first among conference freshmen in free throw percentage (min. 1 3PM per game, 82.1), second in 3-point percentage (min. 1 3PM per game, 39.4), third in made 3-pointers (28), fourth in made free throws (23) and fifth in both scoring (8.9) and field goal percentage (min. 2 FGM per game, 41.4) ... Joined classmate Mykea Gray as the third and fourth ACC All-Freshman Team honorees in program history ... One of three freshmen to earn All-ACC Academic Team recognition ... Posted five points, three assists and a season-high four steals in her collegiate debut against Vermont (11/12) ... Logged three steals and shot 4-of-6 at the line, setting a season high in attempts, versus New Orleans (11/21) ... Recorded her first double-digit scoring output against No. 15/15 Maryland (11/26), finishing with 11 points ... Tallied 11 points and shot 3-of-5 from deep, adding two steals, in the win over Michigan State (11/30) ... Registered nine points in the triumph over No. 20/23 Kentucky (12/10) ... Logged 10 points and five boards against Southern Illinois (12/20) ... Totaled 14 points, shot 4-of-8 from 3-point range and added a co-team-high three assists versus Bethune-Cookman (12/28) ... Turned in an 11-point performance at No. 13/12 Florida State (1/11) ... Notched a season and some back 10 suits closured to the company of the state of the season of the state of the season of the state of the season of the se and game-best 19 points along with a co-game-high four assists, then a season high, in 25 minutes at Clemson (1/14), shooting 5-of-7 from the floor, 4-of-5 beyond the arc and 5-of-6 at the line, setting highs in free throws made and attempted ... Scored 11 points against fourth-ranked Louisville (1/25) ... Posted 14 points and a team-high two steals in a season-best 28 minutes of action at Virginia Tech (1/28) ... Posted 14 points and a team-high two steals in a season-best 28 minutes of action at Virginia Tech (1/28) ... Posted 14 points and a team-high two steals in a season-best 28 minutes, chipping in two steals, in the victory over No. 23/23 NC State (2/4) ... Registered 14 points on 5-of-9 shooting in 25 minutes, chipping in two steals, in the victory over No. 23/23 NC State (2/8) ... Capped her five-game streak of scoring in double figures with 10-point showing against No. 12/12 Florida State (2/11) ... Had three assists versus Pittsburgh (2/15) ... Compiled 12 points and shot 3-of-6 from 3-point range at Virginia (2/18) ... In the home finale against Virginia Tech (2/25), logged a game-high 17 points and set season highs in rebounds (team-high eight), assists (game-high six) and made field goals (six), adding a pair of steals in 25 minutes.

High School: Graduated from Miami Country Day School ... Listed by espnW HoopGurlz as a five-star prospect and the No. 44 player in the nation, including the No. 13 guard and third-best Floridian ... Considered a four-star recruit by ProspectsNation.com, which ranked her No. 90 overall, No. 20 among guards and eighth in the state ... Four-year starter, threetime Miami Herald First Team All-Dade selection and a McDonald's All-American Game nominee ... Aided her team to four state titles and the DICK's Nationals crown as both a senior and sophomore ... Served as a captain as a senior and averaged 18.5 points, 7.5 rebounds and 4.5 assists ... Led her team to a 29-1 and No. 1 national ranking in the USA TODAY Super 25 Expert Rankings in 2016-17 ... Posted 17.5 points, 6.2 rebounds and 4.7 assists per outing during a 21-6 junior campaign ... Attended The Sagemont School as a freshman ... Member of the honor roll her senior year ... Miami head football coach Manny Diaz also attended MCDS, as did singer Emily Estefan and actresses Zoë Kravitz and Navi Rawat.

Personal: Full name is Kelsey Allysandra Marshall ... Nickname is Kels ... Born Feb. 26, 1999 ... Parents are Joseph and Myrline Marshall ... Father is a culinary arts teacher and mother is the head manager of a hospital ... Has two older brothers, Khyle and Brandon ... Khyle, a former professional basketball player, was a three-year starter at Butler and played in the 2011 national title game ... Major is undecided ... Enjoys listening to music ... Favorité athlete is LeBron James because he is so versatile and is a hard worker ... Best sports memory is winning the DICK's Nationals title at Madison Square Garden in 2015 ... Chose Miami because of how much she liked the coaches and players when she visited ... Committed to Miami over Illinois and USF.

CARE	CAREER STATISTICS Year GP GS Min Avg FG					Total			3-Poi	int		Free	Throw	/S		Reb	ounds	5						Sco	oring
Year	GF	GS '	Min	Avg	FG	FGA	Pct	FG	FGA	Pct	FT	FTA	Pct	Off	Def	Tot	Avg	PF	FO	Ast	TO	Blk	Stl	Pts	Avg
2017-1	31	0	599	19.3	80	221	.362	51	155	.329	37	50	.740	11	57	68	2.2	49	0	39	49	1	25	248	8.0
2018-1	30	20	712	23.7	87	224	.388	61	159	.384	11	18	.611	5	64	69	2.3	60	1	54	46	5	26	246	8.2
TOTAL	61	20	1311	21.5	167	445	.375	112	314	.357	48	68	.706	16	121	137	2.2	109	1	93	95	6	51	494	8.1





# TAYLOR MASON

#13

SOPHOMORE | GUARD | 5-9

# Decatur, Ga. | Norcross

- Set a career-high 13 points, all in the second half, in the Hurricanes' win over fourth-ranked Notre Dame (2/7/19) after logging five total points in the prior seven contests

- Also set career highs in made field goals (four) and made 3-pointers (two) in the victory against the Fighting Irish

- Reached double-digit points for the first time as a collegian in Miami's ACC road opener at Wake Forest (1/6/19), finishing with 10 points, including eight in the first 12 minutes

- Tallied two more assists (five) in the season opener at FIU (11/6/18) than she did in any game as a freshman in 2017-18

- The lone Miami player without a start to participate in every game last season

- Attended the rival high school of fellow Miami sophomore Endia

- Coached at Norcross by Angie Hembree, who was an assistant under Katie Meier at Miami from 2005-07 and coached Maya Moore in high school

 Defensive stopper is fearless competitor who plays with both speed and poise

 A gritty, gutsy and tough player who has added to her offensive game at all three levels and is expected to have more of an impact in 2018-10

2018-1	9			2017-18
Opposition	P	R	A	Opposition
at FIU	5	1	5	FIU
Stephen F. Austin	7	5	2	Vermont
Hartford	8	3	0	at Colorado
Marquette	3	1	1	New Orleans
Iowa State	9	2	1	Maine
Nebraska	5	5	0	Maryland
Temple	7	3	1	Michigan State
at Purdue	5	4	0	St. John's
Colorado	0	0	2	Kentucky
New Orleans	2	3	2	Alabama State
MD Eastern Shore	2	1	0	vs. Sacramento State
vs. Vanderbilt	2	0	1	vs. Southern Illinois
vs. Alabama	4	4	3	Bethune-Cookman
Florida A&M	1	2	5	Duke
Central Michigan	0	2	1	at Notre Dame
Virginia Tech	0	2	2	Wake Forest
at Wake Forest	10	3	1	at Florida State
Clemson	0	1	0	at Clemson
at Duke	0	2	0	Syracuse
North Carolina	2	1	1	at Boston College
at Syracuse	0	2	2	Louisville
Boston College	1	1	0	at Virginia Tech
at Florida State	2	3	0	at North Carolina
Virginia	0	0	3	NC State
Notre Dame	13	2	0	Florida State
at Pittsburgh	0	2	1	Pittsburgh
at Louisville	2	1	0	at Virginia
at Virginia Tech	2	1	3	at Georgia Tech
Florida State	0	1	1	Virginia Tech
Georgia Tech	2	1	1	vs. Wake Forest
at NC State	-	-	-	vs. Florida State

Mason Season / Career Highs

Season: 13, vs. Notre Dame, 2/7/19 Career: 13, vs. Notre Dame, 2/7/19 ACC: 13, vs. Notre Dame, 2/7/19

Rebounds

Season: 5\*, vs. Nebraska, 11/23/18 Career: 7, at Georgia Tech, 2/22/18 ACC: 7, at Georgia Tech, 2/22/18

Assists

Season: 5\*, vs. Florida A&M, 12/28/18 Career: 5\*, vs. Florida A&M, 12/28/18 ACC: 3\*, at Virginia Tech, 2/21/19

Steals

Season: 2\*, vs. Stephen F. Austin, 11/9/18 Career: 2\*, vs. Stephen F. Austin, 11/9/18 ACC: 1\*, at Syracuse, 1/23/19

Blocked Shots Career: N/A

Field Goals Made

Season: 4, vs. Notre Dame, 2/7/19 Career: 4, vs. Notre Dame, 2/7/19 ACC: 4, vs. Notre Dame, 2/7/19

Field Goal Attempts

Season: 10, at Iowa State, 11/18/18 Career: 10, at Iowa State, 11/18/18 ACC: 6, vs. Notre Dame, 2/7/19

Free Throws Made
Season: 4, at Purdue, 11/29/18
Career: 5, at Virginia, 2/18/18

Career: 5, at Virginia, 2/18/18 ACC: 5, at Virginia, 2/18/18 Free Throw Attempts

Season: 5\*, at Wake Forest, 1/6/19 Career: 6\*, at Virginia, 2/18/18 ACC: 6, at Virginia, 2/18/18 **3-Point Field Goals Made** 

 Season: 2, vs. Notre Dame, 2/7/19

 Career: 2, vs. Notre Dame, 2/7/19

 ACC: 2, vs. Notre Dame, 2/7/19

 3-Point Field Goal Attempts

**3-Point Field Goal Attempts** Season: 4, at lowa State, 11/18/18 Career: 4, at lowa State, 11/18/18 ACC: 3, vs. Notre Dame, 2/7/19

Minutes

Season: 28, vs. Stephen F. Austin, 11/9/18 Career: 28, vs. Stephen F. Austin, 11/9/18 ACC: 25, at Georgia Tech, 2/22/18

\* Recorded more than once with most recent listed

As a Freshman (2017-18): One of four Hurricanes to play in all 32 games ... Averaged

2.4 points and 1.4 rebounds in 12.4 minutes per outing ... Made her collegiate debut with one assist in 13 minutes versus FIU (11/10) ... Posted six points and four rebounds against Vermont (11/12), as well as set a season high in free-throw attempts, finishing 4-of-6 ... Logged a season-best nine points and three made field goals against New Orleans (11/21), shooting 3-of-3 from the floor and 3-of-4 at the stripe ... Notched multiple steals for the first time versus Maine (11/24) ... Made her first-career 3-pointer in the win over Michigan State (11/30) ... Hit both of her free throws versus St. John's (12/3), marking the fifth time in her first eight games she made multiple shots at the line ... Logged four rebounds and two steals against Alabama State (12/15) ... Tied her season high with two steals versus Southern Illinois (12/20) ... Posted a season- and co-game-high hree assists in a then-season-high 18 minutes against Bethune-Cookman (12/28) ... Made a 3-pointer in ACC play for the first time at Virginia Tech (1/28) ... Totaled down five boards in a then-season-high-tying 18 minutes in the victory over Pittsburgh (2/15) ... At Virginia (2/18), scored seven points, set a season high in free throws made (five) and tied her top mark in attempts (six) ... Playing a season-best 25 minutes in her homecoming at Georgia Tech (2/22), scored seven points, tied for the game lead with a season-high seven rebounds and shot 3-of-5 from the floor to tie her best mark in makes ... Totaled three assists and made a 3-pointer in the home finale versus Virginia Tech (2/25).

**High School:** Graduated from Norcross High School ... Tabbed by espnW HoopGurlz as a four-star prospect and the nation's No. 66 recruit, including No. 21 among guards and sixth in Georgia ... Ranked as a four-star player by ProspectsNation.com, which ranks her No. 82 overall, No. 18 at the guard position and No. 13 among Georgians ...

McDonald's All-American Game nominee ... Aided her team to the region title every year and earned all-county honors three times ... As a senior, selected as a 7A North All-State pick and First Team All-Region 7-7A choice by the coaches ... Also tabbed as a Gwinnett Daily Post First Team All-County and Super Six honoree ... Served as a captain and helped her team to the 7A state championship game, while finishing 29-3 ... Posted 17 points and eight rebounds in the state final ... As a junior, chosen as a Gwinnett Daily Post Second Team All-County pick, as well as a The Atlanta Journal Constitution Class 6A all-state honorable mention ... Team captain as a junior and led her team to a 25-5 record ... Averaged 10.8 points, 6.4 rebounds and 2.4 assists per outing ... Gwinnett Daily Post Third Team All-County choice as a sophomore ... Reached the 6A state championship game ... Teammate of Diamond DeShields as a freshman ... Won the 2016 Nike EYBL title with Team Elite ... NBA players Al-Farouq Aminu, Jeremy Lamb, Gani Lawal and Jodie Meeks also attended Norcross, as did NFL players Jeff Backus, Brice Butler, Geremy Davis, Max Garcia, Larry Grant and Alvin Kamara.

**Personal:** Full name is Taylor Symone Mason ... Nickname is Taymay ... Born Sept. 8, 1998 in Baltimore ... Parents are Nate and LaTonya Mason ... Father is a car dealer and mother is a letter carrier ... Has an older brother, Nate, who plays basketball at Minnesota and was a First Team All-Big Ten pick in 2016-17 ... Intends to major in human development ... Career goal is play basketball and be an entrepreneur ... Enjoys running, writing poetry, meditating and listening to music ... Favorite athlete is Maya Moore because she is an all-around player who never quits or shows weakness ... Chose Miami because of the coaching staff, the genuine love the school is filled with and the family feeling of the basketball program ... Committed to Miami over Auburn, Georgia, Ole Miss and Virginia.

CAREE	CAREER STATISTICS Year GP GS Min Avg FG				Total			3-Poi	nt		Free	Throw	ıs		Reb	ounds	;						Scoring		
Year	GP	GS	Min	Avg	FG	FGA	Pct	FG	FGA	Pct	FT	FTA	Pct	Off	Def	Tot	Avg	PF	FO	Ast	TO	Blk	Stl	Pts	Avg
2017-18	32	0	398	12.4	26	79	.329	4	15	.267	22	37	.595	16	30	46	1.4	34	0	23	26	0	13	78	2.4
2018-19	30	0	501	16.7	27	90	.300	6	31	.194	33	44	.750	20	40	60	2.0	42	0	39	31	1	11	93	3.1
TOTAL	62	0	899	14.5	53	169	.314	10	46	.217	55	81	.679	36	70	106	1.7	76	0	62	57	1	24	171	2.8

20



# BEATRICE MOMPREMIER # 32

REDSHIRT JUNIOR | FORWARD | 6-4

# Miami, Fla. | Baylor | Miami Senior

- Tallied career highs in points (24) and rebounds (21) in the win over No. 19 Marquette (11/15/18), setting the Preseason WNIT rebounding record

- Notched the first 20-20 game by a Hurricane since Tamara James on 11/22/02 against USFalso Miami's last 20-rebound game—and the first by an ACC player since Wake Forest's Dearica Hamby on 2/12/15 versus Boston College

- One of six players to account for the nine 20-rebound games in Miami program history and tied for the fourth-most in a single game with 21

- Has amassed 32 double-doubles in her career, including 22 as a Hurricane, the first of which came in her opening game with the team, on the road in her hometown at FIU (11/6/18)

- Posted 20-plus points in six of her first 29 games at Miami, including two of her first six, after doing so once in two seasons at Baylor

- Registered 18-plus points in 14 of her first 29 outings as a Hurricane, including four of her first seven, after doing so four times in two years with the Lady Bears

- Grabbed 15-plus rebounds in six of her first 29 games with Miami after doing so four times in two seasons at Baylor

- In her first 17 games at Miami, tallied 275 points to eclipse her totals from both her freshman (273) and sophomore (267) seasons at Baylor

- Entered the top five on Miami's single-season rebounding list in the victory over No. 22/20 Florida State (2/24/19)

- First Hurricane to earn ACC Newcomer Watch List distinction since the honor started in 2009-10

- One of eight ACC players on the Citizen Naismith Trophy Midseason Team, the most of any conference

- One of six players in the nation added to the Wade Watch List in the midseason update

- Lone player not on the preseason 20-member watch list to be a Lisa Leslie Center of the Year Award Top 10 Candidate

- Tabbed as the ACC Co-Player of the Week on 1/7/19 after averaging 18.5 points and 14.0 rebounds in victories over RV/No. 25 Virginia Tech (1/3/19) and at Wake Forest (1/6/19), becoming the first Miami player to receive the award since Adrienne Motley on 1/12/15

- Voted the ACC Player of the Week on 1/21/19 after averaging 17.0 points and 13.5 rebounds in wins at Duke (1/17/19) and against North Carolina (1/20/19), becoming the fourth Hurricane to earn the honor multiple times

 Received ACC Player of the Week honors for the third time on 2/11/19 after averaging 20.5 points and 12.5 rebounds in triumphs over fourth-ranked Notre Dame (2/7/19) and Pittsburgh (2/10/19)

- Won College Sports Madness National Player of the Week on 2/11/19, becoming the first Hurricane to earn a national

weekly accolade since Adrienne Motley did so from espnW on 1/12/15, also after a win over Notre Dame

- Named to the six-player Preseason WNIT All-Tournament Team after averaging 15.5 points and 12.3 rebounds over four games, while registering two double-doubles

Earned Miami Thanksgiving Classic MVP honors after averaging 19.0 points and 12.5 rebounds, while shooting 62.5

percent and logging a double-double in both games - Garnered Florida Sunhine Classic MVP distinction after averaging 16.5 points and 12.5 rebounds, while shooting 60.0 percent and notching a double-double

in both contests

- Selected to the Miami Holiday Classic All-Tournament Team after averaging 19.5 points and 10.0 rebounds, while shooting 71.4 percent and tallying one doubledouble

- Did not play in the Hurricanes' game against Clemson (1/10/19) due to a family matter

- Set a career high with 14 free-throw attempts versus Boston College (1/27/19), tied for the most by an ACC player at that point in the season

- Scored a career-high-tying 24 points on 11-of-16 shooting against Virginia (2/3/19), setting a new career best in made field goals

- Former consensus top-20 prospect is one of the most highly-recruited players to ever attend Miami

- In her 12th game as a freshman at Baylor, earned her third collegiate start versus the Hurricanes, finishing with five points and seven rebounds in 12 minutes of action in a neutral-site contest in Winter Park, Fla.

- Great help in Miami practices last year, making her fellow post players better

- Intense competitor who has added a pinch-post game is mobile, rangy and makes it difficult to get shots off against her

- Relentlessly pursues the ball and has the ability to play at Miami's pace and still find shots

Opposition 14 12 14 7 19 13 24 21 5 8 20 13 18 12 8 6 15 8 16 10 13 14 16 13 17 12 17 9 22 11 18 13 19 15 Stephen F. Austin Marquette at Iowa State Nebraska Temple at Purdue Colorado New Orleans MD Eastern Shore vs. Vanderbilt vs. Alabama Florida A&M Central Michigan Virginia Tech at Wake Forest 16 17 18 10 12 10 16 12 13 14 24 9 18 12 at Duke North Carolina at Syracuse Boston College at Florida State Virginia Notre Dame at Pittsburgh at Louisville at Virginia Tech 23 13 8 7 18 15 18 10 Florida State Georgia Tech at NC State 22 16

2016-17 (at Ba	ylo		
Opposition	P	R	<u>A</u>
Houston Baptist	14	7	1
UCLA	3	4	1
at Connecticut	6	10	1
Mississippi Valley State		15	2
Southeastern Louisiana		3	0
vs. Kent State	13	6	1
vs. DePaul	14	6	0
vs. Ohio State	13	14	1
Abilene Christian	2	3	0
at Tennessee	6	8	0
Texas State	12	4	1
Winthrop	9	17	1
Kansas State	7	8	0
Kansas	15	10	1
at West Virginia	12	8	0
at Oklahoma State	12	2	0
TCU	8	4	0
at Kansas	3	7	1
Iowa State	2	2	0
West Virginia	8	2	0
at Kansas State	-	-	-
Oklahoma	-	-	-
at Iowa State	-	-	-
at Texas Tech	-	-	-
Texas	-	-	-
at TCU	0	0	0
Oklahoma State	6	6	0
at Texas	4	2	0
Texas Tech	11	11	1
at Oklahoma	8	9	1
vs. Texas Tech	0	1	0
vs. Kansas State	4	2	0
vs. West Virginia	0	1	0
Texas Southern	22	11	4
California	7	8	0

vs. Louisville

vs. Mississippi State

Opposition	Baylo P	R	,
UT Arlington	8	6	(
Southern Miss	9	7	
USF	0	0	(
DePaul	8	4	-
vs. Cincinnati	5	6	
vs. Michigan State	2	7	-
Rice	0	0	-
Northwestern State	12	7	
Grambling State	18	8	-
McNeese State	15	13	
Oral Roberts	8	5	
vs. Miami	5	7	
vs. James Madison	14	17	
at Oklahoma State	10	7	
Oklahoma	0	5	
at Kansas	1	4	
TCU	18	5	
West Virginia	3	6	
at Texas	1	2	
at Iowa State	7	6	
Texas Tech	6	6	
at West Virginia	16	15	
Kansas State	6	6	
Kansas	14	12	
at TCU	5	7	
at Texas Tech	4	1	
Oklahoma State	6	7	
Iowa State	8	4	
at Oklahoma	9	9	
at Kansas State	5	5	
Texas	9	10	
vs. Texas Tech	5	5	
vs. Oklahoma	6	6	
vs. Texas	15	9	
Idaho	6	5	i
Auburn	5	2	
vs. Florida State	2	1	
vs. Oregon State	2	1	

Mompremier Season / Career Highs

Points

Season: 24\*, vs. Virginia, 2/3/19 Career: 24\*, vs. Virginia, 2/3/19 ACC: 24, vs. Virginia, 2/3/19

Rebounds

Season: 21, vs. Marquette, 11/15/18 Career: 21, vs. Marquette, 11/15/18 17, at Duke, 1/17/19

Assists

Season: 4, vs. Temple, 11/25/18 Career: 4\*, vs. Temple, 11/25/18 ACC: 2, at Duke, 1/17/19

Steals

Season: 5, at Purdue, 11/29/18 Career: 5, at Purdue, 11/29/18 ACC: 2\*, at Virginia Tech, 2/21/19

Blocked Shots

Season: 3, vs. MD Eastern Shore, 12/16/18 Career: 5, vs. Oklahoma State, 2/17/16 ACC: 1\*, at Duke, 1/17/19

Field Goals Made

Season: 11, vs. Virginia, 2/3/19 Career: 11, vs. Virginia, 2/3/19
ACC: 11, vs. Virginia, 2/3/19
Field Goal Attempts

Season: 21, vs. Virginia Tech, 1/3/19 Career: 21, vs. Virginia Tech, 1/3/19 ACC: 21, vs. Virginia Tech, 1/3/19
Free Throws Made

Season: 8, vs. Boston College, 1/27/19 Career: 9, vs. Kansas, 1/1/17 8, vs. Boston College, 1/27/19

Free Throw Attempts

Season: 14, vs. Boston College, 1/27/19 Career: 14, vs. Boston College, 1/27/19 14, vs. Boston College, 1/27/19

3-Point Field Goals Made

Season: 1, vs. Temple, 11/25/18 Career: 1, vs. Temple, 11/25/18

3-Point Field Goal Attempts

Season: 1\*, vs. North Carolina, 11/20/19 Career: 1\*, vs. North Carolina, 11/20/19 1, vs. North Carolina, 11/20/19 Minutes

Season: 38, at Purdue, 11/29/18 Career: 38, at Purdue, 11/29/18 36, vs. Florida State, 2/24/19

As a Redshirt Junior (2018-19): Wade Trophy Midseason Watch List ... Citizen Naismith Trophy Midseason Team ... Lisa Leslie Center of the Year Award Top 10 Candidate ... Citizen Naismith Trophy Watch List ... Blue Ribbon Panel ACC Newcomer Watch List & ACC Coaches ACC Newcomer Watch List ... College Sports Madness National Player of the Week (2/11) ... Three-time ACC Player of the Week (1/7, 1/21, 2/11) ... Florida Sunshine Classic MVP ... Miami Thanksgiving Classic MVP ... Preseason WNIT All-Tournament Team ... Miami Holiday Classic All-Tournament Team ... NCAA.com Starting Five (11/28)

<sup>\*</sup> Recorded more than once with most recent listed

# BEATRICE MOMPREMIER



As a Junior (2017-18): Transferred from Baylor University ... Sat out season due to NCAA transfer rules.

As a Sophomore at Baylor (2016-17): Played in 32 of 37 games and started 10, all consecutively to open the season ... Scored double-digit points 13 times, doing so in 10 of the first 16 games and tallying 15-plus three times ... Finished with double figures in the rebounding column eight times, including 15-plus twice ... Recorded six double-doubles ... Ranked second on the team in rebounds per game (6.5), as well as third in both offensive (2.2) and defensive (4.3) board per game ... Also ranked third in blocks (47) and free throw attempts (102) ... Placed fourth in field goal percentage (55.0) and free throws made (59), plus fifth in points per game (8.3) and field goals made (104) ... Opened the year with 14 points on 7-of-11 shooting and seven rebounds against Houston Baptist (11/11) ... Pulled down 10 boards at top-ranked Connecticut (11/17) ... Notched 11 points and 15 rebounds against Mississippi Valley State (11/20), shooting 7-of-10 at the line and blocking three shots ... Scored 18 points on 8-of-9 shooting against Southeastern Louisiana (11/22) ... Registered 14 points on 6-of-9 shooting in a season-high 26 minutes versus No. 18/17 DePaul (11/26) ... Posted 13 points, 14 rebounds and a co-season-best four blocks in a win over eighth-ranked Ohio State (11/27) ... Scored 12 points against Texas State (12/6) ... Tallied nine points, a season-best 17 boards and a season-high-tying four blocks versus Winthrop (12/15) ... Had 15 points, 10 rebounds and a co-season-high four blocked shots against Kansas (1/1) and went 9-of-12 at the line, both career bests ... Recorded 12 points and eight rebounds in the victory at No. 17/16 West Virginia (1/4) ... Scored 12 points at Oklahoma State (1/7) ... Logged 11 points and 11 rebounds versus Texas Tech (2/25) ... Registered nine points and eight boards in the win at No. 19/16 Oklahoma (2/27) ... Tallied a career-high 22 points on 10-of-14 shooting, both season bests, and added 11 rebounds, a season-high four assists and three blocks in just 21 minutes versus Texas So

# As a Freshman at Baylor (2015-16): Big 12 All-Freshman Team (unanimous) ... Two-time Big 12 Freshman of the Week (12/28/15, 3/3/16)

One of five Lady Béars to play in all 38 games ... Earned 26 starts, including each of the final 22 ... Scored in double figures nine times, including 15-plus on five occasions ... Grabbed double-digit rebounds in five outings, recording 15-plus twice ... Tallied four double-doubles ... Notched three-plus blocks 10 times ... Co-led the team in rebounds (6.1) and offensive rebounds per game (2.3), as well as placed second in defensive rebounds per game (3.9) ... Also paced Baylor in blocked shots (60) ... Ranked fourth in field goal percentage (53.5), field goals made (116) and free throws attempted (101), as well as fifth in points per game (7.2) and steals (25) ... Posted eight points and six rebounds in 14 minutes in her college debut against UT Arlington (11/13) ... Notched nine points, seven boards and her first two collegiate blocks and steals versus Southern Miss (11/16) ... Tallied a co-season-best four assists versus Cincinnati (11/26) ... Registered 12 points of 6-of-7 shooting to go along with seven rebounds against Northwestern State (12/4) ... Posted co-season-highs in points and field goals made against Grambling State (12/6), finishing with 18 points on 8-of-11 shooting and adding eight rebounds ... Recorded her first double-double with 15 points and 13 boards in her opening start against McNeese State (12/13), going 7-of-9 from the floor and posting a trio of both assists and blocks ... Playing against No. 23/21 Miami (12/19), had five points and seven rebounds ... In a co-season-high 26 minutes versus James Madison (12/21), tallied 14 points and a season-best 17 rebounds ... Logged 10 points and seven boards at Oklahoma State (12/30) in her first conference game ... Scored a season-high-tying 18 points on a co-season-best eight made field goals against TCU (1/9) and set a season high with 13 free throw attempts ... Registered 16 points and 15 rebounds at No. 24/RV West Virginia (1/30) and set or tied season highs in minutes (26), field goals made (eight) and field goal made (eight) and field goa

High School: Graduated from Miami Senior High School ... Started in the McDonald's All-American Game and also made the Jordan Brand Classic ... Ranked as a four-star prospect and the No. 11 player in the country, including third-best post recruit and top Floridian, by ProspectsNation.com ... Tabbed by espnW HoopGurlz as a five-star recruit, the No. 20 overall prospect, third-ranked post player and second-best Floridian ... Helped the USA to a FIBA U18 Americas Championship gold medal in 2014 ... Played in all five games in the tournament, averaging 9.0 points and 5.4 rebounds, shooting 58.1 percent from the field, fourth-best among all players ... Two-time Florida Gatorade Player of the Year, three-time first team all-state pick and the 2015 Miss Florida Basketball honoree ... Two-time South Florida player of the year and three-time Miami Herald First Team All-Dade selection ... Named the Miami Herald All-Dade 8A-6A Girls' Athlete of the Year as a senior, becoming the first Miami High athlete to win the award in any classification ... Also tabbed as the 8A-6A Player of the Year as a senior ... Garnered 8A state tournament MVP honors and USA TODAY Florida Player of the Year recognition as a junior ... Won back-to-back 8A state titles to conclude her career after finishing as the runner-up her sophomore season ... Averaged a double-double all four years ... Posted 25.2 points, 15.2 rebounds, 5.0 blocks, 3.5 steals and 2.6 assists per game as a senior, shooting 63.2 percent and helping the team finish 29-3 ... As a junior, logged 14.2 points and 13.6 rebounds per outing, as the team went 31-1 ... Averaged 11.9 points and 14.5 rebounds per game in a 25-7 campaign as a sophomore ... Tallied 10.5 points and 13.5 rebounds per game her freshman year ... Also competed in volleyball and cross country ... Volunteered as a youth basketball instructor and scorekeeper with the school's special education program, as well as with Key Club International and Kiwanis International ... Among the many notable Miami High alumni are

**Personal:** Full name is Beatrice Mompremier ... Name is pronounced BEE-Uh-Triss MOM-Prih-Meer ... Nickname is "B" ... Born Aug. 8, 1996 ... Parents are Madilien Mompremier and Marie Claude Edouard ... Has three older brothers, Clifford, Wadly and Claudy, a younger brother, Rodney, and a younger sister, Marilyn ... Wadly plays basketball at Arkansas-Little Rock ... Intends to major within the business school ... Enjoys singing, reading comic books and doing yoga ... Speaks Creole ... Favorite athlete is Chris Bosh because he is a great athlete and she would like to expand her game like his ... Best sports memories are winning two state titles in high school ... Chose Miami because of the environment, the proximity to home and the quality of business school ... Committed to Miami over Florida State.

CAREE	CAREER STATISTICS Total							3-Poi	nt		Free	Throv	/S		Reb	ounds	;						Scoring		
Year	GP	GS	Min	Avg	FG	FGA	Pct	FG	FGA	Pct	FT	FTA	Pct	Off	Def	Tot	Avg	PF	FO	Ast	TO	Blk	StI	Pts	Avg
2015-16*	38	26	568	14.9	116	217	.535	0	0	.000	41	101	.406	86	147	233	6.1	66	0	25	69	60	25	273	7.2
2016-17*	32	10	464	14.5	104	189	.550	0	0	.000	59	102	.578	69	139	208	6.5	52	1	17	55	47	3	267	8.3
2017-18	DNF	)																							
2018-19	29	28	842	29.0	195	363	.537	1	3	.333	90	158	.570	112	230	342	11.8	65	0	26	80	26	28	481	16.6
TOTAL	99	64	1874	18.9	415	769	.540	1	3	.333	190	361	.526	267	516	783	7.9	183	1	68	204	133	56	1021	10.3
* - at Bay	* - at Baylor University																								



# SARAH MORTENSEN #12

Junior | Guard/Forward | 6-1

# Copenhagen, Denmark | Long Island Lutheran (N.Y.)

Vermont

at Colorado

New Orleans Maine

Riquna Williams' program record for made threes in a game and doing so on five fewer attempts than Williams did both times she connected on eight

- In that season-opening victory at FIU, finished with 24 points to eclipse her prior career high by 11, plus set new top marks in made 3-pointers and made field goals (eight each) Made all three of her field goals in her first ACC Tournament

appearance, a win over Georgia Tech (3/2/17)
- Earned the first start of her career in Miami's 2017-18 season opener against FIU (11/10/17), beginning a stretch of five consecutive starting nods

The Denmark native represents the ninth nation Katie Meier has had a player from at Miami (Belgium, Canada, Denmark, England, Jamaica, Lithuania, the Netherlands, Sweden and the U.S.)

- Swing player with deep 3-point range who is also a deceptive offensive rebounder and a quality back-side rebounder on the defensive end

Highly coachable, has strong fundamentals, does things the right way on the court and has a great nose for the ball

As a Sophomore (2017-18): Played in 26 of 32 games, missing five with a right hand injury ... Started the season's first five contests ... Twice registered double-digit points ... Tied for third on the team in made 3-pointers with 15 ... Lone Hurricane to make three 3-pointers in a game

without a miss ... Earned her first-career start in the opener versus FIU (11/10) and played 20 minutes ... In a start against Vermont (11/12), logged a season-high four rebounds and set career highs in free-throws made (three) and attempted (four) while playing 20 minutes ... Scored nine points and shot 4-of-6 from the floor in her start at Colorado (11/18) ... Tallied six points

points and snot 4-or-o from the floor in her start at Colorado (17/18) ... Tallied six points on a pair of 3-pointers while playing a career-high 23 minutes in her start against New Orleans (11/21) ... Grabbed four rebounds in her final start, a win over Maine (11/24) ... Had five points and a season-high-tying four boards versus No. 15/15 Maryland (11/26) ... In the win over Michigan State (11/30), tied her season high with four rebounds for the third game in a row ... Scored six points versus St. John's (12/3) ... Missed the final five games of non-conference play due to injury ... Totaled seven points and a career-best two steals, as well as made both her free throws at No. 13/12 Florida State (1/11) ... Posted seven points in the victory over Syracuse (1/18) ... Logged 11 points on 4-of-7 shooting from the floor, including a 3-of-5 clip from long range to set a career high in makes, while playing an ACC-high 21 minutes at Boston College (1/21) ... Tallied eight points and shot 2-of-3 from 3-point range at Virginia Tech (1/28) ... Scored a career-high 13 points at North Carolina (2/4), finishing with career bests in field goals made (five) and attempted (nine), as well as a co-season-high four boards and season-best two assists to go along with a 3-of-3 mark from deep to tie her top career number in makes ... Scored five points and made both her free throws at Virginia (2/18)

As a Freshman (2016-17): Played in 30 of 33 games ... Averaged 2.4 points and 1.7 rebounds per outing ... Twice scored in double figures ... Shot 40.0 percent from 3-point range, the best mark on the team (no min.) ... Ranked fifth on Miami in 3-pointers made (16) ... Led the Hurricanes in rebounding on one occasion and tied for the lead in assists once ... Made her collegiate debut with one assist in five minutes of play at No. 19/19 Kentucky (11/11) ... Pulled down the first four rebounds of her career versus Albany (11/13) ... Got in the scoring column for the first time by posting kentucky (11/11) ... Pulled down the first four rebounds of ner career versus Albany (11/13) ... Got in the scoring column for the first time by posting two points in the home opener against Charlotte (11/16) ... Recorded six points, four rebounds and the first steal of her career in a season-high 20 minutes versus Grambling State (11/25) ... Posted six points, six rebounds and a co-season-best three assists against Loyola Chicago (12/6) ... Scored a season-high 12 points in 12 minutes at FIU (12/16), shooting 4-of-5 from the field, including 3-of-3 from beyond the arc ... Notched six points and a season-best seven rebounds, good for a game high, versus Coppin State (12/19) ... Tied her season high with a co-team-leading three assists against seventh-ranked Florida State (12/29) ... Registered 10 points in 15 minutes against No. 15/16 Virginia Tech (1/11), tying a season high with four made field goals and recording her first blocked shot ... Grabbed four rebounds at RV/No. 24 Syracuse (1/22) ... Totaled six points at fifth ranked Florida State (1/26) making both for both for the properties and the first blocked ranker. fifth-ranked Florida State (2/6), making both of her shots from 3-point range ... Scored six points, connecting on both of her long range attempts, at No. 13/14 Duke (2/19) ... Logged seven points in the ACC Tournament opener against Georgia Tech (3/2), hitting all three of her shots from the floor.

High School: Attended Long Island Lutheran (N.Y.) High School as a senior ... Went to Falkonergården in Denmark prior to coming to the United States ... Ranked by ProspectsNation.com as a four-star recruit and the No. 15 international player in her class, including third among wings ... Led

States ... Ranked by ProspectsNation.com as a four-star recruit and the No. 15 International player in her class, including third among wings ... Led
Long Island Lutheran to the AA state title game as a senior in 2015-16, as the team finished 19-5 and ranked third in the MSG Varsity tri-state (CT/NJ/NY) rankings ... Named by MSG Varsity as the
Long Island Player of the Year and an All-Metro First Team pick as a senior ... Also selected as the team MVP after averaging 22.5 points, 9.5 rebounds and 3.0 assists, while shooting 57.0 percent from
the field ... Averaged 14.0 points, 8.4 rebounds and 2.6 assists at the FIBA U18 European Championship Division B in July 2015 ... Recorded two double-doubles in the tournament, including posting
26 points and 13 rebounds against the host nation of Romania ... Led all players in the tournament in free throw percentage (85.7), while ranking fourth in free throws made per game (3.6), eighth in
scoring and ninth in rebounding ... Tallied 14.3 points and 8.9 rebounds per game at the FIBA U16 European Championship Division B in July 2013 ... Averaged 13.7 points and 11.1 rebounds at the
FIBA U16 European Championship Division B in July 2012 ... Led Denmark to the U18 Nordic Championship Division B in July 2015 and was selected as the tournament MVP ... Played club basketball with BMS at both the senior and U19 level in 2014-15 ... Named tournament MVP after the U19 team won the Nordic Championship ... In the senior age group, averaged 18.1 points, 9.3 rebounds,

2.3 assists and shot 45.8 percent from the field, en route to earning the Talent of the Year award, given to the top young player ... Played in the Eastern European Basketball League with BMS at the U18 level in 2013-14 and the U17 level in 2012-13 ... Selected as an all-star both years after leading the league in scoring ... Named to the honor roll her senior year ... Three-time NBA champion Bill Wennington also attended Long Island Lutheran. Personal: Full name is Sarah Sofie Mortensen ... Nickname is Sosa ... Born May 5, 1997 ... Parents are René and Pia Mortensen ... Father is an appraiser and mother is a secretary ... Both

parents played basketball growing up ... Has an older brother, Daniel, and a younger sister, Josefine ... Brother plays basketball at Barry ... Intends to major within the arts and sciences department Enjoys cooking and baking ... Favorite athlete is Maya Moore because of how she plays the game and how humble and likeable she is ... Best sports memories are winning Nordic Championships with both her club team and national team ... Chose Miami because of the coaching staff, family atmosphere and the hard competition in the ACC ... Committed to Miami over Boston College, George

Shot 8-of-9 from 3-point range at FIU (11/6/18), tying 2018-19 Opposition at Kentucky vs. Albany Opposition at FIU Opposition FIU

Clemson

at Duke North Carolina

Boston College at Florida State Virginia

Notre Dame

at Pittsburgh at Louisville

at Virginia Tech

Florida State

Hartford Marquette at Iowa State Nebraska Temple at Purdue Colorado New Orleans MD Eastern Shore vs. Vanderbilt vs. Alabama Florida A&M Central Michigan Virginia Tech at Wake Forest

Maryland Michigan State St. John's Kentucky Alabama State vs. Sacramento State vs. Southern Illinois Bethune-Cookman at Notre Dame Wake Forest at Florida State at Clemson Syracuse at Boston College

at Virginia Tech at North Carolina NC State

Florida State

Pittsburgh at Virginia

Virginia Tech vs. Wake Forest vs. Florida State

vs. Quinnipiac

Loyola Chicago at FIU Old Don Coppin State Maine Florida State at Pittsburgh at NC State Notre Dame Virginia Tech at Louisville at Syracuse North Carolina Boston College at Wake Forest at Florida State Virginia Clemson at Duke at Virginia Tech Georgia Tech vs. Georgia Tech vs. Florida State vs. Duke FGCU 0 0 Quinnipiac

at St. John's Grambling State Texas Tech at Ohio State

Charlotte

Mortensen Season / Career Highs Points

Season: 24, at FIU, 11/6/18 Career: 24, at FIU, 11/6/18

13, at North Carolina, 2/4/18

Rebounds

Season: 8, vs. New Orleans, 12/9/18 Career: 8, vs. New Orleans, 12/9/18 4\*, at North Carolina, 2/4/18

Assists

Season: 3\*, vs. Vanderbilt, 12/20/18 Career: 3\*, vs. Vanderbilt, 12/20/18 3, vs. Florida State, 12/29/16

Steals

Season: 2, vs. MD Eastern Shore, 12/16/18 Career: 2\*, vs. MD Eastern Shore, 12/16/18 2, at Florida State, 1/11/18

Blocked Shots

Season: 1\*, at Wake Forest, 1/6/19 Career: 1\*, at Wake Forest, 1/6/19 ACC: 1\*, at Wake Forest, 1/6/19

Field Goals Made Season: 8, at FIU, 11/6/18 Career: 8, at FIU, 11/6/18 5, at North Carolina, 2/4/18

Field Goal Attempts Season: 10, at FIU, 11/6/18 Career: 10, at FIU, 11/6/18 9, at North Carolina, 2/4/18 ACC:

Free Throws Made Season: 1\*, at Syracuse, 1/23/19 Career: 3, vs. Vermont, 11/12/17 2\*, at Virginia, 2/18/18

Free Throw Attempts Season: 2\*, at Syracuse, 1/23/19 Career: 4\*, vs. St. John's, 12/3/17

2\*, at Virginia, 2/18/18 3-Point Field Goals Made Season: 8, at FIU, 11/6/18

Career: 8, at FIU, 11/6/18 3\*, at North Carolina, 2/4/18 3-Point Field Goal Attempts

Season: 9, at FIU, 11/6/18 Career: 9, at FIU, 11/6/18

5, at Boston College, 1/21/18 Minutes

Season: 26, vs. MD Eastern Shore, 12/16/18 Career: 26, vs. MD Eastern Shore, 12/16/18 21, at Boston College, 1/21/18

Washington and Virginia Tech.

<sup>\*</sup> Recorded more than once with most recent listed

CAREER STATISTICS Total 3-Point Free Throws Rebounds Scoring FO Ast Blk Stl Pts Avg **GP GS Min** FG **FGA** Pct FG **FGA** Pct **FTA** Pct Off Def TO Year Avg Tot 7.2 13.3 32 34 2016-17 30 0 26 69 16 40 .400 .444 18 50 28 13 2.4 2 5 346 34 90 15 51 .294 17 22 56 29 0 94 3.6 2017-18 26 5 .378 .647 2.2 8 30 327 420 32 43 47 100 2018-19 10.9 85 400 29 69 .375 3.3 94 60 51 98 **TOTAL** 6 890 3.1



# KHAILA PRATHER

# 25

REDSHIRT SENIOR | FORWARD | 6-1

# Upper Marlboro, Md. | Riverdale Baptist

- After missing 50 consecutive games over parts of three seasons, returned to the court for the first time in 670 days with career highs in points (14) and made field goals (four) in 14 minutes of action against Florida A&M (12/28/18)

- In Miami's game versus Clemson (1/10/19), earned her first start since 2/25/16

- Had surgery on Oct. 30, 2018 for a lower extremity injury, missing the first 13 games of this season

- Missed the entire 2017-18 campaign, as well as the 2017 ACC and NCAA Tournaments, due to a left leg injury

- Lone player on any team to be part of two wins over Notre Dame in ACC action (1/8/15 and 2/7/19)

Katie Meier's first recruit at Miami from Maryland

Served on Miami's Student-Athlete Advisory Committee (SAAC) Executive Board in

- Team co-captain possesses both the length and energy typically seen on successful

2018-19			
Opposition 2010-13	P	R	A
at FIU	-	-	Ť.
Stephen F. Austin	-	-	
Hartford	-	-	
Marquette	-	-	-
at Iowa State	-	-	
Nebraska	-	-	
Temple	-	-	-
at Purdue	-	-	
Colorado	-	-	
New Orleans	-	-	
MD Eastern Shore	-	-	-
vs. Vanderbilt	-	-	-
vs. Alabama	-	-	-
Florida A&M	8	2	1
Central Michigan	2	1	(
Virginia Tech	2	0	(
at Wake Forest	3	5	1
Clemson	4	5	1
at Duke	2	0	(
North Carolina	4	5	(
at Syracuse	0	1	1
Boston College	0	2	(
at Florida State	2	2	(
Virginia	2	1	1
Notre Dame	0	3	(
at Pittsburgh	3	4	(
at Louisville	3	2	(
at Virginia Tech	0	0	(
Florida State	0	3	(
Georgia Tech	0	3	(
at NC State	-	-	

204	C 47		
Opposition 201	<b>6-17</b> <i>P</i>	R	
at Kentucky	0	0	
vs. Albany	2	1	
Charlotte	5	4	
at St. John's	1	4	
Grambling State	5	5	
Texas Tech	0	0	
at Ohio State	0	0	
Old Dominion	0	0	
Loyola Chicago	2	5	
at FILI	0	2	
Coppin State	0	5	
Maine	0	0	
Florida State	-	-	
at Pittsburgh	0	2	
at NC State	0	0	
Notre Dame	2	2	
Virginia Tech	2	4	
at Louisville	0	6	
at Syracuse	0	1	
North Carolina	0	4	
Boston College	2	2	
at Wake Forest	2	5	
at Florida State	4	2	
Virginia	0	2	
Clemson	2	1	
at Duke	4	4	
at Virginia Tech	0	5	
Georgia Tech	0	1	
vs. Georgia Tech	0		
vs. Florida State	_	-	
vs. Fluitua State			

Opposition	Р	R	Α	<u>Or</u>
Wright State	4	1	<u>A</u>	Oa
Bethune-Cookman	4	6	0	at I
at Old Dominion	2	5	0	No
at Loyola Chicago	0	3	0	Aria
at Charlotte	0	3	0	Illin
Milwaukee	6	2	1	Tul
La Salle	1	3	0	Wis
Illinois	0	2	0	Jac
Coppin State	5	2	0	Co
UMass Lowell	3	8	0	VS.
vs. Baylor	4	2	0	at 1
vs. Indiana	0	2	0	Flo
FIU	3	6	1	LS
NC State	3	5	0	Bos
at Virginia	4	4	0	No
Pittsburgh	1	2	0	at \
at Clemson	0	1	0	Cle
Wake Forest	4	2	0	at [
at North Carolina	2	7	1	Vir
Florida State	0	0	1	at l
at Virginia Tech	4	2	0	at F
Syracuse	0	1	0	Vir
at Boston College	2	2	0	at I
Duke	2	0	0	at 8
at Georgia Tech	0	2	0	Ge
at Notre Dame	6	6	1	at I
Virginia Tech	2	1	0	No
Louisville	0	5	0	at \
at Florida State	0	0	0	Flo
vs. Pittsburgh	0	1	0	VS.
vs. Florida State	0	1	0	VS.
vs. Notre Dame	0	1	0	VS.
vs. South Dakota State	0	0	Λ	at I

<u>Opposition</u>		R	<u>A</u>
Oakland	4	1	0
at Middle Tennessee	0	3	0
North Florida	3	6	0
Arizona State	0	0	0
Illinois State	2	5	0
Tulsa	2	4	1
Wisconsin	0	2	0
Jacksonville	2	5	0
Coppin State	5	4	1
vs. UCLA	0	0	0
at Tulane	0	0	0
Florida A&M	6	5	1
LSU	6	6	0
Boston College	4	2	0
Notre Dame	2	3	0
at Virginia Tech	4	6	1
Clemson	2	5	0
at Duke	2	3	0
Virginia	2	6	1
at Louisville	2	3	0
at Pittsburgh	0	6	0
Virginia Tech	0	2	2
at Florida State	2	10	0
at Syracuse	2	3	0
Georgia Tech	1	1	0
at NC State	0	1	0
North Carolina	1	2	0
at Wake Forest	0	2	0
Florida State	2	2	0
vs. Virginia	0	0	0
vs. Notre Dame	2	3	0
vs. Washington	1	1	0
at Iowa	2	3	0

2014-15

Prather	Season	/ Career	Highs
Pointe			

Season: 8, vs. Florida A&M, 12/28/18 Career: 8, vs. Florida A&M, 12/28/18 6, at Notre Dame, 2/14/16

Rebounds

Season: 5\*, vs. North Carolina, 1/20/19 Career: 10, at Florida State, 2/8/15 ACC: 10, at Florida State, 2/8/15

Assists

Season: 1\*, vs. Virginia, 2/3/19 Career: 2, vs. Virginia Tech, 2/5/15 2, vs. Virginia Tech, 2/5/15 ACC:

Steals

Season: 1\*, at Syracuse, 1/23/19 Career: 3, at Notre Dame, 2/14/16 ACC: 3, at Notre Dame, 2/14/16

Blocked Shots

Season: 2, vs. Florida A&M, 12/28/18 Career: 3, at Notre Dame, 2/14/16 3, at Notre Dame, 2/14/16

Field Goals Made

Season: 4, vs. Florida A&M, 12/28/18 Career: 4, vs. Florida A&M, 12/28/18 3, at Notre Dame, 2/14/16

Field Goal Attempts

Season: 6, vs. Florida A&M, 12/28/18 Career: 7, at Old Dominion, 11/17/15 5, at North Carolina, 1/17/16

Free Throws Made

Season: 2\*, at Florida State, 1/31/19 Career: 3\*, vs. Grambling State, 11/25/16 ACC: 3, vs. NC State, 12/30/15

Free Throw Attempts

Season: 2\*, at Florida State, 1/31/19 Career: 6, vs. Loyola Chicago, 12/6/16 ACC: 4\*, at Virginia Tech, 2/23/17 **3-Point Field Goals Made** 

Career: N/A

3-Point Field Goal Attempts Career: N/A

Minutes

Season: 19, at Wake Forest, 1/3/19 Career: 27, at Florida State, 2/18/15 27, at Florida State, 2/18/15

\* Recorded more than once with most recent listed

As a Senior (2017-18): Redshirted after offseason surgery for a left leg injury

- A tremendous leader who is incredibly intelligent, plays with high mental energy, can defend anywhere on the floor and is relentless on the glass

As a Junior (2016-17): Allstate WBCA Good Works Team Nominee Played in 27 games ... Missed the final five games of the season with a left leg injury ... Averaged 1.2 points and 2.5 rebounds ... Ranked third among Hurricanes in offensive rebounding (1.5) ... Co-led the team in rebounding one time ... Registered a co-season-high five points to go along with four rebounds runnicaries in one-issive repounding (1.3)... Co-led the team in repounding one time... Registered a co-season-high five points to go along with four rebounds against Charlotte (11/16)... Posted a season-high-tying five points versus Grambling State (11/25), also pulling down five rebounds a... Notched two points and five rebounds against Loyola Chicago (12/6)... Blocked a season-best two shots, good for a game high, and had two rebounds at FIU (12/16)... Posted two points and four rebounds against No. 15/16 Virginia Tech (11/11)... Tallied a season-high six rebounds, fied for the most on the team, at No. 9/8 Louisville (1/15)... Registered two points and five boards at Wake Forest (2/2)... Finished with four points, two rebounds and a season-high two steals, tied for the game lead, at fifth-ranked Florida State (2/6)... Recorded four points and four rebounds in a season-high 17 minutes at No. 13/14 Duke (2/19)... Suffered a season-ending injury in Miami's regular season finale versus Georgia Tech (2/26).

As a Sophomore (2015-16): Played in all 33 games and earned a pair of starts ... Averaged 1.9 points and 2.7 rebounds ... Finished fifth on the team in both blocked shots (nine) and offensive rebounds (38) ... Scored four points and grabbed six rebounds in 20 minutes against Bethune-Cookman (11/15) ... Tallied six points and made both of her free throw attempts versus Milwaukee (11/27) ... Led all players with eight rebounds in Miami's win over UMass Lowell (12/6) ... Recorded six boards and attempted a career-high six free throws against FIU (12/22) ... Pulled down seven rebounds in a co-season-high 21 minutes in the Hurricanes' victory at North Carolina (11/17) ... Blocked two shots at Boston College (2/4) ... Logged six points on 3-of-4 shooting to go along with a team-best six rebounds, a game- and career-high three blocked shots and a co-game-high, career-high-tying three steals at third-ranked Notre Dame (3/5) ... Made the first start of her career in an overtime win versus Virginia Tech (2/21) ... Also received the starting nod against No. 10/10 Louisville (2/25).

As a Freshman (2014-15): Played in all 33 games and ranked third on the team with 15 blocked shots ... Grabbed 105 rebounds on the season Made her Miami debut against Óakland (11/14), scoring four points in the game ... Had a then-career-best six rebounds in 13 minutes in the win over North Florida (11/21) to tie for the game high wade her wildrin debut against Oakland (1714), scoring four points in the gaine in... Gladed her begins in the will over North Florida (1714) to the for the gainest like (128), also grabbing five rebounds in 11 minutes against Jacksonville (12/6) tied for the game high ... Set career highs with six points and three made field goals and two steals in the Miami Holiday Tournament championship game against LSU (12/29) ... Blocked multiple shots for the first time in her career in the win over Boston College (1/4) ... Matched a then-career high with six rebounds in 20 minutes of action at Virginia Tech (1/11) ... Set a then-career high with 23 minutes played against Virginia (1/21) and also equaled her then-career best with six rebounds ... Blocked two shots at fourth-ranked Louisville (1/25), tying her season best ... Recorded multiple assists for the first time in her career against Virginia Tech (2/5) and also equaled her season high with two blocks ... Grabbed a team-leading, career-high 10 rebounds at No. 9/8 Florida State (2/8) and also played a career-high 27 minutes in the game.

High School: Graduated from Riverdale Baptist School ... Averaged 12 points, 12 rebounds and 2.5 blocks as a senior, and her team was ranked No. 10 by ESPN ... Won the Dick's Sporting Goods High School National Tournament at Madison Square Garden as a senior and the National Association of Christian Athletes championship ... McDonald's All-American Game nominee and MVP of the 2014 Roundball Classic ... Selected to the All-Gazette Second Team as a senior ... As a junior at North Point High School, helped the team to a 4A state title and the first undefeated season in school history at 27-0, finishing No. 25 in the ESPN rankings ... Started every game of her high school basketball career ... Received two varsity letters in cross country and two in track and field ... Won the Minds in Motion Scholar Award and the Scholar Athlete Award at North Point ... Riverdale Baptist Distinguished Honor Roll as a senior, North Point Highest Honors and Honor Roll the prior three years ... Member of the National Honor Society ... Three-year WNBA veteran Tianna Hawkins also attended Riverdale Baptist.

Personal: Full name is Khaila Alese Prather ... Name is pronounced KAY-Luh PRAY-Thur ... Nicknames are "KP" and "KK" ... Born June 21, 1996 ... Parents are Craig and Susan Prather ... Has an older brother, Craig, Jr. ... Father is a captain in the U.S. Navy and played basketball at the U.S. Naval Academy, where he was a teammate of eventual NBA Hall of Famer David Robinson on the 1986-87 team that went 30-5 ... Career goal is to be a pediatrician ... Enjoys writing poetry and reading ... Athletic role models are Elena Delle Donne of the Washington Mystics and Candace Parker of the Los Angeles Sparks r goal is to be a pediatrician ... Enjoys writing poetry and reading ... Athletic role models are Elena Delle Donne of the Washington Mystics and Candace Parker of the Los Angeles Sparks

CAREE	CAREER STATISTICS Total					3-Point									Rebounds ef Tot Avg PF FO Ast TO Blk St							Scoring		
Year	GP GS	S Min	Avg	FG	FGA	Pct	FG	FGA	Pct	FT	FTA	Pct	Off	Def	Tot	Avg	PF	FO	Ast	TO	Blk	StI	Pts	Avg
2014-15	33 0	393	11.9	22	69	.319	0	0	.000	17	36	.472	41	64	105	3.2	61	0	7	30	15	11	61	1.8
2015-16	33 2	351	10.6	24	67	.358	0	0	.000	14	35	.400	38	50	88	2.7	48	0	5	40	9	16	62	1.9
2016-17	27 0	220	8.1	12	43	.279	0	0	.000	9	26	.346	41	26	67	2.5	36	1	1	19	6	11	33	1.2
2017-18	DNP																							
2018-19	17 1	182	10.7	13	28	.464	0	0	.000	9	18	.500	17	22	39	2.3	26	0	5	9	5	6	35	2.1
TOTAL	110 3	1146	10.4	71	207	.343	0	0	.000	49	115	.426	137	162	299	2.7	171	1	18	98	35	44	191	1.7





# REBECCA RIPLEY

#23

Redshirt Freshman | Guard/Forward | 6-0

# Stratham, N.H. | New Hampton School

- Missed last season after having surgery on Nov. 22, 2017 for a lower extremity injury
- The first player from New England whom Meier has signed in her tenure at Miami
- Can stretch the floor with her shooting range and brings physicality to the guard/forward spot
- Relentless competitor on the glass who rebounds well

As a Freshman (2017-18): Redshirted due to lower extremity injury.

**High School:** Graduated from New Hampton School ... Ranked by ProspectsNation.com as a four-star recruit and the No. 125 player in the nation, including No. 21 among wings ... Four-year high school starter competed in the 2017 Rose Classic and was a McDonald's All-American Game nominee ... Averaged 20.0 points, 10.0 rebounds and 2.0 assists per game as a senior ... Garnered MVP honors and All-NEPSAC distinction for the second year in a row ... Aided her team to a 20-7 record and a berth in the NEPSAC AA championship game ... Named the New Hampshire Gatorade Player of the Year as a junior ... Posted 15.2 points, 10.5 points,

1.9 assists and 1.3 blocks per game ... Helped her team to a 21-7 mark and a NEPSAC AA semifinals appearance ... Averaged 15.0 points and 9.0 rebounds per game as a sophomore ... Logged 13.0 points and 8.0 rebounds an outing during her freshman season ... Member of the high honor roll her final three years of high school ... For her AAU basketball, played with the New York Gauchos on the Nike EYBL circuit ... Current NBA players Tyler Lydon and Noah Vonleh also attended New Hampton, as did former NBA players Rashad McCants and Darius Songaila, two-time MLB All-Star Roberto Hernandez, former U.S. Supreme Court justice Nathan Clifford and three ex-governors.

**Personal:** Full name is Rebecca Rae Ripley ... Goes by Becca ... Born Nov. 11, 1998 ... Parents are Jen and Bill Ripley ... Mother, a teacher, played Division III basketball at UMass Dartmouth ... Has an older brother, Neil ... Intends to major in marketing ... Career goal is to own a business or work at a large corporation ... Enjoys surfing, swimming and doing community service ... Favorite athlete is LeBron James because of his relentlessness, effort

3-Point

Total

and ability ... Best sports memory is defeating the top team her league, Worcester Academy, to reach the championship game as a senior ... Chose Miami because of its location, the quality of the ACC and the coaching staff, with whom she formed a great bond ... Committed to Miami over Ohio State, St. John's and Syracuse.

2018-19	P	_	
Opposition at FIU	3	1 1	-/-
Stephen F. Austin	0	0	0
Hartford	U	U	U
Marquette	-	-	
at Iowa State	0	1	0
Nebraska	2	0	0
Temple	0	0	0
at Purdue	3	0	0
Colorado	3	U	U
New Orleans	-	-	
MD Fastern Shore	-	-	
vs. Vanderbilt	0	0	0
vs. Alabama	3	0	0
Florida A&M	3	2	0
Central Michigan	J	-	
Virginia Tech	-	-	
at Wake Forest	0	0	0
Clemson	0	2	0
at Duke	U	-	_
North Carolina	1	0	0
at Syracuse		-	_
Boston College	-	-	
at Florida State			
Virginia	0	0	0
Notre Dame	-	-	_
at Pittsburgh	0	0	0
at Louisville	-	-	_
at Virginia Tech			
Florida State			
Georgia Tech	0	0	0
at NC State	-	9	-

Ripley Season / Career Highs

Season: 3\*, vs. Florida A&M, 12/28/18 Career: 3\*, vs. Florida A&M, 12/28/18 ACC: 1, vs. North Carolina, 1/20/19

Rebounds

Season: 2\*, vs. Clemson, 11/10/19 Career: 2\*, vs. Clemson, 11/10/19 ACC: 2, vs. Clemson, 11/10/19

Assists

Season: 1, at FIU, 11/6/18 Career: 1, at FIU, 11/6/18

Steals Career: N/A Blocked Shots

Career: N/A

Field Goals Made Season: 1\*, vs. Florida A&M, 12/28/18 Career: 1\*, vs. Florida A&M, 12/28/18

ACC: N/A

Field Goal Attempts Season: 4, at FIU, 11/6/18

Career: 4, at FIU, 11/6/18 ACC: 3, at Pittsburgh, 2/10/19 Free Throws Made

Season: 2, vs. Nebraska, 11/23/18 Career: 2, vs. Nebraska, 11/23/18 ACC: 1, vs. North Carolina, 1/20/19

Free Throw Attempts
Season: 2\*, vs. North Carolina, 1/20/19
Career: 2\*, vs. North Carolina, 1/20/19

ACC: 2, vs. North Carolina, 1/20/19 **3-Point Field Goals Made**Season: 1\*, vs. Florida A&M, 12/28/18

Career: 1\*, vs. Florida A&M, 12/28/18

ACC: N/A

3-Point Field Goals Attempts

Season: 3, at FIU, 11/6/18 Career: 3, at FIU, 11/6/18 ACC: 2, at Pittsburgh, 2/10/19

Minutes

Season: 10, at FIU, 11/6/18 Career: 10, at FIU, 11/6/18 ACC: 3, at Pittsburgh, 2/10/19

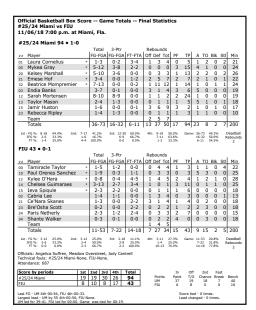
Free Throws

Rebounds

Scoring

**CAREER STATISTICS** 

<sup>\*</sup> Recorded more than once with most recent listed



	cial Basketball Box :				als Fi	nal s	Stati	isti	cs						
11/	09/18 11:00 a.m. a	t Wa	tsco Ce	nter	Coral G	able	s, Fl	la.							
Ste	phen F. Austin 60 •	0-1													
			Total	3-Ptr		Reb	ounc	is .							
	Player		FG-FGA	FG-FGA	FT-FTA	Off I	Def 1	Tot	PF	TP	A	TO	Blk	StI	Min
32	Imani Johnson	f	3-7	1-2	0-0	0	1	1	3	7	2	2	0	0	15
13	Chanell Hayes	g	6-10	6-8	1-1	2	2	4	1	19	2	2	0	0	29
3	Stephanie Visscher	9	1-1	0-0	0-0	0	3	3	1	2	1	4	0	2	17
4	Marissa Banfield	9	0-3	0-2	0-0	0	1	1	1	0	1	0	0	0	21
13	Riley Harvey	9	0-9	0-2	2-2	2	3	5	3	2	4	2	0	5	30
	Brioenne Burns		2-4	2-3	0-0	1	0	1	1	6	3	0	0	1	15
	Alyssa Mayfield		0-0	0-0	0-0	0	0	0	0	0	0	1	0	0	3
	BriAnna Mitchell		1-5	0-1	0-1	1	1	2	2	2	3	2	0	1	17
	Heaven Hamling		4-9	3-7	4-4	3	0	3	4	15	1	4	0	0	21
	Kia Fisker		0-0	0-0	0-0	0	0	0	1	0	0	0	0	0	2
	Aiyana Johnson		1-3	0-0	0-0	1	1	2	0	2	0	2	0	0	13
	Aaliyah Johnson		2-4	0-1	1-1	1	4	5	3	5	0	1	0	0	17
	Team	_	20.55	42.26	0.0	0	1	1	20		47	20	_	_	200
	Totals		20-55	12-26	8-9	11	17	28	20	60	17	20	0	9	200
	3°G %: 4-8 50.0% FT %: 0-0 0.0% 5/24 Miami 81 • 2-0	4-7 0-0	57.1% 0.0% Total	2-5 2-2 3-Ptr	40.0% 100.0%	D-b	2-6 6-7	85	1.3% 1.7%		12-		6.2% 8.9%	R	eboun 0
			FG-FGA		FT-FTA		ound Def 1		PF	TP		то		Sti	
	Player	_	7-4	0-0	0-2	2	Der I		2	6	2 2		5 5	Sti 1	Min 26
	Emese Hof Beatrice Mompremier	f	6-10	0-0	2-4	1	6	7	3	14	0	2	1	2	26
	Laura Cornelius	9	3-7	3-6	0-0	1	0	1	2	9	8	2	0	1	27
	Mykea Grav	9	9-15	5-8	2-2	0	3	3	1	25	3	1	0	0	29
	Kelsev Marshall	9	3-6	2-4	0-0	1	3	4	Ô	8	3	2	0	2	27
	Endia Banks	,	1-1	1-1	0-0	0	1	1	1	3	2	0	0	0	12
	Sarah Mortensen		2-2	1-1						6	1	0		1	16
					1-2	0	3	31	4				0		
	Taylor Mason		2-4	0-1	1-2 3-5	0	3	5	3	7	2	4	0	2	28
13			2-4 1-2												28
3	Taylor Mason			0-1	3-5	2	3	5	3	7	2	4	0	2	
3 5 3	Taylor Mason Jamir Huston		1-2	0-1 0-0	3-5 1-2	2	3	5	3	7	2	4	0	2	8
3 5 3	Taylor Mason Jamir Huston Rebecca Ripley		1-2	0-1 0-0	3-5 1-2	0 0	3 0 0	5 0 0	3 1	7	1 0	2 0	0	2	8
3 5 3	Taylor Mason Jamir Huston Rebecca Ripley Team Totals FG %: 8-10 80.0% 2nd: 870 %: 4-5 80.0%	8-18 5-11	1-2 0-2 30-53	0-1 0-0 0-1 12-22 3rd: 7-12	3-5 1-2 0-0 9-17 58.3%	2 0 0 3	3 0 0 1 25	5 0 0 4 35	20	7 3 0	2 1 0 22 e: 30-	4 2 0 1 17	0 0 0 0	2 2 0	200 ceadba
3 5 3	Taylor Mason Jamir Huston Rebecca Ripley Team Totals	8-18 5-11 0-0	1-2 0-2 30-53	0-1 0-0 0-1 12-22	3-5 1-2 0-0 9-17	2 0 0 3	3 0 0 1 25	5 0 0 4 35	3 3 1 20	7 3 0	2 1 0	4 2 0 1 17	0 0 0	2 2 0	200 ceadba
13 15 13 1st -	Taylor Mason Jamir Huston Rebecca Ripley Team Totals FG %: 8-10 80.0% 2nd: 805.0% 4-5 80.0% 2nd: 80.0% 2nd: 805.0%	5-11 0-0 thy Br	1-2 0-2 30-53 44.4% 45.5% 0.0% yant, Linc ne. #25/2	0-1 0-0 0-1 12-22 3rd: 7-12 3-4 2-2 da Miles 4 Miami-l	3-5 1-2 0-0 9-17 58.3% 75.0% 100.0%	2 0 0 3	3 0 0 1 25	5 0 0 4 35	20	7 3 0 81 Gam	2 1 0 22 e: 30- 12- 9-1	4 2 0 1 17	0 0 0 0	2 2 0	200 Deadba
13 15 13 1st -	Taylor Mason Jamir Huston Rebecca Ripley Team Totals F0 %: 8-10 80.0% 2nd: 80.0% F7 %: 2-5 40.0% Jails: Mark Hardcastle, Timonical fouls: Stephen F. Austdance: 3079 Te by periods	5-11 0-0 thy Br in-Nor	1-2 0-2 30-53 44.4% 45.5% 0.0% yant, Linc ne. #25/2	0-1 0-0 0-1 12-22 3rd: 7-12 3-4 2-2 da Miles 14 Miami-l	3-5 1-2 0-0 9-17 58.3% 75.0% 100.0%	2 0 0 3 10 4th:	3 0 0 1 25 7-13 0-2 5-10	5 0 4 35	3 3 1 20	7 3 0 81 Gam	2 1 0 22 e: 30- 12- 9-1	4 2 0 1 17 53 5 22 5 7 5	0 0 0 6 6.6% 4.5% 2.9%	2 2 0	200 Deadba eboun 4
13 15 13 1st	Taylor Mason Jamir Huston Rebecca Ripley Team Totals FC %: 8-10 80.0% 2nd: FC %: 8-10 80.0% 2nd: FC %: 8-10 80.0% 3nd Second Sec	5-11 0-0 thy Br in-Nor	1-2 0-2 30-53 44.4% 45.5% 0.0% yant, Linc ne. #25/2 2nd 3rd 14 10	0+1 0+0 0+1 12-22 3rd: 7-12 3-4 2-2 da Miles 4 Miami-	3-5 1-2 0-0 9-17 58.3% 75.0% 100.0% None.	2 0 0 3 10 4th:	3 0 0 1 25	5 0 4 35	3 3 1 20	7 3 0 81 Gam	2 1 0 22 e: 30- 12- 9-1	4 2 0 1 17 53 5 22 5 7 5	0 0 0 6 6.6% 4.5% 2.9%	2 2 0 11	200 Deadba
13 15 13 1st	Taylor Mason Jamir Huston Rebecca Ripley Team Totals F0 %: 8-10 80.0% 2nd: 80.0% F7 %: 2-5 40.0% Jails: Mark Hardcastle, Timonical fouls: Stephen F. Austdance: 3079 Te by periods	5-11 0-0 thy Br in-Nor	1-2 0-2 30-53 44.4% 45.5% 0.0% yant, Linc ne. #25/2	0+1 0+0 0+1 12-22 3rd: 7-12 3-4 2-2 da Miles 4 Miami-	3-5 1-2 0-0 9-17 58.3% 75.0% 100.0%	2 0 0 3 10 4th:	3 0 0 1 25 7-13 0-2 5-10	5 0 4 35	3 3 1 20 1.8% 1.0%	7 3 0 81 Gam	2 1 0 22 e: 30- 12- 9-1	4 2 0 1 17 53 5 22 5 7 5	0 0 0 6 6.6% 4.5% 2.9%	2 2 0 111	200 Deadba eboun 4

На	rtford 62 • 1-2		Total	3-Ptr		Reh	nun	ds							
	Player			FG-FGA	FT-FTA				PF	TP	А	то	Blk	SH	Min
10	Ella Awobaio	f	0-8	0-2	0-0	1	2	3	-5		1	2	0	1	27
02	Sierra DaCosta	9	9-12	4-5	2-4	2	2	4	1	24	0	3	0	2	33
04	Jade Young	9	2-9	0-3	0-0	2	2	4	3	4	2	2	0	4	28
05	Lindsev Abed	9	6-10	4-6	2-4	1	1	2	2	18	4	2	0	2	38
13	Kelly Douglass	g	2-8	1-5	2-2	Ô	2	2	ĩ	7	1	2	0	1	35
01	lordan McLemore	9	0-3	0-2	0-0	0	2	2	1	Ó	1	2	1	1	13
03	Jada Lucas		0-0	0-0	0-0	Ö	ō	ō	î	ő	ô	ō	Ô	Ô	1
12	Lawrencia Moten		0-0	0-0	0-0	0	1	1	0	0	0	0	2	0	3
32	Jabria Ingram		3-6	1-2	0-0	0	0	0	2	7	1	0	0	0	16
40	Sierra Smith		1-3	0-0	0-0	0	0	0	2	2	0	0	0	0	6
	Team		_			3	3	6				2		_	_
	Totals		23-59	10-25	6-10	9	15	24	18	62	10	15	3	11	200
1st	- FG %: 5-16 31.3% 2nd	1: 6-16	37.5%	3rd: 7-15	46.7%		5-12		7%	Game					Deadbal
	3FG %: 1-3 33.3% FT %: 0-0 0.0%	3-7 0-0	42.9% 0.0%	5-10 1-2	50.0% 50.0%	4th:	1-5 5-8	21	2.5%		10- 6-1	25 4	9.0% 0.0% 0.0%		
#2	3FG %: 1-3 33.3% FT %: 0-0 0.0% !5/24 Miami 75 ● 3-	0-0	42.9% 0.0%	5-16 1-2	50.0%		1-5 5-8	63	1.0%	Galli	10-	25 4	0.0%		ebound
#2	5/24 Miami 75 • 3-	0-0	42.9% 0.0% Total	5-10 1-2 3-Ptr	50.0% 50.0%	Reb	1-5 5-8 IOUNI	21 63 ds	1.0% 2.5%		10- 6-1	25 4 10 6	0.0%	R	ebound 2
#2	5/24 Miami 75 • 3-	0-0	42.9% 0.0% Total FG-FGA	3-Ptr	50.0% 50.0%	Reb	1-5 5-8 iouni	ds Tot	0.0% 2.5% PF	TP	10- 6-1	25 4 10 6	0.0% 0.0% Blk	Sti	ebound 2 Min
## 21	5/24 Miami 75 • 3- Player Emese Hof	0-0 f	42.9% 0.0% Total FG-FGA 10-12	3-Ptr FG-FGA 0-0	50.0% 50.0% FT-FTA 1-2	Reb Off	iouni Def	ds Tot	PF 2	TP 21	A 1	TO 5	0.0% 0.0% Blk	Sti 1	Min 30
## 21 32	5/24 Miami 75 • 3- Player Emese Hof Beatrice Mompremie	0-0 f r f	Total FG-FGA 10-12 8-15	3-Ptr FG-FGA 0-0 0-0	50.0% 50.0% FT-FTA 1-2 3-6	Reb Off 3 4	1.5 5.8 nouni Def 1	ds Tot 7	PF 2	TP 21 19	A 1 3	TO 5	0.0% 0.0% Blk 1	Sti 1	Min 30 26
## 21 32 01	FT %: 0-0 0.0%  15/24 Miami 75 • 3-  Player  Emese Hof  Beatrice Mompremie  Laura Cornelius	0-0 f r f g	Total FG-FGA 10-12 8-15 2-5	3-Ptr FG-FGA 0-0 0-0 2-5	50.0% 50.0% FT-FTA 1-2 3-6 0-2	Ret Off 3 4	1-5 5-8 iouni Def 1 4 9	ds Tot 7 13	PF 2 1 4	TP 21 19 6	A 1 3 6	TO 5 3 3	0.0% 0.0% Blk 1 1	Stl 1	Min 30 26 34
## 21 32 01 05	F7%: 0-0 0.0%  15/24 Miami 75 • 3-  Player  Emese Hof  Beatrice Mompremie  Laura Cornelius  Mykea Gray	0-0 f r f g	Total FG-FGA 10-12 8-15 2-5 0-4	3-Ptr FG-FGA 0-0 0-0 2-5 0-2	FT-FTA 1-2 3-6 0-2 0-0	Ret Off 3 4 1	1.5 5.8 nouni Def ' 4 9 2	ds Tot 7 13 3	PF 2 1 4 2	TP 21 19 6	A 1 3 6 4	TO 5 3 3 3 3	0.0% 0.0% Blk 1 0 0	Stl 1 1 1 1 1 1	Min 30 26 34 20
## 21 32 01 05 20	FF%: 0-0 0.0%  15/24 Miami 75 • 3-  Player  Emese Hof  Beatrice Mompremie  Laura Cornelius  Mykea Gray  Kelsey Marshall	0-0 f r f g	Total FG-FGA 10-12 8-15 2-5 0-4 1-6	3-Ptr FG-FGA 0-0 0-0 2-5 0-2 1-5	50.0% 50.0% FT-FTA 1-2 3-6 0-2 0-0 0-0	Reb Off 3 4 1 0	1.5 5.8 nouni Def ' 4 9 2 0 2	ds Tot 7 13 3 0 2	PF 2 1 4 2 1	TP 21 19 6 0	A 1 3 6 4 2	TO 5 3 3 3 0	0.0% 0.0% Blk 1 1 0 0	Sti 1 1 1 1 0	Min 30 26 34 20 26
21 32 01 05 20	F7%: 0-0 0.0%  15/24 Miami 75 • 3-  Player  Emese Hof  Beatrice Mompremiel  Laura Cornelius  Mykea Gray  Kelsey Marshall  Endia Banks	0-0 f r f g	Total FG-FGA 10-12 8-15 2-5 0-4 1-6 4-5	3-Ptr FG-FGA 0-0 0-0 2-5 0-2 1-5 0-0	50.0% 50.0% FT-FTA 1-2 3-6 0-2 0-0 0-0 3-4	Reb Off 3 4 1 0 0	1-5 5-8 nouni Def ' 4 9 2 0 2	ds Tot 7 13 3 0 2	PF 2 1 4 2 1 0	TP 21 19 6 0 3	A 1 3 6 4 2 5	TO 5 3 3 0 1	Blk 1 0 0 0 0	Stl 1 1 1 1 0 1 1	Min 30 26 34 20 26 20
## 21 32 01 05 20 03 12	F1%: 0-0 0.0%  25/24 Miami 75 • 3-  Player  Emese Hof  Beatrice Mompremie  Laura Cornelius  Mykea Gray  Kelsey Marshall  Endia Banks  Sarah Mortensen	0-0 f r f g	Total FG-FGA 10-12 8-15 2-5 0-4 1-6 4-5 2-3	3-Ptr FG-FGA 0-0 0-0 2-5 0-2 1-5 0-0 2-3	50.0% 50.0% FT-FTA 1-2 3-6 0-2 0-0 0-0 3-4 0-0	Ret Off 3 4 1 0 0 1	Def ' 4 9 2 0 2 6	ds Tot 7 13 3 0 2 7	PF 2 1 4 2 1 0 1	TP 21 19 6 0 3 11 6	A 1 3 6 4 2 5	TO 5 3 3 3 0 1 1	0.0% 0.0% 0.0% 1 1 0 0 0 0	Sti 1 1 1 1 0 1 1 1 1 1 1 1 1 1 1 1 1 1 1	Min 30 26 34 20 26 20 19
21 32 01 05 20 03 12	Ff%: 00 0.0%  15/24 Miami 75 • 3-  Player  Emese Hof  Beatrice Mompremie  Laura Cornelius  Mykea Gray  Kelsey Marshall  Endia Banks  Sarah Mortensen  Taylor Mason	0-0 f r f g	Total FG-FGA 10-12 8-15 2-5 0-4 1-6 4-5 2-3 3-5	3-Ptr FG-FGA 0-0 0-0 2-5 0-2 1-5 0-0 2-3 0-0	50.0% 50.0% FT-FTA 1-2 3-6 0-2 0-0 0-0 3-4 0-0 2-2	Ret Off 3 4 1 0 0 1	1-5 5-8 nouni Def ' 4 9 2 0 2 6 1	ds Tot 7 13 3 0 2 7 1	PF 2 1 4 2 1 0 1 0	TP 21 19 6 0 3 11 6 8	A 1 3 6 4 2 5 1	TO 5 3 3 3 0 1 1 2	Blk 1 1 0 0 0 0 0	Sti 1 1 1 1 1 1 1 1 1 1 1 1 1 1 1 1 1 1 1	Min 30 26 34 20 26 20 19 23
## 21 32 01 05 20 03 12	Ff%: 0-0 0.0%  25/24 Miami 75 • 3-  Player  Emese Hof  Beatrice Mompremie  Laura Cornelius  Mykea Gray  Kelsey Marshall  Endia Banks  Sarah Mortensen  Taylor Mason  Jamir Huston	0-0 f r f g	Total FG-FGA 10-12 8-15 2-5 0-4 1-6 4-5 2-3	3-Ptr FG-FGA 0-0 0-0 2-5 0-2 1-5 0-0 2-3	50.0% 50.0% FT-FTA 1-2 3-6 0-2 0-0 0-0 3-4 0-0	Reb Off 3 4 1 0 0 1 0 1 2	Def 9 2 0 2 6 1 2	ds Tot 7 13 3 0 2 7 1 3 2	PF 2 1 4 2 1 0 1	TP 21 19 6 0 3 11 6	A 1 3 6 4 2 5	TO 5 3 3 3 0 1 1	0.0% 0.0% 0.0% 1 1 0 0 0 0	Sti 1 1 1 1 0 1 1 1 1 1 1 1 1 1 1 1 1 1 1	Min 30 26 34 20 26 20 19
21 32 01 05 20 03 12	FT%: 0-0 0.0%  55/24 Miami 75 • 3-  Player  Emese Hof  Beatrice Mompremie Laura Cornelius  Mykea Gray  Kelsey Marshall  Endla Banks  Sarah Mortensen  Taylor Mason Jamir Huston  Team	0-0 f r f g	Total FG-FGA 10-12 8-15 2-5 0-4 1-6 4-5 2-3 3-5 0-1	3-Ptr FG-FGA 0-0 0-0 2-5 0-2 1-5 0-0 2-3 0-0	50.0% 50.0% FT-FTA 1-2 3-6 0-2 0-0 0-0 3-4 0-0 2-2 1-2	Reb Off 3 4 1 0 0 1 0 1 2 2	1-5 5-8 nounni Def ' 4 9 2 0 2 6 1 2 0 3	ds Tot 7 13 3 0 2 7 1 3 2 5	PF 2 1 4 2 1 0 0 0	TP 21 19 6 0 3 11 6 8	A 1 3 6 4 2 5 1 0	TO 5 3 3 0 1 1 2 0	Blk 1 1 0 0 0 0 0 0 0	Sti 1 1 1 1 1 1 1 1 1 1 1 0 0 1 1 1 1 1 1	Min 30 26 34 20 26 20 19 23 2
## 21 32 01 05 20 03 12 13 15	FT%: 0-0 0.0%  55/24 Miami 75 • 3-  Player  Emese Hof  Beatrice Mompremie Laura Cornelius  Mykea Gray  Kelsey Marshall  Endia Banks  Sarah Mortensen  Taylor Mason  Jamir Huston  Team  Totals	0-0 f r f g g	Total FG-FGA 10-12 8-15 2-5 0-4 1-6 4-5 2-3 3-5 0-1	3-Ptr FG-FGA 0-0 0-0 2-5 0-2 1-5 0-0 2-3 0-0 0-0	50.0% 50.0% FT-FTA 1-2 3-6 0-2 0-0 0-0 3-4 0-0 2-2 1-2	Reb Off 3 4 1 0 0 1 0 1 2 2 14	1-5 5-8 nouni Def ' 4 9 2 0 2 6 1 2 0 3	ds Tot 7 13 3 0 2 7 1 3 2 5 43	PF 2 1 4 2 1 0 0 11 11 11 11 11 11 11 11 11 11 11	TP 21 19 6 0 3 11 6 8 1 75	A 1 3 6 4 2 5 1 0 0	TO 5 3 3 3 0 1 1 2 0 0	Blk 1 1 0 0 0 0 0 0	Sti 1 1 1 1 1 1 1 1 1 1 1 1 1 1 7 7	Min 30 26 34 20 26 20 19 23 2
21 32 01 05 20 03 12 13 15	FT%: 0-0 0.0%  55/24 Miami 75 • 3-  Player  Emese Hof  Beatrice Mompremie Laura Cornelius  Mykea Gray  Kelsey Marshall  Endia Banks  Sarah Mortensen  Taylor Mason  Jamir Huston  Team  Totals	0-0 f r f g	Total FG-FGA 10-12 8-15 2-5 0-4 1-6 4-5 2-3 3-5 0-1	3-Ptr FG-FGA 0-0 0-0 2-5 0-2 1-5 0-0 2-3 0-0	50.0% 50.0% FT-FTA 1-2 3-6 0-2 0-0 0-0 3-4 0-0 2-2 1-2	Reb Off 3 4 1 0 0 1 0 1 2 2 14	1-5 5-8 nounni Def ' 4 9 2 0 2 6 1 2 0 3	ds Tot 7 13 3 0 2 7 1 3 2 5 4 3	PF 2 1 4 2 1 0 0 0	TP 21 19 6 0 3 11 6 8 1 75	A 1 3 6 4 2 5 1 0	TO 5 3 3 3 0 1 1 2 0 0 18 556 55 5 5 5	Blk 1 1 0 0 0 0 0 0 0	Stl 1 1 1 1 1 1 1 1 1 1 7 7	Min 30 26 34 20 26 20 19 23 2
21 32 01 05 20 03 12 13 15	FT%: 00 00%  5/24 Miami 75 • 3-  Player Emese Hof Beatrice Mompremie Laure Cornelius Mykea Gray Kelsey Marshall Endia Banks Sarah Mortensen Taylor Mason Jamir Huston Team Totals	0-0 f r f f g g g g	42.9% 0.0% Total FG-FGA 10-12 8-15 2-5 0-4 1-6 4-5 2-3 3-5 0-1 30-56	3-Ptr FG-FGA 0-0 0-0 2-5 0-2 1-5 0-0 2-3 0-0 5-15 3rd: 11-1: 2-4 3-6 a Jackson	50.0% 50.0% FT-FTA 1-2 3-6 0-2 0-0 3-4 0-0 2-2 1-2 10-18	Reb Off 3 4 1 0 0 1 0 1 2 2 14	1-5 5-8 nounni Def ' 4 9 2 0 2 6 1 2 0 3 29	ds Tot 7 13 3 0 2 7 1 3 2 5 4 3	PF 2 1 4 2 1 0 0 11 11 11 11 11 11 11 11 11 11 11	TP 21 19 6 0 3 11 6 8 1 75	A 1 3 6 4 2 5 1 0 0 0 22	TO 5 3 3 3 0 1 1 2 0 0 18 556 55 5 5 5	Blk 1 1 0 0 0 0 0 0 0 0 0	Stl 1 1 1 1 1 1 1 1 1 1 7 7	Min 30 26 34 20 26 20 19 23 2
21 32 01 05 20 03 12 13 15	Ff%: 0-0 0.0%  5/24 Miami 75 • 3-  Player  Emese Hof  Beatrice Mompremie Laura Cornelius  Mykea Gray  Kelsey Marshall  Endia Banks  Sarah Mortensen  Taylor Mason  Jamir Huston  Team  Totals  1-0 % 5-15 31.3%  310 % 1-3 20.0%  Ff %: 2-4 20.9%	0-0 f r f f g g g g	42.9% 0.0% Total FG-FGA 10-12 8-15 2-5 0-4 1-6 4-5 2-3 3-5 0-1 30-56	3-Ptr FG-FGA 0-0 0-0 2-5 0-2 1-5 0-0 2-3 0-0 5-15 3rd: 11-1: 2-4 3-6 a Jackson	50.0% 50.0% FT-FTA 1-2 3-6 0-2 0-0 3-4 0-0 2-2 1-2 10-18	Reb Off 3 4 1 0 0 1 0 1 2 2 14	1-5 5-8 nounni Def ' 4 9 2 0 2 6 1 2 0 3 29	ds Tot 7 13 3 0 2 7 1 3 2 5 4 3	PF 2 1 4 2 1 0 0 11 11 11 11 11 11 11 11 11 11 11	TP 21 19 6 0 3 11 6 8 1 75	A 1 3 6 4 2 5 1 0 0 0 22	TO 5 3 3 3 0 1 1 2 0 0 18 556 55 5 5 5	Blk 1 1 0 0 0 0 0 0 0 0 0	Stl 1 1 1 1 1 1 1 1 1 1 7 7	Min 30 26 34 20 26 20 19 23 2
21 32 01 05 20 03 12 13 15	FT%: 04 0.0% \$5/24 Miami 75 • 3- Player Emese Hof Beatrice Mompremie Lurra Cornellus Hykea Gray Hotels Gray Hotels Hotels Sarah Mortensen Taylor Mason Jamir Huston Totals 10 %: 515 333% 20 75 75 75 32 35 50 8 1 1 1 1 1 1 1 1 1 1 1 1 1 1 1 1 1 1	0-0 f r f g g g g 9	42.9% 0.0% Total FG-FGA 10-12 8-15 2-5 0-4 1-6 4-5 2-3 3-5 0-1 30-56	3-Ptr FG-FGA 0-0 0-0 2-5 0-2 1-5 0-0 2-3 0-0 0-0 5-15 3ed: 11-1: 2-4 3-6 a Jackson None.	50.0% 50.0% FT-FTA 1-2 3-6 0-2 0-0 3-4 0-0 2-2 1-2 10-18	Reb Off 3 4 1 0 0 1 0 1 2 2 14	1-5 5-8 sound Def ' 4 9 2 0 2 6 1 2 0 3 29 8-14 1-3 2-4	ds Tot 7 13 3 0 2 7 1 3 2 5 43 5 5	PF 2 1 4 2 1 0 0 11 11 11 11 11 11 11 11 11 11 11	TP 21 19 6 0 3 11 6 8 1 75 Game	A 1 3 6 4 2 5 1 0 0 0 22 22 30 5:10 -	TO 5 3 3 3 0 1 1 1 2 0 0 18 56 55 18 5 18 5 5 5 5	0.0% 0.0% Blk 1 1 0 0 0 0 0 0 0 0 0 0 0 0 7 8 8 8 8 8 8 8	Stl 1 1 1 1 1 1 1 1 1 1 1 1 1 1 1 1 1 1 1	Min 30 26 34 20 26 20 19 23 2 2 200 Deadbal sebound 5
21 32 01 05 20 03 12 13 15 Office Tech Atte	FT% 06 00% S/24 Miami 75 • 3- Plaver Emese Hof Beatrice Mompremie Laura Cornelius Mykea Gray Kelsey Marshall Fadio Banks Sarah Mortensen Taylor Masson Team Taylor Masson Totals  10 00 10 10 10 10 10 10 10 10 10 10 10 1	0-0 0 f r f g g g g g s i:: 6-12 1-3 3-4 c Merrit . #25/:	42.9% 0.0% Total FG-FGA 10-12 8-15 2-5 0-4 1-6 4-5 2-3 3-5 0-1 30-56 50.0% 33.3% 75.0% itt, Deann 24 Miami-	3-Ptr FG-FGA 0-0 0-0 2-5 0-2 1-5 0-0 2-3 0-0 0-0 3rd: 11-1: 2-4 3-6 a Jackson None.	S0.0% S0.0% FT-FTA 1-2 3-6 0-2 0-0 3-4 0-0 2-2 1-2 10-18 50.0% S0.0% S0.0%	Reb Off 3 4 1 0 0 1 0 1 2 2 14	1.5 5.8 sound Def '4 9 2 0 2 6 1 2 0 3 29 8.14 1.3 2.4	ds Tot 7 13 3 0 2 7 1 3 2 5 43 5 5 5	PF 2 1 4 2 1 0 0 11 11 11 11 11 11 11 11 11 11 11	TP 21 19 6 0 3 11 6 8 1 75 Game	A 1 3 6 4 2 5 1 0 0	TO 5 3 3 3 0 1 1 2 0 18 556 5 18 5 5 18 5	0.0% 0.0% Blk 1 1 0 0 0 0 0 0 0 0 0 0 0 0 0 0 0 0 0	Sti 1 1 1 1 1 1 1 1 1 1 1 1 1 1 1 1 1 1 1	Min 30 26 34 20 26 20 19 23 2 200 Deadbal sebound 5
21 32 01 05 20 03 12 13 15 Office Tech Atte	FT% 04 0.0% 5/24 Miami 75 • 3- Player Emese Hof Beatrice Mompremie Laura Cornelius Mykea Gray Mykea	0-0 0 f f g g g g s l:: 6-12 1-3 3-4 c Merri. #25/:	42.9% 0.0%  Total FG-FGA 10-12 8-15 2-5 0-4 1-6 4-5 2-3 3-5 0-1 30-56 50.0% itt, Deann 24 Miami-	3-Ptr FG-FGA 0-0 0-0 2-5 0-2 1-5 0-0 2-3 0-0 0-0 3rd: 11-1: 2-4 3-6 a Jackson None.	\$0.0% \$0.0% \$1.0% \$1.00	Reb Off 3 4 1 0 0 1 0 1 2 2 14	1-5 5-8 sound Def ' 4 9 2 0 2 6 1 2 0 3 29 8-14 1-3 2-4	ds Tot 7 13 3 0 2 7 1 3 2 5 43 5 5 5	PF 2 1 4 2 1 0 0 11 11 11 11 11 11 11 11 11 11 11	TP 21 19 6 0 3 11 6 8 1 75 Game	A 1 3 6 4 2 5 1 0 0 0	TO 5 3 3 3 0 1 1 1 2 0 0 18 56 55 18 5 18 5 5 5 5	0.0% 0.0% Blk 1 1 0 0 0 0 0 0 0 0 0 0 0 0 7 8 8 8 8 8 8 8	Stil 1 1 1 1 1 1 1 1 1 1 1 1 1 1 1 1 1 1 1	Min 30 26 34 20 26 20 19 23 2 2 200 Deadbal sebound 5

Official Basketball Box Scor #19 Marquette vs #24 Mian		me Tota	ıls Fi	nal :	Stati	istic	s						
11/15/18 7:00 p.m. at Wat		iter   Co	oral Ga	bles	, Fla	-							
#19 Marquette 55 • 3-1													
	Total	3-Ptr		Rel	ooun	ds							
## Player	FG-FGA	FG-FGA	FT-FTA	Off	Def '	Tot	PF	TP	Α	то	Blk	StI	Min
12 Erika Davenport f	6-9	0-1	3-4	5	2	7	4	15	1	2	0	3	34
01 Danielle King g	4-14	2-7	0-0	2	2	4	1	10	2	1	0	4	35
os Natisha Hiedeman g	3-11	2-7	1-4	0	8	8	3	9	3	2	1	3	28
11 Allazia Blockton g	2-14	1-6	2-2	2	3	5	3	7	3	2	0	0	28
15 Amani Wilborn g	1-9	0-2	2-2	1	2	3	4	4	1	2	0	2	30
20 Altia Anderson	0-0	0-0	0-0	1	1	2	0	0	0	0	1	0	2
24 Selena Lott	0-1	0-1	1-4	1	0	1	1	1	2	0	0	0	15
30 Isabelle Spingola	1-3	0-2	0-0	0	2	2	0	2	0	0	0	1	11
42 Lauren Van Kleunen	3-9	1-4	0-2	2	2	4	2	7	1	0	0	0	17
Team				2	3	5							
Totals	20-70	6-30	9-18	16	25	41	18	55	13	9	2	13	200
1st - FG %: 4-18 22.2% 2nd: 5-17 3FG %: 1-10 10.0% 1-5 FT %: 1-4 25.0% 1-2	29.4% 20.0% 50.0%	3rd: 7-16 4-9 5-10	43.8% 44.4% 50.0%	4th	4-19 0-6 2-2		1% 0% 0%	Game	20-3 6-3 9-1	0 2	8.6% 0.0% 0.0%		Deadball ebounds 7
#24 Miami 63 • 4-0													
#24 Miami 63 • 4-0													
	Total	3-Ptr			ooun								
## Player		FG-FGA			Def '		PF	TP		TO		Stl	Min
21 Emese Hof f	4-10	0-0	2-3	5		10	4	10	2	3	2	1	28
32 Beatrice Mompremier f	10-20	0-0	4-9	8		21	3	24	1	3	0	1	34
01 Laura Cornelius q	2-5	1-3	5-6	0	0	0	1	10	2	1	0	1	33
os Mykea Gray g	2-6	1-3	0-0	0	7	0	1	5	2	4	0	0	21
20 Kelsey Marshall 9													
03 Endia Banks 12 Sarah Mortensen	1-5	1-2	0-0	1	4	5	1	3	3	2	0	0	23 15
	1-5	0-2		0	1		2	3	1	1	0	0	13
13 Taylor Mason 15 Jamir Huston	0-0	0-1	1-1	0	0	1	0	0	0	1	0	0	
15 Jamir Huston Team	0-0	0-0	0-0	4	3	7	U	U	U	1	U	U	3
Totals	23-64	5-18	12-19	20			17	63	15	19	2	3	200
1st - FG %: 6-17 35.3% 2nd: 6-20	30.0%	3rd: 9-15			2-12		7%		: 23-		5.9%		Deadhall
3FG %: 2-4 50.0% 2-7	28.6%	1-5	20.0%	4611	0-2	0.	.0%	Game	5-1	8 2	7.8%		ebounds
FT %: 2-3 66.7% 0-0	0.0%	5-8	62.5%		5-8	62	.5%		12-	19 6	3.2%		3
Officials: Jules Gallien, Metta Roberts	, Ron Ledi	ngton											
Technical fouls: #19 Marquette-None Attendance: 855	. #24 Mia	mi-None.											
Attendance: 855 Miami advances to Preseason WNIT c	hampions	hip game											
Score by periods 1st	2nd 3rd	1   4th	Total				In	0	ff	2nd	Fa	e e	
#19 Marquette 10	12 23		55		Point	5	Paint	T/	o c	hance	Bre	ak	Bench
	14 24		63		MU		28 36	1		13	11		10 6
#24 Miami 16													
#24 Miami 16  Last FG - MU 4th-04:55, UM 4th-00:07. Largest lead - MU by 3 1st-06:19, UM by 3 MU led for 03:06. UM led for 33:40. Game									ed - 3 anged	time	s		

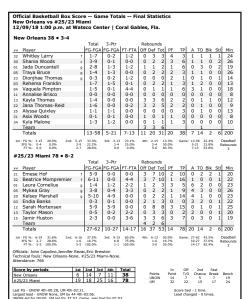
11/18/18 4:45 p.m. at #24 Miami 52 • 4-1				, -									
#24 Maili 52 • 4-1		Total	3-Ptr		Reh	ound							
** Player		FG-FGA		FT-FTA	Off	Def T	ot PF	TP	Α	то	Blk	Stil	Min
01 Laura Cornelius		1-5	0-2	0-0	0	0	0 4	2	3	4	0	0	29
os Mykea Gray	×	2-7	1-5	0-0	2	1	3 1	5	1	2	0	0	19
20 Kelsey Marshall	*	2-10	0-4	2-2	0	4	4 1	6	0	0	0	0	27
21 Emese Hof	*	5-9	0-0	4-5	5	4	9 3	14	1	3	5	0	28
32 Beatrice Mompremie	r ×	2-6	0-0	1-1	0	8	8 4	5	0	4	0	0	17
03 Endia Banks		3-7	0-3	0-2	0	3	3 1	6	2	1	0	1	22
12 Sarah Mortensen		1-5	0-1	0-0	1	2	3 4	2	0	2	1	1	13
13 Taylor Mason		3-10	1-4	2-2	0	2	2 0	9	1	0	0	1	26
15 Jamir Huston		1-4	0-0	1-4	2	1			0	2	1	2	15
23 Rebecca Ripley Team		0-1	0-1	0-0	1 3	0	1 0	0	0	1	0	0	4
Totals		20-64	2-20	10-16			3 22	52	8	20	7	-	200
1st - FG %: 7-17 41.2% 2n 3FG %: 1-6 16.7% PT %: 3-3 100.0%	f: 4-15 1-5 0-2	26.7% 20.0% 0.0%	3rd: 5-16 0-4 2-2	31.3% 0.0% 100.0%	4th:	4-16 0-5 5-9	25.0% 0.0% 55.6%	Gam	2-2 10-	0 1	1.3% 0.0% 2.5%		ebound: 4
Iowa State 75 • 4-0													
		Total	3-Ptr			ound							
** Player		FG-FGA		FT-FTA				TP		TO		StI	Min
01 Madison Wise	*	4-10	1-5	0-0	1	5	6 0	9	3	2	0	1	35
21 Bridget Carleton	*	5-14	1-6	4-7	1	6	7 3	15	3	2	3	3	36
24 Ashley Joens	*	3-9	1-5	2-5	0	4	4 1	9	0	0	1	0	30
32 Meredith Burkhall	*	0-2	0-0	0-0	1	1	2 0	0	0	0	0	0	6
33 Alexa Middleton	*	4-9	1-3	0-0	0	2	2 4	9	2	4	0	1	21
04 Rae Johnson		1-1	1-1	1-2				4		1	0		19
10 Nia Washington		0-0	0-0	0-0	0	0	0 1	0	1	0	0	0	2
13 Adriana Camber		1-2	1-2	0-0	1	0	1 0	3	0	0	0	0	13
13 Auriana Camper 14 Lauren Mills		0-1	0-0	0-0	0	0	0 0	0	0	0	0	0	2
15 Ines Nezerwa		6-9	0-0	3-3	3	3	6 3	15	0	1	0	1	12
25 Kristin Scott		4-7	1-3	2-2	2	6	8 3	11	0	1	1	0	22
Team		7.	1		2	1	3			2	-		
Totals		28-65	7-25	12-19	11	31 4	2 16	75	12	14	5	8	200
1st - FG %: 9-19 47.4% 2n 3FG %: 4-8 50.0% FT %: 2-5 40.0%	5: 5-15 1-6 2-2	33.3% 16.7% 100.0%	3rd: 7-16 0-7 3-5	43.8% 0.0% 60.0%	4th:	7-15 2-4 5-7	46.7% 50.0% 71.4%	Gam	7-2 12-	5 2	3.1% 8.0% 3.2%		leadball ebounds 4,1
Officials: Gina Cross, Kevin Pe	thtel, T	iara Cruse											
l'echnical fouls: #24 Miami-No Attendance: 10064	ne. Iov	a State-N	lone.										
lowa State wins the Preseason	WNIT	champion	ship										
All-Tournament Team: J. McKa				RQ), B. Mc	mpre	mier (	UM),						
E. Hof (UM), M. Wise (ISU), B.	Carlet	on (ISU-M	VP)										
	1st	2nd 3rd		Total			In	0		2nd	Fa		
Score by periods	18	9 12		52		Points	Paint 22	T/		hance	Bre		Bench 20
#24 Miami		13 17	21	75		ISH	38	2		12	5		33
	24	13   17	121										
#24 Miami	01:10.		1				9	core t	ied - 2	time	s.		

Nel	icial Basketball Box braska vs #24/22 M /23/18 3:15 p.m. at	iami						cs						
Ne	braska 68 • 1-3													
			Total	3-Ptr		Rehoi	unde							
	Player			FG-FGA	ET ETA			PF	TP	А	TO	DIIL	Sti	Min
24	Maddie Simon	f	1-2	0-1	0-0		3 3	2	2	2	2	0	0	14
31	Kate Cain		4-9	0-0	0-0		1 3	0	8	1	2	1	1	27
03	Hannah Whitish		4-7	4-6	1-2		1 1	2	13	1	4	0	1	23
05	Nicea Eliely	q	3-3	1-1	3-5		4 5	1	10	2	2	1	2	22
33	Taylor Kissinger	9	2-5	2-4	0-0		2 3	3	6	3	3	0	0	23
04	Sam Haiby	q	6-12	0-3	2-2		5 5	0	14	2	1	0	2	22
11	Kristian Hudson		1-5	0-1	1-2		2 3	0	3	1	5	0	0	18
13	Ashtyn Veerbeek		2-6	0-2	0-0		1 2	3	4	1	2	0	0	13
14	Grace Mitchell		0-3	0-2	0-0		0 0	0	0	1	0	0	0	7
32	Leigha Brown		2-6	2-5	2-2		1 1	3	8	0	0	0	0	16
44	Kavla Mershon		0-1	0-1	0-0		0 0	1	ô	2	1	0	0	15
44	Team		0-1	0-1	0-0		6 9	1	٧		1	U	U	15
_	Totals		25-59	9-25	9-13		6 35	15	68	16	19	7	6	200
	TOLdis		23-39	9-23	9-13	9 2	0 22	15	001	10	19	- 2	0	200
		4-14	28.6%	3rd: 9-13	69.2%			5.3%	Game	: 25-		2.4%		leadball
	3FG %: 1-4 25.0% FT %: 2-2 100.0%	2-7	28.6%	4-7 2-3	57.1% 66.7%			1.6%		9-2	5 3	6.0%	R	ebounds 2
			0.014	2-3	00.710		3-0 0.			,,,		9.2.70		2
#2	4/22 Miami 82 • 5-1	L												
			Total	3-Ptr		Rebo	unds							
	Player			3-Ptr FG-FGA	FT-FTA			PF	TP	А	то	Blk	Sti	Min
##	Player Emese Hof	f			FT-FTA	Off De		PF 3	TP 6	A 1	TO 2	Blk_	Stl	Min 26
_		f	FG-FGA	FG-FGA		Off De	of Tot							
21	Emese Hof	f	FG-FGA 3-7	FG-FGA 0-0	0-1	Off De	f Tot	3	6	1	2	1	3	26
21 32	Emese Hof Beatrice Mompremier	f g	7-7-8-11	0-0 0-0	0-1 4-7	Off De	ef Tot 6 9 7 13	3	6 20	1	2	1 2	3	26 29
21 32 01	Emese Hof Beatrice Mompremier Laura Cornelius	f 9	7-15 FG-FGA 3-7 8-11 7-15	FG-FGA 0-0 0-0 4-9	0-1 4-7 5-5	Off De 3 6 2	ef Tot 6 9 7 13 5 7	3 2 3	6 20 23	1 0 7	2 2 3	1 2 0	1 6	26 29 33
21 32 01 05	Emese Hof Beatrice Mompremier Laura Cornelius Mykea Gray	f g	7-15 2-7	FG-FGA 0-0 0-0 4-9 0-3	0-1 4-7 5-5 0-0	3 6 2 0	ef Tot 6 9 7 13 5 7 0 0 1 1	3 2 3 3	6 20 23 4 16	1 0 7 0	2 2 3 3	1 2 0	1 6 3	26 29 33 19
21 32 01 05 20	Emese Hof Beatrice Mompremier Laura Cornelius Mykea Gray Kelsey Marshall Endia Banks	f 9	7-15 2-7 6-14	0-0 0-0 4-9 0-3 4-10	0-1 4-7 5-5 0-0 0-0	3 6 2 0 0	ef Tot 6 9 7 13 5 7 0 0 1 1 0 2	3 2 3 3 0	6 20 23 4	1 0 7 0	2 2 3 3	1 2 0 0	3 6 3	26 29 33 19 30
21 32 01 05 20 03 12	Emese Hof Beatrice Mompremier Laura Cornelius Mykea Gray Kelsey Marshall Endia Banks Sarah Mortensen	f 9	7-15 2-7 6-14 3-7 0-5	FG-FGA 0-0 0-0 4-9 0-3 4-10 0-2 0-4	0-1 4-7 5-5 0-0 0-0 0-0	3 6 2 0 0 2	ef Tot 6 9 7 13 5 7 0 0 1 1 0 2 1 1	3 2 3 3 0 0	6 20 23 4 16 6 0	1 0 7 0 1 4 0	2 2 3 3 1 0 0	1 2 0 0 0 0	3 1 6 3 1 0 0	26 29 33 19 30 22
21 32 01 05 20	Emese Hof Beatrice Mompremier Laura Cornelius Mykea Gray Kelsey Marshall Endia Banks	f 9	3-7 8-11 7-15 2-7 6-14 3-7	FG-FGA 0-0 0-0 4-9 0-3 4-10 0-2	0-1 4-7 5-5 0-0 0-0	Off De 3 6 2 0 0 2 0 2	ef Tot 6 9 7 13 5 7 0 0 1 1 0 2	3 2 3 3 0	6 20 23 4 16 6	1 0 7 0 1 4	2 2 3 3 1	1 2 0 0 0	3 6 3 1	26 29 33 19 30 22
21 32 01 05 20 03 12 13	Emese Hof Beatrice Mompremier Laura Cornelius Mykea Gray Kelsey Marshall Endia Banks Sarah Mortensen Taylor Mason Jamir Huston	f 9	FG-FGA 3-7 8-11 7-15 2-7 6-14 3-7 0-5 2-5	FG-FGA 0-0 0-0 4-9 0-3 4-10 0-2 0-4 1-3	0-1 4-7 5-5 0-0 0-0 0-0 0-0	Off De 3 6 2 0 0 2 0 2	ef Tot 6 9 7 13 5 7 0 0 1 1 0 2 1 1 3 5 2 3	3 2 3 3 0 0 2	6 20 23 4 16 6 0 5	1 0 7 0 1 4 0	2 2 3 3 1 0 0 2	1 2 0 0 0 0 0	3 1 6 3 1 0 0 0	26 29 33 19 30 22 15 19 5
21 32 01 05 20 03 12	Emese Hof Beatrice Mompremier Laura Cornelius Mykea Gray Kelsey Marshall Endia Banks Sarah Mortensen Taylor Mason Jamir Huston Rebecca Ripley	f 9	FG-FGA 3-7 8-11 7-15 2-7 6-14 3-7 0-5 2-5 0-0	FG-FGA 0-0 0-0 4-9 0-3 4-10 0-2 0-4 1-3 0-0	0-1 4-7 5-5 0-0 0-0 0-0 0-0 0-0	Off De 3 6 2 0 0 0 2 0 2 1 0 0	ef Tot 6 9 7 13 5 7 0 0 1 1 0 2 1 1 3 5 2 3 0 0	3 2 3 3 0 0 2 0	6 20 23 4 16 6 0 5	1 0 7 0 1 4 0 0	2 2 3 3 1 0 0 2	1 2 0 0 0 0 0 0	3 1 6 3 1 0 0	26 29 33 19 30 22 15
21 32 01 05 20 03 12 13	Emese Hof Beatrice Mompremier Laura Cornelius Mykea Gray Kelsey Marshall Endia Banks Sarah Mortensen Taylor Mason Jamir Huston Rebecca Ripley Team	f 9	FG-FGA 3-7 8-11 7-15 2-7 6-14 3-7 0-5 2-5 0-0 0-0	FG-FGA 0-0 0-0 4-9 0-3 4-10 0-2 0-4 1-3 0-0 0-0	0-1 4-7 5-5 0-0 0-0 0-0 0-0 0-0 0-0 2-2	Off De 3 6 2 0 0 2 0 2 1 0 1	ef Tot 6 9 7 13 5 7 0 0 1 1 0 2 1 1 3 5 2 3 0 0 2 3	3 2 3 3 0 0 2 0 0 3	6 20 23 4 16 6 0 5 0	1 0 7 0 1 4 0 0 0	2 2 3 3 1 0 0 2 0	1 2 0 0 0 0 0 0 0	3 1 6 3 1 0 0 0	26 29 33 19 30 22 15 19 5
21 32 01 05 20 03 12 13 15 23	Emese Hof Beatrice Mompremier Laura Cornelius Mykea Gray Kelsey Marshall Endia Banks Sarah Mortensen Taylor Mason Jamir Huston Rebecca Ripley Team Totals	f 9 9	FG-FGA 3-7 8-11 7-15 2-7 6-14 3-7 0-5 2-5 0-0 0-0	FG-FGA 0-0 0-0 4-9 0-3 4-10 0-2 0-4 1-3 0-0 0-0	0-1 4-7 5-5 0-0 0-0 0-0 0-0 0-0 2-2	Off De 3 6 2 0 0 0 2 0 2 1 0 1 1 7 2	ef Tot 6 9 7 13 5 7 0 0 1 1 0 2 1 1 3 5 2 3 0 0 2 3 7 44	3 2 3 3 0 0 2 0 0 3	6 20 23 4 16 6 0 5 0 2	1 0 7 0 1 4 0 0 0	2 2 3 3 1 0 0 2 0 0	1 2 0 0 0 0 0 0 0	3 1 6 3 1 0 0 0 0	26 29 33 19 30 22 15 19 5 2
21 32 01 05 20 03 12 13 15 23	Emese Hof Beatrice Mompremier Laura Cornelius Mykea Gray Kelsey Marshall Endia Banks Sarah Mortensen Taylor Mason Jamir Huston Rebecca Ripley Team Totals	f 9	FG-FGA 3-7 8-11 7-15 2-7 6-14 3-7 0-5 2-5 0-0 0-0	FG-FGA 0-0 0-0 4-9 0-3 4-10 0-2 0-4 1-3 0-0 0-0	0-1 4-7 5-5 0-0 0-0 0-0 0-0 0-0 0-0 2-2	Off De 3 6 2 0 0 2 0 2 1 0 1 17 2	ef Tot 6 9 7 13 5 7 0 0 1 1 0 2 1 1 3 5 2 3 0 0 2 3 7 44	3 2 3 3 0 0 2 0 0 3	6 20 23 4 16 6 0 5 0 2	1 0 7 0 1 4 0 0 0	2 2 3 3 1 0 0 2 0 0	1 2 0 0 0 0 0 0 0	3 1 6 3 1 0 0 0 0 0	26 29 33 19 30 22 15 19 5
21 32 01 05 20 03 12 13 15 23	Emese Hof Beatrice Mompremier Laura Cornelius Mykea Gray Kelsey Marshall Endia Banks Sarah Mortensen Taylor Mason Jamir Huston Rebecca Ripley Team Totals 107 84.3% 2nd 17% 5.5 7 1.6 % 1.6 1.7 4.3% 2nd 17% 5.5 7 1.7 1.4 3%	9 9 9 8-18 3-9 3-3	FG-FGA 3-7 8-11 7-15 2-7 6-14 3-7 0-5 2-5 0-0 0-0 31-71 44.4% 33.3% 100.0%	FG-FGA 0-0 0-0 4-9 0-3 4-10 0-2 0-4 1-3 0-0 0-0 9-31 3rd: 8-19 2-7 0-0	0-1 4-7 5-5 0-0 0-0 0-0 0-0 0-0 2-2 11-15	Off De 3 6 2 0 0 2 0 2 1 0 1 17 2	ef Tot 6 9 7 13 5 7 0 0 1 1 0 2 1 1 3 5 2 3 0 0 2 3 7 44	3 2 3 3 0 0 2 0 0 3	6 20 23 4 16 6 0 5 0 2	1 0 7 0 1 4 0 0 0 0	2 2 3 3 1 0 0 2 0 0	1 2 0 0 0 0 0 0 0 0 0 0 0 0 0 0 0 0 0	3 1 6 3 1 0 0 0 0 0	26 29 33 19 30 22 15 19 5 2
21 32 01 05 20 03 12 13 15 23	Emese Hof Beatrice Mompremier Laura Cornelius Mykea Gray Mykea Gray Kelsey Marshall Endia Banks Sarah Mortensen Taylor Mason Jamir Huston Rebecca Ripley Team Cotals 18, 12, 12, 12, 12, 13, 14, 15, 16, 17, 16, 17, 18, 18, 18, 18, 18, 18, 18, 18, 18, 18	8-18 3-9 3-3	FG-FGA 3-7 8-11 7-15 2-7 6-14 3-7 0-5 2-5 0-0 0-0 31-71 44.4% 33.3% arrived arrived arri	FG-FGA 0-0 0-0 4-9 0-3 4-10 0-2 0-4 1-3 0-0 0-0 9-31 3rd: 8-19 2-7 0-0 0-beerg	0-1 4-7 5-5 0-0 0-0 0-0 0-0 0-0 2-2 11-15	Off De 3 6 2 0 0 2 0 2 1 0 1 17 2	ef Tot 6 9 7 13 5 7 0 0 1 1 0 2 1 1 3 5 2 3 0 0 2 3 7 44	3 2 3 3 0 0 2 0 0 3	6 20 23 4 16 6 0 5 0 2	1 0 7 0 1 4 0 0 0 0	2 2 3 3 1 0 0 2 0 0	1 2 0 0 0 0 0 0 0 0 0 0 0 0 0 0 0 0 0	3 1 6 3 1 0 0 0 0 0	26 29 33 19 30 22 15 19 5 2
21 32 01 05 20 03 12 13 15 23	Emese Hof Beatrice Mompremier Laura Cornelius Mykea Gray Kelsey Marshall Endia Banks Sarah Mortensen Taylor Mason Jamir Huston Rebecca Ripley Team Totals 107 84.3% 2nd 17% 5.5 7 1.6 % 1.6 1.7 4.3% 2nd 17% 5.5 7 1.7 1.4 3%	8-18 3-9 3-3	FG-FGA 3-7 8-11 7-15 2-7 6-14 3-7 0-5 2-5 0-0 0-0 31-71 44.4% 33.3% arrived arrived arri	FG-FGA 0-0 0-0 4-9 0-3 4-10 0-2 0-4 1-3 0-0 0-0 9-31 3rd: 8-19 2-7 0-0 0-beerg	0-1 4-7 5-5 0-0 0-0 0-0 0-0 0-0 2-2 11-15	Off De 3 6 2 0 0 2 0 2 1 0 1 17 2	ef Tot 6 9 7 13 5 7 0 0 1 1 0 2 1 1 3 5 2 3 0 0 2 3 7 44	3 2 3 3 0 0 2 0 0 3	6 20 23 4 16 6 0 5 0 2	1 0 7 0 1 4 0 0 0 0	2 2 3 3 1 0 0 2 0 0	1 2 0 0 0 0 0 0 0 0 0 0 0 0 0 0 0 0 0	3 1 6 3 1 0 0 0 0 0	26 29 33 19 30 22 15 19 5 2
21 32 01 05 20 03 12 13 15 23 Office Tech Atte	Emese Hof Beatrice Mompremier Laura Cornelius Mykea Gray Kelsey Marshall Endia Banks Sarah Mortensen Taylor Mason Jamir Huston Rebecca Ripley Team Totals 1-70 Marshall 1-	8-18 3-9 3-3	FG-FGA 3-7 8-11 7-15 2-7 6-14 3-7 0-5 2-5 0-0 0-0 31-71 44.4% 33.3% arrived arrived arri	FG-FGA 0-0 0-0 4-9 0-3 4-10 0-2 0-4 1-3 0-0 0-0 9-31 3rd: 8-19 2-7 0-0 0-berg	0-1 4-7 5-5 0-0 0-0 0-0 0-0 0-0 2-2 11-15	Off De 3 6 2 0 0 2 0 2 1 0 1 17 2	ef Tot 6 9 7 13 5 7 0 0 1 1 0 2 1 1 3 5 2 3 0 0 2 3 7 44	3 2 3 3 0 0 2 0 0 3	6 20 23 4 16 6 0 5 0 2	1 0 7 0 1 4 0 0 0 0 0	2 2 3 3 1 0 0 2 0 0	1 2 0 0 0 0 0 0 0 0 0 0 0 0 0 0 0 0 0	3 1 6 3 1 0 0 0 0 0	26 29 33 19 30 22 15 19 5 2
21 32 01 05 20 03 12 13 15 23	Emese Hof Beatrice Mompremier Laura Cornelius Mykea Gray Kelsey Marshall Endia Banks Sarah Mortensen Jamir Huston Rebecca Ripley Team Totals Fig. 10 42.1% 2nd: 30% 1: 10 4.21% 7 7 10 10 10 10 10 10 10 10 10 10 10 10 10	f g g g g g 8-18 8-3-9 3-3 3-3 sanahet.	FG-FGA 3-7 8-11 7-15 2-7 6-14 3-7 0-5 2-5 0-0 0-0 31-71 44.4% 33.3% 100.0% r,Maj Fon/22 Miami	FG-FGA 0-0 0-0 4-9 0-3 4-10 0-2 0-4 1-3 0-0 0-0 9-31 3rd: 8-19 2-7 0-0 siberg -None.	0-1 4-7 5-5 0-0 0-0 0-0 0-0 0-0 2-2 11-15 42.1% 28.6% 0.0%	Off De 3 6 2 0 0 2 0 2 1 1 0 1 1 17 2 4th: 7	ef Tot 6 9 7 13 5 7 0 0 0 1 1 1 0 2 1 1 3 3 5 2 3 0 0 0 2 3 7 44	3 2 3 3 3 0 0 2 0 0 0 3 3 16 5.7% 5.5%	6 20 23 4 16 6 0 5 0 2 2 82 Game	1 0 7 0 1 4 0 0 0 0 0	2 2 3 3 1 0 0 2 0 0 13 71 4 11 2 15 7	1 2 0 0 0 0 0 0 0 0 0 0 0 0 0 0 0 0 0 0	3 1 6 3 1 0 0 0 0 0 14 R	26 29 33 19 30 22 15 19 5 2 2 200 Deadball ebounds
21 32 01 05 20 03 12 13 15 23 Office Atte	Emese Hof Beatrice Mompremier Laura Cornelius Mykea Gray Mykea Gray Kelsey Marshall Endia Banks Sarah Mortensen Taylor Mason Jamir Huston Jamir Huston Jamir Huston Jamir 1940 Million Jamir J	8-18 3-9 3-3 3-3 3-anahe. #24,	FG-FGA 3-7 8-11 7-15 2-7 6-14 3-7 0-5 2-5 0-0 0-0 31-71 44.4% 33.3% 100.0% er,Maj For. (22 Miami	FG-FGA 0-0 0-0 4-9 0-3 4-10 0-2 0-4 1-3 0-0 0-0 9-31 3rd: 8-19 2-7 0-0 eberg None.	0-1 4-7 5-5 0-0 0-0 0-0 0-0 2-2 11-15 42.1% 0.0%	Off De 3 6 2 0 0 2 0 2 1 0 1 1 17 2 4th: 7	ef Tot 6 9 7 13 5 7 0 0 0 0 1 1 1 0 2 1 1 3 5 2 3 0 0 0 2 3 7 44 1 1 4 4 4 4 5 6 6 6 6 6 6 6 6 6 6 6 6 6 6 6	3 2 3 3 3 0 0 2 0 0 0 3 3 16 5.7% 5.5%	6 20 23 4 16 6 0 5 0 2 82 Game	1 0 7 0 1 1 4 0 0 0 0 0	2 2 3 3 1 0 0 0 2 0 0 13 71 4 11 2 115 7	1 2 0 0 0 0 0 0 0 0 0 0 0 0 0 0 0 0 0 0	3 1 6 3 1 0 0 0 0 0 0 14	26 29 33 19 30 22 15 19 5 2 2 200 Deadball ebounds
21 32 01 05 20 03 12 13 15 23 Offic Tech Atte	Emese Hof Beatrice Mompremier Laura Cornelius Mykea Gray Kelsey Marshall Endia Banks Endia Banks Endia Banks Taylor Mason Jamir Huston Rebecca Ripley Team Totals T	8-18 3-9 3-3 3-3 3-3 anahec. #24	FG-FGA 3-7 8-11 7-15 2-7 6-14 3-7 0-5 2-5 0-0 0-0 31-71 44.4% 33.3% 100.0% zn,Maj Fon(22 Miami	FG-FGA 0-0 0-0 4-9 0-3 4-10 0-2 0-4 1-3 0-0 0-0 9-31 3rd: 8-19 2-7 0-0 eberg None.	0-1 4-7 5-5 0-0 0-0 0-0 0-0 2-2 11-15 42.1% 0.0%	Off De 3 6 2 0 0 2 0 2 1 1 0 1 1 17 2 4th: 7	ef Tot 6 9 7 13 5 7 0 0 0 0 1 1 1 0 2 1 1 3 5 2 3 0 0 0 2 3 7 44 1 1 4 4 4 4 5 6 6 6 6 6 6 6 6 6 6 6 6 6 6 6	3 2 3 3 3 0 0 2 0 0 0 3 3 16 5.7% 5.5%	6 20 23 4 16 6 0 5 0 2 2 82 Game	1 0 7 0 1 1 4 0 0 0 0 0	2 2 3 3 1 0 0 2 0 0 13 71 4 11 2 15 7	1 2 0 0 0 0 0 0 0 0 0 0 0 0 0 0 0 0 0 0	3 1 6 3 1 0 0 0 0 0 0 14	26 29 33 19 30 22 15 19 5 2 2 200 Deadball ebounds
21 32 01 05 20 03 12 13 15 23 Office Tech Atte	Emese Hof Beatrice Mompremier Laura Cornelius Mykea Gray Kelsey Marshall Endia Banks Endia Banks Endia Banks Taylor Mason Jamir Huston Rebecca Ripley Team Totals T	8-18 8-39 3-3 3-3 anahat. #24 15 22	FG-FGA 3-7 8-11 7-15 2-7 6-14 3-7 0-5 2-5 0-0 0-0 31-71 44.4% 33.3% 100.0% 27, Maj Fon (22 Miami) 20 J 24 22 18	FG-FGA  0-0 0-0 0-0 4-9 0-3 4-10 0-2 0-4 1-3 0-0 0-0 9-31 3rd: 8-19 2-7 0-0 sberg None.	0-1 4-7 5-5 0-0 0-0 0-0 0-0 2-2 11-15 42.1% 0.0%	Off De 3 6 2 0 0 2 0 2 1 0 1 1 17 2 4th: 7	ef Tot 6 9 7 13 5 7 0 0 0 0 1 1 1 0 2 1 1 3 5 2 3 0 0 0 2 3 7 44 1 1 4 4 4 4 5 6 6 6 6 6 6 6 6 6 6 6 6 6 6 6	3 2 3 3 3 0 0 2 0 0 0 3 3 16 5.7% 5.5% 10.0%	6 20 23 4 16 6 0 5 0 2 82 Game	1 0 7 0 0 1 1 4 0 0 0 0 0 0	2 2 3 3 1 1 0 0 2 0 0 0 13 71 4 19	1 2 0 0 0 0 0 0 0 0 0 0 0 0 0 0 0 0 0 0	3 1 6 3 1 0 0 0 0 0 0 14	26 29 33 19 30 22 15 19 5 2 2 200 Deadball ebounds

Official Basketball Box S Temple vs #24/22 Mian 11/25/18 2:00 p.m. at 1	ni						tics						
Temple 61 • 2-4													
		Total	3-Ptr		Reb	ounds							
## Player		FG-FGA	FG-FGA	FT-FTA	Off [	ef To	t PF	TP	Α	TO	Blk	StI	Min
25 Mia Davis	f	7-17	3-5	2-4	6	5 1	1 3	19	0	4	1	0	38
11 Shannen Atkinson	c	1-3	0-0	0-0	1	2 :	3 4	2	0	1	0	1	18
oo Alliya Butts	g	8-19	2-9	0-0	3	2 !	5 0	18	5	3	0	3	38
os Marissa Mackins	9	1-7	1-5	0-0	1	1 2	2 3	3	2	2	0	0	16
12 Emani Mayo	g	2-7	0-4	1-2	1	1 2		5	1	0	0	3	35
01 Lena Niang		2-6	2-6	0-0	0	2 2	2 4	6	1	1	0	0	17
03 Desiree Oliver		3-7	0-2	0-0	ō	1 :	1 0	6	2	1	0	0	15
20 Alexa Williamson		0-1	0-0	0-0	1	1 2		0	0	0	0	0	5
24 Shantay Taylor		0-1	0-0	2-2	4	4 8		2	0	3	0	1	18
Team					3	2 1	5				-	- 1	
Totals		24-68	8-31	5-8	20	21 4:	20	61	11	15	1	8	200
1st - FG %: 5-17 29.4% 2nd: 3FG %: 2-8 25.0% FT %: 2-2 100.0%	5-19 1-8 2-3	26.3% 12.5% 66.7%	3rd: 7-15 4-9 0-1	46.7% 44.4% 0.0%	4th:	1-6	41.2% 16.7% 50.0%	Game	1: 24-1 8-3 5-1	1 25	5.3% 5.8% 2.5%		Deadball ebound 1,1
#24/22 Miami 73 • 6-1													
#24/22 Maili 75 • 0-1		Total	3-Ptr		Dob	ounds							
## Plaver			FG-FGA	CT CTA			t PF						
	f												
21 Emese Hof 32 Beatrice Mompremier								TP		TO I		Stl	Min
		5-9	0-0	3-4	4	4 8	3 4	13	1	4	1	0	31
	f	7-12	0-0 1-1	3-4 3-4	4	4 8 8 12	3 4	13 18	1	4	1 2	0 2	31 33
01 Laura Cornelius	f g	7-12 3-7	0-0 1-1 2-4	3-4 3-4 0-0	4 4 0	4 8 8 12 4 4	3 4 2 2 4 1	13 18 8	1 4 5	4 1 3	1 2 0	0 2 0	31 33 34
os Mykea Gray	f 9	7-12 3-7 1-7	0-0 1-1 2-4 1-4	3-4 3-4 0-0 2-2	4 4 0 1	4 8 8 12 4 4 2 2	3 4 2 2 4 1 3 2	13 18 8 5	1 4 5 3	4 1 3 3	1 2 0 0	0 2 0 0	31 33 34 29
os Laura Cornelius Mykea Gray Kelsey Marshall	f g	7-12 3-7 1-7 6-9	0-0 1-1 2-4 1-4 4-6	3-4 3-4 0-0 2-2 1-2	4 4 0 1	4 8 8 12 4 4 2 2	3 4 2 2 4 1 3 2 1 0	13 18 8 5 17	1 4 5 3	4 1 3 3 1	1 2 0 0	0 2 0 0	31 33 34 29 31
101 Laura Cornelius 105 Mykea Gray 106 Kelsey Marshall 107 Endia Banks	f 9	7-12 3-7 1-7 6-9 2-6	0-0 1-1 2-4 1-4 4-6 1-3	3-4 3-4 0-0 2-2 1-2 0-3	4 4 0 1 1 0	4 8 8 12 4 4 4 4 4 4 4 4 4 4 4 4 4 4 4 4 4 4	3 4 2 2 4 1 3 2 1 0	13 18 8 5 17 5	1 4 5 3 3	4 1 3 3 1 0	1 2 0 0 0	0 2 0 0 1 2	31 33 34 29 31 14
Laura Cornelius Mykea Gray Kelsey Marshall Endia Banks Sarah Mortensen	f 9	7-12 3-7 1-7 6-9 2-6 0-1	0-0 1-1 2-4 1-4 4-6 1-3 0-1	3-4 3-4 0-0 2-2 1-2 0-3 0-0	4 4 0 1 1 0	4 8 8 12 4 4 4 4 4 4 4 4 4 4 4 4 4 4 4 4 4 4	3 4 2 2 4 1 3 2 1 0 3 0 2 2	13 18 8 5 17 5 0	1 4 5 3 3 1 1	4 1 3 3 1 0 0	1 2 0 0 0 0	0 2 0 0 1 2	31 33 34 29 31 14 8
o1 Laura Cornelius o5 Mykea Gray 20 Kelsey Marshall o3 Endia Banks 12 Sarah Mortensen 13 Taylor Mason	f 9	7-12 3-7 1-7 6-9 2-6 0-1 2-3	0-0 1-1 2-4 1-4 4-6 1-3 0-1 0-0	3-4 3-4 0-0 2-2 1-2 0-3 0-0 3-4	4 4 0 1 1 0 1	4 8 8 12 4 4 4 4 4 4 4 4 4 4 4 4 4 4 4 4 4 4	3 4 2 2 4 1 3 2 1 0 3 0 2 2 3 2	13 18 8 5 17 5 0 7	1 4 5 3 3 1 1	4 1 3 3 1 0 0	1 2 0 0 0 0 0	0 2 0 0 1 2 0	31 33 34 29 31 14 8
Laura Cornelius Mykea Gray Kelsey Marshall Graph Hortensen Taylor Mason Jamir Huston	f 9	7-12 3-7 1-7 6-9 2-6 0-1 2-3 0-1	0-0 1-1 2-4 1-4 4-6 1-3 0-1 0-0	3-4 3-4 0-0 2-2 1-2 0-3 0-0 3-4 0-0	4 4 0 1 1 0 1 1 0	4 8 12 4 4 4 4 4 4 4 4 4 4 4 4 4 4 4 4 4 4	3 4 2 2 4 1 3 2 1 0 3 0 2 2 3 2	13 18 8 5 17 5 0 7	1 4 5 3 3 1 1 1	4 1 3 3 1 0 0 1 1	1 2 0 0 0 0 0 0	0 2 0 0 1 2 0 0	31 33 34 29 31 14 8 12 8
101 Laura Cornellius 105 Mykea Gray 20 Kelsey Marshall 201 Endia Banks 112 Sarah Mortensen 113 Taylor Mason 123 Jamir Huston 124 Rebecca Ripley	f 9	7-12 3-7 1-7 6-9 2-6 0-1 2-3	0-0 1-1 2-4 1-4 4-6 1-3 0-1 0-0	3-4 3-4 0-0 2-2 1-2 0-3 0-0 3-4	4 4 0 1 1 0 1 1 0 0	4 8 8 12 4 4 4 4 4 4 4 4 4 4 4 4 4 4 4 4 4 4	3 4 2 2 4 1 3 2 1 0 3 0 2 2 3 2 1 1 0 0	13 18 8 5 17 5 0 7	1 4 5 3 3 1 1	4 1 3 3 1 0 0	1 2 0 0 0 0 0	0 2 0 0 1 2 0	31 33 34 29 31 14 8
101 Laura Cornellius 105 Mykea Gray 107 Kelsey Marshall 108 Endia Banks 109 Endia Banks 100 En	f 9	7-12 3-7 1-7 6-9 2-6 0-1 2-3 0-1 0-0	0-0 1-1 2-4 1-4 4-6 1-3 0-1 0-0 0-0	3-4 3-4 0-0 2-2 1-2 0-3 0-0 3-4 0-0 0-0	4 4 0 1 1 0 1 1 0 0 0	4 8 12 4 4 4 4 4 4 4 4 4 4 4 4 4 4 4 4 4 4	3 4 2 2 4 1 3 2 1 0 3 0 2 2 2 2 1 1 0 0	13 18 8 5 17 5 0 7 0	1 4 5 3 3 1 1 1 0 0	4 1 3 3 1 0 0 1 1 1	1 2 0 0 0 0 0 0	0 2 0 0 1 2 0 0	31 33 34 29 31 14 8 12 8 0+
on Laura Cornellius Mykea Gray Kelsey Marshall Endia Banks Sarah Mortensen Taylor Mason Jamir Huston Rebecca Ripley	f 9	7-12 3-7 1-7 6-9 2-6 0-1 2-3 0-1	0-0 1-1 2-4 1-4 4-6 1-3 0-1 0-0 0-0	3-4 3-4 0-0 2-2 1-2 0-3 0-0 3-4 0-0	4 4 0 1 1 0 1 1 0 0 0	4 8 8 12 4 4 4 4 4 4 4 4 4 4 4 4 4 4 4 4 4 4	3 4 2 2 4 1 3 2 1 0 3 0 2 2 2 2 1 1 0 0	13 18 8 5 17 5 0 7 0	1 4 5 3 3 1 1 1 0 0	4 1 3 3 1 0 0 1 1	1 2 0 0 0 0 0 0	0 2 0 0 1 2 0 0 1 0	31 33 34 29 31 14 8 12 8 0+
on Laura Cornelius Mykea Gray Kelsey Marshall Godie Banks Sarah Mortensen Taylor Mason Samir Huston Rebecca Ripley Team Totals	f 9	7-12 3-7 1-7 6-9 2-6 0-1 2-3 0-1 0-0	0-0 1-1 2-4 1-4 4-6 1-3 0-1 0-0 0-0	3-4 3-4 0-0 2-2 1-2 0-3 0-0 3-4 0-0 0-0	4 4 0 1 1 0 1 1 0 0 0 1 1 1 2 0 0	4 8 8 12 4 4 4 4 4 4 4 4 4 4 4 4 4 4 4 4 4 4	3 4 2 2 4 1 3 2 1 0 3 0 2 2 2 2 1 1 0 0	13 18 8 5 17 5 0 7 0 0	1 4 5 3 3 1 1 1 0 0	4 1 3 3 1 0 0 1 1 1 0	1 2 0 0 0 0 0 0	0 2 0 0 1 2 0 0 1 0	31 33 34 29 31 14 8 12 8 0+
Laura Cornelius	9 9 9 8-13 3-3 0-0	7-12 3-7 1-7 6-9 2-6 0-1 2-3 0-1 0-0 26-55 61.5% 100.0% 0.0%	0-0 1-1 2-4 1-4 4-6 1-3 0-1 0-0 0-0 0-0 9-19 3ed: 7-13 3-4 2-5	3-4 3-4 0-0 2-2 1-2 0-3 0-0 3-4 0-0 0-0	4 4 0 1 1 0 1 1 0 0 0 1 1 1 2 0 0	4 8 8 12 4 4 4 2 3 1 2 3 1 2 3 1 2 1 2 6 38 6-11 0-3	3 4 2 2 4 1 3 2 1 0 3 0 2 2 2 3 3 2 1 1 0 0 1 1 1 1 1 1 1 1 1 1 1 1 1 1 1 1	13 18 8 5 17 5 0 7 0 0	1 4 5 3 3 1 1 1 0 0	4 1 3 3 1 0 0 1 1 1 0	1 2 0 0 0 0 0 0 0 0 0 0 3	0 2 0 0 1 2 0 0 1 0	31 33 34 29 31 14 8 12 8 0+ 200
ol Laura Cornelius 5 Mykea Gray 20 Kelsey Marshall 21 Grain Banks 21 Sarah Mortensen 21 Sarah Mortensen 21 Taylor Mason 22 Rebecca Ripley Team Totals 376 % 19 33.3% 77% 2 6 6 7 7 7 7 7 7 7 7 7 7 7 7 7 7 7 7 7	9 9 9 8-13 3-3 0-0 astle,	7-12 3-7 1-7 6-9 2-6 0-1 2-3 0-1 0-0 26-55 61.5% 100.0% 0.0% Bryan Bru	0-0 1-1 2-4 1-4 4-6 1-3 0-1 0-0 0-0 0-0 9-19 3-4; 7-13 3-4 2-5	3-4 3-4 0-0 2-2 1-2 0-3 0-0 3-4 0-0 0-0	4 4 0 1 1 0 1 1 0 0 0 1 1 1 2 0 0	4 8 8 12 4 4 4 2 3 1 2 3 1 2 3 1 2 1 2 6 38 6-11 0-3	3 4 2 2 4 1 3 2 1 0 3 0 2 2 2 3 3 2 1 1 0 0 1 1 1 1 1 1 1 1 1 1 1 1 1 1 1 1	13 18 8 5 17 5 0 7 0 0	1 4 5 3 3 1 1 1 0 0	4 1 3 3 1 0 0 1 1 1 0	1 2 0 0 0 0 0 0 0 0 0 0 3	0 2 0 0 1 2 0 0 1 0	31 33 34 29 31 14 8 12 8 0+ 200
oz Laura Cornelius Smykea Gray Smykea Gray Swekea Gray Sekeye Marshall oz Endia Banks 12 Sarah Mortensen 13 Taylor Mason 15 Jamir Huston 15 Jamir Huston Totals Totals 14: 16' 46 - 62' 75' 76' 46 - 62' 75' 76' 46 - 62' 75' 76' 46 - 62' 75' 76' 46 - 62' 75' 76' 46 - 62' 75' 76' 46 - 62' 75' 76' 46 - 62' 75' 76' 46 - 62' 75' 76' 46 - 62' 75' 76' 46 - 62' 75' 76' 46 - 62' 75' 76' 76' 46 - 62' 75' 76' 76' 76' 76' 76' 76' 76' 76' 76' 76	f g g g g g s 3-3 3-3 0-0 astle, 24/2	7-12 3-7 1-7 6-9 2-6 0-1 2-3 0-1 0-0 26-55 61.5% 100.0% 0.0% Bryan Bru	0-0 1-1 2-4 1-4 4-6 1-3 0-1 0-0 0-0 0-0 9-19 3rd: 7-13 3-4 2-5 nette	3-4 3-4 0-0 2-2 1-2 0-3 0-0 3-4 0-0 0-0	4 4 0 1 1 0 1 1 0 0 0 1 1 1 2 0 0	4 8 8 12 4 4 4 2 3 1 2 3 1 2 3 1 2 1 2 6 38 6-11 0-3	3 4 2 2 4 1 3 2 1 0 3 0 2 2 2 3 3 2 1 1 0 0 1 1 1 1 1 1 1 1 1 1 1 1 1 1 1 1	13 18 8 5 17 5 0 7 0 0	1 4 5 3 3 1 1 1 0 0 0	4 1 3 3 1 0 0 1 1 1 0	1 2 0 0 0 0 0 0 0 0 0 0 3	0 2 0 0 1 2 0 0 1 0	31 33 34 29 31 14 8 12 8 0+ 200
on Laura Cornelius Si Mykea Gray Sokesy Marshall Endia Banks Sokesy Marshall S	f g g g g g s 3-3 3-3 0-0 astle, 24/2	7-12 3-7 1-7 6-9 2-6 0-1 2-3 0-1 0-0 26-55 61.5% 61.00% 0.0% Bryan Bruz Miami-N	0-0 1-1 2-4 1-4 4-6 1-3 0-1 0-0 0-0 0-0 9-19 3rd: 7-13 3-4 2-5 nette one.	3-4 3-4 0-0 2-2 1-2 0-3 0-0 3-4 0-0 0-0 12-19 53.8% 75.0% 40.0%	4 4 4 0 1 1 1 0 0 1 1 1 0 0 0 1 1 2 4th:	4 8 12 4 4 2 2 3 3 1 2 2 3 1 2 2 3 3 1 2 2 3 6 4 1 1 0 3 6 6 8 6 6 6 8 6 6 6 8 6 6 6 6 8 6	3 4 2 2 4 1 3 2 4 0 3 0 2 2 2 2 1 1 0 0 1 1 1 1 1 1 1 1 1 1 1 1 1 1 1 1	13 18 8 5 17 5 0 7 0 0 7 3 Game	1 4 5 3 3 1 1 1 0 0 0	4 1 3 3 1 0 0 1 1 1 0 1 1 1 0 1 1 1 9 4 1 9 6 6 1 9 6 1 1 9 6 1 9 6 1 9 6 1 9 6 1 9 6 1 9 6 1 9 7 8 1 9 7 8 7 8 7 8 7 8 7 8 7 8 7 8 7 8 7 8 7	1 2 0 0 0 0 0 0 0 0 0 0 0 0 7.3%	0 2 0 0 1 2 0 0 1 0	31 33 34 29 31 14 8 12 8 0+ 200 Deadbal 2
ot Laura Cornelius of Mykea Gray Nekes Gray to Kelsey Marshall ot Endia Banks 12 Sarah Mortensen 13 Taylor Mason 15 Jamir Huston 15 Jamir Huston 16 Jamir Huston 16 Jamir Huston 17 Colls 18 10 10 10 10 10 10 10 10 10 10 10 10 10	f g g g g g g 8-13 3-3 0-0 astle,	7-12 3-7 1-7 6-9 2-6 0-1 2-3 0-1 0-0 26-55 61.5% 100.0% 0.0% 2 Miami-N	0-0 1-1 2-4 1-4 4-6 1-3 0-1 0-0 0-0 0-0 9-19 3rd: 7-13 3-2 2-5 nette one.	3-4 3-4 0-0 2-2 1-2 0-3 0-0 3-4 0-0 0-0 12-19 53.8% 75.0% 40.0%	4 4 4 0 1 1 1 0 0 0 0 1 1 2 4th:	4 8 12 4 4 4 2 5 5 5 5 5 5 5 5 5 5 5 5 5 5 5	3 4 2 2 4 1 3 2 1 0 3 0 2 2 3 2 1 1 0 0 1 3 14 54.5% 75.0%	13 18 8 5 17 5 0 7 0 0	1 4 5 3 3 3 1 1 1 0 0 0 19 12 26 9 1 12 26	4 1 3 3 1 0 0 1 1 1 0 1 1 1 0 1 1 1 9 4 1 9 9 6 9 1 9 1 9 1 9 1 9 1 9 1 9 1 9 1	1 2 0 0 0 0 0 0 0 0 0 3 7.3%	0 2 0 0 1 2 0 0 1 0 6 R R	31 33 34 29 31 14 8 12 8 0+ 200 Deadball ebound:

Official Basketball Box		e Gar	ne Tota	ıls Fi	nal :	Stati	isti	cs						
#21/20 Miami vs Purde 11/29/18 7:00 p.m. at		key Are	na   W	est Lafa	yet	te, I	nd.							
#21/20 Miami 63 • 6-2	2	-				·								
		Total	3-Ptr		Rel	oouno	ds							
## Player		FG-FGA	FG-FGA	FT-FTA	Off	Def '	Tot	PF	TP	Α	то	Blk	Stil	Min
21 Emese Hof	f	11-17	0-0	3-4	7		14	1	25	1	3	3	1	36
32 Beatrice Mompremier	f	4-12	0-0	0-1	2	4	6	2	8	2	1	0	5	38
or Laura Cornelius	9	3-9	1-5	2-2	1	0	1	2	9	2	3	0	0	36
os Mykea Grav	9	3-5	2-3	0-0	0	0	0	4	8	1	1	0	0	11
20 Kelsev Marshall		3-9	0-6	0-0	0	2	2	3	6	4	1	0	1	29
na Endia Banks	,	0-0	0-0	0-0	0	0	0	4	0	1	2	0	1	16
12 Sarah Mortensen		0-1	0-1	0-0	0	0	ō	1	Ö	0	0	0	0	4
13 Taylor Mason		0-3	0-0	4-4	2	3	5	3	4	0	2	0	0	26
15 Taylor Huston		0-0	0-0	0-0	0	0	0	1	o.	0	0	0	0	3
23 Rebecca Ripley		1-1	1-1	0-0	0	0	n	0	3	0	0	0	0	1
Team					2	2	4		-				-	
Totals		25-57	4-16	9-11	14	18	32	21	63	11	13	3	8	200
1st - FG %: 6-17 35.3% 2nd 3FG %: 2-7 28.6% FT %: 1-2 50.0%	7-10 0-1 6-6	70.0% 0.0% 100.0%	3rd: 5:14 1:4 0:1	35.7% 25.0% 0.0%	4th:	7-16 1-4 2-2	25	1.8% i.0% i.0%	Game	25-1 4-1 9-1	16 2	3.9% 5.0% 1.8%		Deadball ebounds 1
Purdue 74 • 6-2														
		Total	3-Ptr		Rel	oound	ds							
## Plaver		FG-FGA	FG-FGA	FT-FTA	Off	Def '	Tot	PF	TP	Α	TO	Blk	Sti	Min
32 Ae'Rianna Harris	f	4-8	0-0	3-4	3	4	7	3	11	1	2	4	0	25
45 Fatou Diagne	c	0-5	0-0	0-0	1	2	3	4	0	0	2	1	0	19
01 Karissa McLaughlin	g	5-10	5-5	3-4	0	3	3	3	18	7	3	0	1	40
11 Dominique Oden	g	8-14	6-10	5-5	2	2	4	2	27	0	0	0	3	38
25 Tamara Farguhar		2-6	0-0	0-0	3	4	7	1	4	3	2	1	0	31
03 Lyndsey Whilby		0-1	0-0	0-0	0	1	1	0	0	0	0	0	1	7
05 Cassidy Hardin		0-0	0-0	0-0	0	0	0	0	0	0	0	0	0	2
23 Kavana Traylor		3-5	1-3	1-1	0	1	1	1	8	4	1	0	0	25
30 Nyagoa Gony		1-1	0-0	4-6	0	1	1	2	6	0	1	0	0	13
Team					2	1	3				2			
Totals		23-50	12-18	16-20	11	19	30	16	74	15	13	6	5	200
	5-11	45.5%	3rd: 3-10		4th:	7-11		1.6%	Game	: 23-		6.0%		Deadball
3FG %: 5-9 55.6% FT %: 3-4 75.0%	4-5 2-4	80.0% 50.0%	0-0 3-4	0.0% 75.0%		3-4 8-8	75 100	i.0% I.0%		12-	18 6 20 8	6.7%	R	ebounds 2
Officials: Roy Gulbeyan, Tiara C	nise G	ina Crnee												
Technical fouls: #21/20 Miami- Attendance: 5831			one.											
Score by periods	1st	2nd 3rd	4th	Total				In	01		2nd	Fa	st	
#21/20 Miami	15	20 11	17	63		Point	s	Paint	T/		hance			Bench
Purdue	24	16 9	25	74		UM PUR		36 14	21 5		14 14	7		7 14
Last FG - UM 4th-00:26, PUR 4th-0 Largest lead - UM by 2 1st-09:42, I UM led for 00:29. PUR led for 37:5	PUR by								core ti					

2/02/18 1:00 p.m. at	ami Wat:	sco Cen	ter   C	oral Ga	bles	, Fla								
Colorado 58 • 6-1														
		Total	3-Ptr		Ret	ooun	ds							
# Plaver		FG-FGA	FG-FGA	FT-FTA	Off	Def	Tot	PF	TP	Α	то	Blk	Stil	Min
3 Peanut Tuitele	f	5-11	1-3	4-4	2	2	4	3	15	0	3	2	2	32
Ouinessa Cavlao-Do	a	2-11	1-3	1-2	0	1	1	3	6	0	1	0	2	31
2 Alexis Robinson	g	6-16	1-8	0-0	1	2	3	4	13	2	1	0	0	28
4 Kennedy Leonard	g	2-9	0-4	2-4	0	4	4	4	6	13	8	0	3	40
1 Mya Hollingshed	g	5-11	2-6	0-0	1	6	7	4	12	1	0	1	2	27
3 Emma Clarke		1-2	0-1	0-0	0	0	0	1	2	0	2	0	0	6
4 Lesila Finau		0-2	0-2	0-0	0	1	1	1	0	0	0	0	0	7
3 Mathilde Diop		0-0	0-0	0-0	2	1	3	2	0	1	1	1	0	13
s Annika Jank		2-4	0-1	0-0	2	1	3	0	4	0	3	1	1	16
Team					6	1	7							
Totals		23-66	5-28	7-10	14	19	33	22	58	17	19	5	10	200
	5-15	33.3%	3rd: 4-12	33.3%	4th:	7-21	33	.3%	Game	23-	66 3	14.8%		eadball
3FG %: 1-6 16.7% FT %: 0-0 0.0%	1-6	16.7% 75.0%	1-4	25.0% 66.7%		2-12		.7%		5-2 7-1	8 1	7.9%	R	ebounds
		75.0%	410	00.776		0.0				/		0.010		1
‡21/20 Miami 73 • 7-2	!													
		Total	3-Ptr			ooun								
# Player			FG-FGA			Def 1	Tot	PF	TP			Blk	Stl	Min
1 Emese Hof	f	2-4	0-0	3-4	3	7	10	2	7	3	2	1	1	35
Beatrice Mompremier	f	7-14	0-0	1-4	0	8	8	2	15	0	7	2	0	27
Laura Cornelius	q	8-11	4-6	6-6	0	2	2	2	26	3	1	0	2	34
s Mykea Gray	9	3-5	1-2	1-2	0	1	1	1	8	2	4	0	2	32
<ul> <li>Kelsey Marshall</li> </ul>	9	4-8	1-4	0-2	0	4	4	3	9	2	4	0	1	24
		2-5	2-3	2-2	0	4	4	2	8	1	2	1	3	25
3 Endia Banks				0-0		Ω	0	0	0	0	0	0	ol	3
2 Sarah Mortensen		0-0	0-0		0									
2 Sarah Mortensen 3 Taylor Mason		0-0 0-1	0-1	0-0	0	0	0	2	0	2	1	0	0	15
2 Sarah Mortensen 3 Taylor Mason 5 Jamir Huston		0-0			0	1	1	0	0	0	1	0		15 5
2 Sarah Mortensen 3 Taylor Mason 5 Jamir Huston Team		0-0 0-1 0-1	0-1 0-0	0-0	0 0 4	1 4	1 8	0	0	0	2	0	0	5
2 Sarah Mortensen 3 Taylor Mason 5 Jamir Huston		0-0 0-1	0-1	0-0	0	1	1						0	
2 Sarah Mortensen 3 Taylor Mason 5 Jamir Huston Team Totals		0-0 0-1 0-1 26-49	0-1 0-0 8-16	0-0 0-0 13-20	0 0 4 7	1 4 31 6-12	1 8 38	14	73	13	23	4	9	200 Deadball
2 Sarah Mortensen 3 Taylor Mason 5 Jamir Huston Team Totals	4-8 0-0 4-6	0-0 0-1 0-1 26-49	0-1 0-0 8-16	0-0 0-0 13-20	0 0 4 7	1 4 31	38 38	14	73	0 13 : 26- 8-1	23	0	9	200
2 Sarah Mortensen 3 Taylor Mason 5 Jamir Huston Team Totals 1st - FG %: 8-14 57.1% 2nd: 3FG %: 3-5 60.0% FT %: 0-0 0.0%	0-0 4-6	0-0 0-1 0-1 26-49 50.0% 66.7%	0-1 0-0 8-16 3rd: 8-15 4-5 0-2	0-0 0-0 13-20 53.3% 80.0% 0.0%	0 0 4 7	31 6-12 1-6	38 38	14	73	0 13 : 26- 8-1	23	0 4 3.1%	9	200 Readball ebounds
2 Sarah Mortensen 3 Taylor Mason 5 Jamir Huston Team Totals 1st - F6 %: 8-14 57.1% 2nd: 3F6 %: 3-5 60.0%	0-0 4-6 elica 5	0-0 0-1 0-1 26-49 50.0% 66.7% Suffren,Jo.	0-1 0-0 8-16 3rd: 8-15 4-5 0-2 seph Vasi	0-0 0-0 13-20 53.3% 80.0% 0.0%	0 0 4 7	31 6-12 1-6	38 38	14	73	0 13 : 26- 8-1	23	0 4 3.1%	9	200 Readball ebounds
2 Sarah Mortensen 3 Taylor Mason 5 Jamir Huston Team Totals 13*F6 %: 8.44 57.1% 2nd: 3*F6 %: 3.5 60.0% FT %: 0.40 0.0% fficials: Brandon Enterline,Ang	0-0 4-6 elica 5	0-0 0-1 0-1 26-49 50.0% 66.7% Suffren,Jo.	0-1 0-0 8-16 3rd: 8-15 4-5 0-2 seph Vasi	0-0 0-0 13-20 53.3% 80.0% 0.0%	0 0 4 7	31 6-12 1-6	38 38	14	73	0 13 : 26- 8-1	23	0 4 3.1%	9	200 Readball ebounds
2 Sarah Mortensen 3 Taylor Mason 5 Jamir Huston Team Totals 128- FG %: 8-14 57.1% 2nd: \$75 %: 3-5 60.0% FT %: 0-0 0.0% ff %: 0-0 0.0% ff %: 0-0 0.0%	0-0 4-6 elica 5	0-0 0-1 0-1 26-49 50.0% 66.7% Suffren,Jo.	0-1 0-0 8-16 3rd: 8-15 4-5 0-2 seph Vass	0-0 0-0 13-20 53.3% 80.0% 0.0%	0 0 4 7	1 4 31 6-12 1-6 9-12	1 8 38	0 14 10% 1.7% 1.0%	73 Game	0 13 1: 26- 8-1 13-	23 49 5 6 5 20 6	0 4 33.1% 10.0% 15.0%	0 0 9 E	5 200 Readball ebounds 4
2 Sarah Mortensen 3 Taylor Mason 5 Jamir Huston Team Totals 1st - FG %: 8-14 57.1% 2nd: 3FG %: 3-5 60.0% 2nd: Ff %: 0-0 0.0% 2nd: 6fficials: Brandon Enterline,Angechnical fouls: Colorado-None. Ittendance: 896	0-0 4-6 elica : #21/	0-0 0-1 0-1 26-49 50.0% 66.7% Suffren,Jo. 20 Miami-	0-1 0-0 8-16 3rd: 8-15 4-5 0-2 seph Vas: None.	0-0 0-0 13-20 53.3% 80.0% 0.0%	0 0 4 7	1 4 31 6-12 1-6 9-12	1 8 38 50 10 7	0 14 1.0% 1.7% 1.0%	73 Game	13 2: 26- 8-1 13-	2 23 49 5 6 5 20 6	0 4 33.1% 10.0% 15.0%	0 0 9 E R	5 200 Deadball ebounds 4
2 Sarah Mortensen 3 Taylor Mason 5 Jamir Huston Team Totals 1st FG No. 8-14 57,1% 2nd: \$75 W. 50 0.0% FT No. 0 0.0	0-0 4-6 elica 9 #21/	0-0 0-1 0-1 26-49 50.0% 66.7% 5uffren,Jo. 20 Miami-	0-1 0-0 8-16 3rd: 8-15 4-5 0-2 seph Vas: None.	0-0 0-0 13-20 53.3% 80.0% 0.0%	0 0 4 7	1 4 31 6-12 1-6 9-12	1 8 38 50 10 7	0 14 10% 1.7% 1.0%	73 Game	13 2: 26- 8-1 13-	23 49 5 6 5 20 6	0 4 33.1% 10.0% 15.0%	0 0 9 E R	5 200 Readball ebounds 4



12/16/18 1:00 p.m. at	e vs i	#24/2	ame Tota 22 Miami enter   C					~						
Maryland Eastern Shor	e 53													
		Total				ound								
# Player			A FG-FGA			Def '		PF	TP		TO I			Min
o Chioma Nkpuechina	f	0-0	0-0	0-0	0	1	1	5	0	0	1	0	0	14
4 Blairesha Gills-Mile	f	3-10		0-0	5		12	3	6	3	2	0	1	32
2 Ciani Byrom	9	5-15		2-4	0	2	2	0	14	3	4	0	2	36
11 Ra'Jean Martin	9	1-8	1-5	0-0	2	1	3	3	3	1	3	0	1	25
2 Keyera Eaton	q	6-18		0-2	2	2	4	2	15	2	2	0	2	33
3 Brooklyn Bailey		0-3	0-1	0-0	0	1	1	1	0	1	2	0	0	8
11 Adrienne Jones		1-2	1-2	0-0	0	1	1	1	3	2	1	0	0	11
2 Rose Smith		1-4	0-0	0-0	0	1	1	2	2	0	0	0	0	9
15 Angelique Taylor		0-0	0-0	0-0	0	0	0	0	0	0	0	0	0	1
o Taylor Clayborne		0-0	0-0	0-0	0	0	0	0	0	0	0	0	0	1
3 Dominique Walker		3-9	0-0	1-2	4	5	9	5	7	1	0	0	1	24
3 Amanda Carney		1-3	1-3	0-0	1	0	1	2	3	0	0	0	0	6
Team		24 -	10.2-	1 2 0	8		13	24		43	1	_	_	201
Totals		21-7	2 8-27	3-8	22	26	48	24	53	13	16	0	7	200
1st - FG %: 3-18 16.7% 2nd: 3FG %: 0-5 0.0%	6-17	35.3%	3rd: 5-16	31.3%	4th:	7-21	33.		Game	21-7		0.2%		leadb ebour
FT %: 1-2 50.0%	0-0	0.0%	2-4	50.0%		0-2		0%		3-8		7.5%	PC	3
# Player			A FG-FGA		Off	ound Def	Tot	PF	TP		то і		StI	Mir
2 Sarah Mortensen	f	2-5	0-3	1-4	1 2	1	3	1	5	3			2	
											0	1		
		9-11		2-3	2	6	8	1	20	1	0	1	0	24
1 Laura Cornelius	9	3-6	3-5	0-0	2	1	1	1	9	1 4	0	1	0	24
Laura Cornelius Mykea Gray		3-6 5-12	3-5 1-8	0-0 1-4	0 0	3	3	1 1 2	9	1 4 1	0 4 2	0 0	0 2 0	27
Laura Cornelius Mykea Gray Kelsey Marshall	q	3-6 5-12 1-5	3-5 1-8 1-5	0-0 1-4 0-0	0 0	3	1 3 1	1 2 0	9 12 3	1 4 1 4	0 4 2 1	1 0 0 0	0 2 0 0	24 27 31 17
Laura Cornelius Mykea Gray Kelsey Marshall Endia Banks	9	3-6 5-12 1-5 3-7	3-5 1-8 1-5 1-2	0-0 1-4 0-0 0-1	0 0 0 0	1 3 1 2	1 3 1 2	1 1 2 0 1	9 12 3 7	1 4 1 4 3	0 4 2 1	1 0 0 0	0 2 0 0 2	24 27 31 17 24
Laura Cornelius Mykea Gray Kelsey Marshall Endia Banks Taylor Mason	9	3-6 5-12 1-5 3-7 0-3	3-5 1-8 1-5 1-2 0-3	0-0 1-4 0-0 0-1 2-2	0 0 0 0 1	1 3 1 2 0	1 3 1 2	1 1 2 0 1	9 12 3 7 2	1 4 1 4 3 0	0 4 2 1 1	1 0 0 0 1	0 2 0 0 2 0	24 27 31 17 24 16
1 Laura Cornelius 15 Mykea Gray 16 Kelsey Marshall 18 Endia Banks 13 Taylor Mason 15 Jamir Huston	9	3-6 5-12 1-5 3-7 0-3 0-1	3-5 1-8 1-5 1-2 0-3 0-0	0-0 1-4 0-0 0-1 2-2 0-0	0 0 0 0 1	1 3 1 2 0 4	1 3 1 2 1 5	1 1 2 0 1 2 3	9 12 3 7 2 0	1 4 1 4 3 0 2	0 4 2 1 1 0 3	1 0 0 0 1 0 3	0 2 0 0 2 0 2	24 27 31 17 24 16
Laura Cornelius Mykea Gray Kelsey Marshall Endia Banks Taylor Mason Jamir Huston Beatrice Mompremier	9	3-6 5-12 1-5 3-7 0-3	3-5 1-8 1-5 1-2 0-3 0-0	0-0 1-4 0-0 0-1 2-2	2 0 0 0 0 1 1 6	1 3 1 2 0 4 8	1 3 1 2 1 5	1 1 2 0 1 2 3	9 12 3 7 2	1 4 1 4 3 0	0 4 2 1 1	1 0 0 0 1	0 2 0 0 2 0	24 27 31 17 24 16
12 Laura Cornelius 15 Mykea Gray 16 Kelsey Marshall 18 Endia Banks 17 Taylor Mason 18 Jamir Huston 18 Beatrice Mompremier Team	9	3-6 5-12 1-5 3-7 0-3 0-1 5-14	3-5 1-8 1-5 1-2 0-3 0-0	0-0 1-4 0-0 0-1 2-2 0-0 3-5	2 0 0 0 0 1 1 6 4	1 3 1 2 0 4 8 5	1 2 1 5 14 9	1 1 2 0 1 2 3 3	9 12 3 7 2 0	1 4 1 4 3 0 2	0 4 2 1 1 0 3 6	1 0 0 0 1 0 3 3	0 0 0 2 0 2 0 2	24 27 31 17 24 16 13 22
Ja Laura Cornelius S Mykea Gray Kelsey Marshall Ja Endia Banks Taylor Mason Jamir Huston Beatrice Mompremier Team Totals	9	3-6 5-12 1-5 3-7 0-3 0-1	3-5 1-8 1-5 1-2 0-3 0-0	0-0 1-4 0-0 0-1 2-2 0-0 3-5	2 0 0 0 0 1 1 6 4	1 3 1 2 0 4 8 5	1 3 1 2 1 5 14 9	1 1 2 0 1 2 3 3 3	9 12 3 7 2 0 13	1 4 1 4 3 0 2	0 4 2 1 1 0 3 6	1 0 0 0 1 0 3	0 0 0 2 0 2 1	24 27 31 17 24 16 13 22 200 leadb
21 Laura Cornelius S Mykea Gray S Mykea Gray 200 Kelsey Marshall 32 Endla Banks 13 Taylor Mason 15 Jamir Huston 22 Beatrice Mompremier Team Totals 121 FG % 12 A 2.50 Mills 12 FG % 12	g g g g : 6-13 2-6 3-5 een Lyn	3-6 5-12 1-5 3-7 0-3 0-1 5-14 28-6 46.2% 33.3% 60.0% rch,Edwre-Non	3-5 1-8 1-5 1-2 0-3 0-0 0-0 4 6-26 3rd: 9-18 2-7 0-3 vard Sidlaske. #24/22 f	0-0 1-4 0-0 0-1 2-2 0-0 3-5 9-19 50.0% 28.6% 0.0%	2 0 0 0 0 1 1 6 4	1 3 1 2 0 4 8 5 31 5-15	1 3 1 2 1 5 14 9 47	1 1 2 0 1 2 3 3 3	9 12 3 7 2 0 13 71 Game	1 4 1 4 3 0 2 1 19 : 28-6 6-2 9-1	0 4 2 1 1 0 3 6	1 0 0 0 1 0 3 3 3 3 9 9 9 9 9 8 8 9 8 9 8 9 9 9 9 9	0 2 0 0 2 0 2 1	26 24 27 31 17 24 16 13 22 200 deadb: ebourn 4
21 Laura Cornelius S Mykea Gray S Mykea Gray 200 Kelsey Marshall 32 Endia Banks 313 Taylor Mason 125 Beatrice Mompremier Team Totals 310 Ct. 20 25.5% Ffs. 22 25.5% Ffs. 22 25.5% Ffs. 22 25.5% Central fluoris Maryland Easternical Foots Maryland Easternical fluoris Maryland East	g g g g : 6-13 2-6 3-5 een Lyn	3-6 5-12 1-5 3-7 0-3 0-1 5-14 28-6 46.2% 33.3% 60.0% nch,Edwre-Non	3-5 ! 1-8 1-5 1-2 0-3 0-0   0-0 4 6-26 3rd: 9-16 2-7 0-3 vard Sidlask e. #24/22 !	0-0 1-4 0-0 0-1 2-2 0-0 3-5 9-19 50.0% 28.6% 0.0%	2 0 0 0 0 1 1 6 4	1 3 1 2 0 4 8 5 31 5-15 6-5 4-9	1 3 1 2 1 5 14 9 47	1 1 2 0 1 2 3 3 3 14	9 12 3 7 2 0 13 71 Game	1 4 1 4 3 0 2 1 19	0 4 2 1 1 0 3 6	1 0 0 0 1 0 3 3 3 3 9	0 2 0 0 2 0 2 1	24 27 31 17 24 16 13 22 200 leadbur 4
31 Laura Cornelius 55 Mykea Gray 50 Kelsey Marshall 32 Endia Banks 31 Taylor Mason 512 Beatrice Mompremier Team Totals 51 Team 52 100.5% 5	9 9 9 6-13 2-6 3-5 een Lynern Sho	3-6 5-12 1-5 3-7 0-3 0-1 5-14 28-6 46.2% 33.3% 60.0% nch,Edwre-Non	3-5 1-8 1-5 1-2 0-3 0-0 0-0 4 6-26 3rd: 9-18 2-7 0-3 vard Sidlaske. #24/22 h	0-0 1-4 0-0 0-1 2-2 0-0 3-5 9-19 1 50.0% 28.6% 0.0%	2 0 0 0 0 1 1 6 4	1 3 1 2 0 4 8 5 31 5-15 0-5 4-9	1 3 1 2 1 5 14 9 47	1 1 2 0 1 2 3 3 3 14 14 19 10 10 14 14 16 16 16 16 16 16 16 16 16 16 16 16 16	9 12 3 7 2 0 13 71 Game	1 4 1 4 3 0 2 1 1 19	0 4 2 1 1 0 3 6 17 17 14 4 4 16 22 19 4 19 4 19 19 19 19 19 19 19 19 19 19 19 19 19	1 0 0 0 0 1 0 3 3 3 3 9 9 8 8 8 8 8 8 8 8 8 8 8 8 8 8	0 2 0 0 2 0 2 1	24 27 31 17 24 16 13 22 200 leadb: eboun 4
21 Laura Cornelius S Mykea Gray S Mykea Gray 200 Kelsey Marshall 32 Endia Banks 313 Taylor Mason 125 Beatrice Mompremier Team Totals 310 Ct. 20 25.5% Ffs. 22 25.5% Ffs. 22 25.5% Ffs. 22 25.5% Central fluoris Maryland Easternical Foots Maryland Easternical fluoris Maryland East	g g g g : 6-13 2-6 3-5 een Lyn	3-6 5-12 1-5 3-7 0-3 0-1 5-14 28-6 46.2% 33.3% 60.0% nch,Edwre-Non	3-5 ! 1-8 1-5 1-2 0-3 0-0   0-0 4 6-26 3rd: 9-16 2-7 0-3 vard Sidlask e. #24/22 !	0-0 1-4 0-0 0-1 2-2 0-0 3-5 9-19 50.0% 28.6% 0.0%	2 0 0 0 0 1 1 6 4	1 3 1 2 0 4 8 5 31 5-15 0-5 4-9	1 3 1 2 1 5 14 9 47	1 1 2 0 1 2 3 3 3 14	9 12 3 7 2 0 13 71 Game	1 4 1 4 3 0 2 1 1 19	0 4 2 1 1 0 3 6 17 14 44 6 22 9 43	1 0 0 0 0 1 0 3 3 3 3 9	0 2 0 0 2 0 2 1	24 27 31 17 24 16 13 22 200 leadburd

Official Basketball Box #24/23 Miami vs Vand 12/20/18 8:30 p.m. at	erbil	t						cs						
#24/23 Miami 90 • 10-	-2													
		Total	3-Ptr		Rel	oound	ds							
## Plaver		FG-FGA	FG-FGA	FT-FTA	Off	Def '	Tot	PF	TP	Α.	го в	llk :	Stıl	Min
32 Beatrice Mompremier	f	8-13	0-0	0-2	3	10	13	1	16	1	3	0	2	26
21 Emese Hof	c	11-15	0-0	3-5	6	5	11	2	25	2	2	0	0	22
01 Laura Cornelius	g	4-5	3-4	0-0	ō	2	2	1	11	6	1	0	ol	24
os Mykea Gray	g	7-9	2-4	2-2	0	2	2	0	18	4	0	0	3	22
20 Kelsey Marshall		3-6	1-3	0-0	0	1	1	3	7	2	2	0	0	20
03 Endia Banks		1-4	0-2	0-0	0	2	2	2	2	5	0	0	0	25
12 Sarah Mortensen		1-4	1-3	0-0	0	3	3	5	3	3	1	0	1	16
13 Taylor Mason		1-2	0-1	0-1	0	0	0	0	2	1	0	0	1	25
15 Jamir Huston		3-4	0-0	0-0	1	0	1	1	6	0	2	0	1	13
23 Rebecca Ripley		0-1	0-0	0-0	0	0	0	0	0	0	0	0	0	7
Team					2	2	4							
Totals		39-63	7-17	5-10	12	27	39	15	90	24	11	0	8	200
1st - FG %: 13-17 76.5% 2nd: 3FG %: 2-5 40.0% FT %: 1-5 20.0%	10-20 2-4 0-1	50.0% 50.0% 0.0%	3rd: 9-14 1-2 2-2	64.3% 50.0% 100.0%	4th:	7-12 2-6 2-2	3	8.3% 3.3% 0.0%	Game	7-17 5-10	41	.9% .2% .0%		eadball abound 2
Vanderbilt 65 • 4-7														
		Total	3-Ptr			oound								
## Player			FG-FGA			Def '			TP		O E		StI	Min
34 Mariella Fasoula	f	10-17	0-0	1-2	2	2	4	2	21	1	2	0	0	28
22 Bree Horrocks	с	3-7	0-0	0-0	0	3	3	2	6	0	2	0	1	27
10 Cierra Walker	q	4-7	3-5	0-0	0	1	1	1	11	2	1	0	1	38
30 Lealea Carter	9	6-10	0-0	0-0	3	4	7	3	12	3	2	0	1	37
35 Kalei Clemons-Green	9	1-9	0-5	0-0	2	3	5	2	2	6	1	0	0	37
02 Chelsie Hall		3-6	1-3	2-3	0	0	0	1	9	1	0	0	1	12
03 Jordyn Cambridge		1-5	0-3	2-3	0	2	2	1	4	3	3	0	1	17
04 Jackie Welch		0-0	0-0	0-0	0	0	0	0	0	0	0	1	0	4
Team					1	0	1						_	
Totals		28-61	4-16	5-8	8	15	23	12	65	16	11	1	5	200
1st - FG %: 5-15 33.3% 2nd: 3FG %: 2-7 28.6% FT %: 2-2 100.0%	7-17 1-4 1-2	41.2% 25.0% 50.0%	3rd: 9-16 0-2 2-4	56.3% 0.0% 50.0%	4th:	7-13 1-3 0-0	3	3.8% 3.3% 0.0%	Game	28-6 4-16 5-8	25	.9% .0% .5%		eadball bound 1
Officials: Pualani Spurlock, Jody Technical fouls: #24/23 Miami- Attendance: 397	None.	Vanderb	ilt-None.											
Score by periods	1st	2nd 3r		Total		Point		In Paint	Of T/I		nd anne	Fas		
#24/23 Miami	29	22 2		90		Point	>	Paint 52	1/1		14	Brea 4	aK.	Bench 13
Vanderbilt	14	16 2	0 15	65		VAND	Υ	32	10	)	9	4		13
Last FG - UM 4th-00:56, VANDY 4th Largest lead - UM by 31 4th-07:15, UM led for 38:31. VANDY led for 01	VAND	by 3 1st		15.						ed - 0 anged				

llabama vs #24/23 Mi .2/21/18 6:15 p.m. at		or Parl	r Fla -	Warde	n Ar	ona							
Alabama 74 • 8-5	••••		.,	•••••									
		Total	3-Ptr		Reb	ound	5 .						
# Player		FG-FGA	FG-FGA	FT-FTA	Off I	Def To	ot PF	TP	Α	TO	Blk	StI	Min
2 Ariyah Copeland	f	3-4	0-0	0-0	0	1	1 2	6	0	0	1	0	19
Jasmine Walker	f	5-11	2-8	2-3	3	2	5 2	14	2	3	0	1	34
Megan Abrams	g	1-2	1-2	0-0	0	0	0 2	3	4	0	0	0	14
3 Jordan Lewis	9	5-11	1-4	2-5	0	2	2 2	13	5	3	0	1	34
4 De'Sha Benjamin	9	1-9	1-4	0-0	1	0	1 1	3	0	0	0	0	16
4 Cierra Johnson		9-16	3-8	6-7	0	6	6 0	27	3	1	1	2	32
s Hannah Barber		0-0	0-0	0-0	0	0	0 0	0	0	2	0	0	5
o Taylor Berry		0-0	0-0	0-0	0	0	0 0	0	0	0	0	o	1
2 Allie Craig Cruce		0-2	0-2	0-0	ō	1	1 1	0	0	0	0	0	9
3 Shaquera Wade		2-9	1-3	1-2	2	2	4 1	6	0	0	0	1	19
s Ashley Knight		1-3	0-0	0-1	1	0	1 1	2	0	0	0	ol	17
Team					2	1	3						
Totals		27-67	9-31	11-18	9	15 2	4 12	74	14	9	2	-5	200
‡24/23 Miami 101 • 1	1-2	Total	3-Ptr		Reh	ounde							3
# Plaver			FG-FGA	ET ETA				TP		TO	DIIL	Stil	Min
2 Beatrice Mompremier	f	7-12	0-0	3-4	5		2 2	17	3	2	0	0	28
Fmese Hof		5-9	0-0	2-2	1	6	7 3	12	1	1	2	ol	23
1 Laura Cornelius	q	7-9	6-7	0-0	Ô	6	6 2	20	5	2	õ	ŏ	27
s Mykea Grav	9	7-14	5-7	2-2	0		6 2	21	1	3	0	0	25
Kelsev Marshall	9	5-11	3-5	0-0	1	2	3 2	13	5	0	1	1	23
3 Endia Banks		1-1	1-1	0-0	Ô		3 3	3	3	3	0	1	21
2 Sarah Mortensen		0-0	0-0	0-0	0	2	2 4	0	1	1	0	ōl	10
3 Taylor Mason		2-5	0-1	0-0	2		4 2	4	3	1	0	0	20
s Jamir Huston		4-5	0-0	0-0	0	1	1 2	8	4	0	0	1	19
3 Rebecca Ripley		1-1	1-1	0-0	0	0	0 0	3	0	0	0	0	4
Team					3	0	3						
Totals		39-67	16-22	7-8	12	35 4	7 22	101	26	13	3	3	200
		70.6%	3rd: 9-16	56.3%		10-14	71.4%				8.2%		eadball
	7.7	70.6% 100.0% 100.0%	3rd: 9-16 2-4 2-3	50.0% 66.7%	4th:	4-5 0-0	71.4% 80.0% 0.0%	Game	16-1 7-1	22 7	8.2% 2.7% 7.5%		ebounds 2
	2-2	100.0%											
1st - FG %: 8-20 40.0% 2nd: 3FG %: 3-6 50.0% FT %: 3-3 100.0% efficials: Carla Fountain, Dawn	2-2 Marsh	, Talisa G	reen										
1st - FG %: 8-20 40.0% 2nd: 3FG %: 3-6 50.0% FT %: 3-3 100.0% fficials: Carla Fountain, Dawn echnical fouls: Alabama-None.	2-2 Marsh	, Talisa G	reen										
1st - FG %: 8-20 40.0% 2nd: 3FG %: 3-6 50.0% FT %: 3-3 100.0%	2-2 Marsh	, Talisa G	reen None.	Total			In	0		2nd	Fa		
1st -FG %: 8-20 40.0% 2nd: 3FG %: 3-6 50.0% FT %: 3-3 100.0% ifficials: Carla Fountain, Dawn echnical fouls: Alabama-None. ttendance: 472	2-2 Marsh #24/	, Talisa G 23 Miami-	None.	Total 74		Points	In Pain 28		о с	2nd hance		ak	Bench 35

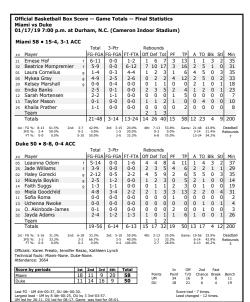
	icial Basketball Box rida A&M vs #24/23			ne Tota	ıls Fi	nal :	Stati	stics						
	/28/18 7:00 p.m. at			ter   C	oral Ga	bles	, Fla							
FIC	rida A&M 54 • 2-9		Total	3-Ptr		Dol	ounc	le.						
	Player			IFG-FGA	let eta				F TP	A	то	DIL	Stil	Min
13	Dv`Manee Roval	f	1-6	0-0	3-4	4	5		4 5	0	2	0	0	21
30	Jasmine Ballew	- 1	0-1	0-0	0-0	1	3		0 0	1	1	0	0	18
01	Mya Moye	9	6-15	3-7	3-4	î	1		4 18	1	5	ŏ	ő	30
03	Candice Williams	9	6-16	0-2	1-3	0	2	2	1 13	3	3	0	1	32
23	Taylor Darks	9	0-1	0-0	0-0	1	0		1 0	0	2	0	1	7
02	Autumn Goram		1-2	0-1	0-0	0	1		1 2	1	1	0	0	9
04	Deja Antoine		3-3	1-1	0-0	1	2		4 7	1	0	0	0	26
11	Morgan Mitchell		0-1	0-0	0-0	0	0		1 0	0	1	0	0	8
12	Jhakya Dilworth Chiqueria Cook		1-6	0-0	3-6	2	2		3 5	1	3	0	2	19
20	Keziah Dilworth		0-5	0-0	0-0	5	0	2	2 0	0	1	0	0	19
34	Aurvel Perkins		1-1	0-0	0-0	0	0		1 2	0	1	0	0	3
	Team					2	4	6		-			-	
	Totals		20-59	4-14	10-17	14	20	34 2	2 54	8	20	0	4	200
1st		4-16	25.0%	3rd: 7-13	53.8%	4th:	1-13	7.7		e: 20-		3.9%		Deadball
	3FG %: 2-5 40.0% FT %: 0-0 0.0%	5-8	62.5%	2-3 2-5	40.0%		3-4	75.0		10-		8.8%	R	ebounds 3
#2	4/23 Miami 103 • 1	2-2												
***	4/ 25 Maiiii 105 • 1	2-2	Total	3-Ptr		Dal	oounc	le						
	Player			FG-FGA	FT-FTA		Def 1		F TP	A	то	Blk	Stil	Min
21	Emese Hof	ſ	10-12	0-0	2-3	8	2	10	2 22	2	2	3	0	22
32	Beatrice Mompremier	f	6-6	0-0	5-9	2	7	9	2 17	1	1	1	1	20
01	Laura Cornelius	g	2-6	2-4	5-6	0	0		0 11	4	0	1	4	19
05	Mykea Gray	9	2-8	0-3	3-3	0	0		2 7	6	3	0	3	21
20	Kelsey Marshall	9	6-11	4-8	1-1	0	2		4 17	0	0	0	3	22
03	Endia Banks Sarah Mortensen		0-2 2-6	0-1 2-5	1-2 0-0	0	5		1 1 3 6	0	3	1	0	21 14
12	Taylor Mason		0-5	0-2	1-2	1	1		2 1	5	1	0	1	24
15	Jamir Huston		3-4	0-0	4-6	2	2		3 10	0	0	2	3	14
23	Rebecca Ripley		1-1	1-1	0-0	0	2		1 3	0	1	0	1	9
25	Khaila Prather		4-6	0-0	0-0	1	1		0 8	1	1	2	0	14
	Team					2	4	6						
	Totals		36-67	9-24	22-32	18	29 -	47 2	0 103	21	14	10	16	200
140	- FG %: 10-17 58.8% 2nd	8-17	47.1%	3rd: 7-14	50.0%	4th:	11-19	57.9	% Gam	e: 36-	67 5	3.7%		Deadball
	3FG %: 3-4 75.0% FT %: 7-11 63.6%	3-9 2-2	33.3%	1-4 10-1	25.0% 5 62.5%		2-7 3-3	28.6 100.0		9- 22-		7.5%	R	ebounds 3
Offi	ials: Roy Jackson, Meadow	Overst	reet Billy	Smith										
Tecl	nnical fouls: Florida A&M-No													
Atte	ndance: 979													
	re by periods		2nd 3rd		Total				In O		2nd	Fac		
	ida A&M	18	13 18		54		Points		aint T)	0 0	hance	Bre 7		Bench 18
	I/23 Miami	30	21 25	1271	103		LIM		50 3		25			29
#24	y 23 Miami			12/			UM		30 3	ь	25	14	4	
_		h-01:1	9.	127			UM		Score t	-		-	4	
Last	FG - FAMUW 4th-06:12, UM 4t est lead - FAMUW None, UM by	49 4th	+00:54.	1			UM			ied - :	Ltime			2,7
Last	FG - FAMUW 4th-06:12, UM 4th	49 4th	+00:54.	1	47.		им		Score t	ied - :	Ltime			.,

Official Basketball Box Score - Game Totals - Final Statistics Central Michigan 90 • 9-3  Central Michigan 90 • 9-3  Total 3-Ptr Rebounds   ForeState   ForeState															
Player	Cer	ntral Michigan vs #2	4/23	Miami					tics						
24 Player	Cei	ntral Michigan 90 • 9	9-3												
13 Reyna Frost   F   9-19   4-5   3-4   2   8   10   4   25   3   1   0   2   37															
25 Jahart Smith   C   0-0   0-0   0-2   2   0   2   1   0   0   2   1   0   0   0   0	::	Player													
10 Miccelle Kelly 9 7-14 4-7 0-0 3 3 6 4 18 3 3 0 0 39 9 Presley Hudson 9 7-17 2-9 7-78 2 2 4 6 1 23 4 2 0 2 4 0 4 Maddy Watters 9 4-8 4-7 2-4 0 2 2 1 1 14 1 0 0 2 38 Maddy Batters 9 4-8 4-7 2-4 0 2 2 1 1 14 1 0 0 0 2 38 Maddy Batters 9 4-8 4-7 2-4 0 2 2 1 1 14 1 0 0 0 2 38 Maddy Batters 9 4-8 4-7 2-4 0 0 2 2 1 1 14 1 0 0 0 3 3 6 Maddy Batters 9 4-8 4-8 4-8 2 2 2 2 2 2 5 7 15 9 9 14 8 0 7 200 1 2 0 1 0 0 1 2 6 1 0 0 1 2 6 1 0 0 0 1 2 6 1 0 0 0 1 2 6 1 0 0 0 1 2 6 1 0 0 0 1 2 6 1 0 0 0 1 2 6 1 0 0 0 1 2 6 1 0 0 0 1 2 6 1 0 0 0 1 2 6 1 0 0 0 1 2 6 1 0 0 0 1 2 6 1 0 0 0 1 2 6 1 0 0 0 1 2 6 1 0 0 0 1 2 6 1 0 0 0 1 2 6 1 0 0 0 0 0 0 0 0 0 0 0 0 0 0 0 0 0 0	13	Reyna Frost	f	9-19	4-5										37
00 Presley Huddon	25		с	0-0	0-0	0-2				0					17
04 Maddy Watters	01		g												
33 Gabrielle Bird	03		g												
Second   S			g												
Totals															
Totals	50			2-4	2-2	2-2				8	1	0	0	1	26
12-15   12-17   12-1	_			20.62	46.00	44.00				00		_	_	_	200
##24/23 Miami 80 • 12-3  ##24/23 Miami 80 • 12-3  ##24/23 Miami 80 • 12-3  Total 3-Ptr Rebounds  ##24/24 Miami 80 • 12-3  Total 3-Ptr Rebounds  ##24/24 Miami 80 • 12-3  ##24/23 Miami 80 • 12-3  Total 3-Ptr Rebounds  ##24/24 Miami 80 • 12-3  ##24/23 Miami 80 • 12-3  ##24/		lotais		30-63	16-30	14-20	12	25 3	/ 15	90	14	8	U	/	200
Total 3-Ptr		3FG %: 6-8 75.0%	4-9	44,4%	2-7	28.6%	4th:	4-6	66.7%	Game	16-3	0 53	3.3%		ebounds
Total 3-Ptr	#2	4/23 Miami 80 e 12-	.3												
22   Fanes Hof   For FCA	72	4/ 25 Pilalii 00 V 12	,	Total	2.Dtr		Pol	nounde							
21		Dlavor				ET-ETA			+l pc	ты		то	шL	c+ıl	Min
22   Beatrice Mompremier   f   9-15   0-0   4-10   8   3   11   1   22   1   4   1   1   33	-		-,												
See By Pars Bith, Bruce Part   See Bruch															
96 Mykee Gray															
20 Kelsey Marshall g 4-9 4-8 0-0 0 4 4 5 12 1 1 0 1 26 English Banks 1-12 0-1 0-0 0 0 2 2 0 2 1 0 0 0 1 7 1 12 Sarah Mortensen 0-2 2 2-2 0-0 1 0 1 0 1 0 6 0 0 0 0 1 7 1 2 Sarah Mortensen 0-10 0-0 0 0 0 2 2 0 0 1 0 0 0 1 7 1 2 1 2 1 1 1 0 1 1 2 1 1 1 1 1 1 1 1 1	05	Mykea Gray		6-14	3-6	2-3	0	2 :	4	17	2	1	0	2	33
02 Endia Banks															
12 Sarah Mortensen   2-2   2-2   0-0   1   0   1   0   6   0   0   0   0   1   9	03		,	1-2	0-1	0-0	0	2 :			1	0	0	0	17
25 Khalia Prather Team Totals  30-64   9-21   11-02   10   1   2   2   0   0   0   1   12 Totals  30-64   9-21   11-22   16   23   39   17   80   15   12   5   6   200  13-5 (%) 2-18   2-5 (%) 2-18   2-5 (%) 2-18   2-5 (%) 2-18   2-5 (%) 2-18   2-5 (%) 2-5 (%) 2-18   2-5 (%) 2-	12	Sarah Mortensen		2-2	2-2	0-0	1	0 1	0		0	0	0	ō	6
Team	13	Taylor Mason		0-0	0-0	0-0	0	2 2	0	0	1	0	0	1	9
Totals	25	Khaila Prather		1-3	0-0	0-2	1	0 :	1 2	2	0	0	0	1	12
1st - FG Ns 9-17 53.7%   2nd 8-16 50.7%   3rd 7-17 41.2%   4th - 14 2.7%   Came: 30-64 46.5%   Deached FG Ns 7-17 41.2%   4th - 14 2.7%   Came: 30-64 46.5%   Deached FG Ns 7-17 41.2%   4th - 14 25.0%   0.0 0.0%   9-14 64.3%   11-22 50.0%   Rebound FG Ns 7-17 41.2%   4th - 14 25.0%   0.0 0.0%   9-14 64.3%   11-22 50.0%   Rebound FG Ns 7-17 41.2%   11-22 50.0%   11-22 50.0%   Rebound FG Ns 7-17 41.2%   11-22 50.0%   Rebound FG Ns 7-17 41.2%   11-22 50.0%   11-22 50.0%   Rebound FG Ns 7-17 41.2%   11-22 50.0%   Rebound FG Ns 7-17 41.2%   11-22 50.0%   11-22 50.0%   Rebound FG Ns 7-17 41.2%   11-22 50.0%   11-22 50.0%   11-22 50.0%   11-22 50.0%		Team					1	0 :	l l						
3°C vs. 2-8 25.0°N 4-5 80.0°N 2-4 50.0°N 1-4 25.0°N 9-21 42.7° Rebounds 1°F vs. 1-4 25.0°N 9-14 45.0°N 9-		Totals		30-64	9-21	11-22	16	23 39	17	80	15	12	5	6	200
Technical fouls: Central Michigan-None, #24/23 Miami-TEAM.   Attendance: 273		3FG %: 2-8 25.0%	4-5	80.0%	2-4	50.0%	4th:	1-4	25.0%	Game	9-2	1 42	2.9%		ebounds
Central Michigan         26         24         12         28         90         Points         Paint T/0         Chance Break Bench           #2A/23 Malmi         21         21         16         12         80         M         16         17         5         9         10           Last FG - CMU 4th-03:35 UM 4th-02:36.         24         25         8         21         9         10           Last FG - WU by 11 Zin-66:37, UM by 8 1st-06:34.         Score ted - 1 time.         Lead Changed - 5 times.	Tech	inical fouls: Central Michiga				EAM.									
Celtiful rickingair   20   27   12   20   90   CNU   16   17   15   9   10   12   12   10   22   80   UM   36   8   21   9   10   Last EG - CNU 484-03-35, UM 291   280   Last EG - CNU 484-03-35, UM 291   281-06-34.   Last Charged Test C 190   12   12   60   60   34   Last C 184   Last C 1	Sco	re by periods													
#24/23 Milami   21   21   16   22   80   UM   36   8   21   9   10   Last FG - CPU 4th-03:5, UM 4th-02-46.   Score tied - 1 time.   Largest lead - CPU by 11 2nd-06:37, UM by 8 1st-06:34.   Lead changed - 5 times.														ak	
Largest lead - CMU by 11 2nd-06:37, UM by 8 1st-06:34. Lead changed - 5 times.	#24	/23 Miami	21	21   16	22	80									
CMU led for 32:24. UM led for 06:28. Game was tied for 01:08.	Large	est lead - CMU by 11 2nd-06:33	7, UM 8												

R۷	/#25 Virginia Tech 61 •	13-1, 0	-1 ACC										
		Total	3-Ptr		Reb	ounds							
::	Player	FG-FGA	FG-FGA	FT-FTA	Off I	Def Tot	PF	TP	Α	TO	Blk !	StI	Min
11	Regan Magarity	5-12	0-3	0-0	2	5 7	4	10	3	2	1	0	34
01	Taylor Emery	8-19	0-7	4-4	4	6 10	3	20	1	1	1	1	35
04	Dara Mabrey	5-9	5-6	0-0	0	2 2	1	15	1	5	1	0	33
10	Kendyl Brooks	0-4	0-4	0-0	0	2 2	2	0	1	1	0	2	22
23	Rachel Camp	2-4	0-1	0-0	0	1 1	1	4	3	2	0	0	28
00	Trinity Baptiste	2-6	1-2	0-0	1	5 6	4	5	0	1	1	1	25
02	Aisha Sheppard	2-8	1-5	2-2	0	2 2	5	7	0	0	0	1	21
34	Erinn Brooks	0-0	0-0	0-0	0	0 0	1	0	0	0	0	0	2
	Team				1	2 3							
	Totals	24-62	7-28	6-6	8	25 33	21	61	9	12	4	5	200
	FG %: 5:14 35.7% 2nd: 8:18 3FG %: 3:9 33.3% 3:9 FT %: 2:2 100.0% 0:0	44.4% 33.3% 0.0%	3rd: 6-17 1-6 0-0	35.3% 16.7% 0.0%	4th:	0-4	0.0% 0.0%	Game	7-2		3.7% 5.0%		eadball sbounds 0
									-	0 10	2.0 /0		
Mia	ami 68 • 13-3, 1-0 ACC	÷	2.0							0 10	2.0 %		
	·	Total	3-Ptr	l		ounds	Lac					اسم	
::	Player	FG-FGA	FG-FGA	FT-FTA	Off I	Def Tot		TP	A	то	Blk :	Sti	Min
## 21	Player Emese Hof	FG-FGA	FG-FGA 0-0	5-8	Off I	Def Tot	2	23	A 2	TO 1	Blk :	1	31
## 21 32	Player Emese Hof Beatrice Mompremier	9-14 9-21	FG-FGA 0-0 0-0	5-8 0-2	Off I	Def Tot 3 7 6 13	2	23 18	A 2 1	TO 1 2	Blk :	1	31 32
## 21 32 01	Player Emese Hof Beatrice Mompremier Laura Cornelius	9-14 9-21 2-6	FG-FGA 0-0 0-0 0-2	5-8 0-2 1-2	Off I 4 7 0	Def Tot 3 7 6 13 5 5	3	23 18 5	A 2 1 2	TO 1 2 0	Blk : 4 1 0	1 1 1	31 32 27
## 21 32 01 05	Player Emese Hof Beatrice Mompremier Laura Cornelius Mykea Gray	9-14 9-21 2-6 2-10	0-0 0-0 0-2 2-6	5-8 0-2 1-2 7-9	Off I 4 7 0	Def Tot 3 7 6 13 5 5 4 4	2 3 3 0	23 18 5 13	A 2 1 2 4	TO 1 2 0 2	Blk : 4 1 0 0	1 1 1	31 32 27 32
## 21 32 01 05 20	Player Emese Hof Beatrice Mompremier Laura Cornelius Mykea Gray Kelsey Marshall	9-14 9-21 2-6 2-10 2-5	FG-FGA 0-0 0-0 0-2 2-6 2-4	5-8 0-2 1-2 7-9 1-2	Off I 4 7 0 0	Def Tot 3 7 6 13 5 5 4 4 2 3	2 3 3 0 1	23 18 5 13 7	A 2 1 2 4 3	TO 1 2 0 2 2 2	Blk : 4 1 0 0 2	1 1 1 1	31 32 27 32 34
## 21 32 01 05 20 03	Player Emese Hof Beatrice Mompremier Laura Cornelius Mykea Gray	9-14 9-21 2-6 2-10	0-0 0-0 0-2 2-6	5-8 0-2 1-2 7-9	Off I 4 7 0	Def Tot 3 7 6 13 5 5 4 4	2 3 3 0	23 18 5 13	A 2 1 2 4	TO 1 2 0 2	Blk : 4 1 0 0	1 1 1	31 32 27 32 34 17
## 21 32 01 05 20 03	Player Emese Hof Beatrice Mompremier Laura Cornellus Mykea Gray Kelsey Marshall Endia Banks Sarah Mortensen	9-14 9-21 2-6 2-10 2-5 0-3 0-0	FG-FGA 0-0 0-0 0-2 2-6 2-4 0-1 0-0	5-8 0-2 1-2 7-9 1-2 0-0 0-0	Off I 4 7 0 0 1 1	Def Tot 3 7 6 13 5 5 4 4 2 3 1 2 0 0	2 3 3 0 1 2 0	23 18 5 13 7 0 0	A 2 1 2 4 3 0	TO 1 2 0 2 2 1 0	Blk : 1 0 0 2 0 0	1 1 1 1 1 0 0	31 32 27 32 34 17 5
21 32 01 05 20 03 12 13	Player Emese Hof Beatrice Mompremier Laura Cornelius Mykea Gray Kelsey Marshall Endia Banks	9-14 9-21 2-6 2-10 2-5 0-3	0-0 0-0 0-2 2-6 2-4 0-1	5-8 0-2 1-2 7-9 1-2 0-0	Off I 4 7 0 0 1	Def Tot 3 7 6 13 5 5 4 4 2 3 1 2	2 3 3 0 1 2	23 18 5 13 7 0	A 2 1 2 4 3 0	TO 1 2 0 2 2 1	Blk : 4 1 0 0 2 0	1 1 1 1 1 0	31 32 27 32 34 17
21 32 01 05 20 03 12 13	Player Emese Hof Beatrice Mompremier Laura Cornelius Mykea Gray Kelsey Marshall Endia Banks Sarah Mortensen Taylor Mason	FG-FGA 9-14 9-21 2-6 2-10 2-5 0-3 0-0 0-1	FG-FGA 0-0 0-0 0-2 2-6 2-4 0-1 0-0 0-1	5-8 0-2 1-2 7-9 1-2 0-0 0-0	Off I 4 7 0 0 1 1 0	Def Tot 3 7 6 13 5 5 4 4 2 3 1 2 0 0 1 2	2 3 3 0 1 2 0	23 18 5 13 7 0 0	A 2 1 2 4 3 0 0 2	TO 1 2 0 2 2 1 0 2 2	Blk : 4 1 0 0 2 0 0 0 0	1 1 1 1 0 0 0	31 32 27 32 34 17 5
21 32 01 05 20 03 12 13	Player Emese Hof Beatrice Mompremier Laura Cornelius Mykea Gray Kelsey Marshall Endia Banks Sarah Mortensen Taylor Mason Jamir Huston	FG-FGA 9-14 9-21 2-6 2-10 2-5 0-3 0-0 0-1 0-0	FG-FGA 0-0 0-0 0-2 2-6 2-4 0-1 0-0 0-1 0-0	5-8 0-2 1-2 7-9 1-2 0-0 0-0 0-0	Off I 4 7 0 0 1 1 0 1	Def Tot 3 7 6 13 5 5 4 4 2 3 1 2 0 0 1 2 1 1	2 3 3 0 1 2 0 0	23 18 5 13 7 0 0 0	A 2 1 2 4 3 0 0 2 0	TO 1 2 0 2 2 1 0 2 2	Blk : 4 1 0 0 2 0 0 0 0 0 0	1 1 1 1 0 0 0	31 32 27 32 34 17 5 10 3
21 32 01 05 20 03 12 13	Player Emese Hof Beatrice Mompremier Laura Corneilius Mykea Gray Kelsey Marshall Endia Banks Sarah Mortensen Taylor Mason Jamir Huston Khaila Prather Team	9-14 9-21 2-6 2-10 2-5 0-3 0-0 0-1 0-0 1-3	FG-FGA 0-0 0-0 0-2 2-6 2-4 0-1 0-0 0-1 0-0	5-8 0-2 1-2 7-9 1-2 0-0 0-0 0-0 0-0	Off I 4 7 0 0 1 1 0 1 0 1	Def Tot 3 7 6 13 5 5 4 4 2 3 1 2 0 0 1 2 1 1 0 0 7 8	2 3 3 0 1 2 0 0 0 0	23 18 5 13 7 0 0 0 2	A 2 1 2 4 3 0 0 2 0 0	TO 1 2 0 2 2 1 0 2 2 0 0 1 1	Blk : 4 1 0 0 2 0 0 0 0 0 0 0	1 1 1 1 0 0 0 0	31 32 27 32 34 17 5 10 3
21 32 01 05 20 03 12 13 15 25	Player Emese Hof Beatrice Mompremier Laura Cornelius Mykea Gray Kelsey Marshall Fendis Banks Sarah Mortensen Taylor Masson Taylor Masson Totals	FG-FGA 9-14 9-21 2-6 2-10 2-5 0-3 0-0 0-1 0-0 1-3 25-63 38.5% 66.7%	FG-FGA  0-0 0-0 0-2 2-6 2-4 0-1 0-0 0-1 0-0 0-1 4-14 3ed: 6-14 0-2 6-9	5-8 0-2 1-2 7-9 1-2 0-0 0-0 0-0 0-0 14-23	Off I 4 7 0 0 1 1 0 0 1 1 0 1 1 5	Def Tot 3 7 6 13 5 5 4 4 2 3 1 2 0 0 1 2 1 1 0 0 7 8 30 45	2 3 3 0 1 2 0 0	23 18 5 13 7 0 0 0 2	A 2 1 2 4 3 0 0 2 0 0 14	TO 1 2 0 2 2 1 0 0 0 1 11 63 3 3	Blk : 4 1 0 0 2 0 0 0 0 0 7 7 3.7%	1 1 1 1 1 0 0 0 0 0	31 32 27 32 34 17 5 10 3
21 32 01 05 20 03 12 13 15 25	Player Emese Hof Emese Hof Beatrice Mompremier Laura Cornelius Mykea Gray Mykea Gray Konda Banks Sarah Mortensen Taylor Mason Jamir Huston Khaila Prather Team Totals Totals Totals Title 19 251% 2005 2015 117 117 117 117 117 117 117 117 117 1	FG-FGA 9-14 9-21 2-6 2-10 2-5 0-3 0-0 0-1 0-0 1-3 25-63 38.5% 25.0% \$4,Luis Gon-None. M	FG-FGA  0-0 0-0 0-2 2-6 2-4 0-1 0-0 0-1 0-0 0-0 4-14 3ed: 6-14 0-2 6-9 ozalez iami-None	5-8 0-2 1-2 7-9 1-2 0-0 0-0 0-0 0-0 0-0 14-23	Off I 4 7 0 0 1 1 0 0 1 1 0 1 1 5	Def Tot 3 7 6 13 5 5 4 4 2 3 1 2 0 0 1 2 1 1 0 0 7 8 30 45	2 3 3 0 1 2 0 0 0 2 13 15.5%	23 18 5 13 7 0 0 0 0 2	A 2 1 2 4 3 0 0 2 0 0 0 14 4 14 14 14 14 14 14 14 14 14 14 14 1	TO 1 2 0 2 2 1 0 0 2 2 1 1 1 1 63 34 21 64 21 3 64	Blk : 4 1 0 0 2 0 0 0 0 0 0 0 7 7 7 3.5%	1 1 1 1 1 1 0 0 0 0 0	31 32 27 32 34 17 5 10 3 9
21 32 01 05 20 03 12 13 15 25	Player Emese Hof Beatrice Mompremier Laura Cornelius Mykea Gray ( Kelsey Marshall ( Endia Banks) Sarah Mortensen Jamir Huston Khaila Prather Team John Sarah ( Jo	FG-FGA 9-14 9-21 2-6 2-10 2-5 0-3 0-0 0-1 0-0 1-3 25-63 38.5% 25.63 kk,Luis Goi	FG-FGA 0-0 0-0 0-2 2-6 2-4 0-1 0-0 0-1 0-0 0-0 4-14 3ed: 6-14 0-2 6-9 nzalez iami-None	5-8 0-2 1-2 7-9 1-2 0-0 0-0 0-0 0-0 14-23	Off I 4 7 0 0 1 1 0 0 1 1 0 0 1 1 5 4 7 7 8 8 8 8 8 8 8 8 8 8 8 8 8 8 8 8 8	Def Tot 3 7 6 13 5 5 4 4 2 3 1 2 0 0 1 2 1 1 0 0 7 8 30 45	2 3 3 0 1 2 0 0 0 0 2	23 18 5 13 7 0 0 0 0 0 2	A 2 1 2 4 3 0 0 0 2 0 0 14 14 14 14 14 14 14 14 14 14 14 14 14	TO 1 2 0 2 2 1 0 0 1 1 1 1 1 63 34 21	Blk 1 0 0 0 0 0 0 0 7 7 7 7 7 8 8 9 9 9 9 9 9 9 9 9 9 9 9 9	1 1 1 1 1 1 0 0 0 0 0 0	31 32 27 32 34 17 5 10 3 9

Official Basketball Box Miami vs Wake Forest 01/06/19 1:00 p.m. at													
Miami 72 • 14-3, 2-0 A	cc												
		Total	3-Ptr		Rebo	unds							
## Player		FG-FGA	FG-FGA	FT-FTA	Off D	ef Tot	PF	TP	Α	то і	Blk	Stil	Min
21 Emese Hof	f	1-3	0-0	1-2	1	1 2	3	3	1	1	1	0	18
32 Beatrice Mompremier		9-13	0-0	1-1	6	9 15	4	19	Ô	3	1	0	27
or Laura Cornelius		4-9	1-3	2-2	0	2 2	1	11	2	3	0	1	36
os Mykea Grav	9	6-18	0-5	8-11	o o	3 3	2	20	5	3	0	4	37
20 Kelsev Marshall		1-6	1-4	3-4	0	0 0	3	6	0	3	0	4	20
na Endia Banks	,	0-2	0-0	0-0	1	1 2	0	0	0	0	0	0	8
12 Sarah Mortensen		0-3	0-1	0-0	î	0 1	1	ŏ	ő	1	1	1	6
13 Taylor Mason		3-5	1-1	3-5	1	2 3	3	10	1	2	0	0	20
15 Jamir Huston		0-2	0-0	0-0	2	2 4	2	0	î	ō	ō	ŏ	9
23 Rebecca Ripley		0-0	0-0	0-0		0 0	0	0	0	0	0	0	1
25 Khaila Prather		1-1	0-0	1-2	3	2 5	3	3	- 1	1	0	1	19
Team					3	1 4		-		2		-1	
Totals		25-62	3-14	19-27	18 2	23 41	22	72	11	19	3	11	201
1st - FG %: 5-17 29.4% 2nd 3FG %: 1-5 20.0%	6-18 1-4	33.3% 25.0%	3rd: 8-14 1-3	33.3%		0-2	5.2% 3.0%	Game	25-6 3-1	4 21	1.4%		leadbal ebound 5
FT %: 2-2 100.0%	1-2	50.0%	5-6	83.3%	1	11-17 6	1.7%		19-2	7 70	2.470		5
			5-6	83.3%		11-17 6	1.7%		19-2		2.476		5
		ACC Total	3-Ptr		Rebo	ounds			19-2	L/ /L	2.470		5
Wake Forest 57 • 9-5,		ACC Total	3-Ptr	FT-FTA	Rebo	ounds	1.7% PF	TP		TO I		Sti	Min
Wake Forest 57 • 9-5,		ACC Total	3-Ptr FG-FGA 1-2	FT-FTA 6-6	Rebo Off D	ounds ef Tot 4 10	PF 2	TP	A 1	TO 1	Blk 1	0	Min 30
Wake Forest 57 • 9-5,  ## Player  11 Ivana Raca	0-1	Total FG-FGA	3-Ptr FG-FGA	FT-FTA	Rebo	ounds ef Tot 4 10 6 6	PF 2 3	13 4	A 1 3	TO 1	Blk 1 0	0	Min
wake Forest 57 • 9-5,  ### Player  11 Ivana Raca  41 Elisa Penna  44 Ona Udoh	0-1 /	Total FG-FGA 3-6 1-11 4-8	3-Ptr FG-FGA 1-2 0-7 0-0	FT-FTA 6-6 2-3 1-2	Rebo Off D 6 0	ounds ef Tot 4 10 6 6 4 9	PF 2 3 3 3	13 4 9	A 1 3 2	TO 1	1 0 3	0 1 0	Min 30 39 30
wake Forest 57 • 9-5,  ss Player  11 Ivana Raca  12 Elisa Penna  14 Ona Udoh	0-1 /	Total FG-FGA 3-6 1-11 4-8 2-15	3-Ptr FG-FGA 1-2 0-7	FT-FTA 6-6 2-3	Rebo Off D 6 0 5	ounds ef Tot 4 10 6 6 4 9 1 1	PF 2 3 3 4	13 4 9	A 1 3 2 4	8 3 4 6	Blk 1 0	0 1 0 6	Min 30 39 30 39
wake Forest 57 • 9-5,  ### Player  11 Ivana Raca  12 Elisa Penna  14 Ona Udoh  15 Gina Conti	0-1	Total FG-FGA 3-6 1-11 4-8 2-15 5-12	3-Ptr FG-FGA 1-2 0-7 0-0 1-5 1-4	FT-FTA 6-6 2-3 1-2 4-4 4-6	Rebo Off D 6 0 5 0	ounds ef Tot 4 10 6 6 4 9 1 1 4 6	PF 2 3 3 4 4 3	13 4 9 9	A 1 3 2 4 3	TO 1 8 3 4 6 2	Blk 1 0 3 0	0 1 0 6	Min 30 39 30 39 39
Wake Forest 57 • 9-5,  Player  I Ivana Raca Elisa Penna Ona Udoh Osi Gina Conti Alex Sharp	0-1 / f f	Total FG-FGA 3-6 1-11 4-8 2-15	3-Ptr FG-FGA 1-2 0-7 0-0 1-5	FT-FTA 6-6 2-3 1-2 4-4	Rebo Off D 6 0 5 0	ounds ef Tot 4 10 6 6 4 9 1 1 4 6 0 1	PF 2 3 3 4	13 4 9 9 15 2	A 1 3 2 4	8 3 4 6	1 0 3	0 1 0 6 0	Min 30 39 30 39
Wake Forest 57 • 9-5,  Player  11 Ivana Raca  12 Elisa Penna  13 Gina Conti  14 Alex Sharp  16 Maya Banks  16 Ellen Hahne	0-1 / f f	Total FG-FGA 3-6 1-11 4-8 2-15 5-12 1-2 0-0	3-Ptr FG-FGA 1-2 0-7 0-0 1-5 1-4 0-0 0-0	FT-FTA 6-6 2-3 1-2 4-4 4-6 0-0 0-0	Rebo Off D 6 0 5 0 2 1	ounds ef Tot 4 10 6 6 4 9 1 1 4 6 0 1 0 0	PF 2 3 3 4 3 1 1	13 4 9 9 15 2 0	A 1 3 2 4 3 0 0	8 3 4 6 2 1	1 0 3 0 0 0	0 1 0 6 0 0	Min 30 39 30 39 39 9
wake Forest 57 • 9-5,  ### Player  In Ivana Raca  It Elisa Penna  Ona Udoh  Gina Conti  Alex Sharp  Maya Banks  Ellen Hahne  E Kaylen Dickson	0-1 / f f	Total FG-FGA 3-6 1-11 4-8 2-15 5-12 1-2 0-0 2-3	3-Ptr FG-FGA 1-2 0-7 0-0 1-5 1-4 0-0 0-0 0-1	FT-FTA 6-6 2-3 1-2 4-4 4-6 0-0 0-0 1-1	Rebo Off D 6 0 5 0 2 1 0 2	ounds ef Tot 4 10 6 6 4 9 1 1 4 6 0 1 0 0 1 3	PF 2 3 3 4 3 1 1 4	13 4 9 9 15 2 0 5	A 1 3 2 4 3 0 0	TO 1 8 3 4 6 2 1 0 2	Blk 1 0 3 0 0 0	0 1 0 6 0 0 0	Min 30 39 30 39 39 9 1
Wake Forest 57 • 9-5,  ### Player  11 Ivana Raca 41 Elisa Penna 44 Ona Udoh 55 Gina Conti 14 Alex Sharp 500 Maya Banks 10 Ellen Hahne 11 Kaylen Dickson 12 Raequn Fanch	0-1 / f f	Total FG-FGA 3-6 1-11 4-8 2-15 5-12 1-2 0-0	3-Ptr FG-FGA 1-2 0-7 0-0 1-5 1-4 0-0 0-0	FT-FTA 6-6 2-3 1-2 4-4 4-6 0-0 0-0	Rebo Off D 6 0 5 0 2 1 0 2	ef Tot 4 10 6 6 4 9 1 1 4 6 0 1 0 0 1 3 0 1	PF 2 3 3 4 3 1 1	13 4 9 9 15 2 0	A 1 3 2 4 3 0 0	8 3 4 6 2 1 0 2	1 0 3 0 0 0	0 1 0 6 0 0	Min 30 39 30 39 39 9
wake Forest 57 • 9-5,  ss Player  11 Ivana Raca 41 Elisa Penna 40 Ona Udoh 65 Gina Conti 14 Alex Sharp 60 Maya Banks 10 Ellen Hahne 12 Kaylen Dickson	0-1 / f f	Total FG-FGA 3-6 1-11 4-8 2-15 5-12 1-2 0-0 2-3	3-Ptr FG-FGA 1-2 0-7 0-0 1-5 1-4 0-0 0-0 0-1 0-1	FT-FTA 6-6 2-3 1-2 4-4 4-6 0-0 0-0 1-1	Rebo Off D 6 0 5 0 2 1 0 2 1 3	ounds ef Tot 4 10 6 6 4 9 1 1 4 6 0 1 0 0 1 3	PF 2 3 3 4 3 1 1 4 0	13 4 9 9 15 2 0 5	A 1 3 2 4 3 0 0 0	TO 1 8 3 4 6 2 1 0 2	Blk 1 0 3 0 0 0	0 1 0 6 0 0 0 1	Min 30 39 30 39 39 9 1
Wake Forest 57 • 9-5,  ## Player  11 Ivana Raco ## Elisa Penna ##	f f f g g g	Total FG-FGA 3-6 1-11 4-8 2-15 5-12 1-2 0-0 2-3 0-1 18-58 27.3% 33.3% 77.8%	3-Ptr FG-FGA 1-2 0-7 0-0 1-5 1-4 0-0 0-1 0-1 3-20 3rd: 5-14 1-7 6-6	FT-FTA 6-6 2-3 1-2 4-4 4-6 0-0 0-0 1-1 0-2	Rebo Off D 6 0 5 0 2 1 0 2 1 3 20 2	ounds ef Tot 4 10 6 6 6 4 9 1 1 4 6 0 1 0 0 1 3 0 1 2 5 2 42	PF 2 3 3 4 3 1 1 4 0	13 4 9 9 15 2 0 5 0	A 1 3 2 4 3 0 0 0 0 0	TO 1 8 3 4 6 2 1 0 2 0 1 27	Blk 1 0 3 0 0 0 0 1 0 5	0 1 0 6 0 0 0 1 0	Min 30 39 30 39 39 1 12 1
Wake Forest 57 • 9-5,  ## Player  11 I Vana Raca 41 Elisa Penna 40 Ona Udoh 60 Gina Conti 1 Alex Sharp 60 Gina Conti 1 Alex Sharp 61 Elien Hahne 10 Elien Ha	f f f f f g g g : 3-11 1-3 7-9 a Lewi	Total FG-FGA 3-6 1-11 4-8 2-15 5-12 1-2 0-0 2-3 0-1 18-58 22.3% 33.3% 33.3% 33.3% 33.3% 33.3% 33.3% 33.3%	3-Ptr FG-FGA 1-2 0-7 0-0 1-5 1-4 0-0 0-1 0-1 3-20 3-d: 5-14 1-7 6-6 ardcastle	FT-FTA 6-6 2-3 1-2 4-4 4-6 0-0 1-1 0-2 18-24 35.7% 14.3% 100.0%	Rebo Off D 6 0 5 0 2 1 0 2 1 3 20 2	ounds ef Tot 4 10 6 6 6 4 9 1 1 4 6 0 1 0 0 1 3 0 1 2 5 2 42	PF 2 3 3 4 3 1 1 4 4 0 21 1.4% 1.3% 1.3%	13 4 9 9 15 2 0 5 0	A 1 3 2 4 3 0 0 0 0 0 0	TO 1 8 3 4 6 2 1 0 2 0 1 27 28 33 4 4 6 2 1 2 7 7 8 8 8 8 8 8 8 8 8 8 8 8 8 8 8 8 8	Blk 1 0 3 0 0 0 0 1 0 5 5.0%	0 1 0 6 0 0 0 1 0	Min 30 39 30 39 39 9 1 12 1
Wake Forest 57 • 9-5,  ### Player    Dama Raca   Dama	f f f f f f g g g s 3-11 1-3 7-9 a Lewis Fc	Total FG-FGA 3-6 1-11 4-8 2-15 5-12 1-2 0-0 2-3 0-1 18-58 27.3% 77.8% is,Mark Hzrest-None	3-Ptr FG-FGA 1-2 0-7 0-0 1-5 1-4 0-0 0-1 0-1 3-20 3rd: 5-14 1-7 6-6 ardcastle	FT-FTA 6-6 2-3 1-2 4-4 4-6 0-0 0-0 1-1 0-2 18-24 35.7% 143% 100.0%	Rebo Off D 6 0 5 0 2 1 0 2 1 3 2 4th:	ounds ef Tot 4 10 6 6 6 4 9 1 1 4 6 0 1 0 0 1 3 0 1 2 5 2 42	PF 2 3 3 4 3 1 1 4 0 0 21	13 4 9 9 15 2 0 5 0	A 1 3 2 4 3 0 0 0 0 0 13 is 18-5 3-2 18-2	TO I 8 3 4 6 2 1 0 2 0 1 2 7 7	Blk 1 0 3 0 0 0 0 1 1 0 5 5.0%	0 1 0 6 0 0 0 1 0 8	Min 30 39 30 39 39 9 1 12 1 200
### Player  ### Pl	f f f f f g g g : 3-11 1-3 7-9 a Lewi	Total FG-FGA 3-6 1-11 4-8 2-15 5-12 1-2 0-0 2-3 0-1 18-58 22.3% 33.3% 33.3% 33.3% 33.3% 33.3% 33.3% 33.3%	3-Ptr FG-FGA 1-2 0-7 0-0 1-5 1-4 0-0 0-1 0-1 3-20 3rd: 5-14 1-7 6-6 erdcastle	FT-FTA 6-6 2-3 1-2 4-4 4-6 0-0 1-1 0-2 18-24 35.7% 14.3% 100.0%	Rebo Off D 6 0 5 0 2 1 0 2 1 3 20 2 4th:	bunds  ef Tot  4 10  6 6 6  4 9  1 1  4 6  0 1  0 0  1 2  52  22  42	PF 2 3 3 4 4 3 1 1 4 0 0 21 1.4% 1.3% 1.3%	13 4 9 9 15 2 0 5 0	A 1 3 2 4 3 0 0 0 0 0 13 18-5 3-2 18-5	TO 1 8 3 4 6 2 1 0 2 0 1 27 28 33 4 4 6 2 1 2 7 1 2 7 1 2 7	Blk 1 0 3 0 0 0 0 1 1 0 5 5.0%	0 1 0 6 0 0 0 1 0 8	Min 30 39 30 39 1 12 1 200 Peadball 3

	/10/19 11:00 a.m. a mson 76 • 11-5, 2-1			nter   t	Joi ai Gi	abie	,	٠.							
Cie	mson 76 • 11-5, 2	I ACC	Total	3-Ptr		Dah	nund	le.							
	Player			FG-FGA	FT-FTA				PF	TP	Δ	то	RII	Sti	Min
44	Kobi Thornton	f	7-15	0-0	6-7	4	5	9	4	20	3	0	0	3	36
	Tylar Bennett	c	0-2	0-0	1-2	5	1	6	3	1	1	0	1	1	24
01	Destiny Thomas	9	1-3	0-1	3-4	1	4	5	1	5	3	ō	Ô	1	28
	Danielle Edwards	9	3-10	1-5	2-4	3	0	3	4	9	2	0	0	2	29
	Simone Westhrook	9	9-17	3-4	2-6	1	4	5	2	23	3	4	0	3	35
	Camree Clegg	4	0-0	0-0	0-0	0	0	o	0	0	0	0	0	0	3
	Taylor Hosendove		1-10	0-0	2-4	2	0	2	2	4	0	2	1	0	16
	Aliyah Collier		1-6	1-3	0-0	1	3	4	0	3	0	3	1	0	9
21	Skylar Blackstock		0-0	0-0	0-0	0	0	ol	0	0	0	1	0	1	1
22	Keniece Purvis		1-2	0-0	5-6	2	0	2	1	7	0	1	0	1	11
32	Chyna Cotton		2-3	0-0	0-0	0	2	2	1	4	0	2	0	0	8
						1	5	6							
	Team														
_	Totals		25-68	5-13	21-33	20	24 -	44	18	76	12	13	3	12	200
	Totals	6.10													
1st -	Totals			5-13 3rd: 4-21 0-3 4-6	21-33 19.0% 0.0% 66.7%		24 · 10·15 3·5 7·10	66.	18 .7% .0%		25-1	68 3	6.8%		Deadball
1st	Totals  - FG %: 5-14 35.7% 2nd 3FG %: 1-4 25.0% FT %: 2-5 40.0%	1-1 8-12	33.3% 100.0% 66.7%	3rd: 4-21 0-3	19.0% 0.0%		10-15 3-5	66.	.7% .0%		25-1	68 3 3 3	6.8%		Deadball ebound
1st	Totals  - FG %: 5-14 35.7% 2nd 3FG %: 1-4 25.0%	1-1 8-12	33.3% 100.0% 66.7% -1 ACC	3rd: 4-21 0-3 4-6	19.0% 0.0%	4th:	10-15 3-5 7-10	66. 60. 70.	.7% .0%		25-1	68 3 3 3	6.8%		Deadball ebound
ıst .	Totals  -FG %: 5-14 35.2% 2nd 3FG %: 1-4 25.0% FT %: 2-5 40.0%  /#23 Miami 67 • 14	1-1 8-12	33.3% 100.0% 66.7% -1 ACC Total	3rd: 4-21 0-3 4-6 3-Ptr	19.0% 0.0% 66.7%	4th:	10-15 3-5 7-10	66. 60. 70.	.7% .0% .0%	Game	25-1 5-1 21-	68 3 3 3 33 6	6.8% 8.5% 3.6%	R	Deadball ebound 5
rst :	Totals  FG %: 5-14 35.7% 2nd 3FG %: 1-4 25.0% FT %: 2-5 40.0%  /#23 Miami 67 ● 14  Player	8-12 -4, 2	33.3% 100.0% 66.7% -1 ACC Total FG-FGA	3rd: 4-21 0-3 4-6 3-Ptr FG-FGA	19.0% 0.0% 66.7% FT-FTA	4th: Reb	10-15 3-5 7-10 ound	66. 60. 70. Is	.7% .0% .0%	Game	25- 5-1 21-	68 3 3 3 33 6	6.8% 8.5% 3.6% Blk	Sti	Deadball ebound 5
1st : RV,	Totals  - F0 %: 5-14 35.2% 2nd  - F0 %: 5-14 25.0%  - F7 %: 2-5 40.0%  /#23 Miami 67 ● 14  Player  Emese Hof	1-1 8-12 -4, 2	33.3% 100.0% 66.7% -1 ACC Total FG-FGA 3-9	3rd: 4-21 0-3 4-6 3-Ptr FG-FGA 0-0	19.0% 0.0% 66.7% FT-FTA 5-5	Reb Off	10-15 3-5 7-10 ound	66. 60. 70. Is	.7% .0% .0% .0%	Game	a: 25- 5-1 21- A	68 3 3 3 33 6	6.8% 8.5% 3.6% Blk	Sti	Deadball ebound 5 Min 27
1st : RV, ## 21 25	Totals  -FG %: 5-14 35.7% 2nd 3FG %: 1-4 25.0% 3FG %: 1-4 25.0%  /#23 Miami 67 • 14  Player Emese Hof Khaila Prather	1-1 8-12 -4, 2	33.3% 100.0% 66.7% -1 ACC Total FG-FGA 3-9 1-2	3rd: 4-21 0-3 4-6 3-Ptr FG-FGA 0-0 0-0	19.0% 0.0% 66.7% FT-FTA 5-5 2-2	Reb Off	10-15 3-5 7-10 nound Def 1	66. 60. 70. Is Tot	.7% .0% .0% .0%	TP 11 4	25-1 5-1 21- A 1	TO 4	6.8% 8.5% 3.6% Blk 5	Sti 1	Min 27
1st : RV, ## 21 25 01	Totals  -FG %: 5:14 35.7% 2nd 35.7%	f f q	33.3% 100.0% 66.7% -1 ACC Total FG-FGA 3-9 1-2 5-12	3rd: 4-21 0-3 4-6 3-Ptr FG-FGA 0-0 0-0 1-2	19.0% 0.0% 66.7% FT-FTA 5-5 2-2 4-5	Reb Off 5 2	10-15 3-5 7-10 nound Def 1 6	66. 60. 70. Is Tot 11 5	.7% .0% .0% .0%	TP 11 4 15	A 1 1 3	TO 4 1 2	6.8% 8.5% 3.6% Blk 5 0	Stl 1 0 1	Min 27 17
1st -	Totals  FG %: 5-14 35.7% 2nd  \$76 %: 1-4 25.0% FT %: 2-5 40.0%  ##23 Miami 67 • 14  Player  Emese Hof  Khaila Prather  Laura Cornelius  Mykea Gray	1-1 8-12 -4, 2	33.3% 100.0% 66.7% -1 ACC Total FG-FGA 3-9 1-2 5-12 6-14	3rd: 4-21 0-3 4-6 3-Ptr FG-FGA 0-0 0-0 1-2 2-7	19.0% 0.0% 66.7% FT-FTA 5-5 2-2 4-5 10-11	Reb Off 5 2 1	10-15 3-5 7-10 ound Def T 6	66. 60. 70. Is Fot 11 5 2	PF 4 3 3 3 3	TP 11 4 15 24	A 1 1 3 2	TO 4 1 2 3	6.8% 8.5% 3.6% Blk 5 0 0	Stl 1 0 1 4	Min 27 17 31
1st : RV, ## 21 25 01 05 20	Totals  FG %: 5-14 35.7%  \$26 %: 14 25.0%  FT %: 2-5 40.0%  /#23 Miami 67 • 14  Player  Emese Hof  Khaila Prather  Laura Cornelius  Mykea Gray  Kelsey Marshall	f f q	33.3% 100.0% 66.7% -1 ACC Total FG-FGA 3-9 1-2 5-12 6-14 3-7	3rd: 4-21 0-3 4-6 3-Ptr FG-FGA 0-0 0-0 1-2 2-7 3-5	19.0% 0.0% 66.7% FT-FTA 5-5 2-2 4-5 10-11 0-0	8eb Off 5 2 1 1	10-15 3-5 7-10 nound Def 1 6	66. 60. 70. Is Fot 11 5 2 5	.7% .0% .0% .0% .0%	TP 11 4 15 24 9	A 1 1 3 2 2	TO 4 1 2 3 4	6.8% 8.5% 3.6% Blk 5 0 0 0	Sti 1 0 1 4 1	Min 27 17 31 35 31
1st - 21 25 01 05 20 03	Totals  F0 %: 51-4 35.7% 2nd  50 %: 1-4 25.0% 2nd  F1 %: 2-5 40.0%  F1 %: 2-5 40.0%  F2 3 Miami 67 • 14  Player  Emese Hof  Khalia Prather  Laura Comelius  Mykea Gray  Kelsey Marshall  Endia Banks	1-1 8-12 -4, 2	33.3% 100.0% 66.7% -1 ACC Total FG-FGA 3-9 1-2 5-12 6-14 3-7 2-6	3rd: 4-21 0-3 4-6 3-Ptr FG-FGA 0-0 0-0 1-2 2-7 3-5 0-1	FT-FTA 5-5 2-2 4-5 10-11 0-0 0-0	8eb Off 5 2 1 0 1	10-15 3-5 7-10 nound Def 1 6 3 1 4 5	66. 60. 70. Is Fot 11 5 2 5 4	PF 4 3 3 3 3 1	TP 11 4 15 24 9 4	A 1 1 3 2 2 2 2	TO 4 1 2 3 4 3	6.8% 8.5% 3.6% 5 0 0 0	Sti 1 0 1 4 1 1 1	Min 27 17 31 35 31 25
1st - RV, ## 21 25 01 05 20 03 12	Totals  Totals  F0 %: 5-14 35.7% 2nd 36.7% 2-14 25.0% 2nd 36.7% 2-14 25.0% 2nd 36.7% 2-14 25.0% 2nd 36.7% 2-14 20.0% 2nd 36.7% 2-14 20.0% 2nd 36.7% 2nd 36.7	1-1 8-12 -4, 2	33.3% 100.0% 66.7% -1 ACC Total FG-FGA 3-9 1-2 5-12 6-14 3-7 2-6 0-3	3rd: 4-21 0-3 4-6 3-Ptr FG-FGA 0-0 0-0 1-2 2-7 3-5 0-1 0-2	19.0% 0.0% 66.7% FT-FTA 5-5 2-2 4-5 10-11 0-0 0-0 0-0	8eb Off 5 2 1 1 0 1	10-15 3-5 7-10 nound Def 1 6 3 1 4 5 3	66. 60. 70. 11 5 2 5 5 4 0	PF 4 3 3 3 3 1 3	TP 11 4 15 24 9 4 0	A 1 1 3 2 2 0	TO 4 1 2 3 4 3 1	6.8% 8.5% 3.6% 5 0 0 0 0	Sti 1 0 1 4 1 1 0 0	Min 27 17 31 35 31 25 14
1st - RV, ## 21 25 00 00 20 03 12 13	Totals 5:14 35:7% 2nd 2nd 6:50 %: 5:14 35:7% 2nd	1-1 8-12 -4, 2	33.3% 100.0% 66.7% -1 ACC Total FG-FGA 3-9 1-2 5-12 6-14 3-7 2-6 0-3 0-1	3-Ptr FG-FGA 0-0 0-0 0-0 1-2 2-7 3-5 0-1 0-2 0-0	19.0% 0.0% 66.7% FT-FTA 5-5 2-2 4-5 10-11 0-0 0-0 0-0 0-0	Reb Off 5 2 1 1 0 1 0	10-15 3-5 7-10 nound Def 1 6 3 1 4 5 3 0	66. 60. 70. dis	PF 4 3 3 3 1 1 3 2	TP 11 4 15 24 9 4 0 0	A 1 1 3 2 2 0 0	TO 4 1 2 3 4 3 1 3	6.8% 8.5% 3.6% 5 0 0 0 0 0	Sti 1 0 1 1 1 1 0 0 0	Min 27 17 31 35 31 25 14 13
1st - RV ,  ## 21 25 01 05 20 03 12 13 15	Totals  F0 %: 5-14 35.7% 2nd 50.7% 2	1-1 8-12 -4, 2	33.3% 100.0% 66.7% -1 ACC Total FG-FGA 3-9 1-2 5-12 6-14 3-7 2-6 0-3 0-1 0-1	3-Ptr FG-FGA 0-0 0-0 0-0 1-2 2-7 3-5 0-1 0-2 0-0 0-0	19.0% 0.0% 66.7% FT-FTA 5-5 2-2 4-5 10-11 0-0 0-0 0-0 0-0	Reb Off 5 2 1 1 0 0 0 0	10-15 3-5 7-10 nound Def 1 6 3 1 4 5 3 0	66. 60. 70. 11 5 2 5 5 4 0 1 0 0	PF 4 3 3 3 1 1 3 2 2	TP 11 4 15 24 9 4 0 0	A 1 1 3 2 2 0 0 0 0	TO 4 1 2 3 4 3 1 3 0	6.8% 8.5% 3.6% 5 0 0 0 0 0 0 0 0 0 0	Sti 1 0 1 4 1 1 0 0 0 0	Min 27 17 31 35 31 25 14 13 5
1st - RV ,  ## 21 25 01 05 20 03 12 13 15	Totals 5-14 35-7% 2nd 5-7% 15-14 35-7% 2nd 5-7% 15-14 35-7% 2nd 5-7% 15-	1-1 8-12 -4, 2	33.3% 100.0% 66.7% -1 ACC Total FG-FGA 3-9 1-2 5-12 6-14 3-7 2-6 0-3 0-1	3-Ptr FG-FGA 0-0 0-0 0-0 1-2 2-7 3-5 0-1 0-2 0-0	19.0% 0.0% 66.7% FT-FTA 5-5 2-2 4-5 10-11 0-0 0-0 0-0 0-0	Reb Off 5 2 1 1 0 0 0 0 0	10-15 3-5 7-10 lound Def 1 6 3 1 4 5 3 0 1 0 2	66. 60. 70. sis Fot 111 5 2 5 5 4 0 0 1 0 2	PF 4 3 3 3 1 1 3 2	TP 11 4 15 24 9 4 0 0	A 1 1 3 2 2 0 0	TO 4 1 2 3 4 3 1 3 0 2	6.8% 8.5% 3.6% 5 0 0 0 0 0	Sti 1 0 1 1 1 1 0 0 0	Min 27 17 31 35 31 25 14 13
1st - RV ,  ## 21 25 01 05 20 03 12 13 15	Totals  F0 %: 5-14 35.7% 2nd 50.7% 2	1-1 8-12 -4, 2	33.3% 100.0% 66.7% -1 ACC Total FG-FGA 3-9 1-2 5-12 6-14 3-7 2-6 0-3 0-1 0-1	3-Ptr FG-FGA 0-0 0-0 0-0 1-2 2-7 3-5 0-1 0-2 0-0 0-0	19.0% 0.0% 66.7% FT-FTA 5-5 2-2 4-5 10-11 0-0 0-0 0-0 0-0	Reb Off 5 2 1 1 0 0 0 0 0 0	10-15 3-5 7-10 nound Def 1 4 5 3 0 1 0 2 5	66. 60. 70. 11 5 2 5 5 4 0 0 1 0 2 7	PF 4 3 3 3 1 1 3 2 2	TP 11 4 15 24 9 4 0 0	A 1 1 3 2 2 2 0 0 0	TO 4 1 2 3 4 3 1 3 0	6.8% 8.5% 3.6% 5 0 0 0 0 0 0 0 0 0 0	Sti 1 0 1 4 1 1 0 0 0 0	Min 27 17 31 35 31 25 14 13 5 2
1st - RV, ## 21 25 01 05 20 03 12 13 15 23	Totals 18.7% 200% 200% 200% 200% 200% 200% 200% 20	1-1 8-12 1-4, 2 f f g g	33.3% 100.0% 66.7% -1 ACC Total FG-FGA 3-9 1-2 5-12 6-14 3-7 2-6 0-3 0-1 0-1 0-0	3rd: 4-21 0-3 4-6 3-Ptr FG-FGA 0-0 0-0 1-2 2-7 3-5 0-1 0-2 0-0 0-0 0-0 0-0 0-0	19.0% 0.0% 66.7% FT-FTA 5-5 2-2 4-5 10-11 0-0 0-0 0-0 0-0 0-0 0-0	Reb Off 5 2 1 1 0 0 0 0 0 0 2	10-15 7-10 nound bef 1 6 3 1 4 5 3 0 1 0 2 5 5 7-15	66. 60. 70. ds for	PF 4 3 3 3 1 3 2 2 0 0 24 7%	TP 11 4 15 24 9 4 0 0 0 0	A 1 1 3 2 2 2 0 0 0 0 0 11 1 1 1 1 20 0 0 0 0 1 1 1 1	TO 4 1 2 3 4 3 1 3 0 2 1 24 555 3	6.8% 8.5% 3.6% Blk 5 0 0 0 0 0 0 0 0 5	Stl 1 0 1 1 1 1 1 1 0 0 0 0 0 0 8	Min 27 17 31 35 31 25 14 13 5 2
1st - RV, ## 21 25 01 05 20 03 12 13 15 23	Totals  "One 5,54 35.7% 200 200 200 200 200 200 200 200 200 20	1-1 8-12 1-4, 2 f f g g	33.3% 100.0% 66.7% -1 ACC Total FG-FGA 3-9 1-2 5-12 6-14 3-7 2-6 0-3 0-1 0-0 20-55 23.1% 0.0%	3rd: 4-21 0-3 4-6 3-Ptr FG-FGA 0-0 0-0 1-2 2-7 3-5 0-1 0-2 0-0 0-0 0-0 3rd: 7-11	19.0% 60.0% 66.7% FT-FTA 5-5 2-2 4-5 10-11 0-0 0-0 0-0 0-0 0-0 0-0 21-23	Reb Off 5 2 1 1 0 0 0 0 0 0 2	10-15 7-10 sound Def 1 6 3 1 4 5 3 0 1 0 2 5 7-10	66. 60. 70. ds for	PF 4 3 3 3 3 1 3 2 2 0 0 24 7%	TP 11 4 15 24 9 4 0 0 0 0	A 1 1 3 2 2 2 0 0 0 0 11 1 12 20 6 1	TO 4 1 2 3 4 3 1 3 0 2 1 24	6.8% 8.5% 3.6% 5 0 0 0 0 0 0 0 0 0 0	Stil 1 0 1 1 1 1 1 1 0 0 0 0 0 0 8	Min 27 17 31 35 31 25 14 13 5 2 200 200 200 200 200 200 200 200 200
1st - RV, ## 21 25 01 05 20 03 12 13 15 23	Totals  Totals	1-1 8-12 1-4, 2 f f g g g	33.3% 100.0% 66.7% -1 ACC Total FG-FGA 3-9 1-2 5-12 6-14 3-7 2-6 0-3 0-1 0-0 20-55 22.1% 0.0%	3rd: 4-21 0-3 4-6 3-Ptr FG-FGA 0-0 0-0 1-2 2-7 3-5 0-1 0-2 0-0 0-0 0-0 3rd: 7-11 3rd: 7-11 3rd: 7-15 3-6	19.0% 0.0% 66.7% 5-5 2-2 4-5 10-11 0-0 0-0 0-0 0-0 21-23 63.6% 66.7% 83.3%	Reb Off 5 2 1 1 0 0 0 0 0 0 2	10-15 7-10 nound bef 1 6 3 1 4 5 3 0 1 0 2 5 5 7-15	66. 60. 70. ds for	PF 4 3 3 3 3 1 3 2 2 0 0 24 7%	TP 11 4 15 24 9 4 0 0 0 0	A 1 1 3 2 2 2 0 0 0 0 11 1 12 20 6 1	TO 4 1 2 3 4 3 1 3 0 2 1 24 555 3	6.8% 8.5% 3.6% 5 0 0 0 0 0 0 0 0 0 0	Stil 1 0 1 1 1 1 1 1 0 0 0 0 0 0 8	Min 27 17 31 35 31 25 14 13 5 2 200 Deadball
1st - RV, ## 21 25 01 05 20 03 12 13 15 23	Totals  "One 5-14 35-79 2nd 5-26 2nd 5-27 2nd 5-	1-1 8-12 1-4, 2 f f g g g g	33.3% 100.0% 66.7% Total FG-FGA 3-9 1-2 5-12 6-14 3-7 2-6 0-3 0-1 0-0 20-55 22.1% 0.0% 83.3% Illien,Edw.	3rd: 4-21 0-3 4-6 3-Ptr FG-FGA 0-0 0-0 1-2 2-7 3-5 0-1 0-2 0-0 0-0 0-0 0-0 0-0	19.0% 0.0% 66.7% FT-FTA 5-5 2-2 4-5 10-11 0-0 0-0 0-0 0-0 0-0 21-23 63.6% 66.7% 83.3% ky	Reb Off 5 2 1 1 0 0 0 0 0 0 2	10-15 7-10 sound Def 1 6 3 1 4 5 3 0 1 0 2 5 7-10	66. 60. 70. ds for	PF 4 3 3 3 3 1 3 2 2 0 0 24 7%	TP 11 4 15 24 9 4 0 0 0 0	A 1 1 3 2 2 2 0 0 0 0 11 1 12 20 6 1	TO 4 1 2 3 4 3 1 3 0 2 1 24	6.8% 8.5% 3.6% 5 0 0 0 0 0 0 0 0 0 0	Stil 1 0 1 1 1 1 1 1 0 0 0 0 0 0 8	Min 27 17 31 35 31 25 14 13 5 2 200 200 200 200 200 200 200 200 200
1st - RV, ## 21 25 01 05 20 03 12 13 15 23	Totals  Totals	1-1 8-12 1-4, 2 f f g g g g	33.3% 100.0% 66.7% Total FG-FGA 3-9 1-2 5-12 6-14 3-7 2-6 0-3 0-1 0-0 20-55 22.1% 0.0% 83.3% Illien,Edw.	3rd: 4-21 0-3 4-6 3-Ptr FG-FGA 0-0 0-0 1-2 2-7 3-5 0-1 0-2 0-0 0-0 0-0 0-0 3rd: 7-11	19.0% 0.0% 66.7% FT-FTA 5-5 2-2 4-5 10-11 0-0 0-0 0-0 0-0 0-0 21-23 63.6% 66.7% 83.3% ky	Reb Off 5 2 1 1 0 0 0 0 0 0 2	10-15 7-10 sound Def 1 6 3 1 4 5 3 0 1 0 2 5 7-10	66. 60. 70. ds for	PF 4 3 3 3 3 1 3 2 2 0 0 24 7%	TP 11 4 15 24 9 4 0 0 0 0	A 1 1 3 2 2 2 0 0 0 0 11 1 12 20 6 1	TO 4 1 2 3 4 3 1 3 0 2 1 24	6.8% 8.5% 3.6% 5 0 0 0 0 0 0 0 0 0 0	Stil 1 0 1 1 1 1 1 1 0 0 0 0 0 0 8	Min 27 17 31 35 31 25 14 13 5 2 200 200 200 200 200 200 200 200 200
1st RV, ## 21 25 001 005 20 003 12 13 15 23 00 ffich Atter	Totals  "One 5-14 55-79 2nd 5-79 2nd 5-	1-1 8-12 1-4, 2 f f f q q g g	33.3% 100.0% 66.7% 100.0% 66.7% 100.0% 66.7% 100.0% 66.7% 100.0%	3rd: 4-21 0-3 4-6 3-Ptr FG-FGA 0-0 1-2 2-7 3-5 0-1 0-2 0-0 0-0 0-0 0-0 0-0 0-0 0-0 0-0 0-0	19.0% 0.0% 66.7% 5-55 2-2 4-5 10-11 0-0 0-0 0-0 0-0 21-23 63.6% 66.7% 83.3% key melius.	Reb Off 5 2 1 1 0 0 0 0 0 0 2	10-15 7-10 sound Def 1 6 3 1 4 5 3 0 1 0 2 5 7-10	66. 60. 70. ds for	PF 4 3 3 3 3 1 3 2 2 0 0 24 7%	TP 11 4 15 24 9 4 0 0 0 0	A 1 1 3 2 2 2 0 0 0 0 0 11 1 1 21 - 21 - 21 - 2	TO 4 1 2 3 4 3 1 3 0 2 1 24	6.8% 8.5% 3.6% 5 0 0 0 0 0 0 0 0 0 0	Sti 1 0 1 1 1 1 1 1 0 0 0 0 0 8 8	Min 27 17 31 35 31 25 14 13 5 2 200 200 200 200 200 200 200 200 200
1st - RV , 21 25 01 05 20 03 12 13 15 23 Office Technology	Totals  "Gen 5-14 35.7% 200 200 200 200 200 200 200 200 200 20	1-1 8-12 1-4, 2 f f g g g g	33.3% 100.0% 66.7% Total FG-FGA 3-9 1-2 5-12 6-14 3-7 2-6 0-3 0-1 0-0 20-55 22.1% 0.0% 83.3% Illien,Edw.	3rd: 4-21 0-3 4-6 3-Ptr FG-FGA 0-0 1-2 2-7 3-5 0-1 0-2 0-0 0-0 0-0 0-0 6-17 3rd: 7-11 2-3 5-6 serd Sidlas Laura Cor	19.0% 0.0% 66.7% FT-FTA 5-5 2-2 4-5 10-11 0-0 0-0 0-0 0-0 0-0 21-23 63.6% 66.7% 83.3% ky	8 Reb Off 5 2 1 1 0 0 0 0 0 2 12 4th:	10-15 7-10 sound Def 1 6 3 1 4 5 3 0 1 0 2 5 7-10	66.60.70.70.70.70.70.70.70.70.70.70.70.70.70	PF 4 3 3 3 3 1 3 2 2 0 0 24 -7% 0.0%	TP 11 4 15 24 9 4 0 0 0 0 67 Game	A 1 1 3 2 2 2 0 0 0 0 0 11 1 21 - 1 1 21 - 1 1 21 - 1 1 1 21 - 1 1 1 21 - 1 1 1 1	TO 4 1 2 3 4 3 1 3 3 0 0 2 1 2 4 5 5 5 3 7 7 3 2 3 9	6.8% 8.5% 3.6% Blk 5 0 0 0 0 0 0 0 0 0 0 0 0 0 0 0 0 0 0	Sti 1 0 1 4 4 1 1 1 0 0 0 0 8 8 8 8 8 8 8 8 8 8 8 8 8	Min 27 17 31 35 31 25 14 13 5 2 200 200 200 200 200 200 200 200 200



No	rth Carolina 68 • 10-	R 1	-4 ACC												
		٠, -	Total	3-Ptr		Reh	ooun	ds							
	Player		FG-FGA	FG-FGA	FT-FTA				PF	TP	А	TO	Blk	Stl	Mir
30	Jaelynn Murray	f	1-4	0-1	0-0	0	0	0	1	2	0	0	0	0	11
01	Taylor Koenen	9	2-11	0-2	2-2	0	3	3	1	6	2	3	0	3	29
na.	Jocelyn Jones		3-6	1-2	0-0	0	5	5	4	7	0	1	0	1	2
05	Stephanie Watts	9	9-21	3-11	1-1	6	8	14	5	22	5	2	1	3	37
22	Paris Kea	9	3-11	2-5	2-2	ō	3	3	2	10	4	4	0	2	38
nn	Shavla Bennett	_	2-9	1-6	0-0	2	3	5	4	5	1	- 1	0	2	28
20	Leah Church		2-4	1-3	2-3	ō	0	0	1	7	0	0	ō	0	- 5
34	Naomi Van Nes		0-0	0-0	0-0	0	0	0	2	0	0	1	0	0	9
44	Janelle Bailey		3-7	1-1	2-2	4	1	5	2	9	1	0	0	0	20
	Team					2	0	2							
	Totals		25-73	9-31	9-10	14	23	37	22	68	13	12	1	11	200
	-FG %: 3-16 18.8% 2nd: 3FG %: 1-6 16.7% FT %: 1-1 100.0% ami 76 ◆ 16-4, 4-1 A	5-14 2-8 2-2	35.7% 25.0% 100.0%	3rd: 7-20 0-5 4-4	0.0%	4th:	10-2 6-12 2-3	51	3.5% 3.0% 5.7%	Game	e: 25- 9- 9-	31 2	34.2% 29.0% 90.0%		Deadb lebou 2,1
	aiiii 70 • 10-4, 4-1 Ai		Total	3-Ptr		Pol	ooun	de							
	Player			FG-FGA	CT. CTA				PF	TP	Α	то	Blk	CHI	Mir
21	Emese Hof	f	5-9	0-0	1-2	2	4	6	2	11	1	1	O N	1	28
			6-14												
22						4	6		2	18	1	1	0	n	
32	Beatrice Mompremier	f		0-1	6-8	4		10	2	18	1	1	0	0	
01	Laura Cornelius	q	3-9	1-6	2-2	1	9	10	2	9	2	3	0	0	32
01	Laura Cornelius Mykea Gray	9	3-9 5-11	1-6 3-7	2-2 4-4	1 0	9	10	2	9	2	3	0	0	3:
01 05 20	Laura Cornelius Mykea Gray Kelsey Marshall	q	3-9 5-11 2-5	1-6 3-7 2-5	2-2 4-4 0-0	1 0 0	9 4 2	10 4 2	2 3 1	9 17 6	6 2	3 4 5	0	0 2 0	3:
01 05 20 03	Laura Cornelius Mykea Gray Kelsey Marshall Endia Banks	9	3-9 5-11 2-5 1-5	1-6 3-7 2-5 0-1	2-2 4-4 0-0 0-0	1 0 0 3	9 4 2 3	10 4 2 6	2 3 1 1	9 17 6 2	2 6 2 2	3 4 5 3	0 0 0	0 2 0 0	32 35 22 18
01 05 20 03	Laura Cornelius Mykea Gray Kelsey Marshall Endia Banks Sarah Mortensen	9	3-9 5-11 2-5	1-6 3-7 2-5	2-2 4-4 0-0	1 0 0	9 4 2	10 4 2	2 3 1	9 17 6 2 6	6 2	3 4 5	0	0 2 0	32 35 22 18
01 05 20 03 12	Laura Cornelius Mykea Gray Kelsey Marshall Endia Banks	9	3-9 5-11 2-5 1-5 2-6	1-6 3-7 2-5 0-1 2-6	2-2 4-4 0-0 0-0 0-0	1 0 0 3 0	9 4 2 3 0	10 4 2 6 0	2 3 1 1	9 17 6 2	2 6 2 2 0	3 4 5 3 0	0 0 0	0 2 0 0 0	32 35 23 18 10
01 05 20 03 12 13	Laura Cornelius Mykea Gray Kelsey Marshall Endia Banks Sarah Mortensen Taylor Mason Jamir Huston	9	3-9 5-11 2-5 1-5 2-6 0-1	1-6 3-7 2-5 0-1 2-6 0-0	2-2 4-4 0-0 0-0 0-0 2-2	1 0 0 3 0	9 4 2 3 0	10 4 2 6 0	2 3 1 1 1	9 17 6 2 6 2 0	2 6 2 2 0 1	3 4 5 3 0	0 0 0	0 2 0 0 0 0	30 32 35 23 18 10 14
01 05 20 03 12 13 15	Laura Cornelius Mykea Gray Kelsey Marshall Endia Banks Sarah Mortensen Taylor Mason	9	3-9 5-11 2-5 1-5 2-6 0-1 0-0	1-6 3-7 2-5 0-1 2-6 0-0 0-0	2-2 4-4 0-0 0-0 0-0 2-2 0-0	1 0 0 3 0 1	9 4 2 3 0 0 0	10 4 2 6 0 1	2 3 1 1 1 1 0	9 17 6 2 6 2	2 6 2 2 0 1	3 4 5 3 0 0	0 0 0 0 0 0	0 2 0 0 0 0 0 0	31 31 22 18 10 14
01 05 20 03 12 13 15	Laura Cornelius Mykea Gray Kelsey Marshall Endia Banks Sarah Mortensen Taylor Mason Jamir Huston Rebecca Ripley	9	3-9 5-11 2-5 1-5 2-6 0-1 0-0	1-6 3-7 2-5 0-1 2-6 0-0 0-0	2-2 4-4 0-0 0-0 0-0 2-2 0-0 1-2	1 0 0 3 0 1 0	9 4 2 3 0 0	10 4 2 6 0 1 0	2 3 1 1 1 1 0 0	9 17 6 2 6 2 0	2 6 2 2 0 1 0	3 4 5 3 0 0 0	0 0 0 0 0 0 0	0 0 0 0 0 0	32 35 22 18 10 14
01 05 20 03 12 13 15 23	Laura Cornelius Mykea Gray Kelsey Marshall Endia Banks Sarah Mortensen Taylor Mason Jamir Huston Rebecca Ripley Khaila Prather	9	3-9 5-11 2-5 1-5 2-6 0-1 0-0	1-6 3-7 2-5 0-1 2-6 0-0 0-0	2-2 4-4 0-0 0-0 0-0 2-2 0-0 1-2	1 0 0 3 0 1 0 0 3	9 4 2 3 0 0 0 0	10 4 2 6 0 1 0 5	2 3 1 1 1 1 0 0	9 17 6 2 6 2 0	2 6 2 2 0 1 0 0	3 4 5 3 0 0 0	0 0 0 0 0 0 0	0 2 0 0 0 0 0 0 0	3: 3: 2: 1: 1: 1: 0+
01 05 20 03 12 13 15 23	Laura Cornelius Mykea Gray Kelsey Marshall Endia Banks Sarah Mortensen Taylor Mason Jamir Huston Rebecca Ripley Khaila Prather Team Totals	9	3-9 5-11 2-5 1-5 2-6 0-1 0-0 0-0 1-2	1-6 3-7 2-5 0-1 2-6 0-0 0-0 0-0	2-2 4-4 0-0 0-0 0-0 2-2 0-0 1-2 2-2	1 0 0 3 0 1 0 0 3 2	9 4 2 3 0 0 0 0 2 3	10 4 2 6 0 1 0 0 5 5 49	2 3 1 1 1 1 0 0	9 17 6 2 6 2 0 1 4	2 6 2 0 1 0 0 0	3 4 5 3 0 0 0 1 18	0 0 0 0 0 0 0	0 2 0 0 0 0 0 0 0	32 35 23 18 10 14 10 14 200
01 05 20 03 12 13 15 23 25 Office Tecl	Laura Cornelius Mykea Gray Kelsey Marshall Endia Banks Sarah Mortensen Taylor Mason Jamir Huston Rebecca Ripley Khaila Prather Team Totals Team Totals Stara Cross, Billy Smith micral Gross, Billy Smith micral Gross, Billy Smith micral Gross, Bornea Gross, Billy Smith micral Gross, Bornea Cross, Bornea Bross, Bornea Cross, Bornea Bross, Bornea Bross	9 9 9 4-19 3-11 4-6 ,,Maj I	3-9 5-11 2-5 1-5 2-6 0-1 0-0 1-2 25-62 22:1% 66:7% Forsberg Miami-No	1-6 3-7 2-5 0-1 2-6 0-0 0-0 0-0 0-0 0-0 8-26 3rd: 7-14 4-4	2-2 4-4 0-0 0-0 0-0 2-2 0-0 1-2 2-2 18-22 50.0% 25.0%	1 0 0 3 0 1 0 0 3 2	9 4 2 3 0 0 0 0 2 3 3 3 3 3 3 3	10 4 2 6 0 1 0 0 5 5 49	2 3 1 1 1 1 0 0 2 15	9 17 6 2 6 2 0 1 4	2 6 2 2 0 1 0 0 0 0 15	3 4 5 3 0 0 0 0 1 18	0 0 0 0 0 0 0 0 0 1 1 1 40.3% 81.8%	0 2 0 0 0 0 0 0 0 0	32 35 23 18 10 14 14 200 Deadb
01 05 20 03 12 13 15 23 25 Offici Atte	Laura Cornelius Mykea Gray Kelsey Marshall Endia Banks Sarah Mortensen Taylor Mason Jamir Huston Rebecca Ripley Khaila Prather Team Totals 16 % 10 % 10 % 10 % 10 % 10 % 10 % 10 %	4-19 3-11 4-6	3-9 5-11 2-5 1-5 2-6 0-1 0-0 0-0 1-2 25-62 21.1% 66.7%	1-6 3-7 2-5 0-1 2-6 0-0 0-0 0-0 0-0 8-26 3rd: 7-14 4-4	2-2 4-4 0-0 0-0 0-0 2-2 0-0 1-2 2-2 18-22	1 0 0 3 0 1 0 0 3 2	9 4 2 3 0 0 0 0 2 3 3 3 3 3 3 3	10 4 2 6 0 1 0 0 5 5 49	2 3 1 1 1 1 0 0 2	9 17 6 2 6 2 0 1 4	2 6 2 2 0 1 0 0 0 1 15	3 4 5 3 0 0 0 0 1 1 18	0 0 0 0 0 0 0 0 1	0 2 0 0 0 0 0 0 0 0 0	32 35 23 18 10 14 14 200 Deadb

RV,	icial Basketball Box : /#23 Miami vs #13/ /23/19 7:00 p.m. at	14 S	yracus	е				isti	cs						
RV	/#23 Miami 84 • 17	-4, 5	-1 ACC												
			Total	3-Ptr		Reb	oun	ds							
	Player		FG-FGA	FG-FGA	FT-FTA	Off	Def	Tot	PF	TP	Α	TO	Blk	Stil	Min
21	Emese Hof	f	5-9	0-0	11-11	3	2	5	4	21	- 1	2	0	1	27
32	Beatrice Mompremier	f	4-9	0-0	4-6	0	10	10	4	12	0	5	0	1	32
01	Laura Cornelius		4-8	1-2	4-4	0	6	6	3	13	10	2	2	0	34
03	Endia Banks	q	1-1	1-1	2-2	0	3	3	3	5	2	1	0	n	16
05	Mykea Grav	9	6-12	2-5	3-4	0	3	3	2	17	5	6	0	5	34
12	Sarah Mortensen	9	2-3	2-2	1-2	0	1	1	0	7	0	0	0	1	15
13	Taylor Mason		0-0	0-0	0-0	0	2	2	2	ó	2	2	0	1	11
20	Kelsev Marshall		3-7	3-5	0-0	0	2	2	2	9	0	1	0	ô	24
25	Khaila Prather		0-2	0-0	0-0	0	1	1	0	0	1	0	1	1	7
-3	Team		U-2	0-0	5.0	4	1	5	,	٩	-	1	-	-1	- '
_	Totals		25-51	9-15	25-29	7	31	38	20	84	18	20	3	7	200
1st	FG %: 7:11 63.6% 2nd: 3FG %: 2-3 66.7% FT %: 6-9 66.7%	10-19 3-4 0-0	52.6% 75.0% 0.0%	3rd: 5-12 3-4 6-6	41.7% 75.0% 100.0%	4th:	1-4	3 2 4 9	3.3% 5.0% 2.9%	Game	25- 9- 25-	51 4 15 6 29 8	9.0% 0.0% 6.2%		ebound 2
#1	3/14 Syracuse 71 •	15-4	4-2 A	cc											
***	3/ 14 3yracuse /1 •	13	Total	3-Ptr		0-1	nun								
	e.			3-Ptr FG-FGA			oun Def		PF	TP	А	TO		Stil	
22	Player														Min
22	Amaya Finklea-Guity	f	2-5	0-0	0-0	0	1	1	3	4	0	0	0	0	12
30	Kadiatou Sissoko	f	1-6	0-1	1-2	4	1	5	1	3	1	2	0	1	15
45	Digna Strautmane	f	2-4	1-3	2-2	1	0	1	4	7	0	0	0	0	15
04	Tiana Mangakahia	9	4-12	0-4	4-4	2	3	5	3	12	8	5	0	1	32
11	Gabrielle Cooper	9	2-10	2-8	0-0	2	3	5	1	6	2	1	0	2	34
01	Raven Fox		0-0	0-0	0-0	1	0	1	0	0	0	0	0	0	3
03	Maeva Djaldi-Tabdi		4-9	0-0	0-0	0	3	3	4	8	1	3	0	0	26
10	Marie-Paule Foppossi		2-4	0-1	1-2	3	2	5	4	5	0	1	0	0	12
12	Kiara Lewis		7-13	0-4	2-2	2	2	4	3	16	2	2	0	1	24
21	Emily Engstler		2-6	0-4	0-0	1	4	5	1	4	1	1	3	1	13
23	Isis Young		2-8	2-7	0-0	0	1	1	1	6	1	0	0	1	14
	Team					3	1	4							
	Totals		28-77	5-32	10-12	19	21	40	25	71	16	15	3	7	200
1st	FG %: 11-24 45.8% 2nd: 3FG %: 2-8 25.0% FT %: 1-2 50.0%	6-18 0-8 0-0	33.3% 0.0% 0.0%	3rd: 7-19 2-10 3-4	36.8% 20.0% 75.0%	4th:	4-16 1-6 6-6	1	5.0% 6.7% 0.0%	Game	28- 5- 10-		6.4% 5.6% 3.3%		Readbal ebound 1
Tech	ials: Carla Fountain, Angela nical fouls: RV/#23 Miami- ndance: 1332	Lewis None.	#13/14 S	Danaher yracuse-l	lone.										
	re by periods	1st	2nd 3rd		Total				In	0		2nd	Fa		
	#23 Miami	22	23 19		84		Point	s	Paint 30	T/		hance	Bre 1		Bench 16
#13	/14 Syracuse	25	12 19	15	71		SU		38	2		16	1		39
Large	FG - UM 4th-01:57, SU 4th-03: st lead - UM by 15 4th-00:29, id for 34:59. SU led for 02:33.	SU by								core ti					

Official Basketball Box Boston College vs RV/#			me Tota	als Fi	nal S	Stati	stic	cs						
01/27/19 1:00 p.m. at	Wats	sco Cen	iter   Co	oral Gal	bles,	Fla.								
Boston College 73 • 13	-7, 2	-5 ACC												
		Total	3-Ptr		Reb	ound	is .							
## Player		FG-FGA	FG-FGA	FT-FTA	Off	Def 1	Γot	PF	TP	Α	TO	Blk	Stl	Min
os Georgia Pineau	f	3-9	0-0	4-6	2	7	9	5	10	1	1	0	1	26
11 Emma Guv	f	5-10	0-0	0-0	0	2	2	4	10	1	0	0	1	22
o4 Taylor Ortlepp	g	6-12	3-8	2-2	0	2	2	1	17	3	3	0	1	39
10 Makavla Dickens	9	5-11	0-5	2-2	2	5	7	5	12	6	4	0	0	26
14 Marnelle Garraud		0-2	0-2	0-0	0	1	1	4	0	1	2	0	3	18
13 Taylor Soule		4-7	0-0	5-5	0	2	2	5	13	2	1	0	3	26
22 Lana Hollingsworth		0-0	0-0	0-0	0	0	0	0	0	0	0	0	0	0+
23 Milan Bolden-Morris		0-2	0-1	0-0	0	0	0	1	ol	0	1	0	1	12
31 Sydney Lowery		4-6	0-2	3-3	0	2	2	5	11	2	2	0	ô	29
32 Clara Ford		0-1	0-0	0-0	0	0	0	0	0	0	0	0	0	2
Team		0.1	0.0	0.0	0	2	2	3	۳	3	9	9	٥	- 2
Totals		27-60	3-18	16-18	4		27	30	73	16	14	0	10	200
1st - FG %: 8-14 57.1% 2nd:	8-17	47.1%	3rd: 5-13	38.5%	4th:	6-16		.5%	Game	: 27-1		5.0%		Deadbal
3FG %: 0-2 0.0% FT %: 6-6 100.0%	2-7 4-5	28.6% 80.0%	1-4	25.0% 100.0%		0-5 2-3		.0%		3-1	8 1 18 8	6.7%	R	ebound
F1 %: 6-6 100.0%	4-3	80.0%		100.0%		2.3	00	.779		10-		0.976		2,1
RV/#23 Miami 76 • 18	-4, 6	-1 ACC												
		Total	3-Ptr			ound								
## Player		FG-FGA	FG-FGA	FT-FTA	Off	Def 1	Γot	PF	TP	Α	TO	Blk	Stl	Min
21 Emese Hof	f	5-7	0-0	4-8	5	4	9	3	14	2	3	0	1	25
32 Beatrice Mompremier	f	4-6	0-0	8-14	2	10	12	1	16	0	3	0	1	35
1 Laura Cornelius	9	3-11	1-6	9-10	0	3	3	2	16	4	2	0	2	37
3 Endia Banks	g	2-7	0-0	1-1	3	5	8	1	5	3	2	0	1	24
s Mykea Gray	g	4-10	3-6	10-11	1	1	2	4	21	0	3	0	2	29
12 Sarah Mortensen		0-1	0-1	0-0	0	0	0	2	0	0	0	0	0	5
		0-1	0-0	1-2	1	0	1	3	1	0	2	0	0	11
13 Taylor Mason										0	0	0	0	4
		0-1	0-0	0-0	1	0	1	0	0					
15 Jamir Huston		0-1 1-7	0-0 0-5				1	0	3	0	2	0	o	19
15 Jamir Huston 20 Kelsey Marshall				0-0	1	0								19 11
15 Jamir Huston 20 Kelsey Marshall		1-7	0-5	0-0 1-1	1	0	3	4	3	0	2	0	0	
Jamir Huston Kelsey Marshall Khaila Prather		1-7	0-5	0-0 1-1	0 0	0 3 2 1	3	4	3	0	2	0	0	11
Jamir Huston Kelsey Marshall Khaila Prather Team Totals	4.12	1-7 0-0	0-5 0-0 4-18	0-0 1-1 0-2 34-49	1 0 0 0	0 3 2 1	3 2 1 42	4 1 21	3 0 76	0	2 0	0	0	200
15 Jamir Huston 20 Kelsey Marshall 25 Khaila Prather Team Totals 1st - FG %: 6-15 40.0% 2nd: 3FG %: 2-4 50.0%	4-13 0-6	1-7 0-0 19-51 30.8%	0-5 0-0 4-18 3rd: 3-13	0-0 1-1 0-2 34-49	1 0 0 0	0 3 2 1 29 6-10 2-4	3 2 1 42 60 50	21	3 0 76	9 19-1	2 0 17	0 0	7	200 Deadbal
15 Jamir Huston 20 Kelsey Marshall 25 Khaila Prather Team Totals		1-7 0-0 19-51	0-5 0-0 4-18 3rd: 3-13	0-0 1-1 0-2 34-49	1 0 0 0	0 3 2 1 29	3 2 1 42 60 50	21	3 0 76	9 19-1	2 0 17	0 0	7	200 Deadbal
Jamir Huston	0-6 12-13 riman-	1-7 0-0 19-51 30.8% 0.0% 92.3%	0-5 0-0 4-18 3rd: 3-13 0-4 7-16 a,Robert E	0-0 1-1 0-2 34-49 23.1% 0.0% 43.8%	1 0 0 0 13 4th:	0 3 2 1 29 6-10 2-4	3 2 1 42 60 50	21	3 0 76	9 19-1	2 0 17	0 0	7	200 Deadball ebound
15 Jamir Huston  Kelsey Marshall  Shaila Prather  Team  Totals  1st • F6 %: 6-15 40.0% 2nd: 376 %: 2-4 50.0%  F7 %: 611 72.7%  Officials: Mark Berger, Erika Herechnical fouls: Boston College.	0-6 12-13 riman-	1-7 0-0 19-51 30.8% 0.0% 92.3%	0-5 0-0 4-18 3rd: 3-13 0-4 7-16 a,Robert E	0-0 1-1 0-2 34-49 23.1% 0.0% 43.8%	1 0 0 0 13 4th:	0 3 2 1 29 6-10 2-4	3 2 1 42 60 50	21	3 0 76	9 19-1	2 0 17	0 0	7	200 Deadball ebound
15 Jamir Huston  Kelsey Marshall  Shaila Prather  Team  Totals  1st • F6 %: 6-15 40.0% 2nd: 376 %: 2-4 50.0%  F7 %: 611 72.7%  Officials: Mark Berger, Erika Herechnical fouls: Boston College.	0-6 12-13 riman-	1-7 0-0 19-51 30.8% 0.0% 92.3%	0-5 0-0 4-18 3rd: 3-13 0-4 7-16 a,Robert E	0-0 1-1 0-2 34-49 23.1% 0.0% 43.8%	1 0 0 0 13 4th:	0 3 2 1 29 6-10 2-4	3 2 1 42 60 50	21	3 0 76	9 19-1	2 0 17	0 0	7	200 Deadball ebound
15 Jamir Huston 20 Kelsey Marshall 25 Khaila Prather Team Totals  1st - F0 %: 6-15 40.0% 2nd: 376 %: 2-4 50.0% 77 %: 8-17 72.7%  Pfficials: Mark Berger, Erika Her Technical fouls: Boston College- kttendance: 1108	0-6 12-13 riman- Georg	1-7 0-0 19-51 30.8% 0.0% 92.3% Camaroti	0-5 0-0 4-18 3rd: 3-13 0-4 7-16 a,Robert E RV/#23	0-0 1-1 0-2 34-49 23.1% 0.0% 43.8% Enterline Miami-No	1 0 0 0 13 4th:	0 3 2 1 29 6-10 2-4	3 2 1 42 60 50	21	3 0 76 Game	9 19-1 4-1 34-4	2 0 17 51 3 8 2 99 6	0 0 0 7.3% 2.2% 9.4%	0 0 7	200 Deadball ebound
15 Jamir Huston 20 Kelsey Marshall 21 Khaila Prather Team Totals 114 FG No. 6-15 40.0% 2nd: 7F No. 8-11 72.7% 7Ficials: Mark Expreye, Fisika Her rechnical fouls: Boston College- tkendance: 1100	0-6 12-13 riman- Georg	1-7 0-0 19-51 30.8% 0.0% 92.3%	0-5 0-0 4-18 3rd: 3-13 0-4 7-16 a,Robert E RV/#23	0-0 1-1 0-2 34-49 23.1% 0.0% 43.8%	1 0 0 0 13 4th:	0 3 2 1 29 6-10 2-4 7-9	3 2 1 42 60 50 77	4 1 21 .0% .0% .8%	3 0 76 Game	9 19-1 4-1 34-1	2 0 17 51 3 8 2 19 6	0 0 7.3% 2.2% 9.4%	0 0 7 R	200 Deadball ebound 10
15 Jamir Huston 20 Kelsey Marshall 15 Khaila Prather Team Totals 15 * F6 %: 6-15 40.0% 2nd: 37 %: 3-1 50.0% 20 %: 5-15 40.0%	0-6 12-13 riman- Georg	1-7 0-0 19-51 30.8% 0.0% 92.3% Camarotia Pineau	0-5 0-0 4-18 3rd: 3-13 0-4 7-16 a,Robert E RV/#23	0-0 1-1 0-2 34-49 23.1% 0.0% 43.8% Enterline Miami-No	1 0 0 0 13 4th:	0 3 2 1 29 6-10 2-4 7-9	3 2 1 42 60 50 77	4 1 21 .0% .0% .8%	3 0 76 Game	9 9: 19-1 4-1 34-1	2 0 17 51 3 8 2 19 6	0 0 7.3% 2.2% 9.4%	O O O R	200 Deadball ebound 10
15 Jamir Huston 20 Kelsey Marshall 25 Khaila Prather Team Totals 1st - FG %: 6-15 40.0% 2nd: 3FG %: 2-4 50.0%	0-6 12-13 riman-Georg	1-7 0-0 19-51 30.8% 0.0% 92.3% Camaroti ia Pineau	0-5 0-0 4-18 3rd: 3-13 0-4 7-16 a,Robert E RV/#23	0+0 1-1 0-2 34-49 23.1% 0.0% 43.8% Enterline Miami-No	1 0 0 0 13 4th:	0 3 2 1 29 6-10 2-4 7-9	3 2 1 42 60 50 77	4 1 21 .0% .0% .8% In Paint 40 .26	3 0 76 Game	9 9: 19-1 4-1 34-1	2 0 17 17 18 18 18 18 18 18 18 18 18 18 18 18 18	0 0 0 7.3% 22.2% Fa Bre 12.7	O O O R	200 Deadball ebound: 10

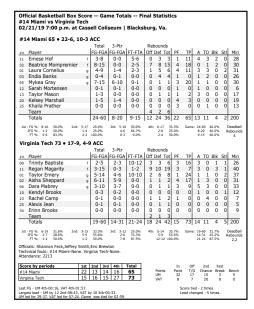
Official Basketball Box Scor RV/#23 Miami vs #24/21 F			ıls Fi	nal Statistics	
01/31/19 7:00 p.m. at the			- Tallal	nassee, Florida	
RV/#23 Miami 58 • 18-5, 6	2 400			•	
RV/#23 Miami 58 • 18-5, 6	Total	3-Ptr		Rehounds	
## Plaver		S-PEF	let eta		TP A TO BIK Stil Min
## Player 21 Emese Hof 6	4-7	0-0	0-0	4 5 9 4	8 0 5 3 0 31
32 Beatrice Mompremier f	6-10	0-0	1-2	4 10 14 1	13 0 5 0 0 32
01 Laura Cornelius g	2-4	1-3	0-0	0 1 1 4	5 4 3 0 1 23
03 Endia Banks g	1-7	0-1	0-0	2 1 3 0	2 2 2 0 0 23
os Mykea Grav	5-18	4-11	0-0	0 2 2 1	14 2 5 0 1 37
12 Sarah Mortensen	2-3	2-3	0-0	1 1 2 0	6 0 0 0 1 10
13 Taylor Mason	0-1	0-0	2-2	0 3 3 2	2 0 0 0 0 13
20 Kelsev Marshall	2-9	2-7	0-0	0 2 2 2	6 2 2 0 2 22
25 Khaila Prather	0-1	0-0	2-2	1 1 2 1	2 0 1 0 0 9
Team	0.1			2 2 4	1 0 1 0 0
Totals	22-60	9-25	5-6	14 28 42 15	58 10 23 3 5 200
1st - FG %: 6-14 42.9% 2nd: 2-13	15.4%	3rd: 3-11	27.3%	4th: 11-22 50.0%	Game: 22-60 36.7% Deadball
3FG %: 4-7 57.1% 1-5 FT %: 0-0 0.0% 1-2	20.0%	0-1 2-2	0.0%	4-12 33.3% 2-2 100.0%	9-25 36.0% Rebounds 5-6 83.3% 1
					•
#24/21 Florida State 62 •					
	Total	3-Ptr		Rebounds	1
## Player		FG-FGA			TP A TO Blk Stl Min
15 Kiah Gillespie f	8-17	3-5	1-1	1 5 6 3	20 2 2 2 2 33
32 Valencia Myers f	3-11	0-1	2-2	2 3 5 4	8 2 2 3 1 23
10 Kourtney Weber 9	0-3	0-2	0-0	1 2 3 0	0 1 1 0 0 18
12 Nicki Ekhomu 9		0-2	0-0		
13 Nausia Woolfolk g	4-13	0-3	1-2	1 3 4 0	
03 Sayawni Lassiter 24 Mo. Jones	1-4	1-3 0-0	8-8	1 3 4 3	11 3 2 0 0 20
	2-5				4 0 0 0 0 25
31 Savannah Wilkinson Team	2-5	0-0	0-0	3 1 4 1	4 0 0 0 0 25
Totals	23-64	4-16	12-13	14 24 38 13	62 14 14 5 6 200
1st - FG %: 5-17 29.4% 2nd: 4-16 3FG %: 0-4 0.0% 0-5	25.0%	3rd: 8-19 1-4	42.1% 25.0%	4th: 6-12 50.0% 3-3 100.0%	Game: 23-64 35.9% Deadball 4-16 25.0% Rebounds
FT %: 0-0 0.0% 2-2	100.0%	2-3	66.7%	8-8 100.0%	12-13 92.3% 0
Officials: Dee Kantner, Jeffrey Smith,	Jules Gall	ien			
Technical fouls: RV/#23 Miami-None.			te-None.		
Attendance: 3570					
Score by periods 1st	2nd 3rd	4th	Total	In	Off 2nd Fast
RV/#23 Miami 16	6 8	28	58	Points Paint	T/O Chance Break Bench 7 12 3 16
#24/21 Florida State 10	10 19	23	62	FS 26	19 10 6 17
Last FG - UM 4th-00:01. FS 4th-01:55.				s	core tied - 3 times.
Largest lead - UM by 9 2nd-07:44, FS by					ead changed - 4 times.
UM led for 15:26. FS led for 20:47. Game	was tied fi	or 03:29.			

Vir	icial Basketball Box 9 ginia vs RV/#23 Mia 703/19 1:00 p.m. at	mi							cs						
Vir	ginia 59 • 8-14, 2-7	ACC													
			Total	3-Ptr			oun								
22	Player		FG-FGA	FG-FGA	FT-FTA	Off	Def	Tot	PF	TP	Α	TO	Blk	Stl	Min
32	Mone Jones	f	1-9	0-0	2-2	1	3	4	3	4	2	0	0	2	37
01	Brianna Tinsley	q	3-8	2-6	0-0	1	1	2	2	8	3	4	0	0	28
04	Dominique Toussaint	g	4-15	0-3	1-2	0	4	4	1	9	7	2	0	2	31
13	Jocelyn Willoughby	g	6-16	1-3	3-4	2	2	4	2	16	2	2	1	0	36
14	Lisa Jablonowski		4-9	0-2	1-2	4	3	7	3	9	0	0	0	0	36
05	Khyasia Caldwell		2-4	1-1	2-2	3	2	5	2	7	1	2	0	0	20
20	Erica Martinsen		2-3	1-2	0-0	0	0	0	0	5	0	0	1	0	6
35	Shakvna Pavne		0-0	0-0	1-2	0	0	0	1	1	0	0	0	0	6
	Team				_	4	3	7	_	- 1		1		-	
	Totals		22-64	5-17	10-14	15	18	33	14	59	15	11	2	4	200
1st	FG %: 4-15 26.7% 2nd: 3FG %: 0-4 0.0% FT %: 2-4 50.0%	4-15 1-5 1-2	26.7% 20.0% 50.0%	3rd: 7-19 1-4 2-2	36.8% 25.0% 100.0%	4th:	7-15 3-4 5-6	7	6.7% 5.0% 3.3%	Game	22 - 5-1 10-	7 2	4.4% 9.4% 1.4%		Deadball ebounds 2
RV	/#23 Miami 72 • 19-	5, 7	-2 ACC												
			Total	3-Ptr		Ret	oun	ds							
	Plaver		FG-FGA	FG-FGA	FT-FTA	Off	Def	Tot	PF	TP	Α	TO	Blk	StI	Min
21	Emese Hof	f	7-11	0-0	4-4	2	11	13	2	18	1	4	1	1	30
32	Beatrice Mompremier	f	11-16	0-0	2-5	2	7	9	3	24	1	4	0	2	29
01	Laura Cornelius	9	0-5	0-4	2-2	0	4	4	1	2	5	4	0	1	28
03	Endia Banks	9	1-4	0-0	0-0	0	2	2	2	2	2	0	0	Ô	28
05	Mykea Gray	9	2-7	0-4	3-3	0	0	0	3	7	2	2	0	0	25
12	Sarah Mortensen	9	0-1	0-1	0-0	0	1	1	1	ó	0	0	0	0	12
13	Taylor Mason		0-0	0-0	0-0	ň	Ô	Ô	î	ő	3	0	0	0	10
15	Jamir Huston		0-0	0-0	0-2	0	1	1	0	0	0	0	0	0	2
20	Kelsev Marshall		5-5	5-5	2-2	0	1	1	2	17	2	2	1	0	26
23	Rebecca Ripley		0-0	0-0	0-0	0	0	0	0	0	0	0	0	0	1
25	Khaila Prather		1-1	0-0	0-0	0	1	1	2	2	1	0	0	1	9
23	Team		1-1	0-0	0-2	4	1	5	-	- 4	-	1	0	- 1	,
_	Totals		27-50	5-14	13-20	8	29	37	17	72	17	17	2	5	200
1 ct	- FG %: 6-11 54.5% 2nd:	4-11	36.4%	3rd: 8:14	57.1%	4th-	9-14		4.3%	Game	: 27-	sn s	4.0%		)eadball
	3FG %: 1-3 33.3% FT %: 9-9 100.0%	2-4	50.0%	1-4	25.0%		1-3	3	3.3%		5-1	4 3	5.7%		ebounds 4
one	ials: Kevin Dillard,Jennifer F	20220	Donico Pe	nanke											
Tech	inical fouls: Virginia-None, F	V/#7	3 Miami-1	Vone.											
	ndance: 1059	,													
Sco	re by periods	1st	2nd 3rd	4th	Total				In	01		2nd	Fa		
Virg	inia	10	10 17	22	59		Point	s	Paint	T/	o c	hance			Bench
RV/	#23 Miami	22	10 21	19	72		VA UM		16 42	7		6	8		13 19
Last	FG - VA 4th-00:07, UM 4th-01:	31.								core ti					
	est lead - VA None, UM by 22 4 ed for 00:00. UM led for 39:56.			or 00:04					L	ead ch	angeo	1 - 0 t	imes.		
VA II	a ror 50.00. OPI led for 39:36.	Jame	mas ued f	or 00.04.				_						_	_

	icial Basketball Box			ne Tota	ıls Fi	nal S	Stati	stic	cs						
	Notre Dame vs #25 /07/19 7:00 p.m. at			ter   C	oral Ga	bles,	Fla.								
#4	Notre Dame 65 • 2	1-3. 8	8-2 ACC	:											
			Total	3-Ptr		Reb	ound	is							
::	Player		FG-FGA	FG-FGA	FT-FTA	Off	Def T	Γot	PF	TP	Α	TO	Blk	Stl	Min
11	Brianna Turner	f	2-6	0-0	1-2	1	3	4	4	5	2	1	5	2	37
32	Jessica Shepard	f	6-12	0-0	5-6	8		17	4	17	2	4	1	0	37
	Marina Mabrey	g	5-13	2-7	2-3	0	0	0	4	14	1	3	0	1	37
05	Jackie Young	9	4-10	0-1	6-6	2	5	7	3	14	3	2	1	1	37
	Arike Ogunbowale	9	4-15	1-6	4-7	0	3	3	4	13	3	0	0	1	39
00	Jordan Nixon Abby Prohaska		0-0	0-0	0-0	0	0	0	0	0	0	0	0	1	6
			1-3	0-0	0-0	0	0	0	2	2	0	1	0	0	6
30	Mikayla Vaughn Team		1-3	0-0	0-0	3	3	6	2	- 4	U	1	U	U	0
	Totals		22-59	3-14	18-24	14			22	65	11	12	7	6	200
	- FG %: 9-19 47.4% 2nd 3FG %: 2-5 40.0%	4-14 0-2	28.6%	3rd: 6-13 0-2	46.2%	4th:	3-13		.1%	Game	22-	59 3 4 2	7.3%		Deadball ebounds
	FT %: 2-3 66.7%	4-4	100.0%	6-8	75.0%		6-9	66.	.7%		18-	24 7	5.0%		3
#2	5 Miami 72 • 20-5, 8	3-2 A	CC												
#2	5 Miami 72 • 20-5, 1	3-2 A	CC Total	3-Ptr		Reb	ound	İs							
	5 Miami 72 • 20-5, 8 Player	3-2 A	Total		FT-FTA				PF	те	А	то	Blk	StI	Min
::		8-2 A	Total		FT-FTA	Off	Def T		PF 1	TP 21	A 1	TO 0	Blk 4	Stl 0	Min 36
## 21	Player	f	Total FG-FGA	FG-FGA		Off	Def T	Tot							
21	Player Emese Hof Beatrice Mompremier	f	Total FG-FGA 9-15	FG-FGA 0-0	3-5	Off 3 6 0	Def T 10 : 6 : 3	13 12 3	1	21 18 8	1 6	0	4	2	36
## 21 32 01	Player Emese Hof Beatrice Mompremier Laura Cornelius Endia Banks	f	Total FG-FGA 9-15 6-13 3-13 1-3	0-0 0-0 0-3 0-2	3-5 6-10 2-2 0-0	Off 3 6 0 2	Def T 10 : 6 : 3	13 12 3 3	1 4 2 4	21 18 8 2	1 1 6 2	0 1 3 1	4 1 0 0	0 2 1	36 34 37 24
21 32 01 03	Player Emese Hof Beatrice Mompremier Laura Cornelius Endia Banks Mykea Gray	f f	Total FG-FGA 9-15 6-13 3-13 1-3 2-8	FG-FGA 0-0 0-0 0-3 0-2 1-5	3-5 6-10 2-2 0-0 5-6	0 6 0 2 0	Def T 10 : 6 : 3 : 1 : 0	13 12 3 3 0	1 4 2 4 3	21 18 8 2 10	1 6 2	0 1 3 1 4	4 1 0 0 0	0 2 1 0	36 34 37 24 25
21 32 01 03 05	Player Emese Hof Beatrice Mompremier Laura Cornelius Endia Banks Mykea Gray Sarah Mortensen	f f q	Total FG-FGA 9-15 6-13 3-13 1-3 2-8 0-2	FG-FGA 0-0 0-0 0-3 0-2 1-5 0-2	3-5 6-10 2-2 0-0 5-6 0-0	Off 3 6 0 2 0	Def T 10 : 6 : 3 : 1 : 0 :	13 12 3 0 0	1 4 2 4 3 1	21 18 8 2 10 0	1 1 6 2 1	0 1 3 1 4 0	4 1 0 0 0 0	0 2 1 0 0	36 34 37 24 25 6
21 32 01 03 05 12	Player Emese Hof Beatrice Mompremier Laura Cornelius Endia Banks Mykea Gray Sarah Mortensen Taylor Mason	f f q	Total FG-FGA 9-15 6-13 3-13 1-3 2-8 0-2 4-6	FG-FGA 0-0 0-0 0-3 0-2 1-5 0-2 2-3	3-5 6-10 2-2 0-0 5-6 0-0 3-4	Off 3 6 0 2 0 0	Def T 10 : 6 : 3 : 1 : 0 : 0 :	13 12 3 3 0 0	1 4 2 4 3 1 2	21 18 8 2 10 0 13	1 6 2 1 0	0 1 3 1 4 0	4 1 0 0 0 0 0	0 2 1 0 0 0	36 34 37 24 25 6 20
## 21 32 01 03 05 12 13	Player Emese Hof Beatrice Mompremier Laura Cornelius Endia Banks Mykea Gray Sarah Mortensen Taylor Mason Kelsey Marshall	f f q	Total FG-FGA 9-15 6-13 3-13 1-3 2-8 0-2 4-6 0-2	FG-FGA 0-0 0-0 0-3 0-2 1-5 0-2 2-3 0-1	3-5 6-10 2-2 0-0 5-6 0-0 3-4 0-2	Off 3 6 0 2 0 0 1	Def T 10 : 6 : 3 : 1 : 0 : 0 : 1 :	Tot 13 12 3 3 0 0 2	1 4 2 4 3 1 2	21 18 8 2 10 0 13 0	1 6 2 1 0 0	0 1 3 1 4 0 0	4 1 0 0 0 0 0	0 2 1 0 0 0 0	36 34 37 24 25 6 20 13
## 21 32 01 03 05 12 13	Player Emese Hof Beatrice Mompremier Laura Cornelius Endia Banks Mykea Gray Sarah Mortensen Taylor Mason Kelsey Marshall Khaila Prather	f f q	Total FG-FGA 9-15 6-13 3-13 1-3 2-8 0-2 4-6	FG-FGA 0-0 0-0 0-3 0-2 1-5 0-2 2-3	3-5 6-10 2-2 0-0 5-6 0-0 3-4	3 6 0 2 0 0 1 0 3	Def T 10 : 6 : 3 : 1 : 0 : 0 : 1 : 1 : 0 :	Tot 13 12 3 0 0 2 1 3	1 4 2 4 3 1 2	21 18 8 2 10 0 13	1 6 2 1 0	0 1 3 1 4 0 0	4 1 0 0 0 0 0	0 2 1 0 0 0	36 34 37 24 25 6 20
## 21 32 01 03 05 12 13	Player Emese Hof Beatrice Mompremier Laura Cornelius Endia Banks Mykea Gray Sarah Mortensen Taylor Mason Kelsey Marshall Khalla Prather Team	f f q	Total FG-FGA 9-15 6-13 3-13 1-3 2-8 0-2 4-6 0-2 0-2	FG-FGA 0-0 0-0 0-3 0-2 1-5 0-2 2-3 0-1 0-0	3-5 6-10 2-2 0-0 5-6 0-0 3-4 0-2 0-0	Off 3 6 0 2 0 0 1 0 3 6	Def T 10 : 6 : 3 : 1 : 0 : 0 : 1 : 1 : 0 : 3 :	Tot 13 12 3 0 0 2 1 3	1 4 2 4 3 1 2 1 0	21 18 8 2 10 0 13 0	1 6 2 1 0 0 1	0 1 3 1 4 0 0 1 0	4 1 0 0 0 0 0	0 2 1 0 0 0 0 0	36 34 37 24 25 6 20 13 5
## 21 32 01 03 05 12 13 20 25	Player Emese Hof Beatrice Mompremier Laura Cornellius Endia Banks Mykea Gray Sarah Mortensen Taylor Mason Kelsey Marshall Khaila Prather Team Totals	f f q q g	Total FG-FGA 9-15 6-13 3-13 1-3 2-8 0-2 4-6 0-2 0-2	FG-FGA 0-0 0-0 0-3 0-2 1-5 0-2 2-3 0-1 0-0	3-5 6-10 2-2 0-0 5-6 0-0 3-4 0-2 0-0	Off 3 6 0 2 0 0 1 0 3 6	Def T 10 : 6 : 3 : 1 : 0 : 0 : 1 : 1 : 0 : 3 : 25 :	Tot 13 12 3 0 0 2 1 3 9	1 4 2 4 3 1 2 1 0	21 18 8 2 10 0 13 0 0	1 6 2 1 0 0 1 0	0 1 3 1 4 0 0 1 0 1	4 1 0 0 0 0 0 0	0 2 1 0 0 0 0 0	36 34 37 24 25 6 20 13 5
## 21 32 01 03 05 12 13 20 25	Player Emese Hof Beatrice Mompremier Laura Cornellius Endia Banks Mykea Gray Sarah Mortensen Taylor Mason Kelsey Marshall Khaila Prather Team Totals	f f q q q	Total FG-FGA 9-15 6-13 3-13 1-3 2-8 0-2 4-6 0-2 0-2 25-64 33.3%	FG-FGA 0-0 0-0 0-3 0-2 1-5 0-2 2-3 0-1 0-0	3-5 6-10 2-2 0-0 5-6 0-0 3-4 0-2 0-0 19-29	Off 3 6 0 2 0 0 1 0 3 6	Def T 10 : 6 : 3 : 1 : 0 : 0 : 1 : 1 : 0 : 3 : 25 : 4-13	Tot 13 12 3 3 0 0 0 2 1 3 9	1 4 2 4 3 1 2 1 0	21 18 8 2 10 0 13 0 0	1 1 6 2 1 0 0 1 0	0 1 3 1 4 0 0 1 0 1 1 11	4 1 0 0 0 0 0 0 0 0	0 2 1 0 0 0 0 0 0	36 34 37 24 25 6 20 13 5
## 21 32 01 03 05 12 13 20 25	Player Emese Hof Beatrice Mompremier Laura Cornellius Endia Banks Mykea Gray Sarah Mortensen Taylor Mason Kelsey Marshall Khaila Prather Team Totals	f f q q g	Total FG-FGA 9-15 6-13 3-13 1-3 2-8 0-2 4-6 0-2 0-2	FG-FGA 0-0 0-0 0-3 0-2 1-5 0-2 2-3 0-1 0-0 3-16	3-5 6-10 2-2 0-0 5-6 0-0 3-4 0-2 0-0	Off 3 6 0 2 0 0 1 0 3 6	Def T 10 : 6 : 3 : 1 : 0 : 0 : 1 : 1 : 0 : 3 : 25 :	Tot 13 12 3 3 0 0 0 2 1 3 9 46 30 0 0 0 0 0 0 0 0 0 0 0 0 0 0 0 0 0 0	1 4 2 4 3 1 2 1 0	21 18 8 2 10 0 13 0 0	1 6 2 1 0 0 1 0	0 1 3 1 4 0 0 1 0 1 1 11	4 1 0 0 0 0 0 0 0 0 0 0 0 0 0	0 2 1 0 0 0 0 0 0	36 34 37 24 25 6 20 13 5
## 21 32 01 03 05 12 13 20 25	Player Emese Hof Beatrice Mompremier Laura Cornellius Endia Banks Mykea Gray Sarah Mortensen Taylor Mason Kelsey Marshall Khalla Prather Team Totals	f f g g g q	Total FG-FGA 9-15 6-13 3-13 1-3 2-8 0-2 4-6 0-2 0-2 25-64 33.3% 6.0% 66.7%	FG-FGA 0-0 0-0 0-3 0-2 1-5 0-2 2-3 0-1 0-0 3-16	3-5 6-10 2-2 0-0 5-6 0-0 3-4 0-2 0-0	Off 3 6 0 2 0 0 1 0 3 6	Def T 10 : 6 : 3 : 1 : 0 : 0 : 1 : 1 : 0 : 3 : 25 : 4-13 : 0-1	Tot 13 12 3 3 0 0 0 2 1 3 9 46 30 0 0 0 0 0 0 0 0 0 0 0 0 0 0 0 0 0 0	1 4 2 4 3 1 2 1 0	21 18 8 2 10 0 13 0 0	1 6 2 1 0 0 1 0	0 1 3 1 4 0 0 1 0 1 1 1 1	4 1 0 0 0 0 0 0 0 0 0 0 0 0 0	0 2 1 0 0 0 0 0 0	36 34 37 24 25 6 20 13 5
## 21 32 01 03 05 12 13 20 25	Player Emese Hof Beatrice Mompremier Laura Cornelius Endia Banks Mvkea Gray Sarah Mortensen Taylor Mason Kelsey Marshall Khaila Prather Team Totals T	f f q g q q = 6-18 0-4 2-3 mphre	Total FG-FGA 9-15 6-13 3-13 1-3 2-8 0-2 4-6 0-2 0-2 25-64 33.3% 0.0% 66.7% yy,Bruce M	FG-FGA 0-0 0-0 0-3 0-2 1-5 0-2 2-3 0-1 0-0 3-16 3rd: 6-17 2-5 4-16	3-5 6-10 2-2 0-0 5-6 0-0 3-4 0-2 0-0	Off 3 6 0 2 0 0 1 0 3 6	Def T 10 : 6 : 3 : 1 : 0 : 0 : 1 : 1 : 0 : 3 : 25 : 4-13 : 0-1	Tot 13 12 3 3 0 0 0 2 1 3 9 46 30 0 0 0 0 0 0 0 0 0 0 0 0 0 0 0 0 0 0	1 4 2 4 3 1 2 1 0	21 18 8 2 10 0 13 0 0	1 6 2 1 0 0 1 0	0 1 3 1 4 0 0 1 0 1 1 1 1	4 1 0 0 0 0 0 0 0 0 0 0 0 0 0	0 2 1 0 0 0 0 0 0	36 34 37 24 25 6 20 13 5
## 21 32 01 03 05 12 13 20 25	Player Emese Hof Beatrice Mompremier Laura Cornelius Endia Banks Mykea Gray Sarah Mortensen Taylor Mason Kelsey Marshall Khalia Prather Team Totals Fig. 14 55.3% 2nd 2nd 2nd %: 1-6 6.53% 2nd	f f q g q q = 6-18 0-4 2-3 mphre	Total FG-FGA 9-15 6-13 3-13 1-3 2-8 0-2 4-6 0-2 0-2 25-64 33.3% 0.0% 66.7% yy,Bruce M	FG-FGA 0-0 0-0 0-3 0-2 1-5 0-2 2-3 0-1 0-0 3-16 3rd: 6-17 2-5 4-16	3-5 6-10 2-2 0-0 5-6 0-0 3-4 0-2 0-0	Off 3 6 0 2 0 0 1 0 3 6	Def T 10 : 6 : 3 : 1 : 0 : 0 : 1 : 1 : 0 : 3 : 25 : 4-13 : 0-1	Tot 13 12 3 3 0 0 0 2 1 3 9 46 30 0 0 0 0 0 0 0 0 0 0 0 0 0 0 0 0 0 0	1 4 2 4 3 1 2 1 0	21 18 8 2 10 0 13 0 0	1 6 2 1 0 0 1 0	0 1 3 1 4 0 0 1 0 1 1 1 1	4 1 0 0 0 0 0 0 0 0 0 0 0 0 0	0 2 1 0 0 0 0 0 0	36 34 37 24 25 6 20 13 5
## 21 32 01 03 05 12 13 20 25 1st	Player Emese Hof Beatrice Mompremier Laura Cornelius Endia Banks Mvkea Gray Sarah Mortensen Taylor Mason Kelsey Marshall Khaila Prather Team Totals T	f f q q g q q = 6-18 0-4 2-3 mphree	Total FG-FGA 9-15 6-13 3-13 1-3 2-8 0-2 4-6 0-2 0-2 25-64 33.3% 0.0% 66.7% yy,Bruce M	FG-FGA 0-0 0-0 0-3 0-2 1-5 0-2 2-3 0-1 0-0 3-16 3rd: 6-17 2-5-5 4-10 lorris mi-None.	3-5 6-10 2-2 0-0 5-6 0-0 3-4 0-2 0-0	Off 3 6 0 2 0 0 1 0 3 6	Def T 10 : 6 : 3 : 1 : 0 : 0 : 1 : 1 : 0 : 3 : 25 : 4-13 : 0-1	Tot 13 12 3 3 0 0 0 2 1 3 9 46 30 0 0 0 0 0 0 0 0 0 0 0 0 0 0 0 0 0 0	1 4 2 4 3 1 2 1 0	21 18 8 2 10 0 13 0 0	1 1 6 2 1 0 0 1 0 1 0 1 2 1 2 1 0 0 1 1 0 1 1 1 1	0 1 3 1 4 0 0 1 0 1 1 1 1	4 1 0 0 0 0 0 0 0 0 5 5 9.1%	0 2 1 0 0 0 0 0 0	36 34 37 24 25 6 20 13 5
## 21 32 01 03 05 12 13 20 25 1st Office	Player Ernese Hof Beatrice Mompremier Laura Cornellus Erndis Banks Mykea Gray Mykea Gray Sarah Mortensen Taylor Mason Taylor Mason Kelsey Marshall Khalla Prather Team Totals Totals 154 55-75 154 55-75 154 55-75 154 55-75 155 5	f f q q g q q = 6-18 0-4 2-3 mphree	Total FG-FGA 9-15 6-13 3-13 2-8 0-2 4-6 0-2 0-2 25-64 33.3% 0.0% y, Bruce M 1. #25 Mia	FG-FGA 0-0 0-0 0-3 0-2 1-5 0-2 2-3 0-1 0-0 3-16 3rd: 6-17 4-16 lorris mi-None.	3-5 6-10 2-2 0-0 5-6 0-0 3-4 0-2 0-0 19-29 35.3% 40.0%	Off 3 6 0 2 0 0 1 0 3 6 21 4th:	Def T 10 : 6 : 3 1 0 0 1 1 0 3 25 4 4-13 0-1 10-12	Tot 13 12 3 3 0 0 2 1 3 9 46 30 83	1 4 2 4 3 1 2 1 0 0 18 8% .0% .3%	21 18 8 2 10 0 13 0 0 72 Game	1 1 6 2 1 0 0 1 0 1 1 0	0 1 3 1 4 0 0 0 1 1 1 1 1 1 1 1 2 9 6 6 1 1 1 1 1 1 1 1 1 1 1 1 1 1 1 1 1	4 1 0 0 0 0 0 0 0 0 0 0 0 0 0 0 0 0 0 0	0 2 1 0 0 0 0 0 0 0 0 3	36 34 37 24 25 6 20 13 5 200 Deadball sebound: 5,1
## 21 32 01 03 05 12 13 20 25 1st Office Feech Atte	Player Ernese Hof Beatrice Mompremier Laura Cornellus Endia Banks Mykea Gray Sarah Mortensen Taylor Mason Kelsey Marshall Khalia Prather Team Totals John Seld St. Na 2nd John Seld Seld Seld Seld Seld Seld Seld Seld	f f f q q g q = 6-18 0-4 2-3 mphre 2None	Total FG-FGA 9-15 6-13 3-13 1-3 2-8 0-2 4-6 0-2 0-2 25-64 33.3% 0.0% 66.7% P. F. #25 Mia	FG-FGA 0-0 0-0 0-3 0-2 1-5 0-2 2-3 0-1 0-0 3-16 3rd: 6-17 4-16 dorris mi-None.	3-5 6-10 2-2 0-0 5-6 0-0 3-4 0-2 0-0 19-29 35.3% 40.0%	Off 3 6 0 2 0 0 1 0 3 6 21 4th:	Def T 10 : 6 : 3 1 0 0 1 1 1 0 3 3 25 4 4-13 0-1 10-12	Tot 13 12 3 3 0 0 2 1 3 9 46 30 83	1 4 2 4 3 1 2 1 0 0 18 8%	21 18 8 2 10 0 13 0 0 72	1 1 6 2 1 0 0 1 0 1 0 1 1 2 1 2 1 0 0 1 1 0 1 1 1 1	0 1 3 1 4 0 0 0 1 1 1 1 1 1 1 1 1 2 9 6 1 1 1 1 1 1 1 1 1 1 1 1 1 1 1 1 1 1	4 1 0 0 0 0 0 0 0 0 0 5 5 9.1%	0 2 1 0 0 0 0 0 0 0 8	36 34 37 24 25 6 20 13 5 200 Deadball ebounds 5,1

Official Basketball Box #25 Miami vs Pittsburg		e Gar	ne Tota	ıls Fi	nal Sta	tistic	s					
02/10/19 2:00 p.m. at	Pete	rsen Ev	rents Co	enter, F	ittsbur	gh, F	Pa.					
#25 Miami 65 • 21-5, 9	9-2 A											
		Total	3-Ptr		Rebour			- 1				
## Player					Off Def			TP	A TO			Min
21 Emese Hof	f	4-8	0-0	3-6	4 7	11		11	4 1	4		20
32 Beatrice Mompremier	f	9-12	0-0	5-7	4 9	13		23	0 2	1		29
1 Laura Cornelius	9	1-6	1-3	2-2	0 4	4	0	5	3 4	0		27
3 Endia Banks	9	0-5	0-1	2-2	1 7	8	1	2	4 0	0		27
os Mykea Gray	q	3-9	2-6	0-0	0 0	0	2	8	1 2	0		25
12 Sarah Mortensen		1-5	1-5 0-2	0-0	0 0	0	3	3	2 1	0		13
13 Taylor Mason		0-3	0-2	2-2	1 1	2	2	0	1 0	0	0	21
15 Jamir Huston 20 Kelsey Marshall		3-7	2-5	0-0	0 0	0	2	8	1 2	0		16
		0-3	0-2	0-0	0 0	0	1	0	0 1	0	0	3
Rebecca Ripley Khaila Prather		1-1	0-2	1-2	0 0	4	3	3	0 1	0		12
Team		1-1	0-0	1-2	4 1	5	3	3	0 1	U	0	12
Totals		22-60	6-24	15-21	16 33	49	20	65 1	16 14	5	3 2	00
3FG %: 3-7 42.9% FT %: 2-4 50.0%	3-17 1-7 6-8	17.6% 14.3% 75.0%	3rd: 9-16 2-6 2-3	56.3% 33.3% 66.7%	4th: 3-1 0- 5-	1 0.	0%	Same:	6-24	36.7% 25.0% 71.4%	Reb	idba ound 4
Pittsburgh 51 • 9-16, 0	)-11	ACC Total	3-Ptr		Rehour							
# Player				ler era	Off Def		PF	TP	а то	Blk	Stil N	4in
1 Garven, Danielle	f	4-12	0-0	5-12	3 3	6		13	0 0	U.		29
Cara Judkins		4-10	0-0	0-0	3 1	4	3	8	0 1	0		22
3 Whitney,Jasmine		3-7	0-0	3-3	1 7	8	3	9	6 2	0		28
4 Walsh, Cassidy		2-9	1-6	3-3	2 1	3	3	8	1 1	0		27
4 Kauai Bradlev	9	0-6	0-5	1-2	1 5	6	3	1	0 3	2		25
Knight.Jahsvni	9	1-4	0-0	2-2	1 1	2	2	4	1 1	0		16
Ismini Prapa		1-1	1-1	0-0	0 0	ô	0	3	0 0	0	0	5
3 Kyla Nelson		0-5	0-5	2-2	1 0	1	1	2	0 0	0		18
2 Jaala Henry		1-5	0-0	1-3	0 3	3	3	3	1 0	3		18
2 Kalista Walters		0-1	0-0	0-0	0 0	0	2	0	1 1	1		12
Team		0.1			2 3	5	-	-	1	-	-	
Totals		16-60	2-19	17-27	14 24	38	23	51 1	0 10	6	6 2	00
3FG %: 0-4 0.0% FT %: 4-5 80.0% fficials: Carla Fountain, Linda echnical fouls: #25 Miami-Nor	0-11 0-5 2-4 Miles, ne. Pitt	0.0% 0.0% 50.0% Bobby Rar sburgh-No	3rd: 4-15 1-6 6-8 y	26.7% 16.7% 75.0%	4th: 5-1 1- 5-1	25.	0%	Same:	2-19	26.7% 10.5% 63.0%	Dea Rebi	
ttendance: 2495		-										
Score by periods		2nd 3rd		Total			In	Off	2nd	Fas		
₹25 Miami	19	13 22		65	Poin	its	Paint 30	T/O 11	Chance 14	e Bre 2		nch 16
Pittsburgh	18	2 15	16	51	UP		18	12	15	7		12
ast FG - UM 4th-05:28, UP 4th-01 argest lead - UM by 20 4th-06:56.	30.								1 - 1 tim			

icial Basketball Box		e Gai	ne Tota	als Fi	nal	Stat	isti	cs						
		Yum! C	enter I	Louisv	ille.	Kv.								
						•								
0 mann 75 - 22 5/ 2			2. Dtr		Pol	noun.	de							
Dia				I				DE.	то		то	DII.	cul	Min
	-													35
														30
														35
														22
														28
	9													3
														14
														22
		1-1	0-0	1-2				U	3	0		0	U	11
		27.40	6.0	10.25				10	70	12		-	-	200
ı utai5		27-49	0-8	19-25	1 >	29	54	10	/9	13	13	2	/	200
- FG %: 4-12 33.3% 2nd:	7-13	53.8%	3rd: 7-10	70.0%	4th:	9-14	6	4.3%	Game	27	49 !	55.1%		Deadball
													R	ebounds 4
			-	100.00		-2		2.7 70		.,		10.074		4
Louisville 73 • 23-2	, 10-	-2 ACC												
		Total												
Player		FG-FGA	FG-FGA	FT-FTA	Off	Def '	Tot	PF	TP	Α	TO	Blk	Stl	Min
Sam Fuehring	f	3-10	0-3	0-0	3	2	5	3	6	1	1	0	0	27
Bionca Dunham	f	6-7	0-0	0-0	3	5	8	1	12	1	0	1	0	24
Arica Carter	a	2-7	2-6	0-0	1	2	3	4	6	4	1	0	1	28
Jazmine Jones	a	3-8	0-3	1-1	2	3	5	2	7	2	1	0	0	25
Asia Durr		5-17	1-10	5-6	0	1	1	2	16	5	3	0	1	39
Dana Evans		5-13	4-7	0-0	1	1	2	2	14	4	2	0	0	29
Mykasa Robinson		0-0	0-0	0-0	0	0	0	0	0	0	0	0	0	2
Kylee Shook		4-6	4-5	0-0	1	5	6	1	12	1	0	2	0	26
lessica Laemmle		0-0	0-0	0-0	0	0	0	1	0	0	0	0	0	0+
Team					0	0	0	-	- 1	-	-	-	-	
Totals		28-68	11-34	6-7	11	19	30	16	73	18	8	3	2	200
											-	-	-	
- FG %: 9-18 50.0% 2nd: 3FG %: 4-9 44.4%	6-16	37.5%	3rd: 5-16	31.3%	4th:	8-18	4	4.4% n.n%	Game	2: 28	68 4	11.2%		Deadball ebounds
FT %: 0-0 0.0%	2-3	66.7%											-	1
tials: Angel Stanton.Tom Ha	llead	Dee Kantr	ner											
btd-				Total										
Miami	1st	2nd 3rd		79		Point		In Paint	T/					Bench
	22	15 14		73		UM	-	30	6		6		5	13
						111		18	- 11		6	- 1		26
Louisville	22	13   17	122			UL		10	-		0		,	20
FG - UM 4th-01:27, UL 4th-00:		13   15	122			UL			core ti		-		,	20
	/13/19 3:00 p.m. at 00 Miami 79 + 22-5, 10 Mia	Player		10 Miami 79 • 22-5, 10-2 ACC		10   10   10   10   10   10   10   10								



		• •	21-6, 9 Total	3-Ptr		D =1	houn								
	Plaver			FG-FGA	LET.ETA				PF	TP	٨	то	Blk	СН	Мі
15	Kiah Gillespie	f	4-10	1-5	0-0	7	8	15	2	9	0	1	0	1	3
	Valencia Myers	f	0-3	0-0	2-2	Ó	0	0	4	2	0	1	1	1	1
12	Nicki Ekhomu	9	4-11	1-3	3-4	0	2	2	3	12	4	4	2	0	3
13	Nausia Woolfolk	q	7-18	3-7	3-4	1	3	4	2	20	3	3	0	2	3
24	Mo. Jones	9	0-1	0-0	0-0	1	1	2	4	0	0	2	0	0	2
03	Savawni Lassiter	9	0-3	0-2	0-0	1	2	3	2	0	1	1	0	1	1
	Kourtney Weber		1-2	1-1	0-0	ñ	0	0	2	3	0	1	1	n	1
31	Savannah Wilkinson		3-9	0-1	2-2	1	4	5	3	8	2	0	0	1	3
3.	Team		, ,			0	2	2	-		-	1		-	_
	Totals		19-57	6-19	10-12	11	22	33	22	54	10	14	4	6	20
		2-6 0-0					2-6 3-5	60	1.7% 3.3% 3.0%	Gam	6-	19	33.3% 31.6% 83.3%		ebo
#1	3FG %: 2-4 50.0% FT %: 4-4 100.0% 4 Miami 64 • 23-6, 11	2-6 0-0	33.3% 0.0% ACC Total	0-3 3-3 3-Ptr	0.0% 100.0%	Rei	2-6 3-5 boun	33 60 ds	3.3% 3.0%		10-	19 :	31.6% 83.3%	R	eboi 2
#1	3FG %: 2-4 50.0% FT %: 4-4 100.0% 4 Miami 64 • 23-6, 11 Player	2-6 0-0 L-3	33.3% 0.0% ACC Total FG-FGA	0-3 3-3	0.0% 100.0%	Rel Off	2-6 3-5 boun Def	ds Tot	9.3% 1.0% PF	TP	6- 10-	19 12 TO	31.6% 83.3% Blk	Sti	ebou 2
#1	3FG %: 2-4 50.0% FT %: 4-4 100.0% 4 Miami 64 ● 23-6, 11 Player Emese Hof	2-6 0-0 <b>L-3</b>	33.3% 0.0% ACC Total	3-Ptr FG-FGA	0.0% 100.0%	Rei	2-6 3-5 boun	33 60 ds	3.3% 3.0%		10-	19 :	31.6% 83.3%	R	Mi 3
#1	3FG %: 2-4 50.0% FT %: 4-4 100.0% 4 Miami 64 • 23-6, 11 Player	2-6 0-0 <b>L-3</b>	33.3% 0.0% ACC Total FG-FGA 5-10	3-Ptr FG-FGA 0-0	0.0% 100.0% FT-FTA 4-6	Rei Off	boun Def	ds Tot	PF 2	TP 14	A 2	19 12 TO 3	Blk 2	Sti 0	Mi 3
#1 #1 21 32 01	3F6 %: 2-4 50.0% FT %: 4-4 100.0% 4 Miami 64 • 23-6, 11 Player Emese Hof Beatrice Mompremier	2-6 0-0 <b>1-3</b> f f	33.3% 0.0% ACC Total FG-FGA 5-10 7-13	3-Ptr FG-FGA 0-0 0-1	0.0% 100.0% FT-FTA 4-6 4-4	Rel Off 3 4	boun Def 5	ds Tot 8	PF 2 1	TP 14 18	A 2 0	TO 3 1	Blk 2 0	Sti 0	Mi 3 3
#1 #1 21 32 01	3r6 %: 2-4 50.0% FF %: 4-4 100.0% 4 Miami 64 • 23-6, 11 Player Emese Hof Beatrice Mompremier Laura Cornelius	2-6 0-0 <b>1-3</b> f f g	33.3% 0.0% ACC Total FG-FGA 5-10 7-13 3-8 0-2	3-Ptr FG-FGA 0-0 0-1 3-7	0.0% 100.0% FT-FTA 4-6 4-4 1-2	Rei Off 3 4 0	2-6 3-5 boun Def 5 6	ds Tot 8 10 6	PF 2 1 3 1	TP 14 18 10 0	A 2 0 0	TO 3 1 3	Blk 2 0	Sti 0 0	Mi 3 3 3
#1 21 32 01 03	3FG %: 2-4 50.0% FT %: 4-4 100.0% 4 Miami 64 • 23-6, 11 Player Emese Hof Beatrice Mompremier Laura Cornelius Endia Banks	2-6 0-0 <b>1-3</b> f f	33.3% 0.0% ACC Total FG-FGA 5-10 7-13 3-8	3-Ptr FG-FGA 0-0 0-1 3-7 0-1	0.0% 100.0% FT-FTA 4-6 4-4 1-2 0-0	Rei Off 3 4 0	2-6 3-5 boun Def 5 6 6	ds Tot 8 10 6	PF 2 1 3	TP 14 18 10	A 2 0 0	TO 3 1 3 2	Blk 2 0 0	Sti 0 0 0 1	
#1 21 32 01 03 05 12	3FG %: 2-4 50.0% FF %: 4-4 100.0% 4 Miami 64 • 23-6, 11 Player Emese Hof Beatrice Mompremier Laura Cornelius Endia Banks Mykea Gray	2-6 0-0 <b>1-3</b> f f g	33.3% 0.0% ACC Total FG-FGA 5-10 7-13 3-8 0-2 5-10	3-Ptr FG-FGA 0-0 0-1 3-7 0-1 2-4	0.0% 100.0% FT-FTA 4-6 4-4 1-2 0-0 7-9	Rei Off 3 4 0 0	2-6 3-5 boun Def 5 6 6 1	ds Tot 8 10 6	PF 2 1 3 1 2	TP 14 18 10 0	A 2 0 0 4	TO 3 1 3 2 5	Blk 2 0 0 0	Sti 0 0 0 1 4	Mi 3 3 3 1
#1 21 32 01 03 05 12	3FG %: 2-4 50.2% FT %: 4-4 100.2% 4 Miami 64 • 23-6, 11 Player Emese Hof Beatrice Mompremier Laura Cornellius Endia Banks Mykea Gray Sarah Mortensen	2-6 0-0 <b>1-3</b> f f g	33.3% 0.0% ACC Total FG-FGA 5-10 7-13 3-8 0-2 5-10 0-0	3-Ptr FG-FGA 0-0 0-1 3-7 0-1 2-4 0-0	0.0% 100.0% FT-FTA 4-6 4-4 1-2 0-0 7-9 0-0	Rei Off 3 4 0 0 1	2-6 3-5 boun Def 5 6 6 1 1	ds Tot 8 10 6 1 2	PF 2 1 3 1 2 0	TP 14 18 10 0 19 0	A 2 0 0 4 0	TO 3 1 3 2 5 0	Blk 2 0 0 0 0	Stl 0 0 0 1 4 0	Mi 3 3 3 1
#1 21 32 01 03 05 12 13 20	376 %: 2-4 50.0% FT %: 4-4 100.0% 4 Miami 64 • 23-6, 11 Player Emese Hof Beatrice Mompremier Laura Cornelius Endia Banks Mykea Gray Sarah Mortensen Taylor Mason	2-6 0-0 <b>1-3</b> f f g	33.3% 0.0% ACC Total FG-FGA 5-10 7-13 3-8 0-2 5-10 0-0 0-1	3-Ptr FG-FGA 0-0 0-1 3-7 0-1 2-4 0-0 0-0	0.0% 100.0% FT-FTA 4-6 4-4 1-2 0-0 7-9 0-0 0-0	Rel 0ff 3 4 0 0 1 0 0 0 0 0	2-6 3-5 boun Def 5 6 6 1 1 0 1 1	ds Tot 8 10 6 1 2 0 1 1 3	PF 2 1 3 1 2 0 2	TP 14 18 10 0 19 0	A 2 0 0 0 4 0 1	TO 3 1 3 2 5 0 0	Blk 2 0 0 0 0 0	Sti 0 0 0 1 4 0 0 0	Mi 3 3 3 1 3 1 3
#1 21 32 01 03 05 12 13 20	380 %: 24 50.0% 4 Miami 64 • 23-6, 11  Player Emese Hof Beatrice Mompremier Laura Cornelius Endia Banks Mykea Gray Sarah Mortensen Taylor Mason Kelsey Marshall	2-6 0-0 <b>1-3</b> f f g	33.3% 0.0% ACC Total FG-FGA 5-10 7-13 3-8 0-2 5-10 0-0 0-1 1-7	3-Ptr FG-FGA 0-0 0-1 3-7 0-1 2-4 0-0 0-0 1-5	0.0% 100.0% FT-FTA 4-6 4-4 1-2 0-0 7-9 0-0 0-0 0-0	Rel Off 3 4 0 0 1 0 0	2-6 3-5 boun Def 5 6 6 1 1 0	ds Tot 8 10 6 1 2 0	PF 2 1 3 1 2 0 2 3	TP 14 18 10 0 19 0 3	A 2 0 0 4 0 1 3	TO 3 1 3 2 5 0 0 0 0	Blk 2 0 0 0 0 0 1	Sti 0 0 0 0 1 4 0 0 0 3	Mi 3 3 3 1 3 1 2 1
#1 21 32 01 03 05 12 13 20	370 %: 24 50.0% 4 Miami 64 • 23-6, 11  Player Emese Hof Beatrice Mompremier Laura Cornelius Endia Banks Mykea Gray Sarah Mortensen Taylor Mason Kelsey Marshall	2-6 0-0 <b>1-3</b> f f g	33.3% 0.0% ACC Total FG-FGA 5-10 7-13 3-8 0-2 5-10 0-0 0-1 1-7	3-Ptr FG-FGA 0-0 0-1 3-7 0-1 2-4 0-0 0-0 1-5	0.0% 100.0% FT-FTA 4-6 4-4 1-2 0-0 7-9 0-0 0-0 0-0	Rel 0ff 3 4 0 0 1 0 0 0 0 0	2-6 3-5 boun Def 5 6 6 1 1 0 1 1	ds Tot 8 10 6 1 2 0 1 1 3	PF 2 1 3 1 2 0 2 3	TP 14 18 10 0 19 0 3	A 2 0 0 4 0 1 3	TO 3 1 3 2 5 0 0 0 0	Blk 2 0 0 0 0 0 1	Sti 0 0 0 0 1 4 0 0 0 3	M
#1 21 32 01 03 05 12 13 20	370 %: 24 50.0% 4 Miami 64 • 23-6, 11  Player Emese Hof Beatrice Mompremier Laura Cornelius Endia Banks Mykea Gray Sarah Mortensen Taylor Mason Kelsey Marshall	2-6 0-0 <b>L-3</b> f f g	33.3% 0.0% ACC Total FG-FGA 5-10 7-13 3-8 0-2 5-10 0-0 0-1 1-7	3-Ptr FG-FGA 0-0 0-1 3-7 0-1 2-4 0-0 0-0 1-5	0.0% 100.0% FT-FTA 4-6 4-4 1-2 0-0 7-9 0-0 0-0 0-0	Rel 0ff 3 4 0 0 1 0 0 0 0 0	2-6 3-5 boun Def 5 6 6 1 1 0 1 1	ds Tot 8 10 6 1 2 0 1 1 3	PF 2 1 3 1 2 0 2 3	TP 14 18 10 0 19 0 3	A 2 0 0 4 0 1 3	TO 3 1 3 2 5 0 0 0 0	Blk 2 0 0 0 0 0 1	Sti 0 0 0 0 1 4 0 0 0 3	

Score tied - 2 times.

Ge	orgia Tech 56 • 17-1	1. 7	-8 ACC												
		-, -	Total			Ret	oun	ds							
	Plaver			A FG-FGA	FT-FTA	Off	Def	Tot	PF	TP	Α	то	Blk	StI	Min
13	Lorela Cubai	f	1-8	0-0	1-2	2	7	9	2	3	1	3	2	0	33
22	Elizabeth Dixon	f	4-10	0-0	4-4	5	2	7	3	12	0	0	3	1	25
05	Elizabeth Balogun	9	7-17	1-8	0-0	0	4	4	3	15	ō	6	0	2	38
74	Chanin Scott	9	2-6	0-0	0-0	2	2	4	1	4	0	1	0	1	27
31	Lotta-Mai Lahtinen	9	4-11	0-0	0-0	2	2	4	1	8	4	2	0	1	39
00	Daijah Jefferson		1-2	1-2	0-0	0	0	0	0	3	0	0	0	0	8
02	Jasmine Carson		3-6	1-3	1-2	0	0	0	2	8	0	3	0	1	16
04	Anne Diouf		0-1	0-0	0-0	0	1	1	1	0	0	0	0	1	5
12	Kondalia Montgomery		0-0	0-0	0-0	0	Ô	Ô	Ô	0	0	1	0	Ô	1
23			1-5	1-4	0-0	0	1	1	1	3	0	1	0	0	8
-3	Team		2-3	2-4	0-0	4	4	8	-	- 7	0	-	0	U	
	Totals	_	23-66	4-17	6-8	15	23	38	14	56	5	17	5	7	200
	3FG %: 2-4 50.0% FT %: 0-0 0.0%	3-15 1-5 1-2	20.0% 20.0% 50.0%	3rd: 7-17 0-2 1-2	41.2% 0.0% 50.0%	401.	7-16 1-6 4-4	16	3.8% 5.7% 3.0%	Game	4-1 6-8	7 2	4.8% 3.5% 5.0%		Deadba ebouni 1
			ACC												
#1	.5 Miami 69 • 24-6, 1	2-3		3.ptr		Dal	noun	de							
		2-3	Total		l e		oun		DE	то		TO	DII	c+i	Min
	Player		Total FG-FG	A FG-FGA		Off	Def	Tot		TP			Blk		Min
## 21	Player Emese Hof	f	FG-FG 3-12	A FG-FGA 0-0	0-0	Off 4	Def 2	Tot 6	2	6	3	4	2	1	34
## 21 32	Player Emese Hof Beatrice Mompremier	f	Total FG-FG 3-12 8-16	0-0 0-0	0-0 6-8	Off 4 6	Def 2 10	Tot 6 16	2	6 22	3	4	2	1	34 35
## 21 32 01	Player Emese Hof Beatrice Mompremier Laura Cornelius	f f	Total FG-FG 3-12 8-16 2-4	0-0 0-0 0-1	0-0 6-8 0-0	Off 4 6 0	Def 2 10 2	Tot 6 16 2	2 2 0	6 22 4	3 0 8	2 3	2 4 0	1 0 4	34 35 32
## 21 32 01 03	Player Emese Hof Beatrice Mompremier Laura Cornelius Endia Banks	f f q	Total FG-FG 3-12 8-16 2-4 3-8	0-0 0-0 0-1 2-4	0-0 6-8 0-0 0-0	Off 4 6 0	Def 2 10 2 6	Tot 6 16 2 7	2 2 0 0	6 22 4 8	3 0 8 1	4 2 3 2	2 4 0 0	1 0 4 0	34 35 32 30
## 21 32 01 03 05	Player Emese Hof Beatrice Mompremier Laura Cornelius Endia Banks Mykea Gray	f f	Total FG-FG 3-12 8-16 2-4 3-8 7-9	0-0 0-0 0-1 2-4 3-4	0-0 6-8 0-0 0-0 1-4	Off 4 6 0 1	Def 2 10 2 6 3	Tot 6 16 2 7 3	2 0 0	6 22 4 8 18	3 0 8 1	4 2 3 2 4	2 4 0 0	1 0 4 0	34 35 32 30 30
21 32 01 03 05	Player Emese Hof Beatrice Mompremier Laura Cornelius Endia Banks Mykea Gray Sarah Mortensen	f f q	Total FG-FG 3-12 8-16 2-4 3-8 7-9 0-0	0-0 0-0 0-1 2-4 3-4 0-0	0-0 6-8 0-0 0-0 1-4 0-0	Off 4 6 0 1 0	Def 2 10 2 6 3 0	Tot 6 16 2 7 3	2 2 0 0 0	6 22 4 8 18	3 0 8 1 0 0	4 2 3 2 4 0	2 4 0 0 0	1 0 4 0 0	34 35 32 30 30 4
## 21 32 01 03 05 12 13	Player Emese Hof Beatrice Mompremier Laura Cornelius Endia Banks Mykea Gray Sarah Mortensen Taylor Mason	f f q	Total FG-FG 3-12 8-16 2-4 3-8 7-9 0-0 1-5	0-0 0-0 0-1 2-4 3-4 0-0 0-2	0-0 6-8 0-0 0-0 1-4 0-0 0-2	Off 4 6 0 1 0 0	Def 2 10 2 6 3 0	Tot 6 16 2 7 3 0	2 2 0 0 0 0	6 22 4 8 18 0 2	3 0 8 1 0 0	4 2 3 2 4 0	2 4 0 0 0 0	1 0 4 0 0 1	34 35 32 30 30 4 12
21 32 01 03 05 12 13 15	Player Emese Hof Beatrice Mompremier Laura Cornelius Endia Banks Mykea Gray Sarah Mortensen Taylor Mason Jamir Huston	f f q	Total FG-FG 3-12 8-16 2-4 3-8 7-9 0-0 1-5 0-0	A FG-FGA 0-0 0-0 0-1 2-4 3-4 0-0 0-2 0-0	0-0 6-8 0-0 0-0 1-4 0-0 0-2	Off 4 6 0 1 0 0 1	Def 2 10 2 6 3 0 0	Tot 6 16 2 7 3 0 1	2 2 0 0 0 0 2	6 22 4 8 18 0 2	3 0 8 1 0 0 1	4 2 3 2 4 0 0	2 4 0 0 0 0 1	1 0 4 0 0 1 0	34 35 32 30 30 4 12 0+
21 32 01 03 05 12 13 15 20	Player Emese Hof Beatrice Mompremier Laura Cornelius Endia Banks Mykea Gray Sarah Mortensen Taylor Mason Jamir Huston Kelsey Marshall	f f q	Total FG-FG 3-12 8-16 2-4 3-8 7-9 0-0 1-5 0-0 3-6	A FG-FGA 0-0 0-0 0-1 2-4 3-4 0-0 0-2 0-0 3-6	0-0 6-8 0-0 0-0 1-4 0-0 0-2 0-0	Off 4 6 0 1 0 0 1 0 0	Def 2 10 2 6 3 0 0 0	Tot 6 16 2 7 3 0 1	2 2 0 0 0 0 2 0 3	6 22 4 8 18 0 2 0 9	3 0 8 1 0 0 1 0	4 2 3 2 4 0 0 0	2 4 0 0 0 0 1 0	1 0 4 0 0 1 0 0	34 35 32 30 30 4 12 0+ 16
21 32 01 03 05 12 13 15 20 23	Player Emese Hof Beatrice Mompremier Laura Cornelius Endia Banks Mykea Gray Sarah Mortensen Taylor Mason Jamir Huston Kelsey Marshall Rebecca Ripley	f f q	Total FG-FG 3-12 8-16 2-4 3-8 7-9 0-0 1-5 0-0 3-6 0-0	A FG-FGA 0-0 0-1 2-4 3-4 0-0 0-2 0-0 3-6 0-0	0-0 6-8 0-0 0-0 1-4 0-0 0-2 0-0 0-0	Off 4 6 0 1 0 0 1 0 0	Def 2 10 2 6 3 0 0 0	Tot 6 16 2 7 3 0 1 0	2 2 0 0 0 0 2 0 3	6 22 4 8 18 0 2 0 9	3 0 8 1 0 0 1 0 0	4 2 3 2 4 0 0 0 1	2 4 0 0 0 0 1 0 0	1 0 4 0 0 1 0 0 0	34 35 32 30 30 4 12 0+ 16 0+
21 32 01 03 05 12 13 15 20 23	Player Emese Hof Beatrice Mompremier Laura Cornelius Endia Banks Mykea Gray Sarah Mortensen Taylor Mason Jamir Huston Kelsey Marshall Rebecca Ripley Khaila Prather	f f q	Total FG-FG 3-12 8-16 2-4 3-8 7-9 0-0 1-5 0-0 3-6	A FG-FGA 0-0 0-0 0-1 2-4 3-4 0-0 0-2 0-0 3-6	0-0 6-8 0-0 0-0 1-4 0-0 0-2 0-0	Off 4 6 0 1 0 0 1 0 0 1 0	Def 2 10 2 6 3 0 0 0 1 0 2	Tot 6 16 2 7 3 0 1 0 1 0 3	2 2 0 0 0 0 2 0 3	6 22 4 8 18 0 2 0 9	3 0 8 1 0 0 1 0	4 2 3 2 4 0 0 0 1	2 4 0 0 0 0 1 0	1 0 4 0 0 1 0 0	34 35 32 30 30 4 12 0+ 16
21 32 01 03 05 12 13 15 20 23	Player Emese Hof Beatrice Mompremier Laura Cornelius Endia Banks Mykea Gray Sarah Mortensen Taylor Mason Jamir Huston	f f q	Total FG-FG 3-12 8-16 2-4 3-8 7-9 0-0 1-5 0-0 3-6 0-0 0-1	A FG-FGA 0-0 0-0 0-1 2-4 3-4 0-0 0-2 0-0 3-6 0-0 0-0	0-0 6-8 0-0 0-0 1-4 0-0 0-2 0-0 0-0 0-0	Off 4 6 0 1 0 0 1 0 0 1 0 0	Def 2 10 2 6 3 0 0 0 1 0 2	Tot 6 16 2 7 3 0 1 0 1 0 3 5	2 2 0 0 0 0 2 0 3 0	6 22 4 8 18 0 2 0 9 0	3 0 8 1 0 0 1 0 0 0	4 2 3 2 4 0 0 0 1 1 1	2 4 0 0 0 0 1 0 0 0	1 0 4 0 0 1 0 0 0 0	34 35 32 30 30 4 12 0+ 16 0+ 7
## 21 32 01 03 05 12 13 15 20 23 25	Player Emese Hof Beatrice Mompremier Laura Cornelius Endia Banks Mykea Gray Sarah Mortensen Taylor Mason Jamir Huston Kelsey Marshall Frather Totals Totals France 446 32696 2066 France 446 32696 2066 France 446 3068	f f q g g q 6-15 3-5 2-2 uffren,	Total FG-FG 3-12 8-16 2-4 3-8 7-9 0-0 1-5 0-0 3-6 0-0 0-1 27-6:	A FG-FGA 0-0 0-0 0-1 2-4 3-4 0-0 0-2 3-6 0-0 0-0 1 8-17 3rd: 10-1 2-3 0-2 8runette	0-0 6-8 0-0 0-0 1-4 0-0 0-2 0-0 0-0 0-0 0-0 7-14	Off 4 6 0 1 0 0 1 0 0 1 0 0 1 2	Def 2 10 2 6 3 0 0 0 1 0 2	Tot 6 16 2 7 3 0 1 0 1 0 3 5 44	2 2 0 0 0 0 2 0 3 0	6 22 4 8 18 0 2 0 9 0 0	3 0 8 1 0 0 1 0 0 0	4 2 3 2 4 0 0 0 1 1 1 1 1 1 1 8 1 1 8 1 1 1 1 1 1	2 4 0 0 0 0 1 0 0 0 0 7	1 0 4 0 0 0 1 0 0 0 0 0 0	34 35 32 30 30 4 12 0+ 16 0+ 7
21 32 01 03 05 12 13 15 20 23 25 1st Office Atte	Player Emese Hof Beatrice Mompremier Laura Cornelius Endia Banks Mykea Gray Sarah Mortensen Taylor Mason Jamir Huston Kelsey Marshall Rebecca Ripley Khaila Prather Team Totals 350 %s. 1-5 20.0% 2nd: 17% 1-68 % 2-1-5 20.0%	f f q g g q 6-15 3-5 2-2 uffren,	Total FG-FG 3-12 8-16 2-4 3-8 7-9 0-0 1-5 0-0 3-6 0-0 0-1 27-6:	A FG-FGA  0-0 0-0 0-1 12-4 3-4 0-0 0-2 0-0 3-6 0-0 3-6 0-0 18-17 3rd: 10-1 2-3 0-2 8runette ni-None.	0-0 6-8 0-0 0-0 1-4 0-0 0-2 0-0 0-0 0-0 7-14	Off 4 6 0 1 0 0 1 0 0 1 0 0 1 2	Def 2 10 2 6 3 0 0 0 1 0 2 3 29 7-14 2-4	Tot 6 16 2 7 3 0 1 0 1 0 3 5 44	2 2 0 0 0 0 2 0 3 0 1	6 22 4 8 18 0 2 0 9 0 0	3 0 8 1 0 0 0 1 0 0 0 0 0 0 1 3 8:1 1 0 0 0 0 0 0 0 0 0 0 0 0 0 0 0 0 0 0	4 2 3 2 4 0 0 0 1 1 1 1 1 1 1 8 1 1 8 1 1 1 1 1 1	2 4 0 0 0 0 1 0 0 0 0 7	1 0 4 0 0 0 0 0 0 0 0 0 0 0	34 35 32 30 30 4 12 0+ 16 0+ 7
21 32 01 03 05 12 13 15 20 23 25 1st Office Atte	Player Emese Hof Beatrice Mompremier Laura Cornelius Endis Banks Mykea Gray Sarah Mortensen Taylor Mason Jamir Husston Aller Mason Jamir Husston Kelsey Marshall Kelsey Marshall Forther Team Totals -16% 4.65 5.56% 2nd. 20% 15 5.26% 2nd. 20% 15 5.2	f f f q g g q q 6-15 3-5 2-2 uffren, one. if	Total FG-FG 3-12 8-16 2-4 3-8 7-9 0-0 1-5 0-0 3-6 0-0 0-1 27-6: 40.0% 100.0% 100.0% 100.0%	A FG-FGA  0-0 0-0 0-1 12-4 3-4 0-0 0-2 0-0 3-6 0-0 0-0 18-17 3rd: 10-1 2-3 0-2 8runette ni-None.	0-0 6-8 0-0 0-0 1-4 0-0 0-2 0-0 0-0 0-0 0-0 7-14 662.5% 66.7% 0.0%	Off 4 6 0 1 0 0 1 0 0 1 0 1 0 1 0 1 0 1 0 1 0	Def 2 10 2 6 3 0 0 0 1 0 2 3 29 7-14 2-4	Tot 6 16 2 7 3 0 1 0 1 0 3 5 44	2 2 0 0 0 0 0 2 0 3 0 1	6 22 4 8 18 0 2 0 9 0 0 0 Game	3 0 8 1 0 0 0 0 0 0 0 0 0 0 1 3 8:1 7-1	4 2 3 2 4 0 0 0 1 1 1 18 51 4 57 4 4 5 5 5 5 7	2 4 0 0 0 0 1 0 0 0 0 7 7 4.3%	1 0 4 0 0 0 0 0 0 0 0 6 R st	34 35 32 30 30 4 12 0+ 16 0+ 7



# Miami Player High/Low Analysis (as of Feb 28, 2019) All games

# **Miami - INDIVIDUAL GAME HIGHS**

Points	26		Laura Cornelius vs Colorado (12/02/18)
Follics	25		Emese Hof at #2 Louisville (02/17/19)
	25		Emese Hof vs Vanderbilt (12/20/18)
	25		Emese Hof at Purdue (11/29/18)
	25		Mykea Gray vs Stephen F. Austin (11/09/18)
Field Goals Made	11		Beatrice Mompremier vs Virginia (02/03/19)
Field Godis Fidde	11		Emese Hof vs Vanderbilt (12/20/18)
	11		Emese Hof at Purdue (11/29/18)
Field Goal Att.	21		Beatrice Mompremier vs RV/#25 Virginia Tech (01/03/19)
Tield Godi Acc.	20		Beatrice Mompremier vs #19 Marquette (11/15/18)
FG Pct (min 5 made)	1.000	(6-6)	Beatrice Mompremier vs Florida A&M (12/28/18)
r o r ee (mm o made)	1.000	(5-5)	Kelsey Marshall vs Virginia (02/03/19)
3-Point FG Made	8	(3 3)	Sarah Mortensen at FIU (11/06/18)
5 Tome To Tidde	6		Mykea Gray at Virginia Tech (02/21/19)
	6		Laura Cornelius vs Alabama (12/21/18)
3-Point FG Att.	11		Mykea Gray at #24/21 Florida State (01/31/19)
3 Tollie To Acc.	10		Mykea Gray at Virginia Tech (02/21/19)
	10		Kelsey Marshall vs Nebraska (11/23/18)
3-Pt FG Pct (min 2 made)	1.000	(5-5)	Kelsey Marshall vs Virginia (02/03/19)
3 Ter Gree (mm 2 made)	1.000	(2-2)	Laura Cornelius at #2 Louisville (02/17/19)
	1.000	(2-2)	Sarah Mortensen at #13/14 Syracuse (01/23/19)
	1.000	(2-2)	Sarah Mortensen vs Central Michigan (12/30/18)
Free Throws Made	11	(= =)	Emese Hof at #13/14 Syracuse (01/23/19)
Tree Throng Flage	10		Mykea Gray vs Boston College (01/27/19)
	10		Mykea Gray vs Clemson (01/10/19)
Free Throw Att.	14		Beatrice Mompremier vs Boston College (01/27/19)
Thee Thiow Acc.	12		Beatrice Mompremier at Duke (01/17/19)
FT Pct (min 3 made)	1.000	(11-11)	Emese Hof at #13/14 Syracuse (01/23/19)
Trice (IIIII 5 IIIdde)	1.000	(6-6)	Laura Cornelius vs Colorado (12/02/18)
	1.000	(5-5)	Emese Hof vs Clemson (01/10/19)
	1.000	(5-5)	Laura Cornelius vs Nebraska (11/23/18)
	1.000	(4-4)	Beatrice Mompremier vs #22/20 Florida State (02/24/19)
	1.000	(4-4)	Emese Hof vs Virginia (02/03/19)
	1.000	(4-4)	Laura Cornelius at #13/14 Syracuse (01/23/19)
	1.000	(4-4)	Mykea Gray vs North Carolina (01/20/19)
	1.000	(4-4)	Laura Cornelius at Duke (01/17/19)
	1.000	(4-4)	Beatrice Mompremier vs New Orleans (12/09/18)
	1.000	(4-4)	Taylor Mason at Purdue (11/29/18)
	1.000	(3-3)	Mykea Gray vs Virginia (02/03/19)
	1.000	(3-3)	Laura Cornelius vs Central Michigan (12/30/18)
	1.000	(3-3)	Mykea Gray vs Florida A&M (12/28/18)
	1.000	(3-3)	Mykea Gray vs New Orleans (12/09/18)
Rebounds	21	(3 3)	Beatrice Mompremier vs #19 Marquette (11/15/18)
resouries	17		Beatrice Mompremier at Duke (01/17/19)
Assists	10		Laura Cornelius at #13/14 Syracuse (01/23/19)
7.051565	8		Laura Cornelius vs Georgia Tech (02/28/19)
	8		Laura Cornelius vs Stephen F. Austin (11/09/18)
Steals	6		Laura Cornelius vs Nebraska (11/23/18)
2000	5		Beatrice Mompremier at Purdue (11/29/18)
Blocked Shots	5		Emese Hof vs Clemson (01/10/19)
	5		Emese Hof at Iowa State (11/18/18)
	5		Emese Hof vs Stephen F. Austin (11/09/18)
Turnovers	7		Beatrice Mompremier vs Colorado (12/02/18)
	,		200.00

	6	Mykea Gray at #13/14 Syracuse (01/23/19)
	6	Beatrice Mompremier vs Maryland Eastern Shore (12/16/18)
Fouls	5	Kelsey Marshall vs Central Michigan (12/30/18)
	5	Sarah Mortensen vs Vanderbilt (12/20/18)
Minutes	38	Beatrice Mompremier at Purdue (11/29/18)
	37	Laura Cornelius vs #22/20 Florida State (02/24/19)
	37	Laura Cornelius vs #4 Notre Dame (02/07/19)
	37	Mykea Gray at #24/21 Florida State (01/31/19)
	37	Laura Cornelius vs Boston College (01/27/19)
	37	Mykea Gray at Wake Forest (01/06/19)

# Miami Team High/Low Analysis (as of Feb 28, 2019) All games

## **Miami - TEAM GAME HIGHS**

POINTS	103		FLORIDA A&M (12/28/18)
	101		vs Alabama (12/21/18)
	94		at FIU (11/06/18)
	90		vs Vanderbilt (12/20/18)
	84		at #13/14 Syracuse (01/23/19)
FIELD GOALS MADE	39		vs Alabama (12/21/18)
	39		vs Vanderbilt (12/20/18)
FIELD GOAL ATTEMPTS	73		at FIU (11/06/18)
	71		NEBRASKA (11/23/18)
FIELD GOAL PERCENTAGE	.619	(39-63)	vs Vanderbilt (12/20/18)
	.582	(39-67)	vs Alabama (12/21/18)
	.566	(30-53)	STEPHEN F. AUSTIN (11/09/18)
	.551		
	.540	(27-50)	VIRGINIA (02/03/19)
	.537	(36-67)	FLORIDA A&M (12/28/18)
	.536	(30-56)	HARTFORD (11/11/18)
	.531	(26-49)	COLORADO (12/02/18)
3 PT FIELD GOALS MADE	16		vs Alabama (12/21/18)
	16		at FIU (11/06/18)
3 PT FG ATTEMPTS	32		at FIU (11/06/18)
	31		NEBRASKA (11/23/18)
3 PT FG PERCENTAGE	.750	(6-8)	at #2 Louisville (02/17/19)
	.727	(16-22)	vs Alabama (12/21/18)
FREE THROWS MADE	34		BOSTON COLLEGE (01/27/19)
	25		at #13/14 Syracuse (01/23/19)
FREE THROW ATTEMPTS	49		BOSTON COLLEGE (01/27/19)
	32		FLORIDA A&M (12/28/18)
FREE THROW PERCENTAGE	.913	(21-23)	CLEMSON (01/10/19)
	.875	(7-8)	vs Alabama (12/21/18)
REBOUNDS	56		#19 MARQUETTE (11/15/18)
	53		NEW ORLEANS (12/09/18)
ASSISTS	26		vs Alabama (12/21/18)
	24		vs Vanderbilt (12/20/18)
STEALS	16		FLORIDA A&M (12/28/18)
	14		NEBRASKA (11/23/18)
BLOCKED SHOTS	10		FLORIDA A&M (12/28/18)
	9		MARYLAND EASTERN SHORE (12/16/18)
TURNOVERS	24		CLEMSON (01/10/19)
	23		at #24/21 Florida State (01/31/19)
	23		at Duke (01/17/19)
	23		COLORADO (12/02/18)
FOULS	24		CLEMSON (01/10/19)
	22		at Virginia Tech (02/21/19)
	22		at Wake Forest (01/06/19)
	22		vs Alabama (12/21/18)
	22		at Iowa State (11/18/18)



# Miami Season Schedule/Results & Leaders (as of Feb 28, 2019) All games

RECORD:	OVERALL	HOME	AWAY	NEUTRAL
ALL GAMES	24-6	16-2	6-4	2-0
CONFERENCE	12-3	7-1	5-2	0-0
NON-CONFERENCE	12-3	9-1	1-2	2-0

11/06/18       at FIU       W 94-43       687 (24)Sarah Mortensen       (12)Beatrice Mompremier         11/09/18       &STEPHEN F. AUSTIN       W 81-60       3079 (25)Mykea Gray       (7)Emese Hof         (7)Beatrice Mompremier         11/11/18       &HARTFORD       W 75-62       783 (21)Emese Hof       (13)Beatrice Mompremier         11/15/18        MARQUETTE       W 63-55       855 (24)Beatrice Mompremier       (21)Beatrice Mompremier         11/18/18       \$at Iowa State       52-75       L 10064 (14)Emese Hof       (9)Emese Hof         11/23/18       #NEBRASKA       W 82-68       730 (23)Laura Cornelius       (13)Beatrice Mompremier         11/25/18       #TEMPLE       W 73-61       718 (18)Beatrice Mompremier       (12)Beatrice Mompremier         11/29/18       +at Purdue       63-74       L 5831 (25)Emese Hof       (14)Emese Hof         12/09/18       NEW ORLEANS       W 73-58       896 (26)Laura Cornelius       (10)Emese Hof         12/09/18       NEW ORLEANS       W 78-38       766 (16)Beatrice Mompremier       (10)Beatrice Mompremier         12/16/18       MARYLAND EASTERN SHORE       W 71-53       1069 (20)Emese Hof       (14)Beatrice Mompremier         12/20/18       @vs Vanderbilt       W 90-65       397 (25)Emese Hof <td< th=""><th>Date</th><th>Opponent</th><th></th><th>Score</th><th></th><th>Att.</th><th>High Points</th><th>High Rebounds</th></td<>	Date	Opponent		Score		Att.	High Points	High Rebounds
11/11/18	11/06/18	at FIU	W	94-43		687	(24)Sarah Mortensen	(12)Beatrice Mompremier
11/11/18       &HARTFORD       W 75-62       783 (21)Emese Hof       (13)Beatrice Mompremier         11/15/18        MARQUETTE       W 63-55       855 (24)Beatrice Mompremier       (21)Beatrice Mompremier         11/18/18       \$at Iowa State       52-75       L 10064 (14)Emese Hof       (9)Emese Hof         11/23/18       #NEBRASKA       W 82-68       730 (23)Laura Cornelius       (13)Beatrice Mompremier         11/25/18       #TEMPLE       W 73-61       718 (18)Beatrice Mompremier       (12)Beatrice Mompremier         11/29/18       +at Purdue       63-74       L 5831 (25)Emese Hof       (14)Emese Hof         12/02/18       COLORADO       W 73-58       896 (26)Laura Cornelius       (10)Emese Hof         12/09/18       NEW ORLEANS       W 78-38       766 (16)Beatrice Mompremier       (10)Beatrice Mompremier         12/16/18       MARYLAND EASTERN SHORE       W 71-53       1069 (20)Emese Hof       (14)Beatrice Mompremier	11/09/18	&STEPHEN F. AUSTIN	W	81-60		3079	(25)Mykea Gray	(7)Emese Hof
11/15/18        MARQUETTE       W 63-55       855 (24)Beatrice Mompremier (21)Beatrice Mompremier         11/18/18       \$at Iowa State       52-75       L 10064 (14)Emese Hof       (9)Emese Hof         11/23/18       #NEBRASKA       W 82-68       730 (23)Laura Cornelius       (13)Beatrice Mompremier         11/25/18       #TEMPLE       W 73-61       718 (18)Beatrice Mompremier       (12)Beatrice Mompremier         11/29/18       +at Purdue       63-74       L 5831 (25)Emese Hof       (14)Emese Hof         12/02/18       COLORADO       W 73-58       896 (26)Laura Cornelius       (10)Emese Hof         12/09/18       NEW ORLEANS       W 78-38       766 (16)Beatrice Mompremier       (10)Beatrice Mompremier         12/16/18       MARYLAND EASTERN SHORE       W 71-53       1069 (20)Emese Hof       (14)Beatrice Mompremier								(7)Beatrice Mompremier
11/18/18       \$at Iowa State       52-75       L       10064 (14)Emese Hof       (9)Emese Hof         11/23/18       #NEBRASKA       W       82-68       730 (23)Laura Cornelius       (13)Beatrice Mompremier         11/25/18       #TEMPLE       W       73-61       718 (18)Beatrice Mompremier       (12)Beatrice Mompremier         11/29/18       +at Purdue       63-74       L       5831 (25)Emese Hof       (14)Emese Hof         12/02/18       COLORADO       W       73-58       896 (26)Laura Cornelius       (10)Emese Hof         12/09/18       NEW ORLEANS       W       78-38       766 (16)Beatrice Mompremier       (10)Beatrice Mompremier         12/16/18       MARYLAND EASTERN SHORE       W       71-53       1069 (20)Emese Hof       (14)Beatrice Mompremier	11/11/18	&HARTFORD	W	75-62		783	(21)Emese Hof	(13)Beatrice Mompremier
11/23/18         #NEBRASKA         W 82-68         730 (23)Laura Cornelius         (13)Beatrice Mompremier           11/25/18         #TEMPLE         W 73-61         718 (18)Beatrice Mompremier         (12)Beatrice Mompremier           11/29/18         +at Purdue         63-74 L         5831 (25)Emese Hof         (14)Emese Hof           12/02/18         COLORADO         W 73-58         896 (26)Laura Cornelius         (10)Emese Hof           12/09/18         NEW ORLEANS         W 78-38         766 (16)Beatrice Mompremier         (10)Beatrice Mompremier           12/16/18         MARYLAND EASTERN SHORE         W 71-53         1069 (20)Emese Hof         (14)Beatrice Mompremier	11/15/18	 MARQUETTE	W	63-55		855	(24)Beatrice Mompremier	(21)Beatrice Mompremier
11/25/18       #TEMPLE       W 73-61       718 (18)Beatrice Mompremier (12)Beatrice Mompremier         11/29/18       +at Purdue       63-74 L       5831 (25)Emese Hof (14)Emese Hof         12/02/18       COLORADO       W 73-58       896 (26)Laura Cornelius (10)Emese Hof         12/09/18       NEW ORLEANS       W 78-38       766 (16)Beatrice Mompremier (10)Beatrice Mompremier (10)Emese Hof         12/16/18       MARYLAND EASTERN SHORE       W 71-53       1069 (20)Emese Hof (14)Beatrice Mompremier	11/18/18	\$at Iowa State		52-75	L	10064	(14)Emese Hof	(9)Emese Hof
11/29/18       +at Purdue       63-74       L       5831 (25)Emese Hof       (14)Emese Hof         12/02/18       COLORADO       W       73-58       896 (26)Laura Cornelius       (10)Emese Hof         12/09/18       NEW ORLEANS       W       78-38       766 (16)Beatrice Mompremier       (10)Beatrice Mompremier         12/16/18       MARYLAND EASTERN SHORE       W       71-53       1069 (20)Emese Hof       (14)Beatrice Mompremier	11/23/18	#NEBRASKA	W	82-68		730	(23)Laura Cornelius	(13)Beatrice Mompremier
12/02/18 COLORADO W 73-58 896 (26)Laura Cornelius (10)Emese Hof 12/09/18 NEW ORLEANS W 78-38 766 (16)Beatrice Mompremier (10)Beatrice Mompremier (10)Emese Hof 12/16/18 MARYLAND EASTERN SHORE W 71-53 1069 (20)Emese Hof (14)Beatrice Mompremier	11/25/18	#TEMPLE	W	73-61		718	(18)Beatrice Mompremier	(12)Beatrice Mompremier
12/09/18 NEW ORLEANS W 78-38 766 (16)Beatrice Mompremier (10)Beatrice Mompremier (10)Emese Hof 12/16/18 MARYLAND EASTERN SHORE W 71-53 1069 (20)Emese Hof (14)Beatrice Mompremier	11/29/18	+at Purdue		63-74	L	5831	(25)Emese Hof	(14)Emese Hof
(10)Emese Hof 12/16/18 MARYLAND EASTERN SHORE W 71-53 1069 (20)Emese Hof (14)Beatrice Mompremier	12/02/18	COLORADO	W	73-58		896	(26)Laura Cornelius	(10)Emese Hof
12/16/18 MARYLAND EASTERN SHORE W 71-53 1069 (20)Emese Hof (14)Beatrice Mompremier	12/09/18	NEW ORLEANS	W	78-38		766	(16)Beatrice Mompremier	(10)Beatrice Mompremier
								(10)Emese Hof
12/20/18 @vs Vanderbilt W 90-65 397 (25)Emese Hof (13)Beatrice Mompremier	12/16/18	MARYLAND EASTERN SHORE	W	71-53		1069	(20)Emese Hof	(14)Beatrice Mompremier
	12/20/18	@vs Vanderbilt	W	90-65		397	(25)Emese Hof	(13)Beatrice Mompremier
12/21/18 @vs Alabama W 101-74 472 (21)Mykea Gray (12)Beatrice Mompremier	12/21/18	@vs Alabama	W	101-74		472	(21)Mykea Gray	(12)Beatrice Mompremier
12/28/18 %FLORIDA A&M W 103-54 979 (22)Emese Hof (10)Emese Hof	12/28/18	%FLORIDA A&M	W	103-54		979	(22)Emese Hof	(10)Emese Hof
12/30/18 %CENTRAL MICHIGAN 80-90 L 727 (22)Beatrice Mompremier (11)Beatrice Mompremier	12/30/18	%CENTRAL MICHIGAN		80-90	L	727	(22)Beatrice Mompremier	(11)Beatrice Mompremier
01/03/19 *RV/#25 VIRGINIA TECH W 68-61 961 (23)Emese Hof (13)Beatrice Mompremier	01/03/19	*RV/#25 VIRGINIA TECH	W	68-61		961	(23)Emese Hof	(13)Beatrice Mompremier
01/06/19 *at Wake Forest W 72-57 704 (20)Mykea Gray (15)Beatrice Mompremier	01/06/19	*at Wake Forest	W	72-57		704	(20)Mykea Gray	(15)Beatrice Mompremier
01/10/19 *CLEMSON 67-76 L 2490 (24)Mykea Gray (11)Emese Hof	01/10/19	*CLEMSON		67-76	L	2490	(24)Mykea Gray	(11)Emese Hof
01/17/19 *at Duke W 58-50 3664 (16)Beatrice Mompremier (17)Beatrice Mompremier	01/17/19	*at Duke	W	58-50		3664	(16)Beatrice Mompremier	(17)Beatrice Mompremier
01/20/19 *NORTH CAROLINA W 76-68 1560 (18)Beatrice Mompremier (10)Laura Cornelius	01/20/19	*NORTH CAROLINA	W	76-68		1560	(18)Beatrice Mompremier	(10)Laura Cornelius
(10)Beatrice Mompremier								(10)Beatrice Mompremier
01/23/19 *at #13/14 Syracuse W 84-71 1332 (21)Emese Hof (10)Beatrice Mompremier	01/23/19	*at #13/14 Syracuse	W	84-71		1332	(21)Emese Hof	(10)Beatrice Mompremier
01/27/19 *BOSTON COLLEGE W 76-73 1108 (21)Mykea Gray (12)Beatrice Mompremier	01/27/19	*BOSTON COLLEGE	W	76-73		1108	(21)Mykea Gray	(12)Beatrice Mompremier
01/31/19 *at #24/21 Florida State 58-62 L 3570 (14)Mykea Gray (14)Beatrice Mompremier	01/31/19	*at #24/21 Florida State		58-62	L	3570	(14)Mykea Gray	(14)Beatrice Mompremier
02/03/19 *VIRGINIA W 72-59 1059 (24)Beatrice Mompremier (13)Emese Hof	02/03/19	*VIRGINIA	W	72-59		1059	(24)Beatrice Mompremier	(13)Emese Hof
02/07/19 *#4 NOTRE DAME W 72-65 1864 (21)Emese Hof (13)Emese Hof	02/07/19	*#4 NOTRE DAME	W	72-65		1864	(21)Emese Hof	(13)Emese Hof
02/10/19 *at Pittsburgh W 65-51 2495 (23)Beatrice Mompremier (13)Beatrice Mompremier	02/10/19	*at Pittsburgh	W	65-51				(13)Beatrice Mompremier
02/17/19 *at #2 Louisville W 79-73 12193 (25)Emese Hof (7)Beatrice Mompremier	02/17/19	*at #2 Louisville	W	79-73		12193	(25)Emese Hof	(7)Beatrice Mompremier
(7)Emese Hof								(7)Emese Hof
02/21/19 *at Virginia Tech 65-73 L 2213 (20)Mykea Gray (15)Beatrice Mompremier	02/21/19	*at Virginia Tech		65-73	L	2213	(20)Mykea Gray	(15)Beatrice Mompremier
02/24/19 *#22/20 FLORIDA STATE W 64-54 2339 (19)Mykea Gray (10)Beatrice Mompremier	02/24/19	*#22/20 FLORIDA STATE	W	64-54		2339	(19)Mykea Gray	(10)Beatrice Mompremier
02/28/19 *GEORGIA TECH W 69-56 1151 (22)Beatrice Mompremier (16)Beatrice Mompremier	02/28/19	*GEORGIA TECH	W	69-56		1151	(22)Beatrice Mompremier	(16)Beatrice Mompremier

<sup>\* =</sup> Conference game

<sup>% =</sup> Miami Holiday Classic (Coral Gables, Fla.)

Attendance Summary	Games	Attend	Avg/Game
Home	18	23134	1285
Away	10	42753	4275
Neutral	2	869	434
Total	30	66756	2225

Example 2 Conterence game
 Preseason WNIT (Coral Gables, Fla.)
 Preseason WNIT Championship (Ames, Iowa)
 Miami Thanksgiving Classic (Coral Gables, Fla.)
 ACC/Big Ten Challege (West Lafayette, Ind.)
 Florida Sunshine Classic (Winter Park, Fla.)



# Miami Team Game-by-Game (as of Feb 28, 2019) All games

### TEAM STATISTICS

				Total	1	3-Point	ers	Free thre	ows		Rebou	ınds								
Opponent	Date	Score		fg-fga	pct	3fg-fga	pct	ft-fta	pct	off	def	tot	avg	pf	а	t/o	blk	stl	pts	avg
at FIU	11/06/18	94-43	W	36-73	.493	16-32	.500	6-11	.545	13	37	50	50.0	17	23	8	2	7	94	94.0
STEPHEN F. AUSTIN	11/09/18	81-60	W	30-53	.566	12-22	.545	9-17	.529	10	25	35	42.5	20	22	17	6	11	81	87.5
HARTFORD	11/11/18	75-62	W	30-56	.536	5-15	.333	10-18	.556	14	29	43	42.7	11	22	18	2	7	75	83.3
#19 MARQUETTE	11/15/18	63-55	W	23-64	.359	5-18	.278	12-19	.632	20	36	56	46.0	17	15	19	2	3	63	78.2
at Iowa State	11/18/18	52-75	L	20-64	.313	2-20	.100	10-16	.625	14	29	43	45.4	22	8	20	7	5	52	73.0
NEBRASKA	11/23/18	82-68	W	31-71	.437	9-31	.290	11-15	.733	17	27	44	45.2	16	13	13	3	14	82	74.5
TEMPLE	11/25/18	73-61	W	26-55	.473	9-19	.474	12-19	.632	12	26	38	44.1	14	19	14	3	6	73	74.3
at Purdue	11/29/18	63-74	L	25-57	.439	4-16	.250	9-11	.818	14	18	32	42.6	21	11	13	3	8	63	72.9
COLORADO	12/02/18	73-58	W	26-49	.531	8-16	.500	13-20	.650	7	31	38	42.1	14	13	23	4	9	73	72.9
NEW ORLEANS	12/09/18	78-38	W	27-62	.435	10-27	.370	14-17	.824	16	37	53	43.2	14	20	14	2	6	78	73.4
MARYLAND EASTERN SH	12/16/18	71-53	W	28-64	.438	6-26	.231	9-19	.474	16	31	47	43.5	14	19	17	9	9	71	73.2
vs Vanderbilt	12/20/18	90-65	W	39-63	.619	7-17	.412	5-10	.500	12	27	39	43.2	15	24	11	0	8	90	74.6
vs Alabama	12/21/18	101-74	W	39-67	.582	16-22	.727	7-8	.875	12	35	47	43.5	22	26	13	3	3	101	76.6
FLORIDA A&M	12/28/18	103-54	W	36-67	.537	9-24	.375	22-32	.688	18	29	47	43.7	20	21	14	10	16	103	78.5
CENTRAL MICHIGAN	12/30/18	80-90	L	30-64	.469	9-21	.429	11-22	.500	16	23	39	43.4	17	15	12	5	6	80	78.6
RV/#25 VIRGINIA TECH	01/03/19	68-61	W	25-63	.397	4-14	.286	14-23	.609	15	30	45	43.5	13	14	11	7	5	68	77.9
at Wake Forest	01/06/19	72-57	W	25-62	.403	3-14	.214	19-27	.704	18	23	41	43.4	22	11	19	3	11	72	77.6
CLEMSON	01/10/19	67-76	L	20-55	.364	6-17	.353	21-23	.913	12	30	42	43.3	24	11	24	5	8	67	77.0
at Duke	01/17/19	58-50	W	21-48	.438	3-14	.214	13-24	.542	14	26	40	43.1	15	12	23	4	9	58	76.0
NORTH CAROLINA	01/20/19	76-68	W	25-62	.403	8-26	.308	18-22	.818	16	33	49	43.4	15	15	18	1	3	76	76.0
at #13/14 Syracuse	01/23/19	84-71	W	25-51	.490	9-15	.600	25-29	.862	7	31	38	43.1	20	18	20	3	7	84	76.4
BOSTON COLLEGE	01/27/19	76-73	W	19-51	.373	4-18	.222	34-49	.694	13	29	42	43.1	21	9	17	0	7	76	76.4
at #24/21 Florida State	01/31/19	58-62	L	22-60	.367	9-25	.360	5-6	.833	14	28	42	43.0	15	10	23	3	5	58	75.6
VIRGINIA	02/03/19	72-59	W	27-50	.540	5-14	.357	13-20	.650	8	29	37	42.8	17	17	17	2	5	72	75.4
#4 NOTRE DAME	02/07/19	72-65	W	25-64	.391	3-16	.188	19-29	.655	21	25	46	42.9	18	12	11	5	3	72	75.3
at Pittsburgh	02/10/19	65-51	W	22-60	.367	6-24	.250	15-21	.714	16	33	49	43.2	20	16	14	5	3	65	74.9
at #2 Louisville	02/17/19	79-73	W	27-49	.551	6-8	.750	19-25	.760	5	29	34	42.8	10	13	13	2	7	79	75.0
at Virginia Tech	02/21/19	65-73	L	24-60	.400	8-20	.400	9-15	.600	12	24	36	42.6	22	13	11	4	2	65	74.7
#22/20 FLORIDA STATE	02/24/19	64-54	W	21-52	.404	6-18	.333	16-21	.762	11	27	38	42.4	17	10	14	4	10	64	74.3
GEORGIA TECH	02/28/19	69-56	W	27-61	.443	8-17	.471	7-14	.500	15	29	44	42.5	10	13	18	7	6	69	74.1
Miami		2224		801-1777	.451	215-586	.367	407-602	.676	408	866	1274	42.5	513	465	479	116	209	2224	74.1
Opponents		1879		674-1877	.359	209-692	.302	322-454	.709	396	653	1049	35.0	560	381	424	87	216	1879	62.6

Games played: 30 Points/game: 74.1 FG Pct: 45.1 3FG Pct: 36.7 FT Pct: 67.6

Rebounds/game: 42.5 Assists/game: 15.5 Turnovers/game: 16.0 Assist/turnover ratio: 1.0 Steals/game: 7.0 Blocks/game: 3.9



# Miami Combined Team Statistics (as of Feb 28, 2019) Conference games only

RECORD:	OVERALL	HOME	AWAY	NEUTRAL
ALL GAMES	12-3	7-1	5-2	0-0
CONFERENCE	12-3	7-1	5-2	0-0
NON-CONFERENCE	0-0	0-0	0-0	0-0

					Total		3-Poi	nt	F-Thro	W		Rebou	ınds									
##	Player	gp-gs	min	avg	fg-fga	fg%	3fg-fga	3fg%	ft-fta	ft%	off	def	tot	avg	pf	dq	а	to	blk	stl	pts	avg
32	Beatrice Mompremier	14-14	442	31.6	95-179	.531	0-2	.000	53-86	.616	59	114	173	12.4	35	0	7	40	12	9	243	17.4
05	Mykea Gray	15-15	467	31.1	67-165	.406	33-86	.384	63-84	.750	3	33	36	2.4	33	0	32	50	0	25	230	15.3
21	Emese Hof	15-15	437	29.1	79-149	.530	0-0	.000	52-72	.722	43	74	117	7.8	40	0	29	33	32	12	210	14.0
01	Laura Cornelius	15-15	482	32.1	41-114	.360	13-51	.255	41-47	.872	4	57	61	4.1	30	0	62	43	2	17	136	9.1
20	Kelsey Marshall	15-5	331	22.1	30-89	.337	27-69	.391	7-11	.636	1	26	27	1.8	32	0	18	26	4	13	94	6.3
03	Endia Banks	15-10	323	21.5	17-65	.262	4-16	.250	5-5	1.000	17	43	60	4.0	21	0	23	22	0	4	43	2.9
13	Taylor Mason	15-0	207	13.8	9-30	.300	3-9	.333	13-19	.684	8	15	23	1.5	23	0	15	15	1	2	34	2.3
12	Sarah Mortensen	15-0	118	7.9	9-30	.300	8-25	.320	1-2	.500	2	3	5	0.3	14	0	3	3	1	4	27	1.8
25	Khaila Prather	15-1	156	10.4	8-19	.421	0-0	.000	9-16	.563	15	21	36	2.4	24	0	4	8	3	5	25	1.7
15	Jamir Huston	8-0	31	3.9	0-5	.000	0-0	.000	2-4	.500	5	4	9	1.1	6	0	1	0	0	0	2	0.3
23	Rebecca Ripley	6-0	7	1.2	0-3	.000	0-2	.000	1-2	.500	0	2	2	0.3	1	0	0	3	0	0	1	0.2
	Team										40	34	74					10				
	Total	15	3001		355-848	.419	88-260	.338	247-348	.710	197	426	623	41.5	259	0	194	253	55	91	1045	69.7
	Opponents	15	3000		338-952	.355	87-323	.269	186-245	.759	212	332	544	36.3	295	-	189	207	56	107	949	63.3

TEAM STATISTICS	UM	OPP
SCORING	1045	949
Points per game	69.7	63.3
Scoring margin	+6.4	-
FIELD GOALS-ATT	355-848	338-952
Field goal pct	.419	.355
3 POINT FG-ATT	88-260	87-323
3-point FG pct	.338	.269
3-pt FG made per game	5.9	5.8
FREE THROWS-ATT	247-348	186-245
Free throw pct	.710	.759
F-Throws made per game	16.5	12.4
REBOUNDS	623	544
Rebounds per game	41.5	36.3
Rebounding margin	+5.3	-
ASSISTS	194	189
Assists per game	12.9	12.6
TURNOVERS	253	207
Turnovers per game	16.9	13.8
Turnover margin	-3.1	-
Assist/turnover ratio	0.8	0.9
STEALS	91	107
Steals per game	6.1	7.1
BLOCKS	55	56
Blocks per game	3.7	3.7
ATTENDANCE	12532	26171
Home games-Avg/Game	8-1566	7-3739
Neutral site-Avg/Game	-	0-0

Score by Periods	1st	2nd	3rd	4th	Totals
Miami	273	220	257	295	1045
Opponents	238	199	236	276	949

	Date	Opponent		Score	Λ ++
_	Date	Opponent		3001E	Att.
*	01/03/19	RV/#25 VIRGINIA TECH	W	68-61	961
*	01/06/19	at Wake Forest	W	72-57	704
*	01/10/19	CLEMSON	L	67-76	2490
*	01/17/19	at Duke	W	58-50	3664
*	01/20/19	NORTH CAROLINA	W	76-68	1560
*	01/23/19	at #13/14 Syracuse	W	84-71	1332
*	01/27/19	BOSTON COLLEGE	W	76-73	1108
*	01/31/19	at #24/21 Florida State	L	58-62	3570
*	02/03/19	VIRGINIA	W	72-59	1059
*	02/07/19	#4 NOTRE DAME	W	72-65	1864
*	02/10/19	at Pittsburgh	W	65-51	2495
*	02/17/19	at #2 Louisville	W	79-73	12193
*	02/21/19	at Virginia Tech	L	65-73	2213
*	02/24/19	#22/20 FLORIDA STATE	W	64-54	2339
*	02/28/19	GEORGIA TECH	W	69-56	1151

<sup>\* =</sup> Conference game

<sup>&</sup>amp; = Preseason WNIT (Coral Gables, Fla.)

<sup>\$ =</sup> Preseason WNIT Championship (Ames, Iowa)

<sup># =</sup> Miami Thanksgiving Classic (Coral Gables, Fla.) + = ACC/Big Ten Challege (West Lafayette, Ind.)

<sup>@ =</sup> Florida Sunshine Classic (Winter Park, Fla.)

<sup>% =</sup> Miami Holiday Classic (Coral Gables, Fla.)



# Miami Combined Team Statistics (as of Feb 28, 2019) All games

RECORD:	OVERALL	HOME	AWAY	NEUTRAL
ALL GAMES	24-6	16-2	6-4	2-0
CONFERENCE	12-3	7-1	5-2	0-0
NON-CONFERENCE	12-3	9-1	1-2	2-0

					Total		3-Poir	nt	F-Thro	W		Rebou	ınds									
##	Player	gp-gs	min	avg	fg-fga	fg%	3fg-fga	3fg%	ft-fta	ft%	off	def	tot	avg	pf	dq	а	to	blk	stl	pts	avg
32	Beatrice Mompremier	29-28	842	29.0	195-363	.537	1-3	.333	90-158	.570	112	230	342	11.8	65	0	26	80	26	28	481	16.6
21	Emese Hof	30-30	840	28.0	169-290	.583	0-0	.000	80-116	.690	100	150	250	8.3	75	0	55	68	63	22	418	13.9
05	Mykea Gray	30-30	829	27.6	124-298	.416	58-156	.372	83-109	.761	6	55	61	2.0	62	0	70	84	0	39	389	13.0
01	Laura Cornelius	30-30	917	30.6	91-221	.412	45-119	.378	72-83	.867	13	91	104	3.5	59	0	127	77	3	36	299	10.0
20	Kelsey Marshall	30-20	712	23.7	87-224	.388	61-159	.384	11-18	.611	5	64	69	2.3	60	1	54	46	5	26	246	8.2
03	Endia Banks	30-10	626	20.9	42-127	.331	11-39	.282	11-19	.579	26	80	106	3.5	40	0	64	39	3	16	106	3.5
12	Sarah Mortensen	30-1	327	10.9	34-85	.400	29-69	.420	3-8	.375	11	32	43	1.4	47	1	15	11	3	11	100	3.3
13	Taylor Mason	30-0	501	16.7	27-90	.300	6-31	.194	33-44	.750	20	40	60	2.0	42	0	39	31	1	11	93	3.1
25	Khaila Prather	17-1	182	10.7	13-28	.464	0-0	.000	9-18	.500	17	22	39	2.3	26	0	5	9	5	6	35	2.1
15	Jamir Huston	22-0	175	8.0	15-37	.405	0-0	.000	12-25	.480	20	25	45	2.0	30	0	9	15	7	13	42	1.9
23	Rebecca Ripley	15-0	50	3.3	4-14	.286	4-10	.400	3-4	.750	1	5	6	0.4	7	0	1	7	0	1	15	1.0
	Team										77	72	149					12				
	Total	30	6001		801-1777	.451	215-586	.367	407-602	.676	408	866	1274	42.5	513	2	465	479	116	209	2224	74.1
	Opponents	30	6000		674-1877	.359	209-692	.302	322-454	.709	396	653	1049	35.0	560	-	381	424	87	216	1879	62.6

TEAM STATISTICS	UM	OPP
SCORING	2224	1879
Points per game	74.1	62.6
Scoring margin	+11.5	-
FIELD GOALS-ATT	801-1777	674-1877
Field goal pct	.451	.359
3 POINT FG-ATT	215-586	209-692
3-point FG pct	.367	.302
3-pt FG made per game	7.2	7.0
FREE THROWS-ATT	407-602	322-454
Free throw pct	.676	.709
F-Throws made per game	13.6	10.7
REBOUNDS	1274	1049
Rebounds per game	42.5	35.0
Rebounding margin	+7.5	-
ASSISTS	465	381
Assists per game	15.5	12.7
TURNOVERS	479	424
Turnovers per game	16.0	14.1
Turnover margin	-1.8	-
Assist/turnover ratio	1.0	0.9
STEALS	209	216
Steals per game	7.0	7.2
BLOCKS	116	87
Blocks per game	3.9	2.9
ATTENDANCE	23134	43622
Home games-Avg/Game	18-1285	10-4275
Neutral site-Avg/Game	-	2-434
Coore by Darlada 1et	Ond Ord 1	th Tatala
Score by Periods 1st	2nd 3rd 4	th Totals

Score by Periods	1st	2nd	3rd	4th	Totals
Miami	575	504	566	579	2224
Opponents	455	424	469	531	1879

_	Date	Opponent		Score	Att.
	11/06/18	at FIU	W	94-43	687
&	11/09/18	STEPHEN F. AUSTIN	W	81-60	3079
&	11/11/18	HARTFORD	W	75-62	783
&	11/15/18	#19 MARQUETTE	W	63-55	855
\$	11/18/18	at Iowa State	L	52-75	10064
#	11/23/18	NEBRASKA	W	82-68	730
#	11/25/18	TEMPLE	W	73-61	718
+	11/29/18	at Purdue	L	63-74	5831
	12/02/18	COLORADO	W	73-58	896
	12/09/18	NEW ORLEANS	W	78-38	766
	12/16/18	MARYLAND EASTERN SHORE	W	71-53	1069
@	12/20/18	vs Vanderbilt	W	90-65	397
@	12/21/18	vs Alabama	W	101-74	472
%	12/28/18	FLORIDA A&M	W	103-54	979
%	12/30/18	CENTRAL MICHIGAN	L	80-90	727
*	01/03/19	RV/#25 VIRGINIA TECH	W	68-61	961
*	01/06/19	at Wake Forest	W	72-57	704
*	01/10/19	CLEMSON	L	67-76	2490
*	01/17/19	at Duke	W	58-50	3664
*	01/20/19	NORTH CAROLINA	W	76-68	1560
*	01/23/19	at #13/14 Syracuse	W	84-71	1332
*	01/27/19	BOSTON COLLEGE	W	76-73	1108
*	01/31/19	at #24/21 Florida State	L	58-62	3570
*	02/03/19	VIRGINIA	W	72-59	1059
*	02/07/19	#4 NOTRE DAME	W	72-65	1864
*	02/10/19	at Pittsburgh	W	65-51	2495
*	02/17/19	at #2 Louisville	W	79-73	12193
*	02/21/19	at Virginia Tech	L	65-73	2213
*	02/24/19	#22/20 FLORIDA STATE	W	64-54	2339
*	02/28/19	GEORGIA TECH	W	69-56	1151

<sup>\* =</sup> Conference game

<sup>&</sup>amp; = Preseason WNIT (Coral Gables, Fla.)

<sup>\$ =</sup> Preseason WNIT Championship (Ames, Iowa)
# = Miami Thanksgiving Classic (Coral Gables, Fla.)
+ = ACC/Big Ten Challege (West Lafayette, Ind.)

<sup>@ =</sup> Florida Sunshine Classic (Winter Park, Fla.)

<sup>% =</sup> Miami Holiday Classic (Coral Gables, Fla.)