

## 2019-20 @CANESHOOPS GAME NOTES

Miami Athletics Communications • 5821 San Amaro Drive • Coral Gables, FL 33146 • HurricaneSports.com Associate Director of Communications: Alex Schwartz • Email: alexschwartz@miami.edu • Phone: 609-802-3674/305-284-3249 Twitter: @CanesHoops | Instagram: @CanesHoops | Facebook: /CanesHoops

#### **SHARPSHOOTER**

DJ Vasiljevic is one of seven Hurricanes with at least 200 made 3-pointers and one of four with 100-plus in ACC action.

#### **FEW FAMILIAR FACES**

Only three (3) Hurricanes–Chris Lykes, DJ Vasiljevic and Sam Waardenburg–played in at least 17 games for Miami last year.

#### **CRASHING THE GLASS**

Sam Waardenburg had 11 boards, his first double-digit total versus Florida Atlantic and missed a double-double by a point.

#### **BIG MAN'S BIG GAME**

Rodney Miller, Jr., had 12 points on 5-of-6 shooting in the win over Florida Atlantic to log his first double-digit scoring output.

**14.6** Miami finished the 2018-19 season averaging **14.6** personal fouls per game, good for the eighth-fewest in the country.

#### **DYNAMIC DUO**

At 28.0 points per game, Chris Lykes (16.2) and DJ Vasiljevic (11.8) form the ACC's top returning pair of active players.

#### **FOND FAREWELL**

Miami lost three double-digit scorers from 2018-19, as Ebuka lzundu, Zach Johnson and Anthony Lawrence II combined to average 35.3 points, good for 49.2 percent of the team's total. 35.3

#### **IDENTICAL OUTPUTS**

Miami tallied 74 points in its first two games, the first time it had equal totals consecutively since 11/28/18 and 12/1/18 (54).

### **WINNING WAYS**

With a **646**-432 career record, Jim Larrañaga ranks No. 10 in victories among active DI coaches and places No. 41 all-time (min. 10 years at DI school). *More on pages 8-9* 

## 2019-20 SCHEDULE

DATE	OPPONENT	TIME/SCORE (TV)
OCT. 30	FLAGLER (EXHIB.)	W, 86-65 (ACCNX)
NOV. 5	#5 LOUISVILLE*	L, 87-74 (ACCN)
NOV. 8	FLORIDA ATLANTIC	W, 74-60 (RSN)
Nov. 12	at UCF	9 p.m. (CBSSN)
NOV. 16	QUINNIPIAC	2 p.m. (ACCNX)
Nov. 21	vs. Missouri State^	11:30 a.m. (ESPN2/U)
Nov. 22	vs. Florida/St. Joseph's^	TBD (ESPN2/U)
Nov. 24	vs. TBD^	TBD (ESPN2/U/N)
Dec. 2	at Illinois+	7 p.m. (ESPN2)
DEC. 14	ALABAMA A&M	2 p.m. (ACCN)
Dec. 17	vs. Temple&	9:30 p.m. (ESPNU)
DEC. 21	COPPIN STATE	2 p.m. (ACCN)
Dec. 31	at Clemson*	4 p.m. (ACCN)
JAN. 4	DUKE*	3 p.m. / 8 p.m. (ESPN)
Jan. 7	at Louisville*	7 p.m. (ESPN/2/U/ACCN)
JAN. 12	PITTSBURGH*	6 p.m. (ACCN)
Jan. 15	at NC State*	7 p.m. (RSN)
JAN. 18	FLORIDA STATE*	12 p.m. (ACCN)
Jan. 21	at Duke*	9 p.m. (ESPN)
Jan. 25	at North Carolina*	12 p.m. (ESPN/2/U/ACCN)
JAN. 28	VIRGINIA TECH*	8 p.m. (ACCN)
Feb. 2	at Pittsburgh*	12 p.m. (ACCN)
FEB. 5	NC STATE*	8:30 p.m. (ACCN)
Feb. 8	at Florida State*	12 p.m. (ACCN)
FEB. 12	BOSTON COLLEGE*	7 p.m. (RSN)
FEB. 15	WAKE FOREST*	2 p.m. (RSN)
Feb. 19	at Virginia Tech*	9 p.m. (RSN)
Feb. 23	at Notre Dame*	6 p.m. (ACCN)
Feb. 29	at Georgia Tech*	6 p.m. / 8 p.m. (ACCN)
MARCH 4	VIRGINIA*	9 p.m. (ACCN)
MARCH 7	SYRACUSE*	2 p.m. / 4 p.m. (ACCN)
March 10-14	ACC Tournament (Greensboro, N	N.C.) TBD (ESPN/2/ACCN)

BOLD CAPS - home game, played at the Watsco Center in Coral Gables, Fla.

- ACC game
- ^ Charleston Classic (Charleston, S.C.)
- Big Ten/ACC Challenge (Champaign, III.)
- & Air Force Reserve Basketball Hall of Fame Invitational (Brooklyn, N.Y.)

All times Eastern and subject to change

## **GAME 3** | NOV. 12, 2019 • 9 P.M. ET • ORLANDO, FLA.



## MIAMI HURRICANES (1-1, 0-1 ACC)

Head Coach: Jim Larrañaga (Providence, 1971)

Record at UM: 176-98 (ninth season), Career Record: 646-432 (36th season)



## **UCF KNIGHTS** (1-0, 0-0 AAC)

Head Coach: Johnny Dawkins (Duke, 1986)

Record at UCF: 68-34 (fourth season), Career Record: 224-149 (12th season)

#### **SERIES HISTORY**

All-Time: 7-2 (7-2 since rebirth) | Home: 4-1 | Away: 3-0 | Neutral: 0-1 | Coach L: 1-1 (1-1 at Miami) Last Meeting: 63-58 home loss (Nov. 21, 2013) | First Meeting: 64-54 home win (Nov. 28, 1986)

#### **BROADCAST INFORMATION**

CBS Sports Network • Play-by-Play: Jason Horowitz • Color: Bob Wenzel | http://bit.ly/2X34KYF WQAM 560 AM • Joe Zagacki | WQAM.Radio.com

## **NEWS & NOTES**

#### **SUNSHINE STATE SUCCESS**

Miami is 147-46 (.762) all-time against the 10 non-Power Five schools in Florida, including 44-28 (.611) on the road, with 33 of the total defeats and 20 of the road losses coming against Stetson prior to 1972. Since Miami's program rebirth in 1985-86, the Hurricanes are 81-7 (.920) against those 10 programs, including 16-4 (.800) on the road. Jim Larrañaga is 13-2 (.867) at Miami in such contests, with a 2-1 mark on the road.

Jim Larrañaga ranks second at Miami with 176 victories and third with a .642 winning percentage. His six 20-win seasons at The U are the most of any coach and a third of the program's total. Coach L has also led Miami to all three of its 25-win campaigns, two of its three Sweet 16 berths and half of its eight NCAA Tournament trips.

#### THE U TO THE LEAGUE

Miami is one of nine schools—just two are in the ACC—with at least one player selected in the NBA Draft each of the last three years, along with Duke, Kentucky, Michigan, Oregon, Purdue, Texas, UCLA and Villanova. Miami is also one of 11 schools with at least four total players picked in the NBA Draft over the past three years, joining Duke, Florida State, Gonzaga, Kentucky, Michigan, North Carolina, Oregon, UCLA, Villanova and Virginia. The Hurricanes are one of only seven teams on both of those lists. More information can be found on page five.

The Hurricanes have three scholarship freshmen on the roster in guard Harlond Beverly (No. 54 in 247Sports' Composite rankings), forward Anthony Walker (No. 225) and guard Isaiah Wong (No. 79). The group placed No. 30 nationally in 247 Sports' Composite rankings, including third among three-player classes and sixth in the ACC.

#### **STREAK SNAPPED**

Miami, Duke, North Carolina and Virginia were the only schools in the ACC to record 10-plus league victories each year from 2014-15 through 2017-18. The Hurricanes failed to reach that mark in 2018-19 after playing with just seven scholarship players—four of whom averaged over 30 minutes per game—for the final 24 outings of the year.

The Knights, 1-0 thus far, were picked ninth in the AAC preseason poll after going 24-9 (13-5) and reaching the NCAA Tournament Round of 32 last year. Redshirt junior forward Collin Smith's is UCF's top returnee in nearly every category.

### PROJECTED STARTERS

**CHRIS LYKES** Jr. | G | 5-7 | 165 Mitchellville, Md.

2018-19: 16.2 ppg, 2.7 rpg, 3.2 apg

**DEJAN "DJ" VASILJEVIC** Sr. | G | 6-3 | 190 Melbourne, Australia 2018-19: 11.8 ppg, 4.5 rpg, 1.2 apg

RODNEY MILLER, JR. RJr. | C | 7-0 | 238 Laurelton, N.Y. Did not play in 2018-19

SAM WAARDENBURG RJr. | F | 6-10 | 215 Auckland, New Zealand 2018-19: 5.3 ppg, 3.5 rpg, 1.2 apg

KAMERON McGUSTY RJr. | G | 6-5 | 192 Katy, Texas Did not play in 2018-19



**CAREER HIGHS** Pts: 28 Stl: 3 Reb: 6 Ast: 9

**NOTES** ACC's second-leading returning scorer (16.2 Blk: 1 ppg); Preseason Min: 41 Second Team All-ACC

**CAREER HIGHS** Pts: 22 Stl: 4 Reb: 10 Blk: 1 Ast: 5 Min: 40

NOTES Led ACC in 3P% in 2017-18 (41.1%); Topeight all-time at Miami in 3PM and 3PA

Pts: 12 Stl: 2 Reb: 9 Blk: 1 Ast: 2 Min: 32

**CAREER HIGHS** 

**CAREER HIGHS** 

NOTES Redshirted in 2018-19; Played 109 total minutes in first two seasons at Miami

Stl: 3 Pts: 14 Reb: 9 Blk: 2 Ast: 5 Min: 37 Only player from New Zealand in the ACC: Career 3-point mark of 38.4%



CAREER HIGHS Pts: 22 Stl: 5 Reb: 7 Blk: 2 Ast: 3 Min: 44 **NOTES** Averaged 9.4 ppg in two seasons at Oklahoma; Redshirted

## ROSTER BREAKDOWN

NO.	NAME	POS	HT	WT	CL	HOMETOWN / LAST SCHOOL
)	Chris Lykes	G	5-7	165	Jr.	Mitchellville, Md. / Gonzaga College HS (D.C.)
1	Dejan "DJ" Vasiljevic	G	6-3	193	Sr.	Melbourne, Australia / Australian Institute of Sport
2	Isaiah Wong	G	6-3	170	Fr.	Piscataway, N.J. / Monsignor Bonner (Pa.)
}	Nysier Brooks	С	6-11	245	Sr.	Philadelphia, Pa. / Cincinnati / Advanced Prep International (Texas)
	Keith Stone	F	6-8	244	RSr.	Deerfield Beach, Fla. / Florida / Zion Lutheran
	Harlond Beverly	G	6-4	186	Fr.	Detroit, Mich. / Montverde Academy (Fla.)
1	Anthony Walker	F	6-9	208	Fr.	Baltimore, Md. / Brewster Academy (N.H.)
3	Filippos Gkogkos	G	6-3	190	Fr.	Athens, Greece / International School of Bucharest (Romania)
4	Rodney Miller, Jr.	С	7-0	238	RJr.	Laurelton, N.Y. / Oak Hill Academy (Va.)
5	Willie Herenton	G	6-1	173	Jr.	Lincolnshire, III. / Adlai Stevenson
1	Sam Waardenburg	F	6-10	215	RJr.	Auckland, New Zealand / Rangitoto College
2	Deng Gak	F	6-10	222	RSo.	Sydney, Australia / Blair Academy (N.J.)
3	Kameron McGusty	G	6-5	192	RJr.	Katy, Texas / Oklahoma / Sunrise Christian Academy (Kan.)
LPHAI	BETICAL ROSTER					
10.	NAME	POS	HT	WT	CL	HOMETOWN / LAST SCHOOL
	Harlond Beverly	G	6-4	186	Fr.	Detroit, Mich. / Montverde Academy (Fla.)
			0.44	045	•	DUILLILL DO LOS SERVICIONES DE LA CONTRACTOR DE LA CONTRA
	Nysier Brooks	С	6-11	245	Sr.	Philadelphia, Pa. / Cincinnati / Advanced Prep International (Texas)
	Nysier Brooks Deng Gak	C F	6-11 6-10	245	Sr. RSo.	Sydney, Australia / Blair Academy (N.J.)
2	,					
2	Deng Gak	F	6-10	222	RSo.	Sydney, Australia / Blair Academy (N.J.)
2 3 5	Deng Gak Filippos Gkogkos	F G	6-10 6-3	222 193	RSo. Fr.	Sydney, Australia / Blair Academy (N.J.) Athens, Greece / International School of Bucharest (Romania)
2 3 5	Deng Gak Filippos Gkogkos Willie Herenton	F G G	6-10 6-3 6-1	222 193 173	RSo. Fr. Jr.	Sydney, Australia / Blair Academy (N.J.) Athens, Greece / International School of Bucharest (Romania) Lincolnshire, Ill. / Adlai Stevenson
3 5 3	Deng Gak Filippos Gkogkos Willie Herenton Chris Lykes	F G G	6-10 6-3 6-1 5-7	222 193 173 165	RSo. Fr. Jr. Jr.	Sydney, Australia / Blair Academy (N.J.) Athens, Greece / International School of Bucharest (Romania) Lincolnshire, Ill. / Adlai Stevenson Mitchellville, Md. / Gonzaga College HS (D.C.)
2 3 5	Deng Gak Filippos Gkogkos Willie Herenton Chris Lykes Kameron McGusty	F G G G	6-10 6-3 6-1 5-7 6-5	222 193 173 165 192	RSo. Fr. Jr. Jr. RJr.	Sydney, Australia / Blair Academy (N.J.) Athens, Greece / International School of Bucharest (Romania) Lincolnshire, Ill. / Adlai Stevenson Mitchellville, Md. / Gonzaga College HS (D.C.) Katy, Texas / Oklahoma / Sunrise Christian Academy (Kan.)
13 15 )	Deng Gak Filippos Gkogkos Willie Herenton Chris Lykes Kameron McGusty Rodney Miller, Jr.	F G G G C	6-10 6-3 6-1 5-7 6-5 7-0	222 193 173 165 192 238	RSo. Fr. Jr. Jr. RJr. RJr.	Sydney, Australia / Blair Academy (N.J.) Athens, Greece / International School of Bucharest (Romania) Lincolnshire, Ill. / Adlai Stevenson Mitchellville, Md. / Gonzaga College HS (D.C.) Katy, Texas / Oklahoma / Sunrise Christian Academy (Kan.) Laurelton, N.Y. / Oak Hill Academy (Va.)
3 22 13 15 0 23 14 4 1	Deng Gak Filippos Gkogkos Willie Herenton Chris Lykes Kameron McGusty Rodney Miller, Jr. Keith Stone	F G G G C F	6-10 6-3 6-1 5-7 6-5 7-0 6-8	222 193 173 165 192 238 244	RSo. Fr. Jr. Jr. RJr. RJr. RSr.	Sydney, Australia / Blair Academy (N.J.) Athens, Greece / International School of Bucharest (Romania) Lincolnshire, Ill. / Adlai Stevenson Mitchellville, Md. / Gonzaga College HS (D.C.) Katy, Texas / Oklahoma / Sunrise Christian Academy (Kan.) Laurelton, N.Y. / Oak Hill Academy (Va.) Deerfield Beach, Fla. / Florida / Zion Lutheran
22  3  5  0  23  4	Deng Gak Filippos Gkogkos Willie Herenton Chris Lykes Kameron McGusty Rodney Miller, Jr. Keith Stone Dejan "DJ" Vasiljevic	F G G G C F G	6-10 6-3 6-1 5-7 6-5 7-0 6-8 6-3	222 193 173 165 192 238 244 190	RSo. Fr. Jr. Jr. RJr. RJr. RSr.	Sydney, Australia / Blair Academy (N.J.) Athens, Greece / International School of Bucharest (Romania) Lincolnshire, Ill. / Adlai Stevenson Mitchellville, Md. / Gonzaga College HS (D.C.) Katy, Texas / Oklahoma / Sunrise Christian Academy (Kan.) Laurelton, N.Y. / Oak Hill Academy (Va.) Deerfield Beach, Fla. / Florida / Zion Lutheran Melbourne, Australia / Australian Institute of Sport

#### **COACHES & STAFF**

Head Coach: Jim Larrañaga (Providence '71, ninth season)

Associate Head Coach: Chris Caputo (Westfield State [Mass.] '02, ninth season) Assistant Coach: Adam Fisher (Penn State '06, seventh season, fifth as AC)

Assistant Coach: Bill Courtney (Bucknell '92, first season)

Director of Basketball Operations: Lamont Franklin (UNC Wilmington '97, third season) Associate Director of Basketball Operations: Jeff Dyer (Delaware '14, third season)

Athletic Trainer: Cory Kaplan (Florida '14, first season)

Strength & Conditioning Coach: Phil Baier (Springfield [Mass.] '13, first season)

## RETURNERS (7)

Chris Lykes\* Dejan "DJ" Vasiljevic\* No 1 Rodney Miller, Jr.+ No. 14 No. 15 Willie Herenton No. 21 Sam Waardenburg No. 22 Deng Gak Kameron McGusty+ No. 23

## **NEWCOMERS (6)**

No. 2 Isaiah Wong No. 3 Nysier Brooks<sup>^</sup> No. 4 Keith Stone No. 5 Harlond Beverly No. 11 Anthony Walker No. 13 Filippos Gkogkos

## FRESHMEN (4)

Isaiah Wong Harlond Beverly No 5 No. 11 Anthony Walker No. 13 Filippos Gkogkos

## SOPHOMORES (1)

No. 22 Deng Gak (RS)

## JUNIORS (5)

Chris Lykes Rodney Miller, Jr. (RS) No. 14 Willie Herenton Sam Waardenburg (RS) No. 21 No. 23 Kameron McGusty (RS)

## SENIORS (3)

Dejan "DJ" Vasiljevic No 1 No. 3 Nysier Brooks<sup>^</sup> No. 4 Keith Stone (RS)

## PRONUNCIATION GUIDE

Jim Larrañaga: Lare-Uh-NAY-Guh Chris Caputo: Kuh-PEW-Toe Phil Baier: BUY-er

Nysier Brooks: Nah-SEER Deng Gak: GACK Filippos Gkogkos: Fili-EEP-Ose GO-Gose

## BY STATE/COUNTRY

#### MARYLAND (2)

No. 0 Chris Lykes No. 11 Anthony Walker

AUSTRALIA (2) No. 1 Dejan "DJ" Vasiljevic No. 22 Deng Gak

## FLORIDA (1)

No. 4 Keith Stone

### ILLINOIS (1)

No. 15 Willie Herenton

## MICHIGAN (1)

No. 5 Harlond Beverly

#### **NEW JERSEY (1)**

No. 2 Isaiah Wong

#### **NEW YORK (1)**

No. 14 Rodney Miller, Jr.

### PENNSYLVANIA (1)

Nysier Brooks

### TEXAS (1)

No. 23 Kameron McGusty

#### GREECE (1)

No. 13 Filippos Gkogkos

## **NEW ZEALAND (1)**

No. 21 Sam Waardenburg

Willie Herenton: HEHR-In-Ton

Dejan Vasiljevic: DAY-On Vuh-SEE-Luh-Vitch Sam Waardenburg: WAR-Din-Berg

<sup>\*</sup> returning starter

<sup>+</sup> redshirted last season

<sup>^</sup> redshirting in 2019-20

## **PLAYER SPOTLIGHTS**




#0 CHRIS LYKES Jr. • G • 5-7 • 165 Mitchellville, Md.

	GP-GS	PPG	RPG	APG	MPG
2019-20	2-2	16.5	2.0	3.5	30.0
CAREER	66-44	13.0	2.0	2.8	27.8



#3 NYSIER BROOKS Sr. • C • 6-11 • 245 Philadelphia, Pa.

	GP-GS	PPG	RPG	APG	MPG
2019-20	-	-	-	-	-
CAREER	103-37	4.4	4.9	0.2	13.8



#11 ANTHONY WALKER
Fr. • F • 6-9 • 208
Baltimore, Md.

	GP-GS	PPG	RPG	APG	MPG
2019-20	2-0	6.5	3.5	0.5	15.0
CAREER	2-0	6.5	3.5	0.5	15.0



#15 WILLIE HERENTON
Jr. • G • 6-1 • 173
Lincolnshire, III.

	GP-GS	PPG	RPG	APG	MPG
2019-20	-	-	-	-	-
CAREER	16-0	0.9	0.1	0.0	1.9



#1 DEJAN "DJ" VASILJEVIC Sr. • G • 6-3 • 190 Melbourne, Australia

	GP-GS	PPG	RPG	APG	MPG
2019-20	2-2	12.0	3.5	2.0	29.5
CAREER	99-47	8.9	2.8	0.7	24.2




#4 KEITH STONE RSr. • F • 6-8 • 244 Deerfield Beach, Fla.

	GP-GS	PPG	RPG	APG	MPG
2019-20	-	-	-	-	-
CAREER	85-39	6.2	3.4	0.6	18.3



#13 FILIPPOS GKOGKOS
Fr. • G • 6-3 • 193
Athens, Greece

	GP-GS	PPG	RPG	APG	MPG
2019-20	-	-	-	-	-
CAREER	-	-		-	-



#21 SAM WAARDENBURG

RJr. • F • 6-10 • 215

Auckland, New Zealand

	GP-GS	PPG	RPG	APG	MPG
2019-20	2-2	5.5	7.5	1.5	26.0
CAREER	55-13	4.5	3.4	1.1	21.1



#22 DENG GAK RSo. • F • 6-10 • 222 Sydney, Australia

	GP-GS	PPG	RPG	APG	MPG
2019-20	2-0	0.0	1.0	0.0	7.5
CAREER	10-1	2.0	3.5	0.5	13.2



#2 ISAIAH WONG Fr. • G • 6-3 • 172 Piscataway, N.J.

	GP-GS	PPG	RPG	APG	MPG
2019-20	2-0	3.0	1.5	0.0	15.0
CAREER	2-0	3.0	1.5	0.0	15.0



#5 HARLOND BEVERLY Fr. • G • 6-4 • 186 Detroit, Mich.

	GP-GS	PPG	RPG	APG	MPG
2019-20	2-0	11.5	2.0	3.0	25.0
CAREER	2-0	11.5	2.0	3.0	25.0



#14 RODNEY MILLER, JR. RJr. • C • 7-0 • 238 Laurelton, N.Y.

_						
		GP-GS	PPG	RPG	APG	MPG
	2019-20	2-2	9.0	7.0	1.0	26.0
	CAREER	32-2	1.6	0.9	0.1	5.0



#23 KAMERON McGUSTY

RJr. • G • 6-5 • 192

Katy, Texas

	GP-GS	PPG	RPG	APG	MPG
2019-20	2-2	10.0	2.5	1.0	26.0
CAREER	65-27	9.4	2.1	0.6	21.8



Miami Darius Rice (43), vs. Connecticut, 1/20/03 Opponent Sean Singletary (41), vs. Virginia, 3/1/08

Player Scored 35+ Points

Jack McClinton (35), vs. North Carolina, 3/15/09 Opponent Xavier Rathan-Mayes (35), vs. Florida State, 2/25/15

Player Scored 30+ Points

Bruce Brown, Jr. (30), vs. North Carolina, 1/28/17 Miami Opponent Coby White (33), at North Carolina, 2/9/19

Two Players Scored 20 Points

DJ Vasiljevic (21), Anthony Lawrence II (20), vs. Wake Forest, 3/12/19 Miami **Opponent** Chaundee Brown (23), Brandon Childress (21), at Wake Forest, 2/26/19

Three Players Scored 20+ Points

Miami Dwayne Colins (23), Brian Asbury (21), Jack McClinton (20), vs. Virginia Tech,

1/25/09

Opponent Travis Mays (40), Alvin Heggs (22), Lance Blanks (21), Texas, 2/22/89

Five (not 5+) Players Scored in Double Figures

Miami Chris Lykes (18), DJ Vasiljevic (15), Zach Johnson (12), Ebuka Izundu (10),

Sam Waardenburg (10), vs. La Salle, 11/22/18

Opponent Jordan Nwora (23), Ryan McMahon (16), Dwayne Sutton (16), Samuell

Williamson (13), Steven Enoch (11), Louisville, 11/5/19

Six (not 6+) Players Scored in Double Figures

Chris Lykes (18), Ja'Quan Newton (15), Dewan Huell (14), Lonnie Walker (13), Miami

Ebuka Izundu (12), DJ Vasiljevic (10), at North Carolina, 2/27/18

Opponent Phil Cofer (21), Braian Angola (18), CJ Walker (17), Terance Mann (14), MJ

Walker (13), Christ Koumadje (13), at Florida State, 1/27/18

Seven+ Players Scored in Double Figures

Sheldon McClellan (18), Ja'Quan Newton (15), James Palmer (14), Ebuka

Izundu (11) Angel Rodriguez (11), Ivan Cruz Uceda (10), Anthony Lawrence II

(10), vs. Mississippi State 11/19/15

Player Grabbed 15+ Rebounds

Ebuka Izundu (19), vs. Stephen F. Austin, 11/13/18 Miami

Opponent Brice Johnson (15), vs. North Carolina, 2/20/16

Player Grabbed 20+ Rebounds

Reggie Johnson (20), vs. Florida Atlantic, 3/16/11 Miami

Opponent Kelly Wise (21), vs. Memphis, 12/21/00

Two Players Grabbed 10+ Rebounds

Ebuka Izundu (14) & Anthony Lawrence II (11), vs. Pittsburgh, 3/5/19

Opponent Steven Enoch (12) & Jordan Nwora (12), vs. Louisville, 11/5/19

Three Players Grabbed 10+ Rebounds

Mark Richardson (11), Eric Brown (10), Joe Wylie (10) vs. FIU, 3/6/89

Opponent Matt Harpring (12), Dion Glover (10), Michael Maddox (10), Georgia Tech,

12/27/97

Player Had 10+ Assists

Bruce Brown, Jr. (10), vs. Gardner-Webb, 11/10/17

Opponent John Gillon (11), at Syracuse, 1/4/17

Player Had 10+ Blocks

Anthony King (10) vs. Florida Atlantic, 11/29/04 Miami

Opponent Jarvis Varnado (10), Mississippi State, 12/13/07

Player Had a Double-Double

Anthony Lawrence II (20 pts, 11 reb), vs. Wake Forest, 3/12/19 Miami

Opponent Steven Enoch (11 pts, 12 reb), vs. Louisville, 11/5/19

Jordan Nwora (23 pts, 12 reb), vs. Louisville, 11/5/19

Player Had a Triple-Double

Bruce Brown, Jr. (10 pts, 11 reb, 11 ast), vs. Gardner-Webb, 11/10/17 Miami

Opponent Brendan Haywood (18 pts, 14 reb, 10 blk), North Carolina, 12/4/00

Hit Last-Second Shot to Win

Zach Johnson, jumper with 0.4 secs remaining vs. Clemson to win, 65-64, 2/13/19 Miami

Opponent Donte Ingram, Loyola Chicago, 3-pointer at buzzer to win, 64-62, in NCAA

Tournament, 3/15/18

Two Players Had Double-Doubles

Anthony Lawrence II (27 pts, 11 reb) & Ebuka Izundu (14 pts, 14 reb), Miami

vs. Pittsburgh, 3/5/19

**Opponent** Steven Enoch (11 pts. 12 reb) & Jordan Nwora (23 pts. 12 reb), vs. Louisville.

11/5/19

Team Scored 100+ Points

105, vs. Mississippi State, 11/19/15 Miami Opponent 103. at Florida State. 1/27/18

Team Scored 90-99 Points

96. vs. Stephen F. Austin. 11/13/18 Miami

Opponent 90, at Louisville, 1/6/19

Team Scored 50 Points in a Half

53, first half, vs. Stephen F. Austin, 11/13/18

Opponent 50, second half, at Louisville, 1/6/19

Team Shot 50 Percent in Both Halves

.583 (14-24) / .500 (10-20), vs. Campbell, 12/29/18 Miami

**Opponent** .531 (17-32) / .548 (17-31), vs. Louisville, 11/5/19

Team Shot 60 Percent in a Half

.667 (16-24), first half, vs. Seton Hall, 11/25/18 Miami

Opponent .640 (16-25), second half, at North Carolina, 2/9/19

Team Shot 70 Percent in a Half

Miami .720 (18-25), second half, vs. Middle Tennessee, 12/25/17

Team Shot 60 Percent in a Game

Miami .600 (30-50), vs. Middle Tennessee, 12/25/17

**Opponent** .600 (33-55), at Florida State, 1/27/18

Team Shot Less Than 30 Percent in a Game

.293 (12-41), vs. Eastern Kentucky, 12/19/14 Miami

**Opponent** .290 (18-62), vs. South Carolina State, 12/6/16

Team Won by 50+ Points

50, vs. Nova Southeastern (108-58), 11/16/09 Miami

**Opponent** 53, vs. Notre Dame (126-73), 2/22/86

Team won by 40-49 Points

49, vs. Western Carolina (92-43), 11/11/16

**Opponent** 41, at North Carolina (105-64), 1/31/07

Team Won by 30-39 Points

36, vs. La Salle (85-49), 11/22/18 Miami

**Opponent** 30. at Duke (87-57), 3/2/19

Miami won in overtime 78-75 (OT), vs. Louisville, 1/24/18

Miami lost in overtime 88-85 (OT), at North Carolina, 2/9/19

Rankings

Miami defeated a ranked opponent 91-88, at No. 9 North Carolina, 2/27/18 Miami lost to a ranked opponent 87-74, vs. No. 5 Louisville, 11/5/19

Miami defeated a top-10 opponent

Miami lost to a top-10 opponent

91-88, at No. 9 North Carolina, 2/27/18 87-57, at No. 3 Duke, 3/2/19

Miami defeated a top-five opponent 64-61, vs. No. 3 Virginia, 2/22/16 Miami lost to a top-five opponent 87-74, vs. No. 5 Louisville, 11/5/19

THE LAST TIME A MIAMI FRESHMAN...

Scored 30 Points: Bruce Brown, Jr., (30), vs. North Carolina, 1/28/17 Scored 20+ Points: Lonnie Walker IV (23), at Florida State, 1/27/18

Perfect from Field (5+ att): Reggie Johnson (RS), 8-of-8, vs. Wake Forest, 3/11/10 Perfect from 3-Pt (3+ att): Anthony Lawrence II, 4-of-4, vs. Notre Dame, 2/3/16

10+ Rebounds: Bruce Brown, Jr., 12, vs. George Washington, 12/22/16 10+ Assists: Bruce Brown, Jr., 10, vs. South Carolina State, 12/6/16

5-9 Assists: Chris Lykes, 5, vs. Pittsburgh, 1/31/18 5+ Steals: Shane Larkin, 6, vs. North Carolina, 1/10/12 4+ Blocks: Raphael Akpejiori, 4, McNeese State, 11/24/10

Double-Double: Bruce Brown, Jr. (14 pts, 12 reb), vs. George Washington, 12/22/16 Triple-Double: Bruce Brown, Jr. (11 pts, 11 reb, 10 ast), vs. South Carolina State, 12/6/16

**@CANESHOOPS GAME 3** 

## **UPCOMING CAREER MILESTONES**

**Chris Lykes** is three steals away from 75 ... **Kameron McGusty** is one made 3-pointer away from 75 ... **DJ Vasiljevic** one game played away from 100, four steals from 50 and 14 points from 900 ... **Sam Waardenburg** is three made free throws away from 50 and 13 rebounds from 200.

## STARTING LINEUPS

Miami has used just one starting lineup thus far in 2019-20.

~ Lykes/McGusty/Miller/Vasiljevic/Waardenburg: 2x, 1-1 record, most recent: 11/8/19

## **EXCEEDING EXPECTATIONS**

In seven of Jim Larrañaga's eight seasons at Miami, the Hurricanes have finished higher in the final ACC standings than they were picked in the preseason poll.

Year	Pre	Final	Margin
2011-12	5th	t-4th	+1
2012-13	5th	1st	+4
2013-14	12th	10th	+2
2014-15	10th	t-6th	+4
2015-16	5th	t-2nd	+3
2016-17	9th	t-7th	+2
2017-18	4th	t-3rd	+1
2018-19	10th	t-11th	-1

### BEATING THE BLUE BLOODS

During Jim Larrañaga's eight seasons at Miami, the Hurricanes have an 11-13 combined record against Duke (5-5) and North Carolina (6-8), tied for the most wins by any school against those two programs since 2011-12. They defeated at least one of those two schools in each of Coach L's first seven years, topping both in 2012-13 (four total wins) and 2016-17 (two). Prior to Jim Larrañaga's arrival, Miami was 4-31 all-time against the Blue Devils and Tar Heels. Miami is the only team in the country with five road wins against those two schools since 2011-12 (only other school school, Duke, has four). The Hurricanes are also the only school with at least five victories by double digits, posting six. In addition, Miami is the lone team with at least three triumphs by 15-plus, owning four, and the only one with two decisions by 20-plus. Duke's most lopsided loss of the last eight years is to Miami (90-63 on 1/23/13) and North Carolina's second-most lopsded loss of that stretch is to the Hurricanes (87-61 on 2/9/13).

### QUITE THE COACH

Jim Larrañaga ranks No. 16 all-time in ACC victories (regular season and ACC Tournament) with 89, including fifth among active coaches. Coach L also places No. 21 all-time in total victories while serving as an ACC coach with 176. That figure is good for sixth among active coaches and fifth among active ACC coaches. In addition, Larrañaga is one of 17 coaches with 100-plus wins at three Division I schools and one of just four such active coaches, alongside Nevada's Steve Alford, Kentucky's John Calipari and Oklahoma's Lon Kruger.

### **HEART OVER HEIGHT**

Chris Lykes is one of just 13 recruited scholarship players under 6'0 at a high-major program (ACC, Big 12, BIG EAST, Big Ten, Pac-12 and SEC), five of whom are in the ACC. Only 10 of them are competing in 2019-20 and just nine began college at a high-major school. Standing 5'7, Lykes is the shortest of the bunch, with 5'9 Kihei Clark of Virginia the lone other one under 5'10. At 16.2 points per game, Lykes was the second-leading scorer in 2018-19 of high-major players under 6'0, trailing only 5'11 Markus Howard of Marquette (25.0), and No. 12 among all DI players under 6'0. Of the six high-major starters under 6'0 last season, Lykes and Howard are the lone returnees.

### THE U TO THE LEAGUE (CONTINUED FROM PAGE 1).

Four Hurricanes have been selected in the NBA Draft over the past three years. In 2017, Davon Reed went No. 32 to the Phoenix Suns. In 2018–the third time Miami has had two players picked (1968 and 1970)–Lonnie Walker went No. 18 to the San Antonio Sputs and Bruce Brown, Jr., went No. 42 to the Detroit Pistons. Finally, in 2019, Dewan Hernandez went No. 59 to the Toronto Raptors, the reigning NBA champion.

## MIAMI'S RECORD WHEN...

	2019-2	0	Larrañ	202
Record	2019-2 All	ACC	At UM	aya ACC
All games	1-1	0-1	176-98	80-63
Home	1-1	0-1	100-31	49-23
Away Neutral	_	_	<b>48-46</b> 29-21	31-40 -
November	_ 1-1	0-1	41-12	0-1
December	-	-	36-12	2-1
January	-	-	31-29	29-29
February	-	-	41-25	41-25
March April	_	_	27-19 0-1	9-7 0-0
7 (511)			0 1	0 0
vs. Top-10 opponents	0-1	0-1	8-19	7-16
vs. Top-25 (includes Top-10)	0-1	0-1	19-46	13-35
vs. RV opponents (either poll) vs. Teams over .500 on gameday	1-0	_	<b>15-8</b> 110-87	8-4 58-55
vs. Teams under .500 on gameday	_	_	40-8	17-7
vs. Teams at .500 on gameday	0-1	0-1	22-3	5-1
While UM in Top 25	-	-	58-25	29-17
While UM is RV (only)	-	-	50-18	20-9
Leading at halftime	1-0	_	132-21	56-17
Trailing at halftime	0-1	0-1	35-69	20-41
Tied at halftime	-	-	9-8	3-5
In overtime games Single overtime	_	_	8-8 <b>5-7</b>	5-4 3-3
Double overtime	_	_	3-1	3-3 2-1
Leading w/2:00 left in regulation	1-0	_	162-11	72-6
Trailing w/2:00 left in regulation	0-1	0-1	11-83	6-66
Tied w/2:00 left in regulation	-	-	3-2	1-1
UM shoots 50% or better from field	_	_	72-8	24-3
UM shoots 40-49% from field	1-1	0-1	84-35	46-29
UM shoots under 40% from field	-	-	21-55	10-31
Opp. shoots 50% or better from field	0-1	0-1	14-35	9-21
Opp. shoots 40-49% from field Opp. shoots under 40% from field	_ 1-0	_	76-43 <b>88-18</b>	40-28 <b>32-12</b>
UM shoots 70% or better from line	_	_	109-52	51-34
UM shoots under 70% from line	1-1	0-1	67-45	38-27
UM makes more 3-point FGs	0-1	0-1	95-39	44-30
UM makes fewer 3-point FGs 3-point FGs are even	1-0 _	_	50-43 22-9	<b>25-27</b> 11-6
4+ Canes in double figures	_	_	92-27	38-19
3 Canes in double figures	1-1	0-1	63-34	33-18
2 or fewer Canes in double figures	-	-	21-37	9-26
Outrebounding opponent			113-30	45-20
Opponent outrebounds UM	1-1	0-1	54-67	32-41
Tied in rebounds	-	-	7-1	3-1
UM records 10 or more steals	-	-	25-9	9-6
UM records 15 or more assists	- 1-1	- 0.1	58-7	26-6
UM commits fewer than 15 turnovers UM commits 15 or more turnovers	I-I _	0-1 _	148-77 25-14	67-52 10-11
UM commits fewer turnovers than opp	. 1-1	0-1	100-39	45-24
UM commits more turnovers than opp.		-	58-40	26-27
Tied in turnovers	-	-	15-18	9-12
UM scores 59 points or fewer	_	_	13-44	7-28
UM scores 60-69 points	_	_	44-28	25-14
UM scores 70-79 points	1-1	0-1	70-21	30-17
UM scores 80-89 points	-	-	35-4	13-3
UM scores 90-99 points UM scores 100 or more points	_	_	13-1 1-0	<b>4-1</b> 0-0
Playing in morning	_	_	3-1	<del>-</del>
Playing in afternoon (12-4:59 p.m.)	_	_	58-34	33-25
Playing in evening (5 p.m. or later)	1-1	0-1	113-62	47-38
Games decided by 3 points or fewer	-	-	24-19	15-12
Games decided by 4-10 points Games decided by 11-19 points	<del>-</del> 1-1	0-1	<b>53-39</b> 59-29	28-30 26-14
Games decided by 20+ points	_	_	40-10	11-6
• •				

## TRACKING VASILJEVIC

Below is DJ Vasiljevic's place on several Miami career leaderboards lists, as well as the all-time record-holder and those he is closing in on catching.

3-Pointers Ma	ade
---------------	-----

Rank	Name	Years	Total
1.	Jack McClinton	2006-09	286
5.	Malcolm Grant	2009-12	223
6.	DJ Vasiljevic	2016-pres.	205

#### 3-Pointers Attempted

Rank	Name	Years	Total
1.	Steven Edwards	1992-96	766
5.	Malcolm Grant	2009-12	576
6.	DJ Vasiljevic	2016-pres.	541

#### 3-Point Percentage (min. 75 3PA)

Name	Years	Total
Jack McClinton	2006-09	.440 (286-650)
Guillermo Diaz	2003-06	.380 (174-458)
DJ Vasiljevic	2016-pres.	.379 (205-541)
Anthony Lawrence II	2015-19	.3776 (142-376)
Samarr Logan	1989-92	.3774 (100-265)
Kevin Presto	1985-89	.37527 (170-453)
Doug Elliott	1989-91	.370 (50-135)
	Jack McClinton Guillermo Diaz DJ Vasiljevic Anthony Lawrence II Samarr Logan Kevin Presto	Jack McClinton         2006-09           Guillermo Diaz         2003-06           DJ Vasiljevic         2016-pres.           Anthony Lawrence II         2015-19           Samarr Logan         1989-92           Kevin Presto         1985-89

#### **ACC-Only 3-Pointers Made**

Rank	Name	Years	Total
1.	Jack McClinton	2006-09	150
3.	Malcolm Grant	2009-12	104
4.	DJ Vasiljevic	2016-pres.	102

#### **ACC-Only 3-Pointers Attempted**

Rank	Name	Years	Total
1.	Jack McClinton	2006-09	357
2.	DJ Vasiljevic	2016-pres.	294

### ACC-Only 3-Point Percentage (min. 100 3PA)

Rank	Name	Years	Total
1.	Kenny Kadji	2011-13	.437 (52-119)
10.	Sheldon McClellan	2014-16	.348 (55-158)
11.	DJ Vasiljevic	2016-pres.	.347 (102-294)
12.	Rion Brown	2010-14	.336 (91-271)

## **HAPPY AT HOME**

The Hurricanes are 100-31 (.763) at the Watsco Center under Jim Larrañaga, including 50-11 (.820) over their last 61 outings. As a whole, Miami is 195-75 (.722) at the Watsco Center, which opened as the BankUnited Center Jan. 4, 2003. Prior to Coach L's arrival, the Hurricanes were 95-44 (.683) there.

#### Miami at the Watsco Center under Jim Larrañaga

Year	Overall	Non-Conf	ACC
2011-12	14-4	8-2	6-2
2012-13	14-1	6-0	8-1
2013-14	8-8	5-2	3-6
2014-15	12-6	7-2	5-4
2015-16	15-1	6-1	9-0
2016-17	14-2	7-0	7-2
2017-18	11-3	5-0	6-3
2018-19	11-5	6-1	5-4
2019-20	1-1	1-0	0-1
Totals	100-31	51-8	49-23

## TRACKING LYKES

Below is Chris Lykes' place on several Miami career leaderboards lists, as well as the all-time record-holder and those he is closing in on catching.

### **ACC-Only Scoring**

Rank	Name	Years	Total
1.	Jack McClinton	2006-09	888 (18.7)
10.	Robert Hite	2004-06	524 (16.4)
11.	Reggie Johnson	2009-13	521 (8.3)
12.	Chris Lykes	2017-pres.	519 (14.0)

### **ACC-Only Free Throws Made**

Rank	Name	Years	Total
1.	Jack McClinton	2006-09	170
7.	Reggie Johnson	2009-13	135
8.	Chris Lykes	2017-pres.	118

### **ACC-Only Free Throws Attempted**

Rank	Name	Years	Total
1.	Dwayne Collins	2006-10	249
7.	Davon Reed	2013-17	159
8.	Chris Lykes	2017-pres.	152

### ACC-Only Free Throw Percentage (min. 1 FTM per game)

Rank	Name	Years	Total
1.	Jack McClinton	2006-09	.904 (170-188)
10.	Manu Lecomte	2013-15	.784 (58-74)
11.	Chris Lykes	2017-pres.	.776 (118-152)
12.	Durand Scott	2009-13	.759 (170-224)

### CURRENT PRO CANES

## **NBA (3)**

Name	Letter Years	ieam
Bruce Brown, Jr.	2016-18	Detroit Pistons
Dewan Hernandez	2016-18	Toronto Raptors
Lonnie Walker IV	2017-18	San Antonio Spurs

#### **NFL (1)**

Name	Letter Years	Team
Jimmy Graham	2005-09	Green Bay Packers

#### NBA G League (4)

Name	Letter Years	Team
Anthony Lawrence II	2015-19	Northern Arizona Suns
Sheldon Mac	2014-16	Canton Charge
Davon Reed	2015-18	Sioux Falls Skyforce
Angel Rodriguez	2014-16	Rio Grande Valley Vipers

#### International (14)

Name	Letter Years	Team	Country
Brian Asbury	2005-09	Naturtex-SZTE-Szedeak	Hungary
Rion Brown	2010-14	Panathinaikos BC OPAP	Greece
Ivan Cruz Uceda	2014-16	RETAbet Bilbao Basket	Spain
Guillermo Diaz	2003-06	Plateados de Fresnillo	Mexico
Julian Gamble	2008-11; 12-13	Virtus Pallacanestro Bologna	Italy
Gary Hamilton	2002-06	Saga Ballooners	Japan
Ebuka Izundu	2015-19	Real Betis	Spain
Tonye Jekiri	2012-16	ASVEL	France
DeQuan Jones	2008-12	Pallacanestro Trieste	Italy
Kenny Kadji	2011-13	Movistar Estudiantes	Spain
Anthony King	2003-08	Keravnos Strovolou B.C.	Cyprus
Shane Larkin	2011-13	Anadolu Efes	Turkey
Trey McKinney Jones	2011-13	Telekom Baskets Bonn	Germany
Kamari Murphy	2015-17	SC Rasta Vechta	Germany

## 10 COMMITMENTS OF MIAMI BASKETBALL

Prior to each practice, 10 poster boards are placed on the baseline, each featuring one commitment of Miami basketball. The 10 are as follows:

- ~ We will set our defense every time.
- ~ We will pressure the man with the ball.
- ~ We will pack the lane to prevent penetration.
- ~ We will contest all shots, hands high. Without fouling.
- ~ We will block out, rebound and run.
- ~ We will run for layups and open threes.
- ~ We will share the ball.
- ~ We will penetrate the defense.
- ~ We will create good shots both inside and outside.
- ~ We will attack the offensive boards.

## PERFECTION

The Miami men's basketball team posted its first perfect Graduate Success Rate (GSR) in 2018 and then repeated the feat in 2019. The Hurricanes' 100 score was 12 points above the national average in 2019 (88) and 13 above it in 2018 (87). In addition, University of Miami studentathletes as a whole tallied a 92 in 2019, the top mark of any DI school in Florida and tied for No. 20 of all Football Bowl Subdivision (FBS) schools.

## **HURRICANES GO ABROAD**

Miami went on a 10-day, eight-night foreign tour to Italy this past summer. From Aug. 9-18, the Hurricanes spent time sightseeing and exploring in Rome, Florence and Como, while also stopping in cities such as Lucca and Pisa. The team went 3-0 on the court during the trip, winning by an average of 18.0 points per game. DJ Vasiljevic led Miami in scoring (16.3), while Sam Waardenburg paced Miami in rebounding (10.0), Kameron McGusty did so in assists (4.3) and Chris Lykes did so in steals (3.0).

## COACHING CONTINUITY

Miami's three assistant coaches are in the 35th combined season working for Jim Larrañaga. Associate head coach Chris Caputo is in his 18th year (nine at Miami, nine at George Mason), Bill Courtney is in his 10th (one at Miami, eight at George Mason, one at Bowling Green) and Adam Fisher is in his seventh (all at Miami). That is the second-highest total in the ACC. behind only the 40-year tally from North Carolina's three assistants. Florida State (31) is the lone other ACC school at the three-decade mark.

## THE LYKES SHOW

Chris Lykes earned 2019-20 Preseason Second Team All-ACC accolades. He is the fourth ACC preseason honoree in program history, joining fellow guards Jack McClinton (2008-09), Malcolm Grant (2011-12) and Bruce Brown, Jr., (2017-18) on the list.

### ATTENDANCE INCREASE

Miami has sold over 5,400 season tickets at the Watsco Center in each of the past four years, fulling selling out the season ticket allotment in three of them (noted with asterisks). The 22,962 season tickets sold over the last four years (2015-19) is good for a 95.9 percent increase over the 11,724 sold in Coach L's first four seasons (2011-15).

**2018-19**: 5,461 **2017-18**: 5,986\* **2016-17**: 5,965\* **2015-16**: 5,550\* **2014-15**: 3.427 **2013-14**: 3.674 **2012-13**: 2.372 **2011-12**: 2.251

### COACHING COORDINATORS

Jim Larrañaga's assistant coaching staff is set up in a coordinator system. Associate head coach Chris Captuo, in his ninth year with the Hurricanes, is the defensive coordinator. Adam Fisher, in his seventh season at Miami (fifth as a coach) is the offensive coordinator. Bill Courtney, in his first year with the Hurricanes, handles the scout for every opponent.

## AP PRESEASON POLL

The Hurricanes will play at least six games this year against teams in the preseason Associated Press Poll. Below is the full poll with the Hurricanes' 2019-20 opponents in bold and possible opponents underlined.

- 1. Michigan State
- 2. Kentucky
- 3. Kansas
- 4. Duke (2x)
- 5. Louisville (2x)
- <u>6.</u> Florida
- 7. Maryland
- 8. Gonzaga
- 9.
- North Carolina Villanova
- 10. 11. Virginia
- 12. Seton Hall
- 13. Texas Tech
- 14. Memphis
- 15. Oregon
- 16. Baylor
- 17. **Utah State**
- 18. Ohio State
- <u>19.</u> <u>Xavier</u>
- 20. St. Mary's
- 21. Arizona
- 22. LSU
- 23. Purdue
- 24. Auburn
- VCU

Miami has also has seven games against teams that received votes in the preseason AP Poll: Florida State (twice), Illinois, NC State (twice), Notre Dame and Syracuse.

### **FAMILIAR FACES**

Associate head coach Chris Caputo is in his 18th season as a member of Jim Larrañaga's coaching staff, dating back to the 2002-03 campaign at George Mason. Only three assistants in the ACC have worked for their current head coach longer: North Carolina's Steve Robinson (25), Florida State's Stan Jones (23) and Notre Dame's Rod Balanis (20). In addition, Caputo and Larrañaga are both New York natives and graduates of Archbishop Molloy High School, where they played for the legendary Jack Curran. The only other Division I coaching staffs in the country with two coaches who attended the same high school are East Tennessee, Southern Illinois and St. Mary's. The Salukis are the lone other school in which the head coach (Bryan Mullins) is a part of the high school duo.

## ACC POLL

Miami was picked to finish ninth in the ACC this year, two positions above where it finished the 2018-19 season. Below is the predicted order of finish with each team's point total and number of first-place votes.

- 1. Duke (1564, 51)
- 2. North Carolina (1493, 19)
- 3. Louisville (1448, 29)
- 4. Virginia (1405, 12)
- 5. Florida State (1157)
- 6.
- NC State (1038)
- 7. Notre Dame (915)
- 8. Syracuse (910)
- 9. Miami (768)
- 10. Pittsburgh (577)
- 11. Clemson (564)
- 12. Georgia Tech (437)
- 13. Boston College (382)
- 14. Virginia Tech (334)
- 15. Wake Forest (328)

## **20-GAME SLATE**

This season, 2019-20, is the first of the 20-game ACC schedule. Miami still has the same two primary rivals (Florida State and Virginia Tech) it plays twice each year, while its other repeats are Duke, Louisville, NC State and Pittsburgh. Four of those six were picked top-six in the ACC preseason poll, including two in the top three. Next year, in 2020-21, the Hurricanes' repeat foes will be Boston College, Clemson, Florida State, North Carolina, Notre Dame and Virginia Tech.

## WELCOME BACK

Miami returns three players this year who missed all or most of the 2018-19 campaign. Kameron McGusty sat out last season in accordance with NCAA transfer rules, while Rodney Miller, Jr., redshirted and also did not compete. Deng Gak is back in action after missing the last 24 games of the season due to a left knee injury. Another Hurricane, Keith Stone, missed the final 17 games of the season last year at Florida and is still recovering from his right knee injury.

### HALL CALL

In 2020, Johnny Hemsley (1996-00) will become the 22nd Miami men's basketball player in the UM Sports Hall of Fame, joining a group that includes standouts such as Rick Barry, James Jones and John Salmons.

## **QUICK FACTS**

UNIVERSITY INFORMATION	
Location	Coral Gables, Fla.
Enrollment	17,840
Founded	1925
Nickname	Hurricanes
Colors	Orange (PMS 1665), Green (PMS 3435) and White
President	Dr. Julio Frenk
Director of Athletics	Blake James
Faculty Athletics Representative	Dr. Marvin Dawkins
Conference	Atlantic Coast Conference (joined in 2004)
Arena / Capacity	Watsco Center / 7,972
Ticket Office Phone	1-800-GO-CANES
Press Row Phone	305 <b>-</b> 284-2111
Website	HurricaneSports.com
Mailing Address	5821 San Amaro Drive, Coral Gables, FL 33146
COACHING STAFF	
Head Coach	Jim Larrañaga (Providence, 1971)
Record at Miami	156-98, 80-63 ACC (ninth season)
Career Record	646-432 (36th season)
Associate Head Coach	Chris Caputo (Westfield State [Mass.] '02, ninth season)
Assistant Coach	Bill Courtney (Bucknell '92, first season)
Assistant Coach	Adam Fisher (Penn State '06, seventh season, fifth as AC)
Director of Basketball Operations	Lamont Franklin (UNC Wilmington '97, third season)
Associate Director of Basketball Operati	
Athletic Trainer	Cory Kaplan (Florida '14, first season)
Strength & Conditioning Coach	Phil Baier (Springfield [Mass.] '13, first season)

## PROGRAM INFORMATION

1926-27 (no team from 1971-72 to 1984-85 All-Time Record					768 (.577) 132 (.482) 10 record) rst Round) 12 record)
2018-19 Overall Record Home / Away / Neutral ACC Record / Finish Letter Winners Returning / Lost Starters Returning / Lost Newcomers			6		14-18 0-10 / 3-3 13 / T-11th 6 / 6 2 / 3 e transfer)
RETURNING STARTERS	CL	POS	PPG	RPG	APG
Chris Lykes	Jr.	G	16.2	2.7	3.2
Dejan "DJ" Vasiljevic	Sr.	G	11.8	4.5	1.2
KEY LOSSES (5.0+ PPG)		POS	PPG	RPG	APG
Ebuka Izundu (graduation)		С	10.9	8.3	1.0
Anthony Lawrence II (graduation)		G G	12.6	6.7	3.1
Zach Johnson (graduation)		-	11.8	2.8	2.4
RETURNING NUMBERS		AVG/NUM		PCT	
Points	-1-1	34.3 11.8		.478 .387	
Rebounds (excludes team rebound Assists	us)	5.7		.307	
Blocks		0.7		.220	
Steals		2.6		.387	
Starts		69 of 160		.431	
NEWCOMERS		POS	HT	WT	CL
Harlond Beverly		G	6-4	170	Fr.
Nysier Brooks (redshirting)		С	6-11	240	Sr.
Filippos Gkogkos (walk-on)		G	6-3	190	Fr.
Kameron McGusty (redshirted las	t year)	G	6-5	192	RJr.
Keith Stone		F	6-8	253	RSr.
Anthony Walker		F G	6-9 6-3	210	Fr. Fr.
Isaiah Wong		G	0-3	170	rr.

## **ELITE EIGHT SEASONS**

In his first eight seasons, Jim Larrañaga has led Miami to 20 more wins (175) than it had in any prior eight-year stretch (155 from 1958-66). The six 20-win campaigns in Coach L's tenure are over half of the program's previous total (11) and match the full prior total since the reberth (1985-86). Miami's four NCAA Tournament trips under Larrañaga are two shy of its previous total and one short of its prior postreberth total. The Hurricanes' six postseason trips under Coach L are one shy of their record for an eightyear stretch (seven from 1994-02 and 2010-18), the latter of which features Coach L's first seven years.

2011-12: 20-13 (9-7 ACC; T4th); NIT Second Round 2012-13: 29-7 (15-3 ACC; 1st), NCAA Tournament Sweet 16 2013-14: 17-16 (7-11 ACC; 10th), no postseason

2014-15: 25-13 (10-8 ACC; T6th), NIT Final

2015-16: 27-8 (13-5 ACC; T2nd), NCAA Tournament Sweet 16 2016-17: 21-12 (10-8; T7th), NCAA Tournament First Round 2017-18: 22-10 (11-7; T3rd), NCAA Tournament First Round 2018-19: 14-18 (5-13 ACC; T11th), no postseason

## WINNINGEST COACHES OF ALL-TIME

		hing seasons in Division I	tiv co
		rareer victories are listed; Coaches in bold are still ac	tive
		yed through Nov. 9, 2019	140
-	Name	Schools	Wins
1.	•	Army West Point, Duke	1,134
2.	Jim Boeheim	Syracuse	946
3.	Bob Knight	Army West Point, Indiana, Texas Tech	902
4.	Jim Calhoun	Northeastern, UConn, St. Joseph (CT)	889
5.	Dean Smith	North Carolina	879
6.	Adolph Rupp	Kentucky (2x)	876
7.	Roy Williams	Kansas, North Carolina	873
8.	Bob Huggins	Walsh (OH), Akron, Cincinnati, Kansas St., West Virginia	
9.	Jim Phelan	Mount St. Mary's	830
10.		Stony Brook, Villanova, UNLV, Cleveland St., Keiser (FL)	
11.	Eddie Sutton	Creighton, Arkansas, Kentucky, Oklahoma St., San Francisco	
12.	Rick Byrd	Maryville (TN), Lincoln Memorial, Belmont	805
13.	Lefty Driesell	Davidson, Maryland, James Madison, Georgia State	
14.	Lute Olson	Long Beach State, Iowa, Arizona	781
15.	Lou Henson	Hardin-Simmons (TX), New Mexico St. (2x), Illinois	
<b>16.</b> 17.	Cliff Ellis	South Alabama, Clemson, Auburn, Coastal Carolina	7 <b>64</b> 762
	Bo Ryan Ed Diddle	Wisconsin-Platteville, Milwaukee, Wisconsin	
18. 19.		Western Kentucky	759 755
20.	Henry Iba	Northwest Missouri State, Colorado, Oklahoma State six schools	753
21.	John Beilein Phog Allen	Baker (KS) (2x), Kansas (3x), Haskell (KS), Central Missouri	
22.	John Chaney		740
23.	Jerry Tarkanian	Cheyney (PA), Temple Long Beach State, UNLV, Fresno State	729
23.	Norm Stewart		729
25.	Ray Meyer	Northern Iowa, Missouri DePaul	724
26.	Jerry Slocum	Nyack (NY), Geneva (PA), Gannon (PA), Youngstown St.	
27.	Don Haskins	UTEP	719
28.	John Calipari	UMass, Memphis, Kentucky	710
29.	Larry Hunter	Wittenberg, Ohio, Western Carolina	702
30.	Rick Barnes	George Mason, Providence, Clemson, Texas, Tennessee	
31.	Bill Self	Oral Roberts, Tulsa, Illinois, Kansas	681
32.		Montana, Stanford, California	677
33.	Denny Crum	Louisville	675
34.	Gary Williams	American, Boston College, Ohio State, Maryland	668
35.	John Wooden	Indiana State, UCLA	664
36.	Ralph Miller	Wichita State, Iowa, Oregon State	657
37.	Tom Penders	seven schools	649
38.	Rick Pitino	Hawai'i, Boston U., Providence, Kentucky, Louisville	
	Gene Bartow	six schools	647
40.	Dana Altman	Marshall, Kansas State, Creighton, Oregon	647
41.		American Int'l (MA), Bowling Green, George Mason, Miami	
42.	Lon Kruger	six schools (currently at Oklahoma)	641
	Billy Tubbs	Southwestern (TX), Lamar (2x), Oklahoma, TCU	641
44	Homer Drew	Bethel (IN), Indiana-South Bend, Valparaiso	640
45.	Marv Harshman	Pacific Lutheran (WA), Washington St., Washington	637
46.	Hugh Durham	Florida State, Georgia, Jacksonville	633
47.	Norm Sloan	Presbyterian, The Citadel, Florida (2x), NC State	624
48.	Stew Morrill	Montana, Colorado State, Utah State	620
49.	Greg Kampe	Oakland	618
50.	Kelvin Sampson	Montana Tech, Washington St. Oklahoma, Indiana, Houston	
51.	Ben Braun	Siena Heights (MI), Eastern Michigan, California, Rice	615
52.	Tubby Smith	seven schools (currently at High Point)	613
53.	Tom Izzo	Michigan State	607

## ATHLETICS COMMUNICATIONS

Associate Director of Communications (MBB Primary) Phone Email Twitter Communications Assistant (MBB Co-Secondary)

Phone / Email Communications Assistant (MBB Co-Secondary)

Phone / Email Twitter

Instagram Facebook

Coach Larrañaga & Blake James Twitter

Alex Schwartz C: 609-802-3674 / O: 305-284-3249 alexschwartz@miami.edu @AlexJSchwartz Ashleigh Young C: 786-423-1320 / ashleigh.young@miami.edu Kevin Ivany C: 305-389-6612 / ksi9@miami.edu @CanesHoops | @MiamiHurricanes @CanesHoops | @Miami Hurricanes /CanesHoops | /MiamiHurricanes @CanesCoachL | @CanesAllAccess



# HEAD COACH JIM LARRAÑAGA

NINTH SEASON AT MIAMI | 36TH SEASON OVERALL

## Alma Mater: Providence, 1971 | Hometown: Bronx, N.Y.

### LARRAÑAGA'S CAREER

1971-76	Davidson Assistant Coach
1977	Geronemo BC Player/Coach
1977-79	American Int'l Head Coach
1979-86	Virginia Assistant Coach
1986-97	Bowling Green Head Coach
1997-2011	George Mason Head Coach
2011-pres.	

#### **EDUCATION**

Archbishop Molloy High School, 1967 Providence College, 1971 (B.A. Economics)

#### **NCAA APPEARANCES**

1999 - George Mason - First Round 2001 - George Mason - First Round 2006 - George Mason - First Round 2008 - George Mason - First Round 2011 - George Mason - Second Round 2013 - Miami - Sweet 16 2016 - Miami - Sweet 16 2017 - Miami - First Round 2018 - Miami - First Round

### **NIT APPEARANCES**

1990 - Bowling Green - First Round 1991 - Bowling Green - First Round 1997 - Bowling Green - First Round 2002 - George Mason - Opening Round 2004 - George Mason - Round of 16 2009 - George Mason - First Round 2012 - Miami - Round of 16 2015 - Miami - Final

#### **CIT APPEARANCES**

2010 - George Mason - First Round

#### PLAYING CAREER

Archbishop Molloy High School, 1963-67 Providence College, 1968-71 1971 NBA Draft sixth-round pick (Detroit) Geronemo BC (Belgium), 1976-77

#### NATIONAL COACHING HONORS

Associated Press - 2013 Naismith - 2013 Rupp - 2013 USBWA Henry Iba - 2013 Clair Bee - 2006

#### **REGION COACHING HONORS**

USBWA District IV - 2016, 2013 (2x) NABC All-District II - 2013

#### **CONFERENCE COACHING HONORS**

ACC - 2016, 2013 (2x) CAA - 2011, 1999 (2x) MAC - 1997

#### **TEAM SUCCESS**

18 postseason appearances (six at Miami) Nine NCAA Tournament beths (four at Miami) Eight NIT appearances (two at Miami) 12 20-win campaigns (six at Miami) 21 10-win conference seasons (six at Miami) In his eight seasons at the University of Miami, head coach Jim Larrañaga has led the Hurricanes to four NCAA Tournament appearances, including two trips to the Sweet 16, and won the 2013 ACC regular-season and tournament titles. He has been named the Associated Press, Naismith, USBWA and Henry Iba National Coach of the Year, twice was both the ACC and USBWA District Coach of the Year and was the 2013 NABC District Coach of the Year.

LARRAÑAGA'S CAREER RECORDS School Years Overall Conf.													
American International	1977-79 (2)	27-26	n/a										
Bowling Green	1986-97 (11)	170-144	101-85										
George Mason	1997-2011 (14)	273-164	165-79										
Miami	2011-pres. (9)	176-98	80-63										
Overall	36	646-432	346-227										

Larrañaga has posted three 25-win seasons at UM – the only Miami coach to do so – and five in his career. He also has recorded six 20-win campaigns at Miami and 12 in his career. In conference action, the Canes have won nine or more league games in six of eight seasons, while prior to Larrañaga's arrival, Miami had never won more than eight ACC games in a season. Larrañaga has helped the Canes to 18 postseason victories, including four in the NCAA Tournament (three appearances), nine in the ACC Tournament (eight) and five in the NIT (two).

Miami's 47 total road wins in the past seven seasons are tied for the third-most among league teams and in that time the Canes are tied for fourth in conference wins (80), fourth in ACC road victories (31) and fifth in ACC home victories (49). In the six years prior to Larrañaga's arrival, when the ACC had only 12 teams, Miami was tied for ninth in ACC victories (36) and won just 10 total ACC road games.

Miami has seen unprecedented fan interest in the program under Larrañaga. For the third straight season in 2017-18, Miami sold out its season-ticket allotment at the Watsco Center. The 2015-16 season marked the first time in Miami Hurricanes' history that any team sold out of season tickets.

Miami played in its fourth NCAA Tournament in the past six years in 2017-18, claiming a No. 6 seed in the South Region. The Hurricanes tied for third in the ACC and finished the season with a 22-10 mark, including an 11-7 record in conference play. The Canes were nationally ranked for 15 weeks, reaching as high as No. 6 in the polls.

Freshman Lonnie Walker IV was named Honorable Mention All-ACC, becoming the first freshman all-conference honoree in program history. He also was named to the ACC All-Freshman Team. Miami earned road wins over then-No. 12 Minnesota and then-No. 9 North Carolina, the fourth straight year and the sixth time in Larrañaga's seven seasons that the Canes defeated two or more top-15 teams.

The 2015-16 Hurricanes played their way into the NCAA Tournament's Sweet 16 for the second time in four seasons, and just the third time in school history.

In 2012-13, Larrañaga helped Miami to a No. 2 national ranking by both the AP and USA TODAY and a No. 2 seed in the NCAA tournament. At the time, he was the 10th coach in the last 10 years to lead two top-10 programs, as Miami was No. 2 on Feb. 18, 2013, and George Mason was No. 8 in the final Top 25 poll in 2006.

Individually, Shane Larkin earned the ACC Player of the Year and Lute Olson National Player of the Year

awards, as well as All-American status and finalist nods for the Bob Cousy, John Wooden and James Naismith player of the year honors before declaring early for the 2013 NBA Draft. Larkin was also the ACC Tournament MVP, on the ACC All-Defensive Team and a Defensive All-American. Durand Scott was the ACC Defensive Player of the Year.

Larrañaga came to Miami after serving as the head coach at George Mason for 14 seasons. He guided the program to five NCAA Tournament appearances (1999, 2001, 2006, 2008, 2011), including an unprecedented run to the 2006 Final Four that captured the nation's attention, as the Patriots defeated Michigan State, North Carolina, Wichita State and UConn along the way. Following that run, Larrañaga was selected the 2006 Clair Bee National Coach of the Year.

Larrañaga built the George Mason program into a perennial contender in the highly-regarded

## WINNINGEST ACTIVE COACHES AT MAJOR SCHOOLS (600+ VICTORIES)

Rank	Name	School	Wins
1.	Mike Krzyzewski	Duke	1,134
2.	Jim Boeheim	Syracuse	946
3.	Roy Williams	North Carolina	873
4.	Bob Huggins	West Virginia	861
5.	Cliff Ellis	Coastal Carolina	764
6.	John Calipari	Kentucky	710
7.	Rick Barnes	Tennessee	693
8.	Bill Self	Kansas	681
9.	Dana Altman	Oregon	647
10.	Jim Larrañaga	Miami	646
11.	Lon Kruger	Oklahoma	641
12.	Greg Kampe	Oakland	618
13.	Kelvin Sampson	Houston	616
14.	Tubby Smith	High Point	613
15.	Tom Izzo	Michigan State	607
List inclu	ides games played thi	rough Nov. 9, 2019	

Colonial Athletic Association, winning more games than any other coach in program and conference history (273) en route to three conference titles (1999, 2001, 2008).

In 2006, Larrañaga became the first coach at a mid-major school to take his team to the Final Four in 27 years and earned the CAA's first NCAA tournament at-large berth in 20 years. Along the way, he led Mason to a school record in wins, its first-ever national ranking, its first-ever appearance in the Top 10 and its first wins over Top 10 teams.

Larrañaga served as the head coach at Bowling Green for 11 seasons (1986-1997) and at Division II American International for two seasons (1977-79).

At Bowling Green, he made an immediate impact in his first season. In 1986-87, the Falcons were the nation's most improved team under a first-year head coach that took over a program with a losing record, posting a 15-14 record for an eight-game improvement over the previous season. Larrañaga went on to record a 170-144 mark in 11 years at Bowling Green, earning 1997 Mid-American Conference Coach of the Year honors after leading Bowling Green to a 22-10 record, a conference regular season co-championship and a berth in the NIT. The 22 victories were the most by a Bowling Green team in 47 years and the 13 conference wins were the second- highest total in BGSU history.

Larrañaga's 170 victories at Bowling Green ranked second all-time on the Falcons' coaching list and he was only the second coach to record consecutive postseason appearances. Larrañaga led his squad to NIT berths in 1990 (18-11) and again in 1991 (17-13), the first time the Falcons enjoyed back-to-back postseason appearances since the early '60s. Bowling Green won better than 60 percent of its games in Larrañaga's last four years, recording a 70-44 mark during that stretch. The Falcons finished fourth or better in the MAC in five of Larrañaga's 11 seasons and he is among the winningest coaches in MAC history.

Larrañaga received his first head coaching position in 1977 when he was named to the post at American International, a Division II program in Springfield, Mass. Taking over a team that had suffered through five consecutive losing seasons prior to his arrival, Larrañaga turned AIC into a winning program in his first year and compiled a 28-25 mark in two seasons.

Larrañaga's first coaching opportunity came at Davidson College from 1971-76, serving as an assistant coach to Terry Holland. Davidson captured three Southern Conference regular-season championships and an NIT berth in his five years there, and he compiled a 47-12 record doubling as the freshman team coach. In 1976, he left Davidson and spent one season as player-coach for the Geronemo Basketball Club in Belgium.

After his two-year stint at American International, Larrañaga was reunited with Holland at the University of Virginia in April 1979. An assistant coach under Holland at UVA for seven seasons from 1979-86, he helped the Cavaliers reach the NCAA

Final Four on two occasions (1981 and 1984), finish in the top five of the AP and UPI polls and average more than 24 victories per season. The Cavaliers were 169-62, won three regular-season Atlantic Coast Conference championships and made four NCAA Tournament appearances in that span. Virginia also made a pair of NIT

## NOTABLE NBA PLAYERS COACHED

Name School Lee Blanks Virginia Frank Booker **Bowling Green** Bruce Brown, Jr. Miami Rick Carlisle Virginia Antonio Daniels **Bowling Green** Dewan Hernandez Miami DeQuan Jones Miami Jeff Jones Virginia Virginia Andrew Kennedy Jeff Lamp Virginia Shane Larkin Miami Lewis Latimore Virginia Sheldon Mac Miami Trey McKinney Jones Miami Jason Miskiri George Mason Olden Polynice Virginia Lee Raker Virginia Davon Reed Miami Ralph Sampson Virginia Tom Sheehey Virginia Clinton Venable **Bowling Green** Lonnie Walker IV Miami Othell Wilson Virginia

appearances, winning the NIT Championship in 1980. Larrañaga was on the staff during the careers of threetime National Player of the Year Ralph Sampson and NBA first-round draft choice Olden Polynice.

A 1971 graduate of Providence College with a degree in economics, Larrañaga was a four-year letterman for the Friars. As the team captain in his senior season, he led Providence to a 20-8 record and an NIT appearance. He graduated as the school's fifth all-time leading scorer with 1,258 points and was selected in the sixth round of the draft by the Detroit Pistons of the National Basketball Association. He was the team's top scorer as a sophomore and junior and was named New England's Division I Sophomore of the Year in 1969. He was inducted into the Providence College Hall of Fame in 1991.

Larrañaga and his wife, Liz, have two sons and four grandchildren. Their son, Jay, played for his father at Bowling Green, was the head coach of the NBDL's Erie Bayhawks and is now an assistant coach with the Boston Celtics. Jon was a member of his father's George Mason teams from 1999-2003, earning first team Academic All-America honors for NCAA Division I-AAA schools.

		Overall	Conf.		Post-
Year	School	W-L	W-L	Finish	Season
1977-78	American Int'l	14-13			
1978-79	American Int'l	13-13			
1986-87	Bowling Green	15-14	10-6	3	
1987-88	Bowling Green	12-16	7-9	t-5	
1988-89	Bowling Green	13-15	6-10	t-6	
1989-90	Bowling Green	18-11	9-7	t-3	NIT 0-1
1990-91	Bowling Green	17-13	9-7	t-4	NIT 0-1
1991-92	Bowling Green	14-15	8-8	5	
1992-93	Bowling Green	11-16	8-10	t-6	
1993-94	Bowling Green	18-10	12-6	t-2	
1994-95	Bowling Green	16-11	10-8	t-5	
1995-96	Bowling Green	14-13	9-9	t-6	
1996-97	Bowling Green	22-10	13-5	t-1	NIT 0-1
1997-98	George Mason	9-18	6-10	6	
1998-99	George Mason	19-11	13-3	1	NCAA 0-1
1999-2000	George Mason	19-11	12-4	t-1	
2000-01	George Mason	18-12	11-5	3	NCAA 0-1
2001-02	George Mason	19-10	13-5	2	NIT 0-1
2002-03	George Mason	16-12	11-7	4	
2003-04	George Mason	23-10	12-6	3	NIT 2-1
2004-05	George Mason	16-13	10-8	6	
2005-06	George Mason	27-8	15-3	t-1	NCAA 4-1
2006-07	George Mason	18-15	9-9	5	
2007-08	George Mason	23-11	12-6	2	NCAA 0-1
2008-09	George Mason	22-11	13-5	2	NIT 0-1
2009-10	George Mason	17-15	12-6	4	CIT 0-1
2010-11	George Mason	27-7	16-2	1	NCAA 1-1
2011-12	Miami	20-13	9-7	t-4	NIT 1-1
2012-13	Miami	29-7	15-3	1	NCAA 2-1
2013-14	Miami	17-16	7-11	10	
2014-15	Miami	25-13	10-8	t-6	NIT 4-1
2015-16	Miami	27-8	13-5	t-2	NCAA 2-1
2016-17	Miami	21-12	10-8	t-7	NCAA 0-1
2010-17	Miami	22-10	11-7	t-3	NCAA 0-1
2018-19	Miami	14-18	5-13	t-11	110/1/10-1
2010-13	Miami	1-1	0-1	CII	
2010 20	Overall	646-432	346-2	27	16-18

#### STUDENT-ATHLETE HONORS

### AT MIAMI

One All-American One USBWA District IV selection One Basketball Times All-District honoree One ACC Player of the Year One ACC Defensive Player of the Year One ACC Skip Prosser Award winner One ACC Tournament MVP Two ACC All-Rookie Team selections Three NABC Honors Court designees Four Preseason All-ACC Team choices Five ACC All-Defensive Team honorees Five ACC Rookies of the Week Six ACC All-Tournament picks Seven ACC Players of the Week Eight NBA players (five drafted) 15 All-ACC Team selections

#### PRIOR TO MIAMI

Two All-Americans
Two MAC Freshman of the Year honorees
Three Dean Ehlers Award winners
Four MAC All-Freshman Team picks
Eight CAA All-Rookie Team choices
Nine CAA All-Defensive Team picks
12 All-MAC Team selections
28 All-CAA Team designees





## HARLOND BEVERLY

FRESHMAN | GUARD | 6-4 | 186



## Detroit, Mich. | Montverde Academy (Fla.)

- 10-Point Games: One
- Size, skill and versatility give Miami the flexibility to play him at multiple positions on both offense and defense
- Brings a genuine, youthful enthusiam to the team and is fun for everyone to be around and play basketball with

**High School:** Graduated from Montverde Academy (Fla.) ... Consensus four-star recruit ... Tabbed as the No. 42 recruit nationally by Rivals, including ninth among shooting guards ... Ranked No. 69 in the country by 247Sports and No. 55 by ESPN ... Averaged 14.0 points per game in his lone year at Montverde, aiding the team to a 22-3 record and a No. 4 spot in the USA TODAY Super 25 Expert Rankings ... Scored a team-high 23 points in the GEICO Nationals semifinals against national champion IMG Academy ... Led Southfield Christian (Mich.) to the Class D state championship during his junior season, tallying 23 points, seven

rebounds, four assists, eight blocks and six steals in the title game ... Earned Associated Press Class D Player of the Year honors after averaging 16 points, six rebounds, six assists and three steals per game ... Helped his team to the Class D semifinals as a sophomore ... Attended University of Detroit Jesuit as a freshman and scored 51 points in a junior varsity game... Former Montverde basketball players include RJ Barrett, Jordan Caroline, Joel Embiid, Dakari Johnson, Luc Richard Mbah a Moute, D'Angelo Russell and Ben Simmons.

Personal: Full name is Harlond Terrill Beverly ... Goes by "H" ... Born May 31, 2001 ... Parents are Clayton and Rebecca Holmes ... Father works for an energy company and mother works in a senior citizen community ... Has a younger sister, Madison ... Majoring in finance ... Favorite athlete is CJ McCollum ... Best sports memory is playing in the 2019 GEICO Nationals ... Committed to Miami over Georgia, Indiana, Kansas and Michigan State.

2019-20			
<u>Opposition</u>	Р	R	_ <u>A</u>
Louisville	9	1	
Florida Atlantic	14	3	4
at UCF	-	-	-
Quinnipiac	-	-	-
vs. Missouri State	-	-	-
vs. TBD	-	-	-
vs. TBD	-	-	-
at Illinois	-	-	-
Alabama A&M	-	-	-
vs. Temple	-	-	-
Coppin State	-	-	-
at Clemson	-	-	-
Duke	-	-	-
at Louisville	-	-	-
Pittsburgh	-	-	-
at NC State	-	-	-
Florida State	-	-	-
at Duke	-	-	-
at North Carolina	-	-	-
Virginia Tech	-	-	-
at Pittsburgh	-	-	-
NC State	-	-	-
at Florida State	-	-	-
Boston College	-	-	-
Wake Forest	-	-	-
at Virginia Tech	-	-	-
at Notre Dame	-	-	-
at Georgia Tech	-	-	-
Virginia	-	-	-

### **BEVERLY CAREER / SEASON HIGHS**

**Points** Career: 14, vs. Florida Atlantic, 11/8/19 Season: 14, vs. Florida Atlantic, 11/8/19 ACC: 9, vs. Louisville, 11/5/19

Rebounds

Career: 3, vs. Florida Atlantic, 11/8/19 Season: 3, vs. Florida Atlantic, 11/8/19 1, vs. Louisville, 11/5/19

Career: 4, vs. Florida Atlantic, 11/8/19 Season: 4, vs. Florida Atlantic, 11/8/19 2, vs. Louisville, 11/5/19

Steals

Career: 1\*, vs. Florida Atlantic, 11/8/19 Season: 1\*, vs. Florida Atlantic, 11/8/19 1, vs. Louisville, 11/5/19

Blocked Shots Career: N/A Season: N/A ACC: N/A

Field Goals Made

Career: 6, vs. Florida Atlantic, 11/8/19 Season: 6, vs. Florida Atlantic, 11/8/19 ACC: 4, vs. Louisville, 11/5/19

Field Goal Attempts

Career: 11, vs. Louisville, 11/5/19 Season: 11, vs. Louisville, 11/5/19 ACC: 11, vs. Louisville, 11/5/19

Free Throws Made

Career: N/A Season: N/A ACC: N/A

Free Throw Attempts

Career: 2, vs. Florida Atlantic, 11/8/19 Season: 2, vs. Florida Atlantic, 11/8/19

ACC: N/A

3-Point Field Goals Made Career: 2, vs. Florida Atlantic, 11/8/19

Season: 2, vs. Florida Atlantic, 11/8/19 ACC: 1, vs. Louisville, 11/5/19
3-Point Field Goal Attempts

Career: 4, vs. Louisville, 11/5/19 Season: 4, vs. Louisville, 11/5/19 4, vs. Louisville, 11/5/19

Minutes

Career: 28, vs. Florida Atlantic, 11/8/19 Season: 28, vs. Florida Atlantic, 11/8/19 22, vs. Louisville, 11/5/19

\* Recorded more than once with most recent listed

CAREER	STAT	ISTIC	cs		Tota	I		3-Po	int		Free	Throws	3		Rebo	unds							Sco	ring	
Year	GP	GS	Min	Avg	FG	FGA	Pct	FG	FGA	Pct	FT	FTA	Pct	Off	Def	Tot	Avg	PF	FO	Ast	TO	Blk	Stl	Pts	Avg
2019-20	2	0	50	25.0	10	20	.500	3	7	.429	0	2	.000	0	4	4	2.0	3	0	6	2	0	2	23	11.5
TOTAL	2	0	50	25.0	10	20	.500	3	7	.429	0	2	.000	0	4	4	2.0	3	0	6	2	0	2	23	11.5





## Nysier Brooks

SENIOR | CENTER | 6-11 | 245



## Philadelphia, Pa. | Cincinnati | Advanced Prep International (Texas)

2017-18 (at Cincinnati)

- 10-Point Games: 14 (13 in 2018-19 at Cincinnati)
- 10-Rebound Games: Six (six in 2018-19 at Cincinnati)
- As big and strong as he is, his greatest attribute is his ability to communicate and make teammates/team better
- Expected to help elevate the Hurricanes on a national level once eligible
- Played against current Miami teammate Keith Stone on 12/9/18 when Brooks was at Cincinnati and Stone was at Florida

As a Junior at Cincinnati (2018-19): Started all 35 games, averaging 8.1 points, 6.3 rebounds and 1.5 blocks in 22.9 minutes ... Ranked among the AAC leaders in blocks (third at 1.5), offensive rebounds (fourth at 2.7) and rebounds (11th at 6.3) ... Posted three double-doubles ... Led the Bearcats in rebounds in 15 games ... Recorded at least two blocks in 17 games ... Scored 17 points on 5-of-8 shooting from the field and 7-of-8 shooting from the free throw line with eight rebounds against South Carolina State (12/22) ... Matched a career high, scoring 17 points on 6-of-8 shooting against UConn (1/12) ... Matched a career high with five blocks against Wichita State (2/17) ... Grabbed a careerhigh 12 rebounds against SMU (2/27) and Memphis (3/2) ... Tallied 16 points on 6-of-8 shooting with six rebounds and two blocks against Houston (3/10) ... Scored a team-high 13 points to go with a game-high nine rebounds against Wichita State (3/16) in the semifinals of the AAC Tournament ... Aided the Bearcats to a 28-7 (14-4 AAC) finish, including

winning the AAC Tournament and reaching the NCAA Tournament.

2018-19 (at Cinc	inna P	ti)_	
Opposition Ohio State	7	6 6	<u>A</u>
North Carolina Central		7	1
Milwaukee	12	10	0
Western Michigan	15	10	1
vs. George Mason	3	3	0
vs. Ole Miss	4	4	1
Arkansas-Pine Bluff	6	3	0
at UNI V	9	4	0
Northern Kentucky	10	2	0
Xavier	4	4	0
at Mississippi State	9	8	0
UCLA	14	6	3
South Carolina State	17	8	0
Tulane	0	2	1
at East Carolina	15	5	0
at Tulsa	2	4	1
UConn	17	6	1
USF	10	6	1
at Wichita State	8	10	0
Tulsa	8	7	0
at Temple	2	6	0
SMU	10	5	1
at Memphis	0	5	1
at Houston	7	10	0
Wichita State	3	6	0
UCF	9	7	0
at UConn	4	5	0
at SMU	8	12	0
Memphis	13	12	0
at UCF	2	3	0
Houston	16	6	1
vs. SMU	7	8	1
vs. Wichita State	13	9	0
vs. Houston	2	7	0
vs. Iowa	11	5	0

Opposition	Ρ	R	A	Opposition	Р	R	
Savannah State	3	7	0	Brown	1	1	
Western Carolina	4		2	Albany	1	1	
Coppin State	2	2	1	vs. Rhode Island	1	0	
vs. Buffalo	2	2	0	vs. Penn State	0	1	
vs. Richmond	2	1	0	Samford	10	4	
vs. Wyoming	2	2	0	Lipscomb	5	0	
Alabama State	9	1	0	at Iowa State	2	4	
at Xavier	0	0	0	Bowling Green	6	1	
vs. Florida	2	2	0	at Butler	0	0	
Mississippi State	0	1	0	Texas Southern	6	2	
at UCLA	2	1	0	Farleigh Dickinson	8	3	
Arkansas-Pine Bluff	7	1	0	Marshall	2	0	
Cleveland State	8	2	1	at Temple	0	2	
Memphis	6	3	0	Tulane	5	1	
at Temple	2	7	0	at Houston	0	1	
SMU	0	2	0	SMU	0	0	
at USF	6	2	0	at East Carolina	2	4	
at UCF	2	0	0	Temple	2	1	
East Carolina	8	5	1	at Tulane	0	3	
Temple	0	2	0	Xavier	4	3	
at Memphis	0	2	0	USF	-	-	
Houston	6	0	0	at Tulsa	-	-	
at UConn	0	0	0	UConn	-	-	
UCF	3	6	0	UCF	8	1	
at SMU	4	5	1	at SMU	0	0	
at Houston	0	5	0	at USF	1	1	
Wichita State	0	0	0	Tulsa	3	2	
UConn	2	3	1	Memphis	4	2	
Tulsa	0	0	0	at UCF	2	1	
at Tulane	4	3	0	Houston	0	2	
at Wichita State	0	3	0	at UConn	0	0	
vs. SMU	6	1	0	vs. Tulsa	0	3	
vs. Memphis	0	0	0	at UConn	3	5	
vs. Houston	0	1	0	vs. SMU	0	2	
vs. Georgia State	0	1	1	vs. Kansas State	1	1	
vs. Nevada	-	-	-	vs. UCLA	2	1	

DIUWII		- 1	U	ı
Albany	1	1	1	ı
vs. Rhode Island	1	0	0	ı
vs. Penn State	0	1	0	ı
Samford	10	4	0	ı
Lipscomb	5	0	0	ı
at Iowa State	2	4	0	ı
Bowling Green	6	1	0	ı
at Butler	0	0	0	ı
Texas Southern	6	2	0	ı
Farleigh Dickinson	8	3	0	ı
Marshall	2	0	0	ı
at Temple	0	2	0	ı
Tulane	5	1	0	ı
at Houston	0	1	0	ı
SMU	0	0	0	ı
at East Carolina	2	4	0	ı
Temple	2	1	0	ı
at Tulane	0	3	1	ı
Xavier	4	3	0	ı
USF	-	-	-	ı
at Tulsa	-	-	-	ı
UConn	-	-	-	ı
UCF	8	1	0	ı
at SMU	0	0	0	ı
at USF	1	1	0	ı
Tulsa	3	2	0	ı
Memphis	4	2	0	ı
at UCF	2	1	0	ı
Houston	0	2	0	ı
at UConn	0	0	0	ı
vs. Tulsa	0	3	0	ı
at UConn	3	5	0	ı
vs. SMU	0	2	0	ı
vs. Kansas State	1	1	0	ı
vs. UCLA	2	1	0	ı
	_			ı

2016-17 (at Cincinnati)

**BROOKS CAREER / SEASON HIGHS** (Recorded at University of Cincinnati)

Career: 17\*, vs. UConn, 1/13/19

Season: N/A N/A Rebounds

Career: 12\*, vs. Memphis, 3/3/19

Season: N/A

Assists 3, vs. UCLA, 12/20/18 Career:

Season: N/A ACC: N/A

Steals Career: 3, at Tulsa, 1/10/19

Season: N/A ACC:

**Blocked Shots** Career: 5, vs. Wichita State, 2/17/19

Season: N/A N/A ACC: Field Goals Made

Career: 6\*, vs. Houston, 3/10/19

Season: N/A N/A Field Goal Attempts

Career: 12, at SMU, 2/27/19

Season: N/A ACC: N/A Free Throws Made

Career: 7, vs. South Carolina State, 12/22/18

Season: N/A ACC: N/A

Free Throw Attempts

Career: 9, at East Carolina, 1/5/19

Season: N/A

3-Point Field Goals Made

Career: N/A Season: N/A

3-Point Field Goal Attempts

Career: N/A Season: N/A ACC:

Minutes

Career: 36<sup>^</sup>, vs. Houston, 3/17/19

Season: N/A ACC:

\* Recorded more than once with most recent listed ^ AAC Tournament

Pulled down three or more rebounds in 11 games ... Recorded at least one block in 10 conference games ... Blocked two shots each at No. 21 Xavier (12/2), at USF (1/13) and at Wichita State (3/4) ... Scored a season-high nine points on 3-of-3 shooting from the field in 13 minutes against Alabama State (11/27) ... Netted eight points on 4-of-5 shooting with two rebounds, a block and a steal in 12 minutes against Cleveland State (12/21) ... Tallied eight points with five rebounds in 11 minutes against ECU (1/20) ... Made his first collegiate start, pulling down a season-best eight rebounds with four points and two assists in 12 minutes against Western Carolina (11/13) ... Grabbed a team-high seven rebounds at Temple (1/4) ... Helped the Bearcats go 31-5 (16-2 AAC), sweep the AAC championships and make the NCAA Tournament Round of 32.

As a Sophomore at Cincinnati (2017-18): Started two of 35 games played, averaging 2.6 points, 2.3 rebounds and 0.6 blocks in 9.7 minutes .

As a Freshman at Cincinnati (2016-17): Played in 33 games as a reserve, averaging 2.4 points, 1.6 rebounds and 0.7 blocks in 8.5 minutes ... Scored 10 points on 4-of-5 shooting with four rebounds and three blocks against Samford (11/23) ... Had eight points with three rebounds against Fairleigh Dickinson (12/17) ... Recorded a season-best five blocks with four rebounds at East Carolina (1/15) ... Tallied eight points in a season-high 16 minutes against USF (1/29) ... Grabbed a season-high five rebounds at UConn (3/5) ... Earned the Legion of Excellence award for the highest GPA (3.5) on the men's basketball team ... Cincinnati finished 30-6 (16-2 AAC) and advanced to the second round of the NCAA Tournament

High School: Graduated from Advanced Prep International (API) in Dallas ... Tabbed as a three-star prospect by 247Sports, ESPN and Rivals ... Considered the No. 207 recruit nationally by 247Sports, as well as No. 213 on its composite list ... Averaged eight points, eight rebounds and two blocks in his lone year at API, helping the team go 34-7 and win the league title ... Helped the team finish No. 24 in the USA TODAY Super 25 Expert Rankings, alongside teammate Terrance Ferguson, the No. 21 pick in the 2017 NBA Draft ... Attended Life Center Academy (N.J.) as a

junior, tallying 12 points and eight rebounds per game while playing for the No. 1 pick in the 1989 NBA Draft, Pervis Ellison ... Went to Archbishop Carroll (Pa.) as a sophomore and Imhotep Charter (Pa.) as a freshman, claiming the Class AAA state title at the latter.

Personal: Full name is Nysier Ta-Jhon Brooks ... Goes by Nas ... First name is pronounced Nah-SEER... Born Dec. 5, 1996 ... Parents are John Walter Mitchell and Monique Brooks ... Guardian is James Johns ... Has 10 siblings (two older sisters, three younger sisters and five younger brothers) ... Majoring in criminology with a minor in sociology ... Career goal is to be a children's psychologist ... Enjoys giving back to the youth in his community ... Made the Dean's List in two of his three years at Cincinnati ... Favorite athlete is Russell Westbrook because of his activity on the court and determination to be the best ... Best sports memory is getting a late-game stop at Wichita State in 2018 to clinch the AAC regular season title with the Bearcats ... Chose Miami because he felt it would help him get better on and off the court, as well as allow him to build a resume and gain the tools he needs for the workplace when he is done with basketball ... Committed to Miami over Baylor, Georgia, LSU, Texas Tech, UCLA, Virginia Tech and West Virginia.

CAREER	STAT	ISTIC	cs		Total			3-Po	int		Free	Throws	s		Rebo	ounds							Sco	ring	
Year	GP	GS	Min	Avg	FG	FGA	Pct	FG	FGA	Pct	FT	FTA	Pct	Off	Def	Tot	Avg	PF	FO	Ast	TO	Blk	Stl	Pts	Avg
2016-17*	33	0	279	8.5	28	53	.528	0	0	.000	23	40	.575	20	33	53	1.6	55	1	2	19	22	4	79	2.4
2017-18*	35	2	340	9.7	38	77	.494	0	0	.000	16	29	.552	32	49	81	2.3	54	0	8	22	20	12	92	2.6
2018-19*	35	35	802	22.9	99	185	.535	0	0	.000	84	133	.632	94	127	221	6.3	114	6	14	31	51	13	282	8.1
2019-20																									
TOTAL	103	37	1421	13.8	165	315	.524	0	0	.000	123	202	.609	146	355	501	4.9	223	7	24	72	93	29	453	4.4
* - at Uni	versit	y of C	Cincinn	ati																					



## DENG GAK



REDSHIRT SOPHOMORE | FORWARD | 6-10 | 222

Sydney, Australia | Blair Academy (N.J.)

- Coming back from a serious left knee injury that needed surgery
- Height and length are exactly what Miami needs to protect the rim when the defense breaks down
- Offensive game is steadily improving

As a Redshirt Freshman (2018-19): Played in eight games, including making one start ... Suffered season-ending left knee injury on Dec. 1 against Yale ... Played at least 11 minutes off the bench in each of his eight games ... Recorded six rebounds and three blocks in 14 minutes of action in his Miami debut against Lehigh (11/9) ... Scored first college points in win over Stephen F. Austin (11/13) ... Made first college start against Yale (12/1), scored five points in season-high 19 minutes.

2019-20	_	_		2018-19		_	
Opposition	Р	<i>R</i> 2	<u>A</u>	Opposition	Р	R	<u>A</u>
Louisville	2			Lehigh	0	6	
Florida Atlantic	0		0	Stephen F. Austin	2	4	1
at UCF	-	-	-	Bethune-Cookman	2	3	0
Quinnipiac	-	-	-	vs. La Salle	4	7	1
vs. Missouri State	-	-	-	vs. Fresno State	2	1	1
vs. TBD	-	-	-	vs. Seton Hall	4	3	0
vs. TBD	-	-	-	Rutgers	1	6	1
at Illinois	-	-	-	vs. Yale	5	3	0
Alabama A&M	-	-	-	at Penn	-	-	-
vs. Temple	-	-	-	Houston Baptist	-	-	-
Coppin State	-	-	-	Florida Atlantic	-	-	-
at Clemson	-	-	-	Campbell	-	-	-
Duke	-	-	-	NC State	-	-	-
at Louisville	-	-	-	at Louisville	-	-	-
Pittsburgh	-	-	-	at Florida State	-	-	-
at NC State	-	-	-	Wake Forest	-	-	-
Florida State	-	-	-	North Carolina	-	-	-
at Duke	-	-	-	at Syracuse	-	-	-
at North Carolina	-	-	-	Florida State	-	-	-
Virginia Tech	-	-	-	Virginia Tech		-	
at Pittsburgh	-	-	-	at Virginia	-	-	-
NC State	-	-	-	Notre Dame	-	-	-
at Florida State	-	-	-	at North Carolina	-	-	-
Boston College	-	-	-	Clemson	-	-	-
Wake Forest	-	-	-	at Boston College	-	-	-
at Virginia Tech	-	-	-	Georgia Tech	-	-	-
at Notre Dame	-	-	-	at Wake Forest	-	-	-
at Georgia Tech	-	-	-	at Duke	-	-	-
Virginia	-	-	-	Pittsburgh	-	-	-
Syracuse	-	-	-	at Virginia Tech	-	-	-
				vs. Wake Forest	-	-	-
				vs. Virginia Tech	-	-	

**GAK CAREER / SEASON HIGHS** Career: 5~, vs. Yale, 12/1/18 Season: 2, vs. Louisville, 11/5/19 ACC: 2, vs. Louisville, 11/5/19 Rebounds Career: 7~, vs. La Salle, 11/25/18 Season: 2, vs. Louisville, 11/5/19 2, vs. Louisville, 11/5/19 Career: 1\*, vs. Rutgers, 11/28/18 Season: N/A Steals Career: 2, vs. Louisville, 11/5/19 Season: 2, vs. Louisville, 11/5/19 2, vs. Louisville, 11/5/19 Blocked Shots Career: 3, vs. Lehigh, 11/9/18 Season: 2, vs. Louisville, 11/5/19 ACC: 2, vs. Louisville, 11/5/19 Field Goals Made Career: 6\*, vs. Houston, 3/10/19 Season: 6\*, vs. Houston, 3/10/19 N/A ACC: Field Goal Attempts Career: 6, vs. Stephen F. Austin, 1/13/18 Season: N/A ACC: N/A Free Throws Made Career: 3~, vs. Yale, 12/1/18 Season: N/A ACC: N/A Free Throw Attempts Career: 4~, vs. Yale, 12/1/18 Season: 1, vs. Louisville, 11/5/19 1, vs. Louisville, 11/5/19 3-Point Field Goals Made Career: N/A Season: N/A 3-Point Field Goal Attempts Career: 1, vs. Lehigh, 11/9/18 Season: N/A ACC: N/A Minutes Career: 19~, vs. Yale, 12/1/18

Season: 12, vs. Louisville, 11/5/19

ACC: 12, vs. Louisville, 11/5/19

\* Recorded more than once with most recent listed ~ Regular season game at neutral site

As a Freshman (2017-18): Redshirted and did not compete.

High School: 2017 Jordan Brand Classic Regional Team ... Ranked No. 91 nationally by ESPN, including No. 16 among power forwards and first in New Jersey ... Joined current Hurricane Dejan Vasiljevic on the Australian U19 team, averaging 4.0 points, 4.1 rebounds and 0.7 blocks for the Emus at the 2015 FIBA World Championship ... Played high school basketball at Australia's Centre of Excellence before attending Blair Academy in New Jersey ... Other Blair grads include NBA players Luol Deng, Charlie Villanueva and Royal Ivey ... Played on the AAU circuit for the PSA Cardinals ... Pangos All-American Camp Top 30 Cream of the Crop Game ... A long shot blocker who protects the rim with his 7-foot-5-inch wingspan ... A versatile big man who can run the floor and hit the mid-range jump shot ... Chose Miami over Connecticut, Florida and Kansas.

**Personal:** Born in Cairo, then moved to the South Sudan (of Dinka descent) before ultimately landing in Sydney ... Older brother, Gorjok, plays basketball at Florida ...

Moved to New Jersey in the fall of 2015 to begin his career at Blair Academy ... Majoring in sociology with a minor in sport administration.

CAREER	STAT	ristic	cs		Total			3-Po	int		Free	Throws	3		Rebo	ounds							Scor	ring	
Year	GP	GS	Min	Avg	FG	FGA	Pct	FG	FGA	Pct	FT	FTA	Pct	Off	Def	Tot	Avg	PF	FΟ	Ast	TO	Blk	StI	Pts	Avg
2017-18	DN	P																							
2018-19	8	1	117	14.6	8	24	.333	0	1	.000	4	10	.400	16	17	33	4.1	15	0	5	3	9	1	20	2.5
2019-20	2	0	15	7.5	0	0	.000	0	0	.000	0	1	.000	0	2	2	1.0	0	0	0	1	2	2	0	0.0
TOTAL	10	1	132	13.2	8	24	.333	0	1	.000	4	11	.364	16	19	35	3.5	15	0	5	4	11	3	20	2.0





# FILIPPOS GKOGKOS

#13

FRESHMAN | GUARD | 6-3 | 193

## Athens, Greece | International School of Bucharest (Romania)

- A brilliant student who has added an energetic personality to the team
- Solid shooter and ball-handler

High School: Graduated from the International School of Bucharest in Romania ... Played for Ka Sam Basketball Club ... Aided his team to a third-place finish in the Romanian Basketball Federation tournament in 2019 ... Ranked as a top-five player in the league after averaging 23 points, 12 rebounds and four assists per game ... Helped his team finish second in 2018 after tallying 20 points, 11 boards and five assists per contest ... Finished in fourth place in Romania in 2017 and took second in 2016 ... Competed in national and international fencing tournaments, including winning the Romanian U16 title in 2017 and U17 crown in 2018, as well as the Greek U20 championship in 2018 ... High school prefect and high honors receipt for his academic success.

2019-20 Opposition	P	R	
Louisville	<u> </u>	ĸ	<u>A</u>
Florida Atlantic			-
at UCF			-
Quinnipiac			-
vs. Missouri State			
vs. TBD			
vs. TBD			
at Illinois			
Alabama A&M			
vs. Temple			
Coppin State			
at Clemson			
Duke	_	_	
at Louisville	_	_	
Pittsburgh	_	_	
at NC State	_	_	
Florida State	_	_	
at Duke	_	_	
at North Carolina	_	_	
Virginia Tech	_	_	
at Pittsburgh	_	_	
NC State	_	_	
at Florida State	_	_	
Boston College	_	_	
Wake Forest	_	_	
at Virginia Tech	_	_	
at Notre Dame	_	-	-
at Georgia Tech			
Virginia			
Syracuse			
-,			

Personal: Full name is Filippos Gkogkos ... Name is pronounced Fill-EEP-Ose GO-Gose ... Goes by Filip ... Born June 16, 2001 ... Parents are Anargyros Gkogkos and Theano Milla ... Father is a business executive and mother owns a company ... Has an older brother, Alexandros ... Intends to major in finance ... Favorite athlete is LeBron James because of his athletic ability, accomplishments, community involvement and personality ... Best sports memory is winning the Romanian national title in 2015, the year before starting high school ... Chose Miami because of its great business school, receiving an academic scholarship and the opportunities the University provides ... Also considered attending Drexel, Hofstra, North Carolina and San Diego.

GKOGKOS CAREER / SEASON HIGHS
Points
Career: N/A
Season: N/A
ACC: N/A
Rebounds
Career: N/A
Season: N/A
ACC: N/A
Assists
Career: N/A
Season: N/A
ACC: N/A
Steals
Career: N/A
Season: N/A
ACC: N/A
Blocked Shots
Career: N/A
Season: N/A
ACC: N/A
Field Goals Made
Career: N/A
Season: N/A
ACC: N/A
Field Goal Attempts
Career: N/A
Season: N/A
ACC: N/A
Free Throws Made
Career: N/A
Season: N/A
ACC: N/A
Free Throw Attempts
Career: N/A
Season: N/A
ACC: N/A
3-Point Field Goals Made
Career: N/A
Season: N/A
ACC: N/A 3-Point Field Goal Attempts
Career: N/A
Season: N/A
ACC: N/A
Minutes
Career: N/A
Season: N/A
ACC: N/A





# WILLIE HERENTON

#15

JUNIOR | GUARD | 6-1 | 173

## Lincolnshire, III. | Adlai Stevenson

- Has created a solid role within the program
- Terrific practice player who may earn some playing time because of his tenacious defense and 3-point shooting ability
- Wore No. 2 as a sophomore in 2018-19

As a Sophomore (2018-19): Joined team as walk-on, but was awarded scholarship for remainder of season on Jan. 18 ... Played in 16 games, including 11 in conference action ... Hit 3-pointers in ACC play at Syracuse (1/24), Boston College (2/17) and Duke (3/2) ... Saw his first playing time in final minute of season opener against Lehigh (11/9) ... Scored first five Miami points against La Salle (11/22) ... Played two minutes, including final minute of first half, at Louisville (1/6) ...

Played season-high four minutes at Boston College (2/17).

2019-20 Opposition	Р	R	Α
Louisville	-	-	-
Florida Atlantic	-	-	-
at UCF	-	-	-
Quinnipiac	-	-	-
vs. Missouri State	-	-	-
vs. TBD	-	-	-
vs. TBD	-	-	-
at Illinois	-	-	-
Alabama A&M	-	-	-
vs. Temple	-	-	-
Coppin State	-	-	-
at Clemson	-	-	-
Duke	-	-	-
at Louisville	-	-	-
Pittsburgh	-	-	-
at NC State	-	-	-
Florida State	-	-	-
at Duke	-	-	-
at North Carolina	-	-	-
Virginia Tech	-	-	-
at Pittsburgh	-	-	-
NC State	-	-	-
at Florida State	-	-	-
Boston College	-	-	-
Wake Forest	-	-	-
at Virginia Tech	-	-	-
at Notre Dame	-	-	-
at Georgia Tech	-	-	-
Virginia	-	-	-
Syracuse	-	-	-

Opposition			
	Р	R	<u>A</u>
Lehigh	0	0	0
Stephen F. Austin	0	0	0
Bethune-Cookman	-	-	-
vs. La Salle	5	0	0
vs. Fresno State	-	-	-
vs. Seton Hall	-	-	-
Rutgers	-	-	-
vs. Yale	-	-	-
at Penn	-	-	-
Houston Baptist	-	-	-
Florida Atlantic	0	0	0
Campbell	-	-	-
NC State	-	-	-
at Louisville	0	0	0
at Florida State	0	0	0
Wake Forest	-	-	-
North Carolina	-	-	-
at Syracuse	3	0	0
Florida State	0	0	0
Virginia Tech	-	-	-
at Virginia	-	-	-
Notre Dame	-	-	-
at North Carolina	0	0	0
Clemson	-	-	-
at Boston College	3	0	0
Georgia Tech	0	1	0
at Wake Forest	0	0	0
at Duke	3	0	0
Pittsburgh	0	0	0
at Virginia Tech	0	0	0
vs. Wake Forest	-	-	į.
			0

	TON CAREER / SEASON HIGHS
Points	F I - C-II- 44/00/40
Career:	5~, vs. La Salle, 11/22/18
Season:	
ACC:	3, at Duke, 3/2/19
Reboun	
Career:	1+*, vs. Virginia Tech, 3/13/19
Season:	
ACC: Assists	1, vs. Georgia Tech, 2/23/19
	NI/A
Career: Season:	
ACC:	
	N/A
Steals	N/A
Career:	
Season:	
ACC:	N/A
Blocked	
Career:	
Season:	
ACC:	N/A
	pals Made
	1*, at Duke, 3/2/19
Season:	
ACC:	1*, at Duke, 3/2/19
	pal Attempts
Career:	
Season:	
ACC:	2, at Boston College, 2/17/19
	rows Made
Career:	
Season:	
ACC:	N/A
	row Attempts
Career:	
Season:	
ACC:	N/A
	Field Goals Made
	1*, at Duke, 3/2/19
Season:	
	1*, at Duke, 3/2/19
	Field Goal Attempts
Career:	, - 3 ,
Season:	
ACC:	1*, at Virginia Tech, 3/8/19
Minutes	
Career:	4, at Boston College, 2/17/19
Season:	
ACC:	4, at Boston College, 2/17/19

Recorded more than once with most recent listed

Regular season game at neutral site

+ ACC Tournament

**High School:** Graduated from Adlai Stevenson High School ... Named First Team All-Area and First Team All-Conference by the *Daily Herald* in 2017 ... Finished as one of the top 10 scorers in Stevenson history despite only playing one year as a full-time starter (2016-17) ... Averaged 17.2 ppg during his senior season, including 19.8 ppg during conference play ... Also averaged 1.8 spg ... Shot 51.0 percent from the field and 80.0 percent at the charity stripe during his senior campaign ... Went to Whitney Young Magnet High School in Chicago his first two years of high school ... Once named Prep Hoops Player of the Week for Illinois ... Played in every AAU Basketball National since the second grade ... Was home schooled up until high school.

**Personal:** Parents are Rodney and Andrea Herenton, both of whom attended Harvard University ... Has two brothers, Rodney and Samuel ... Rodney is a senior on the Stanford basketball team ... Enjoys international travel and entrepreneurialism ... Chose the University of Miami because it is his dream school ... Majoring in economics with a minor

in marketing ... Named after his grandfather, Dr. Willie Herenton, who was a five-time Golden Glove Boxing Champion and and whose jersey is retired at Lemoyne-Owen College ... His grandfather is the longest tenured mayor in Tennessee history and the first African-American mayor in the state of Tennessee.

CAREER	STAT	ISTIC	cs		Total			3-Po	int		Free	Throws	;		Rebo	unds							Scor	ing	
Year	GP	GS	Min	Avg	FG	FGA	Pct	FG	FGA	Pct	FT	FTA	Pct	Off	Def	Tot	Avg	PF	FO	Ast	TO	Blk	Stl	Pts	Avg
2018-19	16	0	30	1.9	4	11	.364	4	8	.500	2	2	1.000	1	1	2	0.1	2	0	0	0	0	0	14	0.9
2019-20																									
TOTAL	16	0	30	1.9	4	11	.364	4	8	.500	2	2	1.000	1	1	2	0.1	2	0	0	0	0	0	14	0.9



## CHRIS LYKES

JUNIOR | GUARD | 5-7 | 165



## Mitchellville, Md. | Gonzaga College HS (D.C.)

- 20-Point Games: 10 (10 in 2018-19)
- 10-Point Games: 45 (27 in 2018-19)
- Five-Assist Games: 13 (six in 2018-19)
- An offensive dynamo with the ability to get in the paint repeatedly against anybody
- Expected to be one of the top scorers in the ACC, but for the Hurricanes to excel, needs to distribute and make others
- Wore No. 2 as a freshman in 2017-18
- Fourth player in Miami history to garner Preseason All-ACC honors, joining Jack McClinton (2008-09), Malcolm Grant (2011-12) and Bruce Brown, Jr. (2017-18)
- Second-leading returning scorer in the ACC (16.2 ppg)
- Placed No. 12 nationally in 2018-19 among players under 6-foot, including second among players in a high-major league (ACC, BIG EAST, Big 12, Big Ten, Pac-12 and SEC)
- Shortest of the 13 recruited scholarship players at a highmajor program this season

#### As a Junior (2019-20): Preseason Second Team All-ACC

Played and started in all 32 games ... Ranked ninth in ACC in overall scoring (16.2) and eighth in league play (15.9) ... was

percent (63-78) ... Racked up 10 games of 20 or more points, including six in conference

2019-20 Opposition 18 1 15 3 Louisville Florida Atlantic at UCF Quinnipiac vs. Missouri State vs. TBD vs. TBD at Illinois Alabama A&M vs. Temple Coppin State at Clemson Duke at Louisville Pittsburgh at NC State Florida State at Duke at North Carolina Virginia Tech at Pittsburgh NC State at Florida State Boston College Wake Forest at Virginia Tech at Notre Dame at Georgia Tech

Opposition	P		A	Oppos
Lehigh	22	5	4	Gardne
Stephen F. Austin	20		6	Navy
Bethune-Cookman	21		6	Florida
vs. La Salle	18		0	vs. La S
vs. Fresno State	17		2	North F
vs. Seton Hall	18	4	2	at Minn
Rutgers	8	2	4	vs. Prin
vs. Yale	12			Boston
at Penn	16	4	5	at Geor
Houston Baptist	14		4	at Hawa
Florida Atlantic	12		7	vs. New
Campbell	21	2	2	vs. Mide
NC State	28	0	2	at Pittsb
at Louisville	18	4	4	at Geor
at Florida State	17	3	2	Florida
Wake Forest	25		4	at Clem
North Carolina	20	3	6	Duke
at Syracuse	8	3	2	at NC S
Florida State	1	2	2	Louisvil
Virginia Tech	19	0	4	at Florid
at Virginia	16	4	1	Pittsbur
Notre Dame	11	3	1	at Virgir
at North Carolina	27	2	4	Wake F
Clemson	21	4	2	at Bosto
at Boston College	10		4	Virginia
Georgia Tech	11	2	0	Syracus
at Wake Forest	26	4	1	at Notre
at Duke	4	3	2	Boston
Pittsburgh	8	2	3	at North
at Virginia Tech	16	3	9	Virginia
vs. Wake Forest	13	5	4	vs. Nort
vs. Virginia Tech	19	2	1	vs. Loye

	2017-18			
1	Opposition	Ρ	R	<u>A</u>
1 2 2 1 1 2 2 1 1 1 1 1 1	Gardner-Webb	3	1	
ò	Navy	8	1	2
ò	Florida A&M	13		
)	vs. La Salle	0	1	0
2	North Florida	10	0	4
2	at Minnesota	10	1	0
1	vs. Princeton	5	1	2
3	Boston University	8	0	0
5	at George Washington	3	0	1
1	at Hawai'i	7	5	0
7	vs. New Mexico State	1	1	0
2	vs. Middle Tennessee	8	0	2
2	at Pittsburgh	10	1	0
1	at Georgia Tech	8	0	5
2	Florida State	18	1	2
1	at Clemson	13		1
ò	Duke	13		2 5
2	at NC State	6	2	5
2	Louisville	9	0	4
1	at Florida State	0	0	5
	Pittsburgh	13	3	5
	at Virginia Tech	6	2	0
1	Wake Forest	13	2	5
2	at Boston College	16	3	2
1	Virginia	19	1	1
)	Syracuse	14	0	4
	at Notre Dame	9	1	1
2	Boston College	15	0	3
1 2 3 9 1 1	at North Carolina	18		4
9	Virginia Tech	15		7
1	vs. North Carolina	6	1	1
	vs. Loyola Chicago	10	6	2

### LYKES CAREER / SEASON HIGHS

**Points** Career: 28, vs. NC State, 1/3/19 Season: 18, vs. Louisville, 11/5/19

ACC: 28, vs. NC State, 1/3/19 Rebounds

Career: 6!, vs. Loyola Chicago, 3/15/18 Season: 3, vs. Florida Atlantic, 11/8/19 4\*, at Wake Forest, 2/26/19

Assists

Career: 9, at Virginia Tech, 3/8/19 Season: 5, vs. Louisville, 11/5/19 9, at Virginia Tech, 3/8/19

Steals

Career: 3\*, at Virginia Tech, 3/8/19 Season: 2\*, vs. Florida Atlantic, 11/8/19 3, at Virginia Tech, 3/8/19

Blocked Shots

Career: 1\*, at Syracuse, 1/24/19 Season: 1, at Syracuse, 1/24/19 ACC: 1\*, at Syracuse, 1/24/19 Field Goals Made

Career: 10\*, at North Carolina, 2/9/19 Season: 7, vs. Louisville, 11/5/19 ACC: 10\*, at North Carolina, 2/9/19

Field Goal Attempts

Career: 23, at North Carolina, 2/9/19 Season: 15, vs. Louisville, 11/5/19 23, at North Carolina, 2/9/19 ACC:

Free Throws Made

Career: 14, vs. Wake Forest, 1/12/19 Season: 2\*, vs. Florida Atlantic, 11/8/19 ACC: 14, vs. Wake Forest, 1/12/19

Free Throw Attempts

Career: 14, vs. Wake Forest, 1/12/19 Season: 2\*, vs. Florida Atlantic, 11/8/19 14, vs. Wake Forest, 1/12/19

3-Point Field Goals Made

Career: 6, at Wake Forest, 2/26/19 Season: 2, vs. Louisville, 11/5/19 6, at Wake Forest, 2/26/19

3-Point Field Goal Attempts Career: 11, at North Carolina, 2/9/19 Season: 6, vs. Florida Atlantic, 11/8/19

11, at North Carolina, 2/9/19 Minutes

Career: 41, at North Carolina, 2/9/19 Season: 32, vs. Louisville, 11/5/19 41, at North Carolina, 2/9/19

Recorded more than once with most recent listed ! NCAA Tournament

#### As a Sophomore (2018-19): All-ACC Academic Team

fifth in conference in free-throw shooting in ACC play at 80.8

action ... Scored in double figures in all but five games and 16 or more points in 20 games ... Upped his scoring average by 6.6 ppg (9.6 to 16.2), which was third highest among ACC players ... Played at least 30 minutes in 26 of 32 games ... Ranked No. 14 in ACC in minutes per game (33.8) and No. 16 in league-only action (34.8) ... Ranked fifth in ACC in free-throw shooting in conference games (63-78, 80.8 percent) ... First Miami player to record three straight 20-point efforts since Shane Larkin put up 20 or more points in consecutive games in 2013 ... Scored 20 or more points in each of the first three games this season, becoming first UM player since Joe Wylie in 1989 to do so ... Scored 22 points and also played then-career-best 39 minutes in season opener against Lehigh (11/9) ... Averaged 17.7 ppg in three games at Wooden Legacy ... Scored career-high 28 points on 10-of-15 shooting in ACC opener against NC State (1/3) ... Scored 25 points against Wake Forest (1/12), including 14-of-14 from free-throw line which is second-best FT performance in program history (Jack McClinton, 16-16 vs. NC State, March 7, 2009) ... Recorded 27 points in career-high 41 minutes at North Carolina (2/9), including 19 points in second half and overtime ... Scored 21 points in win over Clemson (2/13) ... Scored 26 points and hit career-high six 3-pointers at Wake Forest (2/26) ... Had streak of 21 straight made free throws snapped against Florida State (1/27) ... Scored 16 points and dished out career-high nine assists at Virginia Tech (3/8) ... Totaled 19 points and hit 3-pointers against Virginia Tech in ACC Tournament (3/13).

#### As a Freshman (2017-18): All-ACC Academic Team ... ACC Rookie of the Week (1/8)

Played in all 32 games, with 10 starts ... Averaged 9.6 points and 2.3 assists per game ... Shot 72 percent (59-82) from free-throw line ... Averaged 11.9 points per game in ACC play (second on team) ... Scored in double figures in 12 ACC games, including eight of last 10 in regular season ... Averaged team-high 12.8 points per game in the 12 games after Bruce Brown Jr.'s injury ... Averaged 12.1 ppg in his 10 starts ... Hit at least one 3-pointer in 26 of 32 games, including two or more in 17 contests ... Hit a 3-pointer and played 18 minutes in college debut against Gardner-Webb (11/10) ... Scored 13 points and dished out four assists in win over Florida A&M (11/16) ... Scored 10 points and added three steals in win at No. 12 Minnesota (11/29) ... Recorded 10 points (2-3 3FG) in ACC opener at Pitt (12/30) ... Scored eight points and handed out five assists at Georgia Tech (1/3) ... Recorded 18 points on 6-of-10 shooting in 25 minutes in win over Florida State (1/7) ... Named ACC Rookie of Week on Jan. 8 after GT/FSU performances ... Scored 13 points (3-5 3FG) at Clemson (1/13) ... Made first college start at NC State (1/21) ... Started and played season-high 33 minutes against Pitt, scoring 13 points and dishing out five assists (1/31) ... Scored 16 points at Boston College (2/10) ... Scored career-high 19 points (17 in second half) against Virginia (2/13) ... Scored 15 points, including 11 in the game's final four minutes, in comeback win over Boston College (2/24) ... Recorded team-high 18 points, including four 3-pointers, in victory at UNC (2/27) ... Scored 15 points and dished out season-high seven assists against Virginia Tech (3/3); hit go-ahead free throw with three seconds remaining.

High School: 2017 Jordan Brand Classic Regional Team ... Ranked No. 45 in the ESPN Top 100, No. 12 at his position and first in Maryland ... 2017 All-Met Player of the Year ... 2017 DC State Athletic Association MVP... 2016 Washington, D.C. Gatorade Player of the Year ... 2017 American Family Insurance third team ALL-USA Boys Basketball Team ... 2017 Max Preps All-American, fifth team ... Two-time Washington Catholic Athletic Conference (WCAC) Player of the Year ... As a senior, set school's career scoring record with 2,266 points ... Won 2017 Triple Crown of WCAC Championship, DC State Athletic Association (DCSAA) Championship and Alhambra Catholic Invitational Tournament ... Also won Gonzaga D.C. Classic and took third at Les Schwab Invitational (Ore.) ... Eagles finished No. 1 in D.C. area, according to The Washington Post final rankings ... Averaged 17.6 points, 4.2 assists and 2.9 rebounds while leading Gonzaga to a 32-5 overall and 15-3 region record ... As a junior, averaged 22.0 points, 4.3 assists, 3.7 rebounds and 2.7 steals. Knocked down 47.3 percent of shots from three and hit 74.9 percent at the line ... Led Eagles (24-10) to the semifinals in both the WCAC and DCSAA ... As a sophomore won the WCAC Championship ... Skilled ball-handler with a dynamic combination of quickness and shooting ability who can finish in traffic with contact or hit long-range threes ... Played AAU ball for Team Takeover on the EYBL circuit ... Chose Miami over offers from Villanova, Georgetown, Notre Dame and Stanford.

Personal: Born July 22, 1998, in Mitchellville, Md. ... Parents are Marvin and Vanessa Lykes ... Sport administration major with a marketing minor ... Has donated his time as a youth basketball instructor, as well as volunteering both at his church and the National Foundation for Cancer Research as a peer tutor.

CAREE	R STA	TISTI(	cs		Total			3-Po	int		Free	Throw	s		Rebo	unds							Scor	ing	
Year	GP	GS	Min	Avg	FG	FGA	Pct	FG	FGA	Pct	FT	FTA	Pct	Off	Def	Tot	Avg	PF	FO	Ast	TO	Blk	StI	Pts	Avg
2017-1	8 32	10	690	21.6	100	249	.402	48	139	.345	59	82	.720	3	36	39	1.2	70	0	75	58	1	25	307	9.6
2018-1	9 32	32	1082	33.8	171	421	.406	61	192	.318	114	146	.781	14	72	86	2.7	72	0	103	93	1	43	517	16.2
2019-2	0 2	2	60	30.0	13	29	.448	3	10	.300	4	4	1.000	0	4	4	2.0	6	0	7	2	0	4	33	16.5
TOTAL	66	44	1832	27.8	284	699	.406	112	341	.328	177	232	.763	17	112	129	2.0	148	0	185	153	2	72	857	13.0



# KAMERON McGusty

REDSHIRT JUNIOR | GUARD | 6-5 | 192

## Katy, Texas | Oklahoma | Sunrise Christian Academy (Kan.)

- 20-Point Games: Six (two in 2017-18 at Oklahoma)
- 10-Point Games: 29 (nine in 2017-18 at Oklahoma)
- Multi-dimensional offensive player adds experience to the backcourt
- Improved his strength, ball handling and 3-point shooting while redshirting in 2018-19
- A quality complement to Chris Lykes and DJ Vasiljevic who should be able to help bring out the best in them
- Wore No. 20 both years at Oklahoma
- Played against current Miami teammate Keith Stone on 1/28/17 when McGusty was at Oklahoma and Stone was at Florida

As a Junior (2018-19): Transferred from the University of Oklahoma ... Sat out season in accordance with NCAA transfer rules.

## As a Sophomore at the University of Oklahoma (2017-18): Preseason All-Big 12 Team Honorable

Played in 32 games, making eight starts ... Averaged 8.0 points per game in 18.5 minutes per game ... Shot 42.3 percent from field, 33.3 percent from 3-point range

and 75.0 percent from free-throw line ... Averaged 8.1 points and shot 40.0 percent

2019-20			
Opposition	Ρ	R	
Louisville	12	2	
Florida Atlantic	8	3	
at UCF	-	-	
Quinnipiac	-	-	
vs. Missouri State	-	-	
vs. TBD	-	-	
vs. TBD	-	-	
at Illinois	-	-	
Alabama A&M	-	-	
vs. Temple	-	-	
Coppin State	-	-	
at Clemson	-	-	
Duke	-	-	
at Louisville	-	-	
Pittsburgh	-	-	
at NC State	-	-	
Florida State	-	-	
at Duke	-	-	
at North Carolina	-	-	
Virginia Tech	-	-	
at Pittsburgh	-	-	
NC State	-	-	
at Florida State	-	-	
Boston College	-	-	
Wake Forest	-	-	
at Virginia Tech	-	-	
at Notre Dame	-	-	
at Georgia Tech	-	-	
Virginia	-	-	
Syracuse	-	-	

Opposition Omaha Ball State vs. Arkansas vs. Portland vs. Oregon North Texas UTSA vs. USC at Wichita State	9 8 7 7 5 6 3	3 3 2 2 0 2	0 1 1 2 0
Ball State vs. Arkansas vs. Portland vs. Oregon North Texas UTSA vs. USC	8 7 7 5 6 3	3 2 2 0 2	1 1 2 0
vs. Arkansas vs. Portland vs. Oregon North Texas UTSA vs. USC	7 7 5 6 3	2 2 0 2	1 2 0
vs. Portland vs. Oregon North Texas UTSA vs. USC	7 5 6 3	2 0 2	2
vs. Oregon North Texas UTSA vs. USC	5 6 3	0	0
North Texas UTSA vs. USC	6	2	
UTSA vs. USC	3		
vs. USC			1
		4	0
at Wichita State	8	1	1
at vvicinta State	13	1	0
Northwestern State	15	6	0
Northwestern	11	2	0
at TCU	22	2	0
Oklahoma State	15	2	1
at West Virginia	10	4	1
Texas Tech	5	4	0
TCU	3	0	0
at Kansas State	0	1	0
at Oklahoma State	5	2	0
Kansas	5	1	0
at Alabama	3	2	0
Baylor	5	2	0
at Texas	4	1	0
West Virginia	0	0	0
at Iowa State	0	0	0
at Texas Tech	13	1	0
Texas	9	0	0
at Kansas	22	3	0
Kansas State	4	2	0
at Baylor	6	4	1
Iowa State	18	2	0
vs. Oklahoma State	6	2	0
vs. Rhode Island	9	1	2

	2016-17 (at Of Opposition	dahom P	a) R	Δ
	Northwestern State	3	1	<u>A</u>
	vs. Tulane	4	2	2
	vs. Northern Iowa	3	1	0
	vs. Clemson	14	1	0
	Abilene Christian	6	2	3
	Northern Colorado	6	3	1
	at Wisconsin	11	1	0
	Oral Roberts	8	3	2
	Wichita State	0	0	0
	Memphis	0	0	1
	vs. Auburn	4	2	1
	Baylor	9	2	0
	at TCU	11	3	3
	at Kansas State	20	1	0
1	Kansas	13	1	1
	Texas Tech	10		1
	at West Virginia	17		1
	Iowa State	19	2	0
	at Texas	21	1	1
	Florida	10	2	0
	Oklahoma State	22	4	2
ı	at Texas Tech	16	3	1
	West Virginia	11	3	1
	at Iowa State	13		0
	Texas	11	2	1
	at Oklahoma State	10	2	1
	at Baylor	13	1	2
	Kansas State	7	4	0
	at Kansas	14 22	2	0
	TCU	9	7	0
	vs. TCU	9	1	1

	2010-11 (at Of				
<u>A</u>	Opposition	Р	Ŕ	A	
<u>A</u> 0 1 1 2	Northwestern State	3	1	<u>A</u>	
1	vs. Tulane	4	2	2	
1	vs. Northern Iowa	3	1	0	
2	vs. Clemson	14	1	0	
0	Abilene Christian	6	2	3 1 0 2	
1	Northern Colorado	6	3	1	
0	at Wisconsin	11	1	0	
1	Oral Roberts	8	3		
	Wichita State	0	0	0 1 1	
0	Memphis	0	0	1	
0	vs. Auburn	4	2	1	
0	Baylor	9	2	0	
1	at TCU	11	3	3	
1	at Kansas State	20	1	0 1 1	
0	Kansas	13	1	1	
0	Texas Tech	10	2	1	
0	at West Virginia	17	5	1	
0	Iowa State	19	2	0	
0	at Texas	21	1	1 1	
0	Florida	10	2	0	
0	Oklahoma State	22	4	2	
0	at Texas Tech	16	3	1	
0	West Virginia	11	3	1	
0	at Iowa State	13	3	0	
0	Texas	11	2	1	
0	at Oklahoma State	10	2	1	

from the field to score nine points against Omaha (11/12) ... Sunk a pair of 3-pointers and scored eight points against USC (12/8) ... Led Oklahoma reserves with a then-season-high 13 points at Wichita State (12/16), making 3-of-6 attempts from behind the arc ... Produced a career-high-tying 22 points against TCU (12/30) ... Came off bench to shoot 3-of-3 from deep and score 13 points at Texas Tech (2/13) ... Tied his career high with 22 points at Kansas (2/19) ... Scored 18 points with 4-of-7 3-point shooting against lowa State (3/2) Started and

scored nine points in the NCAA Tournament Round of 64 against Rhode Island (3/15).

#### As a Freshman at the University of Oklahoma (2016-17): All Big-12 Team Honorable Mention ... Big 12 All-Newcomer Team ... Big 12 Newcomer of the Week (3/5)

(20-50) from 3-point range in Big 12 play ... Had nine games of double-digit scoring, including two games with 20-plus points ... Shot 4-of-6

Played in all 31 games with 17 starts ... Averaged 10.9 points and 2.2 rebounds in 24.9 minutes ... Shot 43.0 percent from the field, 35.2 percent from 3-point range and 77.8 percent from the line ... During conference play, led the Sooners with 14.4 points (No. 12 in Big 12), 2.3 rebounds and 1.0 steal in 30.7 minutes per game ... Shot 30-of-79 (38.0 percent) from 3-point range in Big 12 games (No. 11 in Big 12) ... First Oklahoma freshman to earn All-Big 12 honors and All-Newcomer status since Tommy Mason-Griffin in 2009-10 ... Finished third in conference scoring among freshmen ... Had a double-figure scoring streak of 15 consecutive outings (Jan. 3-Feb. 21), the longest streak by a Sooner freshman since Jeff Webster (22) in 1990-91 and longest by any Big 12 freshman on the season ... Shot 4-of-4 from the field to score 11 points in first true road game at Wisconsin (12/3) ... Logged 20 points, shooting 5-of-9 from the field and 2-of-3 from 3-point range while making 8-of-9 foul shots, against Kansas State (1/7) ... Made his starting debut versus Kansas (1/10), scoring a team-best 13 points ... Notched 17 points at seventh-ranked West Virginia (1/18) ... Tallied 21 points at Texas (1/23) ... Posted 19 points against lowa State (1/21) ... Recorded a career-high 22 points against Oklahoma State (1/30) ... Scored 14 points against Kansas (2/27) ... Tied a career best with 22 points versus TCU (3/4).

High School: Graduated from Sunrise Christian Academy (Kan.) ... Consensus four-star, top-55 recruit ... Ranked as the No. 46 prospect, including the No. 10 shooting guard, by ESPN ... Tabbed as the No. 47 overall player, including seventh among shooting guards, by 247Sports, which placed him No. 41 on its composite list ... Listed as the nation's No. 51 recruit by Rivals ... Attended Seven Lakes High

School (Texas) the first three years of his high school tenure ... Averaging 22 points, five rebounds and three rebounds as a junior, winning district offensive player of the year honors and helping team reach the third round of the state playoffs ... Became the first player in his district to win MVP as a sophomore after leading Seven Lakes to a perfect 14-0 mark in district play ... NBA standout Buddy Hield and former Miami basketball player Raphael Akpjeiori also attended Sunrise Christian Academy.

Personal: Full name is Kameron Alexander McGusty ... Goes by Kam ... Born Sept. 9, 1997 ... Parents are Kerol McGusty and Julie Winn ... Father played basketball at Stephen F. Austin ... Mother is a talent acquisition manager ... Has a younger half-sister, Kylie, a younger stepsister, Jayden, and a younger stepbrother, Jackson ... Majoring in sport administration with a minor in sociology ... Favorite athlete is LeBron James because of his influence ... Chose Miami because of the opportunity to play and accomplish his goals ... Committed to Miami over Houston and Virginia Tech.

CAREER	STAT	FISTI	cs		Tota			3-Pc	oint		Free	Throw	s		Rebo	ounds							Sco	ring	
Year	GP	GS	Min	Avg	FG	FGA	Pct	FG	FGA	Pct	FT	FTA	Pct	Off	Def	Tot	Avg	PF	FO	Ast	TO	Blk	Stl	Pts	Avg
2016-17*	31	17	771	24.9	125	291	.430	38	108	.352	49	63	.778	12	55	67	2.2	41	0	27	48	8	24	337	10.9
2017-18*	32	8	592	18.5	90	213	.423	34	102	.333	42	56	.750	12	50	62	1.9	34	0	11	26	1	11	256	8.0
2018-19	DN	Р																							
2019-20	2	2	52	26.0	9	25	.360	2	9	.222	0	0	.000	0	5	5	2.5	2	0	2	2	1	2	20	10.0
TOTAL	65	27	1415	21.8	224	529	.423	74	219	.338	91	119	.764	24	110	134	2.1	77	0	40	76	10	37	613	9.4
* - at Uni	versit	y of (	Oklahoi	ma																					

## McGUSTY CAREER / SEASON HIGHS (Includes two years at University of Oklahoma) Career: 22\*, at Kansas, 2/19/18

Season: 12, vs. Louisville, 11/5/19 12, vs. Louisville, 11/5/19

Rebounds

Career: 7<sup>^</sup>, vs. TCU, 3/8/17 Season: 3, vs. Florida Atlantic, 11/8/19 ACC: 2, vs. Louisville, 11/5/19

Assists Career: 3\*, at TCU, 1/3/17

Season: 1\*, vs. Florida Atlantic, 11/8/19 1, vs. Louisville, 11/5/19

Steals

Career: 5, vs. Texas, 2/14/17 Season: 1\*, vs. Florida Atlantic, 11/8/19 1, vs. Louisville, 11/5/19 ACC:

**Blocked Shots** 

Career: 2, vs. Northern Colorado, 11/29/16 Season: 1, vs. Florida Atlantic, 11/8/19 1, vs. Florida Atlantic, 11/8/19

Field Goals Made

Career: 9\*, at Kansas, 2/9/18 Season: 5, vs. Louisville, 11/5/19 5, vs. Louisville, 11/5/19

Field Goal Attempts

Career: 17, at Kansas, 2/27/17 Season: 13, vs. Louisville, 11/5/19 13, vs. Louisville, 11/5/19

Free Throws Made

Career: 8, at Kansas State, 1/7/17

Season: N/A ACC: Free Throw Attempts

Career: 9, at Kansas State, 1/7/17

Season: N/A

3-Point Field Goals Made

Career: 4\*, vs. Iowa State, 3/2/18 Season: 2, vs. Louisville, 11/5/19 ACC: 2, vs. Louisville, 11/5/19

3-Point Field Goal Attempts

Career: 8. at Kansas, 2/9/18 Season: 5, vs. Louisville, 11/5/19 5, vs. Louisville, 11/5/19

Minutes

Career: 44. vs. Iowa State. 1/21/17 Season: 28, vs. Florida Atlantic, 11/8/19 24, vs. Louisville, 11/5/19

A Big 12 Tournament

Recorded more than once with most recent listed





# RODNEY MILLER, JR.

REDSHIRT JUNIOR | CENTER | 7-0 | 238

Laurelton, N.Y. | Oak Hill Academy (Va.)

- 10-Point Games: One
- Expected to have a strong season as one of the most improved players in the ACC
- fundamental
- difficult to quard
- Louisville (11/5), earned his first collegiate attempted (five)
- In the next game, against Florida Atlantic

2019-20			
<u>Opposition</u>	Р	R	_
Louisville	6	9	
Florida Atlantic	12	5	
at UCF	-	-	
Quinnipiac	-	-	
vs. Missouri State	-	-	
vs. TBD	-	-	
vs. TBD	-	-	
at Illinois	-	-	
Alabama A&M	-	-	
vs. Temple	-	-	
Coppin State	-	-	
at Clemson	-	-	
Duke	-	-	
at Louisville	-	-	
Pittsburgh	-	-	
at NC State	-	-	
Florida State	-	-	
at Duke	-	-	
at North Carolina	-	-	
Virginia Tech	-	-	
at Pittsburgh	-	-	
NC State	-	-	
at Florida State	-	-	
Boston College	-	-	

at Virginia Tech at Notre Dame at Georgia Tech

2017-18			
Opposition	Р	R	Α
Gardner-Webb	0	1	0
Navy	4	0	0
Florida A&M	2	1	0
vs. La Salle	0	0	0
North Florida	-	-	-
at Minnesota	-	-	-
vs. Princeton	2	0	0
Boston University	-	-	-
at George Washington	-	-	-
at Hawai'i	-	-	-
vs. New Mexico State	0	1	0
vs. Middle Tennessee	2	0	0
at Pittsburgh	0	0	0
at Georgia Tech	0	0	0
Florida State	-	-	-
at Clemson	-	-	-
Duke	-	-	-
at NC State	-	-	-
Louisville	-	-	-
at Florida State	-	-	-
Pittsburgh	-	-	-
at Virginia Tech	2	3	0
Wake Forest	1	0	0
at Boston College	0	0	0
Virginia	-	-	-
Syracuse	-	-	-
at Notre Dame	0	0	0
Boston College	-	-	-
at North Carolina	-	-	-
Virginia Tech	2	0	0
vs. North Carolina	3	1	0
vs. Loyola Chicago	-	-	-

	2016-17			
	Opposition	Р	R	Α
	Western Carolina	5	2	0
	at North Florida	4	3	0
	Penn	2	0	0
	vs. Stanford	-	-	-
	vs. Iowa State	-	-	-
	vs. Florida	0	0	0
	Rutgers	0	0	0
	vs. Wofford	-	-	-
	South Carolina State	0	2	0
	Florida Atlantic	0	0	0
	George Washington	-	-	-
	Columbia	-	-	-
	NC State	0	0	0
	at Syracuse	0	0	0
	Notre Dame	-	-	-
	at Pittsburgh	0	0	0
	at Wake Forest	1	0	0
	at Duke	-	-	-
	Boston College	-	-	-
	North Carolina	-	-	-
	Florida State	0	0	0
	at NC State	-	-	-
	Virginia Tech	-	-	-
	at Louisville	0	0	0
	Georgia Tech	-	-	-
	Clemson	-	-	-
	at Virginia	-	-	-
	Duke	-	-	-
	at Virginia Tech	-	-	-
	at Florida State	-	-	-
	vs. Syracuse	-	-	-
	vs. North Carolina	2	1	0
	vs. Michigan State	0	1	0
-				

MILLER,	JR. C	AREEF	R/S	EASON	HIGH	łS
Pointe						

Career: 12, vs. Florida Atlantic, 11/8/19 Season: 12, vs. Florida Atlantic, 11/8/19 2\*, vs. Virginia Tech, 3/3/18 ACC:

Rebounds

Career: 9, vs. Louisville, 11/5/19 Season: 9, vs. Louisville, 11/5/19 9, vs. Louisville, 11/5/19

Assists

Career: 2, vs. Florida Atlantic, 11/8/19 Season: 2, vs. Florida Atlantic, 11/8/19 N/A

Steals

Career: 2, vs. Florida Atlantic, 11/8/19 Season: 2, vs. Florida Atlantic, 11/8/19

**Blocked Shots** Career: 1\*, at Virginia Tech, 2/3/18

Season: N/A

1\*, at Virginia Tech, 2/3/18

Field Goals Made

Career: 5, vs. Florida Atlantic, 11/8/19 Season: 5, vs. Florida Atlantic, 11/8/19 3, vs. Louisville, 11/5/19

Field Goal Attempts Career: 6, vs. Florida Atlantic, 11/8/19 Season: 6, vs. Florida Atlantic, 11/8/19

ACC: 5, vs. Louisville, 11/5/19 Free Throws Made

Career: 3, vs. Western Carolina, 11/11/16 Season: 2, vs. Florida Atlantic, 11/8/19 1, vs. Wake Forest, 2/7/18 ACC:

Free Throw Attempts

Career: 6, vs. Western Carolina, 11/11/16 Season: 2\*, vs. Florida Atlantic, 11/8/19 ACC: 2\*, vs. Louisville, 11/5/19

3-Point Field Goals Made

Career: N/A Season: N/A

3-Point Field Goal Attempts

Career: N/A Season: N/A

ACC: N/A Minutes

Career: 32, vs. Florida Atlantic, 11/8/19 Season: 32, vs. Florida Atlantic, 11/8/19 20, vs. Louisville, 11/5/19

\* Recorded more than once with most recent listed

- Back-to-the-basket game is extremely

- Both left and right jump hooks are very
- In Miami's season opener against No. 5 start and set then-career highs in points (six), rebounds (nine) and minutes (20), as well as field goals made (three) and
- (11/8), logged his first double-digit point total, first two assists and first two steals as a Hurricane, while also setting new highs in field goals made (five) and attempted (six), plus minutes (32)

As a Junior (2018-19): Redshirted and did not compete.

As a Sophomore (2017-18): Played in 15 games off bench, including seven in ACC play ... Averaged 1.1 points and 0.5 rebounds per game ... Scored four points in five minutes of action against Navy (11/12) ... Played season-high six minutes against Middle Tennessee (12/25) ... Scored two points and matched career high with three rebounds at Virginia Tech (2/3) ... Recorded three points in five minutes of action in ACC tournament against North Carolina (3/8).

As a Freshman (2016-17): Played 15 games ... Averaged 0.9 points, 0.6 rebounds, 0.1 blocks in 3.8 minutes per game ... Totaled 14 points, nine rebounds and one block in 57 minutes ... Hit 45.5 percent (5-11) from the field, and 44.4 percent (4-9) at the line ... Season highs: 5 points vs. Western Carolina, 11/11; 3 rebounds at North Florida, 11/16; 1 blocked shot vs. NC State, 12/31; 11 minutes at North Florida, 11/16 ... Played in six ACC games ... In ACC play, totaled one point in 10 minutes.

High School: Consensus four-star recruit, ranked No. 90 overall by Scout.com and No. 96 by 247.com ... As a center, was ranked No. 15 by ESPN and No. 17 by Scout.com ... Has a 7-foot-1-inch wingspan ... In 2014 participated in the Nike Elite 100 ... Played AAU ball for the NY Lightning ... Played freshman season at St. Benedict's (N.J.) ... On Oak Hill's Honor Court, a leadership committee where student members are chosen by the administration for their citizenship and sound ethical and moral judgment ... Also played baseball and water polo in school.

Personal: Born Dec. 29, 1996 ... Parents are Rodney, Sr., and Maria ... Has a sister, Sasha ... Majoring in sport administration ... Started playing basketball at age 11 and first dunk was at age 12, in the Rucker League.

CAREER	STAT	ISTIC	S		Total			3-Po	int		Free	Throws	3		Rebo	ounds							Scor	ing	
Year	GP	GS	Min	Avg	FG	FGA	Pct	FG	FGA	Pct	FT	FTA	Pct	Off	Def	Tot	Avg	PF	FO	Ast	TO	Blk	StI	Pts	Avg
2016-17	15	0	57	3.8	5	11	.455	0	0	.000	4	9	.444	4	5	9	0.6	6	0	0	1	1	0	14	0.9
2017-18	15	0	52	3.5	8	14	.571	0	0	.000	2	12	.167	3	4	7	0.5	7	0	0	3	1	0	18	1.2
2018-19	DNF	)																							
2019-20	2	2	52	26.0	8	11	.727	0	0	.000	2	4	.500	4	10	14	7.0	5	0	2	2	0	2	18	9.0
TOTAL	32	2	161	5.0	21	36	.583	0	0	.000	8	25	.320	11	19	30	0.9	18	0	2	6	2	2	50	1.6



## KEITH STONE



REDSHIRT SENIOR | FORWARD | 6-8 | 244

## Deerfield Beach, Fla. | Florida | Zion Lutheran

- 20-Point Games: Three (zero in 2018-19 at Florida)
- 10-Point Games: 19 (three in 2018-19 at Florida)
- 10-Rebound Games: One (zero in 2018-19 at Florida)
- A consistent threat from 3-point line
- Has the ability to switch all screens and guard smaller
- Expected to give Miami a big lift when healthy and able to
- Wore No. 25 his final three vears at Florida after wearing No. 23 during his redshirt season in 2015-16
- On 1/28/17, helped Florida to an 84-52 road win over current Miami teammate Kameron McGusty when he was at Oklahoma
- Also helped the Gators to a 66-60 victory in Newark, N.J.,

Twice competed against Miami while at Florida, the first

and reach the NCAA Tournament Elite Eight.

during his redshirt year when the Gators lost, 66-55, on

over current Miami teammate Nysier Brooks on 12/9/18 when
Brooks was at Cincinnati
Twice competed against Miami while at Elerida, the first

2018-19 (at Florida) Opposition Florida Atlantic at UCF at UCF Quinnipiac vs. Missouri State vs. TBD vs. TBD at Illinois Alabama A&M vs. Temple Coppin State at Clemson Duke at Louisville Pittsburgh at NC State Florida State at North Carolina at Pittsburgh NC State at Florida State Boston College Wake Forest at Georgia Tech Virginia Syracuse

Opposition	P	R	
at Florida State	6	8	
Charleston Southern	6	2	
La Salle	4	1	
vs. Oklahoma	10	7	
vs. Stanford	4	5	
vs. Butler	5	5	
North Florida	10	4	
vs. West Virginia	9	8	
Michigan State	8	6	
Mercer	9	4	
vs. FGCU	8	2	
Butler	12	6	
South Carolina	0	2	
at Arkansas	0	2	
Tennessee	4	3	
at Mississippi State	0	2	
at Georgia	8	0	
Texas A&M	-	-	
at TCU	-	-	
Ole Miss	-	-	
Kentucky	-	-	
at Auburn	-	-	
at Tennessee	-	-	
Vanderbilt	-	-	
at Alabama	-	-	
at LSU	-	-	
Missouri	-	-	
at Vanderbilt	-	-	
Georgia	-	-	
LSU	-	-	
at Kentucky	-	-	
vs. Arkansas	-	-	
vs. LSU	-	-	
vs. Auburn	-	-	
vs. Nevada	-	-	
vs. Michigan	-	-	

2017-18 (at F	lorida)			2016-17 (at Fl	orida)		
Opposition `	P	R	A	Opposition `	P	R	,
Gardner-Webb	3	2	3	vs. FGCU	0	2	
North Florida	14	3	1	vs. Mercer	2	3	
New Hampshire	2	1	0	vs. St. Bonaventure	0	0	
vs. Stanford	5	3	1	vs. Belmont	4	1	
vs. Gonzaga	9	4	2	vs. Seton Hall	0	0	
vs. Duke	2	1	0	vs. Gonzaga	0	0	
Florida State	5	3	0	vs. Miami	15	8	
Loyola Chicago	8	5	0	at North Florida	8	1	
vs. Cincinnati	5	3	0	vs. Duke	3	1	
vs. Clemson	3	3	1	at Florida State	2	3	
James Madison	7	4	0	vs. Charlotte	10	4	
Incamate Word	6	4	0	Arkansas-Little Rock	5	2	
Vanderbilt	6	6	1	at Arkansas	5	0	
at Texas A&M	18	5	1	Ole Miss	0	1	
at Missouri	13	6	1	Tennessee	5	1	
Mississippi State	10	8	0	at Alabama	14	2	
at Ole Miss	23	8	2	Georgia	17	2	
Arkansas	7	3	0	at South Carolina	1	6	
at Kentucky	14	3	1	Vanderbilt	0	0	
South Carolina	2	2	1	at LSU	0	5	
Baylor	9	1	1	at Oklahoma	0	3	
at Georgia	5	6	1	Missouri	-	-	
Alabama	12	5	1	Kentucky	-	-	
LSU	15	3	0	at Georgia	0	5	
at South Carolina	3	6	0	Texas A&M	0	2	
Georgia	7	6	0	at Auburn	0	0	
at Vanderbilt	20	6	0	at Mississippi State	0	1	
at Tennessee	11	3	0	South Carolina	2	3	
Auburn	0	2	1	at Kentucky	0	1	
at Alabama	8	3	1	Arkansas	8	3	
Kentucky	10	6	2	at Vanderbilt	6	4	
vs. Arkansas	22	5	1	vs. Vanderbilt	6	5	
vs. St. Bonaventure	9	8	1	vs. East Tenn. State	0	3	
vs. Texas Tech	7	10	0	vs. Virginia	3	0	
				vs. Wisconsin	5	1	
				vs. South Carolina	2	1	

	orida)	ь	Λ
			_ <u>A</u>
			2
			2
			0
			0
			0
			1
			0
			0
	10		0
	5		0
at Arkansas	5	0	0
Ole Miss	0	1	1
Tennessee	5	1	1
at Alabama	14	2	2
Georgia	17	2	1
at South Carolina	1	6	0
Vanderbilt	0	0	0
at LSU	0	5	1
at Oklahoma	0	3	0
Missouri	-	-	-
Kentucky	-	-	-
at Georgia	0	5	1
Texas A&M	0	2	0
at Auburn	0	0	0
at Mississippi State			0
South Carolina			2
at Kentucky			0
Arkansas			0
			3
			0
vs. East Tenn. State	0		0
			0
vs. Wisconsin			0
vs. South Carolina	2	1	0
	Opposition  vs. FGCU vs. Mercer vs. St. Bonaventure vs. Seton Hall vs. Seton Hall vs. Gonzaga vs. Miami at North Florida vs. Duke at Florida State vs. Charlotte Arkansas-Little Rock at Arkansas Ole Miss Tennessee at Alabama Georgia at South Carolina Vanderbilt at LSU at Oklahoma Missouri Kentucky at Georgia Texas A&M at Auburn at Mississippi State South Carolina vanderbilt vs. Vanderbilt vs. Vanderbilt vs. Vanderbilt vs. Vanderbilt vs. East Tenn. State vs. Virginia	vs. FGCU	Opposition

#### STONE CAREER / SEASON HIGHS (Recorded at University of Florida)

23, at Ole Miss, 1/13/18 Career: Season: N/A

N/A Rebounds

Career: 10!, vs. Texas Tech, 3/17/18

Season: N/A Assists

Career: 3\*, vs. Gardner-Webb, 11/3/17

Season: N/A ACC: N/A Steals

Career: 3~\*, vs. West Virginia, 12/4/18

Season: N/A ACC: **Blocked Shots** 

Career: 3!\*, vs. St. Bonaventure, 3/15/18 Season: N/A

N/A ACC: Field Goals Made

Career: 8<sup>^</sup>, vs. Arkansas, 3/9/18 Season: N/A

N/A Field Goal Attempts

Career: 14, at Texas A&M, 1/2/18

Season: N/A ACC: N/A Free Throws Made

Career: 13, at Ole Miss, 1/13/18

Season: N/A ACC: N/A

Free Throw Attempts Career: 18, at Ole Miss, 1/13/18

Season: N/A

3-Point Field Goals Made Career: 8<sup>\*</sup>, vs. Arkansas, 3/9/18

Season: N/A

3-Point Field Goal Attempts

Career: 6\*, vs. Tennessee, 2/21/18 Season: N/A

ACC: Minutes

Career: 35, at Ole Miss, 1/13/18

Season: N/A ACC:

\* Recorded more than once with most recent listed ~ Regular season game at neutral site

I NCAA Tournament

^ SEC Tournament

injury at Georgia (1/19) ... Scored in double figures three times in non-conference play ... Posted nine points and eight boards in the victory over West Virginia (12/4) in the Jimmy V Classic at Madison Square Garden ... Logged a season-high 12 points in a win at Butler (12/29) ... Scored eight points in nine minutes in the aforementioned game against Georgia ... Gators went 20-16 (9-9 SEC) and advanced to the NCAA Tournament Round of 32. As a Redshirt Sophomore at Florida (2017-18): Averaged 8.8 points and 4.3 rebounds per game, starting 26 games and appearing in all 34. Scored 20-plus points three times ... Scored a then-career-high 18 points and set new career highs in made field goals (seven) and 3-pointers (four) in a win at No. 11 Texas A&M (1/2) ... Tallied a career-high 23 points at Ole Miss (1/13) and shot 13-of-18 from the line, good for the most attempts by a Gator since Joakim Noah (22) in 2006 ... Led the team with 22 points in the SEC Tournament game against Arkansas (3/9) ... Posted his first 10-rebound game versus Texas Tech (3/17) in the NCAA Tournament Round of 32 ... Helped the team finish 21-13 (11-7) and make the second round

As a Redshirt Junior at Florida (2018-19): Averaged 6.1 points and 3.9 rebounds in 17 games with 13 starts ... Suffered a season-ending right knee

12/8/15 and the second in a 65-56 victory on 11/27/16 in Orlando, Fla., a game in which he logged his first double-digit point total (15)

of the NCAA Tournament. As a Redshirt Freshman at Florida (2016-17): Averaged 3.6 points and 2.2 rebounds in 34 appearances, all off the bench ... Tallied 15 points and eight rebounds against Miami (11/27) at the AdvoCare Invitational ... Led the team with 14 points in a win at Alabama (1/10) ... Scored 17 points in a victory at Georgia (1/14), including making a go-ahead 3-pointer in overtime to give Florida the lead for good ... Helped the Gators go 27-9 (14-4 SEC)

As a Freshman at Florida (2015-16): Redshirted and did not compete ... Gators finished 21-15 (9-9 SEC) and made the NIT quarterfinals.

High School: Graduated from Zion Lutheran ... Considered a four-star recruit by both ESPN and Rivals, as well as a three-star prospect by 247Sports .. Ranked No. 82 nationally, including seventh in the state and No. 13 nationally by ESPN ... Tabbed No. 94 overall by Rivals and No. 148 by 247Sports, placing No. 82 on the latter's composite list ... Named an FACA 2A All-State honoree as a senior ... Led his team to a 20-8 mark and an appearance in the 2A regional semifinals that year.

Personal: Full name is Keith Martin Stone ... Nicknames are K-Stone and K-Smooth ... Born Aug. 25, 1997 ... Parents are William Stone and Julia Nero ... Has an older brother, Jeremy, and a older sister, Kira ... Wears No. 4 because it was his number his last year of AAU basketball and as a dedication to someone close to him ... Graduated from the University of Florida in May 2018 and pursuing a master's degree in liberal arts at Miami ... Favorite athletes are Carmelo Anthony and Jamal Mashburn ... Best sports memory is hitting a game winner against Ocala High School ... Chose Miami because it is close to home and he loved both the staff and the players ... Committed to Miami over Arizona, Arkansas, Maryland, Nevada, USC and others.

CAREER	CAREER STATISTICS Total						3-Po	int		Free Throws			Rebounds						Scoring						
Year	GP	GS	Min	Avg	FG	FGA	Pct	FG	FGA	Pct	FT	FTA	Pct	Off	Def	Tot	Avg	PF	FO	Ast	TO	Blk	StI	Pts	Avg
2015-16*	DNF	)																							
2016-17*	34	0	410	12.1	44	104	.423	15	46	.326	20	31	.645	29	45	74	2.2	46	1	18	23	7	11	123	3.6
2017-18*	34	26	817	24.0	98	224	.438	39	92	.424	65	90	.722	53	94	147	4.3	91	1	24	46	29	20	300	8.8
2018-19*	17	13	326	19.2	34	87	.391	15	37	.405	20	33	.606	21	46	67	3.9	34	0	10	24	9	14	103	6.1
2019-20																									
TOTAL	85	39	1553	18.3	176	415	.424	69	175	.394	105	154	.682	103	185	288	3.4	171	2	52	93	45	45	526	6.2
* - at Uni	versit	y of F	lorida																						



# DEJAN "DJ" VASILJEVIC

Senior | Guard | 6-3 | 190

## Melbourne, Australia | Rangitoto College

- 20-Point Games: Six (four in 2018-19)
- 10-Point Games: 43 (21 in 2018-19)
- 10-Rebound Games: One (one in 2018-19)
- Five-Assist Games: One (one in 2018-19)
- Double-Doubles: One (one in 2018-19)
- Considered by Jim Larrañaga to be one of the best 3-point shooters he has coached
- Long-range shooting

variety of layups

ability is his most consistent asset, but

- Wore No. 4 as a freshman in 2016-17

league and the first since Malcolm Grant in 2010-11

Opposition Louisville Florida Atlantic at UCF at UCF
Quinnipiac
vs. Missouri State
vs. TBD
vs. TBD
at Illinois
Alabama A&M
vs. Temple
Coppin State
at Clemson
Duke at Louisville Pittsburgh at NC State Florida State at Duke at North Carolina at Pittsburgh NC State at Florida State Boston College Wake Forest at Georgia Tech

is also very effective getting in the paint and then making runners, floaters and a

- Ranks sixth all-time at Miami in both 3-pointers made (205) and attempted (541)

2018-19			
Opposition 2016-19	Р	R	Α
Lehigh	16	3	2
Stephen F. Austin	17	4	0
Bethune-Cookman	20	5	2
vs. La Salle	15	7	3
vs. Fresno State	12	5	1
vs. Seton Hall	8	5	5
Rutgers	3	3	0
vs. Yale	17	6	1
at Penn	10	3	0
Houston Baptist	13	5	4
Florida Atlantic	9	5	3
Campbell	10	4	2
NC State	6	3	1
at Louisville	19	4	0
at Florida State	6	5	1
Wake Forest	14	4	0
North Carolina	3	3	0
at Syracuse	11	8	1
Florida State	12	3	0
Virginia Tech	8	1	2
at Virginia	0	2	0
Notre Dame	15	10	1
at North Carolina	11	7	2
Clemson	22	3	2
at Boston College	2	1	0
Georgia Tech	21	5	4
at Wake Forest	12	6	0
at Duke	4	5	0
Pittsburgh	13	4	0
at Virginia Tech	9	6	0
vs. Wake Forest	17	9	0

2017-18	_	_	
Opposition Gardner-Webb	<u>P</u>	2 2	_ <u>A</u>
Navv	16	3	0
Florida A&M	15		2
vs. La Salle	8	1	0
North Florida	2	2	0
at Minnesota	11	2	0
vs. Princeton	20	3	1
Boston University	15	5	0
at George Washington	10	1	0
at Hawai'i	6	3	0
vs. New Mexico State	15		1
vs. Middle Tennessee	13		1
at Pittsburgh	3	2	0
at Georgia Tech	3	1	0
Florida State	8	3	4
at Clemson	0	0	0
Duke	0	2	0
at NC State	6	4	0
Louisville	0	0	0
at Florida State	20		0
Pittsburgh	8	3	0
at Virginia Tech	14	1	0
Wake Forest	9	5	1
at Boston College	17	6	0
Virginia	5	0	0
Syracuse	6	3	1
at Notre Dame	3	0	0
Boston College	8	2	1
at North Carolina	10	3	0
Virginia Tech	16	1	1
vs. North Carolina	6	1	0
vs. Loyola Chicago	9	5	1
,			

	2016-17	_	_		
<u>A</u> 0 0 2 0	Opposition Western Carolina	11	2 2	<u>A</u>	
U	at North Florida	13	1	0	
0	Penn	11	0	1	
2	vs. Stanford	3	1	1	
U		5	0	0	
U	vs. Iowa State				
0	vs. Florida	0	0	0	
1	Rutgers		1	1	
0	vs. Wofford	6	2	0	
0	South Carolina State	17	2	2	
0	Florida Atlantic	2	2	0	
1	George Washington	6	3	0	
1	Columbia	3	1	1	
0	NC State	3	2	0	
0	at Syracuse	18	0	0	
4	Notre Dame	3	0	1	
0	at Pittsburgh	6	2	1	
0	at Wake Forest	3	0	0	
0	at Duke	0	1	0	
0	Boston College	3	1	0	
0	North Carolina	3	1	0	
0	Florida State	3	1	0	
0	at NC State	0	1	0	
1	Virginia Tech	5	1	0	
0	at Louisville	3	0	0	
0	Georgia Tech	13	2	1	
1	Clemson	5	3	1	
0	at Virginia	10	4	0	
1	Duke	0	2	0	
0	at Virginia Tech	9	1	0	
1	at Florida State	9	3	0	
0	vs. Syracuse	13	1	1	
1	vs. North Carolina	6	1	1	
	vs. Michigan State	2	2	1	

|--|

Points Career: 22, vs. Clemson, 2/13/19 Season: 16, vs. Louisville, 11/5/19 22, vs. Clemson, 2/13/19

Rebounds

Career: 10, vs. Notre Dame, 2/6/19 Season: 4, vs. Louisville, 11/5/19 10, vs. Notre Dame, 2/6/19

Assists

Career: 5~, vs. Seton Hall, 11/25/18 Season: 3, vs. Louisville, 11/5/19 4\*, vs. Georgia Tech, 2/23/19

Steals

Career: 4, vs. Pittsburgh, 3/5/19

Season: N/A

4, vs. Pittsburgh, 3/5/19

Blocked Shots

Career: 1\*, vs. Clemson, 2/13/19

Season: N/A

1, vs. Clemson, 2/13/19

Field Goals Made

Career: 8+, vs. Wake Forest, 3/12/19 Season: 6, vs. Louisville, 11/5/19 ACC: 7\*, vs. Georgia Tech, 2/23/19

Field Goal Attempts

Career: 15\*, at Wake Forest, 2/26/19 Season: 10, vs. Louisville, 11/5/19 ACC: 15\*, at Wake Forest, 2/26/19

Free Throws Made

Career: 6, vs. Bethune-Cookman, 11/17/18

Season: N/A

ACC: 3\*, vs. Clemson, 2/13/19

Free Throw Attempts

Career: 6, vs. Bethune-Cookman, 11/17/18

Season: N/A

4, vs. NC State, 1/3/19

3-Point Field Goals Made Career: 6\*, at Florida State, 1/27/18 Season: 4, vs. Louisville, 11/5/19 6\*, at Florida State, 1/27/18

3-Point Field Goal Attempts Career: 12, at Syracuse, 1/4/17 Season: 7, vs. Louisville, 11/5/19 12, at Syracuse, 1/4/17

Minutes

Career: 40+\*, vs. Virginia Tech, 3/13/19 Season: 32, vs. Louisville, 11/5/19 40, at North Carolina, 2/9/19

- \* Recorded more than once with most recent listed
- ~ Regular season game at neutral site
- + ACC Tournament

vs. Virginia Tech

As a Junior (2018-19): Played in all 32 games, with 25 starts ... Finished sixth in ACC in 3-point field goals made (2.53/game) ... Hit three or more 3-pointers in 16 games ... Had streak of 33 consecutive games with at least one 3-pointer made snapped on Feb. 2 at Virginia (at the time, was longest active streak in ACC, third-longest in program history and 20th-longest in ACC history) ... Placed No. 21 in the ACC in minutes per game (32.0) ... Hit four 3-pointers and scored 16 points in season opener against Lehigh (11/9) ... Averaged 11.7 ppg and 5.7 rpg in three games at Wooden Legacy ... Hit season-high five 3-pointers and scored 19 points at Louisville (1/6) ... Recorded first-career double-double with 15 points and 10 rebounds against Notre Dame (2/6) ... Scored career-high 22 points in win over Clemson (2/13) and hit his first five 3-point attempts to start the second half ... Posted 21 points, including five 3-pointers, against Georgia Tech (2/23) ... Scored 21 points against Wake Forest (3/12) and 17 versus Virginia Tech (3/13) in ACC Tournament, finishing 8-of-17 overall from 3-point range ... Played all 40 minutes for first time in career in the contest against the Hokies.

- Led the ACC with a 41.1 percent 3-point mark in 2017-18, becoming the fifth Hurricane to pace the

### As a Sophomore (2017-18): All-ACC Academic Team

Played in all 32 games, with 20 starts ... Averaged 9.0 points and 2.5 rebounds per game ... Led ACC in 3-point FG percentage at 41.1 percent (67-163) ... Led team in 3-point field goals (67) ... Hit at least one 3-pointer in 29 of 32 games, including 20 games with two or more ... Hit at least one 3-pointer in 13 straight games to end season ... Connected 32-of-66 3-point attempts over last 11 games of season (.485) ... Made first college start in 2017-18 season opener against Gardner-Webb after coming off bench in all 33 games his freshman year ... After tough shooting night in opener, bounced back to score 16 points against Navy and 15 against Florida A&M ... Hit 3-of-5 from 3-point range and scored 11 points in win at No. 12 Minnesota (11/29) ... Scored career-high 20 points and hit 5-of-7 3-pointers in win over Princeton (12/2) ... Recorded 15 points and hit 3-of-6 3-pointers in win over Boston U. (12/5) ... Averaged 11.3 points and 4.3 rebounds in three games at Diamond Head Classic ... Hit six 3-pointers (five in second half) and matched career high with 20 points at Florida State (1/27) ... Scored 14 points, including nine in the first 5:26, in win at Virginia Tech (2/3) ... Scored 17 points at Boston College, including 11 of Miami's first 16 points

# DEJAN "DJ" VASILJEVIC



(2/10) ... Perfect from field in win at UNC: 4-4 FG, 2-2 3FG, 10 points (2/27) ... Scored team-high 16 points, including 4-6 from 3-point range, in win over Virginia Tech (3/3) ... Hit 4-of-5 field-goal attempts and scored nine points with five rebounds in NCAA Tournament against Loyola Chicago (3/15).

#### As a Freshman (2016-17):

*Miami Record Book Listings:* Freshman – Season (since 2004-05): No. 1 3-point field goals made (51), No. 1 3-point field goals attempted (146), No. 5 3-point field goal percentage (34.9% / 51-146).

Freshman – Game (since 2004-05): T-No. 1 3-point field goals made (6), T-No. 1 3-point field goal attempts (12), No. 3 3-point field goal attempts (11).

Season: Played in all 33 games ... Averaged 6.0 points, 1.3 rebounds, 0.5 assists, 0.3 steals in 17.5 minutes per game ... Totaled 197 points, 44 rebounds, 15 assists, 11 steals in 577 minutes ... Hit 35.7 percent (65-182) from the field, 34.9 percent (51-146) from three and 80.0 percent (16-20) at the line ... Led or tied for team high in scoring once and steals twice ... Scored in double digits in eight games ... Notched 3-pointer in 26 outings ... Hit multiple 3-pointers in 13 games ... Multiple assists twice ... Season highs: 18 points at Syracuse, 1/4; 4 rebounds at Virginia, 2/20; 2 assists, twice; 1 steal, 10 times; 1 blocked shot vs. Stanford, 11/24; 29 minutes at Virginia, 2/20 ... Played in all 18 ACC games ... In ACC play averaged 5.3 points, 1.4 rebounds, 0.2 assists, 0.2 steals in 16.7 minutes ... In ACC play totaled 96 points, 25 rebounds, 4 assists and 4 steals in 301 minutes ... Connected on 34.4 percent (32-93) from the field, 33.3 percent (26-78) from three and 60.0 percent (6-10) at the line ... In two ACC Tournament games, averaged 9.5 points, 1.0 rebounds, 1.0 assists and 1.0 steals in 20.5 minutes per game ... Shot 6-18 from the field, 4-14 from three and 3-3 at the line ... In one NCAA Tournament game, had two points, two rebounds, one assist and one steal in 16 minutes ... Hit 1-3 from the field.

**High School:** Experience of playing in FIBA World Championships ... At 2015 FIBA U19 World Championships in Greece, averaged 13.3 points, 3.1 rebounds and 1.0 assists per game ... At 2014 FIBA U18 Oceania Championships, averaged of 12.6 points, 4.6 rebounds and 4.2 assists per game ... All-tournament team at the 2014 U17s, where he averaged 17.4 points, 6.6 rebounds and 1.3 assists per game and led team to silver medal ... Leading scorer at the 2013 FIBA Oceania U16 Championships, putting up 19.3 points, 3.7 rebounds and 1.0 assists per game ... Won national title with Victorian U18s team ... Captain of the U17 Australian team ... Played in the 2015 Basketball Without Borders Camp ... Participated in adidas Nations Tournament in Los Angeles ... Played at the Australian Institute of Sport (AIS) ... Played in U20 National Championships in Ipswich, averaging 16.3 points, 3.9 rebounds and 1.9 assists, hitting 48 percent of his shots, while notching 20-plus points in three games, with a high of 25 in his first outing.

**Personal:** Name is pronounced Day-On Vuh-SEE-Luh-Vitch ... Goes by DJ ... Born April 26, 1997 in Calgary, Alberta, Canada, but moved to Melbourne, Australia, at age six ... Of Serbian descent ... Parents are Todor and Danijela Vasiljevic ... Both parents played semi-pro handball ... Has a younger sister, Ivana ... Started playing basketball at age 12 ... Shaping his game into the mold of Croatian scoring legend, Drazen Petrovic ... Chose to attend Miami over offers from LSU, Louisville and Stanford, among others ... Graduated in May 2019 after majoring in management and minoring in economics ... Enrolled in Miami's graduate sport administration program.

CAREER	STAT	ISTIC	s		Total			3-Po	int		Free	Throws	3		Rebo	ounds							Sco	ring	
Year	GP	GS	Min	Avg	FG	FGA	Pct	FG	FGA	Pct	FT	FTA	Pct	Off	Def	Tot	Avg	PF	FΟ	Ast	TO	Blk	StI	Pts	Avg
2016-17	33	0	577	17.5	65	182	.357	51	146	.349	16	20	.800	5	39	44	1.3	31	0	15	13	1	11	197	6.0
2017-18	32	20	731	22.8	104	231	.450	67	163	.411	14	16	.875	15	65	80	2.5	49	0	14	16	2	13	289	9.0
2018-19	32	25	1024	32.0	125	312	.401	81	221	.367	45	49	.918	33	111	144	4.5	50	0	37	27	1	22	376	11.8
2019-20	2	2	59	29.5	9	18	.500	6	11	.545	0	0	.000	0	7	7	3.5	0	0	4	0	0	0	24	12.0
TOTAL	99	47	2391	24.2	303	743	.408	205	541	.379	75	85	.882	53	222	275	2.8	130	0	70	56	4	46	886	8.9





## SAM WAARDENBURG

REDSHIRT JUNIOR | FORWARD | 6-10 | 215

## Auckland, New Zealand | Rangitoto College

- 10-Point Games: Seven (six in 2018-19)
- 10-Rebound Games: One
- Has the potential to be Miami's best defender and is both bigger and stronger than he was the past two seasons
- A quality 3-point shooter who can also drive to the rim and finish strong
- Only men's basketball player from New Zealand in the ACC
- Logged his first double-digit rebounding game by tallying 11 against Florida Atlantic (11/8) and finished one point shy of a double-double

As a Redshirt Sophomore (2018-19): Played in all 32 games, with 11 starts ... Scored 10 points on perfect shooting (3-3 FG, 2-2 3FG, 2-2 FT) at Boston College (2/17) ... Scored 10 points in 36 minutes at Virginia (2/2) ... Recorded nine points in 30 minutes against Virginia Tech (1/30) ... Scored 13 points on 4-for-4 shooting against

Florida State (1/27) ... Grabbed career-high nine rebounds and added

six points and three assists in 26 minutes against Wake Forest (1/12) ... Recorded eight rebounds at Louisville (1/6) ... Scored career-high 14 points in 37 minutes at Penn (12/4) ... Averaged 7.0 ppg and 4.3 rpg in three games at Wooden Legacy ... Made first-career start and scored 11 points with career-high five rebounds in career-high 28 minutes in season opener against Lehigh (11/9).

As a Redshirt Freshman (2017-18): Played in 21 games off bench, including each of last 15 contests ... Averaged 3.3 points and 2.8 rebounds per game ... Shot 43.8 percent (14-32) from 3-point range ... Averaged 16.7 minutes per game in conference play ... Did not play in first three games of season (back) ... Made solid Miami debut with seven points and two rebounds in 12 minutes of action vs. La Salle (11/22) ... Scored nine points and added six rebounds against North Florida (11/25) ... Saw first action in ACC play in final minute of first half at NC State (1/21) ... Played 13 minutes off bench against Louisville and recorded career-high seven rebounds (1/24) ... Hit three straight 3-pointers in second half and scored career-high 12 points in win over Wake Forest (2/7) ... Nailed pair of 3-pointers and racked up three steals at Boston College (2/10) ... Played season-high 23 minutes and pulled down six rebounds in comeback win over Boston College (2/24).

As a Freshman (2016-17): Enrolled at Miami at the semester break ... Did not compete and redshirted.

High School: Won tournament MVP honors when he helped Rangitoto College win the SAS Secondary Schools National Championship. In the final game, he had 18 points, eight rebounds and four blocks ... Internationally,

has represented New Zealand in the FIBA 3x3 U18 World Championship in Kazakhstan ... On the U17 team that won silver at the age-groups FIBA Oceania Championships ... Member of the U16 team that won bronze at the Australian State Championships ... Played in adidas Nations Tournament in Los Angeles, averaging 13.4 points and 6.4 rebounds in five outings, finishing 7-of-11 from long range in the event and to be named one of the top 10 players of the camp ... Played in the National Basketball Players Association (NBPA) Top 100 High School Basketball Camp in Charlottesville, Va. ... Named the most outstanding player at both the Nike All Asia Camp in Beijing and the Basketball Without Borders Camp in Australia ... Spent time with the Supercity Rangers and the Breakers Academy, which led him to a role as a development player for the SKYCITY Breakers ... Played games in the United States with Harbour Basketball.

Personal: Joins Hurricanes DJ Vasiljevic and Deng Gak, both of Australia, as the third player from the Australasia region of the South Pacific ... Majoring in geography with a minor in sociology ... Chose Miami over from Virginia, SMU and Utah.

goography war a minor in cooledgy oncoo manifestor nom vilginia, onco and otam.																									
CAREER	STAT	TISTI(	cs		Tota	I		3-Po	int		Free	Throw	3		Rebo	unds							Scor	ring	
Year	GP	GS	Min	Avg	FG	FGA	Pct	FG	FGA	Pct	FT	FTA	Pct	Off	Def	Tot	Avg	PF	FO	Ast	TO	Blk	StI	Pts	Avg
2016-17	DN	P																							
2017-18	21	0	310	14.8	24	58	.414	14	32	.438	7	8	.875	26	33	59	2.8	31	0	17	14	9	10	69	3.3
2018-19	32	11	798	24.9	56	134	.418	19	54	.352	39	52	.750	35	78	113	3.5	71	0	38	37	11	16	170	5.3
2019-20	2	2	52	26.0	5	12	.417	0	1	.000	1	2	.500	9	6	15	7.5	5	0	3	2	3	1	11	5.5
TOTAL	55	13	1160	21.1	85	204	.417	33	87	.379	47	62	.758	70	117	187	3.4	107	0	58	53	23	27	250	4.5

2019-20					2018-19				2017-18			
Opposition	Р	R	Α		Opposition	Р	R	Α	Opposition	Р	R	Α
Louisville	2	4	1		Lehigh	11	5	2	Gardner-Webb	-	-	-
Florida Atlantic	9	11	2		Stephen F. Austin	2	4	5	Navy	-	-	-
at UCF	-	-	-		Bethune-Cookman	8	4	1	Florida A&M	-	-	-
Quinnipiac	-	-	-		vs. La Salle	10	4	2	vs. La Salle	7	2	0
vs. Missouri State	-	-	-		vs. Fresno State	6	4	0	North Florida	9	6	-1
vs. TBD	-	-	-		vs. Seton Hall	5	5	0	at Minnesota	0	1	0
vs. TBD	-	-	-		Rutgers	2	3	0	vs. Princeton	0	4	0
at Illinois	-	-	-		vs. Yale	0	0	0	Boston University	0	2	0
Alabama A&M	-	-	-		at Penn	14	3	0	at George Washington	-	-	-
vs. Temple	-	-	-		Houston Baptist	6	3	1	at Hawai'i	-	-	-
Coppin State	-	-	-		Florida Atlantic	4	2	1	vs. New Mexico State	0	0	0
at Clemson	-	-	-		Campbell	2	4	1	vs. Middle Tennessee	-	-	-
Duke	-	-	-		NC State	0	0	0	at Pittsburgh	-	-	-
at Louisville	-	-	-		at Louisville	2	8	1	at Georgia Tech	-	-	-
Pittsburgh	-	-	-		at Florida State	4	0	0	Florida State	-	-	-
at NC State	-	-	-		Wake Forest	6	9	3	at Clemson	-	-	-
Florida State	-	-	-		North Carolina	5	3	3	Duke	-	-	-
at Duke	-	-	-		at Syracuse	0	3	1	at NC State	0	0	0
at North Carolina	-	-	-		Florida State	13	2	1	Louisville	0	7	1
Virginia Tech	-	-	-		Virginia Tech	9	6	3	at Florida State	5	1	0
at Pittsburgh	-	-	-		at Virginia	10	3	0	Pittsburgh	4	4	1
NC State	-	-	-		Notre Dame	2	5	0	at Virginia Tech	3	5	0
at Florida State	-	-	-		at North Carolina	8	3	1	Wake Forest	12	3	1
Boston College	-	-	-		Clemson	6	2	0	at Boston College	6	0	0
Wake Forest	-	-	-		at Boston College	10	5	2	Virginia	6	0	0
at Virginia Tech	-	-	-		Georgia Tech	7	2	1	Syracuse	2	4	0
at Notre Dame	-	-	-		at Wake Forest	4	1	3	at Notre Dame	6	2	0
at Georgia Tech	-	-	-		at Duke	6	3	2	Boston College	4	6	1
Virginia	-	-	-		Pittsburgh	0	1	2	at North Carolina	3	2	4
Syracuse	-	-	-		at Virginia Tech	0	5	0	Virginia Tech	0	5	1
					vs. Wake Forest	6	5	1	vs. North Carolina	2	3	3
				•	vs. Virginia Tech	2	6	1	vs. Loyola Chicago	0	2	4

WAARDENBURG CAREER / SEASON HIGHS

14, at Penn, 12/4/18 Season: 9, vs. Florida Atlantic, 11/8/19

13, vs. Florida State, 1/27/19 Rebounds

Career: 11, vs. Florida Atlantic, 11/8/19 Season: 11, vs. Florida Atlantic, 11/8/19 9, vs. Wake Forest, 1/12/19

Career: 5, vs. Stephen F. Austin, 11/13/18 Season: 2, vs. Florida Atlantic, 11/8/19 4, at North Carolina, 2/27/18

Steals

Career: 3, at Boston College, 2/10/18 Season: 1, vs. Florida Atlantic, 11/8/19 3, at Boston College, 2/10/18

Blocked Shots

Career: 2\*, vs. Louisville, 11/5/19 Season: 2\*, vs. Louisville, 11/5/19 ACC: 2\*, vs. Louisville, 11/5/19

Field Goals Made

Career: 4\*,vs. Florida Atlantic, 11/8/19 Season: 4, vs. Florida Atlantic, 11/8/19 ACC: 4\*, at Virginia, 2/2/19

Field Goal Attempts

Career: 10~, vs. La Salle, 11/22/18 Season: 9, vs. Florida Atlantic, 11/8/19 ACC: 9, at Virginia, 2/2/19

Free Throws Made

Career: 4\*, vs. Virginia Tech, 1/30/19 Season: 1, vs. Florida Atlantic, 11/8/19 ACC: 4\*, vs. Virginia Tech, 1/30/19

Free Throw Attempts

Career: 5~, vs. Fresno State, 11/23/18 Season: 2, vs. Florida Atlantic, 11/8/19 4\*, vs. Clemson, 2/13/19

3-Point Field Goals Made

Career: 3, vs. Wake Forest, 2/7/18 Season: N/A

3, vs. Wake Forest, 2/7/18 3-Point Field Goal Attempts

Career: 4\*, vs. Georgia Tech, 2/23/19 Season: 1, vs. Florida Atlantic, 11/8/19 4\*, vs. Georgia Tech, 2/23/19

Minutes

Career: 37, at Penn, 12/4/18 Season: 29, vs. Florida Atlantic, 11/8/19 36, at Virginia, 2/2/19

<sup>\*</sup> Recorded more than once with most recent listed

<sup>~</sup> Regular season game at neutral site





## ANTHONY WALKER

Freshman | Forward | 6-9 | 208

## Baltimore, Md. | Brewster Academy (N.H.)

- Possesses tremendous long-term potential
- Expected to make an impact as a freshman, but will improve as he gains valuable experience

High School: Graduated from Brewster Academy (N.H.) ... Listed as a four-star prospect by ESPN, as well as a three-star recruit by 247Sports and Rivals ... Tabbed as the No. 33 power forward in the country by both 247Sports and Rivals ... McDonald's All-American Game nominee ... Helped Brewster win the National Prep Championships and a region championship, as well as reach the NEPSAC AAA title game, during his lone year with the team ... Led Perry Hall (Md.) to 4A state crowns, the first two in school history, as a junior and sophomore ... Attended Hope Academy (Ga.) as a freshman and did not play basketball ... Member of multiple high schools honor rolls ... Numerous NBA players have attended Brewster, including Will Barton, Donovan Mitchell, Thomas Robinson and TJ Warren.

2019-20			
Opposition	Ρ	R	Α
Louisville	9	5	<u>A</u>
Florida Atlantic	4	2	1
at UCF	-	-	-
Quinnipiac	-	-	-
vs. Missouri State	-	-	-
vs. TBD	-	-	-
vs. TBD	-	-	-
at Illinois	-	-	-
Alabama A&M	-	-	-
vs. Temple	-	-	-
Coppin State	-	-	-
at Clemson	-	-	-
Duke	-	-	-
at Louisville	-	-	-
Pittsburgh	-	-	-
at NC State	-	-	-
Florida State	-	-	-
at Duke	-	-	-
at North Carolina	-	-	-
Virginia Tech	-	-	-
at Pittsburgh	-	-	-
NC State	-	-	-
at Florida State	-	-	-
Boston College	-	-	-
Wake Forest	-	-	-
at Virginia Tech	-	-	-
at Notre Dame	-	-	
at Georgia Tech	-	-	-
Virginia	-	-	-
Syracuse	-	-	-

Personal: Full name is Anthony Edward Walker III ... Born Feb. 9, 2001. Anthony Walker, Jr., and Towanda Hayes ... Has a younger brother, Darius sociology ... Started playing competitive basketball as a 15-year-old sophomo athlete is Giannis Antetokounmpo ... Best sports memory is making a gamethe state playoffs as a junior ... Chose Miami because he felt was a great fit b wise and academically ... Committed to Miami over Kansas, Maryland, Pittsbu and VCU.

			WALKER CAREER / SEASON HIGHS
			Points
			Career: 9, vs. Louisville, 11/5/19
4	-	- 1	Season: 9, vs. Louisville, 11/5/19
-	-	-	
-	-	-	ACC: 9, vs. Louisville, 11/5/19
-	-	-	Rebounds
-	-		Career: 5, vs. Louisville, 11/5/19
-	-	-	Season: 5, vs. Louisville, 11/5/19
-	-	-	ACC: 5, vs. Louisville, 11/5/19
-	-	-	Assists
-	-		Career: 1, vs. Florida Atlantic, 11/8/19
-	-	-	Season: 1, vs. Florida Atlantic, 11/8/19
-	-	-	ACC: N/A
			Steals
-	-		Career: 1, vs. Florida Atlantic, 11/8/19
-	-	-	Season: 1, vs. Florida Atlantic, 11/8/19
-	-	-	ACC: N/A
			Blocked Shots
-	-	-	Career: 1, vs. Florida Atlantic, 11/8/19
-	-	-	Season: 1, vs. Florida Atlantic, 11/8/19
-	-	-	ACC: N/A
-	-	-	Field Goals Made
-	-	-	Career: 3, vs. Louisville, 11/5/19
-	-	-	
-	-	-	Season: 3, vs. Louisville, 11/5/19
			ACC: 3, vs. Louisville, 11/5/19
			Field Goal Attempts
			Career: 6, vs. Louisville, 11/5/19
			Season: 6, vs. Louisville, 11/5/19
			ACC: 6, vs. Louisville, 11/5/19
- 1 -			Free Throws Made
nts	5 6	are	Career: 2*, vs. Florida Atlantic, 11/8/19
:			Season: 2*, vs. Florida Atlantic, 11/8/19
וונ	119	l IU	ACC: 2, vs. Louisville, 11/5/19
٠.	,,,	cito	E TI A44 4
a١	/01	ILE	Career: 4*, vs. Florida Atlantic, 11/8/19
ch	201	Fin	
SI	IU	LII	ACC: 4, vs. Louisville, 11/5/19
۵	th	all.	
10	(D)	all	Career: 1, vs. Louisville, 11/5/19
۸r	١H	lal	Season: 1, vs. Louisville, 11/5/19
U		ıuı	ACC: 1, vs. Louisville, 11/5/19
			3-Point Field Goal Attempts
			Career: 2, vs. Louisville, 11/5/19
			Season: 2, vs. Louisville, 11/5/19
			ACC: 2, vs. Louisville, 11/5/19
			Minutes
	nts avskee	nts a spring avoid show the short of the sho	9 5 0 4 2 1

Career: 18, vs. Louisville, 11/5/19 Season: 18, vs. Louisville, 11/5/19 18, vs. Louisville, 11/5/19

CAREER	STAT	ISTIC	cs		Tota			3-Po	int		Free	Throws	3		Rebo	unds							Sco	ring	
Year	GP	GS	Min	Avg	FG	FGA	Pct	FG	FGA	Pct	FT	FTA	Pct	Off	Def	Tot	Avg	PF	FO	Ast	TO	Blk	StI	Pts	Avg
2019-20	2	0	30	15.0	4	11	.364	1	2	.500	4	8	.500	4	3	7	3.5	2	0	1	1	1	1	13	6.5
TOTAL	2	0	30	15.0	4	11	.364	1	2	.500	4	8	.500	4	3	7	3.5	2	0	1	1	1	1	13	6.5





## ISAIAH WONG

Freshman | Guard | 6-3 | 172



## Piscataway, N.J. | Monsignor Bonner (Pa.)

- High-octane scorer who is consistently in attack mode
- Aggressive player at both ends of the court

**High School:** Graduated from Monsignor Bonner (Pa.) ... Consensus top-90, four-star recruit ... Ranked No. 78 nationally, including No. 12 among point guards, by Rivals ... Tabbed No. 83 in the country and No. 16 among shooting guards by ESPN ... Listed No. 87 overall, including No. 13 among combo guards, by 247Sports, as well as No. 79 nationally in its composite rankings ... McDonald's All-American Game nominee ... Helped Bonner go 22-6 and reach the 4A state finals his senior season, logging 29 points and eight rebounds in the title game ... Averaged 22.0 points and 7.4 rebounds per game, claiming a second straight Philadelphia Catholic League MVP distinction ... Posted 22.3 points and 6.9 boards per game as a junior, winning his first PCL MVP award ... Attended Notre Dame (N.J.) the first two years of his high school tenure ... Won the

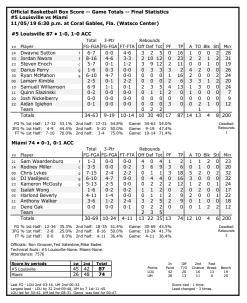
Mercer County Tournament title as a freshman ... Notable Bonner alums include former NBA general managers John Nash and Ed Stafanski, La Salle head men's basketball coach Ashley Howard, Villanova head women's basketball coach Harry Perretta, 1973 Heisman Trophy winner John Cappelletti and 12-year NFL veteran Anthony Becht.

**Personal:** Full name is Isaiah Robert-Johan Wong ... Nickname is Zay ... Born Jan. 28, 2001 ... Parents are Terrence and Lachelle Wong ... Has two older brothers, Brian and Tyler, and a younger brother, Elijah ... Majoring in sport administration ... Favorite athlete is Kobe Bryant ... Best sports memory is making a game-winning shot against Roman Catholic in a league game as a senior ... Chose Miami because he felt it was a great opportunity and he could have a big role ... Committed to Miami over Clemson, Connecticut, Pittsburgh and Villanova.

WONG CAREER / SEASON HIGHS
Points
Career: 2, vs. Louisville, 11/5/19
Season: 2, vs. Louisville, 11/5/19
ACC: 2, vs. Louisville, 11/5/19
Rebounds
Career: 2, vs. Louisville, 11/5/19
Season: 2, vs. Louisville, 11/5/19
ACC: 2, vs. Louisville, 11/5/19
Assists
Career: N/A
Season: N/A
ACC: N/A
Steals
Career: N/A
Season: N/A
ACC: N/A
Blocked Shots
Career: N/A
Season: N/A
ACC: N/A
Field Goals Made
Career: 1, vs. Louisville, 11/5/19
Season: 1, vs. Louisville, 11/5/19
ACC: 1, vs. Louisville, 11/5/19
Field Goal Attempts
Career: 6, vs. Louisville, 11/5/19
Season: 6, vs. Louisville, 11/5/19
ACC: 6, vs. Louisville, 11/5/19
Free Throws Made
Career: N/A
Season: N/A
ACC: N/A
Free Throw Attempts
Career: 2, vs. Louisville, 11/5/19
Season: 2, vs. Louisville, 11/5/19
ACC: 2, vs. Louisville, 11/5/19
3-Point Field Goals Made
Career: N/A
Season: N/A
ACC: N/A
3-Point Field Goal Attempts
Career: 2, vs. Louisville, 11/5/19
Season: 2, vs. Louisville, 11/5/19
ACC: 2, vs. Louisville, 11/5/19
Minutes
Career: 17, vs. Louisville, 11/5/19
Season: 17, vs. Louisville, 11/5/19
ACC: 17, vs. Louisville, 11/5/19

CAREER	STAT	ristic	cs		Tota			3-Po	int		Free	Throws	S		Rebo	ounds							Scor	ring	
Year	GP	GS	Min	Avg	FG	FGA	Pct	FG	FGA	Pct	FT	FTA	Pct	Off	Def	Tot	Avg	PF	FO	Ast	TO	Blk	Stl	Pts	Avg
2019-20	1	0	17	17.0	1	6	.167	0	2	.000	0	2	.000	1	1	2	2.0	0	0	0	2	0	0	2	2.0
TOTAL	1	0	17	17.0	1	6	.167	0	2	.000	0	2	.000	1	1	2	2.0	0	0	0	2	0	0	2	2.0

## **BOX SCORES**



11/08/19 7:00 p.m. at														
Florida Atlantic 60 • 1-	1, 0-	O C-US Total	A 3-Ptr		n - 1	ooun								
** Plaver				FT-FTA				PF	TP		то	DIL	CH	Min
nayer Madiaw Niang	-	2-7	0-2	3-4	4		12	2	7	0	1	3	1	23
3 Javlen Sebree		1-10	0-6	1-2	1	3	4	0	3	1	0	1	0	24
s Karlis Silins	- 1	4-8	2-4	2-2	2	3	5	4	12	0	1	0	0	14
11 Michael Forrest		1-4	1-3	0-0	2	0	2	1	3	2	3	0	1	23
Richardson Maitre	9	1-4	0-0	0-0	ő	2	2	Ô	2	3	1	1	1	18
o Cornelius Taylor	9	4-9	2-4	0-0	1	1	2	1	10	1	2	0	0	20
2 Everett Winchester		1-4	0-1	1-2	ô	Ô	0	ô	3	1	ĩ	0	1	16
A D.1. Robertson		0-2	0-0	0-0	0	1	1	1	0	2	1	1	0	7
s Carrington McCaskill		2-2	0-0	1-2	0	Ô	ô	Ô	5	0	Ô	0	0	7
2 Aleksandar Zecevic		3-5	0-1	0-0	1	3	4	1	6	1	1	1	0	
3 Kenan Blackshear		1-3	0-0	0-0	î	1	2	î	2	Ô	2	Ô	0	13
is Jailyn Ingram		3-7	1-1	0-0	2	4	6	1	7	0	1	0	0	12
s Dardan Kapiti		0-1	0-0	0-0	1	0	1	2	0	0	0	0	0	4
Team					2	1	3		-		1			
Totals		23-66	6-22	8-12	17	27	44	14	60	11	15	7	4	200
3FG % 1st Half: 3-12 25.09 FT % 1st Half: 1-2 50.09	6 2ni	d half: 12 d half: 3 d half: 7	-10 30.0 -10 70.0	3% Gan	ne: 2 ne: ine:	6-22 8-12	27 66	.3%						Deadbal lebound 2
3FG % 1st Half: 3-12 25.09 FT % 1st Half: 1-2 50.09 Miami 74 • 1-1, 0-1 AC	6 2ni	d half: 3 d half: 7	-10 30.0 -10 70.0 3-Ptr	3% Gan	ne: ne:	6-22 8-12 ooun	27 66	.3% .7%	TP	A	то	Blk	F	ebound 2
3FG % 1st Half: 3-12 25.08 FT % 1st Half: 1-2 50.09 Miami 74 • 1-1, 0-1 AC Player 21 Sam Waardenburg	6 2ni	t half: 3 d half: 7 Total FG-FGA 4-9	3-Ptr FG-FGA	0% Gan 0% Gan FT-FTA 1-2	Rel Off	6-22 8-12 bound Def	27 66 ds Tot	.3% .7% PF 4	9	2	1	1	Sti 1	Min 29
3FG % 1st Half: 3-12 25.0% FT % 1st Half: 1-2 50.0% Miami 74 ◆ 1-1, 0-1 AC Player 21 Sam Waardenburg 44 Rodney Miller	6 2ni 6 2ni	thalf: 3 half: 7 Total FG-FGA 4-9 5-6	3-Ptr FG-FGA 0-1 0-0	7% Gan 1% Gan FT-FTA 1-2 2-2	Rel Off 5	6-22 8-12 count Def 6 4	27 66 ds Tot 11	.3% .7% PF 4 2	9 12	2	1	1	Sti 1 2	Min 29 32
3FG % 1st Half: 3-12 25.09 FT % 1st Half: 1-2 50.09 Miami 74 • 1-1, 0-1 AC ** Player 21 Sam Waardenburg 44 Rodney Miller 100 Chris Lykes	6 2ni 6 2ni C	Total FG-FGA 4-9 5-6 6-14	3-Ptr FG-FGA 0-1 0-0 1-6	7% Gan 7% Gan 7% T-FTA 1-2 2-2 2-2	Rel Off 5 1	6-22 8-12 Dound Def 6 4 3	27 66 ds Tot 11 5	.3% .7% PF 4 2 3	9 12 15	2 2 2	1 0	0	Sti 1 2 2	Min 29 32 28
3FG % 1st Half: 3-12 25.08 FT % 1st Half: 1-2 50.09 Miami 74 ◆ 1-1, 0-1 AC	6 2ni 6 2ni XC	Total FG-FGA 4-9 5-6 6-14 3-8	3-Ptr FG-FGA 0-1 0-0 1-6 2-4	PT-FTA 1-2 2-2 2-2 0-0	Rel Off 5 1 0	6-22 8-12 count Def 6 4 3	27 66 ds Tot 11 5 3	.3% .7% PF 4 2 3 0	9 12 15 8	2 2 2 1	1 1 0 0	1 0 0	Stl 1 2 2 0	Min 29 32 28 27
3FG % 1st Half: 3-12 25.09 FT % 1st Half: 1-2 50.09 Miami 74 • 1-1, 0-1 AC Player 21 Sam Waardenburq 4A Rodney Miller 10 Chris Lykes 10 DJ Vasiljevic 33 Kameron McGusty	6 2nd 6 2nd CC	Total FG-FGA 4-9 5-6 6-14 3-8 4-12	3-Ptr FG-FGA 0-1 0-0 1-6 2-4 0-4	PT-FTA 1-2 2-2 2-2 0-0 0-0	Rel Off 5 1 0 0	6-22 8-12 count Def 6 4 3 3	27 66 ds Tot 11 5 3 3	.3% .7% PF 4 2 3 0	9 12 15 8 8	2 2 2 1	1 0 0 0	1 0 0 0	Sti 1 2 2 0 1	Min 29 32 28 27 28
3FG % 1st Half: 3-12 25.09  Miami 74 • 1-1, 0-1 AC  ### Player  12 Sam Waardenburq  14 Rodney Miller  10 Chris Lykes  11 DJ Vasiljevic  13 Kameron McGusty  21 Isalah Wong	6 2nd 6 2nd CC	Total FG-FGA 4-9 5-6 6-14 3-8 4-12 1-3	3-Ptr FG-FGA 0-1 0-0 1-6 2-4 0-0	9% Gan 9% Gan 1-2 2-2 2-2 0-0 0-0 2-2	Rel Off 5 1 0 0 0	6-22 8-12 Dound Def 6 4 3 3 0	27 66 ds Tot 11 5 3 3	.7% .7% PF 4 2 3 0 0 0	9 12 15 8 8 4	2 2 2 1 1	1 0 0 0	1 0 0 0 1	Stl 1 2 2 0 1 0	Min 29 32 28 27 28 13
3/65 % 1st half: 3-12 25.05 Ff % 1st half: 1-2 50.05 Miami 74 ◆ 1-1, 0-1 AC Player 21 Sam Waardenburq 4 Rodney Miller 10 Chris Lykes 11 Dyasiljevic 3 Kameron McGusty 22 Isaiah Wong 5 Harlond Beverly	6 2nd 6 2nd CC	Total FG-FGA 4-9 5-6 6-14 3-8 4-12 1-3 6-9	3-Ptr FG-FGA 0-1 0-0 1-6 2-4 0-0 2-3	FT-FTA 1-2 2-2 2-2 0-0 0-0 2-2 0-2	Rel Off 5 1 0 0 0 1	6-22 8-12 Dound Def 6 4 3 3 0 3	27 66 ds Tot 11 5 3 3 3 1	.7% .7% PF 4 2 3 0 0 0	9 12 15 8 8 4 14	2 2 2 1 1 0 4	1 0 0 0 1 2	1 0 0 0 1 0	Stl 1 2 2 0 1 0 1	Min 29 32 28 27 28 13 28
3/4	6 2nd 6 2nd CC	Total FG-FGA 4-9 5-6 6-14 3-8 4-12 1-3 6-9 1-5	3-Ptr FG-FGA 0-1 0-0 1-6 2-4 0-0 2-3 0-0	0% Gan 0% Gan 1-2 2-2 2-2 0-0 0-0 2-2 0-2 2-4	Rel Off 5 1 0 0 0 1	6-22 8-12 count Def 6 4 3 3 3 0 3	27 66 ds Tot 11 5 3 3 3 1 3 2	.7% .7% PF 4 2 3 0 0 0 1	9 12 15 8 8 4 14 4	2 2 2 1 1 0 4	1 0 0 0 1 2	1 0 0 0 1 0 0	Sti 1 2 2 0 1 0 1 1 1	Min 29 32 28 27 28 13 28 12
316 % 1st half: 3-12 25.00 Ff % 1st half: 1-2 50.00 Miami 74 ◆ 1-1, 0-1 AC Player 21 Sam Waardenburq 4 Rodney Miller 10 Chris Lykes 11 DJ Vasiljevic 21 Kameron McGusty 22 Isaliah Wong 23 Harlond Beverly 11 Anthony Walker 22 Deng Gab	6 2nd 6 2nd CC	Total FG-FGA 4-9 5-6 6-14 3-8 4-12 1-3 6-9	3-Ptr FG-FGA 0-1 0-0 1-6 2-4 0-0 2-3	FT-FTA 1-2 2-2 2-2 0-0 0-0 2-2 0-2	Rel Off 5 1 0 0 0 1	6-22 8-12 Dound Def 6 4 3 3 0 3	27 66 ds Tot 11 5 3 3 3 1	.7% .7% PF 4 2 3 0 0 0	9 12 15 8 8 4 14	2 2 2 1 1 0 4	1 0 0 0 1 2	1 0 0 0 1 0	Stl 1 2 2 0 1 0 1	Min 29 32 28 27 28 13 28
3/65 % Lst Half: 3-12 25.00 FT % Lst Half: 1-2 50.00 Miami 74 • 1-1, 0-1 AC ** Player 21 Sam Waardenburq 14 Rodney Miller 00 Chris Lykes 10 Di Vasiljevic 22 Kameron McGusty 02 Isalah Wong 05 Harlond Beverly 11 Anthony Walker	6 2nd 6 2nd CC	Total FG-FGA 4-9 5-6 6-14 3-8 4-12 1-3 6-9 1-5	3-Ptr FG-FGA 0-1 0-0 1-6 2-4 0-0 2-3 0-0 0-0	0% Gan 0% Gan 1-2 2-2 2-2 0-0 0-0 2-2 2-4 0-0	Rel Off 5 1 0 0 0 1 0	6-22 8-12 Dound Def 6 4 3 3 3 0 3 1 0 5	27 66 ds Tot 11 5 3 3 1 3 1 3 2	.7% .7% PF 4 2 3 0 0 0 1	9 12 15 8 8 4 14 4 0	2 2 2 1 1 0 4	1 0 0 0 1 2 0	1 0 0 0 1 0 0	Stl 1 2 2 0 1 1 0 0 1 1 1 0 0	Min 29 32 28 27 28 13 28 12
### A # ### ### ### ### ### ### ### ###	f c 2ni	Total FG-FGA 4-9 5-6 6-14 3-8 4-12 1-3 6-9 1-5 0-0 30-66 d half: 14 d half: 15 mey,Tony	3-Ptr FG-FGA 0-1 0-0 1-6 2-4 0-0 2-3 0-0 0-0 5-18	9% Gan  FT-FTA  1-2 2-2 2-2 0-0 0-0 2-2 0-2 2-4 0-0  9-14  5% Gan  % Gan  % Gan  % Gan	Rel Off 5 1 0 0 0 1 0 1 0 3	000uni Def 6 4 3 3 3 0 5 28	27 66 ds Tot 11 5 3 3 3 1 3 2 0 8 39	.7% .7% .7% .7% .7% .7% .7% .7% .7% .7%	9 12 15 8 8 4 14 4 0	2 2 2 1 1 0 4 1	1 0 0 0 1 2 0 0	1 0 0 0 1 0 0	Stil 1 2 2 0 1 1 0 0 1 1 1 0 8	Min 29 32 28 27 28 13 28 12 3 200 Deadbal
## A Haff: 3-12 25.09  ## Mamin 74 • 1-1, 0-1 AC  ## Mamin 74 • 1-1, 0-1 AC  ## Player  ## Sam Waardenburq  ## Rodney Miller  ## Rodney M	f c 2nin GC	Total FG-FGA 4-9 5-6 6-14 3-8 4-12 1-3 6-9 1-5 0-0 30-66 d half: 1 d half: 3 half: 4 d half: 1 mey,Tony. Miami-N	3-Ptr FG-FGA 0-1 0-0 1-6 2-4 0-0 2-3 0-0 0-0 5-18 6-33 48.5 10 40.0 1-4 75.0 Hendersonne.	9% Gan  FT-FTA  1-2 2-2 2-2 0-0 0-0 2-2 0-2 2-4 0-0  9-14  5% Gan  % Gan  % Gan  % Gan	Rel Off 5 1 0 0 0 1 1 0 0 3 1 1 1 ne: 1 1 ne:	000uni Def 6 4 3 3 3 0 5 28	27 66 ds Tot 11 5 3 3 3 1 3 2 0 8 39	.7% .7% .7% .7% .7% .7% .7% .7% .7% .7%	9 12 15 8 8 4 14 4 0	2 2 2 1 1 0 4 1 0	1 0 0 0 1 2 0 0	1 0 0 0 1 0 0	Stil 1 2 2 0 1 1 0 0 8	Min 29 32 28 27 28 13 28 12 3 200 Deadball
3FG % 12 Half: 3-12 25.09  Miami 74 • 1-1, 0-1 AC  Miami 74 • 1-1, 0-1 AC  Sam Waardenburq  18 Rodney Miller  Ochrist Lykes  18 Rodney Miller  Ochrist Lykes  21 Eanh Waardenburq  18 Rodney Miller  Ochrist Lykes  22 Lasiah Wong  51 Harlond Beverly  11 Anthony Walker  22 Deng Gak  Tean  Tean  76 Was talaf: 14-33 42-8  76 Was talaf: 14-33 42-8  76 Was talaf: 1-8 12-59  77 Walker  77 Walker  78 Was talaf: 1-8 12-59	f c 2nin GC	Total FG-FGA 4-9 5-6 6-14 3-8 4-12 1-3 6-9 1-5 0-0 30-66 d half: 10 d half: 3 ney,Tony Miami-N	3-Ptr FG-FGA 0-1 0-0 1-6 2-4 0-0 2-3 0-0 0-0 5-18	9% Gan  FT-FTA  1-2 2-2 2-2 0-0 0-0 2-2 0-2 2-4 0-0  9-14  5% Gan  % Gan  % Gan  % Gan	Rel Off 5 1 0 0 0 1 1 0 0 3 1 1 1 ne: 1 1 ne:	000uni Def 6 4 3 3 3 0 5 28	27 66 ds Tot 11 5 3 3 2 0 8 39 45 27 64	.3% .7% PF 4 2 3 0 0 0 1 0 0 1 0 0 .5% .8% .3%	9 12 15 8 8 4 14 4 0	2 2 2 1 1 0 4 1 0	1 1 0 0 0 0 1 2 0 0 0 1 6	1 0 0 0 1 0 0 1 0 3	Sti 1 2 2 0 1 1 0 0 8 8 F	Min 29 32 28 27 28 13 28 12 3 200 Deadball

## Miami Season Schedule/Results & Leaders (as of Nov 08, 2019) All games

RECORD:	OVERALL	HOME	AWAY	NEUTRAL
ALL GAMES	1-1	1-1	0-0	0-0
CONFERENCE	0-1	0-1	0-0	0-0
NON-CONFERENCE	1-0	1-0	0-0	0-0

Date	Opponent	Score	е	Att. High Points	High Rebounds
11/05/19	*#5 LOUISVILLE	74-87	7 L	7576 (18)Chris Lykes	(9)Rodney Miller
11/08/19	FLORIDA ATLANTIC	W 74-60	)	5168 (15)Chris Lykes	(11)Sam Waardenburg

#### \* - Conference game

<b>Attendance Summary</b>	Games	Attend	Avg/Game
Home	2	12744	6372
Away	0	0	0
Neutral	0	0	0
Total	2	12744	6372

## Miami Team Game-by-Game (as of Nov 08, 2019) All games

#### TEAM STATISTICS

				Total		3-Point	ers	Free th	rows		Rebou	nds								
pponent	Date	Score		fg-fga	pct	3fg-fga	pct	ft-fta	pct	off	def	tot	avg	pf	а	t/o	blk	stl	pts	avg
5 LOUISVILLE	11/05/19	74-87	L	30-69	.435	10-24	.417	4-11	.364	13	22	35	35.0	13	12	10	4	6	74	74.0
LORIDA ATLANTIC	11/08/19	74-60	W	30-66	.455	5-18	.278	9-14	.643	11	28	39	37.0	10	13	6	3	8	74	74.0
iami		148		60-135	.444	15-42	.357	13-25	.520	24	50	74	37.0	23	25	16	7	14	148	74.0
pponents		147		57-129	.442	15-41	.366	18-26	.692	27	57	84	42.0	31	25	28	11	12	147	73.5

ames played: 2 pints/game: 74.0 G Pct: 44.4 G Pct: 35.7 F Pct: 52.0 Rebounds/game: 37.0 Assists/game: 12.5 Turnovers/game: 8.0 Assist/turnover ratio: 1.6 Steals/game: 7.0 Blocks/game: 3.5



# THE STAT CREW SYSTEM Miami Combined Team Statistics (as of Nov 08, 2019) All games

RECORD:	OVERALL	HOME	AWAY	NEUTRAL
ALL GAMES	1-1	1-1	0-0	0-0
CONFERENCE	0-1	0-1	0-0	0-0
NON-CONFERENCE	1-0	1-0	0-0	0-0

					Tota		3-Poi	nt	F-Thr	OW		Rebou	nds									
##	Player	gp-gs	min	avg	fg-fga	fg%	3fg-fga	3fg%	ft-fta	ft%	off	def	tot	avg	pf	dq	а	to	blk	stl	pts	avg
00	Chris Lykes	2-2	60	30.0	13-29	.448	3-10	.300	4-4	1.000	0	4	4	2.0	6	0	7	2	0	4	33	16.5
01	DJ Vasiljevic	2-2	59	29.5	9-18	.500	6-11	.545	0-0	.000	0	7	7	3.5	0	0	4	0	0	0	24	12.0
05	Harlond Beverly	2-0	50	25.0	10-20	.500	3-7	.429	0-2	.000	0	4	4	2.0	3	0	6	2	0	2	23	11.5
23	Kameron McGusty	2-2	52	26.0	9-25	.360	2-9	.222	0-0	.000	0	5	5	2.5	2	0	2	2	1	2	20	10.0
14	Rodney Miller	2-2	52	26.0	8-11	.727	0-0	.000	2-4	.500	4	10	14	7.0	5	0	2	2	0	2	18	9.0
11	Anthony Walker	2-0	30	15.0	4-11	.364	1-2	.500	4-8	.500	4	3	7	3.5	2	0	1	1	1	1	13	6.5
21	Sam Waardenburg	2-2	52	26.0	5-12	.417	0-1	.000	1-2	.500	9	6	15	7.5	5	0	3	2	3	1	11	5.5
02	Isaiah Wong	2-0	30	15.0	2-9	.222	0-2	.000	2-4	.500	2	1	3	1.5	0	0	0	3	0	0	6	3.0
22	Deng Gak	2-0	15	7.5	0-0	.000	0-0	.000	0-1	.000	0	2	2	1.0	0	0	0	1	2	2	0	0.0
	Team										5	8	13					1				
	Total	2	400		60-135	.444	15-42	.357	13-25	.520	24	50	74	37.0	23	0	25	16	7	14	148	74.0
	Opponents	2	400		57-129	.442	15-41	.366	18-26	.692	27	57	84	42.0	31	-	25	28	11	12	147	73.5

TEAM STATISTICS	UM	OPP
SCORING	148	147
Points per game	74.0	73.5
Scoring margin	+0.5	-
FIELD GOALS-ATT	60-135	57-129
Field goal pct	.444	.442
3 POINT FG-ATT	15-42	15-41
3-point FG pct	.357	.366
3-pt FG made per game	7.5	7.5
FREE THROWS-ATT	13-25	18-26
Free throw pct	.520	.692
F-Throws made per game	6.5	9.0
REBOUNDS	74	84
Rebounds per game	37.0	42.0
Rebounding margin	-5.0	-
ASSISTS	25	25
Assists per game	12.5	12.5
TURNOVERS	16	28
Turnovers per game	8.0	14.0
Turnover margin	+6.0	-
Assist/turnover ratio	1.6	0.9
STEALS	14	12
Steals per game	7.0	6.0
BLOCKS	7	11
Blocks per game	3.5	5.5
ATTENDANCE	12744	0
Home games-Avg/Game	2-6372	0-0
Neutral site-Avg/Game	-	0-0

Score by Periods	1st	2nd	Totals
Miami	61	87	148
Opponents	71	76	147

	Date	Opponent		Score	Att.
*	11/05/19	#5 LOUISVILLE	L	74-87	7576
	11/08/19	FLORIDA ATLANTIC	W	74-60	5168

<sup>\* -</sup> Conference game