

CONTACT: Amy (Woodruff) LaBrie, Associate Communications Director 0: (305) 284-3241 | C: (813) 410-1194 LaBrie@miami.edu | @CanesHoops

2015-16 SCHEDULE

| DATE | OPPONENT RADIO | TV | TIME |
|----------|-------------------------------|----------|-------------|
| Nov. 13 | UT Rio Grande Valley \$ | ESPN3 | W, 86-59 |
| Nov. 16 | Louisiana ^ | RSN | W, 93-77 |
| Puerto F | Rico Tip-Off | | |
| Nov. 19 | vs. Mississippi State ^ | ESPN2 | W, 105-79 |
| Nov. 20 | vs. No. 16 Utah \$ | ESPNU | W, 90-66 |
| Nov. 22 | vs. No. 22/20 Butler \$ | ESPN2 | W, 85-75 |
| Nov. 27 | [15/19] Northeastern ^ | ESPN3 | L, 77-78 |
| Dec. 1 | [21] at Nebraska ^ | ESPNU | W, 77-72 OT |
| Dec. 5 | [21] Charlotte \$ | ESPN3 | W, 88-60 |
| Dec. 8 | [17/20] RV Florida ^ | ESPN2 | W, 66-55 |
| Dec. 19 | [15/19] Co. of Charleston ^ | FS South | W, 85-63 |
| Dec. 22 | [13/16] at La Salle ^ | CBS SN | W, 95-49 |
| Dec. 29 | [13/15] Princeton ^ | ESPN3 | W, 76-64 |
| | | | |
| Jan. 2 | [13/15] Syracuse \$ | ACCN | W, 64-51 |
| Jan. 9 | [12/11] Florida State \$ | ESPN2 | W, 72-59 |
| Jan. 12 | [8/9] at#13/11 Virginia\$ | ESPNU | L, 58-66 |
| Jan. 16 | [8/9] at Clemson \$ | ACCN | L, 65-76 |
| Jan. 20 | [15/14] at Boston College \$ | RSN | W, 67-53 |
| Jan. 23 | [15/14] Wake Forest \$ | ACCN | W, 77-63 |
| Jan. 25 | [15/13] No. 24/20 Duke \$ | ESPN | W, 80-69 |
| Jan. 30 | [15/13] at RV NC State \$ | ACCN | L, 69-85 |
| Feb. 3 | [17/15] RV Notre Dame \$ | ESPN2 | W, 79-70 |
| Feb. 7 | [17/15] at Georgia Tech \$ | ESPNU | W, 75-68 |
| Feb. 9 | [12/11] -/RV Pittsburgh ^ | ESPNU | W, 65-63 |
| Feb. 14 | [12/11] at Florida State \$ | ESPNU | W, 67-65 |
| Feb. 17 | [11/10] Virginia Tech \$ | RSN | W, 65-49 |
| Feb. 20 | [11/10] at No. 5/4 UNC \$ | CBS | L, 71-96 |
| Feb. 22 | [12/11] No. 3 Virginia \$ | ESPN | W, 64-61 |
| Feb. 27 | [12/11] No. 11/- Louisville ^ | ACCN | W, 73-65 |
| March 2 | [7] at RV Notre Dame \$ | ESPN2 | W, 68-50 |
| March 5 | [7] at Virginia Tech \$ | ACCN | 4 p.m. |
| ACC Tou | rnament. Washington. | D.C. | • |

ACC Tournament, Washington, D.C.

ESPN/E2/EU March 8-12

Game times listed in ET and subject to change. Home games played in the BankUnited Center [] Miami's AP / USA TODAY ranking RSN - Regional Sports Network ACCN - ACC Network

\$ 560 WOAM Radio ^ WHIM 1080 Radio All ACC games on ESPN will also be available on WatchESPN All ACC games on ACCN or RSN will also be available on ESPN3

MIAMI HISTORY & RECORDS

The Canes' stats, notes and almanac are online at: http://gocan.es/mbbnotes.



7 MIAMI

HURRICANES 24-5 (13-4)

LEADERS Points per Game

Sheldon McClellan, 15.6 Angel Rodriguez, 11.8

Rebounds per Game Tonye Jekiri, 9.2

Assists per Game Angel Rodriguez, 4.4

VIRGINIA TECH

HOKIES 17-13 (9-8)

LEADERS Points per Game

Zach LeDay, 15.1 Seth Allen, 13.9

Zach LeDay, 7.7

Assists per Game Justin Robinson, 2.7

SETTING THE SCENE

March 5, 2016 | 4 p.m. Cassell Coliseum | Blacksburg, Va.

TV: ACC Network - My 33 in Miami

Radio: 560 WOAM

Web: ESPN3 - http://es.pn/1TnJ7NB

Coach Jim Larrañaga ranks in the top 60 on the list of winningest coaches all-time, and top 15 amongst active coaches vs. major schools. After leading Miami to the 2013 NCAA Sweet 16 **Rebounds per Game** and winning the school's first ACC regular season and tournament championships, Larrañaga was honored as the AP, Naismith, USBWA Henry Iba, Adolph Rupp Cup and ACC Coach of the Year.



THE GAME

No. 7 Miami concludes the regular season on March 5 at 4 p.m. against the Virginia Tech Hokies in Blacksburg, Va.

Catch the game on ACC Network with Tim Brant and Dave Odom on the call. Affiliates: http://theacc.co/MBB16ACCN0305b Also check out the game on 560 WQAM radio with Joe Zagacki, the Voice of the Hurricanes.

Head coach Jim Larrañaga has a 585-388 overall record in his 32nd season as a head coach. He is 115-54 in his fifth season at the University of Miami, with a 54-33 mark in ACC play.

THE POLLS (as of March 3)

AP: Miami -7, Virginia Tech- NR USA TODAY: Miami - 7, Virginia Tech - NR KenPom.com: Miami - 10, Virginia Tech - 87 NCAA RPI: Miami -6, Virginia Tech - 98 Miami's 15-consecutive weeks in the polls top the school record of 12 from 2001-02.

UM has been ranked in the AP's top 15 for 12 weeks this season, topping the previous school record of 10 in the 1959-60 season.

The Canes are ranked 12-or-better in the AP for the sixth time this season, 13th time under Coach L, 17th time since 1985-86 and 24th time since 1959-60.

Game day temperatures: Coral Gables - 77/65; Blacksburg, Va. - 50/33.

Miami is 18-12 in the all-time series against Virginia Tech, which dates back to the 2000-01 season. The Canes are 9-4 at home against the Hokies, 6-6 on the road and 3-2 at neutral sites. UM is 8-2 against VT under Coach L.

This season Miami defeated VT 65-49 on Feb. 17, its fifth-straight win over the Hokies. In that game, Angel Rodriguez notched 14 points, four assists and three steals, while Kamari Murphy grabbed 10 rebounds and scored six points.

THE NOTE

Senior guard Sheldon McClellan is the second-most efficient offensive player in the country among players used in 20 percent of possessions, and 16th overall, according to KenPom.com on March 3. McClellan has posted the 13th-best shooting percentage (50.4%) in the country among guards, and has the top shooting percentage among guards in the ACC, according to stats on NCAA.org on March 3. McClellan's 2-point shooting percentage is 57.3 percent this season.

WITH A WIN...

With a victory over Virginia Tech, Miami would earn at least a share of the ACC Regular Season Championship. With a Miami win and a UNC loss to Duke, the Canes would win the championship outright.

CANES IN THE POLLS IN 2015-16

| | AP | USA TODAY | NCAA RPI |
|-----------|---------|-----------|----------|
| Preseason | RV (48) | RV (11) | |
| 11/16 | RV (37) | RV (2) | |
| 11/23 | 15 | 19 | |
| 11/30 | 21 | 21 | |
| 12/7 | 17 | 20 | 36 |
| 12/14 | 15 | 19 | 33 |
| 12/21 | 13 | 16 | 16 |
| 12/28 | 13 | 15 | 16 |
| 1/4 | 12 | 11 | 15 |
| 1/11 | 8 | 9 | 15 |
| 1/18 | 15 | 14 | 17 |
| 1/25 | 15 | 13 | 14 |
| 2/1 | 17 | 15 | 16 |
| 2/8 | 12 | 11 | 14 |
| 2/15 | 11 | 10 | 9 |
| 2/22 | 12 | 11 | 8 |
| 2/29 | 7 | 7 | 7 |
| | | | |

MIAMI IN THE AP POLL Current streak All-Time Top 15 Top 25

| 15 weeks* | 37 | 68 |
|---------------------------|---------------|---------------------|
| *previous school record v | was 12-straig | ht weeks in 2001-02 |

Players

2015-16 ROSTER

| | NAME | YR. | POS. | HT. | WT. | HOMETOWN PREVIOUS SCHOOL (S) |
|------|--------------------------------|--------------|-------------|-------------|--------------|---|
| 0 | Ja'Quan Newton | So. | G | 6-2 | 180 | Philadelphia, Pa. / Neumann-Goretti HS |
| Kna | ck for getting into the lane o | off the dril | oble Im | proved det | ensively o | over the summer Reserve point guard. |
| 3 | Anthony Lawrence, Jr. | Fr. | G | 6-7 | 210 | St. Petersburg, Fla. / Lakewood Senior |
| Ath | letic and can attack the bask | et with au | uthority | Son of a h | igh schoo | l coach PG in high school, small forward at Miami. |
| 5 | Davon Reed | Jr. | G | 6-6 | 210 | Ewing, N.J. / Princeton Day School (N.J.) |
| 201 | 5 NIT All-Tournament Team . | Can kno | ock down a | three or 1 | take it to t | he rim with authority Guards multiple positions. |
| 10 | Sheldon McClellan | RSr. | G | 6-5 | 200 | Houston, Texas / Texas / Bellaire |
| Jerr | y West Award, Naismith Troph | ny and Rol | oertson Tro | phy watch | lists 20 | 15 NIT All-Tournament Team 2015 ACSMA All-ACC H.M. |
| 12 | James Palmer | So. | G | 6-5 | 202 | Washington, D.C. / St. John's College HS |
| Can | play positions 1-4 Good p | ull-up jur | nper and o | an make : | 3-pointers | Knocked down 5-of-5 3-point attempts at Virginia Tech in 2015. |
| 13 | Angel Rodriguez | RSr. | G | 5-11 | 185 | Cupey, P.R. / Kansas State / Dr. Krop HS |
| Pue | rto Rico Tip-Off MVP 2015 | ACSMA A | II-ACC H.N | 1 Floor | general | Vocal and physical leader. |
| 15 | Ebuka Izundu | Fr. | C | 6-10 | 210 | Charlotte, N.C. / Victory Christian Center / Nigeria |
| 6-fo | oot-10-inches tall, with 7-3 v | wingspan | Great to | uch arour | nd the bas | ket Moved to U.S. in 2013 to pursue basketball career. |
| 20 | Mike Robinson | Fr. | G | 5-10 | 170 | New Britain, Conn. / New Britain HS |
| Tea | m's student manager turned | walk on . | Played b | asketball, | football a | nd was on track team in high school Good quickness. |
| 21 | Kamari Murphy | RJr. | F | 6-8 | 220 | Brooklyn, N.Y. / Oklahoma State / IMG / Lincoln HS |
| Exp | losive athlete with pogo-stic | k type ho | ps Take: | pride in o | lefense | Can guard positions 1-5 Great straight-line driver. |
| 23 | Tonye Jekiri | Sr. | C | 7-0 | 248 | Hialeah, Fla. / Champagnat Catholic School / Nigeria |
| ACC | Player of the Week, Nov. 23 | Led lea | gue with | 10.9 rebou | ınds in AC | C games and 9.9 rpg in all games, 2015 ACC All-Defensive Team. |
| 33 | Ivan Cruz Uceda | Sr. | F | 6-10 | 217 | Madrid, Spain / Harcum College (Pa.) |
| Trar | nsformed body losing 20 pou | ınds and o | lropping b | ody fat fro | om 24% to | 9% in summer of 2015 Inside-outside player Great shooter. |
| 35 | Chris Stowell | So. | F | 6-6 | 190 | Exeter, N.H. / Tilton School (N.H.) / Exeter HS |
| Wal | k on with good athleticism | . Continuo | usly impro | ving his st | rength S | Speaks English, Spanish, some Italian, Russian, Chinese & Hebrew. |

REDSHIRT (Will sit 2015-16 season after transferring from San Jose State)

1 Rashad Muhammad* Jr. G 6-6 160 Las Vegas, Nev. / San Jose State / Bishop Gorman HS Big-time scorer with deep range ... Led SJSU in scoring two-straight seasons, 13.9 ppg as a sophomore and 13.2 ppg as a rookie.

LARRAÑAGA BY THE NUMBERS

- 5 Coach Jim Larrañaga is one of five ACC coaches with a Final Four appearance to his credit. In 2006, Larrañaga became the first coach at a mid-major school to take his team to the NCAA Final Four in 27 years.
- 6 In 31 years of coaching, Jim Larrañaga has a winning record in the NCAA Tournament, a 7-5 mark in six appearances.
- 7 Larrañaga is no stranger to the ACC. In his seven seasons as an assistant coach at Virginia, the Cavaliers participated in the NCAA Final Four in 1981 and 1984, won three ACC Championships and finished in the Top 5 of the rankings.
- 10 The 2015-16 marks the 10th anniversary of Larrañaga's Cinderella run to the 2006 NCAA Final Four with George Mason. Both associate head coach Chris Caputo and director of operations James Johnson were on that GMU staff.
- 15 Larrañaga has made 15 postseason appearances in the past 26 years, including six NCAA tournaments.
- 32 Larrañaga is in his 32nd year as a head coach and has successfully transitioned three institutions into successful programs: Miami, Bowling Green and George Mason.
 - 500 Coach L is one of five ACC coaches with 500 or more wins.

LARRAÑAGA - WHY MIAMI?

Along with returning to the best basketball conference in the country, Coach L had a few personal reasons for accepting the head coaching job at Miami. Coach's grandfather was from Cuba, where he produced the Larrañaga [lare-en-YAH-ga] cigar. Coach's father was raised in Key West before moving to The Bronx, N.Y., getting married and raising six children. Coach L was raised in The Bronx, but vacationed to Florida as a boy. He also has owned a house in Sarasota - which he bought from Dick Vitale's daughter - and three of his siblings have retired to Florida.

EXCEEDING EXPECTATIONS

In the past four years, Coach Jim Larrañaga's Canes have exceeded preseason expectations every campaign. Larrañaga is the only coach in the ACC to finish above the preseason poll predictions every season, and has the largest margin of surpassing those expectations.

| TOTAL | 15-1 | 6* 14-15 | 13-14 | 12-13 | AVG |
|----------------|------|----------|-------|-------|-------|
| Miami | 4 | 4 | 2 | 4 | +3.5 |
| Clemson | 2 | 2 | 8 | -3 | +2.2 |
| Virginia | -1 | 3 | 3 | 3 | +2.00 |
| Louisville | 3 | -1 | N/A | N/A | +1.00 |
| Virginia Tech | 5 | 0 | 0 | -2 | +0.7 |
| Georgia Tech | 1 | -1 | 0 | 0 | 0.0 |
| Wake Forest | -3 | 0 | 1 | 1 | -0.25 |
| Boston College | 0 | 1 | -6 | 4 | -0.25 |
| Pittsburgh | 3 | -5 | 1 | N/A | -0.25 |
| Syracuse | 1 | -3 | 0 | N/A | -0.50 |
| North Carolina | 0 | -3 | -1 | 0 | -1.00 |
| NC State | -5 | 2 | 3 | -4 | -1.00 |
| Duke | -2 | -1 | -2 | 0 | -1.25 |
| Notre Dame | -2 | 4 | -8 | N/A | -1.50 |
| Florida State | -5 | -2 | 0 | -2 | -2.25 |
| | | | | | |

Key: A fifth-place prediction and second-place finish = +3

MIAMI POSTS 20-WIN SEASON

Coach Jim Larrañaga has posted his fourth 20-win season in five years at The U, and his 10th career 20-win season. This is Miami's seventh 20-win season since joining the ACC for the 2004-05 campaign. Larrañaga is just the second coach in Miami history with four 20-win seasons, joining Bruce Hale (1954-67)

THIRTEEN ACC WINS FOR THE SECOND TIME UNDER COACH L

Miami has won 13 games in ACC play for just the second time in school history, along with 15 wins in 2012-13. In five seasons under Larrañaga, the Canes have won seven-or-more ACC games each season. Prior to the arrival of Coach L, Miami had never won 10 ACC games in a season.

MIAMI AS A RANKED TEAM

Miami is one of seven schools in the country to win at least five games over top 25 teams this season: 8-Kansas; 7-Oklahoma, 6-Xavier, Texas; 5-Miami, Virginia, Wisconsin. Miami is one of five schools to start the season unranked and defeat at least two top 15 teams: 5-Texas; 3-lowa, Texas A&M, Xavier; 2-Miami.

PRONUNCIATIONS

| 33 | Ivan Cruz Uceda | E-von Cruise Ew-say-du |
|----|-----------------|------------------------|
| 15 | Ebuka Izundu | E-boo-kuh E-zoon-do |
| 23 | Tonye Jekiri | Tahn-yay Jah-kEEr-EE |
| 21 | Kamari Murphy | Kuh-mar-EE |
| 0 | Ja'Quan Newton | Juh-Quan |
| 5 | Davon Reed | Day-von |
| 35 | Chris Stowell | Stole |

Coaches

| Jim Larrañaga | LARE-uh-NAY-guh |
|---------------|-----------------|
| Chris Caputo | Ca-poo-toe |
| | |

Locations

Cupey, P.R. kew-pay
Champagnat School schomp-un-yaht

CLASS BREAKDOWN

| Seniors | Ivan Cruz Uceda, Tonye Jekiri, |
|----------|-----------------------------------|
| SI | heldon McClellan, Angel Rodriguez |
| Juniors | Kamari Murphy, Davon Reed, |
| | Rashad Muhammad (RS) |
| Sophomo | res Ja'Quan Newton, |
| | James Palmer, Chris Stowell |
| Freshmen | Ebuka Izundu, |
| | Anthony Lawrence, Mike Robinson |

GEOGRAPHIC BREAKDOWN

| Nigeria | Tonye Jekiri | |
|------------------|-----------------------|--|
| | Ebuka Izundu | |
| Puerto Rico | Angel Rodriguez | |
| Spain | Ivan Cruz Uceda | |
| United States | | |
| Connecticut | Mike Robinson | |
| Florida | Anthony Lawrence, Jr. | |
| Nevada | Rashad Muhammad | |
| New Hampshire | Chris Stowell | |
| New Jersey | Davon Reed | |
| New York | Kamari Murphy | |
| Pennsylvania | Ja'Quan Newton | |
| Texas | Sheldon McClellan | |
| Washington, D.C. | James Palmer | |
| | | |

| PRESEASON | | ACC STANDINGS | | | |
|-----------|--------------------|----------------|------|-------|--|
| | October 2015 | March 3, 2016 | | | |
| | 1. North Carolina | Miami | 13-4 | 24-5 | |
| | 2. Virginia | North Carolina | 13-4 | 24-6 | |
| | 3. Duke | Virginia | 12-5 | 23-6 | |
| | 4. Notre Dame | Louisville | 12-5 | 23-7 | |
| | 5. Miami | Duke | 11-6 | 22-8 | |
| | 6. Florida State | Notre Dame | 10-7 | 19-10 | |
| | 7. Louisville | Pitt | 9-8 | 20-9 | |
| | 8. NC State | Syracuse | 9-8 | 19-11 | |
| | 9. Syracuse | Virginia Tech | 9-8 | 17-13 | |
| | 10. Pitt | Clemson | 9-8 | 16-13 | |
| | 11. Wake Forest | Florida State | 7-10 | 17-12 | |
| | 12. Clemson | Georgia Tech | 7-10 | 17-13 | |
| | 13. Georgia Tech | NC State | 5-12 | 15-15 | |
| | 14. Virginia Tech | Wake Forest | 2-16 | 11-19 | |
| | 15. Boston College | Boston College | 0-17 | 7-23 | |
| | | | | | |

UNIVERSITY OF MIAMI

GAME 30 | at VIRGINIA TECH - Page 3

SERIES VS. VIRGINIA TECH

| Overall | Miami leads 18-12 |
|-----------------------------|----------------------|
| Games at Miami | 9-4 |
| Games at Virginia Tech | 6-6 |
| Games on neutral courts | 3-2 |
| Current streak | Miami won 5 |
| Last meeting Feb. 17, 2 | 2016. Miami W, 65-49 |
| Last Miami win | Feb. 17, 2016. 65-49 |
| Last Virginia Tech win | Feb. 15, 2014. 52-45 |
| Larrañaga at UM vs. Virgin | ia Tech 8-2 |
| Larrañaga all-time vs. Virg | inia Tech 8-2 |

MIAMI AS A RANKED TEAM VS. OPPONENTS Ranked by either or both polls

WHILE RANKED IN TOP 25 ALL-TIME

| Overall | 98-40 |
|-----------------|-------|
| Overtime + 20T | 5-1 |
| Single Overtime | 4-1 |
| Double Overtime | 1-0 |

WHILE RANKED SINCE REBIRTH (1985-86)

| Overall | 80-34 |
|-----------------|-------|
| Overtime + 20T | 3-1 |
| Single Overtime | 2-1 |
| Double Overtime | 1-0 |

WHILE RANKED SINCE JOINING ACC ('04-05)

| Overall | 50-20 |
|----------------------------------|-------|
| Overtime + 20T | 1-1 |
| Single Overtime | 1-1 |
| Double Overtime | 0-0 |
| In top 5 | 12-4 |
| In top 15 (in at least one poll) | 31-10 |

WHILE RANKED UNDER COACH L

| Overall | 39-13 |
|----------------------------------|-------|
| Overtime + 20T | 1-0 |
| Single Overtime | 1-0 |
| Double Overtime | 0-0 |
| In top 5 | 12-4 |
| In top 15 (in at least one poll) | 31-10 |
| | |

EYEING MILESTONES - UM RECORD BOOK

| 1. Contantin Popa, 1991-95 | 263 |
|----------------------------|-----|
| 5. Julian Gamble, 2008-13 | 132 |
| 6. Tito Horford, 1986-88 | 125 |
| 7. Tonye Jekiri, 2012-p | 124 |

Caroor Rohounds

| *************************************** | |
|---|-----|
| 3. Harry Manushaw, 1958-61 | 914 |
| 4. Tonye lekiri, 2012-n | 869 |

20-POINT GAMES IN 2015-16

- 27 Sheldon McClellan vs. #16 Utah, 11-20-15
- 24 Sheldon McClellan vs. Florida, 12-8-15
- 22 Sheldon McClellan at Georgia Tech, 2-7-16
- 22 Sheldon McClellan vs. Syracuse, 1-2-16
- 21 Sheldon McClellan vs. #24/20 Duke, 1-25-16
- 21 Sheldon McClellan vs. Florida State, 1-9-16
- 21 Davon Reed vs. #3 Virginia, 2-22-16
- 20 Sheldon McClellan at Florida State, 2-15-16
- 20 Tonye Jekiri vs. #16 Utah, 11-20-15
- 20 Ja'Quan Newton vs. Charleston, 12-19-15
- 20 Ivan Cruz Uceda at La Salle, 12-22-15

DOUBLE-DOUBLES IN 2015-16

20p, 12r - vs #16 Utah, 11-20-15 12p, 12r - vs. #22/20 Butler, 11-22-15 10p, 14r - at La Salle, 12-22-15

10p, 10r - vs. Pittsburgh, 2-9-16

Angel Rodriguez

13p, 11a - vs. Duke, 1-25-16

TIED FOR MOST REGULAR-SEASON WINS

Miami is 24-5 this season, tied with the 24-6 record in 2012-13, for the most regular-season wins in Hurricanes history. In Larrañaga's five seasons, the Canes have the following records in the regular season: 2015-16: 24-5, 2014-15: 20-11, 2013-14: 16-15, 2012-13: 24-6, 2011:12: 18-11.

JEKIRI A CANDIDATE FOR ACC DEFENSIVE PLAYER OF THE YEAR

"If Tonye Jekiri is not the ACC Defensive Player of the Year, I don't know who is. I don't know where we would even be without him. We wouldn't be one of those six teams vying for the regularseason title. We'd be at the bottom of this league. It is really hard to put a number on how much he impacts the game." - Coach Jim Larrañaga

BEST FG SHOOTING PERCENTAGE IN 27 YEARS

The Canes are hitting 47.4 percent (759-1602) from the field, the best in Miami's history since the 1988-89 season when UM was hitting 49.2 percent (1024-2083) of its shots. Miami's 75.3 percent at the line is the best since 77.1 percent in 2001-02.

McCLELLAN SECOND-MOST EFFICIENT PLAYER IN THE NATION

Sheldon McClellan is the second-most efficient offensive player in the nation, among players with 20 percent-or-more possessions used, according to KenPom.com. He is also the most efficient player in the ACC overall, and No. 16 in the nation. McClellan is 11th in the ACC in 2-point field goal percentage (55.8), sixth in true shooting percentage (62.6) and seventh in free throw percentage (84.8). He is also fifth in the ACC in turnover rate (9.9).

CANES 20TH IN NATION IN FT PERCENTAGE

Miami ranks 20th in the nation in free throw percentage, connecting on 481-of-639 (75.3%) shots at the free throw line. UM averages 16.6 points per game at the line, and has posted a +10.2scoring margin overall this season. The Canes have drawn 556 fouls, while committing only 469, which ranks UM No. 12 in the country in fewest fouls. Opponents have just 456 attempts at the charity stripe.

NEWTON BEST SIXTH MAN IN THE COUNTRY

Dick Vitale has lauded Miami sophomore Ja'Quan Newton as the "best sixth man in the country." Newton has immensely improved his stats from last year, and has scored in double digits 18 times

| | GP | PPG | FG% | 3FG | FT% | 10+Pts | Reb | Ast | MPG | Stl |
|---------|----|------|------|------|------|--------|-----|-----|------|-----|
| 2015-16 | 26 | 10.9 | 46.7 | 9/25 | 72.7 | 18 | 66 | 64 | 22.3 | 23 |
| 2014-15 | 34 | 4.0 | 40.5 | 4/10 | 64 1 | 4 | 43 | 47 | 13.5 | 8 |

In 10 ACC victories Newton has played in (not vs. VT on 2/17, Louisville and Notre Dame), he has averaged 11.4 points and 2.3 assists per game, hitting 50.6 percent from the field. In the Canes' four losses he has put up 6.8 points and 1.3 assists per outing, knocking down 26.5 percent of his shots.

REED NAMED TO ALL-ACC ACADEMIC TEAM

Davon Reed was named to the 2015-16 All-Atlantic Coast Conference Academic Men's Basketball team. The junior from Ewing, N.J., is majoring in sports administration.

TONYE JEKIRI EYEING MIAMI'S REBOUNDING RECORDS

Senior center Tonye Jekiri has 869 rebounds in 133 career games at The U, good enough for fourth on the all-time rebounding list. Harry Manushaw is third with 914 career boards.

McCLELLAN TOPS 1,000 POINTS AT MIAMI

Sheldon McClellan has tallied 1,003 points in 67 games at Miami. Added to his 843 points at Texas, he is also closing in on 2,000 career points.



| ALL GAMES | Lineup with Je | kiri | Without Jekiri | Difference |
|-----------------|----------------|------|----------------|------------|
| Plus/Minus | - | 246 | 45 | 201 |
| Points Allowed, | Per 40 Minutes | 61.6 | 74.8 | -13.2 |
| ACC GAMES | Lineup with Je | kiri | Without Jekiri | Difference |

| ACC GAMES Lineup wi | th Jekiri | Without Jekiri | Differen |
|-------------------------------|-----------|----------------|----------|
| Plus/Minus | 81 | -16 | 97 |
| Points Allowed, Per 40 Minute | s 61.3 | 78.2 | -16.9 |

180 nlaver

Sheldon

McClellan

| Sheldon McClellaı | 1 57.3 | 40.2 | 86.1 | 183.6 | _ |
|-------------------|--------------|-----------|---------|-------------|------|
| Grayson Allen | 52.4 | 41.5 | 83.3 | 177.2 | |
| Maĺcolm Brogdon | 51.3 | 42.2 | 88.4 | 181.9 | |
| KenPom.com Effic | iencv (Rank) | Two Chas | +0/ AD | ating 3EC0/ | TO R |
| Kenrom.com cinc | Jency (Kank) | True Snot |)L%) UN | ating 2FG% | IUN |

3FG

FT

| KenPom.com Eff | iciency (Rank) | True Shoot% | | 2FG% | TO Rate |
|------------------|----------------|-------------|-------|------|---------|
| Sheldon McClella | n 16 | 65.1 | 129.4 | 57.3 | 10.2 |
| Grayson Allen | 35 | 62.5 | 126.4 | 52.4 | 12.7 |
| Malcolm Brogdon | NR | 60.5 | 121.4 | 51.3 | 10.8 |

| Points Per Possession | | | | |
|---------------------------|-------|----|--|--|
| Sheldon McClellan | 1.185 | 1: | | |
| Buddy Hield | 1.148 | 4t | | |
| Brice Johnson | 1.122 | 21 | | |
| * minimum 320 possessions | | | | |

2FG

ational Rank* st in major conferences th in maior conferences nd in ACC

UM SINCE JOINING THE ACC IN 2004-05

| | | ACC | ACC | ACC | T Post |
|---------|----------------|------|---------|-----|----------|
| Season | Overall | W-L | Rank/S | eed | Season |
| 2004-05 | 16-13 | 7-9 | t6/6 | 0-1 | NIT 0-1 |
| 2005-06 | 18-16 | 7-9 | t7/8 | 1-1 | NIT 2-1 |
| 2006-07 | 12-20 | 4-12 | 12 / 12 | 1-1 | |
| 2007-08 | 23-11 | 8-8 | t5/5 | 1-1 | NCAA 1-1 |
| 2008-09 | 19-13 | 7-9 | t7/9 | 0-1 | NIT 1-1 |
| 2009-10 | 20-13 | 4-12 | 12 / 12 | 2-1 | |
| 2010-11 | 21-15 | 6-10 | 9/9 | 1-1 | NIT 2-1 |
| 2011-12 | 20-13 | 9-7 | t4/6 | 1-1 | NIT 1-1 |
| 2012-13 | 29-7 | 15-3 | 1/1 | 3-0 | NCAA 2-1 |
| 2013-14 | 17-16 | 7-11 | 10/10 | 1-1 | |
| 2014-15 | 25-13 | 10-8 | 6/6 | 1-1 | NIT 4-1 |
| 2015-16 | 24-5 | 13-4 | | | |

SINCE THE ARRIVAL OF COACH L IN 2011-12 ...

(only includes teams while in the ACC, not with previous conference affiliations)

(AS OF 2014-15 STATS)

- Miami won ACC regular season and ACC tournament championships in 2013.
- · Miami has 29 overall road wins, the most in the conference, leading 28 from North Carolina and Virginia and 26 from Duke.
- Miami has posted a 7-5 combined record against Duke (3-2) and North Carolina (4-3).
- · Miami has the fourth-most ACC wins (41) in league play, behind Duke (55), Virginia (52) and North Carolina (50).
- · Miami has the fourth-most ACC road wins (19) in league play, behind Duke (24), North Carolina (23) and Virginia (21).
- Miami is tied for the fourth-most ACC home wins (22), behind Duke and Virginia (31), North Carolina (27) and tied with Florida State and NC State (22).
- Miami is one of four schools with six or more wins in the ACC Tournament: North Carolina 7, NC State 7, Miami 6, Florida State 6.
- · Miami is one of six ACC schools with a winning record in the NCAA tournament: Duke, Louisville, Miami, North Carolina, NC State, Notre Dame.
- · Miami's seeds in the ACC Tournament have been No. 1, No. 6 (2x) and No. 10.
- · Miami is one of 10 ACC teams to make an NCAA tournament appearance.
- · Miami played in the championship game of the NIT in 2015.
- One ACC Coach of the Year, one ACC Player of the Year, ACC Defensive Player of the Year, one ACC Tournament MVP, four ACC All-Tournament, one first-team All-ACC, one second-team All-ACC, three third-team All-ACC, five honorable mention All-ACC. one ACC All-Rookie Team and four ACC All-Defensive Team selections.
- Miami has the most lopsided win over Duke (27 points) and second-most lopsided wins over Boston College (27 points), North Carolina (26 points) and Florida State (24 points) of any ACC team.
- · Miami has won eight ACC games by 20 or more points: Boston College (27, 22, 22 and 21), Duke (27), North Carolina (26), Florida State (24) and Virginia Tech (24).

IN THE FOUR YEARS PRIOR TO THE ARRIVAL OF COACH L (2007-11) ...

• Miami posted the ninth-most ACC wins (25) in the league, ahead of NC State (20), Virginia (21) and Georgia Tech (21).

- · Miami recorded 83 overall wins, tied for sixthmost in the ACC.
- Miami's seeds in the ACC Tournament were No. 5, No. 9 (2x) and No. 12.
- Miami was 1-12 combined against Duke and UNC. Miami had one first-team All-ACC, one third-team
- All-ACC, one honorable mention All-ACC, one ACC All-Rookie Team and one ACC Tournament Team selection.

UNIVERSITY OF MIAMI

GAME 30 | at VIRGINIA TECH - Page 4

UM COMMUNICATIONS

| MBB Conta | act Amy (Wo | oodruff) LaBrie |
|---------------------------------------|-------------------------|------------------|
| | Associate Director of | Communications |
| Work/Cell | (305) 284-3241 | / (813) 410-1194 |
| E-mail | La | Brie@miami.edu |
| Ass't AD for Communications Tom Symon | | Tom Symonds |
| Website | www.HurricaneSports.com | |

2015-16 UM OUICK FACTS

| LUIS TO OIL QUICKTING | |
|-----------------------|------------------------|
| Location | Coral Gables, Fla. |
| Stadium | BankUnited Center |
| Press Row | 305-284-2111 |
| Capacity | 7,972 |
| Enrollment | 16,188 |
| Founded | 1925 |
| Colors | Orange, Green, White |
| Nickname | Hurricanes |
| Mascot | Sebastian the Ibis |
| Conference | Atlantic Coast |
| President | Dr. Julio Frenk |
| Director of Athletics | Blake James |
| Address | 5821 San Amaro Drive |
| | Coral Gables, FL 33146 |
| | |

2014-15 Overall Record 25-13 Home/Away/Neutral 12-6 / 8-4 / 5-3 2014-15 ACC Record / Finish 10-8 / t-6th Scholarship Players Returning / Lost **Newcomers**

| Head Coach | Jim Larrañaga | |
|----------------|-----------------------|--|
| Alma Mater | Providence, 1971 | |
| Record at UM | 115-54 / 5th season | |
| Overall Record | 585-388 / 32nd season | |

| Chris Caputo | Westfield (Mass.) State, '02 |
|-----------------|-------------------------------|
| Jamal Brunt | Randolph-Macon, '03 |
| Adam Fisher | Penn State, '06, '09 |
| James Johnson | Director of Operations |
| Jaime Vathielil | Assoc. Director of Operations |
| Jason Robey | Athletic Trainer |
| Steve Felde | Strength & Conditioning Coach |

HISTORY

| First Season of Basketball | 1926 |
|---------------------------------|---------------|
| Overall All-Time Record | 987-724 |
| Year UM Joined ACC | 2004-05 |
| NCAA Appearances | Seven (6-7) |
| 1960, 1998, 1999, 2000, 200 | 2, 2008, 2013 |
| Last NCAA Appearance | L, 71-61 |
| Sweet 16 vs. Ma | rquette, 2013 |
| NIT Appearances | 12 (11-12) |
| 1961, 1963, 1964, 1995, 1997, | |
| 2001, 2005, 2006, 200 | 9, 2011, 2015 |
| Last NIT Appearance (2011) | L, 66-64 (ot) |
| Championship vs. Stanford, 2015 | |

COMMUNICATIONS POLICIES

All interview requests for assistant coaches or athletics department staff members must be approved and cleared by Amy (Woodruff) LaBrie in the UM Communications office. Credential requests are taken via e-mail to LaBrie (LaBrie@miami.edu). Any misuse of credentials will result in removal from the BankUnited Center and the permanent voiding of the credential. The UM locker room is closed at all times. For home games, Coach L and at least one Hurricane player will report to the media room for interviews following the opposing team's press conference.

OUICK HITS - ACC GAMES ONLY

- The Canes average 31.4 points per game in the paint, including 42 paint points against both Duke and Boston College.
- Four Hurricanes are averaging at least 10.0 points per game.
- Four Canes pull down at least 3.0 rebounds per game.
- Six players are averaging at least 22.0 minutes per game.

- Ja'Ouan Newton scored in double digits in eight of the 14 games he played. He had an assist in every game, and multiple assists in nine games. He grabbed four-plus rebounds in seven games.
- Anthony Lawrence, Jr. has recorded at least one block in six of the last nine games. He has scored in eight of nine games after scoring only four total points over two games the first eight ACC outings.
- Davon Reed has scored in double digits in 12 outings. He has hit a 3-pointer in 11 games, and multiple threes in eight contests, including five-of-six makes vs. Virginia (Feb. 22). He has grabbed four-or-more rebounds in 13 outings. He has a steal in 11
- Sheldon McClellan has scored 10+ points in all 17 ACC outings. He has drained at least two shots from long range in seven of the last 10 games. He has an assist in 11 games and multiple handouts in nine outings. He has a steal in 10 games, with a trio in three outings. McClellan has hit four-or-more free throws in 12 games.
- Angel Rodriguez has three-or-more assists in 14 outings. He has scored in double digits 12 times. Rodriguez has five-plus steals three times. He has hit multiple threes
- Kamari Murphy has grabbed five-or-more rebounds in 12 games and has doubledigit rebounds in two of the last five outings.
- Tonye Jekiri grabbed double-digit rebounds seven times. Jekiri has played at least 23 minutes in all 17 league games. He has a steal in six of the last eight games.

INDIVIDUAL QUICK HITS IN ALL GAMES

- Ja'Quan Newton scored double-digit points in 18 games after only scoring 10+ in four games as a rookie. He has scored 283 points as a sophomore, after tallying 135 points in 34 games a season ago.
- After scoring four points in seven ACC appearances (39 total minutes), Anthony Lawrence, Jr. notched 18 points vs. Notre Dame in 21 minutes.
- Sheldon McClellan has scored 20+ points in seven outings and 14+ points in 19 games. He has scored 10+ in every ACC game, and 20+ in five league outings.
- Tonye Jekiri has pulled down at least 10 rebounds in 15 games, including eight games with 12-or-more.

MIAMI TEAMS ARE NATIONALLY RANKED

Both Canes basketball teams are currently ranked in the top 25 polls as the men are No. 7 and the women are No. 21. Canes baseball is ranked No. 6, women's tennis is No. 21 and women's track is No. 21.

DOUBLE-DOUBLES Tonye Jekiri

| | 12p, 10r - vs Providence, 12-22-14 | 27 - Sheldon McClellan vs. #16 Utah, 11-20 |
|---|--|--|
| | 13p, 15r - Boston College, 01-10-15 | 25 - Angel Rodriguez vs Florida State, 2-25 |
| | 10p, 10r - at #4/4 Duke, 01-13-15 | 25 - Angel Rodriguez vs #3 Virginia, 1-3-15 |
| | 13p, 15r - at Syracuse, 01-24-15 | 24 - Sheldon McClellan vs. Florida, 12-15-1 |
| | 10p, 10r - #9/8 Louisville 02-03-15 | 24 - Sheldon McClellan at Boston College, 2- |
| | 12p, 15r - at Boston College, 02-16-15 | 24 - Angel Rodriguez at #4 Duke, 1-13-15 |
| | 15p, 15r - Virginia Tech, 02-18-15 | 24 - Angel Rodriguez at #8/7 Florida, 11-17 |
| | 13p, 15r - at #12 Louisville, 02-21-15 | 22 - Sheldon McClellan at Georgia Tech, 2-7 |
| | 12p, 11r - Florida State, 02-25-15 | 22 - Sheldon McClellan vs. Syracuse, 1-2-16 |
| | 10p, 11r - at Pittsburgh, 03-04-15 | 21 - Sheldon McClellan vs. #24/20 Duke, 1- |
| | 11p, 11r - vs. Notre Dame, 03-12-15 | 21 - Sheldon McClellan vs. Florida State, 1- |
| ı | 20p, 12r - vs #16 Utah, 11-20-15 | 21 - Sheldon McClellan vs Virginia Tech, 2-1 |

10p, 14r - at La Salle, 12-22-15 10p, 10r - vs. Pittsburgh, 2-9-16

Sheldon McClellan 31p, 11r - at Charlotte, 11-25-14 16p, 10r - NC State, 01-22-15 16p, 11r - vs. Temple, 03-31-15 Davon Reed 10p, 12r - at Richmond, 03-24-15 Angel Rodriguez

13p, 11a - vs. #24/20 Duke, 1-25-16

12p, 12r - vs. #22/20 Butler, 11-22-15 21 - Davon Reed vs. #3 Virginia, 2-22-16 20 - Tonye Jekiri vs. #16 Utah, 11-20-15

20-POINT GAMES BY CURRENT PLAYERS

31 - Sheldon McClellan at Charlotte, 11-25-14

27 - Sheldon McClellan vs. #16 Utah, 11-20-15 25 - Angel Rodriguez vs Florida State, 2-25-15 25 - Angel Rodriguez vs #3 Virginia, 1-3-15

24 - Sheldon McClellan vs. Florida, 12-15-15 24 - Sheldon McClellan at Boston College, 2-16-15

24 - Angel Rodriguez at #8/7 Florida, 11-17-14 22 - Sheldon McClellan at Georgia Tech, 2-7-16 22 - Sheldon McClellan vs. Syracuse, 1-2-16 21 - Sheldon McClellan vs. #24/20 Duke, 1-25-16 21 - Sheldon McClellan vs. Florida State, 1-9-16

20 - Sheldon McClellan at Pittsburgh, 3-4-15 20- Ja'Quan Newton vs. Co. of Charleston, 12-19-15 20- Ivan Cruz Uceda at La Salle, 12-22-15

21 - Sheldon McClellan vs Virginia Tech, 2-18-15

20 - Sheldon McClellan at Florida State, 2-15-16

FIRSTS UNDER JIM LARRAÑAGA AT MIAMI

First game: Nov. 11, 2011 vs. Tennessee Tech. W, 69-58. First starting lineup: Malcolm Grant, Durand Scott, Garrius Adams, Erik Swoope, Kenny Kadji.

First opening tip: Miami - Kenny Kadji.

First UM FG: 18:38, Durand Scott, 3-pointer.

First lead: 18:38, 3-0.

First halftime score: Tennessee Tech 32, Miami 27. First win: Nov. 11, 2011. Miami 69, Tennessee Tech 58. Attendance at first game: 3,600.

First loss: Nov. 25, 2011 at Ole Miss, 64-61 (OT).

First road win: Dec. 22, 2011 at Charlotte, 76-61.

First ACC game: Jan. 7, 2012 at Virginia, L, 52-51.

First ACC win: Jan. 18, 2012 vs. Clemson, 76-73.

First ACC regular season title: 2012-13.

First NIT championship game appearance: April 2, 2015.

JIM LARRAÑAGA = PROGRAM CHANGER In Coach L's Four Seasons at Miami ...

- ACC Regular Season and Tournament Championships
- · .650 winning percentage
- Three 20-win seasons in four years
- Three postseason appearances with seven victories
- 15 ACC wins in 2013
- One All-American

Seven Seasons before Coach Lat UM ...

- .561 winning percentage
- Best conference finish was fifth place
- One NCAA Tournament appearance
- · Most ACC wins in a season was eight

In Coach L's 14 Seasons at George Mason ...

- · .626 winning percentage
- 13-straight winning seasons
- A Final Four appearance
- Five trips to the NCAA Tournament
- · Nine postseason appearances
- · First national ranking
- First appearance in top 10
- First wins over top 10 teams
- · Winningest coach in league history

Seven Seasons before Coach Lat GMU...

- · .340 winning percentage
- · Seven-straight losing seasons
- Zero postseason appearances
- · Worst team in the CAA

PRO CANES

| James Jones | Cleveland Cavaliers (NBA) |
|---------------|----------------------------|
| Shane Larkin | Brooklyn Nets (NBA) |
| Jimmy Graham | Seattle Seahawks (NFL) |
| Erik Swoope | Indianapolis Colts (NFL) |
| Adrian Thomas | Bakersfield Jam (D-League) |
| | |

| Garrius Adams | STB Le Havre (France) |
|---------------------|------------------------------------|
| Brian Asbury | JL Bourg (France) |
| Rion Brown | Basic-Fit Brussels (Belgium) |
| Guillermo Diaz | Capitanes de Arecibo (Puerto Rico) |
| Julian Gamble | Basic-Fit Brussels (Belgium) |
| Lawrence Gilbert | CSU Atlassib Sibiu (Romania) |
| Malcolm Grant | Island Storm (Canada) |
| Gary Hamilton | Bohemios Montevideo (Uruguay) |
| Dequan Jones | Chiba Jets (Japan) |
| Kenny Kadji | New Basket Enel Brindisi (Italy) |
| Anthony King | Royal Hali Gaziantep (Turkey) |
| Donnavan Kirk | Fukuoka Rising (Japan) |
| Trey McKinney Jones | Kormend (Hungary) |
| Darius Rice | Al Ahli (Qatar) |
| Durand Scott | Enel Brindisi (Italy) |

GAME 30 | at VIRGINIA TECH - Page 5

HIGHEST RANKED OPPONENT DEF. AT HOME

#1/1 Duke, 90-63, Jan. 23, 2013

HIGHEST RANKED OPPONENT DEF. ON ROAD

#2/2 Connecticut, 73-71, Feb. 20, 1999

VS. RANKED TEAMS ALL-TIME

| Overall | 54-143 |
|----------------------|--------|
| Home | 35-55 |
| at BankUnited Center | 16-23 |
| Away | 15-67 |
| Neutral | 4-21 |
| Overtime + 20T | 1-6 |
| Single Overtime | 1-2 |
| Double Overtime | 0-4 |

VS. RANKED TEAMS SINCE REBIRTH (1985-86)

| Overall | 51-129 |
|---------|--------|
| Home | 32-48 |
| Away | 15-60 |
| Neutral | 4-21 |

VS. RANKED TEAMS SINCE JOINING ACC ('04-05)

| Overall | 26-54 |
|------------------------|-------|
| Home | 15-21 |
| Away | 8-23 |
| Neutral | 3-10 |
| Conference Games | 19-39 |
| ACC Tournament | 1-5 |
| NCAA Tournament | 0-2 |
| Reg. Season, Non-Conf. | 6-6 |

OVERALL NON-CONFERENCE GAMES

| (includes conference tournament & postseason games) | |
|---|-------|
| Overall | 14-57 |
| Home | 8-18 |
| Away | 2-20 |
| Neutral | 4-19 |
| | |

UNDER COACH JIM LARRAÑAGA

| Overall | 12-22 |
|-----------------------------|-------|
| Home | 6-8 |
| Away | 4-10 |
| Neutral | 2-4 |
| Conference Games | 7-17 |
| Reg. Season, Non-Conference | 5-1 |
| ACC Tournament | 0-2 |
| NCAA Tournament | 0-1 |
| | |

VIRGINIA TECH (18-12)

| Home: 9-4 | | Away: c | | | | | |
|------------------------------|--------|---------|----------------------|------|--|--|--|
| Neutral: 3-2 | | | | | | | |
| Since rebirth in 1985: 18-12 | | | | | | | |
| | UM ran | ۲V | | | | | |
| 1/10/01 | | | L, 85-74 | Α | | | |
| 2/6/01 | | | W, 86-61 | Н | | | |
| 1/12/02 | 21/20 | | W, 77-68 | Α | | | |
| 3/2/02 | 22/18 | | W, 83-77 | Н | | | |
| 2/11/03 | | | W, 85-65 W, 79-71 | Н | | | |
| 3/5/03 | | | W, 79-71 | Α | | | |
| 1/17/04 | | | W, 65-59 L, 73-63 | Α | | | |
| 2/02/05 | | | L, 73-63 | Н | | | |
| 2/19/05 | | | L, 71-58 | Α | | | |
| 2/22/06 | | | Ŵ, 70-59 | Н | | | |
| 1/23/07 | | 24/23 | L, 92-85 | Н | | | |
| 2/24/07 | | | L, 73-57 | Α | | | |
| 2/9/08 | | | Ŵ, 74-71 | Α | | | |
| 3/14/08 | | | L, 63-49 | N | | | |
| 1/25/09 | | | L, 88-83, C |)T H | | | |
| 3/12/09 | | | L, 65-47 | N | | | |
| 1/13/10 | 23 | | L, 81-66 | Α | | | |
| 1/31/10 | | | W, 82-75 | Н | | | |
| 3/12/10 | | | W, 70-65 | N | | | |
| 1/30/11 | | | L, 72-68 | Α | | | |
| 2/9/12 | | | W, 65-49 | Н | | | |
| 1/30/13 | 14/15 | | W, 73-64 | Α | | | |
| 2/27/13 | 5/7 | | W, 76-58 | Н | | | |
| 12/8/13 | | | L, 61-60 | OTH | | | |
| 2/15/14 | | | L, 52-45 | Α | | | |
| 3/12/14 | | | W, 57-53 | N | | | |
| 02/18/15 | | | W, 76-52 | Н | | | |
| 03/07/15 | | | W, 82-61 | Α | | | |
| 03/11/15 | | | W, 59-49 | N | | | |
| 02/17/16 | 11/10 | | W, 65-49 | Н | | | |
| | | | | | | | |

ESPN'S BASKETBALL POWER INDEX

Miami is 11-2 against teams ranked in the top 50 of ESPN's BPI, posting a 90.5 mark in the index. Miami is one of only three teams to win 11 games over top 50 opponents, along with Kansas (13-3) and Oklahoma (11-6).

The Basketball Power Index (BPI) is a team rating system that accounts for the final score, pace of play, site, strength of opponent and absence of key players in every Division I men's game. BPI can be used to measure both how well a team has performed (going far beyond just wins and losses) and how powerful it is likely to be going forward.

VS. 1-50 OPPONENTS

| TEAM | CONFERENCE | W-L | BPI |
|--------|------------|------|------|
| UVA | ACC | 9-3 | 92.7 |
| Kansas | Big 12 | 13-3 | 91.1 |
| Miami | ACC | 11-2 | 90.5 |

McCLELLAN IN THE SECOND HALF

In both his junior and senior campaigns at Miami, Sheldon McClellan has picked up his scoring in the second half of games.

| PPG | FG% | 3FG% | FT% | ACC: PPG | FG% | 3FG% | FT% |
|-----|-------------------|----------------------------------|---|--|--|---|--|
| 6.9 | 47.9 | 35.1 | 84.6 | 6.8 | 46.3 | 35.3 | 81.8 |
| 8.7 | 53.0 | 45.5 | 86.9 | 9.0 | 48.2 | 36.8 | 86.4 |
| | | | | 2014-15 AC | C | | |
| 5.7 | 43.1 | 27.6 | 78.0 | 5.6 | 40.5 | 31.0 | 86.4 |
| 8.6 | 53.7 | 44.3 | 83.9 | 8.1 | 52.1 | 38.2 | 81.4 |
| | 6.9 8.7 5.7 | 6.9 47.9 8.7 53.0 5.7 43.1 | 6.9 47.9 35.1 8.7 53.0 45.5 5.7 43.1 27.6 | 8.7 53.0 45.5 86.9 5.7 43.1 27.6 78.0 | 6.9 47.9 35.1 84.6 6.8 8.7 53.0 45.5 86.9 9.0 2014-15 AC 5.7 43.1 27.6 78.0 5.6 | 6.9 47.9 35.1 84.6 6.8 46.3 8.7 53.0 45.5 86.9 9.0 48.2 2014-15 ACC 5.7 43.1 27.6 78.0 5.6 40.5 | 6.9 47.9 35.1 84.6 6.8 46.3 35.3 8.7 53.0 45.5 86.9 9.0 48.2 36.8 2014-15 ACC 5.7 43.1 27.6 78.0 5.6 40.5 31.0 |

THE LAST TIME OUT AGAINST VIRGINIA TECH

Feb. 17, 2016 -- No. 11 Miami overcame a seven-point first-half deficit and held Virginia Tech to a season-low 29.6 percent shooting in the Hurricanes' 65-49 victory. A 14-2 surge to start the second half put the Hurricanes ahead 35-24. Virginia Tech went without a field goal for the first seven minutes of the half and finished 16 for 54. Angel Rodriguez scored 14 points for the Hurricanes (21-4, 10-3 Atlantic Coast Conference), who will take a five-game winning streak into its toughest stretch of the season. Miami plays four consecutive games against ranked teams beginning Saturday at No. 5 North Carolina. Virginia Tech (13-13, 5-8) lost to Miami for the fifth time in a row. For the second game in a row, the Hokies had their worst shooting game of the season. Their point total tied a season low. They were outscored 44-27 in the second half. Sheldon McClellan, Miami's leading scorer this season, played only 24 minutes because of foul trouble. His first field goal came more than three minutes into the second half, and he finished with 11 points. Tech's leading scorers this season, Zach LeDay and Seth Allen, also had foul problems. LeDay scored six points and Allen five, and they shot a combined 3 for 15. Reserve Justin Robinson scored 12 points for the Hokies. Hurricanes reserve guard Ja'Quan Newton missed the game because of an unspecified medical condition. He was under the care of team doctors, a school official said. Miami shot 30 percent in the first half but trailed only 22-21 because Tech shot 29 percent. The Hurricanes scored on the first shot of the second half to take the lead for good.

JEKIRI ON THE BOARDS

In 133 games at Miami senior Tonye Jekiri has grabbed 869 rebounds, fourth-most in Miami history. He has improved his rebounds per game from 1.6 as a rookie to 9.2 as a senior. He also has grabbed double-digit rebounds in 37 games over the past two seasons (66 games played), after doing so just three times in his first 67 outings.

| <u>Year</u> | GP | RPG | High | 10 + | 12+ | 15+ | Year | GP | RPG | High | 10+ | 12+ |
|-------------|----|-----|------|-------------|-----|-----|---------|----|-----|------|-----|-----|
| 2015-16 | 29 | 9.2 | 17 | 15x | 8x | 1x | 2013-14 | 33 | 5.5 | 13 | 3x | 2x |
| 2014-15 | 37 | 9.9 | 17 | 21x | 12x | 7x | 2012-13 | 34 | 1.6 | 5 | | |

CANES SCORING 20 POINTS AGAINST TOP 25 TEAMS

Four current Hurricanes have scored 20+ points against a ranked team in their Miami career. Senior Angel Rodriguez leads the way with three, followed by two from Sheldon McClellan and one apiece from Dayon Reed and Tonye Jekiri.

27 - Sheldon McClellan vs. #16 Utah, 11-20-15

25 - Angel Rodriguez vs #3 Virginia, 1-3-15

21 - Sheldon McClellan vs. #24/20 Duke, 1-25-16

24 - Angel Rodriguez at #4 Duke, 1-13-15

21 - Davon Reed vs. #3 Virginia, 2-22-16 20 - Tonye Jekiri vs. #16 Utah, 11-20-15

24 - Angel Rodriguez at #8/7 Florida, 11-17-14

LAST WEEK WITH DAVON REED

Junior guard Davon Reed shot 73.3 percent (11-15) from the field, 80.0 percent (8-10) from three and 88.9 percent (8-9) at the line in Miami's two wins over top 15 teams last week. He averaged 19.0 points and 3.5 rebounds in 33.0 minutes per outing. Reed scored a career-high 21 points against No. 3 Virginia on ESPN's Big Monday, while matching up defensively against Malcolm Brogdon. Reed was 6-8 from the field and 5-6 from three against the Cavaliers. He also hit all four of his shots at the line and grabbed three rebounds in 31 minutes. In the Canes' win over No. 11 Louisville, Reed was 5-7 from the field and 3-4 from long range, while knocking down 4-5 at the line, for 17 points. He also grabbed four rebounds and tallied an assist, a block and a steal in 35 minutes.

MIAMI VS. RANKED TEAMS UNDER COACH L

[] Miami rank () Opponent rank AP/USA TODAY

12/06/11 Memphis (21/20) 71-54 1/07/12 at Virginia * (21/23) 52-51 1/10/12 at North Carolina * (3/3) 73-56 [RV/-] at Duke * (7/5) OT W 2/05/12 78-74 2/11/12 at Florida State * (15/17) 64-59 2/15/12 North Carolina * (8/7) 73-64 Florida State * (15/16) W 78-62 2/26/12 3/09/12 vs. Florida State (17/17) 1 82-71 2012-13 11/28/12 Michigan State (13/14)

67-59 69-50 12/23/12 vs. Arizona (4/5) 1/23/13 [25/RV] Duke * (1/1) W 90-63 2/2/13 [14/15] at NC State * (19/19) W 79-78 3/2/13 [5/7] at Duke * (3/3) 79-76 [5/4] vs. Marguette (15/16) 3/28/13 71-61

| 2013-14 | | | | |
|---------|-----------------------|-----|---|-------|
| 1/04/14 | at Syracuse * (2/2) | | L | 49-44 |
| 1/22/14 | Duke * (18/18) | | L | 67-46 |
| 1/25/14 | Syracuse * (2/2) | | L | 49-44 |
| 2/05/14 | Pittsburgh * (25/22) | OT. | L | 59-55 |
| 2/26/14 | at Virginia * (12/11) | | L | 65-40 |

| 2014-15 | | | | |
|----------|---|--|--|---|
| 11/17/14 | [RV] at Florida (8/7) | | W | 69-67 |
| 12/2/14 | [15] Illinois! (24/25) | | W | 70-61 |
| 1/3/15 | Virginia * (3/3) | 20T | L | 80-89 |
| 1/13/15 | at Duke * (4/4) | | W | 90-74 |
| 1/17/15 | at Notre Dame * (12/12) | | L | 70-75 |
| 2/3/15 | Louisville * (9/8) | | L | 55-63 |
| 2/21/15 | at Louisville (12/12) | | L | 53-55 |
| 2/28/15 | North Carolina (15/18) | | L | 64-73 |
| 3/12/15 | Notre Dame (11/9) | | L | 63-70 |
| | 12/2/14 1/3/15 1/13/15 1/17/15 2/3/15 2/21/15 2/28/15 | 11/17/14 [RV] at Florida (8/7) 12/2/14 [15] Illinois! (24/25) 1/3/15 Virginia * (3/3) 1/13/15 at Duke * (4/4) 1/17/15 at Notre Dame * (12/12) 2/3/15 Louisville * (9/8) 2/21/15 at Louisville (12/12) 2/28/15 North Carolina (15/18) | 11/17/14 [RV] at Florida (8/7) 12/2/14 [15] Illinois! (24/25) 1/3/15 Virginia * (3/3) 20T 1/13/15 at Duke * (4/4) 1/17/15 at Notre Dame * (12/12) 2/3/15 Louisville * (9/8) 2/21/15 at Louisville (12/12) 2/28/15 North Carolina (15/18) | 11/17/14 [RV] at Florida (8/7) W 12/2/14 [15] Illinois! (24/25) W 1/3/15 Virginia * (3/3) 20T L 1/13/15 at Duke * (4/4) W 1/17/15 at Notre Dame * (12/12) L 2/3/15 Louisville * (9/8) L 2/2/1/15 at Louisville (12/12) L 2/28/15 North Carolina (15/18) L |

| 2015-16 | | | |
|----------|-----------------------------|---|-------|
| 11/20/15 | [RV/RV] vs. Utah (16) | W | 90-66 |
| 11/22/15 | [RV/RV] vs. Butler (22/20) | W | 85-75 |
| 01/12/16 | [8/9] at Virginia (11/13) | L | 58-66 |
| 01/25/16 | [15/13] vs. Duke (24/20) | W | 80-69 |
| 02/20/16 | [11/10] at UNC (5/4) | L | 71-96 |
| 02/22/16 | [12/11] vs. Virginia (3) | W | 64-61 |
| 02/27/16 | [12/11] vs. Louisville (11) | W | 73-65 |

SEBASTIAN THE IBIS

In 1926, the University of Miami adopted the Ibis as the official mascot for the University's athletic teams. Representing the

leadership, courage, knowledge, strength and speed characteristics that our student-athletes portray. As the clouds become dark and a hurricane approaches, folklore maintains that other birds look to the Ibis for leadership. The Ibis uses its instinct to detect danger. It is the last sign of wildlife to take shelter before a hurricane hits, giving warning that danger is imminent. As the storm passes the lbis is the first to reappear, a sign that clear skies are approaching.

MIAMI'S LARGEST IN 2015-16

| Lead | 46, at La Salle, 12/22 |
|-------------------------|-----------------------------|
| Deficit | 38, at North Carolina, 2/20 |
| Margin of Victory | 46, at La Salle, 12/22 |
| Margin of Defeat | 25, at North Carolina, 2/20 |
| Halftime Lead | 25, vs. Charlotte, 12/5 |
| Halftime Deficit | 9, at North Carolina, 2/20 |
| Deficit in Win | 12, vs. Syracuse, 1/2 |
| Halftime Deficit in Win | 8, vs. Syracuse, 1/2 |
| Lead in Loss | 7, vs. Northeastern, 11/27 |
| Halftime Lead in Loss | 2, at Clemson, 1/16 |
| | |

BACK-TO-BACK VICTORIES OVER TOP 15 TEAMS

With wins over No. 3 Virginia and No. 11 Louisville, Miami has earned consecutive wins over top 15 opponents for the first time in school history. The Canes have defeated top 25 teams consecutively twice: Nov. 20, 2015 - No. 16 Utah and Nov. 22, 2015 - No. 22/20 Butler, and Jan. 7, 2006 - 14/12 Maryland and Jan. 14, 2006 - No. 20 at North Carolina.

Since the arrival of Coach L in 2011-12, the Canes have won at least two games over ranked teams in all but one season (2013-14). Miami has five wins over ranked teams this season, topping the previous high of four. in 2006-07 and 1998-99.

This is also the second-straight year and the fourth time in Coach L's five seasons that the Canes have defeated two top 15 teams.

2015-16: No. 3 Virginia, No. 11 Louisville.

2014-15: No. 8/7 Florida, No. 4 Duke.

2012-13: No. 13/14 Michigan State, No. 1 Duke.

2011-12: No. 7/5 Duke, No. 15/16 Florida State.

MIAMI FACED THREE-STRAIGHT TOP 25 TEAMS

Miami faced three top 25 teams over eight days, including two top-10 teams within 54 hours. The Canes opened the stretch at No. 11/10 North Carolina (Feb. 20), then defeated No. 3 Virginia on ESPN Big Monday (Feb. 22) and No. 11/- Louisville on Feb. 27.

CANES HAVE HOME COURT ADVANTAGE

With the BankUnited Center sold out for every game this season, the Canes were 15-1 overall and 9-0 in ACC play this year at home. The 15 wins are the most in school history, topping 14 in 2012-13, 2011-12 and 2007-08. The Hurricanes posted a 13-game home winning streak which is tied with the 2012-13 season for the second longest in school history, trailing only the 15-game streak between Dec. 15, 1964 and Dec. 1, 1965.

Miami and Virginia (8-0) are the only two ACC schools with perfect conference records at home this season. UVa still has one home game to play, against Louisville on March 5.

THE U AGAINST RANKED TEAMS

In seven games against ranked teams, Miami is 5-2 with wins over No. 3 Virginia, No. 11 Louisville, No. 16 Utah, No. 20/22 Butler and No. 24/20 Duke, and losses to No. 13/11 Virginia and No. 5/4 North Carolina. In those games, Sheldon McClellan averages 14.7 points per game, hitting 49.2 percent from the field. Angel Rodriguez averages 13.7 points and 4.6 assists while Tonye Jekiri records 9.6 points and 8.4 rebounds per game. Complete stats against ranked teams are on page eight.

MIAMI AND ACC TEAMS IN KENPOM RANKINGS

As of March 3, Miami is one of four ACC teams that rank in the KenPom top 10. Seven ACC teams are in the KenPom top 50.

Five ACC teams are in the top 12 of KenPom.com's offensive

efficiency ratings. Three ACC teams are in the top 35 of KenPom.com's defensive efficiency ratings.

The Canes are one of 12 teams in the country to rank in the top 35 in both offensive and defensive efficiency.

MCCLELLAN AND JEKIRI ON NATIONAL AWARD WATCH LISTS

Senior Sheldon McClellan is currently on three national player of the year watch lists: Naismith Trophy Men's College Player of the Year, Oscar Robertson Trophy for Men's National Player of the Year and Jerry West Shooting Guard of the Year Award.

Senior Tonye Jekiri is one of 11 college basketball players selected as semifinalists for the sixth Eddie Sutton Tustenugee Award. The award singles out a player who exhibits the traits of tenacity and unselfishness that Sutton advocated during his 36-year career.

CANES IN NATIONAL STATS (as of March 3) Category Rank Actual Nat'l Leader Actual Won-Lost Percentage 82.8 Little Rock 90.0 Scoring Offense 113 75.9 **Oakland** 87.3 Scoring Defense 65.7 Wichita St. 41 59.4 Scoring Margin 34 10.2 Michigan St. 16.9 Field-Goal Percentage 34 St. Mary's (CA) 47.4 50.9 Field-Goal Pct Defense 102 San Diego St. 37.3 42.2 Three-Point FG Per Game 170 7.0 North Florida 12.3 Three-Point FG Percentage 65 37.0 Michigan St. 43.7 Three Pt FG Defense 33.1 Gonzaga 28.5 98 Free-Throw Percentage Villanova 20 75.3 78.2 Michigan St. Rebound Margin 108 2.4 12.0 Assists Per Game 12.9 Michigan St. 20.8 204 **Assist Turnover Ratio** 71 1.25 St. Mary's (CA) 1.78 Blocked Shots Per Game 147 Washington 3.6 6.8 A&M-Corpus Christi Steals Per Game 186 5.9 10.0 Turnovers Per Game 10.4 Central Mich. 20 9.1 Turnover Margin Wichita St. 1.2 6.0 Personal Fouls Per Game 16.2 Notre Dame 15.1 16 Washington Total Blocks (355 ranked) 151 105.0 203.0 **Total Assists** 213 375.0 Michigan St. 623.0 **Total Rebounds** 229 1031.0 Valparaiso 1297.0 Free Throw Attempts 151 639.0 Howard 890.0 Free Throws Made 481.0 Howard 657.0 81 3-pt Field Goal Attempts The Citadel 229 549.0 1104.0 Total 3-point FGM 177 203.0 North Florida 394.0 Total Steals 189 172.0 Green Bay 305.0 **Fewest Turnovers** 19 301.0 Temple 256.0 Princeton Fewest Fouls 469 0 423.0 12 Offensive Reb Per Game 240 9.93 Quinnipiac 16.97 Defensive Reb per Game 149 25.62 Michigan St. 29.73 279 Turnovers Forced 18.64 Total Rebounds Per Game Quinnipiac 43.83 35.55

| CANES TOP TOO NATIONALLY (as of March 3) | | | | |
|--|------|--------|--|--|
| Tonye Jekiri | Rank | Actual | | |
| Rebounds Per Game | 46 | 9.2 | | |
| Total Rebounds | 40 | 268.0 | | |
| Defensive Reb per Game | 49 | 6.34 | | |
| Offensive Reb per Game | 83 | 2.9 | | |
| Sheldon McClellan | Rank | Actual | | |
| Free Throw Percentage | 38 | 86.1 | | |

| UM RECORDS | GAME | ACC GAME |
|---------------|--|--|
| POINTS SCORED | 59 - Rick Barry vs. Rollins, 1965 | 35 - Jack McClinton vs. North Carolina 02/15/09 |
| FIELD GOAL % | 1.000 (7-7) - Raymond Hicks vs. NC A&T, 2008 | .900 (9-10) - Reggie Johnson at Duke 01/02/11 |
| 3-POINT FG | 9 - Johnny Hemsley vs. Lafayette, 1999 | 7 (3x) last - Jack McClinton vs. North Carolina 02/15/09 |
| 3-POINT FG% | 1.000 (5-5) (5x) last - Malcolm Grant vs. NC State, 2011 | 1.000 (5-5) - James Palmer at Virginia Tech 03/07/15 |
| | | 1.000 (5-5) - Malcolm Grant at NC State 01/23/11 |
| FT MADE | 22 (2x) last - Rick Barry vs. Florida Southern, 1965 | 16 - Jack McClinton vs. NC State 03/07/09 |
| FT % | 1.000 (16-16) - Jack McClinton vs. NC State, 2009 | 1.000 (16-16) - Jack McClinton vs. NC State 03/07/09 |
| REBOUNDS | 29 - Rick Barry vs. Oklahoma City, 1965 | 17 - Tonye Jekiri vs. Clemson 02/08/15, at Boston College, 1/20/16 |
| ASSISTS | 14 - Michael Gardner vs. Pittsburgh, 1993 | 9 (3x) last - Shane Larkin vs. North Carolina 02/09/13 |
| STEALS | 9 - Jerome Scott vs. FIU, 1991 | 6 - Shane Larkin at North Carolina 01/10/12 |
| BLOCKED SHOTS | 13 - Anthony King vs. Florida Atlantic, 2004 | 6 - Anthony King vs. Florida State 01/15/05 |

THE BUC IS SOLD OUT

In just his fifth season in Coral Gables, Jim Larrañaga and Miami have SOLD OUT the season ticket allotment for all home games this year at the BankUnited Center. This is the first time in Miami athletics history a team has sold out their season. Due to the season ticket sales, seats are not available on a single-game basis. In Coach Larrañaga's fifth season at The U, fans have bought 5,500 season tickets, more than doubling the total number of season tickets sold in his first season in Coral Gables. When Coach L began his reign in Miami, fans bought 2,251 season tickets for the 2011-12 campaign. After a record-breaking season on the court in 2012-13, season tickets peaked at 3,674 for 2013-14.

Season Tickets per Year

2015-16: 5,500 2014-15: 3,427 2013-14: 3,674 2012-13: 2,372 2011-12: 2,251

McCLELLAN POSTING CAREER SHOOTING PERCENTAGES

Senior guard Sheldon McClellan drastically improved his shooting percentages since arriving at Miami for the 2014-15 season, after spending two years at Texas.

| | FG% | 3FG% | FT% | PPG |
|-------------------|------|------|------|------|
| McClellan 2015-16 | 50.4 | 40.2 | 86.1 | 15.6 |
| McClellan 2014-15 | 48.4 | 35.8 | 82.4 | 14.5 |
| McClellan 2012-13 | 38.2 | 27.3 | 83.3 | 13.5 |
| McClellan 2011-12 | 44 8 | 31.0 | 75.6 | 11 3 |

DEWAN HUELL NAMED 2016 MCDONALD'S ALL-AMERICAN

Miami signee Dewan Huell has been named a 2016 McDonald's All-American, as announced on ESPNU Jan. 17. Huell will become the fourth McDonald's All-American to play at Miami, joining Darius Rice (2000 McDonald's All-American), Steve Edwards (1992) and Tito Horford (1985). Since the inception of the McDonald's All American Game in 1977, only 38 players have hailed from the state of Florida, 11 of which were from 'The State of Miami' — Broward, Dade and Palm Beach counties. Just six of those players have been from Dade County, the most recent before Huell being Corey Louis in 1994.

BODY CHANGES FOR CRUZ UCEDA AND JEKIRI

Seniors Ivan Cruz Uceda and Tonye Jekiri spent the summer in the weight room. Cruz Uceda dropped 20 pounds from 237 to 217, and his body fat has slimmed down from 24 percent to nine percent in just a year in Miami. Jekiri added 20 pounds to his 7-foot frame, now weighing 250 pounds.

COACH L TIES TO THE ACC

Coach Jim Larrañaga was an assistant coach at Virginia from 1979-1986, under the leadership of Terry Holland. In those seven seasons, Larrañaga helped the Cavaliers to five NCAA appearances: Final Four twice, Elite Eight once, Sweet 16 once and Round of 64 once, as well as two NIT appearances, including the Championship and Quarterfinal round.

MIAMI'S STARTERS SHOW EXPERIENCE

Miami starts two redshirt seniors, one true senior, a redshirt junior and a true junior. Those players combine for 389 starts and 577 games played. Sheldon McClellan has started 90 games playing in 135, Tonye Jekiri has 82 starts in 133 games, Angel Rodriguez is at 98/126, Davon Reed 60/92 and Kamari Murphy 59/92.

Those five players have been on a Division I team a combined 21 seasons, as McClellan and Rodriguez are both in their fifth year on the court, Jekiri and Murphy are each in their fourth season, and Reed is a true junior. The average age of that starting five is 21.8 years old: Rodriguez - 23; McClellan - 23; Murphy - 22; Jekiri - 21; Reed - 20.

| RECORD BY STARTING LINEUP | |
|--|------|
| Rodriguez, McClellan, Reed, Murphy, Jekiri | 18-3 |
| Rodriguez, McClellan, Reed, Cruz Uceda, Jekiri | 5-1 |
| Rodriguez, Newton, Reed, Murphy, Jekiri | 1-0 |

GAME 30 | at VIRGINIA TECH - Page 7

AMONG UNIVERSITY OF MIAMI COACHES, LARRAÑAGA ...

- has the highest winning percentage of a Miami coach in the NCAA Tournament, a .667 mark with a 2-1 record.
- is one of two Miami coaches to post three 20-win seasons. Larrañaga has recorded three 20-win seasons in four years at Miami
- .647 winning percentage is the best mark since Bruce Hale posted a .663 mark from 1955-67, including three seasons led by Rick Barry.
- has led the Canes to 41 ACC wins in just four seasons. Miami won 43 ACC games the previous seven seasons.
- Under Coach L, Miami has posted three of the Canes' top five finishes in ACC play, including the 2013 championship, tied for fourth in 2012 and tied for sixth in 2015. In 2008, Miami tied for fifth in league play, and in 2005, tied for sixth.
- In four seasons under Coach L, Miami has tallied six wins in the ACC Tournament. In the previous seven seasons, Miami went 6-7.
- In two NIT appearances under Coach L, Miami is 5-2 for a .714 winning percentage. In Miami's other 10 NIT appearances combined, the Canes went 6-10 for a .375 winning percentage.

DID YOU KNOW ...

Coach L became the first Miami coach to win 20+ games in his first two seasons at UM and only the third of 12 UM coaches to post three 20-win seasons.

Former Cane Rick Barry was named one of the Greatest Players in NRA History

Miami native and former Cane James Jones won the 2010-2011 NBA All-Star Weekend 3-Point Contest and the NBA Championship in the 2011-2012 and 2012-13 seasons.

Six-time NBA All Star Amar'e Stoudemire enrolled at UM in 2013 and took classes to earn his bachelor's degree.

UM is in its 12th season in the ACC.

Coach L led the George Mason Patriots to the 2006 Final Four with big wins over some of basketball's elite teams such as Michigan State, UNC and UConn. He was the first coach to take a mid-major to a Final Four in 27 years (Penn '79) when his team advanced in 2006.

In 14 years at George Mason, Larrañaga led the Patriots to five NCAA Tournament appearances (2011, 2008, 2006, 2001, 1999), including the 2006 Final Four.

Miami basketball received APR (Academic Progress Rate) Public Recognition Awards for being among the top 10 percent in APR in its sport. Miami ranks in the top 10 percent NCAA men's basketball with a 990 APR.

The Miami Department of Athletics recorded a Graduation Success Rate (GSR) of 89 percent. Miami's department-wide GSR is 16th overall among FBS programs. UM has exceeded the NCAA average GSR in each of the last 10 years.

The Canes have averaged 20.0 wins over the last 11 seasons.

The Hurricanes have made at least one trey in 932 of 938 games since the NCAA adopted the 3-point shot in 1986. The last time Miami was held without a 3-pointer was Feb. 26, 2014 at Virginia.

Miami has held 791 of its last 792 opponents to less than 100 points. North Carolina was the last team to score 100+, defeating UM 105-64 on Jan. 31, 2007.

MIAMI BASKETBALL – THE EARLY YEARS

The University of Miami basketball program was dormant for 14 years from 1971-1985. In 1983 Director of Athletics Sam Jankovich announced the resurrection of men's basketball at Miami, with the reinstatement vote by the UM Board of Trustees on Oct. 12, 1983. Head coach Bill Foster was hired March 21, 1984, adding assistants Clint Bryant, Seth Greenberg and Cesar Odio by July 1. Tim Harvey was the staff's first recruit, a 6-10, 240-pound center from Plainfield, N.J., who transferred from Georgia Tech. On Oct. 15, 1984 the first men's basketball practice in 12 years was held on the patio in the center of campus, viewed by more than 200 students. Miami defeated The Citadel, 85-77, on Nov. 22, 1985, in the first game of the new era of UM basketball.

HOMECOMING FOR RODRIGUEZ, EARNS MVP

Senior guard Angel Rodriguez was named the Puerto Rico Tip-Off Most Valuable Player. He averaged 13.7 points and 4.0 assists, including 19 points in the championship game. The native of Cupey, P.R., just 20 minutes from San Juan, was greeted by friends and family at each game.

FOUR PLAYERS BOAST NCAA TOURNAMENT EXPERIENCE

Senior Tonye Jekiri returns from Miami's 2012-13 ACC Championship and NCAA Sweet 16 team. Sheldon McClellan (Texas), Kamari Murphy (Oklahoma State) and Angel Rodriguez (Kansas State) also have played in the NCAA Tournament, each with their previous schools.

LARRAÑAGA CONTRACT EXTENDED THROUGH 2022

The University of Miami extended Coach Jim Larrañaga's contract through May 31, 2022, Director of Athletics Blake James announced in September 2014. Larrañaga first signed a five-year contract in April 2011, then was granted a three-year extension in 2012.

MIAMI PREDICTED TO FINISH FIFTH IN ACC

Miami was predicted to finish fifth out of 15 teams in the Atlantic Coast Conference this season, as announced by the league during Operation ACC Basketball in Charlotte, N.C., Oct. 28. North Carolina was picked to win the league, followed by Virginia, Duke and Notre Dame.

In 2012-13, the Canes were picked to finish fifth, then won the league's regular season and tournament championship. In all four of Larrañaga's seasons at Miami, the Canes have finished the season better than predicted at ACC media day.

Miami's ACC preseason poll breakdowns (votes) and finishes: 2014-15 - 10th (442) - t-6th 2008-09 - 4th (344) - t-7th 2013-14 - 12th (224) - 10th 2007-08 - 12th (153) - t-5th

2012-13 - 5th (436) - 1st 2006-07 - 11th (173) - 12th 2011-12 - 5th (455) - t-4th 2005-06 - 7th (540) - t-7th

2004-05 - 11th (146) - t-6th

2010-11 - 8th (305) — 9th 2009-10 - 10th (135) — 12th

CANES SIGN TOP 10 RECRUITING CLASS

The 2016 recruiting class of Dewan Huell, Bruce Brown and Rodney Miller is being named a top-10 recruiting class in the country, with 247Sports ranking the class No. 7, Scout at No. 8, ESPN at No. 9 and Rivals at No. 10. The 2016 class rankings top

at No. 9 and Rivals at No. 10. The 2016 class rankings top Miami's best mark from 2005, when the Canes signed four four-star recruits - Jimmy Graham, Brian Asbury, Adrian Thomas and Denis Clemente - in a class that was ranked No. 12 in the nation by Scout. In 2009, Miami's signing class was nationally ranked No. 19 by Scout and No. 24 by ESPN. That Hurricanes' heralded 2009 class was comprised of ESPNU 100 picks Durand Scott, Garrius Adams and Donnavan Kirk, in addition to May signee Antoine Allen. Since 2002, Miami has signed 16 Scout.com top 100 players, including three five-star, top-25 players in DeQuan Jones (22, 2008), Huell (25) and Durand Scott (25, 2009). Since Larrañaga's arrival, his staff has signed five top-100 players in Huell (25), Brown (44), Ja'Quan Newton (52, 2014), Rodney Miller (90) and James Palmer (98, 2014). Huell is the most lauded signee for Miami since Scott in 2009, Jones in 2008, No. 32 Guillermo Diaz in 2003 and McDonald's All-American Darius Rice in 2000.

MIAMI LANDS HUELL, BROWN AND MILLER

The Miami men's basketball team landed a pair of top-30 players in Dewan Huell and Bruce Brown, and top 100 player Rodney Miller.

With the addition of these three players, Miami would have six top 100 players next season: Huell (25), Brown (44), Ja'Quan Newton (52), Miller (90), James Palmer (98).

Huell, at 6-10 and 218 pounds, is a five-star, top-25 power forward from Miami Norland High School. Nationally, he is ranked the No. 21 player by ESPN, No. 23 by Rivals and No. 25 by Scout. ESPN and Scout rank him fifth at his position, and Scout says he's the top player in the state of Florida, while ESPN and Rivals have him second in the state. Brown, from Wakefield, Mass., is a four-star shooting guard at Vermont Academy in Saxtor River, Vt. At 6-4 and 205 pounds, Brown is ranked No. 30 by ESPN, No. 44 per Scout and No. 49 by Rivals. Miller is a 6-foot-11-inch, 245-pound center playing prep ball at Oak Hill Academy in Virginia. A native of Laurelton, N.Y., Miller is a consensus four-star recruit, ranked No. 90 overall by Scout.com and No. 114 by Rivals.com. As a center, he is ranked No. 17 by Scout.com and No. 15 by ESPN.

COACHING COORDINATORS FOR MIAMI

Miami's assistant coaching staff is set up in a coordinator system, with Jamal Brunt as the offensive coordinator, Chris Caputo manning the defense and Adam Fisher handling the scout for every opponent. James Johnson is the Dean of Discipline.

LARRAÑAGA AMONG THE BEST IN COLLEGE BASKETBALL

Entering the 2015-16 season, Coach Larrañaga was tied for 12th on the list of Winningest Active Coaches at Major Schools and is tied for 57th on the NCAA's list of All-Time Winningest Coaches. See page 10 of the notes for a complete listing.

ACC LEGEND - JOHN SALMONS

The ACC and Miami Director of Athletics Blake James are proud to announce Miami's John Salmons as a member of the 2016 ACC Men's Basketball Legends Class. Salmons was a two-time All-BlG EAST player, and was a 2002 NABC All-District 6 player for the Canes. He also won the 2002 BIG EAST Sportsmanship Award. From 1998 to 2002, Salmons played in four-straight postseason tournaments, including three NCAA Tournament appearances. Salmons is listed No. 19 on the all-time scoring list at Miami, and is third in career assists, third in steals and tied for fifth in games started.

COACH L REUNITED WITH JAMES JOHNSON

James Johnson is the team's director of basketball operations. Johnson, who was on Larrañaga's staff for two seasons at George Mason University, including the historic NCAA Final Four run in 2006, came to Miami after seven seasons on staff at fellow ACC school Virginia Tech, where he was the head coach for two seasons after five years as an assistant coach.

| | TOP 25 rch 3, 2016 | | | | A TODAY COACH | ES POLL | |
|----|---------------------------|-------|-------|----|-----------------|---------|-----|
| 1 | Kansas (63) | 25-4 | 1,623 | 1 | Kansas (31) | 25-4 | 799 |
| 2 | Michigan St (2) | 24-5 | 1,510 | 2 | Villanova | 25-4 | 734 |
| 3 | Villanova | 25-4 | 1,479 | 3 | Michigan St (1) | 24-5 | 733 |
| 4 | Virginia | 22-6 | 1,405 | 4 | Virginia | 22-6 | 673 |
| 5 | Xavier | 25-4 | 1,356 | 5 | Xavier | 25-4 | 637 |
| 6 | Oklahoma | 22-6 | 1,297 | 6 | Oklahoma | 22-6 | 623 |
| 7 | Miami (FL) | 23-5 | 1,211 | 7 | Miami (FL) | 23-5 | 607 |
| 8 | North Carolina | 23-6 | 1,205 | 8 | North Carolina | 23-6 | 584 |
| 9 | Oregon | 23-6 | 1,065 | 9 | West Virginia | 22-7 | 518 |
| 10 | West Virginia | 22-7 | 1,056 | 10 | Oregon | 23-6 | 510 |
| 11 | Louisville | 22-7 | 822 | 11 | Indiana | 23-6 | 434 |
| 12 | Indiana | 23-6 | 819 | 12 | Maryland | 23-6 | 405 |
| 13 | Utah | 23-7 | 751 | 13 | Purdue | 22-7 | 330 |
| 14 | Maryland | 23-6 | 733 | 13 | Utah | 23-7 | 330 |
| 15 | Purdue | 22-7 | 613 | 15 | lowa | 20-8 | 321 |
| 16 | Iowa | 20-8 | 572 | 16 | Arizona | 22-7 | 307 |
| 17 | Duke | 21-8 | 495 | 17 | Baylor | 21-8 | 288 |
| 18 | Arizona | 22-7 | 450 | 18 | Texas A&M | 22-7 | 261 |
| 19 | Baylor | 21-8 | 447 | 19 | Kentucky | 21-8 | 226 |
| 20 | Texas A&M | 22-7 | 419 | 20 | Iowa State | 20-9 | 221 |
| 21 | Iowa State | 20-9 | 413 | 21 | Duke | 21-8 | 211 |
| 22 | Kentucky | 21-8 | 405 | 22 | Texas | 19-10 | 187 |
| 23 | Texas | 19-10 | 338 | 23 | Wichita St | 23-7 | 68 |
| 24 | SMU | 24-4 | 196 | 24 | Saint Mary's | 24-4 | 61 |
| 25 | California | 21-8 | 178 | 25 | California | 21-8 | 58 |
| | | | | | | | |

UNIVERSITY OF MIAMI

LAST 5 GAMES (4-1)

| | | | | | Total | | 3-Poir | nt | F-Thr | WC | | Rebou | ınds | | | | | | | | | |
|----|-------------------|-------|------|------|---------|-------|---------|------|--------|-------|-----|-------|------|------|----|----|----|----|-----|-----|-----|------|
| ## | Player | gp-gs | min | avg | fg-fga | fg% | 3fg-fga | 3fg% | ft-fta | ft% | off | def | tot | avg | pf | dq | а | to | blk | stl | pts | avg |
| 13 | Angel Rodriguez | 5-5 | 167 | 33.4 | 26-51 | .510 | 8-19 | .421 | 9-12 | .750 | 3 | 14 | 17 | 3.4 | 10 | 1 | 20 | 13 | 0 | 6 | 69 | 13.8 |
| 05 | Davon Reed | 5-5 | 158 | 31.6 | 20-37 | .541 | 9-19 | .474 | 15-17 | .882 | 2 | 18 | 20 | 4.0 | 7 | 0 | 6 | 4 | 4 | 2 | 64 | 12.8 |
| 10 | Sheldon McClellan | 5-5 | 152 | 30.4 | 16-39 | .410 | 7-16 | .438 | 23-28 | .821 | 2 | 13 | 15 | 3.0 | 6 | 0 | 4 | 3 | 0 | 4 | 62 | 12.4 |
| 23 | Tonye Jekiri | 5-5 | 149 | 29.8 | 20-40 | .500 | 0-0 | .000 | 8-13 | .615 | 14 | 19 | 33 | 6.6 | 17 | 0 | 7 | 9 | 5 | 4 | 48 | 9.6 |
| 33 | Ivan CruzUceda | 5-1 | 47 | 9.4 | 11-21 | .524 | 7-13 | .538 | 0-0 | .000 | 1 | 6 | 7 | 1.4 | 8 | 0 | 0 | 2 | 0 | 2 | 29 | 5.8 |
| 00 | Ja'Quan Newton | 2-0 | 40 | 20.0 | 3-13 | .231 | 0-1 | .000 | 3-6 | .500 | 1 | 1 | 2 | 1.0 | 3 | 0 | 3 | 3 | 1 | 1 | 9 | 4.5 |
| 03 | Anthony Lawrence | 5-0 | 70 | 14.0 | 7-14 | .500 | 4-8 | .500 | 2-4 | .500 | 7 | 5 | 12 | 2.4 | 2 | 0 | 7 | 1 | 3 | 3 | 20 | 4.0 |
| 12 | James Palmer | 5-0 | 73 | 14.6 | 8-20 | .400 | 1-6 | .167 | 1-1 | 1.000 | 1 | 3 | 4 | 8.0 | 5 | 0 | 3 | 4 | 1 | 2 | 18 | 3.6 |
| 15 | Ebuka Izundu | 2-0 | 15 | 7.5 | 1-1 | 1.000 | 0-0 | .000 | 4-6 | .667 | 2 | 0 | 2 | 1.0 | 4 | 0 | 1 | 2 | 1 | 1 | 6 | 3.0 |
| 21 | Kamari Murphy | 5-4 | 127 | 25.4 | 6-17 | .353 | 0-1 | .000 | 2-6 | .333 | 11 | 25 | 36 | 7.2 | 4 | 0 | 3 | 2 | 2 | 1 | 14 | 2.8 |
| 20 | Mike Robinson | 1-0 | 1 | 1.0 | 1-1 | 1.000 | 0-0 | .000 | 0-0 | .000 | 0 | 0 | 0 | 0.0 | 0 | 0 | 0 | 0 | 0 | 0 | 2 | 2.0 |
| 35 | Chris Stowell | 1-0 | 1 | 1.0 | 0-0 | .000 | 0-0 | .000 | 0-0 | .000 | 0 | 0 | 0 | 0.0 | 0 | 0 | 0 | 0 | 1 | 0 | 0 | 0.0 |
| | Team | | | | | | | | | | 3 | 6 | 9 | | | | | 3 | | | | |
| | Total | 5 | 1000 | | 119-254 | .469 | 36-83 | .434 | 67-93 | .720 | 47 | 110 | 157 | 31.4 | 66 | 1 | 54 | 46 | 18 | 26 | 341 | 68.2 |
| | Opponents | 5 | 1000 | | 123-290 | .424 | 30-94 | .319 | 45-60 | .750 | 61 | 104 | 165 | 33.0 | 86 | 2 | 60 | 44 | 16 | 24 | 321 | 64.2 |

VS. RANKED TEAMS (5-2) --- #16 UTAH, #20/22 BUTLER, #13/11 VIRGINIA, #24/20 DUKE, #5/4 NORTH CAROLINA, #3 VIRGINIA, #11 LOUISVILLE

| | | | | | Total | | 3-Poir | nt | F-Thro | W | | Rebou | ınds | | | | | | | | | |
|----|-------------------|-------|------|------|---------|-------|---------|-------|---------|------|-----|-------|------|------|-----|----|----|----|-----|-----|-----|------|
| ## | Player | gp-gs | min | avg | fg-fga | fg% | 3fg-fga | 3fg% | ft-fta | ft% | off | def | tot | avg | pf | dq | а | to | blk | stl | pts | avg |
| 10 | Sheldon McClellan | 7-7 | 213 | 30.4 | 32-65 | .492 | 11-27 | .407 | 28-36 | .778 | 2 | 14 | 16 | 2.3 | 10 | 0 | 10 | 5 | 1 | 6 | 103 | 14.7 |
| 13 | Angel Rodriguez | 7-7 | 211 | 30.1 | 32-68 | .471 | 12-31 | .387 | 20-25 | .800 | 3 | 17 | 20 | 2.9 | 13 | 0 | 32 | 12 | 0 | 10 | 96 | 13.7 |
| 05 | Davon Reed | 7-7 | 200 | 28.6 | 27-49 | .551 | 12-24 | .500 | 14-17 | .824 | 3 | 24 | 27 | 3.9 | 13 | 0 | 7 | 7 | 2 | 4 | 80 | 11.4 |
| 23 | Tonye Jekiri | 7-7 | 215 | 30.7 | 25-43 | .581 | 0-0 | .000 | 17-24 | .708 | 22 | 37 | 59 | 8.4 | 22 | 0 | 10 | 11 | 6 | 5 | 67 | 9.6 |
| 00 | Ja'Quan Newton | 6-0 | 127 | 21.2 | 17-49 | .347 | 0-3 | .000 | 18-25 | .720 | 4 | 10 | 14 | 2.3 | 6 | 0 | 13 | 9 | 2 | 4 | 52 | 8.7 |
| 33 | Ivan CruzUceda | 7-3 | 109 | 15.6 | 16-31 | .516 | 11-21 | .524 | 0-0 | .000 | 4 | 11 | 15 | 2.1 | 13 | 0 | 1 | 4 | 2 | 2 | 43 | 6.1 |
| 15 | Ebuka Izundu | 2-0 | 17 | 8.5 | 2-2 | 1.000 | 0-0 | .000 | 6-10 | .600 | 3 | 2 | 5 | 2.5 | 4 | 0 | 2 | 2 | 1 | 1 | 10 | 5.0 |
| 20 | Mike Robinson | 2-0 | 2 | 1.0 | 3-3 | 1.000 | 2-2 | 1.000 | 0-0 | .000 | 0 | 0 | 0 | 0.0 | 1 | 0 | 0 | 0 | 0 | 0 | 8 | 4.0 |
| 03 | Anthony Lawrence | 6-0 | 79 | 13.2 | 8-16 | .500 | 4-9 | .444 | 2-6 | .333 | 7 | 4 | 11 | 1.8 | 6 | 0 | 8 | 2 | 1 | 3 | 22 | 3.7 |
| 12 | James Palmer | 7-0 | 79 | 11.3 | 8-17 | .471 | 3-9 | .333 | 4-5 | .800 | 0 | 2 | 2 | 0.3 | 5 | 0 | 6 | 2 | 2 | 2 | 23 | 3.3 |
| 21 | Kamari Murphy | 7-4 | 146 | 20.9 | 8-24 | .333 | 0-2 | .000 | 1-4 | .250 | 11 | 21 | 32 | 4.6 | 14 | 0 | 3 | 3 | 3 | 2 | 17 | 2.4 |
| 35 | Chris Stowell | 2-0 | 2 | 1.0 | 0-0 | .000 | 0-0 | .000 | 0-0 | .000 | 0 | 0 | 0 | 0.0 | 0 | 0 | 0 | 0 | 1 | 0 | 0 | 0.0 |
| | Team | | | | | | | | | | 9 | 3 | 12 | | | | | 4 | | | | |
| | Total | 7 | 1400 | | 178-367 | .485 | 55-128 | .430 | 110-152 | .724 | 68 | 145 | 213 | 30.4 | 107 | 0 | 92 | 61 | 21 | 39 | 521 | 74.4 |
| | Opponents | 7 | 1400 | | 189-400 | .473 | 45-124 | .363 | 75-104 | .721 | 84 | 149 | 233 | 33.3 | 129 | 3 | 86 | 73 | 16 | 23 | 498 | 71.1 |

2012-13 STATS THROUGH 18 ACC GAMES (15-3)

| | | | | | Total | | 3-Poir | nt | F-Thro | W | | Rebou | ınds | | | | | | | | | |
|----|---------------------|-------|------|------|---------|------|---------|------|---------|------|-----|-------|------|------|-----|----|-----|-----|-----|-----|------|------|
| ## | Player | gp-gs | min | avg | fg-fga | fg% | 3fg-fga | 3fg% | ft-fta | ft% | off | def | tot | avg | pf | dq | а | to | blk | stl | pts | avg |
| 35 | Kenny Kadji | 18-18 | 522 | 29.0 | 96-183 | .525 | 32-73 | .438 | 40-62 | .645 | 23 | 99 | 122 | 6.8 | 41 | 1 | 9 | 32 | 23 | 4 | 264 | 14.7 |
| 00 | Shane Larkin | 18-17 | 654 | 36.3 | 89-182 | .489 | 32-84 | .381 | 38-55 | .691 | 8 | 63 | 71 | 3.9 | 31 | 0 | 87 | 40 | 3 | 32 | 248 | 13.8 |
| 01 | Durand Scott | 18-17 | 611 | 33.9 | 77-180 | .428 | 15-51 | .294 | 37-50 | .740 | 15 | 46 | 61 | 3.4 | 44 | 2 | 47 | 37 | 2 | 28 | 206 | 11.4 |
| 04 | Trey McKinney Jones | 18-18 | 523 | 29.1 | 53-131 | .405 | 27-76 | .355 | 23-29 | .793 | 5 | 48 | 53 | 2.9 | 25 | 0 | 32 | 19 | 0 | 13 | 156 | 8.7 |
| 45 | Julian Gamble | 18-16 | 408 | 22.7 | 54-97 | .557 | 0-0 | .000 | 19-37 | .514 | 42 | 59 | 101 | 5.6 | 48 | 1 | 6 | 13 | 41 | 8 | 127 | 7.1 |
| 15 | Rion Brown | 18-1 | 365 | 20.3 | 38-98 | .388 | 21-64 | .328 | 17-21 | .810 | 9 | 23 | 32 | 1.8 | 22 | 0 | 10 | 12 | 0 | 6 | 114 | 6.3 |
| 42 | Reggie Johnson | 14-3 | 276 | 19.7 | 27-75 | .360 | 0-4 | .000 | 20-32 | .625 | 24 | 60 | 84 | 6.0 | 32 | 0 | 11 | 30 | 11 | 5 | 74 | 5.3 |
| 23 | Tonye Jekiri | 18-0 | 124 | 6.9 | 12-20 | .600 | 0-0 | .000 | 6-11 | .545 | 17 | 14 | 31 | 1.7 | 17 | 0 | 2 | 8 | 6 | 4 | 30 | 1.7 |
| 21 | Erik Swoope | 13-0 | 59 | 4.5 | 5-10 | .500 | 0-0 | .000 | 1-6 | .167 | 6 | 10 | 16 | 1.2 | 10 | 0 | 1 | 1 | 0 | 0 | 11 | 8.0 |
| 10 | Raphael Akpejiori | 10-0 | 48 | 4.8 | 3-9 | .333 | 0-0 | .000 | 0-0 | .000 | 3 | 8 | 11 | 1.1 | 6 | 0 | 1 | 1 | 1 | 3 | 6 | 0.6 |
| 03 | Steve Sorenson | 4-0 | 5 | 1.3 | 0-0 | .000 | 0-0 | .000 | 1-2 | .500 | 0 | 0 | 0 | 0.0 | 0 | 0 | 0 | 3 | 0 | 0 | 1 | 0.3 |
| 12 | Justin Heller | 4-0 | 5 | 1.3 | 0-2 | .000 | 0-1 | .000 | 0-0 | .000 | 0 | 1 | 1 | 0.3 | 1 | 0 | 1 | 2 | 0 | 0 | 0 | 0.0 |
| | Team | | | | | | | | | | 27 | 38 | 65 | | | | | 1 | | | | |
| | Total | 18 | 3600 | | 454-987 | .460 | 127-353 | .360 | 202-305 | .662 | 179 | 469 | 648 | 36.0 | 277 | 4 | 207 | 199 | 87 | 103 | 1237 | 68.7 |
| | Opponents | 18 | 3600 | | 396-979 | .404 | 99-311 | .318 | 184-288 | .639 | 165 | 409 | 574 | 31.9 | 298 | 6 | 182 | 202 | 63 | 104 | 1075 | 59.7 |

UNIVERSITY OF MIAMI

GAME 30 | at VIRGINIA TECH - Page 9

| MIAMI'S RECORD WHEN | 2015- | 16 | COA | CH L |
|---|---|--|---|--|
| RECORD | ALL | ACC | AT UM | AC |
| All games | 24-5 | 13-4 | 115-54 | 54-3 |
| Home | 15-1 | 8-0 | 63-20 | 31-1 |
| | | 4-4 | | |
| Away | 6-4 | 4-4 | 36-25 | 23-2 |
| Neutral | 3-0 | | 16-9 | |
| November | 5-1 | | 24-7 | |
| December | 6-0 | | 21-9 | 0- |
| January | 5-3 | 5-3 | 23-14 | 21-1 |
| February | 7-1 | 7-1 | 27-15 | 26-1 |
| March | 1-0 | 1-0 | 20-8 | 7- |
| April | | | 0-1 | - |
| Vs. Top 10 opponents | 1-1 | 1-1 | 5-9 | 4- |
| Vs. Top 25 opponents (includes Top 10) | 5-2 | 3-2 | 13-22 | 8-1 |
| Vs. RV opponents (either or both polls) | 2-0 | 1-0 | 10-2 | 4- |
| Vs. teams over .500 on game day | 19-5 | 12-4 | 73-47 | 38-2 |
| Vs. teams under .500 on game day | 2-0 | 1-0 | 27-6 | 12- |
| | | 1-0 | | |
| Vs. teams at .500 on game day | 3-0 | 12.4 | 14-1 | 4- |
| While UM is in the Top 25 While UM is RV (only) | 19-5 5-0 | 13-4 | 39-13 19-4 | 25- 4- |
| Trinic On 15 NV (Only) | 3 0 | | 17 1 | |
| Leading at halftime | 19-1 | 9-1 | 84-13 | 36-1 |
| Trailing at halftime | 5-4 | 4-3 | 26-39 | 14-2 |
| Tied at halftime | | | 5-2 | 3- |
| Single overtime | 1-0 | | 3-6 | 1- |
| Double overtime | | | 3-1 | 2- |
| In overtime games (single+double) | 1-0 | | 6-7 | 3- |
| Leading with 2:00 left in regulation | 23-1 | 13-0 | 105-7 | 50- |
| Trailing with 2:00 left in regulation | 1-4 | 0-4 | 8-44 | 3-2 |
| Tied with 2:00 left in regulation | | | 2-1 | 0- |
| | 12.1 | 4.0 | 40.2 | |
| UM shoots 50% or better from field | 12-1 | 4-0 | 40-3 | 14- |
| UM shoots 40-49% from field | 8-3 | 6-3 | 60-16 | 34-1 |
| UM shoots under 40% from field | 4-1 | 3-1 | 15-35 | 6-1 |
| Opp. shoots 50% or better from field | 2-3 | 1-3 | 7-16 | 3-1 |
| Opp. shoots 40-49% from field | 11-2 | 6-1 | 51-25 | 27-1 |
| Opp. shoots under 40% from field | 11-0 | 6-0 | 58-13 | 24- |
| UM shoots 70% or better from the line | 21-3 | 11-2 | 75-27 | 33-1 |
| UM shoots less than 70% from the line | 3-2 | 2-2 | 40-27 | 30-1 |
| UM makes more 3-point FGs | 16-2 | 8-2 | 60-23 | 30-1 |
| UM makes fewer 3-point FGs | 6-2 | 4-1 | 36-21 | 18-1 |
| 3-point FGs are even | 2-1 | 1-1 | 10-3 | 6- |
| Four or more Canes in double figures | 14-3 | 6-2 | 55-12 | 24- |
| Three Canes score in double figures | 7-1 | 5-1 | 43-22 | 23- |
| Two or less Canes score in double figures | 3-1 | 2-1 | 17-20 | 7-1 |
| IIM autuah aun da annet | 15.1 | Г 1 | 76 10 | 20.4 |
| UM outrebounds opponent | 15-1 8-4 | 5-1 7-3 | 76-18 | 30-1 |
| Opp. outrebounds UM | 8-4 | 7-3 | 34-36 | 22-2 |
| Tied in rebounds | 1-0 | 1-0 | 5-0 | 2- |
| UM records 10 or more steals | 4-0 | 3-0 | 17-4 | 7- |
| UM records 15 or more assists | 5-1 | 1-0 | 33-2 | 15- |
| UM commits less than 15 turnovers | 23-5 | 13-4 | 103-47 | 49-2 |
| UM commits 15 or more turnovers | 1-0 | | 10-2 | 3- |
| UM commits less turnovers than opp. | 13-3 | 8-2 | 65-23 | 31-1 |
| UM commits more turnovers than opp. | 6-2 | 2-2 | 38-20 | 17-1 |
| Tied in turnovers | 5-0 | 3-0 | 12-10 | 6- |
| | | 0.1 | 9-26 | 5-1 |
| IIM scores 59 points or less | 0_1 | ()-1 | 2-20 | |
| UM scores 59 points or less | 0-1 8-2 | 0-1 7-2 | 35-17 | /11 |
| UM scores between 60-69 points | 8-2 | 7-2 | 35-17 44-10 | |
| UM scores between 60-69 points UM scores between 70-79 points | 8-2 7-2 | 7-2 5-1 | 44-10 | 19- |
| UM scores between 60-69 points UM scores between 70-79 points UM scores between 80-89 points | 8-2 7-2 5-0 | 7-2 | 44-10 18-1 | 19- 6- |
| UM scores between 60-69 points UM scores between 70-79 points UM scores between 80-89 points UM scores between 90-99 points | 8-2 7-2 5-0 3-0 | 7-2 5-1 | 44-10 18-1 8-0 | 19- 6- 3- |
| UM scores between 60-69 points UM scores between 70-79 points UM scores between 80-89 points UM scores between 90-99 points UM scores 100 or more points | 8-2 7-2 5-0 3-0 1-0 | 7-2 5-1 | 44-10 18-1 8-0 1-0 | 19- 6- 3- |
| UM scores between 60-69 points UM scores between 70-79 points UM scores between 80-89 points UM scores between 90-99 points UM scores 100 or more points Playing during the morning (11 a.m.) | 8-2 7-2 5-0 3-0 1-0 | 7-2 5-1 | 44-10 18-1 8-0 1-0 1-0 | 19- 6- 3- |
| UM scores between 60-69 points UM scores between 70-79 points UM scores between 80-89 points UM scores between 90-99 points UM scores 100 or more points Playing during the morning (11 a.m.) Playing during the afternoon | 8-2 7-2 5-0 3-0 1-0 | 7-2 5-1 | 44-10 18-1 8-0 1-0 | 19- 6- 3- 0- |
| UM scores between 60-69 points UM scores between 70-79 points UM scores between 80-89 points UM scores between 90-99 points UM scores 100 or more points Playing during the morning (11 a.m.) | 8-2 7-2 5-0 3-0 1-0 | 7-2 5-1 1-0 | 44-10 18-1 8-0 1-0 1-0 | 19- 6- 3- 0- 20-1 |
| UM scores between 60-69 points UM scores between 70-79 points UM scores between 80-89 points UM scores between 90-99 points UM scores 100 or more points Playing during the morning (11 a.m.) Playing during the afternoon | 8-2 7-2 5-0 3-0 1-0 6-4 | 7-2 5-1 1-0 4-3 | 44-10 18-1 8-0 1-0 1-0 35-19 | 20- 19- 6- 3- 0- 20-1 34-1 8- |
| UM scores between 60-69 points UM scores between 70-79 points UM scores between 80-89 points UM scores between 90-99 points UM scores 100 or more points Playing during the morning (11 a.m.) Playing during the afternoon Playing in the evening (5 p.m. or later) Games decided by three points or less | 8-2 7-2 5-0 3-0 1-0 6-4 18-1 | 7-2 5-1 1-0 4-3 9-1 | 44-10 18-1 8-0 1-0 1-0 35-19 78-34 | 19- 6- 3- 0- 20-1 34-1 |
| UM scores between 60-69 points UM scores between 70-79 points UM scores between 80-89 points UM scores between 90-99 points UM scores 100 or more points Playing during the morning (11 a.m.) Playing during the afternoon Playing in the evening (5 p.m. or later) | 8-2 7-2 5-0 3-0 1-0 6-4 18-1 3-1 | 7-2 5-1 1-0 4-3 9-1 3-0 | 44-10 18-1 8-0 1-0 1-0 35-19 78-34 15-13 | 19- 6- 3- 0- 20-1 34-1 8- |

UM SINCE THE ARRIVAL OF JIM LARRAÑAGA IN 2011

- 2013 ACC Regular Season Champions
- 2013 ACC Tournament Champions
- Ranked No. 2/2 Miami's program high Feb. 18, 2013
- No. 1 seed at 2013 ACC Tournament
- No. 2 seed in 2013 NCAA Tournament
- Won school record 29 games in 2013
- Won 15 ACC games in 2013
- 14-game win streak (tied 1946-47 and 2001-02) from Jan. 2 Feb. 19, 2013
- 13-0 start in 2013 conference play, topping school-best nine ACC victories, which was set in 2011-12
- Sophomore Shane Larkin selected No. 18 in the 2013 NBA Draft by Atlanta Hawks, then traded to Dallas Mavericks
- All six seniors from 2012-13 championship season earned academic degree from UM: Garrius Adams, Julian Gamble, Reggie Johnson, Kenny Kadji, Trey McKinney Jones, Durand Scott
- Defeated No. 1 Duke, 90-63, on Jan. 23, 2013 in Coral Gables
- Defeated Duke twice within 12 months, at both Cameron Indoor Stadium and the BankUnited Center
- First team to beat Duke and UNC by 20+ points in the same season since Maryland in '74-75 season
- First team to beat Duke and UNC by 25+ points since the start of ACC play in 1953
- Defeated three teams in The Triangle in the same season: UNC, Duke & NC State
- In 2012-13 defeated three teams in the Top 20 for the first time since joining the ACC the last time was in 1999-00
- Five home sellouts of 7,972 fans vs. Duke, Florida State, North Carolina, Virginia and Clemson
- Played in championship game of the NIT, against Stanford, in Madison Square Garden
- Only team to defeat 2015 National Champion Duke on their home court
- Snapped Duke's 19-game ACC home game winning streak at Cameron Indoor Stadium
- Ended Duke's 41-game home winning streak, the longest active streak in Division I
- Snapped Florida's 33-game home winning streak at the Stephen C. O'Connell Center, which was the third-longest in the country, behind 34 from both Duke and Stephen F. Austin
- Ended Florida's 25-game home non-conference winning streak at the Stephen C. O'Connell Center
- Miami's 90 points scored against Duke in 2015 were the most points scored by an unranked opponent in a regulation win in Cameron Indoor Stadium since NC State's 96 points on Feb. 23, 1983.
- Dealt Duke its last two regular-season losses by 16-or-more points: 27 (90-63) on Jan. 23, 2013 at Miami and 16 (90-74) on Jan. 13, 2015 at Duke
- Handed Duke the most lopsided loss (16 points) an unranked visitor has handed to a ranked Blue Devil team in the ACC era
- Dealt Duke two of its five overall, and three ACC, losses by 16-plus points
- Scored 90 points against Duke twice
- In 2014-15, defeated 500-win coaches Mike Krzyzewski, Jim Boeheim and Billy Donovan
- Won at Cameron Indoor Stadium twice
- Defeated a pair of top-8 teams in the same season, both on the road: No. 6/7 Florida and No. 4 Duke
- Won two true road games against ranked opponents for the first time since 1998-99: No. 6/7 Florida and No. 4 Duke
- First team to defeated Duke and Syracuse on the road in the same season since the 1983-84 season (UNC).

AWARDS

- 2013 Coach of the Year Jim Larrañaga
- 2013 Naismith Coach of the Year Jim Larrañaga
- 2013 ACC Coach of the Year Jim Larrañaga
- 2013 Henry Iba National Coach of the Year Jim Larrañaga
- 2013 Adolph Rupp Cup Coach of the Year Jim Larrañaga
- 2013 ACC Player of the Year (Coaches) Shane Larkin
- 2013 ACC Defensive Player of the Year Durand Scott
- Nine All-ACC selections: Shane Larkin 1st team, Kenny Kadji 2nd team & 3rd team, Scott H.M. (twice), Rion Brown 3rd team, Tonye Jekiri H.M., Sheldon McClellan H.M., Angel Rodriguez H.M.
- Four All-ACC Defensive Team players: Shane Larkin, Durand Scott, Julian Gamble, Tonye Jekiri
- 2012 ACC All-Rookie Team Shane Larkin
- ACC All-Academic Team Raphael Akpejiori (2013), Davon Reed (2014, 2015)
- 2013 ACC Tournament MVP Shane Larkin
- Four ACC All-Tournament team nods: Shane Larkin (1st), Durand Scott (1st), Julian Gamble (2nd), Trey McKinney Jones (2nd)
- Seven ACC Player of the Week awards: Reggie Johnson (2012), Durand Scott (2012 & 2013), Shane Larkin (2013), Angel Rodriguez (2014) and Sheldon McClellan (2014).
- One ACC Rookie of the Week: Shane Larkin (2012)
- Two NIT All-Tournament Team selections: Sheldon McClellan, Davon Reed
- NABC Honors Court: Raphael Akpejiori
 ACC Academic Honor Roll: Raphae
- ACC Academic Honor Roll: Raphael Akpejiori, Justin Heller, Donnavan Kirk

| Victory | Date | Opponent | Score | School |
|----------|------------|----------------------|---------|---------------|
| 50 | 02/10/88 | Miami (Ohio) | 65-59 | Bowling Green |
| 100 | 02/23/91 | Kent State | 84-57 | Bowling Green |
| 150 | 12/22/94 | at Ohio State | 59-50 | Bowling Green |
| 200 | 12/27/97 | Northeastern | 66-60 | George Mason |
| 250 | 12/20/00 | Coastal Carolina | 81-65 | George Mason |
| 300 | 12/02/03 | East Carolina | 76-65 | George Mason |
| 350 | 01/26/06 | William & Mary | 81-58 | George Mason |
| 400 | 02/27/08 | William & Mary | 68-59 | George Mason |
| 450 | 12/08/10 | Loyola (Md.) | 66-52 | George Mason |
| 500 | 01/05/12 | at Georgia Tech | 62-49 | Miami |
| 550 | 01/24/15 | at Syracuse | 66-62 | Miami |
| 100th wi | n at Miami | Co. of Charleston, 1 | 2/19/15 | 85-63 |

COACH JIM LARRAÑAGA

COACHING HONORS

2013 AP Coach of the Year

2013 Naismith Coach of the Year

2013 Henry Iba Coach of the Year

2006 Clair Bee Coach of the Year

2013 Adolph Rupp Cup Coach of the Year

2013 NABC All-District II Coach

2013 USBWA District IV Coach of the Year

2013 ACC Coach of the Year

2001 & 1999 CAA Coach of the Year

1997 MAC Coach of the Year

Six NCAA tournament appearances: 2013, 2011, 2008, 2006, 2001, 1999 Eight postseason NIT appearances: 2015, 2012, 2009, 2004, 2002, 1997, 1991, 1990

Nine 20-win seasons

NOTABLE COLLEGE PLAYERS COACHED

Shane Larkin (Miami) - ACC Player of the Year, ACC Tournament MVP, USBWA All-District, Sporting News All-American, finalist for Cousy, Naismith & Wooden awards, All-ACC First Team and All-ACC Defensive Team

Durand Scott (Miami) - ACC Defensive Player of the Year, ACC Tournament First Team, All-ACC Third Team

George Evans (George Mason) - Three-time CAA Player of the Year, CAA Rookie of the Year, three-time CAA Defensive Player of the Year, three-time CAA All-Defensive Team

Antonio Daniels (Bowling Green) - MAC Player of the Year, MAC Freshman of the Year

STUDENT-ATHLETE HONORS

Three All-America players

Nine All-Atlantic Coast Conference selections

Four ACC All-Tournament team selections

Four coaches and three media ACC All-Defensive Team selections

28 All-Colonial Athletic Association conference selections

Nine CAA All-Defensive Team selections

Eight CAA All-Rookie Team selections

Three Dean Ehlers Award winners - given to the CAA player who best meets the criteria of academic achievement, leadership and community service.

12 All-MAC Conference selections

Two MAC Freshman of the Year selections

Four MAC All-Freshman Team selections

Two NIT All-Tournament Team selections

One NABC Honors Court selection

Three ACC Academic Honor Roll student-athletes

NBA PLAYERS COACHED

| Lance Blanks | Frank Booker | Rick Carlisle |
|-----------------|----------------|-----------------|
| Antonio Daniels | Jeff Jones | Andrew Kennedy |
| Jeff Lamp | Shane Larkin | Lewis Latimore |
| Jason Miskiri | Olden Polynice | Lee Raker |
| Ralph Sampson | Tom Sheehey | Clinton Venable |
| Othell Wilson | Ricky Wilson | |

WINNINGEST ACTIVE COACHES VS. MAJOR SCHOOLS

-as of Nov. 2015

| Rank | | vs. Major Schools |
|----------------|-------------------------------|-------------------|
| 1 | Mike Krzyzewski, Duke | 1,018 |
| 2 | Jim Boeheim, Syracuse | 966 |
| 3 | Roy Williams, North Carolina | 750 |
| 4 | Rick Pitino, Louisville | 720 |
| 5 | Cliff Ellis, Coastal Carolina | 694 |
| 6 | Bob Huggins, West Virginia | 693 |
| 7 | John Calipari, Kentucky | 635 |
| 8 | Rick Barnes, Tennessee | 604 |
| 9 | Lon Kruger, Oklahoma | 561 |
| 10 | Bill Self, Kansas | 559 |
| 11 | Tubby Smith, Texas Tech | 538 |
| <u> 12 Tie</u> | Jim Larrañaga, Miami | <u>533</u> |
| 12 Tie | Dana Altman, Oregon | 533 |
| 14 | John Beilein, Michigan | 459 |
| 15 | Kelvin Sampson, Houston | 438 |

LARRAÑAGA YEAR-BY-YEAR

| | | 0verall | Confe | rence | Post | |
|---------|------------------------|---------|-------|-------|-----------|--|
| Year | School | W-L | W-L | Fini | sh Season | |
| 1977-78 | American International | 14-13 | | | | |
| 1978-79 | American International | 13-13 | | | | |
| 1986-87 | Bowling Green | 15-14 | 10-6 | 3 | | |
| 1987-88 | Bowling Green | 12-16 | 7-9 | t-5 | | |
| 1988-89 | Bowling Green | 13-15 | 6-10 | t-6 | | |
| 1989-90 | Bowling Green | 18-11 | 9-7 | t-3 | NIT 0-1 | |
| 1990-91 | Bowling Green | 17-13 | 9-7 | t-4 | NIT 0-1 | |
| 1991-92 | Bowling Green | 14-15 | 8-8 | 5 | | |
| 1992-93 | Bowling Green | 11-16 | 8-10 | t-6 | | |
| 1993-94 | Bowling Green | 18-10 | 12-6 | t-2 | | |
| 1994-95 | Bowling Green | 16-11 | 10-8 | t-5 | | |
| 1995-96 | Bowling Green | 14-13 | 9-9 | t-6 | | |
| 1996-97 | Bowling Green | 22-10 | 13-5 | t-1 | NIT 0-1 | |
| 1997-98 | George Mason | 9-18 | 6-10 | 6 | | |
| 1998-99 | George Mason | 19-11 | 13-3 | 1 | NCAA 0-1 | |
| 1999-00 | George Mason | 19-11 | 12-4 | t-1 | | |
| 2000-01 | George Mason | 18-12 | 11-5 | 3 | NCAA 0-1 | |
| 2001-02 | George Mason | 19-10 | 13-5 | 2 | NIT 0-1 | |
| 2002-03 | George Mason | 16-12 | 11-7 | 4 | | |
| 2003-04 | George Mason | 23-10 | 12-6 | 3 | NIT 2-1 | |
| 2004-05 | George Mason | 16-13 | 10-8 | 6 | | |
| 2005-06 | George Mason | 27-8 | 15-3 | t-1 | NCAA 4-1 | |
| 2006-07 | George Mason | 18-15 | 9-9 | 5 | | |
| 2007-08 | George Mason | 23-11 | 12-6 | 2 | NCAA 0-1 | |
| 2008-09 | George Mason | 22-11 | 13-5 | 2 | NIT 0-1 | |
| 2009-10 | George Mason | 17-15 | 12-6 | 4 | CIT 0-1 | |
| 2010-11 | George Mason | 27-7 | 16-2 | 1 | NCAA 1-1 | |
| 2011-12 | Miami | 20-13 | 9-7 | t-4 | NIT 1-1 | |
| 2012-13 | Miami | 29-7 | 15-3 | 1 | NCAA 2-1 | |
| 2013-14 | Miami | 17-16 | 7-11 | 10 | | |
| 2014-15 | Miami | 25-13 | 10-8 | 6 | NIT 4-1 | |
| 2015-16 | Miami | 24-5 | 13-4 | | | |
| | Overall | 585-387 | 320-1 | 97 | 14-15 | |

WINNINGEST COACHES All-Time -as of Nov. 2015

| AII- | Time -as of Nov. 20 | |
|-------------|--|------------|
| | | l Wins |
| 1 | Mike Krzyzewski | 1018 |
| 2 | Jim Boeheim | 966 |
| 3 | Bob Knight | 902 |
| 4 | Dean Smith | 879 |
| 5 | Adolph Rupp | 876 |
| 6 | Jim Calhoun | 873 |
| 7 | Jim Phelan | 830 |
| 8 | Eddie Sutton | 806 |
| 9 | Lefty Driesell | 786 |
| 10 | Lute Olson | 780 |
| 11 | Lou Henson | 779 |
| 12 | Cliff Ellis | 770 |
| 13 | Bob Huggins | 765 |
| 14 | Ed Diddle | 759 |
| 15 | Henry Iba | 755 |
| 16 | Roy Williams | 750 |
| 17 | Phog Allen | 746 |
| 18 | Rollie Massimino | 745 |
| 19 | John Chaney | 741 |
| 20 | Bo Ryan | 740 |
| 21 | Jerry Tarkanian | 729 |
| 22 | Norm Stewart | 729 |
| 23 | Ray Meyer | 724 |
| 24 | Rick Pitino | 722 |
| 25 | Don Haskins | 719 |
| 26 | Rick Byrd | 711 |
| 27 | Jerry Slocum | 699 |
| 28 | Mike Montgomery | 677 |
| 29 | Denny Crum | 675 |
| 30 | Gary Williams | 668 |
| 31 | John Wooden | 664 |
| 32 | Larry Hunter | 664 |
| 33 | Ralph Miller | 657 |
| 34 | Tom Penders | 649 |
| 35 | Gene Bartow | 647 |
| 36 | John Beilein | 642 |
| 37 | Billy Tubbs Homer Drew | 641 |
| 38 | Mary Harshman | 640 |
| 39 40 | | 637 633 |
| 41 | Hugh Durham Norm Sloan | 624 |
| 41 | Stew Morrill | 620 |
| | J. C. T. | |
| 43 44 | Ben Braun Rick Barnes | 615 604 |
| 45 | Slats Gill | 599 |
| 46 | Tom Davis | 598 |
| 47 | Abe Lemons | 597 |
| 48 | John Thompson | 596 |
| 49 | John Calipari | 593 |
| 50 | Guy Lewis | 592 |
| 51 | Bobby Cremins | 579 |
| 52 | Pat Douglass | 573 |
| 53 | Eldon Miller | 568 |
| 54 | Davey Whitney | 566 |
| 55 | Gale Catlett | 565 |
| 56 | Gary Colson | 563 |
| <u> 757</u> | Jim Larrañaga | <u>561</u> |
| T57 | Lon Kruger | 561 |
| 59 | John Kresse | 560 |
| 60 | Bill Self | 559 |
| 61 | Tony Hinkle | 558 |
| 62 | Glenn Wilkes | 551 |
| | | 551 |

UNIVERSITY OF MIAMI

GAME 30 | at VIRGINIA TECH - Page 11

| MIAMI HIGHS | |
|------------------|---------------------------------------|
| Points | 105, vs. Mississippi State 11/19 |
| Points/Half | 59 (1st), vs. Mississippi State 11/19 |
| Field Goals Made | 34 (2x) last at La Salle, 12/22 |
| Field Goal Att. | 64 (2x) last vs. Wake Forest, 1/23 |
| Field Goal Pct. | 56.7, vs. Mississippi State 11/19 |
| 3-Point FG Made | 12, vs. Louisiana 11/16 |
| 3-Point FG Att. | 31, vs. UTRGV 11/13 |
| Free Throws Made | 28, vs. Mississippi State 11/19 |
| Free Throw Att. | 38, vs. Mississippi State 11/19 |
| Rebounds | 51, at La Salle, 12/22 |
| Assists | 24, vs. Duke, 1/25 |
| Steals | 12 (2x) last vs. Wake Forest, 1/23 |
| Blocks | 7 (5x) last vs. Virginia Tech, 2/17 |
| Turnovers | 17, vs. College of Charleston, 12/19 |
| Bench Points | 50, vs. Mississippi State 11/19 |
| Victory Margin | 46, at La Salle, 12/22 |

| OPPONENT HIGHS | |
|------------------|--------------------------------------|
| Points | 96, at North Carolina, 2/20 |
| Points/Half | 54, at North Carolina, 2/20 |
| Field Goals Made | 39, at North Carolina, 2/20 |
| Field Goal Att. | 72, at North Carolina, 2/20 |
| Field Goal Pct. | 54.2, at North Carolina, 2/20 |
| 3-Point FG Made | 12, vs. Northeastern, 11/27 |
| 3-Point FG Att. | 24, at La Salle, 12/22 |
| Free Throws Made | 26, at NC State, 1/30 |
| Free Throw Att. | 31, at NC State, 1/30 |
| Rebounds | 46, at North Carolina, 2/20 |
| Assists | 21, at North Carolina, 2/20 |
| Steals | 13, vs. College of Charleston, 12/19 |
| Blocks | 6, at Florida State, 2/15 |
| Turnovers | 19, vs. Syracuse, 1/2 |
| Bench Points | 36, at North Carolina, 2/20 |
| Victory Margin | 25, at North Carolina, 2/20 |
| | |

| MIAMI LOWS | | | | | | | | | |
|---------------------------|-------------------------------------|--|--|--|--|--|--|--|--|
| Points | 58, at Virginia, 1/12 | | | | | | | | |
| Points/Half | 17 (1st), vs. Syracuse, 1/2 | | | | | | | | |
| Field Goals Made | 18, vs. Syracuse, 1/2 | | | | | | | | |
| Field Goal Att. | 43, vs. Louisville, 2/27 | | | | | | | | |
| Field Goal Pct. | 34.6, vs. Syracuse, 1/2 | | | | | | | | |
| 3-Point FG Made | 2, at Boston College, 1/20 | | | | | | | | |
| 3-Point FG Att. | 10, at Boston College, 1/20 | | | | | | | | |
| Free Throws Made | 7, vs. Northeastern, 11/27 | | | | | | | | |
| Free Throw Att. | 9 (2x) last at Notre Dame, 3/2 | | | | | | | | |
| Rebounds | 23, at NC State, 1/30 | | | | | | | | |
| Assists | 8 (3x) last vs. Virginia Tech, 2/17 | | | | | | | | |
| Steals | 2 (2x) last at Notre Dame, 3/2 | | | | | | | | |
| Blocks | 0, vs UTRGV 11/13 | | | | | | | | |
| Turnovers | 6 (2x) last at Notre Dame, 3/2 | | | | | | | | |
| Bench Points | 3, vs. Florida, 12/8 | | | | | | | | |
| Victory Margin | 2 (2x) last at Florida State, 2/15 | | | | | | | | |
| OPPONENT INDIVIDUAL HIGHS | | | | | | | | | |

| OPPONENT LOWS | |
|------------------|--------------------------------------|
| Points | 49 (2x) last vs. Virginia Tech, 2/17 |
| Points/Half | 21 (1st), vs. Charlotte, 12/5 |
| Field Goals Made | 16, vs. Virginia Tech, 2/17 |
| Field Goal Att. | 47, at Virginia, 1/12 |
| Field Goal Pct. | 29.6, vs. Virginia Tech, 2/17 |
| 3-Point FG Made | 1, vs. Florida, 12/8 |
| 3-Point FG Att. | 7, at Virginia, 1/12 |
| Free Throws Made | 4 (2x) last at Florida State, 2/15 |
| Free Throw Att. | 8 (2x) last vs. Louisville, 2/27 |
| Rebounds | 24, at La Salle, 12/22 |
| Assists | 5, vs. Princeton, 12/29 |
| Steals | 1 (2x) last at Virginia, 1/12 |
| Blocks | 0 (2x) last vs. Duke, 1/25 |
| Turnovers | 5, vs. Charlotte, 12/5 |
| Bench Points | 7 (2x) last vs. Duke, 1/25 |
| Victory Margin | 1, vs. Northeastern, 11/27 |
| | |

| MIAMI INDIVIDUAL HIG | SHS |
|----------------------|--|
| Points | 27, Sheldon McClellan, vs. Utah 11/20 |
| Field Goals Made | 10, Sheldon McClellan, vs. Utah 11/20 |
| Field Goal Attempts | 14 (4x) last Tonye Jekiri, at at Notre Dame, 3/2 |
| 3-Point FG Made | 5, Davon Reed, vs. Virginia, 2/22 |
| 3-Point FG Attempts | 9 (2x), Sheldon McClellan, last at Florida State, 2/15 |
| Free Throws Made | 12, Sheldon McClellan, vs. Syracuse, 1/2 |
| Free Throw Attempts | 14, Sheldon McClellan, vs. Syracuse, 1/2 |
| Rebounds | 17, Tonye Jekiri, at Boston College, 1/20 |
| Assists | 11, Angel Rodriguez, vs. Duke, 1/25 |
| Blocks | 5, Tonye Jekiri, vs. Northeastern, 11/27 |
| | |

| Points | 30, Cat Barber, at NC State, 1/30 |
|---------------------|--|
| Field Goals Made | 12, Malcolm Brogdon, vs. Virginia, 2/22 |
| Field Goal Attempts | 25, Shavon Shields, at Nebraska, 12/1 |
| 3-Point FG Made | 5 (3x) last Malachi Richardson, Syracuse, 1/2 |
| 3-Point FG Attempts | 10, Quincy Ford, vs. Northeastern, 11/27 |
| Free Throws Made | 11, David Walker, vs. Northeastern, 11/27 |
| Free Throw Attempts | 12, David Walker, vs. Northeastern, 11/27 |
| Rebounds | 15, Brice Johnson, vs. North Carolina, 2/20 |
| Assists | 8 (3x) last Justin Jackson, vs. North Carolina, 2/20 |
| Blocks | 4 (2x) last Anthony Gill, vs. Virginia, 2/22 |
| | |

THE LAST TIME ...

Player Scored 30 Points

Sheldon McClellan (31), at Charlotte, 11/25/14 Miami Cat Barber (30), at NC State, 1/30/16 **Opponent**

Player Scored 35 Points

Jack McClinton (35) vs. North Carolina, 3/15/09 Miami **Opponent** Xavier Rathan-Mayes (35) Florida State, 2/25/15

Player Scored 40 Points

Darius Rice (43) vs. Connecticut, 1/20/03 Miami Sean Singletary (41), Virginia, 3/1/08 **Opponent**

Two Players Scored 20 Points

Sheldon McClellan (27), Tonye Jekiri (20), Utah, 11/20/15 Miami David Walker (21), Quincy Ford (24), Northeastern, 11/27/15 Opponent

Three Players Scored 20 Points

Dwayne Colins (23), Brian Asbury (21), Jack McClinton (20) vs. Virginia Tech, 1/25/09 Miami Travis Mays (40), Alvin Heggs (22), Lance Blanks (21), Texas, 2/22/89 Opponent

Five (not 5+) Players Scored in Double Figures
Miami Anthony Lawrence, Jr. (18), Sheldon McClellan (12), Angel Rodriguez (12),
Ja'Quan Newton (12), Kamari Murphy (11) vs. Notre Dame, 2/3/16

Shawn Long (21), Jay Wright (13), Kasey Shepherd (12), Bryce Washington (11), Devonta Walker (11) vs. Louisiana 11/16/15 **Opponent**

Six (not 6+) Players Scored in Double Figures
Miami Davon Reed (19), Angel Rodriguez (18), Sheldon McClellan (16),
Ivan Cruz Uceda (13), Anthony Lawrence (12), Ja'Quan Newton (11)

vs. Louisiana 11/16/15

Seven+ Players Scored in Double Figures

Sheldon McClellan (18), Ja'Quan Newton (15), James Palmer (14), Ebuka Izundu (11)

Angel Rodriguez (11), Ivan Cruz Uceda (10), Anthony Lawrence Jr. (10)

vs. Mississippi State 11/19/15

Player Grabbed 15 Rebounds

Tonye Jekiri (17) at Boston College, 1/20/16 Miami Brice Johnson (15) vs. North Carolina, 2/20/16 **Opponent**

Two Players Grabbed 10 Rebounds

Tonye Jekiri (14), Kamari Murphy (10), at La Salle, 12/22/15 Tyler Roberson (11), Tyler Lydon (10), Syracuse, 1/2/16 Opponent

Three Players Grabbed 10 Rebounds

Miami Mark Richardson (11), Eric Brown (10), Joe Wylie (10) vs. FIU, 3/6/89 Matt Harpring (12), Dion Glover (10), Michael Maddox (10), Georgia Tech, 12/2/7/97 Opponent

Player Had 10 Assists

Miami Angel Rodriguez (11), vs. Duke, 1/25/16 Kris Dunn (13), Providence, 12/22/14 Opponent

Player Had 10 Blocks

Anthony King (10) vs. Florida Atlantic, 11/29/04 Miami Jarvis Varnado (10), Mississippi State, 12/13/07 Opponent

Player Had a Double-Double

Tonye Jekiri (10 pts, 10 reb) vs. Pittsburgh, 2/9/16 Zach Auguste (18 pts, 11 reb) at Notre Dame, 3/2/16

Player Had a Triple-Double

Anthony King (11 pts, 10 reb, 13 blks) vs. Florida Atlantic, 11/29/04 Miami Brendan Haywood (18 pts, 14 reb, 10 blks), North Carolina, 12/4/00

Two Players Had Double-Doubles

Reggie Johnson (22 pts, 11 rebs) & Kenny Kadji (12 pts, 12 rebs), vs. Stetson, 11/9/12 Brice Johnson (22 pts, 11 rebs) & J.P. Tokoto (10 pts, 10 rebs), North Carolina, 2/28/15 Opponent

Team Scored 100 Points

105 vs. Mississippi State, 11/19/15 Miami 105, North Carolina, 1/31/07 Opponent

Team Scored 50 Points in a Half

55 (2nd half) at La Salle, 12/22/15 Miami Opponent 54 (2nd half) at North Carolina, 2/20/16

Team Shot 50 Percent in Both Halves

.630 (17-27) / .500 (31-55) vs. Notre Dame, 2/3/16 Miami Opponent .529 (18-34) / .553 (21-38) at North Carolina, 2/20/16

Team Shot 60 Percent in a Half

.680 (17-25), second half, vs. Virginia Tech, 2/17/16 Miami .611 (11-18), second half, at Virginia, 1/12/16 Opponent

Team Shot 70 Percent in a Half

Miami .739 (17-23), first half, at Florida State, 2/13/13

Team Shot 60 Percent in a Game

.638 (30-47), at Florida State, 2/13/13 **Opponent** .622 (23-37), Clemson, 12/21/08

Team Shot Less Than 30 Percent in a Game

.293 (12-41), vs. Eastern Kentucky, 12/19/14 **Opponent** .296 (16-54), vs. Virginia Tech, 2/17/16

THE LAST TIME A MIAMI FRESHMAN ...

| Scored 26+ Points: | Durand Scott, 29, vs. North Carolina, 3/02/10 |
|-------------------------------|---|
| Scored 20-25 Points: | Deandre Burnett, 21, vs. Green Bay, 12/6/14 |
| Perfect from Field (5+ att): | Reggie Johnson (RS), 8-of-8, vs. Wake Forest, 3/11/10 |
| Perfect from 3-Point (3+ att) | : Anthony Lawrence, 4-of-4, vs. Notre Dame, 2/3/16 |
| 10+ Rebounds: | Reggie Johnson (RS), 12, vs. Virginia Tech, 03/12/10 |
| 10+ Assists: | Durand Scott, 10, vs. North Carolina Central, 11/14/09 |
| 5-9 Assists: | Ja'Quan Newton, 5, at Notre Dame, 1/17/15 |
| 5+ Steals: | Shane Larkin, 6, vs. North Carolina, 01/10/12 |
| 4+ Blocks: | Raphael Akpejiori, 4, McNeese State, 11/24/10 |
| Double-Double: | Julian Gamble (RS), 13 points, 13 rebounds, North Florida, 12/31/08 |

UTRGV vs Miami 11-13-15 7:02 p.m. at BankUnited Center | Coral Gables, Fla.

UTRGV 59 • 0-1

| | | | Total | 3-Ptr | | Re | boun | ds | | | | | | | |
|----|--|----|-----------|---------------------------------|--------|-----|-----------------------|-----|----------------------|----|---|----|-----|-----|---------------------------|
| ## | Plaver | | FG-FGA | FG-FGA | FT-FTA | Off | Def | Tot | PF | TP | Α | то | Blk | StI | Min |
| 03 | Thompson,JJ | * | 1-5 | 1-3 | 2-2 | 0 | 1 | 1 | 3 | 5 | 5 | 4 | 0 | 1 | 30 |
| 20 | Dixon,Nick | * | 0-7 | 0-2 | 1-2 | 1 | 3 | 4 | 1 | 1 | 1 | 1 | 0 | 1 | 19 |
| 23 | Kimasa,Dan | * | 5-11 | 0-0 | 0-0 | 0 | 5 | 5 | 3 | 10 | 1 | 1 | 0 | 0 | 25 |
| 24 | Hines, Shaquille | * | 7-14 | 3-4 | 1-1 | 3 | 3 | 6 | 4 | 18 | 0 | 1 | 0 | 0 | 24 |
| 35 | Slaughter, Dakota | * | 2-7 | 1-5 | 0-0 | 1 | 1 | 2 | 4 | 5 | 1 | 3 | 0 | 0 | 28 |
| 01 | Osborne,Everett | | 2-3 | 1-2 | 2-2 | 0 | 1 | 1 | 1 | 7 | 0 | 1 | 0 | 1 | 17 |
| 05 | Jones,Walter | | 1-1 | 0-0 | 0-2 | 0 | 0 | 0 | 3 | 2 | 0 | 0 | 0 | 0 | 8 |
| 32 | Rwabigwi, Adonis | | 0-1 | 0-0 | 0-0 | 0 | 3 | 3 | 3 | 0 | 0 | 2 | 1 | 0 | 15 |
| 44 | Ikuenobe,Chistopher | | 0-0 | 0-0 | 2-3 | 0 | 1 | 1 | 1 | 2 | 0 | 1 | 0 | 0 | 4 |
| 55 | Green,Antonio | | 4-6 | 1-3 | 0-0 | 0 | 4 | 4 | 3 | 9 | 1 | 0 | 0 | 1 | 30 |
| | Team | | | | | 1 | 6 | 7 | | | | 1 | | | |
| | Totals | | 22-55 | 7-19 | 8-12 | 6 | 28 | 34 | 26 | 59 | 9 | 15 | 1 | 4 | 200 |
| 3 | FG % 1st Half: 8-27 29.6% FG % 1st Half: 3-10 30.0% FT % 1st Half: 1-2 50.0% | 2r | d half: 4 | -28 50.0 -9 44.4 -10 70.0 | 4% Gar | ne: | 22-55 7-19 8-12 | 3 | 0.0% 6.8% 6.7% | | | | | | Deadball Rebounds 1 |

Miami 86 • 1-0

| | | Total | . 3-Ptr | | . Re | boun | us . | | | | | | | |
|----|---------------------|--------|---------|--------|------|------|------|----|----|----|----|-----|-----|-----|
| ## | Player | FG-FGA | FG-FGA | FT-FTA | Off | Def | Tot | PF | TP | Α | TO | Blk | Stl | Min |
| 05 | Davon Reed * | 4-11 | 0-4 | 6-9 | 1 | 2 | 3 | 3 | 14 | 0 | 0 | 0 | 1 | 24 |
| 10 | Sheldon McClellan * | 6-10 | 2-4 | 4-4 | 1 | 3 | 4 | 3 | 18 | 1 | 1 | 0 | 1 | 29 |
| 13 | Angel Rodriguez * | 2-10 | 1-7 | 0-1 | 1 | 1 | 2 | 1 | 5 | 7 | 0 | 0 | 2 | 32 |
| 23 | Tonye Jekiri * | 2-5 | 0-1 | 3-4 | 2 | 10 | 12 | 3 | 7 | 1 | 1 | 0 | 0 | 28 |
| 33 | Ivan CruzUceda * | 5-9 | 4-7 | 2-2 | 1 | 6 | 7 | 2 | 16 | 1 | 1 | 0 | 1 | 26 |
| 00 | Ja'Quan Newton | 3-6 | 0-1 | 5-7 | 0 | 2 | 2 | 0 | 11 | 1 | 3 | 0 | 1 | 23 |
| 03 | Anthony Lawrence | 0-1 | 0-0 | 1-2 | 2 | 0 | 2 | 1 | 1 | 0 | 1 | 0 | 0 | 6 |
| 12 | James Palmer | 3-7 | 2-4 | 3-4 | 1 | 5 | 6 | 0 | 11 | 3 | 0 | 0 | 0 | 23 |
| 15 | Ebuka Izundu | 0-0 | 0-0 | 0-0 | 0 | 0 | 0 | 2 | 0 | 0 | 0 | 0 | 0 | 4 |
| 20 | Mike Robinson | 1-2 | 1-2 | 0-0 | 0 | 1 | 1 | 1 | 3 | 0 | 0 | 0 | 0 | 3 |
| 35 | Chris Stowell | 0-1 | 0-1 | 0-0 | 0 | 0 | 0 | 0 | 0 | 0 | 0 | 0 | 0 | 2 |
| | Team | | | | 6 | 0 | 6 | | | | 1 | | | |
| | Totals | 26-62 | 10-31 | 24-33 | 15 | 30 | 45 | 16 | 86 | 14 | 8 | 0 | 6 | 200 |

FG % 1st Half: 8-29 27.6% 2nd half: 18-33 54.5% 3FG % 1st Half: 1-12 8.3% 2nd half: 9-19 47.4% FT % 1st Half: 11-12 91.7% 2nd half: 13-21 61.9%

Officials: Clarence Armstrong, Tim Eberole, Bob Testa Technical fouls: UTRGV-None. Miami-None. Attendance: 6607

| score by perious | 151 | 2na | Total |
|------------------|-----|-----|-------|
| UTRGV | 20 | 39 | 59 |
| Miami | 28 | 58 | 86 |
| | | | |

Last FG - UTRGV 2nd-01:25, UM 2nd-02:58. Largest lead - UTRGV by 3 1st-18:22, UM by 32 2nd-02:02. UTRGV led for 04:59. UM led for 33:25. Game was tied for 01:36.

Score tied - 3 times. Lead changed - 3 times.

Official Basketball Box Score -- Game Totals -- Final Statistics Louisiana vs Miami 11-16-15 7 p.m. at BankUnited Center | Coral Gables, Fla.

Louisiana 77 • 1-1

| | | | Total | 3-Ptr | | Re | boun | ds | | | | | | | |
|----|--------------------|---|--------|--------|--------|-----|------|-----|----|----|----|----|-----|-----|-----|
| ## | Player | | FG-FGA | FG-FGA | FT-FTA | Off | Def | Tot | PF | TP | Α | TO | Blk | StI | Min |
| 21 | Long, Shawn | f | 9-17 | 0-2 | 3-8 | 6 | 7 | 13 | 4 | 21 | 1 | 4 | 2 | 1 | 33 |
| 32 | Washington, Bryce | f | 5-10 | 1-5 | 0-0 | 2 | 0 | 2 | 2 | 11 | 2 | 2 | 0 | 0 | 25 |
| 01 | Wright, Jay | g | 4-9 | 1-2 | 4-7 | 0 | 0 | 0 | 2 | 13 | 8 | 1 | 0 | 2 | 30 |
| 13 | Register, Hayward | g | 1-2 | 1-2 | 2-3 | 0 | 1 | 1 | 1 | 5 | 0 | 1 | 0 | 0 | 11 |
| 22 | Stove, Johnathan | g | 0-1 | 0-0 | 2-2 | 0 | 3 | 3 | 3 | 2 | 1 | 2 | 0 | 1 | 22 |
| 00 | Walker, Devonta | | 5-7 | 0-0 | 1-2 | 3 | 2 | 5 | 4 | 11 | 0 | 1 | 1 | 0 | 15 |
| 03 | Wooten, Tyrone | | 0-3 | 0-1 | 0-0 | 1 | 2 | 3 | 1 | 0 | 0 | 0 | 0 | 0 | 7 |
| 04 | Wronkoski, Steven | | 1-3 | 0-2 | 0-0 | 1 | 1 | 2 | 2 | 2 | 0 | 1 | 0 | 0 | 17 |
| 05 | Shepherd, Kasey | | 4-9 | 2-5 | 2-2 | 1 | 2 | 3 | 2 | 12 | 2 | 1 | 0 | 3 | 22 |
| 15 | Edgman, Jay | | 0-2 | 0-1 | 0-0 | 0 | 1 | 1 | 1 | 0 | 0 | 0 | 0 | 0 | 14 |
| 23 | Williams, Tiremone | | 0-0 | 0-0 | 0-0 | 0 | 0 | 0 | 1 | 0 | 0 | 0 | 0 | 0 | 4 |
| | Team | | | | | 4 | 1 | 5 | | | | | | | |
| | Totals | | 29-63 | 5-20 | 14-24 | 18 | 20 | 38 | 23 | 77 | 14 | 13 | 3 | 7 | 200 |

FG % 1st Half: 10-24 3FG % 1st Half: 2-9 FT % 1st Half: 5-9 5-20 14-24

Miami 93 • 2-0

| | | rotai | 3-Ptr | | Re | boun | as | | | | | | | |
|----|---------------------|--------|--------|--------|-----|------|-----|----|----|----|-----|-----|-----|-----|
| ## | Player | FG-FGA | FG-FGA | FT-FTA | Off | Def | Tot | PF | TP | Α | TO | Blk | StI | Min |
| 33 | Ivan CruzUceda f | 5-7 | 3-5 | 0-0 | 0 | 3 | 3 | 3 | 13 | 0 | 0 | 0 | 0 | 29 |
| 23 | Tonye Jekiri c | 2-6 | 0-1 | 0-1 | 1 | 3 | 4 | 4 | 4 | 1 | 2 | 0 | 0 | 23 |
| 05 | Davon Reed g | 6-8 | 4-5 | 3-4 | 0 | 4 | 4 | 3 | 19 | 1 | 2 | 1 | 1 | 32 |
| 10 | Sheldon McClellan g | 6-9 | 2-4 | 2-3 | 2 | 3 | 5 | 2 | 16 | 2 | 1 | 1 | 3 | 34 |
| 13 | Angel Rodriguez g | 4-11 | 2-6 | 8-11 | 3 | 2 | 5 | 3 | 18 | 4 | 2 | 1 | 0 | 31 |
| 00 | Ja'Quan Newton | 5-6 | 0-0 | 1-2 | 0 | 0 | 0 | 1 | 11 | 5 | 2 | 0 | 0 | 15 |
| 03 | Anthony Lawrence | 3-6 | 1-2 | 5-6 | 2 | 4 | 6 | 3 | 12 | 4 | - 1 | 1 | 2 | 25 |
| 12 | James Palmer | 0-2 | 0-0 | 0-0 | 1 | - 1 | 2 | 1 | 0 | 0 | 0 | 0 | 0 | 11 |
| 15 | Ebuka Izundu | 0-0 | 0-0 | 0-0 | 0 | 0 | 0 | 0 | 0 | 0 | 0 | 0 | 0 | 0+ |
| | Team | | | | 1 | 1 | 2 | | | | | | | |
| | Totals | 31-55 | 12-23 | 19-27 | 10 | 21 | 31 | 20 | 93 | 17 | 10 | 4 | 6 | 200 |
| | | | | | | | | | | | | | | |

FG % 1st Half: 16-30 53.3% 2nd half: 15-25 60.0% 3FG % 1st Half: 6-14 42.9% 2nd half: 6-9 66.7% FT % 1st Half: 5-6 83.3% 2nd half: 14-21 66.7%

Officials: Tim Nestor, Raymond Styons, Alfred Smith Technical fouls: Louisiana-None. Miami-None. Attendance: 5965

| Score by periods | 1st | 2nd | Total |
|------------------|-----|-----|-------|
| Louisiana | 27 | 50 | 77 |
| Miami | 43 | 50 | 93 |

Last FG - UL-L 2nd-01:17, UM 2nd-02:15. Largest lead - UL-L by 3 1st-19:35, UM by 20 1st-03:31. UL-L led for 01:21. UM led for 37:33. Game was tied for 01:06.

Score tied - 2 times. Lead changed - 1 time

Official Basketball Box Score -- Game Totals -- Final Statistics Miami vs Mississippi State 11/19/15 6:00 PM AT at Coliseo Roberto Clemente (San Juan, PR)

Rehounds

Total 3-Ptr

Miami 105 • 3-0

| | | | TOTAL | J-P11 | | Re | Douil | us | | | | | | | |
|----|----------------------------|----|-------------|----------|--------|-------|-------|-----|------|-----|-----|----|-----|-----|----------|
| ## | Player | | FG-FGA | FG-FGA | FT-FTA | Off | Def | Tot | PF | TP | Α | TO | Blk | Stl | Min |
| 33 | Ivan CruzUceda | f | 4-6 | 2-3 | 0-0 | 0 | 6 | 6 | 3 | 10 | 0 | 1 | 0 | 1 | 22 |
| 23 | Tonye Jekiri | С | 3-5 | 0-0 | 2-2 | 3 | 7 | 10 | 3 | 8 | 2 | 3 | 1 | 0 | 18 |
| 05 | Davon Reed | g | 1-2 | 1-1 | 5-5 | 0 | 3 | 3 | 4 | 8 | - 1 | 2 | 0 | 0 | 18 |
| 10 | Sheldon McClellan | g | 5-10 | 2-3 | 6-6 | 0 | 0 | 0 | 1 | 18 | 4 | 0 | 0 | 2 | 32 |
| 13 | Angel Rodriguez | g | 4-6 | 2-3 | 1-2 | 1 | 2 | 3 | 3 | 11 | 5 | 2 | 0 | 0 | 24 |
| 00 | Ja'Quan Newton | | 5-10 | 0-2 | 5-8 | 0 | 2 | 2 | 2 | 15 | 5 | 2 | 0 | 2 | 24 |
| 03 | Anthony Lawrence | | 3-7 | 0-2 | 4-6 | 2 | 2 | 4 | 3 | 10 | 2 | 0 | 0 | 2 | 22 |
| 12 | James Palmer | | 6-9 | 2-3 | 0-2 | 0 | 2 | 2 | 0 | 14 | 1 | 0 | 0 | 0 | 21 |
| 15 | Ebuka Izundu | | 3-5 | 0-0 | 5-7 | 5 | 2 | 7 | 0 | 11 | 0 | 0 | 0 | 0 | 15 |
| 20 | Mike Robinson | | 0-0 | 0-0 | 0-0 | 0 | 0 | 0 | 1 | 0 | 0 | 0 | 0 | 0 | 2 |
| 35 | Chris Stowell | | 0-0 | 0-0 | 0-0 | 0 | 0 | 0 | 0 | 0 | 0 | 1 | 0 | 0 | 2 |
| | Team | | | | | 2 | 2 | 4 | | | | | | | |
| | Totals | | 34-60 | 9-17 | 28-38 | 13 | 28 | 41 | 20 | 105 | 20 | 11 | 1 | 7 | 200 |
| | FG % 1st Half: 20-32 62.5% | | | -28 50.0 | | | 34-60 | | 6.7% | | | | | | Deadball |
| | 3FG % 1st Half: 7-13 53.8% | | | -4 50.0 | | | 9-17 | | 2.9% | | | | | R | Rebounds |
| | FT % 1st Half: 12-17 70.6% | 2r | nd half: 16 | -21 76. | 2% Gar | ne: : | 28-38 | 7 | 3.7% | | | | | | 5 |

Mississippi State 79 • 1-2

| | | Total | 3-Ptr | | . Re | Doun | as . | | | | | | | |
|----|------------------|--------|--------|--------|------|------|------|----|----|----|----|-----|-----|-----|
| ## | Player | FG-FGA | FG-FGA | FT-FTA | Off | Def | Tot | PF | TP | Α | TO | Blk | StI | Min |
| 20 | Gavin Ware f | 10-15 | 0-0 | 0-0 | 2 | 3 | 5 | 4 | 20 | 1 | 1 | 0 | 0 | 29 |
| 01 | Fred Thomas g | 0-5 | 0-4 | 0-0 | 0 | 4 | 4 | 4 | 0 | 0 | 1 | 0 | 0 | 27 |
| 15 | I.J. Ready | 3-8 | 1-3 | 2-4 | 1 | 0 | 1 | 3 | 9 | 4 | 5 | 0 | 1 | 26 |
| 23 | Travis Daniels g | 2-6 | 1-2 | 0-0 | 1 | 2 | 3 | 3 | 5 | 2 | 2 | 2 | 0 | 25 |
| 32 | Craig Sword g | 6-12 | 1-2 | 7-9 | 2 | 1 | 3 | 3 | 20 | 4 | 1 | 1 | 1 | 28 |
| 04 | Johnny Zuppardo | 2-3 | 2-2 | 0-0 | 0 | - 1 | 1 | 3 | 6 | 0 | 0 | 1 | 0 | 9 |
| 11 | Q. Weatherspoon | 2-6 | 0-1 | 0-0 | 1 | 2 | 3 | 4 | 4 | 2 | 0 | 1 | 1 | 16 |
| 14 | Malik Newman | 5-10 | 4-8 | 1-2 | 0 | 3 | 3 | 3 | 15 | 1 | 3 | 0 | 0 | 27 |
| 22 | Fallou Ndoye | 0-1 | 0-0 | 0-0 | 1 | 1 | 2 | 2 | 0 | 0 | 0 | 0 | 0 | 11 |
| 24 | Jett Jobe | 0-0 | 0-0 | 0-0 | 0 | - 1 | 1 | 0 | 0 | 0 | 0 | 0 | 0 | 2 |
| | Team | | | | 1 | 0 | 1 | | | | | | | |
| | Totals | 30-66 | 9-22 | 10-15 | 9 | 18 | 27 | 29 | 79 | 14 | 13 | 5 | 3 | 200 |

FG % 1st Half: 13-31 41.9% 2nd half: 17-35 48.6% 3FG % 1st Half: 4-10 40.0% 2nd half: 5-12 41.7% FT % 1st Half: 5-6 83.3% 2nd half: 5-9 55.6%

Officials: Joe DeRosa, Kipp Kissinger, Antinio Petty Technical fouls: Miami-Ivan CruzUceda; Ja'Quan Newton. Mississippi State-I.J. Ready. Attendance: 1947 Game 3 of the Ninth Annual Puerto Rico Tip-Off Tournament

Score by periods 1st 2nd Total Mississippi State

Official Basketball Box Score -- Game Totals -- Final Statistics Miami vs Utah
11/20/15 7:00 PM AT at Coliseo Roberto Clemente (San Juan, PR)

Miami 90 • 4-0

| | | · · · · · · · · | | | . repodinge | | | | | | | | | |
|----|------------------------------|-----------------|---------|--------|-------------|-------|-----|-------|----|----|----|-----|-----|----------|
| mm | Player | FG-FGA | FG-FGA | FT-FTA | Off | Def | Tot | PF | TP | Α | TO | Blk | Stl | Min |
| 33 | Ivan CruzUceda | 1-4 | 1-3 | 0-0 | 1 | 1 | 2 | 2 | 3 | 0 | 1 | 0 | 0 | 18 |
| 23 | Tonye Jekiri | 8-10 | 0-0 | 4-5 | 5 | 7 | 12 | 2 | 20 | 1 | 1 | 1 | 1 | 32 |
| 05 | Davon Reed | 2-6 | 0-1 | 2-4 | 0 | 4 | 4 | 2 | 6 | 1 | 1 | 0 | 1 | 23 |
| 10 | Sheldon McClellan | 10-12 | 3-5 | 4-4 | 0 | 4 | 4 | 2 | 27 | 0 | 1 | 0 | 1 | 29 |
| 13 | Angel Rodriguez | 3-8 | 1-3 | 4-4 | 0 | 2 | 2 | 2 | 11 | 4 | 1 | 0 | 3 | 25 |
| 00 | Ja'Quan Newton | 1-8 | 0-0 | 3-4 | 0 | 1 | 1 | 1 | 5 | 1 | 1 | 0 | 1 | 22 |
| 03 | Anthony Lawrence | 0-1 | 0-1 | 0-0 | 0 | 0 | 0 | 2 | 0 | 2 | 0 | 0 | 0 | 14 |
| 12 | James Palmer | 2-2 | 2-2 | 0-0 | 0 | 1 | 1 | 1 | 6 | 2 | 1 | 0 | 0 | 15 |
| 15 | Ebuka Izundu | 1-1 | 0-0 | 2-4 | 1 | 2 | 3 | 0 | 4 | 1 | 0 | 0 | 0 | 3 |
| 20 | Mike Robinson | 2-2 | 2-2 | 0-0 | 0 | 0 | 0 | 1 | 6 | 0 | 0 | 0 | 0 | 1 |
| 21 | Kamari Murphy | 1-4 | 0-0 | 0-0 | 1 | 0 | 1 | 2 | 2 | 1 | 0 | 0 | 1 | 17 |
| 35 | Chris Stowell | 0-0 | 0-0 | 0-0 | 0 | 0 | 0 | 0 | 0 | 0 | 0 | 0 | 0 | 1 |
| | Team | | | | 2 | 2 | 4 | | | | | | | |
| | Totals | 31-58 | 9-17 | 19-25 | 10 | 24 | 34 | 17 | 90 | 13 | 7 | 1 | 8 | 200 |
| | EG % 1et Half: 16-27 59.3% 3 | nd half: 1 | 5.31 /8 | 1% Gai | me. | 31.58 | - 5 | 3 /1% | | | | | | Deadhall |

FG % 1st Half: 16-27 3FG % 1st Half: 4-7 FT % 1st Half: 10-13 59.3% 2nd half: 15-31 57.1% 2nd half: 5-10 76.9% 2nd half: 9-12 Game: 31-58 Game: 9-17 Game: 19-25

| | | | Total | 3-Ptr | | Re | boun | ds | | | | | | | |
|----|--------------------|---|--------|--------|--------|-----|------|-----|----|----|----|----|-----|-----|-----|
| nn | Player | | FG-FGA | FG-FGA | FT-FTA | Off | Def | Tot | PF | TP | Α | TO | Blk | Stl | Min |
| 21 | LOVERIDGE, Jordan | f | 6-8 | 4-6 | 2-4 | 0 | 1 | 1 | 3 | 18 | 3 | 1 | 0 | 0 | 32 |
| 35 | KUZMA, Kyle | f | 0-3 | 0-3 | 0-0 | 0 | 0 | 0 | 1 | 0 | 0 | 3 | 0 | 0 | 15 |
| 42 | POELTL, Jakob | f | 7-11 | 0-0 | 2-4 | 2 | 4 | 6 | 2 | 16 | 1 | 1 | 1 | 0 | 25 |
| 11 | TAYLOR, Brandon | g | 2-8 | 1-5 | 0-0 | 0 | 4 | 4 | 2 | 5 | 1 | 4 | 0 | 1 | 35 |
| 15 | BONAM, Lorenzo | g | 4-6 | 1-1 | 0-1 | 0 | 3 | 3 | 0 | 9 | 1 | 3 | 0 | 0 | 29 |
| 00 | CHAPMAN, Brekkott | | 0-3 | 0-2 | 4-4 | 0 | 0 | 0 | 3 | 4 | 4 | 0 | 0 | 0 | 19 |
| 01 | WRIGHT, Isaiah | | 3-3 | 2-2 | 0-0 | 0 | 2 | 2 | 2 | 8 | 0 | 1 | 0 | 0 | 16 |
| 14 | TUCKER, Dakarai | | 0-2 | 0-1 | 0-0 | 0 | 0 | 0 | 2 | 0 | 0 | 0 | 0 | 0 | 9 |
| 20 | REYES, Chris | | 2-3 | 0-0 | 2-2 | 1 | 2 | 3 | 4 | 6 | 0 | 3 | 0 | 0 | 12 |
| 25 | OGBE, Kenneth | | 0-1 | 0-1 | 0-0 | 0 | 2 | 2 | 0 | 0 | 0 | 0 | 0 | 0 | 3 |
| 30 | BEALER, Gabe | | 0-0 | 0-0 | 0-0 | 0 | 0 | 0 | 1 | 0 | 0 | 0 | 0 | 0 | 3 |
| 41 | MONTGOMERY, Austin | | 0-0 | 0-0 | 0-0 | 0 | 0 | 0 | 0 | 0 | 1 | 0 | 0 | 0 | 2 |
| | Team | | | | | 1 | 3 | 4 | 1 | | | | | | |
| | Totals | | 24-48 | 8-21 | 10-15 | 4 | 21 | 25 | 21 | 66 | 11 | 16 | 1 | 1 | 200 |

2nd half: 13-28 46.4% 2nd half: 3-10 30.0% 2nd half: 5-8 62.5%

Officials: Pat Adams, Rob Groover, Olandis Poole Technical fouls: Miami-None. Utah-TEAM. Attendance: 2001 Game 8 of the Ninth Annual Puerto Rico Tip-Off

1st 2nd Total Score by periods Miami

46 44 **90** 32 34 **66**

Score tied - 0 times. Lead changed - 0 times.

Last FG - UM 2nd-00:38, MS 2nd-00:53. Largest lead - UM by 31 2nd-02:39, MS by 2 1st-19:43. UM led for 37:52. MS led for 00:22. Game was tied for 01:46.

Official Basketball Box Score -- Game Totals -- Final Statistics **Butler vs Miami**11-22-15 7:30 PM AT at Coliseo Roberto Clemente (San Juan, PR)

Butler 75 • 3-1

| | | | Total | 3-Ptr | | Re | boun | ds | | | | | | | |
|--|---------------------|---|--------|--------|--------|-----|------|-----|----|---------------------------|----|----|-----|-----|-----|
| ## | Player | | FG-FGA | FG-FGA | FT-FTA | Off | Def | Tot | PF | TP | Α | TO | Blk | StI | Min |
| 04 | WIDEMAN, Tyler | f | 3-6 | 0-0 | 2-2 | 4 | 6 | 10 | 4 | 8 | 0 | 0 | 0 | 2 | 31 |
| 45 | CHRABASCZ, Andrew | f | 3-7 | 0-1 | 0-0 | 2 | 0 | 2 | 4 | 6 | 2 | 0 | 1 | 0 | 27 |
| 01 | LEWIS, Tyler | g | 1-5 | 1-4 | 0-0 | 0 | 0 | 0 | 1 | 3 | 1 | 2 | 0 | 0 | 25 |
| 21 | JONES, Roosevelt | g | 7-13 | 0-0 | 5-11 | 3 | 2 | 5 | 2 | 19 | 5 | 3 | 0 | 1 | 36 |
| 24 | DUNHAM, Kellen | g | 6-17 | 5-8 | 6-6 | 0 | 0 | 0 | 3 | 23 | 1 | 4 | 0 | 0 | 28 |
| 00 | ETHERINGTON, Austin | | 0-1 | 0-1 | 0-0 | 0 | 1 | 1 | 0 | 0 | 1 | 0 | 0 | 0 | 8 |
| 05 | GATHERS, Jordan | | 2-3 | 2-3 | 0-0 | 0 | 0 | 0 | 1 | 6 | 1 | 1 | 0 | 2 | 12 |
| 13 | DAVIS, Jackson | | 1-2 | 0-0 | 0-0 | 0 | 0 | 0 | 1 | 2 | 0 | 0 | 0 | 0 | 5 |
| 30 | MARTIN, Kelan | | 3-5 | 0-1 | 2-2 | 0 | 5 | 5 | 3 | 8 | 0 | 3 | 0 | 0 | 28 |
| | Team | | | | | 4 | 3 | 7 | | | | | | | |
| | Totals | | 26-59 | 8-18 | 15-21 | 13 | 17 | 30 | 19 | 75 | 11 | 13 | 1 | 5 | 200 |
| FG % 1st Half: 11-27 40.7% 2nd half: 15-32 46.9% Game: 26-59 44.1% 3FG % 1st Half: 3-9 33.3% 2nd half: 5-9 55.6% Game: 8-18 44.4% FT % 1st Half: 4-6 65.7% 2nd half: 11-15 73.3% Game: 15-21 71.4% | | | | | | | | | | Deadball debounds 2 | | | | | |

Miami 85 • 5-0

| | | Total | 3-Ptr | | Reb | ound | ds . | | | | | | | |
|---|-----------------------|--------|--------|--------|-----|------|------|----|----|----|----|-----|-----|--------------------------|
| # | # Player | FG-FGA | FG-FGA | FT-FTA | Off | Def | Tot | PF | TP | Α | TO | Blk | StI | Min |
| 3 | 3 Ivan CruzUceda f | 3-4 | 2-3 | 0-0 | 1 | 3 | 4 | 1 | 8 | 0 | 0 | 2 | 0 | 20 |
| 2 | 3 Tonye Jekiri c | 4-6 | 0-0 | 4-4 | 4 | 8 | 12 | 4 | 12 | 1 | 3 | 2 | 0 | 34 |
| 0 | 5 Davon Reed g | 1-3 | 1-1 | 4-4 | 1 | 4 | 5 | 3 | 7 | 3 | 2 | 0 | 0 | 30 |
| 1 | o Sheldon McClellan g | 2-6 | 2-5 | 2-2 | 0 | 2 | 2 | 2 | 8 | 2 | 1 | 0 | 1 | 29 |
| - 1 | 3 Angel Rodriguez g | 6-10 | 3-6 | 4-4 | 0 | 1 | 1 | 3 | 19 | 3 | 4 | 0 | 3 | 29 |
| 0 | o Ja'Quan Newton | 5-12 | 0-1 | 7-8 | 0 | 1 | 1 | 1 | 17 | 3 | 1 | 1 | 2 | 23 |
| 0 | 3 Anthony Lawrence | 3-6 | 1-3 | 0-0 | 0 | 1 | 1 | 1 | 7 | 1 | 0 | 0 | 2 | 12 |
| 1 | 2 James Palmer | 1-2 | 0-1 | 0-0 | 0 | 1 | 1 | 2 | 2 | 1 | 0 | 0 | 0 | 11 |
| 2 | 1 Kamari Murphy | 2-3 | 0-0 | 1-2 | 1 | 3 | 4 | 4 | 5 | 0 | 0 | 0 | 0 | 12 |
| | Team | | | | 2 | 0 | 2 | | | | | | | |
| | Totals | 27-52 | 9-20 | 22-24 | 9 | 24 | 33 | 21 | 85 | 14 | 11 | 5 | 8 | 200 |
| FG % 1st Half: 18-34 52.9% 2nd half: 9-18 50.0% Game: 27-52 51.9% 3FG % 1st Half: 4-11 36.4% 2nd half: 5-9 55.6% Game: 9-20 45.0% FT % 1st Half: 2-2 01.00.0% 2nd half: 20-22 0.99% Game: 22-24 91.7% | | | | | | | | | | | | | | Deadball ebounds 1 |

Officials: Joe DeRosa, Patrick Adams, Kipp Kissinger Technical fouls: Butler-None. Mami-Kamari Murphy. Attendance: 5309 Game 12 of the Ninth Annual Puerto Rico Tip-Off Tournament Championship Game

| Score by periods | 1st | 2nd | Total |
|------------------|-----|-----|-------|
| Butler | 29 | 46 | 75 |
| Miami | 42 | 43 | 85 |

Last FG - BUTLER 2nd-03:31, UM 2nd-06:15. Largest lead - BUTLER None, UM by 19 1st-02:41. BUTLER led for 00:00. UM led for 37:47. Game was tied for 02:13.

| | ln . | Off | 2nd | Fast | |
|--------|-------|-----|--------|-------|-------|
| Points | Paint | T/O | Chance | Break | Bench |
| BUTLER | 28 | 16 | 15 | 2 | 16 |
| UM | 28 | 19 | 13 | 13 | 31 |

Score tied - 2 times.

Official Basketball Box Score - Game Totals -- Final Statistics Northeastern vs Miami 11-27-15 4 p.m. at BankUnited Center | Coral Gables, Fla.

Northeastern 78 • 4-1

| | | | Total | 3-Ptr | | Re | boun | ds | | | | | | | |
|----|-----------------|---|--------|--------|--------|-----|------|-----|----|----|----|----|-----|-----|-----|
| ## | Player | | FG-FGA | FG-FGA | FT-FTA | Off | Def | Tot | PF | TP | Α | TO | Blk | Stl | Min |
| 04 | Walker, David | * | 4-10 | 2-4 | 11-12 | 0 | 2 | 2 | 1 | 21 | 3 | 2 | 0 | 1 | 38 |
| 10 | Williams, T.J. | * | 1-4 | 0-2 | 1-3 | 0 | 0 | 0 | 0 | 3 | 3 | 0 | 0 | 0 | 28 |
| 12 | Ford, Quincy | * | 9-17 | 5-10 | 1-3 | 1 | 5 | 6 | 3 | 24 | 2 | 4 | 0 | 4 | 29 |
| 33 | Stahl, Zach | * | 3-6 | 0-0 | 0-0 | 1 | 4 | 5 | 4 | 6 | 0 | 4 | 1 | 0 | 32 |
| 34 | Abakah, Kwesi | * | 1-4 | 0-0 | 0-0 | 2 | 3 | 5 | 3 | 2 | 1 | 0 | 0 | 0 | 24 |
| 11 | Miller, Jeremy | | 3-5 | 2-2 | 1-1 | 2 | 3 | 5 | 1 | 9 | 0 | 0 | 0 | 0 | 17 |
| 15 | Donnelly, Caleb | | 2-2 | 1-1 | 0-1 | 0 | 0 | 0 | 0 | 5 | 0 | 0 | 0 | 0 | 8 |
| 20 | Begley, Devon | | 2-6 | 2-3 | 2-2 | 1 | 2 | 3 | 2 | 8 | 2 | 2 | 0 | 0 | 24 |
| | Team | | | | | 4 | 3 | 7 | | | | | | | |
| | Totals | | 25-54 | 12-22 | 16-22 | 11 | 22 | 33 | 14 | 78 | 11 | 12 | 1 | 5 | 200 |
| | | | | | | | | | | | | | | | |

FG % 1st Half: 11-26 42.3% 2nd half: 14-28 50.0% Game: 25-54 46.3% Deadball FG % 1st Half: 7-12 58.3% 2nd half: 5-10 50.0% Game: 12-22 54.5% Bebounds FT % 1st Half: 6-8 75.0% 2nd half: 10-14 71.4% Game: 16-22 72.7% 0

Rebounds

Miami 77 • 5-0

| ## | Player | FG-FGA | FG-FGA | FT-FTA | Off | Def | Tot | PF | TP | Α | TO | Blk | StI | Min |
|----|---------------------|--------|--------|--------|-----|-----|-----|----|----|----|----|-----|-----|-----|
| 05 | Davon Reed * | 7-10 | 2-5 | 3-3 | 1 | 6 | 7 | 3 | 19 | 4 | 2 | 1 | 1 | 34 |
| 10 | Sheldon McClellan * | 8-12 | 1-3 | 1-1 | 0 | 1 | 1 | 3 | 18 | 1 | 0 | 0 | 1 | 32 |
| 13 | Angel Rodriguez * | 5-11 | 1-4 | 1-1 | 0 | 0 | 0 | 4 | 12 | 6 | 3 | 0 | 1 | 32 |
| 23 | Tonye Jekiri * | 4-8 | 0-0 | 0-1 | 2 | 10 | 12 | 2 | 8 | 2 | 2 | 5 | 0 | 37 |
| 33 | Ivan CruzUceda * | 1-3 | 1-3 | 0-0 | 0 | 0 | 0 | 1 | 3 | 1 | 0 | 0 | 0 | 14 |
| 00 | Ja'Quan Newton | 5-7 | 1-1 | 2-3 | 1 | 1 | 2 | 4 | 13 | 1 | 2 | 0 | 1 | 20 |
| 03 | Anthony Lawrence | 0-1 | 0-0 | 0-0 | 1 | 0 | 1 | 1 | 0 | 0 | 0 | 0 | 0 | 5 |
| 12 | James Palmer | 1-5 | 0-1 | 0-0 | 0 | 0 | 0 | 0 | 2 | 1 | 0 | 0 | 0 | 9 |
| 21 | Kamari Murphy | 1-2 | 0-0 | 0-0 | 1 | 5 | 6 | 3 | 2 | 0 | 2 | 1 | 0 | 17 |
| | Team | | | | 0 | 1 | 1 | | | | | | | |
| | Totals | 32-59 | 6-17 | 7-9 | 6 | 24 | 30 | 21 | 77 | 16 | 11 | 7 | 4 | 200 |

Total 3-Ptr

FG % 1st Half: 13-29 44.8% 2nd half: 19-30 63.3% Game: 32-59 54.2% Deadball 3FG % 1st Half: 1.8 12.5% 2nd half: 5-9 55.6% Game: 6-17 35.3% Rebounds FT % 1st Half: 3-4 75.0% 2nd half: 4-5 80.0% Game: 7-9 77.8% 1

Officials: Brian Dorsey, Les Jones, Bill McCarthy Technical fouls: Northeastern-None. Miami-None.

| Score by periods | 1st | 2nd | Total |
|------------------|-----|-----|-------|
| Northeastern | 35 | 43 | 78 |
| Miami | 30 | 47 | 77 |

Last FG - NU 2nd-00:00, UM 2nd-00:18. Largest lead - NU by 13 1st-07:09, UM by 7 2nd-04:23. NU led for 31:54. UM led for 06:00. Game was tied for 02:06 | Points | Paint | Ti/O | Chance | Break | Bench | NU | 18 | 15 | 9 | 0 | 22 | UM | 50 | 10 | 7 | 10 | 17 |

Score tied - 2 times.

Official Basketball Box Score -- Game Totals -- Final Statistics
Miami vs Nebraska
12/01/15 8:05 p.m. at Pinnacle Bank Arena (Lincoln, Neb.)

Miami 77 • 6-1

| | | | Total | 3-Ptr | | Rel | boun | ds | | | | | | | |
|----|--|---|--------|---------------------|--------|------------|------|----------------|-----|-------|-------------|-----|----------------|-----|----------------------|
| ## | Player | | FG-FGA | FG-FGA | FT-FTA | Off | Def | Tot | PF | TP | Α | ТО | Blk | Stl | Min |
| 21 | Kamari Murphy | f | 5-6 | 0-0 | 0-0 | 1 | 4 | 5 | 4 | 10 | 0 | 2 | 1 | 0 | 29 |
| 23 | Tonye Jekiri | С | 2-8 | 0-1 | 3-3 | 2 | 8 | 10 | 3 | 7 | 2 | 2 | 2 | 0 | 39 |
| 05 | Davon Reed | g | 1-10 | 1-6 | 5-6 | 1 | 3 | 4 | 2 | 8 | 0 | - 1 | 0 | 0 | 32 |
| 10 | Sheldon McClellan | g | 3-8 | 1-2 | 7-9 | 2 | 2 | 4 | 2 | 14 | 0 | 2 | 0 | 1 | 43 |
| 13 | Angel Rodriguez | g | 5-11 | 2-5 | 3-4 | 0 | 4 | 4 | - 1 | 15 | 4 | 4 | 1 | 3 | 36 |
| 00 | Ja'Quan Newton | | 3-6 | 0-2 | 4-5 | 0 | 2 | 2 | 1 | 10 | 2 | 2 | 0 | 0 | 20 |
| 03 | Anthony Lawrence | | 5-7 | 2-3 | 1-1 | 2 | 5 | 7 | - 1 | 13 | 0 | 0 | 0 | 0 | 14 |
| 12 | James Palmer | | 0-0 | 0-0 | 0-0 | 0 | 0 | 0 | - 1 | 0 | 0 | 0 | 0 | 0 | 3 |
| 33 | Ivan CruzUceda | | 0-2 | 0-2 | 0-0 | 1 | 1 | 2 | - 1 | 0 | 0 | 1 | 0 | 0 | 9 |
| | Team | | | | | 3 | 0 | 3 | | | | | | | |
| | Totals | | 24-58 | 6-21 | 23-28 | 12 | 29 | 41 | 16 | 77 | 8 | 14 | 4 | 4 | 225 |
| | FG % 1st Half: 13-30 43.3% FG % 1st Half: 3-8 37.5% | | | -21 42.1 -9 22.1 | | 2-7 1-4 | | 28.69 25.09 | | Game: | 24-5 6-2 | | 41.4% 28.6% | | Deadball debounds |

Nebraska 72 • 5-3

| | | | lotal | 3-Ptr | | Re | boun | ds | | | | | | | |
|----|----------------------------|----|-------------|---------|--------|-----|------|------|----|-------|-----|----|-------|-----|----------|
| ## | Player | | FG-FGA | FG-FGA | FT-FTA | Off | Def | Tot | PF | TP | Α | TO | Blk | Stl | Min |
| 24 | Hammond, Jake | f | 0-3 | 0-0 | 0-0 | 1 | 2 | 3 | 4 | 0 | 1 | 1 | 4 | 0 | 22 |
| 31 | Shields, Shavon | f | 11-25 | 2-5 | 4-6 | 2 | 3 | 5 | 4 | 28 | 2 | 4 | 0 | 2 | 40- |
| 00 | Webster, Tai | g | 4-11 | 1-2 | 0-0 | 0 | 5 | 5 | 5 | 9 | 4 | 2 | 0 | 1 | 30 |
| 03 | White III, Andrew | g | 4-8 | 1-4 | 4-4 | 2 | 4 | 6 | 2 | 13 | 0 | 2 | 0 | 2 | 39 |
| 32 | Parker, Benny | g | 2-5 | 2-3 | 0-0 | 0 | 4 | 4 | 1 | 6 | 1 | 1 | 0 | 1 | 34 |
| 05 | Watson Jr., Glynn | | 4-9 | 2-3 | 1-2 | 1 | 3 | 4 | 2 | 11 | 1 | 0 | 0 | 0 | 20 |
| 10 | McVeigh, Jack | | 1-1 | 1-1 | 0-0 | 0 | 2 | 2 | 1 | 3 | 1 | 1 | 0 | 1 | 17 |
| 12 | Jacobson, Michael | | 0-1 | 0-0 | 0-0 | 0 | 0 | 0 | 0 | 0 | 0 | 0 | 0 | 0 | 3 |
| 30 | Morrow Jr., Ed | | 1-1 | 0-0 | 0-0 | 2 | 2 | 4 | 3 | 2 | 0 | 0 | 0 | 0 | 20 |
| | Team | | | | | 1 | 0 | 1 | | | | 1 | | | |
| | Totals | | 27-64 | 9-18 | 9-12 | 9 | 25 | 34 | 22 | 72 | 10 | 12 | 4 | 7 | 225 |
| | FG % 1st Half: 14-28 50.0% | 21 | nd half: 13 | -30 43. | 3% OT: | 0-6 | | 0.09 | 6 | Game: | 27- | 64 | 42.2% | 5 1 | Deadball |

Officials: Bo Boroski, John Higgins, Terry Oglesby Technical fouls: Miami-None. Nebraska-None. Attendance: 15646 ACC / Big Ten Challenge

| Score by periods | 1st | 2nd | ОТ | Total |
|------------------|-----|-----|----|-------|
| Miami | 37 | 31 | 9 | 77 |
| Nebraska | 36 | 32 | 4 | 72 |

Last FG - UM OT-01:33, NEB 2nd-00:15. Largest lead - UM by 9 1st-14:45, NEB by 3 1st-10:35. UM led for 34:22. NEB led for 03:59. Game was tied for 06:39.

| Points | In Paint | Off T/O | 2nd Chance | Fast Break | Bench |
|--------|-------------|------------|---------------|---------------|-------|
| UM | 26 | 11 | 10 | 4 | 23 |
| NEB | 28 | 19 | 11 | 6 | 16 |

Score tied - 10 times. Lead changed - 14 times.

Official Basketball Box Score -- Game Totals -- Final Statistics Charlotte vs Miami 12-05-15 4 p.m. at BankUnited Center | Coral Gables, Fla.

Charlotte 60 • 1-7

| | | | rotai | 3-Ptf | | . Re | boun | us . | | | | | | | |
|----|-------------------|---|--------|--------|--------|------|------|------|----|----|----|----|-----|-----|-----|
| ## | Player | | FG-FGA | FG-FGA | FT-FTA | Off | Def | Tot | PF | TP | Α | TO | Blk | StI | Min |
| 02 | WHITE, Andrien | * | 2-9 | 1-4 | 1-2 | 0 | 3 | 3 | 4 | 6 | 1 | 1 | 0 | 0 | 19 |
| 03 | DAVIS, Jon | * | 1-4 | 0-2 | 0-0 | 1 | 1 | 2 | 1 | 2 | 5 | 0 | 0 | 1 | 22 |
| 15 | VANHOOK, Anthony | * | 5-10 | 0-1 | 0-0 | 1 | 1 | 2 | 4 | 10 | 0 | 0 | 0 | 1 | 27 |
| 22 | SULLIVAN, Bernard | * | 1-8 | 0-0 | 3-4 | 5 | 7 | 12 | 3 | 5 | 2 | 0 | 1 | 0 | 24 |
| 50 | UCHEBO, Joseph | * | 6-13 | 0-0 | 0-1 | 2 | 7 | 9 | 3 | 12 | 1 | 1 | 0 | 3 | 25 |
| 00 | CAMIDGE, Ridell | | 0-3 | 0-2 | 0-0 | 0 | 0 | 0 | 1 | 0 | 2 | 2 | 0 | 0 | 18 |
| 01 | OGBUEZE, Braxton | | 2-9 | 1-6 | 0-0 | 0 | 1 | 1 | 1 | 5 | 0 | 0 | 0 | 0 | 24 |
| 10 | SCOTT, Curran | | 2-5 | 0-2 | 5-8 | 0 | 1 | 1 | 1 | 9 | 2 | 1 | 0 | 0 | 27 |
| 20 | BLAKLEY, Cameron | | 0-0 | 0-0 | 0-0 | 0 | 0 | 0 | 0 | 0 | 0 | 0 | 0 | 0 | 2 |
| 31 | GRICIUNAS, Benas | | 4-6 | 1-1 | 2-2 | 0 | 0 | 0 | 1 | 11 | 0 | 0 | 0 | 0 | 12 |
| | Team | | | | | 0 | 2 | 2 | | | | | | | |
| | Totals | | 23-67 | 3-18 | 11-17 | 9 | 23 | 32 | 19 | 60 | 13 | 5 | 1 | 5 | 200 |
| | | | | | | | | | | | | | | | |

FG % 1st Half. 7-35 20.0% 2nd half: 16-32 50.0% Game: 23-67 34.3% 3FG % 1st Half. 1-10 10.0% 2nd half: 2-8 25.0% Game: 3-18 16.7% FT % 1st Half. 6-9 66.7% 2nd half: 5-8 62.5% Game: 11-17 64.7%

Miami 88 • 7-1

| | | lotal | 3-Ptr | | Re | boun | ds | | | | | | | |
|----|-------------------|--------|--------|--------|-----|------|-----|----|----|-----|-----|-----|-----|-----|
| ## | Player | FG-FGA | FG-FGA | FT-FTA | Off | Def | Tot | PF | TP | Α | TO | Blk | StI | Min |
| 00 | Ja'Quan Newton * | 2-5 | 1-2 | 9-10 | 0 | 4 | 4 | 1 | 14 | 6 | 1 | 0 | 0 | 26 |
| 05 | Davon Reed * | 4-5 | 0-0 | 4-4 | 0 | 5 | 5 | 3 | 12 | 2 | 2 | 0 | 0 | 17 |
| 13 | Angel Rodriguez * | 2-6 | 1-4 | 3-3 | 0 | 1 | 1 | 0 | 8 | 1 | 2 | 0 | 1 | 21 |
| 21 | Kamari Murphy * | 4-8 | 0-0 | 3-4 | 1 | 6 | 7 | 1 | 11 | 1 | 0 | 2 | 1 | 22 |
| 23 | Tonye Jekiri * | 4-6 | 0-0 | 0-1 | 0 | 10 | 10 | 2 | 8 | 0 | 0 | 0 | 0 | 18 |
| 03 | Anthony Lawrence | 4-5 | 1-2 | 0-0 | 1 | 0 | 1 | 1 | 9 | 1 | 0 | 0 | 0 | 15 |
| 10 | Sheldon McClellan | 2-4 | 1-1 | 3-4 | 1 | - 1 | 2 | 2 | 8 | 5 | 3 | 0 | 0 | 21 |
| 12 | James Palmer | 3-8 | 0-1 | 1-1 | 0 | 3 | 3 | 0 | 7 | 1 | 2 | 1 | 1 | 26 |
| 15 | Ebuka Izundu | 0-1 | 0-0 | 0-0 | 0 | 0 | 0 | 3 | 0 | - 1 | - 1 | 0 | 0 | 6 |
| 20 | Mike Robinson | 0-1 | 0-0 | 0-0 | 0 | 0 | 0 | 0 | 0 | 0 | 0 | 0 | 0 | 2 |
| 33 | Ivan CruzUceda | 4-5 | 3-4 | 0-0 | 0 | 6 | 6 | 3 | 11 | 1 | 1 | 0 | 0 | 24 |
| 35 | Chris Stowell | 0-0 | 0-0 | 0-0 | 0 | 1 | 1 | 1 | 0 | 0 | 0 | 0 | 0 | 2 |
| | Team | | | | 1 | 0 | 1 | | | | | | | |
| | Totals | 29-54 | 7-14 | 23-27 | 4 | 37 | 41 | 17 | 88 | 19 | 12 | 3 | 3 | 200 |

FG % 1st Half: 15-29 51.7% 2nd half: 14-25 56.0% Game: 29-54 53.7% 3FG % 1st Half: 5-10 50.0% 2nd half: 2-4 50.0% Game: 7-14 50.0% FT % 1st Half: 11-12 91.7% 2nd half: 12-15 80.0% Game: 23-27 85.2%

27 85.2% 2

Officials: Bryan Kersey, Tim Nestor, Keith Kimble Technical fouls: Charlotte-None. Miami-None. Attendance: 6735

| Score by periods | 1st | 2nd | Total |
|------------------|-----|-----|-------|
| Charlotte | 21 | 39 | 60 |
| Miami | 46 | 42 | 88 |

Last FG - CHA 2nd-00:51, UM 2nd-01:01. Largest lead - CHA None, UM by 36 2nd-08:50. CHA led for 00:00. UM led for 39:06. Game was tied for 00:54.
 Points
 Paint
 T/O
 Chance
 Break
 Be

 CHA
 34
 10
 5
 6
 2

 UM
 24
 8
 7
 8
 3

Score tied - 0 times. Lead changed - 0 times. Official Basketball Box Score -- Game Totals -- Final Statistics Florida vs Miami 12-08-15 7:02 p.m. at BankUnited Center | Coral Gables, Fla.

Florida 55 • 6-2

| | | Total | 3-Ptr | | Re | boun | ds | | | | | | | |
|----|------------------------|--------|--------|--------|-----|------|-----|----|----|---|----|-----|-----|-----|
| ## | Player | FG-FGA | FG-FGA | FT-FTA | Off | Def | Tot | PF | TP | Α | TO | Blk | StI | Min |
| 00 | Hill, Kasey * | 1-7 | 0-3 | 2-3 | 0 | 0 | 0 | 5 | 4 | 1 | 3 | 0 | 1 | 21 |
| 03 | Robinson, Devin * | 5-10 | 0-1 | 1-1 | 1 | 5 | 6 | 3 | 11 | 2 | 0 | 0 | 0 | 30 |
| 04 | Allen, KeVaughn | 2-7 | 0-1 | 0-0 | 0 | 2 | 2 | 1 | 4 | 0 | 0 | 0 | 0 | 21 |
| 10 | Finney-Smith, Dorian * | 4-7 | 1-2 | 3-8 | 1 | 5 | 6 | 2 | 12 | 0 | 2 | 0 | 0 | 34 |
| 15 | Egbunu, John | 5-10 | 0-0 | 4-4 | 2 | 3 | 5 | 4 | 14 | 0 | 2 | 0 | 1 | 30 |
| 01 | Walker, DeVon | 0-0 | 0-0 | 0-0 | 1 | 0 | 1 | 0 | 0 | 0 | 1 | 0 | 1 | 8 |
| 02 | Francis-Ramirez, B. | 2-7 | 0-2 | 0-0 | 0 | 1 | 1 | 2 | 4 | 1 | 0 | 0 | 0 | 18 |
| 11 | Chiozza, Chris | 1-4 | 0-2 | 0-0 | 0 | 2 | 2 | 5 | 2 | 3 | 2 | 0 | 1 | 20 |
| 13 | Hayes, Kevarrius | 1-2 | 0-0 | 0-0 | 1 | 1 | 2 | 0 | 2 | 0 | 0 | 1 | 0 | 10 |
| 24 | Leon, Justin | 1-3 | 0-1 | 0-0 | 2 | 1 | 3 | 1 | 2 | 0 | 0 | 0 | 1 | 7 |
| 32 | Rimmer, Schuyler | 0-0 | 0-0 | 0-0 | 0 | 1 | 1 | 0 | 0 | 0 | 0 | 0 | 0 | 1 |
| | Team | | | | 1 | 1 | 2 | | | | | | | |
| | Totals | 22-57 | 1-12 | 10-16 | 9 | 22 | 31 | 23 | 55 | 7 | 10 | 1 | 5 | 200 |

FG % 1st Half: 9-25 36.0% 2nd half: 13-32 40.6% Game: 22-57 38.6% Deadba 3FG % Ist Half: 1-6 16.7% 2nd half: 0-6 0.0% Game: 1-12 8.3% Rebounce FT % 1st Half: 5-7 71.4% 2nd half: 5-9 5.5% Game: 1-10-16 82.5% 1

Miami 66 • 8-1

| | | IUlai | J=1- ti | | 176 | Douil | uo . | | | | | | | |
|----|---------------------|--------|---------|--------|-----|-------|------|----|----|---|----|-----|-----|-----|
| ## | Player | FG-FGA | FG-FGA | FT-FTA | Off | Def | Tot | PF | TP | Α | TO | Blk | StI | Min |
| 05 | Davon Reed * | 2-8 | 1-4 | 0-0 | 0 | 4 | 4 | 2 | 5 | 0 | 2 | 2 | 3 | 27 |
| 10 | Sheldon McClellan * | 7-12 | 3-4 | 7-8 | 1 | 4 | 5 | 0 | 24 | 1 | 1 | 0 | 1 | 37 |
| 13 | Angel Rodriguez * | 5-8 | 3-5 | 4-4 | 0 | 3 | 3 | 3 | 17 | 2 | 2 | 0 | 3 | 29 |
| 21 | Kamari Murphy * | 3-7 | 0-1 | 2-4 | 2 | 4 | 6 | 4 | 8 | 1 | 1 | 1 | 0 | 34 |
| 23 | Tonye Jekiri * | 3-4 | 0-0 | 3-4 | 5 | 4 | 9 | 3 | 9 | 1 | 3 | 3 | 0 | 27 |
| 00 | Ja'Quan Newton | 0-2 | 0-0 | 3-4 | 0 | 1 | 1 | 1 | 3 | 3 | 3 | 0 | 0 | 19 |
| 12 | James Palmer | 0-3 | 0-1 | 0-0 | 1 | 0 | 1 | 0 | 0 | 1 | 0 | 0 | 0 | 10 |
| 15 | Ebuka Izundu | 0-3 | 0-0 | 0-0 | 1 | 0 | 1 | 1 | 0 | 0 | 0 | 0 | 0 | 4 |
| 33 | Ivan CruzUceda | 0-4 | 0-2 | 0-0 | 0 | 3 | 3 | 3 | 0 | 0 | 1 | 0 | 0 | 13 |
| | Team | | | | 1 | 8 | 9 | | | | 1 | | | |
| | Totals | 20-51 | 7-17 | 19-24 | 11 | 31 | 42 | 17 | 66 | 9 | 14 | 6 | 7 | 200 |
| | | | | | | | | | | | | | | |

FG % 1st Half: 13-34 38.2% 2nd half: 7-17 41.2% Game: 20-51 39.2% 3FG % 1st Half: 4-11 36.4% 2nd half: 3-6 50.0% Game: 7-17 41.2% FT % 1st Half: 3-4 75.0% 2nd half: 16-20 80.0% Game: 19-24 79.2%

Officials: Roger Ayers, Les Jones, Patrick Adams Technical fouls: Florida-None. Miami-None. Attendance: 7972

| Score by periods | 1st | 2nd | Total |
|------------------|-----|-----|-------|
| Florida | 24 | 31 | 55 |
| Miami | 33 | 33 | 66 |

Last FG - UF 2nd-00:16, UM 2nd-06:37. Largest lead - UF by 1 1st-16:45, UM by 15 2nd-01:52. UF led for 00:13. UM led for 39:29. Game was tied for 00:18.

| Points | In Paint | Off T/O | 2nd Chance | Fast Break | Bench |
|--------|-------------|------------|---------------|---------------|-------|
| UF | 32 | 11 | 9 | 6 | 10 |
| UM | 22 | 10 | 11 | | 3 |

Score tied - 0 times. Lead changed - 2 times. Official Basketball Box Score -- Game Totals -- Final Statistics

Co. of Charleston vs Miami

12-19-15 2 p.m. at BankUnited Center | Coral Gables, Fia.

Co. of Charleston 63 • 7-

| | | | Total | 3-Ptr | | Re | boun | ds | | | | | | | |
|---|---------------------------------------|-----|-----------|---------|--------|-----|-------|-----|------|----|----|----|-----|-----|----------|
| # | # Player | | FG-FGA | FG-FGA | FT-FTA | Off | Def | Tot | PF | TP | Α | TO | Blk | Stl | Min |
| 0 | 5 Brantley, Jarrell | f | 4-10 | 0-2 | 5-7 | 4 | 7 | 11 | 4 | 13 | 1 | 2 | 0 | 1 | 30 |
| 2 | 3 Harris, Nick | f | 2-4 | 0-0 | 1-2 | 0 | 2 | 2 | 5 | 5 | 1 | 1 | 0 | 1 | 18 |
| 0 | 3 Hulsey, Payton | g | 2-2 | 0-0 | 0-0 | 3 | 2 | 5 | 4 | 4 | 3 | 2 | 0 | 0 | 20 |
| 1 | 2 Johnson, Cameron | g | 0-4 | 0-1 | 0-0 | 1 | 2 | 3 | 3 | 0 | 1 | 4 | 0 | 1 | 21 |
| 2 | 4 Barry, Canyon | g | 8-20 | 2-6 | 2-4 | 0 | 1 | 1 | 1 | 20 | 0 | 2 | 0 | 3 | 38 |
| 0 | o Gilmore, Donovan | | 1-3 | 0-0 | 0-0 | 1 | 2 | 3 | 1 | 2 | 0 | 0 | 0 | 0 | 6 |
| 1 | Bailey, Evan | | 0-2 | 0-0 | 0-0 | 0 | 0 | 0 | 2 | 0 | 0 | 1 | 0 | 1 | 13 |
| 1 | 5 O'Donohue, Terrance | | 0-2 | 0-0 | 0-0 | 0 | 1 | 1 | 1 | 0 | 0 | 1 | 0 | 0 | 10 |
| 2 | Pointer, Marquise | | 4-10 | 2-4 | 1-1 | 0 | 1 | 1 | 0 | 11 | 6 | 3 | 0 | 5 | 29 |
| 4 | 4 Bourne, James | | 3-4 | 0-0 | 2-3 | 1 | 0 | 1 | 4 | 8 | 0 | 1 | 0 | 1 | 15 |
| | Team | | | | | 0 | 4 | 4 | | | | | | | |
| | Totals | | 24-61 | 4-13 | 11-17 | 10 | 22 | 32 | 25 | 63 | 12 | 17 | 0 | 13 | 200 |
| | | | | -34 38. | | | 24-61 | | 9.3% | | | | | | Deadball |
| | | | | -6 16. | | | 4-13 | | 0.8% | | | | | F | Rebounds |
| | FT % 1st Half: 7-10 70.0% 2 | 2no | d half: 4 | -7 57. | 1% Gar | me: | 11-17 | 6 | 4.7% | | | | | | 1 |

Miami 85 • 9-1

| | | | Total | 3-Ptr | | Re | boun | ds | | | | | | | |
|----|-------------------|---|--------|--------|--------|-----|------|-----|----|----|----|----|-----|-----|-----|
| ## | Player | | FG-FGA | FG-FGA | FT-FTA | Off | Def | Tot | PF | TP | Α | TO | Blk | Stl | Min |
| 21 | Kamari Murphy | f | 2-6 | 0-1 | 0-0 | 0 | 6 | 6 | 2 | 4 | 0 | 2 | 3 | 0 | 22 |
| 23 | Tonye Jekiri | С | 5-6 | 0-0 | 0-0 | 3 | 5 | 8 | 3 | 10 | 2 | 1 | 0 | 1 | 25 |
| 05 | Davon Reed | g | 2-5 | 2-4 | 3-4 | 0 | 0 | 0 | 2 | 9 | 1 | 0 | 0 | 0 | 21 |
| 10 | Sheldon McClellan | g | 4-9 | 0-3 | 6-7 | 0 | 3 | 3 | 1 | 14 | 1 | 1 | 0 | 1 | 28 |
| 13 | Angel Rodriguez | g | 3-8 | 1-4 | 2-4 | 0 | 2 | 2 | 2 | 9 | 5 | 5 | 0 | 0 | 25 |
| 00 | Ja'Quan Newton | | 6-8 | 1-2 | 7-9 | 1 | 6 | 7 | 1 | 20 | 2 | 3 | 0 | 4 | 23 |
| 03 | Anthony Lawrence | | 4-4 | 3-3 | 0-0 | 0 | 2 | 2 | 4 | 11 | 1 | 1 | 0 | 2 | 16 |
| 12 | James Palmer | | 2-4 | 0-2 | 0-2 | 0 | 2 | 2 | 0 | 4 | 1 | 2 | 0 | 1 | 19 |
| 15 | Ebuka Izundu | | 0-0 | 0-0 | 1-2 | 0 | 0 | 0 | 1 | 1 | 0 | 0 | 0 | 0 | 3 |
| 20 | Mike Robinson | | 0-0 | 0-0 | 0-0 | 0 | 0 | 0 | 0 | 0 | 0 | 0 | 0 | 0 | 1 |
| 33 | Ivan CruzUceda | | 1-2 | 1-2 | 0-0 | 1 | 2 | 3 | 4 | 3 | 1 | 2 | 0 | 2 | 16 |
| 35 | Chris Stowell | | 0-0 | 0-0 | 0-0 | 0 | 1 | 1 | 0 | 0 | 0 | 0 | 0 | 0 | 1 |
| | Team | | | | | 0 | 3 | 3 | | | | | | | |
| | Totals | | 29-52 | 8-21 | 19-28 | 5 | 32 | 37 | 20 | 85 | 14 | 17 | 3 | 11 | 200 |

FG % 1st Half: 14-28 50.0% 2nd half: 15-24 62.5% Game: 29-52 55.8% 3FG % 1st Half: 3-11 27.3% 2nd half: 5-10 50.0% Game: 8-21 38.1% FT % 1st Half: 10-14 71.4% 2nd half: 9-14 64.3% Game: 19-28 67.9%

Officials: Tim Comer, Tim Ebersole, Jerry Heater Technical fouls: Co. of Charleston-None. Miami-None Attendance: 6956

| Score by periods | 1st | 2nd | Total |
|-------------------|-----|-----|-------|
| Co. of Charleston | 32 | 31 | 63 |
| Miami | 41 | 44 | 85 |

Last FG - COFC 2nd-01:13, UM 2nd-01:28. Largest lead - COFC by 1 1st-19:18, UM by 28 2nd-03:55. COFC led for 00:39. UM led for 38:54. Game was tied for 00:27. In Off 2nd Fast
tts Paint T/O Chance Break Bench
FC 34 9 10 2 21
29 10 0 30

Score tied - 0 times. Lead changed - 2 times.

Official Basketball Box Score -- Game Totals -- Final Statistics
Miami vs La Salle

12-22-15 5:06 pm at Philadelphia. Pa. (The Palestra)

Rebounds

Total 3-Ptr

Miami 95 • 10-1

| ## | Player | | FG-FGA | FG-FGA | FT-FTA | Off | Def | Tot | PF | TP | Α | TO | Blk | StI | Min |
|----|---------------------------|-------|-----------|---------|---------|-------|-------|-----|-------|----|----|----|-----|-----|----------|
| 21 | Kamari Murphy | f | 3-6 | 0-0 | 0-0 | 2 | 8 | 10 | 2 | 6 | 1 | 0 | 1 | 0 | 25 |
| 23 | Tonye Jekiri | С | 4-4 | 0-0 | 2-3 | 3 | 11 | 14 | 3 | 10 | 0 | 2 | 1 | 0 | 21 |
| 05 | Davon Reed | g | 2-5 | 0-2 | 3-4 | 0 | 6 | 6 | 2 | 7 | 2 | 0 | 1 | 0 | 21 |
| 10 | Sheldon McClellan | g | 5-8 | 2-3 | 2-2 | 1 | 1 | 2 | 1 | 14 | 6 | 0 | 0 | 1 | 26 |
| 13 | Angel Rodriguez | g | 2-8 | 0-3 | 7-8 | 1 | 0 | 1 | 2 | 11 | 1 | 1 | 0 | 0 | 19 |
| 00 | Ja'Quan Newton | | 5-10 | 0-0 | 0-1 | 0 | 2 | 2 | 0 | 10 | 3 | 1 | 0 | 1 | 21 |
| 03 | Anthony Lawrence | | 1-4 | 0-2 | 0-0 | 1 | 1 | 2 | 1 | 2 | 3 | 0 | 0 | 0 | 14 |
| 12 | James Palmer | | 1-6 | 1-3 | 3-4 | 1 | 1 | 2 | 3 | 6 | 1 | 2 | 0 | 1 | 22 |
| 15 | Ebuka Izundu | | 3-3 | 0-0 | 0-0 | 2 | 2 | 4 | 1 | 6 | 0 | 1 | 0 | 0 | 9 |
| 20 | Mike Robinson | | 1-2 | 1-2 | 0-0 | 0 | 0 | 0 | 0 | 3 | 0 | 0 | 0 | 0 | 2 |
| 33 | Ivan CruzUceda | | 7-8 | 4-5 | 2-2 | 1 | 5 | 6 | 3 | 20 | 0 | 1 | 0 | 0 | 18 |
| 35 | Chris Stowell | | 0-0 | 0-0 | 0-0 | 0 | 1 | 1 | 0 | 0 | 0 | 0 | 0 | 0 | 2 |
| | Team | | | | | 0 | 1 | 1 | | | | | | | |
| | Totals | | 34-64 | 8-20 | 19-24 | 12 | 39 | 51 | 18 | 95 | 17 | 8 | 3 | 3 | 200 |
| | EC % 1st Half: 15 20 50.0 | 0/ 2n | d balf 10 | 24 55 0 | 10/ Cor | mo: ' | 24 64 | - | 2 10/ | | | | | | Soodboll |

La Salle 49 • 4-5

| | | | Lotal | 3-Ptr | | Re | boun | ds . | | | | | | | |
|----|--------------------|---|--------|--------|--------|-----|------|------|----|----|----|-----|-----|-----|-----|
| ## | Player | | FG-FGA | FG-FGA | FT-FTA | Off | Def | Tot | PF | TP | Α | TO | Blk | StI | Min |
| 05 | WASHINGTON, Tony | f | 4-6 | 0-0 | 0-0 | 1 | 9 | 10 | 4 | 8 | 0 | 0 | 1 | 0 | 37 |
| 01 | SHULER, Johnnie | g | 2-15 | 1-8 | 4-5 | 0 | 5 | 5 | 3 | 9 | 5 | - 1 | 0 | 1 | 40 |
| 02 | STUKES, Amar | g | 2-5 | 0-0 | 0-2 | 0 | 0 | 0 | 4 | 4 | 2 | 1 | 0 | 0 | 18 |
| 03 | ROBERTS, Cleon | g | 1-7 | 1-4 | 3-5 | 1 | 0 | 1 | 4 | 6 | 1 | 2 | 0 | 1 | 36 |
| 21 | PRICE, Jordan | g | 2-11 | 1-4 | 1-4 | 0 | 4 | 4 | 1 | 6 | 2 | 2 | 0 | 0 | 30 |
| 12 | SAKHNIUK, Yevgen | | 3-5 | 1-2 | 1-3 | 0 | 0 | 0 | 1 | 8 | 1 | - 1 | 0 | 0 | 15 |
| 14 | HARRIS, Karl | | 0-1 | 0-1 | 0-0 | 0 | 0 | 0 | 0 | 0 | 0 | 0 | 0 | 0 | 4 |
| 23 | MAJSTOROVIC, Dusan | | 0-1 | 0-1 | 0-0 | 0 | 1 | 1 | 0 | 0 | 0 | 0 | 0 | 0 | 4 |
| 35 | BROWN, Rohan | | 3-6 | 2-4 | 0-0 | 0 | 0 | 0 | 3 | 8 | 0 | 0 | 1 | 0 | 16 |
| | Team | | | | | 2 | 1 | 3 | | | | 1 | | | |
| | Totals | | 17-57 | 6-24 | 9-19 | 4 | 20 | 24 | 20 | 49 | 11 | 8 | 2 | 2 | 200 |
| | | | | | | | | | | | | | | | |

FG % 1st Half: 2-10 20.0% 2nd half: 4-14 28.6% Game: 6-24 25.0% FT % 1st Half: 6-11 54.5% 2nd half: 3-8 37.5% Game: 9-19 47.4%

Officials: Tim Kelly, Ray Perone, Ron Tyburski Technical fouls: Miami-None. La Salle-None. Attendance: 3582

| Score by periods | 1st | 2nd | Total |
|------------------|-----|-----|-------|
| Miami | 40 | 55 | 95 |
| I a Salle | 22 | 27 | 49 |

Last FG - UM 2nd-01:05, LAS 2nd-01:27. Largest lead - UM by 46 2nd-01:05, LAS None. UM led for 38:27. LAS led for 00:00. Game was tied for 01:33.

| Points UM LAS | In Paint 50 20 | Off T/O 10 8 | 2nd Chance 13 2 | Fast Break 4 2 | Bench 47 16 |
|---------------------|-------------------------|-----------------------|--------------------------|-------------------------|-------------------|
|---------------------|-------------------------|-----------------------|--------------------------|-------------------------|-------------------|

Score tied - 0 times. Lead changed - 0 times.

Official Basketball Box Score -- Game Totals -- Final Statistics Princeton vs Miami 12-29-15 7:02 p.m. at BankUnited Center | Coral Gables, Fla.

Princeton 64 • 7-4

| | | Total | 3-Ptf | | Rei | boun | us . | | | | | | | |
|----|------------------|--------|--------|--------|-----|------|------|----|----|---|----|-----|-----|-----|
| ## | Player | FG-FGA | FG-FGA | FT-FTA | Off | Def | Tot | PF | TP | Α | TO | Blk | Stl | Min |
| 10 | Weisz, Spencer f | 4-9 | 1-6 | 1-1 | 1 | 5 | 6 | 4 | 10 | 2 | 0 | 0 | 0 | 37 |
| 21 | Caruso, Henry f | 4-8 | 0-3 | 6-8 | 2 | 2 | 4 | 0 | 14 | 1 | 1 | 0 | 3 | 37 |
| 25 | Cook, Steven f | 2-7 | 0-2 | 2-2 | 1 | 1 | 2 | 2 | 6 | 1 | 1 | 1 | 2 | 30 |
| 31 | Miller, Pete f | 1-8 | 0-0 | 0-2 | 2 | 2 | 4 | 0 | 2 | 0 | 0 | 2 | 0 | 20 |
| 05 | Bell, Amir g | 7-14 | 3-5 | 0-0 | 2 | 3 | 5 | 3 | 17 | 0 | 1 | 0 | 0 | 33 |
| 03 | Cannady, Devin | 4-6 | 2-3 | 3-4 | 0 | 0 | 0 | 3 | 13 | 1 | 2 | 0 | 2 | 20 |
| 12 | Stephens, Myles | 0-2 | 0-0 | 0-0 | 0 | 1 | 1 | 0 | 0 | 0 | 0 | 0 | 0 | 5 |
| 20 | Forbes, Jackson | 0-1 | 0-1 | 0-0 | 0 | 0 | 0 | 1 | 0 | 0 | 1 | 0 | 0 | 2 |
| 35 | Brennan, Alec | 1-4 | 0-0 | 0-0 | 0 | 2 | 2 | 2 | 2 | 0 | 1 | 0 | 1 | 16 |
| | Team | | | | 2 | 1 | 3 | | | | 1 | | | |
| | Totals | 23-59 | 6-20 | 12-17 | 10 | 17 | 27 | 15 | 64 | 5 | 8 | 3 | 8 | 200 |
| | | | | | | | | | | | | | | |

FG % 1st Half: 11-28 39.3% 2nd half: 12-31 38.7% Game: 23-59 39.0% FG % 1st Half: 2-6 33.3% 2nd half: 4-14 28.6% Game: 6-20 30.0% FT % 1st Half: 6-8 75.0% 2nd half: 6-9 66.7% Game: 12-17 70.6%

Miami 76 • 11-1

| | | rotai | 3-Ptf | | Re | Doun | us | | | | | | | |
|----|---------------------|--------|--------|--------|-----|------|-----|----|----|----|-----|-----|-----|-----|
| ## | Player | FG-FGA | FG-FGA | FT-FTA | Off | Def | Tot | PF | TP | Α | TO | Blk | Stl | Min |
| 21 | Kamari Murphy f | 5-7 | 0-1 | 0-0 | 1 | 4 | 5 | 0 | 10 | 1 | 1 | 2 | 0 | 30 |
| 23 | Tonye Jekiri c | 3-5 | 0-0 | 1-2 | 4 | 4 | 8 | 2 | 7 | 0 | 0 | 2 | 0 | 30 |
| 05 | Davon Reed g | 5-11 | 0-2 | 3-5 | 1 | 8 | 9 | 0 | 13 | 0 | 2 | 0 | 1 | 30 |
| 10 | Sheldon McClellan g | 2-9 | 0-3 | 2-2 | 0 | 2 | 2 | 1 | 6 | 0 | 2 | 1 | 0 | 29 |
| 13 | Angel Rodriguez g | 5-7 | 2-3 | 2-2 | 0 | 2 | 2 | 3 | 14 | 5 | 3 | 0 | 1 | 28 |
| 00 | Ja'Quan Newton | 5-8 | 0-0 | 3-3 | 1 | 3 | 4 | 1 | 13 | 4 | 1 | 1 | 0 | 22 |
| 03 | Anthony Lawrence | 0-1 | 0-1 | 0-0 | 0 | 1 | 1 | 1 | 0 | 0 | 0 | 0 | 0 | 10 |
| 12 | James Palmer | 2-4 | 1-3 | 0-0 | 1 | 3 | 4 | 1 | 5 | 1 | - 1 | 0 | 0 | 9 |
| 33 | Ivan CruzUceda | 3-3 | 2-2 | 0-0 | 0 | - 1 | 1 | 4 | 8 | 0 | 1 | 1 | 0 | 12 |
| | Team | | | | 1 | 0 | 1 | | | | | | | |
| | Totale | 30.55 | 5-15 | 11_1/ | a | 28 | 37 | 13 | 76 | 11 | 11 | 7 | 2 | 200 |

FG % 1st Half: 12-26 46.2% 2nd half: 18-29 62.1% Game: 30-55 54.5% 3FG % 1st Half: 2-9 22.2% 2nd half: 3-6 50.0% Game: 5-15 33.3% FT % 1st Half: 1-2 50.0% 2nd half: 10-12 83.3% Game: 11-14 78.6%

Officials: James Luckie, Clarence Armstrong, Trey Styons Technical fouls: Princeton-None. Miami-None. Attendance: 6927

| Score by periods | 1st | 2nd | Total |
|------------------|-----|-----|-------|
| Princeton | 30 | 34 | 64 |
| Miami | 27 | 40 | 76 |

Last FG - PRIN 2nd-01:07, UM 2nd-01:18. Largest lead - PRIN by 7 2nd-10:44, UM by 12 2nd-00:37. PRIN led for 12:00. UM led for 22:27. Game was tied for 05:33. Score tied - 6 times.

Official Basketball Box Score -- Game Totals -- Final Statistics
Syracuse vs Miami
01-02-16 2:30 p.m. at BankUnited Center | Coral Gables, Fla.

Syracuse 51 • 10-5 (0-2)

| | | | Total | 3-Ptr | | Rel | boun | ds . | | | | | | | |
|----|---|----|-----------|----------------------------------|--------|-----|-----------------------|------|----------------------|----|---|-----|-----|-----|---------------------------|
| ## | Player | | FG-FGA | FG-FGA | FT-FTA | Off | Def | Tot | PF | TP | Α | TO | Blk | StI | Min |
| 21 | Tyler Roberson | f | 2-9 | 0-0 | 1-1 | 5 | 6 | 11 | 3 | 5 | 1 | 2 | 0 | 0 | 32 |
| 00 | Michael Gbinije | g | 3-14 | 0-7 | 4-9 | 2 | 4 | 6 | 4 | 10 | 4 | 8 | 0 | 3 | 38 |
| 10 | Trevor Cooney | g | 2-7 | 1-5 | 0-0 | 0 | 0 | 0 | 3 | 5 | 0 | 1 | 0 | 1 | 35 |
| 23 | Malachi Richardson | g | 7-15 | 5-6 | 1-2 | 0 | 6 | 6 | 2 | 20 | 1 | 2 | 0 | 1 | 34 |
| 32 | DaJuan Coleman | * | 2-4 | 0-0 | 0-0 | 1 | 3 | 4 | 5 | 4 | 0 | 2 | 0 | 0 | 15 |
| 14 | Kaleb Joseph | | 0-3 | 0-1 | 0-0 | 1 | 1 | 2 | 2 | 0 | 0 | - 1 | 0 | 0 | 6 |
| 20 | Tyler Lydon | | 2-4 | 1-3 | 2-2 | 1 | 9 | 10 | 4 | 7 | 1 | 0 | 1 | 2 | 30 |
| 35 | Chinonso Obokoh | | 0-0 | 0-0 | 0-0 | 2 | 0 | 2 | 2 | 0 | 0 | 0 | 0 | 0 | 10 |
| | Team | | | | | 0 | 0 | 0 | | | | 3 | | | |
| | Totals | | 18-56 | 7-22 | 8-14 | 12 | 29 | 41 | 25 | 51 | 7 | 19 | 1 | 7 | 200 |
| | FG % 1st Half: 9-28 32.1% 3FG % 1st Half: 5-12 41.7% FT % 1st Half: 2-5 40.0% | 2r | d half: 2 | -28 32.1 -10 20.0 3-9 66.1 | 0% Gar | ne: | 18-56 7-22 8-14 | 3 | 2.1% 1.8% 7.1% | | | | | | Deadball Rebounds 3 |

Miami 64 • 12-1 (1-0)

| | | | | Total | 3-Ptr | | Re | boun | ds . | | | | | | | |
|----|---|------------------------|----|------------|------------------------------------|--------|-----|------------------------|------|----------------------|----|---|----|-----|-----|---------------------------|
| ## | Player | | | FG-FGA | FG-FGA | FT-FTA | Off | Def | Tot | PF | TP | Α | TO | Blk | StI | Min |
| 21 | Kamari Murphy | | f | 4-5 | 0-0 | 0-0 | 2 | 6 | 8 | 2 | 8 | 1 | 1 | 2 | 1 | 25 |
| 23 | Tonye Jekiri | | С | 2-5 | 0-0 | 0-1 | 1 | 2 | 3 | 3 | 4 | 0 | 1 | 1 | 0 | 33 |
| 05 | Davon Reed | | g | 1-7 | 0-4 | 2-3 | 1 | 4 | 5 | 1 | 4 | 1 | 2 | 0 | 0 | 21 |
| 10 | Sheldon McClellan | | g | 5-11 | 0-6 | 12-14 | 1 | 4 | 5 | 1 | 22 | 0 | 1 | 2 | 3 | 38 |
| 13 | Angel Rodriguez | | g | 1-9 | 0-7 | 1-1 | 1 | 2 | 3 | 4 | 3 | 4 | 5 | 2 | 6 | 28 |
| 00 | Ja'Quan Newton | | | 3-5 | 2-2 | 6-10 | 1 | 3 | 4 | 3 | 14 | 2 | 2 | 0 | 2 | 24 |
| 03 | Anthony Lawrence | | | 0-1 | 0-0 | 1-2 | 1 | 1 | 2 | 0 | 1 | 0 | 0 | 0 | 0 | 5 |
| 12 | James Palmer | | | 1-3 | 0-1 | 1-1 | 1 | 1 | 2 | 0 | 3 | 1 | 0 | 0 | 0 | 8 |
| 33 | Ivan CruzUceda | | | 1-6 | 1-5 | 2-2 | 2 | 4 | 6 | 0 | 5 | 0 | 0 | 0 | 0 | 18 |
| | Team | | | | | | 1 | 2 | 3 | | | | | | | |
| | Totals | | | 18-52 | 3-25 | 25-34 | 12 | 29 | 41 | 14 | 64 | 9 | 12 | 7 | 12 | 200 |
| | FG % 1st Half: 5-26 FG % 1st Half: 0-11 FT % 1st Half: 7-13 | 19.2% 0.0% 53.8% | 2r | d half: 3- | 3-26 50.0 -14 21.4 3-21 85.1 | 1% Gar | ne: | 18-52 3-25 25-34 | 1: | 4.6% 2.0% 3.5% | | | | | | Deadball debounds 2 |

Officials: Louie Andrakakos, Bill Covington, Jr., Tim Kelly Technical fouls: Syracuse-None. Miami-None.

Attendance: 7041

| Score by periods | 1st | 2nd | Total |
|------------------|-----|-----|-------|
| Syracuse | 25 | 26 | 51 |
| Miami | 17 | 47 | 64 |

Last FG - SU 2nd-02:14, UM 2nd-00:37. Largest lead - SU by 12 1st-02:55, UM by 14 2nd-00:37. SU led for 19:49. UM led for 14:13. Game was tied for 05:30.

| | In | Off | 2nd | Fast | |
|--------|-------|-----|--------|-------|-------|
| Points | Paint | T/O | Chance | Break | Bench |
| SU | 16 | 10 | 11 | 3 | 7 |
| UM | 30 | 20 | 5 | 17 | 23 |

Score tied - 3 times. Lead changed - 7 times. Official Basketball Box Score -- Game Totals -- Final Statistics

Florida State vs Miami 01-09-16 5 p.m. at BankUnited Center | Coral Gables, Fla.

Florida State 59 • 10-5 (0-3)

| | | | Total | 3-Ptr | | Re | boun | ds | | | | | | | |
|----|----------------------|---|--------|--------|--------|-----|------|-----|----|----|----|----|-----|-----|-----|
| ## | Player | | FG-FGA | FG-FGA | FT-FTA | Off | Def | Tot | PF | TP | Α | TO | Blk | Stl | Min |
| 04 | Bacon, Dwayne | * | 4-12 | 1-4 | 1-1 | 1 | 4 | 5 | 4 | 10 | 2 | 1 | 0 | 0 | 25 |
| 05 | Beasley, Malik | * | 5-16 | 0-4 | 3-3 | 2 | 7 | 9 | 3 | 13 | 0 | 3 | 0 | 1 | 36 |
| 15 | Bojanovsky, Boris | * | 4-7 | 0-1 | 0-0 | 3 | 1 | 4 | 2 | 8 | 0 | 3 | 2 | 0 | 18 |
| 22 | Rathan-Mayes, Xavier | * | 3-8 | 0-3 | 4-4 | 0 | 2 | 2 | 2 | 10 | 4 | 2 | 0 | 1 | 31 |
| 32 | Brandon, Montay | * | 0-1 | 0-1 | 0-4 | 1 | 3 | 4 | 0 | 0 | 1 | 3 | 0 | 0 | 22 |
| 01 | Bookert, Devon | | 2-7 | 1-3 | 2-2 | 1 | 2 | 3 | 2 | 7 | 2 | 1 | 0 | 1 | 25 |
| 03 | Bell, Benji | | 1-1 | 0-0 | 0-0 | 0 | 0 | 0 | 1 | 2 | 2 | 1 | 0 | 1 | 7 |
| 14 | Mann, Terance | | 0-3 | 0-1 | 1-2 | 1 | 3 | 4 | 1 | 1 | 0 | 0 | 0 | 0 | 14 |
| 21 | Koumadje, Chris | | 0-1 | 0-0 | 0-0 | 0 | 0 | 0 | 0 | 0 | 0 | 0 | 1 | 0 | 3 |
| 23 | Smith, Jarquez | | 4-9 | 0-2 | 0-0 | 2 | 2 | 4 | 2 | 8 | 0 | 0 | 1 | 1 | 19 |
| | Team | | | | | 3 | 1 | 4 | | | | | | | |
| | Totals | | 23-65 | 2-19 | 11-16 | 14 | 25 | 39 | 17 | 59 | 11 | 14 | 4 | 5 | 200 |

FG % 1st Halff: 10-32 31.3% 2nd half: 13-33 39.4% Game: 23-65 35.4% Deadball 3FG % 1st Halff: 1-8 12.5% 2nd half: 1-11 9.1% Game: 2-19 10.5% Rebounds FT% 1st Halff: 3-5 60.% 2nd half: 8-11 72.7% Game: 11-16 88.8% 2

Miami 72 • 13-1 (2-0)

| | | lotal | . 3-Ptr | | Re | boun | ds | | | | | | | |
|----|---------------------|--------|---------|--------|-----|------|-----|----|----|-----|-----|-----|-----|-----|
| ## | Player | FG-FGA | FG-FGA | FT-FTA | Off | Def | Tot | PF | TP | Α | TO | Blk | Stl | Min |
| 05 | Davon Reed * | 3-6 | 3-5 | 3-4 | 0 | 4 | 4 | 1 | 12 | 2 | 5 | 0 | 1 | 26 |
| 10 | Sheldon McClellan * | 7-11 | 2-5 | 5-6 | 0 | 5 | 5 | 2 | 21 | 2 | 1 | 0 | 1 | 34 |
| 13 | Angel Rodriguez * | 2-8 | 0-6 | 2-3 | 0 | 0 | 0 | 5 | 6 | 2 | 2 | 0 | 0 | 31 |
| 21 | Kamari Murphy * | 2-6 | 0-1 | 1-2 | 1 | 5 | 6 | 2 | 5 | - 1 | 1 | 0 | 0 | 27 |
| 23 | Tonye Jekiri * | 4-7 | 0-1 | 0-0 | 2 | 8 | 10 | 2 | 8 | 0 | 0 | 0 | 0 | 33 |
| 00 | Ja'Quan Newton | 6-10 | 0-1 | 1-1 | 0 | 1 | 1 | 2 | 13 | 4 | 2 | 0 | 1 | 21 |
| 03 | Anthony Lawrence | 0-2 | 0-1 | 0-0 | 0 | 0 | 0 | 0 | 0 | 0 | 0 | 0 | 0 | 6 |
| 12 | James Palmer | 0-1 | 0-0 | 0-0 | 0 | - 1 | - 1 | 0 | 0 | 0 | - 1 | 0 | 1 | 4 |
| 33 | Ivan CruzUceda | 3-6 | 1-4 | 0-0 | 0 | 3 | 3 | 2 | 7 | 1 | 1 | 1 | 0 | 18 |
| | Team | | | | 4 | 4 | 8 | | | | | | | |
| | Totals | 27-57 | 6-24 | 12-16 | 7 | 31 | 38 | 16 | 72 | 12 | 13 | 1 | 4 | 200 |

Officials: Brian Dorsey, Les Jones, James Luckie Technical fouls: Florida State-None. Miami-None. Attendance: 7972

| Score by periods | 1st | 2nd | Total |
|------------------|-----|-----|-------|
| Florida State | 24 | 35 | 59 |
| Miami | 32 | 40 | 72 |

Points Paint T/O Chance Break Benc FS 38 8 12 18 18 UM 40 14 9 7 20

Last FG - FS 2nd-00:28, UM 2nd-01:13. Largest lead - FS None, UM by 17 2nd-10:26. FS led for 00:00. UM led for 39:05. Game was tied for 00:55.

Score tied - 0 times.

Official Basketball Box Score - Game Totals -- Final Statistics

Miami vs Virginia 01-12-16 7:00 p.m. at Charlottesville, Va. (JPJ)

Miami 58 • 13-2 (2-1 ACC)

| | | Total | 3-Ptr | | Re | boun | ds | | | | | | | |
|----|---------------------|--------|--------|--------|-----|------|-----|----|----|---|----|-----|-----|-----|
| ## | Player | FG-FGA | FG-FGA | FT-FTA | Off | Def | Tot | PF | TP | Α | TO | Blk | StI | Min |
| 21 | Kamari Murphy f | 0-2 | 0-1 | 0-0 | 1 | 2 | 3 | 4 | 0 | 0 | 2 | 1 | 1 | 17 |
| 23 | Tonye Jekiri c | 2-4 | 0-0 | 1-2 | 2 | 4 | 6 | 2 | 5 | 0 | 1 | 0 | 1 | 31 |
| 05 | Davon Reed g | 5-8 | 1-4 | 0-0 | 0 | 5 | 5 | 1 | 11 | 0 | 1 | 0 | 1 | 30 |
| 10 | Sheldon McClellan g | 4-12 | 1-5 | 4-5 | 1 | 0 | 1 | 3 | 13 | 1 | 1 | 0 | 1 | 32 |
| 13 | Angel Rodriguez g | 6-13 | 2-6 | 3-5 | 1 | 0 | 1 | 3 | 17 | 3 | 0 | 0 | 1 | 33 |
| 00 | Ja'Quan Newton | 2-5 | 0-1 | 2-3 | 1 | 4 | 5 | 0 | 6 | 1 | 2 | 0 | 0 | 19 |
| 03 | Anthony Lawrence | 0-0 | 0-0 | 0-2 | 1 | 0 | 1 | 2 | 0 | 0 | 1 | 0 | 0 | 8 |
| 12 | James Palmer | 0-1 | 0-0 | 0-0 | 0 | 0 | 0 | 0 | 0 | 3 | 0 | 0 | 0 | 8 |
| 33 | Ivan CruzUceda | 2-5 | 2-5 | 0-0 | 0 | 2 | 2 | 2 | 6 | 0 | 0 | 0 | 0 | 22 |
| | Team | | | | 3 | 0 | 3 | | | | 1 | | | |
| | Totals | 21-50 | 6-22 | 10-17 | 10 | 17 | 27 | 17 | 58 | 8 | 9 | 1 | 5 | 200 |
| | | | | | | | | | | | | | | |

Virginia 66 • 13-3 (2-2 ACC)

| | | Total | 3-Ptr | | Re | boun | ds | | | | | | | |
|----|--------------------|--------|--------|--------|-----|------|-----|----|----|----|----|-----|-----|-----|
| ## | Player | FG-FGA | FG-FGA | FT-FTA | Off | Def | Tot | PF | TP | Α | TO | Blk | StI | Min |
| 13 | Anthony Gill f | 6-10 | 0-0 | 3-8 | 3 | 5 | 8 | 4 | 15 | 3 | 1 | 1 | 1 | 36 |
| 33 | Jack Salt c | 0-1 | 0-0 | 0-0 | 1 | 2 | 3 | 1 | 0 | 0 | 1 | 1 | 0 | 8 |
| 04 | Marial Shayok g | 0-1 | 0-1 | 0-0 | 0 | 1 | 1 | 2 | 0 | 0 | 1 | 0 | 0 | 9 |
| 15 | Malcolm Brogdon g | 7-15 | 1-3 | 5-5 | 0 | 2 | 2 | 4 | 20 | 2 | 2 | 0 | 0 | 34 |
| 32 | London Perrantes g | 3-5 | 1-2 | 6-6 | 0 | 4 | 4 | 2 | 13 | 2 | 3 | 0 | 0 | 33 |
| 00 | Devon Hall | 1-2 | 0-0 | 0-0 | 0 | 1 | 1 | 3 | 2 | 1 | 0 | 0 | 0 | 16 |
| 10 | Mike Tobey | 6-10 | 0-0 | 0-0 | 3 | 4 | 7 | 1 | 12 | 0 | 0 | 1 | 0 | 18 |
| 11 | Evan Nolte | 0-1 | 0-1 | 0-0 | 0 | 0 | 0 | 1 | 0 | 0 | 0 | 0 | 0 | 8 |
| 21 | Isaiah Wilkins | 0-1 | 0-0 | 0-0 | 0 | 1 | 1 | 0 | 0 | 1 | 1 | 0 | 0 | 19 |
| 51 | Darius Thompson | 1-1 | 0-0 | 2-2 | 1 | 1 | 2 | 1 | 4 | 3 | 0 | 0 | 0 | 19 |
| | Team | | | | 2 | 4 | 6 | | | | 2 | | | |
| | Totals | 24-47 | 2-7 | 16-21 | 10 | 25 | 35 | 19 | 66 | 12 | 11 | 3 | 1 | 200 |

Game: 24-47 51.1%

Game: 2-7 Game: 16-21

| Score by periods | 1st | 2nd | Total |
|------------------|-----|-----|-------|
| Miami | 23 | 35 | 58 |
| Virginia | 27 | 39 | 66 |

Last FG - UM 2nd-02:22, VA 2nd-01:06. Largest lead - UM by 3 2nd-16:46, VA by 8 2nd-00:43. UM led for 06:17. VA led for 28:38. Game was tied for 05:00. | Normal | N

Score tied - 5 times. Lead changed - 14 times.

Deadball Rebounds Official Basketball Box Score -- Game Totals -- Final Statistics

Miami vs Clemson 01-16-16 2:00 PM at Greenville, S.C.

Miami 65 • 13-3, 2-2 ACC

| | | Total | 3-Ptr | | Rel | boun | ds | | | | | | | |
|----|---------------------|--------|--------|--------|-----|------|-----|----|----|-----|----|-----|-----|-----|
| ## | Player | FG-FGA | FG-FGA | FT-FTA | Off | Def | Tot | PF | TP | Α | TO | Blk | Stl | Min |
| 05 | Davon Reed * | 6-12 | 3-5 | 2-2 | 0 | 2 | 2 | 1 | 17 | 2 | 3 | 0 | 1 | 36 |
| 10 | Sheldon McClellan * | 5-8 | 2-4 | 2-2 | 1 | 4 | 5 | 3 | 14 | 2 | 4 | 0 | 1 | 39 |
| 13 | Angel Rodriguez * | 1-7 | 0-3 | 1-2 | 1 | 0 | 1 | 2 | 3 | 3 | 1 | 0 | 0 | 24 |
| 21 | Kamari Murphy * | 3-7 | 0-0 | 1-2 | 3 | 3 | 6 | 2 | 7 | 1 | 0 | 0 | 0 | 23 |
| 23 | Tonye Jekiri * | 4-10 | 0-0 | 0-0 | 6 | 5 | 11 | 4 | 8 | 0 | 2 | 3 | 1 | 31 |
| 00 | Ja'Quan Newton | 2-8 | 1-1 | 3-4 | 2 | 2 | 4 | 0 | 8 | - 1 | 3 | 0 | 0 | 24 |
| 03 | Anthony Lawrence | 1-1 | 0-0 | 1-2 | 0 | 1 | 1 | 0 | 3 | 0 | 0 | 0 | 1 | 12 |
| 12 | James Palmer | 0-0 | 0-0 | 0-0 | 0 | 0 | 0 | 0 | 0 | 0 | 0 | 0 | 0 | 0+ |
| 15 | Ebuka Izundu | 0-0 | 0-0 | 0-0 | 0 | 0 | 0 | 0 | 0 | 0 | 0 | 0 | 0 | 1 |
| 33 | Ivan CruzUceda | 2-2 | 1-1 | 0-0 | 0 | 0 | 0 | 0 | 5 | 0 | 0 | 0 | 0 | 10 |
| | Team | | | | 0 | 2 | 2 | | | | | | | |
| | Totals | 24-55 | 7-14 | 10-14 | 13 | 19 | 32 | 12 | 65 | 9 | 13 | 3 | 4 | 200 |

FG % 1st Half: 13-31 41.9% 2nd half: 11-24 45.8% Game: 24-55 43.6% Deadball 3FG % 1st Half: 5-6 83.3% 2nd half: 2-8 25.0% Game: 7-14 50.0% Rebounds FT % 1st Half: 3-4 75.0% 2nd half: 7-10 70.0% Game: 10-14 71.4% 2

Clemson 76 • 12-6, 5-1 ACC

| | | lotai | 3-Ptr | | . ĸe | boun | as | | | | | | | |
|----|----------------------|--------|--------|--------|------|------|-----|----|----|----|----|-----|-----|-----|
| ## | Player | FG-FGA | FG-FGA | FT-FTA | Off | Def | Tot | PF | TP | Α | TO | Blk | Stl | Min |
| 05 | Blossomgame, Jaron * | 9-15 | 2-3 | 5-5 | 3 | 4 | 7 | 1 | 25 | 2 | 1 | 2 | 0 | 39 |
| 12 | Holmes, Avry * | 1-7 | 0-4 | 2-2 | 0 | 1 | 1 | 0 | 4 | 3 | 0 | 0 | 1 | 28 |
| 15 | Grantham,Donte * | 5-9 | 2-4 | 2-2 | 1 | 2 | 3 | 1 | 14 | 2 | 1 | 0 | 1 | 37 |
| 20 | Roper, Jordan * | 6-11 | 2-3 | 4-4 | 0 | 1 | 1 | 0 | 18 | 6 | 1 | 0 | 5 | 39 |
| 35 | Nnoko,Landry * | 2-6 | 0-0 | 2-2 | 1 | 5 | 6 | 4 | 6 | 0 | 1 | 1 | 0 | 19 |
| 10 | DeVOE,Gabe | 2-4 | 1-2 | 0-0 | 0 | 0 | 0 | 1 | 5 | 1 | 0 | 0 | 0 | 17 |
| 50 | Djitte,Sidy | 2-4 | 0-0 | 0-0 | 5 | 5 | 10 | 4 | 4 | 1 | 2 | 0 | 1 | 21 |
| | Team | | | | 0 | 2 | 2 | 1 | | | 2 | | | |
| | Totals | 27-56 | 7-16 | 15_15 | 10 | 20 | 30 | 12 | 76 | 15 | Ω | 3 | Ω | 200 |

FG % 1st Half: 12-26 46.2% 2nd half: 15-30 50.0% Game: 27-56 48.2% Deadbe 3FG % 1st Half: 4-8 50.0% 2nd half: 3-8 37.5% Game: 7-16 43.3% Reboum FT % 1st Half: 4-4 100.0% 2nd half: 11-11 100.0% Game: 15-15 100.0% 0

Officials: Roger Ayers, Bill Covington Jr., Tim Kelly Technical fouls: Miami-None. Clemson-TEAM. Attendance: 12575

| Score by periods | 1st | 2nd | Total |
|------------------|-----|-----|-------|
| Miami | 34 | 31 | 65 |
| Clemson | 32 | 44 | 76 |

Last FG - UM 2nd-00:33, CU 2nd-01:41. Largest lead - UM by 6 2nd-14:13, CU by 13 2nd-00:45. UM led for 21:39. CU led for 09:29. Game was tied for 08:52. | In Off 2nd Fast | Points Paint T/O Chance Break Bench | UM 26 13 10 2 16 | CU 32 15 19 4 9 |

Score tied - 12 times. Lead changed - 12 times. Official Basketball Box Score -- Game Totals -- Final Statistics

Miami vs Boston College 01-20-16 9:06 PM at Silvio O. Conte Forum, Chestnut Hill, MA

Miami 67 • 14-3: 3-2 ACC

| | | | Total | 3-Ptr | | Re | boun | ds | | | | | | | |
|----|----------------------------|----|--------|--------|--------|-----|-------|-----|-------|----|----|----|-----|-----|------|
| ## | Player | | FG-FGA | FG-FGA | FT-FTA | Off | Def | Tot | PF | TP | Α | TO | Blk | StI | Min |
| 21 | Kamari Murphy | f | 3-4 | 0-0 | 0-3 | 1 | 5 | 6 | 1 | 6 | 0 | 0 | 1 | 1 | 20 |
| 23 | Tonye Jekiri | С | 2-8 | 0-0 | 2-4 | 4 | 13 | 17 | 3 | 6 | 0 | 3 | 3 | 1 | 34 |
| 05 | Davon Reed | g | 2-5 | 0-0 | 3-4 | 1 | 3 | 4 | 1 | 7 | 1 | 1 | 0 | 1 | 28 |
| 10 | Sheldon McClellan | g | 7-14 | 2-3 | 3-4 | 1 | 4 | 5 | 2 | 19 | 1 | 2 | 0 | 3 | 37 |
| 13 | Angel Rodriguez | g | 4-9 | 0-3 | 4-5 | 0 | 1 | 1 | 3 | 12 | 4 | 3 | 0 | 2 | 34 |
| 00 | Ja'Quan Newton | | 4-7 | 0-2 | 4-4 | 0 | 4 | 4 | 3 | 12 | 2 | 3 | 0 | 0 | 21 |
| 03 | Anthony Lawrence | | 0-3 | 0-1 | 0-2 | 0 | 0 | 0 | 0 | 0 | 1 | 0 | 0 | 1 | 4 |
| 12 | James Palmer | | 1-3 | 0-1 | 1-2 | 0 | 0 | 0 | 1 | 3 | 1 | 0 | 0 | 2 | 10 |
| 33 | Ivan CruzUceda | | 1-2 | 0-0 | 0-0 | 2 | 2 | 4 | 1 | 2 | 0 | 1 | 0 | 0 | 12 |
| | Team | | | | | 1 | 1 | 2 | | | | | | | |
| | Totals | | 24-55 | 2-10 | 17-28 | 10 | 33 | 43 | 15 | 67 | 10 | 13 | 4 | 11 | 200 |
| | EC 8/ 1-11-15 12 20 40 08/ | 2- | | | 20/ 0 | | 04 55 | | 2 60/ | | | | | | D II |

FG % 1st Half: 12-30 40.0% 2nd half: 12-25 48.0% Game: 24-55 43.6% Deadb 3FG % 1st Half: 0-4 0.0% 2nd half: 2-6 33.3% Game: 2-10 20.0% Rebound FT % 1st Half: 5-10 50.0% 2nd half: 12-18 66.7% Game: 17-28 60.7% 2

Boston College 53 • 7-11; 0-5 ACC

| | | | Total | 3-Ptr | | Re | boun | ds | | | | | | | |
|----|---------------------|---|--------|--------|--------|-----|------|-----|----|----|----|----|-----|-----|-----|
| # | Player | | FG-FGA | FG-FGA | FT-FTA | Off | Def | Tot | PF | TP | Α | ТО | Blk | StI | Min |
|)5 | Garland Owens | f | 1-6 | 0-1 | 0-0 | 1 | 4 | 5 | 4 | 2 | 0 | 0 | 0 | 0 | 29 |
| 1 | A.J. Turner | f | 2-4 | 1-2 | 0-0 | 0 | 4 | 4 | 3 | 5 | 1 | 1 | 1 | 2 | 33 |
| 24 | Dennis Clifford | С | 1-4 | 0-0 | 2-4 | 3 | 5 | 8 | 2 | 4 | 1 | 1 | 2 | 0 | 26 |
| 01 | Jerome Robinson | g | 9-14 | 0-1 | 2-3 | 0 | 3 | 3 | 2 | 20 | 1 | 5 | 1 | 1 | 34 |
| 03 | Eli Carter | g | 4-18 | 1-7 | 3-4 | 0 | 5 | 5 | 2 | 12 | 8 | 4 | 0 | 1 | 35 |
| 02 | Darryl Hicks | | 1-2 | 1-1 | 1-2 | 0 | 2 | 2 | 1 | 4 | 0 | 3 | 0 | 1 | 11 |
| 04 | ldy Diallo | | 3-4 | 0-0 | 0-0 | 1 | 2 | 3 | 2 | 6 | 0 | 0 | 1 | 0 | 14 |
| 10 | Ervins Meznieks | | 0-2 | 0-1 | 0-1 | 0 | 3 | 3 | 1 | 0 | 0 | 0 | 0 | 0 | 11 |
| 22 | Matt Milon | | 0-1 | 0-0 | 0-0 | 1 | 1 | 2 | 2 | 0 | 1 | 1 | 0 | 0 | 6 |
| 55 | S. Barnes-Thompkins | | 0-1 | 0-1 | 0-0 | 0 | 0 | 0 | 0 | 0 | 0 | 0 | 0 | 0 | 1 |
| | Team | | | | | 1 | 1 | 2 | | | | | | | |
| | Totals | | 21-56 | 3-14 | 8-14 | 7 | 30 | 37 | 19 | 53 | 12 | 15 | 5 | 5 | 200 |

FG % 1st Half: 13-25 52.0% 2nd half: 8-31 25.8% Game: 21-56 37.5% Deadbal 3FG % 1st Half: 2-4 50.0% 2nd half: 1-10 10.0% Game: 3-14 21-4% Rebound FT % 1st Half: 0-0 0.0% 2nd half: 8-14 57.1% Game: 8-14 57.1% 1

Officials: Mike Eades, Sean Hull, Raymond Styons, Jr. Technical fouls: Miami-None. Boston College-None. Attendance: 3286

| Score by periods | 1st | 2nd | Total |
|------------------|-----|-----|-------|
| Miami | 29 | 38 | 67 |
| Boston College | 28 | 25 | 53 |

Last FG - UM 2nd-00:53, BC 2nd-07:03. Largest lead - UM by 14 2nd-00:14, BC by 3 1st-04:49. UM led for 35:01. BC led for 04:14. Game was tied for 00:45 | In Off 2nd Fast | Points Paint T/O Chance Break Bench UM 42 12 6 8 17 | BC 26 11 4 9 10

Score tied - 2 times. Lead changed - 6 times. Official Basketball Box Score -- Game Totals -- Final Statistics

Wake Forest vs Miami 01-23-16 12 p.m. at BankUnited Center | Coral Gables, Fla.

Wake Forest 63 • 10-9, 1-6

| | | lotai | . 3-Ptr | Rebounds | | | | | | | | | | |
|----|------------------------|--------|---------|----------|-----|-----|-----|----|----|----|----|-----|-----|-----|
| ## | Player | FG-FGA | FG-FGA | FT-FTA | Off | Def | Tot | PF | TP | Α | TO | Blk | Stl | Min |
| 00 | Codi Miller-McIntyre * | 0-4 | 0-1 | 0-0 | 2 | 2 | 4 | 4 | 0 | 1 | 1 | 0 | 1 | 23 |
| 02 | Devin Thomas * | 5-13 | 0-0 | 2-4 | 2 | 7 | 9 | 2 | 12 | 1 | 4 | 2 | 1 | 36 |
| 10 | Mitchell Wilbekin * | 3-9 | 2-6 | 2-2 | 0 | 2 | 2 | 3 | 10 | 1 | 0 | 0 | 1 | 25 |
| 13 | Bryant Crawford * | 4-15 | 3-6 | 1-4 | 1 | 4 | 5 | 2 | 12 | 6 | 6 | 0 | 2 | 38 |
| 44 | Dinos Mitoglou * | 3-6 | 1-4 | 0-0 | 2 | 2 | 4 | 5 | 7 | 1 | 1 | 0 | 1 | 24 |
| 04 | Doral Moore | 2-2 | 0-0 | 0-0 | 3 | 0 | 3 | 2 | 4 | 0 | 1 | 2 | 0 | 5 |
| 20 | John Collins | 3-5 | 0-0 | 4-4 | 3 | 1 | 4 | 3 | 10 | 0 | 1 | 0 | 0 | 15 |
| 23 | Rondale Watson | 2-3 | 0-0 | 2-4 | 1 | 2 | 3 | 0 | 6 | 0 | 0 | 0 | 0 | 16 |
| 25 | Cornelius Hudson | 1-2 | 0-1 | 0-0 | 0 | 2 | 2 | 1 | 2 | 3 | 2 | 0 | 0 | 17 |
| 43 | Trent VanHorn | 0-0 | 0-0 | 0-0 | 0 | 0 | 0 | 0 | 0 | 0 | 0 | 0 | 0 | 1 |
| | Team | | | | 0 | 1 | 1 | | | | | | | |
| | Totals | 23-59 | 6-18 | 11-18 | 14 | 23 | 37 | 22 | 63 | 13 | 16 | 4 | 6 | 200 |

FG % 1st Halff: 13-27 48.1% 2nd half: 10-32 31.3% Game: 23-59 39.0% Deadball 3FG % 1st Halff: 2-5 40.0% 2nd half: 4-13 30.8% Game: 6-18 33.3% Rebounds FT% 1st Halff: 5-7 71.4% 2nd halff: 6-11 5-45.% Game: 11-18 61.1% 2

Miami 77 • 15-3, 4-2

| | | lotal | 3-Ptr | 1 | | | | | | | | | | |
|----|---------------------|--------|--------|---|-----|-----|-----|----|----|-----|----|-----|-----|-----|
| ## | Player | FG-FGA | FG-FGA | FT-FTA | Off | Def | Tot | PF | TP | Α | TO | Blk | Stl | Min |
| 05 | Davon Reed * | 1-10 | 0-4 | 2-2 | 3 | 2 | 5 | 1 | 4 | 1 | 0 | 1 | 1 | 27 |
| 10 | Sheldon McClellan * | 3-10 | 0-3 | 8-8 | 1 | 5 | 6 | 2 | 14 | 5 | 3 | 0 | 3 | 33 |
| 13 | Angel Rodriguez * | 4-9 | 2-5 | 4-4 | 1 | 3 | 4 | 2 | 14 | 2 | 4 | 0 | 5 | 31 |
| 21 | Kamari Murphy * | 2-9 | 0-0 | 0-0 | 4 | 3 | 7 | 3 | 4 | 2 | 0 | 0 | 1 | 24 |
| 23 | Tonye Jekiri * | 4-6 | 0-0 | 0-1 | 4 | 8 | 12 | 2 | 8 | 1 | 0 | 1 | 0 | 34 |
| 00 | Ja'Quan Newton | 5-10 | 1-1 | 7-9 | 1 | 0 | 1 | 3 | 18 | - 1 | 2 | 0 | 0 | 25 |
| 03 | Anthony Lawrence | 0-1 | 0-1 | 0-0 | 0 | 0 | 0 | 0 | 0 | 0 | 0 | 0 | 0 | 1 |
| 12 | James Palmer | 2-3 | 2-2 | 1-2 | 0 | 0 | 0 | 0 | 7 | 0 | 1 | 0 | 2 | 10 |
| 33 | Ivan CruzUceda | 2-6 | 2-4 | 2-2 | 2 | 4 | 6 | 3 | 8 | 0 | 0 | 2 | 0 | 15 |
| | Team | | | | 4 | 2 | 6 | | | | | | | |
| | Totals | 23-64 | 7-20 | 24-28 | 20 | 27 | 47 | 16 | 77 | 12 | 10 | 4 | 12 | 200 |

Officials: Les Jones, Brian Dorsey, William Humes Technical fouls: Wake Forest-None. Miami-Kamari Murphy. Attendance: 6928

| Score by periods | 1st | 2nd | Total |
|------------------|-----|-----|-------|
| Wake Forest | 33 | 30 | 63 |
| Miami | 35 | 42 | 77 |

Last FG - WF 2nd-00:28, UM 2nd-01:09. Largest lead - WF by 3 1st-19:45, UM by 17 2nd-01:56. WF led for 02:09. UM led for 33:23. Game was tied for 04:28. 30 13 17 6 2 24 12 13 8 3

Score tied - 5 times. Lead changed - 3 times.

Official Basketball Box Score -- Game Totals -- Final Statistics

Duke vs Miami

Total 2 Dtr

01-25-16 7 p.m. at BankUnited Center | Coral Gables, Fla.

Duke 69 • 15-6, 4-4 ACC

| | | | IUlai | 3-Fii Reboullus | | | | | | | | | | | |
|----|----------------------|----------|-------------|-----------------|--------|-----|-------|-----|------|----|---|----|-----|-----|---------|
| ## | Player | | FG-FGA | FG-FGA | FT-FTA | Off | Def | Tot | PF | TP | Α | TO | Blk | StI | Min |
| 03 | Grayson Allen | * | 6-17 | 1-5 | 4-6 | 3 | 1 | 4 | 3 | 17 | 2 | 3 | 0 | 1 | 39 |
| 05 | Luke Kennard | | 3-8 | 1-3 | 2-3 | 0 | 5 | 5 | 1 | 9 | 2 | 0 | 0 | 1 | 32 |
| 13 | Matt Jones | | 4-11 | 2-5 | 0-0 | 3 | 1 | 4 | 5 | 10 | 0 | 2 | 0 | 0 | 33 |
| 14 | Brandon Ingram | | 8-13 | 1-3 | 2-2 | 3 | 7 | 10 | 2 | 19 | 2 | 4 | 0 | 1 | 39 |
| 40 | Marshall Plumlee | | 1-4 | 0-0 | 5-6 | 4 | 5 | 9 | 1 | 7 | 1 | 1 | 0 | 0 | 36 |
| 02 | Chase Jeter | | 0-1 | 0-0 | 0-0 | 0 | 0 | 0 | 1 | 0 | 0 | 0 | 0 | 0 | 2 |
| 12 | Derryck Thornton | | 3-6 | 1-4 | 0-0 | 0 | 0 | 0 | 0 | 7 | 1 | 0 | 0 | 0 | 19 |
| | Team | | | | | 3 | 2 | 5 | | | | 1 | | | |
| | Totals | | 25-60 | 6-20 | 13-17 | 16 | 21 | 37 | 13 | 69 | 8 | 11 | 0 | 3 | 200 |
| | FG % 1st Half: 12-28 | 42.9% 21 | nd half: 13 | 3-32 40.0 | 6% Gar | me: | 25-60 | 4 | 1.7% | | | | | | Deadbal |

Miami 80 • 16-3, 5-2 ACC

| | | | Total | 3-Ptr | | | | | | | | | | | |
|----|---|---------|----------|---------------------------------|--------|-----|------------------------|-----|----------------------|----|----|----|-----|-----|-------------------------|
| ## | Player | | FG-FGA | FG-FGA | FT-FTA | Off | Def | Tot | PF | TP | Α | TO | Blk | StI | Min |
| 21 | Kamari Murphy | f | 2-4 | 0-0 | 0-0 | 1 | 4 | 5 | 3 | 4 | 0 | 1 | 2 | 0 | 29 |
| 23 | Tonye Jekiri | С | 3-7 | 0-0 | 1-1 | 6 | 4 | 10 | 3 | 7 | 3 | 0 | 2 | 0 | 34 |
| 05 | Davon Reed | g | 6-10 | 2-5 | 0-0 | 1 | 3 | 4 | 3 | 14 | 1 | 0 | 1 | 1 | 27 |
| 10 | Sheldon McClellan | g | 8-12 | 1-3 | 4-6 | 0 | 2 | 2 | 2 | 21 | 3 | 1 | 1 | 0 | 33 |
| 13 | Angel Rodriguez | g | 4-9 | 3-7 | 2-2 | 0 | 5 | 5 | 2 | 13 | 11 | 1 | 0 | 1 | 32 |
| 00 | Ja'Quan Newton | | 6-11 | 0-0 | 3-4 | 2 | 3 | 5 | 1 | 15 | 5 | 2 | 0 | 0 | 23 |
| 12 | James Palmer | | 1-5 | 1-4 | 3-4 | 0 | 0 | 0 | 0 | 6 | 0 | 0 | 1 | 1 | 11 |
| 33 | Ivan CruzUceda | | 0-1 | 0-1 | 0-0 | 1 | 1 | 2 | 2 | 0 | 1 | 1 | 0 | 0 | 11 |
| | Team | | | | | 0 | 0 | 0 | | | | 1 | | | |
| | Totals | | 30-59 | 7-20 | 13-17 | 11 | 22 | 33 | 16 | 80 | 24 | 7 | 7 | 3 | 200 |
| 31 | FG % 1st Half: 13-29 FG % 1st Half: 6-12 FT % 1st Half: 3-4 | 50.0% 2 | nd half: | 7-30 56. I-8 12. I-13 76. | 5% Ga | me: | 30-59 7-20 13-17 | 3 | 0.8% 5.0% 6.5% | | | | | | Deadbal Rebound 1 |

Officials: Michael Stephens, John Gaffney, Pat Driscoll Technical fouls: Duke-None. Miami-None. Attendance: 7972

| Score by periods | 1st | 2nd | Total |
|------------------|-----|-----|-------|
| Duke | 31 | 38 | 69 |
| Miami | 35 | 45 | 80 |

Last FG - DU 2nd-01:12, UM 2nd-00:02. Largest lead - DU by 5 1st-14:46, UM by 14 2nd-09:03. DU led for 03:37. UM led for 32:53. Game was tied for 03:30. | In Off 2nd Fast | Points | Paint T/O | Chance | Break | Bench | DU 34 9 11 6 7 | UM 42 13 12 10 21 |

Score tied - 5 times.

Official Basketball Box Score -- Game Totals -- Final Statistics

Miami vs NC State 01-30-16 3 p.m. at PNC Arena - Raleigh, N.C.

Miami 69 • 16-4, 5-3

| | | lotai | 3-Ptr | | | | | | | | | | | |
|----|---------------------|--------|--------|--------|-----|-----|-----|----|----|-----|-----|-----|-----|-----|
| ## | Player | FG-FGA | FG-FGA | FT-FTA | Off | Def | Tot | PF | TP | Α | TO | Blk | Stl | Min |
| 05 | Davon Reed * | 3-7 | 2-3 | 4-4 | 1 | 3 | 4 | 3 | 12 | 1 | 0 | 1 | 0 | 30 |
| 10 | Sheldon McClellan * | 5-14 | 2-9 | 6-6 | 0 | 4 | 4 | 4 | 18 | 2 | - 1 | 1 | 0 | 31 |
| 13 | Angel Rodriguez * | 5-10 | 3-8 | 2-2 | 1 | 2 | 3 | 4 | 15 | 6 | 2 | 0 | 1 | 27 |
| 21 | Kamari Murphy * | 2-6 | 0-1 | 0-0 | 0 | 4 | 4 | 1 | 4 | 0 | 1 | 0 | 0 | 24 |
| 23 | Tonye Jekiri * | 3-4 | 0-0 | 0-0 | 1 | 4 | 5 | 4 | 6 | 2 | 1 | 0 | 0 | 35 |
| 00 | Ja'Quan Newton | 4-13 | 1-2 | 1-2 | 1 | 1 | 2 | 4 | 10 | 2 | 2 | 0 | 4 | 27 |
| 03 | Anthony Lawrence | 0-0 | 0-0 | 0-0 | 0 | 0 | 0 | 2 | 0 | 0 | 0 | 1 | 0 | 3 |
| 12 | James Palmer | 1-1 | 0-0 | 2-2 | 0 | 0 | 0 | 0 | 4 | - 1 | 0 | 0 | 0 | 13 |
| 33 | Ivan CruzUceda | 0-3 | 0-3 | 0-0 | 0 | 0 | 0 | 3 | 0 | 0 | 1 | 0 | 0 | 10 |
| | Team | | | | 0 | 1 | 1 | | | | | | | |
| | Totals | 23-58 | 8-26 | 15-16 | 4 | 19 | 23 | 25 | 69 | 14 | 8 | 3 | 5 | 200 |

FG % 1st Half: 13-31 41.9% 2nd half: 10-27 37.0% Game: 23-58 39.7% Deadball 3FG % 1st Half: 6-14 42.9% 2nd half: 2-12 16.7% Game: 8-26 30.8% Rebounds FT % 1st Half: 0-0 0.0% 2nd half: 15-16 93.8% Game: 15-16 93.8% 1

NC State 85 • 12-10, 2-7

| | | lotal | . 3-Ptr | | . Re | boun | ds | | | | | | | |
|----|--------------------|--------|---------|--------|------|------|-----|----|----|----|----|-----|-----|-----|
| ## | Player | FG-FGA | FG-FGA | FT-FTA | Off | Def | Tot | PF | TP | Α | TO | Blk | StI | Min |
| 00 | Abu, Abdul-Malik * | 7-12 | 0-0 | 5-5 | 1 | 6 | 7 | 1 | 19 | 0 | 1 | 0 | 0 | 36 |
| 01 | Freeman, Lennard * | 2-3 | 0-0 | 0-0 | 1 | 3 | 4 | 1 | 4 | 2 | 0 | 1 | 1 | 21 |
| 12 | Barber, Anthony * | 10-18 | 0-2 | 10-10 | 0 | 3 | 3 | 1 | 30 | 4 | 4 | 0 | 0 | 40 |
| 15 | Martin, Cody * | 3-4 | 0-0 | 2-2 | 1 | 0 | 1 | 4 | 8 | 4 | 1 | 0 | 1 | 21 |
| 24 | Rowan, Maverick * | 1-6 | 1-3 | 6-8 | 2 | 5 | 7 | 3 | 9 | 2 | 3 | 0 | 1 | 35 |
| 14 | Martin, Caleb | 4-6 | 4-6 | 1-2 | 0 | 7 | 7 | 0 | 13 | 1 | 1 | 0 | 0 | 24 |
| 21 | Anya, BeeJay | 0-4 | 0-0 | 2-4 | 3 | 4 | 7 | 4 | 2 | 0 | 1 | 1 | 0 | 23 |
| | Team | | | | 2 | 3 | 5 | | | | | | | |
| | Totals | 27-53 | 5-11 | 26-31 | 10 | 31 | 41 | 14 | 85 | 13 | 11 | 2 | 3 | 200 |

FG % 1st Half: 13-29 44.8% 2nd half: 14-24 58.3% Game: 27-53 50.9% Deadball 3FG % 1st Half: 2-7 28.6% 2nd half: 3-4 75.0% Game: 5-11 45.5% Rebounds FT % 1st Half: 9-13 69.2% 2nd half: 17-18 94.4% Game: 26-31 83.9% 2

Officials: Jamie Luckie, Tim Comer, Jeff Anderson Technical fouls: Miami-None. NC State-None. Attendance: 18103

| Score by periods | 1st | 2nd | Total |
|------------------|-----|-----|-------|
| Miami | 32 | 37 | 69 |
| NC State | 37 | 48 | 85 |

Last FG - UM 2nd-00:20, ST 2nd-00:27. Largest lead - UM by 2 1st-12:46, ST by 18 2nd-00:27. UM led for 02:55. ST led for 31:31. Game was tied for 05:34. | In Off 2nd Fast | Points Paint T/O Chance Break Benc UM 20 6 2 17 14 | ST 34 14 6 11 15

Score tied - 4 times. Lead changed - 10 times

GAME 30 | at VIRGINIA TECH - Page 17

Official Basketball Box Score -- Game Totals -- Final Statistics

Notre Dame vs Miami

02-03-16 7:10 P.M. at BankUnited Center | Coral Gables, Fla.

Notre Dame 70 • 15-7. 6-4

| | | | Total | 3-Ptr | | | | ds . | | | | | | | |
|----|--|---|--------|-----------------------|--------|-----|---------------|------|--------------|----|----|----|-----|-----|----------------------|
| ## | Player | | FG-FGA | FG-FGA | FT-FTA | Off | Def | Tot | PF | TP | Α | TO | Blk | Stl | Min |
| 03 | Beachem,VJ | * | 6-13 | 2-7 | 0-0 | 1 | 2 | 3 | 1 | 14 | 0 | 1 | 2 | 0 | 35 |
| 11 | Jackson, Demetrius | * | 3-11 | 0-4 | 0-0 | 2 | 3 | 5 | 1 | 6 | 7 | 1 | 0 | 2 | 36 |
| 20 | Burgett,AJ | * | 2-3 | 1-2 | 0-0 | 1 | 1 | 2 | 2 | 5 | 1 | 0 | 0 | 0 | 14 |
| 30 | Auguste,Zach | * | 6-13 | 0-0 | 0-2 | 6 | 3 | 9 | 3 | 12 | 0 | 4 | 2 | 1 | 24 |
| 32 | Vasturia,Steve | * | 4-8 | 1-1 | 0-0 | 1 | 2 | 3 | 1 | 9 | 2 | 2 | 0 | 0 | 33 |
| 00 | Pflueger,Rex | | 0-0 | 0-0 | 1-2 | 0 | 2 | 2 | 1 | 1 | 2 | 0 | 0 | 1 | 11 |
| 01 | Torres, Austin | | 0-1 | 0-0 | 0-0 | 2 | 0 | 2 | 1 | 0 | 0 | 1 | 0 | 0 | 4 |
| 04 | Ryan,Matt | | 2-3 | 0-1 | 0-0 | 0 | 2 | 2 | 2 | 4 | 0 | 0 | 0 | 0 | 10 |
| 05 | Farrell,Matt | | 0-1 | 0-1 | 0-0 | 0 | 0 | 0 | 0 | 0 | 2 | 0 | 0 | 0 | 5 |
| 23 | Geben, Martinas | | 1-1 | 0-0 | 0-0 | 0 | 0 | 0 | 1 | 2 | 0 | 0 | 0 | 1 | 2 |
| 35 | Colson,Bonzie | | 7-13 | 0-0 | 3-4 | 2 | 3 | 5 | 3 | 17 | 0 | 0 | 1 | 0 | 26 |
| | Team | | | | | 2 | 0 | 2 | | | | 1 | | | |
| | Totals | | 31-67 | 4-16 | 4-8 | 17 | 18 | 35 | 16 | 70 | 14 | 10 | 5 | 5 | 200 |
| | FG % 1st Half: 14-28 50.0% FG % 1st Half: 2-8 25.0% | | | 7-39 43.0 2-8 25.0 | | | 31-67 4-16 | | 6.3% 5.0% | | | | | | Deadball Rebounds |

| wiiami | 79 | • | 17-4, | b-3 |
|--------|----|---|-------|-----|
| | | | | |
| | | | | |

| | | | Total | 3-Ptr | | | | | | | | | | | |
|----|---|-------|------------|----------------------------------|--------|-----|------------------------|-----|----------------------|----|----|----|-----|-----|--------------------------|
| ## | Player | | FG-FGA | FG-FGA | FT-FTA | Off | Def | Tot | PF | TP | Α | TO | Blk | StI | Min |
| 23 | Tonye Jekiri | С | 3-6 | 0-0 | 0-0 | 3 | 9 | 12 | 4 | 6 | 1 | 0 | 0 | 0 | 27 |
| 05 | Davon Reed | * | 4-8 | 0-1 | 0-0 | 0 | 2 | 2 | 2 | 8 | 1 | 0 | 0 | 2 | 27 |
| 10 | Sheldon McClellan | * | 5-6 | 2-2 | 0-0 | 0 | 5 | 5 | 0 | 12 | 3 | 1 | 0 | 0 | 33 |
| 13 | Angel Rodriguez | * | 5-10 | 0-4 | 2-3 | 2 | - 1 | 3 | 2 | 12 | 5 | 1 | 0 | 1 | 30 |
| 21 | Kamari Murphy | * | 3-4 | 0-0 | 5-5 | 1 | 1 | 2 | 0 | 11 | 0 | 2 | 0 | 1 | 17 |
| 00 | Ja'Quan Newton | | 6-10 | 0-1 | 0-1 | 0 | - 1 | 1 | 0 | 12 | 2 | 2 | 0 | 1 | 26 |
| 03 | Anthony Lawrence | | 5-6 | 4-4 | 4-5 | 1 | 1 | 2 | 3 | 18 | 0 | 0 | 2 | 1 | 21 |
| 12 | James Palmer | | 0-3 | 0-2 | 0-0 | 0 | 0 | 0 | 0 | 0 | 0 | 0 | 1 | 0 | 10 |
| 33 | Ivan CruzUceda | | 0-2 | 0-2 | 0-0 | 0 | 2 | 2 | 2 | 0 | 0 | 2 | 0 | 0 | 9 |
| | Team | | | | | 1 | 0 | 1 | | | | | | | |
| | Totals | | 31-55 | 6-16 | 11-14 | 8 | 22 | 30 | 13 | 79 | 12 | 8 | 3 | 6 | 200 |
| | FG % 1st Half: 17-27 63. FG % 1st Half: 4-11 36. FT % 1st Half: 7-8 87. | 4% 2r | nd half: 2 | 1-28 50.0 1-5 40.0 1-6 66. | 0% Gai | me: | 31-55 6-16 11-14 | 3 | 6.4% 7.5% 8.6% | | | | | | Deadball Rebound 1 |

Officials: Mike Eades, Lamar Simpson, Bill Covington, Jr. Technical fouls: Notre Dame-Colson,Bonzie. Miami-Tonye Jekiri. Attendance: 6819

| Score by periods | 1st | 2nd | Total |
|------------------|-----|-----|-------|
| Notre Dame | 33 | 37 | 70 |
| Miami | 45 | 34 | 79 |

Last FG - ND 2nd-00:02, UM 2nd-01:48. Largest lead - ND by 2 1st-12:01, UM by 20 2nd-08:06. ND led for 00:41. UM led for 35:20. Game was tied for 03:59.

| | In | Off | 2nd | Fast | |
|--------|-------|-----|--------|-------|-------|
| Points | Paint | T/O | Chance | Break | Bench |
| ND | 46 | 13 | 8 | 6 | 24 |
| UM | 30 | 11 | 10 | 4 | 30 |
| | | | | | |

Score tied - 3 times. Lead changed - 4 times.

Official Basketball Box Score -- Game Totals -- Final Statistics

Miami vs Georgia Tech 02-07-16 1 p.m. at McCamish Pavilion, Atlanta, Ga.

Miami 75 • 18-4, 7-3 ACC

| | | | lotal | 3-Ptr | | Re | boun | ds | | | | | | | |
|-----|----|---------------------|--------|--------|--------|-----|------|-----|----|----|----|----|-----|-----|-----|
| | ## | Player | FG-FGA | FG-FGA | FT-FTA | Off | Def | Tot | PF | TP | Α | TO | Blk | Stl | Min |
| - 2 | 21 | Kamari Murphy f | 4-5 | 0-0 | 2-2 | 1 | 2 | 3 | 1 | 10 | 0 | 2 | 0 | 0 | 23 |
| 2 | 23 | Tonye Jekiri c | 4-8 | 0-0 | 0-0 | 1 | 8 | 9 | 1 | 8 | 1 | 1 | 0 | 1 | 32 |
| (|)5 | Davon Reed g | 6-11 | 1-3 | 2-4 | 1 | 3 | 4 | 1 | 15 | 2 | 0 | 0 | 1 | 30 |
| | 10 | Sheldon McClellan g | 7-9 | 2-2 | 6-8 | 0 | 2 | 2 | 3 | 22 | 0 | 0 | 1 | 0 | 35 |
| 1 | 13 | Angel Rodriguez g | 0-6 | 0-2 | 0-0 | 2 | 1 | 3 | 5 | 0 | 6 | 1 | 0 | 0 | 24 |
| (| 00 | Ja'Quan Newton | 5-11 | 1-1 | 3-3 | 1 | 3 | 4 | 2 | 14 | 2 | 2 | 0 | 2 | 27 |
| (| 03 | Anthony Lawrence | 2-4 | 0-2 | 1-2 | 2 | 1 | 3 | 2 | 5 | 3 | 0 | 1 | 0 | 21 |
| | 12 | James Palmer | 0-2 | 0-1 | 1-2 | 1 | 0 | 1 | 0 | 1 | 0 | 0 | 0 | 0 | 6 |
| 3 | 33 | Ivan CruzUceda | 0-1 | 0-1 | 0-0 | 0 | 0 | 0 | 0 | 0 | 0 | 0 | 0 | 0 | 2 |
| | | Team | | | | 1 | 0 | 1 | | | | | | | |
| | | Totals | 28-57 | 4-12 | 15-21 | 10 | 20 | 30 | 15 | 75 | 14 | 6 | 2 | 4 | 200 |
| | | | | | | | | | | | | | | | |

FG % 1st Half: 15-32 46.9% 2nd half: 13-25 52.0% 3FG % 1st Half: 0-4 0.0% 2nd half: 4-8 50.0% FT % 1st Half: 3-7 42.9% 2nd half: 12-14 85.7%

Georgia Tech 68 • 12-11, 2-8 ACC

| | | | Total | 3-Ptr | | Re | boun | ds | | | | | | | |
|----|----------------------|---|--------|--------|--------|-----|------|-----|----|----|----|----|-----|-----|-----|
| ## | Player | | FG-FGA | FG-FGA | FT-FTA | Off | Def | Tot | PF | TP | Α | TO | Blk | Stl | Min |
| 00 | Mitchell, Charles | f | 4-6 | 0-0 | 0-0 | 0 | 2 | 2 | 4 | 8 | 0 | 2 | 0 | 0 | 29 |
| 32 | Jacobs, Nick | f | 4-9 | 0-0 | 0-0 | 0 | 4 | 4 | 1 | 8 | 0 | 0 | 0 | 1 | 28 |
| 02 | Smith, Adam | g | 5-12 | 2-5 | 2-2 | 1 | 3 | 4 | 2 | 14 | 5 | 4 | 0 | 1 | 30 |
| 03 | Georges-Hunt, Marcus | g | 6-14 | 3-5 | 4-7 | 0 | 2 | 2 | 4 | 19 | 1 | 2 | 0 | 0 | 33 |
| 11 | Heath, Josh | g | 1-1 | 0-0 | 2-2 | 0 | 1 | 1 | 2 | 4 | 2 | 1 | 0 | 0 | 14 |
| 01 | Jackson, Tadric | | 5-9 | 2-4 | 1-4 | 1 | 1 | 2 | 3 | 13 | 2 | 1 | 0 | 1 | 22 |
| 10 | Jorgenson, Travis | | 0-0 | 0-0 | 0-0 | 0 | 2 | 2 | 1 | 0 | 2 | 1 | 0 | 0 | 8 |
| 12 | Stephens, Quinton | | 0-0 | 0-0 | 0-0 | 0 | 1 | 1 | 2 | 0 | 1 | 1 | 0 | 0 | 13 |
| 33 | White, James | | 0-0 | 0-0 | 0-0 | 0 | 1 | 1 | 1 | 0 | 0 | 0 | 0 | 0 | 6 |
| 44 | Lammers, Ben | | 1-1 | 0-0 | 0-1 | 3 | 3 | 6 | 0 | 2 | 0 | 1 | 3 | 0 | 17 |
| | Team | | | | | 5 | 1 | 6 | | | | 1 | | | |
| | Totals | | 26-52 | 7-14 | 9-16 | 10 | 21 | 31 | 20 | 68 | 13 | 14 | 3 | 3 | 200 |

FG % 1st Half: 13-28 46.4% 2nd half: 13-24 54.2% 3FG % 1st Half: 3-8 37.5% 2nd half: 4-6 66.7% FT % 1st Half: 3-3 100.0% 2nd half: 6-13 46.2%

Officials: Brian Dorsey, Tim Comer, Joe Lindsay Technical fouls: Miami-None. Georgia Tech-None Attendance: 5569

| Score by periods | 1st | 2nd | Total |
|------------------|-----|-----|-------|
| Miami | 33 | 42 | 75 |
| Georgia Tech | 32 | 36 | 68 |

Last FG - UM 2nd-01:49, GT 2nd-00:22. Largest lead - UM by 7 2nd-10:19, GT by 6 1st-08:13. UM led for 21:52. GT led for 15:57. Game was tied fo was tied for 02:11

Official Basketball Box Score -- Game Totals -- Final Statistics
Pittsburgh vs Miami

02-09-16 7 p.m. at BankUnited Center | Coral Gables, Fla.

Pittsburgh 63 • 17-6, 6-5

| | | Total | 3-Ptr | | Re | boun | ds . | | | | | | | |
|-----|-------------------------------|-----------|----------------------------------|--------|-----|------------------------|------|----------------------|----|----|----|-----|-----|---------------------------|
| # | ## Player | FG-FGA | FG-FGA | FT-FTA | Off | Def | Tot | PF | TP | Α | TO | Blk | StI | Min |
| 0 | 02 Young,Michael f | 4-9 | 0-0 | 4-4 | 1 | 3 | 4 | 1 | 12 | 2 | 1 | 1 | 0 | 30 |
| 2 | 21 Jeter,Sheldon f | 4-5 | 0-0 | 0-0 | 1 | - 1 | 2 | 3 | 8 | 0 | 0 | 1 | 0 | 16 |
| 0 | 00 Robinson, James g | 3-9 | 2-3 | 0-0 | 1 | 2 | 3 | 2 | 8 | 4 | 2 | 0 | 1 | 33 |
| C | on Artis, Jamel g | 2-10 | 1-6 | 0-0 | 0 | 6 | 6 | 1 | 5 | 2 | 1 | 0 | 0 | 33 |
| - 1 | 15 Smith,Sterling g | 0-3 | 0-2 | 2-2 | 0 | 2 | 2 | 0 | 2 | 0 | 0 | 0 | 0 | 11 |
| C | 03 Wilson,Damon | 2-6 | 0-1 | 0-0 | 1 | 0 | 1 | 0 | 4 | 1 | 1 | 0 | 1 | 17 |
| 0 | 04 Luther,Ryan | 5-6 | 0-0 | 2-2 | 2 | 5 | 7 | 2 | 12 | 0 | 2 | 1 | 1 | 26 |
| C | 05 Maia,Rafael | 1-2 | 0-0 | 2-2 | 0 | 0 | 0 | 3 | 4 | 0 | 0 | 0 | 0 | 9 |
| - 1 | 12 Jones, Chris | 4-5 | 0-0 | 0-0 | 0 | 1 | 1 | 2 | 8 | 2 | 1 | 0 | 2 | 12 |
| 2 | 23 Johnson, Cameron | 0-2 | 0-1 | 0-0 | 1 | 2 | 3 | 1 | 0 | 0 | 0 | 0 | 0 | 11 |
| 3 | 33 Nelson-Ododa,Alonzo | 0-0 | 0-0 | 0-0 | 0 | 0 | 0 | 1 | 0 | 0 | 0 | 0 | 0 | 2 |
| | Team | | | | 5 | 1 | 6 | | | | 1 | | | |
| | Totals | 25-57 | 3-13 | 10-10 | 12 | 23 | 35 | 16 | 63 | 11 | 9 | 3 | 5 | 200 |
| | 3FG % 1st Half: 1-7 14.3% 2nd | d half: 2 | 1-29 48.3 2-6 33.3 1-0 0.0 | 3% Gar | ne: | 25-57 3-13 10-10 | 2 | 3.9% 3.1% 0.0% | | | | | | Deadball Sebounds 0 |

Miami 65 • 19-4, 8-3

| | | lotal | 3-Ptr | | . Re | boun | ds . | | | | | | | |
|----|---------------------|--------|--------|--------|------|------|------|----|----|----|----|-----|-----|-----|
| ## | Player | FG-FGA | FG-FGA | FT-FTA | Off | Def | Tot | PF | TP | Α | TO | Blk | StI | Min |
| 05 | Davon Reed f | 4-10 | 2-6 | 2-2 | 1 | 3 | 4 | 1 | 12 | 3 | 1 | 0 | 1 | 36 |
| 21 | Kamari Murphy f | 1-5 | 0-0 | 2-3 | 2 | 6 | 8 | 2 | 4 | 0 | 1 | 0 | 1 | 28 |
| 23 | Tonye Jekiri c | 5-7 | 0-0 | 0-2 | 4 | 6 | 10 | 4 | 10 | 0 | 0 | 0 | 1 | 25 |
| 10 | Sheldon McClellan g | 3-7 | 2-5 | 2-2 | 0 | - 1 | 1 | 1 | 10 | 0 | 1 | 1 | 0 | 35 |
| 13 | Angel Rodriguez g | 6-12 | 2-6 | 3-4 | 1 | 1 | 2 | 0 | 17 | 8 | 1 | 1 | 1 | 35 |
| 00 | Ja'Quan Newton | 1-5 | 0-1 | 1-2 | 0 | - 1 | 1 | 1 | 3 | 1 | 3 | 0 | 0 | 18 |
| 03 | Anthony Lawrence | 1-2 | 0-1 | 0-0 | 0 | 1 | 1 | 1 | 2 | 0 | 2 | 0 | 0 | 8 |
| 12 | James Palmer | 1-2 | 0-1 | 3-3 | 0 | 0 | 0 | 0 | 5 | 0 | 0 | 0 | 2 | 7 |
| 15 | Ebuka Izundu | 1-1 | 0-0 | 0-0 | 0 | 0 | 0 | 1 | 2 | 0 | 0 | 1 | 0 | 8 |
| | Team | | | | 1 | 1 | 2 | | | | | | | |
| | Totals | 23-51 | 6-20 | 13-18 | 9 | 20 | 29 | 11 | 65 | 12 | 9 | 3 | 6 | 200 |

FG % 1st Half: 9-24 37.5% 2nd half: 14-27 51.9% 3FG % 1st Half: 2-7 28.6% 2nd half: 4-13 30.8% FT % 1st Half: 9-9 100.0% 2nd half: 4-9 44.4% Game: 23-51 45.1% Game: 6-20 30.0% Game: 13-18 72.2%

Officials: Roger Ayers, Tim Nestor, Les Jones Technical fouls: Pittsburgh-None. Miami-None. Attendance: 6609

| Score by periods | 1st | 2nd | Total |
|------------------|-----|-----|-------|
| Pittsburgh | 33 | 30 | 63 |
| Miami | 29 | 36 | 65 |

Last FG - UP 2nd-00:31, UM 2nd-00:01. Largest lead - UP by 8 1st-03:19, UM by 7 2nd-13:19. UP led for 15:50. UM led for 16:54. Game was tied for 07:16.

| Points | In Paint | Off T/O | 2nd Chance | Fast Break | Bench |
|--------|-------------|------------|---------------|---------------|-------|
| UP | 30 | 14 | 15 | 0 | 28 |
| UM | 34 | 10 | 12 | 6 | 12 |

Official Basketball Box Score -- Game Totals -- Final Statistics Miami vs Florida State 02-14-16 6:30 pm at the Tucker Center - Tallahassee, FL

Miami 67 • 20-4 (9-3 ACC)

| | | I Otal | . J=F ti | | . 110 | Douil | us . | | | | | | | |
|----|----------------------------|-------------|----------|--------|-------|-------|------|------|----|----|----|-----|-----|----------|
| ## | Player | FG-FGA | FG-FGA | FT-FTA | Off | Def | Tot | PF | TP | Α | TO | Blk | StI | Min |
| 21 | Kamari Murphy | 2-3 | 0-0 | 0-0 | 2 | 7 | 9 | 1 | 4 | 0 | 1 | 1 | 0 | 23 |
| 23 | Tonye Jekiri | 3-8 | 0-0 | 2-4 | 2 | 7 | 9 | 4 | 8 | 0 | 3 | 1 | 2 | 29 |
| 05 | Davon Reed | 6-14 | 2-7 | 0-0 | 2 | 2 | 4 | 2 | 14 | 2 | 1 | 1 | 0 | 33 |
| 10 | Sheldon McClellan | 4-14 | 3-9 | 9-10 | 1 | 3 | 4 | 2 | 20 | 2 | 0 | 0 | 1 | 33 |
| 13 | Angel Rodriguez | 4-9 | 3-6 | 0-0 | 2 | 2 | 4 | 2 | 11 | 6 | 2 | 0 | 1 | 31 |
| 00 | Ja'Quan Newton | 1-3 | 0-0 | 5-8 | 0 | 4 | 4 | 2 | 7 | 2 | 4 | 1 | 0 | 26 |
| 03 | Anthony Lawrence | 1-3 | 1-1 | 0-0 | 1 | 0 | 1 | 0 | 3 | 1 | 2 | 1 | 0 | 13 |
| 12 | James Palmer | 0-1 | 0-1 | 0-0 | 0 | 0 | 0 | 1 | 0 | 0 | 0 | 0 | 0 | 7 |
| 15 | Ebuka Izundu | 0-0 | 0-0 | 0-0 | 0 | 0 | 0 | 3 | 0 | 0 | 0 | 0 | 1 | 5 |
| | Team | | | | 1 | 2 | 3 | | | | | | | |
| | Totals | 21-55 | 9-24 | 16-22 | 11 | 27 | 38 | 17 | 67 | 13 | 13 | 5 | 5 | 200 |
| | FG % 1st Half: 13-30 43.3% | 2nd half: 4 | 3-25 32. | 0% Ga | me: | 21-55 | 3 | 8.2% | | | | | | Deadball |

3FG % 1st Half: 5-12 41.7% 2nd half: 4-12 33.3% Game: 9-24 37.5% FT % 1st Half: 6-8 75.0% 2nd half: 10-14 71.4% Game: 16-22 72.7%

Florida State 65 • 16-9 (6-7 ACC)

| | | lotal | 3-Ptr | | Re | boun | ds . | | | | | | | |
|----|------------------------|--------|--------|--------|-----|------|------|----|----|----|----|-----|-----|-----|
| ## | Player | FG-FGA | FG-FGA | FT-FTA | Off | Def | Tot | PF | TP | Α | TO | Blk | Stl | Min |
| 32 | Brandon, Montay f | 0-0 | 0-0 | 0-0 | 0 | 2 | 2 | 1 | 0 | 1 | 0 | 0 | 0 | 19 |
| 15 | Bojanovsky, Boris c | 4-6 | 0-0 | 0-0 | 0 | 5 | 5 | 4 | 8 | 0 | 3 | 5 | 1 | 27 |
| 04 | Bacon, Dwayne g | 3-7 | 2-3 | 1-1 | 1 | 5 | 6 | 3 | 9 | 1 | 1 | 0 | 1 | 21 |
| 05 | Beasley, Malik g | 2-10 | 0-4 | 2-4 | 1 | 2 | 3 | 1 | 6 | 2 | 1 | 0 | 1 | 29 |
| 22 | Rathan-Mayes, Xavier g | 5-11 | 2-4 | 0-0 | 0 | 0 | 0 | 2 | 12 | 3 | 4 | 0 | 1 | 30 |
| 01 | Bookert, Devon | 5-8 | 3-5 | 1-3 | 1 | 1 | 2 | 3 | 14 | 2 | 1 | 0 | 3 | 29 |
| 03 | Bell, Benji | 2-7 | 2-4 | 0-0 | 0 | 1 | 1 | 2 | 6 | 1 | 0 | 0 | 0 | 15 |
| 14 | Mann, Terance | 2-4 | 0-0 | 0-1 | 0 | 4 | 4 | 0 | 4 | 1 | 1 | 0 | 0 | 17 |
| 21 | Koumadje, Chris | 0-1 | 0-0 | 0-0 | 0 | 1 | 1 | 3 | 0 | 0 | 2 | 1 | 0 | 4 |
| 23 | Smith, Jarquez | 3-3 | 0-0 | 0-0 | 1 | 1 | 2 | 2 | 6 | 0 | 0 | 0 | 0 | 9 |
| | Team | | | | 2 | 2 | 4 | | | | | | | |
| | Totals | 26-57 | 9-20 | 4-9 | 6 | 24 | 30 | 21 | 65 | 11 | 13 | 6 | 7 | 200 |

FG % 1st Half. 10-22 45.5% 2nd half. 16-35 45.7% Game: 26-57 45.6% 3FG % 1st Half. 4-7 57.1% 2nd half. 51-3 38.5% Game: 9-20 45.0% FT% 1st Half. 2-6 33.3% 2nd half. 2-3 66.7% Game: 4-9 44.4%

Deadball Rebounds 2,1

Officials: Michael Stephens, Brian O'Connell, Lamont Simpson Technical fouls: Miami-None. Florida State-None. Attendance: 9492

| Score by periods | 1st | 2nd | Total |
|------------------|-----|-----|-------|
| Miami | 37 | 30 | 67 |
| Florida State | 26 | 39 | 65 |

Last FG - UM 2nd-04:24, FS 2nd-00:47. Largest lead - UM by 13 2nd-18:35, FS by 1 1st-10:13. UM led for 36:54. FS led for 01:16. Game was tied for 01:48.

Score tied - 3 times. Lead changed - 2 times.

Official Basketball Box Score -- Game Totals -- Final Statistics

Virginia Tech vs Miami 02-17-16 9 p.m. at BankUnited Center | Coral Gables, Fla.

Virginia Tech 49 • 13-13 (5-8)

| | | Total | 3-Ptr | | Re | boun | ds | | | | | | | |
|----|------------------------|--------|--------|--------|-----|------|-----|----|----|---|----|-----|-----|-----|
| ## | Player | FG-FGA | FG-FGA | FT-FTA | Off | Def | Tot | PF | TP | Α | TO | Blk | StI | Min |
| 24 | Kerry Blackshear Jr. f | 2-6 | 0-1 | 1-2 | 1 | 7 | 8 | 4 | 5 | 0 | 0 | 0 | 1 | 23 |
| 32 | Zach LeDay f | 2-9 | 0-3 | 2-2 | 2 | 1 | 3 | 3 | 6 | 0 | 0 | 0 | 0 | 22 |
| 04 | Seth Allen g | 1-6 | 1-2 | 2-2 | 0 | 0 | 0 | 3 | 5 | 1 | 5 | 0 | 0 | 19 |
| 10 | Justin Bibbs g | 2-9 | 2-6 | 2-2 | 0 | 2 | 2 | 0 | 8 | 1 | 2 | 0 | 0 | 36 |
| 11 | Devin Wilson g | 0-3 | 0-1 | 0-1 | 1 | 4 | 5 | 0 | 0 | 2 | 1 | 0 | 2 | 25 |
| 00 | Shane Henry | 0-0 | 0-0 | 0-0 | 0 | 1 | 1 | 1 | 0 | 0 | 0 | 2 | 0 | 4 |
| 05 | Justin Robinson | 5-9 | 1-4 | 1-1 | 1 | 0 | 1 | 2 | 12 | 3 | 3 | 0 | 4 | 29 |
| 15 | Chris Clarke | 2-7 | 0-1 | 3-4 | 5 | 2 | 7 | 0 | 7 | 1 | 2 | 0 | 1 | 24 |
| 23 | Jalen Hudson | 2-5 | 2-2 | 0-0 | 1 | 0 | 1 | 2 | 6 | 0 | 2 | 0 | 0 | 18 |
| | Team | | | | 3 | 2 | 5 | | | | 1 | | | |
| | Totals | 16-54 | 6-20 | 11-14 | 14 | 19 | 33 | 15 | 49 | 8 | 16 | 2 | 8 | 200 |

FG % 1st Half: 8-28 28.6% 2nd half: 8-26 30.8% Game: 16-54 29.6% Deadbal 3FG % 1st Half: 3-10 30.0% 2nd half: 3-10 30.0% Game: 6-20 30.0% Rebound FT % 1st Half: 3-5 60.0% 2nd half: 8-9 88.9% Game: 11-14 78.6% 2

Miami 65 • 21-4 (10-3)

| | | Total | 3-Ptr | | Re | boun | ds | | | | | | | |
|----|-------------------|--------|--------|--------|-----|------|-----|----|----|---|----|-----|-----|-----|
| ## | Player | FG-FGA | FG-FGA | FT-FTA | Off | Def | Tot | PF | TP | Α | TO | Blk | StI | Min |
| 21 | Kamari Murphy | 2-3 | 0-0 | 2-4 | 2 | 8 | 10 | 2 | 6 | 0 | 1 | 1 | 1 | 29 |
| 23 | Tonye Jekiri | 5-10 | 0-0 | 1-1 | 3 | 2 | 5 | 4 | 11 | 1 | 1 | 2 | 1 | 31 |
| 05 | Davon Reed | 3-6 | 1-3 | 5-6 | 0 | 5 | 5 | 1 | 12 | 2 | 1 | 2 | 1 | 31 |
| 10 | Sheldon McClellan | 3-5 | 1-2 | 4-4 | 0 | 2 | 2 | 4 | 11 | 0 | 1 | 0 | 1 | 24 |
| 13 | Angel Rodriguez | 6-10 | 2-5 | 0-0 | 0 | 2 | 2 | 2 | 14 | 4 | 5 | 0 | 3 | 39 |
| 03 | Anthony Lawrence | 2-3 | 1-1 | 0-0 | 1 | 1 | 2 | 0 | 5 | 0 | 0 | 2 | 1 | 15 |
| 12 | James Palmer | 3-9 | 0-1 | 0-0 | 1 | 2 | 3 | 3 | 6 | 1 | 3 | 0 | - 1 | 25 |
| 15 | Ebuka Izundu | 0-0 | 0-0 | 0-0 | 0 | 0 | 0 | 0 | 0 | 0 | 0 | 0 | 0 | 1 |
| 33 | Ivan CruzUceda | 0-2 | 0-2 | 0-0 | 0 | 1 | 1 | 0 | 0 | 0 | 0 | 0 | 0 | 5 |
| | Team | | | | 0 | 2 | 2 | | | | 1 | | | |
| | Totals | 24-48 | 5-14 | 12-15 | 7 | 25 | 32 | 16 | 65 | 8 | 13 | 7 | 9 | 200 |

FG % 1st Half: 7-23 30.4% 2nd half: 17-25 68.0% Game: 24-8 50.0% Deadball SFG % 1st Half: 2-9 22.2% 2nd half: 17-25 60.0% Game: 25-14 35.7% Rebounds FT% 1st Half: 5-6 83.3% 2nd half: 7-9 77.8% Game: 12-15 80.0% 1

Officials: Michael Roberts, Tim Kelly, Jeffrey Anderson Technical fouls: Virginia Tech-None. Miami-None. Attendance: 6614

| Score by periods | 1st | 2nd | Total |
|------------------|-----|-----|-------|
| Virginia Tech | 22 | 27 | 49 |
| Miami | 21 | 44 | 65 |

Last FG - VT 2nd-00:06, UM 2nd-01:20. Largest lead - VT by 7 1st-03:30, UM by 21 2nd-04:18. VT led for 13:59. UM led for 21:18. Game was tied for 04:43.

| Points | In Paint | Off T/O | 2nd Chance | Fast Break | Bench |
|--------|-------------|------------|---------------|---------------|-------|
| VT | 20 | 10 | 10 | 2 | 25 |
| UM | 34 | 19 | 6 | 6 | 11 |

Score tied - 5 times. Lead changed - 3 times. Official Basketball Box Score -- Game Totals -- Final Statistics

Miami vs North Carolina 02/20/16 1:00 PM at Smith Center, Chapel Hill

Miami 71 • 21-5, 10-4 ACC

| | | Total | 3-Ptr | | Rel | ooun | ds | | | | | | | |
|----|---------------------|--------|--------|--------|-----|------|-----|----|----|-----|-----|-----|-----|-----|
| ## | Player | FG-FGA | FG-FGA | FT-FTA | Off | Def | Tot | PF | TP | Α | TO | Blk | StI | Min |
| 21 | Kamari Murphy f | 1-6 | 0-1 | 0-2 | 1 | 4 | 5 | 0 | 2 | 1 | 0 | 0 | 0 | 21 |
| 23 | Tonye Jekiri f | 3-8 | 0-0 | 0-2 | 3 | 2 | 5 | 3 | 6 | 0 | - 1 | 1 | 1 | 23 |
| 05 | Davon Reed g | 2-7 | 0-3 | 0-0 | 1 | - 1 | 2 | 1 | 4 | - 1 | 0 | 0 | 0 | 24 |
| 10 | Sheldon McClellan g | 2-4 | 1-1 | 5-6 | 1 | 2 | 3 | 0 | 10 | 0 | 0 | 0 | 0 | 18 |
| 13 | Angel Rodriguez g | 4-8 | 1-4 | 3-5 | 2 | 3 | 5 | 3 | 12 | 3 | 2 | 0 | 0 | 23 |
| 00 | Ja'Quan Newton | 1-8 | 0-1 | 1-2 | 1 | 0 | 1 | 3 | 3 | 1 | 3 | 0 | 0 | 23 |
| 03 | Anthony Lawrence | 4-5 | 2-3 | 1-2 | 3 | 1 | 4 | 0 | 11 | 2 | 0 | - 1 | 0 | 23 |
| 12 | James Palmer | 1-4 | 0-2 | 1-1 | 0 | 0 | 0 | 2 | 3 | 0 | - 1 | - 1 | 1 | 16 |
| 15 | Ebuka Izundu | 1-1 | 0-0 | 4-6 | 2 | 0 | 2 | 4 | 6 | 1 | 2 | 1 | 1 | 14 |
| 20 | Mike Robinson | 1-1 | 0-0 | 0-0 | 0 | 0 | 0 | 0 | 2 | 0 | 0 | 0 | 0 | 1 |
| 33 | Ivan CruzUceda | 5-7 | 2-4 | 0-0 | 0 | 2 | 2 | 2 | 12 | 0 | 1 | 0 | 2 | 13 |
| 35 | Chris Stowell | 0-0 | 0-0 | 0-0 | 0 | 0 | 0 | 0 | 0 | 0 | 0 | 1 | 0 | 1 |
| | Team | | | | 0 | 0 | 0 | | | | - 1 | | | |
| | Totals | 25-59 | 6-19 | 15-26 | 14 | 15 | 29 | 18 | 71 | 9 | 11 | 5 | 5 | 200 |

Total 3-Ptr

North Carolina 96 • 22-5, 11-3 ACC

| | | i Utai | J*F ti | | 170 | Douil | us | | | | | | | |
|----|-------------------|--------|--------|--------|-----|-------|-----|----|----|----|-----|-----|-----|-----|
| ## | Player | FG-FGA | FG-FGA | FT-FTA | Off | Def | Tot | PF | TP | Α | TO | Blk | StI | Min |
| 04 | Hicks, Isaiah f | 6-9 | 0-0 | 0-2 | 1 | 4 | 5 | 2 | 12 | 1 | 1 | 0 | 2 | 21 |
| 11 | Johnson, Brice f | 7-11 | 0-0 | 2-3 | 6 | 9 | 15 | 2 | 16 | 1 | 3 | - 1 | 0 | 32 |
| 44 | Jackson, Justin f | 5-8 | 3-4 | 2-3 | 1 | 1 | 2 | 2 | 15 | 8 | 1 | 0 | 1 | 28 |
| 02 | Berry II, Joel g | 4-8 | 2-3 | 0-0 | 1 | 2 | 3 | 4 | 10 | 2 | 0 | 0 | 0 | 18 |
| 05 | Paige, Marcus g | 2-8 | 1-5 | 2-2 | 0 | 2 | 2 | 0 | 7 | 2 | 1 | - 1 | 0 | 30 |
| 00 | Britt, Nate | 3-5 | 2-3 | 2-2 | 0 | 1 | 1 | 2 | 10 | 2 | 0 | 0 | 0 | 15 |
| 01 | Pinson, Theo | 4-6 | 1-2 | 1-1 | 1 | 4 | 5 | 0 | 10 | 3 | - 1 | 0 | 1 | 21 |
| 03 | Meeks, Kennedy | 4-5 | 0-0 | 0-0 | 2 | 3 | 5 | 3 | 8 | 1 | - 1 | 3 | 1 | 17 |
| 13 | Coker, Kanler | 0-0 | 0-0 | 0-0 | 1 | 0 | 1 | 0 | 0 | 0 | 1 | 0 | 0 | 1 |
| 24 | Williams, Kenny | 0-0 | 0-0 | 0-0 | 0 | 0 | 0 | 1 | 0 | 0 | 0 | 0 | 0 | 2 |
| 30 | White, Stilman | 0-3 | 0-2 | 0-0 | 2 | 0 | 2 | 2 | 0 | 1 | 0 | 0 | 0 | 4 |
| 31 | Coleman, Justin | 0-1 | 0-0 | 0-0 | 0 | 0 | 0 | 0 | 0 | 0 | 0 | 0 | 0 | 1 |
| 32 | Maye, Luke | 1-1 | 0-0 | 0-0 | 0 | 0 | 0 | 0 | 2 | 0 | 0 | 0 | 0 | 1 |
| 34 | Egbuna, Toby | 0-0 | 0-0 | 0-0 | 0 | 0 | 0 | 0 | 0 | 0 | 0 | 0 | 0 | 1 |
| 42 | James, Joel | 3-5 | 0-0 | 0-0 | 2 | 0 | 2 | 2 | 6 | 0 | 0 | 0 | 0 | 7 |
| 43 | Dalton, Spenser | 0-2 | 0-1 | 0-0 | 0 | 0 | 0 | 0 | 0 | 0 | 0 | 0 | 0 | 1 |
| | Team | | | | 2 | 1 | 3 | | | | | | | |
| | Totals | 39-72 | 9-20 | 9-13 | 19 | 27 | 46 | 20 | 96 | 21 | 9 | 5 | 5 | 200 |

FG % 1st Half: 18-34 52.9% 2nd half: 21-38 55.3% Game: 39-72 54.2% Deadba 3FG % 1st Half: 3-7 42.9% 2nd half: 6-13 46.2% Game: 9-20 45.0% Rebount FT% 1st Half: 3-4 7.5% 2nd half: 6-9 66.7% Game: 9-13 69.2% 1

Officials: John Gaffney, Sean Hull, Bill Covington Jr. Technical fouls: Miami-None. North Carolina-None. Attendance: 20151

| Score by periods | 1st | 2nd | Total |
|------------------|-----|-----|-------|
| Miami | 33 | 38 | 71 |
| North Carolina | 42 | 54 | 96 |

na 42 54 96 UM 28 6 16 4 37 NC 50 13 17 10 36

Last FG - UM 2nd-00.01, NC 2nd-00.59. Score Ited - 7 times.

Largest Ited - UM by 3 1st-13.55, NC by 38 2nd-06.45. Lead changed - 2 times.

Lead changed - 2 times.

UM led for 07.03. KC led for 34.10. Game was ited for 04.43.

Official Basketball Box Score -- Game Totals -- Final Statistics

Virginia vs Miami 02-22-16 7 p.m. at BankUnited Center | Coral Gables, Fla.

Virginia 61 • 21-6, 10-5

| | | | IOIai | 3-PII | | , Re | DOUII | us . | | | | | | | |
|----|---|---------|------------|-------------------------------|--------|------|----------------------|------|----------------------|----|----|----|-----|-----|--------------------------|
| ## | Player | | FG-FGA | FG-FGA | FT-FTA | Off | Def | Tot | PF | TP | Α | TO | Blk | StI | Min |
| 13 | Anthony Gill | f | 3-9 | 0-0 | 0-0 | 6 | 4 | 10 | 3 | 6 | 0 | 0 | 4 | 1 | 28 |
| 21 | Isaiah Wilkins | f | 1-4 | 0-0 | 1-1 | 1 | 5 | 6 | 1 | 3 | 0 | 2 | 1 | 1 | 29 |
| 00 | Devon Hall | g | 0-3 | 0-1 | 0-0 | 0 | 1 | 1 | 0 | 0 | 1 | 1 | 0 | 0 | 14 |
| 15 | Malcolm Brogdon | g | 12-18 | 4-7 | 0-0 | 1 | 2 | 3 | 4 | 28 | 0 | 2 | 0 | 2 | 35 |
| 32 | London Perrantes | g | 3-11 | 1-5 | 2-2 | 3 | 0 | 3 | 0 | 9 | 7 | 0 | 0 | 0 | 35 |
| 04 | Marial Shayok | | 1-3 | 0-1 | 1-2 | 0 | 5 | 5 | 2 | 3 | 0 | 1 | 0 | 1 | 20 |
| 10 | Mike Tobey | | 2-5 | 0-0 | 0-2 | 2 | 1 | 3 | 5 | 4 | 0 | 1 | 0 | 0 | 16 |
| 31 | Jarred Reuter | | 1-1 | 0-0 | 2-2 | 1 | 0 | 1 | 1 | 4 | 0 | 0 | 0 | 0 | 5 |
| 51 | Darius Thompson | | 2-4 | 0-2 | 0-0 | 0 | 0 | 0 | 0 | 4 | 2 | 0 | 0 | 0 | 18 |
| | Team | | | | | 1 | 2 | 3 | | | | | | | |
| | Totals | | 25-58 | 5-16 | 6-9 | 15 | 20 | 35 | 16 | 61 | 10 | 7 | 5 | 5 | 200 |
| | FG % 1st Half: 10-30 FG % 1st Half: 3-10 FT % 1st Half: 2-2 | 30.0% 2 | nd half: 2 | -28 53.6 -6 33.0 -7 57. | 3% Gar | ne: | 25-58 5-16 6-9 | 3 | 3.1% 1.3% 6.7% | | | | | | Deadball ebounds 1 |

Miami 64 • 22-5, 11-4

| | | Total | 3-Ptr | | Rel | boun | ds . | | | | | | | |
|----|---------------------|--------|--------|--------|-----|------|------|----|----|----|----|-----|-----|-----|
| ## | Player | FG-FGA | FG-FGA | FT-FTA | Off | Def | Tot | PF | TP | Α | TO | Blk | Stl | Min |
| 21 | Kamari Murphy f | 2-4 | 0-0 | 0-0 | 3 | 8 | 11 | 0 | 4 | 1 | 0 | 0 | 0 | 33 |
| 23 | Tonye Jekiri c | 3-4 | 0-0 | 3-6 | 1 | 5 | 6 | 4 | 9 | 5 | 2 | 0 | 0 | 32 |
| 05 | Davon Reed g | 6-8 | 5-6 | 4-4 | 0 | 3 | 3 | 2 | 21 | 0 | 2 | 0 | 0 | 31 |
| 10 | Sheldon McClellan g | 3-10 | 3-6 | 2-4 | 0 | 2 | 2 | 0 | 11 | 2 | 0 | 0 | 1 | 37 |
| 13 | Angel Rodriguez g | 3-10 | 1-4 | 0-0 | 0 | 1 | 1 | 0 | 7 | 1 | 3 | 0 | 2 | 34 |
| 00 | Ja'Quan Newton | 2-5 | 0-0 | 2-4 | 0 | 1 | 1 | 0 | 6 | 2 | 0 | 1 | 1 | 17 |
| 03 | Anthony Lawrence | 0-2 | 0-1 | 1-2 | 3 | 0 | 3 | 1 | 1 | 2 | 1 | 0 | 1 | 8 |
| 12 | James Palmer | 0-0 | 0-0 | 0-0 | 0 | 0 | 0 | 0 | 0 | 0 | 0 | 0 | 0 | 3 |
| 33 | Ivan CruzUceda | 2-3 | 1-2 | 0-0 | 1 | 0 | 1 | 0 | 5 | 0 | 0 | 0 | 0 | 5 |
| | Team | | | | 2 | 0 | 2 | | | | 1 | | | |
| | Totals | 21-46 | 10-19 | 12-20 | 10 | 20 | 30 | 7 | 64 | 13 | 9 | 1 | 5 | 200 |

FG % 1st Half: 9-24 37.5% 2nd half: 12-22 54.5% Game: 21-46 45.7% Deadball 3FG % 1st Half: 5-11 45.5% 2nd half: 5-8 62.5% Game: 10-19 52.6% Rebounds FT% 1st Half: 7-10 70.0% 2nd half: 5-10 50.0% Game: 12-20 60.0% 3

Officials: Mike Eades, Mike Stuart, Roger Ayers Technical fouls: Virginia-None. Miami-None. Attendance: 7016

| Score by periods | 1st | 2nd | Total |
|------------------|-----|-----|-------|
| Virginia | 25 | 36 | 61 |
| Miami | 30 | 34 | 64 |

Last FG - VA 2nd-00:04, UM 2nd-03:15. Largest lead - VA by 3 1st-09:42, UM by 10 2nd-17:22. VA led for 04:08. UM led for 33:36. Game was tied for 02:16.

| | In | Off | 2nd | Fast | |
|--------|-------|-----|--------|-------|-------|
| Points | Paint | T/O | Chance | Break | Bench |
| VA | 28 | 12 | 15 | 2 | 15 |
| UM | 18 | 14 | 12 | 5 | 12 |

Score tied - 2 times. Lead changed - 8 times. Official Basketball Box Score -- Game Totals -- Final Statistics

Louisville vs Miami 02-27-16 2:07 p.m. at BankUnited Center | Coral Gables, Fla.

Louisville 65 • 22-7, 11-5

| | | | Total | 3-Ptr | | Re | boun | ds | | | | | | | |
|----------------|---|---|---------------------------|--------------------------|--------------------------|------------------|-----------------------|------------------|------------------|-------------------|-------------|-----|-----|-----------|-----|
| ## | Player | | FG-FGA | FG-FGA | FT-FTA | Off | Def | Tot | PF | TP | Α | TO | Blk | Stl | Min |
| 10 | JOHNSON, Jaylen | f | 2-4 | 0-0 | 0-0 | 0 | 1 | 1 | 2 | 4 | 1 | 0 | 0 | 0 | 19 |
| 22 | ADEL, Deng | f | 2-4 | 1-2 | 4-4 | 0 | 2 | 2 | 2 | 9 | 1 | 4 | 0 | 2 | 21 |
| 32 | ONUAKU, Chinanu | С | 5-7 | 0-0 | 0-0 | 2 | 6 | 8 | 5 | 10 | 6 | 1 | 1 | 0 | 35 |
| 00 | LEE, Damion | g | 3-12 | 0-5 | 0-0 | 1 | 2 | 3 | 3 | 6 | 3 | 0 | 0 | 0 | 35 |
| 03 | LEWIS, Trey | g | 5-11 | 2-6 | 1-2 | 0 | 4 | 4 | 3 | 13 | 2 | 1 | 0 | 0 | 35 |
| 02 | SNIDER, Quentin | | 5-10 | 4-7 | 0-0 | 1 | 1 | 2 | 2 | 14 | 0 | 0 | 0 | 0 | 21 |
| 05 | STOCKMAN, Matz | | 1-2 | 0-0 | 0-0 | 0 | 1 | 1 | 1 | 2 | 0 | 0 | 0 | 1 | 4 |
| 13 | SPALDING, Ray | | 1-2 | 0-0 | 1-2 | 2 | 1 | 3 | 1 | 3 | 0 | 0 | 0 | 0 | 18 |
| 45 | MITCHELL, Donovan | | 2-4 | 0-2 | 0-0 | 0 | 0 | 0 | 2 | 4 | 0 | 0 | 0 | 0 | 12 |
| | Team | | | | | 1 | 0 | 1 | | | | | | | |
| | Totals | | 26-56 | 7-22 | 6-8 | 7 | 18 | 25 | 21 | 65 | 13 | 6 | 1 | 3 | 200 |
| 02 05 13 | SNIDER, Quentin STOCKMAN, Matz SPALDING, Ray MITCHELL, Donovan Team | g | 5-10 1-2 1-2 2-4 | 4-7 0-0 0-0 0-2 | 0-0 0-0 1-2 0-0 | 1 0 2 0 | 1 1 1 0 0 | 1 3 0 1 | 2 1 1 2 | 14 2 3 4 | 0 0 0 | 0 0 | 0 0 | 0 0 1 0 0 | |

FG % 1st Half: 15-26 57.7% 2nd half: 11-30 36.7% Game: 26-56 46.4% Deadball 3FG % Ist Half: 5-11 45.5% 2nd half: 2-11 18.2% Game: 7-22 31.8% Rebounds FT% 1st Half: 3-4 75.0% 2nd half: 3-4 75.0% Game: 6-8 75.0% 2

Miami 73 • 23-5, 12-4

| | | l otal | 3-Ptr | | Re | boun | ds | | | | | | | |
|----|---------------------|--------|--------|--------|-----|------|-----|----|----|-----|----|-----|-----|-----|
| ## | Player | FG-FGA | FG-FGA | FT-FTA | Off | Def | Tot | PF | TP | Α | TO | Blk | Stl | Min |
| 33 | Ivan CruzUceda f | 3-7 | 3-3 | 0-0 | 0 | 2 | 2 | 4 | 9 | 0 | 1 | 0 | 0 | 20 |
| 23 | Tonye Jekiri c | 2-4 | 0-0 | 4-4 | 1 | 7 | 8 | 4 | 8 | 0 | 3 | 0 | 2 | 29 |
| 05 | Davon Reed g | 5-7 | 3-4 | 4-5 | 0 | 4 | 4 | 1 | 17 | 1 | 1 | 1 | 1 | 35 |
| 10 | Sheldon McClellan g | 3-9 | 0-2 | 7-9 | 0 | 2 | 2 | 1 | 13 | 2 | 1 | 0 | 2 | 35 |
| 13 | Angel Rodriguez g | 6-10 | 1-1 | 4-5 | 0 | 5 | 5 | 0 | 17 | 7 | 1 | 0 | 0 | 35 |
| 03 | Anthony Lawrence | 1-2 | 1-1 | 0-0 | 0 | 2 | 2 | 0 | 3 | - 1 | 0 | 0 | 0 | 14 |
| 12 | James Palmer | 3-3 | 0-0 | 0-0 | 0 | 0 | 0 | 0 | 6 | 0 | 0 | 0 | 0 | 15 |
| 21 | Kamari Murphy | 0-1 | 0-0 | 0-0 | 3 | 0 | 3 | 1 | 0 | 0 | 0 | 0 | 0 | 17 |
| | Team | | | | 0 | 1 | 1 | | | | | | | |
| | Totals | 23-43 | 8-11 | 19-23 | 4 | 23 | 27 | 11 | 73 | 11 | 7 | 1 | 5 | 200 |

Officials: Pat Driscol, Tim Comer, Brian O'Connell Technical fouls: Louisville-None. Miami-None. Attendance: 7342

| Score by periods | 1st | 2nd | Total |
|------------------|-----|-----|-------|
| Louisville | 38 | 27 | 65 |
| Miami | 36 | 37 | 73 |

Last FG - UL 2nd-00:21, UM 2nd-00:42. Largest lead - UL by 8 2nd-17:20, UM by 8 2nd-00:32. UL led for 19:59. UM led for 15:58. Game was tied for 04:03. | In Off 2nd Fast | Points Paint T/O Chance Break Bench | UL 30 6 7 4 23 | UM 22 7 2 9 9

Score tied - 6 times. Lead changed - 7 times. Official Basketball Box Score -- Game Totals -- Final Statistics
Miami vs Notre Dame
03-02-16 7:00 pm at Purcell Pavilion

Miami 68 • 24-5, 13-4 ACC

| | | Total | 3-Ptr | | Re | boun | ds . | | | | | | | |
|----|---------------------|--------|--------|--------|-----|------|------|----|----|----|----|-----|-----|-----|
| ## | Player | FG-FGA | FG-FGA | FT-FTA | Off | Def | Tot | PF | TP | Α | TO | Blk | StI | Min |
| 21 | Kamari Murphy f | 1-3 | 0-0 | 0-0 | 2 | 5 | 7 | 1 | 2 | 1 | 1 | 1 | 0 | 27 |
| 23 | Tonye Jekiri c | 7-14 | 0-0 | 0-0 | 6 | 3 | 9 | 2 | 14 | 1 | 2 | 2 | 0 | 34 |
| 05 | Davon Reed g | 4-9 | 0-3 | 2-2 | 1 | 5 | 6 | 2 | 10 | 2 | 0 | 1 | 0 | 37 |
| 10 | Sheldon McClellan g | 5-11 | 2-5 | 5-5 | 1 | 5 | 6 | 1 | 17 | 0 | 1 | 0 | 0 | 38 |
| 13 | Angel Rodriguez g | 7-13 | 3-5 | 2-2 | 1 | 3 | 4 | 5 | 19 | 5 | 2 | 0 | 1 | 36 |
| 03 | Anthony Lawrence | 0-2 | 0-2 | 0-0 | 0 | - 1 | 1 | 1 | 0 | 2 | 0 | 0 | 1 | 10 |
| 12 | James Palmer | 1-4 | 1-3 | 0-0 | 0 | 1 | 1 | 0 | 3 | 2 | 0 | 0 | 0 | 14 |
| 33 | Ivan CruzUceda | 1-2 | 1-2 | 0-0 | 0 | 1 | 1 | 2 | 3 | 0 | 0 | 0 | 0 | 4 |
| | Team | | | | 1 | 3 | 4 | | | | | | | |
| | Totals | 26-58 | 7-20 | 9-9 | 12 | 27 | 39 | 14 | 68 | 13 | 6 | 4 | 2 | 200 |

 FG % 1st Half:
 14-30
 46.7%
 2nd half:
 12-28
 42.9%
 Game:
 26-58
 44.8%

 3FG % 1st Half:
 2-8
 25.0%
 2nd half:
 5-12
 41.7%
 Game:
 7-20
 35.0%

 FT % 1st Half:
 5-5
 100.0%
 2nd half:
 4-4
 100.0%
 Game:
 9-9
 100.0%

Notre Dame 50 • 19-10,10-7 ACC Total 3-Ptr

| | | Total | 3-Ptr | | . Re | Doun | as | | | | | | | |
|----|--------------------|--------|--------|--------|------|------|-----|----|----|---|----|-----|-----|-----|
| ## | Player | FG-FGA | FG-FGA | FT-FTA | Off | Def | Tot | PF | TP | Α | TO | Blk | Stl | Min |
| 03 | Beachem,VJ | 2-7 | 1-2 | 0-0 | 0 | 4 | 4 | 3 | 5 | 0 | 1 | 0 | 0 | 32 |
| 20 | Burgett,AJ | 0-0 | 0-0 | 0-0 | 0 | 0 | 0 | 0 | 0 | 0 | 0 | 0 | 0 | 4 |
| 30 | Auguste,Zach | 6-9 | 0-0 | 6-8 | 3 | 8 | 11 | 1 | 18 | 1 | 3 | 2 | 0 | 32 |
| 32 | Vasturia,Steve | 0-9 | 0-4 | 4-4 | 0 | 0 | 0 | 0 | 4 | 1 | 0 | 0 | 1 | 38 |
| 11 | Jackson, Demetrius | 3-13 | 1-6 | 0-0 | 0 | 3 | 3 | 3 | 7 | 5 | 1 | 0 | 0 | 39 |
| 00 | Pflueger,Rex | 1-3 | 1-3 | 0-0 | 0 | 0 | 0 | 2 | 3 | 0 | 0 | 0 | 0 | 13 |
| 01 | Torres, Austin | 1-1 | 0-0 | 0-1 | 2 | 0 | 2 | 1 | 2 | 0 | 0 | 0 | 0 | 6 |
| 04 | Ryan,Matt | 0-1 | 0-1 | 0-0 | 0 | 2 | 2 | 1 | 0 | 0 | 0 | 0 | 0 | 12 |
| 05 | Farrell,Matt | 0-1 | 0-0 | 0-0 | 0 | 0 | 0 | 0 | 0 | 0 | 0 | 0 | 0 | 1 |
| 23 | Geben, Martinas | 0-0 | 0-0 | 0-0 | 0 | 0 | 0 | 0 | 0 | 0 | 0 | 0 | 0 | 1 |
| 35 | Colson,Bonzie | 4-6 | 0-0 | 3-3 | 0 | 1 | 1 | 3 | 11 | 1 | 1 | 1 | 2 | 22 |
| | Team | | | | 1 | 2 | 3 | | | | | | | |
| | Totals | 17-50 | 3-16 | 13-16 | 6 | 20 | 26 | 14 | 50 | 8 | 6 | 3 | 3 | 200 |

FG % 1st Half: 7-27 25.9% 2nd half: 10-23 43.5% Game: 17-50 34.0% 3FG % 1st Half: 2-11 18.2% 2nd half: 1-5 20.0% Game: 3-16 18.8% FT% 1st Half: 6-6 10.0% 2nd half: 7-10 70.0% Game: 13-16 81.3%

Officials: Bryan Kersey, Brian Dorsey, Jerry Heater Technical fouls: Miami-None. Notre Dame-None. Attendance: 9149

| Score by periods | 1st | 2nd | Total |
|------------------|-----|-----|-------|
| Miami | 35 | 33 | 68 |
| Notre Dame | 22 | 28 | 50 |

Last FG - UM 2nd-00:22, ND 2nd-03:03. Largest lead - UM by 18 1st-12:05, ND None. UM led for 38:37. ND led for 00:00. Game was tied for 01:23.

| | In | Off | 2nd | Fast | |
|--------|-------|-----|--------|-------|-------|
| Points | Paint | T/O | Chance | Break | Bench |
| UM | 32 | 9 | 11 | 6 | 6 |
| ND | 24 | 6 | 6 | 0 | 16 |



IVAN CRUZ UCEDA

Senior | Forward | 6-10 | 217

Madrid, Spain | Harcum College (Pa.)

- First name Ivan is pronounced E-von. Last name is Cruise Ew-say-duh. Born in Madrid, Spain. First language is Spanish.
- European style game; Vlade Divac type of player.
- Inside-outside threat. Great shooter for his size.
- Clever player. Will beat guys with his intelligence and skill.
- Very good passer. Good instincts for offensive situations.
- Transformed his body losing 20 pounds and gaining muscle in summer 2015. Now is much quicker and more athletic. Never consistently lifted weights before coming to Miami.
- Did not speak English before attending Harcum College.
- All-American (H.M.) and All-National Tournament Team at Harcum.
- Set school record for rebounds in game (29) and career (635) at Harcum.
- Averaged 14.6 points, 9.6 rebounds, 2.0 assists, 1.1 steals and 1.1 blocks per game at Harcum.
- Helped lead Harcum to the junior college national semifinals.
- Holds season record for 3-point percentage (45.5%).

CRUZ UCEDA CAREER STATISTICS

- Favorites: Food: Cocido (chickpea-based stew from Madrid, Spain). Athlete: Drazen Petrovic. Pro Sports Team: Real Madrid. Music: 80s Music, Otis Redding, Marvin Gaye. Movie: Scarface. TV Show: Spartacus. Book: Drazen Petrovic books. Pr Cuban dish: Rice and beans with fried plantains. Ice cream: Mint chip. Favorite place on campus: Weight room.
- Biggest fear: Insects. Best advice received: Believe in yourself. Why UM: Coaches and location. Started playing basketball: 12

As a Junior (2014-15): Started 6 of 21 games played after missing first 16 due to NCAA transfer rules ... Scored in double d multiple 3-pointers six times ... Notched 3-pointer in 12 outings ... In two ACC Tournament games, averaged 7.0 points and minutes ... In five NIT games averaged 5.2 points and 4.8 rebounds in 25.6 minutes per game ...

Harcum College: Ranked No. 55 overall by ESPN ... All-American (H.M.) ... All-National Tournament Team ... Averaged 14.6 2.0 assists, 1.1 steals and 1.1 blocks in 23.3 minutes per game in second season ... Hit 62.5 percent from field, 45.5 percent from long range and 72.4 percent at line ... Advanced to NJCAA Division I National Semifinals in Hutchinson, Kan., marking first final four appearance in school history ... In NJCAA Region XV Championship, hit 15 of team-best 21 points from behind 3-point line, making five of 10 tries, and grabbed 12 rebounds ... Set school record for rebounds in game (29) and career (635) ... Fourth-highest scorer in Harcum history with 957 points, sixth in blocked shots (76) ... Holds season record for 3-point percentage (45.5%) ... Honors Society.

Personal: First name Ivan is pronounced E-von ... Last name is Cruise Ew-say-duh ... Born Oct. 24, 1991 in Madrid, Spain ... Son of Jose Gabriel Cruz and Pilar Uceda ... Brother to Maria ... Father played pro basketball for Club Deportivo Cajamadrid in Spain ... Will graduate in May 2016 with B.S. Ed.

.339

3-Point

in sports administration ... Attended Giner de los Rios High School ... Played basketball for Estudiantes in Spain where he averaged 12 points and seven rebounds per game ... Also played for Club Baloncesto Alcobendas, Colegio Brains, Club Baloncesto Las Rozas ... Also recruited by Marquette, Ohio State, Penn State and Villanova.

Rebounds

Free Throws

| 2014-1 | 15 | | |
|---|---|--|--|
| Opposition at Notre Dame | <u>P</u> | R | 0 0 1 1 0 0 0 0 0 0 0 0 0 0 0 0 0 0 0 0 |
| NC State | 2 3 5 2 4 10 2 0 0 5 11 5 18 4 10 | 0 2 5 4 1 4 5 3 1 5 3 2 3 5 7 3 | 0 |
| at Syracuse Georgia Tech at Florida State | 3 | 5 | 1 |
| Georgia Tech | 5 | 4 | 1 |
| Louisville | 2 | 1 | 0 |
| Clemson | 10 | 5 | 0 |
| at Wake Forest | 2 | 3 | Ŏ |
| Virginia Tech at Louisville | 0 | 1 | 0 |
| at Louisville Florida State | ō | 5 | 1 |
| North Carolina |) 11 | 2 | 0 |
| at Pittshurgh | 5 | 3 | ŏ |
| at Virginia Tech vs Virginia Tech vs Notre Dame | 18 | 5 | 0 |
| vs Virginia Tech | 4 | 3 | 0 |
| NC Central | N N | 5 | 0 |
| Alabama | 8 | 7 | 0 |
| at Richmond | 0 | 3 | 0 |
| vs Temple vs Stanford | 6 | 4 | 0 |
| vs Stanford | 3 | 5 | 1 |

| 2014-1 | 5 | | |
|--|--|---|--|
| | P | R | Α |
| Opposition at Notre Dame | 2 2 3 5 2 4 10 2 0 0 5 11 5 18 4 10 | 0 2 5 4 1 4 5 3 1 5 3 2 3 5 7 | 0 0 1 1 1 0 0 0 0 0 0 0 0 0 0 0 0 0 0 0 |
| NC State | 2 | 2 | 0 |
| at Syracuse | 3 | 5 | 1 |
| Georgia Tech | 5 | 4 | 1 |
| at Syracuse Georgia Tech at Florida State | 2 | 1 | 0 |
| Louisville | 4 | 4 | 0 |
| Clemson | 10 | 5 | 0 |
| at Wake Forest | 2 | 3 | 0 |
| Virginia Tech at Louisville | 0 | 1 | 0 |
| at Louisville | 0 | 5 | 1 |
| Florida State | 5 | 3 | 0 |
| North Carolina | 11 | 2 | 0 |
| at Pittsburgh | 5 | 3 | 0 |
| at Pittsburgh at Virginia Tech vs Virginia Tech vs Notre Dame | 18 | 5 | 0 |
| vs Virginia lech | 4 | 3 | 0 |
| vs Notre Dame | 10 | 4 | 0 |
| NC Central | 8 | 5 | 0 |
| Alabama at Richmond | 9 | / | Ú |
| | 0 | 3 | Ü |
| vs Temple | 6 | 4 | U |

| | 2014-1 | 5 | | |
|-----|---|--|---|--|
| | Opposition at Notre Dame | Р | R | Α |
| | at Notre Dame | 2 2 3 5 2 4 10 | 0 | 0 |
| | NC State | 2 | 2 | 0 |
| | at Syracuse | 3 | 5 | 1 |
| | Georgia Tech | 5 | 4 | 1 |
| | at Syracuse Georgia Tech at Florida State | 2 | 1 | 0 |
| ı | Louisville | 4 | 4 | 0 |
| | Clemson | 10 | 5 | 0 |
| 1 | at Wake Forest | 2 | 3 | 0 |
| 1 | Virginia Tech | 0 | 1 | 0 |
| 1 | at Couisville | 0 | 5 | 1 |
| 1 | Florida State | 5 | 3 | 0 |
| ı | North Carolina | 11 | 2 | 0 |
| ı | at Pittshurgh | 5 | 3 | 0 |
| ı | at Virginia Tech | 18 | 5 | 0 |
| ı | vs Virginia Tech | 4 | 3 | 0 |
| 1 | at Virginia Tech vs Virginia Tech vs Notre Dame | 10 | 4 | 0 |
| 1 | NC Central | 2 0 0 5 11 5 18 4 10 8 9 | 0 2 5 4 1 4 5 3 1 5 3 2 3 5 7 | 0 0 1 1 0 0 0 0 0 0 0 0 0 0 0 0 0 0 0 0 |
| 1 | Alabama | 9 | 7 | 0 |
| ı | at Richmond | 0 | 3 | 0 |
| - 1 | T | 7 | 4 | 0 |

| | | | | Season: 7, vs. UTRGV, 11/13/15 Career: 7 (2x) last vs. UTRGV, 11/13/15 ACC: 6 (2x) last vs. Wake Forest, 1/23/16 Assists |
|-----------------------------|------------------|---------------------------------|----------|--|
| 2014- | 15 | | | Season: 1 (6x) last vs. Duke, 1/25/16 Career: 1 (10x) last vs. Duke, 1/25/16 |
| position lotre Dame | <u> </u> | R | A | ACC: 1 (5x) last vs. Duke, 1/25/16 |
| State | | | Ō | Steals |
| yracuse | 2 3 5 2 | 2 5 4 | 1 | Season: 2 (2x) last at North Carolina, 2/20/16 |
| orgia Tech Florida State | 5 | 1 | 0 | Career: 2 (3x) last at North Carolina, 2/20/16 |
| isville | 4 | 4 | Ō | ACC: 2 (2x) last at North Carolina, 2/20/16 |
| mson | 10 | 5 3 1 | 0 | Blocked Shots |
| Vake Forest Jinia Tech | 2 | 3 1 | 0 | Season: 2 (2x) last vs. Wake Forest, 1/23/16 |
| .ouisville | Ō | 5 | 1 | Career: 2 (4x) last vs. Wake Forest, 1/23/16 |
| rida State | 5 11 | 3 | 0 | ACC: 2, vs. Wake Forest, 1/23/16 |
| th Carolina Pittsburgh | 5 | 5 3 2 3 5 3 4 | 0 | Field Goals |
| 'irginia Tech | 18 | 5 | Ō | Season: 7, at La Salle, 12/22/15 |
| /irginia Tech Notre Dame | 4 | 3 | 0 | Career: 7 (2x) last at La Salle, 12/22/15 |
| votre Dame Central | 10 8 | 5 | 0 | ACC: 7, at Virginia Tech, 3/7/15 |
| bama | 9 | 5 | 0 | Field Goal Attempts |
| Richmond | 0 6 | 3 | 0 | Season: 9, vs. UTRGV, 11/13/15 |
| emple Stanford | 3 | 5 | 1 | Career: 11, at Virginia Tech, 3/7/15 |
| · turrioru | | _ | • | ACC: 11, at Virginia Tech, 3/7/15 |
| | | | | Free Throws |
| | | | | Season: 2 (4x) last vs. Wake Forest, 1/23/16 |
| ro athlete: | Larr | y B | ird. | Career: 5, vs. Florida State, 2/25/15 |
| | | | | ACC: 5, vs. Florida State, 2/25/15 |
| امام معمديا | | | | Free Throw Attempts |
| years old. | | | | Season: 2 (4x) last vs. Wake Forest, 1/23/16 |
| | | | | Career: 6, vs. Florida State, 2/25/15 |
| digits four t | imes | : | Hit | ACC: 6, vs. Florida State, 2/25/15 |
| 3 | | | | 3-Point Field Goals |
| d 3.5 rebour | ias i | n 1 | 9.0 | Season: 4 (2x) last at La Salle, 12/22/15 |
| | | | | Career: 4 (2x) last at La Salle, 12/22/15 |
| points, 9.6 | reh | nıır | nds | ACC: 3 (4x) last vs. Louisville, 2/27/16 |
| points, 7.0 | icu | Jui | ius, | 3-Point Field Goal Attempts |

Cruz Uceda Season/Career/ACC Highs Season: 20, at La Salle, 12/22/15 Career: 20, at La Salle, 12/22/15 18, at Virginia Tech, 3/7/15

Minutes Season: 29, vs. Louisiana, 11/16/15 32, vs. Alabama, 3/21/15 Career: ACC: 25, vs. North Carolina, 2/28/15


7. vs. North Carolina, 2/28/15

Scoring

Season: 7, vs. UTRGV, 11/13/15 Career: 7 (2x) last vs. UTRGV, 11/13/15

ACC:

| | 48 13 75 | | 5.7 | 93 | 211 | .441 | 58 | 142 | .408 | 22 | 25 | .880 | 32 | 117 | 149 | 3.1 | 72 | 0 | 10 | 31 | 11 14 | 266 | 5.5 |
|----------------|------------------|------|-----|----------|-----|-------|-------|-----|-------|------|-------|-------|------|------------|-------|-----|------|----|----------|-----|-------|-----|------|
| CRUZ UCEDA | \ 2015-16 | | | TOT | ΔΙ | | 3-PT9 | ; | | FRFI | THROV | ıs | REBO | IINDS | | | | | | | | | |
| Opponent | Date | GS | Min | | FGA | Pct | 3FG | FGA | Pct | | | Pct | | | ot Av | ı P | F FO | Α | TO | Blk | Stl | Pts | Avg |
| UTRGV | 11-13- | | 26 | 5 | 9 | .556 | 4 | 7 | .571 | 2 | 2 | 1.000 | 1 (| 5 7 | 7.0 | 2 | 0 | 1 | 1 | 0 | 1 | 16 | 16.0 |
| LOUISIANA | 11-16- | 15 * | 29 | 5 | 7 | .714 | 3 | 5 | .600 | 0 | 0 . | .000 | 0 : | 3 3 | 5.0 | 3 | 0 | 0 | 0 | 0 | 0 | 13 | 14.5 |
| vs Mississippi | | | 22 | 4 | 6 | .667 | 2 | 3 | .667 | 0 | | .000 | 0 (| 5 6 | 5.3 | 3 | 0 | 0 | 1 | 0 | 1 | 10 | 13.0 |
| vs Utah | 11-20- | | 18 | 1 | 4 | .250 | 1 | 3 | .333 | 0 | | .000 | 1 | 1 2 | 4.5 | 2 | 0 | 0 | 1 | 0 | 0 | 3 | 10.5 |
| vs Butler | 11-22- | | 20 | 3 | 4 | .750 | 2 | 3 | .667 | 0 | | .000 | 1 : | 3 4 | 4.4 | 1 | 0 | 0 | 0 | 2 | 0 | 8 | 10.0 |
| NORTHEASTE | | | 14 | 1 | 3 | .333 | 1 | 3 | .333 | 0 | | .000 | 0 (| 0 0 | 3.7 | 1 | 0 | 1 | 0 | 0 | 0 | 3 | 8.8 |
| at Nebraska | 12-01- | | 9 | 0 | 2 | .000 | 0 | 2 | .000 | 0 | | .000 | 1 . | 1 2 | 3.4 | 1 | 0 | 0 | 1 | 0 | 0 | 0 | 7.6 |
| CHARLOTTE | 12-05- | | 24 | 4 | 5 | .800 | 3 | 4 | .750 | 0 | | .000 | 0 (| <u> 6</u> | 3.8 | 3 | 0 | 1_ | _1_ | 0 | 0 | 11 | 8.0 |
| FLORIDA | 12-08- | | 13 | 0 | 4 | .000 | 0 | 2 | .000 | 0 | | .000 | 0 : | 3 3 | 3.7 | 3 | 0 | 0 | _1_ | 0 | 0 | 0 | 7.1 |
| | ESTON 12-19- | | 16 | 1_ | 2 | .500 | _1 | 2 | .500 | 0 | | .000 | 1 2 | 2 3 | 3.6 | 4 | 0 | 1_ | 2 | 0 | 2 | 3 | 6.7 |
| at La Salle | 12-22- | | 18 | 7 | 8 | .875 | 4 | _5 | .800 | 2 | | 1.000 | 1 : | 5 6 | 3.8 | 3 | 0 | 0 | _1_ | 0 | 0 | 20 | 7.9 |
| PRINCETON | 12-29- | | 12 | 3 | | 1.000 | | | 1.000 | 0 | | .000 | 0 | 1 1 | 3.6 | | 0 | 0 | _1_ | _1_ | 0 | 8 | 7.9 |
| SYRACUSE | 01-02- | | 18 | 1_ | 6 | .167 | 1 | 5 | .200 | | | 1.000 | 2 4 | 4 6 | 3.8 | 0 | 0 | 0 | 0 | 0 | 0 | 5 | 7.7 |
| FLORIDA STAT | | | 18 | | 6 | .500 | 1 | 4 | .250 | 0 | | .000 | 0 : | 3 3 | 3.7 | | 0 | 1 | 1_ | 1 | 0 | | 7.6 |
| at Virginia | 01-12- | | 22 | | 5 | .400 | | _5 | .400 | 0 | | .000 | 0 2 | 2 2 | 3.6 | | 0 | 0 | 0 | 0 | 0 | 6 | 7.5 |
| at Clemson | 01-16- | | 10 | | | 1.000 | 1 | 1 | 1.000 | 0 | | .000 | 0 (| 0 0 | 3.4 | 0 | 0 | 0 | 0 | 0 | 0 | 5 | 7.4 |
| at Boston Col | lege 01-20- | 6 | 12 | _1_ | | .500 | 0 | 0 | .000 | 0 | | .000 | 2 . | 2 4 | 3.4 | 1 | 0 | 0 | 1_ | 0 | 0 | | 7.1 |
| WAKE FOREST | | | 15 | | 6 | .333 | | 4 | .500 | | | 1.000 | 2 4 | 4 6 | 3.6 | 3 | 0 | 0 | 0 | | 0 | 8 | 7.1 |
| DUKE | 01-25- | | 11 | 0 | 1 | .000 | 0 | 1 | .000 | 0 | | .000 | 1 | 1 2 | 3.5 | | 0 | 1 | | 0 | 0 | 0 | 6.7 |
| at NC State | 01-30- | | 9 | 0 | 3 | .000 | 0 | 3 | .000 | 0 | | .000 | 0 (|) 0 | 3.3 | 3 | 0 | 0 | | 0 | 0 | 0 | 6.4 |
| NOTRE DAME | | | 9 | 0 | | .000 | 0 | | .000 | 0 | | .000 | 0 2 | 2 2 | 3.2 | | 0 | 0 | | 0 | 0 | 0 | 6.1 |
| at Georgia Te | | | Z | 0 | | .000 | 0 | ı | .000 | 0 | 0 . | .000 | 0 (| 0 0 | 3.1 | 0 | - 0 | 0 | 0 | 0 | 0 | 0 | 5.8 |
| Pittsburgh | 02-09- | | | - Illnes | | | | | | | | | | | | | | | | | | | |
| at Florida Sta | | | DNP | - Illnes | 5 | 000 | ^ | ٦. | 000 | ^ | ^ | 000 | Λ . | 1 1 | 2.0 | | ^ | _ | ^ | • | ^ | ^ | |
| VIRGINIA TEC | | | | <u> </u> | | .000 | 0 | | .000 | 0 | | .000 | 0 | 1 1 | 3.0 | 0 | 0 | 0 | 0 | 0 | 0 | 0 | 5.6 |
| at North Caro | | | 13 | 2 | / | .714 | | 4 | .500 | 0 | | .000 | 0 | <u>/ /</u> | 3.0 | | 0 | 0 | I | 0 | 0 | 12 | 5.8 |
| VIRGINIA | 02-22- | | 20 | | 3 7 | .667 | 1 | 2 | .500 | 0 | | .000 | |) 1 | 2.9 | 0 | 0 | 0 | <u>U</u> | 0 | | 2 | 5.8 |
| LOUISVILLE | 02-27- | | 20 | 3 | / | .429 | 3 | 3 | 1.000 | 0 | | .000 | 0 | <u> </u> | 2.8 | 4 | 0 | 0 | 1 | | 0 | 9 | 5.9 |
| at Notre Dam | <u>ne 03-02-</u> | 0 | 4 | | | .500 | | | .500 | U | U . | .000 | 0 | <u> </u> | 2.8 | | U | U | U | 00 | U | 3 | 5.8 |



EBUKA **I**ZUNDU Freshman | Center | 6-10 | 210

Charlotte, N.C. | Victory Christian Center | Lagos, Nigeria

- First name Ebuka is pronounced E-boo-kuh. Last name is E-zoon-du.
- Born in Lagos, Nigeria. Speaks African language of Igbo.
- Moved to the United States in 2013.
- Long and athletic body.
- Great touch around the basket.
- Potential to develop into a great ACC post scorer.
- Favorites: Food: Rice and Chicken. Athlete: Kevin Durant. Pro Sports Team: Oklahoma City Thunder. Midnight Snack: Doritos. Ice Cream: Vanilla. Cereal: Cocoa Puffs. Movie: 2 Fast 2 Furious. Musical Artist: Meek Mill. Place on Campus: Locker Room.

Prep

Averaged 21 points, 15 rebounds and six blocks for Victory Christian Center School as a senior ... Averaged 18 points, 12 rebounds and six blocks in junior season ... First-team All Charlotte Observer ... No. 134 player and No. 19 center in 2015 class by Rivals.com ... No. 70 player, No. 20 power forward and No. 5 North Carolina player in 2015 class by 247Sports.

Born June 28, 1996 in Lagos, Nigeria ... First name Ebuka is pronounced E-boo-kuh. Last name is E-zoon-du ... Moved to the United States in 2013 ... Son of Emma and Ifeoma Izundu ... One brother: Okwy; Four sisters: Chioma Ojo, Vivian, Chingo and Ifunaya ... Speaks African language of Igbo ... Majoring in business management ... Chose Miami over Arkansas, Cincinnati and Charlotte ... Played AAU for Charlotte ACES ... Originally signed with Charlotte, then was released from commitment after 49ers coach was let go.

Izundu Season Highs

Points

Season: 15, vs. Mississippi State, 11/19 6, at North Carolina, 2/20/16

Season: 7, vs. Mississippi State, 11/19 2, at North Carolina, 2/20/16

Assists

Season: 1 (3x) last at North Carolina, 2/20/16 1, at North Carolina, 2/20/16

Season: 1 (2x) last at North Carolina, 2/20/16 1 (2x) last at North Carolina, 2/20/16

Blocked Shots

Season: 1 (2x) last at North Carolina, 2/20/16 1 (2x) last at North Carolina, 2/20/16

Field Goals

Season: 3 (2x), last at La Salle, 12/22/15 1 (2x) last at North Carolina, 2/20/16

Field Goal Attempts

Season: 5, vs. Mississippi State, 11/19 1 (2x) last at North Carolina, 2/20/16

Free Throws

Season: 5, vs. Mississippi State, 11/19 4, at North Carolina, 2/20/16

Free Throw Attempts

Season: 7, vs. Mississippi State, 11/19 6, at North Carolina, 2/20/16

3-Point Field Goals

Season: --ACC.

3-Point Field Goal Attempts

Season: --

Minutes

Season: 15, vs. Mississippi State, 11/19 ACC: 14, at North Carolina, 2/20/16

| IZUNDU CAF | REER STA | ITISTICS | | | | 3-Po | int | | Fre | ee Thr | rows | | | Rebo | unds | | | | | | | | Sco | ring |
|--------------------------------------|----------------------|------------|-----------|----------|-------|------|-----|------|-----------|------------|-------|-----|-------------------|------|------|-----------|-----------|------------|------|-----|-----|----------|-----|------------|
| Season GP | GS Min. | Avg. | FG | FGA | Pct. | FG | FGA | Pct. | FT | F | TA Po | ct. | Off. | Def. | Tot. | Avg. | PF | F0 | Ast. | TO | Blk | Stl | | Avg. |
| 2015-16 13 | 0 73 | | 9 | 15 | .600 | 0 | 0 | .000 | 12 | | | 32 | 11 | 6 | 17 | 1.3 | 16 | 0 | 3 | 4 | 2 | 2 | 30 | 2.3 |
| IZUNDU 2015-10 | | | TOT/ | | | 3-PT | | | | E THR | | | REBOUN | | | | | | | | | | _ | |
| Opponent | Date | GS Min | <u>FG</u> | FGA | Pct | 3FG | FGA | Pct | <u>FT</u> | <u>FTA</u> | Pct | | Off Def | | Avg | PF | <u>F0</u> | <u>A</u> _ | | Blk | | <u> </u> | Pts | <u>Avg</u> |
| UŤŘGV LOUISIANA | 11-13-15 11-16-15 | 4 0 | <u> </u> | 0 | .000 | 0 | 0 | .000 | 0 | 0 | .000 | | 0 0 0 0 | 0 | 0.0 | 0 | 0 | 0 | 0 | 0 | 0 | | 0 | 0.0 |
| vs Mississippi Stat | | 15 | 2 | <u> </u> | .600 | 0 | 0 | .000 | U | 7 | .714 | | <u>0 0</u> 5 2 | 7 | 2.3 | 0 | 0 | 0 | 0 | 0 | 0 | | 11 | 3.7 |
| vs Utah | 11-20-15 | 3 | | 1 | 1.000 | 0 | 0 | .000 | <u> </u> | 1 | .500 | | <u> </u> | 7 | 2.5 | 0 | 0 | 1 | 0 | 0 | 0 | | 4 | 3.8 |
| vs. Butler | 11-20-15 | DNP | | | 1.000 | - 0 | - 0 | .000 | | 4 | .300 | | <u> </u> | | 2.3 | U | - 0 | | - 0 | - 0 | U | | _4 | |
| NORTHEASTERN | 11-27-15 | DNP | | | | | | | | | | | | | | | | | | | | | | |
| at Nebraska | 12-01-15 | DNP | | | | | | | | | | | | | | | | | | | | | | |
| CHARLOTTE | 12-05-15 | 6 | 0 | 1 | .000 | 0 | 0 | .000 | 0 | 0 | .000 | - (| 0 0 | 0 | 2.0 | 3 | 0 | 1 | 1 | 0 | 0 | | 0 | 3.0 |
| FLORIDA | 12-08-15 | 4 | 0 | 3 | .000 | 0 | 0 | .000 | 0 | 0 | .000 | | 1 0 | 1 | 1.8 | 1 | 0 | 0 | 0 | 0 | 0 | | 0 | 2.5 |
| CO. OF CHARLESTO | | 3 | 0 | 0 | .000 | 0 | 0 | .000 | 1 | 2 | .500 | (| 0 0 | 0 | 1.6 | 1 | 0 | 0 | 0 | 0 | 0 | | 1 | 2.3 |
| at La Salle | 12-22-15 | 9 | 3 | 3 | 1.000 | 0 | 0 | .000 | 0 | 0 | .000 | | 2 2 | 4 | 1.9 | 1 | 0 | 0 | 1 | 0 | 0 | | 6 | 2.8 |
| PRINCETON | 12-29-15 | DNP | | | | | | | | | | | | | | | | | | | | | | |
| SYRACUSE | 01-02-16 | DNP | | | | | | | | | | | | | | | | | | | | | | |
| FLORIDA STATE | 01-09-16 | DNP | | | | | | | | | | | | | | | | | | | | | | |
| at Virginia | 01-12-16 | DNP | | | | | | | | | | | | | | | | | | | | | | |
| at Clemson | 01-16-16 | 11 | 0 | 0 | .000 | 0 | 0 | .000 | 0 | 0 | .000 | (| 0 0 | 0 | 1.7 | 0 | 0 | 0 | 0 | 0 | 0 | | 0 | 2.4 |
| at Boston College | 01-20-16 | DNP | | | | | | | | | | | | | | | | | | | | | | |
| WAKE FOREST | 01-23-16 | DNP | | | | | | | | | | | | | | | | | | | | | | |
| DUKE | 01-25-16 | DNP | | | | | | | | | | | | | | | | | | | | | | |
| at NC State | 01-30-16 | DNP | | | | | | | | | | | | | | | | | | | | | | |
| NOTRE DAME | 02-03-16 | DNP DNP | | | | | | | | | | | | | | | | | | | | | | |
| <u>at Georgia Tech</u> Pittsburgh | 02-07-16 02-09-16 | <u> </u> | 1 | 1 | 1.000 | 0 | 0 | .000 | 0 | 0 | 000 | _ | 0 0 | 0 | 1.5 | 1 | 0 | 0 | 0 | 1 | 0 | | | 2.4 |
| at Florida State | 02-09-16 | <u> </u> | 0 | 0 | .000 | 0 | 0 | .000 | 0 | 0 | .000 | | 0 0 0 0 | 0 | 1.4 | 2 | 0 | 0 | 0 | | 1 | | 0 | 2.2 |
| VIRGINIA TECH | 02-14-16 | <u> </u> | 0 | 0 | .000 | 0 | 0 | | 0 | 0 | .000 | | 0 0 | 0 | 1.4 | <u> </u> | 0 | 0 | 0 | 0 | 1 | | 0 | |
| at North Carolina | 02-17-16 | 14 | 1 | 1 | 1.000 | 0 | 0 | .000 | 4 | 6 | .667 | | 2 0 | 2 | 1.3 | 4 | 0 | 1 | 2 | 1 | 1 | | 6 | 2.0 |
| VIRGINIA | 02-20-16 | DNP | | | 1.000 | U | U | .000 | 4 | U | .007 | | <u> </u> | | 1.3 | 4 | 0 | | | | | | U | 2.3 |
| LOUISVILLE | 02-22-10 | DNP | | | | | | | | | | | | | | | | | | | | | | |
| at Notre Dame | 03-02-16 | DNP | | | | | | | | | | | | | | | | | | | | | | |



TONYE JEKIRI Senior | Center | 7-0 | 248

2014-15

Hialeah, Fla. | Champagnat Catholic School (Fla.) | Port Harcourt, Nigeria

Eddie Sutton Tustenugee Award Semifinalist, 2016 Puerto Rico Tin-Off All-Tournament Team, 2015 ACSMA & Coaches 2015 All-ACC Defensive Team 2014-15 Led ACC in rebounds - 9.9 rpg all games, 10.9 ACC games 2014-15 All-ACC Basketball Team, H.M. Gildan Charleston Classic All-Tournament Team

- · Lone remaining player from the 2013 ACC Championship and NCAA
- Only played basketball for five years after moving from Nigeria to South Florida in September 2010 to begin hoops career. Previously played soccer in Africa, but height led him to hoops.
- Terrific learner who picks up concepts quickly.
- · Good passer for his size.
- Very good position defender on and off ball.
- · Rebounder and shot blocker, developing his offensive game.
- Can play with back to basket or step out for a 15-17-foot jumper.
- Runs the floor like a guard and has unstoppable motor. Exceptionally fast and athletically gifted for a big man.
- Second Florida recruit in Larrañaga era, following Shane Larkin.
- First time he saw snow was on a road trip to UMass on Dec. 1, 2012, during freshman season.
- · Acclimated himself well from Nigeria to U.S. culture.
- Chose jersey number 23 because July 23 is birthday.
- Favorites: Food: Rice & chicken. Basketball movie: Love & Basketball. Sport besides basketball: Soccer.
- · Why UM: The coaching staff.

2012-13 Jacksonville 0 2 0 0 Michigan State at Massachusetts Charlotte at UCF 0 2 at Hawai`i vs. Arizona vs. Indiana State La Salle 1 2 1 4 1 2 2 1 2 4 2 2 0 0 at Georgia Tech at North Carolina Maryland at Boston College Duke Florida State at Virginia Tech at NC State Boston College North Carolina at Florida State at Clemson Virginia at Wake Forest 3 2 0 0 3 1 Virginia Tech at Duke Georgia Tech Clemson vs. Boston College vs. NC State vs. North Carolina

Opposition St. Francis (NY) Opposition Howard Ga. Southern Texas Southern at Florida at C of Charleston UCF UCF
vs Geo. Wash.
at CS Fullerton
vs Arizona State
at Nebraska
Virginia Tech
at Savannah St.
La Salle Loyola at Syracuse at North Carolina Florida State 3 10 7 3 at Georgia Tech Duke Syracuse at Maryland Norfolk State Pittsburgh NC State 0 15 0 2 5 4 at Florida State at Virginia Tech Notre Dame Boston College at Virginia at NC State at Clemson Wake Forest 13 2 9 12 9 vs Virginia Tech vs NC State

2013-14

8 13 16 7 13 8 9 3 vs Drexel vs Akron 8 11 at Charlotte 4 13 South Alabama Illinois Green Bay Savannah State Eastern Kentucky vs Providence Charleston 6 10 8 12 15 10 13 10 15 9 5 10 17 3 15 15 17 11 8 13 10 Virginia Boston College at Duke at Notre Dame 8 6 13 13 4 10 6 at Syracuse Georgia Tech at Florida State Louisville Clemson at Wake Forest 6 12 15 13 12 at Boston College Virginia Tech at Louisville 0 2 1 ó Florida State North Carolina at Pittsburgh at Virginia Tech 6 10 3 8 11 6 12 10 2 vs Virginia Tech vs Notre Dame NC Central Alabama 0 at Richmond vs Temple

vs. Pacific vs. Illinois vs. Marquette 6 4 0

As a Junior (2014-15): Final 2015 NCAA rankings: No. 5 total rebounds; No. 20 defensive rebounds per game; No. 21 rebounds per game; No. 43 double doubles; No. 44 offensive rebounds per game; No. 91 total blocks. Among ACC players in all games: No. 1

rebounds (9.9); No. 1 defensive rebounds (6.7); No. 4 offensive rebounds (3.2); No. 5 blocked shots (1.4) ... Among ACC players in league games only: No. 1 rebounds (10.9) ... No. 1 defensive rebounds (7.3); No. 2 offensive rebounds (3.6); No. 6 blocked shots (1.3).

High School: Rated the 17th-best center in the country by ESPN.com and No. 13 by Scout.com ... Averaged 20 points, 12 rebounds and 5 blocks per game as a senior ... Notched 45 points and 20 rebounds in regional semifinals and 18 points, 14 rebounds and six blocks in regional finals ... Led his team to the 2A state title game ... First team 2011-12 Boys Class 2A All-State Team ... First Team All-FHSAA Tournament at state championships ... Orlando Sentinel's 2011-12 All-Florida boys basketball team ... Averaged 14 points and 10 rebounds per game as a junior with Champagnat, his first year of organized hoops ... Team MVP ... Team captain ... Ón the AAU circuit, played for Team Breakdown ... Dominated at the Source Hoops Elite Camp and led Team Bréakdown to championships in the Breakdown Hoops Festival and the Big Shots Myrtle Beach I ... Can play with his back to the basket or step out for a 10-12-foot shot ... Runs the floor like a guard and has an unstoppable motor.

Personal: Born July 23, 1994 in Nigeria ... Given name is Tonye Frank Jekiri (TAHN-yay Ja-KEER-EE) ... Son of Emilinia and Frank ... Brother to Tammie, Omiebi and Boma ... Expecting to graduate in May 2016 with B.S. Ed. in sports administration ... Chose his jersey number 23 because July 23 is his birthday ... Originally from Nigeria, Jekiri moved to South Florida in September 2010 to begin his basketball career ... Previously played soccer ... Chose Miami over considerations from Virginia Tech, Clemson, Florida State, Auburn, Vanderbilt and Alabama ... Jekiri was Larrañaga's second recruit from the state of Florida, joining former Canes PG Shane Larkin from Orlando, Fla.

| JEKIRI (| CARE | ER : | STATIS | STICS | | | | 3-Po | int | | Free | Throws | 5 | | Rebo | unds | | | | | | | | Sco | ring |
|----------|------|------|--------|-------|-----|-----|------|------|-----|-------|------|--------|------|------|------|------|------|-----|----|------|-----|-----|-----|------|------|
| Season | GP | GS | Min. | Avg. | FG | FGA | Pct. | FG | FGA | Pct. | FT | FTA | Pct. | Off. | Def. | Tot. | Avg. | PF | F0 | Ast. | TO | Blk | Stl | Pts. | Avg. |
| 2012-13 | 34 | 0 | 235 | 6.9 | 18 | 35 | .514 | 0 | 0 | .000 | 11 | 20 | .550 | 28 | 27 | 55 | 1.6 | 35 | 0 | 4 | 11 | 11 | 7 | 47 | 1.4 |
| 2013-14 | 33 | 16 | 705 | 21.4 | 57 | 125 | .456 | 0 | 0 | .000 | 25 | 43 | .581 | 67 | 113 | 180 | 5.5 | 87 | 5 | 22 | 31 | 29 | 21 | 139 | 4.2 |
| 2014-15 | 37 | 37 | 1120 | 30.3 | 123 | 246 | .500 | 1 | 1 | 1.000 | 70 | 96 | .729 | 118 | 248 | 366 | 9.9 | 114 | 5 | 42 | 51 | 51 | 21 | 317 | 8.6 |
| 2015-16 | 29 | 29 | 859 | 29.6 | 103 | 193 | .534 | 0 | 4 | .000 | 36 | 58 | .621 | 84 | 184 | 268 | 9.2 | 87 | 0 | 28 | 41 | 33 | 13 | 242 | 8.3 |
| TOTAL | 133 | 82 | 2919 | 21.9 | 301 | 599 | .503 | 1 | 5 | .200 | 142 | 217 | .654 | 297 | 572 | 869 | 6.5 | 323 | 10 | 96 | 134 | 124 | 62 | 745 | 5.6 |

| JEKIRI 2015-16 | | | TOTA | | | 3-PTS | | | | | | OUNDS | | | | | | | | | | | | |
|-------------------------|----------|----|------|----|-----|-------|-----|-----|------|-----|-----|-------|-----|-----|-----|------|----|----|----------|----------|----------|--|-----|------|
| Opponent | Date | GS | Min | FG | FGA | Pct | 3FG | FGA | Pct | FT | FTA | Pct | 0ff | Def | Tot | Avg | PF | F0 | Α | TO_ | Blk | Stl | Pts | Avg |
| UŤŔĠV | 11-13-15 | * | 28 | 2 | 5 | .400 | 0 | 1 | .000 | 3 | 4 | .750 | 2 | 10 | 12 | 12.0 | 3 | 0 | <u>1</u> | 1 | 0 | 0 | | 7.0 |
| LOUISIANA | 11-16-15 | * | 23 | 2 | 6 | .333 | 0 | 1 | .000 | 0 | 1 | .000 | 1 | 3 | 4 | 8.0 | 4 | 0 | 1 | 2 | 0 | 0 | 4 | 5.5 |
| vs Mississippi State | | * | 18 | 3 | 5 | .600 | 0 | 0 | .000 | 2 | 2 | 1.000 | 3 | _7 | 10 | 8.7 | 3 | 0 | 2 | 3 | _1 | 0 | 8 | 6.3 |
| <u>vs Utah</u> | 11-20-15 | * | 32 | 88 | 10 | .800 | 0 | 0 | .000 | 4 | 5 | .800 | 5 | _7 | 12 | 9.5 | 2 | 0 | _1_ | _1 | _1 | _1 | 20 | 9.8 |
| vs Butler | 11-22-15 | * | 34 | 4 | 6 | .667 | 0 | 0 | .000 | 4 | 4 | 1.000 | 4 | 8 | 12 | 10.0 | 4 | 0 | 1 | 3 | 2 | 0 | 12 | 10.2 |
| NORTHEASTERN | 11-27-15 | * | 37 | 4 | 8 | .500 | 0 | 0 | .000 | 0 | 1 | .000 | 2 | 10 | 12 | 10.3 | 2 | 0 | 2 | 2 | 5 | 0 | 8 | 9.8 |
| <u>at Nebraska</u> | 12-01-15 | * | 39 | 2 | 88 | .250 | 0 | _1 | .000 | 3 | 3 | 1.000 | 2 | 88 | 10 | 10.3 | 3 | 0 | 2 | 2 | 2 | 0 | 7 | 9.4 |
| CHARLOTTE | 12-05-15 | * | 18 | 4 | 6 | .667 | 0 | 0 | .000 | 0 | 1 | .000 | 0 | 10 | 10 | 10.3 | 2 | 0 | 0 | 0 | 0 | 0 | 8 | 9.3 |
| FLORIDA | 12-08-15 | * | 27 | 3 | 4 | .750 | 0 | 0 | .000 | 3 | 4 | .750 | 5 | 4 | 9 | 10.1 | 3 | 0 | 1 | 3 | 3 | 0 | 9 | 9.2 |
| CO. OF CHARLESTO | | * | 25 | 5 | 6 | .833 | 0 | 0 | .000 | 0 | 0 | .000 | 3 | 5 | 8 | 9.9 | 3 | 0 | _2_ | _1 | 0 | _1 | 10 | 9.3 |
| at La Salle | 12-22-15 | * | 21 | 4 | 4 | 1.000 | 0 | 0 | .000 | 2 | 3 | .667 | 3 | 11 | 14 | 10.3 | 3 | 0 | 0 | 2 | 1 | 0 | 10 | 9.4 |
| PRINCETON | 12-29-15 | * | 30 | 3 | 5 | .600 | 0 | 0 | .000 | 1 | 2 | .500 | 4 | 4 | 8 | 10.1 | 2 | 0 | 0 | 0 | 2 | 0 | 7 | 9.2 |
| SYRACUSE | 01-02-16 | * | 33 | 2 | 5 | .400 | 0 | 0 | .000 | 0 | _1 | .000 | 1 | 2 | 3 | 9.5 | 3 | 0 | 0 | 1 | _1 | 0 | 4 | 8.8 |
| FLORIDA STATE | 01-09-16 | * | 33 | 4 | 7 | .571 | 0 | 1 | .000 | 0 | 0 | .000 | 2 | 8 | 10 | 9.6 | 2 | 0 | 0 | 0 | 0 | 0 | 8 | 8.7 |
| at Virginia | 01-12-16 | * | 31 | 2 | 4 | .500 | 0 | 0 | .000 | 1 | 2 | .500 | 2 | 4 | 6 | 9.3 | 2 | 0 | 0 | <u>1</u> | 0 | <u> 1 </u> | 5 | 8.5 |
| at Clemson | 01-16-16 | * | 31 | 4 | 10 | .400 | 0 | 0 | .000 | 0 | 0 | .000 | 6 | 5 | 11 | 9.4 | 4 | 0 | 0 | 2 | 3 | _1 | 88 | 8.4 |
| at Boston College | 01-20-16 | * | 34 | 2 | 8 | .250 | 0 | 0 | .000 | 2 | 4 | .500 | 4 | 13 | 17 | 9.9 | 3 | 0 | 0 | 3 | 3 | 1 | 6 | 8.3 |
| WAKE FOREST | 01-23-16 | * | 34 | 4 | 6 | .667 | 0 | 0 | .000 | 0 | 1 | .000 | 4 | 8 | 12 | 10.0 | 2 | 0 | 1 | 0 | <u>1</u> | 0 | 8 | 8.3 |
| DUKE | 01-25-16 | * | 34 | 3 | | .429 | 0 | 0 | .000 | _1_ | _1 | 1.000 | 6 | 4 | 10 | 10.0 | 3 | 0 | _3 | 0 | 2 | 0 | | 8.2 |
| at NC State | 01-30-16 | * | 35 | 3 | 4 | .750 | 0 | 0 | .000 | 0 | 0 | .000 | 1 | 4 | 5 | 9.8 | 4 | 0 | 2 | 1 | 0 | 0 | 6 | 8.1 |
| NOTRE DAME | 02-03-16 | * | 27 | 3 | 6 | .500 | 0 | 0 | .000 | 0 | 0 | .000 | 3 | 9 | 12 | 9.9 | 4 | 0 | 1 | 0 | 0 | 0 | 6 | 8.0 |
| <u>at Georgia Tech</u> | 02-07-16 | * | 32 | 4 | 88 | .500 | 0 | 0 | .000 | 0 | 0 | .000 | 1 | 88 | 9 | 9.8 | 1 | 0 | <u>1</u> | 1 | 0 | _1 | 8 | 8.0 |
| Pittsburgh | 02-09-16 | * | 25 | 5 | 7 | .714 | 0 | 0 | .000 | 0 | 2 | .000 | 4 | 6 | 10 | 9.8 | 4 | 0 | 0 | 0 | 0 | 1 | 10 | 8.1 |
| <u>at Florida State</u> | 02-14-16 | * | 29 | 3 | 88 | .375 | 0 | 0 | .000 | 2 | 4 | .500 | 2 | _7 | 9 | 9.8 | 4 | 0 | 0 | 3 | _1 | 2 | 8 | 8.1 |
| VIRGINIA TECH | 02-17-16 | * | 31 | 5 | 10 | .500 | 0 | 0 | .000 | 1_ | _1 | 1.000 | 3 | 2 | 5 | 9.6 | 4 | 0 | _1_ | _1 | 2 | _1 | 11 | 8.2 |
| at North Carolina | 02-20-16 | * | 23 | 3 | 8 | .375 | 0 | 0 | .000 | 0 | 2 | .000 | 3 | 2 | 5 | 9.4 | 3 | 0 | 0 | 1 | 1 | 1 | 6 | 8.1 |
| VIRGINIA | 02-22-16 | * | 32 | 3 | 4 | .750 | 0 | 0 | .000 | 3 | 6 | .500 | 1 | 5 | 6 | 9.3 | 4 | 0 | 5 | 2 | 0 | 0 | 9 | 8.1 |
| LOUISVILLE | 02-27-16 | * | 29 | 2 | 4 | .500 | 0 | 0 | .000 | 4 | 4 | 1.000 | 1 | 7 | 8 | 9.3 | 4 | 0 | 0 | 3 | 0 | 2 | 8 | 8.1 |
| at Notre Dame | 03-02-16 | * | 34 | 7 | 14 | .500 | 0 | 0 | .000 | 0 | 0 | .000 | 6 | 3 | 9 | 9.2 | 2 | 0 | 1 | 2 | 2 | 0 | 14 | 8.3 |

Jekiri Season / Career Highs

Points

Season: 20, vs. Utah, 11/21/15 Career: 20, vs. Utah, 11/21/15

15 (2x) last vs. Virginia Tech, 2/18/15

Rebounds

Season: 17, at Boston College, 1/20/16 Career: 17 (2x) last at Boston College, 1/20/16 17(2x) last at Boston College, 1/20/16

Assists

Season: 5, vs. Virginia, 2/22/16 Career: 8, vs. South Alabama, 11/28/14 ACC: 5, vs. Virginia, 2/22/16

Steals

Season: 2 (2x) last vs. Louisville, 2/27/16 Career: 4, at Duke, 1/13/15

4, at Duke, 1/13/15 ACC:

Blocked Shots Season: 5, vs. Northeastern, 11/28/15 Career: 5 (3x) last vs. Northeastern, 11/28/15

5, vs. Clemson, 2/8/15

Field Goals Season: 8, vs. Utah, 11/21/15 Career: 8, vs. Utah, 11/21/15 7, at Notre Dame, 3/2/16

Field Goal Attempts

Season: 14, at Notre Dame, 3/2/16 Career: 14 (2x) last at Notre Dame, 3/2/16 14 (2x) last at Notre Dame, 3/2/16

Free Throws

Season: 4 (3x) last vs. Louisville, 2/27/16 Career: 8, at Boston College, 2/16/15 8, at Boston College, 2/16/15

Free Throw Attempts Season: 6, vs. Virginia, 2/22/16 Career: 10, at Boston College, 2/16/15 10, at Boston College, 2/16/15


3-Point Field Goals Season:

Career: 1, vs. Alabama, 3/21/15

3-Point Field Goal Attempts Season: 1 (3x) last at Nebraska, 12/1/15 Career: 1 (2x) vs. UTRGV, 11/13/15 1, vs. Florida State ,1/9/16

Minutes

Season: 39, at Nebraska, 12/1/15 Career: 47, at Boston College, 2/16/15 47, at Boston College, 2/16/15



ANTHONY LAWRENCE, JR.

Freshman | Guard | 6-7 | 210

St. Petersburg, Fla. | Lakewood Senior HS

- Can play multiple positions. Was point guard in high school and will play small forward at Miami.
- Athletic and can attack the basket with authority.
- Son of a high school coach.
- Favorites: Athlete: LeBron James. Sports Team: Cleveland Cavaliers. Video Game: 2K. Class at UM: Acting. Movie: Friday. TV Show: Martin. Musical Artist: Future. Place on campus: BUC.

Led Lakewood Senior High School team to the Class 5A state championship game as a junior ... Scored 18 points in the championship game and totaled 25 rebounds in two state tournament games ... Averaged 20 points and 13 rebounds as a junior at Lakewood, and in sophomore campaign, averaged 21 points, eight rebounds and four steals ... Listed as a three-star recruit by ESPN.

Personal

Born Sept. 6, 1996 in St. Petersburg, Fla. ... Son of Anthony Sr. and Zelia ... One sister, Taylor ... Majoring in sports administration ... Played AAU ball for Each 1 Teach 1 Elite ... Chose Miami over offers from USC, Clemson and Texas, among others ... Anthony's father, Anthony Lawrence Sr., was a two-year letterman at Miami from 1991-93. After college, he played overseas in Portugal, Mexico and the Dominican Republic ... Lawrence Jr.'s uncle, Patrick, also played at Miami from 1991-94.

Lawrence, Jr. Season Highs

Season: 18, vs. Notre Dame, 2/3/16 18, vs. Notre Dame, 2/3/16

Rebounds

Season: 7, at Nebraska, 12/1/15 4, at North Carolina, 2/20/16

Assists

Season: 4, vs. Louisiana, 11/16/15 3, at Georgia Tech, 2/7/16

ACC:

Steals Season: 2 (4x) last vs. Charleston, 12/19/15 1 (6x) last at Notre Dame, 3/2/16

Blocked Shots

Season: 2 (2x) last vs. Virginia Tech, 2/17/16 2 (2x) last vs. Virginia Tech, 2/17/16

Field Goals

Season: 5 (2x) last vs. Notre Dame, 2/3/16 5, vs. Notre Dame, 2/3/16

Field Goal Attempts

Season: 7 (2x) last at Nebraska, 12/1/15 6, vs. Notre Dame, 2/3/16

ACC: 6, vs.
Free Throws

Season: 5, vs. Louisiana, 11/16/15 4, vs. Notre Dame, 2/3/16

Free Throw Attempts

Season: 6, vs. Louisiana, 11/16/15 ACC: 5, vs. Notre Dame, 2/3/16
3-Point Field Goals

Season: 4, vs. Notre Dame, 2/3/16 4, vs. Notre Dame, 2/3/16 3-Point Field Goal Attempts

Season: 4, vs. Notre Dame, 2/3/16 4, vs. Notre Dame, 2/3/16

Minutes

Season: 25, vs. Louisiana, 11/16/15 ACC: 23, at North Carolina, 2/20/16

| LAWRENCE | CAREER | STATIST | ICS | | | 3-Poi | int | | Fre | e Thro | ows | | Rel | ounds | | | | | | | | Sco | ring |
|---------------------------|----------|----------|------------|--------|-------|--------------|----------|---------------|----------|----------|-----------|-------------|---------------|------------|----------|----------|----------|--|----------|----------|-----|-----|------------|
| Season GP | GS Min | | | FGA | Pct. | FG | FGA | Pct. | FT | FT | | . Of | f. Def | . Tot. | Avg. | PF | F0 | Ast. | TO | Blk | Stl | | Avg. |
| 2015-16 27 | 0 325 | | | 80 | .500 | 17 | 38 | .447 | 20 | 34 | | | | 50 | 1.9 | 31 | 0 | 26 | 9 | 9 | 14 | 117 | 4.3 |
| LAWDENCE 2015 | 1.0 | | TOTA | | | 3 DT/ | | | FDF | TUDA | wc | DEDO | INDC | | | | | | | | | | |
| LAWRENCE 2015 Opponent | Date | GS Min | TOTA FG | FGA | Pct | 3-PTS 3FG | FGA | Pct | FKE | E THRO | ws Pct | REBO Off | טאט Def To | t Avo | ı PF | FO | Α | TO | Blk | Stl | | Pts | Avg |
| UTRGV | 11-13-15 | 6 6 | | 1 1 | .000 | 0 | 0 | .000 | <u> </u> | 2 | .500 | 2 1 |)) | 2.0 | <u> </u> | <u> </u> | | 10 | O DIK | 0 | | 1 | 1.0 |
| LOUISIANA | 11-16-15 | 25 | 3 | 6 | .500 | 1 | 7 | .500 | - 5 | 6 | .833 | 2 | 4 6 | 4.0 | 3 | 0 | 4 | - | 1 | 7 | | 12 | 6.5 |
| vs Mississippi Stat | | 22 | 3 | 7 | .429 | 0 | 2 | .000 | <u> </u> | 6 | .667 | 2 |) <u>4</u> | 4.0 | 3 | 0 | 7 | 0 | 0 | 7 | | 10 | 7.7 |
| vs Utah | 11-20-15 | 14 | 0 | 1 | .000 | 0 | 1 | .000 | 0 | 0 | .000 | 0 |) () | 3.0 | 7 | 0 | 7 | 0 | 0 | 0 | | 0 | 5.8 |
| vs Butler | 11-22-15 | 12 | 3 | 6 | .500 | 1 | 3 | .333 | ő | 0 | .000 | Ö | <u>1</u> 1 | 2.6 | 1 | ő | 1 | 0 | <u> </u> | <u> </u> | | 7 | 6.0 |
| NORTHEASTERN | 11-27-15 | 5 | 0 | 1 | .000 | Ö | 0 | .000 | 0 | 0 | .000 | 1 (|) 1 | 2.3 | 1 | 0 | 0 | 0 | 0 | 0 | | 0 | 5.0 |
| at Nebraska | 12-01-15 | 14 | 5 | 7 | .714 | 2 | 3 | .667 | 1 | 1 | 1.000 | 2 | 5 7 | 3.0 | 1 | 0 | 0 | 0 | 0 | 0 | | 13 | 6.1 |
| CHARLOTTE | 12-05-15 | 15 | 4 | 5 | .800 | 1 | 2 | .500 | 0 | 0 | .000 | 1 (|) 1 | 2.8 | 1 | 0 | 1 | 0 | 0 | 0 | | 9 | 6.5 |
| FLORIDA | 12-08-15 | DNP | - illness | | | | | | | | | | | | | | | | | | | | |
| CO. OF CHARLESTO | | 16 | 4 | 4 | 1.000 | 3 | 3 | 1.000 | 0 | 0 | .000 | 0 | 2 2 | 2.7 | 4 | 0 | 1 | 1 | 0 | 2 | | 11 | 7.0 |
| at La Salle | 12-22-15 | 14 | 1 | 4 | .250 | 0 | 2 | .000 | 0 | 0 | .000 | 1 | 1 2 | 2.6 | 1 | 0 | 3 | 0 | 0 | 0 | | 2 | 6.5 |
| PRINCETON | 12-29-15 | 10 | 0 | 1 | .000 | 0 | 1 | .000 | 0 | 0 | .000 | 0 | 1 1 | 2.5 | 1 | 0 | 0 | 0 | 0 | 0 | | 0 | 5.9 |
| SYRACUSE | 01-02-16 | | 0 | 11 | .000 | 0 | 0 | .000 | 1 | 2 | .500 | 1 | 1 2 | 2.4 | 0 | 0 | 0 | 0 | 0 | 0 | | 1 | 5.5 |
| FLORIDA STATE | 01-09-16 | | 0 | 2 | .000 | 0 | 1 | .000 | 0 | 0 | .000 | 0 (| | 2.2 | 0 | 0 | 0 | 0 | 0 | 0 | | 0 | 5.1 |
| at Virginia | 01-12-16 | | 0 | 0 | .000 | 0 | 0 | .000 | 0 | 2 | .000 | 1 (| <u> </u> | 2.1 | 2 | 0 | 0 | 1 | 0 | 0 | | 0 | 4.7 |
| at Clemson | 01-16-16 | | 1 | 1 | 1.000 | 0 | 0 | .000 | _1 | 2 | .500 | 0 | <u>1 1</u> | 2.1 | 0 | 0 | 0 | 0 | 0 | 1_ | | 3 | 4.6 |
| at Boston College | 01-20-16 | 4 | 0 | 3 | .000 | 0 | 1 | .000 | 0 | 2 | .000 | 0 | | 1.9 | 0 | 0 | 1 | 0 | 0 | 1 | | 0 | 4.3 |
| WAKE FOREST | 01-23-16 | | 0 | 1 | .000 | 0 | 1 | .000 | 0 | 0 | .000 | 0 | 0 | 1.8 | 0 | 0 | 0 | 0 | 0 | 0 | | 0 | 4.1 |
| DUKE | 01-25-16 | | | | | | | | | | | _ | | | | | | | | | | _ | |
| at NC State | 01-30-16 | 3 | 0 | 0 | .000 | 0 | 0 | .000 | 0 | 0 | .000 | 0 | 0 0 | 1.7 | | 0 | 0 | 0 | _1_ | 0 | | 0 | 3.8 |
| NOTRE DAME | 02-03-16 | | 5 | 6 | .833 | 4 | 4 | 1.000 | 4 | 5 | .800 | 1 | 1 2 | 1.7 | 3_ | 0 | 0 | 0 | | 1 | | 18 | 4.6 |
| at Georgia Tech | 02-07-16 | | | 4 | .500 | 0 | 2 | .000 | 1 | 2 | .500 | 2 | 1 3 | 1.8 | | 0 | | 0 | 1 | 0 | | 5 | 4.6 |
| Pittsburgh | 02-09-16 | | 1 | 2 | .500 | 0 | 1 | .000 | 0 | 0 | .000 | 0 | 1 1 | 1.8 | I | 0 | 0 | | 0 | 0 | | 2 | 4.5 |
| at Florida State | 02-14-16 | | 1 | 3 | .333 | 1 | <u> </u> | 1.000 | 0 | 0 | .000 | 1 (|) [| 1.7 | 0 | 0 | <u> </u> | | | 0 | | 3 | 4.4 |
| VIRGINIA TECH | 02-17-16 | | | | .667 | 1 | 1 | 1.000 | 0 | <u>U</u> | .000 | 1 | 1 4 | 1.7 | 0 | 0 | <u> </u> | 0 | | <u> </u> | | 11 | 4.4 |
| at North Carolina | 02-20-16 | | 4 | 2 | .800 | | 3 | .667 | 1 | 2 | .500 | 3 | 1 4 | 1.8 | 0 | 0 | | 0 | I | | | 11 | 4.7 |
| VIRGINIA | 02-22-16 | | 1 | 2 | .000 | 0 | 1 | .000 | 1 | 2 | .500 | 3 1 |) 3 | 1.9 | I | 0 | | I | 0 | <u> </u> | | 1 | 4.6 |
| LOUISVILLE | 02-27-16 | 14 10 | 1 | 2 | .500 | | 1 | 1.000 .000 | 0 | U | .000 | 0 . | <u>/ /</u> | 1.9 1.9 | 0 | <u>U</u> | <u> </u> | 0 | 0 | <u>U</u> | | 5 | 4.5 4.3 |
| at Notre Dame | 03-02-16 | 10 | U | | .000 | U | | .000 | U | U | .000 | U | | 1.9 | | U | | 0 | U | | | U | 4.5 |



SHELDON McCLELLAN

2012-13

Graduate | Guard | 6-5 | 200

Houston, Texas | Texas | Bellaire HS

Oscar Robertson Trophy MidSeason Watch List, 2015-16 Jerry West Shooting Guard of the Year Award Finalist, 2015-16 Naismith Trophy Mid-Season Watch List, 2015-16

Puerto Rico Tip-Off All-Tournament Team, 2015 NIT All-Tournament Team, 2015 Riley Wallace Award Finalist, 2015 Jerry West Award Midseason Watch List, 2015 ACSMA All-ACC Team, H.M., 2015 adidas Nations: Top NCAA Prospects Camp, Summer 2015 ACC Player of the Week - Dec. 1, 2014 TicketCity Legends Classic All-Tournament Team, 2011

- Nickname is Mac.
- Explosive scorer that can get on a roll. High-level athlete.
- Good in transition, making a wide assortment of layups, both left and right handed. A slasher.
- Great lateral quickness and ability to defend perimeter.
- Proficient 3-point shooter, and worked on perimeter jump shot.
 Strength numbers are at highest levels of his career.
 Ability to get fouled a lot due to his attack mentality.

- Entertaining personality with a quick wit.
 Coaches want him to be the Carmelo Anthony of the team.
- Grew up working on his game with John Lucas.
- Tremendous redshirt year in 2013-14, making himself more of an offensive threat. A volume scorer.
- Transferred from University of Texas in fall of 2013, sitting out 2013-14 due to NCAA transfer rules.

· Favorites: Food: Sloppy Joe. Sports Team: Lakers. Movie: Straight out of Compton. Pro athlete: Kyrie Irving. Quote: Elite. Ice cream flavor: Vanilla. Class at UM: Communications. Cereal: Frosted Flakes. TV Show: Fresh Prince of Bel Air.

Why UM: Coach L. Started playing basketball: Age 3.

McClellan after watching Miami play in the 2013 NCAA Tournament games in Austin, Texas: "I liked the plays they ran, the open-court stuff, and the way they all seemed to be playing for each other. They seemed to be having fun, and the coaches seemed positive on the bench. I wish I had come here as a freshman.

had come here as a freshman."

"At UM, everything is positive, never any negative energy. Coach L is like a father on the court. I love him to death. I like how positive he is, whether after a bad shot or reminding us to move on to the next play. That's how I liked to be pushed, not by negative reinforcement."—Sheldon McClellan As a Redshirt Senior (2015-16): Participated in adias Nations Top NCAA Prospects camp.

As a Redshirt Senior (2014-15): Final 2015 NCAA rankings: No. 21 total minutes, No. 82 total field goals made, No. 86 total points, No. 90 field goal percentage, No. 90 free throw percentage. Second-best shooting percentage in the nation by a guard in the Big 5 conferences, 18th-best shooting percentage by a guard in the nation, 90th-best shooting percentage in the nation (all positions), top shooting percentage by a guard in the ACC. Among ACC players in all games: No. 12 in scoring (14.5), No. 6 in field goal percentage (484), No. 6 free throw percentage (824)... Among ACC players in league games only: No. 16 in scoring (14.1), No. 4 free throw percentage (.836). Season: Only player to start all 38 games ... Only Cane to score 30+ points — 31 at Charlotte, 11/25... Trio of double-doubles.

High School: No. 47 prospect nationally in the ESPNU 100 and No. 60 prospect by Rivals.com following senior season ... Averaged a team-best 25.6 points, 7.2 rebounds, 5.0 assists and 2.0 steals per game while helping Bellaire to a 20-9 mark and the first round of the Class 5A state playoffs ... Career-high 56 points in the season-opening win against

Booker T. Washington ... Averaged 20 points per game while leading Bellaire to a 35-2 record and a trip to the Class SA regional finals in his junior season ... Coached by Bruce Glover.

Personal: Born Dec. 21, 1992 in Houston ... Full name is Sheldon Reeves McClellan ... Son of Angel Johnson (mother) ... Brother to Justin Jones ... Graduated in May 2015 with B.L.A. (bachelor's in liberal arts). Now pursuing second degree ... Played AAU for Houston Select ... Cousin Jawaan McClellan played basketball for Arizona and professionally overseas ... Favorite food is a homemade sloppy joe.

| | Opposition | P | R | Α | | Opposition | P | R | Α | | Opposition | P | R | Α |
|---|-----------------------|--------|-------|-------|---|--------------------|-------|------|------|---|-------------------|----|-----|---------------------------------|
| | Fresno State | 20 | 2 | 0 | | Boston Univ. | 6 | 1 | 2 | | Howard | 19 | 4 | <u>A</u> |
| | Coppin State | 25 | 2 | 1 | | Rhode Island | 10 | 2 | 0 | | at Florida | 9 | 7 | 5 3 3 3 3 |
| | vs Chaminade | 14 | 1 | 1 | | vs Oregon State | 12 | 5 | 1 | | vs Drexel | 5 | 5 | 3 |
| | vs USC | 11 | 7 | 1 | | vs NC State | 16 | 3 | 0 | | vs Akron | 17 | 6 | 3 |
| | vs Mississippi St. | 19 | 5 | 0 | | Sam Houston St. | 12 | 6 | 0 | | vs Charlotte | 19 | 8 | 3 |
| | Sam Houston St. | 16 | 8 | 0 | | North Texas | 8 | 1 | 0 | | at Charlotte | 31 | 11 | |
| | UT Arlington | 14 | 5 | 1 | | at UCLA | 8 | 2 | 0 | | South Alabama | 17 | 2 | 2 |
| | vs Georgetown | 12 | 4 | 0 | | UT Arlington | 23 | 6 | 0 | | Illinois | 14 | 9 | 2 |
| | vs UCLA | 12 | 2 | 3 | | Texas State | 13 | 6 | 1 | | Green Bay | 16 | 8 | 1 |
| | Texas State | 10 | 8 | 2 | | Nichols State | 12 | 3 | 1 | | Savannań State | 15 | 4 | 3 |
| | North Carolina | 18 | 6 | 3 | | Temple | 6 | 8 | 0 | | Eastern Kentucky | 14 | 1 | 1 |
| | at Michigan St. | 13 | 2 | 0 | | at North Carolina | 16 | 2 | 0 | | vs Providence | 17 | 4 | 1 |
| | Rice | 14 | 9 | 0 | | Rice | 19 | 2 | 0 | | Charleston | 11 | 2 | 0 |
| | at Baylor | 21 | 5 | 2 | | at Iowa State | 14 | 4 | 0 | | Virginia | 16 | 8 | 0 0 2 2 |
| | West Virginia | 9 | 5 | 0 | | Oklahoma State | 6 | 4 | 1 | | Boston College | 11 | 6 | 2 |
| | at Iowa State | 0 | 0 | 0 | | Texas A&M | 7 | 0 | 1 | | at Duke | 14 | 3 | |
| | Kansas | 18 | 1 | 1 | | at Missouri | 6 | 3 | 2 | | at Notre Dame | 17 | 2 | 1 |
| | at Oklahoma | 25 | 4 | 2 | | at Kansas State | 19 | 3 | 2 | | NC State | 16 | 10 | 3 |
| | Texas Tech | 10 | 3 | 0 | | Kansas | 11 | 5 | 1 | | at Syracuse | 7 | 5 | 1 |
| | at Kansas State | 15 | 4 | 1 | | Iowa State | 5 | 2 | 1 | | Georgia Tech | 6 | 0 | 0 3 0 1 5 3 2 |
| | TCU | 15 | 3 | 0 | | at Baylor | 2 | 0 | 1 | | at Florida State | 13 | 2 | 3 |
| | at West Virginia | 14 | 8 | 1 | | Missouri | 2 | 3 | 0 | | Louisville | 6 | 2 | 0 |
| | Oklahoma Štate | 4 | 2 | 0 | | Texas Tech | 17 | 3 | 1 | | Clemson | 19 | | 1 |
| | Iowa State | 18 | 8 | 0 | | at Texas A&M | 15 | 3 | 0 | | at Wake Forest | 11 | 8 | 5 |
| | at Kansas | 7 | 4 | 0 | | Kansas State | 11 | 7 | 0 | | at Boston College | 24 | 4 | 3 |
| | at TCU | 0 | 0 | 0 | | at Oklahoma | 13 | 5 | 0 | | Virginia Tech | 21 | 3 | 3 |
| | Kansas State | 15 | 5 | 1 | | at Oklahoma St. | 15 | 2 | 0 | | at Couisville | 17 | 4 | 2 |
| | Oklahoma | 18 | 8 | 3 | | Baylor | 13 | 5 | 0 | | Florida State | 19 | 2 | 2 |
| | at Oklahoma St. | 0 | 2 | 0 | | at Texas Tech | 7 | 3 | 1 | | North Carolina | 11 | 1 | 0 |
| | Baylor | 23 | 1 | 0 | | Oklahoma | 24 | 3 | 0 | | at Pittsburgh | 20 | 4 | 4 |
| | at Texas Tech | 27 | 4 | 2 | | at Kansas | 6 | 2 | 2 | | at Virginia Tech | 6 | 4 | 5 |
| | vs TCU | 12 | 1 | 1 | | vs Iowa State | 9 | 2 | 0 | | vs Virginia Tech | 16 | 6 | Ō |
| | vs Kansas State | 5 | 1 | 1 | | vs Missouri | | 4 | 0 | | vs Notre Dame | 10 | 5 | 1 |
| | at Houston | 6 | 2 | 2 | | vs Cincinnati | 10 | 2 | 3 | | NC Central | 15 | 1 | Ó |
| | | - | - | - 1 | | | | _ | - | | Alabama | 2 | 3 | 4 |
| | | | | | | | | | | 1 | at Richmond | 16 | 6 | Ó |
| | Auctin Toyac: "Hi | kod tl | ho r | Jave | + | hey ran, the open- | court | t ct | ıff | | vs Temple | 16 | 11 | ĭ |
| | musuii, iexas. III | מכט נו | ic h | iiays | ١ | ney ian, the open- | COUIT | ısı | uII, | | vs Stanford | 17 | 4 | ż |
| I | illu lull, and the ci | vache | 's se | eme | ď | positive on the be | ench. | I W | 121) | | | | - 1 | _ |

2011-12

| Opposition | P | R | Α | | Opposition | P | R | Α | | Opposition | P | R | Α |
|---------------------------------------|--------|---|---|---|------------------------------|----------|-----|---|---|------------------------------------|----------|----|---|
| Fresno State | 20 | 2 | 0 |] | Boston Univ. | 6 | 1 | 2 | | Howard | 19 | 4 | 2 |
| Coppin State | 25 | 2 | 1 | | Rhode Island | 10 | 2 | | | at Florida | 9 | 7 | 5 |
| vs Chaminade | 14 | 1 | 1 | | vs Oregon State | 12 | 5 | | | vs Drexel | 5 | 5 | 3 |
| vs USC | 11 | 7 | 1 | | vs NC State | 16 | 3 | 0 | | vs Akron | 17 | 6 | 3 |
| vs Mississippi St. Sam Houston St. | 19 | 5 | 0 | | Sam Houston St. | 12 | 6 | 0 | | vs Charlotte | 19 | 8 | |
| Sam Houston St. | 16 | 8 | 0 | | North Texas | 8 | 1 | 0 | | at Charlotte | 31 | 11 | 3 |
| UT Arlington | 14 | 5 | 1 | | at UCLA | 8 | 2 | 0 | | South Alabama | 17 | 2 | 2 |
| vs Georgetown vs UCLA | 12 | 4 | 0 | | UT Arlington | 23 | 6 | 0 | | Illinois_ | 14 | 9 | |
| vs UCLA | 12 | 2 | 3 | | Texas State | 13 | 6 | 1 | | Green Bay | 16 | 8 | 1 |
| Texas State | 10 | 8 | 2 | | Nichols State | 12 | 3 | 1 | | Savannah State | 15 | 4 | 3 |
| North Carolina | 18 | 6 | 3 | | Temple | 6 | 8 | 0 | | Eastern Kentucky | 14 | 1 | 1 |
| at Michigan St. | 13 | 2 | 0 | | at North Carolina | 16 | 2 | 0 | | vs Providence | 17 | 4 | 1 |
| Rice | 14 | 9 | 0 | | Rice | 19 | 2 | 0 | | Charleston | 11 | 2 | 0 |
| at Baylor | 21 | 5 | 2 | | at Iowa State | 14 | 4 | 0 | | Virginia | 16 | 8 | 0 |
| West Virginia | 9 | 5 | 0 | | Oklahoma State | 6 | 4 | 1 | | Boston College | 11 | 6 | 2 |
| at Iowa State | 0 | 0 | 0 | | Texas A&M | 7 | 0 | 1 | | at Duke | 14 | 3 | 2 |
| Kansas | 18 | 1 | 1 | | at Missouri | 6 | 3 | 2 | | at Notre Dame | 17 | 2 | 1 |
| at Oklahoma | 25 | 4 | 2 | | at Kansas State | 19 | 3 | 2 | | NC State | 16 | 10 | 3 |
| Texas Tech | 10 | 3 | 0 | | Kansas | 11 | 5 | 1 | | at Syracuse | 7 | 5 | 1 |
| at Kansas State | 15 | 4 | 1 | | Iowa State | 5 2 | 2 | 1 | | Georgia Tech | 6 | 0 | 0 |
| TCU | 15 | 3 | 0 | | at Baylor | 2 | 0 | 1 | | at Florida State | 13 | 2 | 3 |
| at West Virginia | 14 | 8 | 1 | | Missouri | 2 | 3 | 0 | | Louisville | 6 | 2 | 0 |
| Oklahoma State | 4 | 2 | 0 | | Texas Tech | 17 | 3 | 1 | | Clemson | 19 | 3 | 1 |
| Iowa State | 18 | 8 | 0 | | at Texas A&M | 15 | 3 | 0 | | at Wake Forest | 11 | 8 | 5 |
| at Kansas | 7 | 4 | 0 | | Kansas State | 11 | 7 | 0 | | at Boston College Virginia Tech | 24 | 4 | 3 |
| at TCU | 0 | 0 | 0 | | at Oklahoma | 13 | 5 | 0 | | virginia iech | 21 | 3 | 3 |
| Kansas State | 15 | 5 | 1 | | at Oklahoma St. | 15 | 2 5 | 0 | | at Couisville | 17 | 2 | 2 |
| Oklahoma | 18 | 8 | | | Baylor | 13 | 3 | 0 | | Florida State | 19 | | |
| at Oklahoma St. | 0 | | 0 | | at Texas Tech | 7 | 3 | | | North Carolina | 11 | 1 | 0 |
| Baylor | 23 | 1 | 0 | | Oklahoma | 24 | 3 | 0 | | at Pittsburgh | 20 | 4 | 4 |
| at Texas Tech | 27 | 1 | 1 | | at Kansas | 6 | 2 | 0 | | at Virginia Tech | 6 | | 5 |
| vs TCU | 12 | 1 | 1 | | vs Iowa State | 9 | 4 | 0 | | vs Virginia Tech | 16 | 6 | 0 |
| vs Kansas State at Houston | 5 6 | 2 | 2 | | vs Missouri vs Cincinnati | 10 10 | 2 | 3 | | vs Notre Dame NC Central | 10 15 | 5 | 0 |
| at nouston | b | 2 | 2 | | vs ciriciinati | 10 | 2 | 3 | | Alabama | 2 | 3 | 4 |
| | | | | J | | | | | J | at Richmond | 16 | 6 | 0 |
| | | | | | | | | | | at viciliiona | 10 | | 0 |

| McClellan | Season/ | Career | Highs |
|-----------|---------|--------|-------|
| Points | | | |

Season: 27, vs. Utah, 11/21/15 Career: 31, at Charlotte, 11/25/14 24, at Boston College, 2/16/15

Season: 6 (2x) last at Notre Dame, 3/2/16 Career: 11 (2x) last vs. Temple, 3/31/15 ACC: 10, vs. NC State, 1/22/15

Assists

2014-15

Season: 6, at La Salle, 12/22/15 Career: 6, at La Salle, 12/22/15 5 (3x) last vs. Wake Forest, 1/23/16

Steals

Season: 3 (4x) last vs. Wake Forest, 1/23/16 Career: 4 (2x) last vs. Notre Dame, 3/12/15 3 (4x) last vs. Wake Forest, 1/23/16

Blocked Shots

Season: 2, vs. Syracuse, 1/2/16 Career: 2, vs. Syracuse, 1/2/16 2, vs. Syracuse, 1/2/16

Field Goals

Season: 10, vs. Utah, 11/21/15 Career: 11, at Charlotte, 11/25/14 8 (2x) last vs. Duke, 1/25/16

Field Goal Attempts

Season: 14 (3x) last at Florida State, 2/14/16 Career: 20, at Oklahoma, 1/21/13 16, at Pittsburgh, 3/4/15

Free Throws

Season: 12, vs. Syracuse, 1/2/16 Career: 14, vs. Fresno State, 11/9/12 12, vs. Syracuse, 1/2/16

Free Throw Attempts

Season: 14, vs. Syracuse, 1/2/16 Career: 14 (2x) last vs. Syracuse, 1/2/16 14, vs. Syracuse, 1/2/16

3-Point Field Goals

Season: 3 (4x), last vs. Virginia, 2/22/16 Career: 5, at Charlotte, 11/25/14 4, at Boston College, 2/16/15

3-Point Field Goal Attempts

Season: 9 (2x) last at Florida State, 2/14/16 Career: 9 (3x) last at Florida State, 2/14/16 9 (2x) last at Florida State, 2/14/16

Minutes

Season: 43, at Nebraska, 12/1/15 Career: 50, vs. Virginia, 01/03/15 50, vs. Virginia, 01/03/15

| McCLEL | LAN | CAF | REER S | TATIS | TICS | | | 3-Po | | | | Throws | | | Rebo | | | | | | | | | Scoring |
|---------|-----|-----|--------|-------|------|-----|------|------|-----|------|-----|--------|------|------|------|------|------|-----|----|------|----|-----|-----|-----------|
| Texas | GP | GS | Min. | Avg. | FG | FGA | Pct. | FG | FGA | Pct. | FT | FTA | Pct. | Off. | Def. | Tot. | Avg. | PF | F0 | Ast. | TO | Blk | Stl | Pts. Avg. |
| 2011-12 | 34 | 9 | 879 | 25.9 | 129 | 288 | .448 | 35 | 113 | .310 | 90 | 119 | .756 | 39 | 73 | 112 | 3.3 | 34 | 0 | 21 | 30 | 3 | 35 | 383 11.3 |
| 2012-13 | 34 | 15 | 929 | 27.3 | 136 | 356 | .382 | 33 | 121 | .273 | 155 | 186 | .833 | 36 | 96 | 132 | 3.9 | 28 | 0 | 29 | 57 | 3 | 28 | 460 13.5 |
| TOTAL | 68 | 24 | 1808 | 26.6 | 265 | 644 | .411 | 68 | 234 | .291 | 245 | 305 | .803 | 75 | 169 | 244 | 3.6 | 62 | 0 | 50 | 87 | 6 | 63 | 843 12.4 |
| | | | | | | | | | | | | | | | | | | | | | | | | |
| Miami | GP | GS | Min. | Avg. | FG | FGA | Pct. | FG | FGA | Pct. | FT | FTA | Pct. | Off. | Def. | Tot. | Avg. | PF | F0 | Ast. | TO | Blk | Stl | Pts. Avg. |
| 2014-15 | 38 | 38 | 1278 | 33.6 | 192 | 397 | .484 | 54 | 151 | .358 | 112 | 136 | .824 | 32 | 146 | 178 | 4.7 | 59 | 0 | 74 | 49 | 7 | 34 | 550 14.5 |
| 2015-16 | 29 | 28 | 934 | 32.2 | 139 | 276 | .504 | 45 | 112 | .402 | 130 | 151 | .861 | 16 | 78 | 94 | 3.2 | 51 | 0 | 48 | 32 | 8 | 30 | 453 15.6 |
| TOTAL | 67 | 66 | 2212 | 33.0 | 331 | 673 | .492 | 99 | 263 | .376 | 242 | 287 | .843 | 48 | 224 | 272 | 4.1 | 110 | 0 | 122 | 81 | 15 | 64 | 1003 15.0 |

| McCLELLAN 2015 | | | | TOTA | | | 3-PTS | | _ | | E THRO | | | BOUND | | | | | | | | | | |
|----------------------|----------|----|-----|------|-----|------|-------|-----|-------|-----|--------|-------|-----|-------|-----|-----|----|----|---|----|-----|-----|-----|------|
| Opponent | Date | GS | Min | FG | FGA | Pct | 3FG | FGA | Pct | FT | FTA | Pct | 0ff | Def | Tot | Avg | PF | F0 | Α | TO | Blk | Stl | Pts | Avg |
| UTRGV | 11-13-15 | * | 29 | 6 | 10 | .600 | 2 | 4 | .500 | 4 | 4 | 1.000 | 1 | 3 | 4 | 4.0 | 3 | 0 | 1 | 1 | 0 | 1 | 18 | 18.0 |
| LOUISIANA | 11-16-15 | * | 34 | 6 | 9 | .667 | 2 | 4 | .500 | 2 | 3 | .667 | 2 | 3 | 5 | 4.5 | 2 | 0 | 2 | 1 | 1 | 3 | 16 | 17.0 |
| vs Mississippi State | | * | 32 | 5 | 10 | .500 | 2 | 3 | .667 | 6 | 6 | 1.000 | 0 | 0 | 0 | 3.0 | 1 | 0 | 4 | 0 | 0 | 2 | 18 | 17.3 |
| vs Utah | 11-20-15 | * | 29 | 10 | 12 | .833 | 3 | 5 | .600 | 4 | 4 | 1.000 | 0 | 4 | 4 | 3.3 | 2 | 0 | 0 | 1 | 0 | 1 | 27 | 19.8 |
| vs Butler | 11-22-15 | * | 29 | 2 | 6 | .333 | 2 | 5 | .400 | 2 | 2 | 1.000 | 0 | 2 | 2 | 3.0 | 2 | 0 | 2 | 1 | 0 | 1 | 8 | 17.4 |
| NORTHEASTERN | 11-27-15 | * | 32 | 8 | 12 | .667 | 1 | 3 | .333 | 1 | 1 | 1.000 | 0 | 1 | 1 | 2.7 | 3 | 0 | 1 | 0 | 0 | 1 | 18 | 17.5 |
| at Nebraska | 12-01-15 | * | 43 | 3 | 8 | .375 | 1 | 2 | .500 | 7 | 9 | .778 | 2 | 2 | 4 | 2.9 | 2 | 0 | 0 | 2 | 0 | 1 | 14 | 17.0 |
| CHARLOTTE | 12-05-15 | | 21 | 2 | 4 | .500 | 1 | 1 | 1.000 | 3 | 4 | .750 | 1 | 1 | 2 | 2.8 | 2 | 0 | 5 | 3 | 0 | 0 | 8 | 15.9 |
| FLORIDA | 12-08-15 | * | 37 | 7 | 12 | .583 | 3 | 4 | .750 | 7 | 8 | .875 | 1 | 4 | 5 | 3.0 | 0 | 0 | 1 | 1 | 0 | 1 | 24 | 16.8 |
| CO. OF CHARLESTO | | * | 28 | 4 | 9 | .444 | 0 | 3 | .000 | 6 | 7 | .857 | 0 | 3 | 3 | 3.0 | 1 | 0 | 1 | 1 | 0 | 1 | 14 | 16.5 |
| at La Salle | 12-22-15 | * | 26 | 5 | 8 | .625 | 2 | 3 | .667 | 2 | 2 | 1.000 | 1 | 1 | 2 | 2.9 | 1 | 0 | 6 | 0 | 0 | 1 | 14 | 16.3 |
| PRINCETON | 12-29-15 | * | 29 | 2 | 9 | .222 | 0 | 3 | .000 | 2 | 2 | 1.000 | 0 | 2 | 2 | 2.8 | 1 | 0 | 0 | 2 | 1 | 0 | 6 | 15.4 |
| SYRACUSE | 01-02-16 | * | 38 | 5 | 11 | .455 | 0 | 6 | .000 | 12 | 14 | .857 | 1 | 4 | 5 | 3.0 | 1 | 0 | 0 | 1 | 2 | 3 | 22 | 15.9 |
| FLORIDA STATE | 01-09-16 | * | 34 | 7 | 11 | .636 | 2 | 5 | .400 | 5 | 6 | .833 | 0 | 5 | 5 | 3.1 | 2 | 0 | 2 | 1 | 0 | 1 | 21 | 16.3 |
| at Virginia | 01-12-16 | * | 32 | 4 | 12 | .333 | 1 | 5 | .200 | 4 | 5 | .800 | 1 | 0 | 1 | 3.0 | 3 | 0 | 1 | 1 | 0 | 1 | 13 | 16.1 |
| at Clemson | 01-16-16 | * | 39 | 5 | 8 | .625 | 2 | 4 | .500 | 2 | 2 | 1.000 | 1 | 4 | 5 | 3.1 | 3 | 0 | 2 | 4 | 0 | 1 | 14 | 15.9 |
| at Boston College | 01-20-16 | * | 37 | 7 | 14 | .500 | 2 | 3 | .667 | 3 | 4 | .750 | 1 | 4 | 5 | 3.2 | 2 | 0 | 1 | 2 | 0 | 3 | 19 | 16.1 |
| WAKE FOREST | 01-23-16 | * | 33 | 3 | 10 | .300 | 0 | 3 | .000 | 8 | 8 | 1.000 | 1 | 5 | 6 | 3.4 | 2 | 0 | 5 | 3 | 0 | 3 | 14 | 16.0 |
| DUKE | 01-25-16 | * | 33 | 8 | 12 | .667 | 1 | 3 | .333 | 4 | 6 | .667 | 0 | 2 | 2 | 3.3 | 2 | 0 | 3 | 1 | 1 | 0 | 21 | 16.3 |
| at NC State | 01-30-16 | * | 31 | 5 | 14 | .357 | 2 | 9 | .222 | 6 | 6 | 1.000 | 0 | 4 | 4 | 3.4 | 4 | 0 | 2 | 1 | 1 | 0 | 18 | 16.4 |
| NOTRE DAME | 02-03-16 | * | 33 | 5 | 6 | .833 | 2 | 2 | 1.000 | 0 | 0 | .000 | 0 | 5 | 5 | 3.4 | 0 | 0 | 3 | 1 | 0 | 0 | 12 | 16.1 |
| at Georgia Tech | 02-07-16 | * | 35 | 7 | 9 | .778 | 2 | 2 | 1.000 | 6 | 8 | .750 | 0 | 2 | 2 | 3.4 | 3 | 0 | 0 | 0 | 1 | 0 | 22 | 16.4 |
| Pittsburgh | 02-09-16 | * | 35 | 3 | 7 | .429 | 2 | 5 | .400 | 2 | 2 | 1.000 | 0 | 1 | 1 | 3.3 | 1 | 0 | 0 | 1 | 1 | 0 | 10 | 16.1 |
| at Florida State | 02-14-16 | * | 33 | 4 | 14 | .286 | 3 | 9 | .333 | 9 | 10 | .900 | 1 | 3 | 4 | 3.3 | 2 | 0 | 2 | 0 | 0 | 1 | 20 | 16.3 |
| VIRGINIA TECH | 02-17-16 | * | 24 | 3 | 5 | .600 | 1 | 2 | .500 | 4 | 4 | 1.000 | 0 | 2 | 2 | 3.2 | 4 | 0 | 0 | 1 | 0 | 1 | 11 | 16.1 |
| at North Carolina | 02-20-16 | * | 18 | 2 | 4 | .500 | 1 | 1 | 1.000 | 5 | 6 | .833 | 1 | 2 | 3 | 3.2 | 0 | 0 | 0 | 0 | 0 | 0 | 10 | 15.8 |
| VIRGINIA | 02-22-16 | * | 37 | 3 | 10 | .300 | 3 | 6 | .500 | 2 | 4 | .500 | 0 | 2 | 2 | 3.2 | 0 | 0 | 2 | 0 | 0 | 1 | 11 | 15.7 |
| LOUISVILLE | 02-27-16 | * | 35 | 3 | 9 | .333 | 0 | 2 | .000 | 7 | 9 | .778 | 0 | 2 | 2 | 3.1 | 1 | 0 | 2 | 1 | 0 | 2 | 13 | 15.6 |
| at Notre Dame | 03-02-16 | * | 38 | 5 | 11 | 455 | 7 | 5 | 400 | - 5 | - 5 | 1 000 | 1 | 5 | 6 | 3.7 | 1 | Λ | n | 1 | 0 | 0 | 17 | 15.6 |



RASHAD MUHAMMAD

Junior | Guard | 6-6 | 160

Las Vegas, Nev. | San Jose State | Bishop Gorman HS

- · Big time scorer with deep range.
- Using redshirt season at Miami to gain strength.
- From an athletic family: Brother is Minnesota Timberwolves player Shabazz Muhammad; Mother was PG and track star at Long Beach State; Father was PG for USC; Sister is professional tennis player; Uncle played in NFL; Aunt played basketball for Cal State Fullerton.
- Favorites: Food: Surf and turf. Athlete: Kobe Bryant. Professional teams: Lakers, Timberwolves, Raiders. Midnight snack: Cereal. Ice Cream: Chocolate. Cereal: Cinnamon Toast Crunch. Movie: More than a Game. TV Show: Fresh Prince of Bel Air. Musical Artist: Lil Wayne. Place on Campus: The gym.

As a Junior at Miami (2015-16)

Will sit out the 2015-16 season after transferring from San Jose State in August, 2015.

As a Sophomore at San Jose State (2014-15)

Led Spartans in scoring for second-straight season at 13.9 points per game ... Averaged 3.3 rebounds, 1.1 assists and 32.3 minutes over 27 games ... Scored in double-figures 21 times ... Led team in scoring in 15 games ... Five 20-point performances ... Season-high 27 points versus San Diego State (1/21) ... Season-high 10 rebounds to go along with 23 points at Wyoming (2/14) ... Splashed in 59 three-point baskets moving him into third all-time at San

| 2013-1 | | | | 2014-1 | | | |
|------------------------------|----------|---|-------------|--------------------------------------|----------|---------------------------------|----------------------------|
| Opposition at Santa Clara | P | R | Α | Opposition | P | R | Α |
| at Santa Clara | 15 | 2 | 1 | Bethesda | 17 | 3 2 2 2 2 2 2 | 2 2 2 0 0 0 |
| vs. Milwaukee | 17 | 6 | 0 | Portland | 5 | 2 | 2 |
| at Northern Illinois | 11 | 3 | 1 | Pepperdine at Cal State Fullerton | 9 | 2 | 2 |
| vs. James Madison | 18 | 3 | 1 | at Cal State Fullerton | 11 | 2 | 0 |
| at Pepperdine | 14 | 1 | 1 2 2 | vs. Washington | 15 | 2 | 0 |
| Cal State Fullerton | 17 | 6 3 1 4 3 1 | 2 | vs. Western Michigar | 1 7 | 2 | 0 |
| at Portland | 23 17 | 3 | 0 | vs. Princeton | 0 | 0 | 0 |
| at Weber State at Houston | 21 | 1 | 0 | at UC Davis Santa Clara | 20 15 | 1 | |
| UC Davis | 28 | 2 | 0 | Saint Katherine | 22 | 6 | 0 2 2 0 |
| Westminster | 8 | 3 2 7 | 0 | Wyoming | 13 | 5 | 2 |
| Pacifica | 19 | 7 | 0 | at Air Force | 26 | 4 | 0 |
| Nevada | 5 | | 1 | at UNLV | 3 | | ŏ |
| at Utah State | 20 | 1 2 5 3 2 6 3 0 3 3 6 2 0 5 2 | i | Fresno State | 16 | 2 3 3 1 | ŏ |
| Colorado State | 28 | 5 | Ó | Colorado State | 12 | 3 | ĭ |
| New Mexico | 16 | 3 | ĭ | at Boise State | 13 | ĭ | il |
| at Air Force | 12 | 2 | 1 | Air Force | 11 | 1 | 2 |
| at Wyoming | | 6 | 2 | at New Mexico | 15 | 3 | 2 |
| San Diego State | 2 | 3 | 0 | at Fresno State | 16 | 2 | 4 |
| at Boise State | 0 | 0 | 0 | Nevada | 10 | 3 | 1 |
| UNLV | 13 | 3 | 1 | at Wyoming | 23 | 10 | 0 |
| at New Mexico | 15 | 3 | 3 | Utah State | 12 | 6 | 5 |
| at Fresno State | 13 | 6 | 1 | San Diego State | 27 | 4 | 0 |
| Air Force | 5 | 2 | 0 | at Colorado State | 18 | 3 | 1 |
| Wyoming | 0 | 0 | 0 | at Nevada | 6 | 3 | 1 |
| at Nevada | 11 | 5 | 1 | Boise State | 17 | 6 | 2 |
| at San Diego State | 14 | 2 | 0 | UNLV | 16 | 8 | 2 |
| Utah State | 5 | 1 | 2 | | | | |
| at Colorado State | 6 | 5 | 0 | | | | |
| Fresno State | 17 | 5 | 1 | | | | |
| vs. Boise State | 13 |) | - 1 | | | | |
| | | | | | | | |

| Muham | d Canaan Himba |
|----------------|---|
| Points | nmad Career Highs |
| | 20 (2-) |
| | 28 (2x) last vs. Colorado State, 1/8/14 |
| Reboui | |
| | 10, at Wyoming, 2/14/15 |
| Assists | |
| | 5, San Diego State, 2/21/15 |
| Steals | |
| | 2 (7x) last at Wyoming, 2/14/15 |
| | d Shots |
| | 1 (4x) last at Wyoming, 2/14/15 |
| Field G | |
| Career: | 10, at Air Force, 1/7/15 |
| Field G | oal Attempts |
| Career: | 21, Fresno State, 3/8/14 |
| Free Th | rows |
| Career: | 9, Colorado State, 1/8/14 |
| Free Th | row Attempts |
| Career: | 12, Colorado State, 1/8/14 |
| 3-Point | t Field Goals |
| Career: | 6 (3x), last at Air Force, 1/7/15 |
| 3-Point | t Field Goal Attempts |
| Career: | 13, UC Davis, 12/18/13 |
| Foul Di | squalifications |
| Career: | Ö |
| Minute | is . |

Career: 42, UC Davis, 12/18/13

José State with 134 ... Multiple threes in 19 games ... Scored 26 points and matched a career-high for made threes in a game with six at Air Force (1/7) ... Third in the conference during Mountain West play at 2.5 made threes per game ... Career-high five assists versus Utah State (2/14) ... Shot free throws at 79.6 percent ... 20 points at UC Davis (12/3) ... 22 points versus Saint Katherine (12/9) ... Recorded two steals in three different games.

As a Freshman at San Jose State (2013-14)

Played in all 31 games and started three - at Weber State and against Fresno State and Boise State ... One of first players off bench ... Averaged team-best 13.2 points per game and 2.9 rebounds per game ... Set Mountain West freshman record for three pointers made in season at 75 ... Second-highest single-season three-pointers made and fourth-high three-pointers attempted at San José State ... Scored in double figures in 22 games ... 408 points on the season ... 20+ points in five games ... Scored a season-high 28 points in three-overtime win against UC Davis and 28 points against Colorado State ... Hit season-best six three-pointers against UC Davis and at Utah State ... Added 23 points at Portland, 21 points at Houston and 20 at Utah State ... Led team in scoring in 16 games ... Attempted at least 10 shots in 20 games ... Made at least one three-pointer in 12 straight games and 28 of 31 games ... Made 75 of 190 three-point attempts ... Shot 81.3 percent from free throw line ... Grabbed seven rebounds against Pacific and six rebounds against Milwaukee and at Wyoming and Fresno State ... Dished out at least one assist in 17 games ... Three assists at New Mexico ... Two steals at Northern Illinois, against James Madison and at Utah State and Air Force.

High School

Played at Bishop Gorman High School in Las Vegas ... Averaged 19 points senior year and led team to 29-3 record ... Team finished No. 15 in USA Today and ESPN polls ... Team won back-to-back Division I state championships ... Averaged 4.2 rebounds and 2.3 assists senior year.

Personal

Born January 6, 1994, in Las Vegas ... Son of Faye Muhammad, former point guard and track star at Long Beach State, and Ronald Muhammad, former point guard for USC ... Younger brother of Shabazz Muhammad, former UCLA player who is currently with Minnesota Timberwolves ... Sister, Asia, is a professional tennis player ... Uncle, Stephone Paige, played nine seasons in the NFL ... Aunt, Robin Paige, was four-year starter for Cal State Fullerton ... Majoring in sociology.

| MUHAN | ИΜΑ | D SA | N JOS | E STA | TE ST | ATIST | ICS | 3-Po | int | | Free | Throw | s | Reb | ounds | | | | | | | | | Scoring |
|---------|-----|------|-------|-------|-------|-------|------|------|-----|------|------|-------|------|------|-------|------|------|-----|----|------|----|-----|-----|-----------|
| Season | GP | GS | Min. | Avg. | FG | FGA | Pct. | FG | FGA | Pct. | FT | FTA | Pct. | Off. | Def. | Tot. | Avg. | PF | F0 | Ast. | TO | Blk | Stl | Pts. Avg. |
| 2013-14 | 31 | 3 | 873 | 28.2 | 121 | 332 | .364 | 75 | 190 | .395 | 91 | 112 | .813 | 20 | 71 | 91 | 2.9 | 53 | 0 | 24 | 52 | 1 | 14 | 408 13.2 |
| 2014-15 | 27 | 22 | 871 | 32.3 | 119 | 312 | .381 | 59 | 164 | .360 | 78 | 98 | .796 | 17 | 71 | 88 | 3.3 | 48 | 0 | 31 | 38 | 3 | 18 | 375 13.9 |
| Totals | 58 | 25 | 1744 | 30.1 | 240 | 644 | .373 | 134 | 354 | .379 | 169 | 210 | .805 | 37 | 142 | 179 | 3.1 | 101 | 0 | 55 | 90 | 4 | 32 | 783 13.5 |



KAMARI MURPHY

R-Junior | Forward | 6-8 | 220

Brooklyn, N.Y. | Oklahoma State | IMG | Lincoln HS

- First name pronounced Kuh-mar-EE.
- Explosive athlete with pogo-stick type hops.
- Versatile defender who can quard positions 1-5.
- Excellent rebounder at both ends of the court.
- · Great straight-line driver.
- Treats practice like games, competing hard and wanting to win drills.
- Focused on increasing skill level to become a consistent perimeter shooter and gain a proficient inside-outside game.
- Transferred from Oklahoma State in fall of 2014. Sat out 2014-15 season due to NCAA transfer rules.
- Led Cowboys in total rebounds and total blocks as a sophomore.
- Spent post-graduate year at IMG Academy in Bradenton, Fla.
- Graduated from Lincoln High School in Brooklyn, N.Y., same school that produced Stephon Marbury, Sebastian Telfair and Lance Stephenson.
- Also played football for two seasons in high school.
- Favorites: Food: Soul food and baked mac & cheese. Movies: Gone in 60 Seconds. TV Show: Family Feud. Pro athlete: LeBron James. Pro Teams: Patriots, Jets, Rockets. Advice received: Life is not a sprint, it is a marathon. Ice cream flavor: Butter pecan. Midnight snack: Peanut butter sandwich. Class at UM: Sign language.
- Biggest fear: Bugs. Why UM: Coach L. Started playing basketball: Age 10.

As a Junior at Miami (2014-15): Sat out due to NCAA transfer rules.

As a Sophomore at Oklahoma State (2013-14): Led Cowboys in total rebounds

pulling down 199 for the season, as well as blocks with total of 40, despite missing the season opener vs MVSU ... Eighth in blocks per game (1.3 bpg) and 15th in rebounding in Big 12.

High School: Ranked No. 10 on HoopScoop.com's list of top fifth-year players in 2012 ... Spent post-graduate year at IMG Academy in Bradenton, Fla., and was starting forward for IMG ... Averaged 20 points, 10 rebounds and three assists for team that finished 28-2 against prep schools and was ranked among the top-five nationally ... Graduated from Lincoln High School in Brooklyn, N.Y. -- same school that produced Stephon Marbury, Sebastian Telfair and Lance Stephenson ... Team captain junior and senior seasons under head coach Dwayne Morton ... Averaged 17 points and more than 10 rebounds per game as senior ... Helped lead Railsplitters to PSAL Class-AA title game as senior and Brooklyn regular-season crown and borough title ... Ranked as No. 6 player in state of New York in 2011 according to HoopScoop ... Listed as one of four "standout players" at Super 16 Showcase in Hartford, Conn., in July of 2011 ... Also played football for two seasons in high school ... Recruited by UConn, Miami, Missouri, Louisville, Virginia, Virginia Tech, St. Johns, Rutgers, Florida and Florida State.

2012-13 2013-14 Opposition UC Davis vs Akron vs Tennessee Opposition Utah Valley Arkansas-Pine-Bluff 7
Memphis 5
at USF 671055797 vs Tennessee vs NC State Portland State at Virginia Tech USF Missouri State Central Arkansas UT Arlington Tennessee Tech vs Purdue vs Butler vs Memphis South Carolina vs Louisiana Tech Delaware State vs Colorado Robert Morris 10 5 4 10 2 4 7 Gonzaga at Kansas State TCU at Oklahoma Texas Tech at Baylor West Virginia Iowa State at Kansas Baylor at Jexas Tech Oklahoma Kansas at Nexas Tech Oklahoma Kansas at West Virginia at TCU Texas at Iowa State Kansas State Kansas State Kansas State at Kansas State Texas at West Virginia TCU 63500154644021 8 12 0 4 9 7 4 10 7 3 10 6 8 4 6 2 at Kansas West Virginia at Oklahoma 2 9 5 6 6 10 13 9 6 11 4 6 9 1 Baylor Iowa State at Texas Tech at Texas Oklahoma at Baylor Texas Tech at TCU Kansas 0 0 0 0 0 0 Kansas State at Iowa State vs Texas Tech vs Kansas vs Baylor vs Kansas State Oregon 66 vs. Gonzaga

Murphy Season / Career Highs

Points

Season: 11 (2x) last vs. Notre Dame, 2/3/16 Career: 13 at Virginia Tech, 12/1/12 ACC: 11, vs. Notre Dame, 2/3/16

Rebounds

Season: 11, vs. Virginia, 2/22/16 Career: 13 vs. Oklahoma, 2/15/14 ACC: 11, vs. Virginia, 2/22/16

Assists

Season: 2, vs. Wake Forest, 1/23/16 3 (2x) last vs. Robert Morris, 12/30/13 Career: ACC: 2, vs. Wake Forest, 1/23/16

Steals

Season: 1 (9x) last vs. Virginia Tech, 2/17/16

Career: 3 vs. Texas, 1/8/14

ACC: 1 (7x) last vs. Virginia Tech, 2/17/16

Blocked Shots

Season: 3, vs. Charleston, 12/19/15 Career: 4 (3x) last vs. Texas, 1/8/14 2 (2x) last vs. Duke, 1/25/16

Field Goals

Season: 5 (2x) last vs. Princeton, 12/29/15 Career: 6 at Virginia Tech, 12/1/12 4 (2x) last at Georgia Tech, 2/7/16

Field Goal Attempts

Season: 9, vs. Wake Forest, 1/23/16 Career: 11 vs. Gonzaga, 3/21/14 9, vs. Wake Forest, 1/23/16

Free Throws Season: 5, vs. Notre Dame, 2/3/16 Career: 5, vs. Notre Dame, 2/3/16

5, vs. Notre Dame, 2/3/16 Free Throw Attempts

Season: 5, vs. Notre Dame, 2/3/16 Career: 6 vs. Texas Tech. 1/19/13 ACC: 5, vs. Notre Dame, 2/3/16 **3-Point Field Goals**

Season:

Career: 1 (2x) last vs. Central Ark., 12/16/12 ACC:

3-Point Field Goal Attempts

Season: 1 (7x) last at North Carolina, 2/20/16 1 (11x) last at North Carolina, 2/20/16 1 (4x) last at North Carolina, 2/20/16


Minutes

Season: 34, vs. Florida, 12/8/15 Career: 41, at Iowa State, 3/8/14 33, vs. Virginia, 2/22/16

Personal: Born Kamari Michael Murphy on Dec. 14, 1993 ... First name pronounced Kuh-mar-EE ... Son of Michael Murphy and Kemel and Kaheem Draper ... Second oldest of six boys: Jacori, Kusamae, Maalik, Mikwan and Kieron ... Will graduate in May with B.A. in sociology ... Enjoys swimming, playing volleyball and football, and playing video games in his spare time.

| MURPH | Y CA | REE | R STA | TISTIC | CS | | | 3-Po | int | | Free | Throw | s | Reb | ounds | | | | | | | | | Scori | ng |
|---------|------|-----|-------|--------|-----|-----|------|------|-----|------|------|-------|------|------|-------|------|------|-----|----|------|----|-----|-----|-------|------|
| OSU | GP | GS | Min. | Avg. | FG | FGA | Pct. | FG | FGA | Pct. | FT | FTA | Pct. | Off. | Def. | Tot. | Avg. | PF | F0 | Ast. | TO | Blk | Stl | Pts. | Āvg. |
| 2012-13 | 33 | 15 | 596 | 18.1 | 53 | 115 | .461 | 2 | 4 | .500 | 18 | 35 | .514 | 52 | 78 | 130 | 3.9 | 73 | 2 | 21 | 35 | 20 | 8 | 126 | 3.8 |
| 2013-14 | 33 | 21 | 855 | 25.9 | 82 | 153 | .536 | 0 | 0 | .000 | 36 | 63 | .571 | 63 | 144 | 207 | 6.3 | 113 | 10 | 23 | 38 | 41 | 17 | 200 | 6.1 |
| Totals | 66 | 36 | 1451 | 22.0 | 135 | 268 | .504 | 2 | 4 | .500 | 54 | 98 | .551 | 115 | 222 | 337 | 5.1 | 186 | 12 | 44 | 73 | 61 | 25 | 326 | 4.9 |
| | | | | | | | | | | | | | | | | | | | | | | | | | |
| Miami | GP | GS | Min. | Avg. | FG | FGA | Pct. | FG | FGA | Pct. | FT | FTA | Pct. | Off. | Def. | Tot. | Avg. | PF | F0 | Ast. | TO | Blk | Stl | Pts. | Avg. |
| 2015-16 | 26 | 22 | 615 | 23.7 | 60 | 126 | .476 | 0 | 7 | .000 | 19 | 33 | .576 | 40 | 113 | 153 | 5.9 | 48 | 0 | 13 | 22 | 20 | 9 | 139 | 5.3 |

| MURPHY 2015-1 | 6 | | | TOTA | L | | 3-PTS | ; | | FRE | E THRO | ows | REB | OUNDS | s | | | | | | | | | |
|--------------------------|----------|----|-----|------|-----|------|-------|-----|------|-----|--------|-------|-----|-------|-----|-----|-----|----|-----|----|-----|-----|-----|-----|
| Opponent | Date | GS | Min | FĞ | FGA | Pct | 3FG | FGA | Pct | FT | FTA | Pct | Off | Def | Tot | Avg | PF | F0 | Α | TO | Blk | Stl | Pts | Avg |
| vs Útah | 11-20-15 | | 17 | 1 | 4 | .250 | 0 | 0 | .000 | 0 | 0 | .000 | 1 | 0 | 1 | 1.0 | 2 | 0 | 1 | 0 | 0 | 1 | 2 | 2.0 |
| vs Butler | 11-22-15 | | 12 | 2 | 3 | .667 | 0 | 0 | .000 | 1 | 2 | .500 | 1 | 3 | 4 | 2.5 | 4 | 0 | 0 | 0 | 0 | 0 | 5 | 3.5 |
| NORTHEASTERN | 11-27-15 | | 17 | 1 | 2 | .500 | 0 | 0 | .000 | 0 | 0 | .000 | 1 | 5 | 6 | 3.7 | 3 | 0 | 0 | 2 | 1 | 0 | 2 | 3.0 |
| at Nebraska | 12-01-15 | * | 29 | 5 | 6 | .833 | 0 | 0 | .000 | 0 | 0 | .000 | 1 | 4 | 5 | 4.0 | 4 | 0 | 0 | 2 | 1 | 0 | 10 | 4.8 |
| CHARLOTTE | 12-05-15 | * | 22 | 4 | 8 | .500 | 0 | 0 | .000 | 3 | 4 | .750 | 11 | 6 | 7 | 4.6 | 11 | 0 | _1_ | 0 | 2 | 1 | 11 | 6.0 |
| FLORIDA | 12-08-15 | * | 34 | 3 | 7 | .429 | 0 | 1 | .000 | 2 | 4 | .500 | 2 | 4 | 6 | 4.8 | 4 | 0 | 1 | 1 | 1 | 0 | 8 | 6.3 |
| CO. OF CHARLESTO | | * | 22 | 2 | 6 | .333 | 0 | 1 | .000 | 0 | 0 | .000 | 0 | 6 | 6 | 5.0 | 2 | 0 | 0 | 2 | 3 | 0 | 4 | 6.0 |
| <u>at La Salle</u> | 12-22-15 | * | 25 | 3 | 6 | .500 | 0 | 0 | .000 | 0 | 0 | .000 | 2 | 8 | 10 | 5.6 | 2 | 0 | _1_ | 0 | 1 | 0 | 6 | 6.0 |
| PRINCETON | 12-29-15 | * | 30 | 5 | 7 | .714 | 0 | 1 | .000 | 0 | 0 | .000 | 1 | 4 | 5 | 5.6 | 0 | 0 | 1 | 1 | 2 | 0 | 10 | 6.4 |
| SYRACUSE | 01-02-16 | * | 25 | 4 | 5 | .800 | 0 | 0 | .000 | 0 | 0 | .000 | 2 | 6 | 8 | 5.8 | 2 | 0 | _1_ | 1 | 2 | 1 | 8 | 6.6 |
| FLORIDA STATE | 01-09-16 | * | 27 | 2 | 6 | .333 | 0 | _1 | .000 | 1 | 2 | .500 | 1 | 5 | 6 | 5.8 | 2 | 0 | _1_ | _1 | 0 | 0 | 5 | 6.5 |
| at Virginia | 01-12-16 | * | 17 | 0 | 2 | .000 | 0 | 1 | .000 | 0 | 0 | .000 | 1 | 2 | 3 | 5.6 | 4 | 0 | 0 | 2 | 1 | 1 | 0 | 5.9 |
| at Clemson | 01-16-16 | * | 23 | 3 | 7 | .429 | 0 | 0 | .000 | 1 | 2 | .500 | 3 | 3 | 6 | 5.6 | 2 | 0 | 1 | 0 | 0 | 0 | | 6.0 |
| at Boston College | 01-20-16 | * | 20 | 3 | 4 | .750 | 0 | 0 | .000 | 0 | 3 | .000 | 1 | 5 | 6 | 5.6 | 1 | 0 | 0 | 0 | 1 | _1 | 6 | 6.0 |
| WAKE FOREST | 01-23-16 | * | 24 | 2 | 9 | .222 | 0 | 0 | .000 | 0 | 0 | .000 | 4 | 3 | 7 | 5.7 | 3 | 0 | 2 | 0 | 0 | 1 | 4 | 5.9 |
| DUKE | 01-25-16 | * | 29 | 2 | 4 | .500 | 0 | 0 | .000 | 0 | 0 | .000 | 1 | 4 | 5 | 5.7 | 3 | 0 | 0 | 1 | 2 | 0 | 4 | 5.8 |
| at NC State | 01-30-16 | * | 24 | 2 | 6 | .333 | 0 | 1 | .000 | 0 | 0 | .000 | 0 | 4 | 4 | 5.6 | _1_ | 0 | 0 | _1 | 0 | 0 | 4 | 5.6 |
| NOTRE DAME | 02-03-16 | * | 17 | 3 | 4 | .750 | 0 | 0 | .000 | 5 | 5 | 1.000 | 1 | 1 | 2 | 5.4 | 0 | 0 | 0 | 2 | 0 | 1 | 11 | 5.9 |
| at Georgia Tech | 02-07-16 | * | 23 | 4 | 5 | .800 | 0 | 0 | .000 | 2 | 2 | 1.000 | 1 | 2 | 3 | 5.3 | 11 | 0 | 0 | 2 | 0 | 0 | 10 | 6.2 |
| <u>Pittsburgh</u> | 02-09-16 | * | 28 | _1 | 5 | .200 | 0 | 0 | .000 | 2 | 3 | .667 | 2 | 6 | 8 | 5.4 | 2 | 0 | 0 | _1 | 0 | _1 | 4 | 6.1 |
| at Florida State | 02-14-16 | * | 23 | 2 | 3 | .667 | 0 | 0 | .000 | 0 | 0 | .000 | 2 | 7 | 9 | 5.6 | 1 | 0 | 0 | 1 | 1 | 0 | 4 | 6.0 |
| VIRGINIA TECH | 02-17-16 | * | 29 | 2 | 3 | .667 | 0 | 0 | .000 | 2 | 4 | .500 | 2 | 8 | 10 | 5.8 | 2 | 0 | 0 | 1 | 1 | 1 | 6 | 6.0 |
| <u>at North Carolina</u> | 02-20-16 | * | 21 | _1 | 6 | .167 | 0 | 1 | .000 | 0 | 2 | .000 | _1_ | 4 | 5 | 5.7 | 0 | 0 | _1_ | 0 | 0 | 0 | 2 | 5.8 |
| VIRGINIA | 02-22-16 | * | 33 | 2 | 4 | .500 | 0 | 0 | .000 | 0 | 0 | .000 | 3 | 8 | 11 | 6.0 | 0 | 0 | _1_ | 0 | 0 | 0 | 4 | 5.7 |
| LOUISVILLE | 02-27-16 | | 17 | 0 | 1 | .000 | 0 | 0 | .000 | 0 | 0 | .000 | 3 | 0 | 3 | 5.8 | 1 | 0 | 0 | 0 | 0 | 0 | 0 | 5.5 |
| <u>at Notre Dame</u> | 03-02-16 | * | 27 | 1 | 3 | .333 | 0 | 0 | .000 | 0 | 0 | .000 | 2 | 5 | 7 | 5.9 | 1 | 0 | 1 | 1 | 1 | 0 | 2 | 5.3 |



Ja'Quan Newton

Sophomore | Guard | 6-2 | 180

Philadelphia, Pa. | Neumann-Goretti HS

- First name pronounced Juh-Quan.
- Competitor with a real feel for the game. Fearless and relentless. Passionate and energetic.
- Knack for getting in the lane off the dribble, then makes good decisions in the lane: floater, pass, dribble.
- Improved defensively and can play multiple positions, on and off of the ball.
- Getting stronger daily.
- Tremendous ability to finish 8-feet and in. Working to become a better 3-point shooter.
- Ranked No. 58 in ÉSPN's Top 100.
- Ranked No. 1 in the state and is the 12th-best PG in the country by ESPN.
- Scored 1,972 career points in high school.
- Leading scorer in both the history of the Catholic School League in Philadelphia and in Neumann-Goretti history. Owns three PIÃA state titles.
- Mother passed away March 2014 after three-year battle with breast cancer, one day prior to state championship game in which Newton scored 33 points.
- Played on Cherashore Playground basketball court at 10th and Olney in Philadelphia. Played in the Chosen League.
- Father, Joe Newton, was NABC Division II national player of the year out of the University of Central Oklahoma.
- Favorites: Food: Fried chicken. Movie: Friday. Pro athlete: LeBron James. Subject in school: Math. Ice cream flavor: Vanilla. Cartoon: Tom and Jerry. Player when I was a kid: Allen Iverson.
- Why UM: Style of play and city of Miami. Ideal job after hoops: Coach.

As a Freshman (2014-15): Started three games, playing in 34, as a true freshman ... Scored in double digits four times ... Dished at least three assists eight times ... Grabbed 14 rebounds in last three games after just 29 boards the first 31 outings ... In ACC play averaged 3.9 points, 1.6 assists, 1.0 rebounds in 13.5 minutes per game ... In four NIT games, averaged 7.8 points, 3.8 rebounds, 2.0 assists in 22.3 minutes ... Missed game vs. NC Central due to injury ... Against Stanford in NIT championship game, knocked down two of four total 3-pointers for season.

High School: Ranked No. 58 in ESPN's Top 100 ... Ranked No. 1 in the state and is the 12th-best PG in the country by ESPN ... Catholic League MVP ... All-Catholic League First Team ... Led team with 21.7 points per game ... Scored 1,972 career points in high school ... Guided the Saints to 22-4 record and sixth-straight Catholic League Championship ... Scored 15 of his 23 points in second half to seal the victory ... Started four-straight years in Catholic League Championship game ... Leading scorer in both the history of the Catholic School League in Philadelphia and in Neumann-Goretti history ... Secured a double-double with 14 points and 10 rebounds in first round of the Pennsylvania Interscholastic Athletic Association playoffs ... Scored 33 points and go-ahead bucket in overtime to win PIAA Class AAA Championship ... Consensus Top 60 player ... Averaged 18.0 points as a junior.

Personal: Born Ja Ouan Naasir Newton on August 23, 1995 in Philadelphia ... First name pronounced Juh-Ouan ... Son of the late Lisa Brown, and Joe Newton, the NABC Division II national player of the year out of the University of Central Oklahoma ... Brother to Cary Rudd and Miing Newton ... Mother passed away March 2014 after three-year battle with breast cancer, one day prior to state championship game in which Newton scored 33 points ... NBPA Top 100 Camp ... LeBron James Skills Academy ... Played AAU ball for Team Final, the same squad as Miami teammate Davon Reed ... Also recruited by UCLA, Texas A&M and Minnesota ... Undeclared arts and sciences major.

| 2014-1 | | | |
|---|---|--|--|
| Opposition Howard | P | R | 0 3 3 1 3 0 0 1 0 0 3 1 0 0 1 1 0 0 1 1 1 1 |
| Howard | 8 | 0 | 0 |
| at Florida | 5 | 1 | 3 |
| vs Drexel | 7 | 1 | 3 |
| vs Akron | 4 | 0 | 1 |
| vs Charlotte | 3 | 3 | 3 |
| at Charlotte | 0 | 0 | 0 |
| South Alabama Illinois | 5 | 1 | 0 |
| Illinois | 0 | 2 | 1 |
| Green Bay Savannah State | 0 | 0 | 0 |
| Savannah State | 2 | 0 | 0 |
| Eastern Kentucky vs Providence | 2 | 2 | 3 |
| vs Providence | 3 | 0 | 1 |
| Charleston | 6 | 0 | 0 |
| Virginia at Duke | 0 | 1 | 1 |
| at Duke | 4 | 2 | 3 |
| at Notre Dame | 16 | 2 | 5 |
| NC State | 0 | 0 | 1 |
| at Syracuse | 3 | 0 | 0 |
| Georgia Tech | 3 | 0 | 0 |
| at Florida State | 2 | 0 | 1 |
| at Syracuse Georgia Tech at Florida State Louisville | 8 5 7 4 3 0 5 0 0 2 2 3 6 0 4 16 0 3 3 1 | 0 1 1 0 3 0 1 2 0 0 2 0 0 1 2 0 0 0 1 1 | 1 |
| Clemson | 1 | 1 | 1 |
| at Wake Forest | 5 | 0 | 2 |
| at Boston College | 0 | 0 | 0 |

| | | 15 | 2014-1 | |
|---|--|--|---|--|
| Α | R | P | Opposition | |
| 0 | 0 | 8 5 7 | Howard | |
| 3 | 1 | 5 | at Florida | |
| 3 | 1 | 7 | vs Drexel | |
| 1 | 0 | 4 | vs Akron | |
| 3 | 3 | 3 | vs Charlotte | |
| 0 | 0 | 0 | at Charlotte | |
| 0 | 1 | 5 | South Alabama | |
| 1 | 2 | 0 | Illinois | |
| 0 | 0 | 0 | Green Bay | |
| 0 | 0 | 2 | Savannah State | |
| 3 | 1 0 3 0 1 2 0 0 0 2 0 0 0 1 2 0 0 0 0 0 | 2 | Eastern Kentucky | |
| ı | Ŭ | 3 | vs Providence | |
| 0 | 0 | 6 | Charleston | |
| 1 | 1 | Ų. | Virginia at Duke | |
| 3 | 2 | 16 | at Notre Dame | |
| 1 | 0 | 0 | at Notre Dame NC State | |
| 0 | 0 | 3 | at Curacuco | |
| 0 | 0 | 3 | Georgia Tech at Florida State Louisville | |
| 1 | ñ | 2 | at Florida State | |
| i | ĭ | 3 | Louisville | |
| i | i | 1 | Clemson | |
| 2 | Ó | 5 | at Wake Forest | |
| 0 | 0 | 0 | at Boston College | |
| 1 | 0 | 0 | Virginia Tech | |
| 4 | 1 | 10 | North Carolina | |
| 1 | 3 | 4 | at Pittsburgh | |
| 3 | 4 | 8 | at Virginia Tech | |
| 0 | 3 | 0 | vs Virginia Tech | |
| 0 | 0 | 0 | vs Notre Dame | |
| 2 | į | 11 | Alabama | |
| 2 | | 11 | | |
| | 0 0 0 1 3 4 3 0 1 5 4 | 4 3 0 5 0 0 0 2 2 3 6 0 0 4 16 0 3 3 2 3 1 5 0 0 0 1 1 1 9 | at Wake Forest at Boston College Virginia Tech North Carolina at Pittsburgh at Virginia Tech vs Virginia Tech vs Notre Dame Alabama at Richmond vs Iemple | |

10 5 2

Newton Season / Career Highs **Points**

Season: 20, vs. Charleston, 12/19/15 Career: 20, vs. Charleston, 12/19/15 18, vs. Wake Forest, 1/23/16

Rebounds

Season: 7, vs. Charleston, 12/19/15 Career: 7, vs. Charleston, 12/19/15 ACC: 5 (2x) last vs. Duke, 1/25/16

Assists

Season: 6, vs. Charlotte, 12/5/15 Career: 6, vs. Charlotte, 12/5/15 ACC: 5 (2x) last vs. Duke, 1/25/16

Steals

Season: 4 (2x) last at NC State, 1/30/16 Career: 4 (2x) last at NC State, 1/30/16 4, at NC State, 1/30/16 ACC:

Blocked Shots

Season: 1 (4x) last vs. Virginia, 2/22/16 Career: 1 (8x) last vs. Virginia, 2/22/16 1 (3x) last vs. Virginia, 2/22/16

Field Goals

Season: 6 (4x) last vs. Notre Dame, 2/3/16 Career: 6 (5x) last vs. Notre Dame, 2/3/16 6 (4x) last vs. Notre Dame, 2/3/16

Field Goal Attempts

Season: 13, at NC State, 1/30/16 Career: 13, at NC State, 1/30/16 13, at NC State, 1/30/16

Free Throws

Season: 9, vs. Charlotte, 12/5/15 Career: 9, vs. Charlotte, 12/5/15 7, vs. Wake Forest, 1/23/16

Free Throw Attempts

Season: 10 (2x) last vs. Syracuse, 1/2/16 Career: 10, vs. Syracuse, 1/2/16 10, vs. Syracuse, 1/2/16

3-Point Field Goals

Season: 2, vs. Syracuse, 1/2/16 Career: 2 (2x) last vs. Syracuse, 1/2/16 2, vs. Syracuse, 1/2/16

3-Point Field Goal Attempts Season: 2 (6x) last at NC State, 1/30/16 Career: 2 (9x) last at NC State, 1/30/16 2 (5x) last at NC State, 1/30/16

Minutes

Season: 27 (2x) last at Georgia Tech, 2/7/16 Career: 33, at Pittsburgh, 3/4/15 33, at Pittsburgh, 3/4/15

| NEWTO | ON CA | \REI | ER STA | TISTIC | CS | | | 3-Po | int | | Free | Throw | s | | Rebo | unds | | | | | | | | Scoring |
|---------|-------|------|--------|--------|-----|-----|------|------|-----|------|------|-------|------|------|------|------|------|----|----|------|----|-----|-----|-----------|
| Season | GP | GS | Min. | Avg. | FG | FGA | Pct. | FG | FGA | Pct. | FT | FTA | Pct. | Off. | Def. | Tot. | Avg. | PF | F0 | Ast. | TO | Blk | Stl | Pts. Avg. |
| 2014-15 | 34 | 3 | 459 | 13.5 | 45 | 111 | .405 | 4 | 10 | .400 | 41 | 64 | .641 | 8 | 35 | 43 | 1.3 | 34 | 0 | 47 | 39 | 4 | 8 | 135 4.0 |
| 2015-16 | 26 | 1 | 579 | 22.3 | 93 | 199 | .467 | 9 | 25 | .360 | 88 | 121 | .727 | 13 | 53 | 66 | 2.5 | 38 | 0 | 64 | 54 | 4 | 23 | 283 10.9 |
| TOTAL | 60 | 4 | 1038 | 17.3 | 138 | 310 | .445 | 13 | 35 | .371 | 129 | 185 | .697 | 21 | 88 | 109 | 1.8 | 72 | 0 | 111 | 93 | 8 | 31 | 418 7.0 |

| NEWTON 2015-1 | 6 | | | TOTA | | | 3-PT9 | ; | | FRI | EE THR | ows | RFI | BOUND | s | | | | | | | | | |
|-------------------------|----------|----|-------|-----------|-----------|---------|-------|-----|-------|-----|--------|-------|-----|-------|-----|-----|----|----|-----|----|-----|-----|-----|------|
| Opponent | Date | GS | Min | FG | FGA | Pct | 3FG | FGA | Pct | FT | FTA | Pct | Off | Def | Tot | Ava | PF | F0 | Α | TO | Blk | Stl | Pts | Avg |
| UTRGV | 11-13-15 | | 23 | 3 | 6 | .500 | 0 | 1 | .000 | 5 | 7 | .714 | 0 | 2 | 2 | 2.0 | 0 | 0 | 1 | 3 | 0 | 1 | 11 | 11.0 |
| LOUISIANA | 11-16-15 | | 15 | 5 | 6 | .833 | 0 | 0 | .000 | 1 | 2 | .500 | 0 | 0 | 0 | 1.0 | 1 | 0 | 5 | 2 | 0 | 0 | 11 | 11.0 |
| vs Mississippi State | | | 24 | 5 | 10 | .500 | 0 | 2 | .000 | 5 | 8 | .625 | 0 | 2 | 2 | 1.3 | 2 | 0 | 5 | 2 | 0 | 2 | 15 | 12.3 |
| vs Utah | 11-20-15 | | 22 | 1 | 8 | .125 | 0 | 0 | .000 | 3 | 4 | .750 | 0 | 1 | 1 | 1.3 | 1 | 0 | 1 | 1 | 0 | 1 | 5 | 10.5 |
| vs Butler | 11-22-15 | | 23 | 5 | 12 | .417 | 0 | 1 | .000 | 7 | 8 | .875 | 0 | 1 | 1 | 1.2 | 1 | 0 | 3 | 1 | 1 | 2 | 17 | 11.8 |
| NORTHEASTERN | 11-27-15 | | 20 | 5 | 7 | .714 | 1 | 1 | 1.000 | 2 | 3 | .667 | 1 | 1 | 2 | 1.3 | 4 | 0 | 1 | 2 | 0 | 1 | 13 | 12.0 |
| at Nebraska | 12-01-15 | | 20 | 3 | 6 | .500 | 0 | 2 | .000 | 4 | 5 | .800 | 0 | 2 | 2 | 1.4 | 1 | 0 | 2 | 2 | 0 | 0 | 10 | 11.7 |
| CHARLOTTE | 12-05-15 | * | 26 | 2 | 5 | .400 | 1 | 2 | .500 | 9 | 10 | .900 | 0 | 4 | 4 | 1.8 | 1 | 0 | 6 | 1 | 0 | 0 | 14 | 12.0 |
| FLORIDA | 12-08-15 | | 19 | 0 | 2 | .000 | 0 | 0 | .000 | 3 | 4 | .750 | 0 | 1 | 1 | 1.7 | 1 | 0 | 3 | 3 | 0 | 0 | 3 | 11.0 |
| CO. OF CHARLESTO | | | 23 | 6 | 8 | .750 | 1 | 2 | .500 | 7 | 9 | .778 | 1 | 6 | 7 | 2.2 | 1 | 0 | 2 | 3 | 0 | 4 | 20 | 11.9 |
| at La Salle | 12-22-15 | | 21 | 5 | 10 | .500 | 0 | 0 | .000 | 0 | 1 | .000 | 0 | 2 | 2 | 2.2 | 0 | 0 | 3 | 1 | 0 | 1 | 10 | 11.7 |
| PRINCETON | 12-29-15 | | 22 | 5 | 8 | .625 | 0 | 0 | .000 | 3 | 3 | 1.000 | 1 | 3 | 4 | 2.3 | 1 | 0 | 4 | 1 | 1 | 0 | 13 | 11.8 |
| SYRACUSE | 01-02-16 | | 24 | 3 | 5 | .600 | 2 | 2 | 1.000 | 6 | 10 | .600 | 1 | 3 | 4 | 2.5 | 3 | 0 | 2 | 2 | 0 | 2 | 14 | 12.0 |
| FLORIDA STATE | 01-09-16 | | 21 | 6 | 10 | .600 | 0 | 1 | .000 | 1 | 1 | 1.000 | 0 | 1 | 1 | 2.4 | 2 | 0 | 4 | 2 | 0 | 1 | 13 | 12.1 |
| at Virginia | 01-12-16 | | 19 | 2 | 5 | .400 | 0 | 1 | .000 | 2 | 3 | .667 | 1 | 4 | 5 | 2.5 | 0 | 0 | 1 | 2 | 0 | 0 | 6 | 11.7 |
| at Clemson | 01-16-16 | | 24 | 2 | 8 | .250 | 1 | 1 | 1.000 | 3 | 4 | .750 | 2 | 2 | 4 | 2.6 | 0 | 0 | 1 | 3 | 0 | 0 | 8 | 11.4 |
| at Boston College | 01-20-16 | | 21 | 4 | 7 | .571 | 0 | 2 | .000 | 4 | 4 | 1.000 | 0 | 4 | 4 | 2.7 | 3 | 0 | 2 | 3 | 0 | 0 | 12 | 11.5 |
| WAKE FOREST | 01-23-16 | | 25 | 5 | 10 | .500 | 1 | 1 | 1.000 | 7 | 9 | .778 | 1 | 0 | 1 | 2.6 | 3 | 0 | _1_ | 2 | 0 | 0 | 18 | 11.8 |
| DUKE | 01-25-16 | | 23 | 6 | 11 | .545 | 0 | 0 | .000 | 3 | 4 | .750 | 2 | 3 | 5 | 2.7 | 1 | 0 | 5 | 2 | 0 | 0 | 15 | 12.0 |
| at NC State | 01-30-16 | | 27 | 4 | 13 | .308 | 1 | 2 | .500 | 1 | 2 | .500 | 1 | 1 | 2 | 2.7 | 4 | 0 | 2 | 2 | 0 | 4 | 10 | 11.9 |
| NOTRE DAME | 02-03-16 | | 26 | 6 | 10 | .600 | 0 | 1 | .000 | 0 | _1 | .000 | 0 | 11 | 1 | 2.6 | 0 | 0 | 2 | 2 | 0 | 1 | 12 | 11.9 |
| at Georgia Tech | 02-07-16 | | 27 | 5 | 11 | .455 | 1 | 1 | 1.000 | 3 | 3 | 1.000 | 1 | 3 | 4 | 2.7 | 2 | 0 | 2 | 2 | 0 | 2 | 14 | 12.0 |
| Pittsburgh | 02-09-16 | | 18 | 1 | 5 | .200 | 0 | 1 | .000 | 1 | 2 | .500 | 0 | 11 | 1 | 2.6 | 1 | 0 | 1 | 3 | 0 | 0 | 3 | 11.6 |
| <u>at Florida State</u> | 02-14-16 | | 26 | 1 | 3 | .333 | 0 | 0 | .000 | 5 | 8 | .625 | 0 | 4 | 4 | 2.7 | 2 | 0 | 2 | 4 | 1 | 0 | 7 | 11.4 |
| VIRGINIA TECH | 02-17-16 | | | medica | al condit | | | | | | | | | | | | | | | | | | | |
| at North Carolina | 02-20-16 | | 23 | 1 | 8 | .125 | 0 | 1 | .000 | 1 | 2 | .500 | 1 | 0 | 1 | 2.6 | 3 | 0 | 1 | 3 | 0 | 0 | 3 | 11.1 |
| VIRGINIA | 02-22-16 | | 17 | 2 | 5 | .400 | 0 | 0 | .000 | 2 | 4 | .500 | 0 | 1 | _1 | 2.5 | 0 | 0 | 2 | 0 | 1 | _1 | 6 | 10.9 |
| LOUISVILLE | 02-27-16 | | | | on of tea | | | | | | | | | | | | | | | | | | | |
| at Notre Dame | 03-02-16 | | DNP - | violation | on of tea | m rules | | | | | | | | | | | | | | | | | | |



JAMES PALMER Sophomore | Guard | 6-5 | 202

2014 15

Washington, D.C. | St. John's College HS

- Intelligent with a high basketball IQ after playing at a high level in high school and AAU due to good coaching.
- Good body size and is maturing physically and growing into his long limbs.
- Can play positions 1-4.
- Makes tough left- and right-handed layups.
- Good pull-up jumper and can make 3-pointers.
- Enjoys life and has a good sense of humor.
- In Spain in August 2014, shot team best 68 percent from the floor and hit 57 percent (8-15) from distance en route
- Ranked No. 1 player in the D.C. region, by ESPN.
- Played AAU ball for Team Takeover.
- Favorites: Food: Shrimp. Movie: Next Friday. TV Show: Martin. Pro athlete: Jamal Crawford. Pro Sports Team: Cowboys. Midnight snack: Honey Bun, fruit snacks. Class at UM: Acting. Ice cream: Cookies and cream.
- Best advice received: Stay humble, stay hungry. Why UM: Great coaches, playing style and weather. Started playing basketball: Age 7.

As a Freshman (2014-15): Season: Started five of 38 games played ... One of only three Canes to play all 38 games ... Knocked down 5-of-5 from 3-point range at Virginia Tech on his way to season-high 17 points ... Scored in double digits four times ... Hit multiple 3-pointers nine times, including the first five games ... Notched 3-pointer in 11 outings.

High School: Ranked No. 1 player in the D.C. region, by ESPN ... Senior year averaged team-high 15.7 points per game ... Played in D.C. State Athletic Association semifinal ... Led Cadets to 27-4 record ... Helped squad to a 20-win season by averaging 12 points, five rebounds and two assists as a junior ... First team all-conference ... Team captain ... Coached by Sean McAloon at St. John's College HS.

Personal: Born James Alfred Palmer, Jr., on July 31, 1996 in Washington, D.C. ... Son of Diane McFadden and the late James Palmer, Sr. ... Brother to Tijree and Tijisha ... Played AAU ball for Team Takeover ... Also recruited by Memphis, Wake Forest, Rutgers, Cincinnati and Maryland ... Undeclared arts and sciences major.

| 2014- | 15 | | |
|-----------------------------------|---|--------------------------------------|--|
| Opposition | P | R | Α |
| Howard | 6 | 2 | 2 |
| at Florida | 10 | 0 0 3 2 2 4 0 0 | 0 |
| vs Drexel vs Akron | 6 | 0 | 0 |
| vs Akron vs Charlotte | 8 | 2 | 1 |
| at Charlotte | 12 | 2 | ı |
| South Alabama | 12 3 6 | 1 | 3 |
| Illinois | Ö | ň | 0 |
| Green Bay | ŏ | Õ | ž |
| Savannah State | ž | 1 | ō |
| Eastern Kentucky | 2 | 1 | Ō |
| vs Providence | 0 | Ó | 2 |
| Charleston | 5 | 2 | 0 0 1 0 3 0 2 0 0 2 3 1 |
| Virginia | 0 | 0 | 1 |
| Boston College | 0 | 0 | 0 |
| at Duke | 2 11 | 1 0 | 0 |
| at Notre Dame | 11 | 1 | 0 |
| NC State | / | 1 | 0 |
| at Syracuse | 2 6 0 3 2 6 2 8 0 | 1 | 0 |
| Georgia Tech at Florida State | 0 | 2 | 0 |
| Louisville | 3 | i | 0 |
| Clemson | 2 | 1 3 3 3 0 0 0 | Ö |
| at Wake Forest | 6 | 3 | ĭ |
| at Boston College | ž | 3 | Ó |
| Virginia Tech | 8 | 3 | 3 |
| at Couisville | 0 | 0 | 3 |
| Florida State | 0 | 0 | 0 |
| North Carolina | 0 | 0 | 0 |
| at Pittsburgh | 0 17 | 0 | 0 |
| at Virginia Tech | 17 | 4 | 1 |
| vs Virginia Tech vs Notre Dame | 2 | 3 | 1 |
| vs Notre Dame | 2 2 0 2 2 4 | 4 3 2 2 0 1 | 1 |
| NC Central Alabama | 0 | 2 | 1 |
| at Richmond | 2 | 1 | 2 |
| vs Temple | 7 | 4 | 0 |
| vs Stanford | 6 | 1 | 0 |
| 73 Staniola | U | ď | Ü |
| | | | |

Palmer Season / Career Highs

Season: 14, vs. Mississippi State, 11/19 Career: 17, at Virginia Tech, 3/7/15 17, at Virginia Tech, 3/7/15

Rebounds

Season: 6, vs. UTRGV, 11/13/15 Career: 6, vs. UTRGV, 11/13/15 ACC: 4, at Virginia Tech, 3/7/15

Assists

Season: 3 (2x) last at Virginia, 1/12/16 Career: 3 (5x) last at Virginia, 1/12/16 ACC: 3 (2x) last at Virginia, 1/12/16

Steals

Season: 2 (3x) last vs. Pittsburgh, 2/9/16 Career: 2 (3x) last vs. Pittsburgh, 2/9/16 2 (3x) last vs. Pittsburgh, 2/9/16 ACC:

Blocked Shots

Season: 1 (3x) last at North Carolina, 2/20/16 Career: 1 (12x) last at North Carolina, 2/20/16 1 (4x) last at North Carolina, 2/20/16

Field Goals

Season: 6, vs. Mississippi State, 11/19 Career: 5 (2x) last at Virginia Tech, 3/7/15 5, at Virginia Tech, 3/7/15

Field Goal Attempts

Season: 9 (2x) last vs. Virginia Tech, 2/17/16 Career: 10, at Virginia Tech, 3/7/15 10, at Virginia Tech, 3/7/15

Free Throws

Season: 3 (4x) last vs. Pittsburgh, 2/9/16 Career: 3 (5x) last vs. Pittsburgh, 2/9/16 3 (3x) last vs. Pittsburgh, 2/9/16

Free Throw Attempts Season: 4 (3x) last vs. Duke, 1/25/16 Career: 4 (4x) last vs. Duke, 1/25/16 4 (2x) last vs. Duke, 1/25/16

3-Point Field Goals

Season: 2 (4x) last vs. Wake Forest, 1/23/16 Career: 5, at Virginia Tech, 3/7/15 5, at Virginia Tech, 3/7/15

3-Point Field Goal Attempts

Season: 4 (2x) last vs. Duke, 1/25/16 Career: 5 (3x) last at Virginia Tech, 3/7/15 5 (2x) last at Virginia Tech, 3/7/15 ACC:

Minutes

Season: 26, vs. Charlotte, 12/5/15 Career: 27 (2x) last at Virginia Tech, 3/7/15 27, at Virginia Tech, 3/7/15

| PALME | R CAI | REE | R STAT | TISTIC | S | | | 3-P | oint | | Free | e Throw | S | | Rebo | unds | | | | | | | | Scoring |
|---------|-------|-----|--------|---------------|----|-----|------|-----|------|------|------|---------|------|------|------|------|------|----|----|------|----|-----|-----|-----------|
| Season | GP | GS | Min. | Avg. | FG | FGA | Pct. | FG | FGA | Pct. | FT | FTA | Pct. | Off. | Def. | Tot. | Avg. | PF | F0 | Ast. | TO | Blk | Stl | Pts. Avg. |
| 2014-15 | 38 | 5 | 504 | 13.3 | 52 | 126 | .413 | 23 | 63 | .365 | 15 | 23 | .652 | 14 | 40 | 54 | 1.4 | 28 | 0 | 25 | 28 | 9 | 5 | 142 3.7 |
| 2015-16 | 29 | 0 | 346 | 11.9 | 36 | 97 | .371 | 12 | 40 | .300 | 20 | 30 | .667 | 8 | 24 | 32 | 1.1 | 16 | 0 | 22 | 14 | 4 | 13 | 104 3.6 |
| TOTAL | 67 | 5 | 850 | 12.7 | 88 | 223 | .395 | 35 | 103 | .340 | 35 | 53 | .660 | 22 | 64 | 86 | 1.3 | 44 | 0 | 47 | 42 | 13 | 18 | 246 3.7 |

| PALMER 2015-16 | | | | TOTA | L | | 3-PTS | ; | | FRE | E THR | ows | REB | OUNDS | 5 | | | | | | | | | |
|--------------------------|----------|----|-----|------|-----|-------|-------|-----|-------|-----|-------|-------|----------|-------|-----|-----|-----|----|-----|----|----------|-----|-----|------|
| Opponent | Date | GS | Min | FG | FGA | Pct | 3FG | FGA | Pct | FT | FTA | Pct | 0ff | Def | Tot | Avg | PF | F0 | Α | TO | Blk | Stl | Pts | Avg |
| UTRGV | 11-13-15 | | 23 | 3 | 7 | .429 | 2 | 4 | .500 | 3 | 4 | .750 | 1 | 5 | 6 | 6.0 | 0 | 0 | 3 | 0 | 0 | 0 | 11 | 11.0 |
| LOUISIANA | 11-16-15 | | 11 | 0 | 2 | .000 | 0 | 0 | .000 | 0 | 0 | .000 | 1 | 1 | 2 | 4.0 | 1 | 0 | 0 | 0 | 0 | 0 | 0 | 5.5 |
| vs Mississippi State | | | 21 | 6 | 9 | .667 | 2 | 3 | .667 | 0 | 2 | .000 | 0 | 2 | 2 | 3.3 | 0 | 0 | 1 | 0 | 0 | 0 | 14 | 8.3 |
| vs Utah | 11-20-15 | | 15 | 2 | 2 | 1.000 | 2 | 2 | 1.000 | 0 | 0 | .000 | 0 | 1 | 1 | 2.8 | 1 | 0 | 2 | 1 | 0 | 0 | 6 | 7.8 |
| vs Butler | 11-22-15 | | 11 | 1 | 2 | .500 | 0 | 1 | .000 | 0 | 0 | .000 | 0 | 1 | 1 | 2.4 | 2 | 0 | 11 | 0 | 0 | 0 | 2 | 6.6 |
| NORTHEASTERN | 11-27-15 | | 9 | _1 | 5 | .200 | 0 | _1 | .000 | 0 | 0 | .000 | 0 | 0 | 0 | 2.0 | 0 | 0 | _1_ | 0 | 0 | 0 | 2 | 5.8 |
| at Nebraska | 12-01-15 | | 3 | 0 | 0 | .000 | 0 | 0 | .000 | 0 | 0 | .000 | 0 | 0 | 0 | 1.7 | 1 | 0 | 0 | 0 | 0 | 0 | 0 | 5.0 |
| CHARLOTTE | 12-05-15 | | 26 | 3 | 8 | .375 | 0 | 1 | .000 | 1_ | 1 | 1.000 | 0 | 3 | 3 | 1.9 | 0 | 0 | 11 | 2 | <u>1</u> | 1 | 7 | 5.3 |
| FLORIDA | 12-08-15 | | 10 | 0 | 3 | .000 | 0 | _1 | .000 | 0 | 0 | .000 | 1 | 0 | _1 | 1.8 | 0 | 0 | _1_ | 0 | 0 | 0 | 0 | 4.7 |
| CO. OF CHARLESTO | | | 19 | 2 | 4 | .500 | 0 | 2 | .000 | 0 | 2 | .000 | 0 | 2 | 2 | 1.8 | 0 | 0 | 1_ | 2 | 0 | 1 | 4 | 4.6 |
| at La Salle | 12-22-15 | | 22 | 1 | 6 | .167 | 1 | 3 | .333 | 3 | 4 | .750 | <u> </u> | 1 | 2 | 1.8 | 3 | 0 | 11 | 2 | 0 | 1 | 6 | 4.7 |
| PRINCETON | 12-29-15 | | 9 | 2 | 4 | .500 | _1 | 3 | .333 | 0 | 0 | .000 | 1 | 3 | 4 | 2.0 | _1_ | 0 | _1_ | _1 | 0 | 0 | 5 | 4.8 |
| SYRACUSE | 01-02-16 | | 8 | _1 | 3 | .333 | 0 | 1 | .000 | _1_ | 1 | 1.000 | 1 | _1 | 2 | 2.0 | 0 | 0 | 1_ | 0 | 0 | 0 | 3 | 4.6 |
| FLORIDA STATE | 01-09-16 | | 4 | 0 | _1 | .000 | 0 | 0 | .000 | 0 | 0 | .000 | 0 | _1 | _1 | 1.9 | 0 | 0 | 0 | _1 | 0 | _1 | 0 | 4.3 |
| <u>at Virginia</u> | 01-12-16 | | 8 | 0 | _1 | .000 | 0 | 0 | .000 | 0 | 0 | .000 | 0 | 0 | 0 | 1.8 | 0 | 0 | 3 | 0 | 0 | 0 | 0 | 4.0 |
| at Clemson | 01-16-16 | | 0 | 0 | 0 | .000 | 0 | 0 | .000 | 0 | 0 | .000 | 0 | 0 | 0 | 1.7 | 0 | 0 | 0 | 0 | 0 | 0 | 0 | 3.8 |
| <u>at Boston College</u> | 01-20-16 | | 10 | _1 | 3 | .333 | 0 | _1 | .000 | _1_ | 2 | .500 | 0 | 0 | 0 | 1.6 | _1_ | 0 | 1_ | 0 | 0 | | 3 | 3.7 |
| WAKE FOREST | 01-23-16 | | 10 | 2 | 3 | .667 | 2 | 2 | 1.000 | _1_ | 2 | .500 | 0 | 0 | 0 | 1.5 | 0 | 0 | 0 | _1 | 0 | 2 | | 3.9 |
| DUKE | 01-25-16 | | 11 | _1 | 5 | .200 | 1 | 4 | .250 | 3 | 4 | .750 | 0 | 0 | 0 | 1.4 | 0 | 0 | 0 | 0 | _1 | _1 | 6 | 4.0 |
| at NC State | 01-30-16 | | 13 | 1 | 1 | 1.000 | 0 | 0 | .000 | 2 | 2 | 1.000 | 0 | 0 | 0 | 1.4 | 0 | 0 | 1 | 0 | 0 | 0 | 4 | 4.0 |
| NOTRE DAME | 02-03-16 | | 10 | 0 | 3 | .000 | 0 | 2 | .000 | 0 | 0 | .000 | 0 | 0 | 0 | 1.3 | 0 | 0 | 0 | 0 | _1 | 0 | 0 | 3.8 |
| <u>at Georgia Tech</u> | 02-07-16 | | 6 | 0 | 2 | .000 | 0 | 1 | .000 | 1_ | 2 | .500 | 1 | 0 | 1 | 1.3 | 0 | 0 | 0 | 0 | 0 | 0 | 1 | 3.7 |
| Pittsburgh | 02-09-16 | | 7 | 1 | 2 | .500 | 0 | 1 | .000 | 3 | 3 | 1.000 | 0 | 0 | 0 | 1.2 | 0 | 0 | 0 | 0 | 0 | 2 | 5 | 3.7 |
| at Florida State | 02-14-16 | | 7 | 0 | _1 | .000 | 0 | _1 | .000 | 0 | 0 | .000 | 0 | 0 | 0 | 1.2 | _1_ | 0 | 0 | 0 | 0 | 0 | 0 | 3.6 |
| VIRGINIA TECH | 02-17-16 | | 25 | 3 | 9 | .333 | 0 | 1 | .000 | 0 | 0 | .000 | 11 | 2 | 3 | 1.2 | 3 | 0 | 1 | 3 | 0 | 1 | 6 | 3.7 |
| at North Carolina | 02-20-16 | | 16 | _1 | 4 | .250 | 0 | 2 | .000 | _1_ | _1 | 1.000 | 0 | 0 | 0 | 1.2 | 2 | 0 | 0 | 1 | 1 | _1 | 3 | 3.7 |
| VIRGINIA | 02-22-16 | | 3 | 0 | 0 | .000 | 0 | 0 | .000 | 0 | 0 | .000 | 0 | 0 | 0 | 1.1 | 0 | 0 | 0 | 0 | 0 | 0 | 0 | 3.5 |
| LOUISVILLE | 02-27-16 | | 15 | 3 | 3 | 1.000 | 0 | 0 | .000 | 0 | 0 | .000 | 0 | 0 | 0 | 1.1 | 0 | 0 | 0 | 0 | 0 | 0 | 6 | 3.6 |
| at Notre Dame | 03-02-16 | | 14 | 1 | 4 | .250 | 1 | 3 | .333 | 0 | 0 | .000 | 0 | 1 | 1 | 1.1 | 0 | 0 | 2 | 0 | 0 | 0 | 3 | 3.6 |



DAVON REED

Junior | Guard | 6-6 | 210

Ewing, N.J. | Princeton Day School

NIT All-Tournament Team, 2015 All-ACC Academic Men's Basketball Team, 2015 & 2016

- Focused. Structured. Determined. Competitive. Student of the game. Will do whatever it takes to win.
- · A 3 guard who played out of position at the point his freshman season for Miami.
- · Can guard multiple positions, has long arms and a fierce tenacity.
- · Mostly a catch-and-shoot guy. Working on game off the bounce.
- Improved both his ability to attack the basket and his layup-making skills.
- Good student. Professional approach to life and everything he does. Mature for his age.
- Missed only eight games as a sophomore after quickly rehabbing knee injury that could have sidelined him for season.
- Improved bench 175 to 250 pounds in four months as a freshman.
- Four-star swingman listed as a Top 100 player (No. 97) by Rivals.com and No. 78 in Class of 2013 by ESPN.
- Third-best talent in New Jersey and 18th best nationally at shooting guard, according to ESPN.com.
- Kevin Durant Skills Academy. McDonald's All-American candidate.
- 2,000 point scorer. Averaged 24 points and 10 rebounds as a senior.
- · Youth Role Model Award from Join-Effort Princeton for both dedication to his community and excellence in his personal life.
- Favorites: Food: Chicken marsala. Movie: I am Legend. Book: Great Gatsby. Pro athlete: LeBron James. Quote: Dreams don't work unless you do. Subject in school: Science. Class at UM: Marketing & professional selling. Ice cream flavor: Chocolate chip cookie dough. Cereal: Captain Crunch with crunch berries. TV Show: Game of Thrones. Musical Artist: J. Cole. Best advice received: Do what makes you happy. Why UM: ACC basketball, Coach L and sunny south Florida. Started playing basketball: Age 5.

As a Sophomore (2014-15): Started 21-straight games after missing the first eight with injury then coming off the bench his first eight outings ... Improved from 2.4 ppg and 2.4 rpg in five non-conference games to 9.2 ppg and 3.6 rpg in ACC play ... Improved shooting from 27.3 FG percent and

16.7 3FG percent in non-conference games to 54.8 FG percent and 52.7 3FG percent in ACC action ... Scored in double digits 12 times ... Hit multiple 3-pointers in 11 games ... Notched 3-pointer in 19 games, including nine-straight outings Jan. 17-Feb. 16 ... In two ACC Tournament games, averaged 8.0 points, 5.0 rebounds, 1.0 assists, 1.0 steals in 33.0 minutes ... In five NIT games averaged 10.8 points, 7.0 rebounds, 3.8 assists, 1.0 blocks in 34.6 minutes.

As a Freshman (2013-14): Started 10 of 33 games ... Started four of 18 ACC games ... In ACC play averaged 4.8 points and 1.5 rebounds in 15.9 minutes ... Notched 3-pointer in 13-straight games from 11/11 to 1/4.

High School: Four-star swingman listed as a Top 100 player (No. 97) by Rivals.com and No. 78 in the Class of 2013 by ESPN ... Third-best talent in New Jersey and 18th best nationally at the shooting guard position, according to ESPN.com ... Rivals ranked him as 24th among shooting guards ... Kevin Durant Skills Academy .. 2,000 point scorer ... Averaged 24 points and 10 rebounds as a senior ... McDonald's All-American candidate ... Prep B Player of the Year in New Jersey ... All-area player of the year twice ... Averaged 27 points and nine rebounds per game for Princeton Day School junior season ... Coached by Paris McClean ... Youth Role Model Award from Join-Effort Princeton for both dedication to his community and excellence in personal life.

Personal: Name is pronounced Day-von ... Born Davon Malcolm Reed on June 11, 1995 ... Son of David and Rose Reed ... Brother to Miles ... Majoring in sports administration ... Played AAU ball with Team Final ... Chose Miami over offers from Wake Forest, Cincinnati, Xavier and Memphis ... Student-Athlete Advisory Committee representative at UM ... Book Buster (3.0 semester GPA) ... Athletic Director's Honor Roll (3.2 semester GPA) ... Dean's List (3.5 semester GPA) ... ACC Honor Roll.

| 2012 1 | 4 | | | Ш | 20141 | | | |
|--------------------------------|--------------------------------------|---|--|---|---|--------------------------------------|---|---|
| 2013-1 | 4 | | | | 2014-1 | | | |
| Opposition | P | R | Α | | Opposition | P | R | Α |
| Opposition St. Francis (NY) | 3 | 1 | 0 | | Opposition Green Bay Savannah State | 0 | 0 | 0 |
| Ga. Southern | 7 | 1 | 2 | | Savannah State | 0 | 1 | 1 |
| Texas Southern | 11 | 3 | 3 | | Eastern Kentucky | 7 | 4 | 0 |
| at C of Charleston | 11 3 | 2 | 3 | | vs Providence | 0 | 2 | 2 |
| UCF | 17 | 5 | 1 | | Charleston | 5 | 5 | 0 2 4 |
| vs Geo. Wash. | 6 | 2 | 2 | | Virginia | 4 | 1 | 0 |
| at CS Fullerton | 9 | 3 | 2 | | Boston College | 0 | 2 | 0 |
| vs Arizona State | 19 | 1 | 2 | | at Duke | 4 | 3 | 0 |
| at Nebraska | 5 | 2 | 2 | | at Notre Dame | 0 7 0 5 4 0 4 9 | 4 2 5 1 2 3 4 | 4 |
| Virginia Tech | 10 | 1 3 2 5 2 3 1 2 5 | 0 | | NC State | 10 | 1 | 2 |
| at Savannah State | | | 0 2 3 3 1 2 2 2 0 1 4 7 | | at Syracuse Georgia Tech at Florida State | 11 | 2 | 1 |
| La Salle | 8 | Ó | 4 | | Georgia Tech | 6 | 4 | 0 |
| Loyola | 8 | 2 | 7 | | at Florida State | 11 | 6 | 2 |
| at Syracuse | 5 | 0 | 1 | | Louisville | 19 | 5 | 4 2 1 0 2 1 |
| at North Carolina | 0 | 2 | Ó | | Clemson | 3 | 2 | Ó |
| Florida State | 8 8 8 5 0 0 3 2 | 1 0 2 0 2 1 0 2 2 | Ō | | at Wake Forest | 17 | 4 | 0 |
| at Georgia Tech | 3 | 0 | 0 | | at Boston College | 19 | 6 | 3 |
| Duke | 2 | 2 | 0 | | Virginia Tech | 9 | 3 | 5 |
| Syracuse | 16 | 2 | 0 | | at Couisville | 0 | 2 | 1 |
| at Maryland Norfolk State | 6 | 1 | 0 0 0 1 | | Florida State | 18 | 8 | 1 |
| Norfolk State | 4 | 4 | 1 | | North Carolina | 2 | 3 | 2 |
| Pittsburgh | 4 | 3 | 1 | | at Pittsburgh | 19 | 3 | 3 |
| NC State | 3 | 1 | 1 | | at Virginia Tech | 4 | 5 | 2 |
| at Florida State | 7 | 2 | 2 | | vs Virginia Tech | 10 | 4 | 3 5 1 1 2 3 2 1 1 |
| at Virginia Tech Notre Dame | 4 4 3 7 5 | 1 4 3 1 2 2 3 | 1 1 2 0 0 | | vs Virginia Tech vs Notre Dame | 6 | 4 6 5 2 4 6 3 2 8 3 3 5 4 6 3 8 8 8 8 8 8 8 8 8 8 8 8 8 8 8 8 8 8 | 1 |
| | | 3 | 0 | | NC Central | 7 | 3 | 6 |
| Boston College | 0 2 5 3 3 | 0 | 0 | | Alabama | 15 | 8 | 6 3 2 4 |
| at Virginia at NC State | 2 | 1 | 0 | | at Richmond | 10 | 12 | 2 |
| | 5 | 0 | 0 | | vs Temple | 6 | 7 | |
| at Clemson | 3 | 1 | 0 | | vs Stanford | 16 | 5 | 4 |
| Make Ferest | 2 | 1 | 1 | 1 | | | | |

Reed Season / Career Highs

Season: 21, vs. Virginia, 2/22/16 Career: 21, vs. Virginia, 2/22/16 21, vs. Virginia, 2/22/16

Rebounds

Season: 9, vs. Princeton, 12/29/15 Career: 12, at Richmond, 3/24/15 ACC: 8, vs. Florida State, 2/25/15

Assists

Season: 4, vs. Northeastern, 11/28/15 Career: 7, vs. Loyola, 12/30/13 5, vs. Virginia Tech, 2/18/15

Steals

Season: 3, vs. Florida, 12/8/15 5, at Wake Forest, 2/11/15 Career: , at Wake Forest, 2/11/15 ACC:

Blocked Shots

Season: 2 (2x) last vs. Virginia Tech, 2/17/16 Career: 3, vs. Temple, 3/31/15

2 (2x) last vs. Virginia Tech, 2/17/16 Field Goals

Season: 7, vs. Northeastern, 11/28/15 Career: 7 (4x) last vs. Northeastern, 11/28/15 7 (2x) last at Pittsburgh, 3/4/15

Field Goal Attempts

Season: 14, at Florida State, 2/14/16 Career: 14, at Florida State, 2/14/16 14, at Florida State, 2/14/16

Free Throws

Season: 6, vs. UTRGV, 11/13/15 Career: 9, vs. Alabama, 3/21/15 6, vs. Florida State, 2/25/15

Free Throw Attempts

Season: 9, vs. UTRGV, 11/13/15 Career: 14, vs. Alabama, 3/21/15 6 (3x) last vs. Virginia Tech, 2/17/16

3-Point Field Goals

Season: 5, vs. Virginia, 2/22/16 Career: 5 (3x) last vs. Virginia, 2/22/16 5 (2x) last vs. Virginia, 2/22/16

3-Point Field Goal Attempts Season: 7, at Florida State, 2/14/16 Career: 8, vs. Arizona State, 12/1/13 8, at Wake Forest, 2/11/15

Minutes

Season: 37, at Notre Dame, 3/2/16 Career: 45, at Boston College, 2/16/15 45, at Boston College, 2/16/15

| REED C | AREE | ER S' | TATIST | ΓICS | | | | 3-Po | int | | Free | Throws | 5 | | Rebo | unds | | | | | | | | Scoring |
|---------|------|-------|--------|------|-----|-----|------|------|-----|------|------|--------|------|------|------|------|------|-----|----|------|-----|-----|-----|-----------|
| Season | GP | GS | Min. | Avg. | FG | FGA | Pct. | FG | FGA | Pct. | FT | FTA | Pct. | Off. | Def. | Tot. | Avg. | PF | F0 | Ast. | TO | Blk | Stl | Pts. Avg. |
| 2013-14 | 33 | 10 | 683 | 20.7 | 71 | 207 | .343 | 40 | 112 | .357 | 35 | 53 | .660 | 12 | 43 | 55 | 1.7 | 55 | 0 | 38 | 44 | 4 | 16 | 217 6.6 |
| 2014-15 | 30 | 21 | 824 | 27.5 | 77 | 164 | .470 | 37 | 81 | .457 | 56 | 77 | .727 | 25 | 96 | 121 | 4.0 | 68 | 1 | 57 | 32 | 13 | 27 | 247 8.2 |
| 2015-16 | 29 | 29 | 818 | 28.2 | 104 | 229 | .454 | 37 | 101 | .366 | 76 | 94 | .809 | 18 | 103 | 121 | 4.2 | 54 | 0 | 38 | 34 | 13 | 20 | 321 11.1 |
| TOTAL | 92 | 60 | 2325 | 25.3 | 252 | 600 | .420 | 114 | 294 | .388 | 167 | 224 | .746 | 55 | 242 | 297 | 3.2 | 177 | 1 | 133 | 110 | 30 | 63 | 785 8.5 |

vs Virginia Tech vs NC State

| REED 2015-16 | | | | TOTA | | | 3-PTS | , | | EDI | E THRO | wc | DED | OUND | | | | | | | | | | |
|------------------------|----------------------|----|----------|-----------|----------|--------------|----------|----------|--------------|-------------|--------|---------------|----------|------|-----|------------|----------|----|----------|----|-----|--|-----------|--------------|
| Opponent | Date | GS | Min | FG | FGA | Pct | 3-P13 | FGA | Pct | FT | FTA | Pct | Off | Def | Tot | Ava | PF | FO | Α | TO | Blk | Stl | Pts | Avg |
| UTRGV | 11-13-15 | * | 24 | <u>ru</u> | 11 | .364 | 0 | / | .000 | <u> </u> | Q Q | .667 | 1 | 2 | 3 | 3.0 | 2 2 | 0 | 0 | 0 | 0 | <u> </u> | 14 | 14.0 |
| LOUISIANA | 11-16-15 | * | 32 | 6 | 8 | .750 | 4 | 5 | .800 | 3 | 4 | .750 | 0 | 4 | 4 | 3.5 | 3 | 0 | 1 | 2 | 1 | + | 19 | 16.5 |
| vs Mississippi State | | * | 18 | 1 | 2 | .500 | 1 | 1 | 1.000 | 5 | 5 | 1.000 | 0 | 3 | 3 | 3.3 | 4 | 0 | 1 | 2 | 0 | 0 | 8 | 13.7 |
| vs Utah | 11-20-15 | * | 23 | 2 | 6 | .333 | 0 | i | .000 | | 4 | .500 | 0 | 4 | 4 | 3.5 | <u> </u> | 0 | <u>i</u> | 1 | 0 | 1 | 6 | 11.8 |
| vs Butler | 11-22-15 | * | 30 | 1 | 3 | .333 | - Ĭ | 1 | 1.000 | 4 | 4 | 1.000 | 1 | 4 | 5 | 3.8 | 3 | Ö | 3 | 2 | Ö | Ö | 7 | 10.8 |
| NORTHEASTERN | 11-27-15 | * | 34 | 7 | 10 | .700 | 2 | 5 | .400 | 3 | 3 | 1.000 | 1 | 6 | 7 | 4.3 | 3 | 0 | 4 | 2 | 1 | 1 | 19 | 12.2 |
| at Nebraska | 12-01-15 | * | 32 | 1 | 10 | .100 | 1 | 6 | .167 | 5 | 6 | .833 | 1 | 3 | 4 | 4.3 | 2 | 0 | 0 | 1 | 0 | 0 | 8 | 11.6 |
| CHARLOTTE | 12-05-15 | * | 17 | 4 | 5 | .800 | 0 | 0 | .000 | 4 | 4 | 1.000 | 0 | 5 | 5 | 4.4 | 3 | 0 | 2 | 2 | 0 | 0 | 12 | 11.6 |
| FLORIDA | 12-08-15 | * | 27 | 2 | 8 | .250 | 1 | 4 | .250 | 0 | 0 | .000 | 0 | 4 | 4 | 4.3 | 2 | 0 | 0 | 2 | 2 | 3 | 5 | 10.9 |
| CO. OF CHARLESTO | | * | 21 | 2 | 5 | .400 | 2 | 4 | .500 | 3 | 4 | .750 | 0 | 0 | 0 | 3.9 | 2 | 0 | 1 | 0 | 0 | 0 | 9 | 10.7 |
| at La Salle | 12-22-15 | * | 21 | 2 | 5 | .400 | 0 | 2 | .000 | 3 | 4 | .750 | 0 | 6 | 6 | 4.1 | 2 | 0 | 2 | 0 | 1 | 0 | 7 | 10.4 |
| PRINCETON | 12-29-15 | * | 30 | 5 | 11 | .455 | 0 | 2 | .000 | 3 | 5 | .600 | <u> </u> | 8 | 9 | 4.5 | 0 | 0 | 0 | 2 | 0 | <u> 1 </u> | 13 | 10.6 |
| SYRACUSE | 01-02-16 | * | 21 | _1 | | .143 | 0 | 4 | .000 | _2_ | 3 | .667 | _1 | 4 | 5 | 4.5 | 1 | 0 | _1_ | 2 | 0 | 0 | 4 | 10.1 |
| FLORIDA STATE | 01-09-16 | * | 26 | 3 | 6 | .500 | 3 | 5 | .600 | 3 | 4 | .750 | 0 | 4 | 4 | 4.5 | 1 | 0 | 2 | 5 | 0 | 1 | 12 | 10.2 |
| <u>at Virginia</u> | 01-12-16 | * | 30 | 5 | 8 | .625 | _1 | 4 | .250 | 0 | 0 | .000 | 0 | 5 | 5 | 4.5 | 1 | 0 | 0 | _1 | 0 | _1 | <u>11</u> | 10.3 |
| at Clemson | 01-16-16 | * | 36 | 6 | 12 | .500 | 3 | 5 | .600 | 2_ | 2 | 1.000 | 0 | 2 | 2 | 4.4 | _1_ | 0 | 2 | 3 | 0 | _1 | <u>17</u> | 10.7 |
| at Boston College | 01-20-16 | * | 28 | | 5 | .400 | 0 | 0 | .000 | 3 | 4 | .750 | 1_ | 3 | 4 | 4.4 | | 0 | | 1 | 0 | _] | _/ | 10.5 |
| WAKE FOREST | 01-23-16 | * | 27 | 1 | 10 | .100 | 0 | 4 | .000 | | | 1.000 | 3 | | 5 | 4.4 | 1_ | 0 | | 0 | 1 | 1 | 4 | 10.1 |
| DUKE | 01-25-16 | * | 27 | 6 | 10 | .600 | | 5 | .400 | 0 | 0 | .000 | 1 | 3 | 4 | 4.4 | | 0 | 1_ | 0 | 1 | 1 | 14 | 10.3 |
| at NC State | 01-30-16 | * | 30 | 3 | | .429 | 2 | 3 | .667 | 4 | 4 | 1.000 | | 3 | 4 | 4.4 | 3 | 0 | | 0 | | 0 | 12 | 10.4 |
| NOTRE DAME | 02-03-16 | * | 27 | 4 | 8 | .500 | 0 | <u> </u> | .000 | 0 | 0 | .000 | 0 | | | 4.2 | | 0 | <u> </u> | 0 | 0 | | 8 | 10.3 |
| at Georgia Tech | 02-07-16 | * | 30 | 6 | 11 | .545 | | 3 | .333 | | 4 | .500 | | 3 | 4 | 4.2 | | 0 | | 0 | 0 | 1 | 15 | 10.5 |
| Pittsburgh | 02-09-16 | * | 36 | 4 | 10 | .400 | | 6 | .333 | | 2 | 1.000 | 2 | 3 | 4 | 4.2 | _ | 0 | 3 | 1 | 0 | 1 | 12 | 10.6 |
| at Florida State | 02-14-16 | * | 33 | 6 | 14 | .429 | 2 | _/ | .286 | 0 | 0 | .000 | | | 4 | 4.2 | | 0 | | 1 | | 0 | 14 | 10.7 |
| VIRGINIA TECH | 02-17-16 02-20-16 | * | 31 | 3 | 6 | .500 .286 | 0 | 3 | .333 | 5 | 6 | .833 | 0 | 5 | 3 | 4.2 | | 0 | | 1 | 0 | | 12 | 10.8 10.5 |
| at North Carolina | | * | 24 | | 8 | | <u> </u> | 3 | .833 | 4 | 4 | | 0 | 1 | 2 | 4.2 | 1 | 0 | 0 | 2 | 0 | 0 | 21 | |
| VIRGINIA LOUISVILLE | 02-22-16 | * | 31 | <u> </u> | <u>8</u> | .750 | 2 | 6 | | 4 | 4 | 1.000 | 0 | 3 | 3 | 4.1 | | 0 | 1 | | 1 | 1 | 21 | 10.9 |
| at Notre Dame | 02-27-16 03-02-16 | * | 35 37 | 7 | 0 | .714 .444 | <u>3</u> | 3 | .750 .000 | <u>4</u> | 2 | .800 1.000 | 1 | 4 5 | 6 | 4.1 4.2 | <u> </u> | 0 | <u>1</u> | 0 | 1 | 0 | 17 10 | 11.1 11.1 |
| at Notice Daille | 03-02-10 | | 3/ | 4 | 7 | .444 | U |) | .000 | | | 1.000 | | J | U | 4.2 | | U | | U | | U | 10 | |



ANGEL RODRIGUEZ

2014-15

Redshirt Senior | Guard | 5-11 | 185

Cupey, P.R. | Kansas State | Dr. Krop HS (Miami, Fla.)

2011-12

Puerto Rico Tip-Off Most Valuable Player, 2015 ACSMA All-ACC Team, H.M., 2015 Bob Cousy Collegiate PG of the Year Award Preseason Watch List, 2015 Oscar Robertson Trophy Preseason Watch List, 2015 ACC Player of the Week - Nov. 24, 2014 Gildan Charleston Classic Most Valuable Player, 2014 **NABC District 8 Second Team** All-Big 12 Second Team Big 12 All-Defensive Team Phillips 66 All-Championship Team Big 12 Co-Champions Phillips 66 Co-Big 12 Player of the Week (Feb. 18)

- Floor general. Vocal & physical leader. High energy. Quick side-to-side. Ultra competitive. A buildog. Very physical. Will use his strength on
- defense and to go to the rim.
- · Wants ball in hands at end of game. Big shot maker.
- Defensive mindset. Takes pride in his D.
- · Makes an array of layups, floaters and pull-up jumpers.
- · Gets the best out of others. Creates for teammates, scores off dribble.
- Transferred from Kansas State in fall of 2013, sitting out 2013-14 due to NCAA transfer rules.
- As a sophomore at K-State (2012-13): NABC District 8 second team All-Big 12 Second Team. Big 12 All-Defensive Team. Phillips 66 All-Championship Team. Big 12 Co-Champions.
- Ranked third in Big 12 in assists, fourth in steals and fifth in assist-toturnover ratio during his sophomore season in 2012-13.
- · Born in San Juan, Puerto Rico. First language is Spanish. Left Puerto Rico at age 15 to come to U.S. to play basketball. Transferred to Miami to be closer to home so his mother can watch his games.

• Despite baseball being a pastime in Puerto Rico, never played because action was too slow.

High School: No. 4 prospect in state of Florida by Florida Hoops.com... A three-year letterman at Dr. Michael Krop High School in Miami, Fla. ... Averaged 23 points and six assists as a senior ... Named first team All-Class 6A by Florida Association of Basketball Coaches (FABC) ... All-Dade County team by Miami Herald ... Had steal and game-winning basket in a 57-55 win over Hialeah-Miami Lakes and future Kansas State teammate Adrian Diaz to capture District 13-6A title ... Posted 32 points against Carol City (2/10/11) in District 13-6A semifinals ... Helped Lightning to a 26-6 record and its first trip to Class 6A state final four as a junior in 2009-10 .. Averaged 20.9 points, seven assists and 3.9 rebounds as a junior... Miami Herald's 2009-10 Class 6A Player of the Year ... First team all-state... Second team All-Florida (all classifications) ... First team All-Class 6A by FloridaHoops.com as a junior ... Collected a team-high 23 points and eight rebounds in loss to Orlando Dr. Phillips in state semifinals ... Posted 39 points in Regional Final win over Columbus ... Scored 38 points in a win over Arlington Country Day ... Led team in scoring and assists as a sophomore en route to quiding Lightning to district title ... First team All-Dade County by Miami Herald ... Injured knee during summer after senior year of high school

Opposition Charleston So. Opposition Howard Opposition
North Dakota 16 24 15 15 13 14 7 9 at Florida vs Drexel vs Akron Loyola Chicago UMES Lamar Ala. Huntsville North Florida 6 6 5 6 2 George Washington at Virginia Tech vs West Virginia North Florida Alabama vs Delaware vs Charlotte vs Delaware 12
vs Michigan 10
USC Upstate 1
at George Washington 17
vs Gonzaga 14
Texas Southern 9
FLORIDA 4 at Charlotte South Alabama Illinois 2 0 0 1 1 vs So. Illinois vs UTEP vs Long Beach State Howard Green Bay Savannah State Eastern Kentucky 3 2 0 Oklahoma State vs Providence Charleston 3 0 2 2 5 1 2 0 0 2 2 5 5 at West Virginia at TCU Oklahoma at Kansas Missouri 15 25 17 24 4 14 12 0 8 Virginia Boston College Baylor Kansas at Duke 4 14 8 10 8 13 7 15 0 15 7 11 13 5 12 13 12 at Notre Dame NC State at Oklahoma State at Iowa State at Texas Tech Oklahoma 0 Texas at Oklahoma at Syracuse Georgia Tech at Florida State Louisville 4 13 20 17 22 11 16 16 13 at Iowa State Texas A&M Texas Tech at Texas Tech Iowa State at Kansas 6 10 7 6 7 8 Baylor West Virginia at Texas Clemson Kansas at Baylor at Missouri at Wake Forest at Boston College Virginia Tech 0 2 4 3 15 6 11 5 25 0 5 15 4 at Texas Texas Tech 668552 3 4 4 0 2 0 1 lowa State at Texas A&M Oklahoma State at Baylor TCII at Louisville Florida State 0 5 3 10 6 5 4 at Oklahoma State vs Baylor vs Texas 13 17 vs Virginia Tech vs Notre Dame vs Southern Miss vs Oklahoma State 1 vs Kansas vs La Salle NC Central

2012-13

Rodriguez Season / Career Highs

Season: 19 (2x) last at Notre Dame, 3/2/16 Career: 25 (2x) last vs. Florida State, 2/25/15 25 (2x) last vs. Florida State, 2/25/15

Rebounds

Season: 5 (3x) last vs. Louisville, 2/27/16 8, vs. Akron, 11/21/14 Career: ACC: 5 (3x) last vs. Louisville, 2/27/16

Assists

Season: 11, vs. Duke, 1/25/16 Career: 11, vs. Duke, 1/25/16 ACC: 11, vs. Duke, 1/25/16

Steals

Season: 6, vs. Syracuse, 1/2/16 Career: 6, vs. Syracuse, 1/2/16 ACC: 6, vs. Syracuse, 1/2/16

Blocked Shots

Season: 2, vs. Syracuse, 1/2/16 Career: 2 (3x) last vs. Syracuse, 1/2/16 2, vs. Syracuse, 1/2/16

Field Goals

Season: 7, at Notre Dame, 3/2/16

Career: 8 (3x) last vs. Florida State, 2/25/15 8 (2x) last vs. Florida State, 2/25/15

Field Goal Attempts

Season: 13 (2x) last at Notre Dame, 3/2/16 Career: 22, vs. Virginia, 01/03/15 22, vs. Virginia, 01/03/15

Free Throws

Season: 8, vs. Louisiana, 11/16/15 Career: 10, vs. Virginia, 01/03/15 10, vs. Virginia, 01/03/15

Free Throw Attempts

Season: 11, vs. Louisiana, 11/16/15 Career: 12 (2x) last vs. Florida State, 2/25/15 12 (2x) last vs. Florida State, 2/25/15

3-Point Field Goals

Season: 3 (6x) last at Notre Dame, 3/2/16 Career: 5, (3x) last at Florida, 11/17/14 4, at Duke, 1/13/15

3-Point Field Goal Attempts Season: 8, at NC State, 1/30/16 Career: 10, vs. TCU, 3/5/13 9, at Syracuse, 1/24/15

Minutes

Season: 39, vs. Virginia Tech, 2/17/16 Career: 44, vs. Virginia, 01/03/15 44, vs. Virginia, 01/03/15

... Coached by Marcos "Shakey" Rodriguez.

Personal: Angel Daniel Rodriguez Tricoche was born Dec. 5, 1992, in San Juan, Puerto Rico ... Left Puerto Rico at age 15 to come to U.S. to play basketball ... Mother is Jacqueline Tricoche ... Has two younger brothers, Luis Rivera and Yaniel Rivera... Cousin, Javi Gonzalez, played four seasons (2007-11) at NC State ... Received scholarship offers from Louisville, Florida and N.C. State ... Will graduate in DEcember 2015 with B.S. Ed. in sports administration ... Enjoys singing and watching reality TV.

| RODRIC | GUEZ | CAL | REER S | STATIS | STICS | | | 3-Po | int | | Free | Throws | | Rebo | ounds | | | | | | | | Sco | ring | |
|---------|------|-----|--------|--------|-------|-----|------|------|-----|------|------|--------|------|------|-------|------|------|-----|----|------|-----|-----|-----|------|------|
| K-State | GP | GS | Min. | Avg. | FG | FGA | Pct. | FG | FGA | Pct. | FT | FTA | Pct. | Off. | Def. | Tot. | Avg. | PF | F0 | Ast. | TO | Blk | Stl | Pts. | Avg. |
| 2011-12 | 32 | 7 | 694 | 21.7 | 80 | 222 | .360 | 32 | 101 | .317 | 73 | 106 | .689 | 18 | 61 | 79 | 2.5 | 89 | 4 | 101 | 85 | 1 | 41 | 265 | 8.3 |
| 2012-13 | 33 | 33 | 930 | 28.2 | 115 | 319 | .361 | 55 | 160 | .344 | 90 | 109 | .826 | 18 | 51 | 69 | 2.1 | 70 | 1 | 173 | 78 | 0 | 50 | 375 | 11.4 |
| Totals | 65 | 40 | 1,624 | 25.0 | 195 | 541 | .360 | 87 | 261 | .333 | 163 | 215 | .758 | 36 | 112 | 148 | 2.3 | 159 | 5 | 274 | 163 | 1 | 91 | 640 | 9.8 |
| | | | | | | | | | | | | | | | | | | | | | | | | | |
| Miami | GP | GS | Min. | Avg. | FG | FGA | Pct. | FG | FGA | Pct. | FT | FTA | Pct. | Off. | Def. | Tot. | Avg. | PF | F0 | Ast. | TO | Blk | Stl | Pts. | Avg. |
| 2014-15 | 32 | 29 | 906 | 28.3 | 110 | 326 | .337 | 48 | 158 | .304 | 114 | 153 | .745 | 14 | 61 | 75 | 2.3 | 89 | 6 | 126 | 74 | 9 | 59 | 382 | 11.9 |
| 2015-16 | 29 | 29 | 858 | 29.6 | 114 | 266 | .429 | 42 | 135 | .311 | 72 | 91 | .791 | 21 | 52 | 73 | 2.5 | 71 | 3 | 127 | 65 | 5 | 42 | 342 | 11.8 |
| TOTAL | 61 | 58 | 1764 | 28.9 | 224 | 592 | .378 | 90 | 293 | .307 | 186 | 244 | .762 | 35 | 113 | 148 | 2.4 | 160 | 9 | 253 | 139 | 14 | 101 | 724 | 11.9 |

| RODRIGUEZ 2015 | i-16 | | | TOTA | L | | 3-PTS | | | FRE | E THRO | ows | REB | OUNDS | : | | | | | | | | | |
|----------------------|------------|----|-----|------|-----|------|-------|-----|-------|-----|--------|-------|-----|-------|-----|-----|----|----|----|----|-----|-----|-----|------|
| Opponent | Date | GS | Min | FG | FGA | Pct | 3FG | FGA | Pct | FT | FTA | Pct | Off | Def | Tot | Avg | PF | F0 | Α | TO | Blk | Stl | Pts | Avg |
| UŤŘGV | 11-13-15 | * | 32 | 2 | 10 | .200 | 1 | 7 | .143 | 0 | 1 | .000 | 1 | 1 | 2 | 2.0 | 1 | 0 | 7 | 0 | 0 | 2 | 5 | 5.0 |
| LOUISIANA | 11-16-15 | * | 31 | 4 | 11 | .364 | 2 | 6 | .333 | 8 | 11 | .727 | 3 | 2 | 5 | 3.5 | 3 | 0 | 4 | 2 | 1 | 0 | 18 | 11.5 |
| vs Mississippi State | | * | 24 | 4 | 6 | .667 | 2 | 3 | .667 | 1 | 2 | .500 | 1 | 2 | 3 | 3.3 | 3 | 0 | 5 | 2 | 0 | 0 | 11 | 11.3 |
| vs Utah | 11-20-15 | * | 25 | 3 | 8 | .375 | 1 | 3 | .333 | 4 | 4 | 1.000 | 0 | 2 | 2 | 3.0 | 2 | 0 | 4 | 1 | 0 | 3 | 11 | 11.3 |
| vs Butler | 11-22-15 | * | 29 | 6 | 10 | .600 | 3 | 6 | .500 | 4 | 4 | 1.000 | 0 | 1 | 1 | 2.6 | 3 | 0 | 3 | 4 | 0 | 3 | 19 | 12.8 |
| NORTHEASTERN | 11-27-15 | * | 32 | 5 | 11 | .455 | 1 | 4 | .250 | 1 | 1 | 1.000 | 0 | 0 | 0 | 2.2 | 4 | 0 | 6 | 3 | 0 | 1 | 12 | 12.7 |
| at Nebraska | 12-01-15 | * | 36 | 5 | 11 | .455 | 2 | 5 | .400 | 3 | 4 | .750 | 0 | 4 | 4 | 2.4 | 1 | 0 | 4 | 4 | 1 | 3 | 15 | 13.0 |
| CHARLOTTE | 12-05-15 | * | 21 | 2 | 6 | .333 | 1 | 4 | .250 | 3 | 3 | 1.000 | 0 | 1 | 1 | 2.3 | 0 | 0 | 1 | 2 | 0 | 1 | 8 | 12.4 |
| FLORIDA | 12-08-15 | * | 29 | 5 | 8 | .625 | 3 | 5 | .600 | 4 | 4 | 1.000 | 0 | 3 | 3 | 2.3 | 3 | 0 | 2 | 2 | 0 | 3 | 17 | 12.9 |
| CO. OF CHARLESTO | N 12-19-15 | * | 25 | 3 | 8 | .375 | 1 | 4 | .250 | 2 | 4 | .500 | 0 | 2 | 2 | 2.3 | 2 | 0 | 5 | 5 | 0 | 0 | 9 | 12.5 |
| at La Salle | 12-22-15 | * | 19 | 2 | 8 | .250 | 0 | 3 | .000 | 7 | 8 | .875 | 1 | 0 | 1 | 2.2 | 2 | 0 | 1 | 1 | 0 | 0 | 11 | 12.4 |
| PRINCETON | 12-29-15 | * | 28 | 5 | 7 | .714 | 2 | 3 | .667 | 2 | 2 | 1.000 | 0 | 2 | 2 | 2.2 | 3 | 0 | 5 | 3 | 0 | 1 | 14 | 12.5 |
| SYRACUSE | 01-02-16 | * | 28 | 1 | 9 | .111 | 0 | 7 | .000 | 1 | 1 | 1.000 | 1 | 2 | 3 | 2.2 | 4 | 0 | 4 | 5 | 2 | 6 | 3 | 11.8 |
| FLORIDA STATE | 01-09-16 | * | 31 | 2 | 8 | .250 | 0 | 6 | .000 | 2 | 3 | .667 | 0 | 0 | 0 | 2.1 | 5 | 1 | 2 | 2 | 0 | 0 | 6 | 11.4 |
| at Virginia | 01-12-16 | * | 33 | 6 | 13 | .462 | 2 | 6 | .333 | 3 | 5 | .600 | 1 | 0 | 1 | 2.0 | 3 | 0 | 3 | 0 | 0 | 1 | 17 | 11.7 |
| at Clemson | 01-16-16 | * | 24 | 1 | 7 | .143 | 0 | 3 | .000 | 1 | 2 | .500 | 1 | 0 | 1 | 1.9 | 2 | 0 | 3 | 1 | 0 | 0 | 3 | 11.2 |
| at Boston College | 01-20-16 | * | 34 | 4 | 9 | .444 | 0 | 3 | .000 | 4 | 5 | .800 | 0 | 1 | 1 | 1.9 | 3 | 0 | 4 | 3 | 0 | 2 | 12 | 11.2 |
| WAKE FOREST | 01-23-16 | * | 31 | 4 | 9 | .444 | 2 | 5 | .400 | 4 | 4 | 1.000 | 1 | 3 | 4 | 2.0 | 2 | 0 | 2 | 4 | 0 | 5 | 14 | 11.4 |
| DUKE | 01-25-16 | * | 32 | 4 | 9 | .444 | 3 | 7 | .429 | 2 | 2 | 1.000 | 0 | 5 | 5 | 2.2 | 2 | 0 | 11 | 1 | 0 | 1 | 13 | 11.5 |
| at NC State | 01-30-16 | * | 27 | 5 | 10 | .500 | 3 | 8 | .375 | 2 | 2 | 1.000 | 1 | 2 | 3 | 2.2 | 4 | 0 | 6 | 2 | 0 | 1 | 15 | 11.7 |
| NOTRE DAME | 02-03-16 | * | 30 | 5 | 10 | .500 | 0 | 4 | .000 | 2 | 3 | .667 | 2 | 1 | 3 | 2.2 | 2 | 0 | 5 | 1 | 0 | 1 | 12 | 11.7 |
| at Georgia Tech | 02-07-16 | * | 24 | 0 | 6 | .000 | 0 | 2 | .000 | 0 | 0 | .000 | 2 | 1 | 3 | 2.3 | 5 | 1 | 6 | 1 | 0 | 0 | 0 | 11.1 |
| Pittsburgh | 02-09-16 | * | 35 | 6 | 12 | .500 | 2 | 6 | .333 | 3 | 4 | .750 | 1 | 1 | 2 | 2.3 | 0 | 0 | 8 | 1 | 1 | 1 | 17 | 11.4 |
| at Florida State | 02-14-16 | * | 31 | 4 | 9 | .444 | 3 | 6 | .500 | 0 | 0 | .000 | 2 | 2 | 4 | 2.3 | 2 | 0 | 6 | 2 | 0 | 1 | 11 | 11.4 |
| VIRGINIA TECH | 02-17-16 | * | 39 | 6 | 10 | .600 | 2 | 5 | .400 | 0 | 0 | .000 | 0 | 2 | 2 | 2.3 | 2 | 0 | 4 | 5 | 0 | 3 | 14 | 11.5 |
| at North Carolina | 02-20-16 | * | 23 | 4 | 8 | .500 | 1 | 4 | .250 | 3 | 5 | .600 | 2 | 3 | 5 | 2.4 | 3 | 0 | 3 | 2 | 0 | 0 | 12 | 11.5 |
| VIRGINIA | 02-22-16 | * | 34 | 3 | 10 | .300 | 1 | 4 | .250 | 0 | 0 | .000 | 0 | 1 | 1 | 2.4 | 0 | 0 | 1 | 3 | 0 | 2 | 7 | 11.3 |
| LOUISVILLE | 02-27-16 | * | 35 | 6 | 10 | .600 | 1 | 1 | 1.000 | 4 | 5 | .800 | 0 | 5 | 5 | 2.5 | 0 | 0 | 7 | 1 | 0 | 0 | 17 | 11.5 |
| at Notre Dame | 03-02-16 | * | 36 | 7 | 13 | .538 | 3 | 5 | .600 | 2 | 2 | 1.000 | 1 | 3 | 4 | 2.5 | 5 | 1 | 5 | 2 | 0 | 1 | 19 | 11.8 |



MIKE ROBINSON Freshman | Guard | 5-10 | 170

20

New Britain, Conn. | New Britain HS

- · Manager turned walk on.
- Good athlete who played basketball, football and was on track team in high school.
- · Nicknames are Mike Rob and Springs.

• Favorites: Meal: Chicken, candied yams, mashed potatoes. Athlete: Kobe Bryant. Pro Team: Lakers. Midnight snack: Cinnamon Toast Crunch. Ice Cream: Strawberry. Move: Love & Basketball. TV Show: Martin. Musical Artist: Styles P. Place on Campus: The BUC.

| 2015-1 | 6 | | |
|-------------------|---|---|---|
| Opposition | P | R | Α |
| UT RGV | 3 | 1 | 0 |
| Mississippi State | 0 | 0 | 0 |
| Utah | 6 | 0 | 0 |
| Charlotte | 0 | 0 | 0 |
| Co. of Charleston | Ō | Ō | Ō |
| La Salle | š | Õ | Õ |
| North Carolina | Ő | Ŏ | ŏ |
| | | | |
| | | | |

High Schoo

Also played wide receiver on the football team and in track participated in the high jump, long jump, triple jump and 4x100 relay team ... Mascot was the Golden Hurricanes ... William F. Burns Memorial Award and Scholarship ... Harry L. Stromquist Memorial Scholarship ... 2014 Connecticut Association of Schools Scholar-Athlete ... Academic all-conference in basketball four seasons ... Two-year varsity basketball captain ... One-year football and track captain.

Personal

Born May 2, 1996 in New Britain, Conn. ... Son of Eugene and Veronica Robinson ... Brother to Eugene ... Majoring in finance ... Good quickness and a high motor ... Competes hard on both ends, pressures basketball, attacks defense with his dribble.



CHRIS STOWELL Sophomore | Forward | 6-6 | 190

35

Exeter, N.H. | Tilton School (N.H.) | Exeter HS

- Last name is pronounced stole.
- Walk on from New Hampshire who played postgraduate year at Tilton School.
- Foote Fellow at UM a program that is offered to a select number of incoming freshmen who have a record of curricular and co-curricular distinction in high school and exhibit an interest in and capacity for independent and self-motivated learning.
- Good athleticism and is improving his strength.
- Looking to expand his offensive game to shoot 3-pointers.
- Brother, Bill, played basketball at Plymouth State University.
- Speaks English, Spanish, some Italian, a little Russian, and is learning Chinese and Hebrew.

| 2014- | | | | |
|------------------|---|---|---|-----------|
| Opposition | P | R | Α | Opposit |
| Howard | 0 | 0 | 1 | UTRGV |
| Charleston | 0 | 0 | 0 | Mississi |
| Virginia Tech | 0 | 0 | 0 | Utah ' |
| at Virginia Tech | 0 | 0 | 0 | Charlott |
| | | | | Co. of Ch |
| | | | | La Salle |
| | | | | North Ca |

| 2015-1 | 16 | | |
|-------------------|----|---|---|
| Opposition | P | R | Α |
| UTRGV | 0 | 0 | 0 |
| Mississippi State | 0 | 0 | 0 |
| Utah | 0 | 0 | 0 |
| Charlotte | 0 | 1 | 0 |
| Co. of Charleston | 0 | 1 | 0 |
| La Salle | 0 | 1 | 0 |
| North Carolina | 0 | 0 | 0 |
| | | | |

- Favorites: Food: Tacos. Movie: Oceans 11. Book: Mind Gym by Gary Mack. Pro athlete: Alex Rodriguez. Quote: Winners never quit and quitters never win. Actor: Mark Harmon. Class at UM: Chinese 101. Ice cream: Peanut butter. Cuban dish: Dulce de leche and Cuban coffee. Pro Team: New York Yankees. Midnight Snack: Orange creamsicles. TV Show: Game of Thrones.
- Biggest fear: Clowns, Ideal profession: Entrepreneur, Why UM: Best combination of academics and athletics, Started playing basketball: Age 4.

As a Freshman (2014-15)

Played in four games as a true freshman ... One assist vs. Howard, in first collegiate game ... One shot attempt, vs. College of Charleston ... Totaled six minutes ... Spring 2015 - President's Honor Roll (4.0 GPA), Provost's Honor Roll (3.75 + GPA), Dean's List (3.5 + GPA), Athletic Director's Honor Roll (3.2 + GPA) and Book Buster (3.0 + GPA) ... Fall 2014 - Provost's Honor Roll (3.75 + GPA), Dean's List (3.5 + GPA), Athletic Director's Honor Roll (3.2 + GPA) and Book Buster (3.0 + GPA).

Tilton School

During post graduate year in 2013-14, won postseason coaches award ... Coached by Marcus O'Neil ... Honor roll.

Exeter High School

Helped Blue Hawks to state playoffs in both the 2011-12 and 2012-13 seasons ... Reached quarterfinals senior year ... In 2012-13 assisted team to championship game of the 50th Annual Queen City Invitational by scoring 10 points and going 6-for-6 from line in semi-final game ... Coached by Jeff Holmes at Exeter ... Twice earned scholar-athlete award ... Honor roll.

Personal


Born Christopher Michael Stowell on Dec. 29, 1994 in Exeter, N.H. ... Last name is pronounced stole ... Son of Bill and Maria ... Brother to Bill, Jr., who played basketball at Plymouth State University ... One of 560 students (out of 10,000 undergrads) to be named a Foote Fellow at UM - a program that is offered to select incoming freshmen who have a record of curricular and co-curricular distinction in high school and exhibit an interest in and capacity for independent and self-motivated learning ... Student-Athlete Advisory Committee representative at UM ... Majoring in entrepreneurship.



33

IVAN CRUZ UCEDA Sr. | F | 6-10 | 217 Madrid, Spain Harcum College (Pa.)

0




EBUKA IZUNDU Fr. | C | 6-10 | 210 Charlotte, N.C. | Nigeria Victory Christian

12



TONYE JEKIRI Sr. | C | 7-0 | 248 Hialeah, Fla. | Nigeria Champagnat Catholic



ANTHONY LAWRENCE, JR. Fr. | G | 6-7 | 210 St. Petersburg, Fla. Lakewood Senior



15

SHELDON McCLELLAN Gr. | G | 6-5 | 200 Houston, Texas Texas | Bellaire



RASHAD MUHAMMAD


Jr. | G | 6-6 | 160

Las Vegas, Nev.

San Jose State | Bishop Gorman



KAMARI MURPHY
RJr. | F | 6-8 | 220
Brooklyn, N.Y.
Oklahoma State | IMG | Lincoln




JA'QUAN NEWTON So. | G | 6-2 | 180 Philadelphia, Pa. Neumann-Goretti



JAMES PALMER So. | G | 6-5 | 202 Washington, D.C. St. John's College HS



DAVON REED
Jr. | G | 6-6 | 210
Ewing, N.J.
Princeton Day School



MIKE ROBINSON Fr. | G | 5-10 | 170 New Britain, Conn. New Britain



ANGEL RODRIGUEZ

RSr. | G | 5-11 | 185

San Juan, P.R.

Kansas State | Dr. Krop



CHRIS STOWELL
So. | F | 6-6 | 190
Exeter, N.H.
Tilton School | Exeter



JIM LARRAÑAGA Head Coach



CHRIS CAPUTO
Assistant Coach



JAMAL BRUNT Assistant Coach



ADAM FISHER
Assistant Coach



JAMES JOHNSON
Director of Operations

2015-16 Miami Men's Basketball Miami Team Game-by-Game Comparison (as of Mar 02, 2016) All games

| Opponent | 1st 2nd | Score | Mar | Total FG | FG Pct | 3-Pointers | 3FG Pct | Free Throws | FT Pct | Rebou | unds | Assist | T/Over | Block | Steal | Fouls |
|-------------------|-------------|--------|------|-------------|-----------|------------|-----------|-------------|-----------|-------|------|--------|--------|-------|-------|-------|
| UTRGV | 28/20 58/39 | 86-59 | +27 | 26-62/22-55 | .419/.400 | 10-31/7-19 | .323/.368 | 24-33/8-12 | .727/.667 | 45/34 | +11 | 14/9 | 8/15 | 0/1 | 6/4 | 16/26 |
| LOUISIANA | 43/27 50/50 | 93-77 | +16 | 31-55/29-63 | .564/.460 | 12-23/5-20 | .522/.250 | 19-27/14-24 | .704/.583 | 31/38 | (7) | 17/14 | 10/13 | 4/3 | 6/7 | 20/23 |
| Mississippi State | 59/35 46/44 | 105-79 | +26 | 34-60/30-66 | .567/.455 | 9-17/9-22 | .529/.409 | 28-38/10-15 | .737/.667 | 41/27 | +14 | 20/14 | 11/13 | 1/5 | 7/3 | 20/29 |
| Utah | 46/32 44/34 | 90-66 | +24 | 31-58/24-48 | .534/.500 | 9-17/8-21 | .529/.381 | 19-25/10-15 | .760/.667 | 34/25 | +9 | 13/11 | 7/16 | 1/1 | 8/1 | 17/21 |
| Butler | 42/29 43/46 | 85-75 | +10 | 27-52/26-59 | .519/.441 | 9-20/8-18 | .450/.444 | 22-24/15-21 | .917/.714 | 33/30 | +3 | 14/11 | 11/13 | 5/1 | 8/5 | 21/19 |
| NORTHEASTERN | 30/35 47/43 | 77-78 | (1) | 32-59/25-54 | .542/.463 | 6-17/12-22 | .353/.545 | 7-9/16-22 | .778/.727 | 30/33 | (3) | 16/11 | 11/12 | 7/1 | 4/5 | 21/14 |
| Nebraska | 37/36 31/32 | 77-72 | +5 | 24-58/27-64 | .414/.422 | 6-21/9-18 | .286/.500 | 23-28/9-12 | .821/.750 | 41/34 | +7 | 8/10 | 14/12 | 4/4 | 4/7 | 16/22 |
| CHARLOTTE | 46/21 42/39 | 88-60 | +28 | 29-54/23-67 | .537/.343 | 7-14/3-18 | .500/.167 | 23-27/11-17 | .852/.647 | 41/32 | +9 | 19/13 | 12/5 | 3/1 | 3/5 | 17/19 |
| FLORIDA | 33/24 33/31 | 66-55 | +11 | 20-51/22-57 | .392/.386 | 7-17/1-12 | .412/.083 | 19-24/10-16 | .792/.625 | 42/31 | +11 | 9/7 | 14/10 | 6/1 | 7/5 | 17/23 |
| CO. OF CHARLESTON | 41/32 44/31 | 85-63 | +22 | 29-52/24-61 | .558/.393 | 8-21/4-13 | .381/.308 | 19-28/11-17 | .679/.647 | 37/32 | +5 | 14/12 | 17/17 | 3/0 | 11/13 | 20/25 |
| La Salle | 40/22 55/27 | 95-49 | +46 | 34-64/17-57 | .531/.298 | 8-20/6-24 | .400/.250 | 19-24/9-19 | .792/.474 | 51/24 | +27 | 17/11 | 8/8 | 3/2 | 3/2 | 18/20 |
| PRINCETON | 27/30 49/34 | 76-64 | +12 | 30-55/23-59 | .545/.390 | 5-15/6-20 | .333/.300 | 11-14/12-17 | .786/.706 | 37/27 | +10 | 11/5 | 11/8 | 7/3 | 2/8 | 13/15 |
| SYRACUSE | 17/25 47/26 | 64-51 | +13 | 18-52/18-56 | .346/.321 | 3-25/7-22 | .120/.318 | 25-34/8-14 | .735/.571 | 41/41 | - | 9/7 | 12/19 | 7/1 | 12/7 | 14/25 |
| FLORIDA STATE | 32/24 40/35 | 72-59 | +13 | 27-57/23-65 | .474/.354 | 6-24/2-19 | .250/.105 | 12-16/11-16 | .750/.688 | 38/39 | (1) | 12/11 | 13/14 | 1/4 | 4/5 | 16/17 |
| Virginia | 23/27 35/39 | 58-66 | (8) | 21-50/24-47 | .420/.511 | 6-22/2-7 | .273/.286 | 10-17/16-21 | .588/.762 | 27/35 | (8) | 8/12 | 9/11 | 1/3 | 5/1 | 17/19 |
| Clemson | 34/32 31/44 | 65-76 | (11) | 24-55/27-56 | .436/.482 | 7-14/7-16 | .500/.438 | 10-14/15-15 | .714/1000 | 32/30 | +2 | 9/15 | 13/8 | 3/3 | 4/8 | 12/12 |
| Boston College | 29/28 38/25 | 67-53 | +14 | 24-55/21-56 | .436/.375 | 2-10/3-14 | .200/.214 | 17-28/8-14 | .607/.571 | 43/37 | +6 | 10/12 | 13/15 | 4/5 | 11/5 | 15/19 |
| WAKE FOREST | 35/33 42/30 | 77-63 | +14 | 23-64/23-59 | .359/.390 | 7-20/6-18 | .350/.333 | 24-28/11-18 | .857/.611 | 47/37 | +10 | 12/13 | 10/16 | 4/4 | 12/6 | 16/22 |
| DUKE | 35/31 45/38 | 80-69 | +11 | 30-59/25-60 | .508/.417 | 7-20/6-20 | .350/.300 | 13-17/13-17 | .765/.765 | 33/37 | (4) | 24/8 | 7/11 | 7/0 | 3/3 | 16/13 |
| NC State | 32/37 37/48 | 69-85 | (16) | 23-58/27-53 | .397/.509 | 8-26/5-11 | .308/.455 | 15-16/26-31 | .938/.839 | 23/41 | (18) | 14/13 | 8/11 | 3/2 | 5/3 | 25/14 |
| NOTRE DAME | 45/33 34/37 | 79-70 | +9 | 31-55/31-67 | .564/.463 | 6-16/4-16 | .375/.250 | 11-14/4-8 | .786/.500 | 30/35 | (5) | 12/14 | 8/10 | 3/5 | 6/5 | 13/16 |
| Georgia Tech | 33/32 42/36 | 75-68 | +7 | 28-57/26-52 | .491/.500 | 4-12/7-14 | .333/.500 | 15-21/9-16 | .714/.563 | 30/31 | (1) | 14/13 | 6/14 | 2/3 | 4/3 | 15/20 |
| PITTSBURGH | 29/33 36/30 | 65-63 | +2 | 23-51/25-57 | .451/.439 | 6-20/3-13 | .300/.231 | 13-18/10-10 | .722/1000 | 29/35 | (6) | 12/11 | 9/9 | 3/3 | 6/5 | 11/16 |
| Florida State | 37/26 30/39 | 67-65 | +2 | 21-55/26-57 | .382/.456 | 9-24/9-20 | .375/.450 | 16-22/4-9 | .727/.444 | 38/30 | +8 | 13/11 | 13/13 | 5/6 | 5/7 | 17/21 |
| VIRGINIA TECH | 21/22 44/27 | 65-49 | +16 | 24-48/16-54 | .500/.296 | 5-14/6-20 | .357/.300 | 12-15/11-14 | .800/.786 | 32/33 | (1) | 8/8 | 13/16 | 7/2 | 9/8 | 16/15 |
| North Carolina | 33/42 38/54 | 71-96 | (25) | 25-59/39-72 | .424/.542 | 6-19/9-20 | .316/.450 | 15-26/9-13 | .577/.692 | 29/46 | (17) | 9/21 | 11/9 | 5/5 | 5/5 | 18/20 |
| VIRGINIA | 30/25 34/36 | 64-61 | +3 | 21-46/25-58 | .457/.431 | 10-19/5-16 | .526/.313 | 12-20/6-9 | .600/.667 | 30/35 | (5) | 13/10 | 9/7 | 1/5 | 5/5 | 7/16 |
| LOUISVILLE | 36/38 37/27 | 73-65 | +8 | 23-43/26-56 | .535/.464 | 8-11/7-22 | .727/.318 | 19-23/6-8 | .826/.750 | 27/25 | +2 | 11/13 | 7/6 | 1/1 | 5/3 | 11/21 |
| Notre Dame | 35/22 33/28 | 68-50 | +18 | 26-58/17-50 | .448/.340 | 7-20/3-16 | .350/.188 | 9-9/13-16 | 1000/.813 | 39/26 | +13 | 13/8 | 6/6 | 4/3 | 2/3 | 14/14 |

Note: Game totals are displayed in the format TEAM/OPPONENT for each category

2015-16 Miami Men's Basketball Miami Combined Team Statistics (as of Mar 02, 2016) Conference games

HOME

9-0

9-0

OVERALL

13-4

13-4

419-975 .430 91-284

| | NON-CONFERENCE | | | 0-0 | | | 0-0 | | | 0-0 | | | | 0- | -0 | | | | | | | |
|----|-------------------|-------|-----|------|--------|-------|---------|-----------------|--------|-------|-----|-------|------|-----|----|----|----|----|-----|-----|-----|------|
| | | | | | Tota | | 3-Poi | 3-Point F-Throw | | | | Rebou | ınds | | | | | | | | | |
| ## | Player | gp-gs | min | avg | fg-fga | fg% | 3fg-fga | 3fg% | ft-fta | ft% | off | def | tot | avg | pf | dq | а | to | blk | stl | pts | avg |
| 10 | Sheldon McClellan | 17-17 | 565 | 33.2 | 79-167 | .473 | 26-72 | .361 | 84-99 | .848 | 8 | 52 | 60 | 3.5 | 31 | 0 | 25 | 19 | 6 | 17 | 268 | 15.8 |
| 05 | Davon Reed | 17-17 | 509 | 29.9 | 67-145 | .462 | 25-66 | .379 | 35-42 | .833 | 13 | 54 | 67 | 3.9 | 25 | 0 | 23 | 18 | 8 | 12 | 194 | 11.4 |
| 13 | Angel Rodriguez | 17-17 | 527 | 31.0 | 68-162 | .420 | 23-82 | .280 | 33-43 | .767 | 15 | 32 | 47 | 2.8 | 44 | 3 | 80 | 36 | 3 | 25 | 192 | 11.3 |
| 00 | Ja'Quan Newton | 14-0 | 321 | 22.9 | 48-111 | .432 | 6-14 | .429 | 39-57 | .684 | 10 | 28 | 38 | 2.7 | 24 | 0 | 28 | 32 | 2 | 11 | 141 | 10.1 |
| 23 | Tonye Jekiri | 17-17 | 527 | 31.0 | 59-120 | .492 | 0-1 | .000 | 14-28 | .500 | 50 | 97 | 147 | 8.6 | 53 | 0 | 15 | 21 | 16 | 11 | 132 | 7.8 |
| 21 | Kamari Murphy | 17-16 | 407 | 23.9 | 34-77 | .442 | 0-4 | .000 | 13-23 | .565 | 30 | 73 | 103 | 6.1 | 26 | 0 | 8 | 14 | 9 | 7 | 81 | 4.8 |
| 33 | Ivan CruzUceda | 15-1 | 174 | 11.6 | 22-55 | .400 | 14-39 | .359 | 4-4 | 1.000 | 8 | 24 | 32 | 2.1 | 23 | 0 | 2 | 8 | 3 | 2 | 62 | 4.1 |
| 03 | Anthony Lawrence | 16-0 | 172 | 10.8 | 17-37 | .459 | 9-19 | .474 | 9-19 | .474 | 13 | 10 | 23 | 1.4 | 12 | 0 | 12 | 6 | 8 | 6 | 52 | 3.3 |
| 12 | James Palmer | 17-0 | 167 | 9.8 | 15-45 | .333 | 4-19 | .211 | 13-17 | .765 | 3 | 5 | 8 | 0.5 | 7 | 0 | 9 | 6 | 3 | 10 | 47 | 2.8 |
| 20 | Mike Robinson | 1-0 | 1 | 1.0 | 1-1 | 1.000 | 0-0 | .000 | 0-0 | .000 | 0 | 0 | 0 | 0.0 | 0 | 0 | 0 | 0 | 0 | 0 | 2 | 2.0 |
| 15 | Ebuka Izundu | 5-0 | 29 | 5.8 | 2-2 | 1.000 | 0-0 | .000 | 4-6 | .667 | 2 | 0 | 2 | 0.4 | 8 | 0 | 1 | 2 | 2 | 2 | 8 | 1.6 |
| 35 | Chris Stowell | 1-0 | 1 | 10 | 0-0 | 000 | 0-0 | 000 | 0-0 | 000 | 0 | 0 | 0 | 0.0 | 0 | 0 | 0 | 0 | 1 | 0 | 0 | 0.0 |

| TEAM STATISTICS | UM | OPP |
|------------------------|---------|---------|
| SCORING | 1179 | 1109 |
| Points per game | 69.4 | 65.2 |
| Scoring margin | +4.1 | - |
| FIELD GOALS-ATT | 412-922 | 419-975 |
| Field goal pct | .447 | .430 |
| 3 POINT FG-ATT | 107-316 | 91-284 |
| 3-point FG pct | .339 | .320 |
| 3-pt FG made per game | 6.3 | 5.4 |
| FREE THROWS-ATT | 248-338 | 180-249 |
| Free throw pct | .734 | .723 |
| F-Throws made per game | 14.6 | 10.6 |
| REBOUNDS | 568 | 593 |
| Rebounds per game | 33.4 | 34.9 |
| Rebounding margin | -1.5 | - |
| ASSISTS | 203 | 200 |
| Assists per game | 11.9 | 11.8 |
| TURNOVERŠ | 167 | 195 |
| Turnovers per game | 9.8 | 11.5 |
| Turnover margin | +1.6 | - |
| Assist/turnover ratio | 1.2 | 1.0 |
| STEALS | 103 | 82 |
| Steals per game | 6.1 | 4.8 |
| BLOCKS | 61 | 55 |
| Blocks per game | 3.6 | 3.2 |
| ATTENDANCE | 64313 | 91820 |
| Home games-Avg/Game | 9-7146 | 8-11478 |
| Neutral site-Avg/Game | - | 0-0 |
| | | |

17

17

3400

3400

RECORD:

Team

Total.....

Opponents.....

ALL GAMES

CONFERENCE

| Neutral Site-Avg/Gaine | | | _ |
|------------------------|-----|-----|--------|
| Score by Periods | 1st | 2nd | Totals |
| Miami | 536 | 643 | 1179 |
| Onnonents | 510 | 599 | 1109 |

| | Date | Opponent | | Score | Att. |
|---|----------|-------------------|---|-------|-------|
| * | 01-02-16 | SYRACUSE | W | 64-51 | 7041 |
| * | 01-09-16 | FLORIDA STATE | W | 72-59 | 7972 |
| * | 01-12-16 | at Virginia | L | 58-66 | 13495 |
| * | 01-16-16 | at Clemson | L | 65-76 | 12575 |
| * | 01-20-16 | at Boston College | W | 67-53 | 3286 |
| * | 01-23-16 | WAKE FOREST | W | 77-63 | 6928 |
| * | 01-25-16 | DUKE | W | 80-69 | 7972 |
| * | 01-30-16 | at NC State | L | 69-85 | 18103 |
| * | 02-03-16 | NOTRE DAME | W | 79-70 | 6819 |
| * | 02-07-16 | at Georgia Tech | W | 75-68 | 5569 |
| * | 02-09-16 | PITTSBURGH | W | 65-63 | 6609 |
| * | 02-14-16 | at Florida State | W | 67-65 | 9492 |
| * | 02-17-16 | VIRGINIA TECH | W | 65-49 | 6614 |
| * | 02-20-16 | at North Carolina | L | 71-96 | 20151 |
| * | 02-22-16 | VIRGINIA | W | 64-61 | 7016 |
| * | 02-27-16 | LOUISVILLE | W | 73-65 | 7342 |
| * | 03-02-16 | at Notre Dame | W | 68-50 | 9149 |
| | | | | | |

NEUTRAL

0-0

0-0

5

5 200 195 55 82 1109

65.2

AWAY

4-4

4-4

20 21 41

.320 180-249 .723 199 394 593 34.9 300

412-922 .447 107-316 .339 248-338 .734 172 396 568 33.4 253 3 203 167 61 103 1179

[&]amp; = Puerto Rico Tip-Off ! = Big Ten / ACC Challenge

^{* =} Conference game

2015-16 Miami Men's Basketball Miami Combined Team Statistics (as of Mar 02, 2016) All games

HOME

AWAY

NEUTRAL

OVERALL

RECORD:

BLOCKS

Miami

Opponents

Blocks per game

Home games-Avg/Game

Neutral site-Avg/Game

ATTENDANCE

Score by Periods

105

3.6

112110

16-7007

OT

9

4

Totals

2202

1906

1st 2nd

1008 1185

853 1049

78

2.7

120305

3-3086

10-11105

| RECORD: | | | OVERALL HOME | | | | | AWAY NEU | | | | | IKA | | | | | | | | | |
|-----------|----------------------------------|-------|--------------|------------|----------|------|---------|----------|----------------------|--------|---------------|-------|-------|-------|-----|----|---------|-----|---------------|-----|----------------|---------------------------|
| ALL GAMES | | | 24-5 | | | | 15-1 | | | 6-4 | | | 3 | 3-0 | | | | | | | | |
| | CONFE | RENC | Ε | | | 13-4 | | | 9-0 | | | 4-4 | | | 0 | -0 | | | | | | |
| | NON-C | ONFE | RENC | E | | 11-1 | | | 6-1 | | | 2-0 | | | 3 | -0 | | | | | | |
| | | | | | | | | | | | | | | | | | | | | | | |
| | | | | | Total | | 3-Poir | nt | F-Thro | W | | Rebou | ınds | | | | | | | | | |
| ## | Player | gp-gs | min | avg | fg-fga | fg% | 3fg-fga | 3fg% | ft-fta | ft% | off | def | tot | avg | pf | dq | а | to | | stl | pts | avg |
| 10 | Sheldon McClellan | 29-28 | 934 | 32.2 | 139-276 | .504 | 45-112 | .402 | 130-151 | .861 | 16 | 78 | 94 | 3.2 | 51 | 0 | 48 | 32 | 8 | 30 | 453 | 15.6 |
| 13 | Angel Rodriguez | 29-29 | 858 | 29.6 | 114-266 | .429 | 42-135 | .311 | 72-91 | .791 | 21 | 52 | 73 | 2.5 | 71 | 3 | 127 | 65 | 5 | 42 | 342 | 11.8 |
| 05 | Davon Reed | 29-29 | 818 | 28.2 | 104-229 | .454 | 37-101 | .366 | 76-94 | .809 | 18 | 103 | 121 | 4.2 | 54 | 0 | 38 | 34 | 13 | 20 | 321 | 11.1 |
| 00 | Ja'Quan Newton | 26-1 | 579 | 22.3 | 93-199 | .467 | 9-25 | .360 | 88-121 | .727 | 13 | 53 | 66 | 2.5 | 38 | 0 | 64 | 54 | 4 | 23 | 283 | 10.9 |
| 23 | Tonye Jekiri | 29-29 | 859 | 29.6 | 103-193 | .534 | 0-4 | .000 | 36-58 | .621 | 84 | 184 | 268 | 9.2 | 87 | 0 | 28 | 41 | 33 | 13 | 242 | 8.3 |
| 33 | Ivan CruzUceda | 27-7 | 395 | 14.6 | 56-112 | .500 | | .463 | 8-8 | 1.000 | 14 | 61 | 75 | 2.8 | 53 | 0 | 6 | 18 | 6 | 6 | 157 | 5.8 |
| 21 | Kamari Murphy | 26-22 | 615 | 23.7 | 60-126 | .476 | 0-7 | .000 | 19-33 | .576 | 40 | 113 | 153 | 5.9 | 48 | 0 | 13 | 22 | 20 | 9 | 139 | 5.3 |
| 03 | Anthony Lawrence | 27-0 | | 12.0 | | .500 | | .447 | 20-34 | .588 | 24 | 26 | 50 | 1.9 | 31 | 0 | 26 | 9 | | 14 | 117 | 4.3 |
| 12 | James Palmer | 29-0 | | 11.9 | 36-97 | .371 | 12-40 | .300 | 20-30 | .667 | 8 | 24 | 32 | 1.1 | 16 | 0 | 22 | 14 | | 13 | 104 | 3.6 |
| 15 | Ebuka Izundu | 13-0 | 73 | 5.6 | 9-15 | .600 | 0-0 | .000 | 12-19 | .632 | 11 | 6 | 17 | 1.3 | 16 | 0 | 3 | 4 | 2 | 2 | 30 | 2.3 |
| 20 | Mike Robinson | 7-0 | 12 | 1.7 | 5-8 | .625 | 4-6 | .667 | 0-0 | .000 | 0 | 1 | 1 | 0.1 | 3 | 0 | 0 | 0 | 0 | 0 | 14 | 2.0 |
| 35 | Chris Stowell | 7-0 | 11 | 1.6 | 0-1 | .000 | 0-1 | .000 | 0-0 | .000 | 0 | 3 | 3 | 0.4 | 1 | 0 | 0 | 1 | 1 | 0 | 0 | 0.0 |
| 33 | Team | 7-0 | - 11 | 1.0 | 0-1 | .000 | 0-1 | .000 | 0-0 | .000 | 39 | 39 | 78 | 0.4 | | U | U | 7 | | U | U | 0.0 |
| | | 20 | FOOF | | 750 1/02 | 171 | 202 E40 | 270 | 401 (20 | .753 | 288 | | | 35.6 | 440 | 2 | 375 | 301 | 100 | 170 | าากา | 75.9 |
| | Total | 29 | 5825 | | 759-1602 | | 203-549 | | 481-639 | | | | | | 469 | | | | | | | |
| | Opponents | 29 | 5825 | | 711-1685 | .422 | 169-511 | .331 | 315-456 | .691 | 311 | 649 | 900 | 33. I | 556 | 9 | 328 | 331 | 78 | 147 | 1906 | 65.7 |
| ТЕ | AM STATISTICS | | | UM | OP | ıD | | | Date | \cap | nnon | ant | | | | | | | Scor | -0 | | Λ++ |
| | ORING | | | 202 | 190 | | | - | 11-13-15 | | ppone TRGV | | | | | | W | | 86-5 | | | <u>Att.</u> 607 |
| | oints per game | | | 5.9 | 65 | - | | | 11-13-15 | | OUISI | | | | | | W | | 93-7 | | | 965 |
| | coring margin | | | 0.2 | | - | | | 11-19-15 | | S Miss | | State | 1 | | | W | | 73 7 105-7 | | | 947 |
| | ELD ĞOALŠ-ATT | | 759-16 | 602 | 711-168 | 35 | | | 11-20-15 | | S Utah | | State | • | | | W | | 90-6 | | | 001 |
| F | ield goal pct | | | 474 | .42 | | | | 11-22-15 | | Butle | | | | | | W | | 85-7 | | | 309 |
| 3 F | POINT FG-ATT | | 203- | | 169-51 | | | | 11-27-15 | N | ORTH | IEAST | ERN | | | | L | | 77-7 | 8 | 6 | 635 |
| | -point FG pct | | | 370 | .33 | | | į. | 12-01-15 | at | Nebra | aska | | | | | Wo | t | 77-7 | 2 | 15 | 646 |
| | -pt FG made per game | | | 7.0 | | .8 | | | 12-05-15 | С | HARL | OTTE | | | | | W | | 88-6 | 0 | | 735 |
| | EE THROWS-ATT | | 481-6 | | 315-45 | | | | 12-08-15 | | LORIE | | | | | | W | | 66-5 | | | 972 |
| | ree throw pct | | | 753 | .69 | | | | 12-19-15 | | 0. OF | | RLES | TON | | | W | | 85-6 | | | 956 |
| | -Throws made per game :BOUNDS | | | 6.6 031 | 10 96 | | | | 12-22-15 | | La Sa | | | | | | W | | 95-4 | | | 582 |
| | ebounds per game | | | 5.6 | 33 | | | | 12-29-15 | | RINCE | | | | | | W | | 76-6 | | | 927 041 |
| | ebounding margin | | | 2.4 | 55 | - | | | 01-02-16 01-09-16 | | YRAC LORIC | | ۸ΤΕ | | | | W | | 64-5 72-5 | | - | 04 I 972 |
| | SISTS | | | 375 | 32 | 28 | | | 01-03-10 | | : Virgir | | AIL. | | | | VV L | | 58-6 | | | |
| | ssists per game | | | 2.9 | 11 | | | | 01-12-10 | | Clem | | | | | | L | | 65-7 | | 13495 12575 | |
| | RNOVERŠ | | | 301 | 33 | | | | 01-20-16 | | Bosto | | leae | | | | W | | 67-5 | | 3286 | |
| T | urnovers per game | | 1 | 0.4 | 11 | .6 | | | 01-23-16 | | /AKE I | | | | | | W | | 77-63 | | | 928 |
| | urnover margin | | | 1.2 | | - | | | 01-25-16 | | UKE | | | | | | W | | 80-6 | 9 | | 972 |
| | ssist/turnover ratio | | | 1.2 | | .0 | | * | 01-30-16 | at | NC S | tate | | | | | L | | 69-8 | 5 | | 103 |
| | EALS | | | 172 | 14 | | | | 02-03-16 | | OTRE | | | | | | W | | 79-7 | | | 819 |
| | teals per game | | | 5.9 105 | | .1 | | | 02-07-16 | | Geor | | | | | | W | | 75-6 | | | 569 |
| | | | | | | | | | | | | | | | | | | | | | | |

PITTSBURGH

at Florida State

VIRGINIA TECH

at North Carolina

VIRGINIA

LOUISVILLE

at Notre Dame

W

W

W

L

W

W

W

65-63

67-65

65-49

71-96

64-61

73-65

68-50

6609

9492

6614

20151

7016

7342

9149

02-09-16

02-14-16

02-17-16

02-20-16

02-22-16

02-27-16

03-02-16

[&]amp; = Puerto Rico Tip-Off

^{! =} Big Ten / ACC Challenge

^{* =} Conference game