

2018 MIAMI BASEBALL GAME NOTES

Contact: Camron Ghorbi • Miami Athletic Communications • 5821 San Amaro Drive • Coral Gables, FL 33146 Website: HurricaneSports.com • Facebook • Twitter • Instagram: @CanesBaseball

Home to Four National Championships (1982, 1985, 1999, 2001) and 45 NCAA Postseason Appearances

ACC CHAMPIONSHIP INFORMATION

Dates: Tuesday, May 22, 2018 - Sunday, May 27, 2018

Game Times (ET):

Game 1 (Notre Dame) - Tuesday, May 22 - 7 p.m. ET

Game 2 (Clemson) - Thursday, May 24 - 7 p.m. ET

Site: Durham, N.C. | Durham Bulls Athletic Park (10,000)

TV: RSN | ACC Network Extra (all Pool games)

Miami in ACC Championship: 21-20 all-time, 1 title (2008)

Flagship Radio: 790 The Ticket (all postseason)

Student Radio: WVUM 90.5 FM | WVUM.org (all games)

Twitter Updates: @CanesBaseball / @MiamiHurricanes Live Stats: TheACC.com Postgame Recap: HurricaneSports.com

#11 NOTRE DAME 24-28, 12-18 ACC

Last Game:

May 19, 2018 (Louisville, Ky.) 7-10 loss, at Louisville

Starting Pitcher: LHP Scott Tully (5-1, 4.40 ERA)

Series History: Miami leads, 20-7 Coral Gables: Miami leads, 14-6 South Bend: Miami leads, 5-1 Neutral Site: Miami leads, 1-0 First Meeting: March 30, 1970 - Miami won, 7-3 Last Meeting: March 10/ 2018 - Notre Dame won, 9-5 (10) Streak: Notre Dame, one win

#2 CLEMSON 43-13, 22-8 ACC

May 19, 2018 (Pittsburgh, Pa.)

Last Game:

5-0 win, at Pitt

Starting Pitcher: TBA

Series History: Miami leads, 40-29-1 Coral Gables: Miami leads, 19-10-1 Clemson: Clemson leads, 14-13 Neutral Site: Miami leads, 8-5 First Meeting: May 22, 1977 - Miami won, 10-3 Last Meeting: April 14, 2018 - Clemson won, 8-3 Streak: Clemson, one win






- UM is 21-20 all-time in the ACC Championship, and advanced to last year's semifinal round at Louisville Slugger Field.
 Miami has one ACC Championship (2008) all-time and has made two Championship Game appearances (2008, 2012).
- Miami has one ACC Championship (2008) all-time and has made two Championship Game appearances (2008, 2012).
 Miami has qualified for the College World Series 25 times the second-most of any program nationwide, trailing only
 - Texas (35). The Hurricanes' four national championships (1982, 1985, 1999, 2001) are tied for fifth-most all-time.

PROJECTED STARTING PITCHERS



<u>vs. ND:</u> RHP **Andrew Cabezas** 6-4, 4.12 ERA



<u>vs. Clemson</u>: LHP **Jeb Bargfeldt** 4-4, 3.20 ERA

	POSSIBLE STARTING LINEUP										
Pos.	#	Player	AVG	AB	R	Η	2B	3B	HR	RBI	SB-SBA
С	31	Isaac Quinones	.299	157	20	47	10	0	1	24	1-2
1B	28	Raymond Gil	.225	120	17	27	5	1	3	18	3-4
2B	9	Willy Escala	.270	178	25	48	6	0	2	10	7-13
3B	10	Romy Gonzalez	.281	192	34	54	8	2	4	30	21-25
SS	16	Freddy Zamora	.310	203	32	63	12	4	1	26	20-23
LF	51	Tony Jenkins	.223	94	18	21	3	1	2	12	4-9
CF	4	Michael Burns	.253	178	25	45	7	2	0	20	6-9
RF	44	Dylan Cloonan	.283	92	11	26	9	0	0	13	1-3
DH	2	Danny Reyes	.327	98	17	32	8	0	5	18	2-2

2018 SCHEDULE (27-25, 16-13 ACC)

FEBRUARY			
EDITORIU	(3-5)		
DATE		OPPONENT	TIME / RESULT
eb. 13	Saturday	FanFest & Alumni Game**	W, 2-0
eb. 16	Friday	RUTGERS %	W, 7- 1
eb. 17	Saturday	RUTGERS	W, 8-5
eb. 18	Sunday	RUTGERS %	L, 5-7
eb. 21	Wednesday	MISSOURI	L, 0-9
Feb. 23	Friday	FLORIDA	L, 3-7
Feb. 24	Saturday	FLORIDA	L, 2-8
Feb. 25	Sunday	FLORIDA %	W, 2-0
eb. 28	Wednesday	at FAU %	L, 4-5
MARCH (9	•		
DATE		OPPONENT	TIME / RESULT
March 2	Friday	MAINE %	L, 1-6
March 3	Saturday	MAINE	W, 7-6 (16)
March 4	Sunday	MAINE %	W, 7- 1
March 7	Wednesday	at FIU %	L, 3-5
March 9	Friday	NOTRE DAME* %	W, 3-0
March 10	Saturday	NOTRE DAME* (Game 1)	W, 9-0
March 10	Saturday	NOTRE DAME* (Game 2)	L, 5-9 (10)
March 14	Wednesday	at UCF	W, 4-3
March 16	Friday	at Duke*	L, 3-4
March 17	Saturday	at Duke*	L, 1-4
March 18	Sunday	at Duke*	W. 8-2
March 21	Wednesday	FAU	L, 9-11
March 23	Friday	VIRGINIA*	W. 3-2 (11)
March 24	Saturday	VIRGINIA* %	W, 1-0
March 25	Sunday	VIRGINIA*	W, 8-1
March 27	Tuesday	at Miami Marlins (exhibition	
March 28	Wednesday	at FGCU	L, 0-1
March 30	Friday	at Georgia Tech*	L, 1-6
March 31	Saturday	at Georgia Tech*	L, 1-0 L, 4-13
luich St	Suturuuy		L, T 13
APRIL (6-1 Date		OPPONENT	TIME / RESULT
April 1	Sunday	at Georgia Tech*	L, 1-4
		FAU	L, 4-7
April 4	weanesaav		
April 4 April 6	Wednesday Fridav	NORTH CAROLINA*	L. 4-8 (12)
April 6	Friday		L, 4-8 (12) L. 6-9
April 6 April 7	Friday Saturday	NORTH CAROLINA*	L, 6-9
April 6 April 7 April 8	Friday Saturday Sunday	NORTH CAROLINA* NORTH CAROLINA* %	L, 6-9 W, 7-5 (5)
April 6 April 7 April 8 April 11	Friday Saturday Sunday Wednesday	NORTH CAROLINA* NORTH CAROLINA* % UCF	L, 6-9 W, 7-5 (5) L, 0-4
April 6 April 7 April 8 April 11 April 13	Friday Saturday Sunday Wednesday Friday	NORTH CAROLINA* NORTH CAROLINA* % UCF at Clemson*	L, 6-9 W, 7-5 (5) L, 0-4 W, 12-11 (12)
April 6 April 7 April 8 April 11 April 13 April 14	Friday Saturday Sunday Wednesday Friday Saturday	NORTH CAROLINA* NORTH CAROLINA* % UCF at Clemson* at Clemson* (Game 1)	L, 6-9 W, 7-5 (5) L, 0-4 W, 12-11 (12) W, 6-1
April 6 April 7 April 8 April 11 April 13 April 14 April 14	Friday Saturday Sunday Wednesday Friday Saturday Saturday	NORTH CAROLINA* NORTH CAROLINA* % UCF at Clemson* at Clemson* (Game 1) at Clemson* (Game 2)	L, 6-9 W, 7-5 (5) L, 0-4 W, 12-11 (12) W, 6-1 L, 3-8
April 6 April 7 April 8 April 11 April 13 April 14 April 14 April 18	Friday Saturday Sunday Wednesday Friday Saturday Saturday Wednesday	NORTH CAROLINA* NORTH CAROLINA* % UCF at Clemson* at Clemson* (Game 1) at Clemson* (Game 2) FGCU	L, 6-9 W, 7-5 (5) L, 0-4 W, 12-11 (12) W, 6-1 L, 3-8 W, 8- 1
April 6 April 7 April 8 April 11 April 13 April 14 April 14 April 18 April 20	Friday Saturday Sunday Wednesday Friday Saturday Saturday Wednesday Friday	NORTH CAROLINA* NORTH CAROLINA* % UCF at Clemson* at Clemson* (Game 1) at Clemson* (Game 2) FGCU PITTSBURGH* %	L, 6-9 W, 7-5 (5) L, 0-4 W, 12-11 (12) W, 6-1 L, 3-8 W, 8-1 L, 1-2
April 6 April 7 April 8 April 11 April 13 April 14 April 14 April 14 April 18 April 20 April 21	Friday Saturday Sunday Wednesday Friday Saturday Wednesday Friday Saturday	NORTH CAROLINA* NORTH CAROLINA* % UCF at Clemson* (Game 1) at Clemson* (Game 2) FGCU PITTSBURGH* % PITTSBURGH* (Game 1)	L, 6-9 W, 7-5 (5) L, 0-4 W, 12-11 (12) W, 6-1 L, 3-6 W, 8-1 L, 1-2 L, 0-3
April 6 April 7 April 8 April 11 April 13 April 14 April 14 April 18 April 20 April 21 April 21	Friday Saturday Sunday Wednesday Friday Saturday Wednesday Friday Saturday Saturday Saturday	NORTH CAROLINA* NORTH CAROLINA* % UCF at Clemson* (Game 1) at Clemson* (Game 2) FGCU PITTSBURGH* % PITTSBURGH* (Game 1) PITTSBURGH* (Game 1)	L, 6-9 W, 7-5 (5) L, 0-4 W, 12-11 (12) W, 6-1 L, 3-8 W, 8-1 L, 1-2 L, 0-3 W, 3-0
April 6 April 7 April 8 April 11 April 13 April 14 April 14 April 18 April 20 April 21 April 21 April 25	Friday Saturday Sunday Wednesday Friday Saturday Wednesday Friday Saturday Saturday Saturday Wednesday	NORTH CAROLINA* NORTH CAROLINA* % UCF at Clemson* (Game 1) at Clemson* (Game 2) FGCU PITTSBURGH* % PITTSBURGH* (Game 1) PITTSBURGH* (Game 1) FIU	L, 6-9 W, 7-5 (5) L, 0-4 W, 12-11 (12) W, 6-1 L, 3-8 W, 8-1 L, 1-2 L, 0-3 W, 3-0 L, 6-14
April 6 April 7 April 8 April 13 April 14 April 14 April 14 April 18 April 20 April 21 April 21 April 25 April 27	Friday Saturday Sunday Wednesday Friday Saturday Wednesday Friday Saturday Saturday Saturday Wednesday Friday	NORTH CAROLINA* NORTH CAROLINA* % UCF at Clemson* (Game 1) at Clemson* (Game 2) FGCU PITTSBURGH* % PITTSBURGH* (Game 1) PITTSBURGH* (Game 1) FIU at #14 Florida State*	L, 6-9 W, 7-5 (5) L, 0-4 W, 12-11 (12) V, 6- L, 3-8 W, 8-1 L, 1-2 L, 0-3 W, 3-0 L, 6-14 L, 0-2
April 6 April 7 April 8 April 11 April 13 April 14 April 18 April 21 April 21 April 22 April 23 April 24	Friday Saturday Sunday Wednesday Friday Saturday Wednesday Friday Saturday Saturday Wednesday Friday Saturday	NORTH CAROLINA* NORTH CAROLINA* % UCF at Clemson* (Game 1) at Clemson* (Game 2) FGCU PITTSBURGH* % PITTSBURGH* (Game 1) PITTSBURGH* (Game 1) FIU at #14 Florida State* at #14 Florida State*	L, 6-9 W, 7-5 (5) L, 0-4 W, 12-11 (12) W, 6- L, 3-8 W, 8-1 L, 1-2 S, 0-2 L, 0-2 L, 0-2 L, 0-2 L, 1-10
April 6 April 7 April 8 April 13 April 14 April 14 April 14 April 18 April 20 April 21 April 21 April 25 April 27	Friday Saturday Sunday Wednesday Friday Saturday Wednesday Friday Saturday Saturday Saturday Wednesday Friday	NORTH CAROLINA* NORTH CAROLINA* % UCF at Clemson* (Game 1) at Clemson* (Game 2) FGCU PITTSBURGH* % PITTSBURGH* (Game 1) PITTSBURGH* (Game 1) FIU at #14 Florida State*	L, 6-9 W, 7-5 (5) L, 0-4 W, 12-11 (12) V, 6- L, 3-8 W, 8-1 L, 1-2 L, 0-3 W, 3-0 L, 6-14 L, 0-2
April 6 April 7 April 8 April 11 April 12 April 14 April 18 April 20 April 21 April 22 April 23 April 24 April 29	Friday Saturday Sunday Wednesday Friday Saturday Wednesday Friday Saturday Saturday Friday Saturday Saturday Saturday Sunday	NORTH CAROLINA* NORTH CAROLINA* % UCF at Clemson* (Game 1) at Clemson* (Game 2) FGCU PITTSBURGH* % PITTSBURGH* (Game 1) PITTSBURGH* (Game 1) FIU at #14 Florida State* at #14 Florida State* at #14 Florida State*	L, 6-9 W, 7-5 (5) L, 0-4 W, 12-11 (12) W, 6-1 L, 3-8 W, 8-1 L, 1-2 L, 0-3 W, 3-0 L, 6-14 L, 0-2 L, 1-10 W, 11-5
April 6 April 7 April 8 April 11 April 12 April 14 April 18 April 20 April 21 April 22 April 23 April 29 Maryl 29	Friday Saturday Sunday Wednesday Friday Saturday Wednesday Friday Saturday Wednesday Friday Saturday Saturday Saturday Sunday	NORTH CAROLINA* NORTH CAROLINA* % UCF at Clemson* (Game 1) at Clemson* (Game 2) FGCU PITTSBURGH* % PITTSBURGH* (Game 1) PITTSBURGH* (Game 1) FIU at #14 Florida State* at #14 Florida State* at #14 Florida State*	L, 6-9 W, 7-5 (5) L, 0-4 W, 12-11 (12) W, 6-1 L, 3-8 W, 8-1 L, 1-2 L, 0-3 W, 3-0 L, 6-14 L, 0-2 L, 1-10 W, 11-5
April 6 April 7 April 8 April 11 April 14 April 18 April 18 April 20 April 21 April 22 April 23 April 29 MAY (9-0) DATE May 4	Friday Saturday Sunday Wednesday Friday Saturday Wednesday Friday Saturday Saturday Wednesday Friday Saturday Saturday Sunday Sunday Sunday	NORTH CAROLINA* NORTH CAROLINA* % UCF at Clemson* (Game 1) at Clemson* (Game 2) FGCU PITTSBURGH* % PITTSBURGH* (Game 1) PITTSBURGH* (Game 1) FIU at #14 Florida State* at #14 Florida State* at #14 Florida State* at #14 Florida State*	L, 6-9 W, 7-5 (5) L, 0-4 W, 12-11 (12) W, 6-1 L, 3-8 W, 8-1 L, 1-2 L, 0-3 W, 3-0 L, 6-14 L, 0-2 L, 1-10 W, 11-5 <u>TIME / RESULT</u> W, 4-2
April 6 April 7 April 8 April 11 April 13 April 14 April 18 April 20 April 21 April 22 April 23 April 29 MAY (9-0) DATE May 5	Friday Saturday Sunday Wednesday Friday Saturday Wednesday Friday Saturday Saturday Saturday Saturday Saturday Saturday Saturday Sunday DAY Friday Saturday	NORTH CAROLINA* NORTH CAROLINA* % UCF at Clemson* (Game 1) at Clemson* (Game 2) FGCU PITTSBURGH* % PITTSBURGH* (Game 1) PITTSBURGH* (Game 1) FIU at #14 Florida State* at #14 Florida State* at #14 Florida State* at #14 Florida State* at #14 Florida State*	L, 6-9 W, 7-5 (5) L, 0-4 W, 12-11 (12) W, 6-1 L, 3-6 W, 8-1 L, 1-2 L, 0-3 W, 3-0 L, 6-14 L, 0-2 L, 1-10 W, 11-5 <u>TIME / RESULT</u> W, 4-2 W, 8-7
April 6 April 7 April 8 April 11 April 13 April 14 April 18 April 20 April 21 April 22 April 23 April 29 MAY (9-0) DATE May 4 May 5 May 6	Friday Saturday Sunday Wednesday Friday Saturday Wednesday Friday Saturday Saturday Wednesday Friday Saturday Saturday Sunday Sunday	NORTH CAROLINA* NORTH CAROLINA* % UCF at Clemson* (Game 1) at Clemson* (Game 2) FGCU PITTSBURGH* % PITTSBURGH* (Game 1) PITTSBURGH* (Game 1) FIU at #14 Florida State* at #14 Florida State*	L, 6-9 W, 7-5 (5) L, 0-4 W, 12-11 (12) W, 6-1 L, 3-8 W, 8-1 L, 1-2 L, 0-3 W, 3-0 L, 6-14 L, 0-2 L, 1-10 W, 11-5 <u>TIME / RESULT</u> W, 8-7 W, 8-7 W, 8-7 W, 12-11
April 6 April 7 April 8 April 11 April 13 April 14 April 18 April 20 April 21 April 21 April 22 April 23 April 29 MAY (9-0) DATE May 5	Friday Saturday Sunday Wednesday Friday Saturday Wednesday Friday Saturday Saturday Saturday Saturday Saturday Saturday Saturday Sunday DAY Friday Saturday	NORTH CAROLINA* NORTH CAROLINA* % UCF at Clemson* (Game 1) at Clemson* (Game 2) FGCU PITTSBURGH* % PITTSBURGH* (Game 1) PITTSBURGH* (Game 1) FIU at #14 Florida State* at #14 Florida State* at #14 Florida State* at #14 Florida State* at #14 Florida State*	L, 6-9 W, 7-5 (5) L, 0-4 W, 12-11 (12) W, 6- L, 3-6 W, 8-1 L, 1-2 L, 0-3 W, 3-0 L, 6-14 L, 0-2 L, 1-10 W, 11-5 TIME / RESULT W, 8-7 W, 8-7 W, 8-7 W, 12-11
April 6 April 7 April 8 April 11 April 13 April 14 April 18 April 20 April 21 April 22 April 23 April 29 MAY (9-0) DATE May 4 May 5 May 6	Friday Saturday Sunday Wednesday Friday Saturday Wednesday Friday Saturday Saturday Wednesday Friday Saturday Saturday Sunday Sunday	NORTH CAROLINA* NORTH CAROLINA* % UCF at Clemson* (Game 1) at Clemson* (Game 2) FGCU PITTSBURGH* % PITTSBURGH* (Game 1) PITTSBURGH* (Game 1) FIU at #14 Florida State* at #14 Florida State*	L, 6-9 W, 7-5 (5) L, 0-4 W, 12-11 (12) W, 6- L, 3-6 W, 8- L, 1-2 L, 0-3 W, 3-0 L, 6-14 L, 0-2 L, 1-10 W, 11-5 <u>TIME / RESUL1</u> W, 4-2 W, 8-7 W, 12-11 W, 7-1 W, 5-4 (12)
April 6 April 7 April 8 April 11 April 13 April 14 April 18 April 20 April 21 April 22 April 23 April 29 MAY (9-0) DATE May 4 May 5 May 6 May 9	Friday Saturday Sunday Wednesday Friday Saturday Wednesday Friday Saturday Saturday Saturday Saturday Saturday Saturday Sunday DAY Friday Saturday Sunday Wednesday	NORTH CAROLINA* NORTH CAROLINA* % UCF at Clemson* (Game 1) at Clemson* (Game 2) FGCU PITTSBURGH* (Game 2) FITSBURGH* (Game 1) PITTSBURGH* (Game 1) FIU at #14 Florida State* at #14 Florida State*	L, 6-9 W, 7-5 (5) L, 0-4 W, 12-11 (12) W, 6-1 L, 3-8 W, 8-1 L, 1-2 L, 0-3 W, 3-0 L, 6-14 L, 0-2 L, 0-10 W, 11-5 <u>TIME / RESULT</u> W, 4-2 W, 8-7 W, 12-11 W, 7-1 W, 5-4 (12)
April 6 April 7 April 8 April 18 April 113 April 14 April 12 April 20 April 21 April 21 April 22 April 23 April 24 April 25 May 6 May 9 May 11	Friday Saturday Sunday Wednesday Friday Saturday Wednesday Friday Saturday Saturday Saturday Saturday Saturday Saturday Saturday Saturday Saturday Sunday DAY Friday Saturday Sunday Friday Saturday Sunday	NORTH CAROLINA* NORTH CAROLINA* % UCF at Clemson* (Game 1) at Clemson* (Game 2) FGCU PITTSBURGH* % PITTSBURGH* (Game 1) PITTSBURGH* (Game 1) FIU at #14 Florida State* at #14 Florida State*	L, 6-9 W, 7-5 (5) L, 0-4 W, 12-11 (12) W, 6-1 L, 3-8 W, 8-1 L, 1-2 L, 0-3 W, 3-0 L, 6-14 L, 0-2 L, 1-10 W, 11-5 <u>TIME / RESULT</u> W, 4-2 W, 8-7 W, 8-7 W, 5-4 (12) W, 16-4
April 6 April 7 April 8 April 11 April 12 April 14 April 12 April 21 April 22 April 23 April 24 April 25 April 28 April 29 MAY (9-0) DATE May 6 May 9 May 11 May 12 May 13	Friday Saturday Sunday Wednesday Friday Saturday Wednesday Friday Saturday Saturday Wednesday Friday Saturday Sunday DAY Friday Saturday Sunday Friday Saturday Sunday Friday Sunday Friday Sunday Sunday Sunday Sunday Sunday Saturday Sunday Sunday Sunday Sunday Sunday	NORTH CAROLINA* NORTH CAROLINA* % UCF at Clemson* (Game 1) at Clemson* (Game 2) FGCU PITTSBURGH* % PITTSBURGH* (Game 1) PITTSBURGH* (Game 1) PITTSBURGH* (Game 1) FIU at #14 Florida State* at #14 Florida State*	L, 6-9 W, 7-5 (5) L, 0-4 W, 12-11 (12) W, 6-1 L, 3-8 W, 8-1 L, 1-2 L, 0-3 W, 3-0 L, 6-14 L, 0-2 L, 1-10 W, 11-5
April 6 April 7 April 8 April 11 April 12 April 14 April 12 April 20 April 21 April 22 April 23 April 29 MAY (9-0) DATE May 4 May 5 May 9 May 12 May 13 May 13	Friday Saturday Sunday Wednesday Friday Saturday Wednesday Friday Saturday Saturday Wednesday Friday Saturday Sunday DAY Friday Saturday Sunday Friday Saturday Sunday Friday Saturday Sunday Friday Saturday Sunday Friday Saturday Sunday Tuesday	NORTH CAROLINA* NORTH CAROLINA* % UCF at Clemson* (Game 1) at Clemson* (Game 2) FGCU PITTSBURGH* % PITTSBURGH* (Game 1) PITTSBURGH* (Game 1) PITTSBURGH* (Game 1) FIU at #14 Florida State* at #14 Florida State* STETSON	L, 6-9 W, 7-5 (5) L, 0-4 W, 12-11 (12) W, 6-1 L, 3-8 W, 8-7 L, 1-2 L, 0-3 W, 3-0 L, 6-14 L, 0-2 L, 1-10 W, 1-5 <u>TIME / RESULT</u> W, 4-2 W, 8-7 W, 12-11 W, 5-4 (12) W, 16-4 W, 12-8 Cancelled
April 6 April 7 April 8 April 11 April 13 April 14 April 20 April 21 April 22 April 23 April 24 April 25 April 27 April 28 April 28 April 29 MAY (9-0) DATE May 4 May 5 May 6 May 11 May 13 May 13 May 15 May 17	Friday Saturday Sunday Wednesday Friday Saturday Wednesday Friday Saturday Saturday Saturday Saturday Sunday Priday Saturday Sunday Friday Saturday Sunday Friday Saturday Sunday Friday Saturday Sunday Tuesday Thursday	NORTH CAROLINA* NORTH CAROLINA* % UCF at Clemson* (Game 1) at Clemson* (Game 2) FGCU PITTSBURGH* % PITTSBURGH* (Game 1) PITTSBURGH* (Game 1) PITTSBURGH* (Game 1) PITTSBURGH* (Game 1) FIU at #14 Florida State* at Wirginia Tech* at Virginia Tech* at Virginia Tech* at Virginia Tech* STETSON BOSTON COLLEGE*%	L, 6-9 W, 7-5 (5) L, 0-4 W, 12-11 (12) W, 6-1 L, 3-6 W, 8-1 L, 1-2 L, 0-3 W, 3-0 L, 6-14 L, 0-2 L, 1-10 W, 11-5 <u>TIME / RESULT</u> W, 4-2 W, 8-7 W, 12-11 W, 5-4 (12) W, 16-4 W, 12-8 Cancelled W, 3-0
April 6 April 7 April 8 April 11 April 12 April 14 April 12 April 20 April 21 April 22 April 23 April 29 MAY (9-0) DATE May 4 May 5 May 9 May 12 May 13 May 13	Friday Saturday Sunday Wednesday Friday Saturday Wednesday Friday Saturday Saturday Wednesday Friday Saturday Sunday DAY Friday Saturday Sunday Friday Saturday Sunday Friday Saturday Sunday Friday Saturday Sunday Friday Saturday Sunday Tuesday	NORTH CAROLINA* NORTH CAROLINA* % UCF at Clemson* (Game 1) at Clemson* (Game 2) FGCU PITTSBURGH* % PITTSBURGH* (Game 1) PITTSBURGH* (Game 1) PITTSBURGH* (Game 1) FIU at #14 Florida State* at #14 Florida State* STETSON	L, 6-9 W, 7-5 (5) L, 0-4 W, 12-11 (12) W, 6-1 L, 3-8 W, 8-7 L, 1-2 L, 0-3 W, 3-0 L, 6-14 L, 0-2 L, 1-10 W, 1-5 <u>TIME / RESULT</u> W, 4-2 W, 8-7 W, 12-11 W, 5-4 (12) W, 16-4 W, 12-8 Cancelled

Home games in CAPS, played at Mark Light Field in Coral Gables, Fla.

* indicates Atlantic Coast Conference game

% indicates game will be carried on 790 The Ticket | all games carried on WVUM 90.5 FM All home games carried on ACC Network Extra

UNIVERSITY INFORMATION

Location	Coral Gables, Fla.
Enrollment	15,629
Founded	1925
Nickname	Hurricanes
Colors	Orange (PMS 1665), Green (PMS 3435) and White
President	Dr. Julio Frenk
Athletics Director	Blake James
Conference	Atlantic Coast Conference
Stadium / Capacity	Alex Rodriguez Park at Mark Light Field / 4,999
Ticket Office Phone	305-284-2263

BASEBALL COACHING / SUPPORT STAFF

DASEBALE COACHING / SO	
Head Coach	Jim Morris
Record at Miami / Seasons	1,089-471-3 (.710) / 24+
Career Division I Record / Seasons	1,593-715-4 (.697) / 36+
Career Coaching Record / Seasons	1,724-754-4 (.702) / 40+
Associate Head Coach / Recruiting Coor. / H	litting Gino DiMare (Miami, 1998)
Assistant Coach / Pitching	J.D. Arteaga (Miami, 2002)
-	erto Lopez (Nova Southeastern, 1999)
Strength & Conditioning Coach	Brian Gabriel (Incarnate Word, 1996)
Athletic Trainer	H.R. Powell (Montclair State, 2013)
Director of Baseball Operations / Camps	Robert "G.M." McDaniel (FIU, 2003)
PROGRAM HISTORY	
First Year of Baseball	1940
All-Time Program Record	2,563-1,055-18 (.707)
College World Series Appearances / Last	25 / 2016
College World Series Record	48-42 (.533)
NCAA Regional Appearances/ Last	45 / 2016
NCAA Regional Record	125-44 (.740)
NCAA Super Regional Appearances / Last	12 / 2016
NCAA Super Regional Record	18-11 (.621)
Last Postseason Opponent	UC Santa Barbara / 2016
	College World Series (Omaha, Neb.)
Result	Lost, 3-5

POSTSEASON HISTORY

National Championships: 4 (1982, 1985, 1999, 2001)

College World Series Appearances: 25 (1974, 1978, 1979, 1980, 1981, 1982, 1984, 1985, 1986, 1988, 1989, 1992, 1994, 1995, 1996, 1997, 1998, 1999, 2001, 2003, 2004, 2006, 2008, 2015, 2016)

Super Regional Appearances: 12 (1999, 2000, 2001, 2002, 2003, 2004, 2005, 2006, 2008, 2010, 2015, 2016)

Super Regional Titles: 8 (1999, 2001, 2003, 2004, 2006, 2008, 2015, 2016)

NCAA Regional Appearances: 45 (1971, 1973, 1974, 1975, 1976, 1977, 1978, 1979, 1980, 1981, 1982, 1983, 1984, 1985, 1986, 1987, 1988, 1989, 1990, 1991, 1992, 1993, 1994, 1995, 1996, 1997, 1998, 1999, 2000, 2001, 2002, 2003, 2004, 2005, 2006, 2007, 2008, 2009, 2010, 2011, 2012, 2013, 2014, 2015, 2016)

NCAA Regional Titles: 29 (1974, 1978, 1979, 1980, 1981, 1982, 1984, 1985, 1986, 1988, 1989, 1992, 1994, 1995, 1996, 1997, 1998, 1999, 2001, 2002, 2003, 2004, 2005, 2006, 2008, 2010, 2015, 2016)







3256B2

2018 UNIVERSITY OF MIAMI BASEBALL ROSTER

No.	Name	B/T	POS.	HT.	WT.	Year	Hometown / High School / Previous School
0	Gregory Veliz	L/R	RHP	6-2	205	So.	Key West, Fla. (North Broward Prep)
2	Danny Reyes	R/R	OF	6-2	215	Jr.	Miami Springs, Fla. (Broward) (Florida) (Mater Academy)
4	Michael Burns	R/R	OF	5-9	180	RSr.	Littleton, Colo. (Cisco College) (Wichita St.) (Columbine)
7	Chris McMahon	R/R	RHP	6-2	190	Fr.	West Chester, Pa. (West Chester Bayard Rustin)
9	Willy Escala	R/R	INF	5-10	180	Fr.	Miami, Fla. (South Dade)
10	Romy Gonzalez	R/R	INF	6-2	200	Jr.	Miami, Fla. (American Senior)
13	Tyler Paige	R/R	INF	5-10	185	Fr.	Miami, Fla. (Westminster Christian)
14	Evan McKendry	R/R	RHP	6-3	210	So.	Pembroke Pines, Fla. (North Broward Prep)
16	Freddy Zamora	R/R	INF	6-1	180	Fr.	Miami, Fla. (Miami Killian Senior)
18	Michael Mediavilla	R/L	LHP	6-5	225	Sr.	Hialeah, Fla. (Mater Academy)
19	Jeb Bargfeldt	L/L	LHP	6-0	175	Sr.	Owasso, Okla. (Cisco College) (Wichita St.) (Owasso)
21	Hunter Tackett	R/R	OF	6-3	186	Sr.	Knoxville, Tenn. (NW Fla. St.) (Auburn) (Anderson County)
22	Albert Maury, Jr.	R/R	RHP	6-2	205	Sp.	Miami, Fla. (Belen Jesuit)
24	Michael Amditis	R/R	С	5-11	190	RFr	Boca Raton, Fla. (Boca Raton Community)
27	Daniel Epstein	L/L	LHP	6-0	175	RJr.	Weston, Fla. (University School)
28	Raymond Gil	R/R	INF	6-0	215	Fr.	Miami, Fla. (Gulliver Prep)
30	Alex Toral	L/L	1B	6-1	225	Fr.	Davie, Fla. (Archbishop McCarthy)
31	Isaac Quinones	R/R	С	5-9	189	Fr.	Pembroke Pines, Fla. (West Broward)
32	Alex Ruiz	R/R	RHP	6-1	195	Fr.	Miami, Fla. (Westminster Christian)
34	Daniel Rivero	R/R	RHP	6-3	200	So.	Davie, Fla. (Pembroke Pines Charter)
35	Andrew Cabezas	R/R	RHP	6-0	180	Jr.	Miami Gardens, Fla. (Coral Gables Senior)
36	Jeremy Cook	L/L	LHP	6-1	205	Fr.	Weston, Fla. (Flanagan)
37	Kam Lane	R/R	OF	6-2	195	Jr.	Eagle, Idaho (Salt Lake Community College) (Eagle)
38	Connor Allen	L/L	1B	6-4	210	Fr.	Merritt Island, Fla. (Merritt Island)
39	Cooper Hammond	R/R	RHP	6-3	205	RSr.	Venice, Fla. (Venice Senior)
43	Gabe Rivera	R/R	OF	5-11	210	Fr.	Miami, Fla. (Miami Killian Senior)
44	Dylan Cloonan	L/L	LHP/OF	6-2	194	Fr.	Cutler Bay, Fla. (Westminster Christian)
45	Joe Sparber	R/R	С	6-1	205	Fr.	Lincroft, N.J. (Christian Brothers Academy)
47	Michael Perez	R/R	RHP	6-1	210	RSr.	Miami, Fla. (Miami Dade College) (FIU) (Killian)
51	Tony Jenkins	R/R	OF	6-0	190	Fr.	Rockledge, Fla. (Holy Trinity Episcopal)
52	Frankie Bartow	R/R	RHP	6-3	200	Jr.	Miami, Fla. (TERRA)
99	Daniel Federman	L/R	RHP	6-0	195	Fr.	Pembroke Pines, Fla. (Archbishop McCarthy)

Head Coach: Jim Morris, Elon (1973), 25th season Assistant Coaches: Gino DiMare, Miami (1998), 19th season J.D. Arteaga, Miami (2002), 16th season Norberto Lopez, Nova Southeastern (1999), third season Student Coach: Chris Diaz, Miami (first season) Strength & Conditioning Coach: Brian Gabriel, Incarnate Word (1996), fifth season Director of Baseball Operations & Camps: Robert McDaniel, FIU (2003), 16th season Athletic Trainer: H.R. Powell, Montclair State (2013), third season **Communications**: Camron Ghorbi, Miami (2011), seventh season

PRONUNCIATION GUIDE

Michael Amditis J.D. Arteaga Jeb Bargfeldt Frankie **Bartow** Andrew Cabezas Gino **DiMare** Michael Mediavilla Isaac Quinones Danny **Reyes** Gregory Veliz

am-DEE-tiss ar-tee-AH-gah BARG-feld bar-TOE kuh-BAY-suss duh-MAWR-ee med-EE-uh-VEE-uh keh-NYO-nez RAY-iss vuh-LEEZ







3 JIM MORRIS

HEAD COACH

THE HURRICANES' SKIPPER

1999 & 2001 National Coach of the Year (**CBN**) 1999 & 2001 National Coach of the year (**ABCA**) 1994 Coach of the Year (**Baseball America**) 2008 ACC Coach of the Year



It doesn't matter if his roster is full of rookies or veterans, University of Miami head coach Jim Morris continues to produce some of college baseball's most consistent and dominant teams entering his 25th and final season in Coral Gables. With a talented staff around him, Morris' Hurricanes are continually the class of collegiate baseball, having won national titles in 1999 and 2001 and the ACC Baseball Regular Season Championship in 2008, 2014 and 2016.

In his 24-season tenure at Miami, no program has qualified for the College World Series as much as Morris and his Hurricanes. Miami, which has qualified for the NCAA Tournament on 45 occasions, has made it to Omaha in 13 of Morris' 24 seasons in Coral Gables - including most recently in 2016, when Miami was awarded the No. 3 national seed for the NCAA postseason.

Morris set an NCAA record for guiding a program to the CWS in each of his first six years at UM. In addition, Morris has won 17 of 23 NCAA Regional appearances at UM, including a record 13 straight to start his tenure in Coral Gables. His teams qualified for NCAA Regionals for a streak of 32 straight years, beginning with his final nine seasons (1985-1993) at Georgia Tech and his first 23 seasons at Miami (1994-2016).

A three-time national coach of the year and 2008 Atlantic Coast Conference Coach of the Year, Morris has directed the Hurricanes to a 1,089-468-3 (.703) mark since arriving in 1994. Including his 12 seasons at Georgia Tech (1982-93), Morris has forged a 1,593-713-4 (.693) Division I record in 36 years as a head coach. Overall, Morris has been the head coach at the collegiate level for 40-plus seasons, spending the first four at DeKalb (Ga.) C.C. from 1976-79, and has recorded a 1,724-751-4 (.698) mark.

In addition to carrying on Miami's great baseball reputation in the last 24 years, Morris personally led the charge in the construction of Alex Rodriguez Park, and logged hundreds of hours raising funds for the stadium's renovation prior to its reopening in 2009.

Two Hurricanes were selected in the 2017 Major League Baseball First-Year Player Draft; junior outfielder Carl Chester was selected in the 12th round by Tampa Bay and junior righhander Jesse Lepore was drafted in the 24th round by Colorado. The Hurricanes finished sixth in the overall ACC standings in 2017 and advanced to the semifinals of the ACC Championship in Louisville, Ky.

Morris reached two coaching milestones in 2016, as he led the program to its 25th College World Series appearance in history, its third straight ACC Coastal Division title and the program's second ACC Regular Season Championship in a three-year span.

Morris became just the sixth coach in the history of Division I baseball to reach the 1,500-win plateau when Miami topped Louisville 8-4 in dramatic fashion on March 18, 2016. Eight days later, Miami topped Clemson 5-4 in 11 innings - also in walk-off fashion - to send Morris to his 1,000th win at the helm of the Hurricanes.

Under his direction, the Hurricanes set the program record for fielding percentage with a sparkling .983 mark in 2016, a figure that ranked best nationwide. Seven Hurricanes were selected in the 2016 Major League Baseball First-Year Player Draft, including the program's first first-round selection since 2010 in catcher Zack Collins (No. 10, Chicago



White Sox). Morris also helped guide two Hurricanes to a pair of major awards: Collins became the first Hurricane to win the Johnny Bench Award as the nation's top collegiate catcher in 2016, while Bryan Garcia set the program saves record and became the first Hurricane to win the NCBWA Stopper of the Year Award.

Morris entered 2015 as among the winningest active coaches in Division I baseball with 1,435 wins. He wasted little time in moving up the record books, moving into sole possession of eighth place in all-time wins (1,439) on Feb. 15 with a 25-4 win over Rutgers and then seventh place with a 9-5 win over Louisville on March 7 (1,445).

Miami captured the 2014 ACC Regular Season Championship under his watch, recording 24 wins in conference play for the first time in program history. Morris reached two coaching milestones in the first half of the 2014 season. He became just the eighth Division I coach to reach 1,400 wins in a 5-2 win over Boston College on March 8, and won his 900th game at Miami in a 7-1 upset of No. 3 Virginia on March 22.

Among the players Morris coached at Miami that have gone on to play in the Major Leagues are Andrew Suarez (San Francisco), Peter O'Brien (Kansas City), Chris Hermann (Arizona), Yasmani Grandal (Los Angeles Dodgers), Jemile Weeks (Boston), Danny Valencia (Oakland), Jon Jay (Chicago), Yonder Alonso (Oakland), Ryan Braun (Milwaukee), Ryan Jackson (St. Louis), Pat Burrell (Philadelphia), Alex Cora (New York Mets), Bobby Hill (San Diego), Aubrey Huff (Detroit), Chris Perez (Cleveland), Cesar Carrillo (San Diego), Brian Barton (St. Louis), Gaby Sanchez (Florida), Charlton Jimerson (Houston), Jay Tessmer (New York Yankees), Danny Graves (Cincinnati) and Jason Michaels (Houston), among many others.

FAMILY MAN

Coach Morris and his wife Nhan live in Miami with their six-year old son, James W. Morris IV (Will).









ACC BASEBALL CHAMPIONSHIP NEWS & NOTES

RED-HOT HURRICANES OPEN ACC TOURNEY

• The Miami Hurricanes will look to continue their winning ways at the 2018 ACC Baseball Championship in Durham, N.C., from May 22 - May 27. No. 7 seed Miami is joined in Pool B by No. 2 seed Clemson and No. 11 seed Notre Dame.

• The Hurricanes are riding a season-long 10-game winning streak into Tuesday's ACC Championship opener against the Fighting Irish on Tuesday, May 22. First pitch for the contest is slated for 7 p.m.

• Miami won regular season series against both teams in Pool B, capturing two of three games against Notre Dame from March 9-10 and taking two of three on the road at Clemson from April 13-14.

 The Hurricanes' current 10-game winning streak is the second longest active streak in the country; only Stetson (11) is riding a long streak heading into the conference tournament week nationwide.

• Junior righthander Andrew Cabezas (6-4, 4.12 ERA) will toe the rubber Tuesday against Notre Dame while senior southpaw Jeb Bargfeldt (4-4, 3.20 ERA) is slated to throw Thursday vs. Clemson.

MORRIS HONORED IN REGULAR SEASON FINALE

 Head coach Jim Morris - the fifth-winningest coach in the history of Division I baseball and second-winningest active coach - is in his 25th and final season at the helm in Coral Gables in 2018. This season marks Morris' 41st as a head coach in the college baseball ranks.

 Morris was feted prior to Miami's regular season finale on May 19, when he was presented a home plate decorated with his accomplishments by the 2018 Hurricanes, a special dish for his national championship rings by former players, and a framed display featuring game tickets to his two national championship games in Omaha. Neb., by Director of Athletics Blake James.

• The "Jim Morris Final Season" logo was painted behind home plate for all home games at The Light, and a jersey patch with the logo adorns every one of the Hurricanes' uniform combos.

WEEKEND REWIND: MIAMI WINS A PAIR VS. BC

 The Miami Hurricanes earned their third straight weekend sweep from May 17-18, capturing a pair of games against Boston College. The series finale on May 19 was cancelled due to rain.

 Thanks to a complete game shutout from senior lefthander Jeb **Bargfeldt**, Miami cruised to a 3-0 win in the series opener. Bargfeldt was named ACC Pitcher of the Week for his dominant performance.

• Sophomore righthander Evan McKendry struck out 11 batters one shy of his career high - in a 4-3 win in Friday's Game 2. Junior Frankie Bartow tossed the final two innings to earn his fourth save.

 Head coach Jim Morris was honored during pregame ceremonies May 19, but the game was cancelled in the third inning due to rain.

BATS CATCHING FIRE IN FINAL MONTH OF 2018

• The University of Miami is riding a season-long 10-game win streak into Tuesday's ACC Championship opener thanks to an offensive outburst during the late-season push.

• Miami batted .344 in its series sweep of Virginia Tech from May 11-13, and is batting .313 as a team over the season-long winning streak. Both Danny Reyes (.405) and Romy Gonzalez (.405) are batting over .400 during the streak.

• The Hurricanes are reaching base at a .429 clip over the win streak and are slugging .437 over that same stretch.





MO	RRIS ERA: YEAR BY	YEAR	
2018		27-25	
2017		31-27	
2016	College World Series	50-14	
2015	College World Series	50-17	
2014	NCAA Regional	44-19	
2013	NCAA Regional	37-25	
2012	NCAA Regional	36-23	
2011	NCAA Regional	38-23	
2010	NCAA Super Regional	43-20	
2009	NCAA Regional	38-22	
2008	College World Series	53-11	
2007	NCAA Regional	37-24	
2006	College World Series	42-24	
2005	NCAA Super Regional	41-19-1	
2004	College World Series	50-13	
2003	College World Series	45-17-1	
2002	NCAA Super Regional	34-29	
2001	National Champions	53-12	
2000	NCAA Super Regional	41-19-1	
1999	National Champions	50-13	
1998	College World Series	51-12	
1997	College World Series	51-18	
1996	College World Series	40-14	
1995	College World Series	48-17	
1994	College World Series	49-14	

MIAMI IN THE ACC CHAMPIONSHIP

Year	Record	Host City
2017	2-1	Louisville, Ky.
2016	2-1	Durham, N.C.
2015	2-1	Durham, N.C.
2014	1-2	Greensboro, N.C.
2013	1-2	Durham, N.C.
2012	2-2	Greensboro, N.C.
2011	2-1	Durham, N.C.
2010	1-2	Greensboro, N.C.
2009	1-2	Durham, N.C.
2008	4-0*	Jacksonville, Fla.
2007	1-2	Jacksonville, Fla.
2006	1-2	Jacksonville, Fla.
2005	0-2	Jacksonville, Fla.

	USA TODAY POLL (5/21)
T-1)	Oregon State
T-1)	Stanford
3)	Florida*
4)	Mississippi
	Clemson*
	North Carolina*
7)	Arkansas
8)	Georgia
9)	North Carolina State
10)	Florida State*
	Texas Tech
	Minnesota
	Texas
	Duke*
	East Carolina
	Stetson
	Southern Mississippi
	UCLA
	Coastal Carolina
	Tennessee Tech
	Auburn
	Connecticut
	Houston
	South Carolina
25)	Louisville

* indicates 2018 opponent

2018 ACC PRESEASON POLL

Atlantic Division 1) Florida State (13) - 95 2) Louisville - 78 3) Clemson - 70 4) NC State - 53 5) Wake Forest (1) - 52 6) Boston College - 25 7) Notre Dame - 19

Coastal Division

1) North Carolina (12) - 96 2) Virginia (2) - 83 3) Duke - 62 4) MIAMI - 60 5) Georgia Tech - 46 6) Virginia Tech - 27 7) Pittsburgh - 18

Overall Champion:

Florida State (10) North Carolina - 3 Wake Forest - 1



ACC BASEBALL CHAMPIONSHIP NEWS & NOTES

CABEZAS RETURNS TO DURHAM, ACC TOURNEY

• In the series finale against Duke on March 18 at Durham Bulls Athletic Park, junior righthander Andrew Cabezas made his first start since a 2016 NCAA Super Regional game against Boston College.

 The results were impressive - Cabezas tossed six shutout innings for Miami and struck out five batters. He has been a mainstay in the rotation ever since, and will start Tuesday once again in Durham.

• More recently, Cabezas earned the first ACC Pitcher of the Week honors of his career for a dominant performance vs. Pitt on April 21.

 When his May 6 start against Bethune-Cookman was cancelled due to rain, Cabezas was moved to the midweek role in preparation to start the ACC Championship opener.

 Cabezas delivered the highlight of Miami's trip to the ACC Championship in Louisville, Ky., last season, tossing 6.1 scoreless innings of relief in an eventual 13-inning win over Georgia Tech. Cabezas struck out 10 batters and walked two in the lengthy stint.

• The fiery righthander has been one of Miami's top pitchers in the ACC Championship. In three career appearances spanning 9.0 innings in the tournament, Cabezas has not allowed a run.

ZAMORA A FROSH ALL-AMERICA CANDIDATE

• Freshman shortstop Freddy Zamora has been one of UM's top players in his first year and has started all 52 games for the Canes - the only player to do so. He was named to the ACC All-Freshman Team.

• Of players who have played in more than 25 games, Zamora ranks first or is at least tied for first on Miami in hits (63), at bats (203), doubles (12), triples (four), total bases (86) and slugging percentage (.424). He is second in runs (32), hit by pitch (six), on-base percentage (.395), steals (20) and attempts (23).

• Zamora has the fewest strikeouts (18) of any starter this year.

YOUNGSTERS LEADING THE WAY FOR MIAMI

 Miami has started 10 different true freshman and one redshirt freshman this season and the results have been impressive. The Hurricanes also battled early injuries to some top contributors.

 Miami freshmen combined for 25 hits in the Hurricanes' most recent three-game sweep at Virginia Tech from May 11-13.

• Freddy Zamora is among the UM leaders with a .310 average, and behind him is Isaac Quinones (.299). Freshman Willy Escala has started 51 of 52 games this year, while freshman Daniel Federman has one of the lowest ERAs on the team at 2.25. He has totaled 60.0 innings on the hill this season - fourth most on Miami.

FEDERMAN DOING IT ALL IN FIRST SEASON

• Freshman **Daniel Federman** has been impressive in many roles. including a midweek starter, despite picking up a loss in his last start.

• Federman's 2.25 ERA is lowest among all pitchers with at least 50.0 innings and second-lowest mark among any Miami pitcher.

• On March 28 against FGCU, Federman was a hard-luck loser in a 1-0 loss vs. the Eagles (March 28). Federman allowed just four hits and had a career-high seven strikeouts against the Eagles. The one run he allowed was unearned, as Miami fell in a pitchers' duel.

• Federman is holding opponents to a paltry .203 batting average this season. He has made four starts and totaled 23 appearances.

2017 RETURNING TEAM LEADERS

OFFENSE

Average: Amditis (.357) Games Played: Gonzalez (58) Games Started: Gonzalez (58) At Bats: Gonzalez (223) Runs: Gonzalez (37) Hits: Gonzalez (59) **Doubles**: Gonzalez (9) **Triples**: Burns (3) Home Runs: Gonzalez (11) Runs Batted In: Gonzalez (38) Total Bases: Gonzalez (103) Slugging: Gonzalez (.462) Walks: Gonzalez (27) **On-Base**: Amditis (.438) Steals: Gonzalez (13)

PITCHING

ERA: Cabezas (2.15) Wins: Bargfeldt (7) Losses: Mediavilla (5) Appearances: Cabezas (35) Starts: Bargfeldt (15) **Complete Games**: Bargfeldt (1) Saves: Bartow (12) Innings: Bargfeldt (87.0) Hits Allowed: Bargfeldt/Mediavilla (62) Runs Allowed: Mediavilla (45) Earned Runs Allowed: Mediavilla (37) Walks: Mediavilla (40) Strikeouts: Cabezas (80) Wild Pitches: Mediavilla (9) **B/AVG**: Veliz (.166)

THE LAST TIME A HURRICANE...

Led Off Game with HR....

Had Six Hits in a Game...

Five Hits... Two Hits in One Inning... Hit Three HR's in a Game... Two HR's... Hit Two HR's in One Inning... Hit Pinch Hit HR... Hit Inside the Park HR... Hit Grand Slam... Hit for the Cycle...

Recorded 10 RBI in One Game... Nine RBI... Eight RBI... Seven RBI... Six RBI...

Threw Complete Game Shutout... Recorded Back-to-Back CG's... Recorded CG 1-Hit S/O.... Recorded a Perfect Game... Recorded a No-Hitter (non-PG)...

Struck Out 10 Batters... Recorded Three-Pitch Inning... Recorded Three Pickoffs in a Game... Recorded Three-Pitch Inning...

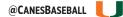
Carl Chester (3/21/2015 vs. Wake Forest) Back-to-Back Games with Leadoff HR ... Charlton Jimerson (6/09/2001, 6/11/2001) Mark Sobolewski (3/18/2008 vs. Cornell) George Iskenderian (6/12/2015 vs. FAU) Zack Collins (3/6/2016 vs. Manhattan) David Thompson (5/15/2015 vs. Georgia Tech) Romy Gonzalez (5/5/2017 vs. Bethune-Cookman) Kevin Brown (3/16/1999 vs. Ohio State) Johnny Ruiz (4/8/2017 vs. Duke) Paco Figueroa (5/8/2005 vs. Jacksonville) Michael Burns (4/22/2017 vs. Florida State) Gaby Sanchez (5/2/2003 vs. Pace)

> Kevin Brown (5/27/2001 vs. Stetson) David Thompson (5/15/2015 vs. Georgia Tech) Danny Valencia (4/9/2005 vs. Virginia) Michael Burns (3/12/2017 vs. Georgia Tech) Jacob Heyward (5/16/2015 vs. Georgia Tech)

Jeb Bargfeldt (5/17/18 vs. Boston College) David Gil (5/12/2000, 5/27/2000) Thomas Woodrey (5/14/2015 vs. Georgia Tech) Javi Salas (3/4/2014 vs. Villanova) Alex Fernandez (3/18/1989 vs. Maine)

Evan McKendry (11) (5/18/18 vs. Boston College) Chris Hernandez (6/2/2010 vs. Florida) Brian Walker (3/16/2001 vs. East Carolina) Chris Hernandez (6/2/2010 vs. Florida)





PERFECT GAME POLL (5/21)

Florida*

Oregon State

ACC BASEBALL CHAMPIONSHIP NEWS & NOTES

MCKENDRY TOPS "CROQUETA" CENTURY MARK

• Sophomore RHP Evan McKendry has been one of Miami's brighest stars this season, emerging as the top strikeoutp pitcher on staff in a breakthrough year. He was named to the All-ACC third team.

• McKendry's 114 strikeouts were the second-most in the ACC entering the week and his 11.8 strikeouts-per-nine ranking was the second-best in the ACC, behind only Griffin Roberts of Wake Forest.

• The Pembroke Pines, Fla., native, who spent time as midweek starter in his first year, became the first Miami Hurricane pitcher to top 100 strikeouts in a season since lefthander Brvan Radziewski did it in 2014. He had 11 "croquetas" last time out vs. Boston College (May 18).

 McKendry tossed the first complete game of his career in a dominant effort at #8 Clemson on April 14, and followed that up with a nine-strikeout performance in 6.2 innings vs. Pitt on April 21.

• McKendry was also named ACC Pitcher of the Week Feb. 26 after helping Miami hand No. 1 Florida its first loss of the season on Feb. 25.

'FAB-5' A BIG PART OF MIAMI INFIELD IN 2018

· Four true freshmen and one redshirt freshman comprised the University of Miami's starting infield during the opening weekend against Rutgers, marking the first time in Jim Morris' 25 years that such a young group started in the field.

• 1B Alex Toral, 2B Willy Escala, SS Freddy Zamora, 3B Raymond Gil and C Michael Amditis all started in each of the three games against Rutgers. C Isaac Quinones emerged as starting catcher in Amditis' absence. Gil has switched across the diamond to first base and junior **Romy Gonzalez** has started at third for most of the spring.

FRESHMEN SEEING KEY ROLES IN FIRST YEARS

• Three of Miami's top-four hitters by average - Freddy Zamora (.310), Isaac Quinones (.299) and Dylan Cloonan (.283) - are all true freshmen at The U, and not far behind is infielder Willy Escala (.270).

• Of Miami's 14 players who have started 14 or more games, eight are freshmen - players above, as well as **Tony Jenkins** (23), Raymond Gil (32), Alex Toral (28) & Gabe Rivera (14).

JEB! SOUTHPAW DELIVERING ON FRIDAYS

 Senior lefthander Jeb Bargfeldt, an All-ACC Second Team selection a season ago, picked up where he left off in 2018; he has allowed two or fewer earned runs in nine of 14 starts.

• In 29 career starts at Miami, Bargfeldt has allowed two or fewer earned runs in 21, including vs. Rutgers, Maine, Notre Dame, Virginia, Pittsburgh, Florida State, Bethune-Cookman, Virginia Tech and Boston College this season.

TORAL, RIVERA IN ELITE COMPANY WITH HRs

• Freshman 1B Alex Toral joined elite company when he swatted his first hit as a Hurricane over the fence for a three-run home run in a 7-5 win over Rutgers on Sat., Feb. 17.

• Toral became the first Hurricane to connect on a home run for his first collegiate hit since Chicago White Sox' first-round draft pick Zack Collins did so in 2014. The last player before Collins did it was Cleveland Indians' All-Star slugger Yonder Alonso in 2006.

• Freshman Gabe Rivera managed the same feat in a game against Georgia Tech on March 30, crushing a two-run homer. Rivera

<u>Jim Morris Era (22-3)</u>								
2018	Rutgers	W, 7-1	4) 5)					
2017	Rutgers	W, 3-0	6)					
2016	Rutgers	W, 4-1	7)					
2015	Rutgers	W, 5-2	8)					
	Maine	W, 6-3	9)					
	Rutgers	W, 5-4	10 11)					
2012	Rutgers	W, 6-2	12					
2011	Rutgers	W, 2-1 (11)	13					
2010	-	W, 12-1	14					
1	Rutgers	W, 6-1	15					
1	Cincinnal	,	16 17					
1	Mercer	L, 5-6	18					
2006		W, 17-3	19					
2005		W, 7-0	20					
	Florida	L, 0-3	21					
2003		W, 12-7	22					
1	Tennesse		23 24					
	FAU	W, 9-3	25					
	Lynn	W, 5-4						
1999	-	W, 8-3						
1998	-	W, 9-0						
	Hawai'i Barry	L, 2-3 W, 25-0						
	Barry FAU	W, 25-0 W, 5-2	1)					
	Barry	vv, 5-2 W, 8-0	2) 3)					
1994	Dally	٧٧, ٥-٥	3)					
			4)					
AC	C YEAR-BY-	YEAR RECORDS	5) 6)					
2018	16-13	Third Place, Coastal	7)					
2017	16-13	Third Place, Coastal	8) 9)					
2016	21-7	First Place, Coastal	10					

MORRIS ERA: OPENING DAY

Stanford Clemson*) Mississippi Texas Tech North Carolina* Georgia North Carolina State))) Arkansas) Minnesota 2) Southern Mississippi Texas 5) 1) Florida State* East Carolina 5) Duke* 5) Stetson ') 3) Tennessee Tech 9) Indiana 0) Connecticut Kentucky) 2) Auburn 3) UCI A South Florida 4) 5) Coastal Carolina * indicates 2018 opponent COLLEGIATE BASEBALL POLL (5/21) Stanford Florida* **Oregon State** Clemson* North Carolina* Georgia Mississippi North Carolina State) 1) Arkansas Duke 10) 11) Southern Mississippi First Place, Coastal 12) Texas 13) Texas Tech **First Place, Coastal** 14) South Carolina Fifth Place, Coastal 15) Minnesota Third Place, Coastal 16) Florida State* 17) Stetson Fourth Place, Coastal 18) St. John's 19) Third Place, Coastal Tennessee Tech 20) Oklahoma State Third Place, Coastal 21) UCI A 22) Houston First Place, Coastal 23) South Florida Third Place, Coastal 24) Coastal Carolina 25) Louisville Fourth Place, Coastal * indicates 2018 opponent



@CanesBaseball @Coach3Morris

2015

2014

2013

2012

2011

2010

2009

2008

2007

22-8

24-6

14-16

16-14

19-10

20-10

18-12

23-5

17-13

Third Place, ACC*

* no Atlantic / Coastal division split

2006 17-13

2005 19-10-1



ACC BASEBALL CHAMPIONSHIP NEWS & NOTES

SUAREZ CALLED UP BY SAN FRANCISCO

• Lefthander Andrew Suarez (2012-2015) became the 54th Hurricane to make it to MLB when he made his San Francisco debut in a start on April 11 and picked up his first win on May 6.

REYES ANOTHER IMPACT NEWCOMER

• Junior outfielder **Danny Reyes** was another key addition to the Hurricanes this offseason after transferring in from Broward College.

 A power bat from Mater Academy and a native of Miami Springs. Fla., Reves missed 25 games with a torn ligament in his thumb. Despite that, he leads the Hurricanes in home runs, with four.

THE DESTINATION IS THE SAME: OMAHA

 Miami made its second straight trip to the College World Series in **2016**, marking the program's 25th all-time trip to Omaha, Neb.

 Miami's 25 College World Series trips are the second-most of any program in the country. The Hurricanes have won 48 games in the College World Series, the fourth-most of any program; Miami's four national championships rank fifth-most.

 Since the NCAA began award national seeds prior to 1999, Miami has been among the top eight seven times.

GIL. MCMAHON PICK 'THE U' OVER 'THE SHOW'

• Freshmen Raymond Gil (37th round, Oakland) and Chris McMahon (33rd round, Atlanta) both spurned professional overtures for a career at Miami after being selected in the 2017 MLB Draft.

 McMahon was ranked No. 76 overall in Baseball America's list of the top 500 MLB Draft-eligible prospects. Fellow freshmen Alex Toral (No. 199), Gabe Rivera (No. 329) and Connor Allen (No. 440) also cracked Baseball America rankings.

 Miami's class was ranked as the eighth-best group nationwide by both Baseball America and D1Baseball in their yearly rankings.

MIAMI IS #MLBU

 No school in the ACC has had more players drafted than Miami, which has seen 282 players picked into the professional ranks including seven in 2016. Since 1990, UM has produced 181 draft picks - 18 more than the next-highest ACC total (163, Clemson).

"FROM THE CORNER OF PONCE & SAN AMARO"

• For the third consecutive season, every single one of the Miami Hurricanes' home baseball games at Mark Light Field will be broadcast and carried live on ACC Network Extra.

 790 The Ticket (WAXY-AM) will be carrying 15 regular season games as well as all postseason baseball, including the ACC Championship and NCAA tournament. J

 Joe Zagacki, the Voice of the Hurricanes, will be carrying those games on 790 The Ticket.

 WVUM 90.5 FM, the student radio station at Miami, carries every Hurricanes Baseball game, home and away. They are live on local airwaves and also at WVUM.org.

• 990 AM ESPN Deportes has also picked up a selection of games, giving Miami fans three different radio outlets to tune into Hurricanes Baseball in 2018.

	D1 Baseball Poll (5/21)		GAME-W	INNING	HITS /	RBI
1) 2) 3) 4) 5) 6) 7) 8) 9) 10) 11)	Florida*	DATE	OPP.	PLAYER	HIT/RBI	INNI
2)	Oregon State	2/16	Rutgers	Amditis	FC RBI	B-2
3)	Stanford	2/17		Burns	2-RBI 1B	B-3
4)	Mississippi	1 1 1	Florida	Burns Toral	RBI 2B	B-5
5)	North Carolina*	3/3 3/4	Maine Maine	Jenkins	RBI 1B 2-RBI 3B	B-15 B-4
6)	Clemson*	3/9	ND	Tackett		
7)	Georgia	1 1 '	ND (1)	Escala	solo HR	B-3
8)	Arkansas		at UCF	Quinones	6-3 g/o	T-6
9)	Florida State*	1 1	at Duke	Perez	RBI 2B	T-1
10)	North Carolina State		Virginia	Gil	RBI 1B	B-11
11)	Minnesota		Virginia Virginia	Gonzalez Quinones		B-2 B-1
12)	Texas	4/8	UNC	Zamora		
13)	Stetson		Clemson	Zamora		T-12
14)	Southern Mississippi	4/14	Clemson (1)	Gonzalez	2-RBI 2B	T-4
14) 15)	Texas Tech	1 1 '	FGCU	Gonzalez		B-1
16)	East Carolina	1 1 '	Pitt (2)	Burns	RBI 1B	B-2
10) 17)	Duke*	4/29 5/4	@FSU B-CU	Quinones Tackett		T-5 B-2
		5/5	B-CU B-CU	Cloonan	-	в-2 В-9
18)	UCLA Tannaasaa Tash	5/6	B-CU	Gonzalez		B-9
19)	Tennessee Tech	5/9	FGCU	Cloonan	RBI 1B	B-2
20)	Coastal Carolina	5/11	@VT	Gonzalez	RBI 1B	T-12
21)	Houston		@VT	Jenkins	2-R HR	T-1
22)	Connecticut	5/13	@VT	Gil Jenkins	E-5 FC	T-10 B-1
23)	South Carolina	5/17 5/18	BC BC	Gonzalez	RBI 2B RBI 2B	в-і В-б
24) 25)	Auburn Vanderbilt	5/10		GONZAICZ	110120	00
	* indicates 2018 opponent		HOME R	UN TRA	CKER (2	23)
	ASEBALL AMERICA POLL (5/21)	DATE	OPP.	PLAYER	RUNS	INNIN
1) 2) 3) 4) 5)	Florida*	2/16	Rutgers	Reyes	2-R	B-3
2)	Oregon State	2/17	Rutgers	Toral	3-R	B-3
3)	Stanford	2/23	Florida	Perez	2-R	B-1
4)	Mississippi	2/28 3/2	at FAU Maina	Perez Gonzalez	2-R	T-3
5)	North Carolina*	3/2 3/10	Maine ND (1)	Escala	solo solo	B-6 B-3
	Clemson*	3/21	FAU	Gil	solo	B-2
6) 7)	Texas Tech	3/31	at GT	Rivera	2-R	T-7
8)	Georgia	4/1	at GT	Gonzalez	solo	T-3
9)	Arkansas	4/7	UNC	Rivera	3-R	B-1
10)	North Carolina State	4/7	UNC	Zamora	solo	B-7
11)	Minnesota	4/13 4/21	Clemson Pitt (2)	Gonzalez Reyes	solo solo	T-2 B-4
12)	Duke*	4/21	FIU	Gonzalez	solo	B-4 B-7
13)	Florida State*	4/25	FIU	Reyes	solo	B-7
	Texas	4/28	@FSU	Gil	solo	T-8
14) 15)	Coastal Carolina	4/29	@FSU	Quinones	3-R	T-5
15)		5/6	B-CU	Gil	3-R	B-2
16)	UCLA Southern Mississinni	5/6	B-CU	Reyes	solo	B-6
17)	Southern Mississippi	5/11 5/11	@VT @VT	Jenkins Jenkins	2-R 2-R	T-1 T-2
18)	Houston	5/17	BC	Escala	z-R solo	B-3
19)	East Carolina	5/18	BC	Reyes	solo	B-2
20)	Stetson					
21)	Tennessee Tech					

RBI INNING

INNING





22)

23)

24)

25)

South Carolina

Missouri State

Mississippi State

* indicates 2018 opponent

Auburn



MIAMI IN THE ACC CHAMPIONSHIP

2005: Jacksonville, Fla. (0-2)

<u>Wed., May 25</u> #6 NC State - 2 (WP: Brackman - 4-0) #3 **Miami** - 1 (LP: Carrillo - 12-2)

<u>Thurs., May 26</u> #3 **Miami** - 1 (LP: Touchet - 3-5) #2 Clemson - 9 (WP: Cribb - 7-4)

2006: Jacksonville, Fla. (1-2)

<u>Wed., May 24</u> #5 **Miami** - 1 (LP: Maine - 10-3) #4 Georgia Tech - 2 (WP: Wood - 9-4)

<u>Thurs., May 25</u> #5 Miami - 4 (WP: Miguelez - 7-4) #8 Wake Forest - 1 (LP: Keadle - 5-4)

<u>Fri., May 26</u> #4 Georgia Tech - 7 (WP: Hyatt - 3-0) #5 **Miami** - 4 (LP: Albir - 0-1)

2007: Jacksonville, Fla. (1-2)

<u>Wed., May 23</u> #5 Miami - 4 (LP: Housey - 0-3) #4 Clemson - 5 (WP: Farina - 5-3)

<u>Fri., May 25</u> #1 Florida State - 3 (LP: Strauss - 9-3) #5 **Miami** - 9 (WP: Erickson - 10-3)

<u>Sat., May 26</u> #8 Wake Forest - 7 (LP: Garcia - 7-4) #5 **Miami** - 3 (WP: Hunter - 7-6)

2008: Jacksonville, Fla. (4-0)*

<u>Wed, May 21</u> #8 Clemson - 1 (LP: Mitchell - 6-5) #1 **Miami** - 7 (WP: Hernandez - 11-0)

<u>Thurs., May 22</u> #1 **Miami** - 15 (WP: Gutierrez - 4-2) #2 Clemson - 13 (LP: Rulon - 3-1)

<u>Sat., May 24</u> #4 NC State - 2 (LP: Buchanan - 2-2) #1 **Miami** - 5 (WP: Garcia - 6-2)

<u>Sun., May 25 (Championship Game)</u> #1 **Miami** - 8 (WP: Gutierrez - 4-0) #6 Virginia - 4 (LP: McAnanaey - 4-5)

2009: Durham, N.C. (1-2)

<u>Wed., May 20</u> #5 **Miami** - 8 (WP: D. Gutierrez - 3-6) #4 Georgia Tech - 6 (LP: McGuire - 10-1)

MIAMI IN THE ACC CHAMPIONSHIP

<u>Thurs., May 21</u> #1 Florida State - 4 (WP: Busch - 6-2) #5 **Miami** - 2 (LP: Hernandez - 7-4)

Fri., May 22 #8 Boston College 10 (WP: Dean - 6-4) #5 **Miami** - 1 (LP: Nazario - 6-4)

2010: Greensboro, N.C. (1-2)

<u>Wed, May 26</u> #4 **Miami** - 9 (WP: Whaley - 6-1) #5 Florida State - 3 (LP: Gilmartin - 6-7)

Thurs., May 27 #8 Boston College - 12 (WP: Moran - 8-5) #4 **Miami** - 10 (LP: Miller - 1-1)

<u>Sat., May 29</u> #4 **Miami** - 8 (LP: Encinosa - 1-1) #1 Virginia - 12 (WP: Hultzen - 9-1)

2011: Durham, N.C. (2-1)

<u>Thurs., May 26</u> #5 Miami - 7 (WP: Salcines - 1-0) #4 North Carolina - 5 (LP: Orlan - 1-1)

<u>Fri., May 27</u> #1 Virginia - 6 (WP: Thompson - 3-1) #5 Miami - 4 (LP: Miller - 2-1)

<u>Sat., May 28</u> #8 Wake Forest - 2 (LP: Stadler - 2-9) #5 Miami - 4 (WP: Encinosa - 5-5)

2012: Greenboro, N.C. (2-2)

<u>Wed, May 23</u> #6 **Miami** - 2 (LP: Nedeljkovic - 0-2) #3 NC State - 3 (WP: Williams - 3-3)

Thurs., May 24 #3 North Carolina - 3 (LP: Emanuel - 8-4) #6 **Miami** - 5 (WP: Ewing - 6-2)

Fri., May 25 #4 Wake Forest - 3 (LP: Holmes - 7-3) #6 **Miami** - 6 (WP: Whaley - 4-4)

Sun., May 27 (Championship Game) #8 Georgia Tech - 8 (WP: Didrick - 2-0) #6 **Miami** - 5 (LP: Salas - 6-3)

2013: Durham, N.C. (1-2)

Thurs., May 23 #8 **Miami** - 0 (LP: Suarez - 3-5) #1 North Carolina - 10 (WP: Emanuel - 9-3)



MIAMI IN THE ACC CHAMPIONSHIP

<u>Fri., May 24</u> #4 NC State - 7 (WP: Woeck - 6-1) #8 **Miami** - 1 (LP: Diaz - 6-5)

<u>Sat., May 25</u> #8 **Miami** - 7 (WP: Radziewski - 9-2) #5 Clemson - 0 (LP: Schmidt - 3-4)

2014: Greensboro, N.C. (1-2)

Wed., May 21 #9 Georgia Tech - 6 (WP: Heddinger - 4-4) #1 **Miami** - 3 (LP: Hammond - 5-1)

<u>Fri., May 22</u> #1 **Miami** - 2 (LP: Garcia - 5-4) #5 Clemson - 3 (WP: Moyer - 5-1)

<u>Sat., May 25</u> #1 **Miami** - 6 (WP: Garcia - 6-4) #4 Duke - 5 (LP: Istler - 8-8)

2015: Durham, N.C. (2-1)

Wed., May 20 #7 Virginia - 5 (LP: Bettinger 4-4) #2 **Miami** - 9 (WP: Garcia 5-2)

Fri., May 22 #2 **Miami** - 4 (LP: Mediavilla 3-2) #6 NC State - 5 (WP: DeJuneas 3-3)

<u>Sat., May 25</u> #3 Notre Dame - 5 (LP: Bass 3-1) #2 **Miami** - 6 (WP: Hammond 5-1)

2016: Durham, N.C. (2-1)

Wed., May 25 #9 Georgia Tech - 0 (LP: Lee 3-3) #1 **Miami** - 4 (WP: Lepore 9-0)

<u>Thurs., May 26</u> #1 **Miami** - 8 (WP: Bartow 4-0) #5 NC State - 7 (LP: DeJuneas 2-3)

<u>Sat., May 28</u> #1 **Miami** - 4 (LP: Meyer 1-1) #4 Florida State - 5 (WP: Byrd 1-0)

2017: Louisville, Ky. (2-1)


Tues., May 23 #10 Georgia Tech - 5 (LP: Ryan 3-5) #6 **Miami** - 6 (WP: Cabezas 5-3)

Fri., May 26 #6 **Miami** - 5 (WP: Veliz 6-4) #3 Wake Forest - 2 (LP: Roberts 1-4)

<u>Sat., May 27</u> #6 **Miami** - 4 (LP: Lepore 1-6) #2 North Carolina - 12 (WP: Hutchison 7-4)



JEB BARGFELD 19 SR LHP 6-0. 175 LB. OWASSO. OKLA



	, , , , , , , , , , , , , , , , , , , ,
The Bargfeldt Profile	Favorite Pitch: Changeup
B/T: L/L	Favorite Sport (non-baseball): Football
High School: Owasso	Favorite Movie: Lone Survior
Junior College: Cisco (TX)	Favorite Actor: Matt Damon
Other College: Wichita State	Favorite Music Type: Country
Career Record: 11-7	Favorite Athlete (non-baseball): Russell Wilson
Career ERA: 2.76	Favorite Baseball Player: Madison Bumgarner
	Major: Criminology / Minors: Communications, History

Senior (2018)...

Picked up where he left off in 2017 with another impressive performance on Opening Day, tossing five innings of one-run ball and picking up the win vs. Rutgers (Feb. 16)...Struggled vs. Florida (Feb. 23), allowing career-high nine hits and career high-tying five earned...Rebounded with 7.1 innings against Maine (March 2), allowing just one run with three strikeouts...Dominated in first ACC start, tossing 7.2 shutout innings in win over Notre Dame (March 9)...Surrendered four runs on four hits in 6.0 innings in ACC road opener at Duke (March 16)...Dominated vs. Virginia (March 23), allowing just two runs over season high-tying 7.2 innings with four strikeouts... Struggled vs. Georgia Tech (March 30), allowing 10 hits and five runs (four earned)...Was strong in start vs. North Carolina, tossing a quality outing with three earned runs allowed in 6.1 innings and four strikeouts...Allowed career-high six runs against Clemson (April 13)...Delivered one of the best starts of his season against Pittsburgh (April 20), striking out six in 7.0 innings with one run...Struck out season-high nine batters across eight strong innings but suffered loss at Florida State (April 27)... Earned win with nine strikeouts in 7.2 innings vs. Bethune-Cookman (May 4)...Surrendered three hits and two runs with seven strikeouts in start at Virginia Tech (May 11)...Tossed first complete game shutout of career on May 17 in final regular season start against Boston College and was named ACC Pitcher of the Week for dominating performance....Has allowed two or fewer earned runs in 21 of 29 starts since arriving at The U in 2017.

Junior (2017)...

Served as ace of pitching staff in first season, earning second-team All-ACC honors after dominant first campaign...Finished 7-3 with 2.28 ERA...Topped rotation in almost every statistical category, including wins (seven), starts (15), ERA (2.28), innings pitched (87.0) and fewest earned runs allowed (22)...Did not miss start in ACC play, finishing with 6-2 record and eye-popping 1.63 ERA across 10 ACC starts...Totaled 60.2 innings and allowed just 11 earned runs against conference competition... Held ACC opponents to .172 batting average...At conclusion of regular season, had second-lowest ERA of any pitcher in conference (2.20) and second-lowest in ACC play (1.63)...Allowed two earned runs or fewer in 13 of 15 starts...Went at least 5.0 innings in 14 of 16 starts...Picked up win in Miami debut, tossing 5.2 innings with five strikeouts in victory over Rutgers (Feb. 18)...Charged with loss despite allowing just two runs in 6.0 innings at Florida (Feb. 25)...Struck out six batters in 6.0 innings against Georgia Tech (March 11)...Struck out career-best 10 batters in 7.0 shutout innings in win over Wake Forest (April 1)...Did not allow any runs in stretch of three starts from April 1-14...Went 8.0 shutout innings with six strikeouts to earn win over Boston College...Tossed first complete game by Hurricane hurler since 2015 with nine innings in Game 1 of doubleheader at Virginia (May 13)...Struck out six Cavaliers and allowed just three hits...Went 7.0 innings and allowed just one run in win over Virginia Tech (May 19)...Tossed 5.0 innings and allowed two earned runs but exited with no-decision in eventual win over Wake Forest at 2017 ACC Championship in Louisville, Kv.

Before Miami...

Helped lead Cisco College to Junior College World Series in 2016... Finished only season with Wranglers with 12-1 record... Pitched at Wichita State in 2015 and finished 3-4 in 12 starts...Recorded 4.45 ERA in 58.2 innings with Shockers.

Personal...

Parents are John and Barbara...Has one brother and one sister...Father played professional baseball in Chicago Cubs organization and is current head softball coach at Tulsa...Mother works for Oklahoma Heart Institute.

BARGFELDT CAREER STATISTICS

YEAR	ERA	W-L	APP	IP	Н	R	ER	BB	SO	SV	B/AVG
2018	3.20	4-4	14	95.2	77	34	34	25	71	0	.221
2017	2.28	7-3	15	87.0	62	24	22	29	61	0	.198
CAREER	2.76	11-7	29	182.2	139	58	56	54	132	0	.210

BARGFELDT CAREER HIGHS

Innings: 9.0, twice (last vs. Boston College, 5/17/2018) **Hits**: 10, at Georgia Tech, 3/30/2018 Runs: 5, at Clemson, 4/13/2018 Earned Runs: 6, at Clemson, 4/13/2018 Strikeouts: 10, vs. Wake Forest, 4/1/2017 Walks: 5, twice (last at Clemson, 4/13/2018)


		Ba	rgfe	ldt I	n 20) <u>18</u>			
DATE	OPPON.	W/L	IP	н	R	ER	BB	к	NP
2/16	Rutgers	W	5.0	6	1	1	1	5	85
2/23	Florida	L	6.0	9	5	5	3	2	100
3/2	Maine	ND	7.1	6	1	1	1	3	96
3/9	Notre Dame	W	7.2	5	0	0	2	5	102
3/16	@Duke	L	6.0	4	4	4	2	4	85
3/23	Virginia	ND	7.2	6	2	2	2	4	114
3/30	@GT	L	5.0	10	5	4	1	3	72
4/6	UNC	ND	6.1	4	3	3	4	4	103
4/13	@Clemson	ND	5.0	6	6	6	5	2	107
4/20	Pitt	ND	7.0	5	1	1	0	6	98
4/27	@FSU	L	8.0	3	2	2	3	9	122
5/4	Bethune	W	7.2	8	2	2	0	9	112
5/11	@VT	ND	7.0	3	2	2	3	7	107
5/17	BC	W	9.0	2	0	0	0	7	118







14 EVAN McKENDRY **SO** RHP PEMBROKE PINES. FLA. 6-4. 220 LB.



The McKendry Profile	Favorite Pitch: Slider
B/T: R/R	Favorite Sport (non-baseball): Football
High School: North Broward Prep	Favorite Movie: 22 Jump Street
Career Record: 11-8	Favorite Actor: Kevin Hart
Career ERA: 3.76	Favorite Band / Aritst: Drake
	Favorite Athlete (non-baseball): Mike White
	Favorite Baseball Player: Jose Fernandez
	Major: Business / Minor: Sports Administration

Sophomore (2018)...

Has been among Miami's best pitchers in breakout season...Leads all players in the ACC with three 'ACC Pitcher of the Week' or 'Co-Pitcher of the Week' selctions... first weekend start of career vs. Rutgers (Feb. 18) and allowed four earned runs in 3.1 innings...Struck out eight batters against Scarlet Knights...Twirled six shutout innings against No. 1 Florida to hand Gators their first loss of season (Feb. 25)...Struck out eight and did not allow first hit vs. Florida until fifth inning...Earned ACC Pitcher of the Week honors for dominant performance...Tossed six innings and allowed just one run with career high-tying 10 strikeouts vs. Maine (March 4)...Named ACC Pitcher of the Week for second time in three weeks with six shutout innings vs. Notre Dame in Game 1 of a doubleheader (March 10)...Struck out career-high 12 batters to pick up third straight win on weekend... Picked up first loss since opening weekend in seven innings at Duke (March 17)...Delivered best start of his career and was named ACC Co-Pitcher of the Week for seven shutout innings with 12 strikeouts against No. 24 Virginia (March 24)...Allowed career-high nine hits and six earned runs at Georgia Tech (March 31)...Struggled vs. North Carolina (April 7), allowing seven runs with four walks in 5.1 innings...Struck out seven vs. Tar Heels...Tossed first complete game of career in Game 1 of doubleheader at then-No. 8 Clemson (April 14), allowing just one run in dominant outing...Struck out nine but picked up loss in 6.2-inning effort vs. Pitt (April 21)...Whiffed nine batters for second straight start but charged with loss in six-inning effort at Florida State (April 28)...Struggled vs. Bethune-Cookman (May 5), allowing five runs in 5.0 innings with six strikeouts and scattering eight hits...Struck out eight batters and allowed three earned runs across eight innings in win at Virginia Tech (May 12)...Struck out 11 - one shy of career high - in 6.2 strong innings against Boston College (May 18), allowing three unearned runs.

True Freshman (2017)...

Made 18 appearances with seven starts in first season...Posted 4-2 record and 4.10 ERA in 63.2 innings...Compiled 64 strikeouts and held opponents to .236 average in impressive rookie campaign...63.2 innings and 64 strikeouts were third-most on team...Made career debut with 1.2 innings of relief against Rutgers (Feb. 19)...Picked up first win of career with scoreless inning of relief at FAU (March 1)...Totaled 5.0 shutout innings with six strikeouts and no walks in first start of career at FIU (March 8)...Went 7.0 innings, struck out six batters, surrendered two runs and earned second win of career in start against Maine (March 14)...Fanned six batters in 4.1 innings of relief against Wake Forest (April 2)...Threw 6.0 innings and allowed two earned runs with six strikeouts in win over FAU (April 19)...Delivered efficient outing vs. UCF (May 10), striking out seven batters in 6.0 innings, but picked up loss...Compiled career-high 10 strikeouts over career-long-tving 7.0 shutout innings vs. FGCU (May 16) in final midweek start of season...Allowed just two hits and two walks against Eagles...Started ACC Championship opener vs. Georgia Tech (May 23) in Louisville. Kv., and surrendered five runs with four strikeouts in first start against ACC competition.

High School/Prep...

Four-year varsity letterwinner...Ranked No. 236 player in high school class by Perfect Game...Finished senior season at North Broward Prep with 1.50 ERA and 74 strikeouts in 56.0 innings...Named to 2016 All-Broward First Team by Miami Herald...Recognized with first-team All-Broward 6A-2A honors by South Florida Sun Sentinel... Recorded 1.85 ERA with 66 strikeouts in 56.2 innings during junior year...2015 All-Broward second-team selection by Herald after junior season...2015 Honorable Mention All-Broward pick by Sentinel...Earned all-district recognition for final three years of high school.

Personal...

Parents are Dan and Veronica McKendry...Has one brother, Brendan, who plays baseball at Flagler College...Intends to major in School of Business...Father Dan played collegiate soccer, mother Veronica member of college swimming & diving team.

McKENI	DRY CA	REERS	STATIS	TICS							
YEAR	ERA	W-L	APP	IP	Н	R	ER	BB	SO	SV	B/AVG
2018	3.52	7-6	14	87.0	79	44	34	33	114	0	.239
2017	4.10	4-2	18	63.2	57	37	29	27	64	0	.236
Career	3.76	11-8	32	150.2	136	81	63	60	178	0	.237

McKENDRY CAREER HIGHS

Innings: 9.0, at Clemson (1), 4/14/2018 Hits: 9, twice (last at Virginia Tech, 5/12/2018) **Runs**: 7, twice (last at Georgia Tech, 3/31/2018) Earned Runs: 7, vs. North Carolina, 4/7/2018 Strikeouts: 12, twice (last vs. Virginia, 3/24/2018) Walks: 4. twice (last vs. North Carolina, 4/7/2018)


		Ма	Vone	lusz I	n 20	110			
			Kenc	-					
DATE	OPPON.	W/L	IP	H	R	ER	BB	K	NP
2/18	Rutgers	L	3.1	4	7	4	2	8	67
2/25	Florida	W	6.0	2	0	0	2	8	87
3/4	Maine	W	6.0	5	1	1	3	10	105
3/10	Notre Dame (1)	W	6.0	2	0	0	2	12	105
3/17	at Duke	L	7.0	7	3	3	0	5	92
3/24	Virginia	W	7.0	3	0	0	3	12	114
3/31	@GT	L	5.0	9	7	6	3	4	93
4/7	UNC	L	5.1	8	7	7	4	7	108
4/13	@Clemson (1)	W	9.0	6	1	1	2	5	121
4/21	Pitt (1)	L	6.2	3	2	2	2	9	107
4/28	@FSU	L	6.0	6	4	2	3	9	105
5/5	Bethune	ND	5.0	8	5	5	2	6	84
5/12	@VT	W	8.0	9	4	3	2	8	101
5/18	BC	W	6.2	7	3	0	3	11	122







MIAMI GARDENS, FLA. 6-0. 180 LB. ANDREW CABEZAS IR RHP 35



			00,100 ED
The Cabezas Profile	Favorite Pitch: Slider		
B/T: R/R	Favorite Sport (non-bas	eball): Football	
High School: Coral Gables Senior	Favorite Movie: Now You	I See Me	
Career Record: 14-8	Favorite Actor: Adam Sa	ndler	
Career ERA: 3.74	Favorite Music Type: EDI	М	
Career Strikeouts: 208	Favorite Baseball Player	: Marcus Stroman	
	Favorite Athlete (non-ba	aseball): Dwyane Wade	

Junior (2018)...

Has impressed since moving from role as team's closer to rotation prior to series at Duke (March 16-18)...Started Sunday game at Duke and tossed six scoreless innings... Start vs. Blue Devils (March 18) was first since 2016 NCAA Coral Gables Super Regional Game 3, when he helped guide Miami to the College World Series...Did not start a game as a sophomore...Starting at Miami was always his dream...Added six innings vs. Virginia in series finale (March 25) to help finish off sweep of No. 24 Cavaliers... Delivered impressive start at Georgia Tech (April 1), despite picking up loss...Struck out career-high 11 batters in career-long outing (7.2 innings) in Atlanta...Earned win last time out vs. North Carolina (April 8), helping Miami salvage series...Struck out four in 5.0 innings and scattered six hits and five runs...Struggled against #8 Clemson (April 14) in Game 2 of doubleheader, allowing career-high eight runs in 5.2 innings...Struck out nine and walked three against Tigers...Delivered best performance of career against Pittsburgh (April 21), striking out career high-tying 11 in complete game shutout...Named ACC Pitcher of the Week for performance versus Panthers... Complete game shutout was first by Miami hurler since May 14, 2015... Earned win with seven innings against Florida State in finale (April 29)... After rain prematurely ended start vs. Bethune-Cookman (May 6), returned vs. FGCU (May 9) and picked up win with seven strikeouts and one unearned run in seven strong innings.

Sophomore (2017)...

Delivered sparkling season in relief, finishing with bullpen-low 2.15 ERA in 35 appearances...Recorded 5-3 record and totaled three saves...Struck out 80 batters in 62.2 innings and surrendered just 15 earned runs...Held opponents to .221 average and walked just 23 batters...Finished with 2.48 ERA in ACC play, with 38 strikeouts compared to nine walks in 32.2 innings...Struck out multiple batters in 20 of 35 appearances...Tossed 2.0 scoreless innings in season debut against Rutgers (Feb. 17)...Struck out three batters in 2.0 shutout innings at Florida (Feb. 25)...Over span of four appearances, struck out 14 batters and walked three from March 8-14...Earned first save of career with 2.0 scoreless innings against Maine (March 14)...Did not allow any earned runs for stretch of six appearances spanning 8.2 innings from March 31-April 14...Struck out multiple batters in stretch of seven straight appearances from April 22-May 10. compiling 20 strikeouts compared to three walks over that stretch in 13.1 innings...Picked up second save of career with 2.0 innings in first game of doubleheader against Virginia Tech (May 19)...Delivered best performance of career in ACC Championship pool game vs. Georgia Tech (May 23), tossing 6.1 shutout innings of relief and throwing 90 pitches...Struck out career-best 10 batters and did not allow any hits in dominant outing vs. Yellow Jackets...Earned third save of career in final outing of season, tossing scoreless ninth inning against Wake Forest (May 26).

True Freshman (2016)...

Served as one of team's primary relievers in first season, totaling 55.0 innings in 28 appearances...Made starts during final two series of regular season...Struck out multiple batters in 17 of 28 appearances, including stretch of six straight appearances from March 5-March 20...Made career debut with one scoreless inning against Rutgers (Feb. 21)...Made two appearances in Coral Gables Regional, both against Long Beach State...Earned win against Dirtbags (June 4), pitching final 1.2 innings in relief... Made two appearances in NCAA Super Regional against Boston College...Tossed 1.2 innings of relief vs. BC in Game 2 (June 11)...Started and threw 2.2 innings in Game 3 finale vs. Eagles (June 12)...Tossed two scoreless innings of relief in College World Series debut vs. Arizona (June 18)...Struck out two batters vs. Wildcats.

High School/Prep...

Drafted in 34th round of 2015 Maior League Baseball Draft by Cleveland...Plaved final two seasons of high school career at Coral Gables Senior HS, earning Miami Herald first-team All-Dade honors in 2015...Finished senior season at Coral Gables with 6-3 record and 84 strikeouts.

/EAR	ERA	W-L	APP	IP	Н	R	ER	BB	SO	SV	B/AVG
018	4.12	6-4	18	67.2	47	35	31	39	74	2	.194
017	2.15	5-3	35	62.2	52	24	15	23	80	3	.221
016	5.07	3-1	28	55.0	45	31	31	24	54	0	.227
areer	3.74	14-8	81	185.1	144	90	77	86	208	5	.213
Runs: 8, Earned F Strikeou	It Georgi at Clem: Runs : 7, a I ts : 11, tw , twice (son (2), at Clems /ice (last	4/14/2 son (2), t vs. Pit	018 , 4/14/2 tsburgh	1[2], 4	/21/2	018)				

			abez	as Ir	120	18			
DATE	OPPON.	W/L	IP	н	R	ER	BB	К	NF
2/17	Rutgers	S	1.2	1	0	0	1	1	28
2/18	Rutgers	ND	1.1	0	0	0	1	1	26
2/23	Florida	ND	1.0	0	0	0	1	0	13
2/25	Florida	S	3.0	1	0	0	3	5	64
2/28	at FAU	ND	0.1	0	0	0	0	1	6
3/2	Maine	L	0.0	2	3	3	2	0	24
3/3	Maine	ND	1.0	1	2	2	2	2	28
3/10	Notre Dame	L	3.2	1	4	3	2	4	57
3/14	at UCF	ND	1.0	1	0	0	1	1	16
3/18	at Duke*	W	6.0	3	0	0	1	5	74
3/25	Virginia*	W	6.0	3	1	1	2	8	90
4/1	@GT*	L	7.2	8	4	4	3	11	10
4/8	UNC*	W	5.0	6	5	5	4	4	74
4/14	@Clemson (2)*	L	5.2	6	8	7	3	9	10-
4/21	Pitt (2)*	W	9.0	3	0	0	3	11	120
4/29	@FSU*	W	7.0	5	3	3	5	2	115
5/6	Bethune*	ND	1.1	5	4	3	0	2	39
5/9	FGCU*	W	7.0	1	1	0	5	7	10









2018 Miami Hurricanes Baseball Game Results for Miami (FL) (as of May 20, 2018) (All games)



Date	Opponent		Score	Inns	Overall	ACC	Pitcher of record	Attend	Time
Feb 16, 2018	RUTGERS	W	7-1	9	1-0-0	0-0-0	Bargfeldt, J (W 1-0)	3001	3:14
Feb 17, 2018	RUTGERS	W	8-5	9	2-0-0	0-0-0	Hammond, C. (W 1-0)	2750	3:56
Feb 18, 2018	RUTGERS	L	5-7	9	2-1-0	0-0-0	McKendry, E. (L 0-1)	2257	3:22
Feb 21, 2018	MIZZOU	L	0-9	9	2-2-0	0-0-0	Mediavilla (L 0-1)	2202	3:20
Feb 23, 2018	#1 FLORIDA	L	3-7	9	2-3-0	0-0-0	Bargfeldt, J (L 1-1)	3596	2:43
Feb 24, 2018	#1 FLORIDA	L	2-8	9	2-4-0	0-0-0	Veliz, G. (L 0-1)	4156	2:56
Feb 25, 2018	#1 FLORIDA	W	2-0	9	3-4-0	0-0-0	McKendry, E. (W 1-1)	3388	2:48
Feb 28, 2018	at FAU	L	4-5	9	3-5-0	0-0-0	Mediavilla (L 0-2)	1844	3:23
Mar 02, 2018	MAINE	L	1-6	9	3-6-0	0-0-0	Cabezas, A. (L 0-1)	2290	3:05
Mar 03, 2018	MAINE	W	7-6	(15)	4-6-0	0-0-0	Epstein, D. (W 1-0)	2593	6:00
Mar 04, 2018	MAINE	W	7-1	9	5-6-0	0-0-0	McKendry, E. (W 2-1)	2368	3:03
Mar 07, 2018	at FIU	L	3-5	9	5-7-0	0-0-0	Federman, D. (L 0-1)	1715	3:05
* Mar 09, 2018	NOTRE DAME	W	3-0	9	6-7-0	1-0-0	Bargfeldt, J (W 2-1)	2650	2:58
* Mar 10, 2018	NOTRE DAME-1	w	9-0	9	7-7-0	2-0-0	McKendry, E. (W 3-1)	-	2:53
* Mar 10, 2018	NOTRE DAME-2	L	5-9	(10)	7-8-0	2-1-0	Cabezas, A. (L 0-2)	2573	3:31
Mar 14, 2018	at #19 UCF	W	4-3	9	8-8-0	2-1-0	Federman, D. (W 2-0)	2188	2:51
* Mar 16, 2018	at #21 Duke	L	3-4	9	8-9-0	2-2-0	Bargfeldt, J (L 2-2)	531	2:58
* Mar 17, 2018	at #21 Duke	L	1-4	9	8-10-0	2-2-0	McKendry, E. (L 3-2)	1006	2:23
* Mar 18, 2018	at #21 Duke	W	8-2	9	9-10-0	3-3-0	Cabezas, A. (W 1-2)	1126	3:04
Mar 10, 2018 Mar 21, 2018	FAU	L	9-11	9	9-11-0	3-3-0	Hammond, C. (L 1-1)	2831	3:20
* Mar 23, 2018	#24 VIRGINIA	W	3-2	(11)	10-11-0	4-3-0	Bartow, F. (W 1-0)	2347	3:20
* Mar 24, 2018	#24 VIRGINIA #24 VIRGINIA	W	1-0	9	11-11-0	5-3-0	McKendry, E. (W 4-2)	2962	3:00
* Mar 25, 2018	#24 VIRGINIA #24 VIRGINIA	W	8-1	9	12-11-0	6-3-0	Cabezas, A. (W 2-2)	2902	3:19
Mar 28, 2018	at Florida Gulf Coast		0-1	9	12-11-0	6-3-0	Federman, D. (L 1-2)	1982	2:21
* Mar 30, 2018	at Georgia Tech	L	1-6	9	12-12-0	6-4-0		1982	2:21
	5	L	4-13	9	12-13-0	6-5-0	Bargfeldt, J (L 2-3)	1648	3:00
* Mar 31, 2018 * Apr 01, 2018	at Georgia Tech	L	1-4	9	12-14-0	6-6-0	McKendry, E. (L 4-3)	1137	2:28
	at Georgia Tech FAU	L	4-7	9	12-15-0	6-6-0	Cabezas, A. (L 2-3)	2253	3:10
Apr 04, 2018		L					Federman, D. (L 1-3)	2253	
* Apr 06, 2018	NORTH CAROLINA	L	4-8	(12) 9	12-17-0	6-7-0	Mediavilla (L 0-3)		4:40
* Apr 07, 2018	NORTH CAROLINA	L	6-9		12-18-0	6-8-0	McKendry, E. (L 4-4)	3175	3:23
* Apr 08, 2018	NORTH CAROLINA	W	7-5	6	13-18-0	7-8-0	Cabezas, A. (W 3-3)	2346	2:53
Apr 11, 2018	UCF	L	0-4	9	13-19-0	7-8-0	Hammond, C. (L 1-2)	2366	3:22
* Apr 13, 2018	at #3 Clemson	W	12-11	(12)	14-19-0	8-8-0	Bartow, F. (W 2-0)	5350	4:35
* Apr 14, 2018	at #3 Clemson-1	W	6-1	9	15-19-0	9-8-0	McKendry, E. (W 5-4)	-	2:59
* Apr 14, 2018	at #3 Clemson-2	L	3-8	9	15-20-0	9-9-0	Cabezas, A. (L 3-4)	6513	2:50
Apr 18, 2018	FLORIDA GULF COAST	W	8-1	9	16-20-0	9-9-0	McMahon, C. (W 1-0)	2197	2:55
* Apr 20, 2018	PITTSBURGH	L	1-2	9	16-21-0	9-10-0	Federman, D. (L 1-4)	2478	2:37
* Apr 21, 2018	PITTSBURGH-1	L	0-3	9	16-22-0	9-11-0	McKendry, E. (L 5-5)	2066	3:05
* Apr 21, 2018	PITTSBURGH-2	W	3-0	9	17-22-0	10-11-0	Cabezas, A. (W 4-4)	3123	2:26
Apr 25, 2018	FIU	L	6-14	9	17-23-0	10-11-0	McMahon, C. (L 1-1)	2259	3:57
* Apr 27, 2018	at #14 Florida State	L	0-2	9	17-24-0	10-12-0	Bargfeldt, J (L 2-4)	4432	2:32
* Apr 28, 2018	at #14 Florida State	L	1-10	9	17-25-0	10-13-0		5356	2:42
* Apr 29, 2018	at #14 Florida State	W	11-5	9	18-25-0	11-13-0	Cabezas, A. (W 5-4)	5377	3:44
May 04, 2018	BETHUNE-COOKMAN	W	4-2	9	19-25-0	11-13-0	Bargfeldt, J (W 3-4)	2452	2:25
May 05, 2018	BETHUNE-COOKMAN	W	8-7	9	20-25-0	11-13-0	Hammond, C. (W 2-2)	2236	3:30
May 06, 2018	BETHUNE-COOKMAN	W	12-11	9	21-25-0	11-13-0	Bartow, F. (W 3-0)	2104	5:28
May 09, 2018	FLORIDA GULF COAST	W	7-1	9	22-25-0	11-13-0		2130	3:21
* May 11, 2018	at Virginia Tech	W	5-4	(12)	23-25-0	12-13-0	Federman, D. (W 2-4)	561	4:30
* May 12, 2018	at Virginia Tech	W	16-4	9	24-25-0	13-13-0	3 . 1	582	3:31
* May 13, 2018	at Virginia Tech	W	12-8	(10)	25-25-0	14-13-0	Bartow, F. (W 4-0)	572	4:26
* May 17, 2018	BOSTON COLLEGE	W	3-0	9	26-25-0	15-13-0	Bargfeldt, J (W 4-4)	2132	2:45
* May 18, 2018	BOSTON COLLEGE	W	4-3	9	27-25-0	16-13-0	McKendry, E. (W 7-6)	2528	2:52

() extra inning game



2018 Miami Hurricanes Baseball Overall Statistics for Miami (FL) (as of May 20, 2018) (All games Sorted by Batting avg)



Record: 27-25 Home: 19-14 Away: 8-11 ACC: 16-13

Player	avg	gp-gs	ab	r	h	2b	3b	hr	rbi	tb	slg%	bb	hp	SO (qdp	ob%	sf	sh	sb-att	ро	а	е	fld%
Danny Reyes	.327	25-25	98	17	32	8	0	5	18	55	.561	3	2	27	1	.352	2	0	2-2	16	0	0	1.000
Freddy Zamora	.310	52-52	203	32	63	12	4	1	26	86	.424	23	6	18	2	.395	1	5	20-23	71	116	17	.917
Isaac Quinones	.299	43-42	157	20	47	10	0	1	24	60	.382	17	8	48	7	.391	2	0	1-2	277	21	1	.997
Dylan Cloonan	.283	32-23	92	11	26	9	0	0	13	35	.380	18	2	30	2	.411	0	2	1-3	37	1	2	.950
Romy Gonzalez	.281	50-50	192	34	54	8	2	4	30	78	.406	19	6	58	3	.362	1	2	21-25	49	62	5	.957
Willy Escala	.270	51-51	178	25	48	6	0	2	10	60	.337	20	5	64	1	.360	0	4	7-13	96	143	7	.972
Michael Burns	.253	49-49	178	25	45	7	2	0	20	56	.315	24	5	36	2	.357	0	0	6-9	92	5	2	.980
Raymond Gil	.225	44-32	120	17	27	5	1	3	18	43	.358	14	2	45	1	.314	1	3	3-4	200	33	8	.967
Tony Jenkins	.223	33-23	94	18	21	3	1	2	12	32	.340	21	2	32	3	.376	0	1	4-9	42	0	1	.977
Hunter Tackett	.218	38-32	110	15	24	2	1	0	15	28	.255	14	4	41	1	.318	4	3	1-3	55	1	1	.982
Michael Perez	.197	28-21	76	8	15	1	2	2	9	26	.342	13	2	24	3	.326	1	0	1-1	1	10	3	.786
Alex Toral	.161	33-28	93	9	15	4	0	1	11	22	.237	20	3	40	0	.322	2	0	3-4	226	13	3	.988
Kam Lane	.250	18-0	4	2	1	0	0	0	0	1	.250	0	0	1	0	.250	0	0	1-1	1	0	0	1.000
Michael Amditis	.225	24-21	80	9	18	5	0	0	14	23	.288	5	1	18	1	.273	2	2	0-0	180	13	5	.975
Gabe Rivera	.224	22-14	58	6	13	2	1	2	9	23	.397	5	4	19	1	.324	1	0	0-1	24	2	3	.897
Tyler Paige	.111	17-4	18	4	2	0	0	0	4	2	.111	10	1	9	0	.448	0	1	1-2	16	15	1	.969
Connor Allen	.000	4-1	6	0	0	0	0	0	0	0	.000	0	1	5	0	.143	0	0	0-0	8	0	0	1.000
Joe Sparber	.000	4-0	1	0	0	0	0	0	0	0	.000	0	0	1	0	.000	0	0	0-0	2	1	0	1.000
Totals	.257	52	1758	252	451	82	14	23	233	630	.358	226	54	516	28	.356	17	23	72-102	1416	522	77	.962
Opponents	.238	52	1777	250	423	66	15	30	219	609	.343	203	41	457	28	.327	16	23	33-49	1397	470	51	.973

LOB - Team (429), Opp (394). DPs turned - Team (39), Opp (38).

(All games Sorted by Earned run avg)

Player	era	w-I	app gs	cg	sho	sv	ip	h	r	er	bb	so	2b	3b	hr	b∕avg	wp	hp	bk s	sfa :	sha_
Daniel Federman	2.25	2-4	23 4	1	0/0	0	60.0	45	27	15	22	54	5	1	4	.203	3	0	0	4	3
Jeb Bargfeldt	3.20	4-4	14 14	2	1/1	0	95.2	77	34	34	25	71	12	3	7	.221	2	7	1	1	2
Evan McKendry	3.52	7-6	14 14	1	0/3	0	87.0	79	44	34	33	114	12	5	2	.239	11	7	0	2	4
Andrew Cabezas	4.12	6-4	18 9	2	1/1	2	67.2	47	35	31	39	74	10	1	1	.194	9	8	1	2	4
Cooper Hammond	2.03	2-2	26 0	0	0/1	4	26.2	35	15	6	4	20	6	0	3	.327	0	2	0	2	2
Frankie Bartow	2.97	4-0	21 0	0	0/2	4	36.1	33	13	12	14	27	1	0	2	.244	4	3	0	0	3
Greg Veliz	3.12	0-1	54	0	0/0	0	17.1	12	11	6	14	26	0	1	1	.188	4	3	1	1	1
Chris McMahon	4.44	1-1	6 4	0	0/0	0	26.1	25	15	13	9	18	7	2	2	.248	3	1	0	0	2
Jeremy Cook	4.58	0-0	22 0	0	0/0	0	19.2	21	11	10	20	18	2	1	2	.280	4	7	0	3	0
Dylan Cloonan	6.23	0-0	4 0	0	0/0	0	4.1	6	7	3	5	2	1	0	0	.316	0	0	0	0	0
Michael Mediavilla	7.52	0-3	16 3	0	0/0	0	26.1	35	30	22	15	31	6	1	5	.315	5	1	0	1	2
Daniel Epstein	14.54	1-0	7 0	0	0/0	0	4.1	8	7	7	1	1	4	0	1	.400	2	1	0	0	0
Daniel Rivero	27.00	0-0	1 0	0	0/0	0	0.1	0	1	1	2	1	0	0	0	.000	0	1	0	0	0
Totals	3.70	27-25	52 52	6	6/4	10	472.0	423	250	194	203	457	66	15	30	.238	47	41	3	16	23
Opponents	4.08	25-27	52 52	0	5/5	13	465.2	451	252	211	226	516	82	14	23	.257	44	54	4	17	23

PB - Team (15), Amditis, M. 8, Quinones, I. 7, Opp (9). Pickoffs - Team (11), McKendry, E. 4, Bargfeldt, J 4, Federman, D. 1, Veliz, G. 1, Hammond, C. 1, Opp (8).



2018 Miami Hurricanes Baseball Overall Statistics for Miami (FL) (as of May 20, 2018) (All games Sorted by Fielding pct)



Player	с	ро	а	е	fld%	dp	sba	csb	sba%	pb	ci
Danny Reyes	16	16	0	0	1.000	0	0	0		0	0
Cooper Hammond	14	3	11	0	1.000	0	4	3	.571	0	0
Frankie Bartow	11	2	9	0	1.000	0	2	1	.667	0	0
Chris McMahon	9	4	5	0	1.000	0	2	0	1.000	0	0
Connor Allen	8	8	0	0	1.000	2	0	0		0	0
Joe Sparber	3	2	1	0	1.000	0	0	0		0	0
Kam Lane	1	1	0	0	1.000	0	0	0		0	0
Isaac Quinones	299	277	21	1	.997	2	13	7	.650	7	0
Alex Toral	242	226	13	3	.988	14	0	0		0	0
Hunter Tackett	57	55	1	1	.982	1	0	0		0	0
Michael Burns	99	92	5	2	.980	0	0	0		0	0
Tony Jenkins	43	42	0	1	.977	0	0	0		0	0
Michael Amditis	198	180	13	5	.975	1	14	5	.737	8	0
Willy Escala	246	96	143	7	.972	28	0	0		0	0
Tyler Paige	32	16	15	1	.969	2	0	0		0	0
Raymond Gil	241	200	33	8	.967	17	0	0		0	0
Romy Gonzalez	116	49	62	5	.957	8	0	0		0	0
Dylan Cloonan	40	37	1	2	.950	0	0	0		0	0
Andrew Cabezas	14	5	8	1	.929	0	2	0	1.000	0	0
Jeb Bargfeldt	25	3	20	2	.920	1	2	5	.286	0	0
Freddy Zamora	204	71	116	17	.917	24	0	0		0	0
Gabe Rivera	29	24	2	3	.897	0	0	0		0	0
Michael Mediavilla	5	1	3	1	.800	0	0	1	.000	0	0
Michael Perez	14	1	10	3	.786	0	0	0		0	0
Daniel Federman	17	2	11	4	.765	0	2	1	.667	0	0
Greg Veliz	4	0	3	1	.750	0	4	0	1.000	0	0
Evan McKendry	23	2	14	7	.696	0	7	2	.778	0	0
Jeremy Cook	5	1	2	2	.600	0	1	3	.250	0	0
Daniel Epstein	0	0	0	0	.000	0	1	0	1.000	0	0
Daniel Rivero	0	0	0	0	.000	0	0	0		0	0
Totals	2015	1416	522	77	.962	39	33	16	.673	15	0
Opponents	1918	1397	470	51	.973	38	72	30	.706	9	0

Hitting minimums - 25 Games 4 AB Pitching minimums - 1 Games 1.0 IP/Game



2018 Miami Hurricanes Baseball Conference statistics for Miami (FL) (as of May 20, 2018) (ACC games only Sorted by Batting avg)



Record:	16-13	Home: 9-5	Away: 7-8	ACC: 16-13
---------	-------	-----------	-----------	------------

Player	avg gp-gs	ab	r	h	2b	3b	hr	rbi	tb	slg%	bb	hp	SO	gdp	ob%	sf	sh	sb-att	ро	а	e fl	d%
Dylan Cloonan	.313 17-12	48	6	15	6	0	0	8	21	.438	10	1	14	2	.441	0	1	0-1	19	0	01	.000
Isaac Quinones	.306 29-29	111	14	34	6	0	1	12	43	.387	8	6	34	6	.381	1	0	1-2	179	14	01	.000
Freddy Zamora	.302 29-29	116	16	35	5	2	1	15	47	.405	16	2	10	1	.396	0	2	12-15	44	65	6.	948
Willy Escala	.299 29-29	107	15	32	4	0	2	4	42	.393	7	3	32	1	.359	0	4	2-7	48	81	4.	.970
Hunter Tackett	.289 25-22	76	12	22	2	1	0	13	26	.342	8	3	26	0	.367	3	2	1-3	36	1	0 1	.000
Michael Burns	.289 26-26	97	12	28	3	2	0	11	35	.361	11	0	16	2	.361	0	0	4-5	49	3	1.	.981
Romy Gonzalez	.274 28-28	106	18	29	4	2	2	15	43	.406	9	4	29	2	.350	1	1	9-12	23	45	4.	944
Tony Jenkins	.224 17-13	49	12	11	2	0	2	9	19	.388	14	0	17	3	.397	0	0	3-4	23	0	1.	.958
Raymond Gil	.219 23-17	64	11	14	4	0	1	10	21	.328	5	1	22	0	.286	0	3	2-2	132	14	3.	980
Alex Toral	.205 16-12	39	4	8	2	0	0	4	10	.256	10	1	14	0	.373	1	0	0-0	100	4	01	.000
Gabe Rivera	.182 16-11	44	5	8	2	0	2	8	16	.364	4	3	15	1	.288	1	0	0-0	20	2	3.	.880
	I									1												
Danny Reyes	.271 12-12	48	7	13	1	0	2	8	20	.417	0	1	17	0	.280	1	0	2-2	8	0	0 1	.000
Kam Lane	.250 13-0	4	1	1	0	0	0	0	1	.250	0	0	1	0	.250	0	0	1-1	0	0	0.	000
Tyler Paige	.222 11-2	9	3	2	0	0	0	3	2	.222	7	1	4	0	.588	0	1	1-1	9	10	0 1	.000
Michael Amditis	.216 12-9	37	3	8	3	0	0	7	11	.297	3	0	9	1	.268	1	1	0-0	72	6	3.	.963
Michael Perez	.121 14-9	33	2	4	1	0	0	2	5	.152	6	0	13	2	.256	0	0	0-0	0	2	2.	500
Connor Allen	.000 2-1	5	0	0	0	0	0	0	0	.000	0	0	4	0	.000	0	0	0-0	8	0	0 1	.000
Joe Sparber	.000 3-0	1	0	0	0	0	0	0	0	.000	0	0	1	0	.000	0	0	0-0	2	1	0 1	.000
Totals	.266 29	994	141	264	45	7	13	129	362	.364	118	26	278	21	.356	9	15	38-55	786	289	37.	967
Opponents	.231 29	973	128	225	41	4	17	111	325	.334	104	29	254	18	.322	6	11	19-28	786	284	30.	.973

LOB - Team (235), Opp (209). DPs turned - Team (26), Opp (26).

(ACC games only Sorted by Earned run avg)

Player	era	w-I	app gs	cq	sho	sv	ip	h	r	er	bb	so	2b	3b	hr	b∕avg	wp	hp	bk s	sfa s	sha
Jeb Bargfeldt	3.23	2-3	10 10	2	1/1	0	69.2	48	25	25	22	51	10	2	5	.193	1	7	1	0	2
Evan McKendry	3.24	5-5	10 10	1	0/2	0	66.2	60	31	24	24	82	10	1	2	.238	8	5	0	2	3
Andrew Cabezas	4.14	5-3	87	2	1/0	0	50.0	35	25	23	23	54	9	0	1	.199	7	7	1	2	1
																i					
Daniel Epstein	0.00	0-0	3 0	0	0/0	0	1.1	2	0	0	0	0	1	0	0	.400	0	0	0	0	0
Dylan Cloonan	0.00	0-0	1 0	0	0/0	0	0.1	1	3	0	2	1	0	0	0	.500	0	0	0	0	0
Daniel Federman	2.35	1-1	7 0	0	0/0	0	15.1	14	8	4	6	15	3	0	2	.241	1	0	0	1	0
Frankie Bartow	2.88	3-0	14 0	0	0/2	3	25.0	24	8	8	12	19	1	0	1	.261	4	3	0	0	3
Greg Veliz	3.60	0-0	2 1	0	0/0	0	5.0	3	4	2	1	8	0	0	1	.167	0	1	0	1	0
Cooper Hammond	3.68	0-0	10 0	0	0/1	3	7.1	10	5	3	1	5	2	0	2	.313	0	1	0	0	1
Jeremy Cook	5.59	0-0	11 0	0	0/0	0	9.2	12	6	6	8	9	2	0	1	.316	2	5	0	0	0
Chris McMahon	8.44	0-0	2 1	0	0/0	0	5.1	7	6	5	3	2	2	0	1	.292	3	0	0	0	0
Michael Mediavilla	8.53	0-1	5 0	0	0/0	0	6.1	9	7	6	2	8	1	1	1	.333	1	0	0	0	1
Totals	3.64	16-13	29 29	5	5/3	6	262.0	225	128	106	104	254	41	4	17	.231	27	29	2	6	11
Opponents	3.88	13-16	29 29	0	2/2	6	262.0	264	141	113	118	278	45	7	13	.266	21	26	2	9	15

PB - Team (4), Amditis, M. 3, Quinones, I. 1, Opp (5). Pickoffs - Team (7), Bargfeldt, J 3, McKendry, E. 3, Federman, D. 1, Opp (5).



2018 Miami Hurricanes Baseball Conference statistics for Miami (FL) (as of May 20, 2018) (ACC games only Sorted by Fielding pct)



Player	С	ро	а	е	fld%	dp	sba	csb	sba%	pb	ci
Isaac Quinones	193	179	14	0	1.000	2	10	5	.667	1	0
Alex Toral	104	100	4	0	1.000	7	0	0		0	0
Hunter Tackett	37	36	1	0	1.000	1	0	0		0	0
Dylan Cloonan	19	19	0	0	1.000	0	0	0		0	0
Tyler Paige	19	9	10	0	1.000	2	0	0		0	0
Connor Allen	8	8	0	0	1.000	2	0	0		0	0
Danny Reyes	8	8	0	0	1.000	0	0	0		0	0
Frankie Bartow	7	1	6	0	1.000	0	2	1	.667	0	0
Joe Sparber	3	2	1	0	1.000	0	0	0		0	0
Cooper Hammond	3	1	2	0	1.000	0	3	0	1.000	0	0
Chris McMahon	1	1	0	0	1.000	0	1	0	1.000	0	0
Michael Mediavilla	1	1	0	0	1.000	0	0	1	.000	0	0
Michael Burns	53	49	3	1	.981	0	0	0		0	0
Raymond Gil	149	132	14	3	.980	12	0	0		0	0
Willy Escala	133	48	81	4	.970	17	0	0		0	0
Michael Amditis	81	72	6	3	.963	0	8	2	.800	3	0
Tony Jenkins	24	23	0	1	.958	0	0	0		0	0
Freddy Zamora	115	44	65	6	.948	15	0	0		0	0
Romy Gonzalez	72	23	45	4	.944	6	0	0		0	0
Andrew Cabezas	11	4	6	1	.909	0	2	0	1.000	0	0
Jeb Bargfeldt	18	3	13	2	.889	0	2	4	.333	0	0
Gabe Rivera	25	20	2	3	.880	0	0	0		0	0
Daniel Federman	5	1	3	1	.800	0	0	0		0	0
Evan McKendry	19	2	11	6	.684	0	6	1	.857	0	0
Michael Perez	4	0	2	2	.500	0	0	0		0	0
Jeremy Cook	0	0	0	0	.000	0	0	2	.000	0	0
Greg Veliz	0	0	0	0	.000	0	2	0	1.000	0	0
Daniel Epstein	0	0	0	0	.000	0	0	0		0	0
Kam Lane	0	0	0	0	.000	0	0	0		0	0
Totals	1112	786	289	37	.967	26	19	9	.679	4	0
Opponents	1100	786	284	30	.973	26	38	17	.691	5	0

Hitting minimums - 16 Games 4 AB Pitching minimums - 1 Games 1.0 IP/Game



2018 Miami Hurricanes Baseball Overall Statistics for Miami (FL) (as of May 21, 2018) (Winning Streak Sorted by Batting avg)



Record: 10-0 Home: 6-0 Away: 4-0 ACC: 6-0

Player	avg	qp-qs	ab	r	h	2b	3b	hr	rbi	tb	slg%	bb	hp	SO (qbp	ob%	sf	sh	sb-att	po	а	е	fld%
Romy Gonzalez	.405	10-10	42	13	17	3	0	0	10	20	.476	7	2	12	1	.510	0	0	10-11	6	23	3	.906
Danny Reyes	.405	10-10	42	10	17	3	0	2	11	26	.619	2	1	12	1	.435	1	0	1-1	6	0	0	1.000
Dylan Cloonan	.387	9-9	31	5	12	4	0	0	8	16	.516	11	1	9	0	.558	0	1	1-1	13	0	0	1.000
Tony Jenkins	.350	7-5	20	9	7	1	0	2	6	14	.700	9	0	4	1	.552	0	1	2-2	8	0	0	1.000
Freddy Zamora	.326	10-10	46	11	15	3	1	0	6	20	.435	4	1	4	0	.392	0	1	6-6	14	27	6	.872
Raymond Gil	.324	10-10	37	7	12	1	1	1	9	18	.486	5	1	6	1	.419	0	1	0-0	102	10	1	.991
Isaac Quinones	.289	10-10	38	6	11	1	0	1	10	15	.395	7	3	11	2	.438	0	0	0-1	43	4	0	1.000
Michael Burns	.269	7-7	26	7	7	0	0	0	2	7	.269	3	0	4	0	.345	0	0	0-0	12	0	0	1.000
Michael Amditis	.267	4-4	15	2	4	2	0	0	6	6	.400	2	0	3	0	.333	1	1	0-0	36	4	2	.952
Tyler Paige	.200	4-0	5	2	1	0	0	0	3	1	.200	3	1	3	0	.556	0	0	1-1	5	3	0	1.000
Willy Escala	.188	10-10	32	7	6	1	0	1	2	10	.313	6	1	12	0	.333	0	0	0-1	15	30	1	.978
Hunter Tackett	.133	8-5	15	2	2	0	0	0	4	2	.133	4	0	5	0	.273	3	0	0-0	12	0	0	1.000
Alex Toral	.000	1-0	2	0	0	0	0	0	1	0	.000	0	0	1	0	.000	0	0	0-0	3	0	0	1.000
Gabe Rivera	.000	3-0	2	0	0	0	0	0	0	0	.000	1	0	2	0	.333	0	0	0-0	1	0	0	1.000
Michael Perez	.000	2-0	1	1	0	0	0	0	0	0	.000	1	0	0	0	.500	0	0	0-0	0	0	0	.000
Kam Lane	.000	2-0	1	0	0	0	0	0	0	0	.000	0	0	0	0	.000	0	0	0-0	0	0	0	.000
Totals	.313	10	355	82	111	19	2	7	78	155	.437	65	11	88	6	.429	5	5	21-24	282	121	18	.957
Opponents	.252	10	353	45	89	9	6	5	38	125	.354	43	3	76	7	.337	2	8	6-10	266	97	12	.968

LOB - Team (93), Opp (82). DPs turned - Team (10), Opp (8).

(Winning Streak Sorted by Earned run avg)

Player	era	w-I	app g	gs	cg	sho	sv	ip	h	r	er	bb	so	2b	3b	hr	b∕avg	wp	hp	bk s	sfa s	sha
Jeb Bargfeldt	1.52	2-0	3	3	1	1/0	0	23.2	13	4	4	3	23	0	1	1	.159	1	1	0	1	0
Daniel Federman	1.74	1-0	4	0	0	0/0	0	10.1	8	4	2	6	5	1	0	0	.205	0	0	0	0	1
Andrew Cabezas	3.52	2-0	3	3	0	0/0	0	15.1	11	8	6	10	11	1	1	0	.196	3	0	0	0	2
Evan McKendry	3.66	2-0	3	3	0	0/0	0	19.2	24	12	8	7	25	2	3	1	.316	3	0	0	1	2
Frankie Bartow	4.38	2-0	6	0	0	0/0	2	12.1	14	6	6	7	5	1	0	1	.311	1	1	0	0	3
																	i					
Greg Veliz	0.00	0-0	1	0	0	0/0	0	1.0	0	0	0	0	0	0	0	0	.000	0	0	0	0	0
Cooper Hammond	1.50	1-0	6	0	0	0/0	1	6.0	5	1	1	2	5	0	0	1	.250	0	0	0	0	0
Jeremy Cook	4.50	0-0	3	0	0	0/0	0	2.0	3	2	1	4	2	1	1	0	.333	0	1	0	0	0
Chris McMahon	9.00	0-0	1	1	0	0/0	0	3.0	6	4	3	2	0	2	0	1	.375	1	0	0	0	0
Michael Mediavilla	54.00	0-0	2	0	0	0/0	0	0.2	5	4	4	2	0	1	0	0	.714	0	0	0	0	0
Totals	3.35	10-0	10	10	1	1/0	3	94.0	89	45	35	43	76	9	6	5	.252	9	3	0	2	8
Opponents	6.70	0-10	10	10	0	0/0	0	88.2	111	82	66	65	88	19	2	7	.313	5	11	2	5	5

PB - Team (4), Quinones, I. 3, Amditis, M. 1, Opp (1). Pickoffs - Team (4), McKendry, E. 2, Federman, D. 1, Bargfeldt, J 1, Opp (4).







Score by innings Miami (FL) Opponents	1 2 28 3 39 2	3 33	4 32 28	5 22 28		7 8 26 23 17 36	15	EX ⁻ 11 11	Total 252 250
Confe Non-Confe Home (Away (Neutr Day (Night (vs Left s	overall erence games games al site games games games games games	27-25 16-13 11-12 19-14 8-11 0-0 11-6 16-19 8-6 19-19	3 2 1 1 0 5 9 5			Afte	r 6 lea tra r 7 lea tra tra tra	ailing tied ading ailing tied ading ailing	23-4 2-18 1-3 22-2 2-19 2-4 21-1 2-21 3-3
vs Right s 1-Run g 2-Run g 5+Run g Extra ii	games games games nnings	9-4 3-4 10-8 5-2	1 1 3 2			1 2+		e run runs	17-16 8-7 2-2
Scoring 0-2		6-5 2-12	2		Орр	onent 0 1 		e run	20-12 5-7 2-6
3- 6- 10-	9 runs	8-10 12-3 5-0	3				de 0 e 1 e . 2+ e	error	6-5 14-9 7-11
Opponent 0- 3- 6- 10-	5 runs 9 runs	15-3 7-7 3-11 2-4	7 1		(de 0 e 1 e . 2+ e	error	7-13 13-4 7-8
Scored in 1st Opp. scored Score Opp. score	in 1st es first	9-5 9-11 19-6 8-19	5		0	Out-hi out-hit by H		nent	21-5 2-19 4-1
	ores: 2 3 -1 4-			5 1-2	6 1-2	7 2 5-0	8 5-0	9) 1-	
	t score: 2 3 -2 2-	4		5 3-2	6 1-2	7 2 1-3	8 1-3	9 8 0-1	10+ 3 2-4
	nfter: 3 4 5-3 18			6 23-4	7 22-	8 2 21-1			
Record when trailing a Inn. 1 2 3 W-L 7-10 9-12 8-	3 4			6 2-18	7 2-1	8 9 2-21			
	r: 3 4 11 4-1			6 1-3	7 2-4	8 1 3-3			
Current winning streak: Longest winning streak: Longest losing streak: 7									
Home attendance : 8268 Away attendance : 4311 Total attendance: 12579	1 (18	dates a	vg =	- 23	i83) 95) 15)				



2018 Miami Hurricanes Baseball Miscellaneous Stats for Miami (FL) (as of May 20, 2018) (All games)



Multiple Hit Games	2	3	4	5+	Total
Freddy Zamora	15	3	2	-	20
Isaac Quinones	11	3	-	-	14
Romy Gonzalez	10	2	2	-	14
Willy Escala	11	1	-	-	12
Danny Reyes	6	4	-	-	10
Michael Burns	9	-	-	-	9
Raymond Gil	4	3	-	-	7
Dylan Cloonan	5	1	-	-	6
Hunter Tackett	5	1	-	-	6
Tony Jenkins	4	-	-	-	4
Michael Amditis	3	1	-	-	4
Michael Perez	2	1	-	-	3
Gabe Rivera	1	2	-	-	3
Alex Toral	2	1	-	-	3
TEAM	88	23	4	0	115

Hitting Streaks	Longest	Current
Isaac Ouinones	<u>14</u>	current
		-
Danny Reyes	9	9
Willy Escala	9	2
Dylan Cloonan	9	-
Freddy Zamora	9	-
Romy Gonzalez	8	1
Michael Burns	7	1
Michael Amditis	6	-
Raymond Gil	6	-
Tony Jenkins	5	2
Hunter Tackett	5	-
Alex Toral	3	-
Gabe Rivera	3	-
Michael Perez	3	-
Kam Lane	1	-
Tyler Paige	1	1

Multiple RBI Games	2	3	4	5+	Total
Isaac Quinones	3	-	2	1	6
Romy Gonzalez	5	1	-	-	6
Raymond Gil	3	2	-	-	5
Freddy Zamora	4	1	-	-	5
Danny Reyes	4	1	-	-	5
Michael Burns	3	1	-	-	4
Michael Perez	3	-	-	-	3
Gabe Rivera	2	1	-	-	3
Michael Amditis	-	3	-	-	3
Tony Jenkins	2	-	1	-	3
Willy Escala	3	-	-	-	3
Dylan Cloonan	3	-	-	-	3
Hunter Tackett	2	-	-	-	2
Alex Toral	-	1	-	-	1
Tyler Paige	1	-	-	-	1
TEAM	38	11	3	1	53

Reached Base Streaks	Longest	Current
Michael Burns	20	2
Freddy Zamora	19	-
Willy Escala	17	11
Isaac Quinones	15	-
Michael Perez	13	1
Dylan Cloonan	12	12
Romy Gonzalez	11	11
Raymond Gil	10	1
Danny Reyes	10	10
Hunter Tackett	8	-
Tony Jenkins	8	6
Gabe Rivera	7	-
Alex Toral	7	-
Michael Amditis	6	-
Tyler Paige	4	3
Connor Allen	1	-
Kam Lane	1	-





Starting Lineup By Position (Team W-L record when starter)

Starting Lineup By Lineup Spot
(Team W-L record when starter)

PITCHER: Jeb Bargfeldt	14 (7-7)
Evan McKendry	14 (8-6)
Andrew Cabezas Greg Veliz	9 (7-2) 4 (2-2)
Daniel Federman	4 (Ì-3)́
Chris McMahon Michael Mediavilla	4 (2-2) 3 (0-3)
CATCHER:	3 (0-3)
Isaac Quinones	32 (18-14)
Michael Amditis FIRST BASE:	20 (9-11)
Alex Toral	28 (11-17)
Raymond Gil	20 (13-7)
Romy Gonzalez Connor Allen	3 (2-1) 1 (1-0)
SECOND BASE:	1 (10)
Willy Escala	50 (26-24)
Tyler Paige THIRD BASE:	2 (1-1)
Romy Gonzalez	29 (16-13)
Raymond Gil	12 (4-8)
Michael Perez Tyler Paige	9 (5-4) 2 (2-0)
SHORTSTOP:	
Freddy Zamora	51 (27-24)
Willy Escala LEFT FIELD:	1 (0-1)
Hunter Tackett	16 (10-6)
Michael Burns	14 (6-8)
Danny Reyes Dylan Cloonan	9 (5-4) 9 (4-5)
Tony Jenkins	4 (2-2)
CENTER FIELD:	25 (10 17)
Michael Burns Tony Jenkins	35(18-17) 17 (9-8)
RIGHT FIELD:	(, 0)
Hunter Tackett	16 (8-8)
Gabe Rivera Dylan Cloonan	14 (5-9) 12 (10-2)
Romy Gonzalez	9 (3-6)
Tony Jenkins	1 (1-0)
DESIGNATED HITTER: Danny Reyes	16 (11-5)
Michael Perez	12 (3-9)
Isaac Quinones	10 (5-5)
Romy Gonzalez Dylan Cloonan	9 (5-4) 2 (2-0)
Freddy Zamora	1 (0-1)
Tony Jenkins Michael Amditis	1 (1-0) 1 (0-1)
Michael Amditis	1 (0-1)

LEADOFF:	35	(19-16)
Freddy Zamora Tony Jenkins	10	(5-5)
Michael Burns	7	(3-4)
2ND SPOT:		
Willy Escala	21	(9-12)
Michael Burns	11	(5-6)
Dylan Cloonan	10	
Tony Jenkins	6	(5-1)
Michael Perez Tyler Paige	3 1	(1-2) (1-0)
3RD SPOT:	I	(1-0)
Isaac Quinones	15	(8-7)
Romy Gonzalez	15	(8-7)
Hunter Tackett	10	(5-5)
Gabe Rivera	8	(4-4)
Freddy Zamora	3	(2-1)
Danny Reyes	1	(0-1)
CLEANUP:	17	(10, 7)
Romy Gonzalez Michael Perez	17 14	(10-7) (6-8)
Danny Reyes	9	(5-3)
Isaac Quinones		(3-4) (3-2)
Michael Burns	5 3 3	(2-1)
Hunter Tackett	3	(2-1) (1-2)
Gabe Rivera	1	(0-1)
5TH SPOT:		
Michael Burns	15	(8-7)
Danny Reyes	9	(6-3)
Isaac Quinones Romy Gonzalez	6 6	(3-3) (3-3)
Freddy Zamora	5	(2-3)
Alex Toral	5 3 2 1	(2-3) (0-3)
Hunter Tackett	3	(2-1)
Michael Amditis	2	(1-1)
Dylan Cloonan	1	(1-0)
Raymond Gil	1	(0-1)
Gabe Rivera	1	(1-0)
6TH SPOT:	0	(- 1)
Isaac Quinones Michael Burns	9 8	(5-4) (3-5)
Alex Toral	7	(3-3) (3-4)
Romy Gonzalez	6	(2-4)
Dylan Cloonan	6	(5-1)
Danny Reyes	5	(4-1) (1-3)
Michael Amditis	4	(1-3)
Willy Escala	4 2 2	(0-2)
Raymond Gil	2	(2-0)
Michael Perez Hunter Tackett	1	(1-0) (0-1)
Freddy Zamora	1	(0-1) (1-0)
7TH SPOT:		(10)
Willy Escala	10	(6-4)
Hunter Tackett	9	(5-4)
Raymond Gil	6	(4-2)
Dylan Cloonan	5	(3-2)
Michael Burns	5	(3-2)
Tony Jenkins Romy Gonzalez	2	(1-4) (1-2)
Isaac Quinones	3	(1-2) (2-1)
Alex Toral	5533221	(2-1) (2-0)
Michael Amditis	2	(0-2)
Gabe Rivera		(0-1)
Michael Perez	1	(O_1)



2018 Miami Hurricanes Baseball Miscellaneous Stats for Miami (FL) (as of May 20, 2018) (All games)



STARTERS SUMMARY

	1					Po	sitio	n					I			Batti	ng O	rder			
Player	GS	q	С	1b	2b	3b	SS	 If	cf	rf	of	dh	1st	2nd	3rd		-		7th	8th	9th
Freddy Zamora	52						51					1	35		3		5	1		4	4
Willy Escala	51				50		1							21				2	10	5	13
Romy Gonzalez	50			3		29				9		9			15	17	6	6	3	2	1
Michael Burns	49							14	35				7	11		3	15	8	5		
Isaac Quinones	42		32									10			15	5	6	9	3	2	2
Hunter Tackett	32							16		16					10	3	3	1	9	6	
Raymond Gil	32			20		12											1	2	6	11	12
Alex Toral	28			28													3	7	2	3	13
Danny Reyes	25							9				16			1	9	9	5		1	
Tony Jenkins	23							4	17	1		1	10	6					5		2
Dylan Cloonan	23							9		12		2		10			1	6	5	1	
Michael Perez	21					9						12		3		14		1	1	2	
Michael Amditis	21		20									1					2	4	2	12	1
Jeb Bargfeldt	14	14																			
Gabe Rivera	14									14					8	1	1		1	3	
Evan McKendry	14	14																			
Andrew Cabezas	9	9																			
Greg Veliz	4	4																			
Tyler Paige	4				2	2								1							3
Daniel Federman	4	4																			
Chris McMahon	4	4																			
Michael Mediavilla	3	3																			
Connor Allen	1	•	•	1			•	•	•		•		.		•			•	•		1



2018 Miami Hurricanes Baseball Batting Leaders for Miami (FL) (as of May 20, 2018) (All games)



Hitting minimums - 25 Games 4 AB Pitching minimums - 1 Games 1.0 IP/Game

Batting avg		Slugging pct		On base pct	
			- / /		
1. Danny Reyes	.327	1. Danny Reyes	.561	1. Dylan Cloonan	.411
2. Freddy Zamora	.310	2. Freddy Zamora	.424	2. Freddy Zamora	.395
3. Isaac Quinones	.299	3. Romy Gonzalez	.406	3. Isaac Quinones	.391
		5			
 4. Dylan Cloonan 	.283	 Isaac Quinones 	.382	4. Tony Jenkins	.376
5. Romy Gonzalez	.281	5. Dylan Cloonan	.380	5. Romy Gonzalez	.362
S. Ronny Gonzalez	.201	3. Dylan oloonan	.000	3. Romy Conzulez	.002
Runs scored		Hits		Runs batted in	
1. Romy Gonzalez	34	1. Freddy Zamora	63	1. Romy Gonzalez	30
2. Freddy Zamora	32	2. Romy Gonzalez	54	2. Freddy Zamora	26
 Michael Burns 	25	 Willy Escala 	48	 Isaac Quinones 	24
Willy Escala	25	4. Isaac Quinones	47	4. Michael Burns	20
5. Isaac Quinones	20	5. Michael Burns	45	5. 2 tied at	18
Doubles		Triples		Home runs	
	10		4		-
 Freddy Zamora 	12	 Freddy Zamora 	4	 Danny Reyes 	5
2. Isaac Quinones	10	Michael Burns	2	2. Romy Gonzalez	4
3. Dylan Cloonan	9	Romy Gonzalez	2	3. Raymond Gil	3
5					
 Romy Gonzalez 	8	Michael Perez	2	4. 4 tied at	2
Danny Reyes	8	5. 4 tied at	1		
Balling Hogod	0		•		
Total bases		Walks		Hit by pitch	
1. Freddy Zamora	86	1. Michael Burns	24	1. Isaac Quinones	8
	78		23		6
2. Romy Gonzalez		2. Freddy Zamora		2. Romy Gonzalez	
 Isaac Quinones 	60	3. Tony Jenkins	21	Freddy Zamora	6
Willy Escala	60	4. Alex Toral	20	4. Willy Escala	5
5			20		5
5. Michael Burns	56	Willy Escala	20	Michael Burns	5
Sac bunts		Sac flies		Stolen bases	
	5		4		21
 Freddy Zamora 		1. Hunter Tackett	4	1. Romy Gonzalez	21
2. Willy Escala	4	2. Danny Reyes	2	2. Freddy Zamora	20
3. Raymond Gil	3	Alex Toral	2	3. Willy Éscala	7
			2		
Hunter Tackett	3	Michael Amditis		4. Michael Burns	6
5. 3 tied at	2	Isaac Quinones	2	5. Tony Jenkins	4
				5	
Courselate at a aligner		Ctool attamate		Ctolon booo not	
Caught stealing		Steal attempts		Stolen base pct	
 Willy Escala 	6	1. Romy Gonzalez	25	1. Danny Reyes	1.000
2. Tony Jenkins	5	2. Freddy Zamora	23	Michael Perez	1.000
 Romy Gonzalez 	4	 Willy Escala 	13	 Freddy Zamora 	.870
 Michael Burns 	3	4. Tony Jenkins	9	4. Romy Gonzalez	.840
Freddy Zamora	3	Michael Burns	9	5. Raymond Gil	.750
riguuy zamora	5		7	5. Raymond On	.750
Strikeouts		Grounded into DP		Total plate appearanc	es
1. Willy Escala	64	1. Isaac Quinones	7	1. Freddy Zamora	238
5			/		
2. Romy Gonzalez	58	2. Romy Gonzalez	3	2. Romy Gonzalez	220
3. Isaac Quinones	48	Michael Perez	3	3. Willy Escala	207
4. Raymond Gil	45	Tony Jenkins	3	Michael Burns	207
5					
5. Hunter Tackett	41	5. 3 tied at	2	5. Isaac Quinones	184
At bats		Games played		Game starts	
	0.00		5.0		5.0
1. Freddy Zamora	203	1. Freddy Zamora	52	1. Freddy Zamora	52
2. Romy Gonzalez	192	2. Willy Escala	51	2. Willy Escala	51
	178		50		50
3. Michael Burns		3. Romy Gonzalez		3. Romy Gonzalez	
Willy Escala	178	 4. Michael Burns 	49	 4. Michael Burns 	49
5. Isaac Quinones	157	5. Raymond Gil	44	5. Isaac Quinones	42
	,				
-					
Games as sub					

Games as sub)
1. Kam Lane	
2. Tyler Paige	
3. Raymond Gil	
4. Tony Jenkins	
E Dylan Cloopan	

18 13 12 10 9

5. Dylan Cloonan



2018 Miami Hurricanes Baseball Pitching Leaders for Miami (FL) (as of May 20, 2018) (All games)



Hitting minimums - 25 Games 4 AB Pitching minimums - 1 Games 1.0 IP/Game

Earned run avg		Opposing bat avg		Won-loss pct	
1. Daniel Federman	2.25	1. Andrew Cabezas	.194	1. Andrew Cabezas	.600
2. Jeb Bargfeldt	3.20	2. Daniel Federman	.203	2. Evan McKendry	.538
3. Evan McKendry	3.52	3. Jeb Bargfeldt	.221	3. Jeb Bargfeldt	.500
 Andrew Cabezas 	4.12	 Evan McKendry 	.239	 Daniel Federman 	.333
		-			
14/100				Causa	
Wins	_	Losses		Saves	
 Evan McKendry 	7	1. Evan McKendry	6	1. Cooper Hammond	4
2. Andrew Cabezas	6	2. Andrew Cabezas	4	Frankie Bartow	4
3. Frankie Bartow	4	Jeb Bargfeldt	4	3. Andrew Cabezas	2
	4	Daniel Federman	4	S. Andrew Subseus	-
Jeb Bargfeldt					
5. 2 tied at	2	5. Michael Mediavilla	3		
Innings pitched		Batters struck out		Appearances	
1. Jeb Bargfeldt	95.2	1. Evan McKendry	114	1. Cooper Hammond	26
2. Evan McKendry	87.0	2. Andrew Cabezas	74	2. Daniel Federman	23
 Andrew Cabezas 	67.2	3. Jeb Bargfeldt	71	3. Jeremy Cook	22
4. Daniel Federman	60.0	4. Daniel Federman	54	4. Frankie Bartow	21
	0010	5. Michael Mediavilla	31	5. Andrew Cabezas	18
			51	5. AITULEW Cabezas	10
Games started		Games finished		Games in relief	
1. Jeb Bargfeldt	14	1. Frankie Bartow	10	1. Cooper Hammond	26
Evan McKendry	14	2. Cooper Hammond	9	2. Jeremy Cook	22
				5	
3. Andrew Cabezas	9	3. Jeremy Cook	7	3. Frankie Bartow	21
4. 3 tied at.	4	 Andrew Cabezas 	5	 Daniel Federman 	19
		5. 3 tied at	4	5. Michael Mediavilla	13
Wild pitches		Dollko		Lit bottoro	
Wild pitches		Balks		Hit batters	-
 Evan McKendry 	11	1. Greg Veliz	1	1. Andrew Cabezas	8
Andrew Cabezas	9	Jeb Bargfeldt	1	2. Jeremy Cook	7
3. Michael Mediavilla	5	Andrew Cabezas	1	Jeb Bargfeldt	7
	4	Andrew Gabezas		Even MeKendry	7
4. 3 tied at.	4			Evan McKendry	
				5. 2 tied at	3
Intentional BB allowed		Runners picked off		Batters SO out looking	
1. Frankie Bartow	2	1. Evan McKendry	4	1. Andrew Cabezas	28
2. Daniel Federman	1	Jeb Bargfeldt	4	2. Jeb Bargfeldt	24
Cooper Hammond	1	3. Greg Veliz	1	 Evan McKendry 	23
Andrew Cabezas	1	Daniel Federman	1	4. Daniel Federman	16
		Cooper Hammond	1	5. Jeremy Cook	11
			1	5. Jereiniy Cook	
Sac bunts allowed		Sac flies allowed		Hits allowed	
 Evan McKendry 	4	1. Daniel Federman	4	1. Daniel Federman	45
Andrew Cabezas	4	2. Jeremy Cook	3	2. Andrew Cabezas	47
3. Daniel Federman	3	3. Evan McKendry	2	3. Jeb Bargfeldt	77
Frankie Bartow	3	Andrew Cabezas	2	 Evan McKendry 	79
5. 4 tied at	2	Cooper Hammond	2		
		·			
Runs allowed		Earned runs allowed		Walks allowed	
	07		4 -		0.0
1. Daniel Federman	27	1. Daniel Federman	15	1. Daniel Federman	22
 Jeb Bargfeldt 	34	 Andrew Cabezas 	31	 Jeb Bargfeldt 	25
3. Andrew Cabezas	35	3. Evan McKendry	34	3. Evan McKendry	33
4. Evan McKendry	44	Jeb Bargfeldt	34	4. Andrew Cabezas	39
. Evan werendig	-1-1	Job Daigiolat	54		57
Doubles allowed		Triples allowed		Home runs allowed	
1. Daniel Federman	5	1. Andrew Cabezas	1	1. Andrew Cabezas	1
2. Andrew Cabezas		Daniel Federman	1	2. Evan McKendry	
	10				2
3. Jeb Bargfeldt	12	3. Jeb Bargfeldt	3	3. Daniel Federman	4
Evan McKendry	12	 Evan McKendry 	5	 Jeb Bargfeldt 	7
2		2		÷	



2. Isaac Quinones

2018 Miami Hurricanes Baseball Fielding Leaders for Miami (FL) (as of May 20, 2018) (All games)



Hitting minimums - 25 Games Pitching minimums - 1 Games 1.0 IP/Game

Fielding pct		Chances		Putouts	
 Danny Reyes 	1.000	1. Isaac Quinones	299	1. Isaac Quinones	277
2. Isaac Quinones	.997	2. Willy Escala	246	2. Alex Toral	226
3. Alex Toral	.988	3. Alex Toral	242	3. Raymond Gil	200
4. Hunter Tackett	.982	4. Raymond Gil	241	4. Michael Amditis	180
5. Michael Burns	.980	5. Freddy Zamora	204	5. Willy Escala	96
S. Michael Barris	.,	o. Houdy Zamora	201	o. Willy Estatu	,0
Assists		Errors		Fielding double plays	
1. Willy Escala	143	1. Freddy Zamora	17	1. Willy Escala	28
2. Freddy Zamora	116	2. Raymond Gil	8	2. Freddy Zamora	24
3. Romy Gonzalez	62	3. Evan McKendry	7	3. Raymond Gil	17
4. Raymond Gil	33	Willy Escala	7	4. Alex Toral	14
5. Isaac Quinones	21	5. 2 tied at	5	5. Romy Gonzalez	8
	21	5. 2 1100 01	0	S. Romy Conzulez	0
Stolen bases against		Caught stealing by		Steal attempts against	
1. Michael Amditis	14	1. Isaac Quinones	7	1. Isaac Quinones	20
2. Isaac Quinones	13	2. Jeb Bargfeldt	5	2. Michael Amditis	19
3. Evan McKendry	7	Michael Amditis	5	3. Evan McKendry	9
4. Greg Veliz	4	4. Cooper Hammond	3	4. Cooper Hammond	7
Cooper Hammond	4	Jeremy Cook	3	Jeb Bargfeldt	7
	4	Jerenny Cook	5	Jeb Daigreidt	/
Passed balls		Catchers interference			
1. Michael Amditis	8				
a lassa Outrassa	7				

8 7



2018 Miami Hurricanes Baseball Overall Statistics for Miami (FL) (as of May 20, 2018) (Notre Dame Series Sorted by Batting avg)



Record: 2-1 Home: 2-1 Away: 0-0 ACC: 2-1

Player	avg	qp-qs	ab	r	h	2b	3b	hr	rbi	tb	slg%	bb	hp	so c	gdp	ob%	sf	sh	sb-att	ро	а	e fld%
Hunter Tackett	.545	3-3	11	2	6	1	0	0	4	7	.636	2	0	3	0	.615	0	0	1-1	4	1	0 1.000
Willy Escala	.500	3-3	10	3	5	1	0	1	2	9	.900	2	0	1	1	.583	0	1	0-0	5	10	1.938
Isaac Quinones	.500	3-3	8	3	4	0	0	0	0	4	.500	2	2	2	0	.667	0	0	0-0	31	3	0 1.000
Tony Jenkins	.300	3-3	10	2	3	1	0	0	3	4	.400	5	0	3	0	.533	0	0	1-2	3	0	0 1.000
Raymond Gil	.250	3-0	4	1	1	1	0	0	1	2	.500	0	0	2	0	.250	0	0	0-0	1	2	1.750
Michael Burns	.133	3-3	15	2	2	1	0	0	1	3	.200	0	0	0	1	.133	0	0	2-2	5	0	1 .833
Romy Gonzalez	.111	3-3	9	3	1	0	0	0	1	1	.111	1	1	3	0	.273	0	1	0-0	0	0	0.000
Freddy Zamora	.000	3-3	12	0	0	0	0	0	1	0	.000	1	1	2	1	.143	0	0	2-2	7	9	0 1.000
Michael Perez	.000	3-3	7	0	0	0	0	0	0	0	.000	3	0	4	0	.300	0	0	0-0	0	2	2 .500
	1																					
Dylan Cloonan	.500	2-0	2	1	1	1	0	0	1	2	1.000	0	0	0	0	.500	0	0	0-0	0	0	0.000
Connor Allen	.000	1-1	4	0	0	0	0	0	0	0	.000	0	0	4	0	.000	0	0	0-0	8	0	0 1.000
Alex Toral	.000	2-2	4	0	0	0	0	0	1	0	.000	3	0	3	0	.375	1	0	0-0	18	0	0 1.000
Joe Sparber	.000	1-0	0	0	0	0	0	0	0	0	.000	0	0	0	0	.000	0	0	0-0	1	0	0 1.000
Kam Lane	.000	1-0	0	0	0	0	0	0	0	0	.000	0	0	0	0	.000	0	0	0-0	0	0	0.000
Tyler Paige	.000	1-0	0	0	0	0	0	0	0	0	.000	0	0	0	0	.000	0	0	0-0	1	0	0 1.000
Totals	.240	3	96	17	23	6	0	1	15	32	.333	19	4	27	3	.383	1	2	6-7	84	37	5.960
Opponents	.188	3	101	9	19	6	0	1	7	28	.277	9	3	35	2	.272	1	1	3-3	78	22	4 .962

LOB - Team (27), Opp (22). DPs turned - Team (3), Opp (3).

(Notre Dame Series Sorted by Earned run avg)

Player	era	w-I	app g	s	cg	sho	sv	ip	h	r	er	bb	so	2b	3b	hr l	o∕avg	wp	hp	bk s	sfa s	sha
Jeb Bargfeldt	0.00	1-0	1	1	0	0/1	0	7.2	5	0	0	2	5	2	0	0	.192	0	1	0	0	0
Evan McKendry	0.00	1-0	1	1	0	0/1	0	6.0	2	0	0	2	12	1	0	0	.095	1	0	0	0	0
Frankie Bartow	0.00	0-0	1 (C	0	0/1	1	3.0	4	0	0	1	2	0	0	0	.333	0	0	0	0	0
Greg Veliz	4.50	0-0	1	1	0	0/0	0	4.0	3	4	2	1	8	0	0	1	.200	0	1	0	1	0
Andrew Cabezas	7.36	0-1	1 (C	0	0/0	0	3.2	1	4	3	2	4	1	0	0	.091	1	1	0	0	1
Daniel Federman	0.00	0-0	1 (C	0	0/0	0	2.0	2	0	0	1	3	1	0	0	.250	0	0	0	0	0
Cooper Hammond	0.00	0-0	2 (C	0	0/1	1	1.1	2	1	0	0	1	1	0	0	.286	0	0	0	0	0
Michael Mediavilla	0.00	0-0	1 ()	0	0/0	0	0.1	0	0	0	0	0	0	0	0	.000	0	0	0	0	0
Totals	1.61	2-1	3	3	0	2/2	2	28.0	19	9	5	9	35	6	0	1	.188	2	3	0	1	1
Opponents	4.50	1-2	3	3	0	0/0	0	26.0	23	17	13	19	27	6	0	1	.240	3	4	0	1	2

PB - Team (0), Opp (1).



2018 Miami Hurricanes Baseball Overall Statistics for Miami (FL) (as of May 20, 2018) (Clemson Series Sorted by Batting avg)



Record: 2-1 Home: 0-0 Away: 2-1 ACC: 2-1

Player	avg	ap-as	ab	r	h	2b	3b	hr	rbi	tb	slg%	bb	hp	so c	gdp	ob%	sf	sh	sb-att	ро	а	e fld%
Freddy Zamora	.400	3-3	15	2	6	1	0	0	4	7	.467	2	0	0	0	.471	0	0	2-2	4	4	1.889
Alex Toral	.400	3-2	10	1	4	1	0	0	1	5	.500	1	1	2	0	.500	0	0	0-0	22	1	0 1.000
Romy Gonzalez	.385	3-3	13	4	5	1	0	1	4	9	.692	1	0	1	1	.400	1	0	0-0	6	7	1.929
Isaac Quinones	.357	3-3	14	3	5	1	0	0	2	6	.429	1	0	4	1	.400	0	0	0-0	21	1	0 1.000
Willy Escala	.333	3-3	15	3	5	0	0	0	0	5	.333	2	0	2	0	.412	0	0	0-1	9	8	0 1.000
Michael Amditis	.333	3-2	9	1	3	1	0	0	1	4	.444	0	0	1	0	.333	0	0	0-0	5	0	0 1.000
Michael Burns	.214	3-3	14	2	3	1	0	0	3	4	.286	1	0	2	0	.267	0	0	1-1	5	1	0 1.000
Gabe Rivera	.182	3-3	11	2	2	1	0	0	2	3	.273	3	1	4	0	.375	1	0	0-0	3	0	1.750
Hunter Tackett	.167	3-3	12	2	2	1	0	0	4	3	.250	1	0	4	0	.214	1	0	0-0	7	0	0 1.000
	1		1								1											
Danny Reyes	.000	1-1	3	0	0	0	0	0	0	0	.000	0	0	0	0	.000	0	0	0-0	0	0	0.000
Michael Perez	.000	1-0	2	0	0	0	0	0	0	0	.000	0	0	2	0	.000	0	0	0-0	0	0	0.000
Tyler Paige	.000	1-1	2	0	0	0	0	0	0	0	.000	0	0	0	0	.000	0	0	0-0	2	3	0 1.000
Raymond Gil	.000	1-0	0	0	0	0	0	0	0	0	.000	0	0	0	0	.000	0	0	0-0	1	1	0 1.000
Kam Lane	.000	1-0	0	1	0	0	0	0	0	0	.000	0	0	0	0	.000	0	0	0-0	0	0	0.000
Totals	.292	3	120	21	35	8	0	1	21	46	.383	12	2	22	2	.358	3	0	3-4	87	29	5.959
Opponents	.222	3	108	20	24	3	0	4	19	39	.361	15	5	26	2	.344	0	1	0-0	90	33	4 .969

LOB - Team (26), Opp (22). DPs turned - Team (4), Opp (2).

(Clemson Series Sorted by Earned run avg)

Player	era	w-I	app g	s c	g sho	sv	ip	h	r	er	bb	so	2b	3b	hr I	o∕avg	wp	hp	bk s	sfa s	sha
Frankie Bartow	0.00	1-0	1 ()	D/O	0	4.0	1	0	0	1	5	0	0	0	.083	0	0	0	0	0
Evan McKendry	1.00	1-0	1 '		1 0/0	0	9.0	6	1	1	2	5	2	0	0	.188	0	1	0	0	0
Jeb Bargfeldt	9.00	0-0	1 '		D/0	0	6.0	6	6	6	5	2	0	0	2	.250	0	1	0	0	0
Andrew Cabezas	11.12	0-1	1 .		D/O	0	5.2	6	8	7	3	9	1	0	1	.250	1	3	0	0	0
Daniel Federman	0.00	0-0	1 ()	D/O	0	2.1	2	0	0	1	2	0	0	0	.250	0	0	0	0	0
Dylan Cloonan	0.00	0-0	1 ()	0/0	0	0.1	1	3	0	2	1	0	0	0	.500	0	0	0	0	0
Daniel Epstein	0.00	0-0	1 ()	D/O	0	0.1	1	0	0	0	0	0	0	0	.500	0	0	0	0	0
Michael Mediavilla	13.50	0-0	1 ()	0/0	0	1.1	1	2	2	1	2	0	0	1	.250	1	0	0	0	1
Totals	4.97	2-1	3	3	1 0/0	0	29.0	24	20	16	15	26	3	0	4	.222	2	5	0	0	1
Opponents	4.80	1-2	3	3	0 0/0	0	30.0	35	21	16	12	22	8	0	1	.292	3	2	0	3	0

2018 Miami Hurricanes Baseball Team Game-by-Game for Miami (FL) (as of May 20, 2018) Batting (All games)

Data	Oppopopt	ab	r	h	rhi	Эh	2h	hr	th	hh	ihh	ch	66	hhn i	c.a.c	cf	adn	k	no	2	0	loh	0.10
Date Feb 16	Opponent RUTGERS	<u>ab</u> 27	7	<u>h</u> 6	rbi 7	2b 1	<u>3b</u> 0	<u>hr</u>	<u>tb</u> 10	<u>bb</u> 6	<u>ibb</u> 0	<u>sb</u>	<u>CS</u>	hbp :	<u>sac</u> 0	<u>st</u> 2	_gdp 0	<u> </u>	<u>po</u> 27	<u>a</u> 9	<u>е</u> 1	<u>lob</u> 5	<u>avg</u> .222
							-	1		-	-	1	1	1	-	-	-					-	
Feb 17	RUTGERS	33	8	10	8	4	0	1	17	5	0	2	1	2	0	0	0	8	27	10	0	8	.267
Feb 18	RUTGERS	36	5	11	3	2	0	0	13	2	0	2	2	0	0	1	0	11	27	10	3	7	.281
Feb 21	MIZZOU	32	0	6	0	0	1	0	8	1	0	0	0	1	0	0	0	15	27	12	1	7	.258
Feb 23	FLORIDA	38	3	9	3	2	0	1	14	1	0	0	0	0	0	0	0	7	27	6	1	9	.253
Feb 24	FLORIDA	31	2	5	2	0	0	0	5	3	0	0	0	2	0	0	1	9	27	6	3	7	.239
Feb 25	FLORIDA	30	2	7	2	2	0	0	9	1	0	2	1	1	0	0	0	11	27	7	1	6	.238
Feb 28	at FAU	33	4	7	4	1	0	1	11	6	0	2	0	4	0	1	0	10	24	8	1	13	.235
Mar 02	MAINE	32	1	4	1	1	0	1	8	5	0	0	0	0	0	0	0	14	27	10	3	9	.223
Mar 03	MAINE	49	7	15	6	4	1	0	21	13	1	2	2	4	3	1	1	19	45	18	2	21	.235
Mar 04	MAINE	32	7	10	7	1	1	Ő	13		0	5	1	4	1	0	0	8	27	.0	1	14	.241
Mar 07	at FIU	31	3	5	2	3	Ó	Ő	8	5	Ő	2	1	Ó	Ó	Ő	Ő	14	24	8	Ó	6	.235
*Mar 09	NOTRE DAME	30	3	6	2	3	0	0	9	7	0	1	0	3	0	0	0	11	27	12	1	13	.233
*Mar 10	NOTRE DAME	32	9	11	8	2	0	1	16	5	0	1	1	0	1	0	2	4	27	14	1	5	.233
								-		5		1			1	-							.240
*Mar 10	NOTRE DAME	34	5	6	5	1	0	0	7		0	4	0	1		1	1	12	30	11	3	9	
Mar 14	at UCF	32	4	7	4	1	1	0	10	4	0	1	1	0	0	0	1	10	27	11	2	5	.235
*Mar 16	at Duke	37	3	10	2	0	1	0	12	0	0	5	1	0	0	0	1	9	24	10	0	7	.237
*Mar 17	at Duke	30	1	6	1	0	0	0	6	3	0	0	1	0	0	0	2	10	24	9	2	5	.235
*Mar 18	at Duke	39	8	15	8	5	0	0	20	4	0	0	1	1	1	0	1	10	27	7	1	10	.245
Mar 21	FAU	34	9	10	9	1	0	1	14	4	0	0	1	0	1	1	0	10	27	12	5	4	.247
*Mar 23	VIRGINIA	39	3	14	3	1	0	0	15	3	0	0	1	0	2	0	3	10	33	9	1	11	.253
*Mar 24	VIRGINIA	30	1	10	1	1	1	0	13	1	0	1	1	0	0	0	0	11	27	9	1	6	.256
*Mar 25	VIRGINIA	33	8	9	7	2	2	0	15	4	0	0	1	2	1	0	0	5	27	12	0	8	.257
Mar 28	at Florida Gulf Coast	27	Õ	3	Ó	0	0	Ő	3	2	Ő	1	0	1	1	Ő	1	12	24	5	1	4	.252
*Mar 30	at Georgia Tech	33	1	7	1	Ő	Ő	ŏ	7	1	ŏ	ò	Ő	1	Ö	Ő	1	12	24	12	Ö	7	.251
*Mar 31	at Georgia Tech	33	4	6	4	2	0	1	11	3	0	0	0	0	0	0	0	14	24	12	1	5	.248
	at Georgia Tech	31	1	6	4	0	0	1	9	2	0	0	0	0	1	0	1	9	24	6	2	6	.240
*Apr 01	FAU		•		•		1		15	2	0			-		0	0	-	24		2	9	.240
Apr 04		39	4	13	4	0	1	0				2	0	0	0	-		6		14		-	
*Apr 06	NORTH CAROLINA	43	4	9	3	2		0	13	5	1	2	2	1	1	0	0	17	36	13	1	10	.248
*Apr 07	NORTH CAROLINA	36	6	10	5	0	0	2	16	3	0	1	0	0	0	0	1	14	27	11	1	6	.249
*Apr 08	NORTH CAROLINA	21	7	7	6	3	1	0	12	5	0	1	0	2	0	1	1	5	15	8	0	7	.251
Apr 11	UCF	28	0	2	0	0	0	0	2	6	0	1	0	2	0	0	0	14	27	14	1	9	.246
*Apr 13	at Clemson	52	12	19	12	2	0	1	24	3	0	2	0	0	0	2	1	12	36	13	2	9	.252
*Apr 14	at Clemson	35	6	8	6	4	0	0	12	4	0	0	0	2	0	1	0	2	27	12	2	9	.251
*Apr 14	at Clemson	33	3	8	3	2	0	0	10	5	0	1	1	0	0	0	1	8	24	4	1	8	.251
Apr 18	FLORIDA GULF COAST	29	8	8	6	2	1	0	12	6	0	1	2	2	1	1	0	4	27	9	0	7	.251
*Apr 20	PITTSBURGH	28	1	3	0	0	0	0	3	2	0	2	2	3	2	0	0	4	27	8	0	7	.248
*Apr 21	PITTSBURGH	33	0	7	Ō	1	0	Ō	8	4	Ō	1	0	Ō	0	Ō	1	8	27	4	2	10	.247
*Apr 21	PITTSBURGH	30	3	6	2	0	Õ	1	9	1	Õ	1	1	Õ	Õ	Õ	0	9	27	9	1	4	.246
Apr 25	FIU	35	6	7	6	4	0	2	17	5	Ő	3	0	1	Ő	Ő	Ő	16	27	6	3	8	.245
*Apr 27	at Florida State	30	0	5	0	1	0	0	6	4	Ő	1	1	1	1	0	Ő	15	24	3	0	9	.243
	at Florida State	33	1	7	1	2	0	1	12	1	0	0	0	1	0	0	1	10	24	9	4	7	.243
*Apr 28			-	-			-	-			•	-	-		-	-	-						
*Apr 29	at Florida State	36	11	13	9	2	0	1	18	9	1	2	1	2	1	1	0	7	27	13	0	11	.245
May 04	BETHUNE-COOKMAN	31	4	8	3	1	0	0	9	3	0	1	0	0	0	1	0	7	27	12	0	7	.246
May 05	BETHUNE-COOKMAN	36	8	11	8	3	0	2	20	7	0	1	0	0	0	0	0	11	27	10	3	11	.247
May 06	BETHUNE-COOKMAN	39	12	13	12	3	0	0	16	9	0	3	0	1	0	0	1	5	27	16	4	11	.249
May 09	FLORIDA GULF COAST	30	7	10	7	1	1	0	13	5	0	2	0	2	1	0	2	8	27	11	1	7	.251
*May 11	at Virginia Tech	42	5	11	5	1	0	0	12	8	0	1	1	1	0	1	1	14	36	16	1	11	.251
*May 12	at Virginia Tech	44	16	19	16	4	0	2	29	6	0	2	1	3	0	1	0	9	27	12	1	11	.256
*May 13	at Virginia Tech	42	12	14	12	1	1	0	17	10	2	4	0	1	1	1	0	12	30	11	1	13	.258
*May 17	BOSTON COLLEGE	28	3	5	2	1	0	1	9	6	0	5	Ō	1	1	0	0	9	27	6	1	9	.256
*May 18	BOSTON COLLEGE	27	4	7	4	2	Ő	1	12	2	Ő	Ő	Ő	0	1	Ő	2	6	27	14	6	2	.257
Totals		1758	252	451	233	82	14	23	630	226	5	72	30	54	23	17	28	516	1416	522	77	429	.257
						52	• •	-0			0			5.		• •		010				/	

2018 Miami Hurricanes Baseball Team Game-by-Game for Miami (FL) (as of May 20, 2018) Pitching (All games)

Date	Opponent	qi	h	r	er	bb	SO	2b	3b	hr	wp	bk	hbp	dp	ibb	score	w-l	sv	era
Feb 16	RUTGERS	9.0	6	1	1	4	9	0	0	0	0	0	0	<u>up</u> 1	0	7-1	1-0	0	1.00
Feb 17	RUTGERS	9.0	8	5	5	9	11	2	Ő	Ő	3	Ő	1	0	Ő	8-5	2-0	1	3.00
Feb 18	RUTGERS	9.0	6	7	4	5	11	1	1	ŏ	1	Ő	Ö	Ő	Ő	5-7	2-1	1	3.33
Feb 21	MIZZOU	9.0	9	9	6	9	9	2	0	0	1	0	1	1	0	0-9	2-2	1	4.00
Feb 23	FLORIDA	9.0	11	7	6	3	4	2	Ő	2	0	Ő	Ö	1	Ő	3-7	2-3	1	4.40
Feb 24	FLORIDA	9.0	7	8	3	6	7	1	1	0	1	0	2	0	0	2-8	2-4	1	4.17
Feb 25	FLORIDA	9.0	3	0	0	5	13	1	Ö	Ő	1	Ő	0	Ő	Ő	2-0	3-4	2	3.57
Feb 28	at FAU	8.0	8	5	5	4	9	2	0	0	1	0	1	1	0	4-5	3-4	2	3.80
Mar 02	MAINE	9.0	9	6	4	4	4	0	0	0	0	0	1	1	0	1-6	3-6	2	3.83
Mar 02	MAINE	15.0	13	6	5	11	16	1	0	0	3	1	0	1	0	7-6	4-6	2	3.69
Mar 03	MAINE	9.0	8	1	1	4	12	1	1	0	0	0	2	0	0	7-0	5-6	2	3.46
Mar 04	at FIU	8.0	8	5	5	2	10	2	0	2	0	0	0	0	0	3-5	5-7	2	3.62
*Mar 09	NOTRE DAME	9.0	5	0	0	2	6	2	0	0	0	0	1	2	0	3-0	6-7	3	3.35
*Mar 10	NOTRE DAME	9.0	6	0	0	3	14	1	0	0	1	0	0	1	0	9-0	7-7	4	3.12
*Mar 10	NOTRE DAME	10.0	8	9	5	4	15	3	0	1	1	0	2	0	0	5-9	7-8	4	3.21
Mar 14	at UCF	9.0	5	3	1	3	10	0	0	1	0	0	0	0	1	4-3	8-8	5	3.08
*Mar 16	at Duke	8.0	6	4	4	2	6	3	0	0	0	0	1	0	0	3-4	8-9	5	3.15
*Mar 17	at Duke	8.0	8	4	4	1	7	1	0	2	0	0	0	0	0	1-4	8-10	5	3.22
*Mar 18	at Duke	9.0	7	2	2	2	8	1	0	1	0	0	0	1	0	8-2	9-10	5	3.16
Mar 21	FAU	9.0	13	11	4	2	8	1	0	2	1	0	1	1	0	9-11	9-11	5	3.20
*Mar 23	VIRGINIA	11.0	6	2	2	3	6	1	0	0	1	1	1	0	0	3-2	10-11	5	3.11
*Mar 24	VIRGINIA	9.0	3	0	0	3	13	0	0	0	1	0	2	0	0	1-0	11-11	6	2.97
*Mar 25	VIRGINIA	9.0	6	1	1	3	10	0	0	0	0	0	4	2	0	8-1	12-11	7	2.87
Mar 28	at Florida Gulf Coast	9.0 8.0	4	1	0	0	7	0	0	0	0	0	0	0	0	0-1	12-11	7	2.78
*Mar 30	at Georgia Tech	8.0	15	6	6	2	5	3	1	1	0	0	2	2	0	1-6	12-12	7	2.78
*Mar 31	at Georgia Tech	8.0	14	13	12	6	7	0	0	1	5	0	1	2	0	4-13	12-13	7	3.28
*Apr 01	at Georgia Tech	8.0	9	4	4	3	11	3	0	0	2	0	0	0	0	1-4	12-14	7	3.20
Apr 04	FAU	9.0	12	7	7	2	9	3	0	2	1	0	0	2	0	4-7	12-15	7	3.45
*Apr 04	NORTH CAROLINA	12.0	12	8	7	6	9	2	1	2	1	0	2	0	0	4-7	12-10	7	3.45
*Apr 07	NORTH CAROLINA	9.0	11	9	9	5	10	3	1	0	4	0	1	1	0	6-9	12-17	7	3.71
*Apr 08	NORTH CAROLINA	5.0	6	5	5	4	4	3	0	0	4	1	0	1	0	7-5	13-18	7	3.81
Apr 08 Apr 11	UCF	9.0	12	4	4	6	3	1	0	0	1	0	0	1	1	0-4	13-18	7	3.81
*Apr 13	at Clemson	12.0	12	11	4	9	10	0	0	3	1	0	1	1	0	12-11	14-19	7	3.90
*Apr 14	at Clemson	9.0	6	1	1	2	5	2	0	0	0	0	1	3	0	6-1	15-19	7	3.82
*Apr 14	at Clemson	9.0 8.0	8	8	7	4	11	2	0	1	1	0	3	0	0	3-8	15-19	7	3.92
Apr 14	FLORIDA GULF COAST	9.0	3	1	1	1	10	1	1	0	0	0	1	0	0	8-1	16-20	7	3.84
*Apr 20	PITTSBURGH	9.0	6	2	2	0	9	0	1	1	0	0	2	1	0	1-2	16-20	7	3.79
*Apr 21	PITTSBURGH	9.0	6	2	2	2	10	0	0	0	1	0	2	0	0	0-3	16-21	7	3.77
*Apr 21	PITTSBURGH	9.0	3	0	0	2	11	0	0	0	1	0	2	2	0	3-0	17-22	7	3.67
Apr 25	FIU	9.0	16	14	9	3	9	3	1	3	2	0	1	0	0	6-14	17-22	7	3.80
*Apr 25	at Florida State	9.0 8.0	3	2	2	3	9	1	0	1	2	0	0	0	0	0-14	17-23	7	3.80
*Apr 28	at Florida State	8.0	9	10	4	5	14	3	0	1	2	0	1	0	0	1-10	17-24	7	3.77
*Apr 29	at Florida State	9.0	8	5	4	9	4	1	0	0	2	0	0	3	0	11-10	18-25	7	3.81
May 04	BETHUNE-COOKMAN	9.0 9.0	0 8	2	2	9	10	0	1	0	3 1	0	0	0	0	4-2	19-25	8	3.77
,	BETHUNE-COOKMAN BETHUNE-COOKMAN	9.0 9.0	0 11	2		4	9	0	3	0		0	1	1	0	4-2 8-7	20-25	0 8	3.82
May 05		9.0 9.0	15	11	6		5	1	2	1	2 0	0	0	1	2	12-11	20-25	о 8	3.02
May 06	BETHUNE-COOKMAN FLORIDA GULF COAST	9.0 9.0	3	1	9	6	с 8	0	2	0	1	0	0	1	2	7-1	21-25	0 8	3.85
May 09				•		6	0 9	1	0	1	-	0	0	1	0	5-4		9	
*May 11 *May 12	at Virginia Tech	12.0 9.0	9 9	4	4	5 2	9	1	0	1	0	0	0	1	0	5-4 16-4	23-25	9	3.83
*May 12 *May 12	at Virginia Tech	9.0	14	4	6	2	5	4	0	2	1	0	1	0	1	10-4	24-25 25-25	9	3.81 3.85
*May 13 *May 17	at Virginia Tech	9.0	2	8 0	0	0	5 7	4	0	2	0	0	1	0	0			9	
*May 17 *May 18	BOSTON COLLEGE BOSTON COLLEGE	9.0 9.0	10	3	0	4	11	1	0	0	0	0	0	2	0	3-0 4-3	26-25 27-25	10	3.77 3.70
Totals	DUSTON COLLEGE	472.0	423	250	194	203	457	66	15	30	47	3	41	39	5	4-3 252-250	27-25	10	3.70
IUIDIS		472.0	423	200	174	203	407	00	10	50	47	J	41	J7	0	202-200	21-20	10	5.70



2018 Miami Hurricanes Baseball Overall Statistics for Miami (FL) (as of May 20, 2018) (2017 ACC Baseball Championship Sorted by Batting avg)



Record: 2-1 Home: 0-0 Away: 0-0 Neutral: 2-1 ACC: 0-0

Player	avg g	gp-gs	ab	r	h	2b	3b	hr	rbi	tb	slg%	bb	hp	so g	gdp	ob%	sf	sh	sb-att	ро	а	e fld%
Johnny Ruiz	.385	3-3	13	4	5	2	0	0	3	7	.538	3	0	5	0	.500	0	0	0-0	1	6	0 1.000
Edgar Michelangeli	.364	3-3	11	2	4	0	0	1	1	7	.636	3	0	2	0	.500	0	0	0-0	3	5	2.800
Carl Chester	.333	3-3	12	3	4	0	1	0	0	6	.500	2	1	1	0	.467	0	1	0-0	7	0	0 1.000
Christopher Barr	.300	3-3	10	0	3	0	0	0	1	3	.300	3	1	2	0	.500	0	0	0-0	22	3	0 1.000
Romy Gonzalez	.286	3-3	14	1	4	1	0	0	2	5	.357	1	0	3	1	.333	0	0	0-1	9	7	1.941
Michael Burns	.286	3-3	14	4	4	0	1	1	2	9	.643	0	1	1	0	.333	0	0	0-1	8	0	0 1.000
Joe Gomez	.231	3-3	13	0	3	0	0	0	1	3	.231	0	0	6	0	.231	0	1	0-0	32	1	0 1.000
Hunter Tackett	.154	3-3	13	1	2	0	0	1	4	5	.385	0	0	4	1	.154	0	0	0-0	0	0	0.000
James Davison	.100	3-3	10	0	1	0	0	0	0	1	.100	1	0	2	0	.182	0	1	0-0	6	0	0 1.000
											1					1						
Randy Batista	.000	1-0	1	0	0	0	0	0	0	0	.000	1	0	1	0	.500	0	0	0-0	0	0	0.000
Nico Baldor	.000	1-0	1	0	0	0	0	0	0	0	.000	0	0	1	0	.000	0	0	0-0	1	0	0 1.000
Barry Buchowski	.000	1-0	1	0	0	0	0	0	0	0	.000	0	0	1	0	.000	0	0	0-0	0	0	0.000
Totals	.265	3	113	15	30	3	2	3	14	46	.407	14	3	29	2	.362	0	3	0-2	90	27	3.975
Opponents	.248	3	117	19	29	4	1	3	18	44	.376	24	2	32	1	.382	1	1	3-3	91	30	0 1.000

LOB - Team (27), Opp (36). DPs turned - Team (1), Opp (3).

(2017 ACC Baseball Championship Sorted by Earned run avg)

Player	era	w-I	app g	s	cg	sho	sv	ip	h	r	er	bb	so	2b	3b	hr I	o∕avg	wp	hp	bk s	sfa s	sha
Andrew Cabezas	0.00	1-0	2	0	0	0/0	1	7.1	2	0	0	4	11	0	0	0	.087	0	0	0	0	0
Frankie Bartow	0.00	0-0	2	0	0	0/0	0	3.0	6	4	0	1	2	1	1	0	.375	0	0	0	0	0
Jeb Bargfeldt	3.60	0-0	1	1	0	0/0	0	5.0	6	2	2	1	2	0	0	2	.286	0	1	0	0	0
Jesse Lepore	9.00	0-1	1	1	0	0/0	0	3.0	3	4	3	2	3	0	0	1	.250	0	0	0	0	0
Evan McKendry	13.50	0-0	2	1	0	0/0	0	5.1	9	8	8	5	7	2	0	0	.375	2	0	1	0	1
Gregory Veliz	0.00	1-0	1 (0	0	0/0	0	2.1	0	0	0	7	4	0	0	0	.000	0	0	0	0	0
Michael Mediavilla	0.00	0-0	1 (0	0	0/0	0	1.2	1	0	0	3	2	0	0	0	.200	2	1	0	1	0
Cooper Hammond	0.00	0-0	2	0	0	0/0	0	1.1	1	0	0	0	1	0	0	0	.167	0	0	0	0	0
Ryan Guerra	9.00	0-0	1 (0	0	0/0	0	1.0	1	1	1	1	0	1	0	0	.333	0	0	0	0	0
Totals	4.20	2-1	3	3	0	0/0	1	30.0	29	19	14	24	32	4	1	3	.248	4	2	1	1	1
Opponents	4.45	1-2	3	3	0	0/0	0	30.1	30	15	15	14	29	3	2	3	.265	2	3	0	0	3

PB - Team (0), Opp (1). Pickoffs - Team (1), Lepore, J. 1.