

2014 MIAMI BASEBALL GAME NOTES

Miami Athletic Communications • 5821 San Amaro Drive • Coral Gables, FL 33146 HurricaneSports.com • Facebook: Facebook.com/TheUBaseball • Twitter: @CanesBaseball • Instagram: @TheUBaseball

Home to Four National Championships (1982, 1985, 1999, 2001) and 41 Consecutive NCAA Postseason Appearances

SERIES INFORMATION

Dates: Saturday, April 19 - Monday, April 21, 2014 Game Times: 7:00 p.m. | 7:00 p.m. | 7:00 p.m. Site: Coral Gables, Fla. / Alex Rodriguez Park (4,999)

- TV: ESPN3 (Saturday, Sunday) | ESPNU (Monday)
- ESPN3 Talent: Kevin Corke (pbp), Chris Ashby (color)
- ESPNU Talent: Dari Nowkhah (pbp), Danny Kannell (color)

Flagship Radio: 560 WQAM (all three) | WQAM.com • Talent: Joe Zagacki, Mike Levine

Student Radio: WVUM 90.5 FM | WVUM.org • Talent: Chris Wittyngham, AJ Ricketts, Chip Brierre

Live Stats: HurricaneSports.com Twitter Updates: @CanesBaseball / @HurricaneSports Postgame Recap: HurricaneSports.com

Series: Miami leads, 14-5 Miami: Miami leads, 10-4 South Bend: Miami leads, 4-1 Neutral Site: N/A First Meeting: March 30, 1970 — Miami won, 7-3 Last Meeting: May 12, 1999 — Miami lost, 0-1 Streak: Notre Dame, one win

#11 MIAMI

26-12, 14-4 ACC

2013: Last Game:	37-25, 14-16 ACC (fifth, Coastal) April 16, 2014 (Coral Gables, Fla.) 2-1 win, FAU
Head Coach:	Jim Morris (Elon, 1973)
DI Career:	1,417-624-4 (33rd season)
at UM: vs ND:	913-357-3 (21st season) 6-2-0
V5 ND.	0-2-0

Saturday: JR LHP Chris Diaz (6-0, 2.52 ERA) Sunday: R-SO LHP Andrew Suarez (4-1, 2.66 ERA) Monday: R-JR LHP Bryan Radziewski (3-2, 3.69 ERA)

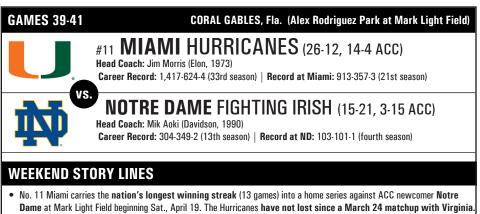
NOTRE DA	ME	15-21, 3-15 ACC				
2013: Last Game:	34-24, 10-1 April 16, 20 4-3 win, Tol	14 (Toledo, Ohio)				
Head Coach: Career: at ND:	304-349-2 (Mik Aoki (Davidson, 1990) 304-349-2 (13th season) 103-101-1 (fourth season)				
Twitter:	@NDBaseba	II				
Sunday: SO L	HP Michael He	erald (3·2, 2.31 ERA) arne (2·4, 2.26 ERA) ighton (1·2, 5.11 ERA)				

ATHLETICS COMMUNICATIONS

Camron Ghorbi



Assistant Communications Director



- Miami leads the all-time series over the Fighting Irish by a **14-5 record**, but has not played Notre Dame since 1999. Miami is ranked in the top **25** in every major college baseball poll. The Hurricanes check in at No. 11 in *Collegiate*
- Baseball Newspaper's rankings, No. 15 in Baseball America, No. 17 in the USA Today Coaches Poll, and No. 20 by NCBWA, For the first time since joining the conference in 2004, the Hurricanes have swept three straight three game ACC
- The Hurricanes have not lost a came started by unior lefthander Chris Diaz dating back to May 24, 2013 a stretch of
- International of the started by plants for the 2014 season. Diaz dating back to may 24, 2013 a stretch of nine consecutive starts, including his first eight of the 2014 season. Diaz is 6-0 with a 2.52 ERA this spring.
 Bolstered by their current winning streak, Miami is up to No. 17 in the latest *WarrenNolan.com* RPI projections (April
- Boistered by their current winning streak, what is up to No. 17 in the latest *warrennotan.com* Arr projections (April 18). Miami has eight wins against teams in the top 50 RPI, and its strength of schedule is rated No. 18 by Warren Nolan.
 Head coach Jim Morris won his 900th game as Hurricanes skipper in the team's series opening victory over No. 3 Virginia
- Head coach Jim Morris won his south game as Hurricanes skipper in the team's series-opening victory over vio. 3 Virgin (March 22). He also won his 1,400th game as Division I coach during Miami's sweep of Boston College (March 8).


PROJECTED STARTERS



Game 1: Chris Diaz

6-0, 2.52 ERA





Game 2: Andrew Suarez 4-1, 2.66 ERA

<u>Game 3: Bryan Radziewski</u> 3-2, 3.69 ERA

P0 1	POTENTIAL STARTING LINEUP										
Pos.	#	Player	AVG	AB	R	H	2B	3B	HR	RBI	SB-SBA
С	40	Garrett Kennedy	.202	89	12	18	3	0	2	12	1-1
1B	27	Brad Fieger	.222	135	13	30	8	0	1	24	0-1
2B	7	Alex Hernandez	.234	124	17	29	6	0	0	17	3-5
3B	4	Johnny Ruiz	.247	73	17	18	5	0	0	10	2-4
SS	51	Brandon Lopez	.222	99	11	22	2	1	0	17	3-6
LF	9	Tyler Palmer	.263	137	27	36	8	1	2	21	13-16
CF	36	Dale Carey	.302	149	36	45	12	1	5	14	10-16
RF	13	Willie Abreu	.308	130	23	40	5	1	1	20	3-4
DH	0	Zack Collins	.250	116	17	29	9	1	6	29	0-0







2014 SCHEDULE (26-12, 14-4 ACC)

2014		LL (20°12, 14°4 AGG)	
DATE	DAY	OPPONENT	TIME (ET)
Feb. 14	Friday	MAINE (W, 6-1)	7:00 p.m.
Feb. 15	Saturday	MAINE (L, 1-3)	7:00 p.m.
Feb. 16	Sunday	MAINE (W, 11-2)	12:00 p.m.
Feb. 19	Wednesday	FLORIDA ATLANTIC (L, 2-5)	6:00 p.m.
Feb. 21	Friday	FLORIDA (W, 6-4)	7:00 p.m.
Feb. 22	Saturday	FLORIDA (W, 5-2)	7:00 p.m.
Feb. 23	Sunday	FLORIDA (L, 4-6)	1:00 p.m.
Feb. 26	Wednesday	at Miami Marlins (<i>exhibition</i>) (L, 2-5)	1:05 p.m.
Feb. 28	Friday	at Florida State (W, 3-1)	4:00 p.m.
March 1	Saturday	at Florida State (L, 2-10)	2:00 p.m.
March 2	Sunday	at Florida State (L, 6-13)	1:00 p.m.
March 4	Tuesday	VILLANOVA (W, 17-0)	6:00 p.m.
March 5	Wednesday	VILLANOVA (W, 7-2)	6:00 p.m.
March 7	Friday	BOSTON COLLEGE* (W, 6-2)	7:00 p.m.
March 8	Saturday	BOSTON COLLEGE* (W, 5-2)	7:00 p.m.
March 9	Sunday	BOSTON COLLEGE* (W, 4-3)	1:00 p.m.
March 11	Tuesday	BETHUNE-COOKMAN (L, 3-7)	6:00 p.m.
March 12	Wednesday	at Stetson (L, 3-7)	6:00 p.m.
March 14	Friday	at Georgia Tech* (W, 10-8)	7:00 p.m.
March 15*	Saturday	at Georgia Tech* (L, 7-13)	3:00 p.m.
March 15*	Saturday	at Georgia Tech* (L, 2-3) (<i>10 inn.</i>)	7:30 p.m.
March 18	Tuesday	UCF (L, 2-9)	6:00 p.m.
March 19	Wednesday	at Florida Gulf Coast (W, 5-2) (<i>10 inn.</i>)	6:30 p.m.
March 22	Saturday	VIRGINIA* (W, 7-1)	7:00 p.m.
March 23	Sunday	VIRGINIA* (L, 3-8) (<i>11 inn.</i>)	7:00 p.m.
March 24	Monday	VIRGINIA* (L, 5·3)	7:00 p.m.
March 26	Wednesday	FLORIDA GULF COAST (W, 4-0)	6:00 p.m.
March 28	Friday	at North Carolina State* (W, 2-1)	6:00 p.m.
March 29	Saturday	at North Carolina State* (W, 2-1)	1:00 p.m.
March 30	Sunday	at North Carolina State* (W, 12-5)	1:00 p.m.
April 2	Wednesday	BETHUNE-COOKMAN (W, 10-1)	6:00 p.m.
April 4	Friday	at Virginia Tech* (W, 8-7)	5:30 p.m.
April 5	Saturday	at Virginia Tech* (W, 4-3)	2:00 p.m.
April 6	Sunday	at Virginia Tech* (W, 9-2)	1:00 p.m.
April 9	Wednesday	at UCF (W, 6-5)	6:30 p.m.
April 11	Friday	PITTSBURGH*(W, 12-2)	7:00 p.m.
April 12	Saturday	PITTSBURGH* (W, 1-0)	7:00 p.m.
April 13	Sunday	PITTSBURGH* (W, 7-2)	1:00 p.m.
April 16	Wednesday	FLORIDA ATLANTIC (W, 2-1)	6:00 p.m.
April 19	Saturday	NOTRE DAME*	7:00 p.m.
April 20	Sunday	NOTRE DAME*	7:00 p.m.
April 21	Monday	NOTRE DAME*	7:00 p.m.
April 23	Wednesday	at Florida Atlantic	6:00 p.m.
April 25	Friday	at Clemson*	6:30 p.m.
April 26	Saturday	at Clemson*	7:00 p.m.
April 27	Sunday	at Clemson*	1:00 p.m.
May 2	Friday	ALABAMA STATE	7:00 p.m.
May 3	Saturday	ALABAMA STATE	7:00 p.m.
May 4	Sunday	ALABAMA STATE	1:00 p.m.
May 7	Wednesday	FLORIDA GULF COAST	7:00 p.m.
May 9	Friday	at Duke*	6:00 p.m.
May 10	Saturday	at Duke*	1:00 p.m.
May 11	Sunday	at Duke*	12:00 p.m.
May 15	Thursday	NORTH CAROLINA*	7:30 p.m.
May 16	Friday	NORTH CAROLINA*	7:30 p.m.
May 17	Saturday	NORTH CAROLINA*	12:00 p.m.
1			

May 20-25 May 30 June 25

2014 ACC Championship (Greensboro, N.C) 2014 NCAA Baseball Championship

* indicates Atlantic Coast Conference game

Home games in **BOLD CAPS**, played at Mark Light Field in Coral Gables, Fla.

TheUBaseball MiamiHurricanes



UNIVERSITY INFORMATION

Location	Coral Gables, Fla.
Enrollment	15,629
Founded	1925
Nickname	Hurricanes
Colors	Orange (PMS 1665), Green (PMS 3435) and White
President	Donna E. Shalala
Athletics Director	Blake James
Conference	Atlantic Coast Conference
Stadium / Capacity	Alex Rodriguez Park at Mark Light Field / 4,999
Ticket Office Phone	305-284-2263

BASEBALL COACHING / SUPPORT STAFF

Head Coach	Jim Morris
Record at Miami / Seasons	913-357-3 (.717) / 20+
Career Division I Record / Seasons	1,417-624-4 (.693) / 32+
Career Coaching Record / Seasons	1,548-664-4 (.698) / 36+
Assistant Coach / Recruiting Coordinator / H	itting Gino DiMare (Miami, 1998)
Assistant Coach / Pitching	J.D. Arteaga (Miami, 2002)
Assistant Coach / Catchers	Rich Witten (Coastal Carolina, 2011)
Strength & Conditioning Coach Athletic Trainer	Brian Gabriel (Incarnate Word, 1996) Kenny Johnson (FIU, 2009)
Director of Baseball Operations / Camps	Robert "G.M." McDaniel (FIU, 2003)

PROGRAM HISTORY

First Year of Baseball	1940
All-Time Program Record	2,387-965-18 (.708)
College World Series Appearances / Last	23 / 2008
College World Series Record	47-38 (.553)
NCAA Regional Appearances/ Last	42 / 2013
NCAA Regional Record	116-41 (.739)
NCAA Super Regional Appearances / Last	10 / 2010
NCAA Super Regional Record	14-10 (.583)
Last Postseason Opponent	Oklahoma State / 2013
	Louisville (Ky.) Regional
Result	Lost, 1-7

POSTSEASON HISTORY

National Championships: 4 (1982, 1985, 1999, 2001)

College World Series Appearances: 23 (1974, 1978, 1979, 1980, 1981, 1982, 1984, 1985, 1986, 1988, 1989, 1992, 1994, 1995, 1996, 1997, 1998, 1999, 2001, 2003, 2004, 2006, 2008)

Super Regional Appearances: 10 (1999, 2000, 2001, 2002, 2003, 2004, 2005, 2006, 2008, 2010)

Super Regional Titles: 6 (1999, 2001, 2003, 2004, 2006, 2008)

NCAA Regional Appearances: 42 (1971, 1973, 1974, 1975, 1976, 1977, 1978, 1979, 1980, 1981, 1982, 1983, 1984, 1985, 1986, 1987, 1988, 1989, 1990, 1991, 1992, 1993, 1994, 1995, 1996, 1997, 1998, 1999, 2000, 2001, 2002, 2003, 2004, 2005, 2006, 2007, 2008, 2009, 2010, 2011, 2012, 2013)

NCAA Regional Titles: 27 (1974, 1978, 1979, 1980, 1981, 1982, 1984, 1985, 1986, 1988, 1989, 1992, 1994, 1995, 1996, 1997, 1998, 1999, 2001, 2002, 2003, 2004, 2005, 2006, 2008, 2010)



BASEBAI

2014 UNIVERSITY OF MIAMI BASEBALL ROSTER

No.	Name	Pos.	B/T	HT.	WT.	Year	Hometown / High School / Previous School
0	Zack Collins	C	L/R	6-3	220	Fr.	Pembroke Pines, Fla. / American Heritage
2	Laz Rivera	INF	R/R	6-0	180	Fr.	Miami, Fla. / Christopher Columbus
4	Johnny Ruiz	INF	L/R	5-11	195	Fr.	Coral Gables, Fla. / Westminster Christian
7	Alexander Hernandez	2B	R/R	5-8	170	Sr.	West Palm Beach, Fla. / Palm Beach Central / PBSC
8	David Thompson	3B	R/R	6-2	207	Soph.	Miami, Fla. / Westminster Christian
9	Tyler Palmer	OF	R/R	5-11	189	Sr.	Pembroke Pines, Fla. / University /Florida
10	John Lawroski	OF	R/R	5-10	180	Sr.	Ocala, Fla. / Trinity Catholic / Birmingham Southern
13	Willie Abreu	OF	L/L	6-3	225	Fr.	Hialeah, Fla. / Mater Academy
14	Danny Garcia	LHP	L/L	6-1	195	Fr.	Miami, Fla. / Westwood Christian
16	AJ Salcines	LHP	L/L	6-0	202	Sr.	Miami, Fla. / Florida Christian School
18	Chris Diaz	LHP	L/L	6-0	195	Jr.	Florida City, Fla. / Gulliver Prep
19	Bryan Garcia	RHP	R/R	6-1	195	Fr.	Miami, Fla. / Christopher Columbus
22	Javi Salas	RHP	R/R	6-4	227	Sr.	Coral Gables, Fla. / Christopher Columbus
24	Brad Zunica	1B/RHP	L/R	6-6	254	Fr.	Bradenton, Fla. / Lakewood Ranch
27	Brad Fieger	1B	R/R	6-1	193	Sr.	Naples, Fla. / Naples
28	Jacob Heyward	OF	R/R	6-1	201	Fr.	McDonough, Ga. / Eagle's Landing Christian
30	Andrew Suarez	LHP	L/L	6-0	205	R-Soph.	Miami, Fla. / Christopher Columbus
31	Sam Abrams	RHP	R/R	5-9	175	R-Jr.	Miami, Fla. / Killian
32	Adam Sargent	RHP	R/R	5-11	195	Sr.	Miami, Fla. / Miami Palmetto Senior
34	Derik Beauprez	RHP	L/R	6-5	233	Fr.	Cherry Hills Village, Colo. / Cherry Creek
36	Dale Carey	OF	R/R	6-2	207	Sr.	Marietta, Ga. / Wheeler
38	Ryan Otero	RHP	R/R	6-3	195	R-Soph.	Coral Gables, Fla. / Ransom Everglades School
39	Cooper Hammond	RHP	R/R	6-2	195	Fr.	Venice, Fla. / Venice Senior
40	Garrett Kennedy	С	L/R	6-1	205	Jr.	Davie, Fla. / Archbishop McCarthy
41	Ricky Eusebio	OF	R/R	5-10	175	Soph.	Homestead, Fla. / Gulliver Prep
42	Edgar Michelangeli	INF	R/R	6-0	205	R-Fr.	Miami, Fla. / Florida Christian
43	Thomas Woodrey	LHP	L/L	6-3	205	Soph.	Lighthouse Point, Fla. / Cardinal Gibbons
44	Sebastian Diaz	INF	R/R	6-1	170	Fr.	Southwest Ranches, Fla. / University
45	Chase Hodson	RHP	R/R	6-1	200	Jr.	Richmond, Texas / Travis / Alvin Community College
47	Enrique Sosa	RHP	R/R	5-8	180	Soph.	Panama City, Panama / Acad. Interamericana de Panama
48	Dylan White	LHP	L/L	6-5	230	Fr.	Sarasota, Fla. / Sarasota
49	Carlos Diaz	C	R/R	5-10	185	Fr.	Bayamon, Puerto Rico / Grandview Preparatory
51	Brandon Lopez	SS	R/R	6-1	170	Soph.	Miramar, Fla. / American Heritage
52	Daniel Sayles	LHP	L/L	6-4	212	Jr.	Wauwatosa, Wisc / Wauwatosa E / Sac. City College
77	Bryan Radziewski	LHP	L/L	5-9	195	R-Jr.	Miami, Fla. / Florida Christian School

Head Coach: Jim Morris, Elon (1973), 21st season

Assistant Coaches: Gino DiMare, Miami (1998), 15th season

J.D. Arteaga, Miami (2002), 12th season

Rich Witten, Coastal Carolina (2011), first season

Strength & Conditioning Coach: Brian Gabriel, Incarnate Word (1996), first season Director of Baseball Operations & Camps: Robert McDaniel, FIU (2003), 14th season Athletic Trainer: Kenny Johnson, FIU (2009), second season Communications: Camron Ghorbi, Miami (2011), third season

PKL	JNUNCIATION GUIDE
n Lawroski	Luh-RAW-skee
ie Abreu	uh-BRAY-oo
Salcines	sal-SEE-ness
d Zunica	Z00-nick-uh
d Fieger	FEE-ger
k Beauprez	boh-PRAY
y Eusebio	you-SAY-bee-oh
ar Michelangeli	my-cuh-LANG-uh-lee
an Radziewski	rad-ZOO-skee
Arteaga	are-tee-AH-gah

DROMUNICIA TIONI CUUDE









Johr Willi

AJ S

Brad

Brad

Deri

Rick Edga

Brya

J.D.



3 JIM MORRIS

HEAD COACH

THE HURRICANES SKIPPER

1999 & 2001 National Coach of the Year (*Collegiate Baseball*) 1999 & 2001 National Coach of the year (*ABCA*) 1994 Coach of the Year (*Baseball America*) 2008 ACC Coach of the Year

In his 21st season at Miami, few programs have qualified for the College World Series as much as Jim Morris and his Hurricanes. Miami, which has qualified for the NCAA Tournament an NCAA-record 41 consecutive years, has made it to Omaha in 11 of Morris' 20 seasons in Coral Gables. Morris set an NCAA record for guiding a program to the CWS in each of his first six years at UM. In addition, Morris won a record 13 consecutive NCAA Regionals from 1994-2006.

Morris has directed the Hurricanes to a 913-357-3 (.717) mark since arriving in 1994. Including his 12 seasons at Georgia Tech (1982-93), Morris has forged a 1,417-624-4 (.693) Division I record in 32 years as a head coach. Overall, Morris has been the head coach at the collegiate level for 36 seasons, spending the first four at DeKalb (Ga.) C.C. (now Georgia Perimeter College) from 1976-79, and has recorded a 1,548-664-4 (.698) mark.

In addition to carrying on Miami's great baseball reputation in the last 20 years, Morris personally led the charge in the construction of Alex Rodriguez Park, and logged hundreds of hours raising funds for the stadium project.

MORRIS IS A REGIONAL REGULAR

Jim Morris earned his 29th consecutive NCAA regional bid in 2013 when he guided the Canes to a No. 2 seed in the Louisville [Ky.] Regional. He has led Miami to a regional in each of his 20 seasons (1994-2013), winning 15 of those appearances. The 13 consecutive regional championships (94-06) was an NCAA record. He also went to nine straight regionals from 1985-93 with Georgia Tech. Additionally, Miami has advanced to nine Super Regionals under Morris.

Affectionately known as "3" by those surrounding the UM program, Morris led the 2013 Hurricanes to their 41st-straight NCAA Tournament. Despite six signees being drafted in the 2013 MLB Draft, the Hurricanes reeled in a top 5 recruiting class by national publications.

MORRIS IN 36th SEASON AS HEAD COACH

Morris entered 2014 as the fifth-winningest active coach in Division I baseball with 1,391 wins. His impressive win total ranks him No. 12 all-time for any coach, regardless of division. Including his time at DeKalb C.C., Morris won his 1,500th game as a head coach in Miami's 4-1 upset of No. 1 North Carolina on March 15, 2013 in Chapel Hill, N.C.

Morris reached two coaching milestones in the first half of the 2014 season. He became just the eighth Division I coach to reach 1,400 wins in a 5-2 win over Boston College on March 8, and won his 900th game at Miami in a 7-1 upset of No. 3 Virginia on March 22.

Morris notched his milestone 1,000th win against his former school, Georgia Tech, with a 16-13 win on April 4, 2004. Thirteen days later, he notched win No. 500 at Miami with a 7-3 win against Florida State on April 17. Morris' 1,000th win as a head coach, including four years at DeKalb Junior College, came in a 5-3 win over Northeastern in March 2001



MAJOR LEAGUE GUIDANCE

Over 150 professional baseball players have played under Morris during their college careers at Miami, Georgia Tech and DeKalb.

Among the players Morris coached at Miami that went on to play in the Major Leagues were Yonder Alonso (San Diego), Ryan Braun (Milwaukee), Pat Burrell (Tampa Bay), Alex Cora (New York Mets), Yasmani Grandal (San Diego), Bobby Hill (San Diego), Aubrey Huff (Detroit), Ryan Jackson (St. Louis), Chris Perez (Cleveland), Cesar Carrillo (San Diego), Brian Barton (St. Louis), Eddy Rodriguez (San Diego), Gaby Sanchez (Florida), Blake Tekotte (Chicago White Sox), Charlton Jimerson (Houston), Jay Tessmer (New York Yankees), Danny Valencia (Minnesota Twins), Jon Jay (St. Louis), Danny Graves (Cincinnati) and Jason Michaels (Houston).

Standout players under Morris from his days at Georgia Tech were Nomar Garciaparra (Los Angeles Dodgers), Jay Payton (Oakland A's) and Jason Varitek (Boston Red Sox).

Morris has also enjoyed success on the International scene. From 1989-90, Morris served as head coach of the USA Baseball team that won a Silver Medal in the 1989 Presidential Cup (Taiwan), Bronze Medal at the Goodwill Games and the 1990 International Baseball Association (IBA) World All-Star Game in Atlanta. At the Goodwill Games, his USA squad won two of three games against Cuba, marking the first time in history a senior-level team won a series with Cuba. In 1987, Morris served as pitching coach under Ron Fraser at the Pan American Games (Silver Medal).

FAMILY MAN

Coach Morris and his wife Nhan live in Miami with their two-year old son, Will.









WEEKEND NEWS & NOTES

HOMESTANDING HURRICANES...

• After toppling visiting FAU 2-1 Wednesday to continue its sevengame homestand, No. 11 Miami will battle ACC newcomer Notre Dame in a conference series beginning Sat., April 19 at 7 p.m.

• Miami's three-game weekend set will be fully carried on the ESPN family of networks. Saturday and Sunday's games will be broadcast on ESPN3, while the finale will be carried as part of ESPNU's "ACC Monday" package at 7 p.m.

• Riding the nation's longest winning streak at 13 consecutive games, the Hurricanes have not lost since a March 24 series finale against No. 1 Virginia. Miami has a 16.7 record at home and 14.4 record in league play - tied for the best mark in the ACC.

STREAKING SUCCESS...

• By capturing its series finale 7-2 against Pittsburgh on April 13, Miami completed its third consecutive three-game ACC sweep - the first time the Hurricanes have accomplished the feat since joining the conference in 2004.

• Miami's current 13-game winning streak is the longest in the nation, and the longest for the Hurricanes since a 14-game stretch in 2008. Miami also has the second-longest road winning streak of any team nationwide (eight games).

• With nine consecutive ACC wins, Miami has tied the program record for conference winning streak - done twice before. But 2014 marks the first time the Hurricanes have won nine straight ACC games in one season.

HEATING UP...

• After struggling through the first month of the season, freshman slugger Zack Collins has turned it up a notch. Collins is hitting at a .333 clip during the team's winning streak, and leads all hitters with 18 RBI over that span. The next highest RBI total during Miami's streak is 8 (Alex Hernandez).

• Senior Dale Carey has moved his season average above .300 (.302) by hitting .346 (18-for-52) over the team's 13-game winning streak. He is reaching base at a .452 clip and slugging .500 over the past 13 games.

• Other hitters who have impressed over the team's streak are freshmen Willie Abreu (.326) and Johnny Ruiz (.294, 11 runs scored).

• Over his last six starts, redshirt sophomore Andrew Suarez has allowed just eight earned runs in 47.1 innings (1.52 ERA). He is 3-0 over that stretch with 28 strikeouts compared to just seven walks. Suarez ranks 16th in the ACC with a 2.66 ERA this spring.

MILESTONES FOR MORRIS...

• Head coach Jim Morris became just the eighth coach in the history of Division I baseball to accumulate 1,400 wins when Miami beat Boston College 5-2 on March 8.

• Two weeks later, Morris won his 900th game with the Hurricanes in a 7-1 upset of No. 3 Virginia on March 22. Morris ranks second in wins in Miami history behind the late Ron Fraser (1,267).

• Morris ranks fourth among active Division I coaches in career victories (1,417) and eighth all-time in the category. He is also the second-winningest coach in ACC history.





Warren Nolan Top 25 RPI

1) *Florida* (SEC)

- 2) Texas (Big 12)
- 3) *Florida State* (ACC)*
- 4) Houston (American) 5) *Virginia* (ACC)*
- 6) Ole Miss (SEC)
- 7) Louisiana-Lafayette (Sun Belt)
- 8) South Carolina (SEC) 9) Texas Tech (Big 12)
- 10) Kentucky (SEC)
- 11) Indiana (Big 10)
- 12) Rice (Conference USA)
- 13) Cal Poly (Big West)
- 14) Vanderbilt (SEC)
- 15) UNLV (Mountain West)
- 16) Washington (Pac 12)
- 17) Lousiana State (SEC)
- 18) Tennessee (SEC)

19) Miami (ACC)

- 20) Alabama (SEC)
- 21) Maryland (ACC)*
- 22) Indiana State (Missouri Valley)
- 23) Liberty (Big South)
- 24) Oregon State (Pac 12)
- 25) Oregon (Pac 12)

bold italics indicates 2014 opponent

MAJOR LEAGUE PLAYERS

1)	Arizona State	11
2)	Long Beach St.	10
Σ, T-3)	Miami (FL)	9
T-3)	North Carolina	9
T-5)	California	8
T-5)	Nebraska	8

T-5) Stanford

IN THE POLLS

8

@CanesBaseball **National Rankings**

Collegiate Baseball Newspaper: #11 Baseball America: #15 USA Todav Coaches Poll: #17 Perfect Game: #17 NCBWA: #20

TheUBaseball.com

GAMEWINNING HITS / RBI

@CANESBASEBALL

- 2/14 David Thompson (BB) 2/16 N/A (error by pitcher) 2/21 Willie Abreu (HR) 2122 Zack Collins (HR) 2/28 N/A (error by shortstop) 3/4 **David Thompson** (1B) 3/5 Brad Fieger (1B) 3/7 Brandon Lopez (3B) 3/8 Brandon Lopez (f-choice) 3/9 Alex Hernandez (E-4) 3/14 Tyler Palmer (1B) 3/19 Willie Abreu (1B) 3/22 Zack Collins (HR) 3/26 Zack Collins (2B) 3/28 Zack Collins (sac fly) 3/29 **Dale Carey** (HR) 3/30 Tyler Palmer (2B) 4/2 Willie Abreu (1B) 4/4 Zack Collins (1B) 4/5 Zack Collins (1B) 4/6 **Brad Fieger** (*groundout*)
- 4/9 Alex Hernandez (sac fly)
- 4/11 N/A (wild pitch)
- 4/12 Willie Abreu (1B)
- 4/13 Willie Abreu (sac fly)
- 4/14 Johnny Ruiz (2B)

5/17

ON THE AIRWAVES

WQAM 560					
4/19	Notre Dame*	7 p.m.			
4/19 4/20	Notre Dame*	7 p.m.			
4/21 5/15 5/16	Notre Dame*	7 p.m.			
5/15	UNC*	7:30 p.m.			
5/16	UNC*	7:30 p.m.			

WVUM 90.5 FM | WVUM.org (all games - H&A)

Noon

WHERE TO WATCH

UNC*

4/19	Notre Dame*	ESPN3
4/20	Notre Dame*	ESPN3
4/21	Notre Dame*	ESPNU
4/25	@Clemson*	CSS/ESPN3
4/26	@Clemson*	CSS/ESPN3
4/27	@Clemson*	CSS/ESPN3
5/11	@Duke*	RSN
5/15	North Carolina*	ESPN3
5/16	North Carolina*	ESPN3
5/17	North Carolina*	ESPNU



WEEKEND NEWS & NOTES

BUILDING A RESUME...

• Miami has used its 13-game winning streak, including three consecutive ACC sweeps, to vault to No. 19 in the latest Warren Nolan Top 25 RPI (April 17).

• Miami has eight wins against teams in the Warren Nolan Top 50 RPI, including a road win over No. 4 Florida State, a series victory over No. 1 Florida, a win over No. 8 Virginia, a road sweep of No. 44 NC State and a road win against No. 35 Georgia Tech.

• With a challenging ACC slate remaining, Miami's strength of schedule is rated No. 23 by Warren Nolan.

FRESHMEN PHENOMS...

• Six freshmen saw the field in Miami's 2-1 victory against FAU on April 16: Zack Collins (catcher), Willie Abreu (right field), Johnny Ruiz (third base) and Sebastian Diaz (designated hitter) in the field, as well as pitchers Bryan Garcia and Cooper Hammond.

• The four field freshmen combined for all four of Miami's hits in the game, including a two-RBI double from Ruiz that proved to be the gamewinner. The rest of the team (non-freshmen) went 0-for-13.

• Garcia reeled in his ACC-leading 11th save of the spring in the victory, while Hammond made an appearance out of the bullpen for the eighth straight game.

POWER SURGE...

• Miami ranks sixth in the ACC with 17 home runs after hitting just 14 in all of 2013. Freshman Zack Collins leads the team and is tied for fourth in the ACC with six homers, while Dale Carey is tied for seventh in the conference with five.

• The Hurricanes (70) are one of just four teams in the ACC that will enter the weekend with 70 or more doubles, joining Clemson (75), Florida State (73) and Georgia Tech (71).

• The offense already has four multi-homerun games this season (after recording just two in all of 2013): games one and two against Florida (Feb. 21 & 22), game one against Georgia Tech (March 14) and game three against NC State (March 30). Miami is 4-0 when hitting more than one home run.

• Zack Collins recorded the first multi-home run game for the Hurricanes since Peter O'Brien accomplished the feat in 2012 in Miami's 12-5 win over NC State (March 30). He drove in six runs in the win.

CALLED UP CANES...

• Miami's current nine Major League players are tied for the most of any school in the ACC (North Carolina) and the third-most of any program nationwide. The Hurricanes trail only Arizona State (11) and Long Beach State (10) in Major League players.

 Seven former Miami Hurricanes found themselves on 2014 MLB Opening Day rosters: Yonder Alonso (San Diego), Ryan Braun (Milwaukee), Yasmani Grandal (San Diego), Jon Jay (St. Louis), Chris Perez (Los Angeles Dodgers), Gaby Sanchez (Pittsburgh) and Danny Valencia (Kansas City).

• Jemile Weeks (Baltimore) and Chris Herrmann (Minnesota) opened the season on their respective team's 40-man rosters, and were called up from AAA within the first two weeks of the season.

2013 TEAM LEADERS: RETURNERS

OFFENSE

Average: David Thompson (.286) Games Played: Alex Hernandez (62) Games Started: Alex Hernandez (62) At Bats: Alex Hernandez (225) **Runs:** Alex Hernandez (42) Hits: Alex Hernandez (60) **Doubles:** Alex Hernandez (16) Triples: Dale Carey (2) Home Runs: David Thompson (6) Runs Batted In: David Thompson (46) Total Bases: David Thompson (84) **SLG Percent**.: David Thompson (.462) Walks: Garrett Kennedy (27) **OB Percent.:** Garrett Kennedv (.417) Stolen Bases: Dale Carey (12)

PITCHING

ERA: Chris Diaz (1.64) Wins: Bryan Radziewski (9) Losses: Andrew Suarez (6) Appearances: AJ Salcines (28) Games Started: Chris Diaz (16) Complete Games: Bryan Radziewski (2) Saves: AJ Salcines (2) Innings Pitched: Chris Diaz (109.2) Hits Allowed: Chris Diaz (101) Runs Allowed: Andrew Suarez (47) Earned Runs Allowed: Andrew Suarez (38) Walks: Bryan Radziewski (30) Strikeouts: Bryan Radziewski (109) Wild Pitches: C. Diaz/T. Woodrev (4) B/AVG Against: Bryan Radziewski (.175)

THE LAST TIME A HURRICANE...

Led Off Game with HR.... Had Six Hits in a Game... Five Hits... Two Hits in One Inning... Hit Three HR's in a Game... Two HB's... Hit Two HR's in One Inning... Hit Pinch Hit HR... Hit Inside the Park HR... Hit Grand Slam... Hit for the Cycle... Record 10 RBI in One Game... Nine RBI... Eight RBI... Seven RBI... Six RBI...

Recorded Back-to-Back CG's... Recorded CG 1-Hit S/O... Recorded a Perfect Game... Recorded a No-Hitter (non-PG)... Struck Out 10 Batters... **Recorded Three-Pitch Inning...** Threw Four Wild Pitches... Hit Four Batters... Balked Twice...

Zeke DeVoss (4/3/2011 vs. Boston College) Back-to-Back Games with Leadoff HR ... Charlton Jimerson (6/09/2001, 6/11/2001) Mark Sobolewski (3/18/2008 vs. Cornell) Nathan Melendres (4/23/2011 vs. North Carolina) Jason Hagerty (3/7/2008 vs. Boston College) Scott Lawson (6/5/2010 vs. Texas A&M) Zack Collins (3/30/2014 vs. NC State) Kevin Brown (3/16/1999 vs. Ohio State) Cade Kreuter (4/3/2011 vs. Boston College) Paco Figueroa (5/8/2005 vs. Jacksonville) Michael Broad (4/22/2012 vs. Florida) Gaby Sanchez (5/2/2003 vs. Pace) Kevin Brown (5/27/2001 vs. Stetson) Chad Rupp (4/25/1998 vs. FSU) Danny Valencia (4/9/2005 vs. Virginia) Blake Tekotte (4/12/2008 vs. Georgia Tech) Zack Collins (3/30/2014 vs. NC State)

Threw Complete Game Shutout... Bryan Radziewski (4/27/2013 vs. Virginia Tech) David Gil (5/12/2000, 5/27/2000) J.D. Cockroft (5/31/2003 vs. FAU) Javi Salas (3/4/2014 vs. Villanova) Alex Fernandez (3/18/1989 vs. Maine) Andrew Suarez (2/16/2014 vs. Maine) Chris Hernandez (6/2/2010 vs. Florida) Recorded Three Pickoffs in a Game... Brian Walker (3/16/2001 vs. East Carolina) Chris Sheffield (5/5/2011 vs. Jacksonville) Iden Nazario (3/15/2009 vs. Duke) Enrique Garcia (6/8/2008 vs. Arizona)



TheUBaseball.com



WEEKEND NEWS & NOTES

#CARDIACCANES...

• Miami is 8-1 in one-run games in 2014, including recent wins in a road sweep of Virginia Tech (April 4+5), a 6-5 victory decided in the ninth at UCF (April 9), an extra-innings win over Pittsburgh (April 12) and Wednesday's 2-1 victory over FAU (April 16).

• Through their first 38 games (26-12), the Hurricanes have scored 92 of their 209 runs (44%) in the sixth inning or later. Miami is 7-6 when its opponent scores first and have played four extra inning games (2-2).

• Freshman slugger Zack Collins has had the game-winning hit in three of Miami's eighth one-run games, including both of Miami's first two wins over Virginia Tech (April 4+5). Freshman Willie Abreu delivered a walk-off single a win against Pittsburgh (April 12), while freshman Johnny Ruiz drove in the gamewinner against FAU (April 16).

DIAZ DOMINATING...

• The Hurricanes have won every one of Chris Diaz' starts in 2014, including victories over then-No. 23 Florida (2/14), No. 1 FSU (2/28), No. 3 Virginia (3/22) and No. 25 NC State (3/28). Miami has not lost a game started by Diaz since the 2013 ACC Tournament in a 7-1 loss to NC State (May 24).

• Diaz picked up his third win over a ranked opponent this season in a 7-1 victory over No. 3 Virginia (March 22). Diaz has earned a win in six of his nine starts and is tied for third in the ACC with six wins. He ranks 14th in the ACC with a 2.52 ERA.

• Diaz, who ranked second in the ACC in ERA in 2013 (1.64), did not pick up his sixth win of the 2013 season until May 17 against Georgia Tech. He finished 2013 with a 7-5 record.

SIMPLY PERFECT ...

• Senior RHP Javi Salas hurled just the second perfect game in program history and the 23rd in modern NCAA Division I history (since 1957) in a 17-0 shutout of Villanova on March 4.

• Salas needed just 113 pitches to get through his outing,

scattering six strikeouts across his night of perfection. His perfect game was the first for a Miami pitcher since Kevin Sheary accomplished the feat on March 4, 1987.

· Miami's two perfect games are tied with Auburn and lowa for the second- most of any program all-time behind Washington State.

CANES LEGENDS RECOGNIZED...

 Alex Fernandez and Mike Fiore will be among the seven-member Class of 2014 to be inducted into the College Baseball Hall of Fame, the College Baseball Foundation announced.

• They will join Ron Fraser (2006), Skip Bertman (2006) and Neal Heaton (2009) as College Baseball Hall of Fame inductees from the University of Miami in a special celebration that takes place in Lubbock, Texas in June 2014.

 Fernandez was named Freshman of the Year and a first-team All-American in 1989, where he won 15 games with a 2.01 ERA and 177 strikeouts in 147 innings. A four-year UM starter, Fiore set 12 UM career batting marks, including hits (341) and runs (258).

ACTIVE WINS LEADERS - Division I

1) Augie Garrido (Texas) - 1,903 2) Mike Martin (Florida State) - 1.797 3) Mark Marguess (Stanford) - 1,507 4) Jim Morris (Miami) · 1,417 5) Jim Gilligan (Lamar) - 1,288

NCAA PERFECT GAMES

Division I (since 1957)

2014 Javi Salas (Miami) 2011 Will Roberts (Virginia) 2003 Greg Prenger (Ohio State) 2002 Eric Brandon (Auburn) 2000 Chad Blackwell (lowa) 1997 John Stewart (West. Mich.) 1996 Chris McConnell (St. Francis) 1991 Jason Johnson (Auburn) 1987 Mark Bowlan (Memphis) 1987 Kevin Sheary (Miami) 1980 Cliff Faust (Nebraska) 1980 Joe Housey (New Orleans) 1973 Joe McIntosh (Wash. State) 1972 Jim Jacobsen (Okla, State) 1971 **Bill Balfoort** (Buffalo) 1971 Larry Angell (Wash. State) 1968 Rick Austin (Wash. State) 1967 Bruce Baudier (LSU) 1967 Larry Gonsalves (Fresno St) 1965 Bob Schauenberg (lowa) 1965 George Dugan (Murray St.) 1963 Don Woeltjen (Georgia) 1959 Dick Reitz (Maryland)

HOME RUN TRACKER

Game 1 Tyler Palmer (solo, Maine) Dale Carey (solo, Florida) Willie Abreu (solo, Florida) Garrett Kennedy (solo, Florida) Garrett Kennedy (solo, Florida) Zack Collins (3-R, Florida) Game 7 Dale Carev (solo, Florida) Game 10 Zack Collins (2-R, FSU) Game 11 Brad Fieger (2-R, Villanova) Game 12 Dale Carey (solo, Villanova) Game 18 Dale Carey (solo, GTech) Game 18 Tyler Palmer (2-R, GTech) Game 21 Zack Collins (solo, UCF) Game 23 Zack Collins (2-R, Virginia) Game 28 Dale Carey (solo, NC State) Game 29 Zack Collins (solo, NC State) Game 29 Zack Collins (3-R, NC State)

OFFENSIVE

ACC LEADERS

Batting Average

1) DJ Stewart (FSU) - .374 2) Andrew Knizner (NCSU) - .371 3) Saige Jenco (VT) - .355 24) Willie Abreu (Miami) - .308

Home Runs

T-1) Chris Marconcini (Duke) - 7 T-1) Will Craig (Wake) - 7 T-1) DJ Stewart (FSU) - 7 T-4) Mike Papi (UVa) - 6 T-4) Brendon Hayden (VT) - 6 T-4) Zack Collins (Miami) - 6

Runs Batted In

1) John Nogowski (FSU) - 36 2) Brendon Hayden (35) 3) Chris Marconcini (Duke) - 34 4) Chris Okey (CU) - 33 5) Mike Papi (UVa) - 32 T-6) Boo Vazquez (Pitt) - 30 T·9) Zack Collins (Miami) · 29

PITCHING

Earned Run Average

1) Gage Smith (FSU) - 1.17 2) Nathan Kirby (UVa) - 1.23 3) Trent Thornton (UNC) - 1.50 4) Brandon Leibrandt (FSU) - 1.83 14) Chris Diaz (Miami) · 2.52

Wins

T-1) Nathan Kirby (UVa) - 7 T-1) Trent Thornton (UNC) - 7 T·3) Chris Diaz (Miami) · 6 T-3) Matthew Crownover (CU) - 6 T-3) Mike Shawaryn (MD) - 6

Strikeouts

1) Jake Stinnett (MD) - 74 2) Carlos Rodon (NCSU) - 72 3) Trent Thornton (UNC) - 62 4) Bryan Radziewski (Miami) · 61









Game 5 Game 5 Game 5 Game 6 Game 6

2014 MIAMI HURRICANES BASEBALL

RHP

RHP

RHP

PITCHER PROFILES

31 • SAM ABRAMS

- 5-9 185 JR Miami, FL Killian
- Made season debut against UCF (March 18)
- Provides different look out of bullpen with sidearm delivery
- Saw action in three games in 2013, totaling 1.2 innings
- Local product, who carried a perfect 4.0 GPA in high school

CAREER STATISTICS

YEAR	ERA	W·L	APP	IP	Н	R	ER	BB	SO	B/AVG
2014	10.80	0-0	3	1.2	2	2	2	0	1	.333
2013	10.80	0-0	3	1.2	1	2	2	2	2	.200
YEAR 2014 2013 2011	3.72	0.0	7	9.2	9	5	4	4	5	.243
CAREER	5.53	0-0	13	13.0	12	9	8	6	8	

CAREER HIGHS

Innings: 3.2, vs. Florida, 3/26/2011 Hits: 2, four times Runs: 4, vs. Georgia Tech, 3/26/2011

Earned Runs: 4, vs. Georgia Tech, 3/26/2011 Earned Runs: 4, vs. Georgia Tech, 3/26/2011 Strikeouts: 2, twice

Walks: 2, twice

34 • DERIK BEAUPREZ

6-5 • 233 • FR • Cherry Hills Vill., CO • Cherry Creek

- Made career-first start against FGCU (March 19), throwing 3.0 IP
- Made career debut against Bethune-Cookman (March 11)
- Drafted in 25th round of 2013 MLB Draft by Boston Red Sox
- Ranked No. 128 high school senior nationwide by Perfect Game
- Hit .468 with five home runs and 26 RBI senior season
- Back-to-back first-team All-Colorado from *Denver Post* (2012-13)

CAREER STATISTICS

YEAR	ERA	W·L	APP	IP	Н	R	ER	BB	SO	B/AVG
2014	1.26	1.0	4	14.1	11	2	2	5	9	.208
CAREE										
Innings	: 5.0, vs.	FGCU,	3/26/	2014						

Hits: 5, vs. Bethune-Cookman, 4/2/2014
Runs: 1, twice
Earned Runs: 1, twice
Strikeouts: 4, vs. FGCU, 3/26/2014
Walks: 4, vs. Bethune-Cookman, 4/2/2014

19 • BRYAN GARCIA

- 6-1 195 FR Miami, FL Christopher Columbus
- Tied for first in ACC with 11 saves, including seven of 1+ IP
- Recorded back-to-back saves vs. Florida, Boston College & VT
- Threw 3.0 clean innings of relief in win over FGCU (March 19)
- Notched two-inning save in upset of No. 2 FSU (Feb. 28)
- Named 2013 Class 6A-8A Pitcher of the Year by *Miami Herald*
- Finished senior season with 8-1 record, 82 strikeouts, 1.23 ERA

CAREER STATISTICS

TheUBaseball

MiamiHurricanes

E RA 1.76	W-L 3-2	APP 19	IP 30.2	H	R	ER	BB	SO	B/AVG
1.76	3.2	19	20.2	00	-	-			
		10	30.2	28	/	6	12	34	.252
IIGH	S								
), vs.	FGCU,	3/19/20)14						
time	S								
Virgi	nia, 3/2	24/2014	ļ.						
s: 2,	vs. Virg	ginia, 3/	24/2014	4					
4, vs	. Pittst	ourgh, 4	/13/201	4					
nree ti	imes								
), vs. r time Virgi i s: 2, 4, vs	r times Virginia, 3/2 1 s: 2, vs. Virg	0, vs. FGCU, 3/19/20 r times . Virginia, 3/24/2014 vs: 2, vs. Virginia, 3/ 4, vs. Pittsburgh, 4), vs. FGCU, 3/19/2014 r times . Virginia, 3/24/2014 us: 2, vs. Virginia, 3/24/2014 4, vs. Pittsburgh, 4/13/201), vs. FGCU, 3/19/2014 , times , Virginia, 3/24/2014 , vs. Virginia, 3/24/2014 , vs. Pittsburgh, 4/13/2014), vs. FGCU, 3/19/2014 . times . Virginia, 3/24/2014 .s: 2, vs. Virginia, 3/24/2014 .4, vs. Pittsburgh, 4/13/2014), vs. FGCU, 3/19/2014 times Virginia, 3/24/2014 s:: 2, vs. Virginia, 3/24/2014 4, vs. Pittsburgh, 4/13/2014), vs. FGCU, 3/19/2014 , times .Virginia, 3/24/2014 s: 2, vs. Virginia, 3/24/2014 4, vs. Pittsburgh, 4/13/2014), vs. FGCU, 3/19/2014 times Virginia, 3/24/2014 s: 2, vs. Virginia, 3/24/2014 4, vs. Pittsburgh, 4/13/2014

14 • DANNY GARCIA

- 6-1 195 FR Miami, FL Westwood Christian
- Made career-first start versus Villanova (3/5), striking out eight
- Shifted from team's midweek starter into bullpen lefthander
 Earned first-team All-Dade from *Miami Herald* last two seasons

 CAREER STATISTICS

 YEAR
 ERA
 W-L
 APP
 IP
 H
 R
 ER
 BB
 SO
 B/AVG

 2014
 5.60
 0.1
 9
 17.2
 18
 12
 11
 10
 16
 .265

CAREER HIGHS

Innings: 4.2, vs. Stetson, 3/12/2014 Hits: 9, vs. UCF, 3/18/2014 Runs: 3, twice Earned Runs: 3, vs. UCF, 3/18/2014 Strikeouts: 8, vs. Villanova, 3/5/2014 Walks: 2, twice

39 • COOPER HAMMOND

6-2 • 196 • FR • Venice, FL • Venice

- Has made an appearance in eight consecutive games and has allowed just one earned run over that span (6.1 total innings)
- Banks first on team with 21 appearances this season
- Named 2013 Sarasota-Herald Tribune 7A Player of the Year
- Registered 9-0 record with 0.13 ERA in 56 innings as HS senior

CAREER STATISTICS

YEAR	ERA	W-L	APP	IP	H	R	ER	BB	SO	B/AVG
2014	2.21	5-0	22	20.1	18	8	5	5	23	.240

CAREER HIGHS

Innings: 2.0, twice Hits: 3, vs. Stetson, 3/12/2014 Runs: 2, twice Earned Runs: 1, five times Strikeouts: 3, vs. Georgia Tech, 3/14/2014

Walks: 1, four times

38 • RYAN OTERO RHP

- 6-3• 195 SO Coral Gables, FL Ransom Everglades • Made season debut against UCF (March 18)
 - Redshirt freshman season (2012) and made career debut in 2013

CAREER STATISTICS

OANEE										
YEAR	ERA	W-L	APP	IP	Н	R	ER	BB	SO	B/AVG
2014	0.00	0-0	1	0.1	1	0	0	0	1	.333
2013	13.50	0-0	4	3.1	4	7	5	5	2	.267
CAREER	12.27	0-0	5	3.2	5	7	5	5	2	

CAREER HIGHS

Innings: 1.0, three times Hits: 3, vs. Virginia, 3/29/2013 Runs: 4, vs. Virginia, 3/29/2013 Earned Runs: 3, twice Strikeouts: 1, three times Walks: 2, vs. Illinois State, 3/12/2013

16 • AJ SALCINES

- 6-0 202 SR Miami, FL Christopher Columbus
- Named one of 30 Senior CLASS Award Candidates in March
- Finished 2013 first in appearances (28), second in wins (three), first in strikeouts (30) and first in innings (29.2) among relievers

CAREER STATISTICS

YEAR	ERA	W-L	APP	IP	Н	R	ER	BB	SO	B/AVG
2014	9.82	0-1	10	7.1	12	9	8	7	10	.375
2013	7.28	3-3	28	29.2	35	27	24	14	30	.292
2012	1.40	3-0	39	38.2	26	10	6	11	44	.193
2011	5.27	1-0	18	27.1	33	18	16	13	27	.306
CAREER	4.81	7.4	94	102.0	106	64	54	45	111	

CAREER HIGHS

@CanesBaseball

@Coach3Morris

Innings: 4.0, vs. FGCU, 3/23/2011 Hits: 5, vs. Virginia, 3/30/2013 Runs: 7, vs. Florida State, 3/2/2014 Earned Runs: 6, vs. Florida State, 3/2/2014 Strikeouts: 4, twice Walks: 2, four times

32 • ADAM SARGENT

- 5-11 195 SR Miami, Fla. Palmetto Senior
- Tied for fifth on team with nine appearances out of bullpen
- Missed first half of 2013 with arm tightness
- Served as one of team's most reliable relievers in 2012
 Allowed just eight runs in 25.2 innings as sophomore, striking out
- 24 batters and allowing just 13 walks

RHP

LHP

LHP

B/AVG

21 209

30 .230

51

7

14

CAREER STATISTICS

LHP

RHP

YEAR	ERA	W·L	APP	IP	н	R	ER	BB	SO	B/AVG
2014	5.68	0-0	9	6.1	11	4	4	5	7	.379
2013	4.50	0-0	4	2.0	2	4	1	4	2	.250
2012	2.81	0-2	27	25.2	28	11	8	13	24	.267
2011	4.40	2-2	29	30.2	25	16	15	15	25	.227
CAREER	3.90	2-4	68	64.2	66	35	28	37	58	

CAREER HIGHS

Innings: 3.0, vs. Appalachian State, 2/24/2011

Hits: 5, vs. Virginia, 4/30/2012

Runs: 4, twice Earned Runs: 4, twice

Strikeouts: 3, four times

Walks: 2. twice

52 • DANIEL SAYLES

- 6-4 212 Jr. Wauwatosa, Wisc. Sacra. City Coll.
- Made career debut with scoreless inning in win over Villanova (3/5)
- Spent two seasons at Sacramento City College
- Named 2012-13 Male Scholar-Athlete of the Year in final season
- Threw 76.1 innings with 49 strikeouts and 3.77 ERA in 2013

CAREER STATISTICS

YEAR	ERA	W·L	APP	IP	Н	R	ER	BB	SO	B/AVG
2014	7.36	0-1	5	3.2	5	4	3	2	3	.385

47 • ENRIQUE SOSA RHP

5-10 • 180 • SO • Panama City, Panama

- Made five appearances freshman year in 2013, all out of bullpen
- Allowed five earned runs in 7.0 innings (6.40 ERA)
- Went career-high 2.2 innings against Illinois State (March 12)

CAREER STATISTICS

CAREER HIGHS

Innings: 2.2. twice

Walks: 2, four times

CAREER STATISTICS

ERA

3 55 1.0

CAREER HIGHS

3.12 4-0

Innings: 8.0. vs. Maine. 3/5/2013

Runs: 4, vs. Florida State, 3/1/2014

Strikeouts: 5, vs. FAU, 2/20/2013

Walks: 5, vs. FAU, 2/20/2013

Earned Runs: 4, vs. Florida State, 3/1/2014

Hits: 7, vs. FAU, 2/20/2013

W-L APP

٠

YEAR

2014

2013

LHP

TheUBaseball.com

Hits: 3, vs. Duke, 3/9/2013

Runs: 4, vs. Virginia, 3/23/2014 Earned Runs: 23, vs. Virginia, 3/23/2014

YEAR	ERA	W·L	APP	IP	Н	R	ER	BB	SO	B/AVG
2014	7.45	0-1	7	9.2	8	10	8	6	8	.216
2013	6.43	0-0	5	7.0	8	5	5	6	3	.296
CAREER	7.02	0-1	12	16.2	16	15	13	12	11	

ICCN	7.02	U- I	12	10.2	10	

Strikeouts: 4, vs. Bethune-Cookman, 3/11/2014

43 • THOMAS WOODREY

Ended 2013 with 4-0 record and 3.12 ERA

6-3 • 205 • SO. • Lighthouse Point, FL • Card. Gibbons

Has seven appearances of two or more innings - most of any RP

Totaled 40.1 innings in 2013, fifth-most of any pitcher on staff

Finished with 30 K's compared to just 14 walks as freshman

10 10

TheUBaseball

Miami Hurricanes

18 14

Ranks third on team with 17 appearances out of bullpen

IP H R ER BB SO

17 25 1 19

19 40.1 35

CAREER 3.29 5.0 36 65.2 54 28 24 21

INF

0F

С

SB-A

1.1

1.3

INF/OF

SB-A

0

0 1.2

0

2 3

0 4 0-1

12

16 0.2

PLAYER PROFILES

HITTER PROFILES

13 • WILLIE ABREU

- 6-4 225 FR Hialeah, FL Mater Academy
- Leads team with .323 batting average in conference play
- Recorded career-first walk-off hit against Pittsburgh (4/12)
- Registered career-first homer solo shot against Florida (2/21)
- Drafted in 14th round of 2013 MLB Draft by Cincinnati Reds Earned Miami Herald first-team All-Dade recognition in 2013
- Ranked No. 175 Draft-eligible prosect in 2013 by Perfect Game

CAREER STATISTICS

		GP-GS 38-36				SB-A 3-4
			 20	 Ū		
CARFI	FRHIG	24				

At Bats: 5, three times Runs: 3, twice Hits: 3, vs. Florida State, 3/2/2014 RBI: 3, vs. Virginia, 3/24/2014 Walks: 2, seven times Steals: 1, three times Hitting Streak: 7 games

0 • ZACK COLLINS

- 6-3 220 FR Pembroke Pines, Fla. Amer Heritage
- Leads team and ranks ninth in ACC with 29 RBI
- Hit two home runs against NC State (3/30), ranks 4th in ACC w/6 · Became first Hurricane since Yonder Alonso (2006) to record home run as career-first hit - three-run blast against UF (2/22)
- Drafted by Cincinnati Reds in 27th round of 2013 MLB Draft
- · Selected to All-Broward first team by Sun-Sentinel final two years
- Named to All-Broward first team by Miami Herald in 2012 & 2013

CAREER STATISTICS



Hitting Streak: 6 games

36 • DALE CAREY

6-2 • 207 • SR • Marietta, Ga. • Wheeler

- Tied for seventh in ACC with five home runs this season
- Tied for third in ACC and leads team with 12 doubles
- Hit two home runs in team's series with Florida (Feb. 21, Feb. 23)
- Rated No. 8 senior in nation by Baseball America prior to 2014
- Serves as one of team's most veteran players, having made 173 appearances and 151 starts in first three seasons (2011-13)

CAREER STATISTICS

YEAR	AVG	GP-GS 38-38 57-49	AB	R	Н	2B	3B	HR	RBI	SB-A
2014	.308	38-38	149	36	45	12	1	5	14	10-16
2013	.192	57-49	146	22	28	5	2	1	12	12-17
2012	.271	58-58 58-44	214	42	58	11	2	2	20	9-14
2011	.271	58-44	155	30	42	8	0	1	24	5-7
CAREER	.261	211-189	664	130	173	36	5	9	70	35-53

CAREER HIGHS

At Bats: 6, twice Runs: 3, four times Hits: 3, five times RBI: 3, three times Walks: 3, vs. Maryland, 3/23/2012 Steals: 2. three times itting Streak: 10 games

TheUBaseball

MiamiHurricanes

49 • CARLOS DIAZ

- 5-10 185 FR Bayamon, Puerto Rico
- Played at Grandview Preparatory School Selected to Rawlings Preseason All-America (Canada/Puerto Rico)
- Region Team in 2013 • Earned 2012 Perfect Game Underclass All-America honorable
- mention honors after junior season

CAREER STATISTICS

OF

DH/C

OF

YEAR	AVG	GP-GS	AB	R	Н	2B	3B	HR	RBI	SB-A
2014	.000	8-0	5	1	0	0	0	0	0	0-0

44 • SEBASTIAN DIAZ

- 6-1 170 FR Southwest Ranches, FL University
- · Has seen first four starts of career during winning streak
- Earned 2012 second-team All-Broward honors from Miami Herald
- Named All-Broward honorable mention by Miami Herald in 2011
- All-Broward honorable mention from Sun-Sentinel in 2011-12

CAREER STATISTICS

AVG GP-GS AB R H 2B 3B HR RBI SB-A 158 10-4 19 7 3 2 0 Π 2014 1 ٥.0

41 • RICKY EUSEBIO

5-10 • 175 • SO • Homestead, FL • Gulliver Prep

- Considered among team's best defensive outfielders
- Saw action in 47 games in his first season, including 23 starts
- Finished 2013 with 21 hits in 95 AB's (.221 average) and 14 runs
- Drove in career-high three runs in win over Va Tech on March 22

•	Named	to	tırst	team	All-Dade	senior	season	by .	Mıamı Herald	

CAREER STATISTICS

YEAR	AVG	GP-GS	AB	R	н	2B	3B	HR	RBI	SB-A	
2014	.167	31-5	24	4	4	0	0	0	2	2-2	
2013	.221	47-23	95	14	21	3	0	0	8	8-9	
CAREEF	3 .210	78-28	119	18	25	3	0	0	10	10-11	

- CAREER HIGHS At Bats: 5. twice
- Runs: 2, twice Hits: 2, twice RBI: 3, vs. Virginia Tech, 3/22/2013 Walks: 2, vs. Virginia Tech, 3/22/2013 Steals: 2, vs. North Carolina, 3/17/2013

Hitting Streak: 5 games

27 • BRAD FIEGER

6-1 • 193 • SR • Naples, FL • Naples

- Ranks fourth among ACC's active all-time leaders in hits with 210 • Also ranks among ACC all-time active leaders in games started
- (209, second), doubles (49, fourth) and RBI (126, fourth) Led team with five hits and five RBI in sweep of Nova (3/4-3/5)
- Ranked among team's offensive leaders in 2013, including hits (50, fifth), batting average (.279, fourth), doubles (13, third) and RBI (34, second).

CAREER STATISTICS

YEAR	AVG	GP-GS	AB	R	Н	2B	3B	HR	RBI	SB-A	
2014	.222	37-36	135	13	30	8	0	1	24	0-1	
2013	.279	56-55	179	14	50	13	0	0	34	2-4	
2012	.295	59-59	224	29	66	14	0	4	39	3-4	
2011	.280	61-60	225	28	64	14	0	2	29	1.1	
CAREER	.276	213-210	760	84	210	49	0	7	126	6-10	

CAREER HIGHS

@CanesBaseball

@Coach3Morris

At Bats: 7. twice Runs: 4, vs. FGCU, 4/29/2011 Hits: 4, twice RBI: 5, vs. Illinois State, 3/13/2013 Steals: 1, six times Hitting Streak: 14 games

7 • ALEX HERNANDEZ

- 5-8 170 SR West Palm Beach, FL PB Central
- · Ranks fifth among all Hurricanes with six doubles this season
- Has played in all 100 games during his two-year career
- Moved from shortstop back to second base ahead of FSU series
- Led team with .455 average in series against UF (5-for-11)
- Ranked as the leader in multiple offensive categories in 2013, including at bats (225), hits (60) & runs (42)

CAREER STATISTICS

С

OF

OF

UANLI		113110									
YEAR	AVG	GP-GS	AB	R	H	2B	3B	HR	RBI	SB-A	
2014	.234	38-36	124	17	29	6	0	0	17	3-5	
2013	.267	62-62	225	42	60	16	0	1	31	4-11	
CAREE	R .255	100-98	349	59	89	22	0	1	48	7-16	

CAREER HIGHS

At Bats: 5, seven times	
Runs: 3, twice	

Hits: 3. three times RBI: 3, vs. St. John's, 5/3/2013

Walks: 3, twice

Steals: 1, six times

Hitting Streak: 9 games

28 • JACOB HEYWARD

- 6-3 201 FR McDonough, GA Eagle's Landing
- Recorded career-first hit in team's win over Villanova (3/4)
- Drafted in the 38th round of the 2013 MLB Draft by Atlanta
- Ranked No. 196 senior overall (No. 11 in Georgia) by Perfect Game
- Batted .331 with nine homers and 42 RBI senior year, guiding Eagle's Landing Christian Academy to Class A championship

CAREER STATISTICS

٠

YEAR AVG GP-GS AB R Н 2B 3B HR RBI

2014 202 32-29 89 12 18 3 0

2013 .282

2012 .165 40-31 85

1B

CAREER STATISTICS

CAREER HIGHS

Runs: 3, twice

Steals: N/A

45-39 124

CAREER .225 117-99 298 35 67

At Bats: 5, vs. St. Thomas, 3/28/2012

Hits: 3, vs. Oklahoma State, 5/31/2013

RBI: 3, vs. Oklahoma State, 5/31/2013

10 • JOHN LAWROSKI

5-10 • 180 • SR • Ocala, FL • Trinity Catholic · Scored gamewinning run against UCF in ninth inning (April 9)

> R н 2B 3B HR RBI

4

2 0 0 0 0 0 4-4

2

Dual-sport athlete (baseball/football) at Birmingham Southern

0

0

TheUBaseball

Miami Hurricanes

· Serves as one of team's primary pinch-runners Made career-first start at Virginia (March 30, 2013)

Walks: 3, vs. St. John's, 3/5/2013

Hitting Streak: 4 games

CAREER STATISTICS

AVG GP-GS AB

32.2 14 6 0 0 0 Π 0 5-6

YEAR

2014 .000 16-0

2013 .000 16-2 12

TheUBaseball.com

CARFER 000

YEAR	AVG	GP-GS	AB	R	Н	2B	3B	HR	RBI	SB-A
2014	.167	9-2	12	2	2	1	0	0	0	0-0

40 • GARRETT KENNEDY

6-1 • 205 • JR • Davie, Fla. • Archbishop McCarthy

· Serves as team's primary catcher, where he impresses defensively Connected for two home runs in series against Florida (2/21-2/23) · Finished with .282 average in 2013 - third-best among starters

417 on-base perceptage and 27 walks ranked second on team

4

0

7 0 5 32

0

0

Named to 2013 Louisville Regional All-Tournament Team

17

· Led team with seven hits in 20 postseason at bats (.350 AVG)

35

6 14

SS

INF

OF

INF

PLAYER PROFILES

51 • BRANDON LOPEZ

6-1 • 170 • SO • Miramar, FL • American Heritage

- Has started past 31 games at shortstop since injury to knee
- Tied career high with four RBI in team's series opener with BC · Registered 10 multi-hit games in 2013 - fifth-most on team
- Hit career-first home run at Wake Forest (May 10, 2013)
- Drafted in 34th round of 2012 MLB Draft by Toronto

CAREER STATISTICS

O'ULE F			•							
YEAR	AVG	GP-GS	AB	R	Н	2B	3B	HR	RBI	SB-A
2014	.222	31-31	99	11	22	2	1	0	17	3-6
2013	.243	59-58	181	17	44	1	0	1	15	5-7
CAREER	.238	90-89	280	28	66	1	1	1	32	8-13
CAREEI	R HIG	HS								
At Bats:	5, vs.	St. John's	s, 5/5/2	2013						
Runs: 2,	twice									
Hits: 3, f	our tin	ies								
RBI: 4, tv	wice									
Walks: 2	, vs. D	uke, 3/10	/2013							
Steals: 1	, five t	times								
Hitting S	Streak	: 7 games								

42 • EDGAR MICHELANGELI

- 6-2 205 SO Miami, FL Florida Christian
- Earned career-first start against Stetson (3/12)
- Recorded career-first hit in 11-1 win over Maine (2/16)
- Sat out 2013 season due to NCAA transfer regulations
- · Named second-team All-Dade by Miami Herald after junior season (2011) and senior season (2012)
- Hit .413 with six homeruns and 32 RBI as junior

CAREER STATISTICS

YEAR	AVG	GP-GS 8-4	AB	R	Н	2B	3B	HR	RBI	SB-A
2014	.286	8-4	21	2	6	3	0	0	5	0-0

9 • TYLER PALMER

- 5-11 189 SR Pembroke Pines, FL University
- Had three doubles, three runs in team's series with Pitt
- Knocked in two-RBI single in ninth to clinch win over GT (3/14)
- Named team captain prior to 2014 season
- Saw action in 48 games in 2013, including starts in 36 games
- Named to 2013 Louisville Regional All-Tournament Team

CAREER STATISTICS

YEAR	AVG	GP-GS	AB	R	Н	2B	3B	HR	RBI	SB-A
2014	.263	37-37	137	27	36	8	1	2	21	13-16
2013	.268	48-36	142	24	38	4	0	0	6	SB-A 13-16 11-15 10-13
2012	.250	46-44	152	30	38	8	0	4	20	10-13

CAREER .262 131.117 431 81 112 20 1 6 47 34-44

CAREER HIGHS

At Bats: 6, vs North Carolina, 4/17/2012 Runs: 3. twice Hits: 3, four times RBI: 4, vs. Georgia Tech, 3/14/2014 Walks: 3, vs. Boston College, 3/10/2012 Steals: 2, four times

Hitting Streak: 7 games

2 • LAZ RIVERA

- 6-0 180 FR Miami, FL Christopher Columbus
- Named to 2013 All-Dade second team by Miami Herald
- Hit .373 with one home run, 13 RBI and 10 steals senior year
- · Selected to compete for 6A-8A at 2013 All-Dade All-Star Game • Earned 2012 All-Dade honorable mention from Miami Herald

ADEED CTATICTICS

		1112110								
		GP-GS								
2014	.333	6-2	6	2	2	0	0	0	1	1-1

4 • JOHNNY RUIZ

5-11 • 195 • FR • Coral Gables, FL • Westminster Chr.

3B

INF

1B

- Riding career high four-game hitting streak into weekend
- Hit .455 in team's series against Pitt (5-for-11) with three runs
- Named 2013 4A-2A Player of the Year by Miami Herald
- Hit .564 with five home runs and 40 RBI during senior season Selected first-team All-Dade as junior by Miami Herald, hitting
- .505 with five home runs and 21 RBI

...

20

CAREER STATISTICS

YEAR	AVG	GP-GS	AB	R	Н	2B	3B	HR	RBI	SB-A
2014	.247	29-23	73	17	18	5	0	0	10	2-4
CAREE										
At Bats	: 4, eigł	nt times								
Runs: 2	, four ti	mes								
Hiter 2	twico									

3, twic RBI: 2, three times Walks: 2, six times Steals: 1, twice

Hitting Streak: 4 games (current)

8 • DAVID THOMPSON

6-2 • 207 • SO • Miami, FL • Westminster Christian

- · Underwent surgery for arm swelling on March 24 timetable for return is uncertain, missed past six games due to swelling
- Hitting an impressive .579 in conference play this season
- Earned Freshman All-America honors from Perfect Game in 2013
- · Led team in several offensive categories, including home runs (six), RBI (46), total bases (84) and multi-RBI games (14)
- Was the first three-time Miami Herald Athlete of the Year winner
- State home run leader for single season (19) and career (55)

CAREER STATISTICS

YEAR	AVG	GP-GS	AB	R	Н	2B	3B	HR	RBI	SB-A	
2014	.328	19-19	64	10	21	5	1	0	10	0-1	
2013	.286	52-51	182	22	52	14	0	6	46	3-5	
CAREER	.298	71.70	246	32	73	19	1	6	56	3-6	

CAREER HIGHS

At Bats: 5, five times Runs: 3, vs. Georgia Tech, 5/17/2013 Hits: 3, vs. Georgia Tech, 3/14/2014 RBI: 5, vs. Georgia Tech, 5/17/2013 Walks: 2 three times Steals: 1, three times Hitting Streak: 9 games

24 • BRAD ZUNICA

6-6 • 254 • FR • Brandeneton, FL • Lakewood Ranch

- Career-first start against FSU (3/2): went 2-for-4, 2B and 2 RBI
- Skipped senior year of high school to enroll full year early .
- Named 2013 Bradenton Herald All-Area Player of the Year

CAREER STATISTICS

YEAR	AVG	GP-GS	AB	R	Η	2B	3B	HR	RBI	SB-A
2014	.156	15-7	32	3	5	1	0	0	4	0-0

CAREER HIGHS

At Bats: 4, three times Runs: 1. three times Hits: 2, vs. Florida State, 3/2/2014 RBI: 2, vs. Florida State, 3/2/2014 Walks: 1, vs. Villanova, 3/4/2014 Steals: N/A

PITCHER PROFILES START-BY-START

18 •	CHR	IS I	DIAZ						LH	P
DATE	OPP.	W·L	IP	H	R	ER	BB	SO	NP	
2/14	Maine	W	5.0	6	1	1	3	7	94	
2/21	Florida	W	7.0	8	3	3	0	3	99	
2/28	FSU	W	7.0	4	1	0	2	6	99	
3/7	BC	W	7.1	5	2	2	1	7	100	
3/14	GT	ND	4.2	9	5	4	4	4	99	
3/22	UVa	W	7.1	5	1	1	3	3	103	
3/28	NCSU	ND	5.1	1	1	0	2	4	71	
4/4	VT	ND	4.0	5	4	2	4	5	100	
4/11	PITT	W	6.0	6	2	2	1	10	102	

77 • BRYAN RADZIEWSKI LHP

DATE	OPP.	W·L	IP	H	R	ER	BB	SO	NP	
2/15	Maine	L	5.0	4	2	1	2	10	86	
2/22	Florida	ND	5.2	6	2	2	2	6	92	
3/1	FSU	L	4.1	3	5	5	5	5	103	
3/8	BC	W	7.0	3	2	0	3	8	114	
3/15	GT	ND	5.0	7	6	4	4	3	95	
3/24	UVa	ND	7.0	4	3	3	6	7	123	
3/30	NCSU	ND	6.0	7	5	5	5	7	108	
4/6	VT	W	7.0	8	2	2	1	7	103	
4/13	PITT	W	6.2	1	2	1	3	8	104	

30 •	AND			Lŀ	I۲					
DATE	OPP.	W·L	IP	H	R	ER	BB	SO	NP	
2/16	Maine	W	5.0	4	2	1	0	10	87	
2/23	Florida	L	7.0	11	6	4	1	5	100	
3/2	FSU	ND	5.0	7	6	6	3	5	103	
3/9	BC	W	7.0	4	1	0	2	3	107	
3/15	GT	ND	9.0	4	2	2	2	7	109	
3/23	UVa	ND	6.2	9	2	2	0	3	95	
3/29	NCSU	W	8.0	5	1	1	0	3	105	
4/5	VT	W	7.2	8	3	3	2	3	98	
4/12	PITT	ND	9.0	3	0	0	1	9	93	

22 •	JAV	/I S/	ALA	S					RHP
DATE	OPP.	W·L	IP	H	R	ER	BB	SO	NP
2/19	FAU	L	6.0	6	3	3	0	7	81
3/4	NOVA	W	9.0	0	0	0	0	6	113
3/11	B-CU	L	1.0	6	6	5	1	0	35
4/9	UCF	ND	5.0	5	0	0	0	3	67
4/16	FAU	W	5.0	4	0	0	0	4	75

14 •	14 • DANNY GARCIA DATE OPP. W-L IP H R ER BB SO 3/5 NOVA ND 4.0 2 2 2 2 8												
DATE	OPP.	W-L	IP	Η	R	ER	BB	SO	NP				
3/5	NOVA	ND	4.0	2	2	2	2	8	66				
3/12	STET	ND	4.2	4	3	2	2	1	67				
3/18	UCF	L	4.0	9	3	3	1	2	90				

34•	RHP								
DATE	OPP.	W·L	IP	Η	R	ER	BB	SO	NP
3/19	FGCU	ND	3.0	4	1	1	0	1	51
3/26	FGCU	W	5.0	1	0	0	1	4	65
4/2	B-CU	ND	4.0	5	1	1	4	3	83









Batted .468 with eight home runs, 29 RBI and 27 runs in 2013 · Finished year 4-4 as pitcher with 2.60 ERA and 44 strikeouts

0/1116			•							
YEAR	AVG	GP-GS	AB	R	H	2B	3B	HR	RBI	SB
2014	.156	15-7	32	3	5	1	0	0	4	(

Hitting Streak: N/A

STARTING PITCHER PROFILES



Sophomore (2013)...

Ranked among ACC leaders in several statistical categories after dominant campaign...Selected semifinalist for inaugural Gregg Olson Award honoring college baseball's breakout player... Earned 2013 All-ABCA second team recognition...Named Opening Day starter prior to team's series with Rutgers... Ended regular season ranked second in conference in ERA and innings pitched... Finished year with lowest ERA (1.64) and most innings (109.2) of any pitcher on staff... Delivered 14 quality starts (at least six innings, three earned runs or less) in 16 chances, including nine straight to end season...Held hitters to .250 average with 78 strikeouts, allowing just 20 earned runs... Allowed just two earned runs over six starts (44.1 innings) from April 5 through May 10, combining for 0.41 ERA...Recorded career-first double-digit strikeout game (10) in 7-0 win over Oklahoma State (May 31) at Louisville Regional.


Freshman (2012)...

Served as one of team's key arms out of bullpen in first year as a Hurricane, registering 23 appearances...Made two starts on year, finishing with 4.18 ERA and 2-1 record...Struck out 20 batters in 32.1 innings of work while walking 13 batters...Allowed only four extra-base hits (all doubles) all season... Registered then-career best six-inning scoreless streak stretching across six appearances from March 30 to April 18...Went three innings in first career start against Florida Atlantic, striking out two bat- ters in three scoreless frames...

CAREER HIGHS

Innings: 8.0, four times Hits Allowed: 11, vs. Duke, 3/8/2013 Runs Allowed: 6, vs. Virginia, 3/29/2013 Earned Runs Allowed: 5, vs. Virginia, 3/29/2013 Strikeouts: 10, vs. Oklahoma State, 5/31/2013 Walks: 5, vs. Oklahoma State, 5/31/2013

CAREER	STATIS [.]	TICS								
YEAR	ERA	W·L	APP	IP	Η	R	ER	BB	SO	B/AVG
2014	2.52	6-0	9	53.2	49	20	15	20	49	.246
2013	1.64	7-5	16	109.2	101	29	20	27	78	.250
2012	4.18	2-1	23	32.1	35	17	15	13	20	.287
CAREER	2.30	15-6	48	195.2	185	66	50	60	147	



Redshirt Sophomore (2013)...

Recovered from 2012 season-ending shoulder surgery to deliver one of most dominant campaigns nationwide...Became program's first All-American since 2010, earning second-team Louisville Slugger honors (Collegiate Baseball)... Recognized as All-ACC first-team selection...Named to 2013 Golden Spikes Award Midseason Watch List by USA Baseball...Captured one of four nods on ABCA All-Atlantic Region first team...Earned third-team Rawlings All-America honors...Finished with a 9-3 record and 1.78 ERA in 14 starts...Struck out career-high 109 batters in 91.0 innings... Marked return to weekend rotation with complete game shutout of Virginia Tech (March 23), striking out careerbest 16 batters - three shy of conference single-game record...

Sophomore (2012)...

Recorded five starts before missing rest of year to season-ending surgery... Finished with 2-0 record and 3.08 ERA in limited action...Struck out 21 batters in 26.1 innings of work...

Freshman (2011)...

Named to the 2011 *Baseball America* Freshman All-America Second Team... Finished the 2011 campaign with a team-leading nine wins, amassing a 9-2 record with a team third-lowest 3.35 earned run average... The Florida Christian School product started a team-high matching 16 games for the Hurricanes, and was the first freshman in over 20 years to start a season-opener on the hill.

CAREER HIGHS

Innings: 9.0, twice Hits Allowed: 9, twice Runs Allowed: 8, vs. Florida, 3/4/2011 Earned Runs Allowed: 5, twice Strikeouts: 16, vs. Virginia Tech, 3/23/2013

Walks: 6, twice

CAREER S	STATIS	TICS								
YEAR	ERA	W·L	APP	IP	Н	R	ER	BB	SO	B/AVG
2014	3.69	3-2	9	53.0	43	29	22	31	61	.226
2013	1.78	9-3	15	91.0	53	24	18	30	109	.175
2012	3.08	2-0	5	26.1	24	10	9	14	21	.250
2011	3.35	9-2	16	91.1	87	48	34	37	92	.252
CAREER	2.82	23-7	50	262.1	199	111	83	112	283	









STARTING PITCHER PROFILES



Sophomore (2013)...

Recovered from shoulder surgery and made 15 starts as member of weekend rotation...Finished with 3-5 record and 3.95 ERA...Threw 86.2 innings, thirdmost of any pitcher on staff...Struck out 57 batters and issued 19 walks... Went 5.0 shutout innings in first career start against Rutgers (Feb. 17)... Allowed one earned run in 7.0 innings in 5-3 win over Duke (March 10)... Struck out career-high seven in 6.2 innings at North Carolina (March 17)... Named ACC Pitcher of the Week for complete-game shutout of Clemson (April 22)...Matched career high with seven strikeouts in 8.0 innings against Boston College (April 28)...Yielded one earned in 6.2 innings in 6-4 win over St. John's (May 5)...Totaled 12.0 innings in two postseason starts against North Carolina (May 23) and Oklahoma State (June 2) with eight strikeouts and one walk.

Freshman (2012)...

Missed nearly entire season rehabbing from surgery...Started and pitched thre impressive innings against the Miami Marlins in the team's stadium-opening exhibition at Marlins Park...

High School/Prep...

Played at Christopher Columbus High School under head coach Joe Weber... Played club league for the Florida Legends and coaches Angel Herrera and Carlos Marts... As a senior, helped Columbus to an 18-7 record... Tossed 34 complete innings, striking out 58 and collecting an ERA of 1.65 and a record of 5-3 on the campaign...

CAREER HIGHS

Innings: 9.0, three times Hits Allowed: 11, twice Runs Allowed: 7, vs. North Carolina, 5/23/2013 Earned Runs Allowed: 7, vs. North Carolina, 5/23/2013 Strikeouts: 10, vs. Maine, 2/16/2014 Walks: 5, vs. Wake Forest, 5/12/2013

YEAR	ERA	W·L	APP	IP	H	R	ER	BB	SO	B/AVG
2014	2.66	4-1	9	64.1	55	23	19	11	48	.225
2013	3.95	3-6	15	86.2	94	47	38	19	57	.282
2012	19.29	0-0	3	2.1	6	5	5	1	1	.462
CAREER	3.64	7-7	27	153.1	155	75	62	31	97	



Junior (2013)...

Drafted by Minnesota Twins in 38th round of 2013 Major League Baseball First-Year Player Draft (No. 1130 overall)...Named team captain...Opened season in weekend rotation before shifting to bullpen late in year...Made 11 starts in 17 total appearances, finishing season with 5-5 record and 3.18 ERA... Delivered three straight quality starts (six innings or more, three earned runs or less) to open season...Threw six shutout innings in season debut against Rutgers (Feb. 16)...Yielded just one earned run in six innings at Florida (March 2)...Twirled career-first complete game against Stetson (April 10), scattering seven hits...

Sophomore (2012)...

Served as the team's fourth starter for the final four midweek match-ups of the regular season...Made 19 appearances on the year, including five starts...Tied for second on the team with six wins, finishing with a 6-3 record...Recorded a 3.21 ERA in 47.2 innings pitched, allowing 17 earned runs...Ranked fourth on the team with 48 strikeouts..Registered the only double-digit strikeout performance of the year for Miami

Freshman (2011)...

Saw action in 21 games out of the bullpen as a freshman for the Hurricanes... Picked up a 0-2 record on the year with an ERA of 5.59... Combined for one shutout... Tossed 29 complete innings, allowing 22 runs (18 earned)...

CAREER HIGHS

Innings: 9.0, vs. Stetson, 4/10/2013 Hits Allowed: 8, twice Runs Allowed: 7, vs. North Carolina, 3/16/2013 Earned Runs Allowed: 7, vs. North Carolina, 3/16/2013 Strikeouts: 10, vs. FAU, 4/24/2012 Walks: 3, twice

CAREER S	STATIS	STICS								
YEAR	ERA	W·L	APP	IP	Н	R	ER	BB	SO	B/AVG
2014	2.70	3-3	8	33.1	28	11	10	4	26	.228
2013	3.18	5-5	17	70.2	68	36	25	19	44	.256
2012	3.21	6-3	19	47.2	48	26	17	16	48	.261
2011	5.59	0-2	21	29.0	31	22	18	8	13	.279
CAREER	3.49	14-13	66	180.2	175	95	70	47	131	









2014 Miami Hurricanes Baseball Overall Statistics for Miami Hurricanes (as of Apr 16, 2014) (All games Sorted by Batting avg)



Record: 26-12 Home: 16-7 Away: 9-5 Neutral: 1-0 ACC: 14-4

Player	avg	gp-gs	ab	r	h	2b	3b	hr	rbi	tb	slg%	bb	hp	so	gdp	ob%	sf	sh	sb-att	ро	а	<u>e</u>	fld%
Willie Abreu	.308	38-36	130	23	40	5	1	1	20	50	.385	25	0	32	0	.414	2	0	3-4	38	3	1	.976
Dale Carey	.302	38-38	149	36	45	12	1	5	14	74	.497	18	6	27	0	.399	0	5	10-16	70	0	0	1.000
Tyler Palmer	.263	37-37	137	27	36	8	1	2	21	52	.380	13	4	19	0	.344	0	12	13-16	64	5	1	.986
Zack Collins	.250	36-33	116	17	29	9	1	6	29	58	.500	20	3	30	1	.371	1	0	0-0	100	13	1	.991
Johnny Ruiz	.247	29-23	73	17	18	5	0	0	10	23	.315	19	1	15	1	.404	1	5	2-4	12	52	7	.901
Alex Hernandez	.234	38-36	124	17	29	6	0	0	17	35	.282	14	2	22	1	.317	2	4	3-5	67	115	3	.984
Brad Fieger	.222	37-36	135	13	30	8	0	1	24	41	.304	7	1	11	2	.262	2	3	0-1	207	41	3	.988
Brandon Lopez	.222	31-31	99	11	22	2	1	0	17	26	.263	13	2	16	5	.319	2	4	3-6	45	95	8	.946
Garrett Kennedy	.202	32-29	89	12	18	3	0	2	12	27	.303	12	4	16	0	.321	1	1	1-1	227	20	4	.984
Ricky Eusebio	.167	31-5	24	5	4	0	0	0	2	4	.167	1	0	7	0	.200	0	1	2-2	9	0	0	1.000
Laz Rivera	.333	6-2	6	2	2	0	0	0	1	2	.333	1	1	2	0	.500	0	0	1-1	2	5	2	.778
David Thompson	.328	19-19	64	10	21	5	1	0	10	28	.438	8	1	9	1	.405	1	3	0-1	125	21	5	.967
Edgar Michelangeli	.286	8-4	21	2	6	3	0	0	5	9	.429	1	0	3	1	.318	0	0	0-0	1	10	3	.786
Jacob Heyward	.167	9-2	12	2	2	1	0	0	0	3	.250	2	0	6	0	.286	0	0	0-0	1	0	0	1.000
Sebastian Diaz	.158	10-4	19	7	3	2	0	0	1	5	.263	7	0	8	0	.385	0	0	0-0	4	10	0	1.000
Brad Zunica	.156	15-7	32	3	5	1	0	0	4	6	.188	3	0	10	2	.229	0	0	0-0	7	0	0	1.000
Carlos Diaz	.000	8-0	5	1	0	0	0	0	0	0	.000	0	1	1	0	.167	0	0	0-0	18	1	0	1.000
John Lawroski	.000	16-0	2	4	0	0	0	0	0	0	.000	0	1	2	0	.333	0	0	1-2	1	0	1	.500
Totals	.251	38	1237	209	310	70	6	17	187	443	.358	164	27	236	14	.348	12	38	39-59	1027	458	49	.968
Opponents	.242	38	1274	151	308	58	5	8	137	400	.314	125	28	317	26	.321	8	34	23-34	995	387	55	.962

LOB - Team (274), Opp (291). DPs turned - Team (31), Opp (17). IBB - Team (7), Abreu, W. 3, Lopez, B. 1, Thompson, D. 1, Collins, Z. 1, Carey, D. 1, Opp (6). Picked off - Carey, D. 4, Fieger, B. 2, Palmer, T. 2, Thompson, D. 1, Hernandez, A 1, Ruiz, J. 1.

(All games Sorted by Earned run avg)

Player	era	w-I	app g	s co	sho	sv	ip	h	r	er	bb	so	2b	3b	hr	b/avg	wp	hp	bk s	sfa :	sha
Chris Diaz	2.52	6-0	9 9) (0/0	0	53.2	49	20	15	20	49	8	0	1	.246	4	6	0	1	6
Andrew Suarez	2.66	4-1	9 9) (0/1	0	64.1	55	23	19	11	48	7	3	3	.225	7	1	0	2	6
Bryan Radziewski	3.69	3-2	9 9) (0/0	0	53.2	43	29	22	31	61	8	0	2	.226	3	5	0	3	7
Ryan Otero	0.00	0-0	1 () (0/0	o	0.1	1	0	0	0	1	0	0	0	.333	0	0	0	0	0
Derik Beauprez	1.26	1-0	4 3	3 (0/1	0	14.1	11	2	2	5	9	2	0	0	.208	1	0	0	0	0
Bryan Garcia	1.76	3-2	19 () (0/0	11	30.2	28	7	6	12	34	7	0	0	.252	3	1	0	1	5
Cooper Hammond	2.21	5-0	22 () (0/2	1	20.1	18	8	5	5	23	3	1	0	.240	0	4	0	0	1
Javi Salas	2.70	3-3	8 5	5 1	1/0	0	33.1	28	11	10	4	26	5	0	1	.228	2	2	0	0	2
Thomas Woodrey	3.55	1-0	17 () (0/1	0	25.1	19	10	10	7	21	3	0	0	.209	1	2	1	0	2
Danny Garcia	5.60	0-1	9 3	3 (0/0	0	17.2	18	12	11	10	16	2	0	1	.265	1	3	0	1	1
Adam Sargent	5.68	0-0	9 () (0/0	0	6.1	11	4	4	5	7	5	0	0	.379	0	1	0	0	0
Daniel Sayles	7.36	0-1	5 () (0/0	0	3.2	5	4	3	2	3	2	0	0	.385	2	0	0	0	0
Enrique Sosa	7.45	0-1	7 () (0/0	0	9.2	8	10	8	6	8	2	0	0	.216	1	1	0	0	1
AJ Salcines	9.82	0-1	10 () (0/0	1	7.1	12	9	8	7	10	3	0	0	.375	0	1	0	0	2
Sam Abrams	10.80	0-0	3 () (0/0	0	1.2	2	2	2	0	1	1	1	0	.333	0	1	0	0	1
Totals	3.29	26-12	38 3	3 3	3/2	13	342.1	308	151	125	125	317	58	5	8	.242	25	28	1	8	34
Opponents	4.83	12-26	38 3	3 (0/0	6	331.2	310	209	178	164	236	70	6	17	.251	27	27	6	12	38

PB - Team (4), Kennedy, G. 4, Opp (12). Pickoffs - Team (9), Radziewski 4, Woodrey, T. 2, Diaz, C. 1, Hammond, C. 1, Beauprez, D. 1, Opp (11). SBA/ATT - Kennedy, G. (14-18), Collins, Z. (5-7), Suarez, A. (5-6), Radziewski (4-5), Salas, J. (1-4), Hammond, C. (4-4), Garcia, B. (3-4), Woodrey, T. (1-3), Diaz, C. (1-3), Diaz, Ca. (2-2), Sosa, E. (1-2), Otero, R. (1-1), Sargent, A. (1-1).









Record: 14-4 Home: 7-2 Away: 7-2 ACC: 14-4

	I		Ι.								. 1					. 1				I			
Player	avg	gp-gs	ab	r	h	2b	3b	hr	rbi	tb	slg%	bb	hp	SO (gdp	ob%	sf	sh	sb-att	ро	а	e	f ld%
Willie Abreu	.323	18-18	62	9	20	3	1	0	13	25	.403	16	0	17	0	.450	2	0	2-2	22	2	1	.960
Dale Carey	.320	18-18	75	19	24	7	1	2	7	39	.520	8	2	15	0	.400	0	2	4-7	28	0	0	1.000
Ricky Eusebio	.250	16-0	4	3	1	0	0	0	0	1	.250	0	0	2	0	.250	0	0	0-0	2	0	0	1.000
Zack Collins	.246	16-16	57	12	14	2	1	3	14	27	.474	9	1	15	0	.353	1	0	0-0	29	5	0	1.000
Johnny Ruiz	.238	12-12	42	7	10	3	0	0	8	13	.310	6	1	8	1	.340	1	1	1-2	4	26	4	.882
Tyler Palmer	.227	18-18	66	14	15	5	0	1	8	23	.348	8	3	11	0	.338	0	6	6-7	28	3	0	1.000
Brandon Lopez	.213	18-18	61	5	13	1	1	0	14	16	.262	7	0	10	3	.290	1	3	2-2	27	65	2	.979
Brad Fieger	.197	18-18	66	7	13	2	0	0	10	15	.227	6	1	4	1	.270	1	1	0-1	127	19	0	1.000
Alex Hernandez	.167	18-16	60	9	10	1	0	0	5	11	.183	6	0	11	1	.242	0	0	1-2	26	56	1	.988
Garrett Kennedy	.163	15-14	43	6	7	2	0	0	5	9	.209	7	2	7	0	.302	1	1	0-0	105	12	1	.992
Laz Rivera	1.000	1-0	1	1	1	0	0	0	0	1	1.000	0	0	0	0	1.000	0	0	0-0	0	0	0	.000
David Thompson	.579	6-6	19	5	11	0	1	0	3	13	.684	4	1	2	1	.667	0	2	0-1	68	4	0	1.000
Jacob Heyward	.500	2-0	2	1	1	0	0	0	0	1	.500	1	0	1	0	.667	0	0	0-0	0	0	0	.000
Edgar Michelangeli	.308	4-3	13	1	4	1	0	0	4	5	.385	1	0	1	1	.357	0	0	0-0	1	4	3	.625
Sebastian Diaz	.182	4-2	11	3	2	2	0	0	0	4	.364	1	0	2	0	.250	0	0	0-0	3	10	0	1.000
Brad Zunica	.083	4-3	12	0	1	0	0	0	2	1	.083	1	0	4	0	.154	0	0	0-0	1	0	0	1.000
Carlos Diaz	.000	2-0	2	0	0	0	0	0	0	0	.000	0	0	0	0	.000	0	0	0-0	6	0	0	1.000
John Lawroski	.000	7-0	0	2	0	0	0	0	0	0	.000	0	0	0	0	.000	0	0	0-1	1	0	0	1.000
Totals	.247	18	596	104	147	29	5	6	93	204	.342	81	11	110	8	.344	7	16	16-25	493	235	18	.976
Opponents	.236	18	598	68	141	30	2	6	62	193	.323	64	16	147	14	.323	6	20	9-11	479	209	32	.956

LOB - Team (128), Opp (143). DPs turned - Team (17), Opp (10). IBB - Team (5), Abreu, W. 3, Carey, D. 1, Collins, Z. 1, Opp (3). Picked off - Carey, D. 2, Thompson, D. 1, Palmer, T. 1, Ruiz, J. 1.

(ACC games only Sorted by Earned run avg)

Player	era	w-l	app g	5 (cg	sho	sv	ip	h	r	er	bb	so	2b	3b	hr	b/avg	wp	hp	bk s	fa :	sha
Andrew Suarez	1.52	3-0	6 6	5	0	0/1	0	47.1	33	9	8	7	28	5	1	3	.194	1	0	0	2	4
Chris Diaz	2.86	3-0	6 6	5	0	0/0	0	34.2	31	15	11	15	33	5	0	1	.244	4	5	0	1	4
Bryan Radziewski	3.49	3-0	6 6	5	0	0/0	0	38.2	30	20	15	22	40	6	0	2	.222	2	4	0	2	5
Cooper Hammond	0.00	3-0	10 ()	0	0/1	1	9.0	5	0	0	2	10	1	0	0	.167	0	2	0	0	0
Daniel Sayles	0.00	0-0	1 ()	0	0/0	0	0.2	1	0	0	1	0	0	0	0	.500	0	0	0	0	0
Bryan Garcia	1.62	1-2	11 ()	0	0/0	7	16.2	15	4	3	7	21	4	0	0	.250	0	1	0	1	3
AJ Salcines	4.15	0-0	5 ()	0	0/0	0	4.1	5	2	2	2	6	2	0	0	.313	0	1	0	0	2
Thomas Woodrey	5.79	1-0	5 ()	0	0/0	0	4.2	7	3	3	3	1	1	0	0	.350	0	0	0	0	0
Javi Salas	7.71	0-1	1 ()	0	0/0	0	2.1	2	2	2	2	1	1	0	0	.222	1	1	0	0	0
Enrique Sosa	10.12	0-1	2 ()	0	0/0	0	2.2	2	4	3	0	2	0	0	0	.200	0	1	0	0	1
Sam Abrams	13.50	0-0	2 ()	0	0/0	0	0.2	2	1	1	0	0	1	1	0	.667	0	0	0	0	1
Adam Sargent	21.60	0-0	4 ()	0	0/0	0	1.2	6	4	4	1	3	4	0	0	.545	0	1	0	0	0
Danny Garcia	36.00	0-0	2 ()	0	0/0	0	1.0	2	4	4	2	2	0	0	0	.400	0	0	0	0	0
Totals	3.07	14-4	18 1	3	0	1/1	8	164.1	141	68	56	64	147	30	2	6	.236	8	16	0	6	20
Opponents	5.02	4-14	18 1	3	0	0/0	2	159.2	147	104	89	81	110	29	5	6	.247	15	11	3	7	16

PB - Team (2), Kennedy, G. 2, Opp (4). Pickoffs - Team (2), Radziewski 2, Opp (5). SBA/ATT - Kennedy, G. (6-7), Suarez, A.













2014 Miami Hurricanes Baseball Games Summary for Miami Hurricanes (as of Apr 17, 2014) (All games)



Score I Miami H Oppone	lurrica		1 17 26	2 20 7	3 39 18	4 20 9	5 17 16	6 35 18	7 17 26	8 26 17	9 13 7	EX 5 7		otal 209 151
	ſ	Cc Non-Cc Hon Awa Ne Da Nig vs Le	when . Overa onference onference ay game outral site ay game ht game oft starte		26-12 14-4 12-8 16-2 9-5 1-0 8-4 18-8 10-0	43750435				After	t t t t t	eadin railin tie eadin railin railin railin tie	g g g g g g g g g g g g g g g	22-2 2-8 2-2 20-2 1-8 5-2 21-0 1-9 4-3
		1-R้เ 2-Rเ 5+Rเ Extr	nt starte in game in game a inning	25 25 25 25 35	16-0 8-1 3-1 9-1 2-2	1 3 5 2		0.5		2+	hon hom	ne ru e run	n s	17-9 5-3 4-0
		Scoring	Shutou 0-2 rur 3-5 rur	IS	3-(4-! 7-!	5		Ор		ent 0 1 	hon		n	21-10 4-2 1-0
			6-9 rur 10+ rur	IS IS	9-2 6-0	2)					1	error erro error	or	10-1 10-4 6-7
	Op		0-2 rur 3-5 rur 6-9 rur 10+ rur	IS IS	18-(6-4 2-! 0-:	4 5				o. mao	1	erro	r	6-4 9-6 11-2
		pp. scoi Sc	st innir red in 1 ores fir ores fir	st st	8-4 4-6 19-6 7-6	5		(C Out-)ut-hit •hit by Hi	opp	oner oner e tie	nt	16-1 7-10 3-1
Record Runs W-L	when 0 0-0	team s 1 1-1	2 3-4	3 1-4	4 3-		5 3-0	6 4-		7 3-1	8 1 ·	3 -0	9 1-0	10+ 6-0
Record Runs W-L	0	1	ent sco 2 9-0	3	4 1-		5 2-2	6 0-		7 1-2		3 -1	9 0-1	10+ 0-3
Record Inn. W-L	when 1 8-1	2	g after 3 19-3	4	5 19		6 22-2		, -2	8 21-0				
Record Inn. W-L	when 1 4-5	2	3	4 2-8	5 1-	8	6 2-8		, 8	8 1-9				
Record Inn. W-L	1	tied a 1 2 8-4	3	4 4-1	5 6-	2	6 2-2	7 5-	, 2	8 4-3				







2014 Miami Hurricanes Baseball

Miscellaneous Stats for Miami Hurricanes (as of Apr 17, 2014) (All games)



Multiple Hit Games	2	3	4	5+	Total
Dale Carey	11	2	-	-	13
Willie Abreu	11	1	-	-	12
Tyler Palmer	9	1	-	-	10
Alex Hernandez	8	1	-	-	9
Zack Collins	3	4	-	-	7
David Thompson	4	2	-	-	6
Brandon Lopez	6	-	-	-	6
Brad Fieger	3	2	-	-	5
Johnny Ruiz	2	2	-	-	4
Garrett Kennedy	2	-	-	-	2
Brad Zunica	1	-	-	-	1
TEAM	60	15	0	0	75

Hitting Streaks	Longest	Current
Dale Carey	10	-
Willie Abreu	7	1
Tyler Palmer	6	-
Zack Collins	6	1
David Thompson	5	3
Brad Fieger	5	-
Johnny Ruiz	4	4
Alex Hernandez	4	-
Edgar Michelangeli	4	4
Brandon Lopez	3	-
Garrett Kennedy	3	-
Sebastian Diaz	2	1
Jacob Heyward	1	1
Ricky Eusebio	1	-
Laz Rivera	1	1
Brad Zunica	1	-

Multiple RBI Games	2	3	4	5+	Total
Zack Collins	5	3	-	1	9
Brandon Lopez	5	-	1	-	6
Alex Hernandez	6	-	-	-	6
Tyler Palmer	5	-	1	-	6
Brad Fieger	5	1	-	-	6
Dale Carey	3	-	-	-	3
Willie Abreu	2	1	-	-	3
Johnny Ruiz	3	-	-	-	3
Brad Zunica	2	-	-	-	2
Edgar Michelangeli	1	-	-	-	1
Garrett Kennedy	1	-	-	-	1
David Thompson	-	1	-	-	1
TEAM	38	6	2	1	47

Reached Base Streaks	Longest	Current
Dale Carey	12	-
Zack Collins	10	10
Willie Abreu	10	6
Tyler Palmer	9	-
Brandon Lopez	8	1
Brad Fieger	8	-
David Thompson	7	3
Johnny Ruiz	6	6
Sebastian Diaz	5	1
Garrett Kennedy	5	3
Alex Hernandez	4	2
Edgar Michelangeli	4	4
Brad Zunica	4	-
Jacob Heyward	3	1
Laz Rivera	2	2
Ricky Eusebio	1	-
Carlos Diaz	1	-
John Lawroski	1	1





