

2019 MIAMI BASEBALL GAME NOTES

Contact: David Villavicencio • Miami Athletic Communications • 5821 San Amaro Drive • Coral Gables, FL 33146

Website: HurricaneSports.com • Facebook • Twitter • Instagram: @CanesBaseball

Home to Four National Championships (1982, 1985, 1999, 2001) and 45 NCAA Postseason Appearances

SERIES INFORMATION

Date: Wednesday, May 8, 2019 Game Time (ET): 7:00 p.m.

Site: Coral Gables, Fla. | Mark Light Field (4,999)

TV: ACC Network Extra (all home games)

Flagship Radio: 790 The Ticket

Student Radio: WVUM 90.5 FM | WVUM.org (all games)

Twitter Updates: @CanesBaseball / @MiamiHurricanes

Live Stats: HurricaneSports.com **Postgame Recap:** HurricaneSports.com

Series History: Miami leads, 22-7
Coral Gables: Miami leads, 13-7
Orlando/Kissimmee: Miami leads, 8-0
Neutral Site: Miami leads, 1-0

First Meeting: May 11, 1985 - UCF won, 7-6 **Last Meeting:** April 11, 2018 - UCF won, 4-0

Streak: UCF, one win

#19 MIAMI 34-14, 14-10 ACC

2018: 28-26, 16-13 ACC (third place, Coastal) **Last Game:** May 24, 2018 (Durham, N.C.)

1-7 loss. Clemson

Head Coach: Gino DiMare (Miami, 1992)
DI Career: 34-14 (first season)
at Miami: 34-14 (first season)

vs. UCF: 0-0

Proj. Starter: R-SO RHP Albert Maury, Jr. (1-0, 6.52 ERA)

IF 30-19. 9-12 AAC	UC
30-19 9-12 ΔΔC	`E
30-19 9-12 ΔΔC	
30-19 9-12 ΔΔC	
30-19 9-12 AAC	
1-19 9-12 AAC	30
9 9-12 AAC	Н
9-12 AAC	q
-12 AAC	q
2 AAC	6
AAC	2
ΔC	Λ
r	Δ
	r

2018: 35-21, 13-10 AAC (fifth place, AAC) **Last Game:** May 23, 2018 (Clearwater, Fla.)

2-6 loss, vs. Houston (AAC Tournament)

Head Coach: Greg Lovelady (Miami, 2001)
DI Career: 233-118 (sixth season)
at UCF: 109-62 (third season)

Twitter: @UCF_Baseball

Proj. Starter: SR LHP Grant Schuermann (5-5, 3.98 ERA)



GAME 49

CORAL GABLES, Fla. (Alex Rodriguez Park at Mark Light Field)



19 MIAMI HURRICANES (34-14, 14-10 ACC)

Head Coach: Gino DiMare (Miami. 1992)

Career Division | Record: 34-14 (first season) | Record at Miami: 34-14 (first season)



UCF KNIGHTS (30-19, 9-12 AAC)


Head Coach: Greg Lovelady (Miami, 2001)

Career Division | Record: 233-118 (sixth season) | Record at UCF: 109-62 (third season)

MIDWEEK STORY LINES & NEWS

- Miami will host **UCF** Wednesday for the Hurricanes' final midweek matchup scheduled for the 2019 regular season.
- The Hurricanes lead the all-time series vs. **UCF**, 22-7, and won six of the last 10 meetings against the Knights.
- Freshman Adrian Del Castillo has reached in 43 of 48 games and began his career with a 15-game hitting streak.
- Del Castillo's 15 multi-RBI games are tied for the most by a Hurricane freshman since Zack Collins posted 15 in 2014. His 59 RBI are
 the most by any Hurricane since Zack Collins had 59 in 2016 and the most by a UM freshman since Yonder Alonso's 69 in 2006.
- Del Castillo is tenth in the ACC with a .346 batting average and ranks second in the conference with 19 doubles.
- Miami has two of the top 10 run producers in the ACC: Adrian Del Castillo (3rd, 55) and Alex Toral (T-8th, 45).
- First baseman **Alex Toral** is second in the ACC with 17 home runs. Miami's 59 home runs are tied for fourth in the ACC.
- Freshman Jordan Lala is second in the ACC with 22 stolen bases and tied for third in the conference with 54 runs scored.
- The Canes, who finished 28-26 a season ago, added a recruiting class ranked No. 10 nationwide by Baseball America and D1 Baseball to a group of 19 returning players from a 2018 team that finished 16-13 in ACC play.
- Miami has qualified for the College World Series 25 times the second-most of any program nationwide, trailing only Texas (36). The Hurricanes' four national championships (1982, 1985, 1999, 2001) are tied for fifth-most all-time.

PROJECTED STARTERS



Miami: RHP **Albert Maury, Jr.** 1-0, 6.52 ERA, 19.1 IP



<u>UCF</u>: LHP **Grant Schuermann** 5-5, 3.98 ERA, 74.2 IP

	POTENTIAL STARTING LINEUP											
Pos.	#	Player	AVG	AB	R	Н	2B	3B	HR	RBI	SB-SBA	
C	24	Michael Amditis	.287	122	22	35	4	0	6	20	1-2	
1B	30	Alex Toral	.256	168	35	43	4	0	17	49	1-1	
2B	27	Anthony Vilar	.296	179	42	53	12	1	2	32	0-1	
2B SS	16	Freddy Zamora	.290	162	38	47	10	0	6	39	11-14	
3B	16	Raymond Gil	.323	164	28	53	12	0	9	33	1-1	
LF	43	Gabe Rivera	.284	81	24	23	2	2	5	24	6-6	
CF	28	Jordan Lala	.287	164	54	47	7	0	4	14	22-25	
RF	44	Adrian Del Castillo	.346	185	46	64	19	0	6	59	3-3	
DH	10	JP Gates	.361	97	15	35	7	2	3	27	0-1	
INF	9	Willy Escala	.275	51	13	14	5	1	0	7	8-8	
OF	35	Chad Crosbie	.209	43	7	9	0	0	0	3	3-5	
OF	41	Chet Moore	.174	23	2	4	0	0	0	3	0-0	
OF	51	Tony Jenkins	.253	87	24	22	4	0	0	11	9-11	



FEBRUAR\			
DATE	DAY	OPPONENT	TIME / RESULT
FEB 9	Saturday	FanFest & Alumni Game (exh.)	W, 4-2
FEB. 15	Friday	RUTGERS%	W, 19-3
FEB. 16	Saturday	RUTGERS%	W, 7-1
FEB. 17	Sunday	RUTGERS^	W, 9-3
FEB. 20	Wednesday	FAU	W, 11-4
Feb. 22	Friday	at #4 Florida	W, 5-2
Feb. 23	Saturday	at #4 Florida	L, 3-9
Feb. 24	Sunday	at #4 Florida	L, 1-4
Feb. 27	Wednesday	at FIU#	W. 10-8
1 CD. 27	vvcuricsday	dt i io#	vv, 10 0
MARCH (12	2-8)		
DATE	DAY	OPPONENT	TIME / RESULT
MAR. 1	Friday	UMBC%	W, 8-2
MAR. 2	Saturday	UMBC	W, 3-2
MAR. 3	Sunday	UMBC%	W, 20-1
MAR. 6	Wednesday	APPALACHIAN STATE	W, 6-1
MAR. 8	Friday	GEORGIA TECH*	L, 4-5 (10 inn.)
MAR. 9	Saturday	GEORGIA TECH*%	W. 6-5
			,
MAR. 10	Sunday	GEORGIA TECH*^	W, 9-6
MAR. 12	Tuesday	JACKSON STATE	W, 4-3
MAR. 13	Wednesday	JACKSON STATE	W, 8-1
Mar. 15	Friday	at #8 North Carolina*	W, 6-4
Mar. 16	Saturday	at #8 North Carolina*	L, 3-9
Mar. 17	Sunday	at #8 North Carolina*	L, 5-8
MAR. 19	Tuesday	COLUMBIA	Cancelled
MAR. 20	Wednesday	COLUMBIA	L, 2-4
MAR. 22	Friday	NC STATE*	L, 3-6
MAR. 22	Saturday	NC STATE*	L, 6-7
MAR. 24	Sunday	NC STATE*%^	L, 4-6
Mar. 27	Wednesday	at FAU	W, 16-6
Mar. 29	Friday	at Pittsburgh*	W, 13-10
Mar. 30	Saturday	at Pittsburgh*	L, 10-11
Mar. 31	Sunday	at Pittsburgh*	W, 5-3
APRIL (13- <u>Date</u> Apr. 3	DAY Wednesday	OPPONENT FAU	TIME / RESULT L, 4-6
APR. 5	Friday	FLORIDA STATE*	W, 11-0
APR. 6	Saturday	FLORIDA STATE*%	W, 4-0
APR. 7	Sunday	FLORIDA STATE *^	L, 5-6
APR. 7 APR. 9	Tuesday	FGCU	W, 13-9
Apr. 10	Wednesday	at. FGCU	W, 10-1
Apr. 13	Saturday	at Virginia*	W, 9-6
Apr. 13	Saturday	at Virginia*	W, 2-1
Apr. 14	Sunday	at Virginia*	W, 3-1
Apr. 16	Tuesday	FGCU	W, 13-4
Apr. 18	Thursday	at Louisville*	L, 5-7
Apr. 19	Friday	at Louisville*	W, 16-11
Apr. 20	Saturday	at Louisville*	L, 6-9
APR. 24	Wednesday	FIU#^	W, 18-10
APR. 24 APR. 26	Friday		
		VIRGINIA TECH*%	W, 4-3 W 1-0
APR. 27 APR. 28	Saturday Sundav	VIRGINIA TECH*% VIRGINIA TECH*%^	W, 1-0 W, 2-0
20	Juliuuj	TINGINIA IEGII /0	··, - ·
MAY (3-0)		ODDONENT	TIME / DECILIT
DATE	DAY	OPPONENT	TIME / RESULT
MAY 3	Friday	BETHUNE-COOKMAN	W, 9-3
MAY 4	Saturday	BETHUNE-COOKMAN%	W, 12-7
MAY 5	Sunday	BETHUNE-COOKMAN [^]	W, 13-5
MAY 8	Wednesday	UCF%	7 p.m.
May 10	Friday	at Wake Forest*	6 p.m.
May 11	Saturday	at Wake Forest*	4 p.m.
May 13	Monday	at Wake Forest*@	7 p.m.
MAY 16	Thursday	DUKE*%	
			7 p.m.
MAY 17	Friday	DUKE*%	7 p.m.
MAY 18	Saturday	DUKE*%^	1 p.m.
May 21-26	Tuesday-Sunday	2019 ACC Tournament (Durham,	N.C.)
	s in CAPS inlaved at Mark	Light Field in Coral Gables, Fla.	
	tlantic Coast Conference	game	
* indicates A			
* indicates A % indicates	tlantic Coast Conference game will be carried on 7	90 The Ticket	
* indicates A % indicates @ indicates	tlantic Coast Conference game will be carried on 7 game will be televised or	90 The Ticket n ESPN U	
* indicates A % indicates (@ indicates ^ indicates g	tlantic Coast Conference game will be carried on 7	90 The Ticket n ESPN U	

UNIVERSITY INFORMATION

Location Enrollment Founded	Coral Gables, Fla. 17,348 1925
Nickname	Hurricanes
Colors	Orange (PMS 1665), Green (PMS 3435) and White
President	Dr. Julio Frenk
Athletics Director	Blake James
Conference	Atlantic Coast Conference
Stadium / Capacity	Alex Rodriguez Park at Mark Light Field / 4,999
Ticket Office Phone	305-284-2263

BASEBALL COACHING / SUPPORT STAFF

Head Coach	Gino DiMare
Record at Miami	34-14 (first season)
Career Overall Record	34-14 (first season)

Associate Head Coach / Pitching

Assis. Coach / Recruiting / Catchers

Assistant Coach / Infielders

J.D. Arteaga (Miami, 2002)

Norberto Lopez (Nova Southeastern, 1999)

Bo Durkac (Virginia Tech, 1995)

Strength & Conditioning Coach Athletic TrainerBrian Gabriel (Incarnate Word, 1996)

H.R. Powell (Montclair State, 2013)

Director of Baseball Operations / Camps Robert "G.M." McDaniel (FIU, 2003)

PROGRAM HISTORY

First Year of Baseball	1940
All-Time Program Record	2,633-1,096-18 (.703)
College World Series Appearances / Last	25 / 2016
College World Series Record	48-42 (.533)
NCAA Regional Appearances/ Last	45 / 2016
NCAA Regional Record	125-44 (.740)
NCAA Super Regional Appearances / Last	12 / 2016
NCAA Super Regional Record	18-11 (.621)
Last Postseason Opponent	UC Santa Barbara / 2016
	College World Series (Omaha, Neb.)
Result	Lost, 3-5

POSTSEASON HISTORY

National Championships: 4 (1982, 1985, 1999, 2001)

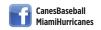
College World Series Appearances: 25 (1974, 1978, 1979, 1980, 1981, 1982, 1984, 1985, 1986, 1988, 1989, 1992, 1994, 1995, 1996, 1997, 1998, 1999, 2001, 2003, 2004, 2006, 2008, 2015, 2016)

Super Regional Appearances: 12 (1999, 2000, 2001, 2002, 2003, 2004, 2005, 2006, 2008, 2010, 2015, 2016)

Super Regional Titles: 8 (1999, 2001, 2003, 2004, 2006, 2008, 2015, 2016)


NCAA Regional Appearances: 45 (1971, 1973, 1974, 1975, 1976, 1977, 1978, 1979, 1980, 1981, 1982, 1983, 1984, 1985, 1986, 1987, 1988, 1989, 1990, 1991, 1992, 1993, 1994, 1995, 1996, 1997, 1998, 1999, 2000, 2001, 2002, 2003, 2004, 2005, 2006, 2007, 2008, 2009, 2010, 2011, 2012, 2013, 2014, 2015, 2016)

NCAA Regional Titles: 29 (1974, 1978, 1979, 1980, 1981, 1982, 1984, 1985, 1986, 1988, 1989, 1992, 1994, 1995, 1996, 1997, 1998, 1999, 2001, 2002, 2003, 2004, 2005, 2006, 2008, 2010, 2015, 2016)



All home games carried on ACC Network Extra







2019 UNIVERSITY OF MIAMI BASEBALL ROSTER

No.	Name	B/T	POS.	HT.	WT.	Year	Hometown / High School / Previous School
0	Gregory Veliz	RHP	L/R	6-2	200	Jr.	Key West, Fla. / North Broward Prep
2	Freddy Zamora	INF	R/R	6-1	190	So.	Miami, Fla. / Miami Killian
4	Dylan Cloonan	OF/ LHP	L/L	6-2	195	So.	Cutler Bay, Fla. / Westminster Christian
7	Christopher McMahon	RHP	RHP	6-2	205	So.	West Chester, Pa. / West Chester Bayard Rustin
9	Willy Escala	INF	R/R	5-10	185	So.	Miami, Fla. / South Dade
10	JP Gates	LHP/UT	L/L	6-1	210	Fr.	Brooksville, Fla. / Nature Coast
13	Tyler Paige	INF	R/R	5-8	180	So.	Miami, Fla. / Westminster Christian
14	Evan McKendry	RHP	R/R	6-3	200	Jr.	Pembroke Pines, Fla. / North Broward Prep
16	Raymond Gil	INF	R/R	6-0	210	So.	Miami, Fla. / Gulliver Prep
17	Joe Sparber	RHP	R/R	6-1	210	So.	Lincroft, N.J. / Christian Brothers Academy
19	Mark Mixon	RHP	R/R	6-2	180	Jr.	Ponte Vedra Fla. / South Georgia State / Ponte Vedra
21	Slade Cecconi	RHP	R/R	6-4	212	Fr.	Oviedo, Fla. / Trinity Prep
22	Albert Maury, Jr.	RHP	R/R	6-2	200	R-So.	Miami, Fla. / Belen Jesuit
24	Michael Amditis	C	R/R	5-10	190	R-So.	Boca Raton, Fla. / Boca Raton Community
27	Anthony Vilar	INF	L/R	5-10	190	Fr.	Miami, Fla. / Westminster Christian
28	Jordan Lala	OF	L/R	5-10	175	Fr.	Tampa, Fla. / Steinbrenner
30	Alejandro Toral	INF	L/L	6-1	220	So.	Davie, Fla. / Archbishop McCarthy
31	Isaac Quinones	C	R/R	5-9	195	So.	Pembroke Pines, Fla. / West Broward
32	Alex Ruiz	RHP	R/R	6-1	200	R-Fr.	Miami, Fla / Westminster Christian
34	Daniel Rivero	RHP	R/R	6-3	215	Jr.	Davie, Fla. / Pembroke Pines Charter
35	Chad Crosbie	OF	L/R	5-10	195	Jr.	Mission Viejo, Calif. / Saddleback J.C. / Trabuco Hills
36	Jeremy Cook	LHP	L/L	6-1	195	So.	Weston, Fla. / Flanagan
38	Luis Tuero	INF	L/R	5-11	180	Fr.	Hialeah, Fla. / Monsignor Pace
40	Austin Pollak	OF	R/R	5-9	185	Fr.	Miami, Fla. / Miami Country Day
41	Chet Moore	OF	R/R	5-8	180	Fr.	Hattiesburg, Miss. / Satellite Beach
43	Gabe Rivera	OF	R/R	5-11	215	So.	Miami, Fla. / Miami Killian
44	Adrian Del Castillo	C	L/R	5-11	205	Fr.	Miami, Fla. / Gulliver Prep
47	Tyler Keysor	RHP	R/R	6-5	225	Jr.	Windermere, Fla. / Eastern Florida State College / Olympia
51	Tony Jenkins	OF	R/R	6-0	190	So.	Rockledge, Fla. / Holy Trinity Episcopal
53	Brian Van Belle	RHP	R/R	6-2	180	R-Jr.	Pembroke Pines, Fla. / Broward College / Archbishop McCarthy
55	Bailey Mantilla	LHP	L/L	6-1	240	Fr.	Hialeah, Fla. / Plantation American Heritage
99	Daniel Federman	RHP	L/R	6-0	200	So.	Pembroke Pines, Fla. / Archbishop McCarthy

Head Coach: 6 Gino DiMare (1st season, 20th season at Miami, Miami '92)

Associate Head Coach: 33 J.D. Arteaga (17th season, Miami '97)

Assistant Coaches: 8 Norberto Lopez (4th season, Nova Southeastern '99)

49 Bo Durkac (1st season, Virginia Tech '95)

Strength & Conditioning Coach: Brian Gabriel, Incarnate Word (1996), sixth season **Director of Baseball Operations & Camps:** Robert McDaniel, FIU (2003), 17th season

Athletic Trainer: H.R. Powell, Montclair State (2013), fourth season **Communications**: David Villavicencio (1st season, Miami '09)

PRONUNCIATION GUIDE

Michael Amditis am-DEE-tiss J.D. Arteaga ar-tee-AH-gah Slade Cecconi sih-CO-nee Adrian **Del Castillo** Del Cas-TEE-yoh Gino **DiMare** duh-MAWR-ee Bo **Durkac** DURR-kack Tyler **Keysor** KY-zor Bailey **Mantilla** man-TEE-yah Albert Maury, Jr. MAOW-reee Isaac Quinones keen-YOH-nez Alex Toral tuh-RALL **Luis Tuero** loo-EESE too-EH-row Gregory **Veliz** vuh-LEEZ Anthony Vilar vee-LAR







LJ

GINO DIMARE

HEAD COACH

THE HURRICANES' SKIPPER

UM Associate Head Coach 2011-2018 UM Assistant Head Coach 2008 UM Assistant Coach 1998-2007 UM Outfielder 1989-92



Gino DiMare became the ninth head baseball coach in University of Miami history prior to the 2019 season.

DiMare previously served as associate head coach in charge of hitting, as well as the baseball program's recruiting coordinator. Overall, 2018 marked DiMare's 19th year as a member of the Hurricanes baseball staff. DiMare rejoined the University of Miami baseball program after three years away from the program in 2011. Prior to his exit in 2008, DiMare served as the Canes recruiting coordinator and hitting coach over his final nine seasons. He held the title of assistant head coach during the 2008 season - a year the Canes won the Atlantic Coast Conference championship before advancing to the College World Series.

The Hurricanes qualified for their second straight College World Series berth and 25th in program history in 2016. Under DiMare's guidance as hitting coach, five field players (Zack Collins - first round, Willie Abreu - sixth round, Brandon Lopez - 10th round, Jacob Heyward - 18th round, Johnny Ruiz - 28th round) were selected in the 2016 MLB First-Year Player Draft. Collins was named a first-team All-American by several publications, and became Miami's first first-round draft pick since Yasmani Grandal in 2010 when he was selected by the Chicago White Sox with the No. 10 overall pick.

In 2015, DiMare guided the Hurricanes to the No. 1 national ranking in offense. Miami scored 547 runs over the season, which ranked first nationally at an average of 8.16 runs per game. Miami's offense, which ranked No. 7 nationally in batting average (.307) and No. 2 in on-base percentage (.417), led the way to the team's 24th College World Series appearance in program history and second straight ACC Coastal Division title.

DiMare's impact on the program was felt immediately upon his return in 2012, as the first recruiting class under his watch was ranked among the top 10 by two national publications. Miami's incoming 2012 freshman class was ranked No. 10 by Baseball America, its first top-10 ranking from BA since 2006, and No. 9 by Collegiate Baseball. One of those newcomers, third baseman David Thompson, earned Freshman All-America honors from Perfect Game following the conclusion of the 2013 season.

Previously, DiMare helped recruit and coach players such as Yonder Alonso, Ryan Braun, Jon Jay, Gaby Sanchez, Danny Valencia and Jemile Weeks - all of whom have reached the big leagues in recent years. DiMare's accomplishments on the recruiting scene during his nine years in the capacity of recruiting coordinator are as impressive as the Hurricanes' annual postseason results. His 2001 class was rated among the top five nationally and his 2003 class was ranked among the top 15 nationally.

UM's 2008 recruiting class, which was targeted primarily by DiMare, was ranked second by Collegiate Baseball and fifth by Baseball America prior to the 2007 season. That includes Braun, the 2005 ACC Player of the Year and Cesar Carrillo, the ACC's Pitcher of the Year that same season. Braun and Carrillo were also Miami's two first-round draft picks in 2005. DiMare has also kept Florida's top talent home, including 2006 first-round pick Chris Perez (Holmes Beach) and second-round pick Jay (Miami).

DiMare's offensive teams also proved to be some of the best in the history of the Hurricanes program. UMiami's offense ranked among the top 10 in school history in eight of DiMare's nine seasons as the club's hitting instructor. The 2005 team hit .321, the seventh-best team batting average in school history and the 2004 squad finished the season with a .330 batting average, which ranks fourth in school history. UM's .310 average in 2006 was only bested by five teams that were not under the guidance of DiMare. dating back 62 years.



The 1999 Hurricanes posted the third-best batting average in school history with a .333 mark, while the 2000 team finished with a .323 batting average that ranks sixth all time. Miami batted .315 in 2003 and .314 in 2002 (10th). The 2008 team that advanced to the College World Series and spent much of the season atop the national collegiate baseball polls finished the year hitting at a school eighth-best .320 average, while also ranking tied for second in home runs (106), fourth in slugging percentage (.541), eighth in total bases (1,202) and RBI (517), tied for ninth in doubles (135) and 10th in hits (711).

DiMare has long been associated with the Miami baseball program. First, he was a fan as a kid growing up in South Florida. Then, DiMare was a player for the Hurricanes following a stellar career at Miami Westminster Christian. He was a standout outfielder for the Canes from 1989-92, with a career batting average of .290. He currently ranks among UM's leaders in career games played (243), career stolen bases (93) and total sacrifices (36). In 1991, DiMare led the Hurricanes with a .353 batting average.

Following his career in Coral Gables, he was signed as a free agent by the Boston Red Sox. He played the 1992-93 seasons in the Red Sox minor league system in Winter Haven and Ft. Lauderdale. Upon returning to Miami, DiMare spent the 1996 season as an assistant coach at Westminster - the 1996 High School National Champions. DiMare then returned to UM in 1997 and was a volunteer coach for three seasons, in charge of outfielders and base running.

DiMare currently resides in Miami with his wife Denise and four daughters: Nicolette, Gianna, Giselle and Gina.





MIDWEEK NEWS & NOTES

No. 19 CANES HOST UCF IN MIDWEEK FINALE

- The University of Miami will continue its first season under the direction of head coach **Gino DiMare** with its final midweek game of the season, hosting UCF at Alex Rodriguez Park at Mark Light Field.
- The Hurricanes lead the all-time series, 22-7, and have won six of the last 10 against the Knights.
- UCF (29-19), which is led by former Miami catcher Greg Lovelady. took two of three at Tulane over the weekend.

HURRICANES ENTER TOP 20 IN THE POLLS

- The University of Miami baseball program is ranked for the fourth consecutive week.
- The Hurricanes (34-14, 14-10 ACC) jumped up five spots to No. 18 in the Baseball America Top 25 and climbed two spots to No. 19 in the USA Today Coaches Poll.
- The Canes moved up one spot in the D1Baseball Top 25 to No. 20. Miami also moved up two spots for the second consecutive week in Collegiate Baseball's NCAA Div. I Baseball Poll, landing at No. 22.
- The Canes are ranked in all five major polls for the second consecutive week in 2019.

HURRICANES FLEXING MUSCLE AT THE PLATE

- After a three-homer weekend vs. Bethune-Cookman, the Canes have hit 59 home runs over 49 games in 2019.
- UM, which is tied for fourth in the ACC with 56 homers, matched its 2018 season total of 23 home runs after just 15 games in 2019.
- 1B **Alex Toral** is second in the ACC with a team-best 17 home runs, while 3B Raymond Gil is second on the team with nine homers.
 - Ten different Hurricanes have hit at least one home run in 2019.

"EL CABALLO" DEL CASTILLO DELIVERING

- Freshman **Adrian Del Castillo** opened his career with a 15-game hit streak and has reached base in 43 of 48 games in 2019.
- Del Castillo has been entrenched in the middle of Miami's lineup, batting third nine times and cleanup 39 times.
- Del Castillo's 64 hits, 59 RBI and 19 doubles lead the Hurricanes. He has a team-high 19 multi-hit games and 15 multi-RBI outings.
- His 59 RBI are the most by any Hurricane since Zack Collins had 59 in 2016 and are the most by a UM freshman since Yonder Alonso's 69 in 2006.
- Del Castillo's 15 multi-RBI games are tied for the most by a Hurricane freshman since Zack Collins posted 15 in 2014.
- A versatile player, Del Castillo has started double-digit games at catcher (12), right field (19) and designated hitter (16) and made one start at third base.

FOUR FANTASTIC FRESHMEN FLOURISHING

- Four freshmen have started at least 25 games for Miami, with Adrian Del Castillo (48), Anthony Vilar (48) and Jordan Lala (47) all making over 40 starts and **JP Gates** starting 25 games.
- As a group, the four freshmen are batting .318 and combining for 199 hits, 157 runs, 45 doubles, 3 triples, 15 homers and 132 RBI.
- Del Castillo ranks in the top 10 in the ACC in batting average (10th), hits (9th), doubles (2nd) and RBI (3rd), while Lala is tied for third in runs scored and second in stolen bases.

USA TODAY COACHES POLL - 5/6

- **UCLA**
- 2) 3) Vanderbilt
- Stanford
- 4) Arkansas
- 5) Louisville*
- 6) 7) Mississippi State
- Georgia
- 8) Georgia Tech*
- 9) Fast Carolina
- 10) Texas Tech
- 111) Oregon State
- 12) North Carolina*
- 13) UC Santa Barbara
- 14) Mississippi
- 15) **Baylor**
- 16) NC State*
- 17) Louisiana State
- 18) Texas A&M
- 19) Miami
- 20) Arizona State
- 21) Oklahoma State
- 22) Missouri
- 23) West Virginia
- 24) Tennessee
- 25) Florida State*
 - * indicates 2019 opponent

CANES IN THE POLLS - 5/6/19

- USA Today Coaches Poll: #19
- Baseball America Top 25: #18
- **D1Baseball Top 25:** #20
- Collegiate Baseball Top 25: #22
- NCBWA Top 25: #17

2019 ACC PRESEASON POLL

Atlantic Division

- 1. Louisville (7) 90
- 2. Florida State (6) 86
 - 3. Clemson (1) 71
 - 4. NC State 53
 - 5. Wake Forest 49
 - 6. Notre Dame 24
- 7. Boston College 19

Coastal Division

- 1. North Carolina (13) 97
 - 2. Virginia (1) 64
 - Duke 64

4. MIAMI - 61

- 5. Georgia Tech 59
 - 6. Pitt 24
- 7. Virginia Tech 23

Overall Champion:

Louisville

BASEBALL AMERICA TOP 25 - 5/6

- 1) 2) 3) 4) 5) 6) 7) UCI A
- Stanford
- Vanderbilt
- Arkansas
- Mississippi State
- Louisville*
- Georgia
- 8) East Carolina
- 9) Texas Tech
- lιόι Georgia Tech*
- 111) Mississippi
- 12) Oregon State
- 13) UC Santa Barbara
- 14) North Carolina*
- 15) **Baylor**
- 16) Louisiana State
- 17) NC State*
- 18) Miami
- 19) Texas A&M
- 20) Missouri
- 21) West Virginia
- 22) Oklahoma State
- 23) Michigan
- 24) Arizona State
- 25) **Brigham Young**
 - * indicates 2019 opponent

D1 BASEBALL TOP 25 - 5/6

- **UCLA**
- Stanford
- Vanderbilt
- **Arkansas**
- Mississippi State
- Louisville*
- 1) 2) 3) 4) 5) 6) 7) Georgia Tech*
- Georgia
- 8) 9) East Carolina
- 1Ó) Texas Tech
- 111) Mississippi
- 12) Oregon State
- 13) North Carolina*
- 14) Baylor
- 15) Louisiana State
- 16) UC Santa Barbara
- 17) Texas A&M
- 18) Oklahoma State
- 19) NC State*

20) Miami

- 21) Missouri
- 2Ź)
- West Virginia 23) Florida State*
- 24) lowa
- 25) Illinois
 - * indicates 2019 opponent





MIDWEEK NEWS & NOTES

JP GATES: PITCHER WHO RAKES

- Freshman JP Gates came into the season as a late-inning option in the Miami bullpen, but emerged as a big-time bat for the Canes.
- Gates had a memorable debut as a hitter, going 2-for-3 with a 2B and an RBI vs. UMBC (3/3), and crushed a pinch-hit two-run HR vs. NC State on March 23. He's been Miami's regular DH ever since.
- Last weekend against Bethune-Cookman, Gates hit .615 (8-for-13) with a triple, a homer, seven RBI and three runs scored.
- On May 5. Gates had three hits and a career-best four RB vs. Bethune-Cookman finishing a double shy of the cycle.
- He also threw a scoreless inning of relief to become the first Hurricane to homer and throw a scoreless inning in the same game since Dennis Raben in 2007.

AMDITIS & McKENDRY LEADING THE WAY

• The University of Miami players and coaches combined to select junior RHP Evan McKendry and redshirt sophomore C Michael **Amditis** as team captains for the 2019 season.

THREE FRESHMEN AMONG NATION'S BEST

- Baseball America rated three Miami freshmen among the Top 50 for the 2019 season: RHP **Slade Cecconi** was #12, LHP/UT **JP Gates** ranked #16 and C Adrian Del Castillo came in at #31.
- Cecconi, who was drafted by the Baltimore Orioles in the 38th round, is Miami's midweek starter.
- Gates is a late-inning reliever and will also get at-bats as a designated hitter and pinch hitter.
- Del Castillo, who was a 36th round pick of the White Sox, projects as a middle of the order bat that can play a variety of positions.

EXPERIENCED YOUTH

- Miami's roster features 25 underclassmen, tied for most in the ACC with Notre Dame.
 - The Canes have zero seniors and seven juniors on the 2019 roster.
- Nine sophomores on the 2019 roster appeared in 20+ games in 2018, with eight on the current roster starting at least 21 games a year ago.

MIAMI BASEBALL ENTERS 75TH SEASON

- The 2019 season is the 75th in Miami Hurricanes baseball history.
- The Hurricanes enter the season with a new leader, as **Gino DiMare** embarks on his first season at the helm of the Canes after

spending 20 years as a coach and four years as a player at Miami.

- DiMare, who is the ninth head coach in program history, follows the footsteps of legendary head coaches Ron Fraser and Jim Morris.
- After starting the season 12-3. DiMare has the most wins over the first 15 games by a first-year head coach in UM history.
- The Hurricanes have accomplished a lot in advance of their 75th season: national championships in 1982, 1985, 1999 and 2001, 25 trips to the College World Series, an NCAA record 44 consecutive NCAA Tournament appearances and an NCAA record 30 NCAA Regional
- Miami's program has also produced 49 All-Americans, while 61 different Hurricanes have gone on to play Major League Baseball.

2018 RETURNING TEAM LEADERS

OFFENSE

Average: Zamora (.303) Games Plaved: Zamora (54) Games Started: Zamora (54)

At Bats: Zamora (211) Runs: Zamora (32)

Hits: Zamora (64)

Doubles: Zamora (12) Triples: Zamora (4)

Home Runs: Gil (3)

Runs Batted In: Zamora (28)

Total Bases: Zamora (87)

Slugging: Zamora (.412) Walks: Zamora (24) **On-Base**: Paige (.448)

Steals: Zamora (20)

PITCHING

ERA: Federman (2.25) Wins: McKendry (7) Losses: McKendry (6) **Appearances**: Federman (23) Starts: McKendry (14) **Complete Games**: Federman/McKendry (1)

Saves: --- (0) **Innings**: McKendry (87.0) Hits Allowed: McKendry (79) Runs Allowed: McKendry (44) Earned Runs Allowed: McKendry (34)

Walks: McKendry (33) Strikeouts: McKendry (114) Wild Pitches: McKendry (11) **B/AVG**: Veliz (.188)

THE LAST TIME A HURRICANE...

Led Off Game with HR...

Back-to-Back Games with Leadoff HR...

Had Six Hits in a Game...

Five Hits...

Two Hits in One Inning...

Hit Three HRs in a Game...

Hit Two HRs in a Game...

Hit Two HRs in One Inning...

Hit Pinch Hit HR...

Hit Walk-off HR...

Hit Inside the Park HR...

Hit Grand Slam...

Hit for the Cycle...

Recorded 10 RBI in One Game...

Nine RBI... Eight RBI...

Seven RBI...

Six RBI...

Threw Complete Game Shutout... Recorded Back-to-Back CG's... Recorded CG 1-Hit S/O... Recorded a Perfect Game... Recorded a No-Hitter (non-PG)...

Struck Out 10 Batters... Recorded Three-Pitch Inning... Recorded Three Pickoffs in a Game...

Jordan Lala (3/27/2019 at FAU) Charlton Jimerson (6/09/2001, 6/11/2001) Mark Sobolewski (3/18/2008 vs. Cornell) George Iskenderian (6/12/2015 vs. FAU) Zack Collins (3/6/2016 vs. Manhattan) David Thompson (5/15/2015 vs. Georgia Tech) Raymond Gil (3/27/2019 at FAU) Kevin Brown (3/16/1999 vs. Ohio State) Dylan Cloonan (3/9/2019 vs. Georgia Tech) Freddy Zamora (3/9/2019 vs. Georgia Tech) Paco Figueroa (5/8/2005 vs. Jacksonville) Gabe Rivera (4/10/2019 at FGCU) Gaby Sanchez (5/2/2003 vs. Pace)

Kevin Brown (5/27/2001 vs. Stetson) David Thompson (5/15/2015 vs. Georgia Tech) Danny Valencia (4/9/2005 vs. Virginia) Michael Burns (3/12/2017 vs. Georgia Tech) Jacob Heyward (5/16/2015 vs. Georgia Tech)

Jeb Bargfeldt (5/17/2018 vs. Boston College) David Gil (5/12/2000, 5/27/2000) Thomas Woodrey (5/14/2015 vs. Georgia Tech) Javi Salas (3/4/2014 vs. Villanova) Alex Fernandez (3/18/1989 vs. Maine)

Chris McMahon (3/2/2019 vs. UMBC) Chris Hernandez (6/2/2010 vs. Florida) Brian Walker (3/16/2001 vs. East Carolina)





և 🚺

MIDWEEK NEWS & NOTES

NEW FACES IN NEW PLACES

- Miami has 13 newcomers on the 2019 roster, with 10 freshmen and three JUCO transfers joining the 18 letterwinners from a year ago.
- Freshmen Slade Cecconi, JP Gates, Adrian Del Castillo, Jordan
 Lala and Anthony Vilar have been key players early, along with JUCO transfer OF Chad Crosbie and RHPs Tyler Keysor and Mark Mixon.

THE DESTINATION IS THE SAME: OMAHA

- Miami made its second straight trip to the **College World Series** in **2016**, marking the program's 25th all-time trip to Omaha, Neb.
- Miami's **25** College World Series trips are the **second-most of any program** in the country. The Hurricanes have won **48 games** in the College World Series, the **fourth-most** of any program; Miami's **four national championships** rank **fifth-most**.
- Since the NCAA began award national seeds prior to 1999, Miami has been **among the top eight seven seasons: 1999** (#1), **2001** (#2), **2003** (#8), **2004** (#3), **2008** (#1), **2015** (#5) and **2016** (#3).

RECRUITING CLASS AMONG NATION'S ELITE

- The University of Miami's recruiting class was ranked among the nation's best by a number of publications heading into 2019.
- Miami's class was ranked as the No. 8 class by DI Baseball and the 10th-best group nationwide by Baseball America in their yearly rankings.

THREE CANES PICK 'THE U' OVER 'THE SHOW'

- Freshmen Adrian Del Castillo (36th round, White Sox), Anthony Vilar (37th round, Cubs) and Slade Cecconi (38th round, Orioles) all spurned professional overtures for a career at Miami after being selected in the 2018 MLB Draft.
- Cecconi (#2), Del Castillo (#8) and Vilar (#48) were among the Top 50 Impact Freshmen in the ACC according to D1Baseball.com. Freshman LHP/UT **JP Gates** was ranked 10th among ACC freshmen.

MIAMI IS #MLBU

• No school in the ACC has had **more players drafted than Miami**, which has seen **288** players picked into the professional ranks - including six in 2018. Since 1991, UM has produced **185 draft picks** - 22 more than the next-highest ACC total (163. Clemson).

"FROM THE CORNER OF PONCE & SAN AMARO"

- For the fourth consecutive season, every single Miami Hurricanes' home baseball game at Mark Light Field will be broadcast and carried live on ACC Network Extra.
- 790 The Ticket (WAXY-AM) will be carrying 15 regular season games as well as all postseason baseball, including the ACC Championship and NCAA tournament. Joe Zagacki, the Voice of the Hurricanes, will be carrying those games on 790 The Ticket.
- WVUM 90.5 FM, the student radio station at Miami, carries every Hurricanes Baseball game, home and away. They are live on local airwayes and also at WVUM.org.
 - 990 AM ESPN Deportes will carry nine games in Spanish in 2019.

COLLEGIATE BASEBALL POLL - 5/6

- 1) UCLA
- 2) Vanderbilt
- Louisville*
- 4) Stanford
- 5) Arkansas
- 6) Mississippi State
- 7) UC Santa Barbara
- 8) Georgia
- 9) East Carolina
- 10) North Carolina*
- 11) Oregon State
- 12) Georgia Tech*
- 13) Mississippi
- 14) Bavlor
- 15) Texas Tech
- 16) Oklahoma State
- 17) Arizona State
- 18) Louisiana State
- 19) Michigan
- 20) NC State*
- 21) Texas A&M

22) Miami

- 23) Florida State*
- 24) Florida Atlantic*
- 25) Indiana

LAST TEN MATCHUPS (Miami, 6-4)

4/11/18	UCF 4, Miami 0 (Coral Gables)
3/14/18	Miami 4, UCF 3 (Orlando)
5/10/17	UCF 5, Miami 2 (Coral Gables)
4/13/16	Miami 8, UCF 4 (Coral Gables)
3/16/16	Miami 5, UCF 2 (Orlando)
4/15/15	Miami 4, UCF 2 (Coral Gables)
4/9/14	Miami 6, UCF 5 (Orlando)
3/18/14	UCF 9, Miami 2 (Coral Gables)
3/6/13	Miami 5, UCF 0 (Coral Gables)
4/4/11	UCF 4, Miami 1 (Coral Gables)

ACC YEAR-BY-YEAR RECORDS

2018	16-13	Third Place, Coastal
2017	16-13	Third Place, Coastal
2016	21-7	First Place, Coastal
2015	22-8	First Place, Coastal
2014	24-6	First Place, Coastal
2013	14-16	Fifth Place, Coastal
2012	16-14	Third Place, Coastal
2011	19-10	Fourth Place, Coastal
2010	20-10	Third Place, Coastal
2009	18-12	Third Place, Coastal
2008	23-5	First Place, Coastal
2007	17-13	Third Place, Coastal
2006	17-13	Fourth Place, Coastal
2005	19-10-1	Third Place, ACC*
* no	Atlantic /	Coastal division split

GAME-WINNING HITS/RBI

DATE	OPP.	PLAYER	HIT / RBI	INNING
2/15	Rutgers	Zamora	2B / 1 RBI	B-1
2/16	Rutgers	Toral	HR / 2 RBI	B-4
2/17	Rutgers	Vilar	2B / 1 RBI	B-3
2/22	@Florida	Amditis	HR / 1 RBI	B-7
2/27	@FIU	Zamora	1B / 2 RBI	T-3
3/1	UMBC	Del Castillo	1B / 1 RBI	B-1
3/2	UMBC	Vilar	1B	B-8
3/3	UMBC	Toral	1B / 1 RBI	B-1
3/6	App State	Lala	HR / 1 RBI	B-1
3/9	GT	Zamora	HR / 2 RBI	B-9
3/10	GT	Gil	2B / 1 RBI	B-4
3/12	Jackson St		Sac Fly / 1 RBI	B-5
3/13	Jackson St	Del Castillo	1B / 1 RBI	B-5
3/15	@UNC	Gil	2B / 1 RBI	T-4
3/27	@FAU	Lala	HR / 1 RBI	T-1
3/29	@Pitt	Rivera	BB / 1 RBI	T-2
4/5	FSU	Toral	HR / 4 RBI	B-5
4/6	FSU	Rivera	HR / Solo	B-3
4/9	FGCU	Del Castillo	2B / 3 RBI	B-2
4/10	@FGCU	Lala	1B / 1 RBI	T-3
4/13	@UVA [G1]		HR / 3 RBI	T-3
4/13	@UVA [G2]		2B / 1 RBI	T-4
4/14	@UVA	Gates	HR/1RBI	T-4
4/24	FIU	Jenkins	BB / 1 RBI	B-4
4/26	VT	Rivera	1B / 2 RBI	B-8
4/27	VT	Toral	SF9 / 1 RBI	B-2
4/28	VT	Del Castillo	HR / 2 RBI	B-4
5/3	BCU	Vilar	1B / 2 RBI	B-5
5/5	BCU	Gates	Sac Fly / 1 RBI	B-1
ı				

HOME RUN TRACKER (59)

DATE	OPP.	PLAYER	RUNS	INNING
2/15	Rutgers	Zamora	2-R	B-2
2/16	Rutgers	Toral	2-R	B-6
2/17	Rutgers	Toral	2-R	B-4
2/20	FAU	Toral	solo	B-6
2/20	FAU	Toral	solo	B-8
2/22	@Florida	Toral	2-R	T-2
2/22	@Florida	Amditis	solo	T-7
2/23	@Florida	Gil	3-R	T-6
2/24	@Florida	Del Castillo	solo	T-4
2/27	@FIU	Toral	solo	T-7
2/27	@FIU	Gil	solo	T-7
3/3	UMBC	Vilar	2-R	B-2
3/3	UMBC	Gil	solo	B-3
3/3	UMBC	Zamora	GS	B-4
3/3	UMBC	Gil	2-R	B-4
3/3	UMBC	Toral	3-R	B-5
3/6	App State	Lala	solo (leadoff)	B-1
3/8	GT	Gil	solo	B-4
3/9	GT	Amditis	solo	B-4
3/9	GT	Cloonan	solo (PH)	B-7
3/9	GT	Zamora	2-R (walkoff)	B-9
3/10	GT	Zamora	2-R	B-1
3/10	GT	Toral	solo	B-7
3/13	Jackson St	Toral	3-R	B-5
3/16	@UNC	Toral	2-R	T-4
3/17	@UNC	Del Castillo	3-R	T-1
3/17	@UNC	Zamora	solo	B-8
3/22	NC State	Toral	solo	B-8
3/23	NC State	Amditis	2-R	B-9
3/23	NC State	Gates	2-R (PH)	B-9
3/27	@FAU	Lala	solo (leadoff)	T-1
3/27	@FAU	Gil	2-R	T-1
3/27	@FAU	Toral	solo	T-1
3/27	@FAU	Gil	2-R	T-8
3/29	@Pitt	Del Castillo	2-R	T-4
3/30	@Pitt	Del Castillo	3-R	T-6
3/30	@Pitt	Gil	solo (PH)	T-9
4/3	FAU	Rivera	solo	B-2
4/5	FSU	Toral	GS	B-5
4/6	FSU	Rivera	solo	B-3
4/7	FSU	Amditis	2-R	B-4
4/7	FSU	Zamora	solo	B-9
4/10	@FGCU	Vilar	2-R	T-3
4/10	@FGCU	Toral	solo	T-5
4/10	@FGCU	Rivera	GS	T-7
4/13	@UVA [G1]	Del Castillo	3-R	T-3
4/13		Lala	solo	T-8
4/13	@UVA [G2]		solo	T-6
4/14	@UVA	Gates	solo	T-4
4/14	@UVA	Amditis	2-R	T-6
4/18	@Louisville	Toral	solo	T-5
4/19	@Louisville	Toral	GS	T-8
4/20	@Louisville	Toral	3-R	T-1
4/24	FIU	Rivera	2-R	B-2
4/24	FIU	Amditis	solo	B-5
4/28	VT	Del Castillo	2-R	B-4
5/3	BCU	Lala	2-R	B-3
5/3	BCU	Rivera	3-R	B-8
5/5	BGU	Gates	3-R	B-2
1				
$ldsymbol{le}}}}}}$				



^{*} indicates 2019 opponent

2019 MIAMI HURRICANES BASEBALL

PITCHER PROFILES

36 • JEREMY COOK I HP

6-1 • 195 • SO • Weston, Fla. • Flanagan

- Returns as left-handed specialist out of the pen in 2019
- Pitched in 22 games as a freshman, posting 4.58 ERA in 19.2 IP
- Four-year varsity letterwinner at Flanagan, impressive HS career
- Named first-team all-county during junior year by Sun Sentinel
- Second-team all-county by Miami Herald in junior & senior year

COOK CAREER STATISTICS

COUR C	MKEEI	N DIMI	ເວເເບລ								
YEAR	ERA	W-L	APP	IP	Н	R	ER	BB	SO	SV	B/AVG
2018	4.58	0-0	22	19.2	21	11	10	20	18	0	.280
YEAR 2018 2019	4.50	0-1	10	8.0	7	4	4	7	1	0	.241
CADEED	1 5 6	0.1	72	27.2	20	10	14	27	10	٥	260

COOK CAREER HIGHS

nnings: 3.0, vs. Maine, 3/3/2018 Hits: 3, twice (last vs. FGCU, 4/9/2019) Runs: 3, vs. FGCU, 4/9/2019 Earned Runs: 3, vs. FGCU, 4/9/2019

Strikeouts: 2, five times (last vs. FIU, 4/25/2018)

Walks: 3, vs. Rutgers, 2/17/2018

COOK GAME-BY-GAME

SOPHOMORE (2019)

DATE	OPPO.	W-L	GS	IP	н	R	ER	BB	SO	SV	NP
3/3	UMBC			1.0	0	0	0	0	0		16
3/10	Ga Tech			1.0	2	0	0	1	0		19
3/17	@UNC			2.2	1	0	0	1	1		50
3/22	NC State			0.2	0	0	0	1	0		11
3/27	@FAU			1.0	1	0	0	0	0		9
3/29	@Pitt			0.0	0	0	0	1	0		4
3/30	@Pitt	L		0.0	0	1	1	1	0		6
4/9	FGCU			0.0	3	3	3	0	0		11
4/18 @	@Louisville			1.1	0	0	0	2	0		29
5/5	Bethune			0.1	0	0	0	0	0		4

FRESHMAN (2018)

LKESL	IMAN (ZU	10)									
DATE	OPPO.	W-L	GS	IP	Н	R	ER	BB	SO	SV	N
2/17	Rutgers			1.0	1	2	2	3	1		3
2/18	Rutgers			0.2	0	0	0	2	1		15
2/21	MIzzou			0.2	0	0	0	2	0		2
2/24	Florida			0.2	0	0	0	2	0		2
2/28	@FAU			0.2	0	0	0	0	2		12
3/2	Maine			0.2	1	0	0	0	0		12
3/3	Maine			3.0	2	0	0	1	2		4
3/7	@FIU			0.1	0	0	0	0	0		2
3/17	@Duke			1.0	1	1	1	1	2		19
3/18	@Duke			0.1	1	0	0	0	1		9
3/23	Virginia			2.1	0	0	0	1	1		2
3/25	Virginia			1.1	2	0	0	1	0		2
	@Ga Tech			0.2	2	1	1	0	1		16
	@Ga Tech			0.0	2	1	1	1	0		7
4/6	UNC			0.2	1	0	0	0	0		2
4/7	UNC			1.0	0	0	0	0	2		1
4/21	Pitt (1)			1.1	2	1	1	0	1		2
4/25	FIU			1.1	3	1	1	0	2		2
4/28	@FSU			0.0	0	2	2	2	0		1
5/5	Bethune			0.0	0	0	0	1	0		7
5/6	Bethune			1.0	2	2	1	1	1		18
5/13 (@Va Tech			1.0	1	0	0	2	1		2

99 • DANIEL FEDERMAN RHP

6-0 • 200 • FR • Pembroke Pines, Fla. • Archbishop McCarthy

- Will be a key late inning arm for the Canes in 2019
- Named 2018 Freshman All-American by Collegiate Baseball
- Led 2018 Canes with a 2.25 ERA in 60.0 IP with 54 strikeouts
- Four-year varsity letterwinner at Archbishop McCarthy
- #348 by Perfect Game in its top-400 freshmen rankings
- Helped lead team to three state championships & national title

FEDERMAN CAREER STATISTICS

YEAR	EKA	W-L	APP	IP	н	ĸ	ĿК	RR	20	21	B/AVG
2018	2.25	2-4	23	60.0	45	27	15	22	54	0	.203
2018 2019											
CAREER	2.30	4-7	49	97.2	80	42	25	36	99	7	.221

FEDERMAN CAREER HIGHS

Innings: 8.0, at FGCU, 3/28/2018 Hits: 6, vs. FAU, 3/21/2018 uns: 4, twice (last vs. NC State, 3/24/2019)

Earned Runs: 4, vs. FAU, 4/4/2018

Strikeouts: 7 at EGCU 3/28/2018 Walks: 3, vs Bethune-Cookman, 5/4/2019

FEDERMAN GAME-BY-GAME

SOPHOMORE (2019)

DATE	OPPO.	W-L	GS	ΙP	Н	R	ER	BB	SO	SV	NP
2/16	Rutgers			1.0	0	0	0	0	1		8
2/17	Rutgers			2.0	4	3	2	1	2		34
2/22	@Florida			2.0	1	0	0	1	2	1	32
2/27	@FIU			1.0	4	2	2	0	1		18
3/2	UMBC			1.0	1	0	0	1	2	2	15
3/6	App State			0.1	0	0	0	0	0	3	3
3/8	Ga Tech	L		2.0	1	1	1	0	3		30
3/10	Ga Tech			1.0	3	1	1	0	2		18
	Jackson St			1.0	0	0	0	0	1	4	8
3/15	@UNC			1.0	1	0	0	0	0	5	7
3/17	@UNC			1.0	2	1	0	2	1		29
3/23	NC State			0.2	0	0	0	0	1		5
3/24	NC State	L		1.1	3	4	1	1	0		37
3/27	@FAU			1.0	0	0	0	0	1		7
3/29	@Pitt	W		1.2	1	0	0	0	2		17
3/29	@Pitt			2.0	3	0	0	1	2		44
4/6	FSU			1.0	1	0	0	0	2		18
4/7	FSU			2.0	1	0	0	1	4		27
4/9	FGCU			1.0	2	0	0	1	2		21
4/13	@UVA			2.2	1	0	0	0	2	6	33
4/14	@UVA			1.0	0	0	0	0	1		8
	@Louisville	L		2.1	4	3	3	1	2		39
4/26	VT	W		2.0	0	0	0	0	2		14
4/28	VT			3.0	1	0	0	1	4	7	46
5/3	Bethune			1.0	0	0	0	0	3		15
5/4`	Bethune			1.2	1	0	0	3	2		37

FRESHMAN (2018)

OPPO.	W-L	GS	IP	Н	R	ER	BB	S0	SV	NP
Rutgers			2.0	0	0	0	2	2		34
Rutgers			2.2	2	0	0	0	1		48
MIzzou			1.0	1	0	0	1	1		25
Florida			2.0	2	2	1	1	1		40
@FAU			1.2	0	0	0	0	2		14
Maine			0.2	0		0	1	1		14
Maine			2.0			1	1	2		41
	L				-	1	-			30
						0				34
	W	*				1				76
				-						96
	L	*			1	0	-	7		93
	L	*			4	4	_	4		68
										44
	(2)				-	-				37
					-					23
	L			-	-		-			21
				-		-	-			11
								3		24
				-				1		44
				-	-	-		1		41
	W				-			_		29
@Va Tech			3.0	3	2	1	2	3		52
	Rutgers Rutgers Mizzou Florida @FAU Maine Maine @FIU ND (2C) @UCF FAU @FGCU FAU UNC	Rutgers Rutgers Rutgers Mizzou Florida @FAU Maine Maine @FIU L ND (2) @UCF FAU @FGGU L FAU UNC @Clemson (2) FGCU Pitt FIU @FSU Bethune Bethune @Va Tech W	Rutgers Rutgers Rutgers Mizzou Florida @FAU Maine Maine @FIU ND (2) @UCF FAU #FAU WINC @FGCU Pitt FIU @FSU Bethune @FSU Bethune Wizers	Rutgers 2.0 Rutgers 2.2 Rutgers 2.2 Mizzou 1.0 Florida 2.0 @FAU 1.2 Maine 2.0 @FIU 2.2 ND (2) 2.0 @UCF W 5.0 FAU 6.0 @FGCU 4.0 PRU L 4.0 PRU 2.2 @Clemson (2) 2.1 FGCU 1.0 PItt L 2.0 FIU 2.0 Bethune 2.2 Bethune 2.2	Rutgers	Rutgers 2.0 0 0 Rutgers 2.2 2 0 Mizzou 1.0 1 0 Florida 2.0 2 2 @FAU 1.2 0 0 Maine 2.0 2 1 @FIIU L 2.2 1 1 ND (2) 2.0 2 0 @UCF W 5.0 3 3 FAU 6.0 6 3 @FGCU L 8.0 4 1 FAU L 4.0 5 4 UNC 2.2 3 2 @Clemson (2) 2.1 2 0 Pitt L 2.0 1 1 FIIU 1.0 0 0 @FSU 1.0 1 0 @FSU 1.0 2 3 Bethune 2.2 3 2 Bethune 2.1 1 0 @Va Tech W 2.1 1 0	Rutgers	Rutgers 2.0 0 0 0 2 Rutgers 2.2 2 0 0 0 0 Mizzou 1.0 1 0 0 0 1 Florida 2.0 2 2 1 1 1 GFAU 1.2 0 0 0 0 0 Maine 0.2 0 2 1 1 1 1 GFIU L 2.2 1 1 1 1 0 GFU 2.0 2 0 0 0 1 GUCF W 5.0 3 3 1 2 FAU 6.0 6 3 2 2 GFGCU L 8.0 4 1 0 0 FAU L 4.0 5 4 4 2 UNC 2.2 3 2 2 1 GClemson (2) 2.1 2 0 0 1 FGCU 1.0 1 0 0 1 FIU L 2.0 1 1 1 1 0 GFSU L 5 8.0 4 1 0 0 FAU L 5 4.0 5 4 4 2 UNC 2.2 3 2 2 1 FGCU 1.0 1 0 0 1 FIU L 0.0 0 0 1 FIU L 0.0 0 0 0 FRU L 0.0 1 1 1 1 0 0 0 FRU L 0.0 0 0 0	Rutgers	Rutgers 2.0 0 0 0 2 2 2 Rutgers 2.2 2 0 0 0 0 1 Mizzou 1.0 1 0 0 1 1 Florida 2.0 2 2 1 1 1 1 Maine 0.2 0 2 0 1 1 1 Maine 2.0 2 1 1 1 2 @FSU 4 8.0 4 1 0 0 7 FAU L 4.0 5 4 4 2 4 UNC 2.2 3 2 2 1 1 @FSU 1.0 1 0 0 1 2 PGESU 1.0 1 0 0 1 2 PGESU 1.0 1 0 0 1 2 PGESU 1.0 1 0 0 1 2 Rutgers 2.2 2 0 0 1 1 Raine 0.2 0 2 0 1 1 1 Raine 0.2 0 2 0 1 1 1 Raine 0.2 0 2 1 1 1 2 Raine 0.2 1 1 1 0 0 1 2 Raine 0.2 1 1 1 1 0 0 3 Raine 0.2 2 3 2 1 1 1 Raine 0.2 3 0 0 3 Raine 0.2 3

10 • JP GATES

LHP/UT

6-1 • 210 • FR • Brooksville, Fla. • Nature Coast

- Impressive lefty opened the season late-inning reliever
- Two-way player with a powerful lefty bat that can play 1B & DH
- Named No. 16 freshman nationally by Baseball America
- Ranked No. 10 Impact Freshman in ACC by D1 Baseball
- 2018 Perfect Game All-American
- Posted 1.05 ERA, nine wins, six CG, 135 K over 14 starts (80 IP)
- Threw a perfect game in HS in which all 15 outs were strikeouts

GATES CAREER STATISTICS

YEAR	ERA	W-L	APP	IΡ	н	R	ER	BB	SO	S۷	B/AVG
2019	4.86	1-1	19	16.2	17	11	9	17	18	0	.270

GATES CAREER HIGHS

Innings: 2.1. at UNC. 3/16/19 Hits: 4, vs FGCU, 4/9/19

Runs: 3, three times (last vs FGCU, 4/9/19) Earned Runs: 3, twice (last vs FGCU, 4/9/19) Strikeouts: 3, vs Rutgers, 2/16/19 Walks: 5, at Pitt, 3/30/19

GATES GAME-BY-GAME

FRESHMAN (2019)

DATE	OPPO.	W-L	GS	IP	Н	R	ER	BB	SO	SV	NP
2/16	Rutgers			1.0	1	0	0	0	3		18
2/23	@Florida	L		0.0	2	3	3	2	0		19
3/1	UMBC			1.0	0	0	0	0	2		10
3/6	App State			1.0	0	0	0	0	0		15
3/8	Ga Tech			1.0	0	0	0	2	1		24
3/9	Ga Tech			0.2	1	0	0	1	1		18

3/15 @UNC 0.1 0 0 0 @UNC 2.1 38 3/22 NC State 1.1 0 0 0 13 0.1 3/27 @FAU 3/30 @Pitt 1.0 4/9 FGCU 0.2 38 0 12 4/16 FGCU 1.0 0 15 4/19 @Louisville 4/24 FILI 1.0 0 0 22

0 0

47 • TYLER KEYSOR

RHP

10

17

6-5 • 225 • JR • Windermere, Fla. • Eastern Florida State College

0.1 0

1.0

- Hard-throwing RHP will be in the mix to throw late innings
- Played two seasons at EFSC, appearing in 29 games
- Went 5-5 with a 2.32 ERA and 80 Ks over 14 outings in 2018
- Was ranked a Top 50 JUCO Prospect for the 2018 class

KEYSOR CAREER STATISTICS

YEAR	ERA	W-L	APP	IP	Н	R	ER	BB	SO	SV	B/AVG
2019	3.63	6-0	19	39.2	41	21	16	13	35	0	.259

KEYSOR CAREER HIGHS

4/26

4/28

VT

Rethune

Innings: 6.0, vs Bethune-Cookman, 5/5/19 Hits: 4, three times (last vs Bethune-Cookman, 5/5/19) Runs: 3, three times (last at Pitt, 3/30/19) Earned Runs: 3, three times (last at Pitt, 3/30/19) Strikeouts: 7, twice (vs Bethune-Cookman, 5/5/19)

KEYSOR GAME-BY-GAME

Walks: 2, twice (last vs FGCU, 4/9/19)

JUNIO	JR (2019)										
DATE	OPPO.	W-L	GS	IP	Н	R	ER	BB	SO	SV	NP
2/17	Rutgers			1.0	2	0	0	0	1		15
2/20	FAU			1.0	1	0	0	0	0		10
2/23	@Florida			0.1	2	3	3	1	1		15
2/27	@FIU	W		2.2	3	3	3	1	3		51
3/1	UMBC			1.0	0	0	0	0	0		11
3/9	Ga Tech	W		2.0	3	1	1	1	1		32
	lackson St		*	4.0	3	2	2	2	2		60
	Columbia			1.0	1	0	0	0	1		9
3/22	NC State			0.1	0	0	0	1	0		8
3/23	NC State			1.0	1	1	1	0	1		12
3/29	@Pitt			0.1	2	2	0	1	1		19
3/30	@Pitt			1.1	3	3	3	1	2		28
4/3	FAU			2.0	4	1	1	1	1		33
4/9	FGCU	W		2.0	0	0	0	2	1		34
4/16	FGCU	W	*	3.0	4	1	0	0	3		46
4/19	@Louisville			3.0	2	0	0	1	2		60
4/24	FIU		*	3.0	3	2	2	1	1		40
4/28	VT	W	*	4.2	3	0	0	0	7		74
5/5	Bethune	W	*	6.0	4	2	0	0	7		83

55 • BAILEY MANTILLA

- 6-1 240 FR Hialeah, Fla. Plantation American Heritage
 - Freshman southpaw will open the season as a lefty reliever
 - Made Miami debut throwing 2.0 scoreless innings vs FSU on 4/5
 - Had a 2.05 ERA and 141 strikeouts over 116.1 IP in high school.

MANTILLA CAREER STATISTICS

YEAR	ERA	W-L	APP	IP	Н	R	ER	BB	S0	SV	B/AVG
2019	7.36	0-0	10	11.0	18	11	9	6	11	0	.353

MANTILLA CAREER HIGHS

Innings: 2.0, twice (last vs. FGCU, 4/16/2019)

Hits: 5, vs FIU, 4/24/2019 Runs: 4. vs FIU. 4/24/2019 Earned Runs: 3, vs FIU, 4/24/2019 Strikeouts: 3 vs. FGCU, 4/9/2019 Walks: 2, vs Bethune-Cookman, 5/5/19


MANTILLA GAME-BY-GAME

FRESHMAN (2019)

DAIL	UPPU.	W-L	G2	IP.	п	ĸ	EK	BB	30	21	NP
4/5	FSU			2.0	1	0	0	1	2		31
4/9	FGCU			1.0	2	1	0	0	3		27
4/10	@FGCU			1.1	0	0	0	0	2		17
4/13	@UVA			1.0	1	1	1	1	1		20
4/16	FGCU			2.0	2	0	0	1	0		32
4/18 @	Louisville			1.0	2	1	1	0	1		18
4/19 @	Louisville			0.1	2	0	0	1	0		12
4/24	FIU			1.0	5	4	3	0	1		18
426	VT			0.2	1	1	1	0	1		10
5/5	Bethune			0.2	2	3	3	2	0		26







PLAYER PROFILES

22 • ALBERT MAURY, JR.

RHP

- 6-2 200 R-SO Miami, Fla. Belen Jesuit
- Missed first two weeks due to injury but will be key in pen
- Missed all of 2018 season due to Tommy John surgery
- Ranked third on team in appearances with 25 in 2017
- Struck out 16 batters in 27.1 innings, played key role in first year
- Finished senior year with Wolverines with 7-3 record & 2.02 ERA

MAURY, JR. CAREER STATISTICS

YEAR	ERA	W-L	APP	IΡ	Н	R	ER	BB	SO.	SV	B/AVG
2017	3.62	3-1	25	27.1	26	12	11	15	16	0	.274
2018		Di	d not pl	lay. Red	dshirte	ed to p	oreser	ve eli	gibilit	y	
YEAR 2017 2018 2019	6.52	1-0	16	19.1	18	18	14	11	18	0	.250
1											
CAREER	4.02	4.1	41	40.2	4.4	70	25	20	7.4	^	207

MAURY JR. CAREER HIGHS

Innings: 2.2, vs. Georgia Tech, 3/10/2017 Hits: 6, at Louisville, 4/19/2019 Runs: 5, at Louisville, 4/19/2019 Earned Runs: 5, at Louisville, 4/19/2019 Strikeouts: 3, vs FIU, 4/24/2019

Walks: 2. five times (last at Louisville, 4/18/2019)

MAURY IR. GAMF-RY-GAME

REDSHIRT SOPHOMORE (2019)

DATE	OPPO.	W-L	GS	IP	Н	R	ER	BB	SO	SV	NP
3/1	UMBC			1.0	0	0	0	0	2		10
3/3	UMBC			1.0	0	0	0	0	1		13
3/10	Ga Tech			0.1	1	3	3	2	0		15
3/12	Jackson St	W		2.0	1	1	0	0	0		24
3/16	@UNC			1.0	2	0	0	1	1		23
3/20	Columbia			1.0	1	1	1	0	1		14
3/24	NC State			1.0	0	0	0	0	1		12
3/27	@FAU			0.1	0	0	0	1	0		13
3/29	@Pitt			1.0	1	1	1	0	0		17
4/3	FAU			2.0	0	0	0	0	3		26
4/7	FSU			1.1	1	1	0	0	3		25
4/9	FGCU			1.0	1	2	0	1	2		19
4/16	FGCU			1.2	3	3	3	2	0		45
4/18	@Louisville			0.2	0	1	1	2	1		19
4/19	@Louisville			2.0	6	5	5	1	0		50
4/24	FIU			2.0	0	0	0	1	3		30

TRUE ERESHMAN (2017)

	INCLUMINA		,								
DATE	OPPO.	W-L	GS	IP	Н	R	ER	BB	SO	SV	NP
2/19	Rutgers			2.1	3	0	0	0	0		25
2/24	@Florida			2.0	2	0	0	1	2		36
2/26	@Florida			1.0	1	1	1	0	0		15
3/1	@FAU			1.0	0	0	0	1	0		21
3/4 C	artmouth			2.0	0	0	0	2	2		30
3/8	@FIU			1.0	0	1	0	1	0		18
3/10	Ga Tech	W		2.2	1	0	0	0	4		35
3/11	Ga Tech			0.2	4	4	4	1	0		24
3/14	Maine			0.0	2	0	0	0	0		11
3/17	@NC ST			1.1	0	0	0	1	2		20
3/17	@NC ST			0.2	2	1	1	0	0		10
3/25	@UNC			1.0	0	0	0	0	0		12
3/31	Wake			1.0	1	0	0	1	1		23
4/1	Wake			0.2	2	1	1	2	0		19
4/5 S	t. Thomas			0.2	0	0	0	1	0		12
4/8	Duke	W		2.0	0	0	0	0	2		33
4/10	Duke			0.1	1	0	0	0	0		9
4/12	FGCU	L		0.2	1	1	1	1	0		14
4/20	FAU			1.0	0	0	0	0	0		22
4/21	FSU			1.2	1	0	0	1	2		24
4/25	@FIU			1.2	2	2	2	1	0		30
4/26	FIU			1.0	2	1	1	1	1		27
4/29	@BC			0.1	0	0	0	0	0		4
4/30	@BC			0.1	1	0	0	0	0		7
5/20	VT	W		0.1	0	0	0	0	0		5

19 • MARK MIXON

6-2• 180 • JR • Ponte Vedra, Fla. • South Ga. State

- Sidewinding right-hander will be late inning option in 2019
- Threw a scoreless inning vs. FAU in Hurricane debut on Feb. 20
- Went 6-1 with 3 09 FRA & 92 Ks over 75 2 IP in 2018
- Named second team all-conference as sophomore at S. Ga. St.
- Went 2-1 with 15 Ks and one save as freshman in 2017.

MIXON CAREER STATISTICS YEAR ERA W-L APP

 ERA
 W-L
 APP
 IP
 H
 R
 ER
 BB
 SO
 SV
 B/AVC

 1.66
 2-0
 21
 21.2
 20
 8
 4
 11
 23
 0
 .233
 IP H R ER BB SO SV B/AVG

MIXON CAREER HIGHS

Innings: 2.1, vs FGCU, 4/9/19 Hits: 4, at Louisville, 4/19/19 Runs: 3, twice (vs FIU, 4/24/19) Earned Runs: 2, vs FIU, 4/24/19

Strikeouts: 3. vs FSU, 4/7/19

Walks: 2, three times (last vs Bethune-Cookman, 5/5/19)

MIXON GAME-BY-GAME

JUNIOR (2019)

DATI	E OPPO.	W-L	GS	IP	н	R	ER	ВВ	SO	SV	NP
2/20		AA-L	us	1.0	0	0	0	1	10	31	16
2/23				1.0	2	1	1	i	1		25
3/3	UMBC			1.0	1	0	0	0	ı		15
3/6	App State			0.2	1	0	0	2	0		19
3/13	Jackson St			1.0	1	0	0	0	2		16
3/22	NC State			0.1	0	0	0	0	1		7
3/27	@FAU			1.0	0	0	0	0	2		15
3/30	@Pitt			2.0	2	0	0	0	1		23
4/7	FSU			1.0	0	0	0	0	3		17
4/9	FGCU			2.1	0	0	0	0	2		26
4/10	@FGCU			1.2	1	0	0	0	2		28
4/13	@UVA	W		1.1	0	0	0	0	1		12
4/14	@UVA			0.1	1	0	0	0	0		7
4/16	FGCU			0.1	1	0	0	0	0		14
4/18	@Louisville			1.0	2	0	0	0	1		17
4/19	@Louisville			1.2	4	3	0	1	2		38
4/24	FIU	W		2.0	2	3	2	2	1		40
4/26	VT			0.0	1	0	0	1	0		7
4/28	VT			0.2	1	0	0	1	1		13
5/4	Bethune			0.1	0	1	1	2	1		16
5/5	Bethune			1.0	0	0	0	0	1		16

34 • DANIEL RIVERO

6-3 • 215 • JR • Davie, Fla. • Pembroke Pines Charter

- Hard-thrower with strong stuff can be veteran arm out of pen
- Made just one appearance in injury-plagued 2018 season
- Immaculate inning vs. St. Thomas in '17 (8th): K'd the side / 9 pitches
- 1st UM immaculate inn. since Cesar Carrillo in '05 vs. Oral Roberts
- All-Broward by Herald and Sun Sentinel final year: 7-3, 2.00 ERA
- Father David Rivero is Chief of Police at University of Miami

RIVERO CAREER STATISTICS

YEAR	ERA	W-L	APP	IP	Н	R	ER	BB	SO	SV	B/AVG
2017	8.38	0-0	7	9.2	10	9	9	6	13	0	.263
2018	27.00	0-0	1	0.1	0	1	1	2	1	0	.00
CAREER	9.00	0-0	8	10.0	10	10	10	8	14	0	.256

RIVERO CAREER HIGHS

Innings: 2.0, three times (last at Virginia, 5/13/2017 [2]) Hits: 3, at Pittsburgh, 4/14/2017 [1] Runs: 3, twice (last vs. FAU, 3/22/2017) Earned Runs: 3, twice (last vs. FAU, 3/22/2017) Strikeouts: 2, vs. FIU, 3/7/2017

Walks: 2, three times (last vs. Mizzou, 2/21/2018)

RIVERO GAME-BY-GAME

SOPHOMORE	(2018)

		,										
DATE	OPPO.	W-L	GS	ΙP	Н	R	ER	BB	SO	SV	NP	
2/21	Mizzou			0.1	0	1	1	2	1		17	

FRESHMAN (2017)

DATE	OPPO.	W-L	GS	IP	Н	R	ER	BB	SO	SV	NP
2/19	Rutgers			1.0	2	3	3	2	1		28
3/7	FIU			1.0	1	0	0	0	2		14
3/22	FAU			0.2	1	3	3	2	1		19
4/5 St	. Thomas			2.0	0	0	0	0	5		19
4/10	Duke			1.0	2	1	1	0	1		17
4/14	@Pitt (1)			2.0	3	2	2	1	2		37
5/13 @	UVA (2)			2.0	1	0	0	1	1		33

32 • ALEX RUIZ

6-1 · 200 · R-FR · Miami, Fla. · Westminster Christian

- Missed entire 2018 season due to Tommy John surgery
- Three-year varsity letterwinner at Westminster Christian Older brother Johnny was four-year player at Miami (2014-17)
- Helped lead team to 2015 state championship at Westminster

RUIZ CAREER STATISTICS

RHP

YEAR	ERA	W-L	APP	IΡ	Н	R	ER	BB	S0	S۷	B/AVG
2019	1.93	0-0	5	4.2	6	1	1	2	4	0	.300

RUIZ CAREER HIGHS

Innings: 1.0, four times (last vs Bethune-Cookman, 5/5/19)

Hits: 2, at FGCU, 4/10/19 Runs: 1. at FGCU, 4/10/19 Earned Runs: 1, at FGCU, 4/10/19

Strikeouts: 2, twice (last vs FGCU, 4/16/19) Walks: 1, twice (last vs Bethune-Cookman, 5/5/19)

RUIZ GAME-BY-GAME

REDSHIRT FRESHMAN (2019)

DATE	OPPO.	W-L	GS	IP	H	R	ER	BB	SO	SV	NP.
3/3	UMBC			1.0	1	0	0	0	0		23
3/16	@UNC			0.2	1	0	0	0	0		12
4/10	@FGCU			1.0	2	1	1	1	2		34
4/16	FGCU			1.0	1	0	0	0	2		13
5/3	Bethune			1.0	1	0	0	1	0		16

0 • GREG VELIZ

RHP

6-2 • 200 • JR • Key West, Fla. • North Broward Prep

- · Power right-hander who has experience starting and relieving
- High-leverage relief arm that has served as set-up man in 2019
- Four-pitch mix / arguably has the best "stuff" on the team
- Was a 2018 Cape Cod League All-Star as a reliever
- Posted consectuive seasons with BAA below .200

VELIZ CAREER STATISTICS

YEAR	ERA	W-L	APP	IΡ	Н	R	ER	BB	SO	SV	B/AVG
2017	3.38	6-4	12	61.1	36	23	23	33	66	0	.166
2018	3.12	0-1	5	17.1	12	11	6	14	26	0	.188
2019	2.60	2-1	25	34.2	27	12	10	19	57	7	.206
CAREER	3.10	8-6	42	113.1	75	46	39	66	149	7	.182

VELIZ CAREER HIGHS

RHP

Innings: 8.0. vs Virginia Tech. 5/19/2017 Hits: 6, at Virginia, 5/13/2017 [2] **Runs:** 7, at Virginia, 5/13/2017 [2] **Earned Runs:** 7, at Virginia, 5/13/2017 [2] Strikeouts: 13, vs Virginia Tech, 5/19/2017 Walks: 7, vs. Wake Forest, 5/26/2017

VFI I7 GAME-BY-GAME

JUNIOR (2019)

JUNIOR (20										
DATE OP	PO. W-L	GS	IP	Н	R	ER	BB	SO	SV	NP
2/16 Rutg	gers		3.0	1	0	0	3	3	1	51
2/20 F	AU		2.0	3	1	1	1	3		38
2/24 @Floi	rida		2.0	3	1	1	1	2		37
2/27 @	FIU		1.1	1	1	1	1	1		19
	MBC W		2.0	2	1	1	0	4		29
3/6 App St	tate		1.0	1	0	0	1	2		22
3/8 Ga T	ech		1.0	0	0	0	1	1		14
3/9 Ga T			1.0	2	1	1	1	1		15
3/12 Jacksoi	n St		2.0	0	0	0	0	6		26
3/15 @L	JNC		2.0	0	0	0	2	4		28
	JNC		1.1	0	0	0	0	2		21
3/20 Colum	nbia		1.2	2	0	0	0	3		30
3/23 NC St	tate		1.1	4	1	1	1	3		38
3/24 NC St	tate		0.2	0	0	0	1	2		13
3/29 @	Pitt		1.2	2	3	3	4	3	2	58
3/31 @	Pitt		0.2	0	0	0	1	2	3	15
4/6 I	FSU		1.0	0	0	0	0	1		9
	FSU L		1.0	2	2	0	0	2		26
4/9 FG	GCU		1.0	1	0	0	0	3		19
4/13 @L	JVA		2.0	0	0	0	1	3	4	30
4/14 @L	JVA		1.0	1	0	0	0	0	5	16
4/20 @Louis	ville		1.0	1	1	1	0	2		22
4/26	VT		1.0	0	0	0	0	2	6	12
4/27	VT		0.2	0	0	0	0	1	7	7
5/4 Beth	iune W		1.1	1	0	0	0	1		11

SOPHOMORE (2018)

DATE	OPPO.	W-L	GS	IP	Н	R	ER	BB	SO	SV	NP
2/17	Rutgers		*	3.0	2	2	2	5	5		84
2/24	Florida	L	*	5.1	4	4	1	3	5		102
3/3	Maine		*	4.0	3	1	1	5	8		97
3/10 N	lotre Dame			4.0	3	4	2	1	8		79
5/12 @	a)Va Tech			10	0	0	0	0	0		9

ER BB

FRESHMAN (2017) DATE OPPO. W-L GS IP H R

RHP

J/ I	@IAU			4.0	,	~	_	~	J	13
3/7	FIU	L	*	5.1	2	3	3	3	7	83
3/15	Maine	W	*	5.0	1	0	0	4	6	99
3/22	FAU	W	*	5.2	3	1	1	2	7	91
3/29	@FGCU	L	*	6.1	3	1	1	3	4	101
4/5 S	t. Thomas	W	*	5.1	5	2	2	1	6	93
4/12	FGCU		*	5.2	1	1	1	3	4	87
4/30	@BC	L	*	6.0	4	4	4	3	3	107
5/7	Bethune	W	*	6.0	2	1	1	2	6	96
5/13	@UVA (2)	L	*	1.2	6	7	7	3	1	52
5/19 \	/a. Tech (2)	W	*	8.0	4	1	1	0	13	105
5/26	Wake	W		2.1	0	0	0	7	4	64







2018 MIAMI HURRICANES BASEBALL

HITTER PROFILES

24 • MICHAEL AMDITIS

5-10 • 190 • R-SO • Boca Raton, Fla.• Boca Raton

- · Team captain is the lone third-year hitter on 2019 roster
- · Played in 24 games during injury-plagued sophomore season
- Had four multi-hit games and three multi-RBI games in 2018
- Broke bone in left leg in 7th game and missed rest of fresh. year
- Ranked 1st on UM with .357 AVG, 2nd w/5 hits at time of injury
- Selected in 37th round of 2016 MLB Draft by Cleveland Indians
- Under Armour All-America Game selection during junior season

AMDITIS CAREER STATISTICS

YEAR	AVG	GP-GS	AB	R	Н	2B	3B	HR	RBI	SB-A
2017	.357	6-5	14	1	5	1	0	0	3	0-0
2018	.225	24-21	80	9	18	5	0	0	14	0-0
2019	.287	38-35	122	22	35	4	0	6	20	SB-A 0-0 0-0 1-2
l		68-61								

AMDITIS CARFER HIGHS

At Bats: 5, four times (last at Louisville, 4/19/2019)

uns: 3, vs FIU, 4/24/2019

Hits: 3, four times (last vs FIU, 4/24/2019) 2B: 2. at Virginia Tech. 5/12/2018

RBI: 3, four times (last at Virginia Tech, 5/13/2018)

4 • DYLAN CLOONAN

OF/LHP

6-2 • 195 • SO • Cutler Bay, Fla. • Westminster Christian

- Hit game-tying pinch hit HR vs Georgia Tech on March 9, 2019
- Saw action in 34 games, making 24 starts as a freshman hitter
- Hit. 289 with 28 hits, four doubles, 14 RBI and slugged .402
- Four-year letterwinner at Westminster Christian, won states in '15
- Served as team captain in 2017 and won team's slugger award
- Recognized with first-team All-Dade honors senior year

CLOONAN CAREER STATISTICS

YEAR	AVG	GP-GS	AB	R	н	2B	3B	HR	RBI	SB-A
2018	.289	34-24	97	11	28	9	1	0	14	1-3
2019	.244	16-11	45	5	11	2	0	1	4	1-3 1-2
CAREER	.275	53-35	142	16	39	11	1	1	18	2-5

CLOONAN CAREER HIGHS

At Bats: 6, vs. Maine, 3/3/2018 Hits: 3, at Duke, 3/18/2018 HR: 1, vs Georgia Tech, 3/9/19

RBI: 2, three times (last at Virginia Tech. 5/12/2018) Walks: 3, twice (last at Virginia Tech, 5/13/2018) eals: 1 twice (last, vs Jackson State, 3/13/2019)

35 • CHAD CROSBIE

5-10 • 195 • JR • Mission Viejo, Calif. • Saddleback JC

- · Could see time both in corner outfield spots
- Hit. 277 with 7 2B, 3 HR, 37 BB and .423 OBP at Saddleback in '18
- Spent 2017 at UC San Diego, where he hit .322, 10 2B & 2 HR
- Two-year letterwinner in HS: two-time All-CIF baseball team
- Also standout football player in HS, first team all-CIF
- Played RB and led team with CIF Championship in 2014

CROSBIE CAREER STATISTICS

YEAR	AVG	GP-GS	AB	R	Н	2B	3B	HR	RBI	SB-A
2019	.209	29-9	43	7	9	0	0	0	3	3-5
CAREER	.209	29-9	43	7	9	0	0	0	3	SB-A 3-5 3-5

CROSBIE CAREER HIGHS

At Bats: 4, twice (last vs. App State, 3/6/2019)

Punc: 2 vs FILL 4/24/2019 Hits: 2. vs FIU. 4/24/2019

RBI: 1, three times (last 2, vs FIU, 4/24/2019) BB: 2, vs Bethune-Cookman, 5/4/2019

44 • ADRIAN DEL CASTILLO

5-11 • 205 • FR • Miami, Fla. • Gulliver Prep

- An impact middle of the order bat that can play all over the field
- 15-game hit streak to start career tied for longest since 2013
- Was Miami's top hitter in fall; Orange & Green World Series MVP Rated No. 31 freshman nationally by Baseball America
- Ranked No. 8 Impact Freshman in ACC by D1 Baseball
- 36th round pick of Chicago White Sox in 2018 MLB Draft
- First team All-Dade after he hit. 530 with 15 HR and 39 RBI in '18
- Hit .435 with six home runs in '17, Hit .449 with 8 HR in '16

DEL CASTILLO CADEED STATISTICS

		GP-GS					3B	HR	RBI	SB-A
2019	.346	48-48	185	46	64	19	0	6	59	3-3
CARFFI	346	48-48	185	46	64	19	0	6	59	3-3

DEL CASTILLO CAREER HIGHS

At Bats: 6, vs. Rutgers, 2/15/2019 **Runs:** 2, nine times (last vs FIU, 4/24/2019) Hits: 4, vs Bethune-Cookman, 5/4/2019

2B: 2, three times (last vs Bethune-Cookman, 5/4/2019) HR: 1 six times (last vs Virginia Tech 4/28/2019)

RBI: 4, five times (last vs FGCU, 4/16/2019)

9 • WILLY ESCALA

INF

5-10 • 185 • SO • Miami, Fla. • South Dade

- Was Opening Day 3B after making 53 starts at 2B in '18
- Two of three hits in 2019 are for extra bases (12B and 13B)
- Hit .280 with 6 2B, 2 HR, 11 RBI, 7 SB and 25 runs scored in '18
- Ranked third on '18 team with 51 hits, 63 total bases and 22 walks
- Four-year varsity letterwinner at South Dade Senior HS
- Batted .354 in senior year at South Dade; batted .377 as junior
- Helped lead team to state title in 2015 and three district titles
- Intends to major in business management; has three sisters
- **ESCALA CAREER STATISTICS**

YEAR	AVG	GP-GS	AB	R	Н	2B	3B	HR	RBI	SB-A
2018	.280	54-53	182	25	51	6	0	2	11	7-14
2019	.275	29-11	51	13	14	5	1	0	7	8-8
CAREER	.279	82-64	233	38	65	11	1	2	18	15-22

ESCALA CAREER HIGHS

At Bats: 7, at Clemson, 4/13/2018 Runs: 3, vs. Bethune Cookman, 5/6/2018 Hits: 3, twice (last vs. Notre Dame, 5/22/2018)

RBI: 3, vs Rutgers, 2/15/19

Walks: 2, four times (last vs. Bethune-Cookman, 5/5/2019) Steals: 2, four times (last vs. Bethune-Cookman, 5/5/2019)

10 • JP GATES

- 6-1 210 FR Brooksville, Fla. Nature Coast Two-way player with a powerful lefty bat that can play 1B & DH
- Named No. 16 freshman nationally by Baseball America
- Ranked No. 10 Impact Freshman in ACC by D1 Baseball
- 2018 Perfect Game All-American
- Had 22 extra-base hits, 10 2B, 10 HR and 48 RBI in high school
- Father, Jonathan, played baseball at Flagler College

GATES CAREER STATISTICS

YEAR	AVG	GP-GS	AB	R	Н	2B	3B	HR	RBI	SB-A	
2019	.361	39-25	97	15	35	7	2	3	27	0-1	
CAREER	.361	39-25	97	15	35	7	2	3	27	0-1	

GATES CAREER HIGHS

RBI: 4. vs Bethune-Cookman, 5/5/2019

At Bats: 5, three times (last vs Bethune-Cookman, 5/4/2019) Hits: 3, three times, (last vs Bethune-Cookman, 5/5/2019) 2B: 1 seven times (last at Louisville 4/20/2019) HR: 1, three times (last vs Bethune-Cookman, 5/5/2019)

16 • RAYMOND GIL

6-0 • 220 • SO • Miami, Fla. • Gulliver Prep

- Powerful corner infielder who is Miami's returning HR leader
- Had two hits and made #SCTop10 catch vs. FALL on Feb. 20.
- Played in 46 games, making 34 starts as a freshman
- Hit. 234 with 6 2B, 3 HR, 19 RBI and 19 runs scored in 2018
- Selected in 37th round of 2017 MLB Draft by Oakland
- Ranked #60 by Perfect Game in its top-400 freshmen rankings
- 4-year letterwinner at Gulliver Prep: led team to 2 district titles Played w/Team USA 14U, 15U & 17U teams and won silver medal
- Recognized with Miami Herald All-Dade honors senior year
- Finished high school career with .350 average, 13 HRs & 80 RBI

GIL CAREER STATISTICS

YEAR	AVG	GP-GS	AB	R	Н	2B	3B	HR	RBI	SB-A	
2018	.234	46-34	128	19	30	6	1	3	19	3-4	
2019	.323	46-44	164	28	53	12	0	9	33	1-1	
CAREER	201	02-70	202	47	07	10	1	12	E2	4 5	

GIL CAREER HIGHS

At Bats: 5, 12 times (last at Louisville, 4/19/2019) Runs: 3. at FAU. 3/27/2019 Hits: 4, vs UMBC, 3/3/2019

HR: 2, twice, (last at FAU, 3/27/2019) RBI: 5, at FAU 3/27/2019 Walks: 3, vs Virginia Tech, 4/17/2019

51 • TONY JENKINS

OF

INF

6-0 • 190 • SO • Rockledge, Fla. • Holy Trinity Episcopa

- Opening Day CF started 2019 on four-game hit streak
- Recorded first career three-hit game vs. FAU on Feb. 20
- Played in 35 games with 25 starts as freshman in 2018
- Had four multi-hit games and three multi-RBI games in 2018
- Stole 44 bases to break county record as a HS junior in 2016 Full name is Matey Antonio Jenkins, Jr. but goes by 'Tony'

JENKINS CAREER STATISTICS

YEAR	AVG	GP-GS	AB	R	Н	2B	3B	HR	RBI	SB-A	
2018	.218	35-25	101	19	22	3	1	2	12	4-9	
2019	.253	37-25	87	23	22	4	0	0	11	9-11	
CAREER	.234	72-50	188	42	44	7	1	2	23	13-20	

JENKINS CAREER HIGHS

At Bats: 5, four times (last at FGCU, 4/10/2019) Runs: 4. at Virginia Tech. 5/12/2018

Hits: 3, vs. FAU, 2/20/2019 HR: 2, at Virginia Tech, 5/12/2018

RBI: 4, at Virginia Tech. 5/12/2018 Walks: 3, three times (last at Louisville, 4/19/2019)

28 • JORDAN LALA

OF

5-10 • 195 • FR • Tampa, Fla. • Steinbrenner

- · Speedy outfielder that can play all three spots
- First career HR was a leadoff shot vs. App State on 3/6/19
- Missed the fall due to injury, but is ready to play on Opening Day
- Played varsity baseball all four years, hitting over. 400 in final 3 Was team captain in 2018 and team MVP in 2017 and 2018

I ALA CADEED STATISTICS

LALA CAREER SIATISTICS											
YEAR	AVG	GP-GS	AB	R	Н	2B	3B	HR	RBI	SB-A	
2019	.287	47-47	164	54	47	7	0	4	14	22-25	
CAREER	.287	47-47	164	54	47	7	0	4	14	22-25	

LALA CAREER HIGHS At Bats: 6, twice (last at Pitt, 3/30/2019) Runs: 4, vs Bethune-Cookman, 5/5/2019

Hits: 3, vs App State, 3/6/2019 2B: 1, seven times (last vs Bethune-Cookman, 5/5/2019) HR: 1, four times, (last vs Bethune-Cookman, 5/3/2019) Walks: 3, twice (last vs Bethune-Cookman, 5/5/2019) SB: 3, twice (last at Virginia, 4/13/2019)







PLAYER PROFILES

41 • CHET MOORE

OF

5-8 • 180 • FR • Hattiesburg, Miss. • Satellite Beach

- Versatile outfielder that can play all three spots
- Started all three games in RF vs. Rutgers on opening weekend
- One of the top hitters for the Hurricanes in the fall
- Team captain and All-Conference in 2017-2018
- Hit. 405 with 10 doubles and five homers as a senior in 2018
- Also played soccer and football at Satellite Beach

MOORE CAREER STATISTICS

YEAR	AVG	GP-GS	AB	R	Н	2B	3B	HR	RBI	SB-A	
2019	.174	17-5	23	2	4	0	0	0	3	0-0	
CAREER	.174	17-5	23	2	4	0	0	0	3	0-0	

MOORE CAREER HIGHS

At Bats: 3, four times (last vs Georgia Tech, 3/9/2019) Runs: 1. twice. (last at FAU. 3/27/2019). Hits: 1, four times (last at FGCU, 4/10/2019)

RBI: 2, vs FIU, 4/24/2019 Walks: 1, vs Rutgers, 2/16/2019

13 • TYLER PAIGE

INF

• 180 • S0 • Miami, Fla. • Westminster Christian

- Versatile infielder that can play all over the diamond
- Saw action in 17 games, making four starts as a freshman
- Reached base at a .588 clip during ACC play in 2018
- Four-year varsity letterwinner at Westminster Christian
- Batted .330 with four home runs and 25 RBI junior year

PAIGE CAREER STATISTICS

YEAR	AVG	GP-GS	AB	R	н	2B	3B	HR	RBI	SB-A	
2018	.111	17-4	18	4	2	0	0	0	4	1-2	
2019	.111	10-0	9	3	1	1	0	0	1	0-0	
CAREER	.111	27-4	27	7	3	1	0	0	5	1-2	

PAIGE CAREER HIGHS

At Bats: 4, vs. UCF, 4/11/2018 Runs: 2, at Florida State, 4/29/2018 **RBI**: 2, at Virginia Tech, 5/13/2018 Walks: 2, twice (last vs. FGCU. 4/18/2018) Steals: 1, at Virginia Tech, 5/13/2018

40 • AUSTIN POLLAK

INF/OF

5-9 • 185 • FR • Miami, Fla. • Miami Country Day

- Primarily a second baseman, but can also play the outfield
- Played six years of varsity baseball at MCD, four-time captain
- All-Dade honorable mention after hitting .415 with four HR in '18
- Father, Jay, played football at Northwestern

POLLAK CAREER STATISTICS

YEAR	AVG	GP-GS	AB	R	Н	2B	3B	HR	RBI	SB-A	
2019	.000	5-0	5	0	0	0	0	0	0	0-0	
CAREER	.000	5-0	5	0	0	0	0	0	0	0-0	

POLLAK CAREER HIGHS

At Bats: 1, five times (last vs Bethune-Cookman, 5/5/2019)

31 • ISAAC QUIÑONES

5-9 • 195 • SO • Pembroke Pines, Fla. • West Broward

- Freshman All-American by Collegiate Baseball in 2018
- Hit .291 with 10 2B, 1 HR and 24 RBI while starting 44 at C
- Named 2018 Hurricanes' Rookie of the Year
- Three-year varsity letterwinner at West Broward High School
- Honorable Mention all-county Sun Sentinel & Miami Herald in '17
- Batted .293 with one home run and 19 RBI in final HS season
- Sister Rosali graduated from Miami, also has a brother, Ivan

QUIÑONES CAREER STATISTICS

YEAR	AVG	GP-GS	AB	R	Н	2B	3B	HR	RBI	SB-A
2018	.291	45-44	165	20	48	10	0	1	24	1-2
2019	.167	14-1	12	2	2	0	0	0	1	0-0
CAREER	.282	59-45	177	22	50	10	0	1	25	1-2

QUIÑONES CAREER HIGHS

At Bats: 6, three times (last vs. Bethune, 5/6/2018) Runs: 1, 21 times (last vs FIU, 4/24/2019) Hits: 3, three times (last vs. Bethune, 5/6/2018) RRI: 5 at Florida State 4/29/2018

Walks: 2, three times (last at Virginia Tech, 5/11/2018)

43 • GABE RIVERA

OF

5-11 • 215 • SO • Miami, Fla. • Miami Killian

- · Powerful corner outfielder that can be a middle of the order bat
- Saw action in 22 games with 14 starts, hitting .224 with 5 XBH
- Had three multi-hit games and three multi-RBI games in 2018
- Three-year varsity letterwinner that led team to state title
- Named Class 9A player of the year and hitter of the year in 2017

RIVERA CAREER STATISTICS

YEAR	AVG	GP-GS	AB	R	Н	2B	3B	HR	RBI	SB-A	
2018	.224	22-14	58	6	13	2	1	2	9	0-1	
2019	.284	30-22	81	24	23	2	2	5	24	6-6	
CAREER	.259	52-36	139	30	36	4	3	7	33	6-8	

RIVERA CAREER HIGHS

At Bats: 5, twice ((last vs Bethune-Cookman, 5/4/2019) Runs: 3, last vs Bethune-Cookman, 5/3/2019 Hits: 3. three times (last vs. Bethune, 5/6/2018) HR: 1, seven times (last vs Bethune-Cookman, 5/3/2019)

GS: 1, at FGCU, 4/10/19

RRI: 4 twice (last at EGCLI 4/10/19) Walks: 2, at Clemson, 4/13/2018

30 • ALEX TORAL

1B

- 6-1 220 SO Davie, Fla. Archbishop McCarthy
- Powerful bat was Opening Day starter at 1B
- Hit four homers over first four games; 2 HR on Feb. 20 vs. FAU
- Saw action in 33 games with 28 starts and three multi-hit games
- First Cane since Zack Collins to homer for first NCAA hit
- Four-year varsity letterwinner at Archbishop McCarthy
- Two-time Under Armour and Perfect Game All-American pick
- ± 2 overall prospect among college freshmen by Perfect Game
- Ranked No. 199 MLB Draft-eligible prospect by Baseball America
- Ranked No. 198 MLB Draft prospect by MLB Pipeline (MLB.com)
- Honor roll student all four years of high school business major

TODAL CAPEED STATISTICS

YEAR	AVG	GP-GS	AB	R	Н	2B	3B	HR	RBI	SB-A
2018	.161	33-28	93	9	15	4	0	1	11	3-4
2019	.256	48-48	168	35	43	4	0	17	49	1-1
CAREER	.222	81-76	261	44	58	8	0	18	60	4-5

TORAL CAREER HIGHS

At Bats: 7, vs. Maine, 3/3/2018 Runs: 3. vs FAU. 2/20/2019

Hits: 3, six times (last vs Bethune-Cookman, 5/4/2019)

HR: 2. vs FAU. 2/20/2019

RBI: 4, four times (last at Louisville, 4/19/2019)

Walks: 3, vs. FGCU, 4/9/2019

38 • LUIS TUERO

5-11 • 180 • FR • Hialeah, Fla. • Monsignor Pace

- Versatile athlete that can play all over the infield and outfield
- Made first career start vs. FAU on Feb. 20, playing RF
- Helped Pace win Class 5A State Championship in 2018
- Batted 468 with one homer and 14 RBI as a senior
- Named to Miami Herald All-Dade Class 6A-2A First Team in 2018

THEDO CADEED STATISTICS

YEAR	AVG	GP-GS	AB	R	Н	2B	3B	HR	RBI	SB-A
2019	.333	14-11	36	6	12	3	0	0	2	1-2
CAREER	.333	14-11	36	6	12	3	0	0	2	1-2

TUERO CAREER HIGHS

At Bats: 4, twice (last vs. Georgia Tech, 3/8/19) Runs: 1, six times (last vs. Georgia Tech. 3/8/19) Hits: 2, three times (last vs App State, 3/6/2019) Walks: 1, four times (last vs App State, 3/6/2019)

27 • ANTHONY VILAR

5-10 • 190 • FR • Miami, Fla. • Westminster Christian

- Opening Day starter at second base went 7-for-11 vs. Rutgers
- 37th round pick of Chicago Cubs in 2018 MLB Draft
- Team MVP and team captain as junior and senior at WCS Hit .457 with 12 HR as a senior and .500 with 10 HR as a junior
- .434 with 10 home runs, 59 RBI and 21 stolen bases in 2016
- Member of WCS state championship team in 2015
- Father, Henry, played baseball at Miami from 1990-91

VII AD CAPEED STATISTICS

YEAR	AVG	GP-GS	AB	R	Н	2B	3B	HR	RBI	SB-A
2019	. 296	48-48	179	42	53	12	1	2	32	0-1
CARFER	296	48-48	179	42	53	12	1	2	32	0-1

VILAR CAREER HIGHS

At Bats: 5, 12 times (last vs Bethune-Cookman, 5/3/2019)

Runs: 4, twice (last at FAU, 3/27/2019) Hits: 4, twice (last at FAU, 3/27/2019)

2B: 2. vs Rutgers, 2/17/2019 RBI: 3, three times (last vs Bethune-Cookman, 5/3/2019)

Walks: 3, three times (last vs FGCU, 4/16/2019)

16 • FREDDY ZAMORA

6-1 • 190 • SO • Miami, Fla. • Miami Killian Senior

- Opening Day SS with All-America potential; Five-tool player
- Named ACC Player of the Week on March 11, 2019
- Freshman All-American by Collegiate Baseball in 2018
- Named to 2018 ACC All-Freshman Team
- Started all 54 games as freshman, leading team in most categories
- Four-year varsity letterwinner at Miami Killian Senior Ranked #53 by Perfect Game in its top-400 freshmen rankings
- Helped lead team to district title and GMAC title senior year
- Earned 2017 and 2016 first-team All-Dade from Miami Herald
- Batted .430 during junior season and batted .400 senior year Father, Freddy, was a professional baseball player in Nicaragua

ZAMU	KA LA	KEEK SI	AHS	1102						
YEAR	AVG	GP-GS	AB	R	Н	2B	3B	HR	RBI	SB-A
2018	.303	54-54	211	32	64	12	4	1	28	20-24
2019	.290	41-41	162	38	47	10	0	6	39	11-14
2018	.298	95-95	373	70	111	22	4	7	67	31-38

ZAMORA CAREER HIGHS At Bats: 6, four times (last at Pitt, 3/29/2019) Runs: 3, four times (last at Pitt, 3/29/2019) Hits: 4, three times (last at Pitt, 3/29/2019) 2B: 2, four times (last vs. Georgia Tech, 3/8/19) HR: 1, seven times (last vs FSU, 4/7/19) RBI: 5 at Pitt 3/29/2019

Walks: 2, nine times (last at Louisville, 4/19/19)







14 EVAN McKENDRY

RHP

JR

PEMBROKE PINES, FLA.

6-3. 200 LE



2018 ALL-ACC THIRD TEAM 2018 ALL-ACC ACADEMIC

The McKendry Profile

B/T: R/R

High School: North Broward Prep

Career Record: 17-9

Career ERA: 3.97

Favorite Pitch: Change-up

Favorite Sport (non-baseball): Football

Favorite Movie: 22 Jump Street **Favorite Actor:** Kevin Hart

Favorite Band / Aritst: Drake

Favorite Athlete (non-baseball): Mike White

Favorite Baseball Player: Jose Fernandez

Major: Business / Minor: Sports Administration

Sophomore (2018): Enjoyed breakout season on mound serving as one of team's weekend starters...Recognized with third-team All-ACC recognition...Earned three ACC Pitcher of the Week honors over course of season...Posted 7-6 record with 3.52 ERA...Struck out team-high 114 batters in 87.0 innings...Allowed 34 earned runs and held opponents to .239 average...Compiled first 100-strikeout season by Miami pitcher since 2014...Struck out 10 or more batters in four of 14 starts and eight or more batters nine times...Finished 5-5 with 3.25 ERA and 82 strikeouts in 66.2 innings in ACC play...Earned first ACC Pitcher of the Week honor of career with six shutout innings and eight strikeouts vs. Florida (Feb. 25)...Struck out 10 batters and allowed just one run in win over Maine (March 4)...Improved to 3-1 with career-high 12 strikeouts across six innings in Game 1 of doubleheader vs. Notre Dame (March 10), earning ACC Pitcher of the Week honors for second time in three weeks...Tied career high with 12 strikeouts across seven shutout innings vs. Virginia (March 24) to earn fourth win, earning ACC Co-Pitcher of the Week honors...Picked up fifth win in first complete game of career in Game 1 of doubleheader at Clemson (April 14)...Allowed just one run and struck out five vs. Tigers...Struck out nine in 6.2 innings in loss vs. Pittsburgh (April 21)...Credited with sixth win with 8.0 innings at Virginia Tech (May 12) in final road start...Struck out eight Hokies...Shined in final start of season, striking out 11 – one shy of career high – and allowing zero earned runs in 6.2 innings against Boston College (May 18).

2017 ALL-ACC ACADEMIC

True Freshman (2017): Made 18 appearances with seven starts in first season...Posted 4-2 record and 4.10 ERA in 63.2 innings...Compiled 64 strikeouts and held oppenents to .236 average in impressive rookie campaign...63.2 innings and 64 strikeouts were third-most on team...Made career debut with 1.2 innings of relief against Rutgers (Feb. 19)...Picked up first win of career with scoreless inning of relief at FAU (March 1)...Totaled 5.0 shutout innings with six strikeouts and no walks in first start of career at FIU (March 8)...Went 7.0 innings, struck out six batters, surrendered two runs and earned second win of career in start against Maine (March 14)...Fanned six batters in 4.1 innings of relief against Wake Forest (April 2)...Threw 6.0 innings and allowed two earned runs with six strikeouts in win over FAU (April 19)...Delivered efficient outing vs. UCF (May 10), striking out seven batters in 6.0 innings, but picked up loss...Compiled career-high 10 strikeouts over career-long-tying 7.0 shutout innings vs. FGCU (May 16) in final midweek start of season...Allowed just two hits and two walks against Eagles...Started ACC Championship opener vs. Georgia Tech (May 23) in Louisville, Ky., and surrendered five runs with four strikeouts in first start against ACC competition.

High School/Prep: Four-year varsity letterwinner...Ranked No. 236 player in high school class by Perfect Game...Finished senior season at North Broward Prep with 1.50 ERA and 74 strikeouts in 56.0 innings...Named to 2016 All-Broward First Team by Miami Herald...Recognized with first-team All-Broward 6A-2A honors by South Florida Sun Sentinel...Recorded 1.85 ERA with 66 strikeouts in 56.2 innings during junior year...2015 All-Broward second-team selection by Herald after junior season...2015 Honorable Mention All-Broward pick by Sentinel...Earned all-district recognition for final three years of high school.

Personal: Parents are Dan and Veronica McKendry...Has one brother, Brendan, who plays baseball at Flagler College...Intends to major in School of Business...Father Dan played collegiate soccer, mother Veronica member of college swimming & diving team

McKENDRY CAREER STATISTICS

YEAR	ERA	W-L	APP	ΙP	Н	R	ER	BB	SO	SV	B/AVG
2017	4.10	4-2	18	63.2	57	37	29	27	64	0	.236
2018	3.52	7-6	14	87.0	79	44	34	33	114	0	.239
2019	4.53	6-1	10	55.2	63	34	28	15	65	0	.273
Career	3.97	17-9	42	206.1	199	115	91	75	243	0	.248

McKENDRY CAREER HIGHS

Innings: 9.0, at Clemson, 4/14/2018 Hits: 12, vs NC State, 3/22/2019


Runs: 7 (3x), last vs. North Carolina, 4/7/2018 Earned Runs: 7, vs. North Carolina, 4/7/2018 Strikeouts: 12 (2x), last vs. Virginia, 3/24/2018 Walks: 4 (2x), last vs. North Carolina, 4/7/2018

		Mc	Kend	dry I	n 20	<u> </u>			
DATE	OPPON.	W/L	IP	н	R	ER	BB	K	NP
2/15	Rutgers*	W	6.0	4	3	2	1	8	83
2/22	@Florida*	W	7.0	4	2	2	1	9	91
3/1	UMBC*	W	6.0	3	2	0	2	8	85
3/8	Ga Tech*	ND	6.0	9	4	4	1	5	97
3/15	@UNC*	W	5.2	6	4	3	3	3	94
3/22	NC State*	L	6.1	12	6	6	1	11	109
3/29	@Pitt*	ND	4.1	9	4	4	2	8	84
4/5	Florida St.*	W	7.0	3	0	0	2	9	98
4/13	@UVA*	W	6.1	10	6	4	1	3	101
4/19	@Louisville*	ND	1.0	3	3	3	1	1	25
* indica	tes game started	d; others	are relie	ef appe	arance	S			





7 CHRIS McMAHON SO RHP WEST CHESTER, PA. 6-2, 205 LB.



The McMahon Profile Favorite Pitch: Fastball

B/T: R/R **Favorite Sport (non-baseball):** Basketball

High School: West Chester Bayard Rustin Favorite Movie: The Sandlot

Career Record: 3-3 Favorite Actor: Will Ferrell

Career ERA: 4.22 Favorite Band / Artist: Meek Mill

Favorite Athlete (non-baseball): Kobe Bryant

Favorite Baseball Player: Chase Utley
Major: Business Management

True Freshman (2018): Made six appearances and four starts in first season...Posted 4.44 ERA and 18 strikeouts in 26.1 innings...Finished 1-1 in first year...Missed first month of season due to offseason meniscus surgery...Made career debut with 2.1 innings of relief at Georgia Tech (March 31)...Collected first two strikeouts of career against Yellow Jackets...Allowed three runs in 3.0 innings vs. FAU (April 4)...Made first start of career vs. UCF (April 11), scattering four hits in 4.2 scoreless innings...Delivered best start of career vs. FGCU (April 18), tossing 8.0 dominant frames and allowing just one run to pick up first win...Struck out eight batters vs. Eagles and issued zero walks in 89-pitch outing...Struck out four in 5.1 innings in loss vs. FIU (April 25)...Made final start of season at Virginia Tech (May 13), allowing three earned runs in 3.0 innings.

High School/Prep: Selected in 33rd round of 2017 Major League Baseball First-Year Player Draft by Atlanta...Three-year letterwinner at West Chester Rustin...Helped lead team to league championships all three seasons of high school...Earned first-team all-conference recognition each year of career...Named conference's "Player of the Year" in 2017...Went 8-0 on hill and finished with 0.77 ERA senior year...Batted .437 in final year and .417 in junior year...Ranked No. 76 overall in Baseball America's list of top 500 MLB Draft prospects...Also played basketball and soccer at West Chester...First-team all-conference selection in final season playing soccer.

Personal: Parents are Jim and Jo Anne...Intends to major in finance...Honor roll student all four years of high school.

McMAHON CAREER STATISTICS

YEAR	ERA	W-L	APP	IP	Н	R	ER	BB	SO	SV	B/AVG
2018	4.44	1-1	6	26.1	25	15	13	9	18	0	.248
2019	4.10	2-2	9	48.1	39	24	22	21	53	0	.248 .229
CAREER	4.22	3-3	15	74.2	64	39	35	30	71	0	.236

McMAHON CAREER HIGHS

Innings: 8.0, vs. FGCU, 4/18/2018 Hits: 7, twice (last vs Pitt, 3/30/19) Runs: 6, twice (last vs Pitt, 3/30/19) Earned Runs: 6, twice (last vs Pitt, 3/30/19)

Editied Ruils. 0, twice (last vs Pitt, 3/30/19)

Strikeouts: 10, vs. UMBC, 3/2/2019 **Walks**: 5, at UNC, 3/16/2019

DATE	OPPON.	W/L	IP	Н	R	ER	BB	K	NP
2/16	Rutgers*	W	5.0	3	1	1	2	4	81
2/23	@Florida*	ND	6.2	5	2	2	2	7	97
3/2	UMBC*	ND	6.0	3	1	0	2	10	99
3/9	Ga Tech*	ND	5.1	5	3	3	2	6	94
3/16	@UNC*	L	4.0	5	6	6	5	3	93
3/23	NC State*	L	6.0	6	5	4	1	9	91
3/30	@Pitt*	ND	3.2	7	6	6	3	1	97
4/6	Florida St.*	W	7.0	3	0	0	3	9	95
4/13	@UVA*	ND	4.2	2	0	0	1	4	67





Career ERA: 3.25

J.

53 BRIAN VAN BELLE

R-JR RHP

PEMBROKE PINES, FLA.

6-2, 180 LB.



The Van Belle Profile

B/T: R/R **Favorite Sport (non-baseball):** Basketball

High School: Archbishop McCarthy

Favorite Movie: The Benchwarmers

Previous School: Broward College Favorite Actor: Zach Galifianakis

Career Record: 7-2 Favorite Band / Aritst: Kodak Black

Favorite Athlete (non-baseball): Kobe Bryant
Favorite Baseball Player: Jacob DeGrom

Favorite Pitch: Circle Change-Up

Major: Sport Admnistration / Minor: Criminology

Redshirt Junior (2019): Made collegiate debut vs. Rutgers, earning his first Division I win after scattering five hits over six shutout innings while striking out five and walking just one (Feb. 17).

Prior to Miami: Spent three seasons at Broward College, missing first two due to injury...Named to 2018 FCSAA All-Academic Team...Helped Seahawks win Southern Conference Championship in 2018...Made 11 starts in 2018, going 5-1 with a 4.15 ERA and striking out 48 while walking 11 over 65 innings pitched.

High School: Played for four years at Archbishop McCarthy...Earned three varsity letters...2013 & 2015 FHSAA Class 6A state champions.

Personal: Parents are Mike and Jackie Van Belle...has two sisters, Kimberly and Lindsay...intends to major in sport administration.

VAN BELLE CAREER STATISTICS

YEAR	ERA	W-L	APP	ΙP	Н	R	ER	BB	SO	SV	B/AVG
2019	3.25	7-2	12	69.1	64	30	25	18	64	0	.243
CAREEI	R 3.25	7-2	12	69.1	64	30	25	18	64	0	.243

VAN BELLE CAREER HIGHS

Innings: 8.1, vs Virginia Tech, 4/27/2019 Hits: 7, four times (last at Virginia, 4/14/2019)

Runs: 7, at UNC, 3/17/2019


Earned Runs: 6, at UNC, 3/17/2019 Strikeouts: 9, vs. UMBC, 3/3/2019 Walks: 5, at Louisville, 4/20/2019

		Va	n Bel	lle I	n 20	19			
DATE	OPPON.	W/L	IP	Н	R	ER	ВВ	K	NP
2/17	Rutgers*	W	6.0	5	0	0	1	5	79
2/24	@Florida*	L	6.0	7	3	2	2	2	92
3/3	UMBC*	W	5.0	2	1	0	1	9	78
3/10	Ga Tech*	W	6.2	6	2	2	2	4	108
3/17	@UNC*	L	3.0	7	7	6	0	5	56
2/24	NC State*	ND	6.0	7	2	2	1	7	91
3/31	@Pitt*	W	6.1	4	3	2	2	9	108
4/7	Florida St.*	ND	3.2	6	3	3	1	6	79
4/14	@UVA*	W	6.2	7	1	1	1	6	78
4/20	@Louisville*	ND	4.2	5	5	5	5	0	91
4/27	Virginia Tech*	W	8.1	4	0	0	2	8	104
5/3	Bethune-Cookman	ı W	7.0	4	3	2	0	3	84
* indi	cates game started;	others	are relie	f appe	earances	5			





21 SLADE CECCONI FR RHP OVIEDO, FLA. 6-4, 212 LB.



The Cecconi Profile

B/T: R/R

High School: Trinity Prep **Career Record:** 5-3

Career ERA: 4.10

Favorite Pitch: Located Fastball

Favorite Sport (non-baseball): Football

Favorite Movie: Forrest Gump
Favorite Actor: Johnny Depp

Favorite Band/Artist: J. Cole and Drake

Favorite Athlete (non-baseball): LeBron James

Favorite Baseball Player: Max Scherzer

Major: Undeclared

True Freshman (2019): Made collegiate debut vs. Rutgers, allowing just two hits and striking out a pair over two innings of relief (Feb. 16).

High School: Selected in the 38th round of the 2018 Major League Baseball First-Year Player Draft by the Baltimore Orioles...2018 Under Amour All-American, 2018 Perfect Game All-American and 2018 Rawlings First Team All-American...Rated the No. 39 overall 2018 draft prospect by Perfect Game, No. 62 by MLB Pipeline...Five-year varsity letterman at Trinity Prep, where he was named Offensive Player of the Year in 2018 and team MVP in 2017.... Member of Team USA development program and 2018 40-man roster.

Personal: Parents are TJ and Kelly Cecconi...Has one brother, Cole...Intends to major in health sciences

CECCONI CAREER STATISTICS

YEAR	ERA	W-L	APP	IP	Н	R	ER	BB	SO	SV	B/AVG
2019	4.10	5-3	12	59.1	59	34	27	16	66	0	B/AVG .249
CAREER	4.10	5-3	12	59.1	59	34	27	16	66	0	.249

CECCONI CAREER HIGHS

Innings: 7.0, vs. Jackson State, 3/13/2019 **Hits**: 8, vs. Bethune-Cookman, 5/4/2019

Runs: 6, twice (last vs. Bethune-Cookman, 5/4/2019)

Earned Runs: 6, at FAU, 3/27/2019

Strikeouts: 9, twice (last vs. Bethune-Cookman, 5/4/2019)

Walks: 4, at FIU, 2/27/2019

		<u>C</u>	ecco	<u>ni In</u>	20	<u>19</u>			
DATE	OPPON.	W/L	IP	н	R	ER	ВВ	K	NP
2/16	Rutgers	ND	2.0	2	0	0	0	2	38
2/20	FAU*	W	5.0	4	3	2	0	5	74
2/27	@FIU*	ND	4.0	5	2	2	4	4	84
3/6	App State*	W	6.0	4	1	1	1	8	88
3/13	Jackson St.*	W	7.0	7	1	1	2	5	113
3/20	Columbia*	L	5.1	5	3	2	2	3	86
3/27	@FAU*	W	5.1	6	6	6	2	6	89
4/3	FAU*	L	5.0	7	5	5	0	4	98
4/10	@FGCU*	W	5.0	0	0	0	4	7	90
4/18	@Louisville*	L	4.0	7	5	5	0	4	84
4/26	Virginia Tech*	ND	5.0	4	2	2	1	9	101
5/4	Bethune-Cookma	n ND	5.2	8	6	1	0	9	90










2019 Miami Hurricanes Baseball Game Results for Miami (FL) (as of May 07, 2019) (All games)



Date	Opponent		Score	Inns	Overall	ACC	Pitcher of record	Attend	Time
Feb 15, 2019	RUTGERS	W	19-3	9	1-0-0	0-0-0	McKendry, E. (W 1-0)	2785	3:30
Feb 16, 2019	RUTGERS	W	7-1	9	2-0-0	0-0-0	McMahon, C. (W 1-0)	2902	3:21
Feb 17, 2019	RUTGERS	W	9-3	9	3-0-0	0-0-0	Van Belle, B (W 1-0)	2211	3:21
Feb 20, 2019	FAU	W	11-4	9	4-0-0	0-0-0	Cecconi, S. (W 1-0)	2141	3:16
Feb 22, 2019	at #3 Florida	W	5-2	9	5-0-0	0-0-0	McKendry, E. (W 2-0)	4775	3:04
Feb 23, 2019	at #3 Florida	L	3-9	9	5-1-0	0-0-0	Gates, J. (L 0-1)	6206	3:09
Feb 24, 2019	at #3 Florida	L	1-4	9	5-2-0	0-0-0	Van Belle, B (L 1-1)	4398	2:39
Feb 27, 2019	at FIU	W	10-8	9	6-2-0	0-0-0	Keysor, T. (W 1-0)	1923	4:02
Mar 01, 2019	UMBC	W	8-2	9	7-2-0	0-0-0	McKendry, E. (W 3-0)	2353	2:31
Mar 02, 2019	UMBC	W	3-2	9	8-2-0	0-0-0	Veliz, G. (W 1-0)	2434	3:01
Mar 03, 2019	UMBC	W	20-1	9	9-2-0	0-0-0	Van Belle, B (W 2-1)	2101	3:01
Mar 06, 2019	APPALACHIAN STATE	W	6-1	9	10-2-0	0-0-0	Cecconi, S. (W 2-0)	2023	3:12
* Mar 08, 2019	GEORGIA TECH	L	4-5	(10)	10-3-0	0-1-0	Federman, D. (L 0-1)	2729	3:06
* Mar 09, 2019	GEORGIA TECH	W	6-5	9	11-3-0	1-1-0	Keysor, T. (W 2-0)	2801	3:05
* Mar 10, 2019	GEORGIA TECH	W	9-6	9	12-3-0	2-1-0	Van Belle, B (W 3-1)	2320	3:05
Mar 12, 2019	JACKSON STATE	W	4-3	9	13-3-0	2-1-0	Maury Jr., A (W 1-0)	1950	2:33
Mar 13, 2019	JACKSON STATE	W	8-1	9	14-3-0	2-1-0	Cecconi, S. (W 3-0)	1986	2:51
* Mar 15, 2019	at #8 North Carolina	W	6-4	9	15-3-0	3-1-0	McKendry, E. (W 4-0)	1773	3:28
* Mar 16, 2019	at #8 North Carolina	L	3-9	9	15-4-0	3-2-0	McMahon, C. (L 1-1)	2480	3:00
* Mar 17, 2019	at #8 North Carolina	L	5-8	9	15-5-0	3-3-0	Van Belle, B (L 3-2)	2146	2:50
Mar 20, 2019	COLUMBIA	L	2-4	9	15-6-0	3-3-0	Cecconi, S. (L 2-1)	2130	2:54
* Mar 22, 2019	#5 NC STATE	L	3-6	9	15-7-0	3-4-0	McKendry, E. (L 4-1)	2729	3:03
* Mar 23, 2019	#5 NC STATE	L	6-7	9	15-8-0	3-5-0	McMahon, C. (L 1-2)	2868	2:51
* Mar 24, 2019	#5 NC STATE	L	4-6	9	15-9-0	3-6-0	Federman, D. (L 0-2)	2589	3:15
Mar 27, 2019	at FAU	W	16-6	9	16-9-0	3-6-0	Cecconi, S. (W 4-1)	1125	3:04
* Mar 29, 2019	at Pittsburgh	w	13-10	9	17-9-0	4-6-0	Federman, D. (W 1-2)	429	4:12
* Mar 30, 2019	at Pittsburgh	L	10-11	9	17-10-0	4-7-0	Cook, J. (L 0-1)	440	4:01
* Mar 31, 2019	at Pittsburgh	W	5-3	9	18-10-0	5-7-0	Van Belle, B (W 4-2)	201	3:26
Apr 03, 2019	FAU	L	4-6	9	18-11-0	5-7-0	Cecconi, S. (L 4-2)	2327	2:45
* Apr 05, 2019	FLORIDA STATE	W	11-0	9	19-11-0	6-7-0	McKendry, E. (W 5-1)	3227	2:52
* Apr 06, 2019	FLORIDA STATE	W	4-0	9	20-11-0	7-7-0	McMahon, C. (W 2-2)	4115	2:57
* Apr 07, 2019	FLORIDA STATE	L	5-6	9	20-12-0	7-8-0	Veliz, G. (L 1-1)	2781	3:31
Apr 09, 2019	FLORIDA GULF COAST	W	13-9	9	21-12-0	7-8-0	Keysor, T. (W 3-0)	1849	4:31
Apr 10, 2019	at Florida Gulf Coast	W	10-1	9	22-12-0	7-8-0	Cecconi, S. (W 5-2)	1488	3:31
* Apr 13, 2019	at Virginia-1	W	9-6	9	23-12-0	8-8-0	McKendry, E. (W 6-1)	2989	3:18
* Apr 13, 2019	at Virginia-2	W	2-1	9	24-12-0	9-8-0	Mixon, M. (W 1-0)	3666	3:07
* Apr 14, 2019	at Virginia	W	3-1	9	25-12-0	10-8-0	Van Belle, B (W 5-2)	4209	3:04
Apr 16, 2019	FLORIDA GULF COAST	W	13-4	9	26-12-0	10-8-0	Keysor, T. (W 4-0)	1961	3:50
* Apr 18, 2019	at #7 Louisville	L	5-7	9	26-13-0	10-9-0	Cecconi, S. (L 5-3)	1004	3:08
* Apr 19, 2019	at #7 Louisville	W	16-11	9	27-13-0	11-9-0	Gates, J. (W 1-1)	486	3:35
* Apr 20, 2019	at #7 Louisville	L	6-9	9	27-14-0	11-10-0	Federman, D. (L 1-3)	521	3:20
Apr 24, 2019	FIU	W	18-10	9	28-14-0	11-10-0	Mixon, M. (W 2-0)	2239	3:44
* Apr 26, 2019	VIRGINIA TECH	W	4-3	9	29-14-0		Federman, D. (W 2-3)	2272	3:20
* Apr 27, 2019	VIRGINIA TECH	W	1-0	9	30-14-0	13-10-0		3484	2:41
* Apr 28, 2019	VIRGINIA TECH	W	2-0	9	31-14-0	14-10-0	Keysor, T. (W 5-0)	1988	2:57
May 03, 2019	BETHUNE-COOKMAN	W	9-3	9	32-14-0	14-10-0	Van Belle, B (W 7-2)	1993	2:33
May 04, 2019	BETHUNE-COOKMAN	W	12-7	9	33-14-0		Veliz, G. (W 2-1)	2266	3:45
May 05, 2019	BETHUNE-COOKMAN	W	13-5	9	34-14-0	14-10-0	Keysor, T. (W 6-0)	2244	2:58

() ovtra inning game









2019 Miami Hurricanes Baseball Overall Statistics for Miami (FL) (as of May 05, 2019) (All games Sorted by Batting avg)



Record: 34-14 Home: 23-7 Away: 11-7 ACC: 14-10

Player	avg	qp-qs	ab	r	h	2b	3b	hr	rbi	tb	slg%	bb	hp	so	qdp	ob%	sf	sh	sb-att	ро	а	e	fld%
44 Adrian Del Castillo	.346	48-48	185	46	64	19	0	6	59	101	.546	22	7	15	3	.425		0	3-3	145	8	0	1.000
16 Raymond Gil	.323	46-44	164	28	53	12	0	9	33	92	.561	24	2	54	3	.414	1	0	1-1	34	52	14	.860
27 Anthony Vilar	.296	48-48	179	42	53	12	1	2	32	73	.408	41	3	40	4	.431	2	1	0-1	67	124	7	.965
2 Freddy Zamora	.290	41-41	162	38	47	10	0	6	39	75	.463	25	4	25	4	.392	3	0	11-14	49	92	18	.887
24 Michael Amditis	.287	38-35	122	22	35	4	0	6	20	57	.467	18	1	15	2	.383	0	1	1-2	302	30	4	.988
28 Jordan Lala	.287	47-47	164	54	47	7	0	4	14	66	.402	46	6	37	4	.454	2	1	22-25	96	1	2	.980
30 Alex Toral	.256	48-48	168	35	43	4	0	17	49	98	.583	32	2	54	1	.376	3	0	1-1	349	24	4	.989
51 Tony Jenkins	.253	38-25	87	24	22	4	0	0	11	26	.299	14	6	14	2	.385	2	2	9-11	63	1	2	.970
10 JP Gates	.361	29-25	97	15	35	7	2	3	27	55	.567	5	1	20	0	.387	3	0	0-1	7	3	0	1.000
38 Luis Tuero	.333	14-11	36	6	12	3	0	0	2	15	.417	4	0	4	1	.400	0	0	1-2	6	1	1	.875
43 Gabe Rivera	.284	30-22	81	24	23	2	2	5	24	44	.543	8	4	25	2	.372	1	0	6-6	45	0	4	.918
9 Willy Escala	.275	29-11	51	13	14	5	1	0	7	21	.412	5	1	18	1	.351	0	1	8-8	16	34	5	.909
4 Dylan Cloonan	.244	16-11	45	5	11	2	0	1	4	16	.356	2	0	14	1	.271	1	0	1-2	20	1	0	1.000
35 Chad Crosbie	.209	29-9	43	7	9	0	0	0	3	9	.209	5	1	14	0	.306	0	0	3-5	17	0	0	1.000
41 Chet Moore	.174	17-5	23	2	4	0	0	0	3	4	.174	1	2	7	0	.259	1	0	0-0	9	1	0	1.000
31 Isaac Quinones	.167	14-1	12	2	2	0	0	0	1	2	.167	3	0	4	0	.333	0	0	0-0	33	2	0	1.000
13 Tyler Paige	.111	10-0	9	3	1	1	0	0	1	2	.222	1	0	5	0	.200	0	0	0-0	0	3	0	1.000
40 Austin Pollak	.000	5-0	5	0	0	0	0	0	0	0	.000	0	0	3	0	.000	0	0	0-0	0	0	0	.000
7 Chris McMahon	.000	1-1	0	0	0	0	0	0	0	0	.000	0	0	0	0	.000	0	0	0-0	1	10	0	1.000
Totals	.291	48	1633	366	475	92	6	59	329	756	.463	256	40	368	28	.395	24	6	67-82	1278	426	68	.962
Opponents	.251	48	1651	223	414	76	7	32	199	600	.363	170	38	460	19	.332	15	20	32-41	1232	385	47	.972

LOB - Team (361), Opp (393). DPs turned - Team (26), Opp (37).

(All games Sorted by Earned run avg)

Player	era	w-I	app gs	cq	sho	sv	ip	h	r	er	bb	so	2b	3b	hr	b/avg	wp	hn	hk d	sfa (sha
53 Brian Van Belle	3.25	7-2	12 12	0	0/1	0	69.1	64	30	25	18	64	12	0	7	.243	2	8	0	1	0
21 Slade Cecconi	4.10	5-3	12 11	0	0/0	0	59.1	59	34	27	16	66	15	0	6	.249	2	6	1	3	1
7 Chris McMahon	4.10	2-2	9 9	0	0/1	0	48.1	39	24	22	21	53	9	1	2	.229	0	4	0	1	4
14 Evan McKendry	4.53	6-1	10 10	0	0/1	0	55.2	63	34	28	15	65	15	1	5	.273	3	4	0	1	1
												·				·					
19 Mark Mixon	1.66	2-0	21 0	0	0/1	0	21.2	20	8	4	11	23	2	1	0	.233	2	4	1	0	1
32 Alex Ruiz	1.93	0-0	5 0	0	0/0	0	4.2	6	1	1	2	4	2	0	0	.300	0	0	1	0	0
99 Daniel Federman	2.39	2-3	26 0	0	0/2	7	37.2	35	15	10	14	45	4	0	1	.250	2	1	0	4	4
0 Greg Veliz	2.60	2-1	25 0	0	0/2	7	34.2	27	12	10	19	57	5	0	3	.206	3	2	0	0	1
47 Tyler Keysor	3.63	6-0	19 5	0	0/1	0	39.2	41	21	16	13	35	6	0	3	.259	1	2	0	3	2
36 Jeremy Cook	4.50	0-1	10 0	0	0/0	0	8.0	7	4	4	7	1	0	0	2	.241	1	1	0	0	0
10 JP Gates	4.86	1-1	19 1	0	0/1	0	16.2	17	11	9	17	18	2	3	1	.270	4	0	0	0	2
22 Albert Maury, Jr.	6.52	1-0	16 0	0	0/0	0	19.1	18	18	14	11	18	3	1	2	.250	4	5	0	2	3
55 Bailey Mantilla	7.36	0-0	10 0	0	0/1	0	11.0	18	11	9	6	11	1	0	0	.353	3	1	0	0	1
Totals	3.78	34-14	48 48	0	4/4	14	426.0	414	223	179	170	460	76	7	32	.251	27	38	3	15	20
Opponents	7.19	14-34	48 48	0	0/0	11	410.2	475	366	328	256	368	92	6	59	.291	68	40	5	24	6

PB - Team (8), Del Castillo 5, Amditis, M. 3, Opp (5). Pickoffs - Team (6), Van Belle, B 3, Cecconi, S. 2, Veliz, G. 1, Opp (8).









2019 Miami Hurricanes Baseball Conference statistics for Miami (FL) (as of Apr 28, 2019) (ACC games only Sorted by Batting avg)



Record: 14-10 Home: 7-5 Away: 7-5 ACC: 14-10

Player	avg	gp-gs	ab	r	h	2b	3b	hr	rbi	tb	sig%	bb	hp	so	gdp	ob%	sf	sh	sb-att	ро	а	e fld%
16 Raymond Gil	.306	24-23	85	13	26	9	0	3	14	44	.518	13	0	33	1	.398	0	0	0-0	13	27	6 .870
2 Freddy Zamora	.299	21-21	87	19	26	3	0	4	21	41	.471	11	2	13	3	.382	2	0	7-9	26	45	10 .877
44 Adrian Del Castillo	.283	24-24	92	20	26	6	0	5	26	47	.511	11	2	13	2	.364	2	0	1-1	35	1	0 1.000
24 Michael Amditis	.262	23-23	84	13	22	3	0	4	12	37	.440	9	1	11	2	.340	0	0	0-0	208	20	4 .983
28 Jordan Lala	.250	24-24	92	18	23	3	0	1	2	29	.315	19	4	19	1	.400	0	0	7-10	60	0	2 .968
27 Anthony Vilar	.241	24-24	87	13	21	5	0	0	12	26	.299	22	1	17	4	.400	0	1	0-0	30	64	1 .989
30 Alex Toral	.200	24-24	85	14	17	2	0	7	19	40	.471	12	1	30	0	.303	1	0	1-1	180	12	2 .990
31 Isaac Quinones	.333	4-0	3	0	1	0	0	0	0	1	.333	0	0	0	0	.333	0	0	0-0	2	0	0 1.000
10 JP Gates	.302	18-15	53	7	16	4	0	2	12	26	.491	5	1	16	0	.361	2	0	0-0	1	2	0 1.000
51 Tony Jenkins	.261	18-7	23	7	6	1	0	0	2	7	.304	6	2	5	0	.452	0	0	1-2	23	0	0 1.000
43 Gabe Rivera	.227	17-12	44	9	10	2	1	1	7	17	.386	5	1	14	2	.320	0	0	1-1	23	0	0 1.000
4 Dylan Cloonan	.214	9-8	28	3	6	1	0	1	4	10	.357	2	0	9	0	.258	1	0	0-0	14	1	0 1.000
38 Luis Tuero	.200	2-1	5	1	1	1	0	0	0	2	.400	0	0	1	0	.200	0	0	0-0	0	0	0 .000
9 Willy Escala	.188	12-4	16	2	3	2	0	0	1	5	.313	0	0	5	1	.188	0	1	2-2	6	12	0 1.000
41 Chet Moore	.125	6-2	8	1	1	0	0	0	0	1	.125	0	0	3	0	.125	0	0	0-0	1	0	0 1.000
35 Chad Crosbie	.111	11-3	9	1	1	0	0	0	0	1	.111	2	0	6	0	.273	0	0	0-1	3	0	0 1.000
13 Tyler Paige	.000	3-0	1	1	0	0	0	0	0	0	.000	0	0	1	0	.000	0	0	0-0	0	0	0 .000
7 Chris McMahon	.000	1-1	0	0	0	0	0	0	0	0	.000	0	0	0	0	.000	0	0	0-0	0	7	0 1.000
Totals	.257	24	802	142	206	42	1	28	132	334	.416	117	15	196	16	.359	8	2	20-27	636	213	28 .968
Opponents	.267	24	831	124	222	44	2	20	112	330	.397	97	21	230	11	.356	7	12	17-22	632	198	15 .982

LOB - Team (170), Opp (208). DPs turned - Team (16), Opp (21).

(ACC games only Sorted by Earned run avg)

Player	era	w-l	app g	s	cg	sho	sv	ip	h	r	er	bb	so	2b	3b	hr	b/avg	wp	hp	bk s	fa s	<u>sha</u>
99 Daniel Federman	2.19	2-3	15	0	0	0/2	3	24.2	22	10	6	7	28	4	0	1	.239	2	1	0	3	2
53 Brian Van Belle	4.17	4-1	8	8	0	0/1	0	45.1	46	23	21	14	45	11	0	6	.257	1	7	0	0	0
7 Chris McMahon	5.58	1-2	6	5	0	0/1	0	30.2	28	20	19	15	32	6	0	2	.250	0	2	0	0	3
14 Evan McKendry	5.89	3-1	7	7	0	0/1	0	36.2	52	27	24	11	40	11	0	5	.325	3	4	0	1	1
19 Mark Mixon	0.00	1-0	9	0	0	0/1	0	8.1	11	3	0	3	10	1	1	0	.314	1	0	1	0	1
32 Alex Ruiz	0.00	0-0	1	C	0	0/0	0	0.2	1	0	0	0	0	0	0	0	.333	0	0	0	0	0
36 Jeremy Cook	1.59	0-1	6	0	0	0/0	0	5.2	3	1	1	7	1	0	0	0	.158	1	1	0	0	0
0 Greg Veliz	3.12	0-1	15	0	0	0/2	6	17.1	12	8	6	12	29	3	0	1	.188	3	1	0	0	1
10 JP Gates	3.12	1-0	9	0	0	0/1	0	8.2	4	4	3	13	7	0	0	1	.160	0	0	0	0	2
47 Tyler Keysor	3.55	2-0	7	1	0	0/1	0	12.2	14	7	5	5	14	2	0	1	.264	1	1	0	0	0
55 Bailey Mantilla	5.40	0-0	5	0	0	0/1	0	5.0	7	3	3	3	5	1	0	0	.350	1	0	0	0	1
21 Slade Cecconi	7.00	0-1	2	2	0	0/0	0	9.0	11	7	7	1	13	3	0	1	.289	1	2	1	2	0
22 Albert Maury, Jr.	12.27	0-0	7	0	0	0/0	0	7.1	11	11	10	6	6	2	1	2	.355	1	2	0	1	1
Totals	4.46	14-10	24 2	4	0	4/4	9	212.0	222	124	105	97	230	44	2	20	.267	15	21	2	7	12
Opponents	5.72	10-14	24 2	4	0	0/0	7	210.2	206	142	134	117	196	42	1	28	.257	24	15	1	8	2

PB - Team (2), Amditis, M. 2, Opp (4). Pickoffs - Team (2), Van Belle, B 1, Veliz, G. 1, Opp (4).







2019 Miami Hurricanes Baseball Team Game-by-Game for Miami (FL) (as of May 07, 2019) Batting (All games)

_ Date	Opponent	ab	r	h	rbi	2b	3b	hr	tb	bb	ibb	sb	cs	hbp	sac	sf	gdp	k	ро	а	е	lob	avg
Feb 15	RUTGERS	44	19	20	18	6	1	2	34	5	0	3	0	1	0	0	1	8	27	9	1	7	.455
Feb 16	RUTGERS	33	7	9	6	2	0	1	14	7	0	2	0	0	0	0	0	10	27	12	2	9	.377
Feb 17	RUTGERS	35	9	10	5	4	0	0	14	6	0	1	0	3	0	0	0	11	27	7	1	11	.348
Feb 20	FAU	33	11	12	10	2	0	2	20	5	0	2	1	2	0	2	1	7	27	6	1	7	.352
Feb 22	at Florida	39	5	13	5	1	0	2	20	3	0	0	0	0	1	0	0	7	27	12	1	11	.348
Feb 23	at Florida	30	3	6	3	1	0	1	10	4	1	2	0	3	1	0	2	6	24	4	0	8	.327
Feb 24	at Florida	33	1	8	1	0	0	1	11	2	0	0	1	0	0	0	1	10	24	8	1	7	.316
Feb 27	at FIU	33	10	11	9	1	0	2	18	7	0	2	1	1	0	2	0	9	27	4	2	6	.318
Mar 01	UMBC	32	8	10	7	3	0	0	13	6	0	2	0	0	0	0	0	3	27	10	4	6	.317
Mar 02	UMBC	34	3	10	1	3	0	0	13	6	1	3	0	1	0	0	0	7	27	6	1	14	.315
Mar 03	UMBC	45	20	19	19	5	1	5	41	6	0	1	0	1	0	0	0	7	27	8	2	8	.327
Mar 06	APPALACHIAN STATE	31	6	11	4	0	0	1	14	6	0	1	0	0	0	1	1	7	27	11	1	8	.329
*Mar 08	GEORGIA TECH	38	4	10	4	4	0	1	17	1	1	0	1	3	0	0	0	9	30	13	2	8	.324
*Mar 09	GEORGIA TECH	37	6	10	6	1	0	3	20	2	0	2	0	0	0	0	0	8	27	9	0	7	.320
*Mar 10	GEORGIA TECH	36	9	10	7	2	1	2	20	4	1	1	0	1	0	0	0	12	27	10	0	8	.317
Mar 12	JACKSON STATE	26	4	5	4	1	0	0	6	6	0	3	1	1	0	2	0	6	27	11	1	7	.311
Mar 13	JACKSON STATE	30	8	7	8	1	0	1	11	10	1	4	0	2	0	0	2	7	27	12	2	10	.307
*Mar 15	at North Carolina	33	6	10	5	1	0	0	11	6	0	0	0	0	0	2	1	9	27	13	1	8	.307
*Mar 16	at North Carolina	29	3	5	3	1	0	1	9	1	0	0	0	0	0	0	2	7	24	13	1	0	.301
*Mar 17	at North Carolina	33	5	7	5	1	0	2	14	4	0	0	0	0	0	0	2	3	24	7	2	5	.297
Mar 20	COLUMBIA	32	2	6	1	1	0	0	7	3	0	2	0	1	0	0	1	4	27	11	2	7	.292
*Mar 22	NC STATE	31	3	7	3	1	0	1	11	6	0	0	0	2	0	0	0	7	27	10	1	9	.289
*Mar 23	NC STATE	36	6	11	5	1	0	2	18	1	0	4	0	2	0	0	1	10	27	6	2	6	.290
*Mar 24	NC STATE	33	4	9	4	3	0	0	12	4	0	0	1	0	0	2	1	9	27	6	3	8	.289
Mar 27	at FAU	41	16	16	13	2	0	4	30	5	0	1	0	1	0	1	0	7	27	8	0	5	.294
*Mar 29	at Pittsburgh	38	13	14	13	1	0	1	18	13	1	1	0	0	0	1	1	8	27	6	2	12	.297
*Mar 30	at Pittsburgh	42	10	15	10	2	0	2	23	5	0	0	0	0	0	1	1	7	24	11	2	11	.300
*Mar 31	at Pittsburgh	36	5	10	3	3	0	0	13	1	0	1	1	2	0	0	1	6	27	5	1	7	.299
Apr 03	FAU	33	4	11	4	1	0	1	15	4	0	0	1	0	1	1	1	1	27	10	0	8	.300
*Apr 05	FLORIDA STATE	32	11	8	10	1	0	1	12	7	1	0	1	1	0	0	0	9	27	15	0	5	.299
*Apr 06	FLORIDA STATE	30	4	6	4	2	0	1	11	5	0	2	0	0	0	0	0	12	27	7	0	7	.296
*Apr 07	FLORIDA STATE	34	5	10	5	3	0	2	19	6	1	0	0	0	0	0	0	10	27	4	3	8	.296
Apr 09	FLORIDA GULF COAST	35	13	13	11	5	0	0	18	11	0	2	0	2	0	2	0	11	27	5	2	13	.298
Apr 10	at Florida Gulf Coast	37	10	14	9	0	0	3	23	6	0	2	2	0	0	0	0	8	27	6	1	6	.301
*Apr 13	at Virginia	39	9	13	9	2	0	2	21	5	1	1	0	0	0	0	0	8	27	7	2	8	.302
*Apr 13	at Virginia	34	2	6	2	2	0	1	11	3	1	3	0	0	0	0	0	8	27	8	0	8	.298
*Apr 14	at Virginia	32	3	6	3	1	0	2	13	6	1	2	0	1	1	0	0	3	27	10	1	10	.296
Apr 16	FLORIDA GULF COAST	36	13	10	10	4	0	0	14	7	0	3	0	1	0	0	0	9	27	9	3	7	.295
*Apr 18	at Louisville	35	5	9	4	4	0	1	16	0	0	0	0	0	0	0	0	12	24	10	2	3	.294
*Apr 19	at Louisville	34	16	8	14	3	0	1	14	16	1	0	0	2	0	0	2	4	27	12	2	9	.293
*Apr 20	at Louisville	31	6	6	6	1	0	1	10	4	0	1	2	1	0	0	0	10	24	11	0	3	.290
Apr 24	FIU	35	18	13	18	1	2	2	24	7	0	2	0	3	0	2	1	6	27	11	3	5	.292
*Apr 26	VIRGINIA TECH	28	4	6	4	1	0	0	7	4	1	0	0	0	0	1	1	11	27	3	1	5	.291
*Apr 27	VIRGINIA TECH	23	1	5	1	0	0	0	5	10	2	1	0	0	0	1	3	5	27	10	0	9	.290
*Apr 28	VIRGINIA TECH	28	2	5	2	1	0	1	9	3	0	1	1	0	1	0	0	9	27	7	0	6	.288
May 03	BETHUNE-COOKMAN	33	9	8	8	1	0	2	15	2	0	1	0	2	1	0	0	5	27	17	1	5	.287
May 03	BETHUNE-COOKMAN	39	12	15	10	2	0	0	17	6	1	3	1	0	0	0	0	10	27	6	4	9	.289
	BETHUNE-COOKMAN	32	13	12	13	3	1	1	20	9	0	5	0	0	0	3	1	6	27	10	4	7	
May 05	DETHUNE-COUKINAIN											67											.291
Totals		1633	366	475	329	92	6	59	756	256	ıσ	0/	15	40	6	24	28	308	1278	426	68	361	.291





2019 Miami Hurricanes Baseball Team Game-by-Game for Miami (FL) (as of May 07, 2019) Pitching (All games)

_ Date	Opponent	ip	h	r	er	bb	so	2b	3b	hr	wp	bk	hbp	dp	ibb	score	w-l	sv	era
Feb 15	RUTGERS	9.0	5	3	2	4	11	2	0	0	0	0	0	0	0	19-3	1-0	1	2.00
Feb 16	RUTGERS	9.0	6	1	1	2	10	0	1	0	0	0	1	1	0	7-1	2-0	1	1.50
Feb 17	RUTGERS	9.0	11	3	2	2	8	0	0	0	0	0	0	1	0	9-3	3-0	1	1.67
Feb 20	FAU	9.0	8	4	3	2	8	4	0	0	0	0	1	0	0	11-4	4-0	1	2.00
Feb 22	at Florida	9.0	5	2	2	2	11	2	1	0	0	0	0	0	0	5-2	5-0	2	2.00
Feb 23	at Florida	8.0	11	9	9	6	9	3	2	0	3	0	1	0	0	3-9	5-1	2	3.23
Feb 24	at Florida	8.0	10	4	3	3	4	1	0	1	1	0	0	1	0	1-4	5-2	2	3.25
Feb 27	at FIU	9.0	13	8	8	6	9	1	0	3	1	0	1	0	0	10-8	6-2	2	3.86
Mar 01	UMBC	9.0	3	2	0	2	12	0	0	0	0	0	0	0	0	8-2	7-2	2	3.42
Mar 02	UMBC	9.0	6	2	1	3	16	1	0	1	0	0	0	0	0	3-2	8-2	3	3.17
Mar 03	UMBC	9.0	5	1	0	1	11	0	0	0	0	0	0	0	0	20-1	9-2	3	2.88
Mar 06	APPALACHIAN STATE	9.0	6	1	1	4	10	1	0	0	0	0	0	1	0	6-1	10-2	4	2.72
*Mar 08	GEORGIA TECH	10.0	10	5	5	4	10	1	0	3	1	0	1	2	1	4-5	10-3	4	2.87
*Mar 09	GEORGIA TECH	9.0	11	5	5	5	9	5	0	0	1	0	0	1	1	6-5	11-3	4	3.02
*Mar 10	GEORGIA TECH	9.0	12	6	6	5	6	1	0	1	1	0	1	3	0	9-6	12-3	4	3.22
Mar 12	JACKSON STATE	9.0	4	3	2	2	9	1	0	1	0	0	0	1	0	4-3	13-3	5	3.15
Mar 13	JACKSON STATE	9.0	9	1	1	2	8	2	0	0	0	0	1	0	0	8-1	14-3	5	3.02
*Mar 15	at North Carolina	9.0	7	4	3	6	7	0	0	1	1	0	1	1	0	6-4	15-3	6	3.02
*Mar 16	at North Carolina	8.0	10	9	8	9	5	0	0	1	0	0	1	3	0	3-9	15-4	6	3.30
*Mar 17	at North Carolina	8.0	10	8	6	3	9	2	0	3	1	0	1	0	2	5-8	15-5	6	3.46
Mar 20	COLUMBIA	9.0	9	4	3	2	8	2	0	0	1	0	1	0	0	2-4	15-6	6	3.44
*Mar 22	NC STATE	9.0	13	6	6	3	12	4	0	1	0	0	0	0	0	3-6	15-7	6	3.55
*Mar 23	NC STATE	9.0	11	7	6	2	14	1	0	2	0	0	0	0	0	6-7	15-8	6	3.66
*Mar 24	NC STATE	9.0	10	6	3	3	10	3	0	0	0	0	0	0	0	4-6	15-9	6	3.63
Mar 27	at FAU	9.0	8	6	6	3	9	3	0	2	0	0	1	1	0	16-6	16-9	6	3.73
*Mar 29	at Pittsburgh	9.0	15	10	8	8	14	3	0	2	2	0	1	1	0	13-10	17-9	7	3.90
*Mar 30	at Pittsburgh	8.0	12	11	11	10	5	3	0	1	1	1	1	0	0	10-11	17-10	7	4.18
*Mar 31	at Pittsburgh	9.0	7	3	2	4	13	0	0	0	1	0	3	2	0	5-3	18-10	8	4.10
Apr 03	FAU	9.0	11	6	6	1	8	1	0	0	0	0	0	0	1	4-6	18-11	8	4.17
*Apr 05	FLORIDA STATE	9.0	4	0	0	3	11	0	0	0	0	0	1	1	0	11-0	19-11	8	4.03
*Apr 06	FLORIDA STATE	9.0	4	0	0	3	12	0	0	0	0	0	0	0	0	4-0	20-11	8	3.89
*Apr 07	FLORIDA STATE	9.0	10	6	3	2	18	3	0	2	0	0	0	0	1	5-6	20-12	8	3.87
Apr 09	FLORIDA GULF COAST	9.0	13	9	6	5	14	0	1	2	2	0	3	0	0	13-9	21-12	8	3.93
Apr 10	at Florida Gulf Coast	9.0	3	1	1	5	13	2	0	0	0	0	1	1	0	10-1	22-12	8	3.84
*Apr 13	at Virginia	9.0	11	6	4	1	5	3	0	0	1	0	0	0	0	9-6	23-12	9	3.85
*Apr 13	at Virginia	9.0	3	1	1	3	9	1	0	0	0	0	0	1	0	2-1	24-12	10	3.77
*Apr 14	at Virginia	9.0	9	1	1	1	7	2	1	0	0	0	1	0	0	3-1	25-12	11	3.69
Apr 16	FLORIDA GULF COAST	9.0	11	4	3	3	7	2	0	0	0	1	1	1	0	13-4	26-12	11	3.67
*Apr 18	at Louisville	8.0	11	7	7	4	7	3	0	1	0	1	2	1	0	5-7	26-13	11	3.77
*Apr 19	at Louisville	9.0	17	11	8	5	7	4	1	2	1	0	1	0	0	16-11	27-13	11	3.88
*Apr 20	at Louisville	8.0	10	9	9	6	4	3	0	0	2	0	2	0	1	6-9	27-14	11	4.02
Apr 24	FIU	9.0	13	10	7	4	8	0	0	1	1	0	2	0	0	18-10	28-14	11	4.09
*Apr 26	VIRGINIA TECH	9.0	6	3	3	3	15	1	0	0	1	0	1	0	0	4-3	29-14	12	4.06
*Apr 27	VIRGINIA TECH	9.0	4	0	0	2	9	1	0	0	0	0	2	0	0	1-0	30-14	13	3.97
*Apr 28	VIRGINIA TECH	9.0	5	0	0	2	12	0	0	0	1	0	1	0	0	2-0	31-14	14	3.88
May 03	BETHUNE-COOKMAN	9.0	5	3	2	1	6	2	0	0	0	0	1	2	0	9-3	32-14	14	3.84
May 04	BETHUNE-COOKMAN	9.0	10	7	2	5	13	1	0	1	0	0	1	0	0	12-7	33-14	14	3.80
May 05	BETHUNE-COOKMAN	9.0	7	5	3	3	8	1	0	0	3	0	1	0	0	13-5	34-14	14	3.78
Totals		426.0	414	223	179	170	460	76	7	32	27	3	38	26	7	366-223	34-14	14	3.78







2019 Miami Hurricanes Baseball Games Summary for Miami (FL) (as of May 07, 2019) (All games)



Score by in Miami (FL) Opponents	nings	1 40 21	2 32 11	3 38 20	4 50 23	5 44 34	6 52 33	7 46 29	8 50 30	9 14 21	EX 0 1		otal 366 223
	Non-Co Hom Awa Ne Da Nigh vs Le	Overa onference onference one game ay game ont game oft starte	ill se se se se se se se	34-14 14-10 20-23- 11- 0-11- 23- 10-2	0 4 7 7 0 7 7 3				Afte	t r 7 le t r 8 le t	eadin railin tie eadin railin tie eadin railin tie	9 9 9 9 9 9	30-2 1-11 3-1 31-0 1-11 2-3 33-1 1-12 0-1
	1-Řu 2-Ru 5+Ru	nt starte in game in game in game a inninc	es es es	24-1 6-4 5-4 17-1 0-	4 4 2				Hit 0 1 2+	. hon	ne ru	n	11-2 10-8 13-4
	Scoring	Shutou	is Is	3-2 7-9	0 2		Op		ent 0 1	. hon		n	23-5 6-5 5-4
		6-9 rur 10+ rur	IS IS	10-: 14-	2 1					1	error L error error	r	8-3 13-3 13-8
		0-2 rur 3-5 rur 6-9 rur 10+ rur	IS IS	14-6 11-3 6-10 3-	3 0				o. ma	1	Lerro	r	9-7 14-5 11-2
S	cored in 1 Opp. scor Sc Opp. sc	red in 1s ores firs	st st	14-4 7-1 23-0 11-8	5 6				ut-hit hit by H	opp		nt	21-1 9-9 4-4
Record who Runs 0 W-L 0-0	1	Scores: 2 2-1	3 2-3	3-		5 2-3		5 -2	7 1-0		8 -0	9 4-0	10+ 14-1
Record who Runs 0 W-L 4-0	1	2	3	4	↓ ·2	5 2-1		5 -4	7 1-2		8 -1	9 1-3	10+ 3-1
Record who Inn. 1 W-L 12-	2	3	• 4 28-4	30	5 -2	6 30-2		7 -0	8 33-1				
Record who Inn. 1 W-L 3-4	2	g after: 3 2-6	: 4 2-5		5 .9	6 1-11	-	7 11	8 1-12				



Inn.

Record when tied after:

1

2

4

5



6

7

8







2019 Miami Hurricanes Baseball Miscellaneous Stats for Miami (FL) (as of May 07, 2019) (All games)



Multiple Hit Games	2	3	4	5+	Total
44 Adrian Del Castillo	15	3	1	-	19
27 Anthony Vilar	13	1	2	-	16
16 Raymond Gil	8	5	1	-	14
2 Freddy Zamora	7	5	1	-	13
24 Michael Amditis	10	2	-	-	12
28 Jordan Lala	10	1	-	-	11
10 JP Gates	6	3	-	-	9
30 Alex Toral	3	5	-	-	8
51 Tony Jenkins	5	1	-	-	6
43 Gabe Rivera	5	-	-	-	5
9 Willy Escala	4	-	-	-	4
38 Luis Tuero	3	-	-	-	3
4 Dylan Cloonan	2	-	-	-	2
35 Chad Crosbie	1	-	-	-	1
TEAM	92	26	5	0	123

Multiple RBI Games	2	3	4	5+	Total
44 Adrian Del Castillo	7	3	5	-	15
30 Alex Toral	7	3	4	-	14
2 Freddy Zamora	5	1	2	1	9
27 Anthony Vilar	6	3	-	-	9
16 Raymond Gil	3	3	-	1	7
10 JP Gates	3	3	1	-	7
24 Michael Amditis	5	-	-	-	5
43 Gabe Rivera	2	1	2	-	5
9 Willy Escala	1	1	-	-	2
28 Jordan Lala	2	-	-	-	2
41 Chet Moore	1	-	-	-	1
51 Tony Jenkins	1	-	-	-	1
TEAM	43	18	14	2	77

Hitting Streaks	Longest	Current
44 Adrian Del Castillo	15	2
10 JP Gates	14	3
2 Freddy Zamora	10	1
28 Jordan Lala	8	3
27 Anthony Vilar	7	3
16 Raymond Gil	7	-
51 Tony Jenkins	6	-
9 Willy Escala	6	-
4 Dylan Cloonan	5	-
38 Luis Tuero	5	-
43 Gabe Rivera	5	-
30 Alex Toral	5	2
24 Michael Amditis	4	1
35 Chad Crosbie	2	-
13 Tyler Paige	1	-
41 Chet Moore	1	-
31 Isaac Quinones	1	1

Reached Base Streaks	Longest	Current
28 Jordan Lala	25	3
44 Adrian Del Castillo	23	4
27 Anthony Vilar	22	12
10 JP Gates	17	3
2 Freddy Zamora	17	2
16 Raymond Gil	15	-
30 Alex Toral	13	2
43 Gabe Rivera	13	7
51 Tony Jenkins	10	-
24 Michael Amditis	9	2
9 Willy Escala	6	1
4 Dylan Cloonan	5	-
38 Luis Tuero	5	-
35 Chad Crosbie	3	3
41 Chet Moore	3	-
31 Isaac Quinones	2	2
13 Tyler Paige	1	-









2019 Miami Hurricanes Baseball Miscellaneous Stats for Miami (FL) (as of May 07, 2019) (All games)



Starting Lineup By Position (Team W-L record when starter)

PITCHER: 53 Brian Van Belle 21 Slade Cecconi 14 Evan McKendry 7 Chris McMahon 47 Tyler Keysor 10 JP Gates CATCHER:	12 11 10 9 5 1	(7-5) (8-3) (8-2) (5-4) (5-0) (1-0)
24 Michael Amditis 44 Adrian Del Castillo 31 Isaac Quinones FIRST BASE:	35 12 1	(23-12) (10-2) (1-0)
30 Alex Toral	48	(34-14)
SECOND BASE: 27 Anthony Vilar 9 Willy Escala THIRD BASE:	41 7	(27-14) (7-0)
16 Raymond Gil 9 Willy Escala 44 Adrian Del Castillo SHORTSTOP:	44 3 1	(31-13) (2-1) (1-0)
2 Freddy Zamora 27 Anthony Vilar LEFT FIELD:	41 7	(27-14) (7-0)
28 Jordan Lala 43 Gabe Rivera 4 Dylan Cloonan 35 Chad Crosbie	24 13 9 2	(19-5) (10-3) (3-6) (2-0)
CENTER FIELD: 51 Tony Jenkins 28 Jordan Lala RIGHT FIELD:	25 23	(19-6) (15-8)
44 Adrian Del Castillo 43 Gabe Rivera 35 Chad Crosbie 38 Luis Tuero 41 Chet Moore 4 Dylan Cloonan 9 Willy Escala DESIGNATED HITTER:	19 9 7 6 5 1	(13-6) (8-1) (5-2) (4-2) (4-1) (0-1) (0-1)
10 JP Gates 44 Adrian Del Castillo 38 Luis Tuero 7 Chris McMahon 4 Dylan Cloonan	25 16 5 1	(18-7) (10-6) (4-1) (1-0) (1-0)

Starting Lineup By Lineup Spot (Team W-L record when starter)

LEADOFF: 28 Jordan Lala 51 Tony Jenkins 2ND SPOT: 27 Anthony Vilar 2 Freddy Zamora 39 (27-12) 3RD SPOT: 2 Freddy Zamora 44 Adrian Del Castillo CLEANUP: 44 Adrian Del Castillo 16 Raymond Gil 10 JP Gates 11 (1-0) 37H SPOT: 30 Alex Toral 16 Raymond Gil 17 U JP Gates 18 (14-4) 10 JP Gates 19 (4-0) 24 Michael Amditis 10 JP Gates 11 (1-0) 4 Dylan Cloonan 17 Chris McMahon 1 (1-0) 43 Gabe Rivera 17 Tony Jenkins 30 Alex Toral 28 Jordan Lala 39 (27-12) 30 (27-12) 30 (27-12) 30 (27-12) 30 (27-12) 30 (27-12) 30 (27-12) 30 (27-12) 30 (27-12) 30 (27-12) 30 (27-12) 30 (27-12) 30 (27-12) 30 (27-12) 30 (27-12) 30 (27-12) 30 (27-12) 30 (27-12) 30 (27-12) 30 (27-12) 39 (27-12) 39 (27-12) 39 (27-12) 39 (27-12) 30 (27-12) 39 (27-12) 45 (33-12) 45 (6-2) 47 (1-0) 47 (1-0) 48 (6-2) 49 (1-0) 49 (1-			
2ND SPOT: 27 Anthony Vilar 2 Freddy Zamora 2 (0-2) 28 Jordan Lala 3RD SPOT: 2 Freddy Zamora 44 Adrian Del Castillo CLEANUP: 44 Adrian Del Castillo 16 Raymond Gil 10 JP Gates 10 JP Gates 10 JP Gates 24 Michael Amditis 30 Alex Toral 10 JP Gates 10 JP G	LEADOFF:	20	(20 11)
2ND SPOT: 27 Anthony Vilar 2 Freddy Zamora 2 (0-2) 28 Jordan Lala 3RD SPOT: 2 Freddy Zamora 44 Adrian Del Castillo CLEANUP: 44 Adrian Del Castillo 16 Raymond Gil 10 JP Gates 10 JP Gates 10 JP Gates 24 Michael Amditis 30 Alex Toral 10 JP Gates 10 JP G	51 Tony Jenkins	9	(6-3)
2 Freddy Zamora 28 Jordan Lala 3RD SPOT: 2 Freddy Zamora 39 (27-12) 44 Adrian Del Castillo CLEANUP: 44 Adrian Del Castillo 10 JP Gates 5TH SPOT: 30 Alex Toral 10 JP Gates 4 (4-0) 24 Michael Amditis 6TH SPOT: 16 Raymond Gil 17 OJP Gates 10 JP Gates 11 (1-0) 16 Raymond Gil 18 (14-4) 10 JP Gates 4 (4-0) 24 Michael Amditis 6TH SPOT: 16 Raymond Gil 17 OJP Gates 18 (11-7) 19 JP Gates 19 (8-4) 24 Michael Amditis 7 (7-0) 30 Alex Toral 27 Anthony Vilar 4 Dylan Cloonan 7 Chris McMahon 10 JP Gates 11 (1-0) 7TH SPOT: 24 Michael Amditis 13 (8-5) 38 Luis Tuero 10 (7-3) 4 Dylan Cloonan 51 Tony Jenkins 5 (5-0) 30 Alex Toral 4 (4-0) 28 Jordan Lala 10 JP Gates 3 (3-0) 43 Gabe Rivera 5 (5-0) 30 Alex Toral 4 (4-0) 28 Jordan Lala 10 JP Gates 4 (2-2) 51 Tony Jenkins 9 Willy Escala 35 Chad Crosbie 27 Anthony Vilar 41 Chet Moore 31 Isaac Quinones 4 Dylan Cloonan 9TH SPOT: 43 Gabe Rivera 13 (11-2) 9 Willy Escala 35 Chad Crosbie 2 (2-0) 37 Isaac Quinones 4 Dylan Cloonan 9TH SPOT: 43 Gabe Rivera 13 (11-2) 9 Willy Escala 51 Tony Jenkins 7 (4-3) 35 Chad Crosbie 2 (2-0) 27 Anthony Vilar 41 Chet Moore 31 Isaac Quinones 4 Dylan Cloonan 9TH SPOT: 43 Gabe Rivera 13 (11-2) 9 Willy Escala 51 Tony Jenkins 7 (4-3) 35 Chad Crosbie 28 Jordan Lala 40 (2-2) 41 Chet Moore 4 Dylan Cloonan 9TH SPOT: 43 Gabe Rivera 13 (11-2) 9 Willy Escala 51 Tony Jenkins 7 (4-3) 35 Chad Crosbie 28 Jordan Lala 40 (2-2) 41 Chet Moore 41 Dylan Cloonan 9TH SPOT:	2ND SPOT:		` ,
28 Jordan Lala 3RD SPOT: 2 Freddy Zamora 44 Adrian Del Castillo CLEANUP: 44 Adrian Del Castillo 16 Raymond Gil 10 JP Gates 5TH SPOT: 30 Alex Toral 10 JP Gates 24 Michael Amditis 6TH SPOT: 16 Raymond Gil 10 JP Gates 24 Michael Amditis 6TH SPOT: 16 Raymond Gil 18 (14-4) 10 JP Gates 24 Michael Amditis 6TH SPOT: 16 Raymond Gil 18 (11-7) 10 JP Gates 24 Michael Amditis 7 (7-0) 30 Alex Toral 27 Anthony Vilar 4 Dylan Cloonan 7 Chris McMahon 1 (1-0) 4 Dylan Cloonan 7 Chris McMahon 1 (1-0) 7TH SPOT: 24 Michael Amditis 38 Luis Tuero 4 Dylan Cloonan 51 Tony Jenkins 30 Alex Toral 28 Jordan Lala 10 JP Gates 43 Gabe Rivera 30 Alex Toral 40 Agabe Rivera 41 Gabe Rivera 43 Gabe Rivera 44 (4-0) 43 Gabe Rivera 44 (4-0) 43 Gabe Rivera 55 (5-0) 43 Gabe Rivera 55 (5-0) 43 Gabe Rivera 6-7) 40 JP Gates 40 (2-2) 51 Tony Jenkins 50 (5-0) 31 Isaac Quinones 40 Dylan Cloonan 9TH SPOT: 43 Gabe Rivera 13 (1-2) 41 Chet Moore 40 Dylan Cloonan 9TH SPOT: 43 Gabe Rivera 13 (11-2) 9 Willy Escala 9 (8-1) 51 Tony Jenkins 7 (4-3) 35 Chad Crosbie 2 (2-0) 27 Anthony Vilar 41 Chet Moore 31 Isaac Quinones 4 Dylan Cloonan 9TH SPOT: 43 Gabe Rivera 13 (11-2) 9 Willy Escala 9 (8-1) 51 Tony Jenkins 7 (4-3) 35 Chad Crosbie 7 (5-2) 28 Jordan Lala 4 (2-2) 41 Chet Moore 4 Dylan Cloonan 9TH SPOT: 43 Gabe Rivera 13 (11-2) 9 Willy Escala 9 (8-1) 51 Tony Jenkins 7 (4-3) 35 Chad Crosbie 7 (5-2) 28 Jordan Lala 10 JP Gates	27 Anthony Vilar	45	(33-12)
3RD SPOT: 2 Freddy Zamora 44 Adrian Del Castillo CLEANUP: 44 Adrian Del Castillo 16 Raymond Gil 10 JP Gates 1 (1-0) 5TH SPOT: 30 Alex Toral 16 Raymond Gil 10 JP Gates 24 Michael Amditis 6TH SPOT: 16 Raymond Gil 17 JP Gates 24 Michael Amditis 39 (27-12) 30 (6-2) 31 (1-0) 39 (27-12) 39 (27-12) 39 (27-12) 39 (27-12) 39 (27-12) 39 (27-12) 39 (27-12) 39 (27-12) 39 (27-12) 39 (27-12) 39 (27-12) 39 (27-12) 46-2) 31 (1-0) 31 (1-0) 31 (1-0) 32 (2-1) 34 (3-1) 35 (2-1) 37 (2-2) 31 Isaac Quinones 4 (2-2) 31 Isaac Quinones 4 (2-2) 31 Isaac Quinones 4 Dylan Cloonan 9TH SPOT: 43 Gabe Rivera 13 (11-2) 9 Willy Escala 31 (11-2) 9 Willy Escala 32 (2-1) 31 Tony Jenkins 33 (2-1) 44 (2-2) 41 Chet Moore 4 Dylan Cloonan 9 (2-2) 10 JP Gates	28 Jordan Lala	1	(1-0)
44 Adrian Del Castillo 9 (7-2) CLEANUP: 44 Adrian Del Castillo 39 (27-12) 16 Raymond Gil 8 (6-2) 10 JP Gates 1 (1-0) 5TH SPOT: 30 Alex Toral 25 (15-10) 16 Raymond Gil 18 (14-4) 10 JP Gates 4 (4-0) 24 Michael Amditis 1 (1-0) 6TH SPOT: 16 Raymond Gil 18 (11-7) 10 JP Gates 12 (8-4) 24 Michael Amditis 7 (7-0) 30 Alex Toral 7 (6-1) 27 Anthony Vilar 1 (0-1) 4 Dylan Cloonan 1 (1-0) 7 Chris McMahon 1 (1-0) 43 Gabe Rivera 1 (1-0) 77 TH SPOT: 24 Michael Amditis 13 (8-5) 38 Luis Tuero 10 (7-3) 4 Dylan Cloonan 7 (3-4) 51 Tony Jenkins 5 (5-0) 30 Alex Toral 4 (4-0) 28 Jordan Lala 3 (3-0) 43 Gabe Rivera 3 (3-0) 43 Gabe Rivera 12 (9-3) 43 Gabe Rivera 5 (5-0) 10 JP Gates 4 (2-2) 51 Tony Je	3RD SPOT:		. ,
CLEANUP: 44 Adrian Del Castillo 16 Raymond Gil 10 JP Gates 1 (1-0) 5TH SPOT: 30 Alex Toral 16 Raymond Gil 17 Gates 25 (15-10) 16 Raymond Gil 18 (14-4) 10 JP Gates 4 (4-0) 24 Michael Amditis 1 (1-0) 6TH SPOT: 16 Raymond Gil 18 (11-7) 10 JP Gates 12 (8-4) 24 Michael Amditis 7 (7-0) 30 Alex Toral 27 Anthony Vilar 4 Dylan Cloonan 7 Chris McMahon 43 Gabe Rivera 7 H SPOT: 24 Michael Amditis 38 Luis Tuero 4 Dylan Cloonan 51 Tony Jenkins 5 (5-0) 30 Alex Toral 28 Jordan Lala 10 JP Gates 3 (3-0) 43 Gabe Rivera 3 (1-2) 8 TH SPOT: 24 Michael Amditis 13 (6-7) 30 Alex Toral 4 (4-0) 28 Jordan Lala 3 (3-0) 43 Gabe Rivera 3 (1-2) 8 TH SPOT: 24 Michael Amditis 13 (6-7) 30 Alex Toral 4 (4-0) 28 Jordan Lala 3 (3-0) 43 Gabe Rivera 5 (5-0) 43 Gabe Rivera 5 (5-0) 10 JP Gates 4 (2-2) 51 Tony Jenkins 9 Willy Escala 2 (1-1) 35 Chad Crosbie 2 (2-0) 27 Anthony Vilar 41 Chet Moore 31 Isaac Quinones 4 Dylan Cloonan 9 TH SPOT: 43 Gabe Rivera 13 (11-2) 9 Willy Escala 9 (8-1) 51 Tony Jenkins 7 (4-3) 35 Chad Crosbie 7 (5-2) 28 Jordan Lala 41 Chet Moore 3 (2-1) 4 Dylan Cloonan 9 TH SPOT: 43 Gabe Rivera 9 Willy Escala 9 (8-1) 51 Tony Jenkins 7 (4-3) 35 Chad Crosbie 7 (5-2) 28 Jordan Lala 41 Chet Moore 3 (2-1) 4 Dylan Cloonan 9 TH SPOT: 4 Oylan Cloonan 1 (1-0)	2 Freddy Zamora		(27-12)
44 Adrian Del Castillo 16 Raymond Gil 10 JP Gates 5TH SPOT: 30 Alex Toral 16 Raymond Gil 18 (14-4) 10 JP Gates 24 Michael Amditis 6TH SPOT: 16 Raymond Gil 18 (11-7) 10 JP Gates 24 Michael Amditis 7 (7-0) 30 Alex Toral 27 Anthony Vilar 4 Dylan Cloonan 1 (0-1) 7 Chris McMahon 43 Gabe Rivera 7 (3-4) 51 Tony Jenkins 10 JP Gates 30 Alex Toral 4 Dylan Cloonan 51 Tony Jenkins 4 Gabe Rivera 5 (5-0) 30 Alex Toral 28 Jordan Lala 30 (3-0) 43 Gabe Rivera 5 (5-0) 30 Alex Toral 4 (4-0) 28 Jordan Lala 5 (3-0) 43 Gabe Rivera 7 (3-4) 51 Tony Jenkins 5 (5-0) 30 Alex Toral 4 (4-0) 28 Jordan Lala 5 (3-0) 43 Gabe Rivera 7 (3-4) 51 Tony Jenkins 5 (5-0) 30 Alex Toral 4 (4-0) 28 Jordan Lala 6 (3-7) 30 Alex Toral 4 (4-0) 9 Willy Escala 5 (5-0) 10 JP Gates 4 (2-2) 51 Tony Jenkins 9 Willy Escala 2 (1-1) 35 Chad Crosbie 2 (2-0) 27 Anthony Vilar 41 Chet Moore 31 Isaac Quinones 4 Dylan Cloonan 1 (1-0) 9TH SPOT: 43 Gabe Rivera 13 (11-2) 9 Willy Escala 9 (8-1) 51 Tony Jenkins 7 (4-3) 35 Chad Crosbie 7 (5-2) 28 Jordan Lala 41 Chet Moore 3 (2-1) 4 Dylan Cloonan 1 (1-0) 9TH SPOT: 43 Gabe Rivera 9 Willy Escala 9 (8-1) 51 Tony Jenkins 7 (4-3) 35 Chad Crosbie 7 (5-2) 28 Jordan Lala 41 Chet Moore 31 Isaac Quinones 4 Dylan Cloonan 9 (4-3) 35 Chad Crosbie 7 (5-2) 29 Jordan Lala 41 Chet Moore 4 Dylan Cloonan 1 (1-0)		9	(7-2)
16 Raymond Gil 10 JP Gates 5TH SPOT: 30 Alex Toral 16 Raymond Gil 10 JP Gates 24 Michael Amditis 6TH SPOT: 16 Raymond Gil 18 (14-4) 10 JP Gates 24 Michael Amditis 1 (1-0) 6TH SPOT: 16 Raymond Gil 18 (11-7) 10 JP Gates 12 (8-4) 24 Michael Amditis 7 (7-0) 30 Alex Toral 27 Anthony Vilar 4 Dylan Cloonan 7 Chris McMahon 1 (0-1) 43 Gabe Rivera 1 (1-0) 7TH SPOT: 24 Michael Amditis 13 (8-5) 38 Luis Tuero 4 Dylan Cloonan 51 Tony Jenkins 30 Alex Toral 4 (4-0) 28 Jordan Lala 10 JP Gates 3 (3-0) 43 Gabe Rivera 3 (3-0) 10 JP Gates 43 Gabe Rivera 3 (3-0) 43 Gabe Rivera 5 (5-0) 43 Gabe Rivera 5 (5-0) 10 JP Gates 4 (2-2) 51 Tony Jenkins 9 Willy Escala 2 (1-1) 35 Chad Crosbie 27 Anthony Vilar 41 Chet Moore 31 Isaac Quinones 4 Dylan Cloonan 9TH SPOT: 43 Gabe Rivera 13 (11-2) 9 Willy Escala 9 (8-1) 51 Tony Jenkins 7 (4-3) 35 Chad Crosbie 7 (5-2) 28 Jordan Lala 41 Chet Moore 3 (2-1) 41 Chet Moore 4 Dylan Cloonan 9 TH SPOT: 43 Gabe Rivera 9 Willy Escala 9 (8-1) 51 Tony Jenkins 7 (4-3) 32 Chad Crosbie 7 (5-2) 28 Jordan Lala 41 Chet Moore 4 Dylan Cloonan 9 TH SPOT:	44 Adrian Del Castillo	39	(27-12)
5TH SPOT: 30 Alex Toral 25 (15-10) 16 Raymond Gil 18 (14-4) 10 JP Gates 4 (4-0) 24 Michael Amditis 1 (1-0) 6TH SPOT: 16 Raymond Gil 18 (11-7) 10 JP Gates 12 (8-4) 24 Michael Amditis 7 (7-0) 30 Alex Toral 7 (6-1) 27 Anthony Vilar 1 (0-1) 4 Dylan Cloonan 1 (1-0) 7 TH SPOT: 24 Michael Amditis 13 (8-5) 38 Luis Tuero 10 (7-3) 4 Dylan Cloonan 7 (3-4) 51 Tony Jenkins 5 (5-0) 30 Alex Toral 4 (4-0) 28 Jordan Lala 3 (3-0) 10 JP Gates 3 (3-0) 43 Gabe Rivera 3 (1-2) 8TH SPOT: 24 Michael Amditis 13 (6-7) 30 Alex Toral 4 (4-0) 28 Jordan Lala 12 (9-3) 43 Gabe Rivera 5 (5-0) 10 JP Gates 4 (2-2) 51 Tony Jenkins 4 (4-0) 9 Willy Escala 2 (1-1) 35 Chad Crosbie 2 (2-0) 27 Anthony Vilar		8	(6-2)
30 Alex Toral 16 Raymond Gil 10 JP Gates 24 Michael Amditis 6TH SPOT: 16 Raymond Gil 10 JP Gates 24 Michael Amditis 30 Alex Toral 27 Anthony Vilar 4 Dylan Cloonan 7 Chris McMahon 43 Gabe Rivera 4 Dylan Cloonan 51 Tony Jenkins 30 Alex Toral 28 Jordan Lala 10 JP Gates 31 (4-0) 32 (4-0) 33 (8-5) 34 Luis Tuero 4 Dylan Cloonan 51 Tony Jenkins 30 Alex Toral 28 Jordan Lala 30 (3-0) 31 JP Gates 31 (3-0) 32 Gabe Rivera 31 (3-0) 33 Alex Toral 4 (4-0) 28 Jordan Lala 3 (3-0) 43 Gabe Rivera 3 (3-0) 43 Gabe Rivera 41 (4-0) 28 Jordan Lala 3 (3-0) 43 Gabe Rivera 5 (5-0) 43 Gabe Rivera 5 (5-0) 10 JP Gates 4 (2-2) 51 Tony Jenkins 9 Willy Escala 2 (1-1) 35 Chad Crosbie 27 Anthony Vilar 41 Chet Moore 31 Isaac Quinones 4 Dylan Cloonan 9TH SPOT: 43 Gabe Rivera 9 Willy Escala 5 (1-0) 9 Willy Escala 11 (1-0) 9TH SPOT: 43 Gabe Rivera 9 Willy Escala 9 (3-1) 40 (1-0) 9TH SPOT: 41 Ghet Moore 31 Isaac Quinones 4 Dylan Cloonan 9TH SPOT: 43 Gabe Rivera 9 Willy Escala 9 (8-1) 51 Tony Jenkins 7 (4-3) 335 Chad Crosbie 7 (5-2) 28 Jordan Lala 4 (2-2) 41 Chet Moore 3 (2-1) 4 Dylan Cloonan 9TH SPOT: 4 Dylan Cloonan 9 (5-2) 28 Jordan Lala 4 (2-2) 41 Chet Moore 3 (2-1) 4 Dylan Cloonan 9 (0-2) 10 JP Gates	TU JP Gates STH SPOT:	1	(1-0)
16 Raymond Gil 10 JP Gates 24 Michael Amditis 6TH SPOT: 16 Raymond Gil 19 JP Gates 24 Michael Amditis 10 JP Gates 24 Michael Amditis 30 Alex Toral 27 Anthony Vilar 4 Dylan Cloonan 7 Chris McMahon 43 Gabe Rivera 4 Dylan Cloonan 51 Tony Jenkins 30 Alex Toral 28 Jordan Lala 10 JP Gates 40 (4-0) 29 Jordan Lala 30 Alex Toral 40 JP Gates 41 (4-0) 43 Gabe Rivera 41 (1-0) 43 Gabe Rivera 41 (1-0) 43 Gabe Rivera 5 (5-0) 30 Alex Toral 4 (4-0) 28 Jordan Lala 51 Tony Jenkins 40 Alex Toral 41 Gates 43 Gabe Rivera 43 Gabe Rivera 43 Gabe Rivera 45 Jaroha (4-0) 46 Jaroha (4-0) 47 Jaroha (4-0) 48 Jaroha (4-0) 49 Willy Escala 40 JP Gates 40 JP Gates 41 (2-2) 41 Chet Moore 40 JP Gates 41 (1-0) 41 Chet Moore 41 Chet Moore 42 (2-0) 43 Gabe Rivera 40 JP Gates 41 (1-0) 41 Chet Moore 41 Jaroha (4-0) 42 Jaroha (4-0) 43 Gabe Rivera 44 (4-0) 45 Jaroha (4-0) 46 Jaroha (4-0) 47 Jaroha (4-0) 48 Jaroha (4-0) 49 Willy Escala 40 (2-2) 40 Jaroha (4-0) 41 Jaroha (25	(15-10)
24 Michael Amditis 6TH SPOT: 16 Raymond Gil 10 JP Gates 12 (8-4) 24 Michael Amditis 30 Alex Toral 27 Anthony Vilar 4 Dylan Cloonan 7 Chris McMahon 43 Gabe Rivera 7 (3-4) 51 Tony Jenkins 30 Alex Toral 4 Dylan Cloonan 51 (0-1) 7 Chris McMahon 43 Gabe Rivera 7 (3-4) 51 Tony Jenkins 5 (5-0) 30 Alex Toral 4 (4-0) 28 Jordan Lala 3 (3-0) 40 JP Gates 4 (4-0) 28 Jordan Lala 3 (3-0) 43 Gabe Rivera 4 (4-0) 28 Jordan Lala 3 (3-0) 43 Gabe Rivera 3 (1-2) 8TH SPOT: 24 Michael Amditis 3 (6-7) 30 Alex Toral 4 (4-0) 9 Willy Escala 4 (2-2) 51 Tony Jenkins 9 Willy Escala 2 (1-1) 35 Chad Crosbie 27 Anthony Vilar 41 Chet Moore 31 Isaac Quinones 4 Dylan Cloonan 9TH SPOT: 43 Gabe Rivera 13 (11-2) 9 Willy Escala 9 (8-1) 51 Tony Jenkins 7 (4-3) 35 Chad Crosbie 7 (5-2) 28 Jordan Lala 4 (2-2) 41 Chet Moore 3 (2-1) 4 Dylan Cloonan 9 (3-1) 51 Tony Jenkins 7 (4-3) 35 Chad Crosbie 7 (5-2) 28 Jordan Lala 4 (2-2) 41 Chet Moore 3 (2-1) 4 Dylan Cloonan 9 (3-1) 9 Gates	16 Raymond Gil		(14-4)
6TH SPOT: 16 Raymond Gil 10 JP Gates 24 Michael Amditis 30 Alex Toral 27 Anthony Vilar 4 Dylan Cloonan 7 Chris McMahon 43 Gabe Rivera 11 (1-0) 7TH SPOT: 24 Michael Amditis 38 Luis Tuero 4 Dylan Cloonan 51 Tony Jenkins 30 Alex Toral 28 Jordan Lala 10 JP Gates 43 Gabe Rivera 30 Alex Toral 28 Jordan Lala 30 (3-0) 43 Gabe Rivera 40 (4-0) 43 Gabe Rivera 40 (4-0) 41 Gates 43 Gabe Rivera 40 (4-0) 43 Gabe Rivera 40 (4-0) 40 JP Gates 40 (4-0) 41 Gates 41 Gates 41 Gates 42 (2-0) 42 Anthony Vilar 41 Chet Moore 41 Chet Moore 41 Chet Moore 42 (2-0) 43 Gabe Rivera 41 Chet Moore 41 Chet Moore 41 Chet Moore 42 (2-0) 43 Gabe Rivera 41 Chet Moore 41 Chet Moore 42 (2-0) 43 Gabe Rivera 54 Gabe Rivera 55 Chad Crosbie 65 Gate 67 (5-2) 68 Jordan Lala 66 (7) 67 (1-0) 67 (1-0) 68 (1-0) 68 (1-0) 68 (1-0) 69 (1-0) 69 (1-0) 69 (1-0) 69 (1-0) 60 (1-0) 60 (1-0) 60 (1-0) 60 (1-0) 61 (10 JP Gates		
16 Raymond Gil 18 (11-7) 10 JP Gates 12 (8-4) 24 Michael Amditis 7 (7-0) 30 Alex Toral 7 (6-1) 27 Anthony Vilar 1 (0-1) 4 Dylan Cloonan 1 (1-0) 7 Chris McMahon 1 (1-0) 43 Gabe Rivera 1 (1-0) 7TH SPOT: 24 Michael Amditis 13 (8-5) 38 Luis Tuero 10 (7-3) 4 Dylan Cloonan 7 (3-4) 51 Tony Jenkins 5 (5-0) 30 Alex Toral 4 (4-0) 28 Jordan Lala 3 (3-0) 43 Gabe Rivera 3 (1-2) 8TH SPOT: 24 Michael Amditis 13 (6-7) 30 Alex Toral 12 (9-3) 43 Gabe Rivera 5 (5-0) 10 JP Gates 4 (2-2) 51 Tony Jenkins 4 (4-0) 9 Willy Escala 2 (1-1) 35 Chad Crosbie 2 (2-0) 27 Anthony Vilar 2 (1-1) 41 Chet Moore 1 (1-0) 9TH SPOT: 43 Gabe Rivera 13 (11-2) 9 Willy Escala 9 (8-1) 51 Tony Jenkins 7 (4-3)		1	(1-0)
24 Michael Amditis 30 Alex Toral 27 Anthony Vilar 4 Dylan Cloonan 7 Chris McMahon 1 (1-0) 43 Gabe Rivera 7 (3-4) 7TH SPOT: 24 Michael Amditis 38 Luis Tuero 4 Dylan Cloonan 51 Tony Jenkins 5 (5-0) 30 Alex Toral 4 (4-0) 28 Jordan Lala 3 (3-0) 10 JP Gates 43 Gabe Rivera 3 (1-2) 8TH SPOT: 24 Michael Amditis 3 (3-0) 10 JP Gates 4 (3-0) 30 Alex Toral 4 (4-0) 28 Jordan Lala 3 (3-0) 10 JP Gates 4 (3-0) 43 Gabe Rivera 5 (5-0) 10 JP Gates 4 (2-2) 51 Tony Jenkins 4 (4-0) 9 Willy Escala 2 (1-1) 35 Chad Crosbie 2 (2-0) 27 Anthony Vilar 41 Chet Moore 3 (1-0) 4 Dylan Cloonan 9TH SPOT: 43 Gabe Rivera 5 (5-0) 10 JP Gates 4 (2-2) 51 Tony Jenkins 5 (3-0) 10 JP Gates 5 (5-0) 10 JP Gates 7 (3-4) 10 JP Gates 10 JP Gates 11 (1-0) 11 JP Gates 12 (1-1) 13 Gabe Rivera 13 (11-2) 14 Chet Moore 15 J Tony Jenkins 16 (1-0) 17 Jenkins 17 (4-3) 18 Gabe Rivera 19 Willy Escala 19 (8-1) 10 JP Gates 10 JP Gates 11 (0-1)	16 Raymond Gil	18	
30 Alex Toral 27 Anthony Vilar 4 Dylan Cloonan 7 Chris McMahon 43 Gabe Rivera 7 (3-4) 51 Tony Jenkins 13 (3-0) 43 Gabe Rivera 51 Tony Jenkins 13 (3-0) 43 Gabe Rivera 51 Tony Jenkins 5 (5-0) 30 Alex Toral 4 (4-0) 28 Jordan Lala 51 SPOT: 24 Michael Amditis 3 (3-0) 43 Gabe Rivera 4 (3-0) 8TH SPOT: 24 Michael Amditis 3 (6-7) 30 Alex Toral 4 (4-0) 28 Jordan Lala 5 (3-0) 43 Gabe Rivera 5 (5-0) 8TH SPOT: 24 Michael Amditis 13 (6-7) 30 Alex Toral 4 (2-2) 51 Tony Jenkins 9 Willy Escala 2 (1-1) 35 Chad Crosbie 2 (2-0) 27 Anthony Vilar 41 Chet Moore 3 (2-0) 31 Isaac Quinones 4 Dylan Cloonan 9TH SPOT: 43 Gabe Rivera 5 (5-0) 6-7) 7-8 7-9 Willy Escala 9 (8-1)	10 JP Gates		(8-4)
27 Anthony Vilar 1 (0-1) 4 Dylan Cloonan 1 (0-1) 7 Chris McMahon 1 (1-0) 43 Gabe Rivera 1 (1-0) 7TH SPOT: 1 (1-0) 24 Michael Amditis 13 (8-5) 38 Luis Tuero 10 (7-3) 4 Dylan Cloonan 7 (3-4) 51 Tony Jenkins 5 (5-0) 30 Alex Toral 4 (4-0) 28 Jordan Lala 3 (3-0) 10 JP Gates 3 (3-0) 43 Gabe Rivera 3 (6-7) 30 Alex Toral 12 (9-3) 43 Gabe Rivera 5 (5-0) 10 JP Gates 4 (2-2) 51 Tony Jenkins 4 (4-0) 9 Willy Escala 2 (1-1) 35 Chad Crosbie 2 (2-0) 27 Anthony Vilar 2 (1-1) 41 Chet Moore 2 (2-0) 31 Isaac Quinones 1 (1-0) 4 Dylan Cloonan 1 (1-0) 9TH SPOT: 43 Gabe Rivera 13 (11-2) 9 Willy Escala 9 (8-1) 51 Tony Jenkins 7 (5-2) 28 Jordan Lala 4 (2-2) 41 Chet Moore 3 (2-1)<	24 Michael Amditis		
4 Dylan Cloonan 7 Chris McMahon 1 (1-0) 43 Gabe Rivera 1 (1-0) 7TH SPOT: 24 Michael Amditis 38 Luis Tuero 4 Dylan Cloonan 51 Tony Jenkins 5 (5-0) 30 Alex Toral 4 (4-0) 28 Jordan Lala 3 (3-0) 10 JP Gates 3 (3-0) 43 Gabe Rivera 8TH SPOT: 24 Michael Amditis 13 (6-7) 30 Alex Toral 24 Michael Amditis 13 (6-7) 30 Alex Toral 12 (9-3) 43 Gabe Rivera 5 (5-0) 10 JP Gates 4 (2-2) 51 Tony Jenkins 9 Willy Escala 2 (1-1) 35 Chad Crosbie 27 Anthony Vilar 41 Chet Moore 37 I Isaac Quinones 4 Dylan Cloonan 9TH SPOT: 43 Gabe Rivera 5 (5-0) 10 JP Gates 1 (1-0) 9TH SPOT: 43 Gabe Rivera 5 (5-0) 31 Isaac Quinones 4 Dylan Cloonan 9TH SPOT: 43 Gabe Rivera 9 Willy Escala 9 (8-1) 51 Tony Jenkins 7 (4-3) 35 Chad Crosbie 7 (5-2) 28 Jordan Lala 4 (2-2) 41 Chet Moore 3 (2-1) 4 Dylan Cloonan 2 (0-2) 10 JP Gates		1	(0-1)
43 Gabe Rivera 7TH SPOT: 24 Michael Amditis 38 Luis Tuero 4 Dylan Cloonan 51 Tony Jenkins 5 (5-0) 30 Alex Toral 4 (4-0) 28 Jordan Lala 10 JP Gates 43 Gabe Rivera 43 Gabe Rivera 43 Gabe Rivera 44 Gery 45 Michael Amditis 45 Gery 47 Michael Amditis 47 Gabe Rivera 48 Gabe Rivera 49 Gabe Rivera 40 JP Gates 40 Gery 41 Gates 41 Gery 41 Chet Moore 41 Dylan Cloonan 41 Cloonan 42 Gabe Rivera 43 Gabe Rivera 44 Cloonan 45 Cloonan 46 Crosbie 47 Anthony Vilar 47 Chet Moore 48 Dylan Cloonan 49 Willy Escala 51 Tony Jenkins 40 Gery 51 Tony Jenkins 51 Cloonan 51 Cloonan 51 Cloonan 51 Cloonan 51 Cloonan 51 Cloonan 52 Clool 64 Dylan Cloonan 65 Cloonan 66 Crosbie 77 Cloonan 78 Cloonan 79 Willy Escala 79 Willy Escala 70 Gery 71 Cloonan 72 Clool 73 Cloonan 74 Cloonan 75 Cloonan 75 Clool	4 Dylan Cloonan	1	(0-1)
7TH SPOT: 24 Michael Amditis 13 (8-5) 38 Luis Tuero 10 (7-3) 4 Dylan Cloonan 7 (3-4) 51 Tony Jenkins 5 (5-0) 30 Alex Toral 4 (4-0) 28 Jordan Lala 3 (3-0) 10 JP Gates 3 (3-0) 43 Gabe Rivera 3 (1-2) 8TH SPOT: 24 Michael Amditis 13 (6-7) 30 Alex Toral 12 (9-3) 43 Gabe Rivera 5 (5-0) 10 JP Gates 4 (2-2) 51 Tony Jenkins 4 (4-0) 9 Willy Escala 2 (1-1) 35 Chad Crosbie 2 (2-0) 27 Anthony Vilar 2 (1-1) 41 Chet Moore 2 (2-0) 31 Isaac Quinones 1 (1-0) 4 Dylan Cloonan 1 (1-0) 9TH SPOT: 43 Gabe Rivera 13 (11-2) 9 Willy Escala 9 (8-1) 51 Tony Jenkins 7 (4-3) 35 Chad Crosbie 7 (5-2) 28 Jordan Lala 4 (2-2) 41 Chet Moore 3 (2-1) 4 Dylan Cloonan 2 (0-2) 10 JP Gates 1 (0-1)			
24 Michael Amditis 13 (8-5) 38 Luis Tuero 10 (7-3) 4 Dylan Cloonan 7 (3-4) 51 Tony Jenkins 5 (5-0) 30 Alex Toral 4 (4-0) 28 Jordan Lala 3 (3-0) 10 JP Gates 3 (3-0) 43 Gabe Rivera 3 (1-2) 8TH SPOT: 24 Michael Amditis 13 (6-7) 30 Alex Toral 12 (9-3) 43 Gabe Rivera 5 (5-0) 10 JP Gates 4 (2-2) 51 Tony Jenkins 4 (4-0) 9 Willy Escala 2 (1-1) 35 Chad Crosbie 2 (2-0) 27 Anthony Vilar 2 (1-1) 41 Chet Moore 2 (2-0) 31 Isaac Quinones 1 (1-0) 4 Dylan Cloonan 1 (1-0) 9TH SPOT: 43 Gabe Rivera 13 (11-2) 9 Willy Escala 9 (8-1) 51 Tony Jenkins 7 (4-3) 35 Chad Crosbie 7 (5-2) 28 Jordan Lala 4 (2-2) 41 Chet Moore 3 (2-1) 4 Dylan Cloonan 2 (0-2) 10 JP Gates 1 (0-1)	7TH SPOT:	1	(1-0)
4 Dylan Cloonan 51 Tony Jenkins 50 (5-0) 30 Alex Toral 4 (4-0) 28 Jordan Lala 3 (3-0) 10 JP Gates 43 Gabe Rivera 3 (1-2) 8TH SPOT: 24 Michael Amditis 13 (6-7) 30 Alex Toral 42 (9-3) 43 Gabe Rivera 5 (5-0) 10 JP Gates 4 (2-2) 51 Tony Jenkins 9 Willy Escala 2 (1-1) 35 Chad Crosbie 2 (2-0) 27 Anthony Vilar 41 Chet Moore 31 Isaac Quinones 4 Dylan Cloonan 9TH SPOT: 43 Gabe Rivera 9 Willy Escala 9 (8-1) 51 Tony Jenkins 7 (4-3) 35 Chad Crosbie 7 (5-2) 28 Jordan Lala 4 (2-2) 41 Chet Moore 3 (2-1) 4 Dylan Cloonan 2 (0-2) 10 JP Gates 1 (0-1)		13	(8-5)
51 Tony Jenkins 5 (5-0) 30 Alex Toral 4 (4-0) 28 Jordan Lala 3 (3-0) 10 JP Gates 3 (3-0) 43 Gabe Rivera 3 (1-2) 8TH SPOT: 24 Michael Amditis 13 (6-7) 30 Alex Toral 12 (9-3) 43 Gabe Rivera 5 (5-0) 10 JP Gates 4 (2-2) 51 Tony Jenkins 4 (4-0) 9 Willy Escala 2 (1-1) 35 Chad Crosbie 2 (2-0) 27 Anthony Vilar 2 (1-1) 41 Chet Moore 2 (2-0) 31 Isaac Quinones 1 (1-0) 4 Dylan Cloonan 1 (1-0) 9TH SPOT: 43 Gabe Rivera 13 (11-2) 9 Willy Escala 9 (8-1) 51 Tony Jenkins 7 (4-3) 35 Chad Crosbie 7 (5-2) 28 Jordan Lala 4 (2-2) 41 Chet Moore 3 (2-1) 4 Dylan Cloonan 2 (0-2) 10 JP Gates 1 (0-1)			(7-3)
30 Alex Toral 28 Jordan Lala 3 (3-0) 10 JP Gates 3 (3-0) 43 Gabe Rivera 3 (1-2) 8TH SPOT: 24 Michael Amditis 13 (6-7) 30 Alex Toral 12 (9-3) 43 Gabe Rivera 5 (5-0) 10 JP Gates 4 (2-2) 51 Tony Jenkins 9 Willy Escala 2 (1-1) 35 Chad Crosbie 2 (2-0) 27 Anthony Vilar 41 Chet Moore 2 (2-0) 31 Isaac Quinones 4 Dylan Cloonan 9TH SPOT: 43 Gabe Rivera 9 Willy Escala 9 (8-1) 51 Tony Jenkins 7 (4-3) 35 Chad Crosbie 7 (5-2) 28 Jordan Lala 4 (2-2) 41 Chet Moore 3 (2-1) 4 Dylan Cloonan 2 (0-2) 10 JP Gates 1 (0-1)	4 Dylan Cloonan	7	(3-4)
8TH SPOT: 24 Michael Amditis 30 Alex Toral 43 Gabe Rivera 5 (5-0) 10 JP Gates 4 (2-2) 51 Tony Jenkins 9 Willy Escala 2 (1-1) 35 Chad Crosbie 2 (2-0) 27 Anthony Vilar 41 Chet Moore 31 Isaac Quinones 4 Dylan Cloonan 9TH SPOT: 43 Gabe Rivera 9 Willy Escala 9 (8-1) 51 Tony Jenkins 7 (4-3) 35 Chad Crosbie 7 (5-2) 28 Jordan Lala 4 (2-2) 41 Chet Moore 3 (2-1) 4 Dylan Cloonan 2 (0-2) 10 JP Gates	30 Alex Toral	5 4	
8TH SPOT: 24 Michael Amditis 30 Alex Toral 43 Gabe Rivera 5 (5-0) 10 JP Gates 4 (2-2) 51 Tony Jenkins 9 Willy Escala 2 (1-1) 35 Chad Crosbie 2 (2-0) 27 Anthony Vilar 41 Chet Moore 31 Isaac Quinones 4 Dylan Cloonan 9TH SPOT: 43 Gabe Rivera 9 Willy Escala 9 (8-1) 51 Tony Jenkins 7 (4-3) 35 Chad Crosbie 7 (5-2) 28 Jordan Lala 4 (2-2) 41 Chet Moore 3 (2-1) 4 Dylan Cloonan 2 (0-2) 10 JP Gates	28 Jordan Lala	3	(3-0)
8TH SPOT: 24 Michael Amditis 30 Alex Toral 43 Gabe Rivera 5 (5-0) 10 JP Gates 4 (2-2) 51 Tony Jenkins 9 Willy Escala 2 (1-1) 35 Chad Crosbie 2 (2-0) 27 Anthony Vilar 41 Chet Moore 31 Isaac Quinones 4 Dylan Cloonan 9TH SPOT: 43 Gabe Rivera 9 Willy Escala 9 (8-1) 51 Tony Jenkins 7 (4-3) 35 Chad Crosbie 7 (5-2) 28 Jordan Lala 4 (2-2) 41 Chet Moore 3 (2-1) 4 Dylan Cloonan 2 (0-2) 10 JP Gates		3	(3-0)
24 Michael Amditis 13 (6-7) 30 Alex Toral 12 (9-3) 43 Gabe Rivera 5 (5-0) 10 JP Gates 4 (2-2) 51 Tony Jenkins 4 (4-0) 9 Willy Escala 2 (1-1) 35 Chad Crosbie 2 (2-0) 27 Anthony Vilar 2 (1-1) 41 Chet Moore 2 (2-0) 31 Isaac Quinones 1 (1-0) 4 Dylan Cloonan 1 (1-0) 9TH SPOT: 3 (3 (11-2) 43 Gabe Rivera 13 (11-2) 9 Willy Escala 9 (8-1) 51 Tony Jenkins 7 (4-3) 35 Chad Crosbie 7 (5-2) 28 Jordan Lala 4 (2-2) 41 Chet Moore 3 (2-1) 4 Dylan Cloonan 2 (0-2) 10 JP Gates 1 (0-1)		3	(1-2)
30 Alex Toral 43 Gabe Rivera 5 (5-0) 10 JP Gates 4 (2-2) 51 Tony Jenkins 9 Willy Escala 2 (1-1) 35 Chad Crosbie 2 (2-0) 27 Anthony Vilar 41 Chet Moore 31 Isaac Quinones 4 Dylan Cloonan 9TH SPOT: 43 Gabe Rivera 9 Willy Escala 51 Tony Jenkins 7 (4-3) 35 Chad Crosbie 7 (5-2) 28 Jordan Lala 4 (2-2) 41 Chet Moore 3 (2-1) 4 Dylan Cloonan 2 (0-2) 10 JP Gates	24 Michael Amditis	13	(6-7)
51 Tony Jenkins 4 (4-0) 9 Willy Escala 2 (1-1) 35 Chad Crosbie 2 (2-0) 27 Anthony Vilar 2 (1-1) 41 Chet Moore 2 (2-0) 31 Isaac Quinones 1 (1-0) 4 Dylan Cloonan 1 (1-0) 9TH SPOT: 43 Gabe Rivera 13 (11-2) 9 Willy Escala 9 (8-1) 51 Tony Jenkins 7 (4-3) 35 Chad Crosbie 7 (5-2) 28 Jordan Lala 4 (2-2) 41 Chet Moore 3 (2-1) 4 Dylan Cloonan 2 (0-2) 10 JP Gates 1 (0-1)	30 Alex Toral	12	(9-3)
51 Tony Jenkins 4 (4-0) 9 Willy Escala 2 (1-1) 35 Chad Crosbie 2 (2-0) 27 Anthony Vilar 2 (1-1) 41 Chet Moore 2 (2-0) 31 Isaac Quinones 1 (1-0) 4 Dylan Cloonan 1 (1-0) 9TH SPOT: 43 Gabe Rivera 13 (11-2) 9 Willy Escala 9 (8-1) 51 Tony Jenkins 7 (4-3) 35 Chad Crosbie 7 (5-2) 28 Jordan Lala 4 (2-2) 41 Chet Moore 3 (2-1) 4 Dylan Cloonan 2 (0-2) 10 JP Gates 1 (0-1)	43 Gabe Rivera	5	(5-0)
9 Willy Escala 2 (1-1) 35 Chad Crosbie 2 (2-0) 27 Anthony Vilar 2 (1-1) 41 Chet Moore 2 (2-0) 31 Isaac Quinones 1 (1-0) 4 Dylan Cloonan 1 (1-0) 9TH SPOT: 43 Gabe Rivera 13 (11-2) 9 Willy Escala 9 (8-1) 51 Tony Jenkins 7 (4-3) 35 Chad Crosbie 7 (5-2) 28 Jordan Lala 4 (2-2) 41 Chet Moore 3 (2-1) 4 Dylan Cloonan 2 (0-2) 10 JP Gates 1 (0-1)	10 JP Gates 51 Tony Jenkins	4	(2-2) (4-0)
35 Chad Crosbie 2 (2-0) 27 Anthony Vilar 2 (1-1) 41 Chet Moore 2 (2-0) 31 Isaac Quinones 1 (1-0) 4 Dylan Cloonan 1 (1-0) 9TH SPOT: 43 Gabe Rivera 13 (11-2) 9 Willy Escala 9 (8-1) 51 Tony Jenkins 7 (4-3) 35 Chad Crosbie 7 (5-2) 28 Jordan Lala 4 (2-2) 41 Chet Moore 3 (2-1) 4 Dylan Cloonan 2 (0-2) 10 JP Gates 1 (0-1)	9 Willy Escala		(1-1)
4 Dylan Cloonan 1 (1-0) 9TH SPOT: 43 Gabe Rivera 13 (11-2) 9 Willy Escala 9 (8-1) 51 Tony Jenkins 7 (4-3) 35 Chad Crosbie 7 (5-2) 28 Jordan Lala 4 (2-2) 41 Chet Moore 3 (2-1) 4 Dylan Cloonan 2 (0-2) 10 JP Gates 1 (0-1)	35 Chad Crosbie	2	(2-0)
4 Dylan Cloonan 1 (1-0) 9TH SPOT: 43 Gabe Rivera 13 (11-2) 9 Willy Escala 9 (8-1) 51 Tony Jenkins 7 (4-3) 35 Chad Crosbie 7 (5-2) 28 Jordan Lala 4 (2-2) 41 Chet Moore 3 (2-1) 4 Dylan Cloonan 2 (0-2) 10 JP Gates 1 (0-1)	27 Anthony Vilar	2	(1-1)
4 Dylan Cloonan 1 (1-0) 9TH SPOT: 43 Gabe Rivera 13 (11-2) 9 Willy Escala 9 (8-1) 51 Tony Jenkins 7 (4-3) 35 Chad Crosbie 7 (5-2) 28 Jordan Lala 4 (2-2) 41 Chet Moore 3 (2-1) 4 Dylan Cloonan 2 (0-2) 10 JP Gates 1 (0-1)	31 Isaac Ouinones	1	
43 Gabe Rivera 13 (11-2) 9 Willy Escala 9 (8-1) 51 Tony Jenkins 7 (4-3) 35 Chad Crosbie 7 (5-2) 28 Jordan Lala 4 (2-2) 41 Chet Moore 3 (2-1) 4 Dylan Cloonan 2 (0-2) 10 JP Gates 1 (0-1)	4 Dylan Cloonan	1	
43 Gabe Rivera 13 (11-2) 9 Willy Escala 9 (8-1) 51 Tony Jenkins 7 (4-3) 35 Chad Crosbie 7 (5-2) 28 Jordan Lala 4 (2-2) 41 Chet Moore 3 (2-1) 4 Dylan Cloonan 2 (0-2) 10 JP Gates 1 (0-1)	9TH SPOT:		. ,
51 Tony Jenkins 7 (4-3) 35 Chad Crosbie 7 (5-2) 28 Jordan Lala 4 (2-2) 41 Chet Moore 3 (2-1) 4 Dylan Cloonan 2 (0-2) 10 JP Gates 1 (0-1)	43 Gabe Rivera	13	(11-2)
35 Chad Crosbie 7 (5-2) 28 Jordan Lala 4 (2-2) 41 Chet Moore 3 (2-1) 4 Dylan Cloonan 2 (0-2) 10 JP Gates 1 (0-1) 38 Luis Tuero 1 (1-0)	51 Tony Jenkins	7	(4-3)
28 Jordan Lala 4 (2-2) 41 Chet Moore 3 (2-1) 4 Dylan Cloonan 2 (0-2) 10 JP Gates 1 (0-1) 38 Luis Tuero 1 (1-0)	35 Chad Crosbie	7	(5-2)
41 Chet Moore 3 (2-1) 4 Dylan Cloonan 2 (0-2) 10 JP Gates 1 (0-1)		4	(2-2)
10 JP Gates 1 (0-1)	41 Chet Moore 4 Dylan Cloonan	პ ე	(2-1) (0-2)
38 Luis Tuero 1 $(1-0)$		1	(0-1)
30 Luis Tuelo 1 (1-0)	38 Luis Tuero	1	(1-0)







2019 Miami Hurricanes Baseball Miscellaneous Stats for Miami (FL) (as of May 07, 2019) (All games)



STARTERS SUMMARY

		Position									Batting Order										
Player	GS	р	С	1b	2b	3b	SS	lf	cf	rf	of	dh	1st	2nd	3rd	4th	5th	6th	7th	8th	<u>9th</u>
44 Adrian Del Cas	48		12			1				19		16			9	39					
30 Alex Toral	48			48													25	7	4	12	
27 Anthony Vilar	48				41		7							45				1		2	
28 Jordan Lala	47							24	23				39	1					3		4
16 Raymond Gil	44					44										8	18	18			
2 Freddy Zamora	41						41							2	39						
24 Michael Amditi	35		35														1	7	13	13	1
10 JP Gates	25	1										25				1	4	12	3	4	1
51 Tony Jenkins	25								25				9						5	4	7
43 Gabe Rivera	22							13		9			.					1	3	5	13
53 Brian Van Belle	12	12																			
21 Slade Cecconi	11	11																			
9 Willy Escala	11				7	3				1										2	9
38 Luis Tuero	11									6		5							10		1
4 Dylan Cloonan	11							9		1		1	.					1	7	1	2
14 Evan McKendry	10	10																			
7 Chris McMahon	10	9										1						1			
35 Chad Crosbie	9							2		7										2	7
41 Chet Moore	5									5										2	3
47 Tyler Keysor	5	5																			
31 Isaac Quinones	1		1										.							1	



