

2018 MIAMI BASEBALL GAME NOTES

Contact: Camron Ghorbi • Miami Athletic Communications • 5821 San Amaro Drive • Coral Gables, FL 33146 Website: HurricaneSports.com • Facebook • Twitter • Instagram: @CanesBaseball Home to Four National Championships (1982, 1985, 1999, 2001) and 45 NCAA Postseason Appearances

SERIES INFORMATION

Dates: Friday, March 30, 2018 - Sunday, April 1, 2018 Game Times (ET): 6 p.m. | 4 p.m. | 1 p.m. Site: Atlanta, Ga. | Russ Chandler Stadium (4,157)

TV: ACC Network Extra (all three games)

Student Radio: WVUM 90.5 FM | WVUM.org (all games)

Twitter Updates: @CanesBaseball / @MiamiHurricanes Live Stats: RamblinWreck.com Postgame Recap: HurricaneSports.com

Series History: Miami leads, 61-37-2 Coral Gables: Miami leads, 33-14-2 Atlanta: Miami leads, 23-17 Neutral Site: Georgia Tech leads, 6-5 First Meeting: March 21, 1958 - Miami won, 7-6 Last Meeting: May 23, 2017 - Miami won, 6-5 (13 inn.) Streak: Miami, two wins

12-12, 6-3 ACC

2017:	31-27, 16-13 ACC (third place, Coastal
Last Game:	March 28, 2018 (Fort Myers, Fla.)
	0-1 loss, at FGCU
Head Coach:	Jim Morris (Elon, 1973)
DI Career:	1,578-702-4 (37th season)
at Miami:	1,074-458-3 (25th season)
vs. GT:	37-27-0

MIAMI


Friday: SR LHP Jeb Bargfeldt (2-2, 2.95 ERA) Saturday: SO RHP Evan McKendry (4-2, 2.04 ERA) Sunday: JR RHP Andrew Cabezas (2-2, 3.24 ERA)

GEORG	IA TECH	14-11, 3-6 AC
2017: Last Game:	,	.CC (fifth place, Coastal) 8 (Atlanta, Ga.) gia Southern
Head Coach DI Caree at GT:		· · · · · · · · · · · · · · · · · · ·
Twitter:	@GTBasebal	I
Friday: Saturday: Sunday:	SO RHP Xzavion Cu FR LHP Brant Hurte R-SO RHP Tristin E	






PROJECTED STARTING PITCHERS



Game 1: LHP Jeb Bargfeldt 2-2, 2.95 ERA



Game 2: RHP Evan McKendry 4-2, 2.04 ERA



Game 3: RHP Andrew Cabezas 2-2, 3.24 ERA

	POSSIBLE STARTING LINEUP												
Pos.	#	Player	AVG	AB	R	Η	2B	3B	HR	RBI	SB-SBA		
С	31	Isaac Quinones	.370	54	9	20	5	0	0	9	0-0		
1B	28	Raymond Gil	.190	58	8	11	3	0	1	7	1-2		
2B	9	Willy Escala	.304	79	13	24	3	0	1	5	5-7		
SS	16	Freddy Zamora	.287	87	11	25	4	2	0	10	8-10		
3B	10	Romy Gonzalez	.207	82	9	17	1	2	1	11	6-7		
LF	44	Dylan Cloonan	.250	48	4	12	4	0	0	5	0-2		
CF	4	Michael Burns	.229	96	13	22	5	0	0	11	4-6		
RF	21	Hunter Tackett	.306	49	6	15	1	1	0	6	1-3		
DH	47	Michael Perez	.218	55	6	12	1	2	2	8	1-1		

2018 SCHEDULE (12-12, 6-3 ACC)

FEBRUARY	(3-5)		
DATE	DAY	OPPONENT	TIME / RESULT
Feb. 13	Saturday	FanFest & Alumni Game**	W, 2-0
eb. 16	Friday	RUTGERS %	W, 7-1
eb. 17	Saturday	RUTGERS	W, 8-5
eb. 18	Sunday	RUTGERS %	L. 5-7
eb. 21	Wednesday	MISSOURI	L, 0-9
eb. 23	Friday	FLORIDA	L, 3-7
eb. 24	Saturday	FLORIDA	L, 2-8
eb. 25	Sunday	FLORIDA %	W, 2-0
eb. 28	Wednesday	at FAU %	L, 4-5
1ARCH (9-) Date	7) DAY	OPPONENT	TIME / RESULT
March 2	Friday	MAINE %	L, 1-6
March 3	Saturday	MAINE	W, 7-6 (16)
farch 4	Sunday	MAINE %	W, 7-0 (10) W, 7-1
March 7	Wednesday	at FIU %	L, 3-5
			,
March 9	Friday	NOTRE DAME* %	W, 3-0
March 10	Saturday	NOTRE DAME* (Game 1)	W, 9-0
March 10	Saturday	NOTRE DAME* (Game 2)	L, 5-9 (10)
March 14	Wednesday	at UCF	W, 4-3
March 16	Friday	at Duke*	L, 3-4
March 17	Saturday	at Duke*	L, 1-4
1arch 18	Sunday	at Duke*	W, 8-2
March 21	Wednesday	FAU	L, 9-11
March 23	Friday	VIRGINIA*	W, 3-2 (11)
March 24	Saturday	VIRGINIA* %	W, 1-0
March 25	Sunday	VIRGINIA*	W, 8-1
4arch 27	Tuesday	at Miami Marlins (exhibition)) L, 2-22
4arch 28	Wednesday	at FGCU	L, 0-1
March 30	Friday	at Georgia Tech*	6 p.m.
March 31	Saturday	at Georgia Tech*	4 p.m.
APRIL (0-0)		
DATE	DAY	OPPONENT	TIME / RESULT
April 1	Sunday	at Georgia Tech*	1 p.m.
April 4	Wednesday	FAU	6 p.m.
April 6	Friday	NORTH CAROLINA*	7 p.m.
April 7	Saturday	NORTH CAROLINA* %	7 p.m.
April 8	Sunday	NORTH CAROLINA* %	1 p.m.
April 11	Wednesday	UCF	6 p.m.
April 13	Friday	at Clemson*	6:30 p.m.
April 14	Saturday	at Clemson*	5 p.m.
April 15	Sunday	at Clemson*	5 p.m. 1 p.m.
April 18	Wednesday	FGCU	1
	•		6 p.m. 7 n.m
April 20 April 21	Friday	PITTSBURGH*	7 p.m. 7 n.m
April 21	Saturday	PITTSBURGH*	7 p.m.
April 22	Sunday	PITTSBURGH*	1 p.m.
April 25	Wednesday	FIU	6 p.m.
April 27	Friday	at Florida State*	6 p.m.
April 28	Saturday	at Florida State*	6 p.m.
April 29	Sunday	at Florida State*	1 p.m.
MAY (0-0)			
DATE	DAY	OPPONENT	TIME / RESULT
1ay 4	Friday	BETHUNE-COOKMAN	7 p.m.
	Saturday	BETHUNE-COOKMAN	7 p.m.
1ay 5	Jaturuay		1 p.m.
-	Sunday	BETHUNE-COOKMAN	1 P.III.
May 6	•	BETHUNE-COOKMAN FGCU	7 p.m.
May 6 May 9	Sunday Wednesday	FGCU	7 p.m.
May 6 May 9 May 11	Sunday Wednesday Friday	FGCU at Virginia Tech*	7 p.m. 6 p.m.
May 6 May 9 May 11 May 12	Sunday Wednesday Friday Saturday	FGCU at Virginia Tech* at Virginia Tech*	7 p.m. 6 p.m. 3 p.m.
May 6 May 9 May 11 May 12 May 13	Sunday Wednesday Friday Saturday Sunday	FGCU at Virginia Tech* at Virginia Tech* at Virginia Tech*	7 p.m. 6 p.m. 3 p.m. 1 p.m.
May 6 May 9 May 11 May 12 May 13 May 15	Sunday Wednesday Friday Saturday Sunday Wednesday	FGCU at Virginia Tech* at Virginia Tech* at Virginia Tech* STETSON	7 p.m. 6 p.m. 3 p.m. 1 p.m. 7 p.m.
May 6 May 9 May 11 May 12 May 13 May 15 May 17	Sunday Wednesday Friday Saturday Sunday Wednesday Thursday	FGCU at Virginia Tech* at Virginia Tech* at Virginia Tech* STETSON BOSTON COLLEGE*	7 p.m. 6 p.m. 3 p.m. 1 p.m. 7 p.m. 7 p.m.
May 6 May 9 May 11 May 12 May 13 May 13 May 15 May 18	Sunday Wednesday Friday Saturday Sunday Wednesday Thursday Friday	FGCU at Virginia Tech* at Virginia Tech* at Virginia Tech* STETSON BOSTON COLLEGE* BOSTON COLLEGE*	7 p.m. 6 p.m. 3 p.m. 1 p.m. 7 p.m. 7 p.m. 7 p.m.
May 5 May 6 May 9 May 11 May 12 May 13 May 13 May 15 May 17 May 18 May 19 May 22-27	Sunday Wednesday Friday Saturday Sunday Wednesday Thursday Friday Saturday	FGCU at Virginia Tech* at Virginia Tech* at Virginia Tech* STETSON BOSTON COLLEGE*	7 p.m. 6 p.m. 3 p.m. 1 p.m. 7 p.m. 7 p.m. 7 p.m. 1 p.m.

Home games in CAPS, played at Mark Light Field in Coral Gables, Fla.

* indicates Atlantic Coast Conference game

% indicates game will be carried on 790 The Ticket | all games carried on WVUM 90.5 FM All home games carried on ACC Network Extra

UNIVERSITY INFORMATION

Location	Coral Gables, Fla.
Enrollment	15,629
Founded	1925
Nickname	Hurricanes
Colors	Orange (PMS 1665), Green (PMS 3435) and White
President	Dr. Julio Frenk
Athletics Director	Blake James
Conference	Atlantic Coast Conference
Stadium / Capacity	Alex Rodriguez Park at Mark Light Field / 4,999
Ticket Office Phone	305-284-2263

BASEBALL COACHING / SUPPORT STAFF

DASEDALE COACHING / SO	
Head Coach Record at Miami / Seasons Career Division I Record / Seasons Career Coaching Record / Seasons	Jim Morris 1,074-458-3 (.710) / 24+ 1,578-702-4 (.697) / 36+ 1,709-741-4 (.702) / 40+
Associate Head Coach / Recruiting Coor. / H Assistant Coach / Pitching Assistant Coach / Catchers Norbe	itting Gino DiMare (Miami, 1998) J.D. Arteaga (Miami, 2002) erto Lopez (Nova Southeastern, 1999)
Strength & Conditioning Coach Athletic Trainer	Brian Gabriel (Incarnate Word, 1996) H.R. Powell (Montclair State, 2013)
Director of Baseball Operations / Camps	Robert "G.M." McDaniel (FIU, 2003)
PROGRAM HISTORY	
First Year of Baseball All-Time Program Record College World Series Appearances / Last College World Series Record NCAA Regional Appearances/ Last NCAA Regional Record NCAA Super Regional Appearances / Last NCAA Super Regional Record Last Postseason Opponent	1940 2,548-1,042-18 (.707) 25 / 2016 48-42 (.533) 45 / 2016 125-44 (.740) 12 / 2016 18-11 (.621) UC Santa Barbara / 2016 College World Series (Omaha, Neb.)
Result	Lost, 3-5

POSTSEASON HISTORY

National Championships: 4 (1982, 1985, 1999, 2001)

College World Series Appearances: 25 (1974, 1978, 1979, 1980, 1981, 1982, 1984, 1985, 1986, 1988, 1989, 1992, 1994, 1995, 1996, 1997, 1998, 1999, 2001, 2003, 2004, 2006, 2008, 2015, 2016)

Super Regional Appearances: 12 (1999, 2000, 2001, 2002, 2003, 2004, 2005, 2006, 2008, 2010, 2015, 2016)

Super Regional Titles: 8 (1999, 2001, 2003, 2004, 2006, 2008, 2015, 2016)

NCAA Regional Appearances: 45 (1971, 1973, 1974, 1975, 1976, 1977, 1978, 1979, 1980, 1981, 1982, 1983, 1984, 1985, 1986, 1987, 1988, 1989, 1990, 1991, 1992, 1993, 1994, 1995, 1996, 1997, 1998, 1999, 2000, 2001, 2002, 2003, 2004, 2005, 2006, 2007, 2008, 2009, 2010, 2011, 2012, 2013, 2014, 2015, 2016)

NCAA Regional Titles: 29 (1974, 1978, 1979, 1980, 1981, 1982, 1984, 1985, 1986, 1988, 1989, 1992, 1994, 1995, 1996, 1997, 1998, 1999, 2001, 2002, 2003, 2004, 2005, 2006, 2008, 2010, 2015, 2016)





3256B2

2018 UNIVERSITY OF MIAMI BASEBALL ROSTER

No.	Name	B/T	POS.	HT.	WT.	Year	Hometown / High School / Previous School
0	Gregory Veliz	L/R	RHP	6-2	205	So.	Key West, Fla. (North Broward Prep)
2	Danny Reyes	R/R	OF	6-2	215	Jr.	Miami Springs, Fla. (Broward) (Florida) (Mater Academy)
4	Michael Burns	R/R	OF	5-9	180	RSr.	Littleton, Colo. (Cisco College) (Wichita St.) (Columbine)
7	Chris McMahon	R/R	RHP	6-2	190	Fr.	West Chester, Pa. (West Chester Bayard Rustin)
9	Willy Escala	R/R	INF	5-10	180	Fr.	Miami, Fla. (South Dade)
10	Romy Gonzalez	R/R	INF	6-2	200	Jr.	Miami, Fla. (American Senior)
13	Tyler Paige	R/R	INF	5-10	185	Fr.	Miami, Fla. (Westminster Christian)
14	Evan McKendry	R/R	RHP	6-3	210	So.	Pembroke Pines, Fla. (North Broward Prep)
16	Freddy Zamora	R/R	INF	6-1	180	Fr.	Miami, Fla. (Miami Killian Senior)
18	Michael Mediavilla	R/L	LHP	6-5	225	Sr.	Hialeah, Fla. (Mater Academy)
19	Jeb Bargfeldt	L/L	LHP	6-0	175	Sr.	Owasso, Okla. (Cisco College) (Wichita St.) (Owasso)
21	Hunter Tackett	R/R	OF	6-3	186	Sr.	Knoxville, Tenn. (NW Fla. St.) (Auburn) (Anderson County)
22	Albert Maury, Jr.	R/R	RHP	6-2	205	Sp.	Miami, Fla. (Belen Jesuit)
24	Michael Amditis	R/R	С	5-11	190	RFr	Boca Raton, Fla. (Boca Raton Community)
27	Daniel Epstein	L/L	LHP	6-0	175	RJr.	Weston, Fla. (University School)
28	Raymond Gil	R/R	3B	6-0	215	Fr.	Miami, Fla. (Gulliver Prep)
30	Alex Toral	L/L	1B	6-1	225	Fr.	Davie, Fla. (Archbishop McCarthy)
31	Isaac Quinones	R/R	С	5-9	189	Fr.	Pembroke Pines, Fla. (West Broward)
32	Alex Ruiz	R/R	RHP	6-1	195	Fr.	Miami, Fla. (Westminster Christian)
34	Daniel Rivero	R/R	RHP	6-3	200	So.	Davie, Fla. (Pembroke Pines Charter)
35	Andrew Cabezas	R/R	RHP	6-0	180	Jr.	Miami Gardens, Fla. (Coral Gables Senior)
36	Jeremy Cook	L/L	LHP	6-1	205	Fr.	Weston, Fla. (Flanagan)
37	Kam Lane	R/R	OF	6-2	195	Jr.	Eagle, Idaho (Salt Lake Community College) (Eagle)
38	Connor Allen	L/L	1B	6-4	210	Fr.	Merritt Island, Fla. (Merritt Island)
39	Cooper Hammond	R/R	RHP	6-3	205	RSr.	Venice, Fla. (Venice Senior)
43	Gabe Rivera	R/R	OF	5-11	210	Fr.	Miami, Fla. (Miami Killian Senior)
44	Dylan Cloonan	L/L	LHP/OF	6-2	194	Fr.	Cutler Bay, Fla. (Westminster Christian)
45	Joe Sparber	R/R	С	6-1	205	Fr.	Lincroft, N.J. (Christian Brothers Academy)
47	Michael Perez	R/R	RHP	6-1	210	RSr.	Miami, Fla. (Miami Dade College) (FIU) (Killian)
51	Tony Jenkins	R/R	OF	6-0	190	Fr.	Rockledge, Fla. (Holy Trinity Episcopal)
52	Frankie Bartow	R/R	RHP	6-3	200	Jr.	Miami, Fla. (TERRA)
99	Daniel Federman	L/R	RHP	6-0	195	Fr.	Pembroke Pines, Fla. (Archbishop McCarthy)

Head Coach: Jim Morris, Elon (1973), 25th season Assistant Coaches: Gino DiMare, Miami (1998), 19th season J.D. Arteaga, Miami (2002), 16th season Norberto Lopez, Nova Southeastern (1999), third season Student Coach: Chris Diaz, Miami (first season) Strength & Conditioning Coach: Brian Gabriel, Incarnate Word (1996), fifth season Director of Baseball Operations & Camps: Robert McDaniel, FIU (2003), 16th season Athletic Trainer: H.R. Powell, Montclair State (2013), third season **Communications**: Camron Ghorbi, Miami (2011), seventh season

PRONUNCIATION GUIDE

Michael Amditis J.D. Arteaga Jeb Bargfeldt Frankie **Bartow** Andrew Cabezas Gino **DiMare** Michael Mediavilla Isaac Quinones Danny **Reyes** Gregory Veliz

am-DEE-tiss ar-tee-AH-gah BARG-feld bar-TOE kuh-BAY-suss duh-MAWR-ee med-EE-uh-VEE-uh keh-NYO-nez RAY-iss vuh-LEEZ







CanesBaseball MiamiHurricanes

3 JIM MORRIS

HEAD COACH

THE HURRICANES' SKIPPER

1999 & 2001 National Coach of the Year (**CBN**) 1999 & 2001 National Coach of the year (**ABCA**) 1994 Coach of the Year (**Baseball America**) 2008 ACC Coach of the Year



It doesn't matter if his roster is full of rookies or veterans, University of Miami head coach Jim Morris continues to produce some of college baseball's most consistent and dominant teams entering his 25th and final season in Coral Gables. With a talented staff around him, Morris' Hurricanes are continually the class of collegiate baseball, having won national titles in 1999 and 2001 and the ACC Baseball Regular Season Championship in 2008, 2014 and 2016.

In his 24-season tenure at Miami, no program has qualified for the College World Series as much as Morris and his Hurricanes. Miami, which has qualified for the NCAA Tournament on 45 occasions, has made it to Omaha in 13 of Morris' 24 seasons in Coral Gables - including most recently in 2016, when Miami was awarded the No. 3 national seed for the NCAA postseason.

Morris set an NCAA record for guiding a program to the CWS in each of his first six years at UM. In addition, Morris has won 17 of 23 NCAA Regional appearances at UM, including a record 13 straight to start his tenure in Coral Gables. His teams qualified for NCAA Regionals for a streak of 32 straight years, beginning with his final nine seasons (1985-1993) at Georgia Tech and his first 23 seasons at Miami (1994-2016).

A three-time national coach of the year and 2008 Atlantic Coast Conference Coach of the Year, Morris has directed the Hurricanes to a 1,074-458-3 (.703) mark since arriving in 1994. Including his 12 seasons at Georgia Tech (1982-93), Morris has forged a 1,578-702-4 (.693) Division I record in 36 years as a head coach. Overall, Morris has been the head coach at the collegiate level for 40 seasons, spending the first four at DeKalb (Ga.) C.C. from 1976-79, and has recorded a 1,709-741-4 (.698) mark.

In addition to carrying on Miami's great baseball reputation in the last 24 years, Morris personally led the charge in the construction of Alex Rodriguez Park, and logged hundreds of hours raising funds for the stadium's renovation prior to its reopening in 2009.

Two Hurricanes were selected in the 2017 Major League Baseball First-Year Player Draft; junior outfielder Carl Chester was selected in the 12th round by Tampa Bay and junior righhander Jesse Lepore was drafted in the 24th round by Colorado. The Hurricanes finished sixth in the overall ACC standings in 2017 and advanced to the semifinals of the ACC Championship in Louisville, Ky.

Morris reached two coaching milestones in 2016, as he led the program to its 25th College World Series appearance in history, its third straight ACC Coastal Division title and the program's second ACC Regular Season Championship in a three-year span.

Morris became just the sixth coach in the history of Division I baseball to reach the 1,500-win plateau when Miami topped Louisville 8-4 in dramatic fashion on March 18, 2016. Eight days later, Miami topped Clemson 5-4 in 11 innings - also in walk-off fashion - to send Morris to his 1,000th win at the helm of the Hurricanes.

Under his direction, the Hurricanes set the program record for fielding percentage with a sparkling .983 mark in 2016, a figure that ranked best nationwide. Seven Hurricanes were selected in the 2016 Major League Baseball First-Year Player Draft, including the program's first first-round selection since 2010 in catcher Zack Collins (No. 10, Chicago



White Sox). Morris also helped guide two Hurricanes to a pair of major awards: Collins became the first Hurricane to win the Johnny Bench Award as the nation's top collegiate catcher in 2016, while Bryan Garcia set the program saves record and became the first Hurricane to win the NCBWA Stopper of the Year Award.

Morris entered 2015 as among the winningest active coaches in Division I baseball with 1,435 wins. He wasted little time in moving up the record books, moving into sole possession of eighth place in all-time wins (1,439) on Feb. 15 with a 25-4 win over Rutgers and then seventh place with a 9-5 win over Louisville on March 7 (1,445).

Miami captured the 2014 ACC Regular Season Championship under his watch, recording 24 wins in conference play for the first time in program history. Morris reached two coaching milestones in the first half of the 2014 season. He became just the eighth Division I coach to reach 1,400 wins in a 5-2 win over Boston College on March 8, and won his 900th game at Miami in a 7-1 upset of No. 3 Virginia on March 22.

Among the players Morris coached at Miami that have gone on to play in the Major Leagues are Peter O'Brien (Kansas City), Chris Hermann (Arizona), Yasmani Grandal (Los Angeles Dodgers), Jemile Weeks (Boston), Danny Valencia (Oakland), Jon Jay (Chicago), Yonder Alonso (Oakland), Ryan Braun (Milwaukee), Ryan Jackson (St. Louis), Pat Burrell (Philadelphia), Alex Cora (New York Mets), Bobby Hill (San Diego), Aubrey Huff (Detroit), Chris Perez (Cleveland), Cesar Carrillo (San Diego), Brian Barton (St. Louis), Gaby Sanchez (Florida), Charlton Jimerson (Houston), Jay Tessmer (New York Yankees), Danny Graves (Cincinnati) and Jason Michaels (Houston), among many others. From his days at Georgia Tech include Nomar Garciaparra (Los Angeles), Jay Payton (Oakland) and Jason Varitek (Boston).

FAMILY MAN

Coach Morris and his wife Nhan live in Miami with their six-year old son, James W. Morris IV (Will).









USA TODAY POLL (3/26)

Oregon State

WEEKEND NEWS & NOTES

HURRICANES CONTINUE ACC PLAY IN ATLANTA

• The University of Miami will continue its 25th and final season under the direction of head coach **Jim Morris** with a weekend series at Georgia Tech at Russ Chandler Stadium from March 30 - April 1.

 The Hurricanes lead the all-time series against the Yellow Jackets, 61-37-2. Miami has won its last three series against GT dating to 2015, including two of three games last year at Mark Light Field. UM also captured an extra-innings win over Tech last year at the 2017 ACC Championship in Louisville, Ky.

• Morris spent 12 seasons as head coach at Georgia Tech before accepting the head coaching job at Miami prior to the 1995 season.

• Senior LHP **Jeb Bargfeldt** (2-2, 2.95 ERA) will start the series opener opposite GT's **Xzavion Curry** (5-0, 3.09 ERA) Friday night.

MORRIS TO CAP LEGENDARY 25-YEAR CAREER

• Head coach **Jim Morris** - the fifth-winningest coach in the history of Division I baseball and second-winningest active coach - is in his 25th and final season at the helm in Coral Gables in 2018.

• The "Jim Morris Final Season" logo will be painted behind home plate for all home games at The Light, and a jersey patch with the logo will adorn every one of the Hurricanes' uniform combos.

WEEKEND REWIND: UM SWEEPS #24 VIRGINIA

• The Hurricanes swept No. 24 Virginia from March 23-25 at Mark Light Field, earning their first series win against Virginia since 2009 and their first sweep of the Cavaliers since 2008.

• With 7.2 strong innings from **Jeb Bargfeldt** and a walk-off single from freshman **Raymond Gil**, Miami earned a 3-2, 11-inning win in the series opener. Sophomore RHP **Evan McKendry** earned ACC Co-Pitcher of the Week honors for a 12-strikeout gem vs. UVA in Game 2.

• Miami's pitching staff allowed three earned runs in 29.0 innings against Virginia, good for a team ERA of 0.93 against the Cavaliers.

• UM fell in a pitchers' duel, 1-0, at FGCU on Wed., March 28. RHP **Daniel Federman** tossed eight strong innings in a hard-luck loss.

HEATING UP: BARTOW, ESCALA IMPRESSING

• Freshman catcher **Isaac Quinones** has stepped up admirably in the absence of starting catcher **Michael Amditis**, recording a team best .370 batting average while making 15 starts behind the plate.

• Quinones's a 14-game hitting streak ended in Wednesday night.

• Freshman **Willy Escala** is riding a five-game hitting streak into Friday's series opener. He is hitting a team-best .467 over the streak and has at least one hit in 15 of the past 16 games for Miami.

• Junior **Frankie Bartow** has made nine appearances totaling 15.0 innings and has not allowed an earned run with 14 Ks and two walks.

SHUT THEM DOWN: TEAM ERA IS TOP IN ACC

• The Miami Hurricanes' pitching staff has dominated the competition this year, and its 2.78 staff ERA is the lowest of any team in the ACC. Only NC State (2.96) has posted a sub-3.00 staff ERA.

- Miami's results in conference play are even more impressive; the Hurricanes have compiled a 1.98 ERA next-lowest team ERA is 3.40.
- Frankie Bartow (No. 1, 0.00), Evan McKendry (No. 6, 1.35) Andrew Cabezas (No. 8, 2.30) and Jeb Bargfeldt (No. 14, 2.53) all rank in the top 15 in ERA among pitchers in ACC play.

2010		12 12	
2017		31-27	
2016	College World Series	50-14	
2015	College World Series	50-17	
2014	NCAA Regional	44-19	
2013	NCAA Regional	37-25	
2012	NCAA Regional	36-23	
2011	NCAA Regional	38-23	
2010	NCAA Super Regional	43-20	
2009	NCAA Regional	38-22	
2008	College World Series	53-11	
2007	NCAA Regional	37-24	
2006	College World Series	42-24	
2005	NCAA Super Regional	41-19-1	
2004	College World Series	50-13	
2003	College World Series	45-17-1	
2002	NCAA Super Regional	34-29	
2001	National Champions	53-12	
2000	NCAA Super Regional	41-19-1	
1999	National Champions	50-13	
1998	College World Series	51-12	
1997	College World Series	51-18	
1996	College World Series	40-14	
1995	College World Series	48-17	
1994	College World Series	49-14	

MORRIS ERA: YEAR BY YEAR

12-12

1)

2018

LAST 5 OPENING DAY STARTERS

- **2018** Jeb Bargfeldt vs. Rutgers (W)
- **2017** Jesse Lepore vs. Rutgers (W)
- 2016 Thomas Woodrey vs. Rutgers (W)
- **2015** Andrew Suarez vs. Rutgers (ND)
- **2014** Chris Diaz vs. Maine (W)

WINNINGEST ACTIVE COACHES (3/29)

- 1) Mike Martin (Florida State) 1,964
- 2) **JIM MORRIS (Miami) 1,578**
- 3) Mike Fox (North Carolina) 1,400
- 4) Paul Mainieri (LSU) 1,391
- 5) John Anderson (Minnesota) 1,259

2) Florida* 3) Stanford 4) Mississippi 5) Florida State* 6) Arkansas 7) Texas Tech 8) Vanderbilt 9) North Carolina State 10) Kentuckv 11) Auburn 12) Clemson* 13) UCLA 14) Southern Mississippi 15) Texas A&M 16) Indiana 17) East Carolina 18) Louisville 19) Duke* 20) Texas Christian 21) Louisiana State 22) Coastal Carolina 23) Wichita State 24) Georgia 25) UNLV

* indicates 2018 opponent

2018 ACC PRESEASON POLL

<u>Atlantic Division</u> 1) Florida State (13) - 95 2) Louisville - 78 3) Clemson - 70 4) NC State - 53 5) Wake Forest (1) - 52 6) Boston College - 25 7) Notre Dame - 19

Coastal Division

North Carolina (12) - 96
 Virginia (2) - 83
 Duke - 62
 Duke - 62
 MIAMI - 60
 Georgia Tech - 46
 Virginia Tech - 27

7) Pittsburgh - 18

Overall Champion:

Florida State (10) North Carolina - 3 Wake Forest - 1







WEEKEND NEWS & NOTES

MIAMI BATTLING EARLY-SEASON INJURY BUG

• Freshman Chris McMahon (meniscus), junior Danny Reyes (torn ligament in thumb) and redshirt freshman catcher Michael Amditis (bone bruise) are among the Canes battling early injuries.

 Reves, who was hurt sliding on Feb. 25 against Florida, was expected to miss 5-to-6 weeks. McMahon started Miami's exhibition game vs. the Marlins at Marlins Park on a 25-pitch limit (March 27).

• Amditis is expected to be available this weekend vs. Georgia Tech.

Mckendry Shining in Sophomore Season

• Sophomore RHP Evan McKendry was named ACC Co-Pitcher of the Week on March 26, earning his third honor of the season and fourth by a Hurricane this year. He tossed seven shutout innings, striking out a career high-tying 12 batters in a 1-0 win over Virginia.

• McKendry was also named ACC Pitcher of the Week Feb. 26 after helping Miami hand No. 1 Florida its first loss of the season on Feb. 25.

 McKendry's 55 strikeouts are second-most in the ACC and his 14.01 strikeouts-per-nine average was the best among all ACC pitchers to begin the week.

CABEZAS ENJOYING MOVE TO THE ROTATION

• In the series finale against Duke on March 18, junior righthander Andrew Cabezas made his first start since a 2016 NCAA Super Regional game against Boston College which helped send Miami to Omaha and the College World Series in Game 3.

• The results were impressive - Cabezas tossed six shutout innings for Miami and struck out five batters. He walked one and scattered three hits in a dominant outing against the Blue Devils to pick up his first win of the year (1-2).

• He matched his outing with another six innings against No. 24 Virginia to finish off a sweep on March 25. Since moving to the rotation, Cabezas has compiled a 2-0 record, a 0.75 ERA and 12 strikeouts compared to three walks. He has allowed just six hits.

• Cabezas was named Miami's closer entering the year.

TACKETT STEPPING UP IN FINAL YEAR AT THE U

• Hunter Tackett has been among Miami's top hitters since returning to the starting lineup on March 9 against Notre Dame. In 13 starts this season, Tackett is batting .306 with a .389 OBP.

• The Knoxville, Tenn., native had his first three-hit game of the year in the series finale with Duke (March 18), part of a 15-hit barrage.

• Tackett started all three games in right field vs. Virginia and posted a .364 average with four hits in 11 at bats and one RBI.

• Tackett, who had started just one game this season prior to the series with the Fighting Irish, led Miami with six hits (6-for-11), scored two runs and led the Canes with four RBI at the plate vs. Notre Dame.

• Tackett's diving catch in right field in the seventh inning of Game helped preserve a 3-0 shutout win and was the No. 3 play on ESPN SportsCenter's "Top-10 Plays" on Friday, March 9.

HIGH EXPECTATIONS

• The Hurricanes were ranked in the top 25 in three preseason polls: #9 by Perfect Game, #20 by Collegiate Baseball Newspaper and **#24** in the USA TODAY preseason coaches poll.

2017 RETURNING TEAM LEADERS

OFFENSE

Average: Amditis (.357) Games Played: Gonzalez (58) Games Started: Gonzalez (58) At Bats: Gonzalez (223) Runs: Gonzalez (37) Hits: Gonzalez (59) **Doubles**: Gonzalez (9) Triples: Burns (3) Home Runs: Gonzalez (11) Runs Batted In: Gonzalez (38) Total Bases: Gonzalez (103) Slugging: Gonzalez (.462) Walks: Gonzalez (27) **On-Base**: Amditis (.438) Steals: Gonzalez (13)

PITCHING

ERA: Cabezas (2.15) Wins: Bargfeldt (7) Losses: Mediavilla (5) Appearances: Cabezas (35) Starts: Bargfeldt (15) **Complete Games**: Bargfeldt (1) Saves: Bartow (12) Innings: Bargfeldt (87.0) Hits Allowed: Bargfeldt/Mediavilla (62) Runs Allowed: Mediavilla (45) Earned Runs Allowed: Mediavilla (37) Walks: Mediavilla (40) Strikeouts: Cabezas (80) **Wild Pitches**: Mediavilla (9) B/AVG: Veliz (.166)

THE LAST TIME A HURRICANE...

Led Off Game with HR.... Had Six Hits in a Game... Five Hits...

Two Hits in One Inning... Hit Three HR's in a Game... Two HR's... Hit Two HR's in One Inning... Hit Pinch Hit HR... Hit Inside the Park HR... Hit Grand Slam... Hit for the Cycle...

Recorded 10 RBI in One Game... Nine RBI... Eight RBI... Seven RBI... Six RBI...

Recorded Back-to-Back CG's... Recorded CG 1-Hit S/O.... Recorded a Perfect Game... Recorded a No-Hitter (non-PG)...

Struck Out 10 Batters... Recorded Three-Pitch Inning... Recorded Three Pickoffs in a Game...

Carl Chester (3/21/2015 vs. Wake Forest) Back-to-Back Games with Leadoff HR ... Charlton Jimerson (6/09/2001, 6/11/2001) Mark Sobolewski (3/18/2008 vs. Cornell) George Iskenderian (6/12/2015 vs. FAU) Zack Collins (3/6/2016 vs. Manhattan) David Thompson (5/15/2015 vs. Georgia Tech) Romy Gonzalez (5/5/2017 vs. Bethune-Cookman) Kevin Brown (3/16/1999 vs. Ohio State) Johnny Ruiz (4/8/2017 vs. Duke) Paco Figueroa (5/8/2005 vs. Jacksonville) Michael Burns (4/22/2017 vs. Florida State) Gaby Sanchez (5/2/2003 vs. Pace)

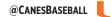
> Kevin Brown (5/27/2001 vs. Stetson) David Thompson (5/15/2015 vs. Georgia Tech) Danny Valencia (4/9/2005 vs. Virginia) Michael Burns (3/12/2017 vs. Georgia Tech) Jacob Heyward (5/16/2015 vs. Georgia Tech)

Threw Complete Game Shutout... Thomas Woodrey (5/14/2015 vs. Georgia Tech) David Gil (5/12/2000, 5/27/2000) Thomas Woodrey (5/14/2015 vs. Georgia Tech) Javi Salas (3/4/2014 vs. Villanova) Alex Fernandez (3/18/1989 vs. Maine)

> Evan McKendry (3/24/2017 vs. Virginia, 12) Chris Hernandez (6/2/2010 vs. Florida) Brian Walker (3/16/2001 vs. East Carolina)







PERFECT GAME POLL (3/26)

WEEKND NEWS & NOTES

'FAB-5' FRESHMEN A BIG PART OF UM INFIELD

• Four true freshmen and one redshirt freshman comprised the University of Miami's starting infield during the opening weekend against Rutgers, marking the first time in Jim Morris' 25 years that such a young group started in the field. That group got even younger when an all-true freshman infield started in Miami's series at Duke.

• 1B Alex Toral, 2B Willy Escala, SS Freddy Zamora, 3B Raymond Gil and C Michael Amditis all started in each of the three games against Rutgers. C Isaac Quinones has joined in on the fun, starting the last 16 games since Amditis incurred a hand injury on Feb. 28.

• Toral crushed a three-run home run for his first collegiate hit on Feb. 17, while Escala, Zamora and Gil each recorded the first hits of their careers vs. Rutgers. Amditis batted .417 vs. the Scarlet Knights.

• Junior **Romy Gonzalez** has started the last four games at third.

FEDERMAN DAZZLING IN FIRST SEASON

• Freshman righthander **Daniel Federman** has delivered an impressive start to his Miami career, allowing just six earned runs in 35.2 innings spanning 12 appearances for a 1.51 ERA.

• Federman tossed a complete game last time out (March 28) but was a hard-luck loser in a 1-0 pitchers' duel loss at FGCU.

• Federman picked up the first win of his career in his first career start vs. UCF on March 14. He tossed five innings against the Knights.

• Federman, a righthander from Pembroke Pines, Fla., delivered another quality start in a midweek game vs. FAU on March 21.

YOUNGSTERS PRODUCING EARLY IN SEASON

 Miami has started eight different true freshman and one redshirt freshman early this year and the results have been impressive. The Hurricanes have also battled early injuries.

• Freshman Isaac Quinones leads the Hurricanes with a .370 average. Freshman Willy Escala has at least one hit in 15 of the past 16 games, while freshman Dylan Cloonan made SportsCenter with a highlight-reel catch vs. Maine on March 13.

 Freshman 1B Alex Toral leads Miami with 14 walks this season. while SS **Freddy Zamora** is the team leader in steals, with eight.

JEB! SOUTHPAW IMPRESSING ON FRIDAYS

• Senior lefthander Jeb Bargfeldt, an All-ACC Second Team selection a season ago, picked up where he left off in his first start of the season, tossing five strong innings to pick up a win against Rutgers on Opening Day.

• In 21 career starts, Bargfeldt has allowed two or fewer total runs in 16, including Rutgers, Maine, Notre Dame and Virginia this year.

 The Owasso, Okla., native struggles in his start against Florida on Feb. 23, but rebounded with 7.1 dominant innings vs. Maine.

TORAL JOINS ELITE COMPANY WITH HOME RUN

• Freshman 1B Alex Toral joined elite company when he swatted his first hit as a Hurricane over the fence for a three-run home run in a 7-5 win over Rutgers on Sat., Feb. 17.

• Toral became the first Hurricane to connect on a home run for his first collegiate hit since Chicago White Sox' first-round draft pick Zack Collins did so in 2014.

			1)	Florida*	
	<u>Jim Mor</u>	r <u>is Era (22-3)</u>	2) 3)	Oregon State Stanford	
			3) 4)	Mississippi	
2018	Rutger	r s W, 7-1	5)	Arkansas	
2017	Rutger	r s W, 3-0	6)	North Carolina State	
2016	Rutger	r s W, 4-1	7)	Kentucky	
2015	Rutger	r s W, 5-2	8)	Texas Tech	
2014	Maine	W, 6-3	9)	Florida State*	
2013	Rutger	's W, 5-4	10)	Vanderbilt	
2012	Rutger	s W, 6-2	11) 12)	Auburn Clemson*	
2011	Rutger	r s W, 2-1 (11)	13)	Texas Christian	
2010	Rutger	r s W, 12-1	14)	Louisville	
2009	Rutger	r s W, 6-1	15)	Texas A&M	
2008	Cincin	nati W, 3-1	16)	Southern Mississippi	
2007	Mercer	L, 5-6	17)	Duke*	
2006	FIU	W, 17-3	18) 19)	Indiana UCLA	
2005	FIU	W, 7-0	20)	Louisiana State	
2004	Florida	L, 0-3	21)	Oklahoma	
2003	FIU	W, 12-7	22)	East Carolina	
2002	Tennes	isee W, 5-4	23)	Wichita State	
2001	FAU	W, 9-3	24)	Missouri*	
2000	Lynn	W, 5-4	25)	Sam Houston State	
1999	Barry	W, 8-3		* indicates 2018 opponent	
1998	Barry	W, 9-0		indicates 2018 opponent	
		w, 5 0			
1997	Hawai'		CO		
	-			LLEGIATE BASEBALL POLL (3/26))
1997	Hawai'	i L, 2-3	1)	Oregon State)
1997 1996	Hawai' Barry	i L, 2-3 W, 25-0	1) 2)	Oregon State Stanford)
1997 1996 1995	Hawai' Barry FAU	i L, 2-3 W, 25-0 W, 5-2	1) 2) 3)	Oregon State Stanford Florida*)
1997 1996 1995 1994	Hawai' Barry FAU Barry	i L, 2-3 W, 25-0 W, 5-2 W, 8-0	1) 2) 3) 4)	Oregon State Stanford)
1997 1996 1995 1994	Hawai' Barry FAU Barry	i L, 2-3 W, 25-0 W, 5-2	1) 2) 3) 4) 5) 6)	Oregon State Stanford Florida* Vanderbilt)
1997 1996 1995 1994	Hawai' Barry FAU Barry	i L, 2-3 W, 25-0 W, 5-2 W, 8-0	1) 2) 3) 4) 5) 6) 7)	Oregon State Stanford Florida* Vanderbilt UCLA North Carolina State Mississippi	
1997 1996 1995 1994 ACC 2018	Hawai ² Barry FAU Barry CYEAR-E	i L, 2-3 W, 25-0 W, 25-0 W, 5-2 W, 8-0 BY-YEAR RECORDS T-First Place, Coastal	1) 2) 3) 4) 5) 6) 7) 8)	Oregon State Stanford Florida* Vanderbilt UCLA North Carolina State Mississippi Clemson*)
1997 1996 1995 1994 ACC 2018 2017	Hawai ² Barry FAU Barry CYEAR-E 6-3 16-13	i L, 2-3 W, 25-0 W, 25-0 W, 5-2 W, 8-0 SY-YEAR RECORDS T-First Place, Coastal Third Place, Coastal	1) 2) 3) 4) 5) 6) 7) 8) 9)	Oregon State Stanford Florida* Vanderbilt UCLA North Carolina State Mississippi Clemson* Florida State*	
1997 1996 1995 1994 ACC 2018 2017 2016	Hawai ² Barry FAU Barry CYEAR-E	 L, 2-3 W, 25-0 W, 25-0 W, 5-2 W, 8-0 BY-YEAR RECORDS T-First Place, Coastal Third Place, Coastal First Place, Coastal 	1) 2) 3) 4) 5) 6) 7) 8) 9) 10)	Oregon State Stanford Florida* Vanderbilt UCLA North Carolina State Mississippi Clemson* Florida State* Louisville	
1997 1996 1995 1994 ACC 2018 2017	Hawai ² Barry FAU Barry CYEAR-E 6-3 16-13	i L, 2-3 W, 25-0 W, 25-0 W, 5-2 W, 8-0 SY-YEAR RECORDS T-First Place, Coastal Third Place, Coastal	1) 2) 3) 4) 5) 6) 7) 8) 9) 10) 11)	Oregon State Stanford Florida* Vanderbilt UCLA North Carolina State Mississippi Clemson* Florida State* Louisville Texas Tech	
1997 1996 1995 1994 ACC 2018 2017 2016	Hawai' Barry FAU Barry CYEAR-E 6-3 16-13 21-7	 L, 2-3 W, 25-0 W, 25-0 W, 5-2 W, 8-0 BY-YEAR RECORDS T-First Place, Coastal Third Place, Coastal First Place, Coastal 	1) 2) 3) 4) 5) 6) 7) 8) 9) 10) 11) 12) 13)	Oregon State Stanford Florida* Vanderbilt UCLA North Carolina State Mississippi Clemson* Florida State* Louisville Texas Tech Illinois Duke*	
1997 1996 1995 1994 ACC 2018 2017 2016 2015	Hawai' Barry FAU Barry CYEAR-E 6-3 16-13 21-7 22-8	i L, 2-3 W, 25-0 W, 25-0 W, 5-2 W, 8-0 BY-YEAR RECORDS T-First Place, Coastal First Place, Coastal First Place, Coastal First Place, Coastal	1) 2) 3) 4) 5) 6) 7) 8) 9) 10) 11) 12)	Oregon State Stanford Florida* Vanderbilt UCLA North Carolina State Mississippi Clemson* Florida State* Louisville Texas Tech Illinois	
1997 1996 1995 1994 ACC 2018 2017 2016 2015 2014	Hawai ² Barry FAU Barry CYEAR-E 6-3 16-13 21-7 22-8 24-6	i L, 2-3 W, 25-0 W, 25-0 W, 5-2 W, 8-0 BY-YEAR RECORDS T-First Place, Coastal First Place, Coastal First Place, Coastal First Place, Coastal	1) 2) 3) 4) 5) 6) 7) 8) 9) 10) 11) 12) 13) 14) 15) 16)	Oregon State Stanford Florida* Vanderbilt UCLA North Carolina State Mississippi Clemson* Florida State* Louisville Texas Tech Illinois Duke* Arkansas Kentucky Auburn	
1997 1996 1995 1994 ACC 2018 2017 2016 2015 2014 2013	Hawai' Barry FAU Barry CYEAR-E 6-3 16-13 21-7 22-8 24-6 14-16	i L, 2-3 W, 25-0 W, 25-0 W, 5-2 W, 8-0 SY-YEAR RECORDS T-First Place, Coastal First Place, Coastal First Place, Coastal First Place, Coastal First Place, Coastal First Place, Coastal	1) 2) 3) 4) 5) 6) 7) 8) 9) 10) 11) 12) 13) 14) 15) 16) 17)	Oregon State Stanford Florida* Vanderbilt UCLA North Carolina State Mississippi Clemson* Florida State* Louisville Texas Tech Illinois Duke* Arkansas Kentucky Auburn Indiana	
1997 1996 1995 1994 ACC 2018 2017 2016 2015 2014 2013 2012	Hawai' Barry FAU Barry CYEAR-E 6-3 16-13 21-7 22-8 24-6 14-16 16-14	 L, 2-3 W, 25-0 W, 25-0 W, 5-2 W, 8-0 BY-YEAR RECORDS T-First Place, Coastal Third Place, Coastal First Place, Coastal 	1) 2) 3) 4) 5) 6) 7) 8) 9) 10) 11) 12) 13) 14) 15) 16) 17) 18) 19)	Oregon State Stanford Florida* Vanderbilt UCLA North Carolina State Mississippi Clemson* Florida State* Louisville Texas Tech Illinois Duke* Arkansas Kentucky Auburn Indiana Wichita State Louisiana State	
1997 1996 1995 1994 ACC 2018 2017 2016 2015 2014 2013 2012 2011	Hawai' Barry FAU Barry CYEAR-E 6-3 16-13 21-7 22-8 24-6 14-16 16-14 19-10	 L, 2-3 W, 25-0 W, 25-0 W, 5-2 W, 8-0 BY-YEAR RECORDS T-First Place, Coastal Third Place, Coastal First Place, Coastal Fourth Place, Coastal 	1) 2) 3) 4) 5) 6) 7) 8) 9) 10) 11) 12) 13) 12) 13) 14) 15) 16) 17) 18)	Oregon State Stanford Florida* Vanderbilt UCLA North Carolina State Mississippi Clemson* Florida State* Louisville Texas Tech Illinois Duke* Arkansas Kentucky Auburn Indiana Wichita State	
1997 1996 1995 1994 2018 2017 2016 2015 2014 2013 2012 2011 2010	Hawai' Barry FAU Barry CYEAR-E 6-3 16-13 21-7 22-8 24-6 14-16 16-14 19-10 20-10	 L, 2-3 W, 25-0 W, 25-0 W, 5-2 W, 8-0 SY-YEAR RECORDS T-First Place, Coastal Third Place, Coastal First Place, Coastal First Place, Coastal First Place, Coastal Fifth Place, Coastal Third Place, Coastal Third Place, Coastal Fourth Place, Coastal Fourth Place, Coastal Third Place, Coastal 	1) 2) 3) 4) 5) 6) 7) 8) 9) 10) 11) 12) 13) 14) 15) 16) 17) 18) 19) 20) 21) 22)	Oregon State Stanford Florida* Vanderbilt UCLA North Carolina State Mississippi Clemson* Florida State* Louisville Texas Tech Illinois Duke* Arkansas Kentucky Auburn Indiana Wichita State Louisiana State Coastal Carolina Southern Mississippi Missouri*	
1997 1996 1995 1994 2018 2017 2016 2015 2014 2013 2012 2011 2010 2009	Hawai' Barry FAU Barry CYEAR-E 6-3 16-13 21-7 22-8 24-6 14-16 16-14 19-10 20-10 18-12	 L, 2-3 W, 25-0 W, 25-0 W, 5-2 W, 8-0 SY-YEAR RECORDS T-First Place, Coastal Third Place, Coastal First Place, Coastal Third Place, Coastal Third Place, Coastal Third Place, Coastal Third Place, Coastal 	1) 2) 3) 4) 5) 6) 7) 8) 9) 10) 11) 12) 13) 14) 15) 16) 17) 18) 19) 20) 21) 22) 23)	Oregon State Stanford Florida* Vanderbilt UCLA North Carolina State Mississippi Clemson* Florida State* Louisville Texas Tech Illinois Duke* Arkansas Kentucky Auburn Indiana Wichita State Louisiana State Coastal Carolina Southern Mississippi Missouri* Georgia	
1997 1996 1995 1994 2018 2017 2016 2017 2016 2013 2012 2011 2010 2009 2008	Hawai' Barry FAU Barry CYEAR-E 6-3 16-13 21-7 22-8 24-6 14-16 16-14 19-10 20-10 18-12 23-5	 L, 2-3 W, 25-0 W, 25-0 W, 5-2 W, 8-0 SY-YEAR RECORDS T-First Place, Coastal Third Place, Coastal First Place, Coastal First Place, Coastal First Place, Coastal Fifth Place, Coastal Third Place, Coastal 	1) 2) 3) 4) 5) 6) 7) 8) 9) 10) 11) 12) 13) 14) 15) 16) 17) 18) 19) 20) 21) 22)	Oregon State Stanford Florida* Vanderbilt UCLA North Carolina State Mississippi Clemson* Florida State* Louisville Texas Tech Illinois Duke* Arkansas Kentucky Auburn Indiana Wichita State Louisiana State Coastal Carolina Southern Mississippi Missouri*	

MORRIS ERA: OPENING DAY

* indicates 2018 opponent





2005

19-10-1

* no Atlantic / Coastal division split

Third Place, ACC*



WEEKND NEWS & NOTES

RETURNING ARMS APLENTY

 Head coach Jim Morris and pitching coach J.D. Arteaga will enjoy the return of Miami's top nine pitchers from 2017 ranked by ERA.

 Redshirt senior Cooper Hammond (0.00), redshirt junior Daniel Epstein (2.08), junior Andrew Cabezas (2.15), senior Jeb Bargfeldt (2.28), sophomore Greg Veliz (3.38), junior Frankie Bartow (3.60), sophomore Albert Maury, Jr. (3.62), sophomore Evan McKendry (4.10) and senior **Michael Mediavilla** (4.45) all returned for 2018.

REYES ANOTHER IMPACT NEWCOMER

• Junior outfielder **Danny Reyes** was another key addition to the Hurricanes this offseason after transferring in from Broward College.

 A power bat from nearby Mater Academy and a native of Miami Springs., Reves was selected by the Boston Red Sox in the 2015 Draft.

THE DESTINATION IS THE SAME: OMAHA

 Miami made its second straight trip to the College World Series in 2016, marking the program's 25th all-time trip to Omaha, Neb.

 Miami's 25 College World Series trips are the second-most of any program in the country. The Hurricanes have won **48** games in the College World Series, the **fourth-most** of any program; Miami's four national championships rank fifth-most.

 Since the NCAA began award national seeds prior to 1999, Miami has been among the top eight seven seasons: 1999 (#1), 2001 (#2), 2003 (#8), 2004 (#3), 2008 (#1), 2015 (#5) and 2016 (#3).

RECRUITING CLASS AMONG NATION'S ELITE

• Miami's class was ranked as the eighth-best group nationwide by both Baseball America and D1Baseball in their yearly rankings.

GIL. MCMAHON PICK 'THE U' OVER 'THE SHOW'

• Freshmen Raymond Gil (37th round, Oakland) and Chris McMahon (33rd round, Atlanta) both spurned professional overtures for a career at Miami after being selected in the 2017 MLB Draft.

• McMahon was ranked No. 76 overall in Baseball America's list of the top 500 MLB Draft-eligible prospects. Fellow freshmen Alex Toral (No. 199), Gabe Rivera (No. 329) and Connor Allen (No. 440) also cracked Baseball America rankings.

MIAMI IS #MLBU

· No school in the ACC has had more players drafted than Miami, which has seen 282 players picked into the professional ranks including seven in 2016. Since 1990, UM has produced 181 draft picks - 18 more than the next-highest ACC total (163, Clemson).

"FROM THE CORNER OF PONCE & SAN AMARO"

 For the third consecutive season, every single one of the Miami Hurricanes' home baseball games at Mark Light Field will be broadcast and carried live on ACC Network Extra.

• 790 The Ticket (WAXY-AM) will be carrying 15 regular season games as well as all postseason baseball, including the ACC Championship and NCAA tournament. Joe Zagacki, the Voice of the Hurricanes, will be carrying those games on 790 The Ticket.

	D1 Baseball Poll (3/26)		CAME		LUTC /	וחח
1)	Oregon State		GAME E OPP.		HIT/RBI	INNING
2)	Florida*	2/16			FC RBI	B-2
3)	Stanford	2/17			2-RBI 1B	B-3
4)	Mississippi		5 Florida		RBI 2B	B-5
5)	Arkansas	3/3 3/4	Maine Maine	Toral Jenkins	RBI 1B 2-RBI 3B	B-15 B-4
6)	Kentucky	3/9	ND	Tackett	2-RBI 2B	
7)	Florida State*	3/10	• • •		solo HR	B-3
8)	Vanderbilt	1 1 '	at UCF at Duk		6-3 g/o RBI 2B	T-6 T-1
9)	Texas Tech	1 1 '	3 Virgini		RBI 1B	B-11
10)	North Carolina State		1 Virgini			B-2
11)	Indiana Clamaan*	3/2	5 Virgini	a Quinones	2-RBI 2B	B-1
12)	Clemson*					
13) 14)	Auburn Southern Mississippi					
15)	UCLA					
16)	East Carolina					
17)	Texas A&M					
18)	Texas Christian					
19)	Duke*					
20)	Louisville					
21)	Louisiana State					
22)	Wichita State					
23)	San Diego State					
24)	Coastal Carolina					
25)	Illinois					
	* indicates 2018 opponent					
Bi	ASEBALL AMERICA POLL (3/26)		HOM	IE RUN TRA	ACKER (7)
1)	Oregon State	DAT 2/16		PLAYER ers Reyes	RUNS 2-R	INNING B-3
2)	Florida*	2/10	-	-	2-R 3-R	B-3
3)	Stanford	2/23			2-R	B-1
4)	Mississippi	2/28			2-R	T-3
5)	Florida State*	3/2 3/10	Main ND (1		solo solo	B-6 B-3
6)	Arkansas	3/21	FAU	Gil	solo	B-2
7) 0)	Kentucky					
8) 0)	Vanderbilt					
9) 10)	Auburn North Carolina State					
10) 11)	Texas Tech					
12)	Clemson*					
13)	Duke*					
14)	Southern Mississippi					
15)	UCLA					
16)	Texas A&M					
17)	East Carolina					
		11				
18)	Indiana					
	Indiana Texas Christian					
18) 19) 20)	Texas Christian Louisville					
18) 19) 20) 21)	Texas Christian Louisville Louisiana State					
18) 19) 20) 21) 22)	Texas Christian Louisville Louisiana State Illinois					
18) 19) 20) 21) 22) 23)	Texas Christian Louisville Louisiana State Illinois San Diego State					
18) 19) 20) 21) 22) 23) 24)	Texas Christian Louisville Louisiana State Illinois San Diego State Coastal Carolina					
18) 19) 20) 21) 22) 23)	Texas Christian Louisville Louisiana State Illinois San Diego State					
18) 19) 20) 21) 22) 23) 24)	Texas Christian Louisville Louisiana State Illinois San Diego State Coastal Carolina					





19	JEB BAR	GFELDT	SR	LHP	OWASSO, OKLA.	6-0, 175 LB.		
C		The Bargfeldt Profile		Favorite Pitch: Changeu	p			
		B/T: L/L		Favorite Sport (non-ba	seball): Football			
Te		High School: Owasso	Favorite Movie: Lone Survior					
E.C.		Junior College: Cisco (TX)		Favorite Actor: Matt Dar	mon			
		Other College: Wichita State		Favorite Music Type: Co	untry			
AP .		Career Record: 9-5		Favorite Athlete (non-k	baseball): Russell Wilson			
7		Career ERA: 2.49		Favorite Baseball Playe	r: Madison Bumgarner			
	• /			Major: Criminology / Mi	inors: Communications, History			

Senior (2018)...

Picked up where he left off in 2017 with another impressive performance on Opening Day, tossing five innings of one-run ball and picking up the win vs. Rutgers (Feb. 16)...Struggled vs. Florida (Feb. 23), allowing career-high nine hits and career high-tying five earned...Rebounded with 7.1 innings against Maine (March 2), allowing just one run with three strikeouts...Dominated in first ACC start, tossing 7.2 shutout innings in win over Notre Dame (March 9)...Surrendered four runs on four hits in 6.0 innings in ACC road opener at Duke (March 16)...Dominated vs. Virginia (March 23), allowing just two runs over season high-tying 7.2 innings with four strikeouts...Has allowed two or fewer runs in 16 of 21 starts since arriving at The U in 2017.

Junior (2017)...

Served as ace of pitching staff in first season, earning second-team All-ACC honors after dominant first campaign...Finished 7-3 with 2.28 ERA...Topped rotation in almost every statistical category, including wins (seven), starts (15), ERA (2.28), innings pitched (87.0) and fewest earned runs allowed (22)...Did not miss start in ACC play, finishing with 6-2 record and eye-popping 1.63 ERA across 10 ACC starts...Totaled 60.2 innings and allowed just 11 earned runs against conference competition... Held ACC opponents to .172 batting average...At conclusion of regular season, had second-lowest ERA of any pitcher in conference (2.20) and second-lowest in ACC play (1.63)...Allowed two earned runs or fewer in 13 of 15 starts...Went at least 5.0 innings in 14 of 16 starts...Picked up win in Miami debut, tossing 5.2 innings with five strikeouts in victory over Rutgers (Feb. 18)...Charged with loss despite allowing just two runs in 6.0 innings at Florida (Feb. 25)...Struck out six batters in 6.0 innings against Georgia Tech (March 11)...Struck out career-best 10 batters in 7.0 shutout innings in win over Wake Forest (April 1)...Did not allow any runs in stretch of three starts from April 1-14...Tossed 5.0 shutout innings in win over Duke (April 9) and 5.0 shutout in back end of doubleheader at Pittsburgh (April 14)...Went 8.0 shutout innings with six strikeouts to earn win over Boston College...Tossed first complete game by Hurricane hurler since 2015 with nine innings in Game 1 of doubleheader at Virginia (May 13)...Struck out six Cavaliers and allowed just three hits...Went 7.0 innings and allowed just one run in win over Virginia Tech (May 19)...Tossed 5.0 innings and allowed two earned runs but exited with no-decision in eventual win over Wake Forest at 2017 ACC Championship in Louisville. Kv.

Before Miami...

Helped lead Cisco College to Junior College World Series in 2016...Finished only season with Wranglers with 12-1 record...Pitched at Wichita State in 2015 and finished 3-4 in 12 starts...Recorded 4.45 ERA in 58.2 innings with Shockers.

High School/Prep...

Four-year letterwinner at Owasso...Helped lead team to 2013 state championship and perfect 36-0 record...Earned 2014 Rawlings Gold Glove...Named 2013 Louisville Slugger All-American.

Personal...

Parents are John and Barbara...Has one brother and one sister...Father played professional baseball in Chicago Cubs organization and is current head softball coach at Tulsa...Mother works for Oklahoma Heart Institute

BARGFELDT CAREER STATISTICS

YEAR	ERA	W-L	APP	IP	Η	R	ER	BB	SO	SV	B/AVG .245 .198
2018	2.95	2-2	6	39.2	36	13	13	9	24	0	.245
2017	2.28	7-3	15	87.0	62	24	22	29	61	0	.198
CAREER	2.49	9-5	21	126.2	98	37	35	38	85	0	.213

BARGFELDT CAREER HIGHS

Innings: 9.0, at Virginia, 5/13/2017 [1] Hits: 9, vs. Florida, 2/23/2018 **Runs**: 5, twice (last vs. Florida, 2/23/2018) Earned Runs: 5, vs. Florida State, 4/21/2017 Strikeouts: 10, vs. Wake Forest, 4/1/2017 Walks: 5, at North Carolina, 3/25/2017


		Ba	rgfe	ati	<u>n 20</u>	<u> </u>			
DATE	OPPON.	W/L	IP	н	R	ER	BB	К	NP
2/16	Rutgers	W	5.0	6	1	1	1	5	85
2/23	Florida	L	6.0	9	5	5	3	2	100
3/2	Maine	ND	7.1	6	1	1	1	3	96
3/9	Notre Dame	W	7.2	5	0	0	2	5	102
3/16	@Duke	L	6.0	4	4	4	2	4	85
3/23	Virginia	ND	7.2	6	2	2	2	4	114







6-4. 220 LB RHD PEMBROKE PINES, FLA. 14 EVAN McKENDRY **SO**



		I ENDRORE I INES, I EA.	0 1 , 220 ED.
The McKendry Profile	Favorite Pitch: Slider		
B/T: R/R	Favorite Sport (non-base	eball): Football	
High School: North Broward Prep	Favorite Movie: 22 Jump	Street	
Career Record: 8-4	Favorite Actor: Kevin Har	t	
Career ERA: 3.36	Favorite Band / Aritst: Dr	ake	
	Favorite Athlete (non-ba	seball): Mike White	
	Favorite Baseball Player:	Jose Fernandez	
	Major: Business / Minor:	Sports Administration	

Sophomore (2018)...

Has been Miami's best pitcher this season...Leads all players in the ACC with three 'ACC Pitcher of the Week' or 'Co-Pitcher of the Week' selctions... first weekend start of career vs. Rutgers (Feb. 18) and allowed four earned runs in 3.1 innings...Struck out eight batters against Scarlet Knights...Twirled six shutout innings against No. 1 Florida to hand Gators their first loss of season (Feb. 25)...Struck out eight and did not allow first hit vs. Florida until fifth inning...Earned ACC Pitcher of the Week hnors for dominant performance...Tossed six innings and allowed just one run with career high-tying 10 strikeouts vs. Maine (March 4)...Named ACC Pitcher of the Week for second time in three weeks with six shutout innings vs. Notre Dame in Game 1 of a doubleheader (March 10)...Struck out career-high 12 batters to pick up third straight win on weekend...Picked up first loss since opening weekend in seven innings at Duke (March 17)...Delivered best start of his career and was named ACC Co-Pitcher of the Week for seven shutout innings with 12 strikeouts against No. 24 Virginia (March 24).

True Freshman (2017)...

Made 18 appearances with seven starts in first season...Posted 4-2 record and 4.10 ERA in 63.2 innings...Compiled 64 strikeouts and held opponents to .236 average in impressive rookie campaian...63.2 innings and 64 strikeouts were third-most on team...Made career debut with 1.2 innings of relief against Rutgers (Feb. 19)...Picked up first win of career with scoreless inning of relief at FAU (March 1)...Totaled 5.0 shutout innings with six strikeouts and no walks in first start of career at FIU (March 8)...Went 7.0 innings, struck out six batters, surrendered two runs and earned second win of career in start against Maine (March 14)...Fanned six batters in 4.1 innings of relief against Wake Forest (April 2)...Threw 6.0 innings and allowed two earned runs with six strikeouts in win over FAU (April 19)...Delivered efficient outing vs. UCF (May 10), striking out seven batters in 6.0 innings, but picked up loss...Compiled career-high 10 strikeouts over career-long-tving 7.0 shutout innings vs. FGCU (May 16) in final midweek start of season...Allowed just two hits and two walks against Eagles...Started ACC Championship opener vs. Georgia Tech (May 23) in Louisville, Ky., and surrendered five runs with four strikeouts in first start against ACC competition.

High School/Prep...

Four-year varsity letterwinner...Ranked No. 236 player in high school class by Perfect Game...Finished senior season at North Broward Prep with 1.50 ERA and 74 strikeouts in 56.0 innings...Named to 2016 All-Broward First Team by Miami Herald...Recognized with first-team All-Broward 6A-2A honors by South Florida Sun Sentinel... Recorded 1.85 ERA with 66 strikeouts in 56.2 innings during junior year...2015 All-Broward second-team selection by Herald after junior season...2015 Honorable Mention All-Broward pick by Sentinel...Earned all-district recognition for final three years of high school.

Personal...

Parents are Dan and Veronica McKendry...Has one brother. Brendan, who plays baseball at Flagler College...Intends to major in School of Business...Father Dan played collegiate soccer, mother Veronica member of college swimming & diving team.

McKENDRY CAREER STATISTICS

YEAR	ERA	W-L	APP	IP	Н	R	ER	BB	SO	SV	B/AVG
2018	2.04	4-2	6	35.1	23	11	8	12	55	0	.173
2017	4.10	4-2	18	63.2	57	37	29	27	64	0	B/AVG .173 .236
Career	3.36	8-4	24	99.0	80	48	37	39	119	0	.213

McKENDRY CAREER HIGHS

Innings: 7.0. four times (last vs. Virginia, 3/24/2018) Hits: 7. twice (last at Duke. 3/17/2018) **Runs**: 7. vs. Rutgers. 2/18/2018 Earned Runs: 5, vs. Georgia Tech, 5/23/2017 Strikeouts: 12, twice (last vs. Virginia, 3/24/2018) Walks: 4. vs. Georgia Tech. 5/23/2017


		<u>Mc</u>	Kend	dry I	n 20	<u> 218</u>			
DATE	OPPON.	W/L	IP	н	R	ER	BB	К	NP
2/18	Rutgers	L	3.1	4	7	4	2	8	67
2/25	Florida	W	6.0	2	0	0	2	8	87
3/4	Maine	W	6.0	5	1	1	3	10	105
3/10	Notre Dame (1)	W	6.0	2	0	0	2	12	105
3/17	at Duke	L	7.0	7	3	3	0	5	92
3/24	Virginia	W	7.0	3	0	0	3	12	114







35 ANDREW CABEZAS JR RHP MIAMI GARDENS, FLA. 6-0, 180 LB.



		riiarii varuliis, i la.	0-0, 100 LD.
The Cabezas Profile	Favorite Pitch: Slider		
B/T: R/R	Favorite Sport (non-bas	eball): Football	
High School: Coral Gables Senior	Favorite Movie: Now You	See Me	
Career Record: 10-6	Favorite Actor: Adam Sa	ndler	
Career ERA: 3.47	Favorite Music Type: EDM	1	
Career Strikeouts: 162	Favorite Baseball Player:	Marcus Stroman	
	Favorite Athlete (non-ba	aseball): Dwyane Wade	

Junior (2018)...

Has impressed since moving from role as team's closer to rotation prior to series at Duke (March 16-18)...Started Sunday game at Duke and tossed six scoreless innings... Start vs. Blue Devils (March 18) was first since 2016 NCAA Coral Gables Super Regional Game 3, when he helped guide Miami to the College World Series...Did not start a game as a sophomore...Starting at Miami was always his dream...Added six innings vs. Virginia in series finale (March 25) to help finish off sweep of No. 24 Cavaliers.

Sophomore (2017)...

Delivered sparkling season in relief, finishing with bullpen-low 2.15 ERA in 35 appearances...Recorded 5-3 record and totaled three saves...Struck out 80 batters in 62.2 innings and surrendered just 15 earned runs...Held opponents to .221 average and walked just 23 batters...Finished with 2.48 ERA in ACC play, with 38 strikeouts compared to nine walks in 32.2 innings...Struck out multiple batters in 20 of 35 appearances...Tossed 2.0 scoreless innings in season debut against Rutgers (Feb. 17)...Struck out three batters in 2.0 shutout innings at Florida (Feb. 25)...Struck out the side in appearance against Georgia Tech (March 10)...Struck out five batters and allowed two unearned runs in 3.0 innings against Yellow Jackets (March 11)...Over span of four appearances, struck out 14 batters and walked three from March 8-14...Earned first save of career with 2.0 scoreless innings against Maine (March 14)...Tied then-career-high with five punchouts in 2.0 innings against Wake Forest (March 31)...Did not allow any earned runs for stretch of six appearances spanning 8.2 innings from March 31-April 14...Struck out multiple batters in stretch of seven straight appearances from April 22-May 10, compiling 20 strikeouts compared to three walks over that stretch in 13.1 innings...Picked up second save of career with 2.0 innings in first game of doubleheader against Virginia Tech (May 19)...Tossed 3.0 scoreless innings of relief to help Miami finish off sweep of Hokies (May 20) in regular season finale.... Delivered best performance of career in ACC Championship pool game vs. Georgia Tech (May 23), tossing 6.1 shutout innings of relief and throwing 90 pitches...Struck out career-best 10 batters and did not allow any hits in dominant outing vs. Yellow Jackets...Earned third save of career in final outing of season, tossing scoreless ninth inning against Wake Forest (May 26).

True Freshman (2016)...

Served as one of team's primary relievers in first season, totaling 55.0 innings in 28 appearances...Made starts during final two series of regular season...Struck out 54 batters and walked 24...Held opponents to .227 average...Struck out multiple batters in 17 of 28 appearances, including stretch of six straight appearances from March 5-March 20...Made career debut with one scoreless inning against Rutgers (Feb. 21)...Tossed three innings with career-high five strikeouts at Virginia Tech (March 12)... Tied career high with five strikeouts in 4.2 innings in start vs. Pittsburgh (May 13)...Tied career high with 4.2 innings in second start at Florida State (May 19)...Tossed 1.2 innings of relief against NC State (May 26) at ACC Championship in Durham, N.C....Made two appearances in Coral Gables Regional, both against Long Beach State... Earned win against Dirtbags (June 4), pitching final 1.2 innings in relief...Made two appearances in NCAA Super Regional against Boston College...Tossed 1.2 innings of relief vs. BC in Game 2 (June 11)...Started and threw 2.2 innings in Game 3 finale vs. Eagles (June 12)...Tossed two scoreless innings of relief in College World Series debut vs. Arizona (June 18)...Struck out two batters vs. Wildcats.

High School/Prep...

Drafted in 34th round of 2015 Major League Baseball Draft by Cleveland...Played final two seasons of high school career at Coral Gables Senior HS, earning Miami Herald first-team All-Dade honors in 2015...Was third-team All-Dade selection by Herald as junior in 2014...Honorable Mention selection sophomore season at Mater Academy... Finished senior season at Coral Gables with 6-3 record and 84 strikeouts...Recorded 0.39 ERA with just eight walks.

CABEZAS CAREER STATISTICS

YEAR	ERA	W-L	APP	IP	Н	R	ER	BB	SO	SV	B/AVG .160 .236
2018	2.11	3-1	4	21.1	13	8	5	9	38	0	.160
2017	4.10	4-2	18	63.2	57	37	29	27	64	0	.236
Career	3.60	7-3	22	85.0	70	45	34	36	102	0	.217

CABEZAS CAREER HIGHS

Innings: 6.1, vs. Georgia Tech, 5/23/2017
 Hits: 4, six times (last at Virginia, 5/14/2017)
 Runs: 4, three times (last vs. Notre Dame, 3/10/2017)
 Earned Runs: 4, twice (last vs. Pittsburgh, 5/13/2016)
 Strikeouts: 10, vs. Georgia Tech, 5/23/2017
 Walks: 3, four times (last vs. Florida, 2/25/2018)

		<u>Ca</u>	abez	as ir	<u>120</u>	<u>18</u>			
DATE	OPPON.	W/L	IP	н	R	ER	BB	К	NP
2/17	Rutgers	S	1.2	1	0	0	1	1	28
2/18	Rutgers	ND	1.1	0	0	0	1	1	26
2/23	Florida	ND	1.0	0	0	0	1	0	13
2/25	Florida	S	3.0	1	0	0	3	5	64
2/28	at FAU	ND	0.1	0	0	0	0	1	6
3/2	Maine	L	0.0	2	3	3	2	0	24
3/3	Maine	ND	1.0	1	2	2	2	2	28
3/10	Notre Dame	L	3.2	1	4	3	2	4	57
3/14	at UCF	ND	1.0	1	0	0	1	1	16
3/18	at Duke*	W	6.0	3	0	0	1	5	74
3/25	Virginia	W	6.0	3	1	1	2	8	90









2018 Miami Hurricanes Baseball Game Results for Miami (FL) (as of Mar 28, 2018) (All games)



Date	Opponent		Score	Inns	Overall	ACC	Pitcher of record	Attend	Time
Feb 16, 2018	RUTGERS	W	7-1	9	1-0-0	0-0-0	Bargfeldt, J (W 1-0)	3001	3:14
Feb 17, 2018	RUTGERS	W	8-5	9	2-0-0	0-0-0	Hammond, C. (W 1-0)	2750	3:56
Feb 18, 2018	RUTGERS	L	5-7	9	2-1-0	0-0-0	McKendry, E. (L 0-1)	2257	3:22
Feb 21, 2018	MIZZOU	L	0-9	9	2-2-0	0-0-0	Mediavilla (L 0-1)	2202	3:20
Feb 23, 2018	#1 FLORIDA	L	3-7	9	2-3-0	0-0-0	Bargfeldt, J (L 1-1)	3596	2:43
Feb 24, 2018	#1 FLORIDA	L	2-8	9	2-4-0	0-0-0	Veliz, G. (L 0-1)	4156	2:56
Feb 25, 2018	#1 FLORIDA	W	2-0	9	3-4-0	0-0-0	McKendry, E. (W 1-1)	3388	2:48
Feb 28, 2018	at FAU	L	4-5	9	3-5-0	0-0-0	Mediavilla (L 0-2)	1844	3:23
Mar 02, 2018	MAINE	L	1-6	9	3-6-0	0-0-0	Cabezas, A. (L 0-1)	2290	3:05
Mar 03, 2018	MAINE	W	7-6	(15)	4-6-0	0-0-0	Epstein, D. (W 1-0)	2593	6:00
Mar 04, 2018	MAINE	W	7-1	9	5-6-0	0-0-0	McKendry, E. (W 2-1)	2368	3:03
Mar 07, 2018	at FIU	L	3-5	9	5-7-0	0-0-0	Federman, D. (L 0-1)	1715	3:05
* Mar 09, 2018	NOTRE DAME	W	3-0	9	6-7-0	1-0-0	Bargfeldt, J (W 2-1)	2650	2:58
* Mar 10, 2018	NOTRE DAME-1	W	9-0	9	7-7-0	2-0-0	McKendry, E. (W 3-1)	-	2:53
* Mar 10, 2018	NOTRE DAME-2	L	5-9	(10)	7-8-0	2-1-0	Cabezas, A. (L 0-2)	2573	3:31
Mar 14, 2018	at #19 UCF	W	4-3	9	8-8-0	2-1-0	Federman, D. (W 2-0)	2188	2:51
* Mar 16, 2018	at #21 Duke	L	3-4	9	8-9-0	2-2-0	Bargfeldt, J (L 2-2)	531	2:58
* Mar 17, 2018	at #21 Duke	L	1-4	9	8-10-0	2-3-0	McKendry, E. (L 3-2)	1006	2:23
* Mar 18, 2018	at #21 Duke	W	8-2	9	9-10-0	3-3-0	Cabezas, A. (W 1-2)	1126	3:04
Mar 21, 2018	FAU	L	9-11	9	9-11-0	3-3-0	Hammond, C. (L 1-1)	2831	3:20
* Mar 23, 2018	#24 VIRGINIA	W	3-2	(11)	10-11-0	4-3-0	Bartow, F. (W 1-0)	2347	3:41
* Mar 24, 2018	#24 VIRGINIA	W	1-0	9	11-11-0	5-3-0	McKendry, E. (W 4-2)	2962	3:00
* Mar 25, 2018	#24 VIRGINIA	W	8-1	9	12-11-0	6-3-0	Cabezas, A. (W 2-2)	2273	3:19
Mar 28, 2018	at Florida Gulf Coast	L	0-1	9	12-12-0	6-3-0	Federman, D. (L 1-2)	1982	2:21

() extra inning game



2018 Miami Hurricanes Baseball Overall Statistics for Miami (FL) (as of Mar 28, 2018) (All games Sorted by Batting avg)



Record: 12-12 Home: 10-7 Away: 2-5 ACC: 6-3

Player	avg g	gp-gs	ab	r	h	2b	3b	hr	rbi	tb	slg%	bb	hp	SO 9	gdp	ob%	sf	sh	sb-att	ро	а	е	fld%
Isaac Quinones	.370	16-16	54	9	20	5	0	0	9	25	.463	7	4	13	2	.470	1	0	0-0	144	11	0	1.000
Hunter Tackett	.306	15-13	49	6	15	1	1	0	6	18	.367	4	3	17	1	.393	0	1	1-3	20	1	1	.955
Willy Escala	.304	24-24	79	13	24	3	0	1	5	30	.380	9	2	30	1	.389	0	2	5-7	48	65	3	.974
Freddy Zamora	.287	24-24	87	11	25	4	2	0	10	33	.379	10	4	7	2	.382	1	3	8-10	38	57	8	.922
Dylan Cloonan	.250	17-10	48	4	12	4	0	0	5	16	.333	6	1	16	2	.345	0	1	0-2	22	1	2	.920
Michael Burns	.229	24-24	96	13	22	5	0	0	11	27	.281	9	3	21	1	.315	0	0	4-6	43	2	1	.978
Tony Jenkins	.219	21-16	64	8	14	2	1	0	6	18	.281	12	1	24	2	.351	0	0	2-7	28	0	1	.966
Michael Perez	.218	19-17	55	6	12	1	2	2	8	23	.418	11	2	18	2	.362	1	0	1-1	1	10	3	.786
Romy Gonzalez	.207	22-22	82	9	17	1	2	1	11	25	.305	8	1	30	1	.286	0	2	6-7	25	5	0	1.000
Raymond Gil	.190	22-15	58	8	11	3	0	1	7	17	.293	6	1	26	0	.277	0	2	1-2	44	20	6	.914
Alex Toral	.159	19-19	63	6	10	3	0	1	9	16	.254	14	2	26	0	.321	2	0	3-4	153	8	3	.982
											1					1							
Kam Lane	.500	9-0	2	1	1	0	0	0	0	1	.500	0	0	1	0	.500	0	0	1-1	1	0	0	1.000
Danny Reyes	.400	7-7	25	5	10	5	0	1	4	18	.720	1	1	5	0	.429	1	0	0-0	2	0	0	1.000
Michael Amditis	.310	8-8	29	4	9	1	0	0	4	10	.345	1	1	7	0	.344	1	0	0-0	73	3	1	.987
Connor Allen	.000	4-1	6	0	0	0	0	0	0	0	.000	0	1	5	0	.143	0	0	0-0	8	0	0	1.000
Gabe Rivera	.000	3-0	3	0	0	0	0	0	0	0	.000	0	0	2	0	.000	0	0	0-0	1	0	0	1.000
Joe Sparber	.000	4-0	1	0	0	0	0	0	0	0	.000	0	0	1	0	.000	0	0	0-0	2	1	0	1.000
Tyler Paige	.000	7-0	0	0	0	0	0	0	0	0	.000	2	0	0	0	1.000	0	1	0-0	1	0	0	1.000
Totals	.252	24	801	103	202	38	8	7	95	277	.346	100	27	249	14	.352	7	12	32-50	660	234	35	.962
Opponents	.212	24	816	97	173	28	3	11	82	240	.294	94	20	225	11	.306	8	8	17-23	645	222	24	.973

LOB - Team (199), Opp (189). DPs turned - Team (13), Opp (18).

(All games Sorted by Earned run avg)

Player	era	w-I	app g	s	cg	sho	sv	ip	h	r	er	bb	so	2b	3b	hr	b∕avg	wp	hp	bk s	sfa s	sha
Daniel Federman	1.51	1-2	12	3	1	0/0	0	35.2	23	13	6	11	32	2	1	1	.178	1	0	0	1	2
Evan McKendry	2.04	4-2	6	6	0	0/3	0	35.1	23	11	8	12	55	4	1	1	.173	2	3	0	0	0
Jeb Bargfeldt	2.95	2-2	6	6	0	0/1	0	39.2	36	13	13	9	24	8	0	2	.245	1	3	1	0	1
Andrew Cabezas	3.24	2-2	11	2	0	0/1	2	25.0	13	10	9	16	28	2	0	0	.153	2	5	0	1	2
Frankie Bartow	0.00	1-0	9	0	0	0/2	2	15.0	10	1	0	2	14	0	0	0	.182	1	1	0	0	0
Jeremy Cook	2.13	0-0	12	0	0	0/0	0	12.2	8	3	3	13	10	1	0	1	.195	2	2	0	3	0
Cooper Hammond	2.30	1-1	15	0	0	0/1	3	15.2	22	12	4	1	12	5	0	2	.328	0	1	0	1	1
Greg Veliz	3.31	0-1	4	4	0	0/0	0	16.1	12	11	6	14	26	0	1	1	.197	4	3	1	1	1
Michael Mediavilla	5.89	0-2	7	3	0	0/0	0	18.1	18	15	12	10	22	3	0	3	.254	2	1	0	1	1
Dylan Cloonan	6.75	0-0	3	0	0	0/0	0	4.0	5	4	3	3	1	1	0	0	.294	0	0	0	0	0
Daniel Epstein	13.50	1-0	3	0	0	0/0	0	2.0	3	3	3	1	0	2	0	0	.333	1	0	0	0	0
Daniel Rivero	27.00	0-0	1	0	0	0/0	0	0.1	0	1	1	2	1	0	0	0	.000	0	1	0	0	0
Totals	2.78	12-12	24 2	4	1	4/4	7	220.0	173	97	68	94	225	28	3	11	.212	16	20	2	8	8
Opponents	3.77	12-12	24 2	4	0	2/2	8	215.0	202	103	90	100	249	38	8	7	.252	20	27	1	7	12

PB - Team (6), Quinones, I. 3, Amditis, M. 3, Opp (7). Pickoffs - Team (4), Bargfeldt, J 2, Veliz, G. 1, McKendry, E. 1, Opp (4).



2018 Miami Hurricanes Baseball Overall Statistics for Miami (FL) (as of Mar 28, 2018) (All games Sorted by Fielding pct)



Player	С	ро	а	е	fld%	dp	sba	csb	sba%	pb	ci
Isaac Quinones	155	144	11	0	1.000	0	8	3	.727	3	0
Romy Gonzalez	30	25	5	0	1.000	0	0	0		0	0
Jeb Bargfeldt	14	1	13	0	1.000	1	2	1	.667	0	0
Cooper Hammond	10	1	9	0	1.000	0	1	1	.500	0	0
Connor Allen	8	8	0	0	1.000	2	0	0		0	0
Andrew Cabezas	6	1	5	0	1.000	0	1	0	1.000	0	0
Frankie Bartow	5	1	4	0	1.000	0	0	1	.000	0	0
Evan McKendry	4	0	4	0	1.000	0	1	0	1.000	0	0
Joe Sparber	3	2	1	0	1.000	0	0	0		0	0
Danny Reyes	2	2	0	0	1.000	0	0	0		0	0
Tyler Paige	1	1	0	0	1.000	0	0	0		0	0
Gabe Rivera	1	1	0	0	1.000	0	0	0		0	0
Kam Lane	1	1	0	0	1.000	0	0	0		0	0
Michael Amditis	77	73	3	1	.987	0	5	1	.833	3	0
Alex Toral	164	153	8	3	.982	9	0	0		0	0
Michael Burns	46	43	2	1	.978	0	0	0		0	0
Willy Escala	116	48	65	3	.974	11	0	0		0	0
Tony Jenkins	29	28	0	1	.966	0	0	0		0	0
Hunter Tackett	22	20	1	1	.955	1	0	0		0	0
Freddy Zamora	103	38	57	8	.922	8	0	0		0	0
Dylan Cloonan	25	22	1	2	.920	0	0	0		0	0
Raymond Gil	70	44	20	6	.914	3	0	0		0	0
Michael Perez	14	1	10	3	.786	0	0	0		0	0
Jeremy Cook	4	1	2	1	.750	0	1	2	.333	0	0
Greg Veliz	4	0	3	1	.750	0	4	0	1.000	0	0
Michael Mediavilla	4	0	3	1	.750	0	0	0		0	0
Daniel Federman	11	1	7	3	.727	0	2	1	.667	0	0
Daniel Rivero	0	0	0	0	.000	0	0	0		0	0
Daniel Epstein	0	0	0	0	.000	0	1	0	1.000	0	0
Totals	929	660	234	35	.962	13	17	6	.739	6	0
Opponents	891	645	222	24	.973	18	32	18	.640	7	0

Hitting minimums - 11 Games 6 AB Pitching minimums - 1 Games 1.0 IP/Game



2018 Miami Hurricanes Baseball Conference statistics for Miami (FL) (as of Mar 28, 2018) (ACC games only Sorted by Batting avg)



Record: 6-3	Home: 5-	1 Away: 1-2	ACC: 6-3

Player	avg	ap-as	ab	r	h	2b	3b	hr	rbi	tb	slg%	bb	hp	SO (qdp	ob%	sf	sh	sb-att	ро	а	e fld%
Isaac Quinones	.469	9-9	32	5	15	2	0	0	2	17	.531	2	2	6	2	.528	0	0	0-0	78	8	0 1.000
Hunter Tackett	.424	9-9	33	5	14	1	1	0	6	17	.515	3	2	10	0	.500	0	0	1-3	13	1	0 1.000
Willy Escala	.400	9-9	30	7	12	1	0	1	2	16	.533	3	1	8	1	.471	0	2	2-3	13	27	2.952
Dylan Cloonan	.333	8-4	21	2	7	3	0	0	4	10	.476	2	0	5	2	.391	0	0	0-1	7	0	0 1.000
Michael Burns	.250	9-9	40	5	10	1	0	0	4	11	.275	0	0	4	1	.250	0	0	2-2	18	1	1.950
Romy Gonzalez	.231	8-8	26	4	6	1	2	0	4	11	.423	2	1	9	0	.310	0	1	1-1	4	5	0 1.000
Freddy Zamora	.229	9-9	35	3	8	1	1	0	4	11	.314	5	1	4	1	.341	0	0	3-5	17	22	2.951
Raymond Gil	.217	9-6	23	4	5	2	0	0	5	7	.304	1	0	6	0	.250	0	2	1-1	28	7	2.946
Tony Jenkins	.217	8-6	23	3	5	1	0	0	3	6	.261	5	0	10	2	.357	0	0	1-2	11	0	1.917
Michael Perez	.059	7-6	17	1	1	1	0	0	1	2	.118	5	0	8	1	.273	0	0	0-0	0	2	2.500
Kam Lane	.500	5-0	2	0	1	0	0	0	0	1	.500	0	0	1	0	.500	0	0	1-1	0	0	0.000
Alex Toral	.214	5-5	14	2	3	1	0	0	2	4	.286	5	0	5	0	.400	1	0	0-0	42	0	0 1.000
Connor Allen	.000	2-1	5	0	0	0	0	0	0	0	.000	0	0	4	0	.000	0	0	0-0	8	0	0 1.000
Gabe Rivera	.000	2-0	2	0	0	0	0	0	0	0	.000	0	0	1	0	.000	0	0	0-0	1	0	0 1.000
Joe Sparber	.000	3-0	1	0	0	0	0	0	0	0	.000	0	0	1	0	.000	0	0	0-0	2	1	0 1.000
Tyler Paige	.000	4-0	0	0	0	0	0	0	0	0	.000	1	0	0	0	1.000	0	1	0-0	1	0	0 1.000
Totals	.286	9	304	41	87	15	4	1	37	113	.372	34	7	82	10	.370	1	6	12-19	246	93	10 .971
Opponents	.187	9	294	22	55	12	0	4	19	79	.269	23	11	85	5	.270	2	2	6-8	237	99	12 .966

LOB - Team (74), Opp (64). DPs turned - Team (6), Opp (11).

(ACC games only Sorted by Earned run avg)

Player	era	w-I	app g	s	cg	sho	sv	ip	h	r	er	bb	so	2b	3b	hr l	b∕avg	wp	hp	bk s	sfa s	sha
Frankie Bartow	0.00	1-0	5	0	0	0/2	2	9.2	7	0	0	1	8	0	0	0	.200	1	1	0	0	0
Evan McKendry	1.35	2-1	3	3	0	0/2	0	20.0	12	3	3	5	29	2	0	1	.164	1	1	0	0	0
Andrew Cabezas	2.30	2-1	3	2	0	0/0	0	15.2	7	5	4	5	17	1	0	0	.137	1	4	0	1	1
Jeb Bargfeldt	2.53	1-1	3	3	0	0/1	0	21.1	15	6	6	6	13	6	0	0	.197	1	3	1	0	1
Daniel Federman	0.00	0-0	1	0	0	0/0	0	2.0	2	0	0	1	3	1	0	0	.250	0	0	0	0	0
Michael Mediavilla	0.00	0-0	1	0	0	0/0	0	0.1	0	0	0	0	0	0	0	0	.000	0	0	0	0	0
Jeremy Cook	1.80	0-0	4	0	0	0/0	0	5.0	4	1	1	3	4	1	0	1	.235	0	1	0	0	0
Cooper Hammond	4.50	0-0	4	0	0	0/1	2	4.0	5	3	2	1	3	1	0	1	.278	0	0	0	0	0
Greg Veliz	4.50	0-0	1	1	0	0/0	0	4.0	3	4	2	1	8	0	0	1	.200	0	1	0	1	0
Totals	1.98	6-3	9	9	0	3/3	4	82.0	55	22	18	23	85	12	0	4	.187	4	11	1	2	2
Opponents	3.76	3-6	9	9	0	0/0	2	79.0	87	41	33	34	82	15	4	1	.286	8	7	0	1	6

PB - Team (0), Opp (3). Pickoffs - Team (2), McKendry, E. 1, Bargfeldt, J 1, Opp (1).

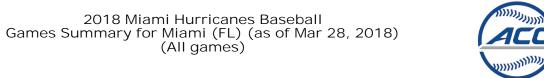


2018 Miami Hurricanes Baseball Conference statistics for Miami (FL) (as of Mar 28, 2018) (ACC games only Sorted by Fielding pct)



Player	с	ро	а	е	fld%	dp	sba	csb	sba%	pb	ci
Isaac Quinones	86	78	8	0	1.000	0	5	2	.714	0	0
Alex Toral	42	42	0	0	1.000	2	0	0		0	0
Hunter Tackett	14	13	1	0	1.000	1	0	0		0	0
Romy Gonzalez	9	4	5	0	1.000	0	0	0		0	0
Jeb Bargfeldt	8	1	7	0	1.000	0	2	0	1.000	0	0
Connor Allen	8	8	0	0	1.000	2	0	0		0	0
Dylan Cloonan	7	7	0	0	1.000	0	0	0		0	0
Andrew Cabezas	6	1	5	0	1.000	0	1	0	1.000	0	0
Frankie Bartow	3	0	3	0	1.000	0	0	1	.000	0	0
Joe Sparber	3	2	1	0	1.000	0	0	0		0	0
Cooper Hammond	3	1	2	0	1.000	0	0	0		0	0
Evan McKendry	2	0	2	0	1.000	0	0	0		0	0
Tyler Paige	1	1	0	0	1.000	0	0	0		0	0
Gabe Rivera	1	1	0	0	1.000	0	0	0		0	0
Willy Escala	42	13	27	2	.952	5	0	0		0	0
Freddy Zamora	41	17	22	2	.951	3	0	0		0	0
Michael Burns	20	18	1	1	.950	0	0	0		0	0
Raymond Gil	37	28	7	2	.946	3	0	0		0	0
Tony Jenkins	12	11	0	1	.917	0	0	0		0	0
Michael Perez	4	0	2	2	.500	0	0	0		0	0
Kam Lane	0	0	0	0	.000	0	0	0		0	0
Greg Veliz	0	0	0	0	.000	0	2	0	1.000	0	0
Jeremy Cook	0	0	0	0	.000	0	0	1	.000	0	0
Michael Mediavilla	0	0	0	0	.000	0	0	0		0	0
Daniel Federman	0	0	0	0	.000	0	0	0		0	0
Totals	349	246	93	10	.971	6	6	2	.750	0	0
Opponents	348	237	99	12	.966	11	12	7	.632	3	0

Hitting minimums - 6 Games 6 AB Pitching minimums - 1 Games 1.0 IP/Game





Score by innings Miami (FL) Opponents	1 2 10 15 15 11	3 4 20 20 2 18	10	6 7 6 7 11 3	11	9 EX 0 4 18 6		otal 103 97	
Non- H A N Vs	d when Overall Conference Conference ome games way games Neutral site Day games ight games Left starter	12-12 6-3 6-9 10-7 2-5 0-0 5-2 7-10 5-3			After After	6 leadi traili ti 7 leadi traili 8 leadi traili ti	ng ed ng ng ed ng ng	11-3 0-8 1-1 11-2 0-8 1-2 11-1 0-10 1-1	
1- 2- 5+	ight starter Run games Run games Run games (tra innings Shutouts	7-9 4-3 1-3 5-3 2-1 4-2					un ns	9-8 3-4 0-0 10-7	
	ng 0-2 runs 3-5 runs 6-9 runs 10+ runs	2-5 3-6 7-1 0-0			1 Mad	home r 2+ H e 0 erro 1 err	un Rs ors or	2-1 0-4 2-2 8-4	
	nt 0-2 runs 3-5 runs 6-9 runs 10+ runs	9-1 2-4 1-6 0-1		Ор	p. mad	1 err	ors Tor	2-6 6-6 3-0 3-6	
Opp. so	n 1st inning cored in 1st Scores first scores first	3-3 3-5 8-4 4-8			Out-hit -hit by Hit		ent	11-2 0-10 1-0	
Record when tear Runs 0 1 W-L 0-2 1-2	2 3	4 3 1-1	5 0-2	6 0-0	7 3-0	8 3-0	9 1-1	10+ 0-0	
Record when opp Runs 0 1 W-L 4-0 3-1	onent scores 2 3 2-0 1-0	4	5 1-2	6 1-1	7 0-2	8 0-1	9 0-2	10+ 0-1	
Record when lead Inn. 1 2 W-L 2-3 5-2	3 4		6 11-3	7 11-2	8 11-1				
Record when trail Inn. 1 2 W-L 2-5 4-6	3 4	-	6 0-8	7 0-8	8 0-10				
Record when tied Inn. 1 2 W-L 8-4 3-4	3 4		6 1-1	7 1-2	8 1-1				
Current losing strea Longest winning str Longest losing strea	eak: 3								
Home attendance : Away attendance : Total attendance:	10392 (7 d	ates avg	= 148	34)					



2018 Miami Hurricanes Baseball Miscellaneous Stats for Miami (FL) (as of Mar 28, 2018) (All games)



Multiple Hit Games	2	3	4	5+	Total
Freddy Zamora	8	1	-	-	9
Willy Escala	6	-	-	-	6
Hunter Tackett	4	1	-	-	5
Isaac Quinones	4	1	-	-	5
Danny Reyes	2	2	-	-	4
Michael Burns	4	-	-	-	4
Raymond Gil	2	1	-	-	3
Romy Gonzalez	2	-	-	-	2
Michael Amditis	2	-	-	-	2
Michael Perez	1	1	-	-	2
Alex Toral	1	1	-	-	2
Tony Jenkins	2	-	-	-	2
Dylan Cloonan	1	1	-	-	2
TFAM	39	9	0	0	48

TEAM	39 9	0 0	4
Hitting Streaks	Longest	Current	
Isaac Quinones	14	-	
Willy Escala	9	5	
Michael Burns	7	-	
Freddy Zamora	7	-	
Romy Gonzalez	6	-	
Michael Amditis	6	1	
Hunter Tackett	5	-	
Tony Jenkins	5	1	
Dylan Cloonan	4	-	
Danny Reyes	3	-	
Alex Toral	3	-	
Michael Perez	3	-	
Raymond Gil	2	-	
Kam Lane	1	-	

Multiple RBI Games	2	3	4	5+	Total
Michael Perez	3	-	-	-	3
Michael Burns	3	-	-	-	3
Tony Jenkins	2	-	-	-	2
Willy Escala	2	-	-	-	2
Raymond Gil	2	-	-	-	2
Isaac Quinones	1	-	1	-	2
Alex Toral	-	1	-	-	1
Romy Gonzalez	1	-	-	-	1
Dylan Cloonan	1	-	-	-	1
Hunter Tackett	1	-	-	-	1
Danny Reyes	-	1	-	-	1
Freddy Zamora	1	-	-	-	1
TEAM	17	2	1	0	20

Reached Base Streaks	Longest	Current
Isaac Quinones	15	-
Michael Perez	13	-
Michael Burns	12	11
Willy Escala	9	5
Tony Jenkins	8	1
Freddy Zamora	7	7
Alex Toral	7	-
Hunter Tackett	6	-
Michael Amditis	6	1
Romy Gonzalez	6	-
Danny Reyes	5	-
Dylan Cloonan	5	-
Raymond Gil	4	2
Tyler Paige	2	2
Connor Allen	1	-
Kam Lane	1	-





Starting Lineup By Position (Team W-L record when starter)

Starting Lineup By Lineup Spot
(Team W-L record when starter)

PITCHER: Evan McKendry Jeb Bargfeldt Greg Veliz Michael Mediavilla Daniel Federman Andrew Cabezas CATCHER:	6 6 3 3 2	(4-2) (3-3) (2-2) (0-3) (1-2) (2-0)
Isaac Quinones Michael Amditis FIRST BASE:	16 8	
Alex Toral Raymond Gil Connor Allen SECOND BASE:	19 4 1	(8-11) (3-1) (1-0)
Willy Escala	24	(12-12)
THIRD BASE: Raymond Gil Michael Perez Romy Gonzalez	11 9 4	(4-7) (5-4) (3-1)
SHORŤSTOP: Freddy Zamora LEFT FIELD:	24	(12-12)
Michael Burns Dylan Cloonan Danny Reyes Tony Jenkins	14 7 2 1	(6-8) (4-3) (1-1) (1-0)
CENTER FIELD: Tony Jenkins Michael Burns	14 10	(6-8) (6-4)
RIGHT FIELD: Hunter Tackett Romy Gonzalez Dylan Cloonan DESIGNATED HITTER:	13 9 2	(8-5) (3-6) (1-1)
Romy Gonzalez Michael Perez Danny Reyes Tony Jenkins Dylan Cloonan	9 8 5 1	(5-4) (3-5) (2-3) (1-0) (1-0)

LEADOFF:		
Tony Jenkins 1	\cap	(5-5)
Michael Burns	7	(3-4)
Freddy Zamora	7 7	(4-3)
2ND SPOT:	'	(==3)
Dylan Cloonan 1	\cap	(6-4)
	8	(3-5)
Michael Perez	с 2	(1-2)
Willy Escala	3 3	(2-1)
3RD SPOT:	5	(2-1)
Romy Gonzalez 1	1	(5-6)
	9	(5-4)
Freddy Zamora	3	(2-1)
Danny Reyes	3 1	(0-1)
CLEANUP:	1	(0-1)
Michael Perez 1	1	(6-5)
	6	(3-3)
	4	(1-3)
	3	(2-1)
5TH SPOT:	5	(2-1)
	6	(4-2)
Freddy Zamora	5	(2-3)
Alex Toral	2	(2-3) (0-3)
Hunter Tackett	5 3 3 2 1	(2-1)
Isaac Quinones	2	(2-1)
Michael Amditis	ວ າ	(1-1)
Romy Conzoloz	∠ 1	(1-1)
		(0-1)
6TH SPOT:	I	(0-1)
	7	(4-3)
Alox Toral	, 7	(3-4)
Alex Toral Michael Amditis	7 3 3 2 1	
Domy Conzoloz	ວ າ	(0-3) (1-2)
Romy Gonzalez	ა ი	
Raymond Gil Michael Perez	∠ 1	(2-0) (1-0)
	1	(1-0)
7TH SPOT:	I	(1-0)
Willy Escala 1	\cap	(6 1)
Tony Jenkins		(6-4) (1-3)
Raymond Gil	4 3 2 2	(1-3)
Alex Toral	ວ າ	(2-0)
Isaac Quinones	2 2	(1-1)
	2 1	(0-1)
	-	(0-1)
		(1-0)
8TH SPOT:	•	(1-0)
	5	(2-3)
Willy Escala	5 5 4 3 2 1	(2-3)
Freddy Zamora	4	(1-3)
Alex Toral	3	(2-1)
Isaac Quinones	2	(1-1)
Michael Amditis	2	(2-0)
Romy Gonzalez	1	(1-0)
	1	(0-1)
	1	(1-0)
9TH SPOT:		(10)
	6	(2-4)
Alex Toral	4	(1-3)
	4	(2-2)
Raymond Gil	4	(2-2)
		(1-1)
Tony Jenkins	2	(2-0)
Connor Allen	2 2 1	(1-0)
Romy Gonzalez	1	(1_0)



2018 Miami Hurricanes Baseball Miscellaneous Stats for Miami (FL) (as of Mar 28, 2018) (All games)



STARTERS SUMMARY

	1	Position												Batting Order							
Player	GS	р	С	1b	2b	3b	SS	lf	cf	rf	of	dh	1st	2nd	3rd	4th	5th	6th	7th	8th	9th
Michael Burns	24							14	10				7	8		3	6				
Freddy Zamora	24						24						7		3		5	1		4	4
Willy Escala	24				24									3					10	5	6
Romy Gonzalez	22					4				9		9			11	4	1	3	1	1	1
Alex Toral	19			19													3	7	2	3	4
Michael Perez	17					9						8		3		11		1	1	1	
Tony Jenkins	16							1	14			1	10						4		2
Isaac Quinones	16		16														3	7	2	2	2
Raymond Gil	15			4		11											1	2	3	5	4
Hunter Tackett	13									13					9		3			1	
Dylan Cloonan	10							7		2		1		10							
Michael Amditis	8		8														2	3	1	2	
Danny Reyes	7							2				5			1	6					
Jeb Bargfeldt	6	6																			
Evan McKendry	6	6																			
Greg Veliz	4	4																			
Michael Mediavilla	3	3																			
Daniel Federman	3	3																			
Andrew Cabezas	2	2																			
Connor Allen	1			1																	1

2018 Miami Hurricanes Baseball Team Game-by-Game for Miami (FL) (as of Mar 28, 2018) Batting (All games)

Date	Opponent	ab	r	h	rbi	2b	3b	hr	tb	bb	ibb	sb	CS	hbp	sac	sf	gdp	k	ро	а	е	lob	avg
Feb 16	RUTGERS	27	7	6	7	1	0	1	10	6	0	1	1	1	0	2	0	9	27	9	1	5	.222
Feb 17	RUTGERS	33	8	10	8	4	0	1	17	5	0	2	1	2	0	0	0	8	27	10	0	8	.267
Feb 18	RUTGERS	36	5	11	3	2	0	0	13	2	0	2	2	0	0	1	0	11	27	10	3	7	.281
Feb 21	MIZZOU	32	0	6	0	0	1	0	8	1	0	0	0	1	0	0	0	15	27	12	1	7	.258
Feb 23	FLORIDA	38	3	9	3	2	0	1	14	1	0	0	0	0	0	0	0	7	27	6	1	9	.253
Feb 24	FLORIDA	31	2	5	2	0	0	0	5	3	0	0	0	2	0	0	1	9	27	6	3	7	.239
Feb 25	FLORIDA	30	2	7	2	2	0	0	9	1	0	2	1	1	0	0	0	11	27	7	1	6	.238
Feb 28	at FAU	33	4	7	4	1	0	1	11	6	0	2	0	4	0	1	0	10	24	8	1	13	.235
Mar 02	MAINE	32	1	4	1	1	0	1	8	5	0	0	0	0	0	0	0	14	27	10	3	9	.223
Mar 03	MAINE	49	7	15	6	4	1	0	21	13	1	2	2	4	3	1	1	19	45	18	2	21	.235
Mar 04	MAINE	32	7	10	7	1	1	0	13	8	0	5	1	4	1	0	0	8	27	9	1	14	.241
Mar 07	at FIU	31	3	5	2	3	0	0	8	5	0	2	1	0	0	0	0	14	24	8	0	6	.235
*Mar 09	NOTRE DAME	30	3	6	2	3	0	0	9	7	0	1	0	3	0	0	0	11	27	12	1	13	.233
*Mar 10	NOTRE DAME	32	9	11	8	2	0	1	16	5	0	1	1	0	1	0	2	4	27	14	1	5	.240
*Mar 10	NOTRE DAME	34	5	6	5	1	0	0	7	7	0	4	0	1	1	1	1	12	30	11	3	9	.236
Mar 14	at UCF	32	4	7	4	1	1	0	10	4	0	1	1	0	0	0	1	10	27	11	2	5	.235
*Mar 16	at Duke	37	3	10	2	0	1	0	12	0	0	5	1	0	0	0	1	9	24	10	0	7	.237
*Mar 17	at Duke	30	1	6	1	0	0	0	6	3	0	0	1	0	0	0	2	10	24	9	2	5	.235
*Mar 18	at Duke	39	8	15	8	5	0	0	20	4	0	0	1	1	1	0	1	10	27	7	1	10	.245
Mar 21	FAU	34	9	10	9	1	0	1	14	4	0	0	1	0	1	1	0	10	27	12	5	4	.247
*Mar 23	VIRGINIA	39	3	14	3	1	0	0	15	3	0	0	1	0	2	0	3	10	33	9	1	11	.253
*Mar 24	VIRGINIA	30	1	10	1	1	1	0	13	1	0	1	1	0	0	0	0	11	27	9	1	6	.256
*Mar 25	VIRGINIA	33	8	9	7	2	2	0	15	4	0	0	1	2	1	0	0	5	27	12	0	8	.257
Mar 28	at Florida Gulf Coast	27	0	3	0	0	0	0	3	2	0	1	0	1	1	0	1	12	24	5	1	4	.252
Totals		801	103	202	95	38	8	7	277	100	1	32	18	27	12	7	14	249	660	234	35	199	.252

2018 Miami Hurricanes Baseball Team Game-by-Game for Miami (FL) (as of Mar 28, 2018) Pitching (All games)

Date	Opponent	ip	h	r	er	bb	S0	2b	3b	hr	wp	bk	hbp	dp	ibb	score	w-l	SV	era
Feb 16	RUTGERS	9.0	6	1	1	4	9	0	0	0	0	0	0	1	0	7-1	1-0	0	1.00
Feb 17	RUTGERS	9.0	8	5	5	9	11	2	0	0	3	0	1	0	0	8-5	2-0	1	3.00
Feb 18	RUTGERS	9.0	6	7	4	5	11	1	1	0	1	0	0	0	0	5-7	2-1	1	3.33
Feb 21	MIZZOU	9.0	9	9	6	9	9	2	0	0	1	0	1	1	0	0-9	2-2	1	4.00
Feb 23	FLORIDA	9.0	11	7	6	3	4	2	0	2	0	0	0	1	0	3-7	2-3	1	4.40
Feb 24	FLORIDA	9.0	7	8	3	6	7	1	1	0	1	0	2	0	0	2-8	2-4	1	4.17
Feb 25	FLORIDA	9.0	3	0	0	5	13	1	0	0	1	0	0	0	0	2-0	3-4	2	3.57
Feb 28	at FAU	8.0	8	5	5	4	9	2	0	0	1	0	1	1	0	4-5	3-5	2	3.80
Mar 02	MAINE	9.0	9	6	4	4	4	0	0	0	0	0	1	1	0	1-6	3-6	2	3.83
Mar 03	MAINE	15.0	13	6	5	11	16	1	0	0	3	1	0	1	0	7-6	4-6	2	3.69
Mar 04	MAINE	9.0	8	1	1	4	12	1	1	0	0	0	2	0	0	7-1	5-6	2	3.46
Mar 07	at FIU	8.0	8	5	5	2	10	2	0	2	0	0	0	0	0	3-5	5-7	2	3.62
*Mar 09	NOTRE DAME	9.0	5	0	0	2	6	2	0	0	0	0	1	2	0	3-0	6-7	3	3.35
*Mar 10	NOTRE DAME	9.0	6	0	0	3	14	1	0	0	1	0	0	1	0	9-0	7-7	4	3.12
*Mar 10	NOTRE DAME	10.0	8	9	5	4	15	3	0	1	1	0	2	0	0	5-9	7-8	4	3.21
Mar 14	at UCF	9.0	5	3	1	3	10	0	0	1	0	0	0	0	1	4-3	8-8	5	3.08
*Mar 16	at Duke	8.0	6	4	4	2	6	3	0	0	0	0	1	0	0	3-4	8-9	5	3.15
*Mar 17	at Duke	8.0	8	4	4	1	7	1	0	2	0	0	0	0	0	1-4	8-10	5	3.22
*Mar 18	at Duke	9.0	7	2	2	2	8	1	0	1	0	0	0	1	0	8-2	9-10	5	3.16
Mar 21	FAU	9.0	13	11	4	2	8	1	0	2	1	0	1	1	0	9-11	9-11	5	3.20
*Mar 23	VIRGINIA	11.0	6	2	2	3	6	1	0	0	1	1	1	0	0	3-2	10-11	5	3.11
*Mar 24	VIRGINIA	9.0	3	0	0	3	13	0	0	0	1	0	2	0	0	1-0	11-11	6	2.97
*Mar 25	VIRGINIA	9.0	6	1	1	3	10	0	0	0	0	0	4	2	0	8-1	12-11	7	2.89
Mar 28	at Florida Gulf Coast	8.0	4	1	0	0	7	0	0	0	0	0	0	0	0	0-1	12-12	7	2.78
Totals		220.0	173	97	68	94	225	28	3	11	16	2	20	13	1	103-97	12-12	7	2.78