

## 2016-17 @CANESWBB GAME NOTES

Miami Athletics Communications • 5821 San Amaro Drive • Coral Gables, FL 33146 • HurricaneSports.com Assistant Director of Communications: Alex Schwartz • Email: alexschwartz@miami.edu • Phone: 609-802-3674/305-284-3249 Twitter: @CanesWBB | Instagram: @CanesWBB | Facebook: /CanesWBB

#### Number Nine

Last week, Adrienne Motley surpassed both Kym Hope and Chanivia Broussard for ninth place on Miami's all-time scoring list and is now three (3) points shy of 1,500.

#### THOMAS' STRONG START

Jessica Thomas has 10-plus points in Miami's first eight (8) games, passing her prior best of five straight with 10-plus.

#### WHAT A WIN

Eight (8) teams, including Miami, have combined for just 12 total victories over AP top-10 teams so far in 2016-17. 8

#### **ELITE COMPANY**

No. 14/16 Miami, No. 4/5 Maryland and No. 6/3 South Carolina are the only teams with AP top-10 road victories. 10

#### DOUBLE-DIGIT W'S

Miami, Duke and Florida State are the only schools with 10-plus ACC victories in at least four of the past six seasons. 10

The Hurricanes have tallied **20**-plus wins in six of the past 20 seven seasons after doing so once in the prior 16.

#### Approaching 1K

Jessica Thomas currently has 967 points in her career and is just **33** away from being the 25th Hurricane to score 1,000. **33** 

#### ACC Success

The Hurricanes' **63** wins in ACC play since the start of 2010-11 rank second in the conference, behind only Duke (74). 63

#### STELLAR SHOOTING

Erykah Davenport is 34-of-50 from the floor thus far in 2016-17 and her **68**.0 field goal percentage is the top mark in the ACC (through 12/4).

### 2016-17 SCHEDULE

DATE	OPPONENT	TIME/SCORE (TV)
Nov. 11	[14/20] at 19/19 Kentucky	(a) L, 82-66 (SECN +)
Nov. 13	[14/20] vs. Albany@	W, 77-53
NOV. 16	[22/22] CHARLOTTE	W, 80-46 (ACCN Extra)
Nov. 20	[22/22] at/RV St. John'	s W, 62-50 ( <i>ESPN3</i> )
NOV. 25	[21/22] GRAMBLING STA	TE^ W, 89-61 (ACCN Extra)
NOV. 27	[21/22] TEXAS TECH^	W, 74-56 (ACCN Extra)
Dec. 1	[18/16] at 9/10 Ohio State	! W, 94-89 (OT) ( <i>BTN</i> )
DEC. 4	[18/16] OLD DOMINION	W, 66-56 (ACCN Extra)
DEC. 6	[14/16] LOYOLA CHICAG	0 11 a.m. (ACCN Extra)
Dec. 16	at FIU	7 p.m. <i>(CUSA.tv)</i>
DEC. 19	COPPIN STATE#	5 p.m. (ACCN Extra)
DEC. 20	ETSU/FORDHAM#	TBA (ACCN Extra)
DEC. 29	FLORIDA STATE*	7 p.m. (ACCN Extra)
Jan. 2	at Pittsburgh*	7 p.m.
Jan. 5	at NC State*	7 p.m. (ACCN Extra)
JAN. 8		p.m. (ESPN2 or ACCN Extra)
JAN. 11	VIRGINIA TECH*	7 p.m. (ACCN Extra)
Jan. 15	at Louisville*	1:30 p.m. <i>(ESPN2)</i>
Jan. 22	at Syracuse*	2:30 p.m. (RSN/ACCN Extra)
JAN. 26	NORTH CAROLINA*	7 p.m. (RSN/ACCN Extra)
JAN. 29	BOSTON COLLEGE*	1 p.m. (ACCN Extra)
Feb. 2	at Wake Forest*	7 p.m. (ACCN Extra)
Feb. 6	at Florida State*	7 p.m. (RSN/ACCN Extra)
FEB. 9	VIRGINIA*	7 p.m. (ACCN Extra)
FEB. 12	CLEMSON*	2 p.m. (ACCN Extra)
Feb. 19	at Duke*	1 p.m. (RSN/ACCN Extra)
Feb. 23	at Virginia Tech*	7 p.m.
FEB. 26	GEORGIA TECH*	1 p.m. (RSN/ACCN Extra)
March 1-5	ACC Tournament (Conway	, S.C.) TBA
BOLD CAPS	- home game, played at the Wat	sco Center in Coral Gables, Fla.

[#/#] - Miami's Associated Press Poll/USA TODAY Coaches Poll rankings

@ - Kentucky Classic (Lexington, Ky.)

- Miami Thanksgiving Tournament (Coral Gables, Fla.)

! - ACC/Big Ten Challenge (Columbus, Ohio)

# - Miami Holiday Tournament (Coral Gables, Fla.)

All times Eastern and subject to change

## **GAME 9** | DEC. 6, 2016 • 11 A.M. ET • CORAL GABLES, FLA.



## 14/16 MIAMI HURRICANES (7-1)

Head Coach: Katie Meier (Duke, 1989 [B.A], 1990 [M.A.]) **Record at UM:** 214-144 (12th season), **Career Record:** 290-189 (16th season)



## LOYOLA CHICAGO RAMBLERS (0-7)

Head Coach: Kate Achter (Bowling Green, 2008) Record at LUC: 0-7 (first season), Career Record: 0-7 (first season)

#### SERIES HISTORY

Last season, the Hurricanes and Ramblers met for the first time, with Miami picking up a 77-50 road victory on Nov. 21, 2016.

#### **Broadcast Information**

ACC Network Extra • Play-by-Play: Joe Zagacki • Color: Megan Perry | http://es.pn/2fZ7C2O

## **NEWS & NOTES**

#### **KEY PERFORMANCES**

Over the last three games, redshirt senior forward Keyona Hayes is averaging 17.7 points, tying the best threegame stretch of her career. She has also scored 18-plus points in back-to-back games for the second time.

At No. 14 in the Associated Press Poll and No. 16 in the USA TODAY Coaches Poll, Miami is currently tied for its highest marks from both outlets over the past four-plus years, dating back to the start of the 2012-13 season.

#### CHALLENGE ACCEPTED

Miami posted a 94-89 overtime win at No. 9/10 Ohio State in the ACC/Big Ten Challenge. For the Hurricanes, who are 2-1 in their last three games against top-10 teams, it was their first top-10 road win since 2/2/14 (83-80 at No. 6 North Carolina). It was also their first time scoring 90-plus since 11/28/14 (95-44 vs. Illinois State) and first time doing so against a ranked team since 12/5/11 (92-81 in 20T vs. No. 12/11 Rutgers). Keyona Hayes had a career-high 23 points and Erykah Davenport notched her first double-double (10 points, 10 rebounds).

#### **BIG-TIME BENCH**

In seven of eight games, the Hurricanes have led their opponent in bench scoring, posting a differential of at least plus-10 five times, including a plus-33 mark against Grambling State. On the season, Miami has registered 197 bench points and allowed just 106, good for a margin of plus-91. A total of 32.4 percent of the Hurricanes' points have come from the bench, while opponents have recorded only 21.5 percent of points from the bench.

#### **DOMINANT DAVENPORT**

Junior forward/center Erykah Davenport has scored eight-plus points in all eight of Miami's games this year. Over her first two seasons as a Hurricane, Davenport had never scored eight-plus points in more than two straight outings and did that just twice, both in a five-game span during the 2015-16 campaign.

Miami has made the postseason in seven straight seasons, more than doubling the previous program record (2002-04) and surpassing its total (six) from the prior 16 years. Additionally, the Hurricanes have reached the NCAA Tournament five times in the last six years after making three appearances in the previous 17 seasons.

The Ramblers, 0-7 thus far, are led in scoring by freshman guard Kaitlyn Williams' 10.4 points per game. Loyola Chicago, picked last in the Missouri Valley preseason poll this year, finished 14-16 (10-8 MVC) in 2015-16.

## PROJECTED STARTERS

)	<b>Keyanna Harris</b> 6-0   F   Jr. Riviera Beach, Fla.	
3	<b>Jessica Thomas</b> 5-6   G   Sr. Gainesville, Fla.	35

**Keyona Hayes** 6-1 | F | RSr.

**Adrienne Motley** 5-9 | G | Sr. Newport News, Va.

6-2 | F/C | Jr.

Decatur, Ga.

**Erykah Davenport** 

Marietta, Ga.

### **CAREER HIGHS** Points: 24 Rebounds: 9

**CAREER HIGHS** Points: 11

Rebounds: 9

Assists: 4

Blocks: 2 Minutes: 42 Assists: 7 **CAREER HIGHS** 

Steals: 4

Blocks: 2

Steals: 5

Minutes: 27

Points: 23 Rebounds: 15 Assists: 5

Steals: 3 Blocks: 4 Minutes: 36

**CAREER HIGHS** Points: 32 Rebounds: 8

Steals: 5 Blocks: 3 Assists: 8 Minutes: 43



**CAREER HIGHS** Points: 16 Rebounds: 15 Assists: 2

Steals: 5 Blocks: 5 Minutes: 34

## ROSTER BREAKDOWN

NUMERIC	CAL ROSTER				
NO.	NAME	POS	HT	CL	HOMETOWN / LAST SCHOOL
0	Keyanna Harris	F	6-0	Jr.	Riviera Beach, Fla. / William T. Dwyer
1	Laura Cornelius	G	5-8	So.	Groningen, Netherlands / Caland Lyceum
3	Jessica Thomas	G	5-6	Sr.	Gainesville, Fla. / Buchholz
4	Shaneese Bailey	G/F	5-9	RJr.	Callahan, Fla. / Florida Atlantic / University Christian School
5	Nigia Greene	G	5-10	Sr.	Atlanta, Ga. / St. Francis
12	Sarah Mortensen	G/F	6-1	Fr.	Copenhagen, Denmark / Long Island Luthern (N.Y.)
15	Neydja Petithomme	G	5-8	Jr.	Boca Raton, Fla. / Auburn / Grandview Prep
20	Keyona Hayes	F	6-1	RSr.	Marietta, Ga. / St. Francis
21	Emese Hof	F/C	6-3	So.	Utrecht, Netherlands / Caland Lyceum
22	Zada Williams	F/C	6-2	So.	Babson Park, Fla. / Lake Wales
23	Adrienne Motley	G	5-9	Sr.	Newport News, Va. / Woodside
25	Khaila Prather	F	6-1	Jr.	Upper Marlboro, Md. / Riverdale Baptist
30	Erykah Davenport	F/C	6-2	Jr.	Decatur, Ga. / Tucker
51	Serena-Lynn Geldof	С	6-6	Fr.	Ostend, Belgium / KA Redingenhof Leuven
ΔΙ ΡΗΔΒΙ	ETICAL ROSTER				
NO.	NAME	POS	HT	CL	HOMETOWN / LAST SCHOOL
4	Shaneese Bailey	G/F			Callahan, Fla. / Florida Atlantic / University Christian School
<u>4</u> 1	Shaneese Bailey Laura Cornelius	G/F G	5-9	RJr.	Callahan, Fla. / Florida Atlantic / University Christian School Groningen, Netherlands / Caland Lycecum
4 1 30	Laura Cornelius				Callahan, Fla. / Florida Atlantic / University Christian School Groningen, Netherlands / Caland Lycecum Decatur. Ga. / Tucker
4 1 30 51	Laura Cornelius Erykah Davenport	G	5-9 5-8	RJr. So.	Groningen, Netherlands / Caland Lycecum Decatur, Ga. / Tucker
	Laura Cornelius	G	5-9 5-8 6-2	RJr. So. Jr.	Groningen, Netherlands / Caland Lycecum
	Laura Cornelius Erykah Davenport Serena-Lynn Geldof	G F/C C	5-9 5-8 6-2 6-6	RJr. So. Jr. Fr.	Groningen, Netherlands / Caland Lycecum Decatur, Ga. / Tucker Ostend, Belgium / KA Redingenhof Leuven
	Laura Cornelius Erykah Davenport Serena-Lynn Geldof Nigia Greene	G F/C C G	5-9 5-8 6-2 6-6 5-10	RJr. So. Jr. Fr. Sr.	Groningen, Netherlands / Caland Lycecum Decatur, Ga. / Tucker Ostend, Belgium / KA Redingenhof Leuven Atlanta, Ga. / St. Francis
51 5 0	Laura Cornelius Erykah Davenport Serena-Lynn Geldof Nigia Greene Keyanna Harris	G F/C C G F	5-9 5-8 6-2 6-6 5-10 6-0	RJr. So. Jr. Fr. Sr. Jr.	Groningen, Netherlands / Caland Lycecum Decatur, Ga. / Tucker Ostend, Belgium / KA Redingenhof Leuven Atlanta, Ga. / St. Francis Riviera Beach, Fla. / William T. Dwyer
51 5 0 20 21 12	Laura Cornelius Erykah Davenport Serena-Lynn Geldof Nigia Greene Keyanna Harris Keyona Hayes	G F/C C G F	5-9 5-8 6-2 6-6 5-10 6-0 6-1 6-3 6-1	RJr. So. Jr. Fr. Sr. Jr. RSr. So. Fr.	Groningen, Netherlands / Caland Lycecum Decatur, Ga. / Tucker Ostend, Belgium / KA Redingenhof Leuven Atlanta, Ga. / St. Francis Riviera Beach, Fla. / William T. Dwyer Marietta, Ga. / St. Francis
51 5 0 20 21	Laura Cornelius Erykah Davenport Serena-Lynn Geldof Nigia Greene Keyanna Harris Keyona Hayes Emese Hof	G F/C C G F F F/C	5-9 5-8 6-2 6-6 5-10 6-0 6-1 6-3	RIr. So. Jr. Fr. Sr. Jr. RSr.	Groningen, Netherlands / Caland Lycecum Decatur, Ga. / Tucker Ostend, Belgium / KA Redingenhof Leuven Atlanta, Ga. / St. Francis Riviera Beach, Fla. / William T. Dwyer Marietta, Ga. / St. Francis Utrecht, Netherlands / Caland Lyceum
51 5 0 20 21 12	Laura Cornelius Erykah Davenport Serena-Lynn Geldof Nigia Greene Keyanna Harris Keyona Hayes Emese Hof Sarah Mortensen	G F/C C G F F F/C G/F	5-9 5-8 6-2 6-6 5-10 6-0 6-1 6-3 6-1 5-9 5-8	RJr. So. Jr. Fr. Sr. Jr. RSr. So. Fr.	Groningen, Netherlands / Caland Lycecum Decatur, Ga. / Tucker Ostend, Belgium / KA Redingenhof Leuven Atlanta, Ga. / St. Francis Riviera Beach, Fla. / William T. Dwyer Marietta, Ga. / St. Francis Utrecht, Netherlands / Caland Lyceum Copenhagen, Denmark / Long Island Luthern (N.Y.) Newport News, Va. / Woodside Boca Raton, Fla. / Auburn / Grandview Prep
51 5 0 20 21 12 23 15 25	Laura Cornelius Erykah Davenport Serena-Lynn Geldof Nigia Greene Keyanna Harris Keyona Hayes Emese Hof Sarah Mortensen Adrienne Motley	G F/C C G F F F/C G/F	5-9 5-8 6-2 6-6 5-10 6-0 6-1 6-3 6-1 5-9 5-8 6-1	RJr. So. Jr. Fr. Sr. Jr. RSr. So. Fr.	Groningen, Netherlands / Caland Lycecum  Decatur, Ga. / Tucker Ostend, Belgium / KA Redingenhof Leuven Atlanta, Ga. / St. Francis Riviera Beach, Fla. / William T. Dwyer Marietta, Ga. / St. Francis Utrecht, Netherlands / Caland Lyceum Copenhagen, Denmark / Long Island Luthern (N.Y.) Newport News, Va. / Woodside Boca Raton, Fla. / Auburn / Grandview Prep Upper Marlboro, Md. / Riverdale Baptist
51 5 0 20 21 12 23	Laura Cornelius  Erykah Davenport  Serena-Lynn Geldof  Nigia Greene Keyanna Harris Keyona Hayes  Emese Hof  Sarah Mortensen  Adrienne Motley  Neydja Petithomme	G F/C C G F F F/C G/F G	5-9 5-8 6-2 6-6 5-10 6-0 6-1 6-3 6-1 5-9 5-8	RJr. So. Jr. Fr. Sr. Jr. RSr. So. Fr. Sr.	Groningen, Netherlands / Caland Lycecum Decatur, Ga. / Tucker Ostend, Belgium / KA Redingenhof Leuven Atlanta, Ga. / St. Francis Riviera Beach, Fla. / William T. Dwyer Marietta, Ga. / St. Francis Utrecht, Netherlands / Caland Lyceum Copenhagen, Denmark / Long Island Luthern (N.Y.) Newport News, Va. / Woodside Boca Raton, Fla. / Auburn / Grandview Prep

Head Coach: Katie Meier (Duke '89 [B.A] & '90 [M.A.], 12th season)

Assistant Coach: Octavia Blue (Miami '98, fifth season) Assistant Coach: Tia Jackson (Iowa '95, second season)

Assistant Coach: Fitzroy Anthony (Palm Beach Atlantic '08, second season)

**Director of Basketball Operations & Special Projects:** Margie Gill (Florida '03, third season) **Director of Basketball Operations / Coordinator of Recruiting:** Lonnette Hall (Cal State Northridge '94, 10th season)

**Special Assistant:** Sarah Smoak (Lynchburg '06, second season)

**Coordinator of Video Services:** Michael Whalen (Ohio State '16, first season)

Coordinator of Program & Player Development: Michaela Mabrey (Notre Dame' 16, first season)

Athletic Trainer: Natalie Fontela (Miami '13, second season)

Strength & Conditioning Coach: Tyler Farwell (Illinois State '10, second season)

#### RETURNEES

No. 0	Keyanna Harris
No. 1	Laura Cornelius
No. 3	Jessica Thomas
No. 5	Nigia Greene
No. 20	Keyona Hayes
No. 21	Emese Hof
No. 22	Zada Williams
No. 23	Adrienne Motley
No. 25	Khaila Prather
No. 30	Erykah Davenport

#### **NEWCOMERS**

Shaneese Bailey (sat 2015-16 as a transfer) No. 4

No. 12 Sarah Mortensen

No. 15 Neydja Petithomme (sat 2015-16 as a transfer)

No. 51 Serena-Lynn Geldof

### FRESHMEN

No. 12 Sarah Mortensen No. 51 Serena-Lynn Geldof

### **SOPHOMORES**

Laura Cornelius No. 1 No. 21 Emese Hof Zada Williams

## **JUNIORS**

No. 0 Keyanna Harris No. 4 Shaneese Bailey (redshirt) No. 15 Neydja Petithomme No. 25 Khaila Prather Erykah Davenport No. 30

## **SENIORS**

Jessica Thomas No. 3 No. 5 Nigia Greene No. 20 Keyona Hayes (redshirt) Adrienne Motley

## **GEOGRAPHIC BREAKDOWN**

#### FLORIDA

Keyanna Harris No. 0 No. 3 Jessica Thomas Shaneese Bailey No. 4 No. 15 Neydja Petithomme No. 22 Zada Williams

### GEORGIA

No. 5 Nigia Greene No. 20 Keyona Hayes No. 30 Erykah Davenport

#### **NETHERLANDS**

No. 1 Laura Cornelius No. 21 Emese Hof

#### **BELGIUM**

No. 51 Serena-Lynn Geldof

#### DENMARK

Sarah Mortensen No. 12

#### MARYLAND

No. 25 Khaila Prather

#### VIRGINIA

No. 23 Adrienne Motley

## PRONUNCIATION GUIDE

Katie Meier: MY-Urr Shaneese Bailey: Shuh-NEESE Erykah Davenport: Erica Nigia Greene: Nye-ZHEE-Uh **Keyona** Hayes: Key-AH-Nuh

Keyanna Harris: Key-AH-Nuh Emese Hof: Uh-MASE-Uh HOFF

**Neydja Petithomme**: NEE-Zhuh PET-Ee-Home

Khaila Prather: KAY-Luh PRAY-Thur

Zada Williams: ZAY-Duh

## **PLAYER SPOTLIGHTS**



#O KEYANNA HARRIS
JR • F • 6-0 • Riviera Beach, Fla.

	GP-GS	PPG	RPG	APG	MPG
2016-17	8-5	5.0	5.4	1.4	22.0
CAREER	63-5	2.5	1.9	0.6	10.9



#1 LAURA CORNELIUS SO • G • 5-8 • Groningen, Netherlands

· · · · · · · · · · · · · · · · · · ·					
	GP-GS	PPG	RPG	APG	MPG
2016-17	6-3	9.8	3.2	2.7	25.0
CAREER	39-3	6.3	2.2	2.6	22.8



#3 JESSICA THOMAS SR • G • 5-6 • Gainesville, Fla.

	GP-GS	PPG	RPG	APG	MPG
2016-17	8-8	14.4	1.9	4.3	32.4
CAREER	105-75	9.2	2.7	2.6	25.8



#4 SHANEESE BAILEY RJR • G/F • 5-9 • Callahan, Fla.

	GP-GS	PPG	RPG	APG	MPG
2016-17	8-0	3.3	2.3	0.3	10.5
CAREER	67-33	10.1	4.2	0.7	18.4



#5 NIGIA GREENE SR • G • 5-10 • Atlanta, Ga.

	GP-GS	PPG	RPG	APG	MPG
2016-17	8-0	7.1	0.9	0.9	18.8
CAREER	57-4	4.7	1.1	0.5	14.2



#12 SARAH MORTENSEN
FR • G/F • 6-1 • Copenhagen, Denmark

	GP-GS	PPG	RPG	APG	MPG
2016-17	7-0	1.3	1.4	0.4	7.0
CAREER	7-0	1.3	1.4	0.4	7.0



#15 NEYDJA PETITHOMME JR • G • 5-8 • Boca Raton, Fla.

	GP-GS	PPG	RPG	APG	MPG
2016-17	n/a	n/a	n/a	n/a	n/a
CAREER	31-16	5.5	1.4	3.2	22.0



#20 KEYONA HAYES RSR • F • 6-1 • Marietta, Ga.

	GP-GS	PPG	RPG	APG	MPG
2016-17	8-8	11.3	8.0	2.0	26.3
CAREER	104-62	8.6	5.9	1.1	21.1



#21 EMESE HOF SO • F/C • 6-3 • Utrecht, Netherlands

30 17		otreent, retireriands							
	GP-GS	PPG	RPG	APG	MPG				
2016-17	6-0	4.0	3.5	0.5	8.8				
CAREER	39-12	7.9	5.2	0.7	17.5				



#22 ZADA WILLIAMS SO • F/C • 6-2 • Babson Park, Fla.

	GP-GS	PPG	RPG	APG	MPG
2016-17	3-0	4.0	2.7	0.0	7.0
CAREER	24-0	1.8	1.7	0.3	5.0



#23 ADRIENNE MOTLEY SR • G • 5-9 • Newport News, Va.

	GP-GS	PPG	RPG	APG	MPG
2016-17	8-8	9.8	3.0	3.8	27.6
CAREER	105-102	14.3	3.8	2.5	30.1



#25 KHAILA PRATHER
JR • F • 6-1 • Upper Marlboro, Md.

	GP-GS	PPG	RPG	APG	<b>MPG</b> 7.3				
2016-17	8-0	1.6	1.8	0.0	7.3				
CAREER	74-2	1.8	2.8	0.2	10.8				



#30 ERYKAH DAVENPORT JR • F/C • 6-2 • Decatur, Ga.

	GP-GS	PPG	RPG	APG	MPG		
2016-17	16-17 8-8		5.9	0.6	22.1		
CAREER	74-29	5.4	4.6	0.3	15.9		



#51 SERENA-LYNN GELDOF FR • C • 6-6 • Ostend, Belgium

	GP-GS	PPG	RPG	APG	MPG
2016-17	3-0	1.0	2.0	0.0	5.7
CAREER	3-0	1.0	2.0	0.0	5.7



## **UPCOMING CAREER MILESTONES**

Shaneese Bailey is four assists away from 50 ... Laura Cornelius is four points away from 250 ... Erykah Davenport is 10 rebounds away from 350 ... Nigia Greene is four made field goals away from 100 ... Keyanna Harris is two steals away from 50 ... Keyona Hayes is eight points away from 900 ... Emese Hof is five blocks away from 50 ... Adrienne Motley is one made free throw away from 250 and three points from 1,500 ... Jessica Thomas is two made 3-pointers away from 150.

### **POLL RANKINGS**

Below are Miami's rankings (points received in parenthesis) by week this season, with the AP Poll listed first and the Coaches Poll second. **Preseason:** 14 (328) / 20 (179) ... **Week 2:** 22 (163) / 22 (107) ... **Week 3:** 21 (155) / 22 (143) ... **Week 4:** 18 (245) / 16 (255) ... **Week 5:** 14 (398) / TBA.

## STARTING LINEUPS

The Hurricanes have used two starting lineups thus far in 2016-17.

- ~ Cornelius/Davenport/Hayes/Motley/Thomas: 2-1 (most recent: 11/16/16)
- ~ Davenport/Harris/Hayes/Motley/Thomas: 5-0 (most recent: 12/4/16)

## TV TIME

For the second straight year, all of Miami's home games will be broadcast live. The Hurricanes have 12 contests on ACC Network Extra, two on RSN/ACC Network Extra and one on ESPN2 and/or ACC Network Extra. In total, 25 of Miami's 28 games will be on TV, including 14 of its 16 ACC matchups.

### **MEIER'S PROCANES**

Seventeen players who Katie Meier has coached at Miami have gone on to play professional basketball: Diane Barnes, Maria Brown, Charmaine Clark, LaToya Drake, Tamara James (WNBA), Shenise Johnson (WNBA), Suriya McGuire, Laura Quevedo, Maurita Reid, Necole Sterling, Morgan Stroman, Renee Taylor, Carla Williams, Jassany Williams, Riquna Williams (WNBA), Shawnice "Pepper" Wilson and Stefanie Yderstrom.

## FROM OVERSEAS TO THE U

Miami has five players born outside the United States: Laura Cornelius (Netherlands), Serena-Lynn Geldof (Belgium), Emese Hof (Netherlands), Sarah Mortensen (Denmark) and Adrienne Motley (Netherlands).

### **1K CLUB**

With her first basket in the seventh game of her junior season, Adrienne Motley became the 24th 1,000-point scorer at Miami and the 13th to reach the number in fewer than four seasons. Motley now ranks ninth all-time with 1,497 points. She is 216 behind Sylvia Wilson (1979-82) for eighth, as well as 226 behind assistant coach Octavia Blue (1994-98) for seventh. In addition, two other Hurricanes, redshirt senior forward Keyona Hayes and senior guard Jessica Thomas, are nearing 1,000 points. Hayes has 892 points in her career, while Thomas has 967 thus far.

## **GOOD WORK, KP**

Junior forward Khaila Prather is one of 64 DI players, including seven from the ACC, among the nominees for the 2017 Allstate WBCA Good Works Team, which honors players for their community service and leadership.

### **EXTENSION, DONATION, CHALLENGE**

On Oct. 13, 2014, Katie Meier received a contract extension from Miami that runs through 2020-21. Upon signing the deal, Meier announced plans to contribute \$75,000 back to the school towards women's athletics and she challenged the UM and South Florida communities to donate, too.

## **RECORDS AGAINST 2016-17 OPPONENTS**

<b>OPPONENT</b>	RECORD	STREAK	LAST MEETING
Kentucky	1-5	L1	12/1/01, L, 60-57, away
Albany	n/a	n/a	n/a
Charlotte	1-1	W1	11/23/15, W, 77-70, away
St. John's	18-6	W8	2/10/04, W, 85-74, home
<b>Grambling State</b>	2-2	W1	12/21/08, W, 83-65, home
Texas Tech	0-2	L2	12/6/04, L, 109-49, away
Ohio State	0-2	L2	12/27/86, L, 79-75, away
Old Dominion	1-3	W1	11/17/15, W, 61-35, away
Loyola Chicago	1-0	W1	11/21/16, W, 77-50, away
FIU	34-22	W2	12/22/15, W, 83-55, home
Coppin State	3-0	W3	12/4/15, W, 78-59, home
Florida State	13-39	W1	3/4/16, W, 75-56, neutral (ACCT)
Pittsburgh	19-9	W2	3/3/16, W, 77-55, neutral (ACCT)
NC State	9-10	W1	12/30/15, W, 73-44, home
Notre Dame	4-17	L3	3/5/16, L, 78-67, neutral (ACCT)
Virginia Tech	16-6	W10	2/21/16, W, 67-56 (OT), home
Louisville	1-2	L2	2/25/16, L, 79-51, home
Syracuse	18-7	L1	2/1/16, L, 57-51, home
North Carolina	7-13	W1	1/17/16, W, 76-61, away
Boston College	25-17	W2	2/4/16, W, 67-62, away
Wake Forest	9-8	W1	1/14/16, W, 71-60, home
Virginia	7-9	L1	1/3/16, L, 76-56, away
Clemson	9-6	W2	1/10/16, W, 83-49, away
Duke	2-12	W1	2/7/16, W, 61-53, home
Georgia Tech	13-13	W2	2/11/16, W, 58-55, away
All information is as of	the start of the 20	116-17 season	

## 200 WINS AT THE U

With a 76-61 victory at North Carolina on Jan. 17, Katie Meier became the second head coach to win 200 games at the helm of the Hurricanes. Meier has led Miami to a 164-74 (.689) record since 2009-10, including 142-60 (.703) since 2010-11.

## **HEADED TO THE HALL**

Katie Meier has been named a part of the University of Miami Sports Hall of Fame's Class of 2017. Meier, who will be the third head coach in program history inducted, is joined by Ryan Braun, Jeremy Shockey and six others in the class.

### **MAYOR JAMES**

Miami's all-time leading scorer, Tamara James, was recently elected as the mayor of Dania Beach, Fla. A three-time conference scoring champion and four-time all-conference pick, James scored 2,406 points from 2002-06. A member of the UM Sports Hall of Fame and an ACC Legend, James was a 2006 WBNS Second Team All-American. The only player in program history to lead the Hurricanes in scoring four times, James was the eighth overall pick in the 2006 WNBA Draft.

## **MIAMI IN THE PRESEASON POLLS**

At No. 14 in the AP Poll and No. 20 in the Coaches Poll, Miami received its highest preseason national rankings since checking in at No. 7 in both polls in 2011. The Hurricanes were voted as high as No. 11 in the AP Poll and were in the top 19 on 31 of the 33 ballots. The last time Miami was nationally ranked entering a season was in 2012, when it was No. 24 in the AP Poll and No. 23 in the Coaches Poll.

## **MOTLEY'S EARLY ACCOLADES**

Adrienne Motley earned five preseason honors for the 2016-17 season. She was tabbed as a Preseason First Team All-ACC pick by both the Blue Ribbon Panel and the ACC Coaches for the second year in a row. Motley was also chosen as a College Sports Madness Preseason Fourth Team All-American and was named to the Naismith Trophy and the Nancy Lieberman Award preseason watch lists.

## IN THE RECORD BOOKS

In 2015-16, three Hurricanes combined to post four top-10 single-season marks in the Miami record books across three statistical categories. Emese Hof's 54.2 field goal percentage placed fourth on Miami's list, while Keyona Hayes' 53.5 percent clip ranked eighth. Those marks were also fifth and eighth, respectively, in the ACC last year. Laura Cornelius registered a 42.3 3-point percentage, good for the third-best mark by a Hurricane and the third-best figure in the ACC in 2015-16. Also, Hof's 42 blocks put her No. 10 on Miami's single-season leaderboard, while her 1.3 blocks per game ranked No. 11 in the conference last season.

## A YEAR TO REMEMBER

The 2015-16 season was the top combined season ever between Miami's men's and women's basketball programs. Together, they went 51-17, setting a school record for combined victories and winning percentage (.750). Additionally, it was the third time, joining 1997-98 and 2012-13, both teams reached the NCAA Tournament in the same year. Miami was one of 10 schools to have its men's team and women's team conclude 2015-16 ranked in the USA TODAY Coaches Poll, checking in at No. 8 and No. 24, respectively. The men had the second-most wins in a season in program history, while the women tied for the fifth-most.

## **WATSCO CENTER**

After 13-plus years as the BankUnited Center, Miami's on-campus arena is now the Watsco Center. Watsco, Inc., based in Miami, is traded on the New York Stock Exchange and is the largest distributor of air conditioning, heating and refrigeration products with annual sales of more than \$4 billion, 5,000 employees and 563 locations throughout North America. Watsco has provided funding to the University since the 1990s through its "Watsco's Kids" program, providing children in the community free access to performance arts, sports and other events at the University.

## **FACILITY UPGRADES**

In addition to the arena being renamed the Watsco Center, the University of Miami basketball facility is undergoing a \$1.7 million renovation. The project, which includes work on areas used by both the men's and women's programs, will feature upgrades to the locker rooms, student-athlete lounges, office spaces, weight room and practice facility hallways. The project is being split into two phases, with the second set to begin following the 2016-17 season. The coaches' offices and hallways of the facility will feature highlights from great moments in Miami basketball history, as well as photos of select stars from both the men's and women's teams. Also on display will be large-scale images of UM's ProCanes, as well as the newest Miami adidas gear. The players' lounge will feature a gaming center complete with couches and televisions. The walls of the practice facility will showcase photos of celebrity Canes fans throwing up the U. Student-athletes will have custom lockers and the sound system in the locker room, lounges and coaches' offices will be upgraded, too.

### **AP PRESEASON POLL**

The Hurricanes are scheduled to play seven games this season against teams ranked in the top 20 of the preseason Associated Press Poll, with five of them on the road. Below is the preseason AP Poll, with Miami's 2016-17 opponents listed in hold

in bold.
Notre Dame
Baylor
Connecticut
South Carolina
Louisville
Maryland
Ohio State
Texas
UCLA
Mississippi State
Stanford
Florida State (two meetings)
Tennessee
Miami
Syracuse
Oklahoma
Washington
Arizona State
Kentucky
Florida

23. Indiana24. Missouri25. Oregon StateIn addition, the Hurrican

West Virginia

DePaul

21.

22.

In addition, the Hurricanes will play four games, including three on the road, against teams that received votes in the preseason USA TODAY Coaches Poll and/or preseason AP Poll: Duke, Georgia Tech, NC State and St. John's.

## **NEW AT THE U**

After having six new staff members last year, including two assistant coaches, Miami has just two newcomers in 2016-17. Michael Whalen joins the Hurricanes as the coordinator of video services, while former Notre Dame standout Michaela Mabrey is now the coordinator of program & player development.

## WELCOME TO THE U

Miami's 2017 signing class is one of the best in program history and includes five highly-touted prospects. The group is ranked as a top-15 class by both ProspectsNation.com and espnW HoopGurlz. Three of Miami's signees are four-star, top-90 recruits according to both outlets, while all of them are four-star, top-125 players on at least one site.

- ~ Endia Banks, 5-9, Guard, Duluth, Ga. ProspectsNation: 4 stars, No. 53 . . . espnW: 3 stars, unranked
- ~ Mykea Gray, 5-6, Guard, Upper Marlboro, Md. ProspectsNation: 4 stars, No. 60 . . . espnW: 4 stars, No. 70
- ~ Kelsey Marshall, 5-9, Guard, Davie, Fla. ProspectsNation: 4 stars, No. 90 . . . espnW: 4 stars, No. 81
- ~ Taylor Mason, 5-9, Guard, Decatur, Ga. ProspectsNation: 4 stars, No. 82 . . . espnW: 4 stars, No. 66
- ~ Rebecca Ripley, 6-0, Wing/Forward, Stratham, N.H. ProspectsNation: 4 stars, No. 125 . . . espnW: 3 stars, unranked ACC top 15 in PPG, 3P%, FT% and FG%.

## **2015-16 STANDINGS**

Miami finished in fifth place in the ACC last season, one spot above where it was picked in the preseason poll by both the Blue Ribbon Panel and the ACC Coaches. It marked the sixth straight year the Hurricanes went at least .500 in ACC play and ended the season top eight of the standings.

1.	Notre Dame	16-0
2.	Louisville	15-1
3.	Syracuse	13-3
4.	Florida State	13-3
5.	Miami	10-6
6.	NC State	10-6
7.	Georgia Tech	8-8
8.	Duke	8-8
9.	Virginia	6-10
10.	Wake Forest	6-10
11.	Virginia Tech	5-11
12.	Pittsburgh	4-12
13.	North Carolina	4-12
14.	Boston College	2-14
15.	Clemson	0-16

## **ACC PRESEASON POLL**

Miami was picked to finish fifth in the ACC this year by the Blue Ribbon Panel and the ACC Coaches. It is the highest the team has been tabbed since 2011-12, when it was chosen in the top spot and went on to finish second. Below are the preseason polls from both outlets, with the number of points and first place votes received.

#	BRP	COACH
1.	ND (795, 44)	ND (221, 13)
2.	UL (758, 8)	UL (209, 1)
3.	FS (674, 2)	FS (194, 1)
4.	SU (646)	SU (178)
5.	UM (584)	UM (162)
6.	DU (516)	DU (144)
7.	ST (479)	ST (132)
8.	NC (415)	GT (110)
9.	GT (376)	NC (108)
10.	VA (296)	VA (85)
11.	WF (264)	WF (74)
12.	VT (224)	VT (72)
13.	UP (209)	BC (48)
14.	BC (176)	UP (47)
15.	CU (68)	CU (16)

### **MONEY MOT**

Adrienne Motley was one of three players to finish 2015-16 in the top 10 in the ACC in PPG (15.7, sixth), 3P% (36.5, ninth) and FT% (76.7, 10th). In 2014-15, she was the lone player in the ACC top 15 in PPG, 3P%, FT% and FG%.

## **QUICK FACTS**

**UNIVERSITY INFORMATION** Coral Gables, Fla. Location **Enrollment** 16.818 Founded 1925 Nickname Hurricanes Colors Orange (PMS 1665), Green (PMS 3435) and White President Dr. Julio Frenk **Director of Athletics** Blake James Conference Atlantic Coast Conference Arena / Capacity Watsco Center / 7,972 **Ticket Office Phone** 1-800-GO-CANES

**COACHING STAFF** 

**Press Row** 

Katie Meier (Duke, 1989 [B.A.], 1990 [M.A.]) **Head Coach** Record at Miami 214-144 (12th season) **Career Record** 290-189 (16th season) **Assistant Coach** Octavia Blue (Miami '98, fifth season) **Assistant Coach** Tia Jackson (Iowa '95, second season) **Assistant Coach** Fitzroy Anthony (Palm Beach Atlantic '08, second season) **Director of Ops / Coordinator of Recruiting** Lonnette Hall (Cal State Northridge '94, 10th season) **Director of Ops & Special Projects** Margie Gill (Florida '03, third season) **Special Assistant** Sarah Smoak (Lynchburg '06, second season) **Coordinator of Video Services** Michael Whalen (Ohio State '16, first season) Coordinator of Program & Player Development Michaela Mabrey (Notre Dame '16, first season) Natalie Fontela (Miami '13, second season) **Athletic Trainer Strength & Conditioning Coach** Tyler Farwell (Illinois State '10, second season)

## PROGRAM INFORMATION

First Year of Basketball 1972-73 All-Time Record 720-518 (.582) All-Time ACC Record 83-97 (.461) 11 (1989, '92, '93, '98, 2003, '04, '11, '12, '13, '15, '16) **NCAA Tournament Appearances** Last NCAA Tournament Opponent South Dakota State, 2016 (L, 74-71, First Round) **WNIT Appearances** Six (1990, '99, 2002, '06, '10, '14) **Last WNIT Opponent** Stetson, 2014 (L, 70-63, First Round) 2015-16 Overall Record 24-9 Home / Away / Neutral 13-3 / 8-3 / 3-3 ACC Record / Finish 10-6 / 5th **Letter Winners Returning / Lost** 10/1 Starters Returning / Lost 4/1 Newcomers 4 RETURNING STARTERS CL **POS PPG RPG** APG 0.4 F/C 5.2 Erykah Davenport Jr. 6.2 Keyona Hayes RSr. F 9.1 5.5 1.5 G Adrienne Motley Sr. 15.7 3.6 2.5 Jessica Thomas G 3.7 3.6 Sr. 11.7 **KEY LOSSES POS PPG RPG** APG 3.6 3.1 Michelle Woods (graduation) G 6.5 RETURNING NUMBERS AVG PCT **Points** 64.2 .908 Rebounds 36.1 .908 12.5 **Assists** .804 Blocks 3.1 .904 Steals 8.4 .866 132 of 165 .800 Starts **NEWCOMERS** POS HT CLShaneese Bailey G/F 5-9 R.Ir. Serena-Lynn Geldof C 6-6 Fr. G/F Sarah Mortensen 6-1 Fr. Neydja Petithomme (eligble after first semester) 5-8 G Jr.

### SEVEN STRAIGHT POSTSEASON BERTHS

Miami has now made the postseason in each of the last seven years, more than doubling the program's prior top streak of three. Below are the results from each of those tournaments, as well as the team's final record each season.

**2009-10:** WNIT Finals (22-14, 4-10 ACC)

**2010-11:** NCAA Tournament Second Round (28-5, 12-2 ACC) **2011-12:** NCAA Tournament Second Round (26-6, 14-2 ACC)

**2012-13:** NCAA Tournament First Round (21-11, 11-7 ACC)

2013-14: WNIT First Round (16-15, 8-8 ACC)

**2014-15:** NCAA Tournament Second Round (20-13, 8-8 ACC) **2015-16:** NCAA Tournament First Round (24-9, 10-6 ACC)

## THE LAST TIME IT HAPPENED...

TEAM SCORING

 Miami scored 100+ points
 103 vs. Louisiana-Monroe (12/16/11)

 An opponent scored 100+ points
 111 by [1/1] Maryland (1/10/07)

 Miami scored 90-99 points
 94 at [9/10] Ohio State (12/1/16)

 An opponent scored 90-99 points
 90 by [3/3] Notre Dame (2/14/16)

 Miami scored 80-89 points
 89 vs. Grambling State (11/25/16)

 An opponent scored 80-89 points
 89 by [9/10] Ohio State (12/1/16)

MARGIN OF VICTORY

 Miami won by 50+ points
 51 vs. Illinois State (11/28/14)

 An opponent won by 50+ points
 58 by [1/1] Maryland (1/10/07)

 Miami won by 40-49 points
 40 vs. North Florida (11/8/13)

 An opponent won by 40-49 points
 40 by [5/5] Maryland (1/31/08)

 Miami won by 30-39 points
 34 vs. Charlotte (11/16/16)

 An opponent won by 30-39 points
 39 by [5/4] Duke (1/31/13)

**O**VERTIME

305-284-2111

Miami won in overtime 94-89 (OT) at [9/10] Ohio State (12/1/16) Miami lost in overtime 72-67 (OT) vs. Florida State (3/6/14)

RANKINGS

Miami defeated a ranked opponent
Miami lost to a ranked opponent
Miami defeated a top 11-15 opponent
Miami lost to a top 11-15 opponent
Miami defeated a top 6-10 opponent
Miami lost to a top 6-10 opponent
Miami defeated a top 5 opponent
Miami lost to a top 5 opponent

94-89 (OT) at [9/10] Ohio State (12/1/16) 82-66 at [19/19] Kentucky (11/11/16) 92-81 vs. [11/11] Rutgers (12/15/11) 70-67 at [12/12] Florida State (2/28/16) 94-89 (OT) at [9/10] Ohio State (12/1/16) 79-51 vs. [10/10] Louisville (2/25/16) 78-63 vs. [4/4] Notre Dame (1/8/15) 78-67 vs. [2/3] Notre Dame (3/5/16)

POINTS

A UM player scored 40+ points
An opponent scored 40+ points
A UM player scored 30-39 points
A UM player scored 30-39 points
An opponent scored 30-39 points
An opponent scored 30-39 points
37 by Ty Marshall of Georgia Tech (2/24/13)

REBOUNDS

A UM player had 20+ rebounds
An opponent had 20+ rebounds
A UM player had 15-19 rebounds
An opponent 15-19 rebounds

Assists

A UM player had 10+ assists 10 by Riquna Williams at Cornell (12/21/09) An opponent had 10+ assists 11 by Emily Pollock of Austin Peay (11/28/08)

STEAL

A UM player had 5+ steals 5 by Erykah Davenport vs. Old Dominion (12/4/16) An opponent had 5+ steals 5 by Kyley Simmons of Illinois (12/2/15)

**BLOCKED SHOTS** 

A UM player had 5+ blocks 5 by Erykah Davenport at Loyola Chicago (11/21/15) An opponent had 5+ blocks 6 by Brianna Turner of Notre Dame (2/14/16)

#### ATHLETICS COMMUNICATIONS

Assistant Director of Communications (Women's Basketball Primary)

Phone
C: 609-802-3674 / 0: 305-284-3249
Email alexschwartz@miami.edu
Twitter
@AlexJSchwartz
Communications Assistant (Women's Basketball Secondary)
Phone / Email
C: 848-480-3783 / ksi9@miami.edu
Athletics Website
Athletics Website

Twitter @CanesWBB | @MiamiHurricanes
Coach Meier Twitter @CoachKatieMeier
Instagram @CanesWBB | @Miami Hurricanes
Facebook /CanesWBB | MiamiHurricanes
Facebook 5821 San Amaro Drive, Coral Gables, FL 3314



## Miami Combined Team Statistics (2015-16 Final) All games

RECORD:	OVERALL	HOME	AWAY	NEUTRAL
ALL GAMES	24-9	13-3	8-3	3-3
CONFERENCE	10-6	5-3	5-3	0-0
NON-CONFERENCE	14-3	8-0	3-0	3-3

					Total		3-Poir	nt	F-Thro	W		Rebou	ınds									
##	Player	gp-gs	min	avg	fg-fga	fg%	3fg-fga	3fg%	ft-fta	ft%	off	def	tot	avg	pf	dq	а	to	blk	stl	pts	avg
23	Adrienne Motley	33-33	1001	30.3	191-440	.434	58-159	.365	79-103	.767	56	63	119	3.6	53	0	84	51	2	53	519	15.7
03	Jessica Thomas	33-33	1044	31.6	139-363	.383	64-181	.354	45-73	.616	12	110	122	3.7	54	1	120	62	6	50	387	11.7
20	Keyona Hayes	33-31	792	24.0	130-243	.535	6-18	.333	35-52	.673	65	118	183	5.5	67	0	51	57	10	42	301	9.1
21	Emese Hof	33-12	631	19.1	117-216	.542	0-1	.000	50-81	.617	73	107	180	5.5	88	1	24	57	42	25	284	8.6
10	Michelle Woods	33-33	847	25.7	75-233	.322	30-117	.256	34-43	.791	22	98	120	3.6	78	1	101	76	11	43	214	6.5
30	Erykah Davenport	33-21	591	17.9	83-162	.512	0-1	.000	37-72	.514	53	119	172	5.2	80	3	14	53	25	31	203	6.2
01	Laura Cornelius	33-0	738	22.4	66-167	.395	47-111	.423	8-10	.800	14	53	67	2.0	55	1	84	56	1	23	187	5.7
00	Keyanna Harris	32-0	361	11.3	33-87	.379	1-18	.056	26-39	.667	25	37	62	1.9	45	0	19	27	7	22	93	2.9
05	Nigia Greene	16-0	164	10.3	16-56	.286	11-38	.289	3-6	.500	1	9	10	0.6	3	0	6	7	0	9	46	2.9
25	Khaila Prather	33-2	351	10.6	24-67	.358	0-0	.000	14-35	.400	38	50	88	2.7	48	0	5	40	9	16	62	1.9
22	Zada Williams	21-0	105	5.0	16-33	.485	0-0	.000	6-16	.375	16	18	34	1.6	14	0	6	5	1	7	38	1.8
	Team										85	68	153					23				
	Total	33	6625		890-2067	.431	217-644	.337	337-530	.636	460	850	1310	39.7	585	7	514	514	114	321	2334	70.7
	Opponents	33	6625		734-1910	.384	159-503	.316	376-572	.657	416	819	1235	37.4	540	-	381	624	110	239	2003	60.7

TEAM STATISTICS	UM	<u>OPP</u>		Date	Opponent		Score	Att.
SCORING	2334	2003		11/13/15	WRIGHT STATE	W	80-67	4034
Points per game	70.7	60.7		11/15/15	BETHUNE-COOKMAN	W	55-47	718
Scoring margin	+10.0	-		11/17/15	at Old Dominion	W	61-35	2576
FIELD GOALS-ATT	890-2067	734-1910		11/21/15	at Loyola Chicago	W	77-50	221
Field goal pct	.431	.384		11/23/15	at Charlotte	W	77-70	720
3 POINT FG-ATT	217-644	159-503	%	11/27/15	MILWAUKEE	W	77-38	631
3-point FG pct	.337	.316	%	11/29/15	LA SALLE	W	86-58	570
3-pt FG made per game	6.6	4.8	٨	12/02/15	ILLINOIS	W	73-64	910
FREE THROWS-ATT	337-530	376-572		12/04/15	COPPIN STATE	W	78-59	616
Free throw pct	.636	.657		12/06/15	UMASS LOWELL	W	84-53	556
F-Throws made per game	10.2	11.4	@	12/19/15	vs #4/4 Baylor	L	81-88	1789
REBOUNDS	1310	1235	@	12/20/15	vs Indiana	W	89-75	1367
Rebounds per game	39.7	37.4	_	12/22/15	FIU	W	83-55	650
Rebounding margin	+2.3	-	*	12/30/15	NC STATE	W	73-44	857
ASSISTS	514	381	*	01/03/16	at Virginia	L	56-76	3656
Assists per game	15.6	11.5	*	01/07/16	PITTSBURGH	W	79-55	629
TURNOVERS	514	624	*	01/10/16	at Clemson	W	83-49	733
Turnovers per game	15.6	18.9	*	01/14/16	WAKE FOREST	W	71-60	606
Turnover margin	+3.3	-	*	01/17/16	at North Carolina	W	76-61	2761
Assist/turnover ratio	1.0	0.6	*	01/24/16	#14/13 FLORIDA STATE	L	58-69	2313
STEALS	321	239	*	01/28/16	at Virginia Tech	W	57-45	1447
Steals per game	9.7	7.2	*	02/01/16	SYRACUSE	L	51-57	745
BLOCKS	114	110	*	02/04/16	at Boston College	W	67-62	406
Blocks per game	3.5	3.3	*	02/07/16	DUKE	W	61-53	1293
ATTENDANCE	18686	56550	*	02/11/16	at Georgia Tech	W	58-55	975
Home games-Avg/Game	16-1168	11-2417	*	02/14/16	at #3/3 Notre Dame	L	69-90	9149
Neutral site-Avg/Game	-	6-4994	*	02/21/16	VIRGINIA TECH	Wot	67-56	2180
			*	02/25/16	#10/10 LOUISVILLE	L	51-79	1378
Score by Periods 1st	2nd 3rd 4t		*	02/28/16	at #12/12 Florida State	L	67-70	3945
Miami 552	582 587 59		+	03/03/16	vs Pittsburgh	W	77-55	8790
Opponents 496	473 527 50	1 6 2003		03/04/16	vs #14/10 Florida State	W	74-56	8548
			+	03/05/16	vs #2/3 Notre Dame	L	67-78	6361
				00/40/40	0 11 D I 1 OL 1		74 74	0400

<sup>\* =</sup> Conference game

! 03/19/16

vs South Dakota State

71-74

3106

<sup>% =</sup> Miami Thanksgiving Classic (Coral Gables, Fla.)
^ = Big Ten/ACC Challenge
@ = Florida Sunshine Classic (Winter Park, Fla.)

<sup>+ =</sup> ACC Tournament (Greensboro, N.C.)

<sup>! =</sup> NCAA Tournament (Stanford, Calif.)



# HEAD COACH KATIE MEIER

12TH SEASON | DUKE, 1989 (B.A.) | DUKE, 1990 (M.A.)

## Hometown: Wheaton, III. | Head Coach: Charlotte, 2001-05 | Miami, 2005-present

#### **MEIER'S CAREER**

Assistant Coach

1993-94 UNC Asheville 1994-99 Tulane Associate Head Coach

1999-2001 Tulane

**Head Coach** 

2001-05 Charlotte 2005-pres. Miami

#### **EDUCATION**

Wheaton Central High School, 1985 Duke University, 1989 B.A. English (Literature) Duke University, 1990 M.A. English (Teaching English)

#### **NCAA APPEARANCES**

2003 - Charlotte

2011 - Miami

2012 - Miami

2013 - Miami

2015 - Miami

2016 - Miami

#### **WNIT APPEARANCES**

2004 - Charlotte

2005 - Charlotte

2006 - Miami 2010 - Miami

2014 - Miami

#### **PLAYING CAREER**

Wheaton Central High School, 1981-85 Duke University, 1985-90 BBC Mini-Flat Waregem (Belgium), 1990-93

#### **MISCELLANEOUS**

ACC Rookie of the Year, 1986
GTE Academic All-American, 1988
First Team All-ACC, 1990
Kodak/WBCA District All-American, 1990
Duke Hall of Honor Inductee, 2002
C-USA Coach of the Year, 2003
WBCA Region 4 Coach of the Year, 2003
ACC Tournament Legend, 2006
ACC Coach of the Year, 2011
WBCA Region 2 Coach of the Year, 2011
AP National Coach of the Year, 2011
USA Basketball Coach of the Year, 2013

#### **PERSONAL**

Hometown: Wheaton, III.

Katie Meier completed her 11th season as the head coach of the Hurricanes' women's basketball program in 2015-16. A well-known and respected figure in women's basketball, Meier has worked tirelessly to put her mark on Miami's program and to build a winning tradition.

In 2015-16, Meier guided her team to a seventh consecutive postseason, a fifth trip to the NCAA Tournament in the last six years, and a sixth 20-plus win season in the last seven years, all extending program records. The Hurricanes finished with a 24-9 record to tie for the fifth-most wins in a single campaign in program history.

In January 2014, Meier was named a co-recipient of the 2013 USA Basketball National Coach of the Year award after leading the USA U19 team to a gold medal and perfect 9-0 record at the 2013 FIBA U19 World Championship.

All of her hard work was rewarded after the 2010-11 season when she was named the Associated Press National Coach of the Year - sharing the award with Connecticut's Geno Auriemma and Stanford's Tara VanDerveer.

That season, Meier led the Hurricanes into the NCAA tournament for the first time since 2004 and their win over Gardner-Webb in the first round was the first tournament win for Miami since 1993. The Canes entered the 2010-11 season with high internal expectations, but were picked eighth in the Preseason ACC Poll after a season in which they were the No. 12 seed in the ACC Tournament.

However, the Hurricanes exceeded all of the outside expectations and, at one point, won 17 straight games. They were a perfect 20-0 inside the BankUnited Center and finished 12-2 in ACC play - earning their first regular season conference title since joining the league in 2004. As a reward, Meier was named the ACC Coach of the Year and later would be selected as the WBCA/RUSSELL ATHLETIC Region 2 Coach of the Year, as voted on by her peers.

Meier continued that success into the 2011-12 season, a year in which the Canes accomplished many firsts for the program. Miami defeated Maryland - the eventual ACC Tournament champ - twice during the regular season, the first when the Terrapins were ranked fifth in the nation. It was the first time in program history that the Hurricanes had defeated a top-five team. Later in the year, UM ascended to its highest ranking ever, also at No. 5.

The Hurricanes have proved to be formidable on the court in the BankUnited Center, as the 2011-12 season saw Miami go undefeated at home for the second consecutive season. Their 16-0 mark on the year pushed the Canes record home win streak to 40 straight games. Only Stanford ended the season with a longer active streak.

For her dedication to the University of Miami and the athletic department, Meier was signed to a two-year contract extension, securing the Wheaton, Ill., native through the 2017-18 season. Prior to the 2014-15 season, Meier received another extension, through the 2020-21 campaign, and donated \$75,000 back to the school to go towards women's athletics as well as challenged to community to contribute too.

Five people who have been assistants for Meier during her head coaching career have gone on to earn Division I head coaching positions: Lynn Bria (Stetson), Amanda Butler (Florida), Darrick Gibbs (North Florida), Carolyn Kieger (Marquette) and Stephanie McCormick (Western Carolina). Additionally, 17 of Meier's players at Miami have signed professional contracts after their college careers.

Through the 2015-16 season, Meier has a career record of 283-188, including a 207-143 mark at Miami.

#### A New Era

Hired April 19, 2005, Meier was appointed by then-Miami AD Paul Dee in front of national and local media, fans, alumni and support staff, signifying the beginning of a new era.

Following an unprecedented career as one of the greatest athletes to ever play in the Atlantic Coast Conference, Meier quickly established herself in the coaching ranks. Following an impressive four-year tenure as the head coach at Charlotte where she helped bring the 49er program into national prominence, Meier made it clear

School	Years	Overall	Conference
Charlotte	2001-05	76-45	36-20
Miami	2005-pres.	214-144	79-87
Overall	16	290-189	115-107

that her goal was to make Miami one of the premier women's basketball programs in the country.

#### **Creating a Winning Program**

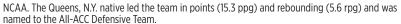
In her first season, Meier wasted little time in making the first steps towards those goals. After receiving little attention in the ACC preseason polls, the Hurricanes posted an impressive overall record of 17-13. They fought through a conference that would send nine teams to the postseason, including three to the NCAA Final Four. Miami finished with a sixth-place, 6-8 record in ACC play en route to earning a berth into the second round of the 2006 Women's National Invitation Tournament.

During the season, Miami posted wins over ranked teams such as No. 25 Mississippi, No. 21 Boston College and No. 25 Virginia Tech, and nearly knocked off then-No. 1 Duke in double overtime. The Hurricanes also recorded wins over two eventual conference champions in Hartford (America East) and Oakland (Mid-Continent). Under Meier's direction, in 2005-06, standout Tamara James produced one of the greatest seasons ever seen by a UM player, becoming the Miami's all-time leading scorer. James was selected with the eighth overall pick in the 2006 WNBA Draft by the Washington Mystics.

In Meier's second season in 2006-07, the Hurricanes got off to a strong start, winning seven of their first eight games-including a 79-70 win over Indiana to claim the UM Thanksgiving Tournament title. On Dec. 1, Meier picked up her 100th career victory as the Hurricanes defeated Jackson State, 77-50. However, with only eight healthy players to call upon by the start of the ACC schedule, Miami faced challenge after challenge competing in a league that ranked among the top-three strongest women's basketball conferences nationally and produced two of the NCAA Tournament's four No. 1 seeds in 2006-07.

Renee Taylor emerged as the ACC's leading scorer--upholding Miami's streak of producing the league's leading scorer in all three years it had been a member. The All-ACC Second Team selection set school records in single-game scoring with 42 points at Houston and becoming the 19th Hurricane to score at least 1,000 points--and just the sixth to do so in her first two seasons. In addition, transfer Maurita Reid emerged as a defensive threat, tying the school record with 10 steals versus Wake Forest and finishing among the ACC's leaders and NCAA's top 10 in steals per game.

The 2007-08 season, Meier's third with the Hurricanes, saw Maurita Reid continue her rise among the ACC elite. The senior was nothing short of impressive shooting beyond the arc and picking opponent's pockets. She hit four or more 3-pointers on 10 different occasions and finished the season with 110 steals, good for second in the conference and fifth in the



With the No. 21-ranked incoming recruiting class, Meier and the Hurricanes saw significant improvement during the 2008-09 season. The freshman class was highlighted by McDonald's All-American Shenise Johnson - out of Henrietta, N.Y. - and Riquna Williams - from nearby Pahokee, Fla.

Johnson lived up to the hype, as she was the team leader on the season in points, rebounds, assists and steals. Under Meier's guidance, Johnson was named the ACC Rookie of the Week on three occasions and was named to the ACC All-Freshmen team as well as ACC Honorable Mention. The versatile guard/forward also led the U19 USA team to a gold medal finish in the 2009 World Championships in Bangkok, Thailand.

The 2009-10 season was one of the most successful in program history. Under Meier's vision, the Hurricanes advanced to the WNIT Championship game. Miami posted a 22-14 overall record - the first 20-win campaign since the 2002-03 season and just the eighth all-time in history.

In her sophomore season, Johnson was joined by a healthy Riquna Williams and the duo racked up accolades throughout the season. Johnson was named first team All-ACC, while Williams garnered second-team honors. The tandem led Miami to a 5-1 WNIT record - the deepest postseason run in team history - with both earning all-tournament honors along the way.

Following the 2009-10 campaign, then-Miami AD Kirby Hocutt announced that Meier signed a contract extension through 2015.

"We are excited about the tremendous progress our women's basketball team achieved this past season," said Hocutt. "Coach Meier continues to assemble a special group of talented young women at the University of Miami and we look forward to the future success of our program."

Miami's success proved to be immediate, as it earned a conference regular season title in 2010-11 and returned to the NCAA Tournament for the first time in seven seasons.

Johnson and Williams proved to be the All-America candidates that they were expect to come. In fact, Johnson was named to four different All-America squads, including the prestigious WBCA/ State Farm Coaches' All-America Team. She also earned AP, USBWA and Full Court Press honors and became the second player in program history to be named the conference player of the year

(Frances Savage - BIG EAST - 1992). Johnson also garnered All-ACC Defensive Team honors for the second straight season and was named to the ACC Tournament Team. Williams, along with Johnson, was named first team All-ACC and was the conference scoring champion, pouring in 21.7 points per game.

The duo combined for seven ACC Player of the Week accolades on the season as Williams took home the award on four occasions. No other team in the league was recognized more than twice for the weekly honor.

The season also saw the emergence of sophomore forward Morgan Stroman. The 6-foot-1, 2009 McDonald's All-American matched Johnson for the team lead with 11 double-doubles on the season, as she scored 13.6 points and grabbed 8.2 rebounds per game. For her efforts she was named third team All-ACC.

Miami's success continued into the 2011-12 season. The Canes finished second in the conference standings with a record of 14-2 and were 26-6 overall. UM also defeated the eventual conference tournament champion - Maryland - both times they played in the regular season.

Seniors Shenise Johnson and Riquna Williams continued to live up to the hype of being the nation's top backcourt duo as they were second and third in the league in scoring and each were again named first team All-ACC. The accolade was the third straight honor for Johnson and the second for Williams. Johnson was also named to the All-ACC Defensive Team for the third consecutive season. Johnson earned a place on five different All-America teams, including the WBCA squad for the second straight year. Williams earned AP All-America third team recognition in her final collegiate campaign as well.

Unfortunately, Morgan Stroman suffered a season-ending injury midway through the conference schedule, leaving a seemingly insurmountable void in the lineup. However, junior guard Stefanie Yderstrom stepped up to the occasion. The native of Sweden ended the season with more 3-pointers than any other player in the league as was rewarded with a Third Team All-ACC selection.

Miami once again advanced to the NCAA Tournament as a No. 3 seed. The Canes traveled to Spokane, Wash., and defeated the No. 14 seed, Idaho State in the first round, but fell to host Gonzaga in the second.

The Hurricanes went to a school record third straight NCAA Tournament in 2012-13, earning a No. 8 seed. Miami dropped its first round contest to ninth-seeded lowa, the host school, but picked up two top-10 wins during the season. Meier's Hurricanes defeated No. 6/7 Penn State and knocked off No. 5/4 Duke on senior day, marking the first win over a team in the top four of either poll in program history and the school's first win over the Blue Devils, who went 20-1 against ACC opponents that season, including winning the ACC Tournament. Stroman averaged 12.9 points and 8.8 rebounds, while Yderstrom posted 11.7 points per game, and both received First Team All-ACC honors.

After reaching the WNIT in 2014, Meier guided the Hurricanes back to the NCAA Tournament in 2015 and the 11th-seeded Hurricanes defeated No. 6 seed Washington in the first round, before dropping their second round matchup against third-seeded lowa, the host school. The victory over the Huskies made Meier the first coach in program history to win an NCAA Tournament game in three different years.

Earlier in the 2014-15 season, Meier also led the Hurricanes to the program's first win over a team in the top four of the AP Poll. They defeated No. 4/4 Notre Dame, 78-63, the Fighting Irish's only loss in their first two years in the ACC. Sophomore guard Adrienne Motley scored 32 points in the game and went on to be named First Team All-ACC by both the Blue Ribbon Panel and the ACC Coaches after averaging 16.9 points on 49.2 percent shooting. Meier also earned her 250th career win during the season.

In 2015-16, Meier led Miami to a 24-9 record to tie for the fifth most wins in a season in program history. The Hurricanes defeated No. 14/10 Florida State, 74-56, to reach the ACC Tournament semifinals for the second time. Miami received a No. 5 seed the NCAA Tournament and made its fifth appearance in the field in the past six years.

The 2015-16 campaign also saw the Hurricanes beat both Duke and North Carolina in the same year for the first time. The victory at North Carolina was good for the 200th of Meier's tenure at Miami. Adrienne Motley was also tabbed as a consensus First Team All-ACC honoree for the second straight year, in addition to garnering WBCA All-America Team Honorable Mention recognition.

#### **Establishing Her Legacy as a Player**

Meier's success as a coach is a direct reflection of her playing career as a standout at Duke University. A four-year letter winner for the Blue Devils under head coach Debbie Leonard from 1986-90, Meier's name is scattered throughout the Duke record books.

She currently ranks among the school's all-time career leaders in scoring average (16.2 points per game), steals (232), free throws made (447) and free throws attempted (624). She is also listed among Duke's leaders in career points (1,761), field goals made (653), field goals attempted (1,283), assists (409) and rebounding average (6.1 rebounds per game). Meier wasted no time making her mark at Duke, earning ACC Rookie of the Year and Basketball Yearbook Freshman All-America honors in 1986. Meier injured her knee in 1988

during her junior season and ultimately missed the entire 1988-89 campaign while recovering.

Meier returned to Duke for her senior season in 1990 without missing a beat, earning Kodak/WBCA District 2 All-America and All-ACC first team accolades while being named the Blue Devils' most valuable player.

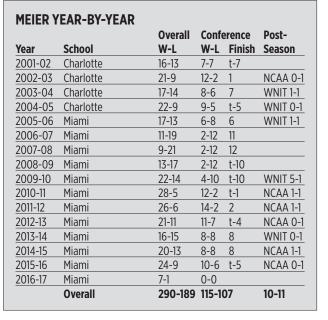
In 2002, Meier was honored by Duke for her efforts as a player when she was named to the inaugural induction class in the Blue Devils' Hall of Honor. That same year Meier was named to the Atlantic Coast Conference's 50th Anniversary Team. In 2006, she was once again honored by the conference when she was named one of 12 ACC Tournament Legends at the 2006 ACC Women's Basketball Tournament.

Meier's success on the court was only outdone by her accomplishments in the classroom. She was named to the Dean's List from 1986-88. In 1988 she also earned GTE Academic All-America Second Team honors.

After receiving a bachelor's degree in English literature with cum laude honors in 1989, Meier went on to earn a master's degree in teaching English from Duke in 1990.

Following her career at Duke, Meier moved overseas to play three seasons with BBC Mini-Flat Waregem in Belgium from 1990-93. There, she helped lead her team to three First Division regular season titles and one Belgian Cup Championship. While in Belgium, Meier also spent time teaching classes of conversational English while coaching teams of 15- to 17-year-olds.

A native of Wheaton, Ill., Meier graduated from Wheaton Central High School in 1985 and in October 2009 was inducted into her high school's athletic hall of fame.





# SHANEESE BAILEY

2016-17

Opposition 1 4 1

at Kentucky vs. Albany

Charlotte

at St. John's

exas Tech

at Ohio State

Old Dominion

Coppin State

ETSU/Maine Florida State

at Pittsburgh

at NC State

Notre Dame Virginia Tech

at Louisville

at Syracuse North Carolina

Boston College

at Wake Forest

at Florida State Virginia

at Virginia Tech Georgia Tech

Clemson

at Duke

Loyola Chicago at FIU

REDSHIRT JUNIOR | GUARD/FORWARD | 5-9

## Callahan, Fla. | Florida Atlantic | University Christian School

0

- One of four Floridians from the Orlando area and above to play for Katie Meier at Miami
- Had the highest single-game rebounding total at Florida Atlantic in of both her seasons there (15 as a freshman, 17 as a sophomore)
- Listed by Katie Meier as possibly the most athletic player she has ever coached
- Explosive, can make plays in the air and a versatile

As a Junior (2015-16): Transferred from Florida Atlantic University ... Sat out season due to NCAA transfer rules.

#### As a Sophomore at Florida Atlantic (2014-15): First Team All-C-USA ... C-USA Co-Player of the Week (12/1/14)

Played in 29 of 30 games with 28 starts and scored in double figures 25 times, including 16 games in a row .. Posted 15-plus points on 16 occasions and had a stretch of three straight games with 27-plus points ... Led the team in points per game (16.2), steals (34), field goal percentage (51.3), field goals made (175), free throws made (107) and free throws attempted (138) ... Ranked second on Florida Atlantic in rebounds per game (5.3), 3-point field goal percentage (min. 1 3PA per game, 35.3) and free throw percentage (77.5), as well as third in offensive rebounds

(42) ... Finished fifth in Conference USA in field goal percentage, seventh in scoring and

seventh in free throw percentage, one of just two players in the top seven of all three categories ... Set a career high with 37 minutes played in the season opener at UCF (11/14) and scored 10 points ... Tallied 16 points and seven rebounds in a victory at Bethune-Cookman (11/16) ... Posted a double-double with 26 points on 11-of-21 shooting and a career-high 17 rebounds, the most by an Owl all season, against NJIT (11/28), while setting a career high with three assists ... Scored 21 points and tied her career high with three assists in a win over Northeastern (11/29) ... Logged 17 points on 7-of-11 shooting in only 15 minutes in a victory over Webber International (12/6) ... Netted 16 points on 7-of-9 shooting against Long Beach State (12/19) and set a career high with five steals ... Recorded a double-double against New Mexico State (12/20) with 12 points and 12 rebounds ... Poured in a career-high 29 points on a career-best 12 made field goals (12-of-18) in a victory at FIU (1/4) ... Matched her career highs in minutes (37) and points (29) on 11-of-21 shooting in a win against UAB (1/8) and also had 11 rebounds for a double-double ... Tallied 27 points and seven rebounds against Middle Tennessee State (1/10) ... Logged 14 points and nine rebounds at Western Kentucky (1/15) ... Scored 16 points and shot 10-of-13 at the free throw line at Marshall (1/17) ... Had 25 points on 11-of-16 shooting to go along with four steals in only 18 minutes in a win over FIU (1/24) ... Netted 15 points on 7-of-11 shooting and had seven rebounds in just 18 minutes against Old Dominion (1/31) ... Recorded 24 points on 9-of-17 shooting against Louisiana Tech (2/12) ... Posted 17 points and shot 7-of-10 at the free throw line at North Texas (2/19) ... Tallied 19 points, seven rebounds and a career-high-tying three assists against Western Kentucky (2/26), while shooting 7-of-9 at the free throw line ... Had 19 points and seven rebounds in 34 minutes in a victory over Marshall (2/28)

#### As a Freshman at Florida Atlantic (2013-14): C-USA Freshman of the Week (3/3/14)

... Scored 19 points in the C-USA Tournament opener against Louisiana Tech (3/11)

Played in all 30 games with five starts and scored double digits seven times, including in three of the final five games of the season ... Finished second on the team in field goal percentage (48.6), third in offensive rebounds (50), fourth in rebounds per game (3.6), fourth in free throws attempted (64) and fifth in free throws made (41) ... Made her college debut at Akron (11/8), scoring two points in five minutes ... Poured in 15 points on 6-of-9 shooting in just 15 minutes in a win over Florida Memorial (11/16), also recording her first career blocked shot ... Logged nine points, nine rebounds and a season-high four steals in a double overtime victory against UCF (12/13) ... Scored eight points in her first career start, a win over Bethune-Cookman (1/2) ... Started and posted 11 points in a win against Rice (1/11) ... Tallied 11 points in only 13 minutes in a victory over North Texas (1/25) ... Recorded her first career double-double with 14 points on 7-of-13 shooting and 10 rebounds at FIU (2/1) ... Scored a season-high 18 points on 6-of-9 shooting in just 20 minutes against Southern Miss (2/22), while also tying her season high with four steals and making the first 3-pointer of her career ... Played a season-high 24 minutes and logged a double-double with 13 points and a season-best 15 rebounds, the highest total by an Owl all season, in a win at Marshall (2/26), while also shooting 7-of-10 at the free throw line, both season highs .. Netted 11 points and pulled down seven rebounds in the first round of the C-USA Tournament against Marshall (3/11).

2014-15 (at Florida Atlantic) 2013-14 (at Florida Atlantic) at Ohio State Florida Memorial Cleveland State at Western Illinois at Cleveland State Georgia Southern Western Illinois NJIT Northeastern Rhode Island Webber International at Colorado State at Long Beach State vs. New Mexico State vs. Abilene Christian at Texas Tech vs. Jacksonville UNC-Wilmington at UNC-Wilmington Bethune-Cookman at FIU Middle Tennessee at East Carolina at Western Kentucky at Marshall FIU at Old Dominion Charlotte 10 at Louisiana Tech Old Dominion North Texas at UTEP at UTSA at FIU UAB Louisiana Tech at Tulsa Southern Miss at North Texas at Rice at Charlotte Western Kentucky Southern Miss at Middle Tennessee UTEP

vs. Marshall

**Bailey Season / Career Highs** 

(Career includes two years at Florida Atlantic)

Season: 9, vs. Grambling State, 11/25/16 Career: 29, vs. UAB, 1/8/15

ACC: Rebounds

Season: 4, vs. Texas Tech, 11/27/16

Career: 17, vs. NJIT, 11/28/14 ACC:

Assists

Season: 2, vs. Charlotte, 11/16/16 Career: 3\*, vs. Western Kentucky, 2/26/15

ACC:

Season: 2\*, vs. Grambling State, 11/25/16 Career: 5, at Long Beach State, 12/19/14

**Blocked Shots** Season: 1, at St. John's, 11/20/16 Career: 1\*, at St. John's, 11/20/16

ACC: N/A
Field Goals Made

Season: 4. vs. Grambling State, 11/25/16 Career: 12, at FIU, 1/4/15

N/A

Field Goal Attempts Season: 5, vs. Grambling State, 11/25/16 Career: 21\*, vs. UAB, 1/8/15

N/A ACC:

Free Throws Made Season: 3, vs. Albany, 11/13/16

Career: 10, at Marshall, 1/17/15 N/A ACC:

Free Throw Attempts

Season: 4, vs. Albany, 11/13/16 Career: 13, at Marshall, 1/17/15

N/A 3-Point Field Goals Made

Season: N/A

Career: 2, vs. UAB, 1/8/15 ACC: N/A
3-Point Field Goal Attempts

Season: 1\*, vs. Old Dominion, 12/4/16

Career: 4, vs. UAB, 1/8/15 N/A

Minutes

Season: 14, vs. Grambling State, 11/25/16

Career: 37\*, vs. UAB, 1/8/15 ACC: N/A

\*Recorded more than once with most recent listed

High School: Graduated from University Christian School ... Ranked among the top 250 prospects in her class by Collegiate Girls Basketball Report ... Listed as a three-star recruit by espnW HoopGurlz ... Scored over 1,000 points in her career ... Selected to the FABC/Source Hoops 3A All-State Team as a senior ... Named to the Florida Times-Union All-First Coast First Team as a senior, the second team as a junior and the third team as a sophomore and freshman ... Helped team to a 44-8 record over her final two seasons and won the district title both years ... Attended West Nassau High School as a freshman and led the 3A state classification in scoring ... Lettered in track and field all four years of high school and finished fourth in the 2A state high jump finals as a sophomore ... Earned a letter in volleyball as a freshman ... Member of the National Honor Society.

vs. Louisiana Tech

Personal: Full name is Shaneese Renae Bailey ... First name is pronounced Shuh-NEESE ... Born Sept. 15, 1994 ... Parents are Ken and Alma Bailey ... Mother is a physical education teacher ... Has an older sister, Shayla, and an older brother, Shannon ... Cousin of former NFL players Champ Bailey, a 12-time Pro Bowl selection, and Boss Bailey ... Majoring in communication studies ... Favorite athlete is Kobe Bryant because he will do whatever it takes to win ... Best sports memory is signing with Miami ... Chose Miami because of its atmosphere of both family and competition on the court and in the classroom ... Committed to Miami over Auburn, St. John's, USF and Temple.

CARE	ER ST	ATIS	STICS		Tota	ı		3-Pc	oint		Free	Throw	S		Rebo	ounds								Scor	ing
Year	GP	GS	Min	Avg	FG	FGA	Pct	FG	FGA	Pct	FT	FTA	Pct	Off	Def	Tot	Avg	PF	FO	Ast	TO	Blk	Stl	Pts	Avg
2013-14	* 30	5	421	14.0	70	144	.486	1	12	.083	41	64	.640	50	59	109	3.6	72	2	15	27	2	37	182	6.1
2014-15	* 29	28	730	25.2	175	341	.513	12	34	.353	107	138	.775	42	112	154	5.3	80	2	29	59	1	34	469	16.2
2015-16	DN	P																							
2016-17	8	0	84	10.5	9	19	.474	0	4	.000	8	11	.727	4	14	18	2.3	14	0	2	13	1	4	26	3.3
TOTAL	67	33	1235	18.4	254	504	.504	13	50	.260	156	213	.732	96	185	281	4.2	166	4	46	99	4	75	677	10.1
* - at Flo	orida A	\tlant	ic Univ	ersity																					



# Laura Cornelius

## SOPHOMORE | GUARD | 5-8

## Groningen, Netherlands | Caland Lyceum

- Missed in Miami's game at St. John's due her to participation in the 2017 FIBA EuroBasket Qualifiers with the Dutch National Team and then did not play in the next game versus Grambling State as a coach's decision

 Upon returning the court after not playing in back-to-back games. scored a career-high 22 points versus Texas Tech, shooting 6-of-10 from 3-point range to mark the 17th occurrence of a Hurricane making at least six threes in an outing

- Shot 6-of-6 from 3-point range in her first-career ACC game (vs. NC State, 12/30/15), making her the first Hurricane to connect on six long range shots in a game without a miss and the eighth with at least six threes in a game

- Verbally committed to Gonzaga as a class of 2014 prospect, but reopened her recruitment after a right knee injury

- True court leader who excels in the pick and roll game and possesses both elite court vision and basketball IQ

#### As a Sophomore (2016-17): Miami Thanksgiving Tournament All-Tournament Team

As a Freshman (2015-16): Played in all 33 games, logging double-digit points in six of them ... Led the team in 3-point percentage (42.3) and

finished third in 3-pointers made (47) ... Also tied for third on the team in assists (2.5) and ranked fifth in minutes (22.4) ... Posted the third-best 3-point percentage in a single season in program history ... Tied the school record with four 3-pointers made in an NCAA Tournament game ... Became the first Hurricane to make six 3-pointers in a game without a miss and was the eighth

(16th occurrence) with at least a half-dozen 3-pointers in a contest ... Finished third in the ACC in 3-point percentage and also ranked third in conference-only games with a 43.6 percent clip ... Ranked fourth among ACC freshmen in assists ... One of two ACC players to make six 3-pointers in game without a miss and the only one to do so in an ACC contest ... Made her Hurricane debut against Wright State (11/13), finishing with six points and four assists in 24 minutes ... Scored eight points and dished out a game-high five assists at Old Dominion (11/17) ... Logged her first double-digit scoring game with 10 points against Milwaukee (11/27), shooting 4-of-4 from the floor and 2-of-2 at the stripe ... Tallied a co-game-high five assists to go along with two assists, her first-career multi-steal game, versus UMass Lowell (12/6) ... Scored 12 points in win over Indiana (12/20) ... In the first ACC game of her career, shot 6-of-6 from 3-point range and 2-of-2 at the line to tally a season-high 20 points in the victory against NC State (12/30) ... Posted five assists and a season-high three steals versus Pittsburgh (1/7) ... Poured in 17 points and shot 5-of-8 from 3-point range at Clemson (1/10) ... Filled the stat sheet in Miami's win at North Carolina (1/17), tallying 13 points, a team-best eight rebounds and a season- and game-high seven assists in a season-high 34 minutes ... Registered co-game-high five assists versus No. 10/10 Louisville (2/25) ... Scored 18 points on 7-of-11 shooting from the floor, including 4-of-6 from beyond the arc, in the NCAA Tournament against South Dakota State (3/19).

High School/Prior to Miami: Graduated from Caland Lyceum ... Played for CTO Amsterdam in Women's First Division in the Netherlands ... Averaged 15.8 points, 6.1 rebounds, 3.3 assists and 2.7 steals per game in 2013-14 ... Listed by ProspectsNation.com as a five-star prospect and the third-best international prospect in her class, including the top point guard ... Named to the Women's First Division All-Star Team in 2014 and helped her team reach the playoff semifinals .. Set the CTO Amsterdam career records for points, assists and steals, as well as ranked third in rebounds ... Named the Rookie of the Year in the Dutch Eredivisie in 2012-13 after posting 12.0 points, 4.3 rebounds, 4.0 assists and 1.6 steals

per game ... Helped her team advance to the playoff semifinals that season ... Recorded 6.7 points, 3.3 rebounds, 2.8 assists and 1.0 steal per game in 2011-12 ... In July 2015, led the FIBA U19 World Championship in assists (6.7) and ranked fifth in average efficiency rating (18.1) ... Part of the first Dutch team regardless of age or gender to win a top-flight medal at a European Championship, earning bronze at the FIBA U20 European Championship in July 2015 ... Ranked eighth in the tournament in 3-point percentage (42.9) and ninth in assists (2.9) ... Averaged 11.4 points per game at the FIBA U19 World Championship in July 2013 ... Selected to the All-Star Five at the FIBA U18 European Championship Division A in July 2013 after finishing first in free throw percentage (85.2), seventh in 3-point percentage (40.0), eighth in field goal percentage (42.7) and ninth in assists (3.0) ... Also played in four other FIBA competitions from 2010-15, for a total of eight.

Personal: Full name is Laura Cornelius ... Born Feb. 8, 1996 ... Parents are Ernst-Jan Cornelius and Marie-Louise Cornelius-DeJonge ... Father is an agriculture official and mother works at a law firm ... Has a younger brother, Stefan ... Intends to major in public health ... Favorite athletes are Stephen Curry because of his shooting ability and great skills, and LeBron James because of his strong mentality and athleticism ... Best sports memory is winning the bronze medal at the 2015 U20 FIBA European Championship Division A ... Chose Miami because of its basketball program and high-level academics ... Committed to Miami over Duke, Gonzaga, Iowa State and Kansas State.

CAREE	R ST	ATIS	STICS		Tota	al		3-P	oint		Free	: Throw	S		Rebo	ounds								Scoi	ring
Year													Pct												
2015-16	33	0	738	22.4	66	167	.395	47	111	.423	8	10	.800	14	53	67	2.0	55	1	84	56	1	23	187	5.7
2016-17	6	3	150	25.0	20	38	.526	13	24	.542	6	8	.750	4	15	19	3.2	11	0	16	13	0	10	59	9.8
TOTAL	39	3	888	22.8	86	205	.420	60	135	.444	14	18	.778	18	68	86	2.2	66	1	100	69	1	33	246	6.3

2016-17				2015-16			
Opposition	Ρ	R	A	Opposition	Ρ	R	Α
at Kentucky	5	5	7	Wright State	6	4	4
vs. Albany	12	4	2	Bethune-Cookman	6	1	2
Charlotte	6	4	4	at Old Dominion	8	4	5
at St. John's	-	-	-	at Loyola Chicago	5	0	4
Grambling State	-	-	-	at Charlotte	2	1	2
Texas Tech	22	1	0	Milwaukee	10	3	2
at Ohio State	11	5	3	La Salle	2	1	3
Old Dominion	3	0	0	Illinois	0	2	2
Loyola Chicago	-	-	-	Coppin State	3	2	3
at FIU	-	-	-	UMass Lowell	3	4	5
Coppin State	-	-	-	vs. Baylor	7	1	2
ETSU/Maine	-	-	-	vs. Indiana	12	1	3
Florida State	-	-	-	FIU	6	1	-1
at Pittsburgh	-	-	-	NC State	20	1	0
at NC State	-	-	-	at Virginia	7	4	2
Notre Dame	-	-	-	Pittsburgh	4	2	5
Virginia Tech	-	-	-	at Clemson	17	1	2
at Louisville	-	-	-	Wake Forest	0	3	5
at Syracuse	-	-	-	at North Carolina	13	8	7
North Carolina	-	-	-	Florida State	0	2	1
Boston College	-	-	-	at Virginia Tech	3	2	2
at Wake Forest	-	-	-	Syracuse	8	2	2
at Florida State	-	-	-	at Boston College	6	0	1
Virginia	-	-	-	Duke	3	5	3
Clemson	-	-	-	at Georgia Tech	3	1	2
at Duke	-	-	-	at Notre Dame	0	2	0
at Virginia Tech	-	-	-	Virginia Tech	3	2	1
Georgia Tech	-	-	-	Louisville	3	1	5
				at Florida State	3	1	2
				vs. Pittsburgh	4	2	3
ists (2.5) and	l ra	nk	hα	vs. Florida State	0	2	1
				Makes Dance			

vs. Notre Dame 2 1 vs. South Dakota State 18 0

Cornelius Season / Career Highs

Points Season: 22, vs. Texas Tech, 11/27/16 Career: 22, vs. Texas Tech, 11/27/16

20, vs. NC State, 12/30/15 Rebounds

Season: 5\*, at Ohio State, 12/1/16 Career: 8, at North Carolina, 1/17/16 8, at North Carolina, 1/17/16

Assists

Season: 7, at Kentucky, 11/11/16 Career: 7\*, at Kentucky, 11/11/16 7, at North Carolina, 1/17/16

Steals

Season: 3, vs. Albany, 11/13/16 Career: 3\*, vs. Albany, 11/13/16 ACC: 3, vs. Pittsburgh, 1/7/16

**Blocked Shots** Season: N/A

Career: 1, at Georgia Tech, 2/11/16 ACC: 1, at Georgia Tech, 2/11/16

Field Goals Made

Season: 8, vs. Texas Tech, 11/27/16 Career: 8, vs. Texas Tech, 11/27/16 6, vs. NC State, 12/30/15

Field Goal Attempts

Season: 13, vs. Texas Tech, 11/27/16 Career: 13, vs. Texas Tech, 11/27/16 10, at North Carolina, 1/17/16

Free Throws Made

Season: 4, at Ohio State, 12/1/16 Career: 4, at Ohio State, 12/1/16 2\*, vs. Syracuse, 2/1/16

Free Throw Attempts

Season: 6, at Ohio State, 12/1/16 Career: 6, at Ohio State, 12/1/16 ACC: 2\*, at Florida State, 2/28/16
3-Point Field Goals Made

Season: 6, vs. Texas Tech, 11/27/16 Career: 6\*, vs. Texas Tech, 11/27/16 6. vs. NC State. 12/30/15

3-Point Field Goal Attempts

Season: 10, vs. Texas Tech, 11/27/16 Career: 10, vs. Texas Tech, 11/27/16 8\*, at North Carolina, 1/17/16

Minutes

Season: 31, at Ohio State, 12/1/16 Career: 34, at North Carolina, 1/17/16 34, at North Carolina, 1/17/16

\* Recorded more than once with most recent listed



## **ERYKAH DAVENPORT**

JUNIOR | FORWARD/CENTER | 6-2

Opposition

at Kentucky

vs. Albany Charlotte

at St. John's

ETSU/Maine

at NC State

at Louisville

at Syracuse

at Duke

## Decatur, Ga. | Tucker

- First Hurricane freshman in the Meier era to record 13 rebounds in a game away from home, with Shenise Johnson (12 at FIU, 11/25/08) the only prior one with
- One of three Hurricanes from the Atlanta area, along with Nigia Greene (Atlanta) and Keyona Hayes (Marietta)
- Possesses tremendous athleticism, as well as quality composure and leadership
- Runs the floor well and has great speed

As a Sophomore (2015-16): Played in all 33 games, starting the first 11 contests and the final 10 for a total of 21 ... Scored in double figures seven times ... Lone Hurricane to tally five blocked shots in a game and tied for the most rebounds (15) and steals (five) on the team in a game all season ... Led Miami in defensive rebounds (3.6) and finished second in blocked shots (25) ... Ranked third on the team in field goal percentage (51.2) and rebounding (5.2) ... Fourth among Hurricanes in offensive rebounding (1.6) and free throws attempted (72), as well as fifth in steals (31) .. Averaged 6.2 points, scoring a total of 203 points on

the season ... Made her first-career start in the season opener against Wright State (11/13) ... Nearly recorded a double-double with 10 points on 5-of-6 shooting and a co-game-high nine rebounds at Old Dominion

(11/17) ... Led the Hurricanes in rebounding for the second game in a row with nine

at Loyola Chicago (11/21) ... Scored 12 points, recorded four steals and blocked two shots versus La Salle (11/29) ... Recorded double-digit points in back-to-back games for the first time in her career with 10 against both Coppin State (12/4) and UMass Lowell (12/6) ... Posted 11 points in Miami's victory over FIU (12/22) ... Tallied 12 points at Clemson (1/10) ... Finished with nine points and a co-team-high seven boards at Virginia Tech (1/28) ... Led all players with eight rebounds against eventual NCAA runner-up Syracuse (2/1) ... Scored eight points and grabbed a game-high nine rebounds versus Boston College (2/4) ... Set a career best with a game-high 15 rebounds in the Hurricanes' victory over Duke (2/7), marking her fourth straight game with at least seven boards ... Logged 12 points on 5-of-7 shooting blocked a pair of shots in her first-career game in her home state when Miami won at Georgia Tech (2/11) ... Tied for the team lead with seven rebounds against Virginia Tech (2/21) ... Registered nine points, seven rebounds, a game- and career-high five steals and two blocks at No. 12/12 Florida State (2/28).

As a Freshman (2014-15): Played in all 33 games, twice scored double figures and finished second on Miami with 18 blocks ... Ranked fifth on the team with 121 rebounds on the season and had the most boards of any Hurricane in a single game with 13 in the first round of the NCAA Tournament ... Had six points, two rebounds and one block in her Hurricane debut against Oakland (11/14) ... Recorded a block in each of the first five games of her career ... Set then-career bests in points (nine), rebounds (five), field goals (four) and field goal attempts (six) in the win over Jacksonville (12/6), with her five boards tying for the team lead ... Recorded multiple blocks for the first time in her career in Miami's win over Boston College (1/4) ... Set a season high with three steals at Virginia Tech (1/11) and also had five rebounds ... Set a then-career best with a team-high seven rebounds and also played a season-high 24 minutes at No. 16/14 Duke (1/18) ... Set a new career high in rebounds for the second consecutive game, this time grabbing nine to tie for the game's top mark in the win over Virginia (1/21) ... Recorded a season-high 13 points and pulled down eight rebounds, including a career-high six on the offensive end, at Pittsburgh (2/1), while also equaling her career best with two blocks ... Had seven rebounds in the win over Virginia Tech (2/5), the fourth time in a five-game stretch she had seven-plus boards ... Posted eight points and a season-high-tying three steals in the victory at No. 23/22 Syracuse (2/12) ... Scored in double figures for the second time in her career with 10 points against No. 17/14 North Carolina (2/22), giving her 100 points as a Hurricane ... Led all players with a season-high 13 rebounds in the win over No. 6 seed Washington (3/20) in the first round of the NCAA Tournament, with the 13 boards placing her tied for seventh in program history in

NCAA Tournament action, her five offensive rebounds tied for eighth and eight defensive boards tied for sixth ... Became the eighth player in program history with a block in multiple NCAA Tournament games when she recorded one in the second round against third-seeded lowa (3/22).

**High School:** Graduated from Tucker High School ... Averaged 15.0 points, 10.0 rebounds, 6.0 assists and 4.0 steals per game as a senior, leading her team in scoring, rebounding and steals ... Ranked as a three-star prospect and top-25 forward recruit by ESPN HoopGurlz ... Selected as the 5A Georgia Player of the Year as a senior ... Team captain and team MVP as both a junior and senior ... Won the first state title in school history as a senior, finishing the season with a 27-4 record ... Averaged 16 points and nine rebounds as a junior ... Named all-state as a sophomore and junior ... Received a varsity letter in basketball all four years of high school ... Played on the volleyball team as a junior and senior ... Junior class president . Graduated with honors distinction ... Member of the Beta Club ... Part of the Cupcake Kids, a volunteer organization ... High school prom queen ... Notable Tucker alumni in athletics include Dwayne Harris of the New York Giants and former NBA player MarShon Brooks, who now plays in China.

Personal: Full name is Erykah Joyn'e Davenport ... First name is pronounced like Erica ... Nickname is "E" ... Born July 24, 1996 ... Mother is Quovadis Davenport ... Has an older brother,

Erus Majo	oring i	ח מונ	ducdst	Journal	15111	Enjoys	singing a	inu lar	ang pict	ures F	dvorite	e atmete	is Elika	ue sou	Zd OI LI	ne Aua	illa Die	dIII.							
CAREE	R ST	ATIS	STICS		Tota	ı		3-P	oint		Free	: Throw	S		Rebo	ounds								Scoring	
Year	GP	GS	Min	Avg	FG	FGA	Pct	FG	FGA	Pct	FT	FTA	Pct	Off	Def	Tot	Avg	PF	FO	Ast	TO	Blk	Stl	Pts Avg	
2014-15	33	0	409	12.4	50	114	.439	0	0	.000	16	37	.432	47	74	121	3.7	76	2	4	48	18	21	116 3.5	
2015-16	33	21	591	17.9	83	162	.512	0	1	.000	37	72	.514	53	119	172	5.2	80	3	14	53	25	31	203 6.2	
2016-17	8	8	177	22.1	34	50	.680	0	0	.000	14	24	.583	16	31	47	5.9	27	1	5	10	7	15	82 10.3	
TOTAL	74	29	1177	15.9	167	326	.512	0	1	.000	67	133	.504	116	224	340	4.6	183	6	23	111	50	67	401 5.4	

Opposition Wright State Bethune-Cookman at Old Dominion at Middle Tenne 0 2 0 0 1 0 0 0 North Florida at Lovola Chicago Arizona State Grambling State Texas Tech at Ohio State at Charlotte Milwaukee La Salle 0 Illinois State Tulsa Wisconsin Old Dominion Illinois Jacksonville Loyola Chicago at FIU Coppin State UMass Lowell Coppin State vs. UCLA Coppin State vs. Baylor at Tulane vs. Indiana 0 Florida A&M Florida State 1511 NC State at Virginia Boston College Notre Dame Pittsburgh at Clemson Wake Forest at Virginia Tech Virginia Tech Clemson at Duke at North Carolina 5 7 8 9 15 4 2 7 2 7 Virginia at Louisville at Pittsburgh Virginia Tech North Carolina Boston College Florida State at Virginia Tech at Wake Forest at Boston College at Florida State at Florida State at Syracuse Georgia Tech at NC State at Georgia Tech at Notre Dame Virginia Tech Louisville at Florida State at Virginia Tech Georgia Tech North Carolina at Wake Forest Florida State vs. Pittsburgh vs. Virginia vs. Florida State vs. Notre Dame vs. Notre Dame 8 vs. South Dakota State 0

at Iowa

Davenport Season / Career Highs

Season: 16, at St. John's, 11/20/16 Career: 16, at St. John's, 11/20/16 13, at Pittsburgh, 2/1/15

Rebounds

Season: 10. at Ohio State. 12/1/16 Career: 15, vs. Duke, 2/7/16 15, vs. Duke, 2/7/16

Assists

Season: 2, vs. Charlotte, 11/16/16 Career: 2\*, vs. Charlotte, 11/16/16 2\*, vs. Virginia Tech, 2/21/16

Steals

Season: 5, vs. Old Dominion, 12/4/16 Career: 5\*, vs. Old Dominion, 12/4/16 ACC: 5, at Florida State, 2/28/16

Blocked Shots

Season: 2\*, vs. Old Dominion, 12/4/16 Career: 5, at Loyola Chicago, 11/21/15 ACC: 2\*, at Florida State, 2/28/16

Field Goals Made

Season: 6, at St. John's, 11/20/16 Career: 6\*, at St. John's, 11/20/16 6, at Pittsburgh, 2/1/15

Field Goal Attempts

Season: 10, at St. John's, 11/20/16 Career: 10\*, at St. John's, 11/20/16 10, at Pittsburgh, 2/1/15

Free Throws Made

Season: 4\*, at St. John's, 11/20/16 Career: 6, vs. Pittsburgh, 1/7/16 6, vs. Pittsburgh, 1/7/16

Free Throw Attempts

Season: 8, at St. John's, 11/20/16 Career: 8\*, at St. John's, 11/20/16 8, vs. Pittsburgh, 1/7/16

3-Point Field Goals Made

Season: N/A Career: N/A

3-Point Field Goal Attempts

Season: N/A

Career: 1, vs. Virginia Tech, 2/21/16 1, vs. Virginia Tech, 2/21/16

Minutes

Season: 34, at St. John's, 11/20/16 Career: 34, at St. John's, 11/20/16 30. at Florida State. 2/28/16

\* Recorded more than once with most recent listed





## SERENA-LYNN GELDOF

Freshman | Center | 6-6

## Ostend, Belgium | KA Redingenhof Leuven

- Tallest player Miami has signed out of high school under Katie Meier
- Joins fellow 6-foot-6 center Shawnice "Pepper" Wilson as the two tallest Hurricanes to play for Meier
- Highly-skilled post player with great fluidity and dexterity for her size, allowing her to play in Miami's system
- A player whose potential and development the staff is excited about

**High School/Prior to Miami:** Graduated from KA Redingenhof Leuven ... Ranked by ProspectsNation.com as a four-star recruit and the No. 18 international player in her class, including fifth among post players ... Averaged 8.1 points and 8.3 rebounds per game at the U20 FIBA European Championship Division A in July 2016 ... Tallied 10.2 points, 8.1 rebounds and 2.1 blocks per contest at the FIBA U18 European Championship Division A in August 2015 ... Led all players in the event in blocks per game and singlegame blocks (five), plus ranked ninth in defensive rebounds per contest (5.9) ... Notched 8.7 points and 6.1 rebounds a game at the FIBA U19 World Championship in July 2015 ... Averaged 10.8 points, 6.8 rebounds and 3.8

blocks an outing at the FIBA U16 European Championship Division A in July 2013 ... Logged two double-doubles in the tournament, led all players in blocks per game and single-game blocks (10), as well as finished fourth in field goal percentage (45.7) ... Also played in three other FIBA tournaments with Belgium from 2012-16 for a total of seven ... Participated in the EuroCup with the Lotto Young Cats in both 2014 and 2015 ... Soccer player Dries Mertens of the Belgian Men's National Team and former Alabama men's basketball player Retin Obasohan also attended KA Redingenhof Leuven.

Personal: Full name is Serena-Lynn Petra G Geldof ... The "G" in her middle name is for her godfather, whose name is Guy ... Goes by Serena ... Born March 2, 1997 ... Parents are Paul Covernaecker and Sandra Geldof ... Father is a mechanist and mother is a physiotherapist ... Has an older stepbrother. Vic ... Intends to major in forensic science ... Career goal is to be a forensic scientist for the police ... Enjoys swimming, lifequarding and reading ... Favorite athletes are Ann Wauters and Emma Meesseman because they are Belgian centers who played in the WNBA ... Best sports memory is winning a tournament in Vienna ... Chose Miami because of the coaching staff, the vibe of the team and Katie Meier's familiarity with playing overseas ... Committed to Miami over Illinois.

2016-17			
Opposition	Р	R	Α
at Kentucky	-	-	-
vs. Albany	0	3	0
Charlotte	0	1	0
at St. John's	3	2	0
Grambling State	-	-	-
Texas Tech	-	-	-
at Ohio State	-	-	-
Old Dominion	-	-	-
Loyola Chicago	-	-	-
at FIU	-	-	-
Coppin State	-	-	-
ETSU/Maine	-	-	-
Florida State	-	-	-
at Pittsburgh	-	-	-
at NC State	-	-	-
Notre Dame	-	-	-
Virginia Tech	-	-	-
at Louisville	-	-	-
at Syracuse	-	-	-
North Carolina	-	-	-
Boston College	-	-	-
at Wake Forest	-	-	-
at Florida State	-	-	-
Virginia	-	-	-
Clemson	-	-	-
at Duke	-	-	-
at Virginia Tech	-	-	-
Georgia Tech	-	-	-

#### Geldof Season / Career Highs

Season: 3, vs. Grambling State, 11/25/16 Career: 3, vs. Grambling State, 11/25/16

#### Rebounds

Season: 3, vs. Albany, 11/13/16 Career: 3, vs. Albany, 11/13/16 N/A

## Assists

Season: N/A Career: N/A N/A ACC:

#### Steals

Season: 1. vs. Charlotte. 11/16/16 Career: 1, vs. Charlotte, 11/16/16 N/A

#### **Blocked Shots**

Season: 1\*, vs. Grambling State, 11/25/16 Career: 1\*, vs. Grambling State, 11/25/16

## Field Goals Made

Season: 1, vs. Grambling State, 11/25/16 Career: 1, vs. Grambling State, 11/25/16 N/A

#### Field Goal Attempts

Season: 2\*, vs. Grambling State, 11/25/16 Career: 2\*, vs. Grambling State, 11/25/16

#### N/A Free Throws Made

Season: 1, vs. Grambling State, 11/25/16 Career: 1, vs. Grambling State, 11/25/16

#### Free Throw Attempts

Season: 1, vs. Grambling State, 11/25/16 Career: 1, vs. Grambling State, 11/25/16

## 3-Point Field Goals Made

Season: N/A Career: N/A

## 3-Point Field Goal Attempts

#### Season: N/A Career: N/A

<u>N</u>/A

#### Minutes

Season: 7\*, vs. Grambling State, 11/25/16 Career: 7\*, vs. Grambling State, 11/25/16 ACC: N/A

CAF	REEF	R ST	ATIS	STICS		Tota	ıl		3-P	oint		Free	Throw	S		Rebo	ounds								Sco	ring
Year		GP	GS	Min	Avg	FG	FGA	Pct	FG	FGA	Pct	FT	FTA	Pct	Off	Def	Tot	Avg	PF	FO	Ast	TO	Blk	Stl	Pts	Avg
2016	5-17	3	0	17	5.7	1	4	.250	0	0	.000	1	1	1.000	3	3	6	2.0	4	0	0	0	3	1	3	1.0
TOTA	٩L	3	0	17	5.7	1	4	.250	0	0	.000	1	1	1.000	3	3	6	2.0	4	0	0	0	3	1	3	1.0



## NIGIA GREENE

SENIOR | GUARD | 5-10

Opposition

at Kentucky

vs. Albany Charlotte at St. John's

Grambling State Texas Tech at Ohio State Old Dominion

Loyola Chicago at FIU

Coppin State

ETSU/Maine

Florida State at Pittsburgh

at NC State Notre Dame

Virginia Tech at Louisville

at Syracuse

North Carolina Boston College

at Wake Forest at Florida State

at Virginia Tech Georgia Tech

Virginia Clemson at Duke



## Atlanta, Ga. | St. Francis

- Spent one year, 2011-12, as a high school teammate of fellow Hurricane Keyona Haves
- As a freshman, one of her two ACC contests with double-digit points and three of her season highs came in her first-career game against her hometown school, Georgia Tech
- Taken on the role as a tough on-ball defender
- Combo guard with a good 3-point shot

**As a Junior (2015-16):** Played in 16 games, missing 14 contests due to a right knee injury ... Averaged 10.3 minutes and 2.9 points per game ... Turned the ball over only seven times ... Made both of her free throw attempts in the B1G/ACC Challenge

win over Illinois (12/2) ... Scored a season-

high 10 points in a co-season-high 17 minutes against UMass Lowell (12/6), connecting on two 3-pointers and tallying two

steals in the victory ... Tallied eight points, including connecting on a pair of 3-pointers, and two steals in her return from injury at third-ranked Notre Dame (2/14) ... Made two 3-pointers versus Virginia Tech (2/21) ... Tied her season best with 17 minutes of court time against No. 10/10 Louisville (2/25) ... Dished out a career-high-tying two assists in Miami's ACC Tournament win over Pittsburgh (3/3).

As a Sophomore (2014-15): Played in all 33 games with four starts and scored in double digits seven times ... Shot 81.8 percent (18-of-22) from the free throw line, the best mark of any Hurricane, and also finished third on the team in total steals (35) ... Scored eight points and shot 2-of-3 from 3-point range in her Miami debut against Oakland (11/14) ... Scored 10 points in her first-career road game at Middle Tennessee (11/17) ... Posted seven points in the first start of her career in Miami's win over North Florida (11/21) ... Tied for the team lead with a career-high 16 points against Illinois State (11/28) and also posted multiple steals for third straight game, leading or sharing the team lead each time ... Had 12 points in the Hurricanes' win over Jacksonville (12/6) ... Scored a game-high 11 points against Coppin State (12/13), giving her double digits for the fourth time in her first nine career games ... Had eight points and hit two 3-pointers in Miami's win over UCLA (12/18) ... Posted 14 points and set career highs in made 3-pointers (three) and minutes played (27) against Florida A&M (12/28) ... Recorded 12 points, the second-most on the team, in a victory at Virginia Tech (1/11) ... Scored 11 points, tied a career best with a team-high three steals and set career highs in free throws made (three) and attempted (four) against Georgia Tech (2/15).

2015-16				2014-15			
Opposition	Р	R	_A	Opposition	Р	R	_A
Wright State	-	-	-	Oakland	8	1	0
Bethune-Cookman	-	-	-	at Middle Tennessee	10	3	0
at Old Dominion	-	-	-	North Florida	7	2	2
at Loyola Chicago	3	1	0	Arizona State	0	1	0
at Charlotte	3	0	1	Illinois State	16	2	0
Milwaukee	3	1	0	Tulsa	3	2	0
La Salle	5	1	0	Wisconsin	3	0	0
Illinois	2	1	1	Jacksonville	12	1	1
Coppin State	3	2	0	Coppin State	11	3	0
UMass Lowell	10	1	1	vs. UCLA	8	1	1
vs. Baylor	0	2	0	at Tulane	0	0	0
vs. Indiana	-	-	-	Florida A&M	14	3	2
FIU	-	-	-	LSU	7	1	0
NC State	-	-	-	Boston College	2	3	0
at Virginia	-	-	-	Notre Dame	2	0	0
Pittsburgh	-	-	-	at Virginia Tech	12	2	0
at Clemson	-	-	-	Clemson	4	3	1
Wake Forest	-	-	-	at Duke	6	0	0
at North Carolina	-	-	-	Virginia	7	0	1
Florida State	-	-	-	at Louisville	0	1	1
at Virginia Tech	-	-	-	at Pittsburgh	0	0	0
Syracuse	-	-	-	Virginia Tech	0	1	0
at Boston College	-	-	-	at Florida State	2	0	0
Duke	-	-	-	at Syracuse	5	4	1
at Georgia Tech	-	-	-	Georgia Tech	11	2	1
at Notre Dame	8	0	1	at NC State	0	0	0
Virginia Tech	6	1	0	North Carolina	0	0	1
Louisville	0	0	0	at Wake Forest	4	1	0
at Florida State	3	0	0	Florida State	4	2	0
vs. Pittsburgh	0	0	2	vs. Virginia	4	3	0
vs. Florida State	0	0	0	vs. Notre Dame	2	2	1
vs. Notre Dame	0	0	0	vs. Washington	0	0	1
vs. South Dakota State	0	0	0	at Iowa	3	2	0

Greene Season / Career Highs

Points

Season: 11, at Kentucky, 11/11/16 Career: 16, vs. Illinois State, 11/28/14 12, at Virginia Tech, 1/11/15

Rebounds

Season: 2\*, vs. Old Dominion, 12/4/16 Career: 4, at Syracuse, 2/12/15 4, at Syracuse, 2/12/15

Assists

Season: 3\*, vs. Grambling State, 11/25/16 Career: 3\*, vs. Grambling State, 11/25/16 ACC: 1\*, at Notre Dame, 2/14/16

Steals

Season: 2\*, at Ohio State, 12/1/16 Career: 3\*, vs. Georgia Tech, 2/15/15 vs. Georgia Tech, 2/15/15

**Blocked Shots** 

Season: 1, at St. John's, 11/20/16 Career: 1, at St. John's, 11/20/16 N/A

Field Goals Made

Season: 4, at Kentucky, 11/11/16 Career: 6, vs. Illinois State, 11/28/14 ACC: 4, at Virginia Tech, 1/11/15

Field Goal Attempts

Season: 8\*, vs. Grambling State, 11/25/16 Career: 15, vs. Illinois State, 11/28/14 8, vs. Boston College, 1/4/15

Free Throws Made

Season: 2, vs. Old Dominion, 12/4/16 Career: 3, vs. Georgia Tech, 2/15/15 ACC: 3, vs. Georgia Tech, 2/15/15

Free Throw Attempts

Season: 3, at St. John's, 11/20/16 Career: 4\*, vs. Milwaukee, 11/27/15 ACC: 4, vs. Georgia Tech, 2/15/15

3-Point Field Goals Made

Season: 3\*, vs. Albany, 11/13/16 Career: 3\*, vs. Albany, 11/13/16 vs. Virginia Tech, 2/21/16

3-Point Field Goal Attempts

Season: 7\*, vs. Grambling State, 11/25/16 Career: 8, vs. Coppin State, 12/13/14

6, at Duke, 1/18/15

Minutes

Season: 33, at St. John's, 11/20/16 Career: 33, at St. John's, 11/20/16 23, at Virginia Tech, 1/11/15

\* Recorded more than once with most recent listed

As a Freshman (2013-14): Missed season due to right knee injury.

High School: Graduated from St. Francis High School ... Ranked No. 41 overall in the nation and eighth at position according to ESPN HoopGurlz ... Averaged 18.0 points per game while leading St. Francis to a 25-6 record ... Played for Peak Performance National ... Named to North Fulton All-Metro Honorable Mention ... As a sophomore was named Georgia All-State Class A Second Team.

Personal: Full name is Nigia Greene ... First name is pronounced Nye-ZHEE-Uh ... Goes by Gia ... Born on Oct. 5, 1994, in Chesapeake, Va. ... Majoring in electronic media ... Hobbies include shopping and listening to music ... Daughter of Shikena Greene.

CAREE Year			STICS Min	Avg	Tota FG	l FGA	Pct	3-Po FG	oint FGA	Pct	Free FT	Throw FTA	s Pct	Off		ounds Tot	Avg	PF	FO	Ast	то	Blk	Stl	Scor Pts	ing Avg
2013-14	DNI	P																							
2014-15	33	4	497	15.1	60	155	.387	29	103	.282	18	22	.818	12	34	46	1.4	24	0	14	27	0	35	167	5.1
2015-16	16	0	164	10.3	16	56	.286	11	38	.289	3	6	.500	1	9	10	0.6	3	0	6	7	0	9	46	2.9
2016-17	8	0	150	18.8	20	43	.465	13	30	.433	4	7	.571	4	3	7	0.9	3	0	7	7	1	7	57	7.1
TOTAL	57	4	811	14.2	96	254	.378	53	171	.310	25	35	.714	17	46	63	1.1	30	0	27	41	1	51	270	4.7



# **KEYANNA HARRIS**

JUNIOR | FORWARD | 6-0



## Riviera Beach, Fla. | William T. Dwyer

- Recorded the first start of her career in Miami's win at St. John's (11/20/16)
- Went to high school with Gage Batten, a fullback on the Miami football team
- High energy player who excels in pressing situations
- Really active and makes hustle plays

As a Sophomore (2015-16): Played in

Opposition at Kentucky vs. Albany Charlotte Grambling State Texas Tech at Ohio State Old Dominion Loyola Chicago at FIU Coppin State ETSU/Maine Florida State at Pittsburgh at NC State Notre Dame Virginia Tech at Louisville at Syracuse North Carolina Boston College at Wake Forest at Florida State Virginia at Virginia Tech Georgia Tech

Wright S Bethune at Old D at Loyol at Charle La Salle Coppin UMass I vs. Baylo vs. India FIU NC State at Virgin Pittsburg at Clems Wake Fo Florida S at Virgii Syracus at Bosto Duke at Georg Virginia Louisvil vs. Pittsk vs. Florio vs. Notre Dame 4 1 0 vs. South Dakota State 6 3 1

2015-16	Р	0		2014-15	Р	0	
<i>ion</i> State	4	1	_ <u>A</u>	Opposition Oakland	0	<i>R</i>	<u>A</u>
e-Cookman	0	i	2	at Middle Tennessee	0	0	0
ominion	2	i	1	North Florida	2	1	1
a Chicago	2	2	0	Arizona State	2		- 1
a criicayo otte	10	3	0	Illinois State	9	2	3
ee	4	5	0	Tulsa	0	1	0
ice	3	2	0	Wisconsin	0	0	0
	0	0	0	Jacksonville	2	2	0
State	10	5	1	Coppin State	2	1	1
owell	8	2	2	vs. UCLA	-		
or or	0	0	0	at Tulane	0	0	0
ina	2	0	0	Florida A&M	0	2	0
iiiu	4	4	4	I SU	-	-	-
2	2	2	1	Boston College	0	0	0
nia	0	2	i	Notre Dame	-	-	-
gh	5	4	0	at Virginia Tech	0	0	0
son	0	3	2	Clemson	0	1	0
orest	0	1	0	at Duke	0	1	0
Carolina	5	2	0	Virginia	0	0	0
State	1	0	2	at Louisville	-		
nia Tech	3	0	0	at Pittsburgh	0	1	0
e	2	3	0	Virginia Tech	0	1	0
n College	2	2	1	at Florida State	2	1	0
	0	3	0	at Syracuse	5	0	0
gia Tech	2	1	1	Georgia Tech	0	0	0
Dame	3	1	0	at NC State	0	1	0
Tech	2	1	0	North Carolina	-	-	-
le	5	4	0	at Wake Forest	3	0	3
la State	-		-	Florida State	0	0	0
burgh	2	1	0	vs. Virginia	-	-	-
da State	0	2	0	vs. Notre Dame	-	-	-
e Dame	4	1	0	vs. Washington	-	-	-
L D. L. L. CL. L.	_	-		-41			

Harris Season / Career Highs

Season: 11, vs. Albany, 11/13/16 Career: 11, vs. Albany, 11/13/16 5\*, vs. Louisville, 2/25/16

Rebounds

Season: 9, vs. Charlotte, 11/16/16 Career: 9, vs. Charlotte, 11/16/16 4\*, vs. Louisville, 2/25/16

Assists

Season: 3\*, vs. Old Dominion, 12/4/16 Career: 4, vs. FIU, 12/22/15

3\*, at Wake Forest, 2/26/15

Steals Season: 4, vs. Grambling State, 11/25/16 Career: 4, vs. Grambling State, 11/25/16

, vs. Louisville, 2/25/16

**Blocked Shots** Season: N/A

Career: 2!, vs. Notre Dame, 3/5/16 ACC: 1\*, at Boston College, 2/4/16

**Field Goals Made** 

Season: 5, vs. Albany, 11/13/16 Career: 5\*, vs. Albany, 11/13/16 ACC: 2\*, at North Carolina, 1/17/16 Field Goal Attempts

Season: 10, vs. Albany, 11/13/16 Career: 10, vs. Albany, 11/13/16 5\*, at Boston College, 2/4/16

Free Throws Made

Season: 2, vs. Old Dominion, 12/4/16 Career: 4\*, vs. FIU, 12/22/15 ACC: 3\*, vs. Louisville, 2/25/16

Free Throw Attempts

Season: 2\*, vs. Old Dominion, 12/4/16 Career: 6, vs. Louisville, 2/25/16 6, vs. Louisville, 2/25/16

3-Point Field Goals Made Season: 2, at Ohio State, 12/1/16 Career: 2, at Ohio State, 12/1/16

1, at North Carolina, 1/17/16 3-Point Field Goal Attempts

Season: 4, vs. Albany, 11/13/16 Career: 4, vs. Albany, 11/13/16 ACC: 2\*, at Boston College, 2/4/16

Minutes

Season: 27, vs. Charlotte, 11/16/16 Career: 27, vs. Charlotte, 11/16/16 16\*. vs. Louisville. 2/25/16

\* Recorded more than once with most recent listed I ACC Tournament game

32 of 33 games ... Averaged 2.9 points and 1.9 rebounds ... Tallied 22 steals ... Shot 26-of-39 at the free throw line ... Ranked fourth on the team in free throw percentage (min. 1 FTA per game, 66.7) ... Recorded her first double-digit scoring game with 10 points on a career-high five made field goals at Charlotte (11/23) ... Set a career best with five rebounds against Milwaukee (11/27) ... Posted 10 points

for the second time in her career a win against Coppin State (12/4), while also matching her career best with five rebounds and shooting 4-of-5 at the stripe... Scored eight points against

UMass Lowell (12/6) ... Logged a career-high and co-game-high four assists in a career-best 21 minutes the Hurricanes' victory over FIU (12/22) and also shot 4-of-4 at the line ... Posted three steals in a game for the first time against No. 10/10 Louisville (2/25), while also setting a career high with six free throws attempted ... Scored six points in Miami's NCAA Tournament game versus South Dakota State (3/19).

As a Freshman (2014-15): Played in 23 games and finished the season with 25 points, 15 rebounds, 14 steals and eight assists ... Connected on 8-of-11 free throws in her first season at Miami ... Made her Hurricane debut against Oakland (11/14), recording two steals ... Posted the first points, rebound and assist of her career in the win over North Florida (11/21) ... Set several season highs against Illinois State (11/28), including minutes (17), points (nine), assists (three), field goals made (four) and field goal attempts (five), as well recorded her first block and made 3-pointer ... Scored her first career points in ACC play at No. 9/8 Florida State (2/8) ... Scored five points, the second-most of her season, to help Miami to a win at No. 23/22 Syracuse (2/12) ... Had three assists at Wake Forest (2/26), tying for the team lead and matching her season high, while also setting season bests in free throws made (three) and attempted (three).

High School: Graduated from William T. Dwyer High School ... Averaged 20.4 points, 9.3 rebounds, 4.1 assists and 5.3 steals as a senior ... Ranked as a three-star prospect and a top-25 forward recruit by ESPN HoopGurlz ... McDonald's All-American Game nominee ... Named the Palm Beach Post Large Schools Player of the Year as a junior, as well as the Sun Sentinel 8A Player of the Year ... Palm Beach County

Athletic Association First Team selection as a junior ... Won a district title and finished as the state runner-up her junior year ... First team allconference as a sophomore ... Second team all-county and Outstanding Rookie of the Year as a freshman ... Member of the track and field team ... Set the school record in the high jump and made regionals ... Named to the honor roll ... Notable Dwyer alumni in athletics include Alonzo Gee of the New Orleans Pelicans and Matt Elam of the Baltimore Ravens.

Personal: Full name is Kevanna Renika Harris ... Nickname is Keke ... Born Feb. 14. 1995 ... Parents are Lamar and Beverly Harris ... Has an older sister, Shamar, and an older brother, Chris ... Sister played basketball at Lynn University ... Cousin of former NBA player Jumaine Jones ... Majoring in criminology ... Loves to dance ... Lists former Miami All-American Shenise Johnson, a current standout with the Indiana Fever, as her role model and favorite athlete.

CARE	R ST	ATI	STICS		Tota	ıl		3-P	oint		Free	Throw	'S		Rebo	ounds								Sco	ring
Year	GP	GS	Min	Avg	FG	FGA	Pct	FG	FGA	Pct	FT	FTA	Pct	Off	Def	Tot	Avg	PF	FO	Ast	TO	Blk	Stl	Pts	Avg
2014-15	23	0	148	6.4	8	23	.348	1	5	.200	8	11	.727	6	9	15	0.7	24	0	8	14	2	14	25	1.1
2015-16	32	0	361	11.3	33	87	.379	1	18	.056	26	39	.667	25	37	62	1.9	45	0	19	27	7	22	93	2.9
2016-17	8	5	176	22.0	17	50	.340	3	12	.250	3	7	.429	19	24	43	5.4	13	0	11	14	0	12	40	5.0
TOTAL	63	5	685	10.9	58	160	.363	5	35	.143	37	57	.649	50	70	120	1.9	82	0	38	55	9	48	158	2.5



## KEYONA HAYES

REDSHIRT SENIOR | FORWARD | 6-1

## Marietta, Ga. | St. Francis

- Led all players at the 2016 ACC Tournament in field goal percentage (76.2)
- Has recorded 11 doubledoubles in her career, including eight in her first two seasons
- One of five Miami players to ever be named ACC Rookie of the Week
- Possesses the best hands on the team and loves to finish with contact
- One of the toughest matchups on the Miami roster

#### As a Redshirt Senior (2016-17): Miami Thanksgiving Tournament MVP

As a Redshirt Junior (2015-**16):** Played in all 33 games, earning 31 starting nods ...

Logged double-digit points 13 times, including three games in a row on two occasions, and had one double-double ... Led Miami in rebounding (5.5) and ranked second in field goal

percentage (53.5), offensive rebounding (2.0) and defensive rebounding (3.6) ... Third on the team in scoring (9.1), field

at Kentucky vs. Albany Charlotte at St. John's Grambling State Texas Tech at Ohio State Old Dominion Loyola Chicago Coppin State Florida State at NC State Notre Dame Virginia Tech at Louisville North Carolina Boston College at Florida State Virginia Clemson at Duke at Virginia Tech Georgia Tech

2015-16 Opposition	Р	R	4
Wright State	14	9	_ <u>A</u>
Bethune-Cookman	12	11	2
at Old Dominion	6	4	0
at Lovola Chicago	8	8	3
at Charlotte	10	9	0
Milwaukee	8	7	0
La Salle	6	4	1
Illinois	6	5	3
Coppin State	8	9	1
UMass Lowell	8	1	5
vs. Baylor	7	5	2
vs. Indiana	10	9	2
FILI	4	4	4
NC State	8	7	1
at Virginia	9	5	2
Pittsburgh	15	5	0
at Clemson	8	3	2
Wake Forest	22	6	1
at North Carolina	7	7	1
Florida State	18	7	2
at Virginia Tech	7	7	1
Syracuse	4	2	2
at Boston College	11	2	1
Duke	13	7	2
at Georgia Tech	16	5	1
at Notre Dame	2	2	i
Virginia Tech	6	2	2
Louisville	0	2	0
at Florida State	10	9	3
vs. Pittsburgh	18	7	2
vs. Florida State	13	5	2
vs. Notre Dame	5	5	0
vs. Notice Daine vs. South Dakota State	2	3	0
vs. south bakuta state	-	3	0

2013-14					2012-13			
Opposition	Ρ	R	Α		Opposition	Р	R	Α
North Florida	13	9	_ <u>A</u>		North Florida	4	2	0
Richmond	2	6	0		at Richmond	10	11	2
Middle Tennessee	12	-1	0		Tennessee	7	6	-1
at Oakland	15	5	2		Florida Atlantic	14	11	0
Yale	17	7	0		Radford	0	5	0
St. Francis Brooklyn	15	5	0		Penn State	4	6	0
Missouri	0	8	2		Alcorn State	3	0	0
at Minnesota	20	6	2		Davidson	12	4	0
Coppin State	8	12	0		at Rutgers	0	3	1
at Arizona State	15	6	2		NC State	10	4	0
Morgan State	17	10	4		Central Conn. State	11	15	0
New Mexico	12	8	2		Wisconsin	6	9	0
Penn	3	1	1		Clemson	5	1	0
at Wake Forest	8	4	0		Virginia	4	1	0
Florida State	2	3	1		at Maryland	2	3	0
at Virginia Tech	6	12	0		at Florida State	7	3	2
at Boston College	11	13	1		Georgia Tech	2	1	0
NC State	4	3	1		at Virginia	8	5	0
at Notre Dame	0	7	0		at Wake Forest	3	2	0
at Clemson	11	7	0		North Carolina	0	1	0
Duke	2	2	0		at Duke	2	8	0
at North Carolina	14	3	0		Virginia Tech	8	11	0
Georgia Tech	14	7	2		at Clemson	12	10	0
Maryland	2	1	0		Florida State	8	10	1
at Florida State	22	8	3		Boston College	7	9	1
Syracuse	6	7	1		at NC State	4	6	1
Wake Forest	12	4	0		at Georgia Tech	14	11	1
at Virginia	22	9	2		Duke	2	2	1
Pittsburgh	19	7	1		at Virginia Tech	2	3	0
vs. Florida State	10	7	4		vs. Virginia Tech	2	1	0
Stetson	13	15	1		vs. Florida State	1	1	1
					at Iowa	0	1	0
				1				

R	4	Opposition 2012-13	Р	R	4
9	_ <u>A</u>	North Florida	4	2	_ <u>A</u>
6	0	at Richmond	10	11	2
1	0	Tennessee	7	6	1
5	2	Florida Atlantic	14	11	0
7	0	Radford	0	5	0
5	0	Penn State	4	6	0
8	2	Alcorn State	3	0	0
6	2	Davidson	12	4	0
12	0	at Rutgers	0	3	1
6	2	NC State	10	4	0
10	4	Central Conn. State	11	15	0
8	2	Wisconsin	6	9	0
1	1	Clemson	5	1	0
4	0	Virginia	4	1	0
3	1		2	3	0
12	0	at Maryland at Florida State	7	3	2
13	1		2	5 1	0
	1	Georgia Tech	8		
3 7		at Virginia		5	0
7	0	at Wake Forest	3	2	0
2	0	North Carolina	2	8	0
	0	at Duke			0
3 7	0	Virginia Tech	8	11	0
	2	at Clemson	12	10	0
1	0	Florida State	8	10	1
8	3	Boston College	7	9	1
7	1	at NC State	4	6	1
4	0	at Georgia Tech	14	11	1
9	2	Duke	2	2	1
7	1	at Virginia Tech	2	3	0
7	4	vs. Virginia Tech	2	1	0
15	1	vs. Florida State	1	1	1
		at Iowa	0	1	0

goals made (131) and free throw percentage (min. 1 FTA per game, 67.3) ... Was fourth among Hurricanes in minutes (24.0), steals (42) and blocks (10), as well as fifth in assists (1.5), free throws made (35) and free throws attempted (52) ... Registered the eighth-best field goal percentage in a single season in Miami history ... Ranked eighth in the ACC in field goal percentage and had the second-best clip (56.3) in conference-only games ... One of two players in the ACC to make nine field goals in a game without a miss ... Had the best field goal percentage at the 2016 ACC Tournament (76.2, 16-of-21) ... Opened the season with 14 points and a team-high nine rebounds against Wright State (11/3) ... Tallied a double-double with 12 points and a game-high 11 points versus Bethune-Cookman (11/15) ... Had eight points, eight rebounds and a season-high three blocks at Loyola Chicago (11/21) ... Posted 10 points and nine rebounds at Charlotte (11/23) .. Tallied eight points, a team-high nine rebounds and a game-high three steals versus Coppin State (12/4) ... Recorded a career-high and co-game-high five assists in the win over UMass Lowell (12/6) ... Scored 10 points and grabbed nine rebounds against Indiana (12/20) ... Shot 7-of-7 and totaled 15 points versus Pittsburgh (1/7) ... Scored a season-high 22 points against Wake Forest, shooting 8-of-10 from the field and 6-of-7 at the stripe, in the win over Wake Forest (1/14), while blocking a co-game-high two shots and tallying season-high-tying three steals ... Had 18 points and a co-season-high three steals against No. 14/13 Florida State, shooting 7-of-11 from the floor and 4-of-5 from the line ... Totaled 11 points at Boston College (2/4) ... Scored 13 points in the win over Duke (2/7) ... Registered 16 points in her home state when Miami won at Georgia Tech (2/11) ... Fell just shy of a double-double win 10 points and a game-high nine boards in a season-best 34 minutes at No. 12/12 Florida State (2/28) ... Recorded 18 points and a team-high seven rebounds in the ACC Tournament victory over Pittsburgh (3/3), shooting 9-of-9 from the floor, her second perfect mark of the season against the

As a Junior (2014-15): Redshirted due to right ankle injury.

As a Sophomore (2013-14): Started 28 of 31 games ... Averaged 10.5 points, 6.5 rebounds, 1.1 assists in 23.7 minutes per game ... Totaled 327 points, 203 rebounds, 34 assists and 734 minutes ... Hit 50.6 percent (127-251) shots from field, 27.3 (38-115) shots from three and 67.3 (70-104) of shots at free throw line ... Started 11 of 16 ACC games ... In ACC play averaged 9.7 points and 6.1 rebounds in 22.1 minutes ... Totaled 155 points, 12 assists and 97 rebounds ... Connected on 51.7 percent (60-116) from field, 33.3 percent (33-46) from three and 71.7 percent (33-46) at free throw line ... Scored in double-figures in 19 games ... Led Canes in scoring in seven games ... Averaged team-high 14 ppg over last three games while shooting team-best 58 percent ... Finished season with team-high three double-doubles (12/28/13 vs Morgan State, 1/16/14 at Boston College, 3/20/14 vs. Stetson) ... Season highs: 22 points at Virginia, 02/27/14; 13 rebounds at Boston College, 01/16/14; 4 assists vs. Morgan State, 12/28/13; 32 minutes vs. Wake Forest,

As a Freshman (2012-13): ACC Rookie of the Week (1/11/13) ... Miami Holiday Tournament All-Tournament Team

Panthers ... Notched 13 points in Miami's ACC Tournament quarterfinal win versus No. 14/10 Florida State (3/4).

Scored four points and grabbed two rebounds in collegiate debut vs. North Florida (11/9) ... Recorded first double-double of collegiate career with 10 points and 11 rebounds at Richmond (11/12) ... Second double-double came vs. Florida Atlantic, scored new career-high 14 points and grabbed 14 boards (11/23) ... Pulled down six rebounds in win over No. 6 Penn State (11/29) ... Scored 12 points to go with four rebounds and a season-best four block vs. Davidson (12/8) ... Poured in 10 points in ACC opener against NC State (12/20) ... Third double-double came with 11 points and 15 rebounds vs. Central Connecticut State (12/28) ... Scored seven points at Florida State (1/13) ... Led Miami with 11 rebounds vs. Virginia Tech (2/3), also scored eight points ... Netted fourth double-double of season with 12 points and 10 rebounds at Clemson (2/7) ... Pulled down nine rebounds and scored seven points vs. Boston College (2/17) ... Recorded her fifth double-double of the season with 14 points and 11 rebounds at Georgia Tech (2/24).

High School: Graduated from St. Francis High School ... Ranked as high as No. 31 overall prospect by Blue Star Basketball ... ESPN HoopGurlz ranked her as the No. 11 forward in nation ... Named to 2012 GSWA Class A All-State First Team and 2012 Atlanta Journal-Constitution Class A All-State First Team averaging 16.0 points and 6.0 rebounds per game as a senior ... Averaged 18.0 points, 12.0 rebounds, 6.0 assists and 5.0 blocks a game as junior ... Posted 19.0 points and 13.0 rebounds per game as sophomore.

CAREE	R ST	ATIS	TICS		Tota	I		3-Pc	oint		Free	Throw	S		Rebo	ounds								Scor	ing
Year	GP	GS	Min	Avg	FG	FGA	Pct	FG	FGA	Pct	FT	FTA	Pct	Off	Def	Tot	Avg	PF	FO	Ast	TO	Blk	Stl	Pts	Avg
2012-13	32	0	458	14.3	67	154	.435	0	1	.000	40	59	.678	65	101	166	5.2	45	0	12	41	18	25	174	5.4
2013-14	31	23	734	23.7	127	251	.506	3	11	.273	70	104	.673	72	131	203	6.5	86	3	34	68	18	39	327	10.5
2014-15	DN	P																							
2015-16	33	31	792	24.0	130	243	.535	6	18	.333	35	52	.673	65	118	183	5.5	67	0	51	57	10	42	301	9.1
2016-17	8	8	210	26.3	36	69	.522	4	6	.667	14	19	.737	16	48	64	8.0	16	0	16	19	8	6	90	11.3
TOTAL	104	62	2194	21.1	360	717	.502	13	36	.361	159	234	.679	218	398	616	5.9	214	3	113	185	54	112	892	8.6

Hayes Season /	' Career H	ighs
Points		

Season: 23, at Ohio State, 12/1/16 Career: 23, at Ohio State, 12/1/16 22\*, vs. Wake Forest, 1/14/16

#### Rebounds

Season: 11. at St. John's. 11/20/16 Career: 15#\*, vs. Stetson, 3/20/14 13, at Boston College, 1/16/14

#### Assists

Season: 4\*, at St. John's, 11/20/16 Career: 5, vs. UMass Lowell, 12/6/15 3\*, at Florida State, 2/28/16

#### Steals

Season: 2, vs. Texas Tech, 11/27/16 Career: 3\*, vs. Florida State, 1/24/16 ACC: 3\*, vs. Florida State, 1/24/16

#### Blocked Shots

Season: 2\*, vs. Texas Tech, 11/27/16 Career: 4, vs. Davidson, 12/8/12 ACC: 2\*, vs. Wake Forest, 1/14/16

#### Field Goals Made

Season: 9, at Ohio State, 12/1/16 Career: 10, at Virginia, 2/27/14 10, at Virginia, 2/27/14

#### Field Goal Attempts

Season: 14, at Ohio State, 12/1/16 Career: 16\*, at Florida State, 2/16/14 16, at Florida State, 2/16/14

#### Free Throws Made

Season: 6, vs. Old Dominion, 12/4/16 Career: 10, vs. Georgia Tech, 2/9/14 10, vs. Georgia Tech, 2/9/14

#### Free Throw Attempts

Season: 7\*, vs. Old Dominion, 12/4/16 Career: 10, vs. Georgia Tech, 2/9/14 10, vs. Georgia Tech, 2/9/14

#### 3-Point Field Goals Made

Season: 2, at St. John's, 11/20/16 Career: 2, at St. John's, 11/20/16 ACC: 1\*, at Georgia Tech, 2/11/16

#### 3-Point Field Goal Attempts

Season: 3, at St. John's, 11/20/16 Career: 3, at St. John's, 11/20/16 ACC: 2\*, at North Carolina, 1/17/16

#### Minutes

Season: 35, at Ohio State, 12/1/16 Career: 36!, vs. Florida State, 3/6/14 35, at Florida State, 2/28/16

\* Recorded more than once with most recent listed ! ACC Tournament game # WNIT game



## **EMESE HOF**

SOPHOMORE | FORWARD/CENTER | 6-3



## Utrecht, Netherlands | Caland Lyceum

- Did not play in Miami's game at St. John's due her to participation in the 2017 FIBA EuroBasket Qualifiers with the Dutch National Team and then missed the following game against Grambling State due to injury
- Tied for the third-best field goal percentage at the 2016 ACC Tournament (71.4 percent, 15-of-21)
- Logged 15 rebounds in the fifth game of her career, the most by a Miami freshman in a game away from home during the Meier era
- Played with fellow Hurricane freshman Laura Cornelius in the Netherlands. but the two made independent decisions to attend Miami
- Has tremendous touch for a post player, shares the ball as well as anyone on the team and plays with great flow to her game

#### As a Freshman (2015-16): All-ACC Academic Team

Played in 33 games, starting 12 of them  $\dots$  Scored in double figures 12 times and tallied a pair of double-doubles ... Led the Hurricanes in field goal percentage (54.2), offensive rebounding (2.2) blocked shots (42) ... Ranked second on the team in rebounding (5.5), free throws made (50) and free throws attempted (81) ... Fourth on Miami in scoring (8.6) and field goals made (117) ... Scored the most points (26) and tied for the most rebounds (15) by a Hurricane all season ... Recorded the fourth-best single-season field goal percentage in program history, as well as the No. 10 single-season blocks total ... Tied the program record with four blocked shots in an NCAA Tournament game ... Became the first Hurricane in the

Katie Meier era to log 15 rebounds in a game away from home ... Ranked fifth in the ACC in field goal percentage ... Also finished No. 11 in the ACC in blocked shots (1.3) and tied for No. 12 in conferenceonly games (1.1) ... Ranked second among ACC freshmen in both field goal percentage and blocked

shots ... Also finished sixth among ACC freshmen in rebounding and No. 12 (min. 10 games played) in scoring ... Tied for the third-best field goal percentage at the 2016 ACC Tournament (71.4, 15-of-21) ... Made her Miami debut with six points and eight rebounds versus Wright State (11/13) ... Recorded eight points, the first three steals of her career and her first multi-block game at Old Dominion (11/17) ... Tallied her first double-digit scoring game with 14 points at Loyola Chicago (11/21), shooting 6-of-6 from the floor and 2-of-2 at the line, to go along with seven rebounds ... Registered her first double-double with 11 points and a season- and game-high 15 rebounds at Charlotte (11/23) ... Against La Salle (11/29), scored 12 points, shot 4-of-4 at the stripe and set season highs in assists (four) and steals (four) ... Logged 13 points on 6-of-10 shooting in the win over Illinois (12/2) ... Posted 11 points versus UMass Lowell (12/6) ... In the first start of her career, against Indiana (12/20), poured in a team-high 26 points and a game-high 14 rebounds for her second-career double-double, while shooting 10-of-13 from the floor and 6-of-7 from the line ... Recorded eight points, eight rebounds and a game-high four steals against Pittsburgh (1/7) ... Shot 5-of-5 in the victory at North Carolina (1/17) to finish with 10 points ... Tallied 12 points at third-ranked Notre Dame (2/14) ... Scored 15 points, pulled down a co-team-high seven boards and set season bests in free throws made (nine) and attempted (11) ... Registered 11 points in the ACC Tournament against Pittsburgh (3/3) ... Scored 15 points on 7-of-10 shooting in a season-best 32 minutes played in the ACC Tournament guarterfinal win versus No. 14/10 Florida State (3/4) ... Scored 17 points and tied her season high with four blocks in the NCAA Tournament against South Dakota State (3/19).

High School/Prior to Miami: Graduated from Caland Lyceum ... Played for CTO Amsterdam in the Women's First Division in the Netherlands ... Listed by ProspectsNation.com as a four-star recruit and the No. 14 international prospect in her class, including fifth among post players ... Named to the Women's First Division All-Star Team in 2015 and helped lead the team to the playoff semifinals ... Set the CTO Amsterdam career records for rebound and blocks, while ranking second in points and steals, as well as fourth in assists ... At the FIBA U19 World Championship in July 2015, ranked in the top five of the tournament in six different categories, finishing second in average efficiency rating (24.4) and free throw percentage (83.3), third in field goal percentage (51.8), fourth in both scoring (16.9) and rebounding (10.0) and fifth in blocks (2.1) ... Selected to the All-Star Five at the FIBA Ù20 Éuropean Championship Division A in July 2015 after helping the Netherlands win the bronze medal, the nation's first top-

flight medal at the European Championship, regardless of age or gender ... Led all players in the tournament in field goal percentage (55.0), tied for third in double-doubles (three), ranked fourth in scoring (14.8) and finished fifth in both rebounding (7.9) and blocks (1.4) ... Finished fifth in blocks (1.1) and sixth in rebounding (7.9) at the FIBA U18 European Championship Division A in July 2014 ... Ranked fourth in field goal percentage (43.2), sixth in blocks (1.2) and seventh in offensive rebounds (3.0) at the FIBA U18 European Championship Division A in July 2013 ... Averaged a double-double with 13.7 points and 11.7 rebounds in the FIBA U16 European Championship in July 2012 ... Also participated in four other FIBA competitions from 2011-15, for a total of nine.

Personal: Full name is Emese Eva Hof ... Name is pronounced Uh-MASE-Uh HOFF ... Nickname is Mese ... Born May 29, 1996 ... Parents are Ed Hof and Lia Mourits ... Father is an ICT system analyst and mother runs a physiotherapy practice ... Has an older sister, Roos, and a younger brother, Rik ... Parents both played basketball and sister plays professionally in the Netherlands ... Major is undecided ... Favorite athlete is Elena Delle Donne of the Chicago Sky ... Best sports memory is winning the bronze medal at the 2015 U20 FIBA European Championship Division A ... Chose Miami because she felt it would help her grow on and off the court, as well as its academic quality and scenic Committed to Miami over Syracuse and Vanderbilt.

cumpus	COIIII	mill	u to m	uiiii ov	Ci Jyic	icuse ui	ia vario	CIDIL																	
CAREE	R ST	ATIS	STICS		Tota	ı		3-P	oint		Free	Throw	S		Rebo	ounds								Scori	ing
Year	GP	GS	Min	Avg	FG	FGA	Pct	FG	FGA	Pct	FT	FTA	Pct	Off	Def	Tot	Avg	PF	FO	Ast	TO	Blk	Stl	Pts	Avg
2015-16	33	12	631	19.1	117	216	.542	0	1	.000	50	81	.617	73	107	180	5.5	88	1	24	57	42	25	284	8.6
2016-17	6	0	53	8.8	10	24	.417	0	0	.000	4	7	.571	8	13	21	3.5	11	0	3	6	3	2	24	4.0
TOTAL	39	12	684	17.5	127	240	.529	0	1	.000	54	88	.614	81	120	201	5.2	99	1	27	63	45	27	308	7.9

2016-17 Opposition	Р	R	A	Opposition
at Kentucky	2	0	0	Wright Stat
vs. Albany	4	5	1	Bethune-Co
Charlotte	8	5	1	at Old Dom
at St. John's	-	-	-	at Loyola Cl
Grambling State	-	-	-	at Charlotte
Texas Tech	2	2	0	Milwaukee
at Ohio State	5	3	0	La Salle
Old Dominion	3	6	1	Illinois
Loyola Chicago	-	-	-	Coppin Stat
at FIU	-	-	-	UMass Low
Coppin State	-	-	-	vs. Baylor
ETSU/Maine	-	-	-	vs. Indiana
Florida State	-	-	-	FIU
at Pittsburgh	-	-	-	NC State
at NC State	-	-	-	at Virginia
Notre Dame	-	-	-	Pittsburgh
Virginia Tech	-	-	-	at Clemson
at Louisville	-	-	-	Wake Fores
at Syracuse	-	-	-	at North Ca
North Carolina	-	-	-	Florida Stat
Boston College	-	-	-	at Virginia
at Wake Forest	-	-	-	Syracuse
at Florida State	-	-	-	at Boston C
Virginia	-	-	-	Duke
Clemson	-	-	-	at Georgia
at Duke	-	-	-	at Notre Da
at Virginia Tech	-	-	-	Virginia Teo
Georgia Tech	-	-	-	Louisville
				at Florida C

14 2 Tech Tech at Florida State vs. South Dakota State 17

Hof Season / Career Highs

Season: 8, vs. Charlotte, 11/16/16

Career: 26, vs. Indiana, 12/20/15 ACC: 15, vs. Virginia Tech, 2/21/16

Rebounds

Season: 6, vs. Old Dominion, 12/4/16 Career: 15, at Charlotte, 11/23/15 8, vs. Pittsburgh, 1/7/16

Assists

Season: 1\*, vs. Old Dominion, 12/4/16 Career: 4, vs. La Salle, 11/29/15 2\*, vs. Duke, 2/7/16

Season: 1\*, vs. Charlotte, 11/16/16 Career: 4, vs. La Salle, 11/29/15 at Boston College, 2/4/16

Blocked Shots

Season: 1\*, vs. Old Dominion, 12/4/16 Career: 4\*, vs. South Dakota State, 3/19/16 ACC: 4, vs. Pittsburgh, 1/7/16

Field Goals Made

Season: 3. vs. Charlotte. 11/16/16 Career: 10, vs. Indiana, 12/20/15 ACC: 5\*, at Notre Dame, 2/14/16 Field Goal Attempts

Season: 6\*, vs. Old Dominion, 12/4/16 Career: 14+, vs. South Dakota State, 3/19/16

ACC: 10, vs. Pittsburgh, 1/7/16
Free Throws Made

Season: 2, vs. Charlotte, 11/16/16 Career: 9, vs. Virginia Tech, 2/21/16
ACC: 9, vs. Virginia Tech, 2/21/16

Free Throw Attempts

Season: 2\*, vs. Old Dominion, 12/4/16 Career: 11, vs. Virginia Tech, 2/21/16 11, vs. Virginia Tech, 2/21/16

**3-Point Field Goals Made** 

Season: N/A Career: N/A

3-Point Field Goal Attempts

Season: N/A

Career: 1+, vs. South Dakota State, 3/19/16

ACC: N/A

Minutes Season: 11, vs. Charlotte, 11/16/16

Career: 32!, vs. Florida State, 3/4/16 32!, vs. Florida State, 3/4/16

Recorded more than once with most recent listed ! ACC Tournament game

+ NCAA Tournament game





# SARAH MORTENSEN

Freshman | Guard/Forward | 6-1

#12

## Copenhagen, Denmark | Long Island Lutheran (N.Y.)

- The Denmark native and Belgian freshman Serena-Lynn Geldof represent the eighth and ninth different nations Katie Meier has had a player from at Miami (Belgium, Canada, Denmark, England, Jamaica, Lithuania, the Netherlands, Sweden and the USA)
- Swing player with deep 3-point range and a great nose for the ball
- Highly coachable, has great fundamentals and does things the right way on the court

**High School/Prior to Miami:** Attended Long Island Lutheran (N.Y.) High School as a senior ... Went to Falkonergården in Denmark prior to coming to the United States ... Ranked by ProspectsNation.com as a four-star recruit and the No. 15 international player in her class, including third among wings ... Led Long Island Lutheran to the AA state title game as a senior in 2015-16, as the team finished 19-5 and ranked third in the MSG Varsity tri-state (CT/NJ/NY) rankings ... Named by MSG Varsity as the Long Island Player of the Year and an All-Metro First Team pick as a senior ... Also selected as the team MVP after averaging 22.5 points, 9.5 rebounds and 3.0 assists, while

Opposition at Kentucky vs. Albany Charlotte at St. John's Grambling State 4 Texas Tech at Ohio State Old Dominion Loyola Chicago at FIU Coppin State ETSU/Maine Florida State at Pittsburgh at NC State Virginia Tech at Syracuse North Carolina Boston College at Wake Forest Virginia

shooting 57.0 percent from the field ... Averaged 14.0 points, 8.4 rebounds and 2.6 assists at the U18 European Championship Division B in July 2015 ... Recorded two double-doubles in the tournament, including posting 26 points and 13 rebounds against the host nation of Romania ... Led all players in the tournament in free throw percentage (85.7), while ranking fourth in free throws made per game (3.6), eighth in scoring and ninth in rebounding ... Tallied 14.3 points and 8.9 rebounds per game at the U16 European Championship Division B in July 2013 ... Averaged 13.7 points and 11.1 rebounds at the U16 European Championship Division B in July 2012 ... Led Denmark to the U-18 Nordic Championship title in May 2015 and was selected as the tournament MVP ... Played club basketball with BMS at both the senior and U-19 level in 2014-15 ... Named tournament MVP after the U-19 team won the Nordic Championship ... In the senior age group, averaged 18.1 points, 9.3 rebounds, 2.3 assists and shot 45.8 percent from the field, en route to earning the Talent of the Year award, given to the top young player ... Played in the Eastern European Basketball League with BMS at the U-18 level in 2013-14 and the U-17 level in 2012-13 ... Selected as an all-star both years after leading the league in scoring ... Named to the honor roll her senior year ... Three-time NBA champion Bill Wennington also attended Long Island Lutheran.

Mortensen Season / Career Highs
Points
Season: 6, vs. Grambling State, 11/25/16
Career: 6, vs. Grambling State, 11/25/16
ACC: N/A
Rebounds

Season: 4\*, vs. Grambling State, 11/25/16 Career: 4\*, vs. Grambling State, 11/25/16 ACC: N/A

Assists

Season: 2, vs. Grambling State, 11/25/16 Career: 2, vs. Grambling State, 11/25/16

ACC. N

Season: 1, vs. Grambling State, 11/25/16 Career: 1, vs. Grambling State, 11/25/16

Blocked Shots Season: N/A Career: N/A

ACC: N/A
Field Goals Made

Season: 3, vs. Grambling State, 11/25/16 Career: 3, vs. Grambling State, 11/25/16 ACC: N/A

Field Goal Attempts

Season: 7, vs. Grambling State, 11/25/16 Career: 7, vs. Grambling State, 11/25/16 ACC: N/A

Free Throws Made

Season: 1, at St. John's, 11/20/16 Career: 1, at St. John's, 11/20/16

Career: 1, at St. John's, 11/20/16 ACC: N/A

Free Throw Attempts

Season: 2, at St. John's, 11/20/16 Career: 2, at St. John's, 11/20/16

3-Point Field Goals Made

Season: N/A Career: N/A ACC: N/A

**3-Point Field Goal Attempts** Season: 3, vs. Albany, 11/13/16

Season: 3, vs. Albany, 11/13/16 Career: 3, vs. Albany, 11/13/16

Minutes

Season: 20, vs. Grambling State, 11/25/16 Career: 20, vs. Grambling State, 11/25/16

ACC: N/A

**Personal:** Full name is Sarah Sofie Mortensen ... Nickname is Sosa ... Born May 5, 1997 ... Parents are René and Pia Mortensen ... Father is an appraiser and mother is a secretary ... Both parents played basketball growing up ... Has an older brother, Daniel, and a younger sister, Josefine ... Brother plays basketball at Barry ... Intends to major within the arts and sciences department ... Enjoys cooking and baking ... Favorite athlete is Maya Moore because of how she plays the game and how humble and likeable she is ... Best sports memories are winning Nordic Championships with both her club team and national team ... Chose Miami because of the coaching staff, family atmosphere and the hard competition in the ACC ... Committed to Miami over Boston College, George Washington and Virginia Tech.

CAREE	R ST	ATIS	STICS		Tota	ıl		3-Pc	oint		Free	Throw	s		Rebo	ounds								Sco	ring
Year	GP	GS	Min	Avg	FG	FGA	Pct	FG	FGA	Pct	FT	FTA	Pct	Off	Def	Tot	Avg	PF	FO	Ast	TO	Blk	Stl	Pts	Avg
2016-17	7	0	49	7.0	4	17	.235	0	6	.000	1	2	.500	5	5	10	1.4	5	0	3	3	0	1	9	1.3
TOTAL	7	0	49	7.0	4	17	.235	0	6	.000	1	2	.500	5	5	10	1.4	5	0	3	3	0	1	9	1.3



# ADRIENNE MOTLEY

SENIOR | GUARD | 5-9

## Newport News, Va. | Woodside

- Second-year team cocaptain
- In the seventh game of 2015-16, became the 24th Hurricane to reach 1,000 points and the 13th to do so in fewer than four years - One of three Hurricanes born in the Netherlands, as her parents were both stationed there with the U.S. Military (father with Air the Force, mother with the Army)
- Katie Meier's first recruit at Miami from the state of Virginia
- Consistently hits the difficult midrange jump shot and has improved her 3-point shooting, passing and defensive effort

All-Tournament Team

- Steadying force on the team who shines in bigtime moments

As a Senior (2016-17): College Sports Madness

Miami Thanksgiving Tournament All-Tournament Team

2016-17	Р	0	
<u>Opposition</u>	16	<i>R</i> 5	_ <u>A</u>
at Kentucky			3 7
vs. Albany	9	4	
Charlotte	12	2	2
at St. John's	5		0
Grambling State	12	3	5
Texas Tech	14	4	3
at Ohio State	8	1	8
Old Dominion	2	2	2
Loyola Chicago	-	-	-
at FIU	-	-	-
Coppin State	-	-	-
ETSU/Maine	-	-	-
Florida State	-	-	-
at Pittsburgh	-	-	-
at NC State	-	-	-
Notre Dame	-	-	-
Virginia Tech	-	-	-
at Louisville	-	-	-
at Syracuse	-	-	-
North Carolina	-	-	-
Boston College	-	-	-
at Wake Forest	-	-	-
at Florida State	-	-	-
Virginia	-	-	-
Clemson	-	-	
at Duke	-	-	-
at Virginia Tech			-
Georgia Tech	_	_	
ocorgia reell			

2015-16 Opposition	Р	R	Α
Wright State	13	3	3
Bethune-Cookman	7	3	4
at Old Dominion	22	4	2
at Loyola Chicago	17	3	4
at Charlotte	22	5	4
Milwaukee	17	5	3
La Salle	14	7	5
Illinois	24	6	4
Coppin State	7	2	3
UMass Lowell	18	5	2
vs. Baylor	24	1	2
vs. Indiana	18	5	4
FIU	19	3	1
NC State	5	4	2
at Virginia	5	3	- 1
Pittsburgh	20	2	-1
at Clemson	18	4	4
Wake Forest	18	5	2
at North Carolina	20	2	3
Florida State	20	3	- 1
at Virginia Tech	17	6	-1
Syracuse	16	4	4
at Boston College	13	0	1
Duke	21	1	1
at Georgia Tech	13	4	1
at Notre Dame	8	0	3
Virginia Tech	12	5	3
Louisville	12	3	1
at Florida State	18	7	2
vs. Pittsburgh	19	2	3
vs. Florida State	13	5	2
vs. Notre Dame	10	2	3
vs. South Dakota State	19	5	4

2014-15				2013-1	4		
<u>Opposition</u>	Р	R	A	Opposition	Р	R	A
Oakland	21	6	3	North Florida	9	8	2
at Middle Tennessee	0	3	0	Richmond	0	3	3
North Florida	21	4	1	Middle Tennessee	2	3	4
Arizona State	21	3	0	at Oakland	8	3	3
Illinois State	16	4	2	Yale	4	4	2
Tulsa	17	5	0	St. Francis Brooklyn	9	4	2
Wisconsin	21	7	6	Missouri	12	4	3
Jacksonville	17	1	3	at Minnesota	2	0	1
Coppin State	10	3	5	Coppin State	8	1	5
vs. UCLA	23	3	3	at Arizona State	6	1	2
at Tulane	17	3	1	Morgan State	10	4	2
Florida A&M	12	4	5	New Mexico	18	3	2
LSU	16	5	1	Penn	17	6	2
Boston College	16	4	3	at Wake Forest	10	6	1
Notre Dame	32	7	4	Florida State	8	4	5
at Virginia Tech	22	8	0	at Virginia Tech	11	3	3
Clemson	15	4	0	at Boston College	11	5	0
at Duke	8	3	1	NC State	14	2	3
Virginia	8	3	2	at Notre Dame	10	5	1
at Louisville	18	4	2	at Clemson	14	3	1
at Pittsburgh	17	7	2	Duke	15	7	6
Virginia Tech	16	5	1	at North Carolina	27	8	2
at Florida State	14	3	4	Georgia Tech	26	3	8
at Syracuse	14	3	3	Maryland	12	2	0
Georgia Tech	18	6	1	at Florida State	10	3	0
at NC State	27	8	2	Syracuse	5	1	3
North Carolina	13	2	1	Wake Forest	15	3	4
at Wake Forest	19	3	3	at Virginia	21	7	4
Florida State	20	5	2	Pittsburgh	2	6	2
vs. Virginia	15	5	3	vs. Florida State	11	5	3
vs. Notre Dame	5	2	2	Stetson	16	5	3
vs. Washington	30	4	1				
at Iowa	18	2	1				

	2013-	14			
4	Opposition	Р	R	_A	
<u>4</u> 3	North Florida	9	8	2	
	Richmond	0	3	3	
1	Middle Tennessee	2	3	4	
0 2 0 6 3 5 1 1 3	at Oakland	8	3	3	
2	Yale	4	4	2	
0	St. Francis Brooklyn	9	4		
6	Missouri	12	4	3	
3	at Minnesota	2	0	1	
5	Coppin State	8	1	5	
3	at Arizona State	6	1	2	
1	Morgan State	10	4	2	
5	New Mexico	18	3	2	
1	Penn	17	6	2	
3	at Wake Forest	10	6	1	
4	Florida State	8	4	5	
0	at Virginia Tech	11	3	3	
0	at Boston College	11	5		
1	NC State	14	2	3	
2	at Notre Dame	10	5	1	
2	at Clemson	14	3	1	
2 2 1 4	Duke	15	7	6	
1		27	8	2	
	Georgia Tech	26	3	8	
3	Maryland	12	2	0	
1	at Florida State	10	3	0	
2	Syracuse	5	1	3	
1	Wake Forest	15	3	4	
3	at Virginia	21	7	4	
2	Pittsburgh	2	6	2	
3	vs. Florida State	11	5	3	
3 1 2 1 3 2 3 2	Stetson	16	5	3	
1					

## Motley Season / Career Highs

**Points** 

Season: 16, at Kentucky, 11/11/16 Career: 32, vs. Notre Dame, 1/8/15 ACC: 32, vs. Notre Dame, 1/8/15

#### Rebounds

Season: 5, at Kentucky, 11/11/16 Career: 8\*, at NC State, 2/19/15 8\*, at NC State, 2/19/15

#### **Assists**

Season: 8, at Ohio State, 12/1/16 Career: 8\*, at Ohio State, 12/1/16 8, vs. Georgia Tech, 2/9/14

### Steals

Season: 2, vs. Texas Tech, 11/27/16 Career: 5!\*, vs. Florida State, 3/4/16 ACC: 5, vs. Boston College, 1/4/15

#### **Blocked Shots**

Season: 3, vs. Texas Tech, 11/27/16 Career: 3, vs. Texas Tech, 11/27/16 ACC: 1\*, vs. Louisville, 2/25/16

#### Field Goals Made

Season: 6\*, vs. Texas Tech, 11/27/16 Career: 13, vs. Notre Dame, 1/8/15 13, vs. Notre Dame, 1/8/15

#### Field Goal Attempts

Season: 19, at Kentucky, 11/11/16 Career: 19\*, at Kentucky, 11/11/16 ACC: 19, vs. Notre Dame, 1/8/15

#### Free Throws Made

Season: 6, at Ohio State, 12/1/16 Career: 8+\*, vs. Washington, 3/20/15 ACC: 8, at Virginia Tech, 1/11/15

## Free Throw Attempts

Season: 6. at Ohio State. 12/1/16 Career: 10+\*, vs. Washington, 3/20/15 10, vs. Notre Dame, 1/8/15

## 3-Point Field Goals Made

Season: 4, at Kentucky, 11/11/16 Career: 5, vs. Baylor, 12/19/15 ACC: 4\*, at Clemson, 1/10/16

### 3-Point Field Goal Attempts

Season: 11, at Kentucky, 11/11/16 Career: 11, at Kentucky, 11/11/16 9, vs. Duke, 2/7/16

#### Minutes

Season: 35, at Kentucky, 11/11/16 Career: 43!, vs. Florida State, 3/6/14 38, at Georgia Tech, 2/11/16

\* Recorded more than once with most recent listed

! ACC Tournament game

+ NCAA Tournament game

Preseason Fourth Team All-American ... Blue Ribbon Panel Preseason All-ACC Team & ACC Coaches Preseason All-ACC

Team ... aismith Trophy Player of the Year Preseason Watch List ... Nancy Lieberman Award Pre-Season Watch List ...

Jacksonville	17	1	3	at M
Coppin State	10	3	5	Сор
vs. UCLA	23	3	3	at A
at Tulane	17	3	1	Mor
Florida A&M	12	4	5	Nev
LSU	16	5	1	Pen
Boston College	16	4	3	at V
Notre Dame	32	7	4	Flor
at Virginia Tech	22	8	0	at V
Clemson	15	4	0	at B
at Duke	8	3	1	NC:
Virginia	8	3	2	at N
at Louisville	18	4	2	at C
at Pittsburgh	17	7	2	Duk
Virginia Tech	16	5	1	at N
at Florida State	14	3	4	Geo
at Syracuse	14	3	3	Mar
Georgia Tech	18	6	1	at F
at NC State	27	8	2	Syra
North Carolina	13	2	1	Wal
at Wake Forest	19	3	3	at V
Florida State	20	5	2	Pitt
vs. Virginia	15	5		vs. I
vs. Notre Dame	5	2	2	Stet
vs. Washington	30	4	1	
at Iowa	18	2	1	

As a Junior (2015-16): WBCA Coaches' All-America Team Honorable Mention & Regional Finalist ... Blue Ribbon Panel First Team All-ACC & ACC Coaches First Team All-ACC ... Wade Watch List ... Naismith Trophy Player of the Year Early Season Watch List ... The Dawn Staley Award Mid-Season Watch List ... Blue Ribbon Panel Preseason All-ACC Team & ACC Coaches Preseason All-ACC Team ... College Sports Madness Preseason First Team All-ACC ... Florida Sunshine Classic Team co-captain was one of three Hurricanes to start all 33 contests ... Scored in double digits on 28 occasions, including 17 of the final 18 games, with 10 in a row to start the stretch ... Tallied 15-plus points 20 times and 20-plus eight times, the latter mark tied for fifth-most in the ACC ... Led Miami in scoring (15.7), field goals made (191), free throws made (79), free throws

attempted (103), free throw percentage (min 1.5 FTA per game, 76.7) and steals (1.6) ... Ranked second among Hurricanes in 3-point percentage (36.5), 3-pointers made (58) and minutes (30.2) ... Tied for third on the team in assists (2.5) and finished fourth in field goal percentage (min. 1 FGM per game, 43.4) ... Tied for the most steals in a game (five) by a Hurricane all year ... Led or co-led Miami in scoring 19 times ... Became the 24th Hurricane to reach 1,000 career points and the 13th to do so in fewer than four years ... Finished sixth in the ACC in scoring and No. 13 in conference-only games (14.8) ... Ranked ninth in the ACC in 3-point percentage and No. 11 in conference-only action (37.0) ... Ended the season No. 10 in the ACC in free throw percentage and No. 12 in conference-only contests (78.3) ... Was No. 15 in the ACC in 3-pointers made per game (1.8) and tied for No. 11 in conference-only matchups (1.9) ... Finished No. 15 in the ACC in steals ... One of three players in the ACC to rank top 10 (or top 15) in the conference in scoring, 3-point percentage and free throw percentage and one of just two players in the top 15 of all three categories in conference-only games ... Had 13 points in the first game of the season versus Wright State (11/13) ... Scored a game-high 22 points on 10-of-17 shooting at Old Dominion (11/17) ... Tallied a co-game-high 17 points, a co-

game-high four assists and a game-high three steals at Loyola Chicago (11/21) ... Registered a team-high 22 points and co-game-highs in assists (four) and steals (three) in the win at Charlotte (11/23) ... Recorded a game-high 17 points versus Milwaukee (11/27) ... Finished with 14 points and a team-high five assists against La Salle (11/29), as well as a co-team-high and co-season-high seven rebounds, while eclipsing 1,000 career points in the victory ... Scored a game- and season-high 24 points and grabbed six rebounds while shooting 11-of-18 against Illinois (12/2) ... Posted a game-high 18 points on 7-of-10 shooting versus UMass Lowell (12/6) ... Facing fourth-ranked Baylor, scored 18 points on 9-of-16 shooting from the floor, connecting on a career-high five 3-pointers on only seven attempts ... Had 18 points, shot 8-of-14 from the field and tied for the game lead with four assists in the win over Indiana (12/20) ... Shot 9-of-14 from the floor against FIU (12/22) and scored a team-high 19 points ... Poured in 20 points versus Pittsburgh (1/7), shooting 8-of-11 from the field and 4-of-4 at the line, becoming the fifth Hurricane to make at least four 3-pointers in a game without a miss ... Went 4-of-6 from 3-point range at Clemson to finish with a game-high 18 points ... Totaled 18 point against Wake Forest (1/14) ... Recorded a game-high 20 points and shot 7-of-8 at the stripe in the victory at North Carolina (1/17) ... Logged a game-best 20 points versus No. 14/13 Florida State (1/24) ... Registered a game-high 17 points and pulled down six boards at Virginia Tech (1/28) ... Posted a co-game-high 16 points and a game-high four assists against eventual NCAA runner-up Syracuse (2/1). Had 13 points at Boston College (2/4) ... Tallied a game-high 21 points in the victory over Duke (2/7) ... Scored 13 points in a season-high 38 minutes at Georgia Tech (2/11), her 10th game in a row with over a dozen points ... Logged 12 points against Virginia Tech (2/21) ... Registered a team-best 12 points versus No. 10/10 Louisville (12/25) Scored 18 points at No. 12/12 Florida State (2/28) ... Shot 8-of-14 in the Hurricanes' ACC Tournament against Pittsburgh (3/3) to finish with a game-high 19 points ... Scored 13 points and came away with a game-high five steals to tie her career best in the ACC Tournament quarterfinal win over No. 14/10 Florida State (3/4) ... Notched 10 points versus Notre Dame (3/5) in the ACC Tournament semifinals ... Recorded a co-game-high 19 points in the NCAA Tournament against South Dakota State (3/19).

Continued on next page

## **ADRIENNE MOTLEY**



As a Sophomore (2014-15): Blue Ribbon Panel First Team All-ACC & ACC Coaches First Team All-ACC ... College Sports Madness First Team All-ACC ... espnW National Player of the Week (1/12/15) ... ACC Player of the Week (1/12/15) ... Miami Thanksgiving Tournament MVP ... Tulane/DoubleTree Classic MVP ... Miami Holiday Tournament MVP

One of two Hurricanes to start all 33 games and posted double figures 29 times, with 15-plus on 24 occasions ... Led the team in field goals made (214), field goal percentage (49.2), free throws made (94), free throw percentage (min. 1 FTA per game, 76.4) and steals (47) ... Ranked first on Miami in points (16.9) and minutes (31.4) per game, as well as second in 3-point percentage (35.4), plus third in rebounds (4.2) and assists (2.1) ... Finished fifth in the ACC in scoring, No. 11 in free throw percentage, No. 11 in field goal percentage and No. 15 in 3-point percentage, as the only player in the conference top 12 in the first three categories or top 15 in all four ... Ranked eighth in the NCAA among guards in field goal percentage and No. 11 among players under six-foot ... Scored a team-high 21 points, grabbed six rebounds and tied for a game-best three steals in the season-opening win over Oakland (11/14) ... Led all players with 21 points in just 22 minutes on 8-of-10 shooting against North Florida (11/21) ... Scored a game-high 21 points against Arizona State (11/25) ... Tied for the game lead with 16 points in only 18 minutes on 7-of-9 shooting in Miami's victory over Illinois State (11/28) ... Tied for a game-high 17 points in the Miami Thanksgiving Tournament championship game win against Tulsa (11/29) ... Led all players in points (21), rebounds (seven) and assists (six) in the win over Wisconsin (12/4) ... Posted game highs in points (17) and assists (three) against Jacksonville (12/6) ... In the victory over Coppin State (12/13), tied for game highs with five assists and three steals ... Scored 23 points and shot 7-of-7 at the free throw line in Miami's victory against UCLA (12/18) ... Posted 17 points at Tulane (12/19), scoring in double digits for the 10th straight game ... Recorded five assists in the win over Florida A&M (12/28) ... Posted a team-high 16 points in the Miami Holiday Tournament championship game win over LSU (12/29) ... Recorded 16 points and a career-high five steals against Boston College (1/4) ... Set career highs in points (32), field goals made (13), field goals attempted (19) and free throws attempted (10) in Miami's win over fourth-ranked Notre Dame (1/8), and also matched her then-career high in minutes (36) and then-season high in rebounds (seven) as well as led the team with four assists ... Scored a game-high 22 points and equaled a career high with eight rebounds at Virginia Tech (1/11) ... Scored 15 points in Miami's win over Clemson (1/15), her fifth consecutive game with 15-plus points ... Led the team with 18 points on 8-of-12 shooting at fourth-ranked Louisville (1/25) ... Netted 17 points and grabbed seven rebounds at Pittsburgh (2/1) Scored a game-high 16 points in the win over Virginia Tech (2/5) ... Had a team-high four assists and a game-high three steals at No. 9/8 Florida State (2/8) ... Posted 14 points in the victory at No. 23/22 Syracuse (2/12) ... Led all players with 18 points against Georgia Tech (2/15) and tied for the team high with six rebounds ... Scored a game-high 27 points, including 17 in the first half, on 11-of-16 shooting at NC State (2/19) and equaled her career bests with three made 3-pointers, 37 minutes played and a team-high-tying eight rebounds ... Scored 13 points against No. 17/14 North Carolina (2/22) and also played a career-high-tying 37 minutes for the third game in a row ... Poured in a game-high 19 points at Wake Forest (2/26), plus set a career high with four made 3-pointers and tied for the team lead with three assists ... Led all scorers with 20 points against No. 9/8 Florida State (3/1), her 10th game with 20-plus points on the season ... Scored a game-high 15 points, her 28th straight outing with eight-plus points, and tied for the game lead with three assists in the victory over Virginia (3/5) in the ACC Tournament ... Garnered "Performance of the Day" honors from espnW on the first day of the NCAA Tournament after scoring a school NCAA Tournament record 30 points in Miami's first round victory against sixth-seeded Washington (3/20) to lead all scorers across all games on the day, and also shot 8-of-10 at the free throw line, both marks tying season highs ... Made her mark in Miami's NCAA Tournament record books against Washington, finishing tied for second in field goals made with 10 and free throws made, tied for fifth in free throws attempted, seventh in field goal percentage (min. 10 FGA) at 55.6 percent (10-of-18), ninth in free throw percentage (min. 6 FTA), and becoming one of three players to make multiple 3-pointers without a miss ... Scored 18 points, including 14 in a stretch of six-and-a-half minutes in the second half, in the second round of the NCAA Tournament at No. 3 seed Iowa (3/22) and her eight made field goals tied for the ninth-most in NCAA Tournament play in program history.

## As a Freshman (2013-14): Blue Ribbon Panel ACC All-Freshman Team & ACC Coaches ACC All-Freshman Team ... All-ACC Academic Team ... ACC Rookie of the Week (2/3/14)

Started 28 of 31 games played ... Averaged team-leading 11.1 points, 3.9 rebounds, 2.6 assists in 29.3 minutes per game ... Totaled 343 points, 122 rebounds, 82 assists and 908 minutes ... Hit 44.4 percent of shots (128-288) from field, 30.0 percent (21-70) of shots from three and 72.5 percent (66-91) of shots at free throw line ... Started all 16 ACC games ... In ACC play averaged team-best 13.2 points and 4.3 rebounds in 31.1 minutes ... Totaled 211 points, team-high 43 assists and 68 rebounds ... Connected on 48.5 percent (79-of-163) from field, 38.9 percent (14-of-36) from three and 70.9 percent (39-of-55) at free throw line ... Reached double-figures in 10 straight ACC games from 1/9/14 to 1/16/14 ... Reached double-figures scoring in all but three ACC games ... Led the team in scoring in nine games ... Finished fifth among freshman in ACC play with 13.2 ppg ... Averaged impressive 15.8 ppg against top-10 opponents (Notre Dame, Duke, North Carolina, Maryland) ... Season highs: 26 points at No. 6 North Carolina, 2/2/14; 8 rebounds at No. 6 North Carolina, 2/2/14; 4 steals vs. Wake Forest 2/23/14; 36 minutes vs. Georgia Tech, 2/9/14.

**High School:** Graduated from Woodside High School ... Ranked as the No. 27 overall player in the nation and seventh at her position by ESPN HoopGurlz ... TCIS Player of the Year ... Named TCIS First Team All-Conference ... Named 2011, 2012 and 2013 Peninsula District Player of the Year ... 2012 and 2013 Gatorade Player of the Year Finalist ... 2012 and 2013 first team all-state ... Nominee for 2013 McDonald's All-American Game ... Rated No. 27 overall and No. 7 guard in 2013 ESPN HoopGurlz rankings ... Recipient of 2013 Peninsula Sports Club Award, Outstanding High School Female Athlete of the Year ... 2012 Virginia Co-Player of the Year ... 2011-12 Eastern Region Player of the Year.

**Personal:** Born Sept. 27, 1995, in Amsterdam, Netherlands ... Moved to the United States at age two ... Hobbies include listening to music ... Majoring in electronic media ... Held summer jobs at Hampton University communications program and as youth league coach ... Names Rajon Rondo as athletic role model ... Her uncle, Kenny Harris, played basketball at VCU ... Daughter of Adrian and Norma Motley ... Has two sisters, Nikesha Williams and Dominique Mason.

CAREE Year			TICS Min	Avg	Tota FG	I FGA	Pct	3-Po FG		Pct	Free FT	Throw FTA	s Pct	Off		ounds Tot	Avg	PF	FO	Ast	то	Blk	Stl	Scoring Pts Avg
2013-14	31	28	908	29.3	128	288	.444	21	70	.300	66	91	.725	49	73	122	3.9	69	1	82	64	5	39	343 11.1
2014-15	33	33	1035	31.4	214	435	.492	35	99	.354	94	123	.764	43	96	139	4.2	56	0	68	55	3	47	557 16.9
2015-16	33	33	1001	30.3	191	440	.434	58	159	.365	79	103	.767	56	63	119	3.6	53	0	84	51	2	53	519 15.7
2016-17	8	8	221	27.6	27	85	.318	14	41	.341	10	12	.833	5	19	24	3.0	20	0	30	17	4	4	78 9.8
TOTAL	105	102	3165	30.1	560	1242	.451	128	369	.347	249	329	.757	153	251	402	3.8	198	1	264	187	14	143	1497 14.3



# **N**EYDJA **P**ETITHOMME

Opposition at Kentucky

vs. Albany Charlotte

at St. John's

Grambling St Texas Tech at Ohio State

Old Dominio Loyola Chicag at FIU

Coppin State

FTSU/Maine

Florida State at Pittsburgh

at NC State Notre Dame Virginia Tech

at Louisville

at Syracuse

at Florida Sta

at Duke

JUNIOR | GUARD | 5-8

Boca Raton, Fla. | Auburn | Grandview Prep

- Joined Miami for the 2016 spring semester and, in accordance with NCAA transfer rules, will be eligible to begin playing after final exams in December of 2016
- Most local player on the Miami roster, hailing from Palm **Beach County**
- Speedy guard who plays the game at a great pace
- Defends with toughness and effort

As a Sophomore (2015-16): Transferred from Auburn University after the fall semester ... Sat out season due to NCAA transfer rules.

As a Freshman at Auburn (2014-15): Played in all 31 games, starting the final 16 ... Scored in double digits five times ... Led the Tigers in assists per game (3.2) and finished third in steals (38) ... Also ranked fifth on the team in points per game (5.5) ... Made her college debut against Troy (11/14), tallying six points, five assists and four rebounds in 21 minutes ... Recorded 11 points and connected on a season-high three

3-pointers against Southeastern Louisiana (12/4) ... Scored 10 points and tallied

a season-best eight assists at FIU (12/29) ... Posted 10 points her first-career conference game at topranked South Carolina (1/2) ... Logged five assists in the first start of her career at No. 10/11 Kentucky (1/8) ... Scored 11 points against No. 18/20 Mississippi State (1/26) ... Posted eight points and pulled down a season-high nine rebounds at Missouri (2/8) ... Tallied nine points in a season-high-tying 30 minutes of action at Vanderbilt (2/26) ... Notched a season-high 12 points at Alabama (3/1).

High School: Graduated from Grandview Preparatory School ... Played varsity basketball at American Heritage (Delray Beach) School in eighth and ninth grade ... Rated as a three-star prospect and a top-20 quard recruit by ESPN HoopGurlz ... McDonald's All-American Game nominee ... Grandview Prep's all-time leader in points, assists and steals ... Scored over 1,800 points in her career ... Four-time team captain and four-time district champion ... As a senior year, helped team to the class 2A state title, the first in school history ... Named MVP of the state final ... Tabbed as an FABC First Team All-State selection as a senior ... Chosen as the Palm Beach Post Small Schools Player of the Year as a junior ... Selected as the Sun Sentinel 5A-2A Player of the Year as a sophomore after leading the team to the first of three consecutive 2A state semifinal trips ... Four-time Sun Sentinel All-County selection, including as an eighth grader ... Participated in the 2011 USA U16 National Team Trials in Colorado Springs, Colo. ... Member of the Spanish National Honor Society, chess club and debate club.

Personal: Full name is Neydja D'Jenay Petithomme ... Name is pronounced NEE-Zhuh PET-Ee-Home ... Parents are Dr. Yveny Petithomme II and Junette Petithomme ... Father is a doctor and mother is a nurse

... Has a younger brother, Yveny III ... Majoring in broadcast journalism ... Career goal is to be a television anchor or broadcaster ... Enjoys playing the piano and volunteering at her church ... Favorite athlete is Chris Paul because of his finesse, smooth style of play ... Best sports memory is winning the state championship as a high school senior ... Chose Miami because of its great academics, quality of its conference and the coaching staff.

2016-17				2014-15 (at Aul	ourn'	)	
	Р	R	<u>A</u>	Opposition	Р	R	_A
	-	-	-	Troy	6	4	5
	-	-	-	Grambling State	4	3	5
	-	-	-	FGCU	7	0	1
	-	-	-	at Virginia	5	1	2
ate	-	-	-	at Winthrop	0	2	4
	-	-	-	Marquette	8	1	3
!	-	-	-	Southeastern Louisiana	11	3	6
n	-	-	-	Samford	9	1	1
go	-	-	-	Savannah State	4	1	1
	-	-	-	at St. John's	0	0	0
	-	-	-	at SMU	0	0	4
	-	-	-	at FIU	10	4	8
	-	-	-	vs. Hampton	0	1	1
	-	-	-	at South Carolina	10	4	3
	-	-	-	Florida	7	1	3
	-	-	-	at Kentucky	4	3	5
	-	-	-	Georgia	9	2	4
	-	-	-	Tennessee	0	1	3
	-	-	-	at Alabama	5	3	3
na .	-	-	-	Mississippi State	11	0	3
ge	-	-	-	at Arkansas	1	0	3
st	-	-	-	at Texas A&M	6	1	2
ate	-	-	-	LSU	0	2	0
	-	-	-	at Missouri	8	9	5
	-	-	-	Arkansas	7	2	1
	-	-	-	Ole Miss	2	4	2
ch	-	-	-	at Georgia	4	5	6
	-	-	-	at Vanderbilt	9	3	3
				Alabama	12	3	5
				vs. Florida	8	1	4
				vs. Texas A&M	4	1	2

2014-15 (at Aul	burn	)	
Opposition	Р	R	_A
Troy	6	4	5
Grambling State	4	3	5
FGCU	7	0	1
at Virginia	5	1	2
at Winthrop	0	2	4
Marquette	8	1	3
Southeastern Louisiana	11	3	6
Samford	9	1	1
Savannah State	4	1	1
at St. John's	0	0	0
at SMU	0	0	4
at FIU	10	4	8
vs. Hampton	0	1	1
at South Carolina	10	4	3
Florida	7	1	3
at Kentucky	4	3	5
Georgia	9	2	4
Tennessee	0	1	3
at Alabama	5	3	3
Mississippi State	11	0	3
at Arkansas	1	0	3
at Texas A&M	6	1	2
LSU	0	2	0
at Missouri	8	9	5
Arkansas	7	2	1
Ole Miss	2	4	2
at Georgia	4	5	6

Petithomme Season / Career Highs (Career includes one year at Auburn) Season: N/A Career: 12, vs. Alabama, 3/1/15 N/A Rebounds Season: N/A Career: 9, at Missouri, 2/8/15 N/A ACC: **Assists** Season: N/A Career: 8, at FIU, 12/29/14 N/A Steals Season: N/A Career: 4, vs. Grambling State, 11/17/14 **Blocked Shots** Season: N/A Career: 1\*, at Missouri, 2/8/15

> **Field Goals Made** Season: N/A Career: 5, vs. Mississippi State, 1/26/15 Field Goal Attempts

Season: N/A Career: 13, vs. Mississippi State, 1/26/15

N/A

Free Throws Made Season: N/A Career: 4=, vs. Florida, 3/4/15

N/A Free Throw Attempts

Season: N/A Career: 7, vs. Alabama, 3/1/15 ACC: N/A 3-Point Field Goals Made

Season: N/A Career: 3, vs. SE Lousiana, 12/4/14 **3-Point Field Goal Attempts** 

Season: N/A Career: 5\*, vs. Arkansas, 2/15/15 ACC: N/A

Minutes Season: N/A Career: 30\*, at Vanderbilt, 2/26/15 ACC: N/A

\* Recorded more than once with most recent listed = SEC Tournament game

CAREER STATISTICS Year GP GS Min Avg				Ava	Tota FG	I FGA	Det	3-Pc	oint FGA	Det		Throw FTA		Off		ounds	Avg	DE	EΩ	Act	τo	DIL	C+I	Scol	
2014-15*	31	16	683	22.0	67	206	.325	19	66	.288	18	39	.462	13	53	66	2.1	40	0	98	87	3	38	171	5.5
2015-16	DN	P																							
2016-17	0	0	0	0.0	0	0	.000	0	0	.000	0	0	.000	0	0	0	0.0	0	0	0	0	0	0	0	0.0
TOTAL	31	16	683	22.0	67	206	.325	19	66	.288	18	39	.462	13	53	66	2.1	40	0	98	87	3	38	171	5.5
* - at Auk	ourn	Unive	ersity																						



## KHAILA PRATHER

Junior | Forward | 6-1



## Upper Marlboro, Md. | Riverdale Baptist

- Member of the UM Student-Athlete Advisory Committee (SAAC) Executive Board
- Possesses the length and energy typically seen on successful Miami teams
- A tremendous leader who is incredibly intelligent, plays with high mental energy and can defend anywhere on the floor

#### As a Junior (2016-17): Allstate WBCA Good Works Team Nominee

**As a Sophomore (2015-16):** Played in all 33 games and earned a pair of starts ... Averaged 1.9 points and 2.7 rebounds ... Finished fifth on the team in both blocked shots (nine) and offensive rebounds (38) ... Scored four points and grabbed six rebounds in 20 minutes against Bethune-Cookman (11/15) ... Tallied six points and made both of her free throw attempts versus Milwaukee (11/27) ... Led all players with eight rebounds in Miami's win over

UMass Lowell (12/6) ... Recorded six boards and attempted a careerhigh six free throws against FIU (12/22) ... Pulled down seven rebounds in a co-season-high 21 minutes in the Hurricanes' victory at North

Carolina (1/17) ... Blocked two shots at Boston College (2/4) ... Logged six points on 3-of-4 shooting to go along with a team-best six rebounds, a game- and career-high three blocked shots and a co-game-high, career-high-tying three steals at third-ranked Notre Dame (3/5) ... Made the first start of her career in an overtime win versus Virginia Tech (2/21) and scored Miami's first basket of the game ... Also received the starting nod against No. 10/10 Louisville (2/25).

As a Freshman (2014-15): Played in all 33 games and ranked third on the team with 15 blocked shots ... Grabbed 105 rebounds on the season ... Made her Miami debut against Oakland (11/14), scoring four points in the game ... Had a then-career-best six rebounds in 13 minutes in the win over North Florida (11/21) to tie for the game high ... Grabbed five rebounds against Illinois State (11/28) ... Her five rebounds in 11 minutes against Jacksonville (12/6) tied for the game high ... Set career highs with six points and three made field goals against Florida A&M (12/28), also grabbing five rebounds in the game ... Matched career highs with six points, a team-high six rebounds, three made field goals and two steals in the Miami Holiday Tournament championship game against LSU (12/29) ... Blocked multiple shots for the first time in her career in the win over Boston College (1/4) ... Matched a then-career high with six rebounds in 20 minutes of action at Virginia Tech (1/11) ... Set a then-career high with 23 minutes played against Virginia (1/21) and also equaled her then-career best with six rebounds ... Blocked two shots at fourth-ranked Louisville (1/25), tying her season best ... Recorded multiple assists for the first time in her career against Virginia Tech (2/5) and also equaled her season high with two blocks ... Grabbed a team-leading, career-high 10 rebounds at No. 9/8 Florida State (2/8) and also played a career-high 27 minutes in the game.

High School: Graduated from Riverdale Baptist School ... Averaged 12 points, 12 rebounds and 2.5 blocks as a senior, and her team was ranked No. 10 by ESPN ... Won the Dick's Sporting Goods High School National Tournament at

Madison Square Garden as a senior and the National Association of Christian Athletes championship ... McDonald's All-American Game nominee and MVP of the 2014 Roundball Classic ... Selected to the All-Gazette Second Team as a senior ... As a junior at North Point High School, helped the team to a 4A state title and the first undefeated season in school history at 27-0, finishing No. 25 in the ESPN rankings ... Started every game of her high school basketball career ... Received two varsity letters in cross country and two in track and field ... Won the Minds in Motion Scholar Award and the Scholar Athlete Award at North Point ... Riverdale Baptist Distinguished Honor Roll as a senior, North Point Highest Honors and Honor Roll the prior three years ... Member of the National Honor Society ... Threeyear WNBA veteran Tianna Hawkins also attended Riverdale Baptist.

Personal: Full name is Khaila Alese Prather ... Name is pronounced KAY-Luh PRAY-Thur ... Nicknames are "KP" and "KK" ... Born June 21, 1996 ... Parents are Craig and Susan Prather ... Has an older brother, Craig, Jr. ... Father is a captain in the U.S. Navy and played basketball at the U.S. Naval Academy, where he was a teammate of eventual NBA Hall of Famer David Robinson on the 1986-87 team that went 30-5 ... Career goal is to be a pediatrician ... Enjoys writing poetry and reading ... Athletic role models are Elena Delle Donne of the Chicago Sky and Candace Parker of the Los Angeles Sparks.

CAREE	R ST	ATIS	STICS		Tota	il		3-Pc	oint		Free	Throw	S		Rebo	ounds								Scor	ring
Year			Min	Avg	FG	FGA	Pct	FG	FGA	Pct	FT	FTA	Pct	Off	Def	Tot	Avg	PF	FO	Ast	TO	Blk	Stl	Pts	Avg
2014-15	33	0	393	11.9	22	69	.319	0	0	.000	17	36	.472	41	64	105	3.2	61	0	7	30	15	11	61	1.8
2015-16	33	2	351	10.6	24	67	.358	0	0	.000	14	35	.400	38	50	88	2.7	48	0	5	40	9	16	62	1.9
2016-17	8	0	58	7.3	4	11	.364	0	0	.000	5	8	.625	7	7	14	1.8	9	0	0	8	1	4	13	1.6
TOTAL	74	2	802	10.8	50	147	.340	0	0	.000	36	79	.456	86	121	207	2.8	118	0	12	78	25	31	136	1.8

	2016-17			
	Opposition	Р	R	<u>A</u>
	at Kentucky	0	0	0
	vs. Albany	2	1	0
	Charlotte	5	4	0
ı	at St. John's	1	4	0
ı	Grambling State	5	5	0
ı	Texas Tech	0	0	0
	at Ohio State	0	0	0
	Old Dominion	0	0	0
ı	Loyola Chicago	-	-	-
ı	at FIU	-	-	-
ı	Coppin State	-	-	-
ı	ETSU/Maine	-	-	-
ı	Florida State	-	-	-
ı	at Pittsburgh	-	-	-
ı	at NC State	-	-	-
ı	Notre Dame	-	-	-
ı	Virginia Tech	-	-	-
ı	at Louisville	-	-	-
ı	at Syracuse	-	-	-
ı	North Carolina	-	-	-
ı	Boston College	-	-	-
ı	at Wake Forest	-	-	-
ı	at Florida State	-	-	-
ı	Virginia	-	-	-
	Clemson	-	-	-
ı	at Duke	-	-	-
ı	at Virginia Tech	-	-	-
	Georgia Tech	-	-	-

2015-16 Opposition	Р	R			2014-15 Opposition	Р	R	
Wright State	4	1	<u>A</u>		Oakland	<u>Ρ</u>	1	_ <u>A</u>
Bethune-Cookman	4	6	0		at Middle Tennessee	0	3	0
at Old Dominion	2	5	0		North Florida	3	6	0
at Loyola Chicago	0	3	0		Arizona State	0	0	0
at Charlotte	0	3	0		Illinois State	2	5	0
Milwaukee	6	2	1		Tulsa	2	Δ	1
La Salle	1	3	0		Wisconsin	0	2	0
Illinois	0	2	0		Jacksonville	2	5	0
Coppin State	5	2	0		Coppin State	5	4	1
UMass Lowell	3	8	0		vs. UCLA	0	0	0
vs. Baylor	4	2	0		at Tulane	0	0	0
vs. Indiana	0	2	0		Florida A&M	6	5	1
FIU	3	6	1		LSU	6	6	0
NC State	3	5	0		Boston College	4	2	0
at Virginia	4	4	0		Notre Dame	2	3	0
Pittsburgh	1	2	0		at Virginia Tech	4	6	1
at Clemson	0	1	0		Clemson	2	5	0
Wake Forest	4	2	0		at Duke	2	3	0
at North Carolina	2	7	1		Virginia	2	6	1
Florida State	0	0	1		at Louisville	2	3	0
at Virginia Tech	4	2	0		at Pittsburgh	0	6	0
Syracuse	0	1	0		Virginia Tech	0	2	2
at Boston College	2	2	0		at Florida State	2	10	0
Duke	2	0	0		at Syracuse	2	3	0
at Georgia Tech	0	2	0		Georgia Tech	1	1	0
at Notre Dame	6	6	1		at NC State	0	1	0
Virginia Tech	2	1	0		North Carolina	1	2	0
Louisville	0	5	0		at Wake Forest	0	2	0
at Florida State	0	0	0		Florida State	2	2	0
vs. Pittsburgh	0	1	0		vs. Virginia	0	0	0
vs. Florida State	0	1	0		vs. Notre Dame	2	3	0
vs. Notre Dame	0	1	0		vs. Washington	1	1	0
vs. South Dakota State	0	0	0		at Iowa	2	3	0
				1				

## Prather Season / Career Highs

Season: 5\*, vs. Grambling State, 11/25/16 Career: 6\*, at Notre Dame, 2/14/16 6, at Notre Dame, 2/14/16

Rebounds

Season: 5, vs. Grambling State, 11/25/16 Career: 10, at Florida State, 2/8/15 10, at Florida State, 2/8/15

Assists

Season: N/A

Career: 2, vs. Virginia Tech, 2/5/15 2, vs. Virginia Tech, 2/5/15

Steals

Season: 1\*, vs. Old Dominion, 12/4/16 Career: 3, at Notre Dame, 2/14/16 , at Notre Dame, 2/14/16

Blocked Shots

Season: 1, vs. Grambling State, 11/25/16 Career: 3, at Notre Dame, 2/14/16 ACC: 3, at Notre Dame, 2/14/16

Field Goals Made

Season: 2, vs. Charlotte, 11/16/16 Career: 3\*, at Notre Dame, 2/14/16 ACC: 3, at Notre Dame, 2/14/16

Field Goal Attempts

Season: 6, vs. Charlotte, 11/16/16 Career: 7, at Old Dominion, 11/17/15 5, at North Carolina, 1/17/16

Free Throws Made

Season: 3, vs. Grambling State, 11/25/16 Career: 3\*, vs. Grambling State, 11/25/16 ACC: 3, vs. NC State, 12/30/15

Free Throw Attempts

Season: 4, vs. Grambling State, 11/25/16 Career: 6, vs. FIU, 12/22/15 4\*, vs. Pittsburgh, 1/7/16

3-Point Field Goals Made

Season: N/A Career: N/A

3-Point Field Goal Attempts

Season: N/A Career: N/A N/A

Minutes

Season: 14, vs. Charlotte, 11/16/16 Career: 27, at Florida State, 2/8/15 27, at Florida State, 2/8/15

\* Recorded more than once with most recent listed



## Jessica Thomas

SENIOR | GUARD | 5-6



## Gainesville, Fla. | Buchholz

- Second-year team co-captain
- Tied for second in assists per game (5.0), tied for second in 3-pointers made (11) and tied for fourth in 3-point percentage (61.1 percent, 11-of-18) at the 2016 ACC Tournament
- Motor of the team who provides the fuel and the spark, and challenges her teammates vocally
- Has developed into a triple-threat point quard

2016-17			
Opposition	Р	R	_A
at Kentucky	10	0	1
vs. Albany	11	0	5
Charlotte	18	1	5
at St. John's	15	5	4
Grambling State	14	0	5
Texas Tech	10	3	4
at Ohio State	16	3	5
Old Dominion	21	3	5
Loyola Chicago	-	-	-
at FIU	-	-	-
Coppin State	-	-	-
ETSU/Maine	-	-	-
Florida State	-	-	-
at Pittsburgh	-	-	-
at NC State	-	-	-
Notre Dame	-	-	-
Virginia Tech	-	-	-
at Louisville	-	-	-
at Syracuse	-	-	-
North Carolina	-	-	-
Boston College	-	-	-
at Wake Forest	-	-	-
at Florida State	-	-	-
Virginia	-	-	-
Clemson	-	-	-
at Duke	-	-	-
at Virginia Tech	-	-	-
Georgia Tech	-	-	-

2015-16			
Opposition	Р	R	
Wright State	17	3	
Bethune-Cookman	3	4	
at Old Dominion	1	3	
at Loyola Chicago	17	5	
at Charlotte	11	3	
Milwaukee	9	3	
La Salle	12	0	
Illinois	15	4	
Coppin State	16	0	
UMass Lowell	8	1	
vs. Baylor	18	4	
vs. Indiana	14	2	
FIU	15	6	
NC State	14	5	
at Virginia	12	2	
Pittsburgh	9	4	
at Clemson	13	4	
Wake Forest	12	2	
at North Carolina	13	5	
Florida State	9	3	
at Virginia Tech	14	7	
Syracuse	5	5	
at Boston College	14	6	
Duke	13	5	
at Georgia Tech	10	4	
at Notre Dame	12	4	
Virginia Tech	7	5	
Louisville	9	4	
at Florida State	14	2	
vs. Pittsburgh	6	4	
vs. Florida Stato	21	5	

2014-15			
<u>Opposition</u>	P	R	
Oakland	7	2	4
at Middle Tennessee	17	2	(
North Florida	11	3	-
Arizona State	5	0	2
Illinois State	14	1	
Tulsa	10	4	3
Wisconsin	5	1	1
Jacksonville	13	5	1
Coppin State	8	2	-
vs. UCLA	0	2	1
at Tulane	5	3	1
Florida A&M	11	0	3
LSU	9	1	2
Boston College	12	4	3
Notre Dame	2	2	(
at Virginia Tech	9	1	1
Clemson	9	2	2
at Duke	8	2	3
Virginia	18	0	2
at Louisville	8	4	3
at Pittsburgh	7	3	(
Virginia Tech	2	3	(
at Florida State	14	3	1
at Syracuse	8	4	7
Georgia Tech	5	3	2
at NC State	0	2	-
North Carolina	12	9	1
at Wake Forest	4	5	3
Florida State	3	0	(
vs. Virginia	8	5	3
vs. Notre Dame	24	3	1
vs. Washington	19	6	1
vs. Iowa	20	1	3

	2013-14	1		
	Opposition	Р	R	<u>A</u>
	North Florida	13	2	2
	Richmond	10	4	1
	Middle Tennessee	11	4	2
	at Oakland	15	5	6
	Yale	10	2	3
	St. Francis Brooklyn	7	2	2
	Missouri	3	1	0
	at Minnesota	0	1	0
	Coppin State	4	2	0
	at Arizona State	10	2	1
	Morgan State	2	4	3
	New Mexico	2	1	1
	Penn	3	1	2
	at Wake Forest	4	4	0
	Florida State	0	1	1
	at Virginia Tech	9	3	2
	at Boston College	4	0	1
	NC State	5	0	1
	at Notre Dame	7	2	3
	at Clemson	11	3	2
	Duke	0	2	2
	at North Carolina	4	3	5
	Georgia Tech	11	3	4
	Maryland	0	0	0
	at Florida State	0	1	0
	Syracuse	2	0	0
	Wake Forest	0	0	0
	at Virginia	3	2	0
	Pittsburgh	0	0	1
	vs. Florida State	6	1	2
	Stetson	2	2	3

## Thomas Season / Career Highs

#### Points

Season: 21, vs. Old Dominion, 12/4/16 Career: 24!, vs. Notre Dame, 3/6/15 ACC: 18, vs. Virginia, 1/21/15

#### Rebounds

Season: 5, at St. John's, 11/20/16 Career: 9, vs. North Carolina, 2/22/15 ACC: 9, vs. North Carolina, 2/22/15

#### Assists

Season: 5\*, vs. Old Dominion, 12/4/16 Career: 7\*, at Clemson, 1/10/16 ACC: 7\*, at Clemson, 1/10/16

#### Steals

Season: 3, vs. Old Dominion, 12/4/16 Career: 5\*, vs. Illinois, 12/2/15 ACC: 4, vs. Virginia, 1/21/15

## **Blocked Shots**

Season: N/A

Career: 2\*, vs. Florida State, 3/4/16 ACC: 1\*, vs. Louisville, 2/25/16

#### Field Goals Made

Season: 7, vs. Charlotte, 11/16/16 Career: 9!, vs. Notre Dame, 3/6/15 ACC: 6, vs. Virginia, 1/21/15

#### Field Goal Attempts

Season: 12\*, vs. Old Dominion, 12/4/16 Career: 22+, at Iowa, 3/22/15 ACC: 17, at North Carolina, 1/17/16

#### Free Throws Made

Season: 13, at St. John's, 11/20/16 Career: 13, at St. John's, 11/20/16 ACC: 8, at Boston College, 2/4/16

#### Free Throw Attempts

Season: 15, at St. John's, 11/20/16 Career: 15, at St. John's, 11/20/16 ACC: 9, at Boston College, 2/4/16

#### 3-Point Field Goals Made

Season: 4, vs. Grambling State, 11/25/16 Career: 5!\*, vs. Notre Dame, 3/5/16 ACC: 4 vs. Duke 2/7/16

#### **3-Point Field Goal Attempts**

Season: 7\*, vs. Texas Tech, 11/27/16 Career: 11+~, at lowa, 3/22/15 ACC: 10, at North Carolina, 1/17/16

#### Minutes

Season: 42, at Ohio State, 12/1/16 Career: 42, at Ohio State, 12/1/16 ACC: 38, vs. Duke, 2/7/16

- \* Recorded more than once with most recent listed
- ! ACC Tournament game
- + NCAA Tournament game
- ~ Program NCAA Tournament record

## As a Junior (2015-16): ACC All-Tournament Second Team ... All-ACC Academic Team ... Florida Sunshine Classic All-Tournament Team

vs. South Dakota State 7

Team co-captain was one of three Miami players to start all 33 games ... Scored in double figures 22 times, with 15-plus points on eight occasions, and had five-plus assists 11 times ... Led the Hurricanes in assists (3.6), 3-pointers made (64) and minutes (31.6) ... Ranked second on the team in scoring (11.7), steals (1.5) and field goals made (139) ... Finished third on Miami in 3-point percentage (35.4), free throws made (45) and defensive rebounding (3.3), plus fourth in rebounding (3.7) ... Tied for the most steals in a game (five) by a Hurricane all season ... Logged the ninth-most 3-point field goal attempts (181) in a single season in program history ... Finished second in the ACC and No. 56 in Division I in assist/ turnover ratio (1.94:1) and was also second in conference-only games (1.81:1) ... Ranked No. 11 in the ACC in assists, both overall and in conference-only contests (3.6) ... Ended the season tied for No. 11 in the ACC in 3-pointers made per game (1.9) both overall and in conference-only action ... Was No. 12 in the ACC in 3-point percentage ... Finished No. 24 in the ACC in scoring and tied for No. 27 in conference-only games (11.3) ... At the 2016 ACC Tournament, ranked second in assists (5.0), tied for second in 3-pointers made (11) and tied for fourth in 3-point percentage (61.1, 11-of-18) ... Scored 17 points in the first game of the season against Wright State (11/13) ... Shot 7-of-11 and posted a game-high 17 points at Loyola Chicago (11/21) ... Tallied 11 points and a co-team-high four assists at Charlotte (11/23) ... Recorded nine points, a game-high six assists and a game-high four steals versus Milwaukee (11/27) ... Had 12 points against La Salle (11/29) ... In the win over Illinois (12/2), logged 15 points, a co-game high five assists and a seasonhigh and co-game-high five steals, plus had a her first-career multi-block game with a game-high two ... Posted a game-high 16 points and a co-game-high five assists versus Coppin State (12/4) ... Registered 18

points, a co-game-high six assists and zero turnovers against fourth-ranked Baylor (12/19) ... Scored 14 points versus Indiana (12/20) ... Logged 15 points and six rebounds against FIU (12/22) ... Recorded 14 points and five boards versus NC State (12/30) ... Had a team-high 12 points at Virginia (1/3), her fifth straight outing with at least a dozen points ... Totaled 13 points to go along with a game- and career-high seven assists at Clemson (1/10) ... Finished with 12 points and a co-game-high five assists against Wake Forest (1/14) ... Posted 13 points in the win at North Carolina (1/17) ... Notched 14 points and a co-team-high seven boards at Virginia Tech (1/28) ... Scored 14 points, shooting 8-of-9 from the line, and grabbed six rebounds at Boston College (2/4) ... Had 13 points and shot 4-of-7 from 3-point range in 38 minutes in the victory over Duke (2/7) ... Posted 10 points at Georgia Tech (2/11) ... Registered 12 points and a game-high five assists at third-ranked Notre Dame (2/14) ... Scored 14 points at No. 12/12 Florida State (2/28) ... Poured in a season-high 21 points in 38 minutes and made a career-best five 3-pointers on just six attempts in the ACC Tournament quarterfinal win over No. 14/10 Florida State (3/4), also tallying five assists and tying for the game lead with a career-high-tying two blocked shots ... In a career-high 39 minutes against No. 2/3 Notre Dame (3/5) in the ACC Tournament semifinals, finished with 17 points, a team-high five assists and made five 3-pointers for the second game in a row after having never previously done so.

Continued on next page

## Jessica Thomas



As a Sophomore (2014-15): Started 32 of 33 games and led Miami in total assists (74) and made 3-pointers (45) ... Finished second on the team in points (9.3), steals (1.2) and minutes (26.3) per game ... Posted double figures 13 times, ending the season with the three highest points totals of her career in the final three games ... Pulled down five-plus rebounds four times in the final seven games of the year after doing so just twice in the first 57 games of her career ... Recorded a game-high four assists in the season opener against Oakland (11/14) ... Led the team with a then-career-high 17 points and three made 3-pointers at Middle Tennessee (11/17) ... Scored 11 points and had a game-high five assists in the win over North Florida (11/21) ... Had 14 points and a game-high five assists against Illinois State (11/28) ... Posted 10 points and tied for a gamehigh three assists in the Miami Thanksgiving Tournament championship win over Tulsa (11/29) ... Scored 13 points, hit three shots from 3-point range and tied for a game-high five rebounds against Jacksonville (12/6) ... Tied game highs with five assists, matching her season best, and three steals, equaling her then-career high, in the win over Coppin State (12/13) ... Scored 11 points in the victory against Florida A&M (12/28) and set a new career high in steals with five ... Finished with 12 points, four rebounds and three assists against Boston College (1/4) ... Netted a then-career-high 18 points and matched her then-career best with six made field goals in the victory over Virginia (1/21), while also committing just one turnover in 25 minutes and making all four of her free throw attempts ... Had zero turnovers in a then-career-high 35 minutes at fourthranked Louisville (1/25), while tying for the team lead in assists and steals with three each ... Posted 14 points at No. 9/8 Florida State (2/8) to tie for the team lead ... Had a career-high seven assists and just two turnovers in a then-career-high-tying 35 minutes of play in the win at No. 23/22 Syracuse (2/12) ... Dished out a game-high-tying five assists at NC State (2/19), her fifth game of the season with five-plus assists ... Scored 12 points and tied for the team lead with a career-high nine rebounds against No. 17/14 North Carolina (2/22) ... Scored a career-high 24 points on 9-of-14 shooting to lead all players in scoring against second-ranked Notre Dame (3/6) in the ACC Tournament quarterfinals, while also setting career bests in field goals made (nine) and minutes played (36) ... Posted 19 points and six rebounds in Miami's win over No. 6 seed Washington (3/20) in the first round of the NCAA Tournament and also set season highs in free throws made (six) and attempted (10), with the six makes tied for ninth in an NCAA Tournament game in program history and the 10 attempts tied for fifth ... Scored a team-high 20 points to become the 16th Hurricane to reach 20 in an NCAA Tournament game, tied for the team lead with three assists and played a career-high 37 minutes in the second round against third-seeded lowa (3/22), with her 11 3-point attempts the most in an NCAA Tournament contest in program history, her 22 field goal attempts tied for fourth and her three made 3-pointers tied for third.

**As a Freshman (2013-14):** Played in all 31 games, starting two ... Averaged 5.1 points, 1.9 rebounds and 1.6 assists in 17.2 minutes per game ... Totaled 158 points, 58 rebounds and 50 assists in 533 minutes ... Hit 34.2 percent (52-of-152) of shots from field, 26.1 percent (24-of-92) from 3-point range and 73.2 percent (30-of-41) at free throw line ... Appeared in every ACC game where she averaged 3.8 points and 1.5 rebounds in 14.7 minutes ... Totaled 60 points, 22 assists and 24 rebounds... Hit 29.9 percent (20-67) shots from field, 17.5 percent (7-of-40) from three and 92.9 percent (13-of-14) at free throw line ... Scored in double figures in first five games of career ... Finished the year with eight double-digit scoring games ... Season highs: 15 points at Oakland, 11/19/13; 5 rebounds at Oakland, 11/19/13; 6 assists at Oakland, 11/19/13; 3 steals vs. Yale, 11/25/13; 29 minutes played vs. North Florida, 11/8/13.

**High School:** Graduated from Buchholz High School ... Named 2013 Florida Miss Basketball ... Named all-state, first team all-area, 7A MVP and Father Lopez Christmas Tournament MVP ... Named team captain and Queen of the Court ... Averaged 32.0 points, 6.0 assists and 3.0 steals in senior season ... Team won class 7A State Championship ... Also member of the golf team ... Member of National Honor Society and was named Scholar-Athlete of the Year.

**Personal:** Full name is Jessica Lauren Thomas ... Goes by "JT" ... Born Oct. 27, 1994, in Gainesville, Fla. ... Majoring in sport administration ... Daughter of Tara and Larone Thomas ... Has three older brothers, Eric, Daren and Lamar, who played football at Miami and in the NFL.

CAREE! Year			STICS Min	Ava	Tota FG	I FGA	Pct	3-Po	oint FGA	Pct	Free FT	Throw FTA	s Pct	Off		ounds Tot	Avg	DF	FΩ	Δst	τo	Rik	Sti	Scoring Pts Ava
2013-14	31 31	2	533	17.2	52	152	342	74	92	.261	30	41	732	11	47	58	1.9	50	1	50	57	<del>ارات</del> ک	27	158 5.1
2013-14	33	<del>7</del> 2	868	26.3	106	309	.343	45	155	.290	50	68	.735	g	79	88	2.7	64	'n	74	67	2	41	307 9.3
2015-16	33 33	J_	1044	31.6	139	363	.383	64	181	.354	45	73	.616	12	110	122	3.7	54	1	120	62	6	50	387 11.7
2016-17	8	8	259	32.4	34	84	.405	15	40	.375	32	40	.800	1	14	15	1.9	12	'n	34	19	n	11	115 14.4
TOTAL	105	75	2704	25.8	331	908	.365	148	468	.316	157	222	.707	33	250	283	2.7		2	278	205	<u>11</u>	129	967 9.2





## ZADA WILLIAMS

Sophomore | Forward/Center | 6-2



### Babson Park, Fla. | Lake Wales

- Lone first-year player to go with the Hurricanes on their European tour in the summer of 2015
- Great defensive rebounder who will put a body on someone
- Solid high post player

As a Freshman (2015-16): Played in 21 games and finished the year with 38 points and 34 rebounds ... Shot 48.5 percent from the floor, good for the eighth-best mark among ACC freshmen with at least 30 field goal attempts and the fourth-best clip on the team ... Committed just five turnovers ... Made her Miami debut at Old Dominion (11/17), grabbing one rebound ... Posted three boards and scored the first points of her career against Milwaukee (11/27) ... Pulled down five rebounds versus UMass Lowell (12/6) ... Set season highs in points (seven) and rebounds (six) in Miami's victory over FIU (12/22) ... Played a season-high 12 minutes at Clemson (1/10) and attempted a season-best eight free throws ... Scored five points in just eight minutes on the road at third-ranked Notre Dame (2/14) ... Posted six points in eight minutes of play against No. 10/10 Louisville (2/25).

2016-17		
<u>Opposition</u>	Р	R
at Kentucky	-	-
vs. Albany	0	3
Charlotte	4	1
at St. John's	8	4
Grambling State	-	-
Texas Tech	-	-
at Ohio State	-	-
Old Dominion	-	-
Loyola Chicago	-	-
at FIU	-	-
Coppin State	-	-
ETSU/Maine	-	-
Florida State	-	-
at Pittsburgh	-	-
at NC State	-	-
Notre Dame	-	-
Virginia Tech	-	-
at Louisville	-	-
at Syracuse	-	-
North Carolina	-	-
Boston College	-	-
at Wake Forest	-	-
at Florida State	-	-
Virginia	-	-
Clemson	-	-
at Duke		-
at Virginia Tech		-
Georgia Tech	-	

2015-16			
Opposition 2015-16	Р	R	Α
Wright State	-	-	-
Bethune-Cookman	-	-	-
at Old Dominion	0	1	0
at Lovola Chicago	0	0	0
at Charlotte	-	-	-
Milwaukee	2	3	1
La Salle	2	0	0
Illinois	-	-	-
Coppin State	4	2	0
UMass Lowell	3	5	1
vs. Baylor	0	0	0
vs. Indiana	-	-	-
FIU	7	6	2
NC State	2	3	0
at Virginia	2	1	0
Pittsburgh	0	0	0
at Clemson	3	2	0
Wake Forest	2	3	0
at North Carolina	0	1	0
Florida State	-	-	-
at Virginia Tech	0	0	0
Syracuse	-	-	-
at Boston College	0	2	0
Duke	-	-	-
at Georgia Tech	-	-	-
at Notre Dame	5	1	2
Virginia Tech	0	1	0
Louisville	6	1	0
at Florida State	-	-	-
vs. Pittsburgh	0	2	0
vs. Florida State	-	-	-
vs. Notre Dame	0	0	0
vs. South Dakota State	-	-	-

## Williams Season / Career Highs

Season: 8, vs. Grambling State, 11/25/16 Career: 8, vs. Grambling State, 11/25/16 6, vs. Louisville, 2/26/16

#### Rebounds

Season: 4. vs. Grambling State, 11/25/16 Career: 6, vs. FIU, 12/22/15

#### 3\*, vs. Wake Forest, 1/14/16 Assists

#### Season: N/A

Career: 2\*, at Notre Dame, 2/14/16 ACC: 2, at Notre Dame, 2/14/16

#### Steals

Season: 1, vs. Albany, 11/13/16 Career: 2\*, at Notre Dame, 2/14/16 2, at Notre Dame, 2/14/16

### Blocked Shots

Season: N/A Career: 1, vs. NC State, 12/30/15

#### 1, vs. NC State, 12/30/15

Field Goals Made Season: 4, vs. Grambling State, 11/25/16

Career: 4, vs. Grambling State, 11/25/16 ACC: 3, vs. Louisville, 2/26/16 Field Goal Attempts

Season: 4, vs. Grambling State, 11/25/16 Career: 6, vs. FIU, 12/22/15

## 5, vs. Louisville, 2/26/16

Free Throws Made Season: 2, vs. Charlotte, 11/16/16

## Career: 3, at Clemson, 1/10/16 ACC: 3, at Clemson, 1/10/16

Free Throw Attempts Season: 2. vs. Charlotte, 11/16/16 Career: 8, at Clemson, 1/10/16 8, at Clemson, 1/10/16

#### 3-Point Field Goals Made

Season: N/A Career: N/A

#### 3-Point Field Goal Attempts

Season: N/A Career: N/A N/A

#### Minutes

Season: 12, vs. Grambling State, 11/25/16 Career: 12\*, vs. Grambling State, 11/25/16 12. at Clemson, 1/10/16

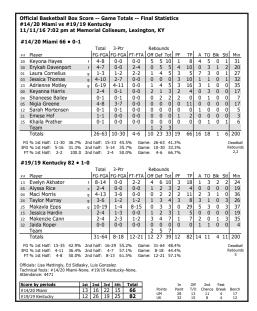
\* Recorded more than once with most recent listed

High School: Graduated from Lake Wales High School Ranked as a three-star recruit by espnW
HoopGurlz FABC/Source Hoops 6A Second Team All-State and PolkPreps.com First Team All-County
as a senior McDonald's All-American Game nominee As a team captain, led her team to a 19-4 record
as a senior, including 9-3 in conference play Named First Team All-County by PolkPreps.com as a junior
after averaging 16.2 points, 10.0 rebounds and 4.0 assists per game and was selected to the second team
as a sophomore Helped her team to a regional championship game appearance as a sophomore
Tabbed as the Region 13 5A Player of the Year as a freshman Earned one varsity letter in volleyball and
one in track and field Named to the honor roll.

Personal: Full name is Zada Keandre Williams ... First name is pronounced ZAY-Duh ... Born Dec. 12, 1996 ... Parents are Kindreek and Andrea Williams ... Father is a teacher and mother is a guidance counselor ... Has a younger sister, Zaria ... Intends to major in chemistry on a pre-med track ... Career goal is to work in forensic science ... Favorite athlete is LeBron James ... Best sports memory is making the regional finals as a sophomore ... Chose Miami because of its blend of great academics and a great basketball experience ... Committed to Miami over Auburn, LIU, Southern Miss and Virginia Tech.

CAREE	R ST	ATIS	STICS		Tota	ıl		3-P	oint		Free	Throw	S		Rebo	ounds								Sco	ing
Year	GP	GS	Min	Avg	FG	FGA	Pct	FG	FGA	Pct	FT	FTA	Pct	Off	Def	Tot	Avg	PF	FO	Ast	TO	Blk	Stl	Pts	Avg
2015-16	21	0	105	5.0	16	33	.485	0	0	.000	6	16	.375	16	18	34	1.6	14	0	6	5	1	7	38	1.8
2016-17	3	0	21	7.0	5	6	.833	0	0	.000	2	2	1.000	3	5	8	2.7	1	0	0	1	0	1	12	4.0
TOTAL	24	0	126	5.3	21	39	.538	0	0	.000	8	18	.444	19	23	42	1.8	15	0	6	6	1	8	50	2.1

## **BOX SCORES**



#14/20 Miami vs Albany	cor	e Gar	ne Tota	als Fi	nal	Stat	isti	cs			_		_	_
11/13/16 7:00 pm at Me	emo	irial Co	liseum,	Lexing	ton	, KY								
#14/20 Miami 77 • 1-1														
		Total	3-Ptr			ooun								
## Player				FT-FTA	Off	Def		PF	TP		TO	Blk	Stl	Min
20 Keyona Hayes	f	3-4	0-0	0-0	1	6	7	0	6	1	2	2	0	20
30 Erykah Davenport	f	3-4	0-0	4-5	2	2	4	3	10	1	2	1	3	16
01 Laura Cornelius	9	5-7	2-4	0-0	2	2	4	1	12	2	4	0	3	27
03 Jessica Thomas	9	4-11	3-7	0-0	0	0	0	1	11	5	3	0	2	26
23 Adrienne Motley	9	3-9	3-7	0-0	1	3	4	1	9	7	5	0	1	25
oo Keyanna Harris		5-10	1-4	0-1	3	1	4	1	11	0	1	0	2	17
04 Shaneese Bailey		0-2	0-1	3-4	1	1	2		3	0	3	0	0	12
os Nigia Greene		3-4 0-5	3-4 0-3	0-0	1 3	0	1	1	9	0	2	0	0	18
12 Saran Mortensen 21 Emese Hof		2-4	0-3	0-0	3	2	5	2	4	1	3	0	1	9
22 Zada Williams		0-1	0-0	0-2	2	1	3	0	0	0	0	0	1	5
22 Zada Williams 25 Khaila Prather		1-1	0-0	0-0	1	0	1	2	2	0	1	0	0	9
51 Serena-Lynn Geldof		0-2	0-0	0-0	1	2	3	0	ő	0	0	1	0	7
Team	-	0-2	0-0	0-0	1	3	4	U	۰		1	•	۳	- 1
Totals	_	29-64	12-30	7-12	22	24	46	17	77	20	30	4	15	200
Albany 53 • 0-2		Total	3-Ptr		Rel	ooun	ds							
** Player		FG-FGA	FG-FGA	FT-FTA	Off	Def	Tot	PF	TP	Α	TO	Blk	Stl	Min
10 Bailey Hixson	f	2-6	1-4	0-0	0	0	0	0	5	0	3	0	0	21
15 Jessica Fequiere	f	2-8	1-4	0-0	2	1	3	2	5	1	1	0	0	32
22 Heather Forster	f	1-2	0-0	1-2	0	0	0	4	3	0	1	0	2	13
oo Mackenzie Trpcic	9	1-5	1-4	0-0	2	2	4	1	3	5	4	0	0	27
12 Imani Tate	9	10-17	0-1	3-3	3	3	6	2	23	2	4	0	3	35
03 Khepera Stokes		1-5	0-1	0-0	0	2	2	0	2	1	4	0	2	16
13 Bose Aiyalogbe 24 Alexi Schecter		2-6 1-2	0-0	0-0 2-4	2	4	6	2	4	0	5	0	1	23
24 Alexi Schecter 24 Cassandra Edwards		1-2	0-0	2-4	1	1	2	1	4	1	0	0	0	15
Team	_	1-4	0-0	2-2	0	0	0	1	4	1	1	U	0	15
Totals	_	21-55	3-14	8-11	10	14	24	15	53	10	26	3	8	200
			23 39.1			3-14		.2%						eadbal abound
Technical fouls: #14/20 Miami-No	2nd	half: 5	-8 62.5 urlock	% Gar	ne:	8-11	72	.7%						2
3FG % 1st Half: 3-11 27.3% FT % 1st Half: 3-3 100.0 Officials: Eric J Brewton, Gina Cro Technical fouls: #14/20 Miami-Ne Attendance: 150	2nd oss, F one.	half: 5	-8 62.5 urlock one.	% Gar	ne:	8-11	72	.7% In	o	,	2nd	Fa	et	2
3FG % 1st Half: 3-11 27.3% FT % 1st Half: 3-3 100.0 Officials: Eric J Brewton, Gina Cro Technical fouls: #14/20 Miami-Na Attendance: 150	2nd oss, F one.	half: 5 'ualani Sp Albany-No	-8 62.5 urlock one.		ne:	Point			Ot T/ 11	о с	2nd hance		ak I	Bench

Charlotte vs #22/22 Mi 11/16/16 7:00 p.m. at 1		sco Cer	iter (Co	oral Gal	oles,	Fla	.)							
Charlotte 46 • 2-1														
		Total	3-Ptr	FT-FTA		oun		PF	1		то			
# Player		2-12	1-8	0-0	2		1ot 2	3	TP 5	A 3	2		Stl 1	Min 25
Ciara Gregory     Laia Raventos	×	1-6	0-1	1-2	1	0	3	2	3	4	8	0	3	34
Laid Raveillus     Lefty Webster	- 0	2-11	0-1	3-4	1	3	4	3	7	2	3	0	2	32
3 Kenya Olley	×	2-11	0-0	0-0	0	1	1	2	4	0	0	0	0	9
4 Amava Ransom		3-6	2-4	0-0	1	4	5	1	8	0	0	0	0	26
s Nyilah Jamison-Myers		2-9	0-0	4-10	3	0	3	2	8	0	0	2	1	19
2 Lauren Harley		0-2	0-0	2-4	4	1	5	0	2	2	1	0	1	18
o Jaida Robinson		1-4	0-2	1-4	0	5	5	0	3	0	2	1	0	18
4 Dara Pearson		3-5	0-0	0-0	1	3	4	1	6	0	0	1	2	19
Team					3	4	7				2			
Totals		16-57	3-19	11-24	16	23	39	14	46	11	18	4	10	200
FG % 1st Half: 7-29 24.1% FG % 1st Half: 2-11 18.2% FT % 1st Half: 4-10 40.0% #22/22 Miami 80 • 2-1	2no	d half: 1	-28 32.1 -8 12.5 -14 50.0	5% Gar	ne: 1 ne: 1	3-19	15	.1% .8% .8%					R	leadball ebounds 5
•		Total	3-Ptr		Reb	oun	ds							
<ul> <li>Player</li> </ul>		FG-FGA	FG-FGA	FT-FTA	Off	Def '	Tot	PF	TP	Α	TO	Blk	Sti	Min
Laura Cornelius	×	2-5	2-4	0-0	0	4	4	1	6	4	1	0	2	21
3 Jessica Thomas	×	7-9	3-5	1-1	0	1	1	0	18	5	3	0	1	24
Keyona Hayes	*	1-1	0-0	0-0	0	6	6	1	2	1	2	0	1	16
3 Adrienne Motley	×	4-9	3-4	1-2	0	2	2	3	12	2	1	0	0	25
o Erykah Davenport		5-5	0-0	1-2	2	2	4	4	11	2	1	0	4	13
Keyanna Harris		1-6	0-0	0-0	4	5	9	2	2	3	2	0	1	27
4 Shaneese Bailey		2-3	0-0	0-0	0	3	3	1	4	2	2	0	0	13
5 Nigia Greene 2 Sarah Mortensen		1-4	0-1	0-0	0	1	1	2	2	0	1	0	0	10
Fmese Hof		3-6	0-0	2-2	0	5	5	1	8	1	0	1	1	11
2 Zada Williams		1-1	0-0	2-2	0	1	1	0	4	0	0	0	Ô	4
s Khaila Prather		2-6	0-0	1-2	1	3	4	3	5	0	0	0	1	14
Serena-Lynn Geldof		0-0	0-0	0-0	1	0	1	3	0	0	0	1	1	3
Team					3	0	3				2			
Totals		31-63	10-19	8-11	11	33	44	21	80	21	16	2	14	200
FG % 1st Half: 18-31 58.1% FG % 1st Half: 9-17 52.9% FT % 1st Half: 2-4 50.0%	2nd	d half: 13 d half: 1 d half: 6	1-32 40.6 -2 50.0 -7 85.7	0% Gar	ne: 3 ne: 1 ne: 8	0-19	52	.2% .6% .7%						eadball abounds 1
fficials: Dee Kanter, Jennifer Re echnical fouls: Charlotte-None. ttendance: 582 iami (Fla.) ranked No. 22/22				marota										
	1st	2nd 3rd		Total		Point		In Paint	Of T/	Ť .	2nd		ist	Rench
harlotte	30	10 13		80		CHA	-	18	13	5	10		4	19
22/22 Miami	ວປ	1/ 20	1113	ου		UM		36	18	3	12		5	31
ist FG - CHA 4th-00:05, UM 4th-01 irgest lead - CHA None. UM by 38 -	4th-08	5:26.	for 00:18						core ti					

#22/22 Miami vs St. John's													
11/20/16 7:00 p.m. at Que	ens, N.	Y. (Carı	nesecca	Are	ena)								
#22/22 Miami 62 • 3-1													
	Total	3-Ptr			ound			- 1					
* Player		FG-FGA					PF	TP		TO		Stl	Min
oo Keyanna Harris r	1-4	0-0	0-2	2	3	5	3	2	0	2	0	2	20
20 Keyona Hayes r		2-3	1-1			11	2	13	4	2	2	1	33
30 Erykah Davenport c	6-10	0-0	4-8	4	5	9	2	16	1	3	2	1	34
Jessica Thomas	1-10	0-2	13-15	1	4	5	3	15	4	6	0	1	35
23 Adrienne Motley 9	1-7	0-3	3-4	0	3	3	4	5	0	5	1	1	24
o4 Shaneese Bailey	1-3	0-0	2-2	2	0	2	4	4	0	2	1	0	10
os Nigia Greene	2-3	0-0	1-3	2	0	2	1	5	0	1	1	2	33
12 Sarah Mortensen	0-0	0-0	1-2	0	1	1	0	1	0	0	0	0	2
25 Khaila Prather	0-0	0-0	1-2	3	1	4	1	1	0	1	0	0	9
Team				0	6	6			_		_	_	
Totals	17-49	2-8	26-39	14	34	48	20	62	9	22	7	8	200
FT % 1st Half: 9-15 60.0% 2n St. John's 50 • 1-2	o nair: 17	-24 /0.8	ive Gan	ne: 2	6-39	00.	.7%						8
	Total	3-Ptr											
				Reb	ound	ds							
* Plaver		FG-FGA	FT-FTA				PF	те	Α	то	Blk	Stil	Min
			FT-FTA				PF 5	TP 19	A 1	TO 6	Blk 1	Stl 2	Min 31
20 Akina Wellere r	FG-FGA	FG-FGA		0 ff 1	Def 1	Tot 1 5	5	19 2	1		1	2	
20 Akina Wellere r 24 Jade Walker r	7-12 0-2 1-2	5-7 0-0 0-0	0-0 2-2 1-4	0 ff 1 3	Def 1 4 5	Tot 1 5 8	5 5 3	19	0 2	6 3 1	1 0 2	2 0 0	31
20 Akina Wellere r 24 Jade Walker r 35 Imani Littleton r	7-12 0-2	FG-FGA 5-7 0-0	0-0 2-2	0 ff 1	1 4 5 0	Tot 1 5 8	5 5 3 4	19 2	1	6 3 1	1	0 0 1	31 10
20 Akina Wellere r 24 Jade Walker r 35 Imani Littleton r 00 Alisha Kebbe g	7-12 0-2 1-2 0-5 2-13	5-7 0-0 0-0 0-2 0-6	0-0 2-2 1-4 1-2 0-0	0 1 3 1 0	1 4 5 0 7	Tot 1 5 8 1 7	5 5 3 4 5	19 2 3 1 4	1 0 2 0 4	6 3 1 1 3	1 0 2 0 0	2 0 0 1	31 10 22 10 36
Akina Wellere r Jade Walker r Jamani Littleton r Alisha Kebbe g Aaliyah Lewis g	7-12 0-2 1-2 0-5	5-7 0-0 0-0 0-2	0-0 2-2 1-4 1-2	0 1 3 1	1 4 5 0	Tot 1 5 8 1 7	5 5 3 4 5	19 2 3 1	1 0 2 0	6 3 1	1 0 2 0	2 0 0 1 0	31 10 22 10
20 Akina Wellere r 24 Jade Walker r 35 Imani Littleton r 30 Alisha Kebbe 9 4 Aaliyah Lewis 9 51 Tamesha Alexander	7-12 0-2 1-2 0-5 2-13	5-7 0-0 0-0 0-2 0-6	0-0 2-2 1-4 1-2 0-0	0 1 3 1 0	1 4 5 0 7	Tot 1 5 8 1 7 1	5 5 3 4 5 0	19 2 3 1 4 0	1 0 2 0 4 0	6 3 1 1 3	1 0 2 0 0	2 0 0 1 0 0	31 10 22 10 36
Akina Wellere     Ade Walker     Imani Littleton     Alisha Kebbe     Alisha Lewis     Tamesha Alexander     Crystal Simmons	FG-FGA 7-12 0-2 1-2 0-5 2-13 0-0 0-0 2-3	FG-FGA 5-7 0-0 0-0 0-2 0-6 0-0 0-0	0-0 2-2 1-4 1-2 0-0 0-2 0-0 1-4	0 1 3 1 0 0 1 1 1 1	Def 1 4 5 0 7 1 0	Tot 1 5 8 1 7 1 1	5 5 3 4 5 0 0	19 2 3 1 4 0 0	1 0 2 0 4 0 0	6 3 1 1 3 3 0	1 0 2 0 0 0 0	2 0 0 1 0 0 0	31 10 22 10 36 3 1
20 Akina Wellere r 24 Jade Walker r 25 Imani Littleton r 20 Alisha Kebbe 9 26 Alisha Kebbe 9 27 Tamesha Alexander 28 Kendyl Nunn 20 Crystal Simmons 28 Andrayah Adams	FG-FGA 7-12 0-2 1-2 0-5 2-13 0-0 0-0 2-3 1-8	5-7 0-0 0-0 0-2 0-6 0-0 0-0 0-0 0-0	0-0 2-2 1-4 1-2 0-0 0-2 0-0 1-4 3-4	0 1 3 1 0 0 1 1 1 0 0	Def 1 4 5 0 7 1 0 0	Tot 1 5 8 1 7 1 1 1	5 5 3 4 5 0 0 2 2	19 2 3 1 4 0 0 5	1 0 2 0 4 0 0 2	6 3 1 1 3 3 0 1 0	1 0 2 0 0 0 0	2 0 0 1 0 0 0 1	31 10 22 10 36 3 1 32 13
20	FG-FGA 7-12 0-2 1-2 0-5 2-13 0-0 0-0 2-3 1-8 0-3	FG-FGA 5-7 0-0 0-2 0-6 0-0 0-0 0-0 0-4 0-0	0-0 2-2 1-4 1-2 0-0 0-2 0-0 1-4 3-4 1-2	0 1 3 1 0 0 1 1 1 0 0 1 1	Def 1 4 5 0 7 1 0 0	Tot 1 5 8 1 7 1 1 1	5 5 3 4 5 0 0 2 2	19 2 3 1 4 0 0 5 5	1 0 2 0 4 0 0 2 0	6 3 1 1 3 3 0 1 0 2	1 0 2 0 0 0 0 0	2 0 0 1 0 0 0 1 0	31 10 22 10 36 3 1 32 13 9
200     Akina Wellere       201     Alale Wallker       202     Mallker       203     Misha Kebbe       204     Aallyah Lewis       205     Kendyl Nunn       207     Kendyl Nunn       208     Audrayah Adams       209     Jordan Agustus       23     Jordan Agustus       23     Sandra Udobi	FG-FGA 7-12 0-2 1-2 0-5 2-13 0-0 0-0 2-3 1-8 0-3 1-3	FG-FGA 5-7 0-0 0-2 0-6 0-0 0-0 0-0 0-4 0-0 0-0	0-0 2-2 1-4 1-2 0-0 0-2 0-0 1-4 3-4 1-2 0-0	Off 1 0 1 3 1 0 0 1 1 1 0	Def '  1 4 5 0 7 1 0 0 1 0 0 0	Tot 1 5 8 1 7 1 1 1 1	5 5 3 4 5 0 0 2 2 2	19 2 3 1 4 0 0 5 5 1 2	1 0 2 0 4 0 0 2 0 0	6 3 1 1 3 3 0 1 0 2	1 0 2 0 0 0 0 0 0	2 0 0 1 0 0 0 1 0 0	31 10 22 10 36 3 1 32 13 9
200 Akina Wellere	FG-FGA 7-12 0-2 1-2 0-5 2-13 0-0 0-0 2-3 1-8 0-3	FG-FGA 5-7 0-0 0-2 0-6 0-0 0-0 0-0 0-4 0-0	0-0 2-2 1-4 1-2 0-0 0-2 0-0 1-4 3-4 1-2	Off 1 0 1 3 1 0 0 1 1 0 1 0 2	Def ' 1 4 5 0 7 1 0 0 1 0 0 2	Tot 1 5 8 1 7 1 1 1 1 1 0 4	5 5 3 4 5 0 0 2 2	19 2 3 1 4 0 0 5 5	1 0 2 0 4 0 0 2 0	6 3 1 1 3 3 0 1 0 2	1 0 2 0 0 0 0 0	2 0 0 1 0 0 0 1 0	31 10 22 10 36 3 1 32 13 9
20 Akina Wellere 24 Jade Walker 25 Imani Littleton 26 Alisha Kebbe 26 Aaliyah Lewis 26 Kendyl Numesha Alexander 27 Kendyl Numn 28 Crystal Simmons 28 Jordan Agustus 28 Jordan Agustus 28 Jordan Agustus 29 Jordan Agustus 20 Jordan Agustus 20 Jordan Agustus 21 Jordan Agustus 22 Jordan Agustus 23 Jordan Agustus 25 Jordan Agustus 26 Jordan Agustus 27 Jordan Agustus 28 Jordan Agustus 28 Jordan Agustus 29 Jordan Agustus 20 Jordan Agustus 21 Jordan Agustus 22 Jordan Agustus 23 Jordan Agustus 25 Jordan Agustus 26 Jordan Agustus 26 Jordan Agustus 27 Jordan Agustus 27 Jordan Agustus 28 Jordan Agustus 28 Jordan Agustus 29 Jordan Agustus 20 Jordan Agustus 21 Jordan Agustus 21 Jordan Agustus 21 Jordan Agustus 22 Jordan Agustus 22 Jordan Agustus 23 Jordan Agustus 24 Jordan Agustus 25 Jordan Agustus 25 Jordan Agustus 26 Jordan Agustus 27 Jordan	FG-FGA 7-12 0-2 1-2 0-5 2-13 0-0 0-0 2-3 1-8 0-3 1-3 4-9	FG-FGA 5-7 0-0 0-0 0-2 0-6 0-0 0-0 0-0 0-4 0-0 0-0 0-0	0-0 2-2 1-4 1-2 0-0 0-2 0-0 1-4 3-4 1-2 0-0	Off I 0 1 3 1 0 0 1 1 1 0 2 4	Def 1 4 5 0 7 1 0 0 1 0 2 2	Tot 1 5 8 1 7 1 1 1 1 1 1 0 4 6	5 5 3 4 5 0 0 2 2 0 2 4	19 2 3 1 4 0 0 5 5 1 2 8	1 0 2 0 4 0 0 2 0 0 0	6 3 1 3 3 0 1 0 2 1 0	1 0 2 0 0 0 0 0 0 0	2 0 0 1 0 0 0 1 0 0 0 2	31 10 22 10 36 3 1 32 13 9 11 22
200 Akina Wellere	FG-FGA 7-12 0-2 1-2 0-5 2-13 0-0 0-0 2-3 1-8 0-3 1-3	FG-FGA 5-7 0-0 0-0 0-2 0-6 0-0 0-0 0-0 0-4 0-0 0-0 0-0	0-0 2-2 1-4 1-2 0-0 0-2 0-0 1-4 3-4 1-2 0-0	Off I 0 1 3 1 0 0 1 1 1 0 2 4	Def 1 4 5 0 7 1 0 0 1 0 2 2	Tot 1 5 8 1 7 1 1 1 1 1 0 4	5 5 3 4 5 0 0 2 2 0 2 4	19 2 3 1 4 0 0 5 5 1 2	1 0 2 0 4 0 0 2 0 0 0	6 3 1 1 3 3 0 1 0 2	1 0 2 0 0 0 0 0 0	2 0 0 1 0 0 0 1 0 0 0 2	31 10 22 10 36 3 1 32 13 9
20 Akina Wellere 22 Jade Waller 5 7 7 8 15 Imani Littleton 7 7 9 15 Imani Littleton 7 9 16 16 16 16 16 16 16 16 16 16 16 16 16	FG-FGA 7-12 0-2 1-2 0-5 2-13 0-0 0-0 2-3 1-8 0-3 1-3 4-9	FG-FGA 5-7 0-0 0-0 0-2 0-6 0-0 0-0 0-0 0-0 0-0 0-0 0-0	0-0 2-2 1-4 1-2 0-0 0-2 0-0 1-4 3-4 1-2 0-0 0-0	Off I 0 1 3 1 0 0 1 1 0 1 0 2 4 14 ne: 1	Def - 1 4 5 0 7 1 0 0 0 1 0 0 2 2 2 3 8-60	Tot 1 5 8 1 7 1 1 1 1 1 1 0 4 6 37 30	5 5 3 4 5 0 0 2 2 2 0 2 4	19 2 3 1 4 0 0 5 5 1 2 8	1 0 2 0 4 0 0 2 0 0 0	6 3 1 3 3 0 1 0 2 1 0	1 0 2 0 0 0 0 0 0 0	2 0 0 1 0 0 0 0 1 0 0 0 2	31 10 22 10 36 3 1 32 13 9 11 22
20 Akina Wellere r 24 Jade Walker r 55 Iman Littleton r 55 Iman Littleton r 56 Allsha Kebbe s 26 Allshyah Lewis 27 Lewis Robert 28 Kendy Nunn 28 Cendy Nunn 28 Cendy Nunn 28 Cystal Simmons 29 Jordan Agustus 29 Jordan Agustus 29 Jordan Agustus 20 Jordan Agustus 20 Sandra Udobi 28 Maya Singleton 27 Cendy Sandra Robert 28 C	FG-FGA 7-12 0-2 1-2 0-5 2-13 0-0 0-0 2-3 1-8 0-3 1-3 4-9 18-60 d half: 10 d half: 12	FG-FGA 5-7 0-0 0-0 0-2 0-6 0-0 0-0 0-0 0-0 0-0 5-19	0-0 2-2 1-4 1-2 0-0 0-2 0-0 1-4 3-4 1-2 0-0 0-0	Off I 0 1 3 1 0 0 1 1 1 0 2 4 14 ne: 1	Def 1 4 5 0 7 1 0 0 1 0 0 2 2 2 2 3 8-60 5-19	Tot 1 5 8 1 7 1 1 1 1 1 1 0 4 6 37 30 26	5 5 3 4 5 0 0 2 2 2 0 2 4	19 2 3 1 4 0 0 5 5 1 2 8	1 0 2 0 4 0 0 2 0 0 0	6 3 1 3 3 0 1 0 2 1 0	1 0 2 0 0 0 0 0 0 0	2 0 0 1 0 0 0 0 1 0 0 0 2	31 10 22 10 36 3 1 32 13 9 11 22
20 Akina Wellere	FG-FGA 7-12 0-2 1-2 0-5 2-13 0-0 0-0 2-3 1-8 0-3 1-3 4-9 18-60 d half: 10 d half: 12	FG-FGA 5-7 0-0 0-0 0-2 0-6 0-0 0-0 0-0 0-0 0-0 5-19	0-0 2-2 1-4 1-2 0-0 0-2 0-0 1-4 3-4 1-2 0-0 0-0	Off I 0 1 3 1 0 0 1 1 0 1 0 2 4 14 ne: 1	Def 1 4 5 0 7 1 0 0 1 0 0 2 2 2 2 3 8-60 5-19	Tot 1 5 8 1 7 1 1 1 1 1 1 0 4 6 37 30 26	5 5 3 4 5 0 0 2 2 2 0 2 4	19 2 3 1 4 0 0 5 5 1 2 8	1 0 2 0 4 0 0 2 0 0 0	6 3 1 3 3 0 1 0 2 1 0	1 0 2 0 0 0 0 0 0 0	2 0 0 1 0 0 0 0 1 0 0 0 2	31 10 22 10 36 3 1 32 13 9 11 22 200
20 Akina Wellere 1 23 Infana Littleton 1 25 Infana Littleton 2 26 Akina Kebbe 2 26 Akina Kebbe 3 26 Akina Kebbe 3 26 Akina Kebbe 4 26 Akina Kebbe 4 26 Akina Akina Akina 3 26 Akina	FG-FGA 7-12 0-2 1-2 0-5 2-13 0-0 0-0 2-3 1-8 0-3 1-3 4-9 18-60 d half: 10 d half: 5- Keith Mill	FG-FGA 5-7 0-0 0-0 0-2 0-6 0-0 0-0 0-4 0-0 0-0 5-19 1-30 33.3 3-3 1-8 25.6 12 41.7	0-0 2-2 1-4 1-2 0-0 0-2 0-0 1-4 3-4 1-2 0-0 0-0	Off I 0 1 3 1 0 0 1 1 1 0 2 4 14 ne: 1	Def 1 4 5 0 7 1 0 0 1 0 0 2 2 2 2 3 8-60 5-19	Tot 1 5 8 1 7 1 1 1 1 1 1 0 4 6 37 30 26	5 5 3 4 5 0 0 2 2 2 0 2 4	19 2 3 1 4 0 0 5 5 1 2 8	1 0 2 0 4 0 0 2 0 0 0	6 3 1 3 3 0 1 0 2 1 0	1 0 2 0 0 0 0 0 0 0	2 0 0 1 0 0 0 0 1 0 0 0 2	31 10 22 10 36 3 1 32 13 9 11 22
20 Akina Wellere 1 24 Jade Walker 1 25 Imani Littleton 1 25 Imani Littleton 1 26 Aligha Kebbe 0 26 Aligha Leebe 1 27 Aligha Leebe 1 28 Ali	FG-FGA 7-12 0-2 1-2 0-5 2-13 0-0 0-0 2-3 1-8 0-3 1-3 4-9 18-60 d half: 10 d half: 5- Keith Mill	FG-FGA 5-7 0-0 0-0 0-2 0-6 0-0 0-0 0-0 0-0 0-0 0-0 5-19 1-30 33.3 1-8 25.0 1-12 41.7 eerNone.	0-0 2-2 1-4 1-2 0-0 0-2 0-0 1-4 3-4 1-2 0-0 0-0	0 1 3 1 0 0 1 1 0 0 1 1 0 0 2 4 1 1 4 ne: 1 1 ne: 5 1 ne: 5 5	Def 1 4 5 0 7 1 0 0 1 0 0 2 2 2 2 3 8-60 5-19 3-20	Tot 1 5 8 1 7 1 1 1 1 1 1 0 4 6 37	5 5 3 4 5 0 0 2 2 2 0 2 4 32 .0%	19 2 3 1 4 0 0 5 5 1 1 2 8	1 0 2 0 4 0 0 0 2 0 0 0 0 0	6 3 1 1 3 3 0 1 0 2 1 0 2 1	1 0 2 0 0 0 0 0 0 0 0 0 4	2 0 0 1 0 0 0 1 0 0 0 2 6	31 10 22 10 36 3 1 32 13 9 11 22 200
20 Akina Wellere 1 23 Iaman Littleton 1 23 Iaman Littleton 2 24 Iaman Littleton 2 25 Iaman Littleton 2 26 Iaman Littleton 2 26 Iaman Littleton 2 26 Iaman Littleton 2 26 Iaman Littleton 3 26 Iaman Li	FG-FGA 7-12 0-2 1-2 0-5 2-13 0-0 0-0 2-3 1-8 0-3 1-3 4-9 18-60 d half: 10 d half: 5 Keith Mill St. John's	FG-FGA 5-7 0-0 0-0 0-2 0-6 0-0 0-0 0-0 0-0 0-0 0-0 5-19 1-30 33.3 1-8 25.6 12 41.7 er -None.	0-0 2-2 1-4 1-2 0-0 0-2 0-0 1-4 3-4 1-2 0-0 0-0 9-20	0ff 1 3 1 0 0 1 1 0 0 1 1 0 0 2 4 14	Def 1 4 5 0 7 1 0 0 1 0 0 2 2 2 2 3 8-60 5-19	Tot 1 5 8 1 7 1 1 1 1 1 1 0 4 6 37	5 5 3 4 5 0 0 2 2 2 0 2 4 32 3% 3% 0.0%	19 2 3 1 4 0 0 5 5 5 1 2 8	1 0 2 0 4 0 0 0 2 0 0 0 0 0 0 0	6 3 1 1 3 3 0 1 0 2 1 0 2 1	1 0 2 0 0 0 0 0 0 0 0 1 0 0	2 0 0 1 0 0 0 0 1 0 0 2 6	31 10 22 10 36 3 1 32 13 9 11 22

11/25/16 4:29 p.m. at	Wat	sco Cer	nter (Co	ral Gat	bles,	Fla.	.)							
Grambling State 61 • 1	-4													
		Total	3-Ptr			ound								
** Player			FG-FGA			Def :		PF	TP		TO		StI	Min
04 Monisha Neal		4-10	0-1	0-2	2	4	6	3	8	1	2	0	1	38
os Shakyla Hill		7-13	0-1 2-7	2-4	3	3	6	4	16	1	6	0	2	35
13 Jazmin Boyd 20 Jazmine Torian		3-10	0-1	2-2	3	2	5	1	11	1	4	0	0	32
		3-5	3-5	1-2	0	3	3	1	10	2	4	0	1	34
30 Bre'Nae Andrews 33 Takerra Parsons	•	1-3	0-0	0-0	0	0	0	1	2	2	1	1	0	34
io Kiana Jones		0-2	0-0	0-0	0	0	0	0	0	1	1	0	0	,
11 Khadijah Pearson		0-2	0-2	0-0	0	0	0	1	0	0	0	0	0	2
23 Darae Taylor		0-5	0-0	0-0	0	1	1	0	0	0	0	0	0	ć
24 Chantiara Lewis		1-1	0-0	0-0	1	n	1	1	2	0	0	0	0	- 2
25 Aliah Kennedy		1-2	0-0	0-0	Ô	1	1	1	2	0	0	0	0	3
Team			0.0		3		10	•	- ^					
Totals		24-62	5-17	8-14	12		36	15	61	9	16	1	6	200
		Total	3-Ptr		Ret	ound	ds .							
* Plaver			FG-FGA	FT-FTA	Off	Def :	Tot	PF	TP	Α	то	Blk	Sti	Mir
		FG-FGA 3-8	FG-FGA 0-2	FT-FTA 1-1	Off 3	Def :	Tot 8	PF 1	TP 7	A 3	TO 1	Blk 0	Sti 4	
o Keyanna Harris		3-8 5-12		1-1 0-0		5	8	1	7	3	1 0	0	4	26
00 Keyanna Harris 03 Jessica Thomas		3-8 5-12 3-6	0-2 4-7 1-1	1-1 0-0 1-2	3 0 1	5 0 6	8 0 7	0 2	7 14 8	3 5 0	1 0 2	0 0 1	2	26
Keyanna Harris Jessica Thomas Keyona Hayes Adrienne Motley		3-8 5-12 3-6 5-13	0-2 4-7 1-1 2-7	1-1 0-0 1-2 0-0	3 0 1	5 0 6 2	8 0 7 3	1 0 2 3	7 14 8 12	3 5 0 5	1 0 2 2	0 0 1	4 2 0	26 29 20 28
Keyanna Harris Jessica Thomas Keyona Hayes Adrienne Motley Erykah Davenport	*	3-8 5-12 3-6 5-13 3-3	0-2 4-7 1-1 2-7 0-0	1-1 0-0 1-2 0-0 3-3	3 0 1 1	5 0 6 2 2	8 0 7 3 2	1 0 2 3 4	7 14 8 12 9	3 5 0 5 0	1 0 2 2	0 0 1 0	4 2 0 0	26 29 20 28
Keyanna Harris Jessica Thomas Keyona Hayes Adrienne Motley Fykah Davenport Shaneese Bailey		3-8 5-12 3-6 5-13 3-3 4-5	0-2 4-7 1-1 2-7 0-0 0-0	1-1 0-0 1-2 0-0 3-3 1-3	3 0 1 1 0 0	5 0 6 2 2 2	8 0 7 3 2 2	1 0 2 3 4	7 14 8 12 9	3 5 0 5 0	1 0 2 2 1	0 0 1 0 1	4 2 0 0 0 2	26 29 20 28 12
Keyanna Harris Jessica Thomas Keyona Hayes Adrienne Motley Erykah Davenport Shaneese Bailey Nigia Greene		3-8 5-12 3-6 5-13 3-3 4-5 3-8	0-2 4-7 1-1 2-7 0-0 0-0 2-7	1-1 0-0 1-2 0-0 3-3 1-3 0-0	3 0 1 1 0 0	5 0 6 2 2 2	8 0 7 3 2 2 0	1 0 2 3 4 1	7 14 8 12 9 9	3 5 0 5 0 0 3	1 0 2 2 1 2	0 0 1 0 1 0	4 2 0 0 0 2 0	26 29 20 28 12 14
Keyanna Harris Sessica Thomas Keyona Hayes Adrienne Motley Frykah Davenport Shaneese Bailey Nigla Greene Sarah Mortensen		3-8 5-12 3-6 5-13 3-3 4-5 3-8 3-7	0-2 4-7 1-1 2-7 0-0 0-0 2-7 0-1	1-1 0-0 1-2 0-0 3-3 1-3 0-0 0-0	3 0 1 1 0 0 0	5 0 6 2 2 2 2 0	8 0 7 3 2 2 0 4	1 0 2 3 4 1 0 2	7 14 8 12 9 9 8 6	3 5 0 5 0 0 3 2	1 0 2 2 1 2 0 0	0 0 1 0 1 0 0 0	4 2 0 0 0 2 0	26 29 20 28 12 14 19
Neyanna Harris Keyanna Harris Keyanna Hayes Keyona Hayes Adrienne Motley Keyona Hayes Keyona Hayes Karene Motley Keyona Hayes Karene Motley Keyona Hayes Keyona H		3-8 5-12 3-6 5-13 3-3 4-5 3-8 3-7 4-4	0-2 4-7 1-1 2-7 0-0 0-0 2-7 0-1 0-0	1-1 0-0 1-2 0-0 3-3 1-3 0-0 0-0	3 0 1 1 0 0 0 2	5 0 6 2 2 2 2 0 2 3	8 0 7 3 2 2 0 4 4	1 0 2 3 4 1 0 2	7 14 8 12 9 9 8 6	3 5 0 5 0 0 3 2	1 0 2 2 1 2 0 0	0 0 1 0 1 0 0 0 0	4 2 0 0 0 2 0 1	26 29 20 28 12 14 19 20
Keyanna Harris Keyanna Harris Keyanna Hayes Adrienne Motley Keyona Hayes Adrienne Motley Keyana Hayes Keyana Hayes Keyana Hayes Keyana Hayes Keyanna Harris Keyanna Hayes Keyanna		3-8 5-12 3-6 5-13 3-3 4-5 3-8 3-7 4-4 1-2	0-2 4-7 1-1 2-7 0-0 0-0 2-7 0-1 0-0	1-1 0-0 1-2 0-0 3-3 1-3 0-0 0-0 0-0 3-4	3 0 1 1 0 0 0 2 1 2	5 0 6 2 2 2 2 0 2 3 3	8 0 7 3 2 2 0 4 4 5	1 0 2 3 4 1 0 2 1	7 14 8 12 9 9 8 6 8 5	3 5 0 5 0 0 3 2 0	1 0 2 2 1 2 0 0 1 2	0 0 1 0 1 0 0 0 0	4 2 0 0 0 2 0 1 0	26 29 20 28 12 14 19 20 12
0 Keyanna Harris 3 Jessica Thomas 0 Keyona Hayes 3 Adrienne Motley 0 Erykah Davenport 4 Shaneese Bailey 8 Nigia Greene 2 Sarah Mortensen 2 Zada Williams 5 Khaila Prather		3-8 5-12 3-6 5-13 3-3 4-5 3-8 3-7 4-4	0-2 4-7 1-1 2-7 0-0 0-0 2-7 0-1 0-0	1-1 0-0 1-2 0-0 3-3 1-3 0-0 0-0	3 0 1 1 0 0 0 2 1 2	5 0 6 2 2 2 0 2 3 3	8 0 7 3 2 2 0 4 4 5	1 0 2 3 4 1 0 2	7 14 8 12 9 9 8 6	3 5 0 5 0 0 3 2	1 0 2 2 1 2 0 0	0 0 1 0 1 0 0 0 0	4 2 0 0 0 2 0 1	26 29 20 28 12 14 19 20 12
Keyanna Harris Keyanna Harris Keyanna Hayes Adrienne Motley Keyona Hayes Adrienne Motley Keyana Hayes Keyana Hayes Keyana Hayes Keyana Hayes Keyanna Harris Keyanna Hayes Keyanna		3-8 5-12 3-6 5-13 3-3 4-5 3-8 3-7 4-4 1-2	0-2 4-7 1-1 2-7 0-0 0-0 2-7 0-1 0-0	1-1 0-0 1-2 0-0 3-3 1-3 0-0 0-0 0-0 3-4	3 0 1 1 0 0 0 2 1 2 1 3	5 0 6 2 2 2 0 2 3 3 1 3	8 0 7 3 2 2 0 4 4 5	1 0 2 3 4 1 0 2 1	7 14 8 12 9 9 8 6 8 5	3 5 0 5 0 0 3 2 0 0	1 0 2 2 1 2 0 0 1 2	0 0 1 0 1 0 0 0 0	4 2 0 0 0 2 0 1 0	26 29 20 28 12 14 19 20 12
200 Keyanna Harris 201 Jessica Thomas 20 Keyona Hayes 20 Adrienne Mottey 20 Erykah Davenport 35 Shanesse Balley 21 Sanah Mortensen 21 Sanah Mortensen 22 Sanah Mortensen 25 Sanah Mortensen 25 Sanah Mortensen 26 Sanah Mortensen 26 Sanah Mortensen 27 Sanah Mortensen 26 Sanah Mortensen 27 Sanah Mortensen 27 Sanah Mortensen 28 Sanah Morten	s a s a s a s a s a s a s a s a s a s a	3-8 5-12 3-6 5-13 3-3 4-5 3-8 3-7 4-4 1-2 1-2 35-70 8 half: 16 6 half: 6 6 half: 6	0-2 4-7 1-1 2-7 0-0 0-0 2-7 0-1 0-0 0-0 9-25 5-32 50.0 1-16 37.5 5-9 66.7	1-1 0-0 1-2 0-0 3-3 1-3 0-0 0-0 0-0 3-4 1-1 10-14 9% Gar	3 0 1 1 0 0 0 2 1 2 1 3	5 0 6 2 2 2 0 2 3 3 1 3 29	8 0 7 3 2 2 0 4 4 5 2 6 43	1 0 2 3 4 1 0 2 1 1 1 1 16	7 14 8 12 9 9 8 6 8 5 3	3 5 0 5 0 0 3 2 0 0	1 0 2 2 1 2 0 0 1 2	0 0 1 0 1 0 0 0 0 0	4 2 0 0 0 2 0 1 0 1 0	26 29 20 28 12 14 19 20 12 13
200 Keyanna Harris 201 Jessica Thomas 201 Keyona Hayes 202 Adrienne Mottley 202 Adrienne Mottley 203 Frykah Davenport 204 Shanesse Balley 204 Williams 205 Khalia Prather 205 Keyan Harris 206 Keyan Harris 206 Mart Harris 207 Martin 207 M	ió 2no	3-8 5-12 3-6 5-13 3-3 4-5 3-8 3-7 4-4 1-2 1-2 35-70 8 half: 16 8 half: 6 half: 6 half: 6 half: 6 half: 6 half: 8 half: 10 half: 6 half: 8 half: 10 half:	0-2 4-7 1-1 2-7 0-0 0-0 2-7 0-1 0-0 0-0 0-0 9-25 5-32 50.0 16 37.5 5-9 66.3	1-1 0-0 1-2 0-0 3-3 1-3 0-0 0-0 0-0 3-4 1-1 10-14 0% Gar 9% Gar	3 0 1 1 0 0 0 2 1 2 1 3 14	5 0 6 2 2 2 0 2 3 3 1 3 29	8 0 7 3 2 2 0 4 4 5 2 6 43	1 0 2 3 4 1 0 2 1 1 1 1 1 16 0.0%	7 14 8 12 9 9 8 6 8 8 5 3	3 5 0 5 0 0 3 2 0 0 0	1 0 2 2 1 2 0 0 1 2 0	0 0 1 0 0 1 0 0 0 0 0 1 1 4	4 2 0 0 0 2 0 1 0 1 0	Deadb
200 Keyanna Harris 201 Jessica Thomas 20 Keyona Hayes 20 Adrienne Motiey 20 Erykah Davenport 20 Erykah Davenport 20 Niglia Greene 21 Sarah Mortensen 21 Sarah Mortensen 22 Sarah Mortensen 23 Sarah Mortensen 24 Sarah Mortensen 25 Khalia Prathrer 26 Sarah Mortensen 26 Sarah Mortensen 26 Sarah Mortensen 27 Sarah Mortensen 28 Sarah Mortens	*  *  *  *  *  *  *  *  *  *  *  *  *	3-8 5-12 3-6 5-13 3-3 4-5 3-8 3-7 4-4 1-2 1-2 35-70 d half: 16 d half: 6 h half: 6 h, Linda N e. #21/22 2nd 3rc	0-2 4-7 1-1 2-7 0-0 0-0 2-7 0-1 0-0 0-0 0-0 9-25 5-9 66.2 66.2	1-1 0-0 1-2 0-0 3-3 1-3 0-0 0-0 0-0 3-4 1-1 10-14 10-14 10-14 10-16 Gar	3 0 1 1 0 0 0 2 1 2 1 3 14	5 0 6 2 2 2 2 0 2 3 3 1 3 29 5-70 9-25 0-14	8 0 7 3 2 2 2 0 4 4 5 5 2 6 43	1 0 2 3 4 1 0 2 1 1 1 1 1 6 0.0% 4.4%	7 14 8 12 9 9 8 6 8 8 5 3	3 5 0 0 5 0 0 0 0 0 18	1 0 2 2 1 2 0 0 1 1 2 0	0 0 0 1 1 0 0 0 0 0 1 1 1 4	4 2 0 0 0 2 0 1 1 0 1 0 1 0 1 0	26 29 20 28 12 14 19 20 12 13 7 200 Deadb.
oo Keyanna Harris oo Jessica Thomas oo Keyona Hayes oo Erykah Davenport oo Shaneese Balley oo Shaneese oo Shanees	ió 2no	3-8 5-12 3-6 5-13 3-3 4-5 3-8 3-7 4-4 1-2 1-2 35-70 8 half: 16 8 half: 6 half: 6 half: 6 half: 6 half: 6 half: 8 half: 10 half: 6 half: 8 half: 10 half:	0-2 4-7 1-1 2-7 0-0 0-0 2-7 0-1 0-0 0-0 0-0 9-25 5-32 50.0 1-16 37.5 5-9 66.3	1-1 0-0 1-2 0-0 3-3 1-3 0-0 0-0 0-0 3-4 1-1 10-14 0% Gar 9% Gar	3 0 1 1 0 0 0 2 1 2 1 3 14	5 0 6 2 2 2 0 2 3 3 1 3 29 9-25 0-14	8 0 7 3 2 2 2 0 4 4 5 5 2 6 43	1 0 2 3 4 1 0 2 1 1 1 1 16	7 14 8 12 9 9 8 6 6 8 8 5 3	3 5 0 0 0 0 0 0 0 18	1 0 2 2 2 1 2 0 0 1 2 0	0 0 1 0 1 0 0 0 0 0 1 1 4	4 2 0 0 0 2 0 1 0 1 0 1 0 1 0 1 0	26 29 20 28 12 14 19 20 20 20 20 20 20 20 20 20 20 20 20 20

Official Basketball Box S	cor	e Gar	ne Tot:	ale Fi	nal	Stat	icti	ire	_	_	_	_	_	
Texas Tech vs #21/22 M	ian	ni												
11/27/16 12:00 p.m. at	Wa	tsco Ce	nter (C	Coral Ga	ble	s, Fl	a.)							
Texas Tech 56 • 3-2														
		Total	3-Ptr			oun								
## Player				FT-FTA	Off			PF	TP	Α	TO		Stl	Min
02 Ivonne CookTaylor	*	4-7	0-0	0-0	0	5	5	0	8	0	3	0	2	30
04 Recee Caldwell	*	2-12	2-9	2-2	0	2	2	1	8	2	2	0	1	35
os Larryn Brooks	*	2-6	2-4	0-0	1	0	1	1	6	3	2	0	0	30
12 Jada Terry	*	4-5	0-0	3-6	1	5	6	4	11	0	0	1	0	26
23 Arella Guirantes	*	6-16	1-5	1-2	0	3	3	1	14	2	3	0	1	36
10 Grayson Bright		0-0	0-0	0-2	1	0	1	0	0	1	0	1	1	10
20 Brittany Brewer		2-4	0-0	1-2	3	1	4	3	5	0	4	1	0	17
32 Dayo Olabode		1-2	1-1	1-2	1	2	0	0	4	0	1	0	0	13
42 Ionna McKenzie		0-0	0-0	0-0	3	5	8	0	0	0	0	0	0	3
Team Totals		21-52	6-19	8-16	10	23	33	12	56	8	15	3	5	200
FG % 1st Half: 10-26 38.5%	2nr	21-32   half: 11			ne: 2			12	20	۰	15	3	-	200 leadhall
3FG % 1st Half: 2-7 28.6%	2nd	half: 4	12 33.3	3% Gan	ne:			.6%						ebounds
FT % 1st Half: 1-4 25.0%	2nd	half: 7	12 58.3	3% Gan	ne:	8-16	50	0.0%						5
#21/22 Miami 74 • 5-1			3-Ptr											
		Total		l		oun							ا	
** Player				FT-FTA					TP		TO			Min
oo Keyanna Harris	*	2-5	0-1	0-1	2	3	5	2	4	1	3	0	1	23
03 Jessica Thomas	*	3-12 5-12	0-7	4-6	6	4	10	0	10	4	1 2	0	0	37 27
20 Keyona Hayes				2-2			4	1		3			2	
23 Adrienne Motley		6-11	0-0	0-0	1 4	4	8	2	14	1	0	3	0	33 26
30 Erykah Davenport	*	4-6 8-13		0-0	0	1	1	1	22	0	1	0	1	20
01 Laura Cornelius 04 Shaneese Bailey		1-2	6-10 0-1	0-0	1	3	4	1	22	0	1	0	0	12
os Nigia Greene		0-2	0-1	0-0	0	0	0	U	0	0	1	0	0	10
12 Sarah Mortensen		0-2	0-2	0-0	0	0	0	0	0	0	0	0	0	10
21 Fmese Hof		1-3	0-0	0-0	1	1	2	2	2	0	0	1	0	6
25 Khaila Prather		0-0	0-0	0-0	0	0	0	0	0	0	0	0	0	3
Team		0-0	0-0	0-0	0	2	2	0		0		0		,
Totals		30-66	8-25	6-9	15	24	39	12	74	12	9	6	6	200
					123	24	22	12	/	12	,	0	0	200
FG % 1st Half: 14-32 43.8%		half: 16			ne: 3	10-66 R-25		.5%						Deadball
3FG % 1st Half: 3-11 27.3% FT % 1st Half: 0-1 0.0%		half: 5	14 35.7 -8 75.0			6-9		7%					н	epounas 1
				on Gall	nu .	0 9	00							
Officials: Billy Smith, Carla Fount														
Technical fouls: Texas Tech-None Attendance: 722	. #2	1/22 Miar	ni-Keyona	Hayes.										
ALLEHUATICE. 722														
Score by periods	st	2nd 3rd	4th	Total				In	0		2nd	Fa		
Texas Tech	9	14 20	13	56		Point	s	Paint	T/		hance			Bench
#21/22 Miami	13	18 19	24	74		UTTU		22 30	1		12 13	1		9 26
-	_												-	
ast FG - TTU 4th-00:42, UM 4th-01: argest lead - TTU by 1 3rd-06:17. U	00.										2 time			
												imes		

	3/16 Miami vs #9/1 (01/16 7:00 p.m. at		mbus,	Oillo (											
#1	8/16 Miami 94 • 6-1	ι													
			Total	3-Ptr		Ret	oun	ds .							
	Player		FG-FG/	FG-FGA	FT-FTA	Off	Def	Tot	PF	TP	Α	TO	Blk	Stl	M
00	Kevanna Harris	f	3-8	2-2	0-0	1	5	6	1	8	1	1	0	0	2
20	Kevona Haves	f	9-14	1-1	4-7	1	5	6	4	23	1	2	0	0	3
30	Erykah Davenport	f	5-7	0-0	0-0	3	7	10	5	10	0	0	0	0	3
03	Jessica Thomas	a	4-8	1-1	7-8	0	3	3	2	16	5	1	0	1	4
23	Adrienne Motley	9	1-11	0-4	6-6	0	1	1	2	8	8	2	0	0	2
01	Laura Cornelius		3-7	1-3	4-6	1	4	5	4	11	3	1	0	1	3
04	Shaneese Bailey		1-1	0-0	2-2	0	0	0	2	4	0	1	0	1	
	Nigia Greene		3-7	2-4	1-2	1	1	2	0	9	0	0	0	2	1
21	Emese Hof		2-4	0-0	1-1	2	1	3	3	5	0	2	0	0	_
25	Khaila Prather		0-0	0-0	0-0	0	0	0	1	0	0	2	0	0	
	Team					1	3	4				1		_	
	Totals		31-67	7-15	25-32	10	30	40	24	94	10	13	0	5	22
3FG FT	% 1st Half: 13-33 39.4% % 1st Half: 3-6 50.0% % 1st Half: 12-14 85.7% /10 Ohio State 89 •	6 2nd	d half: d half: 8	3-Ptr	5% OT: 7% OT:	2-3 1-1 5-6	6 8 8	6.79 100.0 3.39 ds	6 G	iame: iame:	31-	67 4	6.39 16.79	b 1	Dead
3FG FT #9,	% 1st Half: 3-6 50.0% % 1st Half: 12-14 85.7% /10 Ohio State 89 • Player	5 2nd 5 2nd 5-3	t half: t half: 8 Total	3-8 37. 1-12 66. 3-Ptr	5% OT: 7% OT: FT-FTA	2-3 1-1 5-6 Ret Off	6 8 soun	6.79 100.0 3.39 ds Tot	PF	ame: ame: ame:	31- 7-1 25-	67 4 15 4 32 7	16.39 16.79 18.19	Stl	Dead sebou 4
3FG FT #9,	% 1st Half: 3-6 50.0% % 1st Half: 12-14 85.7% /10 Ohio State 89 • Player Alexa Hart	5-3	Total	3-8 37. -12 66. 3-Ptr FG-FGA 0-0	5% OT: 7% OT: FT-FTA 1-3	2-3 1-1 5-6 Ret Off	6 8 sooun	6.79 100.0 3.39 ds Tot	PF 2	ame: iame: iame:	31- 7-1 25- A	67 4 15 4 32 7	16.39 16.79 78.19 Blk 3	Stl	Dead sebou 4
3FG FT #9, #8 22 32	% 1st Half: 3-6 50.0% % 1st Half: 12-14 85.7% /10 Ohio State 89 • Player Alexa Hart Shayla Cooper	5-3	Total FG-FG/ 5-6	3-8 37.: 1-12 66. 3-Ptr FG-FGA 0-0 1-4	5% OT: 7% OT: FT-FTA 1-3 4-6	2-3 1-1 5-6 Ret Off 2	ooun Def 3	6.79 100.0 3.39 ds Tot 5	PF 2 4	TP	31- 7-1 25- A 1	67 4 15 4 32 7	16.39 16.79 18.19 Blk 3	Stl 0	Mi 3
#9, #22 32	% 1st Half: 3-6 50.0% % 1st Half: 12-14 85.7% /10 Ohio State 89 • Player Alexa Hart Shayla Cooper Kelsey Mitchell	5-3 f f	Total FG-FG/ 5-6 6-11 9-21	3-8 37. 1-12 66. 3-Ptr FG-FGA 0-0 1-4 5-11	FT-FTA 1-3 4-6 6-7	2-3 1-1 5-6 Ret Off 2 4	5 6 5 8 5 8 5 8 5 8 5 8 5 8 7 7 4	6.79 100.0 3.39 ds Tot 5 11 4	PF 2 4 4	TP 11 17 29	31- 7-1 25- A 1 3	67 4 15 4 32 7	16.39 16.79 18.19 Blk 3 0	Stl 0	Mi 3
#9, #8 22 32 03	% 1st Half: 3-6 50.0% % 1st Half: 12-14 85.7% /10 Ohio State 89 • Player Alexa Hart Shayla Cooper Kelsey Mitchell Sierra Calhoun	5-3	Total FG-FG/ 5-6 6-11 9-21 3-13	3-8 37. 1-12 66. 3-Ptr FG-FGA 0-0 1-4 5-11 1-7	FT-FTA 1-3 4-6 6-7 1-2	2-3 1-1 5-6 Ret Off 2 4 0	6 8 8 8 9 9 9 9 9 9 9 9 9 9 9 9 9 9 9 9	6.79 100.0 3.39 ds Tot 5 11 4	PF 2 4 4 1	TP 11 17 29 8	31- 7-1 25- A 1 3 2	67 4 15 4 32 7 TO 0 8 5	8.19 Blk 3 0 0	Stl 0	Mi 3 3 4
#9, #8, 22, 32, 03, 04, 20,	% 1st Half: 3-6 50.0% % 1st Half: 12-14 85.7% /10 Ohio State 89 • Player Alexa Hart Shayla Cooper Kelsey Mitchell Sierra Calhoun Asia Doss	5-3 f f	Total FG-FG/ 5-6 6-11 9-21 3-13 1-6	3-8 37. 1-12 66. 3-Ptr FG-FGA 0-0 1-4 5-11 1-7 0-3	FT-FTA 1-3 4-6 6-7 1-2 2-2	2-3 1-1 5-6 Ret Off 2 4 0 2	00un Def 3 7 4	6.79 100.0 3.39 ds Tot 5 11 4 3	PF 2 4 1 5	TP 11 17 29 8 4	31- 7-1 25- A 1 3 2 0	67 4 15 4 32 7 TO 0 8 5 0 1	8.19 Blk 3 0 0	Sti 0 1 1 0 0 0	Mi 3 3 4 3
#9, #22 32 03 04 20 00	% 1st Half: 3-6 50.0% % 1st Half: 12-14 85.7% /10 Ohio State 89 •  Player Alexa Hart Shayla Cooper Kelsey Mitchell Sierra Calhoun Asia Doss Tori Mccoy	5-3 f f g	Total FG-FG/FG/FG/FG/FG/FG/FG/FG/FG/FG/FG/FG/FG/F	3-8 37.1 1-12 66.1 3-Ptr FG-FGA 0-0 1-4 5-11 1-7 0-3 0-0	FT-FTA 1-3 4-6 6-7 1-2 2-2 1-2	2-3 1-1 5-6 Ret Off 2 4 0 2 1	00un Def 3 7 4 1 4 3	6.79 100.1 3.39 ds Tot 5 11 4 3 5 4	PF 2 4 4 1 5 3	TP 11 17 29 8 4 5	31- 7-1 25- A 1 3 2 0 2	TO 0 8 5 0 1 1	8.19 Blk 3 0 0 0	Stl 0 1 1 1 0 0 0 0	Mi 3 3 4 4 1 1
#9, #8 22 32 03 04 20 00 23	% ist Half: 3-6 50.0% % ist Half: 12-14 85.7% /10 Ohio State 89 • Player Alexa Hart Shayla Cooper Kelsey Mitchell Sierra Calhoun Asia Doss Tori Mccoy Kiara Lewis	5-3 f f g	Total FG-FG/FG/FG/FG/FG/FG/FG/FG/FG/FG/FG/FG/FG/F	3-8 37.1 -12 66.1 3-Ptr FG-FGA 0-0 1-4 5-11 1-7 0-3 0-0 1-3	FT-FTA 1-3 4-6 6-7 1-2 2-2 1-2 0-0	2-3 1-1 5-6 Ret Off 2 4 0 2 1 1	3 7 4 1 4 3 1	6.79 100.0 3.39 ds Tot 5 11 4 3 5 4 1	PF 2 4 4 1 5 3 2	TP 11 17 29 8 4 5	31- 7-1 25- A 1 3 2 0 2 0	67 4 15 4 32 7 TO 0 8 5 0 1 1	Blk 3 0 0 0 1	Sti 0 1 1 1 0 0 0 0 0 0	Mi 3 3 4 1 1 1
#9, #8 22 32 03 04 20 00 23	% ist Half: 3-6 50.0% ist Half: 12-14 85.7% //10 Ohio State 89 •  Player Alexa Hart Shayla Cooper Kelsey Mitchell Sierra Calhoun Asia Doss Tori Mccoy Kiara Lewis Makayla Waterman	5-3 f f g	Total FG-FG/FG/FG/FG/FG/FG/FG/FG/FG/FG/FG/FG/FG/F	3-8 37.1 1-12 66.1 3-Ptr FG-FGA 0-0 1-4 5-11 1-7 0-3 0-0	FT-FTA 1-3 4-6 6-7 1-2 2-2 1-2	2-3 1-1 5-6 Ret Off 2 4 0 2 1 1 0	3 6 6 8 8 8 8 8 8 8 8 8 8 8 8 8 8 8 8 8	6.79 100.1 3.39 ds Tot 5 11 4 3 5 4 1 1	PF 2 4 4 1 5 3	TP 11 17 29 8 4 5	31- 7-1 25- A 1 3 2 0 2	TO 0 8 5 0 1 1	8.19 Blk 3 0 0 0	Stl 0 1 1 1 0 0 0 0	Mi 3 3 4 1 1 1
#9, #8 22 32 03 04 20 00 23	% ist Half: 3-6 50.0% ist Half: 3-6 50.0% ist Half: 21-4 85.7% /10 Ohio State 89 ● Player Alexa Hart Shayla Cooper Kelsey Mitchell Sierra Calihoun Asia Doss Tori Mccoy Kiara Lewis Makayla Waterman Team	5-3 f f g	Total FG-FG/ 5-6 6-11 9-21 3-13 1-6 2-2 5-8 2-2	3-8 37.1-12 66.  3-Ptr FG-FGA 0-0 1-4 5-11 1-7 0-3 0-0 1-3 0-0	FT-FTA 1-3 4-6 6-7 1-2 2-2 1-2 0-0 0-5	2-3 1-1 5-6 Off 2 4 0 2 1 1 0 1	3 7 4 1 4 3 1 4 2	6.79 100.1 3.39 ds Tot 5 11 4 3 5 4 1 1 5 3	PF 2 4 4 1 5 3 2 2 2	TP 11 17 29 8 4 5 11 4	31- 7-1 25- A 1 3 2 0 2 0 1	TO 0 8 5 0 1 1 1 1 1	Blk 3 0 0 0 1	Stl 0 1 1 1 0 0 0 0 0 0 0	Mi 3 3 4 1 1
#9, #9, 22, 32, 03, 04, 20, 00, 23, 24	% ist Half: 3-6 50.0% ist Half: 3-6 50.0% ist Half: 21-4 85.7% /10 Ohio State 89 • Player Alexa Hart Shayla Cooper Kelsey Mitchell Sierra Calhoun Asia Doss Tori Mccoy Kiara Lewis Makayla Waterman Team Totals	5-3 f f g g	Total FG-FG/FG/FG-FG-FG/FG-FG/FG-FG/FG-FG-FG-FG-FG-FG-FG-FG-FG-FG-FG-FG-FG-F	3-8 37.: -12 66. 3-Ptr FG-FGA 0-0 1-4 5-11 1-7 0-3 0-0 1-3 0-0	5% OT: 7% OT: 1-3 4-6 6-7 1-2 2-2 1-2 0-0 0-5	2-3 1-1 5-6 Off 2 4 0 2 1 1 0 1 1	3 6 8 8 8 8 8 8 8 8 8 8 8 8 8 8 8 8 8 8	6.79 100.0 3.39 ds Tot 5 11 4 3 5 4 1 5 3 4 1	PF 2 4 4 1 1 5 3 2 2 2 23	TP 11 17 29 8 4 5 5 11 4 89	31- 7-1 25- A 1 3 2 0 2 0 1 0	TO 0 8 5 0 1 1 1 1 1 1 1 1 1 1 1 1 1 1 1 1 1 1	Blk 3 0 0 0 1 5	Stl 0 1 1 0 0 0 0 0 0 0 0 0 0	Mi 3 3 4 3 4 1 1
#9, #9, 22, 32, 03, 04, 20, 00, 23, 24,	% ist Half: 3-6 50.0% ist Half: 3-6 50.0% ist Half: 21-4 85.7% /10 Ohio State 89 • Player Alexa Hart Shayla Cooper Kelsey Mitchell Sierra Calhoun Asia Doss Tori Mccoy Kiara Lewis Makayla Waterman Totals Total Mitchell Sierra Calhoun Wasan Wasan Wasan Waterman Totals Wasan Was	5-3 f f g g g	Total FG-FG/ 5-6 6-11 9-21 3-13 1-6 2-2 33-69 theif: 2	3-8 37.: 3-Ptr FG-FGA 0-0 1-4 5-11 1-7 0-3 0-0 1-3 0-0 8-28 1-28 75.i	5% OT: 7% OT: FT-FTA 1-3 4-6 6-7 1-2 2-2 1-2 0-0 0-5 15-27	2-3 1-1 5-6 Off 2 4 0 2 1 1 0 1	3 6 8 8 8 8 8 8 8 8 8 8 8 8 8 8 8 8 8 8	6.79 100.1 3.39 ds Tot 5 11 4 3 5 4 1 1 5 3	PF 2 4 4 1 1 5 3 2 2 2 23	TP 11 17 29 8 4 5 5 11 4 89	31- 7-1 25- A 1 3 2 0 2 0 1 0	TO 0 8 5 0 1 1 1 1 1 1 1 1 1 1 1 1 1 1 1 1 1 1	Blk 3 0 0 0 1 1 5	Sti 0 1 1 1 0 0 0 0 0 0 0 0 0 0 0 0 0 0 0	Mi 3 3 4 1 1 1 22 Dead
#9, #9, 22, 32, 03, 04, 20, 00, 23, 24, FG, 3FG	% ist Half: 3-6 50.0% ist Half: 3-6 50.0% ist Half: 21-4 85.7% /10 Ohio State 89 • Player Alexa Hart Shayla Cooper Kelsey Mitchell Sierra Calhoun Asia Doss Tori Mccoy Kiara Lewis Makayla Waterman Totals Totals with 18-18-18-18-18-18-18-18-18-18-18-18-18-1	5-3 f f f g g g g	Total FG-FG/ 5-6 6-11 9-21 3-13 1-6 2-2 5-8 2-2 33-69	3-8 37 3-Ptr 66. 3-Ptr FG-FGA 0-0 1-4 5-11 1-7 0-3 0-0 1-3 0-0 8-28 1-28 75	5% OT: 7% OT: 1-3 4-6 6-7 1-2 2-2 1-2 0-0 0-5 15-27	2-3-1-1-1-5-6  Rete Off 2 4 0 0 2 1 1 1 1 1 1 1 1 1 1 1 1 1 1 1 1 1	3 6 8 8 8 8 8 8 8 8 8 8 8 8 8 8 8 8 8 8	6.79 100.1 3.39 ds Tot 5 11 4 3 5 4 1 1 5 3 41 0.09	PF 2 4 4 1 1 5 3 2 2 2 23	TP 11 17 29 8 4 5 5 11 4 89	31- 7-1 25- A 1 3 2 0 2 0 1 0	TO 0 8 5 0 1 1 1 1 1 1 7 669 4 28 2 2	Blk 3 0 0 1 1 5 17.89	Sti 0 1 1 1 0 0 0 0 0 0 0 0 0 0 0 0 0 0 0	M 3 3 4 1 1 1 22
#9, #9, 22, 32, 03, 04, 20, 00, 23, 24, FG, FT	% ist Haff: 3-6 50.0% ist Haff: 21-6 85.7% /10 Ohio State 89 • Player Alexa Hart Shayla Cooper Kelsey Mitchell Sierra Calhoun Asia Doss Tori Mccoy Klara Lewis Makayla Waterman Totals Wist Haff: 10-31 32.3% % ist Haff: 10-31 32.3% % ist Haff: 11-13 7.7%	5-3  f f g g g g g	Total FG-FG/ 5-6 6-11 9-21 3-13 1-6 2-2 5-8 2-2 33-69 thaif: 6 thaif: 6 thaif: 6 thaif: 6	3-8 37 3-Ptr 66. 3-Ptr FG-FGA 0-0 1-4 5-11 1-7 0-3 0-0 1-3 0-0 8-28 1-28 75	5% OT: 7% OT: 1-3 4-6 6-7 1-2 2-2 1-2 0-0 0-5 15-27	2-3-1-1-1-5-6  Rete Off 2 4 0 0 2 1 1 1 1 1 1 1 1 1 1 1 1 1 1 1 1 1	3 6 8 8 8 8 8 8 8 8 8 8 8 8 8 8 8 8 8 8	6.79 100.1 3.39 ds Tot 5 11 4 3 5 4 1 5 4 1 5 4 1 1 0.09 0.09	PF 2 4 4 1 1 5 3 2 2 2 23	TP 11 17 29 8 4 5 11 4 89 siame:	31- 7-1 25- A 1 3 2 0 2 0 1 0	TO 0 8 5 0 1 1 1 1 1 1 7 669 4 28 2 2	Blk 3 0 0 1 1 5 17.89	Sti 0 1 1 1 0 0 0 0 0 0 0 0 0 0 0 0 0 0 0	Mi 3 3 4 1 1 1 22
#9, #9, 22, 32, 03, 04, 20, 00, 23, 24, FG SFG FT	% ist Haif: 3-6 500% ⅓ ist Haif: 12-16 500% ⅓ ist Haif: 12-16 Å ist Haif: 12-16 Å ist Haif: 12-16 Å ist Haif: 12-16 Å ist Haif: 10-31 Å ist Haif: 10-31 Å ist Haif: 10-31 Å ist Haif: 10-31 Å ist Haif: 10-34 Å i	5-3  f f g g g g g	Total FG-FG/F 5-6 6-11 9-21 3-13 1-6 2-2 5-8 2-2 33-69 thaif: 6 th	3-8 37.1-12 66.  3-Ptr FG-FGA 0-0 1-4 5-11 1-7 0-3 0-0 1-3 0-0 8-28 1-28 75.0. 1-13 46.	5% OT: 7% OT: FT-FTA 1-3 4-6 6-7 1-2 2-2 1-2 0-0 0-5 15-27 0% OT: 0% OT:	2-3-1-1-1-5-6  Rete Off 2 4 0 0 2 1 1 1 1 1 1 1 1 1 1 1 1 1 1 1 1 1	3 6 8 8 8 8 8 8 8 8 8 8 8 8 8 8 8 8 8 8	6.79 100.1 3.39 ds Tot 5 11 4 3 5 4 1 5 4 1 5 4 1 1 0.09 0.09	PF 2 4 4 1 1 5 3 2 2 2 23	TP 11 17 29 8 4 5 11 4 89 siame:	31- 7-1 25- A 1 3 2 0 2 0 1 0	TO 0 8 5 0 1 1 1 1 1 1 7 669 4 28 2 2	Blk 3 0 0 1 1 5 17.89	Sti 0 1 1 1 0 0 0 0 0 0 0 0 0 0 0 0 0 0 0	Mil 3 3 4 1 1 1 1 22 Deadlebou
#9, #9, 22, 32, 03, 04, 20, 00, 23, 24, FG, FT, Office	% ist Haff: 3-6 50.0% ist Haff: 21-6 85.7% /10 Ohio State 89 • Player Alexa Hart Shayla Cooper Kelsey Mitchell Sierra Calhoun Asia Doss Tori Mccoy Klara Lewis Makayla Waterman Totals Wist Haff: 10-31 32.3% % ist Haff: 10-31 32.3% % ist Haff: 11-13 7.7%	5-3  f f g g g g g	Total FG-FG/F 5-6 6-11 9-21 3-13 1-6 2-2 5-8 2-2 33-69 thaif: 6 th	3-8 37.1-12 66.  3-Ptr FG-FGA 0-0 1-4 5-11 1-7 0-3 0-0 1-3 0-0 8-28 1-28 75.0. 1-13 46.	5% OT: 7% OT: FT-FTA 1-3 4-6 6-7 1-2 2-2 1-2 0-0 0-5 15-27 0% OT: 0% OT:	2-3-1-1-1-5-6  Rete Off 2 4 0 0 2 1 1 1 1 1 1 1 1 1 1 1 1 1 1 1 1 1	3 6 8 8 8 8 8 8 8 8 8 8 8 8 8 8 8 8 8 8	6.79 100.1 3.39 ds Tot 5 11 4 3 5 4 1 5 4 1 5 4 1 1 0.09 0.09	PF 2 4 4 1 1 5 3 2 2 2 23	TP 11 17 29 8 4 5 11 4 89 siame:	31- 7-1 25- A 1 3 2 0 2 0 1 0	TO 0 8 5 0 1 1 1 1 1 1 7 669 4 28 2 2	Blk 3 0 0 1 1 5 17.89	Sti 0 1 1 1 0 0 0 0 0 0 0 0 0 0 0 0 0 0 0	Mi 3 3 4 1 1 1 22
#9, #9, 22, 32, 03, 04, 20, 00, 23, 24, FG, 3FG, FT Offich Atter	% 1st Hair: 3-6 50/4 65/7 % 1st Hair: 12-14 65/7 % 1st Hair: 13-14 65/7 % 1st Hair: 13-14 64/3 % 1st Hair: 13-14 6	5-3  f f f g g g g g g g g g g g g g g g g	Total FG-FG/ 5-6 6-11 9-21 3-13 1-6 2-2 5-8 2-2 33-69 1 half: 6 1	3-8 37.1-12 66.  3-Ptr FG-FGA 0-0 1-4 5-11 1-7 0-3 0-0 1-3 0-0 1-3 0-0 8-28 1-28 75.1-10 60.1-13 46	5% OT: 7% OT: 7% OT: 8	2-3 1-1 5-6 Off 2 4 0 2 1 1 0 1 1 1-2 2-1 1-5-6	3 6 8 8 8 8 8 8 8 8 8 8 8 8 8 8 8 8 8 8	6.79 100.1 3.39 ds Tot 5 11 4 3 5 4 1 5 4 1 5 4 1 1 0.09 0.09	PF 2 4 4 1 5 3 2 2 2 23	TP 11 17 29 8 4 4 5 5 11 4 89 same:	31-7-1 7-1 25- A 1 3 2 0 2 0 1 0 9 33-8-2 15-	TO 0 8 5 0 1 1 1 1 1 1 1 1 1 1 1 1 1 1 1 1 1 1	Blk 3 0 0 0 1 0 1 5 17.89	Sti 0 1 1 0 0 0 0 0 0 0 0 0 0 0 0 0 0 0 0	Mi 3 3 4 1 1 1 22
#9, #9, 22, 32, 03, 04, 20, 00, 23, 24, FG, 3FG, FT Office Active	% ist Hair: 3-6 50,7% /10 Ohio State 89 • Player Player Aleca Hart Shayla Cooper Kodey Mitchell Silera Calhoun Asia Doss Tori Mccoy Kira Lewis Makayla Waterman Team Totals  % ist Hair: 1-13 7,7% % ist Hair: 1-13 7,7% six Hair: 1-13 1,7% six Shayla Kira Lewis six Sun Rusch, Mark Zeminal roll solic 180,6 18	5-3  f f g g g g g	Total FG-FG/ 5-6 6-11 9-21 3-13 1-6 2-2 5-8 2-2 33-69 1 half: 6 1	3-8 37.1-12 66.  3-Ptr FG-FGA 0-0 1-4 5-11 1-7 0-3 0-0 1-3 0-0 8-28 1-28 75.1-10 60.1-13 46 hio State-	5% OT: 7% OT: FT-FTA 1-3 4-6 6-7 1-2 2-2 1-2 0-0 0-5 15-27 0% OT: 0% OT:	2-3 1-15-6 Off 2 4 0 2 1 1 1 1 1 1-2 2 1-1-1-5-6	3 6 8 8 8 8 8 8 8 8 8 8 8 8 8 8 8 8 8 8	6.79 100.1 3.39 ds Tot 5 11 4 3 5 4 1 5 3 41 0.09 0.09	PF 2 4 4 1 1 5 3 2 2 2 23	TP 11 17 29 8 4 5 5 11 4 89 8 6 6 6 6 6 6 6 6 6 6 6 6 6 6 6 6 6	31-7-1-725- A 1 3 2 0 0 1 0 9 33-8-2 15-	TO 0 8 5 0 1 1 1 1 1 1 1 1 1 7 69 4 227 5	Blk 3 0 0 1 1 5 17.89	Stl 0 1 1 0 0 0 0 0 0 0 0 8 st aak	Mil 3 3 4 1 1 1 1 22 Deadlebou

12/04/16 2:02 p.m. at Co		ami I Gable	s, Fla.	(Watsc	o Ce	ente	r)							
Old Dominion 56 • 3-3														
		Total	3-Ptr			boun								
** Player	_		FG-FGA						TP		TO			Min
01 Manaya Jones	*	4-10	0-0	1-4	3	6	9	3	9	0	2	1	1	30
02 Makayla Timmons	*	1-5	0-2	0-0	0	1	1 5	3	2	2	5	0	0	21
25 Jennie Simms	•	8-16	3-5	5-6	1	4	3	4	24		4	0	3	37
30 Ashley Jackson	×	1-3	0-1	2-2	0	3	13	3	4	1	1	1		16
40 Destinee Young	•	6-12 0-2	0-0	0-1	3	10		1	12	3	3	1	2	36 16
00 Rhaven Kemp		0-2	0-0	0-0	0	0	1	0	0	0	0	0	0	
os Gianna Smith		1-4	1-2	2-4	1	0	1	2	0 5	0	1	0	1	22
os Gianna Smith 14 Annika Holopainen		0-0	0-0	0-0	0	0	0	0	0	0	0	0	0	0+
14 Annika Holopainen 20 Kevana Brown		0-0	0-0	0-0	0	0	0	0	0	0	0	0	0	8
34 Odegua Olgbokie		0-2	0-2	0-2	0	1	1	1	0	0	0	0	0	9
Team		0-1	0-0	0-0	2	3	5	-	J	J	1	J	U	9
Totals		21-55	4-13	10-19		29	39	21	56	12	22	3	8	200
FT % 1st Half: 5-8 62.5% : #18/16 Miami 66 • 7-1	2nd		-11 45.5	% Gan		10-19		.6%						4
		Total	3-Ptr			boun								
** Player	_		FG-FGA			Def			TP		TO		Stl	Min
00 Keyanna Harris	*	0-5	0-2	2-2	2	1	3	1	2	3	1	0	2	23
03 Jessica Thomas		6-12	2-4 0-1	7-10 6-7	0	3	7	3	21 18	5	4	0	3	34 28
20 Keyona Hayes 23 Adrienne Motlev		1-6	0-1	0-0	2	1	2	3	18	2	1	0	0	28
23 Adrienne Motley 30 Erykah Davenport	•	4-8	0-1	0-0	1	4	5	3	8	0	0	2	5	24
01 Laura Cornelius		1-3	1-1	0-2	0	0	0	1	3	0	3	0	2	22
04 Shaneese Bailey		0-2	0-1	0-0	0	3	3	0	0	0	1	0	0	9
os Nigia Greene		3-3	1-1	2-2	0	2	2	1	9	0	1	0	1	17
2 Sarah Mortensen		0-0	0-0	0-0	0	0	0	Ô	ő	0	Ô	0	ô	2
21 Emese Hof		1-6	0-0	1-2	2	4	6	2	3	1	1	1	0	15
25 Khaila Prather		0-1	0-0	0-0	0	0	0	1	0	0	1	0	1	3
Team					0	6	6							
		22-58	4-11	18-25	8	29	37	18	66	13	15	4	15	200
Totals			-33 45.5 -7 42.9	9% Gan	ne:	22-58 4-11 18-25	36	.9% .4% .0%						Deadbal ebound 6
Totals FG % 1st Half: 7-25 28.0% 3FG % 1st Half: 1-4 25.0%	2nd 2nd dca	half: 10												
Totals  FG % 1st Half: 7-25 28.0%  3FG % 1st Half: 1-4 25.0%  FT % 1st Half: 8-10 80.0%  FT ist Half: 8-10 months and the second	2nd 2nd dca M.	half: 10 stle, Marc #18/16 M	Merritt liami-Non											
Totals  FG % 1st Half: 7-25 28.0%. FG % 1st Half: 1-4 25.0%. FT % 1st Half: 8-10 80.0%.  Officials: Jennifer Rezac, Mark Hart fechnical fouls: Old Dominion-TEAl ttendance: 35.0%.	2nd 2nd dca M.	thalf: 10 stle, Marc #18/16 M	Merritt iami-Non	e. Total		Boi-*		In Paint	0		2nd		ist	Booch
Totals FG % 1st Half: 7-25 28.0% 3RG % 1st Half: 1-4 25.0% FT % 1st Half: 8-10 80.0% FT % 1st Half: 8-10 80.0% FT % 1st Half: 8-10 80.0% FG % 1st Ha	2nd 2nd dca M.	stle, Marc #18/16 M 2nd 3rd 13 15	Merritt liami-Non	Total 56		Point ODU		Paint 16	T/	0 0	hanc 9	e Bre	aak 7	Bench 5
Totals  FG % 1st Half: 7-25 28.0%. FG % 1st Half: 1-4 25.0%. FT % 1st Half: 8-10 80.0%.  Officials: Jennifer Rezac, Mark Hart fechnical fouls: Old Dominion-TEAl ttendance: 35.0%.	2nd 2nd dca M.	thalf: 10 stle, Marc #18/16 M	Merritt liami-Non	e. Total				Paint	T/	0 0	hanc	e Bre	ak	



## Miami Player High/Low Analysis (as of Dec 04, 2016) All games

## **Miami - INDIVIDUAL GAME HIGHS**

Points	23		Keyona Hayes at #9/10 Ohio State (12/01/16)
	22		Laura Cornelius vs Texas Tech (11/27/16)
	21		Jessica Thomas vs Old Dominion (12/04/16)
	18		Keyona Hayes vs Old Dominion (12/04/16)
	18		Jessica Thomas vs Charlotte (11/16/16)
Field Goals Made	9		Keyona Hayes at #9/10 Ohio State (12/01/16)
	8		Laura Cornelius vs Texas Tech (11/27/16)
Field Goal Att.	19		Adrienne Motley at #19/19 Kentucky (11/11/16)
	14		Keyona Hayes at #9/10 Ohio State (12/01/16)
FG Pct (min 5 made)	1.000	(5-5)	Erykah Davenport vs Charlotte (11/16/16)
,	.778	(7-9)	Jessica Thomas vs Charlotte (11/16/16)
3-Point FG Made	6	, ,	Laura Cornelius vs Texas Tech (11/27/16)
	4		Jessica Thomas vs Grambling State (11/25/16)
	4		Adrienne Motley at #19/19 Kentucky (11/11/16)
3-Point FG Att.	11		Adrienne Motley at #19/19 Kentucky (11/11/16)
	10		Laura Cornelius vs Texas Tech (11/27/16)
3-Pt FG Pct (min 2 made)	1.000	(2-2)	Keyanna Harris at #9/10 Ohio State (12/01/16)
,	.750	(3-4)	Adrienne Motley vs Charlotte (11/16/16)
	.750	(3-4)	Nigia Greene vs Albany (11/13/16)
Free Throws Made	13	( )	Jessica Thomas at St. John's (11/20/16)
	7		Jessica Thomas vs Old Dominion (12/04/16)
	7		Jessica Thomas at #9/10 Ohio State (12/01/16)
Free Throw Att.	15		Jessica Thomas at St. John's (11/20/16)
	10		Jessica Thomas vs Old Dominion (12/04/16)
FT Pct (min 3 made)	1.000	(6-6)	Adrienne Motley at #9/10 Ohio State (12/01/16)
	1.000	(3-3)	Erykah Davenport vs Grambling State (11/25/16)
Rebounds	11	(5 5)	Keyona Hayes at St. John's (11/20/16)
	10		Erykah Davenport at #9/10 Ohio State (12/01/16)
	10		Keyona Hayes vs Texas Tech (11/27/16)
	10		Keyona Hayes at #19/19 Kentucky (11/11/16)
Assists	8		Adrienne Motley at #9/10 Ohio State (12/01/16)
	7		Adrienne Motley vs Albany (11/13/16)
	7		Laura Cornelius at #19/19 Kentucky (11/11/16)
Steals	5		Erykah Davenport vs Old Dominion (12/04/16)
	4		Keyanna Harris vs Grambling State (11/25/16)
	4		Erykah Davenport vs Charlotte (11/16/16)
Blocked Shots	3		Adrienne Motley vs Texas Tech (11/27/16)
	2		Erykah Davenport vs Old Dominion (12/04/16)
	2		Keyona Hayes vs Texas Tech (11/27/16)
	2		Keyona Hayes at St. John's (11/20/16)
	2		Erykah Davenport at St. John's (11/20/16)
	2		Keyona Hayes vs Albany (11/13/16)
Turnovers	6		Jessica Thomas at St. John's (11/20/16)
	5		Adrienne Motley at St. John's (11/20/16)
	5		Adrienne Motley vs Albany (11/13/16)
	5		Keyona Hayes at #19/19 Kentucky (11/11/16)
Fouls	5		Erykah Davenport at #9/10 Ohio State (12/01/16)
	4		Keyona Hayes at #9/10 Ohio State (12/01/16)
	4		Laura Cornelius at #9/10 Ohio State (12/01/16)
	4		Erykah Davenport vs Grambling State (11/25/16)
	4		Shaneese Bailey at St. John's (11/20/16)
	4		Adrienne Motley at St. John's (11/20/16)
	4		Erykah Davenport vs Charlotte (11/16/16)

	4	Shaneese Bailey vs Albany (11/13/16)
	4	Erykah Davenport at #19/19 Kentucky (11/11/16)
Minutes	42	Jessica Thomas at #9/10 Ohio State (12/01/16)
	37	Jessica Thomas vs Texas Tech (11/27/16)
	35	Keyona Hayes at #9/10 Ohio State (12/01/16)
	35	Jessica Thomas at St. John's (11/20/16)
	35	Adrienne Motley at #19/19 Kentucky (11/11/16)

## Miami Team High/Low Analysis (as of Dec 04, 2016) All games

## **Miami - TEAM GAME HIGHS**

Section	POINTS	94		at #9/10 Ohio State (12/01/16)
77 vs Albany (11/13/16) 74 TEXAS TECH (11/27/16) FIELD GOALS MADE 35 GRAMBLING STATE (11/25/16) 31 at #9/10 Ohio State (12/01/16) FIELD GOAL ATTEMPTS 70 GRAMBLING STATE (11/25/16) FIELD GOAL PERCENTAGE .500 (35-70) GRAMBLING STATE (11/25/16) FIELD GOAL PERCENTAGE .500 (35-70) GRAMBLING STATE (11/25/16) FIELD GOALS MADE 12 vs Albany (11/13/16)  3 PT FIELD GOALS MADE 12 vs Albany (11/13/16)  3 PT FG ATTEMPTS 30 vs Albany (11/13/16)  3 PT FG ATTEMPTS 30 vs Albany (11/13/16)  3 PT FG PERCENTAGE .526 (10-19) CHARLOTTE (11/16/16) 3 PT FG PERCENTAGE .526 (10-19) CHARLOTTE (11/16/16) FREE THROWS MADE 26 at #9/10 Ohio State (12/01/16) FREE THROW ATTEMPTS 39 at \$St. John's (11/20/16) FREE THROW PERCENTAGE .781 (25-32) at #9/10 Ohio State (12/01/16) FREE THROW PERCENTAGE .781 (25-32) at #9/10 Ohio State (12/01/16) FREE THROW PERCENTAGE .781 (25-32) at #9/10 Ohio State (12/01/16) FREE THROW PERCENTAGE .781 (25-32) at #9/10 Ohio State (12/01/16) FREE THROW PERCENTAGE .781 (25-32) at #9/10 Ohio State (12/01/16) FREE THROW PERCENTAGE .781 (25-32) at #9/10 Ohio State (12/01/16) FREE THROW PERCENTAGE .781 (25-32) at #9/10 Ohio State (12/01/16) FREE THROW PERCENTAGE .781 (25-32) at #9/10 Ohio State (12/01/16) FREE THROW PERCENTAGE .781 (25-32) at #9/10 Ohio State (12/01/16) FREE THROW PERCENTAGE .781 (25-32) at #9/10 Ohio State (12/01/16) FREE THROW PERCENTAGE .781 (25-32) at #9/10 Ohio State (12/01/16) FREE THROW PERCENTAGE .781 (25-32) at #9/10 Ohio State (12/01/16) FREE THROW PERCENTAGE .781 (25-32) at #9/10 Ohio State (12/01/16) FREE THROW PERCENTAGE .781 (25-32) at #9/10 Ohio State (12/01/16) FREE THROW PERCENTAGE .781 (25-32) at #9/10 Ohio State (12/01/16) FREE THROW PERCENTAGE .781 (25-32) at #9/10 Ohio State (12/01/16) FREE THROW PERCENTAGE .781 (25-32) at #9/10 Ohio State (12/01/16) FREE THROW PERCENTAGE .781 (25-32) at #9/10 Ohio State (12/01/16) FREE THROW PERCENTAGE .781 (25-32) at #9/10 Ohio State (12/01/16) FREE THROW PERCENTAGE .781 (25-32) at #9/10 Ohio State (12/01/16) FREE THROW PERCENTAGE .781 (25-32) at #9/10		89		GRAMBLING STATE (11/25/16)
FIELD GOALS MADE  35		80		CHARLOTTE (11/16/16)
FIELD GOALS MADE  31		77		vs Albany (11/13/16)
31 at #9/10 Ohio State (12/01/16) 31 CHARLOTTE (11/16/16) FIELD GOAL ATTEMPTS 70 GRAMBLING STATE (11/25/16) 67 at #9/10 Ohio State (12/01/16) FIELD GOAL PERCENTAGE .500 (35-70) GRAMBLING STATE (11/25/16) .492 (31-63) CHARLOTTE (11/16/16) 3 PT FIELD GOALS MADE 12 vs Albany (11/13/16) 10 CHARLOTTE (11/16/16) 3 PT FG ATTEMPTS 30 vs Albany (11/13/16) 3 PT FG ATTEMPTS 30 at #19/19 Kentucky (11/11/16) 3 PT FG PERCENTAGE .526 (10-19) CHARLOTTE (11/16/16) 3 PT FG PERCENTAGE .526 (10-19) CHARLOTTE (11/16/16) .467 (7-15) at #9/10 Ohio State (12/01/16) FREE THROWS MADE 26 at \$S. John's (11/20/16) FREE THROW ATTEMPTS 39 at \$S. John's (11/20/16) FREE THROW PERCENTAGE .781 (25-32) at #9/10 Ohio State (12/01/16) FREE THROW PERCENTAGE .781 (25-32) at #9/10 Ohio State (12/01/16)  FREE THROW PERCENTAGE .781 (25-32) at #9/10 Ohio State (12/01/16)  ASSISTS 21 CHARLOTTE (11/16/16)  ASSISTS 21 CHARLOTTE (11/16/16)  STEALS 15 OLD DOMINION (12/04/16)  STEALS 15 OLD DOMINION (12/04/16)  BLOCKED SHOTS 7 at \$S. John's (11/20/16)  TURNOVERS 30 vs Albany (11/13/16)  TURNOVERS 30 vs Albany (11/13/16)		74		TEXAS TECH (11/27/16)
STEALD GOAL ATTEMPTS	FIELD GOALS MADE	35		GRAMBLING STATE (11/25/16)
STEALS   S		31		at #9/10 Ohio State (12/01/16)
FIELD GOAL PERCENTAGE .500 (35-70) GRAMBLING STATE (11/25/16) .492 (31-63) CHARLOTTE (11/16/16) 3 PT FIELD GOALS MADE 12 vs Albany (11/13/16) 10 CHARLOTTE (11/16/16) 3 PT FG ATTEMPTS 30 vs Albany (11/13/16) 3 PT FG PERCENTAGE .526 (10-19) CHARLOTTE (11/16/16) 3 PT FG PERCENTAGE .526 (10-19) CHARLOTTE (11/16/16) .467 (7-15) at #9/10 Ohio State (12/01/16) FREE THROWS MADE 26 at St. John's (11/20/16) FREE THROW ATTEMPTS 39 at St. John's (11/20/16) FREE THROW PERCENTAGE .781 (25-32) at #9/10 Ohio State (12/01/16) FREE THROW PERCENTAGE .781 (25-32) at #9/10 Ohio State (12/01/16)  FREE OUNDS 48 at St. John's (11/20/16)  ASSISTS 21 CHARLOTTE (11/16/16) ASSISTS 21 CHARLOTTE (11/16/16) STEALS 15 OLD DOMINION (12/04/16) STEALS 15 OLD DOMINION (12/04/16) BLOCKED SHOTS 7 at St. John's (11/20/16) TURNOVERS 30 vs Albany (11/13/16) TURNOVERS 30 vs Albany (11/13/16) TURNOVERS 30 vs Albany (11/13/16)		31		CHARLOTTE (11/16/16)
FIELD GOAL PERCENTAGE	FIELD GOAL ATTEMPTS	70		GRAMBLING STATE (11/25/16)
FIELD GOAL PERCENTAGE		67		at #9/10 Ohio State (12/01/16)
A92   (31-63)   CHARLOTTE (11/16/16)     3 PT FIELD GOALS MADE   12   vs Albany (11/13/16)     10   CHARLOTTE (11/16/16)     10   at #19/19 Kentucky (11/11/16)     3 PT FG ATTEMPTS   30   vs Albany (11/13/16)     30   at #19/19 Kentucky (11/11/16)     3 PT FG PERCENTAGE   .526   (10-19)   CHARLOTTE (11/16/16)     .467   (7-15)   at #9/10 Ohio State (12/01/16)     FREE THROWS MADE   26   at St. John's (11/20/16)     25   at #9/10 Ohio State (12/01/16)     FREE THROW ATTEMPTS   39   at St. John's (11/20/16)     FREE THROW PERCENTAGE   .781   (25-32)   at #9/10 Ohio State (12/01/16)     FREE THROW PERCENTAGE   .781   (25-32)   at #9/10 Ohio State (12/01/16)     FREBOUNDS   48   at St. John's (11/20/16)     ASSISTS   21   CHARLOTTE (11/16/16)     ASSISTS   21   CHARLOTTE (11/16/16)     ASSISTS   21   CHARLOTTE (11/16/16)     ASSISTS   21   CHARLOTTE (11/16/16)     STEALS   15   OLD DOMINION (12/04/16)     STEALS   15   OLD DOMINION (12/04/16)     BLOCKED SHOTS   7   at St. John's (11/20/16)     TURNOVERS   30   vs Albany (11/13/16)     TURNOVERS   30   vs Albany (11/13/16)     TURNOVERS   30   vs Albany (11/13/16)     at St. John's (11/20/16)	FIELD GOAL PERCENTAGE	.500	(35-70)	
3 PT FIELD GOALS MADE  10		.492		
10 CHARLOTTE (11/16/16) 10 at #19/19 Kentucky (11/11/16) 3 PT FG ATTEMPTS 30 vs Albany (11/13/16) 3 PT FG PERCENTAGE 30 at #19/19 Kentucky (11/11/16) 3 PT FG PERCENTAGE .526 (10-19) CHARLOTTE (11/16/16) .467 (7-15) at #9/10 Ohio State (12/01/16) FREE THROWS MADE 26 at St. John's (11/20/16) 25 at #9/10 Ohio State (12/01/16) FREE THROW ATTEMPTS 39 at St. John's (11/20/16) 32 at #9/10 Ohio State (12/01/16) FREE THROW PERCENTAGE .781 (25-32) at #9/10 Ohio State (12/01/16) FREE THROW PERCENTAGE .727 (8-11) CHARLOTTE (11/16/16) REBOUNDS 48 at St. John's (11/20/16) vs Albany (11/13/16) ASSISTS 21 CHARLOTTE (11/16/16) STEALS 15 OLD DOMINION (12/04/16) STEALS 15 Vs Albany (11/13/16) BLOCKED SHOTS 7 at St. John's (11/20/16) TURNOVERS 30 vs Albany (11/13/16) TURNOVERS 31 Vs Albany (11/13/16) TURNOVERS 32 at St. John's (11/20/16)	3 PT FIELD GOALS MADE	12	,	
10 at #19/19 Kentucky (11/11/16) 3 PT FG ATTEMPTS 30 vs Albany (11/13/16) 30 at #19/19 Kentucky (11/11/16) 3 PT FG PERCENTAGE .526 (10-19) CHARLOTTE (11/16/16) .467 (7-15) at #9/10 Ohio State (12/01/16) FREE THROWS MADE 26 at St. John's (11/20/16) 5 at #9/10 Ohio State (12/01/16) FREE THROW ATTEMPTS 39 at St. John's (11/20/16) FREE THROW PERCENTAGE .781 (25-32) at #9/10 Ohio State (12/01/16) FREE THROW PERCENTAGE .727 (8-11) CHARLOTTE (11/16/16) REBOUNDS 48 at St. John's (11/20/16) ASSISTS 21 CHARLOTTE (11/16/16) STEALS 15 OLD DOMINION (12/04/16) STEALS 15 OLD DOMINION (12/04/16)  BLOCKED SHOTS 7 at St. John's (11/20/16) TURNOVERS 30 vs Albany (11/13/16)  TURNOVERS 30 vs Albany (11/13/16)  TURNOVERS 30 vs Albany (11/13/16)		10		
30 at #19/19 Kentucky (11/11/16) 3 PT FG PERCENTAGE .526 (10-19) CHARLOTTE (11/16/16) .467 (7-15) at #9/10 Ohio State (12/01/16) FREE THROWS MADE .26 at \$\frac{4}{3}\$ ylono State (12/01/16) FREE THROW ATTEMPTS .39 at \$\frac{5}{3}\$ at \$\frac{4}{3}\$ ylono State (12/01/16) FREE THROW PERCENTAGE .781 (25-32) at \$\frac{4}{3}\$ ylono State (12/01/16) FREE THROW PERCENTAGE .781 (25-32) at \$\frac{4}{3}\$ ylono State (12/01/16)  REBOUNDS .48 at \$\frac{5}{3}\$ ylono's (11/20/16)  ASSISTS .21 CHARLOTTE (11/16/16)  STEALS .15 OLD DOMINION (12/04/16)  STEALS .15 OLD DOMINION (12/04/16)  BLOCKED SHOTS .7 at \$\frac{5}{3}\$ ys Albany (11/13/16)  BLOCKED SHOTS .7 at \$\frac{5}{3}\$ ys Albany (11/13/16)  TURNOVERS .30 vs Albany (11/13/16)  TURNOVERS .30 vs Albany (11/13/16)		10		
3 PT FG PERCENTAGE	3 PT FG ATTEMPTS	30		vs Albany (11/13/16)
.467 (7-15) at #9/10 Ohio State (12/01/16)  FREE THROWS MADE 26 at St. John's (11/20/16)  25 at #9/10 Ohio State (12/01/16)  FREE THROW ATTEMPTS 39 at St. John's (11/20/16)  FREE THROW PERCENTAGE .781 (25-32) at #9/10 Ohio State (12/01/16)  FREE THROW PERCENTAGE .781 (25-32) at #9/10 Ohio State (12/01/16)  .727 (8-11) CHARLOTTE (11/16/16)  REBOUNDS 48 at St. John's (11/20/16)  ASSISTS 21 CHARLOTTE (11/16/16)  STEALS 15 OLD DOMINION (12/04/16)  STEALS 15 OLD DOMINION (12/04/16)  BLOCKED SHOTS 7 at St. John's (11/20/16)  TURNOVERS 30 vs Albany (11/13/16)  TURNOVERS 30 vs Albany (11/13/16)  TURNOVERS 30 vs Albany (11/13/16)  at St. John's (11/20/16)		30		at #19/19 Kentucky (11/11/16)
FREE THROWS MADE  26 at St. John's (11/20/16)  25 at #9/10 Ohio State (12/01/16)  FREE THROW ATTEMPTS  39 at St. John's (11/20/16)  32 at #9/10 Ohio State (12/01/16)  FREE THROW PERCENTAGE  .781 (25-32) at #9/10 Ohio State (12/01/16)  .727 (8-11) CHARLOTTE (11/16/16)  REBOUNDS  48 at St. John's (11/20/16)  46 vs Albany (11/13/16)  ASSISTS  21 CHARLOTTE (11/16/16)  51 Vs Albany (11/13/16)  STEALS  15 OLD DOMINION (12/04/16)  15 vs Albany (11/13/16)  BLOCKED SHOTS  7 at St. John's (11/20/16)  TURNOVERS  30 vs Albany (11/13/16)  TURNOVERS  30 vs Albany (11/13/16)  at St. John's (11/20/16)	3 PT FG PERCENTAGE	.526	(10-19)	CHARLOTTE (11/16/16)
25 at #9/10 Ohio State (12/01/16) FREE THROW ATTEMPTS 39 at St. John's (11/20/16) 32 at #9/10 Ohio State (12/01/16) FREE THROW PERCENTAGE .781 (25-32) at #9/10 Ohio State (12/01/16) .727 (8-11) CHARLOTTE (11/16/16) REBOUNDS 48 at St. John's (11/20/16) 46 vs Albany (11/13/16) ASSISTS 21 CHARLOTTE (11/16/16) 20 vs Albany (11/13/16) STEALS 15 OLD DOMINION (12/04/16) 15 vs Albany (11/13/16) BLOCKED SHOTS 7 at St. John's (11/20/16) TURNOVERS 30 vs Albany (11/13/16) TURNOVERS 30 vs Albany (11/13/16) TURNOVERS 30 vs Albany (11/13/16)		.467	(7-15)	at #9/10 Ohio State (12/01/16)
FREE THROW ATTEMPTS 39 at St. John's (11/20/16) 32 at #9/10 Ohio State (12/01/16) FREE THROW PERCENTAGE .781 (25-32) at #9/10 Ohio State (12/01/16) .727 (8-11) CHARLOTTE (11/16/16) REBOUNDS 48 at St. John's (11/20/16) 46 vs Albany (11/13/16) ASSISTS 21 CHARLOTTE (11/16/16) 20 vs Albany (11/13/16) STEALS 15 OLD DOMINION (12/04/16) 15 vs Albany (11/13/16) BLOCKED SHOTS 7 at St. John's (11/20/16) TURNOVERS 30 vs Albany (11/13/16) TURNOVERS 30 vs Albany (11/13/16) TURNOVERS 30 vs Albany (11/13/16)	FREE THROWS MADE	26		at St. John's (11/20/16)
32 at #9/10 Ohio State (12/01/16)  FREE THROW PERCENTAGE .781 (25-32) at #9/10 Ohio State (12/01/16) .727 (8-11) CHARLOTTE (11/16/16)  REBOUNDS 48 at St. John's (11/20/16) 46 vs Albany (11/13/16)  ASSISTS 21 CHARLOTTE (11/16/16) 20 vs Albany (11/13/16)  STEALS 15 OLD DOMINION (12/04/16) 15 vs Albany (11/13/16)  BLOCKED SHOTS 7 at St. John's (11/20/16) TURNOVERS 30 vs Albany (11/13/16)  TURNOVERS 30 vs Albany (11/13/16)  TURNOVERS 30 vs Albany (11/13/16) 22 at St. John's (11/20/16)		25		at #9/10 Ohio State (12/01/16)
FREE THROW PERCENTAGE .781 (25-32) at #9/10 Ohio State (12/01/16) .727 (8-11) CHARLOTTE (11/16/16) REBOUNDS 48 at St. John's (11/20/16) 46 vs Albany (11/13/16) ASSISTS 21 CHARLOTTE (11/16/16) 20 vs Albany (11/13/16) STEALS 15 OLD DOMINION (12/04/16) 15 vs Albany (11/13/16) BLOCKED SHOTS 7 at St. John's (11/20/16) TURNOVERS 30 vs Albany (11/13/16) TURNOVERS 30 vs Albany (11/13/16) 22 at St. John's (11/20/16)	FREE THROW ATTEMPTS	39		at St. John's (11/20/16)
.727 (8-11) CHARLOTTE (11/16/16)  REBOUNDS 48 at St. John's (11/20/16)  46 vs Albany (11/13/16)  ASSISTS 21 CHARLOTTE (11/16/16)  20 vs Albany (11/13/16)  STEALS 15 OLD DOMINION (12/04/16)  15 vs Albany (11/13/16)  BLOCKED SHOTS 7 at St. John's (11/20/16)  TURNOVERS 30 vs Albany (11/13/16)  TURNOVERS 30 vs Albany (11/13/16)  22 at St. John's (11/20/16)		32		at #9/10 Ohio State (12/01/16)
REBOUNDS       48       at St. John's (11/20/16)         46       vs Albany (11/13/16)         ASSISTS       21       CHARLOTTE (11/16/16)         20       vs Albany (11/13/16)         STEALS       15       OLD DOMINION (12/04/16)         15       vs Albany (11/13/16)         BLOCKED SHOTS       7       at St. John's (11/20/16)         TURNOVERS       30       vs Albany (11/13/16)         22       at St. John's (11/20/16)	FREE THROW PERCENTAGE	.781	(25-32)	at #9/10 Ohio State (12/01/16)
46 vs Albany (11/13/16)  ASSISTS 21 CHARLOTTE (11/16/16) 20 vs Albany (11/13/16)  STEALS 15 OLD DOMINION (12/04/16) 15 vs Albany (11/13/16)  BLOCKED SHOTS 7 at St. John's (11/20/16)  TURNOVERS 30 vs Albany (11/13/16) 22 at St. John's (11/20/16)		.727	(8-11)	CHARLOTTE (11/16/16)
ASSISTS  21	REBOUNDS	48		at St. John's (11/20/16)
20 vs Albany (11/13/16)  STEALS 15 OLD DOMINION (12/04/16)  15 vs Albany (11/13/16)  BLOCKED SHOTS 7 at St. John's (11/20/16)  6 TEXAS TECH (11/27/16)  TURNOVERS 30 vs Albany (11/13/16)  22 at St. John's (11/20/16)		46		vs Albany (11/13/16)
STEALS       15       OLD DOMINION (12/04/16)         15       vs Albany (11/13/16)         BLOCKED SHOTS       7       at St. John's (11/20/16)         6       TEXAS TECH (11/27/16)         TURNOVERS       30       vs Albany (11/13/16)         22       at St. John's (11/20/16)	ASSISTS	21		CHARLOTTE (11/16/16)
15 vs Albany (11/13/16)  BLOCKED SHOTS 7 at St. John's (11/20/16) 6 TEXAS TECH (11/27/16)  TURNOVERS 30 vs Albany (11/13/16) 22 at St. John's (11/20/16)		20		vs Albany (11/13/16)
BLOCKED SHOTS 7 at St. John's (11/20/16) 6 TEXAS TECH (11/27/16) TURNOVERS 30 vs Albany (11/13/16) 22 at St. John's (11/20/16)	STEALS	15		OLD DOMINION (12/04/16)
6 TEXAS TECH (11/27/16) TURNOVERS 30 vs Albany (11/13/16) 22 at St. John's (11/20/16)		15		vs Albany (11/13/16)
TURNOVERS 30 vs Albany (11/13/16) 22 at St. John's (11/20/16)	BLOCKED SHOTS	7		at St. John's (11/20/16)
22 at St. John's (11/20/16)		6		TEXAS TECH (11/27/16)
	TURNOVERS	30		vs Albany (11/13/16)
FOULS 24 at #9/10 Ohio State (12/01/16)		22		at St. John's (11/20/16)
	FOULS	24		at #9/10 Ohio State (12/01/16)
21 CHARLOTTE (11/16/16)		21		CHARLOTTE (11/16/16)



## Miami Season Schedule/Results & Leaders (as of Dec 04, 2016) All games

RECORD:	OVERALL	HOME	AWAY	NEUTRAL
ALL GAMES	7-1	4-0	2-1	1-0
CONFERENCE	0-0	0-0	0-0	0-0
NON-CONFERENCE	7-1	4-0	2-1	1-0

Date	Opponent		Score		Att.	High Points	High Rebounds
11/11/16	@at #19/19 Kentucky		66-82	L	4471	(16)Adrienne Motley	(10)Keyona Hayes
11/13/16	@vs Albany	W	77-53		150	(12)Laura Cornelius	(7)Keyona Hayes
11/16/16	CHARLOTTE	W	80-46		582	(18)Jessica Thomas	(9)Keyanna Harris
11/20/16	at St. John's	W	62-50		695	(16)Erykah Davenport	(11)Keyona Hayes
11/25/16	^GRAMBLING STATE	W	89-61		725	(14)Jessica Thomas	(8)Keyanna Harris
11/27/16	^TEXAS TECH	W	74-56		722	(22)Laura Cornelius	(10)Keyona Hayes
12/01/16	!at #9/10 Ohio State	Wot	94-89		4165	(23)Keyona Hayes	(10)Erykah Davenport
12/04/16	OLD DOMINION	W	66-56		537	(21)Jessica Thomas	(7)Keyona Hayes

\* = Conference game @ = Kentucky Classic (Lexington, Ky.)

<b>Attendance Summary</b>	Games	Attend	Avg/Game
Home	4	2566	642
Away	3	9331	3110
Neutral	1	150	150
Total	8	12047	1506

## Miami Team Game-by-Game (as of Dec 04, 2016) All games

TEAM STATISTICS

				Total		3-Point	ters	Free thr	ows		Rebou	nds								
Opponent	Date	Score		fg-fga	pct	3fg-fga	pct	ft-fta	pct	off	def	tot	avg	pf	а	t/o	blk	stl	pts	avg
at #19/19 Kentucky	11/11/16	66-82	L	26-63	.413	10-30	.333	4-6	.667	10	23	33	33.0	19	16	18	1	6	66	66.0
vs Albany	11/13/16	77-53	W	29-64	.453	12-30	.400	7-12	.583	22	24	46	39.5	17	20	30	4	15	77	71.5
CHARLOTTE	11/16/16	80-46	W	31-63	.492	10-19	.526	8-11	.727	11	33	44	41.0	21	21	16	2	14	80	74.3
at St. John's	11/20/16	62-50	W	17-49	.347	2-8	.250	26-39	.667	14	34	48	42.8	20	9	22	7	8	62	71.2
GRAMBLING STATE	11/25/16	89-61	W	35-70	.500	9-25	.360	10-14	.714	14	29	43	42.8	16	18	11	4	10	89	74.8
TEXAS TECH	11/27/16	74-56	W	30-66	.455	8-25	.320	6-9	.667	15	24	39	42.2	12	12	9	6	6	74	74.7
at #9/10 Ohio State	12/01/16	94-89	Wot	31-67	.463	7-15	.467	25-32	.781	10	30	40	41.9	24	18	13	0	5	94	77.4
OLD DOMINION	12/04/16	66-56	W	22-58	.379	4-11	.364	18-25	.720	8	29	37	41.2	18	13	15	4	15	66	76.0
Miami		608		221-500	.442	62-163	.380	104-148	.703	104	226	330	41.2	147	127	134	28	79	608	76.0
Opponents		493		185-474	.390	42-147	.286	81-152	.533	96	192	288	36.0	144	82	146	27	56	493	61.6

Games played: 8 Points/game: 76.0 FG Pct: 44.2 3FG Pct: 38.0 FT Pct: 70.3

Rebounds/game: 41.2 Assists/game: 15.9 Turnovers/game: 16.8 Assist/turnover ratio: 0.9 Steals/game: 9.9 Blocks/game: 3.5

<sup>^ =</sup> Miami Thanksgiving Tournament (Coral Gables, Fla.)
! = ACC/Big Ten Challenge (Columbus, Ohio)



## Miami Combined Team Statistics (as of Dec 04, 2016) All games

RECORD:	OVERALL	HOME	AWAY	NEUTRAL
ALL GAMES	7-1	4-0	2-1	1-0
CONFERENCE	0-0	0-0	0-0	0-0
NON-CONFERENCE	7-1	4-0	2-1	1-0

					Total		3-Poi	nt	F-Thro	W		Rebou	ınds									
##	Player	gp-gs	min	avg	fg-fga	fg%	3fg-fga	3fg%	ft-fta	ft%	off	def	tot	avg	pf	dq	а	to	blk	stl	pts	avg
03	Jessica Thomas	8-8	259	32.4	34-84	.405	15-40	.375	32-40	.800	1	14	15	1.9	12	0	34	19	0	11	115	14.4
20	Keyona Hayes	8-8	210	26.3	36-69	.522	4-6	.667	14-19	.737	16	48	64	8.0	16	0	16	19	8	6	90	11.3
30	Erykah Davenport	8-8	177	22.1	34-50	.680	0-0	.000	14-24	.583	16	31	47	5.9	27	1	5	10	7	15	82	10.3
01	Laura Cornelius	6-3	150	25.0	20-38	.526	13-24	.542	6-8	.750	4	15	19	3.2	11	0	16	13	0	10	59	9.8
23	Adrienne Motley	8-8	221	27.6	27-85	.318	14-41	.341	10-12	.833	5	19	24	3.0	20	0	30	17	4	4	78	9.8
05	Nigia Greene	8-0	150	18.8	20-43	.465	13-30	.433	4-7	.571	4	3	7	0.9	3	0	7	7	1	7	57	7.1
00	Keyanna Harris	8-5	176	22.0	17-50	.340	3-12	.250	3-7	.429	19	24	43	5.4	13	0	11	14	0	12	40	5.0
22	Zada Williams	3-0	21	7.0	5-6	.833	0-0	.000	2-2	1.000	3	5	8	2.7	1	0	0	1	0	1	12	4.0
21	Emese Hof	6-0	53	8.8	10-24	.417	0-0	.000	4-7	.571	8	13	21	3.5	11	0	3	6	3	2	24	4.0
04	Shaneese Bailey	8-0	84	10.5	9-19	.474	0-4	.000	8-11	.727	4	14	18	2.3	15	0	2	13	1	5	26	3.3
25	Khaila Prather	8-0	58	7.3	4-11	.364	0-0	.000	5-8	.625	7	7	14	1.8	9	0	0	8	1	4	13	1.6
12	Sarah Mortensen	7-0	49	7.0	4-17	.235	0-6	.000	1-2	.500	5	5	10	1.4	5	0	3	3	0	1	9	1.3
51	Serena-Lynn Geldof	3-0	17	5.7	1-4	.250	0-0	.000	1-1	1.000	3	3	6	2.0	4	0	0	0	3	1	3	1.0
	Team										9	25	34					4				
	Total	8	1625		221-500	.442	62-163	.380	104-148	.703	104	226	330	41.2	147	1	127	134	28	79	608	76.0
	Opponents	8	1625		185-474	.390	42-147	.286	81-152	.533	96	192	288	36.0	144	-	82	146	27	56	493	61.6

TEAM STATISTICS	UM	OPP
SCORING	608	493
Points per game	76.0	61.6
Scoring margin	+14.4	-
FIELD GOALS-ATT	221-500	185-474
Field goal pct	.442	.390
3 POINT FG-ATT	62-163	42-147
3-point FG pct	.380	.286
3-pt FG made per game	7.8	5.3
FREE THROWS-ATT	104-148	81-152
Free throw pct	.703	.533
F-Throws made per game	13.0	10.1
REBOUNDS	330	288
Rebounds per game	41.2	36.0
Rebounding margin	+5.3	-
ASSISTS	127	82
Assists per game	15.9	10.3
TURNOVERŠ	134	146
Turnovers per game	16.8	18.3
Turnover margin	+1.5	-
Assist/turnover ratio	0.9	0.6
STEALS	79	56
Steals per game	9.9	7.0
BLOCKS	28	27
Blocks per game	3.5	3.4
ATTENDANCE	2566	9481
Home games-Avg/Game	4-642	3-3110
Neutral site-Avg/Game	-	1-150

Score by Periods	1st	2nd	3rd	4th	OT	Totals
Miami	146	144	156	152	10	608
Opponents	111	102	145	130	5	493

_	Date	Opponent		Score	Att.
@	11/11/16	at #19/19 Kentucky	L	66-82	4471
@	11/13/16	vs Albany	W	77-53	150
	11/16/16	CHARLOTTE	W	80-46	582
	11/20/16	at St. John's	W	62-50	695
٨	11/25/16	GRAMBLING STATE	W	89-61	725
٨	11/27/16	TEXAS TECH	W	74-56	722
!	12/01/16	at #9/10 Ohio State	Wot	94-89	4165
	12/04/16	OLD DOMINION	W	66-56	537

<sup>\* =</sup> Conference game
@ = Kentucky Classic (Lexington, Ky.)
^ = Miami Thanksgiving Tournament (Coral Gables, Fla.)
! = ACC/Big Ten Challenge (Columbus, Ohio)