

FIVE NATIONAL CHAMPIONSHIPS • 64 FIRST-ROUND DRAFT PICKS • 35 CONSENSUS ALL-AMERICANS • IT'S ALL ABOUT THE U



Saturday, November 23, 2019 7 p.m. ET | CBS Sports Network Miami. Fla. Marlins Park (36,742)

SCHEDULES

MIAMI (6-4)

AUGUST (0-1)

	Florida	Orlando, Fla.	L, 20-24
SEPT	EMBER (2-1)		
S 7	at North Carolina*	Chapel Hill, N.C.	L, 25-28
S 14	Bethune-Cookman	Hard Rock Stadium	W, 63-0
S 21	Central Michigan	Hard Rock Stadium	W, 17-12
ОСТО)BER (2-2)		
05	Virginia Tech*	Hard Rock Stadium	L, 35-42
0 11	Virginia*	Hard Rock Stadium	W, 17-9
0 19	Georgia Tech*	Hard Rock Stadium	L, 21-28 (OT)
0 26	at Pittsburgh*	Pittsburgh, Pa.	W, 16-12
NOVE	EMBER (2-0)		
N 2	at Florida State*	Tallahassee, Fla.	W, 27-10
N 9	Louisville*	Hard Rock Stadium	W, 52-27
N 23	at FIU	Miami, Fla.	7 p.m.
N 30	at Duke*	Durham, N.C.	TBA
FIL	<u>J</u> (5-5)		
AUGU	IST (0-1)		

71001	331 (3-1)		
A 29	at Tulane	New Orleans, La.	L. 14-42
			,
SEPT	EMBER (1-2)		
S 7	Western Kentucky*	Miami, Fla.	L, 14-20
S 14	New Hampshire	Miami, Fla.	W, 30-17
S 20	at Louisiana Tech*	Ruston, La.	L, 31-43
OCTO	BER (3-1)		
05	Massachusetts	Miami, Fla.	W, 44-0
0 12	Charlotte*	Miami, Fla.	W, 48-23
0 19	UTEP*	Miami, Fla.	W, 32-17

NOVEMBER (0-0)

N 2	Old Dominion*	Miami, Fla.	W, 24-17
N 9	at FAU*	Boca Raton, Fla.	L, 7-37
N 23	Miami	Miami, Fla.	7 p.m.
N 30	at Marshall*	Huntington, W.V.	12 p.m.

O 26 at Middle Tennessee* Murfreesboro, Tenn. L. 17-50

<u>airwaves</u>



Television (CBS Sports Network)

- Rich Waltz (play-by-play)
- Aaron Murray (color)
- Amanda Balionis (sidelines)



Flagship Radio (560 WQAM)

- Joe Zagacki (play-by-play)
- Don Bailey, Jr. (color)
- Josh Darrow (sidelines)



Spanish Radio (Unanimo Deportes 990)

- Alfredo Alvarez (play-by-play)
- Jose Martinez (color)

Game eleven



MIAMI HURRICANES (6-4, 4-3 ACC)

HEAD COACH: Manny Diaz (Florida State, 1995) | CAREER: 6-4 (first season) | AT MIAMI: 6-4 (first)



FLORIDA INTERNATIONAL **PANTHERS** (5-5, 3-4 C-USA)

HEAD COACH: Butch Davis (Arkansas, 1970) | **CAREER**: 85-57 (13th season) | **AT FIU**: 22-14 (third)

THE GAME

- Coming off an open date the weekend of Nov. 16, the Miami Hurricanes play their penultimate game of the season against crosstown foe FIU at Marlins Park on Nov. 23. Kickoff for the nonconference matchup, which will take place on the site of the old Orange Bowl, is set for 7 p.m.
- The game will be broadcast on CBS Sports Network with Rich Waltz (pxp), Aaron Murray (color) and Amanda Balionis (sidelines) on the call. Joe Zagacki (pxp) and Don Bailey, Jr. (color) are in the 560 WQAM radio booth for their 18th season together, while Josh Darrow will handle the sideline duty. Alfredo Alvarez (pxp) and Joe Martinez (color) will carry the game on Unanimo Deportes 990AM live from Marlins Park in Little Havana.
- . Miami returns to the site of the old Orange Bowl, where UM spent nearly its entire history (1937-2007) before moving to its current home venue.

- Miami carries a perfect 3-0 all-time series record against the Panthers into Saturday's game, including a 31-17 win last year at Hard Rock Stadium.
- All three matchups in history have been played in the last 13 years, including a 35-0 win in 2006 and a 23-9 win in 2007, both at the Orange Bowl.

- . The Hurricanes won their most recent game vs. Louisville, 52-27, on Nov. 9 in their home finale at Hard Rock Stadium. The win was Miami's third straight overall and clinched the Hurricanes' bowl eligibility for the seventh straight season (2013-2019) and for the 43rd time in history (20-22).
- QB Jarren Williams was named ACC Quarterback of the Week and ACC Rookie of the Week after throwing for a career-high six touchdown passes vs. the Cardinals, which set the single-game record for Miami (previous was five). Williams' six touchdowns also tied the ACC single-game record.
- LB Shaq Quarterman has started all 49 games of his career since arriving on campus in January 2016; he has the second-longest start streak in FBS and is tied for the second-longest in Miami history. With a start Saturday, Quarterman will tie William Joseph (50) for the UM straight start record.
- TE Brevin Jordan was named a semifinalist for the Mackey Award, honoring the nation's top tight end, on Monday; Jordan, who missed Miami's last game versus Louisville, has a team-high 495 receiving yards on 35 receptions through nine games, including a pair of touchdown catches.
- Miami returned 12 starters and 39 letterwinners from a 2018 team that finished with a trip to the New Era Pinstripe Bowl in New York, N.Y. Mark Richt announced his retirement at season's end, and Manny Diaz was introduced as the 25th head coach in University of Miami program history on Jan. 2.
- Diaz, who spent the previous three seasons as defensive coordinator for the Hurricanes (2016-18), retooled Miami's offensive staff upon his hire, bringing Dan Enos from Alabama as offensive coordinator and hiring four other new coaches for offense. He hired longtime colleague Blake Baker who spent the last four seasons at Louisiana Tech, as defensive coordinator and added Todd Stroud as assistant head coach / defensive line coach.

THE OPPONENT

- FIU is under the direction of third-year head coach Butch Davis, who has led the Panthers to a 5-5 record in his two-plus seasons at the helm.
- Davis led the Hurricanes for six seasons as head coach, compiling a 51-20 record in six seasons, including a 11-1 mark in 2000 his final year at The U.
- Offensively, the Panthers are led by RB Anthony Jones (638 yards, seven TDs) while defensively, FIU is paced by LB Jamal Gates (66 total tackles).

QUICH HITS

FOOTBALL IS BACK IN LITTLE HAVANA

- The Miami Hurricanes return to the site of the old Orange Bowl, their home for more than 70 seasons, when they face FIU at Marlins Park on Sat., Nov. 23 at 7 p.m.
- The Hurricanes played 468 games at the Orange Bowl from 1937 to 2007 and compiled a record of 318-143-7 during their time at the stadium, good for an all-time winning percentage of .679.
- Saturday's game against the Panthers is just the fourth all-time matchup between the two programs; Miami carries a perfect 3-0 record into the game, including a 31-17 victory last year at Hard Rock Stadium.
- The Hurricanes became bowl eligible for the 43rd time with a 52-27 win over Louisville last time out on Nov. 9.

WILLIAMS SETS SINGLE-GAME TD MARK

- QB Jarren Williams delivered one of the best single-game performances in Miami history last time out against Louisville, setting the Miami single-game standard for touchdown passes with six.
- . Williams bested the previous standard (five), which was held by a a number of Miami QB legends, including Bernie Kosar, Steve Walsh and Ken Dorsey
- For his efforts, Williams was named ACC Quarterback of the Week and ACC Rookie of the Week - it was his second quarterback honor and third rookie honor. • Since Miami entered the ACC in 2004,
- only two other QBs had ever thrown six TDs: it had been done only seven times ever in ACC history before Williams.

THE POWER OF TURNOVER CHAIN 3(05)

- One of the most recognizable sights in college football over the last two years, the latest version of the turnover chain was revealed in Miami's opener vs. Florida.
- The new chain, sporting a 10-inch '305' charm that contains more than 2,000 white sapphire stones, was worn four times vs. the Gators, including the first-ever appearance when DI Scott Patchan recovered a fumble
- . Since the inception of the chain prior to the 2017 season, no Power-5 school has forced more turnovers (74) than the Hurricanes, who lead P-5 in the category (2.05 per game).
- 11 different Hurricanes have worn Turnover Chain 3(05), which came out three times in Miami's 52-27 win vs. Louisville.

TEN	TENTATIVE MIAMI WEEKTHICTEEN MEDIA SCHEDULE							
SUNDAY	MONDAY	TUESDAY	WEDNESDAY	THURSDAY	FRIDAY	SATURDAY		
No designated period of access at practice	No practice 7 a.m head coach Manny Diaz on WQAM's "Joe Rose Show" 1 p.m head coach Manny Diaz press conference 1:30 p.m offensive coordinator Dan Enos press conference 1:45 p.m defensive coordinator Blake Baker press conference	9:20-11:30 a.m.: Practice 11:30 a.m.: Student- athletes post-practice	No designated period of access at practice 11:30 a.m.: Student-athletes post-practice	No designated period of access or availability	No designated period of access or availability	Miami vs. FIU - Marlins Park - Miami, Fla 7 p.m.		

(R)

athletics communications

MIAMI ATHLETICS COMMUNICATIONS STAFF

Camron Ghorbi (primary media relations contact)

Cell: 786-877-7329

Email: c.ghorbi@miami.edu

Twitter: @CamronGhorbi

Carter Toole (senior associate AD)

Cell: 615-598-8540

Email: carter.toole@miami.edu

Twitter: @CanesCarter

David Villavicencio (secondary contact / credentials)

Cell: 786-999-3739Email: davidv@miami.eduTwitter: @dvillavicencio6

Website: www.HurricaneSports.com

Twitter: @MiamiHurricanes | @CanesFootball

Mailing Address: 5821 San Amaro Drive, Coral Gables, FL

33146

Credentials: www.sportsystems.com/miami

game day experience



- Media will call is located at the Southwest Gate of Hard Rock Stadium.
- All media credential requests should be made through David Villavicencio, associate director of communications.
 - Written media attending games at Hard Rock Stadium should take the press elevator to the "2M" level.
 - Photographers will be provided bright yellow vests, which serve as a credential for the game.
 - There is a photo work room for photographers and video located at field level.
 - Meal service will begin roughly 90 minutes before kickoff in the main press dining area of the "2M" level.
- The Miami postgame press conferences will occur in the press conference room at field level near the SW Gate.
- Visiting postgame press conferences will occur in the room directly across the hall opposite the visiting locker room.
- The University of Miami athletics communications staff reserves the right to revoke any and all media credentials.

QUICHFACTS

Location Coral Gables, Fla. **Enrollment** 17,840 **Founded** 1925 First Year of Football 1926 Nickname Hurricanes Colors Orange (PMS 1665), Green (PMS 3435) and White President Dr. Julio Frenk **Director of Athletics** Blake James **Faculty Athletics Representative** Dr. Marvin Dawkins Conference / Division Atlantic Coast Conference / Coastal Stadium / Capacity Hard Rock Stadium / 64,767 **Ticket Office Phone** 1-800-GO-CANES

coachingstaff

Head Coach Manny Diaz Record at Miami 6-4 (first season) **Career Record** 6-4 (first season) Offensive Coordinator / Quarterbacks Dan Enos **Defensive Coordinator / Inside Linebackers** Blake Baker Co-Defensive Coordinator / Safeties Ephraim Banda Assistant Coach / Offensive Line **Butch Barry** Special Teams Coordinator / Strikers Jonathan Patke Assistant Head Coach / Defensive Line Todd Stroud Assistant Coach / Cornerbacks Mike Rumph Assistant Coach / Running Backs Eric Hickson Assistant Coach / Tight Ends Stephen Field Assistant Coach / Wide Receivers Taylor Stubblefield **Graduate Assistant / Cornerbacks** Dallas Crawford Graduate Assistant / Defensive Line Jake Swalley **Graduate Assistant / Offensive Line** Steve Hashemi **Graduate Assistant / Special Teams** Danny Kalter Senior Quality Control Analyst / Offense Joel Rodriguez Senior Quality Control Analyst / Defense Michael Zuckerman Quality Control Analyst / Defense Jesse Byrd David Parker Quality Control Analyst / Offense **Quality Control Analyst / Offense** Jesse Stone

FIELD

PCESS BOH

Manny Diaz
Dan Enos
Blake Baker
Ephraim Banda
Jonathan Patke
Todd Stroud
Butch Barry
Eric Hickson
Taylor Stubblefield

Stephen Field Mike Rumph



B4THE NUMBERS

2.06

Since the inception of the Turnover Chain in 2017, no team in Power 5 has averaged more than Miami's 2.06 turnovers forced per game.

12.0

Redshirt freshman DE Gregory Rousseau is ranked fourth in the nation and first in the ACC with 12 this season; he is one of just six FBS players with double-digit sacks.

19.2

Miami's defense is ranked No. 17 in FBS in scoring defense, having allowed opponents to score an average of just 19.2 points per game through 10 games.

45.6

Playing in his first season of major college football, P Lou Hedley is averaging 45.6 yards per punt - the 14th-best mark in all of FBS.

49

Senior linebacker Shaquille Quarterman is tied for the second-longest consecutive start streak in Miami history at 49; he will tie the Miami record (50) if he starts Satuday.

.670

Redshirt freshman QB Jarren Williams ranks second in the ACC and No. 20 in all of FBS with a .670 completion percentage this year.

104.8

Miami's stout rushing defense has allowed an average of just 104.8 rush yards per game this season - the 13th-best mark in all of FBS and one of only 13 units averaging under 105 rushing yards allowed per game.

MIAMI HURRICANES FOOTBALL RETURNS TO LITTLE HAVANA ON NOV. 23

- After an open date following a 52-27 win over Louisville in their home finale on Nov. 9, the Hurricanes return to Little Havana Nov. 23 for a game vs. FIU at Marlins Park the former site of the Orange Bowl.
- The Hurricanes will be returning to their old stomping grounds for the first time since 2007, when they played their last of 71 seasons spent at the Orange Bowl, where UM compiled a .679 win percentage.
- UM carries a 3-0 all-time mark vs. the Panthers into Saturday's head-to-head matchup, including a 31-17 win over FIU at Hard Rock Stadium in 2018. The game will be broadcast on CBS Sports Network.
- After Saturday's game, Miami's lone regular season game remaining is a Nov. 30 road game at Duke at Wallace Wade Stadium; the Hurricanes' bowl destination will be announced later on in December.
- The game will also be carried by 560 WQAM The Joe, Unanimo Deportes 990 AM and WVUM 90.5 FM.

A LOOK BACK: WILLIAMS SETS TOUCHDOWN RECORD IN 52-27 VICTORY

- A week after throwing for a career high in yards, QB Jarren Williams broke Miami's all-time singlegame passing touchdown record with six passing scores in a 52-27 romp over Louisville on Nov. 9.
- Williams bested the longtime record of five, which was originally set by Bernie Kosar on Oct. 13, 1984 and had been tied on five other occasions, most recently by Stephen Morris on Sept. 29, 2012.
- Since Miami joined the ACC in 2004, six passing touchdowns had been totaled by only two other quarterbacks in the conference: Deshaun Watson of Clemson and Tom Savage of North Carolina.
- The six-touchdown game by Williams was only the eighth such game in the history of the ACC.
- For his efforts, Williams was named ACC Quarterback of the Week for the second time and ACC Rookie of the Week for the third time. WR Dee Wiggins and WR Mike Harley each caught two scores.
- Miami added three turnovers, and **Michael Pinckney** earning ACC Linebacker of the Week honors.
- UM's 52 points vs. Louisville tied the most in program history in an ACC game, done four other times.

QUARTERMAN SET FOR MILESTONE - 50th STRAIGHT START SATURDAY

- Miami senior LB Shaq Quarterman has started all 49 games of his collegiate career since arriving on campus as an early enrollee in January 2016, and is poised to tie DL Wlliam Joseph's consecutive start record at Miami on Saturday against FIU at Marlins Park - his 50th straight start as a Miami Hurricane.
- Quarterman, tied for the second-longest active FBS start streak behind Ethan Reed at Louisiana Tech, has been playing at an All-America level this season, and is tied for 11th in the nation with 14.5 tackles for loss. He leads the Hurricanes with 78 total tackles and has added two forced fumbles this year.
- In three-plus seasons at The U, Quarterman has racked up 327 total tackles, 45.5 tackles for loss, 13.0 sacks, two forced fumbles, five fumble recoveries and one interception to go along with 13 PBUs.

ROUSSEAU DOMINATING AT D-END, IS AMONG TOP SACK ARTISTS IN FBS

- After missing all but one full game during his true freshman season of 2018 due to a right ankle fracture, DL Gregory Rousseau has shined in his first season as a major contributor on defense.
- Rousseau leads the ACC and ranks fourth in all of FBS with 12 total sacks this season (all solo).
- Rousseau's 12 sacks are already tied for the fourth-most in a single season in Miami history with three games remaining in the regular season; UM has not had a 12-sack season since 1996 (**Kenard Lang**).
- In a win at Pittsburgh on Oct. 26, Rousseau finished with three sacks, becoming the first Hurricane since 2011 with three sacks in a game. He topped that performance a week later with a career-best five tackles for loss and the first four-sack game by a Hurricane since at least 2000 at FSU (Nov. 2).
- The redshirt freshman is one of just nine players in all FBS with more than 15 tackles for loss this year.
- The Coconut Creek, Fla., native was rewarded with his first career start in a win over Virginia (Oct. 11)
 and made it count with a then career-high seven tackles, two TFLs, one sack and a forced fumble.
- Rousseau has at least one sack in six of UM's 10 games and is first among all freshmen in sacks,.
- In a dominant game vs. Central Michigan (Sept. 21), the 6-foot-6 standout recorded his first strip-sack, recovering his own forced fumble to wear the turnover chain for the first time in his career.
- Rousseau was ranked as a four-star prospect by Rivals out of high school; he had 10 sacks as a senior.

Three-Sack Games by Hurricanes Since 2000

Name	Season	Opponent	Sacks
Greg Rousseau	2019	at Florida State	4.0
Greg Rousseau	2019	Pittsburgh	3.0
Marcus Robinson	2011	Bethune-Cookman	3.0
Olivier Vernon	2010	Florida A&M	3.5
Allen Bailey	2010	North Carolina	3.5
Marcus Robinson	2008	Virginia Tech	3.0
Calais Campbell	2006	Virginia Tech	3.0
Javon Nanton	2005	North Carolina	3.0



OSBORN LEADING THE WAY ON OFFENSE AFTER TRANSFER TO THE U

- One of Miami's most important additions of the offseason was transfer K.J. Osborn, who joined the Hurricanes for his final year of eligibility after an impressive four-year career at Buffalo with the Bulls.
- The 6-foot Osborn has started all 10 games at wide receiver this season and leads the Hurricanes in receptions (39) and touchdown receptions (5). He has 444 receiving yards - third-most on Miami.
- In a win at Pittsburgh on Oct. 26, Osborn had a career-high 94 yards and the game-winning 23-yard touchdown with less than a minute left. He led Miami with six catches in the win over Pittsburgh.
- Alongside LB Shaq Quarterman, Osborn was selected as one of two players to represent Miami at ACC Kickoff, the conference's annual media day, despite not having played a down and arriving in January.
- In three seasons of playing time at Buffalo, Osborn totaled 1,490 yards and 12 touchdowns.

A MACKEY AWARD SEMIFINALIST, JORDAN BALLING IN SOPHOMORE YEAR

- TE **Brevin Jordan** was announced as one of eight semifinalists for the Mackey Award on Mon., Nov. 18.
- Jordan, who missed the last game vs. Louisville due to injury, has fifth-most receiving yards (495) of any Power 5 tight end this season, and has surpassed his freshman total for receiving yards.
- In his last game at Florida State (Nov. 2), Jordan had a game-high six receptions totaling 48 yards.
- In a win vs. Virginia Tech on Oct. 5, Jordan had a career-high 136 receiving yards with one TD.
- Jordan enjoyed a strong opener vs. Florida (Aug. 24), starting the game and finishing with a team-high five-catches for 88 yards and one TD. He has at least five catches in four of nine games this year.
- Playing his first season of college football in 2018, Jordan emerged as a go-to target in the Miami offense; Jordan was second on Miami in receptions (32) and was second in touchdowns (four).
- Jordan was named to the All-ACC Second Team after a standout first year, starting 12 of 13 games.
- A Las Vegas native and high school teammate of QB Tate Martell and S Bubba Bolden, Jordan was named to the Mackey Award preseason watch list (nation's top tight end) and preseason All-ACC.
- Jordan was named a Midseason Freshman All-America by ESPN in 2018. The talented sophomore was rated the No. 1 tight end in the country by ESPN and 247Sports.com and No. 2-rated TE by Rivals.

NO POWER-5 TEAM HAS MORE TURNOVERS SINCE'S CHAIN'S INCEPTION

- When DL Scott Patchan pounced on a Gators fumble in the first quarter of Miami's game on Aug. 24, fans inside the stadium and across the country awaited the unveil of the newest turnover chain.
- The chain, which previously featured a charm in the shape of the iconic 'U' (2017) and Sebastian the Ibis (2018), features a 10-inch charm with the famous '305' Miami area code with more than 2,000 white sapphires; the charm weighs 500 grams. The chain took roughly three months to complete.
- 11 different Hurricanes have worn the new turnover chain this year, none more than CB **DJ Ivey** (three).
- Since the unveiling of the chain in 2017, Miami has compiled a Power 5-high 74 turnovers in 36 games, an average of 2.06 turnovers per game; Miami had 19 takeaways the season before the chain.
- The Hurricanes are the only Power-5 team averaging more than two takeaways per game since 2017.
- In a 17-12 win over Central Michigan on Sept. 21, Miami had three turnovers and two first-time chain wearers - CB Al Blades, Jr. (interception) and DL Gregory Rousseau (fumble recovery) both wore it.

Turnover Chain 3(05): Who Wore It, Where, When and Why? A Breakdown of Miami's Turnovers in 2019

Date	Player	Opponent	Turnover	Quarter (Time Left)
Nov. 9	Al Blades, Jr.	Louisville	interception	4th (13:02)
Nov. 9	Jimmy Murphy	Louisville	fumble recovery	3rd (7:56)
Nov. 9	DJ Ivey	Louisville	interception	2nd (0:43)
Nov. 2	Gurvan Hall, Jr.	at FSU	interception	4th (3:16)
Nov. 2	Bubba Bolden	at FSU	interception	3rd (13:29)
Oct. 26	DJ Ivey	at Pittsburgh	interception	2nd (14:09)
Oct. 26	Gurvan Hall, Jr.	at Pittsburgh	fumble recovery	1st (1:18)
Oct. 26	DJ Ivey	at Pittsburgh	interception	1st (8:31)
Oct. 19	Shaq Quarterman	Georgia Tech	fumble recovery	4th (8:46)
Oct. 11	Trajan Bandy	Virginia	fumble recovery	3rd (6:28)
Sept. 21	Al Blades, Jr.	Central Michigan	interception	4th (0:06)
Sept. 21	Pat Bethel	Central Michigan	fumble recovery	2nd (6:22)
Sept. 21	Greg Rousseau	Central Michigan	fumble recovery	1st (1:02)
Sept. 14	Rob Knowles	Bethune-Cookman	fumble recovery	2nd (0:16)
Aug. 24	Romeo Finley	Florida	interception	4th (4:20)
Aug. 24	Amari Carter	Florida	interception	4th (13:19)
Aug. 24	Shaq Quarterman	Florida	fumble recovery	2nd (11:41)
Aug. 24	Scott Patchan	Florida	fumble recovery	2nd (13:18)

LIFEINTHEACC

2019 STANDINGS

ATLANTIC DIVISION

Team	Conf.			erall
Clemson	8-0 1.	000	11-0	1.000
Louisville	4-3	.571	6-4	.600
Florida State	4-4 .	500	6-5	.545
Wake Forest	3-3 .	500	7-3	.700
Boston College	3-4 .	429	5-5	.500
NC State	1-5	.167	4-6	.400
Syracuse	1-5	.167	4-6	.400

COASTAL STANDINGS

Team	Conf.		Overall
Virginia	5-2	.714	7-3 .700
Pittsburgh	4-2	.667	7-3 .700
Virginia Tech	4-2	.667	7-3 .700
Miami	4-3	.571	6-4 .600
North Carolina	3-4	.429	4-6 .400
Duke	2-4	.333	4-6 .400
Georgia Tech	1-6	.143	2-8 .200

2019 ACC PRESEASON POLL

Coastal Division

(First place votes in parenthesis)

- 1. Virginia (82) - 1,003
- 2. Miami (55) - 992
- 3. Virginia Tech (20) - 827
- 4. Pittsburgh (8) - 691
- 5. Duke (6) - 566
- 6. North Carolina (1) - 463
- 7. Georgia Tech (1) - 302

Atlantic Division

(First place votes in parenthesis)

- 1. Clemson (171) - 1,209
- 2. Syracuse (2) - 913
- 3. Florida State - 753
- 4 NC State - 666
- 5. Boston College - 588
- 6. Wake Forest - 462
- 7. Louisville - 253



associatedpress

NOV. 17 POLL

Team	Points	Record	Last Week
1) LSU	1,542	10-0	1
2) Ohio State	1.478	10-0	2
3) Clemson	1,442	11-0	2 3
4) Georgia	1,343	9-1	5
5) Alabama	1,263	9-1	4
6) Oregon	1,243	9-1	6
7) Utah	1,155	9-1	8
8) Oklahoma	1,144	9-1	10
9) Penn State	1,030	9-1	9
10) Florida*	984	9-2	11
11) Minnesota	902	9-1	7
12) Michigan	829	8-2	14
13) Baylor	787	9-1	12
14) Wisconsin	746	8-2	15
15) Notre Dame	676	8-2	16
16) Auburn	623	7-3	13
17) Cincinnati	536	9-1	17
18) Memphis	520	9-1	18
19) Iowa	493	7-3	23
20) Boise State	379	9-1	19
21) SMU	328	9-1	20
22) Oklahoma State	200	7-3	25
23) Appalachian Stat	te 154	9-1	NR
24) Texas A&M	132	7-3	NR
25) Virginia Tech*	61	7-3	NR

^{*}indicates 2019 opponent

amway coaches poll

NOV. 17 POLL

Team	Points	Record	Last Week
1) LSU	1,615	10-0	1
2) Ohio State	1,550	10-0	2
3) Clemson	1,513	11-0	3
4) Georgia	1,383	9-1	5
5) Alabama	1,366	9-1	4
6) Oregon	1,301	9-1	6
7) Oklahoma	1,219	9-1	8
8) Utah	1,177	9-1	9
9) Penn State	1,081	9-1	11
10) Florida*	1,031	9-2	12
11) Minnesota	899	9-1	7
12) Michigan	851	8-2	14
13) Baylor	841	9-1	10
14) Wisconsin	786	8-2	15
15) Notre Dame	760	8-2	16
16) Auburn	614	7-3	13
17) Cincinnati	566	9-1	17
18) Memphis	539	9-1	18
19) Boise State	469	9-1	19
20) Iowa	434	7-3	22
21) SMU	341	9-1	20
22) Appalchian State	224	9-1	24
23) Oklahoma State	212	7-3	NR
24) Texas A&M	101	7-3	NR
25) San Diego State	47	8-2	NR

^{*}indicates 2019 opponent

Since the inception of the Turnover Chain in 2017:

Turnovers Forced by Power 5 Teams (Overall)	Turnovers Per Game Forced by Power 5 Teams (Per Game)
1) Miami - 74	1) Miami - 2.06
2) Wisconsin - 71	2) Wisconsin - 1.92
3) Ohio State - 69	3) Illinois - 1.91
T-4) Clemson - 68	4) Oregon - 1.98
T-4) Oregon - 68	5) Washington - 1.86
T-4) Utah - 68	

WILLIAMS IMPRESSING THROUGH EARLY GOING OF CAREER AS QB1 AT UM

- QB **Jarren Williams** was announced as Miami's starting quarterback by head coach **Manny Diaz** on Monday, Aug. 12 after winning a quarterback battle that started in spring ball and lasted into camp.
- Williams, who threw for a career-high 313 passing yards with two touchdowns in a win over Florida
 State on Nov. 2, delivered one of the best performances in program history vs. Louisville on Nov. 9; the
 Lawrenceville, Ga., native threw for a program-record six touchdown passes, tying the ACC record.
- Injured during Miami's game vs. Virginia Tech on Oct. 5, he did not start for three games, but came off the bench in the fourth quarter at Pitt (Oct. 26) and orchestrated the game-winning touchdown drive.
- Williams has totaled the second-best pass efficiency in the ACC (164.8.3) and 10th-best mark in all of FBS. His 67.0% completion percentage is second-best in the ACC and 20th overall in all of FBS.
- In his first start as quarterback versus Florida on Aug. 24, Williams finished 19-for-30 for 214 yards and the first passing TD of his career. He became UM's seventh freshman QB to start a game since 2008.
- He was even better at North Carolina on Sept. 7, throwing for 309 yards on 30-for-39 passing with two touchdowns. The 30 completions were the most by a Miami QB since **Brad Kaaya** vs. Pitt in 2016.
- Williams beat out QBs **Tate Martell** and **N'Kosi Perry** for the starting spot. He was the first freshman to start a season opener since **Brad Kaaya** started as a true freshman on the road at Louisville in 2014.
- Williams played in one game as a reserve during his true freshman year Savannah State (Sept. 8, 2018).
- A consensus four-star prospect, Williams was ranked as the No. 6 dual threat quarterback by ESPN.
- Williams chose Miami over Alabama, Auburn, Florida, Georgia and Ohio State, among other schools.

Freshman Quarterbacks Through the First Four Starts of their Career Since Miami Joined the ACC

NAME	YEAR	YARDS	TDs	INTs	COMP	ATT	PCT	W-L
Jarren Williams*	2019	1,027	7	0	85	117	72.6%	2-2
N'Kosi Perry*	2018	514	5	3	38	73	52.1%	2-2
Brad Kaaya	2014	1,057	10	7	73	117	62.4%	2-2
Stephen Morris	2010	798	3	6	51	98	52.0%	2-2
Robert Marve*	2008	538	5	5	61	107	57.0%	2-2

^{*} indicates redshirt freshman

AUSTRALIAN NEWCOMER HEDLEY HELPING UM WIN ON SPECIAL TEAMS

- Miami's punting unit struggled in 2018 with a 34.48 net punting average, ranking 117th in all of FBS.
- The addition of Australian punter Lou Hedley who arrived to Miami after two years at City College of San Francisco and who is a former Australian Rules Football player - has been a key for the Hurricanes.
- Hedley was selected to the Ray Guy Award watch list after a standout first half of the season at The U.
- Hedley is averaging 45.6 yards per punt ranking as the 14th best mark in FBS. In a game vs. Georgia Tech back on Oct. 19, Hedley boomed a career-long 67-yard punt. He has totaled 1,870 yards on punts.
- Thanks largely to Hedley's stellar play, Miami now ranks ninth in FBS in net punting (42.38 / punt).
- Standing 6-foot-4 and tattooed from the neck down, Hedley used to own a tattoo shop in Bali, Indonesia before moving to San Francisco from Melbourne, Australia where he was at ProKick Australia.

HARLEY, WIGGINS BREAKING OUT IN HURRICANE WIDE RECEIVER CORPS

- Sophomore WR Dee Wiggins and junior WR Mike Harley have been among Miami's top playmakers of late, and both enjoyed career outings last time out in a 52-27 win over Louisville at Hard Rock Stadium.
- Both players posted career-high yardage outputs and both had the first multi-touchdown performances of their careers, with Harley and Wiggins each hauling in two of QB **Jarren Williams**' six touchdowns.
- Harley's 116 receiving yards marked the first 100-yard game of his career, while Wiggins had 85 yards.
- On the season, Harley's 447 receiving yards are second-most on Miami and represent more than his first two years combined (331). His 34 catches are also more than his first two years' totals combined (30).
- Over the last four games, Wiggins has 10 catches, 233 yards and three touchdown receptions.



YOUNG O-LINE IMPRESSING, HAS BEEN STURDY IN LAST THREE GAMES

- UM's starting offensive line vs. Florida (Aug. 24) included two freshman true freshman LT **Zion Nelson** and redshirt freshman RT **John Campbell, Jr.** and has gotten even younger as the season moves on.
- Joining Nelson on the offensive line and making his University of Miami debut was true freshman Jakai
 Clark, who has made nine straight starts at right guard following the season opener versus Florida.
- Louisville (Nov. 9) had just one sack and Miami piled up 449 yards of offense in a dominant 52-27 win.
- In a win on the road at Pitt (Oct. 26), UM held the nation's number one sacks defense to a season-low two sacks in a 16-12 win. The Panthers entered that averaging what was an FBS-best 5.14 sacks / game.
- A talented Seminoles defense was held to just two sacks in UM's 27-10 win on the road at FSU (Nov. 2).
- OL **Navaughn Donaldson** was the only returning starter on the offensive line with at least 10 starts.
- According to research from The Athletic, the Hurricanes were one of only three programs in the country
 to start a true freshman at left tackle in their opener. Tennessee and UCLA also started a true frosh LT.
- According to the same research, Miami was also one of just three programs in the country to start
 freshmen at both tackle spots in the opener; Duke and Michigan started two redshirt freshmen tackles.

MIAMI DEFENSE WREAKING HAVOC, RANKS AMONG NATION'S TOP UNITS

- The Miami Hurricanes defense ranks No. 16 in FBS and No. 3 in the ACC in total defense, allowing just 310.7 yards per game; UM is one of just 20 units in FBS allowing 320 yards or fewer per game this year.
- Miami's scoring defense is No. 17 in the nation at just 19.2 points per game second-best in the ACC.
- One of Miami's top-performing units this season has been its rushing defense, which has allowed an average of 104.8 yards this season the 13th-best mark in FBS and second-best performing ACC unit.
- Miami has allowed just four of 10 opponents Virginia Tech (Oct. 5), Georgia Tech (Oct. 19), Pitt (Oct. 26) and Louisville (Nov. 9)to surpass the 100-yard rushing mark. Florida (Aug. 24) rushed for 50 yards.
- One of the most important statistics when measuring a defense in modern day college football opponent yards per play is another stat where Miami has excelled this year (4.7, 18th-best in FBS).
- The Hurricanes are averaging 9.0 tackles for loss per game the third-best mark and the best total in the ACC and are averaging the fourth-most sacks per game of any team in FBS (3.70, second in ACC).

HARRIS ENJOYS BIG GAME VS. GT, EARNS FIRST CAREER START AT PITT

- Seeing significant action due to an in-game injury to RB **DeeJay Dallas**, RB **Cam'Ron Harris** had the best performance of his young career in a loss to Georgia Tech on Oct. 19 at Hard Rock Stadium.
- Harris rushed for a career-high 136 yards on a career-high 18 carries and added his first receiving touchdown of the season in a three-catch game. Harris' previous career high for rush yards was 77.
- · Harris was rewarded with his first career start vs. Pitt (Oct. 26); he finished with 60 yards and a rush TD.
- Harris' 136 yards vs. GT were the most by a Hurricane back since Travis Homer rushed for 168 yards on eight carries in a win over Pittsburgh in November 2017. Harris averaged 7.56 yards per carry vs. GT.
- The Opa-Locka, Fla., native has rushed for 415 yards and three touchdowns this season, ranking behind Dallas in both categories. Harris is averaging 5.0 yards / rush and has 80 receiving yards on 12 catches.
- A consensus four-star prospect by every major scouting service, Harris who went by Cam'Ron Davis last year but changed his last name to match his father's last name this past offseason was ranked as the No. 9 running back in his high school class and No. 167 overall prospect in his class by ESPN.com.

IVEY HAS FIRST TWO INTERCEPTIONS OF CAREER IN WIN OVER PANTHERS

- Sophomore **DJ Ivey** picked up the first two interceptions of his career in a win at Pittsburgh (Oct. 26), wearing the turnover chain twice in the first half in one of the best games of his young career.
- Ivey's multi-interception game was the first by a Hurricane since **Trajan Bandy** had two picks at Virginia on Oct. 13, 2018; it also marked the third straight year a Miami has recorded a multi-interception game.
- Prior to Ivey and Bandy, CB **Michael Jackson, Sr.**, had two interceptions vs. Syracuse on Oct. 21, 2017.
- Ivey recorded the third interception of his career last time out in a 52-27 win over Louisville (Nov. 9).

Last Five Multi-Interception Games by Hurricanes

Name	Date	Opponent	INTs
DJ Ivey	2019	at Pittsburgh	two
Trajan Bandy	2018	at Virginia	two
Michael Jackson, Sr.	2017	Syracuse	two
Artie Burns	2015	Virginia Tech	two
Tracy Howard	2013	at North Carolina	two

record Breakdowr

Current StreakWon 3
Current Home StreakWon 1
Current Road StreakWon 2
Current Neutral StreakLost 3
Last Win52-27 vs. Louisville (11/9/19)
Last Home Win52-27 vs. Louisville (11/9/19)
Last Road Win27-10 win at Florida State (11/2/19)
Last Neutral Win31-14 vs. West Virginia (12/28/16)
Last Loss21-28 (OT) vs. Georgia Tech (10/19/19)
Last Home Loss21-28 (OT) vs. Georgia Tech (10/19/19)
Last Road Loss28-25 at North Carolina (9/7/19)
Last Neutral Loss24-20 vs. Florida (8/24/19)

Last Neutral Loss	24-20 vs. Florida (8/24/19)
2019	RECORD
Home	4-2
Away	2-1
Neutral	0-1
Natural Grass	6-2
Artificial Turf	0-2
vs. Ranked Opponents	1-1
Leading at Halftime	6-1
Trailing at Halftime	0-2
Tied at Halftime	0-1
Scoring First	
Opponent Scoring First	
Score < 20 Points	
Score 20+ Points	
Score 30+ Points	
Score 40+ Points	
Opponent Scores < 20 Points	
Opponent Scores 20+ Points	
Opponent Scores 30+ Points	
Opponent Scores 40+ Points	
Gain <20 First Downs	
Gain 20+ First Downs	
Opponent Gains < 20 First Dov	
Opponent Gains 20+ First Dow	
More Rushing Yards Than Opp	
Fewer Rushing Yards Than Op Rush For < 100 Yards	
Rush For 100+ Yards	
Opponent Rushes For < 100 Ya	
Opponent Rushes For 100+ Ya	
More Passing Yards Than Oppo	
Fewer Passing Yards Than Opp	
Equal Passing Yards	
Pass For < 200 Yards	
Pass For 200+ Yards	
Opponent Passes For < 200 Ya	
Opponent Passes For 200+ Ya	
More Total Yards Than Oppone	
Fewer Total Yards Than Oppor	
Gain < 300 Total Yards	
Gain 300+ Total Yards	4-4
Opponent Gains < 300 Total Y	
Opponent Gains 300+ Total Ya	rds3-4
Commit < 3 Turnovers	6-3
Commit 3+ Turnovers	0-1
Force < 3 Turnovers	3-3
Force 3+ Turnovers	3-1
Commit < 6 Penalties	
Commit 6+ Penalties	
3rd Down % < 25	
3rd Down % 25-49	
3rd Down % 50+	
Opponent 3rd Down % < 25	
Opponent 3rd Down % 25-49	
Opponent 3rd Down % 50+	
Lead Time of Possession	
Trail Time of Possession	5-1



- Another one of Miami's big additions this past offseason was DE Trevon Hill, who spent the first part of
 his career at Virginia Tech before arriving at Miami as a grad transfer prior to the 2019 season.
- Hill, who earned the first start of his Miami career in a game against Georgia Tech (Oct. 19), has totaled four sacks - tied for second-most on the Hurricanes - and has compiled 8.5 tackles for loss (fourth-most).
- In a win at Florida State on Nov. 2, Hill finished with four tackles, 1.5 tackles for loss and one solo sack.
- The Virginia native is one of just four players on Miami with at least six tackles for loss this season.
- In 30 games with Virginia Tech, Hill made 16 starts and finished with 20 tackles for loss and 11.5 sacks.

HALL, JR. IMPRESSIVE AS FIRST-YEAR STARTER IN MIAMI SECONDARY

- The Hurricanes lost two-year starting safeties to the NFL Draft in 2019 when Sheldrick Redwine (Cleveland Browns) and Jaquan Johnson (Buffalo Bills) were both selected after standout careers.
- Sophomore Gurvan Hall, Jr., who totaled eight tackles as a freshman playing mostly on special teams, has been a key member of the Hurricanes' secondary and ranks second on UM with 47 tackles.
- Hall has worn the turnover chain twice, on one interception and one fumble recovery, and has started seven games in the secondary. He ranks second on Miami with 55 = tackles (29 solo) and has two sacks.
- Hall has been credited with 3.5 tackles for loss and added three PBUs in a breakout season.
- A West Palm Beach native, Hall, Jr., picked Miami over Alabama, Georgia, Ohio State and others.

SOUTHRIDGE TRIO PLAYING BIGGER ROLE IN OFFENSE AS SOPHOMORES

- Miami added three former Miami Southridge high teammates in the 2018 recruiting class who saw limited
 action as true freshman last season: WR Mark Pope, OL DJ Scaife, Jr. and WR Dee Wiggins.
- Scaife finished with seven starts on the o-line, while Pope and Wiggins combined for eight catches.
- This season, Scaife has started all 10 games on the offensive line (nine at right tackle, one at right guard), while Wiggins (16 catches) and Pope (12 catches) have both seen playing time increase as sophomores.
- Pope earned his first start as a Hurricane in a victory at Florida State (Nov. 2), while Wiggins caught the first touchdown of his career on a 56-yard reception against the Seminoles. He finished with 74 yards.
- Wiggins caught a career-long 50-yard pass in a game vs. Georgia Tech (Oct. 19), while Pope had the first touchdown of his career on a 'hail mary' pass to end the first half vs. Virginia Tech (Oct. 5).

PERRY READY WHEN NUMBER HAS BEEN CALLED, IS 6-3 AS STARTING QB

- QB **N'Kosi Perry** was ready when his number was called in a loss to Virginia Tech (Oct. 5), entering in place of QB **Jarren Williams** in the first half; Perry set career marks in nearly every stat category.
- Perry set personal bests in completions with 28 (previous high was 21), attempts with 47 (previous high was 35), passing yards with 422 (previous high was 224) and longest pass with 51 (previous was 42).
- Perry also tied a career mark with four touchdown passes and threw just one interception vs. VT.

DALLAS HAS PUTTING TOGETHER STRONG FIRST YEAR AS STARTING BACK

- After playing behind current Seattle Seahawks RB Travis Homer the last two years, RB DeeJay Dallas has served as Miami's starting running back in 2019 put together a strong campaign in his first year as starter.
- Through Miami's first six games, Dallas ranked sixth in the ACC with an average of 78.7 yards per game
 and ranked 12th in FBS among running backs and second in the ACC with a 6.7 yards-per-rush average.
- Dallas started but was injured in Miami's game versus Georgia Tech (Oct. 19); he had just three carries.
- Dallas missed Miami's win at Pitt (Oct. 26) to injury only the second missed game of his career but returned in a win over Florida State (Nov. 2) with 61 rushing yards and his seventh rush TD of the year.
- In his first career start vs. Florida on Aug. 24, Dallas had a game-high 131 all-purpose yards with a TD.
- Dallas delivered the fourth 100-yard rushing performance of his career at North Carolina (Sept. 7), totaling 107 yards on 14 carries. He rushed for a career-high three touchdowns vs. Bethune-Cookman (Sept. 14), the first such performance for a UM player since QB Malik Rosier did it at Toledo in 2018.
- Though he was not a starter last season, Dallas was all over the field for the Hurricanes. The Georgia native had the longest rush of any player (83 yards), the longest kick return of any player (53) and the longest punt return (65). He ranked first on the Hurricanes in all-purpose yards (1,260).
- Dallas became a father this offseason; though his own name is Demetrius, he named his son DeeJay.

KEEPING IT IN THE "U FAMILY"

- As is often the case at the University of Miami, a number of Canes have family ties to 'The U'
- Four Hurricanes had fathers who suited up in orange and green: TE **Michael Irvin II** (father is Michael) II, DL **Scott Patchan** (Matt), DL **Pat Bethel** (Randy), and DB **Al Blades, Jr.** (Al, Sr.)

TEAM CAPTAINS

Game 1: Florida

OL Corey Gaynor WR K.J. Osborn LB Michael Pinckney LB Shaq Quarterman

Game 2: North Carolina

DL Pat Bethel RB DeeJay Dallas LB Zach McCloud OL DJ Scaife, Jr.

Game 3: Bethune-Cookman

WR Mike Harley S Rob Knowles P Jack Spicer DE Scott Patchan

Game 4: Central Michigan

DB Trajan Bandy DL Jonathan Garvin TE Brevin Jordan RB Jimmy Murphy

Game 5: Virginia Tech

RB DeeJay Dallas OL Corey Gaynor DL Trevon Hill LB Shaq Quarterman

Game 6: Virginia

WR K.J. Osborn OL DJ Scaife, Jr. S Amari Carter LB Michael Pinckney

Game 7: Georgia Tech

DB Trajan Bandy P Lou Hedley OL Corey Gaynor DL Greg Rousseau

Game 8: Pittsburgh

WR Mike Harley
DL Trevon Hill
TE Brevin Jordan
LB Shaq Quarterman

Game 9: Florida State

RB DeeJay Dallas WR K.J. Osborn STRK Romeo Finley LB Shaq Quarterman

Game 10: Louisville

DL Pat Bethel S Rob Knowles RB Jimmy Murphy WR K.J. Osborn



TOUCHDOWN RINGS MAKE THEIR DEBUT, DALLAS HAS WORN THEM MOST

- After QB Jarren Williams hit TE Brevin Jordan for a touchdown pass vs. Florida, the newest team
 reward was showcased: the Touchdown Rings. Made mostly of orange and green sapphires, the
 Touchdown Rings weigh 100 grams and contain close to 500 stones between the pair. The rings were
 designed by Miami's own "A.J. the Jeweler" the same man responsible for all three Turnover Chains.
- RB DeeJay Dallas also wore them in the opener, while WR K.J. Osborn and TE Will Mallory wore them
 after receiving TDs at North Carolina. RB Cam'Ron Harris rocked the rings after his rushing TD vs. UNC.
- · No one has worn them more than Dallas, who has seven rushing touchdowns and one receiving score.
- TE Larry Hodges wore the touchdown rings twice vs. Bethune-Cookman (Sept. 14), while WR Jeff
 Thomas wore them twice in a game vs. Virginia Tech back on Oct. 5 at Hard Rock Stadium.

HURRICANE FOOTBALL'S 94th SEASON OPENED WITH TRIP TO O-TOWN

- The Hurricanes kicked off their 94th season of football in 2019, road tripping to Orlando their first trip there since the 2016 Russell Athletic Bowl. It was the earliest season opener in Miami history.
- · Miami's 100th year of football is slated for the 2025 season, when UM hosts Florida and Notre Dame.
- In the modern era of Miami Hurricanes football (since 1979), Miami has compiled a 30-11 record in season openers UM's streak of three straight wins in openers came to an end in 2018 against LSU.

Games Played in Orlando - Miami Hurricanes Football History (2-4 record)

Date	Opponent	Bowl	W/L	Score
Nov. 27, 1976	Florida		L	10-19
Oct. 17, 2009	UCF		W	27-7
Dec. 29, 2009	Wisconsin	Champs Sports Bowl	L	14-20
Dec. 28, 2013	Louisville	Russell Athletic Bowl	L	9-36
Dec. 28, 2016	West Virginia	Russell Athletic Bowl	W	31-14
Aug. 24, 2019	Florida		L	24-20

FIVE MORE PROCANES SELECTED, #NFLU TRADITION ROLLS ON

- Five Hurricanes were selected in the 2019 NFL Draft: Sheldrick Redwine (fourth round, Cleveland),
 Michael Jackson, Sr., (fifth round, Dallas), Joe Jackson (fifth round, Dallas), Jaquan Johnson (sixth round, Buffalo) and Travis Homer (sixth round, Seattle). Multiple others signed free agent deals.
- For 45 consecutive years, the Hurricanes have had at least one player selected in the NFL Draft.
- Miami leads all programs in the ACC in draft picks since 2000; 115 Hurricanes have been selected.
- Just this year, TE Jimmy Graham caught the first TD pass of the league's 150th season and RB Frank
 Gore eclipsed 15,000 career yards just the fourth running back in NFL history to top the mark.

HURRICANES A REGULAR PARTICIPANT ON ESPN'S COLLEGE GAMEDAY

- Early in August, ESPN announced it would host its famous College GameDay show at Disney's Magic Kingdom the morning of Miami's game against Florida at Camping World Stadium in Orlando.
- The game vs. Florida marked the 21st time a game involving the Hurricanes has been selected for College GameDay; prior, its most recent was the 2017 ACC Championship Game in Charlotte, N.C

ZAGACKI AND BAILEY RETURN TO THE BOOTH FOR YEAR 18

• "Voice of the Hurricanes" Joe Zagacki and color commentator Don Bailey, Jr. are in the booth for their 18th year on the radio - the duo has broadcast 260 straight games together.

DIAZ RETOOLS COACHING STAFF, HIRES DAN ENOS TO RUN OFFENSE

- In one of his first moves as head coach, Manny Diaz overhauled the Hurricanes' entire offensive staff.
 Diaz hired Dan Enos away from Alabama to serve as offensive coordinator and quarterbacks coach.
- Diaz added two former colleagues of Enos during his time as head coach of Central Michigan (2010-14): offensive line coach **Butch Barry**, most recently with the Tampa Bay Buccaneers, and wide receivers coach **Taylor Stubblefield**, most recently with Air Force. Both worked for Enos at CMU.
- **Stephen Field**, who worked at Oregon last year, was hired to coach tight ends and **Eric Hickson**, who worked at Kansas State, was brought in to coach running backs. Both are south Florida natives.

MIAMI IN YEAR 5 OF 12-YEAR DEAL WITH ADIDAS

- In January of 2015, adidas & the University of Miami announced a landmark 12-year partnership making adidas the official footwear, apparel and accessory brand of UM through June 2027.
- The partnership, which then made Miami one of adidas' 13 licensed NCAA programs at the time, began
 on Sept. 1, 2015 and includes investment, product and uniform development for all 18 UM programs.

SCOLING DLINES

Opponent	Plays	Yards	Time	Result
Florida	9	56	5:23	FG
Florida	5	27	2:20	FG
Florida	12%	90	6:08	TD
Florida	3	75	1:15	TD
at North Carolina	10	42	4:13	FG
at North Carolina	9	60	3:39	FG
at North Carolina	6	47	1:13	TD
at North Carolina	7	75	3:16	TD
at North Carolina	8	68	4:08	TD
Bethune-Cookman	4	33	1:54	TD
Bethune-Cookman	2	57	0:44	TD
Bethune-Cookman	7	45	3:31	TD
Bethune-Cookman	2	43	0:13	TD
Bethune-Cookman	5	65	2:33	TD
Bethune-Cookman	7	40	4:11	TD
Bethune-Cookman	8	54	2:50	TD
Bethune-Cookman	9	57	4:53	TD
Bethune-Cookman	6	46	3:57	TD
Central Michigan	8	85	4:08	TD
Central Michigan	8	75	4:15	TD
Central Michigan	9	73	4:46	FG
Virginia Tech	5	84	0:53	TD
Virginia Tech	8	88	3:33	TD
Virginia Tech	10	65	5:40	TD
Virginia Tech	6	61	1:12	TD
Virginia Tech	2	69	0:50	TD
Virginia	11	78	6:05	TD
Virginia	9	72	4:22	FG
Virginia	10	75	5:08	TD
Georgia Tech	11	64	6:18!	TD
Georgia Tech	1	13	0:05	TD
Georgia Tech	4	32	1:29	TD
at Pittsburgh	8	30	3:05	FG
at Pittsburgh	4	17	2:09	TD
at Pittsburgh	9	62	3:03	TD
at Florida State	5	80	1:51	TD
at Florida State	4	46	2:03	TD
at Florida State	10	33	2:28	FG
at Florida State	1	56	0:09	TD
at Florida State	8	43	3:42	FG
Louisville	7	92^	2:55	TD
Louisville	1	67	0:15	TD
Louisville	1	14	0:10	TD
Louisville	6	79	3:17	TD
Louisville	6	32	2:59	TD
Louisville	6	66	3:23	TD
Louisville	3	23	0:57	TD
Louisville	9	60	4:38	FG

% - Most Plays | ^ - Most Yards | ! - Most Time



OFFENSIVE RETURNERS - CAREER STARTS (AT LEAST FIVE STARTS)

OFFENSE

Pos.	Name	2016	2017	2018	2019	Career
OL	Navaughn Donaldson, So.	-	10	12	10	32
WR	Jeff Thomas, Jr.	-	4	10	7	21
TE	Brevin Jordan, So.	-	-	12	9	21
OL	DJ Scaife, Jr., So.	-	-	7	10	17
WR	Mike Harley, Jr.	-	5	4	2	11
QB	N'Kosi Perry, R-So.	-	0	6	3	9

DEFENSIVE RETURNERS - CAREER STARTS (AT LEAST FIVE STARTS)

DEFENSE

Pos.	Name	2016	2017	2018	2019	Career
LB	Shaquille Quarterman, Sr.	13	13	13	10	49
LB	Michael Pinckney, Sr.	13	11	12	9	45
LB	Zach McCloud, Sr.	11	11	9	1	32
DB	Trajan Bandy, Jr.	-	3	13	10	26
DL	Pat Bethel, Sr.	-	-	13	10	23
DL	Jonathan Garvin, Jr.	-	-	13	9	22

CAROL SOFFER INDOOR PRACTICE FACILITY OPEN FOR BUSINESS

- On August 17, 2018, history was made at the University of Miami, as the Miami Hurricanes practiced inside the Carol Soffer Indoor Practice Facility for the very first time during fall camp.
- In September 2016, Miami announced the largest donation in the history of the athletics department. In honor of their mother Carol, Jeffrey Soffer and Carol's other children made a \$14 million commitment.
- Former coach Mark Richt pledged \$1 million towards the facility and football alumnus and linebacker great Jon Beason was among those alumni to combine for \$2 million. Beason's gift was \$250,000.

SEVERAL HURRICANES EARN MAJOR PRESEASON RECOGNITION

Player	Award	Description / Outlet
DB Trajan Bandy	Thorpe Award	top defensive back
OL Navaughn Donaldson	Outland Trophy	top lineman
DL Jonathan Garvin	Bednarik Award Bronko Nagurski Walter Camp POY	defensive player of the year top defensive player nation's most oustanding player
TE Brevin Jordan	Mackey Award Preseason All-ACC	top tight end conference honors
LB Zach McCloud	Wuerffel Trophy	college football's man of the year
WR K.J. Osborn	Biletnikoff Award	outstanding receiver
LB Michael Pinckney	Butkus Award Preseason All-ACC	top linebacker conference honors
LB Shaquille Quarterman	Bednarik Award Butkus Award Bronko Nagurski	defensive player of the year top linebacker top defensive player

SCOUT TEAMPOW

Week 1: Florida

Offense: WR Jeremiah Payton Defense: LB Avery Huff Special Teams: DB Suleman Burrows

Week 2: North Carolina

Offense: QB Ryan Rizk Defense: DL Shawn Walker Special Teams: DB Robert Brand

Week 3: Bethune-Cookman

Offense: WR Jarius Howard Defense: LB Zac Smith Special Teams: WR Elias Lugo-Fagundo

Week 4: Central Michigan

Offense: OL Michael Scibelli Defense: DB Suleman Burrows Special Teams: TE Brian Polendey

Week 5: Virginia Tech

Offense: DL Earnest Carter / OL Jared Griffith
Defense: LB Zac Smith
Special Teams: WR Dante Johnson

Week 6: Virginia

Offense: WR Dante Johnson Defense: DL Jared Harrison-Hunte Special Teams: DB Gannon Feldmann

Week 7: Georgia Tech

Offense: WR Mykel Tubbs Defense: DL Joshua Neely Special Teams: DB Andrew Barnes

Week 8: Pittsburgh

Offense: WR Connor Byrne Defense: DL Shawn Walker Special Teams: WR Jarius Howard

Week 9: Florida State

Offense: RB Jimmy Murphy Defense: DL Josh Neely Special Teams: DB Luis Gutierrez

Week 10: Louisville

Offense: RB Isaiah Cashwell Defense: DL Jared Harrison-Hunte Special Teams: DB Andrew Barnes



GAME-BY-GAME STARTERS ON OFFENSE: 2019

Opponent	WR	WR/TE	LT	LG	C	RG	RT	TE	QB	RB	WR
Florida	Osborn	Mallory	Nelson	Donaldson	Gaynor	Scaife	Campbell	Jordan	Williams	Dallas	Thomas
at UNC	Osborn	Mallory	Nelson	Donaldson	Gaynor	Clark	Scaife	Jordan	Williams	Dallas	Thomas
Bethune	Osborn	Mallory	Nelson	Donaldson	Gaynor	Clark	Scaife	Jordan	Williams	Dallas	Thomas
CMU	Osborn	Mallory	Nelson	Donaldson	Gaynor	Clark	Scaife	Jordan	Williams	Dallas	Thomas
Virginia Tech	Osborn	Harley	Nelson	Donaldson	Gaynor	Clark	Scaife	Jordan	Williams	Dallas	Thomas
Virginia	Osborn	Mallory	Nelson	Donaldson	Gaynor	Clark	Scaife	Jordan	Perry	Dallas	Thomas
Georgia Tech	Osborn	Harley	Nelson	Donaldson	Gaynor	Clark	Scaife	Jordan	Perry	Dallas	Wiggins
at Pitt	Osborn	Irvin II	Nelson	Donaldson	Gaynor	Clark	Scaife	Jordan	Perry	Harris	Wiggins
at FSU	Osborn	Mallory	Nelson	Donaldson	Gaynor	Clark	Scaife	Jordan	Williams	Dallas	Pope
Louisville	Osborn	Mallory	Nelson	Donaldson	Gaynor	Clark	Scaife	Irvin II	Williams	Dallas	Thomas
at FIU											

GAME-BY-GAME STARTERS ON DEFENSE: 2019

Opponent	DE	DT	DT	DE	STRIKER	MLB	WLB	СВ	S	S	СВ
Florida	Garvin	Bethel	Ford	Patchan	Finley	Quarterman	Pinckney	Bandy	Carter	Hall, Jr.	Blades, Jr.
at UNC	Garvin	Bethel	Ford	Patchan	Finley	Quarterman	Pinckney	Bandy	Carter	Hall, Jr.	lvey
Bethune	Garvin	Bethel	Ford	Patchan	Finley	Quarterman	Pinckney	Bandy	Carter	Knowles	lvey
CMU	Garvin	Bethel	Ford	Patchan	Frierson	Quarterman	Pinckney	Bandy	Carter	Knowles	lvey
Virginia Tech	Garvin	Bethel	Ford	Patchan	Finley	Quarterman	Pinckney	Bandy	Knowles	Hall, Jr.	lvey
Virginia	Garvin	Bethel	Ford	Rousseau	Finley	Quarterman	Pinckney	Bandy	Carter	Hall, Jr.	lvey
Georgia Tech	Hill	Bethel	Ford	Rousseau	Finley	Quarterman	Pinckney	Bandy	Knowles	Hall, Jr.	lvey
at Pitt	Garvin	Bethel	Ford	Rousseau	Finley	Quarterman	Pinckney	Bandy	Knowles	Bolden	Blades, Jr.
at FSU	Garvin	Bethel	Ford	Rousseau	Finley	Quarterman	Pinckney	Bandy	Knowles	Hall, Jr.	Blades, Jr.
Louisville	Garvin	Bethel	Ford	Rousseau	Finley	Quarterman	Pinckney	Bandy	Knowles	Hall, Jr.	Blades, Jr.
at FIU											

at Duke

at Duke





MANNY DIAZ

HEAD COACH | FIRST SEASON AT MIAMI (FIRST OVERALL) | 6-4 (.600)

Manny Diaz, who has deep roots in the Miami community and catapulted the Hurricane's defense to elite status during his three years as the team's defensive coordinator from 2016-2018, was announced as the 25th head coach of the University of Miami football program on Sun., Dec. 30.

"Manny is one of the nation's elite coaches and the Canes Family has already embraced him and his incredible work ethic over the past three years," said UM Director of Athletics Blake James upon his hiring. "He is absolutely the passionate and innovative leader that our program needs, and we will work together to build an incredible staff to move our program back into championship contention."

Diaz, who has an impressive resume during nearly two decades as a defensive specialist coaching several collegiate programs, accepted his dream job of leading a Hurricanes team he believes is destined to return to the top echelon of collegiate football in the years to come.

"Miami is home. The University of Miami is home. The U has truly been 'the job' for me since I first got into coaching," said Diaz. "Having worked here over the past three years, I came to understand what it means to be part of 'The U' and came to appreciate the passion and commitment to excellence of all who proudly call themselves Canes. We will restore the football program to its place among the nation's elite and we will do it with hard work, dedicated coaches, and outstanding student-athletes. I'm excited about working with Blake and his team to make that happen."

During his 19-year coaching career, Diaz, the son of a former Miami mayor, also named Manny Diaz, has coached in 18 bowl games, amassing a 13-5 record in bowls, and has coached numerous all-conference and NFL players at six collegiate institutions.

THE DIAZ FILE

Hometown: Miami, Fla.

College: Florida State University, 1995

Birthdate: March 13, 1974

Wife: Stephanie

Children: Colin, Gavin, Manny

COACHING CAREER

Florida State (Graduate Assistant), 1998-1999 North Carolina State (Graduate Assistant), 2000-01 North Carolina State (Linebackers), 2002-2003

North Carolina State (Safeties/Special Teams), 2004-05

Middle Tennessee State (Defensive Coordinator/Safeties), 2006-07

Middle Tennessee State (Defensive Coordinator/LBs), 2008-09

Mississippi State (Defensive Coordinator/LBs), 2010

Texas (Defensive Coordinator/LBs), 2011-13

Louisiana Tech (Defensive Coordinator / LBs) - 2014

Mississippi State (Defensive Coordinator) - 2015

Miami (Defensive Coordinator / LBs) - 2016-2018

Miami (Head Coach) - 2019 -

Miami delivered another stellar season on defense in 2018. The Hurricanes ranked No. 4 in the nation in total defense and ranked No. 1 in several categories, including tackles for loss, third down conversion percentage and passing yards allowed. Defensive tackle Gerald Willis earned All-American honors from several outlets while linebacker Shaq Quarterman was named to the All-ACC First Team - one of eight all-conference picks.

Continuing the impressive trends from Diaz's first year running the defense, the Hurricanes ranked among the nation's leaders in several defensive categories in 2017, including first nationally in team sacks, third nationally in tackles for loss and ninth nationally in opponent yards per play. Five Hurricanes on the defensive side of the ball earned 2017 All-ACC honors while another three picked up Honorable Mention recognition.


Thanks in large part to his dominating unit, Miami also ranked No. 5 nationally in turnover margin, No. 8 nationally in fumbles recovered and No. 15 nationally in passes intercepted.

Miami's defense enjoyed vast improvements under Diaz' watch and served as one of the top units both in the ACC and nationally in his first season in 2016.

At the conclusion of the 2016 season, Miami was ranked No. 20 nationally in total defense (up from No. 69 the previous season), No. 9 in yards per play (No. 86 in 2015), No. 12 in scoring defense (No. 77 in 2015), No. 5 in tackles for loss (No. 105 in 2015), No. 22 in team sacks (No. 70 in 2015) and tied for No. 8 in defensive touchdowns allowed (No. 61 in 2015).

Miami was the only team in the country to start three true freshmen linebackers, and the Hurricanes' trio of Zach McCloud, Michael Pinckney and Shaquille Quarterman helped anchor the unit. Three defensive players earned ACSMA All-ACC honors - senior defensive backs Corn Elder (second team) and Rayshawn Jenkins (honorable mention) and Quarterman at linebacker (honorable mention).





In 2015, Diaz's defensive unit helped Mississippi State to a 9-4 record and a victory over NC State in the Belk Bowl. His defensive unit held opponents to just 23.2 points per game and ranked in the nation's top 10 in red zone defense and tackles for loss.

Diaz spent one season, 2014, at Louisiana Tech and his impact was felt in a big way. The Bulldogs led the nation in turnovers gained (42) with 16 fumble recoveries and 26 interceptions. Before his stop at Louisiana Tech, Diaz coached three seasons at Texas (2011-13). His 2011 defensive unit ranked ninth in total yards per play.

In 2010, during his first stint at Mississippi State, Diaz guided a defense that ranked No. 22 in the nation in scoring defense (19.9 ppg), No. 17 in rushing defense (214.9 ypg) and No. 17 in tackles for loss (7.0 pg).

Before his first stop at Mississippi State, Diaz spent four seasons as defensive coordinator at Middle Tennessee State. Diaz coached linebackers for two years after mentoring the safeties during his first two years. Before joining Middle Tennessee, Diaz played a significant role for one of the country's top-ranked defenses by coaching safeties in 2004-05 and handling the linebackers in 2002-03 for NC State.

Diaz spent the 2000 and 2001 seasons at NCSU as a graduate assistant working primarily with the linebackers. During that time, the Wolfpack went to two bowl games and became the first ACC team to beat Florida State in Tallahassee. Diaz began his coaching career at Florida State in 1998. In his two years as a graduate assistant, he was on the same coaching staff as former Miami head coach Mark Richt and was part of the Seminoles' national title-winning coaching staff in 1999.

Diaz and his wife Stephanie have three sons: Colin, Gavin and Manny.



THE LAST TIME...

Score 40-50 Points: 47 vs. North Carolina, 9/27/18, UM 47-10 Score 50-60 Points: 52 vs. Louisville, 11/9/19, UM 52-27 Score 60-70 Points: 63 vs. Bethune-Cookman, 9/14/19, UM 63-0 Score 70-80 Points: 77 vs. Savannah State, 9/8/18, UM 77-0 200+ Rushing Yards: 257 vs. Bethune-Cooman, 9/14/19, UM 63-0 400+ Passing Yards: 469 vs. Virginia Tech, 10/5/19, VT 42-35 **500+ Total Yards**: 563 vs. Virginia Tech, 10/5/19, VT 42-35 Force Five Turnovers: vs. North Carolina, 9/27/18, UM 47-10 (6) Force Three Lost Fumbles: vs. North Carolina, 9/27/18, UM 47-10

Hold Opponent Under 100 Yards Rushing: 31 vs. Central Michigan, 9/21/19, UM 17-12 Hold Opponent Under 100 Yards Passing: 73 at Georgia Tech, 11/10/18, GT 27-21 Hold Opponent Under 100 Total Yards: 78 vs. Savannah State, 9/8/18, UM 77-0

Play An Overtime Game: vs. Nebraska, 9/19/15, UM 36-33 (OT) Win On Final Play Of Game: at Duke, 10/31/15, UM 30-27

Force Four Lost Fumbles: at Virginia, 11/12/16, UM 34-14

SPECIAL TEAMS

Kickoff Return For TD By Hurricane: Corn Elder at Duke, 10/31/15, 91 yards, eight laterals, UM 30-27

By Opponent: Lamont Simmons, vs. Georgia Tech, 10/14/17, 42 yards, UM 25-24 Punt Return For TD By Hurricane: DeeJay Dallas, Pittsburgh, 11/24/18, 65 yards, UM 24-3

By Opponent: DJ Matthews, Florida State, 10/6/18, 74 yards, UM 28-27

Missed Extra Point By Hurricane: Bubba Baxa, vs. Virginia Tech, 10/5/19, VT 42-35

By Opponent: Greg Huegel, Clemson, 10/24/15, CU 58-0

Blocked Punt Return For TD By Hurricane: Scott Patchan vs. Savannah State, 9/8/18, UM 77-0, recovered and returned 10 yards, blocked by Nesta Jade Silvera

By Opponent: Bill Schautz, Virginia, 11/07/09, 20-yard return, blocked by Trey Womack, UM 52-17 Blocked Field Goal By Hurricane: Jaquan Johnson, vs. Savannah State, 9/8/18, UM 77-0 By Opponent: Antwan Owens, Georgia Tech, 10/19/19, GT 28-21 (OT)

Blocked Punt By Hurricane: Nesta Jade Silvera vs. Savannah State, 9/8/18, UM 77-0

By Opponent: Charles Snowden, vs. Virginia, 11/18/17, UM 44-28

60+ Yard Punt By Hurricane: Lou Hedley vs. Georgia Tech, 10/19/19, 67 yards, GT 28-21 (OT)

By Opponent: Pressley Harvin III vs. Georgia Tech, 10/14/17, 62 yards, UM 25-24 70+Yard Punt By Hurricane: Justin Vogel vs. Clemson, 10/24/15, 73 yards, CU 58-0 By Opponent: Ben Arndt, Georgia Tech, 11/19/05, 78 yards, GT 14-10

50+Yard Field Goal By Hurricane: Bubba Baxa, at North Carolina, 9/7/19 (50), UNC 28-25

By Opponent: Cole Tracy, LSU, 9/2/18, 54 yards, LSU 33-17

Four Field Goals-Game By Hurricane: Michael Badgley vs. Georgia Tech, 10/14/17, (33, 32, 21, 24), UM 25-24

By Opponent: Alex Kessman, at Pittsburgh, 10/26/19, (54, 24, 29, 29), UM 16-12

Five Field Goals-Game By Hurricane: Michael Badgley at Pittsburgh, 11/27/15, (33, 48, 23, 45, 29), UM 29-24

By Opponent: Devin Barclay, Ohio State, 9/11/10, (24, 41, 21, 24, 24), OS 36-24

Interception Return For TD By Hurricane: Romeo Finley vs. North Carolina, 9/27/18, 83 yards, UM 47-10

By Opponent: Jacob Phillips, LSU, 9/2/18, 45 yards, LSU 33-17

Fumble Return For TD By Hurricane: Jon Garvin vs. North Carolina, 9/27/18, 9 yards, UM 47-10

By Opponent: Cayson Collins, North Carolina, 11/1/14, 39 yards, UM 47-20 Safety Recorded By Hurricanes: vs. North Carolina, 11/11/14, UM 47-20

By Opponent: vs. Central Michigan, 9/21/19, UM 17-12

Shutout at Home By Hurricanes: vs. Bethune-Cookman. 9/14/19. UM 63-0

By Opponent: vs. Clemson, 10/24/15, CU 58-0

Shutout On Road By Hurricanes: at Syracuse, 11/18/00, UM 26-0

By Opponent: at Florida State, 10/4/97, FSU 47-0

100-Yard Rushing-Game By Hurricane: Cam'Ron Harris (136 yards, 18 carries, vs. Georgia Tech, 10/19/19, GT 28-21 [OT])

By Opponent: Deon Jackson (113 yards, 14 carries), Duke, 11/3/18, Duke 20-12

200-Yard Rushing-Game By Hurricane: Mark Walton (204, 11 carries), vs. Toledo, 9/23/17, UM 52-30

By Opponent: Dalvin Cook, Florida State, 10/10/15, 228 yards, 22 carries, FS 29-24

300-Yard Passing-Game By Hurricane: Jarren Williams at North Carolina, 9/7/19, 309 yards, 30-of-39, UNC 28-25

By Opponent: Kurt Benkert, 11/18/17, 384 yards, 28-of-37, UM 44-28

400-Yard Passing-Game By Hurricane: N'Kosi Perry vs. Virginia Tech, 10/5/19, 422 yards, 28-of-47, VT 42-35

By Opponent: Teddy Bridgewater, Louisville, 12/28/13 (Russell Athletic Bowl in Orlando, Fla.), 447 yards, 35-of-45, UL 36-9

500-Yard Passing-Game By Hurricane: Stephen Morris vs. NC State, 9/29/12, 26-of-49, UM 44-37

By Opponent: Cade McNown, UCLA, 12/5/98, 513 yards, 26-of-35, UM 49-45

100-Yard Receiving-Game By Hurricane: Mike Harley (11/9/19), 6 catches, 116 yards, UM 52-27

By Opponent: Tutu Atwell (Louisville, 11/9/19), six catches, 142 yards, UM 52-27

200-Yard Receiving-Game By Hurricane: Phillip Dorsett vs. Arkansas State, 9/13/14, 201 yards, 4 receptions, UM 41-20

By Opponent: Jamison Crowder, Duke, 11/24/12, 203 yards, 8 receptions, UM 52-45

Three Rushing TDs - Game By Hurricane: DeeJay Dallas vs. Bethune-Cookman (1, 51, 1), 9/14/19, UM 63-0

By Opponent: (4) Brandon Connette, Duke, 11/16/13, (2, 3, 1, 4), DU 48-30 (Last with Exactly Three: Tevin Washington, Georgia Tech, 9/22/12, [2, 10, 2], UM 42-36 [OT])

Four Rushing TDs-Game By Hurricane: Mark Walton vs Florida Atlantic, 9/10/16, (7, 3, 16, 30), UM 38-10

By Opponent: Brandon Connette, Duke, 11/16/13, (2, 3, 1, 4), DU 48-30

Four Passing TDs-Game By Hurricane: N'Kosi Perry vs. Virginia Tech, 10/5/19 (38, 6, 13, 25), VT 42-35

By Opponent: (4) Alex Hornibrook vs. Wisconsin, 12/30/18, (20, 16, 5, 6), UW 34-24

Five Passing TDs-Game By Hurricane: Stephen Morris vs. NC State, 9/29/12, (14, 24, 76, 13, 62), UM 44-37

By Opponent: Sam Bradford, Oklahoma, 9/8/07, (23, 24, 6, 30, 9), OU 51-13

Six Passing TDs-Game By Hurricane: Jarren Williams vs. Louisville, 11/9/19, (67, 14, 10, 17, 31, 28), UM 52-27 Three Receiving TDs-Game By Hurricane: Leonard Hankerson at Clemson, 10/2/10, (22, 65, 7), UM 30-21

By Opponent: Dalton Keene, Virginia Tech, 10/5/19, (20, 17, 5), VT 42-35

Date	Opponent		Score	Overall	Conference	Time	Attend
Aug 24, 2019	vs #8 Florida	L	20-24	0-1	0-0	3:37	66543
*Sep 07, 2019	at North Carolina	L	25-28	0-2	0-1	3:18	50500
Sep 14, 2019	BETHUNE-COOKMAN	W	63-0	1-2	0-1	3:16	52036
Sep 21, 2019	CENTRAL MICHIGAN	W	17-12	2-2	0-1	3:29	49997
*Oct 05, 2019	VIRGINIA TECH	L	35-42	2-3	0-2	3:59	53183
*Oct 11, 2019	#19 VIRGINIA	W	17-9	3-3	1-2	3:16	54538
*Oct 19, 2019	GEORGIA TECH	Lo	21-28	3-4	1-3	3:40	54106
*Nov 26, 2019	at Pitt	W	16-12	4-4	2-3	3:14	47918
*Nov 02, 2019	at Florida State	W	27-10	5-4	3-3	3:22	63995
*Nov 09, 2019	LOUISVILLE	W	52-27	6-4	4-3	3:23	53111

Team Statistics	UM	OPP
SCORING	293	192
Points Per Game	29.3	19.2
Points Off Turnovers	27	38
FIRST DOWNS	197	170
Rushing	59	61
Passing	118	83
Penalty	20	26
RUSHING YARDAGE	1199	1048
Yards gained rushing	1511	1449
Yards lost rushing	312	401
Rushing Attempts	307	353
Average Per Rush	3.9	3.0
Average Per Game	119.9	104.8
TDs Rushing	14	9
PASSING YARDAGE	2676	2059
Comp-Att-Int	208-332-5	169-296-9
Average Per Pass	8.1	7.0
Average Per Catch	12.9	12.2
Average Per Game	267.6	205.9
TDs Passing TOTAL OFFENSE	24 3875	12 3107
Total Plays	639	649
•	6.1	4.8
Average Per Play Average Per Game	387.5	310.7
KICK RETURNS: #-Yards	15-321	23-534
PUNT RETURNS: #-Yards	13-196	17-66
INT RETURNS: #-Yards	9-102	5-36
KICK RETURN AVERAGE	21.4	23.2
PUNT RETURN AVERAGE	15.1	3.9
INT RETURN AVERAGE	11.3	7.2
FUMBLES-LOST	13-5	14-9
PENALTIES-Yards	72-607	76-633
Average Per Game	60.7	63.3
PUNTS-Yards	42-1886	57-2222
Average Per Punt	44.9	39.0
Net punt average	42.4	34.5
KICKOFFS-Yards	57-3624	42-2618
Average Per Kick	63.6	62.3
Net kick average	39.7	39.8
TIME OF POSSESSION/Game	30:08	29:52
3RD-DOWN Conversions	34/119	57/153
3rd-Down Pct	29%	37%
4TH-DOWN Conversions	8/17	12/17
4th-Down Pct	47%	71%
SACKS BY-Yards	37-246	36-242
MISC YARDS	1	0
TOUCHDOWNS SCORED	38	22
FIELD GOALS-ATTEMPTS	10-18	12-15
ON-SIDE KICKS	0-0	0-0
RED-ZONE SCORES RED-ZONE TOUCHDOWNS	(33-46) 72%	(24-30) 80%
PAT-ATTEMPTS	(25-46) 54%	(14-30) 47% (20-21) 95%
ATTENDANCE	(33-35) 94% 269171	162413
Games/Avg Per Game	6/44862	3/54138
Neutral Site Games	0/ 44002	1/66543
recution Site Connes		1/00545

Score by Quarters	1st	2nd	3rd	4th	ОТ	Total
Miami (FL)	72	86	51	84	0	293
Opponents	69	32	33	51	7	192

Date Opponent Aug 24, 2019 vs #8 Florida * Sep 07, 2019 at North Carolina Sep 14, 2019 BETHUNE-COOKMAN Sep 21, 2019 CENTRAL MICHIGAN * Oct 11, 2019 #19 VIRGINIA TECH * Oct 19, 2019 #19 VIRGINIA * Oct 19, 2019 at Pitt * Nov 02, 2019 at Florida State * Nov 09, 2019 LOUISVILLE	Score Att. L 20-24 66543 L 25-28 50500 I W 63-0 52036 W 17-12 49997 L 35-42 53183 W 17-9 54538 L 21-28 54106 W 16-12 47918 W 27-10 63995 W 52-27 53111	Record: Overall All games 6-4 Conference 4-3 Non-Conference 2-1 Team Statistics FIRST DOWNS Rushing Passing Penalty RUSHING YARDAGE	Home Away Neutra 4-2 2-1 0-1 2-2 2-1 0-0 2-0 0-0 0-1 UM OPF 197 17 59 6 118 8. 20 22 1199 104
Rushing gp att gain DeeJay Dallas 9 106 668 Cam'Ron Harris 10 83 433 Jeff Thomas 8 7 46 Robert Burns 9 6 36 Dee Wiggins 9 3 23 Mark Pope 9 3 24 Michael Harley 10 4 28 Jimmy Murphy 10 5 18 K.J. Osborn 10 4 12 Jeremiah Payton 4 1 7 N'Kosi Perry 6 30 87 Bubba Baxa 10 1 4 Tate Martell 4 2 3 Total 10 307 1511 Opponents 10 353 1449	SS	Rushing Artempts Average Per Rush Average Per Game TDs Rushing PASSING YARDAGE Comp-Att-Int Average Per Pass Average Per Catch Average Per Game TDs Passing TOTAL OFFENSE Average Per Play Average Per Play Average Per Game KICK RETURNS: #-Yards PUNT RETURNS: #-Yards FUMBLES-LOST PENALTIES-Yards	307 35 3.9 3.1 119.9 104.1 14 2676 205 208-332-5 169-296- 8.1 7. 12.9 12. 267.6 205. 24 1. 387.5 310. 6.1 4. 387.5 310. 15-321 23-53. 13-196 17-6 9-102 5-3. 13-5 144- 72-607 76-63
N'Kosi Perry 6 133.00 78 TEAM 5 0.00 Total 10 151.20 20	np-att-int pct yds td lg avg/g 0-194-3 67.0 1702 16 67 189.1 1-137-2 56.9 974 8 51 162.3 0-1-0 0.0 0 0 0 0.0 8-332-5 62.7 2676 24 67 267.6 9-296-9 57.1 2059 12 80 205.9	PUNTS-AVG TIME OF POSSESSION/Game 3RD-DOWN Conversions 4TH-DOWN Conversions	42-44.9 57-39.1 30:08 29:5: 34/119 57/15. 8/17 12/1
Receiving gp no. yds K.J. Osborn 10 39 444 Brevin Jordan 9 35 495 Michael Harley 10 34 447 Jeff Thomas 8 29 357 Dee Wiggins 9 16 314 DeeJay Dallas 9 14 140 Mark Pope 9 12 188 Cam'Ron Harris 10 12 80	avg td lg avg/g 11.4 5 32 44.4 14.1 2 51 55.0 13.1 3 41 44.7 12.3 3 39 44.6 19.6 3 67 34.9 10.0 2 42 15.6 15.7 1 54 20.9 6.7 1 19 8.0		28 9.3 0 28 7 3.5 0 7 19 19.0 0 19 26 26.0 0 26 0 0.0 0 0 22 22.0 0 22 yds avg lg tb fc i20 50+ blk 370 45.6 67 2 9 15 12 0 16 16.0 16 0 0 0 0 1
Brian Hightower 7 8 88 Will Mallory 10 4 87 Larry Hodges 3 2 3 Jeremiah Payton 4 1 23 Michael Irvin II 10 1 8 Michael Parrott 8 1 2 Total 10 208 2676 Opponents 10 169 2059	11.0 0 19 12.6 21.8 2 38 8.7 1.5 2 2 1.0 23.0 0 23 5.8 8.0 0 8 0.8 2.0 0 2 0.2 12.9 24 67 267.6 12.2 12 80 205.9	Punt Returns no. K.J. Osborn 8 Jeff Thomas 5 Total 13 Opponents 17 Kick Returns no.	yds avg td lg 152 19.0 0 52 44 8.8 0 29 196 15.1 0 52 66 3.9 0 19 yds avg td lg 148 24.7 0 37
Field Goals fg pct. 01 Bubba Baxa 5-10 50.0 0 Turner Davidson 1-3 33.3 1 Camden Price 4-5 80.0 0	-0 2-5 1-2 1-2 1-1 5Ŏ 0 -1 0-1 0-1 0-0 0-0 19 1	Jeff Thomas 6 K.J. Osborn 6 Michael Harley 1 Robert Burns 1 DeeJay Dallas 1 Total 15 Opponents 23	148 24.7 0 37 131 21.8 0 28 13 13.0 0 13 16 16.0 0 16 13 13.0 0 13 321 21.4 0 37 534 23.2 0 72
DeeJay Dallas 10 - K.J. Osborn 5 - Bubba Baxa - 5-10 15 Camden Price - 4-5 13 Cam'Ron Harris 4 - Michael Harley 3 - Jeff Thomas 3 - Dee Wiggins 3 -	ick rush rcv pass dxp saf pts - 1-1 62 30 3-13 25 24 0-1 - 18 18 18 18		rcv pr kr ir total avg/ 140 0 13 0 796 88. 444 152 131 0 738 73. 357 44 148 0 590 73. 495 0 0 0 495 55. 80 0 0 0 495 49. 2676 196 321 102 4494 449. 2059 66 534 36 3743 374.
Will Mallory 2 - N'Kosi Perry 2 - Larry Hodges 2 - Turner Davidson - 1-3 5 Mark Pope 1 - - Jimmy Murphy 1 - - Total 38 10-18 33		Total Offense g Jarren Williams 9 N'Kosi Perry 6 DeeJay Dallas 9 Cam'Ron Harris 10 Jeff Thomas 8 Total 10 Opponents 10	blays rush pass total avg/g 240 -47 1702 1655 183.9 167 5 974 979 163.2 106 643 0 643 71.4 83 415 0 415 41.5 7 41 0 41 5.1 639 1199 2676 3875 387.5 649 1048 2059 3107 310.7

Rushing	gp	att	gain	loss	net	avg	td	lg	avç	<u> 1/g</u>
DeeJay Dallas	9	106	668	25	643	6.1	8	62	71	.4
Cam'Ron Harris	10	83	433	18	415	5.0	3	46	41	.5
Jeff Thomas	8	7	46	5	41	5.9	0	16	5	5.1
Robert Burns	9	6	36	0	36	6.0	0	9	4	.0
Dee Wiggins	9	3	33	3	30	10.0	0	33	3	3.3
Mark Pope	9	3	24	1	23	7.7	0	21		2.6
Michael Harley	10	4	28	6	22	5.5	0	23	2	2.2
Jimmy Murphy	10	5	18	0	18	3.6	1	7	1	.8
K.J. Osborn	10	4	12	1	11	2.8	0	5	1	.1
Jeremiah Payton	3	1	7	0	7	7.0	0	7		2.3
N'Kosi Perry	6	30	87	82	5	0.2	2	11	0	8.0
Bubba Baxa	10	1	4	0	4	4.0	0	4	0).4
Tate Martell	4	2	3	1	2	1.0	0	3	0).5
Brevin Jordan	9	1	0	0	0	0.0	0	0		0.0
TEAM	5	5	0	11	-11	-2.2	0	0	-2	2.2
Jarren Williams	9	46	112	159	-47	-1.0	0	18	-5	<u>5.2</u>
Total	10	307	1511	312	1199	3.9	14	62	119	1.9
Opponents	10	353	1449	401	1048	3.0	9	58	104	8
Passing	gp		ic com				yds	td	lg	avg/g
Jarren Williams	9	164.8)-194-3			702	16	67	189.1
N'Kosi Perry	6	133.0		-137-2			974	8	51	162.3
TEAM	5	0.0)-1-0		.0	0	0	0	0.0
Total	10	151.2		3-332-5			676	24	67	267.6
Opponents	10	122.8	32 169	9-296-9	57	.1 2	059	12	80	205.9
Receiving	gp	no.	yds	avg	td	lg	avg			
K.J. Osborn	10	39	444	11.4	5	32	44			
Brevin Jordan	9	35	495	14.1	2	51	55			
Michael Harley	10	34	447	13.1	3	41	44			
Jeff Thomas	8	29	357	12.3		39	44			
Dee Wiggins	9	16	314	19.6		67	34			
DeeJay Dallas	9	14	140	10.0		42	15			
Mark Pope	9	12	188	15.7	1	54	20			
Cam'Ron Harris	10	12	80	6.7	1	19		.0		
Brian Hightower	7	8	88	11.0		19	12			
Will Mallory	10	4	87	21.8		38		.7		
Larry Hodges	3	2	3	1.5	2	2		.0		
Jeremiah Payton	3	1	23	23.0	0	23		.7		
Michael Irvin II	10	1	8	8.0		8		.8		
Michael Parrott	8	1	2	2.0	0	2		.2		
Total	10	208	2676	12.9	24	67	267	.6		

10 169 2059 12.2 12 80 205.9

Punt Returns	no.	yds	avg	td	lg
K.J. Osborn	8	152	19.0	0	52
Jeff Thomas	5	44	8.8	0	29
Total	13	196	15.1	0	<u>29</u> 52
Opponents	17	66	3.9	0	19
Interceptions	no.	yds	avg	td	lg
DJ Ivey	3	28	9.3	0	28
Al Blades, Jr.	2	7	3.5	0	7
Bubba Bolden	1	0	0.0	0	0
Romeo Finley	1	19	19.0	0	19
Amari Carter	1	22	22.0	0	22
Gurvan Hall, Jr.	1	26	26.0	0	26
Total	9	102	11.3	0	28
Opponents	5	36	7.2	0	23
Kick Returns	no.	yds	avg	td	lg
Jeff Thomas	6	148	24.7	0	37
K.J. Osborn	6	131	21.8	0	28
DeeJay Dallas	1	13	13.0	0	13
Michael Harley	1	13	13.0	0	13
Robert Burns	1	16	16.0	0	16
Total	15	321	21.4	0	37
Opponents	23	534	23.2	0	72
Fumble Returns	no.	yds	avg	td	lg
Gurvan Hall, Jr.	1	3	3.0	0	1g 3 3
Total	1	3	3.0	0	
Opponents	0	0	0.0	1	0

Opponents

		PA ⁻	Т									
Scoring	td fg ki	ick rush	rcv pass	dxp saf	pts	Total Offense	g	plays	rush	pass	total	avg/g
DeeJay Dallas	10 -	- 1-1			62	Jarren Williams	9	240	-47	1702	1655	183.9
K.J. Osborn	5 -				30	N'Kosi Perry	6	167	5	974	979	163.2
Bubba Baxa	- 5-10 15	5-17 -			30	DeeJay Dallas	9	106	643	0	643	71.4
Camden Price	- 4-5 13	3-13 -			25	Cam'Ron Harris	10	83	415	0	415	41.5
Cam'Ron Harris	4 -				24	Jeff Thomas	8	7	41	0	41	5.1
Jeff Thomas	3 -				18	Robert Burns	9	6	36	0	36	4.0
Michael Harley	3 -		- 0-1		18	Dee Wiggins	9	3	30	0	30	3.3
Dee Wiggins	3 -				18	Mark Pope	9	3	23	0	23	2.6
Will Mallory	2 -				12	Michael Harley	10	4	22	0	22	2.2
N'Kosi Perry	2 -				12	Jimmy Murphy	10	5	18	0	18	1.8
Brevin Jordan	2 -				12	K.J. Osborn	10	4	11	0	11	1.1
Larry Hodges	2 -				12	Jeremiah Payton	3	1	7	0	7	2.3
Turner Davidson	- 1-3 5	5-5 -			8	Bubba Baxa	10	1	4	0	4	0.4
Jimmy Murphy	1 -				6	Tate Martell	4	2	2	0	2	0.5
Mark Pope	1 -				6	TEAM	5	6	-11	0	-11	-2.2
Jarren Williams			- 0-1		0	Total	10	639	1199	2676	3875	387.5
Total	38 10-18 33	3-35 1-1	- 0-2		293	Opponents	10	649	1048	2059	3107	310.7
Opponents	22 12-15 20)-21 1-1		- 1	192							
Field Goals	fg pct. 01-		30-39 40-49		lg blk	Punting	no.		avg lg			50+ blk
Bubba Baxa	5-10 50.0 0-		1-2 1-2	1-1	50 0	Louis Hedley	41	1870 4			9 15	12 0
Turner Davidson	1-3 33.3 1-		0-1 0-0	0-0	19 1	TEAM	1		6.0 16		0 0	0 1
Camden Price	4-5 80.0 0-	-0 3-3	1-2 0-0	0-0	32 0	Total		1886 4			9 15	12 1
						Opponents	57	2222 3	9.0 57	7 3 1	18 13	9 1
FG Sequence	Miami (FL)		Opponents									
Florida	(36),(42),27		(27)			Kickoffs	no.		avg th		etn n	iet ydln
North Carolina	(50),26,(21),49		(37),(40),49)		Bubba Baxa		3624 6				
Bethune-Cookman	30		-			Total		3624 6			3.2 39	
Central Michigan	(22)		54,(55)			Opponents	42	2618 6	2.3 25	5 2 2	1.4 39	.8 25
Virginia Tech	-		-									
Virginia	(19)		38,(25),(21)),(44)								
Georgia Tech	34,27,25		-									
Pitt	(22)		(54),(25),(2	9),(29)								
Florida State	(29),37,(32)		(37)									
Louisville	(24)		-									



All Purpose	q	rush	rcv	nq	kr	ir	total	avg/g
DeeJay Dallas	9	643	140	0	13	0	796	88.4
K.J. Osborn	10	11	444	152	131	0	738	73.8
Jeff Thomas	8	41	357	44	148	0	590	73.8
Cam'Ron Harris	10	415	80	0	0	0	495	49.5
Brevin Jordan	9	0	495	0	0	0	495	55.0
Michael Harley	10	22	447	0	13	0	482	48.2
Dee Wiggins	9	30	314	0	0	0	344	38.2
Mark Pope	9	23	188	0	0	0	211	23.4
Brian Hightower	7	0	88	0	0	0	88	12.6
Will Mallory	10	0	87	0	0	0	87	8.7
Robert Burns	9	36	0	0	16	0	52	5.8
Jeremiah Payton	3	7	23	0	0	0	30	10.0
DJ Ivey	9	0	0	0	0	28	28	3.1
Gurvan Hall, Jr.	10	0	0	0	0	26	26	2.6
Amari Carter	10	0	0	0	0	22	22	2.2
Romeo Finley	10	0	0	0	0	19	19	1.9
Jimmy Murphy	10	18	0	0	0	0	18	1.8
Michael Irvin II	10	0	8	0	0	0	8	8.0
Al Blades, Jr.	10	0	0	0	0	7	7	0.7
N'Kosi Perry	6	5	0	0	0	0	5	8.0
Bubba Baxa	10	4	0	0	0	0	4	0.4
Larry Hodges	3	0	3	0	0	0	3	1.0
Michael Parrott	8	0	2	0	0	0	2	0.2
Tate Martell	4	2	0	0	0	0	2	0.5
TEAM	5	-11	0	0	0	0	-11	-2.2
Jarren Williams	9	-47	0	0	0	0	-47	-5.2
Total	10	1199	2676	196	321	102	4494	449.4
Opponents	10	1048	2059	66	534	36	3743	374.3

			Tackles			Sacks	Pass	defens	e .	Fumbles		blkd	
# Defensive Leaders	gp	ua	а	tot	tfl/yds	no-yds	int-yds	brup	qbh	rcv-yds	ff	kick	saf
5Q Shaq Quarterman	10	42	36	78	14.5-43	1.0-7		4	7	2-0	1		
26 Gurvan Hall, Jr.	10	29	26	55	3.5-11	2.0-10	1-26	3	1	1-3			
56 Michael Pinckney	9	32	18	50	10.5-33	4.0-19		2	6				
30 Romeo Finley	10	29	15	44	3.0-9		1-19	1	1				
5R Greg Rousseau	10	27	8	35	15.5-84	12.0-80		1	5	1-0	2		
20 Rob Knowles	10	20	14	34	0.5-1			3		1-0			
5C Amari Carter	10	21	11	32	1.5-8	1.0-6	1-22	1			1		
7B Al Blades, Jr.	10	16	12	28			2-7	4	1			1	
97 Jonathan Garvin	10	14	11	25	4.5-30	3.0-27			4		1		
2B Trajan Bandy	10	17	7	24	3.0-27	3.0-27		6		1-0	1		
8I DJ Ivey	9	19	3	22	2.0-9		3-28	1					
94 Trevon Hill	10	16	6	22	8.5-41	4.0-27		1	5				
71 Scott Patchan	10	13	8	21	3.0-12	1.0-3			3	1-0			
93 Pat Bethel	10	9	9	18	5.5-21	1.5-10		1	1	1-0		1	
3F Gilbert Frierson	10	4	9	13	2.0-6			3					
1S Nesta Jade Silvera	6	6	6	12	1.0-8	1.0-8			2				
96 Jonathan Ford	10	5	6	11	3.0-18	2.5-17		1			1		
1B Bubba Bolden	5	9	2	11			1-0	1			1		
91 Jordan Miller	10	4	5	9	2.5-5								
99 Chigozie Nnoruka	10	1	8	9	0.5-1								
3M Zach McCloud	4	6	3	9	0.5-2			1					
4R Ryan Ragone	7	6	2	8	2.0-2								
29 Jimmy Murphy	10	4	4	8						1-0			
3C Te'Cory Couch	10	4	3	7									
6B Sam Brooks, Jr.	6	5	1	6	1.0-3	1.0-3							
24 Christian Williams	10	3	1	4				1					
8 Dee Wiggins	9	2		2									
92 Jason Blissett, Jr.	1	1	1	2	1.0-1								
4S Keontra Smith	2		2	2									
1D Darian Stephenson	1		2	2									
41 Michael Parrott	8	2		2									
12 Jeremiah Payton	4		2	2									
44 Realus George, Jr.	10	1		1									
21 Bubba Baxa	10	1		1									
тм ТЕАМ	5	1		1	1.0-5	1.0-5							
3 Michael Harley	10	1		1									
2H Jahfari Harvey	3	1		1									
58 Clay James	10		1	1									
Total	10	371	242	613	90-380	37-246	9-102	35	36	9-3	8	2	
Opponents	10		247	602	73-315	36-242	5-36	53	39	5-0	9	3	1

#15 Williams, J.	Comp	Att	Int	Pct	Yards	TD	Long	Sacked	Effic
Florida	19	30	0	63.3	214	1	40	10-60	134.25
North Carolina	30	39	0	76.9	309	2	38	4-20	160.40
Bethune-Cookman	19	24	0	79.2	254	3	54	0-0	209.32
Central Michigan	17	24	0	70.8	250	1	38	4-30	172.08
Virginia Tech	4	7	3	57.1	47	0	21	1-13	27.83
Georgia Tech	1	3	0	33.3	12	0	12	1-11	66.93
Pitt	4	8	0	50.0	50	1	32	0-0	143.75
Florida State	21	37	0	56.8	313	2	56	2-15	145.65
Louisville	15	22	0	68.2	253	6	67	1-14	254.78
TOTALS	130	194	3	67.0	1702	16	67	23-163	164.83
#5 Perry, N.	Comp	Att	Int	Pct	Yards	TD	Long	Sacked	Effic
#5 Perry, N. Bethune-Cookman	Comp 7	Att 10	Int 0	Pct 70.0	Yards 79	TD	Long 23	Sacked 0-0	Effic 169.36
Bethune-Cookman	7	10	0	70.0	79	1	23	0-0	169.36
Bethune-Cookman Virginia Tech	7 28	10 47	0 1	70.0 59.6	79 422	1 4	23 51	0-0 6-39	169.36 158.83
Bethune-Cookman Virginia Tech Virginia	7 28 16	10 47 27	0 1 0	70.0 59.6 59.3	79 422 182	1 4 1	23 51 35	0-0 6-39 3-13	169.36 158.83 128.10
Bethune-Cookman Virginia Tech Virginia Georgia Tech	7 28 16 16	10 47 27 28	0 1 0 0	70.0 59.6 59.3 57.1	79 422 182 188	1 4 1 2	23 51 35 50	0-0 6-39 3-13 2-15	169.36 158.83 128.10 137.11
Bethune-Cookman Virginia Tech Virginia Georgia Tech Pitt	7 28 16 16 10	10 47 27 28 24	0 1 0 0 1	70.0 59.6 59.3 57.1 41.7	79 422 182 188 104	1 4 1 2 0	23 51 35 50 29	0-0 6-39 3-13 2-15 2-12	169.36 158.83 128.10 137.11 69.73
Bethune-Cookman Virginia Tech Virginia Georgia Tech Pitt Louisville	7 28 16 16 10	10 47 27 28 24 1	0 1 0 0 1	70.0 59.6 59.3 57.1 41.7 100.0	79 422 182 188 104 -1	1 4 1 2 0	23 51 35 50 29	0-0 6-39 3-13 2-15 2-12 0-0	169.36 158.83 128.10 137.11 69.73 91.60
Bethune-Cookman Virginia Tech Virginia Georgia Tech Pitt Louisville	7 28 16 16 10	10 47 27 28 24 1	0 1 0 0 1	70.0 59.6 59.3 57.1 41.7 100.0	79 422 182 188 104 -1	1 4 1 2 0 0 8	23 51 35 50 29	0-0 6-39 3-13 2-15 2-12 0-0	169.36 158.83 128.10 137.11 69.73 91.60
Bethune-Cookman Virginia Tech Virginia Georgia Tech Pitt Louisville TOTALS	7 28 16 16 10 1 78	10 47 27 28 24 1 137	0 1 0 0 1 0 2	70.0 59.6 59.3 57.1 41.7 100.0 56.9	79 422 182 188 104 -1 974	1 4 1 2 0 0 8	23 51 35 50 29 0 51	0-0 6-39 3-13 2-15 2-12 0-0 13-79	169.36 158.83 128.10 137.11 69.73 91.60 133.00

RUSHING	No-Yds/TD	UF	NC	BCU	CMU	VT	VA	GT	UP	FS	UL
Dallas, D.	106-643/8	11-94/1	14-107/0	12-108/3	14-34/1	6-66/1	13-63/0	3-14/0	DNP	18-61/1	15-96/1
Harris, C.	83-415/3	6-15/0	10-60/1	10-30/1	9-20/0	2-19/0	2-2/0	18-136/0	16-60/1	25/0	8-78/0
Thomas, J.	7-41/0	1-16/0	1-5/0	1-6/0	2-5/0	1-8/0	-	DNP	DNP	-	1-1/0
Burns, R.	6-36/0	-	-	5-32/0	DNP	-	-	-	1-4/0	-	-
Wiggins, D.	3-30/0	DNP	-	1-33/0	12/0	-	-	-	11/0	-	-
Pope, M.	3-23/0	-	11/0	1-21/0	DNP	-	-	-	1-3/0	-	-
Harley, M.	4-22/0	-	-	-	1-5/0	2-18/0	-	11/0	-	-	-
Murphy, J.	5-18/1	-	-	4-17/1	-	1-1/0	-	-	-	-	-
Osborn, K.	4-11/0	1-2/0	1-5/0	-	-	-	-	2-4/0	-	-	-
Payton, J.	1-7/0	DNP	DNP	1-7/0	-	DNP	DNP	DNP	DNP	-	DNP
Perry, N.	30-5/2	DNP	DNP	1-0/0	DNP	916/0	9-18/1	7-15/1	412/0	DNP	-
Baxa, B.	1-4/0	1-4/0	-	-	-	-	-	-	-	-	-
Martell, T.	2-2/0	11/0	DNP	1-3/0	-	-	DNP	DNP	DNP	DNP	DNP
Jordan, B.	1-0/0	-	-	-	-	-	1-0/0	-	-	-	DNP
TEAM	511/0	DNP	DNP	DNP	12/0	-	DNP	DNP	38/0	-	11/0
Williams, J.	4647/0	1543/0	10-3/0	-	69/0	22/0	DNP	111/0	1-8/0	416/0	7-23/0
RECEIVING	No-Yds/TD	UF	NC	BCU	CMU	VT	VA	GT	UP	FS	UL
Jordan, B.	35-495/2	5-88/1	6-73/0	2-2/0	3-70/0	7-136/1	2-48/0	3-21/0	1-9/0	6-48/0	DNP
Harley, M.	34-447/3	1-12/0	5-79/0	3-49/1	2-24/0	5-36/0	3-16/0	4-50/0	4-31/0	1-34/0	6-116/2
Osborn, K.	39-444/5	4-41/0	7-76/1	4-58/1	1-6/1	3-44/0	4-60/0	4-39/1	6-94/1	3-21/0	3-5/0
Thomas, J.	29-357/3	2-28/0	7-51/0	3-24/0	3-29/0	6-124/2	3-14/0	DNP	DNP	4-84/1	1-3/0
Wiggins, D.	16-314/3	DNP	1-3/0	1-14/0	-	4-64/0	-	2-62/0	1-12/0	4-74/1	3-85/2
Pope, M.	12-188/1	1-4/0	1-8/0	3-92/0	DNP	2-45/1	2-30/0	13/0	1-4/0	1-8/0	-
Dallas, D.	14-140/2	4-37/0	1-0/0	-	1-19/0	3-12/0	2-14/1	-	DNP	2-44/0	1-14/1
Hightower, B.	8-88/0	-	-	5-51/0	3-37/0	-	-	-	DNP	DNP	DNP
Mallory, W.	4-87/2	-	1-11/1	-	2-59/0	-	-	-	-	-	1-17/1
Harris, C.	12-80/1	2-4/0	-	2-17/0	2-6/0	1-6/0	-	3-31/1	1-4/0	-	1-12/0
Payton, J.	1-23/0	DNP	DNP	1-23/0	-	DNP	DNP	DNP	DNP	-	DNP
Irvin II, M.	1-8/0	-	1-8/0	-	-	-	-	-	-	-	-
Hodges, L.	2-3/2	DNP	-	2-3/2	-	DNP	DNP	DNP	DNP	DNP	DNP
Parrott, M.	1-2/0	DNP	DNP	-	-	1-2/0	-	-	-	-	-

Total Tackles	UA-A	Total	UF	NC	BCU	CMU	VT	VA	GT	UP	FS	UL
Quarterman, S.	42-36	78	3-1	4-2	1-1	4-10	3-3	2-4	8-5	7-5	5-4	5-1
Hall, G.	29-26	55	3-5	3-3	3-1	4-6	3-3	3-2	2-3	2-1	5-0	1-2
Pinckney, M.	32-18	50	0-3	5-3	3-0	2-3	10-1	2-4	1-1	DNP	2-2	7-1
Finley, Ř.	29-15	44	1-0	5-0	2-1	3-2	6-1	2-6	3-3	4-1	3-1	-
Rousseau, G.	27-8	35	2-0	1-1	1-0	1-1	2-0	4-3	2-1	6-1	7-1	1-0
Knowles, R.	20-14	34	1-2	3-2	0-2	2-5	-	0-1	1-1	3-0	4-0	6-1
Carter, A.	21-11	32	3-4	-	1-0	3-1	0-3	2-0	0-2	4-1	4-0	4-0
Blades, A.	16-12	28	3-1	1-1	0-4	0-3	1-0	3-1	2-0	4-0	-	2-2
Garvin, J.	14-11	25	2-2	0-3	1-1	2-1	3-1	-	0-1	4-0	1-1	1-1
Bandy, T.	17-7	24	3-0	2-2	1-0	1-1	-	5-1	0-1	2-1	3-0	0-1
Hill, Ť.	16-6	22	0-2	1-0	-	2-1	3-0	2-1	2-0	1-0	3-1	2-1
Ivey, D.	19-3	22	DNP	1-1	2-0	4-1	1-0	5-0	-	2-0	1-0	3-1
Patchan, S.	13-8	21	3-2	2-1	1-1	0-1	1-0	0-1	3-0	1-0	0-1	2-1
Bethel, P.	9-9	18	1-0	2-0	1-1	0-1	0-2	1-0	2-1	0-2	1-2	1-0
Frierson, G.	4-9	13	1-1	1-1	-	0-2	0-1	0-2	1-1	-	1-0	0-1
Silvera, N.	6-6	12	DNP	DNP	DNP	DNP	0-1	0-1	1-0	-	4-2	1-2
Ford, J.	5-6	11	-	-	-	0-2	1-0	2-2	1-0	0-1	1-1	-
Bolden, B.	9-2	11	DNP	DNP	DNP	DNP	2-0	2-0	1-2	4-0	-	DNP
McCloud, Z.	6-3	9	2-0	-	0-2	DNP	DNP	DNP	DNP	4-1	DNP	DNP
Nnoruka, C.	1-8	9	-	0-2	0-1	0-1	-	-	1-1	-	0-2	0-1
Miller, J.	4-5	9	-	0-3	-	-	1-0	0-1	1-1	-	2-0	-
Murphy, J.	4-4	8	1-1	0-1	0-1	-	-	1-0	-	2-0	-	0-1
Ragone, R.	6-2	8	DNP	DNP	1-1	DNP	-	-	3-1	2-0	-	-
Couch, T.	4-3	7	-	-	1-0	-	-	-	0-1	-	1-0	2-2
Brooks, S.	5-1	6	DNP	DNP	4-1	-	-	1-0	-	-	DNP	DNP
Williams, Ch.	3-1	4	-	-	0-1	-	1-0	1-0	-	-	-	1-0
Wiggins, D.	2-0	2	DNP	-	-	-	2-0	-	-	-	-	-
Blissett, J.	1-1	2	DNP	DNP	1-1	DNP	DNP	DNP	DNP	DNP	DNP	DNP
Payton, J.	0-2	2	DNP	DNP	0-2	-	DNP	DNP	DNP	DNP	-	-
Stephenson, D.	0-2	2	DNP	DNP	0-2	DNP	DNP	DNP	DNP	DNP	DNP	DNP
Parrott, M.	2-0	2	DNP	DNP	1-0	-	-	1-0	-	-	-	-
Smith, K.	0-2	2	DNP	DNP	0-2	DNP	DNP	DNP	DNP	DNP	DNP	-
George, R.	1-0	1	1-0	-	-	-	-	-	-	-	-	-
Baxa, B.	1-0	1	-	-	-	1-0	-	-	-	-	-	-
Harley, M.	1-0	1	-	-	-	-	-	-	-	1-0	-	-
Harvey, J.	1-0	1	-	-	1-0	DNP	DNP	DNP	DNP	DNP	DNP	DNP
James, C.	0-1	1	-	-	-	-	-	-	-	-	-	0-1
TEAM	1-0	1	-	-	-	-	-	-	-	-	-	1-0

TEAM STATISTICS

			Rushin	g		Receiving			Passing			Kick Returns				Pui		tot				
Date	Opponent	no.	yds	td	Ig	no.	yds	td	Ig	cmp-att-int	yds	td	lg	no.	yds	td	lg	no.	yds	td	lg	off
Aug 24	vs Florida	36	87	1	50	19	214	1	40	19-30-0	214	1	40	1	32	0	32	1	-1	0	1	301
Sep 07	at North Carolina	37	179	1	37	30	309	2	38	30-39-0	309	2	38	1	15	0	15	0	0	0	0	488
Sep 14	BETHUNE-COOKMAN	37	257	5	51	26	333	4	54	26-34-0	333	4	54	1	37	0	37	3	4	0	4	590
Sep 21	CENTRAL MICHIGAN	34	51	1	12	17	250	1	38	17-24-0	250	1	38	1	21	0	21	1	16	0	16	301
Oct 05	VIRGINIA TECH	23	94	1	62	32	469	4	51	32-55-4	469	4	51	1	22	0	22	1	29	0	29	563
Oct 11	VIRGINIA	25	83	1	17	16	182	1	35	16-27-0	182	1	35	1	21	0	21	0	0	0	0	265
Oct 19	GEORGIA TECH	32	157	1	42	17	200	2	50	17-31-0	200	2	50	2	29	0	16	2	68	0	52	357
10/26/19	at Pitt	27	54	1	14	14	154	1	32	14-32-1	154	1	32	1	27	0	27	0	0	0	0	208
Nov 02	at Florida State	24	40	1	16	21	313	2	56	21-37-0	313	2	56	1	13	0	13	3	44	0	23	353
Nov 09	LOUISVILLE	32	197	1	46	16	252	6	67	16-23-0	252	6	67	5	104	0	28	2	36	0	38	449
Miami (FL)		307	1199	14	62	208	2676	24	67	208-332-5	2676	24	67	15	321	0	37	13	196	0	52	3875
		353	1048	9	58	169	2059	12	80	169-296-9	2059	12	80	23	534	0	72	17	66	0	19	3107

Games: 10 • Avg/rush: 3.9 • Avg/catch: 12.9 • Pass effic: 151.20 • KR avg: 21.4 • PR avg: 15.1 • All purpose avg/game: 449.4 • Total offense avg/gm: 387.5

	Tackles				Sacks	Fun	nble	Pass Defense			blkd	PAT A	S		off		
Date Opponent	ua	а	total	tfl-yds	no-yds	ff	fr-yds	int-yds	qbh	brup	kick	kick	rush	rcv	saf	t/o	pts
Aug 24 vs Florida	30	24	54	6.0-21	1.0-9	0	2-0	2-41	3	2	0	2-2	0	0	0	3	20
Sep 07 at North Carolina	31	26	57	10.0-36	4.0-24	0	0-0	0-0	2	2	0	1-2	0	0	0	0	25
Sep 14 BETHUNE-COOKMAN	26	26	52	8.0-29	2.0-13	1	1-0	0-0	4	3	0	9-9	0	0	0	7	63
Sep 21 CENTRAL MICHIGAN	29	42	71	9.0-52	4.0-37	2	2-0	1-0	6	7	0	2-2	0	0	0	0	17
Oct 05 VIRGINIA TECH	40	16	56	5.0-16	2.0-13	0	0-0	0-0	3	2	0	3-4	1	0	0	0	35
Oct 11 VIRGINIA	39	30	69	7.0-30	5.0-28	2	1-0	0-0	7	6	1	2-2	0	0	0	0	17
Oct 19 GEORGIA TECH	35	26	61	8.0-25	3.0-17	1	1-0	0-0	3	2	0	3-3	0	0	0	0	21
10/26/1 at Pitt	53	14	67	7.0-31	4.0-23	1	1-3	2-28	3	5	0	1-1	0	0	0	10	16
Nov 02 at Florida State	48	18	66	16.0-84	9.0-66	0	0-0	2-26	2	4	0	3-3	0	0	0	0	27
Nov 09 LOUISVILLE	40	20	60	14.0-56	3.0-19	1	1-0	2-7	3	2	1	7-7	0	0	0	7	52
Miami (FL)	371	242	613	90.0-380	38.0-249	8	9-3	9-102	36	35	2	33-35	1	0	0	27	293
	355	247	602	73.5-315	36.0-242	9	5-0	5-36	39	53	3	20-21	1	0	1	38	192

				Pun	iting					Field	Goals		Ki	ckoffs		
Date Opponent	no.	yds	avg	long	blkd	tb	fc	50+	i20	md-att	long blkd	no.	yds	avg	tb	ob
Aug 24 vs Florida	4	170	42.5	49	0	0	0	0	0	2-3	42 0	5	315	63.0	3	0
Sep 07 at North Carolina	3	135	45.0	49	0	0	2	0	1	2-4	50 0	6	390	65.0	6	0
Sep 14 BETHUNE-COOKMAN	2	87	43.5	51	0	0	1	1	2	0-1	0 0	10	637	63.7	4	0
Sep 21 CENTRAL MICHIGAN	5	208	41.6	59	1	0	0	2	2	1-1	22 0	5	329	65.8	3	0
Oct 05 VIRGINIA TECH	3	146	48.7	57	0	1	1	2	0	0-0	0 0	5	312	62.4	3	0
Oct 11 VIRGINIA	6	275	45.8	51	0	0	3	2	0	1-1	19 0	4	255	63.8	1	0
Oct 19 GEORGIA TECH	3	130	43.3	67	0	0	0	1	3	0-3	0 1	4	231	57.8	3	0
10/26/1 at Pitt	7	321	45.9	61	0	0	1	1	4	1-1	22 0	4	250	62.5	2	1
Nov 02 at Florida State	5	229	45.8	65	0	1	0	2	1	2-3	32 0	5	325	65.0	4	0
Nov 09 LOUISVILLE	4	185	46.2	54	0	0	1	1	2	1-1	24 0	9	580	64.4	4	0
Miami (FL)	42	1886	44.9	67	1	2	9	12	15	10-18	50 1	57	3624	63.6	33	1
	57	2222	39.0	57	1	3	18	9	13	12-15	55 1	42	2618	62.3	25	2

OPPONENT STATISTICS

			Rushin	g			Receivir	ng		Pas	ssing			Kid	k Reti	urns		Pur	nt Retu	urns		tot
Date	Opponent	no.	yds	td	lg	no.	yds	td	lg	cmp-att-int	yds	td	lg	no.	yds	td	lg	no.	yds	td	lg	off
Aug 24	vs Florida	28	50	1	15	17	254	2	66	17-27-2	254	2	66	2	44	0	23	3	19	0	8	304
Sep 07	at North Carolina	36	97	1	22	17	292	2	62	17-25-0	292	2	62	0	0	0	0	1	0	0	0	389
Sep 14	BETHUNE-COOKMAN	25	61	0	11	11	76	0	29	11-23-0	76	0	29	6	103	0	43	0	0	0	0	137
Sep 21	CENTRAL MICHIGAN	27	31	1	11	23	217	0	30	23-51-1	217	0	30	2	70	0	45	3	16	0	11	248
Oct 05	VIRGINIA TECH	43	153	3	26	10	184	3	67	10-20-0	184	3	67	2	28	0	28	1	3	0	3	337
Oct 11	VIRGINIA	31	74	0	13	25	252	0	49	25-42-0	252	0	49	3	112	0	72	3	18	0	19	326
Oct 19	GEORGIA TECH	45	207	1	22	10	138	2	41	10-19-0	138	2	41	1	8	0	8	0	0	0	0	345
10/26/19	at Pitt	42	176	0	33	18	146	0	30	18-32-2	146	0	30	1	13	0	13	3	1	0	1	322
Nov 02	at Florida State	41	31	0	16	20	172	1	20	20-28-2	172	1	20	1	23	0	23	1	7	0	7	203
Nov 09	LOUISVILLE	35	168	2	58	18	328	2	80	18-29-2	328	2	80	5	133	0	29	2	2	0	4	496
Opponents	S	353	1048	9	58	169	2059	12	80	169-296-9	2059	12	80	23	534	0	72	17	66	0	19	3107
		307	1199	14	62	208	2676	24	67	208-332-5	2676	24	67	15	321	0	37	13	196	0	52	3875

Games: 10 • Avg/rush: 3.0 • Avg/catch: 12.2 • Pass effic: 122.82 • KR avg: 23.2 • PR avg: 3.9 • All purpose avg/game: 374.3 • Total offense avg/gm: 310.7

		Та	ickles		Sacks	Fur	nble	Pass	Defens	е	blkd	PAT A	Attempt	is		off	
Date Opponent	ua	а	total	tfl-yds	no-yds	ff	fr-yds	int-yds	qbh	brup	kick	kick	rush	rcv	saf	t/o	pts
Aug 24 vs Florida	41	28	69	16.0-71	10.0-60	2	1-0	0-0	5	4	0	3-3	0	0	0	7	24
Sep 07 at North Carolina	45	34	79	8.0-25	4.0-20	1	0-0	0-0	7	3	1	2-2	1	0	0	0	28
Sep 14 BETHUNE-COOKMAN	39	34	73	3.0-5	0.0-0	0	0-0	0-0	0	3	0	0-0	0	0	0	0	0
Sep 21 CENTRAL MICHIGAN	34	28	62	9.0-38	4.0-30	1	1-0	0-0	3	4	1	1-1	0	0	1	0	12
Oct 05 VIRGINIA TECH	32	26	58	9.0-54	7.0-52	2	1-0	4-24	5	9	0	6-6	0	0	0	21	42
Oct 11 VIRGINIA	27	22	49	9.0-27	3.0-13	0	0-0	0-0	2	3	0	0-0	0	0	0	0	9
Oct 19 GEORGIA TECH	39	16	55	6.0-31	3.0-26	1	1-0	0-0	4	6	1	4-4	0	0	0	7	28
10/26/1 at Pitt	32	11	43	2.5-12	2.0-12	1	0-0	1-12	5	9	0	0-0	0	0	0	3	12
Nov 02 at Florida State	33	26	59	5.0-25	2.0-15	1	1-0	0-0	5	9	0	1-1	0	0	0	0	10
Nov 09 LOUISVILLE	33	22	55	6.0-27	1.0-14	0	0-0	0-0	3	3	0	3-4	0	0	0	0	27
Opponents	355	247	602	73.5-315	36.0-242	9	5-0	5-36	39	53	3	20-21	1	0	1	38	192
	371	242	613	90.0-380	38.0-249	8	9-3	9-102	36	35	2	33-35	1	0	0	27	293

					Pun	iting					Field	Goals			Kı	CKOTTS		
Date Oppor	ent	no.	yds	avg	long	blkd	tb	fc	50+	i20	md-att	long bli	d	no.	yds	avg	tb	ob
Aug 24 vs Flo	rida	3	134	44.7	50	0	0	1	1	3	1-1	27	0	5	322	64.4	4	0
Sep 07 at Nor	th Carolina	4	110	27.5	35	0	0	2	0	1	2-3	40	0	6	390	65.0	5	0
Sep 14 BETH	UNE-COOKMAN	11	377	34.3	47	0	0	0	0	0	0-0	0	0	1	57	57.0	0	0
Sep 21 CENT	RAL MICHIGAN	6	239	39.8	51	0	1	2	1	3	1-2	55	0	3	194	64.7	2	0
Oct 05 VIRGI	NIA TECH	7	353	50.4	57	0	0	5	5	2	0-0	0	0	7	439	62.7	4	2
Oct 11 VIRGI	NIA	3	133	44.3	47	0	0	2	0	2	3-4	44	1	3	194	64.7	2	0
Oct 19 GEOF	GIA TECH	6	273	45.5	57	0	1	1	1	1	0-0	0	0	4	224	56.0	2	0
10/26/1 at Pitt		4	152	38.0	51	0	1	1	1	0	4-4	54	0	5	317	63.4	4	0
Nov 02 at Flor	ida State	8	283	35.4	46	0	0	3	0	0	1-1	37	0	3	188	62.7	2	0
Nov 09 LOUIS	SVILLE	5	168	33.6	42	1	0	1	0	1	0-0	0	0	5	293	58.6	0	0
Opponents		57	2222	39.0	57	1	3	18	9	13	12-15	55	1	42	2618	62.3	25	2
		42	1886	44.9	67	1	2	9	12	15	10-18	50	1	57	3624	63.6	33	1

			First	Downs		Rushing	Passing		Total Offense	Return	Turn-
Opponent	Score	Total	Rush	Pass	Pen	Number-Yards	Comp-Att-Int	Yards	Plays-Yards	Yards	Overs
Florida	20 - 24	20 / 17	4 / 4	11 / 11	5 / 2	36-87 / 28-50	19-30-0 / 17-27-2	214 / 254	66-301 / 55-304	72 / 63	1 / 4
North Carolina	25 - 28	27 / 22	10 / 8	17 / 11	0 / 3	37-179 / 36-97	30-39-0 / 17-25-0	309 / 292	76-488 / 61-389	15 / 0	0 / 0
BETHUNE-COOKMAN	63 - 0	26 / 4	10 / 1	15 / 3	1 / 0	37-257 / 25-61	26-34-0 / 11-23-0	333 / 76	71-590 / 48-137	41 / 103	0 / 1
CENTRAL MICHIGAN	17 - 12	16 / 21	5 / 2	9 / 12	2 / 7	34-51 / 27-31	17-24-0 / 23-51-1	250 / 217	58-301 / 78-248	37 / 86	1 / 3
VIRGINIA TECH	35 - 42	27 / 17	5 / 7	19 / 7	3 / 3	23-94 / 43-153	32-55-4 / 10-20-0	469 / 184	78-563 / 63-337	51 / 55	5 / 0
VIRGINIA	17 - 9	14 / 21	5 / 7	9 / 12	0 / 2	25-83 / 31-74	16-27-0 / 25-42-0	182 / 252	52-265 / 73-326	21 / 130	0 / 1
GEORGIA TECH	21 - 28	21 / 18	6 / 12	11 / 4	4 / 2	32-157 / 45-207	17-31-0 / 10-19-0	200 / 138	63-357 / 64-345	97 / 8	1 / 1
Pitt	16 - 12	12 / 17	4 / 9	6 / 6	2 / 2	27-54 / 42-176	14-32-1 / 18-32-2	154 / 146	59-208 / 74-322	58 / 26	1 / 3
Florida State	27 - 10	13 / 15	2 / 5	11 / 8	0 / 2	24-40 / 41-31	21-37-0 / 20-28-2	313 / 172	61-353 / 69-203	83 / 30	1 / 2
LOUISVILLE	52 - 27	21 / 18	8 / 6	10 / 9	3 / 3	32-197 / 35-168	16-23-0 / 18-29-2	252 / 328	55-449 / 64-496	147 / 135	0 / 3
Totals	293 - 192	197 / 170	59 / 61	118 / 83	20 / 26	307-1199 / 353-1048	208-332-5 / 169-296-9	2676 / 2059	639-3875 / 649-3107	622 / 636	10 / 18

	3rd Down	4th Down	Time of	TOP	Avg	Avg	Avg	Punting	Penalties	
Opponent	Conversions	Conversions	Possession	Margin	Yds/Rush	Yds/Pass	Yds/Play	Number-Avg	Number-Yards	Sacks
Florida	2-13 / 2-10	0-2 / 4-4	36:13 / 23:47	12:26	2.4 / 1.8	7.1 / 9.4	4.6 / 5.5	4-42.5 / 3-44.7	14-118 / 9-100	1 / 10
North Carolina	3-11 / 2-10	0-1 / 1-1	35:23 / 24:37	10:46	4.8 / 2.7	7.9 / 11.7	6.4 / 6.4	3-45.0 / 4-27.5	7-57 / 1-5	4 / 4
BETHUNE-COOKMAN	4-9 / 3-15	1-2 / 0-0	35:36 / 24:24	11:12	6.9 / 2.4	9.8 / 3.3	8.3 / 2.9	2-43.5 / 11-34.3	5-45 / 9-65	2 / 0
CENTRAL MICHIGAN	1-10 / 6-18	1-2 / 2-2	27:14 / 32:46	-5:32	1.5 / 1.1	10.4 / 4.3	5.2 / 3.2	5-41.6 / 6-39.8	13-93 / 9-60	4 / 4
VIRGINIA TECH	7-15 / 9-16	2-3 / 0-0	31:15 / 28:45	2:30	4.1 / 3.6	8.5 / 9.2	7.2 / 5.3	3-48.7 / 7-50.4	11-90 / 5-50	2 / 7
VIRGINIA	2-10 / 10-19	1-1 / 0-1	25:41 / 34:19	-8:38	3.3 / 2.4	6.7 / 6.0	5.1 / 4.5	6-45.8 / 3-44.3	4-24 / 3-20	5 / 3
GEORGIA TECH	5-13 / 6-14	0-1 / 2-2	28:02 / 31:58	-3:56	4.9 / 4.6	6.5 / 7.3	5.7 / 5.4	3-43.3 / 6-45.5	4-25 / 9-82	3 / 3
Pitt	2-13 / 9-20	1-2 / 0-1	26:38 / 33:22	-6:44	2.0 / 4.2	4.8 / 4.6	3.5 / 4.4	7-45.9 / 4-38.0	3-35 / 7-55	4 / 2
Florida State	3-15 / 5-17	2-3 / 0-2	28:24 / 31:36	-3:12	1.7 / 0.8	8.5 / 6.1	5.8 / 2.9	5-45.8 / 8-35.4	6-65 / 10-75	9 / 2
LOUISVILLE	5-10 / 5-14	0-0 / 3-4	26:58 / 33:02	-6:04	6.2 / 4.8	11.0 / 11.3	8.2 / 7.8	4-46.2 / 5-33.6	5-55 / 14-121	3 / 1
Totals	34-119 / 57-153	8-17 / 12-17	301:24 / 298:36	2:48	3.9 / 3.0	8.1 / 7.0	6.1 / 4.8	42-44.9 / 57-39.0	72-607 / 76-633	37 / 36

Note: Game totals are displayed in the format TEAM/OPPONENT for each category

SACKS	UA-A	Total	UF	NC	BCU	CMU	VT	VA	GT	UP	FS	UL
Rousseau, G.	12-0	12.0	1.0-9	1.0-4	-	1.0-7	1.0-9	1.0-10	-	3.0-12	4.0-29	-
Hill, T.	4-0	4.0	-	-	-	1.0-11	1.0-4	-	1.0-7	-	1.0-5	-
Pinckney, M.	4-0	4.0	-	1.0-7	-	-	-	1.0-1	1.0-5	DNP	-	1.0-6
Garvin, J.	3-0	3.0	-	-	-	1.0-9	-	-	-	-	1.0-10	1.0-8
Bandy, T.	3-0	3.0	-	1.0-6	-	1.0-10	-	1.0-11	-	-	-	-
Ford, J.	2-1	2.5	-	-	-	-	-	1.0-3	-	0.5-6	1.0-8	-
Hall, G.	2-0	2.0	-	-	1.0-7	-	-	1.0-3	-	-	-	-
Bethel, P.	1-1	1.5	-	-	-	-	-	-	1.0-5	0.5-5	-	-
Brooks, S.	1-0	1.0	DNP	DNP	1.0-3	-	-	-	-	-	DNP	DNP
Patchan, S.	1-0	1.0	-	-	1.0-3	-	-	-	-	-	-	-
TEAM	1-0	1.0	-	-	-	-	-	-	-	-	-	1.0-5
Silvera, N.	1-0	1.0	DNP	DNP	DNP	DNP	-	-	-	-	1.0-8	-
Carter, A.	1-0	1.0	-	-	-	-	-	-	-	-	1.0-6	-
Quarterman. S.	1-0	1.0	-	1.0-7	-	-	-	-	-	-	-	-

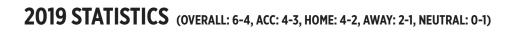
TACKLES FOR LOSS	UA-A	Total	UF	NC	BCU	CMU	VT	VA	GT	UP	FS	UL
Rousseau, G.	15-1	15.5	2.0-10	1.5-5	-	1.0-7	1.0-9	2.0-11	-	3.0-12	5.0-30	-
Quarterman, S.	12-5	14.5	-	2.0-8	-	2.0-6	-	1.0-1	2.0-5	-	3.5-12	4.0-11
Pinckney, M.	10-1	10.5	-	1.5-8	-	1.0-5	3.0-3	1.0-1	1.0-5	DNP	-	3.0-11
Hill, T.	8-1	8.5	-	1.0-3	-	1.0-11	1.0-4	-	2.0-8	1.0-3	1.5-7	1.0-5
Bethel, P.	3-5	5.5	1.0-1	-	1.5-7	-	-	-	1.0-5	1.0-7	1.0-1	-
Garvin, J.	3-3	4.5	-	0.5-1	0.5-1	1.0-9	-	-	-	-	1.0-10	1.5-9
Hall, G.	3-1	3.5	1.0-1	-	1.0-7	0.5-0	-	1.0-3	-	-	-	-
Bandy, T.	3-0	3.0	-	1.0-6	-	1.0-10	-	1.0-11	-	-	-	-
Ford, J.	2-2	3.0	-	-	-	0.5-1	-	1.0-3	-	0.5-6	1.0-8	-
Finley, R.	3-0	3.0	1.0-6	2.0-3	-	-	-	-	-	-	-	-
Patchan, S.	2-2	3.0	-	-	1.5-4	-	-	-	-	-	-	1.5-8
Miller, J.	2-1	2.5	-	0.5-2	-	-	-	-	1.0-1	-	1.0-2	-
Ivey, D.	2-0	2.0	DNP	-	1.0-5	-	-	-	-	-	-	1.0-4
Ragone, R.	2-0	2.0	DNP	DNP	-	DNP	-	-	1.0-1	1.0-1	-	-
Frierson, G.	1-2	2.0	1.0-3	-	-	0.5-1	-	-	-	-	-	0.5-2
Carter, A.	1-1	1.5	-	-	-	0.5-2	-	-	-	-	1.0-6	-
Silvera, N.	1-0	1.0	DNP	DNP	DNP	DNP	-	-	-	-	1.0-8	-
Blissett, J.	1-0	1.0	DNP	DNP	1.0-1	DNP	DNP	DNP	DNP	DNP	DNP	DNP
Brooks, S.	1-0	1.0	DNP	DNP	1.0-3	-	-	-	-	-	DNP	DNP
TEAM	1-0	1.0	-	-	-	-	-	-	-	-	-	1.0-5
Knowles, R.	0-1	0.5	-	-	0.5-1	-	-	-	-	-	-	-
McCloud, Z.	0-1	0.5	-	-	-	DNP	DNP	DNP	DNP	0.5-2	DNP	DNP
Nnoruka, C.	0-1	0.5	-	-	-	-	-	-	-	-	-	0.5-1

##	PLAYER	GP-GS	UF	NC	BCU	CMU	VT	VA	GT	UP	FS	UL
2B	Bandy, T.	10/10	START									
21	Baxa, B.	10/-	XXX									
93	Bethel, P.	10/10	START									
7B	Blades, A.	10/4	START	XXX	XXX	XXX	XXX	XXX	XXX	START	START	START
92	Blissett, J.	1/-			XXX							
1B	Bolden, B.	5/1					XXX	XXX	XXX	START	XXX	
6B	Brooks, S.	6/-			XXX	XXX	XXX	XXX	XXX	XXX		
22	Burns, R.	9/-	XXX	XXX	XXX		XXX	XXX	XXX	XXX	XXX	XXX
74	Campbell, J.	8/1	START		XXX	XXX	XXX		XXX	XXX	XXX	XXX
5C	Carter, A.	10/5	START	START	START	START	XXX	START	XXX	XXX	XXX	XXX
53	Clark, J.	9/9		START								
3C	Couch, T.	10/-	XXX									
13	Dallas, D.	9/9	START		START	START						
47	Davidson, T.	2/-						XXX	XXX			
55	Donaldson, N.	10/10	START									
27	Few, M.	6/-			XXX	XXX		XXX		XXX	XXX	XXX
30	Finley, R.	10/9	START	START	START	XXX	START	START	START	START	START	START
96	Ford, J.	10/10	START									
3F	Frierson, G.	10/1	XXX	XXX	XXX	START	XXX	XXX	XXX	XXX	XXX	XXX
97	Garvin, J.	10/9	START	START	START	START	START	START	XXX	START	START	START
65	Gaynor, C.	10/10	START									
44	George, R.	10/-	XXX									
40	Guitierrez, L.	1/-			XXX							
26	Hall, G.	10/8	START	START	XXX	START	START	START	START	XXX	START	START
3	Harley, M.	10/3	XXX	XXX	XXX	START	START	XXX	START	XXX	XXX	XXX
23	Harris, C.	10/1	XXX	START	XXX	XXX						
1H	Harrison-Hunte	1/-			XXX							
2H	Harvey, J.	3/-	XXX	XXX	XXX							
4H	Hedley, L.	10/-	XXX									
57	Herbert, K.	8/-		XXX	XXX	XXX	XXX	XXX	XXX		XXX	XXX
7	Hightower, B.	7/-	XXX									
94	Hill, T.	10/1	XXX	XXX	XXX	XXX	XXX	XXX	START	XXX	XXX	XXX
75	Hillery, Z.	10/-	XXX									
81	Hodges, L.	3/-		XXX	XXX	XXX						
98	Holley, J.	1/-			XXX							
87	Irvin ÍÍ, M.	10/2	XXX	START	XXX	START						
81	lvey, D.	9/6		START	START	START	START	START	START	XXX	XXX	XXX
58	James, C.	10/-	XXX									
9	Jordan, B.	9/9	START									
2J	Joyner, P.	1/-										XXX
72	Kennedy, T.	1/-										XXX
20	Knowles, R.	10/6	XXX	XXX	START	XXX	START	XXX	START	START	START	START
1	Lingard, L.	1/-					XXX					
85	Mallory, W.	10/6	START	START	START	XXX	XXX	START	XXX	XXX	START	START
18	Martell, T.	4/-	XXX		XXX	XXX	XXX					
90	Martin, T.	1/-			XXX							
3M	McCloud, Z.	4/1	XXX	XXX	XXX					START		

##	PLAYER	GP-GS	UF	NC	BCU	CMU	VT	VA	GT	UP	FS	UL
91	Miller, J.	10/-	XXX									
29	Murphy, J.	10/-	XXX									
60	Nelson, Z.	10/10	START									
83	Njoku, E.	1/-			XXX							
99	Nnoruka, C.	10/-	XXX									
2	Osborn, K.	10/10	START									
41	Parrott, M.	8/-			XXX							
71	Patchan, S.	10/5	START	START	START	START	START	XXX	XXX	XXX	XXX	XXX
12	Payton, J.	4/-			XXX	XXX					XXX	XXX
5	Perry, N.	6/3			XXX		XXX	START	START	START		XXX
56	Pinckney, M.	9/9	START		START	START						
88	Polendey, B.	4/-			XXX			XXX		XXX		XXX
6	Pope, M.	9/1	XXX	XXX	XXX		XXX	XXX	XXX	XXX	START	XXX
45	Price, C.	4/-			XXX					XXX	XXX	XXX
5Q	Quarterman, S.	10/10	START									
4R	Ragone, R.	7/-			XXX		XXX	XXX	XXX	XXX	XXX	XXX
52	Reed, C.	1/-			XXX							
5R	Rousseau, G.	10/4	XXX	XXX	XXX	XXX	XXX	XXX	START	START	START	START
51	Scaife, D.	10/10	START									
1S	Silvera, N.	6/-					XXX	XXX	XXX	XXX	XXX	XXX
4S	Smith, K.	2/-			XXX							XXX
7S	Spicer, J.	10/-	XXX									
1D	Stephenson, D.	1/-			XXX							
4	Thomas, J.	8/7	START	START	START	START	START	START			XXX	START
66	Traore, O.	2/-			XXX	XXX						
49	Walker, S.	1/-			XXX							
8	Wiggins, D.	9/2		XXX	XXX	XXX	XXX	XXX	START	START	XXX	XXX
24	Williams, Ch.	10/-	XXX									
15	Williams, J.	9/7	START	START	START	START	START		XXX	XXX	START	START

INDIVIDUAL GAME HIGHS

Rushes	18	Cam'Ron Harris vs Georgia Tech (Oct 19, 2019)
	18	DeeJay Dallas at Florida State (Nov 02, 2019)
Yards Rushing	136	Cam'Ron Harris vs Georgia Tech (Oct 19, 2019)
TD Rushes	3	DeeJay Dallas vs Bethune-Cookman (Sep 14, 2019)
Long Rush	62	DeeJay Dallas vs Virginia Tech (Oct 05, 2019)
Pass attempts	47	N'Kosi Perry vs Virginia Tech (Oct 05, 2019)
Pass completions	30	Jarren Williams at North Carolina (Sep 07, 2019)
Yards Passing	422	N'Kosi Perry vs Virginia Tech (Oct 05, 2019)
TD Passes	6	Jarren Williams vs Louisville (Nov 09, 2019)
Long Pass	67	Jarren Williams vs Louisville (Nov 09, 2019)
Receptions	7	K.J. Osborn at North Carolina (Sep 07, 2019)
	7	Jeff Thomas at North Carolina (Sep 07, 2019)
	7	Brevin Jordan vs Virginia Tech (Oct 05, 2019)
Yards Receiving	136	Brevin Jordan vs Virginia Tech (Oct 05, 2019)
TD Receptions	2	Larry Hodges vs Bethune-Cookman (Sep 14, 2019)
	2	Jeff Thomas vs Virginia Tech (Oct 05, 2019)
	2	Dee Wiggins vs Louisville (Nov 09, 2019)
	2	Michael Harley vs Louisville (Nov 09, 2019)
Long Reception	67	Dee Wiggins vs Louisville (Nov 09, 2019)
Field Goals	2	Bubba Baxa vs Florida (Aug 24, 2019)
	2	Bubba Baxa at North Carolina (Sep 07, 2019)
	2	Camden Price at Florida State (Nov 02, 2019)
Long Field Goal	50	Bubba Baxa at North Carolina (Sep 07, 2019)
Punts	7	Louis Hedley at Pitt (10/26/19)
Punting Avg	48.7	Louis Hedley vs Virginia Tech (Oct 05, 2019)
Long Punt	67	Louis Hedley vs Georgia Tech (Oct 19, 2019)
Punts inside 20	4	Louis Hedley at Pitt (10/26/19)
Long Punt Return	52	K.J. Osborn vs Georgia Tech (Oct 19, 2019)
Long Kickoff Return	37	Jeff Thomas vs Bethune-Cookman (Sep 14, 2019)
Tackles	14	Shaq Quarterman vs Central Michigan (Sep 21, 2019)
Sacks	4.0	Greg Rousseau at Florida State (Nov 02, 2019)
Tackles For Loss	5.0	Greg Rousseau at Florida State (Nov 02, 2019)
Interceptions	2	DJ Ivey at Pitt (10/26/19)

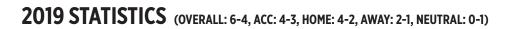


OPPONENT INDIVIDUAL GAME HIGHS

Rushes	22	Akers,C, at Florida State (Nov 02, 2019)
Yards Rushing	141	Mason, J., vs Georgia Tech (Oct 19, 2019)
TD Rushes	1	Franks,F., vs Florida (Aug 24, 2019)
	1	Williams, J, at North Carolina (Sep 07, 2019)
	1	MOORE, David, vs Central Michigan (Sep 21, 2019)
	1	McClease, D, vs Virginia Tech (Oct 05, 2019)
	1	Mitchell, J, vs Virginia Tech (Oct 05, 2019)
	1	Hooker, H, vs Virginia Tech (Oct 05, 2019)
	1	Mason, J., vs Georgia Tech (Oct 19, 2019)
	1	Hall, H., vs Louisville (Nov 09, 2019)
	1	Cunningham, M., vs Louisville (Nov 09, 2019)
Long Rush	58	Hall, H., vs Louisville (Nov 09, 2019)
Pass attempts	50	MOORE, David, vs Central Michigan (Sep 21, 2019)
Pass completions	25	Perkins, B, vs Virginia (Oct 11, 2019)
Yards Passing	274	Howell, S, at North Carolina (Sep 07, 2019)
TD Passes	3	Hooker, H, vs Virginia Tech (Oct 05, 2019)
Long Pass	80	Cunningham, M., vs Louisville (Nov 09, 2019)
Receptions	11	PIMPLETON, K., vs Central Michigan (Sep 21, 2019)
Yards Receiving	142	Atwell, T., vs Louisville (Nov 09, 2019)
TD Receptions	3	Keene, D, vs Virginia Tech (Oct 05, 2019)
Long Reception	80	Atwell, T., vs Louisville (Nov 09, 2019)
Field Goals	4	Kessman, A, at Pitt (10/26/19)
Long Field Goal	55	TICE, Ryan, vs Central Michigan (Sep 21, 2019)
Punts	11	COWARD, Bryce, vs Bethune-Cookman (Sep 14, 2019)
Punting Avg	50.4	Bradburn, O, vs Virginia Tech (Oct 05, 2019)
Long Punt	57	Bradburn, O, vs Virginia Tech (Oct 05, 2019)
	57	Harvin, P., vs Georgia Tech (Oct 19, 2019)
Punts inside 20	3	Townsend,T., vs Florida (Aug 24, 2019)
	3	BUELL, Brady, vs Central Michigan (Sep 21, 2019)
Long Punt Return	19	Kemp, B, vs Virginia (Oct 11, 2019)
Long Kickoff Return	72	Reed, J, vs Virginia (Oct 11, 2019)
Tackles	14	Gemmel, J, at North Carolina (Sep 07, 2019)
Sacks	3.0	Fox, T, at North Carolina (Sep 07, 2019)
Tackles For Loss	3.0	Zuniga,J., vs Florida (Aug 24, 2019)
	3.0	Fox, T, at North Carolina (Sep 07, 2019)
Interceptions	2	Waller, J, vs Virginia Tech (Oct 05, 2019)
	2	Farley, C, vs Virginia Tech (Oct 05, 2019)

TEAM GAME HIGHS

Rushes	37	at North Carolina (Sep 07, 2019)
	37	vs Bethune-Cookman (Sep 14, 2019)
Yards Rushing	257	vs Bethune-Cookman (Sep 14, 2019)
Yards Per Rush	6.9	vs Bethune-Cookman (Sep 14, 2019)
TD Rushes	5	vs Bethune-Cookman (Sep 14, 2019)
Pass attempts	55	vs Virginia Tech (Oct 05, 2019)
Pass completions	32	vs Virginia Tech (Oct 05, 2019)
Yards Passing	469	vs Virginia Tech (Oct 05, 2019)
Yards Per Pass	11.0	vs Louisville (Nov 09, 2019)
TD Passes	6	vs Louisville (Nov 09, 2019)
Total Plays	78	vs Virginia Tech (Oct 05, 2019)
Total Offense	590	vs Bethune-Cookman (Sep 14, 2019)
Yards Per Play	8.3	vs Bethune-Cookman (Sep 14, 2019)
Points	63	vs Bethune-Cookman (Sep 14, 2019)
Sacks By	9	at Florida State (Nov 02, 2019)
First Downs	27	at North Carolina (Sep 07, 2019)
	27	vs Virginia Tech (Oct 05, 2019)
Penalties	14	vs Florida (Aug 24, 2019)
Penalty Yards	118	vs Florida (Aug 24, 2019)
Turnovers	5	vs Virginia Tech (Oct 05, 2019)
Interceptions By	2	vs Florida (Aug 24, 2019)
	2	at Pitt (10/26/19)
	2	at Florida State (Nov 02, 2019)
	2	vs Louisville (Nov 09, 2019)
Punts	7	at Pitt (10/26/19)
Punting Avg	48.7	vs Virginia Tech (Oct 05, 2019)
Long Punt	67	vs Georgia Tech (Oct 19, 2019)
Punts inside 20	4	at Pitt (10/26/19)
Long Punt Return	52	vs Georgia Tech (Oct 19, 2019)



OPPONENT TEAM GAME HIGHS

Rushes	45	vs Georgia Tech (Oct 19, 2019)
Yards Rushing	207	vs Georgia Tech (Oct 19, 2019)
Yards Per Rush	4.8	vs Louisville (Nov 09, 2019)
TD Rushes	3	vs Virginia Tech (Oct 05, 2019)
Pass attempts	51	vs Central Michigan (Sep 21, 2019)
Pass completions	25	vs Virginia (Oct 11, 2019)
Yards Passing	328	vs Louisville (Nov 09, 2019)
Yards Per Pass	11.7	at North Carolina (Sep 07, 2019)
TD Passes	3	vs Virginia Tech (Oct 05, 2019)
Total Plays	78	vs Central Michigan (Sep 21, 2019)
Total Offense	496	vs Louisville (Nov 09, 2019)
Yards Per Play	7.8	vs Louisville (Nov 09, 2019)
Points	42	vs Virginia Tech (Oct 05, 2019)
Sacks By	10	vs Florida (Aug 24, 2019)
First Downs	22	at North Carolina (Sep 07, 2019)
Penalties	14	vs Louisville (Nov 09, 2019)
Penalty Yards	121	vs Louisville (Nov 09, 2019)
Turnovers	4	vs Florida (Aug 24, 2019)
Interceptions By	4	vs Virginia Tech (Oct 05, 2019)
Punts	11	vs Bethune-Cookman (Sep 14, 2019)
Punting Avg	50.4	vs Virginia Tech (Oct 05, 2019)
Long Punt	57	vs Virginia Tech (Oct 05, 2019)
	57	vs Georgia Tech (Oct 19, 2019)
Punts inside 20	3	vs Florida (Aug 24, 2019)
	3	vs Central Michigan (Sep 21, 2019)
Long Punt Return	19	vs Virginia (Oct 11, 2019)

SINGLE GAME / CAREER-HIGHS

#1 LORENZO LINGARD

Carries: 10 vs. FIU (Sept. 22, 2018)

Rushing Yards: 82 vs. Savannah State (Sept. 8, 2018) Long Rush: 64T vs. Savannah State (Sept. 8, 2018) Rush TDs: 2 vs. Savannah State (Sept. 8, 2018)

#1 NESTA JADE SILVERA

Solo Tackles: 4 at Florida State (Nov. 2, 2019) Asst Tackles: 4 vs. Savannah State (Sept. 8, 2018) **Total Tackles**: 6 at Florida State (Nov. 2, 2019) TFL: 1 at Florida State (Nov. 2, 2019) Sacks: 1 at Florida State (Nov. 2, 2019)

#2 TRAJAN BANDY

Solo Tackles: 4 (2x), last at Boston College (Oct. 26,

Asst Tackles: 2 (2x), last at Boston College (Oct. 26,

Total Tackles: 6 (2x), last at Boston College (Oct. 26,

Interceptions: 2 at Virginia (Oct. 13, 2018) Fumble Recoveries: 1 vs. Savannah State (Sept. 8, 2018)

#2 KJ Osborn

Receptions: 7 at North Carolina (Sept. 7, 2019) Receiving Yards: 94 at Pittsburgh (Oct. 26, 2019) Touchdowns: 1 (5x), last at Pittsburgh (Oct. 26, 2019) **Long Reception**: 32 at Pittsburgh (Oct. 26, 2019) Long Kick Return: 27 at Pittsburgh (Oct. 26, 2019) **Long Punt Return**: 52 vs. Georgia Tech (Oct. 19, 2019)

#3 MIKE HARLEY

Receptions: 7 vs. FIU (Sept. 22, 2018) Receiving Yards: 116 2 vs. Louisville (Nov. 9, 2019) **Touchdowns**: 2 vs. Louisville (Nov. 9, 2019) Long Reception: 42, twice (last vs. UNC, Sept. 27,

#4 JEFF THOMAS

Receptions: 7 at North Carolina (Sept. 7, 2019) Receiving Yards: 132 vs. LSU (Sept. 2, 2018) Rushing Yards: 19 at Toledo (Sept. 15, 2018) **Long Reception**: 78T at North Carolina (Oct. 28, 2017) **Receiving Touchdowns**: 2 vs. Virginia Tech (Oct. 5.

Punt Return Yards: 90 vs. Savannah State (Sept. 8,

Long Punt Return: 51 at Virginia Tech (Nov. 17, 2018)

#5 AMARI CARTER

Solo Tackles: 5 vs. Savannah State (Sept. 8, 2018) Asst Tackles: 4 vs. Florida (Aug. 24, 2019) Total Tackles: 7 vs. Florida (Aug. 24, 2019) Forced Fumbles: 1 vs. Bethune-Cookman (Sept. 2, 2017) Interceptions: 1 vs. Florida (Aug. 24, 2019) TFLs: 2.0 vs. Savannah State (Sept. 8, 2018) Sacks: 1.0 (2x), last vs. Savannah State (Sept. 8, 2018)

#5 N'KOSI PERRY

Pass Completions: 28 vs. Virginia Tech (Oct. 5, 2019) Pass Attempts: 47 vs. Virginia Tech (Oct. 5, 2019) Passing Yards: 422 vs. Virginia Tech (Oct. 5, 2019) **Long Pass**: 51 vs. Virginia Tech (Oct. 5, 2019) Passing TDs: 4 (2x), last vs. Virginia Tech (Oct. 5,

Interceptions: 2 at Virginia (Oct. 13, 2018)

#6 MARK POPE

Receptions: 3 vs. Bethune-Cookman (Sept. 14, 2019) Receiving Yards: 92 vs. Bethune-Cookman (Sept. 14,

Long Reception: 54 vs. Bethune-Cookman (Sept. 14. 2019)

Receiving Touchdowns: 1 vs. Virginia Tech (Oct. 5, 2019)

#7 AL BLADES, JR.

Solo Tackles: 3 (2x), last vs. Virginia (Oct. 11, 2019) **Asst Tackles**: 1 (several), last vs. Virginia (Oct. 11, 2019) **Total Tackles**: 4 (2x), last vs. Virginia (Oct. 11, 2019)

#8 DEE WIGGINS

Receptions: 4 (2x), last at Florida State (Nov. 2, 2019) Receiving Yards: 85 vs. Louisville (Nov. 9, 2019) **Long Reception**: 67T vs. Louisville (Nov. 9, 2019) **Receiving Touchdowns:** 2 vs. Louisville (Nov. 9, 2019)

#9 BREVIN JORDAN

Receptions: 8 at Boston College (Oct. 26, 2018) Receiving Yards: 136 vs. Virginia Tech (Oct. 5, 2019) **Long Reception**: 51 vs. Virginia Tech (Oct. 5, 2019) Receiving Touchdowns: 2 vs. Savannah State (Sept. 8, 2018)

#13 DEEJAY DALLAS

Carries: 17 at Toledo (Sept. 15, 2018) Rushing Yards: 124 vs. Duke (Nov. 3, 2018) **Long Rush**: 83T vs. Duke (Nov. 3, 2018)

Rushing TDs: 3 vs. Bethune-Cookman (Sept. 14, 2019)

Receptions: 4 vs. Florida (Aug. 24, 2019)

Receiving Yards: 49 at North Carolina (Oct. 28, 2017)

#15 GREGORY ROUSSEAU

Total Tackles: 8 at Florida State (Nov. 2, 2019) TFLs: 5.0 at Florida State (Nov. 2, 2019) Sacks: 4.0 at Florida State (Nov. 2, 2019)

#15 JARREN WILLIAMS

Pass Completions: 30 at UNC (Sept. 7, 2019) Pass Attempts: 39 at UNC (Sept. 7, 2019) Passing Yards: 313 at Florida State (Nov. 2, 2019) Long Pass: 54 vs. Bethune-Cookman (Sept. 14, 2019) Passing TDs: 6 vs. Louisville (Nov. 9, 2019) Interceptions: 3 vs. Virginia Tech (Oct. 5, 2019) Rushing TDs: 1 vs. Savannah State (Sept. 8, 2018)

#23 CAM'RON HARRIS

Carries: 18 vs. Georgia Tech (Oct. 19, 2019) **Rushing Yards**: 136 vs. Georgia Tech (Oct. 19, 2019) **Long Rush**: 42T at Virginia Tech (Nov. 17, 2018) **Rushing TDs**: 1 (4x), last vs. Bethune-Cookman (Sept.

Receptions: 3 vs. Georgia Tech (Oct. 19, 2019) Receiving Yards: 31 vs. Georgia Tech (Oct. 19, 2019) Receiving TDs: 1 (2x), last vs. Georgia Tech (Oct. 19, 2019)

#26 GURVAN HALL, JR.

Solo Tackles: 5 at Florida State (Nov. 2, 2019) Asst. Tackles: 6 vs. Central Michigan (Sept. 21, 2019) **Total Tackles**: 10 vs. Central Michigan (Sept. 21, 2019) Sacks: 1 vs. Bethune-Cookman (Sept. 14, 2019)

#30 ROMEO FINLEY

Solo Tackles: 6 vs. Virginia Tech (Oct. 5, 2019) Total Tackles: 8 vs. Virginia (Oct. 11, 2019) TFLs: 2.0 at UNC (Sept. 7, 2019)

Interceptions: 1 (3x), last vs. Florida (Aug. 24, 2019)

#53 ZACH McCLOUD

Solo Tackles: 8 at Pitt (Nov. 24, 2017)

Asst. Tackles: 5 vs. West Virginia (Dec. 28, 2016)

Total Tackles: 10 at Pitt (Nov. 24, 2017) **Sacks**: 1 (2x), last vs. Notre Dame (Nov. 11, 2017)

TFL: 2.0 vs. FSU (Oct. 6, 2018)

#55 SHAQ QUARTERMAN

Solo Tackles: 8 vs. Georgia Tech (Oct. 19, 2019) Asst. Tackles: 10 vs. Central Michigan (Sept. 21, 2019) **Total Tackles**: 14 vs. Central Michigan (Sept. 21, 2019) Sacks: 2.0 vs. North Carolina (Sept. 27, 2018) TFL: 3.0 vs. North Carolina (Sept. 27, 2018)

Fumble Recoveries: 1 (3x), last vs. Ga. Tech (Oct. 19, 2019)

Touchdowns: 1 at Ga. Tech (Oct. 1, 2016)

#56 MICHAEL PINCKNEY

Solo Tackles: 8 at Georgia Tech (Nov. 10, 2018) **Asst. Tackles**: 6 vs. Duke (Nov. 26, 2016) **Total Tackles**: 12 at Virginia (Oct. 13, 2018) **Sacks**: 2.5 vs. Syracuse (Oct. 21, 2017) **TFL**: 3.5 vs. Syracuse (Oct. 21, 2017) Interceptions: 1 (3x), last vs. FSU (Oct. 6, 2018)

#71 SCOTT PATCHAN

Solo Tackles: 3 (3x), last at Georgia Tech (Nov. 10, 2018) Total Tackles: 6 (2x), last vs. Wisconsin (Dec. 27, 2018) Sacks: 1 (2x), last vs. Bethune-Cookman (Sept. 14, 2019) **TFL**: 1.5 (2x), last v.s Bethune-Cookman (Sept. 14, 2019)

#85 WILL MALLORY

Receptions: 3 at Virginia Tech (Nov. 17, 2018) **Receiving Yards**: 59 vs. Central Michigan (Sept. 21, 2019) **Long Reception**: 38 vs. Central Michigan (Sept. 21, 2019) Receiving Touchdowns: 1 (3x), last vs. Louisville (Nov. 9, 2019)

#87 MICHAEL IRVIN II

Receptions: 3 vs. Clemson (Dec. 2, 2017) Receiving Yards: 28 vs. Toledo (Sept. 23, 2017) **Long Reception**: 24 vs. Toledo (Sept. 23, 2017)

#93 PAT BETHEL

Solo Tackles: 2, last vs. FSU (Oc. 6, 2018) Asst Tackles: 6 at Boston College (Oct. 26, 2018) **Total Tackles**: 6 at Boston College (Oct. 26, 2018) **TFLs**: 1.5 (2x), last vs. Bethune-Cookman (Sept. 14, 2019) **Sacks**: 1.0 (2x), last vs. FSU (Oct. 6, 2018)

Forced Fumbles: 1 vs. Duke (Sept. 29, 2017)

#96 JONATHAN FORD

Total Tackles: 4 vs. Virginia (Oct. 11, 2019) **TFLs**: 1.0 (3x), last vs. Virginia (Oct. 11, 2019) **Sacks**: 1.0 vs. Virginia (Oct. 11, 2019)

#97 JONATHAN GARVIN

Total Tackles: 8 (2x), last vs. Savannah St. (Sept. 8, 2018) **TFLs**: 3.0 (2x), last vs. Savannah St. (Sept. 8, 2018) Sacks: 2.0 vs. Florida State (Oct. 6, 2018) **Forced Fumbles**: 1 (3x), last vs. Central Michigan (Sept.

21, 2019)

Fumble Recoveries: 2 vs. North Carolina (Sept. 27, 2018)

GAME 1 | AUG. 24 | ORLANDO, FLA.

MIAMI	20
#8/#8 FLORIDA	24

Score by Quarters	1	2	3	4	Score
Miami (0-1)	3	10	0	7	20
Florida (1-0)	7	0	10	7	24

Scori	ing Sumn	nary	
1st	09:37	UM	Baxa 36 yd field goal, 9-56 5:23
			UM 3 - UF 0
	07:37	UF	Toney 66 yd pass from Franks
			(McPherson kick) 5-79 2:00
			UM 3 - UF 7
2nd	08:26	UM	Baxa 42 yd field goal 5-27 2:20
			UM 6 - UF 7
	00:45	UM	Jordan 25 yd pass from Williams (Baxa kick)
			12 90 6:08; UM 13 - UF 7
3rd	06:30	UF	McPherson 27 yd field goal 9-33 3:25
			UM 13 - UF 10
	00:30	UF	Perine 8 yd pass from Franks (McPherson kick)
			3-11 0:50; UM 13 - UF 17
4th	14:15	UM	Dallas 50 yd run (Baxa kick) 3-75 1:15
			UM 20 - UF 17
	08:18	UF	Franks 3 yd run (McPherson kick) 4-80 1:30
			UM 20 - UF 24

	UM	UF
FIRST DOWNS	20	17
RUSHES-YARDS (NET)	36-87	28-50
PASSING YDS (NET)	214	254
Passes Comp-Att-Int	19-30-0	17-27-2
TOTAL OFFENSE PLAYS-YARDS	66-301	55-304
Fumbles: Number-Lost	3-1	2-2
Punt Returns-Yards-TDs	11-0	3-19-0
Kickoff Returns-Yards-TDs	1-32-0	2-44-0
Interception Returns-Yards-TDs	2-41-0	0-0-0
Punts (Number-Avg)	4-42.5	3-44.7
Penalties-Yards	14-118	9-100
Possession Time	36:13	23:47
Third-Down Conversions	2 of 13	2 of 10
Fourth-Down Conversions	0 of 2	4 of 4
Red-Zone Scores-Chances	2-3	3-4
Sacks By: Number-Yards	1-9	10-60

RUSHING: Miami: Dallas 11-94; Thomas 1-16; Harris 6-15; Baxa 1-4; Osborn 1-2; Martell 1--1; Williams 15--43; Florida: Perine 10-42; Franks 7-8; Townsend 1-6; Toney 3-3; Pierce 3-3; TM 1--2; Davis 3--9

PASSING: Miami: Williams 19-30-0-214; Florida: Franks 17-27-2-254

RECEIVING: Miami: Jordan 5-88; Osborn 4-41; Dallas 4-37; Thomas 2-28; Harris 2-4; Harley 1-12; Pope 1-4; Florida: 6-25; Hammond 4-93; Pitts 3-33; Toney 1-66; Jefferson 1-14; Cleveland 1-13; Grimes 1-10

GAME 2 | SEPT. 7 | CHAPEL HILL, N.C.

MIAMI	25
NORTH CAROLINA	28

Score by Quarters	1	2	3	4	Score
Mlami (0-2, 0-1)	3	10	6	6	25
North Carolina (2-0, 1-0)	17	0	3	8	28

Scori	ng Sumn	narv	
1st	12:58	NC	Ruggles 37 yd field goal 7-55 2:02
l			UM 0 - UNC 3
	11:23	NC	Brown 62 yd pass from Howell (Ruggles kick) 1-62 0:09: UM 0 - UNC 10
	07:10	UM	Baxa 50 yd field goal 10-42 4:13 UM 3 - UNC 10
	04:04	NC	Williams 2 yd run (Ruggles kick)
l			9-75 3:06; UM 3 - UNC 17
2nd	02:55	UNC	Baxa 21 yd field goal 9-60 3:39 UM 6 - UNC 17
	00:25	UM	Osborn 6 yd pass from Williams (Baxa kick) 6-47 1:13: UM 13 - UNC 17
3rd	06:14	UNC	
	02:58	UM	Harris 4 yd run (Baxa kick blocked) 7-75 3:16: UM 19 - UNC 20
4th	04:38	UM	Mallory 11 yd pass from Williams (pass failed) 8-68 4:08: UM 25 - UNC 20
	01:01	UNC	

	UM	UNC
FIRST DOWNS	27	22
RUSHES-YARDS (NET)	37-169	36-97
PASSING YDS (NET)	309	292
Passes Comp-Att-Int	30-39-0	17-25-0
TOTAL OFFENSE PLAYS-YARDS	76-488	61-389
Fumble Returns-Yards	2-0	1-0
Punt Returns-Yards	0-0-0	1-0-0
Kickoff Returns-Yards	1-15-0	0-0-0
Interception Returns-Yards	0-0-0	0-0-0
Punts (Number-Avg)	3-45.0	4-27.5
Fumbles-Lost	2-0	1-0
Penalties-Yards	7-57	1-5
Possession Time	35:23	24:37
Third-Down Conversions	3 of 11	2 of 10
Fourth-Down Conversions	0 of 1	1 of 1
Red-Zone Scores-Chances	4-6	4-4
Sacks By: Number-Yards	4-24	4-20

RUSHING: Miami: Dallas 14-107; Harris 10-60; Osborn 1-5; Thomas 1-5; Williams 10-3; Pope 1--1; North Carolina: 10-76; Carter 11-30; Williams 2-5; Groves 1--2; TEAM 1--3; Howell 11--9

PASSING: Miami: Williams 30-39-0-309; North Carolina: Howell 16-24-0-274; Brown 1-1-0-18

RECEIVING: Miami: Osborn 7-76; Thomas 7-51; Jordan 6-73; Harley 5-79; Mallory 1-11; Pope 1-8; Irvin II 1-8; Wiggins 1-3; Dallas 1-0; North Carolina: Brown 4-80; Groves 3-41; Corrales 3-33; Newsome 2-46; Carter 2-19; Green 1-39; Howell 1-18; Tucker 1-16

GAME 3 | SEPT. 14 | MIAMI GARDENS, FLA.

BETHUNE-COOKMAN	0
MIAMI	63

Score by Quarters	1	2	3	4	Score
Bethune-Cookman (1-1)	0	0	0	0	0
Miami (1-2)	7	21	14	21	63

1st	10:54	UM	Dallas 1 yd run (Baxa kick)
			4-33 1:54; BCU 0 - UM 7
2nd	11:25	UM	Dallas 51 yd run (Baxa kick)
			2-57 0:44; BCU 0 - UM 14
	00:57	UM	Dallas 1 yd run (Baxa kick)
			7-45 3:31; BCU 0 - UM 21
	00:03	UM	Osborn 22 yd pass from Williams (Baxa kick)
			2-43 0:13; BCU 0 - UM 28
3rd	10:35	UM	Harley 32 yd pass from Williams (Baxa kick)
			5-65 2:33; BCU 0 - UM 35
	04:36	UM	Hodges 1 yd pass from Williams (Baxa kick)
			7-40 4:11; BCU 0 - UM 42
4th	14:55	UM	Harris 1 yd run (Baxa kick)
			8-54 2:50; BCU 0 - UM 49
	08:21	UM	Hodges 2 yd pass from Perry (Price kick)
			9-57 4:53; BCU 0 - UM 56
	02:42	UM	Murphy 2 yd run (Price kick)

	B-CU	UM
FIRST DOWNS	4	26
RUSHES-YARDS (NET)	25-61	37-257
PASSING YDS (NET)	76	333
Passes Comp-Att-Int	11-23-0	26-34-0
TOTAL OFFENSE PLAYS-YARDS	48-137	71-590
Fumble Returns-Yards	0-0-0	0-0-0
Punt Returns-Yards	0-0-0	3-4-0
Kickoff Returns-Yards	6-103-0	1-37-0
Interception Returns-Yards	0-0-0	0-0-0
Punts (Number-Avg)	11-34.3	2-43.5
Fumbles-Lost	1-1	0-0
Penalties-Yards	9-65	5-45
Possession Time	24:24	35:36
Third-Down Conversions	3 of 15	4 of 9
Fourth-Down Conversions	0 of 0	1 of 2
Red-Zone Scores-Chances	0-1	6-8
Sacks By: Number-Yards	0-0	2-10

RUSHING: Bethune: Thompson 5-29; Washington 7-16; Williams 6-10; Robinson 1-7; Gear 2-2; Wilson 3-0; Black 1--3; Miami: Dallas 12-108; Wiggins 1-33; Burns 5-32; Harris 10-30; Pope 1-21; Murphy 4-17; Payton 1-7; Thomas 1-6; Martell 1-3; Perry 1-0

PASSING: Bethune: Williams 9-18-0-42; Smith 1-3-0-29; Black 1-2-0-5; Miami: Williams 19-24-0-254; Perry 7-10-0-79

RECEIVING: Bethune: Spain 3-17; Wilson 2-10; Washington 2--4; Jackson 1-29; Robinson 1-17; Thomas 1-9; Mallar 1--2; Miami: Hightower 5-51; Osborn 4-58; Pope 3-92; Harley 3-49; Thomas 3-24; Harris 2-17; Hodges 2-3; Jordan 2-2; Payton 1-23; Wiggins 1-14

GAME 4 | SEPT. 21 | MIAMI GARDENS, FLA.

CENTRAL MICHIGAN	12
MIAMI	17

Score by Quarters	1	2	3	4	Score
Central Michigan (2-2)	0	2	3	7	12
Miami (2-2)	3	0	7	7	17

Scoring Summary

1st	08:32	UM	
			8-85 4:08; CMU 0 - UM 7
2nd	11:06	CMU	TEAM safety
			CMU 2 - UM 7
3rd	10:45	UM	Osborn 6 yd pass from Williams (Baxa kick)
			8-75 4:15; CMU 2 - UM 14
	01:27	CMU	Tice 55 yd field goal 4-3 1:17
			CMU 5 - UM 14
4th	11:41	UM	Baxa 22 yd field goal 9-73 4:46
			CMU 5 - UM 17
	03:16	CMU	Moore 1 yd run (Tice kick)
			17-55 8:25; CMU 12 - UM 17

	CMU	UM
FIRST DOWNS	21	16
RUSHES-YARDS (NET)	31	51
PASSING YDS (NET)	217	250
Passes Comp-Att-Int	23-51-1	17-24-0
TOTAL OFFENSE PLAYS-YARDS	78-248	58-301
Fumbles: Number-Lost	2-2	2-1
Punt Returns-Yards-TDs	3-16-0	1-16-0
Kickoff Returns-Yards-TDs	2-70-0	1-21-0
Interception Returns-Yards-TDs	0-0-0	1-0-0
Punts (Number-Avg)	6-39.8	5-41.6
Penalties-Yards	9-60	13-93
Possession Time	32:46	27:14
Third-Down Conversions	6 of 18	1 of 10
Fourth-Down Conversions	2 of 2	1 of 2
Red-Zone Scores-Chances	1-1	3-3
Sacks By: Number-Yards	4-30	4-37

RUSHING: CMU: Lewis 15-45; Nichols 5-5; Moore 7--19; Miami: Dallas 14-34; Harris 9-20; Harley 1-5; Thomas 2-5; TEAM 1--2; Wiggins 1--2; Williams 6--9

PASSING: CMU: Moore 23-50-1-217; Miami: Williams 17-24-0-250

RECEIVING: CMU: Pimpleton 11-73; Lewis 4-22; Scott 3-69; Sullivan 3-39; Poljan 1-13; Raimann 1-1; Miami: Jordan 3-70; Hightower 3-37; Thomas 3-29; Mallory 2-59; Harley 2-24; Harris 2-6; Dallas 1-19; Osborn 1-6

GAME 5 | OCT. 5 | MIAMI GARDENS, FLA.

VIRGINIA TECH	42
MIAMI	35

Score by Quarters	1	2	3	4	Score
Virginia Tech (3-2, 1-2)	21	7	0	14	42
Miami (2-3, 0-2)	0	7	7	21	35

	ing Sumn		
1st	09:48	VT	Hooker 12 yd run (Johnson kick)
	03:19	VT	8-48 3:54; VT 7 - UM 0 Keene 20 yd pass from Hooker (Johnson kick)
	03.19	VI	2-23 0:36: VT 14 - UM 0
	02:16	VT	Mitchell 1 yd run (Johnson kick)
	02.10	*.	4-20 0:54; VT 21 - UM 0
2nd	09:30	VT	Keene 17 yd pass from Hooker (Johnson kick)
			12-80 6:02; VT 28 - UM 0
	00:00	UM	Pope 38 yd pass from Perry (Baxa kick)
			5-84 0:53; VT 28 - UM 7
3rd	09:38	UM	Jordan 6 yd pass from Perry (Baxa kick)
			8-88 3:33; VT 28 - UM 14
4th	12:43	VT	Keene 5 yd pass from Hooker (Johnson kick)
			4-80 1:35; VT 35 - UM 14
	07:03	UM	Thomas 13 yd pass from Perry (Baxa kick)
			10-65 5:40; VT 35 - UM 21
	04:55	UM	Thomas 25 yd pass from Perry (Dallas rush)
			6-61 1:12; VT 35 - UM 29
	03:16	UM	Dallas 62 yd run (Baxa kick failed)
			2-69 0:50; VT 35 - UM 35
	01:03	VT	McClease 3 yd run (Johnson kick)
			5-63 2:13: VT 42 - UM 35

	VT	UM
FIRST DOWNS	17	27
RUSHES-YARDS (NET)	43-153	23-94
PASSING YDS (NET)	184	469
Passes Comp-Att-Int	10-20-0	32-55-4
TOTAL OFFENSE PLAYS-YARDS	63-337	78-563
Fumbles: Number-Lost	0-0	2-1
Punt Returns-Yards-TDs	1-3-0	1-29-0
Kickoff Returns-Yards-TDs	2-28-0	1-22-0
Interception Returns-Yards-TDs	4-24-0	0-0-0
Punts (Number-Avg)	7-50.4	3-48.7
Penalties-Yards	5-50	11-90
Possession Time	28:45	31:15
Third-Down Conversions	9 of 16	7 of 15
Fourth-Down Conversions	0 of 0	2 of 3
Red-Zone Scores-Chances	6-6	2-4
Sacks By: Number-Yards	7-52	2-13

RUSHING: VT: Hooker 16-76; McClease 14-57; King 12-19; Mitchell 1-1; Miami: Dallas 6-66; Harris 2-19; Harley 2-18; Thomas 1-8; Murphy 1-1; Williams 2--2; Perry 9--16

PASSING: VT: Hooker 10-20-0-184; Miami: Perry 28-47-1-422; Williams 4-7-3-47

RECEIVING: VT: Keene 5-73; Mitchell 3-75; Hazelton 1-29; Robinson 1-7; Miami: Jordan 7-136; Thomas 6-124; Harley 5-36; Wiggins 4-64; Osborn 3-44; Dallas 3-12; Pope 2-45; Harris 1-6; Parrott 1-2

GAME 6 | OCT. 11 | MIAMI GARDENS, FLA.

#19/#20 VIRGINIA	9
MIAMI	17

Score by Quarters	1	2	3	4	Score
Virginia (4-2, 2-1)	0	3	0	6	9
Miami (3-3, 1-2)	7	0	0	10	17

	VA	UM
FIRST DOWNS	21	14
RUSHES-YARDS (NET)	31-74	25-83
PASSING YDS (NET)	252	182
Passes Comp-Att-Int	25-42-0	16-27-0
TOTAL OFFENSE PLAYS-YARDS	73-326	52-265
Fumbles: Number-Lost	2-1	0-0
Punt Returns-Yards-TDs	3-18-0	0-0-0
Kickoff Returns-Yards-TDs	3-112-0	1-21-0
Interception Returns-Yards-TDs	0-0-0	0-0-0
Punts (Number-Avg)	3-44.3	6-45.8
Penalties-Yards	3-20	4-24
Possession Time	34:19	25:41
Third-Down Conversions	10 of 19	2 of 10
Fourth-Down Conversions	0 of 1	1 of 1
Red-Zone Scores-Chances	3-3	3-3
Sacks By: Number-Yards	3-13	5-28

RUSHING: VA: Perkins 17-27; Taulapapa 8-27; Kier 3-14; Hollins 2-7; Atkins 1--1; Miami: Dallas 13-63; Perry 9-18; Harris 2-2; Jordan 1-0

PASSING: VA: Perkins 25-42-0-252; Miami: Perry 16-27-0-182

RECEIVING: VA: Dubois 7-93; Jana 5-47; Reed 5-33; Kelly 2-35; Kempy 2-20; Cowley 2-8; Brissett 1-15; Atkisn 1-1; Miami: Osborn 4-60; Harley 3-16; Thomas 3-14; Jordan 2-48; Pope 2-30; Dallas 2-14

GAME 7 | OCT. 19 | MIAMI GARDENS, FLA.

GEORGIA TECH	28
MIAMI	21

Score by Quarters	1	2	3	4	OT	Score
Georgia Tech (2-5, 1-3)	14	7	0	0	7	28
Miami (3-4, 1-3)	14	7	0	0	0	21

Scori	ing Sumn	nary	
1st	12:35	GT	Griffin 0 yd fumble recovery (King kick) GT 7 - UM 0
	06:17	UM	Perry 1 yd run (Davidson kick) 11-64 6:18: GT 7 - UM 7
	04:04	UM	Osborn 13 yd pass from Perry (Davidson kick) 1-13 0:05; GT 7 - UM 14
1st	00:10	GT	Cottrell 41 yd pass from Harvin (King kick) 7-75 3:54: GT 14 - UM 14
2nd	10:37	UM	Harris 19 yd pass from Perry (Davidson kick) 4-32 1:29: GT 14 - UM 21
	00:53	GT	Brown 35 yd pass from Graham (King kick) 6-80 3:22: GT 21 - UM 21
OT	15:00	GT	Mason 1 yd run (King kick) GT 28 - UM 21

	GT	UM
FIRST DOWNS	18	21
RUSHES-YARDS (NET)	45-207	32-157
PASSING YDS (NET)	138	200
Passes Comp-Att-Int	10-19-0	17-31-0
TOTAL OFFENSE PLAYS-YARDS	64-345	63-357
Fumbles: Number-Lost	1-1	1-1
Punt Returns-Yards-TDs	0-0-0	2-68-0
Kickoff Returns-Yards-TDs	1-8-0	2-29-0
Interception Returns-Yards-TDs	0-0-0	0-0-0
Punts (Number-Avg)	6-45.5	3-43.3
Penalties-Yards	9-82	4-25
Possession Time	31:58	28:02
Third-Down Conversions	6 of 14	5 of 13
Fourth-Down Conversions	2 of 2	0 of 1
Red-Zone Scores-Chances	0-1	3-7
Sacks By: Number-Yards	3-26	3-17

RUSHING: GT: Mason 20-141; Graham 12-23; Howard, Jr. 5-22; Griffin 8-21; Miami: Harris 18-136; Perry 7-15; Dallas 3-14; Osborn 2-4; Harley 1--1; Williams 1--11

PASSING: GT: Graham 9-18-0-97; Miami: Perry 16-28-0-188; Williams 1-3-0-12

RECEIVING: GT: Brown 3-41; Sanders 2-30; Oliver 2-11; Cottrell 1-41; Deveney 1-10; Griffin 1-5; Miami: Harley 4-50; Osborn 4-39; Harris 3-31; Jordan 3-21; Wiggins 2-62; Pope 1--3

GAME 8 | OCT. 26 | PITTSBURGH, PA.

MIAMI	16
PITTSBURGH	12

Score by Quarters	1	2	3	4	Score
Miami (4-4, 2-3)	3	7	0	6	16
Pittsburgh (5-3, 2-2)	3	3	3	3	12

Scori	ng Sumn	nary	
1st	11:15	UP	Kessman 54 yd field goal
			9-47 3:45; UM 0 - UP 3
	05:26	UM	Price 22 yd field goal
			8-30 3:05; UM 3 - UP 3
2nd	12:00	UM	Harris 1 yd run (Price kick)
			4-17 2:09; UM 10 - UP 3
	02:39	UP	Kessman 25 yd field goal
			10-80 4:17; UM 10 - UP 6
3rd	12:14	UP	Kessman 29 yd field goal
			4-6 1:38; UM 10 - UP 9
4th	07:19	UP	Kessman 29 yd field goal
			14-64 8:14; UM 10 - UP 12
	00:58	UM	Osborn 32 yd pass from Williams (2pt failed)
			9-62 3:03: LIM 16 - LID 12

	UM	UP
FIRST DOWNS	12	17
RUSHES-YARDS (NET)	27-54	42-176
PASSING YDS (NET)	154	146
Passes Comp-Att-Int	14-32-1	18-32-2
TOTAL OFFENSE PLAYS-YARDS	59-208	74-322
Fumbles: Number-Lost	2-0	2-1
Punt Returns-Yards-TDs	0-0-0	3-1-0
Kickoff Returns-Yards-TDs	1-27-0	1-13-0
Interception Returns-Yards-TDs	2-28-0	1-12-0
Punts (Number-Avg)	7-45.9	4-38.0
Penalties-Yards	3-35	7-55
Possession Time	26:38	33:22
Third-Down Conversions	2 of 13	9 of 20
Fourth-Down Conversions	1 of 2	0 of 1
Red-Zone Scores-Chances	2-3	3-3
Sacks By: Number-Yards	4-23	2-12

RUSHING: Miami: Harris 16-60; Williams 1-8; Burns 1-4; Pope 1-3; Wiggins 1--1; TM 3--8; Perry 4--12; UP: Sibley, Jr. 4-54; Carter 11-47; Davis 15-45; Pickett 9-21; Jacques-Louis 2-11; TM 1--2

PASSING: Miami: Perry 10-24-1-104; Williams: 4-8-0-50; UP: Pickett: 18-32-2-146

RECEIVING: Miami: Osborn 6-94; Harley 4-31; Wiggins 1-12; Jordan 1-9; Harris 1-4; Pope 1-4; UP: Ffrench 8-47; Davis 4-24; Mack 3-18; Carter 2-46; Gragg 1-11

GAME 9 | NOV. 3 | TALLAHASSEE, FLA.

MIAMI	27
FLORIDA STATE	10

Score by Quarters	1	2	3	4	Score
Miami (5-4, 3-3)	7	10	0	10	27
Florida State (4-5, 3-4)	0	3	7	0	10

Scori	ing Sumn	nary	
1st	09:10	UM	Thomas 39 yd pass from Williams (Price kick) 5-80 1:51: UM 7 - FS 0
2nd	10:15	FS	Aguayo 37 yd field goal 17-54 6:48: UM 7 - FS 3
	03:58	UM	Dallas 6 yd run (Price kick) 4-46 2:03; UM 14 - FS 3
	00:00	UM	Price 29 yd field goal 10-33 2:28: UM 17 - FS 3
3rd	10:31	FS	Akers 18 yd pass from Hornibrook (Agauyo kick) 6-62 1:39: UM 17 - FS 10
4th	12:05	UM	Wiggins 56 yd pass from Williams (Price kick) 1-56 0:09: UM 24 - FS 10
	06:27	UM	Price 32 yd field goal 8-43 3:42; UM 27 - FS 10

	UM	FS
FIRST DOWNS	13	15
RUSHES-YARDS (NET)	24-40	41-31
PASSING YDS (NET)	313	172
Passes Comp-Att-Int	21-37-0	20-28-2
TOTAL OFFENSE PLAYS-YARDS	61-353	69-203
Fumbles: Number-Lost	1-1	1-0
Punt Returns-Yards-TDs	3-44-0	1-7-0
Kickoff Returns-Yards-TDs	1-13-0	1-23-0
Interception Returns-Yards-TDs	2-26-0	0-0-0
Punts (Number-Avg)	5-45.8	8-35.4
Penalties-Yards	6-65	10-75
Possession Time	28:24	31:36
Third-Down Conversions	3 of 15	5 of 17
Fourth-Down Conversions	2 of 3	0 of 2
Red-Zone Scores-Chances	3-4	2-2
Sacks By: Number-Yards	9-666	2-15

RUSHING: Miami: Dallas 18-61; Harris 2--5; Williams 4--16; FSU: Akers 22-66; Laborn 4-9; Blackman 2-8; Matthews 1-6; Harrison 1-6; TM 1--13; Hornibrook 10--51

PASSING: Miami: Williams 21-37-0-313; FSU: Hornibrook 17-24-1-135; Blackman 1-2-1-13; Akers 2-2-0-24

RECEIVING: Miami: Jordan 6-48; Thomas 4-84; Wiggins 4-74; Osborn 3-21; Dallas 2-44; Harley 1-34; Pope 1-8; FSU: Terry 4-40; Matthews 4-24; Nabers 3-40; Akers 3-23; Gavin 2-19; McKitty 2-11; Laborn 1-9; Hornibrook 1-6

GAME 10 | NOV. 9 | MIAMI GARDENS, FLA.

LOUISVILLE	27
MIAMI	52

Score by Quarters	1	2	3	4	Score
Louisville (5-4, 3-3)	7	7	7	6	27
Miami (6-4, 4-3)	21	14	17	0	52

Scori	ng Sumn	narv	
1st	09:32	UM	Dallas 5 yd run (Price kick)
			7-92 2:55; UL 0 - UM 7
	07:04	UL	Atwell 80 yd pass from Cunningham
			(Chalifoux kick) 5-87 2:28; UL 7 - UM 7
	06:49	UM	Wiggins 67 yd pass from Williams (Price kick)
			1-67 0:15; UL 7 - UM 14
	04:49	UM	Dallas 14 yd pass from Williams (Price kick)
			1-14 0:10; UL 7 - UM 21
2nd	14:21	UL	Pfeifer 6 yd pass from Cunningham
			(Chalifoux kick) 10-80 5:28; UL 14 - UM 21
	11:04	UM	Wiggins 10 yd pass from Williams (Price kick)
			6-79 3:17; UL 14 - UM 28
	03:27	UM	Mallory 17 yd pass from Williams (Price kick)
			7-32 2:59; UL 14 - UM 35
3rd	11:37	UM	Harley 31 yd pass from Williams (Price kick)
			6-66 3:23; UL 14 - UM 42
	10:20	UL	Cunningham 1 yd run (Chalifoux kick)
	00.50		3-70 1:17; UL 21 - UM 42
	06:59	UM	Harley 28 yd pass from Williams (Price kick)
	00.70	11114	3-23 0:57; UL 21 - UM 49
	00:32	UM	Price 24 yd field goal
	07.40		9-60 4:38; UL 21 - UM 52
4th	07:42	UL	Hall 58 yd run (Chalifoux kick failed)
			6-86 3:16; UL 27 - UM 52

	UL	UM
FIRST DOWNS	18	21
RUSHES-YARDS (NET)	35-168	32-197
PASSING YDS (NET)	328	252
Passes Comp-Att-Int	18-29-2	16-23-0
TOTAL OFFENSE PLAYS-YARDS	64-496	55-449
Fumbles: Number-Lost	2-1	0-0
Punt Returns-Yards-TDs	2-2-0	2-36-0
Kickoff Returns-Yards-TDs	5-133-0	5-104-0
Interception Returns-Yards-TDs	0-0-0	2-7-0
Punts (Number-Avg)	5-33.6	4-46.2
Penalties-Yards	14-121	5-55
Possession Time	33:02	26:58
Third-Down Conversions	5 of 14	5 of 10
Fourth-Down Conversions	3 of 4	0 of 0
Red-Zone Scores-Chances	2-5	5-5
Sacks By: Number-Yards	1-14	3-19

RUSHING: UL: Hawkins 15-91; Hall 6-79; Conley 3-10; Atwell 1--4; Cunningham 10--8; Miami: Dallas 15-96; Harris 8-78; Williams 7-23; Thomas 1-1; TM 1--1

PASSING: UL: Cunningham 12-18-1-219; Conley 6-11-109-1; Miami: Williams: 15-22-0-253; Perry: 1-1-0--1

RECEIVING: UL: Atwell 6-152; Wakefield 3-40; Ford 3-25; Hawkins 1-40; Dawkins 1-36; Marshall 1-20; Hall 1-10; Fitzpatrick 1-9; Pfeifer 1-6; Miami: Harley 6-116; Wiggins 3-85; Osborn 3-5; Mallory 1-17; Dallas 1-14; Harris 1-12; Thomas 1-3

2019	MIAMI HURRICANE	S - NUMER	CAL ROST	ER		
NO	NAME	POS	HT	WT	CL.	HOMETOWN (PREVIOUS SCHOOL) (HIGH SCHOOL)
1	Lorenzo Lingard	RB	6-0	202	So.	Orange City, Fla. (University)
1	Nesta Jade Silvera	DL	6-2	302	So.	Pembroke Pines, Fla. (Plantation American Heritage)
2	Trajan Bandy	CB	5-9	190	Jr.	Miami, Fla. (Columbus)
2	K.J. Osborn	WR	6-0	205	R-Sr.	Ypsilanti, Mich. (Buffalo) (IMG Academy)
	Gilbert Frierson	STRK	6-1	200	R-Fr.	Coral Gables, Fla. (Coral Gables Senior)
3	Michael Harley	WR	5-9	180	Jr.	Fort Lauderdale, Fla. (St. Thomas Aquinas)
4	Keontra Smith	DB	5-11	195	Fr.	West Park, Fla. (Chaminade-Madonna)-
4	Jeff Thomas	WR	5-10	180	Jr.	East St. Louis, III. (East St. Louis)
5	Amari Carter	S	6-0	200	So.	Palm Beach Gardens, Fla. (Palm Beach Gardens)
5	N'Kosi Perry	QB	6-4	195	R-So.	Ocala, Fla. (Vanguard)
6	Sam Brooks, Jr.	LB	6-2	210	Fr.	Miami Gardens, Fla. (Miami Northwestern)
6	Mark Pope	WR	6-1	180	So.	Miami, Fla. (Southridge)
7	Al Blades, Jr.	CB	6-1	190	So.	Fort Lauderdale, Fla. (St. Thomas Aquinas)
8	DJ Ivey	CB	6-1	195	So.	Homestead, Fla. (South Dade)
8	Dee Wiggins	WR	6-3	200	So.	Miami, Fla. (Southridge)
9	Avery Huff	LB	6-3	200	Fr.	Fort Lauderdale, Fla. (St. Thomas Aquinas)
9	Brevin Jordan	TE	6-3	245	So.	Las Vegas, Nev. (Bishop Gorman)
11	Carson Proctor	QB	6-4	215	R-Jr.	Vero Beach, Fla. (Coffeyville CC) (Arkansas) (Vero Beach)
12	Jahfari Harvey	DL	6-4	240	Fr.	Port St. Lucie, Fla. (Vero Beach)
12	Jeremiah Payton	WR	6-1	195	Fr.	Jacksonville, Fla. (Fletcher)
13	DeeJay Dallas	RB	5-10	215	Jr.	Brunswick, Ga. (Glynn Academy)
15	Gregory Rousseau	DL	6-6	260	R-Fr.	Coconut Creek, Fla. (Champagnat Catholic)
15	Jarren Williams	QB	6-2	210	R-Fr.	Lawrenceville, Ga. (Central Gwinnett)
16	Ryan Rizk	QB	6-1	166	R-Fr.	Boynton Beach, Fla. (American Heritage - Delray)
17	Peyton Matocha	QB	6-4	204	Fr.	Houston, Texas (St. Thomas)
17	Jack Spicer	P	6-3	220	R-Sr.	Estero, Fla. (Florida) (Estero)
17	Waynmon Steed	LB	5-11	220	R-So.	Miami, Fla. (Central)
18	Tate Martell	QB	5-11	210	R-So.	Las Vegas, Nev. (Ohio State) (Bishop Gorman)
20	Robert Knowles	S	6-1	195	R-Sr.	Miami, Fla. (Edison)
21	Bubba Baxa	PK	6-0	215	So.	Pasadena, Texas (Pasadena Memorial)
21	Bubba Bolden	S	6-3	200	R-So.	Las Vegas, Nev. (USC) (Bishop Gorman)
22	Robert Burns	RB	5-11	225	R-So.	Miami, Fla. (Gulliver Prep)
22	Cameron Williams	DL	6-4	250	Fr.	Hollywood, Fla. (Chaminade-Madonna)
23	Te'Cory Couch	CB	5-10	165	Fr.	Fort Lauderdale, Fla. (Chaminade-Madonna)
23	Cam'Ron Harris	RB	5-10	205	So.	Opa Locka, Fla. (Carol City)
24	Christian Williams	CB	6-1	189	Fr.	Daphne, Ala. (Daphne)
26	Gurvan Hall, Jr.	S	6-0	195	So.	West Palm Beach, Fla. (Palm Beach Gardens)
27	Nigel Bethel, Jr.	CB	6-0	175	R-Fr.	Miami, Fla. (Miami Northwestern)
27	Marshall Few	WR	5-11	180	Jr.	Ponte Vedra Beach, Fla. (Ponte Vedra)
29	Jimmy Murphy	RB	5-7	195	R-Sr.	Avon, Conn. (Avon)
30	Romeo Finley	STRK	6-1	218	Sr.	Fort Walton Beach, Fla. (Niceville)
34	Elias Lugo-Fagundo	WR	6-0	194	R-So.	Cabo Rojo, Puerto Rico (IMG Academy)
34	Ryan Ragone	STRK	5-11	208	R-So. R-Fr.	Houston, Texas (Arkansas State) (Pasadena Memorial)
35	Zac Smith	LB	6-2	225	Fr.	Bradenton, Fla. (Braden River)
36	Andrew Barnes	S	6-0	190	Fr.	
30 37	Colvin Alford	STRK	6-0	195	гі. R-So.	Silver Springs, Md. (Walter Johnson)
				180		Miami, Fla. (Coral Reef Senior)
38	Robert Brand	CB	5-11 5-10		R-So.	Windermere, Fla. (Windermere Prep) (Colgate)
39 40	Gannon Feldmann	S CP	5-10	200 155	Fr.	Danville, Pa. (IMG Academy)
40	Luis Gutierrez, Jr.	CB	5-9	155	Fr.	Key Biscayne, Fla. (IMG Academy)
40	Will Huggins	WR	6-2	205	R-Fr.	Richland, Wash. (IMG Academy)
41	Michael Parrott	FB	5-11	235	R-So.	Canton, N.C. (Alabama) (Pisgah)
41	Darian Stephenson	LB	6-1	212	R-Fr.	Miami, Fla. (Westminster Christian)
43	Nat Opoku	STRK	6-3	220	R-Sr.	Fords, N.J. (Marshall) (Woodbridge)
44	Realus George, Jr.	FB	6-2	245	R-Fr.	Atlanta, Ga. (Pace Academy)
44	Bradley Jennings, Jr.	LB	6-1	230	R-So.	Jacksonville, Fla. (Sandalwood)
45	Bryan Levine	DI	6-3	240	Fr	Los Angeles, Calif. (Brentwood School)

6-3

240

Fr.

Los Angeles, Calif. (Brentwood School)

DL

45

Bryan Levine

2019 MIAMI HURRICANES - NUMERICAL ROSTER

NO	NAME	DOC	шт	VA/T	CI	HOMETOWN (PREVIOUS SCHOOL) (HIGH SCHOOL)
NO 45	NAME Camden Price	POS	HT 6-1	WT 175	CL. R-Fr.	HOMETOWN (PREVIOUS SCHOOL) (HIGH SCHOOL)
45 46	Suleman Burrows	K CB	5-9	175	R-F1. R-Fr.	Severn, Md. (Archbishop Spalding)
46	Nicholas Ducheine	TE	5-9 6-3	210	R-FI. R-Jr.	St. Louis, Mo. (John Burroughs School)
40 47	Turner Davidson		5-9	155	R-So.	Pembroke Pines, Fla. (Dade Christian)
47	Mykel Tubbs	K WR	5-9 6-3	185	Fr.	San Antonio, Texas (Ronald Reagan)
48	Jake Hoffman	LB	6-1	204	Fr.	Atlanta, Ga. (Holy Innocents Episcopal)
48	Robert Prosek	TE	6-4	204	Fr.	Hollywood, Fla. (Chaminade-Madonna) Key Largo, Fla. (Coral Shores)
49	Mason Napper	LS	6-1	204	Fr.	Marietta, Ga. (Lassiter)
49	Shawn Walker	LB	6-2	235	R-Jr.	Ft. Lauderdale, Fla. (Cardinal Gibbons)
51	DJ Scaife, Jr.	OL	6-3	300	So.	Miami, Fla. (Southridge)
52	Patrick Joyner, Jr.	LB	6-2	232	R-Fr.	Homestead, Fla. (South Dade)
53	Jakai Clark	OL	6-2	310	Fr.	Loganville, Ga. (Grayson)
53	Zach McCloud	LB	6-2	235	Sr.	Lantana, Fla. (Santaluces)
55	Navaughn Donaldson	OL	6-6	345	Jr.	Miami, Fla. (Miami Central)
55	Shaquille Quarterman	LB	6-1	240	Sr.	Orange Park, Fla. (Oakleaf)
56	Michael Pinckney	LB	6-1	230	Sr.	Jacksonville, Fla. (Raines)
57	Kai-Leon Herbert	OL	6-5	302	R-So.	Plantation, Fla. (Plantation American Heritage)
58	Clay James	LS	5-9	200	R-Fr.	Cocoa, Fla. (Cocoa)
59	Alan Nadelsticher	LS	6-0	182	Fr.	Mexico City, Mexico (IMG Academy)
60	Zion Nelson	OL	6-5	285	Fr.	Sumter, S.C. (Sumter)
61	Jacob Muñoz	LS	5-11	200	R-Jr.	Atlanta, Ga. (Mount Vernon)
65	Corey Gaynor	OL	6-4	301	R-So.	Parkland, Fla. (Douglas)
66	Ousman Traore	OL	6-3	306	R-Fr.	College Park, Ga. (Hutchinson C.C.) (Hapeville Charter)
67	Zach Dykstra	OL	6-6	300	R-So.	Spirit Lake, Iowa (Spirit Lake)
68	Michael Scibelli	DL	6-1	290	R-Fr.	Oceanside, N.Y. (Oceanside)
71	Jared "Moose" Griffith	OL	6-3	305	R-Fr.	Sarasota, Fla. (Riverview)
71	Scott Patchan	DL	6-6	255	R-Sr.	Bradenton, Fla. (IMG Academy)
72	Tommy Kennedy	OL	6-4	294	R-Sr.	Lake Bluff, III. (Butler) (Lake Forest)
74	John Campbell, Jr.	OL	6-5	310	R-Fr.	Orlando, Fla. (Dr. Phillips)
75	Zalon'tae Hillery	OL	6-6	305	R-So.	Brunswick, Ga. (Glynn Academy)
77	Adam ElGammal	OL	6-4	300	Fr.	Baldwin, N.Y. (Christ The King)
81	Jared Harrison-Hunte	DL	6-4	280	Fr.	Middle Village, N.Y. (Christ The King)
81	Larry Hodges	TE	6-2	230	Fr.	Tampa, Fla. (Jesuit)
82	Jarius Howard	WR	5-10	175	Fr.	Portsmouth, Va. (Oscar Frammel Smith)
84	Josh Neely	DL	6-3	255	Fr.	Miami, Fla. (Miami Senior)
85	Will Mallory	TE	6-5	230	So.	Jacksonville, Fla. (Providence School)
87	Michael Irvin II	TE	6-3	240	R-Jr.	Ft. Lauderdale, Fla. (St. Thomas Aquinas)
88	Brian Polendey	TE	6-6	245	R-So.	Denton, Texas (Guyer)
90	Tyreic Martin	DL	6-3	295	R-Jr.	Lanett, Ala. (Valley)
91	Jordan Miller	DL	6-4	325	R-Fr.	Jacksonville, Fla. (Sandalwood)
92	Jason Blissett, Jr.	DL	6-4	280	Fr.	Queens, N.Y. (Poly Prep)
93	Pat Bethel	DL	6-3	290	Sr.	Vero Beach, Fla. (Vero Beach)
94	Louis Hedley	Р	6-4	230	R-So.	Mandurah, Australia (City College of San Francisco)
94	Trevon Hill	DL	6-3	245	R-Sr.	Virginia Beach, Va. (Virginia Tech) (Salem)
95	Jaelan Phillips	DL	6-5	245	R-So.	Redlands, Calif. (UCLA) (Redlands East Valley)
96	Jonathan Ford	DL	6-5	306	Jr.	Ft. Lauderdale, Fla. (Dillard)
97	Jonathan Garvin	DL	6-4	256	Jr.	Lake Worth, Fla. (Lake Worth Community)
98	Jalar Holley	DL	6-2	288	Fr.	Auburn, Ga. (Buford)
99	Chigozie Nnoruka	DL	6-2	300	R-Sr.	Sacramento, Calif. (UCLA) (Kennedy)

2019 DEPTH CHART - GAME 11 (FIU)

OFFENSE

QUARTERBACK

15 Jarren Williams (6-2, 210, R-Fr.) 5 N'Kosi Perry (6-4, 195, R-So.) 18 Tate Martell (5-11, 210, R-So.)

RUNNING BACK

13 DeeJay Dallas (5-10, 215, Jr.) 23 Cam'Ron Harris (5-10, 205, So.)

X-RECEIVER

K.J. Osborn (6-0, 205, R-Sr.)8 Dee Wiggins (6-3, 200, So.)

Z- RECEIVER

4 Jeff Thomas (5-10, 180, Jr.) 6 Mark Pope (6-1, 180, So.)

F- RECEIVER

Mike Harley (5-9, 180. Jr.)Marshall Few (5-11, 180, Jr.)

TIGHT END

9 Brevin Jordan (6-3, 245, So.) 85 Will Mallory (6-5, 230, So.) 87 Michael Irvin II (6-3, 240, R-Jr.)

LEFT TACKLE

Zion Nelson (6-5, 285, Fr.)Kai-Leon Herbert (6-5, 302, R-So.)

LEFT GUARD

Navaughn Donaldson (6-6, 345, Jr.)
 John Campbell, Jr. (6-5, 310, R-Fr.)

CENTER

65 Corey Gaynor (6-4, 301, R-So.) 66 Ousman Traore (6-3, 306, So.)

RIGHT GUARD

Jakai Clark (6-2, 310, Fr.)75 Zalon'tae Hillery (6-6, 305, R-So.)

RIGHT TACKLE

51 DJ Scaife, Jr. (6-3, 300, So.) 74 John Campbell, Jr. (6-5, 310, R-Fr.)

DEFENSE

DEFENSIVE END

97 Jon Garvin (6-4, 256, Jr.) 94 Trevon Hill (6-3, 245, R-Sr.) 12 Jahfari Harvey (6-4, 240, Fr.)

DEFENSIVE TACKLE

96 Jonathan Ford (6-5, 306, Jr.) 99 Chigozie Nnoruka (6-2, 300, R-Sr.) -OR-1 Nesta Jade Silvera (6-2, 305, So.)

DEFENSIVE TACKLE

93 Pat Bethel (6-3, 290, Sr.) 91 Jordan Miller (6-4, 325, R-Fr.)

DEFENSIVE END

15 Gregory Rousseau (6-6, 260, R-Fr.) 71 Scott Patchan (6-6, 255, R-Jr.) 12 Jahfari Harvey (6-4, 240, Fr.)

STRIKER

Romeo Finley (6-1, 218, Sr.)3 Gilbert Frierson (6-1, 200, R-Fr.)

MIDDLE LINEBACKER

Shaq Quarterman (6-1, 240, Sr.)6 Sam Brooks, Jr. (6-2, 210, Fr.)

WEAKSIDE LINEBACKER

56 **Michael Pinckney (6-1, 220, Sr.)** 53 Zach McCloud (6-2, 235, Sr.) 34 Ryan Ragone (5-11, 215, R-Fr.)

CORNERBACK

8 DJ Ivey (6-1, 195, So.) -OR-7 Al Blades, Jr. (6-1, 190, So.)

SAFETY

20 Robert Knowles (6-1, 200,R-Sr.) - OR-5 Amari Carter (6-2, 200, Jr.)

SAFETY

Gurvan Hall, Jr. (6-0, 195. So.)4 Keontra Smith (5-11, 195, Fr.)

CORNERBACK

2 Trajan Bandy (5-9, 190, Jr.) 23 Te'Cory Couch (5-10, 165, Fr.) 24 Christian Williams (6-1, 189, Fr.)

SPECIAL TEAMS

KICKOFFS

21 Bubba Baxa (6-0, 215, So.)45 Camden Price (6-1, 175, R-Fr.) - OR47 Turner Davidson (5-9, 142, R-So.)

FIELD GOALS

45 Camden Price (6-1, 175, R-Fr.)21 Bubba Baxa (6-0, 215, So.) - OR47 Turner Davidson (5-9, 142, R-So.)

PUNTER

Lou Hedley (6-4, 230, R-So.)Jack Spicer (6-3, 220, R-Sr.)

LONG SNAPPER

58 Clay James (5-9, 200, R-Fr.) 49 Mason Napper (6-1, 204, Fr.)

HOLDER

Jack Spicer (6-3, 220, R-Sr.) 94 Lou Hedley (6-4, 230, R-So.)

PUNT RETURNER

4 Jeff Thomas (5-10, 180, Jr.) -OR-2 K.J. Osborn (6-0, 205, R-Sr.) 13 DeeJay Dallas (5-10, 220, Jr.)

KICK RETURNER

4 Jeff Thomas (5-10, 180, Jr.) -OR-2 K.J. Osborn (6-0, 205, R-Sr.) 13 DeeJay Dallas (5-10, 220, Jr.)

PRONUNCIATION GUIDE

Colvin Alford

Trajan Bandy	TRAY-jinn
Jason Blissett, Jr.	blis-SET
Suleman Burrows	soo-leh-MAWN
Navaughn Donaldson	nuh-VONN
Adam ElGammal	el guh-MAWL
Gilbert Frierson	FRY-er-son
Gurvan Hall, Jr.	GUR-vin
Kai-Leon Herbert	rhymes with "bye"
Trevon Hill	TRAY-von
Peyton Matocha	muh-TOE-kuh
Chigozie Nnoruka	ehn-NUH-roo-kuh
N'Kosi Perry	nuh-KOS-ee
Ousman Traore	00Z-min TRAY-or
	Jason Blissett, Jr. Suleman Burrows Navaughn Donaldson Adam ElGammal Gilbert Frierson Gurvan Hall, Jr. Kai-Leon Herbert Trevon Hill Peyton Matocha Chigozie Nnoruka N'Kosi Perry

CALL-vin