

# 2015 MIAMI BASEBALL GAME NOTES

Miami Athletic Communications • 5821 San Amaro Drive • Coral Gables, FL 33146

HurricaneSports.com • Facebook: Facebook.com/TheUBaseball • Twitter: @CanesBaseball • Instagram: @TheUBaseball Home to Four National Championships (1982, 1985, 1999, 2001) and 42 Consecutive NCAA Postseason Appearances

#### **GAME INFORMATION**

Dates: March 17, 2015 Game Time: 6 p.m.

Site: Coral Gables, Fla. / Alex Rodriguez Park (4,999)

Live Video: Canes All-Access (HurricaneSports.com) (\$)

UM Student Radio: WVUM 90.5 FM | WVUM.org (all games)

Live Stats: HurricaneSports.com

Twitter Updates: @CanesBaseball / @HurricaneSports

Postgame Recap: HurricaneSports.com

Series: Miami leads, 26-2-1 Coral Gables: Miami leads, 26-2-1

West Point: N/A Neutral Site: N/A

First Meeting: March 25, 1960 - Miami won, 10-6 Last Meeting: March 29, 1975 - Miami won, 7-0

Streak: Miami, eight wins

#### #17 MIAMI

15-6, 4-2 ACC

**2014:** 44-19, 24-6 ACC (first place, Coastal)

Last Game: March 15, 2015

6-0 win, vs. NC State

 Head Coach:
 Jim Morris (Elon, 1973)

 DI Career:
 1,450-637-4 (34th season)

 at UM:
 946-370-3 (22nd season)

Projected Starter: SO LHP Danny Garcia (3-0, 1.84 ERA)

#### ARMY

9-4, 2-1 ACC

**2014:** 33-18, 15-5 Patriot (tie, first place)

Last Game: March 15, 2015

2-1 win, UMASS

Head Coach: Matt Reid (Richmond, 2001)
DI Career: 42-22 (second season)
at Army: 42-22 (second season)

Projected Starter: JR LHP Patrick Garner (2-0, 3.12 ERA)

#### **UM ATHLETICS COMMUNICATIONS**

Camron Ghorbi (Miami, 2011) c.ghorbi@miami.edu | @CamronGhorbi (305) 284-3230 (office) (786) 877-7329 (cell)



#### **GAME 22**

#### CORAL GABLES, FL. (ALEX RODRIGUEZ PARK AT MARK LIGHT FIELD)

# #17 MIAMI HURRICANES (15-6, 4-2 ACC) Head Coach: Jim Morris (Elon, 1973)

Career Division I Record: 1,450-637-4 (34th season) | Record at Miami: 946-370-3 (22nd season)



#### ARMY BLACK KNIGHTS (9-4, 0-0 Patriot)


Head Coach: Matt Reid (Richmond, 2001)

Career Division I Record: 42-22 (second season) | Record at Army: 42-22 (second season)

#### **MIDWEEK SERIES STORY LINES**

- After sweeping a weekend ACC series vs. NC State, Miami wraps up its five-game homestand Tuesday vs. Army at 6 PM.
- UM has a 26-2-1 all-time series lead, but has not played the Black Knights since 1975 the first meeting in 40 years.
- Miami is riding a five-game winning streak into Tuesday, and is 12-1 in games played at Mark Light Field in 2015.
- Miami is ranked in the top 25 of every major college baseball poll. The Hurricanes check in at #10 in Perfect Game's top 25, #17 by Baseball America, #20 in the Coaches Poll, #20 by NCBWA #20 by Collegiate Baseball & #25 by D1Baseball.
- Junior David Thompson was named ACC Player of the Week Monday. Thompson batted .524 (11-for-21), recording three
  multi-hit games, two doubles, three home runs and 13 RBI. His walk-off solo homer in extras beat NCST in the opener.
- Miami's team on base percentage (.417) is the second highest mark in the conference and eighth-best nationwide.
- Junior George Iskenderian and sophomore Zack Collins are the only two players to have reached base in all 21 games.
- Jim Morris became just the eighth coach in Division I baseball history to accumulate 1,400 wins last year. With a 25-4
  win over Rutgers in early February, Morris moved into eighth in all-time wins (1,439) for any coach at a four-year college.
- A number of Hurricanes have earned 2015 Preseason All-America accolades, including Zack Collins, Bryan Garcia, Andrew Suarez & David Thompson. Collins was a unanimous first-team selection on all major Preseason All-America lists.
- . Miami captured the 2014 ACC Baseball Regular Season Championship, finishing atop the ACC with a 24-6 record.
- Miami's streak of 42 consecutive NCAA postseason appearances is the longest active streak in Division I athletics.

#### **PROJECTED STARTERS**



<u>Miami</u>: LHP **Danny Garcia** 3-0, 1.84 ERA




<u>Army:</u> LHP **Patrick Gardner** 2-0, 3.12 ERA

#### **TOP PERFORMERS**



#### JR 3B David Thompson

- Named ACC Player of the Week
- Leads team in HR (4) and RBI (26)
- Currently on 10-game hitting streak
- Slugging .608 highest mark on team
- Has played 3B, 1B and DH in 2015
- · Career-high 4H, 6RBI vs. FGCU (3/10)



#### FR LHP Michael Mediavilla

- Emerged as team's go-to lefty reliever
- Low 90's fastball, excellent changeup
- 16 K's compared to just 3 BBs
- Tied for lead with 12 appearances
- Has allowed one hit last 8 APP
- Cincinnati Reds 40th Round pick ('14)

POTENTIAL STARTING LINEUP											
Pos.	#	Player	AVG	AB	R	Н	2B	3B	HR	RBI	SB-SBA
C	0	<b>Zack Collins</b>	.247	73	17	18	3	2	2	14	5-5
1B	17	Christopher Barr	.302	43	7	13	5	1	0	4	2-2
2B	4	Johnny Ruiz	.217	46	5	10	0	1	0	10	0-0
SS	7	George Iskenderian	.397	78	21	31	5	1	1	16	6-6
3B	8	<b>David Thompson</b>	.354	79	17	28	6	1	4	26	1-3
LF	45	Carl Chester	.273	88	18	24	3	1	3	10	7-10
CF	2	Ricky Eusebio	.324	68	23	22	5	2	0	8	7-8
RF	13	Willie Abreu	.275	80	12	22	3	0	1	15	1-1
DH	40	Garrett Kennedy	.354	48	13	17	4	0	1	6	0-0



#### UNIVERSITY INFORMATION

Location	Coral Gables, Fla.
Enrollment	15,629
Founded	1925
Nickname	Hurricanes
Colors	Orange (PMS 1665), Green (PMS 3435) and White
President	Donna E. Shalala
Athletics Director	Blake James
Conference	Atlantic Coast Conference
Stadium / Capacity	Alex Rodriguez Park at Mark Light Field / 4,999

### **BASEBALL COACHING / SUPPORT STAFF**

Head Coach	Jim Morris
Record at Miami / Seasons	946-370-3 (.717) / 21
Career Division I Record / Seasons	1,450-637-4 (.694) / 33
Career Coaching Record / Seasons	1,581-677-4 (.698) / 37

Assistant Coach / Recruiting Coordinator / Hitti	ing Gino DiMare (Miami, 1998)
Assistant Coach / Pitching	J.D. Arteaga (Miami, 2002)
Assistant Coach / Catchers	Michael DeLucia (Campbell, 2013)

Strength & Conditioning Coach	Brian Gabriel (Incarnate Word, 1996)
Athletic Trainer	Kenny Johnson (FIU, 2009)
Director of Baseball Operations / Camps	Robert "G.M." McDaniel (FIU, 2003)

#### **PROGRAM HISTORY**

First Year of Baseball	1940
All-Time Program Record	2,420-979-18 (.708)
College World Series Appearances / Last	23 / 2008
College World Series Record	47-38 (.553)
NCAA Regional Appearances/ Last	43 / 2014
NCAA Regional Record	119-43 (.734)
Last Postseason Opponent	Texas Tech / 2014 Coral Gables Regional

### **TEAM INFORMATION**

2014 Overall Record	44-19
2014 ACC Record / Finish	24 - 6 / 1st Place (Coastal Division, ACC)
Letterwinners Returning / Lost	21 / 12

### **POSTSEASON HISTORY**

National Championships: 4 (1982, 1985, 1999, 2001)

ACC Championships: 1 (2008)

College World Series Appearances: 23 (1974, 1978, 1979, 1980, 1981, 1982, 1984, 1985, 1986, 1988, 1989, 1992, 1994, 1995, 1996, 1997, 1998, 1999, 2001, 2003, 2004, 2006, 2008)

Super Regional Appearances: 10 (1999, 2000, 2001, 2002, 2003, 2004, 2005, 2006, 2008, 2010)

Super Regional Titles: 6 (1999, 2001, 2003, 2004, 2006, 2008)

NCAA Regional Appearances: 43 (1971, 1973, 1974, 1975, 1976, 1977, 1978, 1979, 1980, 1981, 1982, 1983, 1984, 1985, 1986, 1987, 1988, 1989, 1990, 1991, 1992, 1993, 1994, 1995, 1996, 1997, 1998, 1999, 2000, 2001, 2002, 2003, 2004, 2005, 2006, 2007, 2008, 2009, 2010, 2011, 2012, 2013, 2014)

NCAA Regional Titles: 27 (1974, 1978, 1979, 1980, 1981, 1982, 1984, 1985, 1986, 1988, 1989, 1992, 1994, 1995, 1996, 1997, 1998, 1999, 2001, 2002,

2003, 2004, 2005, 2006, 2008, 2010)

### 2015 SCHEDULE (15-6, 4-2 ACC)


ı					
	DATE	DAY	OPPONENT	TIME (ET)	RESULT
	Feb. 5	Thursday	First Pitch Banquet **	6:00 p.m.	
	Feb. 7	Saturday	FanFest & Alumni Game **	4:00 p.m.	W (4-1)*
	Feb. 13	Friday	RUTGERS	7:00 p.m.	W (5-2)
	Feb. 14	Saturday	RUTGERS (G1)	2:00 p.m.	W (9-5)
	Feb. 14	Saturday	RUTGERS (G2)	7:00 p.m.	W (9-3)
	Feb. 15	Sunday	RUTGERS	1:00 p.m.	W (25-4)
	Feb. 18	Wednesday	at FAU	6:30 p.m.	L (3-5)
	Feb. 20	Friday	at Florida	7:00 p.m.	L (3-4)
	Feb. 21	Saturday	at Florida	7:30 p.m.	W (7-2)
	Feb. 22	Sunday	at Florida	1:00 p.m.	L (1-2)
	Feb. 25	Wednesday	BARRY	6:00 p.m.	W (5-3)
	Feb. 27	Friday	WRIGHT STATE	7:00 p.m.	W (8-7)
	Feb. 28	Saturday	WRIGHT STATE	7:00 p.m.	W (4-3)
	Manak 4	0	WDIGHT CTATE	1.00	L (C 40)
	March 1	Sunday	WRIGHT STATE	1:00 p.m.	L (6-12)
	March 3 March 4	Tuesday	at Miami Marlins (exhibition)	1:05 p.m.	L (1-7)
	March 7	Wednesday Saturday	FGCU at Louisville* (G1)	6:00 p.m.	W (7-3)
	March 7	Saturday	at Louisville* (G2)	1:00 p.m. 4:10 p.m.	L (6-9)
	March 8	Sunday	at Louisville*	4. 10 p.m. 1:00 p.m.	W (9-5) L (4-5)
	March 10		at FGCU	6:30 p.m.	W (15-4)
	March 11		STETSON	6:00 p.m.	W (7-0)
	March 13	,	NC STATE*	7:00 p.m.	W (3-2) ( <i>10 inn.</i> )
	March 14	Saturday	NC STATE*	7:00 p.m. 7:00 p.m.	W (9-2)
	March 15	Sunday	NC STATE*	1:00 p.m.	W (6-0)
	March 17	Tuesday	ARMY	6:00 p.m.	** (0 0)
	March 20	Friday	at Wake Forest*	6:00 p.m.	
	March 21	Saturday	at Wake Forest*	4:00 p.m.	
	March 22	Sunday	at Wake Forest*	1:00 p.m.	
	March 25	,	FGCU	6:00 p.m.	
	March 27	Friday	at North Carolina*	6:30 p.m.	
	March 28	Saturday	at North Carolina*	3:00 p.m.	
	March 29	Sunday	at North Carolina*	1:00 p.m.	
	April 1	Wednesday	BETHUNE-COOKMAN	6:00 p.m.	
	April 3	Friday	DUKE*	7:00 p.m.	
	April 4	Saturday	DUKE*	7:00 p.m.	
	April 5	Sunday Wednesday	DUKE* Fau	1:00 p.m.	
	April 8 April 10	Friday	VIRGINIA TECH*	6:00 p.m. 7:00 p.m.	
	April 11	Saturday	VIRGINIA TECH*	7:00 p.m. 7:00 p.m.	
	April 12	Sunday	VIRGINIA TECH*	1:00 p.m.	
	April 15	Wednesday	UCF	6:00 p.m.	
	April 17	Friday	at Virginia*	6:00 p.m.	
	April 18	Saturday	at Virginia*	4:00 p.m.	
	April 19	Sunday	at Virginia*	1:00 p.m.	
	April 22	Wednesday	FAU	6:00 p.m.	
	April 24	Friday	FLORIDA STATE*	7:00 p.m.	
	April 25	Saturday	FLORIDA STATE*	7:00 p.m.	
	April 26	Sunday	FLORIDA STATE*	1:00 p.m.	
	May 2	Saturday	at Pittsburgh* (G1)	1:00 p.m.	
	May 2	Saturday	at Pittsburgh* (G2)	7:00 p.m.	
-	May 3	Sunday	at Pittsburgh	1:00 p.m.	
	May 6	Wednesday	BETHUNE-COOKMAN	6:00 p.m.	
	May 8	Friday	NEW YORK TECH	7:00 p.m.	
	May 9 May 10	Saturday Sunday	NEW YORK TECH NEW YORK TECH	7:00 p.m. 1:00 p.m.	
	May 14	Thursday	GEORGIA TECH*	7:00 p.m. 7:00 p.m.	
	May 15	Friday	GEORGIA TECH*	7:00 p.m. 7:00 p.m.	
	May 16	Saturday	GEORGIA TECH*	7:00 p.m. 1:00 p.m.	
-		Juturudy	SECTION LEGIT	1.00 p.III.	
-	May 20-24		2015 ACC Championship (Dur	ham, N.C)	
	May 20 1	OF	201E NCAA Daashall Chamris	nobin	

May 30 - June 25 2015 NCAA Baseball Championship

Home games in BOLD CAPS, played at Mark Light Field in Coral Gables, Fla.







<sup>\*</sup> indicates Atlantic Coast Conference game

# JB35EB3U

### 2015 UNIVERSITY OF MIAMI BASEBALL ROSTER

No.	Name	Pos.	B/T	HT.	WT.	Year	Hometown / High School / Previous School
0	Zack Collins	C	L/R	6-3	220	Soph.	Pembroke Pines, Fla. / American Heritage
2	Ricky Eusebio	OF	R/R	5-11	195	Jr.	Homestead, Fla. / Gulliver Prep
4	Johnny Ruiz	INF	L/R	5-11	195	Soph.	Coral Gables, Fla. / Westminster Christian
7	George Iskenderian	INF	R/R	6-0	190	Jr.	Englewood Cliffs, N.J. / Don Bosco Prep (Indian River CC)
8	David Thompson	3B	R/R	6-2	220	Jr.	Miami, Fla. / Westminster Christian
9	Sebastian Diaz	INF	R/R	6-0	180	Soph.	Southwest Ranches, Fla. / University
10	Justin Smith	OF	R/R	6-2	205	Fr.	St. John's, Fla. / Bartram Trail
13	Willie Abreu	OF	L/L	6-4	225	Soph.	Hialeah, Fla. / Mater Academy
14	Danny Garcia	LHP	L/L	6-1	195	Soph.	Miami, Fla. / Westwood Christian
17	Christopher Barr	1B/0F	L/L	6-1	200	Soph.	Royal Palm Beach, Fla. / Royal Palm Beach
18	Michael Mediavilla	LHP	L/L	6-5	225	Fr.	Hialeah, Fla. / Mater Academy
19	Bryan Garcia	RHP	R/R	6-1	205	Soph.	Miami, Fla. / Christopher Columbus
22	Luke Spangler	LHP	L/L	6-0	160	Fr.	Cape Coral, Fla. / Cape Coral
24	Jacob Heyward	OF	R/R	6-3	201	Soph.	McDonough, Ga. / Eagle's Landing Christian
27	Ryan Otero	RHP	R/R	6-5	205	R-Jr.	Coral Gables, Fla. / Ransom Everglades School
28	Malik Rosier	OF	R/R	6-3	213	Fr.	Mobile, Ala. / Faith Academy
30	Andrew Suarez	LHP	L/L	6-2	205	R-Jr.	Miami, Fla. / Christopher Columbus
31	Sam Abrams	RHP	R/R	5-9	175	Sr.	Miami, Fla. / Killian
32	Andy Honiotes	RHP	R/R	6-3	190	Fr.	Geneva, III. / Geneva Community
34	Derik Beauprez	RHP	L/R	6-5	233	Soph.	Cherry Hills Village, Colo. / Cherry Creek
35	Devin Meyer	RHP	L/R	6-3	180	Fr.	Coral Springs, Fla. / Coral Springs Christian Academy
37	Keven Pimentel	RHP	R/R	6-3	224	Fr.	Huntington Station, N.Y. / Montverde Academy
38	Daniel Briggi	RHP	R/R	6-0	190	Sr.	Croton, N.Y. / Hendrick Hudson
39	Cooper Hammond	RHP	R/R	6-3	205	Soph.	Venice, Fla. / Venice Senior
40	Garrett Kennedy	C	L/R	6-1	210	Sr.	Davie, Fla. / Archbishop McCarthy
42	Edgar Michelangeli	INF	R/R	6-1	210	R-Soph.	Miami, Fla. / Florida Christian
43	Thomas Woodrey	LHP	L/L	6-3	205	Jr.	Lighthouse Point, Fla. / Cardinal Gibbons
44	Peter Crocitto	1B	R/R	6-0	205	Fr.	Palm City, Fla. / South Fork
45	Carl Chester	OF	R/R	6-0	190	Fr.	Longwood, Fla. / Lake Brantley
47	Enrique Sosa	RHP	R/R	5-10	180	Jr.	Panama City, Panama / Acad. Interamericana de Panama
49	Daniel Epstein	LHP	L/L	6-0	160	Fr.	Weston, Fla. / University School
51	Brandon Lopez	SS	R/R	6-1	190	Jr.	Miramar, Fla. / American Heritage
52	Daniel Sayles	LHP	L/L	6-4	212	Sr.	Wauwatosa, Wisc / Wauwatosa E / Sac. City College
55	Jesse Lepore	RHP	R/R	6-4	210	Fr.	Beverly Hills, Fla. / Trinity Catholic

Head Coach: Jim Morris, Elon (1973), 22nd season

Assistant Coaches: Gino DiMare, Miami (1998), 16th season

J.D. Arteaga, Miami (2002), 13th season Michael DeLucia, Campbell (2013), 1st season

Strength & Conditioning Coach: Brian Gabriel, Incarnate Word (1996), 2nd season Director of Baseball Operations & Camps: Robert McDaniel, FIU (2003), 15th season

Athletic Trainer: Kenny Johnson, FIU (2009), 3rd season

#### **PRONUNCIATION GUIDE**

uh-BRAY-00 Willie Abreu Derik Beauprez boh-PRAY Peter Crocitto cruh-SHEE-toe Ricky Eusebio you-SAY-bee-oh George Iskenderian ehsk-in-DARE-ee-an le-POOR-ee Jesse Lepore Michael Mediavilla med-ee-uh-VEE-yuh Edgar Michelangeli my-cuh-LANJ-uh-lee Keven Pimentel pim-ehn-TELL Malik Rosier ro-ZHEER



#### **JIM MORRIS**

#### **HEAD COACH**

#### THE HURRICANES SKIPPER

1999 & 2001 National Coach of the Year (*Collegiate Baseball*)
1999 & 2001 National Coach of the year (*ABCA*)
1994 Coach of the Year (*Baseball America*)
2008 ACC Coach of the Year

Entering his 22nd season at Miami, few programs have qualified for the College World Series as much as Jim Morris and his Hurricanes. Miami, which has qualified for the NCAA Tournament an NCAA-record 42 consecutive years, has made it to Omaha in 11 of Morris' 21 seasons in Coral Gables. Morris set an NCAA record for guiding a program to the CWS in each of his first six years at UM. In addition, Morris won a record 13 consecutive NCAA Regionals from 1994-2006.

Morris has directed the Hurricanes to a 947-370-3 (.717) mark since arriving in 1994. Including his 12 seasons at Georgia Tech (1982-93), Morris has forged a 1,450-637-4 (.694) Division I record in 33 years as a head coach. Overall, Morris has been the head coach at the collegiate level for 36 seasons, spending the first four at DeKalb (Ga.) C.C. (now Georgia Perimeter College) from 1976-79, and has recorded a 1,581-677-4 (.698) mark.

In addition to carrying on Miami's great baseball reputation in the last 20 years, Morris personally led the charge in the construction of Alex Rodriguez Park, and logged hundreds of hours raising funds for the stadium project.

#### MORRIS IS A REGIONAL REGULAR

Jim Morris earned his 30th consecutive NCAA regional bid in 2014 when he guided the Canes to one of 16 host spots in the tournament. He has led Miami to a regional in each of his 21 seasons (1994-2014), winning 15 of those appearances. The 13 consecutive regional championships (1994-2006) was an NCAA record. He also went to nine straight regionals from 1985-93 with Georgia Tech. Additionally, Miami has advanced to nine Super Regionals under Morris.

Affectionately known as "3" by those surrounding the UM program, Morris led the 2014 Hurricanes to their 42nd-straight NCAA Tournament. Despite six signees being drafted in the 2013 MLB Draft, the Hurricanes reeled in a top-fve recruiting class by national publications, with Zack Collins named *Baseball America* National Freshman of the Year under his direction in 2014.

#### MORRIS IN 36th SEASON AS HEAD COACH

Morris entered 2015 as the fourth-winningest active coach in Division I baseball with 1,435 wins. He wasted little time in moving up the record books, moving into sole possession of eighth-place in all-time wins (1,439) on Feb. 15 with a 25-4 win over Rutgers. Morris won his 1,500th game as a head coach in Miami's 4-1 upset of No. 1 North Carolina on March 15, 2013 in Chapel Hill, N.C.

Morris reached two coaching milestones in the first half of the 2014 season. He became just the eighth Division I coach to reach 1,400 wins in a 5-2 win over Boston College on March 8, and won his 900th game at Miami in a 7-1 upset of No. 3 Virginia on March 22.

Morris notched his milestone 1,000th win against Georgia Tech, with a 16-13 victory on April 4, 2004. Thirteen days later, he notched win No. 500 at Miami with a 7-3 win against Florida State on April 17. Morris' 1,000th win as a head coach, including time at DeKalb College, came in a 5-3 win over Northeastern in March 2001.



#### **MAJOR LEAGUE GUIDANCE**

Over 150 professional baseball players have played under Morris during their college careers at Miami, Georgia Tech and DeKalb.

Among the players Morris coached at Miami that went on to play in the Major Leagues were Yonder Alonso (San Diego), Ryan Braun (Milwaukee), Pat Burrell (Tampa Bay), Alex Cora (New York Mets), Yasmani Grandal (San Diego), Bobby Hill (San Diego), Aubrey Huff (Detroit), Ryan Jackson (St. Louis), Chris Perez (Cleveland), Cesar Carrillo (San Diego), Brian Barton (St. Louis), Eddy Rodriguez (San Diego), Gaby Sanchez (Florida), Blake Tekotte (Chicago White Sox), Charlton Jimerson (Houston), Jay Tessmer (New York Yankees), Danny Valencia (Minnesota Twins), Jon Jay (St. Louis), Danny Graves (Cincinnati) and Jason Michaels (Houston).

Standout players under Morris from his days at Georgia Tech were Nomar Garciaparra (Los Angeles Dodgers), Jay Payton (Oakland A's) and Jason Varitek (Boston Red Sox).

Morris has also enjoyed success on the International scene. From 1989-90, Morris served as head coach of the USA Baseball team that won a Silver Medal in the 1989 Presidential Cup (Taiwan), Bronze Medal at the Goodwill Games and the 1990 International Baseball Association (IBA) World All-Star Game in Atlanta. At the Goodwill Games, his USA squad won two of three games against Cuba, marking the first time in history a senior-level team won a series with Cuba. In 1987, Morris served as pitching coach under Ron Fraser at the Pan American Games (Silver Medal).

#### **FAMILY MAN**

Coach Morris and his wife Nhan live in Miami with their threeyear old son, James W. Morris IV (Will).







#### **MIDWEEK NEWS & NOTES**

#### **UM WRAPS UP FIVE-GAME HOMESTAND**

- No. 17 Miami will wrap up its five-game homestand with a midweek game against Army at 6 p.m. Tuesday, March 17. The two teams have not met since March 1975  $\cdot$  a span of 40 years.
- Miami has a 26-2-1 all-time lead in the head-to-head series, including nine of the last 10 matchups. The 29 games in the all-time series have all been played at Mark Light Field.
- UM finished the 2014 season with a 11-4 home record in ACC play, and a 23-10 overall home record. UM has won seven straight home series dating to 2014, and is 12-1 at The Light in 2015.
- Army is off to a 9-4 start in 2015, including its most recent sweep of UMASS this past weekend. The Black Knights finished 33-18 and 15-5 in Patriot League play in 2014.

#### SIMPLY THE BEST

- David Thompson was named ACC Player of the Week on March 16 after hitting .524 (11-for-21) in a perfect 5-0 week for Miami, including a three-game sweep of NC State.
- Thompson recorded three multi-hit games, two doubles, three home runs and 13 RBI in the prolific week, and led all Miami hitters with a 1.048 slugging percentage over the five-game stretch.
- The Miami native, who leads the Hurricanes with four home runs and 26 RBI, is slugging a team-best .608 and ranks second in batting average (.354), first in doubles (six) and third in walks (15).
  - Thompson carries a 10-game hitting streak into Tuesday's game.

#### **ONE-TWO PUNCH**

- Despite the graduation of 1-2 hitters Dale Carey and Tyler Palmer - who combined in those roles in 62 of 63 games in 2014 - freshman Carl Chester and junior Ricky Eusebio haven't missed a beat.
- Chester is batting .273 in 21 starts in leftfield, ranks second with three homers, and is one of five players with 20 or more hits (24, third-most).
- Eusebio is **reaching base at a .510 clip**, and leads the team in runs (23) and steals (seven). His 18 walks are second-most, and he leads the team in HBPs with nine.
  - The speedy duo has combined for 14-for-22 on steal attempts.

#### THERE'S NO PLACE LIKE HOME

- Miami is off to a 12-1 start at home through its first 13 games.
- UM finished the 2014 season with a 11-4 home record in ACC play, and a 23-10 overall home record. UM has won seven straight home series dating, including all three series in 2015: Rutgers, Wright State and NC State.
- Miami is batting .326 at home compared to just .265 on the road, and has a robust .449 team on-base percentage (.364 road).
- Junior David Thompson is batting .383 in 13 starts at home, and leads the team with 18 hits, 15 runs and 15 RBI. Ricky Eusebio is batting .375 at home with 14 walks and five steals.
- Miami's staff ERA is over a full run better at home (2.52) than on the road (3.71)
- Junior George Iskenderian (.452) and sophomore Zack Collins (.290) are both hitting better on the road than home through 21 games.

#### **ACC RECORDS: YEAR-BY-YEAR**

Year	Record	Finish (ACC/Div.)
2014	24-6	1st / 1st Coastal
2013	14-16	8th / 5th Coastal
2012	16-14	5th / 3rd Coastal
2011	19-10	4th / 4th Coastal
2010	20-10	3rd / 3rd Coastal
2009	18-12	5th / 3rd Coastal
2008	23-5	1st / 1st Coastal
2007	17-13	5th / 3rd Coastal
2006	17-13	5th / 4th Coastal
2005	19-10-1	3rd Place (no div.)

#### **ACC OPENING SERIES**

Year	Series	Result
2015	@ Louisville	L (1-2)
2014	<b>Boston College</b>	W (3-0)
2013	Duke	L (1-2)
2012	<b>Boston College</b>	W (3-0)
2011	Virginia Tech	W (3-0)
2010	<b>Boston College</b>	W (2-1)
2009	NC State	W (3-0)
2008	<b>Boston College</b>	W (3-0)
2007	@ North Carolina	L (0-3)
2006	Virginia Tech	W (3-0)
2005	NC State	W (2-1)

#### IN THE POLLS

Perfect Game: #10 Baseball America: #17 NCBWA: #17

USA Today Coaches Poll: #18 Collegiate Baseball Newspaper: #20

#### **OPENING DAY STARTERS**

- 2015 **Andy Suarez** vs. Rutgers (ND)
- 2014 **Chris Diaz** vs. Maine (W)
- 2013 Chris Diaz vs. Rutgers (W)
- 2012 Eric Erickson vs. Rutgers (W)
- 2011 Bryan Radziewski vs. Rutgers (ND)

#### WINNINGEST ACTIVE COACHES (ENTERING 2015)

- 1) Augie Garrido (Texas) 1,920
- 2) Mike Martin (Florida State) 1,813
- 3) Mark Marguess (Stanford) 1,530
- 4) Jim Morris (Miami) 1,435
- 5) Jack Leggett (Clemson) 1,300

#### **BASEBALL AMERICA T-25**

- 1) Louisiana State (SEC)
- 2) Florida (SEC)
- 3) Texas Christian (Big 12)
- 4) Vanderbilt (SEC)
- 5) Texas A&M (SEC)
- 6) South Carolina (SEC)
- 7) **UCF (The American)**
- 8) Southern California (Pac 12)
- 9) UCLA (Pac 12)
- 10) Rice (C-USA)
- 11) Louisville \* (ACC)
- 12) Texas Tech (Big 12)
- 13) Florida State \* (ACC)
- 14) *Virginia* \* *(ACC)*
- 15) Oregon (Pac 12)
- 16) Arizona State (Pac 12)
- 17) MIAMI\* (ACC)
- 18) Dallas Baptist (MVC)
- 19) UC Santa Barbara (Big West)
- 20) Mississippi State (SEC)
- 21) Texas (Big 12)
- 22) Houston (The American)
- 23) Georgia Tech \* (ACC)
- 24) Indiana (Big 10)
- 25) Illinois (Big 10)

### **PRESEASON ALL-AMERICANS**

#### **Zack Collins**

- Golden Spikes Award Watch
- Baseball America (1st Team)
- Collegiate Baseball (1st)
- D1Baseball.com (1st)
- Perfect Game (1st)

#### **Bryan Garcia**

- Stopper of the Year Watch
- NCBWA (1st Team)
- Collegiate Baseball (2nd)
- Perfect Game (3rd)

#### **Andrew Suarez**

- Golden Spikes Award Watch
- Collegiate Baseball (2nd Team)

#### David Thompson

- Baseball America (2nd Team)







<sup>\*</sup>bold italics indicates 2015 opponent\*



#### **MIDWEEK NEWS & NOTES**

#### **MILESTONES FOR MORRIS**

- After leading his team to a 44-19 record in 2014, head coach Jim Morris moved into ninth place all-time in college baseball history (regardless of Division, four-year colleges) with 1,435 wins.
- Morris wasted little time in moving up that list in 2015, taking over **sole possession of eighth place** when Miami topped Rutgers 25-4 on Feb. 15, 2015 - his 1,439th win as head coach.
- Morris ranks as the fourth-winningest among active Division I coaches by career victories (1,450) and fifth in winning percentage (.694). He is also the **second-winningest coach in ACC history**.
- Morris became just the eighth coach in the history of Division I baseball to accumulate 1,400 wins when Miami beat Boston College 5-2 on March 8, 2014.

#### PICKING UP WHERE HE LEFT OFF

- Then-freshman Bryan Garcia was named the team's closer just prior to the 2014 season opener and rewarded the coaching staff with an All-American campaign (NCBWA, third team).
- Garcia has four saves in 10 appearances, and has allowed just one earned run in 13.2 innings. He has 12 strikeouts so far, and now has 19 career saves - tied for No. 9 in UM history.
- An All-ACC Second Team selection as a reliever, Garcia set the Miami freshman saves record and tied for 11th-most saves nationally with 15 in 2014. He was a consensus Freshman All American first-team selection at reliever.
- Garcia, whose 15 saves were tied for the seventh-most in a single season in UM history, was named a 2015 Preseason All American by Collegiate Baseball Newspaper and Perfect Game.

#### **#CARDIACCANES**

- David Thompson's homer vs. NCST gave UM its third walk-off W.
- Miami picked up its first two walk-off wins of the 2015 season against Wright State, earning thrilling wins on back-to-back nights.
- Senior Garrett Kennedy connected on a two-run, two-out home run on Feb. 27, while Willie Abreu won the game on a bases-loaded single on Feb. 28.
- Miami has played six one-run games in 2015, and is 3-3 in those contests. The opening stretch continues a trend from last season for the Hurricanes, who were 16-3 in one-run games in 2014.

#### HIGH EXPECTATIONS

- After capturing the 2014 ACC Regular Season Championship, the Hurricanes entered 2015 ranked in the top 15 of every major college baseball preseason poll.
- Miami was also ranked No. 10 by Perfect Game, No. 14 by Collegiate Baseball Newspaper, No. 14 in the USA Today Coaches Poll and No. 14 by D1Baseball.com.
- The Hurricanes feature a number of **Preseason All-Americans**, including reigning 2014 ACC Freshman of the Year Zack Collins (consensus), All-ACC closer Bryan Garcia and Washington Nationals' second-rounder & staff ace Andrew Suarez.
- Miami's recruiting class was ranked No. 2 nationwide by Perfect Game, and includes MLB Draft picks: George Iskenderian (34th round), OF Carl Chester (38th) and LHP Michael Mediavilla (40th).

#### **2014 RETURNING STAT LEADERS**

#### **OFFENSE**

#### **PITCHING**

Average: Zack Collins (.298) **ERA (50 + IP)**: Bryan Garcia (1.75)

Games Played: Z. Collins / W. Abreu (61) Wins: Bryan Garcia (7) Games Started: Willie Abreu (59)

Losses: Bryan Garcia (4) At Bats: Willie Abreu (220) **Appearances:** Cooper Hammond (35)

Runs: Zack Collins (32) Games Started: Andrew Suarez (16) Hits: Zack Collins / Willie Abreu (61) **Complete Games**: Andrew Suarez (1) **Doubles:** Zack Collins (14) Saves: Bryan Garcia (15)

Triples: Zack Collins (3) **Innings Pitched:** Andrew Suarez (109.2) Home Runs: Zack Collins (11) Hits Allowed: Andrew Suarez (108) Runs Batted In: Zack Collins (54) Runs Allowed: Andrew Suarez (46)

Total Bases: Zack Collins (114) SLG Percent.: Zack Collins (.556) Walks: Zack Collins (42)

OB Percent.: Zack Collins (.427) **Stolen Bases**: R. Eusebio / B. Lopez (6) Ear. Runs Allowed: Andrew Suarez (36)

Walks: Bryan Garcia (19) Strikeouts: Andrew Suarez (87) Wild Pitches: Andrew Suarez (11) **B/AVG Against**: Bryan Garcia (.220)

#### THE LAST TIME A HURRICANE...

Led Off Game with HR.... Back-to-Back Games with Leadoff HR ... Had Six Hits in a Game...

Five Hits...

Two Hits in One Inning... Hit Three HR's in a Game...

Two HR's...

Hit Two HR's in One Inning...

Hit Pinch Hit HR... Hit Inside the Park HR...

Hit Grand Slam... Hit for the Cycle...

Threw CG Shutout...

Record 10 RBI in One Game...

Nine RBI... Eight RBI... Seven RBI... Six RBI...

Zeke DeVoss (4/3/2011 vs. Boston College) Charlton Jimerson (6/09/2001, 6/11/2001) Mark Sobolewski (3/18/2008 vs. Cornell) Nathan Melendres (4/23/2011 vs. North Carolina) Jason Hagerty (3/7/2008 vs. Boston College) Scott Lawson (6/5/2010 vs. Texas A&M) Zack Collins (6/1/2014 vs. Bethune-Cookman) Kevin Brown (3/16/1999 vs. Ohio State) Sebastian Diaz (5/2/2014 vs. Alabama St.) Paco Figueroa (5/8/2005 vs. Jacksonville) Dale Carey (5/10/2014 vs. Duke) Gaby Sanchez (5/2/2003 vs. Pace) Kevin Brown (5/27/2001 vs. Stetson) Chad Rupp (4/25/1998 vs. FSU) Danny Valencia (4/9/2005 vs. Virginia) Blake Tekotte (4/12/2008 vs. Georgia Tech) David Thompson (3/10/2015 vs. FGCU)

Andrew Suarez (5/30/2014 vs. Bethune-Cookman) David Gil (5/12/2000, 5/27/2000) J.D. Cockroft (5/31/2003 vs. FAU) Javi Salas (3/4/2014 vs. Villanova) Alex Fernandez (3/18/1989 vs. Maine) Enrique Sosa (2/14/2015 vs. Rutgers) Chris Hernandez (6/2/2010 vs. Florida)

Recorded Back-to-Back CG's... Recorded CG 1-Hit S/O... Recorded a Perfect Game... Recorded a No-Hitter (non-PG)... Struck Out 10 Batters...

Recorded Three-Pitch Inning... Recorded Three Pickoffs in a Game...







Brian Walker (3/16/2001 vs. East Carolina)

#### **MIDWEEK NEWS & NOTES**

#### DEATH, TAXES & THE NCAA POSTSEASON

- The Miami Hurricanes extended their own college baseball record with their 42nd consecutive trip to the NCAA postseason in 2014. Miami has not missed the postseason since 1973.
- The Hurricanes' 42 straight trips to the NCAA postseason are the longest active postseason streak of any Division I program in any sport nationwide.
- Jim Morris has led teams to the NCAA postseason in 30 straight years - all 21 years at Miami and his final nine years at Georgia Tech. Miami has not missed the postseason since 1972.

#### SPIKES & STOPPER WATCH LISTS

- In addition to Preseason All-America accolades, Zack Collins and Andrew Suarez were among the 50 players on the watch list for the USA Baseball Golden Spikes Award.
- Miami was one of just seven programs with multiple players on the watch list for the Golden Spikes Award. The only Spikes winner in program history is Pat Burrell (1998).
- Sophomore closer Bryan Garcia was named to NCBWA's Stopper of the Year watch list, recognizing the top closer in the country.
- Zack Collins was named to the Johnny Bench Award Watch List. honoring the top college catcher, in in early March.

#### "THE LIGHT" RANKED AMONG BEST PARKS

- In recent rankings released by Stadium Journey, Alex Rodriguez at Mark Light Field was ranked the No. 27 overall experience and second-best experience in all of college baseball.
- Miami drew over 100,000 fans to "The Light" in 2014, averaging over 2,500 fans per game. The Hurricanes finished 23-10 at home last season.
- The famous "Mark Light Milkshake" stand has begun its 30th year of operation in 2015. In 2013, the 250,000th milkshake was sold - follow @MarkLightShake on Twitter and Instagram for more.
- Miami is 12-1 in its first 13 home games at Mark Light in 2015.

#### **ACC TOURNEY IN DURHAM THROUGH 2018**

- The ACC Championship will be held at **Durham Bulls Athletic** Park through the 2018 season, the conference office announced. The tournament had alternated between Greensboro and Durham in recent years.
- The ACC Baseball Championship has been held in Durham eight times previously, including three of the past six years. In 2013, tournament records for single-game attendance (11,329) and championship game attendance (8,697) were set.
- Durham Bulls Athletic Park began a \$20 million transformation last year. In 2014, the DBAP boasts an all new playing surface, improved field lights, new seats, additional group picnic areas, and upgraded video displays and sound system.
- Miami was the top seed at last year's ACC Championship after finishing No. 1 in the conference with a 24-6 record in ACC play. The Hurricanes have not missed the ACC Championship since joining the conference prior to the 2005 baseball season.

#### Perfect Game T-25

- 1) Florida (SEC)
- 2) Texas Christian (Big 12)
- 3) Louisiana State (SEC)
- 4) Vanderbilt (SEC)
- 5) South Carolina (SEC)
- 6) Texas A&M (SEC)
- 7) Virginia \* (ACC)
- 8) Louisville \* (ACC)
- 9) UCLA (Pac 12)
- 10) MIAMI (ACC)
- 11) Florida State \* (ACC)
- 12) Oregon (Pac 12)
- 13) UC-Santa Barbara (Big West)
- 14) Texas Tech (Big 12)
- 15) *UCF (The American)*
- 16) Oregon State (Pac 12)
- 17) North Carolina \* (ACC)
- 18) Texas (Big 12)
- 19) *FAU (C-USA)*
- 20) Arizona State (Pac 12)
- 21) Houston (The American)
- 22) Rice (C-USA)
- 23) Southern California (Pac 12)
- 24) Indiana (Big 10)
- 25) Mississippi State (SEC)

\*bold italics indicates 2015 opponent\*

#### **Dropped Out:**

Arkansas

#### MLB PLAYERS (since 1999)

- 1) Louisiana State 45
- 12) Stanford 41
- T-3) Arizona State 36
- T-3) Long Beach State 36
- T-5) MIAMI 35
- T-5) Cal State Fullerton 35
- lT-5) Southern California 35
- l8) UCLA 33
- 9) Florida State 30
- T-10) Arizona 28
- T-10) Texas 28

#### **GAMEWINNING HITS / RBI**

- 2/13 Johnny Ruiz (1B)
- Zack Collins (2B) 2/14
- 2/14 None (E-4)
- 2/15 Ricky Eusebio (2B)
- 2/21 **Brandon Lopez** (1B)
- 2/25 **Zack Collins** (groundout)
- 2/27 **Garrett Kennedy (HR)**
- 2/28 Willie Abreu (1B)
- 3/4 **G. Iskenderian** (groundout)
- 3/7 Zack Collins (2B)
- 3/10 *None* (E-5)
- 3/11 Carl Chester (HR)
- 3/13 **David Thompson (HR)**
- 3/14 **Christopher Barr** (2B)
- 3/15 *None* (passed ball)

#### **HOME RUN TRACKER**

- 2/15 **David Thompson (3-R)**
- 2/15 Malik Rosier (solo)
- 2/19 Carl Chester (solo)
- 2/21 Zack Collins (3-R)
- 2127 **Garrett Kennedy** (2-R)
- 3/1 Carl Chester (solo)
- Zack Collins (solo) 3/4
- 3/10 **David Thompson** (2-R)
- 3/10 Willie Abreu (2-R)
- 3/11 Carl Chester (solo)
- 3/13 David Thompson (solo)
- 3/13 **George Iskenderian** (2-R)
- 3/15 **David Thompson** (2-R)

#### ON THE AIRWAVES

#### **WQAM 560**

- 4/3 Duke\* 7 p.m.
- 4/10 Virginia Tech\* 7 p.m.
- 4/12 Virginia Tech\* 1 p.m.
- 4/24
- Florida State\* 7 p.m.
- 4/25 Florida State\* 7 p.m.
- Florida State\* 1 p.m. 4/26
- 5/8 NYIT 7 p.m.
- 5/14 Georgia Tech\* 7 p.m.
- 5/15 Georgia Tech\* 7 p.m.
- Georgia Tech\* 1 p.m. 5/16

#### WVUM 90.5 FM

Carries every Hurricanes baseball game







# 2015 MIAMI HURRICANES PHOTO ROSTER / SPOTTING CHART



#0 Zack Collins



#2 Ricky Eusebio



#4 Johnny Ruiz



**#7 George Iskenderian #8 David Thompson** 






#9 Sebastian Diaz



**#10 Justin Smith** 



#13 Willie Abreu



#14 Danny Garcia



**#17 Christopher Barr** 



#18 Michael Mediavilla



#19 Bryan Garcia



#22 Luke Spangler



#24 Jacob Heyward



#27 Ryan Otero



#28 Malik Rosier



#30 Andrew Suarez



#31 Sam Abrams



**#32 Andy Honiotes** 



#34 Derik Beauprez



#35 Devin Meyer



#37 Keven Pimentel



#38 Daniel Briggi




#39 Cooper Hammond



#40 Garrett Kennedy



#42 Edgar Michelangeli



#43 Thomas Woodrey




**#44 Peter Crocitto** 



#45 Carl Chester



#47 Enrique Sosa



#49 Daniel Epstein



#51 Brandon Lopez



**#52 Daniel Sayles** 



**#55 Jesse Lepore** 



RHP

### 2015 MIAMI HURRICANES BASEBALL PLAYER PROFILES

# **PITCHER PROFILES**

#### 31 • SAM ABRAMS

#### RHP

#### 5-9 • 185 • SR • Miami, FL • Killian

- · One of team's standout performers through first month
- . Allowed one run in 3.1 innings last time in relief vs. NCST (3/13)
- · Has started grad school at Miami for final year of eligibility
- · Provides different look out of bullpen with sidearm delivery
- Made season debut against Rutgers (2/14), allowing one BB
- · Local product, who carried a perfect 4.0 GPA in high school

#### CAREER STATISTICS

YEAR	ERA	W-L	APP	IP	Н	R	ER	BB	SO	B/AVG
2015 2014	1.59	0.0	4	5.2	6	1	1	5	1	.273
2014	6.75	0.0	4	2.2	3	2	2	0	3	.300
2013	10.80	0.0	3	1.2	1	2	2	2	2	.200
	3.72	0-0	7	9.2	9	5	4	4	5	.243
CAREER	/ 12	0.0	1.0	10 2	10	10	a	11	11	

#### CAREER HIGHS

Innings: 3.2, vs. Florida, 3/26/2011 Hits: 5, vs. NC State, 3/3/2015 Runs: 4, vs. Georgia Tech, 3/26/2011 Earned Runs: 4, vs. Georgia Tech, 3/26/2011 Strikeouts: 2, twice

Walks: 3, vs. NC State, 3/3/2015

#### 34 • DERIK BEAUPREZ

#### RHP

#### 6-5 • 233 • SO • Cherry Hills Vill., CO • Cherry Creek

- Lasted just 2.0 innings last time out vs. Louisville (3/8) • Struggled vs. Wright State, allowed career-high 6R in 1.1IP (3/1)
- Tossed 2.1 scoreless in relief against Florida (2/21)
- Pitched two games in relief vs. Rutgers, earning win on 2/15 • Drafted in 25th round of 2013 MLB Draft by Boston Red Sox
- Ranked No. 128 high school senior nationwide by Perfect Game
- Back-to-back first-team All-Colorado from Denver Post (2012-13)

#### CAREER STATISTICS

YEAR	ERA	W-L	APP	IΡ	Н	R	ER	BB	SO	B/AVG
2015	11.12	1-1	6	11.1	17	14	14	9	11	.340
										.340 .167
CAREER	4.36	2-1	12	33.0	30	16	16	17	28	-

#### CAREER HIGHS

Innings: 5.0. vs. FGCU, 3/26/2014 Hits: 6, vs. FAU, 2/18/2015 Runs: 6, vs. Wright State, 3/1/2015 Earned Runs: 6, vs. Wright State, 3/1/2015 Strikeouts: 4, vs. FGCU, 3/26/2014 Walks: 4, twice

#### 38 • DANIEL BRIGGI

#### 6-0 • 190 • SR • Croton, N.Y. • Hendrick Hudson

- Allowed first run of career last time out vs. NC State (3/14)
- Career-long 4.0 IP with career-high 6 K's in W vs. FGCU (3/11)
- Made career debut versus RU (2/15), throwing two clean innings
- Senior walk-on, played club baseball for first three years at Miami
- Major is economics, planning for medical school after graduation

#### CARFER STATISTICS

YEAR	ERA	W-L	APP	IP	Н	R	ER	BB	SO	B/AVG
<b>YEAR</b> 2015	0.77	1-0	6	11.2	3	1	1	4	12	.119

#### CAREER HIGHS

Walks: 1, four times

Innings: 4.0, vs. FGCU, 3/11/2015 Hits: 1, three times Runs: 1, vs. NC State, 3/14/2015 Earned Runs: 1, vs. NC State, 3/14/2015 Strikenuts: 6 vs EGCII 3/11/2015

#### 19 • BRYAN GARCIA

#### RHP

- 6-1 205 SO Miami, FL Christopher Columbus
- Has allowed just one earned run in 10 appearances (0.66 ERA)
- Two appearances vs. NCST (G1+G3): 4 IP, 0 H, 0 R, 0 BB, 4 K Picked up first loss of season in walk-off 5-4 defeat vs. UofL (3/8)
- Credited with fourth save of season in 9-5 win over UofL (3/7)
- Earned first win of season in 8-7 walk-off victory vs. WSU (2/28)
- Named to '15 NCBWA Stopper of the Year Watch List (top closer)
- UM freshman record w/15 saves NCBWA 3rd-Team All-American
- Finished with 1.75 ERA led all 2015 returners with seven wins
- 10 of 15 saves in 2014 requires more than one inning of work
- Named 2013 Class 6A-8A Pitcher of the Year by Miami Herald

#### CAREER STATISTICS

YEAR	ERA	W-L	APP	IP	Н	R	ER	BB	SO	B/AVG
2015	0.66	2-1	10	13.2	5	2	1	4	12	.119
2014	1.75	7-4	31	51.1	40	12	10	19	56	.220
CARFER	1 52	9.5	41	65 N	45	14	11	23	68	

#### **CAREER HIGHS**

Innings: 3.0, vs. FGCU, 3/19/2014 Hits: 3 seven times Runs: 2, vs. Virginia, 3/24/2014 Earned Runs: 2, vs. Virginia, 3/24/2014 Strikeouts: 4 twice Walks: 3. vs. Louisville, 3/8/2015

#### 14 • DANNY GARCIA

#### LHP

#### 6-1 • 195 • SO • Miami, FL • Westwood Christian

- Struck out career-high 11 batters in 7.0 innings vs. STET (3/11)
- Dominated in 4.0 clean innings of relief vs. UofL (3/8)
- Picked up second W of '15 with 5.0 IP, 2 R, 4 K's vs. FGCU (3/4)
- Earned first career win vs. Barry (2/25), career-long 7.2 IP, 9 K's
- Tossed 3.0 innings in start vs. Rutgers (2/15), exiting with ND
- Made career-first start versus Villanova (3/5/14), striking out eight
- Earned first-team All-Dade from Miami Herald last two HS seasons

#### CARFER STATISTICS

OMILE			-							
YEAR	ERA	W-L	APP	IP	Н	R	ER	BB	SO	B/AVG
2015	1.83	3-0	6	29.1	25	7	6	7	28	.234
2014	6.30	0-1	11	20.0	22	16	14	10	18	.282
CAREER	3.65	3-1	17	49.1	47	23	20	17	46	

#### **CAREER HIGHS**

Innings: 7.2, vs. Barry, 2/25/2015 Hits: 9, twice Runs: 4. vs. UNC. 4/16/14 Earned Runs: 3, three times Strikeouts: 11, vs. Stetson, 3/11/2015

Walks: 2. three times

#### 39 • COOPER HAMMOND

#### RHP

#### 6-2 • 195 • SO • Venice, FL • Venice

- · Team's top righthanded reliever out of pen 12 APP is team-high
- Has not allowed a run in last four appearances (5.2 innings)
- Played in all three games vs. WSU, picking up W in Game 1 (2/27)
- Tossed 2.0 scoreless innings in stint vs. Florida (2/20)
- Charged w/ loss vs. FAU (2/18), allowed 3 hits & 2 runs in 1.1 IP Made 2 APP vs. Rutgers: earned win on 2/13, save on 2/14
- Was one of team's top relievers, team-high 35 appearances in '14
- Named 2013 Sarasota-Herald Tribune 7A Player of the Year
- · Registered 9-0 record with 0.13 ERA in 56 innings as HS senior

CANEER	SIA	11911	სა							
YEAR	ERA	W-L	APP	IP	Н	R	ER	BB	SO	B/AVG
2015	2.51	2-1	12	14.1	14	5	4	4	13	.264
2014	2.29	5-2	35	35.1	32	14	9	11	37	.252
CAREER	2.36	7-3	47	49.2	46	19	13	15	50	

#### **CAREER HIGHS**

Innings: 2.1, vs. Texas Tech, 6/2/14 Hits: 4, vs. Texas Tech, 6/2/14 Runs: 2 four times Earned Runs: 2, twice Strikeouts: 3, three time: Walks: 1, 15 times

#### 32 • ANDY HONIOTES

# 6-3 • 190 • FR • Geneva, III. • Geneva Community

- Tossed scoreless inning last time out vs. FGCU (3/10)
- Made career debut on 2/15 vs. Rutgers, tossing one scoreless IP
- Earned MVP honors at 2011 Perfect Game National Games

#### CAREER STATISTICS

YEAR	ERA	W-L	APP	IΡ	Н	R	ER	BB	SO	B/AVG
2015	0.00	0-0	3	2.1	1	0	0	1	2	.167

#### 55 • JESSE LEPORE

#### RHP

#### 6-4 • 210 • FR • Beverly Hills, Fla. • Trinity Catholic

- Pitched scoreless innings vs. FGCU (3/10) and Stetson (3/11)
- Made career debut on 2/14 vs. Rutgers, allowing 1 ER in 1.1 IP
- Ranked No. 210 national high school prospect by Perfect Game
- Earned Pitcher of the Year from Ocala Star-Banner in 2014

#### CAREER STATISTICS

YEAR	ERA	W-L	APP	IP	Н	R	ER	BB	SO	B/AVG
2015	3.86	0-0	5	7.0	7	5	3	6	1	.250

#### CARFER HIGHS

Innings: 2.0, vs. Florida, 2/20/2015 Hits: 4, vs. Wright State, 3/1/2015 Runs: 3, vs. Rutgers, 2/14/2015 (G2) Earned Runs: 2, vs. Florida, 2/20/2015 Strikeouts: 1, vs. FGCU, 3/10/2015

#### 18 • MICHAEL MEDIAVILLA LHP

#### 6-5 • 225 • FR • Hialeah, Fla. • Mater Academy

- Has replaced Thomas Woodrey as team's go-to lefty reliever
- Low 90's fastball and excellent changeup among best pitches
- Has 12 appearances out of bullpen, tied for most on team
- Has allowed one hit last eight appearances (11 K's, 2 BB's, 0 R)
- Selected by Cincinnati Reds in 40th Round of 2014 MLB Draft Ranked No. 240 national high school prospect by Perfect Game
- Led Mater to '14 state championship & back-to-back district titles

#### CARFER STATISTICS

YEAR	ERA	W-L	APP	IP	Н	R	ER	BB	SO	B/AVG
2015	0.82	0-1	12	11.0	3	3	1	3	16	.083

#### CARFER HIGHS

Innings: 1.2. vs. Florida, 2/20/2015 Hits: 2, vs. Florida, 2/20/2015 Runs: 2, vs. Louisville, 3/7/2015 Earned Runs: 1, vs. Florida, 2/20/2015 Strikeouts: 3, twice

Walks: 1, vs. Rutgers, 2/15/2015

### 38 • RYAN OTERO

#### RHP

#### 6-5 • 205 • JR • Coral Gables, FL • Ransom Everglades

- Emergency start vs. UF (2/20) when Andy Suarez was scratched
- Matched career-long with 3 IP vs. Gators, allowing 2 H & 1 R
- Pitched 1.1 scoreless innings in relief last time out vs. FAU (2/18)
- Went career-long 3 IP in win over Rutgers (2/14)

Older brother Dan plays for Oakland Athletics

- Could factor into weekend rotation in redshirt junior season
- Led team in strikeouts during fall ball, where he impressed

CAKEE	K SIA	11911	LS_							
YEAR	ERA	W-L	APP	IP	Н	R	ER	BB	SO	B/AVG
2015	6.08	0-0	6	13.1	14	10	9	5	7	.160
2014	0.00	0-0	1	0.1	1	0	0	0	1	.333
2013	13.50	0-0	4	3.1	4	7	5	5	2	.267

19 13 11 10

#### CAREER HIGHS

Innings: 3.0, twice Hits: 5, vs. Wright State, 3/1/2015 Runs: 4, twice Earned Runs: 3, four times

CAREER 6.55 0-0 11 17.0

Strikeouts: 3, vs. FGCU, 3/10/2015 Walks: 2, twice







### PLAYER PROFILES

#### 52 • DANIEL SAYLES

#### LHP

- 6-4 212 Jr. Wauwatosa, Wisc. Sacra. City Coll.
- Had emergency start vs. NCST (3/13), went just 0.2 innings
- Made season debut on 2/14 vs. RU, tossing 0.2 scoreless innings
- Made career debut with scoreless IP in win over Villanova (3/5/14)
- · Spent two seasons at Sacramento City College

#### CAREER STATISTICS

YEAR	ERA	W-L	APP	IP	Н	R	ER	BB	SO	B/AVG
2015	10.80	0-0	5	1.2	4	3	2	1	0	.444
										B/AVG .444 .385
CAREER	9.65	0-1	10	5.1	9	7	5	3	3	

#### CAREER HIGHS

nnings: 1.0, twice Hits: 2, vs. Stetson, 3/12/2014 Runs: 3, vs. Stetson, 3/12/2014 Earned Runs: 3, vs. Stetson, 3/12/2014 Strikeouts: 2, vs. UCF, 3/18/2014

Walks: 1, twice

#### **47 • ENRIQUE SOSA**

#### RHP

#### 5-10 • 180 • JR • Panama City, Panama

- Among team's most improved players from 2014 to 2015
- Went career-long 6.1 innings (1 R) and 6 K's in W vs. NCST (3/14)
- Picked up second win of career vs. UofL (3/7) in doubleheader G2
- Went 6.0 innings vs. WSU, striking out five & walking three (2/28)
- Pitched 6.0 innings in quality start vs. Florida (2/22), left w/ND Dominated in first career start w/10 K's and earning W in 5.2 IP
- Set career high in strikeouts vs RU (10) W was first of his career
- True swing & miss curveball, low 90's fastball in repertoire . Made 11 appearances out of bullpen in 2014, totaling 15.1 IP

#### CAREER STATISTICS

YEAR				IΡ					SO	B/AVG
2015	2.48	3-1	5	29.0	25	10	8	10	27	.227
				15.1					14	.207
2013	6.43	0-0	5	7.0	8	5	5	6	3	.296
CAREER	4.80	3-2	21	51.1	45	29	25	27	44	

#### CAREER HIGHS

Innings: 6.1, vs. NC State, 3/14/2015

Hits: 7. twice Runs: 4, vs. Virginia, 3/23/2014 Earned Runs: 4, vs. Virginia, 3/23/2014

Strikeouts: 10, vs. Rutgers, 2/14/2015 Walks: 3, twice

#### **30 • ANDREW SUAREZ**

6-2 • 205 • R-JR. • Miami, FL • Christopher Columbus

- 1st start off injury: 6 IP, 3 H, 0 R, 0 BB, 7 K (W) vs. NCST (3/15) • Scratched from last three starts with oblique strain during bullpen prior to scheduled start vs. Florida (2/20)
- Made season debut 2/13 on Opening Day: 5.0 IP, 2ER, 3K's (ND)
- Returned to UM after being selected in MLB Draft 2nd Rd. (WAS)
- Named to '15 Golden Spikes Award watch list, honoring top player
- 2014 All-ACC Third Team selection with team-high 109.2 innings
- Missed almost all freshman season (2012) due to shoulder surgery

#### CARFER STATISTICS

YEAR	ERA	W-L	APP	IP	Н	R	ER	BB	SO	B/AVG
2015	1.64	1-0	2	11.0	11	2	2	2	10	.262
2015 2014	2.95	6-3	16	109.2	108	46	36	15	87	.256
2013	3.95	3-5	15	86.2	94	47	38	19	57	.282
2012	19.29	0-0	3	2.1	6	5	5	1	1	.462
CAREER	3.47	10-8	36	209.2	219	100	81	37	158	

#### CAREER HIGHS

Innings: 9.0, four times Hits: 11. twice Runs: 7, twice Earned Runs: 7, twice Strikenuts: 10 twice

Walks: 5, vs. Wake Forest, 5/12/2013

#### 43 • THOMAS WOODREY LHP

#### 6-3 • 205 • JR. • Lighthouse Point, FL • Card. Gibbons

- Scratched from last start vs. NCST (3/13) due to stomach virus
- Has made transition from bullnen to rotation for 2015
- Picked up first loss of career in start vs. UofL 11 H, 5 ER (3/7)
- Tagged for seven runs vs. Wright State but just one earned (2/27)
- Improved career record to 10-0 with 6.2 innings vs. Florida (2/20) First start since freshman YR on 2/14/2015: 6.0 IP, 2ER, 2K's (W)
- · Had 31 appearances in 2014, all out of bullpen 2.54 ERA

#### CAREER STATISTICS

YEAR	ERA	W-L	APP	IP	Н	R	ER	BB	SO	B/AVG
2015	3.28	2-1	4	24.2	30	19	9	5	13	.300
2014	2.54	4-0	31	49.2	38	14	14	11	36	.221
2013	3.12	4-0	19	40.1	35	18	14	14	30	.230
CAREER	2.90	10-1	54	114.2	103	51	37	30	79	

#### CAREER HIGHS

Innings: 8.0, vs. Maine, 3/5/2013 Hits: 11, vs. Louisville, 3/7/2015

Runs: 7, twice

Farned Runs: 5 vs. Louisville, 3/7/2015 Strikeouts: 5, three times Walks: 5, vs. FAU, 2/20/2013

# HITTER PROFILES

#### 13 • WILLIE ABREU

#### 0F

#### 6-4 • 225 • SO • Hialeah, FL • Mater Academy

- HR vs. FGCU (3/10) was towering, landed in adjacent softball field
- Elected team captain alongside fellow sophomore Bryan Garcia
- Seven-game hitting streak was snapped in finale vs. UofL (3/8)
- Had career-high four hits (4-for-5) in finale vs Wright State (3/1)
- Delivered walk-off single bottom nine in G2 vs. WSU (2/28)
- 2014 All-ACC third-team outfielder is among team's top hitters
- 61 hits in 2014 were tied for third-most among all Hurricanes Drafted in 14th round of 2013 MLB Draft by Cincinnati Reds
- Ranked No. 175 Draft-eligible prosect in 2013 by Perfect Game

#### CAREER STATISTICS

YEAR	AVG	GP-GS	AB	R	Н	2B	3B	HR	RBI	SB-A
2015	.275	21-21	80	12	22	3	0	1	15	1-1
2014	.277	61-59	220	29	61	8	1	1	28	4-5
CAREER	.277	82-80	300	41	83	11	1	2	43	5-6

#### CARFER HIGHS

At Bats: 7, vs. North Carolina, 5/16/2014

Runs: 3, twice

LHP

Hits: 4, vs. Wright State, 3/1/2015 RBI: 3, vs. Virginia, 3/24/2014 Walks: 2. nine times

Steals: 1, four times Hitting Streak: 12 games

#### 17 • CHRISTOPHER BARR

### 1B

6-1 • 200 • SO • Royal Palm Beach, FL • RPBeach HS

- Has started past five games at first base heading into Tuesday
- . Went 2-for-3 with 2B, 3B, gamewinning hit vs. NC State (3/14)
- Finished Opening Weekend .347 (5-for-14), went 1-for-4 vs. FAU
- Missed 2014 season while recovering from surgery

#### CARFER STATISTICS

UNITE		1110110								
YEAR	AVG	GP-GS	AB	R	Н	2B	3B	HR	RBI	SB-A
2015	.302	15-12	43	7	13	4	1	0	4	2-2
2013	.217	55-29	115	27	25	1	1	0	6	7-10
CAREE	R .241	70-41	158	34	38	5	2	0	10	9-12

#### CAREER HIGHS

At Bats: 5, twice Runs: 2 twice Hits: 2, six times

RBI: 3, vs. Virginia Tech, 3/22/2013 Walks: 2, vs. Virginia Tech, 3/22/2013 Steals: 2, vs. North Carolina, 3/17/2013 Hitting Streak: 5 games

#### 45 • CARL CHESTER

6-0 • 190 • FR. • Longwood, FL • Lake Brantley

- 12-game streak of reaching base was snapped vs. NCST (3/15)
- Offers dynamic speed seven steals tied for most on team
- 18 runs are third-most on team, three home runs are second-most
- Led off game vs. Stetson (3/11) with towering solo HR to left field
- Selected in 38th round of 2014 MLB Draft by Milwaukee
- Chosen by D1Baseball.com as pick for ACC Freshman of the Year

#### CAREER STATISTICS

YEAR	AVG	GP-GS	AB	R	Н	2B	3B	HR	RBI	SB-A
2014	.273	21-21	88	18	24	3	1	3	10	7-10

#### **CAREER HIGHS**

At Bats: 5, seven times Runs: 2. six times

Hits: 3, vs. Wright State, 2/282/2015

**RBI:** 1, 10 times Walks: 2, vs. Louisville, 3/7/2015 Hitting Streak: 7 games

# 0 • ZACK COLLINS

#### C/DH

0F

6-3 • 220 • SO • Pembroke Pines, Fla. • Amer, Heritage

- Had sixth multi-hit game of season last time out vs. NCST (3/15)
- One of just two players to reach base in all 21 games this season
- Mashed second HR and finished 2-for-3 with 3B vs. FGCU (3/4)
- 6th Baseball America National Freshman of the Year from Miami
- Ranked by Perfect Game as top 2016 Draft-eligible player in ACC
- Named ACC Freshman of the Year and to All-ACC Third Team at C
- · Drafted by Cincinnati Reds in 27th round of 2013 MLB Draft

#### CAREER STATISTICS

YEAR	AVG	GP-GS	AB	R	Н	2B	3B	HR	RBI	SB-A
2015	.247	21-21	73	16	17	3	2	2	14	5-5
2014	.298	61-58	205	32	61	14	3	11	54	0-0
CARFF	<b>R</b> 281	82-79	278	48	78	17	5	13	68	5-5

#### **CAREER HIGHS**

At Bats: 6, twice Runs: 2, nine times

Hits: 4, vs. Notre Dame, 4/20/2014 RBI: 6. vs. NC State, 3/30/2014

Walks: 3. four times Hitting Streak: 9 games

#### **44 • PETER CROCITTO**

C/3B

6-0 • 205 • FR. • Palm City, FL • South Fork

· Recorded first hit of career in first at bat

#### CAREER STATISTICS

YEAR	AVG	GP-GS	AB	R	Н	2B	3B	HR	RBI	SB-A
2015	.200	2-0	5	0	1	0	0	0	0	0-0

#### 2 • RICKY EUSEBIO

0F

5-11 • 195 • JR • Homestead, FL • Gulliver Prep

- Has reached base in 13 straight games; seven steals tied for 1st
- Five-game hitting streak snapped in opener vs. NC State (3/13)
- Ranks third in average (.324) and first in on-base percent. (.510)
- Excels on def., staff considers him among best def. UM CFs ever Named to first team All-Dade senior season by Miami Herald

CARE	:K 51 <i>F</i>	1112116	5								
YEAR	AVG	GP-GS	AB	R	Н	2B	3B	HR	RBI	SB-A	
2015	.324	21-21	68	23	22	5	2	0	8	7-8	
2014	.263	44-13	57	16	15	2	0	0	7	6-6	
2013	.221	47-23	95	14	21	3	0	0	8	8-9	

CAREER .263 112-57 220 53 58 10 3 0 23 21-22

#### **CAREER HIGHS**

At Bats: 5, four times Runs: 3, twice Hits: 3, twice RBI: 3, three times Walks: 2, three times Steals: 2 four times Hitting Streak: 5 games







## **PLAYER PROFILES**

#### 28 • JACOB HEYWARD

#### 0F

6-3 • 201 • SO • McDonough, GA • Eagle's Landing

- Started finale vs. UofL (3/8) and FGCU (3/10) at DH
- Made first start of season vs. Barry (2/27), had two walks
- Saw action in all four games versus Rutgers, totaling 3 R & 2 RBI
- Drafted in the 38th round of the 2013 MLB Draft by Atlanta
- Ranked No. 196 senior overall (No. 11 in Georgia) by Perfect Game
- Younger brother of St. Louis Cardinals' outfielder Jacob Heyward

#### CAREER STATISTICS

YEAR	AVG	GP-GS	AB	R	Н	2B	3B	HR	RBI	SB-A
2015	.118	12-3	17	4	2	1	0	0	2	0-1
2014	.160	12-3 14-6	25	5	4	1	0	0	3	0-1
CAREER	.143	26-9	42	9	6	2	0	0	5	0-2

#### CAREER HIGHS

At Bats: 4, twice Runs: 2 twice Hits: 3, vs. Duke, 5/24/2014 RBI: 3, vs. Duke, 5/10/2014 Walks: 1, five times

Steals: N/A Hitting Streak: 2 games

#### 7 • GEORGE ISKENDERIAN INF

6-0 • 190 • JR • Englewood Cliffs, NJ • IRCC

- Leads team with eight multi-hit games four games with 3+ hits
- · Leads team with .397 AVG, and perfect 6-for-6 on steal attempts
- Has reached base in every game one of just two players (Collins) Riding eight-game hitting streak into Tuesday's game vs. Army
- Made shift from SS to 3B (Florida) and back to SS (FGCU 3/11)
- Picked by St. Louis (34th RD) in MLB Draft out of Indian River CC
- Played freshman season at South Carolina, hitting .250 with 6 RBI

#### CAREER STATISTICS

YEAR	AVG	GP-GS	AB	R	Н	2B	3B	HR	RBI	SB-A
2015	.397	21-21	78	21	31	5	1	1	16	6-6

#### CAREER HIGHS

At Bats: 5, four times Runs: 3, vs. Rutgers, 2/15/2015 Hits: 4, vs. Rutgers, 2/15/2015 **RBI:** 3, vs. Rutgers, 2/14/2015

Walks: 2, twice

Steals: 2, vs. Louisville, 3/7/2015 Hitting Streak: 8 games (current)

#### **40 • GARRETT KENNEDY**

6-1 • 210 • SR • Davie, Fla. • Archbishop McCarthy

- · Riding seven-game hitting streak into Tuesday's game vs. Army
- Went 3-for-8 with three runs scored in doubleheader vs. UofL (3/7)
- Hit two-run walk-off home run in bottom nine vs. Wright St. (2/27)
- Finished Opening Weekend .455 (5-for-11) with 6 R, 3 2B, 3 RBI
- One of team's most experienced players, one of four seniors
- Saw action in 43 games in 2014, including 38 starts at catcher Batted .231 with three doubles, two HRs and 16 RBI junior year
- Connected in homers in back-to-back games against Florida in '14
- Named to 2014 Coral Gables Regional All-Tournament Team

#### CAREER STATISTICS

YEAR	AVG	GP-GS	AB	R	Н	2B	3B	HR	RBI	SB-A
2015	.354	18-14	48	13	17	4	0	1	6	0-0
2014	.231	43-38	117	14	27	3	0	2	16	1-1
2013	.282	45-39	124	17	35	4	0	3	16	0-2
2012	.165	18-14 43-38 45-39 40-31	85	6	14	0	0	0	4	0-1
CAREER	.245	146-122	374	50	93	11	0	6	42	1-4

#### CAREER HIGHS

At Bats: 5, four times Runs: 5, vs. Rutgers, 2/15/2015

Hits: 3. twice

RBI: 3, vs. Oklahoma State, 5/31/2013 **Walks**: 3, vs. St. John's, 3/5/2013 Steals: 1, vs. UCF, 4/9/2014 Hitting Streak: 7 games (current)

#### 51 • BRANDON LOPEZ

6-1 • 190 • JR • Miramar, FL • American Heritage

- Tied career high with three hits (3-for-4) in win over UofL (3/7)
- Has served as starting SS since return from suspension (2/21)
- One of the top defensive infielders in the conference
- Has made 124 starts at shortstop in two+ seasons at Miami Hit .233 with 29 RBI and six steals as a sophomore in 2014
- Drafted in 34th round of 2012 MLB Draft by Toronto

#### CAREER STATISTICS

YEAR	AVG	GP-GS	AB	R	Н	2B	3B	HR	RBI	SB-A
2015	.303	10-10	33	3	10	2	0	0	6	0.0
2014	.233	56-56	189	23	44	6	1	0	29	6-11
2013	.243	59-58	181	17	44	1	0	1	15	5-7
CAREE	R .239	125-124	403	43	104	9	1	1	48	11-18

#### CARFER HIGHS

At Bats: 7, vs. North Carolina, 5/16/2014

Runs: 2, five times Hits: 3. five times RBI: 4, twice Walks: 3, twice

Steals: 2, vs. Clemson, 4/27/2014 Hitting Streak: 7 games

#### 42 • EDGAR MICHELANGELI INF

6-1 • 210 • R-SO • Miami, FL • Florida Christian

- Had career high two hits in start vs. FAU (Feb. 17)
- Two-run 2B on 2/14/2015 in 8th helped clinch win vs. Rutgers
- Made 18 appearances in first full season in '14, including 10 GS
- Made first start of career against Stetson on 3/12/14
- Sat out 2013 season due to NCAA transfer rules (Miami-Dade JC)

#### CAREER STATISTICS

YEAR	AVG	GP-GS	AB	R	Н	2B	3B	HR	RBI	SB-A
2015	.294	15-8	34	4	10	3	0	0	3	1-1
2014	.209	17-10	43	4	9	3	0	0	9	0-1
CAREE	R .247	32-18	77	8	19	6	0	0	12	1.2

#### **CAREER HIGHS**

At Bats: 4, six times Runs: 2, vs. Wright State, 2/27/2015

Hits: 2, vs. FAU, 2/17/2015 RBI: 2, twice Walks: 1, five times Hitting Streak: 4 games

#### 4 • JOHNNY RUIZ

- 5-11 195 SO Coral Gables, FL Westminster Chris. Has started past four games at second, including full NCST series
- Went 2-for-4 in start at second base vs. Stetson (3/11)
- Connected on 3B and scored one run as substitute vs. FGCU (3/4)
- Started Opening Weekend at 2B, finishing with 3 H & 5 RBI
- Delivered GWH on Opening Day, two-RBI single in 8th inning
- Batted .229 with seven doubles and 11 RBI in 2014
- Took over 3B midway thru '14 after Thompson suffered blood clot Named 2013 4A-2A Player of the Year by Miami Herald
- Hit .564 with five home runs and 40 RBI during senior season

#### **CAREER STATISTICS**

YEAR	AVG	GP-GS	AB	R	Н	2B	3B	HR	RBI	SB-A
2015	.217	17-12	46	5	10	0	1	0	10	0.0
2014	.229	45-38	131	22	30	7	0	0	11	2-4
CAREER	.226	62-50	177	27	40	7	0	0	21	2-4

#### CARFER HIGHS

At Bats: 5, vs. Rutgers, 2/15/2015

Runs: 2. four times Hits: 3. twice RBI: 3, vs. Rutgers, 2/13/2015 Walks: 2, six times Steals: 1, twice

Hitting Streak: 6 games

### 28 • MALIK ROSIER

6-3 • 213 • FR • Mobile, AL • Faith Academy

- Had first career hits two-RBI 1B & solo HR 2/15/15 vs. Rutgers
- Four-year letterman at Faith Academy, speedy & can hit for power
- · Played catcher first three seasons before switching to outfield
- Hit over .400 junior season as starting catcher for Rams
- · Also playing quarterback for football team at Miami

#### **CAREER STATISTICS**

YEAR	AVG	GP-GS	AB	R	Н	2B	3B	HR	RBI	SB-A
2015	.500	3-0	4	1	2	0	0	1	3	0-0

#### CARFER HIGHS

Hitting Streak: N/A

SS

At Bats: 3, vs. Rutgers, 2/15/2015 Runs: 1, vs. Rutgers, 2/15/2015 Hits: 2, vs. Rutgers, 2/15/2015 RBI: 3, vs. Rutgers, 2/15/2015 Walks: N/A Steals: N/A

### 8 • DAVID THOMPSON

INF

0F

6-2 • 220 • JR • Miami, FL • Westminster Christian

- Named ACC POTW Monday after hitting .524 w/3 HR, 13 RBI in perfect 5-0 week; slugged 1.048 in five games, added 2 2Bs
- Career night vs. FGCU (3/10): career-high 4 hits, 6 RBI (4-for-6)
- · Riding 10-game hitting streak into Tuesday vs. Army
- Has started all 21 games of season 11 at 3B, 1 at DH, 9 at 1B
- Preseason All-America second-team selection by Baseball America
- Developed blood clot in arm midway though '14, missed 32 games
- Earned Freshman All-America honors from Perfect Game in 2013
- . Was the first three-time Miami Herald Athlete of the Year winner
- . State home run leader for single season (19) and career (55), breaking records set by Alex Rodriguez at same school/ballpark

#### CAREER STATISTICS

YEAR	AVG	GP-GS	AB	R	Н	2B	3B	HR	RBI	SB-A
2015	.354	21-21	79	17	28	6	1	4	26	1-3
2014	.278	30-30	108	15	30	6	1	0	15	0-1
2013	.286	52-51	182	22	52	14	0	6	46	3-5
CAREE	R .298	103-102	369	54	110	26	2	10	87	4-9

#### **CAREER HIGHS**

At Bats: 6, twice Runs: 3, twice Hits: 3 twice

2B

RBI: 6, vs. FGCU, 3/10/2015 Walks: 2, three times Steals: 1, four times Hitting Streak: 10 games (current)

#### 10 • JUSTIN SMITH

0F

6-2 • 205 • FR • St. John's, FL • Bartram Trail

- Made first start of career Saturday vs. NC State (3/14)
- Connected for pinch hit single vs. Stetson (3/11)
- Had first career hit in first career at bat vs. Rutgers (2/14/2015)
- Saw action in three games vs. Rutgers, scored two runs
- Ranked No. 51 national high school prospect by Perfect Game
- Ranked No. 43 high school prospect by Baseball America
- Named Perfect Game First Team All-American from 2011-14 All-First Coast Honorable Mention from Florida Times-Union in '13

#### CARFER STATISTICS

YEAR	AVG	GP-GS	AB	R	Н	2B	3B	HR	RBI	SB-A
2015	.250	6-1	8	3	2	0	0	0	0	0-0

#### **CAREER HIGHS**

At Bats: 3, vs. Rutgers, 2/15/2015 Runs: 1, three times Hits: 1 twice RBI: N/A Walks: 1, twice Steals: N/A Hitting Streak: N/A











#### 2015 Miami Hurricanes Baseball Overall Statistics for Miami (FL) (as of Mar 15, 2015) (All games Sorted by Batting avg)



Record: 15-6 Home: 12-1 Away: 3-5 ACC: 4-2

Player	avg	gp-gs	ab	r	h	2b	3b	hr	rbi	tb	slg%	bb	hp	so	gdp	ob%	sf	sh	sb-att	ро	а	e '	fld%
George Iskenderian	.397	21-21	78	21	31	5	1	1	16	41	.526	12	3	15	1	.484	2	0	6-6	20	45	8	.890
David Thompson	.354	21-21	79	17	28	6	1	4	26	48	.608	15	3	7	1	.465	2	1	1-3	86	31	2	.983
Garrett Kennedy	.354	18-14	48	13	17	4	0	1	6	24	.500	14	0	5	1	.500	0	2	0-0	61	5	0	1.000
Ricky Eusebio	.324	21-21	68	23	22	5	2	0	8	31	.456	18	9	10	0	.510	1	2	7-8	47	1	0	1.000
Willie Abreu	.275	21-21	80	12	22	3	0	1	15	28	.350	5	3	15	3	.341	0	4	1-1	36	5	0	1.000
Carl Chester	.273	21-21	88	18	24	3	1	3	10	38	.432	8	4	21	1	.360	0	2	7-10	27	1	0	1.000
Zack Collins	.247	21-21	73	17	18	3	2	2	14	31	.425	19	4	22	2	.427	0	0	5-5	98	9	2	.982
Johnny Ruiz	.217	17-12	46	5	10	0	1	0	10	12	.261	2	0	11	1	.245	1	2	0-0	26	42	2	.971
Malik Rosier	.500	3-0	4	1	2	0	0	1	3	5	1.250	0	0	0	0	.500	0	0	0-0	3	0	0	1.000
Sebastian Diaz	.364	7-3	11	3	4	0	0	0	3	4	.364	1	0	6	0	.385	1	0	1-1	7	5	3	.800
Brandon Lopez	.303	10-10	33	3	10	2	1	0	6	14	.424	3	2	6	0	.395	0	2	0-0	13	31	5	.898
Christopher Barr	.302	15-12	43	7	13	5	1	0	4	20	.465	4	2	13	2	.388	0	1	2-2	103	8	1	.991
Edgar Michelangeli	.294	15-8	34	4	10	3	0	0	3	13	.382	7	0	11	1	.415	0	2	1-1	17	18	2	.946
Justin Smith	.250	6-1	8	3	2	0	0	0	0	2	.250	2	1	3	0	.455	0	0	0-0	0	0	0	.000
Peter Crocitto	.200	2-0	5	0	1	0	0	0	0	1	.200	0	0	2	0	.200	0	0	0-0	0	0	0	.000
Jacob Heyward	.118	12-3	17	4	2	1	0	0	2	3	.176	4	1	4	0	.318	0	0	0-1	2	0	0	1.000
Totals	.302	21	715	151	216	40	10	13	126	315	.441	114	32	151	13	.417	7	18	31-38	558	224	31	.962
Opponents	.238	21	694	82	165	30	4	6	64	221	.318	66	17	153	13	.317	6	11	19-27	536	197	40	.948

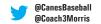
LOB - Team (201), Opp (154). DPs turned - Team (16), Opp (16). CI - Team (0), Opp (2). IBB - Team (1), Iskenderian 1, Opp (5). Picked off - Chester, C. 2, Thompson, D. 1, Michelangeli 1.

#### (All games Sorted by Earned run avg)

Player	era	w-l	app gs	сg	sho	sv	ip	h	r	er	bb	so	2b	3b	hr	b/avg	wp	hp	bk s	sfa :	sha
Danny Garcia	1.84	3-0	6 4	0	0/1	0	29.1	25	7	6	7	28	1	1	0	.234	1	2	0	0	0
Enrique Sosa	2.48	3-1	5 5	0	0/0	0	29.0	25	10	8	10	27	5	0	2	.227	2	3	0	1	0
Thomas Woodrey	3.28	2-1	4 4	0	0/0	0	24.2	30	19	9	5	13	6	1	3	.300	0	2	1	2	2
Andy Honiotes	0.00	0-0	3 0	0	0/0	0	2.1	1	0	0	1	2	0	0	0	.167	0	1	0	0	0
Bryan Garcia	0.66	2-1	10 0	0	0/1	4	13.2	5	2	1	4	12	0	0	0	.119	1	0	0	0	2
Daniel Briggi	0.77	1-0	6 0	0	0/0	0	11.2	3	1	1	4	12	2	0	0	.083	1	0	0	0	0
Michael Mediavilla	0.82	0-1	12 0	0	0/1	0	11.0	3	3	1	3	16	2	0	0	.083	1	1	0	1	2
Sam Abrams	1.59	0-0	4 0	0	0/1	0	5.2	6	1	1	5	1	2	0	0	.273	0	1	0	0	1
Andrew Suarez	1.64	0-0	2 2	0	0/1	0	11.0	11	2	2	2	10	2	0	1	.262	0	0	0	0	0
Cooper Hammond	2.51	2-1	12 0	0	0/0	1	14.1	14	5	4	4	13	2	0	0	.264	0	3	0	0	3
Jesse Lepore	3.86	0-0	5 0	0	0/1	0	7.0	7	5	3	6	1	1	0	0	.250	1	0	1	0	0
Ryan Otero	6.08	0-0	6 2	0	0/0	1	13.1	14	10	9	5	7	4	1	0	.264	1	3	0	2	0
Daniel Sayles	10.80	0-0	5 1	0	0/0	0	1.2	4	3	2	1	0	0	1	0	.444	0	0	0	0	0
Derik Beauprez	11.12	1-1	6 3	0	0/0	0	11.1	17	14	14	9	11	3	0	0	.340	3	1	1	0	1
Totals	2.95	14-6	21 21	0	2/2	6	186.0	165	82	61	66	153	30	4	6	.238	11	17	3	6	11
Opponents	5.94	6-14	21 21	0	0/0	2	178.2	216	151	118	114	151	40	10	13	.302	28	32	1	7	18

PB - Team (3), Collins, Z. 3, Opp (6). Pickoffs - Team (5), Garcia, D. 2, Woodrey, T. 1, Suarez, A. 1, Collins, Z. 1, Opp (4).SBA/ATT - Collins, Z. (17-21), Hammond, C. (8-9), Beauprez, D. (5-5), Kennedy, G. (2-5), Sosa, E. (2-4), Sayles, D. (2-2), Otero, R. (2-2), Woodrey, T. (0-2), Garcia, B. (0-1), Honiotes, A. (0-1), Garcia, D. (0-1).









### 2015 Miami Hurricanes Baseball Overall Statistics for Miami (FL) (as of Mar 15, 2015) (All games Sorted by Fielding pct)



Player	С	ро	а	e	fld%	dp	sba	csb	sba%	pb	ci
Garrett Kennedy	66	61	5	0	1.000	0	2	3	.400	0	0
Ricky Eusebio	48	47	1	0	1.000	1	0	0		0	0
Willie Abreu	41	36	5	0	1.000	1	0	0		0	0
Carl Chester	28	27	1	0	1.000	0	0	0		0	0
Thomas Woodrey	6	3	3	0	1.000	0	0	2	.000	0	0
Ryan Otero	4	2	2	0	1.000	0	2	0	1.000	0	0
Sam Abrams	3	1	2	0	1.000	0	0	0		0	0
Cooper Hammond	3	1	2	0	1.000	0	8	1	.889	0	0
Malik Rosier	3	3	0	0	1.000	0	0	0		0	0
Michael Mediavilla	2	0	2	0	1.000	0	0	0		0	0
Jacob Heyward	2	2	0	0	1.000	0	0	0		0	0
Daniel Briggi	1	0	1	0	1.000	0	0	0		0	0
Christopher Barr	112	103	8	1	.991	6	0	0		0	0
David Thompson	119	86	31	2	.983	8	0	0		0	0
Zack Collins	109	98	9	2	.982	1	17	4	.810	3	0
Johnny Ruiz	70	26	42	2	.971	7	0	0		0	0
Edgar Michelangeli	37	17	18	2	.946	7	0	0		0	0
Brandon Lopez	49	13	31	5	.898	7	0	0		0	0
George Iskenderian	73	20	45	8	.890	5	0	0		0	0
Danny Garcia	8	0	7	1	.875	0	0	1	.000	0	0
Sebastian Diaz	15	7	5	3	.800	2	0	0		0	0
Derik Beauprez	6	3	1	2	.667	0	5	0	1.000	0	0
Enrique Sosa	3	2	0	1	.667	0	2	2	.500	0	0
Bryan Garcia	3	0	2	1	.667	0	0	1	.000	0	0
Andrew Suarez	2	0	1	1	.500	0	0	0		0	0
Daniel Sayles	0	0	0	0	.000	0	2	0	1.000	0	0
Justin Smith	0	0	0	0	.000	0	0	0		0	0
Jesse Lepore	0	0	0	0	.000	0	0	0		0	0
Peter Crocitto	0	0	0	0	.000	0	0	0		0	0
Andy Honiotes	0	0	0	0	.000	0	0	1	.000	0	0
Totals	813	558	224	31	.962	16	19	8	.704	3	0
Opponents	773	536	197	40	.948	16	31	7	.816	6	2

Hitting minimums - 16 Games 1 AB
Pitching minimums - 1 Games 1.0 IP/Game







#### **STARTERS SUMMARY**

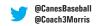
			Position													Batti	ng O	rder			
Player	GS	р	С	1b	2b	3b	SS	lf	cf	rf	of	dh	1st	2nd	3rd	4th	5th	6th	7th	8th	9th
Zack Collins	21		13									8			18	3					
Willie Abreu	21									21						5	15	1			
Carl Chester	21							21					21								
Ricky Eusebio	21								21					21							
David Thompson	21			9		11						1				5	6	9	1		
George Iskenderia	21					10	11								3	8		6	4		
Garrett Kennedy	14		8									6						5	9		
Johnny Ruiz	12				12															6	6
Christopher Barr	12			12																5	7
Brandon Lopez	10						10												2	2	6
Edgar Michelangel	8				7							1							4	4	
Enrique Sosa	5	5																			
Thomas Woodrey	4	4																			
Danny Garcia	4	4																			
Derik Beauprez	3	3																			
Sebastian Diaz	3				2							1								2	1
Jacob Heyward	3											3								2	1
Ryan Otero	2	2																			
Andrew Suarez	2	2																			
Daniel Sayles	1	1																			
Justin Smith	1											1							1		

# Starting Lineup By Position (Team W-L record when starter)

PITCHER: Enrique Sosa Danny Garcia Thomas Woodrey Derik Beauprez Andrew Suarez Ryan Otero Daniel Sayles CATCHER:	5 4 4 3 2 2 1	(4-1) (4-0) (3-1) (0-3) (2-0) (1-1) (1-0)
Zack Collins Garrett Kennedy FIRST BASE:	13 8	(10-3) (5-3)
Christopher Barr David Thompson SECOND BASE:	12 9	(10-2) (5-4)
Johnny Ruiz Edgar Michelangeli Sebastian Diaz THIRD BASE:	12 7 2	(8-4) (5-2) (2-0)
David Thompson George Iskenderian SHORTSTOP:	11 10	(9-2) (6-4)
George Iskenderian Brandon Lopez LEFT FIELD:	11 10	
Carl Chester CENTER FIELD:	21	(15-6)
Ricky Eusebio RIGHT FIELD:	21	(15-6)
Willie Abreu	21	(15-6)
DESIGNATED HITTER: Zack Collins Garrett Kennedy Jacob Heyward Edgar Michelangeli Sebastian Diaz Justin Smith David Thompson	8 6 3 1 1 1	(5-3) (4-2) (2-1) (1-0) (1-0) (1-0)

# Starting Lineup By Lineup Spot (Team W-L record when starter)

LEADOFF:		
Carl Chester	21	(15-6)
2ND SPOT:	24	(45.6)
Ricky Eusebio	21	(15-6)
3RD SPOT:	10	(12 E)
Zack Collins George Iskenderian	18 3	(13-5) (2-1)
CLEANUP:	5	(2-1)
George Iskenderian	8	(6-2)
Willie Abreu	5	(3-2)
David Thompson	8 5 5 3	(3-2) (4-1)
Zack Collins ·	3	(2-1)
5TH SPOT:		
Willie Abreu	15	(11-4)
David Thompson	6	(4-2)
6TH SPOT:	0	(7.2)
David Thompson	9 6 5 1	(7-2)
George Iskenderian	0	(3-3) (4-1)
Garrett Kennedy Willie Abreu	1	(1-0)
7TH SPOT:	_	(1 0)
Garrett Kennedy	9	(5-4)
Edgar Michelangeli	4	(4-0)
George Iskenderian	9 4 4 2 1	(4-0)
Brandon Lopez	2	(1-1)
David Thompson	1	(0-1)
Justin Smith	1	(1-0)
8TH SPOT:	_	(4.2)
Johnny Ruiz	0	(4-2) (5-0)
Christopher Barr Edgar Michelangeli	) /	(2-2)
Jacob Heyward	2	(2-2) $(1-1)$
Sebastian Diaz	5	(2-0)
Brandon Lopez	6 5 4 2 2 2	$(\overline{1}-\overline{1})$
9TH SPOT:		()
Christopher Barr	7	(5-2)
Brandon Lopez	6	(4-2)
Johnny Ruiz	6	(4-2)
Jacob Heyward	1	(1-0)
Sebastian Diaz	1	(1-0)







#### 2015 Miami Hurricanes Baseball Games Summary for Miami (FL) (as of Mar 16, 2015) (All games)



Score b Miami (f Oppone	ĒL)	ngs	<b>1</b> 21 11	<b>2</b> 23 15	<b>3</b> 15 10	<b>4</b> 30 11	<b>5</b> 14 5	<b>6</b> 13 7	<b>7</b> 9 7	<b>8</b> 17 7	<b>9</b> 8 9	<b>EX</b> 1 0		o <b>tal</b> 151 82
		Co Non-Co Hom Awa Ne Da Nigl vs Le	when . Overa onference one game ony game outral sil ony game ont game off starte	all ce ce es ce ce es es	15-( 4-) 11-4 12-) 3-) 0-( 4-4 11-)	2 4 1 5 0 4 2 2				After	ti	railin tie eadin railin tie	9d 9 9d 9 9	11-1 2-3 2-2 11-0 2-4 2-2 12-0 2-4 1-2
		1-Ru 2-Ru 5+Ru Extr	nt starte in game in game in game a inning	es es es Js	8-4 3-3 1-3 7-3	3 1 1 0		022	•••	. 2+ ł	hom nome	ne ru e run	n S	7-4 5-2 3-0
	Ş	Scoring	Shutou 0-2 rur	าร	2-( 0-: 4-	1		Орр		nt 0 ł 1	hon		n	10-5 5-1 0-0
3-5 runs 4-3 6-9 runs 9-2 Made 0 errors 10+ runs 2-0 1 error 2+ errors													r	3-1 5-2 7-3
	Ор	· 	0-2 rur 3-5 rur 6-9 rur 10+ rur	is is	6-: 8-: 1-: 0-:	3 1		(		. mad	1	erro	r	2-2 4-2 9-2
	Op	p. scor Sc	st innir ed in 1 ores fir ores fir	st st	7-2 4-3 11-3 4-3	3 3		0		ut-hit nit by Hi	opp		ıţ	11-1 4-5 0-0
<b>Record</b> Runs W-L	<b>when</b> 0 0-0	team s 1 0-1	2 0-0	3 1-2	4 1-		5 2-0	6 1-2	<u>.</u>	7 3-0	8 1-	3 -0	9 4-0	10+ 2-0
<b>Record</b> Runs W-L	<b>when</b> 0 2-0	<b>oppon</b> 1 0-0	<b>ent sco</b> 2 4-1	ores: 3 4-0	4 2-		5 2-2	6 0-0	)	7 1-0		3 -0	9 0-1	10+ 0-1
<b>Record</b> Inn. W-L	<b>when</b> 1 7-1	<b>leadin</b> 2 10-1	<b>g after</b> 3 10-0	: 4 11-0	5 11	; -1	6 11-1	7 11-	0	8 12-0				
<b>Record</b> Inn. W-L	1	2	3	4	5 3-	5 -4	6 2-3	7 2-4		8 2-4				
<b>Record</b> Inn. W-L	!	8 1-2												
Current	winnin	a ctrool	. 5											

Current winning streak: 5 Longest winning streak: 5 Longest losing streak: 2

Home attendance : 31904 ( 13 dates avg = 2454 ) Away attendance : 21212 ( 8 dates avg = 2651 ) Total attendance: 53116 ( 21 dates avg = 2529 )











#### **2015 Miami Hurricanes Baseball** Miscellaneous Stats for Miami (FL) (as of Mar 16, 2015) (All games)



Multiple Hit Games	2	3	4	5+	Total
George Iskenderian	4	3	1	-	8
David Thompson	4	2	1	-	7
Carl Chester	5	1	-	-	6
Ricky Eusebio	5	1	-	-	6
Zack Collins	6	-	-	-	6
Willie Abreu	4	-	1	-	5
Christopher Barr	4	-	-	-	4
Garrett Kennedy	2	1	-	-	3
Johnny Ruiz	2	-	-	-	2
Brandon Lopez	1	1	-	-	2
Edgar Michelangeli	1	-	-	-	1
Malik Rosier	1	-	-	-	1
TEAM	39	9	3	0	51

Multiple RBI Games	2	3	4	5+	Total
David Thompson	5	-	1	1	7
George Iskenderian	4	1	-	-	5
Willie Abreu	3	1	-	-	4
Zack Collins	-	3	-	-	3
Johnny Ruiz	1	1	-	-	2
Ricky Eusebio	1	1	-	-	2
Garrett Kennedy	2	_	-	-	2
Edgar Michelangeli	1	_	-	-	1
Malik Rosier	-	1	-	-	1
Jacob Heyward	1	_	-	-	1
Brandon Lopez	-	1	-	-	1
TEAM	18	9	1	1	29

Hitting Streaks	Longest	Current
David Thompson	10	10
George Iskenderian	8	8
Willie Abreu	7	2
Carl Chester	7	-
Garrett Kennedy	7	7
Ricky Eusebio	5	1
Brandon Lopez	4	2
Edgar Michelangeli	4	-
Zack Collins	3	2
Sebastian Diaz	3	-
Christopher Barr	3	2
Johnny Ruiz	3	1
Jacob Heyward	2	-
Peter Crocitto	1	-
Justin Smith	1	-
Malik Rosier	1	1

Longest	Current	Reached Base Streaks	Longest	Current
10	10	Zack Collins	21	21
8	8	George Iskenderian	21	21
7	2	Ricky Eusebio	13	13
7	-	David Thompson	13	13
7	7	Garrett Kennedy	12	12
5	1	Carl Chester	12	-
4	2	Willie Abreu	8	2
4	-	Christopher Barr	7	2
3	2	Edgar Michelangeli	5	-
3	-	Johnny Ruiz	5	5
3	2	Brandon Lopez	4	4
3	1	Jacob Heyward	3	-
2	-	Sebastian Diaz	3	-
1	-	Justin Smith	2	2
1	-	Malik Rosier	1	1
1	1	Peter Crocitto	1	-



