







NATIONAL CHAMPIONS . 1983 . 1987 . 1989 . 1991 . 2001

Assoc. AD for Communications: Chris Freet (c.freet@miami.edu); LaTonya Sadler (l.sadler@miami.edu); Scott Zavitz (szavitz@miami.edu) Athletic Communications, University of Miami, 5821 San Amaro Drive, Coral Gables, Fla. 33146 (305) 284-3244. (305) 284-2807 FAX

	MIAMI HURRICANES (6	i-5)	
Date	Opponent (TV)	Time/Result	
Sept. 5	at Maryland* (ESPN/ESPY3D)	L, 32-24	
Sept. 17	17/16 OHIO STATE (ESPY)	W, 24-6	
Sept. 24	KANSAS STATE (ESPNU)	L, 28-24	
Oct. 1	BETHUNE-COOKMAN (ESPNU)	W, 45-14	
Oct. 8	21/17 Virginia Tech* (ABC/ESPY)	L, 38-35	
Oct. 15	at North Carolina* (ACC Net)	W, 30-24	
Oct. 22	20/19 GEORGIA TECH*	W, 24-7	
Oct. 27	VIRGINIA* (ESPY/ESPY3D)	L, 28-21	
Nov. 5	DUKE* (ACC Net)	W, 49-14	
Nov. 12	at Florida State* (ABC/ESPY)	L, 23-19	
Nov. 19	at USF (ESPNU)	W, 6-3	
Nov. 25	BOSTON COLLEGE* (ABC)	3:36 p.m.	
*ACC game; All times Eastern; Home games in bold			

#### **BOSTON COLLEGE (3-8)**

	BOSTON COLLEGE (3-6)	,	
Sept. 3	NORTHWESTERN (ESPNU)	L, 24-17	
Sept. 10	at UCF (CBS)	L, 30-3	
Sept. 17	DUKE* (ACC Net)	L, 20-19	
Sept. 24	UMASS (ESPY3)	W, 45-17	
Oct. 1	WAKE FOREST* (ACC Net)	L, 27-19	
Oct. 8	at 18/17 Clemson* (RSN)	L, 36-14	
Oct. 22	at 6/4 Virginia Tech*	L, 30-14	
Oct. 29	at Maryland* (RSN)	W, 28-17	
Nov. 3	RV/RV FLORIDA STATE* (ESPY)	L, 38-7	
Nov. 12	NC STATE* (ACC Net)	W, 14-10	
Nov. 19	at 22/24 Notre Dame (NBC)	L, 16-14	
Nov. 25	at Miami* (ABC)	3:36 p.m.	
*ACC game; All times Eastern; Home games in bold			

#### 2011 STATISTICAL COMPARISON

Offense	BC	Miami
Scoring	194	301
Points per game	17.6	27.4
First Downs	171	206
Rush-pass-pen	70-92-9	81-109-16
Total offense	3230	4166
Average per play	4.7	6.1
Average per game	293.6	378.7
Rushing yards	1418	1626
Yards per rush	3.7	4.3
Yards per game	128.9	147.8
Passing yards	1812	2540
Pass compattint.	160-307-10	199-299-7
Yards per attempt	5.9	8.5
Yards per completion	11.3	12.8
Yards per game	164.7	230.9
Completion pct.	52.1	66.6
Defense		
Total points allowed	265	217
Points per game	24.1	19.7
First downs allowed	222	216
Rush-pass-pen	87-125-10	102-107-7
Total offense allowed	4365	3970
Yards per game	396.8	360.9
Rushing yards allowed	1691	1790
Yards per carry	4.1	4.2
Yards per game	153.7	162.7
Pass yards allowed	2674	2180
Pass compattint.	242-380-9	196-298-6
Yards per attempt	7.0	7.3
Yards per completion	11.0	11.1
Yards per game	243.1	198.2



## GAME



#### MIAMI **BOSTON COLLEGE EAGLES**

Rankings	Rankings
NR (AP); NR (Coaches)	NR (AP); NR (Coache
Last Game	Last Game
Notre Dame 16, Boston College 14	Miami 6, USF 3
Head Coach	Head Coach
Frank Spaziani	Al Golden
Spaziani's Career Record:	Golden's Career Re
19-19 (Third season at BC)	6-5 (First season at L
19-19 (Third season overall)	33-39 (Sixth season of
vs. Miami	vs. Boston College
0-0	0-0
2011 STAT LEADERS	2011 Stat Leaders
Rushing - Att. / Yds / TDs	Rushing - Att. / Yds / TI
R. Finch - 135 / 609 / 3	L. Miller - 215 / 1158 / 8

Passing - C / A / I / Yards / TDs C. Rettig - 157 / 300 / 9/ 1758 / 10

Receiving - C / Yards / TDs B. Swigert - 40 / 395 / 3

Tackles - UA / A / Total L. Kuechly - 96 / 86 / 182

## **HURRICANES**

	Rankings
	NR (AP); NR (Coaches)
	Last Game
4	Miami 6, USF 3
	Head Coach
	Al Golden
	Golden's Career Record:
	6-5 (First season at UM)
_	33-39 (Sixth season overall)
	vs. Boston College
	0-0
_	
	2011 Stat Leaders
	Rushing - Att. / Yds / TDs

Passing - C / A / I / Yards / TDs I Harris - 172 / 261 / 5 / 2241 / 19

Receiving - C / Yards / TDs T. Streeter - 41 / 764 / 8

Tackles - UA / A / Total S. Spence - 50 / 42 / 92

#### GAME INFORMATION

Date: Friday, Nov. 25, 2011 Location: Sun Life Stadium / 74,916 / Grass Miami Gardens, Fla.

Kickoff: 3:36 p.m. (ET)

#### **ESPNU**

Rob Stone (play-by-play) Danny Kanell (color

#### LOCAL RADIO

560 WQAM (www.wqam.com) Joe Zagacki (play-by-play) Don Bailey Jr. (color) Josh Darrow (sideline)

#### SPANISH RADIO

CIMA 106.3 FM Jose Campos (play-by-play) Joe Martinez (color)

Sirius (85), XM (85), XM Spanish (551)

#### WEBSITES

Miami: HurricaneSports.com Miami Blog: TheUFootball.com Boston College: bceagles.com

#### MIAMI TO HOST BOSTON COLLEGE IN SEASON FINALE

- ▶ The Miami Hurricanes will close out the 2011 campaign when they host ACC foe Boston College on Friday, Nov. 25. Kick-off is set for 3:36 p.m. at Sun Life Stadium. The game will be televised nationally on ABC.
- ▶ Hurricanes' director of athletics Shawn M. Eichorst announced on Sunday that UM has made the decision to withhold the football team from bowl consideration following the 2011 regular season in response to the ongoing NCAA inquiry and has informed both the NCAA and the Atlantic Coast Conference of its decision. Miami became bowl-eligible with a 6-3 win over USF last Saturday.
- ▶ Twenty-five seniors will make their final appearance as Hurricanes in Sun Life Stadium on Saturday against Boston College. The 2011 senior class has helped Miami to a record of 29-21 (.580) since 2008, including three straight bowl bids (2008 Emerald Bowl, 2009 Champs Sports Bowl and 2010 Hyundai Sun Bowl).
- ▶ Through seven ACC games, the Hurricanes are the most efficient team in the conference. Miami has completed 120-of-190 passes while scoring 14 touchdowns and only throwing four interceptions for an efficiency rating of 157.4. Florida State is the next most efficient team with a rating of 153.2.
- ▶ Miami has been a strong second-half team, outscoring its opponents 153-88 (+65) after halftime. In the fourth quarter alone, the Canes have outscored their opponents by 46 points, 101-55.
- ▶ Senior linebacker Sean Spence is the ACC's active leader in career tackles for loss and is second nationally among all active players with 46
- ▶ At this time last season, quarterback Jacory Harris was 132-of-245 for 1,646 yards with 14 touchdowns, 11 interceptions and an efficiency rating of 120.19. In stark contrast, Harris' efficiency rating is currently 158.22,. The senior signal caller has completed 172-of-261 passes for 2,241 yards with 19 touchdowns and only five picks.
- ▶ The Hurricanes' point total against USF was their lowest in any victory since a 6-0 result over Louisiana Tech on Sept. 29, 1979. It was also the first time any FBS team had scored less than seven points and won a road game since Auburn topped Mississippi State, 3-2 in 2008.

#### The MIAMI-BOSTON COLLEGE SERIES

- ▶ Miami leads the all-time series, 23-4.
- ▶ The last meeting between these two was in 2008 and ended in a loss at Chestnut Hill with the Eagles victorious 28-14.
- ▶ Miami has won 14 of the last 15 games dating back to 1985.

#### A CANES WIN OVER THE EAGLES WOULD...

- ▶ Give the Hurricanes their second consecutive victory and fifth overall at Sun Life Stadium this season.
- ▶ Give the Hurricanes seven or more wins for the fourth straight season.
- ▶ Be Miami's fourth Atlantic Coast Conference victory.
- ▶ Give Al Golden his first victory over Boston College and a winning record at Sun Life Stadium.

#### The COACHES

▶ Al Golden is in his first year as Miami's head coach and owns an overall record of 32-39. Boston College head coach Frank Spaziani sports a career record of 19-19 all with the Golden Eagles now in his third season.

#### Scouting THE EAGLES


- ▶ Boston College is coming off of a tough loss against the Fighting Irish of Notre Dame in Indiana, dropping a 16-14 contest.
- ▶ The Eagles possess one of the nation's least potent offenses, ranking 113th nationally in total offense (293.64 yards/gm), and 85th nationally in rush offense, producing a lackluster 128.91 yards/gm on the ground.
- ▶ Sophomore quarterback Chase Rettig ranks near the bottom in passing, sporting a 52.3 completion percentage and tossing for only 159.8 yards/game. His totals are good for 98th nationally, including 10 scores and nine interceptions.
- ▶ Starting receiver Bobby Swigert has a team-high 40 receptions this year and has pulled in three touchdowns. Not a deep threat, however, his longest reception of the season is for 37 yards.
- ▶ The running back tandem of Rolandan Finch and Andre Williams have combined for 1,074 yards with seven scores, averaging over 100 yards per game. Each is averaging over four yards per carry.
- ▶ Placekicker Nate Freese isn't the most accurate kicker hitting only 9 of 15. He has the leg to go from distance however, hitting from a long of 52 this season.
- ▶ Boston College possess the nation's leading tackler in junior linebacker Luke Kuechly with 182 total tackles, 35 more than the second leading tackler in Division I football.

#### Spence NAMED BUTKUS AWARD SEMIFINALIST

- On Oct. 24, Miami linebacker Sean Spence was named as one of 12 finalists for the 27th Annual Butkus Award® honoring the nation's top college linebacker.
- ▶ Spence was again the Canes' leader on defense against Duke. The prolific linebacker racked up eight tackles to lead his team. The Miami native had five solo stops and two tackles for a loss of two yards.
- ▶ Spence has been the anchor of the defense all season and has amassed 92 total tackles (34th nationally), 14.0 tackles for loss (18th nationally) for 39 yards, three sacks for 23 yards and a forced fumble.
- No other player at a BCS institution has won defensive player of the week honors for their conference three times this season. Only Mike Taylor, a linebacker at Wisconsin, has won it twice.

#### Wieclaw NAMED LOU GROZA SEMIFINALIST

- ▶ The Palm Beach County Sports Commission has released its 20 semi-finalists for the 2011 Lou Groza Collegiate Place-Kicker Award presented by the Orange Bowl Committee and Miami's Jake Wieclaw is among those receiving recognition.
- ▶ The New Lenox, III. native has converted on all 37 of his extra point attempts and has made 10-of-13 field goal attempts, with a season-long 43-varder coming at North Carolina.
- ▶ On 57 kickoffs, Wieclaw has recorded three touchbacks and has limited the opposition to an average starting field position of the 23-yard line.



THIS WEEK IN MIAMI FOOTBALL (practice times subject to change)

**NOVEMBER 2011** 

Tuesday	Wednesday	Thursday	Friday	Saturday	Sunday	Monday
21	22	23	24	25	26	27
9 a.m coaches/players available. Noon - Student-Athletes' Press Conference 12:30 p.m Al Golden Press Confernece in Edgerrin James Room	No Media Availability	No Media Availability	MIAMI vs. BOSTON COLLEGE 3:36 p.m. ABC	4:30 p.m. AL GOLDEN BC RECAP CONFERENCE CALL	No Media Availability	No Media Availability

#### Tracking LAMAR MILLER

Miller's Big Plays (25 yards or more)				
Play	Yds	Result	Opponent	Date
Run	59 yds	(TD, 3Q)	Kansas State	10/24/11
Run	54 yds	(1st Down, 1Q)	Ohio State	10/17/11
Run	47 yds	(1st Down, 3Q)	Virginia Tech	11/20/10
Run	43 Yds	(TD, 3Q)	B-CU	10/1/11
Run	41 yds	(TD, 2Q)	Maryland	10/5/11
Run	37 yds	(1st Down, 4Q)	Virginia Tech	10/8/11
Run	30 yds	(TD, 4Q)	Virginia Tech	10/8/11
Run	28 yds	(1st Down, 3Q)	Virginia Tech	11/20/10
Catch	28 Yds	(1st Down, 4Q)	Notre Dame	12/31/10
Run	27 yds	(1st Down, 3Q)	UNC	10/23/10
Run	25 yds	(1st Down, 3Q)	Ohio State	9/17/11

#### Miller's All-Purpose Production

Game	Rush	Rec.	Ret.	Total
Maryland	119	3	100	222
Ohio State	184	1	20	205
Kansas State	106	11	22	139
Bethune-Cookman	102	-3	0	99
Virginia Tech	166	23	0	189
North Carolina	29	16	0	45
Georgia Tech	93	0	0	93
Virginia	70	7	0	77
Duke	147	0	0	147
Florida State	92	0	0	92
USF	50	19	20	89
Season	1,158	77	162	1,397

#### Benjamin AMONG ELITE

▶ Senior wide receiver Travis Benjamin became just the sixth player in program history to reach 2,000 career receiving yards. The Belle Glade, Fla. native currently has 2,071 yards on 128 receptions, averaging 16.2 yards per catch.

#### Miami's All-Time Receiving Yards Leaders

Player	Total
1. Santana Moss (1997-00)	2,546
2. Reggie Wayne (1997-00)	2,510
3. Michael Irvin (1985-87)	2,423
4. Lamar Thomas (1989-92)	2,271
5. Leonard Hankerson (2007-10)	2,160
6. Travis Benjamin (2008-11)	2,071
7. Andre Johnson (2000-02)	1,831
8. Eddie Brown (1983-84)	1,754
9. Wesley Carroll (1989-90)	1,722
10. Larry Brodsky (1979-81)	1,696

#### Miami's All-Time Receptions Leaders

Player	Total
1. Reggie Wayne (1997-00)	173
2. Lamar Thomas (1989-92)	144
3. Michael Irvin (1985-87)	143
4. Santana Moss (1997-00)	143
5. Leonard Hankerson (2007-10)	134
6. Travis Benjamin (2008-11)	128
7. Kellen Winslow (2001-03)	119
8. Willie Smith (1984-86)	114
9. Wesley Carroll (1989-90)	114
10. Glenn Dennison (1981-83)	108

#### Miller TIME

▶ Lamar Miller now has eight career games of 100 or more rushing yards.

	Date	Opponents	Yards
0	11/06/10	vs. Maryland	125
0	11/20/10	vs. Virginia Tech	163
0	09/05/11	at Maryland	119
0	09/17/11	vs. Ohio State	184
0	09/24/11	vs. Kansas State	106
0	10/01/11	vs. Bethune-Cookman	102
0	10/08/11	at Virginia Tech	166
0	11/05/11	vs. Duke	147

- ▶ Miller is second in the Atlantic Coast Conference with 105.3 rushing yards per game, ranking 19th nationally.
- ▶ Through the first four games of the season, Miller was the only back in America with a rush of 40-yards or more in every game. He did not extend that streak at Virginia Tech, but did have runs of 37 and 30 yards.
- ▶ Of his eleven career rushes/receptions of 25-yards or more, nine have come after halftime.
- ▶ Miller recorded 166 rushing yards on 18 carries against Virginia Tech, posting his fifth-straight game with at least 100 yards rushing. Miller is the first Cane to open the season with five-straight 100-yard rushing games. Willis McGahee started the 2002 season with 100-plus in four of the first five games. The last time a Cane recorded fivestraight 100-yard rushing games was Clinton Portis in 2001.
- ▶ Miller has eleven plays of 25-yards or longer this season: 10 rushes and one reception.
- ▶ Until the Ohio State game (184 yards), Miller's output against Virginia Tech was a career best. The Hokies' run defense came into the 2011 meeting ranked No. 4 nationally against the run, giving up only 58.20 yards on the
- ▶ Miller joins former Cane Frank Gore (2001-04) with eight career 100-yard rushing games. Edgerrin James (1995-98) is the all-time leader with 15 games of 100 or more yards on the ground.

#### When IT COUNTS

▶ You can only bottle up the electric Lamar Miller for so long. His career shows that the second half is clearly Miller Time. Not only do his biggest plays (especially runs) come in the second half, but nearly 60 percent of his career yards have come after intermission.

Here is the breakdown of his yardage output in the second half of games:

2010	
Opponent	2nd Half Yards
FAMU	66
Ohio State	8
Pitt	31
Clemson	12
North Carolina	43
Virginia	22
Maryland	47
Georgia Tech	21
Virginia Tech	126
USF	10
Notre Dame	0

2011	
Opponent	2nd Half Yards
Maryland	61
Ohio State	56
Kansas State	61
Bethune-Cookman	78
Virginia Tech	146
North Carolina	17
Georgia Tech	35
Virginia	55
Duke	71
Florida State	24
USF	10

Totals: 386 (59.8%) of Miller's 646 rushing yards in 2010 came in the 2nd half

Totals: 614 (55.4%) of Miller's 1,804 rushing yards in 2011 have come in the 2nd half

▶ Career Perspective: 1,000 (55.4%) of Miller's 1,904 career rushing yards have come in the second half.

#### More ON LAMAR

Lamar Miller became the eighth player in program history to surpass the 1,000-yard mark in the Canes loss to Florida State on Nov. 12. Miller rushed for 92 yards on 22 carries against the Seminoles. The redshirt sophomore now ranks fifth in UM history with 1,158 rushing yards in a season.

All-Time Season Rushing Leaders--Year, Yards, Carries

- Willis McGahee--2002, 1,753, 282
   Edgerrin James--1998, 1,416, 242
- 3. Ottis Anderson--1978, 1,266, 224
- 4. Clinton Portis--2001, 1,200, 220
- 5. Lamar Miller--2011, 1,158, 215
- 6. Edgerrin James--1997, 1,098, 183

WQAM (560 AM)

ESPN (97.9 FM)

WWBA (820)

WIXC (1060)

ESPN (760)

WMGG (1470)

WHBO ESPN (1040)

#### Miami BY THE NUMBERS

- 1—Rank of Miami's offensive efficiency according to footballoutsiders.com. The ranking is based on the opponent-adjusted efficiency of the given team's offense.
- 2—Consecutive years that Miami has had receivers surpass the 2,000-yard mark. Leonard Hankerson (2,160) eclipsed the mark in 2010 and Travis Benjamin (2,069)did it this season.
- **3—**Rank of Miami's Red Zone Defense (74.4) in the ACC.
- **6**—Catches needed by senior WR Travis Benjamin to tie Leonard Hankerson for fifth place on UM's all-time receptions list.
- 6—Points scored by the Canes in the win over USF. It was the fewest points scored by a winning team on the road among all FBS programs since Auburn defeated Mississippi State, 3-2, in 2008.
- 9—Number of games played in the state of Florida by the Canes this season. Only three games were played outside of the state--Maryland, Virginia Tech and North Carolina.
- 10—Number of Miami's opponents who have been ranked this season. Duke and Bethune-Cookman are the only UM foes who have not been among the top 25 this season.
- 14—Tackles for loss by LB Sean Spence in 10 games to lead the ACC at 1.40 per contest.
- **25**—Seniors on the Hurricanes' squad that will be honored during a pregame ceremony.
- 28.9—Miami's scoring average in conference-only games to rank third in the ACC. Only Clemson (33.8) and Florida State (31.2) have scored more points per game this season.
- **42.9**—Percentage of the time that the Canes convert on third down against conference opponents. Only Georgia Tech (51.8) and Virginia Tech (46.1) have converted more on third down than UM.
- **46**—Number of career tackles for loss for LB Sean Spence to be the ACC's active leader in the category and second nationally among all active players.
- **69**—Career touchdowns by QB Jacory Harris to rank tied for fourth place among all ACC signal callers.
- **149**—Number of straight weeks that a proCane caught a TD pass dating back to week 15 of the 2002 season.
- 158.22—Harris' pass efficiency rating to date to rank 10th nationally and second in the ACC. Harris has connected on 172-of-261 passes with five interceptions.
- 1,108—Total yards that RB Lamar Miller has rushed for this season; good for fifth in Miami history.

#### A GAME OF FIRSTS - USF RECAP

- Sophomore linebacker Kelvin Cain made his first start of the season. Cain finished the game with three tackles.
- Freshman wide receiver Phillip Dorsett earned his first career start against the Bulls. The 5-9 wide-out caught three passes for 22 yards.
- Junior defensive back Brandon McGee picked off USF's B.J. Daniels on the Bulls' first offensive play. The interception was the first of McGee's career.
- ➤ The Hurricanes did not score a touchdown in the 6-3 win over USF. It was the first time this season and the first time since a 26-3 loss to Florida on Sept. 6, 2008 that Miami did not score a touchdown.
- ➤ The six combined points at the half were a season-low for the Hurricanes and is the lowest total score since Miami and USF met last season on Nov. 27, when the Bulls led 3-0 at the break.

#### Complete HISTORY

▶ Senior quarterback Jacory Harris has placed himself at the top of Miami records in all-time pass completions with his performance against South Florida on Saturday. Harris, after finishing 27-of-35 for 259 yards against the vaunted Bulls defense, now has more pass completions (680) than any other quarterback in Miami history.

#### UM HAS NATION'S MOST EFFICIENT OFFENSE

▶ According to footballoutsiders.com, the Hurricanes have the country's No. 1-most efficient offense (.805). Navy is the second-most efficient unit in the country at .679. A year ago, Miami's offensive efficiency was a feeble .137 to rank 40th in the nation.

#### The CLASS OF 2011

The Class of 2011 includes wide receiver Travis Benjamin, wide receiver Ben Bruneau, wide receiver LaRon Byrd, full back John Calhoun, defensive back Lee Chambers, offensive lineman Joel Figueroa, tight end Chase Ford, linebacker Jordan Futch, defensive back Nate Gholston, linebacker Sean Goldstein, offensive lineman Harland Gunn, quarterback Jacory Harris, center Tyler Horn, long snapper Chris Ivory, linebacker Miles Levine, linebacker Erik Lichter, defensive back JoJo Nicolas, defensive lineman Micanor Regis, linebacker Marcus Robinson, defensive lineman Andrew Smith, linebacker Sean Spence, running back David Thompson, quarterback Spencer Whipple and defensive back Mike Williams. Those 24 seniors along with former tight end Blake Ayles, who retired from football prior to the 2011 season due to a career-ending injury, will be recognized during a pregame ceremony on Saturday.

#### Logging PLAYING TIME

- ▶ With one game remaining, four Canes are on track to play in a record number of games for Miami. Brandon Meriweather holds the UM alltime record with 52 appearances from 2002-2006.
- ▶ Seniors Travis Benjamin (48), LaRon Byrd (50), Chris Ivory (49) and JoJo Nicolas (49) have played in a combined 196 games since 2008.
- ▶ Byrd has already joined the all-time list with 50 games played to tie for third-place all-time with three others. With one game remaining, he could finish his career with 51 appearances, good for a tie for second place

#### Honoring A LEGEND

- ▶ UM honored Russell Maryland in an on-field ceremony in the Sept. 17 contest against Ohio State to commemorate the defensive tackle's upcoming induction into the College Football Hall of Fame in December.
- ▶ Maryland finished his college career with 279 tackles, 25 tackles for losses and 20.5 quarterback sacks. He was the Jack Harding Most Valuable Player Award winner in 1990 and led the Hurricanes to four consecutive bowl berths, two national championships and an overall record of 45-3 during his career.

#### Canes OPEN NEW ERA UNDER GOLDEN

- ▶ Golden owns an overall record of 33-39 and is in his sixth season as a head coach.
- ▶ Golden arrived in Coral Gables after spending the last five seasons as the head coach at Temple University. Over five seasons at Temple, Golden took the Owls to unprecedented heights. Before his arrival, TU had just two winning seasons over its previous 26 years and had only won 22 percent of its games over the previous 30 years. Quickly, Golden made the Owls a contender, leading the team to a combined record of 17-8 his last two years there. The 2009 season marked Temple's first winning season since 1990, and Golden was rewarded with MAC Coach of the Year honors.

#### 2011 HURRICANES RADIO NETWORK

Miami football games can be heard throughout the state of Florida on the Hurricane Sports Network, anchored by WQAM (560 AM). WQAM.com will also stream the game online free of charge.

#### FLAGSHIP STATIONS Miami/Fort Lauderdale

University of Miami	WVUM (90.5 FM)
AFFILIATES	
Miami/Ft. Lauderdale	WQAM (560)
Spanish	CIMA (106.3)
Belle Glade	WBGF (900)
	WSWN (93.5 FM)
Coco Beach	WIXC (1060)
Ft. Myers	ESPN (770)
Fort Pierce	WPSL (1590)
Jacksonville	XLAM (1010)
Jupiter	WSTU (1450)
Kissimmee	ESPN (1080)
Key West	WKWF (1600)
Marathon	WFFG (1300)
Melbourne	WIXC (1060)
Meritt Island	WIXC (1060)
Naples	ESPN (770)
Orlando	ESPN (1080)
Port St. Lucie	WPSL (1590)
St. Augustine	XLAM (1010)
St. Petersburg	WMGG (1470)
	WHBO ESPN (1040)
Stuart	WSTU (1450)

#### **MIAMI MEDIA POLICIES**

#### Releases Available Via E-Mail

Tallahassee

Tampa

Titusville

West Palm Beach

Media members interested in receiving Miami football releases via e-mail should send requests to LaTonya Sadler (I.sadler@miami.edu) and Scott Zavitz (szavitz@miami.edu).

#### GAME DAY PRESS POLICIES

Only working press will be admitted to the Sun Life Stadium press box. Seats will be issued according to the following criteria:

- 1. State newspapers by circulation, wire services, national publications, newspapers from opponent's area, and student newspapers from UM and opponent's schools.
- 2. Other daily newspapers, with preference to those that regularly cover UM.
- 3. Radio and television personnel not broadcasting, but considered reporting.
- 4. Non-daily newspapers, with preference to those which regularly cover UM.
- 5. Scouts. Freelance and/or non-daily writers may be asked to produce copies of actual publications in which their work has appeared. In some cases, these materials will be required as verification of the writers' status.

#### Jacory IN THE CLUTCH

▶ Below is a breakdown of Miami quarterback Jacory Harris' touchdown statistics:

YEAR	TDs	INTs
2008	12	7
2009	24	17
2010	14	15
2011	19	5
Total	69	44

Harris' 69 career touchdown passes rank second in school history and fourth all time among ACC passers. His career TD-to-Int ratio is 1.57-to-1.

HALF	TDs	INTs
First	36	31
Second	33	13

The numbers above show that Harris is a slow starter as his TD-to-Int ratio in the opening half is just 1.16-to-1. However, in the second half, his numbers improve dramatically to 2.54-to-1.

Beyond that increase, Harris' red zone numbers are outstanding. When inside the opponent's 20-yard and facing a more condensed defense, the senior has:

	TDs	INTs
Red Zone	43	6

That equates to an impressive 7.17-to-1 TD-to-Int ratio.

When the game is on the line and points are necessary in the red zone, Harris has proven to come through in the clutch.

#### Jacory SOARING

▶ Under the tutelage of offensive coordinator and quarterbacks coach Jedd Fisch, Miami quarterback Jacory Harris has recorded career highs this season in several key statistical categories. Harris' 2011 QB rating (166.15), completion rate (65.9%), yards per attempt (9.0) and longest pass (77 yards) are all career highs.

#### J12 AMONG THE BEST

- ▶ With his 259-yard performance against South Florida on Nov. 19, Jacory Harris remains in second place in Miami's all-time records book with 8,581 career passing yards, surpassing Gino Torretta and trailing only Ken Dorsey (9,565).
- ▶ Harris is among the nation's best quarterbacks with a passing efficiency of 158.22 ranking 10th nationally. Harris has connected on 172-of-261 passes with 19 touchdowns and five interceptions.
- ▶ Harris entered the season ranked among Miami's top signal callers, appearing in six different career records categories.
- ▶ Harris is ranked second all-time in passing yardage, pass completions, pass attempts, touchdowns thrown and total offense, while ranking third in completion percentage. Harris is on track to upend Ken Dorsey in one category, needing to attempt 43 passes to surpass Dorsey as the record holder. Last season he connected on 148 passes and attempted 270.
- ▶ He moved into sole possession of second place all-time in career passing TDs on Oct. 23, 2010 when he threw touchdown passes to LaRon Byrd, Travis Benjamin and Leonard Hankerson against the Tar Heels.
- ▶ With his TD pass against Florida State, Harris moved into fourth-place surpassing Darian Durant (North Carolina, 2001-04) on the ACC's Career TD passes list with 69. The senior is now only seven touchdown passes shy of Russell Wilson (NC State 2008-10). NC State's Phillip Rivers is the all-time leader with 95.
- ▶ Harris passed NC State's Russell Wilson (2008-10; 8,545), with his 259-yard performance against the Bulls, for 13th place on the ACC's career passing yardage stats, as he now has 8,581 career passing yards.

Category		Leader
Pass Completions Percentage	e	Bernie Kosar (62.3%)
Pass Completions	1st (680)	
Pass Attempts	2nd (1,131)	Ken Dorsey (1,153)
Passing Yardage	2nd (8,581)	Ken Dorsey (9,565)
Touchdown Passes Thrown .	2nd (69)	Ken Dorsey (86)

#### TOP 10 CAREER PASS COMPLETIONS IN UM HISTORY

Rank	(ATTEMPTS)	COMPLETIONS
1	Jacory Harris, 2008-pr. (1,131)	680
2	Ken Dorsey, 1999-02 (1,153)	668
3	Gino Torretta, 1989-92 (991)	555
4	Kyle Wright, 2004-07 (807)	478
5	Bernie Kosar, 1983-84 (743)	463
6	Ryan Clement, 1994-97 (747)	443
7	Craig Erickson, 1987-90 (752)	420
8	Vinny Testaverde, 1982-86 (674)	413
9	Steve Walsh, 1986-88 (690)	410
10	Brock Berlin, 2003-04 (700)	406

#### Miami CAPTAINS

▶ Here is a game-by-game look at the Hurricanes' captains throughout the 2011 season:

Maryland: Tyler Horn, Mike James, JoJo Nicolas and Kendal Thompkins

Ohio State: Jacory Harris, Tyler Horn, JoJo Nicolas, Sean Spence and Eduardo Clements

Kansas State: Jacory Harris, Harland Gunn, Sean Spence and Jake Wieclaw

Bethune-Cookman: Jacory Harris, Tyler Horn, JoJo Nicolas, Sean Spence and Ramon Buchanan

Virginia Tech: Jacory Harris, Travis Benjamin, JoJo Nicolas, Sean Spence and Denzel Perryman

North Carolina: Jacory Harris, Tyler Horn, JoJo Nicolas, Sean Spence and Andrew Swasey

Georgia Tech: Jacory Harris, Tyler Horn, JoJo Nicolas, Sean Spence

Virginia: Jacory Harris, Tyler Horn, JoJo Nicolas, Sean Spence, Travis Benjamin

Duke: Jacory Harris, Tyler Horn, JoJo Nicolas, Sean Spence Florida State: Jacory Harris, Tyler Horn, JoJo Nicolas, Sean Spence USF: Jacory Harris, Tyler Horn, JoJo Nicolas, Sean Spence

#### Scout TEAM PLAYERS OF THE WEEK

▶ Throughout the season, the Miami coaching staff selects their top scout team performers from the week's practices. Below are each week's selections:

Maryland: Ben Bruneau and Sean Goldstein Ohio State: Eduardo Lopez and Dallas Crawford Kansas State: Spencer Whipple and Shayon Green

Bethune-Cookman: Jermaine Barton and Nantambu Fentress

Virginia Tech: Jeremy Lewis and Corey King North Carolina: Ben Bruneau and Miles Levine Georgia Tech: Dallas Crawford and Akil Craig Virginia: Garrett Kidd and Thurston Armbrister Duke: Asante Cleveland and Andrew Swasey

Florida State: Garrett Kidd, Dallas Crawford and Sean Goldstein

USF: Dallas Crawford and Corey King

Scoring DRIVES FOR MIAMI IN 20	11	
▶ Here is a look at every scoring result for the Canes th	is season:	
Play	Орр	Time
M. James rush for 1 yard (TD)	Maryland	3:33
L. Miller rush for 41 yards (TD)	Maryland	1:40
S. Morris rush for 5 yards (TD)	Maryland	4:46
J. Wieclaw 30-yard field goal (FG)	Maryland	8:25
A. Hurns 3-yard pass from J. Harris (TD)	Ohio State	1:19
A. Hurns 3-yard pass from J. Harris (TD)	Ohio State	5:58
J. Wieclaw 25-yard field goal (FG)	Ohio State	3:40
M. James rush for 1 yard (TD)	Ohio State	8:48
J. Wieclaw 39-yard field goal (FG)	Kansas State	3:48
T. Streeter 4-yard pass from J. Harris (TD)	Kansas State	2:35
L. Miller rush for 59 yards (TD)	Kansas State	0:48
T. Benjamin 34-yard pass from J. Harris (TD)	Kansas State	1:08
T. Streeter 56-yard pass from J. Harris (TD)	Bethune-Cookman	0:09
L. Miller rush for 3 yards (TD)	Bethune-Cookman	0:10
L. Miller rush for 43 yards (TD)	Bethune-Cookman	1:13
J. Wieclaw 30-yard field goal (FG)	Bethune-Cookman	3:30
T. Streeter 27-yard pass from J. Harris (TD)	Bethune-Cookman	1:39
Eduardo Clements rush for 1 yards (TD)	Bethune-Cookman	1:47
Kelvin Cain 59-yard interception return (TD)	Bethune-Cookman	
A. Hurns 15-yard pass from J. Harris (TD)	Virginia Tech	3:30
T. Benjamin 77-yard pass from J. Harris (TD)	Virginia Tech	1:25
T. Streeter 4-yard pass from J. Harris (TD)	Virginia Tech	5:31
L. Miller 16-yard pass from P. Dorsett (TD)	Virginia Tech	3:40
L. Miller rush for 30 yards (TD)	Virginia Tech	3:12
M. James 4-yard pass from J. Harris (TD)	North Carolina	6:03
T. Streeter 27-yard pass from J. Harris (TD)	North Carolina	0:06
J. Wieclaw 41-yard field goal (FG)	North Carolina	3:59
J. Wieclaw 43-yard field goal (FG)	North Carolina	2:27
T. Benjamin 30-yard pass from J. Harris (TD)	North Carolina	1:56
J. Wieclaw 28-yard field goal (FG)	North Carolina	2:19
M. James rush for 1 yards (TD)	Georgia Tech	5:24
J. Nicholas 0-yard fumble recovery (TD)	Georgia Tech	
L. Miller rush for 14 yards (TD)	Georgia Tech	0:37
J. Wieclaw 39-yard field goal (FG)	Georgia Tech	4:54
T. Streeter 3-yard pass from J. Harris (TD)	Virginia	3:40
T. Streeter 51-yard pass from J. Harris (TD)	Virginia	2:23
A. Hurns 9-yard pass from J. Harris (TD)	Virginia	4:46
C. Ford 1-yard pass from J. Harris (TD)	Duke	2:24
M. James rush for 1 yard (TD)	Duke	3:45
P. Dorsett 2-yard pass from J. Harris (TD)	Duke	6:16
T. Streeter 2-yard pass from J. Harris (TD)	Duke	5:27
L. Miller rush for 3 yards (TD)	Duke	2:57
L. Miller rush for 22 yards (TD)	Duke	0:48
M. James rush for 6 yards (TD)	Duke	2:09
C. Walford 2-yard pass from J. Harris (TD)	Florida State	4:26
M. James rush for 1 yard (TD)	Florida State	4:40
M. James rush 1 yard (TD)	Florida State	1:40
J. Wieclaw 26-yard field goal (FG)	USF	6:58
J. Wieclaw 36-yard field goal (FG)	USF	5:43
		2.10

#### UM LEADS STATE & NO. 38 IN U.S. NEWS & WORLD REPORT RANKINGS

- ▶ In the 2012 edition of the *U.S. News & World Report's* annual "Best Colleges" issue, released today, the University of Miami has risen to number 38 up from 47 last year, a nine point rise. UM remains the highest ranked school in the state of Florida.
- ▶ In an impressive ascent, UM has moved up 29 slots in the last 10 years, making it one of the fastest-rising institutions among national universities in recent times. UM is the only school currently in the top 50 to move up nine spots in one year and 29 spots in the past 10 years.

Quick <b>FACTS</b>	
Location	Coral Gables, Fla.
Enrollment	15,629
Founded	1925
Nickname	Hurricanes
Colors	Orange, Green and White
President	Donna E. Shalala
Athletics Director	Shawn M. Eichorst
Conference	Atlantic Coast Conference (ACC)
Stadium/Capacity	Sun Life Stadium/74,916
Press Box Phone	305.943.8060
Ticket Office Phone	1.800.GO CANES (462.2637)

## Coaching STAFF

Head Coach	Al Golden
Miami Record/Years	5-5/First season
Overall Record/Years	32-39/sixth season
Assistant Head Coach/DC	Mark D'Onofrio
Offensive Coordinator/Quarterbacks	Jedd Fisch
TEs/National Recruiting Coordinator	Brennan Carroll
Senior Defensive Assistant/DL	Jethro Franklin
Linebackers/Special Teams	Micheal Barrow
Offensive Line	Art Kehoe
Wide Receivers	George McDonald
RBs/Florida Recruiting Coordinator	Terry Richardson
Defensive Backs	Paul Williams
Head Strength & Conditioning Coach	Andreu Swasey

#### Team INFO

2010 Overall Record	7-6
2010 Home Record	3-4
2010 Road Record	4-2
2010 ACC Record/Finish	5-3/2nd in Coastal Division
2010 ACC Home Record	2-2
2010 ACC Road Record	3-1
All-Time Record/seasons	570-321/.640, 85 seasons
Offensive Scheme	Pro-Style
Defensive Scheme	Multiple

#### Returning STARTERS

**OFFENSE:** Travis Benjamin, WR; Harland Gunn, OL; Jacory Harris, QB; Tyler Horn, OL; Seantrel Henderson, OL; Brandon Washington, OL.

15

**DEFENSE:** Ramon Buchanan, LB; Marcus Forston, DL; JoJo Nicolas, DB; Micanor Regis, DL; Sean Spence, LB; Vaughn Telemaque, DB; Olivier Vernon, DL.

SPECIAL TEAMS: Chris Ivory, LS; Spencer Whipple, H

#### **COVERING THE HURRICANES**

Interview requests for players and coaches after practicemust be submitted by 12 p.m. the previous day. Media members wishing to write feature stories should submit feature story requests to LaTonya Sadler (I.sadler@miami.edu) Sundays by 5 p.m. Sadler and the Communications Staff will make every effort to schedule a separate time to accommodate those requests. Media members may only request two (2) student-athletes and/or assistant coaches for post-practice interviews.

## ACC Teleconference Call - Tues. Nov. 21 - (Contact UM Media Relations for the phone number)

10:30 a.m.	Frank Spaziani, Boston College
10:40 a.m.	Dabo Swinney, Clemson
10:50 a.m.	Frank Beamer, Virginia Tech
11:00 a.m.	Jimbo Fisher, Florida State
11:10 a.m.	Paul Johnson, Georgia Tech
11:20 a.m.	Randy Edsall, Maryland
11:30 a.m.	Jim Grobe, Wake Forest
11:40 a.m.	Everett Withers, North Carolina
11:50 a.m.	Tom O'Brien, NC State
12:00 p.m.	Mike London, Virginia
12:10 p.m.	David Cutcliffe, Duke
12:20 p.m.	Al Golden, Miami

#### MIAMI FOOTBALL MEDIA RELATIONS

Chris Freet	Associate AD/Communications
LaTonya Sadler A	ssoc. Athletic Communications Dir.
Scott Zavitz	Asst. Athletic Communications Dir.
Phone	(305) 284-3244
Fax	(305) 284-2807

#### **COACHES SHOW**

UM's coaches show, "Hurricane Game Day with Al Golden" airs twice weekly on CSS, at 5:30 p.m. Thursdays and 10 a.m. Saturdays. The show is hosted by Joe Zagacki and Don Bailey Jr. and features Hurricanes players as coach Golden's guests.

#### **HURRICANE HOTLINE**

Hurricane Hotline is a weekly two-hour show hosted by Joe Zagacki and Don Bailey Jr. that airs from 7-9 p.m. Tuesday or Wednesday nights during the season from Monty's (2550 South Bayshore Drive Coconut Grove, Florida 33133). Hurricane Hotline features interviews with UM head football coach Al Golden, players, coaches and other UM personnel as well as other featured guests. Fans are encouraged to listen on 560 WQAM or view the show in-person at Monty's in Coconut Grove.

#### Canes IN THE NATIONAL RANKINGS

▶ Several Hurricanes are ranked among the nation's elite statistically after 12 weeks of college football:

Player	Statistic	Avg.	Natl. Rank
L. Miller	Rushing	105.27	19
J. Harris	Pass Efficiency	158.22	10
J. Harris	Passing	224.10	48
J. Harris	Total Offense	232.10	52
T. Streeter	Receiving Yards	69.45	62
T. Benjamin	Kick Returns	24.23	41
J. Wieclaw	Field Goals	0.91	t-61
L. Miller	All-Purpose Yards	127.00	48
T. Benjamin	All-Purpose Yards	118.90	57
M. Robinsor	n Sacks	.45	t-88
S. Spence	Tackles	9.20	34
S. Spence	Solo Tackles	5.00	40
S. Spence	Tackles for Loss	1.40	18
D. Botts	Punting	42.19	33

#### Four TO ENTER UM HALL OF FAME

▶ The University of Miami Sports Hall of Fame announced on Sept. 22 that four former Hurricane football players will be among those to be enshrined in its Class of 2012. Current Baltimore Ravens Ed Reed and Bryant McKinnie as well as Rich Mercier and Ray Bellamy - the university's first African-American football player - will be enshrined into the hall on March 29, 2012.

#### ▶ Ed Reed (1998-2001)

Consensus First-Team All-America and All-BIG EAST selection in 2000 and 2001... Set UM career records for interceptions (21) and interception return yards (389)... His nine interceptions in 2001 is the second-highest single-season total in UM history... Recorded eight interceptions in 2000 (third-best in UM history).

#### ▶ Bryant McKinnie (2000-2001)

Outland Trophy winner as college football's outstanding interior lineman in 2001... Named a First-Team All-American by *The Football News* in 2000 and a consensus first-team All-American by every national service in 2001, including the Associated Press, Football Writers Association, *The Football News, The Sporting News* and the Walter Camp and the National Football Foundations... The 2001 National Player of the Year by CNNSI.com... The 2001 College Football Offensive Player of the Year by The Football News... Did not allow a quarterback sack during his entire UM career.

#### ▶ Ray Bellamy (1967-1970)

Miami's first African-American football player... Endured hardships and led the way for future African-American athletes... In 1968, had 37 receptions for 549 yards and two touchdowns... Had eight receptions for 121 yards vs. Auburn in 1968... In 1969, caught 45 passes for 712 yards... Near-fatal auto accident limited his career... Was voted Miami's first African-American student body president in 1971.

#### ▶ Rich Mercier (1995-1999)

First-Team All-America selection by *The Sporting News* in 1999... Two-time All-BIG EAST First Team selection (1998-99)... Team leader in pancake blocks in both his junior and senior seasons... Tied Mike Sullivan for the UM record in career starts (48)... Invited to play in the Senior Bowl, Hula Bowl, East-West Shrine Game and Florida Citrus All Star Gridiron Classic.

#### Situational RECORDS

▶ Below is a list of Miami's record in special game situations:

situations:	iai yaine
UM vs. Top-25 opponents (AP or coaches) UM vs. Top-10 opponents (AP or coaches) UM scores first Opponent scores first UM leads after 1st quarter Opponent leads after 1st quarter UM leads at halftime Opponent leads at halftime UM leads after 3rd quarter Opponent leads after 3rd quarter	0-0 5-1 5-0 5-1 0-4
MIAMI OFFENSE  SCORING: 20 or more points	
MIAMI DEFENSE  SCORING: allow 15 points or less  SCORING: allow 20 points or less  TOTAL OFFENSE: allow 300 yards or less RUSHING: allow 150 yards or less  PASSING: allow 150 yards or less  PASSING: allow 150 yards or less  PASSING: allow 150 yards or less  1st DOWNS: allow 15 or less  3rd DOWN: opponent convert 35% or less TURNOVERS: opponent has two or more AVG. FIELD POSITION: 30 or worse  AVG. FIELD POSITION: 20 or worse	3-03-14-10-13-12-02-12-04-05-4
TEAM COMPARISONS RUSHING YARDS: UM has more	5-33-13-22-14-33-2
MIAMI INDIVIDUALS  RUSHING: 100-yard rusher	3-4

RUSH/PASS: 100-yard rusher/200-yard passer . . 1-2

#### Big PLAY TRACKER

▶ Here is a look at every play that resulted in a gain of 25 yards or more for the Canes on offense this season:

Play	Орр	Yards
S. Morris to A. Hurns (1st down	n) Maryland	37
L. Miller rush (TD)	Maryland	41
L. Miller rush (1st down)	Ohio State	54
J. Harris to T. Streeter (1st dow	n) Ohio State	29
L. Miller rush (1st down)	Ohio State	25
J. Harris to A. Hurns (1st down)	Kansas State	29
J. Harris to P. Dorsett (1st down)	Kansas State	31
L. Miller rush (TD)	Kansas State	59
J. Harris to T. Benjamin (TD)	Kansas State	34
J. Harris to C. Ford (1st down)	Kansas State	33
J. Harris to T. Streeter (TD) Beth	une-Cookman	56
L. Miller rush (TD) Beth	une-Cookman	43
J. Harris to T. Streeter (TD) Beth	une-Cookman	27
J. Harris to T. Streeter (1st down)	Virginia Tech	26
J. Harris to A. Hurns (1st down)	Virginia Tech	41
J. Harris to T. Benjamin (TD)	Virginia Tech	77
J. Harris to C. Walford (1st down)	Virginia Tech	25
L. Miller rush (1st down)	Virginia Tech	37
L. Miller rush (TD)	Virginia Tech	30
J. Harris to T. Streeter (TD)	North Carolina	27
J. Harris to T. Streeter (1st down)	North Carolina	25
J. Harris to T. Streeter (1st down)	North Carolina	28
J. Harris to T. Benjamin (TD)	North Carolina	30
J. Harris to T. Streeter (1st down)	Georgia Tech	48
J. Harris to T. Streeter (1st down)	Georgia Tech	32
J. Harris to T. Streeter (1st down)	Virginia	57
J. Harris to T. Streeter (1st down)	Virginia	26
J. Harris to T. Benjamin (TD)	Virginia	39
J. Harris to T. Streeter (TD)	Virginia	51
J. Harris to M. James (1st down	) Duke	36
M. James rush (1st down)	Duke	32
J. Harris to T. Streeter (1st down)	Duke	27
J. Harris rush (1st down)	Florida State	28
J. Harris to A. Hurns (1st down)	Florida State	25
J. Harris to L. Byrd (1st down)	USF	25

#### Harris AND HORN EARN ACC WEEKLY HONORS

- ▶ Jacory Harris became the first Hurricane in 2011-12 to win ACC Offensive Back of the Week (Nov. 7) for his standout showing in a 49-14 win against the Duke Blue Devils. Harris, who completed 14-of-20 passes for 202 yards and three touchdowns, posted his fifth 200-yard game of the season versus Duke. Harris became only the second quarterback in program history to throw for more than 8,000 career yards (Ken Dorsey).
- ▶ Center Tyler Horn, the anchor of an offensive line that allowed no sacks against Duke, was awarded Co-Offensive Lineman of the Week (Nov. 7) honors for his efforts. Horn also helped pave the way for 265 yards on the ground, including four rushing touchdowns, against a stout Blue Devils rushing defense. Horn and the rest of the offensive line have allowed only 12 sacks through the Hurricanes' first nine games.

#### Canes EARN WEEKLY RECOGNITION AWARD

- ▶ Below is a list of all the Miami players that have been recognized by the College Football Performance Awards:
- o 09/18/11 vs. Ohio State RB Lamar Miller
- o 09/25/11 vs. Kansas State LB Sean Spence
- o 10/02/11 vs. Bethune-Cookman LB Sean Spence
- o 10/09/11 at Virginia Tech LB Sean Spence, TE Clive Walford and RB Lamar Miller
- o 10/16/11 at North Carolina QB Jacory Harris, K Jake Wieclaw
- o 10/22/11 vs. Georgia Tech LB Denzel Perryman, KOS Jake Wieclaw
- o 10/27/11 vs. Virginia WR Tommy Streeter
- o 11/6/11 vs. Duke QB Jacory Harris, RB Lamar Miller

#### Spence WITH PRESEASON PRAISE

▶ Miami senior linebacker Sean Spence drew national acclaim from publications and organizations prior to the 2011 season. Here is a list of his preseason accolades...

**Butkus Award Watch List** 

Lombardi Award Watch List

Nagurski Award Watch List

Bednarik Award Watch List

Pony Express Award Watch List

Rivals.com Top 100 College Football Player Countdown (No. 59)

Preseason All-America Candidate (Phil Steele)

Preseason All-ACC

Preseason All-ACC Candidate (ESPN, Phil Steele, Lindy's Blue Ribbon Yearbook)

College Football Performance Awards Linebackers Watch List

#### JoJo NICOLAS RECOGNIZED FOR OUTSTANDING PLAY

▶ Miami safety JoJo Nicolas was recognized by Intersport as he was nominated for the Defensive Performance of the Year for his performance against Georgia Tech. The senior ended the game with an interception and a fumble recovery for a touchdown. The Defensive Performance of the Year is part of a four-month competition that lets fans determine which individual performances reign supreme during the 2011 college football season.

#### Miami FOOTBALL RANKED EIGHTH NATIONALLY IN APR

▶ When the NCAA's Academic Progress Report (APR) was announced in May, the Canes' football program headlined an outstanding academic showing by the University of Miami this past school year. The football team (along with baseball, men's basketball and men's tennis) improved upon its APR score for an impressive seventh straight season. In fact, the UM football program's APR score (978) ranked eighth among all FBS schools.

#### Eight CANES GO IN 2011 NFL DRAFT

- The University of Miami's success in the NFL Draft continued this past spring, as eight Canes were selected in 2011. Orlando Franklin (2nd round to Denver), Brandon Harris (2nd round to Houston), Leonard Hankerson (3rd round to Washington), DeMarcus Van Dyke (3rd round to Oakland), Allen Bailey (3rd round to Kansas City), Colin McCarthy (4th round to Tennessee), Richard Gordon (6th round to Oakland) and Matt Bosher (6th round to Atlanta) were all taken off the board in the Top 200 picks.
- ▶ Miami's eight draftees trailed only USC (9) and North Carolina (9) for the most in the country in 2011.
- ▶ Since 2000, only Ohio State (78) and USC (77) have had more players drafted than the Canes (75).
- ▶ Miami continues to comfortably lead the nation in first round draft picks in recent years, as 26 Canes have been selected in the first round since 2000. Ohio State (17) remains a distant second.

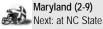
#### GSR SCORES SHOW CONTINUED SUCCESS OF MIAMI ATHLETICS

- ▶ In what has become an annual upward trend, student-athletes at the University of Miami continue to excel in the classroom at a record pace. According to the NCAA's Graduation Success Rates (GSR), Miami established a new athletics department-wide record with a GSR of 89 percent.
- Last year, the athletics department-wide GSR was at its then-record high of 86 percent.
- ▶ The athletics department has exceeded the NCAA average for GSR in each of the last seven years.

#### Miami Compared to the NCAA

	2005	2006	2007	2008	2009	2010	2011
MIAMI	77%	78%	83%	81% 8	2%	86%	89%
NCAA	76%	77%	77%	78%	79%	79%	82%

#### Tracking THE OPPONENTS



Maryland (2-9)

Ohio State (6-5) Next: at 17/16 Michigan



No. 16/15 Kansas State (9-2) Next: vs. RV/RV Iowa State



Bethune-Cookman (8-3) Next: BYE



No. 6/4 Virginia Tech (10-1) Next: at 24/25 Virginia



North Carolina (6-5) Next: vs. Duke



No. 25/21 Georgia Tech (8-3) Next: vs. 13/14 Georgia



24/25 Virginia (8-3) Next: vs. 6/4 Virginia Tech



Duke (3-8) Next: at North Carolina



--/RV Florida State (7-4) Next: at Florida



USF (5-5) Next: vs. Louisville



Boston College (3-8) Next: at Miami

#### Where ARE THE COACHES

▶ Here is where you will find the Miami coaches during the game:

#### Up in the Box:

TE Brennan Carroll

DB Paul Williams

LB and Special Teams Micheal Barrow

GA Defense Phil Eisenstein

GA Offense Tony Sorrentino

#### On the Sidelines:

Head Coach Al Golden

Defensive Coordinator Mark D'Onofrio

Offensive Coordinator Jedd Fisch

DL Jethro Franklin

RB Terry Richardson

OL Art Kehoe

WR George McDonald

#### Comparison: MIAMI AND BOSTON COLLEGE

▶ Here is a quick look at the match-ups you will see when the Canes and Eagles square off Saturday at Sun Life Stadium based on this season's statistics.

	MIAMI		ı E	BOSTON COLLEGE			
Offense	Avg	NCAA Rank	Defense	Defense Avg NCAA Rank			
Total	378.73	71	Total	396.82	73		
Rushing	147.82	t-69	Rushing	153.73	62		
Passing	230.91	63	Passing	243.09	81		
Defense	Avg	NCAA Rank	Offense	Avg	NCAA Rank		
Total	360.91	46	Total	293.64	113		
Rushing	162.73	t-68	Rushing	129.91	85		
Passing	198.18	29	Passing	164.73	105		
Net Punting	Avg	NCAA Rank	PR	Avg	NCAA Rank		
Average	36.60	59	Average	4.31	107		
PR	Avg	NCAA Rank	Net Punting	Avg	NCAA Rank		
Average	10.30	36	Average	36.94	52		

ASSOCIATED PRESS TOP 25			USA TODAY COACHES' TOP 25			HARRIS INTERACTIVE TOP 25					
	Nov. 20, 2	2011			Nov. 20, 2011			Nov. 20, 2011			
No	Team	Record	d Pts.	No	Team	Record	l Pts.	No	Team I	Record	d Pts.
1	LSU (60)	11-0	1500	1	LSU (59)	11-0	1475	1	LSU (115)	11-0	2875
2	Alabama	10-1	1440	2	Alabama	10-1	1413	2	Alabama	10-1	2758
3	Arkansas	10-1	1376	3	Arkansas	10-1	1349	3	Arkansas	10-1	2619
4	Stanford	10-1	1224	4	Virginia Tech	10-1	1242	4	Stanford	10-1	2371
5	Oklahoma State	10-1	1206	5	Stanford	10-1	1222	5	Virginia Tech	10-1	2302
6	Virginia Tech	10-1	1133	6	Oklahoma State	10-1	1156	6	Oklahoma State	10-1	2267
7	Boise State	9-1	1025	7	Houston	11-0	1075	7	Houston	11-0	2060
8	Houston	11-0	1018	8	Boise State	9-1	982	8	Boise State	9-1	2037
9	Oregon	9-2	1008	9	Oregon	9-2	933	9	Oregon	9-2	2036
10	USC	9-2	964	10	Michigan State	9-2	928	10	Oklahoma	8-2	1719
11	Michigan State	9-2	876	11	Oklahoma	8-2	826	11	Michigan State	9-2	1685
12	Oklahoma	8-2	819	12	Wisconsin	9-2	808	12	Georgia	9-2	1559
13	Georgia	9-2	815	13	South Carolina	9-2	806	13	South Carolina	9-2	1511
14	South Carolina	9-2	762	14	Georgia	9-2	803	14	Wisconsin	9-2	1506
15	Wisconsin	9-2	714	15	Kansas State	9-2	671	15	Kansas State	9-2	1362
16	Kansas State	9-2	682	16	Michigan	9-2	618	16	Michigan	9-2	1164
17	Michigan	9-2	527	17	Clemson	9-2	587	17	Clemson	9-2	1128
18	Clemson	9-2	515	18	TCU	9-2	494	18	Penn State	9-2	943
19	TCU	9-2	456	19	Penn State	9-2	455	19	TCU	9-2	872
20	Penn State	9-2	398	20	Baylor	7-3	302	20	Baylor	7-3	616
21	Baylor	7-3	383	21	Georgia Tech	8-3	203	21	Nebraska	8-3	442
22	Nebraska	8-3	155	22	Nebraska	8-3	165	22	Georgia Tech	8-3	<i>357</i>
22	Notre Dame	8-3	155	23	West Virginia	7-3	158	23	Notre Dame	8-3	281
24	Virginia	8-3	147	24	Notre Dame	8-3	156	24	West Virginia	7-3	278
25	Georgia Tech	8-3	77	25	Virginia	8-3	154	25	Virginia "	8-3	222

ORV: West Virginia 37, Tulsa 34, Auburn 28, Southern Miss 12, Rutgers 6, Arkansas State 4, Iowa State 3, Cincinnati 1.

ORV: Rutgers 54, Auburn 33, Southern Miss 25, Tulsa 23, Brigham Young 21, Arkansas State 10, Northern Illinois 10, Missouri 8, Texas A&M 4, Utah 3, Texas 1, Florida State 1, Iowa State 1.

ORV: Southern Miss 116, Auburn 94, Tulsa 64, Rutgers 52, Florida State 20, Brigham Young 12, Cincinnati 12, Arkansas State 9, Texas 9, Iowa 6, Iowa State 3, Missouri 3, Northern Illinois 3, Ohio 2

2011 Miami opponents in italics

### Miami TEAM LEADERS

▶ Here is list of Miami's statistical team leaders so far this season:

Passing Yards	Jacory Harris	2241
Rushing Yards	Lamar Miller	1158
Receiving Yards	Tommy Streeter	764
Receptions	Tommy Streeter	41
Punt Return Yards	Travis Benjamin	103
Kick Return Yards	Travis Benjamin	533
Total Touchdowns	Lamar Miller	9
Scoring	Jake Wieclaw	67
All-Purpose Yards	Lamar Miller	1397
Solo Tackles	Sean Spence	50
Total Tackles	Sean Spence	92
Tackles for a loss	Sean Spence	14.0
Sacks	Marcus Robinson	5.0
Interceptions	JoJo Nicolas	2
Pass breakups	Micanor Regis	4
Fumbles recovered	Eight Tied	1
Fumbles forced	D. Perryman/M. Robinson	2

#### Hurricanes IN THE ACC IN 2011

▶ The following is a list of where UM ranks as a team and individually in the Atlantic Coast Conference this season:

Team	Rank
Scoring Offense	7th (27.4)
Scoring Defense	3rd (19.7)
Pass Offense	8th (230.9)
Pass Defense	3rd (198.2)
Rush Offense	6th (147.8)
Rush Defense	8th (162.7)
Total Offense	8th (378.7)
Total Defense	7th (360.9)
Kickoff Coverage	3rd (46.8)
Kickoff Returns	5th (21.5)
Punting	5th (36.6)
Punt Return Avg.	3rd (10.3)
Interceptions	11th (6)
Turnover Margin	t-8th (-1)
First Downs	t-8th (19.4)
Opponent 1st Downs	8th (20.7)
Red Zone Offense	5th (82.5)
Red Zone Defense	3rd (74.4)
Sacks By	t-5th (22)
Sacks Against	6th (19)
Penalties	7th (42.0)
Opponent Penalties	8th (41.9)
Time of Possession	6th (30:06)
3rd Down Conv.	4th (43.8)
Opp. 3rd Down Conv.	8th (42.0)
4th Down Conv.	8th (47.1)
Opp. 4th Down Conv.	8th (53.3)
Field Goals	4th (.769)
PAT Kicking	t-1st (1.000)
Pass Efficiency	4th (155.3)
Pass Def. Efficiency	10th (138.7)

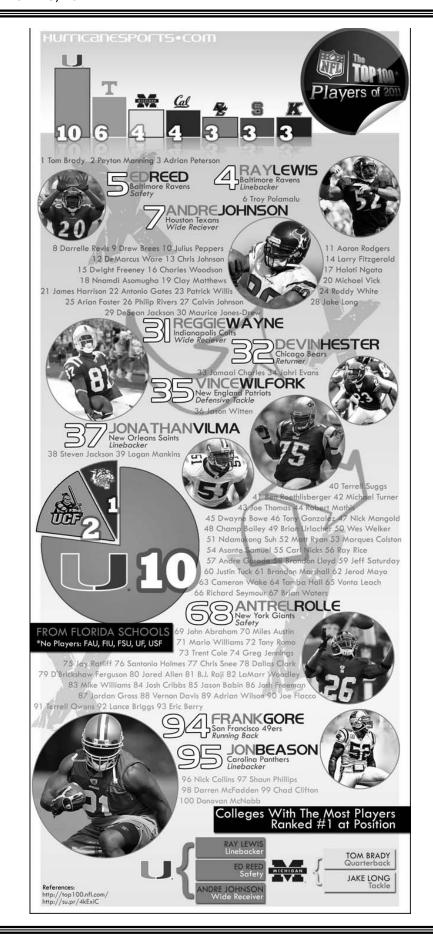
Player	Rank
Lamar Miller	
Rushing Yards	2nd (105.3)
Scoring (TDs)	t-7th (4.9)
All-Purpose Yards	4th (127.0)
Jacory Harris	
Passing Avg/Game	7th (224.1)
Pass Efficiency	2nd (158.2)
Total Offense	6th (232.1)
Tommy Streeter	
Receiving Yds./Game	5th (69.5)
Travis Benjamin	
Kick Return Avg.	3rd (24.2)
All-Purpose	8th (118.9)
Jake Wieclaw	
Scoring	7th (6.1)
Field Goals Per Game	t-7th (0.91)
FG %	5th (76.9)
PAT %	t-1st (100.0)
Dalton Botts	
Punting Avg.	3rd (42.2)
Sean Spence	
Tackles/Game	4th (9.2)
Tackles for Loss	1st (1.40)
James Gaines	
Tackles/Game	32nd (5.2)
JoJo Nicolas	
Tackles/Game	28th (5.5)
Vaughn Telemaque	
Tackles/Game	t-41st (4.7)
Denzel Perryman	
Tackles/Game	t-35th (5.0)
Marcus Robinson	
Sacks	t-10th (0.45)
Anthony Chickillo	
Sacks	t-15th (0.36)

#### 100 YARDS ON THE GROUND

▶ Here is a list of the University of Miami's all-time 100yard rushing performances:

## MOST 100-YARD RUSHING GAMES (SINCE 1975)

(011102 1770)		
<u>Player</u>	<u>No</u>	<u>Years</u>
Edgerrin James	15	1995-98
Clinton Portis	14	1999-01
Ottis Anderson	13	1976-78
James Jackson	11	1997-00
Willis McGahee	10	2002
Frank Gore	8	2001, 2003-04
Lamar Miller	8	2010-present
Tyrone Moss	7	2003-06
Graig Cooper	6	2007-10
Stephen McGuire	6	1989-91
Damien Berry	5	2007-10
Javarris James	5	2006-09
Danyell Ferguson	5	1995-96
Alonzo Highsmith	5	1984
James Stewart	4	1993-94
Leonard Conley	4	1987-90
Jarrett Payton	3	2003
Dyral McMillian	3	1996
Warren Williams	3	1985-87
Melvin Bratton	3	1984-87
Derron Thomas	1	2005-08
Donnell Bennett	1	1993
Larry Jones	1	1993
Alex Johnson	1	1989
Albert Bentley	1	1983
Speedy Neal	1	1982
Lorenzo Roan	1	1980
Ken McMillian	1	1978
Taylor Timmons	1	1977
Chris Hobbs	1	1977





	DETROIT LIONS Jason Fox	OT
	GREEN BAY PACKERS Sam Shields	СВ
NFL	HOUSTON TEXANS Rashad Butler Brandon Harris Andre Johnson Chris Myers Darryl Sharpton Eric Winston	OT CB WR C LB OT
'Canes AND THE LEAGUE  → More than 275 former Hurricanes have gone on to play in the NFL.  → 34 Hurricanes have been a part of a	INDIANAPOLIS COLTS Reggie Wayne KANSAS CITY CHIEFS	WR
7 34 Humbanes have been a part of a	WIND OF FOREIGN	

67 former Canes have played in a Super
Bowl.
▶ Sam Shields was a member of the
Super Bowl XLV Champion Green Bay
Packers this past season.

Super Bowl winning team and a total of

▶ 44 former Hurricanes are currently with NFL teams as of Aug. 29, 2011.

ARIZONA CARDINALS Calais Campbell	DL
ATLANTA FALCONS Spencer Adkins Matt Bosher Brett Romberg	LB K/P OL
BUFFALO BILLS Roscoe Parrish	WR
BALTIMORE RAVENS Ray Lewis Bryant McKinnie Ed Reed	LB OT S
CAROLINA PANTHERS Jon Beason Greg Olsen Jeremy Shockey	LB TE TE

WR/PR

S

DB

OT

RB

LB

**CHICAGO BEARS** Devin Hester

Brandon Meriweather

**DENVER BRONCOS** Orlando Franklin

Willis McGahee

D.J. Williams

**CINCINNATI BENGALS** Kelly Jennings

Brandon Harris Andre Johnson Chris Myers	CB WR C
Darryl Sharpton Eric Winston	LB OT
INDIANAPOLIS COLTS Reggie Wayne	WR
KANSAS CITY CHIEFS Allen Bailey	DE
MIAMI DOLPHINS Vernon Carey	OL
NEW ENGLAND PATRIOTS Vince Wilfork	DL
<b>NEW ORLEANS SAINTS</b> Jimmy Graham Jonathan Vilma	TE LB
NEW YORK GIANTS Kenny Phillips Antrel Rolle	S DB
OAKLAND RAIDERS Richard Gordon DeMarcus Van Dyke	TE CB
PHILADELPHIA EAGLES Antonio Dixon	DT
SAN FRANCISCO 49ERS Frank Gore Tavares Gooden	RB LB
TAMPA BAY BUCCANEERS Kellen Winslow	TE
TENNESSEE TITANS Colin McCarthy	LB
WASHINGTON REDSKINS Phillip Buchanon Leonard Hankerson Rocky McIntosh Santana Moss	CB WR LB WR

#### 'Canes IN THE PRO BOWL

▶ Ten former University of Miami football players were named to the 2010 NFL Pro Bowl, easily the highest representation for any school in the nation. The list included:

DB	Antrel Rolle	New York Giants
WR	Andre Johnson	Houston Texans
WR	Reggie Wayne	Indianapolis Colts
LB	Ray Lewis	Baltimore Ravens
LB	Jon Beason	Carolina Panthers
S	Ed Reed	Baltimore Ravens
KR	Devin Hester	Chicago Bears
S DT	Brandon Meriweather	New England Patriots
DT	Vince Wilfork	New England Patriots
LB	Jonathan Vilma	New Orleans Saints

ellen Winslow - Tampa Bay TE vs. Green Bay
Led the Bucs with nine catches for 132 against the Packers
olin McCarthy - Tennessee LB vs. Atlanta
Led the Titans with 10 tackles and three tackles for a loss against Atlanta
enny Phillips - New York Giants S vs. Philadelphia
Totaled six tackles, an interception and a pass deflection versus Philadelph
d Reed - Baltimore S vs. Cincinnati
Made five tackles and one interception versus the Bengals
alais Campbell - Arizona DE vs. San Francisco
Recorded four tackles and a blocked field goal against the 49ers
rank Gore - San Francisco RB vs. Arizona
Ran for 88 yards and caught one pass for six yards against Arizona
evin Hester - Chicago WR vs. San Diego
Finished with 107 total return yards against the Chargers
J Williams - Denver LB vs. New York Jets
Totaled five tackles against the Jets
reg Olsen - Carolina TE vs. Detroit
Recorded three receptions for 23 yards against Detroit
ocky McIntosh - Washington LB vs. Dallas
Recorded four tackles against Dallas
emarcus Van Dyke - Oakland CB vs. Minnesota
Made one tackle and recovered a fumble versus Minnesota
randon Meriweather -Chicago S vs. San Diego
Made three tackles against San Diego
am Shields - Green Bay CB vs. Tampa Bay
Made two tackles versus Tampa Bay
ntrel Rolle - New York Giants FS vs. Philadelphia
Recorded two tackles against the Eagles
latt Bosher - Atlanta P vs. Tennessee
Punted twice for an average of 33 yards against the Titans
/illis McGahee - Denver RB vs. New York Jets
Ran for 18 yards against the Jets
avares Gooden - San Francisco LB vs. Arizona
Finished with one tackle against the Cardinals
ince Wilfork – New England DT vs. Kansas City
Made four tackles against the Chiefs
llen Bailey – Kansas City DE vs. New England

Kickoff Return For TD	By Hurricane:	Lamar Miller at Ohio State, 9/11/10, 88 yards, OSU 36-24
	By Opponent:	C.J. Spiller, Clemson, 10/24/09, 90 yards, Clemson 40-37 (OT)
Punt Return For TD	By Hurricane:	Travis Benjamin at Ohio State, 9/11/10, 79 yards, OSU 36-24
	By Opponent:	Greg Reid, Florida State, 11/12/11, 83 yards, FSU 23-19
Blocked Punt Return For TD	By Hurricane:	Quadtrine Hill vs. North Carolina, 10/29/05, recovered in end zone, blocked by Quadtrine Hill, UM 34-16
	By Opponent:	Bill Schautz, Virginia, 11/07/09, 20 yard return, blocked by Trey Womack, UM 52-17
Interception Return For TD	By Hurricane:	Kelvin Cain vs. Bethune-Cookman, 10/1/11, 59 yards, UM 45-14
	By Opponent:	Cameron Chism, Maryland, 9/5/11, 54 yards, Maryland 32-24
Fumble Return For TD	By Hurricane:	JoJo Nicolas vs. Georgia Tech, 10/22/11, 0 yards, UM 24-7
	By Opponent:	Joe Vellano, Maryland, 9/5/11, 30 yards, Maryland 32-24
Safety Recorded	By Hurricanes:	vs. Georgia Tech, 9/17/09, Bad snap, Chandler Anderson kicks ball out of end zone, UM 33-17
	By Opponent:	at Florida, 9/6/08, Matt Bosher punt blocked out of the endzone, UF 26-3
Shutout at Home	By Hurricanes:	vs. Florida A&M, 9/2/10, UM 45-0
	By Opponent:	vs. Virginia, 11/10/07, VA 48-0
Shutout On Road	By Hurricanes:	at Syracuse, 11/18/00, UM 26-0
	By Opponent::	at Florida State, 10/4/97, FSU 47-0
Blocked Punt	By Hurricane:	Richard Gordon vs. UCF, 10/11/08, UM 20-14
	By Opponent:	Trey Womack, Virginia, 11/08/09, UM 52-17
Blocked Field Goal	By Hurricane:	Ramon Buchanan vs. Kansas State, 9/24/11, Kansas State 28-24
		yne Giddins, South Florida, blocked 41-yard attempt, 11/19/11, UM 6-3
Missed Extra Point	By Hurricanes:	Matt Bosher, vs. Maryland, blocked, 11/6/10, UM 26-20
	By Opponent:	Dustin Hopkins, FSU, 9/7/09, UM 38-34
100-Yard Rushing-Game	By Hurricane:	Lamar Miller, vs. Duke, 147 yards, 11/5/11, UM 49-14
	By Opponent:	Giovani Bernard, North Carolina, 114 yards, 10/15/11, UM 30-24
200-Yard Rushing-Game	By Hurricane:	Willis McGahee vs. Virginia Tech, 205 yards, 39 carries, 12/7/02, UM 56-45
	By Opponent:	Tashard Choice, Georgia Tech, 204 yards, 37 carries, 10/13/07, GT 17-14
300-Yard Passing-Game	By Hurricane:	Jacory Harris vs. Virginia, 311 yards, 10/27/11, 21 of 30, Virginia 28-21
	By Opponent:	Logan Thomas, Virginia Tech, 10/8/11, 310 yards, 23 of 25, Virginia Tech 38-35
400-Yard Passing-Game	By Hurricane:	Ken Dorsey at West Virginia, 10/26/02, 422 yards, 22 of 36, UM 40-23
	By Opponent:	Luke McCown, Louisiana Tech, 10/28/00, 418 yards, 42 of 72, UM 42-31
500-Yard Passing-Game	By Hurricane:	None
	By Opponent:	Cade McNown, UCLA, 12/5/98, 513 yards, 26 of 35, UM 49-45
100-199 Yard Receiving-Game	By Hurricane:	Tommy Streeter vs. Virginia, 176 yards, 10/27/11, Virginia 28-21
	By Opponent:	Jarrett Boykin, Virginia Tech, 10/8/11, 120 yards, 7 receptions, Virginia Tech 38-35
200+Yard Receiving-Game	By Hurricane:	Wesley Carroll vs. California, 9/15/90, 208 yards, 11 receptions, UM 52-24
	By Opponent:	Gerard Phelan, Boston College, 11/23/84, 226 yards, 11 receptions, BC 47-45
60-69 Yard Punt	By Hurricane:	Matt Bosher at Virginia, 62 yards, 10/30/10, UVa 24-19
	By Opponent:	Shawn Powell, Florida State, 11/12/11, 66 yards, FSU 23-19
70+Yard Punt	By Hurricane:	Matt Bosher at Duke, 10/18/08, 76 yards, UM 49-31
	By Opponent:	Ben Arndt, Georgia Tech, 11/19/05, 78 yards, GT 14-10
50+Yard Field Goal	By Hurricane:	Matt Bosher at Ohio State, 9/11/10, 51 yards, OSU 36-24
	By Opponent:	David Ruffer, Notre Dame, 12/31/10, 50 yards, Notre Dame 33-17
Four Field Goals-Game	By Hurricane:	Jon Peattie vs. West Virginia, 10/2/03, (22, 32, 43, 30, 23), UM 22-20
	By Opponent:	Nick Ferrara, Maryland, 9/5/11 (24, 29, 28, 32), Maryland 32-24
Five Field Goals-Game	By Hurricane:	Jon Peattie vs. West Virginia, 10/2/03, (22, 32, 43, 30, 23), UM 22-20
	By Opponent:	Devin Barclay, Ohio State, 9/11/10 (24, 41, 21, 24, 24), OSU 36-24
Three TDs-Game	By Hurricane:	Leonard Hankerson at Clemson, 10/2/10 (22 rec, 65 rec, 7 rec), UM 30-21
	By Opponent:	Logan Thomas, Virginia Tech, 10/8/11 (7, run, 40 pass, 3 pass, 60 pass, 19 run), Virginia Tech 38-35
Three Rushing TDs-Game	By Hurricane:	Tyrone Moss vs. North Carolina, 10/29/05 (1 run, 1 run, 4 run, 15 run), UM 34-16
	By Opponent:	Reggie Merriweather, Clemson, 11/6/04 (27, 1, 2), Clemson (24-17 (OT)
Four Rushing TDs-Game	By Hurricane:	Tyrone Moss vs. North Carolina, 10/29/05 (1 run, 1 run, 4 run, 15 run), UM 34-16
There are the TD C	By Opponent:	Antone Smith, Florida State, 10/4/08, (19, 2, 5, 20), FSU 41-39
Three Passing TDs-Game	By Hurricane:	Jacory Harris vs. Duke, 11/5/11 (1 pass, 2 pass), UM 49-14
	By Opponent:	Logan Thomas, Virginia Tech, 10/8/11 (40 pass, 3 pass, 60 pass), Virginia Tech 38-35
Five Passing TDs-Game	By Hurricane:	(5) Kyle Wright at Wake Forest, 11/12/05, (64, 11, 15, 76, 10), UM 47-17
	By Opponent:	(5) Cade McNown, UCLA, 12/5/98, (77, 7, 14, 61, 59), UM 49-45 and (5)
	5.11	Sam Bradford, Oklahoma, 9/8/07 (23, 24, 6, 30, 9), OU 51-13
Three Receiving TDs-Game	By Hurricane:	Leonard Hankerson at Clemson, 10/2/10 (22, 65, 7), UM 30-21
	By Opponent:	Malcolm Kelly, Oklahoma, 9/8/07 (23 pass, 24 pass, 30 pass), OU 51-13



## NATIONAL CHAMPIONS • 1983 • 1987 • 1989 • 1991 • 2001

#### **MIAMI HURRICANES NUMERICAL ROSTER**

No.	Name	Pos.	Ht.	Wt.	Class	Hometown/High School/College
1_	Allen Hurns	WR	6-3	185	So.	Miami, Fla./Carol City
2	LaRon Byrd	WR	6-4	220	Sr.	Hahnville, La./Hahnville
3	Travis Benjamin	WR	5-10	175	Sr.	Belle Glade, Fla./Glades Central
5	Mike James	RB	5-11	222	Jr.	Haines City, Fla./Ridge Community
6	Lamar Miller	RB	5-11	212	R-So.	Miami, Fla./Killian
7	Vaughn Telemaque	DB	6-2	200	Jr.	Long Beach, Calif./Long Beach Poly
8	Tommy Streeter	WR	6-5	215	Jr.	Miami, Fla./Northwestern
9	Chase Ford	TE	6-6	245	Sr.	Corrigan, Texas/Corrigan-Camden
11	Ryan Williams	QB	6-6	220	So.	Pembroke Pines, Fla./Miramar/Memphis
12	Jacory Harris	QB	6-4	195	Sr.	Miami, Fla./Northwestern
13	Dalton Botts	Р	6-3	198	R-So.	Taft, Calif./Moorpark CC
15	Cameron Dean	P	6-3	225	Jr.	Gulf Stream, Fla./Saint Andrews
15	Ben Hopfinger	K	6-0	195	R-Fr.	Plantation, Fla./St. Thomas Aquinas
16	Spencer Whipple	QB	6-2	205	Sr.	Miami, Fla./Pine Richland (Pa.)
17	Stephen Morris	QB	6-2	210	So.	Miami, Fla./Monsignor Pace
18	Chad Barnes	WR	5-8	170	R-So.	Weston, Fla./Cypress Bay
18	Matt Goudis	K	6-0	160	Fr.	West Hills, Calif./Chaminade
19	Darion Hall	RB	5-11	195	R-Fr.	Naples, Fla./Lely
19	Robert Wright	DB	6-0	180	Fr.	St. Louis, Mo./John Burroughs School
20	Thomas Finnie	DB	5-10	170	Fr.	Miami, Fla./Miami Central
21	Brandon McGee	DB	6-0	190	Jr.	Plantation, Fla./Plantation
22	Kacy Rodgers	DB	6-2	200	So.	Southlake, Texas/Southlake Carroll
23	Eduardo Clements	RB	5-9	195	So.	Miami, Fla./Booker T. Washington
24	Davon Johnson	DB	6-0	185	Jr.	Miami, Fla./Booker T. Washington
25	Dallas Crawford	DB	5-10	193	Fr.	Fort Myers, Fla./South Fort Myers
26	Ray-Ray Armstrong	DB	6-4	215	Jr.	Sanford, Fla./Seminole
27	Keion Payne	DB	5-10	185	R-Fr.	Fort Lauderdale, Fla./St. Thomas Aquinas
28	Shawn O'Dare	WR	5-10	190	R-So.	Vero Beach, Fla./Vero Beach
28	Andrew Swasey	DB	5-10	195	Jr.	Miami, Fla./Miami Carol City Senior
29	JoJo Nicolas	DB	6-1	200	Sr.	Homestead, Fla./Homestead Senior
30	A.J. Highsmith	DB	6-0	195	R-So.	Missouri City, Texas/Hightower
31	Sean Spence	LB	6-0	224	Sr.	Miami, Fla./Northwestern
32	Lee Chambers	DB	5-10 5-11	185 240	Sr. So.	Coffeeville, Miss./Coffeeville
33	Maurice Hagens C.J.Holton	RB RB	6-1	230		Riverview, Fla./Tampa Bay Tech Crawfordville, Fla./Wakulla
34		DL	6-4	265	Jr.	
35 36	Olivier Vernon Gionni Paul	LB	6-0	230	Fr.	Miami, Fla./American Lakeland, Fla./Kathleen
37	Nathan Gholston	DB	5-7	185	Jr.	Westland, Mich./Plymouth
37	Alex Irastorza	K/P	6-3	190	So.	Miami, Fla./Christopher Columbus
38	Thurston Armbrister	DB	6-3	195	Fr.	Hollywood, Fla./Hollywood Hills
38	David Thompson	RB	5-10	240	 Jr.	Miami, Fla./Coral Reef
38	Jordan Tolson	DB	6-1	195	R-Fr.	Inglewood, Calif./Harvard-Westlake School
39	Tyrone Cornileus	DB	6-2	195	So.	Stone Mountain, Ga./Stephenson
40	Jake Wieclaw	K	6-2	200	Jr.	New Lenox, Ill./Lincoln Way Central
41	Garrett Kidd	WR	6-2	170	Fr.	Midland, Mich./Herbert Henry Dow
41	Mike Williams	DB	6-1	170	Gr.	Melbourne, Fla./Palm Bay/Wake Forest
43	John Calhoun	TE	6-3	250	Jr.	Micco, Fla./Sebastian River
43	Ken Jackson	DB	5-10	170	Fr.	Vero Beach, Fla./Vero Beach
44	Eddie Johnson	LB	6-1	230	Fr.	Atlanta, Ga./North Atlanta
45	Ramon Buchanan	LB	6-1	222	Sr.	Melbourne, Fla./Palm Bay
46	Hugo Delapenha Jr.	DB	5-11	180	So.	Cape Coral, Fla./Bishop Verot
46	Clive Walford	TE	6-4	245	R-Fr.	Belle Glade, Fla./Glades Central
47	Akil Craig	LB	6-1	215	R-So.	Tampa, Fla./Tampa Jesuit
47	Darris Hughes	RB	5-10	195	So.	Clewiston, Fla./Clewiston
	_ 311.0 1.0gi103		5 10	.,,	J. 0.	S.OWSTON, FIG., OTOWISTON

No.	Name	Pos.	Ht.	Wt.	Class	Hometown/High School/College
48	Andrew Smith	DL	6-3	250	Sr.	Coconut Creek, Fla./Monarch
49	Dyron Dye	TE	6-5	275	R-So.	Sanford, Fla./Seminole
50	Junior Alexis	DL	6-2	240	Fr.	Los Angeles, Calif./Crenshaw
51	Erik Akre	LB	6-2	240	R-So.	Granite Bay, Calif./Granite Bay/Saddleback
51	Shayon Green	DL	6-3	255	R-So.	Tifton, Ga./Tifton County
52	Denzel Perryman	LB	6-0	217	Fr.	Coral Gables, Fla./Coral Gables
53	Sean Goldstein	LB	6-0	232	Jr.	Dresher, Pa./Chestnut Hill Academy
54	Micanor Regis	DL	6-3	305	Sr.	Pahokee, Fla./Pahokee
55	Ben Jones	OL	6-5	310	Jr.	Miami, Fla./Northwestern
56	Marcus Robinson	DL	6-1	255	Sr.	Homestead, Fla./Homestead
57	Nantambu Fentress	LB	5-9	185	Fr.	Nashville, Tenn./Ensworth
57	Miles Levine	LB	5-11	220	Gr.	East Montpelier, Vt./Union-23/Vermont
57	Erik Lichter	LB	5-11	225	Jr.	Coconut Grove, Fla./Gulliver Prep
58	Jordan Futch	LB	6-3	235	Sr.	Hollywood, Fla./Chaminade Madonna Prep
59	James Gaines	LB	6-3	220	So.	Getzville, N.Y./Canisius
60	Chris Ivory	LS	6-2	230	Sr.	Ocala, Fla./Belleview
61	Joel Figueroa	OL	6-6	315	Gr.	North Miami, Fla./North Miami
62	Shane McDermott	OL	6-4	290	R-Fr.	Lake Worth, Fla./Palm Beach Central
63	Tyler Horn	OL	6-4	305	Sr.	Memphis, Tenn./Memphis University School
64	Hunter Wells	OL	6-6	300	Fr.	Canton, III./Canton
65	Brandon Linder	OL	6-6	310	So.	Southwest Ranches, Fla./St. Thomas Aquinas
66	Harland Gunn	OL	6-2	310	Sr.	Omaha, Neb./Central
67	Corey King	DL	6-1	270	Fr.	Boca Raton, Fla./West Boca Raton
68	Jeremy Lewis	OL	6-4	315	Jr.	West Palm Beach, Fla./Palm Beach Lakes
69	Eduardo Lopez	OL	6-0	300	R-So.	Miami, Fla./Southwest Miami
70	Jon Feliciano	OL.	6-5	320	R-Fr.	Davie, Fla./Western
71	Anthony Chickillo	DL	6-4	248	Fr.	Tampa, Fla./Alonso
72	Brandon Washington		6-4	320	Jr.	Miami, Fla./Northwestern/Milford (N.Y.) Academy
73 74	Jermaine Barton Sean McNally	OL LS	6-7 5-10	305 220	R-Fr. Jr.	Fort Lauderdale, Fla./St. Thomas Aquinas Bakersfield, Calif./Garces Memorial/Bakers
		OL			R-So.	Hollywood, Fla./American Heritage
75	Jared Wheeler Sean Harvey	DL	6-5 6-4	315 265	So.	Largo, Fla./Indian Rocks Christian/UCF
76 77	Seantrel Henderson	OL	6-8	345	So.	St. Paul, Minn./Cretin-Derham Hall
78	Jermaine Johnson	OL	6-6	320	R-So.	Fort Lauderdale, Fla./Hargrave Military Acad.
79	Malcolm Bunche	OL OL	6-7	320	R-Fr.	Newark, Del./Newark
80	Rashawn Scott	WR	6-2	198	Fr.	Melbourne, Fla./Melbourne Central
82	Asante Cleveland	TE	6-5	255	So.	Sacramento, Calif./Christian Brothers
83	Kendal Thompkins	WR	5-10	182	Jr.	Miami, Fla./Northwestern
84	Cory White	TE	6-6	275	R-So.	Orange Park, Fla./Fleming Island
85	Phillip Dorsett	WR	5-9	170	Fr.	Fort Lauderdale, Fla./St. Thomas Aquinas
86	Blake Ayles	TE	6-5	265	Sr.	Orange, Calif./Orange Lutheran
87	Ben Bruneau	WR	6-2	195	Sr.	Opa-Locka, Fla./Monsignor Pace
88	Billy Sanders	TE	6-4	245	R-So.	Phoenix, Ariz./Brophy College Prep
90	Chris Dunckel	DL	6-3	228	Jr.	Bethesda, Md./St. John's College
90	Ricardo Williams	DL	6-5	220	Fr.	Homestead, Fla./Homestead Senior
91	Olsen Pierre	DL	6-4	265	Fr.	Rahway, N.J./Fork Union (Va.) Military Academy
92	Jalen Grimble	DL	6-2	280	Fr.	Las Vegas, Nev./Bishop Gorman
93	Luther Robinson	DL	6-3	295	R-So.	Fort Pierce, Fla./Westwood
94	Kelvin Cain	LB	6-3	230	So.	Clovis, Calif./Buchanan
95	David Perry	TE	6-7	260	R-Fr.	Pembroke Pines, Fla./University School
96	Curtis Porter	DL	6-1	300	So.	Charlotte, N.C./Victory Christian
97	Adewale Ojomo	DL	6-4	270	Jr.	Hialeah, Fla./Hialeah
98	Darius Smith	DL	6-2	360	Jr.	New Britain, Conn./New Britain/Lackawanna
99	Marcus Forston	DL	6-3	300	Jr.	Miami, Fla./Northwestern

PRONUNCIATION GUIDE	
Erik Akre	Acre
Ramon Buchanan	ray-MUHN
LaRon Byrd	luh-RON
Asante Cleveland	AH-sahn-tay
Dyron Dye	DYE-ron
Jón Feliciano	FAH-lee-see-ah-no
Nantambu Fentress	nan-tam-BOO
Joel Figueroa	Jo-el fi g-er-OH-uh
Matt Goudis	GOO-dis

Shayon Green	SHAY-on
Davon Johnson	duh-VON
JoJo Nicolas	NICK-o-less
Adewale Ojomo	ad-uh-WALL-ee o-JO-mo
Keion Payne	KEY-ahn
Micanor Regis	muh-connor REE-gis
Vaughn Telemaque	TELL-uh-mack
Olivier Vernon	OH-liv-ee-ay
Take Wieclaw	WHY-claw



#### **MIAMI HURRICANES ALPHABETICAL ROSTER**

No.	Name	Pos.	Ht.	Wt.		Hometown/High School/College
51	Erik Akre	LB	6-2	240	R-So.	Granite Bay, Calif./Granite Bay/Saddleback
50	Junior Alexis	DL	6-2	240	Fr.	Los Angeles, Calif./Crenshaw
38	Thurston Armbrister	DB	6-3	195	Fr.	Hollywood, Fla./Hollywood Hills
26	Ray-Ray Armstrong	DB	6-4	215	Jr.	Sanford, Fla./Seminole
86	Blake Ayles	TE	6-5	265	Sr.	Orange, Calif./Orange Lutheran
18	Chad Barnes	WR	5-8	170	R-So.	Weston, Fla./Cypress Bay
73	Jermaine Barton	OL	6-7	305	R-Fr.	Fort Lauderdale, Fla./St. Thomas Aquinas
3	Travis Benjamin	WR	5-10	175	Sr.	Belle Glade, Fla./Glades Central
13	Dalton Botts	Р	6-3	198	R-So.	Taft, Calif./Moorpark CC
87	Ben Bruneau	WR	6-2	195	Sr.	Opa-Locka, Fla./Monsignor Pace
45	Ramon Buchanan	LB	6-1	222	Sr.	Melbourne, Fla./Palm Bay
79	Malcolm Bunche	OL	6-7	320	R-Fr.	Newark, Del./Newark
2	LaRon Byrd	WR	6-4	220	Sr.	Hahnville, La./Hahnville
94 43	Kelvin Cain John Calhoun	LB TE	6-3	230 250	So. Jr.	Clovis, Calif./Buchanan
	Lee Chambers	DB	5-10	185	Sr.	Micco, Fla./Sebastian River Coffeeville, Miss./Coffeeville
32 71	Anthony Chickillo	DL	6-4	248	Si Fr.	Tampa, Fla./Alonso
23	Eduardo Clements	RB	5-9	195	So.	Miami, Fla./Booker T. Washington
82 82	Asante Cleveland	TE	6-5	255	So.	Sacramento, Calif./Christian Brothers
39	Tyrone Cornileus	DB	6-2	195	So.	Stone Mountain, Ga./Stephenson
47	Akil Craig	LB	6-1	215	R-So.	Tampa, Fla./Tampa Jesuit
25	Dallas Crawford	DB	5-10	193	Fr.	Fort Myers, Fla./South Fort Myers
15	Cameron Dean	Р	6-3	225	Jr.	Gulf Stream, Fla./Saint Andrews
46	Hugo Delapenha Jr.	DB	5-11	180	So.	Cape Coral, Fla./Bishop Verot
85	Phillip Dorsett	WR	5-9	170	Fr.	Fort Lauderdale, Fla./St. Thomas Aquinas
90	Chris Dunckel	DL	6-3	228	Jr.	Bethesda, Md./St. John's College
49	Dyron Dye	TE	6-5	275	R-So.	Sanford, Fla./Seminole
70	Jon Feliciano	OL	6-5	320	R-Fr.	Davie, Fla./Western
57	Nantambu Fentress	LB	5-9	185	Fr.	Nashville, Tenn./Ensworth
61	Joel Figueroa	OL	6-6	315	Gr.	North Miami, Fla./North Miami
20	Thomas Finnie	DB	5-10	170	Fr.	Miami, Fla./Miami Central
9	Chase Ford	TE	6-6	245	Sr.	Corrigan, Texas/Corrigan-Camden
99	Marcus Forston	DL	6-3	300	Jr.	Miami, Fla./Northwestern
58	Jordan Futch	LB	6-3	235	Sr.	Hollywood, Fla./Chaminade Madonna Prep
59	James Gaines	LB	6-3	220	So.	Getzville, N.Y./Canisius
37	Nathan Gholston	DB	5-7	185	Jr.	Westland, Mich./Plymouth
53	Sean Goldstein	LB	6-0	232	Jr.	Dresher, Pa./Chestnut Hill Academy
18	Matt Goudis	K	6-0	160	Fr.	West Hills, Calif./Chaminade
51	Shayon Green	DL	6-3	255	R-So.	Tifton, Ga./Tifton County
92	Jalen Grimble	DL	6-2	280	Fr.	Las Vegas, Nev./Bishop Gorman
66	Harland Gunn	OL	6-2	310	Sr.	Omaha, Neb./Central
33	Maurice Hagens	RB	5-11	240	So.	Riverview, Fla./Tampa Bay Tech
19	Darion Hall	RB	5-11	195	R-Fr.	Naples, Fla./Lely
12	Jacory Harris	QB	6-4	195	Sr.	Miami, Fla./Northwestern
76	Sean Harvey	DL	6-4	265	So.	Largo, Fla./Indian Rocks Christian/UCF
77	Seantrel Henderson	OL	6-8	345	So.	St. Paul, Minn./Cretin-Derham Hall
30	A.J. Highsmith	DB	6-0	195	R-So.	Missouri City, Texas/Hightower
34	C.J.Holton	RB	6-1	230	Jr.	Crawfordville, Fla./Wakulla
15	Ben Hopfinger	K	6-0	195	R-Fr.	Plantation, Fla./St. Thomas Aquinas
63	Tyler Horn	OL	6-4	305	Sr.	Memphis, Tenn./Memphis University School
47	Darris Hughes	RB	5-10	195	So.	Clewiston, Fla./Clewiston
1	Allen Hurns	WR	6-3	185	So.	Miami, Fla./Carol City
37	Alex Irastorza	K/P	6-3	190	So.	Miami, Fla./Christopher Columbus
60	Chris Ivory	LS	6-2	230	Sr.	Ocala, Fla./Belleview

		_			01	
No.	Name	Pos.	Ht.		Class	
43	Ken Jackson	DB	5-10	170	Fr.	Vero Beach, Fla./Vero Beach
5	Mike James	RB	5-11	222	Jr.	Haines City, Fla./Ridge Community
24	Davon Johnson	DB	6-0	185	Jr.	Miami, Fla./Booker T. Washington
44	Eddie Johnson	LB	6-1	230	Fr.	Atlanta, Ga./North Atlanta
78	Jermaine Johnson	OL	6-6	320	R-So.	Fort Lauderdale, Fla./Hargrave Military Acad.
55	Ben Jones	OL	6-5	310	Jr.	Miami, Fla./Northwestern
41	Garrett Kidd	WR	6-2	170	Fr.	Midland, Mich./Herbert Henry Dow
67	Corey King	DL	6-1	270	Fr.	Boca Raton, Fla./West Boca Raton
57	Miles Levine	LB	5-11	220	Gr.	East Montpelier, Vt./Union-23/Vermont
68	Jeremy Lewis	OL	6-4	315	Jr.	West Palm Beach, Fla./Palm Beach Lakes
57	Erik Lichter	LB	5-11	225	Jr.	Coconut Grove, Fla./Gulliver Prep
65	Brandon Linder	OL.	6-6	310	So.	Southwest Ranches, Fla./St. Thomas Aquinas
69	Eduardo Lopez	OL.	6-0	300	R-So.	·
62	Shane McDermott	OL	6-4	290	R-Fr.	Lake Worth, Fla./Palm Beach Central
21	Brandon McGee	DB	6-0	190	Jr.	Plantation, Fla./Plantation
74	Sean McNally	LS	5-10	220	Jr.	Bakersfield, Calif./Garces Memorial/Bakers
6	Lamar Miller	RB	5-11	212	R-So.	Miami, Fla./Killian
17	Stephen Morris	QB	6-2	210	So.	Miami, Fla./Monsignor Pace
29	JoJo Nicolas	DB	6-1	200	Sr.	Homestead, Fla./Homestead Senior
28	Shawn O'Dare	WR	5-10	190	R-So.	Vero Beach, Fla./Vero Beach
97	Adewale Ojomo	DL	6-4	270	Jr.	Hialeah, Fla./Hialeah
36	Gionni Paul	LB	6-0	230	Fr.	Lakeland, Fla./Kathleen
27	Keion Payne	DB	5-10	185	R-Fr.	Fort Lauderdale, Fla./St. Thomas Aquinas
95	David Perry	TE	6-7	260	R-Fr.	Pembroke Pines, Fla./University School
52	Denzel Perryman	LB	6-0	217	Fr.	Coral Gables, Fla./Coral Gables
91	Olsen Pierre	DL	6-4	265	Fr.	Rahway, N.J./Fork Union (Va.) Military Academy
96	Curtis Porter	DL	6-1	300	So.	Charlotte, N.C./Victory Christian
54	Micanor Regis	DL	6-3	305	Sr.	Pahokee, Fla./Pahokee
93	Luther Robinson	DL	6-3	295	R-So.	Fort Pierce, Fla./Westwood
56	Marcus Robinson	DL	6-1	255	Sr.	Homestead, Fla./Homestead
22	Kacy Rodgers	DB	6-2	200	So.	Southlake, Texas/Southlake Carroll
88	Billy Sanders	TE	6-4	245	R-So.	Phoenix, Ariz./Brophy College Prep
80	Rashawn Scott	WR	6-2	198	Fr.	Melbourne, Fla./Melbourne Central
48	Andrew Smith	DL	6-3	250	Sr.	Coconut Creek, Fla./Monarch
98	Darius Smith	DL	6-2	360	Jr.	New Britain, Conn./New Britain/Lackawanna
31	Sean Spence	LB	6-0	224	Sr.	Miami, Fla./Northwestern
8	Tommy Streeter	WR	6-5	215	Jr.	Miami, Fla./Northwestern
28	Andrew Swasey	DB	5-10	195	Jr.	Miami, Fla./Miami Carol City Senior
7	Vaughn Telemaque	DB	6-2	200	Jr.	Long Beach, Calif./Long Beach Poly
83	Kendal Thompkins	WR	5-10	182	Jr.	Miami, Fla./Northwestern
38	David Thompson	RB	5-10	240	Jr.	Miami, Fla./Coral Reef
38	Jordan Tolson	DB	6-1	195	R-Fr.	Inglewood, Calif./Harvard-Westlake School
35	Olivier Vernon	DL	6-4	265	Jr. R-Fr.	Miami, Fla./American
46	Clive Walford	TE OL	6-4	245	Jr.	Belle Glade, Fla./Glades Central
72	Brandon Washington			320		Miami, Fla./Northwestern/Milford (N.Y.) Academy
64	Hunter Wells	OL	6-6	300	Fr.	Canton, III./Canton
75	Jared Wheeler	OL_	6-5	315	R-So.	, ·
16	Spencer Whipple	QB	6-2	205	Sr.	Miami, Fla./Pine Richland (Pa.)
84	Cory White	TE	6-6	275	R-So.	Orange Park, Fla./Fleming Island
40	Jake Wieclaw	K	6-2	200	Jr.	New Lenox, III./Lincoln Way Central
41	Mike Williams	DB	6-1	170	Gr.	Melbourne, Fla./Palm Bay/Wake Forest
90	Ricardo Williams	DL	6-5	220	Fr.	Homestead, Fla./Homestead Senior
11	Ryan Williams	QB	6-6	220	So.	Pembroke Pines, Fla./Miramar/Memphis
19	Robert Wright	DB	6-0	180	Fr.	St. Louis, Mo./John Burroughs School

#### Canes **DEPTH CHART**

▶ Below is Miami's depth chart heading into the Boston College game. Returning starters are listed in bold.

OFFE	ENSE (P	RO)
WR	8	Tommy Streeter (6-5, 217, Jr.)
	2	LaRon Byrd (6-4, 222, Sr.)
	1	Allen Hurns (6-3, 190, So.)
LT	72	BRANDON WASHINGTON (6-4, 320, JR.)
	61	Joel Figueroa (6-6, 317, Gr.)
LG	66	HARLAND GUNN (6-2, 317, SR.)
	68	Jeremy Lewis (6-4, 315, Jr.)
С	63	TYLER HORN (6-4, 305, SR.)
	62	Shane McDermott (6-4, 295, R-Fr.)
RG	65	Brandon Linder (6-6, 310, So.)
	75	Jared Wheeler (6-5, 315, So.)
RT	70	Jon Feliciano (6-5, 320, R-Fr.)
or	79	Malcolm Bunche (6-7, 325, R-Fr.)
TE	49	Dyron Dye (6-5, 275, R-So.)
	46	Clive Walford (6-4, 245, R-Fr.)
	9	Chase Ford (6-6, 260, Sr.)
FB	33	Maurice Hagens (5-11, 240, So.)
	43	John Calhoun (6-3, 245, Jr.)
QB	12	JACORY HARRIS (6-4, 200, SR.)
	17	Stephen Morris (6-2, 210, So.)
	16	Spencer Whipple (6-2, 205, Sr.)
НВ	6	Lamar Miller (5-11, 215, So.)
	5	Mike James (5-11, 222, Jr.)
or	23	Eduardo Clements (5-9, 195, So.)
WR	3	TRAVIS BENJAMIN (5-10, 171, SR.)
	85	Phillip Dorsett (5-9, 178, Fr.)

DEFEN	ISE (4-3	3)
DE	71	Anthony Chickillo (6-4, 255, Fr.)
	51	Shayon Green (6-3, 255, So.)
DT	97	Adewale Ojomo (6-4, 268, Jr.)
	96	Curtis Porter (6-1, 300, So.)
DT	98	Darius Smith (6-2, 335, Jr.)
	54	MICANOR REGIS (6-3, 300, SR.)
DE	35	Olivier Vernon (6-4, 270, Jr.)
	48	Andrew Smith (6-3, 248, Sr.)
SLB	94	Kelvin Cain (6-3, 235, So.)
	56	Marcus Robinson (6-1, 250, Sr.)
or	58	Jordan Futch (6-3, 235, Sr.)
MLB	31	SEAN SPENCE (6-0, 225, SR.)
	59	Jimmy Gaines (6-3, 225, So.)
WLB	52	Denzel Perryman (6-0, 221, Fr.)
	36	Gionni Paul (6-1, 230, Fr.)
СВ	41	Mike Williams (6-1, 182, Gr.)
	22	Kacy Rodgers (6-2, 200, So.)
SS	7	VAUGHN TELEMAQUE (6-2, 202, JR.)
	29	Ray-Ray Armstrong (6-4, 215, Jr.)
FS	29	JOJO NICOLAS (6-1, 195, SR.)
	11	A.J. Highsmith (6-0, 195, R-So.)
СВ	21	Brandon McGee (6-0, 185, Jr.)
	20	Thomas Finnie (5-10, 180, Fr.)

#### **SPECIAL TEAMS**

83

PK	40	Jake Wieclaw (6-2, 195, Jr.)
	18	Matt Goudis (6-0, 160, Fr.)
KO	40	Jake Wieclaw (6-2, 195, Jr.)
	18	Matt Goudis (6-0, 160, Fr.)
P	13	Dalton Botts (6-3, 207, R-So.)
	40	Jake Wieclaw (6-2, 195, Jr.)
<u>H</u>	16	SPENCER WHIPPLE (6-2, 205, SR.)
	13	Dalton Botts (6-3 207, R-So.)

Kendal Thompkins (5-10, 180, Jr.)

LS	60	CHRIS IVORY (6-2, 225, SR.)	
	64	Sean McNally (5-10, 220, Jr.)	
SS	60	CHRIS IVORY (6-2, 225, SR.)	
	64	Sean McNally (5-10, 220, Jr.)	
PR	3	TRAVIS BENJAMIN (5-10, 171, SR.)	
	85	Phillip Dorsett (5-9, 178, Fr.)	
KR	6	Lamar Miller (5-11, 215, R-So.)	
and	3	TRAVIS BENJAMIN (5-10, 171, SR.)	



## 2011 University of Miami Football Miami (Fla.) Overall Team Statistics (as of Nov 20, 2011) All games



Team Statistics	UM	OPP
SCORING	301	217
Points Per Game	27.4	19.7
FIRST DOWNS	206	216
Rushing	81	102
Passing	109	107
Penalty	16	7
RUSHING YARDAGE	1626	1790
Yards gained rushing	1867	2029
Yards lost rushing	241	239
Rushing Attempts	382	423
Average Per Rush	4.3	4.2
Average Per Game	147.8	162.7
TDs Rushing	17	8
PASSING YARDAGE	2540	2180
Comp-Att-Int	199-299-7	196-298-6
Average Per Pass	8.5	7.3
Average Per Catch	12.8	11.1
Average Per Game	230.9	198.2
TDs Passing	20	14
TOTAL OFFENSE	4166	3970
Total Plays	681	721
Average Per Play	6.1	5.5
Average Per Game	378.7	360.9
KICK RETURNS: #-Yards	38-817	53-984
PUNT RETURNS: #-Yards	10-103	16-175
INT RETURNS: #-Yards	6-74	7-92
KICK RETURN AVERAGE	21.5	18.6
PUNT RETURN AVERAGE	10.3	10.9
INT RETURN AVERAGE	12.3	13.1
FUMBLES-LOST	17-8	20-8
PENALTIES-Yards	63-462	58-461
Average Per Game	42.0	41.9
PUNTS-Yards	42-1772	48-1907
Average Per Punt	42.2	39.7
Net punt average	36.6	35.9
TIME OF POSSESSION/Game	30:07	29:53
3RD-DOWN Conversions	60/137	63/150
3rd-Down Pct	44%	42%
4TH-DOWN Conversions	8/17	8/15
4th-Down Pct	47%	53%
SACKS BY-Yards	22-120	19-128
MISC YARDS	0	0
TOUCHDOWNS SCORED	39	25
FIELD GOALS-ATTEMPTS	10-13	14-19
ON-SIDE KICKS	0-1	1-2
RED-ZONE SCORES	(33-40) 82%	(29-39) 74%
RED-ZONE TOUCHDOWNS	(26-40) 65%	(16-39) 41%
PAT-ATTEMPTS	(37-37) 100%	(23-23) 100%
ATTENDANCE	296624	319002
Games/Avg Per Game	6/49437	5/63800
Neutral Site Games		0/0

Score by Quarters	1st	2nd	3rd	4th	ОТ	Total
Miami (Fla.)	58	90	52	101	0	301
Opponents	38	91	33	55	0	217



## 2011 University of Miami Football Miami (Fla.) Overall Individual Statistics (as of Nov 20, 2011) All games



Rushing	gp-gs	att	gain	loss	net	avg	td	lg	avg/g	Punt Returns	no.		vg	td	lg
Lamar Miller	11-11	215	1212	54	1158	5.4	8	59	105.3	Travis Benjamin	10		0.3	0	44
Mike James	11-2	70	284	9	275	3.9	7	32	25.0	Total	10		0.3	0	44
Eduardo Clements	11-0	15	82	0	82	5.5	1	22	7.5	Opponents	16	175 10	).9	1	83
Jacory Harris	10-10	51	216	136	80	1.6	0	28	8.0						
Maurice Hagens	11-3	7	21	0	21	3.0	0	5	1.9	Interceptions	no.		vg	td	lg
Travis Benjamin	10-8	8	28	9	19	2.4	0	9	1.9	JoJo Nicolas	2		0.0	0	0
Stephen Morris	5-1	11	24	26	-2	-0.2	1	13	-0.4	Kelvin Cain	1		9.0	1	59
Spencer Whipple	11-0	1	0	2	-2	-2.0	0	0	-0.2	Brandon McGee	1	15 15	5.0	0	15
TEAM	6-0	4	0	5	-5	-1.2	0	0	-0.8	Ray-Ray Armstrong	1	0 0	0.0	0	0
Total	11	382	1867	241	1626	4.3	17	59	147.8	Vaughn Telemaque	1		0.0	0	0
Opponents	11	423	2029	239	1790	4.2	8	47	162.7	Total	6	74 12	2.3	1	59
										Opponents	7	92 13	3.1	1	54
Passing	gp-gs	eft	fic com	ıp-att-i	nt p	ct	yds	td	lg avg/g						
Jacory Harris	10-10	158.2	22 172	2-261-	5 65	.9 2	241	19	77 224.1	Kick Returns	no.	yds a	vg	td	lg
Stephen Morris	5-1	123.7	71 20	5-37-2	70	.3	283	0	37 56.6	Travis Benjamin	22	533 24	1.2	0	54
Phillip Dorsett	11-1	564.4	40 ′	1-1-0	100	.0	16	1	16 1.5	Lamar Miller	7	162 23	3.1	0	34
Total	11	155.3	30 199	9-299-	7 66	.6 2	540	20	77 230.9	Davon Johnson	2	45 22	2.5	0	24
Opponents	11	138.7	70 196	5-298-	6 65	.8 2	180	14	78 198.2	Phillip Dorsett	2	43 21	1.5	0	22
										Brandon McGee	1	27 27	7.0	0	27
Receiving	gp-gs	no.	yds	avg	td	lg	avg	/g		TEAM	1	0 0	0.0	0	0
Tommy Streeter	11-6	41	764	18.6	8	57	69.	.5		A.J. Highsmith	1	0 0	0.0	0	0
Travis Benjamin	10-8	38	534	14.1	3	77	53.	.4		Maurice Hagens	1	7 7	7.0	0	7
Allen Hurns	11-7	27	373	13.8	4	41	33.	.9		Denzel Perryman	1	0 0	0.0	0	0
Clive Walford	11-8	17	168	9.9	1	25	15.	.3		Total	38	817 21	1.5	0	54
Lamar Miller	11-11	16	77	4.8	1	16	7.	.0		Opponents	53	984 18	3.6	0	39
Phillip Dorsett	11-1	14	147	10.5	1	31	13.	.4							
Eduardo Clements	11-0	10	123	12.3	0	24	11.	.2		Fumble Returns	no.	yds a	vg	td	lg
LaRon Byrd	11-2	9	111	12.3	0	25	10.	.1		Nathan Gholston	1	2 2	2.0	0	2
Chase Ford	11-6	9	88	9.8	1	33	8.	.0		JoJo Nicolas	0	0 0	0.0	1	0
Mike James	11-2	8	78	9.8	1	36	7.	.1		Total	1	2 2	2.0	1	2
Maurice Hagens	11-3	5	48	9.6	0	18	4.	.4		Opponents	3	34 11	1.3	1	30
Kendal Thompkins	11-0	3	21	7.0	0	14	1.	.9							
Asante Cleveland	8-0	1	6	6.0	0	6	0.	.8							
Rashawn Scott	6-0	1	2	2.0		2	0.								
Total	11	199	2540	12.8	20		230.								
Opponents	11	196	2180	11.1	14		198.								
• •															



## 2011 University of Miami Football Miami (Fla.) Overall Individual Statistics (as of Nov 20, 2011) All games



			PAT					
Scoring	td	fg	kick	rush	rcv pass	dxp	saf	pts
Jake Wieclaw	-	10-13	37-37	-		-	-	67
Lamar Miller	9	-	-	-		-	-	54
Mike James	8	-	-	-		-	-	48
Tommy Streeter	8	-	-	-		-	-	48
Allen Hurns	4	-	-	-		-	-	24
Travis Benjamin	3	-	-	-		-	-	18
Eduardo Clements	1	-	-	-		-	-	6
Chase Ford	1	-	-	-		-	-	6
Stephen Morris	1	-	-	-		-	-	6
Phillip Dorsett	1	-	-	-		-	-	6
Kelvin Cain	1	-	-	-		-	-	6
JoJo Nicolas	1	-	-	-		-	-	6
Clive Walford	1	-	-	-		-	-	6
Jacory Harris	-	-	-	-	- 0-1	-	-	0
TEAM	-	-	-	0-1		-	-	0
Total	39	10-13	37-37	0-1	- 0-1	-	-	301
Opponents	25	14-19	23-23	-	1 1-2	-	-	217

Total Offense	g	plays	rush	pass	total	avg/g
Jacory Harris	10	312	80	2241	2321	232.1
Lamar Miller	11	215	1158	0	1158	105.3
Stephen Morris	5	48	-2	283	281	56.2
Mike James	11	70	275	0	275	25.0
Eduardo Clements	11	15	82	0	82	7.5
Maurice Hagens	11	7	21	0	21	1.9
Travis Benjamin	10	8	19	0	19	1.9
Phillip Dorsett	11	1	0	16	16	1.5
Spencer Whipple	11	1	-2	0	-2	-0.2
TEAM	6	4	-5	0	-5	-0.8
Total	11	681	1626	2540	4166	378.7
Opponents	11	721	1790	2180	3970	360.9

Field Goals	fg	pct. 01-19	20-29	30-39	40-49	50-99	lg bl		
Jake Wieclaw	10-13	76.9 0-0	3-3	5-5	2-5	0-0	43		
FG Sequence	Miami (I	Fla.)		Opponents					
Maryland	(30)			(24),(	29),(28	),23,(32	2)		
Ohio State	(25)			(22),(	24)				
Kansas State	(39)			46					
Bethune-Cookman	(30)			38					
Virginia Tech	-			(28)					
North Carolina	(41),(43	3),(28)		(20)					
Georgia Tech	47,(39)			-					
Virginia	40			(22),(	24),32				
Duke	-			-					
Florida State	-			(37),3	7,(21),	(38)			

(42)

Punting	no.	yds	avg	lg	tb	fc	i20 50	+ blk
Dalton Botts	42	1772	42.2	58	3	15	10	9 0
Total	42	1772	42.2	58	3	15	10	9 0
Opponents	48	1907	39.7	66	4	16	13	0 8
Kickoffs	no.	yds	avg	tb	ob	retr	net	ydln
Jake Wieclaw	57	3711	65.1	3	1			
Total	57	3711	65.1	3	1	18.6	46.8	23
Opponents	40	3037		_	_	04 5	42.5	27

Numbers in (parentheses) indicate field goal was made.

USF

(26),41,(36)



# 2011 University of Miami Football Miami (Fla.) Overall Individual Statistics (as of Nov 20, 2011) All games



All Purpose	g	rush	rcv	pr	kr	ir	total	avg/g
Lamar Miller	11	1158	77	0	162	0	1397	127.0
Travis Benjamin	10	19	534	103	533	0	1189	118.9
Tommy Streeter	11	0	764	0	0	0	764	69.5
Allen Hurns	11	0	373	0	0	0	373	33.9
Mike James	11	275	78	0	0	0	353	32.1
Eduardo Clemen	11	82	123	0	0	0	205	18.6
Phillip Dorsett	11	0	147	0	43	0	190	17.3
Clive Walford	11	0	168	0	0	0	168	15.3
LaRon Byrd	11	0	111	0	0	0	111	10.1
Chase Ford	11	0	88	0	0	0	88	8.0
Jacory Harris	10	80	0	0	0	0	80	8.0
Maurice Hagens	11	21	48	0	7	0	76	6.9
Kelvin Cain	8	0	0	0	0	59	59	7.4
Davon Johnson	10	0	0	0	45	0	45	4.5
Brandon McGee	11	0	0	0	27	15	42	3.8
Kendal Thompki	11	0	21	0	0	0	21	1.9
Asante Clevelan	8	0	6	0	0	0	6	8.0
Rashawn Scott	6	0	2	0	0	0	2	0.3
Spencer Whippl	11	-2	0	0	0	0	-2	-0.2
Stephen Morris	5	-2	0	0	0	0	-2	-0.4
TEAM	6	-5	0	0	0	0	-5	-0.8
Total	11	1626	2540	103	817	74	5160	469.1
Opponents	11	1790	2180	175	984	92	5221	474.6



# 2011 University of Miami Football Miami (Fla.) Overall Defensive Statistics (as of Nov 20, 2011) All games



				Ta	ickles		Sacks	Pass o	defense		Fumbles		blkd	
##	Defensive Leaders	gp-gs	ua	а	tot	tfl/yds	no-yds	int-yds	brup	qbh	rcv-yds	ff	kick	saf
31	Sean Spence	10-10	50	42	92	14.0-39	3.0-23					1		
29	JoJo Nicolas	11-11	36	24	60	2.5-3		2-0	1		1-0	1		
59	James Gaines	11-8	23	34	57	3.0-7			1			-		
52	Denzel Perryman	11-4	38	17	55	3.5-6	1.0-3			1		2		
7	Vaughn Telemaque	11-11	33	19	52	0.5-1		1-0	1		1-0			
71	Anthony Chickillo	11-8	14	23	37	5.5-20	4.0-15			1	1-0	1		
54	Micanor Regis	10-6	18	18	36	6.5-20	2.0-5		4	1				
56	Marcus Robinson	11-7	21	14	35	7.5-32	5.0-27		2	1		2		
21	Brandon McGee	11-11	23	11	34	2.5-11	1.0-8	1-15	2					
26	Ray-Ray Armstrong	6-1	18	11	29	0.5-1		1-0	2		1-0			
41	Mike Williams	11-11	19	9	28	2.0-6			3		1-0			
48	Andrew Smith	11-4	15	9	24	2.0-3				1				
98	Darius Smith	11-6	14	7	21	3.0-12	1.0-3		1					
58	Jordan Futch	9-4	9	11	20	2.0-9	1.0-8		2	1	1-0			
45	Ramon Buchanan	4-4	11	7	18	2.0-5							1	
97	Adewale Ojomo	10-9	9	9	18	3.5-14	1.5-10		1	1		1		
32	Lee Chambers	9-0	11	4	15				1					
94	Kelvin Cain	8-1	12	2	14			1-59						
35	Olivier Vernon	5-2	11	3	14	2.5-7	0.5-3				1-0	1		
20	Thomas Finnie	10-0	10	4	14	1.0-4			1					
30	A.J. Highsmith	10-0	8	4	12									
28	Andrew Swasey	11-0	6	4	10				1					
23	Eduardo Clements	11-0	7	2	9									
83	Kendal Thompkins	11-0	8	1	9									
39	Tyrone Cornileus	8-0	4	3	7									
40	Nantambu Fentress	6-0	5	1	6									
99	Marcus Forston	3-3	3	2	5	1.0-6	1.0-6					1		
51	Shayon Green	3-0	3	2	5	0.5-1								
91	Olsen Pierre	7-0	3	1	4	0.5-0								
36	Gionni Paul	6-0	1	3	4									
37	Nathan Gholston	7-0	2	2	4						1-2			
96	Porter, C.	1-0	2	1	3									
24	Davon Johnson	10-0	2	1	3									
22	Kacy Rodgers	9-0	2	1	3	1.0-1								
5	Mike James	11-2	2	1	3							1		
2	LaRon Byrd	11-2	2		2									
70	Jon Feliciano	9-7	2		2									
85	Phillip Dorsett	11-1		2	2									
87	Ben Bruneau	1-0	1		1									
90	Chris Dunckel	2-0	1		1									
76	Sean Harvey	1-0	1		1									
43	John Calhoun	11-0	1		1									
62	Shane McDermott	9-0		1	1									
60	Chris Ivory	11-0		1	1									
1	Allen Hurns	11-7	1		1									
13	Dalton Botts	11-0		1	1									
40	Jake Wieclaw	11-0	1		1									
6	Lamar Miller	11-11	1		1									
	Total	11	464	312	776	67-208	22-120	6-74	23	7	8-2	11	1	
	Opponents	11	423	230	653	56-213	19-128	7-92	32	11	7-34	9	1	



## 2011 University of Miami Football Miami (Fla.) Combined Team Statistics (as of Nov 20, 2011) All games



Sep 24, 2011 KANSAS	and L IO STATE W S STATE L	24-32 528 24-6 662 24-28 437	79 86	Record: All games Conference Non-Conference	Overall 6-5 3-4 3-1	Home 4-2 2-1 2-1	Away 2-3 1-3 1-0	Neutral 0-0 0-0 0-0
* Oct 08, 2011 at #21 V * Oct 15, 2011 at North	la State W W	45-14 403 35-38 662 30-24 600 24-7 437 21-28 404 49-14 620 19-23 823 6-3 575	33 00 16 03 53 22	Team Statistics FIRST DOWNS Rushing Passing Penalty RUSHING YARDAGI Rushing Attempts Average Per Rush			UM 206 81 109 16 1626 382 4.3	OPP 216 102 107 7 1790 423 4.2
Lamar Miller Mike James Eduardo Clements	11-11     215     1212     54     11       11-2     70     284     9     2       11-0     15     82     0       10-10     51     216     136       11-3     7     21     0       10-8     8     28     9       5-1     11     24     26       11-0     1     0     2	75 3.9 7 32 32 5.5 1 22 30 1.6 0 28 21 3.0 0 5 19 2.4 0 9 -2 -0.2 1 13 -2 -2.0 0 0 -5 -1.2 0 0 26 4.3 17 59	105.3 25.0 7.5 8.0 1.9 1.9 -0.4 -0.2 -0.8 147.8	Average Per Game TDs Rushing PASSING YARDAGE Comp-Att-Int Average Per Pass Average Per Catch Average Per Game TDs Passing TOTAL OFFENSE Average Per Play Average Per Game KICK RETURNS: #-Y PUNT RETURNS: #-Y	ards Yards	199-	147.8 17 2540 299-7 8.5 12.8 230.9 20 4166 6.1 378.7 3-817 3-817 3-6-74	162.7 8 2180 196-298-6 7.3 11.1 198.2 14 3970 5.5 360.9 53-984 16-175 7-92
	gp-gs         effic         comp-att-int           10-10         158.22         172-261-5           5-1         123.71         26-37-2           11-1         564.40         1-1-0           11         155.30         199-299-7           11         138.70         196-298-6	pct         yds         td           65.9         2241         19           70.3         283         0           00.0         16         1           66.6         2540         20           65.8         2180         14	lg avg/g 77 224.1 37 56.6 16 1.5 77 230.9 78 198.2	FUMBLES-LOST PENALTIES-Yards PUNTS-AVG TIME OF POSSESSI 3RD-DOWN Convers 4TH-DOWN Convers	ions	42	17-8 3-462 -42.2 30:07 0/137 8/17	20-8 58-461 48-39.7 29:53 63/150 8/15
Tommy Štreeter Travis Benjamin Allen Hurns Clive Walford	gp-gs         no.         yds         avg           11-6         41         764         18.6           10-8         38         534         14.1           11-7         27         373         13.8           11-8         17         168         9.9           11-11         16         77         4.8           11-1         14         147         10.5           11-0         10         123         12.3	td lg avg/g 8 57 69.5 3 77 53.4 4 41 33.9 1 25 15.3 1 16 7.0 1 31 13.4 0 24 11.2		Interceptions JoJo Nicolas Vaughn Telemaque Brandon McGee Ray-Ray Armstrong Kelvin Cain	no. 2 1 1 1 1	yds avg 0 0.0 0 0.0 15 15.0 0 0.0 59 59.0	td lg 0 0 0 0 0 15 0 0 1 59	20 50+ blk
LaRon Byrd Chase Ford	11-2 9 111 12.3 11-6 9 88 9.8	0 25 10.1 1 33 8.0		Punting Dalton Botts		72 42.2 58	3 15	10 9 0
Mike James Maurice Hagens Kendal Thompkins Asante Cleveland Rashawn Scott	11-2 8 78 9.8 11-3 5 48 9.6 11-0 3 21 7.0 8-0 1 6 6.0 6-0 1 2 2.0	1 36 7.1 0 18 4.4 0 14 1.9 0 6 0.8 0 2 0.3		Punt Returns Travis Benjamin Total Opponents	no. 10 10 16	yds avg 103 10.3 103 10.3 175 10.9	td lg 0 44 0 44 1 83	
Total Opponents	11 196 2180 11.1	20 77 230.9 14 78 198.2		Kick Returns Travis Benjamin Lamar Miller	no. 22 7	yds avg 533 24.2 162 23.1	0 54 0 34	
Field Goals Jake Wieclaw 1	fg pct. 01-19 20-29 30-0-13 76.9 0-0 3-3 5-		lg blk 43 1	Davon Johnson Phillip Dorsett Brandon McGee	2 2 1	45 22.5 43 21.5 27 27.0	0 24 0 22 0 27	
Scoring Jake Wieclaw Lamar Miller Mike James Tommy Streeter Allen Hurns	td fg kick rush r - 10-13 37-37 - 9 8 8 4	cv pass dxp saf	pts 67 54 48 48 24	A.J. Highsmith Denzel Perryman TEAM Maurice Hagens Total Opponents	1 1 1 1 38 53	0 0.0 0 0.0 0 0.0 7 7.0 817 21.5 984 18.6	0 0 0 0 0 0 0 7 0 54 0 39	
Travis Benjamin Eduardo Clements Chase Ford Clive Walford Kelvin Cain JoJo Nicolas Stephen Morris Phillip Dorsett	3		18 6 6 6 6 6 6	All Purpose Lamar Miller Travis Benjamin Tommy Streeter Allen Hurns Mike James Total Opponents	1158 19 0 0 0 275 1626 2	534 103 5 764 0 373 0 78 0 540 103 8	33 0 0 0 0 0 0 0 17 74	total avg/g 1397 127.0 1189 118.9 764 69.5 373 33.9 353 32.1 5160 469.1 5221 474.6
Opponents  Score by Quarters	0-1 39 10-13 37-37 0-1 25 14-19 23-23 - 1st 2nd 3rd 4th 58 90 52 101	- 0-1	0 0 301 217	Total Offense Jacory Harris Lamar Miller Stephen Morris Mike James Eduardo Clements	10	lays rush 312 80 215 1158 48 -2 70 275 15 82	2241 23. 0 11. 283 2 0 2	
Miami (Fla.) Opponents	38 91 33 55	0 301		Total				82 7.5 66 378.7





Date	Opponent		Score	Overall	Conference	Time	Attend
*Sep 05, 2011	at Maryland	L	24-32	0-1	0-1	3:17	52875
Sep 17, 2011	#17 OHIO STATE	W	24-6	1-1	0-1	3:00	66279
Sep 24, 2011	KANSAS STATE	L	24-28	1-2	0-1	3:06	43786
Oct 01, 2011	BETHUNE-COOKMAN	W	45-14	2-2	0-1	3:23	40387
*Oct 08, 2011	at #21 Virginia Tech	L	35-38	2-3	0-2	3:21	66233
*Oct 15, 2011	at North Carolina	W	30-24	3-3	1-2	3:24	60000
*Oct 22, 2011	#20 GEORGIA TECH	W	24-7	4-3	2-2	3:01	43716
*Oct 27, 2011	VIRGINIA	L	21-28	4-4	2-3	3:07	40403
* Nov 05, 2011	DUKE	W	49-14	5-4	3-3	3:06	62053
*Nov 12, 2011	at Florida State	L	19-23	5-5	3-4	3:33	82322
Nov 19, 2011	at USF	W	6-3	6-5	3-4	3:00	57572

<sup>\* =</sup> Atlantic Coast Conference game



## 2011 University of Miami Football Miami (Fla.) Team Game-by-Game (as of Nov 20, 2011) All games



#### TEAM STATISTICS

			Rushin	g		ı	Receivir	ng		Pas	ssing		1	Kic	k Reti	urns		Pu	nt Retu	urns		tot
Date	Opponent	no.	yds	td	lg	no.	yds	td	lg	cmp-att-int	yds	td	lg	no.	yds	td	lg	no.	yds	td	Ig	off
Sep 05	at Maryland	40	172	3	41	19	195	0	37	19-28-2	195	0	37	8	170	0	34	0	0	0	0	367
Sep 17	OHIO STATE	42	240	1	54	16	123	2	29	16-23-2	123	2	29	2	37	0	20	1	24	0	24	363
Sep 24	KANSAS STATE	27	139	1	59	21	272	2	34	21-31-1	272	2	34	5	117	0	41	2	17	0	15	411
Oct 01	BETHUNE-COOKMAN	24	126	3	43	15	209	2	56	15-20-0	209	2	56	2	61	0	33	1	44	0	44	335
Oct 08	at Virginia Tech	38	236	1	37	14	283	4	77	14-22-0	283	4	77	3	39	0	29	1	7	0	7	519
Oct 15	at North Carolina	27	44	0	11	20	267	3	30	20-30-0	267	3	30	4	42	0	19	1	-7	0	0	311
Oct 22	GEORGIA TECH	41	122	2	18	8	140	0	48	8-23-1	140	0	48	1	48	0	48	1	-2	0	0	262
Oct 27	VIRGINIA	28	85	0	19	23	347	3	57	23-32-0	347	3	57	6	175	0	54	0	0	0	0	432
Nov 05	DUKE	39	265	4	32	14	202	3	36	14-21-0	202	3	36	2	33	0	22	1	3	0	3	467
Nov 12	at Florida State	36	140	2	28	22	243	1	25	22-34-1	243	1	25	4	75	0	25	2	17	0	17	383
Nov 19	at USF	40	57	0	15	27	259	0	25	27-35-0	259	0	25	1	20	0	20	0	0	0	0	316
		382	1626	17	59	199	2540	20	77	199-299-7	2540	20	77	38	817	0	54	10	103	0	44	4166
Opponent	S	423	1790	8	47	196	2180	14	78	196-298-6	2180	14	78	53	984	0	39	16	175	1	83	3970

Games played: 11 Avg per rush: 4.3 Avg per catch: 12.8 Pass efficiency: 155.30 Kick ret avg: 21.5 Punt ret avg: 10.3 All purpose avg/game: 469.1 Total offense avg/gm: 378.7

	101100 419,9 07017																
			Ta	ckles		Sacks	Fum	ble	Pass I	Defense		Blkd	PAT A	ttempt	s		
Date	Opponent	ua	a	total	tfl-yds	no-yds	ff	fr-yds	int-yds	qbh	brup	kick	kick	rush	rcv	saf	pts
Sep 05	at Maryland	49	34	83	5.0-13	0.0-0	0	0-0	1-0	0	2	0	3-3	0	0	0	24
Sep 17	OHIO STATE	36	22	58	3.0-12	2.0-10	1	1-0	1-0	1	1	0	3-3	0	0	0	24
Sep 24	KANSAS STATE	35	36	71	8.0-28	4.0-18	2	0-0	0-0	0	1	1	3-3	0	0	0	24
Oct 01	BETHUNE-COOKMAN	60	30	90	10.0-43	7.0-39	2	1-0	1-59	0	4	0	6-6	0	0	0	45
Oct 08	at Virginia Tech	30	46	76	6.0-15	0.0-0	1	1-0	0-0	0	0	0	5-5	0	0	0	35
Oct 15	at North Carolina	51	40	91	8.0-32	4.0-23	2	2-2	0-0	4	1	0	3-3	0	0	0	30
Oct 22	GEORGIA TECH	50	12	62	6.0-14	2.0-4	2	2-0	1-0	0	3	0	3-3	0	0	0	24
Oct 27	VIRGINIA	40	26	66	6.0-13	0.0-0	0	0-0	0-0	1	4	0	3-3	0	0	0	21
Nov 05	DUKE	40	36	76	4.0-4	0.0-0	0	1-0	1-0	1	2	0	7-7	0	0	0	49
Nov 12	at Florida State	35	16	51	8.0-23	3.0-17	1	0-0	0-0	0	3	0	1-1	0	0	0	19
Nov 19	at USF	38	14	52	3.0-11	0.0-0	0	0-0	1-15	0	2	0	0-0	0	0	0	6
	_	464	312	776	67.0-208	21.0-111	11	8-2	6-74	7	23	1	37-37	0	0	0	301
Oppone	nts	423	230	653	56.0-213	19.0-128	9	7-34	7-92	11	32	1	23-23	0	1	0	217

					Pun	ting					Field	Goals			Ki	ckoffs		
Date	Opponent	no.	yds	avg	long	blkd	tb	fc	50+	i20	md-att	long	blkd	no.	yds	avg	tb	ob
Sep 05	at Maryland	2	77	38.5	41	0	0	1	0	0	1-1	30	0	5	322	64.4	0	0
Sep 17	OHIO STATE	4	191	47.8	58	0	0	2	1	0	1-1	25	0	4	233	58.2	0	0
Sep 24	KANSAS STATE	4	156	39.0	42	0	1	3	0	1	1-1	39	0	5	294	58.8	1	0
Oct 01	BETHUNE-COOKMAN	3	117	39.0	42	0	0	2	0	1	1-1	30	0	8	526	65.8	0	0
Oct 08	at Virginia Tech	2	83	41.5	46	0	0	0	0	0	0-0	0	0	6	408	68.0	0	1
Oct 15	at North Carolina	5	171	34.2	42	0	0	2	0	0	3-3	43	0	7	459	65.6	0	0
Oct 22	GEORGIA TECH	4	186	46.5	58	0	1	0	2	2	1-2	39	1	5	349	69.8	2	0
Oct 27	VIRGINIA	3	129	43.0	58	0	0	2	1	2	0-1	0	0	4	263	65.8	0	0
Nov 05	DUKE	2	89	44.5	46	0	1	0	0	1	0-0	0	0	8	536	67.0	0	0
Nov 12	at Florida State	5	226	45.2	55	0	0	1	2	0	0-0	0	0	3	197	65.7	0	0
Nov 19	at USF	8	347	43.4	56	0	0	2	3	3	2-3	36	0	2	124	62.0	0	0
		42	1772	42.2	58	0	3	15	9	10	10-13	43	1	57	3711	65.1	3	1
Oppone	nts	48	1907	39.7	66	0	4	16	8	13	14-19	42	1	48	3037	63.3	9	2



### 2011 University of Miami Football Miami (Fla.) Opponent Game-by-Game (as of Nov 20, 2011) All games



#### **OPPONENT STATISTICS**

			Rushin	g		- 1	Receivii	ng		Pas	sing			Kic	k Reti	urns		Pu	nt Ret	ırns		tot
Date	Opponent	no.	yds	td	lg	no.	yds	td	lg	cmp-att-int	yds	td	lg	no.	yds	td	Ig	no.	yds	td	lg	off
Sep 05	at Maryland	34	151	0	24	31	348	1	52	31-44-1	348	1	52	5	78	0	17	1	2	0	2	499
Sep 17	OHIO STATE	37	174	0	17	4	35	0	12	4-18-1	35	0	12	4	71	0	26	2	32	0	27	209
Sep 24	KANSAS STATE	44	265	2	47	12	133	2	34	12-18-0	133	2	34	4	64	0	21	0	0	0	0	398
Oct 01	BETHUNE-COOKMAN	46	219	1	37	23	203	1	23	23-38-1	203	1	23	8	153	0	38	0	0	0	0	422
Oct 08	at Virginia Tech	38	172	2	19	23	310	3	60	23-25-0	310	3	60	5	88	0	23	1	17	0	17	482
Oct 15	at North Carolina	42	141	1	20	29	288	2	39	29-38-0	288	2	39	7	174	0	39	3	13	0	18	429
Oct 22	GEORGIA TECH	48	134	1	11	7	77	0	17	7-14-1	77	0	17	3	45	0	23	1	-9	0	0	211
Oct 27	VIRGINIA	42	207	0	37	12	263	3	78	12-21-0	263	3	78	4	59	0	28	1	2	0	2	470
Nov 05	DUKE	33	148	1	14	22	194	1	30	22-32-1	194	1	30	8	154	0	21	1	0	0	0	342
Nov 12	at Florida State	29	63	0	18	17	196	1	33	17-23-0	196	1	33	3	66	0	34	3	106	1	83	259
Nov 19	at USF	30	116	0	16	16	133	0	15	16-27-1	133	0	15	2	32	0	19	3	12	0	11	249
		423	1790	8	47	196	2180	14	78	196-298-6	2180	14	78	53	984	0	39	16	175	1	83	3970
Miami (Fla	a.)	382	1626	17	59	199	2540	20	77	199-299-7	2540	20	77	38	817	0	54	10	103	0	44	4166

Games played: 11 Avg per rush: 4.2 Avg per catch: 11.1 Pass efficiency: 138.70 Kick ret avg: 18.6 Punt ret avg: 10.9

Punt ret avg: 10.9 All purpose avg/game: 474.6 Total offense avg/gm: 360.9

	nonse avgrgm. ooo.7		Ta	ckles		Sacks	Fum	ble	Pass I	Defense	.	Blkd	PAT A	ttempt	s		
Date	Opponent	ua	a	total	tfl-yds	no-yds	ff	fr-yds	int-yds	qbh	brup	kick	kick	rush	rcv	saf	pts
Sep 05	at Maryland	37	50	87	6.0-22	2.0-12	2	2-30	2-57	0	1	0	2-2	0	0	0	32
Sep 17	OHIO STATE	42	22	64	3.0-4	0.0-0	1	0-0	2-19	0	3	0	0-0	0	0	0	6
Sep 24	KANSAS STATE	37	18	55	1.0-2	0.0-0	0	0-0	1-11	0	3	0	4-4	0	0	0	28
Oct 01	BETHUNE-COOKMAN	32	6	38	4.0-16	2.0-12	1	1-0	0-0	1	3	0	2-2	0	0	0	14
Oct 08	at Virginia Tech	29	36	65	6.0-24	3.0-16	0	0-0	0-0	6	2	0	5-5	0	0	0	38
Oct 15	at North Carolina	39	16	55	7.0-27	2.0-15	0	0-0	0-0	2	4	0	3-3	0	0	0	24
Oct 22	GEORGIA TECH	37	6	43	5.0-12	0.0-0	0	0-0	1-5	0	5	1	1-1	0	0	0	7
Oct 27	VIRGINIA	42	16	58	8.0-31	3.0-17	2	1-0	0-0	0	3	0	2-2	0	1	0	28
Nov 05	DUKE	37	22	59	1.0-1	0.0-0	0	0-0	0-0	0	2	0	2-2	0	0	0	14
Nov 12	at Florida State	39	22	61	4.0-17	1.0-7	2	2-4	1-0	2	3	0	2-2	0	0	0	23
Nov 19	at USF	52	16	68	11.0-57	6.0-49	1	1-0	0-0	0	3	0	0-0	0	0	0	3
		423	230	653	56.0-213	19.0-128	9	7-34	7-92	11	32	1	23-23	0	1	0	217
Miami (I	Fla.)	464	312	776	67.0-208	21.0-111	11	8-2	6-74	7	23	1	37-37	0	0	0	301

					Pun	ting					Field	Goals			Ki	ckoffs		
Date	Opponent	no.	yds	avg	long	blkd	tb	fc	50+	i20	md-att	long	blkd	no.	yds	avg	tb	ob
Sep 05	at Maryland	1	48	48.0	48	0	0	0	0	1	4-5	32	0	8	468	58.5	0	0
Sep 17	OHIO STATE	6	279	46.5	60	0	1	3	1	3	2-2	24	0	3	194	64.7	1	0
Sep 24	KANSAS STATE	4	157	39.2	52	0	1	0	1	0	0-1	0	1	5	318	63.6	0	0
Oct 01	BETHUNE-COOKMAN	6	218	36.3	42	0	0	1	0	0	0-1	0	0	3	172	57.3	0	1
Oct 08	at Virginia Tech	2	84	42.0	52	0	0	0	1	0	1-1	28	0	7	452	64.6	4	0
Oct 15	at North Carolina	4	136	34.0	47	0	1	0	0	0	1-1	20	0	4	227	56.8	0	1
Oct 22	GEORGIA TECH	5	185	37.0	52	0	0	3	1	0	0-0	0	0	2	134	67.0	1	0
Oct 27	VIRGINIA	3	112	37.3	39	0	0	1	0	1	2-3	24	0	6	385	64.2	0	0
Nov 05	DUKE	3	110	36.7	39	0	0	1	0	0	0-0	0	0	2	137	68.5	0	0
Nov 12	at Florida State	5	274	54.8	66	0	1	0	4	2	3-4	38	0	6	410	68.3	2	0
Nov 19	at USF	9	304	33.8	41	0	0	7	0	6	1-1	42	0	2	140	70.0	1	0
		48	1907	39.7	66	0	4	16	8	13	14-19	42	1	48	3037	63.3	9	2
Miami (I	Fla.)	42	1772	42.2	58	0	3	15	9	10	10-13	43	1	57	3711	65.1	3	1



### 2011 University of Miami Football Miami (Fla.) Team Game-by-Game Comparison (as of Nov 20, 2011) All games



			First I	Downs		Rushing	Passing		Total Offense	Return	Turn-
Opponent	Score	Total	Rush	Pass	Pen	Number-Yards	Comp-Att-Int	Yards	Plays-Yards	Yards	Overs
Maryland	24 - 32	18 / 28	8 / 9	8 / 19	2 / 0	40-172 / 34-151	19-28-2 / 31-44-1	195 / 348	68-367 / 78-499	170 / 167	4 / 1
OHIO STATE	24 - 6	16 / 15	9 / 12	7/2	0 / 1	42-240 / 37-174	16-23-2 / 4-18-1	123 / 35	65-363 / 55-209	61 / 122	2 / 2
KANSAS STATE	24 - 28	18 / 16	6 / 11	11 / 5	1 / 0	27-139 / 44-265	21-31-1 / 12-18-0	272 / 133	58-411 / 62-398	134 / 75	1 / 0
BETHUNE-COOKMAN	45 - 14	15 / 24	6 / 11	7 / 13	2 / 0	24-126 / 46-219	15-20-0 / 23-38-1	209 / 203	44-335 / 84-422	164 / 153	1 / 2
Virginia Tech	35 - 38	21 / 26	11 / 11	9 / 14	1 / 1	38-236 / 38-172	14-22-0 / 23-25-0	283 / 310	60-519 / 63-482	46 / 105	0 / 1
North Carolina	30 - 24	15 / 25	2 / 11	12 / 14	1 / 0	27-44 / 42-141	20-30-0 / 29-38-0	267 / 288	57-311 / 80-429	37 / 187	1 / 2
GEORGIA TECH	24 - 7	14 / 14	8 / 9	6 / 5	0 / 0	41-122 / 48-134	8-23-1 / 7-14-1	140 / 77	64-262 / 62-211	46 / 41	1 / 3
VIRGINIA	21 - 28	20 / 21	6 / 10	13 / 9	1 / 2	28-85 / 42-207	23-32-0 / 12-21-0	347 / 263	60-432 / 63-470	175 / 61	1 / 0
DUKE	49 - 14	24 / 18	12 / 7	10 / 10	2 / 1	39-265 / 33-148	14-21-0 / 22-32-1	202 / 194	60-467 / 65-342	36 / 154	0 / 2
Florida State	19 - 23	24 / 13	8 / 4	12 / 8	4 / 1	36-140 / 29-63	22-34-1 / 17-23-0	243 / 196	70-383 / 52-259	92 / 176	3 / 0
USF	6 - 3	21 / 16	5 / 7	14 / 8	2 / 1	40-57 / 30-116	27-35-0 / 16-27-1	259 / 133	75-316 / 57-249	35 / 44	1 / 1
Totals	301 - 217	206 / 216	81 / 102	109 / 107	16 / 7	382-1626 / 423-1790	199-299-7 / 196-298-6	2540 / 2180	681-4166 / 721-3970	996 / 1285	15 / 14

	3rd Down	4th Down	Time of	ТОР	Avg	Avg	Avg	Punting	Penalties	
Opponent	Conversions	Conversions	Possession	Margin	Yds/Rush	Yds/Pass	Yds/Play	Number-Avg	Number-Yards	Sacks
Maryland	6-13 / 6-14	1-3 / 2-2	33:07 / 26:53	6:14	4.3 / 4.4	7.0 / 7.9	5.4 / 6.4	2-38.5 / 1-48.0	10-65 / 4-35	0 / 2
OHIO STATE	9-15 / 4-12	1-2 / 0-0	34:30 / 25:30	9:00	5.7 / 4.7	5.3 / 1.9	5.6 / 3.8	4-47.8 / 6-46.5	5-31 / 4-25	2 / 0
KANSAS STATE	4-10 / 9-15	0-1 / 0-0	26:37 / 33:23	-6:46	5.1 / 6.0	8.8 / 7.4	7.1 / 6.4	4-39.0 / 4-39.2	4-30 / 6-51	4 / 0
BETHUNE-COOKMAN	3-9 / 7-18	0-1 / 2-3	21:01 / 38:59	-17:58	5.2 / 4.8	10.4 / 5.3	7.6 / 5.0	3-39.0 / 6-36.3	6-41 / 12-116	7 / 2
Virginia Tech	6-11 / 5-10	0-2 / 1-1	28:35 / 31:25	-2:50	6.2 / 4.5	12.9 / 12.4	8.6 / 7.7	2-41.5 / 2-42.0	9-84 / 5-35	0 / 3
North Carolina	5-14 / 6-14	1-1 / 0-2	26:28 / 33:32	-7:04	1.6 / 3.4	8.9 / 7.6	5.5 / 5.4	5-34.2 / 4-34.0	3-19 / 2-25	4 / 2
GEORGIA TECH	5-14 / 8-15	2-3 / 0-2	30:36 / 29:24	1:12	3.0 / 2.8	6.1 / 5.5	4.1 / 3.4	4-46.5 / 5-37.0	1-5 / 2-10	2 / 0
VIRGINIA	2-9 / 6-15	2-3 / 1-1	29:21 / 30:39	-1:18	3.0 / 4.9	10.8 / 12.5	7.2 / 7.5	3-43.0 / 3-37.3	5-51 / 3-18	0 / 3
DUKE	6-9 / 6-14	1-1 / 2-4	30:03 / 29:57	0:06	6.8 / 4.5	9.6 / 6.1	7.8 / 5.3	2-44.5 / 3-36.7	5-36 / 6-30	0 / 0
Florida State	6-14 / 4-11	0-0 / 0-0	32:44 / 27:16	5:28	3.9 / 2.2	7.1 / 8.5	5.5 / 5.0	5-45.2 / 5-54.8	9-55 / 10-76	3 / 1
USF	8-19 / 2-12	0-0 / 0-0	38:10 / 21:50	16:20	1.4 / 3.9	7.4 / 4.9	4.2 / 4.4	8-43.4 / 9-33.8	6-45 / 4-40	0/6
Totals	60-137 / 63-150	8-17 / 8-15	331:12 / 328:48	2:24	4.3 / 4.2	8.5 / 7.3	6.1 / 5.5	42-42.2 / 48-39.7	63-462 / 58-461	22 / 19

Note: Game totals are displayed in the format TEAM/OPPONENT for each category





#### **INDIVIDUAL GAME HIGHS**

Rushes	27	Lamar Miller vs Georgia Tech (Oct 22, 2011)
Yards Rushing	184	Lamar Miller vs Ohio State (Sep 17, 2011)
TD Rushes	2	Lamar Miller vs Bethune-Cookman (Oct 01, 2011)
	2	Mike James vs Duke (Nov 05, 2011)
	2	Lamar Miller vs Duke (Nov 05, 2011)
	2	Mike James at Florida State (Nov 12, 2011)
Long Rush	59	Lamar Miller vs Kansas State (Sep 24, 2011)
Pass attempts	35	Jacory Harris at USF (Nov 19, 2011)
Pass completions	27	Jacory Harris at USF (Nov 19, 2011)
Yards Passing	311	Jacory Harris vs Virginia (Oct 27, 2011)
TD Passes	3	Jacory Harris at Virginia Tech (Oct 08, 2011)
	3	Jacory Harris at North Carolina (Oct 15, 2011)
	3	Jacory Harris vs Virginia (Oct 27, 2011)
	3	Jacory Harris vs Duke (Nov 05, 2011)
Long Pass	77	Jacory Harris at Virginia Tech (Oct 08, 2011)
Receptions	8	Travis Benjamin at North Carolina (Oct 15, 2011)
Yards Receiving	176	Tommy Streeter vs Virginia (Oct 27, 2011)
TD Receptions	2	Allen Hurns vs Ohio State (Sep 17, 2011)
	2	Tommy Streeter vs Bethune-Cookman (Oct 01, 2011)
	2	Tommy Streeter vs Virginia (Oct 27, 2011)
Long Reception	77	Travis Benjamin at Virginia Tech (Oct 08, 2011)
Field Goals	3	Jake Wieclaw at North Carolina (Oct 15, 2011)
Long Field Goal	43	Jake Wieclaw at North Carolina (Oct 15, 2011)
Punts	8	Dalton Botts at USF (Nov 19, 2011)
Punting Avg	47.8	Dalton Botts vs Ohio State (Sep 17, 2011)
Long Punt	58	Dalton Botts vs Ohio State (Sep 17, 2011)
	58	Dalton Botts vs Georgia Tech (Oct 22, 2011)
	58	Dalton Botts vs Virginia (Oct 27, 2011)
Punts inside 20	3	Dalton Botts at USF (Nov 19, 2011)
Long Punt Return	44	Travis Benjamin vs Bethune-Cookman (Oct 01, 2011)
Long Kickoff Return	54	Travis Benjamin vs Virginia (Oct 27, 2011)
Tackles	14	Sean Spence vs Kansas State (Sep 24, 2011)
	14	Sean Spence at North Carolina (Oct 15, 2011)
Sacks	3.0	Marcus Robinson vs Bethune-Cookman (Oct 01, 2011)
Tackles For Loss	3.5	Marcus Robinson vs Bethune-Cookman (Oct 01, 2011)
Interceptions	1	Vaughn Telemaque at Maryland (Sep 05, 2011)
	1	JoJo Nicolas vs Ohio State (Sep 17, 2011)
	1	Kelvin Cain vs Bethune-Cookman (Oct 01, 2011)
	1	JoJo Nicolas vs Georgia Tech (Oct 22, 2011)
	1	Ray-Ray Armstrong vs Duke (Nov 05, 2011)
	1	Brandon McGee at USF (Nov 19, 2011)





#### **TEAM GAME HIGHS**

Rushes	42	vs Ohio State (Sep 17, 2011)							
Yards Rushing	265	vs Duke (Nov 05, 2011)							
Yards Per Rush	6.8	vs Duke (Nov 05, 2011)							
TD Rushes	4	vs Duke (Nov 05, 2011)							
Pass attempts	35	at USF (Nov 19, 2011)							
Pass completions	27	at USF (Nov 19, 2011)							
Yards Passing	347	vs Virginia (Oct 27, 2011)							
Yards Per Pass	12.9	at Virginia Tech (Oct 08, 2011)							
TD Passes	4	at Virginia Tech (Oct 08, 2011)							
Total Plays	75	at USF (Nov 19, 2011)							
Total Offense	519	at Virginia Tech (Oct 08, 2011)							
Yards Per Play	8.6	at Virginia Tech (Oct 08, 2011)							
Points	49	vs Duke (Nov 05, 2011)							
Sacks By	7	vs Bethune-Cookman (Oct 01, 2011)							
First Downs	24	vs Duke (Nov 05, 2011)							
	24	at Florida State (Nov 12, 2011)							
Penalties	10	at Maryland (Sep 05, 2011)							
Penalty Yards	84	at Virginia Tech (Oct 08, 2011)							
Turnovers	4	at Maryland (Sep 05, 2011)							
Interceptions By	1	at Maryland (Sep 05, 2011)							
	1	vs Ohio State (Sep 17, 2011)							
	1	vs Bethune-Cookman (Oct 01, 2011)							
	1	vs Georgia Tech (Oct 22, 2011)							
	1	vs Duke (Nov 05, 2011)							
	1	at USF (Nov 19, 2011)							
Punts	8	at USF (Nov 19, 2011)							
Punting Avg	47.8	vs Ohio State (Sep 17, 2011)							
Long Punt	58	vs Ohio State (Sep 17, 2011)							
	58	vs Georgia Tech (Oct 22, 2011)							
	58	vs Virginia (Oct 27, 2011)							
Punts inside 20	3	at USF (Nov 19, 2011)							
Long Punt Return	44	vs Bethune-Cookman (Oct 01, 2011)							
		(50.0.)							





#### **OPPONENT INDIVIDUAL GAME HIGHS**

Rushes	27	Bernard, G, at North Carolina (Oct 15, 2011)
Yards Rushing	166	Hubert, John, vs Kansas State (Sep 24, 2011)
TD Rushes	2	Thomas, L, at Virginia Tech (Oct 08, 2011)
Long Rush	47	Hubert, John, vs Kansas State (Sep 24, 2011)
Pass attempts	44	O'Brien, at Maryland (Sep 05, 2011)
Pass completions	31	O'Brien, at Maryland (Sep 05, 2011)
Yards Passing	348	O'Brien, at Maryland (Sep 05, 2011)
TD Passes	3	Thomas, L, at Virginia Tech (Oct 08, 2011)
Long Pass	78	Rocco,M, vs Virginia (Oct 27, 2011)
Receptions	9	Jones, D, at North Carolina (Oct 15, 2011)
	9	Bernard, G, at North Carolina (Oct 15, 2011)
Yards Receiving	124	Dorsey, at Maryland (Sep 05, 2011)
TD Receptions	1	Tyler, at Maryland (Sep 05, 2011)
	1	Lockett, Tyler, vs Kansas State (Sep 24, 2011)
	1	Tannahill, T., vs Kansas State (Sep 24, 2011)
	1	POOLE,Eddie, vs Bethune-Cookman (Oct 01, 2011)
	1	Boykin, J, at Virginia Tech (Oct 08, 2011)
	1	Coale, D, at Virginia Tech (Oct 08, 2011)
	1	Wilson, D, at Virginia Tech (Oct 08, 2011)
	1	Jones, D, at North Carolina (Oct 15, 2011)
	1	Wilkins, R, at North Carolina (Oct 15, 2011)
	1	Smith,T, vs Virginia (Oct 27, 2011)
	1	Jennings,D, vs Virginia (Oct 27, 2011)
	1	Jones,P, vs Virginia (Oct 27, 2011)
	1	Vernon, C, vs Duke (Nov 05, 2011)
	1	SMITH,R., at Florida State (Nov 12, 2011)
Long Reception	78	Jones,P, vs Virginia (Oct 27, 2011)
Field Goals	4	Ferrara, at Maryland (Sep 05, 2011)
Long Field Goal	42	BONANI, Maikon, at USF (Nov 19, 2011)
Punts	9	BROCKHAUS-KANN, at USF (Nov 19, 2011)
Punting Avg	54.8	POWELL,S., at Florida State (Nov 12, 2011)
Long Punt	66	POWELL,S., at Florida State (Nov 12, 2011)
Punts inside 20	6	BROCKHAUS-KANN, at USF (Nov 19, 2011)
Long Punt Return	83	REID,G., at Florida State (Nov 12, 2011)
Long Kickoff Return	39	Brown, C, at North Carolina (Oct 15, 2011)
Tackles	14	Drakeford, at Maryland (Sep 05, 2011)
Sacks	2.0	MCCASKILL, Keit, at USF (Nov 19, 2011)
Tackles For Loss	2.5	Coples, Q, at North Carolina (Oct 15, 2011)
	2.5	LATTIMORE, DeDe, at USF (Nov 19, 2011)
Interceptions	1	Tate, at Maryland (Sep 05, 2011)
	1	Chism, at Maryland (Sep 05, 2011)
	1	Barnett, C.J., vs Ohio State (Sep 17, 2011)
	1	Roby, Bradley, vs Ohio State (Sep 17, 2011)
	1	Malone, Nigel, vs Kansas State (Sep 24, 2011)
	1	Attaochu, J., vs Georgia Tech (Oct 22, 2011)
	1	JOYNER,L., at Florida State (Nov 12, 2011)





#### **OPPONENT TEAM GAME HIGHS**

Rushes	48	vs Georgia Tech (Oct 22, 2011)
Yards Rushing	265	vs Kansas State (Sep 24, 2011)
Yards Per Rush	6.0	vs Kansas State (Sep 24, 2011)
TD Rushes	2	vs Kansas State (Sep 24, 2011)
	2	at Virginia Tech (Oct 08, 2011)
Pass attempts	44	at Maryland (Sep 05, 2011)
Pass completions	31	at Maryland (Sep 05, 2011)
Yards Passing	348	at Maryland (Sep 05, 2011)
Yards Per Pass	12.5	vs Virginia (Oct 27, 2011)
TD Passes	3	at Virginia Tech (Oct 08, 2011)
	3	vs Virginia (Oct 27, 2011)
Total Plays	84	vs Bethune-Cookman (Oct 01, 2011)
Total Offense	499	at Maryland (Sep 05, 2011)
Yards Per Play	7.7	at Virginia Tech (Oct 08, 2011)
Points	38	at Virginia Tech (Oct 08, 2011)
Sacks By	6	at USF (Nov 19, 2011)
First Downs	28	at Maryland (Sep 05, 2011)
Penalties	12	vs Bethune-Cookman (Oct 01, 2011)
Penalty Yards	116	vs Bethune-Cookman (Oct 01, 2011)
Turnovers	3	vs Georgia Tech (Oct 22, 2011)
Interceptions By	2	at Maryland (Sep 05, 2011)
	2	vs Ohio State (Sep 17, 2011)
Punts	9	at USF (Nov 19, 2011)
Punting Avg	54.8	at Florida State (Nov 12, 2011)
Long Punt	66	at Florida State (Nov 12, 2011)
Punts inside 20	6	at USF (Nov 19, 2011)
Long Punt Return	83	at Florida State (Nov 12, 2011)



## 2011 University of Miami Football Miami (Fla.) Total Tackles Game-by-Game (as of Nov 20, 2011) All games



Total Tackles	UA-A	Total	MD	OSU	KS	BCU	VT	NC	GT	VA	DU	FS	USF
Spence, S. LB	50-42	92	DNP	3-3	8-6	6-2	5-8	7-7	6-4	6-4	5-3	2-4	2-1
Nicolas, J. DB	36-24	60	5-3	1-1	4-4	1-5	3-2	6-4	2-0	2-2	4-1	5-0	3-2
Gaines, J. LB	23-34	57	1-6	2-4	1-2	4-4	3-5	4-5	2-1	2-5	0-2	-	4-0
Perryman, D. LB	38-17	55	2-1	2-1	0-3	7-0	4-2	2-3	6-1	5-2	5-2	2-1	3-1
Telemaque, V. DB	33-19	52	7-1	1-2	5-1	2-3	0-2	2-3	5-0	3-3	0-4	7-0	1-0
Chickillo, A. DL	14-23	37	1-1	1-2	0-1	3-1	2-6	5-2	1-1	0-4	0-2	0-1	1-2
Regis, M. DL	18-18	36	3-1	3-1	2-4	3-2	2-1	1-2	DNP	1-1	0-3	2-2	1-1
Robinson, M. DL	21-14	35	1-2	2-1	3-2	4-1	1-1	1-3	3-0	4-1	0-1	1-2	1-0
McGee, B. DB	23-11	34	5-3	-	4-0	0-1	2-2	5-1	1-0	0-1	2-1	1-0	3-2
Armstrong, R. DB	18-11	29	DNP	DNP	DNP	DNP	2-5	4-1	5-0	1-0	3-4	DNP	3-1
Williams, M. DB	19-9	28	7-1	1-0	0-1	3-1	0-1	2-3	-	1-0	1-1	1-1	3-0
Smith, A. DL	15-9	24	2-2	3-2	0-2	0-1	-	2-0	4-0	-	0-1	2-1	2-0
Smith, D. DL	14-7	21	2-1	1-1	0-2	2-0	0-1	-	3-1	2-1	2-0	2-0	-
Futch, J. LB	9-11	20	1-3	-	2-0	2-1	0-3	1-3	-	2-0	1-1	DNP	DNP
Ojomo, A. DL	9-9	18	DNP	1-2	0-2	0-1	1-1	1-0	2-2	3-1	1-0	-	-
Buchanan, R. LB	11-7	18	4-4	4-1	1-1	2-1	DNP	DNP	DNP	DNP	DNP	DNP	DNP
Chambers, L. DB	11-4	15	2-1	3-0	1-0	2-1	2-1	DNP	-	-	1-1	-	DNP
Cain, K. LB	12-2	14	DNP	DNP	DNP	2-0	0-1	1-0	1-0	0-1	-	5-0	3-0
Finnie, T. DB	10-4	14	2-1	1-0	0-1	2-0	DNP	1-1	1-0	-	3-0	-	0-1
Vernon, O. DL	11-3	14	DNP	DNP	DNP	DNP	DNP	DNP	1-0	3-0	2-1	3-2	2-0
Highsmith, A. DB	8-4	12	1-1	0-1	-	4-1	-	DNP	-	1-0	1-1	1-0	-
Swasey, A. DB	6-4	10	1-0	-	1-2	1-0	1-0	1-0	-	-	1-1	0-1	-
Clements, E.	7-2	9	2-0	1-0	-	-	1-0	1-0	-	1-0	0-2	1-0	-
Thompkins, K.	8-1	9	- DND	2-0	1-0	1-0	-	1-0	1-0	-	1-1	-	1-0
Cornileus, T. DB	4-3	7	DNP	DNP	DNP	2-0	0-1	0-1	1-1	1-0	-	-	-
Fentress, N. LB	5-1	6	DNP	DNP	DNP	1-0	-	1-0	0-1	-	3-0	DNP	DNP
Green, S. DL	3-2	5	DNP	DNP	DNP	1-2	-	DNP	DNP	DNP	DNP	DNP	2-0
Forston, M. DL	3-2	5	DNP	2-0	1-1	0-1	DNP	DNP	DNP	DNP	DNP	DNP	DNP
Paul, G. LB	1-3	4	0-1	DNP	-	DNP	-	DNP	-	1-0	0-2	DNP	DNP
Pierre, O. DL	3-1	4	0-1	-	DNP	1-0	-	-	2-0	DNP	-	DNP	DNP
Gholston, N. DB	2-2	4	DNP	DNP	DNP	-	0-1	- 1 1	- 1 0	DNP	1-0	0-1	1-0
Johnson, D. DB	2-1 2-1	3	- DNP	- DNP	-	- 1 1	-	1-1	1-0	-	- 1-0	-	DNP
Rodgers, K. DB	2-1 2-1	3			-	1-1	-	-	- 1-0	- 1-0		-	- 0-1
James, M.	2-1 2-1	3	- DNP	- DNP	- DNP	- DNP	- DNP	- DNP	DNP	DNP	- DNP	- DNP	
Porter, C.	2-1	2	DINP -	1-0	DNP -	1-0		DINP -			DINP -		2-1
Byrd, L. Dorsett, P.	2-0 0-2	2		1-0	0-1	1-0	-		-	-	0-1	-	-
·	2-0	2	-	-	U- I -		- 1-0	- 1-0	-	- DNP	DNP	-	-
Feliciano, J.	2-0 1-0	1	- DNP	DNP	DNP	-	DNP	DNP	- DNP	DNP	1-0	- DNP	- DNP
Dunckel, C. DL Harvey, S. DL	1-0	1	DNP	DNP	DNP	1-0	DNP	DNP	DNP	DNP	DNP	DNP	DNP
Botts, D.	0-1	1	DINP -		DINP -				DINP -	DINP	DINP -	DINP	DINP
Hurns, A.	1-0	1	-	- 1-0	-	-	0-1	-	-	-	-	-	-
Wieclaw, J.	1-0 1-0	1	-	1-0	-	1-0	-	-	-	-	-	-	-
Calhoun, J.	1-0 1-0	1 1	-	-	-	1-0	-	-	1-0	-	-	-	-
lvory, C.	0-1	1	-	-	-	-	-	-	1-0	-	-	-	0-1
Miller, L.	1-0	1	-	-	1-0	-	-	-	-	-	-	-	U- I
Bruneau, B.	1-0	1	DNP	DNP	DNP	DNP	DNP	DNP	DNP	DNP	1-0	DNP	DNP
Diulicau, D.	1-0	ı	DINE	DINE	DIME	DINE	DINE	DINE	DINE	DINE	1-0	DINE	DINE

Total Tackles	UA-A	Total	MD	OSU	KS	BCU	VT	NC	GT	VA	DU	FS	USF
McDermott, S.	0-1	1	-	-	-	-	0-1	-	-	-	-	DNP	DNP





Text	##	PLAYER	GP-GS	MD	OSU	KS	BCU	VT	NC	GT	VA	DU	FS	USF
3 Berlamin, T.   10/8   START   START   START   START   START   START   START   XXX   XX	1E	Armbrister, T.		XXX	XXX									
13 Botts, D.	26	Armstrong, R.							XXX	XXX	XXX	START		XXX
87 Bruneau, B	3	Benjamin, T.				START	START	START	START	START	START	XXX		XXX
A	13	Botts, D.		XXX										
Pg   Bunche, M.	87	Bruneau, B.										XXX		
2 Byrd L		Buchanan, R.				START	START							
94 Cáin, K. 8/1	79	Bunche, M.		XXX			XXX			XXX	START	XXX		XXX
A3 Calhoun, J.   11/-   XXX   XXX	2	Byrd, L.	11/2	START	XXX	START								
Section   Sect		Cain, K.					XXX					XXX		START
11	43			XXX										
23   Clements, E.	32	Chambers, L.	9/-	XXX	XXX	XXX	XXX	XXX		XXX	XXX	XXX	XXX	
Section   Cleveland, A.   Section   Section	71	Chickillo, A.		XXX	XXX	XXX	START							
39   Cornileus, T.   8 -				XXX		XXX	XXX		XXX	XXX	XXX	XXX	XXX	XXX
AL   Craig   A   1	82	Cleveland, A.		XXX	XXX	XXX	XXX		XXX			XXX		
BS   Dorsett, P.   11/1   XXX   XX	39	Cornileus, T.					XXX							
90   Dunckel, C.   2/-	4L	Craig, A.					XXX							
A9   Dye, D   S/1	85	Dorsett, P.		XXX	START									
Feliciano, J.		Dunckel, C.					XXX					XXX		
Fortess, N.	49	Dye, D.								XXX	XXX	START		XXX
Figueroa J.   7/1   START     XXX   XXX   XXX       XXX	70	Feliciano, J.	9/7	XXX	START	START	START	START	START	START			START	XXX
20 Finnie, T.         10/-         XXX	40	Fentress, N.	6/-				XXX	XXX	XXX	XXX	XXX	XXX		
20         Finnie, T.         10/-         XXX	61	Figueroa, J.	7/1	START		XXX	XXX	XXX			XXX	XXX		XXX
99         Forston, M.         3/3          START	20	Finnie, T.	10/-	XXX		XXX	XXX		XXX		XXX	XXX	XXX	XXX
58         Futch, J.         9/4         START         XXX         XXX         XXX         START         XXX	9	Ford, C.	11/6	START	START	XXX	START	START	START	START	XXX	XXX	XXX	XXX
59 Gaines, J.         11/8         START         XXX	99	Forston, M.	3/3				START							
37         Gholston, N.         7/-           XXX         XXX <th< td=""><td>58</td><td>Futch, J.</td><td>9/4</td><td>START</td><td>XXX</td><td>XXX</td><td>XXX</td><td>START</td><td>START</td><td>XXX</td><td>START</td><td>XXX</td><td></td><td></td></th<>	58	Futch, J.	9/4	START	XXX	XXX	XXX	START	START	XXX	START	XXX		
53         Goldstein, S.         1/-           XXX            XXX         XXX             XXX         XXX <t< td=""><td>59</td><td>Gaines, J.</td><td></td><td>START</td><td>START</td><td>START</td><td>START</td><td>START</td><td>START</td><td>START</td><td>START</td><td>XXX</td><td>XXX</td><td>XXX</td></t<>	59	Gaines, J.		START	XXX	XXX	XXX							
51         Green, S.         3/-            XXX         XX	37	Gholston, N.	7/-					XXX	XXX	XXX		XXX	XXX	
92         Grimble, J.         7/-         XXX	53	Goldstein, S.	1/-				XXX							
66         Gunn, H.         11/11         START         START <th< td=""><td>51</td><td>Green, S.</td><td>3/-</td><td></td><td></td><td></td><td>XXX</td><td>XXX</td><td></td><td></td><td></td><td></td><td></td><td>XXX</td></th<>	51	Green, S.	3/-				XXX	XXX						XXX
33         Hagens, M.         11/3         XXX         XXX         XXX         XXX         XXX         START         XXX         START         XXX	92		7/-	XXX	XXX	XXX			XXX	XXX	XXX	XXX		
33         Hagens, M.         11/3         XXX	66	Gunn, H.	11/11	START										
12       Harris, J.       10/10        START       XXX       XXX <th< td=""><td>33</td><td>Hagens, M.</td><td></td><td>XXX</td><td>XXX</td><td>XXX</td><td>XXX</td><td>START</td><td>XXX</td><td>START</td><td>XXX</td><td>START</td><td>XXX</td><td>XXX</td></th<>	33	Hagens, M.		XXX	XXX	XXX	XXX	START	XXX	START	XXX	START	XXX	XXX
76         Harvey, S.         1/-           XXX   .	19	Hall, D.	1/-				XXX							
76         Harvey, S.         1/-           XXX   .	12	Harris, J.	10/10		START									
30         Highsmith, A.         10/-         XXX         <	76	Harvey, S.	1/-				XXX							
34       Holton, C       3/-       XXX          XXX          XXX          XXX          XXX          XXX          XXX          XXX         XXX          XXX          XXX       XXX            XXX       XXX	77	Henderson, S.	8/2				XXX	XXX	XXX	XXX	XXX	START	XXX	START
34       Holton, C       3/-       XXX         XXX         XXX         XXX         XXX         XXX         XXX         XXX          XXX          XXX           XXX           XXX           XXX           XXX           XXX          XXX          XXX          XXX	30	Highsmith, A.		XXX	XXX	XXX	XXX	XXX		XXX	XXX	XXX	XXX	XXX
1       Hurns, A.       11/7       START       START       START       XXX       XXX       XXX       START       XXX       START       XXX       START       XXX	34	Holton, C	3/-	XXX			XXX					XXX		
1       Hurns, A.       11/7       START       START       START       XXX       XXX       XXX       START       XXX       START       XXX       START       XXX	63	Horn, T.	11/11	START										
5 James, M. 11/2 XXX XXX XXX XXX XXX START XXX START XXX XXX XXX XXX 24 Johnson, D. 10/- XXX XXX XXX XXX XXX XXX XXX XXX XXX X	1			START	START	START	START	XXX	XXX	START	START		START	
5 James, M. 11/2 XXX XXX XXX XXX XXX START XXX START XXX XXX XXX XXX XXX XXX XXX XXX XXX X	60	Ivory, C.	11/-	XXX										
24 Johnson, D.       10/-       XXX	5													
78 Johnson, J. 1/ XXX	24													
5F Levine, Miles 1/														
		'												
		Lewis, J.												





##	PLAYER	GP-GS	MD	OSU	KS	BCU	VT	NC	GT	VA	DU	FS	USF
65	Linder, B.	11/11	START										
62	McDermott, S.	9/-	XXX										
21	McGee, B.	11/11	START										
6	Miller, L.	11/11	START										
17	Morris, S.	5/1	START			XXX				XXX	XXX	XXX	
29	Nicolas, J.	11/11	START										
97	Ojomo, A.	10/9		START	START	XXX	START						
36	Paul, G.	6/-	XXX		XXX		XXX		XXX	XXX	XXX		
27	Payne, K.	2/-				XXX					XXX		
95	Perry, D.	4/-			XXX				XXX	XXX	XXX		
52	Perryman, D.	11/4	XXX	XXX	XXX	XXX	XXX	XXX	START	XXX	START	START	START
91	Pierre, O.	7/-	XXX	XXX		XXX	XXX	XXX	XXX		XXX		
96	Porter, C.	1/-											XXX
54	Regis, M.	10/6	START	START	START	START	START	START		XXX	XXX	XXX	XXX
56	Robinson, M.	11/7	START	XXX	XXX	XXX	START	START	START	START	START	START	XXX
22	Rodgers, K.	9/-			XXX								
80	Scott, R.	6/-	XXX	XXX	XXX	XXX	XXX	XXX					
48	Smith, A.	11/4	START	START	START	START	XXX						
98	Smith, D.	11/6	START	XXX	XXX	XXX	XXX	XXX	START	START	START	START	START
31	Spence, S.	10/10		START									
8	Streeter, T.	11/6	XXX	XXX	START	XXX	START	XXX	XXX	START	START	START	START
28	Swasey, A.	11/-	XXX										
7	Telemaque, V.	11/11	START										
83	Thompkins, K.	11/-	XXX										
38	Thompson, D.	1/-			XXX								
35	Vernon, O.	5/2							XXX	XXX	XXX	START	START
46	Walford, C.	11/8	START	START	START	START	XXX	START	XXX	XXX	START	START	START
72	Washington, B.	11/11	START										
75	Wheeler, J.	10/-	XXX										
16	Whipple, S.	11/-	XXX										
40	Wieclaw, J.	11/-	XXX										
41	Williams, M.	11/11	START										