

## 2016 MIAMI BASEBALL GAME NOTES

Miami Athletic Communications • 5821 San Amaro Drive • Coral Gables, FL 33146

HurricaneSports.com • Twitter & Instagram: @CanesBaseball • Facebook: Facebook.com/TheUBaseball
Home to Four National Championships (1982, 1985, 1999, 2001) and 43 Consecutive NCAA Postseason Appearances

#### **GAME INFORMATION**

Date: Wednesday, March 2, 2016

Game Time: 6:00 p.m.

Site: Coral Gables, Fla. | Alex Rodriguez Park (4,999)

TV: ESPN3 / WatchESPN

• Talent: Kyle Sielaff (pxp), Wicho Hernandez (color)

Student Radio: WVUM 90.5 FM | WVUM.org (all games)

Live Stats: HurricaneSports.com

Twitter Updates: @CanesBaseball / @MiamiHurricanes

Postgame Recap: HurricaneSports.com

Series History: Miami leads, 13-2-0 Coral Gables: Miami leads, 8-2 Fort Myers: Miami leads, 5-0

First Meeting: April 8, 2008 - Miami won, 4-2 (11 innings)

Last Meeting: March 25, 2015 - FGCU won, 8-1

Streak: FGCU, one win

#### #6 MIAMI

5-2, 0-0 ACC

2015: 50-17, 22-8 ACC (first place, ACC Coastal)

Last Game: March 1, 2016 (Jupiter, Fla.)

1-5 loss, Miami Marlins (exhibition)

Head Coach: Jim Morris (Elon, 1973)
DI Career: 1,490-651-4 (35th season)
at UM: 986-407-3 (23rd season)

**vs FGCU:** 13-2-0

Starting Pitcher: SO RHP Jesse Lepore (0-0, 2.57 ERA)

#### **FGCU** 2-5, 0-0 A-Sun

**2015:** 30-26-1, 11-9 Atlantic Sun **Last Game:** February 28, 2016 (Fort Myers, Fla.)

3-2 win, Illinois

Head Coach: Dave Tollett (Tusculum, 1998)
DI Career: 465-269-3 (14th season)
at FGCU: 465-269-3 (14th season)

Twitter: @FGCU\_Baseball

Starting Pitcher: SO RHP Garrett Anderson (0-0, 3.00 ERA)

#### MIAMI ATHLETICS COMMUNICATIONS

Camron Ghorbi (Miami, 2011) c.ghorbi@miami.edu | @CamronGhorbi (305) 284-3230 (office) (786-877-7329 (cell)



#### **GAME 8**

#### CORAL GABLES, FLA. (Alex Rodriguez Park at Mark Light Field)



#6 MIAMI HURRICANES (5-2, 0-0 ACC)

Head Coach: Jim Morris (Elon, 1973)

Career Division | Record: 1,490-651-4 (35th season) | Record at Miami: 986-407-3 (23rd season)

FGCU EAGLES (2-5, 0-0 Atlantic Sun)


Manager: Dave Tollett (Tusculum, 1988)

Career Division I Record: 465-269-3 (14th season) | Record at FGCU: 465-269-3 (14th season)

#### **MIDWEEK STORY LINES & NEWS**

- . No. 6 Miami returns to Mark Light Field for its matchup with FGCU on Wed., March 2. First pitch is set for 6 p.m. on ESPN3.
- UM leads the all-time series against FGCU 13-2, with an 8-2 lead in games at Mark Light; Miami won two of three in 2015.
- Miami is ranked in the top 10 of every major college baseball poll. The Hurricanes check in at No. 5 in Collegiate
  Baseball Newspaper, No. 6 in NCBWA, the USA Today Coaches Poll and Baseball America & No. 10 by D1Baseball.com.
- In an exhibition against the Miami Marlins Tuesday afternoon at Roger Dean Stadium, the Canes fell by a final score of 5-1.
- Miami handed top-ranked Florida its first loss of the season Saturday, but UF won the series by taking Games 1 & 3.
- The Hurricanes made their 24th trip to the College World Series in 2015, finishing with a 50-17 record and a 22-8 mark
  in ACC play. Miami was the No. 5 national seed for the postseason, and won its second straight ACC Coastal Division title.
- Miami returns several hitters from an offense that ranked No. 1 nationwide in runs scored in 2015, including Preseason All-America Zack Collins, two-time All-ACC outfielder Willie Abreu and CWS All-Tournament selection Jacob Heyward.
- Head coach Jim Morris entered 2016 with the sixth-most wins in Division I history (1,485) and the fourth-most among
  active skippers. With 19 more wins in 2016, Morris will move into fifth place in all-time Division I wins (Larry Hays, 1.508).
- In a preseason poll of ACC head coaches, the Hurricanes were picked to win the ACC Coastal Division in 2016.

#### **PROJECTED STARTERS**



Miami: Jesse Lepore 0-0, 2.57 ERA



FGCU: Garrett Anderson 0-0, 3.00 ERA

	POTENTIAL STARTING LINEUP											
Pos.	#	Player	AVG	AB	R	Н	2B	3B	HR	RBI	SB-SBA	
С	0	<b>Zack Collins</b>	.316	19	3	6	0	0	0	5	0-0	
1B	17	Christopher Barr	.296	27	4	8	0	1	0	3	1-1	
2B	4	Johnny Ruiz	.478	23	2	11	3	0	0	11	1-1	
SS	51	<b>Brandon Lopez</b>	.000	3	0	0	0	0	0	0	0-0	
3B	10	Romy Gonzalez	.160	25	2	4	3	0	0	0	0-0	
LF	24	<b>Jacob Heyward</b>	.174	23	6	4	0	0	0	1	0-0	
CF	9	Carl Chester	.292	24	6	7	2	0	0	2	0-1	
RF	13	Willie Abreu	.261	23	3	6	1	0	1	4	0-0	
DH	16	Edgar Michelangeli	.150	20	2	3	0	0	0	0	0-0	



#### 2016 SCHEDULE (5-2, 0-0 ACC) DATE OPPONENT TIME / RESULT DAY eb. 13 Saturday FanFest & Alumni Game\*\* W. 17-4 Feb. 19 Friday **RUTGERS** W, 4-1 Feb. 20 Saturday RUTGERS W 2-N Feb. 21 Sunday RUTGERS W, 8-1 ST. THOMAS (FL) Feb. 24 Wednesday W, 7-6 (10) Feb. 26 Friday #1 FLORIDA L. 0-5 Feh. 27 Saturday #1 FLORIDA W. 5-3 Feb. 28 Sunday #1 FLORIDA L. 3-7 March 1 Tuesday at Miami Marlins (exhibition) L, 1-5 March 2 Wednesday **FGCU** 6:00 p.m. March 4 Friday MANHATTAN 7:00 p.m. March 5 Saturday MANHATTAN 7:00 p.m. MANHATTAN 1:00 p.m. March 6 Sunday 6:00 p.m. March 8 Tuesday MAINE March 9 Wednesday STETSON 6:00 p.m. March 11 Friday at Virginia Tech\* 5:30 p.m. March 12 1:00 p.m. Saturday at Virginia Tech\* March 13 Sunday at Virginia Tech\* 1:00 p.m. March 16 at UCF 6:30 p.m. Wednesday March 18 LOUISVILLE\* 7:00 p.m. Friday LOUISVILLE\* 8:00 p.m. March 19 Saturday March 20 LOUISVILLE\* 2:30 p.m. Sunday March 23 Wednesday BETHUNE-COOKMAN 6:00 p.m. March 25 7:00 p.m. CLEMSON\* Friday March 26 Saturday **CLEMSON\*** 7:00 p.m. March 27 Sunday **CLEMSON\*** 1:00 p.m. March 30 Wednesday at FAU 6:30 p.m. April 1 **NORTH CAROLINA\*** 7:00 p.m. Friday April 2 **NORTH CAROLINA\*** 7:00 p.m. Saturday April 3 Sunday **NORTH CAROLINA\*** 1:00 p.m. April 5 Tuesday at FGCU 6:30 p.m. April 8 at Notre Dame\* 6:05 p.m. Friday April 9 Saturday at Notre Dame\* 4:05 p.m. April 10 at Notre Dame<sup>\*</sup> 1:05 p.m. Sunday April 13 Wednesday UCF 6:00 p.m. April 15 Friday at Duke\* 6:00 p.m. April 16 at Duke\* 1:00 p.m. Saturday April 17 at Duke\* 1:00 p.m. Sunday April 20 6:00 p.m. Wednesday FAU April 22 VIRGINIA\* 7:00 p.m. Friday April 23 **VIRGINIA\*** 7:00 p.m. Saturday April 24 Sunday **VIRGINIA\*** 1:00 p.m. April 29 Friday FLORIDA A&M 7:00 p.m. April 30 Saturday FLORIDA A&M 7:00 p.m. FLORIDA A&M May 1 Sunday 1:00 p.m. May 4 Wednesday FAU 7:00 p.m. May 7 7:00 p.m. Saturday at Georgia Tech\* May 8 Sunday at Georgia Tech\* 4:00 p.m. May 9 Monday at Georgia Tech\* 7:00 p.m. May 10 Tuesday BETHUNE-COOKMAN 7:00 p.m. May 13 PITTSBURGH\* 7:00 p.m. Friday May 14 PITTSRIIRGH\* 7:00 p.m. Saturday May 15 PITTSBURGH\* 1:00 p.m. Sunday May 17 Tuesday **FGCU** 7:00 p.m. at Florida State\* May 19 Thursday 6:00 p.m. May 20 Friday at Florida State\* 6:00 p.m. May 21 Saturday at Florida State\* 1:00 p.m. May 24-29 Tues.-Sun. 2016 ACC Championship (Durham, N.C)

Home games in CARC played at Mayly Light Field in Carel Cables Fle

Home games in CAPS, played at Mark Light Field in Coral Gables, Fla. \* indicates Atlantic Coast Conference game



Location	Coral Gables, Fla.
Enrollment	15,629
Founded	1925
Nickname	Hurricanes
Colors	Orange (PMS 1665), Green (PMS 3435) and White
President	Dr. Julio Frenk
Athletics Director	Blake James
Conference	Atlantic Coast Conference
Stadium / Capacity	Alex Rodriguez Park at Mark Light Field / 4,999
Ticket Office Phone	305-284-2263

#### **BASEBALL COACHING / SUPPORT STAFF**

Head Coach	Jim Morris
Record at Miami / Seasons	986-407-3 (.719) / 22
Career Division I Record / Seasons	1,490-651-4 (.695) / 34
Career Coaching Record / Seasons	1,621-690-4 (.700) / 38

Associate Head Coach / Hitting / Recruiting Coor. Gino DiMare (Miami, 1998)
Assistant Coach / Pitching J.D. Arteaga (Miami, 2002)
Assistant Coach / Catchers Norberto Lopez (Nova Southeastern, 1999)

Strength & Conditioning Coach
Athletic Trainer

Brian Gabriel (Incarnate Word, 1996)
H.R. Powell (Montclair State, 2013)

Director of Baseball Operations / Camps Robert "G.M." McDaniel (FIU, 2003)

#### **PROGRAM HISTORY**

First Year of Baseball	1940
All-Time Program Record	2,457-992-18 (.708)
College World Series Appearances / Last	24 / 2015
College World Series Record	48-40 (.545)
NCAA Regional Appearances/ Last	44 / 2015
NCAA Regional Record	122-44 (.735)
NCAA Super Regional Appearances / Last	11 / 2015
NCAA Super Regional Record	16-10 (.615)
Last Postseason Opponent	Florida / 2015
	College World Series (Omaha, Neb.)
Result	Lost, 2-10
Result	Lost, 2-10

#### **POSTSEASON HISTORY**

National Championships: 4 (1982, 1985, 1999, 2001)


**College World Series Appearances: 24** (1974, 1978, 1979, 1980, 1981, 1982, 1984, 1985, 1986, 1988, 1989, 1992, 1994, 1995, 1996, 1997, 1998, 1999, 2001, 2003, 2004, 2006, 2008, 2015)

**Super Regional Appearances: 11** (1999, 2000, 2001, 2002, 2003, 2004, 2005, 2006, 2008, 2010, 2015)

Super Regional Titles: 7 (1999, 2001, 2003, 2004, 2006, 2008, 2015)

**NCAA Regional Appearances: 44** (1971, 1973, 1974, 1975, 1976, 1977, 1978, 1979, 1980, 1981, 1982, 1983, 1984, 1985, 1986, 1987, 1988, 1989, 1990, 1991, 1992, 1993, 1994, 1995, 1996, 1997, 1998, 1999, 2000, 2001, 2002, 2003, 2004, 2005, 2006, 2007, 2008, 2009, 2010, 2011, 2012, 2013, 2014, 2015)

**NCAA Regional Titles: 28** (1974, 1978, 1979, 1980, 1981, 1982, 1984, 1985, 1986, 1988, 1989, 1992, 1994, 1995, 1996, 1997, 1998, 1999, 2001, 2002, 2003, 2004, 2005, 2006, 2008, 2010, 2015)







<sup>\*</sup> indicates Atlantic Coast Conference game



2016 UNIVERSITY OF MIAMI BASEBALL ROSTER

#### No. Name Pos. B/T HT. WT. Year Hometown / High School / Previous School 0 **Zack Collins** L/R 6-3 Pembroke Pines, Fla. / American Heritage C 220 Jr. 2 Randy Batista INF S/R 6-0 185 Jr. Kissimmee, Fla. / Gateway / Indian River St. 4 INF L/R 5-11 195 Coral Gables, Fla. / Westminster Christian Johnny Ruiz Jr. 7 **Justin Smith** 0F R/R 6-2 205 Soph. St. John's, Fla. / Bartram Trail 9 0F 200 Carl Chester R/R 6-0 Soph. Longwood, Fla. / Lake Brantley 10 Romy Gonzalez INF R/R 6-2 200 Fr. Miami, Fla. / American Senior 13 Willie Abreu 0F 6-4 225 Hialeah, Fla. / Mater Academy L/L Jr. 14 Danny Garcia Miami, Fla. / Westwood Christian LHP L/L 6-1 195 Jr. R/R 16 Edgar Michelangeli INF 6-1 210 R-Jr. Miami, Fla. / Florida Christian 17 Christopher Barr 1B L/L 6-1 200 R-Jr. Royal Palm Beach, Fla. / Royal Palm Beach 18 Michael Mediavilla LHP L/L 6-5 225 Soph. Hialeah, Fla. / Mater Academy 19 **RHP** Miami, Fla. / Christopher Columbus Bryan Garcia R/R 6-1 205 Jr. 21 RHP R/R 170 Miami, Fla. / Westminster Christian Isaiah Musa 6-0 Fr. 24 **Jacob Heyward** 0F R/R 6-3 210 Jr. McDonough, Ga. / Eagle's Landing Christian 27 **Daniel Epstein** R-Fr. Weston, Fla. / University School LHP L/L 6-0 160 31 Barry Buchowski Moorestown, N.J. / St. Augustine / Indian River St. 0F R/R 6-3 215 Jr. **Devin Meyer** 35 L/R 6-3 190 Coral Springs, Fla. / Coral Springs Christian RHP R-Fr. 36 Miami, Fla. / Christopher Columbus Rvan Alvarez 0F L/R 6-1 185 Fr. 37 Keven Pimentel 6-3 Huntington Station, N.Y. / Montverde Academy RHP R/R 225 R-Fr. 39 **RHP** Cooper Hammond R/R 6-3 205 Jr. Venice, Fla. / Venice Senior 40 C S/R 190 Joe Gomez 6-0 Jr. Wellington, Fla. / King / Indian River St.

177

205

205

220

180

190

180

180

210

Fr.

Sr.

Soph.

R-Jr.

Sr.

Sr.

Fr.

Fr.

Soph.

Milton, Mass. / Milton Academy

Miami, Fla. / Christopher Columbus

Miramar, Fla. / American Heritage

Miami, Fla. / Coral Gables Senior

Beverly Hills, Fla. / Trinity Catholic

Palm City, Fla. / South Fork

Miami, Fla / TERRA

Lighthouse Point, Fla. / Cardinal Gibbons

Panama City, Panama / Academia Interamericana

Head Coach: Jim Morris, Elon (1973), 23rd season

Alex MacDonagh

**Thomas Woodrey** 

**Peter Crocitto** 

Ryan Guerra

**Enrique Sosa** 

**Brandon Lopez** 

Frankie Bartow

Jesse Lepore

**Andrew Cabezas** 

Assistant Coaches: Gino DiMare, Miami (1998), 17th season

J.D. Arteaga, Miami (2002), 14th season

Norberto Lopez, Nova Southeastern (1999), first season

C

LHP

C/1B

**RHP** 

RHP

RHP

RHP

RHP

SS

R/R

L/L

R/R

R/R

R/R

R/R

R/R

R/R

R/R

6-0

6-3

6-0

6-1

5-10

6-1

6-3

6-0

6-4

Strength & Conditioning Coach: Brian Gabriel, Incarnate Word (1996), third season Director of Baseball Operations & Camps: Robert McDaniel, FIU (2003), 14th season

Athletic Trainer: H.R. Powell, Montclair State (2013), first season Communications: Camron Ghorbi, Miami (2011), fifth season

#### PRONUNCIATION GUIDE

Willie Abreu uh-BRAY-oo Barry Buchowski buh-KOW-skee Frankie Bartow bar-TOE kuh-BAY-suss Andrew Cabezas Peter Crocitto cruh-SHEE-toe Jesse Lepore leh-POR-ee Michael Mediavilla med-EE-uh-VEE-uh Edgar Michelangeli my-cuh-LANJ-uh-lee MOOSE-uh Isaiah Musa Keven Pimentel PIM-in-tell J.D. Arteaga are-tee-AH-gah



41

43

44

45

47

51

52

53

55







#### **JIM MORRIS**

#### **HEAD COACH**

#### THE HURRICANES SKIPPER

1999 & 2001 National Coach of the Year (*Collegiate Baseball*)
1999 & 2001 National Coach of the year (*ABCA*)
1994 Coach of the Year (*Baseball America*)
2008 ACC Coach of the Year

It doesn't matter if his roster is full of rookies or veterans, University of Miami head coach Jim Morris continues to produce some of college baseball's most consistent and dominant teams in his 23rd season in Coral Gables. With a talented staff around him, Morris' Hurricanes are continually the class of collegiate baseball, having won national titles in 1999 and 2001 and the ACC Baseball Regular Season Championship in both 2008 and 2014.

In his 22-season tenure at Miami, no program has qualified for the College World Series as much as Morris and his Hurricanes. Miami, which has qualified for the NCAA Tournament a college baseball-record 43 consecutive years, has made it to Omaha in 12 of Morris' 22 seasons in Coral Gables - including most recently in 2015, when Miami was awarded the No. 5 national seed heading into the NCAA postseason.

Morris set an NCAA record for guiding a program to the CWS in each of his first six years at UM. In addition, Morris has won 16 of 22 NCAA Regional appearances at UM, including a record 13-straight to start his tenure in Coral Gables. His teams have qualified for NCAA Regionals for the last 31 years - 22 at Miami and nine at Georgia Tech.

A three-time national coach of the year and 2008 Atlantic Coast Conference Coach of the Year, Morris has directed the Hurricanes to a 986-407-3 (.706) mark since arriving in 1994. Including his 12 seasons at Georgia Tech (1982-93), Morris has forged a 1,490-651-4 (.694) Division I record in 33 years as a head coach. Overall, Morris has been the head coach at the collegiate level for 37 seasons, spending the first four at DeKalb (Ga.) C.C. from 1976-79, and has recorded a 1,621-692-4 (.698) mark.


In addition to carrying on Miami's great baseball reputation in the last 22 years, Morris personally led the charge in the construction of Alex Rodriguez Park, and logged hundreds of hours raising funds for the stadium's renovation prior to its reopening in 2009.

In 2015, Morris led the Hurricanes to their second straight ACC Coastal Division title, the 24th College World Series appearance in program history, and reached the 50-win mark for the 12th time in his 22 seasons.

Morris entered 2015 as among the winningest active coaches in Division I baseball with 1,435 wins. He wasted little time in moving up the record books, moving into sole possession of eighth place in all-time wins (1,439) on Feb. 15 with a 25-4 win over Rutgers and then seventh place with a 9-5 win over Louisville on March 7 (1,445).

Miami captured the 2014 ACC Regular Season Championship under his watch, recording 24 wins in conference play for the first time in program history. The conference win total set a new record for the program and tied the ACC's all-time single-season win total.

Morris reached two coaching milestones in the first half of the 2014 season. He became just the eighth Division I coach to reach 1,400 wins in a 5-2 win over Boston College on March 8, and won his 900th game at Miami in a 7-1 upset of No. 3 Virginia on March 22. The Hurricanes, who have never missed the Atlantic Coast Conference Championship since joining the ACC in 2004, qualified for their 10th straight conference tournament under Morris and earned a Regional host spot for their 42nd consecutive postseason trip.



Morris has reached a number of other coaching milestones in his time in Coral Gables. His 1,000th Division-I game on April 4, 2004, at his old stomping grounds at Georgia Tech. He also achieved another milestone during the 2004 season, winning his 500th game at the helm of the Miami program. Morris' 500th win came just a few weeks following his 1,000th overall win as a Division-I head coach by beating Florida State 7-3 on April 17.

Over 150 professional baseball players have played under Morris during their college careers at Miami, Georgia Tech and DeKalb.

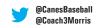
Among the players Morris coached at Miami that went on to play in the Major Leagues were Ryan Braun (Milwaukee), Pat Burrell (Tampa Bay), Alex Cora (New York Mets), Bobby Hill (San Diego), Aubrey Huff (Detroit), Chris Perez (Cleveland), Cesar Carrillo (San Diego), Brian Barton (St. Louis), Gaby Sanchez (Florida), Charlton Jimerson (Houston), Jay Tessmer (New York Yankees), and Danny Graves (Cincinnati) and Jason Michaels (Houston). Several more Hurricanes during the Morris tenure are right on the cusp of making the show, including Mike Rodriguez (Houston), David Gil (Cincinnati) and Jon Jay (St. Louis). Standout players under Morris from his days at Georgia Tech were Nomar Garciaparra (Los Angeles Dodgers), Jay Payton (Oakland A's) and Jason Varitek (Boston Red Sox).

Morris has also enjoyed success on the International scene. From 1989-90, Morris served as head coach of the USA Baseball team that won a Silver Medal in the 1989 Presidential Cup (Taiwan), Bronze Medal at the Goodwill Games and the 1990 International Baseball Association (IBA) World All-Star Game in Atlanta.

#### **FAMILY MAN**

Coach Morris and his wife Nhan live in Miami with their four-year old son, James W. Morris IV (Will).







## ս 🕕

#### **MIDWEEK MATCHUP NEWS & NOTES**

#### CANES BACK AT THE LIGHT FOR FGCU

- Miami continues its season-opening, 13-game homestand Wednesday, March 2 when **FGCU** arrives for the first of three midweek matchups in 2016. First pitch is set for 6 p.m. on ESPN3 / WatchESPN.
- The Hurricanes, who dropped an exhibition with the Miami Marlins 5-1 Tuesday in Jupiter, own a 13-2 all-time series lead against FGCU Miami is 8-2 in games played at Mark Light Field, and won two of three games against the Eagles in 2015.
- Sophomore **Jesse Lepore** (0-0, 2.57 ERA) will make his second career start Wednesday opposite FGCU sophomore **Garrett Anderson** (0-0, 3.00 ERA).

#### **LAST TIME OUT**

- Miami fell in its annual exhibition with the Miami Marlins at Roger
   Dean Stadium Tuesday by a final score of 5-1.
- Facing the likely **Opening Day lineup for the Marlins**, redshirt freshman **Keven Pimentel** got the start and tossed four innings. He allowed three runs on six hits.
- The Hurricanes scored on a sacrifice fly from junior **Jacob Heyward** in the first inning to take an early 1-0 lead. The Marlins responded with an RBI single from **Justin Bour** to tie it, and took a 3-1 lead on a two-RBI double from **Robert Andino** in the fourth.
- Freshman Isaiah Musa, redshirt freshman Daniel Epstein and redshirt junior Ryan Guerra all made their debuts against the Marlins.

#### MIAMI HANDS #1 FLORIDA FIRST LOSS

- Miami dropped **two of three** in its weekend series with No. 1 Florida at Mark Light Field from Feb. 26-28; the Hurricanes **won Saturday's Game 2** by a final score of **5-3**, but dropped Game 1 (5-0) and Game 3 (7-3).
- The Hurricanes got five strong innings from lefthander Michael Mediavilla Saturday and a season-high four RBI from Zack Collins.
- Saturday's win was played in front of a **sellout crowd of 4,999**. Over **13,000 fans** passed through the Mark Light gates for the series.

#### **OPENING WEEKEND SWEEP**

- Led by dominant performances from the starting rotation, Miami opened its 2016 season with a sweep of visiting Rutgers Feb. 19-21.
- Lefthanders **Thomas Woodrey** (5 IP, 1 ER), **Michael Mediavilla** (6 IP, 0 R, 7 K) and **Danny Garcia** (7 IP, 0 R, 4 K) combined for a 0.50 ERA with two walks and 15 strikeouts in 18 innings of work.
- Junior **Johnny Ruiz** led the offense with a .667 (6-for-9) average against the **Scarlet Knights**.

#### **HEATING UP**

- Among Hurricanes delivering on offense over the last five games: junior Johnny Ruiz (.500 AVG, 9-for-18, team-high 9 RBI), junior Zack Collins (.357 AVG, .591 OBP, team-high seven walks), and sophomore leadoff man Carl Chester (.333 AVG, six runs scored,, .478 OBP).
  - Ruiz leads the team in hits (11), doubles (3) and RBI (11).
- Those who have impressed on the mound through the season's first seven games include freshman Frankie Bartow (1-0, 1.23 ERA, 7.1 IP, 1 ER), junior **Bryan Garcia** (0.00 ERA, 3 saves, 4 K's) and sophomore starter **Michael Mediavilla** (2-0, 0.82 ERA, .136 B/AVG).

#### **ALL-TIME RESULTS**

Miami / FGCU (UM leads 13-2)

10110	, .		<u> </u>
2015	3/25	Coral Gables	1-8 L
2015	3/10	Fort Myers*	15-4 W
2015	3/4	<b>Coral Gables</b>	7-3 W
2014	5/7	<b>Coral Gables</b>	7-3 W
2014	3/26	<b>Coral Gables</b>	4-0 W
2014	3/19	Fort Myers	5-2 W (10)
2012	4/11	Coral Gables	2-4 L
2012	2 22	Fort Myers	3-0 W
2011	4/6	Fort Myers	8-1 W
2011	3/29	<b>Coral Gables</b>	13-2 W
2011	3/23	<b>Coral Gables</b>	5-2 W
2010	5/18	<b>Coral Gables</b>	5-4 W
2010	4/14	Fort Myers	9-0 W
2009	4/22	<b>Coral Gables</b>	13-7 W
2008	4/8	<b>Coral Gables</b>	4-2 W (11)

<sup>\*</sup>only game played at Swanson Stadium; others played at Hammond Stadium

#### **IN THE POLLS: WEEK 2**

- Collegiate Baseball Newspaper: #5
- NCBWA: #6
- Baseball America: #6
- USA Today Coaches Poll: #6
- D1Baseball.com: #10
- Perfect Game: #12

#### **OPENING DAY STARTERS**

- 2016 Thomas Woodrey vs. Rutgers (W)
- 2015 Andrew Suarez vs. Rutgers (ND)
- 2014 Chris Diaz vs. Maine (W)
- 2013 Chris Diaz vs. Maine (W)
- 2012 Eric Erickson vs. Rutgers (W)

#### WINNINGEST ACTIVE COACHES

- 1) Augie Garrido (Texas) 1,954
- 2) Mike Martin (Florida State) 1,862
- 3) Mark Marguess (Stanford) 1,559
- 4) JIM MORRIS (Miami) 1,490
- 5) Jim Gilligan (Lamar) 1.325
- 6) Mike Fox (North Carolina) 1,307
- 7) Pete Dunn (Stetson) 1,286
- 8) Paul Mainieri (LSU) 1,284
- 9) John Anderson (Minnesota) 1,177
- 10) Keith Guttin (Missouri State) 1,143

#### **BASEBALL AMERICA TOP 25**

- 1) Florida\*
- 2) Texas A&M
- 3) Oregon State
- 4) Louisville\*
- 5) Vanderbilt
- 6) MIAMI
- 7) Louisiana State
- 8) Virginia\*
- 9) Texas Christian
- 10) California
- 11) Oregon
- l12) North Carolina\*
- 13) Mississippi
- 14) UCLA
- 15) Florida State\*
- 16) Louisiana-Lafayette
- 17) Arkansas
- 18) North Carolina State
- 19) Coastal Carolina
- 20) Michigan
- 21) Houston
- 22) Oklahoma State
- 23) Georgia Tech\*
- 24) Mississippi State
- 25) East Carolina

#### **ACC PRESEASON POLL**

#### **Atlantic Division**

- 1) Louisville (14) 98
- 2) Florida State 74
- 3) NC State 72
- 4) Notre Dame 50
- 5) Clemson 46
- 6) Wake Forest 35
- 7) Boston College 17

#### **Coastal Division**

#### 1) MIAMI (13) - 97

- 2) Virginia (1) 80
- 3) North Carolina 71
- 4) Georgia Tech 58
- TVD I OO
- 5) Duke 38
- 6) Virginia Tech 30
- 7) Pittsburgh 18

#### **Overall Champion:**

Louisville (14)







<sup>\*</sup> indicates 2016 opponent

#### **MIDWEEK MATCHUP NEWS & NOTES**

#### MILESTONES IN SIGHT FOR MORRIS

- With 10 more victories in 2016, head coach Jim Morris will become just the sixth coach in the history of Division I baseball to reach the 1,500-win milestone (1,490).
- With 19 more wins, Morris will move past Larry Hays (1,508) as the **fifth-winningest coach** in Division I baseball history by victories.
  - Since his arrival in 1994, Miami's 986 wins are sixth-most in D1.
- Morris, who has won **986 games** during his illustrious 22-year-plus tenure, is 14 wins away from becoming the second coach in Miami history to reach 1,000 wins at the helm (Ron Fraser - 1,267).

#### CLIMBING UP THE RECORD BOOKS

- Closer Bryan Garcia entered the year with the fifth-most saves in Miami history (25), and recorded back-to-back saves against Rutgers (Feb. 19-20) on Opening Weekend. He added one vs. Florida on Feb. 27.
- Garcia is chasing the all-time record for saves in a career, which is 39 - held by George Huguet (2001-2004). Garcia's 15 saves as a freshman in 2014 tied for the seventh-most in a single season.
- Garcia needs one more save to tie Danny Graves (1992-94 for fourth (29), six more to tie Robbie Morrison (1996-98) for third (34), nine more to tie **Rick Raether** (1984-86) for second (37) and is 11 behind **Huguet** for first.

#### HIGH EXPECTATIONS

- Miami was ranked in the top 10 in preseason polls from nearly every major college baseball outlet, including a No. 4 ranking from Collegiate Baseball Newspaper and a No. 6 ranking from several outlets.
- The Hurricanes, who have won back-to-back ACC Coastal Division titles, were projected to once again win the division in 2016 in a preseason poll of ACC head coaches.
- Miami's preseason ranking of No. 4 from Collegiate Baseball Newspaper was its highest from the publication since 2005; its No. 6 ranking from Baseball America was its highest from BA since 2007.

#### **DESTINATION: OMAHA**

- Miami made its return to the College World Series in 2015, marking the program's first trip to Omaha, Neb., since 2008. Miami's 24 College World Series trips are the second-most of any program in the country.
- The Hurricanes have won 48 games in the College World Series, the fourth-most of any program nationwide; Miami's four national championships (1982, 1985, 1999, 2001) rank fifth-most.
- Since the NCAA began award national seeds prior to the 1999 season, Miami has been among the top eight six seasons: 1999 (#1), 2001 (#2), 2003 (#8), 2004 (#3), 2008 (#1) and 2015 (#5).

#### LOOKING FOR A THREE-PEAT

- Miami won its second straight ACC Coastal Division title in 2015, posting a 22-8 record in ACC play to earn the division crown.
- The Hurricanes, who were picked to win the ACC Coastal Division once again in 2016, have won 46 ACC games over the past two seasons - the second-best two-year stretch by any program since ACC expanded to a 30-game conference schedule prior to 2005.
- Miami has won the ACC Regular Season Championship twice, most recently in 2014 when the Canes finished 24-6.

#### **2015 TEAM LEADERS: RETURNERS**

#### **OFFENSE**

Average: Jacob Heyward (.327) Games Played: Z. Collins / W. Abreu (66) Games Started: Z. Collins / W. Abreu (66)

At Bats: Zack Collins (242) Runs: Zack Collins (61) Hits: Zack Collins (73) Doubles: Zack Collins (14) Triples: Z. Collins/C. Barr (5) Home Runs: Zack Collins (15) Runs Batted In: Zack Collins (70) Total Bases: Zack Collins (142) SLG Percent.: Zack Collins (.587) Walks: Zack Collins (57)

OB Percent.: Zack Collins (.445)

Stolen Bases: Christopher Barr (14)

**PITCHING** 

ERA: Thomas Woodrey (2.88)

Wins: T Woodrey / D Garcia / E Sosa (7)

Losses: Enrique Sosa (5)

APP: C. Hammond / M. Mediavilla (37) Starts: T. Woodrey / E. Sosa (17) Complete Games: Thomas Woodrey (1)

Saves: Bryan Garcia (10) Innings: Thomas Woodrey (103.0) Hits Allowed: Thomas Woodrey (90) Runs Allowed: Thomas Woodrev (50) E. Runs Allowed: Enrique Sosa (39)

Walks: Enrique Sosa (31) Strikeouts: Danny Garcia (80) Wild Pitches: Enrique Sosa (8) B/AVG: Thomas Woodrey (.234)

#### THE LAST TIME A HURRICANE...

Led Off Game with HR....

Back-to-Back Games with Leadoff HR ... Had Six Hits in a Game...

Five Hits...

Two Hits in One Inning...

Hit Three HR's in a Game...

Two HR's...

Hit Two HR's in One Inning...

Hit Pinch Hit HR...

Hit Inside the Park HR...

Hit Grand Slam...

Hit for the Cycle...

Recorded 10 RBI in One Game...

Nine RBI... Eight RBI... Seven RBI... Six RBI...

Threw Complete Game Shutout... Recorded Back-to-Back CG's...

Recorded CG 1-Hit S/O... Recorded a Perfect Game...

Recorded a No-Hitter (non-PG)...

Struck Out 10 Batters... Recorded Three-Pitch Inning...

Carl Chester (3/21/2015 vs. Wake Forest) Charlton Jimerson (6/09/2001, 6/11/2001) Mark Sobolewski (3/18/2008 vs. Cornell) George Iskenderian (6/12/2015 vs. FAU) Jason Hagerty (3/7/2008 vs. Boston College) David Thompson (5/15/2015 vs. Georgia Tech) Zack Collins (5/3/2015 vs. Pittsburgh) Kevin Brown (3/16/1999 vs. Ohio State) Sebastian Diaz (5/2/2014 vs. Alabama St.) Paco Figueroa (5/8/2005 vs. Jacksonville) David Thompson (5/15/2015 vs. Georgia Tech) Gaby Sanchez (5/2/2003 vs. Pace)

Kevin Brown (5/27/2001 vs. Stetson) David Thompson (5/15/2015 vs. Georgia Tech) Danny Valencia (4/9/2005 vs. Virginia) David Thompson (3/20/2015 vs. Wake Forest) Jacob Heyward (5/16/2015 vs. Georgia Tech)

Thomas Woodrey (5/14/2015 vs. Georgia Tech) David Gil (5/12/2000, 5/27/2000) Thomas Woodrey (5/14/2015 vs. Georgia Tech) Javi Salas (3/4/2014 vs. Villanova) Alex Fernandez (3/18/1989 vs. Maine)

Andrew Suarez (4/4/2015 vs. Duke) Chris Hernandez (6/2/2010 vs. Florida) Recorded Three Pickoffs in a Game... Brian Walker (3/16/2001 vs. East Carolina)







### **MIDWEEK MATCHUP NEWS & NOTES**

#### **ONES TO WATCH**

- Two Hurricanes picked up 2016 Preseason All-America honors: junior catcher **Zack Collins** and junior closer **Bryan Garcia**.
- Collins, a unanimous Preseason All-America candidate, was among the 50 players named to the initial watch list for the Golden Spikes
   Award by USA Baseball. He was also named to last year's list.
- Garcia, who was recognized by Louisville Slugger and Perfect Game, was named to the watch list for the Stopper of the Year Award by NCBWA for the second straight year.
- Both players have earned All-America recognition in their two-year Hurricane careers; Collins was a third-team ABCA/Rawlings All America choice last season, while Garcia was a NCBWA third-team All American after his freshman year in 2014.
- UM had three All-Americans in 2015: **David Thompson** (unanimous), **George Iskenderian** (NCBWA) & **Collins** (ABCA).

#### MIAMI ADDS ANOTHER MAJOR LEAGUER

- Arizona Diamondbacks slugger **Peter O'Brien** became the **53rd** former University of Miami player to play in Major League Baseball when he was called up late in 2015.
- O'Brien joined a 2015 group that included now Oakland A's teammates **Yonder Alonso** and **Danny Valencia**, new San Diego Padres outfielder **Jon Jay**, Dodgers All-Star catcher **Yasmani Grandal**, new D-Backs catcher/outfielder **Chris Herrmann**, infielders **Ryan Jackson** and **Jemile Weeks** and Milwaukee All-Star **Ryan Braun**.
- Miami had five players selected in the 2015 MLB Draft: lefthander Andrew Suarez, third baseman David Thompson, infielder George Iskenderian, catcher Garrett Kennedy and outfielder Ricky Eusebio.

#### **ESPN NETWORK TO CARRY HOME SCHEDULE**

- All 37 of Miami's home games will be carried on the ESPN Networks in 2016; 35 games will be broadcast on ESPN3, while a pair of games against Louisville are tentatively slated for ESPNU.
- In total, **46 of Miami's 55 games** are tentatively slated for broadcast on ESPN Networks.
- **560 WQAM**, the flagship radio station for Miami Athletics, is tentatively slated to carry 15 regular season games throughout the 2016 season. **WVUM 90.5 FM** carries every game, home and away.

#### **HURRICANES TOP ALUMNI IN EXHIBITION**

- In its annual exhibition against the program's alumni, the 2016 Hurricanes won 17-4 on Saturday, Feb 13.
- Roughly **2,000 fans** made their way thorugh the gates for Fan Fest and the Alumni Game, which featured a number of Hurricane greats taking part in pregame ceremonies.
- MLB All-Star Yasmani Grandal, former Marlins first-round Draft pick and retired number honoree Charles "CJ" Johnson and 2015 Miami staff ace Andy Suarez, with about 50 others, were introduced.
- Alumni taking part in the game included "Downtown" Kevin Brown, former MLB outfielder Brian Barton, fan favorite Jose Trujillo and sidewinder Sam Abrams, who was a key member of Miami's 2015 CWS team.
- Sophomore Carl Chester finished the Alumni game 3-for-6 with four RBI, while junior Johnny Ruiz went 3-for-4 with four runs scored.

#### **MORRIS ERA: YEAR-BY-YEAR**

2016		5-2
2015	College World Series	50-17
2014	NCAA Regional	44-19
2013	NCAA Regional	37-25
2012	NCAA Regional	36-23
2011	NCAA Regional	38-23
2010	NCAA Super Regional	43-20
2009	NCAA Regional	38-22
2008	College World Series	53-11
2007	NCAA Regional	37-24
2006	College World Series	42-24
2005	NCAA Super Regional	41-19-
2004	College World Series	50-13
2003	College World Series	45-17-
2002	NCAA Super Regional	34-29
2001	<b>National Champions</b>	53-12
2000	NCAA Super Regional	41-19-
1999	<b>National Champions</b>	50-13
1998	College World Series	51-12
1997	College World Series	51-18
1996	College World Series	40-14
1995	College World Series	48-17
1994	College World Series	49-14

#### **ACC YEAR-BY-YEAR RECORDS**

2016	0-0	<b>Coastal Division</b>
2015	22-8	First Place, Coastal
2014	24-6	First Place, Coastal
2013	14-16	Fifth Place, Coastal
2012	16-14	Third Place, Coastal
2011	19-10	Fourth Place, Coastal
2010	20-10	Third Place, Coastal
2009	18-12	Third Place, Coastal
2008	23-5	First Place, Coastal
2007	17-13	Third Place, Coastal
2006	17-13	Fourth Place, Coastal
2005	19-10-1	Third Place, ACC

#### **D1BASEBALL TOP 25**

- 1) Florida\*
- 2) Vanderbilt
- Texas A&M
- 4) Oregon State
- 5) Louisville\*
- 6) North Carolina\*
- 7) Louisiana State
- 8) North Carolina State
- 9) Oregon
- 10) **MIAMI**
- 11) Texas Christian
- l12) California
- 13) South Carolina
- 14) Arkansas
- l15) Florida State\*
- 16) East Carolina
- 17) Mississippi
- 18) Coastal Carolina
- 19) Virginia\*
- 20) Mississippi State
- 21) UCLA
- (22) Southern California
- 23) Cal State Fullerton
- 24) Louisiana-Lafayette
- 25) Oklahoma StateNorth Carolina\*North Carolina

#### **GAMEWINNING HITS / RBI**

2/19 vs. Rutgers	Abreu HR (4th)
2/20 vs. Rutgers	Chester 1B (5th)
2/21 vs. Rutgers	Ruiz 1B (1st)
2/24 vs. St. Thomas	Heyward E-1 (10th)
2/27 vs. Florida	Collins 1B (3rd)

#### **HOME RUN TRACKER**

Date	Player	RBI	INN.
2/19 - Rutgers	Abreu	solo	4th

#### PRESEASON HONORS

#### Zack Collins

- Golden Spikes Watch List
- Preseason All-America

#### Bryan Garcia

- Stopper of the Year Watch List





indicates 2016 opponent



## 2016 MIAMI HURRICANES BASEBALL

## PITCHER PROFILES

#### **52 • FRANKIE BARTOW** RHP

6-3 • 180 • FR • Miami, FL • TERRA

- · Has served as one of team's primary relievers in first season
- Tagged for first runs of career in 2.1 IP last time vs. Florida (2/27)
- Earned 1st win of career vs. St. Thomas 2.0 scoreless innings
- Made first two appearances of career vs. Rutgers 3.0 IP. 0 R
- Pitching coach JD Arteaga says freshman has "no fear on mound"
- Was second-team All-Dade honoree by Miami Herald in final year
- Finished final season with 6-3 record and 3.05 ERA on the mound
- · Sisters Ashley & Brittany are UM grads; sis Chelsey is UM student

#### CARFER STATISTICS

YEAR										
2016	1.23	1-0	4	7.1	5	1	1	1	2	0

#### CAREER HIGHS

Innings: 2.1, vs. Florida, 2/27/2016 Hits: 3, vs. Florida, 2/27/2016 Runs: 1, vs. Florida, 2/27/2016 Earned Runs: 1, vs. Florida, 2/27/2016 Strikeouts: 1, twice (last vs. Florida, 2/27/2016) Walks: 1, vs. Rutgers, 2/19/2016

#### 53 • ANDREW CABEZAS RHP

6-0 • 180 • FR • Miami Gardens, FL • Coral Gables Sr.

- Has made 3 appearances; gave up 3 ER last time vs. Florida (2/28)
- Impressed in 3 IP of relief, then gave up 3-R HR vs. St. Thomas
- Made debut against Rutgers in G3 and tossed one scoreless IP
- Drafted in 34th round of 2015 MLB Draft by Cleveland Indians
- Earned All-Dade recognition from Miami Herald in final three years
- · Transferred to Coral Gables from Mater Academy before junior yr
- Finished senior season at Gables with 84 strikeouts and 0.39 ERA

#### CAREER STATISTICS

YEAR										
2016	9.95	0-0	3	6.1	7	7	7	3	3	0

#### CAREER HIGHS

Innings: 3.2. vs. St. Thomas, 2/24/2016 Hits: 4, vs. St. Thomas, 2/24/2016 Runs: 4, vs. St. Thomas, 2/24/2016 Earned Runs: 4, vs. St. Thomas, 2/24/2016 Strikeouts: 2, vs. St. Thomas, 2/24/2016 Walks: 1, twice (last vs. Florida, 2/28/2016)

#### 27 • DANIEL EPSTEIN LHP

6-0 • 160 • R-FR • Weston, FL • University School

- Made career debut in exhibition vs. Marlins, nitched 1-2-3 7th inn.
- Four-year letterwinner at University School in Weston
- · Finished senior season with 1.40 ERA and .321 batting average
- Only lefthander in pen could be relied on to get lefties out

#### 19 • BRYAN GARCIA

6-1 • 205 • JR • Miami, FL • Christopher Columbus

- Had 3rd save of season vs. Florida (2/27) after 2 vs. Rutgers
- Ranks fifth all-time at Miami with 28 career saves: had 10 in 2015
- Preseason All-America pick by Perfect Game & Louisville Slugger
- · Preseason Watch List for Stopper of the Year Award (top closer)
- Pitched in all three UM games at CWS in 2015: 2.2 IP, 0 R, 4 K's
- Refined his changeup in offseason, coaches call it "out" pitch
- 3rd-team All-ACC relief pitcher in back-to-back years (2014/2015)
- Two-year team cantain, two-time ACC All-Academic Team nick
- Named 2013 Class 6A-8A Pitcher of the Year by Miami Herald

CALLEL	JIM	11311	uu							
YEAR	ERA	W-L	APP	IP	Н	R	ER	BB	SO	SV
2016	0.00	0-0	3	2.1	1	0	0	1	4	3
2015				39.2					38	10
2014	1.75	7-4	31	51.1	40	12	10	19	56	15
CAREER	2.03	13-6	69	93.1	70	24	21	40	98	28

#### BRYAN GARCIA CAREER HIGHS

Innings: 3.0, three times (last vs. Texas Tech, 6/1/2014) Hits: 3, 10 times (last vs. Virginia, 4/18/2015) Runs: 4, vs. Virginia, 4/18/2015 Earned Runs: 4, vs. Virginia, 4/18/2015

Strikeouts: 4, three times (last vs. Duke, 5/24/2015) Walks: 3, four times (last vs. NC State, 5/22/2015)

#### 45 • RYAN GUERRA

6-1 • 220 • JR • Miami, FL • Christopher Columbus

- Made career debut in exhibition vs. Marlins, allowed 1R in 9th
- Played at Broward College in 2014-15, led team to state tourney
- Older brother Rene played at Miami in 2008-2009
- Described by coaches as having "great makeup" locker room guy

#### 39 • COOPER HAMMOND RHP

6-3 • 205 • JR • Venice, FL • Venice

- Struck out three but allowed first run last time vs. Florida (2/27)
- Threw just two pitches in outing (0.1 innings) vs. St. Thomas
- Has served as Miami's top righthanded reliever for both years
- Tied for team lead with 37 total appearances in 2015
- Added changeup in offseason that should be tough on lefties Named 2013 Sarasota-Herald Tribune 7A Player of the Year
- Registered 9-0 record with 0.13 ERA in 56 innings as HS senior

#### CAREER STATISTICS

YEAR	ERA	W-L	APP	IP	Н	R	ER	BB	SO	SV
2016	2.45	0-0	4	3.2	1	1	1	0	5	0
2015	2.25	5-1	37	40.0	40	12	10	9	30	2
2014	2.29	5-2	35	35.1	32	14	9	11	37	2
CAREER	2.28	10-3	76	79.0	73	27	20	20	72	4

#### CAREER HIGHS

Innings: 2.1, vs. Texas Tech, 6/2/2014 Hits: 4, twice (last at Wake Forest, 3/21/2015)

Runs: 3. vs. Florida, 6/13/2015

Earned Runs: 2, four times (last vs. Florida, 6/13/2015)

Strikeouts: 4, at Pittsburgh, 5/3/2015 Walks: 2, vs. Florida State, 4/24/2015

#### 35 • DEVIN MEYER

6-3 • 190 • R-FR • Coral Springs, FL • Cor. Sp. Christian

- Made career debut in opener vs. Florida, tossed scoreless inning
- Was progressing well in spring 2015 before suffering nerve injury
- Coaching staff has worked on regaining arm strength & velo
- Has not given up a run in Miami's intrasquad scrimmages either yr
- All-County first-team recognition by Miami Herald junior season

#### CAREER STATISTICS

YEAR	ERA	W-L	APP	IP	Н	R	ER	BB	SO	SV
2016	0.00	0.0	1	1.0	0	0	0	0	0	0

#### 21 • ISAIAH MUSA

#### 6-0 • 170 • FR • Miami, FL • Westminster Christian

- Made debut vs. Florida (2/28) and pitched scoreless inning
- Ranked No. 255 nationally in Perfect Game's senior rankings
- Four-year letterwinner at nearby Westminster Christian
- Sister Kaitlyn plays softball at FIU, also has sister Katrina

#### CARFER STATISTICS

YEAR	ERA	W-L	APP	IP	Н	R	ER	BB	SO	SV
2016	0.00	0-0	1	1.0	1	0	0	1	0	0

#### 37 • KEVEN PIMENTEL

6-3 • 225 • R-FR • Huntington Station, N.Y. • Montverde Started vs. Marlins in exhibition, held his own: 4 IP, 6 H, 3 ER

- Pitched scoreless inning against Florida (2/28), allowing one hit
- Made career debut vs. Rutgers, allowed one run but K'd the side
- Ranked No. 105 national high school prospect by Perfect Game Has been clocked at 93 MPH recently, regaining arm strength
- Broke arm in high school that caused loss of velocity

#### CARFER STATISTICS

CANLEII STATISTICS											
YEAR	ERA	W-L	APP	IP	Н	R	ER	BB	SO	SV	
2016	4.50	0-0	2	2.0	2	1	1	2	3	0	

## **HITTER PROFILES**

## 13 • WILLIE ABREU

0F

6-4 • 225 • JR • Hialeah, FL • Mater Academy

- · Had just one hit in team's series with Gators added 1 vs. Marlins
- HR against Rutgers in G1 was GWH; went 3-for-9 (.333) in series
- Two-year team captain, described as "heart & soul" of Hurricanes
- Two-time All-ACC outfielder; started 66 of 67 games in 2015
- Toolset stacks up among nation's best; rocket arm & big LH power Summer ball in Cape Cod League for Orleans; 2nd in CCL HR Derby
- Ranked No. 70 Draft-eligible college prospect by D1Baseball.com
- Drafted in 14th round of 2013 MLB Draft by Cincinnati Reds

#### CAREER STATISTICS

YEAR	AVG	GP-GS	AB	R	Н	2B	3B	HR	RBI	SB-A
2016	.261	7-7	23	3	6	1	0	1	4	0-0
2015	.288	66-66	229	44	66	10	1	6	47	4-4
2014	.277	61-59	220	29	61	8	1	1	28	4-5

CAREER .282 134-132 472 76 133 19 2 8 79

#### **CAREER HIGHS**

At Bats: 7, vs. North Carolina, 5/16/2014 Runs: 3, three times (last vs. Columbia, 6/1/2015) Hits: 4. twice (last at Virginia, 4/19/2015)

RBI: 5, vs. Columbia, 6/1/2015 Walks: 2, nine times (last vs. Bethune-Cookman, 4/1/2015) Steals: 1, eight times (last vs. Virginia Tech, 4/11/2015)

Hitting Streak: 13 games (2015)

#### 36 • RYAN ALVAREZ

0F

1B

8-9

6-1 • 185 • FR • Miami, FL • Christopher Columbus

- First official season with team did not play in 2015 due to injury
- Four-year letterman and two-time Miami Herald All-Dade honoree
- Known for his bat, hit .392 with four HR and 46 RBI senior year

## 17 • CHRISTOPHER BARR

6-1 • 200 • R-JR • Royal Palm Beach, FL • R. Palm Beach

- Ranks third on team with 296 AVG: had two hits in Gators series
- Single in ninth inning in finale broke up no-hitter by Florida
- Two-out walk in 10th started game-winning rally vs. St. Thomas
- Batted .364 vs. Rutgers (4-for-11) had two-RBI triple in Game 3
- Rated No. 37 first baseman in country by D1Baseball.com
- Terrific defensively & one of top UM bunters 22-25 career SB
- Father Jim won college championship w/Florida Southern in 1985 · Returned in 2015 after one-year hiatus due to shoulder injury

#### CADEED STATISTICS

CANEER STATISTICS												
YEAR	AVG	GP-GS	AB	R	Н	2B	3B	HR	RBI	SB-A		
2016	.296	7-7	27	4	8	0	1	0	3	1-1		
2015	.306	61-58	206	44	63	7	5	1	32	14-14		
2013	.217	55-29	115	27	25	1	1	0	6	7-10		

CAREER .276 123-94 348 75 96 8 7 1 41 22-25

Hitting Streak: 11 (2015-current)

**BARR CAREER HIGHS** At Bats: 6, vs. Florida State, 4/24/2015 Runs: 3, twice (last vs. NYIT, 5/10/2015) Hits: 3, twice (last vs. Bethune-Cookman, 5/6/2015) RBI: 3, three times (last vs. Columbia, 6/1/2015) Walks: 2, three times (last vs. UCF, 4/1/2015) Steals: 2 vs. North Carolina, 3/17/2013

#### 2 • RANDY BATISTA

INF

5-11 • 170 • JR • Kissimmee, FL • Indian River State

- Had first career hit in last start vs. St. Thomas 1-for-5, 1 BB
- Started final two games against Rutgers  $\cdot$  did not record a hit
- Switch-hitting infielder is talented hitter can play both 2B and SS Coaches say he is a "spray" hitter; battled light elbow inj. in spring • Brother Roman Jr. played four years college and some pro baseball

#### CAREER STATISTICS

YEAR	AVG	GP-GS	AB	R	Н	2B	3B	HR	RBI	SB-A
2016	.083	5-3	12	0	1	0	0	0	0	0-1







CARFER STATISTICS

## PLAYER PROFILES

#### 31 • BARRY BUCHOWSKI

0F

6-3 • 215 • JR • Moorestown, NJ • Indian River State

- Made Miami debut Sunday vs. Rutgers as replacement leftfielder
- Played for Indian River State for one season before moving to UM
- Four-year high school letterman started college career at Tulane

#### 9 • CARL CHESTER

CF

6-0 • 200 • SO • Longwood, FL • Lake Brantley

- . Leadoff whose .433 OBP is third-best on UM 4 HBPs is highest
- Hit .333 against Gators (one double) and scored three runs
- Started all three games vs. Rutgers in CF; went 3-for-11 w/1 RBI
- Showed power with five HRs in '15; also is fastest player on team
- Ranked No. 59 college prospect for 2017 Draft by D1Baseball.com
- Scored game-winning run as pinch runner vs. Arkansas at CWS Selected in 38th round of 2014 MLB Draft by Milwaukee Brewers
- Ranked No. 69 high school prospect by Baseball America in 2014

#### CAREER STATISTICS

YEAR	AVG	GP-GS	AB	R	Н	2B	3B	HR	RBI	SB-A
2016	.292	7-7	24	6	7	2	0	0	2	0-0
										<b>SB-A</b> 0-0 11-14
CAREER	270	71.5/	215	13	58	12	1	5	27	11.14

#### CAREER HIGHS

At Bats: 6, vs. Wake Forest, 3/21/2015

Runs: 2, nine times (last vs. Bethune-Cookman, 5/6/2015)

Hits: 3, twice (last at Wake Forest, 3/21/2015) RBI: 2, twice (last vs. Virginia Tech, 4/11/2015)

Walks: 2, twice (last at Wake Forest, 3/20/2015)

Hitting Streak: 7 (2015)

#### 0 • ZACK COLLINS

- 6-3 220 JR Pembroke Pines, Fla. Amer Heritage
- 4-RBI game keyed win over UF in G2 · has team-best .567 OBP
- Posted .583 on-base percentage vs. Rutgers, including five walks
- 1 of just 50 on Golden Spikes Award Watch List by USA Baseball
- Rawlings 3T All-America in 2015; tied for sixth in nation w/70 RBI Rated No. 2 catcher in country entering 2016 by D1Baseball.com
- Ranked No. 17 Draft-eligible college prospect by D1Baseball.com
- Returning leader in H, 2B, 3B, HR, RBI, OBP, SLG, BB, TB, Runs
- Became 1st Cane since Y. Alonso (2006) w/HR as career-first hit
- Drafted by Cincinnati Reds in 27th round of 2013 MLB Draft

#### CAREER STATISTICS

YEAR	AVG	GP-GS	AB	R	Н	2B	3B	HR	RBI	SB-A
2016	.316	7-7	19	3	6	0	0	0	5	0-0
2015	.302	66-66	242	61	73	14	5	15	70	7-8
										SB-A 0-0 7-8 0-0
CVDEED	200	12/1121	466	90	1/10	20	0	26	120	7.8

#### CAREER HIGHS

At Bats: 8, vs. Florida State, 4/24/2015

Runs: 4, vs. NYIT, 5/8/2015

Hits: 4, twice (last vs. NYIT. 5/8/2015) RBI: 6, at NC State, 3/30/2014

Walks: 3, five times (last at Wake Forest, 3/20/2015)

Hitting Streak: 15 games (2015)

#### **44 • PETER CROCITTO** 1B/3B

6-0 • 205 • SO • Palm City, FL • South Fork

- Had one double and one run scored in last start vs. Florida (2/27)
- Will see increased role in 2016 after hitting .389 in 2015
- Swung bat well in fall and spring, impressed in practices
- Four-year letterman at South Fork; named team MVP in final year

#### CARFER STATISTICS

YEAR	AVG	GP-GS	AB	R	Н	2B	3B	HR	RBI	SB-A
2016	.250	4-4	12	1	3	1	0	0	0	0-0
YEAR 2016 2015	.389	14-0	18	4	7	4	0	0	4	0-0
CAREER	.345	16-2	26	4	9	4	0	0	4	0.0

#### CAREER HIGHS

At Bats: 4, vs. Rutgers, 2/19/2016

Runs: 1, three times (last vs. Florida State, 4/25/2015)

Hits: 2. vs. Rutgers, 2/19/2016

RBI: 1, four times (last at Pittsburgh, 5/2/2015)

litting Streak: 3 games

#### 40 • JOE GOMEZ

6-0 • 190 • JR • Wellington, FL • Indian River State

- Made Miami debut in Sunday G3 vs. Rutgers late replacement
- Played two seasons at Indian River State before moving to Miami
- Will serve as primary backup catcher to Zack Collins in 2016
- Helped lead team to back-to-back district title at King's Academy
- Described by coaches as "grinder" who toughs out at bats

#### 10 • ROMY GONZALEZ

3B

6-2 • 200 • FR • Miami, FL • American Senior

- Had opened career on four-game hitting streak in 1st four starts
- Struggled in series against Florida, finishing O-for-10 with five K's
- Had one hit in each game vs. Rutgers, including two doubles Only freshman in Opening Day lineup - starter at third base
- Heralded recruit w/RH power Miami Herald All-Dade (2013-15)
- Checked in at No. 44 in D1Baseball's college freshman rankings
- Batted .420 with four HRs and 36 RBI senior season at American
- Full name is Roman, goes by "Romy"; played 2 seasons of HS FB

CANE										
YEAR	AVG	GP-GS	AB	R	Н	2B	3B	HR	RBI	SB-A
2016	.160	7-7	25	2	4	3	n	Λ	Π	n-n

## 24 • JACOB HEYWARD

6-3 • 210 • JR • McDonough, GA • Eagle's Landing Christian

- Had two hits and scored two runs in team's series with Florida
- Had one hit in Opening Weekend vs. Rutgers but had four walks
- Had breakout season in second year, emerging as starting LF
- Was 3rd with .327 average started 17 straight in LF to end year
- Coaches think his toolset stacks up against nation's best
- Ranked No. 65 Draft-eligible college prospect by D1Baseball.com
- 2015 CWS All-Tourney pick; hero w/walkoff hit & HR vs. Arkansas
- Had 5 hits in 3 games in Omaha, including two multi-hit games
- Older brother is new Chicago Cubs outfielder Jason Heyward

#### CAREER STATISTICS

YEAR	AVG	GP-GS	AB	R	Н	2B	3B	HR	RBI	SB-A	
2016	.174	7-7	23	6	4	0	0	0	1	0-0	
2015	.327	56-22	110	37	36	4	0	4	24	7-9	
2014	.205	24-11	44	8	9	2	0	0	4	0-1	
CAREER	.280	87-40	175	51	49	6	0	4	29	7-10	

#### CARFER HIGHS

At Bats: 5, three times (last vs. Columbia, 6/1/2015) Runs: 3. three times (last vs. Georgia Tech. 5/16/2015) Hits: 3, three times (last vs. Arkansas, 6/15/2015) RBI: 6, vs. Georgia Tech, 5/16/2015

Walks: 2, three times (last vs. Georgia Tech, 5/15/2015)

Steals: 2 vs. VCU, 6/6/2015

## Hitting Streak: 8 games (2015)

51 • BRANDON LOPEZ SS

- 6-3 210 JR McDonough, GA Eagle's Landing Christian
  - Returned for series finale vs. Florida had a hit in start vs. Marlins Had big season for Miami in CWS run in 2015, hitting .303
- Has started 162 games at SS since freshman season in 2013
- Ranked No. 37 shortstop nationwide by D1Baseball.com
- Finished 3-for-3 at the plate in CWS debut against Florida in 2015
- Known for highlight-reel plays in infield and powerful arm at SS
- Will start 2016 season on bench due to suspension

#### 

LUPEZ	LAKE	ER 318	11191	ILO						
YEAR	AVG	GP-GS	AB	R	Н	2B	3B	HR	RBI	SB-A
2016	.000	1-1	3	0	0	0	0	0	0	0-0
2015	.303	49-47	165	29	50	9	2	0	23	1-2
2014	.233	56-56	189	23	44	6	1	0	29	6-11
2013	.243	59-58	181	17	44	1	0	1	15	5-7
2013	.243	59-58	181	17	44	1	U	1	15	

CARFER 252 165-162 548 69 138 16 3 1 67 12-19

#### **CAREER HIGHS**

At Bats: 7, vs. North Carolina, 5/16/2014 Runs: 2, eight times (last at Pittsburgh, 5/3/2015) Hits: 3, four times (last vs. Florida, 6/13/2015) RBI: 4. twice (last vs. Boston College, 3/7/2014) Walks: 3, twice (last at Clemson, 4/27/2014) Steals: 2, at Clemson, 4/27/2014 Hitting Streak: 7 games (2013)

#### 41 • ALEX MACDONAGH

- 6-0 177 FR Milton, MA Milton Academy · Two-year letterwinner in baseball at Milton Academy
- Joined team in spring as walk-on will add to catcher depth
- Intends to major in biochemistry

#### 16 • EDGAR MICHELANGELI

6-1 • 210 • R-JR • Miami, FL • Florida Christian

- Had one hit in team's series with Florida, started all three games Started all three games vs. Rutgers (2 DH, 1 2B) - hit .182 (2-11)
- Saw action in 36 games in 2015; could start 2016 at second
- Can play both third base and second base will be factor in INF
- Hit .231 with four doubles and six RBI in 65 at bats in 2015
- Saw action in two postseason games, including CWS debut vs. UF
- Sat out 2013 season due to NCAA transfer rules (Miami-Dade Coll)

#### CAREER STATISTICS

UMILL	-11 317	1113116	J							
YEAR	AVG	GP-GS	AB	R	Н	2B	3B	HR	RBI	SB-A
2016	.150	6-6	20	2	3	0	0	0	0	0.0
2015	.231	36-10	65	10	15	4	0	0	6	1-1
2014	.196	18-10	46	4	9	3	0	0	9	0-1

CARFER 206 60-26 131 16 27 7 0 0 15

**CAREER HIGHS** At Bats: 5, at FGCU, 3/10/2015 Runs: 2, twice (last vs. NYIT, 5/10/2015) Hits: 2, vs. FAU, 2/17/2015 RBI: 2, twice (last vs. Rutgers, 2/14/2015)

Walks: 2, vs. Wright State, 2/26/2015

Hitting Streak: 4 games (2015)

## 4 • JOHNNY RUIZ

INF

1.2

INF

5-11 • 195 • JR • Coral Gables, FL • Westminster Chr.

- Posted team-high .400 average vs. Gators (4-for-10) with four RBI
- Bases-clearing double in finale in ninth cut UF lead from 7-0 to 7-3
- Early team leader in batting average (.478), hits (11) and RBI (11)
- Led UM with .667 AVG vs. Rutgers, including 4 hits in Sunday G3
- Will start in infield after serving as top bat off bench in 2015 Hit .315 sophomore year in 21 starts - had 19 RBI and 16 runs
- Started at SS on Opening Day, has seen most time at second
- Named 2013 4A-2A Player of the Year by Miami Herald Hit .564 with five home runs and 40 RBI during senior season · Selected first-team All-Dade as junior by Miami Herald

CARE	ER ST <i>i</i>	ATISTIC	S							
YEAR	AVG	GP-GS	AB	R	Н	2B	3B	HR	RBI	SB-A
2016	.478	7-7	23	2	11	3	0	0	11	1-1
2015	.315	47-21	108	16	34	3	1	0	19	0-0
2014	229	45-38	131	22	30	7	n	n	11	2.4

N 41

3.5

CARFER HIGHS At Bats: 5. vs. Rutgers, 2/15/2015 Runs: 2, five times (last vs. Duke, 5/10/2014)

CAREER .282 99-66 262 40 75 13 1

Hits: 4, vs. Rutgers, 2/21/2016 RBI: 3, vs. Rutgers, 2/13/2015 Walks: 2, eight times (last vs. Duke, 4/5/2015)


Steals: 1 twice (last at Virginia Tech, 4/6/2014) Hitting Streak: 6 games (2014)





## IJ

## STARTING PITCHER PROFILES



#### Senior (2016)...

Made first career start on Opening Day and struck out four batters over five innings to earn a victory over Rutgers (Feb. 19)...Tied career high with five earned runs allowed last time out vs. Florida (Feb. 26), suffered loss.

#### Junior (2015)...

Stepped up in first season as starting pitcher, tossed at least 6.0 innings in every regular season start but one and earned second-team All-ACC recognition... Second among all pitchers with seven wins and first with 103.0 innings...2.88 ERA was lowest among weekend starters...Tossed first complete game, one-hit shutout by Miami pitcher since J.D. Cockroft in 2003 in final regular season start vs. Georgia Tech...Had best control of any starter...Moved up to Friday night role after Florida series, beginning vs Wright State (Feb. 20).

#### Sophomore (2014)...

Served as one of team's most reliable relievers, finishing with 31 appearances totaling 49.2 innings...Recorded 2.54 ERA – third-lowest among bullpen regulars...19 of 31 appearances were of more than one inning...Made six postseason appearances: three in ACC Championship (May 21-24), and three in Coral Gables Regional (May 31-June 2).

#### Freshman (2013)...

Saw action in 19 games including three starts...Totaled 40.1 innings, fifth-most of any pitcher on staff...Ended season with 4-0 record and 3.12 ERA...Opened season as midweek starter before shifting to bullpen.

#### **CAREER HIGHS**

Innings: 9.0, vs. Georgia Tech, 5/14/2015
Hits Allowed: 11, vs. Louisville, 3/7/2015
Runs Allowed: 7, twice (last vs. Louisville, 3/7/2015)
Earned Runs Allowed: 5, twice (last vs. Florida, 2/26/2016)
Strikeouts: 7, twice (last vs. Georgia Tech, 5/14/2015)

Walks: 5, vs. FAU, 2/20/2013

#### CAREER STATISTICS

YEAR	ERA	W-L	APP	IP	Н	R	ER	BB	SO	B/AVG
2016	5.40	1-1	2	10.0	11	6	6	3	4	.297
2015	2.88	7-2	17	103.0	90	50	33	24	62	.234
2014	2.54	4-0	31	49.2	38	14	14	11	36	.221
2013	3.12	4-0	19	40.1	35	18	14	14	30	.230
CAREER	2.97	16-3	69	203.0	174	88	67	52	132	



#### Sophomore (2016)...

Dazzled in first career start, striking out seven batters over six shutout innings to earn a win over Rutgers (Feb. 20)...Earned second straight victory with five solid innings vs. No. 1 Florida (Feb. 27), allowing just one earned run.

#### True Freshman (2015)...

Served as team's top lefthanded reliever in first season and turned in dominant campaign...Recognized with Louisville Slugger Freshman All-America honors from *Collegiate Baseball Newspaper*...Recorded 1.94 ERA in team-leading 37 appearances (lowest among qualifying relievers), totaling 53 strikeouts in 41.2 innings...Held opponents to paltry .182 batting average and finished with 3-2 record...53 strikeouts were most among all relievers and fifth-most on staff... Made two relief appearances in team's series at Florida (Feb. 20-22) with three strikeouts...Had four strikeouts in 2.0 clean innings of relief at North Carolina (March 28)...Totaled four strikeouts in ACC Baseball Championship outing vs. Notre Dame (May 23), where he pitched 2.1 innings...Tossed 2.0 innings in back-to-back NCAA Coral Gables Super Regional games vs. VCU (June 5-6) and combined to strike out five batters...Saw action in all three games of team's run at College World Series, tossing 3.2 combined innings with three combined strikeouts.

#### High School/Prep...

Selected by Cincinnati Reds in 40th Round of 2014 MLB First-Year Player Draft...Ranked No. 240 national high school prospect by Perfect Game...Helped lead Mater to 2014 state championship...Finished pitching career with 25-4 record and 237 strikeouts...Hit seven home runs with 143 RBI over four seasons, including three home runs and 41 RBI in final year...

#### **CAREER HIGHS**

Innings: 6.0, vs. Rutgers, 2/20/2016

Hits Allowed: 3, twice (last vs. Rutgers, 2/20/2016)

Runs Allowed: 2, three times (last vs. Virginia, 5/20/2015)

Earned Runs Allowed: 2, twice (last vs. Virginia, 5/20/2015)

**Strikeouts:** 6, vs. Rutgers, 2/20/2016 **Walks:** 4, vs. Florida, 2/27/2016

#### CAREER STATISTICS

CANEEN	SIAIIS	1163								
YEAR	ERA	W-L	APP	IP	Н	R	ER	BB	SO	B/AVG
2016	0.82	2-0	2	11.0	5	1	1	4	11	.135
YEAR 2016 2015	1.94	3-2	37	41.2	26	13	9	19	53	.182
CAREER	1.71	5-2	39	52.2	31	14	10	23	64	







## STARTING PITCHER PROFILES



#### Junior (2016)...

Made first start as member of rotation against Rutgers (Feb. 21) and tossed seven shutout innings...Allowed four runs in loss vs. No. 1 Florida (Feb. 28)

#### Sophomore (2015)...

Served as one of team's top pitchers in second season, ending year as No. 4 starter and primary left-handed long reliever...Made 23 appearances with 11 starts...Recorded 3.69 ERA and led all pitchers with 80 strikeouts...83.0 innings were third-most among all pitchers...Walked 17 batters...Tied for second on team with seven wins (7-1)...Tossed 7.2 innings with one earned run and nine strikeouts vs. Barry to pick up first win of his season (Feb. 25)...Struck out career-best 11 batters in 7.0 scoreless innings against Stetson (March 11)... Earned sixth win of season with 1.2 innings of relief at Pittsburgh (May 3)... Helped clinch NCAA Coral Gables Regional with 6.0 innings in finale vs. Columbia (June 1)... Made three relief appearances in College World Series (June 13-17), including 2.0 innings in CWS finale vs. Florida (June 17).

#### Freshman (2014)...

Saw action in 11 games, including three starts...Finished with 18 strikeouts... Recorded career-first start against Villanova (March 5), allowing two runs while striking out career-high eight...Struck out 11 batters in three starts.

#### High School/Prep...

Earned first-team All-Dade recognition from *Miami Herald* for final two seasons at Westwood Christian...Recorded 5-2 record with 1.85 ERA as senior, guiding WC to first state championship history...Program's all-time record in strikeouts.

#### **CAREER HIGHS**

Innings: 7.2, vs. Barry, 2/25/2015 Hits Allowed: 11, vs. FGCU, 3/25/2015 Runs Allowed: 7, vs. FGCU, 3/25/2015 Earned Runs Allowed: 5, vs. FGCU, 3/25/2015 Strikeouts: 11, vs. Stetson, 3/11/2015

Walks: 2, three times

#### CAREER STATISTICS

YEAR	ERA	W-L	APP	IP	Н	R	ER	BB	SO	B/AVG
2016	2.19	1-1	2	12.1	9	4	3	3	5	.220
2015	3.69	7-1	23	83.0	88	37	34	17	80	.275
2014	6.30	0-1	11	20.0	22	16	14	10	18	.282
CAREER	3.98	8-3	36	115.1	119	57	51	30	103	



#### Sophomore (2016)...

Made first career start vs. St. Thomas (Feb. 24) and allowed six hits over four innings, exited with no-decision...Pitched three scoreless innings of relief last time out vs. Florida (Feb. 26).

#### Freshman (2015)...

Saw action in 10 games in first season and recorded 1.93 ERA...Struck out 10 batters in 14.0 innings...Made career debut vs. Rutgers (Feb. 14)...Tossed 2.0 innings at Florida (Feb. 20)...Recorded first career strikeout at FGCU (March 10)...Tossed 1.0 scoreless inning at Wake Forest (March 20)...Struck out two batters in 2.0 scoreless innings vs. Florida State (April 24)...Made final appearance of season vs. NYIT (May 8), striking out career-high four batters and surrendering just one hit.

#### High School/Prep

Ranked No. 210 national high school prospect by Perfect Game...Four-year letterwinner at Trinity Catholic...Led team to state championship in final season... Named 2014 FACA 4A Player of the Year and 2014 Florida Dairy Farmers 4A Player of the Year..Earned Pitcher of the Year recognition from Ocala Star-Banner in 2014...Finished final season with 8-1 record...Struck out 97 batters in 55.1 innings, allowing just five earned runs with 0.63 ERA...Struck out 111 batters junior season, finishing with 1.2 ERA.

#### High School/Prep...

Son of John and Linda...Has two brothers, Jon (25) and Joe (23)...Won English Award and Student-Athlete Award in final year at Trinity Catholic...Boasted 4.4 cumulative GPA...Member of Spanish Honor Society...Intends to major in sports administration.

#### **CAREER HIGHS**

Innings: 4.0 vs. St. Thomas, 2/24/2016 Hits Allowed: 6 vs. St. Thomas, 2/24/2016 Runs Allowed: 3, vs. Rutgers, 2/14/2015 (G2)

Earned Runs Allowed: 2, twice (last vs. vs. St. Thomas, 2/24/2016)

**Strikeouts:** 4 vs. NYIT, 5/8/2015 **Walks:** 3 vs. Florida, 2/26/2016

#### CAREER STATISTICS

YEAR	ERA	W-L	APP	IP	Н	R	ER	BB	SO	B/AVG
2016	2.57	0-0	2	7.0	7	2	2	4	2	.292
YEAR 2016 2015	1.93	0-0	10	14.0	13	5	3	7	10	.236
CAREER	2.14	0-0	12	21.0	20	7	5	11	12	











#### 2016 Miami Hurricanes Baseball Overall Statistics for Miami (FL) (as of Feb 28, 2016) (All games Sorted by Batting avg)



Record: 5-2 Home: 5-2 Away: 0-0 ACC: 0-0


Player	avg	gp-gs	ab	r	h	2b	3b	hr	rbi	tb	sig%	bb	hp	so g	gdp	ob%	sf	sh	sb-att	ро	а	e i	fld%
Johnny Ruiz	.478	7-7	23	2	11	3	0	0	11	14	.609	3	1	3	0	.517	2	0	1-1	21	16	0	1.000
Zack Collins	.316	7-7	19	3	6	0	0	0	5	6	.316	10	1	4	2	.567	0	0	0-0	35	3	2	.950
Christopher Barr	.296	7-7	27	4	8	0	1	0	3	10	.370	2	2	6	0	.375	1	1	1-1	61	7	0	1.000
Carl Chester	.292	7-7	24	6	7	2	0	0	2	9	.375	2	4	6	0	.433	0	3	0-1	20	0	0	1.000
Willie Abreu	.261	7-7	23	3	6	1	0	1	4	10	.435	3	0	11	0	.346	0	3	0-0	21	0	0	1.000
Jacob Heyward	.174	7-7	23	6	4	0	0	0	1	4	.174	6	0	9	0	.345	0	1	0-1	13	1	1	.933
Romy Gonzalez	.160	7-7	25	2	4	3	0	0	0	7	.280	2	0	9	1	.222	0	0	0-0	4	12	2	.889
Edgar Michelangeli	.150	6-6	20	2	3	0	0	0	0	3	.150	2	0	6	2	.227	0	1	0-0	4	10	0	1.000
Randy Batista	.083	5-3	12	0	1	0	0	0	0	1	.083	1	1	4	1	.214	0	1	0-1	5	9	0	1.000
D-1 C	ا عدم		۱ ,,		2		_	_	_	4	اددد			2	^	محجا	_		0.0	١ .		•	000
Peter Crocitto	.250	4-4	12	1	3	1	0	0	0	4	.333	1	1	2	0	.357	0	1	0-0	0	0		.000
Brandon Lopez	.000	1-1	3	0	0	0	0	0	0	0	.000	0	0	3	0	.000	0	0	0-0	2	3	0	1.000
Joe Gomez	.000	1-0	1	0	0	0	0	0	0	0	.000	0	0	1	0	.000	0	0	0-0	3	0	0	1.000
Ryan Alvarez	.000	1-0	0	0	0	0	0	0	0	0	.000	0	0	0	0	.000	0	0	0-0	0	0	0	.000
Barry Buchowski	.000	1-0	0	0	0	0	0	0	0	0	.000	0	0	0	0	.000	0	0	0-0	0	0	0	.000
Totals	.250	7	212	29	53	10	1	1	26	68	.321	32	10	64	6	.370	3	11	2-5	192	83	6	.979
Opponents	.218	7	225	23	49	7	1	5	21	73	.324	22	4	39	4	.299	0	5	3-6	179	62	10	.960

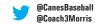
LOB - Team (60), Opp (41). DPs turned - Team (4), Opp (6).

### (All games Sorted by Earned run avg)

Player	era	w-l	арр д	s	cq	sho	sv	ip	h	r	er	bb	so	2b	3b	hr	b/avg	wp	hp	bk s	sfa s	sha
Michael Mediavilla	0.82	2-0		2	0	0/1	0	11.0	5	1	1	4	11	0	0	0	.135	0	1	0	0	0
Frankie Bartow	1.23	1-0	4 (	)	0	0/1	0	7.1	5	1	1	1	2	3	0	0	.200	0	0	0	0	1
Danny Garcia	2.19	1-1	2	2	0	0/0	0	12.1	9	4	3	3	5	0	0	0	.220	0	1	0	0	2
Jesse Lepore	2.57	0-0	2	L	0	0/0	0	7.0	7	2	2	4	2	1	0	1	.292	1	0	0	0	0
Thomas Woodrey	5.40	1-1	2	2	0	0/0	0	10.0	11	6	6	3	4	1	0	3	.297	0	1	0	0	2
Bryan Garcia	0.00	0-0	3 (	)	0	0/1	3	2.1	1	0	0	1	4	0	0	0	.125	0	0	0	0	0
Devin Meyer	0.00	0-0	1 (	)	0	0/0	0	1.0	0	0	0	0	0	0	0	0	.000	0	0	0	0	0
Isaiah Musa	0.00	0-0	1 (	)	0	0/0	0	1.0	1	0	0	1	0	0	0	0	.250	0	0	0	0	0
Cooper Hammond	2.45	0-0	4 (	)	0	0/1	0	3.2	1	1	1	0	5	1	0	0	.077	0	0	0	0	0
Keven Pimentel	4.50	0-0	2	)	0	0/0	0	2.0	2	1	1	2	3	1	0	0	.250	1	0	0	0	0
Andrew Cabezas	9.95	0-0	3 (	)	0	0/0	0	6.1	7	7	7	3	3	0	1	1	.280	0	1	0	0	0
Totals	3.09	5-2	7	7	0	1/1	3	64.0	49	23	22	22	39	7	1	5	.218	2	4	0	0	5
Opponents	2.72	2-5	7	7	1	1/0	0	59.2	53	29	18	32	64	10	1	1	.250	3	10	1	3	11

PB - Team (0), Opp (1). Pickoffs - Team (5), Lepore, J. 2, Garcia, D. 1, Woodrey, T. 1, Mediavilla 1, Opp (1).









### 2016 Miami Hurricanes Baseball Overall Statistics for Miami (FL) (as of Feb 28, 2016) (All games Sorted by Fielding pct)



Player	с	ро	а	е	fld%	dp	sba	csb	sba%	pb	ci
Christopher Barr	68	61	7	0	1.000	4	0	0		0	0
Johnny Ruiz	37	21	16	0	1.000	4	0	0		0	0
Willie Abreu	21	21	0	0	1.000	0	0	0		0	0
Carl Chester	20	20	0	0	1.000	0	0	0		0	0
Edgar Michelangeli	14	4	10	0	1.000	2	0	0		0	0
Randy Batista	14	5	9	0	1.000	1	0	0		0	0
Brandon Lopez	5	2	3	0	1.000	0	0	0		0	0
Michael Mediavilla	5	1	4	0	1.000	0	3	0	1.000	0	0
Frankie Bartow	4	1	3	0	1.000	0	0	0		0	0
Joe Gomez	3	3	0	0	1.000	0	0	0		0	0
Andrew Cabezas	3	1	2	0	1.000	0	0	0		0	0
Thomas Woodrey	3	0	3	0	1.000	0	0	2	.000	0	0
Jesse Lepore	3	0	3	0	1.000	1	0	0		0	0
Cooper Hammond	1	0	1	0	1.000	0	0	0		0	0
Keven Pimentel	1	0	1	0	1.000	0	0	0		0	0
Zack Collins	40	35	3	2	.950	0	3	1	.750	0	0
Jacob Heyward	15	13	1	1	.933	0	0	0		0	0
Romy Gonzalez	18	4	12	2	.889	0	0	0		0	0
Danny Garcia	6	0	5	1	.833	0	0	1	.000	0	0
Devin Meyer	0	0	0	0	.000	0	0	0		0	0
Barry Buchowski	0	0	0	0	.000	0	0	0		0	0
Ryan Alvarez	0	0	0	0	.000	0	0	0		0	0
Peter Crocitto	0	0	0	0	.000	0	0	0		0	0
Bryan Garcia	0	0	0	0	.000	0	0	0		0	0
Isaiah Musa	0	0	0	0	.000	0	0	0		0	0
Totals	281	192	83	6	.979	4	3	3	.500	0	0
Opponents	251	179	62	10	.960	6	2	3	.400	1	0

Hitting minimums - 5 Games 3 AB
Pitching minimums - 1 Games 1.0 IP/Game









Score by innings

# 2016 Miami Hurricanes Baseball Games Summary for Miami (FL) (as of Mar 01, 2016) (All games)



**Total** 

8 9 EX

Miami (I Oppone	FĹ)	iys	5 3	1		3 4	4 2	2	2	1 3	6 4	4 2	1 0	.,	29 23
		Non-Co Hom Awa Ne Da Nigh vs Le	Overanterending game of the start of the sta	all ce ce es es te es es		5-2 0-0 5-2 5-2 0-0 0-0 1-1 4-1 2-0 3-2					After 	t 7 le t t	railine tie eadine railine tie	9 d 9 g g	5-0 0-2 0-0 5-0 0-2 0-0 4-0 1-2 0-0
		2-Ru 5+Ru Extra	n gamen n gamen n gamen n gamen	es es es gs		1-0 2-0 1-1 1-0					. 2+ ł	hon nom	ne ru e run	n s	4-2 1-0 0-0
	S	Scoring	Shutou 0-2 rui 3-5 rui	ns		1-1 1-1 2-1			Opp		ent 0 h 1	hon		n	3-1 1-0 1-1
	On		6-9 rui 10+ rui	ns ns		2-0 0-0					·	1	error error	r	2-1 1-1 2-0
	Ор		3-5 rui 6-9 rui	ns ns		3-0 1-1 1-1 0-0			1		. mad	1	erro	r	0-1 2-0 3-1
	Op	red in 1 op. scor Sco Opp. sc	ed in 1 ores fir	st st		3-0 0-2 5-0 0-2			C		ut-hit hit by Hi	opp		ıt	5-0 0-2 0-0
<b>Record</b> Runs W-L	<b>when</b> 0 0-1	team s 1 0-0	2 1-0	3 0-		4 1-0	ı	5 1-0	6 0-0		7 1-0		3 -0	9 0-0	10+ 0-0
<b>Record</b> Runs W-L	<b>when</b> 0 1-0	<b>oppon</b> 1 2-0	ent sc 2 0-0	ores 3 1-		4 0-0		5 0-1	6 1-0		7 0-1		3 -0	9 0-0	10+ 0-0
Record Inn. W-L	<b>when</b> 1 3-0	leading 2 4-0	<b>g afte</b> r 3 3-0	4	0	5 5-0		6 5-0	7 5-0		8 4-0				
Record Inn. W-L	<b>when</b> 1 0-2	trailing 2 0-2	<b>g afte</b> r 3 0-2	• 4 0-		5 0-2		6 0-2	7 0-2		8 1-2				
<b>Record</b> Inn. W-L	<b>when</b> 1 2-0	<b>tied af</b> 2 1-0	<b>ter:</b> 3 2-0	4 1-		5 0-0		6 0-0	7 0-0		8 0-0				

1 2 3 4









#### 2015 Miami Hurricanes Baseball Overall Statistics for Miami (FL) (as of Mar 01, 2016) (vs. FGCU in 2015 Sorted by Batting avg)



Record: 2-1 Home: 1-1 Away: 1-0 ACC: 0-0

Player	avg	gp-gs	ab	r	h	2b	3b	hr	rbi	tb	slg%	bb	hp	so (	gdp	ob%	sf	sh	sb-att	ро	а	e fld%
David Thompson	.462	3-3	13	1	6	2	0	1	6	11	.846	1	0	0	0	.500	0	0	0-0	13	4	2 .895
Zack Collins	.400	3-3	10	4	4	0	1	1	1	9	.900	4	0	2	0	.571	0	0	1-1	25	3	0 1.000
Johnny Ruiz	.400	3-1	5	2	2	0	1	0	1	4	.800	0	0	0	0	.400	0	0	0-0	5	4	0 1.000
Carl Chester	.333	3-3	12	3	4	0	0	0	2	4	.333	2	0	2	0	.429	0	0	3-3	2	0	1 .667
Edgar Michelangeli	.222	3-2	9	1	2	0	0	0	0	2	.222	1	0	3	0	.300	0	1	0-0	1	2	0 1.000
George Iskenderian	.167	3-3	12	2	2	0	0	0	3	2	.167	1	0	3	0	.231	0	0	1-1	2	7	1 .900
Willie Abreu	.167	3-3	12	2	2	0	0	1	3	5	.417	1	1	0	0	.286	0	0	1-1	5	1	0 1.000
Ricky Eusebio	.154	3-3	13	3	2	0	1	0	0	4	.308	1	1	3	0	.267	0	0	0-0	5	0	0 1.000
Christopher Barr	.429	2-2	7	3	3	1	0	0	0	4	.571	1	0	2	0	.500	0	0	1-1	18	2	0 1.000
Sebastian Diaz	.333	1-1	3	1	1	0	0	0	0	1	.333	0	0	1	0	.333	0	0	1-1	3	1	0 1.000
Brandon Lopez	.250	1-1	4	0	1	0	0	0	1	1	.250	0	0	1	0	.250	0	0	0-0	1	4	0 1.000
Garrett Kennedy	.250	2-1	4	1	1	0	0	0	0	1	.250	0	0	1	0	.250	0	0	0-0	1	0	0 1.000
Jacob Heyward	.000	1-1	5	0	0	0	0	0	0	0	.000	0	1	3	0	.167	0	0	0-0	0	0	0 .000
Justin Smith	.000	1-0	1	0	0	0	0	0	0	0	.000	0	0	0	0	.000	0	0	0-0	0	0	0 .000
Totals	.273	3	110	23	30	3	3	3	17	48	.436	12	3	21	0	.360	0	1	8-8	81	31	4 .966
Opponents	.302	3	106	15	32	4	0	2	12	42	.396	11	2	26	3	.378	0	1	1-2	78	24	7 .936


LOB - Team (25), Opp (24). DPs turned - Team (3).

## (vs. FGCU in 2015 Sorted by Earned run avg)

Player	era	w-l	арр	gs	cg	sho	sv	ip	h	r	er	bb	so	2b	3b	hr l	b/avg	wp	hp	bk s	fa s	sha_
Daniel Briggi	1.59	1-0	2	0	0	0/0	0	5.2	4	1	1	1	7	2	0	0	.200	1	0	0	0	0
Danny Garcia	5.73	1-1	2	2	0	0/0	0	11.0	20	9	7	2	10	1	0	2	.408	0	0	0	0	1
Ryan Otero	9.00	0-0	1	1	0	0/0	0	3.0	4	4	3	2	3	1	0	0	.308	0	2	0	0	0
Cooper Hammond	0.00	0-0	1	0	0	0/0	0	1.2	1	0	0	0	0	0	0	0	.167	0	0	0	0	0
Derik Beauprez	0.00	0-0	1	0	0	0/0	0	1.1	0	0	0	3	2	0	0	0	.000	1	0	0	0	0
Andy Honiotes	0.00	0-0	1	0	0	0/0	0	1.0	0	0	0	1	0	0	0	0	.000	0	0	0	0	0
Michael Mediavilla	0.00	0-0	1	0	0	0/0	0	1.0	0	0	0	0	2	0	0	0	.000	0	0	0	0	0
Jesse Lepore	0.00	0-0	1	0	0	0/0	0	1.0	0	0	0	2	1	0	0	0	.000	0	0	0	0	0
Bryan Garcia	6.75	0-0	1	0	0	0/0	1	1.1	3	1	1	0	1	0	0	0	.500	1	0	0	0	0
Totals	4.00	2-1	3	3	0	0/0	1	27.0	32	15	12	11	26	4	0	2	.302	3	2	0	0	1
Opponents	4.50	1-2	3	3	1	0/0	0	26.0	30	23	13	12	21	3	3	3	.273	5	3	0	0	1

PB - Team (0), Opp (1). Pickoffs - Team (2), Collins 1, Garcia, D. 1, Opp (1).











## 2015 Miami Hurricanes Baseball FGCU at #11 Miami (FL)



Mar 04, 2015 at Coral Gables, Fla. (Mark Light Field)

#### FGCU 3 (5-8-1)

#### Miami (FL) 7 (9-4)

Player	ab	r	h	rbi	bb	so	ро	а	lob	Player	ab	r	h	rbi	bb	so	ро	а	lob
NOLL, Jake 3b	5	1	1	0	0	0	0	3	0	Carl Chester If	4	2	1	1	1	0	0	0	2
BOTTOMLEY, Colton rf	5	0	1	2	0	1	4	0	3	Ricky Eusebio cf	4	0	0	0	1	0	3	0	1
RIVERA dh	4	0	1	0	0	0	0	0	0	George Iskenderian 3b	4	0	0	1	1	1	0	2	0
SELESKY, Tyler 1b	3	0	0	0	1	2	11	0	1	Zack Collins c	3	2	2	1	2	1	8	2	0
EGGNATZ, Adam cf	3	0	2	0	1	0	2	0	2	Willie Abreu rf	4	0	1	1	1	0	1	1	3
REARDON 2b	4	0	2	0	0	2	1	2	0	David Thompson 1b	3	0	1	0	1	0	10	0	0
VOELKL c	3	0	0	0	0	1	4	1	0	Edgar Michelangeli dh	3	1	1	0	0	0	0	0	4
BERGER, Blake ph/c	1	0	0	0	0	1	0	0	2	Sebastian Diaz 2b	3	1	1	0	0	1	3	1	0
SPIVEY If	4	1	3	0	0	0	2	0	0	Johnny Ruiz 2b	1	1	1	0	0	0	1	2	0
PRUETT, Brian ss	4	1	3	0	0	0	0	6	0	Brandon Lopez ss	4	0	1	1	0	1	1	4	0
KOERNER, Sterling p	0	0	0	0	0	0	0	0	0	Danny Garcia p	0	0	0	0	0	0	0	1	0
ENGLISH, Jack p	0	0	0	0	0	0	0	0	0	Michael Mediavilla p	0	0	0	0	0	0	0	0	0
DECKERT, Nick p	0	0	0	0	0	0	0	0	0	Cooper Hammond p	0	0	0	0	0	0	0	0	0
ANDERSON, B p	0	0	0	0	0	0	0	0	0	Bryan Garcia p	0	0	0	0	0	0	0	0	0
DESGUIN p	0	0	0	0	0	0	0	0	0	Totals	33	7	9	5	7	4	27	13	10
Totals	36	3	13	2	2	7	24	12	8										

Score by Innings	1	2	3	4	5	6	7	8	9	R	Н	<u>E</u>
FGCU	0	0	2	0	0	0	0	0	1	3	13	2
Miami (FL)	2	2	1	0	0	0	0	2	Χ	7	9	0

E - SPIVEY(1); PRUETT(4). DP - Miami 1. LOB - FGCU 8; Miami 10. 2B - BOTTOMLEY(2). 3B - Collins, Z.(2); Ruiz, J.(1). HR - Collins, Z.(2). SH - Michelangeli(2). SB - Chester, C.(4); Iskenderian(4); Collins, Z.(4); Diaz, S.(1). CS - EGGNATZ(1).

FGCU	ip	h	r	er	bb	so	ab	bf	np	Miami (FL)	ip	h	r	er	bb	so	ab	bf	np
KOERNER, Sterling	2.2	7	5	4	0	0	15	15	50	Danny Garcia	5.0	9	2	2	2	4	21	23	92
ENGLISH, Jack	4.0	1	0	0	1	4	13	15	72	Michael Mediavilla	1.0	0	0	0	0	2	3	3	14
DECKERT, Nick	0.0	0	0	0	2	0	0	2	13	Cooper Hammond	1.2	1	0	0	0	0	6	6	23
ANDERSON, B	0.2	1	2	1	3	0	3	6	33	Bryan Garcia	1.1	3	1	1	0	1	6	6	21
DESGUIN	0.2	0	0	0	1	0	2	3	13										

Win - Garcia, D. (2-0). Loss - KOERNER (2-2). Save - Garcia, B. (3).

WP - KOERNER(2); ANDERSON, B 3(4); Garcia, B.(1). PB - BERGER(1). Pitches/strikes: KOERNER 50/34; ENGLISH 72/48; DECKERT 13/5; ANDERSON, B 33/14; DESGUIN 13/7; Garcia, D. 92/57; Mediavilla 14/8; Hammond, C. 23/18; Garcia, B. 21/15.

Umpires - HP: Josh Miller 1B: AJ Lostaglio 3B: Marcial Santos

Start: 6:00 p.m Time: 3:18 Attendance: 1953

DECKERT faced 2 batters in the 7th.









## 2015 Miami Hurricanes Baseball #19 Miami (FL) at FGCU



Mar 10, 2015 at Fort Myers, Fla. (Swanson Stadium)

#### Miami (FL) 15 (11-6)

#### FGCU 4 (8-8-1)

Player	ab	r	h	rbi	bb	so	ро	а	lob	Player
Carl Chester If	4	1	2	0	1	1	1	0	0	NOLL,
Justin Smith If	1	0	0	0	0	0	0	0	0	GILBE
Ricky Eusebio cf	5	3	2	0	0	1	0	0	1	SPIVEY
Zack Collins c	4	2	2	0	1	1	8	1	1	RIVERA
Garrett Kennedy c	1	1	1	0	0	0	1	0	0	BOTTO
George Iskenderian ss	4	2	2	2	0	1	0	1	0	EGGNA
Johnny Ruiz ph/ss	2	1	1	1	0	0	3	1	0	SELESI
Willie Abreu rf	5	2	1	2	0	0	1	0	0	REARD
David Thompson 3b	6	1	4	6	0	0	2	1	0	PRUET
Edgar Michelangeli 2b	5	0	1	0	1	3	1	2	5	BERGE
Jacob Heyward dh	5	0	0	0	0	3	0	0	2	DECKE
Christopher Barr 1b	4	2	1	0	1	2	10	1	2	ANDE
Ryan Otero p	0	0	0	0	0	0	0	0	0	ANDE
Daniel Briggi p	0	0	0	0	0	0	0	0	0	DYE p
Jesse Lepore p	0	0	0	0	0	0	0	0	0	DESG
Andy Honiotes p	0	0	0	0	0	0	0	0	0	GONZ
Totals	46	15	17	11	4	12	27	7	11	TOW

Player	ab	r	h	rbi	bb	so	ро	а	lob
NOLL, Jake 3b	2	1	2	1	1	0	0	0	0
GILBERT ph/c	2	0	1	0	0	0	3	0	0
SPIVEY If	5	0	0	1	0	1	2	0	0
RIVERA dh	3	0	0	0	0	0	0	0	1
BOTTOMLEY, Colton rf	4	0	1	1	0	1	4	1	2
EGGNATZ, Adam cf	3	0	0	0	1	2	0	0	1
SELESKY, Tyler 1b/3b	3	0	0	0	1	1	6	1	0
REARDON 2b	3	1	1	0	1	1	1	1	0
PRUETT, Brian ss	3	1	0	0	0	3	2	1	3
BERGER, Blake c/1b	2	1	0	0	2	1	9	0	0
DECKERT, Nick p	0	0	0	0	0	0	0	1	0
ANDERSON, Garrett p	0	0	0	0	0	0	0	0	0
ANDERSON, B p	0	0	0	0	0	0	0	1	0
DYE p	0	0	0	0	0	0	0	0	0
DESGUIN p	0	0	0	0	0	0	0	0	0
GONZALEZ, Andris p	0	0	0	0	0	0	0	0	0
TOWNSEND p	0	0	0	0	0	0	0	0	0
Totals	30	4	5	3	6	10	27	6	7

Score by Innings	1_	_2	_3_	4	5_	6	7_	8	9	<u>R</u>	<u>H</u>	<u>_</u> E
Miami (FL)	2	0	2	2	5	1	0	0	3	15	17	1
FGCU	1	3	0	0	0	0	0	0	0	4	5	5

E - Iskenderian(7); NOLL 3(7); EGGNATZ(2); REARDON(3). DP - Miami 1. LOB - Miami 11; FGCU 7. 2B - Thompson, D. 2(6); Barr, C.(3); BOTTOMLEY(3). 3B - Eusebio, R.(2). HR - Abreu, W.(1); Thompson, D.(2). HBP - Eusebio, R.; Abreu, W.; Heyward, J.; RIVERA; PRUETT. SB - Chester, C.(5); Abreu, W.(1); NOLL(6).

Miami (FL)	ip	h	r	er	bb	so	ab	bf	np
Ryan Otero	3.0	4	4	3	2	3	13	17	47
Daniel Briggi	4.0	1	0	0	1	6	12	13	50
Jesse Lepore	1.0	0	0	0	2	1	3	5	22
Andy Honiotes	1.0	0	0	0	1	0	2	3	16

FGCU	ip	h	r	er	bb	so	ab	bf	np
DECKERT, Nick	1.0	3	2	2	1	2	5	7	36
ANDERSON, Garrett	2.1	4	4	2	1	5	11	14	57
ANDERSON, B	1.1	4	4	0	1	0	9	10	27
DYE	1.1	2	2	0	0	2	8	8	30
DESGUIN	2.1	3	3	3	0	3	10	10	40
GONZALEZ, Andris	0.1	0	0	0	0	0	1	1	3
TOWNSEND	0.1	1	0	0	1	0	2	3	9

Win - Briggi, D. (1-0). Loss - ANDERSON, G (2-1). Save - None.

WP - Briggi, D.(1); DYE(1). HBP - by DECKERT (Abreu, W.); by Otero, R. (PRUETT); by Otero, R. (RIVERA); by

ANDERSON, G (Heyward, J.); by ANDERSON, G (Eusebio, R.). Pitches/strikes: Otero, R. 47/30; Briggi, D. 50/34;

Lepore, J. 22/11; Honiotes, A. 16/9; DECKERT 36/22; ANDERSON, G 57/33; ANDERSON, B 27/14; DYE 30/19; DESGUIN 40/25;

GONZALEZ 3/1; TOWNSEND 9/5.

Umpires - HP: Matt Schaeffer 1B: Damien Beal 3B: Hank Himmanen

Start: 6:33 PM Time: 3:30 Attendance: 1243

Weather: Partly Cloudy, 85^











## 2015 Miami Hurricanes Baseball FGCU at #13 Miami (FL)



Mar 25, 2015 at Coral Gables, Fla. (Mark Light Field)

#### **FGCU 8 (12-13-1)**

#### Player r h<u>rbi bb so po</u> ab a lob **REARDON** ss SELESKY, Tyler 3b 2 0 NOLL, Jake 2b RIVERA 1b BOTTOMLEY, Colton rf SPIVEY If ORCHARD c SMELTZER dh 1 3 0 ANDERSON, B dh EGGNATZ, Adam cf 3 1 2 0 0 0 DESGUIN p 0 0 Totals 8 14 7

#### Miami (FL) 1 (18-8)

Player	<u>ab</u>	r	<u>h</u>	<u>rbi</u>	bb	so	ро	a	lob
Carl Chester If	4	0	1	1	0	1	1	0	1
Ricky Eusebio cf	4	0	0	0	0	2	2	0	1
George Iskenderian ss	4	0	0	0	0	1	2	4	0
Zack Collins c	3	0	0	0	1	0	9	0	0
David Thompson 3b	4	0	1	0	0	0	1	3	1
Garrett Kennedy dh	3	0	0	0	0	1	0	0	1
Willie Abreu rf	3	0	0	0	0	0	3	0	0
Christopher Barr 1b	3	1	2	0	0	0	8	1	0
Johnny Ruiz 2b	2	0	0	0	0	0	1	1	0
Edgar Michelangeli 2b	1	0	0	0	0	0	0	0	0
Danny Garcia p	0	0	0	0	0	0	0	2	0
Daniel Briggi p	0	0	0	0	0	0	0	0	0
Derik Beauprez p	0	0	0	0	0	0	0	0	0
Totals	31	1	4	1	1	5	27	11	4

Score by Innings	1	2	3	4	5	6	7	8	9	R	<u>H</u>	<u> </u>
FGCU	3	0	2	0	0	2	0	1	0	8	14	0
Miami (FL)	0	0	1	0	0	0	0	0	0	1	4	3

E - Chester, C.(2); Thompson, D. 2(5). DP - Miami 1. LOB - FGCU 9; Miami 4. 2B - RIVERA; EGGNATZ(2). HR - RIVERA 2. SH - EGGNATZ(4). SB - Chester, C.(8); Barr, C.(4).

FGCU	ip	h	r	er	bb	so	ab	bf	r	ıρ
DESGUIN	9.0	4	1	1	1	5	31	32	11	18

Win - DESGUIN (3-0). Loss - Garcia, D. (4-1). Save - None.

WP - Beauprez, D.(4). Pitches/strikes: DESGUIN 118/76; Garcia, D. 96/66; Briggi, D. 29/20; Beauprez, D. 33/17.

Umpires - HP: Joseph Judkowitz 1B: Olindo Mattia 3B: Dave Meyer

Start: 6:00 p.m Time: 2:28 Attendance: 2328









# 2015 Miami Hurricanes Baseball Overall Statistics for Miami (FL) (as of Jun 18, 2015) (All games Sorted by Batting avg)



Record: 50-17 Home: 36-5 Away: 11-9 Neutral: 3-3 ACC: 23-8


Player	avg	gp-gs	ab	r	h	2b	3b	hr	rbi	tb	slg%	bb	hp	so	gdp	ob%	sf	sh	sb-att	ро	а	е	fld%
George Iskenderian	.364	67-67	250	71	91	15	2	3	55	119	.476	40	7	41	4	.458	4	4	23-25	113	167	18	.940
David Thompson	.328	67-67	253	59	83	18	2	19	90	162	.640	43	9	29	9	.434	6	3	1-4	128	111	13	.948
Jacob Heyward	.327	56-22	110	37	36	4	0	4	24	52	.473	20	3	32	1	.440	1	2	7-9	49	3	1	.981
Garrett Kennedy	.320	64-59	222	53	71	11	1	7	51	105	.473	39	8	28	5	.435	2	4	1-1	254	28	2	.993
Christopher Barr	.306	61-58	206	44	63	7	5	1	32	83	.403	25	8	43	4	.397	3	16	14-14	500	27	4	.992
Brandon Lopez	.303	49-47	165	29	50	9	2	0	23	63	.382	29	4	26	1	.417	1	5	1-2	54	138	11	.946
Zack Collins	.302	66-66	242	61	73	14	5	15	70	142	.587	57	8	64	4	.445	3	0	7-8	255	31	2	.993
Willie Abreu	.288	66-66	229	44	66	10	1	6	47	96	.419	27	8	41	5	.381	1	5	4-4	111	8	0	1.000
Ricky Eusebio	.286	67-67	231	70	66	15	2	2	29	91	.394	52	21	40	3	.454	2	7	19-27	152	1	0	1.000
Carl Chester	.267	64-47	191	37	51	10	1	5	25	78	.408	18	9	45	3	.355	2	6	11-14	72	4	5	.938
Peter Crocitto	.389	14-0	18	4	7	4	0	0	4	11	.611	1	0	4	0	.421	0	0	0-0	14	1	0	1.000
Sebastian Diaz	.364	7-3	11	3	4	0	0	0	3	4	.364	1	0	6	0	.385	1	0	1-1	7	5	3	.800
Johnny Ruiz	.315	47-21	108	16	34	3	1	0	19	39	.361	8	0	21	1	.356	2	3	0-0	50	79	3	.977
Malik Rosier	.294	14-0	17	3	5	0	0	1	3	8	.471	1	1	4	1	.368	0	0	0-0	4	0	1	.800
Justin Smith	.237	24-3	38	6	9	1	0	0	1	10	.263	5	3	14	0	.370	0	0	0-0	8	0	0	1.000
Edgar Michelangeli	.231	36-10	65	10	15	4	0	0	6	19	.292	11	0	17	2	.338	1	2	1-1	28	28	3	.949
Totals	.307	67	2356	547	724	125	22	63	482	1082	.459	377	89	455	43	.417	29	57	90-110	1824	726	76	.971
Opponents	.238	67	2255	264	537	85	10	30	227	732	.325	210	48	517	44	.314	16	42	38-62	1750	640	109	.956

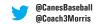
LOB - Team (614), Opp (483). DPs turned - Team (52), Opp (53). CI - Team (0), Opp (3).

#### (All games Sorted by Earned run avg)

	I					- 1		_				- 1			_	1				_	_
Player	era	w-l	app gs	cg	sho	sv	ip	h	r	er	bb	so	2b	<u>3b</u>	hr	b/avg	wp	hp	bk s	sfa s	<u>sha</u>
Thomas Woodrey	2.88	7-2	17 17	1	1/1	0	103.0	90	50	33	24	62	15	5	11	.234	0	9	2	3	9
Andrew Suarez	3.48	9-2	16 15	0	0/2	0	85.1	87	44	33	22	78	11	0	4	.264	2	4	1	2	5
Danny Garcia	3.69	7-1	23 11	0	0/2	0	83.0	88	37	34	17	80	11	2	6	.275	4	6	0	1	3
Enrique Sosa	4.35	7-5	17 17	0	0/2	0	80.2	79	43	39	31	71	11	1	7	.256	8	8	0	4	3
Andy Honiotes	0.00	0-0	7 0	0	0/1	0	8.1	4	0	0	6	8	0	0	0	.154	0	1	0	0	0
Daniel Briggi	1.76	1-0	22 0	0	0/2	0	30.2	13	6	6	15	26	5	0	1	.130	1	1	0	0	1
Jesse Lepore	1.93	0-0	10 0	0	0/3	0	14.0	13	5	3	7	10	1	0	0	.236	1	0	1	0	0
Michael Mediavilla	1.94	3-2	37 0	0	0/1	0	41.2	26	13	9	19	53	9	0	0	.182	5	3	0	2	4
Cooper Hammond	2.25	5-1	37 0	0	0/2	2	40.0	40	12	10	9	30	4	0	0	.260	1	5	0	0	4
Sam Abrams	2.38	2-0	16 0	0	0/2	0	22.2	19	6	6	11	19	5	0	0	.241	0	3	0	2	3
Bryan Garcia	2.50	6-2	35 0	0	0/1	10	39.2	29	12	11	20	38	5	0	0	.212	5	3	0	0	6
Daniel Sayles	4.50	0-0	7 1	0	0/1	0	4.0	5	3	2	1	1	0	1	0	.313	0	0	0	0	0
Ryan Otero	4.70	0-0	14 2	0	0/1	1	23.0	19	13	12	7	12	4	1	0	.218	2	4	0	2	0
Derik Beauprez	5.62	3-2	19 4	0	0/2	0	32.0	25	20	20	21	29	4	0	1	.216	6	1	1	0	3
Totals	3.15	50-17	67 67	1	8/7	13	608.0	537	264	213	210	517	85	10	30	.238	35	48	5	16	41
Opponents	6.93	17-50	67 67	1	1/1	5	583.1	724	547	449	377	455	125	22	63	.307	87	89	2	29	56

PB - Team (6), Collins 4, Kennedy, G. 2, Opp (20). Pickoffs - Team (17), Garcia, D. 4, Collins 4, Suarez, A. 3, Kennedy, G. 2, Woodrey, T. 2, Mediavilla 1, Abrams, S. 1, Opp (13).











## **2015 Miami Hurricanes Baseball** Overall Statistics for Miami (FL) (as of Jun 18, 2015) (All games Sorted by Fielding pct)



Player	С	ро	а	е	fld%	dp	sba	csb	sba%	pb	ci
Ricky Eusebio	153	152	1	0	1.000	1	0	0		0	0
Willie Abreu	119	111	8	0	1.000	1	0	0		0	0
Thomas Woodrey	19	5	14	0	1.000	0	1	4	.200	0	0
Peter Crocitto	15	14	1	0	1.000	0	0	0		0	0
Cooper Hammond	9	1	8	0	1.000	0	10	2	.833	0	0
Michael Mediavilla	9	2	7	0	1.000	0	1	3	.250	0	0
Justin Smith	8	8	0	0	1.000	0	0	0		0	0
Sam Abrams	6	1	5	0	1.000	0	2	0	1.000	0	0
Ryan Otero	5	3	2	0	1.000	0	2	0	1.000	0	0
Daniel Briggi	4	1	3	0	1.000	0	0	0		0	0
Daniel Sayles	2	0	2	0	1.000	1	2	0	1.000	0	0
Jesse Lepore	1	0	1	0	1.000	0	0	0		0	0
Andy Honiotes	1	0	1	0	1.000	0	0	2	.000	0	0
Zack Collins	288	255	31	2	.993	1	26	8	.765	4	0
Garrett Kennedy	284	254	28	2	.993	0	12	11	.522	2	0
Christopher Barr	531	500	27	4	.992	41	0	0		0	0
Jacob Heyward	53	49	3	1	.981	0	0	0		0	0
Johnny Ruiz	132	50	79	3	.977	15	0	0		0	0
Edgar Michelangeli	59	28	28	3	.949	10	0	0		0	0
David Thompson	252	128	111	13	.948	12	0	0		0	0
Brandon Lopez	203	54	138	11	.946	27	0	0		0	0
George Iskenderian	298	113	167	18	.940	30	0	0		0	0
Carl Chester	81	72	4	5	.938	0	0	0		0	0
Danny Garcia	25	2	21	2	.920	1	1	4	.200	0	0
Enrique Sosa	9	2	6	1	.889	0	4	5	.444	0	0
Andrew Suarez	18	2	13	3	.833	1	7	3	.700	0	0
Derik Beauprez	11	5	4	2	.818	0	7	0	1.000	0	0
Bryan Garcia	11	1	8	2	.818	1	1	1	.500	0	0
Sebastian Diaz	15	7	5	3	.800	2	0	0		0	0
Malik Rosier	5	4	0	1	.800	0	0	0		0	0
Totals	2626	1824	726	76	.971	52	38	24	.613	6	0
Opponents	2499	1750	640	109	.956	53	90	20	.818	20	3

Hitting minimums - 49 Games 3 AB Pitching minimums - 1 Games 1.0 IP/Game





