

2013-14 @MIAMIWBB GAME NOTES

Miami Athletic Communications • 5821 San Amaro Drive • Coral Gables, FL 33146 • HurricaneSports.com Assistant Director of Communications (WBB): Taylor McGillis • Email: t.mcgillis@miami.edu • Phone: 305-284-3249/786-510-7462 Twitter: @MiamiWBB | Instagram: @MiamiWBB | Facebook: /MiamiWBB | Tumblr: uwomenshoops.tumblr.com

2013-14 STATISTICAL LEADERS



ADRIENNE MOTLEY

10.9 PPG

CAPRICE DENNIS

10.6 PPG



KEYONA HAYES

6.2 RPG

JASS WILLIAMS

5.4 RPG



ADRIENNE MOTLEY

MCGUIRE, SAUNDERS

47

2013-14 SCHEDULE

DATE	OPPONENT	TIME (ET)
Nov. 8	NORTH FLORIDA	W, 79-39
Nov. 10	RICHMOND	L, 57-50
Nov. 15	MIDDLE TENNESSEE	L, 61-55
Nov. 19	at Oakland	W, 86-68
Nov. 25	YALE	W, 91-67
Nov. 29	ST. FRANCIS BROOKLYN	W, 78-56
Nov. 30	MISSOURI	W, 74-68
Dec. 5	at Minnesota Big Ten/ACC Challenge	L, 74-67
Dec. 15	COPPIN STATE	W, 63-58
Dec. 21	at Arizona State	L, 75-73
Dec. 28	MORGAN STATE	W, 80-42
Dec. 29	NEW MEXICO	W, 67-50
Jan. 1	PENN	L, 67-66
Jan. 4	at Wake Forest*	W, 84-53
Jan. 9	18/17 FLORIDA STATE*	L, 68-63
Jan. 12	at Virginia Tech*	W, 64-62
Jan. 16	at Boston College*	L, 63-62
Jan. 19	20/21 NC STATE*	W, 80-71
Jan. 23	at 2/2 Notre Dame*	L, 79-52
Jan. 26	at Clemson*	L, 60-52
Jan. 30	3/3 DUKE*	L, 76-75
Feb. 2	at 6/6 North Carolina*	W, 83-80
Feb. 9	GEORGIA TECH*	L, 89-87
Feb. 13	9/9 MARYLAND*	L, 67-52
Feb. 16	at RV Florida State*	W, 76-73
Feb. 20	SYRACUSE*	L, 69-48
Feb. 23	WAKE FOREST*	W, 72-64
Feb. 27	at Virginia*	W, 83-63
Mar. 2	PITTSBURGH*	W, 67-54
All Times Fo	- 4 d O., h ' 4 4 - Oh	

All Times Eastern and Subject to Change

Home games in BOLD CAPS, played at the BankUnited Center (Coral Gables, Fla.)

* ACC game

2014 ACC WOMEN'S BASKETBALL TOURNAMENT

GAME 30 MAR. 6, 2014 • 2 PM ET • GREENSBORO, N.C. | GREENSBORO COLISEUM



MIAMI HURRICANES (16-13, 8-8 ACC)

Head Coach: Katie Meier (Duke, 1990)

Record at UM: 163-119 (9th season), Career Record: 239-164 (13th season)



FLORIDA STATE SEMINOLES (19-10, 7-9 ACC)

Head Coach: Sue Semrau (UC-San Diego, 1985)

Record at FSU: 314-211 (17th season). Career Record: 314-211 (17th season)

SERIES HISTORY: FSU leads the all-time series 34-12. Miami and FSU split in 2013-14.

TV: RSN | PxP: Tom Werme, Color: Stephanie Ready

Radio: WVUM | Chris Wittyngham

Twitter: @MiamiWBB

#4THINGS

Miami has played better on the road this season than at home, going 5-3 away from the BankUnited Center in ACC play. Miami has ACC road wins against then No. 6 North Carolina, Florida State, Wake Forest, Virginia Tech, and Virginia.

HOT AT THE RIGHT TIME

The Hurricanes are currently riding their longest ACC winning streak of the season at three games and have won four out of their last five. Heading to Greensboro, Miami has won three-straight ACC games away from home and hasn't lost away from home since Jan. 26

STRENGTH OF SCHEDULE

12 of the 29 opponents on Miami's schedule rank in the RPI Top 50. During one stretch of ACC play the Hurricanes played 6 top 20 teams (4 in Top 10) over a 10-game span.

MOTLEY NAMED TO BLUE RIBBON PANEL ALL-FRESHMAN TEAM

5-9 | G | FŘ

Newport News, Va.

Freshman guard Adrienne Motley was named to the All-Freshman team on Tuesday. Sensational in conference play, Motley averaged 13.2 ppg and shoot 49 percent from the field. She continually came up huge in big games, averaging 15.8 ppg against Top-10 teams.

PROJECTED STARTERS

I HOUL	JILU STANTLNS			
12	Krystal Saunders 5-8 G SR West Park, Fla.	3	CAREER HIGHS Points: 23 Rebounds: 9 Assists: 5	Steals: 4 Blocks: 1 Minutes: 39
33	Suriya McGuire 5-11 G JR Minneapolis, Ind.		CAREER HIGHS Points: 23 Rebounds: 13 Assists: 6	Steals: 5 Blocks: 3 Minutes: 35
21	Keyona Hayes 6-2 F SO Marietta, Ga.		CAREER HIGHS Points: 22 Rebounds: 15 Assists: 4	Steals: 3 Blocks: 4 Minutes: 32
50	Maria Brown 6-1 F SR Monroe, La.		CAREER HIGHS Points: 15 Rebounds: 9 Assists: 3	Steals: 3 Blocks: 4 Minutes: 33
22	Adrienne Motley		CAREER HIGHS Points: 27	Steals: 4

Points: 27

Rebounds: 8

Blocks: 1

Minutes: 36

QUICK FACTS

UNIVERSITY INFORMATION						
Name of School			Univer	rsity of Miami	THE LAST TIME IT	HAPPENED
Location				al Gables, Fla.	THE EAST THEE IT	IIAI I ENED
Enrollment				15,629	Points Scored	
Founded				1925	Miami scored 100+ points	103 vs. ULM (12/16/11)
Nickname				Hurricanes	An opponent scored 100+ points	111 by (1/1) Maryland (1/10/07)
Mascot		(5110 1005)		astian the Ibis	Miami scored 90+ points	91 vs. VCU (12/29/11)
Colors	Uranı	je (PMS 1665),	Green (PMS 343		An opponent scored 90+ points	93 by (19/20) Florida State (2/10/13)
President Athletics Director			Ur. Dor	nna E. Shalala Blake James	Miami scored 80+ points	83 at Virginia (2/28/14)
Conference / Division			Atlantic Coa	st Conference	An opponent scored 80+ points	89 by Georgia Tech (2/9/14)
Stadium / Capacity				Senter / 7,900	Margin of Victory	
Press Row Phone			(30	05) 284-2111	Miami won by 50 + points	53 vs. UNF (11/9/12)
Ticket Office Phone			1-800-GO-CANE	S (462-2637)	An opponent won by 50+ points	58 by Maryland (1/10/07)
Website				neSports.com	Miami won by 40+ points	40 vs. UNF (11/8/13)
Mailing Address	583	21 San Amaro D	Orive, Coral Gabl	les, FL 33146	An opponent won by 40+ points	40 by Maryland (1/31/08)
ATHERTICS ADMINISTRATION					Miami won by 30 + points	31 vs. at Wake Forest 1/4/14
ATHLETICS ADMINISTRATION Director of Athletics				Blake James	An opponent won by 30+ points	39 by 5/4 Duke (1/31/13)
Associate AD / Communications & N	Marketing			Chris Freet	Overtime	
Deputy AD / Business Operations			To	ny Hernandez	Miami won in overtime	91-82 (20T) vs. (11/11) Rutgers (12/5/11)
Sr. Assoc. AD / Admin. & Student Excelle	nce / SWA			nifer Strawley	Miami lost in overtime	66-65 (OT) vs. Wake Forest (3/4/10)
Senior Associate AD / Facilities & E	vent Operations			Tim Wise	main loot in orditino	00 00 (0.1) 101 110.10 1 01000 (0) 11.10)
Associate AD / Academic Services				David Wyman	Rankings	
Assistant AD / Business Operations				Josh Boone	Miami defeated a ranked opponent	83-80 at (6/6) North Carolina (2/2/14)
Associate AD / Compliance				raig Anderson	Miami lost to a ranked opponent	67-52 vs (9/9) Maryland (2/13/14)
Assistant AD / Digital Strategy Associate AD / Development				Brian Bowsher Jesse Marks	Miami defeated a top 15 opponent	69-65 vs. (5/4) Duke (2/28/13)
Assistant AD / Marketing			Δnd	Irew Goodrich	Miami lost to a top 15 opponent	67-52 vs (9/9) Maryland (2/13/14)
Assistant AD / Ticket Operations			Allu	Ben Crank	Miami defeated a top 10 opponent Miami lost to a top 10 opponent	69-65 vs. (5/4) Duke (2/28/13) 67-52 vs (9/9) Maryland (2/13/14)
Assistant AD / Ticket Sales				Ben Creed	Miami defeated a top 5 opponent	69-65 vs. (5/4) Duke (2/28/13)
					Miami lost to a top 5 opponent	76-75 vs (3/3) Duke (1/30/14)
COACHING STAFF						
Head Coach				(Duke, 1990)	Individual Points	
Record at Miami				9 (9th season)	A UM player scored 40+ points	42 by Renee Taylor at Houston (12/19/05)
Career Record Assistant Coach			239-164 Darrick Gibbs (W	(13th season)	An opponent scored 40+ points	43 by Monique Currie of Duke (2/19/06)
Assistant Coach			olyn Kieger (Mar		A UM player scored 30+ points	34 by Riquna Williams vs. (5/5) Maryland (1/12/12)
Assistant Coach		Call	Octavia Blue (An opponent scored 30+ points	37 by Ty Marshall of Georgia Tech (2/24/13)
Director of Operations				Lonnette Hall	Individual Rebounds	
Coordinator of Special Projects and	Technology			Drew Thomas	A UM player had 20+ rebounds	21 by Tamara James vs. USF (11/22/02)
Video Coordinator	•		MaryLy	nne Schaefer	An opponent had 20+ rebounds	22 by Crystal Langhorne of Maryland (2/17/05)
Strength Coach				asman Marks	A UM player had 15+ rebounds	16 by Jassany Williams vs MTSU (11/15/13)
Athletic Trainer			A	lana Eichman_	An opponent 15+ rebounds	18 by Natasha Howard of FSU (1/9/14)
PROGRAM HISTORY					Baston	
First Year of Basketball				1972	Assists A UM player had 10+ assists	10 by Riquna Williams at Cornell (12/21/09)
All-Time Record				667-477	An opponent had 10+ assists	11 by Emily Pollock of Austin Peay (11/28/08)
All-Time ACC Record				64-82	All oppositing not assiste	Tr by Emmy Follock of Mastin Folly (11/25/00)
NCAA Appearances				9_	Steals	
(1989, '92, '93, '98, 2003, '04, '11, '	12, '13)				A UM player had 5+ steals	5 by Suriya McGuire vs. Alcorn State (12/3/12)
Last NCAA Postseason Opponent				lowa	An opponent had 5+ steals	5 by Kristina King of Richmond on 11/10/13
TEAM INFORMATION					Dischart Ohner	
2012-13 Overall Record				21-11	Blocked Shots A UM player had 5+ blocks	6 by Jassany Williams against New Mexico (12/29/13)
Home/Away/Neutral			15	5-4 / 5-6 / 1-1	An opponent had 5+ blocks	5 by Jacki Mann of Quinnipiac (12/28/09)
2012-13 ACC Record / Finish				11-7 / 5th	The opposition and the brooks	0 by 000m main of Quinnplus (12/25/00)
Returning / Lost				7 / 6		
Newcomers				5_	AGAINST 2013-14 0	PPONENTS
DETUDNING OTARTERO	VEAD	nco	DD0	nno		against their 2013-14 opponents. Below are the
RETURNING STARTERS	YEAR	POS	PPG	RPG	Canes all-time record against their op	•
Suriya McGuire	Jr.	G	7.2	3.6	Galles all-tillle record against tileli op	polients tilis season.
Krystal Saunders	Sr.	G	6.2	3.2	North Florida – 3-0	Virginia Tech – 12-6
					Richmond — 2-1	Boston College — 23-17
KEY RETURNERS	YEAR	POS	PPG	RPG	Middle Tennessee – 1-1	NC State — 8-9
Michelle Woods	Jr.	G	5.9	2.8	Oakland— 1-1 Yale — 2-0	Notre Dame— 3-15 Clemson — 7-6
Keyona Hayes	So.	F	5.4	5.2	St. Francis (Brooklyn) – 1-0	Duke – 1-11
					Missouri – 2-0	UNC- 6-12
KEY LOSSES		POS	PPG	RPG	Hartford – 0-2	Georgia Tech – 11-13
Stefanie Yderstrom		G	11.7	1.3	Minnesota – 1-3	Maryland — 5-10
Pepper Wilson		F	10.0	8.6	Coppin St. – 5-0	Syracuse – 17-7 Wake Forest– 8-7
Morgan Stroman		F	12.9	8.8	Arizona State— 0-2 Morgan State — 2-0	wake Forest— 8-7 Virginia— 5-8
					Western Carolina— 0-0	Pittsburgh — 17-8
					New Mexico – 1-1	g, e
					Penn- 0-1	
					Wake Forest – 7-7	
					Florida State — 12-34	

LAST TIME OUT

PLAYER EFFICIENCY RATINGS



54 PITT SUNDAY, MAR. 2





REBOUNDS in scoring.

ASSISTS

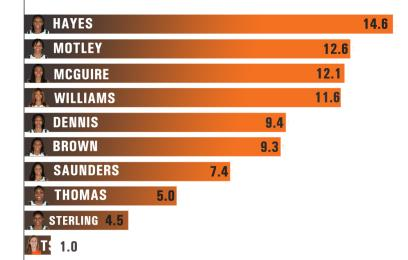
The Miami Hurricanes women's basketball team was able to secure a 67-54 victory over the Pittsburgh Panthers in the final home game of the careers of Maria Brown and Krystal Saunders on Sunday afternoon.

Keyona Hayes' 19 points and seven rebounds led Miami (16-13, 8-8 ACC) to its third-straight ACC win. It's also the second-straight game that Hayes has led the Hurricanes

As for Brown and Saunders, the duo of seniors will end their Miami careers with the most wins against ACC opponents of any Hurricane senior class.

Sterling finished the game with a career-high 16 points and a career-high five assists.

The Canes controlled the scoreboard until the Panthers claimed only their second lead of the game with 14:47 remaining in the game when Asia Logan knocked down a three-pointer to put Pitt up 40-39. The teams traded baskets until a Hayes layup gave the Hurricanes a 46-45 lead with 12:57 to go, spurring a 7-0 run.



BY THE NUMBERS

Career wins that seniors Maria Brown and Krystal Saunders currently have. When their careers end, they will have more ACC wins than any other class in program history. The two have been to three-straight NCAA Tournaments and are looking to get to to their fourth in four vears.

Season-high number of rebounds that Miami grabbed in the win against FSU in Tallahassee. It was the largest rebounding differentiation of the season for the Hurricanes.

Steals Miami came up with in the win against Wake Forest last Sunday. It's the most steals by an ACC team in conference play this season.

POINTS PER MINUTE





MEIER USA BASKETBALL COY

University of Miami women's basketball head coach Katie Meier has been named a corecipient of the 2013 USA Basketball National Coach of the Year award after leading the USA U19 team to a gold medal and perfect 9-0 record at the 2013 FIBA U19 World Championships. Florida men's coach Billy Donovan was the recipient on the men's side.

"First of all, I don't think anyone who coaches for USA Basketball should ever receive an individual award," Meier said. "USA Basketball is such a great organization and Carol Callan and her staff are so knowledgeable and supportive that I personally just felt blessed to be a part of it all. I'm truly honored and do consider this as the highest of awards. Thanks to USA Basketball for letting me share in their gold medal streak."



Miami is fourth in the ACC with 4.3 blocks per game.

Jass is 4th in the ACC with 52 blocks this season (1.8/game).

UNF	3	ASU	2	DUKE	2
RICHMOND	2	MORGAN	3	UNC	11
MTSU	2	UNM	6	GA TECH	11
OAKLAND	4	PENN	_1	CUSE	4
YALE	4	WAKE	1	UVA	5
MIZZOU	1	NCSU	2	PITT	1
COPPIN	3	NOTRE DAM	1E 2		
		CLEMSON	11		

STRENGTH OF SCHEDULE

Miami's strength of schedule ranks 37th in the country. The Hurricanes have played the No. 2, No. 8, No. 10, No. 13, No. 14, No. 22, and two RV teams this season. During one ACC stretch, the Hurricanes played 6 AP Top-20 teams (4 Top-10) in 10 games. 12 of 29 games this season were against RPI Top 50 opponents - three of which Miami won (two of them on the road)







W, 80-71

W, 83-80

KEYONA LATELY

20.5 PPG IN LAST TWO GAMES



SENIOR CLASS



With 91 wins and three NCAA tournaments to their name, Krystal Saunders class will go down among the winningest in program history. Most ACC wins of any class since joining the ACC.

REBS

2008

GEORGIA TECH

"To me, they're so steady, so reliable. I don't think there's been two seniors that took care of me more." - Katie Meier

VS FSU THIS SEASON

JAN. 14 AT MIAMI - FSU 68, MIAMI 63

Paced by 10 first-half points from sophomore guard Caprice Dennis, Miami entered the halftime locker room holding a slight 33-31 advantage. But a 27-point, 18-rebound night from All-ACC forward Natasha Howard proved the difference, as Miami dropped a nail-biter to its in-state rival. Miami was led by Krystal Saunders' 16 points and also got a double-double from Jass Williams who scored 12 points and grabbed 10 rebounds. Caprice Dennis also had a big offensive night with 15 points.

FEB. 16 AT FSU- MIAMI 76, FSU 73

Behind career days for Keyona Hayes and Necole Sterling, the Hurricanes were able to hold off the Seminoles and pick up a quality ACC road win. Hayes led the Hurricanes with 22 points and eight rebounds, while Sterling matched her career high of 14 points on 5-of-9 shooting from the field. A career-high 13 rebounds from Suriya McGuire helped the Hurricanes control the game on the glass. Miami snagged 15 more rebounds than the Seminoles and ripped down 17 offensive rebounds that led to 15 second-chance points for the Canes.

BOOST OFF THE BENCH



ACC LEGEND - LIN DUNN

Dunn will represent the Hurricanes in the 10th annual class of ACC Women's Basketball Legends. In her nine years at the helm of the program in Coral Gables, Dunn accumulated a 149-119 record. She was the 1981 Florida Coach of the Year and served with the 1986 United States Women's Basketball Team.

Following her time in the collegiate ranks, Dunn coached the Portland Power of the ABL before becoming the first head coach and general manager of the WNBA's Seattle Storm. Dunn is currently the head coach of the Indiana Fever, which she guided to the 2012 WNBA Championship.

SIGNING CLASS

The University of Miami announced its early signing class, ranking No. 20 in the country by Prospect Nation. The group includes high school standouts Aisha Edwards (enrolled early), Khaila Prather, Keyanna Harris, Erykah Davenport, and junior college transfer Ashley Jones. The group of signees will join the Hurricanes in the 2014-15 academic year.

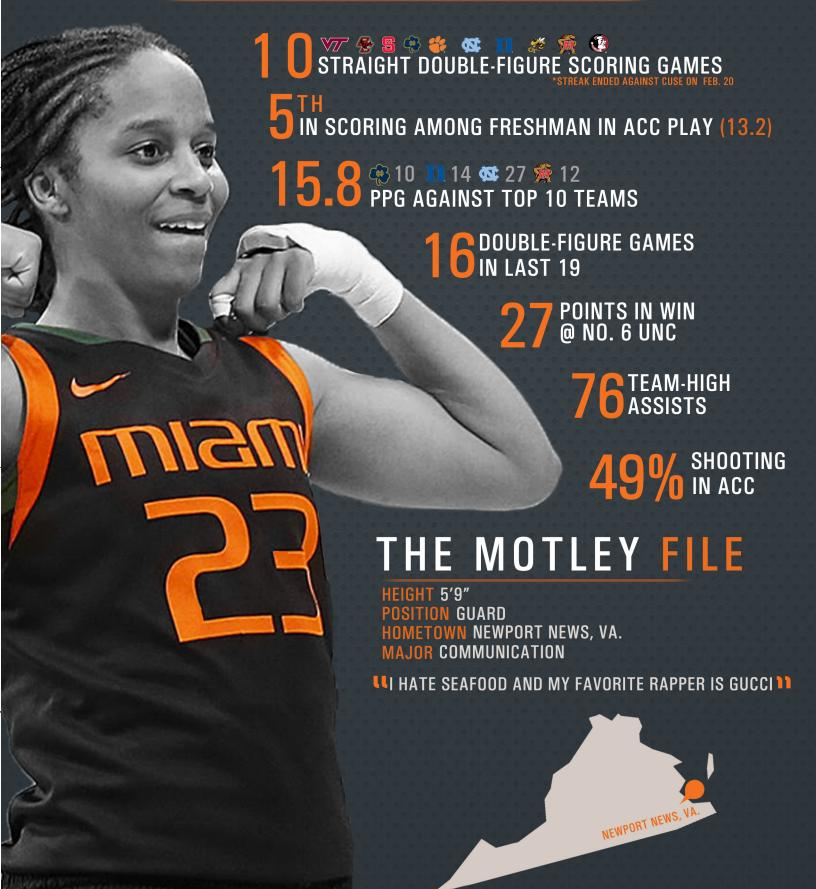
Edwards, who enrolled in January, is a 5-8 point guard from Boca Raton, Fla., is ranked the 10th-best at her position and 50th overall in the class of 2014

ACC TOURNEY HISTORY

L, 76-49

YEAR	OPPONENT	SCORE	YEAR	OPPONENT	SCORE
2013	VIRGINIA TECH	W, 45-39	2007	GEORGIA TECH	L, 66-52
2013	FLORIDA STATE	L, 70-58	2006	GEORGIA TECH	L, 79-62
2012	WAKE FOREST	L, 81-74	2005	GEORGIA TECH	W, 60-58
2011	NC STATE	W, 93-85	2005	NORTH CAROLINA	L, 64-57
2011	UNC	L, 83-57			
2010	WAKE FOREST	L, 66-65 (OT)			
2009	BOSTON COLLEGE	L, 76-59			

ADRIENNE MOTLEY ALL-FRESHMAN TEAM



ROSTER BREAKDOWN

	RICAL ROSTER					HOMETOWN HOUSE COLORS (PRESSESS
0	NAME .	POS	HT		CL	HOMETOWN/ HIGH SCHOOL (PREVIOUS SCHOOL)
	Caprice Dennis	G	5-9		So.	Detroit, Mich. / Pershing HS
	Jessica Thomas	G	5-6		Fr.	Gainesville, Fla. / Buchholz HS
_	Nigia Greene	G	5-1		Fr.	Atlanta, Ga. / St. Francis HS
0	Michelle Woods	G	5-8		Jr.	Naples, Fla. / Community HS
2	Krystal Saunders	G	5-8		Sr.	West Park, Fla. / South Broward HS
3	Tara Schwitter	G	5-4		Sr.	Oradell, N.J. / Immaculate Heart Academy
5	Necole Sterling	F	5-1		Jr.	Los Angeles, Calif. / Stonewall Jackson(Gulf Coast CC) Marietta, Ga. / St. Francis HS)
.u :1	Keyona Hayes	F F	6-1		So.	
	Jassany Williams	•	6-2		RJr.	Davie, Fla. / Nova HS (Auburn)
13 !3	Suriya McGuire Adrienne Motley	G G	5-1 5-9		Jr.	Minneapolis, Minn. / Roosevelt HS Newport News, Va. / Woodside HS
:3 i0	Maria Brown	U	6-1		Fr. Sr.	Monroe, La. / Ouachita Parish HS
IU	Maria Brown	г	0-		ા	Monroe, La. / Ouachita Parish HS
LPH	ABETICAL ROSTER					
0.	NAME	POS	HT		CL	HOMETOWN / HIGH SCHOOL (PREVIOUS SCHOOL)
0	Maria Brown	F	6-		Sr.	Monroe, La. / Ouachita Parish HS
	Caprice Dennis	G	5-9		So.	Detroit, Mich. / Pershing HS
	Nigia Greene	Ğ	5-		Fr.	Atlanta, Ga. / St. Francis HS
.0	Keyona Hayes	F	6-1		So.	Marietta, Ga. / Saint Francis HS
3	Suriya McGuire	Ġ	5-1		Jr.	Minneapolis, Minn. / Roosevelt HS
23	Adrienne Motley	Ğ	5-9		Fr.	Newport News, Va. / Woodside HS
2	Krystal Saunders	G	5-8		Sr.	West Park, Fla. / South Broward HS
3	Tara Schwitter	Ğ	5-4		Sr.	Oradell, N.J. / Immaculate Heart Academy
5	Necole Sterling	F	5-1		Jr.	Los Angeles, Calif. / Stonewall Jackson(Gulf Coast CC)
3	Jessica Thomas	G	5-6		Fr.	Gainesville, Fla. / Buchholz HS
RETU	RNERS					
10.	NAME	POS	HT	CL		OMETOWN / HIGH SCHOOL (PREVIOUS SCHOOL)
i0	Maria Brown	F	6-1	Sr.		Ionroe, La. / Ouachita Parish HS
	Caprice Dennis	G	5-9	So.		etroit, Mich. / Pershing HS
20	Keyona Hayes	F	6-1	So.		larietta, Ga. / Saint Francis HS
33	Suriya McGuire	G	5-11	Jr.		linneapolis, Minn. / Roosevelt HS
12	Krystal Saunders	G	5-8	Sr.		/est Park, Fla. / South Broward HS
10	Michelle Woods	G	5-8	Jr.	N	aples, Fla. / Community HS
NEWC	COMERS					
VO.	NAME	POS	HT	CL	н	OMETOWN / HIGH SCHOOL (PREVIOUS SCHOOL)
5	Nigia Greene	G	5-10	Fr.		tlanta, Ga. / St. Francis HS
23	Adrienne Motley	G	5-9	Fr.		ewport News, Va. / Woodside HS
15	Necole Sterling	F	5-10	Jr.		os Angeles, Calif / Gulf Coast CC
13	Tara Schwitter	G	5-4	Sr.		radell, N.J. / Immaculate Heart Academy
3	Jessica Thomas	Ğ	5-6	Fr.		ainesville, Fla. / Buchholz HS
21	Jassany Williams	F	6-2	RJr.		avid, Fla. / Nova HS (Auburn)
	,					
3 Y CL 10.	NAME	POS	HT	CL	- 11	OMETOWN / HIGH SCHOOL (PREVIOUS SCHOOL)
iu i0	Maria Brown	PUS	6-1	Sr.		Ionroe, La. / Ouachita Parish HS
2	Krystal Saunders	<u>r</u>	5-8	Sr.		Vest Park, Fla. / South Broward HS
3	Tara Schwitter	G	5-8 5-4	Sr.		radell, N.J. / Immaculate Heart Academy
ა 1		 F	6-2	Sr. RJr.		
	Jassany Williams	G F	5-11			avie, Fla. / Nova HS (Auburn)
3	Suriya McGuire	F G		Jr.		linneapoilis, Minn. / Roosevelt HS
5	Necole Sterling		5-10	Jr.		os Angeles, Calif. / Stonewall Jackson HS (Gulf Coast CC)
n	Michelle Woods Caprice Dennis	G	5-8	Jr.		aples, Fla. / Community HS
		G	5-9	So.		etroit, Mich. / Pershing HS
20	Keyona Hayes	F .	6-1	So.		larietta, Ga. / Saint Francis HS
20	Keyona Hayes Nigia Greene	G	5-10	Fr.	A	tlanta, Ga. / St. Francis HS
10 1 20 5 23	Keyona Hayes				A N	

PRONUNCIATION GUIDE

50 Maria Ma - RYE - uh 33 Suriya sir-RAY-uh 20 Keyona key-AH-nuh

Coaches

Meier Meyer Carolyn Kieger CARE-oh-lynn

KEY-grr

PLAYER SPOTLIGHTS



1 • CAPRICE DENNIS• SO • G

YEAR	GP-GS	PPG	RPG	MIN
2013	25-14	10.6	3.1	24.2



3 • JESSICA THOMAS • FR • G

YEAR	GP-GS	PPG	RPG	MIN
2013	29-2	5.2	1.9	17,3



5 • NIGIA GREENE• FR • G

YEAR	GP-GS	PPG	RPG	MIN
2013	n/a	n/a	n/a	n/a



10 • MICHELLE WOODS • JR • G

YEAR	GP-GS	PPG	RPG	MIN
2013	n/a	n/a	n/a	n/a



12 • KRYSTAL SAUNDERS • SR • G

YEAR	GP-GS	PPG	RPG	MIN			
2013	29-29	8.7	2.8	31.6			



13 • TARA SCHWITTER• SR • G

YEAR	GP-GS	PPG	RPG	MIN
2013	2-0	0.5	0.0	2.0



15 • NECOLE STERLING • JR • F

_				
YEAR	GP-GS	PPG	RPG	MIN
2013	25-2	5.1	3.0	14.2



20 • KEYONA HAYES • SO • F

YEAR	GP-GS	PPG	RPG	MIN
2013	29-21	10.5	6.2	23.0



21 • JASSANY WILLIAMS • JR • F

YEAR	GP-GS	PPG	RPG	MIN
2013	29-11	5.8	5.4	19.7



23 • ADRIENNE MOTLEY • FR • G

YEAR	GP-GS	PPG	RPG	MIN
2013	29-26	10.9	3.9	28.7



33 • SURIYA MCGUIRE • JR • G

YEAR	GP-GS	PPG	RPG	MIN
2013	29-19	9.4	4.6	24.6



50 • MARIA BROWN • SR • F

YEAR	GP-GS	PPG	RPG	MIN
2013	29-21	6.0	5.0	21.9

AP TOP 25

6 of Miami's 2013-14 opponents appear in this week's AP's Top 25. Hurricanes' opponents appear in bold.

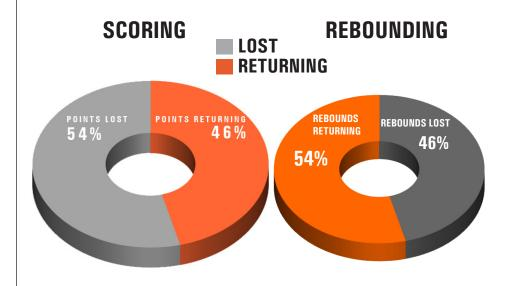
•			
1	Connecticut (36)	30-0	900
2	Notre Dame	29-0	864
3	Louisville	28-2	816
4	Stanford	28-2	802
5	South Carolina	26-3	718
6	Tennessee	24-5	679
7	West Virginia	26-3	668
8	Maryland	24-5	658
9	Baylor	25-4	650
10	Duke	25-5	562
11	Penn State	22-6	510
12	Kentucky	22-7	489
13	North Carolina	22-8	481
14	North Carolina State	24-6	409
15	Texas A&M	23-7	396
16	Nebraska	22-6	352
17	Purdue	21-7	343
18	Oklahoma State	22-6	299
19	Michigan State	21-8	242
20	California	21-8	190
21	Gonzaga	26-4	186
22	Middle Tennessee	25-4	142
23	lowa	23-7	102
24	Rutgers	21-7	49
25	DePaul	23-6	41

ACC PRESEASON POLLS

The Hurricanes were picked 9th by both the Blue Ribon Panel and the conference's 15 head coaches

1. Duke	1. Duke
2. Notre Dame	2. Notre Dame
3. Maryland	3. Maryland
4. North Carolina	4. North Carolina
T5. Georgia Tech	5. Georgia Tech
T5. Florida State	6. Florida State
7. Syracuse	7. Syracuse
8. Virginia	8. Virginia
9. Miami	9. Miami
10. NC State	10. NC State
11. Boston College	11. Boston College
12. Wake Forest	12. Wake Forest
13. Virginia Tech	13. Virginia Tech
14. Clemson	14. Clemson
15. Pittsburgh	15. Pittsburgh

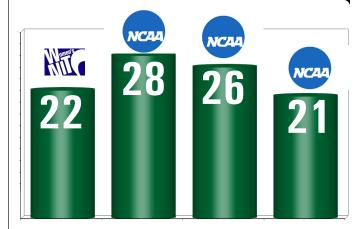
POINTS / REBOUNDS RETURNING (2012-13)



FOUR STRAIGHT 20-WIN SEASONS

Miami has played in the postseason in four consecutive years with the most recent three in the NCAA tournament. In each of those seasons, Miami posted 20+ wins.

In 2013-14 Miami will aim to reach its fourth consecutive NCAA tournament and 5th straight 20-win season--something that hasn't been done since the span of 1988-89 through 1992-93.



MEIER LEADS USA TO GOLD MEDAL



Coach Meier spent her July leading the USA U19 team to a gold medal at the FIBA World Champinships in Lithuania.

In the summer of 2012, Meier led many of the same players to a gold medal at the U18 games.

COMBINED OVERALL STATISTICS

##	Player	gp-gs	min	avg	fg-fga	fg%	3fg-fga	3fg%	ft-fta	ft%	off	def	tot	avg	pf	dq	а	to	blk	stl	pts	avg
23	Adrienne Motley	29-26	831	28.7	119-267	.446	20-65	.308	58-81	.716	45	67	112	3.9	63	0	76	56	5	36	316	10.9
01	Caprice Dennis	25-14	606	24.2	87-246	.354	37-110	.336	54-80	.675	8	70	78	3.1	50	0	38	46	1	32	265	10.6
20	Keyona Hayes	29-21	668	23.0	119-231	.515	3-11	.273	63-93	.677	67	114	181	6.2	82	3	29	59	16	35	304	10.5
33	Suriya McGuire	29-19	714	24.6	110-257	.428	4-27	.148	50-90	.556	48	85	133	4.6	77	1	47	64	29	39	274	9.4
12	Krystal Saunders	29-29	915	31.6	80-249	.321	61-197	.310	30-38	.789	28	54	82	2.8	63	1	47	34	0	30	251	8.7
50	Maria Brown	29-21	635	21.9	67-169	.396	0-3	.000	39-60	.650	49	97	146	5.0	93	2	31	41	17	24	173	6.0
21	Jassany Williams	29-11	570	19.7	70-147	.476	0-0	.000	27-49	.551	57	100	157	5.4	60	0	25	23	52	13	167	5.8
03	Jessica Thomas	29-2	503	17.3	50-142	.352	22-85	.259	28-39	.718	10	45	55	1.9	45	1	45	54	3	27	150	5.2
15	Necole Sterling	25-2	354	14.2	46-129	.357	14-42	.333	22-31	.710	21	54	75	3.0	41	0	25	38	3	12	128	5.1
13	Tara Schwitter	2-0	4	2.0	0-1	.000	0-1	.000	1-2	.500	0	0	0	0.0	0	0	0	0	0	3	1	U 5
	Team										65	80	145					12				
	Total	29	5800		748-1838	.407	161-541	.298	372-563	.661	398	766	1164	40.1	574	8	363	427	126	251	2029	70.0
	Opponents	29	5800		663-1747	.380	156-503	.310	392-610	.643	432	793	1225	42.2	536	-	366	513	80	189	1874	64.6

TEAM STATISTICS	UM	OPP	_	Date	Opponent		Score	Att.
SCORING	2029	1874	_	11/08/13	NORTH FLORIDA	W	79-39	703
Points per game	70.0	64.6		11/10/13	RICHMOND	L	50-57	397
Scoring margin	+5.3	-		11/15/13	MIDDLE TENNESSEE	L	55-61	850
FIELD GOALS-ATT	748-1838	663-1747		11/19/13	at Oakland	W	86-68	467
Field goal pct	.407	.380		11-25-13	YALE	W	91-67	549
3 POINT FG-ATT	161-541	156-503		11/29/13	ST. FRANCIS BROOKLYN	W	78-57	620
3-point FG pct	.298	.310		11/30/13	MISSOURI	W	74-68	862
3-pt FG made per game	5.6	5.4		12/05/13	at Minnesota	L	67-74	2158
FREE THROWS-ATT	372-563	392-610		12/15/13	COPPIN ST.	W	63-58	677
Free throw pct	.661	.643		12/21/13	at Arizona State	L	73-75	2358
F-Throws made per game	12.8	13.5		12-28-13	MORGAN STATE	W	80-42	0
REBOUNDS	1164	1225		12-29-13	NEW MEXICO	W	67-50	773
Rebounds per game	40.1	42.2		1-1-14	PENN	L	66-67	875
Rebounding margin	-2.1	-	*	01/04/14	at Wake Forest	W	84-53	1156
ASSISTS	363	366	*	1/9/14	FLORIDA STATE	L	63-68	1227
Assists per game	12.5	12.6	*	01/12/14	at Virginia Tech	W	64-62	1107
TURNOVERS	427	513	*	1/16/14	at Boston College	L	62-63	721
Turnovers per game	14.7	17.7	*	1-19-14	NC STATE	W	80-71	1417
Turnover margin	+3.0	-	*	01/23/14	at Notre Dame	L	52-79	8304
Assist/turnover ratio	0.9	0.7	*	01/26/14	at Clemson	L	52-60	1204
STEALS	251	189	*	01/30/14	DUKE	L	75-76	1293
Steals per game	8.7	6.5	*	02/02/14	at North Carolina	W	83-80	3226
BLOCKS	126	80	*	2-9-14	GT	L	87-89	1558
Blocks per game	4.3	2.8	*	2/13/14	UMD	L	52-67	1436
ATTENDANCE	16239	27002	*	02/16/14	at Florida State	W	76-73	2721
Home games-Avg/Game	18-902	11-2455	*	2-20-14	SYRACUSE	L	48-69	736
Neutral site-Avg/Game	-	0-0	*	2-23-14	WAKE FOREST	W	72-64	803
			*		at Virginia	W	83-63	3580

ACC STATISTICS

					Total		3-Point		F-Throw		Rebounds											
##	Player	gp-gs	min	avg	fg-fga	fg%	3fg-fga	3fg%	ft-fta	ft%	off	def	tot	avg	pf	dq	а	to	blk	stl	pts	avg
23	Adrienne Motley	16-16	497	31.1	79-163	.485	14-36	.389	39-55	.709	24	44	68	4.3	43	0	43	36	2	21	211	13.2
20	Keyona Hayes	16-11	353	22.1	60-116	.517	2-6	.333	33-46	.717	38	59	97	6.1	47	2	12	37	5	15	155	9.7
12	Krystal Saunders	16-16	521	32.6	49-138	.355	33-109	.303	21-27	.778	17	25	42	2.6	35	0	22	19	0	18	152	9.5
33	Suriya McGuire	16-9	400	25.0	57-145	.393	2-17	.118	23-42	.548	23	50	73	4.6	44	1	22	34	15	18	139	8.7
01	Caprice Dennis	16-8	379	23.7	43-138	.312	21-65	.323	31-40	.775	6	54	60	3.8	31	0	25	24	1	17	138	8.6
50	Maria Brown	16-15	393	24.6	40-104	.385	0-2	.000	23-33	.697	27	55	82	5.1	55	1	23	23	6	14	103	6.4
15	Necole Sterling	13-0	149	11.5	22-53	.415	6-16	.375	17-22	.773	8	26	34	2.6	20	0	10	13	3	5	67	5.2
21	Jassany Williams	16-4	272	17.0	35-71	.493	0-0	.000	5-15	.333	26	40	66	4.1	33	0	10	10	20	5	75	4.7
03	Jessica Thomas	16-1	235	14.7	20-67	.299	7-40	.175	13-14	.929	4	20	24	1.5	25	1	22	23	3	10	60	3.8
13	Tara Schwitter	1-0	1	1.0	0-0	.000	0-0	.000	0-0	.000	0	0	0	0.0	0	0	0	0	0	0	0	0.0
	Team										32	45	77					9				
	Total	16	3200		405-995	.407	85-291	.292	205-294	.697	205	418	623	38.9	333	5	189	228	55	123	1100	68.8
	Opponents	16	3200		392-990	.396	72-242	.298	235-370	.635	248	428	676	42.2	278	-	196	252	51	107	1091	68.2

TEAM GAME-BY-GAME

				Total	1	3-Pointe	ers	Free thre	ows		Rebou	ınds	ĺ							
Opponent	Date	Score		fg-fga	pct	3fg-fga	pct	ft-fta	pct	off	def	tot	avg	pf	а	t/o	blk	stl	pts	avg
NORTH FLORIDA	11/08/13	79-39	W	29-65	.446	9-24	.375	12-24	.500	11	37	48	48.0	16	9	18	5	17	79	79.0
RICHMOND	11/10/13	50-57	L	20-65	.308	5-22	.227	5-8	.625	14	32	46	47.0	17	12	22	6	7	50	64.5
MIDDLE TENNESSEE	11/15/13	55-61	L	20-58	.345	2-15	.133	13-15	.867	15	28	43	45.7	20	11	19	7	6	55	61.3
at Oakland	11/19/13	86-68	W	31-72	.431	15-31	.484	9-18	.500	19	32	51	47.0	17	22	16	8	8	86	67.5
YALE	11-25-1	91-67	W	35-60	.583	2-6	.333	19-28	.679	10	30	40	45.6	21	16	13	5	10	91	72.2
ST. FRANCIS BROOKLYN	11/29/13	78-57	W	28-56	.500	9-18	.500	13-21	.619	8	25	33	43.5	17	16	15	4	13	78	73.2
MISSOURI	11/30/13	74-68	W	23-63	.365	6-18	.333	22-32	.688	17	25	42	43.3	16	9	12	6	7	74	73.3
at Minnesota	12/05/13	67-74	L	27-73	.370	5-18	.278	8-18	.444	14	18	32	41.9	23	15	7	2	8	67	72.5
COPPIN ST.	12/15/13	63-58	W	20-61	.328	5-25	.200	18-27	.667	16	20	36	41.2	20	13	20	8	15	63	71.4
at Arizona State	12/21/13	73-75	L	27-66	.409	5-11	.455	14-18	.778	14	24	38	40.9	29	10	19	3	9	73	71.6
MORGAN STATE	12-28-1	80-42	W	31-76	.408	5-30	.167	13-19	.684	22	27	49	41.6	15	15	17	6	16	80	72.4
NEW MEXICO	12-29-1	67-50	W	25-56	.446	5-14	.357	12-23	.522	13	24	37	41.2	13	11	11	9	6	67	71.9
PENN	1-1-14	66-67	L	27-72	.375	3-18	.167	9-18	.500	20	26	46	41.6	17	15	10	2	6	66	71.5
at Wake Forest	01/04/14	84-53	W	33-74	.446	6-19	.316	12-14	.857	20	25	45	41.9	23	13	18	2	12	84	72.4
FLORIDA STATE	1/9/14	63-68	L	24-68	.353	5-21	.238	10-17	.588	18	29	47	42.2	22	12	20	4	10	63	71.7
at Virginia Tech	01/12/14	64-62	W	21-59	.356	7-16	.438	15-20	.750	10	29	39	42.0	19	8	14	3	7	64	71.2
at Boston College	1/16/14	62-63	L	24-64	.375	3-19	.158	11-16	.688	16	24	40	41.9	17	10	8	4	5	62	70.7
NC STATE	1-19-14	80-71	W	26-68	.382	11-27	.407	17-21	.810	14	28	42	41.9	22	17	8	5	6	80	71.2
at Notre Dame	01/23/14	52-79	L	19-62	.306	1-9	.111	13-15	.867	10	25	35	41.5	22	6	21	4	9	52	70.2
at Clemson	01/26/14	52-60	L	17-66	.258	3-23	.130	15-19	.789	20	28	48	41.8	25	6	16	4	7	52	69.3
DUKE	01/30/14	75-76	L	27-61	.443	10-25	.400	11-17	.647	5	21	26	41.1	17	14	6	4	10	75	69.6
at North Carolina	02/02/14	83-80	W	32-56	.571	5-13	.385	14-17	.824	10	29	39	41.0	24	15	21	6	2	83	70.2
GT	2-9-14	87-89	L	32-64	.500	7-18	.389	16-23	.696	11	27	38	40.9	23	19	21	2	6	87	70.9
UMD	2/13/14	52-67	L	20-49	.408	3-15	.200	9-12	.750	7	13	20	40.0	20	5	16	1	7	52	70.1
at Florida State	02/16/14	76-73	W	28-65	.431	3-10	.300	17-28	.607	17	34	51	40.4	25	15	12	2	5	76	70.4
SYRACUSE	2-20-14	48-69	L	16-51	.314	5-19	.263	11-16	.688	13	26	39	40.4	21	6	16	4	3	48	69.5
WAKE FOREST	2-23-14	72-64	W	24-68	.353	5-19	.263	19-29	.655	14	19	33	40.1	16	11	9	0	19	72	69.6
at Virginia	02/27/14	83-63	W	34-61	.557	7-22	.318	8-15	.533	10	28	38	40.0	22	15	11	7	9	83	70.1
PITTSBURGH	3-2-14	67-54	W	28-59	.475	4-16	.250	7-15	.467	10	33	43	40.1	15	17	11	3	6	67	70.0
University of Miami		2029		748-1838	.407	161-541	.298	372-563	.661	398	766	1164	40.1	574	363	427	126	251	2029	70.0
Opponents		1874		663-1747	.380	156-503	.310	392-610	.643	432	793	1225	42.2	536	366	513	80	189	1874	64.6

POINTS-REBOUNDS-ASSISTS

Opponent	Date	Score		DENNIS,CAP	THOMAS,JES	SAUNDERS,	SCHWITTER,	STERLING,N	HAYES,KEYO	WILLIAMS,J	MOTLEY,AD	MCGUIRE,SU	BROWN,MAF
UNF	11/08/13	79-39	W	DNP	13-2-2	16-4-2	DNP	3-7-1	13-9-2	8-7-0	9-8-2	15-0-0	2-2-0
UR	11/10/13	50-57	L	DNP	10-4-1	5-5-2	DNP	14-4-2	2-6-0	4-7-0	0-3-3	11-5-4	4-5-0
MT	11/15/13	55-61	L	DNP	11-4-2	2-2-1	DNP	9-2-2	12-1-0	9-16-1	2-3-4	10-3-0	0-3-1
at OAKLAND	11/19/13	86-68	W	14-2-0	15-5-6	12-2-4	DNP	6-9-4	15-5-2	9-9-0	8-3-3	3-6-2	4-7-1
YALE	11-25-13	91-67	W	26-1-3	10-2-3	2-1-1	DNP	5-2-1	17-7-0	12-4-2	4-4-2	12-4-1	3-5-3
SFBKW	11/29/13	78-57	W	23-4-3	7-2-2	13-6-5	1-0-0	0-1-1	15-5-0	0-1-0	9-4-2	5-3-2	5-4-1
MU-W	11/30/13	74-68	W	23-2-0	3-1-0	7-2-1	DNP	DNP	0-8-2	4-3-0	12-4-3	16-8-3	9-8-0
at MINN	12/05/13	67-74	L	12-2-0	0-1-0	9-0-1	DNP	2-2-3	20-6-2	11-3-3	2-0-1	11-9-5	0-6-0
CSUW	12/15/13	63-58	W	9-0-2	4-2-0	12-1-1	DNP	2-2-0	8-12-0	2-4-2	8-1-5	6-8-3	12-4-0
at ASU	12/21/13	73-75	L	3-0-0	10-2-1	3-5-2	DNP	7-3-0	15-6-2	7-7-2	6-1-2	17-5-1	5-2-0
MSUW	12-28-13	80-42	W	DNP	2-4-3	15-3-1	DNP	3-5-1	17-10-4	10-13-1	10-4-2	8-2-3	15-6-0
NM	12-29-13	67-50	W	4-1-0	2-1-1	3-3-2	DNP	0-1-0	12-8-2	8-9-2	18-3-2	13-2-1	7-6-1
PENN	1-1-14	66-67	L	13-6-5	3-1-2	0-6-2	DNP	10-3-0	3-1-1	8-8-2	17-6-2	8-5-0	4-6-1
at WF	01/04/14	84-53	W	7-3-2	4-4-0	15-2-4	DNP	3-3-1	8-4-0	4-10-2	10-6-1	22-4-0	11-6-3
FS	1/9/14	63-68	L	15-5-1	0-1-1	16-4-1	DNP	2-0-0	2-3-1	12-11-1	8-4-5	4-5-1	4-8-1
at VT	01/12/14	64-62	W	17-3-1	9-3-2	9-3-1	DNP	0-0-0	6-12-0	2-3-1	11-3-3	7-4-0	3-7-0
at BC	1/16/14	62-63	L	12-5-3	4-0-1	5-0-2	DNP	0-0-0	11-13-1	4-0-0	11-5-0	0-2-1	15-9-2
NCSU	1-19-14	80-71	W	13-4-2	5-0-1	22-7-4	DNP	0-1-0	4-3-1	2-4-0	14-2-3	12-10-5	8-6-1
at ND	01/23/14	52-79	L	7-3-0	7-2-3	2-2-0	0-0-0	6-4-1	0-7-0	10-6-0	10-5-1	6-2-1	4-0-0
at CU	01/26/14	52-60	L	0-3-0	11-3-2	0-4-1	DNP	4-6-1	11-7-0	1-5-0	14-3-1	8-5-0	3-6-1
DUKE	01/30/14	75-76	L	12-4-3	0-2-2	14-2-1	DNP	DNP	2-2-0	2-0-0	15-7-6	23-3-0	7-1-2
at NC	02/02/14	83-80	W	10-3-2	4-3-5	9-3-2	DNP	DNP	14-3-0	5-4-0	27-8-2	5-4-3	9-9-1
GT	2-9-14	87-89	L	12-3-1	11-3-4	12-4-0	DNP	DNP	14-7-2	2-1-1	26-3-8	2-2-1	8-7-2
UMD	2/13/14	52-67	L	5-3-2	0-0-0	5-0-0	DNP	0-2-0	2-1-0	9-4-1	12-2-0	8-2-1	11-1-1
at FS	02/16/14	76-73	W	1-3-1	0-1-0	12-2-2	DNP	14-7-0	22-8-3	4-2-2	10-3-0	8-13-2	5-7-5
SU	2-20-14	48-69	L	14-6-0	2-0-0	3-1-0	DNP	8-1-0	6-7-1	2-5-0	5-1-3	6-7-0	2-4-2
WF	2-23-14	72-64	W	6-2-5	0-0-0	5-1-1	DNP	9-2-0	12-4-0	6-2-0	15-3-4	11-4-0	8-8-1
at VA	02/27/14	83-63	W	3-3-1	3-2-0	11-1-0	DNP	5-3-2	22-9-2	2-8-1	21-7-4	13-4-4	3-0-1
UP	3-2-14	67-54	W	4-7-1	0-0-1	12-6-3	DNP	16-5-5	19-7-1	8-1-1	2-6-2	4-2-3	2-3-0

CATEGORY LEADERS

Points	G	Pts	Pts/G	Scoring Average	G	Pts	Avg/G
Adrienne Motley	29	316	10.9	Adrienne Motley	29	316	10.9
Keyona Hayes	29	304	10.5	Caprice Dennis	25	265	10.6
Suriya McGuire	29	274	9.4	Keyona Hayes	29	304	10.5
Caprice Dennis	25	265	10.6	Suriya McGuire	29	274	9.4
Krystal Saunders	29	251	8.7	Krystal Saunders	29	251	8.7
, Maria Brown	29	173	6.0	, Maria Brown	29	173	6.0
Jassany Williams	29	167	5.8	Jassany Williams	29	167	5.8
Jessica Thomas	29	150	5.2	Jessica Thomas	29	150	5.2
Necole Sterling	25	128	5.1	Necole Sterling	25	128	5.1
Tara Schwitter	2	1	0.5	Tara Schwitter	2	1	0.5
FG Percentage	FG	Att	<u>Pct</u>	Field Goal Attempts	G	Att	Att/G
Keyona Hayes	119	231	.515	Adrienne Motley	29	267	9.2
Jassany Williams	70	147	.476	Suriya McGuire	29	257	8.9
Adrienne Motley	119	267	.446	Krystal Saunders	29	249	8.6
Suriya McGuire	110	257	.428	Caprice Dennis	25	246	9.8
Maria Brown	67	169	.396	Keyona Hayes	29	231	8.0
Necole Sterling	46	129	.357				
Caprice Dennis	87	246	.354	Field Goals Made	G	Made	Made/G
Jessica Thomas	50	142	.352	Keyona Hayes	29	119	4.1
Krystal Saunders	80	249	.321	Adrienne Motley	29	119	4.1
, Tara Schwitter	0	1	.000	Suriya McGuire	29	110	3.8
				Caprice Dennis	25	87	3.5
				Krystal Saunders	29	80	2.8
				,			
3-Point Percentage	3FG	Att	Pct	3-Point FG Attempts	G	Att	Att/G
Caprice Dennis	37	110	.336	Krystal Saunders	29	197	6.8
Necole Sterling	14	42	.333	Caprice Dennis	25	110	4.4
Krystal Saunders	61	197	.310	Jessica Thomas	29	85	2.9
Adrienne Motley	20	65	.308	Adrienne Motley	29	65	2.2
Keyona Hayes	3	11	.273	Necole Sterling	25	42	1.7
Jessica Thomas	22	85	.259				
Suriya McGuire	4	27	.148	3-Point FG Made	G	Made	Made/G
Maria Brown	0	3	.000	Krystal Saunders	29	61	2.1
Tara Schwitter	0	1	.000	Caprice Dennis	25	37	1.5
				Jessica Thomas	29	22	0.8
				Adrienne Motley	29	20	0.7
				Necole Sterling	25	14	0.6
					_	-	
Free Throw Percent	FG 30	Att	<u>Pct</u>	Free Throw Attempts	<u>G</u> _	Att	Att/G
Krystal Saunders	30	38	.789	Keyona Hayes	29	93	3.2
Jessica Thomas	28	39	.718	Suriya McGuire	29	90	3.1
Adrienne Motley	58	81	.716	Adrienne Motley	29	81	2.8
Necole Sterling	22	31	.710	Caprice Dennis	25	80	3.2
Keyona Hayes	63	93	.677	Maria Brown	29	60	2.1
Caprice Dennis	54	80	.675		_		
Maria Brown	39	60	.650	Free Throws Made	G		Made/G
Suriya McGuire	50	90	.556	Keyona Hayes	29	63	2.2
Jassany Williams	27	49	.551	Adrienne Motley	29	58	2.0
Tara Schwitter	1	2	.500	Caprice Dennis	25	54	2.2
				Suriya McGuire	29	50	1.7
				Maria Brown	29	39	1.3



THE KATIE MEIER FILE

Ninth Season | Duke, 1990

Hometown: Wheaton, III. | Head Coach: Charlotte, 2001-05 | Miami, 2005-present

MEIER'S CAREER

Assistant

1994-99 Tulane 1993-94 **UNC** Asheville

Associate Head Coach

1999-2001 Tulane

Head Coach

2005-pres. Miami 2001-05 Charlotte

EDUCATION

Wheaton High School, 1985 Duke University, 1990 M.A. English (Teaching English) Duke University, 1989 B.A. English (Literature)

NCAA APPEARANCES

2003 - Charlotte

2011 - Miami

2012 - Miami

2013 - Miami

WNIT APPEARANCES

2004 - Charlotte

2005 - Charlotte

2006 - Miami

2010 - Miami

PLAYING CAREER

Wheaton High School, 1981-85 Duke University, 1985-90 BBC Mini-Flat Waregem (Belgium), 1990-93

MISCELLANEOUS

ACC Rookie of the Year, 1986 GTE Academic All-American, 1988 First Team All-ACC, 1990 Kodak/WBCA District All-American, 1990 Duke Hall of Honor Inductee, 2002 ACC Tournament Legend, 2006 ACC Coach of the Year, 2011 AP National Coach of the Year, 2011

PERSONAL

Hometown: Wheaton, III.

Katie Meier enters her ninth season as the head coach of the Hurricanes' women's basketball program in 2012-13. A well-known and respected figure in women's basketball, Meier has worked tirelessly to put her mark on Miami's program and to build a winning tradition.

All of her hard work was rewarded after the 2010-11 season when she was named the Associated Press National Coach of the Year sharing the award with Connecticut's Geno Auriemma and Stanford's Tara VanDerveer.

Meier led the Hurricanes into the NCAA tournament for the first time since 2004 and its win over Gardner-Webb in the first round was the first tournament win for the 'Canes since 1993. Miami entered the 2010-11 season with high internal expectations, but was picked eighth in the Preseason ACC Poll and coming off a season in which it was the No. 12 seed in the ACC Tournament.

However, the Hurricanes exceeded all of the outside expectations and, at one point, won 17 straight games. They were a perfect 20-0 inside the BankUnited Center and finished 12-2 in ACC play - earning their first regular season conference title since joining the league in 2004. As a reward, Meier was named the ACC Coach of the Year and later would be selected as the WBCA/RUSSELL ATHLETIC Region 2 Coach of the Year, as voted on by her peers.

Meier continued that success into the 2011-12 season, a year in which the Canes accomplished many firsts for the program.

Miami defeated Maryland - the eventual ACC Tournament champ - twice during the regular season, the first when they were ranked No. 5 in the nation. It was the first time in program history that the Hurricanes had defeated a Top 5 team. Later in the year, UM ascended to its highest ranking ever, also at No. 5.

The Hurricanes have proved to be formidable on the court inside the BankUnited Center, as the 2011-12 season saw Miami go undefeated at home for the second consecutive season. Their 16-0 mark on the year pushed the Canes record home win streak to 40 consecutive games. Only Stanford ended the season with a longer active streak.

For her dedication to the University of Miami and the athletic department, Meier was signed to a two-year contract extension, securing the Wheaton, III., native through the 2017-18 season.

A New Era

Hired April 19, 2005, Meier was appointed by then Miami AD Paul Dee in front of national and local media, fans, alumni and support staff, signifying the beginning of a new era.

Following an unprecedented career as one of the greatest athletes to ever play in the Atlantic Coast Conference, Meier quickly established herself in the coaching ranks. Following an impressive four-year tenure as the head coach at Charlotte where she helped bring the 49er program into national prominence, Meier made it clear that her goal was to make Miami one of the premier women's basketball programs in the country.

Creating a Winning Program

In her first season, Meier wasted little time in making the first steps towards those goals. After receiving little attention in the ACC preseason polls, the Hurricanes posted an impressive overall record of 17-13. Fighting through a conference that would send nine teams to the postseason, including three to the NCAA Final Four. Miami finished with a sixth-place, 6-8 record in ACC play en route to earning a berth into the second round of the 2006 Women's National Invitation Tournament.

MEIER'S CA	REER RECORD	S	
School	Years	Overall	Conference
Charlotte	2001-05	76-45	36-20
Miami	2005-pres.	163-119	61-73
Overall	12	239-164	97-93

Throughout the season Miami posted wins over ranked teams such as Mississippi (No. 25), Boston College (No. 21) and Virginia Tech (No. 25) and nearly knocked off then-No. 1 Duke in double-overtime. The Hurricanes also recorded wins over two eventual conference champions in Hartford (America East) and Oakland (Mid-Continent). Under her direction, standout Tamara James produced one of the greatest seasons ever seen by a UM player in 2005-06 becoming the Miami's all-time leading scorer and selected as the No. 8 overall pick in the 2006 WNBA Draft by the Washington Mystics.

In Meier's second season in 2006-07, the Hurricanes got off to a strong start, winning seven of their first eight games-including a 79-70 win over Indiana to claim the UM Thanksgiving Tournament title. On Dec. 1, Meier picked up her 100th career victory as the Hurricanes defeated Jackson State, 77-50. However, with only eight healthy players to call upon by the start of the ACC schedule, Miami faced challenge after challenge competing in a league that ranked among the top-three strongest women's basketball conferences nationally and produced two of the NCAA Tournament's four No. 1 seeds in 2006-07.

Renee Taylor emerged as the ACC's leading scorer-upholding Miami's streak of producing the league's leading scorer in all three years it had been a member. The All-ACC Second Team selection set school records in single-game scoring with 42 points at Houston and becoming the 19th Hurricane to score at least 1,000 points-and just the sixth to do so in her first two seasons. In addition, transfer Maurita Reid emerged as a defensive threat, tying the school record with 10 steals versus Wake Forest and finishing among the ACC's leaders and NCAA's top 10 in steals per game.

The 2007-08 season, Meier's third with the Hurricanes, saw Maurita Reid continue her rise among the ACC elite. The senior was nothing short of impressive shooting beyond the arc and picking opponent's pockets. She hit four or more three-pointers on 10 different occasions and finished the season with 110 steals, good for second in the conference and fifth in the NCAA. The Queens, N.Y. native led the team in points (15.3 ppg) and rebounding (5.6 rpg) and was also named to the ACC All-Defensive Team.



MARIA BROWN



Senior | Forward | 6-1

Monroe, La. | Ouachita Parish

2013-14 (Senior)

Scored two points and grabbed two boards in the seasonopening win against UNF ... Contributed four points and five rebounds in the loss to Richmond on Nov. 10 ... Blocked a season-high four shots while grabbing three rebounds against Middle Tennessee on Nov. 15 ... Grabbed a then season-high seven rebounds while adding four points in road win at Oakland ... Tallied five points and four rebounds in the Miami Thanksgiving tournament semifinal win against St. Francis Brooklyn ... Scored season-high nine points while grabbing eight boards in the championship game against Missouri ... Scored a careerhigh 15 points against Morgan State in the semifinals of the Miami Holiday Tournament ... Also pulled down six rebounds in the game ... Scored seven points and grabbed six rebounds in championship game against New Mexico ... Tallied 11 points and six rebounds in the ACC-opening win at Wake Forest.

As a Junior (2012-13): Scored six points and grabbed five rebounds vs. Virginia Tech (2/3)... Pulled down six rebounds in win over No. 6 Penn State (11/29)... In first career start, scored eight points, grabbed a career-high nine rebounds and dished out career-high tying two assists vs. Radford (11/24)... Scored a career-best 10 points vs. FAU (11/23).

As a Sophomore (2011-12): Tied game-high with six rebounds

vs. Boston College (2/26)... Scored six points and pulled down six boards at Boston College (1/29)... Grabbed career-best seven rebounds at North Carolina (1/2)... Scored seven points and had three rebounds and two steals vs. Holy Cross (12/28)... Scored seven points with four rebounds versus USF (11/24)... Grabbed four boards and scored four points vs. Prairie View A&M (11/17)... Was great off the bench at No. 3 Tennessee (11/15), hitting 4-of-5 shots for eight points.

As a Freshman (2010-11): Appeared in all 33 games of 2010-11 season... Scored career-high nine points and four filed goals at Ole Miss (12/21)... Grabbed career-best six rebounds against UC Riverside (12/18) and George Washington (12/28)... Recorded career-best three steals vs. Alcorn State (12/11)... Led team in blocked shots in nine games during 2010-11 season.

High School: Rated as 28th best player at position nationally by HoopGurlz.com... Averaged 13 points and nine rebounds per game as junior... Received all-state recognition after sophomore and junior seasons... During career helped Lady Lions achieve No. 1 ranking in state in class 5A.

2010-11				2011
pposition	Р	R	<u>A</u>	Opposition
ENNESAW STATE	0	4	0	TEXAS-PAN AMERI
t Nebraska	0	1	0	at Tennessee
IIAMI (OH)	4	3	1	PRAIRIE VIEW A&N
AB	5	1	1	at AKAnchorage
LORIDA ATLANTIC	7	-	0	vs. USF
NC GREENSBORO	3		0	LONGWOOD
OUTHERN	5	3	1	at Michigan State
AL STATE BAKERSFIEL	.D3	3	1	RUTGERS
EORGETOWN	3	4	1	OLE MISS
LCORN STATE	8	3	0	LAMONROE
C RIVERSIDE	7	6	1	at Georgetown
t Ole Miss	9	3	1	HOLY CROSS
EORGE WASHINGTON	6	6	1	VCU
IORGAN STATE	6	3	1	at North Carolina
PSCOMB	2	5	0	NC STATE
t Virginia	0	2	0	at Georgia Tech
t Virginia Tech	0	1	0	MARYLAND
LEMSON	2	5	0	at Florida State
OSTON COLLEGE	0	0	1	at Virginia
t Florida State	1	1	1	VIRGINIA TECH
C STATE	4	1	0	WAKE FOREST
EORGIA TECH	2	0	0	at Boston College
t Duke	0	1	1	CLEMSON
IARYLAND	1	0	0	NORTH CAROLINA
t North Carolina	0	1	1	at Maryland
t Boston College	2	0	0	at NC State
AKE FOREST	4	3	0	FLORIDA STATE
LORIDA STATE	1	1	1	at Duke
t Georgia Tech	0	1	0	BOSTON COLLEGE
s. NC State	2	4	0	vs. Wake Forest
s. North Carolina	0	1	0	vs. Idaho State
s. Gardner-Webb	0	0	0	at Gonzaga
s. Oklahoma	0	0	0	

CAN

2012-13	3		
Opposition	P	R	_ <u>A</u>
UNF	2	2	
Richmond	4	0	0
Tennessee	4	8	1
FAU	10	2	-1
Radford	8	9	2
Penn State	2	6	-1
Alcorn State	2	3	0
Davidson	0	2	-1
Rutgers	0	1	0
NC State	0	4	1
Central Conn. St.	0	0	1
Wisconsin	2	6	-1
Clemson	2	5	2
Virginia	2	4	0
Maryland	3	1	1
Florida State	4	3	-1
Georgia Tech	0	0	0
Virginia	2	3	0
Wake Forest	2	3	-1
North Carolina	2	1	0
Duke	0	0	0
Virginia Tech	6	5	0
Clemson	0	2	0
Florida State	4	4	0
Boston College	2	4	0
NC State	5	4	0
Georgia Tech	4	2	0
Duke	0	4	2
Virginia Tech	2	5	0
2013-14	4		
Onnocition 2013-14	4 D	D	٨

		_	_
2013-14	4		
Opposition	Р	R	A
UNF	2	2	0
Richmond	4	5	0
Middle Tennessee	0	3	- 1
Oakland	4	7	- 1
Yale	3	5	3
St. Francis	5	4	- 1
Mizzou	9	8	0
Minnesota	0	6	0
Coppin State	12	4	0
Arizona State	5	2	0
Morgan State	15	6	0
UNM	7	6	- 1
Penn	4	6	- 1
Wake Forest	- 11	6	3
Florida State	4	8	- 1
Virginia Tech	3	7	0
Boston College	15	9	2
NC State	8	6	- 1
Notre Dame	4	0	0
Clemson	3	6	- 1
Duke	7	1	2
North Carolina	9	9	- 1
Georgia Tech	8	7	2
Maryland	-11	1	- 1
Florida State	5	7	5
Syracuse	2	4	2
Wake Forest	8	8	- 1
Virginia	3	0	- 1
Pittsburgh	2	3	2

Brown Season / Career Highs

Season: 15, at Boston College 1/16/14 Career: 15, at Boston College 1/16/14

Rebounds

Season: 9*, at UNC 2/2/14 Career: 9*, at UNC 2/2/14

Season: 3, at Wake Forest 1/4/14 Career: 3, at Wake Forest 1/4/14

Steals

Season: 3, at Oakland 11/19/13 Career: 3*, at Oakland 11/19/13

Blocked Shots

Season: 4, vs MTSU 11/15/13 Career: 4, vs MTSU 11/15/13

Field Goals

Season: 7, at Boston College 1/16/14 Career: 7, at Boston College 1/16/14

Field Goal Attempts

Season: 14, at Boston College 1/16/14 Career: 14, at Boston College 1/16/14

Free Throws

Season: 6, vs Coppin State 12/15/13 Career: 6, vs Coppin State 12/15/13

Free Throw Attempts

Season: 9, vs Coppin State 12/15/13

Career: 9, vs Coppin State 12/15/13 3-Point Field Goals

Season:

Career:

3-Point Field Goal Attempts

Season: 1*, vs Florida State 1/9/14 Career: 1*, vs Florida State 1/9/14

Season: 33 vs Florida State 1/9/14 Career: 33 vs Florida State 1/9/14

*Recorded more than once with most recent listed

BROWN			TOTAL			3-P1	S		FRE	E THE	rows	REE	BOUNE	วร									
Opponent	Date G	S	Min F	G FG/		3FG	FGA	Pct	FT	FTA	Pct	Off	Def	Tot	Avg	PF	F0	Α	TO	Blk	Stl	Pts	Avg
NORTH FLORID <i>i</i>			14 1	3	.333	0	0	.000	0	0	.000	1	1	2	2.0	5	1	0	0	1	1	2	2.0
RICHMOND	11/10/13 *		23 2	4	.500	0	0	.000	0	0	.000	0	5	5	3.5	3	0	0	1	1	1	4	3.0
MIDDLE TENN	11/15/13 *		17 0	3	.000	0	0	.000	0	0	.000	1	2	3	3.3	3	0	1	2	4	1	0	2.0
at Oakland	11/19/13 *		21 2	8	.250	0	0	.000	0	0	.000	3	4	7	4.3	1	0	_1_	2	1	3	4	2.5
YALE	11-25-13		19 1	2	.500	0	0	.000	1	2	.500	0	5	5	4.4	1	0	3	2	0	1	3	2.6
ST. FRANCIS	11/29/13		25 2	4	.500	0	0	.000	1	2	.500	1	3	4	4.3	4	0	1	2	1	2	5	3.0
MISSOURI	11/30/13 *		<u>23 3</u>	8	.375	0	0	.000	3	3	1.000	6	2	8	4.9	3	0	0	2	1	0	9	3.9
at Minnesota	12/05/13 *		13 0	2	.000	0	0	.000	0	0	.000	1	5	6	5.0	3	0	0	0	0	0	0	3.4
COPPIN ST.	12/15/13		23 3	7	.429	0	11	.000	6	9	.667	2	2	4	4.9	2	0	0	4	_1	1	12	4.3
at Arizona State			9 2	5_	.400	0	0	.000	_1_	2	.500	0	2	2	4.6	4	0	0	_1	0	0	5	4.4
MORGAN STATE			16 6	7	.857	0	0	.000	3	5	.600	2	4	6	4.7	2	0	0	0	_1	0	15	5.4
NEW MEXICO	12-29-13		20 3	5	.600	0	0	.000	1	4	.250	3	3	6	4.8	4	0	_1_	2	0	0	7	5.5
PENN	1-1-14		19 2	7	.286	0	0	.000	0	0	.000	2	4	6	4.9	3	0	_1_	0	0	0	4	5.4
at Wake Forest	01/04/14		23 5	9	.556	0	1	.000	_1	1	1.000	4	2	6	5.0	4	0	3	1	0	2	11	5.8
FLORIDA STATE			33 2	8	.250	0	11	.000	0	0	.000	2	6	8	5.2	3	0	_1_	5	_1	0	4	5.7
<u>at Virginia Tech</u>	01/12/14 *		30 1	5_	.200	0	0	.000	_1_	2	.500	0	7	7	5.3	4	0	0	_1	_1	_1	3	5.5
at Boston Colleg			32 7	14	.500	0	0	.000	_1	1	1.000	5	4	9	5.5	2	0	2	0	0	0	15	6.1
NC STATE	1-19-14 *		28 2	8	.250	0	0	.000	4	5	.800	2	4	6	5.6	4	0	_1_	0	0	1	8	6.2
<u>at Notre Dame</u>	01/23/14 *		<u>12 1</u>	6	.167	0	0	.000	2	2	1.000	0	0	0	5.3	4	0	0	0	0	1	4	6.1
at Clemson	01/26/14 *		23 1	8	.125	0	0	.000	_1_	1	1.000	2	4	6	5.3	4	0	_1_	3	0	1	3	5.9
DUKE	01/30/14 *		33 2	5	.400	0	0	.000	3	4	.750	0	1	1	5.1	3	0	2	0	_1	1	7	6.0
at North Carolina			24 4	5_	.800	0	0	.000	_1_	2	.500	2	7	9	5.3	4	0	_1_	2	3	0	9	6.1
GT	2-9-14 *		32 4	8	.500	0	0	.000	0	1	.000	2	5	7	5.3	3	0	2	0	0	0	8	6.2
UMD	2/13/14 *		28 4	7	.571	0	0	.000	3	3	1.000	0	1	1	5.2	2	0	_1_	4	0	2	11	6.4
<u>at Florida State</u>	02/16/14 *		21 2	6_	.333	0	0	.000	_1_	_1	1.000	4	3	7	5.2	5	_1	_5	_1	0	0	5	6.3
SYRACUSE	2-20-14 *		20 1	4	.250	0	0	.000	0	0	.000	0	4	4	5.2	4	0	2	0	0	1		6.2
WAKE FOREST	2-23-14 *		32 3	8	.375	0	0	.000	2	7	.286	3	5	8	5.3	1	0	_1_	4	0	4	8	6.2
at Virginia	02/27/14 *		<u>13 1</u>	1_	1.000	0	0	.000	_1_	1	1.000	0	0	0	5.1	4	_0	_1_	_1	0	0	3	6.1
PITTŠBURGH	3-2-14 *		<u>9</u> 0	2_	.000	U	0	.000	2	2	1.000	1	2	3	5.0	4	0	0	1	U	0	2	6.0
- - 1			005 0	- 400	200	_	_	200			050	40		440			_			4.7		470	0.0
<u>Totals</u>	2	.1	<u>635 6</u>	7 169	.396	0	3	.000	39	60	.650	49	97	146	5.0	93	2	31	41	17	24	173	6.0



CAPRICE DENNIS



Sophomore | Guard | 5-9

Detroit, Mich. | Pershing

2013-14 (Sophomore) Dropped in a then caree-high 14 points in her season-debut at Oakland ... Went 4-for-12 on three-pointers ... Set a new career-high for the second straight game at Yale when she scored 26 points on 9-of-15 shooting while going 7-for-8 from the line ... Scores 20+ for the second straight game against St. Francis Brooklyn when she contributed 23 points on 50 percent shooting from the field ... Notched her third straight 20+ point performance against Missouri in the championship of the Miami Thanksgiving Tournament ... Was named tournament MVP ... Scored in double-figures for her fifth straight game of the season in 12-point effort against Minnesota ... Scored nine points in win against Coppin State on 12/15/13 ... On 1/1/14 against Penn, scored in double figures where she had 13 points on 5-of-15 shooting from the field ... Tallied seven points and three rebounds in the ACC-opening win at Wake Forest on 1/4/14.

As a Freshman (2012-13): Reached season highs in points (9) and assists (4) vs. Alcorn State... Scored five point to go along with three rebounds and two steals in collegiate debut vs. UNF (11/9).

TOTAL

3-PTS

	2012-13			2013-14
Opposition	P	R	<u>A</u>	Opposition
UNF	5	1	3	UNF
Richmond	4		1	Richmond
Tennesee	6	0	0	Middle Tennessee
FAU	5	2	1	Oakland
Radford	3		1	Yale
Penn State	4		0	St. Francis
Alcorn State	9		4	Mizzou
Davidson	2		0	Minnesota
Rutgers	2		0	Coppin State
NC State	0		1	Arizona State
Central Conn. St.			1	Morgan State
Wisconsin	3	3	2	New Mexico
Clemson	5	3	- 1	Penn
Virginia	0	- 1	2	Wake Forest
Maryland	2	1	1	Florida State
Florida State	0	0	0	Virginia Tech
Georgia Tech	1	0	0	Boston College
Virginia				NC State
Wake Forest	0	0	0	Notre Dame
North Carolina	0	0	0	Clemson
Duke	0	0	0	Duke
Virginia Tech	3	0	- 1	North Carolina
Clemson	2	0	0	Georgia Tech
Florida State	5	0	1	Maryland
Boston College	0	0	0	Florida State
NC State	0	2	0	Syracuse
Georgia Tech	2	0	1	Wake Forest
Duke				Virginia
Virginia Tech				Pittsburgh
Virginia Tech				
Florida State				

Dennis Season / Career Highs

Season: 26, vs. Yale 11/25/13 Career: 26, vs. Yale 11/25/13

Rebounds

Season: 7*, vs Pitt 3/2/14 Career: 7*, vs Pitt 3/2/14

Season: 5*, vs. Wake Forest 2/23/14 Career: 5*, vs. Wake Forest 2/23/14

Season: 4, vs Coppin State 12/15/13

Career: 3*, vs Missouri 11/30/13

Blocked Shots

Season:

Career: 1*, vs. Wisconsin 12/29/12

Field Goals

Season: 9*, vs Missouri 11/30/13

Career: 9*, vs Missouri 11/30/13

Field Goal Attempts

Season: 16*, vs Missouri 11/30/13 Career: 16*, vs Missouri 11/30/13

Free Throws

Season: 7, vs Yale 11/25/13

Career: 7, vs Yale 11/25/13

Free Throw Attempts

Season: 8, vs Yale 11/25/13

Career: 8, vs Yale 11/25/13 3-Point Field Goals

Season: 4, vs Duke 1/30/14

Career: 4, vs Duke 1/30/14

3-Point Field Goal Attempts

Season: 10, at Oakland, 11/19/13 Career: 10, at Oakland 11/19/13

Season: 32, vs. Yale 11/25/13

Career: 32, vs Yale 11/25/13

*Recorded more than once with most recent

Opponent	Date	GS	Min	FG	FGA	Pct	3FG	FGA	Pct	FT	FTA	Pct	Off	Def	Tot	Avq	PF	F0	Α	T0	Blk	Stl	Pts	Avq
at Dakland	11/19/13		23	4	12	.333	4	10	.400	2	2	1.000	0	2	2	2.0	3	0	0	3	0	1	14	14.0
YALE	11-25-13	*	32	9	15	.600	1	2	.500	7	8	.875	0	1	1	1.5	1	0	3	0	0	1	26	20.0
ST. FRANCIS	11/29/13	*	28	8	16	.500	4	6	.667	3	4	.750	1	3	4	2.3	2	0	3	2	0	2	23	21.0
MISSOURI	11/30/13		24	9	16	.563	3	6	.500	2	4	.500	Ó	2	2	2.3	4	Ŏ	Ŏ	1	Ŏ	3	23	21.5
at Minnesota	12/05/13	*	31	4	15	.267	2	6	.333	2	7	.286	0	2	2	2.2	2	0	0	2	0	0	12	19.6
COPPIN ST.	12/15/13		25	3	10	.300	1	6	.167	2	4	.500	0	0	0	1.8	3	0	2	6	0	4	9	17.8
at Arizona State	12/21/13	*	22	1	8	.125	0	2	.000	1	2	.500	0	0	0	1.6	2	0	0	4	0	0	3	15.7
NEW MEXICO	12-29-13		12	1	1	1.000	0	0	.000	2	2	1.000	0	1	1	1.5	0	0	0	2	0	1	4	14.3
PENN	1-1-14		30	5	15	.333	1	7	.143	2	7	.286	1	5	6	2.0	2	0	5	2	0	3	13	14.1
at Wake Forest	01/04/14		23	3	9	.333	1	3	.333	0	0	.000	0	3	3	2.1	1	0	2	1	0	1	7	13.4
FLORIDA STATE	1/9/14		29	5	13	.385	1	4	.250	4	6	.667	1	4	5	2.4	2	0	1	2	0	3	15	13.5
at Virginia Tech	01/12/14	*	29	5	11	.455	2	7	.286	5	6	.833	0	3	3	2.4	4	0	1	2	0	1	17	13.8
at Boston College	e 1/16/14	*	30	3	12	.250	1	7	.143	5	6	.833	0	5	5	2.6	1	0	3	0	0	0	12	13.7
NC STATE	1-19-14	*	30	3	10	.300	2	6	.333	5	5	1.000	1	3	4	2.7	2	0	2	0	0	2	13	13.6
at Notre Dame	01/23/14	*	33	2	14	.143	1	3	.333	2	2	1.000	0	3	3	2.7	1	0	0	2	0	3	7	13.2
at Clemson	01/26/14		11	0	2	.000	0	1	.000	0	0	.000	0	3	3	2.8	3	0	0	3	0	1	0	12.4
DUKE	01/30/14		29	4	8	.500	4	7	.571	0	0	.000	0	4	4	2.8	3	0	3	1	0	0	12	12.4
at North Carolina	02/02/14	*	24	4	6	.667	2	3	.667	0	0	.000	0	3	3	2.8	2	0	2	3	1	1	10	12.2
GT	2-9-14	*	22	4	11	.364	1	4	.250	3	5	.600	0	3	3	2.8	2	0	1	5	0	2	12	12.2
UMD	2/13/14		18	2	6	.333	1	3	.333	0	0	.000	2	1	3	2.9	0	0	2	0	0	1	5	11.9
at Florida State	02/16/14		19	0	8	.000	0	1	.000	1	2	.500	0	3	3	2.9	2	0	1	0	0	1	1	11.3
SYRACUSE	2-20-14		25	5	11	.455	3	8	.375	1	2	.500	1	5	6	3.0	3	0	0	2	0	0	14	11.5
WAKE FOREST	2-23-14		16	1	5	.200	0	1	.000	4	4	1.000	0	2	2	3.0	3	0	5	0	0	1	6	11.2
at Virginia	02/27/14		19	1	3	.333	1	3	.333	0	0	.000	0	3	3	3.0	2	0	1	2	0	0	3	10.9
PITTŠBURGH	3-2-14	*	22	1	9	.111	1	4	.250	1	2	.500	1	6	7	3.1	0	0	1	1	0	0	4	10.6
Totals		14	606	87	246	.354	37	110	.336	54	80	.675	8	70	78	3.1	50	0	38	46	_1	32	265	10.6

FREE THROWS

REBOUNDS



NIGIA GREENE



Freshman | Guard | 5-10

Atlanta, Ga. | St. Francis HS

High School: Graduated from Saint Francis HS in 2013...Played for head coach Aisha Kennedy ... Was ranked No. 41 overall in nation and eighth at position according to ESPN HoopGurlz ... Averaged 18 points per game while leading St. Francis to a 25-6 record ... Played for Peak Performance National ... Named to North Fulton All-Metro Honorable Mention ... As a sophomore was named Georgia All-State Class A Second Team.

Personal: Full name is Nigia Greene ... Goes by Gia ... Born on Oct. 5, 1994, in Chesapeake, Va. ... Majoring in computer science ... Hobbies include shopping and listening to music ... Daughter of Shikena Greene.



2013-14 (Sophomore)

Keyona Hayes

Sophomore | Forward | 6-1

Scored 13 points in her sophomore debut on 4-of-10 shooting and grabbed nine rebounds in the win against UNF ... Scored 12 points and swiped two steals while going 5-for-6 from the field in the loss to Middle Tennessee ... Contributed 15 points and five rebounds in the road win at Oakland ... Dropped in 17 points and seven rebounds in the win against Yale ... Contributed 15 points and five rebounds on 7-of-12 shooting in the win against St. Francis Brooklyn on Nov. 29 ... Tallied a career-high 20 points on 9-of-16 shooting in loss to Minnesota ... Also totaled six rebounds and three steals ... Scored eight points and pulled down a season-high 12 rebounds in the win against Coppin State ... Followed it up with a 15-point performance at Arizona State ... Recorded her first double-double of the season against Morgan State where she tallied 17 points and 10 rebounds ... Was named to the All-Tournament team at the Miami Holiday Tournament ... Scored eight points and grabbed four board in ACC-opener at Wake Forest on 1/4/14.

Marietta, Ga. | Saint Francis

As a Freshman (2012-13): Recorded her fifth double-double of the season with 14 points and 11 rebounds at Georgia Tech (2/24)... Pulled down nine rebounds and scored seven points vs. Boston College (2/17... Netted fourth double-double of season with 12 points and 10 rebounds at Clemson (2/7)... Led Miami with 11 rebounds vs. Virginia Tech (2/3), also scored eight points... Scored seven points at Florida State (1/13)... Named to the UM Holiday All-Tournament Team... Third double-double came with 11 points and 15 rebounds vs. Central Connecticut State (12/28)... Poured in 10 points in ACC opener against NC State (12/20)... Scored 12 points to go with four rebounds and a season-best four block vs. Davidson (12/8)... Pulled down six rebounds in win over No. 6 Penn State (11/29)... Second double-double came vs. FAU, scored new career-high 14 points and grabbed 14 boards (11/23)... Recorded first double-double of collegiate career with 10 points and 11 rebounds at Richmond (11/12)... Scored four points and grabbed two rebounds in collegiate debut vs. UNF (11/9).

High School: Ranked as high as No. 31 overall prospect by Blue Star Basketball... ESPN HoopGurlz ranked as No. 11 forward in nation... Named to 2012 GSWA Class A All-State first team and 2012 Atlanta Journal-Constitution Class A All-State first team averaging 16 points and 6 rebounds as a senior... Averaged 18 points, 12 rebounds, six assists and five blocks per game as junior and 19 points and 13 rebounds as sophomore.

	_				
2012-1 Opposition	13 P	R	Α		
UNF	4	n 2			
Richmond	10	_	2		
Tennessee	7	6	1		
FAU	14	11			
Radford	10		0		
Penn State	4	6	0		
Alcoro State	3	0	0		
Davidson	12	-	-		
Rutgers	0	3	1		
NC State	10	4	'n		
Central Conn. St.	11	15	•		
Wisconsin	6	9	0		
Clemson	5	1	0		
	4	1	n		
Virginia	2	3			
Maryland Florida State	7	3	2		
		3	_		
Georgia Tech	2		0		
Virginia	8	5	0		
Wake Forest	3		0		
North Carolina	0	1	0		
Duke	2	8	0		
Virginia Tech	8	11	0		
Clemson	12	10	0		
Florida State	8	10	0		
Boston College	7	9	1		
NC State	4	6	1		
Georgia Tech	14	11			
Duke	2	2	1		
Virginia Tech	2	3	0		
Virginia Tech	2	-1	0		

2013-14			
Opposition	Р	R	Α
UNF	13	9	_ <u>A</u>
Richmond	2	6	0
Middle Tennessee	12	1	0
Oakland	15	5	2
Yale	17	7	0
St. Francis	15	5	0
Mizzou/Hartford	0	8	2
Minnesota	20	6	2
Coppin State	8	12	0
Arizona State	15	6	2
Morgan State	17	10	4
New Mexico	12	8	2
Penn	3	1	1
Wake Forest	8	4	0
Florida State	2	3	1
Virginia Tech	6	12	0
Boston College	11	13	1
NC State	4	3	1
Notre Dame	0	7	0
Clemson	11	7	0
Duke	2	2	0
North Carolina	14	3	0
Georgia Tech	14	7	2
Maryland	2	1	0
Florida State	22	8	3
Syracuse	6	7	1
Wake Forest	12	4	0
Virginia	22	9	2
Pittsburgh	19	7	1

Haves Season / Career Highs

Season: 22*, at UVA 2/27/14 Career: 22*, at UVA 2/27/14

Rebounds

Season: 13, at Boston College 1/16/14 Career: 15, vs. Central Conn. St. 12/28/12

Assists

Season: 4, vs Morgan State 12/28/13 Career: 4, vs Morgan State 12/28/13

Season: 3*, at FSU 2/16/14 Career: 3*, at FSU 2/16/14

Blocked Shots

Season: 2*, vs Missouri 11/30/13 Career: 4, vs. Davidson 12/8/12

Field Goals

Season: 10, at UVA 2/27/14 Career: at UVA 2/27/14 Field Goal Attempts

Season: 16, at FSU 2/16/14 Career: 16, at FSU 2/16/14

Free Throws

Season: 7, vs Yale 11/25/13 Career: 7, vs Yale 11/25/13

Free Throw Attempts Season: 13, vs Yale 11/25/13

Career: 13, vs Yale 11/25/13

3-Point Field Goals

Season: 1, at Oakland 11/19/13 Career: 1, at Oakland 11/19/13 3-Point Field Goal Attempts

Season: 1*, vs St. Francis 11/29/13 Career: 1*, vs St. Francis 11/29/13

Season: 32*, vs Wake Forest 2/23/14 Career: 32*, vs Wake Forest 2/23/14

			TOT	٨١			3-PT	c		EDE	EE THE	nwe	DEI	BOUND	10									
Opponent	Date	GS	Min	FG	FGA	Pct	3FG	FGA	Pct	FT		Pct	Off	Def	Tot	Ava	PF	FO	Α	TO	Blk	Stl	Pts	Avq
NORTH FLORIDA		*	23	4	10	.400	0	1	.000	5	9	.556	3	6	9	9.0	2	0	2	3	0	0	13	13.0
RICHMOND	11/10/13	*	14	1	5	.200	0	0	.000	0	0	.000	2	4	6	7.5	3	0	0	2	1	0	2	7.5
MIDDLE TENN	11/15/13		17	5	6	.833	0	1	.000	2	2	1.000	0	1	1	5.3	5	1	0	5	0	2	12	9.0
at Oakland	11/19/13		21	6	8	.750	1	1	1.000	2	2	1.000	3	2	5	5.3	0	0	2	1	0	2	15	10.5
YALE	11-25-13	*	29	7	13	.538	0	0	.000	3	6	.500	0	7	7	5.6	1	0	0	1	1	3	17	11.8
ST. FRANCIS	11/29/13	*	32	7	12	.583	0	1	.000	1	4	.250	0	5	5	5.5	1	0	0	1	2	3	15	12.3
MISSOURI	11/30/13	*	21	0	3	.000	0	0	.000	0	0	.000	2	6	8	5.9	4	0	2	3	2	0	0	10.6
at Minnesota	12/05/13		31	9	16	.563	0	0	.000	2	5	.400	4	2	6	5.9	3	0	2	0	0	3	20	11.8
COPPIN ST.	12/15/13	*	31	2	5	.400	0	0	.000	4	4	1.000	5	7	12	6.6	4	0	0	0	3	1	8	11.3
at Arizona State		*	25	6	11	.545	0	0	.000	3	4	.750	3	3	6	6.5	4	0	2	2	0	3	15	11.7
MORGAN STAT		*	28 26	7	14	.500	0	1	.000	3	5	.600	5	5	10	6.8	1	0	4	2	0	3	17	12.2 12.2
NEW MEXICO	12-29-13	*		5	8	.625	0	0	.000	2	2	1.000	2	6	8	6.9	4	0	2	0	11	0	12	
PENN	1-1-14	*	17	0	4	.000	0	0	.000	3	4	.750	0	_1	1	6.5	3	0	_1	2	_1	0	3	11.5
at Wake Forest	01/04/14	*	19	3	88	.375	_1	_1	1.000	_1_	2	.500	3	_1	4	6.3	2	0	<u> </u>	4	<u> </u>	_1	8	11.2
FLORIDA STATE			11	_1	2	.500	0	_1	.000	0	0	.000	_1	2	3	6.1	5	_1	1	4	_1	_1	2	10.6
at Virginia Tech	01/12/14		29	2	7	.286	_1	2	.500	_1_	2	.500	4	8	12	6.4	1	0	0	2	0	_1	6	10.3
at Boston Colleg		*	29	5	9	.556	0	_1	.000	_1_	2	.500	6	7	13	6.8	4	0	_1	0	_1	3	11	10.4
NC STATE	1-19-14	*	9	_1	4	.250	0	0	.000	2	2	1.000	2	1	3	6.6	4	0	1	2	0	0	4	10.0
at Notre Dame	01/23/14	*	19	0	_1	.000	0	0	.000	0	0	.000	_1	6	7	6.6	2	0	0	5	0	1	0	9.5
at Clemson	01/26/14		28	4	8	.500	0	0	.000	3	5	.600	3	4	7	6.7	5	_1	0	2	_1	_1	11	9.6 9.2
DUKE	01/30/14	*	16	_1	4	.250	0	0	.000	0	0	.000	0	2	2	6.4	1	0	0	0	0	_1	2	9.2
at North Carolina			21	7	10	.700	0	0	.000	0_	0	.000	1	2	3	6.3	2	0	0	3	0	0	14	9.4
GT	2-9-14	V	26	2	4	.500	0	<u> </u>	.000	10	10	1.000	3	4	7	6.3	4	0	2	3	_1	0	14	9.6
UMD	2/13/14	*	13	_1	4	.250	0	_1	.000	0	0	.000	0	1	1	6.1	3	0	0	4	_1	0	2	9.3
at Florida State	02/16/14	*	27	9	16	.563	0	0	.000	4	5	.800	4	4	8	6.2	4	0	3	3	0	3	22	9.8
SYRACUSE	2-20-14	*	19	<u>1</u>	4	.250	0	0	.000	4	5	.800	3	4	7	6.2	3	0	_1	1	0	_1	6	9.7
WAKE FOREST	2-23-14	*	32	<u>5</u>	9	.556	0	Ü	.000	2_	3	.667	3	1	4	6.1	1	Ü	U	U	Ü	_1	12	9.7
at Virginia	02/27/14	*	26	10	12	.833	0	0	.000	2_	4	.500	3	6	9	6.2	3	0	2	2	0	_1	22	10.2
PITTSBURGH	3-2-14	*	29	88	14	.571	0	0	.000	3	6	.500	_1	6	7	6.2	3	0	_1	2	0	0	19	10.5
Totals		21	668	119	231	.515	3	11	.273	63	93	.677	67	114	181	6.2	82	3	29	59	16	35	304	10.5



Suriya McGuire #33

Junior | Guard | 5-11

Minneapolis, Minn. | Roosevelt

2013-14 (Junior)

Led the team with 15 points in the season-opening win against UNF while also swiping a season-high four steals ... Notched second straight double figures scoring night with 11 points and five rebounds in the loss to Richmond on Nov. 10 ... Scored 10 points against Middle Tennessee, marking her third straight double digit scoring effort ... Tallied 12 points while grabbing four boards in the win against Yale ... Scored season-high 16 points and grabbed eight rebounds as Miami beat Missouri to win the Thanksgiving tournament ... Was named to the all-tournament team ... Scored 11 points and pulled down nine rebounds on the road at Minnesota ... Scored 17 points and grabbed five rebounds in the loss at Arizona State ... Tallied 13

As a Sophomore (2012-13): Scored 13 points and pulled down a career-best seven rebounds vs. Florida State (3/8)... Scored 12 points and grabbed four rebounds at Virginia Tech (3/3)... Tied a career-best with six rebounds at NC State (2/21), also added eight points... Scored 12 points and grabbed five rebounds vs. Boston College (2/17)... Scored 10 points vs. Florida State (2/10) to go with five rebounds and four assists... Scored 10 first-half points and had four assists vs. Virginia Tech (2/3)... Scored a new career best of 17 points at Wake Forest (1/24), for the second time this season, made game-winning basket in final seconds... Scored 11 points, including reaching a career-best with five made free throws vs. Georgia Tech (1/17), added

2011-12			
Opposition	Р	R	Α
TEXAS-PAN AMERICAN	4	5	2
at Tennessee	4	0	0
PRAIRIE VIEW A&M	9	0	0
at AKAnchorage	0	0	2
vs. USF	7	5	0
LONGWOOD	5	4	-1
at Michigan State	2	2	2
RUTGERS	0	0	0
OLE MISS	4	1	-1
LAMONROE	1	4	6
at Georgetown	3	3	0
HOLY CROSS	6	2	0
VCU	10	3	0
at North Carolina	5	3	- 1
NC STATE	1	0	- 1
at Georgia Tech	0	1	-1
MARYLAND	0	0	0
at Florida State	0	0	0
at Virginia	0	1	0
VIRGINIA TECH	0	0	-1
WAKE FOREST	0	0	- 1
at Boston College	9	2	- 1
CLEMSON	4	4	0
NORTH CAROLINA	0	2	0
at Maryland	٠		
at NC State	6	0	0
FLORIDA STATE	2	2	- 1
at Duke	0	3	1
BOSTON COLLEGE	3	1	1
vs. Wake Forest	0	2	0
vs. Idaho State	9	1	0
at Gonzaga	6	2	- 1

2012-13				2013-14			
Opposition	Р	R	A	Opposition	Р	R	
UNF	4	4	5	UNF	15	0	
Richmond	6	1	-1	Richmond	11	5	
Tennessee	2	5	-1	Middle Tennessee	10	3	
FAU	6	4	4	Oakland	3	3	
Radford	8	5	-1	Yale	12	4	
Penn State	8	1	2	St. Francis	5	3	
Alcorn State	13	0	-1	Mizzou/Hartford	16	8	
Davidson	5	2	-1	Minnesota	11	9	
Rutgers	2	3	-1	Coppin State	6	8	
NC State	5	4	3	Arizona State	17	5	
Central Conn. St.	5	4	2	Morgan State	8	2	
Wisconsin	2	6	2	UNM	13	2	
Clemson	5	4	3	Penn	8	5	
Virginia	9	4	2	Wake Forest	22	4	
Maryland	13	5	-1	Florida State	4	5	
Flordia State	4	1	4	Virginia Tech	7	4	
Georgia Tech	11	4	4	Boston College	0	2	
Virginia	6	5	3	NC State	12	10	
Wake Forest	17	2	2	Notre Dame	6	2	
North Carolina	8	3	2	Clemson	8	5	
Duke	3	-1	-1	Duke	23	3	
Virginia Tech	10	3	4	North Carolina	5	4	
Clemson	4	2	4	Georgia Tech	2	2	
Florida State	10	5	4	Maryland	8	2	
Boston College	12	4	2	Florida State	8	13	
NC State	8	6	-1	Syracuse	6	7	
Georgia Tech	4	4	2	Wake Forest	11	4	
Duke	7	3	3	Virginia	13	4	
Virginia Tech	12	4	2	Pittsburgh	4	2	
Virginia Tech	0	4	0				
Florida State	13	7	-1				

McGuire Season / Career Highs

Points

Season: 23, vs Duke 1/30/14 Career: 23, vs Duke 1/30/14

Rebounds

Season: 13, at FSU 2/16/14 Career: 13, at FSU 2/16/14

Acciete

Season: 5*, vs NC State 1/19/14 Career: 6, vs. Louisiana-Monroe 2/16/11

Stoole

Season: 4, vs. UNF 11/8/13

Career: 5, vs. Alcorn State 12/3/12

Blocked Shots

Season: 3, vs NC State 1/19/14 Career: 3*, vs. VCU 12/29/11

Field Goals

Season:10, Wake Forest 1/4/14

Career: 10, Wake Forest 1/4/14 Field Goal Attempts

Season: 16, Wake Forest 1/4/14 Career: 16, Wake Forest 1/4/14

Free Throws

Season: 8, vs Missouri 11/30/13

Career: 8, vs Missouri 11/30/13

Free Throw Attempts

Season:13, vs Missouri 11/30/13 Career: 13, vs Missouri 11/30/13

3-Point Field Goals

Season: 1, at Oakland 11/19/13

Career: 2, vs. FAU 11/23/12 3-Point Field Goal Attempts

Season: 2*, at Oakland 11/19/13 Career: 2*, at Oakland 11/19/13

linutes

Season:35, vs Richmond 11/10/13 Career: 35, vs. Richmond 11/10/13

*Recorded more than once with most

team-best four assists and four rebounds... Matched a career-high 13 points at No. 10 Maryland (1/10), also added five rebounds... Grabbed a career-best six rebounds vs. Wisconsin (12/29)... Poured in a new career-best 13 points to go with five steals vs. Alcorn State (12/3)... Scored eight points, including the game-winner on a layup agaisnt No. 6 Penn State (11/29)... Matched a career-best with five rebounds vs. Radford, also scored eight points (11/24)... Dished out five assists and scored four points to go with three steals vs. UNF (11/9).

As a Freshman (2011-12): Scored nine points at Boston College (1/29)... In just 11 minutes, scored season-best 10 points, to go with three rebounds and three blocks (12/29)... Scored six points with two boards vs. Holy Cross (12/28)... Dished out six assists to go with four rebounds vs. ULM (12/16)... Had four steals in just 11 minutes vs. Ole Miss (12/10)... Recorded career-first block vs. Longwood (11/27), while scoring five points and pulling down four rebounds... Had seven points with five rebounds vs. USF (11/24)... Scored nine points to go with four steals in 13 minutes vs. Prairie View A&M... Was defensive catalyst for Canes at No. 3 Tennessee (11/15), recording pair of steals to go with four points... Scored four points, grabbed five boards and handed out pair of assists in collegiate debut, win over Texas-Pan American (11/11).

High School: Was ranked as No. 7 overall player in nation by Collegiate Girls Basketball Report and fifth-best point guard by hoopgurlz.com... Scored 13 points per game season ago and was one of five players to be named to Nike Nationals All-Tournament Team while playing for North Tartan AAU squad.

		TOT				3-PT	S		FRE	E THR	OWS	REI	BOUND	DS									
Opponent	Date GS	Min	FG	FGA	Pct	3FG	FGA	Pct	FT	FTA	Pct	Off	Def	Tot	Avg	PF	FO	Α	TO	Blk	Stl	Pts	Avg
NORTH FLORID <i>i</i>		17	7	11	.636	0	2	.000	_1_	1	1.000	0	0	0	0.0 2.5	2	0	0	2	_1	4	15	15.0
RICHMOND	11/10/13 *	35	5	10	.500	0	1	.000	1	3	.333	1	4	5		2	0	4	5	2	3	11	13.0
MIDDLE TENN	11/15/13 *	30	4	11	.364	0	0	.000	2	3	.667	0	3	3	2.7	2	0	0	4	0	2	10	12.0
at Oakland	11/19/13 *	21	1	5	.200	1	2	.500	0	2	.000	4	2	6	3.5	1	0	2	2	2	0	3	9.8
YALE	11-25-13	18	5	7	.714	0	1	.000	2	3	.667	1	3	4	3.6	1	0	1	1	0	0	12	10.2
ST. FRANCIS	11/29/13	19	2	4	.500	0	0	.000	1	2	.500	1	2	3	3.5	3	0	2	5	0	2	5	9.3
MISSOURI	11/30/13	30	4	10	.400	0	0	.000	8	13	.615	4	4	8	4.1	3	0	3	2	2	2	16	10.3
at Minnesota	12/05/13 *	29	5	12	.417	0	0	.000	1	1	1.000	5	4	9	4.8	4	0	5	0	1	2	11	10.4
COPPIN ST.	12/15/13 *	23	2	9	.222	0	1	.000	2	4	.500	5	3	8	5.1	2	0	3	1	1	1	6	9.9
<u>at Arizona State</u>		26	7	12	.583	0	0	.000	3	4	.750	_1	4	5	5.1	4	0	_1_	2	_1	1	17	10.6
MORGAN STATI		20	3	5	.600	0	1	.000	2	2	1.000	1	1	2	4.8	4	0	3	3	2	2	8	10.4
NEW MEXICO	12-29-13 *	30	4	10	.400	1	2	.500	4	9	.444	0	2	2	4.6	1	0	1	2	2	2	13	10.6
PENN	1-1-14 *	16	4	6	.667	0	0	.000	0	1	.000	2	3	5	4.6	4	0	0	_1	0	0	8	10.4
at Wake Forest	01/04/14 *	20	10	16	.625	0	0	.000	2	2	1.000	2	2	4	4.6	3	0	0	2	0	0	22	11.2
FLORIDA STATE		21	1	7	.143	0	_1	.000	2	5	.400	3	2	5	4.6	2	0	_1_	2	0	_1	4	10.7
at Virginia Tech	01/12/14	18	3	10	.300	0	0	.000	_1_	2	.500	_1	3	4	4.6	2	0	0	3	_1	0	7	10.5
at Boston Colleg	e 1/16/14	14	0	3	.000	0	0	.000	0	0	.000	1	1	2	4.4	2	0	1	3	2	1	0	9.9
NC STATE	1-19-14	28	6	13	.462	0	3	.000	0	0	.000	5	5	10	4.7	3	0	5	0	3	_1	12	10.0
<u>at Notre Dame</u>	01/23/14	21	3	10	.300	0	0	.000	0	0	.000	0	2	2	4.6	3	_0	_1_	4	<u> </u>	_1	6	9.8 9.7
at Clemson	01/26/14	24	4	12	.333	0	2	.000	0	0	.000	3	2	5	4.6	2	0	0	1	1	2	8	
DUKE	01/30/14 *	36	8	15	.533	0	2	.000	7	12	.583	_1	2	3	4.5	0	0	0	_1	2	4	23	10.3
at North Carolina		29	2	6	.333	_1	_1	1.000	0	0	.000	0	4	4	4.5	4	_0	3	5	_1	0	5	10.1
GT	2-9-14 *	11	_1	5	.200	0	0	.000	0	0	.000	0	2	2	4.4	4	0	1_	_1	0	0	2	9.7
UMD	2/13/14	27	3	8	.375	_1	2	.500	_1	2	.500	0	2	2	4.3	5	_1	_1_	2	0	0	88	9.7
<u>at Florida State</u>	02/16/14 *	30	2	6	.333	0	0	.000	4	7	.571	2	_11	<u>13</u>	4.6	4	_0	2	2	_1	0	8	9.6 9.5
SYRACUSE	2-20-14 *	31	3	8	.375	0	1	.000	0	0	.000	2	5	7	4.7	4	0	0	5	0	0	6	
WAKE FOREST	2-23-14 *	28	4	12	.333	0	2	.000	3	3	1.000	_1	3	4	4.7	3	0	0	2	0	3	11	9.5
at Virginia	02/27/14 *	34	5	11	.455	0	3	.000	3	5	.600	2	2	4	4.7	2	_0	4	0	2	2	13	9.6
PITTŠBURGH	3-2-14	28	2	3	.667	0	0	.000	0	4	.000	0	2	2	4.6	1	0	3	1	2	3	4	9.4
T I	40	744	440	057	400		07	440		00	FFO	40	0.5	400	4.0		4	47	0.4		00	074	0.4
<u>Totals</u>	19	714	110	257	.428	4	27	.148	50	90	.556	48	85	133	4.6	77	1	47	64	29	39	274	9.4



ADRIENNE MOTLEY

#23

Freshman | Guard | 5-9

Newport News, Va. | Woodside HS

2013-14 (Freshman)

Scored nine points and registered eight rebounds in her collegiate debut against UNF ... Scored eight points while grabbing three boards in the road win at Oakland ... Tallied four points and four rebounds against Yale on Nov. 25 ... Scored nine points and grabbed four rebounds in the win against St. Francis Brooklyn ... Reached a new careerhigh in scoring with 12 points in the win over Missouri to win the Thanksgiving tournament ... Scored 10 points and retrieved four rebounds in the win against Morgan State ... Followed it up with a career-high 18 points in the Holiday Tournament championship where she was eventually named tournament MVP ... Tallied 17 points and six rebounds in home loss vs. Penn ... Stepped up her game in ACC play, scoring in double-figures in 10-straight games ... Poured in a career-high 27 points in the win at No. 6 North Carolina and then followed it up with a 26-point performance at home against Georgia Tech ... With her 15 points against Wake Forest, has now reached double-figures in 15-of-the-last-17 games ... Also leads the team with 70 assists.

High School: Graduated from Woodside HS in 2013 where she played for Coach Mike Tallon ... TCIS Player of the Year ... Named TCIS first-team All-Conference ... Named 2011, 2012, and 2013 Peninsula District Player of the Year ... 2012 and 2013 Gatorade Player of the Year Finalist ... 2012 and 2013 first team all-state ... Nominee for 2013 McDonalds All-American Game ... Rated No. 27 overall and No. 7 guard in 2013 ESPN HoopGurlz Recruiting Rankings ... Recipient of 2013 Peninsula Sports Club Award, Outstanding High School Female Athlete of the Year ... 2012 Virginia Co-Player of the Year ... 2011-12 Eastern Region Player of the Year.

Personal: Born on Sept. 27, 1995, in Amsterdam, Netherlands ... Hobbies include listening to music ... Majoring in communications/broadcast journalism ... Held summer jobs at Hampton University communications program and as youth league coach ... Names Rajon Rondo as athletic role model ... Her uncle, Kenny Harris, played basketball at VCU ... Daughter of Adrian and Norma Motley ... Has two sisters, Nikesha Williams and Dominique Mason.

2013-14			
Opposition	Р	R	<u>A</u>
UNF	9	8	2
Richmond	0	3	3
Middle Tennessee	2	3	4
Oakland	8	3	3
Yale	4	4	2
St. Francis	9	4	2
Mizzou/Hartford	12	4	3
Minnesota	2	0	1
Coppin State	8	1	5
Arizona State	6	1	2
Morgan State	10	4	2
New Mexico	18	3	1
Penn	17	6	2
Wake Forest	10	6	1
Florida State	8	4	5
Virginia Tech	11	3	3
Boston College	11	5	0
NC State	14	2	3
Notre Dame	10	5	1
Clemson	14	3	1
Duke	15	7	6
North Carolina	27	8	2
Georgia Tech	26	3	8
Maryland	12	2	0
Florida State	10	3	0
Syracuse	5	1	3
Wake Forest	15	3	4
Virginia	21	7	4
Pittsburgh	2	6	2

Points
Season: 27, at UNC 2/2/14
Rebounds
Season: 8, at UNC 2/2/14
Assists
Season: 8, vs GT 2/09/14
Steals
Season: 4*, vs. Wake Forest 2/23/14
Blocked Shots
Season: 1* at Oakland 11/19/13
Field Goals
Season: 11, vs GT 2/09/14
Field Goal Attempts
Season: 16, vs GT 2/09/14
Free Throws
Season: 6, at UNC 2/2/14
Free Throw Attempts
Season: 8*, vs Wake Forest 2/24/14
3-Point Field Goals
Season: 3, vs New Mexico 12/29/13
3-Point Field Goal Attempts
Season: 5*, vs Wake Forest 2/24/13
Minutes
Season: 36, vs GT 2/09/14

*Recorded more than once with most

recent listed

Motley Season / Career Highs

			TOTA	١L		3-PTS			FREE T	HROW	IS	REBOU	NDS											
Opponent	Date	GS	Min	FG	FGA	Pct	3FG	FGA	Pct	FT	FTA	Pct	Off	Def	Tot	Avg	PF	FO	Α	TO	Blk	Stl	Pts	Avg
NORTH FLORIDA	11/08/13	*	29	3	11	.273	0	5	.000	3	6	.500	2	6	8	8.0	11	0	2	3	0	4	9	9.0
RICHMOND	11/10/13	*	28	0	6	.000	0	2	.000	0	0	.000	3	0	3	5.5	2	0	3	5	0	1	0	4.5
MIDDLE TENN	11/15/13	*	23	0	4	.000	0	1	.000	2	3	.667	1	2	3	4.7	0	0	4	0	1	0	2	3.7
at Oakland	11/19/13	*	25	4	11	.364	0	2	.000	0	0	.000	1	2	3	4.3	3	0	3	0	1	0	8	4.8
YALE	11-25-13	*	24	2	6	.333	0	1	.000	0	0	.000	2	2	4	4.2	3	0	2	2	0	2	4	4.6
ST. FRANCIS N	11/29/13	*	29	4	9	.444	0	1	.000	1	1	1.000	2	2	4	4.2	1	0	2	2	1	1	9	5.3
MISSOURI	11/30/13	*	33	3	9	.333	1	4	.250	5	7	.714	1	3	4	4.1	0	0	3	1	0	1	12	6.3
at Minnesota	12/05/13	*	12	1	3	.333	0	0	.000	0	0	.000	0	0	0	3.6	11	0	_1_	1	0	0	2	5.8
COPPIN ST.	12/15/13		21	2	6	.333	0	2	.000	4	5	.800	11	0	1	3.3	3	0	5	11	0	2	8	6.0
at Arizona State	12/21/13		24	2	6	.333	2	2	1.000	0	0	.000	1	0	1	3.1	2	0	2	1	0	1	6	6.0
MORGAN STATE	12-28-13		29	4	9	.444	0	2	.000	2	2	1.000	2	2	4	3.2	11	0	2	3	0	2	10	6.4
NEW MEXICO	12-29-13	*	27	7	11	.636	3	4	.750	1	1	1.000	1	2	3	3.2	2	0	2	1	0	0	18	7.3
PENN	1-1-14	*	30	8	13	.615	0	3	.000	1	1	1.000	4	2	6	3.4	1	0	2	0	0	1	17	8.1
at Wake Forest	01/04/14	*	31	4	10	.400	2	5	.400	0	0	.000	4	2	6	3.6	2	0	1	5	0	2	10	8.2
FLORIDA STATE	1/9/14	*	30	4	12	.333	0	2	.000	0	1	.000	2	2	4	3.6	2	0	5	1	1	1	8	8.2
at Virginia Tech	01/12/14	*	26	3	9	.333	0	0	.000	5	6	.833	1	2	3	3.6	3	0	3	0	0	0	11	8.4
at Boston College	1/16/14	*	35	3	9	.333	1	2	.500	4	5	.800	3	2	5	3.6	2	0	0	1	0	0	11	8.5
NC STATE	1-19-14	*	33	5	10	.500	2	3	.667	2	2	1.000	1	1	2	3.6	2	0	3	1	0	1	14	8.8
at Notre Dame	01/23/14	*	28	4	9	.444	0	0	.000	2	2	1.000	2	3	5	3.6	3	0	1	4	0	2	10	8.9
at Clemson	01/26/14	*	27	5	9	.556	2	5	.400	2	3	.667	1	2	3	3.6	4	0	1	2	0	1	14	9.2
DUKE	01/30/14	*	34	6	11	.545	2	4	.500	1	1	1.000	1	6	7	3.8	4	0	6	2	0	2	15	9.4
at North Carolina	02/02/14	*	30	10	14	.714	1	1	1.000	6	8	.750	2	6	8	4.0	4	0	2	3	0	0	27	10.2
GT	2-9-14	*	36	11	16	.688	1	2	.500	3	7	.429	0	3	3	3.9	3	0	8	6	0	1	26	10.9
UMD	2/13/14	*	33	4	8	.500	0	1	.000	4	4	1.000	1	1	2	3.8	3	0	0	2	0	1	12	11.0
at Florida State	02/16/14	*	28	4	9	.444	0	2	.000	2	4	.500	1	2	3	3.8	3	0	0	1	1	0	10	10.9
SYRACUSE	2-20-14	*	30	2	5	.400	0	1	.000	1	2	.500	0	1	1	3.7	4	0	3	1	0	0	5	10.7
WAKE FOREST	2-23-14	*	35	4	13	.308	2	5	.400	5	8	.625	2	1	3	3.7	1	0	4	0	0	4	15	10.9
at Virginia	02/27/14	*	28	9	15	.600	1	2	.500	2	2	1.000	2	5	7	3.8	2	0	4	6	0	4	21	11.2
PITTSBURGH	3-2-14	*	33	1	4	.250	0	1	.000	0	0	.000	1	5	6	3.9	1	0	2	1	0	2	2	10.9
Totals		26	831	119	267	.446	20	65	.308	58	81	.716	45	67	112	3.9	63	0	76	56	5	36	316	10.9



KRYSTAL SAUNDERS

Senior | Guard | 5-8

West Park, Fla. | South Broward

2013-14 (Senior)

Scored a career-high 16 points in season-opening win against UNF while going 5-for-6 on threes ... Also pulled down four rebounds ... Scored five points and contributed five rebounds in the loss to Richmond ... Recorded second double digit scoring night in 12-point effort at Oakland on Nov. 19 ... Scored 12 points while pulling down six rebounds and dishing five assists in the win against St. Francis Brooklyn ... Scored seven points as Miami won the crown at the Miami Thanksgiving Tournament against Missouri ... Dropped in nine points on 3-of-8 shooting in the road loss at Minnesota ... Scored 12 points in win against Coppin State on 4-of-14 shooting ... Came one point shy of tying her career-high in scoring with 15-point outing against Morgan State ... In ACC-opener at Wake Forest, dropped in 15 points including 2-for-5 from behind the arc.

As a Junior (2012-13): Grabbed a season-high seven rebounds at Virginia Tech (3/3)... Matched a season-high with 15 points vs. Duke (2/28)... Scored 11 points and grabbed four rebounds vs. Boston College (2/17)... Had nine points to go with four rebounds vs. Florida State (2/10)... Scored nine points and grabbed three rebounds at Wake Forest (1/24)... Tied a season-best with six rebounds to go with seven points vs. Georgia Tech (1/17)... Scored 10 points to go with six rebounds vs. Wisconsin (12/29)... Reached season-highs in points (13), rebounds (6) and assists (4) vs. Davidson (12/8)... Scored

eight points in Miami's win over No. 6 Penn State (11/29)... Knocked down a pair of threes on way to score 13 points vs. Radford (11/24)... Hit three-pointer with 17 second left to seal win at Richmond (11/12)... Scored five points and pulled down five rebounds vs. UNF (11/9).

As a Sophomore (2011-12): Grabbed seven rebounds, six on offensive glass and scored nine points at Duke (2/24)... Made first career start vs. Virginia Tech (1/23)... Scored career-high 16 points vs. ULM (12/16), connecting on 2-of-3 3-pointers... Hit first 3-pointer of season at Michigan State (12/1)... Dished out five assists to go with two steals and four points vs. Longwood (11/27)... Had seven points and was 3-3 from FT line at Alaska Anchorage (11/23)... Scored six points and grabbed six rebounds to go with five assists and pair of steals vs. Prairie View A&M (11/17).

As a Freshman (2010-11): Appeared in 24 games of 2010-11 season... Led all freshman with 18.8 minutes per game despite missing nine games with hand injury... Scored career-best 14 points against George Washington (12/28)...

2010-11				2011-12				Ш	20
Opposition	Р	R	A	Opposition	Р	R	Α	Ш	Opposition
KENNESAW STATE	5	4	3	TEXAS-PAN AMERICAN	2	2	1	Ш	UNF
at Nebraska	4	1	2	at Tennessee	2	1	0	Ш	Richmond
MIAMI (OH)	8	0	0	PRAIRIE VIEW A&M	6	6	5	Ш	Tennessee
UAB	2	0	0	at Alaska-Anchorage	7	1	0	Ш	FAU
FLORIDA ATLANTIC	6	8	2	vs. USF	6	2	2	Ш	Radford
UNC GREENSBORO	3	3	1	LONGWOOD	4	3	5	Ш	Penn State
SOUTHERN	2	3	3	at Michigan State	3	3	3	Ш	Alcorn State
CAL STATE BAKERSFIEL	D6	3	0	RUTGERS	0	0	0	Ш	Davidson
GEORGETOWN	8	1	1	OLE MISS	0	1	1	Ш	Rutgers
ALCORN STATE	2	3	3	LAMONROE	16	4	1	Ш	NC State
UC RIVERSIDE	10	3	0	at Georgetown	0	1	0	Ш	Central Conn. St.
at Ole Miss	0	0	1	HOLY CROSS	2	5	2	Ш	Wisconsin
GEORGE WASHINGTON		2	1	VCU	4	2	1	Ш	Clemson
MORGAN STATE	4	4	1	at North Carolina	0	0	0	Ш	Virginia
LIPSCOMB	7	0	2	NC STATE	6	3	1	Ш	Maryland
at Virginia	0	0	0	at Georgia Tech	2	3	3	Ш	Flordia State
at Virginia Tech	8	1	1	MARYLAND	0	0	0	Ш	Georgia Tech
CLEMSON	6	3	2	at Florida State	0	2	2	Ш	Virginia
BOSTON COLLEGE	2	1	1	at Virginia	2	0	1	Ш	Wake Forest
at Florida State	6	0	0	VIRGINIA TECH	4	1	1	Ш	North Carolina
NC STATE	0	1	1	WAKE FOREST	4	1	0	Ш	Duke
GEORGIA TECH	3	1	2	at Boston College	6	4	2	Ш	Virginia Tech
at Duke	0	1	1	CLEMSON	0	4	1	Ш	Clemson
MARYLAND	0	0	0	NORTH CAROLINA	4	2	0	Ш	Florida State
at North Carolina		-		at Maryland	0	0	0	Ш	Boston College
at Boston College				at NC State	3	1	0	Ш	NC State
WAKE FOREST				FLORIDA STATE	0	0	0	Ш	Georgia Tech
FLORIDA STATE				at Duke	9	7	0	Ш	Duke
at Georgia Tech				BOSTON COLLEGE	6	2	2	Ш	Virginia Tech
vs. NC State				vs. Wake Forest	0	1	0	Ш	Virginia Tech
vs. North Carolina		-		vs. Idaho State	3	2	0	П	Florida State
vs. Gardner-Webb		-		at Gonzaga	3	1	1	П	
vs. Oklahoma								П	
									20

2013-14			
Opposition 2013-14	Р	R	А
UNF	16	4	2
Richmond	5	5	2
Middle Tennessee	2	2	1
Oakland	12	2	4
Yale	2	1	1
St. Francis	13	6	5
Mizzou/Hartford	7	2	1
Minnesota	9	0	1
Coppin State	12	1	1
Arizona State	3	5	2
Morgan State	15	3	1
New Mexico	3	3	2
Penn	0	6	2
Wake Forest	15	2	4
Florida State	16	4	1
Virginia Tech	9	3	1
Boston College	5	0	2
NC State	22	7	4
Notre Dame	2	2	C
Clemson	0	4	1
Duke	14	2	1
North Carolina	9	3	2
Georgia Tech	12	4	C
Maryland	5	0	C
Florida State	12	2	2
Syracuse	3	1	0

Saunders	Season /	Career	Highs
Points			

Season: 22, vs NC State 1/19/14 Career: 22, vs NC State 1/19/14

Rebounds

Season: 7, vs NC State 1/19/14 Career: 8, vs. Florida Atlantic 11/26/10

Assists

Season: 5, vs St. Francis 11/29/13 Career: 5*, vs. St. Francis 11/29/13

Season: 3, vs. Florida State 1/9/14 Career: 4*, vs. Wisconsin 12/29/12

Blocked Shots

Season:

Career: 1*, vs. Central Conn. St. 12/28/12

Field Goals

Season: 6. vs NC State 1/19/14 Career: 6, vs NC State 1/19/14

Field Goal Attempts

Season: 20 vs Morgan State 12/28/13 Career: 20, vs Morgan State 12/28/13

Free Throws

Season: 5, at Wake Forest 1/4/14 Career: 7, vs. Duke 2/28/13

Free Throw Attempts

Season: 4, vs St. Francis 11/29/13 Career: 10, vs. Duke 2/28/13

3-Point Field Goals

Season: 6, vs NC State 1/19/14

Career: 5*, vs Morgan State 12/28/13 3-Point Field Goal Attempts

Season: 20, vs Morgan State 12/28/13 Career: 20, vs Morgan State 12/28/13

Minutes

Season: 35*, vs. NC State 1/19/14 Career: 39, vs. Georgia Tech 1/17/13

*Recorded more than once with most recent listed

Wake Forest

		TOT				3-PT				E THE													
Opponent	Date GS	Min	FG	FGA 8	Pct	3FG	FGA	Pct	<u>FT</u>	FTA	Pct	Öff	Def_	Tot	Avg	PF_	FO_	A	ĬΟ	Blk	Stl	Pts	Avg
NORTH FLORIDA RICHMOND	11/08/13 * 11/10/13 *	29 33	<u> </u>	15	.625 .067	5	<u>6</u> 9	.833 .111	<u>၂</u>	2	.500 1.000	3	4	4	4.0	3	U 0	2	2	Ü	<u>J</u>	<u> 16</u>	16.0 10.5
MIDDLE TENN	11/15/13 *	33	1	6 6	.167	n	<u>9</u>	.000	n	<u> </u>	.000	<u>ა</u>	1	ິງ	3.7	4	U n	1	2	n n	<u> </u>	ິງ	7.7
at Oakland	11/19/13 *	26	4	8	.500	4	7	.571	ň	ň	.000	Ó	2	2	3.3	2	ň	4	1	ň	ň	12	8.8
YALE	11-25-13 *	16	7	2	.500	ň	ń	.000	ñ	1	.000	ň	1	1	2.8	4	ň	7	2	ň	ň	2	7.4
ST. FRANCIS	11/29/13 *	34	3	6	.500	3	6	.500	4	4	1.000	1	5	6	3.3	'n	ň	5	Ō	ň	ň	13	8.3
MISSOURI	11/30/13 *	34	2	6	.333	1	4	.250	2	2	1.000	1	ĭ	2	3.1	1	Ŏ	1	Ĭ	Ŏ	Ŏ	7	8.1
at Minnesota	12/05/13 *	32	3	8	.375	3	7	.429	0	0	.000	0	0	0	2.8	5	1	1	0	0	1	9	8.3
COPPIN ST.	12/15/13 *	25	4	14	.286	4	13	.308	0	0	.000	0	1	1	2.6	0	0	1	1	0	2	12	8.7
<u>at Arizona State</u>		34	1	4	.250	1	4	.250	0	0	.000	3	2	5	2.8	4	0	2	2	0	1	3	8.1
MORGAN STATI		29	5	20	.250	5	19	.263	0	0	.000	0	3	3	2.8	_1_	0	1	0	0	3	15	8.7
NEW MEXICO	12-29-13 *	35	1	9	.111	1	6	.167	0	0	.000	0	3	3	2.8	_1_	0	2	0	0	1	3	8.3 7.6
PENN	1-1-14 *	34	0	<u>5</u>	.000	0	3	.000	0	0	.000	2	4	6	3.1	1	0	2	1	0	0	0	7.6
at Wake Forest	01/04/14 *	30	4		.571		5	.400	5	5	1.000	1	1		3.0	3	<u>U</u>	4	1	<u> </u>	<u> </u>	15	8.1
FLORIDA STATE		33	<u>5</u>	12	.417	4	10	.400		2	1.000	3	1	4	3.1	2	Ü	1	2	Ü	3	16	8.7
at Virginia Tech	01/12/14 *	34	<u>ა</u>	6 9	.500 .222	<u>J</u>	5	.600 .167	0	Ü	.000	0		<u>ა</u>	3.1	2	Ü	2	0	U N		9	8.7
at Boston Colleg NC STATE		34	6	10		6	<u>6</u> 8		<u>0</u>	Ų	.000 .571	<u>U</u>	<u>U</u>	Ų,	2.9	2	Ü	4	<u>U</u>	Ü	1	5 22	8.5
at Notre Dame	1-19-14 * 01/23/14 *	35 29	0	3	.600 .000	0	3	.750 .000	2	7	1.000	1	1	7	3.1 3.1	3	U N	<u>4</u>	2	U N	U N	22	9.2 8.8
at Clemson	01/26/14 *	29	n	8	.000	0	7	.000	0	ń	.000	3	1	4	3.1	2	ň	1	1	n	n	n	8.4
DUKE	01/30/14 *	29	<u> </u>	12	.417	4	11	.364	ň	ň	.000	1	1	2	3.0	3	n	+	1	n	2	14	8.7
at North Carolina		35	1	6	.167	1	6	.167	6	6	1.000	1	2	3	3.0	3	ň	2	2	n	ń	9	8.7
GT	2-9-14 *	33	5	11	.455	2	6	.333	ň	ň	.000	3	1	4	3.1	4	ň	ñ	2	ň	3	12	8.8
ŬMD	2/13/14 *	33	2	8	.250	1	6	.167	ň	ň	.000	ň	'n	'n		4	ň	ň	1	ň	1	5	8.7
at Florida State	02/16/14 *	36	5	8	.625	ż	5	.400	ŏ	2	.000	ĭ	ĭ	2	3.0 2.9	Ó	ŏ	2	1	ŏ	1	12	8.8
SYRACUSE	2-20-14 *	30	1	6	.167	1	5	.200	Ŏ	Ō	.000	Ò	1	1	2.8	1	Ö	Ō	Ó	Ö	Ò	3	8.6
WAKE FOREST	2-23-14 *	29	1	9	.111	1	7	.143	2	2	1.000	0	1	1	2.8	2	0	1	0	0	3	5	8.4
at Virginia	02/27/14 *	35	4	11	.364	3	10	.300	0	1	.000	0	1	1	2.7	2	0	0	0	0	1	11	8.5
PITTSBURGH	3-2-14 *	37	5	12	.417	2	9	.222	0	0	.000	1	5	6	2.8	1	0	3	1	0	1	12	8.7
Totals	29	915	80	249	.321	61	197	.310	30	38	.789	28	54	82	2.8	63	1	47	34	0	30	251	8.7



Necole Sterling



Junior | Forward | 5-10

Los Angeles, Calif. | Gulf Coast Community College | Stonewall Jackson HS

2013-14

Scored three points in her Miami debut on Nov. 8 against UNF ... Went off for 14 points on 6-of-14 shooting in the loss to Richmond on Nov. 10 while also grabbing four rebounds ... Tallied nine points, two assists, two rebounds, and a steal against Middle Tennessee ... Scored six points and grabbed nine boards in the road win at Oakland on Nov. 19 ... Contributed five points, two rebounds and an assist at home against Yale on Nov. 25 ... Scored seven points on 3-of-9 shooting in loss at Arizona State ... Scored in double figures for the second time this season in 10-point outing against Penn ... Grabbed three rebounds and scored three points in the ACC opener at Wake Forest on 1/4/14 ... Scored a then career-high 14 points in the road win at Florida State ... Set a new career-high of 16 points in the home finale against Pittsburgh.

Junior College: Sterling comes to Miami by way of Gulf Coast Community College where she played for Coach Vernette Skeete ... Was named all-conference and to the All-National Tournament Team.

High School: Graduated from Stonewall Jackson HS in 2011 ... Played for Coach Nsonji White ... Earned four varsity letters ... Played for AAU team Horizon Sandstorms.

Personal: Born on Aug. 21, 1993 in Los Angeles, Calif. ... Majoring in liberal arts ... Hobbies include watching movies and watching basketball ... Daughter of Zenelta Looper-Scott ... Has one brother, Nicholie Scott.

Opposition	2013-14	Р	R	A
IINF		3	7	1
Richmond		14	4	2
Middle Tennes	992	9	2	2
Oakland	000	6	9	4
Yale		5	2	1
St. Francis		Ō	1	1
Mizzou				
Minnesota		2	2	3
Coppin State		2	2	0
Arizona State		7	3	0
Morgan State		3	5	-1
New Mexico		0	1	0
Penn		10	3	0
Wake Forest		15	2	4
Florida State		2	0	0
Virginia Tech		0	0	0
Boston College	9	0	0	0
NC State		0	1	0
Notre Dame		6	4	1
Clemson		4	6	1
Duke				
North Carolina	1	٠	٠	
Georgia Tech				
Maryland		0	2	0
Florida State		14	7	0
Syracuse		8	1	0
Wake Forest		9	2	0
Virginia		5	3	2
Pittsburgh		16	5	5

Sterling Season / Career Highs
Points
Season: 16, vs Pitt 3/2/14
Rebounds
Season: 9, at Oakland 11/19/13
Assists
Season: 5, vs Pitt 3/2/14
Steals
Season: 2*, vs. Morgan State 12/28/13
Blocked Shots
Season: 1*, at Clemson 1/26/14
Field Goals
Season: 7, vs Pitt 3/2/14
Field Goal Attempts
Season: 14, vs Richmond 11/10/13
Free Throws
Season: 3, vs Penn 1/1/14
Free Throw Attempts
Season: 3, vs Penn 1/1/14
3-Point Field Goals
Season: 2, vs Richmond 11/10/13
3-Point Field Goal Attempts
Season: 6, vs Richmond 11/10/13
Minutes
Season: 28*, vs. Richmond 11/10/13

*Recorded more than once with most recent listed

		1	OT/				3-PT	S		FRE	E THE	ROWS	RE	BOUN	DS									
Opponent			/lin_	FG	FGA	Pct	3FG	FGA	Pct	FT	FTA	Pct	Off	Def	Tot	Avg	PF	F0	Α	TO	Blk	Stl	Pts	Avg
NORTH FLORID <i>i</i>	11/08/13	2	28	1	7	.143	1	3	.333	0	0	.000	1	6	7	7.0	1	0	1	2	0	2	3	3.0 8.5
RICHMOND	11/10/13		28	6	14	.429	2	6	.333	0	1	.000	1	3	4	5.5	2	0	2	1	0	0	14	8.5
MIDDLE TENN	11/15/13		25	4	11	.364	1	4	.250	0	0	.000	1	1	2	4.3	2	0	2	2	0	1	9	8.7
at Oakland	11/19/13		9	2	7	.286	1	3	.333	1	2	.500	3	6	9	5.5	1	0	4	3	0	0	6	8.0
YALE	11-25-13	1	5	2	3	.667	1	1	1.000	0	0	.000	0	2	2	4.8	4	0	1	3	0	0	5	7.4
ST. FRANCIS	11/29/13	1	1	0	1	.000	0	0	.000	0	0	.000	0	1	1	4.2	3	0	1	2	0	0	0	6.2
at Minnesota	12/05/13	1	4	1	7	.143	0	3	.000	0	0	.000	1	1	2	3.9	2	0	3	3	0	0	2	5.6
COPPIN ST.	12/15/13	3	}	1	3	.333	0	1	.000	0	0	.000	1	1	2	3.6	1	0	0	1	Ō	1	2	5.1
at Arizona State	12/21/13	1	3	3	9	.333	1	1	1.000	0	0	.000	1	2	3	3.6	3	0	0	3	0	0	7	5.3
MORGAN STATE	E 12-28-13	2	23	1	6	.167	0	2	.000	1	2	.500	3	2	5	3.7	2	0	1	2	0	2	3	5.1
NEW MEXICO	12-29-13	6	;	0	0	.000	0	0	.000	0	1	.000	0	1	1	3.5	0	0	0	2	Ō	1	0	4.6
PENN	1-1-14	1	5	3	8	.375	1	2	.500	3	3	1.000	1	2	3	3.4	0	0	0	1	0	0	10	5.1
at Wake Forest	01/04/14	1	1	0	3	.000	0	0	.000	3	4	.750	0	3	3	3.4	3	0	1	1	0	1	3	4.9
FLORIDA STATE	1/9/14	3	3	Ō	0	.000	Ō	0	.000	2	2	1.000	Ō	Ō	0	3.1	1	0	0	0	Ō	0	2	4.7
at Virginia Tech	01/12/14	6)	0	3	.000	0	0	.000	0	0	.000	0	0	0	2.9	1	0	0	1	1	0	0	4.4
at Boston Colleg	e 1/16/14	4		0	0	.000	0	0	.000	Ō	0	.000	0	0	0	2.8	1	0	0	1	0	0	0	4.1
NC STATE	1-19-14	4		0	2	.000	0	1	.000	0	0	.000	Ō	1	1	2.6	0	0	0	0	Ō	Ō	0	3.9
at Notre Dame	01/23/14	1	7	2	7	.286	0	2	.000	2	2	1.000	3	1	4	2.7	1	0	1	3	1	0	6	4.0
at Clemson	01/26/14	1	3	1	5	.200	0	1	.000	2	2	1.000	1	5	6	2.9	0	0	1	1	1	0	4	4.0
UMD	2/13/14	7	1	0	0	.000	0	0	.000	0	0	.000	1	1	2	2.9	1	0	0	1	0	Ō	0	3.8
at Florida State	02/16/14	1	8	5	9	.556	1	2	.500	3	5	.600	1	6	7	3.0	3	0	0	2	0	0	14	4.3
SYRACUSE	2-20-14		7	2	6	.333	1	3	.333	3	4	.750	1	0	1	3.0	1	0	0	2	0	1	8	4.5
WAKE FOREST	2-23-14	1	2	3	3	1.000	2	2	1.000	1	2	.500	1	1	2	2.9	1	0	0	1	Ō	2	9	4.7
at Virginia	02/27/14	1	6	2	6	.333	1	3	.333	0	0	.000	0	3	3	2.9	4	0	2	0	0	1	5	4.7
PITTSBURGH	3-2-14	2	21	7	9	.778	1	2	.500	1	1	1.000	0	5	5	3.0	3	0	5	0	0	0	16	5.1
Totala		2 3) E /I	40	120	.357	1.4	40	111	22	21	710	21	E/I	75	3.0	// /		25	38	3	10	128	F 1
Totals		Z 3	154	46	129	.30/	14	42	.333	22	31	.710	21	54	75	ა.0	41	0	25	J0	J	12	120	5.1



JESSICA THOMAS



Freshman | Guard | 5-6

Gainesville, Fla. | Buchholz HS

2013-14 (Freshman)

Scored 13 points in her collegiate debut against UNF on 5-for-9 shooting from the field ... Also dished out two assists and sunk 3-of-7 three-pointers ... Scored 10 points and grabbed four rebounds against Richmond ... Tallied 11 points while going 4-for 4 from the line against Middle Tennessee on Nov. 15 ... In first road game of season scored 15 points, grabbed five rebounds and dished out six assists in the win ... Scored in double figures for the fifth straight game of her young career in 10-point effort against Yale ... Scored 10 points and grabbed two rebounds in the loss at Arizona State ... Went 3-for-5 shooting in the game ... Scored four points and added four rebounds in the ACC-opening win at Wake Forest.

High School: Graduated from Buchholz HS in 2013 ... Played for head coach Rebecca Williams ... Named 2013 Florida Miss Basketball ... Was named all-state, first team all-area, 7A MVP, and Father Lopez Christmas Tournament MVP ... Was named team captain and Queen of the Court ... Averaged 32 points, six assists and three steals in senior season ... Team won class 7A State Championship ... Was also member of women's golf team ... Member of National Honors Society and was named Scholar Athlete of the Year.

Personal: Full name is Jessica Lauren Thomas ... Goes by JT ... Born on Oct. 27, 1994, in Gainesville, Fla... Majoring in communications ... Daughter of Tara and Larone Thomas.

2013-1			
Opposition	P	R	Α
UNF	13	2	2
Richmond	10	4	- 1
Middle Tennessee	11	4	2
Oakland	15	5	6
Yale	10	2	3
St. Francis	9	4	2
Mizzou	3	1	(
Minnesota	0	1	(
Coppin State	4	2	(
Arizona State	10	2	1
Morgan State	2	4	3
New Mexico	2	1	2
Penn	3	1	2
Wake Forest	4	4	(
Florida State	0	1	1
Virginia Tech	9	3	2
Boston College	4	0	1
NC State	5	0	1
Notre Dame	7	2	3
Clemson	11	3	2
Duke	0	2	2
North Carolina	4	3	Ę
Georgia Tech	11	3	4
Maryland	0	0	(
Florida State	0	1	(
Syracuse	2	0	(
Wake Forest	0	0	(
Virginia	3	2	(
Pittsburgh	0	0	1

Points Season: 15, at Oakland 11/19/13 Rebounds Season: 5, at Oakland 11/19/13 Assists Season: 6, at Oakland 11/19/13 Steals Season: 3*, vs. Yale 11/25/13 Blocked Shots Season: Field Goals Season: 5, vs UNF 11/8/13 Field Goal Attempts Season: 9, vs UNF 11/8/13 Free Throws Season: 3, at Oakland 11/19/13 Free Throw Attempts Season: 7, at Oakland 11/19/13 3-Point Field Goals Season: 4, at Oakland 11/19/13
Rebounds Season: 5, at Oakland 11/19/13 Assists Season: 6, at Oakland 11/19/13 Steals Season: 3*, vs. Yale 11/25/13 Blocked Shots Season: Field Goals Season: 5, vs UNF 11/8/13 Field Goal Attempts Season: 9, vs UNF 11/8/13 Free Throws Season: 3, at Oakland 11/19/13 Free Throw Attempts Season: 7, at Oakland 11/19/13 3-Point Field Goals
Season: 5, at Oakland 11/19/13 Assists Season: 6, at Oakland 11/19/13 Steals Season: 3*, vs. Yale 11/25/13 Blocked Shots Season: Field Goals Season:5, vs UNF 11/8/13 Field Goal Attempts Season:9, vs UNF 11/8/13 Free Throws Season: 3, at Oakland 11/19/13 Free Throw Attempts Season: 7, at Oakland 11/19/13 3-Point Field Goals
Assists Season: 6, at Oakland 11/19/13 Steals Season: 3*, vs. Yale 11/25/13 Blocked Shots Season: Field Goals Season: 5, vs UNF 11/8/13 Field Goal Attempts Season: 9, vs UNF 11/8/13 Free Throws Season: 3, at Oakland 11/19/13 Free Throw Attempts Season: 7, at Oakland 11/19/13 3-Point Field Goals
Season: 6, at Oakland 11/19/13 Steals Season: 3*, vs. Yale 11/25/13 Blocked Shots Season: Field Goals Season:5, vs UNF 11/8/13 Field Goal Attempts Season:9, vs UNF 11/8/13 Free Throws Season: 3, at Oakland 11/19/13 Free Throw Attempts Season: 7, at Oakland 11/19/13 3-Point Field Goals
Steals Season: 3*, vs. Yale 11/25/13 Blocked Shots Season: Field Goals Season:5, vs UNF 11/8/13 Field Goal Attempts Season:9, vs UNF 11/8/13 Free Throws Season: 3, at Oakland 11/19/13 Free Throw Attempts Season: 7, at Oakland 11/19/13 3-Point Field Goals
Season: 3*, vs. Yale 11/25/13 Blocked Shots Season: Field Goals Season:5, vs UNF 11/8/13 Field Goal Attempts Season:9, vs UNF 11/8/13 Free Throws Season: 3, at Oakland 11/19/13 Free Throw Attempts Season: 7, at Oakland 11/19/13 3-Point Field Goals
Blocked Shots Season: Field Goals Season: 5, vs UNF 11/8/13 Field Goal Attempts Season: 9, vs UNF 11/8/13 Free Throws Season: 3, at Oakland 11/19/13 Free Throw Attempts Season: 7, at Oakland 11/19/13 3-Point Field Goals
Season: Field Goals Season:5, vs UNF 11/8/13 Field Goal Attempts Season:9, vs UNF 11/8/13 Free Throws Season: 3, at Oakland 11/19/13 Free Throw Attempts Season: 7, at Oakland 11/19/13 3-Point Field Goals
Field Goals Season: 5, vs UNF 11/8/13 Field Goal Attempts Season: 9, vs UNF 11/8/13 Free Throws Season: 3, at Oakland 11/19/13 Free Throw Attempts Season: 7, at Oakland 11/19/13 3-Point Field Goals
Season: 5, vs UNF 11/8/13 Field Goal Attempts Season: 9, vs UNF 11/8/13 Free Throws Season: 3, at Oakland 11/19/13 Free Throw Attempts Season: 7, at Oakland 11/19/13 3-Point Field Goals
Field Goal Attempts Season: 9, vs UNF 11/8/13 Free Throws Season: 3, at Oakland 11/19/13 Free Throw Attempts Season: 7, at Oakland 11/19/13 3-Point Field Goals
Season: 9, vs UNF 11/8/13 Free Throws Season: 3, at Oakland 11/19/13 Free Throw Attempts Season: 7, at Oakland 11/19/13 3-Point Field Goals
Free Throws Season: 3, at Oakland 11/19/13 Free Throw Attempts Season: 7, at Oakland 11/19/13 3-Point Field Goals
Season: 3, at Oakland 11/19/13 Free Throw Attempts Season: 7, at Oakland 11/19/13 3-Point Field Goals
Free Throw Attempts Season: 7, at Oakland 11/19/13 3-Point Field Goals
Season: 7, at Oakland 11/19/13 3-Point Field Goals
3-Point Field Goals
0 1 0111t 1 1010 G0010
Season: 4, at Oakland 11/19/13
3-Point Field Goal Attempts
Season: 7, vs UNF 11/8/13
Minutes
Season: 29, vs.UNF 11/8/13

*Recorded more than once with most recent listed

			TOTAL			3-PT	S		FRE	E THE	ROWS	REI	BOUN	DS									
Opponent		GS	Min FG	FGA	Pct	3FG	FGA	Pct	FT	FTA	Pct	Off	Def	Tot	Avg	PF	FO	Α	TO	Blk	Stl	Pts	Avg
NORTH FLORIDA			29 5	9	.556	3	7	.429	0	4	.000	_1	_1	2	2.0	3	0	2	5	0	3	13	13.0
RICHMOND	11/10/13		22 3		.429	2	4	.500	2	2	1.000	1	3	4	3.0	_1_	0	1_	6	0	_1	10	11.5
MIDDLE TENN	11/15/13		28 3	10	.300	1	5	.200	4	4	1.000	0	4	4	3.3	2	0	2_	0	0	0	11	11.3
at Oakland	11/19/13		25 4	6	.667	4	6	.667	3	7	.429	_1	4	5	3.8	2	0	6	3	0	2	15	12.3
YALE	11-25-13		23 4	6	.667	0	_1	.000	2	2	1.000	0	2	2	3.4	3	0	3_	2	0	3	<u>10</u>	11.8
ST. FRANCIS	11/29/13		17 2	3	.667	2	3	.667	1_	2	.500	0	2	2	3.2	2	0	2	0	0	0	7	11.0
MISSOURI	11/30/13		18 1	5	.200	_1	4	.250	0	0	.000	0	_1	_1	2.9	0	0	0	<u> </u>	0	0	3	9.9
at Minnesota	12/05/13		10 0	3	.000	0	2	.000	0	0	.000	0	1	_1	2.6	_1_	0	0	_1	0	_1	0	8.6
COPPIN ST.	12/15/13		22 2	3	.667	0	1	.000	0	1	.000	_1	_1	2	2.6	1	0	0	4	0	2	4	8.1
at Arizona State			23 3	5	.600	_1	2	.500	3	3	1.000	_1	_1	2	2.5	2	0	_1_	_1	0	0	10	8.3
MORGAN STAT		*	28 1	88	.125	0	5	.000	0	0	.000	1	3	4	2.6	2	0	3	6	0	4	2	7.7
NEW MEXICO	12-29-13		14 1	6	.167	0	2	.000	0	0	.000	0	1	_1	2.5	0	0	_1_	2	0	_1	2	7.3
PENN	1-1-14		9 1	4	.250	_1	3	.333	0	0	.000	0	_1	_1	2.4	1	0	2_	_1	0	0	3	6.9
at Wake Forest	01/04/14		19 2		.286	0	4	.000	0	0	.000	0	4	4	2.5	2	0	0	2	_1	4	4	6.7
FLORIDA STATE			7 0	2	.000	0	2	.000	0	0	.000	0	1	_1	2.4	1	0	_1_	_1	0	0	0	6.3
<u>at Virginia Tech</u>	01/12/14		17 3		.429	1	2	.500	2	2	1.000	1	2	3	2.4	1	0	2		<u> </u>	_1	9	6.4
at Boston Colleg			16 2	5	.400	0	3	.000	0	0	.000	0	0	0	2.3	_1_	0	_1_	_1	_1	0	4	6.3
NC STATE	1-19-14		15 2	8	.250	1	6	.167	0	0	.000	0	0	0	2.2	1	0	_1_	_1	0	_1	<u>5</u>	6.2
<u>at Notre Dame</u>	01/23/14		20 2	5	.400	0	_1	.000	3	3	1.000	1	1	2	2.2	2	<u> </u>	3	_1	1	0		6.3
at Clemson	01/26/14		30 2	12	.167	1	7	.143	6	6	1.000	1	2	3	2.2	5	1	2	2	0	_1	11	6.5
DUKE	01/30/14		8 0	1	.000	0	1	.000	0	0	.000	0	2	2	2.2	2	0	2	0	0	0	0	6.2
at North Carolina			22 2	5	.400	0	2	.000	0	0	.000	0	3	3	2.2	2	0	5	_1	0	_1	4	6.1
<u>GT</u>	2-9-14		26 4	88	.500	3	6	.500	0	0	.000	0	3	3	2.3	_1_	0	4	4	0	0	11	6.3
UMD	2/13/14	*	22 0	3	.000	0	2	.000	0	0	.000	0	0	0	2.2	1	0	0	1	0	_1	0	6.0
at Florida State	02/16/14		7 0	0	.000	0	0	.000	0	0	.000	0	1	_1	2.1	2	0	0		0	0	0	5.8
SYRACUSE	2-20-14		9 0	1	.000	0	_1	.000	2	3	.667	0	0	0	2.0	0	0	0	3	0	0	2	5.7
WAKE FOREST	2-23-14		6 0	2	.000	0	2	.000	0	0	.000	0	0	0	2.0	3	0	0	1	0	1	0	5.4
at Virginia	02/27/14		6 1	1	1.000	_1	_1	1.000	0	0	.000	_1	_1	2	2.0	0	0	0	<u> </u>	0	0	3	5.4 5.2
PITTSBURGH	3-2-14		5 0	0	.000	0	0	.000	0	0	.000	0	0	0	1.9	11	0	1	1	0	0	0	5.2
-		_		440	0.00			0.50			740	40			4.0					_		450	
<u>Totals</u>		2	<u>503 50</u>	142	.352	22	85	.259	28	39	.718	10	45	55	1.9	45	_1	45	54	3	27	150	5.2



Jassany Williams #21

R-Junior | Forward | 6-2

Davie, Fla. | Auburn | Nova

2013-14 (Junior)

Tallied eight points and seven rebounds in Miami debut against UNF ... Scored four points and once against pulled down seven rebounds in the loss to Richmond on Nov. 10 ... Was a point shy of a double-double in the loss to Middle Tennessee when she scored nine points and grabbed an astounding 16 rebounds ... Came one point and one rebound shy of double-double in nine-point, nine-rebound effort at Oakland ... Scored in double figures for the first time in Miami career when she scored 12 points on 4-of-6 shooting against Yale ... Contributed 11 points and three rebounds in the loss at Minnesota on Dec. 5 ... Scored seven points and tallied seven rebounds in the loss at Arizona State ... Tallied 10 points and 13 rebounds in the win against Morgan state in the first round of the Holiday Tournament semifinals to notch her first double-double of the season ... Scored eight points in both the games against New Mexico and Penn ... Notched her third 10+ rebound game of the season with 10 rebounds against Wake Forest in the ACC opener.

As a Sophomore at Auburn (2011-12): Played in all 30 games, starting nine... Scored 105 points, averaging 3.5 per game... Had season high of 12 points and neared double-double with eight rebounds against Troy... Started and logged nine points, five rebounds, and two blocks in season opener at Mercer... Tied season-high of eight rebounds at FIU... Pulled down 111 rebounds averaging 3.7... Blocked career-high seven shots at Duke, tying for 13th all-time at Auburn in single-game blocks... 57 blocks rank in tie for third all-time among Auburn sophomores in single-season blocks... Finished season ranked fourth in SEC, 47th in country, in blocks with 1.9 per game... Had five games with four or more blocks during 2011-12 season... Transferred from Auburn to Miami (Fla.) following season.

As a Freshman at Auburn (2010-11): Played in all 32 games, starting nine... All nine starts came in the final nine games of the season... Scored 118 points, averaging 3.7 per game; also pulled down 120 rebounds for 3.8 per game... Blocked 23 shots on season, ranking 10th all-time at Auburn in single-season blocks by freshman... Made collegiate debut in season-opener against Mercer, scoring nine points with six rebounds, two blocks and two steals... Earned first collegiate start at LSU, scoring six points with two rebounds and two blocks in 19 minutes... Came off bench to score season-high 13 points against South Alabama... Pulled down season-high 12 rebounds against Alabama... Dished out season-high two assists at Tennessee Tech in WNIT... Blocked two shots in eight different games and tallied three steals each against Florida State, Ole Miss and South Carolina... Named to SEC First-Year Academic Honor Roll and Auburn Academic Top Tiger.

High School: Ranked as No. 59 overall prospect in the country by ESPN.com's HoopGurlz and is seventh-best post prospect in nation... Also received top-100 ranking from All-Star Girls Report, coming in at 83rd... Recognized as ESPN Rise Magazine Player to Watch, led team to state runner-up finish as junior... The state championship appearance was first for any team, boys or girls, at high school... Named to All-Sun-Sentinel and Miami Herald first teams... Also been recognized as part of FAB 5 of Broward County... Averaged 18.9 points, 10.0 rebounds and 3.0 blocks prame as senior... Was runner-up for Florida Class 5A Player of the Year... All-State first team selection... Three-time All-Big 8 Tournament Team selection... Played for South Florida Lady Jaguars club team... Led team to a runner-up finish at the 2005 USSA Girls National Invitational Tournament and was MVP the next year at USSA Treasure Coast State Qualifier... Named MVP of South Florida Lady Jaguar Tournament and Big Orange Classic in 2009.

2013-14			
Opposition	Р	R	Α
UNF	8	7	0
Richmond	4	7	0
Middle Tennessee	9	16	1
Oakland	9	9	0
Yale	12	4	2
St. Francis	0	1	(
Mizzou	4	3	(
Minnesota	11	3	3
Coppin State	2	4	2
Arizona State	7	7	2
Morgan State	10	13	-1
New Mexico	8	9	2
Penn	8	8	2
Wake Forest	4	10	2
Florida State	12	11	-1
Virginia Tech	2	3	-1
Boston College	4	0	(
NC State	2	4	(
Notre Dame	10	6	(
Clemson	- 1	5	(
Duke	2	0	(
North Carolina	5	4	(
Georgia Tech	2	1	1
Maryland	9	4	1
Florida State	4	2	2
Syracuse	2	5	C
Wake Forest	6	2	C
Virginia	2	8	1
Pittsburgh	8	1	1

J. Williams Season/Career Highs at UM/
Auburn
Points
Season: 12*, vs Florida State 1/9/14
Career: 13, vs. South Alabama 12/2/10
Rebounds
Season: 16, vs. MTSU 11/15/13
Career: 16, vs. MTSU 11/15/13
Assists
Season: 3, at Minnesota 12/5/13
Career: 3, at Minnesota 12/5/13
Steals
Season: 3, at Arizona State 12/21/13
Career: 3*, at Florida 2/9/12
Blocked Shots

Blocked Shots Season: 6, vs New Mexico 12/29/13

Career: 7, at Duke 11/18/11 Field Goals

Season: 6, vs Florida State 1/9/14 Career: 6, vs Florida State 1/9/14

Field Goal Attempts Season: 7*, vs Morgan State 12/28/13 Career: 13, vs. Mercer 11/12/10

Free Throws Season: 4, vs Yale 11/25/13 Career: 4, vs Yale 11/25/13

Free Throw Attempts Season: 6, vs Yale 11/25/13 Career: 9, vs. Florida State 2/26/12

3-Point Field Goals Season: N/A Career: N/A

3-Point Field Goal Attempts Season: N/A

Career: N/A

*Recorded more than once with most recent_listed

•	D	TOT			ъ.	3-PTS		ъ.		ETHR			BÕNŇI							BII	0.1	В.	
Opponent NORTH FLORIDA	Date GS \ 11/08/13	Min 31	FG	FGA 6	.500	3FG	FGA	.000	<u>FT</u>	FTA	Pct 1.000	Off	Def 6	Tot 7	Avg 7.0	<u> </u>	<u>F0</u>	A 0	<u>TO</u>	Blk	Stl	Pts 8	8.0
RICHMOND	11/10/13	17	<u>ა</u>	<u> </u>	.500	n n	n	.000	0	<u> </u>	.000	<u> </u>	7	/	7.0	1	U N	<u>U</u>	<u> </u>	<u>ა</u>	n n	<u>0</u> //	
MIDDLE TENNE	11/15/13	27	3	7	.429	ň	ñ	.000	3	3	1.000	4	12	16	10.0	- 2	ň	1	3	2	ň	ä	6.0 7.0
at Oakland	11/19/13	19	4	7	.571	ň	ñ	.000	1	3	.333	3	6	9	9.8	4	ň	'n	1	4	ň	9	7.5
YALE	11-25-13 *	24	4	6	.667	ň	ň	.000	4	6	.667	2	2	4	8.6	3	ň	2	'n	4	ň	12	8.4
ST. FRANCIS	11/29/13 *	2	Ó	Ŏ	.000	Ŏ	Ŏ	.000	Ó	Ŏ	.000	ō	1	1	7.3	1	Ŏ	ō	Ŏ	Ó	Ŏ	Ö	7.0
MISSOURI	11/30/13	17	1	6	.167	0	0	.000	2	3	.667	0	3	3	6.7	1	0	Ō	2	1	1	4	6.6
at Minnesota	12/05/13	28	4	7	.571	0	0	.000	3	5	.600	2	1	3	6.3	2	0	3	0	1	1	11	7.1
COPPIN ST.	12/15/13 *	22	1	4	.250	0	0	.000	0	0	.000	0	4	4	6.0	4	0	2	2	3	1	2	6.6
at Arizona State		24	2	6	.333	0	0	.000	3	3	1.000	2	<u>5</u>	7	6.1	4	0	2	3	2	3		6.6
MORGAN STATE		27	4	7	.571	0	0	.000	2_	3	.667	6	7	13	6.7	2	0	1_	0	3	0	10	6.9
NEW MEXICO	12-29-13 *	30	3	6	.500	Ü	0	.000	2_	4	.500	4	5	9	6.9	1	<u>U</u>	2	Ų	6	<u> </u>	8	7.0
PENN	1-1-14 *	30	4	10	.400	<u>U</u>	0	.000	0	2	.000		<u> </u>	8	7.0		<u>U</u>	2	1		2	8	7.1
at Wake Forest FLORIDA STATE	01/04/14 * 1/9/14 *	24 33		5 12	.400 .500	0	<u>0</u>	.000	0	<u>U</u>	.000	4	<u> </u>	10 11	7.2 7.5	3	<u>N</u>		3	1	1	12	6.9 7.2
at Virginia Tech	01/12/14 *	<u>აა</u> 11	1	12	1.000	n	n	.000	0	n	.000	1	2	3	7.2	2	n		<u>ა</u>	<u> </u>	1	12	6.9
at Boston Colleg		6	2	2	.667	n	n	.000	0	2	.000	<u> </u>	<u> </u>	<u>ე</u>	6.8	2	n	<u> </u>	<u> </u>	U n	<u> </u>	7	6.7
NC STATE	1-19-14	18	1	3	.333	ň	n	.000	0	ń	.000	1	3	1	6.6	<u> </u>	ň	n	n	2	n	2	6.4
at Notre Dame	01/23/14	20	5	7	.714	ň	n	.000	0	2	.000	1	5	6	6.6	3	ň	ň	ň	2	1	10	6.6
at Clemson	01/26/14 *	15	ň	2	.000	ň	ň	.000	1	2	.500	4	1	5		ň	ň	ň	1	1	'n	1	6.4
DUKE	01/30/14	15	ĭ	5	.200	ŏ	ŏ	.000	Ò	Ō	.000	Ó	Ó	ŏ	6.5 6.2	<u>ĭ</u>	ŏ	ŏ	Ó	<u> i</u>	ŏ	ż	6.1
at North Carolina	a 02/02/14	15	2	4	.500	0	0	.000	1	1	1.000	2	2	4	6.1	3	0	Ō	1	1	0	5	6.1
GT	2-9-14	14	1	1	1.000	0	0	.000	0	0	.000	1	0	1	5.9	2	0	1	0	1	0	2	5.9
UMD	2/13/14	19	4	5	.800	0	0	.000	1	3	.333	2	2	4	5.8	1	0	1	0	0	1	9	6.0
<u>at Florida State</u>	02/16/14	14	_1	3	.333	0	0	.000	2	2	1.000	_1	_1	2	5.6	2	0	2	0	0	0	4	6.0
SYRACUSE	2-20-14	19	1	<u>6</u>	.167	0	0	.000	0_	0	.000	2	3	5	5.6	1	0	0_	0	4	0	2	5.8
WAKE FOREST	2-23-14	10	3	_/	.429	0	0	.000	0	0	.000		1	2	5.5	1	0	Ü	0	0	0	6	5.8
at Virginia	02/27/14	23	1	1	1.000	<u>N</u>	0	.000	0	2	.000	1		8	5.6	3	<u>U</u>	1	0	<u>5</u>	0	2	5.7
PITTSBURGH	3-2-14	16	4	6	.667	0	0	.000	0	U	.000		U		5.4		U		2	_ I	0	8	5.8
Totals	11	570	70	147	.476	0	0	.000	27	49	.551	57	100	157	5.4	60	0	25	23	52	13	167	5.8



MICHELLE WOODS



Junior | Guard | 5-8

Naples, Fla. | Community

As a Sophomore (2012-13): Grabbed a career-best eight rebounds vs. Virginia Tech in the first round of the ACC Tournament (3/7)... Scored nine points vs. Florida State (2/10)... Poured in 15 points, grabbed five rebounds and dished out six assists vs. Virginia Tech (2/3)... Scored 15 points to go with five rebounds and four assists vs. NC State (12/20)... Dished out a career-best six assists to go with nine points vs. Alcorn State (12/3)... Scored 11 points and grabbed five rebounds in Miami's win over No. 6 Penn State (11/29)... For second straight game, scored a new career best, pouring in 20 at Richmond (11/12)... Scored career-best 19 points while hitting 5-of-7 3-pointers, also added four rebounds vs. UNF (11/9).

As a Freshman (2011-12): Grabbed season-best five rebounds vs. North Carolina (2/8)... Scored eight points to go with three assists vs. Clemson (2/5)... Dished out team-high four assists at Boston College (1/29)... Scored nine rebounds and grabbed three rebounds vs. Wake Forest (1/26)... Grabbed seasonbest four rebounds vs. Holy Cross (12/28)... In only 11 minutes at Georgetown (12/21), hit three 3-pointers in seven attempts, for all nine points... Scored freshman season-high 13 points vs. ULM (12/16) to go along with five assists and three steals... Scored seven points with pair of assists vs. USF (11/24)... Had hand in on six steals to go with five points and three assists against Prairie View A&M (11/17)... In collegiate debut against Texas-Pan American (11/11). scored seven points and hit one of three UM 3-pointers, to go along with three

High School: Ranked as high as No. 44 overall prospect by ESPN HoopGurlz. com and No. 10 best shooting guard by AllStarGirlsReport.com... Finished high school with 2,365 career points... Averaged 18 points, 5.5 rebounds, and 4.0 assists per game at Naples Community School... Named 2A state player of the year during sophomore and senior years... Led team to two state championships and five district championships.

2011-12				2012-13			
Opposition	Р	R	Α	Opposition	Р	R	Α
TEXAS-PAN AMERICAN	7	1	0	UNF	19	4	0
at Tennessee	0	1	0	Richmond	20	2	1
PRAIRIE VIEW A&M	5	1	3	Tennessee	17	4	2
at AKAnchorage	4	0	1	FAU	4	4	4
vs. USF	7	2	2	Radford	4	1	2
LONGWOOD	2	3	1	Penn State	11	5	1
at Michigan State	5	2	0	Alcorn State	9	3	6
RUTGERS	0	2	0	Davidson	5	4	1
OLE MISS	3	2	0	Rutgers	1	1	0
LAMONROE	13	3	5	NC State	15	5	4
at Georgetown	9	1	0	Central Conn. St.	0	2	4
HOLY CROSS	2	4	0	Wisconsin	6	3	4
VCU	0	0	3	Clemson	8	2	4
at North Carolina	0	0	1	Virginia	2	3	2
NC STATE	0	0	0	Maryland	1	2	2
at Georgia Tech	2	0	1	Flordia State	0	0	1
MARYLAND				Georgia Tech			
at Florida State	0	0	0	Virginia	0	0	0
at Virginia	0	0	1	Wake Forest	7	1	1
VIRGINIA TECH	1	2	1	North Carolina	4	1	0
WAKE FOREST	9	3	0	Duke	6	3	4
at Boston College	0	0	4	Virginia Tech	15	5	6
CLEMSON	8	4	3	Clemson	0	2	1
NORTH CAROLINA	1	5	2	Florida State	9	2	2
at Maryland	1	2	0	Boston College	3	4	4
at NC State	3	1	1	NC State	2	1	1
FLORIDA STATE	0	0	0	Georgia Tech	3	3	1
at Duke	2	0	1	Duke	2	3	2
BOSTON COLLEGE	2	2	0	Virginia Tech	3	1	4
vs. Wake Forest	2	1	0	Virginia Tech	4	8	1
vs. Idaho State	7	1	0	Florida State	2	2	0
at Gonzaga	2	1	0				

Woods Season / Career Highs

Season: 20, at Richmond 11/12/12 Career: 20, at Richmond 11/12/12

Rehounds

Season: 8, vs. Virginia Tech 3/07/13 Career: 8, vs. Virginia Tech 3/07/13

Assists

Season: 6*, vs. Virginia Tech 2/03/13 Career: 6*, vs. vs. Virginia Tech 2/03/13

Season: 4*, vs. Central Conn. St. 12/28/12 Career: 6, vs. Prairie View A&M 11/17/11

Blocked Shots Season: 2, vs. Penn State 11/29/12

Career: 2, vs. Penn State 11/29/12

Field Goals

Season: 7, vs. UNF 11/9/12

Career: 7, vs. UNF 11/9/12 Field Goal Attempts

Season: 13, vs. Tennessee 11/12/12

Career: 13, vs. Tennessee 11/12/12

Free Throws

Season: 5. vs. Penn State 11/29/12

Career: 5*, vs. Penn State 11/29/12

Free Throw Attempts

Season: 7*, vs. Tennessee 11/18/12

Career: 7*, vs. Tennessee 11/18/12

3-Point Field Goals

Season: 5, vs. UNF 11/9/12

Career: 5, vs. UNF 11/9/12

3-Point Field Goal Attempts

Season: 8, vs. Virginia Tech 2/03/13 Career: 8, vs. Virginia Tech 2/03/13

Season: 33, at Richmond 11/12/12 Career: 33. at Richmond 11/12/12

*Recorded more than once with most recent

CAREER Season				Avg.	FG	Total FGA			3-Point FGA			ree Thr FTA			unds Avg.	Ast.	T0	Blk	Stl	Pts.	Scoring Avg.
2011-12	31	0	350	11.3	29	92	.315	15	58	.259	24	33	.727	44	1.4	30	31	0	31	97	3.1
2012-13	30	15	671	22.4	61	175	.349	24	80	.300	36	60	.600	81	2.7	66	84	7	33	182	6.1
TOTAL	61	15	1021	16.7	90	267	.337	39	138	.283	60	93	.645	125	2.0	96	115	7	64	279	4.7