

CONTACT: Amy (Woodruff) LaBrie, Associate Communications Director 0: (305) 284-3241 | C: (813) 410-1194 LaBrie@miami.edu | @CanesHoops

2015-16 SCHEDULE

DATE	OPPONENT RAD	010	TV	TIME
Nov. 13	UT Rio Grande Valley	\$	ESPN3	W, 86-59
Nov. 16	Louisiana	٨	RSN	W, 93-77
Puerto F	Rico Tip-Off			
Nov. 19	vs. Mississippi State	٨	ESPN2	W, 105-79
Nov. 20	vs. No. 16 Utah	\$	ESPNU	W, 90-66
Nov. 22	vs. No. 22/20 Butler	\$	ESPN2	W, 85-75
Nov. 27	[15/19] Northeastern	Λ	ESPN3	L, 77-78
Dec. 1	[21] at Nebraska	Λ	EU W	/OT, 77-72
Dec. 5	[21] Charlotte	\$	ESPN3	W, 88-60
Dec. 8	[17/20] RV Florida	٨	ESPN2	W, 66-55
Dec. 19	[15/19] Co. of Charleston	nΛ	FS South	W, 85-63
Dec. 22	[13/16] at La Salle	٨	CBS SN	W, 95-49
Dec. 29	Princeton	٨	ESPN3	7 p.m.
Jan. 2	Syracuse	\$	ACCN	2:30 p.m.
Jan. 9	Florida State	\$	ESPN2	5 p.m.
Jan. 12	at Virginia	\$	ESPNU	7 p.m.
Jan. 16	at Clemson	\$	ACCN	2 p.m.
Jan. 20	at Boston College	\$	RSN	9 p.m.
Jan. 23	Wake Forest	\$	ACCN	12 p.m.
Jan. 25	Duke	\$	ESPN	7 p.m.
Jan. 30	at NC State	\$	ACCN	3 p.m.
Feb. 3	Notre Dame	\$	ESPN2	7 p.m.
Feb. 7	at Georgia Tech	\$	ESPNU	1 p.m.
Feb. 9	Pittsburgh	٨	ESPNU	7 p.m.
Feb. 14	at Florida State	\$	ESPNU	6:30 p.m.
Feb. 17	Virginia Tech	\$	RSN	9 p.m.
Feb. 20	at North Carolina	\$	CBS	1 p.m.
Feb. 22	Virginia	\$	ESPN	7 p.m.
Feb. 27	Louisville	٨	ACCN	2 p.m.
March 2	at Notre Dame	\$	ESPN2	7 p.m.
March 5	at Virginia Tech	\$	ACCN	4 p.m.
ACC Tou	rnament, Washingto	n, l	D.C.	

Game times listed in ET and subject to change. Home games played in the BankUnited Center

[] Miami's AP / USA TODAY ranking

March 8-12

RSN - Regional Sports Network \$ 560 WQAM Radio All ACC games on ESPN will also be available on WatchESPN All ACC games on ACCN or RSN will also be available on ESPN3

ESPN/E2/ESPNU

MIAMI MEDIA GUIDE

Miami did not print media guides again this season. The Canes' stats, notes and almanac are online at: http://gocan.es/mbbnotes.





13/16 MIAMI

HURRICANES 10-1

LEADERS Points per Game

Sheldon McClellan, 16.3 Angel Rodriguez, 12.4

Rebounds per Game Tonye Jekiri, 10.3

Assists per Game Angel Rodriguez, 3.8

PRINCETON

TIGERS 7-3

LEADERS Points per Game

Henry Caruso, 17.8 Devin Cannady 10.0

Rebounds per Game Henry Caruso, 7.2

Assists per Game Spencer Weisz, 3.8

SETTING THE SCENE


Dec. 29, 2015 | 7 p.m. BankUnited Center | Coral Gables, Fla.

TV: ESPN3

Radio: 1080 WHIM | Sirius 132

Web: Watch ESPN

Coach Jim Larrañaga ranks in the top 60 on the list of winningest coaches all time, and top 15 amongst active coaches vs. major schools. After leading Miami to the 2013 NCAA Sweet 16 and winning the school's first ACC regular season and tournament championships, Larrañaga was honored as the AP, Naismith, USBWA Henry Iba, Adolph Rupp Cup and ACC Coach of the Year.



THE **GAME**

No. 13/16 Miami wraps up the non-conference slate on Tuesday, Dec. 29 when the Hurricanes face the Princeton Tigers at 7 p.m. at the BankUnited Center.

THE **BROADCASTS**

Catch the game on ESPN3 with Ted Sarandis and Sean Harrington making the call. Also check out the game on 1080 WHIM radio with Joe Zagacki, the Voice of the Hurricanes.

THE **COACH**

Head coach Jim Larrañaga has a 571-384 overall record in his 32nd season as a head coach. He is 101-50 in his fifth season at the University of Miami, with a 41-29 mark in ACC play.

THE **POLLS** (as of Dec. 28)

AP: Miami -13, Princeton - NR

USA TODAY: Miami - 16, Princeton - NR KenPom.com: Miami - 11, Princeton - 116 NCAA RPI: Miami -15, Princeton - 167

THE WEATHER

Game day temperatures: Coral Gables - 83/75; Princeton, N.J. - 54/43.

THE SERIES

Miami is 1-1 in the all-time series against Princeton, which dates back to the 1948-49 season. The Canes played the Tigers in back-to-back games in Miami, winning the first game 37-35 on Dec. 28, 1948. Miami lost the second matchup with Princeton in double overtime, 62-55, on Dec. 29.

THE **NOTE**

Miami is one of nine schools nationally in the top 25 of the AP Poll and Coaches Poll in men's and women's basketball. As of Dec. 27, the men are No. 13/16 and the women are No. 23/21.

MIAMI VS. PRINCETON (1-1)

Home: 1-1	Away: 0-0		
Neutral: 0-0	Under Coach L: 0-0		
Since rebirth in 1	1985: 0-0		
12/28/48	W, 37-35	Н	
12/29/48	L, 62-55 20T	Н	

2013 ACC Regular Season and Tournament Champions | NCAA Sweet 16

2015-16 ROSTER

NAME	YR.	POS.	HT.	WT.	HOMETOWN PREVIOUS SCHOOL (S)
0 Ja'Quan Newton	So.	G	6-2	180	Philadelphia, Pa. / Neumann-Goretti HS
Knack for getting into the lane	off the dr	ibble Ir	nproved d	efensively	over the summer Reserve point guard.
3 Anthony Lawrence, Jr.	Fr.	G	6-7	210	St. Petersburg, Fla. / Lakewood Senior
Athletic and can attack the bas	ket with a	uthority.	Son of a	high scho	ool coach PG in high school, small forward at Miami.
5 Davon Reed	Jr.	G	6-6	210	Ewing, N.J. / Princeton Day School (N.J.)
2015 NIT All-Tournament Team	Hit 47.	0% (77-1	64) FG an	d 45.7% (3	37-81) from 3 as a sophomore Guards multiple positions.
10 Sheldon McClellan	RSr.	G	6-5	200	Houston, Texas / Texas / Bellaire
Jerry West Award, Naismith Trop	hy and Ro	bertson T	rophy wat	ch lists 2	2015 NIT All-Tournament Team 2015 ACSMA All-ACC H.M.
12 James Palmer	So.	G	6-5	202	Washington, D.C. / St. John's College HS
Can play positions 1-4 Good	pull-up ju	mper and	l can mak	e 3-pointe	rs Knocked down 5-of-5 3-point attempts at Virginia Tech in 2015.
13 Angel Rodriguez	RSr.	G	5-11	185	Cupey, P.R. / Kansas State / Dr. Krop HS
Puerto Rico Tip-Off MVP 201	5 ACSMA	AII-ACC H	M Floo	r general .	Vocal and physical leader.
15 Ebuka Izundu	Fr.	C	6-10	210	Charlotte, N.C. / Victory Christian Center / Nigeria
6-foot-10-inches tall, with 7-3	wingspar	ı Great	touch aro	und the ba	asket Moved to U.S. in 2013 to pursue basketball career.
20 Mike Robinson	Fr.	G	5-10	170	New Britain, Conn. / New Britain HS
Team's student manager turned	d walk on	Played	basketba	ll, football	and was on track team in high school Good quickness.
21 Kamari Murphy	RJr.	F	6-8	220	Brooklyn, N.Y. / Oklahoma State / IMG / Lincoln HS
Explosive athlete with pogo-sti	ck type h	ops Tak	es pride ir	n defense .	Can guard positions 1-5 Great straight-line driver.
23 Tonye Jekiri	Sr.	C	7-0	248	Hialeah, Fla. / Champagnat Catholic School / Nigeria
ACC Player of the Week, Nov. 23	Led le	ague with	10.9 reb	ounds in A	CC games and 9.9 rpg in all games, 2015 ACC All-Defensive Team.
33 Ivan Cruz Uceda	Sr.	F	6-10	217	Madrid, Spain / Harcum College (Pa.)
Transformed body losing 20 po	unds and	dropping	body fat t	from 24%	to 9% in summer of 2015 Inside-outside player Great shooter.
35 Chris Stowell	So.	F	6-6	190	Exeter, N.H. / Tilton School (N.H.) / Exeter HS
Walk on with good athleticism	Continu	ously imp	oving his	strength	. Speaks English, Spanish, some Italian, Russian, Chinese & Hebrew.

REDSHIRT (Will sit 2015-16 season after transferring from San Jose State)

1 Rashad Muhammad* Jr. G 6-6 160 Las Vegas, Nev. / San Jose State / Bishop Gorman HS Big-time scorer with deep range ... Led SJSU in scoring two-straight seasons, 13.9 ppg as a sophomore and 13.2 ppg as a rookie.

AD TOD 25

LARRAÑAGA BY THE NUMBERS

- 5 Coach Jim Larrañaga is one of five ACC coaches with a Final Four appearance to his credit. In 2006, Larrañaga became the first coach at a mid-major school to take his team to the NCAA Final Four in 27 years.
- 6 In 31 years of coaching, Jim Larrañaga has a winning record in the NCAA Tournament, a 7-5 mark in six appearances.
- 7 Larrañaga is no stranger to the ACC. In his seven seasons as an assistant coach at Virginia, the Cavaliers participated in the NCAA Final Four in 1981 and 1984, won three ACC Championships and finished in the Top 5 of the rankings.
- 10 The 2015-16 marks the 10th anniversary of Larrañaga's Cinderella run to the 2006 NCAA Final Four with George Mason. Both associate head coach Chris Caputo and director of operations James Johnson were on that GMU staff.
- 15 Larrañaga has made 15 postseason appearances in the past 26 years, including six NCAA tournaments.
- 32 Larrañaga is in his 32nd year as a head coach and has successfully transitioned three institutions into successful programs: Miami, Bowling Green and George Mason.
 - 500 Coach L is one of five ACC coaches with 500 or more wins.

LARRAÑAGA - WHY MIAMI?

Along with returning to the best basketball conference in the country, Coach L had a few personal reasons for accepting the head coaching job at Miami. Coach's grandfather was from Cuba, where he produced the Larrañaga [lare-en-YAH-ga] cigar. Coach's father was raised in Key West before moving to The Bronx, N.Y., getting married and raising six children. Coach L was raised in The Bronx, but vacationed to Florida as a boy. He also has owned a house in Sarasota - which he bought from Dick Vitale's daughter - and three of his siblings have retired to Florida.

AP TOP 25				USA TODAY COACHES POLL				
Dec. 21, 2015				Dec. 21, 2015				
	1	Mich State (64)	12-0	1,623	1	Mich State (29)	12-0	773
	2	Kansas (1)	9-1	1,537	2	Oklahoma (2)	8-0	718
	3	Oklahoma	8-0	1,495	3	Kansas	9-1	716
	4	Maryland	10-1	1,428	4	Maryland	10-1	687
	5	Virginia	9-1	1,350	5	Virginia	9-1	646
	6	Xavier	11-0	1,287	6	Xavier	11-0	603
	7	North Carolina	9-2	1,215	7	North Carolina	9-2	520
	8	Arizona	11-1	1,056	8	Arizona	11-1	517
	9	Butler	9-1	947	9	Iowa State	9-1	506
	10	Providence	11-1	911	10	Duke	9-2	455
	11	Iowa State	9-1	907	11	Kentucky	9-2	441
	12	Kentucky	9-2	856	12	Butler	9-1	410
	13	Miami (FL)	9-1	851	13	Purdue	11-1	378
	14	Purdue	11-1	833	14	Providence	11-1	376
	15	Duke	9-2	809	15	Louisville	9-1	371
	16	Louisville	9-1	652	16	Miami (FL)	9-1	323
	17	Villanova	8-2	649	17	Villanova	8-2	310
	18	SMU	9-0	628	18	West Virginia	9-1	301
	19	West Virginia	9-1	470	19	Texas A&M	9-2	169
	20	Geo Wash	10-1	366	20	Geo Wash	10-1	159
	21	Texas A&M	9-2	327	21	Cincinnati	10-2	153
	22	Cincinnati	10-2	315	22	Baylor	8-2	122
	23	Baylor	8-2	141	23	South Carolina	10-0	77
	24	Utah	9-2	107	24	Gonzaga	8-3	59
	25	$South\ Carolina$	10-0	87	25	Vanderbilt	7-3	45

LUCA TODAY COACHES DOLL

PRONUNCIATIONS	
Players	
33 Ivan Cruz Uceda	E-von Cruise Ew-say-duh
15 Ebuka Izundu	E-boo-kuh E-zoon-do
23 Tonye Jekiri	Tahn-yay Jah-kEEr-EE
21 Kamari Murphy	Kuh-mar-EE
5 Davon Reed	Dave-on
35 Chris Stowell	Stoll
Coaches	
Jim Larrañaga	LARE-uh-NAY-guh
Chris Caputo	Ca-poo-toe
Locations	
Cupey, P.R.	kew-pay
Champagnat School	schomp-un-vaht

CLASS BREAKDOWN

| Seniors | Ivan Cruz Uceda, Tonye Jekiri, |
| Sheldon McClellan, Angel Rodriguez |
| Juniors | Kamari Murphy, Davon Reed, |
| Rashad Muhammad (RS) |
| Sophomores | Ja'Quan Newton, |
| James Palmer, Chris Stowell |
| Freshmen | Ebuka Izundu, |
| Anthony Lawrence, Mike Robinson |

GEOGRAPHIC BREAKDOWN

Nigeria	Tonye Jekiri		
	Ebuka Izundu		
Puerto Rico	Angel Rodriguez		
Spain	Ivan Cruz Uceda		
United States			
Connecticut	Mike Robinson		
Florida	Anthony Lawrence, Jr.		
Nevada	Rashad Muhammad		
New Hampshire	Chris Stowell		
New Jersey	Davon Reed		
New York	Kamari Murphy		
Pennsylvania	Ja'Quan Newton		
Texas	Sheldon McClellan		
Washington, D.C.	James Palmer		

PRESEASON POLL	ACC Rankings
October 2015	Dec. 27, 2015
1. North Carolina	1. Miami 10-1
2. Virginia	Pitt 10-1
3. Duke	Virginia 10-1
4. Notre Dame	4. Louisville 11-2
5. Miami	5. North Carolina 10-2
6. Florida State	6. Duke 9-2
7. Louisville	Florida State 9-2
8. NC State	8. Syracuse 10-3
9. Syracuse	9. Georgia Tech 9-3
10. Pitt	NC State 9-3
11. Wake Forest	11. Notre Dame 8-3
12. Clemson	Wake Forest 8-3
13. Georgia Tech	13. Virginia Tech 8-4
14. Virginia Tech	14. Clemson 7-5
15. Boston College	15. Boston College 6-6

GAME 12 | vs. PRINCETON - Page 3

SERIES VS. PRINCETON

Overall	Series tied 1-1
Games at Miami	1-1
Games at Princeton	0-0
Games on neutral court	s 0-0
Current streak	Princeton won 1
Last meeting	Dec. 29, 1948. L, 55-62
Last Miami win	Dec. 28, 1948. 37-35
Last Princeton win	Dec. 29, 1948. 62-55 (20T)
Larrañaga at UM vs. Pri	nceton 0-0
Larrañaga all-time vs. P	rinceton 0-0

MIAMI AS A RANKED TEAM VS. OPPONENTS Ranked by either or both polls

WHILE RANKED IN TOP 25 ALL-TIME

Overall	84-36
Overtime + 20T	5-1
Single Overtime	4-1
Double Overtime	1-0

WHILE RANKED SINCE REBIRTH (1985-86)

Overall	66-30
Overtime + 20T	3-1
Single Overtime	2-1
Double Overtime	1-0

WHILE RANKED SINCE JOINING ACC ('04-05)

Overall	36-16
Overtime + 20T	1-1
Single Overtime	1-1
Double Overtime	0-0
In top 5	12-4
In top 15 (in at least one poll)	17-6

WHILE RANKED UNDER COACH L

Overall	25-9
Overtime + 20T	1-0
Single Overtime	1-0
Double Overtime	0-0
In top 5	12-4
In top 15 (in at least one poll)	17-6

EVEING MILECTONES - IIM DECORD ROOK

ETEING MILESTO	INES - OW	KECUKD	DUUI
Career Blocks			
1 C+	1001 05	٦.	~ ~

10. Tonye Jekiri, 2012-p	106
9. Reggie Johnson, 2009-13	113
1. Contantin Popa, 1991-95	263

Career Rebounds

10. Ron Godfrey, 1958-61 Tonye Jekiri, 2012-p

20-POINT GAMES IN 2015-16

- 27 Sheldon McClellan vs. #16 Utah, 11-20-15
- 24 Sheldon McClellan vs. Florida, 12-8-15
- 20 Tonye Jekiri vs. #16 Utah, 11-20-15
- 20 Ja'Quan Newton vs. Charleston, 12-19-15
- 20 Ivan Cruz Uceda at La Salle, 12-22-15

DOUBLE-DOUBLES IN 2015-16 Tonye Jekiri

20p, 12r - vs #16 Utah, 11-20-15 12p, 12r - vs. #22/20 Butler, 11-22-15 10p, 14r - at La Salle, 12-22-15

CANES IN THE POLLS IN 2015-16

	Ar	USA IUDAI	NCAA NEI
Preseason	RV (48)	RV (11)	
11/16	RV (37)	RV (2)	
11/23	15	19	
11/30	21	21	
12/7	17	20	36
12/14	15	19	33
12/21	13	16	16
12/27			

FIVE ACC TEAMS TOPS IN KENPOM OFFENSIVE EFFICIENCY

Five ACC teams are in the top six of KenPom.com's offensive efficiency ratings, as of Dec. 27. North Carolina leads the way at 119.1, trailed by Virginia (118.8), Duke (118.2) and Notre Dame (118.2). Indiana is at No. 5, followed by Miami (117.4).

BIG MEN SHOOT 81.0 PERCENT AT LA SALLE

Miami's four big men were 81.0 percent from the field at La Salle, knocking down 17-of-21 shots against the Explorers. Tonye Jekiri (4-of-4) and Ebuka Izundu (3-of-3) were perfect from the floor, while Ivan Cruz Uceda was 7-of-8 and Kamari Murphy was 3-of-6.

MIAMI IN NON-CONFERENCE GAMES UNDER COACH L

Season	All	Home	Away	Neutral	PPG	Opp. PPG	FG%	3FG%
2011-12	9-4	7-1	1-3	1-0	73.6	68.0	44.6	39.0
2012-13	9-3	6-0	3-1	0-2	69.4	60.1	45.4	34.4
2013-14	9-4	5-2	3-1	1-1	65.3	59.4	43.1	33.0
2014-15	10-3	5-2	2-0	3-1	69.8	59.7	45.2	37.8
2015-16	10-1	5-1	2-0	3-0	86.1	66.6	50.7	41.7

CANES POST 10 NON-CONFERENCE WINS

Miami has posted 10 wins in the non-conference slate in two-straight seasons. With a win against Princeton, Miami would open the season 11-1, tallying 11 wins in the non-conference for the first time since Miami's 12 wins in non-conference play in 2010-11. That season the Canes were 11-3 before Jan. 1, then defeated UNC Greensboro in mid-February for the 12th victory.

IN MIAMI'S LAST TWO GAMES ...

In Miami's last two games, the Canes have outscored Charleston and La Salle 90.0-56.0 points per game. Miami has also outshot those two teams from the field (54.3%-34.7%), from three (39.0%-27.0%) and at the line (73.1%-55.6%). The Canes outrebounded them 88-56, and had eight more assists.

LAST TIME OUT - MIAMI 95, LA SALLE 49

The Canes' 46-point win over La Salle was the largest margin of victory for Miami under Coach Jim Larrañaga. Previous highs were 35 points vs. Howard (11/14/14), 31 vs. Savannah State (12/8/14) and 30 vs. Appalachian State (12/30/11) ... Coach Jim Larrañaga's Miami teams have scored 90-or-more points nine times in 151 games, including four times this year ... In games under Coach L, Miami is 19-0 when scoring 85-or-more points ... Miami handed La Salle, a program that started in the 1931-32 season, a 46-point loss, their worst loss in history. La Salle's previous worst loss was a 42-point defeat against C.C.N.Y. on Dec 15, 1945 ... Miami hit 53.1 percent (34-64) from the field against La Salle, the eighth game the Canes have shot better than 50 percent from the field this season ... UM held La Salle to 29.8 percent (17-57) shooting from the field, the lowest shooting percentage by an opponent this season ... Miami's bench scored 47 points, nearly outscoring La Salle's 49 total points. The 47 bench points are the second-most this season behind 50 vs. Mississippi State ... The Canes tallied 50 points in the paint, tying the season-best against Northeastern ... The Canes' 17 assists were the fourth time this season with 17-or-more dimes ... Senior Ivan Cruz Uceda poured in a career-best 20 points, tying his career-best four 3-pointers in a game ... With 20 points, Cruz Uceda is the 11th Miami reserve to score 20 points in a game in the past 20 years. It is also the second-straight game a Miami reserve has scored 20 points in a game, following Ja'Quan Newton's 20 points scored against College of Charleston ... Senior Tonye Jekiri tallied his third double-double of the season and 14th of his career, posting 14 rebounds and 10 points ... Junior Kamari Murphy grabbed 10 rebounds against the Explorers, the most of his Miami career, topping his previous best of seven against Charlotte Dec. 5 ... Senior Sheldon McClellan dished out a career-best six assists, one more than his previous high of five against Charlotte, Dec. 5 ... Five players — Ivan Cruz Uceda (20), Sheldon McCellan (14), Angel Rodriguez (11), Tonye Jekiri (10), Ja'Quan Newton (10) - scored in double-digits for the Canes, the fifth time this season with five-or-more players scoring 10+ points in a game ... Miami's staters: Angel Rodriguez, Sheldon McClellan, Davon Reed, Kamari Murphy and Tonye Jekiri ... With the win, Coach Jim Larrañaga improved to 571-384 overall and 101-50 at Miami ... Miami is now 7-9 against La Salle, and 1-6 in the Palestra against the Explorers.

MIAMI HOLDS THE LEAD

In Miami's 10 victories, the Canes have led all but 11 minutes and 33 seconds combined. The Canes trailed 4:59 vs. UTRGV and 3:59 at Nebraska, added to 1:21 vs. Louisiana, 0:39 vs. Charleston, 0:22 vs. Mississippi State and 0:13 vs. Florida.

In Miami's 10 wins, the Canes have only trailed after the first half against Nebraska, which held a lead with 3:39 left in overtime. Otherwise, UTRGV had a lead with 12:52 left in the first half, the latest lead for an opponent this season, besides Nebraska and Northeastern. Florida led with 16:45 left in the game, and Louisiana (19:01), Mississippi State (19:43) and Charleston (19:18) only led within the first minute of the game.

Miami hasn't trailed in four games - against Utah, Butler, Charlotte and La Salle. Miami trailed by only three points in each of its first two games against UTRGV and Louisiana, two points against Mississippi State, three points at Nebraska, one vs. Florida and Charleston.

UM SINCE JOINING THE ACC IN 2004-05

		ACC	ACC	ACC	T Post
Season	Overall	W-L	Rank/S	eed	Season
2004-05	16-13	7-9	t6/6	0-1	NIT 0-1
2005-06	18-16	7-9	t7/8	1-1	NIT 2-1
2006-07	12-20	4-12	12 / 12	1-1	
2007-08	23-11	8-8	t5/5	1-1	NCAA 1-1
2008-09	19-13	7-9	t7/9	0-1	NIT 1-1
2009-10	20-13	4-12	12 / 12	2-1	
2010-11	21-15	6-10	9/9	1-1	NIT 2-1
2011-12	20-13	9-7	t4/6	1-1	NIT 1-1
2012-13	29-7	15-3	1/1	3-0	NCAA 2-1
2013-14	17-16	7-11	10/10	1-1	
2014-15	25-13	10-8	6/6	1-1	NIT 4-1
2015-16	10-1				

SINCE THE ARRIVAL OF COACH L IN 2011-12 ...

(only includes teams while in the ACC, not with previous conference affiliations)

- Miami won ACC regular season and ACC tournament championships in 2013.
- · Miami has 29 overall road wins, the most in the conference, leading 28 from North Carolina and Virginia and 26 from Duke.
- Miami has posted a 7-5 combined record against Duke (3-2) and North Carolina (4-3).
- · Miami has the fourth-most ACC wins (41) in league play, behind Duke (55), Virginia (52) and North Carolina (50).
- · Miami has the fourth-most ACC road wins (19) in league play, behind Duke (24), North Carolina (23) and Virginia (21).
- Miami is tied for the fourth-most ACC home wins (22), behind Duke and Virginia (31), North Carolina (27) and tied with Florida State and NC State (22).
- · Miami is one of four schools with six or more wins in the ACC Tournament: North Carolina 7, NC State 7, Miami 6, Florida State 6.
- · Miami is one of six ACC schools with a winning record in the NCAA tournament: Duke, Louisville, Miami, North Carolina, NC State, Notre Dame.
- · Miami's seeds in the ACC Tournament have been No. 1, No. 6 (2x) and No. 10.
- · Miami is one of 10 ACC teams to make an NCAA tournament appearance.
- · Miami played in the championship game of the NIT in 2015.
- One ACC Coach of the Year, one ACC Player of the Year, ACC Defensive Player of the Year, one ACC Tournament MVP, four ACC All-Tournament, one first-team All-ACC, one second-team All-ACC, three third-team All-ACC, five honorable mention All-ACC, one ACC All-Rookie Team and four ACC All-Defensive Team selections.
- · Miami has the most lopsided win over Duke (27 points) and second-most lopsided wins over Boston College (27 points), North Carolina (26 points) and Florida State (24 points) of any ACC team.
- · Miami has won eight ACC games by 20 or more points: Boston College (27, 22, 22 and 21), Duke (27), North Carolina (26), Florida State (24) and Virginia Tech (24).

IN THE FOUR YEARS PRIOR TO THE ARRIVAL OF COACH L (2007-11) ...

- Miami posted the ninth-most ACC wins (25) in the league, ahead of NC State (20), Virginia (21) and Georgia Tech (21)
- · Miami recorded 83 overall wins, tied for sixthmost in the ACC.
- Miami's seeds in the ACC Tournament were No. 5. No. 9 (2x) and No. 12.
- Miami was 1-12 combined against Duke and UNC.
- Miami had one first-team All-ACC, one third-team All-ACC, one honorable mention All-ACC, one ACC All-Rookie Team and one ACC Tournament Team selection.

GAME 12 | vs. PRINCETON - Page 4

UM COMMUNICATIONS

MBB Conta	oct Amy (Wo	Amy (Woodruff) LaBrie		
	Associate Director of	Communications		
Work/Cell	(305) 284-3241	/ (813) 410-1194		
E-mail	La	Brie@miami.edu		
Ass't AD fo	r Communications	Tom Symonds		
Website	www.Hurr	icaneSports.com		

2015-16 UM QUICK FACTS

TO 12 10 OIL COLCILIA	
Location	Coral Gables, Fla.
Stadium	BankUnited Center
Press Row	305-284-2111
Capacity	7,972
Enrollment	16,188
Founded	1925
Colors	Orange, Green, White
Nickname	Hurricanes
Mascot	Sebastian the Ibis
Conference	Atlantic Coast
President	Dr. Julio Frenk
Director of Athletics	Blake James
Address	5821 San Amaro Drive
	Coral Gables, FL 33146

2014-15 Overall Record 25-13 Home/Away/Neutral 12-6/8-4/5-3 2014-15 ACC Record / Finish 10-8/t-6th Scholarship Players Returning / Lost 7/3 Newcomers 3

Head Coach	Jim Larrañaga
Alma Mater	Providence, 1971
Record at UM	101-50 / 5th season
Overall Record	571-384 / 32nd season

Chris Caputo	Westfield (Mass.) State, '02
Jamal Brunt	Randolph-Macon, '03
Adam Fisher	Penn State, '06, '09
James Johnson	Director of Operations
Jaime Vathielil	Assoc. Director of Operations
Jason Robey	Athletic Trainer
Steve Felde	Strength & Conditioning Coach

HISTORY

First Season of Basketball	1926
Overall All-Time Record	973-720
Year UM Joined ACC	2004-05
NCAA Appearances	Seven (6-7)
1960, 1998, 1999, 2000, 200	2, 2008, 2013
Last NCAA Appearance	L, 71-61
Sweet 16 vs. Ma	rquette, 2013
NIT Appearances	12 (11-12)
1961, 1963, 1964	1 , 1995, 1997,
2001, 2005, 2006, 200	9, 2011, 2015
Last NIT Appearance (2011)	L, 66-64 (ot)
Championship vs. S	tanford, 2015

COMMUNICATIONS POLICIES

All interview requests for assistant coaches or athletics department staff members must be approved and cleared by Amy (Woodruff) LaBrie in the UM Communications office. Credential requests are taken via e-mail to LaBrie (LaBrie@miami.edu). Any misuse of credentials will result in removal from the BankUnited Center and the permanent voiding of the credential. The UM locker room is closed at all times. For home games, Coach L and at least one Hurricane player will report to the media room for interviews following the opposing team's press conference.

2015-16 LED (TIED) THE TEAM IN....

	Points	Rebounds	Assists	Steals	Blocks
Cruz Uceda	1				(1)
Izundu					
Jekiri		10			5 (2)
Lawrence		1		(1)	(1)
McClellan	4		1	1 (3)	(1)
Murphy				(1)	2 (1)
Newton	2		3 (2)	1 (3)	
Palmer				(2)	
Reed	2		(1)	(2)	(2)
Rodriguez	2		5 (2)	4(3)	(1)

MIAMI IN KENPOM RANKINGS (AS OF DEC. 27)

Off. Efficiency - #6 - 117.4 Def. Efficiency - #33 - 95.5 Effective FG% - #6 - 50.8 Sheldon McClellan - True shooting % - #4 - 72.3 Offensive Rating - #4 - 142.8

TAKING CARE OF BUSINESS AT THE LINE

Miami is outscoring its opponents by 19.5 points per game this season, and averaging 20.2 made free throws per game. Through 11 games, the Canes are connecting on 77.4 percent of shots at the line, and have hit at least 19 free throws in each game but one, with just seven made FTs against Northeastern, in the Canes' only loss.

PAIR OF FRESHMEN PERFECT FROM THE FIELD

Freshman guard Anthony Lawrence, Jr. was a perfect 4-of-4 from the field against Charleston, including 3-of-3 from long distance. In the next game, freshman forward Ebuka Izundu was a perfect 3-of-3 from the field at La Salle.

CANES FINDING BOTTOM OF THE NET

In 151 games under Coach Larrañaga at Miami, the Canes have scored 85-ormore points in 19 outings, eight of which are in the 2015-16 season. UM has only scored 90-or-more points nine times in those 151 games, including four times this year. Two of those other five games were 90-point outings against Duke, which was ranked No. 1 (1/23/13) and No. 4 (1/13/15) at the time.

In games under Coach L, Miami is 19-0 when scoring 85-or-more points, 10-0 at home, 4-0 on the road and 5-0 at neutral sites. The Canes' 105 points against Mississippi State were the most points Miami has scored under Coach L.

OILICK HITS

- Miami is 9-0 this season in games decided by 11-or-more points, and Coach L is 59-17 all-time at Miami in games decided by more than 10 points.
- As a team, Miami is hitting 50.7 percent from the field and 41.7 percent from three.
- Miami has posted 14.6 assists per game in the first 11 outings.
- Miami's bench has scored 28.8 points per game, including 50 against Mississippi State, 47 at La Salle, 39 vs. Charleston and 35 vs. Charlotte.
- The Canes have scored 33.3 points per game in the paint, including 50 paint points against Northeastern and La Salle, and 46 against Mississippi State.
- Miami is averaging 15.3 points off of turnovers, compared to 10.2 from opponents.
- Five Hurricanes are averaging at least 9.4 points per game.
- Four Canes pull down at least 3.0 rebounds per game.
- Six players are averaging at least 21.0 minutes per game.
- Nine of 10 scholarship players are shooting better than 40 percent from the field and three are better than 45 percent from long distance.
- Every scholarship Cane has scored 10+ points in at least one game.
- UM is averaging 8.3 threes made per game and 20.2 made free throws per game.

	10+	20+	7+	2+	4+	3+
Player	points	points	rebounds	blocks	assists	steals
Cruz Uceda	5	1	1	1		
Izundu	1		1			
Jekiri	4	1	10	4		
Lawrence	4		1		1	
McClellan	9	2			3	1
Murphy	2		2	2		
Newton	9	1	1		3	1
Palmer	2					
Reed	4		1	1	1	1
Rodriguez	8				7	2
Murphy Newton Palmer Reed	2 9 2 4	1	2 1	2		1 1 2

FIRSTS UNDER JIM LARRAÑAGA AT MIAMI

First game: Nov. 11, 2011 vs. Tennessee Tech. W, 69-58.
First starting lineup: Malcolm Grant, Durand Scott, Garrius Adams, Erik Swoope, Kenny Kadji.
First opening tip: Miami — Kenny Kadji.
First UM FG: 18:38, Durand Scott, 3-pointer.
First lead: 18:38, 3-0.

First halftime score: Tennessee Tech 32, Miami 27.
First win: Nov. 11, 2011. Miami 69, Tennessee Tech 58.
Attendance at first game: 3,600.
First loss: Nov. 25, 2011 at Ole Miss, 64-61 (OT).
First road win: Dec. 22, 2011 at Charlotte, 76-61.
First ACC game: Jan. 7, 2012 at Virginia, L, 52-51.
First ACC win: Jan. 18, 2012 vs. Clemson, 76-73.

First NIT championship game appearance: April 2, 2015.

JIM LARRAÑAGA = PROGRAM CHANGER In Coach L's Four Seasons at Miami ...

First ACC regular season title: 2012-13.

- ACC Regular Season and Tournament Championships
- .650 winning percentage
- Three 20-win seasons in four years
- Three postseason appearances with seven victories
- 15 ACC wins in 2013
- One All-American

Seven Seasons before Coach L at UM ...

- · .561 winning percentage
- · Best conference finish was fifth place
- One NCAA Tournament appearance
- Most ACC wins in a season was eight

In Coach L's 14 Seasons at George Mason ...

- .626 winning percentage
- 13-straight winning seasons
- A Final Four appearance
- Five trips to the NCAA Tournament
- Nine postseason appearances
- · First national ranking
- First appearance in top 10
- First wins over top 10 teams
- Winningest coach in league history

Seven Seasons before Coach L at GMU...

- .340 winning percentage
- · Seven-straight losing seasons
- Zero postseason appearances
- · Worst team in the CAA

PRO CANES

James Jones	Cleveland Cavaliers (NBA)
Shane Larkin	Brooklyn Nets (NBA)
Jimmy Graham	Seattle Seahawks (NFL)
Erik Swoope	Indianapolis Colts (NFL)
Adrian Thomas	Bakersfield Jam (D-League)

Garrius Adams	STB Le Havre (France)
Brian Asbury	JL Bourg (France)
Rion Brown	Basic-Fit Brussels (Belgium)
Guillermo Diaz	Capitanes de Arecibo (Puerto Rico)
Julian Gamble	Basic-Fit Brussels (Belgium)
Lawrence Gilbert	CSU Atlassib Sibiu (Romania)
Malcolm Grant	Mississauga Power (Canada)
Gary Hamilton	Bohemios Montevideo (Uruguay)
Dequan Jones	Acqua Vitasnella Cantu (Italy)
Kenny Kadji	New Basket Enel Brindisi (Italy)
Anthony King	Royal Hali Gaziantep (Turkey)
Donnavan Kirk	Fukuoka Rising (Japan)
Trey McKinney Jones	Maccabi Kiryat-Gat (Israel)
Darius Rice	Karpos Sokoli 200 Skpoje, (Macedonia)
Durand Scott	Enel Brindisi (Italy)

GAME 12 | vs. PRINCETON - Page 5

DOUBLE-DOUBLES Tonye Jekiri

12p, 10r - vs Providence, 12-22-14 13p, 15r - Boston College, 01-10-15 10p, 10r - at #4/4 Duke, 01-13-15 13p, 15r - at Syracuse, 01-24-15 10p, 10r - #9/8 Louisville 02-03-15

12p, 15r - at Boston College, 02-16-15 15p, 15r - Virginia Tech, 02-18-15

13p, 15r - at #12 Louisville, 02-21-15 12p, 11r - Florida State, 02-25-15 10p, 11r - at Pittsburgh, 03-04-15

11p, 11r - vs. Notre Dame, 03-12-15 20p, 12r - vs #16 Utah, 11-20-15 12p, 12r - vs. #22/20 Butler, 11-22-15

10p, 14r - at La Salle, 12-22-15

Sheldon McClellan

31p, 11r - at Charlotte, 11-25-14 16p, 10r - NC State, 01-22-15 16p, 11 r - vs. Temple, 03-31-15

Davon Reed

10p, 12r - at Richmond, 03-24-15

20-POINT GAMES BY CURRENT PLAYERS

31 - Sheldon McClellan at Charlotte, 11-25-14 27 - Sheldon McClellan vs. #16 Utah, 11-20-15

25 - Angel Rodriguez vs Florida State, 2-25-15

25 - Angel Rodriguez vs #3 Virginia, 1-3-15 24 - Sheldon McClellan vs. Florida, 12-15-15 24 - Sheldon McClellan at Boston College, 2-16-15

24 - Angel Rodriguez at #4 Duke, 1-13-15 24 - Angel Rodriguez at #8/7 Florida, 11-17-14

21 - Sheldon McClellan vs Virginia Tech, 2-18-15 20 - Tonye Jekiri vs. #16 Utah, 11-20-15

20 - Sheldon McClellan at Pittsburgh, 3-4-15 20- Ja'Quan Newton vs. Co. of Charleston, 12-19-15

20- Ivan Cruz Uceda at La Salle, 12-22-15

HIGHEST RANKED OPPONENT DEF. AT HOME

#1/1 Duke, 90-63, Jan. 23, 2013

HIGHEST RANKED OPPONENT DEF. ON ROAD

#2/2 Connecticut, 73-71, Feb. 20, 1999

VS. RANKED TEAMS ALL-TIME

Overall	52-141
Home	33-55
at BankUnited Center	14-23
Away	15-65
Neutral	4-21
Overtime + 20T	1-6
Single Overtime	1-2
Double Overtime	0-4

VS. RANKED TEAMS SINCE REBIRTH (1985-86)

Overall	49-12/
Home	30-48
Away	15-58
Neutral	4-21

VS. RANKED TEAMS SINCE JOINING ACC ('04-05)

Overall	24-52
Home	13-21
Away	8-21
Neutral	3-10
Conference Games	17-37
ACC Tournament	1-5
NCAA Tournament	0-2
Reg. Season, Non-Conf.	6-6

OVERALL NON-CONFERENCE GAMES

(includes conference tournament & pos	stseason games)
Overall	14-57
Home	8-18
Away	2-20
Neutral	4-19

UNDER COACH JIM LARRAÑAGA

Overall	10-20
Home	4-8
Away	4-8
Neutral	2-4
Conference Games	5-15
ACC Tournament	0-2
NCAA Tournament	0-1
Reg. Season, Non-Conference	5-1

WHAT'S TRENDING - INDIVIDUALLY

- Ja'Quan Newton has scored double-digit points in nine games after only scoring 10+ in four games as a rookie. He has already scored 129 points as a sophomore, after tallying 135 points in 34 games a season ago.
- Anthony Lawrence, Jr. has tallied at least nine points in five outings. He also has an assist in each of his last three appearances.
- Davon Reed has grabbed at least three rebounds in every game but vs. Charleston. He has hit three-or-more free throws in every game but two (vs. Utah and Florida).
- Sheldon McClellan has scored 14+ points in nine games. He has a steal in every game but one (vs. Charlotte), and has shot better than 50 percent from the field in all but three games (Butler, Nebraska and Charleston).
- James Palmer has an assist in four-straight games.
- Angel Rodriguez has knocked down a 3-pointer in every game but one (La Salle). He has scored in double-digits in eight games, and notched four-or-more assists in seven outings.
- Kamari Murphy has at least one block in six-straight games. He has grabbed at least five rebounds in the past six outings.
- Tonye Jekiri has pulled down at least 10 rebounds in eight games, including five games with 12-or-more. He has at least one assist in every outing but two (vs. Charlotte and at La Salle). In four-straight games, he has shot better then 66.6 percent.
- Ivan Cruz Uceda has knocked down at least one 3-pointer in every game except two, at Nebraska and vs. Florida.

LARRAÑAGA WINS 100TH AT MIAMI

The Canes' victory over Charleston marked win No. 100 for Head Coach Jim Larrañaga at the University of Miami. Needing only 150 games, Coach Larrañaga is the fastest to accomplish the feat in program history. Bruce Hale was previously the Miami coach who won 100 games the quickest, earning 100 victories in just 159 games. Hart Morris took 163 games, Frank Haith 174 and Leonard Hamilton took 230 games.

HOT SHOOTING CANES

Nine of 10 scholarship players are shooting at least 40.0 percent from the field, and seven players are hitting more than 50 percent of their shots. Tonye Jekiri (60.3%) leads the way, followed by Sheldon McClellan (58.0%) and Ivan Cruz Uceda (57.4%).

CANES TOP 5 NATIONALLY IN SHOOTING

Miami is one of five teams in the country shooting at least 50.7 percent from the field and 41.7 percent from long distance.

	Miami	Indiana	Kansas	SMU	St. Mary's (CA)
FG%	50.7	53.7	51.7	52.4	54.9
3FG%	41.7	45.1	46.3	42.9	47.3

MIAMI'S STARTERS SHOW EXPERIENCE

In three-straight games, Miami has started two redshirt seniors, one true senior, a redshirt iunior and a true junior. Those players have now combined for 299 career starts and 487 games played. Sheldon McClellan has started 72 games playing in 117, Tonye Jekiri has 64 starts in 115 games, Angel Rodriguez is at 80/108, Davon Reed 42/74 and Kamari Murphy 41/74.

Those five players have been on a Division I team a combined 21 seasons, as McClellan and Rodriguez are both in their fifth year on the court, Jekiri and Murphy are each in their fourth season, and Reed is a true junior. The average age of that starting five is 21.8 years old: Rodriguez - 23; McClellan - 23; Murphy - 22; Jekiri - 21; Reed - 20.

McCLELLAN ON THREE NATIONAL PLAYER OF THE YEAR WATCH LISTS

Senior shooting guard Sheldon McClellan is turning heads across the country, earning nods on a trio of watch lists for national player of the year awards. He is one of 50 players on the Naismith Trophy Men's College Player of the Year early season watch list, one of 33 players on the watch list for the Oscar Robertson Trophy for Men's National Player of the Year and is among the 20 players named to the watch list for the 2016 Jerry West Shooting Guard of the Year Award.

While leading the Canes to a 7-1 record and No. 17/20 position in the polls, McClellan is currently ranked nationally in 10 statistical categories. He is No. 44 in free throw percentage (89.7%), No. 50 in field goal percentage (59.7%), No. 81 in total points (119) and No. 96 in field goals made (96). His 59.7 percent shooting is ninth in the nation among guards and fourth-best among players on teams in the top eight basketball conferences (Power Five plus A-10, BIG EAST & American).

NEWTON IMPROVES FROM ROOKIE TO SOPHOMORE SEASON

Miami sophomore Ja'Quan Newton has immensely improved his stats from last year through the first 11 games of the season.

	GP	PPG	FG%	FGM	10+Pts	20+Min Played
2014-15	34	4.0	40.5	45	4	7
2015-16	11	11.7	50.0	40	9	9

MIAMI VS. RANKED TEAMS UNDER COACH L

[] Miami r	ank () Opponent rank AP/U	SA T	ODAY
2011-12			
12/06/11	Memphis (21/20)	L	71-54
1/07/12	at Virginia * (21/23)	L	52-51
1/10/12	at North Carolina * (3/3)	L	73-56
2/05/12	[RV/-] at Duke * (7/5) OT	W	78-74
2/11/12	at Florida State * (15/17)	L	64-59
2/15/12	North Carolina * (8/7)	L	73-64
2/26/12	Florida State * (15/16)	W	78-62
3/09/12	vs. Florida State (17/17)	L	82-71
2012-13			
11/28/12	Michigan State (13/14)	W	67-59
12/23/12	vs. Arizona (4/5)	L	69-50
1/23/13	[25/RV] Duke * (1/1)	W	90-63
2/2/13	[14/15] at NC State * (19/19)	W	79-78
3/2/13	[5/7] at Duke * (3/3)	L	79-76
3/28/13	[5/4] vs. Marquette (15/16)	L	71-61
2013-14			
1/04/14	at Syracuse * (2/2)	L	49-44
1/22/14	Duke * (18/18)	L	67-46
1/25/14	Syracuse * (2/2)	L	49-44
2/05/14	Pittsburgh * (25/22) OT	L	59-55
2/26/14	at Virginia * (12/11)	L	65-40
2014-15			
11/17/14	[RV] at Florida (8/7)	W	69-67
12/2/14	[15] Illinois! (24/25)	W	70-61
1/3/15	Virginia * (3/3) 20T	L	80-89
1/13/15	at Duke * (4/4)	W	90-74
1/17/15	at Notre Dame * (12/12)	L	70-75
2/3/15	Louisville * (9/8)	L	55-63
2/21/15	at Louisville (12/12)	L	53-55
2/28/15	North Carolina (15/18)	L	64-73
2/42/45	N . D (44.0)		(2 70



3/12/15

2015-16

Notre Dame (11/9)

11/20/15 [RV/RV] vs. Utah (16)

11/22/15 [RV/RV] vs. Butler (22/20)

SEBASTIAN THE IBIS

In 1926, the University of Miami adopted the Ibis as the official mascot for the University's athletic teams. Representing

63-70

W 90-66

W 85-75

leadership, courage, knowledge, strength and speed characteristics that our student-athletes portray. As the clouds become dark and a hurricane approaches, folklore maintains that other birds look to the Ibis for leadership. The Ibis uses its instinct to detect danger. It is the last sign of wildlife to take shelter before a hurricane hits, giving warning that danger is imminent. As the storm passes the lbis is the first to reappear, a sign that clear skies are approaching.

MIAMI'S LARGEST IN 2015-16

46, at La Salle, 12/22
13, vs. Northeastern, 11/27
46, at La Salle, 12/22
1, vs. Northeastern, 11/27
25, vs. Charlotte, 12/5
5, vs. Northeastern, 11/27
3 (2x) last vs. Lafayette, 11/16
7, vs. Northeastern, 11/27
-

GAME 12 | vs. PRINCETON - Page 6

BODY CHANGES FOR CRUZ UCEDA AND JEKIRI

Seniors Ivan Cruz Uceda and Tonye Jekiri have spent the summer in the weight room. Cruz Uceda has dropped 20 pounds from 237 to 217, and his body fat has slimmed down from 24 percent to nine percent in just a year in Miami. Jekiri has added 20 pounds to his 7-foot frame, now weighing 250 pounds.

McCLELLAN IMPROVES SHOOTING PERCENTAGES

Senior guard Sheldon McClellan drastically improved his shooting percentages since arriving at Miami for the 2014-15 season, after spending two years at Texas.

	FG%	3FG%	FT%	PPG
McClellan 2015-16	58.0	51.4	88.0	16.3
McClellan 2014-15	48.4	35.8	82.4	14.5
McClellan 2012-13	38.2	27.3	83.3	13.5
McClellan 2011-12	44.8	31.0	75.6	11.3

THREE CANES ALL-TOURNEY IN PUERTO RICO

Sheldon McClellan, Angel Rodriguez and Tonye Jekiri were named to the Puerto Rico Tip-Off All Tournament Team. This is the first time three players from the same team were on the tournament squad.

2015-16 STARTERS BY GAME

UTRGV	Rodriguez	McClellan	Reed	Cruz Uceda	Jekiri
Louisiana	Rodriguez	McClellan	Reed	Cruz Uceda	Jekiri
Miss State	Rodriguez	McClellan	Reed	Cruz Uceda	Jekiri
Utah	Rodriguez	McClellan	Reed	Cruz Uceda	Jekiri
Butler	Rodriguez	McClellan	Reed	Cruz Uceda	Jekiri
NEastern	Rodriguez	McClellan	Reed	Cruz Uceda	Jekiri
Nebraska	Rodriguez	McClellan	Reed	Murphy	Jekiri
Charlotte	Rodriguez	Newton	Reed	Murphy	Jekiri
Florida	Rodriguez	McClellan	Reed	Murphy	Jekiri
Charleston	Rodriguez	McClellan	Reed	Murphy	Jekiri
La Salle	Rodriguez	McClellan	Reed	Murphy	Jekiri

RECORD BY STARTING LINEUP

Rodriguez, McClellan, Reed, Cruz Uceda, Jekiri5-	-1
Rodriguez, McClellan, Reed, Murphy, Jekiri4-	-0
Rodriguez, Newton, Reed, Murphy, Jekiri1	-0

CANES IN NATIONAL STATS (as of Dec. 27)

Category	Rank	Actual	Nat'l Leader	<u> Actual</u>
Free-Throw Percentage	8	77.4	Pittsburgh	80.2
Won-Lost Percentage	10	90.9	5 teams	100.0
Scoring Offense	10	86.1	The Citadel	93.1
Scoring Margin	10	19.5	Louisville	27.7
Field-Goal Percentage	10	50.7	St. Mary's (CA)	54.9
Three-Point FG Percentage	15	41.7	St. Mary's (CA)	47.3
Free Throws Made	28	222.0	Howard	291.0
Rebound Margin	31	7.8	SMU	15.3
Defensive Reb per Game	33	29.0	Oklahoma	32.73
Fewest Turnovers	34	123.0	Temple	85.0
Turnovers Per Game	39	11.2	Temple	8.5
Assist Turnover Ratio	57	1.31	St. Mary's (CA)	2.14
Three-Point FG Per Game	74	8.3	North Florida	12.9
Free Throw Attempts	75	287.0	Howard	386.0
Fewest Fouls	77	203.0	Iowa St.	157.0
Scoring Defense	93	66.6	Little Rock	54.7

JEKIRI'S SEASON-BY-SEASON PROGRESSION

Senior Tonye Jekiri nearly doubled his rebounding and scoring outputs each of his first three seasons with the Hurricanes, and as a senior is putting up career highs. FC0/

	ru%	F170	KED	<u> </u>
Jekiri-15-16	60.3 (41-68)	75.0	10.3	9.4
Jekiri-14-15	50.0 (123-246)	72.9	9.9	8.6
Jekiri-13-14	45.6 (57-12)	58.1	5.5	4.2
Jekiri 12-13	51.4 (18-35)	55.0	1.6	1.4
Jekiri 14-15 ACC	50.8 (65-128)	70.9	10.9	9.4
Jekiri 13-14 ACC	42.6 (29-68)	51.7	6.1	4.1
Jekiri 12-13 ACC	60.0 (12-20)	54.5	1.7	1.7

HOMECOMING FOR RODRIGUEZ, EARNS MVP

Senior guard Angel Rodriguez was named the Puerto Rico Tip-Off Most Valuable Player. He averaged 13.7 points and 4.0 assists, including 19 points in the championship game. The native of Cupey, P.R., just 20 minutes from San Juan, was greeted by friends and family at each game.

LARRAÑAGA AMONG THE BEST IN COLLEGE BASKETBALL

Entering the 2015-16 season, Coach Larrañaga is tied for 12th on the list of Winningest Active Coaches at Major Schools and is tied for 57th on the NCAA's list of All-Time Winningest Coaches. See page 9 of the notes for a complete listing.

MIAMI LANDS HUELL, BROWN AND MILLER

The Miami men's basketball team landed a pair of top-30 players in Dewan Huell and Bruce Brown, and top 100 player Rodney Miller. With the addition of these three players, Miami would have six top 100 players next season: Huell (25), Brown (44), Ja'Quan Newton (52), Miller (90), James Palmer (98).

Huell, at 6-10 and 218 pounds, is a five-star, top-25 power forward from Miami Norland High School. Nationally, he is ranked the No. 21 player by ESPN, No. 23 by Rivals and No. 25 by Scout. ESPN and Scout rank him fifth at his position, and Scout says he's the top player in the state of Florida, while ESPN and Rivals have him second in the state. A fluid player who finishes around the rim, Huell runs the floor and can beat his man off the dribble. He can hit the open 15-footer, as well as play with his back to the basket,

> scoring with a jump hook. Huell has the ability to elevate quickly, giving him the ability to block shots and grab offensive rebounds.

Brown, from Wakefield, Mass., is a four-star shooting guard at Vermont Academy in Saxton's River, Vt. At 6-4 and 205 pounds, Brown is ranked No. 30 by ESPN, No. 44 per Scout and No. 49

CANES TOP 100 NATIONALLY (as of Dec. 27)

Tonye Jekiri	Rank	Actual
Defensive Reb per Game	14	7.55
Rebounds Per Game	20	10.3
Total Rebounds	33	113.0
Double Doubles	98	3.0

Sheldon McClellan	Rank	Actual
Field-Goal Percentage	41	58.0

UM RECORDS	GAME	ACC GAME
POINTS SCORED	59 - Rick Barry vs. Rollins, 1965	35 - Jack McClinton vs. North Carolina 02/15/09
FIELD GOAL %	1.000 (7-7) - Raymond Hicks vs. NC A&T, 2008	.900 (9-10) - Reggie Johnson at Duke 01/02/11
3-POINT FG	9 - Johnny Hemsley vs. Lafayette, 1999	7 (3x) last - Jack McClinton vs. North Carolina 02/15/09
3-POINT FG%	1.000 (5-5) (5x) last - Malcolm Grant vs. NC State, 2011	1.000 (5-5) - James Palmer at Virginia Tech 03/07/15
		1.000 (5-5) - Malcolm Grant at NC State 01/23/11
FT MADE	22 (2x) last - Rick Barry vs. Florida Southern, 1965	16 - Jack McClinton vs. NC State 03/07/09
FT %	1.000 (16-16) - Jack McClinton vs. NC State, 2009	1.000 (16-16) - Jack McClinton vs. NC State 03/07/09
REBOUNDS	29 - Rick Barry vs. Oklahoma City, 1965	17 - Tonye Jekiri vs. Clemson 02/08/15
ASSISTS	14 - Michael Gardner vs. Pittsburgh, 1993	9 (3x) last - Shane Larkin vs. North Carolina 02/09/13
STEALS	9 - Jerome Scott vs. FIU, 1991	6 - Shane Larkin at North Carolina 01/10/12
BLOCKED SHOTS	13 - Anthony King vs. Florida Atlantic, 2004	6 - Anthony King vs. Florida State 01/15/05

by Rivals. A combo guard with a 6-9 wingspan, Brown is one of the best defenders in the country and plays with tremendous energy. He is physical, has the ability to score off the dribble and can play multiple backcourt positions.

Miller is a 6-foot-11-inch, 245-pound center playing prep ball at Oak Hill Academy in Virginia. A native of Laurelton, N.Y., Miller is a consensus four-star recruit, ranked No. 90 overall by Scout.com and No. 114 by Rivals.com. As a center, he is ranked No. 17 by Scout.com and No. 15 by ESPN. Miller, with a 7-foot-1-inch wingspan, has the ability to alter shots defensively, is a blue-collar rebounder and has good offensive touch around the rim.

CANES SIGN TOP 10 RECRUITING CLASS

The 2016 recruiting class of Dewan Huell, Bruce Brown and Rodney Miller is being named a top-10 recruiting class in the country, with 247Sports ranking the class No. 7, Scout at No. 8, ESPN at No. 9 and Rivals at No. 10.

The 2016 class rankings top Miami's best mark from 2005, when the Canes signed four four-star recruits - Jimmy Graham, Brian Asbury, Adrian Thomas and Denis Clemente - in a class that was ranked No. 12 in the nation by Scout.

In 2009, Miami's signing class was nationally ranked No. 19 by Scout and No. 24 by ESPN. That Hurricanes' heralded 2009 class was comprised of ESPNU 100 picks Durand Scott, Garrius Adams and Donnavan Kirk, in addition to May signee Antoine Allen.

Since 2002, Miami has signed 16 Scout.com top 100 players, including three five-star, top-25 players in DeQuan Jones (22, 2008), Huell (25) and Durand Scott (25, 2009). Since Larrañaga's arrival, his staff has signed five top-100 players in Huell (25), Brown (44), Ja'Quan Newton (52, 2014), Rodney Miller (90) and James Palmer

Huell is the most lauded signee for Miami since Scott in 2009, Jones in 2008, No. 32 Guillermo Diaz in 2003 and McDonald's All-American Darius Rice in 2000.

MIAMI WINS PUERTO RICO TIP-OFF

Miami defeated Mississippi State 105-79, then downed No. 16 Utah 90-66 and dropped No. 22/20 Butler 85-75 to win the 2015 Puerto Rico Tip-Off. The Canes outscored their opponents by 20.0 points per game, and out rebounded opponents by 8.7 rebounds per game. Miami also won the event in 2007-08.

THE BUC IS SOLD OUT

In just his fifth season in Coral Gables, Jim Larrañaga continues to set records with the Miami men's basketball team. Miami has SOLD OUT the ticket allotment for all home games this season at the BankUnited Center. This is the first time in Miami athletics history a team has sold out their season. Due to the season ticket sales, seats will not be available on a single-game basis.

In Coach Larrañaga's fifth season at The U, fans have bought 5,500 season tickets, more than doubling the total number of season tickets sold in his first season in Coral Gables. When Coach L began his reign in Miami, fans bought 2,251 season tickets for the 2011-12 campaign. After a record-breaking season on the court in 2012-13, season tickets peaked at 3,674 for the 2013-14 year.

Season Tickets ner Year

season meners per			
<i>2015-16</i> : 5,500	<i>2014-15</i> : 3,427	2013-14: 3,674	
<i>2012-13:</i> 2,372	<i>2011-12:</i> 2,251		

FOUR PLAYERS BOAST NCAA TOURNAMENT EXPERIENCE

Senior Tonye Jekiri returns from Miami's 2012-13 ACC Championship and NCAA Sweet 16 team. Sheldon McClellan (Texas), Kamari Murphy (Oklahoma State) and Angel Rodriguez (Kansas State) also have played in the NCAA Tournament, each with their previous schools.

AMONG UNIVERSITY OF MIAMI COACHES, LARRAÑAGA ...

- has the highest winning percentage of a Miami coach in the NCAA Tournament, a .667 mark with a 2-1 record.
- is one of two Miami coaches to post three 20-win seasons. Larrañaga has recorded three 20-win seasons in four years at Miami
- .647 winning percentage is the best mark since Bruce Hale posted a .663 mark from 1955-67, including three seasons led by Rick Barry.
- has led the Canes to 41 ACC wins in just four seasons. Miami won 43 ACC games the previous seven seasons.
- Under Coach L, Miami has posted three of the Canes' top five finishes in ACC play, including the 2013 championship, tied for fourth in 2012 and tied for sixth in 2015. In 2008, Miami tied for fifth in league play, and in 2005, tied for sixth.
- In four seasons under Coach L, Miami has tallied six wins in the ACC Tournament. In the previous seven seasons, Miami went 6-7.
- In two NIT appearances under Coach L, Miami is 5-2 for a .714 winning percentage. In Miami's other 10 NIT appearances combined, the Canes went 6-10 for a .375 winning percentage.

DID YOU KNOW ...

Coach L became the first Miami coach to win 20+ games in his first two seasons at UM and only the third of 12 UM coaches to post three 20-win seasons.

Former Cane Rick Barry was named one of the Greatest Players in NRA History

Miami native and former Cane James Jones won the 2010-2011 NBA All-Star Weekend 3-Point Contest and the NBA Championship in the 2011-2012 and 2012-13 seasons.

Six-time NBA All Star Amar'e Stoudemire enrolled at UM in 2013 and took classes to earn his bachelor's degree.

UM is in its 12th season in the ACC.

Coach L led the George Mason Patriots to the 2006 Final Four with big wins over some of basketball's elite teams such as Michigan State, UNC and UConn. He was the first coach to take a mid-major to a Final Four in 27 years (Penn '79) when his team advanced in 2006.

In 14 years at George Mason, Larrañaga led the Patriots to five NCAA Tournament appearances (2011, 2008, 2006, 2001, 1999), including the 2006 Final Four.

Miami basketball received APR (Academic Progress Rate) Public Recognition Awards for being among the top 10 percent in APR in its sport. Miami ranks in the top 10 percent NCAA men's basketball with a 990 APR.

The Miami Department of Athletics recorded a Graduation Success Rate (GSR) of 89 percent. Miami's department-wide GSR is 16th overall among FBS programs. UM has exceeded the NCAA average GSR in each of the last 10 years.

The Canes have averaged 20.0 wins over the last 11 seasons.

The Hurricanes have made at least one trey in 914 of 920 games since the NCAA adopted the 3-point shot in 1986. The last time Miami was held without a 3-pointer was Feb. 26, 2014 at Virginia.

Miami has held 773 of its last 774 opponents to less than 100 points. North Carolina was the last team to score 100+, defeating UM 105-64 on Jan. 31, 2007.

MIAMI BASKETBALL - THE EARLY YEARS

The University of Miami basketball program was dormant for 14 years from 1971-1985. In 1983 Director of Athletics Sam Jankovich announced the resurrection of men's basketball at Miami, with the reinstatement vote by the UM Board of Trustees on Oct. 12, 1983. Head coach Bill Foster was hired March 21, 1984, adding assistants Clint Bryant, Seth Greenberg and Cesar Odio by July 1. Tim Harvey was the staff's first recruit, a 6-10, 240-pound center from Plainfield, N.J., who transferred from Georgia Tech. On Oct. 15, 1984 the first men's basketball practice in 12 years was held on the patio in the center of campus, viewed by more than 200 students. Miami defeated The Citadel, 85-77, on Nov. 22, 1985, in the first game of the new era of UM basketball.

MIAMI PREDICTED TO FINISH FIFTH IN ACC

Miami was predicted to finish fifth out of 15 teams in the Atlantic Coast Conference this season, as announced by the league during Operation ACC Basketball in Charlotte, N.C., Oct. 28. North Carolina was picked to win the league, followed by Virginia, Duke and Notre Dame.

In 2012-13, the Canes were picked to finish fifth, then won the league's regular season and tournament championship. In all four of Larrañaga's seasons at Miami, the Canes have finished the season better than predicted at ACC media day.

Miami's ACC preseason poll breakdowns (votes) and finishes:

2014-15 - 10th (442) - t-6th	2008-09 - 4th (344) - t-7th
2013-14 - 12th (224) - 10th	2007-08 - 12th (153) - t-5th
2012-13 - 5th (436) - 1st	2006-07 - 11th (173) - 12th
2011-12 - 5th (455) - t-4th	2005-06 - 7th (540) - t-7th
2010-11 - 8th (305) - 9th	2004-05 - 11th (146) - t-6th
2009-10 - 10th (135) - 12th	

COACHING COORDINATORS FOR MIAMI

Miami's assistant coaching staff is set up in a coordinator system, with Jamal Brunt as the offensive coordinator, Chris Caputo manning the defense and Adam Fisher handling the scout for every opponent. James Johnson is the Dean of Discipline.

IT'S ALL ABOUT LOCATION

Miami's complete 13-man roster includes players from: Three countries - Nigeria (2), Spain, U.S.; One U.S. commonwealth - Puerto Rico; Eight states - Connecticut, Florida, Nevada, New Hampshire, New Jersey, New York, Pennsylvania, Texas; and Washington, D.C.

COACHING CHANGES FOR THE HURRICANES

After having the same assistant coaching staff his first four years in Miami, Larrañaga has two new assistant coaches in 2015-16 in Jamal Brunt and Adam Fisher, following the departure of Eric Konkol (Louisiana Tech) and Michael Huger (Bowling Green). Konkol had been an assistant with Coach L 11 seasons and Huger was an assistant coach for eight years and player for four seasons.

Due to the lack of turnover, Coach L has only had nine assistant coaches in the last 14 seasons. Five of his assistants left for a D-l head coaching job, and two others who have worked their way into head coaching jobs. In those 14 seasons, only twice two assistants left at the same time, 1996 (Stan Heath and Steve Merfeld) and 1989 (Jeff Snyder and Ricky Stokes).

Chris Caputo, in his 14th season on Larrañaga's staff and fifth in Coral Gables, was promoted to associate head coach in the summer of 2015.

COACH L REUNITED WITH JAMES JOHNSON

Larrañaga completed his 2015-16 staff with the addition of James Johnson as the team's director of basketball operations. Johnson, who was on Larrañaga's staff for two seasons at George Mason University, including the historic NCAA Final Four run in 2006, came to Miami after seven seasons on staff at fellow Atlantic Coast Conference school Virginia Tech, where he was the head coach for two seasons after five years as an assistant coach.

LARRAÑAGA CONTRACT EXTENDED THROUGH 2022

The University of Miami extended Coach Jim Larrañaga's contract through May 31, 2022, Director of Athletics Blake James announced in September 2014. Larrañaga first signed a five-year contract in April 2011, then was granted a three-year extension in 2012

PROCANES REPORT

Former Hurricanes James Jones and Shane Larkin have taken their talents onto NBA rosters this season, as Jones is in Cleveland with the Cavaliers and Larkin joins a new team, the Brooklyn Nets, after playing across town with the Knicks last season.

Miami has 17 former players in professional basketball at this time. A complete list is on page five of the notes.

SIGNATURE WINS IN THE COACH LERA

Since the arrival of Coach Jim Larrañaga, Miami has recorded numerous signature wins during the regular season, both at home and on the road.

Home

Feb. 26, 2012 — No. 17 Florida State, 78-62 Nov. 28, 2012 — No. 13/14 Michigan State, 67-59 Jan. 23, 2013 — No. 1 Duke, 90-63 Feb. 9, 2013 — North Carolina, 87-61 Dec. 2, 2014 — No. 24/25 Illinois, W, 70-61

Road

Feb. 5, 2012 — No. 7/5 Duke, 78-74 0T Feb. 2, 2013 — No. 19 NC State, 79-78 Nov. 17, 2014 — No. 8/7 Florida, W, 69-67 Jan. 13, 2015 — No. 4 Duke, W, 90-74

LARRAÑAGA MEMBER OF UM FACULTY

Coach Jim Larrañaga is an Adjunct Assistant Professor of Kinesiology and Sport Sciences at the University of Miami. Due to his head coaching responsibilities, Larrañaga is a guest lecturer at several different classes in the School of Education and Human Development throughout the semester.

COACH L TIES TO THE ACC

Coach Jim Larrañaga was an assistant coach at Virginia from 1979-1986, under the leadership of Terry Holland. In those seven seasons, Larrañaga helped the Cavaliers to five NCAA appearances: Final Four twice, Elite Eight once, Sweet 16 once and Round of 64 once, as well as two NIT appearances, including the Championship and Quarterfinal round.

ATTITUDE, COMMITMENT AND CLASS

Attitude, commitment and class are the cornerstone values of the Miami basketball program. Attitude: Be positive. Life is 10% what happens to you and 90% how you react to it. Commitment: Make a total and unconditional commitment to our program. Be passionate about what you do. Class: Show pride and respect in yourself and our program. Be the best you can be in thought, word and deed.

CORAL GABLES AND MIAMI FACTS

The Florida city of Coral Gables, situated just a few miles southwest of Miami, is part of Miami-Dade County. Incorporated in 1925, Coral Gables was created as a fully-planned community by George Merrick, who envisioned an upscale Miami suburb with large elements of Mediterranean-style architecture to highlight the region's Spanish influence. In 1925, roughly simultaneous to the founding of Coral Gables, the city was selected as the home to the University of Miami, which was constructed that year on 240 acres of land just west of U.S. Route 1, approximately two miles south of downtown Coral Gables.

The average temperature in Coral Gables is 75 degrees.

Coral Gables averages 300 days of sunshine per year.

The Venetian Pool, located in Coral Gables, is acclaimed as "the world's most beautiful public swimming pool."

MIAMI OPPONENTS RPI (AS OF DEC. 27)

	NCAA RPI	KenPom
UT Rio Grande Valley	345	345
Louisiana	262	154
vs. Mississippi State	183	127
vs. No. 16 Utah	30	37
vs. No. 22/20 Butler	24	20
[15/19] Northeastern	90	90
[21] at Nebraska	225	131
[21] Charlotte	217	277
[17/20] RV Florida	11	22
[15/19] Co. of Charleston	46	135
[13/16] at La Salle	271	257
Princeton	167	116

2014-15 IN REVIEW

LAST SEASON MIAMI ...

- Played in the National Invitation Tournament Championship game.
- Played a game in April for the first time in school history.
- Was the only team to defeat eventual national champion Duke on their come court.
- Defeated Duke and Syracuse on the road in the same season, the second time this has ever happened, and the first time since UNC did so during the 1983-84 season.
- Defeated three ranked teams: at No. 8/7 Florida, vs. No. 24/25 Illinois and at No. 4 Duke
- Defeated a pair of top-7 teams in the same season, both on the road: No. 6/7 Florida and No. 4 Duke.
- Won two true road games against ranked opponents No. 6/7 Florida and No. 4 Duke for the first time since 1998-99.
- Defeated Coach Krzyzewski, Boeheim & Donovan, all on the road.
- Ended Duke's 41-game home winning streak, the then-longest active streak in Division I.
- Snapped Duke's 19-game ACC home game winning streak.
- Snapped Florida's streak of 33 consecutive home wins, which was the longest streak in school history.
- Snapped Florida's 25-game home non-conference winning streak at the Stephen C. O'Connell Center.
- Scored 90 points at Duke, the most points scored by an unranked opponent in a regulation win in Cameron Indoor Stadium since NC State's 96 points on Feb. 23, 1983.
- \bullet Dealt Duke the most lopsided loss (16 points) an unranked visitor has handed to a ranked Blue Devil team in the ACC era.
- Defeated Syracuse at the Carrier Dome, in front of the largest collegiate crowd of the season to date (Jan. 24): 30,677.
- Junior Tonye Jekiri led the Atlantic Coast Conference in rebounds (10.9 ACC only, 9.9 all games) and double-doubles (9) in ACC games.
 He is Miami's first player to average 10+ rpg in a season in ACC play.
- Was one of 38 teams in the country, and one of 11 teams from a Top 8 conference, to win 10+ games away from its home arena last regular season. Gonzaga led the way with 14 road & neutral site victories
- Opened the season 8-0, and on Dec. 1 was ranked No. 15 in the country by both the AP and USA TODAY.
- Suffered 13 losses, including six games (four opponents) against nationally ranked teams. In those six games, the Canes led by at least 12 points twice: 12 points at No. 12 Notre Dame and 13 points at No. 12 Louisville.

McCLELLAN LIT UP THE NET

As of 2014-15 final national stats, guard Sheldon McClellan hit 48.4 percent of his field goals, which was the ...

- Second-best shooting percentage in the nation by a guard in the Power 5 conferences
- 18th-best shooting percentage by a guard in the nation
- 90th-best shooting percentage in the nation (all positions)
- Top shooting percentage by a guard in the ACC

McClellan was ranked in the Top 100 in four other statistical categories: Total minutes (21st), total field goals made (82nd), total points (86th) and free throw percentage (90th).

JEKIRI ONE OF THE TOP BIG MEN IN THE COUNTRY

As of 2014-15 NCAA.com final stats, Tonye Jekiri was in the Top 21 in the country in rebounds per game among all players and the Top 3 among players in the Big 5 conferences.

He was also No. 43 in double-doubles (11), and No. 91 in total blocks (51).

	Reb/g	DReb/g	Total Reb	OReb/g	
Actual	9.9	6.7	366.0	3.19	
Overall rank	21st	20th	5th	44th	
Big 5 rank	3rd	5th	2nd	11th	

RODRIGUEZ RANKED NATIONALLY IN STEALS

Senior PG Angel Rodriguez finished the 2014-15 season No. 58 in steals per game (1.84) and No. 63 in total steals (59), despite missing six games due to injury.

MIAMI SETS SCHOOL RECORD FOR GAMES PLAYED, SECOND-

Miami played a school-record 38 games last season, topping the 36 games played in 2012-13. The Canes' 25 wins were second all-time in school history, behind the 29-7 mark in 2012-13.

THE AWARDS OF 2014-15

Tonye Jekiri: ACSMA & Coaches 2015 All-ACC Defensive Team, ACSMA All-ACC Team, H.M., Gildan Charleston Classic All-Tournament

Sheldon McCiellan: NIT All-Tournament Team, Riley Wallace Award Finalist, Midseason Watch List for Jerry West Award, ACSMA All-ACC Team, H.M., ACC Player of the Week - Dec. 1, 2014.

Davon Reed: NIT All-Tournament Team, All-ACC Academic Men's Basketball Team, 2015.

Angel Rodriguez: ACSMA All-ACC Team, H.M., 2015 Bob Cousy Collegiate PG of the Year Award Preseason Watch List, 2015 Oscar Robertson Trophy Preseason Watch List, ACC Player of the Week - Nov. 24, Gildan Charleston Classic Most Valuable Player.

CANES POST 20+-WIN SEASON

With a victory at Virginia Tech on March 7, 2015, Miami posted its third 20-win season in four years since the arrival of Jim Larrañaga. Since 2011-12, Coach L has tallied seasons of 20-13, 29-7, 17-16 and 25-13, for an average of 22.8 wins per season. Since joining the ACC in 2004-05, Miami posted three 20-win seasons before Larrañaga, 23-11 in 2008, 20-13 in 2010 and 21-15 in 2011.

MIAMI'S ROAD WINS RANK TOP 11 NATIONALLY

Miami was one of 38 teams in the country, and one of 11 teams from a Top 8 conference, to win 10+ games away from its home arena last regular season. Gonzaga led the way with 14 road and neutral site victories

The Canes have posted 10+ wins away from home in two of Coach L's four seasons at Miami. In 2012-13, Miami won 15 on the road, including five neutral-site games. Last year, Miami was 10-5 away from the BankUnited Center, with a 3-1 neutral-site record, in the regular season.

CANES IN NATIONAL STATS, VIA NCAA.COM

Miami was 13th in the country in turnovers per game (10.1), committing less than 15 turnovers in 35 of 38 outings.

The Canes knocked down 292 shots from 3-point range, good enough for 20th in the nation. UM hit at least seven shots from long range in 23 games, and tied a school record of 15 made in a game, going 15-of-25 at Virginia Tech on March 7.

UM shot 74.6 percent from the free throw line, which was the 22nd-best mark in the country. Miami drained at least 70 percent of its free throws in 28 games last year. The Canes' 544 free throws made were No. 39 in the NCAA.

Miami averaged just 15.6 fouls per game, a mark that was 22ndbest in the nation, grabbed 1317 total rebounds (29th) and posted a 1.27 assist-to-turnover ratio (44th).

CANES FINISH SIXTH IN ACC AFTER BEING PICKED 10TH

Miami finished sixth in the 2014-15 ACC rankings after being projected to finish 10th by the media at Operation Basketball in October. In each of Coach L's four seasons at Miami, the Canes have exceeded preseason expectations. In his first season, Miami was picked fifth and finished tied for fourth. In just his second season, UM won the ACC after being projected to finish fifth. A year ago, the Canes were selected 12th, but ended 10th.

The Canes and Notre Dame both made a jump of four spots: Miami from 10th to sixth and Notre Dame from seventh to third. Wake Forest and Virginia Tech were the only schools who were slotted in the correct spots. In order of preseason projections, here are the final mis-projections of each team: Duke -1, North Carolina -3, Louisville -1, Virginia +3, Syracuse -3, Pittsburgh -4, Notre Dame +4, Florida State -3, NC State +2, Miami +4, Clemson +2, Wake Forest +0, Georgia Tech -1, Boston College +1, Virginia Tech +0.

LARRAÑAGA POSTS FOURTH 25-WIN SEASON

With a 25-13 mark last season at Miami, Coach Jim Larrañaga has posted four 25-win seasons as a head coach. His first was a 27-8 mark at George Mason in 2005-06, when he led the team to the NCAA Final Four and in 2010-11 he was 27-7 with a 1-1 mark in the NCAA Tournament. At Miami, Coach L led the Canes to a 29-7 mark in 2012-13, winning the ACC regular season and tournament, then taking UM to the NCAA Sweet 16.

CARDIAC CANES - YEAR TWO

Miami played 16 games last season that were decided by five points-or-less. The Canes had five losses by a total of 22 points in the month of February. Three of those games were decided by a total of five points. Miami and Georgia Tech each had 13 games decided by four points or less last season. Miami and Notre Dame led the ACC with nine wins in close games. In 2013-14, Miami led the ACC having played 13 games decided by five points-or-less or in OT.

MIAMI VS. RANKED OPPONENTS

Miami was 3-6 against ranked teams in 2014-15, including 1-1 against top-5 teams and 2-2 against top-10 teams. Of the six losses, one was a double-overtime defeat against Virginia, and the Canes came up 6.1 ppg short in the other five outings. The Canes were 1-3 at home, 2-2 on the road and 0-1 at neutral sites vs. Top 25 opponents. See a complete list vs. ranked opponents since the arrival of Coach L on page 10.

LARRAÑAGA RETURNS HOME, NY COACHES IN NIT

Coach Jim Larrañaga returned to his roots for the NIT, playing in his home state of New York. Larrañaga grew up in the Parkchester neighborhood of The Bronx, playing high school basketball for Jack Curran at Archbishop Molloy High School in Queens.

Since 2000, only four coaches originally from the state of New York have led their team to the championship game of the NIT. In 2015, coach Jim Larrañaga is from The Bronx. In 2014, Larry Brown (Brooklyn) was the runner up with SMU. John Beilein (Burt) won the event in 2007 with West Virginia. In 2000, Matt Doherty (East Meadow) was runner up with Notre Dame.

COACH L IN MADISON SQUARE GARDEN

In Larrañaga's 31 years of coaching, he had never been the head coach of a team playing a game in Madison Square Garden, until March 31 against Temple. He played in the World's Most Famous Arena multiple times while playing college ball for Providence, and was an assistant coach for Virginia when the Cavaliers won the NIT in 1980. Larrañaga's final collegiate game as a Friar was played against UNC in 1971, an 86-79 loss for PC in the NIT Elite 8.

MARCH WAS HURRICANE SEASON

Miami was 7-1 in the month of March last season, and Jim Larrañaga is 19-8 in the month of March while coaching at Miami.

BALANCED ATTACK IN THE POSTSEASON

In five NIT games Miami presented a balanced attack with ...

*Six players averaging more than 7.6 points per game: McClellan (13.2 ppg), Reed (10.8), Jekiri (8.0), Lecomte (8.0), Newton (7.8), Burnett (7.6).

*Nine guys knocking down a 3-pointer: Burnett (7), Cruz Uceda (6), McClellan (6), Reed (4), Lecomte (3), Newton (2), Sherman (1), Jekiri (1), Palmer (1).

*Five players grabbing 3.8 or more rebounds per game: Jekiri (7.5), Reed (7.0), McClellan (5.0), Cruz Uceda (4.8) and Newton (3.8).

SECOND-HALF SCORING FUELS CANES

In five NIT games, Miami scored 40.4 points per game in the second stanza after just 25.6 per game in the first half. For the season, Miami averaged 30.0 points in the first and 37.0 in the second period. Miami scored 35+ in the second period in all five NIT games, led by 45 at Richmond after scoring just 18 in the first half against the Spiders.

GAME 12 | vs. PRINCETON - Page 9

UNIVERSITY OF MIAMI

MIAMI'S RECORD WHEN RECORD	2015-16 ALL ACC	CO <i>A</i> AT UM	ACC ACC
All games	10-1	101-50	41-29
Home	5-1	53-20	22-13
Away	2-0	32-21	19-16
Neutral	3-0	16-9	
November	5-1	24-7	
<u>December</u>	5-0	20-9	0-1
<u>January</u> February		18-11 20-14	16-11 19-14
March		19-8	6-3
April		0-1	0-2
Vs. Top 10 opponents		4-8	3-7
Vs. Top 25 opponents (includes Top 10)	2-0	10-20	5-15
Vs. RV opponents (either or both polls)	1-0	9-2	3-0
Vs. teams over .500 on game day	6-1	60-43	26-24
Vs. teams under .500 on game day	1-0	26-6	11-5
Vs. teams at .500 on game day	3-0	14-1	4-0
While UM is in the Top 25	5-1	25-9	12-5
While UM is RV (only)	5-0	19-4	4-1
Leading at halftime	10-0 0-1	75-12 21-36	27-9
Trailing at halftime Tied at halftime	U-1 	<u>21-36</u> 5-2	10-19 3-1
Single overtime	1-0	3-6	1-2
Double overtime		3-1	2-1
In overtime games (single+double)	1-0	6-7	3-3
Leading with 2:00 left in regulation	9-1	91-7	37-3
Trailing with 2:00 left in regulation	1-0	8-40	3-25
Tied with 2:00 left in regulation		2-1	0-1
UM shoots 50% or better from field	7-1	35-3	10-2
UM shoots 40-49% from field	2-0	54-13	28-10
UM shoots under 40% from field	1-0	12-34	3-17
Opp. shoots 50% or better from field	1-0	6-13	2-7
Opp. shoots 40-49% from field	5-1	45-24	21-14
Opp. shoots under 40% from field UM shoots 70% or better from the line	<u>4-0</u> 9-1	51-13 63-25	<u>18-8</u> 22-15
UM shoots less than 70% from the line	1-0	38-25	19-13
UM makes more 3-point FGs	8-0	52-21	22-16
UM makes fewer 3-point FGs	1-1	31-20	14-11
3-point FGs are even	1-0	9-2	5-2
Four or more Canes in double figures	7-1	48-10	18-7
	2-0	38-21	18-8
	2-0 1-0	38-21 15-19	<u>18-8</u> 5-14
Three Canes score in double figures Two or less Canes score in double figures			
Three Canes score in double figures Two or less Canes score in double figures UM outrebounds opponent Opp. outrebounds UM	1-0 9-0 1-1	70-17 27-33	5-14 25-11 15-18
Three Canes score in double figures Two or less Canes score in double figures UM outrebounds opponent Opp. outrebounds UM Tied in rebounds	1-0 9-0 1-1 	70-17 27-33 4-0	5-14 25-11 15-18 1-0
Three Canes score in double figures Two or less Canes score in double figures UM outrebounds opponent Opp. outrebounds UM Tied in rebounds UM records 10 or more steals	9-0 1-1 1-0	70-17 27-33 4-0 14-4	5-14 25-11 15-18 1-0 4-1
Three Canes score in double figures Two or less Canes score in double figures UM outrebounds opponent Opp. outrebounds UM Tied in rebounds UM records 10 or more steals UM records 15 or more assists	9-0 1-1 1-0 4-1	70-17 27-33 4-0 14-4 32-2	5-14 25-11 15-18 1-0 4-1 14-1
Three Canes score in double figures Two or less Canes score in double figures UM outrebounds opponent Opp. outrebounds UM Tied in rebounds UM records 10 or more steals UM records 15 or more assists UM commits less than 15 turnovers	9-0 1-1 1-0 4-1 9-1	70-17 27-33 4-0 14-4 32-2 89-43	5-14 25-11 15-18 1-0 4-1 14-1 36-25
Three Canes score in double figures Two or less Canes score in double figures UM outrebounds opponent Opp. outrebounds UM Tied in rebounds UM records 10 or more steals UM records 15 or more assists UM commits less than 15 turnovers UM commits 15 or more turnovers	9-0 1-1 1-0 4-1 9-1	70-17 27-33 4-0 14-4 32-2 89-43 10-2	5-14 25-11 15-18 1-0 4-1 14-1 36-25 3-4
Three Canes score in double figures Two or less Canes score in double figures UM outrebounds opponent Opp. outrebounds UM Tied in rebounds UM records 10 or more steals UM records 15 or more assists UM commits less than 15 turnovers UM commits 15 or more turnovers UM commits 15 or more turnovers UM commits less turnovers than opp.	9-0 1-1 1-0 4-1 9-1 1-0 5-1	70-17 27-33 4-0 14-4 32-2 89-43 10-2 57-21	5-14 25-11 15-18 1-0 4-1 14-1 36-25 3-4 23-10
Three Canes score in double figures Two or less Canes score in double figures UM outrebounds opponent Opp. outrebounds UM Tied in rebounds UM records 10 or more steals UM records 15 or more assists UM commits less than 15 turnovers UM commits 15 or more turnovers UM commits less turnovers than opp. UM commits less turnovers than opp.	9-0 1-1 1-0 4-1 9-1	70-17 27-33 4-0 14-4 32-2 89-43 10-2	5-14 25-11 15-18 1-0 4-1 14-1 36-25 3-4
Three Canes score in double figures Two or less Canes score in double figures UM outrebounds opponent Opp. outrebounds UM Tied in rebounds UM records 10 or more steals UM records 15 or more assists UM commits less than 15 turnovers UM commits 15 or more turnovers UM commits less turnovers than opp. UM commits more turnovers than opp. Tied in turnovers	9-0 1-1 1-0 4-1 9-1 1-0 5-1 3-0	70-17 27-33 4-0 14-4 32-2 89-43 10-2 57-21 35-18 9-10	5-14 25-11 15-18 1-0 4-1 14-1 36-25 3-4 23-10 15-13 3-6
Three Canes score in double figures Two or less Canes score in double figures UM outrebounds opponent Opp. outrebounds UM Tied in rebounds UM records 10 or more steals UM records 15 or more assists UM commits less than 15 turnovers UM commits 15 or more turnovers UM commits less turnovers than opp. UM commits more turnovers than opp. Tied in turnovers UM scores 59 points or less	9-0 1-1 1-0 4-1 9-1 1-0 5-1 3-0 2-0	15-19 70-17 27-33 4-0 14-4 32-2 89-43 10-2 57-21 35-18 9-10	5-14 25-11 15-18 1-0 4-1 14-1 36-25 3-4 23-10 15-13 3-6 5-16
Three Canes score in double figures Two or less Canes score in double figures UM outrebounds opponent Opp. outrebounds UM Tied in rebounds UM records 10 or more steals UM records 15 or more assists UM commits less than 15 turnovers UM commits 15 or more turnovers UM commits less turnovers than opp. UM commits less turnovers than opp. Tied in turnovers UM scores 59 points or less UM scores between 60-69 points	9-0 1-1 1-0 4-1 9-1 1-0 5-1 3-0 2-0	15-19 70-17 27-33 4-0 14-4 32-2 89-43 10-2 57-21 35-18 9-10 9-25 28-15	5-14 25-11 15-18 1-0 4-1 14-1 36-25 3-4 23-10 15-13 3-6 5-16 13-5
Three Canes score in double figures Two or less Canes score in double figures UM outrebounds opponent Opp. outrebounds UM Tied in rebounds UM records 10 or more steals UM records 15 or more assists UM commits less than 15 turnovers UM commits less turnovers than opp. UM commits less turnovers than opp. Tied in turnovers UM scores 59 points or less UM scores between 60-69 points UM scores between 70-79 points	9-0 1-1 1-0 4-1 9-1 1-0 5-1 3-0 2-0	15-19 70-17 27-33 4-0 14-4 32-2 89-43 10-2 57-21 35-18 9-10	5-14 25-11 15-18 1-0 4-1 14-1 36-25 3-4 23-10 15-13 3-6 5-16
Three Canes score in double figures Two or less Canes score in double figures UM outrebounds opponent Opp. outrebounds UM Tied in rebounds UM records 10 or more steals UM records 15 or more assists UM commits less than 15 turnovers UM commits less turnovers than opp. UM commits less turnovers than opp. Tied in turnovers UM scores 59 points or less UM scores between 60-69 points UM scores between 70-79 points UM scores between 80-89 points	9-0 1-1 1-0 4-1 9-1 1-0 5-1 3-0 2-0 1-0	15-19 70-17 27-33 4-0 14-4 32-2 89-43 10-2 57-21 35-18 9-10 9-25 28-15 38-9	5-14 25-11 15-18 1-0 4-1 14-1 36-25 3-4 23-10 15-13 3-6 5-16 13-5 15-7
Three Canes score in double figures Two or less Canes score in double figures UM outrebounds opponent Opp. outrebounds UM Tied in rebounds UM records 10 or more steals UM records 15 or more assists UM commits less than 15 turnovers UM commits 15 or more turnovers UM commits less turnovers than opp. Tied in turnovers UM commits more turnovers than opp. UM commits more turnovers than opp. Tied in turnovers UM scores 59 points or less UM scores between 60-69 points UM scores between 70-79 points UM scores between 80-89 points UM scores between 80-89 points UM scores between 90-99 points	1-0 9-0 1-1 1-0 4-1 9-1 1-0 5-1 3-0 2-0 1-0 1-1 4-0 3-0 1-0	15-19 70-17 27-33 4-0 14-4 32-2 89-43 10-2 57-21 35-18 9-10 9-25 28-15 38-9 17-1	25-11 15-18 1-0 4-1 14-1 36-25 3-4 23-10 15-13 3-6 5-16 13-5 15-7 5-1
Three Canes score in double figures Two or less Canes score in double figures UM outrebounds opponent Opp. outrebounds UM Tied in rebounds UM records 10 or more steals UM records 15 or more assists UM commits less than 15 turnovers UM commits less than 15 turnovers UM commits less turnovers than opp. UM commits nere turnovers than opp. Tied in turnovers UM scores 59 points or less UM scores between 60-69 points UM scores between 70-79 points UM scores between 80-89 points UM scores between 90-99 points UM scores between 90-99 points UM scores between 90-99 points UM scores 100 or more points Playing during the morning (11 a.m.)	1-0 9-0 1-1 1-0 4-1 9-1 1-0 5-1 3-0 2-0 1-0 1-1 4-0 3-0	15-19 70-17 27-33 4-0 14-4 32-2 89-43 10-2 57-21 35-18 9-10 9-25 28-15 38-9 17-1 8-0 1-0	25-14 25-11 15-18 1-0 4-1 14-1 36-25 3-4 23-10 15-13 3-6 5-16 13-5 15-7 5-1 3-0 0-0
Three Canes score in double figures Two or less Canes score in double figures UM outrebounds opponent Opp. outrebounds UM Tied in rebounds UM records 10 or more steals UM records 15 or more assists UM commits less than 15 turnovers UM commits 15 or more turnovers UM commits less turnovers than opp. UM commits more turnovers than opp. Tied in turnovers UM scores 59 points or less UM scores between 60-69 points UM scores between 70-79 points UM scores between 80-89 points UM scores between 90-99 points UM scores between 90-99 points UM scores 100 or more points Playing during the morning (11 a.m.) Playing during the afternoon	1-0 9-0 1-1 1-0 4-1 9-1 1-0 5-1 3-0 2-0 1-0 1-1 4-0 3-0 1-0 2-1	15-19 70-17 27-33 4-0 14-4 32-2 89-43 10-2 57-21 35-18 9-10 9-25 28-15 38-9 17-1 8-0 1-0 31-16	25-14 25-11 15-18 1-0 4-1 14-1 36-25 3-4 23-10 15-13 3-6 5-16 13-5 15-7 5-1 3-0 0-0
Three Canes score in double figures Two or less Canes score in double figures UM outrebounds opponent Opp. outrebounds UM Tied in rebounds UM records 10 or more steals UM commits less than 15 turnovers UM commits less than 15 turnovers UM commits less turnovers than opp. UM commits more turnovers than opp. Tied in turnovers UM scores 59 points or less UM scores between 60-69 points UM scores between 70-79 points UM scores between 80-89 points UM scores between 90-99 points UM scores 100 or more points Playing during the morning (11 a.m.) Playing during the afternoon Playing in the evening (5 p.m. or later)	1-0 9-0 1-1 1-0 4-1 9-1 1-0 5-1 3-0 2-0 1-0 1-1 4-0 3-0 1-0 2-1 8-0	15-19 70-17 27-33 4-0 14-4 32-2 89-43 10-2 57-21 35-18 9-10 9-25 28-15 38-9 17-1 8-0 1-0 31-16 68-33	25-14 25-11 15-18 1-0 4-1 14-1 36-25 3-4 23-10 15-13 3-6 5-16 13-5 15-7 5-1 3-0 0-0
Three Canes score in double figures Two or less Canes score in double figures UM outrebounds opponent Opp. outrebounds UM Tied in rebounds UM records 10 or more steals UM records 15 or more assists UM commits less than 15 turnovers UM commits less than 15 turnovers UM commits less turnovers than opp. UM commits more turnovers than opp. Tied in turnovers UM scores 59 points or less UM scores between 60-69 points UM scores between 80-89 points UM scores between 80-89 points UM scores between 90-99 points UM scores between 90-99 points UM scores between 910-99 points	1-0 9-0 1-1 1-0 4-1 9-1 1-0 5-1 3-0 2-0 1-0 1-1 4-0 3-0 1-0 2-1 8-0 0-1	15-19 70-17 27-33 4-0 14-4 32-2 89-43 10-2 57-21 35-18 9-10 9-25 28-15 38-9 17-1 8-0 1-0 31-16 68-33 12-13	5-14 25-11 15-18 1-0 4-1 14-1 36-25 3-4 23-10 15-13 3-6 5-16 13-5 15-7 5-1 3-0 0-0 16-11 25-18 5-9
Three Canes score in double figures Two or less Canes score in double figures UM outrebounds opponent Opp. outrebounds UM Tied in rebounds UM records 10 or more steals UM records 15 or more assists UM commits less than 15 turnovers UM commits 15 or more turnovers UM commits less than 16 turnovers UM commits less turnovers than opp. Um commits less turnovers than opp. Tied in turnovers UM scores 59 points or less UM scores between 60-69 points UM scores between 70-79 points UM scores between 90-99 points UM scores between 90-99 points UM scores 100 or more points Playing during the morning (11 a.m.) Playing during the afternoon Playing in the evening (5 p.m. or later) Games decided by four to 10 points	1-0 9-0 1-1 1-0 4-1 9-1 1-0 5-1 3-0 2-0 1-0 1-1 4-0 3-0 1-0 2-1 8-0 0-1 1-0	15-19 70-17 27-33 4-0 14-4 32-2 89-43 10-2 57-21 35-18 9-10 9-25 28-15 38-9 17-1 8-0 1-0 31-16 68-33 12-13 30-20	25-14 25-11 15-18 1-0 4-1 14-1 36-25 3-4 23-10 15-13 3-6 5-16 13-5 15-7 5-1 3-0 0-0 16-11 25-18 5-9 15-14
Three Canes score in double figures	1-0 9-0 1-1 1-0 4-1 9-1 1-0 5-1 3-0 2-0 1-0 1-1 4-0 3-0 1-0 2-1 8-0 0-1	15-19 70-17 27-33 4-0 14-4 32-2 89-43 10-2 57-21 35-18 9-10 9-25 28-15 38-9 17-1 8-0 1-0 31-16 68-33 12-13	5-14 25-11 15-18 1-0 4-1 14-1 36-25 3-4 23-10 15-13 3-6 5-16 13-5 15-7 5-1 3-0 0-0 16-11 25-18 5-9

UM SINCE THE ARRIVAL OF JIM LARRAÑAGA IN 2011

- 2013 ACC Regular Season Champions
- 2013 ACC Tournament Champions
- Ranked No. 2/2 Miami's program high Feb. 18, 2013
- No. 1 seed at 2013 ACC Tournament
- No. 2 seed in 2013 NCAA Tournament
- Won school record 29 games in 2013
- Won 15 ACC games in 2013
- 14-game win streak (tied 1946-47 and 2001-02) from Jan. 2 Feb. 19, 2013
- 13-0 start in 2013 conference play, topping school-best nine ACC victories, which was set in 2011-12
- Sophomore Shane Larkin selected No. 18 in the 2013 NBA Draft by Atlanta Hawks, then traded to Dallas Mavericks
- All six seniors from 2012-13 championship season earned academic degree from UM: Garrius Adams, Julian Gamble, Reggie Johnson, Kenny Kadji, Trey McKinney Jones, Durand Scott
- Defeated No. 1 Duke, 90-63, on Jan. 23, 2013 in Coral Gables
- Defeated Duke twice within 12 months, at both Cameron Indoor Stadium and the BankUnited Center
- First team to beat Duke and UNC by 20+ points in the same season since Maryland in '74-75 season
- First team to beat Duke and UNC by 25+ points since the start of ACC play in 1953
- Defeated three teams in The Triangle in the same season: UNC, Duke & NC State
- In 2012-13 defeated three teams in the Top 20 for the first time since joining the ACC the last time was in 1999-00
- $\bullet \ Five \ home \ sellouts \ of \ 7,972 \ fans \ vs. \ Duke, Florida \ State, North \ Carolina, Virginia \ and \ Clemson$
- Played in championship game of the NIT, against Stanford, in Madison Square Garden
- Only team to defeat 2015 National Champion Duke on their home court
- Snapped Duke's 19-game ACC home game winning streak at Cameron Indoor Stadium
 Ended Duke's 41-game home winning streak, the longest active streak in Division I
- Snapped Florida's 33-game home winning streak at the Stephen C. O'Connell Center, which was the third-longest in the country, behind 34 from both Duke and Stephen F. Austin
- Ended Florida's 25-game home non-conference winning streak at the Stephen C. O'Connell Center
- Miami's 90 points scored against Duke in 2015 were the most points scored by an unranked opponent in a regulation win in Cameron Indoor Stadium since NC State's 96 points on Feb. 23, 1983.
- Dealt Duke its last two regular-season losses by 16-or-more points: 27 (90-63) on Jan. 23, 2013 at Miami and 16 (90-74) on Jan. 13. 2015 at Duke
- Handed Duke the most lopsided loss (16 points) an unranked visitor has handed to a ranked Blue Devil team in the ACC era
- Dealt Duke two of its five overall, and three ACC, losses by 16-plus points
- Scored 90 points against Duke twice
- In 2014-15, defeated 500-win coaches Mike Krzyzewski, Jim Boeheim and Billy Donovan
- Won at Cameron Indoor Stadium twice
- Defeated a pair of top-8 teams in the same season, both on the road: No. 6/7 Florida and No. 4 Duke
- Won two true road games against ranked opponents for the first time since 1998-99: No. 6/7 Florida and No. 4 Duke
- First team to defeated Duke and Syracuse on the road in the same season since the 1983-84 season (UNC).

AWARDS

- 2013 Coach of the Year Jim Larrañaga
- 2013 Naismith Coach of the Year Jim Larrañaga
- \bullet 2013 ACC Coach of the Year Jim Larrañaga
- 2013 Henry Iba National Coach of the Year Jim Larrañaga
- 2013 Adolph Rupp Cup Coach of the Year Jim Larrañaga
- 2013 ACC Player of the Year (Coaches) Shane Larkin
- 2013 ACC Defensive Player of the Year Durand Scott
- Nine All-ACC selections: Shane Larkin 1st team, Kenny Kadji 2nd team & 3rd team, Scott H.M. (twice), Rion Brown 3rd team, Tonye Jekiri H.M., Sheldon McClellan H.M., Angel Rodriguez H.M.
- Four All-ACC Defensive Team players: Shane Larkin, Durand Scott, Julian Gamble, Tonye Jekiri
- 2012 ACC All-Rookie Team Shane Larkin
- ACC All-Academic Team Raphael Akpejiori (2013), Davon Reed (2014, 2015)
- 2013 ACC Tournament MVP Shane Larkin
- Four ACC All-Tournament team nods: Shane Larkin (1st), Durand Scott (1st), Julian Gamble (2nd), Trey McKinney Jones (2nd)
- Seven ACC Player of the Week awards:
 Reggie Johnson (2012), Durand Scott (2012 & 2013), Shane Larkin (2013),
 Angel Rodriguez (2014) and Sheldon McClellan (2014).
- One ACC Rookie of the Week: Shane Larkin (2012)
- Two NIT All-Tournament Team selections: Sheldon McClellan, Davon Reed
- NABC Honors Court: Raphael AkpejioriACC Academic Honor Roll: Raphael
- ACC Academic Honor Roll: Rapha Akpejiori, Justin Heller, Donnavan Kirk

Victory	Date	Opponent	Score	School
50	02/10/88	Miami (Ohio)	65-59	Bowling Green
100	02/23/91	Kent State	84-57	Bowling Green
150	12/22/94	at Ohio State	59-50	Bowling Green
200	12/27/97	Northeastern	66-60	George Mason
250	12/20/00	Coastal Carolina	81-65	George Mason
300	12/02/03	East Carolina	76-65	George Mason
350	01/26/06	William & Mary	81-58	George Mason
400	02/27/08	William & Mary	68-59	George Mason
450	12/08/10	Loyola (Md.)	66-52	George Mason
500	01/05/12	at Georgia Tech	62-49	Miami
550	01/24/15	at Syracuse	66-62	Miami
100th wi	n at Miami	Co. of Charleston, 1	12/19/15	85-63

COACH JIM LARRAÑAGA

COACHING HONORS

2013 AP Coach of the Year

2013 Naismith Coach of the Year

2013 Henry Iba Coach of the Year

2006 Clair Bee Coach of the Year

2013 Adolph Rupp Cup Coach of the Year

2013 NABC All-District II Coach

2013 USBWA District IV Coach of the Year

2013 ACC Coach of the Year

2001 & 1999 CAA Coach of the Year

1997 MAC Coach of the Year

Six NCAA tournament appearances: 2013, 2011, 2008, 2006, 2001, 1999 Eight postseason NIT appearances: 2015, 2012, 2009, 2004, 2002, 1997, 1991, 1990

Nine 20-win seasons

NOTABLE COLLEGE PLAYERS COACHED

Shane Larkin (Miami) - ACC Player of the Year, ACC Tournament MVP, USBWA All-District, Sporting News All-American, finalist for Cousy, Naismith & Wooden awards, All-ACC First Team and All-ACC Defensive Team

Durand Scott (Miami) - ACC Defensive Player of the Year, ACC Tournament First Team, All-ACC Third Team

George Evans (George Mason) - Three-time CAA Player of the Year, CAA Rookie of the Year, three-time CAA Defensive Player of the Year, three-time CAA All-Defensive Team

Antonio Daniels (Bowling Green) - MAC Player of the Year, MAC Freshman of the Year

STUDENT-ATHLETE HONORS

Three All-America players

Nine All-Atlantic Coast Conference selections

Four ACC All-Tournament team selections

Four coaches and three media ACC All-Defensive Team selections

28 All-Colonial Athletic Association conference selections

Nine CAA All-Defensive Team selections

Eight CAA All-Rookie Team selections

Three Dean Ehlers Award winners - given to the CAA player who best meets the criteria of academic achievement, leadership and community service.

12 All-MAC Conference selections

Two MAC Freshman of the Year selections

Four MAC All-Freshman Team selections

Two NIT All-Tournament Team selections

One NABC Honors Court selection

Three ACC Academic Honor Roll student-athletes

NBA PLAYERS COACHED

Lance Blanks	Frank Booker	Rick Carlisle
Antonio Daniels	Jeff Jones	Andrew Kennedy
Jeff Lamp	Shane Larkin	Lewis Latimore
Jason Miskiri	Olden Polynice	Lee Raker
Ralph Sampson	Tom Sheehey	Clinton Venable
Othell Wilson	Ricky Wilson	

WINNINGEST ACTIVE COACHES VS. MAJOR SCHOOLS

-as of Nov. 12, 2015

Rank		vs. Major Schools
1	Mike Krzyzewski, Duke	1,018
2	Jim Boeheim, Syracuse	966
3	Roy Williams, North Carolina	750
4	Rick Pitino, Louisville	720
5	Cliff Ellis, Coastal Carolina	694
6	Bob Huggins, West Virginia	693
7	John Calipari, Kentucky	635
8	Rick Barnes, Tennessee	604
9	Lon Kruger, Oklahoma	561
10	Bill Self, Kansas	559
11	Tubby Smith, Texas Tech	538
<u> 12 Tie</u>	Jim Larrañaga, Miami	<u>533</u>
12 Tie	Dana Altman, Oregon	533
14	John Beilein, Michigan	459
15	Kelvin Sampson, Houston	438

LARRAÑAGA YEAR-BY-YEAR

		Overall	l Conference Po		Post
Year	School	W-L	W-L	Fini	sh Season
1977-78	American International	14-13			
1978-79	American International	13-13			
1986-87	Bowling Green	15-14	10-6	3	
1987-88	Bowling Green	12-16	7-9	t-5	
1988-89	Bowling Green	13-15	6-10	t-6	
1989-90	Bowling Green	18-11	9-7	t-3	NIT 0-1
1990-91	Bowling Green	17-13	9-7	t-4	NIT 0-1
1991-92	Bowling Green	14-15	8-8	5	
1992-93	Bowling Green	11-16	8-10	t-6	
1993-94	Bowling Green	18-10	12-6	t-2	
1994-95	Bowling Green	16-11	10-8	t-5	
1995-96	Bowling Green	14-13	9-9	t-6	
1996-97	Bowling Green	22-10	13-5	t-1	NIT 0-1
1997-98	George Mason	9-18	6-10	6	
1998-99	George Mason	19-11	13-3	1	NCAA 0-1
1999-00	George Mason	19-11	12-4	t-1	
2000-01	George Mason	18-12	11-5	3	NCAA 0-1
2001-02	George Mason	19-10	13-5	2	NIT 0-1
2002-03	George Mason	16-12	11-7	4	
2003-04	George Mason	23-10	12-6	3	NIT 2-1
2004-05	George Mason	16-13	10-8	6	
2005-06	George Mason	27-8	15-3	t-1	NCAA 4-1
2006-07	George Mason	18-15	9-9	5	
2007-08	George Mason	23-11	12-6	2	NCAA 0-1
2008-09	George Mason	22-11	13-5	2	NIT 0-1
2009-10	George Mason	17-15	12-6	4	CIT 0-1
2010-11	George Mason	27-7	16-2	1	NCAA 1-1
2011-12	Miami	20-13	9-7	t-4	NIT 1-1
2012-13	Miami	29-7	15-3	1	NCAA 2-1
2013-14	Miami	17-16	7-11	10	
2014-15	Miami	25-13	10-8	6	NIT 4-1
2015-16	Miami	10-1			
	Overall	571-384	307-1	93	14-15

WINNINGEST COACHES All-Time - as of Nov. 12, 2015

AII-	Time -as of Nov. 12,	
		l Wins
1	Mike Krzyzewski	1018
2	Jim Boeheim	966
3	Bob Knight	902
4	Dean Smith	879
5	Adolph Rupp	876
6	Jim Calhoun	873
7	Jim Phelan	830
8	Eddie Sutton	806
9	Lefty Driesell	786
10	Lute Olson	780
11	Lou Henson	779
12	Cliff Ellis	770
13	Bob Huggins	765
14	Ed Diddle	759
15	Henry Iba	755
16	Roy Williams	750
17	Phog Allen	746
18	Rollie Massimino	745
19	John Chaney	741
20	Bo Ryan	740
21	Jerry Tarkanian	729
22	Norm Stewart	729
23	Ray Meyer	724
24	Rick Pitino	722
25	Don Haskins	719
26	Rick Byrd	711
27	Jerry Slocum	699
28	Mike Montgomery	677
29	Denny Crum	675
30	Gary Williams	668
31	John Wooden	664
32	Larry Hunter	664
33	Ralph Miller	657
34	Tom Penders	649
35	Gene Bartow	647
36	John Beilein	642
37	Billy Tubbs	641
38	Homer Drew	640
39	Marv Harshman	637
40	Hugh Durham	633
41	Norm Sloan	624
42	Stew Morrill	620
43	Ben Braun	615
44	Rick Barnes	604
45	Slats Gill	599
46	Tom Davis	598
47	Abe Lemons	597
48	John Thompson	596
49	John Calipari	593
50	Guy Lewis	592
51	Bobby Cremins	579
52	Pat Douglass	573
53	Eldon Miller	568
54	Davey Whitney	566
55	Gale Catlett	565
56	Gary Colson	563
<u>T57</u>	Jim Larrañaga	<u> 561</u>
T57	Lon Kruger	561
59	John Kresse	560
60	Bill Self	559
61	Tony Hinkle	558
62	Glenn Wilkes	551

GAME 12 | vs. PRINCETON - Page 11

MIAMI HIGHS	
Points	105, vs. Mississippi State 11/19
Points/Half	59 (1st), vs. Mississippi State 11/19
Field Goals Made	34 (2x) last at La Salle, 12/22
Field Goal Att.	64, at La Salle, 12/22
Field Goal Pct.	56.7, vs. Mississippi State 11/19
3-Point FG Made	12, vs. Louisiana 11/16
3-Point FG Att.	31, vs. UTRGV 11/13
Free Throws Made	28, vs. Mississippi State 11/19
Free Throw Att.	38, vs. Mississippi State 11/19
Rebounds	51, at La Salle, 12/22
Assists	20, vs. Mississippi State 11/19
Steals	11, vs. College of Charleston, 12/19
Blocks	7, vs. Northeastern, 11/27
Turnovers	17, vs. College of Charleston, 12/19
Bench Points	50, vs. Mississippi State 11/19
Victory Margin	46, at La Salle, 12/22

OPPONENT HIGHS	;
Points	79, vs. Mississippi State 11/19
Points/Half	50, vs. Louisiana 11/16
Field Goals Made	30, vs. Mississippi State 11/19
Field Goal Att.	67, vs. Charlotte, 12/5
Field Goal Pct.	50.0, vs. Utah 11/20
3-Point FG Made	12, vs. Northeastern, 11/27
3-Point FG Att.	24, at La Salle, 12/22
Free Throws Made	16, vs. Northeastern, 11/27
Free Throw Att.	24, vs. Louisiana 11/16
Rebounds	38, vs. Louisiana 11/16
Assists	14 (2x) last vs. Mississippi State 11/19
Steals	13, vs. College of Charleston, 12/19
Blocks	5, vs. Mississippi State 11/19
Turnovers	17, vs. College of Charleston, 12/19
Bench Points	25 (3x) last vs. Charlotte, 12/5
Victory Margin	1, vs. Northeastern, 11/27

MIAMI LOWS		
Points	66, vs. Florida, 12/8	
Points/Half	28 (1st), vs. UTRGV 11/13	
Field Goals Made	20 vs. Florida, 12/8	
Field Goal Att.	51, vs. Florida, 12/8	
Field Goal Pct.	39.2, vs. Florida, 12/8	
3-Point FG Made	6 (2x) last at Nebraska, 12/1	
3-Point FG Att.	17 (3x) last vs. Florida, 12/8	
Free Throws Made	7, vs. Northeastern, 11/27	
Free Throw Att.	9, vs. Northeastern, 11/27	
Rebounds	30, vs. Northeastern, 11/27	
Assists	8, at Nebraska, 12/1	
Steals	3 (2x) last at La Salle, 12/22	
Blocks	0. vs UTRGV 11/13	
Turnovers	7, vs. Utah 11/20	
Bench Points	3, vs. Florida, 12/8	
Victory Margin	5, at Nebraska, 12/1	
OPPONENT INDIVIDUAL HIGHS		

OPPONENT LOWS	
Points	49, at La Salle, 12/22
Points/Half	21 (1st), vs. Charlotte, 12/5
Field Goals Made	17, at La Salle, 12/22
Field Goal Att.	48, vs. Utah 11/20
Field Goal Pct.	29.8, at La Salle, 12/22
3-Point FG Made	1, vs. Florida, 12/8
3-Point FG Att.	12, vs. Florida, 12/8
Free Throws Made	8, vs. UTRGV 11/13
Free Throw Att.	12 (2x) last at Nebraska, 12/1
Rebounds	24, at La Salle, 12/22
Assists	7, vs. Florida, 12/8
Steals	1, vs. Utah 11/20
Blocks	0, vs. College of Charleston, 12/19
Turnovers	5, vs. Charlotte, 12/5
Bench Points	10, vs. Florida, 12/8
Victory Margin	1, vs. Northeastern, 11/27

MIAMI INDIVIDUAL I	HIGHS
Points	27, Sheldon McClellan, vs. Utah 11/20
Field Goals Made	10, Sheldon McClellan, vs. Utah 11/20
Field Goal Attempts	12 (2x) last Sheldon McClellan, vs. Northeastern, 11/27
3-Point FG Made	4 (3x), last Ivan Cruz Uceda, at La Salle, 12/22
3-Point FG Attempts	7, Cruz Uceda/ Rodriguez, vs. UTRGV, 11/13
Free Throws Made	9, Ja'Quan Newton, vs. Charlotte, 12/5
Free Throw Attempts	11, Angel Rodriguez vs. Louisiana, 11/16
Rebounds	14, Tonye Jekiri, at La Salle, 12/22
Assists	7, Angel Rodriguez, vs. UTRGV, 11/13
Blocks	5, Tonye Jekiri, vs. Northeastern, 11/27

Field Goals Made 11, Shavon Shields, at Nebraska, 12/1 Field Goal Attempts 25, Shavon Shields, at Nebraska, 12/1 3-Point FG Made 5 (2x) last Quincy Ford, vs. Northeastern, 11/27 3-Point FG Attempts 10 Quincy Ford, vs. Northeastern, 11/27 Free Throws Made 11, David Walker, vs. Northeastern, 11/27 Free Throw Attempts 12, David Walker, vs. Northeastern, 11/27 Rebounds 13, Shawn Long, vs. Louisiana, 11/16 Assists 8, Jay Wright, vs. Louisiana, 11/16 Blocks 4, Jake Hammond, at Nebraska, 12/1	TUILIG	20, Silavoli Silicius, at ivebiaska, 12/ i
3-Point FG Made 5 (2x) last Quincy Ford, vs. Northeastern, 11/27 3-Point FG Attempts 10 Quincy Ford, vs. Northeastern, 11/27 Free Throws Made 11, David Walker, vs. Northeastern, 11/27 Free Throw Attempts 12, David Walker, vs. Northeastern, 11/27 Rebounds 13, Shawn Long, vs. Louisiana, 11/16 Assists 8, Jay Wright, vs. Louisiana, 11/16	Field Goals Made	11, Shavon Shields, at Nebraska, 12/1
3-Point FG Attempts 10 Quincy Ford, vs. Northeastern, 11/27 Free Throws Made 11, David Walker, vs. Northeastern, 11/27 Free Throw Attempts 12, David Walker, vs. Northeastern, 11/27 Rebounds 13, Shawn Long, vs. Louisiana, 11/16 Assists 8, Jay Wright, vs. Louisiana, 11/16	Field Goal Attempts	25, Shavon Shields, at Nebraska, 12/1
Free Throws Made 11, David Walker, vs. Northeastern, 11/27 Free Throw Attempts 12, David Walker, vs. Northeastern, 11/27 Rebounds 13, Shawn Long, vs. Louisiana, 11/16 Assists 8, Jay Wright, vs. Louisiana, 11/16	3-Point FG Made	5 (2x) last Quincy Ford, vs. Northeastern, 11/27
Free Throw Attempts 12, David Walker, vs. Northeastern, 11/27 Rebounds 13, Shawn Long, vs. Louisiana, 11/16 Assists 8, Jay Wright, vs. Louisiana, 11/16	3-Point FG Attempts	10 Quincy Ford, vs. Northeastern, 11/27
Rebounds 13, Shawn Long, vs. Louisiana, 11/16 Assists 8, Jay Wright, vs. Louisiana, 11/16	Free Throws Made	11, David Walker, vs. Northeastern, 11/27
Assists 8, Jay Wright, vs. Louisiana, 11/16	Free Throw Attempts	12, David Walker, vs. Northeastern, 11/27
	Rebounds	13, Shawn Long, vs. Louisiana, 11/16
Blocks 4, Jake Hammond, at Nebraska, 12/1	Assists	8, Jay Wright, vs. Louisiana, 11/16
	Blocks	4, Jake Hammond, at Nebraska, 12/1

THE LAST TIME ...

Player Scored 30 Points

Sheldon McClellan (31), at Charlotte, 11/25/14 Miami Xavier Rathan-Mayes (35) Florida State, 2/25/15 **Opponent**

Player Scored 35 Points

Jack McClinton (35) vs. North Carolina, 3/15/09 Opponent Xavier Rathan-Mayes (35) Florida State, 2/25/15

Player Scored 40 Points

Darius Rice (43) vs. Connecticut, 1/20/03 Miami Sean Singletary (41), Virginia, 3/1/08 **Opponent**

Two Players Scored 20 Points

Sheldon McClellan (27), Tonye Jekiri (20), Utah, 11/20/15 Miami David Walker (21), Quincy Ford (24), Northeastern, 11/27/15 Opponent

Three Players Scored 20 Points

Dwayne Colins (23), Brian Asbury (21), Jack McClinton (20) vs. Virginia Tech, 1/25/09 Miami Travis Mays (40), Alvin Heggs (22), Lance Blanks (21), Texas, 2/22/89 Opponent

Five (not 5+) Players Scored in Double Figures

Ivan Cruz Uceda (20), Sheldon McClellan (14), Angel Rodriguez (11), Miami Tonye Jekiri (10), Ja'Quan Newton (10), at La Salle, 12/22/15 Shawn Long (21), Jay Wright (13), Kasey Shepherd (12), Bryce Washington (11), Devonta Walker (11) vs. Louisiana 11/16/15 Opponent

Six (not 6+) Players Scored in Double Figures
Miami Davon Reed (19), Angel Rodriguez (18), Sheldon McClellan (16),
Ivan Cruz Uceda (13), Anthony Lawrence (12), Ja'Quan Newton (11) vs. Louisiana 11/16/15

Seven+ Players Scored in Double Figures

Sheldon McClellan (18), Ja'Quan Newton (15), James Palmer (14), Ebuka Izundu (11) Miami Angel Rodriguez (11), Ivan Cruz Uceda (10), Anthony Lawrence Jr. (10)

vs. Mississippi State 11/19/15

Player Grabbed 15 Rebounds

Tonye Jekiri (15) at Louisville, 2/21/15 Miami Jahlil Okafor (15), at Duke, 1/13/15 **Opponent**

Two Players Grabbed 10 Rebounds

Tonye Jekiri (14), Kamari Murphy (10), at La Salle, 12/22/15 Anthony Brown (12), Marcus Allen (10), Stanford, 4/2/15 Opponent

Three Players Grabbed 10 Rebounds

Mark Richardson (11), Eric Brown (10), Joe Wylie (10) vs. FIU, 3/6/89 Miami Matt Harpring (12), Dion Glover (10), Michael Maddox (10), Georgia Tech, 12/2/7/97 **Opponent**

Player Had 10 Assists

Miami Durand Scott (10) vs. North Carolina Central, 11/14/09

Kris Dunn (13), Providence, 12/22/14 Opponent

Player Had 10 Blocks

Anthony King (10) vs. Florida Atlantic, 11/29/04 Miami Jarvis Varnado (10), Mississippi State, 12/13/07 Opponent

Player Had a Double-Double

Tonye Jekiri (10 pts, 14 rebs) at La Salle, 12/22/15 Miami Shawn Long (21 pts, 13 rebs) vs. Louisiana, 11/16/15

Player Had a Triple-Double

Miami Anthony King (11 pts, 10 reb, 13 blks) vs. Florida Atlantic, 11/29/04 Brendan Haywood (18 pts, 14 reb, 10 blks), North Carolina, 12/4/00

Two Players Had Double-Doubles

Reggie Johnson (22 pts, 11 rebs) & Kenny Kadji (12 pts, 12 rebs), vs. Stetson, 11/9/12 Brice Johnson (22 pts, 11 rebs) & J.P. Tokoto (10 pts, 10 rebs), North Carolina, 2/28/15 Opponent

28 Shavon Shields at Nehraska 12/1

Team Scored 100 Points

105 vs. Mississippi State, 11/19/15 Miami 105, North Carolina, 1/31/07 Opponent

Team Scored 50 Points in a Half

55 (2nd half) at La Salle, 12/22/15 Miami Opponent 50 (2nd half) vs. Louisiana, 11/16/15

Team Shot 50 Percent in Both Halves

.500 (15-30) / .559 (19-34) at La Salle, 12/22/15 Miami Opponent .563 (9-16) / .520 (13-25) at Florida State, 2/1/15

Team Shot 60 Percent in a Half

.625 (15-24), second half, vs. Charleston, 12/19/15 Miami .625 (15-24), first half, Notre Dame, 3/12/15 Opponent

Team Shot 70 Percent in a Half

Miami .739 (17-23), first half, at Florida State, 2/13/13

Team Shot 60 Percent in a Game

.638 (30-47), at Florida State, 2/13/13 **Opponent** .622 (23-37), Clemson, 12/21/08

Team Shot Less Than 30 Percent in a Game

.293 (12-41), vs. Eastern Kentucky, 12/19/14 **Opponent** .298 (9-19), at La Salle, 12/22/15

THE LAST TIME A MIAMI FRESHMAN ...

Scored 26+ Points:	Durand Scott, 29, vs. North Carolina, 3/02/10
Scored 20-25 Points:	Deandre Burnett, 21, vs. Green Bay, 12/6/14
Perfect from Field (5+ att):	Reggie Johnson (RS), 8-of-8, vs. Wake Forest, 3/11/10
Perfect from 3-Point (3+ att)	: Anthony Lawrence, 3-of-3, vs. Charleston, 12/19/15
10+ Rebounds:	Reggie Johnson (RS), 12, vs. Virginia Tech, 03/12/10
10+ Assists:	Durand Scott, 10, vs. North Carolina Central, 11/14/09
5-9 Assists:	Ja'Quan Newton, 5, at Notre Dame, 1/17/15
5+ Steals:	Shane Larkin, 6, vs. North Carolina, 01/10/12
4+ Blocks:	Raphael Akpejiori, 4, McNeese State, 11/24/10
Double-Double:	Julian Gamble (RS), 13 points, 13 rebounds, North Florida, 12/31/08

Official Basketball Box Score - Game Totals - Final Statistics Dowling vs Mlami 11-04-15 7 p.m. at Coral Gables, Fla. BankUnited Center	Official Basketball Box Score Game Totals Final Statistics UTRGV vs Milami 11-13-15 7:02 p.m. at BankUnited Center Coral Gables, Fia.	Official Basketball Box Score Game Totals Final Statistics Louisiana ve Miami 11-16-15 7 p.m. at BankUnited Center Coral Gables, Fia.
Total 3-Pir	UTROV 59 - 0-1 Total 3-Pir Rebounds	Total 3-Pir Febounds PF TP A TO Bit SB Min Player FG-FGA FG-FGA FT-FTA Rebounds PF TP A TO Bit SB Min PI Pi Pi Pi Pi Pi Pi Pi
Player	Mayer	Total
Technical fools: Doubling-None. Mainsi-None. Administration Section by periodic Section by	Section by periods 161 Bot Total	Score by periods 1st 2nd Total
Official Baskethall Box Score - Came Totals - Final Statistics Miami vs Mississippi State 11/19/15 6:00 PM AT at Collisse Roberto Clemente (San Juan, PR) Miami 105 - 3-0	Official Bastetball Rox Score - Came Totals - Final Statistics Miami vs Utah 11/20/15 7.00 PM AT at Collison Roberto Clemente (San Juan, PR) Miami 90 • 4-0	Official Basketball Box Score - Game Totals Final Statistics Butter vs. Miami 11-22-15 7:30 PM AT at Colliseo Roberto Clemente (San Juan, PR) Butler 75 - 3-1
Total 3-Pt	Player	Player
Player	Utah 64-3-1 Rebounds Player For Fig. Rebounds Player For Fig. Player P	33 Nan CruzUceda 1 3-4 2-3 0-0 1 3 4 1 8 0 0 2 0 20
Game 3 of the Nink Annual Puetra Roo Tip Cd Troumanest Social Support Social Support Social Support	Officiar's Plat Adams, Rob Grover, Clauride Poole	Sport by periods Mail 2nd Total
Official Baskethall Box Score - Came Totals - Final Statistics Northeastern vs Miami 11-27-15 4 p.m. at BankUnited Center Coral Gables, Fia. Northeastern 78 + 4-1	Official Basketball Box Score - Game Totals Final Statistics Milami vs. Nebraska 12/01/15 8:05 p.m. at Plinnacie Bank Arena (Lincoln, Neb.) Milami 77 • 6-1	Official Basketball Box Score - Game Totals - Final Statistics Charlotte vs Miami 12-05-15 4 p.m. at BankUnited Center Coral Gables, Fia. Charlotte 60 • 1-7
Pulyer	Total	Player
March Foundament Foundame	Total 3-Pir Rebounds Rebo	Miamul 89 -7-1 Total 3-Pir Rebounds PF TP A TO Bit St Min
Score by periods	Allendaries 1546 Score by periods	SCO Value Scot Scot

Official Basketball Box Score - Game Totals Final Statistics Florida vs Miami 12-08-15 7-02 p.m. at Banktbard Center Coral Gables, Fla.	Official Basketball Box Scor Came Totals - Final Statistics Co. of Charleston vs Mlami 12-19-15 2 p.m. at BankUnited Center Coral Gables, Fia. Co. of Charleston 63 - 7-3	Official Basketball Box Score - Game Totals - Final Statistics Miami vs La Salle 12-22-15 5:06 pm at Philadelphia, Pa. (The Palestra)
Florida 55 - 6-2 Total 3	Pose	Maint 96 - 10 - 1



IVAN **C**RUZ **U**CEDA

Senior | Forward | 6-10 | 217

2014-15

Opposition at Notre Dam NC State

at Syracuse Georgia Tech at Florida State

Louisville Clemson at Wake Forest

Virginia Tech

at Louisville Florida State North Carolina

at Pittsburgh at Virginia Tech vs Virginia Tech vs Notre Dame NC Central

Alabama at Richmond

vs Temple vs Stanford

Points

Season: 20, at La Salle, 12/22/15 Career: 20, at La Salle, 12/22/15 18, at Virginia Tech, 3/7/15

Cruz Uceda Season/Career/ACC Highs

Rebounds

Season: 7, vs. UTRGV, 11/13/15 Career: 7 (2x) last vs. UTRGV, 11/13/15 ACC: 5 (4x) last at Virginia Tech, 3/7/15

Assists

Season: 1 (4x) last vs. Charleston, 12/19/15 Career: 1 (8x) last vs. Charleston, 12/19/15 1 (3x) last at Louisville, 2/21/15 ACC:

Steals

Season: 2, vs. Charleston, 12/19/15 Career: 2 (2x) last vs. Charleston, 12/19/15 vs. Louisville<u>, 2/3/15</u> ACC:

Blocked Shots

Season: 2, vs. Butler, 11/22/15 Career: 2 (3x) last vs. Butler, 11/22/15 1, vs. Louisville, 2/3/15

Field Goals

Season: 7, at La Salle, 12/22/15 Career: 7 (2x) last at La Salle, 12/22/15 7, at Virginia Tech, 3/7/15

Field Goal Attempts

Season: 9, vs. UTRGV, 11/13/15 Career: 11, at Virginia Tech, 3/7/15 11, at Virginia Tech, 3/7/15

Free Throws

Season: 2 (2x) last at La Salle, 12/22/15 Career: 5, vs. Florida State, 2/25/15 5, vs. Florida State, 2/25/15

Free Throw Attempts

Season: 2 (2x) last at La Salle, 12/22/15 Career: 6, vs. Florida State, 2/25/15 6, vs. Florida State, 2/25/15

3-Point Field Goals

Season: 4 (2x) last at La Salle, 12/22/15 Career: 4 (2x) last at La Salle, 12/22/15 3 (3x) last at Virginia Tech, 3/7/15

3-Point Field Goal Attempts

Season: 7, vs. UTRGV, 11/13/15 Career: 7 (2x) last vs. UTRGV, 11/13/15 7, vs. North Carolina, 2/28/15 Minutes

Season: 29, vs. Louisiana, 11/16/15 32, vs. Alabama, 3/21/15 Career: 25, vs. North Carolina, 2/28/15

Madrid, Spain | Harcum College (Pa.)

- First name Ivan is pronounced E-von. Last name is Cruise Ew-say-duh. Born in Madrid, Spain. First language is Spanish.
- European style game; Vlade Divac type of player.
- Inside-outside threat. Great shooter for his size.
- Clever player. Will beat guys with his intelligence and skill.
- Very good passer. Good instincts for offensive situations.
- Transformed his body losing 20 pounds and gaining muscle in summer 2015. Now is much guicker and more athletic. Never consistently lifted weights before coming to Miami.
- Did not speak English before attending Harcum College.
- All-American (H.M.) and All-National Tournament Team at Harcum.
- Set school record for rebounds in game (29) and career (635) at Harcum.
- Averaged 14.6 points, 9.6 rebounds, 2.0 assists, 1.1 steals and 1.1 blocks per game at Harcum.
- Helped lead Harcum to the junior college national semifinals.
- Holds season record for 3-point percentage (45.5%).
- Favorites: Food: Cocido (chickpea-based stew from Madrid, Spain). Athlete: Drazen Petrovic. Pro Sports Team: Real Madrid. Music: 80s Music, Otis Redding, Marvin Gaye. Movie: Scarface. TV Show: Spartacus. Book: Drazen Petrovic books. Pro athlete: Larry Bird. Cuban dish: Rice and beans with fried plantains. Ice cream: Mint chip. Favorite place on campus: Weight room.
- Biggest fear: Insects. Best advice received: Believe in yourself. Why UM: Coaches and location. Started playing basketball: 12 years old.

As a Junior (2014-15): Started 6 of 21 games played after missing first 16 due to NCAA transfer rules ... Scored in double digits four times ... Hit multiple 3-pointers six times ... Notched 3-pointer in 12 outings ... In two ACC Tournament games, averaged 7.0 points and 3.5 rebounds in 19.0 minutes ... In five NIT games averaged 5.2 points and 4.8 rebounds in 25.6 minutes per game ...

Harcum College: Ranked No. 55 overall by ESPN ... All-American (H.M.) ... All-National Tournament Team ... Averaged 14.6 points, 9.6 rebounds, 2.0 assists, 1.1 steals and 1.1 blocks in 23.3 minutes per game in second season ... Hit 62.5 percent from field, 45.5 percent from long range and 72.4 percent at line ... Advanced to NJCAA Division I National Semifinals in Hutchinson, Kan., marking first final four appearance in school history ... In NJCAA Region XV Championship, hit 15 of team-best 21 points from behind 3-point line, making five of 10 tries, and grabbed 12 rebounds ... Set school record for rebounds in game (29) and career (635) ... Fourth-highest scorer in Harcum history with 957 points, sixth in blocked shots (76) ... Holds season record for 3-point percentage (45.5%) ... Honors Society.

Personal: First name Ivan is pronounced E-von ... Last name is Cruise Ew-say-duh ... Born Oct. 24, 1991 in Madrid, Spain ... Son of Jose Gabriel Cruz and Pilar Uceda ... Brother to Maria ... Father played pro basketball for Club Deportivo Cajamadrid in Spain ... Will graduate in May 2016 with B.S. Ed.

in sports administration ... Attended Giner de los Rios High School ... Played basketball for Estudiantes in Spain where he averaged 12 points and seven rebounds per game ... Also played for Club Baloncesto Alcobendas, Colegio Brains, Club Baloncesto Las Rozas ... Also recruited by Marquette, Ohio State, Penn State and Villanova.

CRUZ U	CED	A CA	REER	STATI	STICS	;		3-Po	int		Free	Throws	;		Rebo	unds								Scoring
Season	GP	GS	Min.	Avg.	FG	FGA	Pct.	FG	FGA	Pct.	FT	FTA	Pct.	Off.	Def.	Tot.	Avg.	PF	F0	Ast.	TO	Blk	Stl	Pts. Avg.
2014-15	21	6	360	17.1	37	99	.374	21	62	.339	14	17	.824	18	56	74	3.5	19	0	4	13	5	8	109 5.2
2015-16	11	6	209	19.0	31	54	.574	21	39	.538	4	4	1.000	6	36	42	3.8	26	0	4	9	2	4	87 7.9
TOTAL	37	12	569	17 ጸ	68	153	444	47	101	416	18	71	857	74	92	116	3.6	45	n	R	22	7	12	196 61

CRUZ UCEDA 201	5-16			TOTA	L		3-PTS	;		FRE	E THRO	OWS		OUNDS	5									
Opponent	Date	GS	Min	FG	FGA	Pct	3FG	FGA	Pct	FT	FTA	Pct	0ff	Def	Tot	Avg	PF	F0	Α	TO	Blk	Stl	Pts	Avg
UŤŘGV	11-13-15	*	26	5	9	.556	4	7	.571	2	2	1.000	1	6	7	7.0	2	0	1	1	0	1	16	16.0
LOUISIANA	11-16-15	*	29	5	7	.714	3	5	.600	0	0	.000	0	3	3	5.0	3	0	0	0	0	0	13	14.5
vs Mississippi Stat		*	22	4	6	.667	2	3	.667	0	0	.000	0	6	6	5.3	3	0	0	1	0	1	10	13.0
vs Utah	11-20-15	*	18	1	4	.250	1	3	.333	0	0	.000	1	1	2	4.5	2	0	0	1	0	0	3	10.5
vs Butler	11-22-15	*	20	3	4	.750	2	3	.667	0	0	.000	1	3	4	4.4	1	0	0	0	2	0	8	10.0
NORTHEASTERN	11-27-15	*	14	1	3	.333	1	3	.333	0	0	.000	0	0	0	3.7	1	0	1	0	0	0	3	8.8
at Nebraska	12-01-15		9	0	2	.000	0	2	.000	0	0	.000	1	1	2	3.4	1	0	0	1	0	0	0	7.6
CHARLOTTE	12-05-15		24	4	5	.800	3	4	.750	0	0	.000	0	6	6	3.8	3	0	1	1	0	0	11	8.0
FLORIDA	12-08-15		13	0	4	.000	0	2	.000	0	0	.000	0	3	3	3.7	3	0	0	1	0	0	0	7.1
CO. OF CHARLESTO			16	1	2	.500	1	2	.500	0	0	.000	1	2	3	3.6	4	0	1	2	0	2	3	6.7
<u>at La Salle</u>	12-22-15		18	7	8	.875	4	5	.800	2	2	1.000	1	5	6	3.8	3	0	0	1	0	0	20	7.9



EBUKA ZUNDU Freshman | Center | 6-10 | 210

15

Charlotte, N.C. | Victory Christian Center | Lagos, Nigeria

- First name Ebuka is pronounced E-boo-kuh. Last name is E-zoon-du.
- Born in Lagos, Nigeria. Speaks African language of Igbo.
- Moved to the United States in 2013.
- · Long and athletic body.
- Great touch around the basket.

ITHINDIL CARFER STATISTICS

- Potential to develop into a great ACC post scorer.
- Favorites: Food: Rice and Chicken. Athlete: Kevin Durant. Pro Sports Team: Oklahoma City Thunder. Midnight Snack: Doritos. Ice Cream: Vanilla. Cereal: Cocoa Puffs. Movie: 2 Fast 2 Furious. Musical Artist: Meek Mill. Place on Campus: Locker Room.

Prep

Averaged 21 points, 15 rebounds and six blocks for Victory Christian Center School as a senior ... Averaged 18 points, 12 rebounds and six blocks in junior season ... First-team All Charlotte Observer ... No. 134 player and No. 19 center in 2015 class by Rivals.com ... No. 70 player, No. 20 power forward and No. 5 North Carolina player in 2015 class by 247Sports.

Persona

Born June 28, 1996 in Lagos, Nigeria ... First name Ebuka is pronounced E-boo-kuh. Last name is E-zoon-du ... Moved to the United States in 2013 ... Son of Emma and Ifeoma Izundu ... One brother: Okwy; Four sisters: Chioma Ojo, Vivian, Chingo and Ifunaya ... Speaks African language of Igbo ... Majoring in business management ... Chose Miami over Arkansas, Cincinnati and Charlotte ... Played AAU for Charlotte ACES ... Originally signed with Charlotte, then was released from commitment after 49ers coach was let go.

season:	15, vs. Mississippi State, 11/1
ACC:	-
Rebour	ıds
Season:	7, vs. Mississippi State, 11/19
ACC:	-
Assists	
Season:	1 (2x) last vs. Charlotte, 12/5
ACC:	
Ctaalc	

Izundu Season Highs

Points

Season: --ACC: --

Blocked Shots
Season: --

ACC: --Field Goals

Season: 3 (2x), last at La Salle, 12/22/15

Field Goal Attempts

Season: 5, vs. Mississippi State, 11/19

Free Throws

Season: 5, vs. Mississippi State, 11/19

Free Throw Attempts

Season: 7, vs. Mississippi State, 11/19

3-Point Field Goals

Season: --ACC: --

3-Point Field Goal Attempts


Season: --ACC: --

Minutes

Season: 15, vs. Mississippi State, 11/19

ACC: --

ILUNDO	CANL	LN JIA		,			2-FU	IIIL		LIG	ee miio	WS		vend	Julius								SCOL	ınıy
Season	GP (GS Min.	Avg.	FG	FGA	Pct.	FG	FGA	Pct.	FT	FT/	A Pct.	Off	. Def.	Tot.	Avg.	PF	F0	Ast.	TO	Blk	Stl	Pts.	Avg.
2015-16	8 () 44	5.5	7	13	.538	0	0	.000	8	13	.615	9	6	15	1.9	8	0	2	2	0	0	22	2.8
IZUNDU 20		. .	ee 11:		TAL	2.	3-PT				E THRO		REBOU							DII.	6.1			
Opponent		Date	GS Mir	<u>n FG</u>	FGA	Pct	3FG	FGA	Pct	<u>FT</u>	FTA	Pct	Off [ef <u>Tot</u>		PF	F0	A	<u>TO</u> _	Blk	Stl		'ts	Avg
UŤŘGV		11-13-15	4	0	0	.000	0	0	.000	0	0	.000	0 (0	0.0	2	0	0	0	0	0	0)	0.0
LOUISIANA		11-16-15	0	0	0	.000	0	0	.000	0	0	.000	0 (0	0.0	0	0	0	0	0	0	0)	0.0
vs Mississip	pi State	11-19-15	15	3	5	.600	0	0	.000	5	7	.714	5 2	. 7	2.3	0	0	0	0	0	0	1	1	3.7
vs Utah	•	11-20-15	3	1	1	1.000	0	0	.000	2	4	.500	1 2	. 3	2.5	0	0	1	0	0	0	4	ļ.	3.8
vs. Butler		11-22-15	DNI	P																				
NORTHEAST	ΓERN	11-27-15	DNI	Р																				
at Nebraska		12-01-15	DNI	Р																				
CHARLOTTE		12-05-15	6	0	1	.000	0	0	.000	0	0	.000	0 (0	2.0	3	0	1	1	0	0	0)	3.0
FLORIDA		12-08-15	4	0	3	.000	0	0	.000	0	0	.000	1 (1	1.8	1	0	0	0	0	0	0)	2.5
CO. OF CHAP	RLESTON	12-19-15	3	0	0	.000	0	0	.000	1	2	.500	0 (0	1.6	1	0	0	0	0	0	1		2.3
at La Calla		12_22_15	Q	3	3	1 000	Λ	Λ	000	Λ	Λ	በበበ	2	1	10	1	0	0	1	0	0	6		2 8



TONYE JEKIRI Senior | Center | 7-0 | 248

2014-15

Hialeah, Fla. | Champagnat Catholic School (Fla.) | Port Harcourt, Nigeria

2013-14

Puerto Rico Tip-Off All-Tournament Team, 2015 ACSMA & Coaches 2015 All-ACC Defensive Team 2014-15 Led ACC in rebounds - 9.9 rpg all games, 10.9 ACC games 2014-15 All-ACC Basketball Team, H.M.

Gildan Charleston Classic All-Tournament Team

- · Lone remaining player from the 2013 ACC Championship and NCAA
- Only played basketball for five years after moving from Nigeria to South Florida in September 2010 to begin hoops career. Previously played soccer in Africa, but height led him to hoops.
- Terrific learner who picks up concepts quickly.
- · Good passer for his size.
- Very good position defender on and off ball.
- Rebounder and shot blocker, developing his offensive game.
- Can play with back to basket or step out for a 15-17-foot jumper.
- Runs the floor like a guard and has unstoppable motor. Exceptionally fast and athletically gifted for a big man.
- Second Florida recruit in Larrañaga era, following Shane Larkin.
- First time he saw snow was on a road trip to UMass on Dec. 1, 2012, during freshman season.
- · Acclimated himself well from Nigeria to U.S. culture.
- Chose jersey number 23 because July 23 is birthday.
- Favorites: Food: Rice & chicken. Basketball movie: Love & Basketball. Sport besides basketball: Soccer.
- Why UM: The coaching staff.

2012-1	13	
Opposition	P	R
at FGCU	1	2
Jacksonville	0	Ō
Michigan State	0	2 0 0 2 0 2 0 1 2
at Massachusetts	0	0
Charlotte at UCF	U	Ų
at UCF at Hawai`i	3	2
vs. Arizona	ľ	2
vs. Indiana State	0	^
La Salle	0	1
at Georgia Tech	2	י ל
at North Carolina	ñ	1
Maryland	ž	à
at Boston College	ō	i
Duke	ž	ż
Florida State	4	2
at Virginia Tech	2	1
at NC State	0	2
Boston College	2	4
North Carolina	2	2
at Florida State	2	2
at Clemson	0	0
Virginia	2	0
at Wake Forest	2	3
Virginia Tech	4	2
at Duke	2	Ü
Georgia Tech Clemson	0	0
vs. Boston College	0	1
vs. NC State	2	3
vs. North Carolina	1	1
vs. Pacific	0 0 0 2 0 2 0 2 4 2 0 2 2 2 2 2 2 2 2 2	4 1 2 2 1 2 4 2 2 0 0 3 2 0 0 3 1 5 2 3 1 5 2 3 3 1 5 2 3 3 1 5 2 3 3 1 5 2 3 3 3 3 1 5 2 3 3 3 3 3 3 3 3 3 3 3 3 3 3 3 3 3 3
vs. Illinois	4	2
vs. Marquette	Ö	3
· si manquette	,	

2013					2017		
Opposition	P	R	Α		Opposition	P	R
St. Francis (NY)	6	9	1		Howard	6	11
Ga. Southern	2	1	0		at Florida	8	8
Texas Southern	4	4	0		vs Drexel	8 8 8	13
at C of Charleston	6	3	0		vs Akron	8	16
UCF	2	3	0		vs Charlotte	11	7
vs Geo. Wash.	2	1	1		at Charlotte	4	13
at CS Fullerton	4	4	0		South Alabama	13	8
vs Arizona State	0	3	0		Illinois	6	9
at Nebraska	2 4 6 2 2 4 0 2 2 4 9	4 3 1 4 3 7 7	1		Green Bay	6 2 8 2	8 9 3 9 6
Virginia Tech	2	7	0		Savannań State	8	9
at Savannah St.	4	1	1		Eastern Kentucky	2	6
La Salle	9		0 2 2 1		vs Providence	12	10
Loyola	10	4	2		Charleston	8	8
at Syracuse	5	3	2		Virginia	8	12
at North Carolina	2	10	1		Boston College	13	15
Florida State	2	7	1		at Duke	10	10
at Georgia Tech	0	3	0		at Notre Dame	8	13
Duke	8	9	0		NC State	6	10
Syracuse	5 2 0 8 3 0 4 3	3 9 5 6 2 4	4		at Syracuse	13	15
at Marvland	0	6	0		Georgia lech	13	9
Norfolk State	4	2	1		at Florida State	4	5
Pittsburgh	3	4	0		Louisville	10	10
NC State	0	4	0		Clemson	6	17
at Florida State	15	6 3 6 7	0		at Wake Forest	6	3
at Virginia Tech	0 2 5 4	3	0 2 1		at Boston College	12	15
Notre Dame	2	6	2		Virginia Tech	15	15
Boston College	5				at Couisville	13	15
at Virginia at NC State	4	6	0		Florida State	12	11
at NC State	14	13	0		North Carolina	6	7
at Clemson	2 6 5 6	2	0		at Pittsburgh	10	11
Wake Forest	6	9	1		at Virginia Tech	4	3
vs Virginia Tech	5	12	2		vs Virginia Tech vs Notre Dame	9	3 8 11
vs NC State	6	9	1		vs Notre Dame	11	11
					NC Central	11	6
					Alabama	9	12
				'	at Richmond	8	10
					uc Tomplo	4	2

vs Drexel vs Akron vs Charlotte ar Charlotte ar Charlotte South Alabama Illinois Green Bay Savannah State Eastern Kentucky vs Providence Charleston Virginia Boston College ar Notre Dame NC State ar Syracuse Georgia Tech art Florida State Louisville Clemson at Wake Forest at Boston College Virginia Tech vs Virgi	12 8 8 13 10 8 6 13 13 4 10 6 6 12 15 13 12 6	15 10 13 10 15 9 5 10 17 3 15 11 7 11 3 8 11 6 12 10	40118213021300001002200210011102010
vs Temple	4	2	Ó

As a Junior (2014-15): Final 2015 NCAA rankings: No. 5 total

rebounds; No. 20 defensive rebounds per game; No. 21 rebounds per game; No. 43 double doubles; No. 44 offensive rebounds per game; No. 91 total blocks. *Among ACC players in all games:* No. 1 rebounds (9.9); No. 1 defensive rebounds (6.7); No. 4 offensive

rebounds (3.2); No. 5 blocked shots (1.4) ... Among ACC players in league games only: No. 1 rebounds (10.9) ... No. 1 defensive rebounds (7.3); No. 2 offensive rebounds (3.6); No. 6 blocked shots (1.3). **Season:** Started all 27 games played, missing NIT championship game due to injury ... Eleven double-doubles overall, led ACC with nine in league play ... Four straight double-doubles from Feb. 16 to Feb. 25 ... Hit first career 3-point attempt vs. Alabama, 3/21 ... First Miami player to average 10+ rebounds per game in ACC play .. Led ACC with 21 10+-rebound games. Second-most was 14 ... Received second-most votes for ACC most improved player of the year and third-most votes for ACC defensive player of the year ... In ACC games from 2014-15, improved his free throw percentage 18.1 percent, field goal percentage 9.0 percent, points 5.6 per game, rebounds 5.3 per game and blocks 0.5 per game. Also improved double-doubles from one to nine ... Double-digit rebounds in 21 games, 13 times in ACC play ... Scored double digits 15 times ... In two ACC Tournament games, averaged 10.0 points and 9.5 rebounds in 29.0 minutes.

High School: Rated the 17th-best center in the country by ESPN.com and No. 13 by Scout.com ... Averaged 20 points, 12 rebounds and 5 blocks per game as a senior ... Notched 45 points and 20 rebounds in regional semifinals and 18 points, 14 rebounds and six blocks in regional finals ... Led his team to the 2A state title game ... First team 2011-12 Boys Class 2A All-State Team ... First Team All-FHSAA Tournament at state championships ... Orlando Sentinel's 2011-12 All-Florida boys basketball team ... Averaged 14 points and 10 rebounds per game as a junior with Champagnat, his first year of organized hoops ... Team MVP ... Team captain ... On the AAU circuit, played for Team Breakdown ... Dominated at the Source Hoops Elite Camp and led Team Breakdown to championships in the Breakdown Hoops Festival and the Big Shots Myrtle Beach I ... Can play with his back to the basket or step out for a 10-12-foot shot ... Runs the floor like a guard and has

Personal: Born July 23, 1994 in Nigeria ... Given name is Tonye Frank Jekiri (TAHN-yay Ja-KEER-EE) ... Son of Emilinia and Frank ... Brother to Tammie, Omiebi and Boma ... Expecting to graduate in May 2016 with B.S. Ed. in sports administration ... Chose his jersey number 23 because July 23 is his birthday ... Originally from Nigeria, Jekiri moved to South Florida in September 2010 to begin his basketball career ... Previously played soccer ... Chose Miami over considerations from Virginia Tech, Clemsón, Florida State, Áuburn, Vanderbilt and Alabama ... Jekiri was Larrañaga's second recruit from the state of Florida, joining former Canes PG Shane Larkin from Orlando, Fla.

JEKIRI (CARE	ER!	STATIS	STICS				3-Po	int		Free	Throws	;		Rebo	unds								Scoring
Season	GP	GS	Min.	Avg.	FG	FGA	Pct.	FG	FGA	Pct.	FT	FTA	Pct.	Off.	Def.	Tot.	Avg.	PF	F0	Ast.	TO	Blk	Stl	Pts. Avg.
2012-13	34	0	235	6.9	18	35	.514	0	0	.000	11	20	.550	28	27	55	1.6	35	0	4	11	11	7	47 1.4
2013-14	33	16	705	21.4	57	125	.456	0	0	.000	25	43	.581	67	113	180	5.5	87	5	22	31	29	21	139 4.2
2014-15	37	37	1120	30.3	123	246	.500	1	1	1.000	70	96	.729	118	248	366	9.9	114	5	42	51	51	21	317 8.6
2015-16	11	11	302	27.5	41	68	.603	0	3	.000	21	28	.750	30	83	113	10.3	32	0	13	20	15	2	103 9.4
TOTAL	115	64	2362	20.5	239	474	.504	1	4	.250	127	187	.679	243	471	714	6.2	268	10	81	113	106	51	606 5.3

JEKIRI 2015-16			TOTA	L		3-PTS			FREE T	HROW	IS REB	OUNDS												
Opponent	Date	GS	Min	FG	FGA	Pct	3FG	FGA	Pct	FT	FTA	Pct	Off	Def	Tot	Avg	PF	F0	Α	TO	Blk	Stl	Pts	Avg
UŤŘGV	11-13-15	*	28	2	5	.400	0	1	.000	3	4	.750	2	10	12	12.0	3	0	1	1	0	0	7	7.0
LOUISIANA	11-16-15	*	23	2	6	.333	0	1	.000	0	1	.000	1	3	4	8.0	4	0	1	2	0	0	4	5.5
vs Mississippi State	11-19-15	*	18	3	5	.600	0	0	.000	2	2	1.000	3	7	10	8.7	3	0	2	3	1	0	8	6.3
vs Utah	11-20-15	*	32	8	10	.800	0	0	.000	4	5	.800	5	7	12	9.5	2	0	1	1	1	1	20	9.8
vs Butler	11-22-15	*	34	4	6	.667	0	0	.000	4	4	1.000	4	8	12	10.0	4	0	1	3	2	0	12	10.2
NORTHEASTERN	11-27-15	*	37	4	8	.500	0	0	.000	0	1	.000	2	10	12	10.3	2	0	2	2	5	0	8	9.8
at Nebraska	12-01-15	*	39	2	8	.250	0	1	.000	3	3	1.000	2	8	10	10.3	3	0	2	2	2	0	7	9.4
CHARLOTTE	12-05-15	*	18	4	6	.667	0	0	.000	0	1	.000	0	10	10	10.3	2	0	0	0	0	0	8	9.3
FLORIDA	12-08-15	*	27	3	4	.750	0	0	.000	3	4	.750	5	4	9	10.1	3	0	1	3	3	0	9	9.2
CO. OF CHARLESTO	N 12-19-15	*	25	5	6	.833	0	0	.000	0	0	.000	3	5	8	9.9	3	0	2	1	0	1	10	9.3
at La Salle	12-22-15	*	21	4	4	1.000	0	0	.000	2	3	.667	3	11	14	10.3	3	0	0	2	1	0	10	9.4

Jekiri Season / Career Highs

Season: 20, vs. Utah, 11/21/15 Career: 20, vs. Utah, 11/21/15

15 (2x) last vs. Virginia Tech, 2/18/15

Rebounds

Season: 14, at La Salle, 12/22/15 Career: 17, vs. Clemson, 2/8/15 17, vs. Clemson, 2/8/15

Assists

Season: 2 (4x) last vs. Charleston, 12/19/15 Career: 8, vs. South Alabama, 11/28/14 4, vs. Syracuse, 1/25/14 ACC:

Steals

Season: 1 (2x) last vs. Charleston, 12/19/15

Career: 4, at Duke, 1/13/15 4, at Duke, 1/13/15

Blocked Shots

Season: 5, vs. Northeastern, 11/28/15 Career: 5 (3x) last vs. Northeastern, 11/28/15 ACC: 5, vs. Clemson, 2/8/15

Field Goals

Season: 8, vs. Utah, 11/21/15 Career: 8, vs. Utah, 11/21/15

6, (2x) last at Louisville, 2/21/15

Field Goal Attempts

Season: 10, vs. Utah, 11/21/15 Career: 14, vs. Louisville, 2/3/15 14, vs. Louisville, 2/3/15

Free Throws

Season: 4 (2x) last vs. Butler, 11/22/15 Career: 8, at Boston College, 2/16/15 8, at Boston College, 2/16/15

Free Throw Attempts

Season: 5, vs. Utah, 11/21/15 Career: 10, at Boston College, 2/16/15 10, at Boston College, 2/16/15

3-Point Field Goals Season:

Career: 1, vs. Alabama, 3/21/15

3-Point Field Goal Attempts

Season: 1 (3x) last at Nebraska, 12/1/15 Career: 1 (2x) vs. UTRGV, 11/13/15

Minutes

Season: 39, at Nebraska, 12/1/15 Career: 47, at Boston College, 2/16/15 47, at Boston College, 2/16/15



Anthony Lawrence, Jr.

Freshman | Guard | 6-7 | 210

St. Petersburg, Fla. | Lakewood Senior HS

- Can play multiple positions. Was point guard in high school and will play small forward at Miami.
- Athletic and can attack the basket with authority.
- Son of a high school coach.
- Favorites: Athlete: LeBron James. Sports Team: Cleveland Cavaliers. Video Game: 2K. Class at UM: Acting. Movie: Friday. TV Show: Martin. Musical Artist: Future. Place on campus: BUC.

Led Lakewood Senior High School team to the Class 5A state championship game as a junior ... Scored 18 points in the championship game and totaled 25 rebounds in two state tournament games ... Averaged 20 points and 13 rebounds as a junior at Lakewood, and in sophomore campaign, averaged 21 points, eight rebounds and four steals ... Listed as a three-star recruit by ESPN.

Personal

Born Sept. 6, 1996 in St. Petersburg, Fla. ... Son of Anthony Sr. and Zelia ... One sister, Taylor ... Majoring in sports administration ... Played AAU ball for Each 1 Teach 1 Elite ... Chose Miami over offers from USC, Clemson and Texas, among others ... Anthony's father, Anthony Lawrence Sr., was a two-year letterman at Miami from 1991-93. After college, he played overseas in Portugal, Mexico and the Dominican Republic ... Lawrence Jr.'s uncle, Patrick, also played at Miami from 1991-94.

Lawrence Season Highs

Season: 13, at Nebraska, 12/1/15

Rebounds

Season: 7, at Nebraska, 12/1/15

Assists

Season: 4, vs. Louisiana, 11/16/15

ACC:

Steals

Season: 2 (4x) last vs. Charleston, 12/19/15

Blocked Shots

Season: 1, vs. Louisiana, 11/16/15

Field Goals

Season: 5, at Nebraska, 12/1/15

Field Goal Attempts

Season: 7 (2x) last at Nebraska, 12/1/15

ACC: Free Throws

Season: 5, vs. Louisiana, 11/16/15

Free Throw Attempts

Season: 6, vs. Louisiana, 11/16/15

3-Point Field Goals

Season: ,3 vs. Charleston, 12/19/15

3-Point Field Goal Attempts

Season: 3 (3x) last vs. Charleston, 12/19/15

Minutes

Season: 25, vs. Louisiana, 11/16/15

ACC:

LAWREN	CE CAI	REER	STA [·]	TIST	ICS			3-Po	int		Fre	ee Thr	ows			Rebo	unds								Sco	ring
Season	GP GS	Min.	. A	vg.	FG	FGA	Pct.	FG	FGA	Pct.	FT	F	ΓA P	ct.	Off.	Def.	Tot.	Avg.	PF	F0	Ast.	TO	Blk	Stl	Pts.	Avg.
2015-16	10 0	143	14	4.3	23	42	.548	8	18	.444	11	15	5 .7	33	11	15	26	2.6	18	0	14	3	1	8	65	6.5
LAWRENCE 2	2015-16				T01	AL		3-PT	S		FRE	E THRO)WS		BOUNI	DS										
<u>Opponent</u>		ate	GS	Min	FG	FGA	Pct	3FG	FGA	Pct	FT	FTA	Pct	Off	<u>Def</u>	Tot	Avg	PF	F0	Α	TO_	Blk	St	:	Pts	Avg
Opponent UTRGV	11	1-13-15		6	0	1	.000	0	0	.000	1	2	.500	2	0	2	2.0	1	0	0	1	0	0		1	1.0
LOUISIANA	11	1-16-15		25	3	6	.500	1	2	.500	5	6	.833	2	4	6	4.0	3	0	4	1	1	2		12	6.5
vs Mississinni	State 11	1-19-15		22	3	7	429	0	2	000	4	6	667	7	7	4	4.0	3	0	2	0	0	2		10	77

Upponent	vate	G2	MIII	ru	FGA	rα	3FG	FGA	rα	- FI	FIA	rct	UII	ver	101	Avg	PF.	FU	A	IU	DIK	SU	Pts	AVG
UŤŘGV	11-13-15		6	0	1	.000	0	0	.000	1	2	.500	2	0	2	2.0	1	0	0	1	0	0	1	1.0
LOUISIANA	11-16-15		25	3	6	.500	1	2	.500	5	6	.833	2	4	6	4.0	3	0	4	1	1	2	12	6.5
vs Mississippi State	11-19-15		22	3	7	.429	0	2	.000	4	6	.667	2	2	4	4.0	3	0	2	0	0	2	10	7.7
vs Utah	11-20-15		14	0	1	.000	0	1	.000	0	0	.000	0	0	0	3.0	2	0	2	0	0	0	0	5.8
vs Butler	11-22-15		12	3	6	.500	1	3	.333	0	0	.000	0	1	1	2.6	1	0	1	0	0	2	7	6.0
NORTHEASTERN	11-27-15		5	0	1	.000	0	0	.000	0	0	.000	1	0	1	2.3	1	0	0	0	0	0	0	5.0
at Nebraska	12-01-15		14	5	7	.714	2	3	.667	1	1	1.000	2	5	7	3.0	1	0	0	0	0	0	13	6.1
CHARLOTTE	12-05-15		15	4	5	.800	1	2	.500	0	0	.000	1	0	1	2.8	1	0	1	0	0	0	9	6.5
FLORIDA	12-08-15		DNP -	illness																				
CO. OF CHARLESTON			16	4	4	1.000	3	3	1.000	0	0	.000	0	2	2	2.7	4	0	1	1	0	2	11	7.0
at La Callo	12 22 15		1/	1	1	250	Λ	7	ሰሰሰ	Λ	Λ	በበበ	1	1	7	2.6	1	Λ	2	Λ	Λ	Λ	7	6.5

2011-12

3352033375253322

õ

00000

Opposition
Boston Univ.
Rhode Island

vs Oregon State
vs Oregon State
vs NC State
Sam Houston St.
North Texas
at UCLA
UT Arlington
Texas State
Nichols State

Nichols State

Temple at North Carolina

Rice at lowa State Oklahoma State Texas A&M at Missouri

at Kansas State Kansas Iowa State

at Baylor Missouri Texas Tech at Texas A&M

Kansas State at Oklahoma at Oklahoma St.

Baylor at Texas Tech Oklahoma

vs Iowa State vs Missouri vs Cincinnati

at Kansas



SHELDON McCLELLAN

2012-13

1

0

Opposition Fresno State

Coppin State vs Chaminade

vs Chamiliaue vs USC vs Mississippi St. Sam Houston St. UT Arlington

vs Georgetown vs UCLA Texas State

North Carolina at Michigan St.

at Baylor West Virginia at Iowa State

Kansas at Oklahoma Texas Tech at Kansas State

at West Virginia Oklahoma State

Iowa State

at Kansas at TCU Kansas State

at Oklahoma St. Baylor at Texas Tech

Oklahoma

vs TCU

Graduate | Guard | 6-5 | 200

Houston, Texas | Texas | Bellaire HS

Naismith Trophy Early-Season Watch List, 2015 Oscar Robertson Trophy Early-Season Watch List, 2015 Puerto Rico Tip-Off All-Tournament Team, 2015 NIT All-Tournament Team, 2015 Riley Wallace Award Finalist, 2015 Jerry West Award Midseason Watch List, 2015 ACSMA All-ACC Team, H.M., 2015 adidas Nations: Top NCAA Prospects Camp, Summer 2015 ACC Player of the Week - Dec. 1, 2014 TicketCity Legends Classic All-Tournament Team, 2011

- Nickname is Mac.
- Explosive scorer that can get on a roll. High-level athlete.
- · Good in transition, making a wide assortment of layups, both left and right handed. A slasher.
- Ğreat lateral quickness and ability to defend perimeter.
- Proficient 3-point shooter, and worked on perimeter jump shot.
- Strength numbers are at highest levels of his career.
 Ability to get fouled a lot due to his attack mentality.
- · Entertaining personality with a quick wit.
- Coaches want him to be the Carmelo Anthony of the team.
- · Grew up working on his game with John Lucas.
- Tremendous redshirt year in 2013-14, making himself more of an offensive threat. A volume scorer
- Transferred from University of Texas in fall of 2013, sitting out 2013-14 due to NCAA transfer rules.

• Favorites: Food: Sloppy Joe. Sports Team: Lakers. Movie: Straight out of Compton. Pro athlete: Kyrie Irving. Quote: Elite. Ice cream flavor: Vanilla. Class at UM: Communications. Cereal: Frosted Flakes. TV Show: Fresh Prince of Bel Air. Why UM: Coach L. Started playing basketball: Age 3.

McClellan after watching Miami play in the 2013 NCAA Tournament games in Austin, Texas: "I liked the plays they ran, the open-

court stuff, and the way they all seemed to be playing for each other. They seemed to be having fun, and the coaches seemed positive on the bench. I wish I had come here as a freshman.'

"At UM, everything is positive, never any negative energy. Coach L is like a father on the court. I love him to death. I like how positive he is, whether after a bad shot or reminding us to move on to the next play. That's how I liked to be pushed, not by negative reinforcement." — Sheldon McClellan

As a Redshirt Senior (2015-16): Participated in adidas Nations Top NCAA Prospects camp.

As a Redshirt Junior (2014-15): Final 2015 NCAA rankings: No. 21 total minutes, No. 82 total field goals made, No. 86 total points, No. 90 field goal percentage, No. 90 free throw percentage... Second-best shooting percentage in the nation by a guard in the Big 5 conferences, 18th-best shooting percentage by a guard in the

percenta		hald a	aal narca										i. <i>Among I</i> games onl							Career: ACC:		. Virginia . Virginia			
	ae (.83												9aines oni 11/25 Ti), NO. 4 II	ee uno	, vv	ncc.	30, 13.	. viigiiii	u, 01/0	5/15	
	Scho	ol: No.	47 prosp	ect natio	nally in	the ESPN	NU 100 an	d No. 60	prospect	by Rivals.	com follo	owing se	nior seasoi	ı Aver	aged a t	eam-be									
													ss 5A state n his junio						season	-opening	g win a	gainst B	ooker	T. Washingt	on
																			n Mav	2015 wi	th B.L.A	A. (bach	elor's i	n liberal art	ts).
													Àrizona ar												,-
McCLEL	LAN	CAF	HERK'S	$T\Lambda TIS$	TICS			3-Pa	int		Form 1														
												Throws		0.00	Rebo							D.III		Scorin	
Texas	GP	GS	Min.	Avg.	FG	FGA	Pct.	FG	FGA	Pct.	FT	FTA	Pct.	Off.	Rebo Def.	Tot.	Avg.	PF	FO	Ast.	TO	Blk	Stl	Pts. A	vg.
Texas 2011-12	GP 34	GS 9	Min. 879			FGA 288	Pct. .448			Pct. .310				Off. 39			Avg. 3.3	PF 34	FO	Ast. 21	TO	Blk 3	Stl 35		vg.
				Avg.	FG			FG	FGA		FT	FTA	Pct.		Def.	Tot.						Blk 3 3		Pts. A v 383 11	vg.
2011-12	34	9	879	Avg. 25.9	FG 129	288	.448	FG 35	FGA 113	.310	FT 90	FTA 119	Pct. .756	39	Def. 73	Tot. 112	3.3	34	0	21	30	Blk 3 3 6	35	Pts. A v 383 11	vg. 1.3 3.5
2011-12 2012-13 TOTAL	34 34	9 15	879 929	Avg. 25.9 27.3	FG 129 136	288 356	.448 .382	FG 35 33	FGA 113 121	.310 .273	FT 90 155	FTA 119 186	Pct. .756 .833	39 36	Def. 73 96	Tot. 112 132	3.3 3.9	34 28	0	21 29	30 57	3	35 28	Pts. Av 383 11 460 13	vg. 1.3 3.5
2011-12 2012-13	34 34	9 15	879 929	Avg. 25.9 27.3	FG 129 136	288 356	.448 .382	FG 35 33	FGA 113 121	.310 .273	FT 90 155	FTA 119 186	Pct. .756 .833	39 36	Def. 73 96	Tot. 112 132	3.3 3.9	34 28	0	21 29	30 57	3 3 6	35 28	Pts. Av 383 11 460 13	vg. 1.3 3.5 2.4

McCLELLAN 2015	5-16			TOTA	L		3-PTS	;		FRE	E THRO	OWS	REE	BOUND:	S									
Opponent	Date	GS	Min	FG	FGA	Pct	3FG	FGA	Pct	FT	FTA	Pct	Off	Def	Tot	Avg	PF	F0	Α	TO	Blk	Stl	Pts	Avg
UTRGV	11-13-15	*	29	6	10	.600	2	4	.500	4	4	1.000	1	3	4	4.0	3	0	1	1	0	1	18	18.0
LOUISIANA	11-16-15	*	34	6	9	.667	2	4	.500	2	3	.667	2	3	5	4.5	2	0	2	1	1	3	16	17.0
vs Mississippi Stat	e 11-19-15	*	32	5	10	.500	2	3	.667	6	6	1.000	0	0	0	3.0	1	0	4	0	0	2	18	17.3
vs Utah	11-20-15	*	29	10	12	.833	3	5	.600	4	4	1.000	0	4	4	3.3	2	0	0	1	0	1	27	19.8
vs Butler	11-22-15	*	29	2	6	.333	2	5	.400	2	2	1.000	0	2	2	3.0	2	0	2	1	0	1	8	17.4
NORTHEASTERN	11-27-15	*	32	8	12	.667	1	3	.333	1	1	1.000	0	1	1	2.7	3	0	1	0	0	1	18	17.5
at Nebraska	12-01-15	*	43	3	8	.375	1	2	.500	7	9	.778	2	2	4	2.9	2	0	0	2	0	1	14	17.0
CHARLOTTE	12-05-15		21	2	4	.500	1	1	1.000	3	4	.750	1	1	2	2.8	2	0	5	3	0	0	8	15.9
FLORIDA	12-08-15	*	37	7	12	.583	3	4	.750	7	8	.875	1	4	5	3.0	0	0	1	1	0	1	24	16.8
	N 12-19-15	*	28	4	9	.444	0	3	.000	6	7	.857	0	3	3	3.0	1	0	1	1	0	1	14	16.5
at La Salle	12-22-15	*	26	5	8	.625	2	3	.667	2	2	1.000	1	1	2	2.9	1	0	6	0	0	1	14	16.3

McClellan Season / Career Highs

Season: 27, vs. Utah, 11/21/15 Career: 31, at Charlotte, 11/25/14 24, at Boston College, 2/16/15

Rebounds

Season: 5 (2x) last vs. Florida, 12/8/15 Career: 11 (2x) last vs. Temple, 3/31/15 10, vs. NC State, 1/22/15 ACC:

Assists

2014-15

841428632

19 11 20

Opposition Howard

vs Drexel vs Akron vs Charlotte

at Charlotte South Alabama Illinois

Green Bay Savannah State Eastern Kentucky vs Providence Charleston

Charleston Virginia Boston College at Duke at Notre Dame NC State at Syracuse Georgia Tech at Florida State

Louisville Clemson

at Wake Forest

at Boston College Virginia Tech at Louisville Florida State

North Carolina at Pittsburgh at Virginia Tech vs Virginia Tech vs Notre Dame NC Central Alabama

at Richmond vs Temple vs Stanford

at Florida

Season: 6, at La Salle, 12/22/15 Career: 6, at La Salle, 12/22/15 ACC: 5 (2x) last at Virginia Tech, 3/7/15

Steals

Season: 3, vs. Louisiana, 11/16/15 Career: 4 (2x) last vs. Notre Dame, 3/12/15 , vs. Virginia, 01/03/15 ACC:

Blocked Shots

Season: 1, vs. Louisiana, 11/16/15 Career: 1 (14x), last vs. Louisiana, 11/16/15 1 (6x) last vs. Louisiana, 11/16/15

Field Goals

Season: 10, vs. Utah, 11/21/15 Career: 11, at Charlotte, 11/25/14 8, at Boston College, 2/16/15

Field Goal Attempts

Season: 12 (3x) last vs. Florida, 12/8/15 Career: 20, at Oklahoma, 1/21/13 16, at Pittsburgh, 3/4/15

Free Throws

Season: 7 (2x) last vs. Florida, 12/8/15 Career: 14, vs. Fresno State, 11/9/12 7 (2x) last at Pittsburgh, 3/4/15

Free Throw Attempts

Season: 9, at Nebraska, 12/1/15 Career: 14, vs. Fresno State, 11/9/12 8, at Pittsburgh, 3/4/15

3-Point Field Goals

Season: 3 (2x), last vs. Florida, 12/8/15 Career: 5, at Charlotte, 11/25/14 4, at Boston College, 2/16/15 3-Point Field Goal Attempts

Season: 5 (2x) last vs. Butler, 11/22/15 Career: 9, vs. Oklahoma 2/29/12 7 (2x) last at Boston College, 2/16/15

Minutes

Season: 43, at Nebraska, 12/1/15

thro		ACC:		Virginia			
ts, 7. he s		-openin	g win a	gainst B	ooker	Γ. Washington	_
		2015 wi omema			elor's i	n liberal arts).	
F	FO	Ast.	TO	Blk	Stl	Scoring Pts. Avg.	
4	0	21	30	3	35	383 11.3	
<u>8</u> 2	0	29	57	3	28	460 13.5	
2	0	50	87	6	63	843 12.4	
_			_				



Rashad Muhammad

Junior | Guard | 6-6 | 160

Las Vegas, Nev. | San Jose State | Bishop Gorman HS

- Big time scorer with deep range.
- Using redshirt season at Miami to gain strength.
- From an athletic family: Brother is Minnesota Timberwolves player Shabazz Muhammad; Mother was PG and track star at Long Beach State; Father was PG for USC; Sister is professional tennis player; Uncle played in NFL; Aunt played basketball for Cal State Fullerton.
- Favorites: Food: Surf and turf. Athlete: Kobe Bryant. Professional teams: Lakers, Timberwolves, Raiders. Midnight snack: Cereal. Ice Cream: Chocolate. Cereal: Cinnamon Toast Crunch. Movie: More than a Game. TV Show: Fresh Prince of Bel Air. Musical Artist: Lil Wayne. Place on Campus: The gym.

As a Junior at Miami (2015-16)

Will sit out the 2015-16 season after transferring from San Jose State in August, 2015.

As a Sophomore at San Jose State (2014-15)

Led Spartans in scoring for second-straight season at 13.9 points per game ... Averaged 3.3 rebounds, 1.1 assists and 32.3 minutes over 27 games ... Scored in double-figures 21 times ... Led team in scoring in 15 games ... Five 20-point performances ... Season-high 27 points versus San Diego State (1/21) ... Season-high 10 rebounds to go along with 23 points at Wyoming (2/14) ... Splashed in 59 three-point baskets moving him into third all-time at San

2013-1				2014-1			
Opposition at Santa Clara	P	R	A	Opposition	P	R	Α
at Santa Clara	15	2	1	Bethesda	17	3 2 2 2 2 2	2 2 2 0 0 0
vs. Milwaukee	17	6	0	Portland	5	2	2
at Northern Illinois	11	3	1	Pepperdine at Cal State Fullerton	9	2	2
vs. James Madison	18	6 3 1 4 3 1	1 2 2	at Cal State Fullerton	11	2	0
at Pepperdine	14	1	2	vs. Washington	15	2	0
Cal State Fullerton	17	4	2	vs. Western Michigan	١7	2	0
at Portland	23	3	0	vs. Princeton	0	0	0
at Weber State	17	1	1	at UC Davis	20	1	1
at Houston	21	1 3 2 7	0	Santa Clara	15	1	0 2 2 0
UC Davis	28	3	0	Saint Katherine	22	6	2
Westminster	8	2	0	Wyoming	13	5	2
Pacifica	19		0	at Air Force	26	4	
Nevada	5	1 2 5 3 2 6 3 0 3 3 6 2 0 5 2	1	at UNLV	3	2 3 3 1	0
at Utah State	20	2	1	Fresno State	16	3	0
Colorado State	28	5	0	Colorado State	12	3	1
New Mexico	16	3	1	at Boise State	13	1	1
at Air Force	12	2	1	Air Force	11	1	2
at Wyoming	2	6	2	at New Mexico	15	3	0
San Diego State	5	3	Ō	at Fresno State	16	2	4
at Boise State	0	0	0	Nevada	10	3	1
UNLV	13	3	1	at Wyoming	23	10	0
at New Mexico	15	3	3	Utah State	12	6	5
at Fresno State	13	6	1	San Diego State	27	4	0
Air Force	5	2	0	at Colorado State	18	3	1
Wyoming	0	0	0	at Nevada	6	3	1
at Nevada	11	5	1	Boise State	17	6	2
at San Diego State	14	2	0	UNLV	16	8	2
Utah State	5	1	2				
at Colorado State	6	1	0				
Fresno State	17	5	1				
vs. Boise State	13	5	1				

Muhamm	nad Career Highs
Points	nau Career nigns
	28 (2x) last vs. Colorado State, 1/8/14
Rebound	
	10, at Wyoming, 2/14/15
Assists	10, 40 11, 01111119, 2, 1 1, 13
	5, San Diego State, 2/21/15
Steals	.,
Career: 2	2 (7x) last at Wyoming, 2/14/15
Blocked	
Career: ´	I (4x) last at Wyoming, 2/14/15
Field Go	
Career: ´	10, at Air Force, 1/7/15
Field Go	al Attempts
	21, Fresno State, 3/8/14
Free Thre	ows
Career: 9	9, Colorado State, 1/8/14
	ow Attempts
	12, Colorado State, 1/8/14
	ield Goals
	6 (3x), last at Air Force, 1/7/15
	ield Goal Attempts
	13, UC Davis, 12/18/13
	_l ualifications
Career: ()
Minutes	

Career: 42, UC Davis, 12/18/13

José State with 134 ... Multiple threes in 19 games ... Scored 26 points and matched a career-high for made threes in a game with six at Air Force (1/7) ... Third in the conference during Mountain West play at 2.5 made threes per game ... Career-high five assists versus Utah State (2/14) ... Shot free throws at 79.6 percent ... 20 points at UC Davis (12/3) ... 22 points versus Saint Katherine (12/9) ... Recorded two steals in three different games.

As a Freshman at San Jose State (2013-14)

Played in all 31 games and started three - at Weber State and against Fresno State and Boise State ... One of first players off bench ... Averaged team-best 13.2 points per game and 2.9 rebounds per game ... Set Mountain West freshman record for three pointers made in season at 75 ... Second-highest single-season three-pointers made and fourth-high three-pointers attempted at San José State ... Scored in double figures in 22 games ... 408 points on the season ... 20+ points in five games ... Scored a season-high 28 points in three-overtime win against UC Davis and 28 points against Colorado State ... Hit season-best six three-pointers against UC Davis and at Utah State ... Added 23 points at Portland, 21 points at Houston and 20 at Utah State ... Led team in scoring in 16 games ... Attempted at least 10 shots in 20 games ... Made at least one three-pointer in 12 straight games and 28 of 31 games ... Made 75 of 190 three-point attempts ... Shot 81.3 percent from free throw line ... Grabbed seven rebounds against Pacific and six rebounds against Milwaukee and at Wyoming and Fresno State ... Dished out at least one assist in 17 games ... Three assists at New Mexico ... Two steals at Northern Illinois, against James Madison and at Utah State and Air Force.

High School

Played at Bishop Gorman High School in Las Vegas ... Averaged 19 points senior year and led team to 29-3 record ... Team finished No. 15 in USA Today and ESPN polls ... Team won back-to-back Division I state championships ... Averaged 4.2 rebounds and 2.3 assists senior year.

Personal

Born January 6, 1994, in Las Vegas ... Son of Faye Muhammad, former point guard and track star at Long Beach State, and Ronald Muhammad, former point guard for USC ... Younger brother of Shabazz Muhammad, former UCLA player who is currently with Minnesota Timberwolves ... Sister, Asia, is a professional tennis player ... Uncle, Stephone Paige, played nine seasons in the NFL ... Aunt, Robin Paige, was four-year starter for Cal State Fullerton ... Majoring in sociology.

MUHAN	ΛМА	D SA	N JOS	E STA	TE ST	ATIST	ICS	3-Po	int		Free	Throw	s	Reb	ounds									Scoring
Season	GP	GS	Min.	Avg.	FG	FGA	Pct.	FG	FGA	Pct.	FT	FTA	Pct.	Off.	Def.	Tot.	Avg.	PF	F0	Ast.	TO	Blk	Stl	Pts. Avg.
2013-14	31	3	873	28.2	121	332	.364	75	190	.395	91	112	.813	20	71	91	2.9	53	0	24	52	1	14	408 13.2
2014-15	27	22	871	32.3	119	312	.381	59	164	.360	78	98	.796	17	71	88	3.3	48	0	31	38	3	18	375 13.9
Totals	58	25	1744	30.1	240	644	.373	134	354	.379	169	210	.805	37	142	179	3.1	101	0	55	90	4	32	783 13.5



KAMARI MURPHY

R-Junior | Forward | 6-8 | 220

Brooklyn, N.Y. | Oklahoma State | IMG | Lincoln HS

- Explosive athlete with pogo-stick type hops.
- Versatile defender who can guard positions 1-5.
- Excellent rebounder at both ends of the court.
- Great straight-line driver.
- Treats practice like games, competing hard and wanting to win drills.
- Focused on increasing skill level to become a consistent perimeter shooter and gain a proficient inside-outside game.
- Transferred from Oklahoma State in fall of 2014. Sat out 2014-15 season due to NCAA transfer rules.
- Led Cowboys in total rebounds and total blocks as a sophomore.
- Spent post-graduate year at IMG Academy in Bradenton, Fla.
- Graduated from Lincoln High School in Brooklyn, N.Y., same school that produced Stephon Marbury, Sebastian Telfair and Lance Stephenson.
- Also played football for two seasons in high school.
- Favorites: Food: Soul food and baked mac & cheese. Movies: Gone in 60 Seconds. TV Show: Family Feud. Pro athlete: LeBron James. Pro Teams: Patriots, Jets, Rockets. Advice received: Life is not a sprint, it is a marathon. Ice cream flavor: Butter pecan. Midnight snack: Peanut butter sandwich. Class at UM: Sign language.
- Biggest fear: Bugs. Why UM: Coach L. Started playing basketball: Age 10.

As a Junior at Miami (2014-15): Sat out due to NCAA transfer rules.

As a Sophomore at Oklahoma State (2013-14): Led Cowboys in total rebounds pulling down 199 for the season, as well as blocks with total of 40, despite missing the season opener vs MVSU ... Eighth in blocks per game (1.3 bpg) and 15th in rebounding in Big 12.

High School: Ranked No. 10 on HoopScoop.com's list of top fifth-year players in 2012 ... Spent post-graduate year at IMG Academy in Bradenton, Fla., and was starting forward for IMG ... Averaged 20 points, 10 rebounds and three assists for team that finished 28-2 against prep schools and was ranked among the top-five nationally ... Graduated from Lincoln High School in Brooklyn, N.Y. -- same school that produced Stephon Marbury, Sebastian Telfair and Lance Stephenson ... Team captain junior and senior seasons under head coach Dwayne Morton ... Averaged 17 points and more than 10 rebounds per game as senior ... Helped lead Railsplitters to PSAL Class-AA title game as senior and Brooklyn regular-season crown and borough title ... Ranked as No. 6 player in state of New York in 2011 according to HoopScoop ... Listed as one of four "standout players" at Super 16 Showcase in Hartford, Conn., in July of 2011 ... Also played football for two seasons in high school ... Recruited by UConn, Miami, Missouri, Louisville, Virginia, Virginia Tech, St. Johns, Rutgers, Florida and Florida State.

Personal: Born Kamari Michael Murphy on Dec. 14, 1993 ... Son of Michael Murphy and Kemel and Kaheem Draper ... Second oldest of six boys: Jacori, Kusamae, Maalik, Mikwan and Kieron ... Will graduate in May with B.A. in sociology ... Enjoys swimming, playing volleyball and football, and playing video games in his spare time.

2013-14 Opposition Utah Vallev Arkan 2012-13 Opposition UC Davis vs Akron vs Tennessee Arkansas-Pine-Bluff Memphis at USF 671055797 vs Tennessee vs NC State Portland State at Virginia Tech USF Missouri State Central Arkansas UT Arlington Tennessee Tech vs Purdue vs Butler vs Memphis South Carolina 68105410247812049741073106846268 South Carolina vs Louisiana Tech Delaware State vs Colorado Robert Morris at Kansas State Texas at West Virginia TCU Gonzaga at Kansas State TCU at Oklahoma Texas Tech at Baylor West Virginia lowa State at Kansas Baylor at Texas Tech Oklahoma Kansas at West Virginia at TCU Texas at Iowa State at State at State vs Baylor vs Kansas State vs Baylor vs Kansas State vs Baylor oregon 63500154644021421 at Kansas West Virginia at Oklahoma 2 9 5 6 6 10 13 9 6 11 4 6 9 1 at Oklahoma Baylor Iowa State at Texas Tech at Texas Oklahoma at Baylor Texas Tech at TCU Kansas State Kansas State at Iowa State vs Texas Tech vs Kansas vs. Gonzaga

Murphy Season / Career Highs

Points

Season: 11, vs. Charlotte, 12/5/15 Career: 13 at Virginia Tech, 12/1/12 ACC:

Rebounds

Season: 10. at La Salle, 12/22/15 Career: 13 vs. Oklahoma, 2/15/14

Assists

Season: 1 (4x) last at La Salle, 12/22/15 Career: 3 (2x) last vs. Robert Morris, 12/30/13

Steals

Season: 1 (2x) last vs. Charlotte, 12/5/15

Career: 3 vs. Texas, 1/8/14

Blocked Shots

Season: 3, vs. Charleston, 12/19/15 Career: 4 (3x) last vs. Texas, 1/8/14

Field Goals

Season: 5, at Nebraska, 12/1/15 Career: 6 at Virginia Tech, 12/1/12

Field Goal Attempts

Season: 8, vs. Charlotte, 12/5/15 Career: 11 vs. Gonzaga, 3/21/14

Free Throws

Season: 3, vs. Charlotte, 12/5/15

Career: 4 (2x) last vs. Kansas State, 3/3/14

Free Throw Attempts

Season: 4, vs. Charlotte, 12/5/15 Career: 6 vs. Texas Tech, 1/19/13

3-Point Field Goals

Season:

Career: 1 (2x) last vs. Central Ark., 12/16/12

3-Point Field Goal Attempts

Season: 1 (2x) last vs. Charleston, 12/19/15 Career: 1 (6x) last vs. Charleston, 12/19/15

Foul Disqualifications


Season: Career: 12 total

Minutes

Season: 34, vs. Florida, 12/8/15 Career: 41, at Iowa State, 3/8/14

MURPH	Y CA	REE	R STA	TISTIC	:S			3-Po	int		Free	Throw	5	Reb	ounds									Scoring
OSU	GP	GS	Min.	Avg.	FG	FGA	Pct.	FG	FGA	Pct.	FT	FTA	Pct.	Off.	Def.	Tot.	Avg.	PF	F0	Ast.	TO	Blk	Stl	Pts. Avg.
2012-13	33	15	596	18.1	53	115	.461	2	4	.500	18	35	.514	52	78	130	3.9	73	2	21	35	20	8	126 3.8
2013-14	33	21	855	25.9	82	153	.536	0	0	.000	36	63	.571	63	144	207	6.3	113	10	23	38	41	17	200 6.1
Totals	66	36	1451	22.0	135	268	.504	2	4	.500	54	98	.551	115	222	337	5.1	186	12	44	73	61	25	326 4.9
Miami	GP	GS	Min.	Avg.	FG	FGA	Pct.	FG	FGA	Pct.	FT	FTA	Pct.	Off.	Def.	Tot.	Avg.	PF	FO	Ast.	TO	Blk	Stl	Pts. Avg.
2015-16	8	5	178	22.3	21	42	.500	0	2	.000	6	10	.600	9	36	45	5.6	22	0	4	7	9	2	48 6.0

MURPHY 2015-1	16			TOTA	۱L		3-PTS	5		FRI	EE THR	OWS	REI	BOUND	S									
Opponent	Date	GS	Min	FG	FGA	Pct	3FG	FGA	Pct	FT	FTA	Pct	0ff	Def	Tot	Avg	PF	FO	Α	TO	Blk	Stl	Pts	Avg
vs Útah	11-20-15		17	1	4	.250	0	0	.000	0	0	.000	1	0	1	1.0	2	0	1	0	0	1	2	2.0
vs Butler	11-22-15		12	2	3	.667	0	0	.000	1	2	.500	1	3	4	2.5	4	0	0	0	0	0	5	3.5
NORTHEASTERN	11-27-15		17	1	2	.500	0	0	.000	0	0	.000	1	5	6	3.7	3	0	0	2	1	0	2	3.0
at Nebraska	12-01-15	*	29	5	6	.833	0	0	.000	0	0	.000	1	4	5	4.0	4	0	0	2	1	0	10	4.8
CHARLOTTE	12-05-15	*	22	4	8	.500	0	0	.000	3	4	.750	1	6	7	4.6	1	0	1	0	2	1	11	6.0
FLORIDA	12-08-15	*	34	3	7	.429	0	1	.000	2	4	.500	2	4	6	4.8	4	0	1	1	1	0	8	6.3
CO. OF CHARLESTO	ON 12-19-15	*	22	2	6	.333	0	1	.000	0	0	.000	0	6	6	5.0	2	0	0	2	3	0	4	6.0
at La Salle	12-22-15	*	25	3	6	.500	0	0	.000	0	0	.000	2	8	10	5.6	2	0	1	0	1	0	6	6.0



Ja'Quan Newton Sophomore | Guard | 6-2 | 180



Philadelphia, Pa. | Neumann-Goretti HS

- Competitor with a real feel for the game. Fearless and relentless. Passionate and energetic.
- Knack for getting in the lane off the dribble, then makes good decisions in the lane: floater, pass, dribble.
- Improved defensively and can play multiple positions, on and off of the ball.
- Getting stronger daily.
- Tremendous ability to finish 8-feet and in. Working to become a better 3-point shooter.
- Ranked No. 58 in ESPN's Top 100.
- Ranked No. 1 in the state and is the 12th-best PG in the country by ESPN.
- Scored 1,972 career points in high school.
- Leading scorer in both the history of the Catholic School League in Philadelphia and in Neumann-Goretti history. Owns three PIAA state titles.
- Mother passed away March 2014 after three-year battle with breast cancer, one day prior to state championship game in which Newton scored 33 points.
- Played on Cherashore Playground basketball court at 10th and Olney in Philadelphia. Played in the Chosen League.
- Father, Joe Newton, was NABC Division II national player of the year out of the University of Central Oklahoma.
- Favorites: Food: Fried chicken. Movie: Friday. Pro athlete: LeBron James. Subject in school: Math. Ice cream flavor: Vanilla. Cartoon: Tom and Jerry. Player when I was a kid: Allen Iverson.
- Why UM: Style of play and city of Miami. Ideal job after hoops: Coach.

As a Freshman (2014-15): Started three games, playing in 34, as a true freshman ... Scored in double digits four times ... Dished at least three assists eight times ... Grabbed 14 rebounds in last three games after just 29 boards the first 31 outings ... In ACC play averaged 3.9 points, 1.6 assists, 1.0 rebounds in 13.5 minutes per game ... In four NIT games,

averaged 7.8 points, 3.8 rebounds, 2.0 assists in 22.3 minutes ... Missed game vs. NC Central due to injury ... Against Stanford in NIT championship game, knocked down two of four total 3-pointers for season.

High School: Ranked No. 58 in ESPN's Top 100 ... Ranked No. 1 in the state and is the 12th-best PG in the country by ESPN ... Catholic League MVP ... All-Catholic League First Team ... Led team with 21.7 points per game ... Scored 1,972 career points in high school ... Guided the Saints to 22-4 record and sixth-straight Catholic League Championship ... Scored 15 of his 23 points in second half to seal the victory ... Started four-straight years in Catholic League Championship game ... Leading scorer in both the history of the Catholic School League in Philadelphia and in Neumann-Goretti history ... Secured a double-double with 14 points and 10 rebounds in first round of the Pennsylvania Interscholastic Athletic Association playoffs ... Scored 33 points and go-ahead bucket in overtime to win PIAA Class AAA Championship ... Consensus Top 60 player ... Averaged 18.0 points as a junior.

Opposition Howard at Florida vs Drexel vs Akron vs Charlotte 3 vs Charlotte at Charlotte South Alabama Illinois Green Bay Savannah State 3 0 1 2 0 0 2 0 0 0 3 1 0 1 Eastern Kentucky vs Providence Charleston 0 1 2 2 0 0 0 Virginia at Duke 4 16 0 3 at Notre Dame NC State at Syracuse Georgia Tech at Florida State Louisville Clemson at Wake Forest at Boston College 0 1 4 0 0 1 3 4 3 0 500104800 Virginia Tech North Carolina at Pittsburgh at Virginia Tech vs Virginia Tech vs Notre Dame Alabama at Richmond 3 0 0 2 2 2 2 1 11 9 10 1 5 4 5 at Richmond vs Temple vs Stanford

2014-15

Newton Season / Career Highs

Season: 20, vs. Charleston, 12/19/15 Career: 20, vs. Charleston, 12/19/15 16, at Notre Dame, 1/17/15

Rebounds

Season: 7, vs. Charleston, 12/19/15 Career: 7, vs. Charleston, 12/19/15 ACC: 4, at Virginia Tech, 3/7/15

Assists

Season: 6, vs. Charlotte, 12/5/15 Career: 6, vs. Charlotte, 12/5/15 , at Notre Dame, 1/17/15 ACC:

Steals

Season: 4, vs. Charleston, 12/19/15 Career: 4. vs. Charleston, 12/19/15 1 (2x) last vs. North Carolina, 2/28/15 ACC:

Blocked Shots

Season: 1. vs. Butler, 11/22/15 Career: 1 (5x) last vs. Butler, 11/22/15 1, at Notre Dame, 1/17/15

Field Goals

Season: 6, vs. Charleston, 12/19/15 Career: 6 (2x) last vs. Charleston, 12/19/15

6, at Notre Dame, 1/17/15 **Field Goal Attempts**

Season: 12, vs. Butler, 11/22/15 Career: 12, vs. Stanford, 4/2/15 9, at Notre Dame, 1/17/15

Free Throws

Season: 9, vs. Charlotte, 12/5/15 Career: 6, vs. Howard, 11/14/14 4 (2x) last at Virginia Tech, 3/7/15

Free Throw Attempts

Season: 10 vs. Charlotte, 12/5/15 Career: 8, vs. Mississippi State, 11/19 6, at Notre Dame, 1/17/15

3-Point Field Goals

Season: 1 (3x) last vs. Charleston, 12/19/15 Career: 2, vs. Stanford, 4/2/15

1 (2x) last at Wake Forest, 2/11/15 3-Point Field Goal Attempts

Season: 2 (3x) last vs. Charleston, 12/19/15 Career: 2 (6x) last vs. Charleston, 12/19/15 2 (2x) last vs. Louisville, 2/3/15

Minutes

Season: 26, vs. Charlotte, 12/5/15 Career: 33, at Pittsburgh, 3/4/15 33, at Pittsburgh, 3/4/15

Personal: Born Ja'Quan Naasir Newton on August 23, 1995 in Philadelphia ... Son of the late Lisa Brown, and Joe Newton, the NABC Division II national player of the year out of the University of Central Oklahoma ... Brother to Cary Rudd and Miing Newton ... Mother passed away March 2014 after three-year battle with breast cancer, one day prior to state championship game in which Newton scored 33 points ... NBPA Top 100 Camp ... LeBron James Skills Academy ... Played AAU ball for Team Final, the same squad as Miami teammate Davon Reed ... Also recruited by UCLA, Texas A&M and Minnesota ... Undeclared arts and sciences major.

NEWTO	N CA	REE	R STA	TISTIC	:S			3-Po	int		Free	e Throw	S		Rebo	unds								Scoring
Season	GP	GS	Min.	Avg.	FG	FGA	Pct.	FG	FGA	Pct.	FT	FTA	Pct.	Off.	Def.	Tot.	Avg.	PF	F0	Ast.	TO	Blk	Stl	Pts. Avg.
2014-15	34	3	459	13.5	45	111	.405	4	10	.400	41	64	.641	8	35	43	1.3	34	0	47	39	4	8	135 4.0
2015-16	11	1	236	21.5	40	80	.500	3	11	.273	46	61	.754	2	22	24	2.2	13	0	32	21	1	12	129 11.7
TOTAL	45	4	695	15.4	85	191	.445	7	21	.333	87	125	.696	10	57	67	1.5	47	0	79	60	5	20	264 5.9

NEWTON 2015-1	6			TOTA	L		3-PTS	5		FRE	E THR	OWS	REE	BOUND	S									
Opponent UTRGV	Date	GS	Min	FG	FGA	Pct	3FG	FGA	Pct	FT	FTA	Pct	0ff	Def	Tot	Avg	PF	F0	Α	TO	Blk	Stl	Pts	Avg
UŤŘGV	11-13-15		23	3	6	.500	0	1	.000	5	7	.714	0	2	2	2.0	0	0	1	3	0	1	11	11.0
LOUISIANA	11-16-15		15	5	6	.833	0	0	.000	1	2	.500	0	0	0	1.0	1	0	5	2	0	0	11	11.0
vs Mississippi Stat	e 11-19-15		24	5	10	.500	0	2	.000	5	8	.625	0	2	2	1.3	2	0	5	2	0	2	15	12.3
vs Utah	11-20-15		22	1	8	.125	0	0	.000	3	4	.750	0	1	1	1.3	1	0	1	1	0	1	5	10.5
vs Butler	11-22-15		23	5	12	.417	0	1	.000	7	8	.875	0	1	1	1.2	1	0	3	1	1	2	17	11.8
NORTHEASTERN	11-27-15		20	5	7	.714	1	1	1.000	2	3	.667	1	1	2	1.3	4	0	1	2	0	1	13	12.0
at Nebraska	12-01-15		20	3	6	.500	0	2	.000	4	5	.800	0	2	2	1.4	1	0	2	2	0	0	10	11.7
CHARLOTTE	12-05-15	*	26	2	5	.400	1	2	.500	9	10	.900	0	4	4	1.8	1	0	6	1	0	0	14	12.0
FLORIDA	12-08-15		19	0	2	.000	0	0	.000	3	4	.750	0	1	1	1.7	1	0	3	3	0	0	3	11.0
CO. OF CHARLESTO	N 12-19-15		23	6	8	.750	1	2	.500	7	9	.778	1	6	7	2.2	1	0	2	3	0	4	20	11.9
at La Salle	12-22-15		21	5	10	.500	0	0	.000	0	1	.000	0	2	2	2.2	0	0	3	1	0	1	10	11.7



JAMES PALMER Sophomore | Guard | 6-5 | 202

Washington, D.C. | St. John's College HS

- Intelligent with a high basketball IQ after playing at a high level in high school and AAU due to good coaching.
- Good body size and is maturing physically and growing into his long limbs.
- Can play positions 1-4.
- Makes tough left- and right-handed layups.
- Good pull-up jumper and can make 3-pointers.
- Enjoys life and has a good sense of humor.
- In Spain in August 2014, shot team best 68 percent from the floor and hit 57 percent (8-15) from distance en route
- Ranked No. 1 player in the D.C. region, by ESPN.
- Played AAU ball for Team Takeover.
- Favorites: Food: Shrimp. Movie: Next Friday. TV Show: Martin. Pro athlete: Jamal Crawford. Pro Sports Team: Cowboys. Midnight snack: Honey Bun, fruit snacks. Class at UM: Acting. Ice cream: Cookies and cream.
- Best advice received: Stay humble, stay hungry. Why UM: Great coaches, playing style and weather. Started playing basketball: Age 7.

As a Freshman (2014-15): Season: Started five of 38 games played ... One of only three Canes to play all 38 games ... Knocked down 5-of-5 from 3-point range at Virginia Tech on his way to season-high 17 points ... Scored in double digits four times ... Hit multiple 3-pointers nine times, including the first five games ... Notched 3-pointer in 11 outings.

High School: Ranked No. 1 player in the D.C. region, by ESPN ... Senior year averaged team-high 15.7 points per game ... Played in D.C. State Athletic Association semifinal ... Led Cadets to 27-4 record ... Helped squad to a 20-win season by averaging 12 points, five rebounds and two assists as a junior ... First team all-conference ... Team captain ... Coached by Sean McAloon at St. John's College HS.

Personal: Born James Alfred Palmer, Jr., on July 31, 1996 in Washington, D.C. ... Son of Diane McFadden and the late James Palmer, Sr. ... Brother to Tijree and Tijisha ... Played AAU ball for Team Takeover ... Also recruited by Memphis, Wake Forest, Rutgers, Cincinnati and Maryland ... Undeclared arts and sciences major.

	14-15	_	
Opposition) F	
Howard		5 2	2 0
at Florida		0 0	0
vs Drexel vs Akron		5 0	0
vs Charlotte	1	ני	0
at Charlotte		5 0 3 3 2 2 3 2 5 4 0 0	
South Alabai	na i	, ,	. 0
Illinois	iiu i	Ó	0
Green Bay		Ó	1 2
Savannah St	ate :	Ž 1	ō
Eastern Kent	uckv (2 1	ŏ
vs Providenc) (ı ž
Charleston		5 2	3
Virginia	(0	1
Boston Colle	ge (0	0
at Duke	1	2 1 1	0
at Notre Dan	ie 1	1 1	0
NC State		7 0	0
at Syracuse		7 0 2 1 5 2 0 1	
Georgia Tech	. (5 2	. 0
at Florida Sta	ite () [0
Louisville	:	3 3 3 3 3	0
Clemson at Wake Fore		2 3	0
at Boston Co	llogo '))	
Virginia Tech	lege .	2 2	2
at Louisville	7) (ו ה
Florida State		35 33 2 33 33 33 0 00 0 00 0 00	0 1 1 0 3 0 0 0 0
North Carolin	ıa i	Ó	0
at Pittsburgh		Ó	0 0
at Virginia Te	ch 1	7 4	ì
vs Virginia Te	ch 2	2 3	1
vs Virginia Te vs Notre Dan	ne :	0 0 0 0 7 4 2 3 2 2 2 2 0 2 1 1 4	1
NC Central	() 2	1
Alabama		2 0	2 1
at Richmond		2 1	0
vs Temple	-	1 4	1 0
vs Stanford	(5 1	0

Palmer Season / Career Highs

Season: 14, vs. Mississippi State, 11/19 Career: 17, at Virginia Tech, 3/7/15 17, at Virginia Tech, 3/7/15

Rebounds

Season: 6, vs. UTRGV, 11/13/15 Career: 6, vs. UTRGV, 11/13/15 ACC: 4, at Virginia Tech, 3/7/15

Assists

Season: 3, vs. UTRGV, 11/13/15 Career: 3 (4x) last vs. UTRGV, 11/13/15 ACC: 3, vs. Virginia Tech, 2/18/15

Steals

Season: 1 (3x) last at La Salle, 12/22/15 Career: 1 (8x) last at La Salle, 12/22/15 , at Boston College, 2/16/15 ACC:

Blocked Shots

Season: 1. vs. Charlotte, 12/5/15 Career: 1 (10x) last vs. Charlotte, 12/5/15 1 (2x) last at Louisville, 2/21/15

Field Goals

Season: 6, vs. Mississippi State, 11/19 Career: 5 (2x) last at Virginia Tech, 3/7/15 5, at Virginia Tech, 3/7/15

Field Goal Attempts

Season: 9, vs. Mississippi State, 11/19 Career: 10, at Virginia Tech, 3/7/15 10, at Virginia Tech, 3/7/15

Free Throws

Season: 3 (2x) last at La Salle, 12/22/15 Career: 3 (3x) last at La Salle, 12/22/15

3, at Notre Dame, 1/17/15 **Free Throw Attempts** Season: 4 (2x) last at La Salle, 12/22/15

Career: 4 (3x) last at La Salle, 12/22/15 4, at Notre Dame, 1/17/15

3-Point Field Goals

Season: 2 (3x) last vs. Mississippi State, 11/19 Career: 5, at Virginia Tech, 3/7/15 ACC: 5, at Virginia Tech, 3/7/15

3-Point Field Goal Attempts

Season: 4, vs. UTRGV, 11/13/15 Career: 5 (3x) last at Virginia Tech, 3/7/15 ACC: 5 (2x) last at Virginia Tech, 3/7/15

Minutes

Season: 26, vs. Charlotte, 12/5/15

Career: 27 (2x) last at Virginia Tech, 3/7/15 27, at Virginia Tech, 3/7/15

PALME	R CA	REE	R STAT	TISTIC	S			3-P	oint		Free	e Throw	S		Rebo	unds								Scoring
Season	GP	GS	Min.	Avg.	FG	FGA	Pct.	FG	FGA	Pct.	FT	FTA	Pct.	Off.	Def.	Tot.	Avg.	PF	F0	Ast.	TO	Blk	Stl	Pts. Avg.
2014-15	38	5	504	13.3	52	126	.413	23	63	.365	15	23	.652	14	40	54	1.4	28	0	25	28	9	5	142 3.7
2015-16	11	0	170	15.5	19	48	.396	7	18	.389	7	13	.538	4	16	20	1.8	8	0	12	7	1	3	52 4.7
TOTAL	49	5	674	13.8	71	174	.408	30	81	.370	22	36	.611	18	56	74	1.5	36	0	37	35	10	8	194 4.0

PALMER 2015-10	5			TOTA	L		3-PTS	;		FRE	E THRO	OWS	REB	OUNDS	S									
Opponent	Date	GS	Min	FG	FGA	Pct	3FG	FGA	Pct	FT	FTA	Pct	0ff	Def	Tot	Avg	PF	F0	Α	TO	Blk	Stl	Pts	Avg
UTRGV	11-13-15		23	3	7	.429	2	4	.500	3	4	.750	1	5	6	6.0	0	0	3	0	0	0	11	11.0
LOUISIANA	11-16-15		11	0	2	.000	0	0	.000	0	0	.000	1	1	2	4.0	1	0	0	0	0	0	0	5.5
vs Mississippi Stat			21	6	9	.667	2	3	.667	0	2	.000	0	2	2	3.3	0	0	1	0	0	0	14	8.3
vs Utah	11-20-15		15	2	2	1.000	2	2	1.000	0	0	.000	0	1	1	2.8	1	0	2	1	0	0	6	7.8
vs Butler	11-22-15		11	1	2	.500	0	1	.000	0	0	.000	0	1	1	2.4	2	0	1	0	0	0	2	6.6
NORTHEASTERN	11-27-15		9	1	5	.200	0	1	.000	0	0	.000	0	0	0	2.0	0	0	1	0	0	0	2	5.8
at Nebraska	12-01-15		3	0	0	.000	0	0	.000	0	0	.000	0	0	0	1.7	1	0	0	0	0	0	0	5.0
CHARLOTTE	12-05-15		26	3	8	.375	0	1	.000	1	1	1.000	0	3	3	1.9	0	0	1	2	1	1	7	5.3
FLORIDA	12-08-15		10	0	3	.000	0	1	.000	0	0	.000	1	0	1	1.8	0	0	1	0	0	0	0	4.7
CO. OF CHARLESTO			19	2	4	.500	0	2	.000	0	2	.000	0	2	2	1.8	0	0	1	2	0	1	4	4.6
<u>at La Salle</u>	12-22-15		22	1	6	.167	1	3	.333	3	4	.750	1	1	2	1.8	3	0	1	2	0	1	6	4.7



DAVON REED Junior | Guard | 6-6 | 210

Ewing, N.J. | Princeton Day School

NIT All-Tournament Team, 2015 All-ACC Academic Men's Basketball Team, 2015

- Focused. Structured. Determined. Competitive. Student of the game. Will do whatever it takes to win.
- A 3 guard who played out of position at the point his freshman season for Miami.
- · Can guard multiple positions, has long arms and a fierce tenacity.
- Mostly a catch-and-shoot guy. Working on game off the bounce.
- Improved both his ability to attack the basket and his layup-making skills.
- Good student. Professional approach to life and everything he does. Mature for his age.
- Missed only eight games as a sophomore after quickly rehabbing knee injury that could have sidelined him for season.
- Improved bench 175 to 250 pounds in four months as a freshman.
- Four-star swingman listed as a Top 100 player (No. 97) by Rivals.com and No. 78 in Class of 2013 by ESPN.
- Third-best talent in New Jersey and 18th best nationally at shooting guard, according to ESPN.com.
- Kevin Durant Skills Academy. McDonald's All-American candidate.
- 2,000 point scorer. Averaged 24 points and 10 rebounds as a senior.
- · Youth Role Model Award from Join-Effort Princeton for both dedication to his community and excellence in his personal life.
- Favorites: Food: Chicken marsala. Movie: I am Legend. Book: Great Gatsby. Pro athlete: LeBron James. Quote: Dreams don't work unless you do. Subject in school: Science. Class at UM: Marketing & professional selling. Ice cream flavor: Chocolate chip cookie dough. Cereal: Captain Crunch with crunch berries. TV Show: Game of Thrones. Musical Artist: J. Cole. Best advice received: Do what makes you happy. Why UM: ACC basketball, Coach L and sunny south Florida. Started playing basketball: Age 5.

As a Sophomore (2014-15): Started 21-straight games after missing the first eight with injury then coming off the bench his first eight outings ... Improved from 2.4 ppg and 2.4 rpg in five non-conference games to 9.2 ppg and 3.6 rpg in ACC play ... Improved shooting from 27.3 FG percent and

16.7 3FG percent in non-conference games to 54.8 FG percent and 52.7 3FG percent in ACC action ... Scored in double digits 12 times ... Hit multiple 3-pointers in 11 games ... Notched 3-pointer in 19 games, including nine-straight outings Jan. 17-Feb. 16 ... In two ACC Tournament games, averaged 8.0 points, 5.0 rebounds, 1.0 assists, 1.0 steals in 33.0 minutes ... In five NIT games averaged 10.8 points, 7.0 rebounds, 3.8 assists, 1.0 blocks in 34.6 minutes.

As a Freshman (2013-14): Started 10 of 33 games ... Started four of 18 ACC games ... In ACC play averaged 4.8 points and 1.5 rebounds in 15.9 minutes ... Notched 3-pointer in 13-straight games from 11/11 to 1/4.

High School: Four-star swingman listed as a Top 100 player (No. 97) by Rivals.com and No. 78 in the Class of 2013 by ESPN ... Third-best talent in New Jersey and 18th best nationally at the shooting guard position, according to ESPN.com ... Rivals ranked him as 24th among shooting guards ... Kevin Durant Skills Academy .. 2,000 point scorer ... Averaged 24 points and 10 rebounds as a senior ... McDonald's All-American candidate ... Prep B Player of the Year in New Jersey ... All-area player of the year twice ... Averaged 27 points and nine rebounds per game for Princeton Day School junior season ... Coached by Paris McClean ... Youth Role Model Award from Join-Effort Princeton for both dedication to his community and excellence in personal life.

Personal: Name is pronounced Day-von ... Born Davon Malcolm Reed on June 11, 1995 ... Son of David and Rose Reed ... Brother to Miles ... Majoring in sports administration ... Played AAU ball with Team Final ... Chose Miami over offers from Wake Forest, Cincinnati, Xavier and Memphis ... Student-Athlete Advisory Committee representative at UM ... Book Buster (3.0 semester GPA) ... Athletic Director's Honor Roll (3.2 semester GPA) ... Dean's List (3.5 semester GPA) ... ACC Honor Roll.

Reed	Season	/ Career	Hiahs
------	--------	----------	-------

Points

Season: 19 (2x) last vs. Northeastern, 11/28/15 Career: 19 (6x) last vs. Northeastern, 11/28/15 19 (4x) last vs. Louisiana, 11/16/15

Rebounds

Season: 7, vs. Northeastern, 11/28/15 Career: 12, at Richmond, 3/24/15 8, vs. Florida State, 2/25/15 ACC:

Assists

Season: 4, vs. Northeastern, 11/28/15 Career: 7, vs. Loyola, 12/30/13 5, vs. Virginia Tech, 2/18/15

Steals

Season: 3, vs. Florida, 12/8/15 Career: 5, at Wake Forest, 2/11/15 , at Wake Forest, 2/11/15

Blocked Shots

Season: 2, vs. Florida, 12/8/15 Career: 3, vs. Temple, 3/31/15 2, at Virginia Tech, 3/7/15

Field Goals

Season: 7, vs. Northeastern, 11/28/15 Career: 7 (4x) last vs. Northeastern, 11/28/15 7 (2x) last at Pittsburgh, 3/4/15

Field Goal Attempts

Season: 11, vs. UTRGV, 11/13/15 Career: 13, at Wake Forest, 2/11/15 13, at Wake Forest, 2/11/15

Free Throws

Season: 6, vs. UTRGV, 11/13/15 Career: 9, vs. Alabama, 3/21/15 6, vs. Florida State, 2/25/15

Free Throw Attempts

Season: 9, vs. UTRGV, 11/13/15 Career: 14, vs. Alabama, 3/21/15 6 (2x) last vs. Florida State, 2/25/15

3-Point Field Goals

Season: 4, vs. Louisiana, 11/16/15 Career: 5 (2x) last vs. Louisville, 2/3/15 5, vs. Louisville, 2/3/15

3-Point Field Goal Attempts Season: 6, at Nebraska, 12/1/15 Career: 8, vs. Arizona State, 12/1/13 8, at Wake Forest, 2/11/15

Minutes

Season: 34, vs. Northeastern, 11/28/15 Career: 45, at Boston College, 2/16/15 45, at Boston College, 2/16/15

REED C	AREE	R S	TATIS	TICS				3-Po	int		Free	Throws	5		Rebo	unds								Sco	ring
Season	GP	GS	Min.	Avg.	FG	FGA	Pct.	FG	FGA	Pct.	FT	FTA	Pct.	Off.	Def.	Tot.	Avg.	PF	F0	Ast.	TO	Blk	Stl	Pts.	Avg.
2013-14	33	10	683	20.7	71	207	.343	40	112	.357	35	53	.660	12	43	55	1.7	55	0	38	44	4	16	217	6.6
2014-15	30	21	824	27.5	77	164	.470	37	81	.457	56	77	.727	25	96	121	4.0	68	1	57	32	13	27	247	8.2
2015-16	11	11	279	25.4	32	73	.438	12	33	.364	38	47	.809	4	41	45	4.1	29	0	15	14	5	7	114	10.4
TOTAL	74	42	1786	24.1	180	444	.405	89	226	.394	129	177	.729	41	180	221	3.0	152	1	110	90	22	50	578	7.8

REED 2015-16				TOTA	L		3-PTS	5		FRI	EE THRO	OWS	REE	BOUND	S									
Opponent	Date	GS	Min	FG	FGA	Pct	3FG	FGA	Pct	FT	FTA	Pct	Off	Def	Tot	Avg	PF	F0	Α	TO	Blk	Stl	Pts	Avg
<u>Opponent</u> UTRGV	11-13-15	*	24	4	11	.364	0	4	.000	6	9	.667	1	2	3	3.0	3	0	0	0	0	1	14	14.0
LOUISIANA	11-16-15	*	32	6	8	.750	4	5	.800	3	4	.750	0	4	4	3.5	3	0	1	2	1	1	19	16.5
vs Mississippi State	11-19-15	*	18	1	2	.500	1	1	1.000	5	5	1.000	0	3	3	3.3	4	0	1	2	0	0	8	13.7
vs Utah	11-20-15	*	23	2	6	.333	0	1	.000	2	4	.500	0	4	4	3.5	2	0	1	1	0	1	6	11.8
vs Butler	11-22-15	*	30	1	3	.333	1	1	1.000	4	4	1.000	1	4	5	3.8	3	0	3	2	0	0	7	10.8
NORTHEASTERN	11-27-15	*	34	7	10	.700	2	5	.400	3	3	1.000	1	6	7	4.3	3	0	4	2	1	1	19	12.2
at Nebraska	12-01-15	*	32	1	10	.100	1	6	.167	5	6	.833	1	3	4	4.3	2	0	0	1	0	0	8	11.6
CHARLOTTE	12-05-15	*	17	4	5	.800	0	0	.000	4	4	1.000	0	5	5	4.4	3	0	2	2	0	0	12	11.6
FLORIDA	12-08-15	*	27	2	8	.250	1	4	.250	0	0	.000	0	4	4	4.3	2	0	0	2	2	3	5	10.9
CO. OF CHARLESTO	N 12-19-15	*	21	2	5	.400	2	4	.500	3	4	.750	0	0	0	3.9	2	0	1	0	0	0	9	10.7
at La Salle	12-22-15	*	21	2	5	.400	0	2	.000	3	4	.750	0	6	6	4.1	2	0	2	0	1	0	7	10.4

2012-13

2 12 10

Opposition
North Dakota

Ala. Huntsville North Florida

North Florida 2
vs Delaware 12
vs Michigan 10
USC Upstate 1
atGeorge Washington 17
vs Gonzaga 14
Texas Southern 9
FLORIDA 4
Oklahoma State 3

Oklahoma State

at West Virginia at TCU Oklahoma

at Iowa State

Texas at Oklahoma

at Texas Tech lowa State at Kansas

Baylor West Virginia at Texas Texas Tech

at Oklahoma State

vs Oklahoma State

at Baylor TCII

vs Texas

vs Kansas vs La Salle

Kansas

63235222332251

Lamar



ANGEL RODRIGUEZ

Redshirt Senior | Guard | 5-11 | 185



2014-15

0 0 1

238223

Opposition Howard

at Florida vs Drexel vs Akron

vs Charlotte

at Charlotte South Alabama Illinois

Green Bay Savannah State Eastern Kentucky

vs Providence Charleston

Virginia Boston College

at Notre Dame NC State

at Syracuse Georgia Tech at Florida State Louisville

at Wake Forest at Boston College Virginia Tech at Louisville Florida State North Carolina ve Virginia Tech

vs Virginia Tech vs Notre Dame

NC Central

at Duke

Clemson

46656253538239

00113022512002250243053

13 17

10 2

1

Career: 25 (2x) last vs. Florida State, 2/25/15 25 (2x) last vs. Florida State, 2/25/15 Rebounds Season: 5, vs. Louisiana, 11/16/15

Rodriguez Season / Career Highs

Season: 19, vs. Butler, 11/22/15

Career: ACC: 4 (5x) last vs. Florida State, 2/25/15 Assists

Season: 7, vs. UTRGV, 11/13/15 Career: 10 (2x) last vs. TCU, 2013 ACC: 8, at Syracuse, 1/24/15

8, vs. Akron, 11/21/14

Steals Season: 3 (4x) last vs. Florida, 12/8/15 Career:

at Duke, 1/13/15 ACC: **Blocked Shots** Season: 1 (2x) last at Nebraska, 12/1/15 Career: 2 (2x) last vs. Akron, 11/21/14

5 (2x) last at Duke, 1/13/15

Field Goals

Season: 6, vs. Butler, 11/22/15

Career: 8 (3x) last vs. Florida State, 2/25/15 8 (2x) last vs. Florida State, 2/25/15

1 (2x) last vs. NC State, 1/22/15

Field Goal Attempts

Season: 11 (3x) last at Nebraska, 12/1/15 Career: 22, vs. Virginia, 01/03/15 22, vs. Virginia, 01/03/15

Free Throws

Season: 8, vs. Louisiana, 11/16/15 Career: 10, vs. Virginia, 01/03/15 10, vs. Virginia, 01/03/15

Free Throw Attempts

Season: 11, vs. Louisiana, 11/16/15 Career: 12 (2x) last vs. Florida State, 2/25/15 12 (2x) last vs. Florida State, 2/25/15

3-Point Field Goals

Season: 3 (2x) last vs. Florida, 12/8/15 Career: 5, (3x) last at Florida, 11/17/14 4, at Duke, 1/13/15

3-Point Field Goal Attempts Season: 7, vs. UTRGV, 11/13/15 Career: 10, vs. TCU, 3/5/13 9, at Syracuse, 1/24/15

Minutes

Season: 36, at Nebraska, 12/1/15 44, vs. Virginia, 01/03/15 Career: 44, vs. Virginia, 01/03/15

Cupey, P.R. | Kansas State | Dr. Krop HS (Miami, Fla.)

2011-12 Opposition I Charleston So.

Loyola Chicago UMES

George Washington

George Washington at Virginia Tech vs West Virginia North Florida Alabama vs So. Illinois vs UTEP vs.Long Beach State Howard at Kansas Missouri Baylor

at Oklahoma State at Texas Tech Oklahoma

at Iowa State Texas A&M Texas Tech

at Texas

Kansas at Baylor at Missouri

vs Baylor

lowa State at Texas A&M Oklahoma State

vs Southern Miss

Baylor

Puerto Rico Tip-Off Most Valuable Player, 2015 ACSMA All-ACC Team, H.M., 2015 Bob Cousy Collegiate PG of the Year Award Preseason Watch List, 2015 Oscar Robertson Trophy Preseason Watch List, 2015 ACC Player of the Week - Nov. 24, 2014 Gildan Charleston Classic Most Valuable Player, 2014 **NABC District 8 Second Team** All-Big 12 Second Team Big 12 All-Defensive Team Phillips 66 All-Championship Team Big 12 Co-Champions Phillips 66 Co-Big 12 Player of the Week (Feb. 18)

- Floor general. Vocal & physical leader. High energy. Quick side-to-side.
 Ultra competitive. A bulldog. Very physical. Will use his strength on
- defense and to go to the rim
- Wants ball in hands at end of game. Big shot maker.
- Defensive mindset. Takes pride in his D.
- · Makes an array of layups, floaters and pull-up jumpers.
- Gets the best out of others. Creates for teammates, scores off dribble.
- Transferred from Kansas State in fall of 2013, sitting out 2013-14 due to NCAA transfer rules.
- As a sophomore at K-State (2012-13): NABC District 8 second team All-Big 12 Second Team. Big 12 All-Defensive Team. Phillips 66 All-Championship Team. Big 12 Co-Champions.
- Ranked third in Big 12 in assists, fourth in steals and fifth in assist-toturnover ratio during his sophomore season in 2012-13.
- · Born in San Juan, Puerto Rico. First language is Spanish. Left Puerto Rico at age 15 to come to U.S. to play basketball. Transferred to Miami to be closer to home so his mother can watch his games.
- Despite baseball being a pastime in Puerto Rico, never played because action was too slow.

"Coming to Miami was the best decision I ever made in my life. There are just so many positive things ever since I came here. I got healthy. I met the great staff that we have, from top to bottom. I'm close to my family. I see my friends. I have a life other than basketball. So my mind is not just stuck in basketball. I kind of get my time to relax. I'm from Puerto Rico, I get to go to the beach and kind of feel like I'm at home, too. And at the same time it motivates me to get to be close to my family because it's something I don't want to take for granted any more. I'm enjoying every single moment that I spend with them. It motivates me to do good, and make them proud, because finally they're going get to see me at the games."

As a Redshirt Junior (2014-15): Final 2015 NCAA rankings: No. 58 steals per game; No. 63 total steals. Among ACC players in all games: No. 3 steals (1.8) ... Among ACC players in league games only: No. 6 assists (4.3), No. 7 steals (1.6), No. 8 free throw percentage (76.5). Season: Started 29 of 32 games played, missing six outings due to injury ... Scored in double digits 18 games ... Dished four-or-more assists 19 times, six-or-more six times ... Hit multiple 3-pointers 12 times, and four-or-more in four times ... Notched 3-pointer in 24 games, and first 10 outings.

As a Junior (2013-14): Transferred from Kansas State ... Sat out season due to NCAA transfer rules.

junior in 2009-10 ... Averaged 20.9 points, seven assists and 3.9 rebounds as a junior... Miami Herald's 2009-10 Class 6A Player of the Year ... First team all-state... Second team All-Florida (all classifications) ... First team All-Class 6A by Florida Hoops.com as a junior ... Collected a team-high 23 points and eight rebounds in loss to Orlando Dr. Phillips in state semifinals ... Posted 39 points in Regional Final win over Columbus ... Scored 38 points in a win over Arlington Country Day ... Led team in scoring and assists as a sophomore en route to guiding Lightning to district title ... First team All-Dade County by Miami Herald ... Injured knee during summer after senior year of high school ... Coached by Marcos "Shakey" Rodriguez.

Personal: Angel Daniel Rodriguez Tricoche was born Dec. 5, 1992, in San Juan, Puerto Rico ... Left Puerto Rico at age 15 to come to U.S. to play basketball ... Mother is Jacqueline Tricoche ... Has two younger brothers, Luis Rivera and Yaniel Rivera... Cousin, Javi Gonzalez, played four seasons (2007-11) at NC State ... Received scholarship offers from Louisville, Florida and N.C. State ... Will graduate in DEcember 2015 with B.S. Ed. in sports administration ... Enjoys singing and watching reality TV.

RODRIG	GUEZ	CAI	REER S	STATIS	STICS			3-Pa	int		Free	Throws		Rebo	ounds								Sco	ring	
K-State	GP	GS	Min.	Avg.	FG	FGA	Pct.	FG	FGA	Pct.	FT	FTA	Pct.	Off.	Def.	Tot.	Avg.	PF	F0	Ast.	TO	Blk	Stl	Pts.	Avg.
2011-12	32	7	694	21.7	80	222	.360	32	101	.317	73	106	.689	18	61	79	2.5	89	4	101	85	1	41	265	8.3
2012-13	33	33	930	28.2	115	319	.361	55	160	.344	90	109	.826	18	51	69	2.1	70	1	173	78	0	50	375	11.4
Totals	65	40	1,624	25.0	195	541	.360	87	261	.333	163	215	.758	36	112	148	2.3	159	5	274	163	1	91	640	9.8
Miami	GP	GS	Min.	Avg.	FG	FGA	Pct.	FG	FGA	Pct.	FT	FTA	Pct.	Off.	Def.	Tot.	Avg.	PF	F0	Ast.	TO	Blk	Stl	Pts.	Avg.
2014-15	32	29	906	28.3	110	326	.337	48	158	.304	114	153	.745	14	61	75	2.3	89	6	126	74	9	59	382	11.9
2015-16	11	11	303	27.5	41	97	.423	17	50	.340	37	46	.804	6	18	24	2.2	24	0	42	26	2	16	136	12.4
TOTAL	43	40	1209	28.1	151	423	.357	65	208	.313	151	199	.759	20	79	99	2.3	113	6	168	100	11	75	518	12.0

RODRIGUEZ 2015	-16			TOTA	L		3-PTS	•		FKE	E THKC)WS	KFR	OUNDS	•									
Opponent	Date	GS	Min	FG	FGA	Pct	3FG	FGA	Pct	FT	FTA	Pct	0ff	Def	Tot	Avg	PF	F0	Α	TO	Blk	Stl	Pts	Avg
Opponent UTRGV	11-13-15	*	32	2	10	.200	1	7	.143	0	1	.000	1	1	2	2.0	1	0	7	0	0	2	5	5.0
LOUISIANA	11-16-15	*	31	4	11	.364	2	6	.333	8	11	.727	3	2	5	3.5	3	0	4	2	1	0	18	11.5
vs Mississippi State	11-19-15	*	24	4	6	.667	2	3	.667	1	2	.500	1	2	3	3.3	3	0	5	2	0	0	11	11.3
vs Utah	11-20-15	*	25	3	8	.375	1	3	.333	4	4	1.000	0	2	2	3.0	2	0	4	1	0	3	11	11.3
vs Butler	11-22-15	*	29	6	10	.600	3	6	.500	4	4	1.000	0	1	1	2.6	3	0	3	4	0	3	19	12.8
NORTHEASTERN	11-27-15	*	32	5	11	.455	1	4	.250	1	1	1.000	0	0	0	2.2	4	0	6	3	0	1	12	12.7
at Nebraska	12-01-15	*	36	5	11	.455	2	5	.400	3	4	.750	0	4	4	2.4	1	0	4	4	1	3	15	13.0
CHARLOTTE	12-05-15	*	21	2	6	.333	1	4	.250	3	3	1.000	0	1	1	2.3	0	0	1	2	0	1	8	12.4
FLORIDA	12-08-15	*	29	5	8	.625	3	5	.600	4	4	1.000	0	3	3	2.3	3	0	2	2	0	3	17	12.9
CO. OF CHARLESTON		*	25	3	8	.375	1	4	.250	2	4	.500	0	2	2	2.3	2	0	5	5	0	0	9	12.5
at La Salle	12-22-15	*	19	2	8	.250	0	3	.000	7	8	.875	1	0	1	2.2	2	0	1	1	0	0	11	12.4



MIKE ROBINSON Freshman | Guard | 5-10 | 170

20

New Britain, Conn. | New Britain HS

- · Manager turned walk on.
- Good athlete who played basketball, football and was on track team in high school.
- · Nicknames are Mike Rob and Springs.

• Favorites: Meal: Chicken, candied yams, mashed potatoes. Athlete: Kobe Bryant. Pro Team: Lakers. Midnight snack: Cinnamon Toast Crunch. Ice Cream: Strawberry. Move: Love & Basketball. TV Show: Martin. Musical Artist: Styles P. Place on Campus: The BUC.

2015-1	16 P	R	A
UT RGV Mississippi State	3	1	0
Utah	6	Ō	
Charlotte Co. of Charleston	0	0	0 0 0
La Salle	3	Ō	Ō

Hiah Schoo

Also played wide receiver on the football team and in track participated in the high jump, long jump, triple jump and 4x100 relay team ... Mascot was the Golden Hurricanes ... William F. Burns Memorial Award and Scholarship ... Harry L. Stromquist Memorial Scholarship ... 2014 Connecticut Association of Schools Scholar-Athlete ... Academic all-conference in basketball four seasons ... Two-year varsity basketball captain ... One-year football and track captain.

Personal

Born May 2, 1996 in New Britain, Conn. ... Son of Eugene and Veronica Robinson ... Brother to Eugene ... Majoring in finance ... Good quickness and a high motor ... Competes hard on both ends, pressures basketball, attacks defense with his dribble.



CHRIS STOWELL Sophomore | Forward | 6-6 | 190

35

Exeter, N.H. | Tilton School (N.H.) | Exeter HS

- Last name is pronounced stole.
- Walk on from New Hampshire who played postgraduate year at Tilton School.
- Foote Fellow at UM a program that is offered to a select number of incoming freshmen who have a record of curricular and co-curricular distinction in high school and exhibit an interest in and capacity for independent and self-motivated learning.
- Good athleticism and is improving his strength.
- Looking to expand his offensive game to shoot 3-pointers.
- Brother, Bill, played basketball at Plymouth State University.
- Speaks English, Spanish, some Italian, a little Russian, and is learning Chinese and Hebrew.

- Favorites: Food: Tacos. Movie: Oceans 11. Book: Mind Gym by Gary Mack. Pro athlete: Alex Rodriguez. Quote: Winners never quit and quitters never win. Actor: Mark Harmon. Class at UM: Chinese 101. Ice cream: Peanut butter. Cuban dish: Dulce de leche and Cuban coffee. Pro Team: New York Yankees. Midnight Snack: Orange creamsicles. TV Show: Game of Thrones.
- Biggest fear: Clowns, Ideal profession: Entrepreneur, Why UM: Best combination of academics and athletics, Started playing basketball: Age 4.

As a Freshman (2014-15)

Played in four games as a true freshman ... One assist vs. Howard, in first collegiate game ... One shot attempt, vs. College of Charleston ... Totaled six minutes ... Spring 2015 - President's Honor Roll (4.0 GPA), Provost's Honor Roll (3.75 + GPA), Dean's List (3.5 + GPA), Athletic Director's Honor Roll (3.2 + GPA) and Book Buster (3.0 + GPA) ... Fall 2014 - Provost's Honor Roll (3.75 + GPA), Dean's List (3.5 + GPA), Athletic Director's Honor Roll (3.2 + GPA) and Book Buster (3.0 + GPA).

Tilton School

During post graduate year in 2013-14, won postseason coaches award ... Coached by Marcus O'Neil ... Honor roll.

Eexter High School

Helped Blue Hawks to state playoffs in both the 2011-12 and 2012-13 seasons ... Reached quarterfinals senior year ... In 2012-13 assisted team to championship game of the 50th Annual Queen City Invitational by scoring 10 points and going 6-for-6 from line in semi-final game ... Coached by Jeff Holmes at Exeter ... Twice earned scholar-athlete award ... Honor roll.

Personal

Born Christopher Michael Stowell on Dec. 29, 1994 in Exeter, N.H. ... Last name is pronounced stole ... Son of Bill and Maria ... Brother to Bill, Jr., who played basketball at Plymouth State University ... One of 560 students (out of 10,000 undergrads) to be named a Foote Fellow at UM - a program that is offered to select incoming freshmen who have a record of curricular and co-curricular distinction in high school and exhibit an interest in and capacity for independent and self-motivated learning ... Student-Athlete Advisory Committee representative at UM ... Majoring in entrepreneurship.




33

IVAN CRUZ UCEDA Sr. | F | 6-10 | 217 Madrid, Spain Harcum College (Pa.)


0




EBUKA IZUNDU Fr. | C | 6-10 | 210 Charlotte, N.C. | Nigeria Victory Christian



TONYE JEKIRI Sr. | C | 7-0 | 248 Hialeah, Fla. | Nigeria Champagnat Catholic



ANTHONY LAWRENCE, JR. Fr. | G | 6-7 | 210 St. Petersburg, Fla. Lakewood Senior



15


SHELDON McCLELLAN Gr. | G | 6-5 | 200 Houston, Texas Texas | Bellaire




RASHAD MUHAMMAD
Jr. | G | 6-6 | 160
Las Vegas, Nev.
San Jose State | Bishop Gorman



KAMARI MURPHY
RJr. | F | 6-8 | 220
Brooklyn, N.Y.
Oklahoma State | IMG | Lincoln



JA'QUAN NEWTON So. | G | 6-2 | 180 Philadelphia, Pa. Neumann-Goretti



JAMES PALMER So. | G | 6-5 | 202 Washington, D.C. St. John's College HS



DAVON REED
Jr. | G | 6-6 | 210
Ewing, N.J.
Princeton Day School



MIKE ROBINSON Fr. | G | 5-10 | 170 New Britain, Conn. New Britain



ANGEL RODRIGUEZ

RSr. | G | 5-11 | 185

San Juan, P.R.

Kansas State | Dr. Krop



CHRIS STOWELL
So. | F | 6-6 | 190
Exeter, N.H.
Tilton School | Exeter



JIM LARRAÑAGA Head Coach



CHRIS CAPUTO
Assistant Coach



JAMAL BRUNT
Assistant Coach



ADAM FISHER
Assistant Coach



JAMES JOHNSON
Director of Operations

2015-16 Miami Men's Basketball Miami Combined Team Statistics (as of Dec 22, 2015) All games

RECORD:	OVERALL	HOME	AWAY	NEUTRAL
ALL GAMES	10-1	5-1	2-0	3-0
CONFERENCE	0-0	0-0	0-0	0-0
NON-CONFERENCE	10-1	5-1	2-0	3-0

					Total		3-Poi	nt	F-Thro	w		Rebou	ınds									
##	Player	gp-gs	min	avg	fg-fga	fg%	3fg-fga	3fg%	ft-fta	ft%	off	def	tot	avg	pf	dq	a	to	blk	stl	pts	avg
10	Sheldon McClellan	11-10	340	30.9	58-100	.580	19-37	.514	44-50	.880	8	24	32	2.9	19	0	23	11	1	13	179	16.3
13	Angel Rodriguez	11-11	303	27.5	41-97	.423	17-50	.340	37-46	.804	6	18	24	2.2	24	0	42	26	2	16	136	12.4
00	Ja'Quan Newton	11-1	236	21.5	40-80	.500	3-11	.273	46-61	.754	2	22	24	2.2	13	0	32	21	1	12	129	11.7
05	Davon Reed	11-11	279	25.4	32-73	.438	12-33	.364	38-47	.809	4	41	45	4.1	29	0	15	14	5	7	114	10.4
23	Tonye Jekiri	11-11	302	27.5	41-68	.603	0-3	.000	21-28	.750	30	83	113	10.3	32	0	13	20	15	2	103	9.4
33	Ivan CruzUceda	11-6	209	19.0	31-54	.574	21-39	.538	4-4	1.000	6	36	42	3.8	26	0	4	9	2	4	87	7.9
03	Anthony Lawrence	10-0	143	14.3	23-42	.548	8-18	.444	11-15	.733	11	15	26	2.6	18	0	14	3	1	8	65	6.5
21	Kamari Murphy	8-5	178	22.3	21-42	.500	0-2	.000	6-10	.600	9	36	45	5.6	22	0	4	7	9	2	48	6.0
12	James Palmer	11-0	170	15.5	19-48	.396	7-18	.389	7-13	.538	4	16	20	1.8	8	0	12	7	1	3	52	4.7
15	Ebuka Izundu	8-0	44	5.5	7-13	.538	0-0	.000	8-13	.615	9	6	15	1.9	8	0	2	2	0	0	22	2.8
20	Mike Robinson	6-0	11	1.8	4-7	.571	4-6	.667	0-0	.000	0	1	1	0.2	3	0	0	0	0	0	12	2.0
35	Chris Stowell	6-0	10	1.7	0-1	.000	0-1	.000	0-0	.000	0	3	3	0.5	1	0	0	1	0	0	0	0.0
	Team										18	18	36					2				
	Total	11	2225		317-625	.507	91-218	.417	222-287	.774	107	319	426	38.7	203	0	161	123	37	67	947	86.1
	Opponents	11	2225		269-651	.413	72-207	.348	123-190	.647	102	238	340	30.9	241	4	123	134	20	57	733	66.6

TEAM STATISTICS	UM	OPP
SCORING	947	733
Points per game	86.1	66.6
Scoring margin	+19.5	-
FIELD GOALS-ATT	317-625	269-651
Field goal pct	.507	.413
3 POINT FG-ATT	91-218	72-207
3-point FG pct	.417	.348
3-pt FG made per game	8.3	6.5
FREE THROWS-ATT	222-287	123-190
Free throw pct	.774	.647
F-Throws made per game	20.2	11.2
REBOUNDS	426	340
Rebounds per game	38.7	30.9
Rebounding margin	+7.8	-
ASSISTS	161	123
Assists per game	14.6	11.2
TURNOVERS	123	134
Turnovers per game	11.2	12.2
Turnover margin	+1.0	-
Assist/turnover ratio	1.3	0.9
STEALS	67	57
Steals per game	6.1	5.2
BLOCKS	37	20
Blocks per game	3.4	1.8
ATTENDANCE	40870	28485
Home games-Avg/Game	6-6812	2-9614
Neutral site-Avg/Game	-	3-3086

Score by Periods	1st	2nd	OT	Totals
Miami	445	493	9	947
Opponents	313	416	4	733

	Date	Opponent		Score	Att.
	11-13-15	UTRGV	W	86-59	6607
	11-16-15	LOUISIANA	W	93-77	5965
&	11-19-15	vs Mississippi State	W	105-79	1947
&	11-20-15	vs Utah	W	90-66	2001
&	11-22-15	vs Butler	W	85-75	5309
	11-27-15	NORTHEASTERN	L	77-78	6635
İ	12-01-15	at Nebraska	Wot	77-72	15646
	12-05-15	CHARLOTTE	W	88-60	6735
	12-08-15	FLORIDA	W	66-55	7972
	12-19-15	CO. OF CHARLESTON	W	85-63	6956
	12-22-15	at La Salle	W	95-49	3582

[&]amp; = Puerto Rico Tip-Off ! = Big Ten / ACC Challenge * = Conference game