

### 2019-20 @CANESHOOPS GAME NOTES

Miami Athletics Communications • 5821 San Amaro Drive • Coral Gables, FL 33146 • HurricaneSports.com Associate Director of Communications: Alex Schwartz • Email: alexschwartz@miami.edu • Phone: 609-802-3674/305-284-3249 Twitter: @CanesHoops | Instagram: @CanesHoops | Facebook: /CanesHoops

#### STREAK SNAPPED

From 2014-15 to 2017-18, Miami, Duke, North Carolina and 10 Virginia were the only teams with 10-plus ACC wins each year.

### ONE OF FOUR

Miami, Eastern Washington, Oklahoma and Pepperdine are the only teams with three 15-point scorers, through 1/2. 15

### **TOP TOTALS**

The Hurricanes set program records in both 3-pointers made (18) and attempted (38) in the win over Coppin State (12/21). 18

Beginning with Duke, four of the Hurricanes' next six foes are 20 ranked top-20 in both major polls, with three in the top eight.

### STELLAR SHOOTING

**38.9** Miami is second in the ACC in 3-point percentage (**38.9**) and fourth in made 3-pointers per game (8.33), through 1/2.

### **MAJOR MINUTES**

At Clemson, four Hurricanes played 40-plus minutes, the first 40 time that has happened since Miami joined the ACC (2004-05).

### WELCOME TO THE CLUB

Miami now has 41 1,000-point scorers-10 under Coach Lwith DJ Vasiljevic and Chris Lykes joining the group this year.

#### **SHARPSHOOTER**

DJ Vasiljevic, through 1/2, leads the ACC in 3-point percentage (46.7), ranks fourth in field goal percentage (50.0) and has made all 22 of his free-throw attempts.

### **WINNING WAYS**

With a 654-434 career record, Jim Larrañaga ranks No. 10 in 654 victories among active DI coaches and places No. 38 all-time (min. 10 years at DI school). More on pages 8-9

### 2019-20 SCHEDULE

DATE	OPPONENT	TIME/SCORE (TV)
OCT. 30	FLAGLER (EXHIB.)	W, 86-65 (ACCNX)
NOV. 5	#5/5 LOUISVILLE*	L, 87-74 (ACCN)
NOV. 3	FLORIDA ATLANTIC	W, 74-60 (RSN)
Nov. 12	at UCF	W, 79-70 (CBSSN)
NOV. 12	QUINNIPIAC	W, 80-52 (ACCNX)
Nov. 21	vs. Missouri State <sup>^</sup>	W, 74-70 (ESPNU)
Nov. 21	vs. RV/RV Florida^	L, 78-58 (ESPN2)
Nov. 22 Nov. 24	vs. RV/ UConn^	L, 70-56 (ESPN2)
Dec. 2	at Illinois+	, ,
Dec. 2 DEC. 14	ALABAMA A&M	W, 81-79 (ESPN2)
		W, 88-74 (ACCN)
Dec. 17 DEC. 21	vs. Temple& COPPIN STATE	W, 78-77 (ESPNU)
		W, 91-60 (ACCN)
Dec. 31	at Clemson*	W, 73-68 (OT) (ACCN)
JAN. 4	#2/2 DUKE*	8 p.m. (ESPN)
Jan. 7	at Louisville*	7 p.m. (ESPN2)
JAN. 12	PITTSBURGH*	6 p.m. (ACCN)
Jan. 15	at NC State*	7 p.m. (RSN)
JAN. 18	FLORIDA STATE*	12 p.m. (ACCN)
Jan. 21	at Duke*	9 p.m. (ESPN)
Jan. 25	at North Carolina*	12 p.m. (ESPN/2/U/ACCN)
JAN. 28	VIRGINIA TECH*	8 p.m. (ACCN)
Feb. 2	at Pittsburgh*	12 p.m. (ACCN)
FEB. 5	NC STATE*	8:30 p.m. (ACCN)
Feb. 8	at Florida State*	12 p.m. (ACCN)
FEB. 12	BOSTON COLLEGE*	7 p.m. (RSN)
FEB. 15	WAKE FOREST*	2 p.m. (RSN)
Feb. 19	at Virginia Tech*	9 p.m. (RSN)
Feb. 23	at Notre Dame*	6 p.m. (ACCN)
Feb. 29	at Georgia Tech*	6 p.m. / 8 p.m. (ACCN)
MARCH 4	VIRGINIA*	9 p.m. (ACCN)
MARCH 7	SYRACUSE*	2 p.m. / 4 p.m. (ACCN)
March 10-14	ACC Tournament (Greensboro,	N.C.) TBD (ESPN/2/ACCN)

BOLD CAPS - home game, played at the Watsco Center in Coral Gables, Fla.

- ACC game
- ^ Charleston Classic (Charleston, S.C.)
- Big Ten/ACC Challenge (Champaign, III.)
- & Air Force Reserve Basketball Hall of Fame Invitational (Brooklyn, N.Y.)

All times Eastern and subject to change

### GAME 13 | JAN. 4, 2020 • 8 P.M. ET • CORAL GABLES, FLA.



### MIAMI HURRICANES (9-3, 1-1 ACC)

Head Coach: Jim Larrañaga (Providence, 1971)

Record at UM: 184-100 (ninth season), Career Record: 654-434 (36th season)



### **#2 DUKE BLUE DEVILS** (12-1, 2-0 ACC)

Head Coach: Mike Krzyzewski (Army West Point, 1969)

Record at DU: 1,071-286 (40th season), Career Record: 1,144-345 (45th season)

All-Time: 7-20 (6-20 since rebirth) | Home: 5-8 | Away: 2-10 | Neutral: 0-2 | Coach L: 5-6 (5-5 at Miami) Last Meeting: 87-57 road loss (March 2, 2019) | First Meeting: 71-69 home win (Dec. 21, 1969)

#### **BROADCAST INFORMATION**

ESPN • Play-by-Play: Dan Shulman • Color: Jay Bilas • Reporter: Holly Rowe | https://es.pn/2SIHH5A

WQAM 560 AM • Joe Zagacki • Danny Rabinowitz | WQAM.Radio.com

WMYM 990 AM • Broderick Zerpa • Lorenzo Berry • Daniel Ramirez | http://bit.ly/2rMyePq WVUM 90.5 FM • Philip Capuzzi • Josh White | WVUM.org

### **NEWS & NOTES**

#### **DEFEATING DUKE**

Since Jim Larrañaga arrived in Coral Gables in 2011-12, Miami, at 5-5, is one of three programs with at least five wins over Duke, one of three with multiple road victories and one of two with two triumphs by 15-plus. In addition, the Hurricanes are the only team with three wins by 10-plus-only one other team even has two such decisions-and own the largest margin of victory against the Blue Devils (27). More information can be found on page five.

### TERRIFIC TRIO

Chris Lykes (15.9), Kameron McGusty (15.2) and DJ Vasiljevic (15.1) form the lone trio of teammates in the top 15 in the ACC in scoring—all are top-11—and the lone guard trio in the nation all averaging 15-plus points per game. Their combined average of 46.2 points per game is second-best in the conference, narrowly trailing the 46.3 mark from Syracuse's Elijah Hughes (19.8), Buddy Boeheim (15.2) and Joseph Girard III (11.3). All numbers are through 1/2.

Chris Lykes (20.2) and Sam Waardenburg (10.6) have combined to average 30.8 points (56.1 FG%) during Miami's five-game winning streak. Lykes (12.9) and Waardenburg (4.0) averaged just 16.9 (41.1 FG%) the first eight games.

#### THE U TO THE LEAGUE

Miami is one of nine schools-just two are in the ACC-with at least one player selected in the NBA Draft each of the last three years, along with Duke, Kentucky, Michigan, Oregon, Purdue, Texas, UCLA and Villanova. Miami is also one of 11 schools with at least four total players picked in the NBA Draft over the past three years, joining Duke, Florida State, Gonzaga, Kentucky, Michigan, North Carolina, Oregon, UCLA, Villanova and Virginia. The Hurricanes are one of only seven teams on both of those lists. More information can be found on page five.

Jim Larrañaga ranks second at Miami with 184 victories and third with a .648 winning percentage. His six 20-win seasons at The U are the most of any coach and a third of the program's total. Coach L has also led Miami to all three of its 25-win campaigns, two of its three Sweet 16 berths and half of its eight NCAA Tournament trips.

The Blue Devils, 12-1 (2-0 ACC) so far, are led in points (17.9) and rebounds (9.0) per game by freshman center Vernon Carey, Jr. Duke, picked to win the ACC this year, went 32-6 (14-4) and reached the Elite Eight last season.

PROJECTED STARTERS

CHRIS LYKES  Jr.   G   5-7   165  Mitchellville, Md. 2019-20: 15.9 ppg, 1.8 rpg, 2.8 apg	
<b>DEJAN "DJ" VASILJEVIC</b> Sr.   G   6-3   190 Melbourne, Australia 2019-20: 15.1 ppg, 3.9 rpg, 1.3 apg	
RODNEY MILLER IR	

SAM WAARDENBURG

Auckland, New Zealand

KAMERON McGUSTY

RJr. | G | 6-5 | 192

Katy, Texas

2019-20: 6.8 ppg, 6.3 rpg, 1.1 apg

2019-20: 15.2 ppg, 4.8 rpg, 2.1 apg

RJr. | F | 6-10 | 215

Pts: 28 Stl: 5 Blk: 1 Reb: 6 Ast: 9 Min: 41 **CAREER HIGHS** 

CAREER HIGHS

NOTES ACC's second-leading returning scorer (16.2 ppg); Preseason Second Team All-ACC

Pts: 25 Stl: 4 Reb: 10 Blk: 1 Ast: 5 Min: 43

NOTES Led ACC in 3P% in 2017-18 (41.1%); Sits fourth all-time at Miami in both 3PM and 3PA

RJr. | C | 7-0 | 238 Laurelton, N.Y. 2019-20: 5.9 ppg, 5.1 rpg, 0.7 apg

**CAREER HIGHS** Pts: 12 Stl: 2 Reb: 9 Blk: 1 Ast: 2 Min: 32

**CAREER HIGHS** 

NOTES Redshirted in 2018-19; Played 109 total minutes in first two seasons at Miami

Stl: 3 Pts: 15 Blk: 3 Reb: 11 Ast: 5 Min: 40 Only player from New Zealand in the ACC: Career 3-point mark of 38.6% (39-of-101)

CAREER HIGHS Pts: 28 Stl: 5 Reb: 10 Blk: 2 Ast: 3 Min: 44

NOTES

Averaged 9.4 ppg in two years at OU; Won Co-ACC Player of the Week on 12/23/19

### ROSTER BREAKDOWN

	RICAL ROSTER					
NO.	NAME	POS	HT	WT	CL	HOMETOWN / LAST SCHOOL
0	Chris Lykes	G	5-7	165	Jr.	Mitchellville, Md. / Gonzaga College HS (D.C.)
1	Dejan "DJ" Vasiljevic	G	6-3	193	Sr.	Melbourne, Australia / Australian Institute of Sport
2	Isaiah Wong	G	6-3	170	Fr.	Piscataway, N.J. / Monsignor Bonner (Pa.)
3	Nysier Brooks	С	6-11	245	Sr.	Philadelphia, Pa. / Cincinnati / Advanced Prep International (Texas)
4	Keith Stone	F	6-8	244	RSr.	Deerfield Beach, Fla. / Florida / Zion Lutheran
5	Harlond Beverly	G	6-4	186	Fr.	Detroit, Mich. / Montverde Academy (Fla.)
11	Anthony Walker	F	6-9	208	Fr.	Baltimore, Md. / Brewster Academy (N.H.)
13	Filippos Gkogkos	G	6-3	190	Fr.	Athens, Greece / International School of Bucharest (Romania)
14	Rodney Miller, Jr.	С	7-0	238	RJr.	Laurelton, N.Y. / Oak Hill Academy (Va.)
15	Willie Herenton	G	6-1	173	Jr.	Lincolnshire, III. / Adlai Stevenson
21	Sam Waardenburg	F	6-10	215	RJr.	Auckland, New Zealand / Rangitoto College
22	Deng Gak	F	6-10	222	RSo.	Sydney, Australia / Blair Academy (N.J.)
23	Kameron McGusty	G	6-5	192	RJr.	Katy, Texas / Oklahoma / Sunrise Christian Academy (Kan.)
ALPHA <sup>I</sup>	BETICAL ROSTER					
NO.	NAME	POS	HT	WT	CL	HOMETOWN / LAST SCHOOL
5	Harlond Beverly	G	6-4	186	Fr.	Detroit, Mich. / Montverde Academy (Fla.)
3	Nysier Brooks	C	6-11	245	Sr.	Philadelphia, Pa. / Cincinnati / Advanced Prep International (Texas)
	Nysier Brooks Deng Gak		6-11 6-10	245 222	Sr. RSo.	
3 22 13		С				Philadelphia, Pa. / Cincinnati / Advanced Prep International (Texas)
3	Deng Gak	C F	6-10	222	RSo.	Philadelphia, Pa. / Cincinnati / Advanced Prep International (Texas) Sydney, Australia / Blair Academy (N.J.)
22	Deng Gak Filippos Gkogkos	C F G	6-10 6-3	222 193	RSo. Fr.	Philadelphia, Pa. / Cincinnati / Advanced Prep International (Texas) Sydney, Australia / Blair Academy (N.J.) Athens, Greece / International School of Bucharest (Romania)
22 13 15	Deng Gak Filippos Gkogkos Willie Herenton	C F G	6-10 6-3 6-1	222 193 173	RSo. Fr. Jr.	Philadelphia, Pa. / Cincinnati / Advanced Prep International (Texas) Sydney, Australia / Blair Academy (N.J.) Athens, Greece / International School of Bucharest (Romania) Lincolnshire, Ill. / Adlai Stevenson
3 5 3	Deng Gak Filippos Gkogkos Willie Herenton Chris Lykes	C F G G	6-10 6-3 6-1 5-7	222 193 173 165	RSo. Fr. Jr. Jr.	Philadelphia, Pa. / Cincinnati / Advanced Prep International (Texas) Sydney, Australia / Blair Academy (N.J.) Athens, Greece / International School of Bucharest (Romania) Lincolnshire, Ill. / Adlai Stevenson Mitchellville, Md. / Gonzaga College HS (D.C.)
3 5 3	Deng Gak Filippos Gkogkos Willie Herenton Chris Lykes Kameron McGusty	C F G G G	6-10 6-3 6-1 5-7 6-5	222 193 173 165 192	RSo. Fr. Jr. Jr. RJr.	Philadelphia, Pa. / Cincinnati / Advanced Prep International (Texas) Sydney, Australia / Blair Academy (N.J.) Athens, Greece / International School of Bucharest (Romania) Lincolnshire, Ill. / Adlai Stevenson Mitchellville, Md. / Gonzaga College HS (D.C.) Katy, Texas / Oklahoma / Sunrise Christian Academy (Kan.)
22 13 15	Deng Gak Filippos Gkogkos Willie Herenton Chris Lykes Kameron McGusty Rodney Miller, Jr.	C F G G G G	6-10 6-3 6-1 5-7 6-5 7-0	222 193 173 165 192 238	RSo. Fr. Jr. Jr. RJr. RJr.	Philadelphia, Pa. / Cincinnati / Advanced Prep International (Texas) Sydney, Australia / Blair Academy (N.J.) Athens, Greece / International School of Bucharest (Romania) Lincolnshire, Ill. / Adlai Stevenson Mitchellville, Md. / Gonzaga College HS (D.C.) Katy, Texas / Oklahoma / Sunrise Christian Academy (Kan.) Laurelton, N.Y. / Oak Hill Academy (Va.)
22 3 5 0 23 4	Deng Gak Filippos Gkogkos Willie Herenton Chris Lykes Kameron McGusty Rodney Miller, Jr. Keith Stone	C F G G G C F	6-10 6-3 6-1 5-7 6-5 7-0 6-8	222 193 173 165 192 238 244	RSo. Fr. Jr. Jr. RJr. RJr. RSr.	Philadelphia, Pa. / Cincinnati / Advanced Prep International (Texas) Sydney, Australia / Blair Academy (N.J.) Athens, Greece / International School of Bucharest (Romania) Lincolnshire, Ill. / Adlai Stevenson Mitchellville, Md. / Gonzaga College HS (D.C.) Katy, Texas / Oklahoma / Sunrise Christian Academy (Kan.) Laurelton, N.Y. / Oak Hill Academy (Va.) Deerfield Beach, Fla. / Florida / Zion Lutheran
22 3 5 0	Deng Gak Filippos Gkogkos Willie Herenton Chris Lykes Kameron McGusty Rodney Miller, Jr. Keith Stone Dejan "DJ" Vasiljevic	C F G G G G C F	6-10 6-3 6-1 5-7 6-5 7-0 6-8 6-3	222 193 173 165 192 238 244 190	RSo. Fr. Jr. Jr. RJr. RJr. RSr.	Philadelphia, Pa. / Cincinnati / Advanced Prep International (Texas) Sydney, Australia / Blair Academy (N.J.) Athens, Greece / International School of Bucharest (Romania) Lincolnshire, Ill. / Adlai Stevenson Mitchellville, Ill. / Adlai Stevenson Mitchellville, Ill. / Gonzaga College HS (D.C.) Katy, Texas / Oklahoma / Sunrise Christian Academy (Kan.) Laurelton, N.Y. / Oak Hill Academy (Va.) Deerfield Beach, Fla. / Florida / Zion Lutheran Melbourne, Australia / Australian Institute of Sport

#### COACHES & STAFF

Head Coach: Jim Larrañaga (Providence '71, ninth season)

Associate Head Coach: Chris Caputo (Westfield State [Mass.] '02, ninth season) Assistant Coach: Adam Fisher (Penn State '06, seventh season, fifth as AC)

Assistant Coach: Bill Courtney (Bucknell '92, first season)

Director of Basketball Operations: Lamont Franklin (UNC Wilmington '97, third season) Associate Director of Basketball Operations: Jeff Dyer (Delaware '14, third season)

Athletic Trainer: Cory Kaplan (Florida '14, first season)

Strength & Conditioning Coach: Phil Baier (Springfield [Mass.] '13, first season)

### RETURNERS (7)

Chris Lykes\* Dejan "DJ" Vasiljevic\* No 1 Rodney Miller, Jr.+ No. 14 Willie Herenton No 15 No. 21 Sam Waardenburg No. 22 Deng Gak Kameron McGusty+ No. 23

\* returning starter

+ redshirted last season

### **NEWCOMERS (6)**

No. 2 Isaiah Wong No. 3 Nysier Brooks<sup>^</sup> No. 4 Keith Stone No. 5 Harlond Beverly No. 11 Anthony Walker No. 13 Filippos Gkogkos

^ redshirting in 2019-20

Jim Larrañaga: Lare-Uh-NAY-Guh

Chris Caputo: Kuh-PEW-Toe

### FRESHMEN (4)

Isaiah Wong Harlond Beverly No 5 No. 11 Anthony Walker No. 13 Filippos Gkogkos

### SOPHOMORES (1)

No. 22 Deng Gak (RS)

### JUNIORS (5)

Chris Lykes Rodney Miller, Jr. (RS) No. 14 Willie Herenton Sam Waardenburg (RS) No. 21 No. 23 Kameron McGusty (RS)

### SENIORS (3)

Dejan "DJ" Vasiljevic No 1 No. 3 Nysier Brooks<sup>^</sup> No. 4 Keith Stone (RS)

Nysier Brooks: Nah-SEER Deng Gak: GACK

Filippos Gkogkos: Fili-EEP-Ose GO-Gose

### BY STATE/COUNTRY

MARYLAND (2) No. 0 Chris Lykes No. 11 Anthony Walker

AUSTRALIA (2) No. 1 Dejan "DJ" Vasiljevic

No. 22 Deng Gak

FLORIDA (1) No. 4 Keith Stone

ILLINOIS (1) No. 15 Willie Herenton

MICHIGAN (1) No. 5 Harlond Beverly

**NEW JERSEY (1)** No. 2 Isaiah Wong

**NEW YORK (1)** No. 14 Rodney Miller, Jr.

PENNSYLVANIA (1)

Nysier Brooks

TEXAS (1) No. 23 Kameron McGusty

No. 13 Filippos Gkogkos **NEW ZEALAND (1)** 

GREECE (1)

No. 21 Sam Waardenburg

### PRONUNCIATION GUIDE

Willie Herenton: HEHR-In-Ton Dejan Vasiljevic: DAY-On Vuh-SEE-Luh-Vitch Sam Waardenburg: WAR-Din-Berg

Phil Baier: BUY-er

### **PLAYER SPOTLIGHTS**



#0 CHRIS LYKES Jr. • G • 5-7 • 165 Mitchellville, Md.

	GP-GS	PPG	RPG	APG	MPG
2019-20	12-12	15.9	1.8	2.8	30.1
CAREER	76-54	13.4	1.9	2.8	28.1



#3 NYSIER BROOKS Sr. • C • 6-11 • 245 Philadelphia, Pa.

	GP-GS	PPG	RPG	APG	MPG
2019-20	-	-	-	-	-
CAREER	103-37	4.4	4.9	0.2	13.8



#11 ANTHONY WALKER
Fr. • F • 6-9 • 208
Baltimore, Md.

	GP-GS	PPG	RPG	APG	MPG
2019-20	10-0	3.2	1.8	0.3	12.4
CAREER	9-0	3.2	1.8	0.3	12.4



#15 WILLIE HERENTON
Jr. • G • 6-1 • 173
Lincolnshire, III.

	GP-GS	PPG	RPG	APG	MPG
2019-20	4-0	0.0	0.0	0.0	2.8
CAREER	20-0	0.7	0.1	0.0	2.1



#1 DEJAN "DJ" VASILJEVIC Sr. • G • 6-3 • 190 Melbourne, Australia

	GP-GS	PPG	RPG	APG	MPG
2019-20	12-12	15.1	3.9	1.3	33.2
CAREER	109-57	9.6	2.9	0.7	25.0




#4 KEITH STONE RSr. • F • 6-8 • 244 Deerfield Beach, Fla.

	GP-GS	PPG	RPG	APG	MPG
2019-20	5-0	5.4	4.0	0.8	18.2
CAREER	90-39	6.1	3.4	0.6	18.3



#13 FILIPPOS GKOGKOS Fr. • G • 6-3 • 193 Athens, Greece

	GP-GS	PPG	RPG	APG	MPG
2019-20	2-0	0.0	1.0	0.0	2.0
CAREER	2-0	0.0	1.0	0.0	2.0




#21 SAM WAARDENBURG

RJr. • F • 6-10 • 215

Auckland, New Zealand

	GP-GS	PPG	RPG	APG	MPG
2019-20	12-12	6.8	6.3	1.1	27.7
CAREER	65-23	4.9	3.8	1.0	22.2



#22 DENG GAK RSo. • F • 6-10 • 222 Sydney, Australia

	GP-GS	PPG	RPG	APG	MPG
2019-20	7-0	1.7	2.0	0.1	12.0
CAREER	15-1	2.1	3.1	0.4	13.4



#2 ISAIAH WONG Fr. • G • 6-3 • 172 Piscataway, N.J.

		GP-GS	PPG	RPG	APG	MPG
2019	-20	12-0	3.3	1.3	0.9	12.6
CAR	EER	12-0	3.3	1.3	0.9	12.6



#5 HARLOND BEVERLY Fr. • G • 6-4 • 186 Detroit, Mich.

	GP-GS	PPG	RPG	APG	MPG
2019-20	12-0	7.4	2.1	2.4	18.4
CAREER	12-0	7.4	2.1	2.4	18.4



#14 RODNEY MILLER, JR. RJr. • C • 7-0 • 238 Laurelton, N.Y.

	GP-GS	PPG	RPG	APG	MPG
2019-20	12-12	5.9	5.1	0.7	22.3
CAREER	42-12	2.5	1.8	0.2	9.0



#23 KAMERON McGUSTY

RJr. • G • 6-5 • 192

Katy, Texas

	GP-GS	PPG	RPG	APG	MPG		
2019-20	12-12	15.2	4.8	2.1	31.7		
CAREER	75-37	10.3	2.5	0.8	23.2		



Player Scored 40+ Points

Miami Darius Rice (43), vs. Connecticut, 1/20/03 Opponent Sean Singletary (41), vs. Virginia, 3/1/08

Player Scored 35+ Points

Miami Jack McClinton (35), vs. North Carolina, 3/15/09
Opponent Xavier Rathan-Mayes (35), vs. Florida State, 2/25/15

Player Scored 30+ Points

Miami Bruce Brown, Jr. (30), vs. North Carolina, 1/28/17 Opponent Coby White (33), at North Carolina, 2/9/19

Two Players Scored 20 Points

Miami Chris Lykes (28), DJ Vasiljevic (20), at Illinois, 12/2/19

Opponent Chaundee Brown (23), Brandon Childress (21), at Wake Forest, 2/26/19

Three Players Scored 20+ Points

Miami Dwayne Colins (23), Brian Asbury (21), Jack McClinton (20), vs. Virginia Tech,

1/25/09

Opponent Travis Mays (40), Alvin Heggs (22), Lance Blanks (21), Texas, 2/22/89

Five (not 5+) Players Scored in Double Figures

Miami Chris Lykes (17), Keith Stone (13), Kameron McGusty (12), Rodney Miller, Jr. (11), DJ Vasiljevic (11), vs. Temple, 12/17/19 (Note: second consecutive game

with five players in double figures)

Opponent Jordan Nwora (23), Ryan McMahon (16), Dwayne Sutton (16), Samuell

Williamson (13), Steven Enoch (11), Louisville, 11/5/19

Six (not 6+) Players Scored in Double Figures

Miami Chris Lykes (18), Ja'Quan Newton (15), Dewan Huell (14), Lonnie Walker IV

(13), Ebuka Izundu (12), DJ Vasiljevic (10), at North Carolina, 2/27/18

Opponent Phil Cofer (21), Braian Angola (18), CJ Walker (17), Terance Mann (14), MJ

Walker (13), Christ Koumadje (13), at Florida State, 1/27/18

Seven+ Players Scored in Double Figures

Miami Sheldon McClellan (18), Ja'Quan Newton (15), James Palmer (14), Ebuka Izundu (11) Angel Rodriguez (11), Ivan Cruz Uceda (10), Anthony Lawrence II

(10), vs. Mississippi State 11/19/15

Player Grabbed 15+ Rebounds

Miami Ebuka Izundu (19), vs. Stephen F. Austin, 11/13/18
Opponent Tulio Da Silva (17), vs. Missouri State, 11/21/19

Player Grabbed 20+ Rebounds

Miami Reggie Johnson (20), vs. Florida Atlantic, 3/16/11

Opponent Kelly Wise (21), vs. Memphis, 12/21/00

Two Players Grabbed 10+ Rebounds

Miami Ebuka Izundu (14) & Anthony Lawrence II (11), vs. Pittsburgh, 3/5/19

Opponent Steven Enoch (12) & Jordan Nwora (12), vs. Louisville, 11/5/19

Three Players Grabbed 10+ Rebounds

Miami Mark Richardson (11), Eric Brown (10), Joe Wylie (10) vs. FIU, 3/6/89

Opponent Matt Harpring (12), Dion Glover (10), Michael Maddox (10), Georgia Tech,

12/27/97

Player Had 10+ Assists

Miami Bruce Brown, Jr. (10), vs. Gardner-Webb, 11/10/17

Opponent John Gillon (11), at Syracuse, 1/4/17

Player Had 10+ Blocks

Miami Anthony King (10) vs. Florida Atlantic, 11/29/04
Opponent Jarvis Varnado (10), Mississippi State, 12/13/07

Player Had a Double-Double

Miami Sam Waardenburg (15 pts, 11 reb), vs. Coppin State, 12/21/19
Opponent Kerry Blackshear, Jr. (20 pts, 11 reb), vs. Florida, 11/22/19

Player Had a Triple-Double

Miami Bruce Brown, Jr. (10 pts, 11 reb, 11 ast), vs. Gardner-Webb, 11/10/17 Opponent Brendan Haywood (18 pts, 14 reb, 10 blk), North Carolina, 12/4/00

Hit Last-Second Shot to Win

*Miami* Zach Johnson, jumper with 0.4 secs remaining vs. Clemson to win, 65-64, 2/13/19

Opponent Donte Ingram, Loyola Chicago, 3-pointer with 0.3 secs remaining to win, 64-62,

in NCAA Tournament, 3/15/18

Two Players Had Double-Doubles

Miami Anthony Lawrence II (27 pts, 11 reb) & Ebuka Izundu (14 pts, 14 reb),

vs. Pittsburgh, 3/5/19

Opponent Steven Enoch (11 pts. 12 reb) & Jordan Nwora (23 pts. 12 reb), vs. Louisville.

11/5/19

Team Scored 100+ Points

Miami 105, vs. Mississippi State, 11/19/15
Opponent 103. at Florida State. 1/27/18

Team Scored 90-99 Points

Miami 91, vs. Coppin State, 12/21/19
Opponent 90, at Louisville, 1/6/19

Team Scored 50 Points in a Half

Miami 50, first half, at Illinois, 12/2/19
Opponent 50, second half, at Louisville, 1/6/19

Team Shot 50 Percent in Both Halves

**Miami** .516 (16-31) / .520 (13-25), vs. Alabama A&M, 12/14/19 **Opponent** .517 (15-29) / .548 (17-31), vs. UConn, 11/24/19

Team Shot 60 Percent in a Half

**Miami** .667 (20-30), first half, at Illinois, 12/2/19 **Opponent** .607 (17-28), second half, at Illinois, 12/2/19

Team Shot 70 Percent in a Half

Miami .720 (18-25), second half, vs. Middle Tennessee, 12/25/17

Team Shot 60 Percent in a Game

**Miami** .600 (30-50), vs. Middle Tennessee, 12/25/17 **Opponent** .600 (33-55), at Florida State, 1/27/18

Team Shot Less Than 30 Percent in a Game

Miami .293 (12-41), vs. Eastern Kentucky, 12/19/14

Opponent .288 (15-52), vs. La Salle, 11/22/17

Team Won by 50+ Points

Miami 50, vs. Nova Southeastern (108-58), 11/16/09 Opponent 53, vs. Notre Dame (126-73), 2/22/86

Team won by 40-49 Points

Miami 49, vs. Western Carolina (92-43), 11/11/16 Opponent 41, at North Carolina (105-64), 1/31/07

Team Won by 30-39 Points

Miami 31, vs. Coppin State (91-60), 12/21/19

**Opponent** 30, at Duke (87-57), 3/2/19

Overtime

Miami won in overtime 73-68 (OT), at Clemson, 12/31/19 Miami lost in overtime 88-85 (OT), at North Carolina, 2/9/19

Rankings

Miami defeated a ranked opponent
Miami lost to a ranked opponent
Miami defeated a top-10 opponent
Miami lost to a top-10 opponent
Miami defeated a top-five opponent
Miami lost to a top-five opponent

THE LAST TIME A MIAMI FRESHMAN...

Scored 30 Points: Bruce Brown, Jr., (30), vs. North Carolina, 1/28/17 Scored 20+ Points: Lonnie Walker IV (23), at Florida State, 1/27/18

Perfect from Field (5+ att): Reggie Johnson (RS), 8-of-8, vs. Wake Forest, 3/11/10
Perfect from 3-Pt (3+ att): Anthony Lawrence II, 4-of-4, vs. Notre Dame, 2/3/16

10+ Rebounds: Bruce Brown, Jr., 12, vs. George Washington, 12/22/16
10+ Assists: Bruce Brown, Jr., 10, vs. South Carolina State, 12/6/16

5-9 Assists: Harlond Beverly, 6, vs. Coppin State, 12/21/19 5+ Steals: Shane Larkin, 6, vs. North Carolina, 1/10/12 4+ Blocks: Raphael Akpejiori, 4, McNeese State, 11/24/10

Double-Double: Bruce Brown, Jr. (14 pts, 12 reb), vs. George Washington, 12/22/16

Triple-Double: Bruce Brown, Jr. (11 pts, 11 reb, 10 ast), vs. South Carolina State, 12/6/16

### **UPCOMING CAREER MILESTONES**

**Harlond Beverly** is 11 points away from 100 ... **Chris Lykes** is four rebounds away from 150 ... **Kameron McGusty** is two steals away from 50 and seven minutes from 1,750 ... **Rodney Miller, Jr.**, is four made field goals away from 50 ... **Keith Stone** is two steals away from 50 and three blocks from 50 ... **DJ Vasiljevic** is three made free throws from 100, seven points from 1,050 and 20 minutes from 2,750 ... **Sam Waardenburg** is two rebounds away from 250.

### STARTING LINEUPS

Miami has used just one starting lineup thus far in 2019-20.

~ Lykes/McGusty/Miller/Vasilievic/Waardenburg: 12x, 9-3 record, most recent: 12/31/19

### **EXCEEDING EXPECTATIONS**

In seven of Jim Larrañaga's eight seasons at Miami, the Hurricanes have finished higher in the final ACC standings than they were picked in the preseason poll.

Year	Pre	Final	Margin
2011-12	5th	t-4th	+1
2012-13	5th	1st	+4
2013-14	12th	10th	+2
2014-15	10th	t-6th	+4
2015-16	5th	t-2nd	+3
2016-17	9th	t-7th	+2
2017-18	4th	t-3rd	+1
2018-19	10th	t-11th	-1

### **BEATING THE BLUE BLOODS**

During Jim Larrañaga's eight seasons at Miami, the Hurricanes have an 11-13 combined record against Duke (5-5) and North Carolina (6-8), tied for the second-most wins—trailing only Virginia's 12–by any school against those two programs since 2011-12. They defeated at least one of the two in each of Coach L's first seven years, topping both in 2012-13 (four total wins) and 2016-17 (two). Prior to Jim Larrañaga's arrival, Miami was 4-31 all-time against the Blue Devils and Tar Heels. Miami is the only team in the country with five road wins against those two schools since 2011-12 (only other school school, Duke, has four). The Hurricanes are also the only school with at least five victories by double digits, posting six. In addition, Miami is the lone team with at least three triumphs by 15-plus, owning four, and joins Ohio State as the only schools with two decisions by 20-plus. Duke's most lopsided loss of the last eight years is to Miami (90-63 on 1/23/13) and North Carolina's second-most lopsded loss of that stretch is to the Hurricanes (87-61 on 2/9/13).

### QUITE THE COACH

Jim Larrañaga is one of 19 active coaches with 650 career wins, including one of 10 at the DI level. He is the 64th of 65 NCAA coaches all-time to reach 650, including the 39th with DI experience and the 38th with at least 10 years at that level. Coach L ranks No. 16 all-time in ACC victories (regular season and ACC Tournament) with 90, including fifth among active coaches. He is also No. 20 all-time in total victories while serving as an ACC coach with 184, good for fifth-most among active coaches. In addition, Larrañaga is one of 17 coaches with 100-plus wins at three Division I schools and one of just four such active coaches, alongside Steve Alford, John Calipari and Lon Kruger. Only one of those coaches, Calipari, also has 650-plus total triumphs.

### HEART OVER HEIGHT

Chris Lykes is one of just 13 recruited scholarship players under 6'0 at a high-major program (Power Five and BIG EAST), five of whom are in the ACC. Only 10 of them are competing in 2019-20 and just nine began college at a high-major school. Standing 5'7, Lykes is the shortest of the bunch, with 5'9 Kihei Clark of Virginia the lone other one under 5'10. At 16.2 points per game, Lykes was the second-leading scorer in 2018-19 of high-major players under 6'0, trailing only 5'11 Markus Howard of Marquette (25.0), and No. 12 among all DI players under 6'0. Of the six high-major starters under 6'0 last season, Lykes and Howard are the lone returnees.

### THE U TO THE LEAGUE (CONTINUED FROM PAGE 1)

Four Hurricanes have been selected in the NBA Draft over the past three years. In 2017, Davon Reed went No. 32 to the Suns. In 2018–the third time Miami has had two players picked (1968 and 1970)–Lonnie Walker went No. 18 to the Spurs and Bruce Brown, Jr., went No. 42 to the Pistons. Most recently, in 2019, Dewan Hernandez went No. 59 to the Raptors

### **MIAMI'S RECORD WHEN...**

	<b>AN</b> - <b>A</b>			
	2019-2	.0	Larrañ	aga
Record	All	ACC	At UM	
All games	9-3	1-1	184-100	81-63
Home	4-1	0-1	103-31	49-23
Away	3-0	1-0	51-46	32-40
Neutral	2-2	_	31-23	_
November	4-3	0-1	44-14	0-1
December	5-0	1-0	41-12	3-1
January	_	_ `	31-29	29-29
February	_	_	41-25	41-25
March	_	_	27-19	9-7
April	_	_	0-1	0-0
vs. Top-10 opponents	0-1	0-1	8-19	7-16
vs. Top-25 (includes Top-10)	0-1	0-1	19-46	13-35
vs. RV opponents (either poll)	0-2	-	15-10	8-4
vs. Teams over .500 on gameday	4-2	_	113-89	58-55
vs. Teams under .500 on gameday	2-0	-	42-8	17-7
vs. Teams at .500 on gameday	2-1	1-1	24-3	6-1
While UM in Top 25	-	-	58-25	29-17
While UM is RV (only)	-	-	50-18	20-9
Leading at halftime	8-0	-	139-21	56-17
Trailing at halftime	0-3	0-1	35-71	20-41
Tied at halftime	1-0	1-0	10-8	4-5
In overtime games	-	_	8-8	5-4
Single overtime	-	-	5-7	3-3
Double overtime	_	_	3-1	2-1
Leading w/2:00 left in regulation	9-0	1-0	170-11	73-6
Trailing w/2:00 left in regulation	0-3	0-1	11-85	6-66
Tied w/2:00 left in regulation	-	-	3-2	1-1
	4.0			0.4.0
UM shoots 50% or better from field	4-0		76-8	24-3
UM shoots 40-49% from field	5-3	1-1	88-37	47-29
UM shoots under 40% from field	-	-	21-55	10-31
Opp. shoots 50% or better from field	2-3	0-1	16-37	9-21
Opp. shoots 40-49% from field	4-0	1-0	80-43	41-28
Opp. shoots under 40% from field	3-0	1.0	90-18	32-12
UM shoots 70% or better from line	6-0 <b>3-3</b>	1-0	115-52 <b>69-47</b>	52-34 38-27
UM shoots under 70% from line UM makes more 3-point FGs	5-5 6-1	0-1 1-1	101-39	45-30
UM makes fewer 3-point FGs	3-2	-	52-45	25-27
3-point FGs are even	_	_	22-9	11-6
4+ Canes in double figures	6-0	_	98-27	38-19
3 Canes in double figures	3-1	1-1	65-34	34-18
2 or fewer Canes in double figures	0-2	_	21-39	9-26
2 of lower barroom double figures	0 2		2100	0 20
Outrebounding opponent	2-0	_	115-30	45-20
Opponent outrebounds UM	7-3	1-1	60-69	33-41
Tied in rebounds	_	_	7-1	3-1
UM records 10 or more steals	_	_	25-9	9-6
UM records 15 or more assists	3-0	_	61-7	26-6
UM commits fewer than 15 turnovers	8-3	1-1	155-79	68-52
UM commits 15 or more turnovers	1-0	_	26-14	10-11
UM commits fewer turnovers than opp		1-1	107-39	46-24
UM commits more turnovers than opp.	1-2	-	59-42	26-27
Tied in turnovers	-	-	15-18	9-12
UM scores 59 points or fewer	0-2	-	13-46	7-28
UM scores 60-69 points			44-28	25-14
UM scores 70-79 points	5-1	1-1	74-21	31-17
UM scores 80-89 points	3-0	-	38-4	13-3
UM scores 90-99 points	1-0	-	14-1	4-1
UM scores 100 or more points	- 1 0	-	1-0	0-0
Playing in morning	1-0	1.0	4-1	24.25
Playing in afternoon (12-4:59 p.m.)	4-2	1-0	62-36	34-25
Playing in evening (5 p.m. or later)	4-1	0-1	116-62	47-38
Games decided by 3 points or fewer	2-0 <b>3-0</b>	- 1-0	26-19 <b>56-39</b>	15-12 <b>29-30</b>
Games decided by 4-10 points Games decided by 11-19 points	3-0 2-1	0-1	60-29	26-14
Games decided by 20+ points	2-2	U- I	42-12	11-6
Samos accided by 201 points			74-14	11-0

### NEW AT THE U

The Hurricanes have three scholarship freshmen on the roster in guard Harlond Beverly (No. 54 in 247Sports' Composite rankings), forward Anthony Walker (No. 225) and guard Isaiah Wong (No. 79). The group placed No. 30 nationally in 247Sports' Composite rankings, including third among three-player classes and sixth in the ACC.

### TRACKING VASILJEVIC

Below is DJ Vasiljevic's place on several Miami career leaderboards lists, as well as the all-time record-holder and those he is closing in on catching.

2 6	<b>)</b> - :	nte	B	4-	
.5-1	<b>2</b> 01	nre	rs I	ทล	ne

Rank	Name	Years	Total
1.	Jack McClinton	2006-09	286
3.	Darius Rice	2000-04	260
4.	DJ Vasiljevic	2016-pres.	234

### 3-Pointers Attempted

Rank	Name	Years	Total
1.	Steven Edwards	1992-96	766
3.	Jack McClinton	2006-09	650
4.	DJ Vasiljevic	2016-pres.	605

### 3-Point Percentage (min. 75 3PA)

Rank	Name	Years	Total
1.	Jack McClinton	2006-09	.440 (286-650)
7.	Malcolm Grant	2009-12	.3872 (223-576)
8.	DJ Vasiljevic	2016-pres.	.3868 (234-605)
9.	Trey McKinney Jones	2011-13	.385 (99-257)
10.	Robert Hite	2002-06	.384 (228-593)
11.	James Jones	1999-2003	.383 (124-324)

### **ACC-Only 3-Pointers Made**

Rank	Name	Years	Total
1.	Jack McClinton	2006-09	150
2.	Davon Reed	2013-17	116
3.	DJ Vasiljevic	2016-pres.	108

### **ACC-Only 3-Pointers Attempted**

Kank	Name	rears	iotai
1.	Jack McClinton	2006-09	357
2.	DJ Vasiljevic	2016-pres.	306

### ACC-Only 3-Point Percentage (min. 100 3PA)

Rank	Name	Years	Total
1.	Kenny Kadji	2011-13	.437 (52-119)
9.	Malcolm Grant	2009-12	.365 (104-285)
10.	DJ Vasiljevic	2016-pres.	.353 (108-306)
11.	Sheldon McClellan	2014-16	.348 (55-158)

### HAPPY AT HOME

The Hurricanes are 103-31 (.769) at the Watsco Center in Jim Larrañaga's nine seasons at the helm, including 53-11 (.828) over their last 64 outings. As a whole, Miami is 198-75 (.725) at the Watsco Center, which opened as the BankUnited Center Jan. 4, 2003. Prior to Coach L's arrival, the Hurricanes were 95-44 (.683) there.

### Miami at the Watsco Center under Jim Larrañaga

Year	Overall	Non-Conf	ACC
2011-12	14-4	8-2	6-2
2012-13	14-1	6-0	8-1
2013-14	8-8	5-2	3-6
2014-15	12-6	7-2	5-4
2015-16	15-1	6-1	9-0
2016-17	14-2	7-0	7-2
2017-18	11-3	5-0	6-3
2018-19	11-5	6-1	5-4
2019-20	4-1	2-0	0-1
Totals	103-31	52-8	49-23

### TRACKING LYKES

Below is Chris Lykes' place on several Miami career leaderboards lists, as well as the all-time record-holder and those he is closing in on catching.

### **ACC-Only Scoring**

Rank	Name	Years	Total
1.	Jack McClinton	2006-09	888 (18.7)
6.	Anthony Lawrence II	2015-19	573 (8.1)
7.	Rion Brown	2010-14	566 (8.3)
8.	Chris Lykes	2017-pres.	564 (14.5)

### **ACC-Only Free Throws Made**

Rank	Name	Years	Total
1.	Jack McClinton	2006-09	170
7.	Reggie Johnson	2009-13	135
8.	Chris Lykes	2017-pres.	124

### **ACC-Only Free Throws Attempted**

Rank	Name	Years	Total
1.	Dwayne Collins	2006-10	249
6.	Sheldon McClelland	2014-16	170
T7.	Davon Reed	2013-17	159
T7.	Chris Lykes	2017-pres.	159

### ACC-Only Free Throw Percentage (min. 1 FTM per game)

Rank	Name	Years	Total
1.	Jack McClinton	2006-09	.904 (170-188)
10.	Manu Lecomte	2013-15	.784 (58-74)
11.	Chris Lykes	2017-pres.	.780 (124-159)

### **CURRENT PRO CANES (23)**

### **NBA (3)**

Name	Letter Years	Team
Bruce Brown, Jr.	2016-18	Detroit Pistons
Dewan Hernandez	2016-18	Toronto Raptors
Lonnie Walker IV	2017-18	San Antonio Spurs

### **NFL (1)**

name	Letter fears	ream
Jimmy Graham	2005-09	Green Bay Packers

### NBA G League (4)

Name	Letter Years	Team
Anthony Lawrence II	2015-19	Northern Arizona Suns
Sheldon Mac	2014-16	Canton Charge
Davon Reed	2015-18	Sioux Falls Skyforce
Angel Rodriguez	2014-16	Rio Grande Valley Viners

### International (15)

Name	Letter Years	Team	Country
Brian Asbury	2005-09	Naturtex-SZTE-Szedeak	Hungary
Rion Brown	2010-14	Panathinaikos BC OPAP	Greece
Ivan Cruz Uceda	2014-16	RETAbet Bilbao Basket	Spain
Guillermo Diaz	2003-06	Plateados de Fresnillo	Mexico
Julian Gamble	2008-11; 12-13	Virtus Pallacanestro Bologna	Italy
Malcolm Grant	2009-12	BC Pieno Žvaigždės	Lithuania
Gary Hamilton	2002-06	Saga Ballooners	Japan
Ebuka Izundu	2015-19	Real Betis	Spain
Tonye Jekiri	2012-16	ASVEL	France
DeQuan Jones	2008-12	Pallacanestro Trieste	Italy
Kenny Kadji	2011-13	Movistar Estudiantes	Spain
Anthony King	2003-08	Keravnos Strovolou B.C.	Cyprus
Shane Larkin	2011-13	Anadolu Efes	Turkey
Trey McKinney Jones	2011-13	Telekom Baskets Bonn	Germany
Kamari Murphy	2015-17	SC Rasta Vechta	Germany

### 10 COMMITMENTS OF MIAMI BASKETBALL

Prior to each practice, 10 poster boards are placed on the baseline, each featuring one commitment of Miami basketball. The 10 are as follows:

- ~ We will set our defense every time.
- ~ We will pressure the man with the ball.
- ~ We will pack the lane to prevent penetration.
- ~ We will contest all shots, hands high. Without fouling.
- ~ We will block out, rebound and run.
- ~ We will run for layups and open threes.
- ~ We will share the ball.
- ~ We will penetrate the defense.
- ~ We will create good shots both inside and outside.
- ~ We will attack the offensive boards.

### PERFECTION

The Miami men's basketball team posted its first perfect Graduate Success Rate (GSR) in 2018 and then repeated the feat in 2019. The Hurricanes' 100 score was 12 points above the national average in 2019 (88) and 13 above it in 2018 (87). In addition, University of Miami studentathletes as a whole tallied a 92 in 2019, the top mark of any DI school in Florida and tied for No. 20 of all Football Bowl Subdivision (FBS) schools.

### **HURRICANES GO ABROAD**

Miami went on a 10-day, eight-night foreign tour to Italy this past summer. From Aug. 9-18, the Hurricanes spent time sightseeing and exploring in Rome, Florence and Como, while also stopping in cities such as Lucca and Pisa. The team went 3-0 on the court during the trip, winning by an average of 18.0 points per game. DJ Vasiljevic led Miami in scoring (16.3), while Sam Waardenburg paced Miami in rebounding (10.0), Kameron McGusty did so in assists (4.3) and Chris Lykes did so in steals (3.0).

### COACHING CONTINUITY

Miami's three assistant coaches are in the 35th combined season working for Jim Larrañaga. Associate head coach Chris Caputo is in his 18th year (nine at Miami, nine at George Mason), Bill Courtney is in his 10th (one at Miami, eight at George Mason, one at Bowling Green) and Adam Fisher is in his seventh (all at Miami). That is the second-highest total in the ACC. behind only the 40-year tally from North Carolina's three assistants. Florida State (31) is the lone other ACC school at the three-decade mark.

### PRESEASON PICK

Chris Lykes earned 2019-20 Preseason Second Team All-ACC accolades. He is the fourth ACC preseason honoree in program history, joining fellow guards Jack McClinton (2008-09), Malcolm Grant (2011-12) and Bruce Brown, Jr., (2017-18) on the list.

### ATTENDANCE INCREASE

Miami has sold over 5,400 season tickets at the Watsco Center in each of the past four years, fulling selling out the season ticket allotment in three of them (noted with asterisks). The 22,962 season tickets sold over the last four years (2015-19) is good for a 95.9 percent increase over the 11,724 sold in Coach L's first four seasons (2011-15).

**2018-19**: 5,461 **2017-18**: 5,986\* **2016-17**: 5,965\* **2015-16**: 5,550\* **2014-15**: 3.427 **2013-14**: 3.674 **2012-13**: 2.372 **2011-12**: 2.251

### COACHING COORDINATORS

Jim Larrañaga's assistant coaching staff is set up in a coordinator system. Associate head coach Chris Captuo, in his ninth year with the Hurricanes, is the defensive coordinator. Adam Fisher, in his seventh season at Miami (fifth as a coach) is the offensive coordinator. Bill Courtney, in his first year with the Hurricanes, handles the scout for every opponent.

### FAMILIAR FACES

Associate head coach Chris Caputo is in his 18th season as a member of Jim Larrañaga's coaching staff, dating back to the 2002-03 campaign at George Mason. Only three assistants in the ACC have worked for their current head coach longer: North Carolina's Steve Robinson (25), Florida State's Stan Jones (23) and Notre Dame's Rod Balanis (20). In addition, Caputo and Larrañaga are both New York natives and graduates of Archbishop Molloy High School, where they played for the legendary Jack Curran. The only other Division I staffs in the country with two coaches who attended the same high school are East Tennessee, Southern Illinois and St. Mary's. The Salukis, with brothers Bryan and Brendan Mullins, are the lone other team in which the head coach is a part of the duo.

### AP PRESEASON POL

The Hurricanes will play at least seven games this year against teams in the preseason Associated Press Poll, all of which started in the top 11. Below is the full poll with the Hurricanes' 2019-20 opponents in bold.

Michigan State

Kentucky

3. Kansas 4.

Duke (2x) Louisville (2x)

6. Florida

5.

8.

7. Maryland

Gonzaga

9. **North Carolina** 

10. Villanova

11. Virginia

12. Seton Hall

13. Texas Tech

14. Memphis

15. Oregon

16. Baylor

17. **Utah State** 

18. Ohio State

19. Xavier

20. St. Mary's

21. Arizona

22. LSU

23. Purdue

24. Auburn

25. **VCU** 

Miami has also has seven games against teams that received votes in the preseason AP Poll: Florida State (twice), Illinois, NC State (twice), Notre Dame and Syracuse.

### SHORT BENCH

With Deng Gak out for the remainder of the 2019-20 campaign, Miami has just nine available scholarship players. The Hurricanes had just eight to begin the 2018-19 season and then played with only seven in the final 24 games, following Gak's previous injury. The last time Miami used double-digit scholarship players in the same game was Dec. 23, 2017, against New Mexico State in the Diamond Head Classic semifiinals in Honolulu.

### ACC POLL

Miami was picked to finish ninth in the ACC this year, two positions above where it finished the 2018-19 season. Below is the predicted order of finish with each team's point total and number of first-place votes.

1. Duke (1564, 51)

2.

North Carolina (1493, 19)

3. Louisville (1448, 29)

4. Virginia (1405, 12) 5.

Florida State (1157)

6. NC State (1038)

7. Notre Dame (915)

8. Syracuse (910) 9. Miami (768)

10. Pittsburgh (577)

11. Clemson (564)

12.

Georgia Tech (437) 13. Boston College (382)

14. Virginia Tech (334)

15. Wake Forest (328)

### WELCOME TO THE U

The Hurricanes inked one recruit, Matt Cross, during the early signing period in November. A 6-foot-6, 225-pound forward from Beverly, Mass., Cross attends Brewster Academy in Wolfeboro, N.H., the alma mater of Miami freshman forward Anthony Walker. The consensus four-star, top-100 recruit checks in at No. 80 in the 247Sports Composite rankings for the class of 2020. Cross chose Miami over schools such as Butler, Florida. Georgia Tech, Indiana, Iowa, Penn State, South Carolina and Texas A&M.

### HALL CALL

In 2020. Johnny Hemsley (1996-00) will become the 22nd Miami men's basketball player in the UM Sports Hall of Fame, joining a group that includes standouts such as Rick Barry. Tim James, James Jones, Constantin Popa and John Salmons.

### **QUICK FACTS**

UNIVERSITY INFORMATION	
Location	Coral Gables, Fla.
Enrollment	17,840
Founded	1925
Nickname	Hurricanes
Colors	Orange (PMS 1665), Green (PMS 3435) and White
President	Dr. Julio Frenk
Director of Athletics	Blake James
Faculty Athletics Representative	Dr. Marvin Dawkins
Conference	Atlantic Coast Conference (joined in 2004)
Arena / Capacity	Watsco Center / 7,972
Ticket Office Phone	1-800-GO-CANES
Press Row Phone	305 <b>-</b> 284-2111
Website	HurricaneSports.com
Mailing Address	5821 San Amaro Drive, Coral Gables, FL 33146
COACHING STAFF	
Head Coach	Jim Larrañaga (Providence, 1971)
Record at Miami	184-100, 81-63 ACC (ninth season)
Career Record	654-434 (36th season)
Associate Head Coach	Chris Caputo (Westfield State [Mass.] '02, ninth season)
Assistant Coach	Bill Courtney (Bucknell '92, first season)
Assistant Coach	Adam Fisher (Penn State '06, seventh season, fifth as AC)
Director of Basketball Operations	Lamont Franklin (UNC Wilmington '97, third season)
Associate Director of Basketball Operat	
Athletic Trainer	Cory Kaplan (Florida '14, first season)
Strength & Conditioning Coach	Phil Baier (Springfield [Mass.] '13, first season)

### PROGRAM INFORMATION

1926-27 (no team from 1971-72 to 1982					770 (.578) 132 (.484) 10 record) rst Round) 12 record)
2018-19 Overall Record Home / Away / Neutral ACC Record / Finish Letter Winners Returning / Lost Starters Returning / Lost Newcomers			6		14-18 0-10 / 3-3 13 / T-11th 6 / 6 2 / 3 e transfer)
RETURNING STARTERS	CL	POS	PPG	RPG	APG
Chris Lykes	Jr.	G	16.2	2.7	3.2
Dejan "DJ" Vasiljevic	Sr.	G	11.8	4.5	1.2
KEY LOSSES (5.0+ PPG)		POS	PPG	RPG	APG
Ebuka Izundu (graduation)		С	10.9	8.3	1.0
Anthony Lawrence II (graduation)		G G	12.6 11.8	6.7	3.1 2.4
Zach Johnson (graduation)		-		2.8	2.4
RETURNING NUMBERS		AVG/NUM		PCT	
Points	, dal	34.3 11.8		.478 .387	
Rebounds (excludes team rebound Assists	ius)	5.7		.307	
Blocks		0.7		.220	
Steals		2.6		.387	
Starts		69 of 160		.431	
NEWCOMERS		POS	HT	WT	CL
Harlond Beverly		G	6-4	170	Fr.
Nysier Brooks (redshirting)		С	6-11	240	Sr.
Filippos Gkogkos (walk-on)		G	6-3	190	Fr.
Kameron McGusty (redshirted las	t year)	G	6-5	192	RJr.
Keith Stone		F	6-8	253	RSr.
Anthony Walker		F G	6-9 6-3	210	Fr. Fr.
Isaiah Wong		G	0-3	170	rr.

### **ELITE EIGHT SEASONS**

In his first eight seasons, Jim Larrañaga has led Miami to 20 more wins (175) than it had in any prior eight-year stretch (155 from 1958-66). The six 20-win campaigns in Coach L's tenure are over half of the program's previous total (11) and match the full prior total since the reberth (1985-86). Miami's four NCAA Tournament trips under Larrañaga are two shy of its previous total and one short of its prior post-reberth total. The Hurricanes' six postseason trips under Coach L are one shy of their record for an eight-year stretch (seven from 1994-02 and 2010-18), the latter of which features Coach L's first seven years.

**2011-12:** 20-13 (9-7 ACC; T4th); NIT Second Round **2012-13:** 29-7 (15-3 ACC; 1st), NCAA Tournament Sweet 16

**2013-14:** 17-16 (7-11 ACC; 10th), no postseason **2014-15:** 25-13 (10-8 ACC; T6th), NIT Final

2015-16: 27-8 (13-5 ACC; T2nd), NCAA Tournament Sweet 16 2016-17: 21-12 (10-8; T7th), NCAA Tournament First Round 2017-18: 22-10 (11-7; T3rd), NCAA Tournament First Round 2018-19: 14-18 (5-13 ACC; T11th), no postseason

### **WINNINGEST COACHES OF ALL-TIME**

		hing seasons in Division I areer victories are listed; Coaches in bold are still ac	tive
		yed through Jan. 1, 2020	
Rank	Name	Schools	Wins
1.	Mike Krzyewski	Army West Point, Duke	1,144
2.	Jim Boeheim	Syracuse	954
3.	Bob Knight	Army West Point, Indiana, Texas Tech	902
4.	Jim Calhoun	Northeastern, UConn, St. Joseph (CT)	898
5.	Roy Williams	Kansas, North Carolina	879
	Dean Smith	North Carolina	879
7.	Adolph Rupp	Kentucky (2x)	876
8.	Bob Huggins	Walsh (OH), Akron, Cincinnati, Kansas St., West Virginia	871
9.	Jim Phelan	Mount St. Mary's	830
10.	Rollie Massimino	Stony Brook, Villanova, UNLV, Cleveland St., Keiser (FL)	816
11.	Eddie Sutton	Creighton, Arkansas, Kentucky, Oklahoma St., San Francisco	806
12.	Rick Byrd	Maryville (TN), Lincoln Memorial, Belmont	805
13.	Lefty Driesell	Davidson, Maryland, James Madison, Georgia State	786
14.	Lute Olson	Long Beach State, Iowa, Arizona	781
15.	Lou Henson	Hardin-Simmons (TX), New Mexico St. (2x), Illinois	
16.	Cliff Ellis	South Alabama, Clemson, Auburn, Coastal Carolina	
17.	Bo Ryan	Wisconsin-Platteville, Milwaukee, Wisconsin	762
18.	Ed Diddle	Western Kentucky	759
19.	Henry Iba	Northwest Missouri State, Colorado, Oklahoma State	
20.	John Beilein	six schools	753
21.	Phog Allen	Baker (KS) (2x), Kansas (3x), Haskell (KS), Central Missouri	
22.	John Chaney	Cheyney (PA), Temple	741
23.	Norm Stewart	Northern Iowa, Missouri	729
25	Jerry Tarkanian	Long Beach State, UNLV, Fresno State	729
25.	Ray Meyer	DePaul Nyack (NY), Geneva (PA), Gannon (PA), Youngstown St.	724
26. 27.	Jerry Slocum Don Haskins	UTEP	719
28.	John Calipari	UMass, Memphis, Kentucky	717
29.	Larry Hunter	Wittenberg, Ohio, Western Carolina	702
30.	Rick Barnes	George Mason, Providence, Clemson, Texas, Tennessee	
31.	Bill Self	Oral Roberts, Tulsa, Illinois, Kansas	690
32.		Montana, Stanford, California	677
33.	Denny Crum	Louisville	675
34.	Gary Williams	American, Boston College, Ohio State, Maryland	668
35.	John Wooden	Indiana State, UCLA	664
36.	Ralph Miller	Wichita State, Iowa, Oregon State	657
37.	Dana Altman	Marshall, Kansas State, Creighton, Oregon	656
38.	Jim Larrañaga	(	
39.	Tom Penders	seven schools	649
40.	Lon Kruger	six schools (currently at Oklahoma)	648
41.	Gene Bartow	six schools	647
	Rick Pitino		647
43.	Billy Tubbs	Southwestern (TX), Lamar (2x), Oklahoma, TCU	641
44	Homer Drew	Bethel (IN), Indiana-South Bend, Valparaiso	640
45.		Pacific Lutheran (WA), Washington St., Washington	
46.	Hugh Durham	Florida State, Georgia, Jacksonville	633
47.		Montana Tech, Washington St. Oklahoma, Indiana, Houston	
48.	Norm Sloan	Presbyterian, The Citadel, Florida (2x), NC State	624
<b>49</b> .	Greg Kampe Stew Morrill	Oakland Montona Colorado Stato Litab Stato	<b>622</b> 620
50. <b>51.</b>	Tom Izzo	Montana, Colorado State, Utah State	620 <b>617</b>
52.	Tubby Smith	Michigan State seven schools (currently at High Point)	616
53.	Ben Braun	Siena Heights (MI), Eastern Michigan, California, Rice	
00.	Don Diddii	Siona Froigino (mi), Edotorii Miorilgari, Odinoriila, Moe	310

### ATHLETICS COMMUNICATIONS

Associate Director of Communications (MBB Primary)
Phone
Email
Twitter
Communications Assistant (MBB Co-Secondary)
Phone / Email

Communications Assistant (MBB Co-Secondary)
Phone / Email

Phone / Email Twitter Instagram

Facebook Coach Larrañaga & Blake James Twitter y) Alex Schwartz
C: 609-802-3674 / O: 305-284-3249
alexschwartz@miami.edu
@AlexJSchwartz
Ashleigh Young
C: 786-423-1320 / ashleigh.young@miami.edu
Kevin Ivany
C: 305-389-6612 / ksi9@miami.edu
@CanesHoops | @MiamiHurricanes
@CanesHoops | MiamiHurricanes
/CanesHoops | /MiamiHurricanes
@CanesHoops | /MiamiHurricanes
@CanesCoachL | @CanesAllAccess



# HEAD COACH JIM LARRAÑAGA

NINTH SEASON AT MIAMI | 36TH SEASON OVERALL

### Alma Mater: Providence, 1971 | Hometown: Bronx, N.Y.

### LARRAÑAGA'S CAREER

1971-76	Davidson Assistant Coach
1977	Geronemo BC Player/Coach
1977-79	American Int'l Head Coach
1979-86	Virginia Assistant Coach
1986-97	Bowling Green Head Coach
1997-2011	George Mason Head Coach
2011-pres.	

### **EDUCATION**

Archbishop Molloy High School, 1967 Providence College, 1971 (B.A. Economics)

### **NCAA APPEARANCES**

1999 - George Mason - First Round 2001 - George Mason - First Round 2006 - George Mason - Final Four

2008 - George Mason - First Round

2011 - George Mason - Second Round 2013 - Miami - Sweet 16

2016 - Miami - Sweet 16 2017 - Miami - First Round 2018 - Miami - First Round

### **NIT APPEARANCES**

1990 - Bowling Green - First Round 1991 - Bowling Green - First Round 1997 - Bowling Green - First Round 2002 - George Mason - Opening Round 2004 - George Mason - Round of 16 2009 - George Mason - First Round 2012 - Miami - Round of 16 2015 - Miami - Final

### **CIT APPEARANCES**

2010 - George Mason - First Round

### **PLAYING CAREER**

Archbishop Molloy High School, 1963-67 Providence College, 1968-71 1971 NBA Draft sixth-round pick (Detroit) Geronemo BC (Belgium), 1976-77

#### NATIONAL COACHING HONORS

Associated Press - 2013 Naismith - 2013 Rupp - 2013 USBWA Henry Iba - 2013 Clair Bee - 2006

### **REGION COACHING HONORS**

USBWA District IV - 2016, 2013 (2x) NABC All-District II - 2013

### **CONFERENCE COACHING HONORS**

ACC - 2016, 2013 (2x) CAA - 2011, 1999 (2x) MAC - 1997

#### **TEAM SUCCESS**

18 postseason appearances (six at Miami) Nine NCAA Tournament beths (four at Miami) Eight NIT appearances (two at Miami) 12 20-win campaigns (six at Miami) 21 10-win conference seasons (six at Miami) In his eight seasons at the University of Miami, head coach Jim Larrañaga has led the Hurricanes to four NCAA Tournament appearances, including two trips to the Sweet 16, and won the 2013 ACC regular-season and tournament titles. He has been named the Associated Press, Naismith, USBWA and Henry Iba National Coach of the Year, twice was both the ACC and USBWA District Coach of the Year and was the 2013 NABC District Coach of the Year.

LARRAÑAGA'S CAREER RECORDS													
School	Years	Overall	Conf.										
American International	1977-79 (2)	27-26	n/a										
Bowling Green	1986-97 (11)	170-144	101-85										
George Mason	1997-2011 (14)	273-164	165-79										
Miami	2011-pres. (9)	184-100	81-63										
Overall	36	654-434	347-227										

Larrañaga has posted three 25-win seasons at UM – the only Miami coach to do so – and five in his career. He also has recorded six 20-win campaigns at Miami and 12 in his career. In conference action, the Canes have won nine or more league games in six of eight seasons, while prior to Larrañaga's arrival, Miami had never won more than eight ACC games in a season. Larrañaga has helped the Canes to 18 postseason victories, including four in the NCAA Tournament (three appearances), nine in the ACC Tournament (eight) and five in the NIT (two).

Miami's 47 total road wins in the past seven seasons are tied for the third-most among league teams and in that time the Canes are tied for fourth in conference wins (80), fourth in ACC road victories (31) and fifth in ACC home victories (49). In the six years prior to Larrañaga's arrival, when the ACC had only 12 teams, Miami was tied for ninth in ACC victories (36) and won just 10 total ACC road games.

Miami has seen unprecedented fan interest in the program under Larrañaga. For the third straight season in 2017-18, Miami sold out its season-ticket allotment at the Watsco Center. The 2015-16 season marked the first time in Miami Hurricanes' history that any team sold out of season tickets.

Miami played in its fourth NCAA Tournament in the past six years in 2017-18, claiming a No. 6 seed in the South Region. The Hurricanes tied for third in the ACC and finished the season with a 22-10 mark, including an 11-7 record in conference play. The Canes were nationally ranked for 15 weeks, reaching as high as No. 6 in the polls.

Freshman Lonnie Walker IV was named Honorable Mention All-ACC, becoming the first freshman all-conference honoree in program history. He also was named to the ACC All-Freshman Team. Miami earned road wins over then-No. 12 Minnesota and then-No. 9 North Carolina, the fourth straight year and the sixth time in Larrañaga's seven seasons that the Canes defeated two or more top-15 teams.

The 2015-16 Hurricanes played their way into the NCAA Tournament's Sweet 16 for the second time in four seasons, and just the third time in school history.

In 2012-13, Larrañaga helped Miami to a No. 2 national ranking by both the AP and USA TODAY and a No. 2 seed in the NCAA tournament. At the time, he was the 10th coach in the last 10 years to lead two top-10 programs, as Miami was No. 2 on Feb. 18, 2013, and George Mason was No. 8 in the final Top 25 poll in 2006.

Individually, Shane Larkin earned the ACC Player of the Year and Lute Olson National Player of the Year

awards, as well as All-American status and finalist nods for the Bob Cousy, John Wooden and James Naismith player of the year honors before declaring early for the 2013 NBA Draft. Larkin was also the ACC Tournament MVP, on the ACC All-Defensive Team and a Defensive All-American. Durand Scott was the ACC Defensive Player of the Year.

Larrañaga came to Miami after serving as the head coach at George Mason for 14 seasons. He guided the program to five NCAA Tournament appearances (1999, 2001, 2006, 2008, 2011), including an unprecedented run to the 2006 Final Four that captured the nation's attention, as the Patriots defeated Michigan State, North Carolina, Wichita State and UConn along the way. Following that run, Larrañaga was selected the 2006 Clair Bee National Coach of the Year.

Larrañaga built the George Mason program into a perennial contender in the highly-regarded

### WINNINGEST ACTIVE COACHES AT MAJOR SCHOOLS (600+ VICTORIES)

Rank	Name	School	Wins
1.	Mike Krzyzewski	Duke	1,144
2.	Jim Boeheim	Syracuse	954
3.	Roy Williams	North Carolina	879
4.	Bob Huggins	West Virginia	871
5.	Cliff Ellis	Coastal Carolina	772
6.	John Calipari	Kentucky	717
7.	Rick Barnes	Tennessee	700
8.	Bill Self	Kansas	690
9.	Dana Altman	Oregon	656
10.	Jim Larrañaga	Miami	654
11.	Lon Kruger	Oklahoma	648
12.	Kelvin Sampson	Houston	626
13.	Greg Kampe	Oakland	622
14.	Tom Izzo	Michigan State	617
15.	Tubby Smith	High Point	616

Colonial Athletic Association, winning more games than any other coach in program and conference history (273) en route to three conference titles (1999, 2001, 2008).

In 2006, Larrañaga became the first coach at a mid-major school to take his team to the Final Four in 27 years and earned the CAA's first NCAA tournament at-large berth in 20 years. Along the way, he led Mason to a school record in wins, its first-ever national ranking, its first-ever appearance in the Top 10 and its first wins over Top 10 teams.

Larrañaga served as the head coach at Bowling Green for 11 seasons (1986-1997) and at Division II American International for two seasons (1977-79).

At Bowling Green, he made an immediate impact in his first season. In 1986-87, the Falcons were the nation's most improved team under a first-year head coach that took over a program with a losing record, posting a 15-14 record for an eight-game improvement over the previous season. Larrañaga went on to record a 170-144 mark in 11 years at Bowling Green, earning 1997 Mid-American Conference Coach of the Year honors after leading Bowling Green to a 22-10 record, a conference regular season co-championship and a berth in the NIT. The 22 victories were the most by a Bowling Green team in 47 years and the 13 conference wins were the second- highest total in BGSU history.

Larrañaga's 170 victories at Bowling Green ranked second all-time on the Falcons' coaching list and he was only the second coach to record consecutive postseason appearances. Larrañaga led his squad to NIT berths in 1990 (18-11) and again in 1991 (17-13), the first time the Falcons enjoyed back-to-back postseason appearances since the early '60s. Bowling Green won better than 60 percent of its games in Larrañaga's last four years, recording a 70-44 mark during that stretch. The Falcons finished fourth or better in the MAC in five of Larrañaga's 11 seasons and he is among the winningest coaches in MAC history.

Larrañaga received his first head coaching position in 1977 when he was named to the post at American International, a Division II program in Springfield, Mass. Taking over a team that had suffered through five consecutive losing seasons prior to his arrival, Larrañaga turned AIC into a winning program in his first year and compiled a 28-25 mark in two seasons.

Larrañaga's first coaching opportunity came at Davidson College from 1971-76, serving as an assistant coach to Terry Holland. Davidson captured three Southern Conference regular-season championships and an NIT berth in his five years there, and he compiled a 47-12 record doubling as the freshman team coach. In 1976, he left Davidson and spent one season as player-coach for the Geronemo Basketball Club in Belgium.

After his two-year stint at American International, Larrañaga was reunited with Holland at the University of Virginia in April 1979. An assistant coach under Holland at UVA for seven seasons from 1979-86, he helped the Cavaliers reach the NCAA

Final Four on two occasions (1981 and 1984), finish in the top five of the AP and UPI polls and average more than 24 victories per season. The Cavaliers were 169-62, won three regular-season Atlantic Coast Conference championships and made four NCAA Tournament appearances in that span. Virginia also made a pair of NIT

### NOTABLE NBA PLAYERS COACHED

Name	School
Lee Blanks	Virginia
Frank Booker	Bowling Green
Bruce Brown, Jr.	Miami
Rick Carlisle	Virginia
Antonio Daniels	Bowling Green
Dewan Hernandez	Miami
DeQuan Jones	Miami
Jeff Jones	Virginia
Andrew Kennedy	Virginia
Jeff Lamp	Virginia
Shane Larkin	Miami
Lewis Latimore	Virginia
Sheldon Mac	Miami
Trey McKinney Jones	Miami
Jason Miskiri	George Mason
Olden Polynice	Virginia
Lee Raker	Virginia
Davon Reed	Miami
Ralph Sampson	Virginia
Tom Sheehey	Virginia
Clinton Venable	Bowling Green
Lonnie Walker IV	Miami
Othell Wilson	Virginia

appearances, winning the NIT Championship in 1980. Larrañaga was on the staff during the careers of three-time National Player of the Year Ralph Sampson and NBA first-round draft choice Olden Polynice.

A 1971 graduate of Providence College with a degree in economics, Larrañaga was a four-year letterman for the Friars. As the team captain in his senior season, he led Providence to a 20-8 record and an NIT appearance. He graduated as the school's fifth all-time leading scorer with 1,258 points and was selected in the sixth round of the draft by the Detroit Pistons of the National Basketball Association. He was the team's top scorer as a sophomore and junior and was named New England's Division I Sophomore of the Year in 1969. He was inducted into the Providence College Hall of Fame in 1991.

Larrañaga and his wife, Liz, have two sons and four grandchildren. Their son, Jay, played for his father at Bowling Green, was the head coach of the NBDL's Erie Bayhawks and is now an assistant coach with the Boston Celtics. Jon was a member of his father's George Mason teams from 1999-2003, earning first team Academic All-America honors for NCAA Division I-AAA schools.

		Overall	Conf.		Post-
Year	School	W-L	W-L	Finish	Season
1977-78	American Int'l	14-13			
1978-79	American Int'l	13-13			
1986-87	Bowling Green	15-14	10-6	3	
1987-88	Bowling Green	12-16	7-9	t-5	
1988-89	Bowling Green	13-15	6-10	t-6	
1989-90	Bowling Green	18-11	9-7	t-3	NIT 0-1
1990-91	Bowling Green	17-13	9-7	t-4	NIT 0-1
1991-92	Bowling Green	14-15	8-8	5	
1992-93	Bowling Green	11-16	8-10	t-6	
1993-94	Bowling Green	18-10	12-6	t-2	
1994-95	Bowling Green	16-11	10-8	t-5	
1995-96	Bowling Green	14-13	9-9	t-6	
1996-97	Bowling Green	22-10	13-5	t-1	NIT 0-1
1997-98	George Mason	9-18	6-10	6	
1998-99	George Mason	19-11	13-3	1	NCAA 0-1
1999-2000	George Mason	19-11	12-4	t-1	
2000-01	George Mason	18-12	11-5	3	NCAA 0-1
2001-02	George Mason	19-10	13-5	2	NIT 0-1
2002-03	George Mason	16-12	11-7	4	
2003-04	George Mason	23-10	12-6	3	NIT 2-1
2004-05	George Mason	16-13	10-8	6	
2005-06	George Mason	27-8	15-3	t-1	NCAA 4-1
2006-07	George Mason	18-15	9-9	5	
2007-08	George Mason	23-11	12-6	2	NCAA 0-1
2008-09	George Mason	22-11	13-5	2	NIT 0-1
2009-10	George Mason	17-15	12-6	4	CIT 0-1
2010-11	George Mason	27-7	16-2	1	NCAA 1-1
2011-12	Miami	20-13	9-7	t-4	NIT 1-1
2012-13	Miami	29-7	15-3	1	NCAA 2-1
2013-14	Miami	17-16	7-11	10	
2014-15	Miami	25-13	10-8	t-6	NIT 4-1
2015-16	Miami	27-8	13-5	t-2	NCAA 2-1
2016-17	Miami	21-12	10-8	t-7	NCAA 0-1
2017-18	Miami	22-10	11-7	t-3	NCAA 0-1
2018-19	Miami	14-18	5-13	t-11	
2019-20	Miami	9-3	1-1		
	Overall	654-434	347-2	27	16-18

### STUDENT-ATHLETE HONORS

#### AT MIAMI

One All-American One USBWA District IV selection One Basketball Times All-District honoree One ACC Player of the Year One ACC Defensive Player of the Year One ACC Skip Prosser Award winner One ACC Tournament MVP Two ACC All-Rookie Team selections Three NABC Honors Court designees Four Preseason All-ACC Team choices Five ACC All-Defensive Team honorees Five ACC Rookies of the Week Six ACC All-Tournament picks Seven ACC Players of the Week Eight NBA players (five drafted) 15 All-ACC Team selections

### PRIOR TO MIAMI

Two All-Americans
Two MAC Freshman of the Year honorees
Three Dean Ehlers Award winners
Four MAC All-Freshman Team picks
Eight CAA All-Rookie Team choices
Nine CAA All-Defensive Team picks
12 All-MAC Team selections
28 All-CAA Team designees



Opposition

Louisville Florida Atlanti

at UCF Quinnipiac vs. Missouri State vs. Florida

vs. UConn

vs. Temple Coppin State at Clemson Duke

at Louisville

Pittsburgh at NC State

at Duke at North Carolina

Iorida State

Virginia Tech

at Pittsburgh

Wake Forest

NC State at Florida State Boston College



## HARLOND BEVERLY

Freshman | Guard | 6-4 | 186

### Detroit, Mich. | Montverde Academy (Fla.)

- 10-Point Games: Four (all in 2019-20)
- Five-Assist Games: One (one in 2019-20)
- Size, skill and versatility give Miami the flexibility to play him at multiple positions on both offense and defense
- Brings a genuine, youthful enthusiam to the team and is fun for everyone to be around and play basketball with
- Logged 15 points on 6-of-11 shooting at UCF (11/12) in the first road game of his college career
- One of two players at the Charleston Classic to attempt six-plus free throws and make all of them, along with UConn's Christian Vital
- With six assists against Coppin State (12/21), became the first Miami freshman to tally at least five in a game since Chris Lykes did so against Pittsburgh on 1/31/18

High School: Graduated from Montverde Academy (Fla.) ... Consensus four-star recruit ... Tabbed as the No. 42 recruit nationally by Rivals, including r shooting guards ... Ranked No. 69 in the country by 247Sports and No. 55 b Averaged 14.0 points per game in his lone year at Montverde, aiding the tear record and a No. 4 spot in the USA TODAY Super 25 Expert Rankings ... Scored 23 points in the GEICO Nationals semifinals against national champion IMG A Led Southfield Christian (Mich.) to the Class D state championship during his jur tallying 23 points, seven rebounds, four assists, eight blocks and six steals in the title game ... Earned Associated Press Class D Player of the Year honors after averaging 16 points, six rebounds, six assists and three steals per game ... Helped his team to the Class D semifinals as a sophomore .. Attended University of Detroit Jesuit as a freshman and scored 51 points in a junior varsity game... Former Montverde basketball players include RJ Barrett, Jordan Caroline, Joel Embiid, Dakari Johnson, Luc Richard Mbah a Moute, D'Angelo Russell and Ben Simmons.

Wake Forest	
at Virginia Tech	ACC: N/A
at Notre Dame	Field Goals Mad
at Georgia Tech Virginia	Career: 6*, at U
Syracuse	Season: 6*, at U
•	ACC: 4, vs. L
	Field Goal Atter
ding ninth among	Career: 13, vs.
•	Season: 13, vs.
55 by ESPN	ACC: 11, vs. I
•	Free Throws Ma
e team to a 22-3	Career: 6, vs. A
	Season: 6, vs. A
ored a team-high	ACC: N/A
MG Academy	Free Throw Atte
,	Career: 8, vs. A
nis junior season,	Season: 8, vs. A
	ACC: N/A
	2 D - ! - 4 E! - I - I - O -

Career: 6, vs. Coppin State, 12/21/19 Season: 6, vs. Coppin State, 12/21/19 2, vs. Louisville, 11/5/19 Steals Career: 3, at Clemson, 12/31/19 Season: 3, at Clemson, 12/31/19 3, at Clemson, 12/31/19 Blocked Shots Career: N/A Season: N/A UCF, 11/12/19 UCF, 11/12/19 \_ouisville, 11/5/19 mpts Quinnipiac, 11/16/19 Quinnipiac, 11/16/19 Louisville, 11/5/19 ade Alabama A&M, 12/14/19 Alabama A&M, 12/14/19 empts Alabama A&M, 12/14/19 Alabama A&M, 12/14/19 3-Point Field Goals Made Career: 2\*, vs. Quinnipiac, 11/16/19 Season: 2\*, vs. Quinnipiac, 11/16/19 1\*, at Clemson, 12/31/19 3-Point Field Goal Attempts Career: 4\*, vs. Quinnipiac, 11/16/19 Season: 4\*, vs. Quinnipiac, 11/16/19

**BEVERLY CAREER / SEASON HIGHS** 

9, vs. Louisville, 11/5/19

Career: 4\*, vs. Coppin State, 12/21/19

Season: 4\*, vs. Coppin State, 12/21/19 3, at Clemson, 12/31/19

Career: 15, at UCF, 11/12/19 Season: 15, at UCF, 11/12/19

**Points** 

ACC:

Rebounds

4, vs. Louisville, 11/5/19

Minutes

Career: 28, vs. Florida Atlantic, 11/8/19 Season: 28, vs. Florida Atlantic, 11/8/19 22, vs. Louisville, 11/5/19

\* Recorded more than once with most recent listed

Personal: Full name is Harlond Terrill Beverly ... Goes by "H" ... Born May 31, 2001 ...

Parents are Clayton and Rebecca Holmes ... Father works for an energy company and mother works in a senior citizen community ... Has a younger sister, Madison ... Majoring in finance ... Favorite athlete is CJ McCollum ... Best sports memory is playing in the 2019 GEICO Nationals ... Committed to Miami over Georgia, Indiana, Kansas and Michigan State.

CAREE	CAREER STATISTICS								int		Free					Rebounds							Scoring			
Year	GP	GS	Min	Avg	FG	FGA	Pct	FG	FGA	Pct	FT	FTA	Pct	Off	Def	Tot	Avg	PF	FO	Ast	TO	Blk	StI	Pts	Avg	
2019-20	12	0	221	18.4	33	79	.418	9	23	.391	14	21	.667	3	22	25	2.1	21	0	29	25	1	9	89	7.4	
TOTAL	12	0	221	18.4	33	79	.418	9	23	.391	14	21	.667	3	22	25	2.1	21	0	29	25	1	9	89	7.4	





## Nysier Brooks

SENIOR | CENTER | 6-11 | 245



### Philadelphia, Pa. | Cincinnati | Advanced Prep International (Texas)

- 10-Point Games: 14 (13 in 2018-19 at Cincinnati)
- 10-Rebound Games: Six (six in 2018-19 at Cincinnati)
- to communicate and make teammates/team better
- once eligible

As a Junior at Cincinnati (2018-19): Started all 35 games, averaging 8.1 points, 6.3 rebounds and 1.5 blocks in 22.9 minutes ... Ranked among the AAC leaders in blocks (third at 1.5), offensive rebounds (fourth at 2.7) and rebounds (11th at 6.3) ... Posted three double-doubles ... Led the Bearcats in rebounds in 15 games ... Recorded at least two blocks in 17 games ... Scored 17 points on 5-of-8 shooting from the field and 7-of-8 shooting from the free throw line with eight rebounds against South Carolina State (12/22) ... Matched a career high, scoring 17 points on 6-of-8 shooting against UConn (1/12) ... Matched a career high with five blocks against Wichita State (2/17) ... Grabbed a careerhigh 12 rebounds against SMU (2/27) and Memphis (3/2) ... Tallied 16 points on 6-of-8 shooting with six rebounds and two blocks against Houston (3/10) ... Scored a team-high 13 points to go with a game-high nine rebounds against Wichita State (3/16) in the semifinals of the AAC Tournament ... Aided the Bearcats to a 28-7 (14-4 AAC) finish, including

2018-19 (at Cinc	inna P	ti) R	A
Ohio State	7	6	(
North Carolina Central		7	1
Milwaukee	12	10	(
Western Michigan	15	10	1
vs. George Mason	3	3	(
vs. Ole Miss	4	4	1
Arkansas-Pine Bluff	6	3	(
at UNLV	9	4	(
Northern Kentucky	10	2	(
Xavier	4	4	(
at Mississippi State	9	8	(
UCLA	14	6	3
South Carolina State	17	8	(
Tulane	0	2	1
at East Carolina	15	5	(
at Tulsa	2	4	1
UConn	17	6	1
USF	10	6	1
at Wichita State	8	10	(
Tulsa	8	7	(
at Temple	2	6	(
SMU	10	5	-1
at Memphis	0	5	-1
at Houston	7	10	(
Wichita State	3	6	(
UCF	9	7	(
at UConn	4	5	(
at SMU	8	12	(
Memphis	13	12	(
at UCF	2	3	(
Houston	16	6	-1
vs. SMU	7	8	-1
vs. Wichita State	13	9	(
vs. Houston	2	7	(
vs. lowa	11	5	(

2017-18 (at Cin				2016-17 (at Cil				
Opposition	Р	R	<u>A</u>		Opposition `	Р	R	<u>A</u>
Savannah State	3	7	0		Brown	1	1	0
Western Carolina	4	8	2		Albany	1	1	1
Coppin State	2	2	1		vs. Rhode Island	1	0	0
vs. Buffalo	2	2	0		vs. Penn State	0	1	0
vs. Richmond	2	1	0		Samford	10	4	0
vs. Wyoming	2	2	0		Lipscomb	5	0	0
Alabama State	9	1	0		at Iowa State	2	4	0
at Xavier	0	0	0		Bowling Green	6	1	0
vs. Florida	2	2	0		at Butler	0	0	0
Mississippi State	0	1	0		Texas Southern	6	2	0
at UCLA	2	1	0		Farleigh Dickinson	8	3	0
Arkansas-Pine Bluff	7	1	0		Marshall	2	0	0
Cleveland State	8	2	1		at Temple	0	2	0
Memphis	6	3	0		Tulane	5	1	0
at Temple	2	7	0		at Houston	0	1	0
SMU	0	2	0		SMU	0	0	0
at USF	6	2	0		at East Carolina	2	4	0
at UCF	2	0	0		Temple	2	1	0
East Carolina	8	5	1		at Tulane	0	3	1
Temple	0	2	0		Xavier	4	3	0
at Memphis	0	2	0		USF	-	-	-
Houston	6	0	0		at Tulsa	-	-	-
at UConn	0	0	0		UConn	-	-	-
UCF	3	6	0		UCF	8	1	0
at SMU	4	5	1		at SMU	0	0	0
at Houston	0	5	0		at USF	1	1	0
Wichita State	0	0	0		Tulsa	3	2	0
UConn	2	3	1		Memphis	4	2	0
Tulsa	0	0	0		at UCF	2	1	0
at Tulane	4	3	0		Houston	0	2	0
at Wichita State	0	3	0		at UConn	0	0	0
vs. SMU	6	1	0		vs. Tulsa	0	3	0
vs. Memphis	0	0	0		at UConn	3	5	0
vs. Houston	0	1	0		vs. SMU	0	2	0
vs. Georgia State	0	1	1		vs. Kansas State	1	1	0
vs. Nevada	-	-	-		vs. UCLA	2	1	0

	Brown	1	- 1	0	L
	Albany	1		1	L
	vs. Rhode Island	1		0	L
	vs. Penn State	0			L
	Samford	10		0	L
	Lipscomb	5		0	L
	at Iowa State	2		0	L
	Bowling Green	6		0	L
	at Butler	0		0	L
	Texas Southern	6		0	L
	Farleigh Dickinson	8			L
	Marshall	2		0	L
	at Temple	0		0	L
	Tulane	5		0	L
	at Houston	0		0	L
	SMU	0		0	L
	at East Carolina	2		0	L
	Temple	2		0	L
	at Tulane	0			L
	Xavier	4	- 3	0	L
	USF	-	-	-	L
	at Tulsa	-	-	-	L
	UConn	-	-	-	L
	UCF	8		0	L
	at SMU	0		0	L
	at USF	1		0	L
	Tulsa	3		0	L
	Memphis	4		0	L
	at UCF	2		0	L
	Houston	0		0	L
	at UConn	0			L
	vs. Tulsa	0		0	L
	at UConn	3		0	ı
	vs. SMU	0		0	ı
	vs. Kansas State	1		0	ı
1	ve LICLA	2	- 1	Λ	1

### **BROOKS CAREER / SEASON HIGHS** (Recorded at University of Cincinnati)

Career: 17\*, vs. UConn, 1/13/19

Season: N/A N/A Rebounds

Career: 12\*, vs. Memphis, 3/3/19

Season: N/A

Assists 3, vs. UCLA, 12/20/18 Career:

Season: N/A ACC: N/A Steals

Career: 3, at Tulsa, 1/10/19

Season: N/A ACC:

**Blocked Shots** Career: 5, vs. Wichita State, 2/17/19

Season: N/A N/A ACC: Field Goals Made

Career: 6\*, vs. Houston, 3/10/19

Season: N/A N/A Field Goal Attempts

Career: 12, at SMU, 2/27/19

Season: N/A ACC: N/A
Free Throws Made

Career: 7, vs. South Carolina State, 12/22/18

Season: N/A ACC: N/A

Free Throw Attempts

Career: 9, at East Carolina, 1/5/19

Season: N/A

3-Point Field Goals Made

Career: N/A Season: N/A

3-Point Field Goal Attempts

Career: N/A Season: N/A ACC:

Minutes

Career: 36<sup>^</sup>, vs. Houston, 3/17/19

Season: N/A ACC:

\* Recorded more than once with most recent listed

^ AAC Tournament

- As big and strong as he is, his greatest attribute is his ability - Expected to help elevate the Hurricanes on a national level - Played against current Miami teammate Keith Stone on

12/9/18 when Brooks was at Cincinnati and Stone was at Florida

winning the AAC Tournament and reaching the NCAA Tournament.

As a Sophomore at Cincinnati (2017-18): Started two of 35 games played, averaging 2.6 points, 2.3 rebounds and 0.6 blocks in 9.7 minutes . Pulled down three or more rebounds in 11 games ... Recorded at least one block in 10 conference games ... Blocked two shots each at No. 21 Xavier (12/2), at USF (1/13) and at Wichita State (3/4) ... Scored a season-high nine points on 3-of-3 shooting from the field in 13 minutes against Alabama State (11/27) ... Netted eight points on 4-of-5 shooting with two rebounds, a block and a steal in 12 minutes against Cleveland State (12/21) ... Tallied eight points with five rebounds in 11 minutes against ECU (1/20) ... Made his first collegiate start, pulling down a season-best eight rebounds with four points and two assists in 12 minutes against Western Carolina (11/13) ... Grabbed a team-high seven rebounds at Temple (1/4) ... Helped the Bearcats go 31-5 (16-2 AAC), sweep the AAC championships and make the NCAA Tournament Round of 32.

As a Freshman at Cincinnati (2016-17): Played in 33 games as a reserve, averaging 2.4 points, 1.6 rebounds and 0.7 blocks in 8.5 minutes ... Scored 10 points on 4-of-5 shooting with four rebounds and three blocks against Samford (11/23) ... Had eight points with three rebounds against Fairleigh Dickinson (12/17) ... Recorded a season-best five blocks with four rebounds at East Carolina (1/15) ... Tallied eight points in a season-high 16 minutes against USF (1/29) ... Grabbed a season-high five rebounds at UConn (3/5) ... Earned the Legion of Excellence award for the highest GPA (3.5) on the men's basketball team ... Cincinnati finished 30-6 (16-2 AAC) and advanced to the second round of the NCAA Tournament

High School: Graduated from Advanced Prep International (API) in Dallas ... Tabbed as a three-star prospect by 247Sports, ESPN and Rivals ... Considered the No. 207 recruit nationally by 247Sports, as well as No. 213 on its composite list ... Averaged eight points, eight rebounds and two blocks in his lone year at API, helping the team go 34-7 and win the league title ... Helped the team finish No. 24 in the USA TODAY Super 25 Expert Rankings, alongside teammate Terrance Ferguson, the No. 21 pick in the 2017 NBA Draft ... Attended Life Center Academy (N.J.) as a

junior, tallying 12 points and eight rebounds per game while playing for the No. 1 pick in the 1989 NBA Draft, Pervis Ellison ... Went to Archbishop Carroll (Pa.) as a sophomore and Imhotep Charter (Pa.) as a freshman, claiming the Class AAA state title at the latter.

Personal: Full name is Nysier Ta-Jhon Brooks ... Goes by Nas ... First name is pronounced Nah-SEER... Born Dec. 5, 1996 ... Parents are John Walter Mitchell and Monique Brooks ... Guardian is James Johns ... Has 10 siblings (two older sisters, three younger sisters and five younger brothers) ... Majoring in criminology with a minor in sociology ... Career goal is to be a children's psychologist ... Enjoys giving back to the youth in his community ... Made the Dean's List in two of his three years at Cincinnati ... Favorite athlete is Russell Westbrook because of his activity on the court and determination to be the best ... Best sports memory is getting a late-game stop at Wichita State in 2018 to clinch the AAC regular season title with the Bearcats ... Chose Miami because he felt it would help him get better on and off the court, as well as allow him to build a resume and gain the tools he needs for the workplace when he is done with basketball ... Committed to Miami over Baylor, Georgia, LSU, Texas Tech, UCLA, Virginia Tech and West Virginia.

CAREER	AREER STATISTICS Total						3-Point				Throws	s		Rebounds						Scoring					
Year	GP	GS	Min	Avg	FG	FGA	Pct	FG	FGA	Pct	FT	FTA	Pct	Off	Def	Tot	Avg	PF	FO	Ast	TO	Blk	Stl	Pts	Avg
2016-17*	33	0	279	8.5	28	53	.528	0	0	.000	23	40	.575	20	33	53	1.6	55	1	2	19	22	4	79	2.4
2017-18*	35	2	340	9.7	38	77	.494	0	0	.000	16	29	.552	32	49	81	2.3	54	0	8	22	20	12	92	2.6
2018-19*	35	35	802	22.9	99	185	.535	0	0	.000	84	133	.632	94	127	221	6.3	114	6	14	31	51	13	282	8.1
2019-20																									
TOTAL	103	37	1421	13.8	165	315	.524	0	0	.000	123	202	.609	146	355	501	4.9	223	7	24	72	93	29	453	4.4
* - at Uni	versit	y of C	Cincinn	ati																					



# DENG GAK

REDSHIRT SOPHOMORE | FORWARD | 6-10 | 222

vs. Temple

at Louisville

Pittsburgh at NC State

at Duke

Sydney, Australia | Blair Academy (N.J.)

- Suffered a season-ending injury to his right knee in practice the week before the Illinois (12/2) game and will miss the remainder of the 2019-20 season
- Missed the final 24 games of the 2018-19 season due to a serious left knee injury that needed surgery
- Height and length are exactly what Miami needs to protect the rim when the defense breaks down
- Offensive game is steadily improving
- Played against his brother, Gorjok, a redshirt junior center, in a competitive game for the first time in his life when Miami met Florida (11/22) in the Charleston Classic

As a Redshirt Freshman (2018-19): Played in eight games, including making one start ... Suffered season-

ending left knee injury on Dec. 1 against Yale ... Played at least 11 minutes

off the bench in each of his eight games ... Recorded six rebounds and three blocks in 14 minutes of action in his Miami debut against Lehigh (11/9) ... Scored first college points in win over Stephen F. Austin (11/13) ... Made first college start against Yale (12/1), scored five points in season-high 19 minutes.

As a Freshman (2017-18): Redshirted and did not compete.

High School: 2017 Jordan Brand Classic Regional Team ... Ranked No. 91 nationally by ESPN, including No. 16 among power forwards and first in New Jersey ... Joined current Hurricane Dejan Vasilievic on the Australian U19 team, averaging 4.0 points, 4.1 rebounds and 0.7 blocks for the Emus at the 2015 FIBA World Championship ... Played high school basketball at Australia's Centre of Excellence before attending Blair Academy in New Jersey ... Other Blair grads include NBA players Luol Deng, Charlie Villanueva and Royal Ivey ... Played on the AAU circuit for the PSA Cardinals ... Pangos All-American Camp Top 30 Cream of the Crop Game ... A long shot blocker who protects the rim with his

7-foot-5-inch wingspan ... A versatile big man who can run the floor and hit the mid-range jump shot ... Chose Miami over Connecticut, Florida and Kansas.

**Personal:** Born in Cairo and moved to Australia at three months old ... Of Dinka descent ... Older brother, Gorjok, plays basketball at Florida ... Moved to New Jersey in the fall of 2015 to begin his career at Blair Academy ... Majoring in sociology with a minor in sport administration.

CAREER	STA	TISTI	cs		Tota			3-Po	int		Free	Throws	S		Rebo	ounds							Sco	ring	
Year	GP	GS	Min	Avg	FG	FGA	Pct	FG	FGA	Pct	FT	FTA	Pct	Off	Def	Tot	Avg	PF	FO	Ast	TO	Blk	StI	Pts	Avg
2017-18	DN	P																							
2018-19	8	1	117	14.6	8	24	.333	0	1	.000	4	10	.400	16	17	33	4.1	15	0	5	3	9	1	20	2.5
2019-20	7	0	84	12.0	5	8	.625	0	0	.000	2	6	.333	4	10	14	2.0	7	0	1	2	4	4	12	1.7
TOTAL	15	1	201	13.4	13	32	.406	0	1	.000	6	16	.375	20	27	47	3.1	22	0	6	5	13	5	32	2.1

2019-20 2018-19 Opposition Louisville Florida Atlantic at UCF Opposition Bethune-Cookman vs. La Salle
vs. Fresno State
vs. Seton Hall
Rutgers
vs. Yale
at Penn
Houston Bantist Quinnipiac vs. Missouri State vs. Florida vs. UConn at Illinois Alabama A&M Houston Baptist Coppin State at Clemson Duke Florida Atlantic Campbell NC State at Louisville at Florida State Wake Forest North Carolina Florida State at Syracuse at North Carolina Virginia Tech Florida State Virginia Tech at Pittsburgh at Virginia NC State at Florida State Boston College Notre Dame at North Carolina Clemson at Boston College Wake Forest at Virginia Tech at Notre Dame at Georgia Tech Georgia Tech at Wake Forest at Duke Pittsburgh at Virginia Tech vs. Wake Forest vs. Virginia Tech

Career: 5~, vs. Yale, 12/1/18 Season: 4~\*, vs. Florida, 11/22/19 ACC: 2, vs. Louisville, 11/5/19 Rebounds Career: 7~, vs. La Salle, 11/25/18 Season: 4, vs. Quinnipiac, 11/16/19 2, vs. Louisville, 11/5/19 Assists Career: 1~\*, vs. UConn, 11/24/19 Season: 1~, vs. UConn, 11/24/19 N/Á Steals Career: 2, vs. Louisville, 11/5/19 Season: 2, vs. Louisville, 11/5/19 2, vs. Louisville, 11/5/19 Blocked Shots Career: 3, vs. Lehigh, 11/9/18 Season: 2\*, vs. Quinnipiac, 11/16/19 ACC: 2, vs. Louisville, 11/5/19 Field Goals Made Career: 2~\*, vs. Florida, 11/22/19 Season: 2~\*, vs. Florida, 11/22/19 N/A ACC: Field Goal Attempts Career: 6, vs. Stephen F. Austin, 1/13/18 Season: 3, vs. Quinnipiac, 11/16/19 ACC: N/A Free Throws Made Career: 3~, vs. Yale, 12/1/18 Season: 2, at UCF, 11/12/19 ACC: N/A Free Throw Attempts Career: 4~, vs. Yale, 12/1/18 Season: 3, at UCF, 11/12/19 1, vs. Louisville, 11/5/19 3-Point Field Goals Made Career: N/A Season: N/A 3-Point Field Goal Attempts

**GAK CAREER / SEASON HIGHS** 

Career: 1, vs. Lehigh, 11/9/18

Season: N/A ACC: N/A Minutes

Career: 20~, vs. UConn, 11/24/19 Season: 20~, vs. UConn, 11/24/19 12, vs. Louisville, 11/5/19

<sup>\*</sup> Recorded more than once with most recent listed

<sup>~</sup> Regular season game at neutral site





# FILIPPOS GKOGKOS

#13

Freshman | Guard | 6-3 | 193

### Athens, Greece | International School of Bucharest (Romania)

- A brilliant student who has added an energetic personality to the team
- Solid shooter and ball-handler

High School: Graduated from the International School of Bucharest in Romania ... Played for Ka Sam Basketball Club ... Aided his team to a third-place finish in the Romanian Basketball Federation tournament in 2019 ... Ranked as a top-five player in the league after averaging 23 points, 12 rebounds and four assists per game ... Helped his team finish second in 2018 after tallying 20 points, 11 boards and five assists per contest ... Finished in fourth place in Romania in 2017 and took second in 2016 ... Competed in national and international fencing tournaments, including winning the Romanian U16 title in 2017 and U17 crown in 2018, as well as the Greek U20 championship in 2018 ... High school prefect and high honors receipt for his academic success.

2019-20			
Opposition 2013-20	Ρ	R	Α
Louisville	-	-	Ξ.
Florida Atlantic	-	-	-
at UCF	-	-	-
Quinnipiac	0	0	0
vs. Missouri State	-	-	-
vs. Florida	-	-	-
vs. UConn	-	-	-
at Illinois	-	-	-
Alabama A&M	-	-	-
vs. Temple	-	-	-
Coppin State	0	2	0
at Clemson	-	-	-
Duke	-	-	-
at Louisville	-	-	-
Pittsburgh	-	-	-
at NC State	-	-	-
Florida State	-	-	-
at Duke	-	-	-
at North Carolina	-	-	-
Virginia Tech	-	-	-
at Pittsburgh	-	-	-
NC State	-	-	-
at Florida State	-	-	-
Boston College	-	-	-
Wake Forest	-	-	-
at Virginia Tech	-	-	-
at Notre Dame	-	-	-
at Georgia Tech	-	-	-
Virginia	-	-	-
Syracuse	-	-	-

**Personal:** Full name is Filippos Gkogkos ... Name is pronounced Fill-EEP-Ose GO-Gose ... Goes by Filip ... Born June 16, 2001 ... Parents are Anargyros Gkogkos and Theano Milla ... Father is a business executive and mother owns a company ... Has an older brother, Alexandros ... Intends to major in finance ... Favorite athlete is LeBron James because of his athletic ability, accomplishments, community involvement and personality ... Best sports memory is winning the Romanian national title in 2015, the year before starting high school ... Chose Miami because of its great business school, receiving an academic scholarship and the opportunities the University provides ... Also considered attending Drexel, Hofstra, North Carolina and San Diego.

01/001/	OC CAREER / CEACON HIGHS
	OS CAREER / SEASON HIGHS
Points	NI/A
Career:	N/A
Season:	
ACC:	N/A
Reboun	
	2, vs. Coppin State, 12/21/19
	2, vs. Coppin State, 12/21/19
ACC:	N/A
Assists	A1/A
Career:	7.77
Season:	
ACC:	N/A
Steals	
	N/A
Season:	7.77
ACC:	N/A
Blocked	
Career:	
Season:	
ACC:	N/A
	pals Made
Career:	N/A
Season:	
ACC:	N/A
_	pal Attempts
Career:	
Season:	
ACC:	N/A
	rows Made
00.00	N/A
Season:	
ACC:	N/A row Attempts
Career: Season:	
ACC:	N/A
	Field Goals Made
Career:	
Season:	
ACC:	N/A
	Field Goal Attempts
Career:	
Season:	7.77
ACC:	N/A
Minutes	
Career:	
Season:	
ACC:	N/A

CAREER	STAT	risti	cs		Tota	I		3-Po	int		Free	Throw	S		Rebo	unds							Sco	ring	
Year	GP	GS	Min	Avg	FG	FGA	Pct	FG	FGA	Pct	FT	FTA	Pct	Off	Def	Tot	Avg	PF	FO	Ast	TO	Blk	StI	Pts	Avg
2019-20	2	0	4	2.0	0	0	.000	0	0	.000	0	0	.000	0	2	2	1.0	1	0	0	0	0	0	0	0.0
TOTAL	2	0	4	2.0	0	0	.000	0	0	.000	0	0	.000	0	2	2	1.0	1	0	0	0	0	0	0	0.0





# WILLIE HERENTON

JUNIOR | GUARD | 6-1 | 173

### Lincolnshire, III. | Adlai Stevenson

- Has created a solid role within the program
- Terrific practice player who may earn some playing time because of his tenacious defense and 3-point shooting ability
- Wore No. 2 as a sophomore in 2018-19

As a Sophomore (2018-19): Joined team as walkon, but was awarded scholarship for remainder of season on Jan. 18 ... Played in 16 games, including 11 in conference action ... Hit 3-pointers in ACC play at Syracuse (1/24), Boston College (2/17) and Duke (3/2) ... Saw his first playing time in final minute of season opener against Lehigh (11/9) ... Scored first five Miami points against La Salle (11/22) ... Played two minutes, including final minute of first half, at Louisville (1/6) ... Played season-high four minutes at Boston College (2/17).

0040.00				2040 40		
2019-20 2019-20	P	R	Α	2018-19 Opposition	Р	R
ouisville		-	<del></del>	Lehigh	0	0
lorida Atlantic	-	-	-	Stephen F. Austin	0	0
UCF	-	-	-	Bethune-Cookman	-	Ĭ.
uinnipiac	0	0	0	vs. La Salle	5	0
s. Missouri State	-	-	_	vs. Fresno State	-	-
s. Florida	0	0	0	vs. Seton Hall	-	-
s. UConn	0	0	0	Rutgers	-	-
Illinois	-	-	-	vs. Yale	-	-
labama A&M	-	-	-	at Penn	-	-
s. Temple	-	-	-	Houston Baptist	-	-
oppin State	0	0	0	Florida Atlantic	0	0
Clemson	-	-	-	Campbell	-	-
uke	-	-	-	NC State	-	-
Louisville	-	-	-	at Louisville	0	0
ittsburgh	-	-	-	at Florida State	0	0
NC State	-	-	-	Wake Forest	-	-
orida State	-	-	-	North Carolina	-	-
Duke	-	-	-	at Syracuse	3	0
North Carolina	-	-	-	Florida State	0	0
irginia Tech	-	-	-	Virginia Tech	-	-
Pittsburgh	-	-	-	at Virginia	-	-
C State	-	-	-	Notre Dame	-	-
Florida State	-	-	-	at North Carolina	0	0
oston College	-	-	-	Clemson	-	-
ake Forest	-	-	-	at Boston College	3	0
Virginia Tech	-	-	-	Georgia Tech	0	1
Notre Dame	-	-	-	at Wake Forest	0	0
Georgia Tech	-	-	-	at Duke	3	0
irginia	-	-	-	Pittsburgh	0	0
yracuse	-	-	-	at Virginia Tech	0	0
				vs. Wake Forest	-	-
				vs. Virginia Tech	0	1
				vs. virginia rech	U	

HERENTON CAREER / SEASON HIGHS Career: 5~, vs. La Salle, 11/22/18 Season: N/A ACC: 3, at Duke, 3/2/19 Rebounds Career: 1+\*, vs. Virginia Tech, 3/13/19 Season: N/A 1, vs. Georgia Tech, 2/23/19 Assists Career: N/A Season: N/A ACC: Steals Career: 1, vs. Quinnipiac, 11/16/19 Season: 1, vs. Quinnipiac, 11/16/19 N/A Blocked Shots Career: N/A Season: N/A N/A Field Goals Made Career: 1\*, at Duke, 3/2/19 Season: N/A ACC: 1\*, at Duke, 3/2/19 Field Goal Attempts
Career: 3+\*, vs. Virginia Tech, 3/13/19 Season: 2, vs. Coppin State, 12/21/19 ACC: 2, at Boston College, 2/17/19 Free Throws Made Career: 2~, vs. La Salle, 11/22/18 Season: N/A ACC: N/A Free Throw Attempts Career: 2~, vs. La Salle, 11/22/18 Season: N/A ACC: N/A 3-Point Field Goals Made Career: 1\*, at Duke, 3/2/19 Season: N/A ACC: 1\*, at Duke, 3/2/19
3-Point Field Goal Attempts Career: 2, vs. Coppin State, 12/21/19

High School: Graduated from Adlai Stevenson High School ... Named First Team All-Area and First Team All-Conference by the *Daily Herald* in 2017 ... Finished as one of the top 10 scorers in Stevenson history despite only playing one year as a full-time starter (2016-17) ... Averaged 17.2 ppg during his senior season, including 19.8 ppg during conference play ... Also averaged 1.8 spg ... Shot 51.0 percent from the field and 80.0 percent at the charity stripe during his senior campaign ... Went to Whitney Young Magnet High School in Chicago his first two years of high school ... Once named Prep Hoops Player of the Week for Illinois ... Played in every AAU Basketball National since the second grade ... Was home schooled up until high school.

Personal: Parents are Rodney and Andrea Herenton, both of whom attended Harvard University ... Has two brothers, Rodney and Samuel ... Rodney is a senior on the Stanford basketball team ... Named after his grandfather, Dr. Willie Herenton, who was a five-time Golden Glove Boxing Champion and whose jersey is retired at Lemoyne-Owen College

Season: 2, vs. Coppin State, 12/21/19 1\*, at Virginia Tech, 3/8/19 Minutes Career: 6, vs. Coppin State, 12/21/19 Season: 6, vs. Coppin State, 12/21/19 4, at Boston College, 2/17/19 \* Recorded more than once with most recent listed + ACC Tournament ~ Regular season game at neutral site

... His grandfather was also a five-term mayor of Memphis and the first African-American mayor in the state of Tennessee ... Enjoys international travel and entrepreneurialism ... Chose Miami because it was his dream school ... Majoring in economics with a minor in marketing.

CAREER	STAT	ISTIC	cs		Total			3-Po	int		Free	Throws	S		Rebo	ounds							Scor	ring	
Year	GP	GS	Min	Avg	FG	FGA	Pct	FG	FGA	Pct	FT	FTA	Pct	Off	Def	Tot	Avg	PF	FO	Ast	TO	Blk	StI	Pts	Avg
2018-19	16	0	30	1.9	4	11	.364	4	8	.500	2	2	1.000	1	1	2	0.1	2	0	0	0	0	0	14	0.9
2019-20	4	0	11	2.8	0	2	.000	0	2	.000	0	0	.000	0	0	0	0.0	1	0	0	1	0	1	0	0.0
TOTAL	20	0	41	2.1	4	13	.308	4	10	.400	2	2	1.000	1	1	2	0.1	3	0	0	1	0	1	14	0.7



# CHRIS LYKES

Opposition

Louisville Florida Atlantic

at UCF Quinnipiac vs. Missouri State vs. Florida vs. UConn at Illinois Alabama A&M

vs. Temple Coppin State at Clemson Duke

at Louisville Pittsburgh at NC State Florida State

at Duke at North Carolina Virginia Tech at Pittsburgh

NC State at Florida State Boston College

Wake Forest

at Virginia Tech at Notre Dame at Georgia Tech

at UCF

JUNIOR | GUARD | 5-7 | 165



### Mitchellville, Md. | Gonzaga College HS (D.C.)

R

4 1 0

- 20-Point Games: 12 (two in 2019-20)
- 10-Point Games: 54 (11 in 2019-20)
- Five-Assist Games: 15 (three in 2019-20)
- An offensive dynamo with the ability to get in the paint repeatedly against anybody
- Expected to be one of the top scorers in the ACC, but for the Hurricanes to excel, needs to distribute and make others better
- Wore No. 2 as a freshman in 2017-18
- Fourth player in Miami history to garner Preseason All-ACC honors, joining Jack McClinton (2008-09), Malcolm Grant (2011-12) and Bruce Brown, Jr. (2017-18)
- Second-leading returning scorer in the ACC (16.2 ppg)
- Placed No. 12 nationally in 2018-19 among players under
- 6-foot, including second among players in a high-major league (ACC, BIG EAST, Big 12, Big Ten, Pac-
- Shortest of the 13 recruited scholarship players at a high-major program this season
- Tied a career high with 28 points in Miami's win at Illinois (12/2), as well as set career bests in made field goals (11) and steals (four), finishing 11-of-15 from the floor after starting 9-of-11
- Scored 18 points on 7-of-9 shooting in the first half at Illinois, good for a career-best before the break the third-most of his career in any half, one shy of the 19 he posted twice in the second stanza against both Bethune-Cookman (11/17/18) and Wake Forest (1/12/19) last season
- Named MVP in Miami's victory over Temple (12/17) in the Air Force Reserve Basketball HOF Invitational at the Barclays Center after posting 17 points, a season-high six assists and a career-best five steals, as well as making the game-winning free throws with 4.4 seconds left
- Scored 27 points, one shy of his career best, in the overtime victory at Clemson (12/31), to eclipse 1,000 in his career, becoming the 41st Hurricane to reach quadruple digits, including the 26th in fewer than four years and the 10th under Jim Larrañaga

As a Junior (2019-20): Preseason Second Team All-ACC ... Air Force Reserve Basketball HOF Invitational Game MVP (12/17)

2018-19				2017-18			
Opposition	Ρ	R	Α	Opposition	Ρ	R	A
Lehigh	22	5	4	Gardner-Webb	3	1	1
Stephen F. Austin	20	2	6	Navy	8	1	2
Bethune-Cookman	21	2	6	Florida A&M	13	1	4
vs. La Salle	18	1	0	vs. La Salle	0	1	0
vs. Fresno State	17	5	2	North Florida	10	0	4
vs. Seton Hall	18	4	2	at Minnesota	10	1	0
Rutgers	8	2	4	vs. Princeton	5	1	2
vs. Yale	12	0	3	Boston University	8	0	0
at Penn	16	4	5	at George Washington	3	0	1
Houston Baptist	14	5	4	at Hawai'i	7	5	0
Florida Atlantic	12	1	7	vs. New Mexico State	1	1	0
Campbell	21	2	2	vs. Middle Tennessee	8	0	2
NC State	28	0	2	at Pittsburgh	10	1	0
at Louisville	18	4	4	at Georgia Tech	8	0	5
at Florida State	17	3	2	Florida State	18	1	2
Wake Forest	25	2	4	at Clemson	13	1	1
North Carolina	20	3	6	Duke	13	1	2
at Syracuse	8	3	2	at NC State	6	2	5
Florida State	1	2	2	Louisville	9	0	4
Virginia Tech	19	0	4	at Florida State	0	0	5
at Virginia	16	4	1	Pittsburgh	13	3	5
Notre Dame	11	3	1	at Virginia Tech	6	2	0
at North Carolina	27	2	4	Wake Forest	13	2	5
Clemson	21	4	2	at Boston College	16	3	2
at Boston College	10	2	4	Virginia	19	1	1
Georgia Tech	11	2	0	Syracuse	14	0	4
at Wake Forest	26	4	1	at Notre Dame	9	1	1
at Duke	4	3	2	Boston College	15	0	3
Pittsburgh	8	2	3	at North Carolina	18	1	4
at Virginia Tech	16	3	9	Virginia Tech	15	1	7
vs. Wake Forest	13	5	4	vs. North Carolina	6	1	1
vs. Virginia Tech	19	2	1	vs. Loyola Chicago	10	6	2

### LYKES CAREER / SEASON HIGHS

Career: 28\*, at Illinois, 12/2/19 Season: 28, at Illinois, 12/2/19 ACC: 28, vs. NC State, 1/3/19

Rebounds

Career: 6!, vs. Loyola Chicago, 3/15/18 Season: 4, vs. Quinnipiac, 11/16/19 4\*, at Wake Forest, 2/26/19

Assists

Career: 9, at Virginia Tech, 3/8/19 Season: 6~, vs. Temple, 12/17/19 9, at Virginia Tech, 3/8/19

Steals

Career: 5~, vs. Temple, 12/17/19 Season: 5~, vs. Temple, 12/17/19 3, at Virginia Tech, 3/8/19

Blocked Shots

Career: 1\*, at Clemson, 12/31/19 Season: 1\*, at Clemson, 12/31/19 ACC: 1\*, at Clemson, 12/31/19

Field Goals Made

Career: 11, at Illinois, 12/2/19 Season: 11, at Illinois, 12/2/19 ACC: 10\*, at Clemson, 12/31/19

Field Goal Attempts

Career: 23, at North Carolina, 2/9/19 Season: 17, at Illinois, 12/2/19 ACC: 23, at North Carolina, 2/9/19

Free Throws Made

Career: 14, vs. Wake Forest, 1/12/19 Season: 6, at UCF, 11/12/19 ACC: 14, vs. Wake Forest, 1/12/19

Free Throw Attempts

Career: 14, vs. Wake Forest, 1/12/19 Season: 9, at Illinois, 12/2/19

14, vs. Wake Forest, 1/12/19 3-Point Field Goals Made

Career: 6, at Wake Forest, 2/26/19 Season: 4, vs. Coppin State, 12/21/19 6, at Wake Forest, 2/26/19

3-Point Field Goal Attempts Career: 11, at North Carolina, 2/9/19 Season: 7, vs. Coppin State, 12/21/19 11, at North Carolina, 2/9/19

Minutes

Career: 41\*, at Clemson, 12/31/19 Season: 41, at Clemson, 12/31/19 41\*, at Clemson, 12/31/19 ACC:

### As a Sophomore (2018-19): All-ACC Academic Team

Played and started in all 32 games ... Ranked ninth in ACC in overall scoring (16.2) and eighth in league play (15.9) ... was fifth in conference in free-throw shooting in ACC play at 80.8 percent (63-78) ... Racked up 10 games of 20 or more points, including six in conference action ... Scored in double figures in all but five games and 16 or more points in 20 games ... Upped his scoring average by 6.6 ppg (9.6 to 16.2), which was third highest among ACC players ... Played at least 30 minutes in 26 of 32 games ... Ranked No. 14 in ACC in minutes per game (33.8) and No. 16 in league-only action (34.8) ... Ranked fifth in ACC in free-throw shooting in conference games (63-78, 80.8 percent) ... First Miami player to record three straight 20-point efforts since Shane Larkin put up 20 or more points in consecutive games in 2013 ... Scored 20 or more points in each of the first three games this season, becoming first UM player since Joe Wylie in 1989 to do so ... Scored 22 points and also played then-career-best 39 minutes in season opener against Lehigh (11/9) ... Averaged 17.7 ppg in three games at Wooden Legacy ... Scored career-high 28 points on 10-of-15 shooting in ACC opener against NC State (1/3) ... Scored 25 points against Wake Forest (1/12), including 14-of-14 from free-throw line which is second-best FT performance in program history (Jack McClinton, 16-16 vs. NC State, March 7, 2009) ... Recorded 27 points in career-high 41 minutes at North Carolina (2/9), including 19 points

Recorded more than once with most recent listed ! NCAA Tournament

<sup>~</sup> Regular season game at neutral site

## CHRIS LYKES



in second half and overtime ... Scored 21 points in win over Clemson (2/13) ... Scored 26 points and hit career-high six 3-pointers at Wake Forest (2/26) ... Had streak of 21 straight made free throws snapped against Florida State (1/27) ... Scored 16 points and dished out career-high nine assists at Virginia Tech (3/8) ... Totaled 19 points and hit 3-pointers against Virginia Tech in ACC Tournament (3/13).

### As a Freshman (2017-18): All-ACC Academic Team ... ACC Rookie of the Week (1/8)

Played in all 32 games, with 10 starts ... Averaged 9.6 points and 2.3 assists per game ... Shot 72 percent (59-82) from free-throw line ... Averaged 11.9 points per game in ACC play (second on team) ... Scored in double figures in 12 ACC games, including eight of last 10 in regular season ... Averaged team-high 12.8 points per game in the 12 games after Bruce Brown Jr.'s injury ... Averaged 12.1 ppg in his 10 starts ... Hit at least one 3-pointer in 26 of 32 games, including two or more in 17 contests ... Hit a 3-pointer and played 18 minutes in college debut against Gardner-Webb (11/10) ... Scored 13 points and dished out four assists in win over Florida A&M (11/16) ... Scored 10 points and added three steals in win at No. 12 Minnesota (11/29) ... Recorded 10 points (2-3 3FG) in ACC opener at Pitt (12/30) ... Scored eight points and handed out five assists at Georgia Tech (1/3) ... Recorded 18 points on 6-of-10 shooting in 25 minutes in win over Florida State (1/7) ... Named ACC Rookie of Week on Jan. 8 after GT/FSU performances ... Scored 13 points (3-5 3FG) at Clemson (1/13) ... Made first college start at NC State (1/21) ... Started and played season-high 33 minutes against Pitt, scoring 13 points and dishing out five assists (1/31) ... Scored 16 points at Boston College (2/10) ... Scored career-high 19 points (17 in second half) against Virginia (2/13) ... Scored 15 points, including 11 in the game's final four minutes, in comeback win over Boston College (2/24) ... Recorded team-high 18 points, including four 3-pointers, in victory at UNC (2/27) ... Scored 15 points and dished out season-high seven assists against Virginia Tech (3/3); hit goahead free throw with three seconds remaining.

High School: 2017 Jordan Brand Classic Regional Team ... Ranked No. 45 in the ESPN Top 100, No. 12 at his position and first in Maryland ... 2017 All-Met Player of the Year ... 2017 DC State Athletic Association MVP... 2016 Washington, D.C. Gatorade Player of the Year ... 2017 American Family Insurance third team ALL-USA Boys Basketball Team ... 2017 Max Preps All-American, fifth team ... Two-time Washington Catholic Athletic Conference (WCAC) Player of the Year ... As a senior, set school's career scoring record with 2,266 points ... Won 2017 Triple Crown of WCAC Championship, DC State Athletic Association (DCSAA) Championship and Alhambra Catholic Invitational Tournament ... Also won Gonzaga D.C. Classic and took third at Les Schwab Invitational (Ore.) ... Eagles finished No. 1 in D.C. area, according to *The Washington Post final* rankings ... Averaged 17.6 points, 4.2 assists and 2.9 rebounds while leading Gonzaga to a 32-5 overall and 15-3 region record ... As a junior, averaged 22.0 points, 4.3 assists, 3.7 rebounds and 2.7 steals. Knocked down 47.3 percent of shots from three and hit 74.9 percent at the line ... Led Eagles (24-10) to the semifinals in both the WCAC and DCSAA ... As a sophomore won the WCAC Championship ... Skilled ball-handler with a dynamic combination of quickness and shooting ability who can finish in traffic with contact or hit long-range threes ... Played AAU ball for Team Takeover on the EYBL circuit ... Chose Miami over offers from Villanova, Georgetown, Notre Dame and Stanford.

**Personal:** Born July 22, 1998, in Mitchellville, Md. ... Parents are Marvin and Vanessa Lykes ... Sport administration major with a marketing minor ... Has donated his time as a youth basketball instructor, as well as volunteering both at his church and the National Foundation for Cancer Research as a peer tutor.

CAREE	R STA	TISTI	cs		Total			3-Po	int		Free	Throw	s		Rebo	ounds							Scor	ing	
Year	GF	GS	Min	Avg	FG	FGA	Pct	FG	FGA	Pct	FT	FTA	Pct	Off	Def	Tot	Avg	PF	FO	Ast	TO	Blk	StI	Pts	Avg
2017-1	8 32	10	690	21.6	100	249	.402	48	139	.345	59	82	.720	3	36	39	1.2	70	0	75	58	1	25	307	9.6
2018-1	9 32	32	1082	33.8	171	421	.406	61	192	.318	114	146	.781	14	72	86	2.7	72	0	103	93	1	43	517	16.2
2019-20	0 12	12	361	30.1	69	144	.479	22	57	.386	31	40	.775	0	21	21	1.8	31	0	33	22	3	19	191	15.9
TOTAL	76	54	2133	28.1	340	814	.418	131	388	.338	204	268	.761	17	129	146	1.9	173	0	211	173	5	87	1015	13.4



# KAMERON McGusty

REDSHIRT JUNIOR | GUARD | 6-5 | 192

3

8 17

13 21 12

2019-20

Opposition

Florida Atlantic

Quinnipiac vs. Missouri State vs. Florida

vs. UConn at Illinois Alabama A&M

vs. Temple

Coppin State at Clemson Duke

at Louisville

Pittsburgh at NC State Florida State

Virginia Tech at Pittsburgh

at Florida State Boston College

Wake Forest

at Virginia Tech at Notre Dame at Georgia Tech

NC State

at North Carolina

at Duke

at UCF

### Katy, Texas | Oklahoma | Sunrise Christian Academy (Kan.)

2017-18 (at Oklahoma)

Opposition

vs. Arkansas

vs. Portland vs. Oregon North Texas

vs. USC at Wichita State

Northwestern

at TCU Oklahoma State

at West Virginia

at Kansas State

at Oklahoma State

Texas Tech TCU

Kansas at Alabama

at Texas

West Virginia at Iowa State

at Texas Tech

Kansas State

lowa State vs. Oklahoma State

vs. Rhode Island

at Baylor

0 13

Northwestern State

UTSA

2016-17 (at Oklahoma) Opposition P

vs. Tulane

vs. Northern Iowa

vs. Clemson Abilene Christian

Northern Colorado

at Wisconsin

Oral Roberts

Wichita State

Memphis

Baylor at TCU

vs. Auburn

at Kansas State

at West Virginia

Oklahoma State

at Texas Tech

West Virginia at Iowa State

at Baylor Kansas State

at Kansas

TCU vs. TCU

at Oklahoma State

Texas

22

22

Iowa State

at Texas Florida

- 20-Point Games: Nine (three in 2019-20)
- 10-Point Games: 38 (10 in 2019-20)
- 10-Rebound Games: Two (both in 2019-20)
- Double-Doubles: Two (both in 2019-20)
- Multi-dimensional offensive player adds experience to the
- Improved his strength, ball handling and 3-point shooting while redshirting in 2018-19
- A quality complement to Chris Lykes and DJ Vasiljevic who should be able to help bring out the best in them
- Wore No. 20 both years at Oklahoma
- Played against current Miami teammate Keith Stone on 1/28/17 when McGusty was at Oklahoma and Stone was at Florida
- Recorded the first double-digit rebounding output (10) and first double-double of his career in his first road game at Miami, a victory at UCF (11/12) in which he also paced the team in scoring (17) and tied his career best in assists (three)
- Scored exactly 22 points for the fifth time in his career in Miami's win over Quinnipiac (11/16)
- Recorded three-plus assists in six of his first nine games as a Hurricane after doing so twice in two seasons at Oklahoma
- Tallied five-plus rebounds in six of his first 11 games at Miami after doing so three times in two years as a Sooner
- Twice connected on buzzer-beating jump-shots to end the first half this season, doing so both at UCF (11/12/19) and against Florida (11/22/19)
- Set career highs in points (28) and made 3-pointers (nine) versus

Coppin State (12/23), tied his top career mark in made field goals (nine) and set a season high in steals (three), plus equaled his best marks of the year in free throws made (five) and attempted (six)

- Earned Co-ACC Player of the Week distinction on 12/23 after averaging 20.0 points on 58.3 percent shooting to go along with 7.5 boards in Miami's wins over Temple (12/17) and Coppin State (12/23), becoming the 10th Hurricane—13th total honor—to claim the award, including the first since Tonye Jekiri on 11/23/15

### As a Redshirt Junior (2019-20): Co-ACC Player of the Week (12/23)

As a Junior (2018-19): Transferred from the University of Oklahoma ... Sat out season in accordance with NCAA transfer rules.

#### As a Sophomore at the University of Oklahoma (2017-18): Preseason All-Big 12 Team Honorable Mention

Played in 32 games, making eight starts ... Averaged 8.0 points per game in 18.5 minutes per game ... Shot 42.3 percent from field, 33.3 percent from 3-point range and 75.0 percent from free-throw line ... Averaged 8.1 points and shot 40.0 percent (20-50) from 3-point range in Big 12 play ... Had nine games of double-digit scoring, including two games with 20-plus points ... Shot 4-of-6 from the field to score nine points against Omaha (11/12) ... Sunk a pair of 3-pointers and scored eight points against USC (12/8) ... Led Oklahoma reserves with a then-season-high 13 points at Wichita State (12/16), making 3-of-6 attempts from behind the arc .. Produced a career-high-tying 22 points against TCU (12/30) ... Came off bench to shoot 3-of-3 from deep and score 13 points at Texas Tech (2/13) ... Tied his career high with 22 points at Kansas (2/19) ... Scored 18 points with 4-of-7 3-point shooting against lowa State (3/2) Started and scored nine points in the NCAA Tournament Round of 64 against Rhode Island (3/15).

### As a Freshman at the University of Oklahoma (2016-17): All Big-12 Team Honorable Mention ... Big 12 All-Newcomer Team ... Big 12 Newcomer of the

Played in all 31 games with 17 starts ... Averaged 10.9 points and 2.2 rebounds in 24.9 minutes ... Shot 43.0 percent from the field, 35.2 percent from 3-point range and 77.8 percent from the line ... During conference play, led the Sooners with 14.4 points (No. 12 in Big 12), 2.3 rebounds and 1.0 steal in 30.7 minutes per game Shot 30-of-79 (38.0 percent) from 3-point range in Big 12 games (No. 11 in Big 12) ... First Oklahoma freshman to earn All-Big 12 honors and All-Newcomer status since Tommy Mason-Griffin in 2009-10 ... Finished third in conference scoring among freshmen ... Had a double-figure scoring streak of 15 consecutive outings (Jan. 3-Feb. 21), the longest streak by a Sooner freshman since Jeff Webster (22) in 1990-91 and longest by any Big 12 freshman on the season ... Shot 4-of-4 from the field to score 11 points in first true road game at Wisconsin (12/3) ... Logged 20 points, shooting 5-of-9 from the field and 2-of-3 from 3-point range while making 8-of-9 foul shots, against Kansas State (1/7) ... Made his starting debut versus Kansas (1/10), scoring a team-best 13 points ... Notched 17 points at seventh-ranked West Virginia (1/18) ... Tallied 21 points at Texas (1/23) ... Posted 19 points against Iowa State (1/21) ... Recorded a career-high 22 points against Oklahoma State (1/30) ... Scored 14 points against Kansas (2/27) ... Tied a career best with 22 points versus TCU (3/4).

### McGUSTY CAREER / SEASON HIGHS (Includes two years at University of Oklahoma)

Career: 28, vs. Coppin State, 12/21/19 Season: 28, vs. Coppin State, 12/21/19 15, at Clemson, 12/31/19

Rebounds

Career: 10~\*, vs. Temple, 12/17/19 Season: 10~\*, vs. Temple, 12/17/19 3, at Clemson, 12/31/19 ACC:

Assists

Career: 4~, vs. UConn, 11/24/19 Season: 4~, vs. UConn, 11/24/19 1\*, at Clemson, 12/31/19 ACC:

Steals

Career: 5, vs. Texas, 2/14/17 Season: 3, vs. Coppin State, 12/21/19 ACC: 1, vs. Louisville, 11/5/19

**Blocked Shots** Career: 2, vs. Northern Colorado, 11/29/16 Season: 1, vs. Florida Atlantic, 11/8/19

ACC: 1, vs. Flori Field Goals Made 1, vs. Florida Atlantic, 11/8/19

Career: 9\*, vs. Coppin State, 12/21/19 Season: 9\*, vs. Coppin State, 12/21/19 7, at Clemson, 12/31/19

Field Goal Attempts

Career: 18, at Clemson, 12/31/19 Season: 18, at Clemson, 12/31/19 18, at Clemson, 12/31/19

Free Throws Made

Career: 8, at Kansas State, 1/7/17 Season: 5\*, vs. Coppin State, 12/21/19

N/A

Free Throw Attempts

Career: 9, at Kansas State, 1/7/17 Season: 6\*, vs. Coppin State, 12/21/19

N/A

3-Point Field Goals Made

Career: 5, vs. Coppin State, 12/21/19 Season: 5, vs. Coppin State, 12/21/19 ACC: 2, vs. Louisville, 11/5/19

3-Point Field Goal Attempts

Career: 8, at Kansas, 2/9/18 Season: 7\*, vs. Coppin State, 12/21/19 5, vs. Louisville, 11/5/19

Minutes

Career: 44. vs. Iowa State. 1/21/17 Season: 41, at Clemson, 12/31/19 41, at Clemson, 12/31/19

\* Recorded more than once with most recent listed

~ Regular season game at neutral site

High School: Graduated from Sunrise Christian Academy (Kan.) ... Consensus four-star, top-55 recruit ... Ranked as the No. 46 prospect, including the No. 10 shooting guard, by ESPN ... Tabbed as the No. 47 overall player, including seventh among shooting guards, by 247Sports, which placed him No. 41 on its composite list ... Listed as the nation's No. 51 recruit by Rivals ... Attended Seven Lakes High School (Texas) the first three years of his high school tenure ... Averaging 22 points, five rebounds and three rebounds as a junior, winning district offensive player of the year honors and helping team reach the third round of the state playoffs ... Became the first player in his district to win MVP as a sophomore after leading Seven Lakes to a perfect 14-0 mark in district play ... NBA standout Buddy Hield and former Miami basketball player Raphael Akpieiori also attended Sunrise Christian Academy

Personal: Full name is Kameron Alexander McGusty ... Goes by Kam ... Born Sept. 9, 1997 ... Parents are Kerol McGusty and Julie Winn ... Father played basketball at Stephen F. Austin ... Mother is a talent acquisition manager ... Has a younger half-sister, Kylie, a younger stepsister, Jayden, and a younger stepbrother, Jackson ... Majoring in sport administration with a minor in sociology ... Favorite athlete is LeBron James because of his influence ... Chose Miami because of the opportunity to play and accomplish his goals ... Committed to Miami over Houston and Virginia Tech.

CAREER	STAT	ISTIC	cs		Total			3-Po	int		Free	Throws	5		Rebo	unds							Scor	ring	
Year	GP	GS	Min	Avg	FG	FGA	Pct	FG	FGA	Pct	FT	FTA	Pct	Off	Def	Tot	Avg	PF	FO	Ast	TO	Blk	StI	Pts	Avg
2016-17*	31	17	771	24.9	125	291	.430	38	108	.352	49	63	.778	12	55	67	2.2	41	0	27	48	8	24	337	10.9
2017-18*	32	8	592	18.5	90	213	.423	34	102	.333	42	56	.750	12	50	62	1.9	34	0	11	26	1	11	256	8.0
2018-19	DNF	)																							
2019-20	12	12	380	31.7	69	157	.439	20	57	.351	24	31	.774	4	54	58	4.8	13	0	25	21	1	13	182	15.2
TOTAL	75	37	1743	23.2	284	661	.430	92	267	.345	115	150	.767	28	159	187	2.5	88	0	63	95	10	48	775	10.3
* - at Uni	versit	y of C	Oklahoi	ma																					





# RODNEY MILLER, JR.

REDSHIRT JUNIOR | CENTER | 7-0 | 238

### Laurelton, N.Y. | Oak Hill Academy (Va.)

- 10-Point Games: Three (all in 2019-20)
- Expected to have a strong season as one of the most improved players in the ACC
- Back-to-the-basket game is extremely fundamental
- Both left and right jump hooks are very difficult to guard
- In Miami's season opener against No. 5 Louisville (11/5), earned his first collegiate start and set then-career highs in points (six). rebounds (nine) and minutes (20), as well as field goals made (three) and attempted (five)
- In the next game, against Florida Atlantic (11/8), logged his first double-digit point total, first two assists and first two steals as a Hurricane, while also setting new highs in field goals made (five) and attempted (six), plus minutes (32)
- Placed ninth in field goal percentage at the Charleston Classic with a 55.0 percent clip (11-of-20)
- Playing in his home state of New York, logged 11 points, a career-high-tying nine boards and a career-hightying five made field goals in the Hurricanes' victory over Temple (12/17) at the Barclays Center

As a Junior (2018-19): Redshirted and did not compete.

As a Sophomore (2017-18): Played in 15 games off bench, including seven in ACC play ... Averaged 1.1 points and 0.5 rebounds per game ... Scored four points in five minutes of action against Navy (11/12) ... Played season-high six minutes against Middle Tennessee (12/25) ... Scored two points and matched career high with three rebounds at Virginia Tech (2/3) ... Recorded three points in five minutes of action in ACC tournament against North Carolina (3/8).

As a Freshman (2016-17): Played 15 games ... Averaged 0.9 points, 0.6 rebounds, 0.1 blocks in 3.8 minutes per game ... Totaled 14 points, nine rebounds and one block in 57 minutes ... Hit 45.5 percent (5-11) from the field, and 44.4 percent (4-9) at the line ... Season highs: 5 points vs. Western Carolina, 11/11; 3 rebounds at North Florida, 11/16; 1 blocked shot vs. NC State, 12/31; 11 minutes at North Florida, 11/16 ... Played in six ACC games ... In ACC play, totaled one point in 10 minutes.

2019-20	_	_			2017-18	_	_		2016-17	_	_	
Opposition	P	R	<u>A</u>		Opposition	P	R	<u>A</u>	Opposition	<u>P</u>	R	<u>A</u>
Louisville	6	9	0		Gardner-Webb	0	1	0	Western Carolina	5	2	-
Florida Atlantic	12	5	2		Navy	4	0	0	at North Florida	4	3	0
at UCF	8	6	0		Florida A&M	2	1	0	Penn	2	0	0
Quinnipiac	4	7	0		vs. La Salle	0	0	0	vs. Stanford	-	-	-
vs. Missouri State	8	8	0		North Florida	-	-	-	vs. Iowa State	-	-	-
vs. Florida	4	4	1		at Minnesota	-	-	-	vs. Florida	0	0	0
vs. UConn	10	1	0		vs. Princeton	2	0	0	Rutgers	0	0	0
at Illinois	2	2	2		Boston University	-	-	-	vs. Wofford	-	-	-
Alabama A&M	6	3	1		at George Washington	-	-	-	South Carolina State	0	2	0
vs. Temple	11	9	1		at Hawai'i	-	-	-	Florida Atlantic	0	0	0
Coppin State	0	5	1		vs. New Mexico State		1	0	George Washington	-	-	-
at Clemson	0	2	0		vs. Middle Tennessee	2	0	0	Columbia	-	-	-
Duke	-	-	-		at Pittsburgh	0	0	0	NC State	0	0	0
at Louisville	-	-	-		at Georgia Tech	0	0	0	at Syracuse	0	0	0
Pittsburgh	-	-	-		Florida State	-	-	-	Notre Dame	-	-	-
at NC State	-	-	-		at Clemson	-	-	-	at Pittsburgh	0	0	0
Florida State	-	-	-		Duke	-	-	-	at Wake Forest	1	0	0
at Duke	-	-	-		at NC State	-	-	-	at Duke	-	-	-
at North Carolina	-	-	-		Louisville	-	-	-	Boston College	-	-	-
Virginia Tech	-	-	-		at Florida State	-	-	-	North Carolina	-	-	-
at Pittsburgh	-	-	-		Pittsburgh	-	-	-	Florida State	0	0	0
NC State	-	-	-		at Virginia Tech	2	3	0	at NC State	-	-	-
at Florida State	-	-	-		Wake Forest	1	0	0	Virginia Tech	-	-	-
Boston College	-	-	-		at Boston College	0	0	0	at Louisville	0	0	0
Wake Forest	-	-	-		Virginia	-	-	-	Georgia Tech	-	-	-
at Virginia Tech	-	-	-		Syracuse	-	-	-	Clemson	-	-	-
at Notre Dame	-	-	-		at Notre Dame	0	0	0	at Virginia	-	-	-
at Georgia Tech	-	-	-		Boston College	-	-	-	Duke	-	-	-
Virginia	-	-	-		at North Carolina	-	-	-	at Virginia Tech	-	-	-
Syracuse	-	-	-		Virginia Tech	2	0	0	at Florida State	-	-	-
					vs. North Carolina	3	1	0	vs. Syracuse	-	-	-
					vs. Loyola Chicago	-	-	-	vs. North Carolina	2	1	0
									vs. Michigan State	0	1	0
	_		_			_		_				

	2016-17				
	Opposition	Ρ	R	Α	
	Western Carolina	5	2	0	
	at North Florida	4	3	0	
	Penn	2	0	0	
	vs. Stanford	-	-	-	
	vs. Iowa State	-	-	-	
	vs. Florida	0	0	0	
	Rutgers	0	0	0	
	vs. Wofford	-	-	-	
	South Carolina State	0	2	0	
	Florida Atlantic	0	0	0	
	George Washington	-	-	-	
	Columbia	-	-	-	
	NC State	0	0	0	
	at Syracuse	0	0	0	
	Notre Dame	-	-	-	
	at Pittsburgh	0	0	0	
	at Wake Forest	1	0	0	
	at Duke	-	-	-	ı
	Boston College	-	-	-	ı
	North Carolina	-	-	-	
	Florida State	0	0	0	
	at NC State	-	-	-	ı
	Virginia Tech	-	-	-	
	at Louisville	0	0	0	
	Georgia Tech	-	-	-	
	Clemson	-	-	-	
	at Virginia	-	-	-	
	Duke	-	-	-	
1	4 5 6 1 1 mm 1				

_		MILLER, JR. CAREER / SEASON HIGHS
<u>R</u> 2	_ <u>A</u>	Points
3	0	Career: 12, vs. Florida Atlantic, 11/8/19
3	0	Season: 12, vs. Florida Atlantic, 11/8/19
-	-	ACC: 6, vs. Louisville, 11/5/19
0	0	Rebounds
0	0	Career: 9~*, vs. Temple, 12/17/19
_	-	
2	0	Season: 9~*, vs. Temple, 12/17/19
0	0	ACC: 9, vs. Louisville, 11/5/19
-	-	Assists
0	0	Career: 2*, at Illinois, 12/2/19
0	0	Season: 2*, at Illinois, 12/2/19
-	-	ACC: N/A
0	0	Steals
-	-	Career: 2~*, vs. Florida, 11/22/19
-	-	Season: 2~*, vs. Florida, 11/22/19
-	-	ACC: N/A
0	0	Blocked Shots
-	-	Career: 2~, vs. Florida, 11/22/19
0	0	Season: 2~, vs. Florida, 11/22/19
-	-	ACC: 1*, at Virginia Tech, 2/3/18
-		Field Goals Made
-	-	1 1010 0 0 0 0 0 0
-	-	Career: 5~*, vs. Temple, 12/17/19
-	-	Season: 5~*, vs. Temple, 12/17/19
1	0	ACC: 3, vs. Louisville, 11/5/19
1	0	Field Goal Attempts

son: 2~, vs. Florida, 11/22/19 :: 1\*, at Virginia Tech, 2/3/18 Goals Made er: 5~\*, vs. Temple, 12/17/19 son: 5~\*, vs. Temple, 12/17/19 3, vs. Louisville, 11/5/19 ield Goal Attempts Career: 9~, vs. Temple, 12/17/19 Season: 9~, vs. Temple, 12/17/19 ACC:

5, vs. Louisville, 11/5/19 Free Throws Made Career: 3, vs. Western Carolina, 11/11/16

Season: 2\*, vs. Alabama A&M, 12/14/19 ACC: 1, vs. Wake Forest, 2/7/18 Free Throw Attempts

Career: 6, vs. Western Carolina, 11/11/16 Season: 4~, vs. Florida, 11/22/19 2\*, vs. Louisville, 11/5/19

3-Point Field Goals Made

Career: N/A Season: N/A

3-Point Field Goal Attempts

Career: N/A Season: N/A ACC: N/A Minutes

Career: 32, vs. Florida Atlantic, 11/8/19 Season: 32, vs. Florida Atlantic, 11/8/19 20, vs. Louisville, 11/5/19

\* Recorded more than once with most recent listed

~ Regular season game at neutral site

High School: Consensus four-star recruit, ranked No. 90 overall by Scout.com and No. 96 by 247.com ... As a center, was ranked No. 15 by ESPN and No. 17 by Scout.com ... Has a 7-foot-1-inch wingspan ... In 2014 participated in the Nike Elite 100 ... Played AAU ball for the NY Lightning ... Played freshman season at St. Benedict's (N.J.) ... On Oak Hill's Honor Court, a leadership committee where student members are chosen by the administration for their citizenship and sound ethical and moral judgment.

Personal: Born Dec. 29, 1996 ... Parents are Rodney, Sr., and Maria ... Has a sister, Sasha ... Majoring in sport administration ... Started playing basketball at age 11 and first dunk was at age 12, in the Rucker League ... While attending Eaglebrook School (Mass.) in seventh and eighth grade, also competed in middle school baseball and water polo.

CAREER	STAT	ISTIC	S		Total			3-Po	int		Free	Throws	6		Rebo	ounds							Scor	ing	
Year	GP	GS	Min	Avg	FG	FGA	Pct	FG	FGA	Pct	FT	FTA	Pct	Off	Def	Tot	Avg	PF	FO	Ast	TO	Blk	StI	Pts	Avg
2016-17	15	0	57	3.8	5	11	.455	0	0	.000	4	9	.444	4	5	9	0.6	6	0	0	1	1	0	14	0.9
2017-18	15	0	52	3.5	8	14	.571	0	0	.000	2	12	.167	3	4	7	0.5	7	0	0	3	1	0	18	1.2
2018-19	DNF	)																							
2019-20	12	12	268	22.3	33	55	.600	0	0	.000	5	13	.385	21	40	61	5.1	28	0	8	7	8	6	71	5.9
TOTAL	42	12	377	9.0	46	80	.575	0	0	.000	11	34	.324	28	49	77	1.8	41	0	8	11	10	6	103	2.5



# KEITH STONE

Opposition at Florida St Charleston S

La Salle

vs. Oklahom vs. Stanford vs. Butler North Florida vs. West Vin Michigan Sta

vs. FGCU

at Arkansas

at Georgia

at Aubum

at Tennessee Vanderbilt

at Alabama

at LSU Missouri at Vanderbilt

Georgia LSU

vs. Arkansas vs. LSU vs. Auburn vs. Nevada

vs. Michigan

Texas A&M at TCU Ole Miss

Tennessee at Mississippi State

PRA

Opposition

Florida Atlantic

vs. Florida vs. UConn at Illinois Alabama A&M

vs. Temple Coppin State at Clemson Duke

at Louisville

Pittsburgh at NC State Florida State

at Pittsburgh

at Florida State Boston College

at Georgia Tech

Virginia Syracuse

Wake Forest

NC State

at North Carolina

at Duke

at UCF



REDSHIRT SENIOR | FORWARD | 6-8 | 244

### Deerfield Beach, Fla. | Florida | Zion Lutheran

- 20-Point Games: Three (zero in 2019-20)
- 10-Point Games: 20 (one in 2019-20)
- 10-Rebound Games: One (zero in 2019-20)
- A consistent threat from 3-point line
- Has the ability to switch all screens and quard smaller players
- Expected to give Miami a big lift when healthy and able to compete - Wore No. 25 his final three
- years at Florida after wearing No. 23 during his redshirt season in 2015-16
- On 1/28/17, helped Florida to an 84-52 road win over current Miami teammate Kameron McGusty when he was at Oklahoma
- Also helped the Gators to a 66-60 victory in Newark, N.J., over current Miami teammate Nysier Brooks on 12/9/18 when Brooks was at Cincinnati
- Twice competed against Miami while at Florida, the first during

his redshirt year when the Gators lost, 66-55, on 12/8/15 and the second in a 65-56 victory on 11/27/16 in Orlando, Fla., a game in

- which he logged his first double-digit point total (15)
- Played 14 minutes in his Miami debut in the victory at Illinois (12/2/19), his first action in 317 days after missing 26 games (19 at Florida and seven at Miami) due to a right knee injury suffered on 1/19/19 while with the Gators
- In just his third game playing for Miami, scored 13 points on 4-of-5 shooting from the field and 5-of-7 shooting from the line to help the team defeat Temple (12/17) at the Barclays Center
- Logged six points, a game-high nine rebounds and two assists in 27 minutes of action-the latter three marks all season highs-at Clemson (12/31) in his first appearance in an ACC contest

As a Redshirt Junior at Florida (2018-19): Averaged 6.1 points and 3.9 rebounds in 17 games with 13 starts ... Suffered a season-ending right knee injury at Georgia (1/19) ... Scored in double figures three times in non-conference play ... Posted nine points and eight boards in the victory over West Virginia (12/4) in the Jimmy V Classic at Madison Square Garden ... Logged a season-high 12 points in a win at Butler (12/29) ... Scored eight points in nine minutes in the aforementioned game against Georgia ... Gators went 20-16 (9-9 SEC) and advanced to the NCAA Tournament Round of 32.

As a Redshirt Sophomore at Florida (2017-18): Averaged 8.8 points and 4.3 rebounds per game, starting 26 games and appearing in all 34 ... Scored 20-plus points three times ... Scored a then-career-high 18 points and set new career highs in made field goals (seven) and 3-pointers (four) in a win at No. 11 Texas A&M (1/2) ... Tallied a career-high 23 points at Ole Miss (1/13) and shot 13-of-18 from the line, good for the most attempts by a Gator since Joakim Noah (22) in 2006 Led the team with 22 points in the SEC Tournament game against Arkansas (3/9) ... Posted his first 10-rebound game versus Texas Tech (3/17) in the NCAA Tournament Round of 32 ... Helped the team finish 21-13 (11-7) and make the second round of the NCAA Tournament.

As a Redshirt Freshman at Florida (2016-17): Averaged 3.6 points and 2.2 rebounds in 34 appearances, all off the bench ... Tallied 15 points and eight rebounds against Miami (11/27) at the AdvoCare Invitational ... Led the team with 14 points in a win at Alabama (1/10) ... Scored 17 points in a victory at Georgia (1/14), including making a go-ahead 3-pointer in overtime to give Florida the lead for good ... Helped the Gators go 27-9 (14-4 SEC) and reach the NCAA Tournament

As a Freshman at Florida (2015-16): Redshirted and did not compete ... Gators finished 21-15 (9-9 SEC) and made the NIT quarterfinals.

No. 82 nationally, including seventh in the state and No. 13 nationally by ESPN ... Tabbed No. 94 overall by Rivals and No. 148 by 247Sports, placing No. 82 on the latter's composite list ... Named an FACA 2A All-State honoree as a senior ... Led his team to a 20-8 mark and an appearance in the 2A regional semifinals that year.

High School: Graduated from Zion Lutheran ... Considered a four-star recruit by both ESPN and Rivals, as well as a three-star prospect by 247Sports ... Ranked

8-19 (at FI	orida)			2017-18 (at F	lorida)		
n .	P	R	<u>A</u>	Opposition	P	R	L
tate	6	8	0	Gardner-Webb	3	2	
Southern	6	2	2	North Florida	14	3	
	4	1	1	New Hampshire	2	1	
na	10	7	0	vs. Stanford	5	3	
	4	5	0	vs. Gonzaga	9	4	
	5	5	0	vs. Duke	2	1	
а	10	4	0	Florida State	5	3	
ginia	9	8	0	Loyola Chicago	8	5	
ate	8	6	1	vs. Cincinnati	5	3	

0

James Madison Incamate Word Vanderbilt at Texas A&M at Missouri Mississippi State at Ole Miss

13 10 23 7 at Kentucky at Georgia Alabama LSU at South Carolina Georgia at Vanderbilt at Tennessee Auburn at Alabama Kentucky

vs. Arkansas

vs. St. Bonaventure

at LSU at Oklahoma Missouri Kentucky at Georgia Texas A&M at Auburn at Mississippi State South Carolina at Kentucky Arkansas at Vanderbilt vs. Vanderbilt vs. East Tenn. State vs. Virginia vs. Wisconsir vs. South Carolina

2016-17 (at Florida) Opposition
vs. FGCU
vs. Mercer
vs. St. Bonaventure vs. Belmont vs. Seton Hall vs. Gonzaga vs. Miami at North Florida vs. Duke at Florida State vs. Charlotte Arkansas-Little Rock at Arkansas Ole Miss Georgia at South Carolina

Career: 3!\*, vs. St. Bonaventure, 3/15/18 Season: 1\*, vs. Coppin State, 12/21/19 N/A ACC: Field Goals Made Career: 8<sup>^</sup>, vs. Arkansas, 3/9/18 Season: 4~, vs. Temple, 12/17/19

STONE CAREER / SEASON HIGHS

Career: 23, at Ole Miss, 1/13/18

Rebounds

Assists

ACC:

Steals

Blocked Shots

Season: 13~, vs. Temple, 12/17/19

Career: 10!, vs. Texas Tech, 3/17/18 Season: 9, at Clemson, 12/31/19

(includes three years at University of Florida)

6, at Clemson, 12/31/19

9, at Clemson, 12/31/19

Career: 3\*, vs. Gardner-Webb, 11/3/17

Career: 3~\*, vs. West Virginia, 12/4/18

2, at Clemson, 12/31/19

1, at Clemson, 12/31/19

Season: 2, at Clemson, 12/31/19

Season: 1\*, at Clemson, 12/31/19

3, at Clemson, 12/31/19 Field Goal Attempts

Career: 14, at Texas A&M, 1/2/18

Season: 6, at Clemson, 12/31/19 6, at Clemson, 12/31/19 Free Throws Made

Career: 13, at Ole Miss, 1/13/18 Season: 5~, vs. Temple, 12/17/19 ACC: N/A Free Throw Attempts

Career: 18, at Ole Miss, 1/13/18

Season: 7~, vs. Temple, 12/17/19 N/A

3-Point Field Goals Made

Career: 8<sup>\*</sup>, vs. Arkansas, 3/9/18 Season: 1, vs. Alabama A&M, 12/14/19

3-Point Field Goal Attempts Career: 6\*, vs. Tennessee, 2/21/18 Season: 2\*, at Clemson, 12/31/19 2, at Clemson, 12/31/19

Minutes

Career: 35, at Ole Miss, 1/13/18 Season: 27, at Clemson, 12/31/19 27, at Clemson, 12/31/19

- \* Recorded more than once with most recent listed
- ~ Regular season game at neutral site
- I NCAA Tournament
- ^ SEC Tournament

Personal: Full name is Keith Martin Stone ... Nicknames are K-Stone and K-Smooth ... Born Aug. 25, 1997 ... Parents are William Stone and Julia Nero ... Has an older brother, Jeremy, and a older sister, Kira ... Wears No. 4 because it was his number his last year of AAU basketball and as a dedication to someone close to him ... Graduated from the University of Florida in May 2018 and pursuing a master's degree in liberal arts at Miami ... Favorite athletes are Carmelo Anthony and Jamal Mashburn ... Best sports memory is hitting a game winner against Ocala High School ... Chose Miami because it is close to home and he loved both the staff and the players ... Committed to Miami over Arizona, Arkansas, Maryland, Nevada, USC and others.

CAREER	STAT	ISTIC	cs		Total			3-Po	int		Free	Throws	5		Rebo	unds							Scor	ring	
Year	GP	GS	Min	Avg	FG	FGA	Pct	FG	FGA	Pct	FT	FTA	Pct	Off	Def	Tot	Avg	PF	FO	Ast	TO	Blk	StI	Pts	Avg
2015-16*	DNI	)																							
2016-17*	34	0	410	12.1	44	104	.423	15	46	.326	20	31	.645	29	45	74	2.2	46	1	18	23	7	11	123	3.6
2017-18*	34	26	817	24.0	98	224	.438	39	92	.424	65	90	.722	53	94	147	4.3	91	1	24	46	29	20	300	8.8
2018-19*	17	13	326	19.2	34	87	.391	15	37	.405	20	33	.606	21	46	67	3.9	34	0	10	24	9	14	103	6.1
2019-20	5	0	91	18.2	9	17	.529	1	5	.200	8	11	.727	10	10	20	4.0	17	2	4	3	2	3	27	5.4
TOTAL	90	39	1644	18.3	185	432	.428	70	180	.389	113	165	.685	113	195	308	3.4	188	4	56	96	47	48	553	6.1
* - at Uni	versit	y of F	lorida																						

20





# DEJAN "DJ" VASILJEVIC

Senior | Guard | 6-3 | 190

### Melbourne, Australia | Rangitoto College

- 20-Point Games: Nine (three in 2019-

- Larrañaga to be one of the best 3-point shooters he has
- ability is his most

Opposition Louisville Florida Atlantic 4 10 2 at UCF at UCF Quinnipiac vs. Missouri State vs. Florida vs. UConn at Illinois Alabama A&M vs. Temple Coppin State at Clemson Duke at Louisville Pittsburgh at NC State Florida State at Duke at North Carolina at Pittsburgh NC State at Florida State Boston College Wake Forest at Georgia Tech

Opposition
Lehigh
Stephen F. Austin Bethune-Cookman 20 vs. La Salle
vs. Fresno State
vs. Seton Hall
Rutgers
vs. Yale
at Penn
Houston Bantist 17 10 13 Houston Baptist Florida Atlantic Campbell NC State 6 19 at Louisville at Florida State Wake Forest North Carolina at Syracuse Florida State /irginia Tech at Virginia Notre Dame at North Carolina Clemson 10 7 3 at Boston College Georgia Tech at Wake Forest at Duke 5 6 5 4 6 6 3 4 0 0 0 13 Pittsburgh at Virginia Tech vs. Wake Forest vs. Virginia Tech

Opposition Gardner-Webb Navy Florida A&M 15 vs. La Salle North Florida at Minnesota vs. Princeton
Boston University
at George Washington
at Hawai'i vs. New Mexico State vs. Middle Tennessee at Pittsburgh at Georgia Tech Florida State at Clemson Duke at NC State Louisville at Florida State Pittsburgh at Virginia Tech Wake Forest at Boston College 8 14 Virginia Syracuse at Notre Dame 10 16 at North Carolina vs. Loyola Chicago

Opposition Western Carolina at North Florida Penn vs. Stanford vs. Iowa State vs. Florida Rutgers vs. Wofford South Carolina State Florida Atlantic George Washington Columbia NC State at Syracuse Notre Dame at Pittsburgh at Wake Forest at Duke Boston College North Carolina Florida State at NC State Virginia Tech at Louisville Georgia Tech at Virginia Duke at Virginia Tech at Florida State vs. Syracuse vs. North Carolina vs. Michigan State

2016-17

VASILJEVIC CAREER / SEASON HIGHS

25~, vs. Missouri State, 11/21/19 Season: 25~, vs. Missouri State, 11/21/19

ACC: 22, vs. Clemson, 2/13/19 Rebounds

Career: 10\*, vs. Quinnipiac, 11/16/19 Season: 10, vs. Quinnipiac, 11/16/19 10, vs. Notre Dame, 2/6/19

Career: 5~, vs. Seton Hall, 11/25/18

Season: 4, at UCF, 11/12/19 4\*, vs. Georgia Tech, 2/23/19 Steals

Career: 4, vs. Pittsburgh, 3/5/19 Season: 2\*, vs. Coppin State, 12/21/19

4, vs. Pittsburgh, 3/5/19 Blocked Shots Career: 1\*, vs. Clemson, 2/13/19

Season: N/A 1, vs. Clemson, 2/13/19

Field Goals Made Career: 9,~ vs. Missouri State, 11/21/19

Season: 9~, vs. Missouri State, 11/21/19 ACC: 7\*, vs. Georgia Tech, 2/23/19 Field Goal Attempts

Career: 15\*, at Wake Forest, 2/26/19 Season: 13~, vs. Missouri State, 11/21/19 ACC: 15\*, at Wake Forest, 2/26/19

Free Throws Made Career: 8, vs. Coppin State, 12/21/19

Season: 8, vs. Coppin State, 12/21/19 5, at Clemson, 12/31/19 Free Throw Attempts

Career: 8, vs. Coppin State, 12/21/19 Season: 8, vs. Coppin State, 12/21/19 5, at Clemson, 12/31/19

3-Point Field Goals Made Career: 6\*, at Illinois, 12/2/19 Season: 6, at Illinois, 12/2/19 6\*, at Florida State, 1/27/18

3-Point Field Goal Attempts Career: 12, at Syracuse, 1/4/17 Season: 11, vs. Coppin State, 12/21/19 12, at Syracuse, 1/4/17

Minutes

Career: 43, at Clemson, 12/31/19 Season: 43, at Clemson, 12/31/19 43, at Clemson, 12/31/19

\* Recorded more than once with most recent listed

~ Regular season game at neutral site

- 10-Point Games: 52 (10 in 2019-20) - 10-Rebound Games: Two (one in 2019-20) - Five-Assist Games: One (zero in 2019-20) Double-Doubles: Two (one in 2019-20) - Considered by Jim

coached

- Long-range shooting consistent asset, but is also very effective

getting in the paint and then making runners, floaters and a variety of layups

- Wore No. 4 as a freshman in 2016-17
- Led the ACC with a 41.1 percent 3-point mark in 2017-18, becoming the fifth Hurricane to pace the league and the first since Malcolm Grant in 2010-11
- Set new career highs in points (25) and made field goals (nine) in the win over Missouri State (11/21), starting 9-of-11 from the floor before finishing 9-of-13
- Finished tied for first at the Charleston Classic in 3-point percentage (50.0, 7-of-14), as well as eighth in scoring (14.7) and No. 10 in field goal percentage (54.8, 17-of-31)
- Went 8-of-8 from the line against Coppin State (12/21), setting career highs in both makes and attempts
- One of seven Hurricanes with at least 200 made 3-pointers and one of four with at least 100 makes in ACC play
- Ranks fourth all-time at Miami in both 3-pointers made (234) and attempted (605), as well as eighth in percentage (38.7)
- In the Hurricanes' win over Temple (12/17) at the Barclays Center, became the 40th player in program history to reach 1,000 career points, including the ninth under Jim Larrañaga

As a Junior (2018-19): Played in all 32 games, with 25 starts ... Finished sixth in ACC in 3-point field goals made (2.53/game) ... Hit three or more 3-pointers in 16 games ... Had streak of 33 consecutive games with at least one 3-pointer made snapped on Feb. 2 at Virginia (at the time, was longest active streak in ACC, third-longest in program history and 20th-longest in ACC history) ... Placed No. 21 in the ACC in minutes per game (32.0) ... Hit four 3-pointers and scored 16 points in season opener against Lehigh (11/9) ... Averaged 11.7 ppg and 5.7 rpg in three games at Wooden Legacy ... Hit season-high five 3-pointers and scored 19 points at Louisville (1/6) ... Recorded first-career double-double with 15 points and 10 rebounds against Notre Dame (2/6) ... Scored career-high 22 points in win over Clemson (2/13) and hit his first five 3-point attempts to start the second half ... Posted 21 points, including five 3-pointers, against Georgia Tech (2/23) ... Scored 21 points against Wake Forest (3/12) and 17 versus Virginia Tech (3/13) in ACC Tournament, finishing 8-of-17 overall from 3-point range ... Played all 40 minutes for first time in career in the contest against the Hokies.

### As a Sophomore (2017-18): All-ACC Academic Team

Played in all 32 games, with 20 starts ... Averaged 9.0 points and 2.5 rebounds per game ... Led ACC in 3-point FG percentage at 41.1 percent (67-163) ... Led team in 3-point field goals (67) ... Hit at least one 3-pointer in 29 of 32 games, including 20 games with two or more ... Hit at least one 3-pointer in 13 straight games to end season ... Connected 32-of-66 3-point attempts over last 11 games of season (.485) ... Made

## DEJAN "DJ" VASILJEVIC



first college start in 2017-18 season opener against Gardner-Webb after coming off bench in all 33 games his freshman year ... After tough shooting night in opener, bounced back to score 16 points against Navy and 15 against Florida A&M ... Hit 3-of-5 from 3-point range and scored 11 points in win at No. 12 Minnesota (11/29) ... Scored career-high 20 points and hit 5-of-7 3-pointers in win over Princeton (12/2) ... Recorded 15 points and hit 3-of-6 3-pointers in win over Boston U. (12/5) ... Averaged 11.3 points and 4.3 rebounds in three games at Diamond Head Classic ... Hit six 3-pointers (five in second half) and matched career high with 20 points at Florida State (1/27) ... Scored 14 points, including nine in the first 5:26, in win at Virginia Tech (2/3) ... Scored 17 points at Boston College, including 11 of Miami's first 16 points (2/10) ... Perfect from field in win at UNC: 4-4 FG, 2-2 3FG, 10 points (2/27) ... Scored team-high 16 points, including 4-6 from 3-point range, in win over Virginia Tech (3/3) ... Hit 4-of-5 field-goal attempts and scored nine points with five rebounds in NCAA Tournament against Loyola Chicago (3/15).

### As a Freshman (2016-17):

Miami Record Book Listings: Freshman – Season (since 2004-05): No. 1 3-point field goals made (51), No. 1 3-point field goals attempted (146), No. 5 3-point field goal percentage (34.9% / 51-146).

Freshman – Game (since 2004-05): T-No. 1 3-point field goals made (6), T-No. 1 3-point field goal attempts (12), No. 3 3-point field goal attempts (11).

Season: Played in all 33 games ... Averaged 6.0 points, 1.3 rebounds, 0.5 assists, 0.3 steals in 17.5 minutes per game ... Totaled 197 points, 44 rebounds, 15 assists, 11 steals in 577 minutes ... Hit 35.7 percent (65-182) from the field, 34.9 percent (51-146) from three and 80.0 percent (16-20) at the line ... Led or tied for team high in scoring once and steals twice ... Scored in double digits in eight games ... Notched 3-pointer in 26 outings ... Hit multiple 3-pointers in 13 games ... Multiple assists twice ... Season highs: 18 points at Syracuse, 1/4; 4 rebounds at Virginia, 2/20; 2 assists, twice; 1 steal, 10 times; 1 blocked shot vs. Stanford, 11/24; 29 minutes at Virginia, 2/20 ... Played in all 18 ACC games ... In ACC play averaged 5.3 points, 1.4 rebounds, 0.2 assists, 0.2 steals in 16.7 minutes ... In ACC play totaled 96 points, 25 rebounds, 4 assists and 4 steals in 301 minutes ... Connected on 34.4 percent (32-93) from the field, 33.3 percent (26-78) from three and 60.0 percent (6-10) at the line ... In two ACC Tournament games, averaged 9.5 points, 1.0 rebounds, 1.0 assists and 1.0 steals in 20.5 minutes per game ... Shot 6-18 from the field, 4-14 from three and 3-3 at the line ... In one NCAA Tournament game, had two points, two rebounds, one assist and one steal in 16 minutes ... Hit 1-3 from the field.

**High School:** Experience of playing in FIBA World Championships ... At 2015 FIBA U19 World Championships in Greece, averaged 13.3 points, 3.1 rebounds and 1.0 assists per game ... At 2014 FIBA U18 Oceania Championships, averaged of 12.6 points, 4.6 rebounds and 4.2 assists per game ... All-tournament team at the 2014 U17s, where he averaged 17.4 points, 6.6 rebounds and 1.3 assists per game and led team to silver medal ... Leading scorer at the 2013 FIBA Oceania U16 Championships, putting up 19.3 points, 3.7 rebounds and 1.0 assists per game ... Won national title with Victorian U18s team ... Captain of the U17 Australian team ... Played in the 2015 Basketball Without Borders Camp ... Participated in adidas Nations Tournament in Los Angeles ... Played at the Australian Institute of Sport (AIS) ... Played in U20 National Championships in Ipswich, averaging 16.3 points, 3.9 rebounds and 1.9 assists, hitting 48 percent of his shots, while notching 20-plus points in three games, with a high of 25 in his first outing.

Personal: Name is pronounced Day-On Vuh-SEE-Luh-Vitch ... Goes by DJ ... Born April 26, 1997 in Calgary, Alberta, Canada, but moved to Melbourne, Australia, at age six ... Of Serbian descent ... Parents are Todor and Danijela Vasiljevic ... Both parents played semi-pro handball ... Has a younger sister, Ivana ... Started playing basketball at age 12 ... Shaping his game into the mold of Croatian scoring legend, Drazen Petrovic ... Chose to attend Miami over offers from LSU, Louisville and Stanford, among others ... Graduated in May 2019 after majoring in management and minoring in economics ... Enrolled in Miami's graduate sport administration program.

CAREER	STAT	ISTIC	cs		Total			3-Po	int		Free	Throw	s		Rebo	unds							Scor	ring	
Year	GP	GS	Min	Avg	FG	FGA	Pct	FG	FGA	Pct	FT	FTA	Pct	Off	Def	Tot	Avg	PF	F0	Ast	TO	Blk	StI	Pts A	۸vg
2016-17	33	0	577	17.5	65	182	.357	51	146	.349	16	20	.800	5	39	44	1.3	31	0	15	13	1	11	197 6	.0
2017-18	32	20	731	22.8	104	231	.450	67	163	.411	14	16	.875	15	65	80	2.5	49	0	14	16	2	13	289 9	.0
2018-19	32	25	1024	32.0	125	312	.401	81	221	.367	45	49	.918	33	111	144	4.5	50	0	37	27	1	22	376 1	1.8
2019-20	12	12	398	33.2	62	124	.500	35	75	.467	22	22	1.000	2	45	47	3.9	16	0	15	8	1	6	181 1	5.1
TOTAL	109	57	2730	25.0	356	849	.419	234	605	.387	97	107	.907	55	260	315	2.9	146	0	81	64	5	52	1043 9	.6





## SAM WAARDENBURG

#21

REDSHIRT JUNIOR | FORWARD | 6-10 | 215

### Auckland, New Zealand | Rangitoto College

- 10-Point Games: Nine (two in 2019-20)
- 10-Rebound Games: One (one in 2019-20)
- Has the potential to be Miami's best defender and is both bigger and stronger than he was the past two seasons
- A quality 3-point shooter who can also drive to the rim and finish strong
- Only men's basketball player from New Zealand in the ACC
- Logged his first-career double-digit rebounding game by tallying 11 against Florida Atlantic (11/8) and finished one point shy of a double-double
- In the win over Alabama A&M (12/14), recorded a second straight double-digit scoring game for the first time in his career, as well as set career bests in both free throws made (five) and attempted (nine)
- Notched his first-career double-double in the win over Coppin State (12/23), posting a career-high 15 points and co-career-best 11 rebounds, as well as setting new top marks in made field goals (six) and 3-point attempts (five), plus matching his top total in made 3-pointers (three)

2019-20	_	_	
Opposition	P	R	-
Louisville	2	4	
Florida Atlantic	9	11	
at UCF	2	2	
Quinnipiac	4	5	
vs. Missouri State	0	5	
vs. Florida	5	5	
vs. UConn	6	5	
at Illinois	12	8	
Alabama A&M	11	9	
vs. Temple	8	5	
Coppin State	15	11	
at Clemson	7	6	
Duke	-	-	
at Louisville	-	-	
Pittsburgh	-	-	
at NC State	-	-	
Florida State	-	-	
at Duke	-	-	
at North Carolina	-	-	
Virginia Tech	-	-	
at Pittsburgh	-	-	
NC State	-	-	
at Florida State	-	-	
Boston College	-	-	
Wake Forest	-	-	
at Virginia Tech	-	-	
at Notre Dame	-	-	
at Georgia Tech	_	-	
Virginia	_	_	
0			

2018-19	P	_	
Opposition Lehigh	11	<u>R</u>	<u>A</u>
Stephen F. Austin	2	4	5
Bethune-Cookman	8	4	1
vs. La Salle	10	4	2
vs. Fresno State	6	4	0
vs. Seton Hall	5	5	0
Rutgers	2	3	0
vs. Yale	0	0	0
at Penn	14	3	0
Houston Baptist	6	3	1
Florida Atlantic	4	2	1
Campbell	2	4	1
NC State	0	0	0
at Louisville	2	8	1
at Florida State	4	0	0
Wake Forest	6	9	3
North Carolina	5	3	3
at Syracuse	0	3	1
Florida State	13	2	1
Virginia Tech	9	6	3
at Virginia	10	3	0
Notre Dame	2	5	0
at North Carolina	8	3	1
Clemson	6	2	0
at Boston College	10	5	2
Georgia Tech	7	2	1
at Wake Forest	4	1	3
at Duke	6	3	2
Pittsburgh	0	1	2
at Virginia Tech	0	5	0
vs. Wake Forest	6	5	1
vs. Virginia Tech	2	6	1

ı	2017-18			
ı	Opposition	Ρ	R	A
ı	Gardner-Webb	-	-	-
ı	Navy	-	-	-
ı	Florida A&M	-	-	-
ı	vs. La Salle	7	2	0
ı	North Florida	9	6	1
ı	at Minnesota	0	1	0
ı	vs. Princeton	0	4	0
ı	Boston University	0	2	0
ı	at George Washington	-	-	-
ı	at Hawai'i	-	-	-
ı	vs. New Mexico State	0	0	0
ı	vs. Middle Tennessee	-	-	-
ı	at Pittsburgh	-	-	-
ı	at Georgia Tech	-	-	-
ı	Florida State	-	-	-
ı	at Clemson	-	-	-
ı	Duke	-	-	-
ı	at NC State	0	0	0
ı	Louisville	0	7	1
ı	at Florida State	5	1	0
ı	Pittsburgh	4	4	1
ı	at Virginia Tech	3	5	0
ı	Wake Forest	12	3	1
ı	at Boston College	6	0	0
ı	Virginia	6	0	0
ı	Syracuse	2	4	0
J	at Notre Dame	6	2	0
ı	Boston College	4	6	1
ı	at North Carolina	3	2	4
ı	Virginia Tech	0	5	1
ı	vs. North Carolina	2	3	3
ı	vs. Loyola Chicago	0	2	4

As a Redshirt Sophomore (2018-19): Played in all 32 games, with 11 starts ... Scored 10 points on perfect shooting (3-3 FG, 2-2 3FG, 2-2 FT) at Boston College (2/17) ... Scored 10 points in 36 minutes at Virginia (2/2) ... Recorded nine points in 30 minutes against Virginia Tech (1/30) ... Scored 13 points on 4-for-4 shooting against Florida State (1/27) ... Grabbed career-high nine rebounds and added six points and three assists in 26 minutes against Wake Forest (1/12) ... Recorded eight rebounds at Louisville (1/6) ... Scored career-high 14 points in 37 minutes at Penn (12/4) ... Averaged 7.0 ppg and 4.3 rpg in three games at Wooden Legacy ... Made first-career start and scored 11 points with career-high five rebounds in career-high 28 minutes in season opener against Lehigh (11/9).

As a Redshirt Freshman (2017-18): Played in 21 games off bench, including each of last 15 contests ... Averaged 3.3 points and 2.8 rebounds per game ... Shot 43.8 percent (14-32) from 3-point range ... Averaged 16.7 minutes per game in conference play ... Did not play in first three games of season (back) ... Made solid Miami debut with seven points and two rebounds in 12 minutes of action vs. La Salle (11/22) ... Scored nine points and added six rebounds against North Florida (11/25) ... Saw first action in ACC play in final minute of first half at NC State (1/21) ... Played 13 minutes off bench against Louisville and recorded career-high seven rebounds (1/24) ... Hit three straight 3-pointers in second half and scored career-high 12 points in win over Wake Forest (2/7) ... Nailed pair of 3-pointers and racked up three steals at Boston College (2/10) ... Played season-high 23 minutes and pulled down six rebounds in comeback win over Boston College (2/24).

As a Freshman (2016-17): Enrolled at Miami at the semester break ... Did not compete and redshirted.

High School: Won tournament MVP honors when he helped Rangitoto College win the SAS Secondary Schools National

Championship. In the final game, he had 18 points, eight rebounds and four blocks ... Internationally, has represented New Zealand in the FIBA 3x3 U18 World Championship in Kazakhstan ... On the U17 team that won silver at the age-groups FIBA Oceania Championships ... Member of the U16 team that won bronze at the Australian State

Championships ... Played in adidas Nations Tournament in Los Angeles, averaging 13.4 points and 6.4 rebounds in five outings, finishing 7-of-11 from long range in the event and to be named one of the top 10 players of the camp ... Played in the National Basketball Players Association (NBPA) Top 100 High School Basketball Camp in Charlottesville, Va. ... Named the most outstanding player at both the Nike All Asia Camp in Beijing and the Basketball Without Borders Camp in Australia ... Spent time with the Supercity Rangers and the Breakers Academy, which led him to a role as a development player for the SKYCITY Breakers ... Played games in the United States with Harbour Basketball.

Personal: Joins Hurricanes DJ Vasiljevic and Deng Gak, both of Australia, as the third player from the Australasia region of the South Pacific ... Majoring in geography with a minor in sociology ... Chose Miami over offers from Virginia, SMU and Utah.

	0.0.0	9)																							
CAREER	STAT	ISTIC	cs		Tota	1		3-Po	int		Free	Throw	s		Rebo	ounds							Sco	ring	
Year	GP	GS	Min	Avg	FG	FGA	Pct	FG	FGA	Pct	FT	FTA	Pct	Off	Def	Tot	Avg	PF	FO	Ast	TO	Blk	Stl	Pts	Avg
2016-17	DN	P																							
2017-18	21	0	310	14.8	24	58	.414	14	32	.438	7	8	.875	26	33	59	2.8	31	0	17	14	9	10	69	3.3
2018-19	32	11	798	24.9	56	134	.418	19	54	.352	39	52	.750	35	78	113	3.5	71	0	38	37	11	16	170	5.3
2019-20	12	12	332	27.7	32	66	.485	7	20	.350	10	19	.526	25	51	76	6.3	20	0	13	16	15	8	81	6.8
TOTAL	65	23	1440	22.2	112	258	.434	40	106	.377	56	79	.709	86	162	248	3.8	122	0	68	67	35	34	320	4.9

WAARDENBURG CAREER / SEASON HIGHS
Points
Career: 15, vs. Coppin State, 12/21/19
Season: 15, vs. Coppin State, 12/21/19

ACC: 13, vs. Florida State, 1/27/19
Rebounds

Career: 11\*, vs. Coppin State, 12/21/19 Season: 11\*, vs. Coppin State, 12/21/19 ACC: 9, vs. Wake Forest, 1/12/19

Assists

Career: 5, vs. Stephen F. Austin, 11/13/18 Season: 2\*, at Clemson, 12/31/19 ACC: 4, at North Carolina, 2/27/18

Steals

Career: 3, at Boston College, 2/10/18 Season: 2~, vs. Missouri State, 11/21/19 ACC: 3, at Boston College, 2/10/18

Blocked Shots

Career: 3~, vs. Temple, 12/17/19 Season: 3~, vs. Temple, 12/17/19 ACC: 2\*, vs. Louisville, 11/5/19

Field Goals Made

Career: 6, vs. Coppin State, 12/21/19 Season: 6, vs. Coppin State, 12/21/19 ACC: 4\*, at Virginia, 2/2/19

Field Goal Attempts

Career: 10~, vs. La Salle, 11/22/18 Season: 9, vs. Florida Atlantic, 11/8/19 ACC: 9, at Virginia, 2/2/19

Free Throws Made

Career: 5, vs. Alabama A&M, 12/14/19 Season: 5, vs. Alabama A&M, 12/14/19 ACC: 4\*, vs. Virginia Tech, 1/30/19

Free Throw Attempts

Career: 9, vs. Alabama A&M, 12/14/19 Season: 9, vs. Alabama A&M, 12/14/19 ACC: 4\*, vs. Clemson, 2/13/19

3-Point Field Goals Made

Career: 3\*, vs. Coppin State, 12/21/19 Season: 3, vs. Coppin State, 12/21/19 ACC: 3, vs. Wake Forest, 2/7/18

3-Point Field Goal Attempts
Career: 5\*, at Clemson, 12/31/19

Season: 5\*, at Clemson, 12/31/19 ACC: 5, at Clemson, 12/31/19

Minutes

Career: 40, at Clemson, 12/31/19 Season: 40, at Clemson, 12/31/19 ACC: 40, at Clemson, 12/31/19

<sup>\*</sup> Recorded more than once with most recent listed

<sup>~</sup> Regular season game at neutral site





# ANTHONY WALKER

Freshman | Forward | 6-9 | 208

### Baltimore, Md. | Brewster Academy (N.H.)

- Possesses tremendous long-term potential
- Expected to make an impact as a freshman, but will improve as he gains valuable experience

High School: Graduated from Brewster Academy (N.H.) ... Listed as a four-star prospect by ESPN, as well as a three-star recruit by 247Sports and Rivals ... Tabbed as the No. 33 power forward in the country by both 247Sports and Rivals ... McDonald's All-American Game nominee ... Helped Brewster win the National Prep Championships and a region championship, as well as reach the NEPSAC AAA title game, during his lone year with the team ... Led Perry Hall (Md.) to 4A state crowns, the first two in school history, as a junior and sophomore ... Attended Hope Academy (Ga.) as a freshman and did not play basketball ... Member of multiple high schools honor rolls ... Numerous NBA players have attended Brewster, including Will Barton, Donovan Mitchell, Thomas Robinson and TJ Warren.

2019-20	_		
Opposition	P	R	<u>A</u>
Louisville	9	5	0
Florida Atlantic	4	2	1
at UCF	6	2	1
Quinnipiac	4	3	1
vs. Missouri State	0	1	0
vs. Florida	4	1	0
vs. UConn	2	2	0
at Illinois	0	0	0
Alabama A&M	0	0	0
vs. Temple	-	-	-
Coppin State	3	2	0
at Clemson	-	-	-
Duke	-	-	-
at Louisville	-	-	-
Pittsburgh	-	-	-
at NC State	-	-	-
Florida State	-	-	-
at Duke	-	-	-
at North Carolina	-	-	-
Virginia Tech	-	-	-
at Pittsburgh	-	-	-
NC State	-	-	-
at Florida State	-	-	-
Boston College	-	-	-
Wake Forest	-	-	-
at Virginia Tech	-	-	-
at Notre Dame	-	-	-
at Georgia Tech	-	-	-
Virginia	-	-	-
Svracuse	-	-	-

Personal: Full name is Anthony Edward Walker III ... Born Feb. 9, 2001 ... Parents are Anthony Walker, Jr., and Towanda Hayes ... Has a younger brother, Darius ... Majoring in sociology ... Started playing competitive basketball as a 15-year-old sophomore ... Favorite athlete is Giannis Antetokounmpo ... Best sports memory is making a game-winning shot in the state playoffs as a junior ... Chose Miami because he felt was a great fit both basketballwise and academically ... Committed to Miami over Kansas, Maryland, Pittsburgh, Seton Hall and VCU.

2019-20	_	_		WALKER CAREER / SEASON HIGHS
position uisville	9 9	<u>R</u> 5	<u>A</u>	Points
rida Atlantic		2		Career: 9, vs. Louisville, 11/5/19
JCF		2		Season: 9, vs. Louisville, 11/5/19
innipiac	4	3	1	ACC: 9, vs. Louisville, 11/5/19
Missouri State		1	0	
Florida	4	1 2	0	Rebounds
UConn Illinois		0	0	Career: 5, vs. Louisville, 11/5/19
ibama A&M	0		0	Season: 5, vs. Louisville, 11/5/19
Temple	-	-	-	ACC: 5, vs. Louisville, 11/5/19
ppin State	3	2	0	Assists
Clemson	-	-	-	Career: 1*, vs. Quinnipiac, 11/16/19
ke	-	-	-	Season: 1*, vs. Quinnipiac, 11/16/19
Louisville tsburgh	-	-	-	
NC State	-	- 1	- 1	ACC: N/A
rida State	-	-	-	Steals
Duke	-	-	-	Career: 2, at UCF, 11/12/19
North Carolina	-	-	-	Season: 2, at UCF, 11/12/19
ginia Tech	-	-	-	ACC: N/A
Pittsburgh State	-	-	-	Blocked Shots
Florida State	-	- 1	- 1	Career: 3~, vs. UConn, 11/24/19
ston College	-	-	-	
ike Forest	-	-	-	Season: 3~, vs. UConn, 11/24/19
Virginia Tech	-	-	-	ACC: N/A
Notre Dame	-	-	-	Field Goals Made
Georgia Tech ginia	Ī			Career: 3*, at UCF, 11/12/19
racuse	-			Season: 3*, at UCF, 11/12/19
				ACC: 3, vs. Louisville, 11/5/19
				Field Goal Attempts
				Career: 6*, at UCF, 11/12/19
				Season: 6*, at UCF, 11/12/19
				ACC: 6, vs. Louisville, 11/5/19
				Free Throws Made
Pare	nte	2 4	ara	
1 016	III	5 (	ait	Cassen: 2* vs. Florida Atlantia, 11/0/19

Career: 4\*, vs. Florida Atlantic, 11/8/19 Season: 4\*, vs. Florida Atlantic, 11/8/19 4, vs. Louisville, 11/5/19 3-Point Field Goals Made

ACC: 2, vs. Louisville, 11/5/19 Free Throw Attempts

Season: 2\*, vs. Florida Atlantic, 11/8/19

Career: 1, vs. Louisville, 11/5/19 Season: 1, vs. Louisville, 11/5/19 ACC: 1, vs. Louisville, 11/5/19
3-Point Field Goal Attempts

Career: 2, vs. Louisville, 11/5/19 Season: 2, vs. Louisville, 11/5/19 2, vs. Louisville, 11/5/19

Minutes

Career: 19~, vs. Florida, 11/22/19 Season: 19~, vs. Florida, 11/22/19 18, vs. Louisville, 11/5/19 ACC:

~ Regular season game at neutral site

CAREER	STAT	ISTIC	cs		Tota			3-Po	int		Free	Throws	s		Rebo	unds							Scor	ring	
Year	GP	GS	Min	Avg	FG	FGA	Pct	FG	FGA	Pct	FT	FTA	Pct	Off	Def	Tot	Avg	PF	FO	Ast	TO	Blk	Stl	Pts	Avg
2019-20	10	0	124	12.4	13	31	.419	2	7	.286	4	9	.444	8	10	18	1.8	8	0	3	8	9	6	32	3.2
TOTAL	10	0	124	12.4	13	31	.419	2	7	.286	4	9	.444	8	10	18	1.8	8	0	3	8	9	6	32	3.2

<sup>\*</sup> Recorded more than once with most recent listed





## ISAIAH WONG

Freshman | Guard | 6-3 | 172



### Piscataway, N.J. | Monsignor Bonner (Pa.)

- High-octane scorer who is consistently in attack mode
- Aggressive player at both ends of the court

High School: Graduated from Monsignor Bonner (Pa.) ... Consensus top-90, four-star recruit ... Ranked No. 78 nationally, including No. 12 among point guards, by Rivals ... Tabbed No. 83 in the country and No. 16 among shooting guards by ESPN ... Listed No. 87 overall, including No. 13 among combo guards, by 247Sports, as well as No. 79 nationally in its composite rankings ... McDonald's All-American Game nominee ... Helped Bonner go 22-6 and reach the 4A state finals his senior season, logging 29 points and eight rebounds in the title game ... Averaged 22.0 points and 7.4 rebounds per game, claiming a second straight Philadelphia Catholic League MVP distinction ... Posted 22.3 points and 6.9 boards per game as a junior, winning his first PCL MVP award ... Attended Notre Dame (N.J.) the first two years of his high school tenure ... Won the

Mercer County Tournament title as a freshman ... Notable Bonner alums include former NBA general managers John Nash and Ed Stafanski, La Salle head men's basketball coach Ashley Howard, Villanova head women's basketball coach Harry Perretta, 1973 Heisman Trophy winner John Cappelletti and 12-year NFL veteran Anthony Becht.

Personal: Full name is Isaiah Robert-Johan Wong ... Nickname is Zay ... Born Jan. 28, 2001 ... Parents are Terrence and Lachelle Wong ... Has two older brothers, Brian and Tyler, and a younger brother, Elijah ... Majoring in sport administration ... Favorite athlete is Kobe Bryant ... Best sports memory is making a game-winning shot against Roman Catholic in a league game as a senior ... Chose Miami because he felt it was a great opportunity and he could have a big role ... Committed to Miami over Clemson, Connecticut, Pittsburgh and Villanova.

2019-20			
<u>Opposition</u>	P	R	<u>A</u>
Louisville	2	2	0
Florida Atlantic	4	1	0
at UCF	0	1	0
Quinnipiac	7	1	2 2 1
vs. Missouri State	5	0	2
vs. Florida	5	3	1
vs. UConn	7	1	3
at Illinois	2	2	0
Alabama A&M	4	2	1
vs. Temple	0	0	0
Coppin State	3	2	2
at Clemson	0	1	0-
Duke	-	-	-
at Louisville	-	-	-
Pittsburgh	-	-	-
at NC State	-	-	-
Florida State	-	-	-
at Duke	-	-	-
at North Carolina	-	-	-
Virginia Tech	-	-	-
at Pittsburgh	-	-	-
NC State	-	-	-
at Florida State	-	-	-
Boston College	-	-	-
Wake Forest	-	-	-
at Virginia Tech	-	-	-
at Notre Dame	-	-	-
at Georgia Tech	-	-	-
Virginia	-	-	-

### WONG CAREER / SEASON HIGHS

Career: 7~\*, vs. UConn, 11/24/19 Season: 7~\*, vs. UConn, 11/24/19 ACC: 2, vs. Louisville, 11/5/19

Rebounds

Career: 3~, vs. Florida, 11/22/19 Season: 3~, vs. Florida, 11/22/19 2, vs. Louisville, 11/5/19

Career: 3~, vs. UConn, 11/24/19 Season: 3~, vs. UConn, 11/24/19

Steals

Career: 1, vs. Alabama A&M, 12/14/19 Season: 1, vs. Alabama A&M, 12/14/19

Blocked Shots

Career: 1\*, vs. Coppin State, 12/21/19 Season: 1\*, vs. Coppin State, 12/21/19 N/A

Field Goals Made

Career: 3~, vs. UConn, 11/24/19 Season: 3~, vs. UConn, 11/24/19 1, vs. Louisville, 11/5/19

Field Goal Attempts

Career: 8, vs. Quinnipiac, 11/16/19 Season: 8, vs. Quinnipiac, 11/16/19 ACC: 6, vs. Louisville, 11/5/19

Free Throws Made

Career: 2\*, vs. Quinnipiac, 11/16/19 Season: 2\*, vs. Quinnipiac, 11/16/19

ACC: N/A Free Throw Attempts

Career: 2\*, vs. Quinnipiac, 11/16/19 Season: 2\*, vs. Quinnipiac, 11/16/19 ACC: 2, vs. Louisville, 11/5/19

3-Point Field Goals Made

Career: 1~\*, vs. UConn, 11/24/19 Season: 1~\*, vs. UConn, 11/24/19

N/A

3-Point Field Goal Attempts Career: 2~\*, vs. UConn, 11/24/19 Season: 2~\*, vs. UConn, 11/24/19

2, vs. Louisville, 11/5/19 Minutes

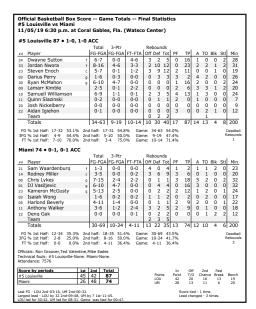
Career: 20~, vs. UConn, 11/24/19 Season: 20~, vs. UConn, 11/24/19 17, vs. Louisville, 11/5/19

CAREE	R STA	TIST	ICS		Tota	I		3-Pc	int		Free	Throw	s		Rebo	ounds							Sco	ring	
Year	GI	GS	Min	Avg	FG	FGA	Pct	FG	FGA	Pct	FT	FTA	Pct	Off	Def	Tot	Avg	PF	FO	Ast	TO	Blk	StI	Pts	Avg
2019-20	12	0	151	12.6	14	41	.341	4	11	.364	7	9	.778	5	11	16	1.3	8	0	11	13	3	1	39	3.3
TOTAL	12	0	151	12.6	14	41	.341	4	11	.364	7	9	.778	5	11	16	1.3	8	0	11	13	3	1	39	3.3

<sup>\*</sup> Recorded more than once with most recent listed

<sup>~</sup> Regular season game at neutral site

### **BOX SCORES**



Florida Atlantic vs Miam 11/08/19 7:00 p.m. at 0	i	e Gar I Gable						cs						
Florida Atlantic 60 • 1-1	L, O-													
		Total	3-Ptr			ound								
** Player				FT-FTA		Def :		PF	TP	A	TO		Stl	Min
01 Madiaw Niang	f	2-7	0-2	3-4	4		12	2	7	0	1	3	1	23
03 Jaylen Sebree	f	1-10	0-6	1-2	1	3	4	0	3	1	0	1	0	24
25 Karlis Silins	f	4-8	2-4	2-2	2	3	5	4	12	0	1	0	0	14
11 Michael Forrest	9	1-4	1-3	0-0	2	0	2	1	3	2	3	0	1	23
23 Richardson Maitre	9	1-4	0-0	0-0	0	2	2	0	2	3	1	1	1	18
oo Cornelius Taylor		4-9	2-4	0-0	1	1	2	1	10	1	2	0	0	20
02 Everett Winchester		1-4	0-1	1-2	0	0	0	0	3	1	1	0	1	16
04 D.J. Robertson		0-2	0-0	0-0	0	1	1	1	0	2	1	1	0	7
os Carrington McCaskill		2-2	0-0	1-2	0	0	0	0	5	0	0	0	0	7
12 Aleksandar Zecevic		3-5	0-1	0-0	1	3	4	1	6	1	1	1	0	19
13 Kenan Blackshear		1-3	0-0	0-0	1	1	2	1	2	0	2	0	0	13
15 Jailyn Ingram		3-7	1-1	0-0	2	4	6	1	7	0	1	0	0	12
35 Dardan Kapiti		0-1	0-0	0-0	1	0	1	2	0	0	0	0	0	4
Team					2	1	3				1			
Totals		23-66	6-22	8-12	17	27	44	14	60	11	15	7	4	200
Miami 74 • 1-1, 0-1 ACC	2													
	2	Total	3-Ptr			ounc			_					
** Player		FG-FGA	FG-FGA	FT-FTA	Off	Def :	Tot	PF	TP	A	то		Sti	Min
21 Sam Waardenburg	r	FG-FGA 4-9	FG-FGA 0-1	1-2	Off 5	Def 6	Tot 11	4	9	2	1	1	1	29
Player Sam Waardenburg Rodney Miller	f c	FG-FGA 4-9 5-6	0-1 0-0	1-2 2-2	Off 5	Def 6 4	Tot 11 5	4 2	9	2	1	1	1 2	29 32
Player Sam Waardenburg Rodney Miller Chris Lykes	f c	FG-FGA 4-9 5-6 6-14	0-1 0-0 1-6	1-2 2-2 2-2	0ff 5 1 0	6 4 3	Tot 11 5 3	4 2 3	9 12 15	2 2 2	1 0	1 0 0	1 2 2	29 32 28
Player Sam Waardenburg Rodney Miller O Chris Lykes D J Vasiljevic	f c 9	FG-FGA 4-9 5-6 6-14 3-8	0-1 0-0 1-6 2-4	1-2 2-2 2-2 0-0	0ff 5 1 0 0	6 4 3	Tot 11 5 3	4 2 3 0	9 12 15 8	2 2 2 1	1 1 0 0	1 0 0	1 2 2	29 32 28 27
Player Sam Waardenburg Rodney Miller Chris Lykes D J Vasiljevic Kameron McGusty	f c	FG-FGA 4-9 5-6 6-14 3-8 4-12	0-1 0-0 1-6 2-4 0-4	1-2 2-2 2-2 0-0 0-0	0 0 0 0	6 4 3 3	Tot 11 5 3 3	4 2 3 0 0	9 12 15 8 8	2 2 2 1	1 0 0 0	1 0 0 0	1 2 2 0	29 32 28 27 28
Player Sam Waardenburg Handle Rodney Miller Chris Lykes Di Di Vasiljevic Kameron McGusty Salah Wong	f c 9	FG-FGA 4-9 5-6 6-14 3-8 4-12 1-3	FG-FGA 0-1 0-0 1-6 2-4 0-4 0-0	1-2 2-2 2-2 0-0 0-0 2-2	0ff 5 1 0 0 0	Def 3 3 3 0	Tot 11 5 3 3 3	4 2 3 0 0	9 12 15 8 8 4	2 2 2 1 1	1 0 0 0	1 0 0 0 1	1 2 2 0 1	29 32 28 27 28 13
Player 21 Sam Waardenburg 14 Rodney Miller 00 Chris Lykes 11 DJ Vasiljevic 23 Kameron McGusty 23 Baiah Wong 24 Harlond Beverly	f c 9	FG-FGA 4-9 5-6 6-14 3-8 4-12 1-3 6-9	FG-FGA 0-1 0-0 1-6 2-4 0-4 0-0 2-3	1-2 2-2 2-2 0-0 0-0 2-2 0-2	0 0 0 0 1 0 0	Def 3 3 3 3 0	Tot 11 5 3 3 3 1	4 2 3 0 0 0	9 12 15 8 8 4 14	2 2 2 1 1 0 4	1 1 0 0 0 1 2	1 0 0 0 1 0	1 2 2 0 1 0	29 32 28 27 28 13 28
Player  Sam Waardenburg  Rodney Miller  Chris Lykes  J Vasiljevic  Kameron McGusty  Isalah Wong  Harlond Beverly  Anthony Walker	f c 9	FG-FGA 4-9 5-6 6-14 3-8 4-12 1-3 6-9 1-5	FG-FGA 0-1 0-0 1-6 2-4 0-4 0-0 2-3 0-0	1-2 2-2 2-2 0-0 0-0 2-2 0-2 2-4	0 0 0 0 1 0 1	Def 6 4 3 3 3 0 3	Tot 11 5 3 3 1 3	4 2 3 0 0 0 1	9 12 15 8 8 4 14 4	2 2 2 1 1 0 4	1 1 0 0 0 1 2	1 0 0 0 1 0 0	1 2 2 0 1 0 1	29 32 28 27 28 13 28 12
Player 21 Sam Waardenburq 22 Sam Waardenburq 23 Rodney Miller 26 Di Vasiljevic 23 Kameron McGusty 20 Isalah Wong 21 Farlond Beverly 21 Anthony Walker 22 Deng Gab	f c 9	FG-FGA 4-9 5-6 6-14 3-8 4-12 1-3 6-9	FG-FGA 0-1 0-0 1-6 2-4 0-4 0-0 2-3	1-2 2-2 2-2 0-0 0-0 2-2 0-2	0 0 0 0 1 0 0 1 0 0	Def 6 4 3 3 3 0 3	Tot 11 5 3 3 1 3 2 0	4 2 3 0 0 0	9 12 15 8 8 4 14	2 2 2 1 1 0 4	1 1 0 0 0 1 2 0	1 0 0 0 1 0	1 2 2 0 1 0	29 32 28 27 28 13 28
Player Sam Waardenburg Rodney Miller Rodney Miller No Chris Lykes D J Vasiljevic Kameron McGusty L Isaiah Wong Harlond Beverly L Anthony Walker	f c 9	FG-FGA 4-9 5-6 6-14 3-8 4-12 1-3 6-9 1-5	FG-FGA 0-1 0-0 1-6 2-4 0-4 0-0 2-3 0-0	1-2 2-2 2-2 0-0 0-0 2-2 0-2 2-4	0 0 0 0 1 0 1	Def 3 3 3 0 3 1 0 5	Tot 11 5 3 3 1 3	4 2 3 0 0 0 1 0	9 12 15 8 8 4 14 4	2 2 2 1 1 0 4 1	1 1 0 0 0 1 2	1 0 0 0 1 0 0	1 2 2 0 1 0 1 1	29 32 28 27 28 13 28 12
Pilayer 212 Sam Waardenburq 213 Sam Waardenburq 214 Rodney Miller 215 Old New York 215 Vassey 215 Harden House 215 Harden House 215 Harden House 215 Deng Gak Team 215 Totals 21	r c g g g g g q	FG-FGA 4-9 5-6 6-14 3-8 4-12 1-3 6-9 1-5 0-0 30-66 4 half: 16 4 half: 16 4 half: 3 ney,Tony	FG-FGA 0-1 0-0 1-6 2-4 0-0 2-3 0-0 0-0 5-18 -33 48.5 10 40.6 -4 75.6 Henderso	1-2 2-2 2-2 0-0 0-0 2-2 0-2 2-4 0-0 9-14 5% Gar 1% Gar	0 0 0 0 1 0 0 3	Def 6 4 3 3 3 0 3 1 0 5 28	Tot 11 5 3 3 3 1 3 2 0 8 39	4 2 3 0 0 0 1 0	9 12 15 8 8 4 14 4 0	2 2 2 1 1 0 4 1	1 0 0 0 1 2 0 0	1 0 0 0 1 0 0 1	1 2 2 0 1 0 1 1 0	29 32 28 27 28 13 28 12 3
Pilayer 212 Sam Wardenburg 213 Sam Wardenburg 214 Rodney Miller 50 Chris Lykes 51 Di Vasiljevic 215 Kameron McGusty 215 Lisalah Wong 216 Mary Mary 216 Anthony Walker 217 Deng Gak Team 70 Totals 70 % 1st Heif: 14-13 42-4% 71 Heif: 6-10 60.0% 71 Mary Mary 71 Mary Mary 71 Mary Mary 71 Mar	r c g g g q	FG-FGA 4-9 5-6 6-14 3-8 4-12 1-3 6-9 1-5 0-0 30-66 8 half: 16 8 half: 4 9 half: 8	FG-FGA 0-1 0-0 1-6 2-4 0-4 0-0 2-3 0-0 0-0 5-18 -33 48.5 10 40.6	1-2 2-2 2-2 0-0 0-0 2-2 0-2 2-4 0-0 9-14 5% Gar 1% Gar	Off 5 1 0 0 0 1 0 1 0 3 11 ne: 3	Def 6 4 3 3 3 0 3 1 0 5 28	Tot 11 5 3 3 3 1 3 2 0 8 39	4 2 3 0 0 0 0 1 1 0 0 0 1 1 0 0 0 0 0 0 0 0	9 12 15 8 8 4 14 4 0	2 2 2 1 1 0 4 1 0	1 1 0 0 0 1 2 0 0 1 1 6	1 0 0 0 0 1 0 0 1 0 3	1 2 2 0 1 1 0 1 1 0 8	29 32 28 27 28 13 28 12 3 200
Pilayer 212 Sam Waardenburq 213 Sam Waardenburq 214 Rodney Miller 215 Old Niller	r c g g g q	FG-FGA 4-9 5-6 6-14 3-8 4-12 1-3 6-9 1-5 0-0 30-66 d half: 16 d half: 3 rey, Tony Miami-No	FG-FGA 0-1 0-0 1-6 2-4 0-4 0-0 2-3 0-0 0-0 5-18 -33 48.5 10 40.0 40.0 40.0 40.0 5-18	1-2 2-2 2-2 0-0 0-0 2-2 0-2 2-4 0-0 9-14 5% Gar 1% Gar	Off 5 1 0 0 0 1 0 1 0 3 11 ne: 3	Def - 6 4 3 3 3 0 0 3 1 0 5 28 0-666 5-18 9-14	Tot 11 5 3 3 3 1 3 2 0 8 39 45 27 64	4 2 3 0 0 0 0 1 1 0 0 0 0 1 1 0 0 0 1 1 1 1	9 12 15 8 8 4 14 4 0	2 2 2 1 1 0 4 1 0	1 1 0 0 0 1 2 0 0 1 1 6	1 0 0 0 1 0 0 1 0 3	1 2 2 0 1 0 1 1 0 8	29 32 28 27 28 13 28 12 3 200 Deadball ebound 3
Jayer  Jiayer	g g g g g g g g g g g g g g g g g g g	FG-FGA 4-9 5-6 6-14 3-8 4-12 1-3 6-9 1-5 0-0 30-66 6 half: 16 6 half: 16 6 half: 3 ney,Tony Miami-No	FG-FGA 0-1 0-0 1-6 2-4 0-4 0-0 2-3 0-0 0-0 5-18 -33 48.5 10 40.6 -4 75.6 Hendersome.	1-2 2-2 2-2 0-0 0-0 2-2 0-2 2-4 0-0 9-14 5% Gar 1% Gar	Off 5 1 0 0 0 1 0 1 0 3 11 ne: 3	Def - 6 4 3 3 3 3 0 0 5 5 28 0 0 - 66 5 - 18 9 - 14	Tot 11 5 3 3 3 1 3 2 0 8 39 45 27 64	4 2 3 0 0 0 0 1 1 0 0 0 1 1 0 0 0 1 1 1 1 1	9 12 15 8 8 4 14 4 0	2 2 2 1 1 0 4 1 0	1 1 0 0 0 1 2 0 0 1 1 6	1 0 0 0 0 1 0 0 1 0 0 3	1 2 2 0 1 0 1 1 1 0 8	29 32 28 27 28 13 28 12 3 200 Deadball ebound 3
Jay Player 21 Sam Waardenburq 21 Sam Waardenburq 21 Rodney Miller 20 Christ Lykes 21 DV Vasnijer 20 Listain Wong 21 Easlah Wong 22 Easlah Wong 22 Easlah Wong 22 Easlah Wong 23 Easlah Wong 24 Easlah Wong 25 Easlah Wong 26 Listain Walker 26 Listain Walker 27 Easlah Wong 26 Listain Walker 27 Easlah Wong 26 Listain Walker 27 Easlah Wong 26 Listain Walker 27 Easlah Walker 27 Easlah Walker 28 Easlah	r c g g g q	FG-FGA 4-9 5-6 6-14 3-8 4-12 1-3 6-9 1-5 0-0 30-66 6 half: 16 6 half: 16 6 half: 3 ney,Tony Miami-No	FG-FGA 0-1 0-0 1-6 2-4 0-4 0-0 2-3 0-0 0-0 5-18 -33 48.5 10 40.0 40.0 40.0 40.0 5-18	1-2 2-2 2-2 0-0 0-0 2-2 0-2 2-4 0-0 9-14 5% Gar 1% Gar	Off 5 1 0 0 0 1 0 1 0 3 11 ne: 3	Def - 6 4 3 3 3 0 0 3 1 0 5 28 0-666 5-18 9-14	Tot 11 5 3 3 3 1 3 2 0 8 39 45 27 64	4 2 3 0 0 0 0 1 1 0 0 0 0 1 1 0 0 0 1 1 1 1	9 12 15 8 8 4 14 4 0	2 2 2 2 1 1 0 4 1 0 1 3	1 1 0 0 0 1 2 0 0 1 1 6	1 0 0 0 1 0 0 1 0 3	1 2 2 0 1 0 1 1 1 0 8	29 32 28 27 28 13 28 12 3 200 Deadbal ebound 3

Official Basketball Box 9 Miami vs UCF 11/12/19 9:00 p.m. at														
Miami 79 • 2-1, 0-1 AC	С		-											
		Total	3-Ptr		Reb	oun	ds							
## Plaver		FG-FGA	FG-FGA	FT-FTA	Off	Def '	Tot	PF	TP	Α	TO	Blk	Stl	Min
21 Sam Waardenburg	f	1-4	0-1	0-1	1	1	2	3	2	1	1	0	0	18
14 Rodney Miller	c	4-5	0-0	0-0	3	3	6	4	8	0	0	0	0	21
00 Chris Lykes	9	2-6	1-2	6-7	ő	1	1	4	11	3	5	0	1	30
01 DJ Vasilievic	9	6-12	2-7	2-2	1	3	4	2	16	4	1	0	2	34
23 Kameron McGusty	9	6-17	1-7	4-5	Î	g	10	ñ	17	3	ô	0	1	35
02 Isaiah Wong	9	0-0	0-0	0-0	1	0	1	0	ő	0	0	0	Ô	7
os Harlond Beverly		6-11	1-2	2-4	0	1	1	0	15	4	2	0	0	25
11 Anthony Walker		3-6	0-1	0-0	1	1	2	1	6	1	0	2	2	18
22 Deng Gak		1-1	0-0	2-3	1	1	2	2	4	n	0	0	1	12
Team			0 0		3	1	4	-	- 1				-	**
Totals		29-62	5-20	16-22		21	33	16	79	16	9	7	7	200
FG % 1st Half: 12-32 37.5% 3FG % 1st Half: 2-13 15.4% FT % 1st Half: 4-6 66.7% UCF 70 • 1-1, 0-0 AAC	2n	d half: 17 d half: 3 d half: 12 Total	-7 42.9	9% Gan	ne: 2 ne: 5 ne: 1	5-20	72	.8% .0% .7%						Deadball ebounds 3,1
				i										
## Player				FT-FTA					TP		TO			Min
35 Collin Smith	f	4-6	0-0	0-2	1	2	3	5	8	1	2	0	0	22
02 Matt Milon	9	2-10	1-7	1-2	3	2	5	0	6	0	1	0	3	23
04 Ceasar DeJesus	9	4-12	0-3	3-4	0	3	3	3	11	2	4	0	0	31
12 Dazon Ingram	9	4-6	0-0	1-3	2	4	6	4	9	4	4	1	0	30
20 Frank Bertz	9	5-7	3-5	0-0	3	2	5	0	13	4	0	0	0	30
03 Dre Fuller Jr.		0-0	0-0	0-0	0	1	1	0	0	1	0	0	0	4
os Avery Diggs		3-5	0-0	0-0	1	4	5	2	6	1	3	0	0	23
13 Brandon Mahan		1-4	0-2	0-0	1	0	1	0	2	0	1	1	0	8
14 Ibrahim Famo Doumbi	ia	1-3	0-0	0-0	3	4	7	2	2	1	2	1	0	9
22 Darin Green Jr.		5-9	3-7	0-1	1	2	3	2	13	0	0	0	1	20
Team					1	0	1					_		
Totals  FG % 1st Half: 11-26 42.3% 3FG % 1st Half: 4-10 40.0% FT % 1st Half: 3-5 60.0%	2n	29-62 d half: 18 d half: 3- d half: 2		0% Gan	16 ne: 2 ne: 3	9-62 7-24	29		70	14	17	3		200 Deadball ebounds 2
Officials: William Covington,Chu Technical fouls: Miami-Chris Lyk Attendance: 7514			ams											
Score by periods	1st		otal					In	O		2nd	Fa		
Miami	30		79			Point	s	Paint 38	T/		hance 8	Bro		Bench 25
UCF	29	41 7	70			UCF		42	1		17	1		23
Last FG - UM 2nd-03:15, UCF 2nd-0 Largest lead - UM by 15 2nd-06:06, UM led for 34:33. UCF led for 04:36	UCF I								core ti ead ch				-	

Quinnipiac 52 • 0-2, 0-0	м	AC												
Quiiiiipiac 52 - 0 2, 0 0		Total	3-Ptr		Reh	noun	ds							
## Plaver				FT-FTA				PF	TP	А	то	Blk	Stil	Min
3 Aaron Falzon	f	1-6	1-6	0-0	0	0	0	2	3	1	3	0	1	25
25 Jacob Rigoni	f	5-12	3-8	0-0	0	3	3	1	13	1	1	0	ô	27
45 Kevin Marfo	f	2-6	0-0	5-8	3	10	13	1	9	1	1	3	1	30
5 Tyrese Williams	g	2-7	0-4	0-0	1	4	5	3	4	2	2	1	1	26
22 Rich Kelly	9	2-12	1-8	2-2	1	3	4	1	7	0	3	0	0	32
nz Matt Balanc		0-6	0-4	0-0	0	4	4	1	0	2	1	0	0	24
3 Savion Lewis		8-13	0-0	0-0	0	3	3	2	16	1	1	0	0	26
o4 Seth Pinkney		0-1	0-0	0-0	2	4	6	1	0	1	0	0	0	10
Team					1	2	3							
Totals		20-63	5-30	7-10	8	33	41	12	52	9	12	4	3	200
FT % 1st Half: 4-6 66.7% Miami 80 • 3-1, 0-1 ACC			-4 75.0	one Gan	ne:	,-10		.0%						2
		Total	3-Ptr		Reb	oun	ds							
## Player				FT-FTA		oun Def		PF	TP	А	то	Blk	Sti	Min
	f			FT-FTA				PF 0	TP 4	A 1	TO 1	Blk 1	Stl	Min 21
21 Sam Waardenburg	f	FG-FGA	FG-FGA 0-0 0-0	0-0 0-0	Off 5 3	Def 0 4	Tot 5 7	0	4	1	1		1	21 21
Sam Waardenburg Rodney Miller Chris Lykes		FG-FGA 2-6 2-5 5-12	FG-FGA 0-0 0-0 2-6	0-0 0-0 0-0	Off 5 3 0	0 4 4	Tot 5 7 4	0 3 2	4 4 12	1 0 1	1 1 0	1 1 1	1 0 1	21 21 28
21 Sam Waardenburg 14 Rodney Miller 10 Chris Lykes 11 DJ Vasiljevic	c	2-6 2-5 5-12 4-11	FG-FGA 0-0 0-0 2-6 3-9	0-0 0-0 0-0 2-2	Off 5 3 0	Def 0 4 4 4	Tot 5 7 4 10	0 3 2 1	4 4 12 13	1 0 1	1 1 0 1	1 1 1 0	1 0 1 0	21 21 28 28
21 Sam Waardenburg 14 Rodney Miller 00 Chris Lykes 01 DJ Vasiljevic 23 Kameron McGusty	c q	2-6 2-5 5-12 4-11 7-11	0-0 0-0 2-6 3-9 4-6	0-0 0-0 0-0 2-2 4-4	Off 5 3 0 0	0 4 4 10 3	Tot 5 7 4 10 3	0 3 2 1	4 12 13 22	1 0 1 1 3	1 0 1 2	1 1 1 0 0	1 0 1 0	21 21 28 28 33
Sam Waardenburg Rodney Miller Chris Lykes DJ Vasiljevic Kameron McGusty Isaiah Wong	q 9	FG-FGA 2-6 2-5 5-12 4-11 7-11 2-8	FG-FGA 0-0 0-0 2-6 3-9 4-6 1-1	0-0 0-0 0-0 2-2 4-4 2-2	Off 5 3 0 0 0 1	Def 0 4 4 10 3 0	Tot 5 7 4 10 3	0 3 2 1 0	4 4 12 13 22 7	1 0 1 1 3 2	1 1 0 1 2	1 1 1 0 0	1 0 1 0 1	21 21 28 28 33 15
Sam Waardenburg Rodney Miller Chris Lykes DJ Vasiljevic Kameron McGusty Isaiah Wong Harlond Beverly	q 9	FG-FGA 2-6 2-5 5-12 4-11 7-11 2-8 4-13	FG-FGA 0-0 0-0 2-6 3-9 4-6 1-1 2-4	0-0 0-0 0-0 2-2 4-4 2-2 0-1	Off 5 3 0 0 0 1 1 0	0 4 4 10 3 0 3	Tot 5 7 4 10 3 1	0 3 2 1 0 0	4 4 12 13 22 7 10	1 0 1 1 3 2 3	1 0 1 2 0 2	1 1 0 0 0	1 0 1 0 1 0 2	21 21 28 28 33 15 21
21 Sam Waardenburg 22 Sam Waardenburg 23 Chris Lykes 24 Rodney Miller 25 DJ Vasiljevic 26 Kameron McGusty 26 Isalah Wong 27 Harlond Beverly 28 Anthony Walker	q 9	FG-FGA 2-6 2-5 5-12 4-11 7-11 2-8 4-13 2-3	FG-FGA 0-0 0-0 2-6 3-9 4-6 1-1 2-4 0-0	0-0 0-0 0-0 2-2 4-4 2-2 0-1 0-0	Off 5 3 0 0 0 1 0	Def 0 4 4 10 3 0 3	Tot 5 7 4 10 3 1 3	0 3 2 1 0 0 3 1	4 4 12 13 22 7 10 4	1 0 1 1 3 2 3	1 0 1 2 0 2	1 1 0 0 0 0	1 0 1 0 1 0 2	21 21 28 28 33 15 21
21 Sam Waardenburg 42 Rodney Miller 43 Rodney Miller 54 Chris Lykes 55 DJ Vasiljevic 52 Kameron McGusty 52 Isaiah Wong 53 Harlond Beverly 64 Anthony Walker 65 Filippos Gkogkos	q 9	FG-FGA 2-6 2-5 5-12 4-11 7-11 2-8 4-13 2-3 0-0	FG-FGA 0-0 0-0 2-6 3-9 4-6 1-1 2-4 0-0 0-0	0-0 0-0 0-0 2-2 4-4 2-2 0-1 0-0	Off 5 3 0 0 0 1 0 1 0 0	Def 0 4 4 10 3 0 3 2 0	Tot 5 7 4 10 3 1 3 0	0 3 2 1 0 0 3 1	4 4 12 13 22 7 10 4 0	1 0 1 1 3 2 3 1	1 0 1 2 0 2 0 0	1 1 0 0 0 0 0	1 0 1 0 1 0 2 0	21 21 28 28 33 15 21 15
21 Sam Waardenburg 21 Sam Waardenburg 22 Rodney Miller 23 U Vasiljevic 22 I Sameron McGusty 22 I Saiah Wong 23 Harlond Beverly 24 Anthony Walker 25 Willie Herenton	q 9	FG-FGA 2-6 2-5 5-12 4-11 7-11 2-8 4-13 2-3 0-0 0-0	FG-FGA 0-0 0-0 2-6 3-9 4-6 1-1 2-4 0-0 0-0	0-0 0-0 0-0 2-2 4-4 2-2 0-1 0-0 0-0	Off 5 3 0 0 0 1 0 1 0	Def 0 4 4 10 3 0 3 2 0	Tot 5 7 4 10 3 1 3 0 0	0 3 2 1 0 0 3 1 0	4 4 12 13 22 7 10 4 0	1 0 1 1 3 2 3 1 0	1 0 1 2 0 2 0 0 1	1 1 0 0 0 0 0 0	1 0 1 0 1 0 2 0 0	21 21 28 28 33 15 21 15 1 2
21 Sam Waardenburg 22 Andrey Miller 23 Chris Lykes 25 Di JVasiljevic 26 Kameron McGusty 26 Isalah Wong 27 Isalah Wong 28 Harlond Beverly 28 Anthony Walker 29 Filippos Gkogkos 29 Willie Herenton 20 Deng Gak	q 9	FG-FGA 2-6 2-5 5-12 4-11 7-11 2-8 4-13 2-3 0-0	FG-FGA 0-0 0-0 2-6 3-9 4-6 1-1 2-4 0-0 0-0	0-0 0-0 0-0 2-2 4-4 2-2 0-1 0-0	Off 5 3 0 0 0 1 0 1 0 0	Def 0 4 4 10 3 0 3 2 0 4	Tot 5 7 4 10 3 1 3 0 0 4	0 3 2 1 0 0 3 1	4 4 12 13 22 7 10 4 0	1 0 1 1 3 2 3 1	1 1 0 1 2 0 2 0 0 1	1 1 0 0 0 0 0	1 0 1 0 1 0 2 0	21 21 28 28 33 15 21 15
21 Sam Waardenburg 21 Sam Waardenburg 22 Rodney Miller 23 U Vasiljevic 22 I Sameron McGusty 22 I Saiah Wong 23 Harlond Beverly 24 Anthony Walker 25 Willie Herenton	q 9	FG-FGA 2-6 2-5 5-12 4-11 7-11 2-8 4-13 2-3 0-0 0-0	FG-FGA 0-0 0-0 2-6 3-9 4-6 1-1 2-4 0-0 0-0	0-0 0-0 0-0 2-2 4-4 2-2 0-1 0-0 0-0	Off 5 3 0 0 0 1 0 1 0	Def 0 4 4 10 3 0 3 2 0	Tot 5 7 4 10 3 1 3 0 0	0 3 2 1 0 0 3 1 0	4 4 12 13 22 7 10 4 0 0 4	1 0 1 1 3 2 3 1 0 0	1 0 1 2 0 2 0 0 1	1 1 0 0 0 0 0 0	1 0 1 0 1 0 2 0 0	21 21 28 28 33 15 21 15 1 2
21 Sam Waardenburg 41 Rodney Miller 42 Rodney Miller 52 Chris Lykes 53 DJ Vasiljevic 53 Kameron McGusty 54 Harlond Beverly 54 Harlond Beverly 55 Harlond Beverly 56 Miller Herenton 57 United States 56 Willer Herenton 57 Totals 57 Totals 57 Willer Herit 12-37 32.4%	g g g g	FG-FGA 2-6 2-5 5-12 4-11 7-11 2-8 4-13 2-3 0-0 0-0 2-3 30-72   half: 18   half: 14   Brian Doi	FG-FGA 0-0 0-0 2-6 3-9 4-6 1-1 2-4 0-0 0-0 0-0 12-26 -35 51.4 -15 73.3 -5 80.0	0-0 0-0 0-0 2-2 4-4 2-2 0-1 0-0 0-0 0-0 0-0 8-9	Off 5 3 0 0 0 0 1 0 0 0 0 0 10 ne: 3 ne: 1	Def 0 4 4 10 3 0 3 2 0 0 4 5	Tot 5 7 4 10 3 1 3 3 0 0 4 5 45 45 45	0 3 2 1 0 0 3 1 0 1 1	4 4 12 13 22 7 10 4 0 0 4	1 0 1 1 3 2 3 1 0 0	1 0 1 2 0 2 0 0 1 0 1	1 1 0 0 0 0 0 0 0	1 0 1 0 1 0 2 0 0 0 1 0	21 21 28 28 33 15 21 15 1 2 15
21 Sam Waardenburg 32 Rodney Miller 30 Christ Lykes 30 Christ Lykes 31 Di Vasiljevic 31 Kameron McGusty 22 Isalah Wonger 55 Harkond Beverty 56 Harkond Beverty 57 Hillpon Gkorkor 57 Willer Herenton 57 Willer Herenton 57 Willer Herenton 57 Willer Herenton 58 Totals 59 Willer Herenton 59 Totals 50 Hill 12-37 32-4% 57 Hillpon State 57 Willer Harti 4-4 100.0 58 Willer Harti 4-4 100.0 58 Willer Harting	g g g g	FG-FGA 2-6 2-5 5-12 4-11 7-11 2-8 4-13 2-3 0-0 0-0 2-3 30-72 8 half: 18 half: 18 half: 48 Brian Doi mi-None.	FG-FGA 0-0 0-0 2-6 3-9 4-6 1-1 2-4 0-0 0-0 0-0 0-0 12-26 -35 51.4 -15 73.3 -5 80.0 -5	0-0 0-0 0-0 2-2 4-4 2-2 0-1 0-0 0-0 0-0 0-0 8-9	Off 5 3 0 0 0 0 1 0 0 0 0 0 10 ne: 3 ne: 1	Def 0 4 4 10 3 0 3 2 0 0 4 5 35 00-72 2-26	Tot 5 7 4 10 3 1 3 3 0 0 4 5 45 45 45	0 3 2 1 0 0 3 1 0 1 1 1 1 1 2,7%	4 4 12 13 22 7 10 4 0 0 4 80	1 0 1 1 3 2 3 1 0 0 0	1 1 0 1 2 0 2 0 0 1 0 1 0 1 9	1 1 0 0 0 0 0 0 0 0 2	1 0 1 0 1 0 2 0 0 0 1 0	21 21 28 28 33 15 21 15 1 2 15
21 Sam Waardenburg 21 Sam Waardenburg 21 Rodney Miller 21 Rodney Miller 21 Di Vastijevic 21 Kameron NcGusty 21 Kameron NcGusty 21 Kameron NcGusty 21 Harlond Bewerly 21 Anthony Walker 21 Filippos Rodyos 21 Denig Gak Team 21 Denig Gak Team 21 Tolala 21 Enig Sameron 21 Sameron 22 Sameron 23 Sameron 23 Sameron 24 Sameron 24 Sameron 25 Sameron 25 Sameron 26 Sameron	g g g g	FG-FGA 2-6 2-5 5-12 4-11 7-11 2-8 4-13 2-3 0-0 2-3 30-72 I half: 18 balf: 11 balf: 4 Brian Doi mi-None.	FG-FGA 0-0 0-0 2-6 3-9 4-6 1-1 2-4 0-0 0-0 0-0 12-26 -35 51.4 -15 73.3 -5 80.0	0-0 0-0 0-0 2-2 4-4 2-2 0-1 0-0 0-0 0-0 0-0 8-9	Off 5 3 0 0 0 0 1 0 0 0 0 0 10 ne: 3 ne: 1	Def 0 4 4 10 3 0 3 2 0 0 4 5 35 00-72 2-26	Tot 5 7 4 10 3 1 3 3 0 0 4 5 45 45 88	0 3 2 1 0 0 3 1 0 1 1 1	4 4 12 13 22 7 10 4 0 0 4	1 0 1 1 3 2 3 1 0 0 0	1 0 1 2 0 2 0 0 1 0 1	1 1 1 0 0 0 0 0 0 0 2 5	1 0 1 0 1 0 2 0 0 0 1 0 0 1 0	21 21 28 28 33 15 21 15 1 2 15

	/21/19 11:30 a.m. a			ı, S.C. (	TD Are	na)									
Mi	ssouri State 70 • 2-3	3, 0-0	Total				nouni								
	Player			3-Ptr	FT-FTA		Def '		PF	TP		то	nu.	Stil	Mi
15	Lamont West	- 1	4-9	1-5	4-4	3	4	7	1	13	1	1	0	0	2
23	Kahir Mohammed		2-3	0-0	0-1	3	0	3	2	4	3	1	0	1	1
30	Tulio Da Silva	- ;	5-15	0-0	2-2	7		17	Ô	12	1	5	0	ô	3
00	Tyrik Dixon	9	2-4	0-0	0-0	2	2	4	3	4	4	2	0	0	3
01	Keandre Cook	9	4-13	2-6	2-3	1	6	7	3	12	1	3	0	1	3
na	la'Monta Black	9	0-0	0-0	0-0	Ô	0	ó	0	0	0	0	0	Ô	
11	Isiaih Moslev		1-1	0-0	0-0	0	0	ō	ō	2	0	0	0	ō	
24	Ford Cooper.Jr.		1-1	1-1	0-0	0	0	0	2	3	0	2	0	0	
33	Josh Hall		1-4	0-1	0-0	1	ŏ	1	2	2	1	ō	ő	0	1
44	Gaige Prim		8-15	0-0	2-3	1	2	3	3	18	2	2	2	0	2
	Team					2	1	3						-	
_	Totals		28-65	4-15	10-13	20	25	45	16	70	13	16	2	2	20
Mi			Total	3-Ptr			noun								
	Player				FT-FTA				PF	TP	А	то	Blk	StI	Mi
## 21	Sam Waardenburg	f	FG-FGA 0-1	FG-FGA 0-0	0-0	Off 1	Def	Tot 5	4	0	1	2	2	2	2
21 14	Sam Waardenburg Rodney Miller	f	FG-FGA 0-1 4-8	FG-FGA 0-0 0-0	0-0	Off 1 3	Def 4 5	Tot 5	4	0	1	2	2	2	2
21 14 00	Sam Waardenburg Rodney Miller Chris Lykes	c g	FG-FGA 0-1 4-8 3-14	FG-FGA 0-0 0-0 2-6	0-0 0-0 3-4	Off 1 3 0	Def '	Tot 5 8	4 3 3	0 8 11	1 0 1	2 1 0	2 1 0	2 1 1	3
21 14 00 01	Sam Waardenburg Rodney Miller Chris Lykes DJ Vasiljevic	9	0-1 4-8 3-14 9-13	0-0 0-0 2-6 4-7	0-0 0-0 3-4 3-3	Off 1 3 0 0	Def 4 5 1 2	5 8 1 2	4 3 3 3	0 8 11 25	1 0 1	2 1 0 1	2 1 0 0	2 1 1	3 3
21 14 00 01 23	Sam Waardenburg Rodney Miller Chris Lykes DJ Vasiljevic Kameron McGusty	c g	0-1 4-8 3-14 9-13 6-14	FG-FGA 0-0 0-0 2-6 4-7 2-7	0-0 0-0 3-4 3-3 5-6	Off 1 3 0 0	Def 4 5 1 2	5 8 1 2 5	4 3 3 3 1	0 8 11 25 19	1 0 1 1	2 1 0 1	2 1 0 0	2 1 1 1	3 3 3
21 14 00 01 23 02	Sam Waardenburg Rodney Miller Chris Lykes DJ Vasiljevic Kameron McGusty Isaiah Wong	9	FG-FGA 0-1 4-8 3-14 9-13 6-14 2-3	FG-FGA 0-0 0-0 2-6 4-7 2-7 1-1	0-0 0-0 3-4 3-3 5-6 0-0	Off 1 3 0 0 0	Def 5 1 2 5 0	5 8 1 2 5	4 3 3 3 1 1	0 8 11 25 19 5	1 0 1 1 1 2	2 1 0 1 1	2 1 0 0 0	1 1 1 1 0	2 3 3 3 3
21 14 00 01 23 02	Sam Waardenburg Rodney Miller Chris Lykes DJ Vasiljevic Kameron McGusty Isaiah Wong Harlond Beverly	9	FG-FGA 0-1 4-8 3-14 9-13 6-14 2-3 1-4	FG-FGA 0-0 0-0 2-6 4-7 2-7 1-1 0-1	0-0 0-0 3-4 3-3 5-6 0-0 4-4	Off 1 3 0 0 0 0	Def 5 1 2 5 0 1	Tot 5 8 1 2 5 0	4 3 3 3 1 1	0 8 11 25 19 5 6	1 0 1 1 1 2	2 1 0 1 1 1 2	2 1 0 0 0 0	2 1 1 1 1 0 0	2 3 3 3 1 1
21 14 00 01 23 02 05	Sam Waardenburg Rodney Miller Chris Lykes DJ Vasiljevic Kameron McGusty Isaiah Wong Harlond Beverly Anthony Walker	9	FG-FGA 0-1 4-8 3-14 9-13 6-14 2-3 1-4 0-0	FG-FGA 0-0 0-0 2-6 4-7 2-7 1-1 0-1 0-0	0-0 0-0 3-4 3-3 5-6 0-0 4-4 0-0	Off 1 3 0 0 0 0 0	Def 4 5 1 2 5 0 1 0	Tot 5 8 1 2 5 0 1	4 3 3 3 1 1 1	0 8 11 25 19 5 6	1 0 1 1 1 2 1 0	2 1 0 1 1 1 2	2 1 0 0 0 0 0	1 1 1 0 0	2 3 3 3 1 1
21 14 00 01 23 02	Sam Waardenburg Rodney Miller Chris Lykes DJ Vasiljevic Kameron McGusty Isaiah Wong Harlond Beverly Anthony Walker Deng Gak	9	FG-FGA 0-1 4-8 3-14 9-13 6-14 2-3 1-4	FG-FGA 0-0 0-0 2-6 4-7 2-7 1-1 0-1	0-0 0-0 3-4 3-3 5-6 0-0 4-4	Off 1 3 0 0 0 0 0 0	Def 4 5 1 2 5 0 1 0 0 0	Tot 5 8 1 2 5 0 1 1	4 3 3 3 1 1	0 8 11 25 19 5 6	1 0 1 1 1 2	2 1 0 1 1 1 2	2 1 0 0 0 0	2 1 1 1 1 0 0	2 3 3 3 1 1
21 14 00 01 23 02 05	Sam Waardenburg Rodney Miller Chris Lykes DJ Vasiljevic Kameron McGusty Isaiah Wong Harlond Beverly Anthony Walker	9	FG-FGA 0-1 4-8 3-14 9-13 6-14 2-3 1-4 0-0	FG-FGA 0-0 0-0 2-6 4-7 2-7 1-1 0-1 0-0 0-0	0-0 0-0 3-4 3-3 5-6 0-0 4-4 0-0	Off 1 3 0 0 0 0 0	Def 4 5 1 2 5 0 1 0	Tot 5 8 1 2 5 0 1	4 3 3 3 1 1 1	0 8 11 25 19 5 6	1 0 1 1 1 2 1 0	2 1 0 1 1 1 2	2 1 0 0 0 0 0	1 1 1 0 0 0	2 3 3 3 1 1
21 14 00 01 23 02 05 11 22 FC 3FC F	Sam Waardenburg Rodney Mille Chris Lykes DJ Vasiljevic Kameron McGusty Lsaiah Wong Harlond Beverly Anthony Walker Deng Gak Team Totals 3% 1st Half: 12-25 48.0% 1% 1st Half: 19-9 100. clais: Ray Natili, Jeffrey Anthincal folisi. Nissouri State-	g g g q % 2nc % 2nc 0 2nc	FG-FGA 0-1 4-8 3-14 9-13 6-14 2-3 1-4 0-0 0-0 25-57 25-57 3 half: 13 4 half: 6 Antinio P	FG-FGA 0-0 0-0 2-6 4-7 2-7 1-1 0-1 0-0 0-0 9-22 33.3 8 75.6 etty	0-0 0-0 3-4 3-3 5-6 0-0 4-4 0-0 0-0 15-17 5% Gan 3% Gan	Off 1 3 0 0 0 0 0 0	Def 4 5 1 2 5 0 1 0 0 0 18 15-57 9-22	5 8 1 2 5 0 1 1 0 2 25 43 40	4 3 3 3 1 1 1 1 1 1 1 1 1 1 9%	0 8 11 25 19 5 6 0	1 0 1 1 1 2 1 0 0	2 1 0 1 1 1 2 1 0	2 1 0 0 0 0 0 1	2 1 1 1 0 0 0 0	2! 3: 3: 3: 1: 1: 20:
21 14 00 01 23 02 05 11 22 FG 3FG FC Cha	Sam Waardenburg Rodney Mille Chris Lykes DJ Vasiljevic Kameron McGusty Lsaiah Wong Harfond Beverly Anthony Walker Deng Gak Team Totals 3 % 1st Half: 12-25 48,0% % 1st Half: 5-10 50,0% route 14 1847 5-9 100. clais: Ray Natili, Jeffrey And Incidations Singuist Stendance: 2914 erieston Classic Gam 1	g g g q Q 2nc 6 2nc 0 2nc lerson, None.	FG-FGA 0-1 4-8 3-14 9-13 6-14 2-3 1-4 0-0 0-0 25-57 3 half: 13 4 half: 6 Antinio P Miami-An	FG-FGA 0-0 0-0 2-6 4-7 2-7 1-1 0-0 0-0 9-22 33.3 1-8 75.0 etty thony Wa	0-0 0-0 3-4 3-3 5-6 0-0 4-4 0-0 0-0 15-17 5% Gan 3% Gan	Off 1 3 0 0 0 0 0 1 0 2 7	Def 4 5 1 2 5 0 1 0 0 0 18 15-57 9-22	5 8 1 2 5 0 1 1 0 2 25 43 40	4 3 3 3 3 1 1 1 1 1 1 1 1 1 1 1 2 9%	0 8 11 25 19 5 6 0 0	1 0 1 1 1 2 1 0 0	2 1 0 1 1 1 2 1 0	2 1 0 0 0 0 0 1 0	2 1 1 1 1 0 0 0 0	2! 3: 3: 3: 1: 1: 20: 20:
21 14 00 01 23 02 05 11 22 FC SCC Cha	Sam Waardenburg Rodney Miller Chris Lykes DJ Vasiljewic Karneron McGusty Isaiah Wong Hariond Beveriy Leng Ok Leng Ok Totals  76 % 1st Half: 12-25 48,007 76 % 1st Half: 5-10 50,007 76 % 1st Half: 5-10 50,007 76 % 1st Half: 5-10 50,007 76 % 1st Half: 18-10	g g q Q No 2nd No 2nd O 2nd Herson, None.	FG-FGA 0-1 4-8 3-14 9-13 6-14 2-3 1-4 0-0 0-0 25-57 3 half: 13 6 half: 6 Antinio P Miami-An	FG-FGA 0-0 0-0 2-6 4-7 2-7 1-1 0-0 0-0 9-22 -32 40.6 -12 33.3 -8 75.0 etty	0-0 0-0 3-4 3-3 5-6 0-0 4-4 0-0 0-0 15-17 5% Gan 3% Gan	Off 1 3 0 0 0 0 0 1 0 2 7	Def 4 5 1 2 5 0 1 1 0 0 0 18 18:5-57 9-22 5-17	Tot 5 8 1 2 5 0 1 1 0 2 25 43 40 88	4 3 3 3 3 1 1 1 1 1 1 1 1 1 1 1 1 1 1 1	0 8 11 25 19 5 6 0 0	1 0 1 1 1 2 1 0 0	2 1 0 1 1 1 2 1 0	2 1 0 0 0 0 0 1 0	2 1 1 1 1 0 0 0 0	
21 14 00 01 23 02 05 11 22 FG 3FG Cha	Sam Waardenburg Rodney Mille Chris Lykes D) Vasiljevic Kameron NcGusty Harlond Beverty Anthony Walker Deng Gak Team 70 % 1st Half: 5-10 50.00 % 1st Half: 5-10 50.00 % 1st Half: 5-10 50.00 will be the second of th	c g g g g g g g g g g g g g g g g g g g	FG-FGA 0-1 4-8 3-14 9-13 6-14 2-3 1-4 0-0 0-0 25-57 3 half: 13 4 half: 6 Antinio P Miami-Ant	FG-FGA 0-0 0-0 2-6 4-7 2-7 1-1 0-1 0-0 0-0 9-22 -32 40.6 12 33.3 -8 75.0 etty thony Wa	0-0 0-0 3-4 3-3 5-6 0-0 4-4 0-0 0-0 15-17 5% Gan 3% Gan	Off 1 3 0 0 0 0 0 0 1 0 0 2 7 7 ne: 2 ne: 1	Def 4 5 1 2 5 0 1 1 0 0 0 18 15-57 9-22 5-17	Tot 5 8 1 2 5 0 1 1 0 2 25 43 40 88	4 3 3 3 3 1 1 1 1 1 1 1 1 1 1 1 1 1 1 1	0 8 11 25 19 5 6 0 0 74	1 0 1 1 1 2 1 0 0	2 1 0 1 1 1 1 2 1 0 9	2 1 0 0 0 0 0 0 1 0 4	2 1 1 1 1 0 0 0 0 0	21 3 31 31 3. 1 1 1 200 0
21 14 00 01 23 02 05 11 22 FG 3FG Cha	Sam Waardenburg Rodney Miller Chris Lykes DJ Vasiljewic Karneron McGusty Isaiah Wong Hariond Beveriy Leng Gw. Team Totals 2 % 1st Half: 12-25 48,00 3 % 1st Half: 5-10 50,00 3 % 1st Half: 5-10 50,00 3 % 1st Half: 1,04 feet with the sound state-indicate: 8xt Malis, Jeffrey And Indicated State of the sound state-indicate: 3xt Malis, Jeffrey And Indicated Classic Game 1 reets by Deriods	g g q Q No 2nd No 2nd O 2nd Herson, None.	FG-FGA 0-1 4-8 3-14 9-13 6-14 2-3 1-4 0-0 0-0 25-57 3 half: 13 4 half: 6 Antinio P Miami-Ant	FG-FGA 0-0 0-0 2-6 4-7 2-7 1-1 0-0 0-0 9-22 -32 40.6 -12 33.3 -8 75.0 etty	0-0 0-0 3-4 3-3 5-6 0-0 4-4 0-0 0-0 15-17 5% Gan 3% Gan	Off 1 3 0 0 0 0 0 0 1 0 0 2 7 7 ne: 2 ne: 1	Def 4 5 1 2 2 5 0 1 0 0 0 18 15-57 9-22 5-17	Tot 5 8 1 2 5 0 1 1 0 2 25 43 40 88	4 3 3 3 3 1 1 1 1 1 1 1 1 1 1 1 1 1 1 1	0 8 11 25 19 5 6 0 0	1 0 1 1 1 2 1 0 0	2 1 0 1 1 1 1 2 1 0 9	2 1 0 0 0 0 0 0 0 1 0	2 1 1 1 1 0 0 0 0 0	2 3 3 3 3 3 1 1 1 20 Deadlebour 0

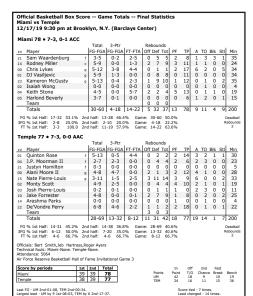
fficial Bask		cor	e Gar	me Tota	als Fi	nal S	Stat	isti	cs				_		
liami vs Floi 1/22/19 12		Ch.	rloctor		TD Ara	1									
1,22,19 12 1iami 58 • 4	-		ai iestoi	1, 3.0. (	IDAIC	114)									
1101111 30 • 1	-2, U-1 ACC	•	Total	3-Ptr		Dob	nun	de							
# Plaver				FG-FGA	FT-FTA				PF	TP	Δ	то	RIV	SH	Min
Sam Waar	donhura	f	2-4	1-2	0-0	0	5	5	2	- 5	1	1	1	0	22
4 Rodnev Mi		c	2-4	0-0	0-4	3	1	4	1	4	1	1	2	2	28
Chris Lyke		0	7-12	2-4	0-0	0	0	0	5	16	5	6	0	1	30
1 DJ Vasilie		9	3-9	2-5	0-0	0	1	1	0	8	1	1	0	0	34
3 Kameron I		9	3-12	2-3	2-2	ő	5	5	3	10	3	î	0	1	30
Isaiah Wo		9	2-4	0-2	1-1	0	3	3	0	5	1	1	0	Ô	11
s Harlond Be			0-3	0-2	2-2	1	1	2	2	2	1	2	Ö	Ö	13
Anthony V			2-5	0-1	0-0	0	1	1	2	4	0	0	1	1	19
Willie Here			0-0	0-0	0-0	ō	0	ō	0	ól	0	ō	0	0	2
2 Deng Gak			2-2	0-0	0-2	2	1	3	1	4	0	1	0	1	11
Team						1	3	4							
Totals			23-55	7-19	5-11	7	21	28	13	58	10	14	4	6	200
FG % 1st Half: FT % 1st Half: lorida 78 •	0-2 0.0%	2nd		i-9 22.2 i-9 55.6		ne: 3			.8% .5%						3
			Total	3. Ptr		Dah	oun	de							
. Player			Total FG-FGA	3-Ptr	FT-FTA		oun		DF	трІ	Δ	то	RIL	SH	Min
	evontae	f		3-Ptr FG-FGA 1-2	FT-FTA		Def	Tot	PF 4	TP	A 2	TO 2		Stl 1	Min 29
Johnson,K		f	FG-FGA	FG-FGA		Off	Def 6				A 2 5	TO 2 2	Blk 0 1	Stl 1	Min 29 35
Johnson,K Blackshea	r,Kerry		FG-FGA 5-8	FG-FGA 1-2	1-1	Off 1	Def 6	7 11 3	4	12 20 8	2	2	0	1 4	29
Johnson,K Blackshea Nembhard	r,Kerry I,Andrew	f	FG-FGA 5-8 6-12	FG-FGA 1-2 3-4	1-1 5-6	Off 1 3	Def 6 8	Tot 7 11	4	12 20	2	2	0	1	29 35
Johnson,K Blackshea Nembhard Locke,Noa	r,Kerry I,Andrew ih	f g	FG-FGA 5-8 6-12 3-8	FG-FGA 1-2 3-4 2-5	1-1 5-6 0-1	0ff 1 3 0	6 8 3	7 11 3	4 1 2	12 20 8	2 5 9	2 2 4	0 1 0	1 4	29 35 32
Johnson,K Blackshea Nembhard Locke,Noa Lewis,Sco	r,Kerry I,Andrew Ih Ittie	f 9	5-8 6-12 3-8 2-4 5-10 5-6	1-2 3-4 2-5 2-4 1-2 1-2	1-1 5-6 0-1 0-0 2-2 0-0	Off 1 3 0 0 4 0	Def 6 8 3 2 4 1	Tot 7 11 3 2 8 1	4 1 2 0 1 2	12 20 8 6 13 11	2 5 9 0 0 2	2 2 4 0 0 3	0 1 0 0 3	1 4 0 2	29 35 32 29 36 17
Johnson,K Blackshea Nembhard Locke,Noa Lewis,Sco Glover,Qu	r,Kerry I,Andrew Ih Ittie es	f 9	FG-FGA 5-8 6-12 3-8 2-4 5-10 5-6 3-6	1-2 3-4 2-5 2-4 1-2	1-1 5-6 0-1 0-0 2-2 0-0 0-1	0 0 0 4 0 1	Def 6 8 3 2 4 1	Tot 7 11 3 2 8 1 5	4 1 2 0 1 2 2	12 20 8 6 13 11 6	2 5 9 0 0 2 0	2 4 0 0 3	0 1 0 0 3 0	1 4 0 2 0	29 35 32 29 36 17 14
Johnson,K Blackshea Nembhard Locke,Noa Lewis,Sco Glover,Qu Payne,Om Bassett,De	r,Kerry I,Andrew ih ttie es ar ontay	f 9	FG-FGA 5-8 6-12 3-8 2-4 5-10 5-6 3-6 0-0	FG-FGA 1-2 3-4 2-5 2-4 1-2 1-2 0-0 0-0	1-1 5-6 0-1 0-0 2-2 0-0 0-1 0-0	0ff 3 0 0 4 0 1	Def 6 8 3 2 4 1 4 0	Tot 7 11 3 2 8 1 5	4 1 2 0 1 2 2 2	12 20 8 6 13 11 6	2 5 9 0 0 2 0	2 2 4 0 0 3 0	0 1 0 0 3 0 1	1 4 0 2 0 0	29 35 32 29 36 17 14 3
Johnson, K Blackshea Nembhard Locke, Noa Lewis, Sco Glover, Qu Payne, Om Bassett, Do	r,Kerry I,Andrew ih ttie es ar ontay	f 9	FG-FGA 5-8 6-12 3-8 2-4 5-10 5-6 3-6	FG-FGA 1-2 3-4 2-5 2-4 1-2 1-2 0-0	1-1 5-6 0-1 0-0 2-2 0-0 0-1	0 0 4 0 1 0 0 0	Def 6 8 3 2 4 1 4 0 0	Tot 7 11 3 2 8 1 5 0	4 1 2 0 1 2 2	12 20 8 6 13 11 6	2 5 9 0 0 2 0	2 4 0 0 3 0 0	0 1 0 0 3 0	1 4 0 2 0	29 35 32 29 36 17 14
Johnson,K Blackshea Nembhard Locke,Noa Lewis,Sco Glover,Qu Payne,Om Bassett,Do Jitoboh,Ja Team	r,Kerry I,Andrew ih ttie es ar ontay	f 9	5-8 6-12 3-8 2-4 5-10 5-6 3-6 0-0 1-2	FG-FGA 1-2 3-4 2-5 2-4 1-2 1-2 0-0 0-0 0-0	1-1 5-6 0-1 0-0 2-2 0-0 0-1 0-0 0-2	Off 1 3 0 0 4 0 1 0 0	Def 6 8 3 2 4 1 4 0 0	Tot 7 11 3 2 8 1 5 0 0	4 1 2 0 1 2 2 2 0	12 20 8 6 13 11 6 0 2	2 5 9 0 0 2 0 0	2 4 0 0 3 0 0 1	0 1 0 0 3 0 1 0	1 4 0 2 0 0 0	29 35 32 29 36 17 14 3 5
Johnson, K Blackshea Nembhard Locke, Noa Lewis, Sco Glover, Qu Payne, Om Bassett, Do Jitoboh, Ja	r,Kerry I,Andrew ih ttie es ar ontay	f 9	FG-FGA 5-8 6-12 3-8 2-4 5-10 5-6 3-6 0-0	FG-FGA 1-2 3-4 2-5 2-4 1-2 1-2 0-0 0-0	1-1 5-6 0-1 0-0 2-2 0-0 0-1 0-0	0 0 4 0 1 0 0 0	Def 6 8 3 2 4 1 4 0 0	Tot 7 11 3 2 8 1 5 0	4 1 2 0 1 2 2 2	12 20 8 6 13 11 6	2 5 9 0 0 2 0	2 4 0 0 3 0 0	0 1 0 0 3 0 1	1 4 0 2 0 0	29 35 32 29 36 17 14 3
Johnson,K Blackshea Rembharc Locke,Noa Lewis,Sco Glover,Qu Payne,Om Bassett,Di Jitoboh,Ja Team Totals FG % 1st Half:	r,Kerry I,Andrew Ih Ittie es ar ontay son	f g g q	5-8 6-12 3-8 2-4 5-10 5-6 3-6 0-0 1-2	FG-FGA 1-2 3-4 2-5 2-4 1-2 1-2 0-0 0-0 0-0 10-19	1-1 5-6 0-1 0-0 2-2 0-0 0-1 0-0 0-2 8-13	Off 1 3 0 0 4 0 1 0 0	Def 6 8 3 2 4 1 4 0 0 0 28 0-56 0-19	Tot 7 11 3 2 8 1 5 0 0 0 37	4 1 2 0 1 2 2 2 2 0	12 20 8 6 13 11 6 0 2	2 5 9 0 0 2 0 0	2 4 0 0 3 0 0 1	0 1 0 0 3 0 1 0	1 4 0 2 0 0 0	29 35 32 29 36 17 14 3 5
Johnson, K Blackshea Delackshea Nembharc Lewis, Scor Glover, Qu Fayne, Om Bassett, Di Jitoboh, Ja Team Totals FG % 1st Half: FG % 1st Half: Ff % 1st Half: Ff is the Half: Ff weap of the Half Ff weap of the	r, Kerry , Andrew h ttie es ar ontay son  15-27 55.6% 7-12 58.3% 1-1 100. igins, Ron Groo liami-None. Flori	g g q 2no 2no 2no 2no	FG-FGA 5-8 6-12 3-8 2-4 5-10 5-6 3-6 0-0 1-2 30-56 d half: 15 d half: 3 d half: 7- c)	FG-FGA 1-2 3-4 2-5 2-4 1-2 1-2 0-0 0-0 0-0 10-19 i-29 51.: i-7 42.9 -12 58.:	1-1 5-6 0-1 0-0 2-2 0-0 0-1 0-0 0-2 8-13	Off 1 3 0 0 4 0 1 0 0 0 0 9	Def 6 8 3 2 4 1 4 0 0 0 28 0-56 0-19	Tot 7 11 3 2 8 1 5 0 0 0 37	4 1 2 0 1 2 2 2 2 0 14 .6%	12 20 8 6 13 11 6 0 2	2 5 9 0 0 2 0 0	2 4 0 0 3 0 0 1	0 1 0 0 3 0 1 0	1 4 0 2 0 0 0	29 35 32 29 36 17 14 3 5
Johnson, K Blackshea Rembharc Locke, Noa Lewis, Sco Glover, Qu Fayne, Om Bassett, Di Jitoboh, Ja Team Totals FG % 1st Half: FG % 1st Half: Ff % 1st Half: Fff is the Half: Fff chalf fouls: Fff chalf fouls: Fff w 1st Half: Ffficials:	r, Kerry , Andrew ih ttie es ar ontay son  15-27 55.6% 7-12 58.3% 1-1 100.0 ggins, Ron Groo liami-None. Flor i: Semifinal 1	g g q 2no 2no 2no 2no	5-8 6-12 3-8 2-4 5-10 5-6 3-6 0-0 1-2 30-56 d half: 15 d half: 3 d half: 7	FG-FGA 1-2 3-4 2-5 2-4 1-2 1-2 0-0 0-0 0-0 10-19 i-29 51.: i-7 42.9 -12 58.:	1-1 5-6 0-1 0-0 2-2 0-0 0-1 0-0 0-2 8-13	Off 1 3 0 0 4 0 1 0 0 0 0 9	Def 6 8 3 2 4 1 4 0 0 0 28 0-56 0-19	Tot 7 11 3 2 8 1 5 0 0 0 37	4 1 2 0 1 2 2 2 2 2 0 14.6% .6%	12 20 8 6 13 11 6 0 2	2 5 9 0 0 2 0 0 0	2 4 0 0 3 0 0 1	0 1 0 0 3 0 1 0	1 1 4 0 0 0 0 0 0 0 0 0 0 0 0 0 0 0 0	29 35 32 29 36 17 14 3 5
Johnson,K Blackshea Nembhard Locke,Noa Lewis,Sco' Glover,Qu Payne,Om Bassett,Do Jitoboh,Ja	r, Kerry , Andrew h tttie es ar ontay son  15-27 55.6% 7-12 58.3% 1-1 100.0 gigins, Ron Groo ilami-None. Flor : Semifinal 1	g g q q 2no 2no 2no 2no 2no 2no 2no	FG-FGA 5-8 6-12 3-8 2-4 5-10 5-6 3-6 0-0 1-2 30-56 i half: 15 i half: 3 i half: 7- cohn Gaffri	FG-FGA 1-2 3-4 2-5 2-4 1-2 0-0 0-0 0-0 10-19 i-29 51.: i-7 42.9 -12 58.3	1-1 5-6 0-1 0-0 2-2 0-0 0-1 0-0 0-2 8-13	Off 1 3 0 0 4 0 1 0 0 0 0 9	Def 6 8 3 2 4 1 4 0 0 0 28 0-56 0-19 3-13	Tot 7 11 3 2 8 1 5 0 0 0 37 52 61	4 1 2 0 1 2 2 2 2 2 0 14 6% 6% 5%	12 20 8 6 13 11 6 0 2	2 5 9 0 0 2 0 0 0 18	2 2 4 0 0 3 0 0 0 1 12	0 1 0 0 3 0 1 0 0 0	1 1 4 0 2 0 0 0 0 0 0 8 ER	29 35 32 29 36 17 14 3 5 200 Decadball ebounds
1 Johnson, K 4 Blackshea 2 Nembhard 0 Locke, Noa 3 Lewis, Sco 0 Glover, Qu 5 Payne, Om 1 Bassett, Dr 3 Jitoboh, Ja Team Totals FG % 1st Half: FG % 1st Half: FT % 1st Half: fficials: John Half schnical fouls: M ttendance: 3244 sarleston Classia	r, Kerry , Andrew h tttie es ar ontay son  15-27 55.6% 7-12 58.3% 1-1 100.0 gigins, Ron Groo ilami-None. Flor : Semifinal 1	g g g q 2nc 2nc 2nc 2nc 2nc	FG-FGA 5-8 6-12 3-8 2-4 5-10 5-6 3-6 0-0 1-2 30-56 3 half: 15 3 half: 7- John Gaffr None.	FG-FGA 1-2 3-4 2-5 2-4 1-2 1-2 0-0 0-0 0-0 10-19 1-7 42-9 1-2 58.3 ney	1-1 5-6 0-1 0-0 2-2 0-0 0-1 0-0 0-2 8-13	Off 1 3 0 0 4 0 1 0 0 0 9 ne: 3 ne: 1 1 ne: 8	Def 6 8 3 2 4 1 4 0 0 0 28 0-56 0-19 3-13	Tot 7 11 3 2 8 1 5 0 0 0 37 52 61	4 1 2 0 1 2 2 2 2 2 0 14.6% .6%	12 20 8 6 13 11 6 0 2	2 5 9 0 0 2 0 0 0 18	2 2 4 0 0 3 0 0 0 1 12	0 1 0 0 3 0 1 0 0 5	1 1 4 0 2 0 0 0 0 0 8 ER	29 35 32 29 36 17 14 3 5 200 Deadball ebounds

11/24/19 1:00 p.m. at	Chai	ieston,	3.C. ( I		a,									
Miami 55 • 4-3, 0-1 AC	cc													
		Total	3-Ptr			ound								
* Player			FG-FGA			Def '			TP		TO		StI	Min
21 Sam Waardenburg	f	3-6	0-0	0-0	2	3	5	1	6	0	2	0	1	23
14 Rodney Miller	c	5-8	0-0	0-0	0	1	1	2	10	0	1	0	0	17
00 Chris Lykes	9	3-6	0-2	1-1	0	1	1	3	. 7	1	1	0	0	22
DJ Vasiljevic	9	5-9 2-8	1-2	0-0	0	3	3	1	11	1 4	0	0	0	32 28
23 Kameron McGusty 22 Isaiah Wong	9	3-5	1-2	0-0	0	1	1	1	7	3	1	1	0	20
12 Isaiah Wong 15 Harlond Beverly		3-5	1-2	0-0	0	3	3	4	7	3	3	0	0	17
11 Anthony Walker		1-4	0-1	0-0	1	1	2	0	2	0	3	3	1	20
15 Willie Herenton		0-0	0-1	0-1	0	n	0	0	0	0	0	0	ô	1
22 Deng Gak		0-2	0-0	0-0	1	2	3	2	0	1	0	0	0	20
Team		0.2	0.0	0.0	3	ĩ	4	-	-	-	1			20
Totals		25-54	4-10	1-2	7	19	26	14	55	13	12	4	4	200
UConn 80 • 4-2, 0-0 A	AC													
Player	AC			FT-FTA	Off	ound Def	Tot		TP		то		Sti	Min
Player Tyler Polley	f	FG-FGA 2-4	FG-FGA 0-2	0-0	Off	Def	Tot	2	4	1	1	0	0	15
Player Tyler Polley Akok Akok	f	FG-FGA 2-4 2-6	FG-FGA 0-2 1-2	0-0	0 1	Def 1 6	Tot 1 7	2	4 5	1	1	0	0	15 25
Player 12 Tyler Polley 23 Akok Akok 25 Josh Carlton	f f c	FG-FGA 2-4 2-6 7-8	0-2 1-2 0-0	0-0 0-0 2-4	Off 0 1 3	Def 1 6 2	Tot 1 7 5	0	4 5 16	0 3	1 0	6	0 0 2	15 25 29
Player 12 Tyler Polley 23 Akok Akok 25 Josh Carlton 11 Christian Vital	f f c	2-4 2-6 7-8 5-10	0-2 1-2 0-0 2-4	0-0 0-0 2-4 2-2	0 1 3 0	Def 1 6 2 5	Tot 7 5	2 0 1	4 5 16 14	1 0 3 0	1 1 0 0	0 6 0	0 0 2	15 25 29 24
Player Tyler Polley Akok Akok Sosh Carlton Christian Vital Alterique Gilbert	f f c	2-4 2-6 7-8 5-10 2-5	0-2 1-2 0-0 2-4 0-3	0-0 0-0 2-4 2-2 0-1	0 1 3 0 0	Def 1 6 2 5 3	Tot 1 7 5 5	2 0 1 1	4 5 16 14 4	1 0 3 0 7	1 0 0 2	0 6 0 0	0 0 2 1	15 25 29 24 27
Player Tyler Polley Akok Akok Josh Carlton Christian Vital Alterique Gilbert Jalen Gaffney	f f c	2-4 2-6 7-8 5-10	0-2 1-2 0-0 2-4	0-0 0-0 2-4 2-2	0 1 3 0	Def 1 6 2 5	Tot 7 5	2 0 1	4 5 16 14	1 0 3 0	1 1 0 0	0 6 0	0 0 2	15 25 29 24
Player Tyler Polley Akok Akok Sosh Carlton Christian Vital Alterique Gilbert Jalen Gaffney James Bouknight	f f c	7-8 5-10 2-5 1-4	FG-FGA 0-2 1-2 0-0 2-4 0-3 1-2	0-0 0-0 2-4 2-2 0-1 0-0	0 1 3 0 0	Def 1 6 2 5 3	Tot 7 5 5 3	2 0 1 1 1 0	4 5 16 14 4 3	1 0 3 0 7	1 0 0 2 0	0 0 0 0	0 0 2 1 0	15 25 29 24 27 13
Player Tyler Polley Akok Akok Akok Sariton Christian Vital Alterique Gilbert Jalen Gaffney James Bouknight S Isaiah Whaley	f f c	FG-FGA 2-4 2-6 7-8 5-10 2-5 1-4 6-7	FG-FGA 0-2 1-2 0-0 2-4 0-3 1-2 1-1 0-0 2-5	0-0 0-0 2-4 2-2 0-1 0-0 0-0 0-0 3-3	Off 0 1 3 0 0 0 1 2 1	Def 1 6 2 5 3 1 2 1 0	Tot 7 5 5 3 1 3	2 0 1 1 1 0 1 2	4 5 16 14 4 3 13 4 13	1 0 3 0 7 1 2 0 2	1 1 0 0 2 0 1 0	0 6 0 0 0 0 0	0 0 2 1 0 0 1	15 25 29 24 27 13 19 11 21
Player Tyler Polley Akok Akok Solos Josh Carlton Christian Vital Alterique Gilbert Jalen Gaffney James Bouknight Sidala Whaley Brandan Adams Sidney Wilson	f f c	FG-FGA 2-4 2-6 7-8 5-10 2-5 1-4 6-7 2-5	FG-FGA 0-2 1-2 0-0 2-4 0-3 1-2 1-1 0-0 2-5 0-0	0-0 0-0 2-4 2-2 0-1 0-0 0-0	Off 0 1 3 0 0 0 1 2 1 2	Def 1 6 2 5 3 1 2 1 0 2	Tot 7 5 3 1 3 4	2 0 1 1 1 0 1 2 1	4 5 16 14 4 3 13 4 13 4	1 0 3 0 7 1 2 0 2	1 1 0 0 2 0 1 0 0	0 6 0 0 0 0 0 1	0 0 2 1 0 0 1 0 0	15 25 29 24 27 13 19 11
Player Tyler Polley Tyler Polley And Akok Akok Akok Akok Akok Akok Akok Akok	f f c	FG-FGA 2-4 2-6 7-8 5-10 2-5 1-4 6-7 2-5 4-9 1-2 0-0	FG-FGA 0-2 1-2 0-0 2-4 0-3 1-2 1-1 0-0 2-5 0-0 0-0	0-0 0-0 2-4 2-2 0-1 0-0 0-0 0-0 3-3 2-2 0-0	Off 0 1 3 0 0 0 1 2 1 2	Def 1 6 2 5 3 1 2 1 0 2 0	Tot 1 7 5 3 1 3 1 4 0	2 0 1 1 1 0 1 2 1 1 0	4 5 16 14 4 3 13 4 13 4 0	1 0 3 0 7 1 2 0 2 1 0	1 0 0 2 0 1 0 0 1	0 6 0 0 0 0 0 1 0 2	0 0 2 1 0 0 1 0 0	15 25 29 24 27 13 19 11 21 14
Player Player Typer Polley Akok Akok Sosh Carlton Christian Vital All All All All All All All All All Al	f f c	FG-FGA 2-4 2-6 7-8 5-10 2-5 1-4 6-7 2-5 4-9 1-2	FG-FGA 0-2 1-2 0-0 2-4 0-3 1-2 1-1 0-0 2-5 0-0	0-0 0-0 2-4 2-2 0-1 0-0 0-0 0-0 3-3 2-2	Off 0 1 3 0 0 0 1 2 1 2 0	Def 1 6 2 5 3 1 2 1 0 2	Tot 1 7 5 5 3 1 3 3 1 4 0 0	2 0 1 1 1 0 1 2 1	4 5 16 14 4 3 13 4 13 4	1 0 3 0 7 1 2 0 2	1 1 0 0 2 0 1 0 0	0 6 0 0 0 0 0 1	0 0 2 1 0 0 1 0 0	15 25 29 24 27 13 19 11 21
Player  Tyler Polley A Kok Akok John Christian Vital Alexing Gilbert Jahren Garfney Jahren Garfn	f f c	FG-FGA 2-4 2-6 7-8 5-10 2-5 1-4 6-7 2-5 4-9 1-2 0-0 0-0	FG-FGA 0-2 1-2 0-0 2-4 0-3 1-2 1-1 0-0 2-5 0-0 0-0	0-0 0-0 2-4 2-2 0-1 0-0 0-0 3-3 2-2 0-0	Off 0 1 3 0 0 0 1 2 1 2 0 0	Def 1 6 2 5 3 1 2 1 0 2 0 0	Tot 7 5 5 3 1 3 3 1 4 0 0	2 0 1 1 1 0 1 2 1 1 0 0	4 5 16 14 4 3 13 4 13 4 0 0	1 0 3 0 7 1 2 0 2 1 0	1 0 0 2 0 1 0 0 1 0	0 6 0 0 0 0 0 1 0 2 0	0 0 2 1 0 0 1 0 0	15 25 29 24 27 13 19 11 21 14
Player  12 Tyler Polley  12 Tyler Polley  13 Akok Akok  15 Josh Cartton  16 Christian Vital  16 Akok  17 Akok  18 Akok	f f c 9 9	FG-FGA 2-4 2-6 7-8 5-10 2-5 1-4 6-7 2-5 4-9 1-2 0-0 0-0	FG-FGA 0-2 1-2 0-0 2-4 0-3 1-2 1-1 0-0 2-5 0-0 0-0	0-0 0-0 2-4 2-2 0-1 0-0 0-0 3-3 2-2 0-0 0-0	Off 0 1 3 0 0 0 1 2 1 2 0 0 1 1 2 1 1 2	Def 1 6 2 5 3 1 2 1 0 2 0 0 0 23	Tot 1 7 5 5 3 1 3 3 1 4 0 0 1 1 34	2 0 1 1 1 0 1 2 1 1 0 0 0	4 5 16 14 4 3 13 4 13 4 0	1 0 3 0 7 1 2 0 2 1 0	1 0 0 2 0 1 0 0 1	0 6 0 0 0 0 0 1 0 2	0 0 2 1 0 0 1 0 0 1	15 25 29 24 27 13 19 11 21 14 1
Player  22 Tyler Polley 22 Tyler Polley 23 Akok Akok 25 Josh Cartton Christian Vital 23 Alterique Gilbert 20 Jalen Gaffraght 26 Jalen Gaffraght 26 Jalen Gaffraght 26 Jalen Gaffraght 27 Jalen Soulding 27 Jalen Soulding 28 Jalen Soulding 28 Jalen Jalen 29 Jalen 20 J	r r c 9 9	FG-FGA 2-4 2-6 7-8 5-10 2-5 1-4 6-7 2-5 4-9 1-2 0-0 0-0	FG-FGA 0-2 1-2 0-0 2-4 0-3 1-2 1-1 0-0 2-5 0-0 0-0 7-19	0-0 0-0 2-4 2-2 0-1 0-0 0-0 3-3 2-2 0-0 0-0	Off 0 1 3 0 0 0 1 2 1 2 0 0 1 1 2 1 1 1 1 1 1 1 1	Def 1 6 2 5 3 1 2 1 0 2 0 0 0 23 12-60	Tot 1 7 5 5 3 1 3 3 1 4 0 0 1 34	2 0 1 1 1 0 1 2 1 1 0 0 0	4 5 16 14 4 3 13 4 13 4 0 0	1 0 3 0 7 1 2 0 2 1 0	1 0 0 2 0 1 0 0 1 0	0 6 0 0 0 0 0 1 0 2 0	0 0 2 1 0 0 0 1 0 0 0	15 25 29 24 27 13 19 11 21 14 1 1
Player 22 Tyler Polley 22 Tyler Polley 23 Akok Akok 25 Josh Cartton 25 Josh Cartton 26 Christian Vital 26 Akok 26 Josh Cartton 27 Akok 27 Akok 27 Akok 28 Josh	f f c 9 9	FG-FGA 2-4 2-6 7-8 5-10 2-5 1-4 6-7 2-5 4-9 1-2 0-0 0-0	FG-FGA 0-2 1-2 0-0 2-4 0-3 1-2 1-1 0-0 2-5 0-0 0-0 0-0 7-19	0-0 0-0 2-4 2-2 0-1 0-0 0-0 3-3 2-2 0-0 0-0	Off 0 1 3 0 0 0 1 2 1 2 0 0 1 1 2 1 1 1 1 1 1 1 1	Def 1 6 2 5 3 1 2 1 0 2 0 0 0 23	Tot 1 7 5 5 3 1 3 3 3 1 4 0 0 1 3 4 5 3 3 6	2 0 1 1 1 0 1 2 1 1 0 0 0	4 5 16 14 4 3 13 4 13 4 0 0	1 0 3 0 7 1 2 0 2 1 0	1 0 0 2 0 1 0 0 1 0	0 6 0 0 0 0 0 1 0 2 0	0 0 2 1 0 0 0 1 0 0 0	15 25 29 24 27 13 19 11 21 14 1
Player 22 Tyler Polley 23 Tyler Polley 23 Akok Akok 25 Josh Cartton Christian Vital 20 Aleria Vital 21 Aleria Vital 22 James Bouloni 23 Aleria Vital 24 Aleria 25 Sidney Wilson 4 Matt Garry 45 Temi Alyegbusi 76 Temi Alyegbusi 76 18 11 481: 15-29 51.7 316 % 18 Half: 15-29 51.7 317 % 18 Half: 3-10 30.6	f f c g g g g g g g g g g g g g g g g g	FG-FGA 2-4 2-6 7-8 5-10 2-5 1-4 6-7 2-5 4-9 1-2 0-0 0-0 32-60 8 half: 17 6 half: 4 6 half: 6	FG-FGA 0-2 1-2 0-0 2-4 0-3 1-2 1-1 0-0 2-5 0-0 0-0 7-19 1-31 1-44 1-6 101	0-0 0-0 2-4 2-2 0-1 0-0 0-0 3-3 2-2 0-0 0-0	Off 0 1 3 0 0 0 1 2 1 2 0 0 1 1 2 1 1 2	Def 1 6 2 5 3 1 2 1 0 2 0 0 0 23	Tot 1 7 5 5 3 1 3 3 3 1 4 0 0 1 3 4 5 3 3 6	2 0 1 1 1 0 1 2 1 1 0 0 0	4 5 16 14 4 3 13 4 13 4 0 0	1 0 3 0 7 1 2 0 2 1 0	1 0 0 2 0 1 0 0 1 0	0 6 0 0 0 0 0 1 0 2 0	0 0 2 1 0 0 0 1 0 0 0	15 25 29 24 27 13 19 11 21 14 1 1 200
Player  12 Tyler Polley  12 Tyler Polley  13 Akok Akok  25 Josh Cartton  26 Christian Vital  27 John Sharin  28 James Bouknight  28 James Bouknight  28 James Bouknight  38 James Bouknight  38 James James James  38 James James  38 James James  48 James  58	f f c 9 9 9	FG-FGA 2-4 2-6 7-8 5-10 2-5 1-4 6-7 2-5 4-9 1-2 0-0 0-0 32-60 half: 17 half: 4 half: 4	FG-FGA 0-2 1-2 0-0 2-4 0-3 1-2 1-1 0-0 2-5 0-0 0-0 7-19 7-19 1-31 1-44.6 1-9 1-6 101 101 101 101 101 101 101 101 101 10	0-0 0-0 2-4 2-2 0-1 0-0 0-0 3-3 2-2 0-0 0-0	Off 0 1 3 0 0 0 1 2 1 2 0 0 1 1 2 1 1 1 1 1 1 1 1	Def 1 6 2 5 3 1 2 1 0 2 0 0 0 23	Tot 1 7 5 5 3 1 3 3 3 1 4 0 0 1 3 4 5 3 3 6	2 0 1 1 1 0 1 2 1 1 0 0 0	4 5 16 14 4 3 13 4 13 4 0 0	1 0 3 0 7 1 2 0 2 1 0	1 0 0 2 0 1 0 0 1 0	0 6 0 0 0 0 0 1 0 2 0	0 0 2 1 0 0 0 1 0 0 0	15 25 29 24 27 13 19 11 21 14 1 1 200
Player Polley 32 Tyler Polley 32 Akok Akok Akok Akok Akok Akok Akok Akok	f f f c g g g g g g g g g g g g g g g g	FG-FGA 2-4 2-6 7-8 5-10 2-5 1-4 6-7 2-5 4-9 1-2 0-0 0-0 32-60 half: 17 half: 4 half: 4	FG-FGA 0-2 1-2 0-0 2-4 0-3 1-2 1-1 0-0 2-5 0-0 0-0 7-19 7-19 1-31 1-44.6 1-9 1-6 101 101 101 101 101 101 101 101 101 10	0-0 0-0 2-4 2-2 0-1 0-0 0-0 3-3 2-2 0-0 0-0	Off 0 1 3 0 0 0 1 2 1 2 0 0 1 1 2 1 1 1 1 1 1 1 1	Def 1 6 2 5 3 1 2 1 0 2 0 0 0 23	Tot 1 7 5 5 3 1 3 3 3 1 4 0 0 1 3 4 5 3 3 6	2 0 1 1 1 0 1 2 1 1 0 0 0	4 5 16 14 4 3 13 4 13 4 0 0	1 0 3 0 7 1 2 0 2 1 0	1 0 0 2 0 1 0 0 1 0	0 6 0 0 0 0 0 1 0 2 0	0 0 2 1 0 0 0 1 0 0 0	15 25 29 24 27 13 19 11 21 14 1 1 200
Pilayer Polley 32 Tyler Polley 32 Tyler Polley 33 Akok Akok no 53 Akor Akok no 54 Christian Vital 55 Akor Akok 15 Christian Vital 56 Akor Akor 57 Akor 58 Sidney Wilson 68 Sidne	f f f c g g g g g g g g g g g g g g g g	FG-FGA 2-4 2-6 7-8 5-10 2-5 1-4 6-7 2-5 4-9 1-2 0-0 0-0 32-60 half: 17 half: 4 half: 4	FG-FGA 0-2 1-2 0-0 2-4 0-3 1-2 1-1 0-0 2-5 0-0 0-0 7-19 7-19 1-31 1-44.6 1-9 1-6 101 101 101 101 101 101 101 101 101 10	0-0 0-0 2-4 2-2 0-1 0-0 0-0 3-3 2-2 0-0 0-0	Off 0 1 3 0 0 0 1 2 1 2 0 0 1 1 2 1 1 1 1 1 1 1 1	Def 1 6 2 5 3 1 2 1 0 2 0 0 0 23	Tot 1 7 5 5 3 1 3 3 3 1 4 0 0 1 3 4 5 3 3 6	2 0 1 1 1 0 1 2 1 1 0 0 0	4 5 16 14 4 3 13 4 13 4 0 0	1 0 3 0 7 1 2 0 2 1 0	1 0 0 2 0 1 0 0 1 0	0 6 0 0 0 0 0 1 0 2 0	0 0 2 1 0 0 0 1 0 0 0	15 25 29 24 27 13 19 11 21 14 1 1 200
Player  12 Tyler Polley  12 Tyler Polley  13 Afok Akok  23 Josh Cartton  24 Josh Cartton  25 Josh Cartton  26 James Bouknight  26 James Bouknight  26 James Bouknight  26 James Bouknight  27 James Bouknight  27 James Bouknight  28 James James  28 James Ja	f f f c g g g g g g g g g g g g g g g g	FG-FGA 2-4 2-6 7-8 5-10 2-5 1-4 6-7 2-5 4-9 1-2 0-0 32-60 32-60 32-60 John Gaf	FG-FGA 0-2 1-2 0-0 2-4 0-3 1-2 1-1 0-0 2-5 0-0 0-0 7-19 7-19 1-31 1-44.6 1-9 1-6 101 101 101 101 101 101 101 101 101 10	0-0 0-0 2-4 2-2 0-1 0-0 0-0 3-3 2-2 0-0 0-0	Off 0 1 3 0 0 0 1 2 1 2 0 0 1 1 2 1 1 1 1 1 1 1 1	Def 1 6 2 5 3 1 2 1 0 0 0 0 0 23 12-600 7-19 9-12	Tot 1 7 5 5 3 1 3 3 1 4 0 0 1 3 3 3 3 7 5 7 7 7 7 7 7 7 7 7 7 7 7 7 7	2 0 1 1 1 1 0 1 2 1 1 1 0 0 1 1 2 1 1 1 0 0 0 0	4 5 16 14 4 3 13 4 13 4 0 0	1 0 3 0 7 1 2 0 2 1 0 0	1 1 0 0 2 0 1 0 0 1 0 0 0	0 6 0 0 0 0 0 0 1 0 2 0 0	0 0 2 1 0 0 0 1 0 0 0 5 E R	15 25 29 24 27 13 19 11 21 14 1 1 1 200 200 0
12 Tyler Polley 23 Akok Akok 25 Josh Cartton 26 Christian Vital 26 Akok 27 Josh Cartton 27 Akok 28 Josh Cartton 28 Akok 29 James Bouknight 29 James Bouknight 29 Brendan Adams 28 Sidney Wilson 41 Matt Garry 42 Temi Alyegbusi 43 Team 44 Totals 45 Temi Alyegbusi 46 Totals 46 Six thelf: 15-29 51,77 67 % 1st thelf: 15-29 51,77 67 % 1st thelf: 3-10 30,00	f f f c g g g g g g g g g g g g g g g g	FG-FGA 2-4 2-6 7-8 5-10 2-5 1-4 6-7 2-5 4-9 1-2 0-0 0-0 32-60 8 half: 17 half: 4 half: 6 John Gaf	FG-FGA 0-2 1-2 0-0 2-4 0-3 1-2 1-1 0-0 2-5 0-0 0-0 7-19 7-19 1-3 54.8 6-6 10  Iffiney e.	0-0 0-0 2-4 2-2 0-1 0-0 0-0 3-3 2-2 0-0 0-0	0ff 0 1 3 0 0 0 0 1 2 1 2 2 0 0 1 1 1 1 1 1 1 1 1	Def 1 6 2 5 3 1 2 1 0 2 0 0 0 23	Tot 1 7 5 5 3 1 3 3 1 4 0 0 1 3 3 3 3 7 5 7 7 7 7 7 7 7 7 7 7 7 7 7 7	2 0 1 1 1 0 1 2 1 1 0 0 0 0 1 1 2 1 1 0 0 0 0	4 5 16 14 4 3 13 4 13 4 0 0	1 0 3 0 7 1 2 0 2 1 0 0 0	1 1 0 0 0 2 0 1 0 0 0 1 0 0 0 0 0 6 6	0 6 0 0 0 0 0 0 1 0 2 0 0	0 0 2 1 0 0 0 1 1 0 0 0 5 E R	15 25 29 24 27 13 19 11 21 14 1 1 200

Official Basketball Box Sco Miami vs Illinois	re -	- Gai	ne Tota	ıls Fi	nal S	Stati	sti	cs						
12/02/19 7:00 p.m. at Ch	amp	aign	, III. (S	tate Fa	rm C	ente	er)							
Miami 81 • 5-3, 0-1 ACC														
Main 61 • 5-5, 0-1 Acc	т	ntal	3-Ptr		Reh	ound	ls							
## Player	IFG	-FGA	FG-FGA	FT-FTA	Off	Def T	Tot	PF	TP	А	TO	Blk	Stil	Min
21 Sam Waardenburg		1-7	2-4	2-2	1	7	8	2	12	1	1	0	1	34
14 Rodney Miller	c 1	1-2	0-0	0-0	1	1	2	3	2	2	0	1	0	25
00 Chris Lykes		-17	1-3	5-9	0	0	0	4	28	2	0	0	4	27
01 DJ Vasiljevic		-11	6-9	0-0	0	3	3	2	20	0	1	0	0	37
23 Kameron McGusty		-13	1-2	0-2	1	2	3	1	13	3	3	0	0	35
02 Isaiah Wong 04 Keith Stone		l-2 l-1	0-0	0-0	0	2	2	3	2	0	2	1	0	18
os Harlond Beverly		-1	0-0	0-0	0	0	0	3	2	0	3	0	0	5
11 Anthony Walker		1-0	0-0	0-0	0	0	0	0	0	0	0	0	1	4
Team	1		- 0	- 0	0	2	2	_	Ŭ		1	_	1	- 1
Totals	32	2-54	10-18	7-13	4		23	21	81	9	11	2	7	200
3FG % 1st Half: 6-12 50.0% 2	nd ha nd ha nd ha		-24 50.0 -6 66.7 -6 50.0	% Gan	ne: 3 ne: 1 ne: 7	0-18	55	.3% .6% .8%						leadball ebounds 2
	Т	otal	3-Ptr		Reb	ound	ls							
## Plaver	IFG	-FGA	FG-FGA	FT-FTA	Off I	Def T	Tot	PF	TP	Α	то	Blk	Stil	Min
15 Giorgi Bezhanishvili	f 3	3-5	0-0	0-2	4	4	8	3	6	5	1	2	0	32
21 Kofi Cockburn		3-8	0-0	7-8	2	2	4	3	23	0	3	0	0	23
01 Trent Frazier	4	-7	4-5	2-2	0	2	2	2	14	2	2	0	0	34
10 Andres Feliz	7 .	1-8 -14	0-1	3-5 2-2	0	6	6	1	11	3	3	0	0	25 36
11 Ayo Dosunmu 00 Alan Griffin		-14	2-4	2-2	1	2	3	3	8	0	1	2	0	15
02 Kipper Nichols		)-1	0-1	0-0	0	0	0	1	0	0	1	0	0	4
13 Benjamin Bosmans-Ver		0-0	0-0	0-0	0	0	0	0	0	0	0	0	0	4
20 Da'Monte Williams	1 2	2-6	0-2	1-2	1	6	7	1	5	2	0	0	2	27
Team					2	0	2							
Totals	28	3-53	6-17	17-23	10	22 :	32	17	79	16	13	4	4	200
3FG % 1st Half: 3-8 37.5% 2	nd ha nd ha o,Bo B	lf: 3 lf: 11 lorosk		% Gan	ne: 2 ne: 6 ne: 1	-17	35	.8% .3% .9%						leadball ebounds 2
Attendance: 11819														
Score by periods 1s	t 2ne	1 74	otal					In	O	ff	2nd	Fac	st	
Miami 50			31			Points		Paint	T/	o c	hance	Bre		Bench
Illinois 31			79			UM ILLIN	nr	28 36	2:		5 10	7		6 13
Last FG - UM 2nd-03:17, ILLINOIS 2nd- Largest lead - UM by 27 1st-04:33, ILLI UM led for 38:08. ILLINOIS led for 01:0	NOIS I	y 3 1s		0:47.				s	core ti	led - 1	time			-

12/14/19 2:00 p.m. at														
llabama A&M 74 • 2-6,	, 0-0	Total	3-Ptr			noun								
				1					1				- 4	
# Player				FT-FTA					TP		TO			Min
TJ Parham	f	4-13	1-6	2-2	1	4	5	4	11	4	0	0	1 2	27
EJ Williams	с	4-6	0-0	1-2	0	4	4	1	7	0	0	0	0	18
Cameron Tucker	9	3-6	1-3 2-6	0-0	1 0	5	5	4	12		1	0		28
Garrett Hicks	g	5-12 4-8	2-6	0-0	0	2	3	4	10	2	3	0	1	28
	9	1-3	1-2	0-0	0	1	1	2		4	1	0	1	18
		7-9	0-0	0-0	1	0	1	1	14	0	0	0	0	24
Jalen Johnson Gerron Scisssum		1-1	0-0	0-2	1	1	2	2	2	0	2	2	0	6
Evan Wilev		0-0	0-0	0-0	0	0	0	0	0	0	0	0	0	3
Brandon Houston		1-1	0-0	0-0	0	0	0	1	2	0	1	0	0	6
Walter lones Ir.		1-1	0-0	2-2	0	1	1	1	4	1	0	0	0	11
Team		1-1	0-0	2-2	3	0	3	-	-7	-		0	0	11
Totals		31-60	7-21	5-8		22		23	74	20	11	2	5	200
FG % 1st Half: 3-9 33.3% FT % 1st Half: 2-4 50.0%	2nd	d half: 16 d half: 4- d half: 3		3% Gan			33. 62.	7% 3% 5%						Deadball ebounds 2
FG % 1st Half: 3-9 33.3% FT % 1st Half: 2-4 50.0% Hiami 88 • 6-3, 0-1 ACC	2nd 2nd	d half: 4- d half: 3 Total FG-FGA	-12 33.3 I-4 75.0 3-Ptr FG-FGA	3% Gan 0% Gan	Reb	7-21 5-8 oun	33. 62. ds Tot	3% 5% PF	TP		то		Sti	ebounds 2 Min
FG % 1st Half: 3-9 33.3% FT % 1st Half: 2-4 50.0% flami 88 • 6-3, 0-1 ACC Player 1 Sam Waardenburg	2nd 2nd	t half: 4- d half: 3 Total FG-FGA 3-5	-12 33.3  -4 75.0  -4 75.0  -4 75.0  -4 75.0  -4 75.0	3% Gar 3% Gar FT-FTA 5-9	Reb Off	7-21 5-8 oun Def	33. 62. ds Tot	3% 5% PF 0	11	1	0	2	Sti 0	Min 29
FG % 1st Half: 3-9 33.3% FT % 1st Half: 2-4 50.0% fliami 88 • 6-3, 0-1 ACC Player Sam Waardenburq Rodney Miller	c 2nd	Total FG-FGA 3-5 2-2	3-Ptr FG-FGA 0-0 0-0	3% Gar 0% Gar FT-FTA 5-9 2-2	Reb Off	7-21 5-8 ooun Def 8	33. 62. ds Tot 9	3% 5% PF 0 1	11 6	1	0	2	Sti 0	Min 29 16
FG % 1st Half: 3-9 33.3% FT % 1st Half: 2-4 50.0% Hiami 88 • 6-3, 0-1 ACC # Player 1 Sam Waardenburg 4 Rodney Miller 5 Chris Lykes	2no 2no C	Total FG-FGA 3-5 2-2 5-12	3-Ptr FG-FGA 0-0 0-0 1-3	FT-FTA 5-9 2-2 2-2	Reb Off	7-21 5-8 oun Def	33. 62. ds Tot 9	3% 5% PF 0	11 6 13	1	0	2	Sti 0	Min 29
FG % 1st Half: 3-9 33.3% FT % 1st Half: 2-4 50.0% Hiami 88 • 6-3, 0-1 ACI ** Player 1 Sam Waardenburq 4 Rodney Miller 5 Chris Lykes 1 DJ Vasiljevic	2nd	Total FG-FGA 3-5 2-2	3-Ptr FG-FGA 0-0 0-0	3% Gar 0% Gar FT-FTA 5-9 2-2	Reb Off 1 2	7-21 5-8 ooun Def 8 1	33. 62. ds Tot 9 3 3	2 PF 0 1 2	11 6	1 1 5	0 0 1	2 2 1	Stl 0 1 1	Min 29 16 33
FG % 1st Half: 3-9 33.3% FT % 1st Half: 2-4 50.0% fliami 88 • 6-3, 0-1 ACI Player  Sam Waardenburq  Rodney Miller  Chris Lykes  DJ Vasiljevic  Kameron McGusty	2no 2no C	Total FG-FGA 3-5 2-2 5-12 5-6	3-Ptr FG-FGA 0-0 0-0 1-3 5-6	FT-FTA 5-9 2-2 2-2 2-2	Ret Off 1 2 0 0	7-21 5-8 sound Def 8 1 3	33. 62. ds Tot 9	9F 0 1 2 3	11 6 13 17	1 1 5	0 0 1	2 2 1	Stl 0 1 1 0	Min 29 16 33 34
FG % 1st Half: 3-9 33.3% FT % 1st Half: 2-4 50.0% fliami 88 • 6-3, 0-1 ACI ** Player    Sam Waardenburq	2nd	Total FG-FGA 3-5 2-2 5-12 5-6 9-15	3-Ptr FG-FGA 0-0 0-0 1-3 5-6 1-6	FT-FTA 5-9 2-2 2-2 2-2 2-3	Reb Off 1 2 0 0	7-21 5-8 00un Def 8 1 3	33. 62. ds Tot 9 3 3 1 6	9F 0 1 2 3 2	11 6 13 17 21 4	1 1 5 1 3	0 0 1 1 5	2 2 1 1 0	Sti 0 1 1 0 0	Min 29 16 33 34 30
FG % 1st Half: 3-9 33.3% FT % 1st Half: 2-4 50.0% Hami 88 • 6-3, 0-1 ACI Player  Sam Waardenburg  Rodney Miller  Chris Lykes  DJ Vasiljevic  Kameron McGusty  Isaiah Wong  Keith Stone	2nd	Total FG-FGA 3-5 2-2 5-12 5-6 9-15 1-7 1-3 3-6	3-Ptr FG-FGA 0-0 0-0 1-3 5-6 1-6 0-1	FT-FTA 5-9 2-2 2-2 2-2 2-3 2-2	Ret Off 1 2 0 0 1 1 1 2 2	7-21 5-8 00um Def 8 1 3 1 5 1 2 2	33. 62. ds Tot 9 3 3 1 6 2 3 4	PF 0 1 2 3 2 0 2 2 2	11 6 13 17 21 4 4 12	1 5 1 3	0 0 1 1 5 0	2 1 1 0 0 1	Stl 0 1 1 0 0 1 0 0 0	Min 29 16 33 34 30 16 13 26
FG % 1st Half: 3-9 33.3%  Fi % 1st Half: 2-4 50.0%  Filami 88 • 6-3, 0-1 ACV  Player  Sam Waardenburq  Rodney Miller  Chris Lykes  D I Vasiljevic  Skameron McGusty  I Sain Wong  Keith Stone  Harlond Beverly  Anthony Walker	2nd	Total FG-FGA 3-5 2-12 5-6 9-15 1-7 1-3	3-Ptr FG-FGA 0-0 1-3 5-6 1-6 0-1 1-2	FT-FTA 5-9 2-2 2-2 2-3 2-2 1-2	Ret: 0 0 0 1 1 1 2 0 0	7-21 5-8 00un Def 8 1 3 1 5 1 2 2	33, 62, ds Tot 9 3 3 1 6 2 3 4 0	PF 0 1 2 3 2 0 2	11 6 13 17 21 4	1 1 5 1 3 1	0 0 1 1 5 0 2	2 2 1 1 0 0	Stl 0 1 1 0 0 1 0 0 0 0 0 0 0 0 0 0 0 0 0	Min 29 16 33 34 30 16 13
FG % 1st Half: 3-9 33.3% Iliami 88 • 6-3, 0-1 ACI  Player Sam Waardenburq Rodney Miller Chris Lykes DJ Vasiljewic Kasamon McGusty Sasiah Woon Keth Stone Harlond Beverly Anthony Walker Team	2nd	Total FG-FGA 3-5 2-5 5-12 5-6 9-15 1-7 1-3 3-6 0-0	3-Ptr FG-FGA 0-0 0-0 1-3 5-6 1-6 0-1 1-2 0-0	FT-FTA 5-9 2-2 2-2 2-2 2-3 2-2 1-2 6-8 0-0	Reb Off 1 2 0 0 1 1 1 2 0 2	7-21 5-8 00unn Def 8 1 3 1 5 1 2 2 0 0	33. 62. ds Tot 9 3 3 1 6 2 3 4 0 2	PF 0 1 2 3 2 0 2 2 0 0	11 6 13 17 21 4 4 12 0	1 5 1 3 1 1 3 0	0 0 1 1 5 0 2 1	2 2 1 1 0 0 0 1	Sti 0 1 1 1 0 0 0 0 0 0 0	Min 29 16 33 34 30 16 13 26 3
FG % 1st Half: 3-9 33.3%  Fi % 1st Half: 2-4 50.0%  Filami 88 • 6-3, 0-1 ACV  Player  Sam Waardenburq  Rodney Miller  Chris Lykes  D I Vasiljevic  Skameron McGusty  I Sain Wong  Keith Stone  Harlond Beverly  Anthony Walker	2nd	Total FG-FGA 3-5 2-2 5-12 5-6 9-15 1-7 1-3 3-6	3-Ptr FG-FGA 0-0 0-0 1-3 5-6 1-6 0-1 1-2 0-0	FT-FTA 5-9 2-2 2-2 2-3 2-2 1-2 6-8	Reb Off 1 2 0 0 1 1 1 2 0 2	7-21 5-8 00un Def 8 1 3 1 5 1 2 2	33, 62, ds Tot 9 3 3 1 6 2 3 4 0	PF 0 1 2 3 2 0 2 2 0 0	11 6 13 17 21 4 4 12 0	1 5 1 3 1 1 3	0 0 1 1 5 0 2 1	2 1 1 0 0 1	Stl 0 1 1 0 0 1 0 0 0	Min 29 16 33 34 30 16 13 26 3
FG % 1st Half: 3-9 33.3%  ff % 1st Half: 3-9 33.3%  ff with Half: 4-5 50.0%  # Player  1 Sam Waardenburq  # Rodney Miller  O Chris Lykes  10 JV Assiljewic  3 Kameron McGusty  2 Isaiah Wong  4 Keith Stone  4 Harlond Bewerly  1 Anthony Wallker  Team  Totals  Totals  To % 1st Half: 16-31 51.6%	f c g g q	Total FG-FGA 3-5 2-2 5-12 5-6 9-15 1-7 1-3 3-6 0-0	3-Ptr FG-FGA 0-0 0-0 1-3 5-6 1-6 0-1 1-2 0-1 0-0 8-19	5-9 2-2 2-2 2-2 2-3 2-2 1-2 6-8 0-0 22-30	Reb Off 1 2 0 0 1 1 1 1 2 0 2	7-21 5-8 sound Def 8 1 3 1 5 1 2 2 0 0 23	33. 62. ds Tot 9 3 3 1 6 2 3 4 4 0 2 3 3 5 1.	9FF 0 1 2 3 2 0 2 2 2 0 0 12 8%	11 6 13 17 21 4 4 12 0	1 5 1 3 1 1 3 0	0 0 1 1 5 0 2 1	2 2 1 1 0 0 0 1	Sti 0 1 1 1 0 0 0 0 0 0 0 3	Min 29 16 33 34 30 16 13 26 3
FG % 1st Half: 3-9 33.3%  titiami 88 • 6-3, 0-1 ACI  player  Sam Waardenburg  Redrige Miller  Christ Lykes  DI Vasiljevic  Sam Wasslevic  DI Vasiljevic  Sam Wandenburg  Kameron McGusty  Isalah Wong  Keith Stone  Hardond Bewerly  Anthony Walker  Team  Totals  FG % 1st Half: 16-31 51.6%	f c g g q	Total FG-FGA 3-5 2-2 5-12 5-6 9-15 1-7 1-3 3-6 0-0 29-56 d half: 13 d half: 13 d half: 13	3-Ptr FG-FGA 0-0 0-0 1-3 5-6 1-6 0-1 1-2 0-1 0-0 8-19	5-9 2-2 2-2 2-3 2-2 1-2 6-8 0-0 22-30 2-30 6-8 0-0	Reb Off 1 2 0 0 1 1 1 2 0 2 10	7-21 5-8 sound Def 8 1 3 1 5 1 2 2 0 0 0 23	33. 62. ds Tot 9 3 3 1 6 2 3 4 0 0 2 3 3 51. 42.	9F 0 1 2 3 2 0 2 2 0 12 8%	11 6 13 17 21 4 4 12 0	1 5 1 3 1 1 3 0	0 0 1 1 5 0 2 1	2 2 1 1 0 0 0 1	Sti 0 1 1 1 0 0 0 0 0 0 0 3	Min 29 16 33 34 30 16 13 26 3
FG % 1st Half: 3-9 33.3%  titiami 88 • 6-3, 0-1 ACI  player  Sam Waardenburg  Redrige Miller  Christ Lykes  DI Vasiljevic  Sam Wasslevic  DI Vasiljevic  Sam Wandenburg  Kameron McGusty  Isalah Wong  Keith Stone  Hardond Bewerly  Anthony Walker  Team  Totals  FG % 1st Half: 16-31 51.6%	f c g g q	Total FG-FGA 3-5 2-2 5-12 5-6 9-15 1-7 1-3 3-6 0-0	3-Ptr FG-FGA 0-0 0-0 1-3 5-6 1-6 0-1 1-2 0-1 0-0 8-19	5-9 2-2 2-2 2-3 2-2 1-2 6-8 0-0 22-30 2-30 6-8 0-0	Reb Off 1 2 0 0 1 1 1 1 2 0 2	7-21 5-8 sound Def 8 1 3 1 5 1 2 2 0 0 0 23	33. 62. ds Tot 9 3 3 1 6 2 3 4 0 0 2 3 3 51. 42.	9F 0 1 2 3 2 0 2 2 0 12 8%	11 6 13 17 21 4 4 12 0	1 5 1 3 1 1 3 0	0 0 1 1 5 0 2 1	2 2 1 1 0 0 0 1	Sti 0 1 1 1 0 0 0 0 0 0 0 3	Min 29 16 33 34 30 16 13 26 3 200 Deadball ebounds
FG % 1st Half: 3-9 33.3% Islami 88 • 6-3, 0-1 ACI  # Player  # Rodney Miller  # Rodney Mill	f c g g g q	Total FG-FGA 3-5 2-2 5-12 5-6 9-15 1-7 1-3 3-6 0-0 29-56 d half: 13 d half: 14 d half: 14	3-Ptr FG-FGA 0-0 0-0 1-3 5-6 0-1 1-2 0-1 1-2 0-1 1-2 0-1 1-9 44.4 1-19 73.2	5-9 2-2 2-2 2-3 2-2 1-2 6-8 0-0 22-30 2-30 6-8 0-0	Reb Off 1 2 0 0 1 1 1 2 0 2 10	7-21 5-8 sound Def 8 1 3 1 5 1 2 2 0 0 0 23	33. 62. ds Tot 9 3 3 1 6 2 3 4 0 0 2 3 3 51. 42.	9F 0 1 2 3 2 0 2 2 0 12 8%	11 6 13 17 21 4 4 12 0	1 5 1 3 1 1 3 0	0 0 1 1 5 0 2 1	2 2 1 1 0 0 0 1	Sti 0 1 1 1 0 0 0 0 0 0 0 3	Min 29 16 33 34 30 16 13 26 3 200 Deadball ebounds
FG % 1st Half: 3-9 33.3%  Itami 88 • 6-3, 0-1 ACI  Isami 88 • 6-3, 0-1 ACI  Sami Waardenburg  Sami Waardenburg  Sami Waardenburg  Drist Lykes  Di Yasijevic  Kameron McGusty  Ka	f c g g g q	Total FG-FGA 3-5 2-2 5-12 5-6 9-15 1-7 1-3 3-6 0-0 29-56 d half: 13 d half: 14 d half: 14	3-Ptr FG-FGA 0-0 0-0 1-3 5-6 0-1 1-2 0-1 1-2 0-1 1-2 0-1 1-9 44.4 1-19 73.2	5-9 2-2 2-2 2-3 2-2 1-2 6-8 0-0 22-30 2-30 6-8 0-0	Reb Off 1 2 0 0 1 1 1 2 0 2 10	7-21 5-8 sound Def 8 1 3 1 5 1 2 2 0 0 0 23	33. 62. ds Tot 9 3 3 1 6 2 3 4 0 0 2 3 3 51. 42.	9F 0 1 2 3 2 0 2 2 0 12 8%	11 6 13 17 21 4 4 12 0	1 5 1 3 1 1 3 0	0 0 1 1 5 0 2 1	2 2 1 1 0 0 0 1	Sti 0 1 1 1 0 0 0 0 0 0 0 3	Min 29 16 33 34 30 16 13 26 3 200 Deadball ebounds
FIG % 1st Half: 3-9 33.3% Islami BS • 6-3, 0-1 ACI  **Player*  **Sam Waardenburq  **Sam Waardenburq  **Sam Waardenburq  **Sam Waardenburq  **Dayer*  **Dayer	f c g g q q	Total FG-FGA 3-5 2-2 5-12 5-6 9-15 1-7 1-3 3-6 0-0 29-56 d half: 14 d half: 15 d half: 16 d half: 17 d half: 1	3-Ptr FG-FGA 0-0 0-0 1-3 5-6 1-6 0-1 1-2 0-1 0-0 8-19 1-25 52.0 1-9 44.1-19 73.7 entine ne.	5-9 2-2 2-2 2-3 2-2 1-2 6-8 0-0 22-30 2-30 6-8 0-0	Reb Off 1 2 0 0 1 1 1 2 0 2 10 ne: 2	7-21 5-8 00und Def 8 1 3 1 5 1 2 2 0 0 23 9-56 8-19 2-30	33. 62. ds Tot 9 3 3 1 6 2 3 4 0 2 2 3 3 51. 42. 73.	9 PF 0 1 2 3 2 0 2 2 2 0 12 8% 11% 33%	11 6 13 17 21 4 4 12 0	1 1 5 1 3 1 1 3 0	0 0 1 1 5 0 2 1 0	2 2 1 1 0 0 0 1 0	Stil 0 1 1 1 0 0 0 0 0 0 0 0 R	Min 29 16 33 34 30 16 13 26 3 200 Deadball ebounds 3
FIG % 1st Half: 3-9 33,34 4 50,06 4 1 1 1 1 1 1 1 1 1 1 1 1 1 1 1 1 1 1	f c g g g q	Total FG-FGA 3-5 2-2 5-12 5-6 9-15 1-7 1-3 3-6 0-0 29-56 d half: 13 d half: 4 d half: 14 n,Ted Vale Miami-Nor	33.3 3-Ptr FG-FGA 0-0 0-0 1-3 5-6 1-6 0-1 1-2 0-1 0-0 8-19 1-25 5-20 1-3 1-4 1-7 1-7 1-7 1-7 1-7 1-7 1-7 1-7	5-9 2-2 2-2 2-3 2-2 1-2 6-8 0-0 22-30 2-30 6-8 0-0	Reb Off 1 2 0 0 1 1 1 1 2 0 2 10 ne: 2	7-21 5-8 sound Def 8 1 3 1 5 1 2 2 0 0 0 23	33. 62. ds Tot 9 3 3 3 1 6 2 2 3 3 4 4 0 2 2 3 3 5 1. 4 2 2 7 3 . 5 1 .	9F 0 1 2 3 2 0 2 2 0 12 13 14 16 16 16 16 16 16 16 16 16 16 16 16 16	11 6 13 17 21 4 4 12 0	1 1 5 1 3 1 1 1 3 0	0 0 1 1 5 0 2 1 0	2 2 1 1 0 0 0 1 0 7	Stil 0 1 1 1 0 0 0 0 0 0 0 0 R	Min 29 16 33 34 30 16 13 26 3 200 Deadball ebounds

### **BOX SCORES**



			Total	3-Ptr		Reb	ound	ds							
	Player		FG-FGA	FG-FGA	FT-FTA					TP			Blk		Min
10	Koby Thomas	f	4-10	0-1	4-6	3		10	3	12	1	1	0	0	33
35	Brendan Medley-Bacon	c	1-3	0-0	0-0	1	2	3	2	2	1	1	1	0	15
00	Aaron Robinson	q	0-6	0-5	0-0	2	0	2	1	0	1	1	0	1	23
13	Dejuan Clayton	g	5-13	0-5	0-0	0	5	5	3	10	4	5	0	3	33
14	Andrew Robinson	9	1-12	1-6	4-5	3	2	5	1	7	0	3	0	0	25
01	Ibn Williams		4-10	3-7	0-1	0	1	1	3	11	2	1	0	1	23
03	Giir Ring		3-7	3-6	4-6	1	1	2	1	13	0	0	0	1	20
05	Reggie James		1-2	0-0	1-1	1	1	2	0	3	2	1	0	2	17
20	Jordan Hardwick		1-3	0-0	0-0	1	1	2	0	2	0	1	0	0	11
	Team					3	5	8							
_	Totals		20-66	7-30	13-19	15	25	40	14	60	11	14	1	8	200
Mia	ami 91 • 8-3, 0-1 ACC		Total	2.06-		D-1									
			Total	3-Ptr			ound								
	Player		FG-FGA	FG-FGA		Off I	Def '	Tot		TP			Blk		
## 21	Player Sam Waardenburg	f	FG-FGA 6-8	FG-FGA 3-5	0-0	Off I	Def '	Tot 11	1	15	1	2	2	0	29
21 14	Player Sam Waardenburg Rodney Miller	c	FG-FGA 6-8 0-1	FG-FGA 3-5 0-0	0-0 0-0	Off I	7 5	Tot 11 5	1 2	15 0	1	0	2	0	29 21
21 14 00	Player Sam Waardenburg Rodney Miller Chris Lykes	c q	FG-FGA 6-8 0-1 5-8	FG-FGA 3-5 0-0 4-7	0-0 0-0 2-4	0 0 0	7 5 4	Tot 11 5 4	1 2 1	15 0 16	1 1 3	0 4	1 0	0	29 21 26
21 14 00 01	Player Sam Waardenburq Rodney Miller Chris Lykes DJ Vasiljevic	c q g	FG-FGA 6-8 0-1 5-8 5-15	3-5 0-0 4-7 3-11	0-0 0-0 2-4 8-8	0 0 0 0	7 5 4	Tot 11 5 4	1 2 1	15 0 16 21	1 3 1	2 0 4 1	2 1 0 0	0 0 0 2	29 21 26 27
21 14 00 01 23	Player Sam Waardenburg Rodney Miller Chris Lykes DJ Vasiljevic Kameron McGusty	c q	FG-FGA 6-8 0-1 5-8 5-15 9-11	3-5 0-0 4-7 3-11 5-7	0-0 0-0 2-4 8-8 5-6	0 0 0 0 0	Def ' 7 5 4 1	Tot 11 5 4 1 5	1 2 1 1 2	15 0 16 21 28	1 3 1 2	2 0 4 1 4	2 1 0 0	0 0 0 2 3	29 21 26 27 29
21 14 00 01 23	Player Sam Waardenburg Rodney Miller Chris Lykes DJ Vasiljevic Kameron McGusty Isaiah Wong	c q g	FG-FGA 6-8 0-1 5-8 5-15 9-11 1-3	3-5 0-0 4-7 3-11 5-7 1-2	0-0 0-0 2-4 8-8 5-6 0-0	Off 1 4 0 0 0 0	Def '7 5 4 1 5 2	Tot 11 5 4 1 5	1 2 1 1 2	15 0 16 21 28 3	1 3 1 2 2	2 0 4 1 4 2	2 1 0 0 0	0 0 2 3 0	29 21 26 27 29 14
21 14 00 01 23 02	Player Sam Waardenburg Rodney Miller Chris Lykes DJ Vasiljevic Kameron McGusty Isaiah Wong Keith Stone	c q g	FG-FGA 6-8 0-1 5-8 5-15 9-11 1-3 0-2	FG-FGA 3-5 0-0 4-7 3-11 5-7 1-2 0-1	0-0 0-0 2-4 8-8 5-6 0-0 2-2	Off I	Def ' 7 5 4 1 5 2	Tot 11 5 4 1 5 2	1 2 1 1 2 1 2	15 0 16 21 28 3	1 1 3 1 2 2	2 0 4 1 4 2 0	2 1 0 0 0 1 1	0 0 0 2 3 0	29 21 26 27 29 14
21 14 00	Player Sam Waardenburg Rodney Miller Chris Lykes DJ Vasiljevic Kameron McGusty Isaiah Wong Keith Stone Harfond Bewerly	c q g	FG-FGA 6-8 0-1 5-8 5-15 9-11 1-3	3-5 0-0 4-7 3-11 5-7 1-2	0-0 0-0 2-4 8-8 5-6 0-0	Off 1 4 0 0 0 0	7 5 4 1 5 2 1	Tot 11 5 4 1 5 2 1	1 2 1 1 2	15 0 16 21 28 3 2	1 3 1 2 2	2 0 4 1 4 2	2 1 0 0 0	0 0 2 3 0	29 21 26 27 29 14 17 20
21 14 00 01 23 02 04 05	Player Sam Waardenburg Rodney Miller Chris Lykes DJ Vasiljevic Kameron McGusty Isaiah Wong Keith Stone Harlond Beverly Anthony Walker	c q g	FG-FGA 6-8 0-1 5-8 5-15 9-11 1-3 0-2 1-3 1-2	FG-FGA 3-5 0-0 4-7 3-11 5-7 1-2 0-1 1-1	0-0 0-0 2-4 8-8 5-6 0-0 2-2 0-0	Off 1 4 0 0 0 0 0 0	Def ' 7 5 4 1 5 2	Tot 11 5 4 1 5 2 1 4	1 2 1 1 2 1 2 1 2	15 0 16 21 28 3	1 3 1 2 2 0 6	2 0 4 1 4 2 0 1	2 1 0 0 0 1 1	0 0 0 2 3 0 1	29 21 26 27 29 14 17 20 8
21 14 00 01 23 02 04 05 11	Player Sam Waardenburg Rodney Miller Chris Lykes DJ Vasiljevic Kameron McGusty Isaiah Wong Keith Stone Harfond Bewerly	c q g	FG-FGA 6-8 0-1 5-8 5-15 9-11 1-3 0-2 1-3	FG-FGA 3-5 0-0 4-7 3-11 5-7 1-2 0-1 1-1 1-2	0-0 0-0 2-4 8-8 5-6 0-0 2-2 0-0	0 0 0 0 0 0 0 0 0 0 0 0 0 0 0 0 0 0 0	7 5 4 1 5 2 1 4	Tot 11 5 4 1 5 2 1	1 2 1 1 2 1 2 1 1	15 0 16 21 28 3 2 3	1 3 1 2 2 0 6	2 0 4 1 4 2 0 1 3	2 1 0 0 1 1 0	0 0 0 2 3 0 1 1	29 21 26 27 29 14 17 20 8
21 14 00 01 23 02 04 05	Player Sam Waardenburg Rodney Miller Chris Lykes DJ Vasiljevic Kameron McGusty Isaiah Wong Keith Stone Harlond Beverly Anthony Walker Filippos Gkogkos	c q g	FG-FGA 6-8 0-1 5-8 5-15 9-11 1-3 0-2 1-3 1-2 0-0	FG-FGA 3-5 0-0 4-7 3-11 5-7 1-2 0-1 1-1 1-2 0-0	0-0 0-0 2-4 8-8 5-6 0-0 2-2 0-0 0-0	0 0 0 0 0 0 0 0 0 0 0 0 0 0 0 0 0 0 0	Def 7 5 4 1 5 2 1 4 2 2 2	Tot 11 5 4 1 5 2 1 4 2 2	1 2 1 1 2 1 2 1 1 2	15 0 16 21 28 3 2 3 0	1 1 3 1 2 2 0 6 0	2 0 4 1 4 2 0 1 3	2 1 0 0 1 1 1 0	0 0 0 2 3 0 1 1 0	Min 29 21 26 27 29 14 17 20 8 3 6
21 14 00 01 23 02 04 05 11	Player Sam Waardenburg Rodney Miller Chris Lykes DI Vasiljevic Kameron McGusty Isaiah Wong Keith Stone Harfond Beverly Anthony Walker Filippos Gkogkos Willie Herenton	c q g	FG-FGA 6-8 0-1 5-8 5-15 9-11 1-3 0-2 1-3 1-2 0-0 0-2	FG-FGA 3-5 0-0 4-7 3-11 5-7 1-2 0-1 1-1 1-2 0-0	0-0 0-0 2-4 8-8 5-6 0-0 2-2 0-0 0-0 0-0	Off 0 0 0 0 0 0 0 0	Def 7 5 4 1 5 2 1 4 2 2 0	Tot 11 5 4 1 5 2 1 4 2 2	1 2 1 1 2 1 2 1 1 2	15 0 16 21 28 3 2 3 0	1 1 3 1 2 2 0 6 0 0	2 0 4 1 4 2 0 1 3	2 1 0 0 1 1 1 0	0 0 0 2 3 0 1 1 0	29 21 26 27 29 14 17 20 8

Official Basketball Box Score -- Game Totals -- Final Statistics Coppin State vs Miami 12/21/19 2:00 p.m. at Coral Gables, Fla. (Watsco Center)

Coppin State 60 • 4-9, 0-0 MEAC

Score by periods Coppin State Miami

Official Basketball Box So Miami vs Clemson 12/31/19 4:00 p.m. at Cl						cs			
Miami 73 • 9-3, 1-1 ACC									
	Total				ounds				.
## Player		A FG-FGA						Blk Stl	Min
21 Sam Waardenburg	f 3-8	1-5	0-0	1	5 6	0 7	2 1	1 1	40
14 Rodney Miller	c 0-0	0-0	0-0	0	2 2	1 0	0 0	0 0	12
00 Chris Lykes	q 10-16		4-5	0	2 2	2 27	2 1	1 1	41
01 DJ Vasiljevic	g 4-11		5-5	1	6 7	3 15	1 1	0 1	43
23 Kameron McGusty	g 7-18		0-0	0	3 3	1 15	1 2	0 0	41
02 Isaiah Wong	0-0	0-0	0-0	0	1 1	2 0		0 0	5
04 Keith Stone	3-6	0-2	0-0	6	3 9	5 6	2 0	0 1	27
os Harlond Beverly	1-5	1-3	0-0	0	3 3	2 3	1 5	0 3	16
Team				0	3 3				
Totals	28-64	8-25	9-10	8 :	28 36	16 73	9 12	2 7	225
FG % 1st Half: 11-28 39.3% 3FG % 1st Half: 3-12 25.0% FT % 1st Half: 1-1 100.0 Clemson 68 • 6-7, 0-3 Al	2nd half:	4-12 33. 4-4 10	3% OT:	3-4 1-1 4-5	75.09 100. 80.09	0 Game:	8-25		Deadball lebounds 0
Cicinson 60 - 6 7/ 6 5 74	Total	3-Ptr		Reh	nunds				
## Plaver		Alfg-FGA	LET. ETA		Def Tot	PF TP	I A TO	Blk Stl	Min
25 Aamir Simms	f 8-14	1-2	4-5	4	4 8	0 21	4 1	2 2	41
00 Clyde Trapp		3-5	2-3	0	5 5	3 13		0 1	35
10 Curran Scott	9	0-3	0-0	1	2 3	3 10	2 2	0 2	42
	,		0-0	0	4 4	2 8	1 1	0 0	26
	9	0-3	1-1	1	6 7	0 7	2 2	0 0	20
	q 3-9 2-7	2-4	0-0	0	1 1	4 6		0 1	32
		0-3		0	3 3	0 3	1 0	0 0	
os Hunter Tyson	1-4		1-1 0-2	2	0 2	2 0	0 0	0 0	16
ss Trey Jemison	0-0	0-0	0-2	2	3 5	2 0	0 0	0 0	4
Team	07.66	6-22	8-12			14 68		2 7	225
Totals	27-62								
FG % 1st Half: 11-26 42.3% 3FG % 1st Half: 4-11 36.4% FT % 1st Half: 0-2 0.0%	2nd half: 1 2nd half: 2nd half:	2-7 28.0 6-8 75.0	5% OT:	2-8 0-4 2-2	25.09 0.09	6 Game:			Deadball tebounds 1.1
Officials: Bert Smith,Bill Covingtor Technical fouls: Miami-None. Clen Attendance: 5549		lentine							
Score by periods 1	st 2nd C	Total					off 2nd	Fast	
	6 36 1	1 73			Points			e Break	Bench
		6 68			UM CU		8 10	6	9
Last FG - UM OT-00:59, CU OT-01:56. Largest lead - UM by 5 OT-00:01, CU UM led for 05:45. CU led for 32:01. Gr	by 10 2nd-12					Score t	tied - 7 tim hanged - 1	es.	,



### Miami Player High/Low Analysis (as of Dec 31, 2019) All games

### **Miami - INDIVIDUAL GAME HIGHS**

Points
27
25
Pield Goals Made
Field Goals Made         11         Chris Lykes at Illinois (12/02/19)           Field Goal Att.         18         Kameron McGusty at Clemson (12/31/19)           Field Goal Att.         18         Kameron McGusty at Clemson (12/31/19)           17         Chris Lykes at Illinois (12/02/19)           18         Kameron McGusty at UCF (11/12/19)           19         Chris Lykes at Illinois (12/02/19)           FG Pct (min 5 made)         .833         (5-6)         DJ Vasiljevic vs Alabama A&M (12/14/19)           3-Point FG Made         6         6         DJ Vasiljevic vs Illinois (12/02/19)           3-Point FG Made         5         DJ Vasiljevic vs Coppin State (12/21/19)           3-Point FG Att.         11         DJ Vasiljevic vs Coppin State (12/21/19)           3-Point FG Att.         11         DJ Vasiljevic vs Coppin State (12/21/19)           3-Point FG Pct (min 2 made)         .833         (5-6)         DJ Vasiljevic vs Coppin State (12/21/19)           3-Pt FG Pct (min 2 made)         .833         (5-6)         DJ Vasiljevic vs Coppin State (12/21/19)           Free Throws Made         8         DJ Vasiljevic vs Coppin State (12/21/19)           Free Throw Att.         9         Sam Waardenburg vs Alabama A&M (12/14/19)           Free Throw Att.         9         Chris Lykes at UCF (11/12/19)
Field Goal Att.
Field Goal Att.         18         Kameron McGusty at Clemson (12/31/19)           17         Chris Lykes at Illinois (12/02/19)           18         Kameron McGusty at UCF (11/12/19)           FG Pct (min 5 made)         .833         (5-6)         DJ Vasiljevic vs Alabama A&M (12/14/19)           3-Point FG Made         6         DJ Vasiljevic at Illinois (12/02/19)           5         DJ Vasiljevic vs Alabama A&M (12/14/19)           3-Point FG Att.         11         DJ Vasiljevic vs Coppin State (12/21/19)           9         DJ Vasiljevic vs Coppin State (12/21/19)           9         DJ Vasiljevic vs Quinnipilac (11/16/19)           3-Pt FG Pct (min 2 made)         .833         (5-6)         DJ Vasiljevic vs Quinnipilac (11/16/19)           3-Pt FG Pct (min 2 made)         .833         (5-6)         DJ Vasiljevic vs Quinnipilac (11/16/19)           5-Fee Throws Made         8         DJ Vasiljevic vs Coppin State (12/21/19)           6         Harlond Beverly vs Alabama A&M (12/14/19)           6         Chris Lykes at UCF (11/12/19)           Free Throw Att.         9         Sam Waardenburg vs Alabama A&M (12/14/19)           6         Chris Lykes at Illinois (12/02/19)           FT Pct (min 3 made)         1.000         (8-8)         DJ Vasiljevic vs Coppin State (12/21/19)           <
17
17
FG Pct (min 5 made)
Sam Wardenburg vs Alabama A&M (12/14/19)
3-Point FG Made 6 DJ Vasiljevic at Illinois (12/02/19) 5 Kameron McGusty vs Coppin State (12/21/19) 5 DJ Vasiljevic vs Alabama A&M (12/14/19) 3-Point FG Att. 11 DJ Vasiljevic vs Coppin State (12/21/19) 9 DJ Vasiljevic vs Coppin State (12/21/19) 3-Pt FG Pct (min 2 made) .833 (5-6) DJ Vasiljevic vs Quinnipiac (11/16/19) 3-Pt FG Pct (min 2 made) .833 (5-6) DJ Vasiljevic vs Alabama A&M (12/14/19) 5 Kameron McGusty vs Coppin State (12/21/19) 5 Free Throws Made 8 DJ Vasiljevic vs Coppin State (12/21/19) 6 Harlond Beverly vs Alabama A&M (12/14/19) 6 Chris Lykes at UCF (11/12/19) 6 Chris Lykes at Illinois (12/02/19) 7 DJ Vasiljevic vs Coppin State (12/21/19) 7 DJ Vasiljevic vs Coppin State (12/21/19) 8 DJ Vasiljevic vs Coppin State (12/21/19) 8 DJ Vasiljevic vs Coppin State (11/21/19) 8 DJ Vasiljevic vs Missouri State (11/21/19) 8 DJ Vasiljevic vs Missouri State (11/16/19) 8 DJ Vasiljevic vs Missouri State (11/16/19) 9 DJ Vasiljevic vs Missouri State (11/
S
3-Point FG Att.  11 DJ Vasiljevic vs Alabama A&M (12/14/19)  3-Point FG Att.  11 DJ Vasiljevic vs Coppin State (12/21/19)  9 DJ Vasiljevic vs Quinnipiac (11/16/19)  3-Pt FG Pct (min 2 made) 8.33 (5-6) DJ Vasiljevic vs Alabama A&M (12/14/19)  7.14 (5-7) Kameron McGusty vs Coppin State (12/21/19)  Free Throws Made 8 DJ Vasiljevic vs Alabama A&M (12/14/19)  6 Harlond Beverly vs Alabama A&M (12/14/19)  6 Chris Lykes at UCF (11/12/19)  Free Throw Att. 9 Sam Waardenburg vs Alabama A&M (12/14/19)  Free Throw Att. 9 Sam Waardenburg vs Alabama A&M (12/14/19)  Free Throw Att. 9 Sam Wailjevic vs Coppin State (12/21/19)  FT Pct (min 3 made) 1.000 (8-8) DJ Vasiljevic vs Coppin State (12/21/19)  FT Pct (min 3 made) 1.000 (5-5) DJ Vasiljevic vs Coppin State (12/21/19)  1.000 (4-4) Chris Lykes at Illinois (12/02/19)  FT Pct (min 3 made) 1.000 (4-4) Harlond Beverly vs Missouri State (11/21/19)  1.000 (4-4) Harlond Beverly vs Quinnipiac (11/16/19)  1.000 (3-3) DJ Vasiljevic vs Missouri State (11/21/19)  Rebounds 11 Sam Waardenburg vs Coppin State (12/21/19)  Rebounds 11 Sam Waardenburg vs Coppin State (12/21/19)  Sam Waardenburg vs Florida Atlantic (11/08/19)  Assists 6 Harlond Beverly vs Coppin State (12/21/19)  Steals 5 Chris Lykes vs Temple (12/17/19)  Steals 5 Chris Lykes vs Temple (12/17/19)  Foris Lykes vs Temple (12/17/19)  Furnovers 6 Chris Lykes vs Temple (12/17/19)  Furnovers 6 Chris Lykes vs Temple (12/17/19)  Furnovers 6 Chris Lykes vs Florida (11/22/19)  Fouls 5 Keith Stone at Clemson (12/31/19)
3-Point FG Att.  11
9
3-Pt FG Pct (min 2 made)
3-Pt FG Pct (min 2 made)         .833         (5-6)         DJ Vasiljevic vs Alabama A&M (12/14/19)           Free Throws Made         8         DJ Vasiljevic vs Coppin State (12/21/19)           6         Harlond Beverly vs Alabama A&M (12/14/19)           6         Chris Lykes at UCF (11/12/19)           Free Throw Att.         9         Sam Waardenburg vs Alabama A&M (12/14/19)           FT Pct (min 3 made)         1.000         (8-8)         DJ Vasiljevic vs Coppin State (12/21/19)           FT Pct (min 3 made)         1.000         (8-8)         DJ Vasiljevic vs Coppin State (12/21/19)           1.000         (5-5)         DJ Vasiljevic vs Coppin State (12/21/19)           1.000         (4-4)         Chris Lykes vs Temple (12/17/19)           1.000         (4-4)         Harlond Beverly vs Missouri State (11/21/19)           Rebounds         11         Sam Waardenburg vs Coppin State (12/21/19)           11         Sam Waardenburg vs Coppin State (12/21/19)           Assists         6         Harlond Beverly vs Coppin State (12/21/19)           Assists         6         Harlond Beverly vs Coppin State (12/21/19)           Steals         5         Chris Lykes vs Temple (12/17/19)           Steals         5         Chris Lykes vs Temple (12/17/19)           Chris Lykes at Illinois (12/02/19)
1.714   (5-7)   Kameron McGusty vs Coppin State (12/21/19)
Free Throws Made         8         DJ Vasiljevic vs Coppin State (12/21/19)           6         Harlond Beverly vs Alabama A&M (12/14/19)           6         Chris Lykes at UCF (11/12/19)           Free Throw Att.         9         Sam Waardenburg vs Alabama A&M (12/14/19)           9         Chris Lykes at Illinois (12/02/19)           FT Pct (min 3 made)         1.000 (8-8)         DJ Vasiljevic vs Coppin State (12/21/19)           1.000 (5-5)         DJ Vasiljevic vs Coppin State (12/31/19)           1.000 (4-4)         Chris Lykes vs Temple (12/17/19)           1.000 (4-4)         Harlond Beverly vs Missouri State (11/21/19)           1.000 (4-4)         Kameron McGusty vs Quinnipiac (11/16/19)           1.000 (3-3)         DJ Vasiljevic vs Missouri State (11/21/19)           Rebounds         11         Sam Waardenburg vs Coppin State (12/21/19)           Assists         6         Harlond Beverly vs Coppin State (12/21/19)           Assists         6         Harlond Beverly vs Coppin State (12/21/19)           Steals         5         Chris Lykes vs Temple (12/17/19)           Steals         5         Chris Lykes vs Temple (12/17/19)           Blocked Shots         3         Sam Waardenburg vs Temple (12/17/19)           Chris Lykes vs Florida (11/22/19)           5         Harlond Bever
6 Harlond Beverly vs Alabama A&M (12/14/19) 6 Chris Lykes at UCF (11/12/19) Free Throw Att. 9 Sam Waardenburg vs Alabama A&M (12/14/19) 9 Chris Lykes at Illinois (12/02/19) FT Pct (min 3 made) 1.000 (8-8) DJ Vasiljevic vs Coppin State (12/21/19) 1.000 (5-5) DJ Vasiljevic at Clemson (12/31/19) 1.000 (4-4) Chris Lykes vs Temple (12/17/19) 1.000 (4-4) Harlond Beverly vs Missouri State (11/21/19) 1.000 (4-4) Kameron McGusty vs Quinnipiac (11/16/19) 1.000 (3-3) DJ Vasiljevic vs Missouri State (11/21/19) Rebounds 11 Sam Waardenburg vs Coppin State (12/21/19) Sam Waardenburg vs Florida Atlantic (11/08/19) Assists 6 Harlond Beverly vs Coppin State (12/21/19) Chris Lykes vs Temple (12/17/19) Steals 5 Chris Lykes vs Temple (12/17/19) Blocked Shots 3 Sam Waardenburg vs Temple (12/17/19) Blocked Shots 3 Sam Waardenburg vs Temple (12/17/19) Turnovers 6 Chris Lykes vs Florida (11/22/19) Turnovers 6 Chris Lykes vs Florida (11/22/19) 5 Harlond Beverly at Clemson (12/31/19) Fouls 5 Keith Stone at Clemson (12/31/19)
Free Throw Att.  9
Free Throw Att.         9         Sam Waardenburg vs Alabama A&M (12/14/19)           FT Pct (min 3 made)         1.000 (8-8)         DJ Vasiljevic vs Coppin State (12/21/19)           1.000 (5-5)         DJ Vasiljevic at Clemson (12/31/19)           1.000 (4-4)         Chris Lykes vs Temple (12/17/19)           1.000 (4-4)         Harlond Beverly vs Missouri State (11/21/19)           1.000 (4-4)         Kameron McGusty vs Quinnipiac (11/16/19)           1.000 (3-3)         DJ Vasiljevic vs Missouri State (11/21/19)           Rebounds         11         Sam Waardenburg vs Coppin State (12/21/19)           Assists         6         Harlond Beverly vs Coppin State (12/21/19)           Assists         6         Chris Lykes vs Temple (12/17/19)           Steals         5         Chris Lykes vs Temple (12/17/19)           Steals         5         Chris Lykes vs Temple (12/17/19)           Blocked Shots         3         Sam Waardenburg vs Temple (12/17/19)           Turnovers         6         Chris Lykes vs Florida (11/22/19)           Turnovers         6         Chris Lykes vs Florida (11/22/19)           5         Harlond Beverly at Clemson (12/31/19)           5         Kameron McGusty vs Alabama A&M (12/14/19)           5         Chris Lykes at UCF (11/12/19)           Fouls
FT Pct (min 3 made) 1.000 (8-8) DJ Vasiljevic vs Coppin State (12/21/19) 1.000 (5-5) DJ Vasiljevic at Clemson (12/31/19) 1.000 (4-4) Chris Lykes vs Temple (12/17/19) 1.000 (4-4) Harlond Beverly vs Missouri State (11/21/19) 1.000 (4-4) Kameron McGusty vs Quinnipiac (11/16/19) 1.000 (3-3) DJ Vasiljevic vs Missouri State (11/21/19)  Rebounds 11 Sam Waardenburg vs Coppin State (12/21/19)  Assists 6 Harlond Beverly vs Coppin State (12/21/19)  Assists 6 Harlond Beverly vs Coppin State (12/21/19)  Chris Lykes vs Temple (12/17/19)  Steals 5 Chris Lykes vs Temple (12/17/19)  Chris Lykes at Illinois (12/02/19)  Blocked Shots 3 Sam Waardenburg vs Temple (12/17/19)  Turnovers 6 Chris Lykes vs Florida (11/22/19)  Turnovers 6 Chris Lykes vs Florida (11/22/19)  Fouls 5 Kameron McGusty vs Alabama A&M (12/14/19)  Fouls 5 Keith Stone at Clemson (12/31/19)
1.000 (5-5) DJ Vasiljevic at Clemson (12/31/19)
1.000       (4-4)       Chris Lykes vs Temple (12/17/19)         1.000       (4-4)       Harlond Beverly vs Missouri State (11/21/19)         1.000       (4-4)       Kameron McGusty vs Quinnipiac (11/16/19)         1.000       (3-3)       DJ Vasiljevic vs Missouri State (11/21/19)         Rebounds       11       Sam Waardenburg vs Coppin State (12/21/19)         Assists       6       Harlond Beverly vs Coppin State (12/21/19)         Assists       6       Harlond Beverly vs Coppin State (12/21/19)         Steals       5       Chris Lykes vs Temple (12/17/19)         Chris Lykes vs Temple (12/17/19)       Chris Lykes vs Temple (12/17/19)         Blocked Shots       3       Sam Waardenburg vs Temple (12/17/19)         Blocked Shots       3       Sam Waardenburg vs Temple (12/17/19)         Turnovers       6       Chris Lykes vs Florida (11/22/19)         Turnovers       6       Chris Lykes vs Florida (11/22/19)         5       Harlond Beverly at Clemson (12/31/19)         5       Kameron McGusty vs Alabama A&M (12/14/19)         5       Chris Lykes at UCF (11/12/19)         Fouls       5       Keith Stone at Clemson (12/31/19)
1.000       (4-4)       Harlond Beverly vs Missouri State (11/21/19)         1.000       (4-4)       Kameron McGusty vs Quinnipiac (11/16/19)         1.000       (3-3)       DJ Vasiljevic vs Missouri State (11/21/19)         Rebounds       11       Sam Waardenburg vs Coppin State (12/21/19)         11       Sam Waardenburg vs Florida Atlantic (11/08/19)         Assists       6       Harlond Beverly vs Coppin State (12/21/19)         Chris Lykes vs Temple (12/17/19)       Chris Lykes vs Temple (12/17/19)         Steals       5       Chris Lykes vs Temple (12/17/19)         Blocked Shots       3       Sam Waardenburg vs Temple (12/17/19)         3       Anthony Walker vs UConn (11/24/19)         Turnovers       6       Chris Lykes vs Florida (11/22/19)         5       Harlond Beverly at Clemson (12/31/19)         5       Kameron McGusty vs Alabama A&M (12/14/19)         5       Chris Lykes at UCF (11/12/19)         Fouls       5       Keith Stone at Clemson (12/31/19)
1.000       (4-4)       Kameron McGusty vs Quinnipiac (11/16/19)         1.000       (3-3)       DJ Vasiljevic vs Missouri State (11/21/19)         Rebounds       11       Sam Waardenburg vs Coppin State (12/21/19)         11       Sam Waardenburg vs Florida Atlantic (11/08/19)         Assists       6       Harlond Beverly vs Coppin State (12/21/19)         6       Chris Lykes vs Temple (12/17/19)         Steals       5       Chris Lykes vs Temple (12/17/19)         6       Chris Lykes vs Temple (12/17/19)         8       4       Chris Lykes at Illinois (12/02/19)         8       Sam Waardenburg vs Temple (12/17/19)         9       Anthony Walker vs UConn (11/24/19)         10       Chris Lykes vs Florida (11/22/19)         10       Harlond Beverly at Clemson (12/31/19)         10       Kameron McGusty vs Alabama A&M (12/14/19)         10       Chris Lykes at UCF (11/12/19)         10       Keith Stone at Clemson (12/31/19)
1.000       (3-3)       DJ Vasiljevic vs Missouri State (11/21/19)         Rebounds       11       Sam Waardenburg vs Coppin State (12/21/19)         11       Sam Waardenburg vs Florida Atlantic (11/08/19)         Assists       6       Harlond Beverly vs Coppin State (12/21/19)         6       Chris Lykes vs Temple (12/17/19)         Steals       5       Chris Lykes vs Temple (12/17/19)         6       Chris Lykes vs Temple (12/17/19)         8       Chris Lykes at Illinois (12/02/19)         9       Blocked Shots       3         3       Sam Waardenburg vs Temple (12/17/19)         4       Chris Lykes vs UConn (11/24/19)         5       Chris Lykes vs Florida (11/22/19)         6       Chris Lykes vs Florida (11/22/19)         5       Harlond Beverly at Clemson (12/31/19)         6       Chris Lykes at UCF (11/12/19)         5       Chris Lykes at UCF (11/12/19)         Fouls       5
Rebounds       11       Sam Waardenburg vs Coppin State (12/21/19)         Assists       6       Harlond Beverly vs Coppin State (12/21/19)         Assists       6       Harlond Beverly vs Coppin State (12/21/19)         Chris Lykes vs Temple (12/17/19)       6         Chris Lykes vs Temple (12/17/19)       12/17/19         Blocked Shots       3       Sam Waardenburg vs Temple (12/17/19)         Anthony Walker vs UConn (11/24/19)       3         Turnovers       6       Chris Lykes vs Florida (11/22/19)         Fouls       5       Kameron McGusty vs Alabama A&M (12/14/19)         Chris Lykes at UCF (11/12/19)       5         Fouls       5       Keith Stone at Clemson (12/31/19)
11       Sam Waardenburg vs Florida Atlantic (11/08/19)         Assists       6       Harlond Beverly vs Coppin State (12/21/19)         6       Chris Lykes vs Temple (12/17/19)         Steals       5       Chris Lykes vs Temple (12/17/19)         4       Chris Lykes at Illinois (12/02/19)         Blocked Shots       3       Sam Waardenburg vs Temple (12/17/19)         3       Anthony Walker vs UConn (11/24/19)         Turnovers       6       Chris Lykes vs Florida (11/22/19)         5       Harlond Beverly at Clemson (12/31/19)         6       Kameron McGusty vs Alabama A&M (12/14/19)         5       Chris Lykes at UCF (11/12/19)         Fouls       5       Keith Stone at Clemson (12/31/19)
Assists 6 Harlond Beverly vs Coppin State (12/21/19) 6 Chris Lykes vs Temple (12/17/19) Steals 5 Chris Lykes vs Temple (12/17/19) 4 Chris Lykes at Illinois (12/02/19) Blocked Shots 3 Sam Waardenburg vs Temple (12/17/19) 3 Anthony Walker vs UConn (11/24/19) Turnovers 6 Chris Lykes vs Florida (11/22/19) 5 Harlond Beverly at Clemson (12/31/19) 5 Kameron McGusty vs Alabama A&M (12/14/19) Fouls 5 Keith Stone at Clemson (12/31/19)
6       Chris Lykes vs Temple (12/17/19)         5       Chris Lykes vs Temple (12/17/19)         4       Chris Lykes at Illinois (12/02/19)         Blocked Shots       3         3       Sam Waardenburg vs Temple (12/17/19)         3       Anthony Walker vs UConn (11/24/19)         Turnovers       6         6       Chris Lykes vs Florida (11/22/19)         5       Harlond Beverly at Clemson (12/31/19)         5       Kameron McGusty vs Alabama A&M (12/14/19)         5       Chris Lykes at UCF (11/12/19)         Fouls       5
Steals       5       Chris Lykes vs Temple (12/17/19)         Blocked Shots       3       Sam Waardenburg vs Temple (12/17/19)         3       Anthony Walker vs UConn (11/24/19)         Turnovers       6       Chris Lykes vs Florida (11/22/19)         5       Harlond Beverly at Clemson (12/31/19)         5       Kameron McGusty vs Alabama A&M (12/14/19)         5       Chris Lykes at UCF (11/12/19)         Fouls       5       Keith Stone at Clemson (12/31/19)
4 Chris Lykes at Illinois (12/02/19)  Blocked Shots 3 Sam Waardenburg vs Temple (12/17/19) 3 Anthony Walker vs UConn (11/24/19)  Turnovers 6 Chris Lykes vs Florida (11/22/19) 5 Harlond Beverly at Clemson (12/31/19) 5 Kameron McGusty vs Alabama A&M (12/14/19) 5 Chris Lykes at UCF (11/12/19)  Fouls 5 Keith Stone at Clemson (12/31/19)
Blocked Shots  3 Sam Waardenburg vs Temple (12/17/19) 3 Anthony Walker vs UConn (11/24/19)  Turnovers  6 Chris Lykes vs Florida (11/22/19) 5 Harlond Beverly at Clemson (12/31/19) 5 Kameron McGusty vs Alabama A&M (12/14/19) 5 Chris Lykes at UCF (11/12/19) Fouls 5 Keith Stone at Clemson (12/31/19)
3 Anthony Walker vs UConn (11/24/19) Turnovers 6 Chris Lykes vs Florida (11/22/19) 5 Harlond Beverly at Clemson (12/31/19) 5 Kameron McGusty vs Alabama A&M (12/14/19) 5 Chris Lykes at UCF (11/12/19) Fouls 5 Keith Stone at Clemson (12/31/19)
Turnovers 6 Chris Lykes vs Florida (11/22/19) 5 Harlond Beverly at Clemson (12/31/19) 5 Kameron McGusty vs Alabama A&M (12/14/19) 5 Chris Lykes at UCF (11/12/19) Fouls 5 Keith Stone at Clemson (12/31/19)
5 Harlond Beverly at Clemson (12/31/19) 5 Kameron McGusty vs Alabama A&M (12/14/19) 5 Chris Lykes at UCF (11/12/19) Fouls 5 Keith Stone at Clemson (12/31/19)
5 Kameron McGusty vs Alabama A&M (12/14/19) 5 Chris Lykes at UCF (11/12/19) Fouls 5 Keith Stone at Clemson (12/31/19)
5 Chris Lykes at UCF (11/12/19) Fouls 5 Keith Stone at Clemson (12/31/19)
Fouls 5 Keith Stone at Clemson (12/31/19)
• • • •
5 Keith Stone vs Temple (12/17/19)
Minutes 43 DJ Vasiljevic at Clemson (12/31/19)
41 Kameron McGusty at Clemson (12/31/19)
41 Chris Lykes at Clemson (12/31/19)
40 Sam Waardenburg at Clemson (12/31/19) 37 DJ Vasiljevic at Illinois (12/02/19)



### Miami Team High/Low Analysis (as of Dec 31, 2019) All games

### **Miami - TEAM GAME HIGHS**

POINTS	91		COPPIN STATE (12/21/19)
	88		ALABAMA A&M (12/14/19)
	81		at Illinois (12/02/19)
	80		QUINNIPIÀC (11/16/19)
	79		at UCF (11/12/19)
FIELD GOALS MADE	32		at Illinois (12/02/19)
	30		vs Temple (12/17/19)
	30		QUINNIPIAC (11/16/19)
	30		FLORIDA ATLANTIC (11/08/19)
	30		#5 LOUISVILLE (11/05/19)
FIELD GOAL ATTEMPTS	72		QUINNIPIAC (11/16/19)
	69		#5 LOUISVILLE (11/05/19)
FIELD GOAL PERCENTAGE	.593	(32-54)	at Illinois (12/02/19)
	.518	(29-56)	ALABAMA A&M (12/14/19)
3 PT FIELD GOALS MADE	18		COPPIN STATE (12/21/19)
	12		QUINNIPIAC (11/16/19)
3 PT FG ATTEMPTS	38		COPPIN STATE (12/21/19)
	26		QUINNIPIAC (11/16/19)
3 PT FG PERCENTAGE	.556	(10-18)	at Illinois (12/02/19)
	.474	(18-38)	COPPIN STATE (12/21/19)
FREE THROWS MADE	22		ALABAMA A&M (12/14/19)
	17		COPPIN STATE (12/21/19)
FREE THROW ATTEMPTS	30		ALABAMA A&M (12/14/19)
	22		vs Temple (12/17/19)
	22		at UCF (11/12/19)
FREE THROW PERCENTAGE	.900	(9-10)	at Clemson (12/31/19)
	.889	(8-9)	QUINNIPIAC (11/16/19)
REBOUNDS	45		QUINNIPIAC (11/16/19)
	39		FLORIDA ATLANTIC (11/08/19)
ASSISTS	16		COPPIN STATE (12/21/19)
	16		ALABAMA A&M (12/14/19)
	16		at UCF (11/12/19)
STEALS	9		vs Temple (12/17/19)
	8		FLORIDA ATLANTIC (11/08/19)
BLOCKED SHOTS	7		ALABAMA A&M (12/14/19)
	6		COPPIN STATE (12/21/19)
TURNOVERS	17		COPPIN STATE (12/21/19)
	14		vs Florida (11/22/19)
FOULS	21		at Illinois (12/02/19)
	18		vs Missouri State (11/21/19)

### Miami Individual Double-Doubles (as of Dec 31, 2019) All games

Kameron McGusty
Kameron McGusty
DJ Vasiljevic
Sam Waardenburg
17 pts, 10 reb; at UCF, 11/12/19
12 pts, 10 reb; vs Temple, 12/17/19
13 pts, 10 reb; QUINNIPIAC, 11/16/19
15 pts, 11 reb; COPPIN STATE, 12/21/19



### Miami Season Schedule/Results & Leaders (as of Dec 31, 2019) All games

RECORD:	OVERALL	HOME	AWAY	NEUTRAL
ALL GAMES	9-3	4-1	3-0	2-2
CONFERENCE	1-1	0-1	1-0	0-0
NON-CONFERENCE	8-2	4-0	2-0	2-2

Date	Opponent		Score		Att.	High Points	High Rebounds
11/05/19	*#5 LOUISVILLE		74-87	L	7576	(18)Chris Lykes	(9)Rodney Miller
11/08/19	FLORIDA ATLANTIC	W	74-60		5168	(15)Chris Lykes	(11)Sam Waardenburg
11/12/19	at UCF	W	79-70		7514	(17)Kameron McGusty	(10)Kameron McGusty
11/16/19	QUINNIPIAC	W	80-52		4882	(22)Kameron McGusty	(10)DJ Vasiljevic
11/21/19	#vs Missouri State	W	74-70		2914	(25)DJ Vasiljevic	(8)Rodney Miller
11/22/19	#vs Florida		58-78	L	3245	(16)Chris Lykes	(5)Sam Waardenburg
							(5)Kameron McGusty
11/24/19	#vs UConn		55-80	L	3122	(11)DJ Vasiljevic	(5)Sam Waardenburg
12/02/19	+at Illinois	W	81-79		11819	(28)Chris Lykes	(8)Sam Waardenburg
12/14/19	ALABAMA A&M	W	88-74		4649	(21)Kameron McGusty	(9)Sam Waardenburg
12/17/19	&vs Temple	W	78-77		5064	(17)Chris Lykes	(10)Kameron McGusty
12/21/19	COPPIN STATE	W	91-60		4963	(28)Kameron McGusty	(11)Sam Waardenburg
12/31/19	*at Clemson	Wot	73-68		5549	(27)Chris Lykes	(9)Keith Stone

<sup>\* =</sup> Conference game

<sup># =</sup> Charleston Classic (Charleston, S.C.)
+ = Big Ten/ACC Challenge (Champaign, Ill.)
& = Air Force Reserve Basketball Hall of Fame Invitational (Brooklyn, N.Y.)

<b>Attendance Summary</b>	Games	Attend	Avg/Game
Home	5	27238	5448
Away	3	24882	8294
Neutral	4	14345	3586
Total	12	66465	5539

### Miami Team Game-by-Game (as of Dec 31, 2019) All games

### TEAM STATISTICS

				Total		3-Point	ers	Free thr	OWS		Rebou	nds								
Opponent	Date	Score		fg-fga	pct	3fg-fga	pct	ft-fta	pct	off	def	tot	avg	pf	а	t/o	blk	stl	pts	avg
#5 LOUISVILLE	11/05/19	74-87	L	30-69	.435	10-24	.417	4-11	.364	13	22	35	35.0	13	12	10	4	6	74	74.0
FLORIDA ATLANTIC	11/08/19	74-60	W	30-66	.455	5-18	.278	9-14	.643	11	28	39	37.0	10	13	6	3	8	74	74.0
at UCF	11/12/19	79-70	W	29-62	.468	5-20	.250	16-22	.727	12	21	33	35.7	16	16	9	2	7	79	75.7
QUINNIPIAC	11/16/19	80-52	W	30-72	.417	12-26	.462	8-9	.889	10	35	45	38.0	12	12	9	5	6	80	76.8
vs Missouri State	11/21/19	74-70	W	25-57	.439	9-22	.409	15-17	.882	7	18	25	35.4	18	7	9	4	6	74	76.2
vs Florida	11/22/19	58-78	L	23-55	.418	7-19	.368	5-11	.455	7	21	28	34.2	13	10	14	4	6	58	73.2
vs UConn	11/24/19	55-80	L	25-54	.463	4-10	.400	1-2	.500	7	19	26	33.0	14	13	12	4	4	55	70.6
at Illinois	12/02/19	81-79	W	32-54	.593	10-18	.556	7-13	.538	4	19	23	31.8	21	9	11	2	7	81	71.9
ALABAMA A&M	12/14/19	88-74	W	29-56	.518	8-19	.421	22-30	.733	10	23	33	31.9	12	16	10	7	3	88	73.7
vs Temple	12/17/19	78-77	W	30-60	.500	4-18	.222	14-22	.636	5	32	37	32.4	13	9	11	4	9	78	74.1
COPPIN STATE	12/21/19	91-60	W	28-55	.509	18-38	.474	17-20	.850	4	34	38	32.9	13	16	17	6	7	91	75.6
at Clemson	12/31/19	73-68	Wot	28-64	.438	8-25	.320	9-10	.900	8	28	36	33.2	16	9	12	2	7	73	75.4
Miami		905		339-724	.468	100-257	.389	127-181	.702	98	300	398	33.2	171	142	130	47	76	905	75.4
Opponents		855		330-745	.443	87-270	.322	108-160	.675	144	318	462	38.5	187	177	156	44	65	855	71.2

Games played: 12 Points/game: 75.4 FG Pct: 46.8 3FG Pct: 38.9 FT Pct: 70.2

Rebounds/game: 33.2 Assists/game: 11.8 Turnovers/game: 10.8 Assist/turnover ratio: 1.1 Steals/game: 6.3 Blocks/game: 3.9



### Miami Combined Team Statistics (as of Dec 31, 2019) Conference games only

RECORD:	OVERALL	HOME	AWAY	NEUTRAL
ALL GAMES	1-1	0-1	1-0	0-0
CONFERENCE	1-1	0-1	1-0	0-0
NON-CONFERENCE	0-0	0-0	0-0	0-0

					Tota		3-Poi	nt	F-Thr	OW	1	Rebou	nds									
##	Player	gp-gs	min	avg	fg-fga	fg%	3fg-fga	3fg%	ft-fta	ft%	off	def	tot	avg	pf	dq	а	to	blk	stl	pts	avg
00	Chris Lykes	2-2	73	36.5	17-31	.548	5-10	.500	6-7	.857	0	3	3	1.5	5	0	7	3	1	3	45	22.5
01	DJ Vasiljevic	2-2	75	37.5	10-21	.476	6-12	.500	5-5	1.000	1	10	11	5.5	3	0	4	1	0	1	31	15.5
23	Kameron McGusty	2-2	65	32.5	12-31	.387	3-9	.333	0-0	.000	0	5	5	2.5	3	0	2	4	0	1	27	13.5
11	Anthony Walker	1-0	18	18.0	3-6	.500	1-2	.500	2-4	.500	3	2	5	5.0	2	0	0	1	0	0	9	9.0
05	Harlond Beverly	2-0	38	19.0	5-16	.313	2-7	.286	0-0	.000	0	4	4	2.0	4	0	3	5	0	4	12	6.0
04	Keith Stone	1-0	27	27.0	3-6	.500	0-2	.000	0-0	.000	6	3	9	9.0	5	1	2	0	0	1	6	6.0
21	Sam Waardenburg	2-2	63	31.5	4-11	.364	1-5	.200	0-0	.000	5	5	10	5.0	1	0	3	2	3	1	9	4.5
14	Rodney Miller	2-2	32	16.0	3-5	.600	0-0	.000	0-2	.000	3	8	11	5.5	4	0	0	1	0	0	6	3.0
02	Isaiah Wong	2-0	22	11.0	1-6	.167	0-2	.000	0-2	.000	1	2	3	1.5	2	0	0	4	0	0	2	1.0
22	Deng Gak	1-0	12	12.0	0-0	.000	0-0	.000	0-1	.000	0	2	2	2.0	0	0	0	1	2	2	0	0.0
	Team										2	6	8									
	Total	2	425		58-133	.436	18-49	.367	13-21	.619	21	50	71	35.5	29	1	21	22	6	13	147	73.5
	Opponents	2	425		61-125	.488	15-41	.366	18-26	.692	20	58	78	39.0	31	0	29	26	6	15	155	77.5

TEAM STATISTICS	UM	OPP
SCORING	147	155
Points per game	73.5	77.5
Scoring margin	-4.0	-
FIELD GOALS-ATT	58-133	61-125
Field goal pct	.436	.488
3 POINT FG-ATT	18-49	15-41
3-point FG pct	.367	.366
3-pt FG made per game	9.0	7.5
FREE THROWS-ATT	13-21	18-26
Free throw pct	.619	.692
F-Throws made per game	6.5	9.0
REBOUNDS	71	78
Rebounds per game	35.5	39.0
Rebounding margin	-3.5	-
ASSISTS	21	29
Assists per game	10.5	14.5
TURNOVERS	22	26
Turnovers per game	11.0	13.0
Turnover margin	+2.0	-
Assist/turnover ratio	1.0	1.1
STEALS	13	15
Steals per game	6.5	7.5
BLOCKS	6	6
Blocks per game	3.0	3.0
ATTENDANCE	7576	5549
Home games-Avg/Game	1-7576	1-5549
Neutral site-Avg/Game	-	0-0

Score by Periods	1st	2nd	OT	Totals
Miami	52	84	11	147
Opponents	71	78	6	155

	Date	Opponent		Score	Att.
*	11/05/19	#5 LOUISVILLE	L	74-87	7576
*	12/31/19	at Clemson	Wot	73-68	5549

<sup>\* -</sup> Conference game



# Miami Combined Team Statistics (as of Dec 31, 2019) All games

RECORD:	OVERALL	HOME	AWAY	NEUTRAL
ALL GAMES	9-3	4-1	3-0	2-2
CONFERENCE	1-1	0-1	1-0	0-0
NON-CONFERENCE	8-2	4-0	2-0	2-2

					Total		3-Poir	nt	F-Thro	W		Rebou	ınds									
##	Player	gp-gs	min	avg	fg-fga	fg%	3fg-fga	3fg%	ft-fta	ft%	off	def	tot	avg	pf	dq	а	to	blk	stl	pts	avg
00	Chris Lykes	12-12	361	30.1	69-144	.479	22-57	.386	31-40	.775	0	21	21	1.8	31	0	33	22	3	19	191	15.9
23	Kameron McGusty	12-12	380	31.7	69-157	.439	20-57	.351	24-31	.774	4	54	58	4.8	13	0	25	21	1	13	182	15.2
01	DJ Vasiljevic	12-12	398	33.2	62-124	.500	35-75	.467	22-22	1.000	2	45	47	3.9	16	0	15	8	1	6	181	15.1
05	Harlond Beverly	12-0	221	18.4	33-79	.418	9-23	.391	14-21	.667	3	22	25	2.1	21	0	29	25	1	9	89	7.4
21	Sam Waardenburg	12-12	332	27.7	32-66	.485	7-20	.350	10-19	.526	25	51	76	6.3	20	0	13	16	15	8	81	6.8
14	Rodney Miller	12-12	268	22.3	33-55	.600	0-0	.000	5-13	.385	21	40	61	5.1	28	0	8	7	8	6	71	5.9
04	Keith Stone	5-0	91	18.2	9-17	.529	1-5	.200	8-11	.727	10	10	20	4.0	17	2	4	3	2	3	27	5.4
02	Isaiah Wong	12-0	151	12.6	14-41	.341	4-11	.364	7-9	.778	5	11	16	1.3	8	0	11	13	3	1	39	3.3
11	Anthony Walker	10-0	124	12.4	13-31	.419	2-7	.286	4-9	.444	8	10	18	1.8	8	0	3	8	9	6	32	3.2
22	Deng Gak	7-0	84	12.0	5-8	.625	0-0	.000	2-6	.333	4	10	14	2.0	7	0	1	2	4	4	12	1.7
15	Willie Herenton	4-0	11	2.8	0-2	.000	0-2	.000	0-0	.000	0	0	0	0.0	1	0	0	1	0	1	0	0.0
13	Filippos Gkogkos	2-0	4	2.0	0-0	.000	0-0	.000	0-0	.000	0	2	2	1.0	1	0	0	0	0	0	0	0.0
	Team										16	24	40					4				
	Total	12	2425		339-724	.468	100-257	.389	127-181	.702	98	300	398	33.2	171	2	142	130	47	76	905	75.4
	Opponents	12	2425		330-745	.443	87-270	.322	108-160	.675	144	318	462	38.5	187	1	177	156	44	65	855	71.2

TEAM STATISTICS	UM	OPP
SCORING	905	855
Points per game	75.4	71.2
Scoring margin	+4.2	-
FIELD GOALS-ATT	339-724	330-745
Field goal pct	.468	.443
3 POINT FG-ATT	100-257	87-270
3-point FG pct	.389	.322
3-pt FG made per game	8.3	7.3
FREE THROWS-ATT	127-181	108-160
Free throw pct	.702	.675
F-Throws made per game	10.6	9.0
REBOUNDS	398	462
Rebounds per game	33.2	38.5
Rebounding margin	-5.3	-
ASSISTS	142	177
Assists per game	11.8	14.8
TURNOVERS	130	156
Turnovers per game	10.8	13.0
Turnover margin	+2.2	-
Assist/turnover ratio	1.1	1.1
STEALS	76	65
Steals per game	6.3	5.4
BLOCKS	47	44
Blocks per game	3.9	3.7
ATTENDANCE	27238	39227
Home games-Avg/Game	5-5448	3-8294
Neutral site-Avg/Game	-	4-3586

Score by Periods	1st	2nd	OT	Totals
Miami	411	483	11	905
Opponents	378	471	6	855

_	Date	Opponent		Score	Att.
*	11/05/19	#5 LOUISVILLE	L	74-87	7576
	11/08/19	FLORIDA ATLANTIC	W	74-60	5168
	11/12/19	at UCF	W	79-70	7514
	11/16/19	QUINNIPIAC	W	80-52	4882
#	11/21/19	vs Missouri State	W	74-70	2914
#	11/22/19	vs Florida	L	58-78	3245
#	11/24/19	vs UConn	L	55-80	3122
+	12/02/19	at Illinois	W	81-79	11819
	12/14/19	ALABAMA A&M	W	88-74	4649
&	12/17/19	vs Temple	W	78-77	5064
	12/21/19	COPPIN STATE	W	91-60	4963
*	12/31/19	at Clemson	Wot	73-68	5549

<sup>\* =</sup> Conference game
# = Charleston Classic (Charleston, S.C.)
+ = Big Ten/ACC Challenge (Champaign, III.)
& = Air Force Reserve Basketball Hall of Fame Invitational (Brooklyn, N.Y.)