

2018 MIAMI BASEBALL GAME NOTES

Contact: Camron Ghorbi • Miami Athletic Communications • 5821 San Amaro Drive • Coral Gables, FL 33146 Website: HurricaneSports.com • Facebook • Twitter • Instagram: @CanesBaseball Home to Four National Championships (1982, 1985, 1999, 2001) and 45 NCAA Postseason Appearances

SERIES INFORMATION

Dates: Friday, March 2, 2018 - Sunday, March 4, 2018 Game Times (ET): 7 p.m. | 6:30 p.m. | 11:30 a.m. Site: Coral Gables, Fla. | Mark Light Field (4,999)

TV: ACC Network Extra (all home games)

Flagship Radio: 790 The Ticket (Friday, Sunday)

Student Radio: WVUM 90.5 FM | WVUM.org (all games)

Twitter Updates: @CanesBaseball / @MiamiHurricanes

Live Stats: HurricaneSports.com Postgame Recap: HurricaneSports.com

Series History: Miami leads, 65-13 Coral Gables: Miami leads, 52-6 Orono: Miami leads, 7-5 Neutral Site: Miami leads, 6-2

First Meeting: April 1, 1976 - Miami won, 3-1 Last Meeting: March 15. 2017 - Miami won. 7-2

Streak: Miami, four wins

#24 MIAMI 3-5, 0-0 ACC

2017: 31-27, 16-13 ACC (third place, Coastal) February 28, 2018 (Boca Raton, Fla.) Last Game:

3-5 loss, at FAU

Head Coach: Jim Morris (Elon, 1973) 1,569-695-4 (37th season) DI Career: 1,065-451-3 (25th season) at Miami:

vs. Maine:

SR LHP Jeb Bargfeldt (1-1, 4.91 ERA) Friday: Saturday: SO RHP Greg Veliz (0-1, 3.24 ERA) Sunday: SO RHP Evan McKendry (1-1, 3.86 ERA)

MAINE 2-6, 0-0 America East

2017: 25-29, 8-12 America East Last Game: February 25, 2018 (Emerson, Ga.)

2-6 loss, Ohio

Nick Derba (Manhattan College, 2007) Head Coach:

DI Career: 27-35 (second season) at FAU: 27-35 (second season)

@MaineBaseball Twitter:

Friday: SR RHP Justin Courtney (1-1, 3.09 ERA) SO LHP Trevor DeLaite (1-0, 2.16 ERA) Saturdav: Sunday: R-JR RHP Chris Murphy (0-2, 23.40 ERA)



GAMES 9-11

CORAL GABLES, FLA. (Alex Rodriguez Park at Mark Light Field)

#24 MIAMI HURRICANES (3-5, 0-0 ACC)

Head Coach: Jim Morris (Elon. 1973)

Career Division I Record: 1,569-695-4 (37th season) | **Record at Miami:** 1,065-451-3 (25th season)



MAINE BLACK BEARS (2-6, 0-0 America East)


Head Coach: Nick Derba (Manhattan College, 2007)

Career Division | Record: 27-35 (second season) | Record at Maine: 27-35 (second season)


WEEKEND STORYLINES & NEWS

- Miami's 25th and final season under the direction of **Jim Morris** continues with a weekend series vs. **Maine** (March 2-4).
- Miami swept a midweek pair vs. Maine at The Light in 2017, capturing a 4-3 victory on March 14 and a 7-2 win on March 15.
- The Canes have played the Black Bears 78 times and own a 65-13 series lead. Morris is 15-1-0 in his career vs. Maine.
- Morris, the fifth-winningest coach in the history of college baseball, has compiled 1,569 wins as a Division I head coach.
- · Last time out, the Hurricanes dropped a midweek decision to FAU, 5-4. The game was Miami's first road contest of 2018.
- In its last home game on Feb. 25, Miami handed No. 1 Florida its first loss of the season, capturing a 2-0 shutout victory.
- Evan McKendry was named ACC Pitcher of the Week after twirling six shutout innings vs. the Gators in the series finale. Senior lefthander Jeb Bargfeldt (1-1, 4.91 ERA) will oppose Maine's Justin Courtney (1-1, 3.09 ERA) in the series opener.
- The Canes were ranked No. 24 in the preseason USA TODAY coaches' poll released in late January. Miami also picked up a No. 9 preseason ranking from Perfect Game and a No. 20 preseason ranking from Collegiate Baseball Newspaper.
- UM added a recruiting class ranked as the eighth-best nationwide by Baseball America to a group of 15 returning players.
- Miami has qualified for the College World Series 25 times the second-most of any program nationwide, trailing only Texas (35). The Hurricanes' four national championships (1982, 1985, 1999, 2001) are tied for fifth-most all-time.

PROJECTED STARTING PITCHERS



Game 1: LHP Jeb Bargfeldt 1-1, 4.91 ERA



Game 2: RHP Greg Veliz 0-1, 3.24 ERA



Game 3: RHP Evan McKendry 1-1, 3.86 ERA

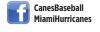
PROJECTED STARTING LINEUP											
Pos.	#	Player	AVG	AB	R	Н	2B	3B	HR	RBI	SB-SBA
С	24	Michael Amditis	.310	29	4	9	1	0	0	4	0-0
1B	30	Alex Toral	.125	24	2	3	1	0	1	5	1-2
2B	9	Willy Escala	.208	24	3	5	1	0	0	0	0-1
SS	16	Freddy Zamora	.160	25	3	4	0	0	0	3	2-2
3B	28	Raymond Gil	.211	19	3	4	1	0	0	0	0-0
LF	4	Michael Burns	.290	31	4	9	2	0	0	5	0-0
CF	51	Tony Jenkins	.125	24	2	3	0	0	0	1	1-4
RF	10	Romy Gonzalez	.200	35	3	7	0	0	0	3	4-4
DH	47	Michael Perez	.333	18	2	6	0	1	2	4	1-1



2018 SCHEDULE (3-5, 0-0 ACC) FEBRUARY (3-5) DATE **OPPONENT** TIME / RESULT Feb. 13 Saturday FanFest & Alumni Game** W. 2-0 Feb. 16 Friday **RUTGERS %** W. 7-1 Feb. 17 Feb. 18 Saturday **RUTGERS** W, 8-5 **RUTGERS %** L, 5-7 Sunday Wednesday MISSOURI L. 0-9 Feb. 21 Feb. 23 Friday FLORIDA L, 3-7 Feb. 24 Saturday **FLORIDA** L, 2-8 Feb. 25 Sunday FLORIDA % W. 2-0 Feb. 28 Wednesday at FAU % L. 4-5 MARCH (0-0) DATE DAY **OPPONENT** TIME / RESULT March 2 Friday MAINE % 7 p.m. March 3 Saturday MAINE 6 p.m. March 4 Sunday MAINE % 11:30 a.m. March 7 Wednesday at FIU % 7 p.m. March 9 Friday **NOTRE DAME*** % 7 p.m. March 10 **NOTRE DAME*** Saturday 7 p.m. March 11 Sunday **NOTRE DAME* %** 1 p.m. March 14 Wednesday at UCF 6:30 p.m. March 16 at Duke* Friday 6 p.m. March 17 at Duke* Saturday 1 p.m. March 18 at Duke* Sunday 1 n.m. March 21 Wednesday FAU 6 p.m. March 23 **Friday** VIRGINIA* 7 p.m. March 24 **VIRGINIA*** % Saturday 7 p.m. March 25 **VIRGINIA*** Sunday 1 p.m. 3:05 p.m. March 27 Tuesday at Miami Marlins (exhibition) March 28 Wednesday at FGCU 6:30 p.m. March 30 Friday at Georgia Tech* 6 p.m. March 31 Saturday at Georgia Tech* 4 p.m. APRIL (0-0) DATE DAY **OPPONENT** TIME / RESULT Sunday at Georgia Tech* April 1 1 n.m. Wednesday April 4 FΔII 6 p.m. April 6 **Friday NORTH CAROLINA*** 7 p.m. April 7 Saturday **NORTH CAROLINA* %** 7 p.m. April 8 Sunday **NORTH CAROLINA* %** 1 p.m. April 11 Wednesday UCF 6 p.m. April 13 Friday at Clemson* 6:30 p.m. April 14 Saturday at Clemson* 5 p.m. April 15 Sunday at Clemson* 1 p.m. April 18 Wednesday **FGCU** 6 p.m. April 20 PITTSBURGH* Friday 7 p.m. April 21 Saturday PITTSBURGH* 7 p.m. PITTSBURGH* April 22 Sunday 1 p.m. April 25 Wednesday FIU 6 p.m. at Florida State* April 27 Friday 6 p.m. April 28 at Florida State* Saturday 6 n.m. April 29 Sunday at Florida State* 1 p.m. MAY (0-0) DATE DAY OPPONENT TIME / RESULT May 4 BETHUNE-COOKMAN Friday 7 p.m. May 5 Saturday **BETHUNE-COOKMAN** 7 p.m. May 6 May 9 Sunday **BETHUNE-COOKMAN** 1 p.m. Wednesday **FGCU** 7 p.m. May 11 Friday at Virginia Tech* 6 p.m. at Virginia Tech* May 12 Saturday 3 p.m. May 13 Sunday at Virginia Tech* 1 p.m. May 15 Wednesday STETSON 7 p.m. May 17 **BOSTON COLLEGE*** Thursday 7 p.m. May 18 May 19 **Friday BOSTON COLLEGE*** 7 p.m. **BOSTON COLLEGE*** Saturday 1 p.m. Tuesday - Sunday 2018 ACC Baseball Championship (Durham, N.C.) Mav 22-27 Home games in CAPS, played at Mark Light Field in Coral Gables, Fla.

indicates Atlantic Coast Conference game

% indicates game will be carried on 790 The Ticket | all games carried on WVUM 90.5 FM All home games carried on ACC Network Extra





UNIVERSITY INFORMATION

Location Enrollment Founded	Coral Gables, Fla. 15,629 1925
Nickname	Hurricanes
Colors	Orange (PMS 1665), Green (PMS 3435) and White
President	Dr. Julio Frenk
Athletics Director	Blake James
Conference	Atlantic Coast Conference
Stadium / Capacity	Alex Rodriguez Park at Mark Light Field / 4,999
Ticket Office Phone	305-284-2263

BASEBALL COACHING / SUPPORT STAFF

Head Coach	Jim Morris
Record at Miami / Seasons	1,065-451-3 (.710) / 24
Career Division I Record / Seasons	1,569-695-4 (.697) / 36
Career Coaching Record / Seasons	1,700-734-4 (.702) / 40

Associate Head Coach / Recruiting Coor. / Hitting Gino DiMare (Miami, 1998) **Assistant Coach / Pitching** J.D. Arteaga (Miami, 2002) **Assistant Coach / Catchers** Norberto Lopez (Nova Southeastern, 1999)

Strength & Conditioning Coach Brian Gabriel (Incarnate Word, 1996) **Athletic Trainer** H.R. Powell (Montclair State, 2013)

Director of Baseball Operations / Camps Robert "G.M." McDaniel (FIU. 2003)

PROGRAM HISTORY

First Year of Baseball	1940
All-Time Program Record	2,539-1,036-18 (.707)
College World Series Appearances / Last	25 / 2016
College World Series Record	48-42 (.533)
NCAA Regional Appearances/ Last	45 / 2016
NCAA Regional Record	125-44 (.740)
NCAA Super Regional Appearances / Last	12 / 2016
NCAA Super Regional Record	18-11 (.621)
Last Postseason Opponent	UC Santa Barbara / 2016
	College World Series (Omaha, Neb.)
Docult	Loct 7-5

POSTSEASON HISTORY

National Championships: 4 (1982, 1985, 1999, 2001)

College World Series Appearances: 25 (1974, 1978, 1979, 1980, 1981, 1982, 1984, 1985, 1986, 1988, 1989, 1992, 1994, 1995, 1996, 1997, 1998, 1999, 2001, 2003, 2004, 2006, 2008, 2015, 2016)

Super Regional Appearances: 12 (1999, 2000, 2001, 2002, 2003, 2004, 2005, 2006, 2008, 2010, 2015, 2016)

Super Regional Titles: 8 (1999, 2001, 2003, 2004, 2006, 2008, 2015, 2016)

NCAA Regional Appearances: 45 (1971, 1973, 1974, 1975, 1976, 1977, 1978, 1979, 1980, 1981, 1982, 1983, 1984, 1985, 1986, 1987, 1988, 1989, 1990, 1991, 1992, 1993, 1994, 1995, 1996, 1997, 1998, 1999, 2000, 2001, 2002, 2003, 2004, 2005, 2006, 2007, 2008, 2009, 2010, 2011, 2012, 2013, 2014, 2015, 2016)

NCAA Regional Titles: 29 (1974, 1978, 1979, 1980, 1981, 1982, 1984, 1985, 1986, 1988, 1989, 1992, 1994, 1995, 1996, 1997, 1998, 1999, 2001, 2002, 2003, 2004, 2005, 2006, 2008, 2010, 2015, 2016)

JB35EB3U

2018 UNIVERSITY OF MIAMI BASEBALL ROST
--

No.	Name	B/T	POS.	HT.	WT.	Year	Hometown / High School / Previous School
0	Gregory Veliz	L/R	RHP	6-2	205	So.	Key West, Fla. (North Broward Prep)
2	Danny Reyes	R/R	OF	6-2	215	Jr.	Miami Springs, Fla. (Broward) (Florida) (Mater Academy)
4	Michael Burns	R/R	OF	5-9	180	RSr.	Littleton, Colo. (Cisco College) (Wichita St.) (Columbine)
7	Chris McMahon	R/R	RHP	6-2	190	Fr.	West Chester, Pa. (West Chester Bayard Rustin)
9	Willy Escala	R/R	INF	5-10	180	Fr.	Miami, Fla. (South Dade)
10	Romy Gonzalez	R/R	INF	6-2	200	Jr.	Miami, Fla. (American Senior)
13	Tyler Paige	R/R	INF	5-10	185	Fr.	Miami, Fla. (Westminster Christian)
14	Evan McKendry	R/R	RHP	6-3	210	So.	Pembroke Pines, Fla. (North Broward Prep)
16	Freddy Zamora	R/R	INF	6-1	180	Fr.	Miami, Fla. (Miami Killian Senior)
18	Michael Mediavilla	R/L	LHP	6-5	225	Sr.	Hialeah, Fla. (Mater Academy)
19	Jeb Bargfeldt	L/L	LHP	6-0	175	Sr.	Owasso, Okla. (Cisco College) (Wichita St.) (Owasso)
21	Hunter Tackett	R/R	OF	6-3	186	Sr.	Knoxville, Tenn. (NW Fla. St.) (Auburn) (Anderson County)
22	Albert Maury, Jr.	R/R	RHP	6-2	205	Sp.	Miami, Fla. (Belen Jesuit)
24	Michael Amditis	R/R	C	5-11	190	RFr	Boca Raton, Fla. (Boca Raton Community)
27	Daniel Epstein	L/L	LHP	6-0	175	RJr.	Weston, Fla. (University School)
28	Raymond Gil	R/R	3B	6-0	215	Fr.	Miami, Fla. (Gulliver Prep)
30	Alex Toral	L/L	1B	6-1	225	Fr.	Davie, Fla. (Archbishop McCarthy)
31	Isaac Quinones	R/R	C	5-9	189	Fr.	Pembroke Pines, Fla. (West Broward)
32	Alex Ruiz	R/R	RHP	6-1	195	Fr.	Miami, Fla. (Westminster Christian)
34	Daniel Rivero	R/R	RHP	6-3	200	So.	Davie, Fla. (Pembroke Pines Charter)
35	Andrew Cabezas	R/R	RHP	6-0	180	Jr.	Miami Gardens, Fla. (Coral Gables Senior)
36	Jeremy Cook	L/L	LHP	6-1	205	Fr.	Weston, Fla. (Flanagan)
37	Kam Lane	R/R	OF	6-2	195	Jr.	Eagle, Idaho (Salt Lake Community College) (Eagle)
38	Connor Allen	L/L	1B	6-4	210	Fr.	Merritt Island, Fla. (Merritt Island)
39	Cooper Hammond	R/R	RHP	6-3	205	RSr.	Venice, Fla. (Venice Senior)
43	Gabe Rivera	R/R	OF	5-11	210	Fr.	Miami, Fla. (Miami Killian Senior)
44	Dylan Cloonan	L/L	LHP/OF	6-2	194	Fr.	Cutler Bay, Fla. (Westminster Christian)
45	Joe Sparber	R/R	C	6-1	205	Fr.	Lincroft, N.J. (Christian Brothers Academy)
47	Michael Perez	R/R	RHP	6-1	210	RSr.	Miami, Fla. (Miami Dade College) (FIU) (Killian)
51	Tony Jenkins	R/R	OF	6-0	190	Fr.	Rockledge, Fla. (Holy Trinity Episcopal)
52	Frankie Bartow	R/R	RHP	6-3	200	Jr.	Miami, Fla. (TERRA)
99	Daniel Federman	L/R	RHP	6-0	195	Fr.	Pembroke Pines, Fla. (Archbishop McCarthy)

Head Coach: Jim Morris, Elon (1973), 25th season

Assistant Coaches: Gino DiMare, Miami (1998), 19th season

J.D. Arteaga, Miami (2002), 16th season

Norberto Lopez, Nova Southeastern (1999), third season


Student Coach: Chris Diaz, Miami (first season)

Strength & Conditioning Coach: Brian Gabriel, Incarnate Word (1996), fifth season **Director of Baseball Operations & Camps:** Robert McDaniel, FIU (2003), 16th season

Athletic Trainer: H.R. Powell, Montclair State (2013), third season **Communications**: Camron Ghorbi, Miami (2011), seventh season

PRONUNCIATION GUIDE

Michael Amditis am-DEE-tiss J.D. Arteaga ar-tee-AH-gah Jeb Bargfeldt BARG-feld bar-TOE Frankie **Bartow** Andrew Cabezas kuh-BAY-suss duh-MAWR-ee Gino **DiMare** Michael Mediavilla med-EE-uh-VEE-uh Isaac Quinones keh-NOH-nyez Danny Reyes RAY-iss Gregory Veliz vuh-LEEZ









JIM MORRIS

HEAD COACH

THE HURRICANES' SKIPPER

1999 & 2001 National Coach of the Year (*CBN*) 1999 & 2001 National Coach of the year (*ABCA*) 1994 Coach of the Year (*Baseball America*) 2008 ACC Coach of the Year



It doesn't matter if his roster is full of rookies or veterans, University of Miami head coach Jim Morris continues to produce some of college baseball's most consistent and dominant teams entering his 25th and final season in Coral Gables. With a talented staff around him, Morris' Hurricanes are continually the class of collegiate baseball, having won national titles in 1999 and 2001 and the ACC Baseball Regular Season Championship in 2008, 2014 and 2016.

In his 24-season tenure at Miami, no program has qualified for the College World Series as much as Morris and his Hurricanes. Miami, which has qualified for the NCAA Tournament on 45 occasions, has made it to Omaha in 13 of Morris' 24 seasons in Coral Gables - including most recently in 2016, when Miami was awarded the No. 3 national seed for the NCAA postseason.

Morris set an NCAA record for guiding a program to the CWS in each of his first six years at UM. In addition, Morris has won 17 of 23 NCAA Regional appearances at UM, including a record 13 straight to start his tenure in Coral Gables. His teams qualified for NCAA Regionals for a streak of 32 straight years, beginning with his final nine seasons (1985-1993) at Georgia Tech and his first 23 seasons at Miami (1994-2016).

A three-time national coach of the year and 2008 Atlantic Coast Conference Coach of the Year, Morris has directed the Hurricanes to a 1,065-451-3 (.703) mark since arriving in 1994. Including his 12 seasons at Georgia Tech (1982-93), Morris has forged a 1,569-695-4 (.693) Division I record in 36 years as a head coach. Overall, Morris has been the head coach at the collegiate level for 40 seasons, spending the first four at DeKalb (Ga.) C.C. from 1976-79, and has recorded a 1,700-734-4 (.698) mark.

In addition to carrying on Miami's great baseball reputation in the last 24 years, Morris personally led the charge in the construction of Alex Rodriguez Park, and logged hundreds of hours raising funds for the stadium's renovation prior to its reopening in 2009.

Two Hurricanes were selected in the 2017 Major League Baseball First-Year Player Draft; junior outfielder Carl Chester was selected in the 12th round by Tampa Bay and junior righhander Jesse Lepore was drafted in the 24th round by Colorado. The Hurricanes finished sixth in the overall ACC standings in 2017 and advanced to the semifinals of the ACC Championship in Louisville, Ky.

Morris reached two coaching milestones in 2016, as he led the program to its 25th College World Series appearance in history, its third straight ACC Coastal Division title and the program's second ACC Regular Season Championship in a three-year span.

Morris became just the sixth coach in the history of Division I baseball to reach the 1,500-win plateau when Miami topped Louisville 8-4 in dramatic fashion on March 18, 2016. Eight days later, Miami topped Clemson 5-4 in 11 innings - also in walk-off fashion - to send Morris to his 1,000th win at the helm of the Hurricanes.

Under his direction, the Hurricanes set the program record for fielding percentage with a sparkling .983 mark in 2016, a figure that ranked best nationwide. Seven Hurricanes were selected in the 2016 Major League Baseball First-Year Player Draft, including the program's first first-round selection since 2010 in catcher Zack Collins (No. 10, Chicago



White Sox). Morris also helped guide two Hurricanes to a pair of major awards: Collins became the first Hurricane to win the Johnny Bench Award as the nation's top collegiate catcher in 2016, while Bryan Garcia set the program saves record and became the first Hurricane to win the NCBWA Stopper of the Year Award.

Morris entered 2015 as among the winningest active coaches in Division I baseball with 1,435 wins. He wasted little time in moving up the record books, moving into sole possession of eighth place in all-time wins (1,439) on Feb. 15 with a 25-4 win over Rutgers and then seventh place with a 9-5 win over Louisville on March 7 (1,445).

Miami captured the 2014 ACC Regular Season Championship under his watch, recording 24 wins in conference play for the first time in program history. Morris reached two coaching milestones in the first half of the 2014 season. He became just the eighth Division I coach to reach 1,400 wins in a 5-2 win over Boston College on March 8, and won his 900th game at Miami in a 7-1 upset of No. 3 Virginia on March 22.

Among the players Morris coached at Miami that have gone on to play in the Major Leagues are Peter O'Brien (Kansas City), Chris Hermann (Arizona), Yasmani Grandal (Los Angeles Dodgers), Jemile Weeks (Boston), Danny Valencia (Oakland), Jon Jay (Chicago), Yonder Alonso (Oakland), Ryan Braun (Milwaukee), Ryan Jackson (St. Louis), Pat Burrell (Philadelphia), Alex Cora (New York Mets), Bobby Hill (San Diego), Aubrey Huff (Detroit), Chris Perez (Cleveland), Cesar Carrillo (San Diego), Brian Barton (St. Louis), Gaby Sanchez (Florida), Charlton Jimerson (Houston), Jay Tessmer (New York Yankees), Danny Graves (Cincinnati) and Jason Michaels (Houston), among many others. From his days at Georgia Tech include Nomar Garciaparra (Los Angeles), Jay Payton (Oakland) and Jason Varitek (Boston).

FAMILY MAN

Coach Morris and his wife Nhan live in Miami with their six-year old son, James W. Morris IV (Will).





WEEKEND NEWS & NOTES

MIAMI HOSTS BLACK BEARS AT THE LIGHT

- The University of Miami will continue its 25th and final season under the direction of head coach Jim Morris with a three-game weekend series against visiting Maine at Mark Light Field.
- Miami swept a midweek pair against Maine in March of 2017, winning 4-3 on March 14 and 7-2 on March 15. The Hurricanes have a 65-13 all-time series lead against the Black Bears, and have played them at least once in five of the past six seasons dating back to 2013.
- The series was originally scheduled for a four-game set with a doubleheader Saturday, but the series was rearranged and game times were adjusted. Saturday's Game 2 will be played at 6 p.m. and Sunday's series finale is set for 11:30 a.m.
- Senior lefthander and 2017 ace **Jeb Bargfeldt** (1-1, 4.91 ERA) will start the series opener opposite Maine's senior RHP Justin Courtney (1-1, 3.09 ERA). First pitch is set for 7 p.m.

McKENDRY NAMED ACC PITCHER OF THE WEEK

- Sophomore RHP **Evan McKendry** was named ACC Pitcher of the Week after helping Miami hand No. 1 Florida its first loss of the season on Feb. 25. McKendry tossed six shutout innings with eight strikeouts. He did allow a hit until the fifth inning in a dominant outing.
- The honor was the first of McKendry's career and second straight week a Hurricane was selected; junior outfielder **Danny Reyes** was named ACC Co-Player of the Week on Feb. 19.
- Reyes powered Miami to a series victory on opening weekend, batting .727 over the course of three games vs. the Scarlet Knights.
- Reyes had the fifth-highest average of any player in Division I over the opening weekend of college baseball. His series included four doubles and one home run - a two-run shot on Opening Day.

MORRIS TO CAP LEGENDARY 25-YEAR CAREER

- Head coach **Jim Morris** the fifth-winningest coach in the history of Division I baseball and second-winningest active coach - begins his 25th and final season at the helm in Coral Gables in 2018.
- Morris has led the Hurricanes to 13 appearances in the College World Series - more than any other program since his arrival in 1994 and won national championships in 1999 and 2001.
- Morris has 180 more wins than the next active coaching wins leader, **Mike Fox** of North Carolina, and is one of just two coaches who ranks in the top five for career wins and is still an active coach.
- The "Jim Morris Final Season" logo will be painted behind home plate for all home games at The Light, and a jersey patch with the logo will adorn every one of the Hurricanes' uniform combos.

'FAB-5' FRESHMEN A BIG PART OF UM INFIELD

- Four true freshmen and one redshirt freshman comprised the University of Miami's starting infield during the opening weekend against Rutgers, marking the first time in Jim Morris' 25 years that such a young group started in the field.
- 1B Alex Toral, 2B Willy Escala, SS Freddy Zamora, 3B Raymond **Gil** and C **Michael Amditis** all started in each of the three games against Rutgers. All four also started vs. FAU on Feb. 28.
- Toral crushed a three-run home run for his first collegiate hit on Feb. 17, while Escala, Zamora and Gil each recorded the first hits of their careers vs. Rutgers. Amditis batted .417 vs. the Scarlet Knights.

OPENING DAY RESULTS

Jim Morris Era (22-3)

2018	Rutgers	W, 7-1
2017	Rutgers	W, 3-0
2016	Rutgers	W, 4-1
2015	Rutgers	W, 5-2
2014	Maine	W, 6-3
2013	Rutgers	W, 5-4
2012	Rutgers	W, 6-2
2011	Rutgers	W, 2-1 (11)
2010	Rutgers	W, 12-1
2009	Rutgers	W, 6-1
2008	Cincinnati	W, 3-1
2007	Mercer	L, 5-6
2006	FIU	W, 17-3
2005	FIU	W, 7-0
2004	Florida	L, 0-3
2003	FIU	W, 12-7
2002	Tennessee	W, 5-4
2001	FAU	W, 9-3
2000	Lynn	W, 5-4
1999	Barry	W, 8-3
1998	Barry	W, 9-0
1997	Hawai'i	L, 2-3
1996	Barry	W, 25-0
1995	FAU	W, 5-2
1994	Barry	W, 8-0

UM IN THE POLLS: WEEK 3

- Perfect Game: #22
- USA Today Coaches Poll: #24

LAST 5 OPENING DAY STARTERS

- 1		
	2018	Jeb Bargfeldt vs. Rutgers (W)
	2017	Jesse Lepore vs. Rutgers (W)
	2016	Thomas Woodrey vs. Rutgers (W
	2015	Andrew Suarez vs. Rutgers (ND)
ŀ	2014	Chris Diaz vs. Maine (W)

WINNINGEST ACTIVE COACHES

- 1) Mike Martin (Florida State) 1.952
- 2) **JIM MORRIS (Miami) 1,569**
- 3) Mike Fox (North Carolina) 1,389
- 4) Paul Mainieri (LSU) 1.381
- 5) John Anderson (Minnesota) 1.251
- 6) Keith Guttin (Missouri St.) 1,223
- 7) Danny Hall (Georgia Tech) 1,202
- 8) Wayne Graham (Rice) 1,150
- 9) Gary Gilmore (Coastal) 1,145
- 10) Mike Gillespie (UC Irvine) 1,130

USA TODAY PRESEASON POLL

- Florida* 1)
- 2) Oregon State
- 3) Texas Tech
- 4) Texas Christian
- 5) Florida State*
- 6) Arkansas
- 7) North Carolina*
- 8) Kentucky
- 9) Louisiana State
- 10) Vanderbilt
- 11) Texas A&M
- 12) Cal State Fullerton
- 13) Louisville
- 14) UCLA
- 15) Mississippi State
- 16) Stanford
- 17) **Dallas Baptist**
- 118) Virginia*
- 19) Mississippi
- 20) Texas
- 21) Clemson*
- 22) Houston
- 23) South Alabama
- 24) Miami
- 25) NC State

2018 ACC PRESEASON POLL

Atlantic Division

- 1) Florida State (13) 95
 - 2) Louisville 78
 - 3) Clemson 70
 - 4) NC State 53
- 5) Wake Forest (1) 52
- 6) Boston College 25
- 7) Notre Dame 19

Coastal Division

- 1) North Carolina (12) 96
 - 2) Virginia (2) 83
 - 3) Duke 62
 - 4) MIAMI 60
 - 5) Georgia Tech 46
 - 6) Virginia Tech 27
 - 7) Pittsburgh 18

Overall Champion:

Florida State (10)

North Carolina - 3

Wake Forest - 1







^{*} indicates 2018 opponent

MIDWEEK NEWS & NOTES

PEREZ CONNECTS ON SECOND HOMER VS. FAU

- Senior designated hitter Michael Perez clubbed a two-run homer against FAU on Feb. 28, continuing an impresive stretch at the plate.
- Making his first start of the season at third base in the series opener vs. Florida on Feb. 23, Perez swatted his first home run as a Hurricane in the game's first inning against projected MLB Draft first round pick Brady Singer.
- Perez batted .300 against the Gators (3-for-10) and since starting his first game vs. Missouri on Feb. 21, ranks second on Miami with a .294 average. He has started the past five games and leads Miami in triples (one), home runs (two), RBI (four) and slugging (.765).

CABEZAS PICKS UP SECOND SAVE OF YEAR

- Junior righthander **Andrew Cabezas** assumed closer responsibilities entering the year and earned his first save of the year in an 8-5 win over Rutgers on Feb. 17. He earned his second save with three innings against Florida in the series finale on Feb. 25.
 - The junior struck out five batters and threw 64 pitches vs. UF.
- Cabezas has allowed just two hits in five appearances spanning 7.1 innings. He is holding hitters to an absurdly low .080 average.
 - Cabezas has five career saves and 142 career strikeouts.

TORAL JOINS ELITE COMPANY WITH HOME RUN

- Freshman 1B Alex Toral joined elite company when he swatted his first hit as a Hurricane over the fence for a three-run home run in a 7-5 win over Rutgers on Sat., Feb. 17.
- Toral became the first Hurricane to connect on a home run for his first collegiate hit since Chicago White Sox' first-round draft pick Zack Collins did so in 2014. Before Collins, the last Hurricane to homer for their first hit was Cleveland Indians All-Star Yonder Alonso.

JEB! SOUTHPAW PITCHING ON FRIDAYS

- Senior lefthander Jeb Bargfeldt, an All-ACC Second Team selection a season ago, picked up where he left off in his first start of the season, tossing five strong innings to pick up a win against Rutgers on Opening Day.
- Bargfeldt did struggle in his start against Florida on Feb. 23, allowing a career-high nine hits and five runs vs. the Gators.
- In 17 career starts at The U, Bargfeldt has allowed two or fewer runs in 13, including against Rutgers, when he allowed one run.
- Bargfeldt was one of the best pitchers in the conference in 2017, earning second-team All-ACC recognition and finishing with a 6-2 record and 1.63 ERA in conference play across 10 starts.

MIAMI RETURNS ACC'S TOP TWO ERA LEADERS

- The Miami Hurricanes return the top two ACC ERA leaders from the 2017 season: iunior reliever **Andrew Cabezas** (2.15 ERA in 2017) and senior ace lefthander **Jeb Bargfeldt** (2.28 ERA in 2017).
- Cabezas, who opens the season as the team's closer, recorded three saves in 2017 and struck out 80 batters compared to 23 walks. Sophomore rightander **Greg Veliz**, who has started on Saturdays, ranked 14th in the ACC in ERA (3.38) in 2017. Those three pitchers also ranked among the top 10 in the ACC in batting average: Veliz was No. 1 (.188), Bargfeldt was No. 6 (.198) and Cabezas was No. 9 (.221).

2017 RETURNING TEAM LEADERS

OFFENSE

Average: Amditis (.357) Games Plaved: Gonzalez (58) Games Started: Gonzalez (58) At Bats: Gonzalez (223) Runs: Gonzalez (37) Hits: Gonzalez (59) **Doubles**: Gonzalez (9) **Triples**: Burns (3)

Home Runs: Gonzalez (11) Runs Batted In: Gonzalez (38) Total Bases: Gonzalez (103) **Slugging:** Gonzalez (.462)

Walks: Gonzalez (27) On-Base: Amditis (.438) **Steals**: Gonzalez (13)

PITCHING

ERA: Cabezas (2.15) Wins: Bargfeldt (7) Losses: Mediavilla (5) **Appearances**: Cabezas (35) **Starts:** Bargfeldt (15) Complete Games: Bargfeldt (1) Saves: Bartow (12) **Innings**: Barqfeldt (87.0) Hits Allowed: Bargfeldt/Mediavilla (62) Runs Allowed: Mediavilla (45) Earned Runs Allowed: Mediavilla (37) Walks: Mediavilla (40) Strikeouts: Cabezas (80) Wild Pitches: Mediavilla (9) **B/AVG**: Veliz (.166)

THE LAST TIME A HURRICANE...

Led Off Game with HR.... Had Six Hits in a Game... Five Hits... Two Hits in One Inning... Hit Three HR's in a Game... Two HR's... Hit Two HR's in One Inning... Hit Pinch Hit HR...

Hit Inside the Park HR... Hit Grand Slam... Hit for the Cycle...

David Thompson (5/15/2015 vs. Georgia Tech)

Recorded 10 RBI in One Game... Nine RBI... Eight RBI... Seven RBI... Six RBI...

Recorded CG 1-Hit S/O...

Danny Valencia (4/9/2005 vs. Virginia) Michael Burns (3/12/2017 vs. Georgia Tech) Jacob Heyward (5/16/2015 vs. Georgia Tech)

Recorded Back-to-Back CG's... Recorded a Perfect Game...

Recorded a No-Hitter (non-PG)...

Carl Chester (3/21/2015 vs. Wake Forest) **Back-to-Back Games with Leadoff HR...** Charlton Jimerson (6/09/2001, 6/11/2001) Mark Sobolewski (3/18/2008 vs. Cornell) George Iskenderian (6/12/2015 vs. FAU) Zack Collins (3/6/2016 vs. Manhattan) David Thompson (5/15/2015 vs. Georgia Tech) Romy Gonzalez (5/5/2017 vs. Bethune-Cookman) Kevin Brown (3/16/1999 vs. Ohio State) Johnny Ruiz (4/8/2017 vs. Duke) Paco Figueroa (5/8/2005 vs. Jacksonville) Michael Burns (4/22/2017 vs. Florida State) Gaby Sanchez (5/2/2003 vs. Pace)

Kevin Brown (5/27/2001 vs. Stetson)

Threw Complete Game Shutout... Thomas Woodrey (5/14/2015 vs. Georgia Tech) David Gil (5/12/2000, 5/27/2000) Thomas Woodrey (5/14/2015 vs. Georgia Tech) Javi Salas (3/4/2014 vs. Villanova) Alex Fernandez (3/18/1989 vs. Maine)

> Evan McKendry (5/16/2017 vs. FGCU) Chris Hernandez (6/2/2010 vs. Florida) Brian Walker (3/16/2001 vs. East Carolina)

Struck Out 10 Batters... Recorded Three-Pitch Inning... Recorded Three Pickoffs in a Game...







MIDWEEK NEWS & NOTES

RETURNING ARMS APLENTY

- Head coach Jim Morris and pitching coach J.D. Arteaga will enjoy the return of Miami's top nine pitchers from 2017 ranked by ERA.
- Redshirt senior Cooper Hammond (0.00), redshirt junior Daniel Epstein (2.08), junior Andrew Cabezas (2.15), senior Jeb Bargfeldt (2.28), sophomore **Greg Veliz** (3.38), junior **Frankie Bartow** (3.60), sophomore Albert Maury, Jr. (3.62), sophomore Evan McKendry (4.10) and senior **Michael Mediavilla** (4.45) all returned for 2018.

YOUNG LINEUP PRODUCES IN EARLY SEASON

- Miami has started five true freshman, one redshirt freshman and six newcomers to the roster in the early season, and the results have been impressive.
- Redshirt freshman Michael Amditis batted .417 (5-for-12) and scored three runs vs. Rutgers, while freshman Willy Escala led Miami with a .429 average in three games vs. Florida.
 - Freshman OF **Tony Jenkins** leads Miami with five walks this year.

FEDERMAN IMPRESSING IN FIRST YEAR

- Freshman righthander **Daniel Federman** has delivered an impressive start to his Miami career, allowing just one earned run in 9.1 innings spanning five appearances.
 - The freshman posted one scoreless inning vs. Mizzou (Feb. 21).
- Federman, a righthander from Pembroke Pines, Fla., was in the mix for Miami's fourth and final rotation spot during the spring. He struck out three batters and allowed two hits in 4.2 IP vs. Rutgers

GONZALEZ LOOKING FOR BIG JUNIOR YEAR

- After powering the Miami offense as a sophomore, **Romy Gonzalez** returns for a junior year where he will lead the UM offense.
- A Cape Cod League All-Star Game selection this past summer, Gonzalez leads all returning hitters in nearly every offensive category, including at bats (223), runs (37), hits (59), doubles (nine), home runs (11), RBI (38), total bases (103), slugging percentage (.462), walks (27) and steals (13).
- Gonzalez and OF **Carl Chester** were the only two Miami players to start all 58 games in 2017. He started in RF vs. Rutgers and Mizzou.

REYES ANOTHER IMPACT NEWCOMER

- Junior outfielder **Danny Reyes** was another key addition to the Hurricanes this past offseason after transferring in from Broward College; Reyes spent his freshman season at Florida.
- A power bat from nearby Mater Academy and a native of Miami Springs, Fla., Reyes was selected by the Boston Red Sox in the 39th round of the 2015 MLB Draft out of high school.
- Reves hit cleanup against Rutgers, No. 3 vs. Mizzou and projects to hit in the middle of Miami's lineup in his first season at The U.

HIGH EXPECTATIONS

• The Hurricanes were ranked in the **top 25 in three preseason** polls: #9 by Perfect Game, #20 by Collegiate Baseball Newspaper and #24 in the USA TODAY preseason coaches poll.

MORRIS FRA: YEAR-RY-YEAR

MU	KKIS EKA: YEAK-BY	-YEAK
2018		3-5
2017		31-27
2016	College World Series	50-14
2015	College World Series	50-17
2014	NCAA Regional	44-19
2013	NCAA Regional	37-25
2012	NCAA Regional	36-23
2011	NCAA Regional	38-23
2010	NCAA Super Regional	43-20
2009	NCAA Regional	38-22
2008	College World Series	53-11
2007	NCAA Regional	37-24
2006	College World Series	42-24
2005	NCAA Super Regional	41-19-1
2004	College World Series	50-13
2003	College World Series	45-17-1
2002	NCAA Super Regional	34-29
2001	National Champions	53-12
2000	NCAA Super Regional	41-19-1
1999	National Champions	50-13
1998	College World Series	51-12
1997	College World Series	51-18
1996	College World Series	40-14
1995	College World Series	48-17

ACC YEAR-BY-YEAR RECORDS

1994 College World Series

- 10	74.11	
2017	16-13	Third Place, Coastal
2016	21-7	First Place, Coastal
2015	22-8	First Place, Coastal
2014	24-6	First Place, Coastal
2013	14-16	Fifth Place, Coastal
2012	16-14	Third Place, Coastal
2011	19-10	Fourth Place, Coastal
2010	20-10	Third Place, Coastal
2009	18-12	Third Place, Coastal
2008	23-5	First Place, Coastal
2007	17-13	Third Place, Coastal
2006	17-13	Fourth Place, Coastal
2005	19-10-1	Third Place, ACC*
		/6

^{*} no Atlantic / Coastal division split

PERFECT GAME POLL (2/26)

- 1) Florida*
- Oregon State
- 2) 3) Texas Christian
- 4) Texas Tech
- Florida State*
- Kentucky
- Stanford
- Mississippi
- Arkansas
- 10) North Carolina State
- 11) Louisville
- 12) Texas A&M
- 13) UCI A
- 14) Louisiana State
- 15) Indiana
- 16) Clemson*
- Vanderbilt 17)
- 18) Southern Mississippi
- 19) Houston
- 20) Sam Houston State
- 21) North Carolina*
- 22) Miami
- 23) Texas
- 24) Oklahoma
- 25) Duke*

COLLEGIATE BASEBALL POLL (2/26)

- Oregon State
- 2) Florida*
- 3) Florida State*
- 4) Texas Tech
- 5) Vanderbilt
- Kentucky
- Clemson*
- 8) Stanford
- 9) UCI A

49-14

- 10) Louisville
- 11) South Alabama
- 12) Texas Christian
- 13) San Diego
- 14) Louisiana State
- 15) Arkansas
- 16) North Carolina State
- 17) Texas A&M
- 18) Auburn
- 19) Stetson*
- 20) Mississippi 21) St. John's
- 22) Indiana
- 23) South Carolina
- 24) **Dallas Baptist**
- 25) Southern Mississippi



^{*} indicates 2018 opponent

^{*} indicates 2018 opponent

J

MIDWEEK NEWS & NOTES

THE DESTINATION IS THE SAME: OMAHA

- Miami made its second straight trip to the **College World Series** in **2016**, marking the program's 25th all-time trip to Omaha, Neb.
- Miami's **25** College World Series trips are the **second-most of any program** in the country. The Hurricanes have won **48 games** in the College World Series, the **fourth-most** of any program; Miami's **four national championships** rank **fifth-most**.
- Since the NCAA began award national seeds prior to 1999, Miami has been **among the top eight seven seasons: 1999** (#1), **2001** (#2), **2003** (#8), **2004** (#3), **2008** (#1), **2015** (#5) and **2016** (#3).

RECRUITING CLASS AMONG NATION'S ELITE

- The University of Miami's recruiting class was ranked among the nation's best by a number of publications heading into 2018.
- Miami's class was ranked as the eighth-best group nationwide by both Baseball America and D1Baseball in their yearly rankings.

GIL, McMAHON PICK 'THE U' OVER 'THE SHOW'

- Freshmen **Raymond Gil** (37th round, Oakland) and **Chris McMahon** (33rd round, Atlanta) both spurned professional overtures for a career at Miami after being selected in the 2017 MLB Draft.
- McMahon was ranked No. 76 overall in *Baseball America*'s list of the top 500 MLB Draft-eligible prospects. Fellow freshmen **Alex Toral** (No. 199), **Gabe Rivera** (No. 329) and **Connor Allen** (No. 440) also cracked *Baseball America* rankings.

MIAMI IS #MLBU

• No school in the ACC has had **more players drafted than Miami**, which has seen **282** players picked into the professional ranks - including seven in 2016. Since 1990, UM has produced **181 draft picks** - 18 more than the next-highest ACC total (163, Clemson).

ONE OF THE GAME'S TOP SKIPPERS

- Jim Morris' **1,568** wins at the Division I level are **fifth-most** in the history of college baseball and **second-most** among active skippers.
- Morris reached two major milestones in 2016 he became the **fifth coach** to reach **1,500** wins on March 18 against Louisville and won his **1,000th game at Miami** on March 26 vs. Clemson.

MIAMI TOPS ALUMNI, 2-0, IN ANNUAL GAME

- The Miami Hurricanes welcomed back more than 120 alumni over the course of Alumni Weekend (Feb. 8-10), including a record crowd of 94 alumni who were introduced during pregame festivities at the annual Miami Alumni Game on Sat., Feb. 10.
- Boston Red Sox manager **Alex Cora**, Seattle Mariners slugger **Danny Valencia**, Chicago Cubs outfielder **Jon Jay** and Cleveland Indians All-Star **Yonder Alonso** were among the more than 40 alumni in attendance at the First Pitch Banquet on Fri., Feb. 9.
- Facing a talented alumni roster that included the likes of former Kansas City Royals outfielder **Peter O'Brien**, New York Mets prospect **David Thompson**, former big leaguer **Aubrey Huff**, Tampa Bay minor leaguer **Carl Chester** and others, the Hurricanes won, 2-0.

D1 Baseball Poll (2/26)

- 1) Florida*
- 2) Oregon State
- Texas Tech
- 4) Florida State*
- 5) Arkansas
- 6) Texas Christian
- 7) Kentucky
- 8) Stanford
- 9) Mississippi
- 10) Texas A&M
- 11) UCLA
- 12) Vanderbilt
- 13) Louisville
- 14) Clemson*
- 15) South Alabama
- 16) Southern Mississippi
- 17) Indiana
- 18) East Carolina
- 19) Virginia*
- 20) North Carolina*
- 21) Mississippi State
- 22) Louisiana State
- 23) Texas
- 24) Houston
- 25) Dallas Baptist

BASEBALL AMERICA POLL (2/26)

	orid	

- 2) Oregon State
- 3) Florida State*
- 4) Stanford
- 5) Texas Tech
- 6) Arkansas
- 7) Texas Christian
- 3) Kentucky
- Texas A&M
- 10) Clemson*
- 11) UCLA
- 12) Mississippi
- 13) North Carolina*
- 14) Virginia*
- 15) Southern Mississippi
- 16) Louisiana State
- 17) Texas
- 18) Vanderbilt
- 19) Louisville
- 20) Indiana
- 21) South Alabama
- 22) St. John's
- 23) UCF*
- 24) Connecticut
- 25) Auburn

GAME-WINNING HITS / RBI

HIT/RBI

FC RBI

2R

2-RBI 1B

INNING

B-2

B-3

R-5

PLAYER

Amditis

Burns

Burns

DATE OPP.

2/16 Rutgers

2/17 Rutgers

2/25 Florida

HOME RUN TRACKER (4)

DATE	OPP.	PLAYER	RUNS	INNING
2/16	Rutgers	Reyes	2-R	B-3
2/17	Rutgers	Toral	3-R	B-3
2/23	Florida	Perez	2-R	B-1
2/20	at EATI	Doroz	2_D	T_7





^{*} indicates 2018 opponent

^{*} indicates 2018 opponent



2018 Miami Hurricanes Baseball Game Results for Miami (FL) (as of Feb 28, 2018) (All games)



_	Date	Opponent		Score	Inns	Overall	ACC	Pitcher of record	Attend	Time
	Feb 16, 2018	RUTGERS	W	7-1	9	1-0-0	0-0-0	Bargfeldt, J (W 1-0)	3001	3:14
	Feb 17, 2018	RUTGERS	W	8-5	9	2-0-0	0-0-0	Hammond, C. (W 1-0)	2750	3:56
	Feb 18, 2018	RUTGERS	L	5-7	9	2-1-0	0-0-0	McKendry, E. (L 0-1)	2257	3:22
	Feb 21, 2018	MIZZOU	L	0-9	9	2-2-0	0-0-0	Mediavilla (L 0-1)	2202	3:20
	Feb 23, 2018	#1 FLORIDA	L	3-7	9	2-3-0	0-0-0	Bargfeldt, J (L 1-1)	3596	2:43
	Feb 24, 2018	#1 FLORIDA	L	2-8	9	2-4-0	0-0-0	Veliz, G. (L 0-1)	4156	2:56
	Feb 25, 2018	#1 FLORIDA	W	2-0	9	3-4-0	0-0-0	McKendry, E. (W 1-1)	3388	2:48
	Feb 28, 2018	at FAU	L	4-5	9	3-5-0	0-0-0	Mediavilla (L 0-2)	1844	3:23

() extra inning game



2018 Miami Hurricanes Baseball Overall Statistics for Miami (FL) (as of Feb 28, 2018) (All games Sorted by Batting avg)



Record: 3-5 Home: 3-4 Away: 0-1 ACC: 0-0

Player	avg	gp-gs	ab	r	h	2b	3b	hr	rbi	tb	slg%	bb	hp	so ç	gdp	ob%	sf	sh	sb-att	ро	а	е	fld%
Danny Reyes	.400	7-7	25	5	10	5	0	1	4	18	.720	1	1	5	0	.429	1	0	0-0	2	0	0	1.000
Michael Perez	.333	6-5	18	2	6	0	1	2	4	14	.778	2	1	5	1	.429	0	0	1-1	0	4	1	.800
Michael Amditis	.310	8-8	29	4	9	1	0	0	4	10	.345	1	1	7	0	.344	1	0	0-0	73	3	1	.987
Michael Burns	.290	8-8	31	4	9	2	0	0	5	11	.355	2	1	8	0	.353	0	0	0-0	14	0	0	1.000
Dylan Cloonan	.250	3-0	4	0	1	1	0	0	0	2	.500	0	0	0	0	.250	0	0	0-0	0	1	0	1.000
Raymond Gil	.211	7-5	19	3	4	1	0	0	0	5	.263	3	1	11	0	.348	0	0	0-0	3	4	0	1.000
Willy Escala	.208	8-8	24	3	5	1	0	0	0	6	.250	2	1	13	0	.296	0	0	0-1	20	19	1	.975
Romy Gonzalez	.200	8-8	35	3	7	0	0	0	3	7	.200	1	0	12	0	.222	0	0	4-4	16	0	0	1.000
Freddy Zamora	.160	8-8	25	3	4	0	0	0	3	4	.160	3	1	0	0	.267	1	0	2-2	11	17	3	.903
Alex Toral	.125	8-8	24	2	3	1	0	1	5	7	.292	5	2	10	0	.313	1	0	1-2	58	4	2	.969
Tony Jenkins	.125	7-7	24	2	3	0	0	0	1	3	.125	5	1	7	0	.300	0	0	1-4	15	0	0	1.000
	Ī		i								1					ı				1			
Hunter Tackett	.000	2-0	2	0	0	0	0	0	0	0	.000	0	0	2	0	.000	0	0	0-0	0	0	0	.000
Tyler Paige	.000	1-0	0	0	0	0	0	0	0	0	.000	0	0	0	0	.000	0	0	0-0	0	0	0	.000
Connor Allen	.000	1-0	0	0	0	0	0	0	0	0	.000	0	1	0	0	1.000	0	0	0-0	0	0	0	.000
Kam Lane	.000	2-0	0	0	0	0	0	0	0	0	.000	0	0	0	0	.000	0	0	0-0	0	0	0	.000
Totals	.235	8	260	31	61	12	1	4	29	87	.335	25	11	80	1	.323	4	0	9-14	213	68	11	.962
Opponents	.216	8	268	42	58	11	2	2	33	79	.295	45	5	73	4	.336	3	1	6-9	207	52	7	.974

LOB - Team (62), Opp (67). DPs turned - Team (4), Opp (3).

(All games Sorted by Earned run avg)

Player	era	w-I	app gs	cg	sho	sv	ip	h	r	er	bb	so	2b	3b	hr	b/avg	wp	hp	bk s	sfa s	sha
Daniel Federman	0.96	0-0	5 0	0	0/0	0	9.1	5	2	1	4	7	0	1	0	.147	0	0	0	0	0
Greg Veliz	3.24	0-1	2 2	0	0/0	0	8.1	6	6	3	8	10	0	1	0	.194	3	2	0	0	О
Evan McKendry	3.86	1-1	2 2	0	0/1	0	9.1	6	7	4	4	16	2	0	0	.167	1	0	0	0	0
Jeb Bargfeldt	4.91	1-1	2 2	0	0/0	0	11.0	15	6	6	2	8	2	0	2	.333	0	0	0	0	0
Michael Mediavilla	5.91	0-2	3 2	0	0/0	0	10.2	10	10	7	7	11	2	Ο	0	.250	2	1	0	1	1
												1				1					
Andrew Cabezas	0.00	0-0	5 0	0	0/1	2	7.1	2	0	0	6	8	0	0	0	.080	1	0	0	0	0
Frankie Bartow	0.00	0-0	1 0	0	0/0	0	1.2	2	0	0	0	2	0	0	0	.286	0	0	0	0	0
Cooper Hammond	1.42	1-0	5 0	0	0/0	Ο	6.1	6	3	1	0	6	2	0	0	.240	0	0	0	0	0
Jeremy Cook	4.91	0-0	5 0	0	0/0	0	3.2	1	2	2	9	4	0	0	0	.100	1	1	0	2	0
Dylan Cloonan	10.80	0-0	2 0	0	0/0	0	1.2	2	2	2	2	0	1	0	0	.286	0	0	0	0	0
Daniel Epstein	20.25	0-0	2 0	0	0/0	0	1.1	3	3	3	1	0	2	0	0	.429	0	0	0	0	0
Daniel Rivero	27.00	0-0	1 0	0	0/0	0	0.1	0	1	1	2	1	0	0	0	.000	0	1	0	0	0
Totals	3.80	3-5	8 8	0	1/1	2	71.0	58	42	30	45	73	11	2	2	.216	8	5	0	3	1
Opponents	3.52	5-3	8 8	0	1/1	4	69.0	61	31	27	25	80	12	1	4	.235	5	11	0	4	0

PB - Team (3), Amditis, M. 3, Opp (3). Pickoffs - Team (1), Veliz, G. 1, Opp (1).



2018 Miami Hurricanes Baseball Overall Statistics for Miami (FL) (as of Feb 28, 2018) (All games Sorted by Fielding pct)



Player	С	ро	а	е	fld%	dp	sba	csb	sba%	pb	ci
Romy Gonzalez	16	16	0	0	1.000	0	0	0		0	0
Tony Jenkins	15	15	0	0	1.000	0	0	0		0	0
Michael Burns	14	14	0	0	1.000	0	0	0		0	0
Raymond Gil	7	3	4	0	1.000	0	0	0		0	0
Cooper Hammond	4	0	4	0	1.000	0	0	0		0	0
Jeb Bargfeldt	3	0	3	0	1.000	1	0	1	.000	0	0
Jeremy Cook	2	1	1	0	1.000	0	1	1	.500	0	0
Danny Reyes	2	2	0	0	1.000	0	0	0		0	0
Frankie Bartow	1	0	1	0	1.000	0	0	0		0	0
Dylan Cloonan	1	0	1	0	1.000	0	0	0		0	0
Michael Amditis	77	73	3	1	.987	0	5	1	.833	3	0
Willy Escala	40	20	19	1	.975	4	0	0		0	0
Alex Toral	64	58	4	2	.969	4	0	0		0	0
Freddy Zamora	31	11	17	3	.903	3	0	0		0	0
Michael Perez	5	0	4	1	.800	0	0	0		0	0
Greg Veliz	4	0	3	1	.750	0	2	0	1.000	0	0
Michael Mediavilla	3	0	2	1	.667	0	0	0		0	0
Daniel Federman	3	0	2	1	.667	0	0	1	.000	0	0
Evan McKendry	0	0	0	0	.000	0	1	0	1.000	0	0
Andrew Cabezas	0	0	0	0	.000	0	0	0		0	0
Daniel Rivero	0	0	0	0	.000	0	0	0		0	0
Tyler Paige	0	0	0	0	.000	0	0	0		0	0
Kam Lane	0	0	0	0	.000	0	0	0		0	0
Daniel Epstein	0	0	0	0	.000	0	1	0	1.000	0	0
Connor Allen	0	0	0	0	.000	0	0	0		0	0
Hunter Tackett	0	0	0	0	.000	0	0	0		0	0
Totals	292	213	68	11	.962	4	6	3	.667	3	0
Opponents	266	207	52	7	.974	3	9	5	.643	3	0

Hitting minimums - 1 Games 4 AB
Pitching minimums - 1 Games 1.0 IP/Game



2018 Miami Hurricanes Baseball Games Summary for Miami (FL) (as of Feb 28, 2018) (All games)



Score by innings Miami (FL) Opponents	1 4 7	2 7 4	3 13 0	4 3 15	5 2 2	6 0 4	7 2 0	8 0 4	9 0 6	Total 31 42		
Record who O Confe Non-Confe Home g Away g Neutra Day g Night g vs Left si	3- 0- 3- 3- 0- 1- 2- 0-	0 5 4 1 0 1 4				After After	6 lead trail t 7 lead trail t 8 lead trail t	ing ied ing ing ied ing ing	3-0 0-5 0-0 3-0 0-5 0-0 3-0 0-5 0-0			
vs Right si 1-Run g 2-Run g 5+Run g Extra in	ames ames	S S	3- 0- 1- 1- 0-	1 1 2				1	nome ru home i nome ru	run	1-3 2-2 0-0	
Shu Scoring 0-2	S S	1-	2		Opp		1	nome ru home i 2+ F	run	3-4 0-0 0-1		
3-5 6-9 10+	0- 2- 0-	0					e 0 err 1 er 2+ err	ror	1-0 2-3 0-2			
Opponent 0-2 3-5 6-9 10+	2- 1- 0- 0-	1 4		C		. mad	e 0 err 1 er 2+ err	ors ror	1-3 2-0 0-2			
Scored in 1st i Opp. scored i Scores Opp. scores	in 1s s firs	t t	0- 1- 1- 2-	2 2		0		hit by	oppon- oppon- is are t	ent	2-1 0-4 1-0	
Record when team scor Runs 0 1 2 W-L 0-1 0-0 1-		3 0-1	0	4 - 1	5 0-1	6 0-0)	7 1-0	8 1-0	9 0-0	10+ 0-0	
Record when opponent Runs 0 1 2 W-L 1-0 1-0 0-		res: 3 0-0		4 -0	5 1-1	6 0-0)	7 0-2	8 0-1	9 0-1	10+ 0-0	
Record when leading at Inn. 1 2 3 W-L 0-2 1-2 2-		4 2-0		5 -0	6 3-0	7 3-0)	8 3-0				
Record when trailing af Inn. 1 2 3 W-L 1-2 1-2 0-		5 -4	6 0-5	7 0-5	; ;	8 0-5						
Record when tied after Inn. 1 2 3 W-L 2-1 1-1 1-		4 1-1		5 -1	6 0-0	7 0-0)	8 0-0				
Current losing streak: 1 Longest winning streak: 2 Longest losing streak: 4												

Home attendance : 21350 (7 dates avg = 3050) Away attendance : 1844 (1 dates avg = 1844) Total attendance: 23194 (8 dates avg = 2899)

2018 Miami Hurricanes Baseball Team Game-by-Game for Miami (FL) (as of Feb 28, 2018) Batting (All games)

Date	Opponent	ab	r	h	rbi	2b	3b	hr	tb	bb	ibb	sb	CS	hbp	sac	sf	gdp	k	ро	а	е	lob	avg
Feb 16	RUTGERS	27	7	6	7	1	0	1	10	6	0	1	1	1	0	2	0	9	27	9	1	5	.222
Feb 17	RUTGERS	33	8	10	8	4	0	1	17	5	0	2	1	2	0	0	0	8	27	10	0	8	.267
Feb 18	RUTGERS	36	5	11	3	2	0	0	13	2	0	2	2	0	0	1	0	11	27	10	3	7	.281
Feb 21	MIZZOU	32	0	6	0	0	1	0	8	1	0	0	0	1	0	0	0	15	27	12	1	7	.258
Feb 23	FLORIDA	38	3	9	3	2	0	1	14	1	0	0	0	0	0	0	0	7	27	6	1	9	.253
Feb 24	FLORIDA	31	2	5	2	0	0	0	5	3	0	0	0	2	0	0	1	9	27	6	3	7	.239
Feb 25	FLORIDA	30	2	7	2	2	0	0	9	1	0	2	1	1	0	0	0	11	27	7	1	6	.238
Feb 28	at FAU	33	4	7	4	1	0	1	11	6	0	2	0	4	0	1	0	10	24	8	1	13	.235
Totals	_	260	31	61	29	12	1	4	87	25	0	9	5	11	0	4	1	80	213	68	11	62	.235

2018 Miami Hurricanes Baseball Team Game-by-Game for Miami (FL) (as of Feb 28, 2018) Pitching (All games)

Date	Opponent		ip	h	r	er	bb	S0	2b	3b	hr	wp	bk	hbp	dp	ibb	score	w-l	SV	era
Feb 16	RUTGERS		9.0	6	1	1	4	9	0	0	0	0	0	0	1	0	7-1	1-0	0	1.00
Feb 17	RUTGERS		9.0	8	5	5	9	11	2	0	0	3	0	1	0	0	8-5	2-0	1	3.00
Feb 18	RUTGERS		9.0	6	7	4	5	11	1	1	0	1	0	0	0	0	5-7	2-1	1	3.33
Feb 21	MIZZOU		9.0	9	9	6	9	9	2	0	0	1	0	1	1	0	0-9	2-2	1	4.00
Feb 23	FLORIDA		9.0	11	7	6	3	4	2	0	2	0	0	0	1	0	3-7	2-3	1	4.40
Feb 24	FLORIDA		9.0	7	8	3	6	7	1	1	0	1	0	2	0	0	2-8	2-4	1	4.17
Feb 25	FLORIDA		9.0	3	0	0	5	13	1	0	0	1	0	0	0	0	2-0	3-4	2	3.57
Feb 28	at FAU		8.0	8	5	5	4	9	2	0	0	1	0	1	1	0	4-5	3-5	2	3.80
Totals		-	71.0	58	42	30	45	73	11	2	2	8	0	5	4	0	31-42	3-5	2	3.80



2018 Miami Hurricanes Baseball Miscellaneous Stats for Miami (FL) (as of Feb 28, 2018) (All games)



Multiple Hit Games	2	3	4	5+	Total
Danny Reyes	2	2	-	-	4
Michael Burns	2	-	-	-	2
Michael Amditis	2	-	-	-	2
Alex Toral	1	-	-	-	1
Willy Escala	1	-	-	-	1
Raymond Gil	1	-	-	-	1
Michael Perez	1	-	-	-	1
Romy Gonzalez	1	-	-	-	1
TEAM	11	2	0	0	13

Multiple RBI Games	2	3	4	5+	Total
Michael Perez	2	-	-	-	2
Michael Burns	2	-	-	-	2
Alex Toral	-	1	-	-	1
Danny Reyes	-	1	-	-	1
TEAM	4	2	0	0	6

Hitting Streaks	Longest	Current
Michael Amditis	6	1
Michael Burns	5	2
Freddy Zamora	3	3
Michael Perez	3	2
Danny Reyes	3	-
Romy Gonzalez	3	3
Tony Jenkins	2	-
Raymond Gil	2	1
Willy Escala	2	-
Alex Toral	1	-
Dylan Cloonan	1	1

Reached Base Streaks	Longest	Current
Michael Burns	8	8
Michael Perez	6	6
Michael Amditis	6	1
Danny Reyes	5	-
Tony Jenkins	5	1
Raymond Gil	4	1
Romy Gonzalez	3	3
Alex Toral	3	1
Willy Escala	3	3
Freddy Zamora	3	3
Dylan Cloonan	1	1
Connor Allen	1	1



2018 Miami Hurricanes Baseball Miscellaneous Stats for Miami (FL) (as of Feb 28, 2018) (All games)



Starting Lineup By Position (Team W-L record when starter)

PITCHER: Jeb Bargfeldt Greg Veliz Evan McKendry Michael Mediavilla CATCHER:	2 2 2 2	(1-1) (1-1) (1-1) (0-2)
Michael Amditis	8	(3-5)
FIRST BASE: Alex Toral SECOND BASE:	8	(3-5)
Willy Escala	8	(3-5)
THIRD BASE: Raymond Gil Michael Perez	5 3	(2-3) (1-2)
SHORTSTOP: Freddy Zamora LEFT FIELD:	8	(3-5)
Michael Burns Danny Reyes CENTER FIELD:	6 2	(2-4) (1-1)
Tony Jenkins Michael Burns RIGHT FIELD:	6 2	(2-4) (1-1)
Romy Gonzalez	8	(3-5)
DESIGNATED HITTER: Danny Reyes Michael Perez Tony Jenkins	5 2 1	(2-3) (0-2) (1-0)

Starting Lineup By Lineup Spot (Team W-L record when starter)

LEADOFF:		
Tony Jenkins	4	(2-2)
Michael Burns	4 3 1	(1-2)
Freddy Zamora	1	(1-2) (0-1)
2ND SPOT:		
Michael Perez	3 3 2	(1-2)
Willy Escala	3	(2-1)
Michael Burns	2	(0-2)
3RD SPOT:	_	
Romy Gonzalez	7 1	(3-4)
Danny Reyes	1	(0-1)
CLEANUP:		()
Danny Reyes	6 1	(3-3)
Michael Perez		(0-1)
Romy Gonzalez	1	(0-1)
5TH SPOT:	_	(0.4)
Michael Burns	3 3 2	(2-1)
Alex Toral	3	(0-3)
Michael Amditis	2	(1-1)
6TH SPOT:	4	(2.2)
Alex Toral	4 3 1	(2-2)
Michael Amditis	ა 1	(0-3)
Raymond Gil 7TH SPOT:	ı	(1-0)
	2	(1-2)
Tony Jenkins	3 3 1	
Raymond Gil Alex Toral	ე 1	(1-2) (1-0)
Michael Amditis	1	(0-1)
8TH SPOT:	'	(0-1)
Freddy Zamora	3	(1-2)
Michael Amditis	3 2 1 1	(2-0)
Michael Perez	1	(0-1)
Willy Escala	1	(0-1)
Raymond Gil	1	(0-1)
9TH SPOT:		(- ')
Freddy Zamora	4	(2-2)
Willy Escala	4	(2-2) (1-3)
-		. ,



2018 Miami Hurricanes Baseball Miscellaneous Stats for Miami (FL) (as of Feb 28, 2018) (All games)



STARTERS SUMMARY

	1	Position											Batting Order								
Player	GS	р	С	1b	2b	3b	SS	lf	cf	rf	of	dh	1st	2nd	3rd	4th	5th	6th	7th	8th	9th
Alex Toral	8			8													3	4	1		
Michael Amditis	8		8														2	3	1	2	
Michael Burns	8							6	2				3	2			3				
Willy Escala	8				8									3						1	4
Romy Gonzalez	8									8					7	1					
Freddy Zamora	8						8						1							3	4
Danny Reyes	7							2				5			1	6					
Tony Jenkins	7								6			1	4						3		
Michael Perez	5					3						2		3		1				1	
Raymond Gil	5					5												1	3	1	
Jeb Bargfeldt	2	2																			
Greg Veliz	2	2																			
Evan McKendry	2	2																			
Michael Mediavilla	2	2																			