

2015-16 @CANESWBB GAME NOTES

Miami Athletics Communications • 5821 San Amaro Drive • Coral Gables, FL 33146 • HurricaneSports.com Assistant Director of Communications: Alex Schwartz • Email: alexschwartz@miami.edu • Phone: 609-802-3674/305-284-3249 Twitter: @CanesWBB | Instagram: @CanesWBB | Facebook: /CanesWBB | Team Website: CanesWBB.com

ALL-ACC ACADEMIC TEAM

For the first time, Miami had two (2) players make the All-ACC Academic Team: Emese Hof and Jessica Thomas

HOF HEATING UP

10.3 Emese Hof is averaging 10.3 points on 54.8% shooting the past six games (5.5 points on 43.7% shooting the prior 13).

MOT CONSISTENTLY MONEY

Adrienne Motley has scored at least a dozen points 26 times 18 in 31 games this season, with 17-plus in 18 outings.

The Hurricanes have tallied 20-plus wins for the sixth time in 20 the past seven seasons after doing so once in the prior 17.

CANES CLIMBING THE CHARTS

Miami's **24** victories this year are tied with 1980-81 and 1992-93 for the fifth-most in program history and one shy of 1989-90 for fourth place on the single-season wins list. 24

MIAMI MAKING NOISE

The Miami men's and women's basketball teams are 48-12 48 (.800) combined, good for the their third-most total wins ever.

ACC Success

The Hurricanes' 63 wins in ACC play since the start of 2010-63 11 rank second in the conference, behind only Duke (74).

KEY SHOWING

82.4 Through two games, Keyona Hayes is 14-of-17 in the ACC Tournament, good for an **82.4** field goal percentage.

CONSISTENT CANES

ODDONENT

DATE

At135-57 since the start of 2010-11, Miami's .703 winning .703 percentage ranks second among the 11 ACC schools in the league that entire time, behind only Duke (.791).

2015-16 SCHEDULE

DAIL	OPPONENT	TIME/SCORE (1V)
Nov. 4	NOVA SOUTHEASTERN (exh.)	W, 83-53 <i>(ESPN3)</i>
Nov. 13	WRIGHT STATE	W, 80-67 (ESPN3)
Nov. 15	BETHUNE-COOKMAN	W, 55-47 (ESPN3)
Nov. 17	at Old Dominion	W, 61-35
Nov. 21	at Loyola Chicago	W, 77-50 (ESPN3)
Nov. 23	at Charlotte	W, 77-70
Nov. 27	MILWAUKEE^	W, 77-38 (ESPN3)
Nov. 29	LA SALLE^	W, 86-58 (ESPN3)
Dec. 2	ILLINOIS!	W, 73-64 (ESPN3)
Dec. 4	COPPIN STATE	W, 78-59 (ESPN3)
Dec. 6	UMASS LOWELL	W, 84-53 <i>(ESPN3)</i>
Dec. 19	[23/21] vs. No. 4/4 Baylor#	L, 88-81
Dec. 20	[23/21] vs. Indiana#	W, 89-75
Dec. 22	[23/20] FIU	W, 83-55 (ESPN3)
Dec. 30	[22/20] NC STATE*	W, 73-44 (ESPN3)
Jan. 3	[22/20] at Virginia*	L, 76-56 (RSN/ESPN3)
Jan. 7	PITTSBURGH*	W, 79-55 (ESPN3)
Jan. 10	at Clemson*	W, 83-49 <i>(ESPN3)</i>
Jan. 14	[21/20] WAKE FOREST*	W, 71-60 (ESPN3)
Jan. 17	[21/20] at/RV North Carolina*	W, 76-61 (RSN/ESPN3)
Jan. 24	[16/16] 14/13 FLORIDA STATE*	L, 69-58 (ESPN3)
Jan. 28	[17/17] at Virginia Tech*	W, 57-45 (ESPN3)
Feb. 1	[16/17]/RV SYRACUSE*	L, 57-51 (RSN/ESPN3)
Feb. 4	[16/20] at Boston College*	W, 67-62
Feb. 7	[16/20] RV/RV DUKE*	W, 61-53 (RSN/ESPN3)
Feb. 11	[19/17] at Georgia Tech*	W, 58-55 (ESPN3)
Feb. 14	[19/17] at 3/3 Notre Dame*	L, 90-69 (RSN/ESPN3)
Feb. 21	[18/17] VIRGINIA TECH*	W, 67-56 (OT) <i>(ESPN3)</i>
Feb. 25	[17/17] 10/10 LOUISVILLE*	L, 79-51 (ESPN3)
Feb. 28	[17/17] at 12/12 Florida State*	L, 70-67 (ESPN2)
March 3	[21/21] vs. Pittsburgh+	W, 77-55 (RSN/ESPN3)
March 4	[21/21] vs. 14/10 Florida State+	W, 74-56 (RSN/ESPN3)
March 5	[21/21] vs. 2/3 Notre Dame+	12 p.m. <i>(ESPNU)</i>
ROLD CAPS - h	ome game played at the Ranklinited Center in Co	oral Gables Fla

BOLD CAPS - home game, played at the BankUnited Center in Coral Gables, Fla. [#/#] - Miami's Associated Press Poll/USA TODAY Coaches Poll rankings

* - ACC game

^ - Miami Thanksgiving Classic (Coral Gables, Fla.)

! - Big Ten/ACC Challenge # - Florida Sunshine Classic (Winter Park, Fla.)

+ - ACC Tournament (Greenshoro, N.C.)

GAME 32 MARCH 5, 2016 • 12:00 P.M. ET • GREENSBORO, N.C.



21/21 [5] **MIAMI HURRICANES** (24-7, 10-6 ACC)

Head Coach: Katie Meier (Duke, 1989 [B.A], 1990 [M.A.])

Record at UM: 207-141 (11th season), Career Record: 283-186 (15th season)





2/3 /11 Notre Dame Fighting Irish (29-1, 16-0 ACC)

Head Coach: Muffet McGraw (St. Joseph's, 1977)

Record at ND: 728-222 (29th season), Career Record: 816-263 (34th season)

Notre Dame has a 16-4 edge in the all-time series and won the lone ACC Tournament matchip last season, 77-61, on March 6, 2015. In this year's regular season meeting, the Fighting Irish won, 90-69, at home on Feb. 14, 2016.

Broadcast Information

ESPNU • Play-by-Play: Beth Mowins • Color: Debbie Antonelli | http://es.pn/21wRQQu WVUM 90.5 FM • Matt Walter | WVUM.org

NEWS & NOTES

MAKING HURRICANE HISTORY

This is the first time Miami has won two games in the same ACC Tournament, the first time it has won an ACC Tournament contest in back-to-back seasons, the second time it has beaten a higher seed in in the event (2005) and the second time it has made the ACC Tournament semifinals (2011).

Ms. March

After Miami's 74-56 victory over No. 14/10 Florida State, Katie Meier dubbed Jessica Thomas as "Ms. March," comparing her to Reggie Jackson, known as "Mr. October." Thomas scored a season-high 21 points and made a career high five 3-pointers on just six tries in the win against the Seminoles. The four highest scoring games of her career have all come in postseason play in March: 24 vs. Notre Dame in the ACC Tournament (3/6/15), 21 Friday, 20 vs. Washington in the NCAA Tournament (3/22/15).

HISTORIC WIN

TIME/CODE /TI/)

Last season, on Jan. 8, 2015, Miami became the first—and still the only—team to defeat Notre Dame in an ACC game, topping the fourth-ranked Fighting Irish by 15 points, 78-63, at the BankUnited Center. It was the first win over a top-four team in the AP Poll in Miami history and it snapped Notre Dame's NCAA-record-tying 30-game road winning streak and its 61-game winning streak over unranked opponents. The Fighting Irish are 67-1 (.986) the past four years in conference play/tournaments with the loss to the Hurricanes the lone blemish. In addition, Notre Dame is 137-7 (.951) overall during that time; of the other six losses, five are to Connecticut and one is to Baylor.

MOTLEY NAMED FIRST TEAM ALL-ACC

Adrienne Motley was named a Blue Ribbon Panel First Team All-ACC selection for the second year in a row. She is the seventh player in Miami's 44-year history to be a first team all-conference pick in consecutive seasons. Motley joins Tamara James, Shenise Johnson and Riquna Williams as the lone four to do so in Miami's 12 ACC seasons.

Miami has made a postseason tournament each of the last six seasons, doubling the previous program record (2002-04) and matching its total from the prior 16 years. Additionally, the Hurricanes have been selected for the NCAA Tournament four times in the last five years after making three appearances in the previous 17 seasons.

The Fighting Irish are 29-1 and won the ACC regular season title at 16-0. Sophomore forward Brianna Turner, the ACC Defensive Player of the Year, leads the team in scoring (14.1), rebounding (7.0), blocks (3.2) and FG% (61.0).

D)	R	П	Ш	Е	r	TE	n	ЩQ	Т	Λ	D)	т	Е	R	(•
г	n	W.	N.	E	u	IE	U.			۵۱	П		E	n	•

5-6 | G | Jr. Gainesville, Fla. Michelle Woods 5-8 | G | RSr. Naples, Fla.

Jessica Thomas

Points: 20 Rebounds: 10

Rebounds: 9 Blocks: 2 Assists: 7 **CAREER HIGHS**

CAREER HIGHS

Points: 24

Assists: 9

Minutes: 38 Steals: 6

Blocks: 2

Minutes: 36

Steals: 5

Keyona Hayes 20 6-1 | F | RJr. Marietta, Ga.

CAREER HIGHS Points: 22 Rebounds: 15

Steals: 3 Blocks: 4 Assists: 5 Minutes: 36 **CAREER HIGHS**

Adrienne Motley 5-9 | G | Jr. Newport News, Va.

Rebounds: 8 Assists: 8 **CAREER HIGHS** Points: 13

Rebounds: 15

Assists: 2

Points: 32

Minutes: 43 Steals: 5 Blocks: 5

Minutes: 30

Steals: 5

Blocks: 1

Erykah Davenport 6-2 | F/C | So. Tucker, Ga.

30

ROSTER BREAKDOWN

NUMERI	CAL ROSTER				
NO.	NAME	POS	HT	CL	HOMETOWN / LAST SCHOOL
0	Keyanna Harris	F	6-0	So.	Riviera Beach, Fla. / William T. Dwyer
1	Laura Cornelius	G	5-8	Fr.	Groningen, Netherlands / Caland Lyceum
3	Jessica Thomas	G	5-6	Jr.	Gainesville, Fla. / Buchholz
4	Shaneese Bailey	G/F	5-9	Jr.	Callahan, Fla. / Florida Atlantic / University Christian School
5	Nigia Greene	G	5-10	RSo.	Atlanta, Ga. / St. Francis
10	Michelle Woods	G	5-8	RSr.	Naples, Fla. / Community
15	Neydja Petithomme	G	5-8	So.	Boca Raton, Fla. / Auburn / Grandview Prep
20	Keyona Hayes	F	6-1	RJr.	Marietta, Ga. / St. Francis
21	Emese Hof	F/C	6-3	Fr.	Utrecht, Netherlands / Caland Lyceum
22	Zada Williams	F/C	6-2	Fr.	Babson Park, Fla. / Lake Wales
23	Adrienne Motley	G	5-9	Jr.	Newport News, Va. / Woodside
25	Khaila Prather	F	6-1	So.	Upper Marlboro, Md. / Riverdale Baptist
30	Erykah Davenport	F/C	6-2	So.	Tucker, Ga. / Tucker
AI DH AR	ETICAL ROSTER				
				01	HOMETOWN / LAST SCHOOL
////	NAME	PNS	HI	1.1	
<i>NO.</i>	NAME Shaneese Bailev	<i>POS</i>	<i>HT</i> 5-9	<i>CL</i> Jr.	
1 1	Shaneese Bailey	<i>POS</i> G/F G	5-9		Callahan, Fla. / Florida Atlantic / University Christian School
1	Shaneese Bailey Laura Cornelius	G/F		Jr.	Callahan, Fla. / Florida Atlantic / University Christian School Groningen, Netherlands / Caland Lycecum
1 30 5	Shaneese Bailey Laura Cornelius Erykah Davenport	G/F G	5-9 5-8	Jr. Fr.	Callahan, Fla. / Florida Atlantic / University Christian School Groningen, Netherlands / Caland Lycecum Tucker, Ga. / Tucker
1	Shaneese Bailey Laura Cornelius Erykah Davenport Nigia Greene	G/F G F/C	5-9 5-8 6-2	Jr. Fr. So.	Callahan, Fla. / Florida Atlantic / University Christian School Groningen, Netherlands / Caland Lycecum Tucker, Ga. / Tucker Atlanta, Ga. / St. Francis
4 1 30 5 0	Shaneese Bailey Laura Cornelius Erykah Davenport Nigia Greene Keyanna Harris	G/F G F/C	5-9 5-8 6-2 5-10	Jr. Fr. So. RSo.	Callahan, Fla. / Florida Atlantic / University Christian School Groningen, Netherlands / Caland Lycecum Tucker, Ga. / Tucker
4 1 30 5	Shaneese Bailey Laura Cornelius Erykah Davenport Nigia Greene	G/F G F/C	5-9 5-8 6-2 5-10 6-0	Jr. Fr. So. RSo. So.	Callahan, Fla. / Florida Atlantic / University Christian School Groningen, Netherlands / Caland Lycecum Tucker, Ga. / Tucker Atlanta, Ga. / St. Francis Riviera Beach, Fla. / William T. Dwyer Marietta, Ga. / St. Francis
4 1 30 5 0 20 21	Shaneese Bailey Laura Cornelius Erykah Davenport Nigia Greene Keyanna Harris Keyona Hayes Emese Hof	G/F G F/C G F	5-9 5-8 6-2 5-10 6-0 6-1	Jr. Fr. So. RSo. So. RJr.	Callahan, Fla. / Florida Atlantic / University Christian School Groningen, Netherlands / Caland Lycecum Tucker, Ga. / Tucker Atlanta, Ga. / St. Francis Riviera Beach, Fla. / William T. Dwyer Marietta, Ga. / St. Francis Utrecht, Netherlands / Caland Lyceum
4 1 30 5 0 20 21 23	Shaneese Bailey Laura Cornelius Erykah Davenport Nigia Greene Keyanna Harris Keyona Hayes Emese Hof Adrienne Motley	G/F G F/C G F F	5-9 5-8 6-2 5-10 6-0 6-1 6-3	Jr. Fr. So. RSo. So. RJr. Fr.	Callahan, Fla. / Florida Atlantic / University Christian School Groningen, Netherlands / Caland Lycecum Tucker, Ga. / Tucker Atlanta, Ga. / St. Francis Riviera Beach, Fla. / William T. Dwyer Marietta, Ga. / St. Francis Utrecht, Netherlands / Caland Lyceum Newport News, Va. / Woodside
4 1 30 5 0 20 21	Shaneese Bailey Laura Cornelius Erykah Davenport Nigia Greene Keyanna Harris Keyona Hayes Emese Hof	G/F G F/C G F F F/C	5-9 5-8 6-2 5-10 6-0 6-1 6-3 5-9	Jr. Fr. So. RSo. So. RJr. Fr.	Callahan, Fla. / Florida Atlantic / University Christian School Groningen, Netherlands / Caland Lycecum Tucker, Ga. / Tucker Atlanta, Ga. / St. Francis Riviera Beach, Fla. / William T. Dwyer Marietta, Ga. / St. Francis Utrecht, Netherlands / Caland Lyceum Newport News, Va. / Woodside Boca Raton, Fla. / Auburn / Grandview Prep
4 1 30 5 0 20 21 23	Shaneese Bailey Laura Cornelius Erykah Davenport Nigia Greene Keyanna Harris Keyona Hayes Emese Hof Adrienne Motley Neydja Petithomme	G/F G F/C G F F F/C	5-9 5-8 6-2 5-10 6-0 6-1 6-3 5-9 5-8	Jr. Fr. So. RSo. So. RJr. Fr. Jr.	Callahan, Fla. / Florida Atlantic / University Christian School Groningen, Netherlands / Caland Lycecum Tucker, Ga. / Tucker Atlanta, Ga. / St. Francis Riviera Beach, Fla. / William T. Dwyer Marietta, Ga. / St. Francis Utrecht, Netherlands / Caland Lyceum Newport News, Va. / Woodside
4 1 30 5 0 20 21 23 15 25	Shaneese Bailey Laura Cornelius Erykah Davenport Nigia Greene Keyanna Harris Keyona Hayes Emese Hof Adrienne Motley Neydja Petithomme Khaila Prather	G/F G F/C G F F F/C G G	5-9 5-8 6-2 5-10 6-0 6-1 6-3 5-9 5-8 6-1	Jr. Fr. So. RSo. So. RJr. Fr. Jr. So.	Callahan, Fla. / Florida Atlantic / University Christian School Groningen, Netherlands / Caland Lycecum Tucker, Ga. / Tucker Atlanta, Ga. / St. Francis Riviera Beach, Fla. / William T. Dwyer Marietta, Ga. / St. Francis Utrecht, Netherlands / Caland Lyceum Newport News, Va. / Woodside Boca Raton, Fla. / Auburn / Grandview Prep Upper Marlboro, Md. / Riverdale Baptist

Head Coach: Katie Meier (Duke '89 [B.A] & '90 [M.A.], 11th season)

Assistant Coach: Octavia Blue (Miami '98, fourth season) Assistant Coach: Tia Jackson (Iowa '95, first season)

Assistant Coach: Fitzroy Anthony (Palm Beach Atlantic '08, first season)

Director of Operations / Recruiting: Lonnette Hall (Cal State Northridge '94, ninth season)

Director of Operations / Assistant to HC: Margie Gill (Florida '03, second season)

Director of Video Operations: Sarah Smoak (Lynchburg '06, first season)

Video Coordinator: Michael Yordan (Miami '15, first season) Athletic Trainer: Alana Brown (UCF '03, seventh season) Athletic Trainer: Natalie Fontela (Miami '13, first season)

Strength & Conditioning Coach: Tyler Farwell (Illinois State '10, first season)

RETURNEES

Keyanna Harris No. 0 Jessica Thomas No. 3 Nigia Greene No. 5

No. 10 Michelle Woods

No. 20 Keyona Hayes (redshirted last year)

No. 23 Adrienne Motlev

No. 25 Khaila Prather

No. 30 Erykah Davenport

FRESHMEN

Laura Cornelius

No. 21 Emese Hof

No. 22 Zada Williams

JUNIORS

No. 3 Jessica Thomas

No. 4 Shaneese Bailey

Keyona Hayes (redshirt) No. 20

No. 23 Adrienne Motley

NEWCOMERS

Laura Cornelius No. 1

Shaneese Bailey No. 4

No. 15 Neydja Petithomme

No. 21 Emese Hof

No. 22 Zada Williams

SOPHOMORES

Keyanna Harris No. O

No. 5 Nigia Greene (redshirt)

No. 15 Nevdia Petithomme

Khaila Prather No. 25

No. 30 Erykah Davenport

SENIORS

No. 10 Michelle Woods (redshirt)

GEOGRAPHIC BREAKDOWN

FLORIDA

No. O Keyanna Harris

No. 3 Jessica Thomas

No. 4 Shaneese Bailey

No. 10 Michelle Woods No. 15 Neydja Petithomme

No. 22 Zada Williams

GEORGIA

No. 5 Nigia Greene

No. 20 Keyona Hayes

No. 30 Erykah Davenport

THE NETHERLANDS

No. 1 Laura Cornelius No. 21 Emese Hof

MARYLAND

No. 25 Khaila Prather

VIRGINIA

No. 23 Adrienne Motley

PRONUNCIATION GUIDE

Coach Katie Meier: MY-Urr No. O Keyanna Harris: Key-AH-Nuh No. 4 Shaneese Bailey: Shuh-NEESE No. 5 Nigia Greene: Nye-ZHEE-Uh

No. 15 Nevdia Petithomme: NEE-Zhuh PET-Ee-Home

No. 20 Keyona Hayes: Key-AH-Nuh No. 21 Emese Hof: Uh-MASE-Uh HOFF

No. 22 Zada Williams: ZAY-Duh

No. 25 Khaila Prather: KAY-Luh PRAY-Thur

PLAYER SPOTLIGHTS



0 • KEYANNA HARRIS• SO • F

	GP-GS	PPG	RPG	APG	MIN				
2015-16	30-0	2.8	1.9	0.6	10.9				
CAREER	53-0	2.0	1.4	0.5	9.0				



1 • LAURA CORNELIUS • FR • G

	GP-GS	PPG	RPG	APG	MIN
2015-16	31-0	5.4	2.1	2.6	22.5
CAREER	31-0	5.4	2.1	2.6	22.5



3 • JESSICA THOMAS • JR • G

	GP-GS	PPG	RPG	APG	MIN
2015-16	31-31	11.7	3.7	3.7	31.2
CAREER	95-65	8.7	2.7	2.5	24.9



5 • NIGIA GREENE • RSO • G

	GP-GS	PPG	RPG	APG	MIN
2015-16	14-0	3.3	0.7	0.4	11.5
CAREER	47-4	4.5	1.2	0.4	14.0



10 • MICHELLE WOODS • RSR • G

	GP-GS	PPG	RPG	APG	MIN
2015-16	31-31	6.4	3.6	3.0	25.5
CAREER	126-61	6.0	2.9	2.1	21.4



20 • KEYONA HAYES • RJR • F

	GP-GS	PPG	RPG	APG	MIN
2015-16	31-29	9.5	5.6	1.6	24.3
CAREER	94-52	8.5	5.8	1.0	20.7



21 • EMESE HOF • FR • F/C

	GP-GS	PPG	RPG	APG	MIN
2015-16	31-12	8.4	5.4	0.7	19.1
CAREER	30-12	8.4	5.4	0.7	19.1



23 • ADRIENNE MOTLEY • JR • G

	GP-GS	PPG	RPG	APG	MIN
2015-16	31-31	15.8	3.6	2.5	30.1
CAREER	95-92	14.6	3.9	2.4	30.3



25 • KHAILA PRATHER • SO • F

	GP-GS	PPG	RPG	APG	MIN
2015-16	31-2	2.0	2.8	0.2	11.0
CAREER	64-2	1.9	3.0	0.2	11.5



30 • ERYKAH DAVENPORT • SO • F/C

	GP-GS	PPG	RPG	APG	MIN
2015-16	31-19	6.3	5.4	0.5	17.9
CAREER	64-19	4.9	4.5	0.3	15.1



22 • ZADA WILLIAMS • FR • F/C

	GP-GS	PPG	RPG	APG	MIN
2015-16	20-0	1.9	1.7	0.3	5.2
CAREER	20-0	1.9	1.7	0.3	5.2



STELLAR START

Miami opened 2015-16 by winning its first 10 games, good for the second-best start in program history. It was the second time the team has logged double-digit wins before logging a loss, joining a 12-0 beginning in 2003-04. When Miami beat UMass Lowell 84-53 on Dec. 6 for its 10th victory of the year, it became the first Division I team with double-digit wins in 2015-16. The Hurricanes were one of the final 13 remaining undefeated Division I teams this season before falling 88-81 to fourth-ranked Baylor, also among the unbeatens then, on Dec. 19. The other schools were Connecticut, Kentucky, Maryland, Missouri, Northwestern, Oklahoma State, Oregon, Oregon State, USC, South Carolina and Texas. Two of those teams, Oregon State and Northwestern, also suffered their first loss the same day as Miami.

STARTING LINEUPS

Miami has used just two starting lineups this season and three players have been on the court to open every game. Below is each lineup, the Hurricanes' record with that starting five and the most recent game it was used. Davenport/Hayes/Motley/Thomas/Woods - 14-3 (most recently on 3/4/16) Hof/Hayes/Motley/Thomas/Woods - 9-3 (most recently on 2/4/16) Davenport/Motley/Prather/Thomas/Woods - 1-1 (most recently on 2/25/16)

TOP-25 ONCE AGAIN

Miami entered the Top 25 of both The Associated Press Poll and USA TODAY Coaches Poll this season for the first time since the week of Jan. 7, 2013. Below is Miami's ranking (points received in parenthesis) by week this season, with the AP Poll listed first and then the Coaches Poll. Preseason: RV (1) / RV (11) ... Week 2: RV (1) / RV (6) ... Week 3: RV (1) / RV (17) ... Week 4: RV (13) / RV (50) ... Week 5: RV (78) / 22 (118) ... Week 6: 23 (98) / 21 (138) ... Week 7: 23 (124) / 20 (180) ... Week 8: 22 (119) / 20 (165) ... Week 9: RV (43) / RV (62) ... Week 10: 21 (121) / 20 (150) ... Week 11: 16 (267) / 16 (318) ... Week 12: 17 (240) / 17 (255) ... Week 13: 16 (292) / 20 (210) ... Week 14: 19 (219) / 17 (265) ... Week 15: 18 (215) / 17 (281) ... Week 16: 17 (258) / 17 (291) ... Week 17: 21 (150) / 21 (176).

1,000 POINTS CLUB

Junior guard Adrienne Motley entered 2015-16 with 900 points and reached 1,000 with her first basket of the seventh game. She is the 24th Hurricane to score quadruple digits and the 13th to do so in under four years. Motley is currently No. 12 on the program's all-time scoring list with 1,390 points. The next player in front of Motley is Vicki Plowden (1995-99) with 1,404.

CAREER PARTICIPATION LIST

Redshirt senior guard Michelle Woods is currently sixth on Miami's career appearances list with 126 games played. The next players in front of her are Suriya McGuire (2011-15) and Stefanie Yderstrom (2009-13) with 127.

EXTENSION, DONATION, CHALLENGE

On Oct. 13, 2014, coach Katie Meier received a contract extension from Miami that runs through 2020-21. Upon signing the deal, Meier announced plans to contribute \$75,000 back to the school towards women's athletics and she challenged the UM and south Florida communities to donate, too.

WELCOME TO THE U

Miami added Auburn transfer Neydja Petithomme at the semester break and she will be eligible to begin playing for the Hurricanes after final exams in December of 2016. A 5-foot-8-inch guard, Petithomme led Auburn in assists as a freshman last season at 3.2 per game. A graduate of Grandview (Fla.) Prep, she was the MVP of the team's state title game win her season year.

RECORD AGAINST 2015-16 OPPONENTS

Prior to the start of the season, the Hurricanes were 186-192 all-time against their 2015-16 opponents. Below are Miami's records against those teams, as well as the current streak and result of their last meetings. Games this season are not included.

OPPONENT	RECORD	STREAK	LAST MEETING
Wright State	n/a	n/a	n/a
Bethune-Cookman	7-1	W5	11/18/09, W, 88-46, home
Old Dominion	0-3	L3	12/1/96, L, 94-55, away
Loyola Chicago	n/a	n/a	n/a
Charlotte	0-1	L1	3/24/90, L, 82-80, neutral (WNIT)
Milwaukee	2-0	W2	11/28/07, W, 73-70 (OT), away
La Salle	n/a	n/a	n/a
Illinois	0-2	L2	12/30/87, L, 85-83, home
Coppin State	2-0	W2	12/13/14, W, 70-54, home
UMass Lowell	n/a	n/a	n/a
Baylor	1-0	W1	11/30/85, W, 64-55, neutral
Indiana	1-1	L1	12/5/08, L, 69-54, home
FIU	33-22	W1	11/25/08, W, 66-49, away
NC State	8-10	L1	2/19/15, L, 68-65, away
Virginia	7-8	W3	3/5/15, W, 62-52, neutral (ACCT)
Pittsburgh	17-9	L1	2/1/15, L, 81-66, away
Clemson	8-6	W1	1/15/15, W, 79-42, home
Wake Forest	8-8	L1	2/26/15, L, 60-59, away
North Carolina	6-13	L1	2/22/15, L, 66-65, home
Florida State	12-37	L3	3/1/15, L, 69-55, home
Virginia Tech	14-6	W8	2/5/15, W, 42-39, home
Syracuse	18-7	W1	2/12/15, W, 85-71, away
Boston College	24-17	W1	1/4/15, W, 74-53, home
Duke	1-12	L2	1/18/15, L, 68-55, away
Georgia Tech	12-13	W1	2/15/15, W, 64-59, home
Notre Dame	4-15	L1	3/6/15, L, 77-61, neutral (ACCT)
Louisville	1-1	L1	1/25/15, L, 68-55, away

UPCOMING CAREER MILESTONES

Erykah Davenport is 13 rebounds away from 300 ... Keyanna Harris is two free throws attempted away from 50 ... Keyona Hayes is three assists away from 100, four blocks from 50, five points from 800, five free throws made from 150 and six rebounds from 550 ... Emese Hof is three free throws made away from 50 ... Adrienne Motley is 10 points away from 1,400 ... Michelle Woods is six field goals made away from 250 and six free throws attempted from 250.

200 WINS AT THE U

With a 76-61 victory at North Carolina on Jan. 17, Katie Meier became the second head coach to win 200 games at the helm of the Hurricanes. Meier has led Miami to a 157-71 (.689) record since 2009-10, including 135-57 since 2010-11 (.703).

SENIOR CLASS AWARD

On Jan. 19, redshirt senior Michelle Woods was announced as one of 30 candidates for the 2015-16 women's basketball Senior CLASS Award. The guard from Naples, Fla., is one of two ACC players on the list, along with Adut Bulgak of Florida State. The award recognizes Division I seniors with notable achievements in four areas of excellence: community, classroom, character and competition.

MONEY MOT

Junior guard Adrienne Motley was named a Blue Ribbon Panel First Team All-ACC selection for the second-straight year. Earlier in the season, she was one of 50 players selected to the Naismith Trophy Women's College Player of the Year Early Season Watch List and one of 18 named to the Dawn Staley Award Mid-Season Watch List for the nation's best guard. Motley was one of seven ACC players and 26 non-seniors on the Naismith List and one of three ACC players on the Staley List.

CAREER ACC TOURNAMENT STATS

NAME	GP-GS	PPG	RPG	APG	MPG
Laura Cornelius	2-0	2.0	2.0	2.0	16.0
Erykah Davenport	4-2	2.8	4.5	0.3	14.0
Nigia Greene	4-0	1.5	1.3	8.0	11.3
Keyanna Harris	2-0	1.0	1.5	0.0	5.0
Keyona Hayes	5-3	8.8	4.2	1.8	21.2
Emese Hof	2-0	13.0	4.5	0.5	25.5
Adrienne Motley	5-5	12.6	3.8	2.6	36.0
Khaila Prather	4-0	0.5	1.3	0.0	6.0
Jessica Thomas	5-4	13.0	3.6	3.2	30.6
Zada Williams	1-0	0.0	2.0	0.0	2.0
Michelle Woods	7-4	5.1	2.7	1.9	25.3

TOURNAMENT TOURNAMENT



ate sounty or spirits carbinals, our sports you approxy for spirits manner, or sports moreous, contract spirits moreous moreous, men enquire sports movement, man or spirits moreous for spirits movement, one of spirits more

GREENSBORO COLISEUM | MARCH 2-6 | THEACC.COM | @ACCWBB | #ACCWBB

RETURNING NUMBERS FROM 2014-15

CATEGORY	AVG.	PCT.
Points	45.8	.679
Rebounds	23.9	.613
Assists	7.5	.703
Blocks	1.4	.326
Steals	6.1	.662
Starts	84 of 165	.509

AP PRESEASON POLL

Miami's ACC Tournament game against Florida State will be its ninth contest this year against teams in The Associated Press preseason poll, with six versus teams in the top eight. The game against the Seminoles will be its fifth of that group away from home, with three being true road games. Included in the nine are outings are games versus No. 3 Notre Dame (away), No. 5 Baylor (neutral), No. 7 Florida State (home/away/neutral), No. 8 Louisville (home), No. 14 Duke (home), No. 22 North Carolina (away) & No. 23 Syracuse (home).

MIAMI IN THE ACC TOURNAMENT (6-11)

2004-05 (No. 9 seed)

W, 60-58 vs. No. 8 Georgia Tech L, 64-57 vs. No. 1 North Carolina

2005-06 (No. 6 seed)

L, 79-62 vs. No. 11 Georgia Tech

2006-07 (No. 11 seed)

L, 66-52 vs. No. 6 Georgia Tech

2007-08 (No. 12 seed)

L, 76-49 vs. No. 5 Georgia Tech

2008-09 (No. 10 seed)

L, 76-59 vs. No. 7 Boston College

2009-10 (No. 12 seed)

L, 66-65 (OT) vs. No. 5 Wake Forest

2010-11 (No. 2 seed)

W, 93-85 vs. No. 10 NC State L, 83-57 vs. No. 6 North Carolina

2011-12 (No. 2 seed)

L, 81-74 vs. No. 7 Wake Forest

2012-13 (No. 5 seed)

W, 45-39 vs. No. 12 Virginia Tech L, 70-58 vs. No. 4 Florida State

2013-14 (No. 8 seed)

L, 72-67 (OT) vs. No. 9 Florida State

2014-15 (No. 8 seed)

W, 62-52 vs. No. 9 Virginia L, 77-61 vs. No. 1 Notre Dame

2015-16 (No. 5 seed)

W, 77-55 vs. No. 12 Pittsburgh W, 74-56 vs. No. 4 Florida State

NEW AT THE U

Miami has two new assistant coaches this season in Tia Jackson and Fitzroy Anthony. Jackson has 19 years of coaching experience, including four as the head coach at the University of Washington, and was an assistant at Rutgers University for the last four seasons. Anthony spent three years as an assistant coach at Florida Atlantic University and was the head coach at Coral Springs (Fla.) Charter School prior to that. Sarah Smoak (director of video operations), Michael Yordan (video coordinator), Natalie Fontela (athletic trainer) and Tyler Farwell (strength & conditioning coach) are also new.

FINAL ACC STANDINGS

Miami tied for fifth place in the ACC this season, the highest it has finished since tying for fourth in 2012-13. It is the sixth-straight year the Hurricanes went at least .500 in ACC play and ended the season in the top eight. Below are the final ACC standings. In the case of a tie, the first team has the tiebreaker and is seeded higher.

1.	Notre Dame	16-0
2.	Louisville	15-1
T-3.	Syracuse	13-3
T-3.	Florida State	13-3
T-5.	Miami	10-6
T-5.	NC State	10-6
T-7.	Georgia Tech	8-8
T-7.	Duke	8-8
T-9.	Virginia	6-10
T-9.	Wake Forest	6-10
11.	Virginia Tech	5-11
T-12.	Pittsburgh	4-12
T-12.	North Carolina	4-12
14.	Boston College	2-14
15.	Clemson	0-16

ACC PRESEASON POLL

Miami was picked to finish sixth in the ACC this year by the Blue Ribbon Panel and the ACC Coaches. It is the highest the team was tabbed since 2012-13, when it was also sixth and went on to finish tied for fourth. Below are the preseason polls from both outlets, with the number of points and first place votes (in parenthesis) received.

No.	.Team	BRP	COACH
1.	Notre Dame	753 (41)	221 (11)
2.	Florida State	695 (8)	212 (4)
3.	Louisville	649 (2)	190
4.	Duke	638	185
5.	Syracuse	544	162
6.	Miami	477	146
7.	North Carolina	435	118
8.	Virginia	364	113
9.	NC State	336	105
10.	Pittsburgh	329	93
11.	Georgia Tech	328	85
12.	Boston College	204	57
13.	Virginia Tech	148	52
14.	Wake Forest	139	43
15.	Clemson	81	18

BIG YEAR AT THE BUC

Miami was one of just three schools predicted to finish in the top six of the ACC preseason poll in both men's and women's basketball, along with Duke and Notre Dame. The Hurricane men were selected fifth in the voting.

QUICK FACTS

UNIVERSITY INFORMATION	
Location	Coral Gables, Fla.
Enrollment	16,188
Founded	1925
Nickname	Hurricanes
Colors	Orange (PMS 1665), Green (PMS 3435) and White
President	Dr. Julio Frenk
Director of Athletics	Blake James
Conference	Atlantic Coast Conference
Arena / Capacity	BankUnited Center / 7,972
Ticket Office Phone	305-284-2263

COACHING STAFF

2014-15 Overall Record

Press Row

Katie Meier (Duke, 1989 [B.A.], 1990 [M.A.]) **Head Coach** 207-141 (11th season) Record at Miami Career Record 283-186 (15th season) **Assistant Coach** Octavia Blue (Miami '98, fourth season) **Assistant Coach** Tia Jackson (Iowa '95, first season) Fitzroy Anthony (Palm Beach Atlantic '08, first season) Assistant Coach **Director of Operations / Recruiting** Lonnette Hall (Cal State Northridge '94, ninth season) Director of Operations / Assistant to HC Margie Gill (Florida '03, second season) **Director of Video Operations** Sarah Smoak (Lynchburg '06, first season) **Video Coordinator** Michael Yordan (Miami '15, first season) **Athletic Trainer** Alana Brown (UCF '03, seventh season) **Athletic Trainer** Natalie Fontela (Miami '13, first season) **Strength & Conditioning Coach** Tyler Farwell (Illinois State '10, first season)

PROGRAM INFORMATION

Home / Away / Neutral				1	15-3 2-9 3-1
ACC Record / Finish					8-8 / 8th
Letterwinners Returning / Lost					8 / 4
Newcomers					5
RETURNING STARTERS	YEAR	POS		PPG	RPG
Adrienne Motley	Jr.	G		16.9	4.2
Jessica Thomas	Jr.	G		9.3	2.7
Michelle Woods	RSr.	G		8.5	3.8
KEY LOSSES		POS		PPG	RPG
Suriya McGuire		G		6.5	4.3
Necole Sterling		F		7.2	2.7
Jassany Williams		F		5.5	6.0
PROGRAM HISTORY					
First Year of Basketball					1972-73
All-Time Record				7	13-515 (.581)
All-Time ACC Record					83-97 (.461)
NCAA Tournament Appearances	10 (1989,	'92, '93,	'98, 2003,	'04 , '11 ,	, '12, '13, '15)
Last NCAA Tournament Opponent					lowa (2015)
			Result: L,	88-70 (Second Round)

WNIT Appearances Six (1990, '99, 2002, '06, '10, '14)
Last WNIT Opponent Stetson (2014)
Result: L, 70-63 (First Round)

ATHLETICS COMMUNICATIONS

Assistant Director of Communications (Women's Basketball) Alex Schwartz Cell 609-802-3674 Office 305-284-3249 alexschwartz@miami.edu **Email** Twitter @AlexJSchwartz **Athletics Website** HurricaneSports.com **Team Website** CanesWBB.com **Twitter** @CanesWBB **Coach Meier Twitter** @CoachKatieMeier **Facebook** /CanesWBB Instagram @CanesWBB 5821 San Amaro Drive, Coral Gables, FL 3314 **Mailing Address**

THE LAST TIME IT HAPPENED...

TEAM SCORING

 Miami scored 100 + points
 103 vs. Louisiana-Monroe (12/16/11)

 An opponent scored 100 + points
 111 by [1/1] Maryland (1/10/07)

 Miami scored 90-99 points
 95 vs. Illinois State (11/28/14)

 An opponent scored 90-99 points
 90 by [3/3] Notre Dame (2/14/16)

 Miami scored 80-89 points
 83 at Clemson (1/10/16)

 An opponent scored 80-89 points
 88 by [4/4] Baylor (12/19/15)

MARGIN OF VICTORY

 Miami won by 50 + points
 51 vs. Illinois State (11/28/14)

 An opponent won by 50 + points
 58 by [1/1] Maryland (1/10/07)

 Miami won by 40-49 points
 40 vs. North Florida (11/8/13)

 An opponent won by 40-49 points
 40 by [5/5] Maryland (1/31/08)

 Miami won by 30-39 points
 34 at Clemson (1/10/16)

 An opponent won by 30-39 points
 39 by [5/4] Duke (1/31/13)

OVERTIME

305-284-2111

Miami won in overtime 67-56 (OT) vs. Virginia Tech (2/21/16)
Miami lost in overtime 72-67 (OT) vs. Florida State (3/6/14)

RANKINGS

Miami defeated a ranked opponent 74-56 vs. [14/10] Florida State (3/4/16) Miami lost to a ranked opponent 70-67 at [12/12] Florida State (2/28/16) Miami defeated a top 11-15 opponent 92-81 vs. [11/11] Rutgers (12/15/11) Miami lost to a top 11-15 opponent 70-67 at [12/12] Florida State (2/28/16) 74-56 vs. [14/10] Florida State (3/4/16) Miami defeated a top 6-10 opponent Miami lost to a top 6-10 opponent 79-51 vs. [10/10] Louisville (2/25/16) Miami defeated a top 5 opponent 78-63 vs. [4/4] Notre Dame (1/8/15) Miami lost to a top 5 opponent 90-69 at [3/3] Notre Dame (2/14/16)

POINTS

20-13

A UM player scored 40 + points
An opponent scored 40 + points
A UM player scored 30-39 points
An opponent scored 30-39 points

REBOUNDS

A UM player had 20+ rebounds
An opponent had 20+ rebounds
A UM player had 15-19 rebounds
An opponent 15-19 rebounds

Assists

A UM player had 10 + assists 10 by Riquna Williams at Cornell (12/21/09) An opponent had 10 + assists 11 by Emily Pollock of Austin Peay (11/28/08)

STEALS

A UM player had 5+ steals

An opponent had 5+ steals

5 by Adrienne Motley vs. Florida State (3/4/16)

5 by Kyley Simmons of Illinos (12/2/15)

BLOCKED SHOTS

A UM player had 5 + blocks 5 by Erykah Davenport at Loyola Chicago (11/21/15) An opponent had 5 + blocks 6 by Brianna Turner of Notre Dame (2/14/16)

SIX-STRAIGHT YEARS OF POSTSEASON PLAY

Miami has made the postseason each of the last six years, doubling the program's prior top streak. Below are the results from each of those tournaments and the team's final records. **2009-10:** WNIT Finals (22-14, 4-10 ACC)

2010-11: NCAA Tournament Second Round (28-5, 12-2 ACC) 2011-12: NCAA Tournament Second Round (26-6, 14-2 ACC) 2012-13: NCAA Tournament First Round (21-11, 11-7 ACC)

2013-14: WNIT First Round (16-15, 8-8 ACC)

2014-15: NCAA Tournament Second Round (20-13, 8-8 ACC)



HEAD COACH KATIE MEIER

11th Season | Duke, 1989 (B.A.) | Duke, 1990 (M.A.)

Hometown: Wheaton, III. Head Coach: Charlotte, 2001-05 Miami, 2005-present

MEIER'S CAREER

Assistant 1993-94

UNC Asheville

1994-99 Tulane

Associate Head Coach

1999-2001 Tulane

Head Coach

Charlotte

2001-05

2005-pres. Miami

EDUCATION

Wheaton (III.) High School, 1985 Duke University, 1989 B.A. English (Literature) Duke University, 1990

M.A. English (Teaching English)

NCAA APPEARANCES

2003 - Charlotte

2011 - Miami

2012 - Miami

2013 - Miami

2015 - Miami

WNIT APPEARANCES

2004 - Charlotte

2005 - Charlotte

2006 - Miami

2010 - Miami

2014 - Miami

PLAYING CAREER

Wheaton High School, 1981-85 Duke University, 1985-90 BBC Mini-Flat Waregem (Belgium), 1990-93

MISCELLANEOUS

ACC Rookie of the Year, 1986 GTE Academic All-American, 1988 First Team All-ACC, 1990 Kodak/WBCA District All-American, 1990 Duke Hall of Honor Inductee, 2002 ACC Tournament Legend, 2006 ACC Coach of the Year, 2011 AP National Coach of the Year, 2011 USA Basketball Coach of the Year, 2013

PERSONAL

Hometown: Wheaton, III.

Katie Meier completed her 10th season as the head coach of the Hurricanes' women's basketball program in 2014-15. A well-known and respected figure in women's basketball, Meier has worked tirelessly to put her mark on Miami's program and to build a winning tradition. In 2014-15, Meier guided her team to a sixth-consecutive postseason, a fourth trip to the NCAA Tournament in the last five years, and a fifth 20-plus win season in the last six years, all program records.

In January 2014, Meier was named a co-recipient of the 2013 USA Basketball National Coach of the Year award after leading the USA U-19 team to a gold medal and perfect 9-0 record at the 2013 FIBA U-19 World Championship.

All of her hard work was rewarded after the 2010-11 season when she was named the Associated Press National Coach of the Year sharing the award with Connecticut's Geno Auriemma and Stanford's Tara VanDerveer.

That season, Meier led the Hurricanes into the NCAA tournament for the first time since 2004 and their win over Gardner-Webb in the first round was the first tournament win for Miami since 1993. The Canes entered the 2010-11 season with high internal expectations, but were picked eighth in the Preseason ACC Poll after a season in which they were the No. 12 seed in the ACC Tournament.

However, the Hurricanes exceeded all of the outside expectations and, at one point, won 17-straight games. They were a perfect 20-0 inside the BankUnited Center and finished 12-2 in ACC play - earning their first regular season conference title since joining the league in 2004. As a reward, Meier was named the ACC Coach of the Year and later would be selected as the WBCA/RUSSELL ATHLETIC Region 2 Coach of the Year, as voted on by her peers.

Meier continued that success into the 2011-12 season, a year in which the Canes accomplished many firsts for the program.

Miami defeated Maryland - the eventual ACC Tournament champ - twice during the regular season, the first when the Terrapins were ranked fifth in the nation. It was the first time in program history that the Hurricanes had defeated a top-five team. Later in the year, UM ascended to its highest ranking ever, also at No. 5.

The Hurricanes have proved to be formidable on the court in the BankUnited Center, as the 2011-12 season saw Miami go undefeated at home for the second-consecutive season. Their 16-0 mark on the year pushed the Canes record home win streak to 40-straight games. Only Stanford ended the season with a longer active streak.

For her dedication to the University of Miami and the athletic department, Meier was signed to a two-year contract extension, securing the Wheaton, Ill., native through the 2017-18 season, Prior to the 2014-15 season, Meier received another extension, through the 2020-21 campaign, and donated \$75,000 back to the school to go towards women's athletics as well as challenged to community to contribute too.

Five people who have been assistants for Meier during her head coaching career have gone on to earn Division I head coaching positions: Lynn Bria (Stetson), Amanda Butler (Florida), Darrick Gibbs (North Florida), Carolyn Kieger (Marquette) and Stephanie McCormick (Western

Through the 2014-15 season, Meier has a career record of 259-179, including a 183-134 mark at Miami.

A New Era

Hired April 19, 2005, Meier was appointed by then-Miami AD Paul Dee in front of national and local media, fans, alumni and support staff, signifying the beginning of a new era.

Following an unprecedented career as one of the greatest athletes to ever play in the Atlantic Coast Conference, Meier quickly established herself in the coaching ranks. Following an impressive four-year tenure as the head coach at Charlotte where she helped bring the 49er program into national prominence, Meier made it clear that her goal was to make Miami one of the premier women's basketball programs in the country.

MEIER'S CAR	EER RECOR	DS	
School	Years	Overall	Conference
Charlotte	2001-05	76-45	36-20
Miami	2005-pres.	207-141	79-87
Overall	15	283-186	115-107

Creating a Winning Program

In her first season, Meier wasted little time in making the first steps towards those goals. After receiving little attention in the ACC preseason polls, the Hurricanes posted an impressive overall record of 17-13. They fought through a conference that would send nine teams to the postseason, including three to the NCAA Final Four. Miami finished with a sixth-place, 6-8 record in ACC play en route to earning a berth into the second round of the 2006 Women's National Invitation Tournament.

During the season, Miami posted wins over ranked teams such as No. 25 Mississippi, No. 21 Boston College and No. 25 Virginia Tech. and nearly knocked off then-No. 1 Duke in double overtime. The Hurricanes also recorded wins over two eventual conference champions in Hartford (America East) and Oakland (Mid-Continent). Under Meier's direction, in 2005-06, standout Tamara James produced one of the greatest seasons ever seen by a UM player, becoming the Miami's all-time leading scorer. James was selected with the eighth overall pick in the 2006 WNBA Draft by the Washington Mystics.

In Meier's second season in 2006-07, the Hurricanes got off to a strong start, winning seven of their first eight games-including a 79-70 win over Indiana to claim the UM Thanksgiving Tournament title. On Dec. 1, Meier picked up her 100th career victory as the Hurricanes defeated Jackson State, 77-50. However, with only eight healthy players to call upon by the start of the ACC schedule, Miami faced challenge after challenge competing in a league that ranked among the top-three strongest women's basketball conferences nationally and produced two of the NCAA Tournament's four No. 1 seeds in 2006-07.

Renee Taylor emerged as the ACC's leading scorer--upholding Miami's streak of producing the league's leading scorer in all three years it had been a member. The All-ACC Second Team selection set school records in single-game scoring with 42 points at Houston and becoming the 19th Hurricane to score at least 1,000 points--and just the sixth to do so in her first two seasons. In addition, transfer Maurita Reid emerged as a defensive threat, tying the school record with 10 steals versus Wake Forest and finishing among the ACC's leaders and NCAA's top 10 in steals per game.

The 2007-08 season, Meier's third with the Hurricanes, saw Maurita Reid continue her rise among the ACC elite. The senior was nothing short of impressive shooting beyond the arc and picking opponent's pockets. She hit four or more 3-pointers on 10 different occasions and finished the season with 110 steals, good for second in the conference and fifth in the NCAA. The Queens, N.Y. native led the team in points (15.3 ppg) and rebounding (5.6 rpg) and was named to the All-ACC Defensive Team.

With the No. 21-ranked incoming recruiting class, Meier and the Hurricanes saw significant improvement during the 2008-09 season. The freshman class was highlighted by McDonald's All-American Shenise Johnson - out of Henrietta, N.Y. - and Riguna Williams - from nearby Pahokee, Fla.

Johnson lived up to the hype, as she was the team leader on the season in points, rebounds, assists and steals. Under Meier's guidance, Johnson was named the ACC Rookie of the Week on three occasions and was named to the ACC All-Freshmen team as well as ACC Honorable Mention. The versatile guard/forward also led the U19 USA team to a gold medal finish in the 2009 World Championships in Bangkok, Thailand

The 2009-10 season was one of the most successful in program history. Under Meier's vision, the Hurricanes advanced to the WNIT Championship game. Miami posted a 22-14 overall record - the first 20-win campaign since the 2002-03 season and just the eighth all-time in history.

In her sophomore season, Johnson was joined by a healthy Riquna Williams and the duo racked up accolades throughout the season. Johnson was named first team All-ACC, while Williams garnered second-team honors. The tandem led Miami to a 5-1 WNIT record - the deepest postseason run in team history - with both earning all-tournament honors along the way.

Following the 2009-10 campaign, then-Miami AD Kirby Hocutt announced that Meier signed a contract extension through 2015.

"We are excited about the tremendous progress our women's basketball team achieved this past season," said Hocutt. "Coach Meier continues to assemble a special group of talented young women at the University of Miami and we look forward to the future success of our program."

Miami's success proved to be immediate, as it earned a conference regular season title in 2010-11 and returned to the NCAA Tournament for the first time in seven seasons.

Johnson and Williams proved to be the All-America candidates that they were expect to come. In fact, Johnson was named to four different All-America squads, including the prestigious WBCA/State Farm Coaches' All-America Team. She also earned AP, USBWA and Full Court Press honors and became the

second player in program history to be named the conference player of the year (Frances Savage - BIG EAST - 1992). Johnson also garnered All-ACC Defensive Team honors for the second-straight season and was named to the ACC Tournament Team. Williams, along with Johnson, was named first team All-ACC and was the conference scoring champion, pouring in 21.7 points per game.

The duo combined for seven ACC Player of the Week accolades on the season as Williams took home the award on four occasions. No other team in the league was recognized more than twice for the weekly honor.

The season also saw the emergence of sophomore forward Morgan Stroman. The 6-foot-1, 2009 McDonald's All-American matched Johnson for the team lead with 11 double-doubles on the season, as she scored 13.6 points and grabbed 8.2 rebounds per game. For her efforts she was named third team All-ACC.

Miami's success continued into the 2011-12 season. The Canes finished second in the conference standings with a record of 14-2 and were 26-6 overall. UM also defeated the eventual conference tournament champion - Maryland - both times they battled in the regular season.

Seniors Shenise Johnson and Riquna Williams continued to live up to the hype of being the nation's top backcourt duo as they were second and third in the league in scoring and each were again named first team All-ACC. The accolade was the third-straight honor for Johnson and the second for Williams. Johnson was also named to the All-ACC Defensive Team for the third-consecutive season. Johnson earned a place on five different All-America teams, including the WBCA squad for the second-straight year. Williams earned AP All-America third team recognition in her final collegiate campaign as well.

Unfortunately, Morgan Stroman suffered a season-ending injury midway through the conference schedule, leaving a seemingly insurmountable void in the lineup. However, junior guard Stefanie Yderstrom stepped up to the occasion. The native of Sweden ended the season with more 3-pointers than any other player in the league as was rewarded with a Third Team All-ACC selection.

Miami once again advanced to the NCAA Tournament as a No. 3 seed. The Canes traveled to Spokane, Wash., and defeated the No. 14 seed, Idaho State in the first round, but fell to host Gonzaga in the second.

The Hurricanes went to a school record third-straight NCAA Tournament in 2012-13, earning a No. 8 seed. Miami dropped its first round contest to ninth-seeded lowa, the host school, but picked up two top-10 wins during the season. Meier's Hurricanes defeated No. 6/7 Penn State and knocked off No. 5/4 Duke on senior day, marking the first win over a team in the top four of either poll in program history and the school's first win over the Blue Devils, who went 20-1 against ACC opponents that season, including winning the ACC Tournament. Stroman averaged 12.9 points and 8.8 rebounds, while Yderstrom posted 11.7 points per game, and both received First Team All-ACC honors.

After reaching the WNIT in 2014, Meier guided the Hurricanes back to the NCAA Tournament in 2015 and the 11th-seeded Hurricanes defeated No. 6 seed Washington in the first round, before dropping their second round matchup against third-seeded lowa, the host school. The victory over the Huskies made Meier the first coach in program history to win an NCAA Tournament game in three different years.

Earlier in the 2014-15 season, Meier also led the Hurricanes to the program's first win over a team in the top four of the AP Poll. They defeated No. 4/4 Notre Dame, 78-63, the Fighting Irish's only loss in their first two years in the ACC. Sophomore guard Adrienne Motley scored 32 points in the game and went on to be named First Team All-ACC by both the Blue Ribbon Panel and the ACC Coaches after averaging 16.9 points on 49.2 percent shooting. Meier also earned her 250th career win during the season.

Establishing Her Legacy as a Player

Meier's success as a coach is a direct reflection of her playing career as a standout at Duke University. A four-year letter winner for the Blue Devils under head coach Debbie Leonard from 1986-90, Meier's name is scattered throughout the Duke record books.

She currently ranks among the school's all-time career leaders in scoring average (16.2 points per game), steals (232), free throws made (447) and free throws attempted (624). She is also listed among Duke's leaders in career points (1,761), field goals made (653), field goals attempted (1,283), assists (409) and rebounding average (6.1 rebounds per game).

Meier wasted no time making her mark at Duke, earning ACC Rookie of the Year and Basketball Yearbook Freshman All-America honors in 1986. Meier injured her knee in 1988 during her junior season and ultimately missed the entire 1988-89 campaign while recovering.

Meier returned to Duke for her senior season in 1990 without missing a beat, earning Kodak/WBCA District 2 All-America and All-ACC first team accolades while being named the Blue Devils'

In 2002, Meier was honored by Duke for her efforts as a player when she was named to the inaugural induction class in the Blue Devils' Hall of Honor. That same year Meier was named to the Atlantic Coast Conference's 50th Anniversary Team. In 2006, she was once again honored by the conference when she was named one of 12 ACC Tournament Legends at the 2006 ACC Women's Basketball Tournament.

Meier's success on the court was only outdone by her accomplishments in the classroom. She was named to the Dean's List from 1986-88. In 1988 she also earned GTE Academic All-America Second Team honors.

After receiving a bachelor's degree in English literature with cum laude honors in 1989, Meier went on to earn a master's degree in teaching English from Duke in 1990.

Following her career at Duke, Meier moved overseas to play three seasons with BBC Mini-Flat Waregem in Belgium from 1990-93. There, she helped lead her team to three First Division regular season titles and one Belgian Cup Championship. While in Belgium, Meier also spent time teaching classes of conversational English while coaching teams of 15- to 17-year-olds.

A native of Wheaton, Ill., Meier graduated from Wheaton High School in 1985 and in October 2009 was inducted into her high school's athletic hall of fame.

MEIER	YEAR-BY-YEAR				
		Overall	Confe	erence	Post-
Year	School	W-L	W-L	Finish	Season
2001-02	Charlotte	16-13	7-7	t-7	
2002-03	Charlotte	21-9	12-2	1	NCAA 0-1
2003-04	Charlotte	17-14	8-6	7	WNIT 1-1
2004-05	Charlotte	22-9	9-5	t-5	WNIT 0-1
2005-06	Miami	17-13	6-8	6	WNIT 1-1
2006-07	Miami	11-19	2-12	11	
2007-08	Miami	9-21	2-12	12	
2008-09	Miami	13-17	2-12	t-10	
2009-10	Miami	22-14	4-10	t-10	WNIT 5-1
2010-11	Miami	28-5	12-2	t-1	NCAA 1-1
2011-12	Miami	26-6	14-2	2	NCAA 1-1
2012-13	Miami	21-11	11-7	t-4	NCAA 0-1
2013-14	Miami	16-15	8-8	8	WNIT 0-1
2014-15	Miami	20-13	8-8	8	NCAA 1-1
2015-16	Miami	24-7	10-6	t-5	
	Overall	283-186	115-1	07	10-10



SHANEESE BAILEY

Junior | Guard/Forward | 5-9

Callahan. Fla. 🛚 Florida Atlantic **University Christian School**

- Sitting out the 2014-15 season in accordance with NCAA transfer rules and then will have two seasons of eligibility left beginning in 2015-16
- One of four Floridians from the Orlando area and above to play for Katie Meier at Miami
- Had the highest single game rebounding total at Florida Atlantic in both of her seasons there (15 as a freshman, 17 as a sophomore)
- Listed by Katie Meier as possibly the most athletic player she has ever coached
- Explosive, can make plays in the air and a versatile defender

As a Sophomore at Florida Atlantic (2014-15): 2014-15 First Team All-C-USA ... C-USA Co-Player of the Week (12/1/14)

Played in 29 of 30 games with 28 starts and scored in double figures 25 times, including 16 games in a row ... Posted 15-plus points on 16 occasions and had a stretch of three-straight games with 27-plus points ... Led the team in points per game (16.2), steals (34), field goal percentage (51.3), field goals made (175), free throws made (107) and free throws attempted (138) ... Ranked second on Florida Atlantic in rebounds per game (5.3), 3-point field goal percentage (min. 1 3PA per game, 35.3) and free throw percentage (77.5), as well as third in offensive rebounds (42) ... Finished fifth in Conference USA in field goal percentage, seventh in scoring and seventh in free throw percentage, one of just two players in the top seven of all three categories ... Set a career high with 37 minutes played in the season opener at UCF (11/14) and scored 10 points ... Tallied 16 points and seven rebounds in a victory at Bethune-Cookman (11/16) ...

Posted a double-double with 26 points on 11-of-21 shooting and a career-high 17

rebounds, the most by an Owl all season, against NJIT (11/28), while setting a career high with three assists ... Scored 21 points and tied her career high with three assists in a win over Northeastern (11/29) ... Logged 17 points on 7-of-11 shooting in only 15 minutes in a victory over Webber International (12/6) ... Netted 16 points on 7 of 9 shooting against Long Beach State (12/19) and set a career high with five steals ... Recorded a double-double against New Mexico State (12/20) with 12 points and 12 rebounds ... Poured in a career-high 29 points on a career-best 12 made field goals (12-of-18) in a victory at FIU (1/4) ... Matched her career highs in minutes (37) and points (29) on 11-of-21 shooting in a win against UAB (1/8) and also had 11 rebounds for a double-double ... Tallied 27 points and seven rebounds against Middle Tennessee State (1/10) ... Logged 14 points and nine rebounds at Western Kentucky (1/15) ... Scored 16 points and shot 10-of-13 at the free throw line at Marshall (1/17) ... Had 25 points on 11-of-16 shooting to go along with four steals in only 18 minutes in a win over FIU (1/24) ... Netted 15 points on 7 of 11 shooting and had seven rebounds in just 18 minutes against Old Dominion (1/31) ... Recorded 24 points on 9-of-17 shooting against Louisiana Tech (2/12) ... Posted 17 points and shot 7 of 10 at the free throw line at North Texas (2/19) ... Tallied 19 points, seven rebounds and a career-high-tying three assists against Western Kentucky (2/26), while shooting 7 of 9 at the free throw line ... Had 19 points and seven rebounds in 34 minutes in a victory over Marshall (2/28) ... Scored 19 points in the C-USA Tournament opener against Louisiana Tech (3/11).

2014-15 (at Florid			
pposition	Р	R	Α
UCF	10	5	1
t Bethune-Cookman	16	7	0
leveland State	9	4	1
estern Illinois	6	1	0
JIT	26	17	3
ortheastern	21	6	3
lebber International	17	3	2
t Colorado State	11	5	1
t Long Beach State	16	1	1
s. New Mexico State	12		0
NC-Wilmington	12	3	2
FIU	29	4	1
AB	29	11	0
liddle Tennessee	27	7	0
t Western Kentucky	14	9	1
t Marshall	16	5	1
U	25	4	0
harlotte	10	6	1
ld Dominion	15	7	1
UTEP	12	5	0
UTSA	9	2	0
ouisiana Tech	24	3	2
outhern Miss	11	3	0
t North Texas	17	5	1
t Rice			
estern Kentucky	19		3
larshall	19	7	1
UAB	13	3	2
Middle Tennesses		2	n

Bailey Season / Career Highs

(Recorded at Florida Atlantic University) **Points**

Season: N/A

Career: 29, vs. UAB, 1/8/15

Rebounds Season: N/A

Career: 17, vs. NJIT, 11/28/14

Assists

Season: N/A

Career: 3*, vs. Western Kentucky, 2/26/15

Career: 5, at Long Beach State, 12/19/14
Blocked Shots

Season: N/A

Career: 1*, at Middle Tennessee, 3/7/15 Field Goals Made

Season: N/A

Career: 12, at FIU, 1/4/15

Field Goal Attempts

Season: N/A

Career: 21*, vs. UAB, 1/8/15 Free Throws Made

Season: N/A Career: 10, at Marshall, 1/17/15

Free Throw Attempts

Season: N/A

Career: 13, at Marshall, 1/17/15

3-Point Field Goals Made

Season: N/A

Career: 2, vs. UAB, 1/8/15 3-Point Field Goal Attempts

Season: N/A

Career: 4, vs. UAB, 1/8/15 Minutes

Season: N/A

Career: 37*, vs. UAB, 1/8/15

* Recorded more than once with most recent listed

As a Freshman at Florida Atlantic (2013-14): C-USA Freshman of the Week (3/3/14)

Played in all 30 games with five starts and scored double digits seven times, including in three of the final five games of the season ... Finished second on the team in field goal percentage (48.6), third in offensive rebounds (50), fourth in rebounds per game (3.6), fourth in free throws attempted (64) and fifth in free throws made (41) ... Made her college debut at Akron (11/8), scoring two points in five minutes ... Poured in 15 points on 6-of-9 shooting in just 15 minutes in a win over Florida Memorial (11/16), also recording her first career blocked shot ... Logged nine points, nine rebounds and a season-high four steals in a double overtime victory against UCF (12/13) ... Scored eight points in her first career start, a win over Bethune-Cookman (1/2) ... Started and posted 11 points in a win against Rice (1/11) ... Tallied 11 points in only 13 minutes in a victory over North Texas (1/25) ... Recorded her first career double-double with 14 points on 7-of-13 shooting and 10 rebounds at FIU (2/1) ... Scored a season-high 18 points on 6-of-9 shooting in just 20 minutes against Southern Miss (2/22), while also tying her season high with four steals and making the first 3-pointer of her career ... Played a season-high 24 minutes and logged a doubledouble with 13 points and a season-best 15 rebounds, the highest total by an Owl all season, in a win at Marshall (2/26), while also shooting 7-of-10 at the free throw line, both season highs ... Netted 11 points and pulled down seven rebounds in the first round of the C-USA Tournament against Marshall (3/11).

High School: Graduated from University Christian School ... Ranked among the top 250 prospects in her class by Collegiate Girls Basketball Report ... Listed as a three-star recruit by espnW HoopGurlz ... Scored over 1,000 points in her career ... Selected to the FABC/Source Hoops 3A All-State Team as a senior ... Named to the Florida Times Union All-First Coast First Team as a senior, the second team as a junior and the third team as a sophomore and freshman ... Helped team to a 44-8 record over her final two seasons and won the district title both years ... Attended West Nassau High School as a freshman and led the 3A state classification in scoring ... Lettered in track and field all four years of high school and finished fourth in the 2A state high jump finals as a sophomore ... Earned a letter in volleyball as a freshman ... Member of the National Honor Society.

Personal: Full name is Shaneese Renae Bailey ... Born Sept. 15, 1994 ... Parents are Ken and Alma Bailey ... Mother is a physical education teacher ... Has an older sister, Shayla, and an older brother, Shannon ... Cousin of former NFL players Champ Bailey, a 12-time Pro Bowl selection, and Boss Bailey ... Intends to major in communication studies ... Favorite athlete is Kobe Bryant because he will do whatever it takes to win ... Best sports memory is signing with Miami ... Chose Miami because of its atmosphere of both family and competition on the court and in the classroom ... Committed to Miami over Auburn, St. John's, USF and Temple.

CAREER	R STA	TIS	ΓICS		Tota			3-Po	int		Free	Throws	5		Rebo	unds								Scor	ing
Year	GP	GS	Min	Avg	FG	FGA	Pct	FG	FGA	Pct	FT	FTA	Pct	Off	Def	Tot	Avg	PF	F0	Ast	TO	Blk	Stl	Pts	Āvg
2013-14*	30	5	421	14.0	70	144	.486	1	12	.083	41	64	.640	50	59	109	3.6	72	2	15	27	2	37	182	6.1
2014-15*	29	28	730	25.2	175	341	.513	12	34	.353	107	138	.775	42	112	154	5.3	80	2	29	59	1	34	469	16.2
2015-16	0	0	0	0.0	0	0	.000	0	0	.000	0	0	.000	0	0	0	0.0	0	0	0	0	0	0	0	0.0
TOTAL	59	33	1151	19.5	245	485	.505	13	46	.283	148	202	.733	92	171	263	4.6	152	4	44	86	3	71	651	11.0
* - at Florid	da Atl	antic l	Universit	y																					



LAURA CORNELIUS

1

FRESHMAN | GUARD | 5-8

Groningen, Netherlands | Caland Lyceum

- Shot 6-of-6 from 3-point range in her first-career ACC game (vs. NC State, 12/30/15), making her the first-ever Hurricane to connect on six long range shots in a game without a miss and the eighth (16th occurrence) with at least six threes in a game
- As natives of the Netherlands, she and fellow Miami freshman Emese Hof represent the seventh different country outside the United States Katie Meier has signed a recruit from
- Verbally committed to Gonzaga as a class of 2014 prospect, but reopened her recruitment after a right knee injury
- True court leader who possesses elite court vision and basketball IQ
- Excels in the pick and roll game

High School: Graduated from Caland Lyceum ... Played for CTO Amsterdam in Women's First Division in the Netherlands ... Averaged 15.8 points, 6.1 rebounds, 3.3 assists and 2.7 steals per game in 2013-14 ... Listed by ProspectsNation.com as a five-star prospect and the third-best international prospect in her class, including the top point guard ... Named to the Women's First Division All-Star Team in 2014 and helped her team reach the playoff semifinals ... Set the CTO Amsterdam career records for points, assists and steals, as well as ranked third in rebounds ... Named the Rookie of the Year in the Dutch Eredivisie in 2012-13 after posting 12.0 points, 4.3 rebounds, 4.0 assists and 1.6 steals per game ... Helped her team advance to the playoff semifinals that season ... Recorded 6.7 points, 3.3 rebounds, 2.8 assists and

4.3 rebounds, 4.0 assists and 1.6 steals per game ... Helped her team advance to the playoff semifinals that season ... Recorded 6.7 points, 3.3 rebounds, 2.8 assists and 1.0 steal per game in 2011-12 ... In July 2015, led the FIBA U-19 World Championship in assists (6.7) and ranked fifth in average efficiency rating (18.1) ... Part of the first Dutch team regardless of age or gender to win a top-flight medal at a European Championship, earning bronze at the FIBA U-20 European Championship in July 2015 ... Ranked eighth in the tournament in 3-point percentage (42.9) and ninth in assists (2.9) ... Averaged 11.4 points per game at the FIBA U-19 World Championship in July 2013 ... Selected to the All-Star Five at the FIBA U-18 European Championship Division A in July 2013 after finishing first in free throw percentage (85.2), seventh in 3-point percentage (40.0), eighth in field goal percentage (42.7) and ninth in

Personal: Full name is Laura Cornelius ... Born Feb. 8, 1996 ... Parents are Ernst-Jan Cornelius and Marie-Louise Cornelius-DeJonge ... Father is an agriculture official and mother works at a law firm ... Has a younger brother, Stefan ... Intends to major in public health ... Favorite athletes are Stephen Curry because of his shooting ability and great skills, and LeBron James because of his strong mentality and athleticism ... Best sports memory is winning the bronze medal at the 2015 U-20 FIBA European Championship Division A ... Chose Miami because of its basketball program and high-level academics ... Committed to Miami over Duke, Gonzaga, Iowa State and Kansas State.

assists (3.0) ... Also played in four other FIBA competitions from 2010-15, for a total of eight.

Opposition	Ρ	R	,
Wright State	6	4	- 4
Bethune-Cookman	6	1	2
at Old Dominion	8	4	Ę
at Loyola Chicago	5	0	4
at Charlotte	2	1	2
Milwaukee	10	3	2
La Salle	2	1	:
Illinois	0	2	2
Coppin State	3	2	:
UMass Lowell	3	4	Ę
vs. Baylor	7	1	2
vs. Indiana	12	1	:
FIU	6	1	1
NC State	20	1	(
at Virginia	7	4	2
Pittsburgh	4	2	Ę
at Clemson	17	1	2
Wake Forest	0	3	Ę
at North Carolina	13	8	7
Florida State	0	2	1
at Virginia Tech	3	2	2
Syracuse	8	2	2
at Boston College	6	0	1
Duke	3	5	:
at Georgia Tech	3	1	2
at Notre Dame	0	0	2
Virginia Tech	3	2	1
Louisville	3	1	Ę
at Florida State	3	1	2
vs. Pittsburgh	4	2	:
vs. Florida State	0	2	1
vs. Notre Dame			

Cornelius Season / Career Highs Points Season: 20, vs. NC State, 12/30/15

Career: 20, vs. NC State, 12/30/15 ACC: 20, vs. NC State, 12/30/15

Rebounds

Season: 8, at North Carolina, 1/17/16 Career: 8, at North Carolina, 1/17/16 ACC: 8, at North Carolina, 1/17/16

Assists

Season: 7, at North Carolina, 1/17/16 Career: 7, at North Carolina, 1/17/16 ACC: 7, at North Carolina, 1/17/16

Steals

Season: 3, vs. Pittsburgh, 1/7/16 Career: 3, vs. Pittsburgh, 1/7/16 ACC: 3, vs. Pittsburgh, 1/7/16

Blocked Shots

Season: 1, at Georgia Tech, 2/11/16 Career: 1, at Georgia Tech, 2/11/16 ACC: 1, at Georgia Tech, 2/11/16

Field Goals Made

Season: 6, vs. NC State, 12/30/15 Career: 6, vs. NC State, 12/30/15 ACC: 6, vs. NC State, 12/30/15

Field Goal Attempts

Season: 10, at North Carolina, 1/17/16 Career: 10, at North Carolina, 1/17/16 ACC: 10, at North Carolina, 1/17/16

Free Throws Made

Season: 2*, at Clemson, 1/10/16 Career: 2*, at Clemson, 1/10/16 ACC: 2*, at Clemson, 1/10/16

Free Throw Attempts

Season: 2*, at Clemson, 1/10/16 Career: 2*, at Clemson, 1/10/16 ACC: 2*, at Clemson, 1/10/16

3-Point Field Goals Made

Season: 6, vs. NC State, 12/30/15 Career: 6, vs. NC State, 12/30/15 ACC: 6, vs. NC State, 12/30/15

3-Point Field Goal Attempts

Season: 8*, at North Carolina, 1/17/16 Career: 8*, at North Carolina, 1/17/16 ACC: 8*, at North Carolina, 1/17/16

Minutes

Season: 34, at North Carolina, 1/17/16 Career: 34, at North Carolina, 1/17/16 ACC: 34, at North Carolina, 1/17/16

CAREE	R STA	NTIS T	ΓICS		Tota	1		3-Po	int		Free	Throw	s		Rebo	unds								Scori	ing
Year	GP	GS	Min	Avg	FG	FGA	Pct	FG	FGA	Pct	FT	FTA	Pct	Off	Def	Tot	Avg	PF	F0	Ast	TO	Blk	Stl	Pts	Āvg
2015-16	31	0	697	22.5	58	154	.377	43	105	.410	8	10	.800	14	52	66	2.1	49	0	82	54	1	22	167	5.4
TOTAL	31	0	697	22.5	58	154	.377	43	105	.410	8	10	.800	14	52	66	2.1	49	0	82	54	1	22	167	5.4

^{*} Recorded more than once with most recent listed



ERYKAH DAVENPORT

SOPHOMORE | FORWARD/CENTER | 6-2

Tucker, Ga. | **Tucker**

- First Hurricane freshman in the Meier era to record 13 rebounds in a game away from home, with Shenise Johnson (12 at FIU, 11/25/08) the only prior one with even 12
- One of three Hurricanes from the Atlanta area, along with Nigia Greene (Atlanta) and Keyona Hayes (Marietta)
- Might be the most improved player on the team after giving full commitment to conditioning in the offseason
- Possesses tremendous athleticism, as well as quality composure and leadership

As a Freshman (2014-15): Played in all 33 games, twice scored double figures and finished second on Miami with 18 blocks ... Ranked fifth on the team with 121 rebounds on the season and had the most boards of any Hurricane in a single game with 13 in the first round of the NCAA Tournament ... Had six points, two rebounds and one block in her Hurricane debut against Oakland (11/14) ... Recorded a block in each of the first five games of her career ... Set then-career bests in points (nine), rebounds (five), field goals (four) and field goal attempts (six) in the win over Jacksonville (12/6), with her five boards tying for the team lead ... Scored seven points, pulled down four rebounds and recorded

she recorded one in the second round against third-seeded lowa (3/22).

2010-1	10			2014-10	
Opposition	Р	R	Α		R A
Wright State	2	4	0		2 0
Bethune-Cookman	6	6	1		2 0
at Old Dominion	10	9	0	North Florida 2	4 0
at Loyola Chicago	6	9	2		2 0
at Charlotte	3	4	0	Illinois State 5	2 0
Milwaukee	8	6	0	Tulsa 0	0 0
La Salle	12	3	1		2 0
Illinois	6	1	0		5 1
Coppin State	10	7	0		5 0
UMass Lowell	10	5	0	vs. UCLA 4	4 0
vs. Baylor	2	2	0		0 0
vs. Indiana	2	5	0		5 0
FIU	- 11	4	1		1 0
NC State	0	5	0	Boston College 7	4 0
at Virginia	9	5	0		0 0
Pittsburgh	6	4	1		5 0
at Clemson	12	4	0		2 0
Wake Forest	2	2	0		7 1
at North Carolina	4	5	1	Virginia 3	9 0
Florida State	2	2	2		2 0
at Virginia Tech	9	7	0		8 0
Syracuse	2	8	0		7 0
at Boston College	8	9	-1		3 0
Duke	6	15	-1		5 0
at Georgia Tech	12	4	0		3 0
at Notre Dame	4	2	0		3 1
Virginia Tech	5	7	2		3 0
Louisville	7	2	0		2 0
at Florida State	9	7	0		3 0
vs. Pittsburgh	6	5	-1		2 0
vs. Florida State	4	8	0		3 0
vs. Notre Dame					13 1
				at lowa 0	3 0

multiple blocks for the first time in her career in Miami's win over Boston College (1/4) ... Set a career high with three steals at Virginia Tech (1/11) and also equaled her then career best with five rebounds ... Set a then-career best with a team-high seven rebounds and also played a career-high 24 minutes at fourth-ranked Duke (1/18) ... Set a new career high in rebounds for the second-consecutive game, this time grabbing nine to tie for the game's top mark in the win over Virginia (1/21) ... Recorded a career-high 13 points and pulled down eight rebounds, including a career-high six on the offensive end, at Pittsburgh (2/1), while also equaling her career best with two blocks ... Had seven rebounds in the win over Virginia Tech (2/5), the fourth time in a five-game stretch she had seven-plus boards ... Posted eight points, five rebounds and a career-high-tying three steals in the victory at No. 23/22 Syracuse (2/12) ... Scored in double figures for the second time in her career with 10 points against No. 17/14 North Carolina (2/22), giving her 100 points as a Hurricane ... Scored six points and led all players with a career high 13 rebounds in the win over No. 6 seed Washington (3/20) in the first round of the NCAA Tournament, with the 13 boards placing her tied for seventh in prorgram history in NCAA Tournament action, her five offensive rebounds tied for eighth and eight defensive boards tied for

High School: Graduated from Tucker High School ... Averaged 15.0 points, 10.0 rebounds, 6.0 assists and 4.0 steals per game as a senior, leading her team in scoring, rebounding and steals ... Ranked as a three-star

sixth ... Became the eighth player in program history with a block in multiple NCAA Tournament games when

prospect and top-25 forward recruit by ESPN HoopGurlz ... Selected as the 5A Georgia Player of the Year as a senior ... Team captain and team MVP as both a junior and senior ... Won the first state title in school history as a senior, finishing the season with a 27-4 record ... Averaged 16 points and nine rebounds as a junior ... Named all-state as a sophomore and junior ... Received a varsity letter in basketball all four years of high school ... Played on the volleyball team as a junior and senior ... Junior class president ... Graduated with honors distinction ... Member of the beta club ... Part of the Cupcake Kids, a volunteer organization ... High school prom queen ... Notable Tucker alumni in athletics include Dwayne Harris of the New York Giants and former NBA player MarShon Brooks, who now plays in China.

Personal: Full name is Erykah Joyn'e Davenport ... Nickname is "E" ... Born July 24, 1996 ... Mother is Quovadis Davenport ... Has an older brother, Erus ... Majoring in business ... Enjoys singing and taking pictures ... Favorite athlete is Érika de Souza of the Atlanta Dream.

Upposition	Ρ	ĸ	A	Upposition	Ρ	ľí	A
Wright State	2	4	0	Oakland	6	2	0
Bethune-Cookman	6	6	1	at Middle Tennessee	0	2	0
at Old Dominion	10	9	0	North Florida	2	4	0
at Loyola Chicago	6	9	2	Arizona State	4	2	0
at Charlotte	3	4	0	Illinois State	5	2	0
Milwaukee	8	6	0	Tulsa	0	0	0
La Salle	12	3	1	Wisconsin	0	2	0
Illinois	6	1	0	Jacksonville	9	5	1
Coppin State	10	7	0	Coppin State	5	5	0
UMass Lowell	10	5	0	vs. UCLA	4	4	0
vs. Baylor	2	2	0	at Tulane	4	0	0
vs. Indiana	2	5	0	Florida A&M	1	5	0
FIU	- 11	4	1	LSU	0	1	0
NC State	0	5	0	Boston College	7	4	0
at Virginia	9	5	0	Notre Dame	0	0	0
Pittsburgh	6	4	1	at Virginia Tech	2	5	0
at Clemson	12	4	0	Clemson	2	2	0
Wake Forest	2	2	0	at Duke	4	7	1
at North Carolina	4	5	1	Virginia	3	9	0
Florida State	2	2	2	at Louisville	0	2	0
at Virginia Tech	9	7	0	at Pittsburgh	13	8	0
Syracuse	2	8	0	Virginia Tech	5	7	0
at Boston College	8	9	-1	at Florida State	2	3	0
Duke	6	15	-1	at Syracuse	8	5	0
at Georgia Tech	12	4	0	Georgia Tech	0	3	0
at Notre Dame	4	2	0	at NC State	4	3	-1
Virginia Tech	5	7	2	North Carolina	10	3	0
Louisville	7	2	0	at Wake Forest	4	2	0
at Florida State	9	7	0	Florida State	5	3	0
vs. Pittsburgh	6	5	-1	vs. Virginia	0	2	0
vs. Florida State	4	8	0	vs. Notre Dame	- 1	3	0
vs. Notre Dame				vs. Washington	6	13	1
				at lowa	0	3	0

2015-16				2014-15			
position	Р	R	<u>A</u>	<u>Opposition</u>	Р	R	A
right State	2	4	0	Oakland	6	2	0
thune-Cookman	6	6	-1	at Middle Tennessee	0	2	0
Old Dominion	10	9	0	North Florida	2	4	0
Loyola Chicago	6	9	2	Arizona State	4	2	0
Charlotte	3	4	0	Illinois State	5	2	0
lwaukee	8	6	0	Tulsa	0	0	0
Salle	12	3	-1	Wisconsin	0	2	0
nois	6	1	0	Jacksonville	9	5	1
ppin State	10	7	0	Coppin State	5	5	0
Mass Lowell	10	5	0	vs. UCLA	4	4	0
. Baylor	2	2	0	at Tulane	4	0	0
. Indiana	2	5	0	Florida A&M	1	5	0
J	11	4	-1	LSU	0	1	0
State	0	5	0	Boston College	7	4	0
Virginia	9	5	0	Notre Dame	0	0	0
ttsburgh	6	4	-1	at Virginia Tech	2	5	0
Clemson	12	4	0	Clemson	2	2	0
ake Forest	2	2	0	at Duke	4	7	1
North Carolina	4	5	-1	Virginia	3	9	0
orida State	2	2	2	at Louisville	0	2	0
Virginia Tech	9	7	0	at Pittsburgh	13	8	0
racuse	2	8	0	Virginia Tech	5	7	0
Boston College	8	9	-1	at Florida State	2	3	0
ike	6	15	-1	at Syracuse	8	5	0
Georgia Tech	12	4	0	Georgia Tech	0	3	0
Notre Dame	4	2	0	at NC State	4	3	1
ginia Tech	5	7	2	North Carolina	10	3	0
uisville	7	2	0	at Wake Forest	4	2	0
Florida State	9	7	0	Florida State	5	3	0
. Pittsburgh	6	5	-1	vs. Virginia	0	2	0
. Florida State	4	8	0	vs. Notre Dame	1	3	0
. Notre Dame				vs. Washington	6	13	1

Daven	port Season / Career Highs
Points	
	12*, at Georgia Tech, 2/11/16
Career:	13, at Pittsburgh, 2/1/15
ACC:	13, at Pittsburgh, 2/1/15
Reboun	
Season:	15, vs. Duke, 2/7/16
Career:	15, vs. Duke, 2/7/16
ACC:	15, vs. Duke, 2/7/16
Assists	
Season:	2*, vs. Florida State, 1/24/16 2*, vs. Florida State, 1/24/16
Career:	2*, vs. Florida State, 1/24/16
ACC:	0 51 11 0 1104140
Steals	
Season:	5, at Florida State, 2/28/16
Career:	5, at Florida State, 2/28/16
ACC:	5, at Florida State, 2/28/16
Blocke	l Shots
Season:	5, at Loyola Chicago, 11/21/15
Career:	5, at Loyola Chicago, 11/21/15
ACC:	5, at Loyola Chicago, 11/21/15 2*, at Florida State, 2/28/16
Field G	oals Made
Season:	5*, at Georgia Tech, 2/11/16
	6, at Pittsburgh, 2/1/15
ACC:	6, at Pittsburgh, 2/1/15
	oal Attempts
	10, vs. UMass Lowell, 12/6/15
	10*, vs. UMass Lowell, 12/6/15
	10, at Pittsburgh, 2/1/15
	rows Made
Season:	6, vs. Pittsburgh, 1/7/16
Career:	6, vs. Pittsburgh, 1/7/16
	6, vs. Pittsburgh, 1/7/16
	row Attempts
	8, vs. Pittsburgh, 1/7/16
	8, vs. Pittsburgh, 1/7/16
	8, vs. Pittsburgh, 1/7/16
	Field Goals Made
Season:	•
Career:	
ACC:	
	Field Goal Attempts
	1, vs. Virginia Tech, 2/21/16
	1, vs. Virginia Tech, 2/21/16
ACC:	1, vs. Virginia Tech, 2/21/16

Season: 30, at Florida State, 2/28/16 Career: 30, at Florida State, 2/28/16 30, at Florida State, 2/28/16

CAREER	R STA	TIST	TICS		Tota			3-Po	int		Free	Throws	5		Rebo	unds								Scori	ing
Year	GP	GS	Min	Avg	FG	FGA	Pct	FG	FGA	Pct	FT	FTA	Pct	Off	Def	Tot	Avg	PF	F0	Ast	TO	Blk	Stl	Pts	Āvg
2014-15	33	0	409	12.4	50	114	.439	0	0	.000	16	37	.432	47	74	121	3.7	76	2	4	48	18	21	116	3.5
2015-16	31	19	555	17.9	80	155	.516	0	1	.000	35	69	.507	52	114	166	5.4	77	3	14	51	24	30	195	6.3
TOTAL	64	19	964	15.1	130	269	.483	0	1	.000	51	106	.481	99	188	287	4.5	153	5	18	99	42	51	311	4.9

^{*} Recorded more than once with most recent listed



NIGIA GREENE

RS SOPHOMORE | GUARD | 5-10

St. Francis Atlanta, Ga.

- Spent one year, 2011-12, as a high school teammate of fellow Hurricane Keyona Hayes
- As a redshirt freshman, one of her two ACC contests with double-digit points and three of her season highs came in her first-career game against her hometown school, Georgia Tech
- Working her way back to being a complete player after knee injuries and used the 3-point shot to help keep her game at a high level in 2014-15
- Taken on the role as a tough on-ball defender

As a Redshirt Freshman (2014-15): Played in all 33 games with four starts and scored double digits seven times ... Shot 81.8 percent (18-of-22) from the free throw line, the best mark of any Hurricane, and also finished third on the team in total steals (35) ... Scored eight points and shot 2-of-3 from 3-point range in her Miami debut against Oakland (11/14) ... Scored 10 points in her first career road game at Middle Tennessee (11/17) ... Posted seven points in the first start of her career in Miami's win over North Florida (11/21) ... Tied for the team lead with a career-high 16 points against Illinois State (11/28) and also posted multiple steals for third-straight game, leading or sharing

Opposition Wright State Oppositio. Bethune-Cookma at Middle Ter at Old Dominion at Loyola Chicago at Charlotte North Florida Arizona State Illinois State Tulsa La Salle Jacksonville Coppin State Coppin State 11 vs. UCLA at Tulane Florida A&M UMass Lowell 10 0 vs. Baylor vs. Indiana FIU LSU NC State Boston College Notre Dame 2 at Virginia Pittsburgh at Virginia Tech at Clemson Wake Forest at North Carolina at Duke Virginia Florida State at Louisville at Virginia Tech Syracuse at Boston College at Pittsburgh Virginia Tech at Florida State 0 1 0 Duke at Syracuse 4 2 0 0 at Georgia Tech at Notre Dame Georgia Tech at NC State Virginia Tech North Carolina at Wake Forest at Florida State Florida State vs. Pittsburgh vs. Florida State vs. Virginia vs. Notre Dame vs. Washington at Iowa

the team lead each time ... Had 12 points in the Hurricanes' win over Jacksonville (12/6) ... Scored a gamehigh 11 points against Coppin State (12/13), giving her double digits for the fourth time in her first nine career games ... Had eight points and hit two 3-pointers in Miami's win over UCLA (12/18) ... Posted 14 points and set career highs in made 3-pointers (three) and minutes played (27) against Florida A&M (12/28) ... Recorded 12 points, the second most on the team, in a victory at Virginia Tech (1/11) ... Scored 11 points, tied a career best with a team-high three steals and set career highs in free throws made (three) and attempted (four) against Georgia Tech (2/15).

As a Freshman (2013-14): Redshirted due to right knee injury.

High School: Graduated from St. Francis High School ... Ranked No. 41 overall in the nation and eighth at position according to ESPN HoopGurlz ... Averaged 18.0 points per game while leading St. Francis to a 25-6 record ... Played for Peak Performance National ... Named to North Fulton All-Metro Honorable Mention ... As a sophomore was named Georgia All-State Class A Second Team.

Personal: Full name is Nigia Greene ... First name is pronounced Nye-ZHEE-Uh ... Goes by Gia ... Born on Oct. 5, 1994, in Chesapeake, Va. ... Majoring in communication ... Hobbies include shopping and listening to music ... Daughter of Shikena Greene.

Greene Season / Career Highs Season: 10, vs. UMass Lowell, 12/6/15

Career: 16, vs. Illinois State, 11/28/14 ACC: 12, at Virginia Tech, 1/11/15

Rebounds

Season: 2, vs. Coppin State, 12/4/15 Career: 4, at Syracuse, 2/12/15 4, at Syracuse, 2/12/15

Season: 1*, at Notre Dame, 2/14/16 Career: 2*, vs. Florida A&M, 12/28/14 1*, at Notre Dame, 2/14/16

Steals

Season: 2*, at Notre Dame, 2/14/16 Career: 3*, vs. Georgia Tech, 2/15/15 ACC: 3, vs. Georgia Tech, 2/15/15

Blocked Shots Season: N/A Career: N/A

ACC: N/A Field Goals Made

Season: 4, vs. UMass Lowell, 12/6/15 Career: 6, vs. Illinois State, 11/28/14 4, at Virginia Tech, 1/11/15

Field Goal Attempts

Season: 10, vs. UMass Lowell, 12/6/15 Career: 15, vs. Illinois State, 11/28/14 ACC: 8, vs. Boston College, 1/4/15

Free Throws Made

Season: 2, vs. Illinois, 12/2/15 Career: 3, vs. Georgia Tech, 2/15/15 ACC: 3, vs. Georgia Tech, 2/15/15

Free Throw Attempts

Season: 4, vs. Milwaukee, 11/27/15 Career: 4*, vs. Milwaukee, 11/27/15 ACC: 4, vs. Georgia Tech, 2/15/15

3-Point Field Goals Made

Season: 2*, vs. Virginia Tech, 2/21/16 Career: 3, vs. Florida A&M, 12/28/14 ACC: 2*, vs. Virginia Tech, 2/21/16

3-Point Field Goal Attempts

Season: 7, vs. Coppin State, 12/4/15 Career: 8, vs. Coppin State, 12/13/14

6, at Duke, 1/18/15

Minutes

Season: 18, vs. Coppin State, 12/4/15 Career: 27, vs. Florida A&M, 12/28/14 23, at Virginia Tech, 1/11/15

* Recorded more than once with most recent listed

CAREE	R STA	TIST	ΓICS		Tota	ıl		3-Pc	oint		Free	Throws	5		Rebo	unds								Scor	ing
Year	GP	GS	Min	Avg	FG	FGA	Pct	FG	FGA	Pct	FT	FTA	Pct	0ff	Def	Tot	Avg	PF	F0	Ast	TO	Blk	Stl	Pts	Āvg
2014-15	33	4	497	15.1	60	155	.387	29	103	.282	18	22	.818	12	34	46	1.4	24	0	14	27	0	35	167	5.1
2015-16	14	0	161	11.5	16	56	.286	11	38	.289	3	6	.500	1	9	10	0.7	3	0	6	7	0	9	46	3.3
TOTAL	47	4	658	14.0	76	211	.360	40	141	.284	21	28	.750	13	43	56	1.2	27	0	20	34	0	44	213	4.5



KEYANNA HARRIS

SOPHOMORE | FORWARD | 6-0

Riviera Beach, Fla. William T. Dwyer

- Went to high school with Gage Batten, a fullback on the Miami football team
- High energy player who excels in pressing situations
- Has greatly improved her shot from 3-point range

As a Freshman (2014-15): Played in 23 games and finished the season with 25 points, 15 rebounds, 14 steals and eight assists ... Connected on 8-of-11 free throws in her first season at Miami ... Made her Hurricane debut against Oakland (11/14), recording two steals ... Posted the first points, rebound and assist of her career in the win over North Florida (11/21) ... Set several career highs against Illinois State (11/28), including minutes (17), points (nine), assists (three), field goals (four) and field goal attempts (five), as well recorded her first block and made 3-pointer ... Scored her first career points in ACC play at No. 9/8 Florida State (2/8) ... Scored five points, the second most of her career, to help Miami to a win at No. 23/22 Syracuse (2/12) ... Had three assists at Wake Forest (2/26), tying for the team lead and matching her career high, while also setting career bests in free throws made (three) and attempted (three).

2015-16			
Opposition	P	R	<u>A</u>
Wright State	4	1	0
Bethune-Cookman	0	1	2
at Old Dominion	2	1	1
at Loyola Chicago	2	2	0
at Charlotte	10	3	0
Milwaukee	4	5	0
La Salle	3	2	0
Illinois	0	0	0
Coppin State	10	5	1
UMass Lowell	8	2	2
vs. Baylor	0	0	0
vs. Indiana	2	0	0
FIU	4	4	4
NC State	2	2	-1
at Virginia	0	2	-1
Pittsburgh	5	4	0
at Clemson	0	3	2
Wake Forest	0	1	0
at North Carolina	5	2	0
Florida State	1	0	2
at Virginia Tech	3	0	0
Syracuse	2	3	0
at Boston College	2	2	1
Duke	0	3	0
at Georgia Tech	2	1	1
at Notre Dame	3	1	0
Virginia Tech	2	1	0
Louisville	5	4	0
at Florida State			
vs. Pittsburgh	2	1	Ω
vs. Florida State	n	2	n

Opposition Oakland	<i>P</i>	R O	A
Nakland	•	n	
		U	0
at Middle Tennessee	0	0	0
North Florida	2	1	-1
Arizona State			٠
Illinois State	9	2	3
Tulsa	0	1	0
Wisconsin	0	0	0
Jacksonville	2	2	0
Coppin State	2	0	-1
vs. UCLA			
at Tulane	0	0	0
Florida A&M	0	2	0
LSU			
Boston College	0	0	0
Notre Dame			
at Virginia Tech	0	0	0
Clemson	0	1	0
at Duke	0	1	0
Virginia	0	0	0
at Louisville			
at Pittsburgh	0	1	0
Virginia Tech	0	1	0
at Florida State	2	1	0
at Syracuse	5	0	0
Georgia Tech	0	0	0
at NC State	0	1	0
North Carolina			
at Wake Forest	3	0	3
Florida State	0	0	0
vs. Virginia			
vs. Notre Dame			
vs. Washington			
at lowa			

High School: Graduated from William T. Dwyer High School ... Averaged 20.4 points, 9.3 rebounds, 4.1 assists and 5.3 steals as a senior ... Ranked as a three-star prospect and a top-25 forward recruit by ESPN HoopGurlz ... McDonald's All-American Game nominee ... Named the Palm Beach Post Large Schools Player of the Year as a junior, as well as the Sun Sentinel 8A Player of the Year ... Palm Beach County Athletic Association First Team selection as a junior ... Won a district title and finished as the state runner-up her junior year ... First team all-conference as a sophomore ... Second team all-county and Outstanding Rookie of the Year as a freshman ... Member of the track and field team ... Set the school record in the high jump and made regionals ... Named to the honor roll ... Notable Dwyer alumni in athletics include Alonzo Gee of the New Orleans Pelicans and Matt Elam of the Baltimore Ravens.

Personal: Full name is Keyanna Renika Harris ... Nickname is Keke ... Born Feb. 14, 1995 ... Parents are Lamar and Beverly Harris ... Has an older sister, Shamar, and an older brother, Chris ... Sister played basketball at Lynn University ... Cousin of former NBA player Jumaine Jones ... Majoring in communication ... Loves to dance ... Lists former Miami All-American Shenise Johnson as her role model and favorite athlete.

Harris Season / Career High	IS
Points	
Season: 10*, vs. Coppin State, 12/4	4/15
Career: 10*, vs. Coppin State, 12/	4/15
ACC: 5*, vs. Louisville, 2/25/16	
Rebounds	
Season: 5*, vs. Coppin State, 12/4/	15
Career: 5*, vs. Coppin State, 12/4/	15
Career: 5*, vs. Coppin State, 12/4/ ACC: 4*, vs. Louisville, 2/25/16	
Assists	
Season: 4, vs. FIU, 12/22/15	
Career: 4, vs. FIU, 12/22/15	
ACC: 3*, at Wake Forest, 2/26/1	5
Steals	
Season: 2*, at Clemson, 1/10/16	
Career: 2*, at Clemson, 1/10/16	
ACC: 2*, at Clemson, 1/10/16	
Blocked Shots	
Season: 1*, at Boston College, 2/4/	16
Career: 1*, at Boston College, 2/4/	16
ACC: 1*, at Boston College, 2/4/	16
Field Goals Made	
Season: 5, at Charlotte, 11/23/15	
Career: 5, at Charlotte, 11/23/15	1110
ACC: 2*, at North Carolina, 1/17	/16
Field Goal Attempts	V4 E
Season: 6*, vs. UMass Lowell, 12/6	115
Career: 6*, vs. UMass Lowell, 12/6	115
ACC: 5*, at Boston College, 2/4/	16
Free Throws Made	
Season: 4*, vs. FIU, 12/22/15	
Career: 4*, vs. FIU, 12/22/15 ACC: 3*, vs. Louisville, 2/25/16	
ALL: 3", VS. LOUISVIIIE, 2/25/16	

1, at North Carolina, 1/17/16 3-Point Field Goal Attempts Season: 3, at Old Dominion, 11/17/15

Free Throw Attempts

Season: 6, vs. Louisville, 2/25/16

Career: 6, vs. Louisville, 2/25/16

6, vs. Louisville, 2/25/16 3-Point Field Goals Made

Season: 1, at North Carolina, 1/17/16

Career: 1*, at North Carolina, 1/17/16

Career: 3, at Old Dominion, 11/17/15 ACC: 2*, at Boston College, 2/4/16 Minutes

Season: 21, vs. FIU, 12/22/15 Career: 21, vs. FIU, 12/22/15 16*, vs. Louisville, 2/25/16

* Recorded more than once with most recent listed

CAREER	R STA	TIST	rics		Tota	ıl		3-Pc	int		Free	Throws	5		Rebo	unds								Scor	ing
Year	GP	GS	Min	Avg	FG	FGA	Pct	FG	FGA	Pct	FT	FTA	Pct	0ff	Def	Tot	Avg	PF	F0	Ast	TO	Blk	Stl	Pts	Āvg
2014-15	23	0	148	6.4	8	23	.348	1	5	.200	8	11	.727	6	9	15	0.7	24	0	8	14	2	14	25	1.1
2015-16	30	0	328	10.9	29	79	.367	1	17	.059	24	37	.649	23	35	58	1.9	45	0	18	27	5	21	83	2.8
TOTAL	53	0	476	9.0	37	102	.363	2	22	.091	32	48	.667	29	44	73	1.4	69	0	26	41	7	35	108	2.0



Keyona Hayes

RS JUNIOR | FORWARD | 6-1

Marietta, Ga. St. Francis

- Recorded nine double-doubles in her career, including eight in her first two seasons, and has come within one rebound or one made field goal (two points) nine other times
- Pulled down eight rebounds in Miami's 2014 exhibition game before missing the season due to an injury to her right ankle
- One of five Hurricanes to ever be named ACC Rookie of the Week
- Possesses the best hands on the team and loves to finish with contact
- Has extended her game to the 3-point line

As a Junior (2014-15): Redshirted due to right ankle injury.

As a Sophomore (2013-14): Started 28 of 31 games ... Averaged 10.5 points, 6.5 rebounds, 1.1 assists in 23.7 minutes per game ... Totaled 327 points, 203 rebounds, 34 assists and 734 minutes ... Hit 50.6

Opposition Wright State Bethune-Cookmar 12 11 4 8 at Old Dominion 3 at Loyola Chicago at Charlotte Milwaukee La Salle Coppin State UMass Lowell vs. Baylor vs. Indiana NC State at Virginia Pittsburgh at Clemson Wake Forest at North Carolina Florida State at Virginia Tech Syracuse at Boston College at Georgia Tech at Notre Dame Virginia Tech at Florida State vs. Pittsburgh vs. Florida State 13

2013-14				2012-13			
Opposition	Р	R	Α	Opposition	Р	R	<u>A</u>
North Florida	13	9	2	North Florida	4	2	0
Richmond	2	6	0	at Richmond	10	11	2
Middle Tennessee	12	1	0	Tennessee	7	6	1
at Oakland	15	5	2	Florida Atlantic	14	11	0
Yale	17	7	0	Radford	0	5	0
St. Francis Brooklyn	15	5	0	Penn State	4	6	0
Missouri	0	8	2	Alcorn State	3	0	0
at Minnesota	20	6	2	Davidson	12	4	0
Coppin State	8	12	0	at Rutgers	0	3	1
at Arizona State	15	6	2	NC State	10	4	0
Morgan State	17	10	4	Central Conn. State	11	15	0
New Mexico	12	8	2	Wisconsin	6	9	0
Penn	3	1	1	Clemson	5	1	0
at Wake Forest	8	4	0	Virginia	4	1	0
Florida State	2	3	1	at Maryland	2	3	0
at Virginia Tech	6	12	0	at Florida State	7	3	2
at Boston College	11	13	1	Georgia Tech	2	1	0
NC State	4	3	1	at Virginia	8	5	0
at Notre Dame	0	7	0	at Wake Forest	3	2	0
at Clemson	11	7	0	North Carolina	0	1	0
Duke	2	2	0	at Duke	2	8	0
at North Carolina	14	3	0	Virginia Tech	8	11	0
Georgia Tech	14	7	2	at Clemson	12	10	0
Maryland	2	1	0	Florida State	8	10	-1
at Florida State	22	8	3	Boston College	7	9	1
Syracuse	6	7	1	at NC State	4	6	1
Wake Forest	12	4	0	at Georgia Tech	14	11	1
at Virginia	22	9	2	Duke	2	2	1
Pittsburgh	19	7	1	at Virginia Tech	2	3	0
vs. Florida State	10	7	4	vs. Virginia Tech	2	1	0
Stetson	13	15	1	vs. Florida State	1	1	1
				at Iowa	0	1	0

percent (127-251) shots from field, 27.3 (38-115) shots from three and 67.3 (70-104) of shots at free throw line ... Started 11 of 16 ACC games ... In ACC play averaged 9.7 points and 6.1 rebounds in 22.1 minutes ... Totaled 155 points, 12 assists and 97 rebounds ... Connected on 51.7 percent (60-116) from field, 33.3 percent (33-46) from three and 71.7 percent (33-46) at free throw line ... Scored in double-figures in 19 games ... Led Canes in scoring in seven games ... Averaged team-high 14 ppg over last three games while shooting team-best 58 percent ... Finished season with team-high three double-doubles (12/28/13 vs Morgan State, 1/16/14 at Boston College, 3/20/14 vs. Stetson) ... Season highs: 22 points at Virginia, 02/27/14; 13 rebounds at Boston College, 01/16/14; 4 assists vs. Morgan State, 12/28/13; 32 minutes vs. Wake Forest, 02/23/14.

As a Freshman (2012-13): ACC Rookie of the Week (1/11/13) ... Miami Holiday Tournament All-**Tournament Team**

Scored four points and grabbed two rebounds in collegiate debut vs. North Florida (11/9) ... Recorded first double-double of collegiate career with 10 points and 11 rebounds at Richmond (11/12) ... Second doubledouble came vs. Florida Atlantic, scored new career-high 14 points and grabbed 14 boards (11/23) ... Pulled down six rebounds in win over No. 6 Penn State (11/29) ... Scored 12 points to go with four rebounds and a season-best four block vs. Davidson (12/8) ... Poured in 10 points in ACC opener against NC State (12/20) ... Third double-double came with 11 points and 15 rebounds vs. Central Connecticut State (12/28) ... Scored seven points at Florida State (1/13) ... Led Miami with 11 rebounds vs. Virginia Tech (2/3), also scored eight points ... Netted fourth double-double of season with 12 points and 10 rebounds at Clemson (2/7) ... Pulled down nine rebounds and scored seven points vs. Boston College (2/17) ... Recorded her fifth double double of the season with 14 points and 11

Hayes Season / Career Highs **Points** Season: 22, vs. Wake Forest, 1/14/16 Career: 22*, vs. Wake Forest, 1/14/16 ACC: 22*, vs. Wake Forest, 1/14/16

Rebounds Season: 11, vs. Bethune-Cookman, 11/15/15

Career: 15#*, vs. Stetson, 3/20/14 13, at Boston College, 1/16/14

Season: 5, vs. UMass Lowell, 12/6/15 Career: 5, vs. UMass Lowell, 12/6/15 3*, at Florida State, 2/28/16

Steals

Season: 3*, vs. Florida State, 1/24/16 Career: 3*, vs. Florida State, 1/24/16 ACC: 3*, vs. Florida State, 1/24/16 Blocked Shots

Season: 3, at Loyola Chicago, 11/21/15 Career: 4, vs. Davidson, 12/8/12 ACC: 2*, vs. Wake Forest, 1/14/16
Field Goals Made

Season: 9!, vs. Pittsburgh, 3/3/16 Career: 10, at Virginia, 2/27/14 10, at Virginia, 2/27/14

Field Goal Attempts Season: 12, vs. Wright State, 11/13/15

Career: 16*, at Florida State, 2/16/14 16, at Florida State, 2/16/14 Free Throws Made

Season: 6, vs. Wake Forest, 1/14/16 Career: 10, vs. Georgia Tech, 2/9/14 ACC: 10, vs. Georgia Tech, 2/9/14

Free Throw Attempts

Season: 7, vs. Wake Forest, 1/14/16 Career: 10, vs. Georgia Tech, 2/9/14 10, vs. Georgia Tech, 2/9/14 3-Point Field Goals Made

Season: 1*, vs. Notre Dame, 3/4/16 Career: 1*, vs. Notre Dame, 3/4/16 ACC: 1*, at Georgia Tech, 2/11/16 3-Point Field Goal Attempts

Season: 2*, at North Carolina, 1/17/16 Career: 2*, at North Carolina, 1/17/16 2*, at North Carolina, 1/17/16

Minutes

Season: 35, at Florida State, 2/28/16 Career: 36!, vs. Florida State, 3/6/14 35, at Florida State, 2/28/16

* Recorded more than once with most recent listed ! ACC Tournament game # WNIT game

rebounds at Georgia Tech (2/24).

High School: Graduated from St. Francis High School ... Ranked as high as No. 31 overall prospect by Blue Star Basketball ... ESPN HoopGurlz ranked her as the No. 11 forward in nation ... Named to 2012 GSWA Class A All-State First Team and 2012 Atlanta Journal-Constitution Class A All-State First Team averaging 16.0 points and 6.0 rebounds per game as a senior ... Averaged 18.0 points, 12.0 rebounds, 6.0 assists and 5.0 blocks a game as junior ... Posted 19.0 points and 13.0 rebounds per game as sophomore.

CAREE	R STA	TIST	ICS		Tota			3-Po	int		Free	Throws	;		Rebo	unds								Scor	ing
Year	GP	GS	Min	Avg	FG	FGA	Pct	FG	FGA	Pct	FT	FTA	Pct	0ff	Def	Tot	Avg	PF	F0	Ast	TO	Blk	Stl	Pts	Āvg
2012-13	32	0	458	14.3	67	154	.435	0	1	.000	40	59	.678	65	101	166	5.2	45	0	12	41	18	25	174	5.4
2013-14	31	23	734	23.7	127	251	.506	3	11	.273	70	104	.673	72	131	203	6.5	86	3	34	68	18	39	327	10.5
2014-15	0	0	0	0.0	0	0	.000	0	0	.000	0	0	.000	0	0	0	0.0	0	0	0	0	0	0	0	0.0
2015-16	31	29	754	24.3	127	235	.540	5	16	.313	35	51	.686	62	113	175	5.6	62	0	51	54	10	41	294	9.5
TOTAL	94	52	1946	20.7	321	640	.502	8	28	.286	145	214	.678	199	345	544	5.8	193	3	97	163	46	105	795	8.5



EMESE HOF

Freshman | Forward/Center | 6-3



Utrecht, Netherlands | Caland Lyceum

- Logged 15 rebounds in the fifth game of her career, two more than any Hurricane had in any contest during the 2014-15 season and the most by a Miami freshman in a game away from home during the Meier era
- Tallest player Miami has signed out of high school since 2010
- Played with fellow Hurricane freshman Laura Cornelius in the Netherlands, but the two made independent decisions to attend Miami
- Has tremendous touch for a post player and shares the ball as well as anyone on the team
- Plays with great flow to her game

As a Freshman (2015-16): 2015-16 All-ACC Academic Team

High School: Graduated from Caland Lyceum ... Played for CTO Amsterdam in the Women's First Division in the Netherlands ... Listed by ProspectsNation.com as a fourstar recruit and the No. 14 international prospect in her class, including fifth among post players ... Named to the Women's First Division All-Star Team in 2015 and helped lead the team to the playoff semifinals ... Set the CTO Amsterdam career records for rebound and blocks, while ranking second in points and steals, as well as fourth in assists ... At the FIBA U-19 World Championship in July 2015, ranked in the top five of the tournament in six different categories, finishing second in average efficiency rating (24.4) and free throw percentage (83.3), third in field goal percentage (51.8),

fourth in both scoring (16.9) and rebounding (10.0) and fifth in blocks (2.1) ... Selected to the All-Star Five at the 2015 FIBA U-20 European Championship Division A in July 2015 after helping the Netherlands win the bronze medal, the nation's first top-flight medal at the European Championship, regardless of age or gender ... Led all players in the tournament in field goal percentage (55.0), tied for third in double-doubles (three), ranked fourth in scoring (14.8) and finished fifth in both rebounding (7.9) and blocks (1.4) ... Finished fifth in blocks (1.1) and sixth in rebounding (7.9) at the FIBA U-18 European Championship Division A in July 2014 ... Ranked fourth in field goal percentage (43.2), sixth in blocks (1.2) and seventh in offensive rebounds (3.0) at the FIBA U-18 European Championship Division A in July 2013 ... Averaged a double-double with 13.7 points and 11.7 rebounds in the FIBA U-16 European Championship in July 2012 ... Also participated in four other FIBA competitions from 2011-15, for a total of nine.

Personal: Full name is Emese Eva Hof ... Name is pronounced Uh-MASE-Uh HOFF ... Nickname is Mese ... Born May 29, 1996 ... Parents are Ed Hof and Lia Mourits ... Father is an ICT system analyst and mother runs a physiotherapy practice ... Has an older sister, Roos, and a younger brother, Rik ... Parents both played basketball and sister plays professionally in the Netherlands ... Major is undecided ... Favorite athlete is Elena Delle Donne of the Chicago Sky ... Best sports memory is winning the bronze medal at the 2015 U-20 FIBA European Championship Division A ... Chose Miami because she felt it would help her grow on and off the court, as well as its academic quality and scenic campus ... Committed to Miami over Syracuse and Vanderbilt.

2015-16			
Opposition	P	R	A
Wright State	6	8	
Bethune-Cookman	0	1	0
at Old Dominion	8	8	1
at Loyola Chicago	14	7	2
at Charlotte	11	15	2
Milwaukee	6	7	0
La Salle	12	6	4
Illinois	13	6	0
Coppin State	9	5	1
UMass Lowell	11	3	1
vs. Baylor	9	4	(
vs. Indiana	26	14	1
FIU	4	2	(
NC State	8	6	1
at Virginia	8	3	1
Pittsburgh	8	8	(
at Clemson	7	5	1
Wake Forest	4	5	(
at North Carolina	10	4	2
Florida State	6	4	(
at Virginia Tech	0	2	- 1
Syracuse	6	7	(
at Boston College	6	2	(
Duke	3	6	2
at Georgia Tech	2	3	- 1
at Notre Dame	12	5	(
Virginia Tech	15	7	(
Louisville	4	3	(
at Florida State	5	3	(
vs. Pittsburgh	-11	5	1
vs. Florida State	15	4	(
vs. Notre Dame			

Hof Season / Career Highs

Points Season: 26, vs. Indiana, 12/20/15 Career: 26, vs. Indiana, 12/20/15 ACC: 15, vs. Virginia Tech, 2/21/16

Rebounds

Season: 15, at Charlotte, 11/23/15 Career: 15, at Charlotte, 11/23/15 ACC: 8, vs. Pittsburgh, 1/7/16

Assists

Season: 4, vs. La Salle, 11/29/15 Career: 4, vs. La Salle, 11/29/15 ACC: 2*, at Georgia Tech, 2/11/16

Steals

Season: 4, vs. La Salle, 11/29/15 Career: 4, vs. La Salle, 11/29/15 ACC: 2, at Boston College, 2/4/16

Blocked Shots

Season: 4, vs. Pittsburgh, 1/7/16 Career: 4, vs. Pittsburgh, 1/7/16 ACC: 4, vs. Pittsburgh, 1/7/16

Field Goals Made

Season: 10, vs. Indiana, 12/20/15 Career: 10, vs. Indiana, 12/20/15 ACC: 5, at Notre Dame, 2/14/16

Field Goal Attempts

Season: 13, vs. Indiana, 12/20/15 Career: 13, vs. Indiana, 12/20/15 ACC: 10, vs. Pittsburgh, 1/7/16

Free Throws Made

Season: 9, vs. Virginia Tech, 2/21/16 Career: 9, vs. Virginia Tech, 2/21/16 ACC: 9, vs. Virginia Tech, 2/21/16

Free Throw Attempts

Season: 11, vs. Virginia Tech, 2/21/16 Career: 11, vs. Virginia Tech, 2/21/16 ACC: 11, vs. Virginia Tech, 2/21/16

3-Point Field Goals Made

Season: N/A Career: N/A ACC: N/A

ACC: N/A
3-Point Field Goal Attempts

Season: N/A Career: N/A ACC: N/A Minutes

Season: 32!, vs. Florida State, 3/4/16 Career: 32!, vs. Florida State, 3/4/16 ACC: 32!, vs. Florida State, 3/4/16

* Recorded more than once with most recent listed ! ACC Tournament game

CARE	R ST/	ATIS	TICS		Tota			3-Pc	oint		Free	Throws	s		Rebo	ounds								Scori	ing
Year	GP	GS	Min	Avg	FG	FGA	Pct	FG	FGA	Pct	FT	FTA	Pct	Off	Def	Tot	Avg	PF	F0	Ast	TO	Blk	Stl	Pts	Avg
2015-16	31	12	593	19.1	106	197	.538	0	0	.000	47	76	.618	70	98	168	5.4	81	1	23	54	36	23	259	8.4
TOTAL	31	12	593	19.1	106	197	.538	0	0	.000	47	76	.618	70	98	168	5.4	81	1	23	54	36	23	259	8.4



Adrienne Motley

JUNIOR | GUARD | 5-9

Newport News, Va. Woodside

- Team co-captain
- In the seventh game of 2015-16, became the 24th Hurricane to reach 1,000 points and the 13th to do so in fewer than four years
- ACC's leading returning scorer posted fewer than eight points just twice as a sophomore
 One of three Hurricanes born in the Netherlands, as her parents
- were both stationed there at the time with the United States Military
- (father with Air Force, mother with Army)
 Katie Meier's first recruit at Miami from the state of Virginia
- Consistently hits the difficult midrange jump shot and has now improved her 3-point shooting and passing - Steadying force on the team who shines in big-time moments

As a Junior (2015-16): 2015-16 Blue Ribbon Panel First Team All-ACC ... Naismith Trophy Player of the Year Early Season Watch List ... The Dawn Staley Award Mid-Season Watch List . 2015-16 Blue Ribbon Panel Preseason All-ACC Team & ACC Coaches Preseason All-ACC Team ... 2015-16 College Sports Madness Preseason First Team All-ACC ... Florida Sunshine Classic All-Tournament Team

As a Sophomore (2014-15): 2014-15 Blue Ribbon Panel First Team All-ACC & Coaches First Team All-ACC ... 2014-15 College Sports Madness First Team All-ACC ... espnW National Player of the Week (1/12/15) ... ACC Player of the Week (1/12/15) ... Miami Thanksgiving Tournament MVP ... Tulane/ DoubleTree Classic MVP ... Miami Holiday Tournament MVP One of two Hurricanes to start all 33 games and posted double figures 29 times, with 15-plus on 24 occassions ... Led the team in field goals made (214), field goal percentage (49.2), free throws made (94), free throw percentage (min. 1 FTA per game, 76.4) and steals (47) ... Ranked first on Miami in points (16.9) and minutes

(31.4) per game, as well as third in rebounds (4.2) and assists (2.1) ... Finished fifth in the ACC in scoring, 11th in free throw percentage, 12th in field goal percentage and 15th in 3-point percentage, as the only player in the conference top 12 in the first three categories or top 15 in all four ... Ranked eighth in the NCAA among guards in field goal percentage and 11th among players under six-foot ... Scored a team-high 21 points, grabbed

*Upposition*Wright State Bethune-Cookmar at Old Dominion 22 at Loyola Chicago at Charlotte Milwaukee La Salle Coppin State **UMass Lowell** vs. Baylor vs. Indiana NC State at Virginia Pittsburgh at Clemson Wake Enrest at North Carolina Florida State at Virginia Tech at Georgia Tech 13 at Notre Dame Virginia Tech Louisville at Florida State 18 vs. Pittsburgh vs. Florida State vs. Notre Dame

or top 15 in all four ... Hanked eighth in the NCAA among guards in field goal percentage and 11th among players under six-foot ... Scored a team-high 21 points, grabbed six rebounds and tied for a game-best three steals in the season-opening win over Oakland (11/14) ... Led all players with 21 points in just 22 minutes on 8-of-10 shooting against North Florida (11/21) ... Scored a game-high 21 points against Arizona State (11/25) ... Tied for the game lead with 16 points in only 18 minutes on 7-of-9 shooting in Miami's victory over Illinois State (11/28) ... Tied for a game-high 17 points in the Miami Thanksgiving Tournament championship game win against Tulsa (11/29) ... Led all players in points (21), rebounds (seven) and assists (six) in the ACC/Big Ten Challenge win over Wisconsin (12/4) ... Posted game highs in points (17) and assists (three) against Jacksonville (12/6) ... In the win over Coppin State (12/13), ited for game highs with five assists and three steals ... Scored 23 points and shot 7-of-7 at the free throw line in Miami's victory against UCLA (12/18) ... Posted 17 points at Tulane (12/19), scoring in double digits for the 10th-straight game ... Recorded five assists in the win over Florida A&M (12/28) ... Posted a team-high 16 points in the Miami Holiday Tournament championship game win over LSU (12/29) ... Recorded 16 points and a career-high five steals against Boston College (1/4) ... Set career highs in points (32), field goals made (13), field goals made (13) and free throws attempted (18) and days matched the then-season bink in rehounds (seven) as well as led

(10) in Miami's win over fourth-ranked Notre Dame (1/8), and also matched her then-career high in minutes (36) and then-season high in rebounds (seven) as well as led

to in whall is win over four traintee word baller (1/a), and also interfeated high in minutes (30) and telenseason high in feedbooms (severil) as well as led to the team with four assists ... Scored a game-high 22 points and equaled a career high with eight rebounds at Virginia Tech (1/11) ... Scored 15 points in Miami's win over Clemson (1/15), her fifth-consecutive game with 15-plus points ... Led the team with 18 points on 8-of-12 shooting at fourth-ranked Louisville (1/25) ... Netted 17 points and grabbed seven rebounds at Pittsburgh (2/1) ... Scored a game-high 16 points in the win over Virginia Tech (2/5) ... Had a team-high four assists and a game-high three steals at No. 9/8 Florida State (2/8) ... Posted 14 points in the victory at No. 23/22 Syracuse (2/12) ... Led all players with 18 points against Georgia Tech (2/15) and tied for the team high with six rebounds ... Scored a game-high 27 points, including 17 in the first half, on 11-of-16 shooting at NC State (2/19) and equaled her career

bests with three made 3-pointers, 37 minutes played and a team-high-tying eight rebounds ... Scored 13 points against No. 17/14 North Carolina (2/22) and also played a

career-high-tying 37 minutes for the third game in a row ... Poured in a game-high 19 points at Wake Forest (2/26), plus set a career high with four made 3-pointers and tied for the team lead with three assists ... Led all scorers with 20 points against No. 9/8 Florida State (3/1), her 10th game with 20-plus points on the season ... Scored a

game-high 15 points, her 28th-straight outing with eight-plus points, and tied for the game lead with three assists in the victory over Virginia (3/5) in the ACC Tournament ... Garnered "Performance of the Day" honors from espnW on the first day of the NCAA Tournament after scoring a school NCAA Tournament record 30 points in Miami's first round victory against sixth-seeded Washington (3/20) to lead all scorers across all games on the day, and also shot 8-of-10 at the free throw line, both marks tying

career highs ... Made her mark in Miami's NCAA Tournament record books against Washington, finishing tied for second in field goals made with 10 and free throws made, tied for fifth in free throws attempted, seventh in field goal percentage (min. 10 FGA) at 55.6 percent (10-of-18), ninth in free throw percentage (min. 6 FTA), and becoming one of three players to make multiple 3-pointers without a miss ... Scored 18 points, including 14 in a stretch of six and a half minutes in the second half, in

ı	2014-15					201
ı	Opposition	Р	R	Α		Opposition
ı	Oakland	21	6	3		North Florida
	at Middle Tennessee	0	3	0		Richmond
	North Florida	21	4	1		Middle Tennessee
	Arizona State	21	3	0		at Oakland
	Illinois State	16	4	2		Yale
	Tulsa	17	5	0		St. Francis Brooklys
	Wisconsin	21	7	6		Missouri
	Jacksonville	17	1	3		at Minnesota
	Coppin State	10	3	5		Coppin State
	vs. UCLA	23		3		at Arizona State
	at Tulane	17		1		Morgan State
	Florida A&M	12		5		New Mexico
	LSU	16	5	1		Penn
	Boston College	16	4	3		at Wake Forest
	Notre Dame	32		4		Florida State
	at Virginia Tech	22		0		at Virginia Tech
	Clemson	15	4	0		at Boston College
	at Duke	8	3	1		NC State
	Virginia	8	3	2		at Notre Dame
	at Louisville	18		2		at Clemson
	at Pittsburgh	17		2		Duke
	Virginia Tech	16		1		at North Carolina
	at Florida State	14	•	4		Georgia Tech
	at Syracuse	14		3		Maryland
	Georgia Tech	18	6	1		at Florida State
	at NC State	27	8	2		Syracuse
	North Carolina	13	2	1		Wake Forest
	at Wake Forest	19	3	3		at Virginia
	Florida State	20	5	2		Pittsburgh
	vs. Virginia	15	5	3		vs. Florida State
	vs. Notre Dame	5	2	2		Stetson
ı	vs. Washington	30	4	1		
	at lowa	18	2	1		
					1	

4		Opposition	Р	R	<u>A</u>
3		North Florida	9	8	2
0		Richmond	0	3	3
1		Middle Tennessee	2	3	4
0		at Oakland	8	3	3
2		Yale	4	4	2
0		St. Francis Brooklyn	9	4	2
6		Missouri	12	4	3
3		at Minnesota	2	0	1
5		Coppin State	8	1	5
3		at Arizona State	6	1	2
1		Morgan State	10	4	2
5		New Mexico	18	3	2
1		Penn	17	6	2
3		at Wake Forest	10	6	1
4		Florida State	8	4	5
0		at Virginia Tech	- 11	3	3
0		at Boston College	- 11	5	0
1		NC State	14	2	3
2		at Notre Dame	10	5	1
2		at Clemson	14	3	1
2		Duke	15	7	6
1		at North Carolina	27	8	2
4		Georgia Tech	26	3	8
3		Maryland	12	2	0
1		at Florida State	10	3	0
2		Syracuse	5	1	3
1		Wake Forest	15	3	4
3		at Virginia	21	7	4
2		Pittsburgh	2	6	2
2		vs. Florida State	11	5	3
2		Stetson	16	5	3
1					
1					

2014-19				2013-14	
<u>Opposition</u>	P	R	A	Opposition P R	<u>A</u>
Oakland	21	6	3	North Florida 9 8	2
at Middle Tennessee	0	3	0	Richmond 0 3	
North Florida	21	4	1	Middle Tennessee 2 3	
Arizona State	21	3	0	at Oakland 8 3	
Illinois State	16	4	2	Yale 4 4	
Tulsa	17	5	0	St. Francis Brooklyn 9 4	
Wisconsin	21	7	6	Missouri 12 4	
Jacksonville	17	1	3	at Minnesota 2 0	1
Coppin State	10	3	5	Coppin State 8 1	5
vs. UCLA	23	3	3	at Arizona State 6 1	2
at Tulane	17	3	1	Morgan State 10 4	2
Florida A&M	12	4	5	New Mexico 18 3	2
LSU	16	5	1	Penn 17 6	2
Boston College	16	4	3	at Wake Forest 10 6	1
Notre Dame	32	7	4	Florida State 8 4	5
at Virginia Tech	22	8	0	at Virginia Tech 11 3	
Clemson	15	4	0	at Boston College 11 5	0
at Duke	8	3	1	NC State 14 2	3
Virginia	8	3	2	at Notre Dame 10 5	1
at Louisville	18	4	2	at Clemson 14 3	1
at Pittsburgh	17	7	2	Duke 15 7	6
Virginia Tech	16	5	1	at North Carolina 27 8	2
at Florida State	14	3	4	Georgia Tech 26 3	
at Syracuse	14	3	3	Maryland 12 2	0
Georgia Tech	18	6	1	at Florida State 10 3	0
at NC State	27	8	2	Syracuse 5 1	3
North Carolina	13	2	1	Wake Forest 15 3	4
at Wake Forest	19	3	3	at Virginia 21 7	4
Florida State	20	5	2	Pittsburgh 2 6	2
vs. Virginia	15	5	3	vs. Florida State 11 5	3

Motley Season / Career Highs

Points

Season: 24*, vs. Baylor, 12/19/15 Career: 32, vs. Notre Dame, 1/8/15 ACC: 32, vs. Notre Dame, 1/8/15

Rebounds

Season: 7*, at Florida State, 2/28/16 Career: 8*, at NC State, 2/19/15 ACC: 8*, at NC State, 2/19/15

Assists

Season: 5, vs. La Salle, 11/29/15 Career: 8, vs. Georgia Tech, 2/9/14 8, vs. Georgia Tech, 2/9/14

Season: 5!, vs. Florida State, 3/4/16 Career: 5!*, vs. Florida State, 3/4/16 ACC: 5, vs. Boston College, 1/4/15
Blocked Shots

Season: 1*, vs. Louisville, 2/25/16 Career: 1*, vs. Louisville, 2/25/16 ACC: 1*, vs. Louisville, 2/25/16 Field Goals Made

Season: 11, vs. Illinois, 12/2/15 Career: 13, vs. Notre Dame, 1/8/15 13, vs. Notre Dame, 1/8/15

Field Goal Attempts

Season: 18*, vs. Duke, 2/7/16 Career: 19, vs. Notre Dame, 1/8/15 19, vs. Notre Dame, 1/8/15

Free Throws Made

Season: 7, at North Carolina, 1/17/16 Career: 8 + *, vs. Washington, 3/20/15 8, at Virginia Tech, 1/11/15

Free Throw Attempts

Season: 9, vs. Duke, 2/7/16
Career: 10+*, vs. Washington, 3/20/15
ACC: 10, vs. Notre Dame, 1/8/15

3-Point Field Goals Made

Season: 5, vs. Baylor, 12/19/15 Career: 5, vs. Baylor, 12/19/15 ACC: 4*, at Clemson, 1/10/16 3-Point Field Goal Attempts

Season: 7*, vs. Syracuse, 2/1/16 Career: 8, at Wake Forest, 2/26/15 ACC: 8, at Wake Forest, 2/26/15

Minutes

Season: 38, at Georgia Tech, 2/11/16 Career: 43!, vs. Florida State, 3/6/14 38, at Georgia Tech, 2/11/16

* Recorded more than once with most recent listed ! ACC Tournament game

+ NCAA Tournament game

the second round of the NCAA Tournament at No. 3 seed lowa (3/22) and her eight made field goals tied for the ninth most in NCAA Tournament play in program history. As a Freshman (2013-14): 2013-14 Blue Ribbon Panel ACC All-Freshman Team & Coaches ACC All-Freshman Team ... 2013-14 All-ACC Academic Team ACC Rookie of the Week (2/3/14)
Started 28 of 31 games played ... Averaged team-leading 11.1 points, 3.9 rebounds, 2.6 assists in 29.3 minutes per game ... Totaled 343 points, 122 rebounds, 82 assists

and 908 minutes ... Hit 44.4 percent of shots from field, 30.0 percent (21-70) of shots from three and 72.5 percent (66-91) of shots at free throw line ... Started all 16 ACC games ... In ACC play averaged team-best 13.2 points and 4.3 rebounds in 31.1 minutes ... Totaled 211 points, team-high 43 assists and 68 rebounds ... Connected on 48.5 percent (79-of-163) from field, 38.9 percent (14-of-36) from three and 70.9 percent (39-of-55) at free throw line ... Reached double-figures in 10-straight ACC games from 1/9/14 to 1/16/14 ... Reached double-figures scoring in all but three ACC games ... Led the team in scoring in nine games ... Finished fifth among freshman in ACC play with 13.2 ppg ... Averaged impressive 15.8 ppg against top-10 opponents (Notre Dame, Duke, North Carolina, Maryland) ... Season highs: 26 points at No. 6 North Carolina, 2/2/14; 8 rebounds at No. 6 North Carolina, 2/2/14; 4 steals vs. Wake Forest 2/23/14; 36 minutes vs. Georgia Tech, 2/9/14.

High School: Graduated from Woodside High School ... Ranked as the No. 27 overall player in the nation and seventh at her position by ESPN HoopGurlz ... TCIS Player of the Year ... Named TCIS First Team All-Conference ... Named 2011, 2012 and 2013 Peninsula District Player of the Year ... 2012 and 2013 Gatorade Player of the Year Finalist ... 2012 and 2013 first team all-state ... Nominee for 2013 McDonald's All-American Game ... Rated No. 27 overall and No. 7 guard in 2013 ESPN HoopGurlz rankings ... Recipient of 2013 Peninsula Sports Club Award, Outstanding High School Female Athlete of the Year ... 2012 Virginia Co-Player of the Year ... 2011-12 Eastern

Personal: Born Sept. 27, 1995, in Amsterdam, Netherlands ... Moved to the United States at age two ... Hobbies include listening to music ... Majoring in communication ... Held summer jobs at Hampton University communications program and as youth league coach ... Names Rajon Rondo as athletic role model ... Her uncle, Kenny Harris, played basketball at VCU ... Daughter of Adrian and Norma Motley ... Has two sisters, Nikesha Williams and Dominique

CAREEF	R STA	TIST	rics		Tota			3-Po	int		Free	Throws	S		Rebo	unds								Scor	ing
Year	GP	GS	Min	Avg	FG	FGA	Pct	FG	FGA	Pct	FT	FTA	Pct	Off	Def	Tot	Avg	PF	F0	Ast	TO	Blk	Stl	Pts	Ávg
2013-14	31	28	908	29.3	128	288	.444	21	70	.300	66	91	.725	49	73	122	3.9	69	1	82	64	5	39	343	11.1
2014-15	33	33	1035	31.4	214	435	.492	35	99	.354	94	123	.764	43	96	139	4.2	56	0	68	55	3	47	557	16.9
2015-16	31	31	934	30.1	181	410	.441	55	148	.372	73	95	.768	52	60	112	3.6	49	0	77	49	2	51	490	15.8
TOTAL	95	92	2877	30.3	523	1133	.461	111	317	.350	233	309	.754	144	229	373	3.9	174	1	227	169	10	137	1390	14.6



NEYDJA PETITHOMME

#15

SOPHOMORE | GUARD | 5-8

Boca Raton, Fla. | Auburn | Grandview Prep

- Joined Miami for the 2016 spring semester and, in accordance with NCAA transfer rules, will be eligible to begin playing after final exams in December of 2016
- Most local player on the Miami roster, hailing from Palm Beach County
- A competitor at the point guard position who plays at a great pace and excels in the transition game
- Defends with toughness and effort

As a Freshman at Auburn (2014-15): Played in all 31 games, starting the final 16 ... Scored in double digits five times ... Led the Tigers in assists per game (3.2) and finished third in steals (38) ... Also ranked fifth on the team in points per game (5.5) ... Made her college debut against Troy (11/14), tallying six points, five assists and four rebounds in 21 minutes ... Recorded 11 points and connected on a season-high three 3-pointers against Southeastern Louisiana (12/4) ... Scored 10 points and tallied a season-best eight assists at FIU (12/29) ... Posted 10 points her first-career conference game at top-ranked South Carolina (1/2) ... Logged five assists in the first start of her career at No. 10/11 Kentucky (1/8) ... Scored 11 points against No. 18/20 Mississippi State (1/26) ... Posted eight points and pulled down a season-high nine rebounds at Missouri (2/8) ... Tallied nine points in a season-high-tying 30 minutes of action at Vanderbilt (2/26) ... Notched a season-high 12 points at Alabama (3/1).

2014-15 (at Au	burn)	
Opposition	Р	R	A
Troy	6	4	5
Grambling State	4	3	5
FGCU	7	0	-1
at Virginia	5	1	2
at Winthrop	0	2	4
Marquette	8	1	3
Southeastern Louisiana	11	3	6
Samford	9	1	-1
Savannah State	4	1	-1
at St. John's	0	0	0
at SMU	0	0	4
at FIU	10	4	8
vs. Hampton	0	1	-1
at South Carolina	10	4	3
Florida	7	1	3
at Kentucky	4	3	5
Georgia	9	2	4
Tennessee	0	1	3
at Alabama	5	3	3
Mississippi State	11	0	3
at Arkansas	-1	0	3
at Texas A&M	6	1	2
LSU	0	2	0
at Missouri	8	9	5
Arkansas	7	2	-1
Ole Miss	2	4	2
at Georgia	4	5	6
at Vanderbilt	9	3	3
Alabama	12	3	5
vs. Florida	8	1	4
vs. Texas A&M	4	1	2

High School: Graduated from Grandview Prep ... Rated as a three-star prospect by ESPN and ProspectsNation. com ... Ranked as the No. 19 guard nationally by ESPN ... Finalist for selection consideration as a McDonald's All-American ... Played at Grandview Preparatory School ... School's all-time leader in points, assists and steals ... Scored greater than 1,800 points in her career ... Helped team to class 2A state title as a senior ... Named MVP of state championship game ... Helped team to four-straight district titles and three-straight state semifinal appearances ... Three-time first team all-state selection ... As a junior in 2013, was named the FACA Player of the Year and the *Palm Beach Post* Small Schools Player of the Year ... Named the Miss Florida Basketball runner-up as a junior, too ... *Sun Sentinel* Player of the Year as a sophomore ... Team captain all four years ... Four-time all-county selection ... Also ran track and played tennis.

Personal: Full name is Neydja D'Jenay Petithomme ... Name is pronounced NEE-Zhuh PET-Ee-Home ... Parents are Dr. Yveny Petithomme II and Junette Petithomme ... Has a brother, Yveny III ... Plays the piano.

Petithomme Season / Career Highs
(Recorded at Auburn University)
Points
Season: N/A
Career: 12, at Vanderbilt, 2/26/15
Rebounds
Season: N/A
Career: 9, at Missouri, 2/8/15
Assists
Season: N/A
Career: 8, at FIU, 12/29/14
Steals
Season: N/A
Career: 4, vs. Grambling State, 11/17/14
Blocked Shots
Season: N/A
Career: 1*, at Missouri, 2/8/15
Field Goals Made
Season: N/A
Career: 5, vs. Mississippi State, 1/26/15
Field Goal Attempts
Season: N/A
Career: 13, vs. Mississippi State, 1/26/15
Free Throws Made
Season: N/A
Career: 4=, vs. Florida, 3/4/15
Free Throw Attempts
Season: N/A
Career: 7, vs. Alabama, 3/1/15
3-Point Field Goals Made

* Recorded more than once with most recent listed = SEC Tournament game

Career: 3, vs. SE Lousiana, 12/4/14
3-Point Field Goal Attempts

Career: 5*, vs. Arkansas, 2/15/15

Career: 30*, at Vanderbilt, 2/26/15

Season: N/A

Season: N/A

Season: N/A

CAR	EER	STA	TIST	ΓICS		Tota	ı		3-Po	int		Free	Throw	S		Rebo	unds								Scor	ing
Year		GP	GS	Min	Avg	FG	FGA	Pct	FG	FGA	Pct	FT	FTA	Pct	Off	Def	Tot	Avg	PF	F0	Ast	TO	Blk	Stl	Pts	Āvg
2014-	-15*	31	16	683	22.0	67	206	.325	19	66	.288	18	39	.462	13	53	66	2.1	40	0	98	87	3	38	171	5.5
2015-	-16	0	0	0	0.0	0	0	.000	0	0	.000	0	0	.000	0	0	0	0.0	0	0	0	0	0	0	0	0.0
TOTAL		31	16	683	22.0	67	206	.325	19	66	.288	18	39	.462	13	53	66	2.1	40	0	98	87	3	38	171	5.5
* - at	Aubu	rn Un	iversit	ty																						



KHAILA PRATHER

SOPHOMORE | FORWARD | 6-1

Upper Marlboro, Md. **Riverdale Baptist**

- Earned the first start of her career on 2/21/16 against Virginia Tech and scored the Hurricanes' first basket of the game
- Katie Meier's first recruit at Miami from the state of Maryland
- Member of the UM Student-Athlete Advisory Committee
- Possesses the length and energy typically seen on successful Miami teams
- Incredibly intelligent, plays with high mental energy and can defend anywhere on the floor

As a Freshman (2014-15): Played in all 33 games and ranked third on the team with 15 blocked shots ... Grabbed 105 rebounds on the season ... Made her Miami debut against Oakland (11/14), scoring four points in the game ... Had a then-career-best six rebounds in 13 minutes in the win over North Florida (11/21) to tie for the game high ... Grabbed five rebounds against Illinois State (11/28) ... Her five rebounds in 11 minutes against Jacksonville (12/6) tied for the game high ... Set career highs with six points and three made field goals against Florida A&M (12/28), also grabbing five rebounds in the game ... Matched career highs with six points, a team-high six rebounds, three made field goals and two steals in the Miami Holiday Tournament championship game

Wright State Bethune-Cookman at Old Dominion at Middle Ten North Florida at Loyola Chicago at Charlotte Illinois State Tulsa Wisconsin Jacksonville Ilinois Coppin State UMass Lowell Coppin State vs. UCLA at Tulane Florida A&M vs. Baylor vs. Indiana LSU Boston College at Virginia Pittsburgh at Clemson Wake Forest at Virginia Tech 6 5 3 6 3 6 2 10 at Duke Virginia at North Carolina Florida State at Louisville at Virginia Tech at Pittsburgh Virginia Tech at Florida State at Boston College at Syracuse 3 Georgia Tech at NC State at Georgia Tech at Notre Dame Virginia Tech Louisville at Florida State North Carolina at Wake Forest Florida State vs. Pittsburgh vs. Virginia vs. Notre Dame vs. Florida State vs. Notre Dame vs. Washington

against LSU (12/29) ... Blocked multiple shots for the first time in her career in the win over Boston College (1/4) ... Matched a career high with six rebounds in 20 minutes of action at Virginia Tech (1/11) ... Set a thencareer high with 23 minutes played against Virginia (1/21) and also equaled her then-career best with six rebounds ... Blocked two shots at fourth-ranked Louisville (1/25), tving her career best ... Recorded multiple assists for the first time in her career against Virginia Tech (2/5) and also equaled her career high with two blocks ... Grabbed a team-leading, career-high 10 rebounds at No. 9/8 Florida State (2/8) and also played a career-high 27 minutes in the game.

High School: Graduated from Riverdale Baptist School ... Averaged 12 points, 12 rebounds and 2.5 blocks as a senior, and her team was ranked No. 10 by ESPN ... Won the Dick's Sporting Goods High School National Tournament at Madison Square Garden as a senior and the National Association of Christian Athletes championship ... McDonald's All-American Game nominee and MVP of the 2014 Roundball Classic ... Selected to the All-Gazette Second Team as a senior ... As a junior at North Point High School, helped the team to a 4A state title and the first undefeated season in school history at 27-0, finishing No. 25 in the ESPN rankings ... Started every game of her high school basketball career ... Received two varsity letters in cross country and two in track and field ... Won the Minds in Motion Scholar Award and the Scholar Athlete Award at North Point ... Riverdale Baptist Distinguished Honor Roll as a senior, North Point Highest Honors and Honor Roll the prior three years ... Member of the National Honor Society ... Tianna Hawkins of the Washington Mystics also attended Riverdale Baptist.

Season: 6*, at Notre Dame, 2/14/16 Career: 6*, at Notre Dame, 2/14/16 6, at Notre Dame, 2/14/16 Rebounds Season: 8, vs. UMass Lowell, 12/6/15 Career: 10, at Florida State, 2/8/15 10, at Florida State, 2/8/15 Assists Season: 1*, at North Carolina, 1/17/16 Career: 2, vs. Virginia Tech, 2/5/15 2, vs. Virginia Tech, 2/5/15 ACC: Steals Season: 3, at Notre Dame, 2/14/16 Career: 3, at Notre Dame, 2/14/16 at Notre Dame, 2/14/16 Blocked Shots Season: 3 at Notre Dame 2/14/16 Career: 3, at Notre Dame, 2/14/16 3, at Notre Dame, 2/14/16 Field Goals Made Season: 3*, at Notre Dame, 2/14/16 Career: 3*, at Notre Dame, 2/14/16 ACC: 3, at Notre Dame, 2/14/16 Field Goal Attempts Season: 7, at Old Dominion, 11/17/15 Career: 7, at Old Dominion, 11/17/15 5, at North Carolina, 1/17/16 Free Throws Made Season: 3*, vs. NC State, 12/30/15 Career: 3*, vs. NC State, 12/30/15 3, vs. NC State, 12/30/15 Free Throw Attempts Season: 6, vs. FIU, 12/22/15 Career: 6, vs. FIU, 12/22/15 4*, vs. Pittsburgh, 1/7/16 3-Point Field Goals Made Season: N/A Career: N/A

3-Point Field Goal Attempts

Season: 21*, at Notre Dame, 2/14/16 Career: 27, at Florida State, 2/8/15

ACC: 27. at Florida State. 2/8/15

* Recorded more than once with most recent listed

Season: N/A

Career: N/A

Minutes

Prather Season / Career Highs

Personal: Full name is Khaila Alese Prather ... Name is pronounced KAY-Luh PRAY-Thur ... Nicknames are "KP" and "KK" ... Born June 21, 1996 ... Parents are Craig and Susan Prather ... Has an older brother, Craig, Jr. ... Father is a captain in the U.S. Navy and played basketball at the U.S. Naval Academy, where he was a teammate of eventual NBA Hall of Famer David Robinson on the 1986-87 team that went 30-5 ... Majoring in arts and sciences (pre-health) ... Career goal is to be a pediatrician ... Enjoys writing poetry and reading ... Athletic role models are Elena Delle Donne of the Chicago Sky and Candace Parker of the Los Angeles Sparks.

CAREER	R STA	TIST	rics		Tota			3-Po	int		Free	Throw	s		Rebo	unds								Scor	ing
Year	GP	GS	Min	Avg	FG	FGA	Pct	FG	FGA	Pct	FT	FTA	Pct	Off	Def	Tot	Avg	PF	F0	Ast	TO	Blk	Stl	Pts	Āvg
2014-15	33	0	393	11.9	22	69	.319	0	0	.000	17	36	.472	41	64	105	3.2	61	0	7	30	15	11	61	1.8
2015-16	31	2	342	11.0	24	67	.358	0	0	.000	14	35	.400	38	49	87	2.8	45	0	5	40	9	13	62	2.0
TOTAL	64	2	735	11.5	46	136	.338	0	0	.000	31	71	.437	79	113	192	3.0	106	0	12	70	24	24	123	1.9



JESSICA THOMAS

JUNIOR | GUARD | 5-6



Gainesville, Fla. **Buchholz**

- Team co-captain
- Holds the program record for 3-point field goal attempts in an NCAA Tournament game with 11 at lowa (3/22/15)
- Motor of the team who provides the fuel and the spark, and challenges her teammates vocally
- Has developed into a triple-threat point guard

As a Junior (2015-16): 2015-16 All-ACC Academic Team ... Florida Sunshine Classic All-Tournament Team

As a Sophomore (2014-15): Started 32 of 33 games and led Miami in total assists (74) and made 3-pointers (45) ... Finished second on the team in points (9.3), steals (1.2) and minutes (26.3) per game ... Posted double figures 13 times, ending the season with the three highest points totals of her career in the final three games ... Pulled down five-plus rebounds four times in the final seven games of the year after doing so just twice in the first 57 games of her career ... Recorded a game-high four assists in the season opener against Oakland (11/14) ... Led the team with a then-career-high 17 points and three made 3-pointers at Middle Tennessee (11/17) ... Scored 11 points and had a game-high five assists in

2015-16			
Opposition	Р	R	Α
Wright State	17	3	3
Bethune-Cookman	3	4	1
at Old Dominion	1	3	2
at Loyola Chicago	17	5	2
at Charlotte	11	3	4
Milwaukee	9	3	6
La Salle	12	0	2
Illinois	15	4	5
Coppin State	16	0	5
UMass Lowell	8	1	3
vs. Baylor	18	4	6
vs. Indiana	14	2	4
FIU	15	6	3
NC State	14	5	4
at Virginia	12	2	3
Pittsburgh	9	4	2
at Clemson	13	4	7
Wake Forest	12	2	5
at North Carolina	13	5	4
Florida State	9	3	1
at Virginia Tech	14	7	4
Syracuse	5	5	2
at Boston College	14		3
Duke	13		4
at Georgia Tech	10	4	3
at Notre Dame	12		
Virginia Tech	7	5	4
Louisville	9	4	5
at Florida State	14	2	3
vs. Pittsburgh	6	4	5
vs. Florida State	21	5	5

2014-15			
Opposition	Р	R	Α
Oakland	7	2	4
at Middle Tennessee	17	2	0
North Florida	11	3	5
Arizona State	5	0	2
Illinois State	14	1	5
Tulsa	10	4	3
Wisconsin	5	1	-1
Jacksonville	13	5	-1
Coppin State	8	2	5
vs. UCLA	0	2	-1
at Tulane	5	3	-1
Florida A&M	11	0	3
LSU	9	1	2
Boston College	12	4	3
Notre Dame	2	2	0
at Virginia Tech	9	1	-1
Clemson	9	2	2
at Duke	8	2	3
Virginia	18	0	2
at Louisville	8	3	4
at Pittsburgh	7	3	0
Virginia Tech	2	3	0
at Florida State	14	3	1
at Syracuse	8	4	7
Georgia Tech	5	3	2
at NC State	0	2	5
North Carolina	12	9	1
at Wake Forest	4	5	3
Florida State	3	0	0
vs. Virginia	8	5	3
vs. Notre Dame	24	3	-1
vs. Washington	19	6	-1
at Iowa	20	1	3

Opposition North Florida Richmond Middle Tennessee at Oakland Yale St. Francis Brooklyn Missouri at Minnesota Coppin State at Arizona State Morgan State New Mexico Penn	P 13 10 11 15 10 7 3 0 4 10 2 2	2 4 4 5 2 2 1 1 1 2 2 4 1	A 2 1 2 6 3 2 0 0 0 1 3
Richmond Middle Tennessee at Oakland Yale St. Francis Brooklyn Missouri at Minnesota Coppin State at Arizona State Morgan State New Mexico	10 11 15 10 7 3 0 4 10 2 2	4 4 5 2 2 1 1 2 2 4	1 2 6 3 2 0 0 0 1 3
Middle Tennessee at Oakland Yale St. Francis Brooklyn Missouri at Minnesota Coppin State at Arizona State Morgan State New Mexico	11 15 10 7 3 0 4 10 2	4 5 2 2 1 1 2 2 4	2 6 3 2 0 0 0 1 3
at Oakland Yale St. Francis Brooklyn Missouri at Minnesota Coppin State at Arizona State Morgan State New Mexico	15 10 7 3 0 4 10 2	5 2 2 1 1 2 2 4	6 3 2 0 0 0 1 3
Yale St. Francis Brooklyn Missouri at Minnesota Coppin State at Arizona State Morgan State New Mexico	10 7 3 0 4 10 2 2	2 2 1 1 2 2 4	3 2 0 0 0 1 3
St. Francis Brooklyn Missouri at Minnesota Coppin State at Arizona State Morgan State New Mexico	7 3 0 4 10 2 2	2 1 1 2 2 4	2 0 0 0 1 3
Missouri at Minnesota Coppin State at Arizona State Morgan State New Mexico	3 0 4 10 2 2	1 1 2 2 4	0 0 0 1 3
at Minnesota Coppin State at Arizona State Morgan State New Mexico	0 4 10 2 2	1 2 2 4	0 0 1 3
Coppin State at Arizona State Morgan State New Mexico	4 10 2 2	2 2 4	0 1 3
at Arizona State Morgan State New Mexico	10 2 2	2	1
Morgan State New Mexico	2	4	3
New Mexico	2		
	-	1	
Penn			1
	3	1	2
at Wake Forest	4	4	0
Florida State	0	1	1
at Virginia Tech	9	3	2
at Boston College	4	0	1
NC State	5	0	1
at Notre Dame	7	2	3
at Clemson	11	3	2
Duke	0	2	2
at North Carolina	4	3	5
Georgia Tech	11	3	4
Maryland	0	0	0
at Florida State	0	1	0
Syracuse	2	0	0
Wake Forest	0	0	0
at Virginia	3	2	0
Pittsburgh	0	0	1
vs. Florida State	6	1	2
Stetson	2	2	3

Thomas Season / Career Highs

Season: 21!, vs. Florida State, 3/4/16 Career: 24!, vs. Notre Dame, 3/6/15 18, vs. Virginia, 1/21/15

Rebounds

Season: 7, at Virginia Tech, 1/28/16 Career: 9, vs. North Carolina, 2/22/15 9, vs. North Carolina, 2/22/15

Assists

Season: 7, at Clemson, 1/10/16 Career: 7*, at Clemson, 1/10/16 7*, at Clemson, 1/10/16

Steals

Season: 5, vs. Illinois, 12/2/15 Career: 5*, vs. Illinois, 12/2/15 4, vs. Virginia, 1/21/15 ACC:

Blocked Shots

Season: 2*, vs. Florida State, 3/4/16 Career: 2*, vs. Florida State, 3/4/16 1*, vs. Louisville, 2/25/16

Field Goals Made

Season: 8!, vs. Florida State, 3/4/16 Career: 9!, vs. Notre Dame, 3/6/15 6, vs. Virginia, 1/21/15

Field Goal Attempts

Season: 17, at North Carolina, 1/17/16 Career: 22+, at lowa, 3/22/15 17, at North Carolina, 1/17/16

Free Throws Made

Season: 8, at Boston College, 2/4/16 Career: 8, at Boston College, 2/4/16 8, at Boston College, 2/4/16

Free Throw Attempts

Season: 9, at Boston College, 2/4/16 Career: 10+, vs. Washington, 3/20/15 9, at Boston College, 2/4/16

3-Point Field Goals Made

Season: 5!, vs. Florida State, 3/4/16 Career: 5!, vs. Florida State, 3/4/16 4, vs. Duke, 2/7/16

3-Point Field Goal Attempts

Season: 10, at North Carolina, 1/17/16 Career: $11 + \sim$, at Iowa, 3/22/1510, at North Carolina, 1/17/16

Minutes

Season: 38!, vs. Florida State, 3/4/16 Career: 38!, vs. Florida State, 3/4/16 38, vs. Duke, 2/7/16

* Recorded more than once with most recent listed ! ACC Tournament game

+ NCAA Tournament game

~ Program NCAA Tournament record

goals in the victory over Virginia (1/21), while also committing just one turnover in 25 minutes and making all four of her free throw attempts ... Had zero turnovers in a then-career-high 35 minutes at fourth-ranked Louisville (1/25), while tying for the team lead in assists and steals with three each ... Posted 14 points at No. 9/8 Florida State (2/8) to tie for the team lead ... Had a career high seven assists and just two turnovers in a then-career-high-tying 35 minutes of play in the win at No. 23/22 Syracuse (2/12) ... Dished out a game-high-tying five assists at NC State (2/19), her fifth game of the season with five-plus assists ... Scored 12 points and tied for the team lead with a career high nine rebounds against No. 17/14 North Carolina (2/22) ... Posted five rebounds and tied for the game high with three assists in the win over Virginia (3/5) in the second round of the ACC Tournament ... Scored a career-high 24 points on 9 of 14 shooting to lead all players in scoring against second-ranked Notre Dame (3/6) in the ACC Tournament quarterfinals, while also setting career bests in field goals made (nine) and minutes played (36) ... Posted 19 points and six rebounds in Miami's win over No. 6 seed Washington (3/20) in the first round of the NCAA Tournament and also set career highs in free throws made (six) and attempted (10), with the six makes tied for ninth in an NCAA Tournament game in program history and the 10 attempts tied for fifth ... Scored a team-high 20 points to become the 16th Hurricane to reach 20 in an NCAA Tournament game, tied for the team lead with three assists and played a career-high 37 minutes in the second round against third-seeded lowa (3/22), with her 11 3-point attempts the most in an

the win over North Florida (11/21) ... Had 14 points and a game-high five assists against Illinois State (11/28) ... Posted 10 points and

tied for a game-high three assists in the Miami Thanksgiving Tournament championship win over Tulsa (11/29) ... Scored 13 points, hit

three shots from 3-point range and tied for a game-high five rebounds against Jacksonville (12/6) ... Tied game highs with five assists,

matching her season best, and three steals, equaling her then-career high, in the win over Coppin State (12/13) ... Scored 11 points in

the victory against Florida A&M (12/28) and set a new career high in steals with five ... Finished with 12 points, four rebounds and

three assists against Boston College (1/4) ... Netted a then-career-high 18 points and matched her then-career best with six made field

As a Freshman (2013-14): Played in all 31 games, starting two ... Averaged 5.1 points, 1.9 rebounds and 1.6 assists in 17.2 minutes per game ...Totaled 158 points, 58 rebounds and 50 assists in 533 minutes ... Hit 34.2 percent (52 of 152) of shots from field, 26.1 percent (24-of-92) from 3-point range and 73.2 percent (30-of-41) at free throw line ... Appeared in every ACC game where she averaged 3.8 points and 1.5 rebounds in 14.7 minutes ... Totaled 60 points, 22 assists and 24 rebounds... Hit 29.9 percent (20-67) shots from field, 17.5 percent (7-of-40) from three and 92.9 percent (13-of-14) at free throw line ... Scored in double figures in first five

NCAA Tournament contest in program history, her 22 field goal attempts tied for fourth and her three made 3-pointers tied for third.

games of career ... Finished the year with eight double-digit scoring games ... Season highs: 15 points at Oakland, 11/19/13; 5 rebounds at Oakland, 11/19/13; 6 assists at Oakland, 11/19/13; 3 steals vs. Yale, 11/25/13; 29 minutes played vs. North Florida, 11/8/13.

High School: Graduated from Buchholz High School ... Named 2013 Florida Miss Basketball ... Named all-state, first team all-area, 7A MVP and Father Lopez Christmas Tournament MVP ... Named team captain and Queen of the Court ... Averaged 32.0 points, 6.0 assists and 3.0 steals in senior season ... Team won class 7A State Championship ... Also member of the golf team ... Member of National Honor Society and was named Scholar-Athlete of the Year.

Personal: Full name is Jessica Lauren Thomas ... Goes by "JT" ... Born Oct. 27, 1994, in Gainesville, Fla. ... Majoring in communications ... Daughter of Tara and Larone Thomas ... Has three older brothers, Eric, Daren and Lamar, who played football at Miami and in the NFL.

CAREER	STA	TIST	TICS		Tota			3-Po	int		Free	Throws	;		Rebo	unds								Scori	ing
Year	GP	GS	Min	Avg	FG	FGA	Pct	FG	FGA	Pct	FT	FTA	Pct	0ff	Def	Tot	Avg	PF	F0	Ast	TO	Blk	Stl	Pts	Āvg
2013-14	31	2	533	17.2	52	152	.342	24	92	.261	30	41	.732	11	47	58	1.9	50	1	50	57	3	27	158	5.1
2014-15	33	32	868	26.3	106	309	.343	45	155	.290	50	68	.735	9	79	88	2.7	64	0	74	67	2	41	307	9.3
2015-16	31	31	968	31.2	130	332	.392	58	166	.349	45	73	.616	11	103	114	3.7	49	1	114	55	6	44	363	11.7
TOTAL	95	65	2369	24.9	288	793	.363	127	413	.308	125	182	.687	31	229	260	2.7	163	2	238	179	11	112	828	8.7



ZADA WILLIAMS

#22

Freshman | Forward/Center | 6-2

Babson Park, Fla. | Lake Wales

- Set career highs in seven statistical categories and tied her top mark in an eighth in Miami's win over FIU (12/22/15)
- Lone first-year player to go with the Hurricanes on their European tour in the summer of 2015
- Great defensive rebounder who will put a body on someone
- Especially good pinch post player

High School: Graduated from Lake Wales High School ... Ranked as a three-star recruit by espnW HoopGurlz ... FABC/Source Hoops 6A Second Team All-State and PolkPreps.com First Team All-County as a senior ... McDonald's All-American Game nominee ... As a team captain, led her team to a 19-4 record as a senior, including 9-3 in conference play ... Named First Team All-County by PolkPreps.com as a junior after averaging 16.2 points, 10.0 rebounds and 4.0 assists per game and was selected to the second team as a sophomore ... Helped her team to a regional championship game appearance as a sophomore ... Tabbed as the Region 13 5A Player of the Year as a freshman ... Earned one varsity letter in volleyball and one in track and field ... Named to the honor roll.

Personal: Full name is Zada Keandre Williams ... First name is pronounced ZAY-Duh ... Born Dec. 12, 1996 ... Parents are Kindreek and Andrea Williams ... Father is a teacher and mother is a guidance counselor ... Has a younger sister, Zaria ... Intends

to major in chemistry on a pre-med track ... Career goal is to work in forensic science ... Favorite athlete is LeBron James ... Best sports memory is making the regional finals as a sophomore ... Chose Miami because of its blend of great academics and a great basketball experience ... Committed to Miami over Auburn, LIU, Southern Miss and Virginia Tech.

2015-16			
Opposition	Р	R	Α
Wright State			-
Bethune-Cookman			
at Old Dominion	0	1	0
at Loyola Chicago	0	0	0
at Charlotte			
Milwaukee	2	3	1
La Salle	2	0	0
Illinois			
Coppin State	4	2	0
UMass Lowell	5	3	0
vs. Baylor	0	0	0
vs. Indiana			
FIU	7	6	2
NC State	2	3	0
at Virginia	2	1	0
Pittsburgh	0	0	0
at Clemson	3	2	0
Wake Forest	2	3	0
at North Carolina	0	1	0
Florida State	٠		
at Virginia Tech	0	0	0
Syracuse	٠		
at Boston College	0	2	0
Duke			
at Georgia Tech		-	
at Notre Dame	5	1	2
Virginia Tech	0	1	0
Louisville	6	1	0
at Florida State	:		:
vs. Pittsburgh	0	2	0
vs. Florida State			
vs. Notre Dame			

Williams Season / Career Highs
Points
Season: 7, vs. FIU, 12/22/15
Career: 7, vs. FIU, 12/22/15
A O O I

ACC: 6, vs. Louisville, 2/26/16 **Rebounds** Season: 6, vs. FIU, 12/22/15

Career: 6, vs. FIU, 12/22/15 ACC: 3*, vs. Wake Forest, 1/14/16

Season: 2*, at Notre Dame, 2/14/16 Career: 2*, at Notre Dame, 2/14/16 ACC: 2, at Notre Dame, 2/14/16

Steals
Season: 2*, at Notre Dame, 2/14/16
Career: 2*, at Notre Dame, 2/14/16
ACC: 2, at Notre Dame, 2/14/16

Blocked Shots Season: 1, vs. NC State, 12/30/15 Career: 1, vs. NC State, 12/30/15

ACC: 1, vs. NC State, 12/30/15 Field Goals Made Season: 3*, vs. Louisville, 2/26/16 Career: 3*, vs. Louisville, 2/26/16 ACC: 3, vs. Louisville, 2/26/16

Field Goal Attempts Season: 6, vs. FIU, 12/22/15 Career: 6, vs. FIU, 12/22/15 ACC: 5, vs. Louisville, 2/26/16

Free Throws Made
Season: 3, at Clemson, 1/10/16
Career: 3, at Clemson, 1/10/16
ACC: 3, at Clemson, 1/10/16
Free Throw Attempts

Season: 8, at Clemson, 1/10/16 Career: 8, at Clemson, 1/10/16 ACC: 8, at Clemson, 1/10/16 3-Point Field Goals Made

Career: N/A
ACC: N/A
3-Point Field Goal Attempts
Season: N/A

Season: N/A

Season: N/A
Career: N/A
ACC: N/A
Minutes

Season: 12, at Clemson, 1/10/16 Career: 12, at Clemson, 1/10/16 ACC: 12, at Clemson, 1/10/16

CAREE	R STA	\TIS1	TICS		Tota	ı		3-Pc	int		Free	Throws	5		Rebo	ounds								Scor	ing
Year	GP	GS	Min	Avg	FG	FGA	Pct	FG	FGA	Pct	FT	FTA	Pct	Off	Def	Tot	Avg	PF	F0	Ast	TO	Blk	Stl	Pts	Āvg
2015-16	20	0	103	5.2	16	33	.485	0	0	.000	6	16	.375	16	18	34	1.7	12	0	6	5	1	7	38	1.9
TOTAL	20	0	103	5.2	16	33	.485	0	0	.000	6	16	.375	16	18	34	1.7	12	0	6	5	1	7	38	1.9

^{*} Recorded more than once with most recent listed



MICHELLE WOODS

RS SENIOR | GUARD | 5-8

Naples, Fla. Community

- Team co-captain
- Began playing high school basketball in eighth grade
- After returning from injury, averaged 4.6 points and 1.4 assists per game in the first nine games of 2014-15 and then 9.9 points and 2.5 assists in the final 24
- Team's most reliable player utilizes her strength well on the defensive end
- Uses strong cutbacks and slashes to complement a very accurate 3-point shot

As a Redshirt Senior (2015-16): 2015-16 Senior **CLASS Award candidate**

As a Redshirt Junior (2014-15): Played in all 33 games with 15 starts and posted double figures in points 13 times, with 10 in the final 17 games ... Ranked second on the team in total assists (73), free throws made (77) and free throws attempted

2015-16 Opposition	Р	R	
Wright State	14	6	
Bethune-Cookman	17	3	
at Old Dominion	2	7	
at Loyola Chicago	5	1	
at Charlotte	5	4	
Milwaukee	4	4	
La Salle	17	7	
Illinois	7	8	
Coppin State	3	4	
UMass Lowell	2	0	
vs. Baylor	10	4	
vs. Indiana	5	3	
FIU	10	10	
NC State	11	2	
at Virginia	0	3	
Pittsburgh	11	9	
at Clemson	5	0	
Wake Forest	7	5	
at North Carolina	2	1	
Florida State	2	5	
at Virginia Tech	0	7	
Syracuse	8	6	
at Boston College	5	0	
Duke	0	2	
at Georgia Tech	0	1	
at Notre Dame	9	2	
Virginia Tech	9	3	
Louisville	5	1	
at Florida State	5	3	
vs. Pittsburgh	11	0	
vs. Florida State	8	1	
vs. Notre Dame			

2014-15			
Opposition	Р	R	Α
Oakland	5	4	2
at Middle Tennessee	11	4	0
North Florida	2	3	3
Arizona State	9	3	2
Illinois State	8	6	1
Tulsa	3	5	2
Wisconsin	0	4	0
Jacksonville	3	4	2
Coppin State	0	2	1
vs. UCLA	17	5	3
at Tulane	5	2	1
Florida A&M	17	5	4
LSU	5	4	4
Boston College	3	7	4
Notre Dame	9	2	2
at Virginia Tech	3	3	2
Clemson	12	4	2
at Duke	2	3	3
Virginia	12	1	5
at Louisville	10	4	3
at Pittsburgh	11	3	3
Virginia Tech	8	8	0
at Florida State	5	1	3
at Syracuse	15	6	3
Georgia Tech	13	6	1
at NC State	20	5	1
North Carolina	18	6	1
at Wake Forest	9	0	2
Florida State	12	3	6
vs. Virginia	5	4	1
vs. Notre Dame	4	3	1

2012-13			
Opposition 2012-13	Р	R	А
North Florida	19	4	0
at Richmond	20	2	1
Tennessee	17	4	2
Florida Atlantic	4	4	4
Radford	4	1	2
Penn State	11	5	1
Alcorn State	9	3	6
Davidson	5	4	1
at Rutgers	1	1	0
NC State	15	5	4
Central Conn. State	0	2	4
Wisconsin	6	3	4
Clemson	8	2	4
Virginia	2	3	2
at Maryland	1	2	2
at Florida State	0	0	-1
Georgia Tech			
at Virginia	0	0	0
at Wake Forest	7	1	1
North Carolina	4	1	0
at Duke	6	3	4
Virginia Tech	15	5	6
at Clemson	0	2	1
Florida State	9	2	2
Boston College	3	4	4
at NC State	2	1	2
at Georgia Tech	3	3	1
Duke	2	3	2
at Virginia Tech	3	1	4
vs. Virginia Tech	4	8	1
vs. Florida State	2	2	0
at lowa	2	7	1

	2011-12			
	Opposition	Ρ	R	Α
	Texas Pan-American	7	1	0
	at Tennessee	0	1	0
	Prairie View A&M	5	1	3
	at Alaska-Anchorage	4	0	1
	vs. USF	7	2	2
	Longwood	2	3	1
	at Michigan State	5	2	0
	Rutgers	0	2	0
	Mississippi	3	2	0
	Louisiana-Monroe	13	3	5
	at Georgetown	9	1	0
	Holy Cross	2	4	0
	VCU	0	0	3
	at North Carolina	0	0	1
	NC State	0	0	0
	at Georgia Tech	2	0	1
	Maryland			
	at Florida State	0	0	0
	at Virginia	0	0	1
	Virginia Tech	1	2	1
	Wake Forest	9	3	0
	at Boston College	0	0	4
	Clemson	8	4	3
	North Carolina	1	5	2
	at Maryland	1	2	0
	at NC State	3	1	1
	Florida State	0	0	0
	at Duke	2	0	1
	Boston College	2	2	0
	vs. Wake Forest	2	1	0
	vs. Idaho State	7	1	0
1	at Gonzaga	2	1	0

Texas Pan-American	7	1	0
at Tennessee	0	1	0
Prairie View A&M	5	1	3
at Alaska-Anchorage	4	0	1
vs. USF	7	2	2
Longwood	2	3	1
at Michigan State	5	2	0
Rutgers	0	2	0
Mississippi	3	2	0
Louisiana-Monroe	13	3	5
at Georgetown	9	1	0
Holy Cross	2	4	0
VCU	0	0	3
at North Carolina	0	0	1
NC State	0	0	0
at Georgia Tech	2	0	1
Maryland			
at Florida State	0	0	0
at Virginia	0	0	1
Virginia Tech	1	2	1
Wake Forest	9	3	0
at Boston College	0	0	4
Clemson	8	4	3
North Carolina	1	5	2
at Maryland	1	2	0
at NC State	3	1	1
Florida State	0	0	0
at Duke	2	0	1
Boston College	2	2	0
vs. Wake Forest	2	1	0
vs. Idaho State	7	1	0
at Gonzaga	2	1	0

(112), plus third in made 3-pointers (36) ... Finished third on Miami in both points (8.5) and minutes (25.9) per game ... Started the season opener against Oakland (11/14) in her return to the court after missing 2013-14 due to injury ... Scored 11 points in the road opener at Middle Tennessee (11/17), setting then-career highs in free throws made (seven) and attempted (13) ... Scored a then-season-high 17 points against UCLA (12/18), connecting on three shots from 3-point range to also set a then-season best ... Led all scorers by tying her then-season best with 17 points in Miami's victory over Florida A&M (12/28) and also set new then-season bests in assists (four), made 3-pointers (four) and made field goals (six), and her 80 percent shooting from beyond the arc tied the eighth-best mark in program history (min. 4 3PA) ... Matched her then season high with a game-high four assists in the Miami Holiday Tournament championship game win over LSU (12/29) ... Recorded four assists for the third-straight game and also set a then-season best with seven rebounds against Boston College (1/4) ... Scored nine points in the victory over fourth-ranked Notre Dame (1/8) ... Netted 12 points in the win against Clemson (1/15) ... Scored 12 points and dished out a game-high five assists, good for a then-season best, in Miami's win against Virginia (1/21) ... Posted 10 points at fourth-ranked Louisville (1/25) and also tied for the team lead in assists (three) and steals (three) ... Scored double digits for the third-consecutive game, recording 11 points at Pittsburgh (2/1), and also tied for the team lead with three assists ... Matched her career best with a teamhigh eight rebounds in the win over Virginia Tech (2/5) ... Scored 15 points and grabbed a team-high six rebounds in the victory at No. 23/22 Syracuse (2/12), while setting career highs in free throws made (13) and attempted (15) ... Had 13 points, with 10 in the final four minutes, including the go-ahead 3-pointer with 33 seconds left, against Georgia Tech (2/15) and also tied for the team lead with six rebounds ... Tied career highs in points (20) and field goals made (seven) at NC State (2/19), as well as matched her season high in 3-pointers made (four) ... Poured in a game-high 18 points and grabbed six rebounds against No. 17/14 North Carolina (2/22), her fourth-straight game with 13-plus points and five-plus rebounds ... Played a career-high 36 minutes, scored 12 points and matched a career best with six assists to tie for the game high against No. 9/8 Florida State (3/1) ... Recorded 17 points and shot 7-of-11 at the free throw line in the victory over sixth-seeded Washington (3/20) in the first round of the NCAA Tournament, with the seven makes tied for fifth in program history in an NCAA Tournament game and the 11 attempts tied for second ... Her game-high three steals against Iowa (3/22) in the second round of the NCAA Tournament tied for the ninth-most in an NCAA Tournament game in program history.

As a Junior (2013-14): Redshirted due to chest injury.

As a Sophomore (2012-13): Scored career-best 19 points while hitting 5-of-7 3-pointers, also added four rebounds vs. North Florida (11/9) ... For second-straight game, scored a new career best, pouring in 20 at Richmond (11/12) ... Scored 11 points and grabbed five rebounds in Miami's win over No. 6 Penn State (11/29) ... Dished out a career-best six assists to go with nine points vs. Alcorn State (12/3) ... Scored 15 points to go with five rebounds and four assists vs. NC State (12/20) ... Poured in 15 points, grabbed five rebounds and dished out six assists vs. Virginia Tech (2/3) ... Scored nine points vs. Florida State (2/10) ... Grabbed a career-best eight rebounds vs. Virginia Tech in the first round of the ACC Tournament (3/7).

Woods Season / Career Highs

Season: 17*, vs. La Salle, 11/29/15 Career: 20*, at NC State, 2/19/15 20, at NC State, 2/19/15

Rebounds

Season: 10, vs. FIU, 12/22/15 Career: 10, vs. FIU, 12/22/15 9, vs. Pittsburgh, 1/7/16

Season: 9, vs. Pittsburgh, 1/7/16 Career: 9, vs. Pittsburgh, 1/7/16 9, vs. Pittsburgh, 1/7/16

Steals

Season: 4!*, vs. Florida State, 3/4/16 Career: 6, vs. Prairie View A&M, 11/17/11 ACC: 4!*, vs. Florida State, 3/4/16
Blocked Shots

Season: 2, vs. FIU, 12/22/15 Career: 2*, vs. FIU, 12/22/15 ACC: 2, at Wake Forest, 2/26/15

Field Goals Made

Season: 6*, vs. La Salle, 11/29/15 Career: 7*, at NC State, 2/19/15 ACC: 7, at NC State, 2/19/15

Field Goal Attempts

Season: 14, vs. Bethune-Cookman, 11/15/15 Career: 14*, vs. Bethune-Cookman, 11/15/15 14, at NC State, 2/19/15

Free Throws Made

Season: 2*, vs. FIU, 12/22/15 Career: 13, at Syracuse, 2/12/15 13, at Syracuse, 2/12/15

Free Throw Attempts Season: 2*, vs. FIU, 12/22/15

Career: 15, at Syracuse, 2/12/15 ACC: 15, at Syracuse, 2/12/15

3-Point Field Goals Made

Season: 4*, vs. Bethune-Cookman, 11/15/15 Career: 5, vs. North Florida, 11/9/12 4, at NC State, 2/19/15 3-Point Field Goal Attempts

Season: 10, vs. Bethune-Cookman, 11/15/15 Career: 10, vs. Bethune-Cookman, 11/15/15 9, at NC State, 2/19/15

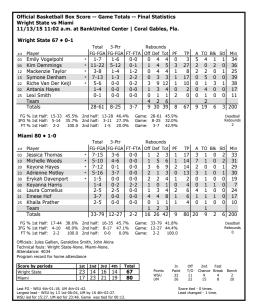
Season: 34*, vs. Indiana, 12/20/15 Career: 36, vs. Florida State, 3/1/15 36, vs. Florida State, 3/1/15

Recorded more than once with most recent listed ! ACC Tournament game

As a Freshman (2011-12): In collegiate debut against Texas-Pan American (11/11), scored seven points and hit one of three UM 3-pointers, to go along with three steals ... Had six steals to go with five points and three assists against Prairie View A&M (11/17) ... Scored seven points with pair of assists vs. USF (11/24) ... Scored freshman season-high 13 points vs. Louisiana-Monroe (12/16) to go along with five assists and three steals ... In only 11 minutes at Georgetown (12/21), hit three 3-pointers in seven attempts, for all nine of her points ... Grabbed season-best four rebounds vs. Holy Cross (12/28) Scored nine points and grabbed three rebounds vs. Wake Forest (1/26) ... Dished out team high four assists at Boston College (1/29) ... Scored eight points to go with three assists vs. Clemson (2/5) ... Grabbed season-best five rebounds vs. North Carolina (2/8).

High School: Graduated from Community School of Naples ... Ranked as high as No. 44 overall prospect by ESPN HoopGurlz and No. 10 best shooting guard by AllStarGirlsReport.com ... Finished high school with 2,365 career points ... Averaged 18 points, 5.5 rebounds and 4.0 assists per game at Naples Community School ... Named 2A State Player of the Year during sophomore and senior years ... Led team to two state championships and five district championships.

CAREER Year	R STA GP	TIST GS	TICS Min	Avg	Total FG	I FGA	Pct	3-Po FG	int FGA	Pct	Free FT	Throws FTA	Pct	Off	Rebo Def	unds Tot	Avg	PF	F0	Ast	T0	Blk	Stl	Scori Pts	ing Avg
2011-12	31	0	350	11.3	29	92	.315	15	58	.259	24	33	.727	17	27	44	1.4	48	0	30	31	0	31	97	3.1
2012-13	31	15	698	22.5	62	183	.339	24	83	.289	36	62	.581	32	56	88	2.8	67	0	67	85	7	35	184	5.9
2013-14	0	0	0	0.0	0	0	.000	0	0	.000	0	0	.000	0	0	0	0.0	0	0	0	0	0	0	0	0.0
2014-15	33	15	856	25.9	83	240	.346	36	114	.316	77	112	.688	31	95	126	3.8	90	3	73	66	5	31	279	8.5
2015-16	31	31	790	25.5	70	212	.330	29	109	.266	30	37	.811	18	94	112	3.6	70	0	92	71	9	42	199	6.4
TOTAL	126	61	2694	21.4	244	727	.336	104	364	.286	167	244	.684	98	272	370	2.9	275	3	262	253	21	139	759	6.0



Bethune-Cookman 47 •	0-2	Total	3-Ptr			OUD								
			FG-FGA					PF	трІ		то		اسم	
## Player	-	0-1	0-0	0-2	Off I	<i>э</i> ег 2		3	0	A 3	0	U BIK	Stl 2	Min 28
11 Ashanti Hunt 21 Jasmine Knowles	- :	4-12	3-5	0-2	0	1	2	4	11	4	6	0	1	36
21 Jasmine Knowles 22 Lyndsev Edwards	- :	1-4	1-2	0-2	1	3	4	2	3	1	2	0	0	27
30 Kailvn Williams	- :	2-5	0-0	1-1	2	6	8	1	5	1	1	0	3	39
35 Taylor Houston	- 1	6-9	1-2	2-2	1	3	4	2	15	0	2	0	0	38
33 Taylor Houston	_	0-1	0-0	0-0	0	0	0	0	0	2	1	0	0	4
12 Chasimmie Brown		0-0	0-0	0-2	0	0	0	0	0	0	0	0	0	1
24 Angel Golden		4-9	4-6	1-2	1	3	4	0	13	1	0	0	1	27
Team					1	2	3			•	5		-	/
Totals		17-41	9-15	4-11	6	20	26	12	47	12	17	0	7	200
Miami 55 • 2-0														
		Total	3-Ptr			oun								
		FG-FGA	FG-FGA		Off	Def	Tot	PF	TP		то			
03 Jessica Thomas		FG-FGA 0-7	FG-FGA 0-6	3-4	Off 2	Def 2	Tot 4	1	3	1	1	0	0	26
Jessica Thomas Michelle Woods		0-7 6-14	FG-FGA 0-6 4-10	3-4 1-2	Off 2 0	2 3	Tot 4 3	1	3 17	1	1 2	0	0	26
Jessica Thomas Michelle Woods Keyona Hayes	_	FG-FGA 0-7 6-14 5-8	FG-FGA 0-6 4-10 0-0	3-4 1-2 2-4	Off 2 0 7	2 3 4	Tot 4 3 11	1 1 1	3 17 12	1 3 2	1 2 1	0	0 3	26 27 28
Jessica Thomas Michelle Woods Keyona Hayes Adrienne Motley		0-7 6-14 5-8 3-10	FG-FGA 0-6 4-10 0-0 1-4	3-4 1-2 2-4 0-0	Off 2 0	2 3 4 2	Tot 4 3 11 3	1 1 1	3 17 12 7	1 3 2 4	1 2 1 2	0 0 0	0 3 1	26 27 28 34
Jessica Thomas Michelle Woods Keyona Hayes Adrienne Motley Frykah Davenport		FG-FGA 0-7 6-14 5-8 3-10 3-7	FG-FGA 0-6 4-10 0-0	3-4 1-2 2-4	Off 2 0 7	2 3 4	Tot 4 3 11	1 1 1	3 17 12	1 3 2	1 2 1	0	0 3	26 27 28 34 16
Jessica Thomas Michelle Woods Keyona Hayes Adrienne Motley Erykah Davenport Keyanna Harris		0-7 6-14 5-8 3-10	FG-FGA 0-6 4-10 0-0 1-4 0-0	3-4 1-2 2-4 0-0 0-0	Off 2 0 7 1 4	2 3 4 2	Tot 4 3 11 3 6	1 1 1 1 2	3 17 12 7 6	1 3 2 4 1	1 2 1 2 3	0 0 0 0	0 3 1 1 0	26 27 28 34 16 20
33 Jessica Thomas 10 Michelle Woods 20 Keyona Hayes 23 Adrienne Motley 25 Erykah Davenport 26 Keyanna Harris 27 Laura Cornelius		FG-FGA 0-7 6-14 5-8 3-10 3-7 0-0	FG-FGA 0-6 4-10 0-0 1-4 0-0 0-0	3-4 1-2 2-4 0-0 0-0 0-0	Off 2 0 7 1 4	2 3 4 2 2	Tot 4 3 11 3 6	1 1 1 2 2	3 17 12 7 6 0	1 3 2 4 1	1 2 1 2 3	0 0 0 0 1	0 3 1 1 0	26 27 28 34 16 20 19
Jessica Thomas Michelle Woods Keyona Hayes Adrienne Motley Frykah Davenport Keyanna Harris Laura Comelius Emese Hof		FG-FGA 0-7 6-14 5-8 3-10 3-7 0-0 2-7	FG-FGA 0-6 4-10 0-0 1-4 0-0 0-0 2-6	3-4 1-2 2-4 0-0 0-0 0-0 0-0	Off 2 0 7 1 4 1 0 0	2 3 4 2 2 0 1 1	Tot 4 3 11 3 6 1 1 1 6	1 1 1 2 2 2	3 17 12 7 6 0 6	1 3 2 4 1 2 2	1 2 1 2 3 1 1	0 0 0 0 1 0	0 3 1 1 0 1 0	26 27 28 34 16 20 19
33 Jessica Thomas 40 Michelle Woods 40 Keyona Hayes 42 Adrienne Motley 40 Erykah Davenport 50 Keyanna Harris 51 Laura Comelius 52 Emese Hof 52 Khaila Prather 53 Team		FG-FGA 0-7 6-14 5-8 3-10 3-7 0-0 2-7 0-2 2-3	FG-FGA 0-6 4-10 0-0 1-4 0-0 0-0 2-6 0-0 0-0	3-4 1-2 2-4 0-0 0-0 0-0 0-0 0-0	Off 2 0 7 1 4 1 0 0 2 4	2 3 4 2 2 0 1 1 4	Tot 4 3 11 3 6 1 1 1 6 7	1 1 1 1 2 2 2 4 2	3 17 12 7 6 0 6 0 4	1 3 2 4 1 2 2 0	1 2 1 2 3 1 1 1 1	0 0 0 0 1 0 0 0	0 3 1 1 0 1 0 0	26 27 28 34 16 20 19 10 20
Jessica Thomas Michelle Woods Keyona Hayes Adrienne Motley Erykah Davenport Keyanna Harris Laura Cornelius Emese Hof Khaila Prather		FG-FGA 0-7 6-14 5-8 3-10 3-7 0-0 2-7 0-2	FG-FGA 0-6 4-10 0-0 1-4 0-0 0-0 2-6 0-0	3-4 1-2 2-4 0-0 0-0 0-0 0-0	Off 2 0 7 1 4 1 0 0	2 3 4 2 2 0 1 1 4	Tot 4 3 11 3 6 1 1 1 6	1 1 1 1 2 2 2 4	3 17 12 7 6 0 6	1 3 2 4 1 2 2 0	1 2 1 2 3 1 1 1	0 0 0 0 0 1 0 0	0 3 1 1 0 1 0 0	26 27 28 34 16 20 19 10 20
33 Jessica Thomas 40 Michelle Woods 40 Keyona Hayes 41 Adrienne Motley 41 Eykah Davenport 42 Keyanna Harris 41 Emese Hof 42 Keyanna Harris 42 Emese Hof 43 Khaila Prather 44 Teal 45 Totals 46 FG % 1st Haif: 9-29 31.0%	* * * * * * * * * * * * * * * * * * *	FG-FGA 0-7 6-14 5-8 3-10 3-7 0-0 2-7 0-2 2-3 21-58	FG-FGA 0-6 4-10 0-0 1-4 0-0 0-0 2-6 0-0 0-0 7-26	3-4 1-2 2-4 0-0 0-0 0-0 0-0 0-0 0-2 6-12	Off 2 0 7 1 4 1 0 0 2 4 21 ne: 2	Def 2 3 4 2 2 0 1 1 4 3 22 1-58	Tot 4 3 11 3 6 1 1 1 6 7 43 36	1 1 1 1 2 2 2 4 2	3 17 12 7 6 0 6 0 4	1 3 2 4 1 2 2 0	1 2 1 2 3 1 1 1 1	0 0 0 0 1 0 0 0	0 3 1 1 0 0 1 0 0 1	26 27 28 34 16 20 19 10 20 200
Sessica Thomas Michelle Woods Keyona Hayes Adrienne Motley Erykah Davenport Keyanna Harris Laura Cornelius Enses Hof Khalla Prather Team Totals F6 % Ist Half: 9-29 31.0% Session Salans	6 2nd	FG-FGA 0-7 6-14 5-8 3-10 3-7 0-0 2-7 0-2 2-3 21-58 half: 12 half: 6-	FG-FGA 0-6 4-10 0-0 1-4 0-0 0-0 2-6 0-0 0-0 7-26 1-2 4-13 46.2	3-4 1-2 2-4 0-0 0-0 0-0 0-0 0-0 0-2 6-12	Off 2 0 7 1 4 1 0 0 2 4 21 ne: 2 ne: 2	Def 2 3 4 2 2 0 1 1 4 3 22 1-58 1-58	Tot 4 3 11 3 6 1 1 1 6 7 43 36 26	1 1 1 1 2 2 2 2 4 2 4 2	3 17 12 7 6 0 6 0 4	1 3 2 4 1 2 2 0	1 2 1 2 3 1 1 1 1	0 0 0 0 1 0 0 0	0 3 1 1 0 0 1 0 0 1	26 27 28 34 16 20 19 10 20 20 200 eadb
33 Jessica Thomas 40 Michelle Woods 40 Keyona Hayes 41 Adrienne Motley 41 Eykah Davenport 42 Keyanna Harris 41 Emese Hof 42 Keyanna Harris 42 Emese Hof 43 Khaila Prather 44 Teal 45 Totals 46 FG % 1st Haif: 9-29 31.0%	6 2nd	FG-FGA 0-7 6-14 5-8 3-10 3-7 0-0 2-7 0-2 2-3 21-58 half: 12 half: 6-	FG-FGA 0-6 4-10 0-0 1-4 0-0 0-0 2-6 0-0 0-0 7-26	3-4 1-2 2-4 0-0 0-0 0-0 0-0 0-0 0-2 6-12	Off 2 0 7 1 4 1 0 0 2 4 21 ne: 2	Def 2 3 4 2 2 0 1 1 4 3 22 1-58 1-58	Tot 4 3 11 3 6 1 1 1 6 7 43 36 26	1 1 1 1 2 2 2 4 2	3 17 12 7 6 0 6 0 4	1 3 2 4 1 2 2 0	1 2 1 2 3 1 1 1 1	0 0 0 0 1 0 0 0	0 3 1 1 0 0 1 0 0 1	26 27 28 34 16 20 19 10 20 200
23 Jessica Thomas 20 Michelle Woods 20 Keyona Hayes 22 Adrienne Mottey 10 Erykah Davenport 20 Keyanna Harris 21 Laura Cornelius 21 Emese Hof 25 Khaila Prather Team Totals 67 % 1st Haif: 9-29 31.0% 77 % 1st Haif: 1-13 7.7%	6 2nd 6 2nd 6 2nd sha Ha	FG-FGA 0-7 6-14 5-8 3-10 3-7 0-0 2-7 0-2 2-3 21-58 half: 12 half: 6-1 half: 6-1	FG-FGA 0-6 4-10 0-0 1-4 0-0 2-6 0-0 0-0 7-26 1-29 41.4 13 46.2 10 60.0 14 Miles	3-4 1-2 2-4 0-0 0-0 0-0 0-0 0-0 0-2 6-12	Off 2 0 7 1 4 1 0 0 2 4 21 ne: 2 ne: 2	Def 2 3 4 2 2 0 1 1 4 3 22 1-58 1-58	Tot 4 3 11 3 6 1 1 1 6 7 43 36 26	1 1 1 1 2 2 2 2 4 2 4 2	3 17 12 7 6 0 6 0 4	1 3 2 4 1 2 2 0	1 2 1 2 3 1 1 1 1	0 0 0 0 1 0 0 0	0 3 1 1 0 0 1 0 0 1	26 27 28 34 16 20 19 10 20
23 Jessica Thomas 20 Michelle Woods 20 Keyona Hayes 22 Adrienne Motley 20 Erykah Davenport 20 Erykah Davenport 20 Evana Harris 21 Laura Cornelius 22 Emese Hof 25 Khalia Prather Team Totals 76 % 1st Haif: 1-13 7.7% 77 % 1st Haif: 2-2 0.0% 70ffdals: Lamson Nexton, Nation	6 2nd 6 2nd 6 2nd sha Ha	FG-FGA 0-7 6-14 5-8 3-10 3-7 0-0 2-7 0-2 2-3 21-58 half: 12 half: 6-1 half: 6-1	FG-FGA 0-6 4-10 0-0 1-4 0-0 2-6 0-0 0-0 7-26 1-29 41.4 13 46.2 10 60.0 14 Miles	3-4 1-2 2-4 0-0 0-0 0-0 0-0 0-0 0-2 6-12	Off 2 0 7 1 4 1 0 0 2 4 21 ne: 2 ne: 2	Def 2 3 4 2 2 0 1 1 4 3 22 1-58 1-58	Tot 4 3 11 3 6 1 1 1 6 7 43 36 26	1 1 1 1 2 2 2 2 4 2 4 2	3 17 12 7 6 0 6 0 4	1 3 2 4 1 2 2 0	1 2 1 2 3 1 1 1 1	0 0 0 0 1 0 0 0	0 3 1 1 0 0 1 0 0 1	26 27 28 34 16 20 19 10 20
20.3 Jessica Thomas 20.4 Sessica Thomas 20.6 Keyona Hayes 20.6 Keyona Hayes 20.6 Arien Motley 30.6 Erykah Davenport 50.6 Keyanna Harris 50.1 Laura Cornelius 21.6 Emese Hof 25.6 Khalia Prather 7 Tearn 7 Totals 76.% 1st Half: 9-29 31.0% 76.% 1st Half: 1-13 7.7% 77.7% 1st Half: 0-2 0.0% 70.7 Grant Half: 1-20 0.0% 70.7 G	to 2nd to 2nd	FG-FGA 0-7 6-14 5-8 3-10 3-7 0-0 2-7 0-2 2-3 21-58 half: 12 half: 6- half:	FG-FGA 0-6 4-10 0-0 1-4 0-0 0-0 2-6 0-0 0-0 7-26 2-29 41.4 46.2 10 60.0 a Miles ii-None.	3-4 1-2 2-4 0-0 0-0 0-0 0-0 0-2 6-12 % Gan % Gan	Off 2 0 7 1 4 1 0 0 2 4 21 ne: 2 ne: 2	Def 2 3 4 2 2 0 1 1 4 3 22 1-58 i-12	Tot 4 3 11 3 6 1 1 1 1 6 7 43	1 1 1 1 1 2 2 2 2 4 2 2 4 2 16 2,9%	3 17 12 7 6 0 6 0 4	1 3 2 4 1 2 2 0 0	1 2 1 2 3 1 1 1 1 1 1 1 1 1	0 0 0 0 0 1 0 0 0 0	0 3 1 1 0 0 1 0 0 1	26 27 28 34 16 20 19 10 20 20 200 200 200 200
03 Jessica Thomas 100 Michelle Woods 200 Keyona Hayes 22 Adrienne Motley 300 Eyyah Davenport 300 Eyyah Davenport 301 Eaura Cornelius 21 Emese Hof 25 Khalia Prather Team Totals 60 Nat Harf 9-20 31,0% 2576 % sat Harf 1-3 7,0% 2576 % sat Harf 1-3 2,0% 2576 % sat Harf 1-3 2,	6 2nd 6 2nd 6 2nd 6 2nd 8 and	FG-FGA 0-7 6-14 5-8 3-10 3-7 0-0 2-7 0-2 2-3 21-58 I half: 12 half: 6- rris, Linda ine. Miam	FG-FGA 0-6 4-10 0-0 1-4 0-0 0-0 2-6 0-0 0-0 7-26 13 46.2 10 60.0 a Miles i-None.	3-4 1-2 2-4 0-0 0-0 0-0 0-0 0-0 0-2 6-12 % Gan	Off 2 0 7 1 4 1 0 0 2 4 21 ne: 2 ne: 2	Def 2 3 4 2 2 0 1 1 4 3 22 1-58 1-58	Tot 4 3 11 3 6 1 1 1 6 7 43 36 50	1 1 1 1 2 2 2 2 4 2 2 4 2 2 8 9%	3 17 12 7 6 0 6 0 4	1 3 2 4 1 2 2 0 0	1 2 1 2 3 1 1 1 1 1 1 1	0 0 0 0 0 1 0 0 0 0	0 3 1 1 0 0 1 0 0 1 7	Min 26 27 28 34 16 20 19 10 20 200 200 200 200 200 200 200 200 2

	ami 61 • 3-0														
••••	01 - 5 0		Total	3-Ptr		Rel	noun	19							
	Player				Let-eta		Def :		PF	TP	Α	то	RIL	stil	Min
20	Kevona Haves	f	2-6	0-0	2-2	2	2	4	2	6	0	0	0	2	23
an	Erykah Davenport	r	5-6	0-0	0-2	2	7	9	3	10	0	1	0	1	25
13	Jessica Thomas	9	0-9	0-6	1-4	0	3	3	3	1	2	3	0	5	31
0	Michelle Woods	9	0-5	0-3	2-2	1	6	7	3	2	4	1	0	1	30
3	Adrienne Motley	9	10-17	2-5	0-0	3	1	4	1	22	2	ô	ő	î	34
0	Kevanna Harris	-	1-4	0-3	0-0	0	1	1	4	2	1	0	0	0	9
1	Laura Cornelius		3-7	2-4	0-0	ō	4	4	2	8	5	4	0	1	14
1	Emese Hof		4-7	0-0	0-0	3	5	8	2	8	1	1	2	3	16
2	Zada Williams		0-0	0-0	0-0	1	0	1	0	0	0	0	0	0	3
5	Khaila Prather		1-7	0-0	0-0	3	2	5	1	2	0	0	0	0	15
	Team					4	2	6				2			
	Totals		26-68	4-21	5-10	19	33	52	21	61	15	12	2	11	200
ole	d Dominion 35 • 1-2		Total	3-Ptr			oun								
	Player		FG-FGA	FG-FGA	FT-FTA	Off	Def :	Tot	PF	TP	Α	TO	Blk	Sti	Min
3	Ije Ajemba	f	2-4	0-0	4-6	3	4	7	1	8	0	2	0	1	32
0	Destinee Young	f	2-6	0-0	0-0	0	4	4	0	4	0	1	1	0	35
2	Makayla Timmons	9	0-1	0-1	0-0	0	1	1	1	0	1	1	0	0	19
94	Laquanda Younger	9	1-4	1-2	2-2	0	2	2	1	5	0	2	0	0	28
5	Jennie Simms	q	5-19	2-7	4-11	1	8	9	2	16	2	7	1	1	37
0	Rhaven Kemp Carolina Bernardeco		1-5	0-3	0-0	0	0	0	3	2	3	2	0	1	11
13	Carolina Bernardeco Gianna Smith		0-0	0-0	0-0	0	0	1	1	0	0	2	0	0	3
15			0-1	0-1	0-0	0			2	0	0	0	0	0	12
4	Annika Holopainen Kevana Brown		0-3	0-1	0-0	0	2	2	0	0	0	0	0	0	5
	Ashlev Jackson		0-3	0-2	0-0	1	1	2	1	0	0	0	0	0	13
	Team		0-1	0-0	0-0	3	2	5		۷	0	0	0	۷	13
	Totals	_	11-47	3-17	10-19	8	25	33	12	35	6	19	2	3	200
			half- 6-	25 24.		ne: 1	3-17	17	.6%						eadball ebounds 4
FC SFC FI officed atte	6 % 1st Half: 5-22 22.7% 6 % 1st Half: 2-8 25.0% 6 % 1st Half: 8-16 50.0% 6 % 1st Half: 8-16 50.0% 6 isls: Sue Blauch, Angelica S onical fouls: Miami-None. Old ordance: 2576	2nd 2nd uffred	n. Frank S	-3 66. teratore	7% Ga	ne: 1	.0-19	32							
FC FT editte	3 % 1st Half: 2-8 25.0% 1 % 1st Half: 8-16 50.0% ials: Sue Blauch, Angelica S inical fouls: Miami-None. Old indance: 2576	2nd 2nd uffred I Don	d half: 2 n, Frank S ninion-Nor	-3 66. teratore ne.		ne: 1	.0-19	-	To.	01	,	Test		urt.	
FG FG FT ech ech tte :4:	3 % 1st Half: 2-8 25.0% 1 % 1st Half: 8-16 50.0% cials: Sue Blauch, Angelica S inical fouls: Miami-None. Old ndance: 2576 7	2nd 2nd uffred I Don	d half: 2 n, Frank S ninion-Nor	-3 66. teratore ne.	7% Ga	ne: 1	Point		Paint		0 0	2nd Thanc	e Bri	ak	Bench
FC SFC Officient (tte	3 % 1st Half: 2-8 25.0% 1 % 1st Half: 8-16 50.0% cials: Sue Blauch, Angelica S inical fouls: Miami-None. Old ndance: 2576 7	2nd 2nd uffred Don	d half: 2 n, Frank S ninion-Nor	-3 66. teratore ne.	Total	ne: 1					0 0		e Bri	ak 4	Bench 20 2

Miami vs Loyola Chicage L1-21-15 1:30 p.m. at G		ile Arer												
Miami 77 • 4-0														
		Total	3-Ptr			ound								
# Player		FG-FGA	FG-FGA	FT-FTA	Off E	Def T	Tot	PF	TP	Α	TO	Blk	Stl	Min
3 Jessica Thomas	×	7-11	2-4	1-2	0	5	5	1	17	2	0	0	2	27
o Michelle Woods	*	2-9	1-6	0-0	0	1	1	2	5	2	1	0	0	25
No Keyona Hayes	*	3-8	0-0	2-3	2	6	8	3	8	3	4	3	2	21
3 Adrienne Motley	×	8-17	1-7	0-0	2	1	3	3	17	4	0	0	3	27
Erykah Davenport		3-7	0-0	0-3	1	8	9	2	6	2	0	5	2	21
o Keyanna Harris		0-2	0-0	2-2	1	1	2	2	2	0	3	0	1	13
1 Laura Cornelius		2-5	1-3	0-0	0	0	0	1	5	4	1	0	0	26
s Nigia Greene		1-5	1-4	0-0	0	1	7	0	3	0	1	0	0	15
Emese Hof		6-6	0-0	2-2	0	4	0	0	14	0	0	0	0	13
22 Zada Williams 25 Khaila Prather		0-1	0-0	0-0	1	2	3	2	0	0	0	0	0	3
s Khaila Prather Team		0-2	0-0	0-0	5	2	7	2	U	U	U	U	U	9
Totals		32-73	6-24	7-12			46	19	77	19	12	8	10	200
FT % 1st Half: 1-1 100.0 .oyola Chicago 50 • 1-2			-11 54.5			-12	-	.3%					R	1
oyola Chicago 50 • 1-2		Total	-11 54.5 3-Ptr	5% Gan	ne: 7	-12 ound	58. is	.3%	трІ	A	TΩ	Rik		1
Loyola Chicago 50 • 1-2		Total	-11 54.5 3-Ptr		ne: 7	-12 ound	ss fot		TP 4	A 1	TO 1	Blk_1	Sti 0	
Loyola Chicago 50 • 1-2	2	Total FG-FGA	3-Ptr	% Gan	Reb	ound	58. Is	3% PF					Sti	1 Min
Player Dakota Vann Ryaen Johnson	2	Total FG-FGA 1-7	3-Ptr FG-FGA 0-4	FT-FTA	Reb Off I	ound Def T	58. Is Fot 5 6 3	PF 2 1 3	4	1	1	1	Sti 0	Min 24
Loyola Chicago 50 • 1-2 Player Dakota Vann Ryaen Johnson Taylor Johnson	2	Total FG-FGA 1-7 2-3 5-11 2-7	3-Ptr FG-FGA 0-4 0-0 0-1 0-2	FT-FTA 2-3 0-0 0-0 4-6	Reb Off I 1 1 5	ound Def T 4 5 2	58. fot 5 6 3	PF 2 1 3 3 3	4 4 10 8	1 0 2 0	1 0 6 3	1 2	Sti 0 2 2	Min 24 22 25 28
Loyola Chicago 50 • 1-2 Player Dakota Vann Ryaen Johnson Taylor Johnson Nieka Wheeler Taylor Manuel	2	Total FG-FGA 1-7 2-3 5-11 2-7 4-11	3-Ptr FG-FGA 0-4 0-0 0-1 0-2 0-0	FT-FTA 2-3 0-0 0-0 4-6 3-3	Reb Off 1 1 1 5	ound Def T 4 5 2 5 3	58. Fot 5 6 3 10 3	PF 2 1 3 3 2	4 4 10 8 11	1 0 2 0 2	1 0 6 3 4	1 2 2 0 1	Stl 0 2 2 1	Min 24 22 25 28 26
Loyola Chicago 50 • 1-: Player Dakota Vann Royaen Johnson Taylor Johnson Nieka Wheeler Taylor Manuel Whisper Fisher	2 × × ×	Total FG-FGA 1-7 2-3 5-11 2-7 4-11 0-0	3-Ptr FG-FGA 0-4 0-0 0-1 0-2 0-0 0-0	FT-FTA 2-3 0-0 0-0 4-6 3-3 0-0	Reb Off I 1 1 1 5 0	ound Def T 4 5 2 5 3	58 fot 5 6 3 10 3	PF 2 1 3 3 2 0	4 4 10 8 11 0	1 0 2 0 2 0	1 0 6 3 4 0	1 2 2 0 1	Stl 0 2 2 1 1	Min 24 22 25 28 26 8
Loyola Chicago 50 • 1-2 Player Player A Dakota Vann Ryaen Johnson Taylor Johnson Mikka Wheeler Taylor Manuel Whisper Fisher Brandi Segars	2 × × ×	Total FG-FGA 1-7 2-3 5-11 2-7 4-11 0-0 3-5	3-Ptr FG-FGA 0-4 0-0 0-1 0-2 0-0 0-0 0-0 0-0	FT-FTA 2-3 0-0 0-0 4-6 3-3 0-0 2-4	Reb Off I 1 1 1 5 0	ound Def T 4 5 2 5 3 1	58 fot 5 6 3 10 3 2	PF 2 1 3 3 2 0 0	4 4 10 8 11 0 8	1 0 2 0 2 0 0	1 0 6 3 4 0	1 2 2 0 1 0	Stl 0 2 2 1 1 0 0 0	Min 24 22 25 28 26 8
Loyola Chicago 50 • 1-2 Player Dakota Vann Regari Johnson Nieka Wheeler Nieka Wheeler Whisper Fisher Brandi Segars C Citiana Negatu	2 × × ×	Total FG-FGA 1-7 2-3 5-11 2-7 4-11 0-0 3-5 0-2	3-Ptr FG-FGA 0-4 0-0 0-1 0-2 0-0 0-0 0-0 0-0 0-0	FT-FTA 2-3 0-0 0-0 4-6 3-3 0-0 2-4 0-0	Reb Off I 1 1 1 5 0 1 0	ound Def T 4 5 2 5 :	58 fot 5 6 3 10 3 2 1	PF 2 1 3 3 2 0 0 1	4 4 10 8 11 0 8	1 0 2 0 2 0 0	1 0 6 3 4 0 1	1 2 2 0 1 0 0	Stl 0 2 2 1 1 0 0 0 0	Min 24 22 25 28 26 8 11 9
Loyola Chicago 50 • 1-2 Player Dakota Vann Ryaen Johnson Taylor Johnson Nieka Wheeler Taylor Manuel Whisper Fisher Brandi Segars Citaina Negatu Katie Salmon	2 × × ×	Total FG-FGA 1-7 2-3 5-11 2-7 4-11 0-0 3-5 0-2 0-3	3-Ptr FG-FGA 0-4 0-0 0-1 0-2 0-0 0-0 0-0 0-0 0-1 0-0	FT-FTA 2-3 0-0 0-0 4-6 3-3 0-0 2-4 0-0 0-0	Reb Off I 1 1 5 0 1 0 1	ound Def T 4 5 2 5 3 1 1 1	58. fot 5 6 3 10 3 2 1 1 2	PF 2 1 3 3 2 0 0 1 1 1	4 4 10 8 11 0 8 0 0	1 0 2 0 2 0 0 1	1 0 6 3 4 0 1 0	1 2 2 0 1 0 0 0	Stl 0 2 2 1 1 0 0 0 0 0	Min 24 22 25 28 26 8 11 9
Loyola Chicago 50 • 1-2 Player Jacobs Vann Ryaen Johnson Nieka Wheeler Allor Aylor Johnson Mikka Wheeler Taylor Manuel Whisper Fisher Brandi Segars Cittiana Negatu Kute Salmon Grace Goodhart	2 × × ×	Total FG-FGA 1-7 2-3 5-11 2-7 4-11 0-0 3-5 0-2 0-3 0-8	3-Ptr FG-FGA 0-4 0-0 0-1 0-2 0-0 0-0 0-0 0-1 0-0 0-1 0-0	FT-FTA 2-3 0-0 0-0 4-6 3-3 0-0 2-4 0-0 0-0 0-0	Reb Off I 1 1 5 0 1 0 0	ound Def T 4 5 2 5 3 1 1 1 2	58. Fot 5 6 3 10 3 2 1 1 1 2 2 2	PF 2 1 3 3 2 0 0 1 1 0 0	4 4 10 8 11 0 8 0 0	1 0 2 0 2 0 0 1 1	1 0 6 3 4 0 1 0 0 2	1 2 2 0 1 0 0 0	Stl 0 2 2 1 1 0 0 0 0 0 0 0	Min 24 22 25 28 26 8 11 9 7
ovola Chicago 50 • 1-2 Player Dakota Vann Ryaen Johnson Taylor Johnson Nieka Wheeler Taylor Hanuel Whisper Fisher Brandi Segars Citiana Negatu Katie Salmon Grace Goodhart Becca Smith	2 × × ×	Total FG-FGA 1-7 2-3 5-11 2-7 4-11 0-0 3-5 0-2 0-3	3-Ptr FG-FGA 0-4 0-0 0-1 0-2 0-0 0-0 0-0 0-0 0-1 0-0	FT-FTA 2-3 0-0 0-0 4-6 3-3 0-0 2-4 0-0 0-0	Reb Off I 1 1 5 0 1 0 0 1	ound Def T 4 5 2 5 3 1 1 1 2 2	58 fot 5 6 3 10 3 2 1 1 2 2 2	PF 2 1 3 3 2 0 0 1 1 1	4 4 10 8 11 0 8 0 0	1 0 2 0 2 0 0 1	1 0 6 3 4 0 1 0	1 2 2 0 1 0 0 0	Stl 0 2 2 1 1 0 0 0 0 0	Min 24 22 25 28 26 8 11 9
Loyola Chicago 50 • 1-2 Player Jacobs Vann Ryaen Johnson Nieka Wheeler Allor Aylor Johnson Mikka Wheeler Taylor Manuel Whisper Fisher Brandi Segars Cittiana Negatu Kute Salmon Grace Goodhart	2 × × ×	Total FG-FGA 1-7 2-3 5-11 2-7 4-11 0-0 3-5 0-2 0-3 0-8	3-Ptr FG-FGA 0-4 0-0 0-1 0-2 0-0 0-0 0-0 0-1 0-0 0-1 0-0	FT-FTA 2-3 0-0 0-0 4-6 3-3 0-0 2-4 0-0 0-0 0-0	Reb Off 1 1 1 5 0 1 0 0 1 0 0 3	ound Def T 4 5 2 5 3 1 1 1 2 2	58. Fot 5 6 3 10 3 2 1 1 1 2 2 2	PF 2 1 3 3 2 0 0 1 1 0 0	4 4 10 8 11 0 8 0 0	1 0 2 0 2 0 0 1 1 1	1 0 6 3 4 0 1 0 0 2	1 2 2 0 1 0 0 0	Stl 0 2 2 1 1 0 0 0 0 0 0 0	Min 24 22 25 28 26 8 11 9 7
Loyola Chicago 50 • 1-: ### Player Dakota Vann	2 × × × × × × × × × × × × × × × × × × ×	Total FG-FGA 1-7 2-3 5-11 2-7 4-11 0-0 3-5 0-2 0-3 0-8 2-4 19-61 d half: 12 d half: 12	3-Ptr FG-FGA 0-4 0-0 0-1 0-2 0-0 0-0 0-0 0-1 0-0 0-1 1-1	FT-FTA 2-3 0-0 0-0 4-6 3-3 0-0 2-4 0-0 0-0 11-16 3-8 Gam	Reb Off 1 1 1 5 0 1 0 0 1 0 0 3	ound Def T 4 5 2 5 3 1 1 1 1 2 2 3 30 4	58. Is Fot 5 6 3 10 3 2 1 1 2 2 2 6 43	PF 2 1 3 3 2 0 0 1 1 1 0 1 1 1 1 1 1 1 1 1 1 1 1 1	4 4 10 8 11 0 8 0 0 0 5	1 0 2 0 2 0 0 1 1 1	1 0 6 3 4 0 1 0 0 2 2	1 2 2 0 1 0 0 0 0	Stil 0 2 2 1 1 0 0 0 0 0 0 0 0 0 0 0 0 0 0 0	Min 24 22 25 28 26 8 11 9 7 17 23 200 Deadbal
Loyola Chicago 50 • 1-: 22 Player 23 Dayota Vann 24 Ryana Johnson 25 Taylor Johnson 26 Nicka Wheeler 27 Taylor Manuel 28 Whisper Fisher 29 Whisper Fisher 20 Citiana Regatu 21 Citiana Regatu 23 Kate Salmon 26 Grace Goodhart 28 Grace Goodhart 28 Ryana 29 Citiana Ryana 20 Citiana Ryana 20 Citiana Ryana 20 Citiana Ryana 20 Citiana Ryana 27 Citiana Ryana 27 Cityana 28 Ryana 28 Ryana 29 Cityana 29 Cityana 29 Cityana 20 Cityan	2 × × × × × × × × × × × × × × × × × × ×	Total FG-FGA 1-7 2-3 5-11 2-7 4-11 0-0 3-5 0-2 0-3 0-8 2-4 19-61 d half: 12 d half: 12 d half: 0 d half: 0 der, David er, David	3-Ptr FG-FGA 0-4 0-0 0-1 0-2 0-0 0-0 0-0 0-1 1-13 2-32 37.9 4 0.0 1-6 66.5 Stewart	FT-FTA 2-3 0-0 0-0 4-6 3-3 0-0 2-4 0-0 0-0 11-16 3-8 Gam	Reb Off I 1 1 5 0 1 1 0 0 0 1 1 0 0 0 3 1 1 3 nne: 1 1 nne:	ound Def T 4 5 2 5 3 1 1 1 1 2 2 3 30 4	58. Is Fot 5 6 3 10 3 2 1 1 2 2 2 6 43	PF 2 1 3 3 2 0 0 1 1 1 0 1 1 1 1 1 1 1 1 1 1 1 1 1	4 4 10 8 11 0 8 0 0 0 5	1 0 2 0 2 0 0 1 1 1	1 0 6 3 4 0 1 0 0 2 2	1 2 2 0 1 0 0 0 0	Stil 0 2 2 1 1 0 0 0 0 0 0 0 0 0 0 0 0 0 0 0	Min 24 22 25 28 26 8 11 9 7 17 23
Loyola Chicago 50 • 1-2 Player Playe	× × × × × × × × × × × × × × × × × × ×	Total FG-FGA 1-7 2-3 5-11 2-7 4-11 0-0 3-5 0-2 0-3 0-8 2-4 19-61 d half: 12 d half: (d half: 4 er, David hicago-N	3-Ptr FG-FGA 0-4 0-0 0-1 0-2 0-0 0-0 0-1 0-0 0-4 1-1 1-13 2-32 37.5 5-4 0.6 5-5 5-6 66.5 Stewart one.	FT-FTA 2-3 0-0 0-0 4-6 3-3 0-0 2-4 0-0 0-0 11-16 3-8 Gam	Reb Off I 1 1 1 5 0 0 1 1 0 0 0 1 1 3 1 3 1 3 1 3 1 3 1 3	ound Def T 4 5 2 5 3 1 1 1 1 2 2 3 30 4	58. Is Fot 5 6 3 10 3 2 1 1 2 2 6 43 31. 7 68.	PF 2 1 3 3 2 0 0 1 1 1 0 1 1 1 1 1 1 1 1 1 1 1 1 1	4 4 4 10 8 11 0 8 0 0 0 0 5	1 0 2 0 0 2 0 0 0 1 1 1 1	1 0 6 3 4 0 1 0 0 2 2	1 2 2 0 0 0 0 0 0 0 0	Stil 0 2 2 1 1 0 0 0 0 0 0 0 6 Rest	Min 24 22 25 28 26 8 11 9 7 17 23

11/23/15 7:00 PM at H	aito	II AI C												
Miami 77 • 5-0														
		Tota				oun								
## Player			A FG-FGA					PF	TP		TO		Stl	
Keyona Hayes	f	5-8	0-0	0-0	4	5	9	2	10	0	1	0	1	26
Erykah Davenport	f	1-5	0-0	1-2	2	2	4	1	3	0	1	0	1	13
3 Jessica Thomas	9	3-10		3-5	0	3	3	1	11	4	2	0	1	31
Michelle Woods	9	2-5	1-2	0-0	0	4	4	4	5	3	2	0	1	20
3 Adrienne Motley	9	8-16		5-6	2	3	5	0	22	4	2		3	35
o Keyanna Harris		5-6 1-6	0-0	0-1	1	2	3	2	10	2	0	0	1	12
1 Laura Cornelius		1-6	1-3	0-0	0	0	0	0	3	1	1	0	1	10
s Nigia Greene		5-9	0-0	1-3	9		15	2	11	2	2	1	0	24
1 Emese nor 1 Khaila Prather		0-0	0-0	0-0	0	3	12	3	11	0	1	U	0	24 5
Team		0-0	0-0	0-0	0	0	0	- 3	U	U	1	U	U	- 5
Totals		31-6	9 5-19	10-17		28	47	16	77	16	12	1	9	200
					1 1 2	20			//	10	13	-		
FG % 1st Half: 15-38 39.5%			16-31 51.		ne: 3			.9%						Deadba
FG % 1st Half: 3-10 30.0% FT % 1st Half: 2-5 40.0%		d half:	2-9 22. 8-12 66		ne: !			.3%						leboun:
F1 70 15C Hall. 2-3 40.070	2111	a iidii.	0-12 00.	7 70 Gai	ne. 1	0-17	36	.070						
Charlotte 70 • 2-2														
		Total	3-Ptr		Ret	oun	ds							
# Player		FG-FG	A FG-FGA	FT-FTA	Off	Def	Tot	PF	TP	A	TO	Blk	Stl	Min
n Kira Gordon	f	7-9	3-4	7-9	2	8	10	1		0	1	0	0	36
									24					
32 Alexis Alexander	f	7-14	0-0	3-4	4	6	10	2	17	1	1	1	1	29
		7-14	0-0 2-4	3-4 0-0										29 25
1 Ciara Gregory	f g				4	6	10	2	17	1	1	1	1	
Ciara Gregory Laia Raventos	9	2-5	2-4 0-1	0-0	4	6	10 0 0 4	2	17	1	1 5	1	1 3 1	25
Ciara Gregory Laia Raventos Lefty Webster	9	2-5 3-8	2-4 0-1	0-0	4 0 0	0	10 0 0	3 2	17 6 6	1 1 6	1 5 1	0 0	1 1 3	25 36
Ciara Gregory Laia Raventos Lefty Webster Amaya Ransom	9	2-5 3-8 4-15	2-4 0-1 0-3	0-0 0-0 2-2	4 0 0	6 0 0 3	10 0 0 4	2 3 2 2	17 6 6 10	1 6 2	1 5 1 2	0 0	1 3 1	25 36 34
Ciara Gregory Laia Raventos Lefty Webster Amaya Ransom Kenya Olley	9	2-5 3-8 4-15 0-0	2-4 0-1 0-3 0-0	0-0 0-0 2-2 0-0	4 0 0 1	6 0 0 3	10 0 0 4 1	2 3 2 2 0	17 6 6 10 0	1 1 6 2 0	1 5 1 2	1 0 0 0	1 1 3 1 0	25 36 34 10
Ciara Gregory Laia Raventos Lefty Webster Amaya Ransom Kenya Olley	9	2-5 3-8 4-15 0-0 2-4	2-4 0-1 0-3 0-0 0-0	0-0 0-0 2-2 0-0 0-0	4 0 0 1 0 0	6 0 0 3 1 3	10 0 0 4 1 3	2 3 2 2 0 4	17 6 6 10 0 4	1 1 6 2 0	1 5 1 2 1 0	1 0 0 0 0 4	1 1 3 1 0	25 36 34 10 18
Ciara Gregory Laia Raventos Lefty Webster Amaya Ransom Kenya Olley Grace Hunter	9	2-5 3-8 4-15 0-0 2-4	2-4 0-1 0-3 0-0 0-0 0-1	0-0 0-0 2-2 0-0 0-0	0 0 1 0 0	6 0 0 3 1 3 3	10 0 0 4 1 3 4	2 3 2 2 0 4	17 6 6 10 0 4 3	1 1 6 2 0 0	1 5 1 2 1 0	1 0 0 0 0 4	1 1 3 1 0	25 36 34 10 18 12
Ciara Gregory Latia Raventos Lefty Webster Amaya Ransom Kenya Olley Grace Hunter Team Totals	9 9	2-5 3-8 4-15 0-0 2-4 1-5	2-4 0-1 0-3 0-0 0-0 0-1	0-0 0-0 2-2 0-0 0-0 1-2	4 0 0 1 0 0 1 1 1 9	6 0 0 3 1 3 3 1 25	10 0 0 4 1 3 4 2	2 3 2 2 0 4 0	17 6 6 10 0 4 3	1 1 6 2 0 0	1 5 1 2 1 0	1 0 0 0 0 4 0	1 1 3 1 0 1 0	25 36 34 10 18 12
ii Ciara Gregory ii Lalia Raventos ii Lefty Webster iii Amaya Ransom iii Kenya Olley ii Grace Hunter Team Totals FG % 1st Half: 14-35 40.0%	9 9 9	2-5 3-8 4-15 0-0 2-4 1-5	2-4 0-1 0-3 0-0 0-0 0-1	0-0 0-0 2-2 0-0 0-0 1-2 13-17	4 0 0 1 0 0 1 1	6 0 0 3 1 3 3 1 25	10 0 4 1 3 4 2 34	2 3 2 2 0 4 0	17 6 6 10 0 4 3	1 1 6 2 0 0	1 5 1 2 1 0	1 0 0 0 0 4	1 1 3 1 0 1 0	25 36 34 10 18 12 200
Ciara Gregory Laita Raventos Lefty Webster Amaya Ransom Kenya Olley Grace Hunter Team Totals FG % 1st Half: 14-35 40.0%	g g g	2-5 3-8 4-15 0-0 2-4 1-5 26-6	2-4 0-1 0-3 0-0 0-0 0-1 0 5-13	0-0 0-0 2-2 0-0 0-0 1-2 13-17 0% Gar 3% Gar	4 0 0 1 0 0 1 1 1 9	6 0 0 3 1 3 3 1 25	10 0 0 4 1 3 4 2 34 2 34	2 3 2 2 0 4 0	17 6 6 10 0 4 3	1 1 6 2 0 0	1 5 1 2 1 0	1 0 0 0 0 4	1 1 3 1 0 1 0	25 36 34 10 18 12
Clara Gregory	9 9 9 2ni 2ni 2ni	2-5 3-8 4-15 0-0 2-4 1-5 26-6 4 half: 4 half:	2-4 0-1 0-3 0-0 0-0 0-1 0 5-13 12-25 48. 2-6 33. 5-8 62.	0-0 0-0 2-2 0-0 0-0 1-2 13-17 0% Gar 3% Gar	4 0 0 1 0 0 1 1 1 9	6 0 0 3 1 3 3 1 25	10 0 0 4 1 3 4 2 34 2 34	2 3 2 2 0 4 0	17 6 6 10 0 4 3	1 1 6 2 0 0	1 5 1 2 1 0	1 0 0 0 0 4	1 1 3 1 0 1 0	25 36 34 10 18 12 200 Deadbatebound
Ciara Gregory	g g g g 2ni 2ni 2ni	2-5 3-8 4-15 0-0 2-4 1-5 26-6 4 half: 4 half:	2-4 0-1 0-3 0-0 0-0 0-1 0 5-13 12-25 48. 2-6 33. 5-8 62.	0-0 0-0 2-2 0-0 0-0 1-2 13-17 0% Gar 3% Gar	4 0 0 1 0 0 1 1 1 9	6 0 0 3 1 3 3 1 25	10 0 0 4 1 3 4 2 34 2 34	2 3 2 2 0 4 0	17 6 6 10 0 4 3	1 1 6 2 0 0	1 5 1 2 1 0	1 0 0 0 0 4	1 1 3 1 0 1 0	25 36 34 10 18 12 200 Deadbatebound
12 Ciara Gregory 23 Laia Raventos 24 Lefty Webster 25 Amaya Ransom 26 Kenya Olley 27 Grace Hunter Team 76 % 1st Half: 14-35 40.0% 376 % 1st Half: 3-7 42.9% 77 Tw 1st Half: 8-9 88.9% 76 Greinhaid Jouls Higmi-None	g g g g 2ni 2ni 2ni	2-5 3-8 4-15 0-0 2-4 1-5 26-6 4 half: 4 half:	2-4 0-1 0-3 0-0 0-0 0-1 0 5-13 12-25 48. 2-6 33. 5-8 62.	0-0 0-0 2-2 0-0 0-0 1-2 13-17 0% Gar 3% Gar	4 0 0 1 0 0 1 1 1 9	6 0 0 3 1 3 3 1 25	10 0 0 4 1 3 4 2 34 2 34	2 3 2 2 0 4 0	17 6 6 10 0 4 3	1 1 6 2 0 0	1 5 1 2 1 0	1 0 0 0 0 4	1 1 3 1 0 1 0	25 36 34 10 18 12 200 Deadbatebound
11 Clara Gregory 21 Lefty Webster 22 Lefty Webster 23 Amaya Ransom 23 Kenya Olley 24 Grace Hunter Team Totals 26 Webster 27 Webster 28 Grace Hunter Team Totals 27 Webster 28 98	g g g g 2ni 2ni 2ni 2ni ani	2-5 3-8 4-15 0-0 2-4 1-5 26-6 4 half: 4 half: 6 half: 9 half: 9 half: 9 half:	2-4 0-1 i 0-3 0-0 0-0 0-1 0 5-13 12-25 48. 2-6 33. 5-8 62.	0-0 0-0 2-2 0-0 0-0 1-2 13-17 0% Gar 3% Gar 5% Gar	4 0 0 1 0 0 1 1 1 9	6 0 0 3 1 3 3 1 25	10 0 0 4 1 3 4 2 34 2 34	2 3 2 2 0 4 0 14 .5% .5%	17 6 6 10 0 4 3	1 1 6 2 0 0 2 2	1 5 1 2 1 0 1	1 0 0 0 0 0 4 0	1 1 3 1 0 1 0 7	25 36 34 10 18 12 200 Deadbatebound
21 Clara Gregory 22 Lair Rayentos 21 Lefty Webster 23 Marya Ransom 24 Kenya Olley 25 Grace Hunter Team Totals 75 % 12 Left 1415 14-15 40.00 76 % 151 Hair 13-7 42.0% 76 % 151 Hair 15-7 42.0% 76 Mary 1416 Mar	g g g g g g 2nn 2nn 2nn 2nn 2nn 2nn 2nn	2-5 3-8 4-15 0-0 2-4 1-5 26-6 4 half: 4 half: 6 half: 9 half:	2-4 0-1 6 0-3 0-0 0-0 0-1 0 5-13 12-25 48. 2-6 33. 5-8 62.	0-0 0-0 2-2 0-0 0-0 1-2 13-17 0% Gar 3% Gar 5% Gar	4 0 0 1 0 0 1 1 1 9	6 0 0 3 1 3 3 1 25 6-60 5-13 3-17	10 0 0 4 1 3 4 2 34 2 34 38 76	2 3 2 2 0 4 0 14 .3% .5%	17 6 6 10 0 4 3	1 1 6 2 0 0 2	1 5 1 2 1 0 1	1 0 0 0 0 4 0	1 1 3 1 0 1 0 7	25 36 34 10 18 12 200 Deadbatebounce
Discovery of the control of the cont	g g g g g g 2nn 2nn 2nn 2nn 2nn 2nn 2nn	2-5 3-8 4-15 0-0 2-4 1-5 26-6 4 half: 4 half: 6 half: 9 half: 9 half: 10 half: 10 half: 10 half: 10 half: 11 half: 11 half: 11 half: 12 half: 13 half: 14 half: 15 half: 16 half: 17 half: 18 ha	2-4 0-1 6 0-3 0-0 0-0 0-1 0 5-13 12-25 48. 2-6 33. 5-8 62.	0-0 0-0 2-2 0-0 0-0 1-2 13-17 0% Gar 3% Gar Total	4 0 0 1 0 0 1 1 1 9	6 0 0 3 1 3 3 1 25 6-6-60 5-13 3-17	10 0 0 4 1 3 4 2 34 2 34 38 76	2 3 2 2 0 4 0 14 .3% .5% .5%	17 6 6 10 0 4 3 70	1 1 6 2 0 0 2 12	1 5 1 2 1 0 1 1 12	1 0 0 0 0 0 4 0	1 1 3 1 0 1 0 7	25 36 34 10 18 12 200 Deadbatebound 1
12 Clara Gregory Lalia Raventos 12 Lefty Webster 25 Amaya Ransom 26 Kenya Olley 26 Grace Hunter Team Totals Totals 76 % 1st Half: 14-35 40.0% 77 W 1st Half: 3-7 42.9% 77 W 1st Half: 3-7 42.9% 78 Manifestals: Bellawin-None. Chterdader: 270 Score by periods 6mi	g g g g g g 2nn 2nn 2nn 2nn 2nn 2nn 2nn	2-5 3-8 4-15 0-0 2-4 1-5 26-6 4 half: 4 half: 6 half: 9 half: 9 half: 10 half: 10 half: 10 half: 10 half: 11 half: 11 half: 11 half: 12 half: 13 half: 14 half: 15 half: 16 half: 17 half: 18 ha	2-4 0-1 6 0-3 0-0 0-0 0-1 0 5-13 12-25 48. 2-6 33. 5-8 62.	0-0 0-0 2-2 0-0 0-0 1-2 13-17 0% Gar 3% Gar 5% Gar	4 0 0 1 0 0 1 1 1 9	6 0 0 3 1 3 3 1 25 6-60 5-13 3-17	10 0 0 4 1 3 4 2 34 2 34 38 76	2 3 2 2 0 4 0 14 .3% .5%	17 6 6 10 0 4 3	1 1 6 2 0 0 2 12	1 5 1 2 1 0 1 1 12	1 0 0 0 0 0 4 0	1 1 3 1 0 1 0 7	25 36 34 10 18 12 200 Deadbatebound 1
21 Clara Gregory 22 Lair Rayentos 21 Lefty Webster 23 Marya Ransom 24 Kenya Olley 25 Grace Hunter Team Totals 75 % 12 Left 1415 14-15 40.00 76 % 151 Hair 13-7 42.0% 76 % 151 Hair 15-7 42.0% 76 Mary 1416 Mar	9 9 9 9 9 1 2nn 2nn 2nn 2nn 2nn 2nn 2nn 2nn 2nn 2	2-5 3-8 4-15 0-0 2-4 1-5 26-6 4 half: 4 half: 6 half: 9 half: 9 half: 10 half: 10 half: 10 half: 10 half: 11 half: 11 half: 11 half: 12 half: 13 half: 14 half: 15 half: 16 half: 17 half: 18 ha	2-4 0-1 6 0-3 0-0 0-0 0-1 0 5-13 12-25 48. 2-6 33. 5-8 62.	0-0 0-0 2-2 0-0 0-0 1-2 13-17 0% Gar 3% Gar Total	4 0 0 1 0 0 1 1 1 9	6 0 0 3 1 3 3 1 25 6-6-60 5-13 3-17	10 0 0 4 1 3 4 2 34 2 34 38 76	2 3 2 2 0 4 0 14 .3% .5% .5% .5%	17 6 6 10 0 4 3 70	1 1 6 2 0 0 2 12	1 5 1 2 1 0 1 1 12 2 1 0 1 1 1 2 1 1 1 1 2 1 1 1 1	1 0 0 0 0 4 0	1 1 3 1 0 1 0 7	25 36 34 10 18 12 200 Deadbatebound 1

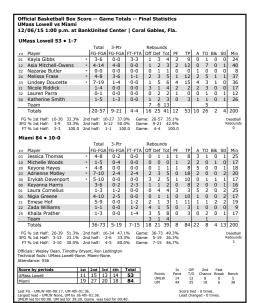
Official Basketball Box 5 Milwaukee vs Miami 11/27/15 1:00 p.m. at														
Milwaukee 38 • 1-2				,				_						
		Total	3-Ptr			boun								.
** Player		FG-FGA	FG-FGA	FT-FTA	Off	Def	Tot	PF	TP	A	TO	Blk	Sti	Min
os Alexis Lindstrom	*	3-6	1-3	0-0	1	0	1	1	7	1	1	0	0	21
15 Sydney Howard	×	2-5	2-3	0-0	1	1	2	3	6	2	1	0	0	24
20 Jenny Lindner	*	4-10	1-6	3-4	1	5	6	2	12	0	2	0	0	28
30 S. Ford-Washington	×	1-6	0-1	2-2	1	1	2	0	4	1	3	0	1	18
32 Steph Kostowicz		2-12	0-0	3-4	7	6	13	2	7	2	6	2	0	26
02 Akaylah Hayes		0-2	0-0	0-0	1	1	2	0	0	0	2	1	0	7
12 Kelsey Cunningham		1-5	0-1	0-0	0	2	2	0	2	0	2	0	1	16
14 Alba Izquierdo		0-3	0-0	0-0	0	1	1	0	0	0	2	0	0	13
21 Alyssa Fischer		0-5	0-1	0-0	1	2	3	0	0	0	2	0	0	15
23 Taylor Baker		0-1	0-1	0-0	0	0	0	1	0	0	0	0	0	5 12
40 Emma Dau		0-1	0-1	0-0	1	2	3	1	0	0	1	0		
43 Christina Wakeman		0-2	0-0	0-2	0	0	7	1	0	0	0	0	0	15
Team		40.50	4 4 7	0.40		25	42		38	_	23	3	-	200
Totals		13-58	4-17	8-12	17	25	42	11	38	6	23	3	2	200
FG % 1st Half: 6-30 20.0% 3FG % 1st Half: 3-6 50.0% FT % 1st Half: 4-8 50.0% Miami 77 • 6-0	2nd	half: 1	28 25.0 -11 9.1 -4 100	% Gar	ne: I	4-17	23	.4% .5% .7%						Deadball sebounds 2
Maiii 77 4 0-0		Total	3-Ptr		n - 1	houn								
** Player			FG-FGA			Def		PF	TP	Δ	то	ъ	SH	Min
03 Jessica Thomas		4-10	1-2	0-0	011	3	3	1	9	6	0	0	3u	27
10 Michelle Woods		2-10	0-4	0-0	1	3	4	1	4	4	2	1	3	28
20 Kevona Haves		4-11	0-0	0-0	4	3	7	0	8	0	2	0	1	23
23 Adrienne Motlev	×	7-12	2-4	1-2	2	3	5	0	17	3	0	0	2	25
30 Erykah Davenport		4-6	0-0	0-0	4	2	6	3	8	0	1	0	1	14
00 Kevanna Harris		2-5	0-1	0-2	0	5	5	2	4	0	2	0	0	17
or Laura Cornelius		4-4	2-2	0-0	1	2	3	2	10	2	î	0	1	20
os Nigia Greene		1-7	0-5	1-4	0	1	1	1	3	0	0	0	1	16
21 Emese Hof		2-4	0-0	2-2	3	4	7	3	6	0	1	2	1	13
22 Zada Williams		1-2	0-0	0-0	2	1	3	1	2	1	0	0	0	4
25 Khaila Prather		2-4	0-0	2-2	2	0	2	2	6	1	0	1	1	13
Team					2	3	5	-	-	-	1	-	-	
Totals		33-75	5-18	6-13	21	30	51	16	77	17	10	4	15	200
FG % 1st Half: 16-38 42.1% 3FG % 1st Half: 3-9 33.3% FT % 1st Half: 0-3 0.0%	2nd		-37 45.9 -9 22.2 -10 60.0	% Gar	ne: 3 ne: ne:	5-18	27	.0% .8% .2%						Deadball sebounds 3
Officials: Joe Cunningham, Denn Technical fouls: Milwaukee-None Attendance: 631			sti Vera											
Score by periods	1st	2nd 3rd		Total				In	0		2nd		ist	
Milwaukee	9	10 15		38		Point	s	Paint	T/	0 0	hance	Br	ak	Bench 2
Miami	19	16 16	26	77		UM		44	3		21		4	31
Last FG - UWM 4th-03:52, UM 4th-0 Largest lead - UWM by 1 1st-08:36, UWM led for 00:15. UM led for 38:5.	UM by	y 39 4th-00 ne was tie	1:41. d for 00:31						core ti ead ch					

	Salle vs Miami /29/15 1:00 p.m. at	Ban	kUnite	d Cente	r Cora	ıl Ga	bles	5, r	ıa.						
La	Salle 58 • 0-6														
			Total	3-Ptr			oun								
	Player		FG-FG/	FG-FGA	FT-FTA	Off	Def	Tot	PF	TP	Α	TO	Blk	Stl	Min
11	Jasmine Alston	*	1-7	1-3	0-0	2	3	5	3	3	9	6	1	3	37
15	Adreana Miller	*	3-9	2-5	0-0	0	3	3	4	8	0	4	0	0	39
22	Deja Bullock	*	1-5	0-0	0-0	0	0	0	3	2	1	7	2	0	28
34	Micahya Owens	*	9-17	3-8	2-3	1	4	5	0	23	3	3	0	4	37
44	Ashanti Freeland	*	7-12	0-0	0-0	3	1	4	4	14	0	0	2	0	31
04	Jordan Williams		0-0	0-0	0-0	0	0	0	0	0	1	0	0	0	3
	Iyonna Crenshaw		1-2	0-0	0-1	2	2	4	0	2	0	0	1	1	12
31	Ebony Wells		3-6	0-0	0-0	1	3	4	3	6	1	5	1	0	13
	Team					1	3	4				1			
	Totals		25-58	6-16	2-4	10	19	29	17	58	15	26	7	8	200
M:															
	ami 86 • 7-0		Total	3-Ptr	l		oun								١
	Player		FG-FG/	FG-FGA		Off	Def	Tot		TP		то			
##	Player Jessica Thomas		FG-FG/ 5-7	FG-FGA 2-2	0-2	Off 0	Def 0	Tot 0	1	12	2	3	0	2	25
## 03 10	Player Jessica Thomas Michelle Woods		FG-FG/ 5-7 6-10	2-2 3-4	0-2 2-2	Off 0 3	Def 0 4	Tot 0 7	1	12 17	2	3	0	2	25 25
## 03 10 20	Player Jessica Thomas Michelle Woods Keyona Hayes		5-7 6-10 3-6	2-2 3-4 0-0	0-2 2-2 0-0	Off 0 3 2	0 4 2	Tot 0 7 4	1 0 1	12 17 6	2 3 1	3 1 1	0 1 0	2 0 1	25 25 21
## 03 10 20 23	Player Jessica Thomas Michelle Woods Keyona Hayes Adrienne Motley	*	5-7 6-10 3-6 5-9	2-2 3-4 0-0 1-2	0-2 2-2 0-0 3-3	Off 0 3 2 4	0 4 2 3	Tot 0 7 4	1 0 1 2	12 17 6 14	2 3 1 5	3 1 1 3	0 1 0	2 0 1 2	25 25 21 25
## 03 10 20 23	Player Jessica Thomas Michelle Woods Keyona Hayes Adrienne Motley Erykah Davenport		5-7 6-10 3-6 5-9 5-8	2-2 3-4 0-0	0-2 2-2 0-0 3-3 2-5	Off 0 3 2	0 4 2	Tot 0 7 4	1 0 1	12 17 6 14 12	2 3 1	3 1 1	0 1 0	2 0 1	25 25 21
03 10 20 23 30	Player Jessica Thomas Michelle Woods Keyona Hayes Adrienne Motley		5-7 6-10 3-6 5-9	2-2 3-4 0-0 1-2 0-0	0-2 2-2 0-0 3-3	Off 0 3 2 4 0	0 4 2 3	Tot 0 7 4 7 3	1 0 1 2 0	12 17 6 14	2 3 1 5	3 1 1 3 2	0 1 0 0 2	2 0 1 2 4	25 25 21 25 16
## 03 10 20 23 30 00 01	Player Jessica Thomas Michelle Woods Keyona Hayes Adrienne Motley Erykah Davenport Keyanna Harris Laura Cornelius		5-7 6-10 3-6 5-9 5-8 1-5	2-2 3-4 0-0 1-2 0-0 0-0	0-2 2-2 0-0 3-3 2-5 1-2	Off 0 3 2 4 0	0 4 2 3 3	Tot 0 7 4 7 3	1 0 1 2 0	12 17 6 14 12 3	2 3 1 5 1 0	3 1 1 3 2 2	0 1 0 0 2	2 0 1 2 4	25 25 21 25 16 14
## 03 10 20 23 30 00 01 05	Player Jessica Thomas Michelle Woods Keyona Hayes Adrienne Motley Erykah Davenport Keyanna Harris		5-7 6-10 3-6 5-9 5-8 1-5 1-3	2-2 3-4 0-0 1-2 0-0 0-0 0-2	0-2 2-2 0-0 3-3 2-5 1-2 0-0	Off 0 3 2 4 0 1	Def 0 4 2 3 3 1	Tot 0 7 4 7 3 2	1 0 1 2 0 1	12 17 6 14 12 3	2 3 1 5 1 0 3	3 1 1 3 2 2	0 1 0 0 2 1	2 0 1 2 4 1	25 25 21 25 16 14 19
98 03 10 20 23 30 00 01 05 21	Player Jessica Thomas Michelle Woods Keyona Hayes Adrienne Motley Erykah Davenport Keyanna Harris Laura Cornelius Nigia Greene Ernese Hof		5-7 6-10 3-6 5-9 5-8 1-5 1-3 2-4	2-2 3-4 0-0 1-2 0-0 0-0 0-2 1-2	0-2 2-2 0-0 3-3 2-5 1-2 0-0 0-0	0 3 2 4 0 1 0	Def 0 4 2 3 3 1 1	Tot 0 7 4 7 3 2 1	1 0 1 2 0 1 1	12 17 6 14 12 3 2	2 3 1 5 1 0 3	3 1 1 3 2 2 1	0 1 0 0 2 1 0	2 0 1 2 4 1 1	25 25 21 25 16 14 19 13
## 03 10 20 23 30 00 01 05 21	Player Jessica Thomas Michelle Woods Keyona Hayes Adrienne Motley Erykah Davenport Keyanna Harris Laura Cornelius Nigia Greene Ernese Hof		5-7 6-10 3-6 5-9 5-8 1-5 1-3 2-4 4-6	A FG-FGA 2-2 3-4 0-0 1-2 0-0 0-0 0-2 1-2 0-0	0-2 2-2 0-0 3-3 2-5 1-2 0-0 0-0 4-4	Off 0 3 2 4 0 1 0 0 2	Def 0 4 2 3 3 1 1 1	Tot 0 7 4 7 3 2 1 1 6	1 0 1 2 0 1 1 0 1	12 17 6 14 12 3 2 5	2 3 1 5 1 0 3 0 4	3 1 1 3 2 2 1 1 2	0 1 0 0 2 1 0 0	2 0 1 2 4 1 1 1	25 25 21 25 16 14 19 13 23
## 03 10 20 23 30 00 01 05 21 22	Player Jessica Thomas Michelle Woods Keyona Hayes Adrienne Motley Erykah Davenport Keyanna Harris Laura Cornelius Nigia Greene Emese Hof Zada Williams		5-7 6-10 3-6 5-9 5-8 1-5 1-3 2-4 4-6 1-4	A FG-FGA 2-2 3-4 0-0 1-2 0-0 0-0 0-2 1-2 0-0 0-0	0-2 2-2 0-0 3-3 2-5 1-2 0-0 0-0 4-4 0-0	Off 0 3 2 4 0 1 0 0 2	Def 0 4 2 3 3 1 1 1 4	Tot 0 7 4 7 3 2 1 1 6	1 0 1 2 0 1 1 0 1	12 17 6 14 12 3 2 5 12	2 3 1 5 1 0 3 0 4	3 1 1 3 2 2 1 1 2 2	0 1 0 0 2 1 0 0 0	2 0 1 2 4 1 1 1 4 2	25 25 21 25 16 14 19 13 23
## 03 10 20 23 30 00 01 05 21	Player Jessica Thomas Michelle Woods Keyona Hayes Adrienne Motley Erykah Davenport Keyanna Harris Laura Cornelius Nigia Greene Ernese Hof Zada Williams Khaila Prather		5-7 6-10 3-6 5-9 5-8 1-5 1-3 2-4 4-6 1-4	2-2 3-4 0-0 1-2 0-0 0-0 0-2 1-2 0-0 0-0 0-0	0-2 2-2 0-0 3-3 2-5 1-2 0-0 0-0 4-4 0-0	Off 0 3 2 4 0 1 0 0 2 0 1 4	0 4 2 3 3 1 1 1 4 0 2	Tot 0 7 4 7 3 2 1 6 0 3	1 0 1 2 0 1 1 0 1	12 17 6 14 12 3 2 5 12 2	2 3 1 5 1 0 3 0 4	3 1 1 3 2 2 1 1 2 2	0 1 0 0 2 1 0 0 0	2 0 1 2 4 1 1 1 4 2 0	25 25 21 25 16 14 19 13 23 4 15
03 10 20 23 30 00 01 05 21 22 25	Player Jessica Thomas Michelle Woods Keyona Hayes Adrienne Motley Erykah Davenport Keyanna Harris Laura Cornelius Nigia Greene Emese Hof Zada Williams Khalia Prather Team	:	FG-FG/ 5-7 6-10 3-6 5-9 5-8 1-5 1-3 2-4 4-6 1-4 0-2	A FG-FGA 2-2 3-4 0-0 1-2 0-0 0-0 0-2 1-2 0-0 0-0 0-0 0-0	0-2 2-2 0-0 3-3 2-5 1-2 0-0 0-0 4-4 0-0 1-2	Off 0 3 2 4 0 1 0 0 2 0 1 4	Def 0 4 2 3 3 1 1 1 4 0 2 3 3	Tot 0 7 4 7 3 2 1 1 6 0 3 7 41	1 0 1 2 0 1 1 0 1 0 2	12 17 6 14 12 3 2 5 12 2	2 3 1 5 1 0 3 0 4 0	3 1 1 3 2 2 1 1 2 2	0 1 0 0 2 1 0 0 0 0	2 0 1 2 4 1 1 1 4 2 0	25 25 21 25 16 14 19 13 23 4 15
## 03 10 20 23 30 00 01 05 21 22 25	Player Jessica Thomas Michelle Woods Keyona Hayes Adrienne Motley Erykah Davenport Keyanna Harris Laura Cornelius Nigia Greene Ernese Hof Zada Williams Khaila Prather Team	* * * * * * * * * * * * * * * * * * *	FG-FG/ 5-7 6-10 3-6 5-9 5-8 1-5 1-3 2-4 4-6 1-4 0-2	A FG-FGA 2-2 3-4 0-0 1-2 0-0 0-2 1-2 0-0 0-0 0-2 1-2 4-31 45 4-31 45	0-2 2-2 0-0 3-3 2-5 1-2 0-0 0-0 4-4 0-0 1-2	Off 0 3 2 4 0 1 0 0 2 0 1 4	Def 0 4 2 3 3 1 1 1 4 0 2 3 3 24	Tot 0 7 4 7 3 2 1 1 6 0 3 7 41 51	1 0 1 2 0 1 1 0 1 0 2	12 17 6 14 12 3 2 5 12 2	2 3 1 5 1 0 3 0 4 0	3 1 1 3 2 2 1 1 2 2	0 1 0 0 2 1 0 0 0 0	2 0 1 2 4 1 1 1 4 2 0	25 25 21 25 16 14 19 13 23 4 15
## 03 10 20 23 30 00 01 05 21 22 25	Player Jessica Thomas Michelle Woods Keyona Hayes Adrienne Motley Erykah Davenport Keyanna Harris Laura Cornelius Nigia Greene Ermese Hof Zada Williams Khaila Prather Team % 1st Half: 19-33 57.6% % 1st Half: 19-33 57.6% % 1st Half: 9-36 65.7%	* * * * * * * * * * * * * * * * * * *	FG-FG/ 5-7 6-10 3-6 5-9 5-8 1-5 1-3 2-4 4-6 1-4 0-2	A FG-FGA 2-2 3-4 0-0 1-2 0-0 0-2 1-2 0-0 0-0 0-2 1-2 4-31 45 4-31 45	0-2 2-2 0-0 3-3 2-5 1-2 0-0 0-0 4-4 0-0 1-2 13-20 2% Gar 3% Gar	Off 0 3 2 4 0 1 0 0 2 0 1 4 1 7	Def 0 4 2 3 3 1 1 1 4 0 2 3 3 24 3-64 7-12	Tot 0 7 4 7 3 2 1 1 6 0 3 7 41 51 58	1 0 1 2 0 1 1 0 1 0 2	12 17 6 14 12 3 2 5 12 2	2 3 1 5 1 0 3 0 4 0	3 1 1 3 2 2 1 1 2 2	0 1 0 0 2 1 0 0 0 0	2 0 1 2 4 1 1 1 4 2 0	25 25 21 25 16 14 19 13 23 4 15
03 10 20 23 30 00 01 05 21 22 25 FC 3FC F	Player Jessica Thomas Michelle Woods Keyona Hayes Keyona Hayes Gright Davenport Keyanna Harris Laura Cornelius Nigia Greene Emese Hof Zada Williams Khaila Prather Team Totals % 1st Half: 19-33 57.6% % 1st Half: 69-66.7% % 1st Half: 63-33.5%	* * * * * * * * * * * * * * * * * * *	FG-FG/ 5-7 6-10 3-6 5-9 5-8 1-5 1-3 2-4 4-6 1-4 0-2 33-64 4 half: 1 4 half: 1	A FG-FGA 2-2 3-4 0-0 1-2 0-0 0-0 0-2 1-2 1-2 0-0 0-0 0-0 0-0 1-2 1-2 1-2 1-2 1-2 1-2 1-2 1-2 1-2 1-2	0-2 2-2 0-0 3-3 2-5 1-2 0-0 0-0 4-4 0-0 1-2 13-20 2% Gar 3% Gar	Off 0 3 2 4 0 1 0 0 2 0 1 4 1 7 ne: 3	Def 0 4 2 3 3 1 1 1 4 0 2 3 3 24 3-64 7-12	Tot 0 7 4 7 3 2 1 1 6 0 3 7 41 51 58	1 0 1 2 0 1 1 0 1 0 2	12 17 6 14 12 3 2 5 12 2	2 3 1 5 1 0 3 0 4 0	3 1 1 3 2 2 1 1 2 2	0 1 0 0 2 1 0 0 0	2 0 1 2 4 1 1 1 4 2 0	25 25 21 25 16 14 19 13 23 4 15
03 10 20 23 30 00 01 05 21 22 25 F(3F(F	Player Jessica Thomas Michelle Woods Keyona Hayes Adrienne Motley Erykah Davenport Keyanna Harris Laura Cornelius Nigia Greene Ermese Hof Zada Williams Khaila Prather Team % 1st Half: 19-33 57.6% % 1st Half: 19-33 57.6% % 1st Half: 9-36 65.7%	2nn 2nn Span	FG-FG/ 5-7 6-10 3-6 5-9 5-8 1-5 1-3 2-4 4-6 1-4 0-2 33-64 1 half: 1 1 half: 1 1 ock, Jeff	A FG-FGA 2-2 3-4 0-0 1-2 0-0 0-0 0-2 1-2 1-2 0-0 0-0 0-0 0-0 1-2 1-2 1-2 1-2 1-2 1-2 1-2 1-2 1-2 1-2	0-2 2-2 0-0 3-3 2-5 1-2 0-0 0-0 4-4 0-0 1-2 13-20 2% Gar 3% Gar	Off 0 3 2 4 0 1 0 0 2 0 1 4 1 7 ne: 3	Def 0 4 2 3 3 1 1 1 4 0 2 3 3 24 3-64 7-12	Tot 0 7 4 7 3 2 1 1 6 0 3 7 41 51 58	1 0 1 2 0 1 1 0 1 0 2	12 17 6 14 12 3 2 5 12 2	2 3 1 5 1 0 3 0 4 0	3 1 1 3 2 2 1 1 2 2	0 1 0 0 2 1 0 0 0	2 0 1 2 4 1 1 1 4 2 0	25 25 21 25 16 14 19 13 23 4 15
03 10 20 23 30 00 01 05 21 22 25 FC 3FC FC Offi Fec Atte	Player Jessica Thomas Mitchelle Woods Keyona Hayes Adrienne Motley Erykah Davenport Keyanan Harris Keyanan Harris Laura Cornellus Ermese Hof Zada Williams Khaila Prather Team 7 totals % 1st Mart 19-3 3 75 6% % 1st Mart 19-3 3 75 6% % 1st Mart 2-6 66.7% % 1st Mart 2-6 65.7% % 1st Mart 2-6 65.7% his inchael book and book book book book book book book boo	2nn 2nn 2nn 2nn Sparr Miami	FG-FG/ 5-7 6-10 3-6 5-9 5-8 1-5 1-3 2-4 4-6 1-4 0-2 33-64 3 half: 1 3 half: 1 4 half: 1 5 half: 1	A FG-FGA 2-2 3-4 0-0 1-2 0-0 0-2 1-2 0-0 0-0 0-0 1-7-12 4-31 45. 1-3 33. 1-14 78.	0-2 2-2 0-0 3-3 2-5 1-2 0-0 0-0 4-4 0-0 1-2 13-20 2% Gar 3% Gar	Off 0 3 2 4 0 1 0 0 2 0 1 4 1 7 ne: 3	Def 0 4 2 3 3 1 1 1 4 0 2 3 3 24 3-64 7-12	Tot 0 7 4 7 3 2 1 1 6 0 3 7 41 51 58	1 0 1 2 0 1 1 0 1 0 2	12 17 6 14 12 3 2 5 12 2	2 3 1 5 1 0 3 0 4 0 0	3 1 1 3 2 2 1 1 2 2	0 1 0 0 2 1 0 0 0	2 0 1 2 4 1 1 1 4 2 0	25 25 21 25 16 14 19 13 23 4 15
9 8 9 03 10 20 23 30 00 01 05 21 22 25 FG 3FG F COffi Tecc Atte	Player Jessica Thomas Michelle Woods Keyona Hayes Adrienne Motley Erykah Davenport Erykah Davenport Laura Cornellius Nigia Greene Ermese Hof Zada Williams Khaila Prather Team 7 totals 9, 1st Half: 19-33 57,5% 9, 1st Half: 19-36 6,7% 9, 1st Half: 19-36 6,7% 1st Half: 19-36 6,7% 1st Half: 19-36 6,7% 1st Half: 19-36 13,7% 1st Half:	2nn 2nn 2nn 2nn Sparr Miami	FG-FG/ 5-7 6-10 3-6 5-9 5-8 1-5 1-3 2-4 4-6 1-4 0-2 33-64 3 half: 1 1 half: 1 1 half: 1 cock, Jeff-None.	A FG-FGA 2-2 3-4 0-0 1-2 0-0 0-2 1-2 0-0 0-0 0-0 7-12 4-31 45. 1-3 33. 1-14 78. rey Smith	0-2 2-2 0-0 3-3 2-5 1-2 0-0 0-0 4-4 0-0 1-2 13-20 Gar 5% Gar	Off 0 3 2 4 0 0 1 1 0 0 2 0 1 1 4 1 17 nne: 3 nne: 1 1 nne: 1 1	Def 0 4 2 3 3 1 1 1 4 0 2 3 3 24 3-64 7-12	Tot 0 7 4 7 7 3 2 1 1 6 0 3 7 41 58 65	1 0 1 2 0 1 1 0 1 0 2 9	12 17 6 14 12 3 2 5 12 2 1	2 3 1 5 1 0 3 0 4 0 0 0	3 1 1 3 2 2 1 1 2 2 1 1 19	0 1 0 0 2 1 0 0 0 0 0 0 0	2 0 1 2 4 1 1 1 1 4 2 0	25 25 21 25 16 14 19 13 23 4 15

Illinois vs Miami 12/02/15 7:04 p.m. at			Cente	r Cora	ıl Gable	ıs, F	la.						
Illinois 64 • 4-1													
		Total	3-Ptr		Rebour	nde							
## Player				FT-FTA	Off Def		PF	TP	Δ	то	RII	Sti	Min
32 Chatrice White	c	2-9	1-4	1-2	3 4	7	3	6	1	3	1	3	35
oo Sarah Hartwell	g	3-6	2-2	0-0	2 3	5	2	8	1	4	0	3	34
os Cierra Rice	9	8-14	1-2	5-6	3 4	7	2	22	1	3	0	1	35
15 Kyley Simmons	9	4-11	2-9	0-0	0 1	1	5	10	5	3	0	5	34
25 Kennedy Cattenhead	9	3-8	0-0	3-6	2 4	6	4	9	0	2	0	0	24
21 Brooke Kissinger	9	2-5	2-5	0-0	0 2	2	0	6	3	2	0	0	17
23 Jaelyne Kirkpatrick		1-3	1-2	0-0	0 1	1	1	3	0	3	0	0	8
35 Alex Wittinger		0-1	0-0	0-0	1 2	3	1	0	0	2	0	0	13
Team					2 3	5	_		_	4	_	_	
Totals		23-57	9-24	9-14	13 24	37	18	64	11	26	1	12	200
FG % 1st Half: 13-27 48 19	_							2.1			-		
3FG % 1st Half: 13-27 48.19 3FG % 1st Half: 5-13 38.59 FT % 1st Half: 4-6 66.79	2nd	half: 10 half: 4 half: 5		1% Gar	ne: 23-5 ne: 9-24 ne: 9-14	37	7.5% 1.3%						Deadball ebounds 2
Miami 73 • 8-0		Total FG-FGA	3-Ptr FG-FGA	let-eta	Rebour Off Def		l pe	те	A	то	Blk	Sti	Min
20 Keyona Haves	f	3-8	0-1	0-0	2 3	5	2	6	3	0	1	1	31
30 Erykah Davenport	c	2-6	0-0	2-3	0 1	1	3	6	0	0	0	0	14
03 Jessica Thomas	9	6-14	1-6	2-2	0 4	4	1	15	5	1	2	5	37
10 Michelle Woods	a	2-6	1-4	2-2	0 8	8	3	7	5	7	0	2	29
23 Adrienne Motley	9	11-18	2-4	0-0	5 1	6	1	24	4	1	0	1	36
oo Kevanna Harris		0-1	0-1	0-0	0 0	0	0	0	0	1	0	1	2
01 Laura Cornelius		0-3	0-2	0-0	0 2	2	1	0	2	2	0	0	15
os Nigia Greene		0-1	0-1	2-2	0 1	1	0	2	1	0	0	1	5
21 Emese Hof		6-10	0-0	1-2	4 2	6	5	13	0	4	1	0	26
25 Khaila Prather		0-0	0-0	0-0	1 1	2	0	0	0	2	1	1	5
Team					3 1	4							
Totals		30-67	4-19	9-11	15 24	39	16	73	20	18	5	12	200
FG % 1st Half: 13-35 37.19 3FG % 1st Half: 1-10 10.09 FT % 1st Half: 1-1 100.0	2nd	i half: 17 i half: 3 i half: 8	-9 33.3	8% Gar	ne: 30-6 ne: 4-19 ne: 9-11	21	1.8% 1.1% 1.8%						Deadball ebounds 0
Officials: Denise Brooks, Billy St Technical fouls: Illinois-None. M Attendance: 910 Program record for student atte	iami-f	lone.	alez										
Score by periods		2nd 3rd		Total	-		In	0		2nd	Fa		
Illinois	21	14 17		64	Poir	its	Paint 16	T/		hance 12	Bre		Bench
Miami	18	10 21	24	73	UM		34	3		6	i		15
Last FG - ILL 4th-00:32, UM 4th-00 Largest lead - ILL by 13 2nd-08:03, ILL led for 28:34. UM led for 08:28.	UM by	9 4th-03: was tied	11. for 02:30.					core ti ead ch					

Official Basketball Box Score -- Game Totals -- Final Statistics

Official Basketball Box Sco Coppin State vs Miami 12/04/15 7:02 p.m. at Bai													
Coppin State 59 • 2-5	ikoiiitet	Cente	i i cora	11 00	Dies	, .	ıa.						
Coppin State 59 • 2-5	Total	3-Ptr		n - 1	noun								
			ET-ETA				PF	TP	Ι Δ	то		Stil	
ee Player		n-n	0-0	Off	Def 2	1ot 2	4	2	A 0	10	BIK	Sti	Min
	3-12	0-0	6-6	0	5	5	3	12	2	6	0	2	33
02 Genesis Lucas 10 Amber Griffin		0-4	2-2	0	2	2	3	10	5	3	0	0	38
	4-12	0-0	0-0	0	0	0	2	8	0	3	0	2	27
23 Jordan Swails		2-2	4-6	0	3	3	3	10	1	4	0	2	32
3 Tanavsa Henderson	2-3	0-0	0-0	0	1	1	0	4	0	2	0	1	6
D'Aiahnae Smith	0-1	0-0	0-0	0	1	1	0	0	0	0	0	Ô	3
1 Candice Beverly	1-2	0-0	2-2	1	2	3	2	4	0	0	0	0	13
NEAL.VANESSA	0-0	0-0	0-0	0	0	0	ñ	0	0	0	0	0	1
MERCHANIS	0-0	0-0	0-0	0	0	0	0	0	0	0	0	0	0+
2 Omaah Tayong	4-12	0-0	1-4	5		10	3	9	2	2	0	0	25
34 Oluwaseun Adeiini	0-1	0-0	0-0	0	0	0	3	0	0	2	0	0	13
Team	1 0 1		0.0	7		11	-	-	-	-	-	-	13
Totals	21-59	2-7	15-20	13		38	21	59	10	23	0	7	200
Miami 78 • 9-0	Total	3-Ptr		Rel	nouni	ds							
es Plaver	IFG-FGA	FG-FGA	FT-FTA	Off	Def	Tot	PF	TP	l A	то	Blk	Stil	Min
20 Kevona Haves	4-6	0-0	0-0	2	7	9	4	8	1	1	0	3	22
30 Erykah Davenport	4-6	0-0	2-3	2	5	7	2	10	0	2	1	2	17
3 Jessica Thomas	5-12	3-7	3-4	0	0	0	2	16	5	2	0	2	28
10 Michelle Woods	1-5	1-5	0-0	0	4	4	1	3	5	3	0	0	21
	3-8	0-3	1-3	2	0	2	2	7	3	3	0	1	21
o Keyanna Harris	3-6	0-1	4-5	3	2	5	3	10	1	1	0	1	17
1 Laura Cornelius	1-4	1-4	0-0	1	1	2	0	3	3	1	0	1	24
os Nigia Greene	1-8	1-7	0-0	1	1	2	1	3	0	2	0	0	18
21 Emese Hof	4-6	0-0	1-4	1	4	5	3	9	1	1	2	1	16
22 Zada Williams	2-2	0-0	0-0	1	1	2	0	4	0	0	0	0	4
25 Khaila Prather	1-2	0-0	3-4	0	2	2	1	5	0	3	0	0	12
Team				4	0	4				1	_		
Totals	29-65	6-27	14-23	17	27	44	19	78	19	20	3	11	200
				ne: :	9-65	44	.6%						Deadball
3FG % 1st Half: 3-11 27.3% 2		-34 50.0 -16 18.8 -7 57.1	8% Gar	ne:	5-27	22	.2% .9%					R	ebounds 3
3FG % 1st Half: 3-11 27.3% 2 FT % 1st Half: 10-16 62.5% 2 Officials: Angela Lewis, Rachelle Jon Technical fouls: Coppin State-None.	nd half: 3 nd half: 4 es, Fatou C	-16 18.8 I-7 57.1 Issoko-St	8% Gar 1% Gar	ne:	5-27	22						R	
3FG % 1st Half: 3-11 27.3% 2 FT % 1st Half: 10-16 62.5% 2 Officials: Angela Lewis, Rachelle Jon Technical fouls: Coppin State-None. Attendance: 616	nd half: 3 nd half: 4 es, Fatou C Miami-Non	-16 18.8 I-7 57.1 Issoko-St e.	8% Gar 1% Gar	ne:	5-27 4-23	22 60	.9% In	0		2nd		ıst	3
3FG % 1st Half: 3-11 27.3% 2 FT % 1st Half: 10-16 62.5% 2 Officials: Angela Lewis, Rachelle Jon Technical fouls: Coppin State-None. Attendance: 616	nd half: 3 nd half: 4 es, Fatou C Miami-Non 2nd 3re 15 12	-16 18.8 i-7 57.1 issoko-St e.	3% Gar 1% Gar ephens Total 59	ne:	6-27 4-23	22 60	.9% In Paint	T/	0 0	Chano	e Bre	ist aak	3 Bench
3FG % 1st Half: 3-11 27.3% 2 FT % 1st Half: 10-16 62.5% 2 Officials: Angela Lewis, Rachelle Jon Technical fouls: Coppin State-None. Attendance: 616	nd half: 3 nd half: 4 es, Fatou C Miami-Non	-16 18.8 i-7 57.1 issoko-St e.	8% Gar 1% Gar ephens	ne:	5-27 4-23	22 60	.9% In		5		e Br	ist aak	3



#4/4 Baylor vs #23/21 .2/19/15 7:00 p.m. at V			, Fla -	Warder	n Are	ena								
#4/4 Baylor 88 • 12-0														
		Total	3-Ptr			ound								
Player		FG-FGA	FG-FGA	FT-FTA	Off	Def :	Tot	PF	TP	A	TO	Blk	StI	Min
3 Nina Davis	f	10-17	0-0	5-5	4	3	7	2	25	3	0	1	3	40
2 Beatrice Mompremier	f	2-4	0-0	1-2	2	5	7	1	5	0	3	0	0	12
4 Kristina Higgins	f	5-8	0-0	1-2	4		13	1	11	1	2	0	0	28
2 Niya Johnson	9	4-6	0-0	3-3	1	3	4	3	11	4	5	1	0	33
o Alexis Jones	9	8-20	2-7	6-8	1	0	1	3	24	6	3	0	1	31
1 Dekeiya Cohen		0-0	0-0	0-0	0	0	0	0	0	0	0	0	0	2
4 Kristy Wallace		0-5	0-2	0-2	0	2	2	1	0	4	2	1	2	28
n Kalani Brown		1-2	0-0	0-0	1	1	2	2	2	0	1	0	0	5
s Khadijiah Cave		5-9	0-0	0-0	5	3	8	1	10	2	1	0	0	21
Team					2	1	3							
Totals		35-71	2-9	16-22	20	27	47	14	88	20	17	3	6	200
#23/21 Miami 81 • 10-1	1													
		Total	3-Ptr			ound								
		FG-FGA	FG-FGA		Off	Def :	Tot		тр		то		Sti	
	f			FT-FTA 0-2		Def 3	Tot 5	3	7	2	2	0	1	24
Keyona Hayes Erykah Davenport	f	FG-FGA 3-9 1-1	FG-FGA 1-2 0-0	0-2	Off 2	Def 3	Tot 5	3	7	2	2	0	1	24
Keyona Hayes Erykah Davenport Jessica Thomas		7-14	FG-FGA 1-2 0-0 3-7	0-2 0-0 1-1	Off 2 1	3 1 3	Tot 5 2 4	3 3	7 2 18	0 6	1	0	1 0 1	10
Keyona Hayes Erykah Davenport Jessica Thomas Michelle Woods	c	FG-FGA 3-9 1-1 7-14 3-9	FG-FGA 1-2 0-0 3-7 1-5	0-2 0-0 1-1 3-6	Off 2 1 1	Def 3 1 3 4	Tot 5 2 4 4	3 3 3	7 2 18 10	0 6 3	2 1 1 2	0 0 0	1 0 1 0	24 10 33 34
Keyona Hayes Erykah Davenport Jessica Thomas Michelle Woods Adrienne Motley	c g	7-14 3-9 1-1 7-14 3-9 9-16	FG-FGA 1-2 0-0 3-7 1-5 5-7	0-2 0-0 1-1 3-6 1-1	Off 2 1 1 0 0	3 1 3 4 1	Tot 5 2 4 4	3 3 3 2 2	7 2 18 10 24	2 0 6 3 2	2 1 1 2 4	0 0 0 0	1 0 1 0 2	24 10 33 34 31
0 Keyona Hayes 0 Erykah Davenport 3 Jessica Thomas 0 Michelle Woods 3 Adrienne Motley 0 Keyanna Harris	9	FG-FGA 3-9 1-1 7-14 3-9 9-16 0-0	FG-FGA 1-2 0-0 3-7 1-5 5-7 0-0	0-2 0-0 1-1 3-6 1-1 0-0	Off 2 1 1 0 0	3 1 3 4 1 0	Tot 5 2 4 4 4 1 0	3 3 2 2 0	7 2 18 10 24 0	2 0 6 3 2 0	2 1 1 2 4 0	0 0 0 0 0	1 0 1 0 2	24 10 33 34 31
Keyona Hayes Keyona Hayes Keyona Hayes Keyona Hayes Keyona Hayes Keyona Hayes Laura Cornelius	9	FG-FGA 3-9 1-1 7-14 3-9 9-16 0-0 3-5	FG-FGA 1-2 0-0 3-7 1-5 5-7 0-0 1-1	0-2 0-0 1-1 3-6 1-1 0-0 0-0	Off 2 1 1 0 0 0 0 0 0	3 1 3 4 1 0	Tot 5 2 4 4 1 0 1	3 3 3 2 2 0	7 2 18 10 24 0 7	2 0 6 3 2 0 2	2 1 1 2 4 0	0 0 0 0 0	1 0 1 0 2 0 2	24 10 33 34 31 6
Keyona Hayes Keyona Hayes Keykah Davenport Jajasica Thomas Michelle Woods Adrienne Motley Keyanna Harris Laura Cornelius Kiga Greene	9	FG-FGA 3-9 1-1 7-14 3-9 9-16 0-0 3-5 0-1	FG-FGA 1-2 0-0 3-7 1-5 5-7 0-0 1-1 0-0	0-2 0-0 1-1 3-6 1-1 0-0 0-0	0 0 0 0 0 0 0	Def 3 1 3 4 1 0 1	Tot 5 2 4 4 1 0 1 2	3 3 2 2 0 1	7 2 18 10 24 0 7	2 0 6 3 2 0 2	2 1 1 2 4 0 0	0 0 0 0 0 0	1 0 1 0 2 0 2	24 10 33 34 31 6 18
termina (New York) Keyona Hayes Keykah Daveupport Jessica Thomas Michelle Woods Adrienne Motley Keyanna Harris Laura Cornelius Nigia Greene Emese Hof	9	FG-FGA 3-9 1-1 7-14 3-9 9-16 0-0 3-5 0-1 3-5	FG-FGA 1-2 0-0 3-7 1-5 5-7 0-0 1-1 0-0 0-0	0-2 0-0 1-1 3-6 1-1 0-0 0-0 0-0 3-4	0 0 0 0 0 3	Def 3 1 3 4 1 0 1 2	Tot 5 2 4 4 1 0 1 2 4	3 3 3 2 2 0 1 0 4	7 2 18 10 24 0 7 0 9	2 0 6 3 2 0 2 0	2 1 1 2 4 0 0 0	0 0 0 0 0 0 0	1 0 1 0 2 0 2 1 1	24 10 33 34 31 6 18
6 Keyona Hayes Erykah Davenport 3 Jessica Thomas 6 Michelle Woods 6 Adrienne Motley 6 Keyanna Harris 7 Laura Cornelius 7 Nigia Greene 1 Emese Hof 7 Zada Williams	9	FG-FGA 3-9 1-1 7-14 3-9 9-16 0-0 3-5 0-1 3-5 0-0	FG-FGA 1-2 0-0 3-7 1-5 5-7 0-0 1-1 0-0 0-0	0-2 0-0 1-1 3-6 1-1 0-0 0-0 0-0 3-4 0-0	0 0 0 0 0 3 0 0	Def 3 1 3 4 1 0 1 2 1	Tot 5 2 4 4 1 0 1 2 4 0	3 3 3 2 2 0 1 0 4	7 2 18 10 24 0 7 0 9	2 0 6 3 2 0 2 0 0	2 1 1 2 4 0 0 0 2 0	0 0 0 0 0 0 0 0	1 0 1 0 2 0 2 1 1	24 10 33 34 31 6 18 23
Keyona Hayes Jessica Thomas Jessica Thomas Michelle Woods Adrienne Motley Keyanna Harris Laura Cornelius Nigia Greene Emese Hof Zada Williams Khaila Prather	9	FG-FGA 3-9 1-1 7-14 3-9 9-16 0-0 3-5 0-1 3-5	FG-FGA 1-2 0-0 3-7 1-5 5-7 0-0 1-1 0-0 0-0	0-2 0-0 1-1 3-6 1-1 0-0 0-0 0-0 3-4	Off 2 1 1 0 0 0 0 0 0 0 2	Def 3 1 3 4 1 0 1 2 1 0	Tot 5 2 4 4 1 0 1 2 4 0 2	3 3 3 2 2 0 1 0 4	7 2 18 10 24 0 7 0 9	2 0 6 3 2 0 2 0	2 1 1 2 4 0 0 0	0 0 0 0 0 0 0	1 0 1 0 2 0 2 1 1	24 10 33 34 31 6 18 23
6 Keyona Hayes Erykah Davenport 3 Jessica Thomas 6 Michelle Woods 3 Adrienne Motley 6 Keyanna Harris 1 Laura Cornelius 5 Nigia Greene 1 Emese Hof 2 Zada Williams	9	FG-FGA 3-9 1-1 7-14 3-9 9-16 0-0 3-5 0-1 3-5 0-0 2-5	FG-FGA 1-2 0-0 3-7 1-5 5-7 0-0 1-1 0-0 0-0 0-0	0-2 0-0 1-1 3-6 1-1 0-0 0-0 0-0 3-4 0-0 0-0	Off 2 1 1 0 0 0 0 0 0 0 2 0	Def 3 1 3 4 1 0 1 2 1 0 0 3	Tot 5 2 4 4 1 0 1 2 4 0 2 3	3 3 3 2 2 0 1 0 4 0 3	7 2 18 10 24 0 7 0 9 0 4	2 0 6 3 2 0 2 0 0 0	2 1 1 2 4 0 0 0 2 0 2	0 0 0 0 0 0 0 0	1 0 1 0 2 0 2 1 1 0 0	24 10 33 34 31 6 18 23 23
to Keyona Hayes Erykah Davenport Session Thomas Jessica Thomas Arienne Motley Keyanna Harris Laura Comelius Nojia Greene Nojia Greene Nojia Greene Nojia Harris Zada Williams Khalia Prather Team Totals FG % 1st Haif: 16-30 53,3% FG % 1st Haif: 15-36 53,5% FF % 1st Haif: 5-8 6.2.5%	g g g g	FG-FGA 3-9 1-1 7-14 3-9 9-16 0-0 3-5 0-1 3-5 0-0 2-5 31-65 half: 15 half: 4-1 half: 4-1	FG-FGA 1-2 0-0 3-7 1-5 5-7 0-0 1-1 0-0 0-0 0-0 0-0 11-22 -35 42.9 10 40.0 -6 50.0	0-2 0-0 1-1 3-6 1-1 0-0 0-0 0-0 3-4 0-0 0-0 0-0	Off 2 1 1 0 0 0 0 0 0 0 2 0	Def 3 1 3 4 1 0 1 2 1 0 0 3 19 1-65 1-22	Tot 5 2 4 4 1 0 1 1 2 4 0 2 3 28 47.	3 3 3 2 2 0 1 0 4 0 3	7 2 18 10 24 0 7 0 9	2 0 6 3 2 0 2 0 0 0	2 1 1 2 4 0 0 0 2 0 2	0 0 0 0 0 0 0 0 0 2 0	1 0 1 0 2 0 2 2 1 1 0 0	24 10 33 34 31 6 18 23 2 11
to Keyona Hayes Erykah Davenport Session Thomas Michele Woods Arisenne Motley Keyama Harris Keyama Harris Keyama Harris Nigla Greene Emese Hof Zada Williams Khalla Prather Team Totals	c g g g g g	FG-FGA 3-9 1-1 7-14 3-9 9-16 0-0 3-5 0-1 3-5 0-0 2-5 31-65 half: 14-1 half: 3 Kelly Johr 23/21 Mia	FG-FGA 1-2 0-0 3-7 1-5 5-7 0-0 1-1 0-0 0-0 0-0 11-22 -35 42.9 10 40.0 -6 50.0	0-2 0-0 1-1 3-6 1-1 0-0 0-0 3-4 0-0 0-0 8-14	Off 2 1 1 0 0 0 0 0 3 0 2 0 9 ne: 3 ne: 1	Def 3 1 3 4 1 0 1 2 1 0 0 3 19 1-65 1-22	Tot 5 2 4 4 1 0 1 1 2 4 0 2 3 28 47.50	3 3 3 3 2 2 0 1 0 4 0 3 2 2 1 7% 0 9% 1 1 1 1	7 2 18 10 24 0 7 0 9 0 4 81	2 0 6 3 2 0 2 0 0 0 0	2 1 1 2 4 0 0 0 2 0 2	0 0 0 0 0 0 0 0 0 0 0 0 0 0 0 0 0 0 0 0	1 0 1 0 2 0 2 1 1 0 0 0 8	24 10 33 34 31 6 18 8 23 2 11
to Keyona Hayes Erykah Davenport Series Thomas Michelle Woods Michelle Woods Michelle Woods Michelle Woods Keyanna Harris Laura Comelius Keyanna Harris Keyanna Harris Keyanna Harris Laura Comelius Totals Tota	g g g g g 2nd 2nd 2nd och, e. #2	FG-FGA 3-9 1-1 7-14 3-9 9-16 0-0 3-5 0-1 3-5 0-0 2-5 31-65 half: 15 half: 4 half: 3 half: 4 half: 3 half: 3 ha	FG-FGA 1-2 0-0 3-7 1-5 5-7 0-0 1-1 0-0 0-0 0-0 0-0 11-22 -35 42.9 10 40.0 -6 50.0 11 -5 -6 50.0	0-2 0-0 1-1 3-6 1-1 0-0 0-0 3-4 0-0 0-0 3-4 0-0 0-0 6an % Gan	Off 2 1 1 0 0 0 0 0 3 0 2 0 9 ne: 3 ne: 1	Def 3 3 1 3 4 1 0 1 2 1 0 0 3 19 1-65 1-22 8-14	Tot 5 2 4 4 1 1 0 1 1 2 4 0 0 2 3 28 47.50.57.	3 3 3 3 2 2 0 1 0 4 0 3 2 2 1 7%	7 2 18 10 24 0 7 0 9 0 4 81	2 0 6 3 2 0 2 0 0 0 0	2 1 1 2 4 0 0 0 2 2 2	0 0 0 0 0 0 0 0 0 0 0 0 2 0 0	1 0 1 0 2 0 2 1 1 0 0 0 8	
Io Keyona Hayes Io Erykah Davenport Io Erykah Davenport Io Hichele Woods Io Arrichene Motley Keyanna Harris Keyanna Harris Io Nigla Greene Io Emese Hof Io Zada Williams Khalla Prather Team Totals For % 1st Hair: 1-21 58.3% For % 1st Hair: 7-12 58.3% Io Standard Sandard Io Standard	c g g g g g	FG-FGA 3-9 1-1 7-14 3-9 9-16 0-0 3-5 0-1 3-5 0-0 2-5 31-65 half: 14-1 half: 3 Kelly Johr 23/21 Mia	FG-FGA 1-2 0-0 3-7 1-5 5-7 0-0 1-1 0-0 0-0 0-0 11-22 -35 42.9 10 40.0 -6 50.0 sson mi-None.	0-2 0-0 1-1 3-6 1-1 0-0 0-0 3-4 0-0 0-0 8-14	Off 2 1 1 0 0 0 0 0 0 3 0 0 2 0 9 9 ne: 3 ne: 1 ne: 8	Def 3 1 3 4 1 0 1 2 1 0 0 3 19 1-65 1-22	Tot 5 2 4 4 1 1 0 1 1 2 4 0 0 2 3 28 47.50.57.	3 3 3 3 2 2 0 1 0 4 0 3 2 2 1 7% 0 9% 1 1 1 1	7 2 18 10 24 0 7 0 9 0 4 81	2 0 6 3 2 0 0 0 0 0 0	2 1 1 2 4 0 0 0 2 0 2	0 0 0 0 0 0 0 0 0 0 0 0 2 0 0	1 0 1 0 2 0 2 2 1 1 0 0 8	24 10 33 34 31 6 18 8 23 2 11

Official Basketball Box #23/21 Miami vs India 12/20/15 7:15 p.m. at	na							ics						
#23/21 Miami 89 • 11	-1													
		Total	3-Ptr			oun								
## Player				FT-FTA				PF	TP		TO		Stl	Min
20 Keyona Hayes	f	5-9	0-2	0-0	3	6	9	1	10	2	1	1	1	30
21 Emese Hof	c	10-13	0-0	6-7	5	9	14	1	26	1	1	1	2	28
03 Jessica Thomas	9	6-12	2-5	0-0	0	2	2	3	14	4	3	0	3	31
10 Michelle Woods	9	2-12	1-6	0-0	0	3	3	3	5	3	1	0	2	34
23 Adrienne Motley	9	8-14	1-4	1-2	3	2	5	1	18	4	1	0	2	29
oo Keyanna Harris		1-3	0-1	0-1	0	0	0	4	2	0	2	0	0	8
01 Laura Cornelius		4-7	4-5	0-0	0	1	1	1	12	3	2	0	0	21
25 Khaila Prather		0-1	0-0	0-0	0	2	2	1	0	0	1	0	0	4
30 Erykah Davenport		1-2	0-0	0-0	1	4	5	1	2	0	0	1	0	15
Team					3	0	3							
Totals		37-73	8-23	7-10	15	29	44	16	89	17	12	3	10	200
FG % 1st Half: 16-35 45.79 3FG % 1st Half: 4-14 28.69 FT % 1st Half: 3-5 60.09 Indiana 75 • 7-3	6 2nd	I half: 4	-9 44.4 -5 80.0	1% Gan	ne: 3 ne: 8 ne: 7	3-23 7-10	34 70	1.7% 1.8% 1.0%						Deadball ebounds 0
		Total	3-Ptr			oun								
## Player		FG-FGA	FG-FGA	FT-FTA	Off	Def	Tot	PF	TP	Α	TO	Blk	Stl	Min
33 Amanda Cahill	f	6-13	3-5	0-2	3	3	6	2	15	0	6	0	2	31
43 Jenn Anderson	c	3-6	0-0	2-2	1	1	2	2	8	2	0	0	0	24
03 Tyra Buss	g	10-18	3-4	5-7	1	6	7	2	28	4	2	0	2	36
23 Alexis Gassion	g	8-17	2-3	1-2	0	3	3	1	19	0	1	1	3	36
24 Tyshee Towner		0-2	0-2	0-0	0	0	0	1	0	1	0	0	0	16
nz Jess Walter	,	0-5	0-3	0-0	0	1	1	1	0	0	0	0	0	23
11 Kym Royster		0-1	0-0	0-0	1	0	1	0	0	0	2	0	0	- 5
21 Karlee McBride		0-0	0-0	2-2	0	0	0	1	2	0	1	0	0	8
40 Lyndsay Leikem		1-1	1-1	0-0	1	6	7	0	3	3	0	1	1	21
Team		1-1	1-1	0-0	2	2	4	1	- 7	,	0	-		21
Totals		28-63	9-18	10-15	9	22	31		75	10	12	2	8	200
FG % 1st Half: 15-35 42.99 3FG % 1st Half: 6-11 54.59 FT % 1st Half: 4-7 57.19 Officials: Ed Sidlasky, Pualani S Technical fouls: #23/21 Miami- Attendance: 1367 2015 Florida Sunshine Classic G	6 2nd 6 2nd purlod None.	l half: 6 k, Luis Go Indiana-T	-7 42.9 -8 75.0 nzalez	9% Gan	ne: 2 ne: 9 ne: 1	9-18	50	1.0%						Deadball ebounds 2,2
Score by periods	1st			Total		Point		In Paint	Of		2nd hance	Fa Pro		Rench
#23/21 Miami	18	21 30		89		Point	>	Paint 44	T/1		hance 14	Bn 1		Bench 16
Indiana	24	16 15	20	75		IND		32	16		7	- 3		5
Last FG - UM 4th-00:44, IND 4th-0 Largest lead - UM by 18 4th-00:44, UM led for 21:36. IND led for 17:24	IND by								core ti				5.	

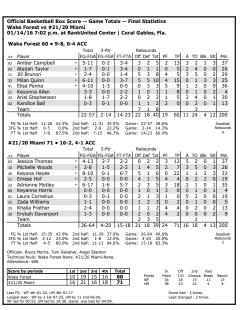
	icial Basketball Box : J vs #23/20 Miami	Score	e Gar	ne Tota	als Fi	nal S	Stat	isti	cs						
	/22/15 2:02 p.m. at	Bank	United	Center	r Cora	l Ga	ble	s, F	la.						
FIL	J 55 • 2-7														
			Total	3-Ptr		Reb	oun	ds							
	Player		FG-FGA	FG-FGA	FT-FTA	Off I	Def	Tot	PF	TP	Α	TO	Blk	Stl	Min
)2	Jade Cheek		0-0	0-0	0-0	0	0	0	0	0	0	0	0	0	10
	Taylor Shade		5-12	3-6	2-2	0	3	3	2	15	3	2	0	4	37
	Janka Hegedus		3-9	0-1	1-2	2	2	4	5	7	1	4	1	0	32
	Kristian Hudson	٠	7-14	2-6	4-4	1	6	7	3	20	3	8	0	1	38
	Destini Feagin	٠	4-10	2-3	0-0	2	5	7	3	10	2	1	0	0	36
	Nikolina Todorovic		1-2	1-1	0-0	0	1	1	3	3	2	0	0	0	35
	Soraya Page		0-5	0-1	0-0	0	1	1	1	0	0	0	0	0	12
	Team					3	2	5							
	Totals		20-52	8-18	7-8	8	20	28	17	55	11	15	1	5	200
FT	i % 1st Half: 5-11 45.5% i % 1st Half: 2-2 100.0 3/20 Miami 83 • 12-	2nd		-7 42.9 -6 83.3			7-8	87	.4% .5%						eboun 0
	Plaver				FT-FTA				PF	TP	Α	то	RIL	Stil	Min
13	lessica Thomas		6-16	3-8	0-0	1	5	6	1	15	3	0	0	2	29
	Michelle Woods		3-8	2-5	2-2	3	7	10	1	10	3	1	2	1	30
	Keyona Hayes		2-7	0-0	0-0	1	3	4	0	4	4	2	0	1	23
	Emese Hof		2-3	0-0	0-0	2	0	2	0	4	0	0	0	0	7
23	Adrienne Motley		9-14	0-1	1-1	3	0	3	0	19	1	2	0	0	22
00	Keyanna Harris		0-3	0-1	4-4	3	1	4	4	4	4	1	0	0	21
	Laura Cornelius		2-7	2-6	0-0	0	1	1	2	6	1	1	0	1	21
22	Zada Williams		3-6	0-0	1-3	4	2	6	0	7	2	0	0	0	11
	Khaila Prather		0-2	0-0		5	1	6		3	1	0	0	0	11
					3-6				0						
	Erykah Davenport		5-8	0-0	1-2	2	2	4	3	11	1	2	0	1	
	Erykah Davenport Team		5-8	0-0	1-2	2	2	4	3	11	1	2	Ö	1	25
	Erykah Davenport			0-0		2	2	4			1			1	25
FG 3FG	Erykah Davenport Team Totals % 1st Half: 18-39 46.2% % 1st Half: 4-12 33.3%	2nd	5-8 32-74 half: 14	7-21 -35 40.0	1-2 12-18 1% Gan	2	2 25 2-74 7-21	5 51 43 33	3 11 .2% .3%	11	1	2	Ö	6	25 200 eadb
FG 3FG FT Offic Fech	Erykah Davenport Team Totals % 1st Half: 18-39 46.2% % 1st Half: 4-12 33.3% % 1st Half: 4-6 66.7% (alsis: Joseph Vaszily, Carla Finical fouls: FIU-None. #23/ndance: 650	2nd 2nd ounta	5-8 32-74 half: 14 half: 3 half: 8-	7-21 -35 40.0 -9 33.3 -12 66.7 4cClenney	1-2 12-18 1% Gan 1% Gan	2 26 ne: 3	2 25 2-74 7-21	5 51 43 33	3 11 .2% .3%	11	1	2	Ö	6	200 Deadbourn
FG 3FG FT Offic Fech Atter	Erykah Davenport Team Totals '% 1st Half: 18-39 46.2% % 1st Half: 4-12 33.3% % 1st Half: 4-6 66.7% ials: Joseph Vaszily, Carla F inical fouls: FIU-None. #23/	o 2nd o 2nd ounta 20 Mia	5-8 32-74 half: 14 half: 3 half: 8- in, Mark Nami-None.	0-0 7-21 -35 40.0 -9 33.3 -12 66.7 4cClenney	1-2 12-18 1% Gan 1% Gan	2 26 ne: 3 ne: 1	2 3 25 2-74 7-21 2-18	4 5 51 43 33 66	3 11 .2% .3% .7%	11 83	20	9 2nd	0 2	1 6 R	200 Deadbarebourn 2
FG 3FG FT Office Fech Atter	Erykah Davenport Team Totals % 1st Half: 18-39 46.2% % 1st Half: 4-12 33.3% % 1st Half: 4-6 66.7% lais: Joseph Vaszily, Carla Funcial fouls: FIU-None. #23/ ndance: 650 re by periods	o 2nd o 2nd ounta 20 Min	5-8 32-74 half: 14 half: 3 half: 8- in, Mark N mi-None. 2nd 3rd 15 16	7-21 -35 40.0 -9 33.3 -12 66.7 4cClenney	1-2 12-18 1% Gan 1% Gan 7% Gan	2 26 ne: 3 ne: 1	2 3 25 2-74 7-21 2-18	4 5 51 43 33 66	3 11 .2% .3% .7%	11 83	20	2 9	0 2	1 6 E R	200 Deadbueboun 2
FG 3FG FT Office ech Mtter	Erykah Davenport Team Totals % 1st Half: 18-39 46.2% % 1st Half: 4-12 33.3% % 1st Half: 4-6 66.7% (alsis: Joseph Vaszily, Carla Finical fouls: FIU-None. #23/ndance: 650	o 2nd o 2nd ounta 20 Mia	5-8 32-74 half: 14 half: 3 half: 8- in, Mark Nami-None.	7-21 -35 40.0 -9 33.3 -12 66.7 4cClenney	1-2 12-18 1% Gan 1% Gan	2 26 ne: 3 ne: 1	2 3 25 2-74 7-21 2-18	4 5 51 43 33 66	3 11 .2% .3% .7%	11 83	20 f	9 2nd	0 2	1 6 E R	200 Deadbarebourn 2

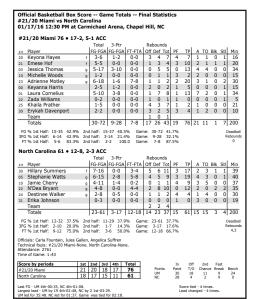
Official Basketball Box 5 NC State vs #22/20 Mia		e Ga	me Tot	als Fi	nal :	Stat	isti	C5						
12/30/15 7:02 p.m. at		kUnited	Cente	r Cora	ıl Ga	bles	, F	la.						
NC State 44 • 9-5, 0-1	ACC													
Di		Total	3-Ptr	I FT-FTA		ound		PF	трІ		то	ъ	Stil	Mir
Player			0-5				9	4					O O	24
Jennifer Mathurin S Carlee Schuhmacher	f	1-10	0-5	0-0	2	6	2	1	2	0	1	0	0	11
Miah Spencer	e e	4-11	1-1	2-3	0	2	2	4	11	4	5	0	0	3
Ashlev Williams	9	2-5	2-5	1-2	1	1	2	2	7	1	3	0	1	2
2 Dominique Wilson	9	3-9	2-6	3-4	î	5	6	1	11	ô	2	0	ô	2
o Camille Anderson		1-3	1-3	0-0	0	0	0	0	3	0	0	0	0	1
s Chelsea Nelson		2-4	0-0	3-11	2	5	7	2	7	1	1	0	1	13
o Ashley Eli		0-0	0-0	0-0	0	1	1	0	0	0	1	0	0	
s Sara Boric		0-1	0-0	0-0	0	0	0	0	0	0	0	0	0	
1 DD Rogers		0-2	0-0	0-0	2	0	2	0	0	0	1	1	1	1
3 Amber Richardson		1-6	1-3	0-2	3	0	3	2	3	1	1	0	0	1
4 Lena Niang		0-1	0-0	0-0	0	0	0	0	0	0	0	0	1	
2 Akela Maize		0-0	0-0	0-0	0	0	0	0	0	0	0	0	0	- 1
4 Nae Nae Cole Team		0-1	0-0	0-0	3	4	0	0	0	0	1	0	U	
Totals		14-57	7-24	9-22	17		41	10	44	8	17	1	-	20
		d half: 3	10 30.0	1% Gan		1-24	29	.6% .2%						Rebou
FT % 1st Half: 3-8 37.5%	2nd	d half: 3 d half: 6 -0 ACC	-10 30.0 -14 42.5	1% Gan	ne:	7-24 3-22	29 40							Deadt Rebou 7
FT % 1st Half: 3-8 37.5% #22/20 Miami 73 • 13-	2nd	half: 3 half: 6 -0 ACC Total	-10 30.6 -14 42.5 3-Ptr	9% Gan 9% Gan	ne:	7-24 3-22 sound	29 40 is	.2% .9%					R	Rebou 7
FT % 1st Half: 3-8 37.5% #22/20 Miami 73 • 13-	2nd	half: 3 half: 6 -0 ACC Total FG-FGA	3-Ptr	9% Gan	Ret	7-24 9-22 ound	29 40 Is	.2% .9% PF	TP		то		StI	Rebou 7
FT % 1st Half: 3-8 37.5% #22/20 Miami 73 • 13- *** Player **** Keyona Hayes	2nd	half: 3 half: 6 -O ACC Total FG-FGA 3-7	3-Ptr FG-FGA	% Gan	Ret Off	0-24 0-22 ound	29 40 is Tot	.2% .9% PF	8	1	2	0	Sti 2	Mi 2:
FT % 1st Half: 3-8 37.5% #22/20 Miami 73 • 13	2nd	half: 3- half: 6 -0 ACC Total FG-FGA 3-7 4-8	3-Ptr FG-FGA 0-1 0-0	FT-FTA 2-2 0-0	Ret Off	7-24 9-22 sound Def 6 3	29 40 is Tot 7	.2% .9% PF 3	8	1	2	0	Sti 2	Mi 2:
FT % 1st Half: 3-8 37.5% #22/20 Miami 73 • 13- ## Player ## Keyona Hayes ## Emese Hof ## Jessica Thomas	1, 1	half: 3 half: 6 Total FG-FGA 3-7 4-8 4-10	3-Ptr FG-FGA 0-1 0-0 1-5	FT-FTA 2-2 0-0 5-8	Ret Off 1 3 1	7-24 3-22 sound Def 6 3	29 40 is Tot 7 6	.2% .9% PF 3 3 0	8 8 14	1 1 4	2 2 2	0	Stl 2 1 2	Mi 2:
FT % 1st Half: 3-8 37.5% #22/20 Miami 73 • 13- #2 Player #2 Keyona Hayes #2 Emese Hof #3 Jessica Thomas #3 Michelle Woods	2nd	half: 3 half: 6 -0 ACC Total FG-FGA 3-7 4-8 4-10 4-7	3-Ptr FG-FGA 0-1 0-0	FT-FTA 2-2 0-0	Ret Off	7-24 9-22 sound Def 6 3	29 40 is Tot 7	.2% .9% PF 3	8	1	2	0	Sti 2	Mi 2: 2: 2: 2:
FT % 1st Half: 3-8 37.5% #22/20 Miami 73 • 13- # Player 10 Keyona Hayes 11 Emese Hof 12 Jessica Thomas 13 Adrienne Motley 13 Adrienne Motley	1, 1	half: 3 half: 6 Total FG-FGA 3-7 4-8 4-10	3-Ptr FG-FGA 0-1 0-0 1-5 2-3	FT-FTA 2-2 0-0 5-8 1-1	Ret Off 1 3 1 0	7-24 9-22 sound Def 6 3 4 2	29 40 is Tot 7 6 5 2	.2% .9% PF 3 3 0	8 8 14 11	1 4 3	2 2 2 2	0 0 0	Stl 2 1 2 1	Mi 2: 2: 2: 2: 2: 2:
FT % 1st half: 3-8 37.5% #22/20 Miami 73 • 13- ## Player Emese Hof 33 Jessica Thomas Michelle Woods 43 Adrienne Motley 50 Keyanna Harris	1, 1	half: 3 half: 6 -0 ACC Total FG-FGA 3-7 4-8 4-10 4-7 2-10	3-Ptr FG-FGA 0-1 0-0 1-5 2-3 0-2	FT-FTA 2-2 0-0 5-8 1-1 1-2	Ret Off 1 3 1 0 1	7-24 9-22 sound Def 6 3 4 2 3	29 40 is Tot 7 6 5 2 4	.9% .9% PF 3 3 0 3	8 8 14 11 5	1 4 3 2	2 2 2 2	0 0 0	Sti 2 1 2 1 1 1	Mi 2: 2: 2: 2: 2: 1:
FF % 1st Half: 3-8 37.5% #22/20 Miami 73 • 13- #2 Player 10 Keyona Hayes #1 Emese Hof #3 Jessica Thomas #3 Adrienne Motley #3 Keyana Harris #3 Laura Comellus #2 Zada Williams	1, 1	Half: 3 Half: 6 FG-FGA 3-7 4-8 4-10 4-7 2-10 1-3 6-7 1-1	3-Ptr FG-FGA 0-1 0-0 1-5 2-3 0-2 0-0 6-6 0-0	FT-FTA 2-2 0-0 5-8 1-1 1-2 0-0 2-2 0-0	Ret Off 1 3 1 0 0 0 0 0	7-24 9-22 nounce Def 6 3 4 2 3 2	29 40 is Tot 7 6 5 2 4 2 1 3	.2% .9% PF 3 3 0 0 2 2	8 8 14 11 5 2 20 2	1 1 4 3 2 1 0	2 2 2 2 2 1 2 0	0 0 0 0 0 0 0	Sti 2 1 1 0 0 0 0	Mi 2: 2: 2: 2: 2: 1: 2:
FF% Lat Half: 3-8 37.5% #22/20 Miami 73 • 13- # Player	1, 1	Half: 3 half: 6 half:	3-Ptr FG-FGA 0-1 0-0 1-5 2-3 0-2 0-0 6-6 0-0	FT-FTA 2-2 0-0 5-8 1-1 1-2 0-0 2-2 0-0 3-4	Ret Off 1 3 1 0 0 0 0 3	7-24 9-22 sound Def 6 3 4 2 3 2 1 3	29 40 is 7 6 5 2 4 2 1 3 5	.2% .9% PF 3 3 0 0 0 2 2	8 8 14 11 5 2 20 2 3	1 4 3 2 1 0 0	2 2 2 2 2 2 1 2 0 0	0 0 0 0 0 0 0	Sti 2 1 2 1 1 0 0 0 0 0	Mi 2: 2: 2: 2: 2: 1: 2: 1: 1: 1: 1: 1: 1: 1: 1: 1: 1: 1: 1: 1:
FF% 1st Half: 3-8 37.5% #22/20 Miami 73 • 13- #23/20 Keyona Hayes #24/20 Miami 74 #25/20 Miami 75 #25/	1, 1	Half: 3 Half: 6 FG-FGA 3-7 4-8 4-10 4-7 2-10 1-3 6-7 1-1	3-Ptr FG-FGA 0-1 0-0 1-5 2-3 0-2 0-0 6-6 0-0	FT-FTA 2-2 0-0 5-8 1-1 1-2 0-0 2-2 0-0	Ret Off 1 3 1 0 1 0 0 0 3 2	7-24 9-22 nound Def 6 3 4 2 3 2 1 3 2	29 40 fs 7 6 5 2 4 2 1 3 5	.2% .9% PF 3 3 0 0 2 2	8 8 14 11 5 2 20 2	1 1 4 3 2 1 0	2 2 2 2 2 1 2 0	0 0 0 0 0 0 0	Sti 2 1 1 0 0 0 0	Mi 2: 2: 2: 2: 2: 1: 2: 1: 1: 1: 1: 1: 1: 1: 1: 1: 1: 1: 1: 1:
FT% Lt Half: 3-8 37.5% #22/20 Miami 73 • 13- # Player	1, 1	half: 3 half: 6 half:	3-Ptr FG-FGA 0-1 0-0 1-5 2-3 0-2 0-0 6-6 0-0 0-0	9% Gar 9% Gar 2-2 0-0 5-8 1-1 1-2 0-0 2-2 0-0 3-4 0-2	Ret Off 1 3 1 0 1 0 0 3 2 2	7-24 3-22 sound Def 1 6 3 4 2 3 2 1 3 2 3 3	29 40 fis 7 6 5 2 4 2 1 3 5 5	.2% .9% .9% 3 0 0 2 2 2 3	8 8 14 11 5 2 20 2 3 0	1 4 3 2 1 0 0 0	2 2 2 2 2 2 1 2 0 0	0 0 0 0 0 0 0 0	Sti 2 1 2 1 1 0 0 0 0 0 0 0	Mii 2: 2: 2: 2: 1: 1: 1:
Ff % Let Halt: 2-8 37.5% \$22/20 Miami 73 • 13- **Player** **Pl	2nd	half: 3 half: 6 half:	3-Ptr FG-FGA 0-1 0-0 1-5 2-3 0-2 0-0 6-6 0-0 0-0 9-17	FT-FTA 2-2 0-0 5-8 1-1 1-2 0-0 2-2 0-0 3-4 0-2	Retb. Off 1 3 1 0 0 0 0 3 2 2 1 1 3	7-24 3-22 sound Def - 6 3 4 2 3 2 1 3 2 1 3 3 3 3 3	29 40 7 6 5 2 4 2 1 3 5 5 5	PF 3 3 0 0 0 2 2 2 3 3 18	8 8 14 11 5 2 20 2 3 0	1 4 3 2 1 0 0	2 2 2 2 2 2 1 2 0 0	0 0 0 0 0 0 0	Stl 2 1 2 1 1 0 0 0 0 0 7	Mi 2 2 2 2 2 2 1 1 2 2 2 2 2 2 2 2 2 2 2
FF % Let Mair. 2-8 37.5% \$22/20 Miami 73 - 13- \$22/20 Michaelle Woods \$23/20 Michaelle Woods \$24/20 Michaelle Woods \$24/20 Michaelle Woods \$24/20 Milliams \$24/20 Millia	f f g g g q	d half: 3 d half: 6 -0 ACC Total FG-FGA 3-7 4-8 4-10 1-3 6-7 1-1 0-1 0-3 25-57 d half: 12 d half: 8 ma Jones ma Jones	3-Ptr FG-FGA 0-1 0-0 1-5 2-3 0-2 0-0 6-6 0-0 0-0 9-17 1-26 46.3 1-3 1-3 1-3 1-3 1-3 1-3 1-3 1-3 1-3 1-	9% Gar FT-FTA 2-2 0-0 5-8 1-1 1-2 0-0 2-2 0-0 3-4 0-2 14-21 2% Gar 8% Gar	Ret Off 1 3 1 0 1 0 0 3 2 2	7-24 3-22 sound Def 6 3 4 2 3 2 1 3 2 3 3 3 3 3 5 5-57 3-17	29 40 fs 7 6 5 2 4 2 1 3 5 5 5 5 4 2 4 2 4 4 4 4 5 5 5 5 5 5 5 5	2% 9% PF 3 3 0 0 0 2 2 2 3 18	8 8 14 11 5 2 20 2 3 0	1 4 3 2 1 0 0 0	2 2 2 2 2 2 1 2 0 0	0 0 0 0 0 0 0 0	Stl 2 1 2 1 1 0 0 0 0 0 0 7	Mii 2: 2: 2: 2: 1: 1: 1: 2: 0: Dead!
FF % Let Malt: 3-8 37.5% 22.2/20 Miam 73 • 13- 22.2/20 Miam 73 • 13- 23.2/20 Miam 73 • 13- 24. Player 0 Keyona Hayes 0 Keyona Hayes 0 Jessica Thomas 0 Michelle Woods 0 Adrienne Mottey 10 Laura Comelius 2 Zada Williams 10 Khalia Prather 10 Kalia Prather 10 Keyona Hayes 10 Kalia Prather	f f g g q a 2ncc 2ncc 2ncc 2ncc 2ncc 2ncc 2ncc 2n	d half: 3 d half: 3 d half: 6 -0 ACC Total FG-FGA 3-7 4-8 4-10 4-7 2-10 1-3 6-7 1-1 0-1 0-3 d half: 12 d half: 8 ma Jones 20 Miami-	3-Ptr FG-FGA 0-1 0-0 1-5 2-3 0-2 0-0 6-6 0-0 0-0 9-17 1-26 46.1 1-9 33.1 1-3 61.1	9% Gar 9% Gar 2-2 0-0 5-8 1-1 1-2 0-0 2-2 0-0 3-4 0-2 14-21 14-21 14-36 6 Gar 5% Gar	Ret Off 1 3 1 0 0 0 0 3 2 2 13 ne: 2 2 ne:	7-24 3-22 sound Def 6 3 4 2 3 2 1 3 2 3 3 3 3 3 5 5-57 3-17	29 40 fs 7 6 5 2 4 2 1 3 5 5 5 5 4 2 4 2 4 4 4 4 5 5 5 5 5 5 5 5	2% 9% PF 3 3 0 0 0 2 2 2 3 18 9%	8 8 8 14 111 5 2 20 2 3 0 0 73	1 1 4 3 2 1 0 0 0 0	2 2 2 2 2 2 2 2 1 2 0 0 0	0 0 0 0 0 0 0 0 0 0 0 0 1 1	Stl 2 1 1 2 1 1 1 0 0 0 0 0 0 7 R	Mi 2: 2: 2: 2: 2: 1: 1: 1: 2: 0: Deadit Rebou
FT % Let kalf: 3-8 37.5% \$22 / 20 Miami 73 - 13- 19 Player 10 Keyona Hayes 10 Evona Hayes 10 Evona Hayes 10 Evona Hayes 10 Michelle Woods 10 Adrienne Motley 10 Evanna Harris 10 Laura Comellus 10 Zada Williams 10 Zada Williams 10 Erykah Davenport Team 10 Totals 10 Totals 10 Totals 10 Hayes 10 Let Half: 13-31 41.9% 10 Hayes 1	f f g g g q 2ncc 2ncc 2ncc 2ncc 2ncc 2ncc 2ncc 2n	d half: 3 d half: 6 -O ACC Total FG-FGA 3-7 4-8 4-10 4-7 2-10 1-3 6-7 1-1 0-1 0-3 25-57 d half: 12 d half: 3 d half	3-Ptr FG-FGA 0-1 0-0 1-5 2-3 0-2 0-0 6-6 0-0 0-0 0-0 9-17 1-9 33 13 61	9% Gar 9% Gar 2-2 0-0 5-8 1-1 1-2 0-0 2-2 0-0 3-4 0-2 14-21 9% Gar 9% Gar 9% Gar	Ret Off 1 3 1 0 0 0 0 3 2 2 13 ne: 2 2 ne:	7-24 3-22 sound Def 6 3 4 2 3 2 1 3 2 3 3 3 3 3 5 5-57 3-17	29 40 7 6 5 2 4 2 1 3 5 5 5 4 4 4 5 4 4 5 4 6 6 6 6 6 6 6 6 6	2% 9% PF 3 3 0 0 0 2 2 2 3 18	8 8 8 14 11 5 2 20 2 2 3 0 0 73	1 1 4 3 2 1 0 0 0 0	2 2 2 2 2 2 1 2 0 0	0 0 0 0 0 0 0 0 0 1 0 0	Sti 2 1 2 1 1 0 0 0 0 0 7 1 R	Mi 2: 2: 2: 2: 2: 1: 1: 1: 2: 0: Deadit Rebou
FT % Let half: 3-8 37.5% 222/20 Miami 73 • 13- 24 Player 0 Keyona Hayes 0 Keyona Hayes 0 Keyona Hayes 10 Jessica Thomas 0 Michelle Woods 10 Adrienne Motley 10 Keyanna Harris	f f g g g g q 2ncc 2ncc 2ncc 2ncc 2ncc 2ncc 2ncc 2n	d half: 3 d half: 8 d half: 3 d half: 8 d half: 3 d half: 8 d half	3-Ptr FG-FGA 0-1 0-0 1-5 2-3 0-2 0-0 0-0 0-0 0-0 0-0 0-0 0-0 0-0 0-0	9% Gar FT-FTA 2-2 0-0 5-8 1-1 1-2 0-0 2-2 0-0 3-4 0-2 14-21 14-21 9% Gar 5% Gar	Ret Off 1 3 1 0 0 0 0 3 2 2 13 ne: 2 2 ne:	7-24 3-22 3-20 6 3 4 2 3 2 1 3 2 2 3 3 3 3 3 2 5-57 3-17 4-21	29 40 7 6 5 2 4 2 1 3 5 5 5 4 4 4 5 4 4 5 4 6 6 6 6 6 6 6 6 6	2% 9% 9% 3 3 0 0 2 2 2 3 18 18 18 19%	8 8 8 14 11 5 2 20 2 2 3 0 0 73	1 1 4 3 2 1 0 0 0 0	2 2 2 2 2 2 2 1 2 0 0 0 0	0 0 0 0 0 0 0 0 0 0 0 1	Stl 2 1 1 2 2 1 1 1 0 0 0 0 0 7 7 R	Mii 2: 2: 2: 2: 1: 1: 1: 2: 2: 2: 2: 2: 2: 2: 2: 2: 2: 2: 2: 2:
FT % Let kalf: 3-8 37.5% \$22 / 20 Miami 73 - 13- 19 Player 10 Keyona Hayes 10 Evona Hayes 10 Evona Hayes 10 Evona Hayes 10 Michelle Woods 10 Adrienne Motley 10 Evanna Harris 10 Laura Comellus 10 Zada Williams 10 Zada Williams 10 Erykah Davenport Team 10 Totals 10 Totals 10 Totals 10 Hayes 10 Let Half: 13-31 41.9% 10 Hayes 1	f f g g g q 2ncc 2ncc 2ncc 2ncc 2ncc 2ncc 2ncc 2n	d half: 3 d half: 6 d half: 10 d half: 12 d half: 13 d half: 13 d half: 13 d half: 12 d half: 13 d half: 12 d half: 13 d half: 12 d half: 13 d half: 13 d half: 12 d half: 13 d half: 12 d half: 13 d half	3-Ptr FG-FGA 0-1 0-0 1-5 2-3 0-2 0-0 0-0 0-0 0-0 0-0 0-0 0-0 0-0 0-0	9% Gar 9% Gar 2-2 0-0 5-8 1-1 1-2 0-0 2-2 0-0 3-4 0-2 14-21 9% Gar 9% Gar 9% Gar	Ret Off 1 3 1 0 0 0 0 3 2 2 13 ne: 2 2 ne:	7-24 9-22 sound Def 6 3 4 2 3 2 1 3 2 3 3 3 3 3 3 7 9-17 4-21	29 40 7 6 5 2 4 2 1 3 5 5 5 4 4 4 5 4 4 5 4 6 6 6 6 6 6 6 6 6	2% 99% PF 3 3 0 0 0 2 2 2 3 18 9% 9% 17%	8 8 8 14 11 5 2 20 2 2 3 0 0 73	1 1 4 3 2 1 0 0 0 0	2 2 2 2 2 2 2 1 2 0 0 0 0	0 0 0 0 0 0 0 0 0 0 0 0 1	Stl 2 1 1 2 2 1 1 1 0 0 0 0 0 7 7 R	Mil 2: 2: 2: 2: 2: 2: 2: 1: 1: 1: 1: 1: 2: 2: 2: 2: 2: 2: 2: 2: 2: 2: 2: 2: 2:

#22/20 Miami vs Virgii 01/03/16 1 p.m. at JPJ	nia			als Fi ville, Va		Stat	isti	cs						
#22/20 Miami 56 • 13	-2, 1	-1 ACC												
		Total	3-Ptr			oun								
## Player		FG-FGA	FG-FGA	FT-FTA	Off	Def	Tot	PF	TP	Α	TO	Blk	Stl	Min
20 Keyona Hayes	f	3-4	0-0	3-5	1	4	5	1	9	2	3	0	0	21
21 Emese Hof	с	4-6	0-0	0-0	1	2	3	1	8	1	4	0	1	20
03 Jessica Thomas	9	4-11	2-6	2-2	1	1	2	1	12	3	5	0	3	35
10 Michelle Woods	9	0-5	0-2	0-0	1	2	3	3	0	1	4	0	2	26
23 Adrienne Motley	9	0-9	0-3	5-6	2	1	3	3	5	1	3	0	0	23
oo Keyanna Harris		0-1	0-0	0-0	0	2	2	1	0	1	1	1	2	11
01 Laura Cornelius		3-6	1-3	0-0	0	4	4	4	7	2	3	0	0	28
22 Zada Williams		1-1	0-0	0-0	1	0	1	1	2	0	0	0	0	3
25 Khaila Prather		2-4	0-0	0-0	2	2	4	0	4	0	3	0	0	12
30 Erykah Davenport		4-7	0-0	1-4	2	3	5	5	9	0	1	0	1	21
Team Totals		21-54	3-14	11-17	3 14	4 25	7 39		56		28	1	9	200
3FG % 1st Half: 1-6 16.79 FT % 1st Half: 5-6 83.39 Virginia 76 ● 11-4, 1-0	6 2nd	I half: 2 I half: 6-			ne: 1	1-17	64							eboun 2
		Total		FT-FTA		oun Def		PF					اسم	
## Player 21 Lauren Moses	f	7-11	n-n	7-4	2	Der 4	10t 6	4	TP 16	A 0	TO 3	2 2	Stl 3	Min 32
		/-II												
		1-4	0-0			1	1	2	2	- 1	1	- 1	- 1	
44 Sydney Umeri	f	1-4	0-0	0-0	0	1	1	3	12	1	1 5	1	1	18
44 Sydney Umeri 01 Mikayla Venson	g	4-12	1-2	0-0 3-4	0	0	0	2	12	5	5	0	1	36
44 Sydney Umeri 01 Mikayla Venson 12 Breyana Mason	9			0-0	0									36
Sydney Umeri Mikayla Venson Breyana Mason Faith Randolph	g	4-12 7-11	1-2	0-0 3-4 0-0	0 0	6	0 7	0	12 14	5	5	0	1	36 33
Sydney Umeri Mikayla Venson Breyana Mason Faith Randolph J'Kyra Brown	9	4-12 7-11 5-11	1-2 0-0 1-3	0-0 3-4 0-0 5-6	0 0 1 1	6	0 7 4	0 2	12 14 16	5 3 8	2	0	1 1 4	36 33 32
Sydney Umeri Mikayla Venson Breyana Mason Faith Randolph J'Kyra Brown Aliyah Huland El	9	4-12 7-11 5-11 1-2	1-2 0-0 1-3 1-1	0-0 3-4 0-0 5-6 0-0	0 0 1 1	0 6 3 1	0 7 4 1	2 0 2 1	12 14 16 3	5 3 8 1	5 2 1	0 0 0	1 1 4 0	36 33 32 11 27
Sydney Umeri Mikayla Venson Breyana Mason Faith Randolph J'Kyra Brown Aliyah Huland El	9	4-12 7-11 5-11 1-2 3-6	1-2 0-0 1-3 1-1 3-3	0-0 3-4 0-0 5-6 0-0 2-2	0 0 1 1 0 0	0 6 3 1 2	0 7 4 1 2	2 0 2 1 3	12 14 16 3 11	5 3 8 1	5 2 1 1	0 0 0 0 3	1 4 0 0	36 33 32 11 27
Sydney Umeri Mikayla Venson Breyana Mason Faith Randolph J'Kyra Brown Aliyah Huland El Mone Jones	9	4-12 7-11 5-11 1-2 3-6	1-2 0-0 1-3 1-1 3-3	0-0 3-4 0-0 5-6 0-0 2-2	0 0 1 1 0 0 0 4	0 6 3 1 2	0 7 4 1 2	2 0 2 1 3	12 14 16 3 11	5 3 8 1 1 0	5 2 1 1 1 2	0 0 0 0 3	1 4 0 0	36 33 32 11 27
Sydney Umeri Mikayla Venson Mikayla Venson Fath Randolph Fath Randolph Mikyra Brown Aliyah Huland El Mone Jones Team Totals FG % 1st Helf: 17-33 51.59 FG % 1st Helf: 2-2 100. Middle Brooks, Denib	9 9 9 9 0 2nd 0 2nd 0 2nd	4-12 7-11 5-11 1-2 3-6 1-3 29-60 half: 12 half: 2 half: 10 nyo, Jennii	1-2 0-0 1-3 1-1 3-3 0-0 6-9 -27 44.6 -5 40.0 -14 71.6	0-0 3-4 0-0 5-6 0-0 2-2 0-0 12-16	0 0 1 1 0 0 0 4	0 6 3 1 2 1 5 23	0 7 4 1 2 1 9 31	2 0 2 1 3 1	12 14 16 3 11 2	5 3 8 1 1 0	5 2 1 1 1 2 1	0 0 0 0 3 1	1 4 0 0 0	36 33 32 11 27 11 200
44 Sydney Umeri oi Mikayla Venson 12 Breyana Mason 12 Breyana Mason 12 Breyana Mason 10 Jikyra Brown 10 Jikyra	g g g 6 2nd 0 2nd 0 2nd s DeMa None.	4-12 7-11 5-11 1-2 3-6 1-3 29-60 1 half: 12 1 half: 2 1 half: 10 1 hyo, Jennil Virginia-N	1-2 0-0 1-3 1-1 3-3 0-0 6-9 -27 44.4 -5 40.0 -14 71.4 fer Rezactione.	0-0 3-4 0-0 5-6 0-0 2-2 0-0 12-16 1% Gan 1% Gan	0 0 1 1 0 0 0 4 8	0 6 3 1 2 1 5 23	0 7 4 1 2 1 9 31	2 0 2 1 3 1 16 .3% .7%	12 14 16 3 11 2	5 3 8 1 1 0	5 2 1 1 1 2 2 1 17	0 0 0 0 3 1 7	1 4 0 0 0 10	36 33 32 11 27 11 200 Deadba
sa Sydney Umeri o Mikayla Venson 12 Breyana Mason 21 Breyana Mason 21 Breyana Mason 21 Breyana Mason 22 Aliyah Huland El 23 Miyona Jones 23 Aliyah Huland El 24 Mone Jones 25 Mone Jones 26 Sept Huland 12 10 10 10 10 10 10 10 10 10 10 10 10 10	9 9 9 9 6 2nd 0 2nd 0 2nd s DeMa None.	4-12 7-11 5-11 1-2 3-6 1-3 29-60 8 half: 12 8 half: 12 9 half: 12 9 half: 12 10 half: 12 11 half: 12 12 half: 12 13 half: 12 14 half: 12 15 half: 12 16 half: 12 17 half: 12 18 half:	1-2 0-0 1-3 1-1 3-3 0-0 6-9 -27 44.4 -5 40.0 -14 71.4 fer Rezacione.	0-0 3-4 0-0 5-6 0-0 2-2 0-0 12-16	0 0 1 1 0 0 0 4 8	0 6 3 1 2 1 5 23	0 7 4 1 2 1 9 31 48 66 75	2 0 2 1 3 1 16 3% .7% .0%	12 14 16 3 11 2 76	5 3 8 1 1 0	5 2 1 1 1 2 1 17	0 0 0 0 3 1	1 1 4 0 0 0 10	36 33 32 11 27 11 200 Deadba
sse Sydney Umeri oi Mikayla Verson i Breyana Mason oo Faith Randolph io J'Kyra Brown io J'Kyra Brown Totals io Mone Jones Team Totals JFG % 1st Half: 17-33 51.59 JFG % 1st Half: 2-2 100. Officials: Denise Brooks, Denish ttendance: 3556 dami: Erykah Devenport foules Score by periods 22/270 Mami-	9 9 9 9 6 2nd 0 2nd 0 2nd s DeMa None.	4-12 7-11 5-11 1-2 3-6 1-3 29-60 8 half: 12 8 half: 2 9 half: 10 10 half: 10 11 half: 10 12 half: 10 13 half: 10 14 half: 10 15 half: 10 16 half: 10 17 half: 10 18 half: 10 19 half: 10 10 half: 10 half: 10 10 half: 10 half: 10 10 half: 10	1-2 0-0 1-3 1-1 3-3 0-0 6-9 -27 44,6 -5 40,6 -14 71,6 fer Rezacione.	0-0 3-4 0-0 5-6 0-0 2-2 0-0 12-16 196 Gan 196 Gan	0 0 1 1 1 0 0 0 4 8 ne: 2	0 6 3 1 2 1 5 23 29-60 6-9 2-16	0 7 4 1 2 1 9 31 48 66 75	2 0 2 1 3 1 16 .3% .7% .0%	12 14 16 3 11 2 76	5 3 8 1 1 0	5 2 1 1 1 2 1 17	0 0 0 0 3 1	1 1 4 0 0 0 0 10	36 33 32 11 27 11 200 Deadba ebouni 2
48 Sydney Umeri 50 Mikayla Venson 12 Breyana Mason 50 Faith Randolph 10 Fayra Brown 10 JRyra Brown <	9 9 9 9 6 2nd 0 2nd 0 2nd s DeMa None.	4-12 7-11 5-11 1-2 3-6 1-3 29-60 8 half: 12 8 half: 12 9 half: 12 9 half: 12 10 half: 12 11 half: 12 12 half: 12 13 half: 12 14 half: 12 15 half: 12 16 half: 12 17 half: 12 18 half:	1-2 0-0 1-3 1-1 3-3 0-0 6-9 -27 44,6 -5 40,6 -14 71,6 fer Rezacione.	0-0 3-4 0-0 5-6 0-0 2-2 0-0 12-16	0 0 1 1 1 0 0 0 4 8 ne: 2	0 6 3 1 2 1 5 23 29-60 6-9 2-16	0 7 4 1 2 1 9 31 48 66 75	2 0 2 1 3 1 16 3% .7% .0%	12 14 16 3 11 2 76	5 3 8 1 1 0	5 2 1 1 1 2 1 17	0 0 0 0 0 3 1	1 1 4 0 0 0 0 10	36 33 32 11 27 11 200 Deadban 2

	icial Basketball Box S tsburgh vs Miami	icor	e Ga	ille i ota										
	/07/16 7:02 p.m. at E	Bank	dunited	Cente	r Cora	l Ga	bles	Fla.						
Pit	tsburgh 55 • 8-7, 0-2	2 AC	С											
			Total	3-Ptr			oound							
	Player		FG-FGA	FG-FGA	FT-FTA	Off	Def T	ot P	F TF	Α	TO	Blk	Stl	Mi
12	Yacine Diop	f	4-13	0-2	0-0	2	3	5	2 8	3	3	0	0	2
32	Kalista Walters	r	5-11	0-0	1-1	1	0		2 11		1	1	2	1
35	Stasha Carey	r	1-10	0-3	1-2	3	6	9				0	4	3
02	Aysia Bugg	9	1-3	0-1	0-0	0	1	1				0	0	2
50	Brenna Wise	g	7-13	0-1	1-2	2	4	6 .		2		1	0	3
04	Tania Lamb		4-5	3-4	1-3	0	0		1 12			0	0	
05	Kauai Bradley		1-2	0-1	0-2	0	1	1				0	0	1
10	Cassidy Walsh		0-4	0-2	0-0	2	0		1 0	2		0	2	1
14	Fred Potvin		0-1	0-1	0-0	0	0	0		0			0	
22	Destinie Gibbs		0-2	0-0	0-0	1	1		2 0			0	0	
24	SERIO, MADISON		0-0	0-0	0-0	0	0	0		0		0	0	
25	Brittany Gordon		1-2	0-0	0-0	1	0		1 2	3		1	2	1
	Team					1	4	5		l	- 1			
3FG FT	Totals 6 % 1st Half: 10-30 33.3% 6 % 1st Half: 0-5 0.0% 7 % 1st Half: 2-5 40.0% ami 79 • 14-2, 2-1 AC	2nd 2nd	i half: 3 i half: 3	4-36 38.9 -10 30.0 2-5 40.0	9% Gan 1% Gan		4-66 3-15 4-10		6	15	20	3		Dead Rebou
3FG FT	6 % 1st Half: 10-30 33.3% 6 % 1st Half: 0-5 0.0% f % 1st Half: 2-5 40.0%	2nd 2nd	half: 1e half: 3 half: 3	4-36 38.9 -10 30.0 2-5 40.0 3-Ptr	9% Gan 1% Gan 1% Gan	ne: 2 ne: ne: Ret	4-66 3-15 4-10 oound Def T	36.49 20.09 40.09	6 6 6	LA	то	Blk	Sti	Dead Rebou 3
3FG FT Mia	3 % 1st Half: 10-30 33.3 % 5 % 1st Half: 0-5 0.0 % 1% 1st Half: 2-5 40.0 % ami 79 • 14-2, 2-1 AC Player Keyona Hayes	2nd 2nd	half: 14 half: 3 half: 3 Total FG-FGA 7-7	4-36 38.5 -10 30.0 2-5 40.0 3-Ptr FG-FGA 0-0	9% Gan 1% Gan 1% Gan 1 FT-FTA 1-3	Ret	24-66 3-15 4-10 bound Def T	36.45 20.05 40.05 8 ot P	6 6 7 7 7 7 7 7	A 0	. TO 2	Blk 0	Sti 1	Dead Rebou 3
3FG FT Mia	3 % 1st Half: 10-30 33.3% % 1st Half: 0-5 0.0% f % 1st Half: 2-5 40.0% ami 79 ● 14-2, 2-1 AC Player Keyona Hayes Emese Hof	2nd 2nd	half: 14 half: 3 half: 3 Total FG-FGA 7-7 4-10	4-36 38.9 -10 30.0 2-5 40.0 3-Ptr FG-FGA 0-0 0-0	9% Gan 9% Gan 9% Gan 1% Gan 1-3 1-3	Ret Off	24-66 3-15 4-10 Dound Def T 2	36.45 20.05 40.05 8 ot P	6 6 7 7 7 7 8 1 8	A 0 0		Blk 0 4	Sti 1	Dead Rebox 3
Mii Mii 20	% 1st Half: 10-30 33.3% % 1st Half: 0-5 0.0% % 1st Half: 2-5 40.0% ami 79 • 14-2, 2-1 AC Player Keyona Hayes Emese Hof Jessica Thomas	2nd 2nd	half: 14 half: 3 half: 3 Total FG-FGA 7-7 4-10 3-8	4-36 38.9 -10 30.0 2-5 40.0 3-Ptr FG-FGA 0-0 0-0 3-4	9% Gan 9% Gan 9% Gan 1% Gan 1-3 1-3 0-0 0-0	Rel Off 3	24-66 3-15 4-10 bound Def T 2 6 4	36.49 20.09 40.09	F TF 2 15	A 0 0 2		Blk 0 4 0	Sti 1 0 3	Dead Rebot 3
3FG FT Mia 20 21 03 10	3 % 1st Half: 10-30 33.3% % 1st Half: 0-5 0.0% 6	2nd 2nd CC	Total FG-FGA 7-7 4-10 3-8 5-9	3-Ptr FG-FGA 0-0 3-4 1-4	9% Gan 0% Gan 0% Gan 1-3 0-0 0-0 0-0	Rel Off 3 2 0	24-66 3-15 4-10 bound Def T 2 6 4 7	36.49 20.09 40.09 5 ot P 5 8	F TF 2 15 1 8 1 1 1 1 1 1 1 1 1 1 1 1 1 1 1 1	A 0 0 2 9	TO 2 4 0 5	Blk 0 4 0	Sti 1 0 3 1	M 2 2 3
3FG FI Mia 20 21 03 10 23	% 1st Half: 10-30 33.3% % 1st Half: 0-5 0.0% % 1st Half: 2-5 40.0% ami 79 • 14-2, 2-1 AC Player Keyona Hayes Emese Hof Jessica Thomas Michelle Woods Adrienne Motley	2nd 2nd 2nd CC	Total FG-FGA 7-7 4-10 3-8 5-9 8-11	3-Ptr FG-FGA 0-0 3-4 1-4 4-4	9% Gan 0% Gan 0% Gan 0% Gan 0 Gan 0 Gan 0 Gan 0 Gan 0 Gan 0 Gan 0 Gan 0 Gan 0 Gan	Ret Off 3 2 0	24-66 3-15 4-10 Dound Def T 2 6 4 7 2	36.45 20.05 40.05 8 ot P 5 8 4	F TF 2 15 1 8 0 9 3 11 1 20	A 0 0 2 9	TO 2 4 0 5 0	Blk 0 4 0	Sti 1 0 3 1 3	Mi 2 2 2 3
3FG FT Mia 20 21 03 10 23 00	% 1st Helf: 10-30 33.3% % 1st Helf: 0-5 0.0% % 1st Helf: 2-5 40.0% ami 79 • 14-2, 2-1 AC Player Keyona Hayes Emese Hof Jessica Thomas Michelle Woods Adrienne Motley Keyanna Harris	2nd 2nd 2nd CC	Total FG-FGA 7-7 4-10 3-8 5-9 8-11 2-4	4-36 38.5 -10 30.0 2-5 40.0 3-Ptr FG-FGA 0-0 0-0 3-4 1-4 4-4 0-0	FT-FTA 1-3 0-0 0-0 0-0 0-0 1-2	Ret Off 3 2 0 2 0 2 2	24-66 3-15 4-10 Dound Def T 2 6 4 7 2 2	36.45 20.05 40.05 8 ot P 5 8 4	F TF 2 150 1 8 1 1 20 3 5 5	0 0 2 9 1	TO 2 4 0 5 0 3	Blk 0 4 0 1 0	Sti 1 0 3 1 3 1	Mi 2 2 3 2 1
3FG FT Mia 20 21 03 10 23 00 01	% 1st Half: 10-30 33.3% % 1st Half: 0-5 0.0% % 1st Half: 2-5 40.0% ami 79 • 14-2, 2-1 AC Player Keyona Hayes Emese Hof Jessica Thomas Michelle Woods Adrienne Motley Keyanna Harris Laura Cornelius	2nd 2nd 2nd CC	Total FG-FGA 7-7 4-10 3-8 5-9 8-11 2-4 2-5	3-Ptr FG-FGA 0-0 3-Ptr FG-FGA 0-0 0-0 3-4 1-4 4-4 0-0 0-1	9% Gam 9% Gam 9% Gam 9% Gam 900 Gam 1-3 0-0 0-0 0-0 0-0 1-2 0-0	Ret Off 3 2 0 2 0 2	24-66 3-15 4-10 Dound Def T 2 6 4 7 2 2 2	36.45 20.05 40.05 8 ot P 5 8 4	F TF	A 0 0 2 9 1 0 5	TO 2 4 0 5 0 3 1	Blk 0 4 0 1 0 0	Sti 1 0 3 1 3 1 3	Mi 2 2 2 3 2 1 2
3FG FT Mia 20 21 03 10 23 00 01 22	% 1st Half: 10-30 33.3% % 1st Half: 0-5 0.0% % 1st Half: 2-5 40.0% ami 79 • 14-2, 2-1 AC Player Keyona Hayes Emese Hof Jessica Thomas Michelle Woods Adrienne Motley Keyanna Harris Laura Cornelius Zada Williams	2nd 2nd 2nd CC	Total FG-FGA 7-7 4-10 3-8 5-9 8-11 2-4 2-5 0-1	3-Ptr FG-FGA 0-0 0-0 3-4 1-4 4-4 0-0 0-1 0-0	9% Gan 9% Gan 9% Gan 9% Gan 1-3 0-0 0-0 0-0 1-2 0-0 0-0	Ret Off 3 2 0 2 0 2 0	24-66 3-15 4-10 Def T 2 6 4 7 2 2 2	36.45 20.05 40.05 8 ot P 5 8 4 9 2 4 2	F TF	A 0 0 2 9 1 0 5	TO 2 4 0 5 0 3 1 0	Blk 0 4 0 1 0 0 0	Stil 1 0 3 1 1 3 1 3 0	Dead Rebot 3
3FG FT Mia 20 21 03 10 23 00 01 22 25	1% 1st Half: 10-30 32 32 % % 1st Half: 0-5 0.0% % 1st Half: 2-5 40.0% ami 79 • 14-2, 2-1 AC Player Emese Hof Jessica Thomas Michelle Woods Adrienne Motley Keyana Harris Laura Cornellus Zada Williams	2nd 2nd 2nd CC	Total FG-FGA 7-7 4-10 3-8 5-9 8-11 2-4 2-5 0-1 0-3	3-Ptr FG-FGA 0-0 0-0 3-Ptr FG-FGA 0-0 0-0 3-4 1-4 4-4 0-0 0-1 0-0	9% Gan 9% Gan 9% Gan 9% Gan 1-3 0-0 0-0 0-0 1-2 0-0 1-4	Ret Off 3 2 0 2 0 0 0	24-66 3-15 4-10 Def T 2 6 4 7 2 2 2 0	36.45 20.05 40.05 8 ot P 5 8 4 9 2 4 2 0	F TF TF 2 15 1 8 1 1 2 1 2 1 2 1 2 1 2 1 2 1 2 1 2 1	A 0 0 2 9 1 0 0 0 0 0 0 0 0 0 0 0 0 0 0 0 0 0 0	TO 2 4 0 5 0 3 1 0 2	Blk 0 4 0 1 0 0 0 0	Stil 1 0 3 1 3 1 3 0 0 0	Dead Rebot 3 3 2 2 2 2 2 1 2 2 1
3FG FT Mia 20 21 03 10 23 00 01 22 25	1% set Haff 10-30 33 33 38 58 12 Haff 10-5 10.0% 58 12 Haff 10-5 10.0% 58 12 Haff 12-5 40.0% amil 79 • 14-2, 2-1 AC Player Keyona Hayes Ernese Hof Desire House Michael & Mottle & Mott	2nd 2nd 2nd CC	Total FG-FGA 7-7 4-10 3-8 5-9 8-11 2-4 2-5 0-1	3-Ptr FG-FGA 0-0 0-0 3-4 1-4 4-4 0-0 0-1 0-0	9% Gan 9% Gan 9% Gan 9% Gan 1-3 0-0 0-0 0-0 1-2 0-0 0-0	Ret Off 3 2 0 0 2 0 0 0 1 1	24-66 3-15 4-10 bound Def T 2 6 4 7 2 2 2 2 0 2	36.45 20.05 40.05 8 ot P 5 8 4 1 9 2 4 2 0	F TF	A 0 0 2 9 1 0 5	TO 2 4 0 0 5 0 3 1 0 0 2 3	Blk 0 4 0 1 0 0 0	Stil 1 0 3 1 1 3 1 3 0	Dead Rebot 3 3 2 2 2 2 2 1 2 2 1
3FG FT Mia 20 21 03 10 23 00 01 22	18, 1st Half: 10-30 32 32 % % 1st Half: 0-3 0-36 0.0% % 1st Half: 0-5 0.0% Mami 79 • 14-2, 2-1 AC Player Emese Hof Jessica Thomas Michelle Woods Adrienne Motley Keyana Harris Laura Cornellus Zada Williams Kalla Prather Erykah Davenport Team	2nd 2nd 2nd CC	Total FG-FGA 7-7 4-10 3-8 5-9 8-11 2-4 2-5 0-1 0-3 0-1	3-Ptr FG-FGA 0-0 3-4 1-4 4-4 0-0 0-1 0-0 0-0 0-0	PM Gam PT-FTA 1-3 0-0 0-0 0-0 1-2 0-0 1-4 6-8	Ret Off 3 2 0 2 0 0 1 4	24-66 3-15 4-10 bound Def T 2 6 4 7 2 2 2 2 0 2	36.49 20.09 40.09 8 8 4 1 9 9 2 2 4 4 2 2 0 0 2 2 4 6 6	F TF 2 152 153 11 200 11 40 12 12 13 6	A 0 0 2 9 1 0 5 0 0 1	TO 2 4 4 0 0 5 0 3 1 0 2 3 3 3 3	Blk 0 4 0 1 0 0 0 0 0 0 0 0 0 0	Stil 1 0 3 1 1 3 1 2 3 0 0 0 0	Dead Rebox 3 3 2 2 2 2 2 1 1 1 1
3FG FT Mia 20 21 03 10 23 00 01 22 25	1% set Haff 10-30 33 33 38 58 12 Haff 10-5 10.0% 58 12 Haff 10-5 10.0% 58 12 Haff 12-5 40.0% amil 79 • 14-2, 2-1 AC Player Keyona Hayes Ernese Hof Desire House Michael & Mottle & Mott	2nd 2nd 2nd CC	Total FG-FGA 7-7 4-10 3-8 5-9 8-11 2-4 2-5 0-1 0-3	3-Ptr FG-FGA 0-0 3-4 1-4 4-4 0-0 0-1 0-0 0-0 0-0	9% Gan 9% Gan 9% Gan 9% Gan 1-3 0-0 0-0 0-0 1-2 0-0 1-4	Ret Off 3 2 0 0 2 0 0 0 1 1	24-66 3-15 4-10 bound Def T 2 6 4 7 2 2 2 2 0 2	36.45 20.05 40.05 8 ot P 5 8 4 1 9 2 4 2 0	F TF 2 152 153 11 200 11 40 12 12 13 6	A 0 0 2 9 1 0 5 0 0	TO 2 4 0 0 5 0 3 1 0 2 3 3 3	Blk 0 4 0 1 0 0 0 0	Stil 1 0 3 1 1 3 1 2 3 0 0 0 0	Dead Rebox 3 3 2 2 2 2 2 1 1 1 1
3FG FT Mi: 20 21 03 10 23 00 01 22 25 30	1% ist Haff: 10-30 33 33 % ist Haff: 0-5 0.0% % ist Haff: 10-8 0.0% % ist Haff: 15-30 45.0% % ist Haff: 15-34 44.1% % ist Haff: 15-34 44.1% % ist Haff: 15-34 44.1%	2nd 2nd CCC	Total FG-FGA 7-7 4-10 3-8 5-9 8-11 2-4 2-5 0-1 0-3 1-59 half: 10 11 11 11 11 11 11 11 11 11 11 11 11	3-Ptr FG-FGA 0-0 0-0 3-4 1-4 0-0 0-1 0-0 0-0 8-13 5-25 64.0	9% Gan 9% Gan 9% Gan 9% Gan 1-3 0-0 0-0 0-0 1-2 0-0 1-4 6-8 9-17	Ret Off 3 2 0 0 0 0 1 1 4 14 nee: 13	24-66 3-15 4-10 00und Def T 2 6 4 7 7 2 2 2 0 2 3 2 4-15 15 15 15 15 15 15 16 16 16 16 16 16 16 16 16 16 16 16 16	36.4° 20.0° 38 30	F TF TF 2 152 153 111 203 111 203 111 402 02 113 6	A 0 0 2 9 1 0 5 0 0 1	TO 2 4 4 0 0 5 0 3 1 0 2 3 3 3 3	Blk 0 4 0 1 0 0 0 0 0 0 0 0 0 0	Stil 1 0 3 1 3 1 3 0 0 0 0 12	Dead Rebox 3 3 2 2 2 2 1 1 1 1 2 0 Dead
3FG F1 Mia 20 21 03 10 23 00 01 22 25 30	1% is t indf: 10-30 33.3% is 1st indf: 0-5 0.0% is 1st indf: 0-5 0.0% is 1st indf: 0-5 0.0% is 1st indf: 2-5 40.0% ami 79 • 14-2, 2-1 AC Player Keyona Hayes Emese Hof Jessica Thomas Michelle Woods Wickell Woods Yes Wall of the 1st indf indf indf indf indf indf indf indf	2nd 2nd CCC	Total FG-FGA 7-7 4-10 3-8 5-9 8-11 2-4 2-5 0-1 31-59 half: 11 half: 11 half: 11 half: 11 half: 11 half: 11	3-Ptr FG-FGA 0-0 0-1 0-1 0-0 0-0 0-1 0-0 0-0 0-0 0-0	FT-FTA 1-3 0-0 0-0 1-2 0-0 1-4 6-8 9-17 Garn 19%	Ret Off 3 2 0 0 0 0 1 4 14 14	24-66 3-15 4-10 00undd Def T 2 6 4 7 2 2 2 2 2 2 3 2 3 11-59 8-13	36.44 200.05 40.05 5 5 8 8 4 9 9 2 2 4 6 6 1.55 1.55	F TF TF 2 15 1 8 1 1 20 3 3 5 1 4 1 4 2 0 2 1 3 6 6 6 6 6	A 0 0 2 9 1 0 5 0 0 1	TO 2 4 4 0 0 5 0 3 1 0 2 3 3 3 3	Blk 0 4 0 1 0 0 0 0 0 0 0 0 0 0	Stil 1 0 3 1 3 1 3 0 0 0 0 12	Dead Rebox 3 3 2 2 2 2 1 1 1 1 2 0 Dead
3FG F1 Mia 20 21 03 10 23 00 01 22 25 30	1% ist Haff: 10-30 33 33 % ist Haff: 0-5 0.0% % ist Haff: 10-8 0.0% % ist Haff: 15-30 45.0% % ist Haff: 15-34 44.1% % ist Haff: 15-34 44.1% % ist Haff: 15-34 44.1%	2nd 2nd CCC	Total FG-FGA 7-7 4-10 3-8 5-9 8-11 2-4 2-5 0-1 31-59 half: 11 half: 11 half: 11 half: 11 half: 11 half: 11	3-Ptr FG-FGA 0-0 0-0 3-4 1-4 0-0 0-1 0-0 0-0 8-13 5-25 64.0	FT-FTA 1-3 0-0 0-0 1-2 0-0 1-4 6-8 9-17 Garn 19%	Ret Off 3 2 0 0 0 0 1 1 4 14 nee: 13	24-66 3-15 4-10 00undd Def T 2 6 4 7 2 2 2 2 2 0 2 3 2 3 11-59 8-13	36.4° 20.0° 38 30	F TF TF 2 15 1 8 1 1 20 3 3 5 1 4 1 4 2 0 2 1 3 6 6 6 6 6	A 0 0 2 9 1 0 5 0 0 1	TO 2 4 4 0 0 5 0 3 1 0 2 3 3 3 3	Blk 0 4 0 1 0 0 0 0 0 0 0 0 0 0	Stil 1 0 3 1 3 1 3 0 0 0 0 12	M 2 2 2 3 3 2 2 1 1 1 2 0 Dead Reboi
3FG FI Mia 20 21 03 10 23 00 01 22 25 30 FI Office	1% 12 Not 10-10 33 30 No. 16 Not 10-10 33 20 No. 16 Not 10-10 10-10 No. 16 Not 10-10 No. 16 No.	2nd 2nd 2nd CCC	Total FG-FGA 7-7 4-10 3-8 5-9 8-11 2-4 2-5 0-1 0-3 1-59 half: 10 h	3-Ptr FG-FGA 0-0 0-0 3-4 1-4 4-4 0-0 0-1 0-0 0-0 8-13 8-25 64.0 3-8 1-4 4-4 0-0 0-1 0-0 0-1 0-0 0-0	FT-FTA 1-3 0-0 0-0 1-2 0-0 1-4 6-8 9-17 Garn 19%	Ret Off 3 2 0 0 0 0 1 4 14 14	24-66 3-15 4-10 00undd Def T 2 6 4 7 2 2 2 2 2 0 2 3 2 3 11-59 8-13	36.44 200.05 40.05 5 5 8 8 4 9 9 2 2 4 6 6 1.55 1.55	F TF TF 2 15 1 8 1 1 20 3 3 5 1 4 1 4 2 0 2 1 3 6 6 6 6 6	A 0 0 2 9 1 0 5 0 0 1	TO 2 4 4 0 0 5 0 3 1 0 2 3 3 3 3	Blk 0 4 0 1 0 0 0 0 0 0 0 0 0 0	Stil 1 0 3 1 3 1 3 0 0 0 0 12	Dead Rebot 3 3 2 2 2 2 1 1 1 2 0 Dead Rebot 2 2 2 2 2 2 2 2 2 2 2 2 2 2 2 2 2 2 2
96 F1 P2 P3 P4	\$\ is the first of 30 3 33.9% \$\ \text{is the first of 5 0.0% \$\ \text{is the first of 5	2nd 2nd 2nd CCC	Total FG-FGA 7-7 4-10 3-8 5-9 8-11 2-4 2-5 0-1 0-3 1-59 half: 10 h	3-Ptr FG-FGA 0-0 0-0 3-4 1-4 4-4 0-0 0-1 0-0 0-0 8-13 8-25 64.0 3-8 1-4 4-4 0-0 0-1 0-0 0-1 0-0 0-0	FT-FTA 1-3 0-0 0-0 1-2 0-0 1-4 6-8 9-17 Garn 19%	Ret Off 3 2 0 0 0 0 1 4 14 14	24-66 3-15 4-10 00undd Def T 2 6 4 7 2 2 2 2 2 0 2 3 2 3 11-59 8-13	36.44 200.05 40.05 5 5 8 8 4 9 9 2 2 4 6 6 1.55 1.55	F TF TF 2 15 1 8 1 1 20 3 3 5 1 4 1 4 2 0 2 1 3 6 6 6 6	A 0 0 2 9 1 0 5 0 0 1	TO 2 4 4 0 0 5 0 3 1 0 2 3 3 3 3	Blk 0 4 0 1 0 0 0 0 0 0 0 0 0 0	Stil 1 0 3 1 3 1 3 0 0 0 0 12	Dead Rebot 3 3 2 2 2 2 1 1 1 2 0 Dead Rebot 2 2 2 2 2 2 2 2 2 2 2 2 2 2 2 2 2 2 2
## 20 21 03 10 23 00 01 22 25 30 FG 3FG FT Atte	1% 1st Neft 1-0-30 3.3 3% % 1st Neft 1-0-30 3.3 3% % 1st Neft 1-0-5 40.50% amm? 9 • 14-2, 2-1 AC Player Keyona Hayes Emese Hof Emese Hof Emese Hof Medielle Woods Williams (Abhaile Parkers Homes Wedgenn Harris Laura Comelius Zada Williams Khaile Prather Frykah Dovenport Totalis % 1st Neft 1-5 40.50% % 1st Neft 1-5 40.50% % 1st Neft 1-2	2nd 2nd 2nd CCC	Total FG-FGA 7-7 4-10 3-8 5-9 8-11 2-4 2-5 0-1 31-59 half: 1 half: 2 half: 7-7 1 half: 7-7	3-Ptr FG-FGA 0-0 3-4 1-4 4-4 0-0 0-0 0-0 8-13 5-25 64.6 64.6 64.6 64.6 64.6 64.6 64.6 64.6 64.6 64.6 64.6 64.6 64.6 64.6	FT-FTA 1-3 0-0 0-0 1-2 0-0 1-4 6-8 9-17 Garn 19%	Ret Off 3 2 0 0 0 0 1 4 14 14	24-66 3-15 4-10 00undd Def T 2 6 4 7 2 2 2 2 2 0 2 3 2 3 11-59 8-13	36.49 20.09 40.09 55 55 20 40.09 55 20 40.09 55 20 40.09 55 20 40.09 55 66 55 20 56 56 56 56 56 56 56 56 56 56 56 56 56	F TF	A 0 0 2 9 1 0 5 0 0 1	TO 2 4 4 0 0 5 0 3 1 0 2 3 3 3 3	Blk 0 4 0 1 0 0 0 0 0 0 0 5	Stil 1 0 3 1 3 1 3 0 0 0 0 12	Dead Rebot 3 3 2 2 2 2 1 1 1 2 0 Dead Rebot 2 2 2 2 2 2 2 2 2 2 2 2 2 2 2 2 2 2 2
## 20 21 03 10 01 22 25 30 FG FT Cert Atte	1% 1st Neft 10-10 33.3 h/s Net Neft 10-10 33.3 h/s Net Neft 10-10	2nd 2nd 2nd r r r g g g g	Total FG-FGA 7-7 4-10 3-8 5-9 8-11 2-4 2-5 0-1 31-59 half: 1 half: 2 half: 7-7 1 half: 7-7	3-Ptr FG-FGA 0-0 3-Ptr FG-FGA 0-0 0-0 3-4 1-4 4-4 0-0 0-1 0-0 0-0 8-13 5-25 64.0 8-13 5-25 64.0 8-13 5-25 64.0	9% Gan 9% Gan 9% Gan 1-3 0-0 0-0 0-0 0-0 1-2 0-0 1-4 6-8 9-17 9% Gan 9% Gan	Ret Off 3 2 0 0 0 0 1 4 14 14	24-66 3-15 4-10 00undd Def T 2 6 4 7 2 2 2 2 2 0 2 3 2 3 11-59 8-13	36.49 20.09 40.09 55 55 88 4 4 1 9 9 2 4 4 2 2 0 0 5 2 2 4 4 6 6 1 5 5 5 2 9 6 6 1 5 5 5 2 9 6	F TF	A 0 0 0 2 9 1 0 0 0 0 1 1 18	2 4 0 5 0 3 1 0 2 3 3 3 2 3	Blk 0 4 4 0 1 1 0 0 0 0 0 0 0 5 5	Stil 1 0 3 1 3 1 3 0 0 0 0 1 1 2	Dead Rebot 3 3 2 2 2 2 1 1 1 2 0 Dead Rebot 2 2 2 2 2 2 2 2 2 2 2 2 2 2 2 2 2 2 2

Official Basketball Box Miami vs Clemson 01/10/16 4:00 PM at C						Stati	isti	ics						
Miami 83 • 15-2, 3-1 A	cc													
		Total	3-Ptr			oound								
## Player			FG-FGA			Def 1		PF	TP		TO		Stl	Min
03 Jessica Thomas	*	5-11	3-7	0-0	0	4	4	1	13	7	2	0	1	32
10 Michelle Woods	*	2-5	0-2	1-1	0	0	0	2	5	0	2	1	2	24
20 Keyona Hayes	*	3-7	0-0	2-3	1	2	3	3	8	2	2	0	1	23
21 Emese Hof	*	3-3	0-0	1-3	2	3	5	3	7	1	0	0	0	19
23 Adrienne Motley	*	5-8	4-6	4-4	1	3	4	1	18	4	1	0	2	23
oo Keyanna Harris		0-1	0-0	0-0	1	2	3	0	0	2	3	0	2	16
01 Laura Cornelius		5-9	5-8	2-2	0	1	1	1	17	2	0	0	2	25
22 Zada Williams		0-2	0-0	3-8	1	1	2	3	3	0	0	0	1	12
25 Khaila Prather		0-1	0-0	0-0	0	1	1	1	0	0	1	0	0	7
30 Erykah Davenport		4-8	0-0	4-6	2	2	4	1	12	0	0	1	1	19
Team					1	1	2				1			
Totals		27-55	12-23	17-27	9	20	29	16	83	18	12	2	12	200
FG % 1st Half: 15-28 53.69		i half: 12			ne: 2			.1%						Deadball
3FG % 1st Half: 10-15 66.79			-8 25.0			2-23		.2%					R	ebounds
FT % 1st Half: 7-13 53.89	b 2no	d half: 10	-14 71.4	1% Gan	ne: 1	7-27	63	.0%						ь
Clemson 49 • 4-11, 0-2	AC													
		Total	3-Ptr			oound								
## Player			FG-FGA			Def 1		PF	TP	Α	TO		Stl	Min
oo Nelly Perry	*	4-9	1-4	5-5	2	1	3	1	14	4	2	0	1	33
os Danielle Edwards	*	2-4	0-1	0-0	0	2	2	3	4	1	1	0	1	21
14 Paige Mosley	*	2-4	0-0	0-0	0	5	5	3	4	0	3	0	0	24
33 Alexis Carter	*	4-6	0-0	1-2	0	1	1	1	9	1	4	0	0	31
34 Justice Wright	*	1-4	0-0	0-4	0	0	0	1	2	0	0	0	0	7
03 Victoria Cardaci		0-1	0-1	0-0	0	0	0	3	0	2	1	0	3	19
12 Aliyah Collier		4-8	0-0	0-2	2	6	8	3	8	3	9	1	0	32
20 Sirah Diarra		3-4	0-0	0-0	2	3	5	1	6	0	4	0	1	22
21 Makayla Johnson		0-0	0-0	1-2	0	3	3	3	1	0	1	0	1	7
32 Morgan Roos		0-0	0-0	1-2	0	0	0	1	1	0	0	0	1	4
Team					0	1	1				1			
Totals		20-40	1-6	8-17	6	22	28	20	49	11	26	1	8	200
FG % 1st Half: 6-16 37.59	- 2n	d half: 14	-24 58.3	194 Gan	ne: 2	0.40	50	0%						Deadball
3FG % 1st Half: 0-2 0.09			-24 58.3 -4 25.0			1-6		.7%						ebounds
FT % 1st Half: 3-7 42.99			10 50.0		ne: 1		47	.1%						4
Officials:														
Officials: Technical fouls: Miami-None, Cl	ameor	-None												
Attendance: 733	301	recell.												
Score by periods		2nd 3rd		Total				In	0		2nd	Fa		
Miami	26	21 22		83		Points		Paint 22	T/ 3		hanci 10	Bro		Bench 32
Clemson	4	11 20	14	49		CU		24	7	7	4	- 2		16
								_						
Last FG - UM 4th-01:53, CU 4th-03 Largest lead - UM by 40 3rd-06:45.		ine							core t					
UM led for 39:42. CU led for 00:00.			or 00:18.							ye				
							_							





Offi	icial Basketball Box	Scor	e Gar	me Tota	ıls Fi	nal s	Stati	istic	s	_	_		_	_	
	4/13 Florida State v														
01/	'24/16 1:00 p.m. at	Bank	United	Center	r Cora	I Ga	bles	, Fla	а.						
	4/13 Florida State 6														
#14	4/13 Florida State 6	9 • .		3-Ptr			nunc								
			Total							1				1	
	Player			FG-FGA						TP		TO			Min
	Adut Bulgak		3-5	1-2	3-4	2	3	5		10	2	2	0	1	19
	Emiah Bingley	*	0-3	0-0	1-2	0	0	0	5	1	1	1	0	2	28
	Leticia Romero	*	6-10	1-1	6-6	2	3	5		19	6	6	0	3	36
	Brittany Brown	*	3-7	2-3	0-2	1	3	4	2	8	4	2	0	2	38
	Ivey Slaughter	٠	3-7	0-1	4-4	1	4	5		10	1	3	1	4	35
	Maria Conde		0-0	0-0	0-0	0	0	0	0	0	0	1	0	0	1
	Shakayla Thomas		6-14	0-0	3-4	2	6	8		15	0	1	0	1	31
42	Kai James		3-5	0-0	0-0	1	0	1	4	6	0	1	0	0	12
	Team					0	4	4							
	Totals		24-51	4-7	17-22	9	23	32	23	69	14	17	1	13	200
	% 1st Half: 8-10 80.0% 6/16 Miami 58 • 17-				% Gan	ne: 1			3%						1
			Total	3-Ptr			ounc			1				1	
	Player			FG-FGA					PF	TP		TO		Stl	Min
	Jessica Thomas	*	3-9	1-4	2-4	0	3	3	1	9	1	1	0	0	35
	Michelle Woods		1-3	0-2	0-0	2	3	5	1	2	1	3	0	0	25
	Keyona Hayes	*	7-11	0-0	4-5	0	7	7		18	2	2	0	3	33
	Emese Hof		1-6	0-0	4-8	2	2	4	4	6	0	2	1	1	20
	Adrienne Motley		7-15	3-5	3-4	3	0	3		20	1	3	0	1	35
	Keyanna Harris		0-0	0-0	1-2	0	0	0	1	1	2	1	0	0	5
	Laura Cornelius		0-4	0-3	0-0	1	1	2	3	0	1	4	0	1	25
25	Khaila Prather		0-1	0-0	0-0	0	0	0	2	0	1	2	0	0	14
	Erykah Davenport		1-2	0-0	0-0	2	0	2	2	2	2	2	0	1	8
	Team					3	6	9				1			
	Totals % 1st Half: 11-25 44.0%	-	20-51 half: 9-		14-23	13 ne: 2		35 3		58	11	21	1		200
	% 1st Half: 11-25 44.0%			-26 34.0 -7 14.3		1e: 2		28.6							eacoz eboun
	% 1st Half: 6-9 66.7%		half: 8-			ne: 1								144	4
	ials: Denise Brooks, Bob En inical fouls: #14/13 Florida				ni-None										
	ndance: 2313	Jule.	140112. #1	O/ TO ITIGI	redile.										
Progr	ram record for student atte	ndano	e (334)												
Sco	re by periods		2nd 3rd		Total				In	Off		2nd	Fa		
#14	/13 Florida State	17	14 18	20	69		Points FS		Paint 26	T/C	0	hance 4	Bre 4		Bench 21
#16	/16 Miami	12	19 12	15	58		FS UM		26 28	21 17		7	6		21 3
	FG - FS 4th-01:37, UM 4th-02: est lead - FS by 13 4th-00:38.		E 2-4 01-1	**								time			

	/28/16 7:00 PM at C			eum, Bi	аскѕои	irg, i	va.								
#1	7/17 Miami 57 • 18	-3, 6													
			Total	3-Ptr			ound								
22	Player			FG-FGA			Def 1		PF	TP		TO			
20	Keyona Hayes	f	3-10	1-2	0-0	3	4	7	0	7	1	3	1	1	25
21	Emese Hof	c	0-2	0-0	0-0	0	2	2	1	0	1	2	0	0	15
03	Jessica Thomas	9	4-13	2-7	4-4	0	7	7	2	14	4	4	0	0	36
10	Michelle Woods	9	0-2	0-1	0-0	1	6	7	4	0	2	1	0	0	18
23	Adrienne Motley	9	6-14	1-5	4-4	2	4	6	1	17	1	1	0	2	37
00	Keyanna Harris		1-1	0-0	1-1	0	0	0	2	3	0	0	1	0	6
01	Laura Cornelius		1-7	1-3	0-0	1	1	2	2	3	2	2	0	1	24
22	Zada Williams		0-0	0-0	0-0	0	0	0	0	0	0	0	0	0	2
25	Khaila Prather		2-2	0-0	0-0	0	2	2	1	4	0	1	0	0	14
30			4-7	0-0	1-3	1	6	7	1	9	0	3	1	1	23
_	Team Totals		21-58	5-18	10-12	10	34 -	4	14	57		17	3	5	200
	r % 1st Half: 3-3 100. rginia Tech 45 • 14-6	0 2nd	5	7-9 77.8	1% Gar	ne: 1			.3%						2
			Total	3-Ptr			ound								
	Player		FG-FGA	FG-FGA	FT-FTA	Off	Def 1	Γot	PF	TP	Α	TO	Blk	Stl	Min
	Hannah Young	f	1-9	1-6	1-2	1	8	9	1	4	- 1	0	Ω	0	30
11	Regan Magarity	f	4-8	2-3	1-2	4	1	5	2	11	0	5	0	1	28
11 40	Regan Magarity Dominique Powell	f	2-7	0-0	1-2	4	1 5	5	2	11	0	5	0	1	28
11 40 05	Regan Magarity Dominique Powell Vanessa Panousis	f g	2-7 2-12	0-0 1-6	1-2 1-2 3-3	4 2 0	1 5 4	5 7 4	2 2 5	11 5 8	3	5 2 3	0 1 0	1 1 0	28 31
11 40 05 12	Regan Magarity Dominique Powell Vanessa Panousis Chanette Hicks	f	2-7 2-12 2-3	0-0 1-6 0-0	1-2 1-2 3-3 1-2	4 2 0 0	1 5 4 2	5 7 4 2	2 2 5 4	11 5 8 5	0 3 0 3	5 2 3 2	0 1 0 2	1 0 3	28 31 32
04 11 40 05 12 02	Regan Magarity Dominique Powell Vanessa Panousis Chanette Hicks Sidney Cook	f g	2-7 2-12 2-3 4-10	0-0 1-6 0-0 0-3	1-2 1-2 3-3 1-2 0-0	4 2 0 0	1 5 4 2 3	5 7 4 2 4	2 2 5 4	11 5 8 5	0 3 0 3 0	5 2 3 2 0	0 1 0 2 1	1 0 3	28 31 32 22
11 40 05 12 02 22	Regan Magarity Dominique Powell Vanessa Panousis Chanette Hicks Sidney Cook Alana Gilmer	f g	2-7 2-12 2-3 4-10 0-1	0-0 1-6 0-0 0-3 0-0	1-2 1-2 3-3 1-2 0-0 0-0	4 2 0 0 1	1 5 4 2 3 0	5 7 4 2 4 0	2 2 5 4 1 0	11 5 8 5 8 0	0 3 0 3 0	5 2 3 2 0 0	0 1 0 2 1 0	1 0 3 1 0	28 31 32 22 1
11 40 05 12 02 22 23	Regan Magarity Dominique Powell Vanessa Panousis Chanette Hicks Sidney Cook Alana Gilmer Rachel Camp	f g	2-7 2-12 2-3 4-10 0-1 1-3	0-0 1-6 0-0 0-3 0-0 0-1	1-2 1-2 3-3 1-2 0-0 0-0 2-4	4 2 0 0 1 0	1 5 4 2 3 0	5 7 4 2 4 0 1	2 2 5 4 1 0 2	11 5 8 5 8 0 4	0 3 0 3 0 0 0	5 2 3 2 0 0	0 1 0 2 1 0 0	1 0 3 1 0 0	28 31 32 22 1
11 40 05 12 02 22 23	Regan Magarity Dominique Powell Vanessa Panousis Chanette Hicks Sidney Cook Alana Gilmer Rachel Camp Samantha Hill	f g	2-7 2-12 2-3 4-10 0-1	0-0 1-6 0-0 0-3 0-0	1-2 1-2 3-3 1-2 0-0 0-0	4 2 0 0 1 0 0	1 5 4 2 3 0 1	5 7 4 2 4 0 1	2 2 5 4 1 0	11 5 8 5 8 0	0 3 0 3 0	5 2 3 2 0 0 1	0 1 0 2 1 0	1 0 3 1 0	28 31 32 22 1
11 40 05 12 02 22 23	Regan Magarity Dominique Powell Vanessa Panousis Chanette Hicks Sidney Cook Alana Gilmer Rachel Camp Samantha Hill Team	f g	2-7 2-12 2-3 4-10 0-1 1-3 0-4	0-0 1-6 0-0 0-3 0-0 0-1 0-2	1-2 1-2 3-3 1-2 0-0 0-0 2-4 0-2	4 2 0 0 1 0 0 0 0	1 5 4 2 3 0 1 0 3	5 7 4 2 4 0 1 0 3	2 2 5 4 1 0 2 3	11 5 8 5 8 0 4 0	0 3 0 3 0 0 0	5 2 3 2 0 0 1 0	0 1 0 2 1 0 0 2	1 0 3 1 0 0	28 31 32 22 1 13 15
11 40 05 12 02 22 23 25 FG 3FG	Regan Magarity Dominique Powell Vanessa Panousis Chanette Hicks Sidney Cook Alana Gilmer Rachel Camp Samantha Hill Team Totals % 1st Half: 9-29 31,00 % 1st Half: 3-8 37.5%	f 9 9 9 6 2nd 6 2nd	2-7 2-12 2-3 4-10 0-1 1-3 0-4 16-57 1 half: 7-1 1 half: 2-1 1 half: 6	0-0 1-6 0-0 0-3 0-0 0-1 0-2 4-21 -28 25.0 -11 18.2 i-9 66.7	1-2 1-2 3-3 1-2 0-0 0-0 2-4 0-2 9-17	4 2 0 0 1 0 0 0 0	1 5 4 2 3 0 1 0 3 27 6-57	5 7 4 2 4 0 1 0 3 35	2 2 5 4 1 0 2 3	11 5 8 5 8 0 4	0 3 0 3 0 0 0	5 2 3 2 0 0 1	0 1 0 2 1 0 0	1 0 3 1 0 0 1	28 31 32 22 1
11 40 05 12 02 22 23 25 FG 3FG FT Office Tech	Regan Magarity Dominique Powell Vaniessa Panousis Chanette Hicks Sidney Cook Alana Gilmer Rachel Camp Samantha Hill Team Totals % 1st Half: 9-29 31.09 % 1st Half: 2-10 20.09	g g g 6 2nd 6 2nd 6 2nd 6 2nd 7 Dean None.	2-7 2-12 2-3 4-10 0-1 1-3 0-4 16-57 1 half: 7-1 half: 2-1 half: 6	0-0 1-6 0-0 0-3 0-0 0-1 0-2 4-21 4-21 18.2 i-9 66.7 e Jones ech-None	1-2 1-2 3-3 1-2 0-0 0-0 2-4 0-2 9-17 % Gar % Gar	4 2 0 0 1 0 0 0 0 8 ne: 1	1 5 4 2 3 0 1 0 3 27 6-57	5 7 4 2 4 0 1 0 3 35	2 2 5 4 1 0 2 3 20 .1%	11 5 8 5 8 0 4 0	0 3 0 3 0 0 0 0	5 2 3 2 0 0 1 0	0 1 0 2 1 0 0 2 2 1 6	1 0 3 1 0 0 1	28 31 32 22 1 13 15 200 Deadba
11 40 05 12 02 22 23 25 FG 3FG FT Office Atte	Regan Magarity Dominique Powell Vanessa Panousis Chanette Hicks Sidney Cook Alana Gilmer Rachel Camp Samantha Hill Team Totals % ist Half: 9-29 31.09 % ist Half: 2-10 20.09 % ist Half: 3-8 37.99 istals: Joseph Vaszily, Weslewinkal foots inical foots: #17/17 Mamindal foots: #	g g g 6 2nd 6 2nd 6 2nd 6 2nd 7 Dean None.	2-7 2-12 2-3 4-10 0-1 1-3 0-4 16-57 I half: 7- I half: 2- I half: 6 I half: 6 I half: 6 I half: 6	0-0 1-6 0-0 0-3 0-0 0-1 0-2 4-21 4-21 18.2 i-9 66.7 e Jones ech-None	1-2 1-2 3-3 1-2 0-0 0-0 2-4 0-2 9-17 % Gar % Gar	4 2 0 0 1 0 0 0 0 8 ne: 1	1 5 4 2 3 0 1 0 3 27 1 4-21 3-17	5 7 4 2 4 0 1 0 3 3 35 28.	2 2 5 4 1 0 2 3 2 3 20 1% 0% 9%	11 5 8 5 8 0 4 0 45	0 3 0 3 0 0 0 0 0	5 2 3 2 0 0 1 0 1 1 14	0 1 0 2 1 0 0 2 2 6	1 1 0 3 1 0 0 1 7	28 31 32 22 1 13 15 200 Deadba ebound 7
11 40 05 12 02 22 23 25 FG 3FG FT Office Atte	Regan Magarity Dominique Powell Vanessa Panousis Chanette Hicks Sidney Cook Alana Gilmer Rachel Camp Samantha Hill Team Totals (% 1st Half: 9-29 31.0) % 1st Half: 3-8 37.59 % 1st Half: 3-8 37.59 % 1st Half: 3-8 37.59 inclass: 3oseph Vaszily, Wedenincial Fouls: #17/17 Mamindance: 1447	g g g g g g g g g g g g g g g g g g g	2-7 2-12 2-3 4-10 0-1 1-3 0-4 16-57 I half: 2-1 I half: 3-1 I half	0-0 1-6 0-0 0-3 0-0 0-1 0-2 4-21 4-21 18.2 11 18.2 19 66.7	1-2 1-2 3-3 1-2 0-0 0-0 2-4 0-2 9-17 1% Gar % Gar	4 2 0 0 1 0 0 0 0 8 ne: 1	1 5 4 2 3 0 1 0 3 27 3 6-57 1-21 3-17	5 7 4 2 4 0 1 0 3 3 35 28.	2 2 5 4 1 0 2 3 2 3 20 11% 00% 9%	11 5 8 5 8 0 4 0 45	0 3 0 3 0 0 0 0 0	5 2 3 2 0 0 1 0 1 14	0 1 0 2 1 0 0 2 2	1 1 0 3 1 0 0 1	28 31 32 22 1 13 15 200 Deadba

Sv	racuse 57 • 16-6, 6-	3 40	r												
٠,	140450 57 - 20 0, 0	<i>-</i> ~ ~ ~	Total	3-Ptr		Reb	ound	ds							
	Player		FG-FGA	FG-FGA	FT-FTA	Off	Def "	Tot	PF	TP	А	то	Blk	Stl	Min
10	Isahella Slim	f	1-2	1-2	0-0	0	4	4	0	3	0	0	0	1	17
50	Briana Day	c	3-6	0-0	0-0	3	4	7	5	6	0	1	1	2	22
01	Alexis Peterson	9	5-15	0-2	6-8	ő	3	3	3	16	3	5	Ô	4	32
13	Brianna Butler	9	3-19	3-14	0-0	0	4	4	2	9	2	3	0	1	33
20	Brittney Sykes	9	3-9	0-4	2-4	2	3	5	1	8	0	2	0	3	32
03	Julia Chandler		0-2	0-1	0-0	0	0	0	0	0	0	0	0	0	5
04	Maggie Morrison		0-2	0-1	0-0	ő	0	0	0	0	0	0	0	0	6
	Cornelia Fondren		3-10	0-0	4-4	4	3	7	1	10	3	2	0	1	26
22	Taylor Ford		0-3	0-3	0-0	0	2	2	1	0	0	1	0	1	14
	Bria Dav		2-2	0-0	1-2	3	2	5	0	5	0	Û	0	0	13
	Team					6	1	7	-	-	-	1	-	-	
	Totals		20-70	4-27	13-18			44	13	57	8	15	1	13	200
F	3 % 1st Half: 3-15 20.09 7 % 1st Half: 5-6 83.39 16/17 Miami 51 • 18	6 2nd		-12 66.7		ne: 2 ne: 4 ne: 1	I-27 3-18	72						F	ebound 2
#1	T % 1st Half: 5-6 83.3%	6 2nd	half: 8 -3 ACC Total		% Gan	ne: 4 ne: 1 Reb	1-27 3-18 ound	72 ds	.2%	тр	A	TΩ	Blk	F	2
F	T % 1st Half: 5-6 83.3% 16/17 Miami 51 • 18- Player	6 2nd	half: 8 -3 ACC Total FG-FGA	-12 66.7 3-Ptr	% Gan	ne: 4 ne: 1 Reb	1-27 3-18 ound	72 ds Tot	.2%	TP 4	A 2	TO 5	Blk 0		2
#1	T % 1st Half: 5-6 83.3%	6 2nd	half: 8 -3 ACC Total	-12 66.7 3-Ptr FG-FGA	% Gan	ne: 4 ne: 1 Reb	0und	72 ds Tot 2	.2% PF	4				Sti	2 Min
#1 #2 20 21	T % 1st Half: 5-6 83.39 16/17 Miami 51 • 18- Player Keyona Hayes	6 2nd	-3 ACC Total FG-FGA 2-8	3-Ptr FG-FGA 0-1	% Gan	Reb	0unc 0ef	72 ds Tot	.2% PF 2		2	5	0	Sti 0	Min 24
#1 #2 20 21 03	T % 1st Half: 5-6 83.3% 1.6/17 Miami 51 • 18- Player Keyona Hayes Emese Hof Jessica Thomas	6 2nd	Total FG-FGA 2-8 2-7 2-8	3-Ptr FG-FGA 0-1 0-0	% Gan	Reb Off I	ound Def 2 5	72 ds Tot 2 7	.2% PF 2 4	4 6 5	2	5	0	Sti 0	Min 24 18
#1 20 21 03 10	T % 1st Half: 5-6 83.39 16/17 Miami 51 • 18-18-18-18-18-18-18-18-18-18-18-18-18-1	6 2nd	Total FG-FGA 2-8 2-7	3-Ptr FG-FGA 0-1 0-0 1-5	FT-FTA 0-0 2-4 0-0	Reb Off I	0unc 0ef 2	72 ds Tot 2 7 5	PF 2 4 2	4	2 0 2	5 2 4	0 1 0	Sti 0 0 2	Min 24 18 34
#1 20 21 03 10 23	T % 1st Half: 5-6 83.3% 1.6/17 Miami 51 • 18- Player Keyona Hayes Emese Hof Jessica Thomas Michelle Woods	f c 9	Total FG-FGA 2-8 2-7 2-8 3-7	3-Ptr FG-FGA 0-1 0-0 1-5 0-4	FT-FTA 0-0 2-4 0-0 2-2	Reb Off I 0 2 0	ound Def 2 5 5	72 ds Tot 2 7 5 6	PF 2 4 2 1	4 6 5 8	2 0 2	5 2 4 5	0 1 0	Sti 0 0 2 0	Min 24 18 34 33
#1 #2 20 21 03 10 23 00	T % 1st Half: 5-6 83.3% 1.6/17 Miami 51 • 18- Player Keyona Hayes Emese Hof Jessica Thomas Michelle Woods Adrienne Motley	f c 9	FG-FGA 2-8 2-7 2-8 3-7 6-15	3-Ptr FG-FGA 0-1 0-0 1-5 0-4 2-7	FT-FTA 0-0 2-4 0-0 2-2 2-2	Reb Off I 0 2 0 1	ound Def 2 5 5 5	72 ds Tot 2 7 5 6 4	PF 2 4 2 1 4	4 6 5 8 16	2 0 2 1 4	5 2 4 5 3	0 1 0 0	Sti 0 0 2 0 0 1 0 0	Min 24 18 34 33 36
#1 20 21 03 10 23 00 01	T % 1st Half: 5-6 83.3% 16/17 Miami 51 • 18- Player Keyona Hayes Emese Hof Jessica Thomas Michelle Woods Adrienne Motley Keyanna Harris	f c 9	FG-FGA 2-8 2-7 2-8 3-7 6-15 1-3	3-Ptr FG-FGA 0-1 0-0 1-5 0-4 2-7 0-0	FT-FTA 0-0 2-4 0-0 2-2 2-2 0-0	Reb Off I 0 2 0 1 1	ound Def 2 5 5 5 1	72 ds Tot 2 7 5 6 4	PF 2 4 2 1 4 0	4 6 5 8 16 2	2 0 2 1 4	5 2 4 5 3	0 1 0 0 0	Stl 0 0 2 0 0 1	Min 24 18 34 33 36 12
#1 #2 20 21 03 10 23 00 01 25	1% 1st Half: 5-6 83.3% 16/17 Miami 51 • 18- Player Keyona Hayes Emese Hof Jessica Thomas Michelle Woods Adrienne Motley Keyanna Harris Laura Cornelius Khaila Prather	f c 9	Thalf: 8 Total FG-FGA 2-8 2-7 2-8 3-7 6-15 1-3 2-3	3-Ptr FG-FGA 0-1 0-0 1-5 0-4 2-7 0-0 2-3	FT-FTA 0-0 2-4 0-0 2-2 2-2 0-0 2-2	Reb Off I 0 2 0 1 1 2 1 0	0unc 0ef 2 5 5 5 1 1 8	72 ds Tot 2 7 5 6 4 3 2 1 8	PF 2 4 2 1 4 0 2	4 6 5 8 16 2 8	2 0 2 1 4 0 2	5 2 4 5 3 0 3	0 1 0 0 0 0	Sti 0 0 2 0 0 1 0 0	Min 24 18 34 33 36 12 18
#1 #2 20 21 03 10 23 00 01 25	1% ist Half: 5-6 83.3% 1.6/17 Miami 51 • 18- 18- 18- 18- 18- 18- 18- 18- 18- 18-	f c 9	FG-FGA 2-8 2-7 2-8 2-7 2-8 3-7 6-15 1-3 2-3 0-0 1-1	3-Ptr FG-FGA 0-1 0-0 1-5 0-4 2-7 0-0 2-3 0-0	FT-FTA 0-0 2-4 0-0 2-2 2-2 0-0 2-2 0-0 0-0	Reb Off I 0 2 0 1 1 2 1 0 0	ounco Def ' 2 5 5 5 5 1 1 1 8 4	72 ds Tot 2 7 5 6 4 3 2 1 8 5	PF 2 4 2 1 4 0 2 1 1 1	4 6 5 8 16 2 8 0 2	2 0 2 1 4 0 2 0	5 2 4 5 3 0 3 0 3	0 1 0 0 0 0 0	Sti 0 0 0 2 0 0 0 0 0 0 0 0 0	Min 24 18 34 33 36 12 18 3 22
#1 #2 20 21 03 10 23 00 01 25	1% 1st Half: 5-6 83.3% 16/17 Miami 51 • 18- Player Keyona Hayes Emese Hof Jessica Thomas Michelle Woods Adrienne Motley Keyanna Harris Laura Cornelius Khaila Prather	f c 9	Total FG-FGA 2-8 2-7 2-8 3-7 6-15 1-3 2-3 0-0	3-Ptr FG-FGA 0-1 0-0 1-5 0-4 2-7 0-0 2-3 0-0	% Gan FT-FTA 0-0 2-4 0-0 2-2 2-2 0-0 2-2 0-0	Reb Off I 0 2 0 1 1 2 1 0	ounco Def ' 2 5 5 5 5 1 1 1 8 4	72 ds Tot 2 7 5 6 4 3 2 1 8	PF 2 4 2 1 4 0 2 1 1 1	4 6 5 8 16 2 8 0 2	2 0 2 1 4 0 2	5 2 4 5 3 0 3 0 3	0 1 0 0 0 0	Sti 0 0 2 0 0 0 1 0 0 0	Min 24 18 34 33 36 12 18 3 22
#1 20 21 03 10 23 00 01 25 30 FG 3FG FF Tech	1% ist Mari. 5-6 83.9% 6/17 Miami 51 • 18* Player Keyona Hayes Emesse Hoff Lessica Thomas Michaels Woods Michaels Woods Michaels Woods Michaels Woods Michaels Woods Michaels Woods Michaels Woods Michaels Woods Michaels Woods Michaels Woods Khalla Partier Erykah Davenport Team Totals % ist Melir 2-10 2009 % ist Melir 2-10 2009 % ist Melir 2-10 2009 % ist Melir 2-10 2009 % ist Melir 2-10 2009 Selation Woods Woods Woods Woods Selation Woods Woods Woods Selation Woods Woods Selation Woods Selatio	f c g g g g 9	Total FG-FGA 2-8 2-7 6-15 1-3 2-3 0-0 1-1 19-52 Inalf: 8 Inalf: 8 Kevin Pet	3-Ptr FG-FGA 0-1 0-0 1-5 0-4 2-7 0-0 2-3 0-0 0-0 5-20 5-20	FT-FTA 0-0 2-4 0-0 2-2 2-2 2-2 0-0 2-2 0-0 8-10	Reb Off I 0 2 0 1 1 2 1 0 0	ound Def 2 5 5 5 5 5 5 3 1 1 1 8 4 35 9-52 9-52 9-52	72 ds Tot 2 7 5 6 4 3 2 1 8 5 43	PF 2 4 2 1 4 0 2 1 1 17 .5% .0%	4 6 5 8 16 2 8 0 2	2 0 2 1 4 0 2 0	5 2 4 5 3 0 3 0 3	0 1 0 0 0 0 0	Stl 0 0 0 2 0 0 0 0 0 0 0 0 0 0 0 0 0 0 0	Min 24 18 34 33 36 12 18 3 22
#1 20 21 03 10 23 00 01 25 30 FG 3FG FT Office Atte	T% 1st Hart. 5-6 83.39 (6)17 Minmi 51 • 18 Player Keynan Hayes Emese Hor Jessica Thomas Michelle Woods Adrienne Motley Keynan Harris Laura Cornelius Keynan Harris Laura Cornelius Tearni Tearn Totals % 1st Hart. 11-26 42.39 % 1st Hart. 11-26 14.38 % 15-18 Hart. 11-26 14.38 % 15-18 Hart. 11-36 14.38 **Inchelle Total Total **Inchelle Total **Inch	f c 2nc 9 9 9 9 9 6 2nc reato, . #16/	Total FG-FGA 2-8 2-7 2-8 3-7 6-15 1-3 2-3 0-0 1-1 19-52 I half: 8 Kevin Pet 17 Miami	-12 66.7 3-Ptr FG-FGA 0-1 0-0 1-5 0-4 2-7 0-0 2-3 0-0 0-0 5-20 30.6 -10 30.6 -10 80.6 hel	FT-FTA 0-0 2-4 0-0 2-2 0-0 2-2 0-0 0-0 8-10 8-10 6 Gan	Reb Off I 0 2 0 1 1 2 1 0 0 1 1 8	ound Def 2 5 5 5 5 5 5 3 1 1 1 8 4 35 9-52 9-52 9-52	72 ds Tot 2 7 5 6 4 3 2 1 8 5 43	PF 2 4 2 1 4 0 2 1 1 1 17 17 55% 0.0%	4 6 5 8 16 2 8 0 2	2 0 2 1 4 0 2 0 0	5 2 4 5 3 0 3 0 3 1 26	0 1 0 0 0 0 0 0 0 0 1	Stil 0 0 2 0 0 0 0 0 0 0 0 0 0 0 0 0 0 0 0	Min 24 18 34 33 36 12 18 3 22 200 Deadbal debound
#1 20 21 03 10 23 00 01 25 30 FG Atte	1% ist Mari. 5-6 83.9% 6/17 Miami 51 • 18* Player Keyona Hayes Emesse Hoff Lessica Thomas Michaels Woods Michaels Woods Michaels Woods Michaels Woods Michaels Woods Michaels Woods Michaels Woods Michaels Woods Michaels Woods Michaels Woods Khalla Partier Erykah Davenport Team Totals % ist Melir 2-10 2009 % ist Melir 2-10 2009 % ist Melir 2-10 2009 % ist Melir 2-10 2009 % ist Melir 2-10 2009 Selation Woods Woods Woods Woods Selation Woods Woods Woods Selation Woods Woods Selation Woods Selatio	f c g g g g 9	Total FG-FGA 2-8 2-7 2-8 3-7 6-15 1-3 2-3 0-0 1-1 19-52 I half: 8 Kevin Pet 17 Miami	3-Ptr FG-FGA 0-1 0-0 1-5 0-4 2-7 0-0 2-3 0-0 0-0 5-20 2-6 30.8 10 30.0 10 80.0	FT-FTA 0-0 2-4 0-0 2-2 2-2 2-2 0-0 2-2 0-0 8-10	Reb Off I 0 2 0 1 1 1 0 0 0 1 1 8 ne: 1	ound Def 2 5 5 5 5 5 5 3 1 1 1 8 4 35 9-52 9-52 9-52	72 ds Tot 2 7 5 6 4 3 2 1 8 5 43 3 6 43 3 8 5 8 8 8 8 8 8 8 8 8 8 8 8 8 8 8 8	PF 2 4 2 1 4 0 2 1 1 17 .5% .0%	4 6 5 8 16 2 8 0 2	2 0 2 1 4 0 2 0 0	5 2 4 5 3 0 3 0 3	0 1 0 0 0 0 0 0 0 1	Stil 0 0 0 2 0 0 0 0 0 0 0 0 0 0 0 0 0 0 0	Min 24 18 34 33 36 12 18 3 22 200 Deadbal debound

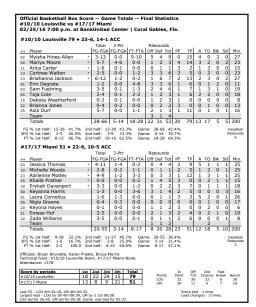
Official Basketball Box #16/20 Miami vs Bosl 02/04/16 7:05 p.m. a	on Co	llege												
#16/20 Miami 67 • 1	9-4, 7	-3 ACC												
		Total	3-Ptr			ounc								
** Player			FG-FGA					PF	TP		TO		Stl	Min
20 Keyona Hayes	f	5-9	0-0	1-1	0	2	2	2	11	1	3	0	2	24
21 Emese Hof	с	2-6	0-0	2-4	1	1	2	4	6	0	1	1	2	15
33 Jessica Thomas	q	3-9	0-4	8-9	0	6	6	0	14	3	1	0	1	33
10 Michelle Woods	9	1-4	1-2	2-2	0	0	0	3	5	1	1	0	4	18
3 Adrienne Motley	9	4-12	2-5	3-4	0	0	0	1	13	1	2	0	1	34
o Keyanna Harris		1-5	0-2	0-0	0	2	2	1	2	1	0	1	2	11
1 Laura Cornelius		2-7	2-4	0-0	0	0	0	2	6	1	0	0	2	31
2 Zada Williams		0-1	0-0	0-0	0	2	2	0	0	0	1	0	0	4
s Khaila Prather		1-1	0-0	0-0	1	1	2	1	2	0	2	2	0	7
 Erykah Davenport 		3-4	0-0	2-2	1	8	9	3	8	1	2	1	2	23
Team Totals		22-58	5-17	18-22	7	22	7 32	17	67	9	14	5	16	200
FT % 1st Half: 9-9 100 Boston College 62 • 1			-13 69.2	₹% Gan	ne: 1	8-22	81.	.8%						1
-	3-9, 1													
- Di	J-9, 1	Total	3-Ptr	le er		ounc		25	Tol		то.	DII.	اد	***
		Total FG-FGA	3-Ptr FG-FGA		Off I	Def 1	Tot	PF	TP		TO		StI	
3 Alexa Coulombe	ŕ	Total FG-FGA 3-4	3-Ptr FG-FGA 0-0	2-2	Off I	0ef 1	Tot 5	1	8	2	3	1	0	22
3 Alexa Coulombe 4 Mariella Fasoula	f	Total FG-FGA 3-4 7-15	3-Ptr FG-FGA 0-0 0-0	2-2 5-5	Off I	0ef 1 4 4	Tot 5 6	1 3	8 19	2	3	1	0	22 32
3 Alexa Coulombe 4 Mariella Fasoula 1 Nicole Boudreau	f c	Total FG-FGA 3-4 7-15 3-5	3-Ptr FG-FGA 0-0 0-0 2-2	2-2 5-5 0-0	0ff I 2 0	0ef 1 4 4 4	5 6 4	1	8 19 8	2 2 3	3 0 0	1 1 3	0 0 2	22 32 31
3 Alexa Coulombe 4 Mariella Fasoula 1 Nicole Boudreau 1 Martina Mosetti	f c g	Total FG-FGA 3-4 7-15	3-Ptr FG-FGA 0-0 0-0	2-2 5-5	Off I	0ef 1 4 4	Tot 5 6	1 3 1	8 19	2	3	1	0	22 32 31
3 Alexa Coulombe 4 Mariella Fasoula 1 Nicole Boudreau 1 Martina Mosetti 3 Kelly Hughes	f c	Total FG-FGA 3-4 7-15 3-5 1-4 4-14	3-Ptr FG-FGA 0-0 0-0 2-2 0-0 1-5	2-2 5-5 0-0 0-0	0 Off 1 2 0 0 0	0ef 1 4 4 4 4	5 6 4 1	1 3 1 4	8 19 8 2 12	2 2 3 2	3 0 0 6	1 1 3	0 2 2	22 32 31 24 34
3 Alexa Coulombe 4 Mariella Fasoula 1 Nicole Boudreau 1 Martina Mosetti 3 Kelly Hughes 1 Stephanie Jones	f c g	Total FG-FGA 3-4 7-15 3-5 1-4	3-Ptr FG-FGA 0-0 0-0 2-2 0-0	2-2 5-5 0-0 0-0 3-3	0 Off 1 2 0 0 0 0	0ef 1 4 4 4 1 6	5 6 4 1 6	1 3 1 4	8 19 8 2	2 2 3 2 0	3 0 0 6	1 3 1	0 2 2 0	22 32 31 24
3 Alexa Coulombe 4 Mariella Fasoula 1 Nicole Boudreau 1 Martina Mosetti 3 Kelly Hughes 1 Stephanie Jones 0 Ella Awobajo	f c g	Total FG-FGA 3-4 7-15 3-5 1-4 4-14 0-2 3-4	3-Ptr FG-FGA 0-0 0-0 2-2 0-0 1-5 0-2 0-0	2-2 5-5 0-0 0-0 3-3 2-4 0-0	0 0 0 0 0	0ef 1 4 4 4 1 6	5 6 4 1 6 1 5	1 3 1 4 1 3	8 19 8 2 12 2 6	2 2 3 2 0 1	3 0 0 6 1 4	1 1 3 1 1 1	0 0 2 2 0 0	22 32 31 24 34 16
3 Alexa Coulombe 4 Mariella Fasoula 1 Nicole Boudreau 1 Martina Mosetti 3 Kelly Hughes 1 Stephanie Jones 0 Ella Awobajo 4 Kailey Edwards	f c g	Total FG-FGA 3-4 7-15 3-5 1-4 4-14 0-2	3-Ptr FG-FGA 0-0 0-0 2-2 0-0 1-5 0-2	2-2 5-5 0-0 0-0 3-3 2-4	0 0 0 0 0 2	0ef 1 4 4 4 1 6 1 3	5 6 4 1 6	1 3 1 4 1 3 3	8 19 8 2 12 2	2 2 3 2 0 1	3 0 0 6 1 4	1 1 3 1 1 1 0	0 0 2 2 0	22 32 31 24 34 16
3 Alexa Coulombe 4 Mariella Fasoula 1 Nicole Boudreau 1 Martina Mosetti 3 Kelly Hughes 1 Stephanie Jones 6 Ella Awobajo 4 Kailey Edwards 2 Emilee Daley	f c g	Total FG-FGA 3-4 7-15 3-5 1-4 4-14 0-2 3-4 1-1	3-Ptr FG-FGA 0-0 0-0 2-2 0-0 1-5 0-2 0-0 0-0	2-2 5-5 0-0 0-0 3-3 2-4 0-0 0-0	0 0 0 0 0 2 0 0	0ef 1 4 4 4 1 6 1 3	5 6 4 1 6 1 5	1 3 1 4 1 3 3 2	8 19 8 2 12 2 6 2	2 2 3 2 0 1 1	3 0 0 6 1 4 1 2	1 1 3 1 1 1 0 0	0 2 2 0 0 1	22 32 31 24 34 16 15
3 Alexa Coulombe 4 Mariella Fasoula 1 Nicole Boudreau 1 Martina Mosetti 3 Kelly Hughes 1 Stephanie Jones 6 Ella Awobajo 4 Kailey Edwards 5 Emilee Daley 6 Kate Quandt 7 Team	f c g	Total FG-FGA 3-4 7-15 3-5 1-4 4-14 0-2 3-4 1-1 0-1 0-2	3-Ptr FG-FGA 0-0 0-0 2-2 0-0 1-5 0-2 0-0 0-0 0-0	2-2 5-5 0-0 0-0 3-3 2-4 0-0 0-0 2-2 1-2	0 0 0 0 0 0 0 0 0 4	0ef 1 4 4 4 1 6 1 3 0 1 1	5 6 4 1 6 1 5 0 1	1 3 1 4 1 3 3 2 0 2	8 19 8 2 12 2 6 2 2	2 2 3 2 0 1 1 0 0	3 0 0 6 1 4 1 2 2	1 1 3 1 1 1 0 0 0	0 0 2 2 0 0 1 1 1	22 32 31 24 34 16 15 16 2 8
3 Alexa Coulombe 4 Mariella Fasoula 5 Nicole Boudreau 1 Martina Mosetti 2 Kelly Hughes 10 Stephanie Jones 11 Ella Awobajo 12 Kaliey Edwards 13 Emilee Daley 14 Kaliey Edwards 15 Kaliey Edwards 16 Totals 17 Totals 18 F6 % 1st Half: 12-25 48.6	f c 9 9 9 9 9 9 9 9 9 9 9 9 9 9 9 9 9 9	Total FG-FGA 3-4 7-15 3-5 1-4 4-14 0-2 3-4 1-1 0-2 22-52 thalf: 14 thalf:	3-Ptr FG-FGA 0-0 0-0 2-2 0-0 1-5 0-2 0-0 0-0	2-2 5-5 0-0 0-0 3-3 2-4 0-0 0-0 2-2 1-2 15-18	0 0 0 0 0 0 0 0 0 4	Def 1 4 4 4 4 1 6 1 3 0 1 1 4 29 2-52 3-9	Tot 5 6 4 1 6 1 5 0 1 1 8 38 42 33 38	1 3 1 4 1 3 3 2 0 2	8 19 8 2 12 2 6 2 2	2 2 3 2 0 1 1 0 0	3 0 0 6 1 4 1 2 2	1 1 3 1 1 1 0 0	0 0 2 2 0 0 1 1 1 1	22 32 31 24 34 16 15 16 2 8
3 Alexa Coulombe 4 Mariella Fasoula 1 Nicole Boudreau 1 Nicole Boudreau 1 Nicole Boudreau 1 Martina Mosetti 3 Kelly Hughes 1 Stephanie Jones 0 Ella Awobaio 4 Kailey Edwards 2 Ernilee Daley 1 Katie Quandt 1 Team 1 Totals	f c g g g g g g g g g g g g g g g g g g	Total FG-FGA 3-4 7-15 3-5 1-4 4-14 0-2 3-4 1-1 0-1 0-2 22-52 d half: 11 d half: 1 d half: 1 d half: 1 tte, Mark Boston C	3-Ptr FG-FGA 0-0 0-0 2-2 0-0 1-5 0-2 0-0 0-0 0-0 0-0 3-9 0-27 37.1 1-4 25.1 2-14 85.3 Resch	2-2 5-5 0-0 0-0 3-3 2-4 0-0 0-0 2-2 1-2 15-18 9% Gar 7% Gar	Off I 2 0 0 0 2 0 0 4 9 ne: 2	Def 1 4 4 4 4 1 6 1 3 0 1 1 4 29 2-52 3-9	Tot 5 6 4 1 6 1 5 0 1 1 8 38 42 33 38	1 3 1 4 1 3 3 2 0 2 2 20 3% 3% 3% 3%	8 19 8 2 12 2 6 2 2 1 1	2 2 3 2 0 1 1 0 0 0	3 0 0 6 1 4 1 2 2 0	1 1 3 1 1 1 0 0 0 0	0 0 2 2 0 0 1 1 1 1	32 31 24 34 16 15 16 2 8 200
3 Alexa Coulombe 4 Mariella Fasoula 1 Nicole Boudreau 1 Nicole Boudreau 1 Nicole Boudreau 1 Martina Mosetti 2 Kelly Hughes 1 Stephanie Jones 6 Elia Awobalo 6 Elia Awobalo 6 Elia Awobalo 6 Elia Fasoula 7 Emilies Daley 2 Katie Quandt 7 Team 7 Totals 7 K% 1st Haff: 12-25 48.6 7 K% 1st Haff: 12-25 48.6 7 Kindais Haff: 147-8 7 Kindais Haff: 147-9 7 Kindai	f c g g g g g g g g s s s s s s s s s s s	Total FG-FGA 3-4 7-15 3-5 1-4 4-14 0-2 3-4 1-1 0-1 0-2 22-52 d half: 11 half: 1 half: 1 tte, Mark Boston C 2nd 3nd 3nd 3nd 3nd 3nd 3nd 3nd 3nd 3nd 3	3-Ptr FG-FGA 0-0 0-0 0-0 2-2 0-0 1-5 0-2 0-0 0-0 0-0 0-0 3-9 0-27 37.1 1-4 25.1 Resch	2-2 5-5 0-0 0-0 3-3 2-4 0-0 0-0 2-2 1-2 15-18 9% Gar 9% Gar ne.	0ff 1 2 0 0 0 0 0 2 0 0 0 4 9	Def 1 4 4 4 4 1 6 1 3 0 1 1 4 29 2-52 3-9 5-18	5 6 4 1 6 1 5 0 1 1 8 8 38 42. 33. 83.	1 3 1 4 1 1 3 3 2 0 2 2 2 20 3% 3% 3% 3%	8 19 8 2 12 2 6 6 2 2 1	2 2 3 2 0 1 1 0 0 0	3 0 0 6 1 4 1 2 2 0	1 1 3 1 1 1 1 0 0 0 0	0 0 2 2 0 0 1 1 1 1 1 8	22 32 31 24 34 16 15 16 2 8 200 Deadbaseboun 2
3 Alexa Coulombe 4 Mariella Fasoula 1 Nicole Boudreau 1 Nicole Boudreau 1 Nicole Boudreau 1 Martina Mosetti 3 Kelly Hughes 6 Ella Awobajo 4 Kailey Edwards 2 Emilee Daley 2 Katie Quandt Team 7 Total 7 Total 7 Total 6 September 12-25 48.0 FT % 1st Half: 12-25 48.0 FT % 1st Half: 12-35 48.0 FT % 1st Half: 13-4 75.0 FT % 1s	f c g g g g g g g g s 2nr. 1%	Total FG-FGM 3-4 7-15 3-5 1-4 4-14 0-2 3-4 1-1 0-2 22-52 d half: 11 d half: 12 d half: 1	3-Ptr FG-FGA 0-0 0-0 0-0 2-2 0-0 1-5 0-2 0-0 0-0 0-0 0-0 3-9 1-4 25.1 2-14 85.2 Reschollege-Nor	2-2 5-5 0-0 0-0 3-3 2-4 0-0 0-0 2-2 1-2 15-18	0ff 1 2 0 0 0 0 0 2 0 0 0 4 9	Def 1 4 4 4 4 1 6 1 3 0 1 1 4 29 2-52 3-9 5-18	5 6 4 1 6 1 5 0 1 1 8 8 38 42. 33. 83.	1 3 1 4 1 3 3 2 0 2 2 20 3% 3% 3% 3%	8 19 8 2 12 2 6 2 2 1 1 62	2 2 3 2 0 1 1 0 0 0	3 0 0 6 1 4 1 2 2 0	1 1 3 1 1 1 1 0 0 0 0	0 0 2 2 0 0 1 1 1 1 1 1 1 1 1 1 1 1 1 1	22 32 31 24 34 16 15 16 2 8 200
3 Alexa Coulombe 4 Mariella Fasoula 1 Nicole Boudreau 1 Nicole Boudreau 1 Martina Mosetti 3 Kelly Hughes 1 Stephanie Jones 0 Ella Awobajo 4 Kalley Edwards 2 Ernilee Daley 2 Katie Quandt Team Totals 76 % 1st Haff: 12-25 48.6 76 % 1st Haff: 12-5 48.6 76 fistals Kalley Forbern, Mark 1	f c g g g g g g g g s s s s s s s s s s s	Total FG-FGA 3-4 7-15 3-5 1-4 4-14 0-2 3-4 1-1 0-1 0-2 22-52 d half: 11 half: 1 half: 1 tte, Mark Boston C 2nd 3nd 3nd 3nd 3nd 3nd 3nd 3nd 3nd 3nd 3	3-Ptr FG-FGA 0-0 0-0 0-0 2-2 0-0 1-5 0-2 0-0 0-0 0-0 0-0 3-9 1-4 25.1 2-14 85.2 Reschollege-Nor	2-2 5-5 0-0 0-0 3-3 2-4 0-0 0-0 2-2 1-2 15-18 9% Gar 9% Gar ne.	0ff 1 2 0 0 0 0 0 2 0 0 0 4 9	Def 1 4 4 4 4 1 6 1 1 3 0 1 1 1 4 29 2-52 3-9 5-18	5 6 4 1 6 1 5 0 1 1 8 8 38 42. 33. 83.	1 3 1 4 1 3 3 2 0 2 2 20 3% 3% 3% 3%	8 19 8 2 12 2 6 2 2 1 6 6 2 2 1	2 2 3 2 0 1 1 0 0 0	3 0 0 6 1 4 1 2 2 0	1 1 3 1 1 1 1 0 0 0 0	0 0 2 2 0 0 1 1 1 1 1 1 1 8 8 R 8 R 8 R 8 R 8 R 8 R	22 32 31 24 34 16 15 16 2 8 200 Deadba aboun 2

Dul	icial Basketball Box 5 ke vs #16/20 Miami /07/16 1:00 p.m. at														
. ,	ke 53 • 17-8, 6-5 AC				. ,			-, -							
			Total	3-Ptr		Rel	houn	ds							
	Player		FG-FGA	FG-FGA	FT-FTA	Off	Def	Tot	PF	TP	Δ	то	RIL	SH	Min
22	Oderah Chidom	f	6-12	0-0	6-9	1	4	5	-5	18	0	1	2	1	34
30	Amber Henson		3-10	1-2	2-2	2	3	5	3	9	2	2	3	2	31
03	Angela Salvadores	9	1-8	0-3	1-2	1	4	5	2	3	3	ĩ	0	1	28
15	Kyra Lambert	9	0-5	0-2	0-0	0	1	1	3	0	2	2	0	0	28
23	Rebecca Greenwell	0	4-14	2-6	6-7	2	5	7	4	16	1	3	0	2	37
12	Mercedes Riggs		0-0	0-0	0-0	0	0	0	1	0	0	0	0	0	1
13	Crystal Primm		3-9	0-0	1-2	2	3	5	3	7	0	0	0	2	26
14	Faith Suggs		0-2	0-2	0-2	1	4	5	1	0	0	2	0	0	5
34	Lynee Belton		0-0	0-0	0-0	1	1	2	1	0	0	1	0	0	5
35	Erin Mathias		0-1	0-0	0-0	0	0	0	0	0	0	1	1	0	5
	Team					5	1	6							
	Totals		17-61	3-15	16-24	15	26	41	23	53	8	13	6	8	200
3FG FT	i % 1st Half: 4-33 12.1% % 1st Half: 0-9 0.0% % 1st Half: 3-8 37.5% 6/20 Miami 61 • 20-	2n 2n	half: 13	-6 50.0	9% Gar	ne: 1 ne: ne: 1	3-15	20	1.0%						Deadball ebounds 3
	-,	., -	Total	3-Ptr			boun								
	Player		FG-FGA	FG-FGA	FT-FTA	Off	Def	Tot	PF	TP	Α	TO	Blk	Stl	Min
20	Keyona Hayes	f	5-6	0-0	3-6	4	3	7	2	13	2	2	0	2	31
30	Erykah Davenport	c	1-5	0-0	4-4	3	12	15	4	6	1	3	1	0	22
03	Jessica Thomas	9	4-10	4-7	1-2	1	4	5	2	13	4	0	0	0	38
10	Michelle Woods	9	0-3	0-2	0-0	0	2	2	4	0	1	1	0	0	
23	Adrienne Motley	9	6-18	3-9	6-9	1	0	1	1	21	1	2	1	2	34
00	Keyanna Harris		0-1	0-0	0-0	0	3	3	1	0	0	0	0	0	
01	Laura Cornelius		1-3	1-3	0-0	1	4	5	0	3	3	4	0	0	23
21	Emese Hof		1-5	0-0	1-6	1	5	6	4	3	2	2	1	0	18
25	Khaila Prather Team		1-2	0-0	0-0	0	0	0	2	2	0	2	1	1	9
_	Totals		19-53	8-21	15-27	14	34	48	20	61	14	17	4	5	200
3FG	% 1st Half: 8-23 34.8% % 1st Half: 5-10 50.0% % 1st Half: 6-12 50.0%	2n	half: 11	-30 36.7 -11 27.3	7% Gar 8% Gar	ne: 1 ne: ne: 1	19-53 8-21	35	.8%	011					Deadball bebounds 6
Tech Atte	ials: Eric Brewton, Bryan Br inical fouls: Duke-None. #16 indance: 1293	5/20	Miami-Nor	ne.											
	re by periods	1st	2nd 3rd		Total		Point		In Paint	O T/		2nd hano			Bench
Duk	e i/20 Miami	9	2 25		53 61		DU	ia.	20	1	2	15		1	7
			12 1/	11/	01		UM		18	9		16		В	8
Large	FG - DU 4th-00:07, UM 4th-01: est lead - DU by 2 1st-09:09, U ed for 00:14, UM led for 36:03.	M by								core ti ead ch					
טט k	ed for uu:14. uM led for 36:03.	Game	was tied	ror u3:43.		_	_	_	_	_	_	_	_	_	

#1	9/17 Miami 58 • 21-4	, 9	-3 ACC												
			Total	3-Ptr			oun								
	Player		FG-FGA	FG-FGA	FT-FTA	Off	Def			TP	Α	TO	Blk	Stl	Min
20	Keyona Hayes	f	6-9	1-1	3-4	1	4	5	2	16	1	2	0	2	32
30	Erykah Davenport	f	5-7	0-0	2-4	0	4	4	3	12	0	1	2	0	23
03	Jessica Thomas	g	4-9	1-5	1-4	0	4	4	2	10	3	1	0	0	34
10	Michelle Woods	9	0-2	0-0	0-0	0	1	1	4	0	2	2	0	2	18
23	Adrienne Motley	9	4-11	2-5	3-4	0	4	4	4	13	1	0	0	2	38
00	Keyanna Harris		1-1	0-0	0-0	0	1	1	2	2	1	0	0	0	9
01	Laura Cornelius Emese Hof		1-5	1-4 0-0	0-0	1	0	1	0	2	1	2	2	0	22 18
21	Khaila Prather		0-0	0-0	0-0	0	2	2	2	0	0	2	0	0	18
25	Team		0-0	0-0	0-0	3	2	5		U	U	2	U	U	ь
_	Totals	_	22-49	5-15	9-16	6	24	30	19	58	11	12	5	6	200
	T % 1st Half: 2-4 50.0% corgia Tech 55 • 14-11,			-12 58 3-Ptr	1% Gan		ooun		1.370						1,1
			-8 ACC Total	3-Ptr	FT-FTA	Reb		ds Tot		TP	А	то	Blk	Stl	Min
Ge	eorgia Tech 55 • 14-11,		-8 ACC Total	3-Ptr		Reb Off	Def 1	ds		2	A 1	TO 3	Blk 0	Stl 0	
## 10 54	eorgia Tech 55 • 14-11, Player Katarina Vuckovic Roddreka Rogers	, 4	FG-FGA 1-10 7-13	3-Ptr FG-FGA 0-4 0-0	FT-FTA 0-0 1-2	Reb Off 4	Def 1 9	ds Tot 5	PF 0 4	15	1	3	0	0	Min 33 37
## 10 54	Player Katarina Vuckovic Roddreka Rogers Imani Tilford	, 4	-8 ACC Total FG-FGA 1-10 7-13 1-5	3-Ptr FG-FGA 0-4 0-0 0-0	FT-FTA 0-0 1-2 2-6	Reb Off 4 5	Def 1 9 2	ds Tot 5 14	PF 0 4 3	2 15 4	1 2	3 1 4	0 0 2	0 1 1	Min 33 37 27
## 10 54 00 02	Player Katarina Vuckovic Roddreka Rogers Imani Tilford Aaliyah Whiteside	f f g g	FG-FGA 1-10 7-13 1-5 5-13	3-Ptr FG-FGA 0-4 0-0 0-0 1-1	FT-FTA 0-0 1-2 2-6 9-9	Reb Off 4 5 1	Def 1 9 2 7	ds Tot 5 14 3	PF 0 4 3 1	2 15 4 20	1 1 2	3 1 4 2	0 0 2 0	0 1 1 2	Min 33 37 27 38
## 10 54 00 02 55	Player Katarina Vuckovic Roddreka Rogers Imani Tilford Aaliyah Whiteside Antonia Peresson	f f g	FG-FGA 1-10 7-13 1-5 5-13 2-8	3-Ptr FG-FGA 0-4 0-0 0-0 1-1 1-7	FT-FTA 0-0 1-2 2-6 9-9 0-0	Reb Off 4 5 1 3	Def 1 9 2 7	ds Tot 5 14 3 10	PF 0 4 3 1 2	2 15 4 20 5	1 1 2 1 0	3 1 4 2 1	0 0 2 0	0 1 1 2 0	Min 33 37 27 38 22
## 10 54 00 02 55 05	Player Katarina Vuckovic Roddreka Rogers Imani Tilford Aaliyah Whiteside Antonia Peresson Ciani Cryor	f f g g	7-13 1-5 5-13 2-8 2-8	3-Ptr FG-FGA 0-4 0-0 0-0 1-1 1-7 2-3	FT-FTA 0-0 1-2 2-6 9-9 0-0 0-0	Ret Off 4 5 1 3 0	Def 1 9 2 7 1	ds Tot 5 14 3 10 1	PF 0 4 3 1 2 4	2 15 4 20 5 6	1 2 1 0 4	3 1 4 2 1 2	0 0 2 0 0	0 1 1 2 0	Min 33 37 27 38 22 21
## 10 54 00 02 55 05	Player Katarina Vuckovic Roddreka Rogers Imani Tilford Aaliyah Whiteside Antonia Peresson Ciani Cryor Simina Avram	f f g g	7-13 1-5 5-13 2-8 2-8 0-1	3-Ptr FG-FGA 0-4 0-0 0-0 1-1 1-7 2-3 0-0	FT-FTA 0-0 1-2 2-6 9-9 0-0 0-0 1-2	Ret Off 4 5 1 3 0 3	Def 1 9 2 7 1 1	ds Tot 5 14 3 10 1 4 3	PF 0 4 3 1 2 4 2	2 15 4 20 5 6	1 2 1 0 4 0	3 1 4 2 1 2	0 0 2 0 0 0	0 1 1 2 0 1	Min 33 37 27 38 22 21
## 10 54 00 02 55 05 14	player Katarina Vuckovic Roddreka Rogers Imani Tilford Aaliyah Whiteside Antonia Peresson Ciani Cryor Simina Avram	f f g g	7-13 1-5 5-13 2-8 2-8 0-1 0-0	3-Ptr FG-FGA 0-4 0-0 0-0 1-1 1-7 2-3 0-0 0-0	FT-FTA 0-0 1-2 2-6 9-9 0-0 0-0 1-2 0-0	Ret Off 4 5 1 3 0	Def 1 9 2 7 1 1 0	ds Tot 5 14 3 10 1 4 3	PF 0 4 3 1 2 4 2 0	2 15 4 20 5 6 1	1 2 1 0 4 0	3 1 4 2 1 2 1 0	0 0 2 0 0 0 0	0 1 1 2 0 1 0	Min 33 37 27 38 22 21 9
## 10 54 00 02 55 05 14	Player Katarina Vuckovic Roddreka Rogers Imani Tilford Aaliyah Whiteside Antonia Peresson Ciani Cryor Simina Avram	f f g g	7-13 1-5 5-13 2-8 2-8 0-1	3-Ptr FG-FGA 0-4 0-0 0-0 1-1 1-7 2-3 0-0	FT-FTA 0-0 1-2 2-6 9-9 0-0 0-0 1-2	Reb Off 4 5 1 3 0 3 3	Def 1 9 2 7 1 1	ds Tot 5 14 3 10 1 4 3	PF 0 4 3 1 2 4 2	2 15 4 20 5 6	1 2 1 0 4 0	3 1 4 2 1 2	0 0 2 0 0 0	0 1 1 2 0 1	Min 33 37 27 38 22 21
## 10 54 00 02 55 05 14 15	player Katarina Vuckovic Roddreka Rogers Imani Tilford Aaliyah Whiteside Antonia Peresson Ciani Cryor Simina Avram Chelsea Guimaraes Zaire O'Neil	f f g g	7-13 1-5 5-13 2-8 2-8 0-1 0-0	3-Ptr FG-FGA 0-4 0-0 0-0 1-1 1-7 2-3 0-0 0-0	FT-FTA 0-0 1-2 2-6 9-9 0-0 0-0 1-2 0-0	Reb Off 4 5 1 3 0 3 3 0 0 2	Def 1 9 2 7 1 1 0	ds Tot 5 14 3 10 1 4 3 1	PF 0 4 3 1 2 4 2 0	2 15 4 20 5 6 1 0 2	1 2 1 0 4 0	3 1 4 2 1 2 1 0	0 0 2 0 0 0 0	0 1 1 2 0 1 0 0	Min 33 37 27 38 22 21 9
## 10 54 00 02 55 05 14 15 21	orgia Tech 55 • 14-11, Player Katarina Vuckovic Roddreka Rogers Imani Tilford Aaliyah Whiteside Antonia Peresson Clani Cryor Simina Avram Chelsea Guimaraes Zaire O'Nell Team	f f g g	Total FG-FGA 1-10 7-13 1-5 5-13 2-8 2-8 0-1 0-0 1-5	3-Ptr FG-FGA 0-4 0-0 0-0 1-1 1-7 2-3 0-0 0-0 0-0	FT-FTA 0-0 1-2 2-6 9-9 0-0 0-0 1-2 0-0 0-2	Ret Off 4 5 1 3 0 3 3 0 0 2 21	Def 1 9 2 7 1 1 0 1 1 2	ds Tot 5 14 3 10 1 4 3 1 1 4 4 4 4 4 4 4 4	PF 0 4 3 1 2 4 2 0 1	2 15 4 20 5 6 1 0 2	1 1 2 1 0 4 0 0	3 1 4 2 1 2 1 0 0	0 0 2 0 0 0 0	0 1 1 2 0 1 0 0 0	Min 33 37 27 38 22 21 9 2 11
## 10 54 00 02 55 05 14 15 21	progia Tech 55 • 14-11, Player Katarina Vuckovic Katarina Vuckovic Roddreka Rogers Imani Tilford Aaliyah Whiteside Antonia Peresson Clani Cryor Simina Avram Chelsea Guimaraes Zaire O'Neil Team Totals Totals % 1st Haft: 8-32 25.0%	f f g g g	Total FG-FGA 1-10 7-13 1-5 5-13 2-8 2-8 0-1 1-5 19-63	3-Ptr FG-FGA 0-4 0-0 0-0 1-1 1-7 2-3 0-0 0-0 0-0	FT-FTA 0-0 1-2 2-6 9-9 0-0 0-0 1-2 0-0 0-2 13-21	Reb Off 4 5 1 3 0 3 3 0 0 2	Def 1 9 2 7 1 1 0 1 1 2 25	ds Tot 5 14 3 10 1 4 3 1 1 4 4 4 6	PF 0 4 3 1 2 4 2 0 1 1 17 1.2%	2 15 4 20 5 6 1 0 2	1 1 2 1 0 4 0 0	3 1 4 2 1 2 1 0 0	0 0 2 0 0 0 0	0 1 1 2 0 1 0 0 0	Min 33 37 27 38 22 21 9 2 11 200
## 10 54 00 02 55 05 14 15 21	progia Tech 55 • 14-11, Player Katarina Vuckovic Katarina Vuckovic Roddreka Rogers Imani Tilford Aaliyah Whiteside Antonia Peresson Camic Ore Cami	f f g g g	Total FG-FGA 1-10 7-13 1-5 5-13 2-8 2-8 0-1 1-5 19-63	3-Ptr FG-FGA 0-4 0-0 0-0 1-1 1-7 2-3 0-0 0-0 0-0 4-15	FT-FTA 0-0 1-2 2-6 9-9 0-0 0-0 1-2 0-0 0-2	Ret Off 4 5 1 3 0 3 3 3 0 0 2 21 nne: 1	Def 1 9 2 7 1 1 0 1 1 2 25 9-63 4-15	ds Tot 5 14 3 10 1 4 3 1 1 4 4 46	PF 0 4 3 1 2 4 2 0 1 177.2% i.7%	2 15 4 20 5 6 1 0 2	1 1 2 1 0 4 0 0	3 1 4 2 1 2 1 0 0	0 0 2 0 0 0 0	0 1 1 2 0 1 0 0 0	Min 33 37 27 38 22 21 9 2 11 200
## 10 54 00 02 55 05 14 15 21 FG 3FG F	progia Tech 55 • 14-11, Player Katarina Vuckovic Katarina Vuckovic Roddreka Rogers Imani Tilford Aaliyah Whiteside Antonia Peresson Clani Cryor Simina Avram Chelsea Guimaraes Zaire O'Neil Team Totals White Hari 8-32 25.0% % 1at Half: 8-32 33.3% % 1at Half: 8-3 33.3%	f f g g g 2nd	-8 ACC Total FG-FGA 1-10 7-13 1-5 5-13 2-8 0-1 0-0 1-5 19-63	3-Ptr FG-FGA 0-4 0-0 0-0 1-1 1-7 2-3 0-0 0-0 0-0 4-15 -31 35.1 -6 16.1 13 69.2	FT-FTA 0-0 1-2 2-6 9-9 0-0 0-0 1-2 0-0 0-2	Reb Off 4 5 1 3 0 3 3 3 0 0 2 21 ne: 1	Def 1 9 2 7 1 1 0 1 1 2 25 9-63 4-15	ds Tot 5 14 3 10 1 4 3 1 1 4 4 46	PF 0 4 3 1 2 4 2 0 1 177.2% i.7%	2 15 4 20 5 6 1 0 2	1 1 2 1 0 4 0 0	3 1 4 2 1 2 1 0 0	0 0 2 0 0 0 0	0 1 1 2 0 1 0 0 0	Min 33 37 27 38 22 21 9 2 11 200
## 10 54 00 02 55 05 14 15 21 FG 3FG F	progia Tech 55 • 14-11, Player Katarina Vuckovic Katarina Vuckovic Roddreka Rogers Imani Tilford Aaliyah Whiteside Antonia Peresson Camic Ore Cami	f f g g g 2nd	FG-FGA 1-10 7-13 1-5 5-13 2-8 0-1 0-0 1-5 19-63 1 half: 11 1 half: 9-	3-Ptr FG-FGA 0-4 0-0 0-0 1-1 1-7 2-3 0-0 0-0 0-0 4-15 -6 16::-13 69:2	FT-FTA 0-0 1-2 2-6 9-9 0-0 1-2 0-0 0-2 13-21 5% Gan	Reb Off 4 5 1 3 0 3 3 3 0 0 2 21 ne: 1	Def 1 9 2 7 1 1 0 1 1 2 25 9-63 4-15	ds Tot 5 14 3 10 1 4 3 1 1 4 4 46	PF 0 4 3 1 2 4 2 0 1 177.2% i.7%	2 15 4 20 5 6 1 0 2	1 1 2 1 0 4 0 0	3 1 4 2 1 2 1 0 0	0 0 2 0 0 0 0	0 1 1 2 0 1 0 0 0	Min 33 37 27 38 22 21 9 2 11 200
## 10 54 00 02 55 05 14 15 21 FC 3FC F	progia Tech 55 • 14-11, Player Katarina Vuckovic Katarina Vuckovic Roddreka Rogers Imani Tilford Aaliyah Whiteside Antonio Peresson Simina Avram Chelses Guimaraes Zaire O'Nell Team Totals % 1st Haff: 8-12 25.0% % 1st Haff: 8-32 35.0% % 1st Haff: 4-8 50.0%	f f g g g 2nd	FG-FGA 1-10 7-13 1-5 5-13 2-8 0-1 0-0 1-5 19-63 1 half: 11 1 half: 9-	3-Ptr FG-FGA 0-4 0-0 0-0 1-1 1-7 2-3 0-0 0-0 0-0 4-15 -6 16::-13 69:2	FT-FTA 0-0 1-2 2-6 9-9 0-0 1-2 0-0 0-2 13-21 5% Gan	Reb Off 4 5 1 3 0 3 3 3 0 0 2 21 ne: 1	Def 1 9 2 7 1 1 0 1 1 2 25 9-63 4-15	ds Tot 5 14 3 10 1 4 3 1 1 4 4 46	PF 0 4 3 1 2 4 2 0 1 177.2% i.7%	2 15 4 20 5 6 1 0 2	1 1 2 1 0 4 0 0	3 1 4 2 1 2 1 0 0	0 0 2 0 0 0 0	0 1 1 2 0 1 0 0 0	Min 33 37 27 38 22 21 9 2 11 200
## 10 54 00 02 55 05 14 15 21 FC 3FC F Offit Tech	progia Tech 55 • 14-11, Player Katarina Vuckovic Katarina Vuckovic Roddreka Rogers Imani Tilford Adilyah Whiteside Adilyah Whiteside Adilyah Whiteside Adilyah Whiteside Ciani Cryor Simina Avram Chelsea Guimaraes Zaire O'Nell Team Totals 76 1st Haff: 8-32 5.0%, % 1st Haff: 8-3 31.3% % 1st Haff: 8-4 50.0% % 1st Haff: 4-8 50.0% includes: 50 50 50 50 50 50 50 50 50 50 50 50 50	f f g g g 2nc	-8 ACC Total FG-FGA 1-10 7-13 1-5 5-13 2-8 2-8 0-1 0-0 1-5 19-63 I half: 11 I half: 9 kngelica S Georgia T	3-Ptr FG-FGA 0-4 0-0 0-0 1-1 1-7 2-3 0-0 0-0 4-15 -31 35.5 -6 16.1 13 69.2 uffren ech-None	FT-FTA 0-0 1-2 2-6 9-9 0-0 0-0 1-2 0-0 0-2 13-21 13-21	Reb Off 4 5 1 3 0 3 3 3 0 0 2 21 ne: 1	Def 1 9 2 7 1 1 0 1 1 2 25 9-63 4-15	ds Tot 5 14 3 10 1 4 3 1 1 4 4 46	PF 0 4 3 1 2 4 2 0 1 1 17 1.2% i.7% i.9%	2 15 4 20 5 6 1 0 2	1 1 2 1 0 4 0 0 1	3 1 4 2 1 2 1 0 0	0 0 2 0 0 0 0 0 0	0 1 1 2 0 1 0 0 0 0	Min 33 37 27 38 22 21 9 2 11 200
## 10 54 00 02 55 05 14 15 21 FC 3FC F Office Atte	prigia Tech 55 • 14-11, Player Katarina Vuckovic Katarina Vuckovic Roddreka Rogers Roddreka Rogers Aaliyah Whiteside Antonia Peresson Ciani Cryor Simina Avram Chelese Guimaraes Zaire O'Nell Totals 70, 1st Hair 8-32 25,0% 70, 1st Hair 8-32 33,3% 70, 1st Hair 8-32 5,0% 70, 1st Hair 8-30,0% Calais: Dee Kantner, Jules Gallier Localis: Dee Kantner, Jules Gallier Localis: Technical Router 8-19,17 Haim-live Localis Lo	f f g g g 2nc	FG-FGA 1-10 7-13 1-5 5-13 2-8 0-1 0-0 1-5 19-63 1 half: 11 1 half: 9-	3-Ptr FG-FGA 0-4 0-0 0-0 1-1 1-7 2-3 0-0 0-0 0-0 4-15 -31 35.! -6 16.: -13 69.: uffren ech-None	FT-FTA 0-0 1-2 2-6 9-9 0-0 1-2 0-0 0-2 13-21 5% Gan	Ret Off 4 5 1 3 0 3 3 0 0 2 21 ne: 1	Def 1 9 2 7 1 1 0 1 1 2 25 9-63 4-15	ds Tot 5 14 3 10 1 4 3 1 1 4 46 61	PF 0 4 3 1 2 4 2 0 1 177.2% i.7%	2 15 4 20 5 6 1 0 2	1 1 2 1 0 4 0 0 1	3 1 4 2 1 2 1 0 0	0 0 0 0 0 0 0 0 0	0 1 1 2 0 1 0 0 0 0	Min 33 37 27 38 22 21 9 2 11 200

Official Basketball Box #19/17 Miami vs #3/3				als Fi	nal s	Stat	isti	ics						
02/14/16 1 p.m. at No				rcell Pa	vilio	n)								
#19/17 Miami 69 • 21	-5. 9	-4 ACC												
,	-, -	Total	3-Ptr		Reh	oun	15							
** Player				FT-FTA	Off	Def	Tot	PF	TP	A	TO	Blk	Stl	Min
20 Keyona Hayes	ſ	1-4	0-1	0-0	1	1	2	1	2	1	2	0	2	18
30 Erykah Davenport	- 1	1-5	0-0	2-2	1	1	2	1	4	0	3	1	0	14
03 Jessica Thomas	9	5-12	2-7	0-0	1	3	4	3	12	5	1	1	0	31
10 Michelle Woods	9	3-7	1-4	2-2	0	2	2	2	9	1	4	0	2	21
23 Adrienne Motley	9	3-13	2-6	0-0	0	0	0	3	8	3	0	0	1	25
00 Keyanna Harris		0-2	0-0	3-4	0	1	1	2	3	0	2	0	0	9
01 Laura Cornelius		0-4	0-2	0-0	0	2	2	4	0	0	2	0	2	22
os Nigia Greene		3-6	2-3	0-0	0	0	0	0	8	1	0	0	2	13
21 Emese Hof		5-9	0-0	2-2	3	2	5	4	12	0	1	2	0	18
22 Zada Williams		2-2	0-0	1-2	0	1	1	0	5	2	0	0	2	8
25 Khaila Prather		3-4	0-0	0-2	4	2	6	1	6	1	2	3	3	21
Team					1	1	2							
Totals		26-68	7-23	10-14	11	16	27	21	69	14	17	7	14	200
#3/3 Notre Dame 90 •	24-	1, 12-0 Total	3-Ptr		Reb	oun	ds							
** Player		FG-FGA	FG-FGA	FT-FTA	Off I	Def :	Tot	PF	TP		TO	Blk	Stl	Min
11 Brianna Turner	f	7-10	0-0	1-3	4	2	6	1	15	3	1	6	0	24
33 Kathryn Westbeld	f	3-5	0-0	0-0	4	4	8	1	6	1	1	0	0	14
15 Lindsay Allen	q	4-6	0-0	4-6	0	3	3	2	12	2	3	0	0	16
22 Madison Cable	9	3-6	1-2	2-2	0	8	8	0	9	3	0	0	3	23
23 Michaela Mabrey	9	2-4	2-4	2-2	0	0	0	1	8	0	4	0	2	28
02 Arike Ogunbowale		5-8	0-2 2-3	8-9	2	4	6	0	18	3	7	0	2	25
03 Marina Mabrey 14 Mychal Johnson		5-10 1-5	0-1	2-2	0	1	1	1 4	4	4	1	2	0	18
21 Kristina Nelson		0-3	0-1	0-0	2	2	4	0	0	1	1	0	0	10
24 Hannah Huffman		1-1	0-0	0-0	0	2	2	0	2	0	1	0	0	14
35 Diamond Thompson		1-1	0-0	0-0	0	ñ	0	3	2	0	3	0	0	5
Team					1	1	2	-	-	-	-	Ť	Ť	_
Totals		32-59	5-12	21-26	14	32	46	13	90	18	23	8	10	200
FG % 1st Half: 16-26 61 59		half: 16			ne: 3				1					headhal
3FG % 1st Half: 3-5 60.09 FT % 1st Half: 9-10 90.09	6 2ni		-7 28.6	5% Gar	ne: 3 ne: 5	5-12	41	.7%						ebound 2,1
Officials: Billy Smith, Dennis De Technical fouls: #19/17 Miami-	Mayo,	#3/3 Not	arrock	None										
Attendance: 9149	worle.	-3,3 NOL	e ballie-	reone.										
Score by periods	1st	2nd 3rd	4th	Total				In	0	rr	2nd		st	
#19/17 Miami	14	11 15		69		Point	s	Paint 30	T/	0 0	hance		aak	Bench 34
#3/3 Notre Dame	26	18 28	18	90		ND ND		30 44	2		9 15		3	34 40
														-
Last FG - UM 4th-00:23, ND 4th-01	:36.							S	core t	ied - I	0 time	s.		

Official Basketball Box Score Game Totals Final Statistics Virginia Tech vs #18/17 Miami											
Virginia Tech vs #18/1 02/21/16 4:03 p.m. at		d Conto	r I Corr	ı Cabi	ar E	1-					
02/21/16 4:03 p.m. at	Dankonite	u Cente	r Cora	ii Gabi	es, r	ıd.					
Virginia Tech 56 • 15-1	2, 3-11 A										
	Total	3-Ptr		Rebou							
## Player		FG-FGA				PF	TP		TO E		ti Min
04 Hannah Young	* 6-17	2-8	1-2		3 4	3	15	2	4	0	1 43
os Vanessa Panousis	* 3-11	1-4	0-0	1 4		5	7	0	4		0 31
24 Taijah Campbell	* 2-5	0-0	2-2	2 10		5	6	1	3	4	1 38
25 Samantha Hill	* 0-1	0-0	0-0		1 1	4	0	1	4	0	1 28
40 Dominique Powell	* 1-1	0-0	0-0		2 3	5	2	1	0	1	1 12
02 Sidney Cook	1-11	1-5	14-15		3 9	3	17	1	2	1	3 35
12 Chanette Hicks	4-8	0-0	1-2		1 2	4	9	4	6	0	3 33
35 Tara Nahodil Team	0-1	0-0	0-0		0 6	0	0	0	0	1	0 5
Totals	17-55	4-17	18-21	8 34		29	56	10	23	7 1	0 225
											-1
FG % 1st Half: 9-23 39.1% 3FG % 1st Half: 2-7 28.6%		7-24 29.		1-8	12.59			17-5		0.9%	Deadball Rebounds
	2nd half: 1			3-4	75.09			18-2			2
			J. 01.		, 5.0 ,	0 0	anne.	10 1		3.7 70	
#18/17 Miami 67 • 22-	5, 10-4 A										
	Total	3-Ptr		Rebou							
## Player	FG-FG	FG-FGA	FT-FTA	Off De	f Tot	PF	TP	Α	TO E	Blk S	tl Min
03 Jessica Thomas	* 1-6	1-4	4-8		5 5	2	7	4	1	0	1 31
10 Michelle Woods	* 2-10	2-4	3-4		3 3	4	9	4	3	0	2 33
23 Adrienne Motley	* 3-9	2-4	4-6		3 5	3	12	3	2	0	1 30
25 Khaila Prather	* 1-2	0-0	0-3) 1	2	2	0	2	0	1 14
30 Erykah Davenport	* 2-6	0-1	1-4	3 4		3	5	2	2	1	1 24
00 Keyanna Harris	1-3	0-1	0-0		1 1	1	2	0	0		0 9
01 Laura Cornelius	1-2	1-1	0-0		2 2	1	3	1	2	0	0 23
os Nigia Greene	2-3	2-3	0-0		1 1	1	6	0	1		0 9
20 Keyona Hayes	2-5	0-0	2-2		1 2	2	6	2	1	0	2 17
21 Emese Hof	3-7	0-0	9-11		5 7	4	15	0	3	1	1 31
22 Zada Williams	0-1	0-0	0-0	0 :	1 1	0	0	0	0	0	0 4
Team Totals	18-54	8-18	23-38	13 3		23	67	16	18	2	9 225
Iotais	118-54	8-18	23-38	13 3.	44	23	6/	16	18	2	9 225
FG % 1st Half: 10-24 41.7%		5-25 20.0		3-5	60.09			18-5			Deadball
3FG % 1st Half: 4-8 50.0% FT % 1st Half: 3-5 60.0%		3-9 33.		1-1 10-16	100.			8-18			Rebounds 4
F1 76 15t Hall. 3-3 00.07	2110 Hall. 1	0-17 36.0	376 01.	10-10	02.31	0 0	airie.	23-3	10 00	3.370	
Officials: Tom Danaher, Kevin D	illard, Dawn N	larsh									
Technical fouls: Virginia Tech-N Attendance: 2180	one. #18/17 N	Iiami-None									
Attendance: 2180											
Score by periods	1st 2nd 3	rd 4th	OT Tot			In	Of		2nd	Fast	
Virginia Tech	18 6 1	1 15	6 50		ints	Paint	T/		nance 4	Break	
#18/17 Miami	11 16 1	1 12	17 67	7 VT	1	16 20	21		12	4	26 32
Last FG - VT OT-04:18, UM OT-00 Largest lead - VT by 9 1st-01:35. U	:14. M by 11 OT-00	14					ore ti	ed - 4 anged	times		
/T led for 16:25. UM led for 24:21.											



#1	7/17 Miami 67 • 22-	#17/17 Miami 67 • 22-7, 10-6 ACC Total 3-Ptr Rehounds													
			Total	3-Ptr											
::	Player		FG-FGA	FG-FGA	FT-FTA	Off	Def	Tot	PF	TP	A	TO	Blk	Stl	Mi
20	Keyona Hayes	f	5-8	0-0	0-0	1	8	9	3	10	3	4	1	1	3.
30	Erykah Davenport	f	3-5	0-0	3-4	2	5	7	5	9	0	5	2	5	3
03	Jessica Thomas	q	5-9	3-4	1-2	2	0	2	5	14	2	3	0	0	2
10	Michelle Woods	q	2-6	0-4	1-1	1	2	3	3	5	3	2	1	2	
23	Adrienne Motley	9	6-16	2-6	4-6	3	4	7	1	18	2	4	0	2	3
01	Laura Cornelius		1-3	0-2	1-2	0	1	1	1	3	2	2	0	0	2
05	Nigia Greene		1-2	1-1	0-0	0	0	0	0	3	0	0	0	0	
21	Emese Hof		2-5	0-0	1-2	2	1	3	4	5	0	2	0	0	1
25	Khaila Prather		0-0	0-0	0-0	0	0	0	0	0	0	0	0	0	
	Team					0	2	2							
	Totals		25-54	6-17	11-17	11	23	34	22	67	12	22	4	10	20
FI	6 % 1st Half: 13-28 46.4% 6 % 1st Half: 2-9 22.2% 6 % 1st Half: 2-4 50.0%	6 2nd	half: 12 half: 4 half: 9	-8 50.0 -13 69.2	% Gan	ne: 1	6-17		.3%					R	Dead tebou 7
FI	5 % 1st Half: 2-9 22.2% 6 % 1st Half: 2-4 50.0% 2/12 Florida State 7	6 2nd	i haif: 4 i haif: 9- 23-6, 1: Total	-8 50.0 13 69.2 3-3 ACC 3-Ptr	% Gan % Gan	ne: 1	6-17 11-17 Doun	35 64 ds	.7%					R	rebou 7
#1	5 % 1st Half: 2-9 22.2% F % 1st Half: 2-4 50.0% 2/12 Florida State 7	6 2nd 6 2nd	half: 4 half: 9- 23-6, 1: Total FG-FGA	-8 50.0 -13 69.2 3-3 ACC 3-Ptr FG-FGA	% Gan % Gan	ne: 1 ne: 1 Ret	6-17 1-17 ooun Def	35 64 ds Tot	.3% .7% PF	TP		то		Stl	Mi
#1	5 % 1st Half: 2-9 22.2% 7 % 1st Half: 2-4 50.0% 2/12 Florida State 7 Player Ivey Slaughter	6 2nd	1 half: 4 1 half: 9- 23-6, 1: Total FG-FGA 3-7	-8 50.0 13 69.2 3-3 ACC 3-Ptr FG-FGA 0-0	% Gan % Gan FT-FTA	Ret	6-17 11-17 5 5	ds Tot	.3% .7% PF	6	2	2	1	Stl 2	Mi 2
#1 #23 02	5 % 1st Half: 2-9 22.2% F % 1st Half: 2-4 50.0% 2/12 Florida State 7 Player Ivey Slaughter Adut Bulgak	6 2nd 6 2nd 70 • 3	1 half: 4 1 half: 9- 23-6, 1: Total FG-FGA 3-7 1-5	-8 50.0 13 69.2 3-3 ACC 3-Ptr FG-FGA 0-0 0-2	% Gan % Gan FT-FTA 0-1 0-0	Ret Off	6-17 11-17 5 5 3	35 64 ds Tot 6	.3% .7% PF 5 4	6	2	2	1	Sti 2	Mi 2'
#1 23 02 03	3 % 1st Half: 2-9 22.2% 1 % 1st Half: 2-4 50.0% 2/12 Florida State 7 Player Ivey Slaughter Adut Bulgak Emiah Bingley	6 2nd 6 2nd 70 • 3	1 half: 4 1 half: 9- 23-6, 1: Total FG-FGA 3-7 1-5 1-6	-8 50.0 13 69.2 3-3 ACC 3-Ptr FG-FGA 0-0 0-2 0-3	% Gan % Gan FT-FTA 0-1 0-0 0-0	Ret Off 1	6-17 11-17 5 00uni Def 5 3	35 64 ds Tot 6 5 2	.3% .7% PF 5 4 2	6 2 2	2 1 1	2 2 5	1 0 0	Stl 2 0 3	Mi 2 2 3
#1 23 02 03 10	5 % 1st Half: 2-9 22.2% 7 % 1st Half: 2-4 50.0% 2/12 Florida State 7 Player Ivey Slaughter Adut Bulgak Emiah Bingley Leticia Romero	6 2nd 6 2nd 70 • :	1 half: 4 1 half: 9- 23-6, 1: Total FG-FGA 3-7 1-5 1-6 8-14	-8 50.0 -13 69.2 3-3 ACC 3-Ptr FG-FGA 0-0 0-2 0-3 2-4	% Gan % Gan 7 Gan	Ret Off 1 2 1 0	6-17 11-17 5 00uni Def 5 3 1	35 64 ds Tot 6 5 2	.3% .7% PF 5 4 2	6 2 2 24	2 1 1	2 2 5 3	1 0 0	Stl 2 0 3 0	Mi 2: 2: 3: 3:
#1 23 02 03 10 12	5 % 1st Half: 2-9 22.2% F % 1st Half: 2-4 50.0% 2/12 Florida State 7 Player Ivey Slaughter Adut Bulgak Emiah Bingley Leticia Romero Brittany Brown	6 2nd 6 2nd 70 • 3	1 half: 4 1 half: 9- 23-6, 1: Total FG-FGA 3-7 1-5 1-6 8-14 0-5	-8 50.0 -13 69.2 3-3 ACC 3-Ptr FG-FGA 0-0 0-2 0-3 2-4 0-2	% Gan % Gan 7 Gan	Ret Off 1 2 1 0 2	6-17 11-17 5 00uni Def 5 3 1 5 0	35 64 ds Tot 6 5 2 5	PF 5 4 2 3 1	6 2 2 24 0	2 1 1 4	2 5 3 2	1 0 0 1	Stl 2 0 3 0 0	Mi 2: 2: 3: 3: 2:
#1 #2 23 02 03 10 12 11	5 % 1st Half: 2-9 22.2% 7 % 1st Half: 2-4 50.0% 2/12 Florida State 7 Player Ivey Slaughter Adut Bulgak Emiah Bingley Leticia Romero Brittany Brown Maria Conde	6 2nd 6 2nd 70 • :	1 half: 4 1 half: 9 23-6, 1: Total FG-FGA 3-7 1-5 1-6 8-14 0-5 5-6	-8 50.0 13 69.2 3-Ptr FG-FGA 0-0 0-2 0-3 2-4 0-2 2-2	% Gan % Gan 7 Gan	Ret Off 1 2 1 0 2 2 2	5 3 1 5 0 0	ds Tot 5 2 5 2	.3% .7% PF 5 4 2 3 1 2	6 2 2 24 0 14	2 1 1 4 1 2	2 2 5 3 2 2	1 0 0 1 0	Stl 2 0 3 0 0 0 0	Mi 24 34 34 2 2 2
#1 #2 23 02 03 10 12 11 20	5 % 1st Half: 2-9 22.2% % 1st Half: 2-4 50.0% 2/12 Florida State 7 Player Ivey Slaughter Adut Bulgak Emiah Bingley Letticia Romero Brittany Brown Maria Conde Shakayla Thomas	6 2nd 6 2nd 70 • :	1 half: 4 half: 9 23-6, 1: Total FG-FGA 3-7 1-5 1-6 8-14 0-5 5-6 9-14	-8 50.0 69.2 3-Ptr FG-FGA 0-0 0-2 0-3 2-4 0-2 2-2 0-0	% Gan % Gan FT-FTA 0-1 0-0 0-0 6-8 0-2 2-3 4-5	Ret Off 1 2 1 0 2 2 0	5 3 1 5 0 0 1	ds Tot 6 5 2 5 2 1	PF 5 4 2 3 1 2 3	6 2 2 24 0 14 22	2 1 1 4 1 2 3	2 2 5 3 2 2 2	1 0 0 1 0 0	Stl 2 0 3 0 0 0 2	Mi 2 2 3 3 2 2 2 2
#1 #2 23 02 03 10 12 11 20	5% ist Half: 2-9 22.2% Fis Ist Half: 2-4 50.0% 2/12 Florida State 7 Player Ivey Slaughter Adut Bulgak Emiah Bingley Leticia Romero Brittany Brown Maria Conde Shakayla Thomas Kai James	6 2nd 6 2nd 70 • :	1 half: 4 1 half: 9 23-6, 1: Total FG-FGA 3-7 1-5 1-6 8-14 0-5 5-6	-8 50.0 13 69.2 3-Ptr FG-FGA 0-0 0-2 0-3 2-4 0-2 2-2	% Gan % Gan 7 Gan	Ret Off 1 2 1 0 2 2 0 0	5 3 1 5 0 0 1 0	35 64 ds Tot 6 5 2 5 2 2 1 0	.3% .7% PF 5 4 2 3 1 2	6 2 2 24 0 14	2 1 1 4 1 2	2 2 5 3 2 2	1 0 0 1 0	Stl 2 0 3 0 0 0 0	Mi 2 2 3 3 2 2 2 2
#1 #23 002 003 10 12 111 20	i% ist Half: 2-9 22.7% i% ist Half: 2-9 50.0% 2/12 Florida State 7 Player Ivey Glaughter Adut Bulgak Emiah Bingley Lettica Romero Brittany Brown Maria Conde Shakayla Thomas Kai James Team	6 2nd 6 2nd 70 • :	1 half: 4 half: 9 23-6, 1 Total FG-FGA 3-7 1-5 1-6 8-14 0-5 5-6 9-14 0-2	-8 50.0 13 69.2 3-Ptr FG-FGA 0-0 0-2 0-3 2-4 0-2 2-2 0-0 0-0	FT-FTA 0-1 0-0 0-0 6-8 0-2 2-3 4-5 0-0	Ret Off 1 2 1 0 2 2 0 0 3	5 3 1 5 0 0 1 0 2	35 64 ds Tot 6 5 2 5 2 2 2 1 0 5	PF 5 4 2 3 1 2 3 0	6 2 2 24 0 14 22 0	2 1 4 1 2 3 0	2 5 3 2 2 2 0	1 0 0 1 0 0 0	Stl 2 0 3 0 0 0 2 0	Mi 2' 2' 3' 3' 2 2'
#1 #23 002 003 10 12 111 20	5% ist Half: 2-9 22.2% Fis Ist Half: 2-4 50.0% 2/12 Florida State 7 Player Ivey Slaughter Adut Bulgak Emiah Bingley Leticia Romero Brittany Brown Maria Conde Shakayla Thomas Kai James	6 2nd 6 2nd 70 • :	1 half: 4 half: 9 23-6, 1: Total FG-FGA 3-7 1-5 1-6 8-14 0-5 5-6 9-14	-8 50.0 13 69.2 3-Ptr FG-FGA 0-0 0-2 0-3 2-4 0-2 2-2 0-0 0-0	% Gan % Gan FT-FTA 0-1 0-0 0-0 6-8 0-2 2-3 4-5	Ret Off 1 2 1 0 2 2 0 0 3	5 3 1 5 0 0 1 0	35 64 ds Tot 6 5 2 5 2 2 1 0	PF 5 4 2 3 1 2 3 0	6 2 2 24 0 14 22 0	2 1 1 4 1 2 3	2 5 3 2 2 2 0	1 0 0 1 0 0	Stl 2 0 3 0 0 0 2	Mi 2 2 3 3 2 2 2 2
#1 #23 02 03 10 12 11 20 42	;% ist Half: 2-9 22.2% No. ist Half: 2-9 50.0% 2/12 Florida State 7 Player Ivey Slaughter Adut Bulgak Emiah Bingley Leticia Romero Brittany Brown Maria Conde Shakayla Thomas Kai James Team Totals 10 12-33 36.4%	6 2nd 6 2nd 70 • :	1 half: 4 half: 9 23-6, 1: Total FG-FGA 3-7 1-5 1-6 8-14 0-5 5-6 9-14 0-2 27-59	-8 50.0 13 69.2 3-3 ACC 3-Ptr FG-FGA 0-0 0-2 0-3 2-4 0-2 2-2 2-2 0-0 0-0	FT-FTA 0-1 0-0 0-0 6-8 0-2 2-3 4-5 0-0 12-19	Ret Off 1 2 1 0 2 2 0 0 3 11 ne: 2	5 3 1 5 0 0 1 0 2 17	ds Tot 6 5 2 5 2 2 1 0 5 28	.3% .7% .7% 5 4 2 3 1 2 3 0	6 2 2 24 0 14 22 0	2 1 4 1 2 3 0	2 5 3 2 2 2 0	1 0 0 1 0 0 0	Stl 2 0 3 0 0 0 0 2 0 7	Mi 2 2 3 3 2 2 2 2 2 Dead
#1 #23 002 003 110 112 111 200 42	; % ist Half: 2-9 22.2% [No. ist Half: 2-9 50.0% 2/12 Florida State 7 Player Ivey Slaughter Adut Bulgak Emiah Bingley Letticia Romero Brittany Brown Maria Conde Shakayla Thomas Kai James Team Totals % ist Half: 12-33 36.4% % ist Half: 12-33 36.4%	f c g g g g	d half: 4 half: 9 23-6, 1: Total FG-FGA 3-7 1-5 1-6 8-14 0-5 5-6 9-14 0-2 27-59	-8 50.0 -8 69.2 3-3 ACC 3-Ptr FG-FGA 0-0 0-2 0-3 2-4 0-2 2-2 0-0 0-0 4-13	FT-FTA 0-1 0-0 0-0 6-8 0-2 2-3 4-5 0-0 12-19 % Gan	Ret Off 1 2 1 0 2 2 0 0 3 111 ne: 2 ne: 4	6-17 11-17 5 3 1 5 0 0 1 0 2 17 27-59 4-13	35 64 ds Tot 6 5 2 2 2 1 0 5 28	PF 5 4 2 3 1 2 3 0 20 8% 8%	6 2 2 24 0 14 22 0	2 1 4 1 2 3 0	2 5 3 2 2 2 0	1 0 0 1 0 0 0	Stl 2 0 3 0 0 0 0 2 0 7	Mil 2 2 3 3 3 2 2 2 2 2 Dead tebou
#1 #23 002 003 110 112 111 200 42	;% ist Half: 2-9 22.2% No. ist Half: 2-9 50.0% 2/12 Florida State 7 Player Ivey Slaughter Adut Bulgak Emiah Bingley Leticia Romero Brittany Brown Maria Conde Shakayla Thomas Kai James Team Totals 10 12-33 36.4%	f c g g g g	1 half: 4 half: 9 23-6, 1: Total FG-FGA 3-7 1-5 1-6 8-14 0-5 5-6 9-14 0-2 27-59	-8 50.0 -8 69.2 3-3 ACC 3-Ptr FG-FGA 0-0 0-2 0-3 2-4 0-2 2-2 0-0 0-0 4-13	FT-FTA 0-1 0-0 0-0 6-8 0-2 2-3 4-5 0-0 12-19 % Gan	Ret Off 1 2 1 0 2 2 0 0 3 11 ne: 2	6-17 11-17 5 3 1 5 0 0 1 0 2 17 27-59 4-13	35 64 ds Tot 6 5 2 2 2 1 0 5 28	PF 5 4 2 3 1 2 3 0 20 8% 8%	6 2 2 24 0 14 22 0	2 1 4 1 2 3 0	2 5 3 2 2 2 0	1 0 0 1 0 0 0	Stl 2 0 3 0 0 0 0 2 0 7	Mi 2 2 3 3 3 2 2 2 2 2 2 2 2 2 2 2 2 2 2
#1 #2 23 02 03 10 12 11 20 42 FG 3FG FT	, % ist hair 2-9 22/4 500% 2/12 Florida State 7 Player Ivey Slaughter Adut Bulgak Erniah Bingley Letticia Romero Brittany Brown Maria Conde Shakaya Thomas Kai James Team Totalia % ist hair: 2-3 36/4% % ist hair: 2-3 78/66 % ist hair: 3-4 75/06 % ist hair: 3-4 75/06	f c g g g g g	Half: 4 Half: 9- 23-6, 1: Total FG-FGA 3-7 1-5 1-6 8-14 0-5 5-6 9-14 0-2 27-59 Half: 15 Half: 15 Half: 9- Pualani: 9-	-8 50.0 -8 69.2 3-33 ACC 3-Ptr FG-FGA 0-0 0-2 0-3 2-4 0-2 2-2 0-0 0-0 4-13 -6 57.7 -6 33.3 -15 60.0 -5 purlock	FT-FTA 0-1 0-0 0-0 6-8 0-2 2-3 4-5 0-0 12-19 Gan	Ret Off 1 2 1 0 0 2 2 0 0 3 11 1 1 1 1 1 1 1 1 1 1 1 1 1 1 1	6-17 11-17 500uni Def 5 3 1 5 0 0 1 0 2 17 17-59 4-13 12-19	35 64 ds Tot 6 5 2 2 2 1 0 5 2 2 2 2 3 3 6 3 6 6 6 6 6 7 7 8 8 8 8 8 8 8 8 8 8 8 8 8	PF 5 4 2 3 1 2 3 0 20 8% 8%	6 2 2 24 0 14 22 0	2 1 4 1 2 3 0	2 5 3 2 2 2 0	1 0 0 1 0 0 0	Stl 2 0 3 0 0 0 0 2 0 7	Mil 2 2 3 3 3 2 2 2 2 2 Dead tebou
#1 #23 02 03 10 12 11 20 42 FG 3FG FT Office of the contract o	1% is that? 2-9 222% 1% is that? 2-9 222% 2/12 Florida State 7 Player 10ey Sloughter Adut Bulgak Emah Bringley Leticia Romero Brittany Brown Maria Conde Shakayla Thomas Kai James Totals 1% is that 1: 2-7 28.6% 1% is that 1: 2-7 28.6% 1% is that? 2-7 28.6%	f c g g g g g	Half: 4 Half: 9- 23-6, 1: Total FG-FGA 3-7 1-5 1-6 8-14 0-5 5-6 9-14 0-2 27-59 Half: 15 Half: 15 Half: 9- Pualani: 9-	-8 50.0 -8 69.2 3-33 ACC 3-Ptr FG-FGA 0-0 0-2 0-3 2-4 0-2 2-2 0-0 0-0 4-13 -6 57.7 -6 33.3 -15 60.0 -5 purlock	FT-FTA 0-1 0-0 0-0 6-8 0-2 2-3 4-5 0-0 12-19 Gan	Ret Off 1 2 1 0 0 2 2 0 0 3 11 1 1 1 1 1 1 1 1 1 1 1 1 1 1 1	6-17 11-17 500uni Def 5 3 1 5 0 0 1 0 2 17 17-59 4-13 12-19	35 64 ds Tot 6 5 2 2 2 1 0 5 2 2 2 2 3 3 6 3 6 6 6 6 6 7 7 8 8 8 8 8 8 8 8 8 8 8 8 8	PF 5 4 2 3 1 2 3 0 20 8% 8%	6 2 2 24 0 14 22 0	2 1 4 1 2 3 0	2 5 3 2 2 2 0	1 0 0 1 0 0 0	Stl 2 0 3 0 0 0 0 2 0 7	Mil 2 2 3 3 3 2 2 2 2 2 Dead tebou
#1 #23 02 03 10 12 11 20 42 FG 3FG FT Office of the contract o	, % ist hair 2-9 22/4 500% 2/12 Florida State 7 Player Ivey Slaughter Adut Bulgak Erniah Bingley Letticia Romero Brittany Brown Maria Conde Shakaya Thomas Kai James Team Totalia % ist hair: 2-3 36/4% % ist hair: 2-3 78/66 % ist hair: 3-4 75/06 % ist hair: 3-4 75/06	f c g g g g g	Half: 4 Half: 9- 23-6, 1: Total FG-FGA 3-7 1-5 1-6 8-14 0-5 5-6 9-14 0-2 27-59 Half: 15 Half: 15 Half: 9- Pualani: 9-	-8 50.0 -8 69.2 3-33 ACC 3-Ptr FG-FGA 0-0 0-2 0-3 2-4 0-2 2-2 0-0 0-0 4-13 -6 57.7 -6 33.3 -15 60.0 -5 purlock	FT-FTA 0-1 0-0 0-0 6-8 0-2 2-3 4-5 0-0 12-19 Gan	Ret Off 1 2 1 0 0 2 2 0 0 3 11 1 1 1 1 1 1 1 1 1 1 1 1 1 1 1	6-17 11-17 500uni Def 5 3 1 5 0 0 1 0 2 17 17-59 4-13 12-19	35 64 ds Tot 6 5 2 2 2 1 0 5 2 2 2 2 3 3 6 3 6 6 6 6 6 7 7 8 8 8 8 8 8 8 8 8 8 8 8 8	PF 5 4 2 3 1 2 3 0 20 8% 8%	6 2 2 24 0 14 22 0	2 1 4 1 2 3 0	2 5 3 2 2 2 0	1 0 0 1 0 0 0	Stl 2 0 3 0 0 0 0 2 0 7	Mil 2 2 3 3 3 2 2 2 2 2 Dead tebou
#1 #2 23 02 03 10 12 11 20 42 FG 3FG FI Witte	1% is that? 2-9 222% 1% is that? 2-9 222% 2/12 Florida State 7 Player 10ey Sloughter Adut Bulgak Emah Bringley Leticia Romero Brittany Brown Maria Conde Shakayla Thomas Kai James Totals 1% is that 1: 2-7 28.6% 1% is that 1: 2-7 28.6% 1% is that? 2-7 28.6%	f c g g g g g	Half: 4 Half: 9- 23-6, 1: Total FG-FGA 3-7 1-5 1-6 8-14 0-5 5-6 9-14 0-2 27-59 Half: 15 Half: 15 Half: 9- Pualani: 9-	-8 50.0 -8 69.2 3-3 ACC 3-Ptr FG-FGA 0-0 0-2 0-3 2-4 0-2 2-2 0-0 0-0 4-13 -26 57.7 -6 33.3 15 60.0 Spurlock	FT-FTA 0-1 0-0 0-0 6-8 0-2 2-3 4-5 0-0 12-19 Gan	Ret Off 1 2 1 0 0 2 2 0 0 3 11 1 1 1 1 1 1 1 1 1 1 1 1 1 1 1	6-17 11-17 500uni Def 5 3 1 5 0 0 1 0 2 17 17-59 4-13 12-19	35 64 ds Tot 6 5 2 2 2 1 0 5 2 2 2 2 3 3 6 3 6 6 6 6 6 7 7 8 8 8 8 8 8 8 8 8 8 8 8 8	PF 5 4 2 3 1 2 3 0 20 8% 8%	6 2 2 24 0 14 22 0	2 1 1 4 1 2 3 0	2 5 3 2 2 2 0	1 0 0 1 0 0 0 0 1 3	Stl 2 0 3 0 0 0 0 2 0 7	Mil 2 2 3 3 3 2 2 2 2 2 Dead tebou
#1 #2 02 03 10 12 11 20 42 FC 3FC FI Office FC	, % is starler 2-9 222-9 2/12 Florida State 7 2/14	f c g g g g	I half: 4 half: 9- 23-6, 1: Total FG-FGA 3-7 1-5 1-6 8-14 0-5 5-6 9-14 0-2 27-59 I half: 15 half: 2 f half: 2 f half: 2 f half: 9-7, Pualani: #12/12 Fi	-8 50.0 -8 69.2 3-3 ACC 3-Ptr FG-FGA 0-0 0-2 0-3 2-4 0-2 2-2 0-0 0-0 4-13 -26 57.7 -6 33.3 15 60.0 Spurlock	FT-FTA 0-1 0-0 0-0 0-8 0-2 2-3 4-5 0-0 12-19 % Gan Gan te-Shakay	Ret Off 1 2 1 0 0 2 2 0 0 3 11 1 1 1 1 1 1 1 1 1 1 1 1 1 1 1	6-17 11-17 500uni Def 5 3 1 5 0 0 1 0 2 17 17-59 4-13 12-19	35 64 ds Tot 6 5 2 2 1 0 5 2 2 1 0 6 3 3 6 6 6 6 6 6 6 6 6 6 6 6 6 6 6 6	PF 5 4 2 3 1 2 3 0 20 20 8% 8% 2.2%	6 2 2 24 0 14 22 0	2 1 1 4 1 2 3 0	2 2 5 3 2 2 2 2 0	1 0 0 1 0 0 0 0 1 3	Stl 2 0 3 0 0 0 2 0 7 R	Mil 2 2 3 3 2 2 2 2 2 Dead tebou 5

			Total	3-Ptr		Reb	ound	is							
	Player		FG-FGA	FG-FGA	FT-FTA	Off I	Def 1	Γot	PF	TP	Α	TO	Blk	Sti	Min
12	Yacine Diop	f	8-12	0-0	1-2	2	1	3	3	17	3	4	0	0	35
35	Stasha Carev	f	4-12	1-4	0-1	0	8	8	2	9	0	3	0	2	32
02	Aysia Bugg	g	3-8	2-4	0-0	1	1	2	1	8	3	5	0	2	31
14	Fred Potvin	a	1-7	0-3	0-0	0	0	0	0	2	0	1	0	1	25
50	Brenna Wise		5-11	2-3	5-6	3	3	6	3	17	0	2	0	0	34
04	Tania Lamb		0-0	0-0	0-0	0	0	0	0	0	0	0	0	0	2
05	Kauai Bradley		0-0	0-0	0-0	0	0	0	0	0	0	0	0	0	1
10	Cassidy Walsh		1-2	0-1	0-0	0	2	2	3	2	3	0	0	0	14
22	Destinie Gibbs		0-1	0-0	0-0	0	0	0	1	0	1	0	0	0	6
24	Serio, Madison		0-0	0-0	0-0	0	0	0	0	0	0	0	0	0	1
25	Brittany Gordon		0-0	0-0	0-0	0	0	0	0	0	0	2	0	0	8
32	Kalista Walters		0-3	0-0	0-0	0	1	1	0	0	0	0	0	0	11
	Team					0	1	1							
	Totals		22-56	5-15	6-9	6	17 :	23	13	55	10	17	0	5	200
#2	1/21 Miami 77 • 23-	7. 1	0-6 AC												
	1/21 Miami 77 • 23-	7, 1	Total	3-Ptr	ler era		ound		ne	Tol		то.	DIL	cul	Min
	Player	_	Total FG-FGA	3-Ptr FG-FGA	FT-FTA	Off I	Def 1	Γot	PF 2	TP		то		Stl	Min
ee 20	Player Keyona Hayes	f	Total FG-FGA 9-9	3-Ptr FG-FGA 0-0	0-0	Off I	Def 1	Fot 7	3	18	2	1	0	0	27
## 20 30	Player Keyona Hayes Erykah Davenport	f	Total FG-FGA 9-9 3-4	3-Ptr FG-FGA 0-0 0-0	0-0 0-4	Off I	7 4	7 5	3	18	2	1	0	0	27 19
## 20 30 03	Player Keyona Hayes Erykah Davenport Jessica Thomas	f f q	Total FG-FGA 9-9 3-4 2-8	3-Ptr FG-FGA 0-0 0-0 1-3	0-0 0-4 1-2	0 1 0	7 4 4	7 5 4	3 2 1	18 6 6	2 1 5	1 1 3	0	0	27 19 30
20 30 03	Player Keyona Hayes Erykah Davenport Jessica Thomas Michelle Woods	1 1 0	Total FG-FGA 9-9 3-4 2-8 5-10	3-Ptr FG-FGA 0-0 0-0 1-3 1-3	0-0 0-4	Off I	7 4	7 5 4 0	3	18 6 6 11	2	1	0	0 0 0	27 19 30 27
20 30 03 10 23	Player Keyona Hayes Erykah Davenport Jessica Thomas Michelle Woods Adrienne Motley	f f q	Total FG-FGA 9-9 3-4 2-8 5-10 8-14	3-Ptr FG-FGA 0-0 0-0 1-3 1-3 3-6	0-0 0-4 1-2 0-0 0-0	0 1 0 0	7 4 4 0	7 5 4 0 2	3 2 1	18 6 6 11 19	2 1 5 4 3	1 3 3	0 0 0	0 0 1 3	27 19 30 27 30
20 30 03	Player Keyona Hayes Erykah Davenport Jessica Thomas Michelle Woods Adrienne Motley Keyanna Harris	1 1 0	Total FG-FGA 9-9 3-4 2-8 5-10 8-14 1-1	3-Ptr FG-FGA 0-0 0-0 1-3 1-3	0-0 0-4 1-2 0-0	0 1 0 0 1	7 4 4 0	7 5 4 0	3 2 1 1 3	18 6 6 11	2 1 5 4	1 3 3	0 0 0	0 0 0	27 19 30 27
20 30 03 10 23 00	Player Keyona Hayes Erykah Davenport Jessica Thomas Michelle Woods Adrienne Motley Keyanna Harris Laura Cornelius	1 1 0	Total FG-FGA 9-9 3-4 2-8 5-10 8-14 1-1 1-3	3-Ptr FG-FGA 0-0 0-0 1-3 1-3 3-6 0-0 1-3	0-0 0-4 1-2 0-0 0-0 0-0	Off I 0 1 0 0 1	7 4 4 0 1	7 5 4 0 2 1	3 2 1 1 3 0	18 6 6 11 19 2	2 1 5 4 3	1 1 3 3 1 0	0 0 0 0	0 0 1 3	27 19 30 27 30 5
20 30 03 10 23	Player Keyona Hayes Erykah Davenport Jessica Thomas Michelle Woods Adrienne Motley Keyanna Harris	1 1 0	Total FG-FGA 9-9 3-4 2-8 5-10 8-14 1-1	3-Ptr FG-FGA 0-0 0-0 1-3 1-3 3-6 0-0	0-0 0-4 1-2 0-0 0-0 0-0	Off 0 1 0 0 1 0 1	7 4 4 0 1 1	7 5 4 0 2	3 2 1 1 3 0	18 6 6 11 19 2 4	2 1 5 4 3 0 3	1 1 3 3 1 0	0 0 0 0 0 0 0	0 0 0 1 3 1	27 19 30 27 30 5 20
20 30 03 10 23 00 01 05	Player Keyona Hayes Erykah Davenport Jessica Thomas Michelle Woods Adrienne Motley Keyanna Harris Laura Cornelius Nigia Greene	1 1 0	Total FG-FGA 9-9 3-4 2-8 5-10 8-14 1-1 1-3 0-0	3-Ptr FG-FGA 0-0 0-0 1-3 1-3 3-6 0-0 1-3 0-0	0-0 0-4 1-2 0-0 0-0 0-0 1-2 0-0	Off I 0 1 0 0 1 0 1 0	7 4 4 0 1 1 1	7 5 4 0 2 1 2	3 2 1 1 3 0 0	18 6 6 11 19 2 4 0	2 1 5 4 3 0 3 2	1 1 3 3 1 0 0	0 0 0 0 0 0	0 0 0 1 3 1 0	27 19 30 27 30 5 20 12
20 30 03 10 23 00 01 05 21	Player Keyona Hayes Erykah Davenport Jessica Thomas Michelle Woods Adrienne Motley Keyanna Harris Laura Cornellus Nigla Greene Emese Hof	1 1 0	Total FG-FGA 9-9 3-4 2-8 5-10 8-14 1-1 1-3 0-0 4-6	3-Ptr FG-FGA 0-0 0-0 1-3 1-3 3-6 0-0 1-3 0-0 0-0	0-0 0-4 1-2 0-0 0-0 0-0 1-2 0-0 3-4	Off I 0 0 0 1 0 1 0 1	7 4 4 0 1 1 1 0 4	7 5 4 0 2 1 2 0 5	3 2 1 1 3 0 0 0	18 6 6 11 19 2 4 0	2 1 5 4 3 0 3 2	1 1 3 3 1 0 0 0	0 0 0 0 0 0 0	0 0 0 1 3 1 0 0	27 19 30 27 30 5 20 12
20 30 03 10 23 00 01 05 21 22	Player Keyona Hayes Erykah Davenport Jessica Thomas Michelle Woods Adrienne Motley Keyanna Harris Laura Cornellus Nigla Greene Emese Hof Zada Williams	1 1 0	Total FG-FGA 9-9 3-4 2-8 5-10 8-14 1-1 1-3 0-0 4-6 0-0	3-Ptr FG-FGA 0-0 0-0 1-3 1-3 3-6 0-0 1-3 0-0 0-0	0-0 0-4 1-2 0-0 0-0 0-0 1-2 0-0 3-4 0-0	Off I 0 1 0 0 1 0 1 0 1 0 1 0 1 0 1	7 4 4 0 1 1 1 0 4 2	7 5 4 0 2 1 2 0 5	3 2 1 1 3 0 0 0 2	18 6 6 11 19 2 4 0 11 0	2 1 5 4 3 0 3 2 1	1 1 3 3 1 0 0 0 1 1	0 0 0 0 0 0 0 0	0 0 0 1 3 1 0 0	27 19 30 27 30 5 20 12 19 2
20 30 03 10 23 00 01 05 21 22	Player Keyona Hayes Erykah Davenport Jessica Thomas Michelle Woods Adrienne Motley Keyanna Harris Laura Cornellus Nigia Greene Emese Hof Zada Williams Khalla Prather	1 1 0	Total FG-FGA 9-9 3-4 2-8 5-10 8-14 1-1 1-3 0-0 4-6 0-0	3-Ptr FG-FGA 0-0 0-0 1-3 1-3 3-6 0-0 1-3 0-0 0-0 0-0	0-0 0-4 1-2 0-0 0-0 0-0 1-2 0-0 3-4 0-0	Off 0	7 4 4 0 1 1 1 0 4 2 1 3	Fot 7 5 4 0 2 1 2 0 5 2 1 4	3 2 1 1 3 0 0 0 2	18 6 6 11 19 2 4 0 11 0	2 1 5 4 3 0 3 2 1 0	1 1 3 3 1 0 0 0 1 1	0 0 0 0 0 0 0 0	0 0 0 1 3 1 0 0	27 19 30 27 30 5 20 12 19 2
20 30 03 10 23 00 01 05 21 22 25 FG Office	Player Keyona Hayes Erykah Davenport Jessica Thomas Michelle Woods Adrienne Moddy Nigla Greene Emese Hof Zada Williams Khalla Prather Team Totals % 1st Halt 1,727 63,0% 1st Halt 1,727 63,0% 1st Halt 1,74 50,0% 1st Halt 1,74 50,0% 1st Halt 1,74 50,0% 1st Halt 1,74 50,0%	r r g g g	Total FG-FGA 9-9 3-4 2-8 5-10 8-14 1-1 1-3 0-0 4-6 0-0 0-0 33-55 half: 16 half: 5-5 ha	3-Ptr FG-FGA 0-0 0-0 1-3 1-3 3-6 0-0 1-3 0-0 0-0 0-0 0-0 6-15 -28 57.1 11 45.5 -6 33.3	0-0 0-4 1-2 0-0 0-0 0-0 1-2 0-0 3-4 0-0 0-0 5-12	Off 0	7 4 4 0 1 1 1 0 4 2 1 3 28	7 5 4 0 2 1 2 0 5 2 1 4 33 60 40	3 2 1 1 3 0 0 0 2 0 1	18 6 6 11 19 2 4 0 11 0	2 1 5 4 3 0 3 2 1 0	1 3 3 1 0 0 0 1 1 2	0 0 0 0 0 0 0 0 0	0 0 0 1 3 1 0 0 0 0 1	27 19 30 27 30 5 20 12 19 2
20 30 03 10 23 00 01 05 21 22 25 FG 3FG FT Office Factors of the second	Players Keyona Hayes Keyona Bayersport Keyona Bayersport Bassica Thomas Adrienne Mottey Bassica Thomas Michelle Woods Adrienne Mottey Keyona K	f f g g g g g g g g g g g g g g g g g g	Total FG-FGA 9-9 3-4 2-8 5-10 8-14 1-1 1-3 0-0 4-6 0-0 0-0 33-55 8 half: 16 half: 5-1	3-Ptr FG-FGA 0-0 0-0 1-3 1-3 3-6 0-0 1-3 0-0 0-0 0-0 0-1 6-15 1-11 45.5 1-11 H-None.	0-0 0-4 1-2 0-0 0-0 1-2 0-0 3-4 0-0 0-0 5-12 % Gan	Off I 0 0 1 0 1 0 1 0 0 1 1 0 0 1 1 0 0 1 1 0 0 1 1 0 0 1 1 0	Def 7 7 4 4 0 1 1 1 0 4 2 2 1 3 3-55 1-15 1-12	7 5 4 0 2 1 2 0 5 2 1 4 33 60 40	3 2 1 1 3 0 0 0 2 0 1 1 13 0.0 0 0 1 1 1 1 1 1 1 1 1 1 1 1 1 1 1 1	18 6 6 6 11 19 2 4 0 11 0 0	2 1 5 4 3 0 3 2 1 0 0	1 1 3 3 1 0 0 0 1 1 2	0 0 0 0 0 0 0 0 3 0 0 0 3	0 0 0 1 3 1 0 0 0 0 1	27 19 30 27 30 5 20 12 19 2 9
20 30 30 30 30 30 30 30 30 30 30 31 32 22 25 FT Office Fech Sams #5-1	Player Keyona Hayes Ferykah Dayenport Keyona Dayenport Ferykah Dayenport Michelle Woods Adrienne Motey Keyanna Harris Laura Cornellus Emses Holl Ferykah Dayen Total Tot	2nc 2nc 2nc 2nc 2nc 44-s	Total FG-FGA 9-9 3-4 2-8 5-10 8-14 1-1 1-3 0-0 4-6 0-0 0-0 33-55 half: 5-10 half: 5-2 Jules Ga /21 Miam urnament eed Floric 2nd 3red 2nd 3red 2nd 3red 2nd 3red 2nd 3red 3red 3red 3red 3red 3red 3red 3re	3-Ptr FG-FGA 0-0 0-0 1-3 1-3 3-6 0-0 1-3 0-0 0-0 0-0 0-0 6-15 11 45.5 -6 33.3	0-0 0-4 1-2 0-0 0-0 1-2 0-0 3-4 0-0 5-12 % Gan	Off I 0 1 0 0 1 0 1 0 0 1 0 0 1 0 0 1 0 0 0 1 1 0 0 0 1 1 0	Def 1 7 4 4 0 1 1 1 0 4 2 1 3 3-55 i-15 i-12	7 5 4 0 2 1 2 0 5 2 1 4 3 3 3 60 40 41 60	3 2 1 1 3 0 0 0 0 2 0 1 1 3 0 0 0 0 1 1 1 3 1 1 1 1 1 1 1 1	18 6 6 6 11 19 2 4 0 11 0 0 77	2 1 5 4 3 0 3 2 1 0 0	1 1 3 3 1 0 0 0 1 1 2 13	0 0 0 0 0 0 0 0 0 0 0 3 0 0	0 0 0 1 3 1 0 0 0 0 1	27 19 30 27 30 5 5 20 12 19 2 9 200 200eadball sebound 5
20 30 30 30 30 30 30 30 30 30 30 30 31 32 22 25 FT Coffic Sam 5-1	Player Keyona Hayes Keyona Hayes Keyona Wasenpot Michelle Woods Adrienne Motley Keyanah Harris Keyanah	f f g g g g g g g g g g g g g g g g g g	Total FG-FGA 9-9 3-4 2-8 5-10 8-14 1-1 1-3 0-0 4-6 0-0 0-0 33-55 8 half: 16 half: 5-1	3-Ptr FG-FGA 0-0 0-0 1-3 1-3 3-6 0-0 1-3 0-0 0-0 0-0 1-3 1-3 1-3 1-3 1-3 1-3 1-3 1-3 1-3 1-3	0-0 0-4 1-2 0-0 0-0 1-2 0-0 3-4 0-0 0-0 5-12 % Gan	Off I 0 1 0 0 1 0 1 0 0 1 0 0 1 0 0 1 0 0 0 1 1 0 0 0 1 1 0 0 0 0 1 0	Def 7 7 4 4 0 1 1 1 0 4 2 2 1 3 3-55 1-15 1-12	7 5 4 0 2 1 2 0 5 2 1 4 3 3 3 60 40 41 60	3 2 1 1 3 0 0 0 2 0 1 1 13 0.0 0 0 1 1 1 1 1 1 1 1 1 1 1 1 1 1 1 1	18 6 6 6 11 19 2 4 0 11 0 0	2 1 5 4 3 0 3 2 1 0 0	1 1 3 3 1 0 0 0 1 1 2	0 0 0 0 0 0 0 0 0 0 0 3 0 0	0 0 0 1 3 1 0 0 0 0 1 1	27 19 30 27 30 5 20 12 19 2 9

#2	1/21 Miami 74 • 24	-7, 1	0-6 AC	0											
			Total	3-Ptr		Reb	oun	ds							
	Player		FG-FGA	FG-FGA	FT-FTA	off i	nef :	Tot	PF	TP	Α	то	Blk	Stil	Min
20	Kevona Haves	f	5-8	1-1	2-2	2	3	5	4	13	2	1	1	1	22
30	Erykah Davenport	r	2-5	0-0	0-0	2	6	8	5	4	0	4	1	2	15
03	Jessica Thomas	9	8-13	5-6	0-0	o o	5	5	2	21	5	2	2	2	38
10	Michelle Woods	9	2-6	1-1	3-4	0	1	1	2	8	6	2	1	4	33
23	Adrienne Motley	9	4-14	1-5	4-4	1	4	5	1	13	2	1	Ô	5	37
00	Kevanna Harris		0-0	0-0	0-0	Ô	2	2	1	0	0	1	0	0	5
01	Laura Cornelius		0-1	0-1	0-0	1	î	2	2	0	1	3	0	0	12
05	Nigia Greene		0-1	0-1	0-0	0	0	0	0	0	0	0	0	0	2
21	Emese Hof		7-10	0-0	1-2	0	4	4	3	15	0	4	2	2	32
			0-1	0-0	0-0	1	0	1	1	0	0	2	0	0	4
	Team					3	1	4	•	_	-	_	-	-	
	Totals		28-59	8-15	10-12		27	37	21	74	16	20	7	16	200
44.4	4/40 Florido Chake F														
	4/10 Florida State 5	6 • 3	Total	3-Ptr			oun								١
	Player		Total FG-FGA	3-Ptr FG-FGA	FT-FTA	Off	Def	Tot	PF	TP	A	то		Sti	
##	Player Ivey Slaughter	r	Total FG-FGA 3-10	3-Ptr FG-FGA 0-0	FT-FTA	Off I	Def 10	Tot 12	2	7	3	2	0	3	32
## 23 02	Player Ivey Slaughter Adut Bulgak	f	Total FG-FGA 3-10 3-8	3-Ptr FG-FGA 0-0 0-2	FT-FTA 1-4 2-2	Off I	Def 10 4	Tot 12 6	2	7	3 1	2 5	0	3	32 30
## 23 02 03	Player Ivey Slaughter Adut Bulgak Emiah Bingley	f c	Total FG-FGA 3-10 3-8 4-7	3-Ptr FG-FGA 0-0 0-2 3-5	1-4 2-2 0-0	Off 1 2 2 0	10 4 1	Tot 12 6 1	2 1 3	7 8 11	3 1 1	2 5 2	0	3 1 0	32 30 35
23 02 03 10	Player Ivey Slaughter Adut Bulgak Emiah Binqley Leticia Romero	r c q	Total FG-FGA 3-10 3-8 4-7 5-9	3-Ptr FG-FGA 0-0 0-2 3-5 1-1	1-4 2-2 0-0 3-4	0ff 1 2 2 0 0	10 4 1 0	Tot 12 6 1 0	2 1 3 2	7 8 11 14	3 1 1 3	2 5 2 6	0 0 0	3 1 0 2	32 30 35 33
23 02 03 10	Player Ivey Slaughter Adut Bulgak Emiah Bingley Leticia Romero Brittany Brown	f c	Total FG-FGA 3-10 3-8 4-7 5-9 1-10	3-Ptr FG-FGA 0-0 0-2 3-5 1-1 0-3	1-4 2-2 0-0 3-4 0-0	Off 1 2 2 0 0 3	10 4 1 0	Tot 12 6 1 0 4	2 1 3 2 2	7 8 11 14 2	3 1 1 3 5	2 5 2 6 6	0 0 0	3 1 0 2 0	32 30 35 33 29
23 02 03 10 12	Player Ivey Slaughter Adut Bulgak Emiah Bingley Leticia Romero Brittany Brown Rachel Antoniadou	r c q	Total FG-FGA 3-10 3-8 4-7 5-9 1-10 0-0	3-Ptr FG-FGA 0-0 0-2 3-5 1-1 0-3 0-0	FT-FTA 1-4 2-2 0-0 3-4 0-0 0-0	Off 1 2 2 0 0 3	10 4 1 0 1 0	Tot 12 6 1 0 4 0	2 1 3 2 2 0	7 8 11 14 2 0	3 1 1 3 5	2 5 2 6 6	0 0 0 0 0	3 1 0 2 0	32 30 35 33 29
23 02 03 10 12 04	Player Ivey Slaughter Adut Bulgak Emiah Bingley Leticia Romero Brittany Brown Rachel Antoniadou Maria Conde	r c q	Total FG-FGA 3-10 3-8 4-7 5-9 1-10 0-0 0-3	3-Ptr FG-FGA 0-0 0-2 3-5 1-1 0-3 0-0	FT-FTA 1-4 2-2 0-0 3-4 0-0 0-0 0-0	0 0 1	10 4 1 0 1 0	Tot 12 6 1 0 4 0	2 1 3 2 2 0 2	7 8 11 14 2 0	3 1 1 3 5 0	2 5 2 6 6 0	0 0 0 0 0	3 1 0 2 0 0 2	32 30 35 33 29 1
#1 23 02 03 10 12 04 11 20 25	Player Ivey Slaughter Adut Bulgak Emiah Binqley Leticia Romero Brittany Brown Rachel Antoniadou Maria Conde Shakayla Thomas	r c q	Total FG-FGA 3-10 3-8 4-7 5-9 1-10 0-0	3-Ptr FG-FGA 0-0 0-2 3-5 1-1 0-3 0-0	FT-FTA 1-4 2-2 0-0 3-4 0-0 0-0	Off 1 2 2 0 0 3	10 4 1 0 1 0	Tot 12 6 1 0 4 0	2 1 3 2 2 0	7 8 11 14 2 0	3 1 1 3 5	2 5 2 6 6	0 0 0 0 0	3 1 0 2 0	32 30 35 33 29 1 13 21
23 02 03 10 12 04 11 20 25	Player Ivey Slaughter Adut Bulgak Emiah Binqley Leticia Romero Brittany Brown Rachel Antoniadou Maria Conde Shakayla Thomas Ama Degbeon	r c q	Total FG-FGA 3-10 3-8 4-7 5-9 1-10 0-0 0-3 5-15	3-Ptr FG-FGA 0-0 0-2 3-5 1-1 0-3 0-0 0-2 0-0	FT-FTA 1-4 2-2 0-0 3-4 0-0 0-0 0-0 4-9	0ff I 2 2 0 0 3 0 1 3	10 4 1 0 1 0 2	Tot 12 6 1 0 4 0 1 5	2 1 3 2 2 0 2 2	7 8 11 14 2 0 0	3 1 1 3 5 0 0	2 5 2 6 6 0 0	0 0 0 0 0 0	3 1 0 2 0 0 2	32 30 35 33 29 1 13 21
23 02 03 10 12 04 11 20 25	Player Ivey Slaughter Adut Bulgak Emiah Binqley Leticia Romero Brittany Brown Rachel Antoniadou Maria Conde Shakayla Thomas	r c q	Total FG-FGA 3-10 3-8 4-7 5-9 1-10 0-0 0-3 5-15 0-0	3-Ptr FG-FGA 0-0 0-2 3-5 1-1 0-3 0-0 0-2 0-0 0-0	FT-FTA 1-4 2-2 0-0 3-4 0-0 0-0 0-0 4-9 0-0	0ff 1 2 2 0 0 3 0 1 3 0	Def 10 4 1 0 1 0 0 0 2 0	Tot 12 6 1 0 4 0 1 5	2 1 3 2 2 0 2 2 0	7 8 11 14 2 0 0 14 0	3 1 1 3 5 0 0 0	2 5 2 6 6 0 0 2	0 0 0 0 0 0 0	3 1 0 2 0 0 2 1	32 30 35 33 29 1 13 21
23 02 03 10 12 04 11 20 25 42	Player Ivey Slaughter Adut Bulgak Emiah Binqley Leticia Romero Brittany Brown Rachel Antoniadou Maria Conde Shakayla Thomas Ama Degbeon Kai James Team Totals	r c q g	Total FG-FGA 3-10 3-8 4-7 5-9 1-10 0-0 0-3 5-15 0-0 0-1 21-63	3-Ptr FG-FGA 0-0 0-2 3-5 1-1 0-3 0-0 0-2 0-0 0-0 0-0	FT-FTA 1-4 2-2 0-0 3-4 0-0 0-0 0-0 4-9 0-0 0-0 10-19	Off 1 2 2 0 0 3 0 1 3 0 0 9	10 4 1 0 1 0 0 2 0 2 1	Tot 12 6 1 0 4 0 1 5 0 2 10 41	2 1 3 2 2 0 2 2 0 0 0	7 8 11 14 2 0 0 14 0	3 1 1 3 5 0 0 0 0	2 5 2 6 6 0 0 2	0 0 0 0 0 0 0	3 1 0 2 0 0 2 1 0 0	32 30 35 33 29 1 13 21 1 5
23 02 03 10 12 04 11 20 25 42 FG 3FG FT Offfice Attee Garn	Player Ivey Slaughter Adut Bulgak Emish Bindley Britany Brown Rachel Antoniadou Maria Conde Shakayla Thomas Ama Degbeon Kal James % 1st Half: 14-33 24,9% % 1st Half: 13-7 42,9% % 1st Half: 16-9 66.7% % 1st Half: 16-9 66.7%	f c q g g g g g g g g g g g g g g g g g g	Total FG-FGA 3-10 3-8 4-7 5-9 1-10 0-0 0-3 5-15 0-0 0-1 21-63 is half: 7-10 half: 1 is half: 4-14/10 Fix acc Morri-#14/10 Fix acc Morri	3-Ptr FG-FGA 0-0 0-2 3-5 1-1 0-3 0-0 0-2 0-0 0-0 0-0 4-13 30 23.3 6 16.7 10 40.0 5 slorida Sta	FT-FTA 1-4 2-2 0-0 3-4 0-0 0-0 4-9 0-0 0-0 10-19 % Gan te-None.	Off 1 2 2 0 0 3 0 1 3 0 0 9 20 ne: 4	Def 10 4 1 0 0 1 0 0 0 2 0 2 1 1-63 1-13 0-19	Tot 12 6 1 0 4 0 1 5 0 2 10 41 33 30 52	2 1 3 2 2 0 2 2 0 0 14	7 8 11 14 2 0 0 14 0	3 1 1 3 5 0 0 0 0	2 5 2 6 6 0 0 2 0 2	0 0 0 0 0 0 0 0	3 1 0 2 0 0 2 1 0 0	32 30 35 33 29 1 13 21 15
23 02 03 10 12 04 11 20 25 42 FI Office FI Office FI Score	Player Ivey Slaughter Adut Bulgak Emiah Bincley Bertlany Brown Rachel Antoniadou Maria Conde Shakayal Thomas Maria Conde Shakayal Thomas Ama Depbeon Koji James Koji	f c g g g g g g g g g g g g g g g g g g	Total FG-FGA 3-10 3-8 4-7 5-9 1-10 0-0 0-3 5-15 0-0 0-1 21-63 lbalf: 7-10 blaif: 4-10 FGCC Wome a Dame-Do 2nd 3rdd 3rdd 3rdd 3rdd 3rdd 3rdd 3rdd 3r	3-Ptr FG-FGA 0-0 0-2 3-5 1-1 0-3 0-0 0-2 0-0 0-0 0-0 4-13 30 23.2 6-16.7 10 40.0 s lorida Sta	1-4 2-2 0-0 3-4 0-0 0-0 0-0 0-0 10-19 10-19 10-19 10-19 10-19	0ff 1 2 2 0 0 3 0 1 1 3 0 0 9 20 ne: 2 ne: 4 ne: 1	Def 10 4 1 1 0 0 1 1 0 0 2 2 1 1 1 - 63 1 - 13 0 - 19	Tot 12 6 1 0 4 0 1 5 0 2 10 4 1 5 0 4 1 5 0 2 1 1 1 1 1 1 1 1 1 1 1 1 1 1 1 1 1 1	2 1 3 2 2 0 0 2 2 2 0 0 14 3 8%	7 8 11 14 2 0 0 14 0 0	3 1 1 3 5 0 0 0 0 0	2 5 2 6 6 0 0 2 0 2 2 25	0 0 0 0 0 0 0 0 0 1	3 1 0 2 0 0 2 1 0 0 0	322 300 355 333 299 1 133 211 5 5 2000 Deadbateboun 4
23 02 03 10 12 04 11 20 25 42 FG 3FG 3FG Gam #5-:	Player Ivey Slaughter Adut Bulgak Ernlah Binnley Letticia Romero Brittany Brown Britany Brown Maria Conde Shakayal Thomas Ama Degbeon Kai James Team Totals Team Totals Whi Let Haif: 37 42.99 Whi Let Haif: 37 42.99 Whi Let Haif: 37 42.99 Whi Let Haif: 39 42.99 Whi Let Haif: 3	f c 9 9 9 9 9 9 16 2 2nc 6 2nc 6 2nc 6 2nc 6 2nc 8 2nc 8 2nc 6 2nc 8 2nc	Total FG-FGA 3-10 3-8 4-7 5-9 1-10 0-0 0-3 5-15 0-0 0-1 21-63 is half: 1 is half: 4-vuce Mortus #14/10 FI	3-Ptr FG-FGA 0-0 0-2 3-5 1-1 0-3 0-0 0-2 0-0 0-0 0-0 4-13 30 23.2 6-16.7 10 40.0 s lorida Sta	1-4 2-2 0-0 3-4 0-0 0-0 0-0 0-0 10-19 10-19 1% Gan 10-19 1% Gan te-None.	0ff 1 2 2 0 0 3 0 1 3 0 0 9 20 ne: 2 ne: 4	Def 10 4 1 0 0 1 0 0 0 2 0 2 1 1-63 1-13 0-19	Tot 12 6 1 0 4 0 1 5 0 2 10 4 1 5 0 4 1 5 0 2 1 1 1 1 1 1 1 1 1 1 1 1 1 1 1 1 1 1	2 1 3 2 2 0 2 2 2 0 0 0 14 .3%.8%.6%	7 8 11 14 2 0 0 14 0 0	3 1 1 3 5 0 0 0 0 0	2 5 2 6 6 0 0 2 0 2 2	0 0 0 0 0 0 0 0 0 1	3 1 0 2 0 0 2 1 0 0 0 9	32 30 35 33 29 1 13 21 15 200

Miami Combined Team Statistics (as of Mar 04, 2016) All games

		RECORE):			ov	/ERA	LL	Н	ОМЕ		A	WAY	,		NEU [.]	TR/	۸L	_				
		ALL GAM					24-7			13-3			8-3				-1		_				
		CONFERI			_		10-6			5-3			5-3				-0						
		NON-CO	NFER	RENC	E		14-1			8-0			3-0			3	-1						
						Total		3-Poi	nt	F-Thro	W		Rebou	ınds									
##	Player	gı	p-gs	min	avg	fg-fga	fg%	3fg-fga	3fg%	ft-fta	ft%	off	def	tot	avg	pf	dq	а	to	blk	stl	pts	avg
23	Adrienne Motle	y 3 ⁻	1-31	934	30.1	181-410	.441	55-148	.372	73-95	.768	52	60	112	3.6	49	0	77	49	2	51	490	15.8
03	Jessica Thoma	s 3 ⁻	1-31	968	31.2	130-332	.392	58-166	.349	45-73	.616	11	103	114	3.7	49	1	114	55	6	44	363	11.7
20	Keyona Hayes	3	1-29	754	24.3	127-235	.540	5-16	.313	35-51	.686	62	113	175	5.6	62	0	51	54	10	41	294	9.5
21	Emese Hof	3.	1-12	593	19.1	106-197	.538	0-0	.000	47-76	.618	70	98	168	5.4	81	1	23	54	36	23	259	8.4
10	Michelle Woods	s 3 ⁻	1-31	790	25.5	70-212	.330	29-109	.266	30-37	.811	18	94	112	3.6	70	0	92	71	9	42	199	6.4
30	Erykah Davenp	ort 3	1-19	555	17.9	80-155	.516	0-1	.000	35-69	.507	52	114	166	5.4	77	3	14	51	24	30	195	6.3
01	Laura Cornelius	s 3	1-0	697	22.5	58-154	.377	43-105	.410	8-10	.800	14	52	66	2.1	49	0	82	54	1	22	167	5.4
05	Nigia Greene	1	4-0	161	11.5	16-56	.286	11-38	.289	3-6	.500	1	9	10	0.7	3	0	6	7	0	9	46	3.3
00	Keyanna Harris	3	0-0	328	10.9	29-79	.367	1-17	.059	24-37	.649	23	35	58	1.9	45	0	18	27	5	21	83	2.8
25	Khaila Prather		1-2	342	11.0	24-67	.358	0-0	.000	14-35	.400	38	49	87	2.8	45	0	5	40	9	13	62	2.0
22	Zada Williams	2	0-0	103	5.2	16-33	.485	0-0	.000	6-16	.375	16	18	34	1.7	12	0	6	5	1	7	38	1.9
	Team											78	63	141					23				
	Total		31	6225		837-1930	.434	202-600	.337	320-505	.634	435		1243	40.1	542	5	488	490	103 3	303 2	2196	70.8
	Opponents			6225		683-1798		146-476		339-517	.656		755				_		588				59.7
	AM STATISTICS	S			UM	OF				Date		opone								Score			Att.
	ORING				196	185				11/13/15			T STA					W		80-67			034
	oints per game coring margin				0.8 1.1	59	.1			11/15/15			NE-C		1AN			W		55-47			718
	ELD GOALS-AT	г	۶	۱+ 337-19		683-179	- 18			11/17/15 11/21/15			omini					W		61-35 77-50			576 221
	ield goal pct	•			434	.38				11/23/15		Charl	a Chio	ayu				W		77-7(720
	POINT FG-ATT			202-6		146-4				11/27/15			UKEE					W		77-38			631
3-	-point FG pct				337	.30)7			11/29/15		SAL						W		86-58			570
	pt FG made per	•			6.5		.7		٨	12/02/15		LINOI						W		73-64	4		910
	EE THROWS-A	TT		320-		339-5				12/04/15			N STA					W		78-59			616
	ree throw pct				634	.6				12/06/15			LOW					W		84-53			556
	-Throws made p BOUNDS	er game			0.3 243	10 11			_	12/19/15			Baylo	r				L		81-88			789
	ebounds per gar	me			.0.1	37			@	12/20/15 12/22/15	vs FI	India	na					W		89-75 83-55			367 650
	ebounding marg				3.1	Ů.	-		*	12/30/15		O C STA	TF					W		73-44			857
AS	SISTS				488	35	56			01/03/16		Virgir						L		. o . 56-76			656
	ssists per game				5.7	11				01/07/16			URGH	H				W		79-55			629
_	RNOVERS				490	58				01/10/16		Clem						W		83-49			733
	urnovers per gar	ne			5.8	19	.0			01/14/16			ORE					W		71-60			606
	urnover margin ssist/turnover ra	tio			·3.2 1.0	0	.6			01/17/16			Caro		_,			W		76-61			761
	EALS	uo			303		26			01/24/16 01/28/16			FLOR		IAIE			L		58-69 57-49			313 447
	teals per game				9.8		.3			02/01/16		viigii YRAC	nia Ted	11				W L		51-40 51-57			745
	OCKS				103)5			02/04/16			on Col	leae				W		67-62			406
	locks per game				3.3		.4			02/07/16		JKE	551	-50				W		61-53			293
ΑT	TENDANCE				686	4202				02/11/16			gia Te	ch				W		58-55			975
	ome games-Avg			16-1	168	11-24			*	02/14/16	at	#3/3	Notre	Dame				L	(69-90)		149
N	eutral site-Avg/G	ame			-	4-38	9			02/21/16			IA TE		_			Wo		67-56			180
C ~ /	ara by Barlada	1.0+	2nd	Ora	4 /+	h OT	Total			02/25/16			LOUIS					L		51-79			378
Mia	ore by Periods	1st 511	2nd 546				Total: 219			02/28/16 03/03/16			2 Flor	ida St	ate			L		67-7(77-55			945 107
	ponents	455					185			03/03/16		Pittst	ourgn 10 Flo	rida C	tate			W W		74-56			174
- 1	r - :=:::=			.50		. •				00/04/10	٧S	π (4/	10110	iiua 3	iaic			٧٧		, 4-00	,	0	1/7

^{* =} Conference game

^{% =} Miami Thanksgiving Classic (Coral Gables, Fla.)

^{^ =} Big Ten/ACC Challenge

^{@ =} Florida Sunshine Classic (Winter Park, Fla.)

Miami Combined Team Statistics (as of Feb 28, 2016) **Conference games**

RECORD:	OVERALL	HOME	AWAY	NEUTRAL
ALL GAMES	10-6	5-3	5-3	0-0
CONFERENCE	10-6	5-3	5-3	0-0
NON-CONFERENCE	0-0	0-0	0-0	0-0

					Total		3-Poir	nt	F-Thro	W		Rebou	ınds									
##	Player	gp-gs	min	avg	fg-fga	fg%	3fg-fga	3fg%	ft-fta	ft%	off	def	tot	avg	pf	dq	а	to	blk	stl	pts	avg
23	Adrienne Motley	16-16	498	31.1	76-205	.371	30-81	.370	54-69	.783	19	34	53	3.3	32	0	31	28	2	22	236	14.8
03	Jessica Thomas	16-16	517	32.3	60-166	.361	30-90	.333	30-47	.638	6	61	67	4.2	26	1	58	32	2	15	180	11.3
20	Keyona Hayes	16-14	386	24.1	63-112	.563	3-9	.333	27-38	.711	26	52	78	4.9	33	0	22	37	4	23	156	9.8
21	Emese Hof	16-10	307	19.2	41-94	.436	0-0	.000	22-40	.550	28	45	73	4.6	46	0	9	30	17	7	104	6.5
30	Erykah Davenport	16-6	299	18.7	35-69	.507	0-1	.000	27-45	.600	25	63	88	5.5	45	2	8	31	12	15	97	6.1
01	Laura Cornelius	16-0	395	24.7	31-84	.369	24-55	.436	7-8	.875	8	29	37	2.3	28	0	40	33	1	13	93	5.8
10	Michelle Woods	16-16	379	23.7	28-88	.318	8-41	.195	15-16	.938	9	41	50	3.1	44	0	35	42	3	22	79	4.9
05	Nigia Greene	4-0	45	11.3	6-15	.400	5-10	.500	0-0	.000	0	1	1	0.3	1	0	1	2	0	2	17	4.3
00	Keyanna Harris	15-0	156	10.4	11-33	.333	1-5	.200	9-15	.600	11	18	29	1.9	20	0	8	12	3	13	32	2.1
25	Khaila Prather	16-2	182	11.4	13-30	.433	0-0	.000	4-15	.267	17	23	40	2.5	25	0	3	22	7	8	30	1.9
22	Zada Williams	11-0	61	5.5	8-17	.471	0-0	.000	4-11	.364	4	11	15	1.4	11	0	2	2	1	5	20	1.8
	Team										39	36	75					16				
	Total	16	3225		372-913	.407	101-292	.346	199-304	.655	192	414	606	37.9	311	3	217	287	52	145	1044	65.2
	Opponents	16	3225		354-934	.379	62-235	.264	211-320	.659	215	400	615	38.4	299	-	192	292	66	134	981	61.3

TEAM STATISTICS	UM	OPP
SCORING	1044	981
Points per game	65.2	61.3
Scoring margin	+3.9	-
FIELD GOALS-ATT	372-913	354-934
Field goal pct	.407	.379
3 POINT FG-ATT	101-292	62-235
3-point FG pct	.346	.264
3-pt FG made per game	6.3	3.9
FREE THROWS-ATT	199-304	211-320
Free throw pct	.655	.659
F-Throws made per game	12.4	13.2
REBOUNDS	606	615
Rebounds per game	37.9	38.4
Rebounding margin	-0.6	-
ASSISTS	217	192
Assists per game	13.6	12.0
TURNOVERS	287	292
Turnovers per game	17.9	18.3
Turnover margin	+0.3	-
Assist/turnover ratio	0.8	0.7
STEALS	145	134
Steals per game	9.1	8.4
BLOCKS	52	66
Blocks per game	3.3	4.1
ATTENDANCE	10001	23072
Home games-Avg/Game	8-1250	8-2884
Neutral site-Avg/Game	-	0-0

Score by Periods	1st	2nd	3rd	4th	OT	<u>Totals</u>
Miami	240	259	255	273	17	1044
Opponents	230	218	269	258	6	981

	Date	Opponent		Score	Att.
*	12/30/15	NC STATE	W	73-44	857
*	01/03/16	at Virginia	L	56-76	3656
*	01/07/16	PITTSBURGH	W	79-55	629
*	01/10/16	at Clemson	W	83-49	733
*	01/14/16	WAKE FOREST	W	71-60	606
*	01/17/16	at North Carolina	W	76-61	2761
*	01/24/16	#14/13 FLORIDA STATE	L	58-69	2313
*	01/28/16	at Virginia Tech	W	57-45	1447
*	02/01/16	SYRACUSE	L	51-57	745
*	02/04/16	at Boston College	W	67-62	406
*	02/07/16	DUKE	W	61-53	1293
*	02/11/16	at Georgia Tech	W	58-55	975
*	02/14/16	at #3/3 Notre Dame	L	69-90	9149
*	02/21/16	VIRGINIA TECH	Wot	67-56	2180
*	02/25/16	#10/10 LOUISVILLE	L	51-79	1378
*	02/28/16	at #12/12 Florida State	L	67-70	3945

^{* =} Conference game
% = Miami Thanksgiving Classic (Coral Gables, Fla.)
^ = Big Ten/ACC Challenge
@ = Florida Sunshine Classic (Winter Park, Fla.)

Miami Season Schedule/Results & Leaders (as of Mar 04, 2016) All games

RECORD:	OVERALL	HOME	AWAY	NEUTRAL
ALL GAMES	24-7	13-3	8-3	3-1
CONFERENCE	10-6	5-3	5-3	0-0
NON-CONFERENCE	14-1	8-0	3-0	3-1

11/13/15	Date	Opponent		Score		Att.	High Points	High Rebounds
11/17/15	11/13/15	WRIGHT STATE	W	80-67		4034	(17)Jessica Thomas	(9)Keyona Hayes
11/21/15	11/15/15	BETHUNE-COOKMAN	W	55-47		718	(17)Michelle Woods	(11)Keyona Hayes
11/23/15	11/17/15	at Old Dominion	W	61-35		2576	(22)Adrienne Motley	(9)Erykah Davenport
11/23/15	11/21/15	at Loyola Chicago	W	77-50		221	(17)Jessica Thomas	(9)Erykah Davenport
11/27/15		•					(17)Adrienne Motley	
11/29/15	11/23/15	at Charlotte	W	77-70		720	(22)Adrienne Motley	(15)Emese Hof
11/29/15	11/27/15	%MILWAUKEE	W	77-38		631	(17)Adrienne Motley	(7)Émese Hof
12/02/15								(7)Keyona Hayes
12/02/15	11/29/15	%LA SALLE	W	86-58		570	(17)Michelle Woods	(7)Adrienne Motley
12/04/15 COPPIN STATE W 78-59 616 (16)Jessica Thomas (9)Keyona Hayes 12/06/15 UMASS LOWELL W 84-53 556 (18)Adrienne Motley (8)Khaila Prather (5)Keyona Hayes (5)Keyona Hayes (5)Keyona Hayes (5)Keyona Hayes (5)Keyona Hayes (5)Keyona Hayes (6)Keyona Hayes (14)Emese Hof (14)Emese Hof (14)Emese Hof (14)Emese Hof (12)Z2/15 FIU W 83-55 650 (19)Adrienne Motley (10)Michelle Woods (7)Keyona Hayes (10)Michelle Woods (10)								(7)Michelle Woods
12/06/15 UMASS LOWELL W 84-53 556 (18)Adrienne Motley (8)Kháila Prather 12/19/15 @vs #4/4 Baylor 81-88 L 1789 (24)Adrienne Motley (5)Keyona Hayes 12/20/15 @vs Indiana W 89-75 1367 (26)Emese Hof (14)Emese Hof 12/23/15 FIU W 83-55 650 (19)Adrienne Motley (10)Michelle Woods 12/30/15 *NC STATE W 73-44 857 (20)Laura Cornelius (7)Keyona Hayes 01/03/16 *at Virginia 56-76 L 3656 (12)Jessica Thomas (5)Erykah Davenport (5)Keyona Hayes 01/07/16 *PITTSBURGH W 79-55 629 (20)Adrienne Motley (9)Michelle Woods 01/07/16 *PITTSBURGH W 79-55 629 (20)Adrienne Motley (5)Emese Hof 01/07/16 *At Clemson W 83-49 733 (18)Adrienne Motley (5)Emese Hof 01/14/16 *WAKE FOREST W 71-60 206 (22)Keyona Hayes (6)Keyona Hayes 01/124/16 *#14/13 FLORIDA STATE 58-69 L	12/02/15	^ILLINOIS	W	73-64		910	(24)Adrienne Motley	(8)Michelle Woods
12/19/15 @vs #4/4 Baylor 81-88 L 1789 (24)Adrienne Motley (5)Keyona Hayes 12/20/15 @vs Indiana W 89-75 1367 (26)Emese Hof (14)Emese Hof 12/22/15 FIU W 83-55 650 (19)Adrienne Motley (10)Michelle Woods 12/30/15 *NC STATE W 73-44 857 (20)Laura Cornelius (7)Keyona Hayes 01/03/16 *at Virginia 56-76 L 3656 (12)Jessica Thomas (5)Erykah Davenport 01/07/16 *PITTSBURGH W 79-55 629 (20)Adrienne Motley (9)Michelle Woods 01/10/16 *at Clemson W 83-49 733 (18)Adrienne Motley (5)Emese Hof 01/14/16 *at North Carolina W 71-60 606 (22)Keyona Hayes (6)Keyona Hayes 01/12/16 *at North Carolina W 76-61 2761 (20)Adrienne Motley (7)Keyona Hayes 01/28/16 *at Virginia Tech W 57-45 1447 (17)Adrienne Motley (7)Keyona Hayes 01/28/16 *at Boston College W 67-62 406 (12/04/15	COPPIN STATE	W	78-59		616	(16)Jessica Thomas	(9)Keyona Hayes
12/20/15	12/06/15	UMASS LOWELL	W	84-53		556	(18)Adrienne Motley	(8)Khaila Prather
12/22/15 FIU W 83-55 650 (19)Adrienne Motley (10)Michelle Woods 12/30/15 *NC STATE W 73-44 857 (20)Laura Cornelius (7)Keyona Hayes 01/03/16 *at Virginia 56-76 L 3656 (12)Jessica Thomas (5)Keyona Hayes 01/07/16 *PITTSBURGH W 79-55 629 (20)Adrienne Motley (9)Michelle Woods 01/10/16 *at Clemson W 83-49 733 (18)Adrienne Motley (5)Emese Hof 01/14/16 *WAKE FOREST W 71-60 606 (22)Keyona Hayes (6)Keyona Hayes 01/17/16 *at North Carolina W 76-61 2761 (20)Adrienne Motley (8)Laura Cornelius 01/12/16 *at North Carolina W 76-61 2761 (20)Adrienne Motley (7)Keyona Hayes 01/28/16 *at Virginia Tech W 57-45 1447 (17)Adrienne Motley (7)Keyona Hayes 02/01/16 *SYRACUSE 51-57 L 745 (16)Adrienne Motley (8)Erykah Davenport 02/04/16 *at Boston College W 67-62	12/19/15	@vs #4/4 Baylor		81-88	L	1789	(24)Adrienne Motley	(5)Keyona Hayes
12/30/15	12/20/15	@vs Indiana	W	89-75		1367	(26)Emese Hof	(14)Emese Hof
01/03/16	12/22/15	FIU	W	83-55		650	(19)Adrienne Motley	
(5)Keyona Hayes	12/30/15	*NC STATE	W	73-44		857	(20)Laura Cornelius	(7)Keyona Hayes
(5)Keyona Hayes	01/03/16	*at Virginia		56-76	L	3656	(12)Jessica Thomas	(5)Erykah Davenport
01/10/16 *at Clemson W 83-49 733 (18)Adrienne Motley (5)Emese Hof 01/14/16 *WAKE FOREST W 71-60 606 (22)Keyona Hayes (6)Keyona Hayes 01/17/16 *at North Carolina W 76-61 2761 (20)Adrienne Motley (8)Laura Cornelius 01/24/16 *#14/13 FLORIDA STATE 58-69 L 2313 (20)Adrienne Motley (7)Keyona Hayes 01/28/16 *at Virginia Tech W 57-45 1447 (17)Adrienne Motley (7)Keyona Hayes 02/01/16 *SYRACUSE 51-57 L 745 (16)Adrienne Motley (8)Erykah Davenport 02/04/16 *at Boston College W 67-62 406 (14)Jessica Thomas (9)Erykah Davenport 02/07/16 *DUKE W 61-53 1293 (21)Adrienne Motley (15)Erykah Davenport 02/11/16 *at Georgia Tech W 58-55 975 (16)Keyona Hayes (5)Keyona Hayes 02/21/16 *VIRGINIA TECH Wot 67-56 2180 (15)Emese Hof (7)Erykah Davenport 02/25/16 *#10/10 LOUISVILLE 51-79		-						(5)Keyona Hayes
01/14/16 *WAKE FOREST W 71-60 606 (22)Keyona Hayes (6)Keyona Hayes 01/17/16 *at North Carolina W 76-61 2761 (20)Adrienne Motley (8)Laura Cornelius 01/24/16 *#14/13 FLORIDA STATE 58-69 L 2313 (20)Adrienne Motley (7)Keyona Hayes 01/28/16 *at Virginia Tech W 57-45 1447 (17)Adrienne Motley (7)Keyona Hayes 02/01/16 *SYRACUSE 51-57 L 745 (16)Adrienne Motley (8)Erykah Davenport 02/04/16 *at Boston College W 67-62 406 (14)Jessica Thomas (9)Erykah Davenport 02/07/16 *DUKE W 61-53 1293 (21)Adrienne Motley (15)Erykah Davenport 02/11/16 *at Georgia Tech W 58-55 975 (16)Keyona Hayes (5)Keyona Hayes 02/14/16 *at #3/3 Notre Dame 69-90 L 9149 (12)Emese Hof (6)Khaila Prather 02/21/16 *VIRGINIA TECH Wot 67-56 2180 (15)Emese Hof (7)Erykah Davenport 02/25/16 *#10/10 LOUISVILLE 51-79 L 1378 (12)Adrienne Motley (5)Khaila Prather 02/28/16 *at #12/12 Florid	01/07/16	*PITTSBURGH	W	79-55		629	(20)Adrienne Motley	(9)Michelle Woods
01/17/16 **at North Carolina W 76-61 2761 (20)Adrienne Motley (8)Laura Cornelius (01/24/16 **#14/13 FLORIDA STATE 58-69 L 2313 (20)Adrienne Motley (7)Keyona Hayes (01/28/16 **at Virginia Tech W 57-45 1447 (17)Adrienne Motley (7)Keyona Hayes (7)Jessica Thomas (7)Michelle Woods (7)Michelle Woods (7)Michelle Woods (7)Michelle Woods (7)Michelle Woods (7)Michelle Woods (8)Erykah Davenport (8)Erykah Davenport (8)Erykah Davenport (8)Erykah Davenport (8)Erykah Davenport (9)Erykah Davenport (9)Erykah Davenport (9)Erykah Davenport (9)Erykah Davenport (15)Erykah Davenport (15)Erykah Davenport (15)Erykah Davenport (15)Erykah Davenport (12)Erykah Davenport (13)Erykah Davenport (13)Eryk	01/10/16	*at Clemson	W	83-49		733	(18)Adrienne Motley	(5)Emese Hof
01/24/16 *#14/13 FLORIDA STATE 58-69 L 2313 (20)Adrienne Motley (7)Keyona Hayes 01/28/16 *at Virginia Tech W 57-45 1447 (17)Adrienne Motley (7)Keyona Hayes 01/28/16 *at Virginia Tech W 57-45 1447 (17)Adrienne Motley (7)Keyona Hayes 02/01/16 *SYRACUSE 51-57 L 745 (16)Adrienne Motley (8)Erykah Davenport 02/04/16 *at Boston College W 67-62 406 (14)Jessica Thomas (9)Erykah Davenport 02/07/16 *DUKE W 61-53 1293 (21)Adrienne Motley (15)Erykah Davenport 02/11/16 *at Georgia Tech W 58-55 975 (16)Keyona Hayes (5)Keyona Hayes 02/14/16 *at #3/3 Notre Dame 69-90 L 9149 (12)Emese Hof (6)Khaila Prather 02/21/16 *VIRGINIA TECH Wot 67-56 2180 (15)Emese Hof (7)Erykah Davenport 02/25/16 *#10/10 LOUISVILLE 51-79 L 1378 (12)Adrienne Motley (5)Khaila Prather 02/28/16 *at #12/12 Florida State 67-70 L 3945 (18)Adrienne Motley (9)Keyona Hayes	01/14/16	*WAKE FOREST	W	71-60		606	(22)Keyona Hayes	(6)Keyona Hayes
01/28/16 *at Virginia Tech W 57-45 1447 (17)Adrienne Motley (7)Keyona Hayes 02/01/16 *SYRACUSE 51-57 L 745 (16)Adrienne Motley (8)Erykah Davenport 02/04/16 *at Boston College W 67-62 406 (14)Jessica Thomas (9)Erykah Davenport 02/07/16 *DUKE W 61-53 1293 (21)Adrienne Motley (15)Erykah Davenport 02/11/16 *at Georgia Tech W 58-55 975 (16)Keyona Hayes (5)Keyona Hayes 02/14/16 *at #3/3 Notre Dame 69-90 L 9149 (12)Emese Hof (6)Khaila Prather 02/21/16 *VIRGINIA TECH Wot 67-56 2180 (15)Emese Hof (7)Erykah Davenport 02/25/16 *#10/10 LOUISVILLE 51-79 L 1378 (12)Adrienne Motley (5)Khaila Prather 02/28/16 *at #12/12 Florida State 67-70 L 3945 (18)Adrienne Motley (9)Keyona Hayes 03/03/16 vs Pittsburgh W 77-55 6107 (19)Adrienne Motley (7)Keyona Hayes	01/17/16	*at North Carolina	W	76-61		2761	(20)Adrienne Motley	(8)Laura Cornelius
(7) Jessica Thomas (7) Michelle Woods 02/01/16 *SYRACUSE 51-57 L 745 (16) Adrienne Motley (8) Erykah Davenport 02/04/16 *at Boston College W 67-62 406 (14) Jessica Thomas (9) Erykah Davenport 02/07/16 *DUKE W 61-53 1293 (21) Adrienne Motley (15) Erykah Davenport 02/11/16 *at Georgia Tech W 58-55 975 (16) Keyona Hayes (5) Keyona Hayes 02/14/16 *at #3/3 Notre Dame 69-90 L 9149 (12) Emese Hof (6) Khaila Prather (12) Jessica Thomas 02/21/16 *VIRGINIA TECH Wot 67-56 2180 (15) Emese Hof (7) Erykah Davenport (7) Emese Hof 02/25/16 *#10/10 LOUISVILLE 51-79 L 1378 (12) Adrienne Motley (5) Khaila Prather 02/28/16 *at #12/12 Florida State 67-70 L 3945 (18) Adrienne Motley (9) Keyona Hayes 03/03/16 vs Pittsburgh W 77-55 6107 (19) Adrienne Motley (7) Keyona Hayes	01/24/16	*#14/13 FLORIDA STATE		58-69	L	2313	(20)Adrienne Motley	(7)Keyona Hayes
Comparison of	01/28/16	*at Virginia Tech	W	57-45		1447	(17)Adrienne Motley	(7)Keyona Hayes
02/01/16 *SYRACUSE 51-57 L 745 (16)Adrienne Motley (8)Erykah Davenport 02/04/16 *at Boston College W 67-62 406 (14)Jessica Thomas (9)Erykah Davenport 02/07/16 *DUKE W 61-53 1293 (21)Adrienne Motley (15)Erykah Davenport 02/11/16 *at Georgia Tech W 58-55 975 (16)Keyona Hayes (5)Keyona Hayes 02/14/16 *at #3/3 Notre Dame 69-90 L 9149 (12)Emese Hof (6)Khaila Prather 02/21/16 *VIRGINIA TECH Wot 67-56 2180 (15)Emese Hof (7)Erykah Davenport 02/25/16 *#10/10 LOUISVILLE 51-79 L 1378 (12)Adrienne Motley (5)Khaila Prather 02/28/16 *at #12/12 Florida State 67-70 L 3945 (18)Adrienne Motley (9)Keyona Hayes 03/03/16 vs Pittsburgh W 77-55 6107 (19)Adrienne Motley (7)Keyona Hayes								(7)Jessica Thomas
02/04/16 *at Boston College W 67-62 406 (14)Jessica Thomas (9)Erykah Davenport 02/07/16 *DUKE W 61-53 1293 (21)Adrienne Motley (15)Erykah Davenport 02/11/16 *at Georgia Tech W 58-55 975 (16)Keyona Hayes (5)Keyona Hayes 02/14/16 *at #3/3 Notre Dame 69-90 L 9149 (12)Emese Hof (6)Khaila Prather 02/21/16 *VIRGINIA TECH Wot 67-56 2180 (15)Emese Hof (7)Erykah Davenport 02/25/16 *#10/10 LOUISVILLE 51-79 L 1378 (12)Adrienne Motley (5)Khaila Prather 02/28/16 *at #12/12 Florida State 67-70 L 3945 (18)Adrienne Motley (9)Keyona Hayes 03/03/16 vs Pittsburgh W 77-55 6107 (19)Adrienne Motley (7)Keyona Hayes								(7)Michelle Woods
02/07/16 *DUKE W 61-53 1293 (21)Adrienne Motley (15)Erykah Davenport 02/11/16 *at Georgia Tech W 58-55 975 (16)Keyona Hayes (5)Keyona Hayes 02/14/16 *at #3/3 Notre Dame 69-90 L 9149 (12)Emese Hof (6)Khaila Prather 02/21/16 *VIRGINIA TECH Wot 67-56 2180 (15)Emese Hof (7)Erykah Davenport 02/25/16 *#10/10 LOUISVILLE 51-79 L 1378 (12)Adrienne Motley (5)Khaila Prather 02/28/16 *at #12/12 Florida State 67-70 L 3945 (18)Adrienne Motley (9)Keyona Hayes 03/03/16 vs Pittsburgh W 77-55 6107 (19)Adrienne Motley (7)Keyona Hayes	02/01/16	*SYRACUSE		51-57	L	745	(16)Adrienne Motley	(8)Erykah Davenport
02/11/16 *at Georgia Tech W 58-55 975 (16)Keyona Hayes (5)Keyona Hayes 02/14/16 *at #3/3 Notre Dame 69-90 L 9149 (12)Emese Hof (12)Jessica Thomas (6)Khaila Prather 02/21/16 *VIRGINIA TECH Wot 67-56 2180 (15)Emese Hof (7)Erykah Davenport (7)Emese Hof 02/25/16 *#10/10 LOUISVILLE 51-79 L 1378 (12)Adrienne Motley (5)Khaila Prather 02/28/16 *at #12/12 Florida State 67-70 L 3945 (18)Adrienne Motley (9)Keyona Hayes 03/03/16 vs Pittsburgh W 77-55 6107 (19)Adrienne Motley (7)Keyona Hayes	02/04/16	*at Boston College	W	67-62		406	(14)Jessica Thomas	(9)Erykah Davenport
02/14/16 *at #3/3 Notre Dame 69-90 L 9149 (12)Emese Hof (12)Jessica Thomas (6)Khaila Prather 02/21/16 *VIRGINIA TECH Wot 67-56 2180 (15)Emese Hof (7)Erykah Davenport (7)Emese Hof (7)Emese Hof 02/25/16 *#10/10 LOUISVILLE 51-79 L 1378 (12)Adrienne Motley (5)Khaila Prather 02/28/16 *at #12/12 Florida State 67-70 L 3945 (18)Adrienne Motley (9)Keyona Hayes 03/03/16 vs Pittsburgh W 77-55 6107 (19)Adrienne Motley (7)Keyona Hayes	02/07/16	*DUKE	W	61-53		1293	(21)Adrienne Motley	(15)Erykah Davenport
(12) Jessica Thomas (7) Erykah Davenport (7) Emese Hof (8) Emese Hof (8) Emese Hof (8) Emese Hof (8) Emese Hof (9) Emese Hof (7) Emese Hof	02/11/16	*at Georgia Tech	W	58-55		975	(16)Keyona Hayes	(5)Keyona Hayes
02/21/16 *VIRGINIA TECH Wot 67-56 2180 (15) Emese Hof (7) Erykah Davenport 02/25/16 *#10/10 LOUISVILLE 51-79 L 1378 (12) Adrienne Motley (5) Khaila Prather 02/28/16 *at #12/12 Florida State 67-70 L 3945 (18) Adrienne Motley (9) Keyona Hayes 03/03/16 vs Pittsburgh W 77-55 6107 (19) Adrienne Motley (7) Keyona Hayes	02/14/16	*at #3/3 Notre Dame		69-90	L	9149	(12)Emese Hof	(6)Khaila Prather
(7) Emese Hof 02/25/16 *#10/10 LOUISVILLE 51-79 L 1378 (12) Adrienne Motley (5) Khaila Prather 02/28/16 *at #12/12 Florida State 67-70 L 3945 (18) Adrienne Motley (9) Keyona Hayes 03/03/16 vs Pittsburgh w 77-55 6107 (19) Adrienne Motley (7) Keyona Hayes							(12)Jessica Thomas	
02/25/16 *#10/10 LOUISVILLE 51-79 L 1378 (12)Adrienne Motley (5)Khaila Prather 02/28/16 *at #12/12 Florida State 67-70 L 3945 (18)Adrienne Motley (9)Keyona Hayes 03/03/16 vs Pittsburgh W 77-55 6107 (19)Adrienne Motley (7)Keyona Hayes	02/21/16	*VIRGINIA TECH	Wot	67-56		2180	(15)Emese Hof	(7)Erykah Davenport
02/28/16 *at #12/12 Florida State 67-70 L 3945 (18)Adrienne Motley (9)Keyona Hayes 03/03/16 vs Pittsburgh W 77-55 6107 (19)Adrienne Motley (7)Keyona Hayes								(7)Emese Hof
03/03/16 vs Pittsburgh W 77-55 6107 (19)Adrienne Motley (7)Keyona Hayes	02/25/16	*#10/10 LOUISVILLE		51-79	L	1378	(12)Adrienne Motley	(5)Khaila Prather
		*at #12/12 Florida State		67-70	L			
03/04/16 vs #14/10 Florida State W 74-56 (21)Jessica Thomas (8)Erykah Davenport	03/03/16	vs Pittsburgh	W	77-55		6107	(19)Adrienne Motley	(7)Keyona Hayes
	03/04/16	vs #14/10 Florida State	W	74-56			(21)Jessica Thomas	(8)Erykah Davenport

Attendance Summary	Games	Attend	Avg/Game
Home	16	18686	1168
Away	11	26589	2417
Neutral	4	9263	2316
Total	31	54538	1759

^{* =} Conference game % = Miami Thanksgiving Classic (Coral Gables, Fla.) ^ = Big Ten/ACC Challenge @ = Florida Sunshine Classic (Winter Park, Fla.)

Miami Team Game-by-Game (as of Mar 04, 2016) All games

TEAM STATISTICS

				Total	- 1	3-Point	ers	Free thi	rows		Rebou	ınds								
Opponent	Date	Score		fg-fga	pct	3fg-fga	pct	ft-fta	pct	off	def	tot	avg	pf	а	t/o	blk	stl	pts	avg
WRIGHT STATE	11/13/15	80-67	W	33-79	.418	12-27	.444	2-2	1.000	16	26	42	42.0	9	20	9	2	6	80	80.0
BETHUNE-COOKMAN	11/15/15	55-47	W	21-58	.362	7-26	.269	6-12	.500	21	22	43	42.5	16	15	14	1	7	55	67.5
at Old Dominion	11/17/15	61-35	W	26-68	.382	4-21	.190	5-10	.500	19	33	52	45.7	21	15	12	2	11	61	65.3
at Loyola Chicago	11/21/15	77-50	W	32-73	.438	6-24	.250	7-12	.583	15	31	46	45.8	19	19	12	8	10	77	68.2
at Charlotte	11/23/15	77-70	W	31-69	.449	5-19	.263	10-17	.588	19	28	47	46.0	16	16	13	1	9	77	70.0
MILWAUKEE	11/27/15	77-38	W	33-75	.440	5-18	.278	6-13	.462	21	30	51	46.8	16	17	10	4	15	77	71.2
LA SALLE	11/29/15	86-58	W	33-64	.516	7-12	.583	13-20	.650	17	24	41	46.0	9	19	19	4	18	86	73.3
ILLINOIS	12/02/15	73-64	W	30-67	.448	4-19	.211	9-11	.818	15	24	39	45.1	16	20	18	5	12	73	73.2
COPPIN STATE	12/04/15	78-59	W	29-65	.446	6-27	.222	14-23	.609	17	27	44	45.0	19	19	20	3	11	78	73.8
UMASS LOWELL	12/06/15	84-53	W	36-73	.493	5-19	.263	7-15	.467	18	21	39	44.4	8	22	8	4	13	84	74.8
vs #4/4 Baylor	12/19/15	81-88	L	31-65	.477	11-22	.500	8-14	.571	9	19	28	42.9	21	15	14	2	8	81	75.4
vs Indiana	12/20/15	89-75	W	37-73	.507	8-23	.348	7-10	.700	15	29	44	43.0	16	17	12	3	10	89	76.5
FIU	12/22/15	83-55	W	32-74	.432	7-21	.333	12-18	.667	26	25	51	43.6	11	20	9	2	6	83	77.0
NC STATE	12/30/15	73-44	W	25-57	.439	9-17	.529	14-21	.667	13	32	45	43.7	18	12	13	1	7	73	76.7
at Virginia	01/03/16	56-76	L	21-54	.389	3-14	.214	11-17	.647	14	25	39	43.4	20	11	28	1	9	56	75.3
PITTSBURGH	01/07/16	79-55	W	31-59	.525	8-13	.615	9-17	.529	14	32	46	43.6	18	18	23	5	12	79	75.6
at Clemson	01/10/16	83-49	W	27-55	.491	12-23	.522	17-27	.630	9	20	29	42.7	16	18	12	2	12	83	76.0
WAKE FOREST	01/14/16	71-60	W	26-64	.406	4-20	.200	15-18	.833	21	18	39	42.5	24	16	18	4	13	71	75.7
at North Carolina	01/17/16	76-61	W	30-72	.417	9-28	.321	7-8	.875	17	26	43	42.5	19	21	11	1	7	76	75.7
#14/13 FLORIDA STATE	01/24/16	58-69	L	20-51	.392	4-14	.286	14-23	.609	13	22	35	42.2	20	11	21	1	7	58	74.8
at Virginia Tech	01/28/16	57-45	W	21-58	.362	5-18	.278	10-12	.833	10	34	44	42.2	14	11	17	3	5	57	74.0
SYRACUSE	02/01/16	51-57	L	19-52	.365	5-20	.250	8-10	.800	8	35	43	42.3	17	11	26	2	3	51	73.0
at Boston College	02/04/16	67-62	W	22-58	.379	5-17	.294	18-22	.818	10	22	32	41.8	17	9	14	5	16	67	72.7
DUKE	02/07/16	61-53	W	19-53	.358	8-21	.381	15-27	.556	14	34	48	42.1	20	14	17	4	5	61	72.2
at Georgia Tech	02/11/16	58-55	W	22-49	.449	5-15	.333	9-16	.563	6	24	30	41.6	19	11	12	5	6	58	71.6
at #3/3 Notre Dame	02/14/16	69-90	L	26-68	.382	7-23	.304	10-14	.714	11	16	27	41.0	21	14	17	7	14	69	71.5
VIRGINIA TECH	02/21/16	67-56	Wot	18-54	.333	8-18	.444	23-38	.605	13	31	44	41.1	23	16	18	2	9	67	71.4
#10/10 LOUISVILLE	02/25/16	51-79	L	20-55	.364	3-14	.214	8-17	.471	8	20	28	40.7	23	12	18	5	10	51	70.6
at #12/12 Florida State	02/28/16	67-70	L	25-54	.463	6-17	.353	11-17	.647	11	23	34	40.4	22	12	22	4	10	67	70.5
vs Pittsburgh	03/03/16	77-55	W	33-55	.600	6-15	.400	5-12	.417	5	28	33	40.2	13	21	13	3	6	77	70.7
vs #14/10 Florida State	03/04/16	74-56	W	28-59	.475	8-15	.533	10-12	.833	10	27	37	40.1	21	16	20	7	16	74	70.8
Miami		2196		837-1930	.434	202-600	.337	320-505	.634	435	808	1243	40.1	542	488	490	103	303	2196	70.8
Opponents		1851		683-1798	.380	146-476	.307	339-517	.656	392	755	1147	37.0	507	356	588	105	226	1851	59.7

Games played: 31 Points/game: 70.8 FG Pct: 43.4 3FG Pct: 33.7 FT Pct: 63.4 Rebounds/game: 40.1 Assists/game: 15.7 Turnovers/game: 15.8 Assist/turnover ratio: 1.0 Steals/game: 9.8 Blocks/game: 3.3

Miami Team High/Low Analysis (as of Mar 04, 2016) All games

Miami - TEAM GAME HIGHS

POINTS	89		vs Indiana (12/20/15)
	86		LA SALLE (11/29/15)
	84		UMASS LOWELL (12/06/15)
	83		at Clemson (01/10/16)
	83		FIU (12/22/15)
FIELD GOALS MADE	37		vs Indiana (12/20/15)
	36		UMASS LOWELL (12/06/15)
FIELD GOAL ATTEMPTS	79		WRIGHT STATE (11/13/15)
	75		MILWAUKEE (11/27/15)
FIELD GOAL PERCENTAGE	.600	(33-55)	vs Pittsburgh (03/03/16)
	.525	(31-59)	PITTSBURGH (01/07/16)
3 PT FIELD GOALS MADE	12	,	at Clemson (01/10/16)
	12		WRIGHT STÀTE (11/13/15)
3 PT FG ATTEMPTS	28		at North Carolina (01/17/16)
	27		COPPIN STATE (12/04/15)
	27		WRIGHT STATE (11/13/15)
3 PT FG PERCENTAGE	.615	(8-13)	PITTSBURGH (01/07/16)
	.583	(7-12)	LA SALLE (11/29/15)
FREE THROWS MADE	23	,	VIRGINIA TECH (02/21/16)
	18		at Boston College (02/04/16)
FREE THROW ATTEMPTS	38		VIRGINIA TECH (02/21/16)
	27		DUKE (02/07/16)
	27		at Clemson (01/10/16)
FREE THROW PERCENTAGE	1.000	(2-2)	WRIGHT STATE (11/13/15)
	.875	(7-8)	at North Carolina (01/17/16)
REBOUNDS	52	` ,	at Old Dominion (11/17/15)
	51		FIU (12/22/15)
	51		MILWAUKEE (11/27/15)
ASSISTS	22		UMASS LOWELL (12/06/15)
	21		vs Pittsburgh (03/03/16)
	21		at North Carolina (01/17/16)
STEALS	18		LA SALLE (11/29/15)
	16		vs #14/10 Florida State (03/04/16)
	16		at Boston College (02/04/16)
BLOCKED SHOTS	8		at Loyola Chicago (11/21/15)
	7		vs #14/10 Florida State (03/04/16)
	7		at #3/3 Notre Dame (02/14/16)
TURNOVERS	28		at Virginia (01/03/16)
	26		SYRACUSE (02/01/16)
FOULS	24		WAKE FOREST (01/14/16)
	23		#10/10 LOUISVILLE (02/25/16)
	23		VIRGINIA TECH (02/21/16)

Miami Player High/Low Analysis (as of Mar 04, 2016) All games

Miami - INDIVIDUAL GAME HIGHS

Points	26		Emese Hof vs Indiana (12/20/15)
Tomes	24		Adrienne Motley vs #4/4 Baylor (12/19/15)
	24		Adrienne Motley vs Illinois (12/02/15)
	22		Keyona Hayes vs Wake Forest (01/14/16)
	22		Adrienne Motley at Charlotte (11/23/15)
	22		Adrienne Motley at Old Dominion (11/17/15)
Field Goals Made	11		Adrienne Motley vs Illinois (12/02/15)
	10		Emese Hof vs Indiana (12/20/15)
	10		Adrienne Motley at Old Dominion (11/17/15)
Field Goal Att.	18		Adrienne Motley vs Duke (02/07/16)
	18		Adrienne Motley at North Carolina (01/17/16)
	18		Adrienne Motley vs Illinois (12/02/15)
FG Pct (min 5 made)	1.000	(9-9)	Keyona Hayes vs Pittsburgh (03/03/16)
(1.000	(7-7)	Keyona Hayes vs Pittsburgh (01/07/16)
	1.000	(6-6)	Emese Hof at Loyola Chicago (11/21/15)
	1.000	(5-5)	Emese Hof at North Carolina (01/17/16)
3-Point FG Made	6	(3 3)	Laura Cornelius vs NC State (12/30/15)
3 Tome 1 & Flade	5		Jessica Thomas vs #14/10 Florida State (03/04/16)
	5		Laura Cornelius at Clemson (01/10/16)
	5		Adrienne Motley vs #4/4 Baylor (12/19/15)
3-Point FG Att.	10		Jessica Thomas at North Carolina (01/17/16)
5-1 OIIIC I G ACC.	10		Michelle Woods vs Bethune-Cookman (11/15/15)
3-Pt FG Pct (min 2 made)	1.000	(6-6)	Laura Cornelius vs NC State (12/30/15)
3-Ft 1 G Fct (IIIII 2 IIIaue)	1.000	(4-4)	Adrienne Motley vs Pittsburgh (01/07/16)
	1.000	(2-2)	Jessica Thomas vs La Salle (11/29/15)
Free Throws Made		(2-2)	Laura Cornelius vs Milwaukee (11/27/15)
riee illiows Made	9 8		Emese Hof vs Virginia Tech (02/21/16)
Free Throw Att.	_		Jessica Thomas at Boston College (02/04/16)
Free Tillow Att.	11 9		Emese Hof vs Virginia Tech (02/21/16)
			Adrienne Motley vs Duke (02/07/16)
FT Det (min 2 made)	1 000	(4.4)	Jessica Thomas at Boston College (02/04/16)
FT Pct (min 3 made)	1.000	(4-4)	Adrienne Motley vs #14/10 Florida State (03/04/16)
	1.000	(4-4)	Erykah Davenport vs Duke (02/07/16)
	1.000	(4-4)	Adrienne Motley at Virginia Tech (01/28/16)
	1.000	(4-4)	Jessica Thomas at Virginia Tech (01/28/16)
	1.000	(4-4)	Adrienne Motley at Clemson (01/10/16)
	1.000	(4-4)	Keyanna Harris vs FIU (12/22/15)
	1.000	(4-4)	Emese Hof vs La Salle (11/29/15)
	1.000	(3-3)	Adrienne Motley vs #10/10 Louisville (02/25/16)
D. I.	1.000	(3-3)	Adrienne Motley vs La Salle (11/29/15)
Rebounds	15		Erykah Davenport vs Duke (02/07/16)
	15		Emese Hof at Charlotte (11/23/15)
Assists	9		Michelle Woods vs Pittsburgh (01/07/16)
	7		Laura Cornelius at North Carolina (01/17/16)
	7		Jessica Thomas at Clemson (01/10/16)
	7		Michelle Woods vs Wright State (11/13/15)
Steals	5		Adrienne Motley vs #14/10 Florida State (03/04/16)
	5		Erykah Davenport at #12/12 Florida State (02/28/16)
	5		Jessica Thomas vs Illinois (12/02/15)
Blocked Shots	5		Erykah Davenport at Loyola Chicago (11/21/15)
	4		Emese Hof vs Pittsburgh (01/07/16)
Turnovers	7		Michelle Woods vs Illinois (12/02/15)
	5		Erykah Davenport at #12/12 Florida State (02/28/16)

	5	Keyona Hayes vs Syracuse (02/01/16)
	5	Michelle Woods vs Syracuse (02/01/16)
	5	Michelle Woods vs Wake Forest (01/14/16)
	5	Michelle Woods vs Pittsburgh (01/07/16)
	5	Jessica Thomas at Virginia (01/03/16)
Fouls	5	Erykah Davenport vs #14/10 Florida State (03/04/16)
	5	Erykah Davenport at #12/12 Florida State (02/28/16)
	5	Jessica Thomas at #12/12 Florida State (02/28/16)
	5	Erykah Davenport at Virginia (01/03/16)
	5	Emese Hof vs Illinois (12/02/15)
Minutes	38	Jessica Thomas vs #14/10 Florida State (03/04/16)
	38	Adrienne Motley at Georgia Tech (02/11/16)
	38	Jessica Thomas vs Duke (02/07/16)
	37	Adrienne Motley vs #14/10 Florida State (03/04/16)
	37	Adrienne Motley at Virginia Tech (01/28/16)
	37	Jessica Thomas vs Wake Forest (01/14/16)
	37	Jessica Thomas vs Illinois (12/02/15)