

UNIVERSITY OF MIAMI ATHLETIC COMMUNICATIONS

CORAL GABLES, FLORIDA • PHONE (732) 284-3244 • FAX (305) 284-2807
ATHLETICS COMMUNICATIONS DIRECTOR (VOLLEYBALL) • JIMMY GILL
OFFICE (305) 284-3249 • CELL (786) 422-4029 • E-MAIL: jgill@miami.edu
www.hurricanesports.com • @CanesVB • @hurricanesports

For Release: Oct. 11, 2012

SCHEDULE/RESULTS

Overall: 14-3 **ACC**: 6-1

Hurricane Invitational - Coral Gables, Fla.

Α	u	g	u	st

Fri. 24	WOFFORD	Coral Gables, Fla.	W, 3-0
Fri. 24	MISSISSIPPI	Coral Gables, Fla.	W, 3-2
Sat. 25	RUTGERS	Coral Gables, Fla.	W, 3-0
Sat. 25	SAMFORD	Coral Gables, Fla.	W, 3-1
Redbird	Classic - Normal, III.		
Fri. 31	vs. Oregon State	Normal, III.	W, 3-1
Septem	ber		
Ca+ 1	at Illinois State	Normal III	I 2 ₋ 1

Sat. 1	at Illinois State	Normal, III.	L, 3-1
Sat. 1	vs. Presbyterian	Normal, Ill.	W, 3-0
Fri. 7	6 FLORIDA STATE*	Coral Gables, Fla.	W, 3-1
Louisvill	le Tournament - Louis	ville, Ky.	
Fri 14	vs UNIV	Louisville Kv	\\\/ 3 ₋ 1

Fri. 14	vs. UNLV	Louisville, Ky.	W, 3-1
Sat. 15	vs. Middle Tenn.	Louisville, Ky.	W, 3-1
Sat. 15	at 12 Louisville	Louisville, Ky.	L, 3-1
Fri. 21	at Virginia*	Charlottesville, Va.	W, 3-0
Sun. 23	at Virginia Tech*	Blacksburg, Va.	L, 0-3
Fri. 28	DUKE*	Coral Gables, Fla.	W, 3-1
Sun. 30	WAKE FOREST*	Coral Gables, Fla.	W, 3-0

NC STATE*	Coral Gables, Fla.	W, 3-1
NORTH CAROLINA*	Coral Gables, Fla.	W, 3-1
at Maryland*	College Park, Md.	7 p.m.
at Boston College*	Chestnut Hill, Mass.	Noon
at Clemson*	Clemson, S.C.	7 p.m.
at Georgia Tech*	Atlanta, Ga.	1 p.m.
VIRGINIA TECH*	Coral Gables, Fla.	6 p.m.
VIRGINIA*	Coral Gables, Fla.	1 p.m.
	north carolina* at Maryland* at Boston College* at Clemson* at Georgia Tech* VIRGINIA TECH*	NORTH CAROLINA*Coral Gables, Fla.at Maryland*College Park, Md.at Boston College*Chestnut Hill, Mass.at Clemson*Clemson, S.C.at Georgia Tech*Atlanta, Ga.VIRGINIA TECH*Coral Gables, Fla.

Sun. 28	VIRGINIA*	Coral Gables, Fla.	1 p.m.
Novemb	er		
Fri. 2	at North Carolina*	Chapel Hill, N.C.	7 p.m.
Sun. 4	at NC State*	Raleigh, N.C.	1 p.m.
Fri. 9	at Wake Forest*	Winston-Salem, N.C. 6:3	30 p.m.
Sat. 10	at Duke*	Durham, N.C.	7 p.m.
Fri. 16	BOSTON COLLEGE*	Coral Gables, Fla.	7 p.m.
Sun. 18	MARYLAND*	Coral Gables, Fla.	1 p.m.
Fri. 23	at Florida State*	Tallahassee, Fla.	1 p.m.
Decemb	er		

All Times Eastern

TRD

BOLD CAPS indicates home matches

NCAA Tournament

* - ACC Match

Rankings according to AVCA/CBS poll at time of match

NCAA Appearances: 2002, 2009, 2010, 2011; All-Time Record: 407-240-1 (.628)



RV MIAMI HURRICANES (14-3, 6-1 ACC)

Head Coach: Nicole Lantagne Welch (Maryland, 1994) Career Record: 232-117 (12th season), Record at UM: Same

Record vs. MD: 9-7, Record vs. BC: 13-2

MATCH 18

COLLEGE PARK, MD. (COMCAST PAVILION)



NR MARYLAND TERRAPINS (10-8, 2-5 ACC)

Head Coach: Tim Horsmon (Fifth season), Record vs. UM: 0-7

Series Record: Miami leads, 9-7

Last Meeting: Miami 3, Maryland 1 (Oct. 23, 2011 at College Park, Md.)

Live Stats: GameTracker

MATCH 19

CHESTNUT HILL, MASS. (POWER GYM)



NR **BOSTON COLLEGE** EAGLES (10-9, 4-3 ACC)

Head Coach: Chris Campbell (Third season), **Record vs. UM**: 0-3

Series Record: Miami leads, 13-2

Last Meeting: Miami 3, Boston College 1 (Oct. 21, 2011 at Chestnut Hill, Mass.)

Live Stats: GameTracker

QUICK HITS

TBD

- · After playing the last four at home, UM will travel north to play Maryland and Boston College
- Miami has won its last 14 at home and 25 of the last 26 at the Knight Sports Complex
- Last weekend, UM defeated NC State and North Carolina to move into a tie for first place with Florida State in the ACC standings
- Miami snapped NC State's 10-match winning streak with Mourning and Hollins combining for 25 kills

 The Hurricanes defeated North Carolina behind a balanced attack and the third-most blocks (18.0)
- in school history
- Alexis Mourning was named ACC Co-Player of the Week and a Collegiate Volleyball Update Top Performer after posting 22 kills and 16 total blocks on the weekend
- The Canes won both matches against the the Terrapins and the Eagles last year
- Miami ranks in the top 15 nationally in both blocks (10th, 2.95), kills (14th, 14.44), and assists (14th, 13.51) per set
- This is the fourth of 10 straight weekends in conference play, as the team went 8-2 against nonconference opponents
- UM is ranked first in the ACC in kills (14.44/set), digs (17.14/set), assists (13.51/set), blocks (2.95/set) and opponent hitting percentage (.153)
- Emani Sims was named ACC Player of the Week after recording 32 kills on a .500 hitting percentage against Duke and Wake Forest
- Emani Sims (45 kills, 15 total blocks) and Alexis Mourning (40 kills, 18 total blocks) were named to the all-tournament team in Louisville
- The Canes started ACC play with arguably the best regular season win in program history over then-No. 6 Florida State, the highest ranked team it has ever defeated - the match set a new attendance record (1,129) at the Knight Sports Complex and was televised nationally on ESPNU
- The win over FSU was the 400th in program history
- Alex Johnson was named the ACC Player of the Week on Sept. 10 after posting 16 kills and 16 digs in the 3-1 win over FSU - she was also honored nationally as a Top Performer by the Collegiate Volleyball Update
- Taylor Hollins has 13 double-doubles in 17 matches this season and is ninth in the ACC with 3.30 kills/set (208 total)
- Nrithya Sundararaman and Ryan Shaffer are second in the ACC with 10.73 assists/set and 4.81 digs/ set, respectively, while Alexis Mourning ranks second at 1.39 blocks/set
- The Hurricanes have won their last 14 neutral site contests, but are 1-3 in true road contests this season (UM went 10-4 on the road in 2011)
- The Canes won two of three at the Redbird Classic, as Taylor Hollins (43 kills, 37 digs) and Ryan Shaffer (65 digs) were named to the all-tournament team
- Miami started the season winning all four matches at the Hurricane Invitational, including coming back to defeat Ole Miss after trailing 2-0
- Alex Johnson won MVP at the Hurricane Invitational after racking up 48 kills on a .421 hitting percentage; Taylor Hollins and Alexis Mourning were named all-tournament
- Miami was predicted to finish fifth by the ACC coaches in a preseason poll
- Alex Johnson and Emani Sims were selected Preseason All-ACC
- The recruiting class was ranked No. 27 in the nation according to PrepVolleyball.com
- Miami has received votes in every AVCA Coaches Poll this season, moving to as high as the first spot out of the Top 25

AVCA DIVISION I COACHES POLL

	(Oct	t. 8)		
<u>#</u>	<u>School</u>	<u>Points</u>	Record	<u>Last</u>
1	Penn State (47)	1482	16-1	1
2	Washington (12)	1444	15-0	T-2
3	Nebraska	1318	13-2	4
4	Stanford	1283	14-2	7
5	Oregon (1)	1269	14-1	T-2
6	USC	1220	16-2	5
7	UCLA	1200	12-3	6
8	Hawai'i	1050	14-2	8
9	Texas	1038	13-3	9
10	Minnesota	956	14-3	10
11	Florida	863	13-2	11
12	Florida State	784	14-2	13
13	San Diego	773	14-2	15
14	Kansas State	701	16-2	14
15	Louisville	631	16-2	17
16	BYU	622	16-1	16
17	Purdue	519	13-4	12
18	Dayton	427	12-4	18
19	Ohio State	406	13-5	19
20	Western Kentucky	344	20-3	20
21	Kansas	214	16-2	24
22	Illinois	185	8-8	12
23	Iowa State	173	9-6	22
24	Pepperdine	161	11-7	23
25	Michigan State	152	15-3	25

NUM	IERICAL ROSTE	₹			
#	Name	Pos.	Ht.	Yr.	Hometown/HS/College
1	Alex Johnson	RS	6-0	JR	Tallahassee, Fla./Leon
3	Taylor Hollins	ОН	5-9	JR	Long Beach, Calif./Lakewood
4	Alexis Mourning	MB	6-1	SO	Arlington, Texas/Martin
5	Eryn Croft	ОН	5-8	R-FR	Gainesville, Fla./Gainesville
6	Julia Giampaolo	DS	5-8	JR	Torrington, Conn./Torrington
7	Mariel Schofield	DS	5-6	JR	Monrovia, Md./Urbana
8	Awele Nwaeze	MB	6-1	FR	Raleigh, N.C./Millbrook
9	Kelsie Groot	ОН	6-1	FR	Irvine, Calif./Northwood
10	Ryan Shaffer	L	5-7	JR	San Jose, Calif./Archbishop Mitty
11	Blair Fuentez	S/H	6-0	SO	Ridgewood, N.J./Ridgewood
14	Misty Ma'a	ОН	6-1	FR	Kaneohe, Hawaii/Kamehameha
15	Caitilin Donahoe	S	6-0	FR	Pompano Beach, Fla./Cardinal Gibbons
16	Emani Sims	MB	5-11	R-SO	Glenview, Ill./Glenbrook South
21	Savanah Leaf	ОН	6-0	SO	San Anselmo, Calif./Marin Academy/San Jose St.
23	Nrithya Sundararaman	S	5-10	SR	Naperville, Ill./Naperville

Head Coach – Nicole Lantagne Welch (Maryland, 1994), 12th Season Asst. Coach – Kolby O'Donnell (Lees-McRae, 2006), First Season Asst. Coach – Lee Nelson (UC Santa Barbara, 1991), First Season Volunteer Asst. - Joe Cameron (Pittsburgh, 2009), First Season

PRONUNCIATION GUIDE...

#6	Gi-amp-paul-o
#8	A-way-le Na-waz-ee
#10	Shaff-er
#11	Fu-went-ez

#14 Ma-ah Hometown: Con-o-hey #23 Nith-e-uh Sun-da-ra-ra-man

THE LAST TIME

OCT. 23, 2011: UM 3, MD 1

COLLEGE PARK, Md. - Senior All-America outside hitter Lane Carico registered her second 20-20 effort of the year Sunday, helping the 25th-ranked University of Miami to a 3-1 win over the University of Maryland in an Atlantic Coast Conference volleyball match inside the Comcast Center Pavilion.

Miami (17-3, 8-3 Atlantic Coast Conference) hit .300 in the opening set, followed by a .229 average in the second as the Hurricanes and Terrapins were tied at one set apiece heading into the intermission between sets two and three.

Maryland (9-14, 3-8 ACC) was limited to just a .029 clip in the third frame, while the visiting Hurricanes used a match-high .306 hitting percentage behind four kills each from Alex Johnson, Ali Becker and Carico. Miami also got solid play from libero Ryan Shaffer in the set with six digs to earn the 25-13 win.

The fourth set was the most exciting for all involved.

The Terps led 18-14 in the fourth frame following a kill from Adreene Elliott off the set of Remy McBain. The Hurricanes would trail at 20-17 before Carico registered three consecutive kills to knot the score at 20. In fact, the three kills from the Manhattan Beach, Calif. native would start a 7-0 run that also saw kills from freshman middle blocker Emani Sims and setter Katie Gallagher, allowing UMiami to surge in front, 24-20.

Maryland cut into the Canes' lead with a 3-0 run sparked by an error charged to UMiami, as well as a McBain kill. After a service ace from Caitlin Adams, the Terps trailed by just one, 24-23.

In the end, it was only fitting that UMiami's alltime leader in kills - Carico - place the final shot for the win. 25-23.

In the match, Carico picked up her second 20-20 outing of the year with a match-high 20 kills and season-high 26 digs, one shy of tying her careerhigh set during her freshman campaign in 2008. Johnson also picked up a double-double with 11 kills and 13 digs, adding three blocks from her right side position. And it was Becker placing 13 kills and three blocks.

Gallagher supplied a match-high 49 assists and season-high tying 19 digs for the double-double, while Taylor Hollins pitched in with 13 digs, four kills and four assists from her outside hitter position.

Maryland was led by Elliott with 11 kills and Adams with 10. McBain handed out 34 assists, and teammate Sarah Harper led the defensive charge with 25 digs.

OCT. 21, 2011: UM 3, BC 1

CHESTNUT HILL, MASS. - The No. 25 Miami Volleyball team got back on track Friday night with its 3-1 victory at Boston College inside Power Gym in an Atlantic Coast Conference match. The 26-24, 25-16, 16-25, 25-25 victory improved the Hurricanes to 16-3 on the season and 7-3 in ACC action, while the Eagles dropped to 7-14 overall and just 3-7 in ACC play.

Senior middle blocker Ali Becker shined for the Hurricanes, powering down a team-high 16 kills on .583 hitting, while fellow blocker redshirt freshman Emani Sims placed a season-high 13 kills on 24 swings for a .458 clip. Senior All-America outside hitter Lane Carico joined them in double-dig-

its with 12 kills while managing a double-double with 17 digs.

The first set was back-and-forth with momentum as the Canes started the match with a 3-0 advantage behind a kill from Alex Johnson and two Boston College attack errors. However, the Eagles countered with a run midway through the set, using Tsvetelina Dureva to help her team out to a 13-9 lead. With UMiami trailing 17-13, the Hurricanes began a 6-1 run behind the efforts of Carico and setter Katie Gallagher who served up back-to-back aces. That allowed the Hurricanes a brief 19-18 edge.

The Canes ended the set on a 3-0 run sparked by blocks from Becker and redshirt senior outside hitter Christine Williamson, allowing UM the set win, 26-24

After the Eagles took the third set to bring the match to 2-1 in favor of UM, the Hurricanes used five kills and a block from Becker - aided by four kills from Carico - to take the match on the strength of a 25-15 decision in the fourth frame.

Boston College was led by Dureva with a matchhigh 20 kills and 12 digs for the double-double. Courtney Castle added nine kills and 21 digs for the Eagles.

Gallagher handed out a match-high 44 assists for the Hurricanes while grabbing seven digs and assisting on two blocks. Sophomore libero Ryan Shaffer led all Hurricanes with 20 digs. Williamson ended the night with six kills.



NICOLE LANTAGNE WELCH

12TH SEASON 232-117 OVERALL 99-70 ACC

ALMA MATER: MARYLAND '94

Nicole Lantagne Welch is in her 12th season as head coach of the University of Miami volleyball program. Under her guidance since 2001, the team has posted winning records in nine of the last 11 seasons, including ending the 2010 campaign ranked No. 26 in the RPI polls and No. 28 in the Pablo rankings.

Last season Lantagne Welch guided the Hurricanes to a 26-5 overall record and a 16-4 league mark to finish second in the Atlantic Coast Conference. The Canes spent several weeks in the AVCA Top 25. UM qualified for the NCAA Tournament for the third-straight year, defeating Northern Illinois to advance to the Second Round of the Ames [lowa] Regional. At the end of the campaign, numerous players earned recognition, including Lane Carico becoming the first Hurricane to win ACC Player of the Year. The senior also earned AVCA All-America honors to cap one of the best careers in Miami history.

This past summer, Lantagne Welch traveled to Ohio to work with the A2 program as part of development for Team USA. In addition, two players associated with the program - Ciara Michel and Savanah Leaf - both competed in the Olympic Games for Team GB.

In 2010, Lantagne Welch helped guide the Canes to their second 20-win season in the last three years, and the second consecutive year in which UMiami advanced to the NCAA Tournament. Miami ended the season with a 23-9 overall mark (13-7 Atlantic Coast Conference) and finished third in the conference regular season standings. Along the way, the Hurricanes defeated NCAA Tournament participants Florida State, Middle Tennessee State, Georgia Southern, Wichita State and North Carolina. At the end of the year, Lantagne Welch saw her first-ever AVCA All-American honored in the form of Carico, collecting third team accolades following a record-breaking year. Carico became the first player in school history with 1,000 kills and 1,000 digs in a career, as well as leading the ACC in double-doubles - and later being the only player in the league to amass at least 400 kills and 400 digs on the campaign. Carico and teammate Katie Gallagher each claimed AVCA All-East Region Team honors, while freshman libero Ryan Shaffer set a new school record for digs by a freshman (539 / 4.53 per set). As for Carico, she would also earn her third consecutive All-ACC Team nod and All-East Re-

In 2009, Lantagne Welch helped the Hurricanes to their second NCAA Tournament appearance, competing in the Gainesville [Fla.] Regional. UM earned an at-large bid to the NCAA Tournament after holding the 33rd toughest schedule in the nation according to the end-of-year RPI rankings. Earlier in the season, Lantagne Welch guided the Hurricanes to the Hampton Inn & Suites Northern Colorado Classic championship. She would add to her growing list of All-Atlantic Coast Conference student-athletes, as well as All-America honorable mention performers, seeing senior libero Cassie Loessberg and sophomore outside hitter Lane Carico named to both lists. Carico and Loessberg each collected AVCA All-America Hon-

orable Mention selections, while both were tabbed to the AVCA All-East Region Team. During the 2008 campaign, Lantagne Welch led the Hurricanes to a tie for third place in the Atlantic Coast Conference (ACC) standings, and the team's best regular season record since 2002.

During the year, Lantagne Welch collected her 150th career victory when the 'Canes defeated NC State, 3-0, on November 21, 2008. It was just two seasons ago that she posted her 100th career victory in the 2006 season-opener for UM with a 3-2 win over Alabama. The 2008 season was special for UM as the team posted a record of 26-6 overall (14-6 ACC), finishing just one match shy of tying for an ACC Championship. Not to be overlooked was Lantagne Welch leading the 'Canes to three in-season tournament titles, including a tournament title at NCAA Tournament participant University of San Francisco as part of the Asics/Coca-Cola Invitational in San Francisco, Calif. For those achievements and more. Lantagne Welch was tabbed ACC Coach of the Year, as well as American Volleyball Coaches Association (AVCA) East Region Coach of the Year. It was her first ACC coaching honor, while being the second AVCA Regional honor, collecting the award in 2002 during Miami's historic run to the Round of 16 in the NCAA Tournament.

Under her guidance, Lantagne Welch would later see freshman Lane Carico named ACC Freshman of the Year, as well as AVCA East Region Freshman of the Year. Carico would go on to be named to the All-ACC Second Team, as well as teammates Angelica Ellis and Genny Mayhew. Carico would represent the firstever ACC Freshman of the Year coached by Lantagne Welch, while Ellis and Mayhew would become the seventh and eighth players in school history to be named to the All-ACC Volleyball Team. Overall, her career at UM is highlighted in part by four seasons with at least 20 wins (2003-04, '08, '10) and a trip to the "Sweet 16" in the Hurricanes' first-ever appearance at the NCAA Tournament in 2002. In her 10 years at the helm in Coral Gables, Lantagne Welch has averaged 19.2 wins per seasons with a career record of 192-109.

PIONEERING THE FIRST SEASON

On Feb. 28, 2000, then University of Miami Athletic Director Paul Dee proclaimed the return of women's volleyball as the Hurricanes newest fully funded varsity sport at UM. On Sept. 12, 2000, Dee took the next major step in the evolution of the program by announcing the hiring of Lantagne Welch as head coach of the Hurricanes.

A WINNING HISTORY

A native of Encinitas, Calif., Lantagne Welch grew up in a family where volleyball had been a major part of their livelihood. Her parents, Joe and JoAnn, owned and operated a highly regarded volleyball scouting service that evaluated high school players, covering the regions of California, Nevada and Arizona. Lantagne Welch's sister, Jenelle Duvall, was an All-American at the University of Pittsburgh and served as an assistant coach at Northern Arizona and Northern Illinois. She also served as head coach at Metro State College of Denver.

Lantagne Welch played at the University of Maryland from 1990-1993. In her role as a four-year starting setter, she guided the Terrapins to their first-ever Atlantic Coast Conference Championship (ACC) title and an automatic berth to the NCAA Tournament in 1990. As a top collegiate setter, Lantagne Welch garnered First Team All-Atlantic Coast Conference honors in 1992 and '93, and earned Second Team All-ACC accolades in 1991. She would also be named AVCA National Player of the Week (Oct. 12, 1993) following an upset victory over Florida State.

Serving as a team captain through her final two seasons, Lantagne Welch finished her outstanding collegiate career as Maryland's all-time assists, digs and matches played leader. Throughout her career in College Park, Lantagne Welch accumulated various academic honors including ACC Honor Roll and district academic All-America as a senior. She graduated in 1994 with a Bachelor of Science degree in Business Marketing. For her accomplishments as a studentathlete, Lantagne Welch was named to the Atlantic Coast Conference 50th Anniversary Volleyball Team along with five other Terrapins from teams of the 1990s.

Lantagne Welch began her coaching career in 1994 as an assistant coach on the Maryland staff before becoming a graduate assistant coach at Ohio University in 1995. At Ohio, she developed training sessions for setters and assisted in the scouting of opponents and in the development of game plans. Lantagne Welch arrived at Miami after serving as an assistant coach at Texas A&M. During her three seasons there, the Aggies finished ranked in the top 20 and qualified for the NCAA Tournament each season (1997-99). In 1999, Texas A&M advanced to the elite eight of the NCAA Tournament, compiling a 28-6 record and a No. 9 final ranking. Under Lantagne Welch's training, Aggie setter Jenna Moscovic was named the 1999 Big 12 Conference Freshman of the Year and named to the All-American Freshman Team by Volleyball Magazine. As a sophomore, Moscovic was selected to the 2000 All-Big 12 Team and All-District 5 Team. Lantagne Welch also played a major role in bringing the Aggies back-to-back Top 10 recruiting classes. The 1999 class was ranked in the Top 10 by Student Sports Magazine and the 1998 class was ranked sixth by Volleyball

In 2002, she married Wesley Paul Welch of Denver City, Texas, in her hometown of Encinitas, Calif. On Dec. 7, 2004, the couple celebrated the birth of their daughter, Riley Jaye and on April 8, 2007, son Ayden Fletcher was born. Lantagne Welch and her family reside in Miami

RESUME		
1994	Asst. Coach	Maryland
1995	Graduate Asst. Coach	Ohio
1997-99	Asst. Coach	Texas A&M
2000-	Head Coach	Miami (FL)

RECORD			
<u>Year</u>	<u>School</u>	Record	<u>Overall</u>
2001	Miami	17-7	17-7
2002	Miami	27-6	44-13
2003	Miami	22-9	66-22
2004	Miami	17-9	83-31
2005	Miami	16-14	99-45
2006	Miami	12-19	111-64
2007	Miami	14-17	125-81
2008	Miami	26-6	151-87
2009	Miami	18-13	169-100
2010	Miami	23-9	192-109
2011	Miami	26-5	218-114
2012	Miami	14-3	232-117

ACC STAN	DINGS		PR	OGRAM RECORDS	BY THE NUMBERS	
As of 10/8	Conference	Overall	Kills	;	At home	9-0
School	W L PCT.	W L PCT.	1.	Lane Carico (2008-11)1,749	Away	
Florida State	6 1 .857	14 2 .879	2.	Karla Johnson (2002-05)1,484	Neutral	4-0
Miami /	6 1 .857	14 3 .824	3.	Valeria Tipiana (2001-04)1,411		
// \			4.	Francheska Savage (2002-06) 1,325	In night matches	
NC State	5 2 .714	15 3 .833	5.	Genny Mayhew (2006-09) 1,018	In day matches At a tournament	
Georgia Tech	5 2 .714	13 4 .765	6.	Elizabeth Tyson (2001-04) 1,002	At a tournament	
North Carolina	4 3 .571	13 4 .765	7.	Ciara Michel (2003-07)962	August	5-(
/irginia Tech	4 3 .571	11 6 .647	8.	Marcela Gamarra (2001-02) 845	September	
Boston College	4 3 .571	10 9 .526	9.	Ali Becker (2008-11)839	October	2-0
Clemson	3 4 .429	12 6 .667	10.	Christine Williamson (2007-11) 808	November	0-0
		~ //		(===,	In the ACC	6
Naryland	2 5 .286	10 8 .586	Assi	ists	In the ACCACC home record	
Ouke	1 5 .167	10 8 .556	1.	Katie Gallagher (2007-11)5,173	ACC road record	
Vake Forest	1 5 .167	7 11 .389	2.	Jill Robinson (2003-06)	ACC night record	
'irginia	0 3 .000	5 8 .385	3.	Mallory Jones (2001-04)	ACC day record	
			4.	Nrithya Sundararaman (2009-present) 1,801		
QUICK FAC	CTS		4. 5.	Margie Young (2002-03)	Against ranked opponents	
Iniversity					Top 5 opponents	
ocation	Coral Ga		6. 7	Jamie Gross (2001-04)	Top 10 opponents Against unranked opponents	
		•	7.	Bridget Bomhack (2005-08)	"Parist amanica opponents	
			8.	Valeria Tipiana (2001-04)	Leading in kills	13-0
	DNS 166E) Groop (DN		9.	Cassie Loessberg (2006-09)	Trailing in kills	
	PMS 1665), Green (Pl 		10.	Alex Johnson (2010 - present) 203	Tied in kills	0-0
	of Athletics					
			Digs		Leading in blocks	
icket Office Pho	ne 1-800-GO-CA	ANES (462-2637)	1.	Cassie Loessberg (2006-09) 2,008	Trailing in blocks Tied in blocks	
			2.	Lane Carico (2008-11)1,715	TIEU III DIOCKS	1-(
oaching Staff			3.	Jamie Gross (2001-04) 1,621	Leading in digs	9-3
	Nicole	•	4.	Ryan Shaffer (2010-present) 1,326	Trailing in digs	
	232-11		5.	Katie Gallagher (2007-11)1,221	Tied in digs	
	252-13		6.	Jill Robinson (2003-06)		
	Kolby O'Donn		7.	Valeria Tipiana (2001-04)968	Leading in attack percentage	
Alma Mater	Le	ees-McRae, 2006	8.	Ann Gallo (2003-06)927	Trailing in attack percentage	0-:
	Lee Nelso	,	9.	Elizabeth Tyson (2001-04) 808	Leading in service aces	10-
Alma Mater	UC Sant	ta Barbara, 1991	10.	Genny Mayhew (2006-09) 727	Trailing in service aces	
- -				, , , , , , , , , , , , , , , , , , , ,	Tied in service aces	
<i>eam</i> 2011 Record		26-5	Tota	al Blocks		
			1.	Ciara Michel (2003-07) 573	Hitting .400 or better	
tarters Returnin	g/Lost	3 + libero/4	2.	Karla Johnson (2002-05)	Hitting .350 to .399	
	eturning/Lost		3.	Francheska Savage (2002-06)	Hitting .300 to .349	
Newcomers		5	3. 4.	Ali Becker (2008-11)	Hitting .250 to .299 Hitting .200 to .249	
Athletic Commun			4. 5.	Valeria Tipiana (2001-04)	Hitting below .200	
	 	Chris Vandla	5. 6.			
	t			Jill Robinson (2003-06)	Opponents hit .100 or below	2-0
•		•	7.	Angelica Ellis (2005-08)	Opponents hit .101 to .150	
			8.	Robin Lewullis (2002-03)	Opponents hit .151 to .200	
			9.	Ashley Woods (2004-08)238	Opponents hit .201 to .250	
		- 70	10.	Lici McGee (2006-10)234	Opponents hit .251 to .299	
	5821 5				Opponents hit .300 or better	
	Coral 0				In three games	5-
oneyban websit		An code below			In four games	
					In five games	
同為	ፈንርኔያዜ አማበ		M	IAMI RECORD VS. CONFERENCES		
닞썞	المعالمهن	ب		lantic Coast6-1	When winning game one	
# ₽9		No.		G EAST2-0	When winning game two	
## <u>###</u>		afi i		G South1-0	When winning game three	11-
<u> </u>		3)		issouri Valley0-1	When winning game four When winning game five	
	<u>ው ከውና ነ</u> ር	ZE		ountain West1-0	when whiling game live	
14 1944	<u>ሴተው ነና የ</u> ር	P S		C-121-0	When losing game one	4-
7,004	والتلاموج	ياو		outheastern1-0	When losing game two	
<u> 2</u> 577.5	(1)	14		outhern2-0	When losing game three	
	شاخ ليازنيز ميس	21	30	Z-U	When losing game four	0-2

Sun Belt.....1-0

When losing game four0-2

When losing game five0-0

MOURNING NAMED ACC CO-PLAYER OF THE **WEEK**

GREENSBORO, N.C - Sophomore middle blocker Alexis Mourning of the University of Miami volleyball team has been named Atlantic Coast Conference Co-Player of the Week, the league office announced Monday. She recorded 22 kills and 16 total blocks in two matches over the weekend to help the Hurricanes move into first place tie in the league stand-

"Alexis has been a very consistent player for us all season," head coach Nicole Lantagne Welch said. "She really helped to impact our two big wins this weekend. On Friday, she led us in kills while hitting an outstanding .440 - the type production out of the middle that we need from her. Sunday, her blocking really affected UNC's offense and was one of the keys to our victory. She was a wall at the net."

Against NC State, Mourning collected a match-high 13 kills to go with six blocks, as Miami snapped the Wolfpack's 10-match winning streak. She recorded 10 block assists versus North Carolina on Sunday, a career-best and one short of the school record set by Ciara Michel in 2004. The Canes had 18.0 total blocks in the win, tying for the third-most in program his-

For the season, Mourning is second in the ACC with 1.39 blocks per set and is second on the Canes with 172 (2.77 k/s) with a .318 hitting percentage.

The sophomore becomes the third Hurricane to earn the league honor this season, joining junior right side Alex Johnson (Sept. 10) and sophomore middle blocker Emani Sims (Oct. 1). Mourning shares the award this week with Sareea Freeman of Florida State.

MIAMI THROWS BLOCK PARTY

CORAL GABLES, Fla. - Behind a balanced attack and the third-most total blocks in school history, the University of Miami volleyball team defeated North Carolina, 3-1, on Sunday at the Knight Sports Complex. The Canes won their 14th straight at home and are currently riding a four-match winning streak.

UM won by set scores of 25-18, 27-25, 23-25 and 25-14 to improve to 14-3 on the year and 6-1 in the Atlantic Coast Conference, while UNC dropped to 13-4 and 4-3. Miami sits in a tie for first in the standings with Florida State, a team the Canes defeated earlier in the season.

"A critical point in the match today was coming back in the second set after UNC took a lead," head coach Nicole Lantagne Welch said. "We showed a lot of resiliency there to take a 2-0 advantage, which was important. They put together a strong set in the third, but we were able to regroup with strong blocking and serving to win the fourth."

After winning the first handily, Miami fell behind 23-20 in the second. The Tar Heels then committed an attack error and sophomore middle blocker Alexis Mourning and junior outside hitter Taylor Hollins each put down kills to even the score at 23. Junior right side Alex Johnson recorded a service ace to give UM set point, but UNC won the next two exchanges to put themselves a point from evening the match. However, the Hurricanes fought back with a kill by Mourning, an attack error and a kill by Johnson to take a commanding 2-0 lead. The set included 12 ties and seven lead changes.

Up against the wall, North Carolina jumped out to a 16-10 advantage in the third and held off a furious UM rally to take a set. The visiting momentum would not carry over, as Miami took a 10-4 lead and registered six blocks in the fourth to take the match.

Mourning registered a career-high 10 block assists in the match, one off the school record set by Ciara Michel at Virginia Tech in 2004. As a team, the Canes had 18.0 total blocks, tied for the third-most in a match in program history. Senior setter Nrithya Sundararaman (seven) matched her career high and sophomore middle blocker Emani Sims set a new season best (eight) at the net.

Johnson and Sims led Miami with 10 kills on the day, while Hollins and Mourning had nine each. Hollins also led the team with 10 digs and Sundararaman registered 40 assists. Twelve different players saw action for the Canes.

"We had some little adjustments throughout the match that we wanted to throw out there to spark a run," Lantagne Welch said. "Our bench played great today and they have continued to lift us."

Chaniel Nelson had a match-high 12 kills for UNC, while Cora Harms recorded 40 assists, 13 digs and six kills.

CANES TAKE DOWN FIRST-PLACE NC STATE

CORAL GABLES, Fla. - The University of Miami volleyball team defeated North Carolina State, 3-1, on Friday at the Knight Sports Complex to move into a tie for first place in the Atlantic Coast Conference standings. The Canes won their 13th straight at home to snap the Wolfpack's 10-match winning streak.

UM won by set scores of 25-23, 25-17, 20-25 and 25-15 to improve to 13-3 on the year and 5-1 in the ACC, while NCSU dropped to 15-2 and 5-1.

"We just beat a great team that was on a huge winning streak and knows how to win," head coach Nicole Lantagne Welch said. "I thought we played some nice volleyball and put together a nice defensive ef-

Sophomore middle blocker Alexis Mourning had a match-high 13 kills to lead the Hurricanes, while junior Taylor Hollins recorded her 12th double-double of the season with 12 kills and 10 digs. Senior setter Nrithya Sundararaman had 36 assists.

Defensively, junior libero Ryan Shaffer notched a season-high 30 digs in the back row to help hold the Wolfpack to a .089 hitting percentage. Miami hit at a .214 clip for the match.

In the first set, NC State went up 23-20 and seemed poised to take the opener, but the Canes rallied to win the next five points to go up 1-0 in the match. That momentum continued in the second, as Miami went on a 16-6 run to take a commanding advantage that would not be relinquished.

NC State, who had played their previous 13 matches at home, responded after the intermission to win the third set to cut the deficit to 2-1. The Wolfpack then even the score at 10 in the fourth with sights set on forcing a deciding fifth frame. However, the Hurricanes reeled in 11 of the next 13 points to go up 21-12. UM sealed the win on an attack error from NCSU.

Brie Merriwether led the visitors with 10 kills, while Alston Kearns had 21 digs.

ACC PLAYER OF THE WEEK

<u>Aug.</u> 27 - Ashley Neff, Florida State (MB)

- 4 Chaniel Nelson, North Carolina (RS)
- 10 Alex Johnson, Miami (RS)
- 17 Fatma Yildirim, Florida State (OH) Bailey Hunter, Georgia Tech (OH)
- 24 Megan Cyr, NC State (S)

- 1 Emani Sims, Miami (MB)
- 8 Alexis Mourning, Miami (MB) Sareea Freeman, Florida State (MB)

ACC FRESHMAN OF THE WEEK

Aug. 27 - Emily Sklar, Duke (OH)

Sept.

- 4 Emily Sklar, Duke (OH)
- 10 Katty Workman, Boston College (OH)
- 17 Morgan Cormier, NC State (MB)
- 24 Kelly Workman, Boston College (OH)

- 1 Paige Neuenfeldt, North Carolina (MB)
- 8 Franny Hock, Boston College (DS/L)

ACC IN THE NCAA RPI

- 15. Miami (Fla.)
- 16. Florida State
- 25. North Carolina
- 31. North Carolina State
- 49. Duke
- 50. Virginia Tech
- 55. Georgia Tech
- 77. Clemson
- 95. Maryland
- 102. Boston College
- 143. Wake Forest
- 157. Virginia

			WAI CH-D	r-IVIAT CH	SIAKIING	LINEUPS			
Opponent	W/L	Score	Setter	Right Side	Outside Hitter	Outside Hitter	Middle Blocker	Middle Blocker	Libero
Wofford	W	3-0	Sundararaman	Johnson	Hollins	Leaf	Mourning	Sims	Shaffer
Ole Miss	W	3-2	Sundararaman	Johnson	Hollins	Leaf	Mourning	Sims	Shaffer
Rutgers	W	3-0	Sundararaman	Johnson	Hollins	Leaf	Mourning	Sims	Shaffer
Samford	W	3-1	Sundararaman	Johnson	Hollins	Leaf	Mourning	Sims	Shaffer
Oregon State	W	3-1	Sundararaman	Johnson	Hollins	Leaf	Mourning	Sims	Shaffer
Illinois State	L	3-1	Sundararaman	Johnson	Hollins	Leaf	Mourning	Sims	Shaffer
Presbyterian	W	3-0	Sundararaman	Johnson	Hollins	Leaf	Mourning	Sims	Shaffer
#6 Florida State	W	3-1	Sundararaman	Johnson	Hollins	Groot	Mourning	Sims	Shaffer
UNLV	W	3-1	Sundararaman	Johnson	Hollins	Groot	Mourning	Sims	Shaffer
Middle Tenn. St.	W	3-1	Sundararaman	Johnson	Hollins	Groot	Mourning	Sims	Shaffer
#12 Louisville	L	3-1	Sundararaman	Johnson	Hollins	Groot	Mourning	Sims	Shaffer
Virginia	W	3-0	Donahoe	Johnson	Hollins	Groot	Mourning	Sims	Shaffer
Virginia Tech	L	3-0	Sundararaman	Johnson	Hollins	Groot	Mourning	Sims	Shaffer
Duke	W	3-1	Sundararaman	Johnson	Hollins	Leaf	Mourning	Sims	Shaffer
Wake Forest	W	3-0	Sundararaman	Johnson	Hollins	Leaf	Mourning	Sims	Shaffer
NC State	W	3-1	Sundararaman	Johnson	Hollins	Leaf	Mourning	Sims	Shaffer
North Carolina	W	3-1	Sundararaman	Johnson	Hollins	Leaf	Mourning	Sims	Shaffer
Maryland									
Boston College									
Clemson									
Georgia Tech									
Virginia Tech									
Virginia									
North Carolina									
NC State									
Wake Forest									
Duke									
Boston College									
Maryland									
	Wofford Ole Miss Rutgers Samford Oregon State Illinois State Presbyterian #6 Florida State UNLV Middle Tenn. St. #12 Louisville Virginia Virginia Tech Duke Wake Forest NC State North Carolina Maryland Boston College Clemson Georgia Tech Virginia Tech Virginia Tech Outh Carolina Maryland Boston College Clemson Georgia Tech Virginia North Carolina NC State Wake Forest Duke Boston College	Wofford W Ole Miss W Rutgers W Samford W Oregon State W Illinois State L Presbyterian W #6 Florida State W UNLV W Middle Tenn. St. W #12 Louisville L Virginia W Virginia Tech L Duke W Wake Forest W NC State W North Carolina W Maryland Boston College Clemson Georgia Tech Virginia Tech Virginia Tech Virginia Tech Vorth Carolina W Maryland Boston College Clemson Georgia Tech Virginia North Carolina NC State Wake Forest Duke Boston College	Wofford W 3-0 Ole Miss W 3-2 Rutgers W 3-0 Samford W 3-1 Oregon State W 3-1 Illinois State L 3-1 Presbyterian W 3-0 #6 Florida State W 3-1 UNLV W 3-1 Middle Tenn. St. W 3-1 #12 Louisville L 3-1 Virginia W 3-0 Virginia Tech L 3-0 Duke W 3-1 Wake Forest W 3-1 North Carolina W 3-1 Maryland Boston College Clemson Georgia Tech Virginia Tech Virginia Tech Virginia Tech Virginia W 3-1 North Carolina W 3-1 Maryland Boston College Clemson Georgia Tech Virginia Tech Virginia North Carolina NC State Wake Forest Duke Boston College	OpponentW/LScoreSetterWoffordW3-0SundararamanOle MissW3-2SundararamanRutgersW3-0SundararamanSamfordW3-1SundararamanOregon StateW3-1SundararamanIllinois StateL3-1SundararamanPresbyterianW3-0Sundararaman#6 Florida StateW3-1SundararamanUNLVW3-1SundararamanMiddle Tenn. St.W3-1SundararamanVirginiaW3-0DonahoeVirginia TechL3-0SundararamanDukeW3-1SundararamanNC StateW3-1SundararamanNorth CarolinaW3-1SundararamanMarylandBoston CollegeClemsonGeorgia TechVirginiaNorth CarolinaNC StateWake ForestDukeBoston CollegeBoston College	OpponentW/LScoreSetterRight SideWoffordW3-0SundararamanJohnsonOle MissW3-2SundararamanJohnsonRutgersW3-0SundararamanJohnsonSamfordW3-1SundararamanJohnsonOregon StateW3-1SundararamanJohnsonIllinois StateL3-1SundararamanJohnsonPresbyterianW3-0SundararamanJohnson#6 Florida StateW3-1SundararamanJohnsonUNLVW3-1SundararamanJohnsonMiddle Tenn. St.W3-1SundararamanJohnsonVirginiaW3-1SundararamanJohnsonVirginia TechL3-0SundararamanJohnsonVirginia TechL3-0SundararamanJohnsonNC StateW3-1SundararamanJohnsonNorth CarolinaW3-1SundararamanJohnsonMarylandBoston CollegeClemsonGeorgia TechVirginiaNorth CarolinaNC StateWake ForestDukeWake ForestDukeBoston College	OpponentW/LScoreSetterRight SideOutside HitterWoffordW3-0SundararamanJohnsonHollinsOle MissW3-2SundararamanJohnsonHollinsRutgersW3-0SundararamanJohnsonHollinsSamfordW3-1SundararamanJohnsonHollinsOregon StateW3-1SundararamanJohnsonHollinsPresbyterianW3-0SundararamanJohnsonHollins#6 Florida StateW3-1SundararamanJohnsonHollinsUNLVW3-1SundararamanJohnsonHollinsMiddle Tenn. St.W3-1SundararamanJohnsonHollinsVirginiaW3-0DonahoeJohnsonHollinsVirginia TechL3-0SundararamanJohnsonHollinsVirginia TechL3-0SundararamanJohnsonHollinsNC StateW3-1SundararamanJohnsonHollinsNorth CarolinaW3-1SundararamanJohnsonHollinsNorth CarolinaW3-1SundararamanJohnsonHollinsNorth CarolinaW3-1SundararamanJohnsonHollinsNorth CarolinaW3-1SundararamanJohnsonHollinsNorth CarolinaW3-1SundararamanJohnsonHollinsNorth CarolinaW3-1Sundar	Wefford W 3-0 Sundararaman Johnson Hollins Leaf Ole Miss W 3-2 Sundararaman Johnson Hollins Leaf Rutgers W 3-0 Sundararaman Johnson Hollins Leaf Samford W 3-1 Sundararaman Johnson Hollins Leaf Oregon State W 3-1 Sundararaman Johnson Hollins Leaf Illinois State L 3-1 Sundararaman Johnson Hollins Leaf Presbyterian W 3-0 Sundararaman Johnson Hollins Leaf #6 Florida State W 3-1 Sundararaman Johnson Hollins Groot UNLV W 3-1 Sundararaman Johnson Hollins Groot Widdle Tenn. St. W 3-1 Sundararaman Johnson Hollins Groot #12 Louisville L 3-1 Sundararaman Johnson Hollins Groot Virginia W 3-0 Donahoe Johnson Hollins Groot Virginia Tech L 3-0 Sundararaman Johnson Hollins Groot Duke W 3-1 Sundararaman Johnson Hollins Leaf Wake Forest W 3-0 Sundararaman Johnson Hollins Leaf NC State W 3-1 Sundararaman Johnson Hollins Leaf North Carolina W 3-1 Sundararaman Johnson Hollins Leaf North Carolina W 3-1 Sundararaman Johnson Hollins Leaf North Carolina W 3-1 Sundararaman Johnson Hollins Leaf Maryland Boston College Clemson Georgia Tech Virginia North Carolina NC State Wake Forest Duke Boston College	Opponent W/L Score Setter Right Side Outside Hitter Outside Hitter Middle Blocker Wofford W 3-0 Sundararaman Johnson Hollins Leaf Mourning Ole Miss W 3-2 Sundararaman Johnson Hollins Leaf Mourning Rutgers W 3-0 Sundararaman Johnson Hollins Leaf Mourning Gamford W 3-1 Sundararaman Johnson Hollins Leaf Mourning Oregon State W 3-1 Sundararaman Johnson Hollins Leaf Mourning Illinois State L 3-1 Sundararaman Johnson Hollins Leaf Mourning #6 Florida State W 3-1 Sundararaman Johnson Hollins Groot Mourning UNLV W 3-1 Sundararaman Johnson Hollins Groot Mourning Hitz Louisville L 3-1	Opponent W/L Score Setter Right Side Outside Hitter Middle Blocker Middle Blocker Wofford W 3-0 Sundararaman Johnson Hollins Leaf Mourning Sims Ole Miss W 3-2 Sundararaman Johnson Hollins Leaf Mourning Sims Rutgers W 3-0 Sundararaman Johnson Hollins Leaf Mourning Sims Samford W 3-1 Sundararaman Johnson Hollins Leaf Mourning Sims Oregon State W 3-1 Sundararaman Johnson Hollins Leaf Mourning Sims Jillinois State L 3-1 Sundararaman Johnson Hollins Leaf Mourning Sims Jirida State W 3-1 Sundararaman Johnson Hollins Groot Mourning Sims Junki W 3-1 Sundararaman Johnson Hollins



Nov 23 Florida State

2012 Miami (FL) Volleyball Miami (FL) Team Match-by-Match Comparison (as of Oct 11, 2012) All matches



Date	Opponent	Score	Kills	Errors	TA	Hit%	Assists	SA	SE	RE	Digs	Blocks	BS	BA	BE	BHE
Aug 24, 2012	WOFFORD	3-0	47 / 32	4 / 15	93 / 95	.462 / .179	41 / 31	9/2	7/4	2/9	39 / 37	5.0 / 0.0	0/0	10 / 0	0/6	0/0
Aug 24, 2012	OLE MISS	3-2	65 / 54	24 / 36	189 / 189	.217 / .095	58 / 52	5/4	5/2	4/5	93 / 86	11.0 / 9.0	3/2	16 / 14	0/5	2/1
Aug 25, 2012	RUTGERS	3-0	46 / 29	11 / 17	104 / 112	.337 / .107	43 / 27	9/3	6/2	3/9	60 / 43	9.0 / 5.0	1/2	16 / 6	1/2	1/0
Aug 25, 2012	SAMFORD	3-1	56 / 42	14 / 25	111 / 127	.378 / .134	52 / 40	4/5	12/9	5/4	48 / 36	9.0 / 5.0	0/1	18 / 8	0/3	1/0
Aug 31, 2012	vs Oregon State	3-1	60 / 50	32 / 30	199 / 187	.141 / .107	57 / 40	2/3	7/2	3/2	92 / 93	11.0 / 13.0	0/6	22 / 14	0/5	3 / 1
Sep 01, 2012	at Illinois State	1-3	47 / 52	30 / 28	149 / 154	.114 / .156	46 / 50	1/4	5/3	4/1	63 / 59	13.0 / 9.0	5/2	16 / 14	0/0	1/2
Sep 01, 2012	vs Presbyterian	3-0	51 / 34	12 / 16	108 / 122	.361 / .148	46 / 32	5/3	3/2	3/5	63 / 41	8.0 / 6.0	2/1	12 / 10	2/2	1/0
Sep 07, 2012	FLORIDĂ STATE	3-1	59 / 49	22 / 25	162 / 155	.228 / .155	56 / 44	4/1	8/3	1/4	66 / 69	11.0 / 9.0	4/5	14/8	0/4	0/0
Sep 14, 2012	vs UNLV	3-1	61 / 58	23 / 25	186 / 170	.204 / .194	61 / 52	5/4	4 / 1	4/5	77 / 84	15.0 / 7.0	4/1	22 / 12	0/0	2/0
Sep 15, 2012	vs MIDDLE TENNESSEE	3-1	66 / 60	26 / 29	164 / 172	.244 / .180	61 / 53	2/2	4/3	2/2	75 / 60	13.5 / 15.5	4/5	19 / 21	2/3	1/2
Sep 15, 2012	at LOUISVILLE	1-3	60 / 62	27 / 15	167 / 161	.198 / .292	58 / 56	4/2	3/6	2/4	75 / 71	9.0 / 13.0	2/5	14 / 16	3/3	1/0
Sep 21, 2012	at UVA	3-0	48 / 35	16 / 19	108 / 123	.296 / .130	44 / 32	4/3	5/4	3 / 4	55 / 39	13.5 / 5.0	2/1	23 / 8	2/2	3/1
Sep 23, 2012	at Virginia Tech	0-3	42 / 46	21 / 16	116 / 117	.181 / .256	40 / 42	2/2	3/3	2/2	48 / 46	9.0 / 10.0	0/4	18 / 12	1/2	2/1
Sep 28, 2012	DUKĚ	3-1	56 / 51	23 / 25	190 / 173	.174 / .150	52 / 45	4/6	9/9	6/4	83 / 96	12.0 / 7.0	1/2	22 / 10	3/2	0/2
Sep 30, 2012	WAKE FOREST	3-0	46 / 27	7 / 17	90 / 87	.433 / .115	42 / 24	8/2	4/3	2/8	39 / 31	8.0 / 1.0	1/0	14/2	1/1	0/0
Oct 05, 2012	NC STATE	3-1	50 / 43	20 / 29	140 / 157	.214 / .089	48 / 40	6/3	9/7	3/6	63 / 59	11.0 / 11.0	1/4	20 / 14	1/4	4/2
Oct 07 2012	NORTH CAROLINA	3-1	50 / 51	18 / 35	131 / 137	244 / 117	46 / 48	7/4	7/7	4/7	41 / 50	180/50	2/3	32 / 4	4/5	0/1

Note: Match totals are displayed in the format TEAM/OPPONENT for each category



ALEX
JOHNSON
RS, 6-0, Jr.
Tallahassee, Fla.



TAYLOR
HOLLINS
OH, 5-9, Jr.
Long Beach, Calif.



ALEXIS MOURNING S, 5-9, So. Arlington, Texas



ERYN CROFT OH, 5-8, RFr. Gainesville, Fla.



JULIA GIAMPAOLO DS, 5-7, Jr. Torrington, Conn.



MARIEL SCHOFIELD DS, 5-5, Jr. Monrovia, Md.



AWELE NWAEZE MB, 6-1, Fr. Raleigh, N.C.



KELSIE GROOT OH, 6-1, Fr. Irvine, Calif.



RYAN
SHAFFER
DS, 5-7, Jr.
San Jose, Calif.



BLAIR FUENTEZ S/H, 6-0, So. Ridgewood, N.J.



MISTY
MA'A
OH, 6-1, Fr.
Kaneohe, Hawaii



15 CAITILIN DONAHOE S, 6-0, Fr. Pompano Beach, Fla.



16 EMANI SIMS MB, 5-11, RSo. Glenview, III.



21 SAVANAH LEAF OH, 6-0, So. San Anselmo, Calif.



NRITHYA
SUNDARARAMAN
S/H, 5-10, Sr.
Naperville, Ill.



NICOLE LANTAGNE WELCH Head Coach 12th Season



KOLBY O'DONNELL Asst. Coach First Season



NELSON Asst. Coach First Season



JOE CAMERON Volunteer Asst. First Season



#1 Alex Johnson • Right Side • 6-0 • Junior • Tallahassee, Fla. • Leon

	2012 Match Highs	Career Match Highs	Career Total
Assists:	5, Rutgers (8/25)	9, vs. two opponents	248
Attempts:	39, vs. Oregon State (8/31)	43, at Pepperdine (9/3/11)	1,836
Kills:	16, vs. two opponents	21, at Pepperdine (9/3/11)	658
Hitting:	.692, Wake Forest (9/30)	Same	.236
Digs:	17, vs. Oregon State (8/31)	23, Virginia (9/26/10)	774
Aces:	5, Rutgers (8/25)	Same	75
Blocks:	6, vs. NC State (10/5)	6, vs. two opponents	171

- Match-high, and tied career high with 6 blocks against NC State
- Named ACC Player of the Week (Sept. 10) and a Collegiate Volleyball Update Top Performer (Sept. 11) after totaling 16 kills and 16 digs in win over No. 6 FSU
- Named Hurricane Invitational MVP after totaling 48 kills in tournament
- Four double-doubles this season
- Leads team with 18 service aces
- Third on team with 163 kills (2.59 k/s)
- Has started every match of her career
- Preseason All-ACC selection
- · Accounting major



#3 Taylor Hollins • Outside Hitter • 5-9 • Junior • Long Beach, Calif. • Lakewood

	2012 Match Highs	Career Match Highs	Career Total
Assists:	3, North Carolina (10/7)	5, Boston College (11/19/10)	86
Attempts:	62, Ole Miss (8/24)	Same	968
Kills:	20, Oregon State (8/31)	Same	290
Hitting:	.414, Wofford (8/24)	Same	.155
Digs:	19, Samford (8/25)	19, vs. two opponents	733
Aces:	1, vs. five opponents	3, vs. two opponents	36
Blocks:	5, Ole Miss (8/24)	Same	34

- Leads the team with 171 kills (3.56 k/s)
- · Has started all 17 matches
- Named to Redbird Classic All-Tournament Team after notching 43 kills and 37 digs in three matches
- Notched a career-best 20 kills against Oregon State
- Has posted 13 double-doubles in 17 matches this season
- Named to Hurricane Invitational All-Tournament Team
- Moved to outside hitter after primarily playing in the back row as an underclassman
- · Public Relations major, Sociology minor



#4 Alexis Mourning • Middle Blocker • 6-1 • Sophomore • Arlington, Texas • Martin

2012 Match Highs	Career Match Highs	Career Total
1, vs. three opponents	1, vs. four opponents	4
36, Duke (9/28)	Same	404
16, vs. two opponents	Same	196
722, Wofford (8/25)	Same	.327
4, Ole Miss (8/24)	Same	25
N/A	N/A	0
10, North Carolina (10/7)	Same	96
	I, vs. three opponents 36, Duke (9/28) 16, vs. two opponents 722, Wofford (8/25) 1, Ole Miss (8/24) N/A	I, vs. three opponents I, vs. four opponents Same L6, vs. two opponents Same 722, Wofford (8/25) Same I, Ole Miss (8/24) N/A N/A

- Career and season high with 10 block assists against North Carolina, one shy of the program record
- Co-ACC Player of the Week (Oct. 8) and Collegiate Volleyball Update National Top Perfomer
- Named to Hurricane Invitational and Louisville All-Tournament Teams
- Leads team with 86.0 total blocks (1.39 b/s)
- Has started all 17 matches



#5 Eryn Croft • Outside Hitter • 5-8 • Redshirt Freshman • Gainesville, Fla. • Gainesville

	2012 Match Highs	Career Match Highs	Career Total
Assists:	N/A	N/A	N/A
Attempts:	N/A	N/A	N/A
Kills:	N/A	N/A	N/A
Hitting:	N/A	N/A	N/A
Digs:	N/A	N/A	N/A
Aces:	N/A	N/A	N/A
Blocks:	N/A	N/A	N/A

- Spent her summer in Vietnam teaching English and volleyball
- Exercise Physiology/Pre-Medicine major



#6 Julia Giampaolo • Defensive Specialist • 5-7 • Junior • Torrington, Conn. • Torrington

	2012 Match Highs	Career Match Highs	Career Total
Assists:	1, Wofford (8/24)	Same	1
Attempts:	N/A	1, vs. two opponents	2
Kills:	N/A	N/A	N/A
Hitting:	N/A	N/A	N/A
Digs:	2, vs. Presbyterian (9/1)	1, at Pepperdine (9/3/11)	3
Aces:	N/A	N/A	N/A
Blocks:	N/A	N/A	N/A

- Saw action in the opener against Wofford, recording one assist
- Recorded two digs against Presbyterian
- Athletic training major



#7 Mariel Schofield • Defensive Specialist • 5-5 • Junior • Monrovia, Md. • Urbana

	2012 Match Highs	Career Match Highs	Career Total
Assists:	1, vs. two opponents	1, vs. three opponents	3
Attempts:	N/A	1, vs. four opponents	4
Kills:	N/A	N/A	N/A
Hitting:	N/A	N/A	N/A
Digs:	3, vs. three opponents	5, at Maryland (10/23/10)	56
Aces:	2, Wake Forest (9/30)	Same	13
Blocks:	N/A	N/A	N/A

- Has seen action in 15 matches off the bench, playing 52 sets
- Exercise Physiology/Pre-Physical Therapy major



#8 Awele Nwaeze • Middle Blocker • 6-1 • Freshman • Raleigh, N.C. • Millbrook

	2012 Match Highs	Career Match Highs	Career Total
Assists:	1, at Illinois State (9/1)	Same	1
Attempts:	10, at Virginia Tech (9/23)	Same	33
Kills:	4, at Illinois State (9/1)	Same	13
Hitting:	N/A	N/A	.121
Digs:	2, at Virginia Tech (9/23)	Same	3
Aces:	N/A	N/A	0
Blocks:	6, at Illinois State (9/1)	Same	11

- Has appeared in 17 sets off the bench
- Picked up four kills against Illinois State
- Marketing major



#9 Kelsie Groot • Outside Hitter • 6-1 • Freshman • Irvine, Calif. • Northwood

	2012 Match Highs	Career Match Highs	Career Total
Assists:	1, vs. Oregon State (8/31)	Same	1
Attempts:	36, at Louisville (9/15)	Same	173
Kills:	15, at Louisville (9/15)	Same	57
Hitting:	.364, North Carolina (10/7)	Same	.202
Digs:	13, vs. two opponents	Same	69
Aces:	2, vs. two opponents	Same	6
Blocks:	2, North Carolina (10/7)	Same	5

- Set a season high, and career high hitting percentage against UNC (.364).
- Picked up first career double-double (15 kills, 13 digs) against No. 12 Louisville
- Set a career high in attempts (36) against No. 12 Louisville
- Collected 29 kills in three matches at the Louisville Tournament
- Made first career start against No. 6 Florida State
- Physical Therapy major



#10 Ryan Shaffer • Defensive Specialist • 5-7 • Junior • San Jose, Calif. • Archbishop Mitty

	2012 Match Highs	Career Match Highs	Career Total
Assists:	4, vs. two opponents	4, vs. three opponents	99
Attempts:	2, vs. three opponents	3, vs. two opponents	45
Kills:	1, vs. Oregon State (8/31)	1, vs. five opponents	6
Hitting:	N/A	N/A	.089
Digs:	30, NC State (10/5)	32, vs. two opponents	1,326
Aces:	2, vs, two opponents	6, Florida A&M (9/8/11)	53
Blocks:	N/A	N/A	0

- Recorded a season-high 30 digs against NC State
- Has started all 17 matches at libero
- Fourth-most digs in program history (1,326)
- Named to Redbird Classic all-tournament team after posting 65 digs in three matches
- Leads team with 303 digs (4.81 d/s) this season, second in the ACC
- Sports Administation major



#11 Blair Fuentez • Setter/Hitter • 6-0 • Sophomore • Ridgewood, N.J. • Ridgewood

2012 Match Highs	Career Match Highs	Career Total
9, at Virginia Tech (9/23)	Same	44
N/A	4, at NC State (10/7/11)	7
N/A	1, vs. two opponents	2
N/A	N/A	.000
4, vs. two opponents	Same	27
3, North Carolina (10/7)	Same	11
N/A	N/A	2
	9, at Virginia Tech (9/23) N/A N/A N/A 4, vs. two opponents 3, North Carolina (10/7)	9, at Virginia Tech (9/23) N/A N/A 1, vs. two opponents N/A 4, vs. two opponents Same 3, North Carolina (10/7) Same

- Set career high with three aces against North Carolina
- Has seen action in 51 sets this season
- Picked up six assists a career high off the bench as a setter against UNLV
- Sister, Bridget, played collegiate volleyball at Alabama (2004-07)
- · Business major



#14 Misty Ma'a • Outside Hitter • 6-1 • Freshman • Kaneohe, Hawaii • Kamehameha (Honolulu)

	2012 Match Highs	Career Match Highs	Career Total
Assists:	N/A	N/A	0
Attempts:	28, vs. UNLV (9/14)	Same	30
Kills:	8, vs. UNLV (9/14)	Same	9
Hitting:	.250, vs. UNLV (9/14)	Same	.267
Digs:	3, vs. UNLV (9/14)	Same	3
Aces:	N/A	N/A	0
Blocks:	2, vs. UNLV (9/14)	Same	2

- 2010 Gatorade State Player of the Year in Hawai'i
- Helped lead high school team to three state championships and a runner-up finish
- Recorded eight kills and three digs in her first career match against UNLV
- Communications major



#15 Caitilin Donahoe • Setter • 6-0 • Freshman • Pompano Beach, Fla. • Cardinal Gibbons

	2012 Match Highs	Career Match Highs	Career Total
Assists:	19, at Virginia Tech (9/23)	Same	53
Attempts:	1, at Illinois State (9/1)	Same	10
Kills:	6, at Virginia (9/21)	Same	7
Hitting:	.857, at Virginia (9/21)	Same	.600
Digs:	4, at Virginia Tech (9/23)	Same	13
Aces:	N/A	N/A	0
Blocks:	3, at Virginia (9/21)	Same	3

- Made first career start at Virginia, recording 27 assists and six kills on seven attempts (.857 hitting percentage)
- Saw action in two matches at the Redbird Classic
- Granddaughter of Miami Dolphins legendary quarterback Earl Morrall



#16 Emani Sims • Middle Blocker • 5-11 • Redshirt Sophomore • Glenview, Ill. • Glenbrook South

	2012 Match Highs	Career Match Highs	Career Total
Assists:	1, NC State (10/5)	1, vs. five oppponents	5
Attempts:	43, vs. UNLV (9/14)	Same	864
Kills:	18, vs. two opponents	Same	382
Hitting:	.722, Wake Forest (9/30)	Same	.330
Digs:	3, vs. two opponents	3, vs. three opponents	40
Aces:	N/A	N/A	0
Blocks:	8, North Carolina (10/7)	9, vs. two opponents	183

- Season-high eight blocks against North Carolina
- Named ACC Player of the Week (Oct. 1) after posting 32 kills on a .500 hitting percentage versus Duke and Wake Forest
- Named all-tournament at Louisville Tournament
- Preseason All-ACC selection
- Recorded 45 kills at Louisville Tournament
- Has started all 13 matches
- Returned home to play in Redbird Classic
- Led team with 105 blocks last season
- Played volleyball, basketball and track & field in high school

Advertising major

, #21 Savanah Leaf • Outside Hitter • 6-0 • Sophomore • San Anselmo, Calif. • Marin Academy • San Jose State



	2012 Match Highs	Career Match Highs	Career Total
Assists:	1, vs. two opponents	3 (SJSU), vs. three opponents	30
Attempts:	42, Duke (9/28)	57 (SJSU), at Pacific (9/15/11)	1,115
Kills:	17, Samford (8/25)	21 (SJSU), vs. two opponents	356
Hitting:	.438, Samford (8/25)	Same	.130
Digs:	22, Ole Miss (8/24)	Same	346
Aces:	3, Ole Miss (8/24)	Same	38
Blocks:	3, Rutgers (8/25)	7 (SJSU), vs. UC Riverside (9/17/11)	59

- Played in the Olympics for Team Great Britain over the summer
- Transferred from San Jose State, with 14 matches having at least 10 kills last season
- Recorded 17 kills to help UM defeat Samford

#23 Nrithya Sundararaman • Setter/Hitter • 5-10 • Senior • Naperville, Ill. • Naperville



	2012 Match Highs	Career Match Highs	Career Total
Assists:	51, vs. Middle Tennesse (9/15)	63, vs. UT-Arlington (8/27/10)	1,801
Attempts:	7, vs. two opponents	14, vs. North Dakota State (9/5/09)	379
Kills:	3, vs. two opponents	8, vs. two opponents	124
Hitting:	N/A	.538, vs. Eastern Michigan (9/4/09)	.174
Aces:	1, vs. two opponents	3, vs. UT-Arlington (8/27/10)	14
Blocks:	7, vs. two opponents	Same	1

- Has recorded seven total blocks against UNLV and North Carolina
- Fourth all-time in assists in program history
- Has started all 11 matches at setter
- Notched 51 assists against Middle Tennesee (a season high)
- Neuroscience major

WOFFORD	Volleyball Box Score The Automated ScoreBook Wofford vs Miami (FL) (Aug 24, 2012 at Coral Gables, Fla.)	Ok Miss.
## Wofford 2 Burnett,Wendy 3 Anderson,Arden 6 Woodlee,Rachel 9 Dorsey,Bekah 12 Liguori,Amanda 13 Baird,Taylor 1 Styles,Reagan 4 Bagwell,Kelsey 5 Gough,Tara 7 Graham,Jessica 14 Bidgood,Alex 15 Buterbaugh,Elizabeth Totals Team Attack By Set Set K E TA Pct 1 11 4 38 .184 2 11 3 30 .267 3 10 8 27 .074	S K E TA Pct Ast Sa Se Re Dig Block BHE Pts	## Ole Miss 1 Whitney Craven 2 Morgan Weinheimer 12 Amanda Philpot 13 Nakeyta Clair 22 Allegra Wells 32 Kara Morgan 5 Ashley Veach 6 Kiley Sherman 9 Ashley Veach 14 Kellie Goss 15 Evan St. Laurent 23 Rachael McLamore Totals Team Attack By Set Set K E TA Pct Sk 1 1 7 7 46 - 217 2 16 8 48 .167 1 3 8 9 33 .030 1 4 7 9 39 .051 1
## Miami (FL) 1 Alex Johnson 3 Taylor Hollins 4 Alexis Mourning 16 Emani Sims 21 Savanah Leaf 23 Nirithya Sundarraman 6 Julia Giampaolo 7 Mariel Schofield 8 Awele Nwaeze 9 Kelsie Groot 10 Ryan Shaffer Totals	S K E TA Pct Ast SA SE RE Dig BS BA BE BHE Pts 3 9 0 19 .474 1 4 1 0 2 0 0 0 13.0 3 15 3 29 .414 0 1 2 0 0 0 2 0 0 17.0 3 13 0 18 .722 0 0 0 0 2 0 0 14.5 5 3 4 0 8 .500 0<	## Miami (FL) 1 Alex Johnson 3 Taylor Hollins 4 Alexis Mourning 16 Emani Sims 21 Savanah Leaf 23 Nrithya Sundararaman 7 Mariel Schofield 8 Awele Nwaeze 9 Kelsie Groot 10 Ryan Shaffer 11 Blair Fuentez 15 Catillin Donahoe Totals
Team Attack By Set Set K E TA Pct 1 1 1 4 425 2 17 1 28 .571 3 12 2 25 .400	TOTAL TEAM BLOCKS: 5.0	Team Attack By Set
R	Volleyball Box Score The Automated ScoreBook Rutgers vs Miami (FL) (Aug 25, 2012 at Coral Gables, Fla.)	SAMFORD S
1 10 2 33 .242	2 8 3 30 . 167 0 0 0 0 2 6 6 0 0 1 0 8.0 3 5 4 15 .067 0 1 0 0 0 0 3 0 0 0 0 0 0 0 0 0 0 0 0 0	## Samford 1 Casey Garvey 4 Michaela Reesor 5 Katie Murphy 6 Erika Devaughn 7 Elizabeth Neisler 11 Lauren Hutchinson 2 Chelsi Carter 3 Selina Schirmer 9 Taylor Chao 10 Alicia Rotth 13 Alexis Bauer Team Totals Team Attack By Set Set K E TA Pct Sic 14 T 22 240
2 13 9 48 .083 3 6 6 31 .000	14-25 56% Rutgers (0) 15 21 14 2-1 13-24 54% Miami (FL) (3) 25 25 25 3-0 38-73 52%	1 14 7 32 .219 1 2 6 5 26 .038 1 3 11 6 30 .167 1 4 11 7 39 .103 1
## Miami (FL) 1 Alex Johnson 3 Taylor Hollins 4 Alexis Mourning 16 Emani Sims 21 Savanah Leaf 23 Nrithya Sundararaman 7 Mariel Schofield 8 Awele Nwaeze 10 Ryan Shaffer 11 Blair Fuentez Team	S K E TA Pet Ast SA SE rve RE Dig Block BHE Pts 3 12 1 20 .550 7 5 1 0 9 0 2 0 1 18.0 3 13 2 27 .407 0 1 2 0 0 2 0 0 15.0 3 6 3 15 .200 0 0 0 0 1 0 4 1 0 8.0 3 7 4 21 .143 0 1 1 2 8 0 3 0 0 8.0 3 3 0 7 .429 35 0 1 0 1 0 0 0 0 0 0 0 0 0 0 0 0 0 0 0 0 0	## Miami (FL) 1 Alex Johnson 3 Taylor Hollins 4 Alexis Mourning 16 Emani Sims 21 Savanah Leaf 3 Writhya Sundararaman 7 Mariel Schofield 10 Ryan Shaffer 11 Blair Fuentez Team

3 46 11 104

Tie scores Lead changes

 Ream Attack By Set

 Set
 K
 E TA
 Pct
 Sideout
 Pct

 1
 15
 3
 35
 .343
 12-16
 75%

 2
 15
 4
 37
 .297
 14-21
 68

 3
 16
 4
 32
 .375
 14-15
 93%

.337 43 9 6 3 60 1 16 1 1 64.0

Site: Coral Gables, Fla. (Knight Complex)
Date: Aug 25, 2012 Attend: 687 Time: 2:23
Referees: Fales, Dalton
Hurricane Invitational - Match #6

 1
 2
 3
 Total

 5
 1
 4
 10

 2
 0
 0
 2

TOTAL TEAM BLOCKS: 9.0

9	k Was			Ole Mi:	ss vs	The	e Aut	omat	Box S ed Sco 24, 2013	reB	ook	Gab	les,	Fla.)					
					1		At	tack			Ser	ve			E	Block	(
##	Ole Mis	ss			s	K	Е	TA	Pct	Ast	SA	SE	RE	Dig	BS	ВА	BE	BHE	Pt
1	Whitney	Craven			5	12	7	41	.122	4	2	0	1	12	0	1	0	0	14.
2	Morgan	Weinhei	imer		5	0	0	0	.000	1	0	0	0	2	0	0	0	0	0.
12	Amanda	Philpot			5	8	5	28	.107	37	1	0	0	14	0	3	1	1	10.
13	Nakeyta	Clair			5	7	6	24	.042	0	0	0	0	0	1	2	2	0	9.
22	Allegra \	Vells			5	6	7	30	033	0	0	0	0	2	1	2	1	0	8.
32	Kara Mo	rgan			5	12	9	41	.073	0	0	0	0	11	0	1	0	0	12.
5	Ashley \	each			5	0	0	1	.000	6	1	1	3	30	0	0	0	0	1.
ô	Kiley Sh	erman			1	0	0	0	.000	0	0	0	0	0	0	0	0	0	0.
9	Ashley A	ndersor	n		1	0	0	3	.000	0	0	0	0	0	0	0	0	0	0.0
14	Kellie G	oss			5	9	2	21	.333	0	0	0	0	1	0	5	1	0	11.5
15	Evan St.	Lauren	t		2	0	0	0	.000	0	0	0	0	3	0	0	0	0	0.0
23	Rachael	McLam	ore		5	0	0	0	.000	4	0	1	1	11	0	0	0	0	0.0
	Totals				5	54	36	189	.095	52	4	2	5	86	2	14	5	1	67.
Tea	am Atta	k By Se	et									Т	ОТА	L TEA	M B	LOC	KS:	9.0	
Se		E TA		Sideout	Po														
1		7 46	.217	14-24	4-24 58% SET SCORES 1 2 3 4 5												Record	is:	
2		8 48	.167	12-21	2. 0.70											0-			
3		9 33	030	10-24	41%		Miar	ni (FL) ((3)		24	20	25	25	15	2-	0		
4		9 39	051	10-25															
5	6	3 23	.130	7-15	46%														
				53-109	489	6													
					1			tack			Ser	1				Block			
##	Miami (EIV			s	К	E	TA	Pct	Ast			RE	Dig		BA		BHE	Pt
	Alex Joh				5	16	5	36	.306	7	3A 1	2	0	14	0	1	0	0	17.5
	Taylor H				5	18	11	62	.113	2	0	0	2	9	0	5	0	0	20.
	Alexis M				5	11	3	31	.258	0	0	0	0	4	1	6	0	0	15.0
	Emani S				5	9	1	16	.500	0	0	0	0	1	1	2	0	0	11.0
	Savanal				5	4	2	24	.083	0	3	2	2	22	0	0	0	0	7.0
	Nrithya :				5	1	0	24	.500	45	1	0	0	13	1	2	0	2	4.0
	Mariel S				5	0	0	0	.000	45	0	0	0	0	0	0	0	0	0.0
					1	0	0	3	.000	0	0	0	0	1	0	0	0	0	0.
								3			0	0	0	1		0	0	0	6.
8	Awele N						2	4.4										0	
8 9	Kelsie G	root			4	6	2	14	.286	0					0			_	0.4
8 9 10	Kelsie G Ryan Sh	root affer			4 5	6	0	1	.000	1	0	0	0	26	0	0	0	0	
B 9 10 11	Kelsie G Ryan Sh Blair Fue	root affer entez			4 5 3	6 0 0	0	1	.000	1	0	0	0	26	0	0	0	0	0.0
3 9 10 11	Kelsie G Ryan Sh	root affer entez)		4 5	6	0	1	.000	1	0	0	0	26	0	0	0		0.
8 9 10 11 15	Kelsie G Ryan Sh Blair Fue Caitilin D	root affer entez onahoe			4 5 3 1	6 0 0	0 0 0	1 0 0	.000 .000	1 3 0	0 0	0 1 0 5	0 0 0 4	26 0 2	0 0 0 3	0 0 0	0 0 0	0 0 2	0.
8 9 10 11 15 Te a Se	Kelsie G Ryan Sh Blair Fue Caitilin E Totals am Attacet K	root eaffer entez onahoe ck By Se E TA	et Pct	Sideout	4 5 3 1 5	6 0 0 0 65	0 0 0 24	1 0 0 189	.000 .000 .000 .217	1 3 0 58	0 0 0 5	0 1 0 5	0 0 0 4 OTA	26 0 2 93 L TEA	0 0 0 3	0 0 0	0 0 0	0 0 2	0.
8 9 10 11 15 Te a Se	Kelsie G Ryan Sh Blair Fue Caitilin D Totals am Attac et K	root eaffer entez oonahoe ck By Se E TA 4 47	et Pct .255	14-26	4 5 3 1 5	6 0 0 0 65	0 0 0 24 Site:	1 0 0 189	.000 .000 .000 .217	1 3 0 58	0 0 0 5	0 1 0 5 T	0 0 0 4 OTA	26 0 2 93 L TEA	0 0 0 3 M B	0 0 0	0 0 0	0 0 2	0.
8 9 10 11 15 Te a Se 1 2	Kelsie G Ryan Sh Blair Fue Caitilin E Totals am Attac et K 16 12	root eaffer entez Oonahoe ck By Se E TA 4 47 7 52	Pct .255 .096	14-26 11-24	4 5 3 1 5 Pc 53% 45%	6 0 0 0 65	0 0 0 24 Site:	1 0 0 189 Coral	.000 .000 .000 .217 Gables,	1 3 0 58 Fla. (0 0 0 5 Knigh	0 1 0 5 T	0 0 0 4 OTA	26 0 2 93 L TEA	0 0 0 3 M B	0 0 0	0 0 0	0 0 2	0.
8 9 10 11 15 Te : Se 1 2 3	Kelsie G Ryan Sh Blair Fue Caitilin D Totals am Attac et K 16 12 14	root laffer entez lonahoe k By Se E TA 4 47 7 52 3 24	Pct .255 .096 .458	14-26 11-24 11-16	4 5 3 1 5 Pc 53% 45% 68%	6 0 0 0 65	0 0 0 24 Site: Date Refe	1 0 0 189 Coral :: Aug 2	.000 .000 .000 .217 Gables, 24, 2012 Santiago	1 3 0 58 Fla. (0 0 0 5 Knighend: 7	0 1 0 5 Tot Co	0 0 4 OTA ompl	26 0 2 93 L TEA	0 0 0 3 M B	0 0 0	0 0 0	0 0 2	0.
8 9 10 11 15 Te a Se 1 2	Kelsie G Ryan Sh Blair Fue Caitilin D Totals am Attac et K 16 12 14	root eaffer entez Oonahoe ck By Se E TA 4 47 7 52	Pct .255 .096	14-26 11-24	4 5 3 1 5 Pc 53% 45% 68%	6 0 0 0 65	0 0 0 24 Site: Date Refe	1 0 0 189 Coral :: Aug 2	.000 .000 .000 .217 Gables,	1 3 0 58 Fla. (0 0 0 5 Knighend: 7	0 1 0 5 Tot Co	0 0 4 OTA ompl	26 0 2 93 L TEA	0 0 0 3 M B	0 0 0	0 0 0	0 0 2	
8 9 10 11 15 Te : Se 1 2	Kelsie G Ryan Sh Blair Fue Caitilin E Totals am Attacet K 16 12 14 13	root laffer entez lonahoe k By Se E TA 4 47 7 52 3 24	Pct .255 .096 .458	14-26 11-24 11-16	4 5 3 1 5 Pc 53% 45% 68%	6 0 0 0 65	0 0 0 24 Site: Date Refe	1 0 0 189 Coral :: Aug 2	.000 .000 .000 .217 Gables, 24, 2012 Santiago	1 3 0 58 Fla. (0 0 0 5 Knighend: 7	0 1 0 5 Tot Co	0 0 4 OTA ompl	26 0 2 93 L TEA	0 0 0 3 M B	0 0 0	0 0 0	0 0 2	0.

Volleyball Box Score The Automated ScoreBook Samford vs Miami (FL) (Aug 25, 2012 at Coral Gables, Fla.)

Tie scores Lead changes



				At	tack			Se	rve			'	RIOCH	•		i
##	Samford	3	K	Е	TA	Pct	Ast	SA	SE	RE	Dig	BS	BA	BE	BHE	Pts
1	Casey Garvey 4	1	2	1	7	.143	30	1	1	0	4	0	0	0	0	3.0
4	Michaela Reesor	1	8	9	25	040	1	0	2	2	7	0	0	0	0	8.0
5	Katie Murphy 4	1	1	2	12	083	1	0	0	0	0	0	2	0	0	2.0
6	Erika Devaughn 4	1	7	2	15	.333	0	0	0	0	0	0	3	2	0	8.5
7	Elizabeth Neisler	1	8	4	29	.138	0	0	0	0	2	1	1	0	0	9.5
11	Lauren Hutchinson	1	15	7	34	.235	0	1	1	0	1	0	2	1	0	17.0
2	Chelsi Carter	1	1	0	4	.250	0	2	3	0	11	0	0	0	0	3.0
3	Selina Schirmer	1	0	0	1	.000	4	0	0	0	0	0	0	0	0	0.0
9	Taylor Chao 2	2	0	0	0	.000	0	0	0	0	2	0	0	0	0	0.0
10	Alicia Roth	1	0	0	0	.000	0	0	1	0	1	0	0	0	0	0.0
13	Alexis Bauer	1	0	0	0	.000	4	1	1	1	8	0	0	0	0	1.0
	Team									1						
	T-4-1-		40	0.5	407	404	40	-	_	4	200	-	_		_	F0.0

1	Casey Garvey	4	2	- 1	/	.143	30	1	1	0	4	U	0	0	0	3.0
4	Michaela Reesor	4	8	9	25	040	1	0	2	2	7	0	0	0	0	8.0
5	Katie Murphy	4	1	2	12	083	1	0	0	0	0	0	2	0	0	2.0
6	Erika Devaughn	4	7	2	15	.333	0	0	0	0	0	0	3	2	0	8.5
7	Elizabeth Neisler	4	8	4	29	.138	0	0	0	0	2	1	1	0	0	9.5
11	Lauren Hutchinson	4	15	7	34	.235	0	1	1	0	1	0	2	1	0	17.0
2	Chelsi Carter	4	1	0	4	.250	0	2	3	0	11	0	0	0	0	3.0
3	Selina Schirmer	1	0	0	1	.000	4	0	0	0	0	0	0	0	0	0.0
9	Taylor Chao	2	0	0	0	.000	0	0	0	0	2	0	0	0	0	0.0
10	Alicia Roth	4	0	0	0	.000	0	0	1	0	1	0	0	0	0	0.0
13	Alexis Bauer	4	0	0	0	.000	4	1	1	1	8	0	0	0	0	1.0
	Team									1						
	Totals	4	42	25	127	.134	40	5	9	4	36	1	8	3	0	52.0
_									_	~						

9	Taylor	Cha	0			2	0	0	0	.000	0	0	0	0	2	0	0	0	0	0
10	Alicia F	oth				4	0	0	0	.000	0	0	1	0	1	0	0	0	0	0.
13	Alexis I	Baue	er			4	0	0	0	.000	4	1	1	1	8	0	0	0	0	1.
	Team													1						
	Totals					4	42	25	127	.134	40	5	9	4	36	1	8	3	0	52
Te	am Atta et K		By S TA		Sideout	Po	<u>zt</u>						T	IATC	LTEA	M BL	OCI	KS:	5.0	
1	14	7	32	.219	13-20	649	6	SET	SCOR	ES		1	2	3	4	Tea	am R	eco	rds:	
2	2 6	5	26	.038	13-25	519	6	Sam	ford (1)			25	18	16	19	0-3	3			
3	3 11	6	30	.167	13-25	519	6	Miar	ni (FL) ((3)		20	25	25	25	4-0)			
4	11	7	39	.103	14-25	56%	6													

53-95 55%

		Attack						Sei	rve			Block				l
##	Miami (FL)	s	K	Е	TA	Pct	Ast	SA	SE	RE	Dig	BS	ВА	BE	BHE	Pts
1	Alex Johnson	4	11	2	20	.450	4	1	1	0	6	0	2	0	0	13.0
3	Taylor Hollins	4	15	4	28	.393	1	1	2	0	19	0	3	0	0	17.5
4	Alexis Mourning	4	6	4	15	.133	0	0	0	0	1	0	6	0	0	9.0
16	Emani Sims	4	7	0	11	.636	0	0	0	0	0	0	3	0	0	8.5
21	Savanah Leaf	4	17	3	32	.438	1	0	2	2	6	0	0	0	0	17.0
23	Nrithya Sundararaman	4	0	0	3	.000	40	0	0	0	7	0	4	0	1	2.0
7	Mariel Schofield	4	0	0	0	.000	0	1	1	0	2	0	0	0	0	1.0
10	Ryan Shaffer	4	0	1	2	500	2	1	1	2	7	0	0	0	0	1.0
11	Blair Fuentez	4	0	0	0	.000	4	0	5	0	0	0	0	0	0	0.0
	Team									1						
	T + 1					070		-		-	40	_	40	_		00.0

3	Taylor Hollins	4	15	4	28	.393	1	1	2	0	19	0	3	0	0	17.5
4	Alexis Mourning	4	6	4	15	.133	0	0	0	0	1	0	6	0	0	9.0
16	Emani Sims	4	7	0	11	.636	0	0	0	0	0	0	3	0	0	8.5
21	Savanah Leaf	4	17	3	32	.438	1	0	2	2	6	0	0	0	0	17.0
23	Nrithya Sundararaman	4	0	0	3	.000	40	0	0	0	7	0	4	0	1	2.0
7	Mariel Schofield	4	0	0	0	.000	0	1	1	0	2	0	0	0	0	1.0
10	Ryan Shaffer	4	0	1	2	500	2	1	1	2	7	0	0	0	0	1.0
11	Blair Fuentez	4	0	0	0	.000	4	0	5	0	0	0	0	0	0	0.0
	Team									1						
	Totals	4	56	14	111	.378	52	4	12	5	48	0	18	0	1	69.0
Te	eam Attack By Set								Т	ОТА	L TEA	МВ	LOC	S:	9.0	

eam	Atta	CKI	ву 5	et			TOTAL TEAM BLOCKS: 9.0
Set	K	Ε	TΑ	Pct	Sideout	Pct	
1	9	4	25	.200	13-25	51%	Site: Coral Gables, Fla. (Knight Complex)
2	15	5	27	.370	13-18	72%	Date: Aug 25, 2012 Attend: 687 Time: 1:33
3	17	1	28	.571	13-15	86%	Referees: Santiago, Harrell
4	15	4	31	.355	14-19	73%	Hurricane Invitational - Match #8
					53-77	68%	

	1	2	3	4	Total
Tie scores	1	1	4	6	12
Lead changes	1	0	1	2	4



Volleyball Box Score 2012 Miami (FL) Volleyball Oregon State vs Miami (FL) (Aug 31, 2012 at Normal, III.)



Vo	Ш
2012	Ν
Miami (FL) vs Illinoi	s

Miami (FL) Volleyball State (Sep 01, 2012 at Normal, III.)



			Attack				Serve			Block		ī.				
##	Oregon State S	3	K	Е	TA	Pct	Ast	SA	SE	RE	Dig	BS	ВА	BE	BHE	Pts
3	Saxton, Camille	1	17	10	64	.109	0	1	0	1	8	1	4	2	0	21.0
19	Massey, Martie	1	0	0	0	.000	0	0	0	1	12	0	0	0	0	0.0
20	Rogers, Allie	1	5	2	24	.125	0	0	0	0	4	0	3	1	0	6.5
21	Woods, Tayla	1	1	0	4	.250	34	1	1	0	12	1	2	0	0	4.0
32	Eneliko, Ashley	1	2	3	16	062	0	0	0	0	5	1	1	1	0	3.5
40	Nassar, Arica	1	18	6	31	.387	0	0	0	0	0	3	3	0	0	22.5
1	O'Neil, Alyssa	1	0	0	0	.000	2	1	1	0	21	0	0	0	0	1.0
5	Almen, Sara	1	0	0	4	.000	0	0	0	0	0	0	0	1	0	0.0
6	Defoe, Becky	1	0	0	1	.000	4	0	0	0	30	0	0	0	1	0.0
9	Reeder, Darby 2	2	0	0	0	.000	0	0	0	0	0	0	0	0	0	0.0
10	McBride, Megan	1	1	1	2	.000	0	0	0	0	0	0	0	0	0	1.0
22	Schaudt, Laura	3	5	5	24	.000	0	0	0	0	0	0	1	0	0	5.5
28	Driscoll, Katelyn	3	1	3	17	118	0	0	0	0	1	0	0	0	0	1.0
	Totals	1	50	30	187	.107	40	3	2	2	93	6	14	5	1	66.0

TOTAL	TE A S A	DI OCIZO.	120
TOTAL	LEAIVI	BLOCKS:	13.0

Team	Atta	ck By	Set						TC	TAL	TEA	M BLOCKS: 13.0
Set	K	ΕŤ	Ά	Pct	Sideout	Pct						
1	14	6 4	16 .	174	13-24	54%	SET SCORES	1	2	3	4	Team Records:
2	14	8 4	17 .	.128	15-26	57%	Oregon State (1)	23	24	25	23	2-2
3	14	6 4	18 .	167	12-19	63%	Miami (FL) (3)	25	26	19	25	5-0
4	8	10 4	16 -	043	13-25	51%						
					53-94	56%						

		Att	tack		Serve					E	Block	Į.		
S	K	Е	TA	Pct	Ast	SA	SE	RE	Dig	BS	ВА	BE	BHE	Pts
4	11	5	39	.154	1	1	1	1	17	0	3	0	1	13.5
4	20	4	55	.291	2	0	2	0	16	0	0	0	0	20.0
4	8	5	21	.143	0	0	0	0	3	0	7	0	0	11.5
4	9	5	29	.138	0	0	0	0	1	0	4	0	0	11.0
4	7	7	28	.000	0	0	0	0	11	0	4	0	0	9.0
4	1	2	6	167	50	0	0	0	9	0	4	0	1	3.0
2	0	0	0	.000	0	0	0	0	0	0	0	0	0	0.0
2	4	4	21	.000	1	1	1	2	6	0	0	0	0	5.0
4	0	0	0	.000	0	0	1	0	28	0	0	0	0	0.0
4	0	0	0	.000	0	0	2	0	1	0	0	0	0	0.0
1	0	0	0	.000	3	0	0	0	0	0	0	0	1	0.0
4	60	32	199	.141	57	2	7	3	92	0	22	0	3	73.0

15 Caitilin Donahoe Totals Team Attack By Set

Miami (FL) Alex Johnson
 Taylor Hollins 4 Alexis Mourning 16 Emani Sims Savanah Leaf Nrithya SundararamanMariel Schofield 9 Kelsie Groot 10 Ryan Shaffer 11 Blair Fuentez

Set	K	E	IΑ	Pct	Sideout	Pct
1	15	8	46	.152	14-24	58%
2	18	6	53	.226	15-24	62%
3	13	9	49	.082	12-25	47%
4	14	9	51	.098	13-23	56%
					54-96	56%

TOTAL TEAM BLOCKS: 11.0

Site: Normal, III. (Redbird Arena)										
Date: Aug 31, 2012	Attend: 212	Time: 1:10								
Referees: Mike Gibbs, Nancy Nester										

	1	2	3	4	Total
Tie scores	7	15	4	6	32
Lead changes	3	6	3	2	14



leyball Box Score

			Attack				Serve			Block		1				
##	Miami (FL)	s	K	Е	TA	Pct	Ast	SA	SE	RE	Dig	BS	ВА	BE	BHE	Pts
1	Alex Johnson	4	12	2	32	.312	6	0	2	2	12	1	2	0	0	14.0
3	Taylor Hollins	4	11	6	39	.128	1	0	1	1	10	1	- 1	0	0	12.5
4	Alexis Mourning	3	4	3	12	.083	0	0	0	0	0	1	2	0	0	6.0
16	Emani Sims	4	5	3	15	.133	0	0	0	0	0	0	- 1	0	0	5.5
21	Savanah Leaf	4	10	9	34	.029	0	0	0	1	8	0	3	0	1	11.5
23	Nrithya Sundararaman	4	1	2	3	333	33	0	0	0	13	1	2	0	0	3.0
7	Mariel Schofield	3	0	0	0	.000	0	0	1	0	1	0	0	0	0	0.0
8	Awele Nwaeze	3	4	3	9	.111	1	0	0	0	0	1	5	0	0	7.5
9	Kelsie Groot	1	0	1	3	333	0	0	0	0	0	0	0	0	0	0.0
10	Ryan Shaffer	4	0	0	1	.000	1	1	- 1	0	19	0	0	0	0	1.0
11	Blair Fuentez	1	0	0	0	.000	0	0	0	0	0	0	0	0	0	0.0
15	Caitilin Donahoe	2	0	1	1	-1.000	4	0	0	0	0	0	0	0	0	0.0
	Totals	4	47	30	149	.114	46	1	5	4	63	5	16	0	1	61.0

Team Attack By Set

Set	K	Ε	TΑ	Pct	Sideout	Pct	
1	17	2	35	.429	12-18	66%	SET SCORES
2	14	9	45	.111	13-24	54%	Miami (FL) (1)
3	10	10	40	.000	13-25	51%	Illinois State (3)
4	6	9	29	103	9-24	37%	
					47-91	51%	

TOTAL TEAM BLOCKS: 13.0

 1
 2
 3
 4
 Team Records:

 25
 23
 23
 11
 5-1

 17
 25
 25
 25
 3-2

		1		At	tack			Sei	rve			E	Block			1
##	Illinois State	s	K	Е	TA	Pct	Ast	SA	SE	RE	Dig	BS	ВА	BE	BHE	Pts
1	Burris, Sierra	4	0	0	0	.000	2	1	1	0	4	0	0	0	0	1.0
2	Hranka, LeighAnn	4	9	2	19	.368	0	2	0	0	4	1	4	0	0	14.0
12	Schneider, Emily	4	11	5	23	.261	0	0	0	0	1	1	3	0	0	13.5
15	Rosch, Ashley	4	8	8	35	.000	1	0	-1	0	8	0	1	0	0	8.5
16	McGlaughlin, Shannon	4	7	3	33	.121	1	0	1	1	10	0	1	0	0	7.5
18	Early, Kaitlyn	4	1	4	10	300	42	1	0	0	12	0	3	0	2	3.5
6	Hlafka, Brooklyn	4	15	5	31	.323	0	0	0	0	2	0	2	0	0	16.0
11	Smith, Eliza	1	1	1	2	.000	0	0	0	0	0	0	0	0	0	1.0
17	Menendez, Jenny	4	0	0	1	.000	4	0	0	0	18	0	0	0	0	0.0
	Totals	1	52	20	15/	156	50	1	2	- 1	50	2	1/	Λ	2	65.0

Team Attack By Set

Set	K	E	IΑ	Pct	Sideout	Pct	
1	13	8	39	.128	11-24	45%	
2	14	6	47	.170	14-24	58%	
3	13	10	44	.068	13-23	56%	
4	12	4	24	.333	10-12	83%	
					48-83	57%	

TOTAL TEAM BLOCKS: 9.0

Site: Normal, III. (Redbird Arena)
Date: Sep 01, 2012 Attend: 427 Time: 1:49 Referees: Nancy Nester, Mike Gibbs

1 2 3 4 Total 1 11 11 0 23 Tie scores 1 11 11 0 23 Lead changes 0 7 3 0 10

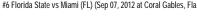


Volleyball Box Score 2012 Miami (FL) Volleyball Presbyterian vs Miami (FL) (Sep 01, 2012 at Normal, IL)



Volleyball Box Score
2012 Miami (FL) Volleyball
#6 Florida State vs Miami (FL) (Sep 07, 2012 at Coral Gables, Fla.







		- 1														
				At	tack			Sei	rve			E	Block	(
##	Presbyterian	S	K	Е	TA	Pct	Ast	SA	SE	RE	Dig	BS	BA	BE	BHE	Pts
2	HALL, Rachel	3	6	1	18	.278	0	0	0	0	2	0	2	0	0	7.0
7	MABREY, Presley	3	6	3	28	.107	1	2	1	3	11	0	3	0	0	9.5
8	BROWN, Allison	3	6	6	28	.000	0	0	0	0	0	0	0	0	0	6.0
9	BARMAN, Andrea	3	8	1	22	.318	1	0	0	1	0	0	2	0	0	9.0
11	FRANK, Ashtin	3	4	2	6	.333	24	0	0	0	5	0	0	0	0	4.0
15	BERRYMAN, Kelly	3	3	3	18	.000	1	0	0	0	0	1	3	2	0	5.5
1	DOOLEY, Aubrey	3	0	0	1	.000	- 1	0	0	0	6	0	0	0	0	0.0
3	MILER, Elizabeth	3	0	0	0	.000	- 1	1	0	0	2	0	0	0	0	1.0
4	TRIMPE, Mary	3	1	0	1	1.000	3	0	1	1	15	0	0	0	0	1.0
	Totals	3	34	16	122	.148	32	3	2	5	41	1	10	2	0	43.0

Team Attack By Set

Set	n		IΑ	PCI	Sideout	PCI	
1	10	8	42	.048	10-24	41%	
2	9	5	34	.118	10-25	40%	
3	15	3	46	.261	14-24	58%	
					34-73	46%	

SET SCORES 1 2 3 Team Records: Presbyterian (0) 15 18 21 1-7 25 25 25 6-1 Miami (FL) (3)

TOTAL	TEAM	BLOCKS: 6.0	

				At	tack			Sei	rve			E	Block	ī.		
##	Miami (FL)	3	K	Е	TA	Pct	Ast	SA	SE	RE	Dig	BS	ВА	BE	BHE	Pts
1	Alex Johnson 3	3	8	2	21	.286	1	1	0	2	10	0	4	0	0	11.0
3	Taylor Hollins 3	3	12	4	31	.258	1	0	0	1	11	0	0	0	0	12.0
4	Alexis Mourning 3	3	13	3	18	.556	1	0	0	0	1	0	1	1	0	13.5
16	Emani Sims 3	3	8	0	15	.533	0	0	0	0	1	0	5	1	0	10.5
21	Savanah Leaf 3	3	9	2	19	.368	2	4	0	0	11	2	0	0	0	15.0
23	Nrithya Sundararaman 3	3	0	1	3	333	39	0	0	0	6	0	2	0	0	1.0
6	Julia Giampaolo 1	1	0	0	0	.000	0	0	0	0	2	0	0	0	0	0.0
7	Mariel Schofield 3	3	0	0	0	.000	0	0	- 1	0	2	0	0	0	0	0.0
10	Ryan Shaffer 3	3	1	0	1	1.000	0	0	1	0	18	0	0	0	0	1.0
11	Blair Fuentez 3	3	0	0	0	.000	2	0	1	0	1	0	0	0	1	0.0
	Totals 3	3	51	12	108	.361	46	5	3	3	63	2	12	2	1	64.0

Team Attack By Set

Set	K	Ε	TA	Pct	Sideout	Pct
1	17	3	37	.378	11-16	68%
2	15	6	31	.290	10-18	55%
3	19	3	40	.400	15-22	68%
					00.50	

TOTAL TEAM BLOCKS: 8.0

Site: Normal, IL (Doug Collins Court)
Date: Sep 01, 2012 Attend: 167 Time: 1:23 Referees: Mike Gibbs, Stephen Schach

<u>2</u> 0 Tie scores Lead changes



			Attack			Serve				Block						
##	Florida State	S	K	Е	TA	Pct	Ast	SA	SE	RE	Dig	BS	ВА	BE	BHE	Pts
7	Fatma Yildirim	4	8	9	37	027	3	0	1	3	13	0	0	0	0	8.0
12	Marija Milosavljevic	4	8	3	28	.179	0	0	1	0	3	0	2	1	0	9.0
14	Ashley Neff	4	3	0	12	.250	0	0	0	0	2	1	2	0	0	5.0
20	Duygu Duzceler	4	2	0	3	.667	16	0	0	0	6	0	0	0	0	2.0
23	Elise Walch	4	12	5	29	.241	0	0	0	0	0	0	2	1	0	13.0
24	Olivera Medic	4	7	6	30	.033	0	1	1	0	11	0	0	2	0	8.0
2	Katie Mosher	4	0	0	2	.000	4	0	0	1	27	0	0	0	0	0.0
10	Sarah Wickstrom	4	0	0	0	.000	21	0	0	0	5	0	0	0	0	0.0
13	Laura Dadowski	2	0	0	0	.000	0	0	0	0	0	0	0	0	0	0.0
22	Sareea Freeman	4	9	2	14	.500	0	0	0	0	2	4	2	0	0	14.0
	Totals	4	49	25	155	.155	44	1	3	4	69	5	8	4	0	59.0

Team Attack By Set

Set	K	Ε	ŤΑ	Pct	Sideout	Pct
1	14	3	36	.306	12-18	66%
2	9	5	35	.114	12-25	47%
3	16	6	38	.263	16-24	66%
4	10	11	46	022	11-25	43%
					51-92	55%

SET SCORES	1	2	3	4	Team Records
Florida State (1)	25	17	22	18	6-1 (0-1 ACC)
Miami (FL) (3)	18	25	25	25	7-1 (1-0 ACC

			Attack				Serve				Block					
##	Miami (FL)	S	K	Е	TA	Pct	Ast	SA	SE	RE	Dig	BS	ВА	BE	BHE	Pts
1	Alex Johnson	4	16	3	38	.342	2	0	3	0	16	1	2	0	0	18.0
3	Taylor Hollins	4	10	4	32	.188	0	0	0	1	10	0	1	0	0	10.5
4	Alexis Mourning	4	14	5	23	.391	0	0	1	0	0	2	2	0	0	17.0
9	Kelsie Groot	4	6	3	29	.103	0	2	2	0	7	0	0	0	0	8.0
16	Emani Sims	4	13	4	32	.281	0	0	0	0	3	1	5	0	0	16.5
23	Nrithya Sundararaman	4	0	3	7	429	50	1	0	0	12	0	4	0	0	3.0
7	Mariel Schofield	4	0	0	0	.000	0	1	1	0	0	0	0	0	0	1.0
10	Ryan Shaffer	4	0	0	1	.000	4	0	1	0	18	0	0	0	0	0.0
11	Blair Fuentez	2	0	0	0	.000	0	0	0	0	0	0	0	0	0	0.0
	Totals	4	59	22	162	.228	56	4	8	1	66	4	14	0	0	74.0

Team	1 Atta	ck E	Зу S	et		
Set	K	Ε	TΑ	Pct	Sideout	Pct
1	15	9	49	.122	12-25	47%
2	16	4	40	.300	12-17	70%
3	15	3	33	.364	17-23	73%
4	13	6	40	.175	11-18	61%
					52-83	62%

TOTAL TEAM BLOCKS: 11.0

TOTAL TEAM BLOCKS: 9.0

Site: Coral Gables, Fla. (Knight Complex)
Date: Sep 07, 2012 Attend: 1129 Time: 2:06 Referees: Sue Waino-Oato, Michael Hertz

	1	2	3	4	Total
Tie scores	5	4	5	7	21
Lead changes	2	1	2	3	8



Volleyball Box Score 2012 Miami (FL) Volleyball Miami (FL) vs UNLV (Sep 14, 2012 at Louisville, Ky.)





Team Attack By Set

Volleyball Box Score 2012 Miami (FL) Volleyball



Pts

0 17.5 0 20.5

0 10.5 0 21.5 1 2.0 0.0 0.0

Miami (FL) vs MIDDLE TENNESSEE (Sep 15, 2012 at Louisville, KY)

				At	tack			Sei	rve			E	Block	(
##	Miami (FL)	s	K	Е	TA	Pct	Ast	SA	SE	RE	Dig	BS	ВА	BE	BHE	Pts
1	Alex Johnson	4	7	4	26	.115	0	4	1	1	15	0	2	0	0	12.0
3	Taylor Hollins	4	12	5	39	.179	3	1	1	0	12	1	0	0	0	14.0
4	Alexis Mourning	4	12	6	28	.214	0	0	0	0	1	0	7	0	0	15.5
9	Kelsie Groot	4	5	3	17	.118	0	0	0	0	9	0	1	0	0	5.5
16	Emani Sims	4	17	4	43	.302	0	0	0	0	2	2	4	0	0	21.0
23	Nrithya Sundararaman	4	0	0	4	.000	49	0	1	0	10	0	7	0	2	3.5
6	Julia Giampaolo	1	0	0	0	.000	0	0	0	0	0	0	0	0	0	0.0
7	Mariel Schofield	4	0	0	0	.000	1	0	0	0	1	0	0	0	0	0.0
10	Ryan Shaffer	4	0	0	1	.000	2	0	0	1	23	0	0	0	0	0.0
11	Blair Fuentez	2	0	0	0	.000	6	0	1	0	1	0	0	0	0	0.0
14	Misty Ma'a	3	8	1	28	.250	0	0	0	2	3	1	1	0	0	9.5
	Totals	4	61	23	186	.204	61	5	4	4	77	4	22	0	2	81.0

	9	reisie (31001			4	Э	3	17	.110	U	U	U	U	9	U	- 1	U	U	5.5
	16	Emani S	Sims			4	17	4	43	.302	0	0	0	0	2	2	4	0	0	21.0
:	23	Nrithya	Sundar	aramar	1	4	0	0	4	.000	49	0	1	0	10	0	7	0	2	3.5
	6	Julia Gi	ampaol	0		1	0	0	0	.000	0	0	0	0	0	0	0	0	0	0.0
	7	Mariel S	Schofield	b		4	0	0	0	.000	1	0	0	0	1	0	0	0	0	0.0
	10	Ryan S	haffer			4	0	0	1	.000	2	0	0	1	23	0	0	0	0	0.0
	11	Blair Fu	entez			2	0	0	0	.000	6	0	1	0	1	0	0	0	0	0.0
	14	Misty M	a'a			3	8	1	28	.250	0	0	0	2	3	1	1	0	0	9.5
		Totals				4	61	23	186	.204	61	5	4	4	77	4	22	0	2	81.0
	Tea Se	am Atta	ck By S	Set Pct	Sideout	Po	.4						TO	ATC	L TEA	МВ	LOC	KS: ′	15.0	
-	- OE	t K	6 51	.216	16-24	669		CET	SCOR	Ee		4	2	3	4	т.	am R		do.	
	- 1	17	0 31	.210	10-24	007	0						_	_	-			ecoi	us.	
	2	15	5 38	.263	12-20	60%	6	Miar	ni (FL)	(3)		26	25	17	25	8-	1			
	3	15	7 53	.151	13-24	549	6	UNL	V (1)			24	19	25	23	6-	4			
	4	4.4	F 44	205	40.04	440	/													

	1	Block						- 1		At	tack			Ser	ve			E	Block			l
)ig	BS	ВА	BE	BHE	Pts	##	Miami (FL)	s	K	Е	TA	Pct	Ast	SA	SE	RE	Dig	BS	ВА	BE	BHE	
15	0	2	0	0	12.0	1	Alex Johnson	4	4	6	22	091	2	1	1	1	9	0	2	1	0	Г
12	1	0	0	0	14.0	3	Taylor Hollins	4	16	6	49	.204	0	0	1	1	15	0	3	0	0	
1	0	7	0	0	15.5	4	Alexis Mourning	4	16	6	26	.385	0	0	0	0	2	2	5	1	0	Г
9	0	1	0	0	5.5	9	Kelsie Groot	4	9	3	23	.261	0	1	0	0	13	0	1	0	0	
10	2	4	0	0	21.0	16	Emani Sims	4	18	2	34	.471	0	0	0	0	0	2	3	0	0	
0	0	/	0	0	3.5 0.0	23	Nrithya Sundararaman	4	1	2	4	250	51	0	0	0	12	0	2	0	1	
1	0	0	0	0	0.0	7	Mariel Schofield	4	0	0	0	.000	1	0	0	0	2	0	0	0	0	
23	0	0	0	0	0.0	8	Awele Nwaeze	2	2	1	5	.200	0	0	0	0	0	0	3	0	0	
1	0	0	0	0	0.0	10	Ryan Shaffer	4	0	0	1	.000	4	0	2	0	19	0	0	0	0	
3	1	1	0	0	9.5	11	Blair Fuentez	4	0	0	0	.000	3	0	0	0	3	0	0	0	0	
77	4	22	0	2	81.0		Totals	4	66	26	164	.244	61	2	4	2	75	4	19	2	1	Г
	M B	LOCI	KS:	' '		Τe	eam Attack By Set								Т	ОТА	L TEA	МВ	LOC	(S: ·	13.5	

SET SCORES	1	2	3	4	Team Record
Miami (FL) (3)	26	25	17	25	8-1
UNLV (1)	24	19	25	23	6-4

cuiii	Attu	v:(D)	OCL						/ I / LL		IVI DECONO. 10.
Set	K	ΕT	A Pct	Sideout	Pct						
1	17	7 4	5 .222	17-28	60%	SET SCORES	1	2	3	4	Team Records
2	15	6 3	.265	11-19	57%	Miami (FL) (3)	26	25	25	26	9-1
3	17	4 4	.310	13-23	56%	MIDDLE TENNESSEE (1)	28	19	22	24	3-11
4	17	0 /	2 106	12 24	E/10/						

				At	tack			Se	rve			1	Block	(
##	UNLV	S	K	Е	TA	Pct	Ast	SA	SE	RE	Dig	BS	BA	BE	BHE	Pts
9	CALDWELL, Kinsey	4	3	0	12	.250	42	1	0	0	21	0	0	0	0	4.0
11	WINTERS, Katlin	4	14	7	33	.212	1	0	0	0	2	0	4	0	0	16.0
13	GLENN, Daryn	2	3	8	18	278	1	0	0	2	2	0	2	0	0	4.0
15	WESTMAN, Madeline	4	10	2	25	.320	0	0	0	1	0	1	2	0	0	12.0
21	FALEMAKA, Sekola	4	14	1	35	.371	1	0	1	0	18	0	3	0	0	15.5
25	THELEN, Stephanie	4	14	3	32	.344	4	0	0	0	12	0	0	0	0	14.0
1	KINCADE, Ceannia	2	0	3	9	333	0	1	0	2	8	0	1	0	0	1.5
2	DAVIES, Allison	4	0	0	1	.000	3	2	0	0	20	0	0	0	0	2.0
3	APPELGATE, Siga	1	0	1	5	200	0	0	0	0	1	0	0	0	0	0.0
	Totals	4	58	25	170	.194	52	4	1	5	84	1	12	0	0	69.0

				At	tack			Se	rve			-	Block	(
##	MIDDLE TENNESSEE	S	K	Е	TA	Pct	Ast	SA	SE	RE	Dig	BS	ВА	BE	BHE	Pts
1	Anderton, Shelby	4	2	0	3	.667	45	1	0	0	8	1	3	0	2	5.5
4	Waller, Brandi	4	6	4	22	.091	1	0	0	0	1	1	5	2	0	9.5
10	Ross, Chelsea	4	20	13	56	.125	0	1	1	1	12	0	1	0	0	21.5
13	Bange, Katie	4	7	6	24	.042	0	0	0	0	0	0	2	0	0	8.0
22	Vannoy, Halie	4	0	0	0	.000	1	0	0	0	9	0	0	0	0	0.0
23	Richardson, Tyler	4	8	0	23	.348	0	0	1	1	2	1	5	1	0	11.5
3	Adams, Ashley N.	4	17	5	43	.279	0	0	0	0	2	2	5	0	0	21.5
17	McCombs, Bri	4	0	1	1	-1.000	6	0	1	0	24	0	0	0	0	0.0
20	Shade, Miri	4	0	0	0	.000	0	0	0	0	2	0	0	0	0	0.0
	Totals	4	60	29	172	.180	53	2	3	2	60	5	21	3	2	77.5

Team	Atta	ck l	By S	et			
Set	K	Ε	ŤΑ	Pct	Sideout	Pct	
1	18	9	50	.180	16-26	61%	Site: Louisville, Ky. (K
2	13	6	40	.175	11-24	45%	Date: Sep 14, 2012 A
3	16	1	36	.417	14-18	77%	Referees: Bill Zehler,
4	11	9	44	.045	9-24	37%	Louisville Tournament
					50-92	54%	
							Tie scores 12
							Tie scores 12

15-24 62%

12-20 60% 13-24 54% 10-24 41%

14 5 44 .205

KFC Yum! Center) Issac Wong

2 3 2

3 4 Total 0 3 18 0 2 7

TOTAL TEAM BLOCKS: 7.0

cam	Alla	ck by o	CL			TOTAL TEAMLE
Set	K	E TA	Pct	Sideout	Pct	
1	21	7 46	.304	17-26	65%	Site: Louisville, KY (KFC Yum! Center)
2	11	9 42	.048	11-25	43%	Date: Sep 15, 2012 Attend: 1881 Time: 1:52
3	15	8 46	.152	12-24	50%	Referees: Isaac Wong, Bill Zehler
4	13	5 38	.211	13-26	50%	
				53-101	52%	<u>1 2 3 4 Total</u>
						Tie scores 12 1 10 9 32



Volleyball Box Score 2012 Miami (FL) Volleyball Miami (FL) vs #12 LOUISVILLE (Sep 15, 2012 at Louisville, KY)



Volleyball Box Score 2012 Miami (FL) Volleyball Miami (FL) vs UVA (Sep 21, 2012 at Charlottesville, Va.)

Lead changes

<u>3</u> 10 4 Total 9 32

3 0 3



TOTAL TEAM BLOCKS: 15.5

13

				At	tack			Se	rve			1	Block	k		i
##	Miami (FL)	S	K	Е	TA	Pct	Ast	SA	SE	RE	Dig	BS	BA	BE	BHE	Pts
1	Alex Johnson	4	7	2	27	.185	3	0	0	0	10	1	2	0	0	9.0
3	Taylor Hollins	4	13	7	37	.162	2	0	0	0	18	0	1	0	0	13.5
4	Alexis Mourning	4	12	6	29	.207	1	0	0	0	1	1	3	2	0	14.5
9	Kelsie Groot	4	15	5	36	.278	0	2	3	2	13	0	0	0	0	17.0
16	Emani Sims	4	10	5	30	.167	0	0	0	0	3	0	4	0	0	12.0
23	Nrithya Sundararaman	4	2	1	3	.333	48	0	0	0	10	0	3	1	1	3.5
7	Mariel Schofield	4	0	0	0	.000	0	0	0	0	3	0	0	0	0	0.0
8	Awele Nwaeze	3	1	1	3	.000	0	0	0	0	0	0	1	0	0	1.5
10	Ryan Shaffer	4	0	0	2	.000	3	0	0	0	15	0	0	0	0	0.0
11	Blair Fuentez	4	0	0	0	.000	1	2	0	0	2	0	0	0	0	2.0
	Totals	4	60	27	167	.198	58	4	3	2	75	2	14	3	1	73.0

			A	ttack			Se	rve			E	Block	(
##	Miami (FL) S	P	E	TA	Pct	Ast	SA	SE	RE	Dig	BS	ВА	BE	BHE	Pts
1	Alex Johnson 3	(9 4	22	.227	4	2	1	0	4	0	4	0	0	13.0
3	Taylor Hollins 3	12	2 4	30	.267	3	0	- 1	0	10	0	3	1	0	13.5
4	Alexis Mourning 3	7	' 2	10	.500	1	0	0	0	2	0	5	0	0	9.5
9	Kelsie Groot 3	2	1	6	.167	0	0	0	0	5	0	0	0	0	2.0
15	Caitilin Donahoe 3	6	0	7	.857	27	0	0	0	7	1	2	1	2	8.0
16	Emani Sims 3	4	3	13	.077	0	0	0	0	2	1	6	0	0	8.0
6	Julia Giampaolo 2	(0 (0	.000	0	0	1	0	0	0	0	0	0	0.0
8	Awele Nwaeze 1	(0	0	.000	0	0	0	0	0	0	0	0	0	0.0
10	Ryan Shaffer 3	(0 (1	.000	4	2	0	1	15	0	0	0	0	2.0
11	Blair Fuentez 3	(0 (0	.000	5	0	2	0	4	0	- 1	0	1	0.5
21	Savanah Leaf 3	8	3 2	19	.316	0	0	0	1	6	0	2	0	0	9.0
	Team								1						
	Totals 3	48	16	108	.296	44	4	5	3	55	2	23	2	3	65.5

3	Taylor I	Hollir	1S			4	13	7	37	.162	2	0	0	0	18	0	1	0	0	13.5
4	Alexis I	Nour	ning			4	12	6	29	.207	1	0	0	0	1	1	3	2	0	14.5
9	Kelsie (Groo	t			4	15	5	36	.278	0	2	3	2	13	0	0	0	0	17.0
16	Emani :	Sims				4	10	5	30	.167	0	0	0	0	3	0	4	0	0	12.0
23	Nrithya	Sun	dara	raman	ı	4	2	1	3	.333	48	0	0	0	10	0	3	1	1	3.5
7	Mariel S	Scho	field			4	0	0	0	.000	0	0	0	0	3	0	0	0	0	0.0
8	Awele I	Nwae	eze			3	1	1	3	.000	0	0	0	0	0	0	1	0	0	1.5
10	Ryan S	haffe	eΓ			4	0	0	2	.000	3	0	0	0	15	0	0	0	0	0.0
11	Blair Fu	iente	Z			4	0	0	0	.000	1	2	0	0	2	0	0	0	0	2.0
	Totals					4	60	27	167	.198	58	4	3	2	75	2	14	3	1	73.0
Te	am Atta	ick E	y S	et									Т	ATC	L TEA	МВ	LOC	KS:	9.0	
S	et K	Е	TA	Pct	Sideout	Po	<u>t</u>													
1	I 16	5	33	.333	14-26	53%	Ď	SET	SCOR	ES		1	2	3	4		am R	eco	rds:	
2	2 14	7	39	.179	12-24	50%	Ď	Mian	ni (FL) ((1)		24	19	25	17	9-	2			
3	3 15	5	42	.238	12-20	60%	Ď	LOU	ISVILLE	E (3)		26	25	19	25	11	-1			
	4.5	40		004	45.04	000														

Team	Atta	ck E	зу Ѕ	et					TC	DTAL	TEAM BLOCKS: 13	3.
Set	K	Ε	TA	Pct	Sideout	Pct						
1	18	5	36	.361	14-23	60%	SET SCORES	1	2	3	Team Records:	
2	14	2	29	.414	12-19	63%	Miami (FL) (3)	25	25	27	10-2, 2-0 ACC	
3	16	9	43	.163	13-26	50%	UVA (0)	22	19	25	5-7, 0-2 ACC	

				At	tack			Sei	rve			1	Block	(
##	LOUISVILLE	S	K	Е	TA	Pct	Ast	SA	SE	RE	Dig	BS	BA	BE	BHE	Pts
2	MATTINGLY, Brooke	4	11	1	14	.714	0	0	0	0	4	0	2	1	0	12.0
4	JUHL, Emily	4	3	2	7	.143	0	0	0	0	3	0	3	0	0	4.5
5	GEORGE, Katie	4	2	0	7	.286	29	0	1	0	12	0	0	0	0	2.0
9	ARSLANBEKOVA, Lola	4	21	9	68	.176	0	1	1	1	9	1	2	0	0	24.0
11	LUKYANENKO, Tanya	4	11	0	20	.550	0	0	0	0	1	1	6	1	0	15.0
14	JAMES, Kaitlynn	4	10	1	32	.281	1	0	1	0	7	3	1	0	0	13.5
1	WELCH, Caitlin	4	0	0	0	.000	3	0	2	2	23	0	0	0	0	0.0
3	KVITLE, Hannah	4	0	0	0	.000	22	1	1	0	5	0	1	0	0	1.5
10	POULIEZOS, Haley	4	0	0	0	.000	0	0	0	0	6	0	0	0	0	0.0
35	SAHAGIAN, Carly	4	4	2	13	.154	1	0	0	0	1	0	1	1	0	4.5
l	Team									1						
	Totals	4	62	15	161	.292	56	2	6	4	71	5	16	3	0	77.0

				AL	lack			36	ve.				DIOCE	١ ١		
##	UVA	3	K	Е	TA	Pct	Ast	SA	SE	RE	Dig	BS	ВА	BE	BHE	Pts
3	Sydney Shelton 2	2	0	0	0	.000	0	0	0	1	0	0	0	0	1	0.0
7	Vivian Burcescu	3	6	4	24	.083	0	0	0	0	3	0	0	0	0	6.0
8	Tori Janowski	3	6	2	18	.222	16	2	0	0	3	0	1	0	0	8.5
10	Morgan Blair	3	1	1	3	.000	0	0	0	0	0	1	2	0	0	3.0
11	Kayla Sears	3	3	10	27	259	0	0	0	0	3	0	2	1	0	4.0
22	Jessica O'Shoney	3	7	2	23	.217	- 1	1	1	0	3	0	2	1	0	9.0
2	Rachel Gray 3	3	0	0	0	.000	13	0	1	0	5	0	0	0	0	0.0
12	Natalie Bausback	3	12	0	28	.429	0	0	1	0	5	0	- 1	0	0	12.5
14	M. Greskovics-Fuller	3	0	0	0	.000	0	0	1	0	3	0	0	0	0	0.0
18	Emily Rottman	3	0	0	0	.000	2	0	0	1	14	0	0	0	0	0.0
	Team									2						
	Totals	3	35	19	123	.130	32	3	4	4	39	1	8	2	1	43.0

Team	Atta	ck E	3y S	et		
Set	K	Ε	TΑ	Pct	Sideout	Pc
1	19	4	37	.405	14-24	58%
2	17	4	36	.361	13-20	64%
3	14	5	45	.200	11-24	45%
4	12	2	43	.233	16-18	88%
					54-86	629

15 10 53 .094

Site: Louisville, KY (KFC Yum! Center) Date: Sep 15, 2012 Attend: 2483 Time: 1:57 Referees: Bill Zehler, Michael Rolfes

TOTAL TEAM BLOCKS: 13.0

2 3 4 Total 5 7 0 15 3 0 Lead changes Ω

ream	Atta	JK E	oy o	et		
Set	K	Ε	TA	Pct	Sideout	Pct
1	13	5	31	.258	13-24	54%
2	10	6	37	.108	12-25	47%
3	12	8	55	.073	12-26	46%
					37-75	49%

Site: Charlottesville, Va. (Memorial Gynasium) Date: Sep 21, 2012 Attend: 401 Time: 1:30 Referees: Daniel Leake, Mark Edsall

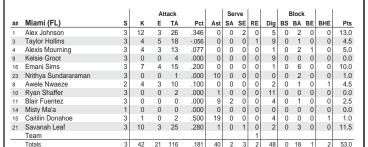
TOTAL TEAM BLOCKS: 5.0

	1	2	3	Lotal
Tie scores	13	7	7	27
Lead changes	7	4	6	17



Volleyball Box Score 2012 Miami (FL) Volleyball

Miami (FL) vs Virginia Tech (Sep 23, 2012 at Blacksburg, Va.)



Team Attack By Set

K E TA Pct Sideout 11 9 33 .061 12-25 12-25 47% 14 5 41 .220 17 7 42 .238 16-25 63% TOTAL TEAM BLOCKS: 9.0

SET SCORES	1	2	3	Team Records
Miami (FL) (0)	22	22	22	10-3, 2-1 ACC
Virginia Tech (3)	25	25	25	9-4, 2-1 ACC

				At	tack			Sei	rve			1	Block	(
##	Virginia Tech	S	K	Е	TA	Pct	Ast	SA	SE	RE	Dig	BS	BA	BE	BHE	Pts
2	Kenedy McGrath	3	0	0	0	.000	1	1	0	0	12	0	0	0	0	1.0
4	Jordan Fish	3	2	0	2	1.000	38	0	1	0	3	0	2	0	1	3.0
8	Samantha Gostling	3	11	5	42	.143	0	0	1	0	7	0	3	1	0	12.5
10	Cara Baarendse	3	10	1	18	.500	0	1	0	0	4	1	4	0	0	14.0
13	Jennifer Wiker	3	8	4	21	.190	1	0	1	1	5	1	1	1	0	9.5
14	Victoria Hamsher	3	7	4	19	.158	0	0	0	0	1	2	2	0	0	10.0
9	Liz Trinchere	1	0	0	0	.000	0	0	0	0	1	0	0	0	0	0.0
19	Morgan O'Neill	3	0	0	0	.000	2	0	0	1	13	0	0	0	0	0.0
20	Kathryn Caine	3	8	2	15	.400	0	0	0	0	0	0	0	0	0	8.0
	Totals	3	46	16	117	256	42	2	3	2	46	4	12	2	- 1	58.0

Team Attack By Set

ડ િ	n.		IA	PCI	Sideout	PUL
1	14	8	34	.176	12-22	54%
2	16	5	38	.289	14-23	60%
3	16	3	45	.289	16-22	72%
					42-67	62%

TOTAL TEAM BLOCKS: 10.0

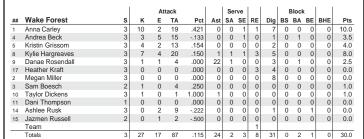
Site: Blacksburg, Va. (Cassell Coliseum) Date: Sep 23, 2012 Attend: 975 Time: 1:37 Referees: Wayne Clark, Charles Fish Gupton

	1	2	3	Total
Tie scores	3	1	3	7
Lead changes	1	1	1	3



Volleyball Box Score 2012 Miami (FL) Volleyball

Wake Forest vs Miami (FL) (Sep 30, 2012 at Coral Gables, Fla.)



Team	Attack	Ву	Set

Set	K	Ε	TA	Pct	Sideout	Pct
1	7	7	34	.000	6-24	25%
2	9	5	30	.133	10-25	40%
3	11	5	23	.261	11-24	45%
					07.70	000/

SET SCORES Wake Forest (0)

Miami (FL) (3)

TOTAL TEAM BLOCKS: 1.0 2 3 Team Records: 17 15 6-10, 0-4 25 25 25 12-3, 4-1

		1		Δ++	ack	1		Se	rva				Block	.		
##	Miami (FL)	s	K	E	TA	Pct	Ast		SE	RE	Dig		BA		вне	Pts
1	Alex Johnson	3	9	0	13	.692	1	2	0	0	9	1	0	0	0	12.0
3	Taylor Hollins	3	6	2	23	.174	1	0	0	0	5	0	2	0	0	7.0
4	Alexis Mourning	3	8	2	15	.400	0	0	0	0	2	0	5	0	0	10.5
16	Emani Sims	3	14	1	18	.722	0	0	0	0	0	0	2	0	0	15.0
21	Savanah Leaf	3	5	2	16	.188	0	2	- 1	1	4	0	2	1	0	8.0
23	Nrithya Sundararaman	3	1	0	2	.500	34	0	0	0	1	0	3	0	0	2.5
7	Mariel Schofield	3	0	0	0	.000	0	2	0	0	1	0	0	0	0	2.0
8	Awele Nwaeze	1	1	0	1	1.000	0	0	0	0	0	0	0	0	0	1.0
10	Ryan Shaffer	3	1	0	1	1.000	4	2	0	0	14	0	0	0	0	3.0
11	Blair Fuentez	3	0	0	0	.000	2	0	3	0	3	0	0	0	0	0.0
14	Misty Ma'a	1	1	0	1	1.000	0	0	0	0	0	0	0	0	0	1.0
	Team									1						
	Totals	3	46	7	90	.433	42	8	4	2	39	1	14	1	0	62.0

Set	K	Ε	TA	Pct	Sideout	Pct
1	17	0	33	.515	9-12	75%
2	16	6	34	.294	10-17	58%
3	13	1	23	.522	12-16	75%
					31-45	68%

TOTAL TEAM BLOCKS: 8.0

Site: Coral Gables, Fla. (Knight Complex)
Date: Sep 30, 2012 Attend: 365 Time: 1:13
Referees: Donna Carter, Darin Clark

	1	2	3	Total
Tie scores	2	1	4	7
l ead changes	1	Ω	1	2



Volleyball Box Score 2012 Miami (FL) Volleyball Duke vs Miami (FL) (Sep 28, 2012 at Coral Gables, Fla.)



				At	tack			Sei	rve			E	Block			
##	Duke	3	K	Е	TA	Pct	Ast	SA	SE	RE	Dig	BS	ВА	BE	BHE	Pts
1	Laura Williams 4	ļ	0	0	3	.000	1	0	1	0	7	0	0	0	0	0.0
8	Chelsea Cook 4	ļ	9	2	25	.280	0	1	3	0	6	0	3	1	1	11.5
9	Emily Sklar 4	ļ	10	6	39	.103	1	2	1	3	23	0	3	0	0	13.5
10	Elizabeth Campbell 4	Į.	8	4	25	.160	2	1	2	0	8	1	3	0	0	11.5
11	Christiana Gray 4	ļ	10	4	26	.231	1	0	0	0	2	1	1	0	0	11.5
13	Christina Vucich 4	ļ	3	1	14	.143	38	1	0	0	8	0	0	0	1	4.0
2	Jeme Obeime	ļ	11	8	37	.081	0	0	0	0	5	0	0	1	0	11.0
5	Ali McCurdy 4	ļ	0	0	4	.000	2	1	2	1	37	0	0	0	0	1.0
	Totals 4	ı	51	25	173	.150	45	6	9	4	96	2	10	2	2	64.0

Team Attack By Set

K E TA Pct 13 4 40 .225 12-24 50% 13 7 38 .158 14-20 69% 15-28 53% 10 7 52 .058 15 7 43 .186 16-25 63% 57-97 58%

SET SCORES

Duke (1) Miami (FL) (3) 18 25 27 21 9-6 0-3 25 19 29 25 11-3, 3-1

				Att	tack			Se	rve			1	Block			
##	Miami (FL)	3	K	Е	TA	Pct	Ast	SA	SE	RE	Dig	BS	ВА	BE	BHE	Pts
1	Alex Johnson 4	ļ	3	5	25	080	2	2	0	1	11	0	3	0	0	6.5
3	Taylor Hollins 4	ļ	10	5	44	.114	1	0	1	3	14	0	2	1	0	11.0
4	Alexis Mourning 4	Į.	16	4	36	.333	0	0	0	0	1	0	5	0	0	18.5
16	Emani Sims 4	ļ	18	3	38	.395	0	0	0	0	1	1	6	0	0	22.0
21	Savanah Leaf 4	ļ	9	5	42	.095	0	1	2	1	20	0	2	1	0	11.0
23	Nrithya Sundararaman 4	ļ	0	0	3	.000	46	0	1	0	7	0	4	1	0	2.0
7	Mariel Schofield 4	ļ.	0	0	0	.000	0	1	2	0	3	0	0	0	0	1.0
8	Awele Nwaeze		0	1	1	-1.000	0	0	0	0	0	0	0	0	0	0.0
9	Kelsie Groot		0	0	0	.000	0	0	0	0	0	0	0	0	0	0.0
10	Ryan Shaffer 4	ļ	0	0	1	.000	3	0	2	0	22	0	0	0	0	0.0
11	Blair Fuentez 4	ļ.	0	0	0	.000	0	0	1	0	4	0	0	0	0	0.0
	Team									1						
	Totals	ı	56	23	190	.174	52	4	9	6	83	1	22	3	0	72.0

Team Attack By Set

Set	K	Ε	TΑ	Pct	Sideout	Pct
1	17	3	47	.298	13-19	68%
2	10	5	34	.147	13-24	54%
3	16	10	65	.092	16-28	57%
4	13	5	44	.182	16-21	76%
					58-92	63%

TOTAL TEAM BLOCKS: 12.0

TOTAL TEAM BLOCKS: 7.0

Site: Coral Gables, Fla. (Knight Complex) Date: Sep 28, 2012 Attend: 652 Time: 1:58 Referees: Donna Carter, Darin Clark

3 4 <u>Total</u> 8 11 25 Tie scores Lead changes 2 2 5 10



Volleyball Box Score 2012 Miami (FL) Volleyball

NC State vs Miami (FL) (Oct 05, 2012 at Coral Gables, Fla.)



				At	tack			Sei	rve			1	Block	(
##	NC State	s	K	Е	TA	Pct	Ast	SA	SE	RE	Dig	BS	ВА	BE	BHE	Pts
1	Hannah Thompson	4	0	0	0	.000	0	0	1	1	3	0	0	0	0	0.0
4	Rachel Buckley	4	7	3	20	.200	0	0	0	0	2	0	2	0	1	8.0
7	Brie Merriwether	4	10	2	27	.296	0	1	1	0	0	2	4	1	0	15.0
10	Nikki Glass	4	4	6	29	069	1	0	3	1	7	0	1	0	0	4.5
15	Megan Cyr	4	4	1	9	.333	33	1	0	0	14	1	2	0	1	7.0
19	Alesha Wilson	4	9	4	16	.312	0	0	0	0	0	0	3	1	0	10.5
2	Alston Kearns	4	0	1	1	-1.000	5	0	1	1	21	0	0	0	0	0.0
9	Morgan Cormier	4	1	4	24	125	0	1	0	0	1	1	2	1	0	4.0
23	Dariyan Hopper	3	8	7	30	.033	0	0	0	1	1	0	0	1	0	8.0
25	Alexa Micek	4	0	1	1	-1.000	1	0	1	0	10	0	0	0	0	0.0
	Team									2						
	Totals	4	43	29	157	.089	40	3	7	6	59	4	14	4	2	57.0

Team Attack By Set

Set	K	Ε	TΑ	Pct	Sideout	Pct
1	10	6	43	.093	13-24	54%
2	7	8	35	029	10-25	40%
3	16	4	42	.286	12-20	60%
4	10	11	37	027	10-26	38%
					45.05	47%

1 2 3 4 Team Records: 23 17 25 15 15-2, 5-1 ACC NC State (1) 25 25 20 25 13-3, 5-1 ACC

				At	tack			Sei	rve				Block	(
##	Miami (FL)	s	K	Е	TA	Pct	Ast	SA	SE	RE	Dig	BS	BA	BE	BHE	Pts
1	Alex Johnson	4	7	4	24	.125	3	2	1	0	4	0	6	0	0	12.0
3	Taylor Hollins	4	12	7	37	.135	- 1	0	0	1	10	1	- 1	0	0	13.5
4	Alexis Mourning	4	13	2	25	.440	0	0	0	0	0	0	6	1	0	16.0
16	Emani Sims	4	9	1	21	.381	1	0	0	0	0	0	4	0	0	11.0
21	Savanah Leaf	4	7	6	28	.036	0	0	2	2	11	0	- 1	0	1	7.5
23	Nrithya Sundararaman	4	0	0	2	.000	36	0	0	0	5	0	2	0	2	1.0
6	Julia Giampaolo	1	0	0	0	.000	0	0	0	0	0	0	0	0	0	0.0
7	Mariel Schofield	3	0	0	0	.000	0	0	2	0	1	0	0	0	0	0.0
9	Kelsie Groot	2	2	0	2	1.000	0	0	0	0	0	0	0	0	0	2.0
10	Ryan Shaffer	4	0	0	0	.000	3	2	2	0	30	0	0	0	0	2.0
11	Blair Fuentez	4	0	0	0	.000	4	2	2	0	2	0	0	0	1	2.0
14	Misty Ma'a	1	0	0	1	.000	0	0	0	0	0	0	0	0	0	0.0
	Totals	4	50	20	140	214	48	6	q	3	63	1	20	1	4	67.0

Team Attack By Set

	Set	K	E TA	Pct	Sideout	Pct	
Ī	1	16	7 46	.196	14-24	58%	
	2	13	6 29	.241	10-17	58%	
	3	14	5 41	.220	12-25	47%	
	4	7	2 24	.208	9-14	64%	
					45-80	56%	

TOTAL TEAM BLOCKS: 11.0

TOTAL TEAM BLOCKS: 11.0

Site: Coral Gables, Fla. (Knight Complex) Date: Oct 05, 2012 Attend: 325 Time: 1:46 Referees: Michael Gale, Michael Denardo

	1	<u> </u>	<u> 3</u>	4	rotai
Tie scores	7	1	5	3	16
Lead changes	3	1	3	0	7



Volleyball Box Score 2012 Miami (FL) Volleyball North Carolina vs Miami (FL) (Oct 07, 2012 at Coral Gables, Fla.)



		- 1		At	tack	- 1		Sei	rve			Е	lock			
##	North Carolina	s	K	Е	TA	Pct	Ast	SA	SE	RE	Dig	BS	ВА	BE	BHE	Pts
3	Cora Harms	4	6	1	11	.455	40	1	1	0	13	0	0	1	1	7.0
4	Leigh Andrew	4	0	0	3	.000	1	0	0	2	5	0	0	0	0	0.0
5	Paige Neuenfeldt	4	6	6	20	.000	0	2	1	0	1	0	1	1	0	8.5
6	Tia Gaffen	1	1	1	3	.000	0	0	0	0	0	0	0	0	0	1.0
10	Chaniel Nelson	4	12	5	24	.292	0	0	0	0	3	0	1	1	0	12.5
11	Emily McGee	3	3	6	19	158	1	0	0	2	3	0	1	1	0	3.5
1	Kayla Berringer	4	11	8	23	.130	0	1	2	0	1	0	0	0	0	12.0
7	Victoria McPherson	3	5	4	12	.083	0	0	0	0	2	1	1	1	0	6.5
8	Lauren Adkins	3	7	4	21	.143	0	0	0	0	3	2	0	0	0	9.0
9	Ece Taner	4	0	0	1	.000	6	0	3	1	15	0	0	0	0	0.0
12	Kaitlyn Anderson	4	0	0	0	.000	0	0	0	0	4	0	0	0	0	0.0
	Team									2						
	Totals	4	51	35	137	.117	48	4	7	7	50	3	4	5	1	60.0

Team	Attack	Ву	Set
------	--------	----	-----

TOTAL TEAM BLOCKS: 5.0

Set	K	Ε	TΑ	Pct	Sideout	Pct
1	12	7	33	.152	15-24	62%
2	17	8	36	.250	17-27	62%
3	13	11	43	.047	10-23	43%
4	9	9	25	.000	12-25	47%
					54-99	54%

SET SCORES	1	2	3	4	Team Records:
North Carolina (1)	18	25	25	14	13-4, 4-3 ACC
Miami (FL) (3)	25	27	23	25	14-3, 6-1 ACC

		1	1													
			Attack				Serve				Block					
##	Miami (FL)	3	K	Е	TA	Pct	Ast	SA	SE	RE	Dig	BS	BA	BE	BHE	Pts
1	Alex Johnson 4	1	10	2	22	.364	1	1	1	0	8	0	4	0	0	13.0
3	Taylor Hollins 4	1	9	9	40	.000	3	1	- 1	2	10	0	2	0	0	11.0
4	Alexis Mourning 4	1	9	2	20	.350	0	0	0	0	0	0	10	1	0	14.0
16	Emani Sims 4	1	10	2	20	.400	0	0	0	0	0	2	6	0	0	15.0
21	Savanah Leaf 3	3	4	3	13	.077	0	1	2	1	2	0	1	3	0	5.5
23	Nrithya Sundararaman 4	1	3	0	4	.750	40	0	0	0	5	0	7	0	0	6.5
6	Julia Giampaolo 2	2	0	0	0	.000	0	0	0	0	0	0	0	0	0	0.0
7	Mariel Schofield 4	1	0	0	0	.000	0	1	0	0	1	0	0	0	0	1.0
8	Awele Nwaeze 1	1	1	0	1	1.000	0	0	0	0	0	0	0	0	0	1.0
9	Kelsie Groot 3	3	4	0	11	.364	0	0	- 1	1	5	0	2	0	0	5.0
10	Ryan Shaffer 4	1	0	0	0	.000	1	0	0	0	8	0	0	0	0	0.0
11	Blair Fuentez 4	1	0	0	0	.000	1	3	2	0	2	0	0	0	0	3.0
	Totals 4	1	50	18	131	.244	46	7	7	4	41	2	32	4	0	75.0

 Team Attack By Set
 Sideout
 Pct

 1
 13
 3
 30
 .333
 15-19
 78%

 2
 16
 5
 40
 .275
 17-25
 68%

 3
 11
 5
 39
 .154
 11-24
 45%

 4
 10
 5
 2
 .227
 12-14
 85%

55-82 67%

TOTAL TEAM BLOCKS: 18.0

Site: Coral Gables, Fla. (Knight Complex) Date: Oct 07, 2012 Attend: 425 Time: 1:47 Referees: Michael Denardo, Michael Gale

	1	2	3	4	Total
Tie scores	0	12	3	1	16
Lead changes	0	7	1	1	9



2012 Miami (FL) Volleyball Miami (FL) Combined Team Statistics (as of Oct 07, 2012) All matches



RECORD:	OVERALL	HOME	AWAY	NEUTRAL
ALL GAMES	14-3	9-0	1-3	4-0
CONFERENCE	6-1	5-0	1-1	0-0
NON-CONFERENCE	8-2	4-0	0-2	4-0

				1	Attack			S	et		Serve			D	ig ,		В	Blocking				
##	Player	sp	k	k/s	е	ta	pct	a	a/s	sa	se	sa/s	re	dig	dig/s	bs	ba	total	blk/s	be	bhe	points
15	Caitilin Donahoe	10	7	0.70	1	10	.600	53	5.30	0	0	0.00	0	13	1.30	1	2	3	0.30	1	4	9.0
16	Emani Sims	63	167	2.65	38	370	.349	1	0.02	0	0	0.00	0	17	0.27	11	67	78	1.24	1	0	211.5
4	Alexis Mourning	62	172	2.77	59	355	.318	3	0.05	0	1	0.00	0	22	0.35	7	79	86	1.39	8	0	218.5
14	Misty Ma'a	6	9	1.50	1	30	.267	0	0.00	0	0	0.00	2	3	0.50	1	1	2	0.33	0	0	10.5
1	Alex Johnson	63	163	2.59	50	432	.262	45	0.71	27	18	0.43	8	161	2.56	4	41	45	0.71	1	2	214.5
9	Kelsie Groot	37	57	1.54	22	173	.202	1	0.03	6	7	0.16	6	69	1.86	0	5	5	0.14	0	0	65.5
3	Taylor Hollins	63	208	3.30	88	620	.194	21	0.33	5	14	0.08	13	198	3.14	3	29	32	0.51	2	0	230.5
21	Savanah Leaf	46	99	2.15	49	311	.161	5	0.11	13	14	0.28	14	116	2.52	2	22	24	0.52	5	2	125.0
8	Awele Nwaeze	17	13	0.76	9	33	.121	1	0.06	0	0	0.00	0	3	0.18	1	10	11	0.65	0	1	19.0
23	Nrithya Sundararaman	60	13	0.22	11	55	.036	644	10.73	2	3	0.03	0	126	2.10	2	50	52	0.87	2	10	42.0
7	Mariel Schofield	52	0	0.00	0	0	.000	2	0.04	8	9	0.15	0	20	0.38	0	0	0	0.00	0	0	8.0
11	Blair Fuentez	51	0	0.00	0	0	.000	41	0.80	10	20	0.20	0	27	0.53	0	2	2	0.04	0	3	11.0
6	Julia Giampaolo	8	0	0.00	0	0	.000	1	0.12	0	1	0.00	0	2	0.25	0	0	0	0.00	0	0	0.0
10	Ryan Shaffer	63	2	0.03	2	18	.000	33	0.52	10	14	0.16	4	303	4.81	0	0	0	0.00	0	0	12.0
	TEAM	-	-	-	-	-	-	-	-	-	-	-	6	-	-	-	-	-	-	-	-	_
	MIAMI (FL)	63	910	14.44	330	2407	.241	851	13.51	81	101	1.29	53	1080	17.14	32	308	186.0	2.95	20	22	1177.0
	Opponents	63	775	12.30	402	2438	.153	708	11.24	53	70	0.84	81	1000	15.87	44	173	130.5	2.07	49	13	958.5

Team Statistics	UM	OPP
ATTACK		
Kills	910	775
Errors	330	402
Total Attacks	2407	2438
Attack Pct	.241	.153
Kills/Set	14.4	12.3
SET		
Assists	851	708
Attempts	2406	2404
Assist Pct	.354	.295
Assists/Set	13.5	11.2
SERVE		
Aces	81	53
Errors	101	70
Attempts	1477	1314
Serve Pct	.932	.947
Aces/Set	1.3	0.8
SERVE RECEPTIONS		
Errors	53	81
Errors/Set	0.8	1.3
Attempts	1243	1375
Reception Pct	.957	.941
DEFENSE		
Digs	1080	1000
Digs/Set	17.1	15.9
BLOCKING		
Block Solo	32	44
Block Assist	308	173
Total Blocks	186.0	130.5
Blocks/Set	3.0	2.1
Block Errors	20	49
Ball handling errors	22	13
ATTENDANCE		
Total	5694	4286
Dates/Avg Per Date	9/633	4/1072
Neutral site #/Avg	4/1202	
Current win streak	4	
Home win streak	9	-

		_		
Date	Opponent	Score	Score by set	Att.
Aug 24	WOFFORD w	3-0	25-18,25-13,25-16	712
Aug 24	OLE MISS w	3-2	24-26,20-25,25-15,25-15,15-8	712
Aug 25	RUTGERS w	3-0	25-15,25-21,25-14	687
Aug 25	SAMFORD w	3-1	20-25,25-18,25-16,25-19	687
Aug 31	vs Oregon State w	3-1	25-23,26-24,19-25,25-23	212
Sep 01	at Illinois State	1-3	25-17,23-25,23-25,11-25	427
Sep 01	vs Presbyterian w	3-0	25-15,25-18,25-21	167
*Sep 07	#6 FLORIDA STATE w	3-1	18-25,25-17,25-22,25-18	1129
Sep 14	vs UNLV w	3-1	26-24,25-19,17-25,25-23	2548
Sep 15	vs MIDDLE TENNESSEE w	3-1	26-28,25-19,25-22,26-24	1881
Sep 15	at #12 LOUISVILLE	1-3	24-26,19-25,25-19,17-25	2483
*Sep 21	at UVA w	3-0	25-22,25-19,27-25	401
*Sep 23	at Virginia Tech	0-3	22-25,22-25,22-25	975
*Sep 28	DUKE w	3-1	25-18,19-25,29-27,25-21	652
*Sep 30	WAKE FOREST w	3-0	25-11,25-17,25-15	365
*Oct 05	NC STATE w	3-1	25-23,25-17,20-25,25-15	325
*Oct 07	NORTH CAROLINA w	3-1	25-18,27-25,23-25,25-14	425

Record in 3-set matches: 5-1 Record in 4-set matches: 8-2 Record in 5-set matches: 1-0





	Date	Opponent		Score	Score-by-set	Overall	Conf	Time	Att.
	Aug 24	WOFFORD	W	3-0	25-18,25-13,25-16	1-0	0-0	1:28	712
	Aug 24	OLE MISS	W	3-2	24-26,20-25,25-15,25-15,15-8	2-0	0-0	2:11	712
	Aug 25	RUTGERS	W	3-0	25-15,25-21,25-14	3-0	0-0	2:23	687
	Aug 25	SAMFORD	W	3-1	20-25,25-18,25-16,25-19	4-0	0-0	1:33	687
	Aug 31	vs Oregon State	W	3-1	25-23,26-24,19-25,25-23	5-0	0-0	1:10	212
	Sep 01	at Illinois State	L	1-3	25-17,23-25,23-25,11-25	5-1	0-0	1:49	427
	Sep 01	vs Presbyterian	W	3-0	25-15,25-18,25-21	6-1	0-0	1:23	167
*	Sep 07	#6 FLORIDA STATE	W	3-1	18-25,25-17,25-22,25-18	7-1	1-0	2:06	1129
	Sep 14	vs UNLV	W	3-1	26-24,25-19,17-25,25-23	8-1	1-0	1:46	2548
	Sep 15	vs MIDDLE TENNESSEE	W	3-1	26-28,25-19,25-22,26-24	9-1	1-0	1:52	1881
	Sep 15	at #12 LOUISVILLE	L	1-3	24-26,19-25,25-19,17-25	9-2	1-0	1:57	2483
*	Sep 21	at UVA	W	3-0	25-22,25-19,27-25	10-2	2-0	1:30	401
*	Sep 23	at Virginia Tech	L	0-3	22-25,22-25,22-25	10-3	2-1	1:37	975
*	Sep 28	DUKE	W	3-1	25-18,19-25,29-27,25-21	11-3	3-1	1:58	652
*	Sep 30	WAKE FOREST	W	3-0	25-11,25-17,25-15	12-3	4-1	1:13	365
*	Oct 05	NC STATE	W	3-1	25-23,25-17,20-25,25-15	13-3	5-1	1:46	325
*	Oct 07	NORTH CAROLINA	W	3-1	25-18,27-25,23-25,25-14	14-3	6-1	1:47	425

Team Record	W-L-T	Attend	Dates	Total	Avg.
Overall:	14-3	Total:	17	14788	870
Conference:	6-1	Home:	9	5694	633
Home:	9-0	Away:	4	4286	1072
Away:	1-3	Neutral:	4	4808	1202
Neutral:	4-0				
3 sets:	5-1				
4 sets:	8-2				
5 sets:	1-0				





INDIVIDUAL MATCH HIGHS

	ATTACK PERCENT (K-E-TA) minimum 12 kills
.722 (13- 0-18)	Alexis Mourning vs Wofford (Aug 24, 2012)
.722 (14- 1-18)	Emani Sims vs Wake Forest (Sep 30, 2012)
.556 (13- 3-18)	Alexis Mourning vs Presbyterian (Sep 01, 2012 in Normal, IL)
.550 (12- 1-20)	Alex Johnson vs Rutgers (Aug 25, 2012)
.471 (18- 2-34)	Emani Sims vs MIDDLE TENNESSEE (Sep 15, 2012 in Louisville, KY)
.440 (13- 2-25)	Alexis Mourning vs NC State (Oct 05, 2012)
.438 (17- 3-32)	Savanah Leaf vs Samford (Aug 25, 2012)
.414 (15- 3-29)	Taylor Hollins vs Wofford (Aug 24, 2012)
.407 (13- 2-27)	Taylor Hollins vs Rutgers (Aug 25, 2012)
.395 (18- 3-38)	Emani Sims vs Duke (Sep 28, 2012)
,	
00 (00 4 55) 4-	KILLS (K-E-TA)
20 (20- 4-55) 4s	Taylor Hollins vs Oregon State (Aug 31, 2012 in Normal, III.)
18 (18- 3-38) 4s	Emani Sims vs Duke (Sep 28, 2012)
18 (18- 2-34) 4s	Emani Sims vs MIDDLE TENNESSEE (Sep 15, 2012 in Louisville, KY)
18 (18-11-62) 5s	Taylor Hollins vs Ole Miss (Aug 24, 2012)
17 (17- 3-32) 4s	Savanah Leaf vs Samford (Aug 25, 2012)
17 (17- 4-43) 4s	Emani Sims vs UNLV (Sep 14, 2012 in Louisville, Ky.)
16 (16- 3-38) 4s	Alex Johnson vs Florida State (Sep 07, 2012)
16 (16- 4-36) 4s	Alexis Mourning vs Duke (Sep 28, 2012)
16 (16- 6-49) 4s	Taylor Hollins vs MIDDLE TENNESSEE (Sep 15, 2012 in Louisville, KY)
16 (16- 5-36) 5s	Alex Johnson vs Ole Miss (Aug 24, 2012)
	KILLS 3-SETS (K-E-TA)
15 (15- 3-29)	Taylor Hollins vs Wofford (Aug 24, 2012)
14 (14- 1-18)	Emani Sims vs Wake Forest (Sep 30, 2012)
13 (13- 3-18)	Alexis Mourning vs Presbyterian (Sep 01, 2012 in Normal, IL)
13 (13- 3-16)	Alexis Mourning vs Wofford (Aug 24, 2012)
13 (13- 0-16)	Taylor Hollins vs Rutgers (Aug 25, 2012)
13 (13- 2-21)	rayior nomins vs Ruigers (Aug 23, 2012)
	<u>KILLS 4-SETS (K-E-TA)</u>
20 (20- 4-55)	Taylor Hollins vs Oregon State (Aug 31, 2012 in Normal, III.)
18 (18- 3-38)	Emani Sims vs Duke (Sep 28, 2012)
18 (18- 2-34)	Emani Sims vs MIDDLE TENNESSEE (Sep 15, 2012 in Louisville, KY)
17 (17- 3-32)	Savanah Leaf vs Samford (Aug 25, 2012)
17 (17- 4-43)	Emani Sims vs UNLV (Sep 14, 2012 in Louisville, Ky.)
,	
40 (40 44 60)	KILLS 5-SETS (K-E-TA)
18 (18-11-62)	Taylor Hollins vs Ole Miss (Aug 24, 2012)
16 (16- 5-36)	Alex Johnson vs Ole Miss (Aug 24, 2012)
11 (11- 3-31)	Alexis Mourning vs Ole Miss (Aug 24, 2012)
9 (9- 1-16)	Emani Sims vs Ole Miss (Aug 24, 2012)
6 (6- 2-14)	Kelsie Groot vs Ole Miss (Aug 24, 2012)
	TOTAL ATTEMPTS (K-E-TA)
62 (18-11-62) 5s	Taylor Hollins vs Ole Miss (Aug 24, 2012)
55 (20- 4-55) 4s	Taylor Hollins vs Oregon State (Aug 31, 2012 in Normal, III.)
49 (16- 6-49) 4s	Taylor Hollins vs MIDDLE TENNESSEE (Sep 15, 2012 in Louisville, KY)
44 (10- 5-44) 4s	Taylor Hollins vs Duke (Sep 28, 2012)
43 (17- 4-43) 4s	Emani Sims vs UNLV (Sep 14, 2012 in Louisville, Ky.)
42 (9- 5-42) 4s	Savanah Leaf vs Duke (Sep 28, 2012)
40 (9- 9-40) 4s	Taylor Hollins vs North Carolina (Oct 07, 2012)
39 (11- 6-39) 4s	Taylor Hollins at Illinois State (Sep 01, 2012)
39 (12- 5-39) 4s	Taylor Hollins vs UNLV (Sep 14, 2012 in Louisville, Ky.)
39 (11- 5-39) 4s	Alex Johnson vs Oregon State (Aug 31, 2012 in Normal, III.)
	· · · · · · · · · · · · · · · · · · ·
04 (40, 4.04)	TOTAL ATTEMPTS 3-SETS (K-E-TA)
31 (12- 4-31)	Taylor Hollins vs Presbyterian (Sep 01, 2012 in Normal, IL)
30 (12- 4-30)	Taylor Hollins at UVA (Sep 21, 2012)
29 (15- 3-29)	Taylor Hollins vs Wofford (Aug 24, 2012)
27 (13- 2-27)	Taylor Hollins vs Rutgers (Aug 25, 2012)
26 (12- 3-26)	Alex Johnson at Virginia Tech (Sep 23, 2012)
	TOTAL ATTEMPTS 4-SETS (K-E-TA)
55 (20- 4-55)	Taylor Hollins vs Oregon State (Aug 31, 2012 in Normal, III.)
49 (16- 6-49)	Taylor Hollins vs MIDDLE TENNESSEE (Sep 15, 2012 in Louisville, KY)
44 (10- 5-44)	Taylor Hollins vs Duke (Sep 28, 2012)
43 (17- 4-43)	Emani Sims vs UNLV (Sep 14, 2012 in Louisville, Ky.)
42 (9-5-42)	Savanah Leaf vs Duke (Sep 28, 2012)
42 (3- 3-42)	
	TOTAL ATTEMPTS 5-SETS (K-E-TA)
62 (18-11-62)	Taylor Hollins vs Ole Miss (Aug 24, 2012)
36 (16- 5-36)	Alex Johnson vs Ole Miss (Aug 24, 2012)
31 (11- 3-31)	Alexis Mourning vs Ole Miss (Aug 24, 2012)
24 (4- 2-24)	Savanah Leaf vs Ole Miss (Aug 24, 2012)
16 (9- 1-16)	Emani Sims vs Ole Miss (Aug 24, 2012)





POINTS

	<u> </u>
22.0 (18- 0- 4.0) 4s	Emani Sims vs Duke (Sep 28, 2012)
21.5 (18- 0- 3.5) 4s	Emani Sims vs MIDDLE TENNESSEE (Sep 15, 2012 in Louisville, KY)
21.0 (17- 0- 4.0) 4s	Emani Sims vs UNLV (Sep 14, 2012 in Louisville, Ky.)
20.5 (18- 0- 2.5) 5s	Taylor Hollins vs Ole Miss (Aug 24, 2012)
20.5 (16- 0- 4.5) 4s	Alexis Mourning vs MIDDLE TENNESSEE (Sep 15, 2012 in Louisville, KY)
	POINTS 3-SETS
18.0 (12- 5- 1.0)	Alex Johnson vs Rutgers (Aug 25, 2012)
17.0 (15- 1- 1.0)	Taylor Hollins vs Wofford (Aug 24, 2012)
15.0 (14- 0- 1.0)	Emani Sims vs Wake Forest (Sep 30, 2012)
15.0 (13- 1- 1.0)	Taylor Hollins vs Rutgers (Aug 25, 2012)
15.0 (9- 4- 2.0)	Savanah Leaf vs Presbyterian (Sep 01, 2012 in Normal, IL)
	POINTS 4-SETS
22.0 (18- 0- 4.0)	Emani Sims vs Duke (Sep 28, 2012)
21.5 (18- 0- 3.5)	Emani Sims vs MIDDLE TENNESSEE (Sep 15, 2012 in Louisville, KY)
21.0 (17- 0- 4.0)	Emani Sims vs UNLV (Sep 14, 2012 in Louisville, Ky.)
20.5 (16- 0- 4.5)	Alexis Mourning vs MIDDLE TENNESSEE (Sep 15, 2012 in Louisville, KY)
20.0 (20- 0- 0.0)	Taylor Hollins vs Oregon State (Aug 31, 2012 in Normal, III.)
20.0 (20 0 0.0)	
	POINTS 5-SETS
20.5 (18- 0- 2.5)	Taylor Hollins vs Ole Miss (Aug 24, 2012)
17.5 (16- 1- 0.5)	Alex Johnson vs Ole Miss (Aug 24, 2012)
15.0 (11- 0- 4.0)	Alexis Mourning vs Ole Miss (Aug 24, 2012)
11.0 (9- 0- 2.0)	Emani Sims vs Ole Miss (Aug 24, 2012)
7.0 (4- 3- 0.0)	Savanah Leaf vs Ole Miss (Aug 24, 2012)



ASSISTS



E4 (4-)	ASSISTS
51 (4s)	Nrithya Sundararaman vs MIDDLE TENNESSEE (Sep 15, 2012 in Louisville, KY)
50 (4s)	Nrithya Sundararaman vs Florida State (Sep 07, 2012)
50 (4s)	Nrithya Sundararaman vs Oregon State (Aug 31, 2012 in Normal, III.)
49 (4s)	Nrithya Sundararaman vs UNLV (Sep 14, 2012 in Louisville, Ky.)
48 (4s)	Nrithya Sundararaman at LOUISVILLE (Sep 15, 2012)
	ACCIPTE 2 CETE
20	ASSISTS 3-SETS
39	Nrithya Sundararaman vs Presbyterian (Sep 01, 2012 in Normal, IL)
38	Nrithya Sundararaman vs Wofford (Aug 24, 2012)
35	Nrithya Sundararaman vs Rutgers (Aug 25, 2012)
34	Nrithya Sundararaman vs Wake Forest (Sep 30, 2012)
27	Caitilin Donahoe at UVA (Sep 21, 2012)
	ASSISTS 4-SETS
51	Nrithya Sundararaman vs MIDDLE TENNESSEE (Sep 15, 2012 in Louisville, KY)
50	Nrithya Sundararaman vs Florida State (Sep 07, 2012)
50	Nrithya Sundararaman vs Oregon State (Aug 31, 2012 in Normal, III.)
49	Nrithya Sundararaman vs UNLV (Sep 14, 2012 in Louisville, Ky.)
48	Nrithya Sundararaman at LOUISVILLE (Sep 15, 2012)
10	
	ASSISTS 5-SETS
45	Nrithya Sundararaman vs Ole Miss (Aug 24, 2012)
7	Alex Johnson vs Ole Miss (Aug 24, 2012)
3	Blair Fuentez vs Ole Miss (Aug 24, 2012)
2	Taylor Hollins vs Ole Miss (Aug 24, 2012)
1	,
ı	Ryan Shaffer vs Ole Miss (Aug 24, 2012)
	DIGS
30 (4s)	Ryan Shaffer vs NC State (Oct 05, 2012)
28 (4s)	Ryan Shaffer vs Oregon State (Aug 31, 2012 in Normal, III.)
` ,	Ryan Shaffer vs Ole Miss (Aug 24, 2012)
26 (5s)	
23 (4s)	Ryan Shaffer vs UNLV (Sep 14, 2012 in Louisville, Ky.)
22 (5s)	Savanah Leaf vs Ole Miss (Aug 24, 2012)
	DIGS 3-SETS
18	Ryan Shaffer vs Presbyterian (Sep 01, 2012 in Normal, IL)
17	Ryan Shaffer vs Rutgers (Aug 25, 2012)
15	Ryan Shaffer at UVA (Sep 21, 2012)
14	Ryan Shaffer vs Wake Forest (Sep 30, 2012)
13	Ryan Shaffer vs Wofford (Aug 24, 2012)
	DICE A SETS
00	DIGS 4-SETS Digs 4-SETS
30	Ryan Shaffer vs NC State (Oct 05, 2012)
28	Ryan Shaffer vs Oregon State (Aug 31, 2012 in Normal, III.)
23	Ryan Shaffer vs UNLV (Sep 14, 2012 in Louisville, Ky.)
22	Ryan Shaffer vs Duke (Sep 28, 2012)
20	Savanah Leaf vs Duke (Sep 28, 2012)
	DIGG 5 CETS
00	DIGS 5-SETS DIGS 5-SETS
26	Ryan Shaffer vs Ole Miss (Aug 24, 2012)
22	Savanah Leaf vs Ole Miss (Aug 24, 2012)
14	Alex Johnson vs Ole Miss (Aug 24, 2012)
13	Nrithya Sundararaman vs Ole Miss (Aug 24, 2012)
9	Taylor Hollins vs Ole Miss (Aug 24, 2012)
_	ACES
5	Alex Johnson vs Rutgers (Aug 25, 2012)
4	Alex Johnson vs Wofford (Aug 24, 2012)
4	Alex Johnson vs UNLV (Sep 14, 2012 in Louisville, Ky.)
4	Savanah Leaf vs Presbyterian (Sep 01, 2012 in Normal, IL)
3	Savanah Leaf vs Ole Miss (Aug 24, 2012)
· ·	
	BLOCKS (BS-BA)
10 (0-10)	Alexis Mourning vs North Carolina (Oct 07, 2012)
8 (2- 6)	Emani Sims vs North Carolina (Oct 07, 2012)
7 (2- 5)	Alexis Mourning vs MIDDLE TENNESSEE (Sep 15, 2012 in Louisville, KY)
7 (1-6)	Emani Sims vs Duke (Sep 28, 2012)
7 (1-6)	Alexis Mourning vs Ole Miss (Aug 24, 2012)
7 (1-6)	Emani Sims at UVA (Sep 21, 2012)
7 (0-7)	Nrithya Sundararaman vs North Carolina (Oct 07, 2012)
7 (0-7)	Alexis Mourning vs UNLV (Sep 14, 2012 in Louisville, Ky.)
7 (0- 7)	Nrithya Sundararaman vs UNLV (Sep 14, 2012 in Louisville, Ky.)
7 (0- 7)	Alexis Mourning vs Oregon State (Aug 31, 2012 in Normal, III.)





TEAM MATCH HIGHS

	ATTACK PERCENT (K-E-TA)
.462 (47- 4- 93)	vs Wofford (Aug 24, 2012)
.433 (46- 7- 90)	vs Wake Forest (Sep 30, 2012)
.378 (56-14-111)	vs Samford (Aug 25, 2012)
.361 (51-12-108)	vs Presbyterian (Sep 01, 2012 in Normal, IL)
.337 (46-11-104)	vs Rutgers (Aug 25, 2012)
.296 (48-16-108)	at UVA (Sep 21, 2012)
.244 (50-18-131)	vs North Carolina (Oct 07, 2012)
.244 (66-26-164)	vs MIDDLE TENNESSEE (Sep 15, 2012 in Louisville, KY)
.228 (59-22-162)	vs Florida State (Sep 07, 2012)
.217 (65-24-189)	vs Ole Miss (Aug 24, 2012)
	KILLS (K-E-TA)
66 (66-26-164) 4s	vs MIDDLE TENNESSEE (Sep 15, 2012 in Louisville, KY)
65 (65-24-189) 5s	vs Ole Miss (Aug 24, 2012)
61 (61-23-186) 4s	vs UNLV (Sep 14, 2012 in Louisville, Ky.)
60 (60-32-199) 4s	vs Oregon State (Aug 31, 2012 in Normal, III.)
60 (60-27-167) 4s	at LOUISVILLE (Sep 15, 2012)
59 (59-22-162) 4s	vs Florida State (Sep 07, 2012)
56 (56-14-111) 4s	vs Samford (Aug 25, 2012)
56 (56-23-190) 4s	vs Duke (Sep 28, 2012)
51 (51-12-108) 3s	vs Presbyterian (Sep 01, 2012 in Normal, IL)
50 (50-20-140) 4s	vs NC State (Oct 05, 2012)
30 (30-20-140) 48	
	<u>KILLS 3-SETS (K-E-TA)</u>
51 (51-12-108)	vs Presbyterian (Sep 01, 2012 in Normal, IL)
48 (48-16-108)	at UVA (Sep 21, 2012)
47 (47- 4- 93)	vs Wofford (Aug 24, 2012)
46 (46- 7- 90)	vs Wake Forest (Sep 30, 2012)
46 (46-11-104)	vs Rutgers (Aug 25, 2012)
	KILLS 4-SETS (K-E-TA)
66 (66-26-164)	vs MIDDLE TENNESSEE (Sep 15, 2012 in Louisville, KY)
61 (61-23-186)	vs UNLV (Sep 14, 2012 in Louisville, Kv.)
60 (60-32-199)	vs Oregon State (Aug 31, 2012 in Normal, III.)
60 (60-27-167)	at LOUISVILLE (Sep 15, 2012)
59 (59-22-162)	vs Florida State (Sep 07, 2012)
39 (39-22-102)	V3 1 1011da State (Sep 07, 2012)
	<u>KILLS 5-SETS (K-E-TA)</u>
65 (65-24-189)	vs Ole Miss (Aug 24, 2012)
	TOTAL ATTEMPTS (K-E-TA)
199 (60-32-199) 4s	vs Oregon State (Aug 31, 2012 in Normal, III.)
199 (60-32-199) 4s	vs Duke (Sep 28, 2012)
189 (65-24-189) 5s	vs Ole Miss (Aug 24, 2012)
186 (61-23-186) 4s	vs UNLV (Sep 14, 2012 in Louisville, Ky.)
160 (61-23-160) 4s	at LOUISVILLE (Sep 15, 2012)
164 (66-26-164) 4s	vs MIDDLE TENNESSEE (Sep 15, 2012 in Louisville, KY)
162 (59-22-162) 4s	vs Florida State (Sep 07, 2012)
149 (47-30-149) 4s	at Illinois State (Sep 01, 2012)
149 (47-30-149) 48 140 (50-20-140) 4s	at minoto otato (oop 01, 2012)
	vs NC State (Oct 05, 2012)
	vs NC State (Oct 05, 2012)
131 (50-18-131) 4s	vs North Carolina (Oct 07, 2012)
131 (50-18-131) 4s	vs North Carolina (Oct 07, 2012) TOTAL ATTEMPTS 3-SETS (K-E-TA)
131 (50-18-131) 4s 116 (42-21-116)	vs North Carolina (Oct 07, 2012) TOTAL ATTEMPTS 3-SETS (K-E-TA) at Virginia Tech (Sep 23, 2012)
131 (50-18-131) 4s	vs North Carolina (Oct 07, 2012) TOTAL ATTEMPTS 3-SETS (K-E-TA) at Virginia Tech (Sep 23, 2012) vs Presbyterian (Sep 01, 2012 in Normal, IL)
131 (50-18-131) 4s 116 (42-21-116)	vs North Carolina (Oct 07, 2012) TOTAL ATTEMPTS 3-SETS (K-E-TA) at Virginia Tech (Sep 23, 2012) vs Presbyterian (Sep 01, 2012 in Normal, IL) at UVA (Sep 21, 2012)
131 (50-18-131) 4s 116 (42-21-116) 108 (51-12-108)	vs North Carolina (Oct 07, 2012) TOTAL ATTEMPTS 3-SETS (K-E-TA) at Virginia Tech (Sep 23, 2012) vs Presbyterian (Sep 01, 2012 in Normal, IL) at UVA (Sep 21, 2012) vs Rutgers (Aug 25, 2012)
131 (50-18-131) 4s 116 (42-21-116) 108 (51-12-108) 108 (48-16-108)	vs North Carolina (Oct 07, 2012) TOTAL ATTEMPTS 3-SETS (K-E-TA) at Virginia Tech (Sep 23, 2012) vs Presbyterian (Sep 01, 2012 in Normal, IL) at UVA (Sep 21, 2012)
131 (50-18-131) 4s 116 (42-21-116) 108 (51-12-108) 108 (48-16-108) 104 (46-11-104)	vs North Carolina (Oct 07, 2012) TOTAL ATTEMPTS 3-SETS (K-E-TA) at Virginia Tech (Sep 23, 2012) vs Presbyterian (Sep 01, 2012 in Normal, IL) at UVA (Sep 21, 2012) vs Rutgers (Aug 25, 2012) vs Wofford (Aug 24, 2012)
131 (50-18-131) 4s 116 (42-21-116) 108 (51-12-108) 108 (48-16-108) 104 (46-11-104) 93 (47- 4- 93)	vs North Carolina (Oct 07, 2012) TOTAL ATTEMPTS 3-SETS (K-E-TA) at Virginia Tech (Sep 23, 2012) vs Presbyterian (Sep 01, 2012 in Normal, IL) at UVA (Sep 21, 2012) vs Rutgers (Aug 25, 2012) vs Wofford (Aug 24, 2012) TOTAL ATTEMPTS 4-SETS (K-E-TA)
131 (50-18-131) 4s 116 (42-21-116) 108 (51-12-108) 108 (48-16-108) 104 (46-11-104) 93 (47- 4- 93) 199 (60-32-199)	vs North Carolina (Oct 07, 2012) TOTAL ATTEMPTS 3-SETS (K-E-TA) at Virginia Tech (Sep 23, 2012) vs Presbyterian (Sep 01, 2012 in Normal, IL) at UVA (Sep 21, 2012) vs Rutgers (Aug 25, 2012) vs Wofford (Aug 24, 2012) TOTAL ATTEMPTS 4-SETS (K-E-TA) vs Oregon State (Aug 31, 2012 in Normal, III.)
131 (50-18-131) 4s 116 (42-21-116) 108 (51-12-108) 108 (48-16-108) 104 (46-11-104) 93 (47- 4- 93) 199 (60-32-199) 190 (56-23-190)	vs North Carolina (Oct 07, 2012) TOTAL ATTEMPTS 3-SETS (K-E-TA) at Virginia Tech (Sep 23, 2012) vs Presbyterian (Sep 01, 2012 in Normal, IL) at UVA (Sep 21, 2012) vs Rutgers (Aug 25, 2012) vs Wofford (Aug 24, 2012) TOTAL ATTEMPTS 4-SETS (K-E-TA) vs Oregon State (Aug 31, 2012 in Normal, III.) vs Duke (Sep 28, 2012)
131 (50-18-131) 4s 116 (42-21-116) 108 (51-12-108) 108 (48-16-108) 104 (46-11-104) 93 (47- 4- 93) 199 (60-32-199) 190 (56-23-190) 186 (61-23-186)	vs North Carolina (Oct 07, 2012) TOTAL ATTEMPTS 3-SETS (K-E-TA) at Virginia Tech (Sep 23, 2012) vs Presbyterian (Sep 01, 2012 in Normal, IL) at UVA (Sep 21, 2012) vs Rutgers (Aug 25, 2012) vs Wofford (Aug 24, 2012) TOTAL ATTEMPTS 4-SETS (K-E-TA) vs Oregon State (Aug 31, 2012 in Normal, III.) vs Duke (Sep 28, 2012) vs UNLV (Sep 14, 2012 in Louisville, Ky.)
131 (50-18-131) 4s 116 (42-21-116) 108 (51-12-108) 108 (48-16-108) 104 (46-11-104) 93 (47- 4- 93) 199 (60-32-199) 190 (56-23-190) 186 (61-23-186) 167 (60-27-167)	vs North Carolina (Oct 07, 2012) TOTAL ATTEMPTS 3-SETS (K-E-TA) at Virginia Tech (Sep 23, 2012) vs Presbyterian (Sep 01, 2012 in Normal, IL) at UVA (Sep 21, 2012) vs Rutgers (Aug 25, 2012) vs Wofford (Aug 24, 2012) TOTAL ATTEMPTS 4-SETS (K-E-TA) vs Oregon State (Aug 31, 2012 in Normal, III.) vs Duke (Sep 28, 2012) vs UNLV (Sep 14, 2012 in Louisville, Ky.) at LOUISVILLE (Sep 15, 2012)
131 (50-18-131) 4s 116 (42-21-116) 108 (51-12-108) 108 (48-16-108) 104 (46-11-104) 93 (47- 4- 93) 199 (60-32-199) 190 (56-23-190) 186 (61-23-186)	vs North Carolina (Oct 07, 2012) TOTAL ATTEMPTS 3-SETS (K-E-TA) at Virginia Tech (Sep 23, 2012) vs Presbyterian (Sep 01, 2012 in Normal, IL) at UVA (Sep 21, 2012) vs Rutgers (Aug 25, 2012) vs Wofford (Aug 24, 2012) TOTAL ATTEMPTS 4-SETS (K-E-TA) vs Oregon State (Aug 31, 2012 in Normal, III.) vs Duke (Sep 28, 2012) vs UNLV (Sep 14, 2012 in Louisville, Ky.) at LOUISVILLE (Sep 15, 2012) vs MIDDLE TENNESSEE (Sep 15, 2012 in Louisville, KY)
131 (50-18-131) 4s 116 (42-21-116) 108 (51-12-108) 108 (48-16-108) 104 (46-11-104) 93 (47-4-93) 199 (60-32-199) 190 (56-23-190) 186 (61-23-186) 167 (60-27-167) 164 (66-26-164)	vs North Carolina (Oct 07, 2012) TOTAL ATTEMPTS 3-SETS (K-E-TA) at Virginia Tech (Sep 23, 2012) vs Presbyterian (Sep 01, 2012 in Normal, IL) at UVA (Sep 21, 2012) vs Rutgers (Aug 25, 2012) vs Wofford (Aug 24, 2012) TOTAL ATTEMPTS 4-SETS (K-E-TA) vs Oregon State (Aug 31, 2012 in Normal, III.) vs Duke (Sep 28, 2012) vs UNLV (Sep 14, 2012 in Louisville, Ky.) at LOUISVILLE (Sep 15, 2012) vs MIDDLE TENNESSEE (Sep 15, 2012 in Louisville, KY) TOTAL ATTEMPTS 5-SETS (K-E-TA)
131 (50-18-131) 4s 116 (42-21-116) 108 (51-12-108) 108 (48-16-108) 104 (46-11-104) 93 (47- 4- 93) 199 (60-32-199) 190 (56-23-190) 186 (61-23-186) 167 (60-27-167)	vs North Carolina (Oct 07, 2012) TOTAL ATTEMPTS 3-SETS (K-E-TA) at Virginia Tech (Sep 23, 2012) vs Presbyterian (Sep 01, 2012 in Normal, IL) at UVA (Sep 21, 2012) vs Rutgers (Aug 25, 2012) vs Wofford (Aug 24, 2012) TOTAL ATTEMPTS 4-SETS (K-E-TA) vs Oregon State (Aug 31, 2012 in Normal, III.) vs Duke (Sep 28, 2012) vs UNLV (Sep 14, 2012 in Louisville, Ky.) at LOUISVILLE (Sep 15, 2012) vs MIDDLE TENNESSEE (Sep 15, 2012 in Louisville, KY)





24.44	<u>ASSISTS</u>
61 (4s)	vs MIDDLE TENNESSEE (Sep 15, 2012 in Louisville, KY)
61 (4s)	vs UNLV (Sep 14, 2012 in Louisville, Ky.)
58 (5s)	vs Ole Miss (Aug 24, 2012)
58 (4s)	at LOUISVILLE (Sep 15, 2012)
57 (4s)	vs Oregon State (Aug 31, 2012 in Normal, III.)
	ASSISTS 3-SETS
46	vs Presbyterian (Sep 01, 2012 in Normal, IL)
44	at UVA (Sep 21, 2012)
43	vs Rutgers (Aug 25, 2012)
42	vs Wake Forest (Sep 30, 2012)
41	vs Wofford (Aug 24, 2012)
64	ASSISTS 4-SETS NO MIDDLE TENNESSEE (See 15 2012 in Louis ville 1/2/)
61	vs MIDDLE TENNESSEE (Sep 15, 2012 in Louisville, KY)
61	vs UNLV (Sep 14, 2012 in Louisville, Ky.)
58	at LOUISVILLE (Sep 15, 2012)
57	vs Oregon State (Aug 31, 2012 in Normal, III.)
56	vs Florida State (Sep 07, 2012)
	ASSISTS 5-SETS
58	vs Ole Miss (Aug 24, 2012)
02 (5-)	DIGS
93 (5s)	vs Ole Miss (Aug 24, 2012)
92 (4s)	vs Oregon State (Aug 31, 2012 in Normal, III.)
83 (4s)	vs Duke (Sep 28, 2012)
77 (4s)	vs UNLV (Sep 14, 2012 in Louisville, Ky.)
75 (4s)	at LOUISVILLE (Sep 15, 2012)
	DIGS 3-SETS
63	vs Presbyterian (Sep 01, 2012 in Normal, IL)
60	vs Rutgers (Aug 25, 2012)
55	at UVA (Sep 21, 2012)
48	at Virginia Tech (Sep 23, 2012)
39	vs Wake Forest (Sep 30, 2012)
	DIGS 4-SETS
92	vs Oregon State (Aug 31, 2012 in Normal, III.)
83	vs Duke (Sep 28, 2012)
77	vs UNLV (Sep 14, 2012 in Louisville, Ky.)
75	at LOUISVILLE (Sep 15, 2012)
75	vs MIDDLE TENNESSEE (Sep 15, 2012 in Louisville, KY)
73	VS WINDDLE TEINNESSEE (Sep 13, 2012 III Edulsville, KT)
	<u>DIGS 5-SETS</u>
93	vs Ole Miss (Aug 24, 2012)
	<u>ACES</u>
9	vs Rutgers (Aug 25, 2012)
9	vs Wofford (Aug 24, 2012)
8	vs Wake Forest (Sep 30, 2012)
7	vs North Carolina (Oct 07, 2012)
6	vs NC State (Oct 05, 2012)
ŭ	
	<u>BLOCKS</u>
18.0	vs North Carolina (Oct 07, 2012)
15.0	vs UNLV (Sep 14, 2012 in Louisville, Ky.)
13.5	vs MIDDLE TENNESSEE (Sep 15, 2012 in Louisville, KY)
13.5	at UVA (Sep 21, 2012)
13.0	at Illinois State (Sep 01, 2012)
12.0	vs Duke (Sep 28, 2012)
11.0	vs Ole Miss (Aug 24, 2012)
11.0	vs NC State (Oct 05, 2012)
11.0	vs Oregon State (Aug 31, 2012 in Normal, III.)
11.0	vs Florida State (Sep 07, 2012)