

CONTACT: Amy (Woodruff) LaBrie, Associate Communications Director 0: (305) 284-3241 | C: (813) 410-1194 A.Woodruff@miami.edu | @CanesHoops

2014-15 SCHEDULE

DATE	OPPONENT	TV	TIME/SCORE
Nov. 6	Eckerd College (exh.) Hun	ricaneSports	s.com W, 74-58
Nov. 14	[RV] Howard	ESPN3	W, 84-49
Nov. 17	[RV] at No. 8/7 Florida	ESPNU	W, 69-67
Nov. 20	[-/RV] vs. Drexel &	ESPNU	W, 66-46
Nov. 21	[-/RV] vs. Akron &	ESPNU	W, 79-51
Nov. 23	[-/RV] vs. Charlotte &	ESPN2	W, 77-58
Nov. 25	[17/20] at Charlotte &	FSN	W, 77-74
Nov. 28	[17/20] South Alabama	ESPN3	W, 87-75
Dec. 2	[15] No. 24/25 Illinois!	ESPN2	W, 70-61
Dec. 6	[15] Green Bay	ESPN3	L, 55-68
Dec. 8	[20/21] Savannah State	ESPN3	W, 70-39
Dec. 19	[18/19] Eastern Kentucky	ESPN3	L, 44-72
Dec. 22	[RV/RV] vs. Providence ^	FOX Spo	rts 1 L, 76-62
Dec. 30	College of Charleston	ESPN3	W, 67-40
Jan. 3	No. 3/3 Virginia *	ESPN2	5:30 p.m.
Jan. 10	Boston College *	RSN	4 p.m.
Jan. 13	at Duke *	ESPNU	9 p.m.
Jan. 17	at Notre Dame *	ESPN/2	2 p.m.
Jan. 22	NC State *	ACCN	8 p.m.
Jan. 24	at Syracuse *	ESPN/2	4 p.m.
Jan. 28	Georgia Tech *	RSN	9 p.m.
Feb. 1	at Florida State *	ESPNU	12:30 p.m.
Feb. 3	Louisville *	ACCN	8 p.m.
Feb. 8	Clemson *	ESPNU	6:30 p.m.
Feb. 11	at Wake Forest *	RSN	7 p.m.
Feb. 15	at Boston College *	ESPNU	6:30 p.m.
Feb. 18	Virginia Tech *	RSN	7 p.m.
Feb. 21	at Louisville *	ESPN/2	2 p.m.
Feb. 25	Florida State *	RSN	9 p.m.
Feb. 28	North Carolina *	CBS	2 p.m.
March 4	at Pittsburgh *	RSN	8 p.m.
March 7	at Virginia Tech *	RSN	Noon

ACC Tournament, Greensboro (N.C.) Coliseum

March 10 First Round

March 11 Second Round

March 12 Quarterfinals

March 13 Semifinals

March 14 Finals

All home games are played at the BankUnited Center

Game times are ET and subject to change

* ACC game [] Miami's AP/USA TODAY Ranking ! ACC/Big Ten Challenge Presented by DICK'S Sporting Goods

& Gildan Charleston Classic, S.C.

^ Brooklyn Hoops Holiday Invitational, Barclays Center, N.Y.

ACCN - ACC Network RSN - Regional Sports Network

All conference games on an ESPN network will also be available on WatchESPN. All conference games carried on ACCN or RSN will also be available on ESPN3. All games can be heard on WQAM 560 and Canes All Access on HurricaneSports.com

SOCIAL MEDIA

Website: HurricaneSports.com

Twitter, Instagram, Facebook: @CanesHoops

MIAMI MEDIA GUIDE

Miami is not printing media guides again this season. The Canes' stats, notes and almanac are online at: http://gocan.es/mbbnotes.



MIAMI

HURRICANES (10-3)

LEADERS Points per Game

Sheldon McClellan, 15.7 Angel Rodriguez, 13.6

Rebounds per Game Tonye Jekiri, 9.3

Assists per Game Angel Rodriguez, 4.2

VIRGINIA

CAVALIERS (12-0)

LEADERS Points per Game

Justin Anderson, 15.0 Malcolm Brogdon, 13.3

Anthony Gill, 7.2

Assists per Game London Perrantes, 4.2

SETTING THE SCENE

Jan. 3, 2015 | 5:30 p.m. BankUnited Center | Coral Gables, Fla.

TV: ESPN2

Radio: 560 WQAM | Sirius 108 | XM 193

Web: WatchESPN

After leading Miami to the 2013 NCAA Sweet 16 and winning the school's first ACC regular season and tournament championships, Jim Larrañaga was honored as the AP, Naismith, USBWA Rebounds per Game Henry Iba, Adolph Rupp Cup and ACC Coach of the Year. The Bronx, N.Y., native helped Miami to a No. 2 national ranking by both the AP and USA TODAY, and a No. 2 seed in the NCAA Tournament.

THE GAME

Miami opens Atlantic Coast Conference play at home on Jan. 3 when the Hurricanes face No. 3 Virginia at 5:30 p.m. in the BankUnited Center.

THE **SERIES**

Miami is 10-6 in the all-time series against Virginia, which dates back to the 1965-66 season. The Canes are 6-0 at home against the Cavaliers, 3-5 on the road and 1-1 at neutral sites. Virginia won the last matchup with Miami, defeating the Canes, 65-40, on Feb. 26, 2014 at the John Paul Jones Arena in Charlottesville.

THE **BROADCASTS**

Catch the game on ESPN2 with Mark Jones and Shane Battier making the call. Also check out the game on 560 WQAM Radio with Joe Zagacki, the Voice of the Hurricanes.

THE COACH

Head coach Jim Larrañaga has a 546-373 overall record in his 31st season as a head coach. He is 76-39 in his third season at the University of Miami.

THE **POLLS** (as of Jan. 1)

AP: Miami -NR; Virginia - 3 USA TODAY: Miami - NR; Virginia - 3 KenPom.com: Miami - 68; Virginia - 2 NCAA RPI: Miami - 82; Virginia - 3

THE WEATHER

Projected temperatures on game day: Coral Gables - 82/71; Charlottesville, Va. - 41/38.

UNIVERSITY OF MIAMI

2014-15 ROSTER

#	NAME	POS.	HT.	WT.	YR.	HOMETOWN PREVIOUS SCHOOL (S)
0	Ja'Quan Newton	G	6-2	185	Fr.	Philadelphia, Pa. / Neumann-Goretti HS
All-	time leading scorer (1,972 p) in Phila	delphia C	atholic Sch	ol Lea	ague No. 58 in ESPN Top 100.
1	Deandre Burnett	G	6-2	195	RFr.	Miami, Fla. / Massanutten Military (Va.) / Carol City HS
20.0) ppg, 5.5 rpg in two games	vs. Illinoi	s and Gre	en Bay Th	ird in	nation in scoring as HS senior (37 ppg) 2012 Parade All-American.
2	Joe Thomas	F	6-7	245	Gr.	Miami, Fla. / Niagara / Dr. Krop HS
Gra	bbed career-best 13 reboun	ds vs. Gre	en Bay	Played HS I	all w	ith Angel Rodriguez Only senior or graduate on the team.
5	Davon Reed	G	6-6	208	So.	Ewing, N.J. / Princeton Day School (N.J.)
Ret	urned from injury 12/6 vs. G	ireen Bay	Averag	ed 6.6 ppg,	1.7 rp	og and 1.2 apg in 20.7 mpg rookie season.
10	Sheldon McClellan	G	6-5	205	RJr.	Houston, Texas / Texas / Bellaire
10-	straight games with 10+ po	oints A	CC PoW D	ec. 1 31 p	ts, 11	rebs at Charlotte Gained 60 lbs on bench since arrival at Miami.
11	Mike Fernandez	G	6-1	190	So.	Coral Gables, Fla. / Belen Jesuit
Wal	k-on Scored first collegia	te points	(2) Nov. 1	4 against H	oward	All-Dade County honorable mention two seasons.
12	James Palmer	G	6-5	200	Fr.	Washington, D.C. / St. John's College HS
Hit	two 3-pointers in each of fir	st five ga	mes Tea	am-best 68	% FG i	n Spain Can play positions 1-4 No. 1 player in D.C. region by ESPN.
13	Angel Rodriguez	G	5-11	180	RJr.	Cupey, P.R. / Kansas State / Dr. Krop HS
Bob	Cousy & Oscar Robertson A	ward wat	ch lists	Scored 22	oints	in final nine minutes (24 total), hitting five 3s, to down No. 7 Florida.
20	Manu Lecomte	G	5-11	170	So.	Brussels, Belgium / Athene des Pagodes
12+	- points in eight games M	lultiple 3-	pointers	in eight gar	nes	FIBA U20 Division B 2014 All-Tournament Team for Belgium.
22	Omar Sherman	F	6-8	260	Fr.	Duncanville, Texas / Duncanville HS
4+	rebounds in seven games	. Hit a 3-p	ointer in	seven game	s S	mooth-shooting lefty Dropped 20 lbs since June arrival at UM.
23	Tonye Jekiri	C	7-0	244	Jr.	Hialeah, Fla. / Champagnat Catholic / Port Harcourt, Nigeria
12 p	ots, 10 rebs vs. Providence	. 10+ reb	ounds in	five games	8 as	sists vs. USA Only returner from 2013 ACC Championship team.
33	Ivan Cruz Uceda	F	6-10	237	Jr.	Madrid, Spain / Harcum College (Pa.)
Ave	raged 14.6 ppg, 9.6 rpg and	2.0 assist	ts in JuCo	Set scho	ol reco	ords for rebounds in a game (29) and career (635).
35	Chris Stowell	F	6-7	190	Fr.	Exeter, N.H. / Tilton School (N.H.) / Exeter HS
Wal	k-on Post grad year at Til	ton Schoo	ol Can c	ommunicat	e in fi	ve languages: English, Spanish, Italian, Russian, Chinese & Hebrew.

REDSHIRT (Will sit 2014-15 season after transferring from Oklahoma State)

21 Kamari Murphy* F 6-9 216 Jr. Brooklyn, N.Y. / Oklahoma State / IMG / Lincoln HS Led OSU in total rebounds and blocks as a sophomore ... Averaged 6.1 ppg and 6.3 rpg in 25.9 mpg during sophomore campaign.

LARRAÑAGA BY THE NUMBERS

- 5 Coach Jim Larrañaga is one of five ACC coaches with a Final Four appearance to his credit. In 2006, Larrañaga became the first coach at a mid-major school to take his team to the NCAA Final Four in 27 years.
- 7 Larrañaga is no stranger to the ACC. In his seven seasons as an assistant coach at Virginia, the Cavaliers participated in the NCAA Final Four in 1981 and 1984, won three ACC Championships and finished in the Top 5 of the AP rankings.
- 14 Larrañaga has made 14 postseason appearances in the past 24 years, including six NCAA tournaments.
- 31 Larrañaga is in his 31st year as a head coach and has successfully transitioned three institutions into successful programs: Miami, Bowling Green and George Mason.
 - 500 Coach L is one of five ACC coaches with 500 or more wins.

LARRAÑAGA - WHY MIAMI?

Along with returning to the best basketball conference in the country, Coach L had a few personal reasons for accepting the head coaching job at Miami. Coach's grandfather was from Cuba, where he produced the Larrañaga [lare-en-YAH-ga] cigar. Coach's father was raised in Key West before moving to The Bronx, N.Y., getting married and raising six children. Coach L was raised in The Bronx, but vacationed to Florida as a boy. He also has owned a house in Sarasota - which he bought from Dick Vitale's daughter - and three of his siblings have retired to Florida.

ALL-TIME

HIGHEST RANKED OPPONENT BEATEN AT HOME

#1 Duke, 90-63 (1/23/13)

UM vs. RANKED TEAMS ALL-TIME

Overali	49-135
Home	33-52
at BankUnited Center	14-20
Overtime	1-4
Double Overtime	0-3

UM vs. RANKED TEAMS SINCE THE REBIRTH (1985-86)

Overall	46-121
Home	30-45

UM vs. RANKED TEAMS SINCE JOINING ACC (2004-05)

Overall	21-46
Home	13-18
Conference Games	16-32

UNDER COACH JIM LARRAÑAGA

Overall	7-14
Home	4-5
Conference Games	4-10

UM VS. A RANKED VIRGINIA TEAM

2/21/07	Virginia * (#24 AP/#19 USAT)	W 68-60
1/7/12	at Virginia * (#21 AP/#23 USAT)	L 52-51
2/26/14	at Virginia * (#12 AP/#11 USAT)	L 65-40

PRONUNCIATIONS

	Pla	iyers		
	33	Ivan Cruz Uceda	E-von Cruise Ew-say-duh	
	23	Tonye Jekiri	Tahn-yay Jah-keer-ee	
	20	Manu Lecomte	Man-ew La-conn-t	
	21	Kamari Murphy	Kuh-mar-ee	
	5	Davon Reed	Dave-on	
35 Chris Stowell		Chris Stowell	Stole	
	Coa	aches		
Jim Larrañaga		Larrañaga	lare-uh-nay-guh	
Michael Huger		chael Huger	hue-gur	
	Chris Caputo		ca-poo-toe	
	Locations			
	Belen Jesuit		buh-lin	
Cupey, P.R.		pey, P.R.	kew-pay	
Champagnat School		ampagnat School	schomp-un-yaht	

CLASS BREAKDOWN

Graduates	Joe Thomas
Seniors	None
Juniors	Ivan Cruz Uceda, Tonye Jekiri,
Sh	eldon McClellan, Kamari Murphy,
	Angel Rodriguez
Sophomores	Mike Fernandez,
	Manu Lecomte, Davon Reed
Freshmen	Deandre Burnett,
	Ja'Quan Newton, James Palmer,
	Omar Sherman, Chris Stowell

GEOGRAPHIC BREAKDOWN

Belgium	Manu Lecomte
Nigeria	Tonye Jekiri
Puerto Rico	Angel Rodriguez
Spain	Ivan Cruz Uceda
United States	
Florida Dea	andre Burnett, Mike Fernandez,
	Joe Thomas
New Hampshi	re Chris Stowell
New Jersey	Davon Reed
New York	Kamari Murphy
Pennsylvania	Ja'Quan Newton
Texas She	ldon McClellan, Omar Sherman
Washington, D	O.C. James Palmer

2014-15 ACC PRESEASON POLL

1. Duke (41): 935

2. North Carolina (12): 870

3. Louisville (3): 847

4. Virginia: 824 (7)

5. Syracuse: 706 (2)

6. Pitt: 592

7. Notre Dame: 515

8. Florida State: 506

9. NC State: 478

10. Miami: 442

11. Clemson: 330

12. Wake Forest: 221

13. Georgia Tech: 195

14. Boston College: 184

15. Virginia Tech: 155

SERIES VS. VIRGINIA

Overall	Miami leads 10-6
Games at Miami	6-0
Games at Charlottesville	3-5
Games on neutral courts	1-1
Current streak	Miami lost 1
Last meeting Feb.	26, 2014. L, 65-40
Larrañaga at UM vs. Virgi	
Larranaga at Olvi vs. virgi	inia 1-2
Larrañaga all-time vs. Vir	

DID YOU KNOW

Coach L became the first Miami coach to win 20+ games in his first two seasons at UM and only the fourth of 12 UM coaches to post two 20-win seasons.

Former Cane Rick Barry was named one of the Greatest Players in NBA History.

Miami native and former Cane James Jones won the 2010-2011 NBA All-Star Weekend 3-Point Contest and the NBA Championship in the 2011-2012 season.

Six-time NBA All Star Amar'e Stoudemire enrolled at UM last year and is taking classes to earn his bachelor's degree. UM is in its 11th season in the ACC.

Coach L led the George Mason Patriots to the Final Four with big wins over some of basketball's elite teams such as Michigan State, UNC, and UConn. He was the first coach to take a mid-major to a Final Four in 27 years when his team advanced in 2006.

In 14 years at George Mason, Larrañaga led the Patriots to five NCAA Tournament appearances (2011, 2008, 2006, 2001, 1999), including the 2006 Final Four.

Miami basketball received APR (academic progress rate) Public Recognition Awards for being among the top 10 percent in APR in their sport. Miami ranks in the top 10 percent NCAA men's basketball with a 990 APR.

The Miami Department of Athletics recorded a Graduation Success Rate (GSR) of 92 percent. Miami's department-wide GSR is tied for third among ACC schools and 10th overall among FBS programs. UM has exceeded the NCAA average GSR in each of the last 10 years.

According to latest US News & World Report rankings, the University of Miami is tied as the top academic institution in the state of Florida and ranks 48th nationally.

The Canes have averaged 20+ wins in each of the last eight seasons.

The Hurricanes have made at least one trey in 880 of 886 games since the NCAA adopted the 3-point shot in 1986.

Miami has held 739 of its last 740 opponents to less than 100 points. UNC was the last team to score 100+, defeating UM 105-64 on Jan. 31, 2007.

PAST ACC CHAMPIONS TO BATTLE IN CORAL GABLES

On Jan. 3 the past two ACC championship teams and ACC coaches of the year are facing off in Coral Gables when the 2013 league champion Miami battles the 2014 conference champion, Virginia.

According to the ACC: For the first time in 19 years, the ACC has had four different champions over a four-year period - Virginia's ACC championship in 2014 followed titles by Miami (2013), Florida State (2012) and Duke (2011). Only once in league history has there been a five-year run of different teams crowned ACC champion and that occurred between 1957 and 1961 when North Carolina (1957), Maryland (1958), NC State (1959), Duke (1960) and Wake Forest (1961) won the ACC Tournament.

MIAMI IN ACC OPENERS

The Canes are 3-7 in ACC openers since joining the league for the 2004-05 season. UM is 1-5 on the road and 2-2 at home in ACC opening games. The Canes have started ACC play at home for two straight seasons after being on the road four-straight from 2009-10 to 2012-13.

Miami faced Virginia in the ACC opener in Coach L's first season at The U, the 2011-12 campaign. The Canes lost that game, 52-51 in Charlottesville.

2004-05	at Georgia lech	L, 69-80
2005-06	at NC State	L, 69-81
2006-07	Georgia Tech	W, 90-82
2007-08	Georgia Tech	W, 78-68
2008-09	Clemson	L, 72-91
2009-10	at Boston College	L, 60-61
2010-11	at Duke	L, 63-74
2011-12	at Virginia	L, 51-52
2012-13	at Georgia Tech	W, 62-49
2013-14	vs. Virginia Tech	L, 60-61 (0T)

COACH L TIES TO THE ACC

Coach Jim Larrañaga was an assistant coach at Virginia from 1979-1986, under the leadership of Terry Holland. In those seven seasons, Larrañaga helped the Cavaliers to five NCAA appearances: Final Four twice, Elite Eight once, Sweet 16 once and Round of 64 once, as well as two NIT appearances, including the Championship and Quarterfinal round.

COACH L APPROACHING WIN NO. 550

Coach Jim Larrañaga is four wins away from 550 career victories and three wins away from 300 conference victories. He started the 2014-15 season with a 536-370 overall and 297-185 conference record in 30 years as a head coach.

CRUZ UCEDA TO DEBUT FOR CANES AGAINST NOTRE DAME

Junior Ivan Cruz Uceda, a 6-10 forward, will debut for the Hurricanes on Jan. 17 at Notre Dame, after being ruled ineligible for 50 percent of Miami's games in the 2014-15 season. He is ineligible due to an NCAA rule that requires a student-athlete to enroll in college one year after high school graduation.

BREAKING DOWN THE STATS

Through 13 games, Miami is 10-3 overall, 5-2 at home, and 5-1 away from the BankUnited Center (2-0 on the road and 3-1 at neutral sites).

	PPG	FG%	3FG%	FT%	RPG	APG	TPG	SPG
Home (7)	68.1	42.4	34.8	72.5	36.9	13.6	10.9	6.3
Away (6)	71.7	48.2	41.4	68.8	33.7	15.2	10.8	5.7
Wins (10)	74.6	48.6	42.6	72.5	36.6	15.4	10.3	6.1
Losses (3)	53.7	33.5	24.3	67.3	31.3	10.7	12.7	5.7

RODRIGUEZ ON ROBERTSON & COUSY AWARD WATCH LISTS

Junior PG Angel Rodriguez is one of 36 players listed on the watch list for the 2015 Bob Cousy Collegiate Point Guard of the Year Award and was one of 24 players named to the early-season watch list for the 2014-15 Oscar Robertson Trophy for national player of the year, the U.S. Basketball Writers Association announced Nov. 24.

SINCE THE ARRIVAL OF COACH LARRAÑAGA IN 2011-12 ...

- Miami has posted the fourth-most wins (31) of all ACC schools in league play, trailing only Duke (40), UNC (39) and Virginia (36).
- Miami has the most wins (6) combined of any ACC school against the two winningest ACC programs - UNC and Duke - in the past three seasons. The next highest is four wins: Virginia is 4-5 against both teams, and Duke is 4-2 against UNC.
- Miami is the only school with a winning record (6-4) over Duke and North Carolina combined in the past tree seasons. Duke is 4-2 against North Carolina.
- Miami is one of three schools with five or more wins in the ACC Tournament.
- Miami is one of four ACC schools with a winning record in the NCAA tournament.
- Miami has the third-most ACC road wins (14) in league play, behind Duke (17) and UNC (17).
- Miami has posted the most overall road wins (21) of all ACC teams the past three seasons. UNC is second with 20 while Duke and Virginia each have 17.
- Miami's seeds in the ACC Tournament have been No. 1, No. 6 and No. 10.
- Miami is one of eight ACC teams to make an NCAA tournament appearance.
- Miami is one of five ACC teams to make an NIT appearance.
- One ACC Coach of the Year, one ACC Player of the Year, ACC Defensive Player of the Year, one ACC Tournament MVP, four ACC All-Tournament, one first-team All-ACC, one second-team All-ACC, three third-team All-ACC, two honorable mention All-ACC, one ACC All-Rookie Team and three ACC All-Defensive Team selections.
- Miami has the most lopsided win over Duke (27 points) and second-most lopsided wins over Boston College (27 points), North Carolina (26 points) and Florida State (24 points) of any ACC team.
- Miami has won seven ACC games by 20 or more points: Boston College (27, 22, 22 and 21), Duke (27), North Carolina (26) and Florida State (24).
- All 13 seniors earned academic degrees from UM: Garrius Adams, Rion Brown, Julian Gamble, Malcolm Grant, Justin Heller, Reggie Johnson, DeQuan Jones, Kenny Kadji, Donnavan Kirk, Trey McKinney Jones, Ryan Quigtar, Durand Scott, Erik Swoope.

IN THE THREE YEARS PRIOR TO THE ARRIVAL OF COACH L (2008-11) ...

- Miami posted the eighth-most ACC wins (17) in the league, ahead of NC State (16), Virginia (16) and Georgia Tech (14).
- Miami recorded 60 overall wins, seventhmost in the ACC.
- Miami's seeds in the ACC Tournament were No. 9 (twice) and No. 12.
- Miami was one of four ACC teams to not play in the NCAA tournament.
- Miami was one of five ACC teams to play in the NIT
- Miami had one first-team All-ACC, one third-team All-ACC, one honorable mention All-ACC, one ACC All-Rookie Team and one ACC Tournament Team selection.

GAME 14 | VS. VIRGINIA - Page 4

UM COMMUNICATIONS

MBB Conta	ct Amy Woodruff LaBri	<u>ie</u>
Ass	ciate Director of Communication	ns
Work/Cell	(305) 284-3241 / (813) 410-119	94
E-mail	a.woodruff@miami.ed	lu
Website	www.HurricaneSports.co	m

2014-15 UM OUICK FACTS

ZUIT IJ UM Q	OICHIACIS
Location	Coral Gables, Fla.
Stadium	BankUnited Center (7,972)
Press Row	305-284-2111
Capacity	7,900
Enrollment	15,629
Founded	1925
Colors	Orange, Green, White
Nickname	Hurricanes
Mascot	Sebastian the Ibis
Conference	Atlantic Coast
President	Dr. Donna E. Shalala
Director of Athle	tics Blake James
Address	5821 San Amaro Drive
	Coral Gables, Fla. 33146

2013-14 Overall Record	17-16
Home/Away/Neutral	8-8 / 7-6 / 2-2
2013-14 ACC Record / Finisl	h 7-11 / 10th
Scholarship Players Returni	ing/Lost 2/6
Newcomers	9

Head Coach	Jim Larrañaga
Alma Mater	Providence, 1971
Record at UM	76-39 / 4th season
Overall Record	546-373 / 31st season

Eric Konkol	Wisconsii	n-Eau Claire, '00
Michael Huger	Bov	wling Green, '94
Chris Caputo	Westfield (I	Mass.) State, '02
Director of Opera	tions	Adam Fisher
Assoc. Director of	Operations	Jaime Vathielil
Athletic Trainer		Jason Robey
Strength & Condi	tioning Coac	h Steve Felde

HISTORY

First Season of Basketball	1926
Overall All-Time Record	949-708
Year UM Joined ACC	2004-05
NCAA Appearances	Seven
1960, 1998, 1999, 2000, 2002	, 2008, 2013
Last NCAA Appearance	L, 71-61
Sweet 16 vs. Marc	quette, 2013
NIT Appearances	10
1961, 1963, 1964,	1995, 1997,
2001, 2005, 2006	, 2009, 2011
Last NIT Appearance	L, 79-64
Quarterfinals vs. Ala	bama, 2011

COMMUNICATIONS POLICIES

All interview requests for assistant coaches or athletics department staff members must be approved and cleared by Amy Woodruff LaBrie in the UM Communications office. Credential requests are taken via e-mail to LaBrie (A.Woodruff@miami.edu). Any misuse of credentials will result in removal from the BankUnited Center and the permanent voiding of the credential. The UM locker room is closed at all times. For home games, Coach L and a handful of Hurricane players will report to the media room for interviews following the opposing team's postgame press conference.

IFD	(TIED)	THIE	TEARA	INI

	Points	Rebounds	Assists	Steals	Blocks
Burnett	2		(1)	1 (2)	
Jekiri		9 (1)	(1)		4 (4)
Lecomte	(1)		2 (1)	(1)	
McClellan	6	2 (1)	1	2 (1)	
Newton			1		
Palmer					(2)
Reed			(1)		1
Rodriguez	4 (1)		7 (2)	7 (2)	1 (2)
Sherman				(1)	2
Thomas		1		1	1

CANES WIN 10 NON-CONFERENCE GAMES

Miami won 10 games on the non-conference slate, marking the seventh time since joining a conference (BIG EAST in 1991-92) that the Canes have tallied 10-or-more non-conference wins. In Larrañaga's first three seasons at The U, Miami was 9-4, 9-3 and 9-4.

	•	Conf.	Conf	Non-conference
Season	Overall		W-L	record
2009-10	20-13	ACC	4-12	14-0
2001-02	24-8	BIG EAST	10-6	13-0
2007-08	23-11	ACC	8-8	13-1
2010-11	21-15	ACC	6-10	12-3
2008-09	19-13	ACC	7-9	11-2
2014-15		ACC		10-3
2003-04	14-16	BIG EAST	4-12	10-4

LECOMTE ON FIRE

Sophomore guard Manu Lecomte is hitting 48.5 percent (47-97) from the field, 44.1 percent (26-59) from long range and 86.7 percent (13-15) at the line in his sophomore season with the Canes. After averaging 7.7 points per game as a rookie, Lecomte has improved to 10.2 ppg this year, scoring in double digits in eight of 13 games. Last year Lecomte scored in double digits 11 times in 33 games played.

WHAT A DIFFERENCE A YEAR MAKES

Miami's only two returners - Manu Lecomte and Tonye Jekiri - have drastically improved their stats from a season ago. The chart below shows 2014-15 overall stats and 2013-14 overall stats.

	MPG	FG%	3FG%	FT%	REB	Α	В	S	PTS
Lecomte-14-15	27.9	48.5	44.1	86.7	1.8	25	0	7	10.2
Lecomte-13-14	28.0	42.5	39.7	77.8	2.1	77	1	21	7.7
Jekiri-14-15	28.5	51.4	.000	75.9	9.3	25	23	5	7.4
Jekiri-13-14	21.4	45.6	.000	58.1	5.5	22	29	21	4.2

MCCLELLAN TOPS 1,000 CAREER POINTS

Early in the second half on Dec. 8 against Savannah State, junior Sheldon McClellan knocked down a jumper in the paint to score his 1,000th career point. The quard scored 843 of his career points in two seasons at Texas.

	10+	20+	7+	2+	4+	3+
Player	points	points	rebounds	blocks	assists	steals
Burnett	3	1	1		1	
Jekiri	3		11	6	2	
Lecomte	8				2	
McClellan	10	1	5		1	1
Newton						
Palmer	2					
Reed					1	
Rodriguez	9	1	1	2	7	5
Sherman	2		1	2		
Thomas			1	1		1

CANES IN THE POLLS

	AP	USA TODAY	KPI
11/10		RV - 1 vote	
11/17		RV - 1 vote	
11/24	17	20	
12/1	15	15	3
12/8	20	21	23
12/15	18	19	36
12/22	RV	RV	

FIRSTS UNDER JIM LARRAÑAGA

First game: Nov. 11, 2011 vs. Tennessee Tech. W, 69-58.
First starting lineup: Malcolm Grant, Durand Scott,
Garrius Adams, Erik Swoope, Kenny Kadji.
First opening tip: Miami – Kenny Kadji.
First UM FG: 18:38, Durand Scott, 3-pointer.
First lead: 18:38, 3-0.
First halftime score: Tennessee Tech 32, Miami 27.
First win: Nov. 11, 2011. Miami 69, Tennessee Tech 58.

First ACC win: Jan. 18, 2012 vs. Clemson, 76-73.

First ACC win: Jan. 18, 2012 vs. Clemson, 76-73.

First ACC regular season title: 2012-13

LARRAÑAGA'S CAREER RECORDS

School	Years	Overall	Conf.
American Int'l	1977-1979	27-26	none
Bowling Green	1986-1997	170-144	101-85
George Mason	1997-2011	273-164	165-79
Miami	2011-pres.	75-38	31-21
Overall	31	545-372	297-185

JIM LARRAÑAGA = PROGRAM CHANGER In Coach L's Three Seasons at Miami ...

- ACC Regular Season and Tournament Championships
- .656 winning percentage
- Two 20-win seasons
- Two postseason appearances with three victories
- 15 ACC wins in 2013
- One All-American

Seven Seasons before Coach L at UM ...

- .561 winning percentage
- Best conference finish was fifth place
- One NCAA Tournament appearance
- Most ACC wins in a season was eight

In Coach L's 14 Seasons at George Mason ...

- .626 winning percentage
- 13 straight winning seasons
- A Final Four appearance
- Five trips to the NCAA tournament
- Nine postseason appearances
- First national ranking
- First appearance in Top 10
- First wins over Top 10 teams
- Winningest coach in league history

Seven Seasons before Coach L at GMU...

- .340 winning percentage
- · Seven straight losing seasons
- Zero postseason appearances
- Worst team in the CAA

FRESHMEN PLAYING WITH CONFIDENCE

Miami's four scholarship freshmen are playing with confidence as Deandre Burnett is the team's fourth-leading scorer (9.3 ppg) while coming off the bench. Omar Sherman (5.8), James Palmer (4.5) and Ja'Quan Newton (3.5) add depth to the Canes' offensive attack.

JEKIRI CONTROLLING THE BOARDS

Junior forward Tonye Jekiri is controlling the boards for Miami, averaging 9.3 through 13 games. Jekiri tied his career high of 13 against Drexel, then set his new mark of 16 the next night, against Akron. Jekiri has secured 8+ rebounds in 10 of 13 games this season. Jekiri also has 23 blocks and 25 assists for the Canes.

BENCH POINTS KEY FOR THE HURRICANES

The Hurricanes have recorded 18+ points off the bench in 10 of 13 games this season, led by 34 against South Alabama. Against Howard, Florida and Akron, the subs scored 25 points. Deandre Burnett leads the way with 84 bench points, in just nine games played.

BURNETT BREAKS OUT IN BACK-TO-BACK GAMES

Redshirt freshman Deandre Burnett broke out for 40 points off the bench over two games for the Hurricanes, after missing the past four contests due to an injury. He hit six shots from long range and shot 46.9 percent from the field, and added 5.5 rebounds and 1.5 steals, in 26.5 minutes per game. Against No. 24/25 Illinois, Burnett notched 19 points and 8 rebounds in 24 minutes, hitting 7-16 from the field and knocking down a trio of 3-pointers. Against Green Bay, Burnett scored 21 of Miami's 55 points, adding three rebounds, two steals and a block in 29 minutes. He hit 50 percent (8-16) of his shots, again draining three shots from

MCCLELLAN TABBED ACC PLAYER OF THE WEEK

Junior guard Sheldon McClellan was named the Atlantic Coast Conference Player of the Week, the league announced

Dec. 1. McClellan hit 73.9 percent (17-of-23) from the field, 75 percent (6-of-8) from 3-point range and 100 percent (8-of-8) from the foul line in two Miami wins this week. The Houston native averaged 24.0 points, 6.5 rebounds, 2.5 assists and 1.0 steals in 31.5 minutes per game. On the 10th day of an 11day road trip, McClellan notched a double-double with 31 points and 11 rebounds while shooting 11-of-17 (64.7 percent) from the field and 5-of-7 (.714) from beyond the arc in Miami's 77-74 win at Charlotte. In an 87-75 win over South Alabama, McClellan scored 17 points on a perfect 6-of-6 performance from the field.

MIAMI'S LARGEST IN 2014-15

Lead	37, vs. Howard, 11/14
Deficit	28, vs. Eastern Kentucky, 12/19
Margin of Victory	35, vs. Howard, 11/14
Margin of Defeat	28, vs. Eastern Kentucky, 12/19
Halftime Lead	24, vs. Howard, 11/14
Halftime Deficit	12, at Florida, 11/17
Deficit in Win	15, at Florida, 11/17
Halftime Deficit in W	in 12, at Florida, 11/17
Lead in Loss	4, vs. Green Bay, 12/6
Halftime Lead in Lose	

RODRIGUEZ NAMED ACC PLAYER OF THE WEEK

Angel Rodriguez was named Atlantic Coast Conference Player of the Week, the league announced Nov. 24. Rodriguez opened his week by scoring 22 points in the final nine minutes at No. 8/7 Florida, draining five second-half threepointers to help Miami earn an impressive win. Rodriguez also demonstrated his defensive prowess by drawing a charge with three seconds remaining in the game against the Gators.

For the week, Rodriguez averaged 16.8 points, 5.3 assists, 3.8 rebounds, 3.0 steals and 1.3 blocks per game. He hit 45.8 percent from the field, including 45.5 percent from three, and 76.5 percent from the line. The junior scored 13 plus points in all four games this week, and despite standing 5-foot-11, blocked five shots over four games. He drained a threepointer in every game, including five against UF.

RODRIGUEZ MVP; JEKIRI ALL-TOURNAMENT

Angel Rodriguez was named the Gildan Charleston Classic Most Valuable Player and Tonye Jekiri was named to the All-Tournament Team. In three games, Rodriguez averaged 14.3 points, 6.0 assists, 4.3 rebounds, 3.0 steals and 1.7 blocks in 30.0 minutes. Jekiri nearly averaged a double-double with 12.0 rebounds and 9.0 points, along with 2.7 blocks and 1.7 assists per game.

CANES OPEN 8-0 FOR FIRST TIME SINCE 2009

Miami opened the season 8-0 for the first time of Coach Larrañaga's UM career. The Canes opened 4-1 in 2011-12 and 2012-13, and 3-2 in 2013-14. The last time UM opened 8-0 was in 2009-10, when Miami opened 8-0. In 2007-08, Miami started the year 12-0. Miami ended the non-conference slate at 10-3 in 2014-15.

ACC COACHES TELECONFERENCE

Coach Larrañaga will speak on the ACC Coaches Teleconference every Monday at 10:50 a.m., beginning in January. Contact Amy LaBrie a.woodruff@miami.edu - for the call-in number.

PRO CANES

James Jones	Cleveland Cavaliers (NBA)
Shane Larkin	New York Knicks (NBA)
John Salmons	New Orleans Pelicans (NBA)
Adrian Thomas	Bakersfield Jam (D-League)
Garrius Adams	Liege (Belgium)
Brian Asbury	A.E Sao Jose/Unimed/Vinac (Brazil)
Rion Brown	Hapoel T-A (Israel)
Guillermo Diaz	Arecibo (Puerto Rico)
Julian Gamble	Brussels (Belgium)
Lawrence Gilbe	rt Manizales (Colombia)
Malcom Grant	Renaissance Sportive Tanger (Morocco)
Gary Hamilton	Osaka Evessa (Japan)
Dequan Jones	AV Cantu (Italy)
Kenny Kadji	Trikalla (Greece)
Anthony King	Artland Dragons (Germany)
Donnavan Kirk	Michelin Etha Engomis Nicosia (Cyprus)
Trey McKinney	Jones Gravelines (France)
Darrius Rice	Maccabi Ashdod (Israel);
Durand Scott	Hapoel T-A (Israel)

CANE STRONG: UMBB IN THE WEIGHT ROOM

Under strength Coach Steve Felde (fell-dee), five Canes bench at least 300 pounds and eight bench press more than 250 pounds. Joe Thomas leads the way at 375, followed by Deandre Burnett (315), who is up 85 pounds since arriving at UM. Also in the 300-club are Angel Rodriguez (300/+60), Manu Lecomte (300/+85) and Mike Fernandez (300/+95).

LARKIN WITH KNICKS IN SECOND NBA SEASON

Former Cane Shane Larkin is in his second season in the NBA, playing for the New York Knicks after being traded from the Dallas Mavericks. Larkin is averaging 5.8 points, 2.1 rebounds, 2.4 assists and 1.3 steals in 23.1 minutes per game, through 31 games. He's shooting 42.1 percent from the field.

SEASONS OF CHANGE

Miami faced back-to-back seasons with roster turnover after losing six players from the 2012-13 ACC Championship season - five to graduation, one to NBA - then six seniors (5 scholarship) after the 2013-14 campaign.

STARTERS BY GAME

Howard	Koariguez	Lecomte	McClellan	inomas	Jekiri
Florida	Rodriguez	Lecomte	McClellan	Thomas	Jekiri
Drexel	Rodriguez	Lecomte	McClellan	Thomas	Jekiri
Akron	Rodriguez	Lecomte	McClellan	Thomas	Jekiri
Charlotte	Rodriguez	Lecomte	McClellan	Thomas	Jekiri
Charlotte	Rodriguez	Lecomte	McClellan	Thomas	Jekiri
So. Alabama	Rodriguez	Lecomte	McClellan	Thomas	Jekiri
Illinois	Rodriguez	Lecomte	McClellan	Thomas	Jekiri
Green Bay	Rodriguez	Lecomte	McClellan	Thomas	Jekiri
Savannah St.	Rodriguez	Lecomte	McClellan	Thomas	Jekiri
Eastern Ky.	Rodriguez	Lecomte	McClellan	Thomas	Jekiri
Providence	Rodriguez	Lecomte	McClellan	Sherman	Jekiri
Charleston	Rodriguez	Lecomte	McClellan	Thomas	Jekiri

RECORD BY STARTING LINEUP

Rodriguez, Lecomte, McClellar	n, Thomas, Jekiri	10-2
Rodriguez, Lecomte, McClellar	n, Sherman, Jekiri	0-1

COACH L COACHING TREE

Jamie Angeli - Women's Basketball HC- City College of New York

Joe Barer — Assistant — Truman St. Scott Cherry - HC - High Point

Bill Courtney - HC - Cornell Kent Dernbach - Assistant - University of Wisconsin Stephens Point

Brian Ellerbe - Former HC - Michigan. Left DePaul in 2013

Jerry Francis - Former HC - Prairie View Mike Gillian - Assistant — Florida Int'l

Stan Heath - Former HC - University of South Florida, Kent State, Arkansas

Marc lavaroni - Former HC - Memphis Grizzlies. James Johnson - Former HC - Virginia Tech

Derek Kellogg - HC - UMass Scott Lombardi - Director of Men's Basketball Operations - High Point

Steve Merfeld - Assistant to Head Coach at Creighton

Keith Noftz - Assistant - Massillon HS

Jeff Schneider - Former HC - Cal Poly San Luis Obispo

Anthony Solomon - Assistant - Notre Dame Ricky Stokes - Former head coach - Virginia Tech

Jeff Westlund — Former HC - Bethel University Ricky Yahn - HC - Concordia University

COACHING COORDINATORS FOR MIAMI

Miami's assistant coaching staff is set up in a coordinator system, with Eric Konkol as the offensive coordinator and schedule coordinator, Michael Huger manning the defense and Chris Caputo handling the scout for every opponent.

ANTHONY LAWRENCE, JR. SIGNS NLI WITH CANES

Anthony Lawrence, Jr. has signed a National Letter of Intent to play basketball for the University of Miami.

Nicknamed "Amp," Lawrence is a 6-7, 200-pound guard/ forward from Saint Petersburg, Fla., who led his Lakewood Senior High School team to the Class 5A state championship game as a junior. Lawrence scored 18 points in the championship game and totaled 25 rebounds in two state tournament games.

Lawrence averaged 20 points and 13 rebounds as a junior at Lakewood, and in his sophomore campaign, averaged 21 points, eight rebounds and four steals. Listed as a fourstar recruit by ESPN, the long wing can finish on the break or knock down the three. He brings a complete game to the Hurricanes with the ability to handle the ball, pass, shoot, rebound and play defense with great intensity.

Lawrence, who played AAU ball for Each 1 Teach 1 Elite, chose Miami over offers from USC, Clemson and Texas, among others. Anthony's father, Anthony Lawrence Sr. was a two-year letterman at Miami from 1991-93. After college, he played overseas in Portugal, Mexico and the Dominican Republic. His brother, Patrick, also played at Miami from 1991-94.

CANES IN SPAIN

In August, the University of Miami embarked on a 10-day educational and competitive tour to Spain. The Canes were 4-0 against teams from Barcelona, Valencia and Madrid. In four games in Spain, Miami outscored its opponent 89.8 to 65.8 ppg and pulled down nearly twice as many rebounds, 51.8 to 27.0 per night. The Canes hit 51.8 percent from the field, 27.8 percent from three and 62.4 percent at the line. UM also averaged 17.8 assists and 13.3 steals per night.

Individually, four Canes averaged double digits, led by Sheldon McClellan (20.0), followed by Dre Burnett (14.3), Ja'Quan Newton (13.5) and James Palmer (11.5). Spaniard Ivan Cruz Uceda averaged 11.0 rebounds per game while Tonye Jekiri averaged 8.5 rpg. Senior Angel Rodriguez did not play any games in Spain due to injury.

LARRAÑAGA CONTRACT EXTENDED THROUGH 2022

The University of Miami extended Coach Jim Larrañaga's contract through May 31, 2022, Director of Athletics Blake James announced in September 2014. Larrañaga first signed a five-year contract in April 2011, then was granted a three-year extension in 2012.

LECOMTE NAMED TO U20 ALL-TOURNAMENT TEAM

Manu Lecomte was named to U20 Men Division B 2014 All-Tournament Team after leading Belgium to the championship game of the FIBA U20 European Championships, held in Sarajevo, Bosnia & Herzegovina.

The Canes sophomore averaged 20.0 points, 5.0 rebounds, 3.0 assists, 1.1 steals in 30.4 minutes per game in the tournament. In his eight games, he averaged 47.1 percent from the field, including 53.8 percent from 2-point range, and was 79.5 percent at the line. He ranked second in the tournament in points per game, fourth in field goals made and free throw percentage and seventh in free throws made. He posted a 34-point night against Belarus, also recording four assists, three steals and three rebounds in the 21-point win. Against Cyprus, Lecomte hit 11-of-13 from the line. He drained four shots from long distance in two outings and had six or more rebounds in four games.

Lecomte has been part of Belgium's national team program for most of the past decade. He was a member of the U16 team for two years, the U18 team for two years and is in his second year with the U20 squad. With the appearance in the title game, the Belgian team will move from Division B to the top league, Division A.

NEW SCOREBOARD HUNG IN BANKUNITED CENTER

Miami Hurricanes home basketball games will be more exciting this year as a new state-of-the-art center-hung scoreboard — made possible by a \$1 million Momentum2 campaign gift from FMSbonds, Inc. — will be unveiled for the 2014-15 season.

The gift was made possible by FMSbonds, Inc. President James A. Klotz and Chairman Paul Feinsilver. Klotz is a long-time University of Miami Athletics donor and is a member of the Athletics Visiting Committee.

The center-hung scoreboard is 24 feet wide by 17 feet tall (including ring). The main screen is 10'8.8" in height and the ring is 2'5". The main screen has 2,848 columns of resolution.

US NEWS AND WORLD REPORT

According to latest US News & World Report rankings, the University of Miami is tied for the top academic institution in the state of Florida and ranks 48th nationally.

MIAMI BASKETBALL - THE EARLY YEARS

The University of Miami basketball program was dormant for 14 years from 1971-1985. In 1983 Director of Athletics Sam Jankovich announced the resurrection of men's basketball at Miami, with the reinstatement vote by the UM Board of Trustees on Oct. 12, 1983. Head coach Bill Foster was hired March 21, 1984, adding assistants Clint Bryant, Seth Greenberg and Cesar Odio by July 1. Tim Harvey was the staff's first recruit, a 6-10, 240-pound center from Plainfield, N.J., who transferred from Georgia Tech. On Oct. 15, 1984

the first men's basketball practice in 12 years was held on the patio in the center of campus, viewed by more than 200 students. Miami defeated The Citadel, 85-77, on Nov. 22, 1985, in the first game of the new era of UM basketball.

LARRAÑAGA MEMBER OF UM FACULTY

Coach Jim Larrañaga is an Adjunct Assistant Professor of Kinesiology and Sport Sciences at the University of Miami. Due to his head coaching responsibilities, Larrañaga is a guest lecturer at several different classes in the School of Education and Human Development throughout the semester.

DIVERSITY AT UM EXTENDS TO COURT

Five Miami players speak English as a second language: Ivan Cruz Uceda - Spanish (Spain); Mike Fernandez - Spanish (Cuba); Tonye Jekiri - African; Manu Lecomte - French; Angel Rodriguez - Spanish (Puerto Rico). UM is the academic home of nearly 1,700 foreign students of all socioeconomic backgrounds, from more than 110 countries as diverse as Peru, Pakistan, and Poland. Miami's diversity also is evident in its full-time faculty, which is nearly 36 percent minority, making UM one of the most diverse major private research universities.

2014-15 QUICK HITS

- UM opened the season with nine scholarship players available. This is the second-straight season the Canes open the campaign with eight or more new players and only nine available scholarship players.
- Miami has 10 new players on the roster for 2014-15: Eight scholarship newcomers, one D-I transfer who must sit out and one walk-on.
- UM opened the 2014-15 campaign with just two players from the 2013-14 season, in sophomore Manu Lecomte and junior Tonye Jekiri. Sophomore Davon Reed was out through Dec. 5 with a lower extremity injury.
- Seven players didn't wear a Miami uniform last season.
- Miami's 14-man roster includes players from five countries
- Belgium, Nigeria, Puerto Rico, Spain, U.S. six states Florida, Texas, New York, Pennsylvania, New Jersey, New Hampshire and Washington, D.C.
- There are no seniors playing for the Canes: One graduate student, five juniors, three sophomores and five freshmen.
- Three D-I transfers are eligible to play in 2014-15: Sheldon McClellan (Texas), Angel Rodriguez (Kansas State) and Joe Thomas (Niagara).
- The Canes lost six players including three starters and the team's top two scorers from the 2013-14 season, five to graduation and one transferred.
- Miami lost five of its top seven players from 2013-14. To open the 2013-14 season, Miami had lost its top six players from the 2012-13 campaign.
- Without Reed, the Canes returned 11.9 points, 7.6 rebounds, 3.0 assists, 1.3 steals and 0.9 blocks per game from the 2013-14 season. A year ago, Miami opened the 2013-14 season returning 9.3 points, 5.1 rebounds, 1.1 assists, 0.8 steals and 0.5 blocks per game.
- For the second-straight season, Miami returns the fewest points per game (18.4) and rebounds per game (9.2) of all ACC schools.
- The Canes held opponents to just 59.5 points per game in 2013-14, which was ranked No. 11 of 345 teams in Division I. Miami also averaged 61.5 ppg, which was ranked No. 337.
- The Canes lost 10 games by five points or less, or in overtime, during the 2013-14 season, on their way to a 17-16 overall record.

UM RECORDS	GAME	ACC GAME
POINTS SCORED	59 - Rick Barry vs. Rollins, 1965	35 - Jack McClinton vs. North Carolina 02/15/09
FIELD GOAL %	1.000 (7-7) - Raymond Hicks vs. NC A&T, 2008	.900 (9-10) - Reggie Johnson at Duke 01/02/11
3-POINT FG	9 - Johnny Hemsley vs. Lafayette, 1999	7 (3x) last - Jack McClinton vs. North Carolina 02/15/09
3-POINT FG%	1.000 (5-5) (5x) last - Malcolm Grant vs. NC State, 2011	1.000 (5-5) - Malcolm Grant at NC State 01/23/11
FT MADE	22 (2x) last - Rick Barry vs. Florida Southern, 1965	16 - Jack McClinton vs. NC State 03/07/09
FT %	1.000 (16-16) - Jack McClinton vs. NC State, 2009	1.000 (16-16) - Jack McClinton vs. NC State 03/07/09
REBOUNDS	29 - Rick Barry vs. Oklahoma City, 1965	16 - Reggie Johnson vs. Maryland 03/02/11
ASSISTS	14 - Michael Gardner vs. Pittsburgh, 1993	9 (3x) last - Shane Larkin vs. North Carolina 02/09/13
STEALS	9 - Jerome Scott vs. FIU, 1991	6 - Shane Larkin at North Carolina 01/10/12
BLOCKED SHOTS	13 - Anthony King vs. Florida Atlantic, 2004	6 - Anthony King vs. Florida State 01/15/05

UNIVERSITY OF MIAMI

MIAMI'S RECORD WHEN	2014-15		ACH L
RECORD All games	ALL ACC 10-3	AT UM 76-39	31-21
Home	5-2	41-15	17-9
Away	2-0	24-17	14-12
Neutral	3-1	11-7	n/a
November	7-0	19-6	n/a
December	3-3	15-9	0-1
January		14-8	12-8
February		16-9	15-9
March		12-7	4-3
Vs. Top 10 opponents	1-0	3-6	2-5
Vs. Top 25 opponents (includes Top 10)	2-0	7-14	4-10
Vs. RV opponents	4-3	7-2 43-34	2-0 19-18
Vs. teams over .500 on game day Vs. teams under .500 on game day	4-3	21-4	8-3
Vs. teams at .500 on game day	2-0	11-1	4-0
While UM is in the top 25	4-2	20-6	12-3
While UM is RV (only)	5-1	12-4	2-1
Leading at halftime	9-0	62-9	25-6
Trailing at halftime	1-2	12-28	4-14
Tied at halftime	0-1	4-2	2-1
Single overtime		2-6	1-2
Double overtime		2-0	1-0
In overtime games		4-6	2-2
Leading with 2:00 left in regulation	9-0	69-4	29-1
Trailing with 2:00 left in regulation	1-3	6-33	2-19
Tied with 2:00 left in regulation		1-1	0-1
UM shoots 50% or better from field	5-0	25-2	8-2
UM shoots 40-49% from field	4-0	43-9	21-6
UM shoots under 40% from field	1-3	8-28	2-13
Opp. shoots 50% or better from field	1-2	4-11	2-5
Opp. shoots 40-49% from field	7-0	31-17 42-11	13-9 16-7
Opp. shoots under 40% from field UM shoots 70% or better from the line	6-1	40-17	14-10
UM shoots less than 70% from the line	3-2	35-22	17-10
UM makes more 3-point FGs	9-2	35-22	16-11
UM makes fewer 3-point FGs	0-1	27-16	12-9
3-point FGs are even	1-0	5-1	3-1
Four or more Canes in double figures	3-0	36-6	14-5
Three Canes score in double figures	4-2	29-18	13-6
Two or less Canes score in double figures	3-1	11-15	4-10
UM outrebounds opponent	6-0	50-15	19-10
Opp. outrebounds UM	2-3	22-24	11-11
Tied in rebounds	2-0	4-0	1-0
UM records 10 or more steals	3-0	12-3	3-1
UM records 15 or more assists	5-0	23-0	10-0
UM commits less than 15 turnovers	9-3	67-32	28-17
UM commits 15 or more turnovers	1-0	9-2	3-4
UM commits less turnovers than opp.	6-1	44-15	16-6
UM commits more turnovers than opp. Tied in turnovers	3-1 1-1	27-15 5-8	13-10 2-5
UM scores 59 points or less	0-2	7-21	4-12
UM scores between 60-69 points	3-1	21-12	9-4
UM scores between 70-79 points	5-0	34-6	14-5
UM scores between 80-89 points	2-0	10-0	2-0
UM scores between 90-99 points		4-0	2-0
UM scores 100 or more points		0-0	0-0
Playing during the afternoon	0-1	25-11	12-7
Playing in the evening (5 p.m. or later)	10-2	50-27	19-14
Games decided by three points or less	2-0	9-8	4-6
Cames decided by four to 10 points	1-0	21-15	10-10
Games decided by four to 10 points			
Games decided by 11-19 points Games decided by more than 20 points	2-2	29-13	10-3

UM SINCE THE ARRIVAL OF JIM LARRAÑAGA IN 2011

- 2013 ACC Regular Season Champions
- 2013 ACC Tournament Champions
- Ranked No. 2/2 Miami's program high Feb. 18, 2013
- No. 1 seed at 2013 ACC Tournament
- No. 2 seed in 2013 NCAA Tournament
- Won school record 29 games in 2013
- Won 15 ACC games in 2013
- 14-game win streak (tied 1946-47 & 2001-02) from Jan. 2 Feb. 19, 2013
- 13-0 start in 2013 conference play, topping school-best nine ACC victories, which was set in 2011-12
- Sophomore Shane Larkin selected No. 18 in the 2013 NBA Draft by Atlanta Hawks, then traded to Dallas Mayericks
- All six seniors from 2013-14 championship season earned academic degree from UM: Garrius Adams, Julian Gamble, Reggie Johnson, Kenny Kadji, Trey McKinney Jones, Durand Scott
- Defeated No. 1 Duke, 90-63, on Jan. 23, 2013 in Coral Gables
- Defeated Duke twice within 12 months, at both Cameron Indoor Stadium and the BankUnited Center
- First team to beat Duke and UNC by 20+ points in the same season since Maryland in '74-75 season
- First team to beat Duke and UNC by 25+ points since the start of ACC play in 1953
- Defeated three teams in The Triangle in the same season: UNC, Duke & NC State
- In 2012-13 defeated three teams in the Top 20 for the first time since joining the ACC the last time was in 1999-00
- Students camped out for the game vs. Duke more than four hours before tipoff, then did it again for the game vs. Florida State
- Five home sellouts of 7,972 fans vs. Duke, Florida State, North Carolina, Virginia and Clemson
- Set a record for the most games with 1,200 or more students (7)
- Set record student average attendance at 808. The past average attendance was 641 per game
- Set the record for cumulative season student attendance at 12,008. The previous record was 10,269

AWARDS

- 2013 AP Coach of the Year Jim Larrañaga
- 2013 Naismith Coach of the Year Jim Larrañaga
- 2013 ACC Coach of the Year Jim Larrañaga
- 2013 Henry Iba National Coach of the Year Jim Larrañaga
- 2013 Adolph Rupp Cup Coach of the Year Jim Larrañaga
- 2013 ACC Player of the Year (Coaches) Shane Larkin
- 2013 ACC Defensive Player of the Year Durand Scott
- Six All-ACC selections: Shane Larkin 1st team, Kenny Kadji 2nd team & 3rd team, Scott H.M. (twice), Rion Brown 3rd team.
- Three All-ACC Defensive Team players: Shane Larkin, Durand Scott, Julian Gamble
- 2012 ACC All-Rookie Team Shane Larkin
- 2013 ACC All-Academic Team Raphael Akpejiori
- 2013 ACC Tournament MVP Shane Larkin
- Four ACC All-Tournament team nods: Shane Larkin (1st), Durand Scott (1st), Julian Gamble (2nd), Trey McKinney Jones (2nd)
- Four ACC Player of the Week awards: Reggie Johnson (2012), Durand Scott (2012 & 2013) and Shane Larkin (2013)
- One ACC Rookie of the Week: Shane Larkin (2012)
- NABC Honors Court: Raphael Akpejiori
- ACC Academic Honor Roll: Raphael Akpejiori, Justin Heller, Donnavan Kirk.

COACH LARRAÑAGA'S MILESTONE VICTORIES Victory Date Opponent Score School **Bowling Green** 65-59 02/10/88 Miami (Ohio) 100 02/23/91 Kent State 84-57 Bowling Green 12/22/94 at Ohio State 59-50 **Bowling Green** 200 12/27/97 Northeastern 66-60 George Mason 250 12/20/00 Coastal Carolina 81-65 George Mason 300 12/02/03 East Carolina 76-65 George Mason 01/26/06 William & Mary 81-58 George Mason 350 George Mason 400 02/27/08 William & Mary 68-59 450 12/08/10 Loyola (Md.) 66-52 George Mason 500 62-49 Miami 01/05/12 at Georgia Tech

UNIVERSITY OF MIAMI

GAME 14 | VS. VIRGINIA - Page 8

MIAMI HIGHS	
Points	87, vs. South Alabama, 11/28
Points/Half	48, at Florida, 11/17
Field Goals Made	32, vs. Akron, 11/21
Field Goal Att.	61, vs. Green Bay, 12/6
Field Goal Pct.	59.3, vs. Akron, 11/21
3-Point FG Made	14, at Charlotte, 11/25
3-Point FG Att.	30, vs. Illinois, 12/2
Free Throws Made	21, vs. Howard, 11/14
Free Throw Att.	27, vs. Charleston, 12/30
Rebounds	44, vs. Illinois, 12/2
Assists	21, vs. South Alabama, 11/28
Steals	12 (2x) last vs. Savannah State, 12/8
Blocks	8, vs. South Alabama, 11/28
Turnovers	14, vs. Eastern Kentucky, 12/19
Victory Margin	35, vs. Howard, 11/14

OPPONENT HIGHS	
Points	76, Providence, 12/22
Points/Half	54 (2nd), South Alabama, 11/28
Field Goals Made	32, South Alabama, 11/28
Field Goal Att.	79, South Alabama, 11/28
Field Goal Pct.	54.7, Providence, 12/22
3-Point FG Made	14, vs. Eastern Kentucky, 12/19
3-Point FG Att.	30, Illinois, 12/2
Free Throws Made	15, Green Bay, 12/6
Free Throw Att.	23, Green Bay, 12/6
Rebounds	46, Green Bay, 12/6
Assists	18, Providence, 12/22
Steals	10, Howard, 11/14
Blocks	5 (4x) last Providence, 12/22
Turnovers	19 (2x) last Savannah State, 12/8
Victory Margin	28, vs. Eastern Kentucky, 12/19
ואו אופאכ	

MIAMI LOWS	
Points	44, vs. Eastern Kentucky, 12/19
Points/Half	19 (2nd), vs. Eastern Kentucky, 12/19
Field Goals Made	12, vs. Eastern Kentucky, 12/19
Field Goal Att.	41 (2x) last vs. Eastern Kentucky, 12/19
Field Goal Pct.	29.3, vs. Eastern Kentucky, 12/19
3-Point FG Made	5 (2x) last Providence, 12/22
3-Point FG Att.	16, vs. South Alabama, 11/28
Free Throws Made	5 (2x) last at Charlotte, 11/25
Free Throw Att.	6, vs. Drexel, 11/20
Rebounds	26, vs. Eastern Kentucky, 12/19
Assists	9 (2x) last vs. Eastern Kentucky, 12/19
Steals	2, vs. Charleston, 12/30
Blocks	1, Providence, 12/22
Turnovers	5, vs. Illinois, 12/2
Victory Margin	2, at Florida, 11/17
OPPONENT INDIV	ADIIVI HICHZ

39, vs. Savannah State, 12/8
12 (1st), Charleston, 12/30
15, vs. Savannah State, 12/8
46, vs. Savannah State, 12/8
28.6, Howard, 11/14
2, (2x) last vs. Charleston, 12/30
12, Providence, 12/22
2 (2x) last vs. Eastern Kentucky, 12/19
4, vs. Eastern Kentucky, 12/19
24 (2x) last vs. Savannah State, 12/8
5, Howard, 11/14
1, Illinois, 12/2
0, vs. Savannah State, 12/8
6, South Alabama, 11/28
13, vs. Green Bay, 12/6

Points 31, Sheldon McClellan, at Charlotte, 11/2 Field Goals Made 11, Sheldon McClellan, at Charlotte, 11/2 Field Goal Attempts 17, Shedon McClellan, at Charlotte, 11/2
Field Goal Attempts 17, Shedon McClellan, at Charlotte, 11/2
3-Point FG Made 5 (2x) last Sheldon McClelllan, at Charlotte, 11/2
3-Point FG Attempts 10 (2x) last Deandre Burnett, vs. Illinois, 12
Free Throws Made 7, Angel Rodriguez, vs. Green Bay, 12
Free Throw Attempts 8, Angel Rodriguez, vs. Green Bay, 12
Rebounds 16, Tonye Jekiri, vs. Akron, 11/2
Assists 9, Angel Rodriguez, vs. Akron, 11/2
Blocks 5, Tonye Jekiri, vs. South Alabama, 11/2

OPPONENT INDIVIDUAL I	HIGHS
Points	25, LaDontae Henton, Providence, 12/22
Field Goals Made	10, LaDontae Henton, Providence, 12/22
Field Goal Attempts	19 (2x) last LaDontae Henton, Providence, 12/22
3-Point FG Made	5, Timmy Knipp, Eastern Kentucky, 12/19
3-Point FG Attempts	9, four players
Free Throws Made	7, Love & Sykes, Green Bay, 12/6
Free Throw Attempts	8, Love & Sykes, Green Bay, 12/6
Rebounds	14, Dionte Ferguson, South Alabama, 11/28
Assists	13, Kris Dunn, Providence, 12/22
Blocks	5, Carson Desrosiers, Providence, 12/22

THE LAST TIME ...

Player Scored 30 Points

Miami Sheldon McClellan (31), at Charlotte, 11/25/14

Opponent Ryan Kelly (36), at Duke, 3/2/13

Player Scored 35 Points

Miami Jack McClinton (35) vs. North Carolina, 3/15/09

Opponent Ryan Kelly (36), at Duke, 3/2/13

Player Scored 40 Points

Miami Darius Rice (43) vs. Connecticut, 1/20/03 Opponent Sean Singletary (41), Virginia, 3/1/08

Two Players Scored 20 Points

Miami Shane Larkin (28), Trey McKinney Jones (20) vs. North Carolina, 3/17/13

Opponent T.J. Warren (24), Ralston Turner (22), NC State, 3/13/14

Three Players Scored 20 Points

Miami Dwayne Colins (23), Brian Asbury (21), Jack McClinton (20) vs. Virginia Tech, 1/25/09

Opponent Travis Mays (40), Alvin Heggs (22), Lance Blanks (21), Texas, 2/22/89

Five Players Scored in Double Figures

Miami Sheldon McClellan (17), Manu Lecomte (14), Tonye Jekiri (13)

Omar Sherman (13), Deandre Burnett (10), vs. South Alabama, 11/28/14

Opponent Ken Williams (16), Taishaun Johnson (13), Dionte Ferguson (12)

Barrington Stevens (12), Abdul Lewis (10), South Alabama, 11/28/14

Six Players Scored in Double Figures

Miami James Kelly (17), Donnavan Kirk (15), Rion Brown (13), Manu Lecomte (12),

Davon Reed (11), Garrius Adams (10) vs. Texas Southern, 11/14/13

Player Grabbed 15 Rebounds

Miami Tonye Jekiri (16), vs. Akron, 11/21/14 Opponent Jabari Parker (15), Duke, 1/22/14

Two Players Grabbed 10 Rebounds

Miami Tonye Jekiri (13), Sheldon McClellan (11), at Charlotte, 11/25/14 Opponent Marcus Ginyard (12), John Henson (12), North Carolina, 3/2/10

Three Players Grabbed 10 Rebounds

Miami Mark Richardson (11), Eric Brown (10), Joe Wylie (10) vs. FIU, 3/6/89

Opponent Matt Harpring (12), Dion Glover (10), Michael Maddox (10), Georgia Tech, 12/2/7/97

Player Had 10 Assists

Miami Durand Scott (10) vs. North Carolina Central, 11/14/09

Opponent Kris Dunn (13), Providence, 12/22/14

Player Had 10 Blocks

Miami Anthony King (10) vs. Florida Atlantic, 11/29/04 Opponent Jarvis Varnado (10), Mississippi State, 12/13/07

Player Had a Double-Double

Miami Tonye Jekiri (12 pts, 10 rebs), vs. Providence, 12/22/14 Opponent Kris Dunn (15 pts, 13 ast), Providence, 12/22/14

Player Had a Triple-Double

Miami Anthony King (11 pts, 10 reb, 13 blks) vs. Florida Atlantic, 11/29/04 Opponent Brendan Haywood (18 pts, 14 reb, 10 blks), North Carolina, 12/4/00

Two Players Had Double-Doubles

Miami Reggie Johnson (22 pts, 11 rebs) & Kenny Kadji (12 pts, 12 rebs), vs. Stetson, 11/9/12 Opponent Hasheem Thabeet (19 pts, 14 reb), A.J. Price (13 pts, 11 reb), Connecticut, 11/23/08

Team Scored 100 Points

Miami 108 vs. Nova Southeastern, 11/16/09 Opponent 105, North Carolina, 1/31/07

Team Scored 50 Points in a Half

Miami 51, (2nd half) at Hawaii, 12/22/12 Opponent 54, (2nd half) South Alabama, 11/28/14

Team Shot 50 Percent in Both Halves

Miami .583 (14-24) / .600 (18-30) vs. Akron, 11/21/14 Opponent .519 (14.27) / .577 (15-26) Providence, 12/22/14

Team Shot 60 Percent in a Half

Miami .600 (18-30), first half, vs. South Alabama, 11/28/14 Opponent .607 (17-28), second half, Eastern Kentucky, 12/19/14

Team Shot 70 Percent in a Half

Miami .739 (17-23), first half, at Florida State, 2/13/13

Team Shot 60 Percent in a Game

Miami .638 (30-47), at Florida State, 2/13/13 Opponent .622 (23-37), Clemson, 12/21/08

Team Shot Less Than 30 Percent in a Game

Miami .293 (12-41), vs. Eastern Kentucky, 12/19/14 Opponent .296 (16-54), Charleston, 12/30/14

THE LAST TIME A MIAMI FRESHMAN ...

	Scored 26+ Points:	Durand Scott, 29, vs. North Carolina, 3/02/10
	Scored 20-25 Points:	Deandre Burnett, 21, vs. Green Bay, 12/6/14
	Perfect from the Field:	Reggie Johnson (RS), 8-of-8, vs. Wake Forest, 3/11/10
	Perfect from 3-Point Line:	Shane Larkin, 4-of-4, vs. Purdue, 11/29/11
	10+ Rebounds:	Reggie Johnson (RS), 12, vs. Virginia Tech, 03/12/10
	10+ Assists:	Durand Scott, 10, vs. North Carolina Central, 11/14/09
	5-9 Assists:	Davon Reed, 7, vs. Loyola, 12/30/13
	5+ Steals:	Shane Larkin, 6, vs. North Carolina, 01/10/12
	4+ Blocks:	Raphael Akpejiori, 4, McNeese State, 11/24/10
ı	Double-Double:	Julian Gamble (RS), 13 points, 13 rebounds, North Florida, 12/31/08

IINIVERSITY OF MIAMI

GAME 14 | VS. VIRGINIA - Page 9

UNIVER	2	Ш	ŀ		1		٧.	Ш	ш	ш	l					
Miami 74, Ec 11-06-14	ke	rd	5	8			В	an	kU	Jn			ib Ce			
	fg 6 3 2 0 0 1 4 0 2 1 1	13 8 10 5 2 2 5 1	fg 2 0 0 0 0 3 0 2 0 0	fga 6 0 0 4 1 1 3 1 2	5 0 3 2 0 0 1 0 0 0	0 4 4 0 0 2 0	of 0 6 0 1 0 0 0 0 1 3 3	de 3 4 4 1 3 0 1 0 0 1 0 2	3 10 4 2 3 0 1 0	1 1 3 1 4 3 1 1 0 1 3	19 6 7 2 0 2 12 0 6 2	2 0 4 0 0 1 0 0 1 1	3 3 1 1 0 2 0 1 1 0 1	0 0 1 0 0 0 0 0 0	0 0 1 1 1 0 0 0 0 1 0	min 31 30 25 33 21 6 19 4 9 11 11
TOTAL FG% 1st Half: 3-Pt. FG% 1st Half: F Throw % 1st Half:	4-9	44.4	%	2	2nd	Half Half Half	: 3-	10	30.0	%		Ga	ime ime	: 3	6.8	%
Miami ## Player 22 Omar Sherman f 22 Joer Thomas g 10 Sheldon McClellan g 13 Angel Rodriguez g 20 Manu Lecomte g 00 Ja'Quan Newton 01 Deandre Burnett 12 James Palmer 133 Ivan Cruz Uceda	fg 3 1 7 2 2 2 0	8 1 10 6 3 4 5 2	1 0 3 0 1 0 2	5 0 5 3 2 0	3 0 7 7 0	2 10 9 0 0 4	of 3 1 1 0 0	de 1 4 2 3	4 5 3 1 1	pf 4 4 1 3 1 2	10 2 24	a 1 1 3 6 3 1 0 1	1 0 3 2	3 1 0 0 0 0	5 1 0 0 0 5 0 0 1	26 20 33 30 19 15 16

TOTAL FG% 1st Half: 10-24 41 7% 2nd Half: 13-21 61 9% Game: 51 1% 3-Pt. FG% 1st Half: 4-12 33.3% 2nd Half: 3-8 37.5% FThrow% 1st Half: 5-6 83.3% 2nd Half: 16-25 64.0% Game: 35.0% Game: 67.7%

23 45 7 20 2131 9 23 32 17 74 16 9 4 7 200

Officials: Raymond Styons, Jeff Nichols, Matt Potter Score by Periods 1st 2nd Total Eckerd College 30 28 58 University of Miami 29 45

Totals

Points in the paint-FCM 22 UM 28 Points off turnovers-FCM 13 UM 19 2nd chance points-ECM 16,UM 7. Fast break points-ECM 0,UM 13. Bench points-ECM 24,UM 22. Score tied-6 times. Lead changed-11 times. Last FG-ECM 2nd-02:41, UM 2nd-00:14. Largest lead-ECM by 5 1st-05:18, UM by 16 2nd-00:14. ECM led for 08:28. UM led for 26:27. Game was tied for 04:30.

RV Miami 66, Drexel 46 Game 3 11-20-14 **TD Arena**

Drexel 0-3	to	t-fg	3-	pt			re	bou	nds							
## Player	fg	fga	fg	fga	ft	fta	of	de	tot	pf	tp	a	to	b	s	min
15 Bah, Mohamed f	2	5	0	0	0	0	2	2	4	Ō	4	0	1	2	0	32
24 Williams, Rodney f	1	8	0	0	1	2	3	5	8	1	3	1	3	0	1	34
11 Allen, Tavon g	4	17	2	9	3	4	0	2	2	1	13	1	2	1	1	38
13 London, Rashann g	2	2		0	0	0	0	3	3	1	4	1	1	0	1	19
14 Lee, Damion q	2	6	2	4	3	4	2	4	6	0	9	2	0	2	0	37
00 Derboghosian, Soorer	ı 0	0	0	0	0	0	1	0	1	2	0	0	2	0	0	6
01 Wilson, Freddie	5	12	2	7	0	0	0	2	2	3	12	1	1	0	1	21
02 Mojica, Sammy	0	0	0	0	0	0	0	1	1	1	0	1	0	0	0	5
55 Myles, Tyshawn	0	1	0	0	1	2	0	1	1	1	1	0	0	0	0	8
TEAM							2	2	4				1			
Totals	16	51	6	20	8	12	10	22	32	10	46	7	11	5	4	200

TOTAL FG% 1st Half: 6-23 26.1% 2nd Half: 10-28 35.7% 3-Pt. FG% 1st Half: 3-10 30.0% 2nd Half: 3-10 30.0% Game: 31.4% Game: 30.0% 1st Half: 5-6 83.3% 2nd Half: 3-6 50.0% Game: 66.7%

Miami 3-0	to	t-fg	3-	pt			re	bou	nds							
## Player	fg	fga	fg	fga	ft	fta	of	de	tot			a	to	b	S	min
02 Joe Thomas f	1	3	0	0	0	0	0	3	3	2	2	0	0	0	0	21
23 Tonye Jekiri c	4	9	0	0	0	0	3	10	13	3	8	4	2	2	0	29
10 Sheldon McClellan g	2	7	1	3	0	0	1	4	5	0	5	3	1	0	1	32
13 Angel Rodriguez g	5	13	3	6	2	3	0	3	3	3	15	4	1	2	3	31
20 Manu Lecomte g	6	9	3	5	0	0	1	2	3	0	15	1	1	0	0	34
00 Ja'Quan Newton	2	3	0	0	3	3	0	1	1	1	7	3	4	0	1	19
12 James Palmer	2	3	2	2	0	0	0	0	0	0	6	0	0	0	0	12
22 Omar Sherman	3	10	2	5	0	0	3	3	6	1	8	0	0	1	0	22
TEAM							3		3							
Totals	25	57	11	21	5	6	11	26	37	10	66	15	Q	5	5	200

TOTAL FG% 1st Half: 10-28 35.7% 2nd Half: 15-29 51.7% Game: 43 9% 3-Pt. FG% 1st Half: 4-9 44.4% 2nd Half: 7-12 58.3% F Throw % 1st Half: 4-5 80.0% 2nd Half: 1-1 100% Game: 52.4% Game: 83.3%

Officials: Ted Valentine, Kelly Self, Kip Kissinger

Score by Periods 2nd Total 20 28 26 38 46 66

Miami

Points in the paint-DREXEL 10,UM 22. Points off turnovers-DREXEL 8,UM 16. 2nd chance points-DREXEL 6,UM 13. Fast break points-DREXEL 2,UM 6. Bench points-DREXEL 13,UM 21. Score tied-1 time. Lead changed-5 times. Last FG-DREXEL 2nd-00:34, UM 2nd-00:52. Largest lead-DREXEL by 4 1st-16:50, UM by 22 2nd-00:52. DREXEL led for 08:05. UM led for 31:10. Game was tied for 00:45.

-/RV Miami 84, Howard 49 11-14-14 **BankUnited Center**

Howard		t-fg							nds							
## Player	tg	tga	tg	tga	ft	fta	of	de	tot	pf	tp	a	to	b	SI	min
15 COLLINS, Damon f	4	8	0	0	4	4	3	3	6	2	12	0	6	0	3	30
33 MILLER, James f	1	6	0	0	0	0	0	0	0	3	2	1	0	0	1	18
22 BOYD.Marcel c	2	3	0	0	0	0	3	1	4	2	4	1	1	0	0	15
01 CARLTON, James g	2	10	0	3	0	1	1	4	5	5	4	1	1	2	0	18
11 DANIEL, James g	3	15	1	8	3	4	0	2	2	1	10	0	3	0	5	25
00 MINGO, Daligue		2	0	2	0	0	1	1	2	0	0	0	0	0	0	9
04 MADISÓN, Ausar	0	2	0	1	0	0	0	0	0	2	0	2	1	0	1	13
10 HILL.Keon	0	1	0	0	0	0	0	0	0	0	0	0	1	0	0	4
20 MANGHAM, Solomon	0	4	0	2	0	2	1	1	2	1	0	0	1	0	0	7
21 NORSWORTHY, Jared	2	3	1	2	2	6	0	3	3	2	7	0	2	0	0	21
25 BOYOMO, Theodore		2	0	0	0	0	1	2	3	1	2	0	0	0	0	9
32 STONE, Tyler	3	4	0	0	2	2	1	2	3	3	8	0	0	1	0	14
44 ELLISON, Oliver	0	3	0	0	0	2	2	2	4	0	0	0	1	0	0	17
TEAM							7	2	9							
Totals	10	63	2	10	11	21	วก	23	13	22	40	5	17	. 3	10	200

Totals 18 63 2 18 1121 20 23 43 22.
TOTAL FG% 1st Half: 8-34 23.5% 2nd Half: 10-29 34.5% 3-Pt. FG% 1st Half: 2-10 20.0% 2nd Half: 0-2 9 0.0% FThrow% 1st Half: 3-7 42.9% 2nd Half: 8-14 57.1% 5 17 3 10200 Game: 28.6% 3-Pt. FG% F Throw %

ami		to	t-fq	3-	pt			re	bou	ınds							
Player		fq	fga	fq	fga	ft	fta	of	de	tot	pf	tp	a	to	b	s	min
Joe Thomas	f	2	2	0	0	0	1	3	2	5	ì	4	0	2	2	1	27
Tonye Jekiri	C	2	6	0	0	2	2	5	6	11	5	6	1	1	1	1	26
Sheldon McClellan	q	8	12	0	3	3	4	0	4	4	1	19	2	2	0	1	25
Angel Rodriguez	ď	4	11	3	6	5	7	1	2	3	0	16	3	2	1	4	26
Manu Lecomte	ď	5	9	3	6	1	1	1	1	2	4	14	3	1	0	2	21
Ja'Quan Newton	-	1	2	0	0	6	6	0	0	0	2	8	0	0	0	0	16
Deandre Burnett		2	11	1	3	4	4	1	3	4	2	9	1	2	0	1	20
Mike Fernandez		1	1	0	0	0	0	0	0	0	0	2	0	0	0	0	2
James Palmer		2	5	2	5	0	0	0	2	2	1	6	2	2	1	1	18
Omar Sherman		0	0	0	0	0	0	1	4	5	3	0	0	0	0	1	17
Chris Stowell		0	0	0	0	0	0	0	0	0	1	0	1	0	0	0	2
TEAM								1	6	7				1			
	Player Joe Thomas Tonye Jekiri Sheldon McClellan Angel Rodriguez Manu Lecomte Ja'Quan Newton Deandre Burnett Mike Fernandez James Palmer Omar Sherman	Player Joe Thomas f Tonye Jekiri c Sheldon McGellan g Angel Rodriguez Manu Lecomte g Ja'Quan Newton Deandre Burnett Mike Fernandez James Palmer Omar Sherman Chris Stowell	Player fg Joe Thomas f 2 Tonye Jekiri c 2 Sheldon McClellan g 8 Angel Rodriguez g 4 Manu Lecome g 5 Ja'Quan Newton 1 Deandre Burnett 1 James Palmer 2 Omar Sherman Chris Stowell 0	Player for for the composition of the compositi	Player fg fqa fq	Player	Player Fig for for fog at to Joe Thomas Fig for for fog at to Joe Thomas Fig for for fog at to Joe Thomas Fig for	Player Fig fga fg fga ft tta	Player fo fga fg fga ft fta of Joe Thomas f 2 2 0 0 1 3 1 1 1 1 1 1 1 1	Player foa fug fug fug fug th that of de lose I homas f 2 2 0 0 0 1 3 2 2 5 6 Shedon McCellan g 8 12 0 3 3 4 0 4 Angel Rodriguez g 4 11 3 6 5 7 1 2 Manu Lecomte g 9 9 3 6 1 1 1 1 1 2 Quan Newton f 2 9 3 6 1 1 1 1 1 3 Quan Newton f 2 9 3 6 0 0 0 0 0 0 0 0 0 0 0 0 0 0 0 0 0 0	Player Figa fg fg fg at fta of de tot	Player Fig foa fu fu at the function Fig foa function Fig	Player fig foa for fog aft fta of de tot pf tp	Player for for for for for for the form for form for for form for f	Player F Fga Fga Fta of de tot pf pa to to to to to to to t	Player Fig foa fy foa ft fta of de tot pf tp a to b de Thomas f 2 2 0 0 0 0 1 3 2 5 1 4 0 2 2	Player Figa for Ga ft fta of de tot pf ta to b s to for ta for t

| Totals | 27 59 9 23 2125 | 13 30 43 20 84 | 13 13 5 12200 | Totals | 15 14 14f: 15-31 48.4% | 2nd Half: 12-28 42.9% | 3-Pt. FG% | 1st Half: 5-12 41.7% | 2nd Half: 4-11 36.4% | Game: 34.9% | 1st Half: 10-13 76.9% | 2nd Half: 11-12 91.7% | Game: 84.0% |

Officials: Bill Covington, Dwayne Gladden, William Humes Attendance: 4544 Score by Periods 1st 2nd Total

2nd Total 28 49

Akron 2-1

Points in the paint-HOW-M 28,UM 32. Points off turnovers-HOW-M 16,UM 21. 2nd chance points-HOW-M 15,UM 15. Fast break points-HOW-M 10,UM 16. Bench points-HOW-M 17,UM 25. Score tied-0 times. Lead changed-0 times. Last FG-HOW-M 2nd-00:01, UM 2nd-01:25. Largest lead-HOW-M None, UM by 37 2nd-02:29. HOW-M led for 00:00. UM led for 39:26. Game was tied for 00:34.

tot-fa 3-nt

RV Miami 79, Akron 51 Game 4 11-21-14 **TD Arena**

rehounds

AIRCOIT & I									iius							
## Player	fg	fga	fg	fga	ft	fta	of	de	tot	pf	tp	a	to	b	s	min
	1	6	0	2	2	2	1	1	2	4	4	0	0	1	0	20
21 McADAMS, Reggie f	0	3	0	3	0	0	0	1	1	4	0	1	0	0	1	12
34 FORSYTHÉ, Pat c	5	15	0	0	1	2	1	5	6	3	11	3	0	2	0	30
03 EVANS, Nyles q	1	3	0	1	0	0	0	0	0	0	2	1	0	0	0	11
14 ROBOTHAM, Noah q	4	9	2	3	0	0	0	3	3	0	10	2	3	0	0	35
04 IBITAYO, Deji	1	2	0	0	0	0	0	1	1	0	2	0	1	0	0	16
05 GLADDEN, B.J.	1	2	1	1	1	2	1	0	1	1	4	2	2	0	1	12
10 WALTERS, Malcolm	0	1	0	0	0	0	0	0	0	0	0	0	0	0	0	3
11 JACKSON, Aaron	0	0	0	0	0	0	0	1	1	0	0	1	0	0	0	4
15 KRETZER, Jake	4	8	3	4	0	0	6	0	6	2	11	1	1	0	1	18
23 JOHNSON, Isaiah	2	5	0	0	0	1	0	0	0	0	4	1	1	1	0	18
55 JACKSON, Antino	1	6	1	4	0	0	1	1	2	1	3	1	0	0	0	21
TEAM							4		4				1			
Totals	20	60	7	18	4	7	14	13	27	15	51	13	9	4	3	200
TOTAL FG% 1st Half: 1	13-3	34 38	3.2	% 2	nd	Halt	f: 7-	26	26.9	%		Ga	ıme	2: 3	3.3	3%
3-Pt. FG% 1st Half: 4	1-10	40.	0%	5 2	nd	Halt	f: 3-	83	7.5%	6		Ga	ıme	2: 3	8.9	9%

Miami 4-0 tot-fg 3-pt rebounds f tp a to b s min 0 0 0 0 0 12 8 0 2 4 0 34 17 3 3 0 3 27 15 9 3 2 1 29 2 17 3 2 1 1 15 9 3 2 1 2 14 5 0 0 0 0 4 1 0 0 1 9 0 3 1 0

2nd Half: 4-7 57 1%

32 54 8 17 7 12 12 28 40 13 79 19 11 7 5 200 Totals TOTAL FG% 1st Half: 14-24 58.3% 2nd Half: 18-30 60.0% 3-Pt. FG% 1st Half: 4-9 44.4% 2nd Half: 4-8 50.0% 1st Half: 3-7 42.9% 2nd Half: 4-5 80.0% Game: 59.3% Game: 47 1%

Officials: Doug Shows, Pat Driscoll, Lamont Simpson Attendance: 855

Score by Periods 2nd Total 30 21 51 35 44 79

F Throw % 1st Half: 0-0 0.0%

Points in the paint-AKRON 20,UM 42. Points off turnovers-AKRON 9,UM 9. 2nd chance points-AKRON 12,UM 10. Fast break points-AKRON 0,UM 14. Bench points-AKRON 24,JM 25. Score tied-0 times. Lead changed-3 times. Last FG-AKRON 2nd-01:29, UM 2nd-00:55. Largest lead-AKRON by 5 1st-16:58, UM by 29 2nd-01:40. AKRON led for 07:25. UM led for 30:49. Game was tied for 01:37. -/RV Miami 69, 8/7 Florida 67 11-17-14 O'Connell Center

Miami 2-U		to	t-Tg	5-	pτ			re	DOU	nas							
## Player		fg	fga	fg	fga	ft	fta	of	de	tot	pf	tp	a	to	b	s	min
02 Joe Thomas	f	0	0	0	0	0	0	0	0	0	0	0	0	0	0	0	10
23 Tonye Jekiri	C	2	4	0	0	4	4	3	5	8	4	8	1	2	3	1	28
10 Sheldon McClellan	q	4	10	0	1	1	3	2	5	7	1	9	5	1	0	0	39
13 Angel Rodriguez	q	7	14	5	8	5	7	0	2	2	0	24	3	3	0	3	36
20 Manu Lecomte	q	1	3	1	3	0	0	0	1	1	4	3	1	3	0	0	22
00 Ja'Quan Newton		2	3	0	0	1	2	0	1	1	0	5	3	1	0	0	12
01 Deandre Burnett		1	2	0	1	0	0	0	0	0	0	2	0	0	0	0	6
12 James Palmer		4	9	2	3	0	0	0	0	0	2	10	0	3	0	0	27
22 Omar Sherman		3	4	1	2	1	1	0	4	4	1	8	1	0	1	0	20
TEAM								2	2	4							
Totals		24	49	9	18	12	17	7	20	27	12	69	14	13	4	4	200

TOTAL FG% 1st Half: 9-26 34.6% 2nd Half: 15-23 65.2% Game: 49.0% 1st Half: 2-8 25.0% 2nd Half: 7-10 70.0% Game: 50.0% F Throw % 1st Half: 1-1 100% 2nd Half: 11-16 68.8% Game: 70.6%

Flo	rida		to	t-fg	3-	pt			re	bou	ınds							
##	Player		fg	fga	fg	fga	ft	fta	of	de	tot	pf	tp	a	to	b	s	min
30	Kurtz, Jacob	f	3	6	0	0	0	0	3	5	8	4	6	2	2	0	0	36
21	Horford, Jon	C	5	9	3	6	4	4	0	7	7	2	17	0	2	3	1	31
00	Hill, Kasey	g	1	9	0	1	0	0	1	1	2	3	2	8	2	0	1	33
01	Carter, Eli	g	8	9	3	4	2	2	0	1	1	5	21	2	3	0	1	29
	Frazier, Michael	g	6			2	0	0	0		2	0	13	1	1	1	2	36
	Robinson, Devin	-	1	3	1	3	1	2	0	1	1	2	4	1	2	1	2	16
11	Chiozza, Chris		2	3	0	1	0	1	0	0	0	1	4	1	1	0	1	19
14	Edwards, Lexx		0	0	0	0	0	0	0	0	0	1	0	0	0	0	0	0+
	TEAM								1	2	3							
	Totals	26	5	50	8	17	7	9	5	19	24	18	67	15	13	5	8	200

TOTAL FG% 1st Half: 14-23 60.9% 2nd Half: 12-27 44.4% Game: 52.0% 3-Pt. FG% 1st Half: 3-8 37.5% 2nd Half: 5-9 55.6% FThrow % 1st Half: 2-3 66.7% 2nd Half: 5-6 83.3% Game: 47.1%

Officials: Pat Adams, Joe Lindsay, Ron Groover

Attendance: 11156

Score by Periods 2nd 48 69 33 34 67 Florida

Points in the paint-UM 22,UF 30. Points off turnovers-UM 12,UF 18. 2nd chance points-UM 7,UF 2. Fast break points-UM 8,UF 6. Bench points-UM 25,UF 8. Score tied-3 times. Lead changed-5 times. Last FG-UM 2nd-00:16, UF 2nd-01:01. Largest lead-UM by 3 2nd-03:25, UF by 15 2nd-17:05 UM led for 01:29. UF led for 37:42. Game was tied for 00:47.

RV Miami 77, Charlotte 58 Game 5 11-23-14 TD Arena

Miami 5-0 tot-fa 3-pt rebounds ## Player fg fg a fg fg a ff fta of de tot pf tp
02 Joe Thomas f 0 1 0 0 0 0 2 1 3 0 0
23 Tonye Jekiri c 3 5 0 0 5 5 2 5 7 2 11
10 Sheldon McCellan g 9 15 0 2 1 1 3 5 8 3 19 **a to b s i**2 0 0 1
1 0 2 0
3 3 0 1 13 Angel Rodriguez g 4 12 1 5 4 5 0 2 2 4 13 20 Manu Lecomte g 6 13 3 10 0 0 0 0 0 0 0 15 00 JaQuan Newton 1 3 0 0 1 4 1 2 3 0 3 12 James Palmer 5 7 2 3 0 0 1 1 2 3 0 3 12 20 0 0 0 1 2 2 3 2 4 5 3 1 5 2 0 0 1 3 2 0 1 30 36 14 0 12 1 1 0 1 23 2 4 0 0 0 0 14 TFAM 30 60 6 22 1115 11 21 32 11 77 17 9 3 10 200 Totals

TOTAL FG% 1st Half: 15-31 48.4% 2nd Half: 15-29 51.7% Game: 50.0% 3-Pt. FG% 1st Half: 4-14 28.6% 2nd Half: 2-8 25.0% FThrow % 1st Half: 4-6 66.7% 2nd Half: 7-9 77.8%

Charlotte 3-1 tot-fg 3-pt rehounds
 LANDITUGE 5-1
 TOT-TG 3-PT
 rebounds
 TOT-TG 3-PT
 rebounds
 TOT-TG 3-PT
 < Totals 24 55 6 15 4 8 12 21 33 13 58 8 19 4 5 200

TOTAL FG% 1st Half: 12-26 46.2% 2nd Half: 12-29 41.4% Game: 43.6% 3-Pt. FG% 1st Half: 4-8 50.0% 2nd Half: 2-7 28.6% FThrow % 1st Half: 3-6 50.0% 2nd Half: 1-2 50.0% Game: 40.0% Game: 50.0%

Officials: John Higgins, Kelly Self, Tony Greene Attendance: 1532

Score by Periods 2nd Total 38 31 39 27 Charleston Classic Championship

Points in the paint-UM 44,CHA 30. Points off turnovers-UM 27,CHA 7. 2nd chance points-UM 21,CHA 10. Fast break points-UM 8,CHA 4. Bench points-UM 19,CHA 22. Score tied-6 times. Lead changed-6 times. Last FG-UM 2nd-00:14, CHA 2nd-02:49. Largest lead-UM by 23 2nd-08:12, CHA by 2 1st-13:13. UM led for 31:31. CHA led for 05:12. Game was tied for 03:03.

#17/20 Miami 77, Charlotte 74 Game 6 Halton Arena, Charlotte, N.C. 11-25-14

Miami 6-0		t-fg							nds							
## Player	fg	fga	fg	fga	ft	fta	of	de	tot	pf	tp	a	to	b	S	min
02 Joe Thomas f	0	0	0	0	0	0	0	0	0	1	0	0	1	0	0	13
23 Tonye Jekiri c	2	3	0	0	0	2	5	8	13	5	4	1	1	1	0	32
10 Sheldon McClellan g	11	17	5	7	4	4	1	10	11	1	31	3	3	0	2	34
13 Angel Rodriguez g			4	7	0	1	0	2	2	3	14	6	2	0	1	37
20 Manu Lecomte g	7	13	4	5	0	0	1	0	1	1	18	1	2	0	1	36
00 Ja'Quan Newton	0	1	0	0	0	0	0	0	0	2	0	0	0	0	0	7
12 James Palmer	1	4	0	2	1	2	0	2	2	2	3	0	2	1	0	21
22 Omar Sherman	3	7	1	2	0	0	1	4	5	2	7	1	0	0	0	20
TEAM								1	1							
Total	29	57	14	23	5	9	8	27	35	17	77	12	11	2	4	200

TOTAL FG% 1st Half: 15-34 44.1% 2nd Half: 14-23 60.9% 3-Pt. FG% 1st Half: 7-14 50.0% 2nd Half: 7-9 77.8% FThrow % 1st Half: 1-2 50.0% 2nd Half: 4-7 57.1% Game: 50.9% Game: 60.9%

29 59 6 22 1019 9 22 31 11 74 17 8 2 4 200 Totals

TOTAL FG% 1st Half: 16-28 57.1% 2nd Half: 13-31 41.9% 3-Pt. FG% 1st Half: 4-11 36.4% 2nd Half: 2-11 18.2% FThrow % 1st Half: 1-4 25.0% 2nd Half: 9-15 60.0% Game: 27 3%

Technical fouls: Miami-None. Charlotte-None.

Score by Periods 38 39 37 37 Charlotte

Points in the paint-UM 24,CHA 44. Points off turnovers-UM 10,CHA 10. 2nd chance points-UM 9,CHA 12. Fast break points-UM 6,CHA 10. Bench points-UM 10,CHA 25. Score tied-0 times. Lead changed-3 times. Last FG-UM 2nd-05:20, CHA 2nd-01:04. Largest lead-UM by 13 2nd-05:20, CHA by 9 1st-07:36. UM led for 21:50. CHA led for 17:54. Game was tied for 00:15.

BankUnited Center 11-28-14

## Player		fg	fga	fg	fga	ft	fta	of	de	tot	pf	tp	a	to	b	s	min
10 Boyanov	, Georgi f	3	4	1	2	1	2	3	3	6	2	8	0	1	0	1	22
24 Ferguso						2	3	9	5	14	2	12	1	1	0	0	24
01 William:	s, Ken g	7	19	2	9	0	0	1	3	4	0	16	2	0	1	4	31
04 Stevens, I		6	12	0	2	0	0	0		3	4	12	5	2	0	0	36
22 Brown,	John g	1	5	0	0	0	0	1	0	1	1	2	3	1	0	2	22
02 Johnson	, Taishaun	5	10	1	3	2	3	0	2	2	5	13	0	0	0	0	20
05 Lewis, A	bdul	4	9	0	1	2	6	3	4	7	2	10	0	1	0	0	22
20 Whitting	ham, Tafari	1	5	0	1	0	0	1	0	1	1	2	0	0	1	0	9
32 Karazsia	, Austin	0	0	0	0	0	0	0	0	0	2	0	0	0	0	0	4
33 Andjusio	, Luka	0	1	0	0	0	0	0	1	1	0	0	0	0	0	0	10
TEAM								4		4							
Totals		32	79	4	18	7	14	22	21	43	19	75	11	6	2	7	200
TOTAL FG%	1st Half:	10-3	32 31	1.3	% 2	nd	l Halt	f: 22	2-47	46.	8%		Ga	ame	: 4	0.	5%
3-Pt. FG%	1st Half:	0-9	0.0%	6	2	nd	l Halt	f: 4-	94	4.49	6		Ga	ame	2: 2	2.	2%

	nmi 7-0			t-fg							nds							
	Player		fg	fga	fg	fga	ft	fta	of	de	tot	pf	tp	a	to	b	s	min
02	Joe Thomas	f	1	1	0	0	0	2	1	1	2	1	2	1	0	0	0	13
23	Tonye Jekiri	C	4	7	0	0	5	6	2	6	8	3	13	8	2	5	0	30
10	Sheldon McClellan	q	6	6	1	1	4	4	0	2	2	1	17	2	1	0	0	29
13	Angel Rodriguez	q	2	7	1	2	2				3		7	1	3	0	2	24
20	Manu Lecomte	g	3	6	2	3	6	6	1	2	3	1	14	5	0	0	1	28
00	Ja'Quan Newton	-	2	3	0	0	1	2	0	1	1	1	5	0	1	0	0	17
01	Deandre Burnett		4	9	2	4	0	0	1	1	2	0	10	0	0	1	0	16
12	James Palmer		3	7	0	3	0	1	2	2	4	0	6	3	0	1	0	23
22	Omar Sherman		6	11	1	3	0	0	1	6	7	3	13	1	2	1	0	20
	TEAM									3	3							
	Totals		31	57	7	16	18	23	8	27	35	11	87	21	9	8	3	200

TOTAL FG% 1st Half: 18-30 60.0% 2nd Half: 13-27 48.1% 3-Pt. FG% 1st Half: 4-7 57.1% 2nd Half: 3-9 33.3% FThrow% 1st Half: 3-5 60.0% 2nd Half: 15-18 83.3% Game: 54.4% Game: 43.8%

Technical fouls: USA-Johnson, Taishaun. Miami-None. Attendance: 4267

Score by Periods Total Miami 43 44 87

Points in the paint-USA 40,UM 40. Points off turnovers-USA 6,UM 7. 2nd chance points-USA 13,UM 12. Fast break points-USA 6,UM 3. Bench points-USA 25,UM 34. Score tied-0 times. Lead changed-0 times. Last FG-USA 2nd-00:30, UM 2nd-02:02 Largest lead-USA None, UM by 24 1st-04:24. USA led for 00:00. UM led for 39:10. Game was tied for 00:50.

#17/20 Miami 87, South Alabama 75 Game 7

So. Alabama 1-3 ## Player		t-fg fga							nds		tn	a	to	h	s	min
10 Boyanov, Georgi f		4				2	3		6		8	0	1	0	1	22
24 Ferguson, Dionte f				0	ż		9		14		12	1	i	Ô	Ó	24
		19				0		3	4		16	ż	ó	1	4	31
04 Stevens, Barrington g					0	0	0	3	3	4	12	5	2	0	0	36
	1	5		0	0	0	1	0	1	1	2	3	1	Ō	2	22
02 Johnson, Taishaun		10	1	3	2	3	0	2	2	5	13	0	0	0	0	20
05 Lewis, Abdul	4	9	0	1	2	6	3	4	7	2	10	0	1	0	0	22
20 Whittingham, Tafari	1	5	0	1	0	0	1	0	1	1	2	0	0	1	0	9
32 Karazsia, Austin	0	0	0	0	0	0	0	0	0	2	0	0	0	0	0	4
33 Andjusic, Luka	0	1	0	0	0	0	0	1	1	0	0	0	0	0	0	10
TEAM							4		4							
Totals	32	79	4	18	7	14	22	21	43	19	75	11	6	2	7	200
TOTAL FG% 1st Half: 1	10-	32 3	1.3	%	2nd	l Hal	f: 2	2-47	46.	8%		G	ame	: 4	0.5	5%

F Throw % 1st Half: 1-6 16.7% 2nd Half: 6-8 75.0% Game: 50.0%

South Alabama- Johnson (fouled out)

20/21 Miami 70, Savannah State 39 Game 11 12-08-14 **BankUnited Center**

Green Bay 68, No. 15 Miami 55 **Game 10** 12-06-14 **BankUnited Center**

Green Bay 6-2	to	t-fq	3-	pt			rel	bou	nds							
## Player	fg	fga	fg	'fga	ft	fta	of	de	tot	pf	tp	a	to	b	S	min
04 FOUSE, Jordan *	1	1	0	0	1	2	2	6	8	3	3	3	1	2	3	34
12 LOVE, Carrington *	6	11	1	3	7	8	2	7	9	3	20	3	5	2	4	36
15 MAYS, Greg *	5	12	0	2	0	2	1	1	2	2	10	1	3	0	1	34
24 SYKES, Keifer *	5	15	1	6	7	8	0	7	7	0	18	2	2	0	1	36
45 LOWE, Kenneth *	4	7	0	0	0	0	1	2	3	4	8	2	1	0	0	20
02 BOTZ, Turner	0	2	0	2	0	0	0	0	0	0	0	0	0	0	0	3
03 SMALL, Khalil	0	1	0	0	0	0	1	1	2	1	0	1	0	0	0	7
23 FRANCIS, Daeshon	0	1	0	0	0	0	1	1	2	1	0	0	0	0	0	11
34 MCKINNIE, Alfonzo	2	5	1	1	0	2	1	5	6	5	5	0	0	0	0	12
50 UWADIAE, Henry	2	2	0	0	0	1	2	1	3	1	4	0	1	1	0	7
TEAM							2	2	4							
Totals	25	57	3	14	15	23	13	33	46	20	68	12	13	5	9	200
TOTAL FG% 1st Half:	11-3	34 32	2.4	% 2	2nd	Hal	f: 14	4-23	60.	9%		Ga	me	: 4	3.9	%
3-Pt. FG% 1st Half: 2	2-10	20.	0%	5 2	2nd	Hal	f: 1-	4 2	5.0%	ó		Ga	me	: 2	1.4	%

1st Half: 1-5 20.0% 2nd Half: 14-18 77.8%

Game: 65.2%

Miami 9-1

Miami 8-1		t-fg							nds							
## Player	fg	fga	fg	fga	ıft	fta	of	de	tot	pf	tp	a	to	b	S	min
02 Joe Thomas *	2	3	0	0	0	2	4	9	13	2	4	2	0	1	0	19
10 Sheldon McClellan *	7	16	1	3	1	2	2	6	8	4	16	1	0	0	0	33
13 Angel Rodriguez *	2	15	1	6	7	8	0	1	1	5	12	3	3	0	2	35
20 Manu Lecomte *	0	2	0	1	0	0	0	0	0	2	0	0	3	0	1	17
23 Tonye Jekiri *	1	2	0	0	0	0	1	2	3	2	2	1	1	1	0	29
00 Ja'Quan Newton	0	2	0	1	0	0	0	0	0	0	0	0	1	0	0	4
01 Deandre Burnett	8	16	3	8	2	4	1	2	3	1	21	0	1	1	2	29
05 Davon Reed	0	1	0	0	0	0	0	0	0	2	0	0	0	0	1	8
12 James Palmer	0	2	0	1	0	0	0	0	0	2	0	2	1	0	0	16
22 Omar Sherman	0	2	0	0	0	0	3	1	4	0	0	0	1	2	0	10
TEAM							2	3	5				1			
Totals	20	61	5	20	10	16	13	24	37	20	55	9	12	5	6	200
TOTAL FG% 1st Half: 1	% .	2nd	Halt	f: 1()-28	35.	7%		G	ame	2:3	2.8	3%			
3-Pt. FG% 1st Half: 3						Halt						G	ame	2: 2	5.0)%
F Throw % 1st Half: (2nd	Halt	f: 1()-13	76.	9%		G	ame	2: 6	2.5	%			

Officials: Lamar Simpson, Jerry Heater, Tony Chiazza Technical fouls: Green Bay-None. Miami-None. Attendance: 4735

Total Score by Periods 43 32 Green Bay 25 23 68 55 Miami Points in the paint-GB 32,UM 28. Points off turnovers-GB 17,UM 14. 2nd chance points-GB 10,UM 13. Fast break points-GB 6,UM 6. Bench points-GB 9,UM 21. Score tied-1 time. Lead changed-1 time. Last FG-GB 2nd-02:12, UM 2nd-01:01. Largest lead-GB by 16 2nd-09:30, UM by 4 1st-17:21. GB led for 34:20. UM led for 03:13. Game was tied for 02:07.

Savannah State 3-7 tot-fg 3-pt	rebounds	
## Player fg fga fg fg	aft fta of de tot pf tp	a to b s min
02 PINKETT, Khalen * 2 3 0 0	0 3 1 2 3 3 4	3 4 0 0 28
04 MUHAMMAD,Saadiq * 3 8 0 0	1 1 3 0 3 3 7	0 2 0 0 27
05 JENKINS, Javaris * 1 9 1 9	1 2 0 0 0 1 4	0 1 0 0 24
11 FRANCIS,Treyvon * 1 2 0 0	0 0 1 1 2 2 2	2 4 0 3 28
22 HALL,Terel * 0 3 0 0	0 0 0 1 1 2 0	0 2 0 0 17
00 NORMAN, Jamal 1 2 0 0	0 0 1 5 6 1 2	2 0 0 2 18
01 FENNER, Alante 3 9 2 3	0 0 1 2 3 4 8	0 1 0 2 25
03 CARTER, Whitley 1 1 1 1	0 0 0 1 1 0 3	2 1 0 0 6
10 BRYANT, Demarcus 3 8 3 7	00 00 0 2 9	1 2 0 0 15
55 PEARSON, Brian 0 1 0 0	00 10100	0 1 0 0 12
TEAM	1 3 4	1
Totals 15 46 7 20	2 6 9 15 24 18 39	10 19 0 7 200
TOTAL FG% 1st Half: 9-23 39.1%	2nd Half: 6-23 26.1%	Game: 32.6%
3-Pt. FG% 1st Half: 4-9 44.4%	2nd Half: 3-11 27.3%	Game: 35.0%
F Throw % 1st Half: 1-2 50.0%	2nd Half: 1-4 25.0%	Game: 33.3%

LU	L-IY	Э-	μι			16	υυu	IIUS							
	fga	fg	fga	ft	fta	of	de	tot	pf	tp	a	to	b	SI	min
0	1	0	0	1	2	2	4	6	2	1	0	0	0	3	23
4	5	1	1	6	6	2	2	4	3	15	3	2	0	2	29
4	12	4	9	5	5	0	1	1	1	17	4	3	1	2	29
5	7	4	6	1	1	0	4	4	2	15	0	3	0	0	32
4	6	0	0	0	2	1	8	9	1	8	3	2	1	1	27
1	1	0	0	0	0	0	0	0	0	2	0	0	0	1	6
1	4	0	1	2	2	1	1	2	0	4	0	2	0	0	15
0	2	0	1	0	0	0	1	1	1	0	1	1	0	2	14
1	2	0	1	0	0	1	0	1	0	2	0	2	0	1	11
1	1	0	0	4	5	0	1	1	1	6	0	0	0	0	14
						2	3	5				1			
21	41	9	19	19	23	9	25	34	11	70	11	16	2	12	200
9-20	45.	0%	2	nd	Half	: 12	2-21	57.	1%		Ga	ame	2: 5	1.2	%
4-9	44.4	%	2	nd	Half	: 5-	10	50.0	%		Ga	ame	: 4	7.4	%
12-1	15 80	0.0	% 2	nd	Half	: 7-	88	7.5%	ó		Ga	ame	2: 8	2.6	%
	fg 0 4 4 5 4 1 1 0 1 1 21 9-20 4-9	fg fga 0 1 4 5 4 12 5 7 4 6 1 1 1 4 0 2 1 2 1 1 21 41 9-20 45. 4-9 44.4	fg fgá fg 0 1 0 4 5 1 4 12 4 5 7 4 4 6 0 1 1 0 1 4 0 0 2 0 1 1 0 21 41 9 9-20 45.0% 4-9 44.4%	fg fga fg fga 0 1 0 0 4 5 1 1 4 5 1 1 4 5 7 4 6 4 6 0 0 1 1 0 0 1 4 0 1 0 2 0 1 1 2 0 1 1 1 0 0 21 41 9 19 9-20 45.0% 2 4-9 44.4% 2	fg fgá fg fga ft 0 1 0 0 1 4 12 4 9 5 5 7 4 6 1 1 1 0 0 0 1 1 0 0 0 1 1 0 0 0 1 1 0 0 0 1 2 0 1 0 1 2 0 1 0 1 1 0 0 4 21 41 9 19 19 2-20 45.0% 2nd 4-9 44.4% 2nd	fg fgá fg fg ft fta 0 1 0 0 1 1 6 4 12 4 9 5 5 5 7 4 6 1 1 1 0 0 0 2 1 1 0 0 0 0 1 4 0 1 2 0 1 2 0 1 0 0 1 2 0 1 0 0 1 1 0 0 4 5 21 41 9 1923 9-20 45.0% 2nd Halt 4-9 44.4% 2nd Halt	fg fga fg fga ft fta of 0 1 0 0 1 2 2 4 12 4 9 5 5 0 5 7 4 6 1 1 0 1 1 0 0 0 2 1 1 0 0 0 0 0 1 4 0 1 2 2 1 1 0 0 0 0 0 1 2 0 1 0 0 0 1 2 0 1 0 0 0 1 2 0 1 0 0 1 1 1 0 0 4 5 0 2 1 41 9 19 1923 9 9-20 45.0% 2nd Half: 1: 4-9 44.4% 2nd Half: 1:	fg fga fg fga ft fta of de 0 1 0 0 1 2 2 4 4 5 1 1 6 6 2 2 4 4 12 4 9 5 5 5 0 1 5 7 4 6 1 1 0 0 0 0 1 4 6 0 0 0 2 1 8 1 1 0 0 0 0 0 0 0 1 4 0 1 2 2 1 1 1 2 0 1 0 0 0 1 1 1 0 0 4 5 0 1 1 1 0 0 4 5 0 1 1 1 0 0 4 5 0 1 2 1 41 9 19 1923 9 25 9-20 45.0% 2nd Half: 12-21 4-9 44.4% 2nd Half: 5-10!	fg fga fg fga ft fta of de tot 0 1 0 0 1 2 2 4 6 5 1 1 6 6 2 2 4 4 12 4 9 5 5 0 1 1 5 7 4 6 1 1 0 4 4 6 0 0 0 2 1 8 9 1 1 0 0 0 0 0 0 0 1 1 0 0 1 1 2 0 1 0 0 1 0 1 1 1 0 0 4 5 0 1 1 1 0 0 4 5 0 1 1 1 0 0 4 5 0 1 1 1 0 0 4 5 0 1 1 1 0 0 4 5 0 1 1 1 0 0 4 5 0 1 1 1 0 0 4 5 0 1 1 1 0 0 4 5 0 1 1 1 0 0 4 5 0 1 1 1 0 0 4 5 0 1 1 1 0 0 4 5 0 1 1 1 0 0 4 5 0 1 1 1 0 0 4 5 0 1 1 1 0 0 4 5 0 1 1 1 0 0 4 5 0 1 1 1 1 0 0 4 6 5 0 1 1 1 1 0 0 4 6 5 0 1 1 1 1 0 0 4 6 5 0 1 1 1 1 0 0 4 6 5 0 1 1 1 1 0 0 4 6 5 0 1 1 1 1 0 0 4 6 5 0 1 1 1 1 0 0 1 0 1 1 1 1 0 0 4 6 5 0 1 1 1 1 0 0 1 0 1 1 1 1 0 0 4 6 1 0 1 1 1 1 0 0 1 0 1 1 1 1 0 0 4 6 1 0 1 1 1 1 0 0 1 0 1 1 1 1 0 0 1 0 1 1 1 1 0 0 1 0 1	fg fgá fg fga ft fta of de tot pf 0 1 0 0 1 2 2 4 6 2 4 5 1 1 6 6 2 2 4 3 4 12 4 9 5 5 0 1 1 1 1 5 7 4 6 1 1 1 0 4 4 2 4 6 0 0 0 2 1 8 9 1 1 1 0 0 0 0 0 0 0 0 0 1 4 0 1 2 2 1 1 2 0 2 0 1 0 0 0 1 1 1 1 2 0 1 0 0 1 0 1 0 1 1 0 0 4 5 0 1 1 1 0 0 4 5 0 1 1 1 1 0 0 4 5 0 1 1 1 1 0 0 4 5 0 1 1 1 1 0 0 4 5 0 1 1 1 1 0 0 4 5 0 1 1 1 1 0 0 4 5 0 1 1 1 1 0 0 4 5 0 1 1 1 1 0 0 4 5 0 1 1 1 1 0 0 4 5 0 1 1 1 1 0 0 4 5 0 1 1 1 1 1 1 2 1 1 1 1 1 1 2 1 1 1 1 1 1	fg fgá fg fga ft fta of de tot pf tp 0 1 0 0 12 2 4 6 2 1 4 5 1 1 6 6 2 2 4 3 15 4 12 4 9 5 5 0 1 1 1 17 5 7 4 6 1 1 1 0 4 4 2 15 4 6 0 0 0 2 1 8 9 1 8 1 1 0 0 0 0 0 0 0 0 0 2 1 4 0 1 2 2 1 1 2 0 4 0 2 0 1 0 0 0 1 1 1 0 1 2 0 1 0 0 1 0 1 0 2 1 1 0 0 4 5 0 1 1 1 0 2 2 1 1 0 0 1 0 1 0 2 1 1 0 0 4 5 0 1 1 1 0 2 3 3 5 21 41 9 19 1923 9 25 34 11 70 9-20 45.0% 2nd Half: 12-21 57.1% 4-9 44.4%	fg fga fg fga ft fta of de tot pf tp a 0 1 0 0 1 2 2 4 6 2 1 0 1 5 35 4 12 4 9 5 5 0 1 1 1 1 77 4 5 7 4 6 1 1 0 4 4 2 15 0 5 7 4 6 1 1 0 4 4 2 15 0 0 0 0 0 0 0 0 0 2 0 0 1 1 0 0 0 0 0 0 0 0 0 0 0 2 0 0 0 0 0 2 0 0 0 0 0 0 0 0 0 0 0 0 0 0 0 0	fg fga fg fga ft fta of de tot pf tp a to 0 1 0 0 1 2 2 4 6 2 1 0 0 0 1 2 3 4 5 2 1 0 0 4 5 1 1 6 6 2 2 4 3 15 3 2 4 12 4 9 5 5 0 1 1 1 1 17 4 3 3 5 7 4 6 1 1 0 4 4 2 15 0 3 5 7 4 6 1 1 0 4 4 2 15 0 3 3 2 1 1 0 0 0 0 0 0 0 0 0 2 0 0 0 0 2 0 0 0 0 0 0 0 0 0 0 0 0 0 0 0 0 0 0	fg fgá fg fga ft fta of de tot pf tp a to b 0 1 0 0 1 2 2 4 6 2 1 0 3 2 0 0 3 2 0 4 3 15 3 2 0 4 5 1 1 6 6 2 2 4 3 15 3 2 0 2 4 4 3 15 3 2 0 4 12 4 9 5 5 0 1 1 1 1 17 4 3 1 1 5 7 4 6 11 0 4 4 2 15 0 3 0 1 0 0 0 2 1 8 9 1 8 3 2 1 1 1 0 0 0 0 0 0 0 0 0 2 0 0 0 0 0 0 0 0	fg fga fg fg aft fta of de tot pf tp a to b s in the sign of the sign

rehounds

Officials: Tim Comer, Anthony Franklin, Earl Walton Technical fouls: Savannah State-None. Miami-None.

tot-fa 3-nt

Attendance: 42/4			
Score by Periods	1st	2nd	Tota
Savannah State	23	16	39
Miami	34	36	70

Points in the paint-SSUM 12,UM 18. Points off turnovers-SSUM 17,UM 19. Tollis if the paint-350M 12,0M 11. Fast break points-SSUM 7,0M 19. 2nd chance points-SSUM 7,0M 11. Fast break points-SSUM 5,0M 4. Bench points-SSUM 22,0M 14. Score tied-0 times. Lead changed-0 times. Last FG-SSUM 2nd-00:43, UM 2nd-01:04. Largest lead-SSUM None,0W by 33 2nd-02:27. SSUM led for 00:00. UM led for 39:34. Game was tied for 00:25.

#15 Miami 70, #24/25 Illinois 61 **BankUnited Center** 12-02-14

Illinois 6-1		to	t-fg	3-	pt			re	bou	nds							
## Player		fg	fga	fg	fga	ft	fta	of	de	tot	pf	tp	a	to	b	s	min
32 Egwu, Nnanna	C	4	11	0	3	0	0	3	6	9	4	8	0	2	1	0	35
03 Starks, Ahmad	g	1	10	1	7	0	0	0	1	1	2	3	1	1	0	0	27
11 Cosby, Aaron	g	1	10	1	6	0	0	2	1	3	4	3	1	0	0	0	23
21 Hill, Malcolm	g	5	10	1	3	2	5	2	4	6	2	13	3	3	0	0	27
24 Rice, Rayvonte	ğ	8	16	2	6	4	5	5	7	12	2	22	1	0	0	0	34
01 Tate, Jaylon	-	0	0	0	0	2	2	0	0	0	2	2	1	1	0	0	13
12 Black, Leron		1	3	0	0	0	0	1	1	2	4	2	0	0	0	0	8
25 Nunn, Kendrick		3	6	2	5	0	0	0	4	4	0	8	0	0	0	1	29
31 Colbert, Austin		0	3	0	0	0	0	1	1	2	0	0	0	0	0	0	4
TEAM								2	3	5							
Totals		23	69	7	30	8	12	16	28	44	20	61	7	7	1	1	200

TOTAL FG% 1st Half: 9-36 25.0% 2nd Half: 14-33 42.4% Game: 33.3% 1st Half: 3-17 17.6% 1st Half: 3-6 50.0% 2nd Half: 4-13 30.8% Game: 23.3% 2nd Half: 5-6 83.3% Game: 66.7%

	ami 8-0					pt					nds							
##	Player		fg	fga	fg	fga	ft	fta	of	de	tot	pf	tp	a	to	b	s	min
02	Joe Thomas	f	0	1	0	0	2	2	0	0	0	0	2	0	0	0	0	11
	Tonye Jekiri		3	6	0	0	0	0	3	6	9	4	6	2	1	2	0	29
10	Sheldon McClellan	g	5	10	2	4	2	2	1	8	9	2	14	2	0	0	0	37
13	Angel Rodriguez	q	2	9	1	5	4	6	0	6	6	2	9	5	3	0	3	32
20	Manu Lecomte	ğ	4	8	2	5	5	7	2	1	3	3	15	1	0	0	0	35
00	Ja'Quan Newton		0	0	0	0	0	0	0	2	2	2	0	1	0	0	0	5
01	Deandre Burnett		7	16	3	10	2	2	1	7	8	0	19	0	0	0	1	24
12	James Palmer		0	2	0	1	0	0	0	0	0	0	0	0	0	0	0	9
22	Omar Sherman		1	6	1	5	2	2	0	1	1	3	5	1	0	1	0	18
	TEAM								3	3	6				1			
	Totals		22	58	9	30	17	721	10	34	44	16	70	12	5	3	4	200

TOTAL FG% 1st Half: 10-26 38.5% 2nd Half: 12-32 37.5% Game: 37 9% 3-Pt. FG% 1st Half: 5-14 35.7% 2nd Half: 4-16 25.0% FThrow % 1st Half: 12-12 100% 2nd Half: 5-9 55.6% Game: 30.0%

Officials: Bill Covington Jr., Mike Eades, Sean Hull

Score by Periods 1st 2nd Total 37 33 24 37

EVII 6 A

Points in the paint-ILL 26,UM 24. Points off turnovers-ILL 2,UM 9. 2nd chance points-ILL 21,UM 8. Fast break points-ILL 7,UM 0. Bench points-ILL 12,UM 24. Score tied-2 times. Lead changed-1 time. Last FG-ILL 2nd-01:08, UM 2nd-02:45. Largest lead-ILL by 3 1st-19:37, UM by 13 1st-00:26. ILL led for 00:54. UM led for 37:09. Game was tied for 01:57.

Eastern Ky. 72, 18/19 Miami 44 **Game 12** 12-19-14 BankUnited Center

EKU 6-4	tot-		3-						nas							
## Player	fg	fga		fga	ft	fta	of	de	tot	pf	tp	a	to	b	S	min
42 STUTZ, Eric	f 6	10	1	1	0	1	3	6	9	2	13	5	2	1	1	31
02 WALDEN, Corey	q 7	12	2	5	2	2	1	4	5	4	18	2	1	0	2	34
03 RICHARDSON, D	g 2	4	1	2	0	0	0	4	4	1	5	1	3	0	0	28
11 BABB-HARRISON	lg 2	7	0	2	0	0	1	1	2	3	4	1	0	0	0	21
22 KNIPP, Timmy	g 6	12	5	9	0	0	1	3	4	1	17	3	2	0	1	36
04 MATTHEWS, Tom	ı 0	0	0	0	0	0	0	0	0	0	0	0	0	0	0	0+
05 McGLONE, Isaac	4	4	4	4	0	1	0	2	2	4	12	3	0	0	1	25
32 POWELL, Ja'Mill	1	6	1	3	0	0	2	2	4	3	3	1	1	0	0	18
33 MUFF, Deverin	0	0	0	0	0	0	0	0	0	1	0	0	0	0	0	7
TEAM							3	4	7							
Totals	28	55	14	26	2	4	11	26	37	19	72	16	9	1	5	200
TOTAL FG% 1st Halt	f: 11-	27 4	0.79	% 2	2nd	Halt	f: 17	7-28	60.	7%		G	ame	e: 5	0.9	1%
3-Pt. FG% 1st Half	f: 5-1	2 41.	7%	2	2nd	Halt	f: 9-	14	64.3	%		G	ame	e: 5	3.8	1%
F Throw % 1st Halt	f: 0-1	0.09	6	2	2nd	Half	f: 2-	3 6	6.7%	Ď		G	ame	e: 5	0.0	1%

Mi	ami 9-2	to	ot-f	fg	3-	pt			re	bou	nds							
##	Player		fg	fga	fg	fga	ft	fta	of	de	tot	pf	tp	a	to	b	s	min
02	Joe Thomas	f	1	2	0	0	0	1	1	1	2	Ō	2	0	2	0	0	20
23	Tonye Jekiri	C	0	1	0	0	2	2	0	6	6	2	2	0	1	0	1	18
10	Sheldon McClellan	q	4	9	3	7	3	6	0	1	1	4	14	1	3	0	0	32
13	Angel Rodriguez	g	0	6	0	5	1	3	1	0	1	3	1	2	2	0	2	28
20	Manu Lecomte	g	3	9	1	5	0	0	0	2	2	1	7	3	1	0	0	33
00	Ja'Quan Newton	-	0	1	0	0	2	2	1	1	2	2	2	3	0	1	0	19
01	Deandre Burnett		3	9	3	8	0	0	1	4	5	1	9	0	1	0	2	24
05	Davon Reed		1	3	1	2	4	4	2	2	4	2	7	0	3	0	0	18
12	James Palmer		0	0	0	0	0	0	0	1	1	0	0	0	1	0	0	4
22	Omar Sherman		0	1	0	0	0	0	0	0	0	1	0	0	0	2	0	4
	TFAM								2		2							

Totals 12 41 8 27 1218 8 18 26 16 44 9 14 3 5 200 TOTAL FG% 1st Half: 6-19 31.6% 2nd Half: 6-22 27.3% Game: 29.3% 3-Pt. FG% 1st Half: 4-11 36.4% 2nd Half: 4-16 25.0% Game: 29.6% FThrow % 1st Half: 9-13 69.2% 2nd Half: 3-5 60.0% Game: 66.7%

Officials: Bill Covington, Jr., Jerry Heater, Chuck Jones Technical fouls: Eastern Kentucky-None. Miami-None. Attendance: 4467

Score by Periods 2nd Total Eastern Kentucky 25 19 44 Game Time: 1:51

Points in the paint-EKU 24,UM 6. Points off turnovers-EKU 20,UM 2. 2nd chance points-EKU 14,UM 2. Fast break points-EKU 2,UM 2. Bench points-EKU 15,UM 18. Score tied-1 time. Lead changed-0 times. Last FG-EKU 2nd-01:33, UM 2nd-01:58 Largest lead-EKU by 28 2nd-00:53, UM None. EKU led for 38:19. UM led for 00:00. Game was tied for 01:16.

UNIVERSITY OF MIAMI

GAME 14 | VS. VIRGINIA - Page 11

Providence 76, RV/RV Miami 62 Game 12 12-22-14 Barclays Center, Brooklyn, N.Y.	Miami 67, College of Charleston 40 Game 13 12-30-14 BankUnited Center	Miami vs. 3/3 Virginia Game 14 1-3-15 BankUnited Center
## Player fg fga fg fga ft fta of de tot pf tp 22 Omar Sherman f 3 7 0 3 0 2 1 1 2 1 6 0 0 0 0 19 23 Tonye Jekiri c 4 7 0 0 0 4 4 3 7 1 0 2 12 2 3 0 1 35 10 Sheldon McClellan g 6 15 3 7 4 4 0 2 2 3 10 3 2 38 13 Angel Rodriguez g 6 15 3 7 4 4 0 0 2 0 1 9 4 3 0 2 38 20 Manu Lecomte g 0 5 0 4 0 0 0 0 0 1 0 1 1 0 0 1 2 0 2 3 38 20 Manu Lecomte g 0 5 0 4 0 0 0 0 0 0 3 1 1 1 0 0 1 5 00 Ja'Quan Newton 1 2 0 0 1 1 0 0 0 0 0 3 1 1 1 0 0 1 5 00 Ja'Quan Newton 1 2 0 0 0 1 1 0 0 0 0 18 02 Joe Thomas 1 1 0 0 0 0 0 1 1 2 0 2 1 0 0 0 18 02 Joe Thomas 1 1 0 0 0 0 0 1 1 2 0 2 1 0 0 0 10 12 James Palmer 0 0 0 0 0 0 0 0 3 0 2 2 3 0 1 0 0 10 12 James Palmer 0 0 0 0 0 0 0 0 0 3 0 2 2 1 0 0 0 10 12 James Palmer 0 0 0 0 0 0 0 0 0 0 0 0 0 0 0 0 0 0 0	## Player 00 Gilmore, Donovan * 0 0 0 0 0 0 0 3 3 1 0 0 0 0 0 8 11 Baru, Adjehi * 1 5 0 0 0 0 0 0 4 4 2 7 0 4 0 1 34 22 Stitt, Anthony * 3 10 1 4 0 0 0 4 4 2 7 0 4 0 1 34 24 Barry, Canyon * 0 4 0 1 0 0 1 6 7 2 0 3 0 0 0 3 25 Sitt, Anthony * 3 10 1 4 0 0 0 4 4 2 7 0 4 0 1 34 24 Barry, Canyon * 0 4 0 1 0 0 1 6 7 2 0 3 0 0 0 3 25 Sitt, Anthony * 3 10 1 4 0 0 0 1 6 7 2 0 3 0 0 0 3 25 Sitt, Anthony * 3 10 1 2 0 1 1 2 2 6 0 1 1 0 1 15 10 Branin, Pat 0 2 0 2 0 0 0 0 0 3 0 0 0 0 0 0 0 8 11 Bailey, Evan 0 0 0 0 0 0 0 1 1 0 0 0 0 0 0 0 9 12 Johnson, Cameron 3 7 1 2 0 0 1 2 3 1 7 1 2 0 0 0 0 2 13 Wishon, David 4 5 0 0 2 3 2 3 5 3 10 0 2 1 0 14 1EAM Totals 10TAL F6% 1st Half: 6-27 22.29% 2nd Half: 10-27 37.0% Game: 29.6% S-Pt. F6% 1st Half: 6-00.0% 2nd Half: 6-9 6.67% Game: 14.3% Game: 14.3% F1hrow % 1st Half: 0-0 0.0% 2nd Half: 6-9 6.67% Game: 6.6.7%	
Providence 10-3 tot-fg 3-pt rebounds ## Player fg fag fg fg aft ft of de tot pf tp a to b s min OBENTIL, Ben f 2 3 1 1 0 0 0 4 4 2 5 2 0 0 0 2 24 23 HBNTON, LaDontaef 10 19 2 5 3 5 0 5 5 3 25 0 2 0 1 39 33 DESROSIRS, Carson C 4 6 0 0 4 6 3 4 7 3 12 2 0 5 1 30 03 DUNN, Kris g 6 8 0 1 3 3 3 0 5 5 2 15 13 5 0 3 37 21 LINDSEY, Jalen g 1 3 1 3 0 0 0 0 1 1 0 3 0 1 0 0 15 13 CHUNV, Paschal 0 0 0 0 0 0 0 2 2 2 0 0 1 0 0 15 13 CHUNV, Paschal 0 0 0 0 0 0 0 2 2 2 0 0 1 0 0 0 5 14 24 24 CARTWRIGHT, Kyron 1 4 0 2 1 1 0 0 0 0 2 2 3 0 2 0 1 19 25 HARRIS, TJEF 5 10 0 0 3 3 1 2 3 3 1 3 1 1 0 1 2 2 3 12 LOMOMBA, Junior 0 0 0 0 0 0 0 0 0 0 0 0 0 0 0 0 0 0 0	Miami 10-3 tot-fg fg a fg fg a ft fta of de tot pf tp a fg fg a fg fg a ft fta of de tot pf tp a fg fg a fg fg a ft fta of de tot pf tp a fg fg a fg fg a ft fta of de tot pf tp a fg fg a fg fg a ft fta of de tot pf tp a fg fg a fg fg a ft fta of de tot pf tp a fg fg a fg fg a ft fta of de tot pf tp a fg fg a fg fg a ft fta of de tot pf tp a fg fg a fg fg a fg fg a ft fta of de tot pf tp a fg fg a fg fg a ft fta of de tot pf tp a fg fg a fg a fg fg a f	
Score by Periods 1st 2nd Total Miami 33 29 62 Providence 33 43 76 Points in the paint-UM 28, PC 48. Points off turnovers-UM 13, PC 13. 2nd chance points-UM 9, PC 9. Fast break points-UM 6, PC 20. Bench points-UM 8, PC 16. Score tied-2 times. Lead changed-6 times. Last FG-UM 2nd-01:45, PC 2nd-01:01. Largest lead-UM by 11st-18:44, PC by 17 2nd-04:42. UM led for 02:18. PC led for 36:57. Game was tied for 00:45.	Officials: Brian Dorsey, Tim Ebersole, Earl Watson Attendance: 4705 Score by Periods 1st 2nd Total Co. of Charleston 12 28 40 Miami 32 35 67 Points in the paint-COFC 22,UM 30. Points off turnovers-COFC 2,UM 13. 2nd chance points-COFC 12,UM 11. Fast break points-COFC 0,UM 4. Bench points-COFC 23,UM 28. Score tied-of times. Lead changed-0 times. Last FG-COFC 2nd-00:32, UM 2nd-04:33. Largest lead-COFC None, UM by 34 2nd-07:43. COFC Led fro 0200. UM led for 93:93. Game was tied for 00:25.	
Miami vs. Boston College Game 15 1-10-15 BankUnited Center	Miami at Duke Game 16 1-13-15 Durham, N.C.	Miami at Notre Dame Game 17 1-17-15 Notre Dame, Ind.



lead Coach Jim Larrañaga

Hometown: The Bronx, N.Y. | Head Coach: American International, 1977-79 | Bowling Green, 1986-97 | George Mason, 1997-2011 | Miami, 2011-present

LARRAÑAGA'S CAREER

Head Coach

2011-pres. Miami 1997-2011 George Mason

1986-97 Bowling Green

1977-79 American International

Assistant

1979-86 Virginia

Davidson 1971-76 Player / Coach

Geronemo Basketball Club (Belgium)

EDUCATION

Providence College, 1971, B.A. Economics Archbishop Malloy High School, 1967

NCAA APPEARANCES

1999 - George Mason

2001 - George Mason

2006 - George Mason (Final Four)

2008 - George Mason

2011 - George Mason

2013 - Miami (Sweet 16)

NIT APPEARANCES

1990 - Bowling Green 1991 - Bowling Green

1997 - Bowling Green

2002 - George Mason 2004 - George Mason

2009 - George Mason

2012 - Miami

PLAYING CAREER

Geronemo Basketball Club (Belgium) 1976-77 Providence College, 1967-71 Archbishop Molloy, 1963-67

MISCELLANEOUS

AP, Naismith, Henry Iba Coach of the Year, 2013 ACC Coach of the Year, 2013 Clair Bee Coach of the Year, 2006 CAA Coach of the Year, 2011, 1999

PERSONAL

Born: Oct. 2, 1949 Hometown: The Bronx, N.Y. Wife: Liz Sons: Jay and Jon

Jim Larrañaga was named the 12th head coach of the University of Miami men's basketball program on April 22, 2011.

After leading UM to the 2013 NCAA Sweet 16, and winning the school's first ACC regular season and tournament championships, Larrañaga was honored as the AP, Naismith, USBWA Henry Iba and ACC Coach of the Year. The Bronx native helped Miami to a No. 2 national ranking by both the AP and USA TODAY, and a No. 2 seed in the NCAA tournament. He is the 10th

coach in the last 10 years to lead two top-10 programs, as Miami was No. 2 on Feb. 18, 2013, and George Mason was No. 8 in the final Top 25 poll in 2006.

Larrañaga directed the Canes to a 27-point win over No. 1 Duke and three other 20+ point wins over ACC opponents that season, including North Carolina (+26), Florida State (+24) and Boston College (+22). UM's 29 overall and 15 ACC wins in 2012-13 were program-bests, as was the 14game winning streak and 13-0 start in conference play. Other program firsts include defeating all three teams in the North Carolina Triangle in the same season, beating a trio of teams in the Top 20 since joining the ACC and hosting five home sellouts at the BankUnited Center.

Individually, Coach L saw Shane Larkin earn the ACC Player of the Year and Lute Olson National Player of the Year awards, as well as All-American status and finalist nods for the Bob Cousy, John Wooden and James Naismith player of the year honors before declaring early for the 2013 NBA Draft. Larkin was also the ACC Tournament MVP, on the All-ACC Defensive team and a defensive All-American. Durand Scott was the ACC Defensive Player of the Year, three players - Larkin, Scott and Kenny Kadji - were listed on all-conference teams and four were on the ACC All-Tournament Team — Larkin, Scott, Julian Gamble and Trey McKinney Jones. All six seniors on the Sweet 16 team earned academic degrees from the University of Miami and one player was listed on the All-ACC Academic Team.

Larrañaga came to Miami after serving as the head coach at George Mason for 14 seasons. He guided that program to five NCAA Tournament appearances (1999, 2001, 2006, 2008, 2011) - including an unprecedented run to the 2006 Final Four that captured the nation's attention, defeating Michigan State, North Carolina, Wichita State and UConn along the way. Following that run, he was selected the 2006 Clair Bee Coach of the Year. Larrañaga built the GMU Patriots' program into a perennial contender in the highly-regarded Colonial Athletic Association, winning more games (273) than any other coach in program and conference history en

route to three conference titles (1999, 2001, 2008). A two-time CAA Coach of the Year honoree, Larrañaga earned the accolade in 2011, leading the Patriots to a 27-7 overall record and 16-2 conference mark en route to the CAA regularseason title and their fifth NCAA Tournament appearance under his leadership. Seeded a program-best eighth in the NCAA Tournament, George Mason rallied from a double-digit deficit to defeat ninth-seeded Villanova, 61-57, before falling to overall No. 1 seed Ohio State in the third round. In 2006, Larrañaga became the first coach at a mid-major school to take his team to the Final Four in 27 years and earned an at-large berth for a CAA team for the first time in 20 years. Along the way, he led Mason to a school record in wins, the school's first national ranking, George Mason's first appearance in the Top 10 and the school's first wins over Top 10 teams.

With 29 years of head coaching experience, the native of The Bronx, N.Y., previously served as the head coach at Bowling Green for 11 seasons (1986-1997) and at Division II American International for two seasons (1977-79). His first coaching opportunity came at Davidson College, where he served as an assistant coach to Terry Holland. Davidson captured three Southern Conference regular-season championships and an NIT berth in his five years there, and he compiled a 47-12 record doubling as the freshman team coach. In 1976, he left Davidson and spent one season as player-coach for the Geronemo Basketball Club in Belgium. A 1971 graduate of Providence College with a degree in economics, Larrañaga was a four-year letterman for the Friars. As the team captain in his senior season, he led Providence to a 20-8 record and an NIT appearance. He graduated as the school's fifth all-time leading scorer with 1,258 points and was selected in the sixth round of the draft by the Detroit Pistons of the National Basketball Association. He was the team's top scorer as a sophomore and junior and was named New England's Division I Sophomore of the Year in 1969. He was inducted into the Providence College Hall of Fame in 1991.

Larrañaga, 65, and his wife, Liz, have two sons - Jay, who played for his father at Bowling Green and is an assistant coach with the Boston Celtics, and Jon, who was a member of his father's George Mason teams from 1999-2003 - and four grandchildren.

LARRAÑAGA'S CAREER RECORDS School Years American International 1977-1979 Overall Conference 27-26 none

1986-1997 170-144 101-84 Bowling Green 1997-2<u>011</u> 273-164 165-79 George Mason Miami 2011-pres. 546-373 297-185 Overall

COACH JIM LARRAÑAGA AT A GLANCE

2013 AP Coach of the Year 2006 Clair Bee Coach of the Year 2013 ACC Coach of the Year 2013 NABC All-District II Coach 2001 & 1999 CAA Coach of the Year

1999 CAA Coach of the Year 1997 MAC Coach of the Year Eight 20-win seasons

2013 Naismith Coach of the Year 2013 Henry Iba Coach of the Year 2013 Adolph Rupp Cup Coach of the Year 2013 USBWA District IV Coach of the Year Six NCAA tournament appearances 2013, 2011, 2008, 2006, 2001, 1999 Seven postseason NIT appearances 2012, '09, '04, '02, '97, '91, '90

Conference

Post-

Coached Shane Larkin - ACC Player of the Year, ACC Tournament MVP, USBWA All-District, Sporting News All-American, finalist for Cousy, Naismith & Wooden awards, All-ACC First Team and All-ACC Defensive Team

Coached Durand Scott - ACC Defensive Player of the Year, ACC Tournament First Team, All-ACC Third Team

Coached George Evans, who was a three-time CAA Player of the Year, the CAA Rookie of the Year, a three-time CAA Defensive Player of the Year and on the CAA All-Defensive Team three times.

Six All-Atlantic Coast Conference selections

Four ACC All-Tournament team selections
Three coaches and two media ACC All-Defensive Team selections

28 All-Colonial Athletic Conference selections

Three AP All-America players

Nine CAA All-Defensive Team selections

Eight CAA All-Rookie Team selections

Three Dean Ehlers Award winners - given to the CAA player who best meets the criteria of academic achievement, leadership and community service. 12 All-MAC Conference selections

Coached Antonio Daniels - MAC Player of the Year and MAC Freshman of the Year Two MAC Freshman of the Year selections

Four MAC All-Freshman Team selections

LARRAÑAGA YEAR-BY-YEAR

Vanu	Cabaal	Overali		rence	POSI-
Year	School	W-L	W-L	Finish	Season
1977-78	American International	14-13			
1978-79	American International	13-13	10.6	2	
1986-87	Bowling Green	15-14	10-6	3	
1987-88	Bowling Green	12-16	7-9	t-5	
1988-89	Bowling Green	13-15	6-10	t-6	
1989-90	Bowling Green	18-11	9-7	t-3	NIT 0-1
1990-91	Bowling Green	17-13	9-7	t-4	NIT 0-1
1991-92	Bowling Green	14-15	8-8	5	
1992-93	Bowling Green	11-16	8-10	t-6	
1993-94	Bowling Green	18-10	12-6	t-2	
1994-95	Bowling Green	16-11	10-8	t-5	
1995-96	Bowling Green	14-13	9-9	t-6	
1996-97	Bowling Green	22-10	13-5	t-1	NIT 0-1
1997-98	George Mason	9-18	6-10	6	
1998-99	George Mason	19-11	13-3	1	NCAA 0-1
1999-00	George Mason	19-11	12-4	t-1	
2000-01	George Mason	18-12	11-5	3	NCAA 0-1
2001-02	George Mason	19-10	13-5	2	NIT 0-1
2002-03	George Mason	16-12	11-7	4	
2003-04	George Mason	23-10	12-6	3	NIT 2-1
2004-05	George Mason	16-13	10-8	6	
2005-06	George Mason	27-8	15-3	t-1	NCAA 4-1
2006-07	George Mason	18-15	9-9	5	
2007-08	George Mason	23-11	12-6	2	NCAA 0-1
2008-09	George Mason	22-11	13-5	2	NIT 0-1
2009-10	George Mason	17-15	12-6	4	CIT 0-1
2010-11	George Mason	27-7	16-2	1	NCAA 1-1
2011-12	Miami	20-13	9-7	t-4	NIT 1-1
2012-13	Miami	29-7	15-3	1	NCAA 2-1
2013-14	Miami	17-16	7-11	10	
2014-15	Miami	10-3			
	Overall	546-373	297-1	85	10-14

NON-CONFERENCE GAMES (10-3)

					Total		3-Poir	nt	F-Thro	W		Rebou	nds									
##	Player	gp-gs	min	avg	fg-fga	fg%	3fg-fga	3fg%	ft-fta	ft%	off	def	tot	avg	pf	dq	a	to	blk	stl	pts	avg
10	Sheldon McClellan	13-13	416	32.0	77-140	.550	18-44	.409	32-41	.780	15	56	71	5.5	26	0	29	21	0	12	204	15.7
13	Angel Rodriguez	13-13	398	30.6	52-144	.361	29-74	.392	44-59	.746	6	33	39	3.0	28	1	54	34	7	30	177	13.6
20	Manu Lecomte	13-13	363	27.9	47-97	.485	26-59	.441	13-15	.867	7	16	23	1.8	22	0	25	16	0	7	133	10.2
01	Deandre Burnett	9-0	172	19.1	28-77	.364	13-42	.310	15-22	.682	8	25	33	3.7	6	0	5	7	2	6	84	9.3
23	Tonye Jekiri	13-13	371	28.5	37-72	.514	0-0	.000	22-29	.759	35	86	121	9.3	41	2	25	20	23	5	96	7.4
22	Omar Sherman	13-1	223	17.2	29-65	.446	9-29	.310	8-11	.727	12	32	44	3.4	22	0	6	4	8	2	75	5.8
12	James Palmer	13-0	220	16.9	23-51	.451	11-28	.393	1-5	.200	5	12	17	1.3	11	0	13	16	5	3	58	4.5
00	Ja'Quan Newton	13-0	159	12.2	12-27	.444	0-1	.000	21-31	.677	2	8	10	8.0	11	0	15	10	1	5	45	3.5
05	Davon Reed	5-0	68	13.6	3-11	.273	1-6	.167	5-5	1.000	4	8	12	2.4	9	0	7	4	1	3	12	2.4
02	Joe Thomas	13-12	202	15.5	9-18	.500	0-0	.000	3-12	.250	16	24	40	3.1	12	0	6	5	3	5	21	1.6
11	Mike Fernandez	2-0	4	2.0	1-1	1.000	0-0	.000	0-0	.000	0	0	0	0.0	0	0	0	0	0	0	2	1.0
35	Chris Stowell	2-0	4	2.0	0-1	.000	0-0	.000	0-0	.000	0	0	0	0.0	1	0	1	0	0	0	0	0.0
_	Team										21	29	50					4				
	Total	13	2600		318-704	.452	107-283	.378	164-230	.713	131	329	460	35.4	189	3	186	141	50	78	907	69.8
	Opponents	13	2600		301-751	.401	76-244	.311	98-162	.605	158	299	457	35.2	227	4	146	157	40	72	776	59.7

CURRENT CANES VS. VIRGINIA

JEKIRI	Date	GS	Min	FG	FGA	Pct	3FG	FGA	Pct	FT	FTA	Pct	Off	Def	Tot	Avg	PF	F0	Α	TO	Blk	Stl	Pts	Avg
VIRGINIA	02-19-13		5	1	2	.500	0	0	.000	0	0	.000	0	0	0	1.4	0	0	0	0	0	0	2	1.0
at Virginia	02-26-14		22	1	3	.333	0	0	.000	2	4	.500	4	2	6	4.8	4	0	0	1	0	0	4	3.8
-																								
REED	Date	GS	Min	FG	FGA	Pct	3FG	FGA	Pct	FT	FTA	Pct	0ff	Def	Tot	Avg	PF	F0	Α	TO	Blk	Stl	Pts	Avg
at Virginia	02-26-14		16	1	8	.125	0	4	.000	0	2	.000	0	1	1	1.9	2	0	0	0	0	1	2	6.5
-																								
LECOMTE	Date	GS	Min	FG	FGA	Pct	3FG	FGA	Pct	FT	FTA	Pct	0ff	Def	Tot	Avg	PF	F0	Α	TO	Blk	Stl	Pts	Avg
at Virginia	02-26-14		28	1	5	.200	0	1	.000	1	2	.500	2	3	5	2.1	1	0	0	1	0	0	3	7.7

MIAMI VS. VIRGINIA (10-6)

MILVIMI A 2. A	IIIOIII	IA (IV V)	
Home: 6-0	Awa	ıy: 3-5	
Neutral: 1-1	Und	er Coach L:	1-2
Since rebirth in	1985.	8-6	
2/10/66	W	80-75	(h)
12/10/66	W	80-78	(a)
1/12/05	W	91-80	(a)
3/10/05	L	66-65	(n)
1/24/06	L	71-51	(a)
2/3/07	L	81-70	(a)
2/21/07	W	68-60	(h)
3/1/08	W	95-93	(h)
2/26/09	W	62-55	(a)
1/16/10	L	75-57	(a)
2/23/10	W	74-62	(h)
2/5/11 (OT)	W	70-68	(h)
3/10/11 (OT)	W	69-62	(n)
1/7/12	L	52-51	(a)
2/19/13	W	54-50	(h)
2/26/14	L	65-40	(a)

THE LAST TIME OUT (FEB. 26, 2014)

Recap: Despite holding ACC leader Virginia to 33 percent shooting in the first half, their second lowest first half field goal percentage in conference play, Miami fell on the road, 65-40. London Perrantes scored a career-high 15 points for Virginia. Perrantes hit all four of his 3-point attempts and Malcolm Brogdon also scored 15 points for Virginia (24-5, 15-1 Atlantic Coast Conference). The victory was Virginia's school-record 17th straight at home in conference play and assured them of one of the top two seeds in next month's conference tournament. Erik Swoope scored 13 points and Rion Brown had 12 for Miami (14-14, 5-10). The defending ACC regular season and tournament champions shot just 26 percent (12 of 46) and had their modest two-game winning streak snapped. Virginia used an early 10-2 run to open a 15-10 lead, and led 27-20 at halftime. Both teams shot poorly in the half, with Virginia making only 9 of 27 shots (33 percent), but five were 3-pointers. Miami was 8 for 25 in the half (32 percent) and missed all seven of its 3-point tries.

Noteworthy: Starting 5: Garrius Adams, Rion Brown, Erik Swoope, Raphael Akpejiori, Donnavan Kirk ... Miami's first points came on a Donnavan Kirk dunk at the 19:10 mark ... Miami held Virginia to 33 percent shooting from the field in the first half, their second lowest output of the year (30.4% vs. Duke) ... Erik Swoope has scored in double figures in consecutive games for the first time in the 2013-14 season (13 vs. Virginia, 14 vs. Boston College) ... Miami failed to make a three for only the second time in 2013-14, previously going scoreless from beyond the arc on 11/08/13 against St. Francis Brooklyn ... Rion Brown scored in double-figures (12) for the tenth straight game and 22nd time this season.

No. 12/11 Virginia 65, Miami 40 Game 28 2-26-14 John Paul Jones Arena

## Player 04 Raphael Akpejiorif 15 Erik Swoope f 22 Donnavan Kirk f 15 Rion Brown g 15 Garrius Adams g 05 Davon Reed 12 Justin Heller 20 Manu Lecomte 23 Tonye Jekiri TEAM Totals	0 1 2 5 2 7 5 12 0 4 1 8 0 1 1 5 1 3	fg fga ft fta 0 0 0 0 0 0 9 10 0 1 0 0 0 4 2 6 0 1 2 3 0 4 0 2 0 1 0 0 0 1 1 2 0 0 2 4 0 12 1627		a to b s min 0 1 1 0 27 0 0 0 2 25 0 2 0 0 19 1 1 1 0 39 2 2 0 1 23 0 0 0 1 16 0 0 0 0 1 0 1 0 0 28 0 1 0 0 22 3 8 2 4 200
TOTAL FG% 1st Half: 8 3-Pt. FG% 1st Half: 0 F Throw % 1st Half: 4	-7 0.0%	2nd Hal	f: 4-21 19.0% f: 0-5 0.0% f: 12-21 57.1%	Game: 26.1% Game: 0.0% Game: 59.3%
Virginia 24-5, 15-1 ## Player 25 Akil Mitchell f 10 Mike Tobey c 12 Joe Harris g 15 Malcolm Brogdon g 23 London Perrantes g 10 Justin Anderson 14 Maleek Frazier 15 Teven Jones 11 Evan Nolte 13 Anthony Gill 12 Rob Vozenilek 14 Caid Kirven 15 Union Stopers 15 Darion Atkins 16 Jeff Jones 17 EAM	tot-fg fg fga 1 2 1 4 9 4 9 5 5 5 1 5 0 0 1 1 2 2 4 0 0 0 1 0 1 0 0 1 2 0 0	3-pt fp fp ft fta 0 0 1 1 1 0 0 0 1 1 1 0 0 0 0 1 1 1 0 0 0 1 1 1 0 1	rebounds	a to b s min 0 3 0 0 28 0 1 1 0 1 24 5 1 0 0 28 2 1 0 2 32 0 1 1 1 1 17 0 1 0 0 0 0 3 1 0 0 0 0 3 1 0 0 0 0 0 2 0 0 0 0 0 0 0 0 0 0 0 0 0 0





DEANDRE BURNETT Redshirt Freshman | Guard | 6-2 | 195

Miami, Fla. | Carol City HS

"There's basketball terminology to describe Deandre to a tee — two words: Bucket getter. He gets buckets. He just knows how to score." - Coach L

- Name is Deandre, but goes by Dre.
- · Scorer's DNA.
- · Attack mentality off the dribble.
- A pure scorer who can fill it up from deep, knock down medium range jumpers, drive to the basket, hit floaters, and also finish in transition.
- Loves the gym and working on his game; wants to be a great player.
- · Coachable.
- Throws his body into gaps and creates contact. Crafty and strong.
- Possesses an array of shots layup, floater, pull up jumper, 3-pointer.
- Max bench: 315, up 85 pounds since his arrival. 185 Bench: 20x.
- Took advantage of redshirt year, and made both himself and others better.
- 2012 Parade All-American.
- In 2013-14 scored 16 points in 22 minutes in the exhibition game, then injured wrist before regular season opener, forcing redshirt season.
- In Spain in August 2014, was the team's second-leading scorer at 14.3 ppg in four contests.
- As a high school senior, averaged 37 ppg, 5 apg and 6 rpg.
- Dropped 25 points and dished 11 assists against Hialeah, when Coach L was watching in the stands.
- Notched 45 points three times in his final prep season.
- Brother Dalvin Cook is a freshman football player at Florida State.
- Favorites: Food: Chicken Ramen Noodles. Pro athlete: Dwyane Wade, Cuban dish: Rice and beans. Quote: Only the strong survive. Ice cream: Vanilla.
- Best advice received: Never give up. Why UM: To stay close to my family in Miami. Started playing basketball: Ninth grade. Dream job: Basketball analyst. Favorite UM athlete: Sean Taylor.

Burnett Season Highs

Points

Season: 21, vs. Green Bay, 12/6/14

Rebounds

Season: 8, vs. Illinois, 12/2/14

Assists

Season: 4, vs. Charleston, 12/30/14

Steals

Season: 2 (2x) last vs. Eastern Ky., 12/19/14

Blocked Shots

Season: 1 (2x) last vs. Green Bay, 12/6/14

Field Goals

Season: 8, vs. Green Bay, 12/6/14

Field Goal Attempts

Season: 16 (2x) last vs. Green Bay, 12/6/14 ACC:

Free Throws

Season: 4(2x) last vs. Charleston, 12/30/14 ACC:

Free Throw Attempts

Season: 6, vs. Charleston, 12/30/14

3-Point Field Goals

Season: 3 (3x) last vs. Eastern Ky., 12/19/14

ACC:

3-Point Field Goal Attempts Season: 10, vs. Illinois, 12/2/14

Foul Disqualifications

Season: ACC:

Minutes Season: 29, vs. Green Bay, 12/6/14

High School: A 2012 Parade All-American, one of only two players from the state of Florida and one of five Atlantic Coast Conference recruits to earn the honor ... Third in the nation in scoring as a high school senior ... As a senior, averaged 37 ppg, 5 apg, and 6 rpg ... Notched 45 points three times in his final prep season ... Recorded 25 points and 11 assists in first game Coach L saw him play ... Class AA Player of the Year ... All-state ... First team Miami-Dade County ... As a junior, averaged 28 ppg ... Played for Barry Robinson at Carol City High School ... Earned varsity letters all four years ... On academic honor roll ... Played final year at Massanutten Military Academy in Virginia.

Personal: Name is Deandre, but goes by Dre ... Born Deandre Jammal Burnett on January 29, 1994 in Miami ... Son of Varondria Burnett and James Cook ... Brother to Dalvin, James, Daneisha, Jamiya, and Jameisha ... Brother Dalvin Cook is a freshman football player at Florida State ... Grew up a Canes fan ... Also recruited by South Carolina, Ole Miss, Marshall, Virginia, and La Salle ... Majoring in sports administration ... Played AAU for Team U ... Larrañaga's third signee from the state of Florida, joining former Hurricane Shane Larkin (Dr. Phillips) and current junior Tonye Jekiri (Champagnat).

BURNETT CA	REER ST	TATISTIC	:S			3-Poi	int		Fre	ee Thr	ows			Rebo	unds								Sco	ring
Season GP	GS Min.	Avg.	FG	FGA	Pct.	FG	FGA	Pct.	FT	FI	TA Pct.	. (Off.	Def.	Tot.	Avg.	PF	F0	Ast.	TO	Blk	Stl	Pts.	Avg.
2014-15 9	0 172	19.1	28	77	.364	13	42	.310	15	22	2 .682	2 8	3	25	33	3.7	6	0	5	7	2	6	84	9.3
BURNETT 2014-1	5		TOT	ΔΙ		3-PT			FRF	E THRO	ows	RFR	BOUNE	ns										
Opponent	Date	GS Mir		FGA	Pct	3FG	FGA	Pct	FT	FTA	Pct	Off	Def	Tot	Ava	PF	F0	Α	TO	Blk	St	ı	Pts	Avg
HOWARD	11-14-14	20	2	11	.182	1	3	.333	4	4	1.000	1	3	4	4.0	2	0	1	2	0	1		9	9.0
at Florida	11-17-14	6	1	2	.500	0	1	.000	0	0	.000	0	0	0	2.0	0	0	0	0	0	0		2	5.5
SOUTH ALABAMA	11-28-14	16	4	9	.444	2	4	.500	0	0	.000	1	1	2	2.0	0	0	0	0	1	0		10	7.0
ILLINOIS	12-02-14	24	7	16	.438	3	10	.300	2	2	1.000	1	7	8	3.5	0	0	0	0	0	1		19	10.0
GREEN BAY	12-06-14	29	8	16	.500	3	8	.375	2	4	.500	1	2	3	3.4	1	0	0	1	1	2		21	12.2
SAVANNAH STATE	12-08-14	15	1	4	.250	0	1	.000	2	2	1.000	1	1	2	3.2	0	0	0	2	0	0		4	10.8
EASTERN KENTUCK	Y12-19-14	24	3	9	.333	3	8	.375	0	0	.000	1	4	5	3.4	1	0	0	1	0	2		9	10.6
vs Providence	12-22-14	18	1	4	.250	0	2	.000	1	4	.250	2	3	5	3.6	1	0	0	1	0	0		3	9.6
CHARLESTON	12-30-14	20	1	6	.167	1	5	.200	4	6	.667	0	4	4	3.7	1	0	4	0	0	0		7	9.3



IVAN CRUZ UCEDA Junior | Forward | 6-10 | 237

33

Madrid, Spain | Harcum College (Pa.)

- First name Ivan is pronounced E-von. Born in Madrid, Spain. First language is Spanish.
- European style game; Vlade Divac type of player.
- Inside-outside threat.
- · Clever player. Will beat guys with his intelligence and skill.
- · Very good passer.
- Transforming his body, getting leaner and stronger. Never consistently lifted weights before coming to Miami.
- Max bench: 235. 185 Bench: 9x.
- Good instincts for offensive situations.
- Did not speak English before attending Harcum College.
- All-American (H.M.) and All-National Tournament Team at Harcum.
- Set school record for rebounds in game (29) and career (635) at Harcum.
- Averaged 14.6 points, 9.6 rebounds, 2.0 assists, 1.1 steals and 1.1 blocks per game at Harcum.
- Helped lead Harcum to the junior college national semifinals.
- Holds season record for 3-point percentage (45.5%).
- Favorites: Food: Cocido (chickpea-based stew from Madrid, Spain). Music: 80s Music, Otis Redding, Marvin Gaye. Movie: Gladiator. Book: Drazen Petrovic book. Pro athlete: Larry Bird. Cuban dish: Rice and beans with fried plantains.
- Biggest fear: Insects. Best advice received: Believe in yourself. Why UM: Coaches and location. Started playing basketball: 12 years old.

Harcum College

Ranked No. 55 overall by ESPN ... All-American (H.M.) ... All-National Tournament Team ... Averaged 14.6 points, 9.6 rebounds, 2.0 assists, 1.1 steals and 1.1 blocks in 23.3 minutes per game in second season ... Hit 62.5 percent from field, 45.5 percent from long range and 72.4 percent at line ... Advanced to NJCAA Division I National Semifinals in Hutchinson, Kan., marking first final four appearance in school history ... In NJCAA Region XV Championship, hit 15 of team-best 21 points from behind 3-point line, making five of 10 tries, and grabbed 12 rebounds ... Set school record for rebounds in game (29) and career (635) ... Fourth-highest scorer in Harcum history with 957 points, sixth in blocked shots (76) ... Holds season record for 3-point percentage (45.5%) ... Honors Society.

Personal

First name Ivan is pronounced E-von ... Born Oct. 24, 1991 in Madrid, Spain ... Son of Jose Gabriel Cruz and Pilar Uceda ... Brother to Maria ... Father played pro basketball for Club Deportivo Cajamadrid in Spain ... Majoring in sports management ... Attended Giner de los Rios high school ... Played basketball for Estudiantes in Spain where he averaged 12 points and seven rebounds per game ... Also played for Club Baloncesto Alcobendas, Colegio Brains, Club Baloncesto Las Rozas ... Also recruited by Marquette, Ohio State, Penn State and Villanova.





Tonye Jekiri

Junior | Center | 7-0 | 244

Hialeah, Fla. | Champagnat Catholic School (Fla.) | Port Harcourt, Nigeria

"Tonye is playing with a lot more confidence than he did last season" — Coach L

- Only remaining player from the 2013 ACC Championship and NCAA Sweet 16 team, after 10 graduated and one player jumped to the NBA.
- Has only played basketball for five years after moving from Nigeria to South Florida in September 2010 to begin hoops career. Previously played soccer in Africa, but his height led him to hoops.
- Gained 30 pounds from arrival on campus freshman year.
- Terrific learner who picks up concepts quickly.
- Good passer for his size.
- One of three players returning from the 2013-14 squad.
- · Rebounder and shot blocker who is developing his offensive game.
- Can play with back to basket or step out for a 15-17-foot jump shot.
- 185 Bench: 14x.
- Runs the floor like a guard and has unstoppable motor. Exceptionally fast and athletically gifted for a big man.
- Saints fan because of former Hurricane Jimmy Graham.
- Second Florida recruit in Larrañaga era, following Shane Larkin.
- First time he saw snow was on a roadtrip to UMass on Dec. 1, 2012, during freshman season.
- Acclimated himself well from Nigeria to U.S. culture.
- Chose jersey number 23 because July 23 is birthday.
- · Approach vertical: 37.
- Favorites: Food: Rice and chicken. Basketball movie: Love and Basketball. Sport besides basketball:
- · Why UM: The coaching staff.
- Jekiri on his arrival in the United States: "I remember I took a shower, was wondering where the water was coming from. In Africa you go fetch it with a bucket, or you see a tank that stores the water at the back of the house. Over here I was asking where the water was coming from. I kept looking because I'd

been in the shower for so long and the water just kept coming out, didn't run out. That was one thing I was shocked about it."

High School: Rated the 17th-best center in the country by ESPN.com and No. 13 by Scout.com ... Averaged 20 points, 12 rebounds and 5 blocks per game as a senior ... Notched 45 points and 20 rebounds in regional semifinals and 18 points, 14 rebounds and six blocks in regional finals ... Led his team to the 2A state title game ... First team 2011-12 Boys Class 2A All-State Team ... First Team All-FHSAA Tournament at state championships ... Orlando Sentinel's 2011-12 All-Florida boys basketball team ... Averaged 14 points and 10 rebounds per game as a junior with Champagnat, his first year of organized hoops ... Team MVP ... Team captain ... Ón the AAU circuit, played for Team Breakdown ... Dominated at the Source Hoops Elite Camp and led Team Breakdown to championships in the Breakdown Hoops Festival and the Big Shots Myrtle Beach I ... Can play with his back to the basket or step out for a 10-12-foot shot ... Runs the floor like a guard and has an unstoppable motor.

Personal: Born July 23, 1994 in Nigeria ... Given name is Tonye Frank Jekiri (TAHN-yay Ja-KEER-EE) ... Son of Emilinia and Frank ... Brother to Tammie, Omiebi and Boma ... Majoring in sports administration ... Chose his jersey number 23 because July 23 is his birthday ... Originally from Nigeria, Jekiri moved to South Florida in September 2010 to begin his basketball career ... Previously played soccer ... Chose Miami over considerations from Virginia Tech, Clemson, Florida State, Auburn, Vanderbilt and Alabama ... Jekiri was Larrañaga's second recruit from the state of Florida, joining former Canes PG Shane Larkin from Orlando, Fla.

2013-1	4			Ш	2012-1	3			П
Opposition St. Francis (NY)	Р	R	Α	П	Opposition at FGCU	P	R	Α	П
St. Francis (NY)	6	9	1		at FGCU	1	2	0	П
Ga. Southern	2	1	0		Jacksonville	0	0 2 0	0	П
Texas Southern	4	4	0		Michigan State at Massachusetts	0	2	0	П
at C of Charleston	6	3	0		at Massachusetts	0	0	0	П
UCF	2	3	0		Charlotte	0	0	0	П
vs Geo. Wash.	2	1	1		at UCF	3	2	0	П
at CS Fullerton	6 2 4 0 2 2 4 9	4 3 3 1 4 3 7 7	0		at Hawai`i	0 0 3 1 0	0	0	П
vs Arizona State	0	3	0		vs. Arizona	0	2	0	П
at Nebraska	2	7	1		vs. Indiana State	0	0	0	П
Virginia Tech	2	7	0		La Salle	0	1 2 1	0	П
at Savannah St.	4	1 7	1		at Georgia Tech	2	2	0	П
La Salle	9	7	0		at Georgia Tech at North Carolina	0	1	0	П
Loyola	10	4	2		Maryland	2	4	0	П
at Svracuse	5	3	2		at Boston College	0	1	1	П
at North Carolina	2	10	1		Duke	2	2	0	П
Florida State	2	7	1		Florida State	4	2	0	П
at Georgia Tech	5 2 2 0 8 3 0 4 3 0	7 3 9 5 6 2 4	0		at Virginia Tech at NC State	2	1 2 1 2 4 2 2 0 0 3 2 0	0	П
Duke	8	9	0		at NC State	0	2	1	П
Syracuse	3	5	4		Boston College North Carolina	2	4	0	П
at Maryland Norfolk State	0	6	0		North Carolina	2	2	0	П
Norfolk State	4	2	1		at Florida State	2	2	0	П
Pittsburgh NC State	3	4	0		at Clemson	0	0	0	П
NC State	0	4	0		Virginia	2	0	0	П
at Florida State	15	6	0		at Wake Forest	2	3	0	П
at Virginia Tech Notre Dame		6 3 6 7	0		Virginia Tech	4	2	0	П
Notre Dame	2	6	0 2 1		at Duke	2	0	0	П
Boston College	0 2 5 4	7	1		Georgia Tech	0	0	0	П
at Virginia at NC State	4	6	0		Clemson	2	3	0	П
at NC State	14	13	0		vs. Boston College	0	1	0	П
l at Clemson	2	2	0		vs. NC State	0 0 2 0 2 0 2 4 2 0 2 2 2 2 2 2 4 2 0 2 0	0 3 1 3 1 5 2	0	П
Wake Forest	6	2	1		vs. North Carolina	1	1	0	П
vs Virginia Tech	5	12	2	П	vs. Pacific	6	5		П
vs NC State	6	9	1		vs. Illinois	4	2	0	П
				П	vs Marquette	ń	3	ń	П

	Points	
151		13, vs. South Alaba 15, at Florida State,

ma, 11/28/14 2/10/14 15, at Florida State, 2/10/14

Rebounds

Season: 16, vs. Akron, 11/21/14 Career: 16, vs. Akron, 11/21/14 13, at NC State, 3/1/14

Jekiri Season / Career Highs

Assists

Season: 8, vs. South Alabama, 11/28/14 Career: 8, vs. South Alabama, 11/28/14 4, vs. Syracuse, 1/25/14

Season: 1 (5x) last vs. Providence, 12/22/14 Career: 2 (6x) last at NC State, 3/1/14 2 (5x) last at NC State, 3/1/14

Blocked Shots

Season: 5, vs. South Alabama, 11/28/14 Career: 5, vs. South Alabama, 11/28/14 3 (2x) last vs. Wake Forest, 3/8/14

Field Goals

Season: 4(6x), last vs. Charleston, 12/30/14 Career: 5 (2x) last at NC State, 3/1/14 5 (2x) last at NC State, 3/1/14

Field Goal Attempts

Season: 10, vs. Akron, 11/21/14 Career: 10, vs. Akron, 11/21/14 7 (3x) last at NC State, 3/1/14

Free Throws

Season: 5 (2x) last vs. So. Alabama, 11/28/14 Career: 5 (3x) last vs. So. Alabama, 11/28/14 5, at Florida State, 2/10/14

Free Throw Attempts

Season: 6, vs. South Alabama, 11/28/14 Career: 7, at Florida State, 2/10/14 ACC: 7, at Florida State, 2/10/14
3-Point Field Goals

Season: -Career: --ACC:

3-Point Field Goal Attempts

Season: Career: --

Foul Disqualifications


Season: 2, last at Charlotte, 11/25/14 Career: 5, last vs. Howard, 11/14/14 4, last at NC State, 3/1/14

Minutes

Season: 36, vs. Charlotte, 11/23/14 Career: 37, vs. Virginia Tech, 3/12/14 35, at Maryland, 1/29/14

JEKIKI	CAKI	EEK.	STATE	2117				3-PC	oint		Free	Ihrows	S		Kebo	unds								500	ring	
Season	GP	GS	Min.	Avg.	FG	FGA	Pct.	FG	FGA	Pct.	FT	FTA	Pct.	Off.	Def.	Tot.	Avg.	PF	F0	Ast.	TO	Blk	Stl	Pts.	Avg.	
2012-13	34	0	235	6.9	18	35	.514	0	0	.000	11	20	.550	28	27	55	1.6	35	0	4	11	11	7	47	1.4	
2013-14	33	16	705	21.4	57	125	.456	0	0	.000	25	43	.581	67	113	180	5.5	87	5	22	31	29	21	139	4.2	
2014-15	13	13	371	28.5	37	72	.514	0	0	.000	22	29	.759	35	86	121	9.3	41	2	25	20	23	5	96	7.4	
TOTAL	80	29	1311	16.4	112	232	.483	0	0	.000	58	92	.630	130	226	356	4.5	163	7	51	62	63	33	282	3.5	
JEKIRI 20		D-	4.	cc u	TO	TAL	Det	3-P		Dat	FREE	THROWS		REBOUN		A	DI			TO	DII.			Déc	A	

JEKIRI 2014-15		TOTA	L		3-PTS	;		FRE	E THR	OWS	REE	BOUNDS	S											
Opponent	Date	GS	Min	FG	FGA	Pct	3FG	FGA	Pct	FT	FTA	Pct	0ff	Def	Tot	Avg	PF	F0	Α	TO	Blk	Stl	Pts	Avg
HÖWARD	11-14-14	*	26	2	6	.333	0	0	.000	2	2	1.000	5	6	11	11.0	5	1	1	1	1	1	6	6.0
at Florida	11-17-14	*	28	2	4	.500	0	0	.000	4	4	1.000	3	5	8	9.5	4	0	1	2	3	1	8	7.0
vs Drexel	11-20-14	*	29	4	9	.444	0	0	.000	0	0	.000	3	10	13	10.7	3	0	4	2	2	0	8	7.3
vs Akron	11-21-14	*	34	4	10	.400	0	0	.000	0	0	.000	7	9	16	12.0	4	0	0	2	4	0	8	7.5
vs Charlotte	11-23-14	*	36	3	5	.600	0	0	.000	5	5	1.000	2	5	7	11.0	2	0	1	0	2	0	11	8.2
at Charlotte	11-25-14	*	32	2	3	.667	0	0	.000	0	2	.000	5	8	13	11.3	5	1	1	1	1	0	4	7.5
SOUTH ALABAMA	11-28-14	*	30	4	7	.571	0	0	.000	5	6	.833	2	6	8	10.9	3	0	8	2	5	0	13	8.3
ILLINOIS	12-02-14	*	29	3	6	.500	0	0	.000	0	0	.000	3	6	9	10.6	4	0	2	1	2	0	6	8.0
GREEN BAY	12-06-14	*	29	1	2	.500	0	0	.000	0	0	.000	1	2	3	9.8	2	0	1	1	1	0	2	7.3
SAVANNAH STATE	12-08-14	*	27	4	6	.667	0	0	.000	0	2	.000	1	8	9	9.7	1	0	3	2	1	1	8	7.4
EASTERN KENTUCK	Y12-19-14	*	18	0	1	.000	0	0	.000	2	2	1.000	0	6	6	9.4	2	0	0	1	0	1	2	6.9
vs Providence	12-22-14	*	35	4	7	.571	0	0	.000	4	4	1.000	3	7	10	9.4	2	0	2	3	0	1	12	7.3
CHARLESTON	12-30-14	*	18	4	6	667	0	0	000	0	2	000	0	8	8	93	4	0	1	2	1	0	8	7.4



MANU LECOMTE Sophomore | Guard | 5-11 | 170

Brussels, Belgium | Athene des Pagodes

- Manu Lecomte pronounced Man-ew La-conn-t (French).
- Increased strength since arriving at UM in 2013.
- Competed in Belgium's U16, U18 and U20 championships, leading Belgian team to championship game of FIBA U20 European Championships, Division B. Named to U20 Men Division B 2014 All-Tournament Team after averaging 20.0 points, 5.0 rebounds, 3.0 assists, 1.1 steals in 30.4 minutes per game.
- Can shoot the three or pull up for jumpers.
- · Max bench: 300, up 85 pounds since his arrival. 185 Bench: 18x.
- One of three players returning from the 2013-14 squad.
- Played as an amateur at the pro level in Belgium since he was 16.
- Head coach Larrañaga and assistant coach Michael Huger both played pro ball in Belgium.
- · Young collegiate player, turning 18 in August of his freshman year at Miami.
- Very good shooter who averages in upper 60s in five minutes of threes drill.
- Adjusted well to American culture and has acclimated himself well to Miami.
- · Did not visit campus before attending UM.
- · Improved strength in short amount of time.
- Approach vertical: 35.5 | Bench max: 245 | 185 test: 11

outings ... Also recruited by Gonzaga, Creighton and UAB.

- Very professional about his game, wants to improve, spends a lot of time working at it.
- First language is French. Mother is Cameroonian and father is Belgian.
- Played for second division Mons-Hainant Belfius in Belgium where he averaged 12.4 points, 2.8 rebounds, and 3.2 assists per game
- Favorites: Food: Spaghetti. Movie: Space Jam. Pro athlete: Tony Parker. Ice cream flavor: Strawberry.
- Biggest fear: Spiders. Best advice given: Visualize how you want to play. Why UM: Coaching staff. Started playing basketball: Age 4. Summer of 2014: Led Belgian team to championship game of FIBA U20 European Championships, Division B, held in Sarajevo, Bosnia & Herzegovina ... Named to U20 Men Division B 2014 All-Tournament Team ... Averaged 20.0 points, 5.0 rebounds, 3.0 assists, 1.1 steals in 30.4 minutes per game ... In eight games, averaged 47.1 percent from the field, including 53.8 percent from 2-point range, and was 79.5 percent at the line ... Ranked second in the tournament in points per game, fourth in field goals made and free throw percentage and seventh in free throws made ... Posted a 34-point night against Belarus, also recording four assists, three steals and three rebounds in the 21-point win ... Against Cyprus hit 11-of-13 from the line ... Drained four shots from long distance in two outings ... Six or more rebounds in four games.

Personal: Full name is Emmanuel Lecomte ... Goes by Manu [man-ew] ... Last name pronounced La-conn-t ... Born Aug. 16, 1995 ... Son of Philippe and Marie ... Brother to Christina ... Played for second division Mons-Hainant Belfius in Belgium ... Majoring in economics ... Also played for Dexia Mons-Hainaut where he has averaged 12.4 points, 2.8 rebounds, and 3.2 assists per game ... A true point guard who can also shoot the three or pull up for jumpers ... Competed in Belgium's U16, U18 and U20 championships, most recently playing in the U18 European Championship, where he led his country in scoring with 12.0 ppg and 2.9 assists in eight

2013-14 Opposition St. Francis (NY) Ga. Southern 4 5 2 0 UCF vs Geo. Wash. at CS Fullerton vs Arizona State at Nebraska Virginia Tech at Savannah State La Salle Lovola La Salle Loyola at Syracuse at North Carolina Florida State at Georgia Tech Duke 0 Syracuse at Maryland Norfolk State Pittsburgh NC State at Florida State 19 13 8 13 6 0 8 11 at Virginia Tech Notre Dame Boston College at Virginia at NC State at Clemson Wake Forest 0 vs Virginia Tech vs NC State Ó

Lecomte Season Highs

Points

Season: 18, at Charlotte, 11/25/14 Career: 19, at Maryland, 1/29/14 19, at Maryland, 1/29/14

Season: 4, vs. Savannah State, 12/9/14 Career: 5 (3x), last vs. Wake Forest, 3/8/14 5 (3x), last vs. Wake Forest, 3/8/14

Assists

Season: 5 (2x) last vs. So. Alabama, 11/28/14 Career: 7, at North Carolina, 1/8/14 ACC: 7, at North Carolina, 1/8/14

Steals

Season: 2, vs. Howard, 11/14/14 Career: 3, vs. Wake Forest, 3/8/14 3, vs. Wake Forest, 3/8/14 ACC:

Blocked Shots

Season:

ACC.

Career: 1, vs. Ga. Southern, 11/11/13

Field Goals

Season: 7 at Charlotte, 11/25/14 Career: 8, at Maryland, 1/29/14 8, at Maryland, 1/29/14

Field Goal Attempts Season: 13 (2x) last at Charlotte, 11/25/14 Career: 13 (2x) last at Charlotte, 11/25/14 12, at Georgia Tech, 1/18/14

Free Throws

Season: 6, vs. South Alabama, 11/28/14 Career: 6 (4x) last vs. So. Alabama, 11/28/14 6 (2x) last at Georgia Tech, 1/18/14

Free Throw Attempts Season: 7, vs. Illinois, 12/2/14 Career: 8, at North Carolina, 1/8/14 8, at North Carolina, 1/8/14

3-Point Field Goals

Season: 4(2x) last vs. Savannah State, 12/9/14 Career: 4(2x) last vs. Savannah State, 12/9/14 3, (2x) last at NC State, 3/1/14

3-Point Field Goal Attempts

Season: 10, vs. Charlotte, 11/23/14 Career: 10, vs. Charlotte, 11/23/14 4, (2x) last at Maryland, 1/29/14

Foul Disqualifications

Season: -Career: --ACC:

Minutes

Season: 36 (2x) last at Charlotte, 11/25/14 Career: 38, at North Carolina, 1/8/14 38, at North Carolina, 1/8/14

LECOM.	TE C <i>i</i>	AREI	ER STA	<u> ITISTI</u>	CS			3-Po	oint		Free	Throw	S		Rebo	unds								Sco	ring
Season	GP	GS	Min.	Avg.	FG	FGA	Pct.	FG	FGA	Pct.	FT	FTA	Pct.	Off.	Def.	Tot.	Avg.	PF	F0	Ast.	TO	Blk	Stl	Pts.	Avg.
2013-14	33	17	924	28.0	85	200	.425	27	68	.397	56	72	.778	23	47	70	2.1	63	0	77	58	1	21	253	7.7
2014-15	13	13	363	27.9	47	97	.485	26	59	.441	13	15	.867	7	16	23	1.8	22	0	25	16	0	7	133	10.2
TOTAL	46	30	1287	28.0	132	297	.444	53	127	.417	69	87	.793	30	63	93	2.0	85	0	102	74	1	28	386	8.4

LECOMTE 2014-1	5			TOTA	L		3-PTS	5		FRI	E THR	ows	REE	BOUND	S									
Opponent	Date	GS	Min	FG	FGA	Pct	3FG	FGA	Pct	FT	FTA	Pct	0ff	Def	Tot	Avg	PF	F0	Α	TO	Blk	Stl	Pts	Avg
HOWARD	11-14-14	*	21	5	9	.556	3	6	.500	1	1	1.000	1	1	2	2.0	4	0	3	1	0	2	14	14.0
at Florida	11-17-14	*	22	1	3	.333	1	3	.333	0	0	.000	0	1	1	1.5	4	0	1	3	0	0	3	8.5
vs Drexel	11-20-14	*	34	6	9	.667	3	5	.600	0	0	.000	1	2	3	2.0	0	0	1	1	0	0	15	10.7
vs Akron	11-21-14	*	32	5	6	.833	2	3	.667	0	0	.000	1	0	1	1.8	2	0	5	0	0	0	12	11.0
vs Charlotte	11-23-14	*	36	6	13	.462	3	10	.300	0	0	.000	0	0	0	1.4	0	0	2	0	0	1	15	11.8
at Charlotte	11-25-14	*	36	7	13	.538	4	5	.800	0	0	.000	1	0	1	1.3	1	0	1	2	0	1	18	12.8
SOUTH ALABAMA	11-28-14	*	28	3	6	.500	2	3	.667	6	6	1.000	1	2	3	1.6	1	0	5	0	0	1	14	13.0
ILLINOIS	12-02-14	*	35	4	8	.500	2	5	.400	5	7	.714	2	1	3	1.8	3	0	1	0	0	0	15	13.3
GREEN BAY	12-06-14	*	17	0	2	.000	0	1	.000	0	0	.000	0	0	0	1.6	2	0	0	3	0	1	0	11.8
SAVANNAH STATE	12-08-14	*	32	5	7	.714	4	6	.667	1	1	1.000	0	4	4	1.8	2	0	0	3	0	0	15	12.1
EASTERN KENTUCK	Y12-19-14	*	33	3	9	.333	1	5	.200	0	0	.000	0	2	2	1.8	1	0	3	1	0	0	7	11.6
vs Providence	12-22-14	*	15	0	5	.000	0	4	.000	0	0	.000	0	0	0	1.7	1	0	1	1	0	0	0	10.7
CHARLESTON	12-30-14	*	22	2	7	.286	1	3	.333	0	0	.000	0	3	3	1.8	1	0	2	1	0	1	5	10.2





SHELDON McCLELLAN

Redshirt Junior | Guard | 6-5 | 205

10

Houston, Texas | Texas | Bellaire

Double-double: 31 points, 11 rebounds at Charlotte, Nov. 25, 2014 ACC Player of the Week - Dec. 1, 2014

"He's an extremely gifted athlete. Running, jumping , changing directions, balance. He's as high a level an athlete as I've coached in 43 years. He has a certain way of playing that's very, very good." — Coach L "No question, he's been one of the most talented guys we've ever been around." — Assistant Coach Eric Konkol

• Nickname is Mac.

vs Akron

vs Charlotte

at Charlotte SOUTH ALABAMA 11-23-14

11-25-14

11-28-14

- Tremendous redshirt year, making himself more of an offensive threat. A volume scorer.
- Good in transition, making a wide assortment of layups, both left and right handed.
- Now a proficient 3-point shooter, and worked on perimeter jump shot.
- Strength numbers are at highest levels of his career, including a 60-pound gain in bench press.
- Ability to get fouled a lot due to his attack mentality.
- Max bench: 285, up 80 pounds since his arrival. 185 Bench: 13x.
- Entertaining personality with a quick wit.
- Coaches want him to be the Carmelo Anthony of the team.
- Grew up working on his game with John Lucas.
- Transferred from University of Texas in fall of 2013, sitting out 2013-14 due to NCAA transfer rules.
- Averaged 13.5 points and 3.9 rebounds as a sophomore for the Longhorns.
- Favorites: Food: Sloppy Joe and Chipotle. Movie: Chuckie. Pro athlete: Kyrie Irving. Quote: Elite. Ice cream flavor: Vanilla.
- Why UM: Coach L. Started playing basketball: Age 3.
- McClellan after watching Miami play in the 2013 NCAA Tournament games in Austin, Texas: "I liked
 the plays they ran, the open-court stuff, and the way they all seemed to be playing for each other. They
 seemed to be having fun, and the coaches seemed positive on the bench. I wish I had come here as a
 freshman"

"At UM, everything is positive, never any negative energy. Coach L is like a father on the court. I

.600

.647

1.000

love him to death. I like how positive he is, whether after a bad shot or reminding us to move on to the next play. That's how I liked to be pushed, not by negative reinforcement." – Sheldon McClellan

High School: No. 47 prospect nationally in the ESPNU 100 and No. 60 prospect by Rivals.com following senior season ... Averaged a team-best 25.6 points, 7.2 rebounds, 5.0 assists and 2.0 steals per game while helping Bellaire to a 20-9 mark and the first round of the Class 5A state playoffs ... Career-high 56 points in the season-opening win against Booker T. Washington ... Averaged 20 points per game while leading Bellaire to a 35-2 record and a trip to the Class 5A regional finals in his junior season ... Coached by Bruce Glover.

Personal: Born Dec. 21, 1992 in Houston, Texas ... Full name is Sheldon Reeves McClellan ... Son of Angel Johnson (mother) ... Brother to Justin Jones ... Majoring in liberal arts ... Played AAU for Houston Select ... Cousin Jawaan McClellan played basketball for Arizona and professionally overseas ... Favorite food is a homemade sloppy ine.

.000

.714

1.000

.500

					L					
	2011-1	12			l	2012-	13			
		-Р	R	Α	L	Opposition	P	R	Α	
	Opposition Boston Univ.	6	1	2	1	Fresno State	20	2	0	
,	Rhode Island	10	2	0	L	Coppin State vs Chaminade	25	2	1	
1	vs Oregon State	12	5	1	L	vs Chaminade	14	1	1	
	vs Oregon State vs NC State	16	2 5 3 6	0	L	vs USC	11	7	1	
2	Sam Houston St.	12	6	0	L	vs Mississippi St.	19	5	0	
-	North Texas	8	1	0	L	vs Mississippi St. Sam Houston St.	16	8	0	
	at UCLA	8	2	0	L	UT Arlington	14	8	1	
	UT Arlington Texas State	23	6	0	L	vs Georgetown vs UCLA	12	4	0	
	Texas State	13	6	1	L	vs UCLA	12	2	3	
	Nichols State	12	3	1	L	Texas State	10	8	2	
	Temple	6	8	0	L	North Carolina	18	6	3	
	Temple at North Carolina	16	6 3 8 2 2	0	L	at Michigan St.	13	2	0	
	Rice	19	2	0	L	Rice	14	9	0	
	at Iowa State	14	4	0	L	at Baylor West Virginia	21	5	0 3 2 3 0 0 2 0	
	Oklahoma State	6	4	1	L	West Virginia	9	5	0	
	Texas A&M	7	0 3 3 5 2 0 3 3 7	1 2 2	L	at Iowa State	0	Õ	0	
	at Missouri	6	3	2	L	Kansas	18	1	1	
	at Kansas State	19	3	2	L	at Oklahoma	25	4	2	
	Kansas	11	5	1	L	Texas Tech	10	3	0	
	Iowa State	5	2	1	L	at Kansas State	15	4	1	
	at Baylor Missouri	5 2 2	0	1	L	TCU	15	3 8 2	0	
	Missouri		3	0	L	at West Virginia Oklahoma State	14	8	1	
	Texas Tech	17	3	1	L	Oklahoma State	4	2	0	
	at Texas A&M	15	3	0	L	Iowa State	18	8	0	
2	Kansas State	11	7	0	L	at Kansas	7	4	0	
	at Oklahoma	13	5	0	L	at TCU	0	0	0	
	at Oklahoma St.	15	2	0	L	Kansas State	15	5	1	
	Baylor _	13	5	0	L	Oklahoma	18	5 8 2	3	
1	at Texas Tech	7	3	1	L	at Oklahoma St.	0	2	0	
,	Oklahoma	24	5 2 5 3 3 2 2	0		Baylor	23	1	0	
/	at Kansas	6	2	2		at Texas Tech	27	4	2	
1	vs Iowa State	9		0		vs TCU	12	1	1	
	vs Missouri	10	4	0		vs Kansas State	5	1	1	
	vs Cincinnati	10	2	3		at Houston	6	2	2	

McClellan Season /	Career	Highs
--------------------	--------	-------

Points

Season: 31, at Charlotte, 11/25/14 Career: 31, at Charlotte, 11/25/14 ACC:

Rebounds

Season: 11, at Charlotte, 11/25/14 Career: 11, at Charlotte, 11/25/14

Assists

Season: 5, at Florida, 11/17/14 Career: 5, at Florida, 11/17/14

Steals

Season: 3, vs. Akron, 11/21/14 Career: 4, at Kansas, 2/16/13

Blocked Shots

Season: --

Career: 1 (6x), last at Houston 3/20/13

Field Goals

Season: 11, at Charlotte, 11/25/14 Career: 11, at Charlotte, 11/25/14

Field Goal Attempts

Season: 17, at Charlotte, 11/25/14 Career: 20, at Oklahoma, 1/21/13

Free Throws

Season: 6, vs. Savannah State, 12/9/14 Career: 14, vs. Fresno State, 11/9/12

Free Throw Attempts

Season: 6 (2x) last vs. Eastern Ky., 12/19/14 Career: 14, vs. Fresno State, 11/9/12

3-Point Field Goals

Season: 5, at Charlotte, 11/25/14 Career: 5, at Charlotte, 11/25/14

3-Point Field Goal Attempts

Season: 8, vs. Providence, 12/22/14 Career: 9, vs. Oklahoma 2/29/12

Minutes

Season: 39, at Florida, 11/17/14 Career: 41, at Baylor 1/5/13

ACC:

sloppy jo	е.																								
MCCLEL	LAN	CAI	REER:	STATIS	TICS			3-Po	int		Free	Throws	;		Rebo	unds								Sco	ring
Texas	GP	GS	Min.	Avg.	FG	FGA	Pct.	FG	FGA	Pct.	FT	FTA	Pct.	Off.	Def.	Tot.	Avg.	PF	F0	Ast.	TO	Blk	Stl	Pts.	Avg.
2011-12	34	9	879	25.9	129	288	.448	35	113	.310	90	119	.756	39	73	112	3.3	34	0	21	30	3	35	383	11.3
2012-13	34	15	929	27.3	136	356	.382	33	121	.273	155	186	.833	36	96	132	3.9	28	0	29	57	3	28	460	13.5
TOTAL	68	24	1808	26.6	265	644	.411	68	234	.291	245	305	.803	75	169	244	3.6	62	0	50	87	6	63	843	12.4
Miami	GP	GS	Min.	Avg.	FG	FGA	Pct.	FG	FGA	Pct.	FT	FTA	Pct.	Off.	Def.	Tot.	Avg.	PF	F0	Ast.	TO	Blk	Stl	Pts.	Avg.
Miami 2014-15	GP 13	GS 13	Min. 416	Avg. 32.0	FG 77	FGA 140	Pct. .550	FG 18	FGA 44	Pct. .409	FT 32	FTA 41	Pct. .780	Off. 15	Def. 56	Tot. 71	Avg. 5.5	PF 26	FO	Ast. 29	TO 21	Blk 0	Stl 12	Pts. 204	Avg. 15.7
		GS 13														Tot. 71		-36	FO 0			Blk 0			
	13	13	416		77				44		32				56	Tot. 71		-36	FO			Blk 0			
2014-15 MCCLELLA Opponent	13 N 20 1	13	416		77 T0	140 TAL		18	44		32 FREE 1	41	.780	15	56 IDS	71		26	FO 0			Blk 0 St	12		15.7 Avg
2014-15 MCCLELLA Opponent HOWARD	13 N 20 1	13 14-15 <u>Da</u> 11-	416 nte -14-14	32.0	77 T0	140 TAL	.550	18 3-P1	44 S	.409 Pct .000	32 FREE 1	HROWS	.780 t	15 REBOUN	56 IDS	71	5.5	26	0	29	21	0	12	204	15.7 Avg 19.0
2014-15 MCCLELLA Opponent	13 N 20 1	13 14-15 Da 11-	416 ite	32.0 GS M	77 T0 in FG 8	140 TAL	.550 Pct	18 3-P1	44 S	.409 Pct	32 FREE 1	41 THROWS TA Pc	.780 t	15 REBOUN	56 IDS	71 Avg	5.5	26 F0	0	29	21	0	12	204 Pts	15.7 Avg

ILLINUIS	12-02-14		3/	5	10	.500	2	4	.500			1.000	- 1	ŏ	9	0.0		U		U	U	U	14	10.4
GREEN BAY	12-06-14	*	33	7	16	.438	1	3	.333	1	2	.500	2	6	8	6.7	4	0	1	0	0	0	16	16.3
SAVANNAH STATE	12-08-14	*	29	4	5	.800	1	1	1.000	6	6	1.000	2	2	4	6.4	3	0	3	2	0	2	15	16.2
EASTERN KENTUCH	(Y12-19-14	*	32	4	9	.444	3	7	.429	3	6	.500	0	1	1	5.9	4	0	1	3	0	0	14	16.0
vs Providence	12-22-14	*	38	6	15	.400	2	8	.250	3	3	1.000	2	2	4	5.8	3	0	1	2	0	2	17	16.1
CHARLESTON	12-30-14	*	25	4	7	.571	1	1	1.000	2	3	.667	1	1	2	5.5	1	0	0	0	0	0	11	15.7

1.000

1.000

1.000

6.0

6.8

6.1

12.5

16.7

16.7

16.4



KAMARI MURPHY

Junior | Forward | 6-9 | 216

21

Brooklyn, N.Y. | Oklahoma State | IMG | Lincoln HS

- Transferred from Oklahoma State in fall of 2014. Sitting out 2014-15 season due to NCAA transfer rules.
- Explosive athlete with pogo-stick type hops.
- Takes pride in defense can guard positions 1-5.
- Treats practice like games, competing hard and wanting to win drills.
- Focused on increasing skill level to become a consistent perimeter shooter and gain a proficient inside-outside game.
- Led Cowboys in total rebounds and total blocks as a sophomore.
- Spent post-graduate year at IMG Academy in Bradenton, Fla.
- Graduated from Lincoln High School in Brooklyn, N.Y., same school that produced Stephon Marbury, Sebastian Telfair and Lance Stephenson.
- Also played football for two seasons in high school.
- Favorites: Food: Baked mac and cheese. Movies: Gone in 60 Seconds and Friday Night Lights. Pro athlete: LeBron James, Tiger Woods. Advice received: Life is not a sprint, it is a marathon. Ice cream flavor: Strawberry.
- Biggest fear: Bugs. Why UM: Coach L. Started playing basketball: Age 10.

As a Sophomore at Oklahoma State (2013-14)

Led Cowboys in total rebounds pulling down 199 for the season, as well as blocks with total of 40, despite missing the season opener vs MVSU ... Pulled down six rebounds and blocked two shots in first game of the season vs. Utah Valley ... Grabbed six rebounds and blocked career high four shots vs. Delaware State ... Recorded first career double-double with 10

				1 F				
2013-1	14			Ш	2012-	13		
Opposition Utah Valley Arkansas-Pine-Blu	Р	R	Α	П	Opposition UC Davis	P	R	Α
Utah Valley	2	6	1	1		7	6	0
Arkansas-Pine-Blu	ff 7	6	0	П	vs Akron	1	6	0
Memphis at USF	5	7	1	П	vs Tennessee	4	7	1
at USF	0	5	2 0 2	П	vs NC State	4	10	1
vs Purdue	6	6	0	П	Portland State	9	5	0
vs Butler	10	8	2	П	at Virginia Tech	13	5 7	1 2 2 1
vs Memphis South Carolina	6	6	0	П	USF	8	7	2
South Carolina	8	7	0	П	Missouri State	4	9 7	2
/s Louisiana Tech	10	6 7 3 7	1	Н	Central Arkansas	9	7	
Delaware State	5	7	1	П	UT Arlington Tennessee Tech	2	1	0
vs Colorado	4	5	0	П	Tennessee Tech	12	5	2
Robert Morris	10	8	3	П	Gonzaga at Kansas State	0	1	0
at Kansas State	2	3	1	П	at Kansas State	6	1	0
Texas	4	5	1	П	TCU	4	6	3
at West Virginia	7	5 8 3 5 5 8	0	П	at Oklahoma	0	6 3 5	0 3 0 2
TCU	8	8	0	П	Texas Tech	5	5	2
at Kansas	12	1	1	П	at Baylor	0	0	0
West Virginia at Oklahoma	0	2	0	П	West Virginia Iowa State	0	0	0
at Oklahoma	4	9	2	П	Iowa State	0	1	0
Baylor	9 7	9 5 6	Ō	П	at Kansas	4	5 4 6	1
lowa State			0	П	Baylor	8	4	1
at <u>T</u> exas Tech	4	6	1	П	at Texas _	8 5 4	6	1
at Texas	10	10	0	П	at Texas Tech	4	4	0
Oklahoma	7	13	1	П	Oklahoma	2	4	0
at Baylor Texas Tech	3	9	2	П	Kansas	Ō	0	0
lexas lech	10	6	2 2 1	П	at West Virginia	2	2	1
at TCU	6	11		П	at TCU	2 2 1	1	0
Kansas	8	4	0	П	Texas	1	4	0
Kansas State	4	6	0	П	at Iowa State	2	2	1
at <u>l</u> owa State	6	9	0	П	Kansas State	2 0 2 2	1	0
vs Texas Tech		1	0	П	vs Baylor	2	0	1
vs Kansas	6	6	0	П	vs Kansas State		6	0
vs. Gonzaga	8	8	0	Н	Oregon	4	6	0

Murph	y Season / Career Highs
Points	,
Career:	13 at Virginia Tech, 12/1/12
Reboui	nds
Career:	13 vs. Oklahoma, 2/15/14
Assists	·
Career:	3 (2x) last vs. Robert Morris, 12/30/13
Steals	
Career:	3 vs. Texas, 1/8/14
Blocke	d Shots
Career:	4 (3x) last vs. Texas, 1/8/14
Field G	oals
Career:	6 at Virginia Tech, 12/1/12
Field G	oal Attempts
Career:	11 vs. Gonzaga, 3/21/14
Free Th	rows
Career:	4 (2x) last vs. Kansas State, 3/3/14
	row Attempts
Career:	6 vs. Texas Tech, 1/19/13
3-Point	t Field Goals
Career:	1 (2x) last vs. Central Ark., 12/16/12
3-Point	t Field Goal Attempts
Career:	1 (4x) last vs. Central Ark., 12/16/12
	squalifications
Career:	12 total
Minute	S
Career.	41 at Iowa State 3/8/14

points and 10 rebounds at Texas ... Scored season high 12 points at Kansas ... Established career high with three steals and matched career high with four blocked shots vs. Texas ... Recorded second 10-point, eight-rebound effort of season against Robert Morris ... Perfect 5-of -5 from floor for 10 points vs. Louisiana Tech ... Ten points and eight rebounds vs. Butler ... Seven points, six boards and two shots vs. Arkansas-Pine Bluff ... Grabbed team-leading, season high 13 rebounds vs. Oklahoma (2/15) ... Eighth in blocks per game (1.3 bpg) and 15th in rebounding in Big 12.

As a Freshman at Oklahoma State (2012-13)

Grabbed six rebounds in semifinal game against Kansas State at Big 12 Championship ... Scored eight points, including six in first half, and grabbed four boards against Baylor ... Extremely efficient at Kansas, scoring four points, grabbing five rebounds and dishing out an assist in eight minutes ... Came off bench last five games after starting first 15 contests of season ... Careerhigh six trips to charity stripe vs Texas Tech ... Dished out career-best three assists vs TCU ... Scored 12 points against Tennessee Tech ... Scored career-high 13 points at Virginia Tech ... Recorded first collegiate double-figure rebounding game with career-high 10 boards vs sixth-ranked N.C. State ... Started first game as collegian in season opener against UC Davis ... Blocked four shots against the Aggies, tying for ninth-most by a Cowboy freshman in school history.

High School

Ranked No. 10 on HoopScoop's list of top fifth-year players in 2012 ... Spent post-graduate year at IMG Academy in Bradenton, Fla., and was starting forward for IMG ... Averaged 20 points, 10 rebounds and three assists for team that finished 28-2 against prep schools and was ranked among the top-five nationally ... Graduated from Lincoln High School in Brooklyn, N.Y. -- same school that produced Stephon Marbury, Sebastian Telfair and Lance Stephenson ... Team captain junior and senior seasons under head coach Dwayne Marton ... Averaged 17 points and more than 10 rebounds per game as senior ... Helped lead Railsplitters to PSAL Class-AA title game as senior and Brooklyn regular-season crown and borough title ... Ranked as No. 6 player in state of New York in 2011 according to HoopScoop ... Listed as one of four "standout players" at Super 16 Showcase in Hartford, Conn., in July of 2011 ... Also played football for two seasons in high school ... Recruited by UConn, Miami, Missouri, Louisville, Virginia, Virginia Tech, St. Johns, Rutgers, Florida and Florida State out of high school.

Personal

Born Kamari Michael Murphy on Dec. 14, 1993 ... Son of Michael Murphy and Kemel and Kaheem Draper ... Second oldest of six boys: Jacori, Kusamae, Maalik, Mikwan and Kieron ... Enjoys swimming, playing volleyball and football, and playing video games in his spare time.

MURPH	IY O	KL <i>I</i>	HOM	A ST	ATE S	STAT	ISTIC	S 3-F	Point		Fre	e Throv	NS		Reb	ounds								Scoring
Season	GP	GS	Min.	Avg.	FG	FGA	Pct.	FG	FGA	Pct.	FT	FTA	Pct.	Off.	Def.	Tot.	Avg.	PF	FO	Ast.	TO	Blk	Stl	Pts. Avg.
2012-13	33	15	596	18.1	53	115	.461	2	4	.500	18	35	.514	52	78	130	3.9	73	2	21	35	20	8	126 3.8
2013-14	33	21	855	25.9	82	153	.536	0	0	.000	36	63	.571	63	144	207	6.3	113	10	23	38	41	17	200 6.1
Totals	66	36	1451	22.0	135	268	.504	2	4	.500	54	98	.551	115	222	337	5.1	186	12	44	73	61	25	326 4.9





Ja'Quan Newton Freshman | Guard | 6-2 | 185

Philadelphia, Pa. | Neumann-Goretti HS

"One of the things about Ja'Quan, is that he played in a very competitive league in high school and is versatile, so he can play with a lot of different types of guys. He knows how to score." - Coach L

- Competitor with a real feel for the game. Fearless and relentless. Passionate and energetic.
- Knack for getting in the lane off the dribble, then makes good decisions in the lane: floater, pass, dribble.
- Improved defensively and can play multiple positions, on and off of the ball.
- Getting stronger daily.
- Tremendous ability to finish 8-feet and in. Working to become a better 3-point shooter.
- Max bench: 236, up 60 pounds since his arrival. 185 Bench: 7x.
- Ranked No. 58 in ESPN's Top 100.
- Ranked No. 1 in the state and is the 12th-best PG in the country by ESPN.
- Scored 1,972 career points in high school.
- Leading scorer in both the history of the Catholic School League in Philadelphia and in Neumann-Goretti history, Owns three PIAA state titles.
- Mother passed away March 2014 after 3-year battle with breast cancer, one day prior to state championship game in which Newton scored 33
- Played on Cherashore Playground basketball court at 10th and Olney in Philadelphia. Played in the Chosen League.
- Dad, Joe Newton, was NABC Division II national player of the year out of the University of Central Oklahoma.
- Favorites: Food: Fried chicken. Movie: Friday. Pro athlete: LeBron James. Subject in school: Math. Ice cream flavor: Vanilla. Cartoon: Tom and Jerry. Player when I was a kid: Allen Iverson.
- Why UM: Style of play and city of Miami. Ideal job after hoops: Coach.

High School: Ranked No. 58 in ESPN's Top 100 ... Ranked No. 1 in the state and is the 12th-best PG in the country by ESPN ... Catholic League MVP ... All-Catholic First Team ... Led team with 21.7 points Scored 1,972 career points in high school ... Guided the Saints to 22-4 record and sixthstraight Catholic League Championship ... Scored 15 of his 23 points in second half to seal the victory ... Started four-straight years in Catholic League Championship game ... Leading scorer in

both the history of the Catholic School League in Philadelphia and in Neumann-Goretti history ... Secured a double-double with 14 points and 10 rebounds in first round of the Pennsylvania Interscholastic Athletic Association playoffs ... Scored 33 points and go-ahead bucket in overtime to win PIAA Class AAA Championship ... Consensus Top 60 player ... Averaged 18.0 points as a

Personal: Born Ja'Quan Naasir Newton on August 23, 1995 in Philadelphia ... Son of the late Lisa Brown, and Joe Newton ... Brother to Cary Rudd and Miing Newton ... Mother passed away March 2014 after 3-year battle with breast cancer, one day prior to state championship game in which Newton scored 33 points ... NBPA Top 100 Camp ... LeBron James Skills Academy ... Played AAU ball for Team Final, the same squad as Miami teammate Davon Reed ... Also recruited by UCLA, Texas A&M and Minnesota.

$\widehat{\mathbb{A}}$	
V	

Points Season: 8, vs. Howard, 11/14/14 Rebounds Season: 2 (2x) last vs. Eastern Ky., 12/19/14 Assists

Newton Season Highs

Season: 3 (4x), last vs. Eastern Ky., 12/19/14 ACC: Steals

Season: 1(5x) last vs. Providence, 12/22/14 ACC:

Blocked Shots

Season: 1, vs. Eastern Ky., 12/19/14

Field Goals

Season: 2 (3x) last vs. So. Alabama, 11/28/14

Field Goal Attempts Season: 5, vs. Akron, 11/21/14

Free Throws

Season: 6, vs. Howard, 11/14/14

Free Throw Attempts

Season: 7, vs. Charleston, 12/30/14

3-Point Field Goals Season:

3-Point Field Goal Attempts

Season:

Foul Disqualifications

Season:

Minutes

Season: 19 (3x) last vs. Eastern Ky., 12/19/14

	GS Min.	. Avg.	FG	FGA	Pct.	3-Poi FG	nt FGA	Pct.	FT	ee Thi	TA Pct.	(Off.	Reboi Def.	Tot.		PF	F0	Ast.	TO	Blk	Stl	Pts.	
2014-15 13	0 159	12.2	12	27	.444	0	1	.000	21	31	1 .677	2	?	8	10	0.8	11	0	15	10	1	5	45	3.5
NEWTON 2014-1	_	III		TAL	.	3-PT		5 .		E THRO			OUND							DII.	6.1		D.	
Opponent	Date	GS Mir	<u>r FG</u>	FGA	Pct	3FG	FGA	Pct	FT	FTA	Pct	Off	Def	Tot	Avg	PF	FO_	<u>A</u>	<u>TO</u>	Blk	Stl		Pts	Avg
HOWARD	11-14-14	16	!_		.500	0	0	.000	6	6	1.000	0	0	0	0.0		0	0	0	0	0		8	8.0
at Florida	11-17-14	12	2	3	.667	0	0	.000	1	2	.500	0	1	1	0.5	0	0	3	1	0	0		5	6.5
vs Drexel	11-20-14	19	2	3	.667	0	0	.000	3	3	1.000	0	1	1	0.7	1	0	3	4	0	1		7	6.7
vs Akron	11-21-14	19	1	5	.200	0	0	.000	2	4	.500	0	0	0	0.5	0	0	1	0	0	1		4	6.0
vs Charlotte	11-23-14	14	1	3	.333	0	0	.000	1	4	.250	1	2	3	1.0	0	0	3	2	0	1		3	5.4
at Charlotte	11-25-14	7	0	1	.000	0	0	.000	0	0	.000	0	0	0	0.8	2	0	0	0	0	0		0	4.5
SOUTH ALABAMA	11-28-14	17	2	3	.667	0	0	.000	1	2	.500	0	1	1	0.9	1	0	0	1	0	0		5	4.6
ILLINOIS	12-02-14	5	0	0	.000	0	0	.000	0	0	.000	0	2	2	1.0	2	0	1	0	0	0		0	4.0
GREEN BAY	12-06-14	4	0	2	.000	0	1	.000	0	0	.000	0	0	0	0.9	0	0	0	1	0	0		0	3.6
SAVANNAH STATE	12-08-14	6	1	1	1.000	0	0	.000	0	0	.000	0	0	0	0.8	0	0	0	0	0	1		2	3.4
EASTERN KENTUCK	Y12-19-14	19	0	1	.000	0	0	.000	2	2	1.000	1	1	2	0.9	2	0	3	0	1	0		2	3.3
vs Providence	12-22-14	9	1	2	.500	0	0	.000	1	1	1.000	0	0	0	0.8	0	0	1	1	0	1		3	3.3
CHARLESTON	12-30-14	12	1	1	1.000	0	0	.000	4	7	.571	0	0	0	0.8	1	0	0	0	0	0		6	3.5



JAMES PALMER Freshman | Guard | 6-5 | 200

Washington, D.C. | St. John's College HS

"Not necessarily as a freshman, but during the course of his career he could be one of our best players. James has size, he has skill, can pass, dribble, shoot, can shoot threes. He's very good. As he matures he's going to be a terrific player." — Coach L

- Intelligent with a high basketball IQ after playing at a high level in high school and AAU due to good coaching.
- Maturing physically and growing into his long limbs.
- Young player turned 18 in late July, prior to freshman year.
- · Can play positions 1-4.
- Makes tough left- and right-handed layups.
- Good pull-up jumper and can make 3-pointers.
- Max bench: 240, up 35 pounds since his arrival. 185 Bench: 7x.
- In Spain in August 2014, shot team best 68 percent from the floor and hit 57 percent (8-15) from distance en route to 11.5 ppg.
- Enjoys life and has a good sense of humor.
- Ranked No. 1 player in the D.C. region, by ESPN.
- Played AAU ball for Team Takeover.
- Favorites: Food: Shrimp. Movie: Friday. Pro athletes: Kobe Bryant and Michael Jordan. Ice cream: Cookies and cream.
- Best advice received: Stay humble, stay hungry. Why UM: Great coaches, playing style and weather. Started playing basketball: Age 7.

High School: Ranked No. 1 player in the D.C. region, by ESPN ... Senior year averaged team-high 15.7 points per game ... Played in D.C. State Athletic Association semifinal ... Led Cadets to 27-4 record ... Helped squad to a 20-win season by averaging 12 points, five rebounds and two assists as a junior ... First team all-conference ... Team captain ... Coached by Sean McAloon at St. John's College HS.

Personal: Born James Alfred Palmer, Jr., on July 31, 1996 in Washington, D.C. ... Son of Diane McFadden and the late James Palmer, Sr. ... Brother to Tijree and Tijisha ... Played AAU ball for Team Takeover ... Also recruited by Memphis, Wake Forest, Rutgers, Cincinnati and Maryland.

Palmer Season Highs

Points

Season: 12, vs. Charlotte, 11/23/14

Rebounds

Season: 4, vs. South Alabama, 11/28/14

Assists

Season: 3 (2x) last vs. Charleston, 12/30/14

Steals Season: 1 (3x) last vs. Savannah State, 12/9/14

Blocked Shots Season: 1 (5x) last vs. Charleston, 12/30/14

Field Goals

Season: 5, vs. Charlotte, 11/23/14

Field Goal Attempts

Season: 9, at Florida, 11/17/14

Free Throws

Season: 1, at Charlotte, 11/25/14

Free Throw Attempts

Season: 2 (2x) last vs. Charleston, 12/30/14

3-Point Field Goals

Season: 2 (5x) last vs. Charlotte, 11/23/14

3-Point Field Goal Attempts

Season: 5, vs. Howard, 11/14/14

Foul Disqualifications Season:

Minutes Season: 27, at Florida, 11/17/14

PALMER CAR	EER ST	ATIST	ICS				3-Pc	int		Fr	ee Thro	ws			Rebo	unds								Sco	ring
Season GP	GS Min	ı. Avç	j. F	G	FGA	Pct.	FG	FGA	Pct.	FT	FTA	Pct.	0	ff.	Def.	Tot.	Avg.	PF	F0	Ast.	TO	Blk	Stl	Pts.	Avg.
2014-15 13	0 220	16.	9 2	3 .	51	.451	11	28	.393	1	5	.200	5		12	17	1.3	11	0	13	16	5	3	58	4.5
PALMER 2014-15				TOTAL	L		3-PT9	5		FRE	E THROW	S	REBO	DUND	os										
Opponent	Date	GS	Min	FG	FGA	Pct	3FG	FGA	Pct	FT		ct	0ff	Def	Tot	Avg	PF	F0	Α	TO	Blk	Stl		Pts	Avg
HÖWARD	11-14-14		18	2	5	.400	2	5	.400	0		000	0	2	2	2.0	1	0	2	2	1	1		6	6.0
at Florida	11-17-14		27	4	9	.444	2	3	.667	0	0 .	000	0	0	0	1.0	2	0	0	3	0	0		10	8.0
vs Drexel	11-20-14		12	2	3	.667	2	2	1.000	0	0 .	000	0	0	0	0.7	0	0	0	0	0	0		6	7.3
vs Akron	11-21-14		23	3	5	.600	2	4	.500	0	0 .	000	1	2	3	1.3	1	0	0	3	1	0		8	7.5
vs Charlotte	11-23-14		23	5	7	.714	2	3	.667	0	0 .	000	1	1	2	1.4	0	0	1	1	0	1		12	8.4
at Charlotte	11-25-14		21	1	4	.250	0	2	.000	1	2 .	500	0	2	2	1.5	2	0	0	2	1	0		3	7.5
SOUTH ALABAMA	11-28-14		23	3	7	.429	0	3	.000	0	1 .	000	2	2	4	1.9	0	0	3	0	1	0		6	7.3
ILLINOIS	12-02-14		9	0	2	.000	0	1	.000	0	0 .	000	0	0	0	1.6	0	0	0	0	0	0		0	6.4
GREEN BAY	12-06-14		16	0	2	.000	0	1	.000	0	0 .	000	0	0	0	1.4	2	0	2	1	0	0		0	5.7
SAVANNAH STATE	12-08-14		11	1	2	.500	0	1	.000	0	0 .	000	1	0	1	1.4	0	0	0	2	0	1		2	5.3
EASTERN KENTUCK	Y12-19-14		4	0	0	.000	0	0	.000	0	0 .	000	0	1	1	1.4	0	0	0	1	0	0		0	4.8
vs Providence	12-22-14		8	0	0	.000	0	0	.000	0	0 .	000	0	0	0	1.3	3	0	2	1	0	0		0	4.4
CHARLESTON	12-30-14		25	2	5	.400	1	3	.333	0	2.	000	0	2	2	1.3	0	0	3	0	1	0		5	4.5





Davon Reed Sophomore | Guard | 6-6 | 208

Ewing, N.J. | Princeton Day School (N.J.)

"I really like the progress he's made. Everything he did last year he's doing better." — Coach L

- Focused. Structured. Determined. Competitive. True student of the game. Will do whatever it takes to win.
- A 3 guard who played out of position at the point his freshman season for Miami.
- One of three players returning from the 2013-14 squad.
- Can guard multiple positions, has long arms and a fierce tenacity.
- Mostly a catch-and-shoot guy.

TOTAL

751

- Improved both his ability to attack the basket and his lavup-making skills.
- Improved bench 175 to 250 pounds in four months as a freshman.
- Good student. Professional approach to life and everything he does. Mature for his age.
- Approach vertical: 40.5 | Bench max: 250 | 185 test: 15x.
- Four-star swingman listed as a Top 100 player (No. 97) by Rivals.com and No. 78 in the Class of 2013 by ESPN
- Third-best talent in New Jersey and 18th best nationally at the shooting guard position, according to ESPN.com.
- Kevin Durant Skills Academy. McDonald's All-American candidate.
- 2,000 point scorer. Averaged 24 points and 10 rebounds as a senior.
- Youth Role Model Award from Join-Effort Princeton for both dedication to his community and excellence in his
- Favorites: Food: Italian. Movie: I am Legend. Book: Great Gatsby. Pro athlete: LeBron James. Quote: Dreams don't work unless you do. Subject in school: Science. Ice cream flavor: Chocolate chip cookie dough. Cuban dish: Pechuga de pollo (chicken breast).
- Best advice received: Do what makes you happy. Why UM: ACC basketball, Coach L and sunny south Florida. Started playing basketball: Age 5.

.339

As a Sophomore (2014-15): Underwent surgery on left lower extremity Sept. 4 after being injured Sept. 2 ... Expected to be sidelined until January., but returned Dec. 6 against Green Bay.

High School: Four-star swingman listed as a Top 100 player (No. 97) by Rivals.com and No. 78 in the Class of 2013 by ESPN ... Third-best talent in New Jersey and 18th best nationally at the shooting guard position, according to ESPN.com ... Rivals ranks him as 24th among shooting guards ... Kevin Durant Skills Academy ... 2,000 point scorer ... Averaged 24 points and 10 rebounds as a senior ... McDonald's All-American candidate ... Prep B Player of the Year in New Jersey .. All-area player of the year twice ... Averaged 27 points and nine rebounds per game for Princeton Day School (N.J.) junior season ... Coached by Paris McClean ... Youth Role Model Award from Join-Effort Princeton for both dedication to his community and excellence in his personal life.

118

.347

Personal: Name is pronounced Day-von ... Born Davon Malcolm Reed on June 11, 1995 ... Son of David and Rose Reed ... Brother to Miles ...

, ,	Majoring in sports administration Played AAU ball with Team Final Chose Miami over offers from Wake Forest, Cincinnati, Xavier and Memphis Student-Athlete Advisory Committee representative at UM Book Buster (3.0 spring semester GPA) Athletic Director's Honor Roll (3.2 spring semester GPA) Dean's List (3.5 spring semester GPA) ACC Honor Roll.																								
REED CA	REED CAREER STATISTICS 3-Point Free Throws Rebounds Scorin															Scoring									
Season	GP	GS	Min.	Avg.	FG	FGA	Pct.	FG	FGA	Pct.	FT	FTA	Pct.	Off.	Def.	Tot.	Avg.	PF	F0	Ast.	T0	Blk	Stl	Pts. Avg.	
2013-14	33	10	683	20.7	71	207	.343	40	112	.357	35	53	.660	12	43	55	1.7	55	0	38	44	4	16	217 6.6	
2014 15		^	CO	12 (٠,	44	272	4	,	1/7	-	-	1 000	4	^	12	2.4	^	^	-		4	3	12 24	

REED 2014-15				TOTA	L		3-PTS	;		FRI	EE THR	ows	REE	BOUND	S									
Opponent	Date	GS	Min	FG	FGA	Pct	3FG	FGA	Pct	FT	FTA	Pct	0ff	Def	Tot	Avg	PF	F0	Α	TO	Blk	Stl	Pts	Avg
GŘĚEN BAY	12-06-14		8	0	1	.000	0	0	.000	0	0	.000	0	0	0	0.0	2	0	0	0	0	1	0	0.0
SAVANNAH STATE	12-08-14		14	0	2	.000	0	1	.000	0	0	.000	0	1	1	0.5	1	0	1	1	0	2	0	0.0
EASTERN KENTUCK	Y12-19-14		18	1	3	.333	1	2	.500	4	4	1.000	2	2	4	1.7	2	0	0	3	0	0	7	2.3
vs Providence	12-22-14		10	0	3	.000	0	3	.000	0	0	.000	0	2	2	1.8	3	0	2	0	1	0	0	1.8
CHARLESTON	12-30-14		18	2	2	1.000	0	0	.000	1	1	1.000	2	3	5	2.4	1	0	4	0	0	0	5	2.4

58

51

2013-14 Opposition
St. Francis (NY)
Ga. Southern
Texas Southern
at C of Charleston
UCF UCF vs Geo. Wash. at CS Fullerton vs Arizona State at Nebraska Virginia Tech at Savannah State La Salle La Vala 19 Õ La Salle Loyola at Syracuse at North Carolina Florida State at Georgia Tech Duke Syracuse at Maryland Norfolk State Pittsburgh NC State at Florida State at Virginia Tech at Virginia Tech Notre Dame Boston College at Virginia at NC State at Clemson Wake Forest 14 9 vs Virginia Tech vs NC State

Reed Season/Career Highs **Points**

Season: 7, vs. Eastern Kentucky, 12/19/14 Career: 19 vs. Arizona State, 12/1/13 16, vs. Syracuse, 1/25/14

Season: 5, vs. Charleston, 12/30/14 Career: 5 (3x) last vs. Charleston, 12/30/14 5, vs. Virginia Tech, 12/8/13

Assists

Season: 4, vs. Charleston, 12/30/14 Career: 7, vs. Loyola, 12/30/13 2, at Florida State, 2/10/14 ACC:

Steals

Season: 2, vs. Savannah State, 12/9/14 Career: 2 (4x) last vs. Loyola, 12/30/13 ACC: 1 (5x) last at Virginia, 2/26/14

Blocked Shots

Season: 1, vs. Providence, 12/22/14 Career: 1 (5x) last vs. Providence, 12/22/14 1 (2x) last at Florida State, 2/10/14

Field Goals

Season: 2, vs. Charleston, 12/30/14 Career: 7, vs. UCF, 11/21/13 5, vs. Syracuse, 1/25/14

Field Goal Attempts

Season: 3 (2x) last vs. Providence, 12/22/14 Career: 12, at Cal State Fullerton, 11/29/13 10 (2x) last vs. Notre Dame, 2/19/14

Free Throws

Season: 4, vs. Eastern Kentucky, 12/19/14 Career: 5, vs. Loyola, 12/30/13 4, vs. Notre Dame, 2/19/14

Free Throw Attempts

Season: 4, vs. Eastern Kentucky, 12/19/14 Career: 6, vs. Arizona State, 12/1/13 4 (2x) last vs. Notre Dame, 2/19/14

3-Point Field Goals

Season: 1, vs. Eastern Kentucky, 12/19/14 Career: 5, vs. Arizona State, 12/1/13 3, vs. Syracuse, 1/25/14

3-Point Field Goal Attempts Season: 3, vs. Providence, 12/22/14 Career: 8, vs. Arizona State, 12/1/13 6, at Virginia Tech, 2/15/14

Foul Disqualifications

Season: Career: --ACC: Minutes

Season: 18 (2x) last vs. Charleston, 12/30/14 Career: 36 (2x) last vs. Arizona State, 12/1/13

229 6.0



ANGEL RODRIGUEZ

Redshirt Junior | Guard | 5-11 | 180

Cupey, P.R. | Kansas State | Miami Krop HS

2015 Bob Cousy Collegiate Point Guard of the Year Award Watch List 2015 Oscar Robertson Trophy Watch List ACC Player of the Week - Nov. 24

"He can get other people shots, he can score, but what he's really great at is directing traffic. He loves to direct traffic. When you watch him play youll think to yourself. You know, one day he's probably going to be a coach'. His court presence is outstanding. He does it at the defensive end of the floor, offensive end of the floor, just has a great all-around

"He's not afraid to bark out directions and motivate his teammates. His best attribute is his ability to generate confidence in his teammates." — Coach L "Angel is a bulldog on defense, he's one of those guys that clenches his teeth, sinks his teeth into you and doesn't let

you go. You've got to try and shake free from him. It's a great characteristic for a point guard and a great way for a coach to build the team defense." — Coach L

- Floor general. Vocal and physical leader.
- Ultra competitive. A bulldog. Very physical. Will use his strength on defensive and to go to the rim.
- High energy. Quick side-to-side.
 Defensive mindset. Takes pride in his D.
- Gets the best out of others. Can create for teammates and score off the dribble.

 Makes an array of layups, floaters and pull-up jumpers.

 Max bench: 300, up 60 pounds since his arrival. 185 Bench: 15x.

- Played high school ball with teammate Joe Thomas at Miami Krop High School.

 Transferred from Kansas State in fall of 2013, sitting out 2013-14 due to NCAA transfer rules.

 As a sophomore at K-State (2012-13): NABC District 8 second team. All-Big 12 Second Team. Big 12 All-Defensive
- Team. Phillips 66 All-Championship Team. Big 12 Co-Champions.

 Ranked third in the Big 12 in assists, fourth in steals and fifth in assist-to-turnover ratio during his sophomore
- Born in San Juan, Puerto Rico. First language is Spanish. Left Puerto Rico at age 15 to come to the U.S. to play basketball. Transferred to Miami to be closer to home so his mother can watch his games.
- Despite baseball being a pastime in Puerto Rico, never played because the action was too slow.

"Coming to Miami was the best decision I ever made in my life. There are just so many positive things ever since came here. I got healthy. I met the great staff that we have, from top to bottom. I'm close to my family. I see my friends. I have a life other than basketball. So my mind is not just stuck in basketball. I kind of get my time to relax. I'm from Puerto Rico, I get to go to the beach and kind of feel like I'm at home, too. And at the same time it motivates me to get to be close to my family because it's something I don't want to take for granted any more. I'm enjoying every single moment that I spend with them. It motivates me to do good, and make them proud, because

finally they're going get to see me at the games."

High School: No. 4 prospect in the state of Florida by FloridaHoops.com... A three-year letterman at Dr. Michael Krop High School in Miami, Fla. ... Averaged 23 points and six assists as a senior ... Named first team All-Class 6A by the Florida Association of Basketball Coaches (FABC) ... All-Dade County team by the Miami Herald ... Had the steal and game-winning basket in a 57-55 win over Hialeah-Miami Lakes and future Kansas State teammate Adrian Diaz to capture the District 13-6A title ... Posted 32 points against Carol City (2/10/11) in the District 13-6A semifinals ... Helped the Lightning to a 26-6 record and its first trip to the Class 6A state final four as a junior in 2009-10 ... Averaged 20.9 points, seven assists and 3.9 rebounds as a junior ... Miami Herald's 2009-10 Class 6A Player of the Year ... First team all-state... Second team All-Florida (all classifications) ... First team All-Class 6A by FloridaHoops.com as a junior ... Collected a team-high 23 points and eight rebounds in the loss to Orlando Dr. Phillips in the state semifinals ... Posted 39 points in the Regional Final win over Columbus ... 38 points in a win over Arlington Country Day ... Led the team in scoring and assists as a sophomore en route to guiding the Lightning to district title ... First team All-Dade County by the Miami Herald ... Injured knee during the summer after senior year of high school ... Coached by Marcos "Shakey" Rodriguez.

Personal: Angel Daniel Rodriguez Tricoche was born Dec. 5, 1992, in San Juan, Puerto Rico ... Left Puerto Rico at age 15 to come to the U.S. to play basketball ... Mother is Jacqueline Tricoche ... Has two younger brothers, Luis Rivera and Yaniel Rivera... Cousin, Javi Gonzalez, played three seasons (2007-10) at NC State ... Received scholarship offers from a number of schools, including Louisville, Florida and N.C. State... Major is sports administration ... Enjoys singing and watching reality TV.

2011-1	2				2012-1	3			
	_P	R	Α			P	R	Α	
Opposition Charleston So.	5 7 5 0 1 7	2	1	1	Opposition North Dakota	13	2	2	
Loyola Chicago	7	2 0 2 4 4 3 3 2	2		Lamar	19	2	4	
UMES	5	2	1		Ala. Huntsville	10	5	6	
George Washington	0	0	1		North Florida	2	2	6	
at Virginia Tech	1	2	4 3 2 7		vs Delaware	12	4	5	
vs West Virginia	7	4	3		vs Michigan	10	3	6	
North Florida	6	4	2		USC Upstate	1	0	7	
Alabama	13	3	/		at George Washington	17	0	5	
vs So. Illinois	17	3	1		vs Gonzaga Texas Southern	14	0	3	
vs UTEP	16 0	2	4		FLORIDA	9	1	5	
vs Long Beach State Howard	11	0	2		Oklahoma State	4	3	3	
at Kansas		1	0		at West Virginia	9		0	
Missouri	3	י ר			at TCU	3	2	2	
Baylor	0 3 7	1 2 0	1		Oklahoma	12	5	9	
Texas	4	ĭ	4 1 2 3 3 2 5 4 3 3 5 6		Kansas	12	0 2 2 5	6 5 6 2 5 3 5 3 8 2 3 9 8	
at Oklahoma State	14	6	3		at Iowa State	9	1	6	
at Texas Tech	8	3	3		Texas	11	ż	8	
Oklahoma	10	2	2		at Oklahoma	4	0	3	
at Iowa State	8	3	5		at Texas Tech	13	0	2	
Texas A&M	13	6 3 2 3 5 2 2	4		Iowa State	20	2	6 8 3 2 3 6	
Texas Tech	7	2	3		at Kansas	17	2	6	
at Texas	15	2	3		Baylor	22	5	10	
Kansas	0	2	5		Wést Virginia	11	0	7	
at Baylor at Missouri	15	3	6		at Texas	16	2	6 7	
	7	3	6		Texas Tech	16	4	7	
Iowa State	11	2	8		at Baylor	13	3	8	
at Texas A&M	13	4	5		TCU '	21	0	10	
Oklahoma State	5	2 3 3 2 2 5 1 3	8 5 5 2		at Oklahoma State vs Texas	10 13	5	6 5 4	
vs Baylor vs Southern Miss	12 13	1	4		vs lexas vs Oklahoma State	17	6	2	
vs Syracuse	12	4	1		vs Okianoma State	10	1	1	1
vs syracuse	12	4	1		vs La Salle	2	i	4	
					vs La Saile	2	'	4	

Rodriguez Season / Career Highs

Points

Season: 24, at Florida, 11/17/14 Career: 24, at Florida, 11/17/14

Rebounds

Season: 8, vs. Akron, 11/21/14 Career: 8, vs. Akron, 11/21/14

Assists

Season: 9, vs. Akron, 11/21/14 Career: 10, twice

Steals Season: 5, vs. Charlotte, 11/23/14 Career: 5, vs. Charlotte, 11/23/14

Blocked Shots

Season: 2 (2x), last vs. Akron, 11/21/14 Career: 2 (2x) last vs. Akron, 11/21/14

Field Goals

Season: 7, at Florida, 11/17/14 Career: 8, vs. TCU, 3/5/13

Field Goal Attempts Season: 15 (2x) last vs. Providence, 12/22/14 Career: 19, vs. Lamar, 11/12/12

Free Throws

Season: 7, vs. Green Bay, 12/6/14 Career: 8, at Texas, 2/23/13

Free Throw Attempts

Season: 8, vs. Green Bay, 12/6/14 Career: 11, at Oklahoma State, 1/21/12

3-Point Field Goals

Season: 5, at Florida, 11/17/14 Career: 5, (3x) last at Florida, 11/17/14

3-Point Field Goal Attempts

Season: 9, vs. Savannah State, 12/9/14 Career: 10, vs. TCU, 3/5/13

Minutes

Season: 38, vs. Providence, 12/22/14 Career: 39, at Baylor, 2/18/12

RODE									3-P				Throv													oring
K-Stat	e G	P (GS	Min.	Avg.	FG	FGA	Pct.	FG	FGA	Pct.	FT	FTA	Pct.	Off.	Def.	Tot.	Avg.	PF	FO	Ast.	TO	Blk	Stl	Pts.	Avg.
2011-1	2 3	2 7	7	694	21.7	80	222	.360	32	101	.317	73	106	.689	18	61	79	2.5	89	4	101	85	1	41	265	8.3
2012-1	3	3 3	33	930	28.2	115	319	.361	55	160	.344	90	109	.826	18	51	69	2.1	70	1	173	78	0	50	375	11.4
Totals	6	5 4	40	1,624	25.0	195	541	.360	87	261	.333	163	215	.758	36	112	148	2.3	159	5	274	163	1	91	640	9.8
Miami	G	P (GS	Min.	Avg.	FG	FGA	Pct.	FG	FGA	Pct.	FT	FTA	Pct.	Off.	Def.	Tot.	Avg.	PF	F0	Ast.	TO	Blk	Stl	Pts.	Avg.
2014-1	5 13	3 1	13	398	30.6	52	144	.361	29	74	.392	44	59	.746	6	33	39	3.0	28	1	54	34	7	30	177	13.6

RODRIGUEZ 2014	l-15			TOTA	L		3-PTS	;		FRE	E THRO	OWS	REB	BOUNDS	5									
Opponent	Date	GS	Min	FG	FGA	Pct	3FG	FGA	Pct	FT	FTA	Pct	0ff	Def	Tot	Avg	PF	F0	Α	TO	Blk	Stl	Pts	Avg
HÖWARD	11-14-14	*	26	4	11	.364	3	6	.500	5	7	.714	1	2	3	3.0	0	0	5	2	1	4	16	16.0
at Florida	11-17-14	*	36	7	14	.500	5	8	.625	5	7	.714	0	2	2	2.5	0	0	3	3	0	3	24	20.0
vs Drexel	11-20-14	*	31	5	13	.385	3	6	.500	2	3	.667	0	3	3	2.7	3	0	4	1	2	3	15	18.3
vs Akron	11-21-14	*	29	6	9	.667	1	3	.333	2	2	1.000	3	5	8	4.0	1	0	9	3	2	1	15	17.5
vs Charlotte	11-23-14	*	30	4	12	.333	1	5	.200	4	5	.800	0	2	2	3.6	4	0	5	3	1	5	13	16.6
at Charlotte	11-25-14	*	37	5	12	.417	4	7	.571	0	1	.000	0	2	2	3.3	3	0	6	2	0	1	14	16.2
SOUTH ALABAMA	11-28-14	*	24	2	7	.286	1	2	.500	2	2	1.000	0	3	3	3.3	1	0	1	3	0	2	7	14.9
ILLINOIS	12-02-14	*	32	2	9	.222	1	5	.200	4	6	.667	0	6	6	3.6	2	0	5	3	0	3	9	14.1
GREEN BAY	12-06-14	*	35	2	15	.133	1	6	.167	7	8	.875	0	1	1	3.3	5	1	3	3	0	2	12	13.9
SAVANNAH STATE	12-08-14	*	29	4	12	.333	4	9	.444	5	5	1.000	0	1	1	3.1	1	0	4	3	1	2	17	14.2
EASTERN KENTUCK		*	28	0	6	.000	0	5	.000	1	3	.333	1	0	1	2.9	3	0	2	2	0	2	1	13.0
vs Providence	12-22-14	*	38	6	15	.400	3	7	.429	4	4	1.000	0	2	2	2.8	3	0	4	3	0	2	19	13.5
CHARLESTON	12-30-14	*	23	5	9	.556	2	5	.400	3	6	.500	1	4	5	3.0	2	0	3	3	0	0	15	13.6





OMAR **S**HERMAN Freshman | Forward | 6-8 | 260

Duncanville, Texas | **Duncanville HS**

"Omar has great hands and a great shooting touch, a beautiful jump hook inside and an outstanding 3-point shot." - <code>Coach L</code>

- · Smooth-shooting lefty.
- Inside-outside player who can drain a three or drop a baby hook.
- Dropped 20 pounds and has added strength since arriving on UM campus summer of 2014.
- Max bench: 275, up 50 pounds since his arrival. 185 Bench: 13x.
- Easy-going, steady personality with no highs or lows emotionally.
- Will play the power forward, possibly the four on offense and five on defense.
- No. 10 recruit in Texas and No. 19 center in the country, according to ESPN.
- No. 20 power forward in the country by Scout.com, No. 94 player overall.
- Favorites: Food: Asian or steak. Movie: Friday. Pro athlete: Kobe Bryant and Kareem Abdul Jabbar. Quote: Hard work beats talent when talent falls to hard work. Subject in school: History. Ice cream flavor: Orange sherbet.
- Best advice received: If you don't fall, how are you going to know what getting up is like. Why UM: Great opportunity, atmosphere, tradition and culture. Started playing basketball: Age 3. Plays the trombone.

High School: Four-star prospect by ESPN and Scout.com ... No. 20 power forward in the country by Scout.com, No. 94 player overall ... No. 10 recruit in Texas and No. 19 center in the country, says ESPN ... Helped Duncanville to 20-12 season, and berth in the regional quarterfinals of the Texas UIL Boys State Basketball Championships ... Led team with 17.1 points per game and 8.4 rebounds per game ... Coached by Kenny Boren.

Personal: Born Omar Rivas Sherman on November 14, 1995 in Dallas, Texas ... Son of Maricela Herron and Alphonso Sherman ... Has seven siblings with three brothers: D'Anthony, Alphonso Jr., Ja'mall and four sisters: Monique, Antecia, Christina and Geneva ... Majoring in business marketing and entrepreneurship ... Played AAU with Deron Williams Elite ... Chose Miami over Wichita State, North Texas and Weber State ... Cousin to Mergerson basketball family: Laramie (Navy), Mariana (Texas), Veronica (UT Arlington) and Luke (Texas State/Mid-America Christian).

Sherman Season Highs Points

Season: 13 (2x) last vs. So. Alabama, 11/28/14

Rebounds

Season: 7, vs. South Alabama, 11/28/14 ACC:

Assists

Steals

Season: 1 (6x) last vs. Charleston, 12/30/14 ACC:

Season: 1 (2x) last vs. Charleston, 12/30/14

Blocked Shots

Season: 2 (2x) last vs. Eastern Ky., 12/19/14

Field Goals

Season: 6, vs. South Alabama, 11/28/14

Field Goal Attempts

Season: 11, vs. South Alabama, 11/28/14

Free Throws

Season: 4, vs. Savannah State, 12/9/14

Free Throw Attempts Season: 5, vs. Savannah State, 12/9/14

3-Point Field Goals

Season: 2 (2x) last vs. Akron, 11/21/14

3-Point Field Goal Attempts

Season: 5 (2x) last vs. Illinois, 12/2/14

Foul Disqualifications

Season: ACC:

Minutes

Season: 24, vs. Akron, 11/21/14

SHERMAN CA Season GP	AREER S GS Min.	TATIS Avg.		FGA	Pct.	3-Po FG	int FGA	Pct.	Fr FT	ee Thr		Off.		ounds Tot.	Avg.	PF	FO	Ast.	то	Blk	Stl	Sco Pts.	ring Avg.
2014-15 13	1 223	17.2	29	65	.446	9	29	.310	8	11	.727	12	32	44	3.4	22	0	6	4	8	2	75	5.8
SHERMAN 2014-1	-	GS N		OTAL G FGA	Pct	3-PT: 3FG	S FGA	Pct	FRE FT	E THRO	WS Pct	REBOU Off D		Ava	PF	FO	^	TO	Blk	Stl		Pts	Ava
Opponent HOWARD	Date 11-14-14	1 60	/lin F 7 0	G FGA	.000	0	O O	.000	0	0	.000	0ff D 1 4	ef Tot	Avg 5.0	<u> </u>	0	A_		0 DIK	<u> </u>		0	Avg 0.0
at Florida	11-17-14	2	20 3	4	.750	1	2	.500	1	1	1.000	0 4	4	4.5	1	0	1	0	1	0		8	4.0
vs Drexel	11-20-14		2 3	10	.300	2	5	.400	0	0	.000	3 3	6	5.0	1	0	0	0	1	0		8	5.3
vs Akron	11-21-14	2	.4 5	7	.714	2	4	.500	1	1	1.000	0 4	4	4.8	0	0	1	0	0	0		13	7.3
vs Charlotte	11-23-14	1	4 2	4	.500	0	2	.000	0	0	.000	1 2	3	4.4	2	0	0	0	0	0		4	6.6
at Charlotte	11-25-14		0 3	7	.429	1	2	.500	0	0	.000	1 4	5	4.5	2	0	1	0	0	0		7	6.7
SOUTH ALABAMA	11-28-14	2	0 6	11	.545	1	3	.333	0	0	.000	1 6	7	4.9	3	0	1	2	1	0		13	7.6
ILLINOIS	12-02-14	1	8 1	6	.167	1	5	.200	2	2	1.000	0 1	1	4.4	3	0	1	0	1	0		5	7.3
GREEN BAY	12-06-14	1	0 0	2	.000	0	0	.000	0	0	.000	3 1	4	4.3	0	0	0	1	2	0		0	6.4
SAVANNAH STATE	12-08-14	1	4 1	1	1.000	0	0	.000	4	5	.800	0 1	1	4.0	1	0	0	0	0	0		6	6.4
EASTERN KENTUCK	Y12-19-14	4	- 0	1	.000	0	0	.000	0	0	.000	0 0	0	3.6	1	0	0	0	2	0		0	5.8
vs Providence	12-22-14	* 1	9 3	7	.429	0	3	.000	0	2	.000	1 1	2	3.5	1	0	0	0	0	0		6	5.8
CHARLESTON	12-30-14	2	1 2	5	.400	1	3	.333	0	0	.000	1 1	2	3.4	4	0	1	1	0	1		5	5.8



JOE THOMAS Graduate | Forward | 6-7 | 245

Miami, Fla. | Niagara | Miami Krop HS

- Strongest player on the current team and in program history for a Coach Larrañaga team. Benched 370 pounds on his first day, topping former record-holder Erik Swoope's 365 pounds.
- Coaches would like Thomas to model his game after Kenneth Faried with high energy, rebounding, screening and the dirty work.
- Scores primarily from dump offs and putbacks.
- Coachable player who works hard and is a hustle guy.
- Provides needed collegiate experience in the front court.
- Max bench: 375. 185 Bench: 23x.
- Played high school ball with teammate Angel Rodriguez at Miami Krop High School.
- Favorites: Food: Chicken alfredo. Movie: Antwone Fisher. Pro athlete: Charles Barkley and Scottie Pippen. Subject in school: Art. Ice cream flavor: Cookies and cream. Thing to do in Miami: Beach and fish. TV channel: Discovery.
- Why UM: Always wanted to be here, since I was a little kid. It's all about the U.

High School: Averaged 12 points, 10 rebounds and four assists as a senior ... Led Krop High School to the Florida Class 6A semifinals in 2010 ... Coached by Marcos "Shakey" Rodriguez.

Personal: Full name is Joseph Emory Thomas ... Born Sept. 6, 1991 in Miami, Fla. ... Son of Nicole Wells ... Has a brother, Tracelyn, and a sister, Kahaila ... Favorite athlete is Amar'e Stoudemire ... Earned degree

2013-1	4			2012-13	3			2011-1	2		
Opposition at Seton Hall	P	R	Α	Opposition	P	R	A	Opposition Central Conn.	P	R	Α
	2	1	0	at Oregon State	4	4		Central Conn.	13	5	0
Buffalo	4	2	0	St. Francis (Pa.)	8	8	0	at Missouri	6	5	0
vs USC Upstate	4	1	0	Bucknell	6	5	0	vs South Dakota St.	2	5 2 3	0
vs Western Carolina	0	0	2	New Mexico State	0	1	0	at Mercer	3		1
at Kent State	2	0	1	vs St. Bonaventure	2	4 2 3 5 1 0 3 0	0	vs Sam Houston St.		1 8 6 3	0
at Penn	1	1	2	at Iona College	0	2	0	at Saint Francis	2 2 2	8	1
at Northwestern St.		2	1	at Central Michigan	4	3	0	Fairfield	2	6	0
at Arkansas State	0	0	0	at Loyola Maryland	4	5	0	lona	2	3	1
Siena	4	7	1	Hartford	2	1	0	Buffalo	0	0	0
Saint Peter's	4	3	0	Vermont_	0	0	0	at Hartford	Š 4	8 5 2 3 4 3 5 0 8 3 8 6	1
Davidson	0	3	3	at Notre Dame	2	3	1	Drexel	4	5	0
St. Bonaventure	4	0	0	Marist	0		0	at Quinnipiac	0	2	0
Brown	4	7	0	at Brown	0	1	0	UMBC '	4	3	1
at Rider University		11	0	at Saint Peter's	0	0	0	St. Bonaventure	4	4	1
at Iona College	4	3	1	at Fairfield	0 5 0	2	0	at Loyola Maryland at Iona College	2	3	0
Monmouth	0 6 4	3	0	Siena	0	1 0 2 3 0 2 3 2	0	at Iona College	2 0 2 0	5	0
Rider	6	7	0	Manhattan	0 2 2	0	0	at Siena	0	0	0
at Fairfield	4	2	0	at Siena	2	2	0	Saint Peter's	2	8	1
at Quinnipiac	0 2 7	1	0	Loyola	2	3	0	Marist		3	0
at Canisius	2	2	0	at Rider	4	2	0	at Canisius	6	8	1
Marist	/		0	at Marist	0	0	0	at Manhattan	Ž	6	0
at Siena	0	1	0	at Manhattan	3	0	0	Loyola	6 2 6 1	5	0
at Marist	4	4	1		2	1	0	Mánhattan		4	0
lona	6	2	1	Rider	7	6 3 3	0	at Fairfield	2	0	0
Manhattan	4	2	0	Saint Peter's	4	3	0	at Rider	0	1	0
Canisius	0	2	0	vs Siena	6	3	0	Siena	0	1	0
at Manhattan	0	1	0	vs Iona	0	1	0	Rider	2	1	0
Fairfield	7	3	1	Maryland	0	4	2	Canisius	2	6	0
Qunnipiac	12	4	0					at Vermont	2 2 3 5 2	6 1 3 3	1
at Monmouth	2	1	0					at Saint Peter's	5	3	0
at Saint Peter's	9	4	0					at Marist			0
vs Marist	0	1	0					vs Canisius	15	6	0
vs Quinnipiac	5	3	0					Loyola	9	2	1

Season: 4 (2x) last vs. Green Bay, 12/6/14

Career: 15 vs. Canisius, 3/2/12

Thomas Season / Career Highs

Rebounds

Season: 13, vs. Green Bay, 12/6/14 Career: 13, vs. Green Bay, 12/6/14

Assists

Season: 2 (2x) last vs. Green Bay, 12/6/14 Career: 3 vs. Davidson, 12/11/13

Steals

Season: 3, vs. Savannah State, 12/9/14 Career: 3, vs. Savannah State, 12/9/14

Blocked Shots

Season: 2, vs. Howard, 11/14/14 Career: 4 vs. Siena, 12/6/13

Field Goals

Season: 2 (2x) last vs. Green Bay, 12/6/14 Career: 6 (3x), last vs. Quinnipiac, 2/2/14

Field Goal Attempts

Season: 3 (2x) last vs. Green Bay, 12/6/14 Career: 9 (2x), last vs. Quinnipiac, 2/2/14

Free Throws

Season: 2, vs. Illinois, 12/2/14 Career: 3 (2x) last vs. Canisius, 3/2/12

Free Throw Attempts

Season: 2 (5x), last vs. Savannah State, 12/9/14 Career: 6 vs. Canisius, 3/2/12

3-Point Field Goals

Season: Career:

3-Point Field Goal Attempts

Season: Career:

Foul Disqualifications

Season: Career: 8 total

Minutes Season: 27, vs. Howard, 11/14/14 Career: 33 vs. Canisius, 3/2/12

THOMA	S C	ARE	ER S	TATI	STIC	S		3-Pc	int		Fre	e Throv	vs		Reb	ounds								Sco	oring
Niagara	GP	GS	Min.	Avg.	FG	FGA	Pct.	FG	FGA	Pct.	FT	FTA	Pct.	Off.	Def.	Tot.	Avg.	PF	FO	Ast.	TO	Blk	Stl	Pts.	Avg.
2011-12	33	4	507	15.4	51	95	.537	0	0	.000	12	31	.387	56	65	121	3.7	86	4	10	28	26	15	114	3.5
2012-13	28	8	263	9.4	31	52	.596	0	0	.000	5	19	.263	28	39	67	2.4	52	1	4	12	15	7	67	2.4
2013-14	33	10	452	13.7	51	93	.548	0	0	.000	9	35	.257	37	50	87	2.6	80	3	14	23	27	7	111	3.4
TOTAL	94	22	1222	13.0	133	240	.554	0	0	.000	26	85	.306	121	154	275	2.9	218	8	28	63	68	29	292	3.1
Miami	GP	GS	Min.	Avg.	FG	FGA	Pct.	FG	FGA	Pct.	FT	FTA	Pct.	Off.	Def.	Tot.	Avg.	PF	FO	Ast.	TO	Blk	Stl	Pts.	Avg.
2014-15	13	12	202	15.5	9	18	.500	0	0	.000	3	12	.250	16	24	40	3.1	12	0	6	5	3	5	21	1.6

in criminal justice from Niagara in May 2014 ... Pursuing a masters in community and social change at Miami ... Bench presses 370 pounds, topping

former Canes record of 365 pounds, held by UM hooper turned Indianapolis Colt, Erik Swoope ... Student-Athlete Advisory Committee representative

	THOMAS 2014-15				TOTA	L		3-PTS	5		FRE	E THRO	OWS	REB	OUND	S									
	Opponent	Date	GS	Min	FG	FGA	Pct	3FG	FGA	Pct	FT	FTA	Pct	0ff	Def	Tot	Avg	PF	F0	Α	TO	Blk	Stl	Pts	Avg
	HÖWARD	11-14-14	*	27	2	2	1.000	0	0	.000	0	1	.000	3	2	5	5.0	1	0	0	2	2	1	4	4.0
	at Florida	11-17-14	*	10	0	0	.000	0	0	.000	0	0	.000	0	0	0	2.5	0	0	0	0	0	0	0	2.0
	vs Drexel	11-20-14	*	21	1	3	.333	0	0	.000	0	0	.000	0	3	3	2.7	2	0	0	0	0	0	2	2.0
	vs Akron	11-21-14	*	12	1	1	1.000	0	0	.000	0	2	.000	0	2	2	2.5	3	0	0	0	0	0	2	2.0
	vs Charlotte	11-23-14	*	11	0	1	.000	0	0	.000	0	0	.000	2	1	3	2.6	0	0	2	0	0	1	0	1.6
	at Charlotte	11-25-14	*	13	0	0	.000	0	0	.000	0	0	.000	0	0	0	2.2	1	0	0	1	0	0	0	1.3
	SOUTH ALABAMA	11-28-14	*	13	1	1	1.000	0	0	.000	0	2	.000	1	1	2	2.1	1	0	1	0	0	0	2	1.4
	ILLINOIS	12-02-14	*	11	0	1	.000	0	0	.000	2	2	1.000	0	0	0	1.9	0	0	0	0	0	0	2	1.5
	GREEN BAY	12-06-14	*	19	2	3	.667	0	0	.000	0	2	.000	4	9	13	3.1	2	0	2	0	1	0	4	1.8
	SAVANNAH STATE	12-08-14	*	23	0	1	.000	0	0	.000	1	2	.500	2	4	6	3.4	2	0	0	0	0	3	1	1.7
	EASTERN KENTUCK	Y12-19-14	*	20	1	2	.500	0	0	.000	0	1	.000	1	1	2	3.3	0	0	0	2	0	0	2	1.7
	vs Providence	12-22-14		10	1	1	1.000	0	0	.000	0	0	.000	1	1	2	3.2	0	0	1	0	0	0	2	1.8
1	CHARLESTON	12-30-14	*	12	0	2	.000	0	0	.000	0	0	.000	2	0	2	3.1	0	0	0	0	0	0	0	1.6

Fernandez Career Highs

Season: 2, vs. Howard, 11/14/14

Points





MIKE FERNANDEZ Sophomore | Guard | 6-1 | 190

11

Coral Gables, Fla. | Belen Jesuit

- Local Coral Gables product. Walk on.
- Hard working. Plays hard on defense in practice, making others better.
- Dedicated to improving his game.
- Tremendous increase in strength since arriving in 2013.
- Max bench: 300, up 95 pounds since his arrival.
- Cuban descent. First language is Spanish.
- Despite an offer from Cornell, stayed in Miami to be close to cousin who has leukemia.
- Favorites: Food: Cuban. Cuban dish: Vaca frita (crispy beef), arroz con frijoles (rice and beans) y tres leches (three milks dessert). Movies: Godfather and Will Ferrell movies. Book: Mediations by Marcu Aurelius. Athlete: Rudy Garcia-Tolson (Paralympic runner). Quote: "Ubuntu" Nguni Bantu African for I am because we are. Ice cream flavor: Fish Food.
- Ideal profession: Business magnate and investor. Best piece of advice: Never take no for an answer. Started playing basketball: Fifth grade. Why UM: Why not?

As a Freshman (2013-14): Walk on ... Played in three games, including one ACC game against Boston College (2/22) ... Season highs: 2 minutes vs. Loyola 12/30.

High School: All-Dade county team honorable mention two years ... Dade vs. Palm Beach County all-star game ... Averaged 8.0 ppg senior year ... Hit 40 percent of field goals senior year ... Three-year varsity letterman ... Two-year starter at guard ... Coached by Jose Roca ... Honor roll ... Played water polo, winning second place at state ... Also on track team.

Personal: Born Michael Brandon Fernandez April 5, 1995 ... Son of Ilena and Joaquin Novoa and Mike and Constance Fernandez ... Brother to George, Alexander, Cristofer and Michelle Fernandez, and Joaquin Novoa ... Majoring in finance ... First language is Spanish ... Played AAU for Gold Coast: Team Miami ... Recruited by Cornell University.



CHRIS STOWELL Freshman | Forward | 6-7 | 190

35

Exeter, N.H. | Tilton School (N.H.) | Exeter HS

- Last name is pronounced Stoll.
- Walk on from New Hampshire who played postgraduate year at Tilton School.
- Foote Fellow at UM a program that is offered to a select number of incoming freshmen who have a record of curricular and co-curricular distinction in high school and exhibit an interest in and capacity for independent and self-motivated learning.
- Good athleticism and is improving his strength.
- Max bench: 260, up 70 pounds since his arrival. 185 Bench: 11x.
- Looking to expand his offensive game to shoot 3-pointers.
- Brother, Bill, played basketball at Plymouth State University.
- $\bullet \ Speaks \ English, Spanish, some \ Italian, \ a \ little \ Russian, and \ is \ learning \ Chinese \ and \ Hebrew. \\$
- Favorites: Food: Pasta with Italian meatballs. Movie: Transformers and Hoosiers. Book: Mind Gym by Gary Mack. Pro athlete: Derek Jeter. Quote: Winners never quit and quitters never win. Actor: Mark Harmon. Subject in school: Math. Ice cream flavor: Peanut butter. Cuban dish: Dulce de Ieche (caramel dessert).
- Biggest fear: Clowns. Ideal profession: Entrepreneur. Why UM: Best combination of academics and athletics. Started playing basketball: Age 4.

Tilton School: During post graduate year in 2013-14, won postseason coaches award ... Coached by Marcus O'Neil ... Honor roll.

Eexter High School: Helped Blue Hawks to state playoffs in both the 2011-12 and 2012-13 seasons ... Reached quarter-finals senior year ... In 2012-13 assisted team to championship game of the 50th Annual Queen City Invitational by scoring 10 points and going 6-for-6 from line in semi-final game ... Coached by Jeff Holmes at Exeter ... Twice earned scholar-athlete award ... Honor roll.

Personal: Born Christopher Michael Stowell on Dec. 29, 1994 in Exeter, N.H. ... Last name is pronounced Stoll ... Son of Bill and Maria ... Brother to Bill, Jr., who played basketball at Plymouth State University ... One of 560 students (out of 10,000 undergrads) to be named a Foote Fellow at UM - a program that is offered to select incoming freshmen who have a record of curricular and co-curricular distinction in high school and exhibit an interest in and capacity for independent and self-motivated learning ... Student-Athlete Advisory Committee representative at UM.



1 **DEANDRE BURNETT** RFr. | G | 6-2 | 195 Miami, Fla. | Carol City HS



33 IVAN CRUZ UCEDA Jr. | F | 6-10 | 237 Madrid, Spain | Harcum College (Pa.)



11 MIKE FERNANDEZ So. | G | 6-1 | 190 Coral Gables, Fla. | Belen Jesuit




23 TONYE JEKIRI Jr. | C | 7-0 | 244 Hialeah, Fla. | Champagnat Catholic



20 MANU LECOMTE So. | G | 5-11 | 170 Brussels, Belgium | Athene des Pagodes



10 SHELDON McCLELLAN RJr. | G | 6-5 | 205 Houston, Texas | Texas | Bellaire



21 KAMARI MURPHY

Jr. | F | 6-9 | 216

Brooklyn, N.Y. | Oklahoma St | IMG | Lincoln HS



JA'QUAN NEWTON
Fr. | G | 6-2 | 185
Philadelphia, Pa. | Neumann-Goretti



JAMES PALMER
Fr. | G | 6-5 | 200
Washington, D.C. | St. John's College HS




DAVON REED
So. | G | 6-6 | 208
Ewing, N.J. | Princeton Day




13
ANGEL RODRIGUEZ
RJr. | G | 5-11 | 180
San Juan, P.R. | Kansas State | Miami Krop



22
OMAR SHERMAN
Fr. | F | 6-8 | 260
Duncanville, Texas | Duncanville HS



35 CHRIS STOWELL Fr. | F | 6-7 | 190 Exeter, N.H. | Tilton School | Exeter HS



2 JOE THOMAS Gr. | F | 6-7 | 245 Miami, Fla. | Niagara | Miami Krop HS



JIM LARRAÑAGA Head Coach



ERIC KONKOL Assistant Coach



MICHAEL HUGER
Assistant Coach



CHRIS CAPUTO
Assistant Coach



ADAM FISHERDirector of Operations

2014-15 Miami Men's Basketball Miami Combined Team Statistics (as of Dec 30, 2014) All games

RECORD:	OVERALL	HOME	AWAY	NEUTRAL
ALL GAMES	10-3	5-2	2-0	3-1
CONFERENCE	0-0	0-0	0-0	0-0
NON-CONFERENCE	10-3	5-2	2-0	3-1

					Total		3-Poir	nt	F-Thro	W		Rebou	ınds									
##	Player	gp-gs	min	avg	fg-fga	fg%	3fg-fga	3fg%	ft-fta	ft%	off	def	tot	avg	pf	dq	a	to	blk	stl	pts	avg
10	Sheldon McClellan	13-13	416	32.0	77-140	.550	18-44	.409	32-41	.780	15	56	71	5.5	26	0	29	21	0	12	204	15.7
13	Angel Rodriguez	13-13	398	30.6	52-144	.361	29-74	.392	44-59	.746	6	33	39	3.0	28	1	54	34	7	30	177	13.6
20	Manu Lecomte	13-13	363	27.9	47-97	.485	26-59	.441	13-15	.867	7	16	23	1.8	22	0	25	16	0	7	133	10.2
01	Deandre Burnett	9-0	172	19.1	28-77	.364	13-42	.310	15-22	.682	8	25	33	3.7	6	0	5	7	2	6	84	9.3
23	Tonye Jekiri	13-13	371	28.5	37-72	.514	0-0	.000	22-29	.759	35	86	121	9.3	41	2	25	20	23	5	96	7.4
22	Omar Sherman	13-1	223	17.2	29-65	.446	9-29	.310	8-11	.727	12	32	44	3.4	22	0	6	4	8	2	75	5.8
12	James Palmer	13-0	220	16.9	23-51	.451	11-28	.393	1-5	.200	5	12	17	1.3	11	0	13	16	5	3	58	4.5
00	Ja'Quan Newton	13-0	159	12.2	12-27	.444	0-1	.000	21-31	.677	2	8	10	8.0	11	0	15	10	1	5	45	3.5
05	Davon Reed	5-0	68	13.6	3-11	.273	1-6	.167	5-5	1.000	4	8	12	2.4	9	0	7	4	1	3	12	2.4
02	Joe Thomas	13-12	202	15.5	9-18	.500	0-0	.000	3-12	.250	16	24	40	3.1	12	0	6	5	3	5	21	1.6
11	Mike Fernandez	2-0	4	2.0	1-1	1.000	0-0	.000	0-0	.000	0	0	0	0.0	0	0	0	0	0	0	2	1.0
35	Chris Stowell	2-0	4	2.0	0-1	.000	0-0	.000	0-0	.000	0	0	0	0.0	1	0	1	0	0	0	0	0.0
	Team										21	29	50					4				
	Total	13	2600		318-704	.452	107-283	.378	164-230	.713	131	329	460	35.4	189	3	186	141	50	78	907	69.8
	Opponents	13	2600		301-751	.401	76-244	.311	98-162	.605	158	299	457	35.2	227	4	146	157	40	72	776	59.7

TEAM STATISTICS	UM	OPP
SCORING	907	776
Points per game	69.8	59.7
Scoring margin	+10.1	-
FIELD GOALS-ATT	318-704	301-751
Field goal pct	.452	.401
3 POINT FG-ATT	107-283	76-244
3-point FG pct	.378	.311
3-pt FG made per game	8.2	5.8
FREE THROWS-ATT	164-230	98-162
Free throw pct	.713	.605
F-Throws made per game	12.6	7.5
REBOUNDS	460	457
Rebounds per game	35.4	35.2
Rebounding margin	+0.2	-
ASSISTS	186	146
Assists per game	14.3	11.2
TURNOVERS	141	157
Turnovers per game	10.8	12.1
Turnover margin	+1.2	-
Assist/turnover ratio	1.3	0.9
STEALS	78	72
Steals per game	6.0	5.5
BLOCKS	50	40
Blocks per game	3.8	3.1
ATTENDANCE	33078	28356
Home games-Avg/Game	7-4725	2-9160
Neutral site-Avg/Game	-	4-2509

Score by Periods	1st	2nd	Totals
Miami	432	475	907
Opponents	337	439	776

	Date	Opponent		Score	Att.
	11-14-14	HOWARD	W	84-49	4544
	11-17-14	at Florida	W	69-67	11156
&	11-20-14	vs Drexel	W	66-46	1131
&	11-21-14	vs Akron	W	79-51	855
&	11-23-14	vs Charlotte	W	77-58	1532
	11-25-14	at Charlotte	W	77-74	7163
	11-28-14	SOUTH ALABAMA	W	87-75	4267
%	12-02-14	ILLINOIS	W	70-61	6086
	12-06-14	GREEN BAY	L	55-68	4735
	12-08-14	SAVANNAH STATE	W	70-39	4274
	12-19-14	EASTERN KENTUCKY	L	44-72	4467
^	12-22-14	vs Providence	L	62-76	6519
	12-30-14	COLLEGE OF CHARLESTO	W	67-40	4705

[&]amp; = Gildan Charleston Classic, S.C. % = ACC-Big Ten Challenge ^ = Brooklyn Holiday Hoops Invitational, N.Y. * = Conference game