# GARDNER-WEBB BASKETBALL

2017-2018 GAME NOTES |

**RUNNIN' BULLDOGS** 

0-0 OVERALL

0-0 BIG SOUTH

**TIM CRAFT** HEAD COACH

74-60 at GWU (5th)

OFFENSE **DEFENSE** 



0-0

0-0 **BIG SOUTH** 

**JIM LARRANAGA** 

139-69 at UM (7th) **#12 HURRICANES** 

OFFENSE

DEFENSE

### 2017-2018 SCHEDIII F 4

2017-	2018 SCHEDULE ◀		
<u>Date</u>	Opponent (TV)	<u>Time</u>	Result
11/01	WOFFORD %	7:00 PM	W, 82-70
	at #12 Miami (ACC Network Extra)	8:00 PM	
	at #7 Florida (ESPNU)	7:00 PM	
11/15	at UCF (ESPN3)	7:00 PM	
11/18	WARREN WILSON	3:00 PM	
	BREVARD	4:30 PM	
	at Wright State ^	7:00 PM	
	vs. Fairfield ^	2:30 PM	
11/26	vs. Jacksonville ^	1:00 PM	
12/02	USC UPSTATE	3:00 PM	
12/06	at Auburn (SEC Network +)	8:00 PM	
	at Maryland (BTN Plus)	12:30 PM	
12/17	at Hampton	2:00 PM	
12/20	TOCCOA FALLS	11:00 AM	
12/30	LIBERTY *	4:30 PM	
01/03	at Campbell *	7:00 PM	
01/06	at Longwood *	2:00 PM	
01/09	HIGH POINT *	7:00 PM	
01/12	RADFORD *	7:00 PM	
01/15	at Winthrop *	7:00 PM	
01/18	PRESBYTERIAN *	7:00 PM	
	at Charleston Southern *	5:30 PM	
01/24	at UNC Asheville *	7:00 PM	
01/27	LONGWOOD *	3:00 PM	
02/01	at Radford *	7:00 PM	
02/03	CHARLESTON SOUTHERN *	3:00 PM	
02/07	CAMPBELL *	7:00 PM	
02/10	at Liberty *	7:00 PM	
02/15	WINTHROP *	7:00 PM	
	at High Point *	2:00 PM	
	at Presbyterian *	7:00 PM	
02/24	UNC ASHEVILLE *	4:30 PM	
03/01	Big South Quarterfinals	TBA	
03/02	Big South Semifinals	TBA	
03/03	Big South Championship	TBA	

#### HOME GAMES BOLD / ALL CAPS

\* Denotes Big South Conference Game % Exhibition Game for Disaster Relief

^ Wright State Tournament

All Times Eastern and Subject to Change

### 2017-2018 ROSTER ◀

ACC ACC

No.	Name	Pronunciation	Pos.	Ht	Wt.	Yr.	Hometown
0	Jamaal Robateau	"row-bah-toe"	G	6-5	180	RSr.	Queensland, Australia
1	Jaheam Cornwall	"jah-HEEM"	G	6-0	175	Fr.	Brooklyn, N.Y.
2	Eric Jamison		G	6-5	185	RSo.	East Point, Ga.
3	Justin Jenkins		G	6-2	200	RSo.	Knoxville, Tenn.
4	Christian Turner		G	5-10	180	So.	Atlanta, Ga.
5	Liam O'Reilly	"LEE-um"	G	6-2	180	Sr.	Austin, Texas
10	Nate Johnson		G	6-4	180	RFr.	Miami, Fla.
11	David Efianayi	"eff-EE-ahn-EE"	G	6-2	190	RJr.	Orlando, Fla.
13	Acton Shirley	"ACK-ton"	С	7-0	230	Fr.	Zebulon, Ga.
14	Brandon Miller		С	6-6	240	RJr.	Orlando, Fla.
21	Peyton Truesdale		G	6-2	180	Fr.	Asheville, N.C.
23	Nick Morgan		G	6-2	185	Fr.	Bluefield, Va.
24	Patrick Zeck		F	6-7	230	So.	Atlanta, Ga.
25	DJ Laster		F	6-6	225	Jr.	Pensacola, Fla.
31	L'Hassane Niangane	"LA-sahn / Nee-ON-gah-NAY"	С	6-10	245	Jr.	Chalon-sur-Saone, France
35	Kaleb Hewitt		G	5-10	160	Fr.	Hickory, N.C.

Head Coach: Tim Craft Assistant Coach: Jeremy Luther Assistant Coach: DeAntoine Beasley Assistant Coach: Paul Hemrick



#### **GARDNER-WEBB at #12 MIAMI**

Friday | November 10 | 8:00 PM Coral Gables, Fla. | Watsco Center (7,972)

TV: ACC Network Extra TALENT: Ted Sarandis, Megan Perry

#### FRIDAY'S PROJECTED STARTERS ◀











NIANGANE Jr.   C	LASTER Jr.   F	ROBATEAU R-Sr.   G	<b>EFIANAYI</b> R-Jr.   G	TURNER So.   PG
MIN <b>14.4</b>	MIN 18.0	MIN <b>25.1</b>	MIN <b>25.5</b>	MIN <b>11.9</b>
PPG <b>2.2</b>	PPG <b>7.9</b>	PPG <b>9.5</b>	PPG <b>12.6</b>	PPG <b>1.8</b>
FG% <b>47.4</b>	FG% <b>51.2</b>	FG% <b>43.3</b>	FG% <b>50.9</b>	FG% <b>44.7</b>
FT% <b>51.4</b>	FT% <b>62.3</b>	FT% <b>78.7</b>	FT% <b>72.1</b>	FT% <b>80.0</b>
REB <b>3.5</b>	REB <b>3.7</b>	3FG% <b>38.5</b>	3FG% <b>41.5</b>	3FG% <b>28.6</b>
BLK <b>1.0</b>	BLK <b>0.2</b>	AST <b>1.4</b>	REB <b>2.5</b>	AST <b>2.0</b>

#### 2017-2018 MEN'S BASKETBALL GAME NOTES

# **HEAD COACH** TIM CRAFT ◀ FIFTH SEASON | FLORIDA '00 | 74-60



- Named head coach on July 22, 2013.
- ► Second Big South coach to win 17+ games in each of first four seasons.
- ► Finalist for the 2014 Joe B. Hall Award (CollegeInsider.com)
- ► Has led Gardner-Webb to three-straight Big South semifinals appearances.
- ▶ Directed Runnin' Bulldogs to wins over Clemson, Purdue and Nebraska.
- ▶ 10th Big South coach to reach 50 wins in third season.
- ▶ Led GWU to a 20-win season and the CBI in 2014-2015.
- ► Spent six seasons as an assistant to Jeff Lebo at Auburn and East Carolina.

#### **HEAD COACHING HISTORY** ◀

GARDNER-WEBB	OVERALL	<b>BIG SOUTH</b>
2013-2014	18-15	10-6
2014-2015	20-15	10-8
2015-2016	17-16	10-8
2016-2017	19-14	11-7
2017-2018	0-0	0-0

#### **PREVIOUS COACHING EXPERIENCE**

2010-2013	East Carolina	Assistant Coach
2008-2010	Auburn	Assistant Coach
2007-2008	Auburn	Director of Operations
2004-2007	Gardner-Webb	Assistant Coach
2002-2004	Pensacola JC	Assistant Coach
2001-2002	Robert F. Munroe (Fla.) School	Head Coach
2000-2001	Robert F. Munroe (Fla.) School	Assistant Coach

#### **MEDIA RELATIONS INFORMATION ◆**

Assistant A.D. / Media Relations (MBI	K Contact)	Marc Rabb
Email	mrabb@gardne	r-webb.edu
Office Phone	(704	) 406-4355
Cell Phone	(704	) 974-3662
Twitter	@	GWU_MBK
Press Row Phone	(704	) 406-4475
Athletics Website	gwu	sports.com
Typical Daily Practice Time	Early	Afternoon
Best Time To Reach Coach Craft	M	id-Morning

#### THE GAME

Gardner-Webb opens its 2017-2018 season with a tall task, traveling to Coral Gables, Fla., to battle 12th-ranked Miami at 8:00 pm. The game will air live on ACC Network Extra, with Ted Sarandis and former WNBA player Megan Perry on the call. The game is the first of three-straight for GWU in the State of Florida to start the season, with games at No. 7 Florida (Nov. 13) and UCF (Nov. 15) also on tap.

#### **GARDNER-WEBB** QUICK LOOK **◀**

- ► Gardner-Webb has posted five consecutive winning seasons, dating back to 2012-2013, with a pair of 20-win seasons among that quintet. It is the longest stretch for the program since 1978-83 during the NAIA era.
- Gardner-Webb has never opened the season with two-straight games against nationally-ranked foes, but will do so
  in 2017-2018 with the Miami Hurricanes and Florida Gators.
- ► Gardner-Webb is 1-12 against nationally-ranked teams since moving to NCAA Division I in 2000-2001. The lone win came 10 seasons ago, when the 'Dogs whipped No. 20 Kentucky, 84-68, in Rupp Arena.

#### GWU vs. Ranked Division I Teams (Since 2000-2001)

12/2/15 at #3 Arizona (L, 91-65)

12/16/13 at #8 Duke (L, 85-66)

11/9/12 at #11 North Carolina (L, 76-59)

12/18/10 at #20 Louisville (L, 78-49)

12/29/09 at #2 Texas (L, 95-63)

12/15/09 at #7 Duke (L, 113-68)

11/23/09 at #11 North Carolina (L, 93-72)

11/22/08 at #12 Oklahoma (L, 80-76)

11/24/07 at #24 Clemson (L, 96-67)

11/7/07 at #20 Kentucky (W, 84-68)

12/27/06 at #4 Wisconsin (L, 98-40)

11/19/06 at #2 North Carolina (L, 103-50)

12/28/05 at #21 Ohio State (L, 87-58)

- Gardner-Webb has played a team ranked 12th just once before, narrowly falling at No. 12 Oklahoma on November 22, 2008. Sooners sophomore Blake Griffin finished with 35 points and 21 rebounds, breaking a 71-71 tie with 2:49 left to help Oklahoma survive the upset bid.
- ▶ Gardner-Webb has four men's basketball student-athletes who played on the high school level in the Sunshine State. Leading returning scorer David Efianayi (Orlando), wing Nate Johnson (Miami), forward D.J. Laster (Pensacola) and forward Brandon Miller (Orlando) each call Florida home. Johnson was an All-State choice at nearby McArthur (Fla.) High in 2016.
- ► Gardner-Webb was one of only three schools in the Big South to finish above .500 on the road in 2016-2017, going 8-7 in true road games during the regular season. UNC Asheville and Winthrop (league champion) were the others.
- ► Six of Gardner-Webb's eight road wins last season came in league play (6-3).
- ▶ Including its overtime loss to top-seed and eventual tournament champion Winthrop in the Big South Conference semis last season, Gardner-Webb was 1-6 in games decided by either one possession or overtime. Four of its seven regular season league losses came by either one possession or in overtime.

#### **SERIES NOTES**

SERIES First Meeting LAST MEETING First Meeting STREAK -

Gardner-Webb and Miami have never met in men's basketball ... The Runnin' Bulldogs are 1-18 in their Division I history against the Atlantic Coast Conference, including a loss last season at Pittsburgh ... The lone win over an ACC opponent came on November 21, 2014 vs. Clemson (72-70) in the Virgin Islands



# 2017-2018 MEN'S BASKETBALL GAME NOTES

### 2017-2018 BIG SOUTH CONFERENCE STANDINGS

	BIG SC	UTH		(	OVERAL	L
	W	L	Pct.	W	L	Pct.
UNC Asheville	0	0	.000	0	0	.000
Winthrop	0	0	.000	0	0	.000
Liberty	0	0	.000	0	0	.000
Campbell	0	0	.000	0	0	.000
Gardner-Webb	0	0	.000	0	0	.000
High Point	0	0	.000	0	0	.000
Radford	0	0	.000	0	0	.000
Charleston Southern	0	0	.000	0	0	.000
Longwood	0	0	.000	0	0	.000
Presbyterian	0	0	.000	0	0	.000



GARDNER-WEBB QUICK FACTS
School Name: Gardner-Webb University
Location: Boiling Springs, N.C.
Founded: 1905
Enrollment: 4,900
Team Nickname: Runnin' Bulldogs
Team Colors: Scarlet (PMS 187), White & Black
President: Dr. A. Frank Bonner
Athletics Director: Chuck Burch
Arena: Paul Porter Arena (3,500)
First Year Of Senior College Basketball: 1969-1970
All-Time Record: 814-578 (.585)
Division I Regular Season Conference Championships: 1 (2004-2005)
Division I Conference Tournament Championships: 0
Head Coach: Tim Craft (4th Season)
Career Record: 74-60 (5th Season)
GWU Record: 74-60 (5th Season)
Postseason Appearances In Division I Era: 1 (2015 CBI)
Associate Head Coach: Jeremy Luther (North Greenville '99)
Assistant Coach: Paul Hemrick (Georgia '09)
Assistant Coach: DeAntoine Beasley (Tennessee Tech '04)
Assistant A.D. / Media Relations: Marc Rabb
Office Phone: (704) 406-4355
Cell Phone: (704) 974-3662
Email: mrabb@gardner-webb.edu
Official Website: GWUSports.com
Big South Network Play-by-Play: Fabian Fuentes
Big South Network Color Analyst: TBA
Famous Basketball Alumni: Artis Gilmore, John Drew, Eddie Wilkins, George Adams
Notable Major Conference Wins: at Nebraska (12/18/16); at Purdue (12/22/14)
neutral vs. Clemson (11/21/14); at DePaul (11/15/12); at Charlotte (11/12/10); at Charlotte (11

 $\#20\,\text{Kentucky}\,(11/7/07); at\,\text{Minnesota}\,(11/28/05); at\,\text{East}\,\text{Carolina}\,(11/22/05); \text{East}\,$ 

Carolina (11/23/04); vs. Colorado State (11/29/01).

CAREER-H	IGH QUICK CHART	PTS	REB	AST	STL	BLK
0	JAMAAL <b>ROBATEAU</b>	26 11/18/16 vs. E. Michigan	1/14/17 at Longwood	5 11/29/16 vs. Coker	12/3/16 at VMI	1/11/17 vs. Campbell
1	JAHEAM CORNWALL	_	-	_	_	-
2	ERIC <b>Jamison</b>	18 11/22/16 vs. Toccoa Falls	7 12/16/16 vs. Warren Wilson	11/14/16 at Pittsburgh	2 12/16/16 vs. Warren Wilson	11/29/16 vs. Coker
3	JUSTIN <b>JENKINS</b>	5 11/22/16 vs. Toccoa Falls	2 11/29/16 vs. Coker	2 12/16/16 vs. Warren Wilson	_	2/18/17 at Presbyterian
4	CHRISTIAN TURNER	7 12/16/16 vs. Warren Wilson	5 11/22/16 vs. Toccoa Falls	8 11/22/16 vs. Toccoa Falls	3 12/18/16 at Nebraska	_
5	LIAM O'REILLY	17 12/10/16 vs Furman	5 2/1/17 at Campbell	6 12/16/16 vs. Warren Wilson	12/16/16 vs. Warren Wilson	2 1/26/17 vs. Winthrop
10	NATE <b>JOHNSON</b>	<u>-</u>	_	_	_	-
11	DAVID <b>EFIANAYI</b>	31 11/19/16 vs Howard	8 2/11/17 at Winthrop	5 11/19/15 vs. Toccoa Falls	3 11/18/16 vs. E. Michigan	<b>1</b>
13	ACTON SHIRLEY	-	-	-	-	-
14	BRANDON MILLER	12 1/4/17 at Radford	12 2/4/17 vs. Longwood	11/22/15 at Tennessee	2/18/17 at Presbyterian	2/6/16 vs. Presbyterian
21	PEYTON TRUESDALE	-	_	_	_	-
<b>23</b>	NICK <b>MORGAN</b>	_	_	_	_	_
<b>24</b>	PATRICK <b>ZECK</b>	8 12/16/16 vs. Warren Wilson	2/18/17 at Presbyterian	2 11/22/16 vs. Toccoa Falls	11/11/16 at SMU	11/19/16 vs. Howard
<b>25</b>	LASTER	20 1/26/17 vs. Winthrop	7 1/14/17 at Longwood	2 12/28/15 vs. Middle Georgia	12/31/16 at UNC Asheville	2/11/17 at Winthrop
31	L'HASSANE <b>NIANGANE</b>	3/5/16 vs. Winthrop	3/5/16 vs. Winthrop	3 11/22/16 vs. Toccoa Falls	11/19/15 vs. Toccoa Falls	3/4/16 vs. Coastal
<b>35</b>	KALEB <b>HEWITT</b>	_	_	_	_	_

# **SEASON OVERALL STATISTICS | RESULTS**

RECORD:	OVERALL	HOME	AWAY	NEUTRAL
ALL GAMES	19-14	9-5	8-8	2-1
CONFERENCE	11-7	5-4	6-3	0-0
NON-CONFERENCE	8-7	4-1	2-5	2-1

					Total		3-Poir	nt	F-Thro	w		Rebou	ınds									
##	Player	gp-gs	min	avg	fg-fga	fg%	3fg-fga	3fg%	ft-fta	ft%	off	def	tot	avg	pf	dq	а	to	blk	stl	pts	avg
03	RIDEAU, LaQuincy	33-32	961	29.1	157-334	.470	30-77	.390	125-216	.579	45	144	189	5.7	99	3	171	112	10	100	469	14.2
20	NELSON, Tyrell	33-33	896	27.2	164-311	.527	8-19	.421	89-142	.627	64	168	232	7.0	99	2	42	68	17	23	425	12.9
11	EFIANAYI, David	32-15	816	25.5	135-265	.509	22-53	.415	111-154	.721	15	64	79	2.5	49	0	61	76	8	31	403	12.6
00	ROBATEAU, Jamaal	33-33	829	25.1	109-252	.433	60-156	.385	37-47	.787	11	88	99	3.0	48	1	47	42	10	39	315	9.5
05	O'REILLY, Liam	33-18	929	28.2	93-234	.397	59-161	.366	23-34	.676	9	87	96	2.9	51	2	49	40	9	24	268	8.1
25	LASTER, DJ	33-0	593	18.0	104-203	.512	15-42	.357	38-61	.623	44	78	122	3.7	65	0	15	34	8	15	261	7.9
14	MILLER, Brandon	31-1	538	17.4	62-116	.534	0-0	.000	44-88	.500	54	72	126	4.1	82	0	9	23	16	16	168	5.4
02	JAMISON, Eric	21-0	152	7.2	23-50	.460	9-27	.333	4-9	.444	7	21	28	1.3	11	0	7	9	2	4	59	2.8
31	NIANGANE, L'Hassan	33-32	475	14.4	27-57	.474	0-0	.000	19-37	.514	61	56	117	3.5	92	2	16	30	33	7	73	2.2
04	TURNER, Christian	31-1	368	11.9	21-47	.447	2-7	.286	12-15	.800	0	32	32	1.0	41	0	62	24	0	22	56	1.8
21	RODDEN, Matt	5-0	15	3.0	4-9	.444	1-3	.333	0-4	.000	2	3	5	1.0	3	0	1	0	0	1	9	1.8
01	JENKINS, Justin	10-0	44	4.4	4-12	.333	3-7	.429	3-4	.750	0	4	4	0.4	1	0	3	1	2	3	14	1.4
24	ZECK, Patrick	19-0	109	5.7	10-15	.667	0-0	.000	6-8	.750	11	13	24	1.3	29	0	3	3	3	6	26	1.4
	Team										49	57	106					12				
	Total	33	6725		913-1905	.479	209-552	.379	511-819	.624	372	887	1259	38.2	670	10	486	474	118	291	2546	77.2
	Opponents	33	6725		787-1886	.417	230-671	.343	515-748	.689	334	793	1127	34.2	676	-	448	496	120	216	2319	70.3

TEAM STATISTICS	GWU	OPP		Date	Opponent		Score	Att.
SCORING	2546	2319	_	11/11/16	at SMU	L	44-72	6852
Points per game	77.2	70.3		11/14/16	at Pitt	L	80-99	4614
Scoring margin	+6.9	-		11/18/16	vs Eastern Michigan	L	68-76	0
FIELD GOALS-ATT	913-1905	787-1886		11/19/16	vs Howard	W	94-78	0
Field goal pct	.479	.417		11/22/16	TOCCOA FALLS	W	103-53	2150
3 POINT FG-ATT	209-552	230-671		11/25/16	at Georgia	L	59-77	7069
3-point FG pct	.379	.343		11/29/16	COKER	W	102-54	1123
3-pt FG made per game	6.3	7.0		12/03/16	at VMI	W	86-68	1097
FREE THROWS-ATT	511-819	515-748		12/07/16	HAMPTON	W	69-63	1189
Free throw pct	.624	.689		12/10/16	FURMAN	L	65-68	1539
F-Throws made per game	15.5	15.6		12/16/16	WARREN WILSON	W	95-45	589
REBOUNDS	1259	1127		12/18/16	at Nebraska	W	70-62	14333
Rebounds per game	38.2	34.2		12/21/16	at Kansas State	L	54-67	11602
Rebounding margin	+4.0	-	*	12/29/16	HIGH POINT	L	64-71	1014
ASSISTS	486	448	*	12/31/16	at UNC Asheville	Lot	85-90	1491
Assists per game	14.7	13.6	*	01/04/17	at Radford	W	70-59	733
TURNOVERS	474	496	*	01/07/17	CHARLESTON SOUTHERN	W	79-75	125
Turnovers per game	14.4	15.0	*	01/11/17	CAMPBELL	L	60-76	1291
Turnover margin	+0.7	-	*	01/14/17	at Longwood	W	85-79	1118
Assist/turnover ratio	1.0	0.9	*	01/19/17	at Liberty	L	62-65	1974
STEALS	291	216	*	01/21/17	PRESBYTERIAN	W	78-61	1457
Steals per game	8.8	6.5	*	01/26/17	WINTHROP	L	70-72	1781
BLOCKS	118	120	*	01/28/17	at Charleston Southern	W	85-76	707
Blocks per game	3.6	3.6	*	02/01/17	at Campbell	W	80-68	1473
ATTENDANCE	17686	61777	*	02/04/17	LONGWOOD	W	90-64	1029
Home games-Avg/Game	14-1263	16-3701	*	02/09/17	LIBERTY	Lo2	87-92	1204
Neutral site-Avg/Game	-	3-852	*	02/11/17	at Winthrop	L	71-77	1567
			*	02/15/17	RADFORD	W	70-59	906
	2nd OT OT		*	02/18/17	at Presbyterian	W	84-56	409
		9 2546	*	02/23/17	UNC ASHEVILLE	W	81-76	2289
Opponents 1066 1	179 60 14	4 2319	*	02/25/17	at High Point	Wot	88-86	1174
				03/02/17	vs High Point	W	91-55	2556
				03/03/17	at Winthrop	Lot	77-80	3008

<sup>\* -</sup> Conference game

# **SEASON BOX SCORES**

Official Basketball Box Score -- Game Totals -- Final Statistics Wofford vs Gardner-Webb 11/01/17 7:00 PM at Boiling Springs, NC / Paul Porter Arena

### **EXHIBITION GAME**

#### Wofford 70

			Total	3-Ptr		Re	boun	ds .							
**	Player		FG-FGA	FG-FGA	FT-FTA	Off	Def	Tot	PF	TP	Α	TO	Blk	StI	Min
33	JACKSON, Cameron	f	4-8	0-1	0-10	3	6	9	2	8	3	0	2	- 1	27
50	PEGRAM, Matthew	С	6-9	0-0	3-4	0	4	4	3	15	0	2	0	- 1	23
03	McGEE, Fletcher	g	3-13	1-4	1-2	0	2	2	0	8	5	1	0	- 1	30
10	HOOVER, Nathan	g	5-8	3-5	1-1	0	0	0	0	14	1	1	0	0	27
31	THEME-LOVE, Donovan	g	3-6	2-3	1-2	0	3	3	1	9	- 1	2	0	0	22
01	BROOKS, Derrick		0-0	0-0	0-0	0	- 1	- 1	2	0	0	- 1	0	0	7
05	MURPHY, Storm		0-0	0-0	2-2	0	0	0	1	2	3	2	0	- 1	17
12	LOWERY, Dishon		0-0	0-0	0-0	0	0	0	1	0	0	- 1	0	0	12
21	HOLLOWELL, Tray		1-5	0-3	3-4	0	2	2	0	5	3	0	0	- 1	19
24	ALUMA, Keve		4-5	0-0	1-2	3	4	7	3	9	0	- 1	- 1	- 1	16
	Team					2	0	2							
	Totals		26-54	6-16	12-27	8	22	30	13	70	16	11	3	6	200

FG % 1st Half: 9-25 36.0% 2nd half: 17-29 58.6% Game: 26-54 48.1% Deadu 3FG % 1st Half: 3-8 37.5% 2nd half: 3-8 37.5% Game: 6-16 37.5% Reboun FT% 1st Half: 8-16 5.0% 2nd half: 4-11 36.4% Game: 12-27 44.4% 8

#### Gardner-Webb 82

			IUlai	3°F II		ne	DOUIT	us .							
**	Player		FG-FGA	FG-FGA	FT-FTA	Off	Def	Tot	PF	TP	Α	TO	Blk	StI	Min
25	LASTER, D.J.	f	2-6	1-1	0-0	0	2	2	5	5	- 1	0	0	0	9
31	NIANGANE, L'Hassane	С	1-1	0-0	1-2	2	- 1	3	4	3	0	- 1	0	0	8
00	ROBATEAU, Jamaal	g	3-10	1-5	0-0	- 1	8	9	1	7	2	0	2	0	26
04	TURNER, Christian	g	2-2	1-1	2-2	0	1	- 1	1	7	1	1	0	0	22
11	EFIANAYI, David	g	7-8	1-1	1-2	0	3	3	2	16	- 1	2	0	- 1	29
01	CORNWALL, Jaheam		2-4	1-2	2-2	0	1	- 1	0	7	5	2	0	0	18
02	JAMISON, Eric		4-8	0-2	0-0	- 1	3	4	2	8	1	2	0	0	17
05	O'REILLY, Liam		4-8	1-5	0-0	0	4	4	1	9	2	- 1	0	0	24
10	JOHNSON, Nate		1-2	1-2	0-0	0	0	0	1	3	0	0	0	0	7
14	MILLER, Brandon		2-6	0-0	1-2	0	0	0	2	5	0	1	0	0	16
24	ZECK, Patrick		4-6	1-2	3-3	4	3	7	3	12	2	0	1	- 1	24
	Team					- 1	- 1	2				- 1			
	Totals		32-61	8-21	10-13	9	27	36	22	82	15	11	3	2	200

FG % 1st Half: 14-31 45.2% 2nd half: 18-30 60.0% Game: 32-61 52.5% Dead 3FG % 1st Half: 3-10 30.0% 2nd half: 5-11 45.5% Game: 8-21 38.1% Rebox

Officials: Technical fouls: Wofford-None. Gardner-Webb-None

Score tied - 3 tim

# Gardner-Webb Team Game-by-Game Comparison (as of Nov 09, 2017) All games

Opponent	1st	2nd	Score	Mar	Total FG	FG Pct	3-Pointers	3FG Pct	Free Throws	FT Pct	Rebo	unds	Assist	T/Over	Block	Steal	Fouls
SMU	28/27	16/45	44-72	(28)	15-49/24-53	.306/.453	6-22/8-21	.273/.381	8-15/16-21	.533/.762	27/43	(16)	9/17	23/18	1/5	12/11	20/15
Pitt	32/52	48/47	80-99	(19)	31-73/35-65	.425/.538	4-15/13-26	.267/.500	14-18/16-25	.778/.640	30/50	(20)	13/29	9/19	1/5	8/6	22/19
Eastern Michigan	32/44	36/32	68-76	(8)	21-46/24-63	.457/.381	9-16/8-17	.563/.471	17-26/20-31	.654/.645	36/37	(1)	12/11	24/12	6/4	6/11	27/24
Howard	46/36	48/42	94-78	+16	36-62/21-51	.581/.412	10-19/7-16	.526/.438	12-21/29-36	.571/.806	32/29	+3	21/12	10/14	1/2	9/4	26/21
TOCCOA FALLS	56/27	47/26	103-53	+50	42-71/17-56	.592/.304	11-24/7-26	.458/.269	8-14/12-14	.571/.857	47/23	+24	28/9	9/15	6/2	10/5	14/9
Georgia	37/40	22/37	59-77	(18)	18-56/26-55	.321/.473	2-14/4-13	.143/.308	21-30/21-28	.700/.750	39/38	+1	6/16	19/14	2/4	4/11	26/23
COKER	59/24	43/30	102-54	+48	41-73/21-69	.562/.304	6-14/6-26	.429/.231	14-32/6-13	.438/.462	59/33	+26	24/14	10/16	5/3	11/6	14/22
VMI	49/37	37/31	86-68	+18	34-58/24-54	.586/.444	5-9/11-25	.556/.440	13-24/9-12	.542/.750	32/26	+6	13/17	11/18	3/5	11/0	15/21
HAMPTON	29/22	40/41	69-63	+6	23-60/21-55	.383/.382	3-16/5-19	.188/.263	20-39/16-24	.513/.667	44/40	+4	11/11	8/16	4/5	6/2	21/29
FURMAN	26/39	39/29	65-68	(3)	23-53/23-57	.434/.404	7-17/7-22	.412/.318	12-24/15-24	.500/.625	45/30	+15	16/17	17/7	3/3	4/10	22/19
WARREN WILSON	54/18	41/27	95-45	+50	41-66/14-47	.621/.298	5-17/6-25	.294/.240	8-15/11-21	.533/.524	44/23	+21	27/8	12/22	5/0	10/6	17/15
Nebraska	28/30	42/32	70-62	+8	25-56/22-56	.446/.393	5-14/3-17	.357/.176	15-25/15-26	.600/.577	34/45	(11)	12/13	12/20	2/6	14/4	24/21
Kansas State	24/41	30/26	54-67	(13)	20-53/23-53	.377/.434	7-18/4-21	.389/.190	7-11/17-23	.636/.739	34/30	+4	13/15	15/10	2/5	7/7	20/13
HIGH POINT	31/30	33/41	64-71	(7)	25-50/26-55	.500/.473	6-17/8-13	.353/.615	8-19/11-18	.421/.611	34/32	+2	13/21	15/7	5/0	5/8	17/17
UNC Asheville	34/28	41/47	85-90	(5)	30-59/32-62	.508/.516	9-18/16-31	.500/.516	16-26/10-17	.615/.588	39/33	+6	14/25	24/20	2/2	11/11	21/20
Radford	29/21	41/38	70-59	+11	28-54/22-56	.519/.393	4-12/8-18	.333/.444	10-24/7-13	.417/.538	30/42	(12)	19/11	10/22	4/4	13/5	14/18
CHARLESTON SOUTHERN	42/38	37/37	79-75	+4	33-59/27-59	.559/.458	4-15/7-19	.267/.368	9-16/14-19	.563/.737	34/29	+5	20/13	9/10	7/6	8/6	15/15
CAMPBELL	32/50	28/26	60-76	(16)	20-57/25-50	.351/.500	2-16/5-13	.125/.385	18-31/21-36	.581/.583	37/43	(6)	6/15	13/14	3/5	7/6	25/24
Longwood	44/33	41/46	85-79	+6	33-73/29-59	.452/.492	8-21/9-23	.381/.391	11-17/12-15	.647/.800	48/28	+20	10/16	21/19	0/7	12/14	17/20
Liberty	30/27	32/38	62-65	(3)	22-42/20-53	.524/.377	2-10/10-28	.200/.357	16-24/15-20	.667/.750	34/27	+7	13/13	19/12	5/0	5/10	19/20
PRESBYTERIAN	38/24	40/37	78-61	+17	25-56/21-49	.446/.429	10-25/4-13	.400/.308	18-26/15-20	.692/.750	32/34	(2)	18/16	9/22	3/3	19/3	18/21
WINTHROP	21/37	49/35	70-72	(2)	24-54/26-56	.444/.464	3-12/7-20	.250/.350	19-27/13-20	.704/.650	37/32	+5	12/16	15/15	5/3	9/8	19/22
Charleston Southern	42/28	43/48	85-76	+9	28-46/26-58	.609/.448	6-15/7-18	.400/.389	23-29/17-21	.793/.810	27/29	(2)	14/9	13/11	3/0	5/4	20/23
Campbell	43/27	37/41	80-68	+12	28-49/24-55	.571/.436	8-12/8-23	.667/.348	16-19/12-15	.842/.800	31/26	+5	18/8	13/12	1/3	2/5	21/18
LONGWOOD	45/28	45/36	90-64	+26	34-63/23-62	.540/.371	7-19/4-18	.368/.222	15-21/14-21	.714/.667	41/34	+7	15/10	12/15	5/5	14/5	22/16
LIBERTY	25/27	36/34	87-92	(5)	25-54/27-63	.463/.429	6-17/15-39	.353/.385	31-43/23-32	.721/.719	44/33	+11	15/16	18/11	5/2	5/6	24/31
Winthrop	41/40	30/37	71-77	(6)	23-49/26-67	.469/.388	4-10/6-21	.400/.286	21-27/19-28	.778/.679	35/40	(5)	10/12	19/12	4/6	7/9	21/22
RADFORD	44/31	26/28	70-59	+11	23-47/23-55	.489/.418	5-13/5-19	.385/.263	19-32/8-17	.594/.471	32/39	(7)	13/8	12/19	5/6	11/3	18/24
Presbyterian	39/32	45/24	84-56	+28	28-55/19-46	.509/.413	8-19/4-10	.421/.400	20-31/14-24	.645/.583	36/29	+7	13/4	13/23	2/1	15/3	23/21
UNC ASHEVILLE	33/39	48/37	81-76	+5	28-60/29-62	.467/.468	7-18/3-16	.389/.188	18-30/15-29	.600/.517	47/32	+15	14/16	20/11	5/1	6/13	21/24
High Point	34/36	36/34	88-86	+2	28-64/27-59	.438/.458	9-19/5-12	.474/.417	23-38/27-31	.605/.871	42/35	+7	13/17	14/14	5/6	7/6	22/25
High Point	39/30	52/25	91-55	+36	30-61/17-62	.492/.274	12-23/1-17	.522/.059	19-26/20-26	.731/.769	48/36	+12	18/6	12/12	3/2	6/4	23/24
Winthrop	29/23	39/45	77-80	(3)	28-77/23-64	.364/.359	9-26/9-26	.346/.346	12-19/25-28	.632/.893	48/47	+1	13/7	14/14	5/9	12/4	22/20

Note: Game totals are displayed in the format TEAM/OPPONENT for each category

### #00 ROBATEAU, Jamaal

				Total		3-Point	ers	Free th	rows		Rebou	nds	-							
Opponent	Date	gs	min	fg-fga	pct	3fg-fga	pct	ft-fta	pct	off	def	tot	avg	pf	a	t/o	blk	stl	pts	avg
at SMU	11/11/16	*	21	0-6	.000	0-4	.000	0-0	.000	1	1	2	2.0	1	0	3	0	1	0	0.0
at Pitt	11/14/16	*	19	1-4	.250	1-2	.500	0-0	.000	0	5	5	3.5	2	3	1	0	2	3	1.5
vs Eastern Michigan	11/18/16	*	32	8-10	.800	5-7	.714	5-5	1.000	0	4	4	3.7	2	1	3	0	1	26	9.7
vs Howard	11/19/16	*	16	1-4	.250	0-2	.000	0-0	.000	0	0	0	2.8	4	2	1	0	0	2	7.8
TOCCOA FALLS	11/22/16	*	18	5-9	.556	4-6	.667	1-2	.500	2	1	3	2.8	1	2	1	1	2	15	9.2
at Georgia	11/25/16	*	21	2-7	.286	1-4	.250	4-4	1.000	0	0	0	2.3	3	1	1	0	2	9	9.2
COKER	11/29/16	*	18	4-8	.500	0-3	.000	1-2	.500	1	4	5	2.7	1	5	1	0	1	9	9.1
at VMI	12/03/16	*	32	6-8	.750	4-5	.800	1-2	.500	0	4	4	2.9	1	0	1	1	4	17	10.1
HAMPTON	12/07/16	*	27	1-7	.143	0-4	.000	3-4	.750	0	3	3	2.9	1	1	0	1	0	5	9.6
FURMAN	12/10/16	*	15	0-4	.000	0-2	.000	0-0	.000	0	1	1	2.7	1	1	1	0	1	0	8.6
WARREN WILSON	12/16/16	*	24	2-7	.286	0-3	.000	0-1	.000	0	1	1	2.5	1	1	2	1	0	4	8.2
at Nebraska	12/18/16	*	24	1-3	.333	1-3	.333	0-0	.000	0	2	2	2.5	2	1	1	0	1	3	7.8
at Kansas State	12/21/16	*	28	6-10	.600	5-9	.556	0-0	.000	0	4	4	2.6	1	1	1	0	2	17	8.5
HIGH POINT	12/29/16	*	31	4-11	.364	4-9	.444	0-0	.000	0	2	2	2.6	3	2	0	0	0	12	8.7
at UNC Asheville	12/31/16	*	33	5-9	.556	4-5	.800	2-2	1.000	1	2	3	2.6	2	2	2	0	0	16	9.2
at Radford	01/04/17	*	34	5-10	.500	3-6	.500	1-2	.500	0	3	3	2.6	0	2	0	0	3	14	9.5
CHARLESTON SOUTHER	01/07/17	*	24	2-8	.250	0-5	.000	0-0	.000	1	1	2	2.6	2	2	1	0	0	4	9.2
CAMPBELL	01/11/17	*	32	6-10	.600	1-5	.200	1-1	1.000	0	2	2	2.6	2	0	2	2	1	14	9.4
at Longwood	01/14/17	*	29	9-17	.529	3-8	.375	1-2	.500	1	7	8	2.8	0	1	3	0	3	22	10.1
at Liberty	01/19/17	*	32	2-4	.500	1-3	.333	0-0	.000	0	4	4	2.9	3	2	1	0	1	5	9.9
PRESBYTERIAN	01/21/17	*	27	3-9	.333	2-8	.250	0-0	.000	0	5	5	3.0	1	1	2	0	3	8	9.8
WINTHROP	01/26/17	*	14	0-5	.000	0-2	.000	0-0	.000	0	1	1	2.9	2	0	1	0	0	0	9.3
at Charleston Southern	01/28/17	*	29	3-8	.375	1-5	.200	2-3	.667	0	3	3	2.9	0	1	0	0	0	9	9.3
at Campbell	02/01/17	*	24	3-7	.429	2-5	.400	1-2	.500	0	4	4	3.0	0	4	1	0	0	9	9.3
LONGWOOD	02/04/17	*	22	1-6	.167	0-2	.000	0-0	.000	0	3	3	3.0	0	1	0	1	3	2	9.0
LIBERTY	02/09/17	*	24	2-4	.500	1-3	.333	0-0	.000	0	1	1	2.9	2	0	0	0	1	5	8.8
at Winthrop	02/11/17	*	21	3-5	.600	1-3	.333	4-5	.800	0	0	0	2.8	0	0	3	0	1	11	8.9
RADFORD	02/15/17	*	22	3-4	.750	0-1	.000	4-4	1.000	0	2	2	2.8	1	4	2	2	1	10	9.0
at Presbyterian	02/18/17	*	26	4-8	.500	2-4	.500	2-2	1.000	0	2	2	2.7	2	0	1	0	3	12	9.1
UNC ASHEVILLE	02/23/17	*	23	3-8	.375	3-6	.500	0-0	.000	1	3	4	2.8	1	0	2	0	1	9	9.1
at High Point	02/25/17	*	33	5-8	.625	4-7	.571	0-0	.000	1	6	7	2.9	0	1	2	1	0	14	9.2
vs High Point	03/02/17	*	18	4-7	.571	3-4	.750	4-4	1.000	1	3	4	2.9	5	4	1	0	0	15	9.4
at Winthrop	03/03/17	*	36	5-17	.294	4-11	.364	0-0	.000	1	4	5	3.0	1	1	1	0	1	14	9.5
Totals		33	829	109-252	.433	60-156	.385	37-47	.787	11	88	99	3.0	48	47	42	10	39	315	9.5

Games played: 33 Minutes/game: 25.1 Points/game: 9.5 FG Pct: 43.3 3FG Pct: 38.5 FT Pct: 78.7 Rebounds/game: 3.0 Assists/game: 1.4 Turnovers/game: 1.3 Assist/turnover ratio: 1.1 Steals/game: 1.2 Blocks/game: 0.3

## #01 JENKINS, Justin

				Total		3-Poin	ters	Free th	rows		Rebou	nds								
Opponent	Date	gs	min	fg-fga	pct	3fg-fga	pct	ft-fta	pct	off	def	tot	avg	pf	а	t/o	blk	stl	pts	avg
at SMU	11/11/16		3	0-0	.000	0-0	.000	0-0	.000	0	0	0	0.0	0	0	0	0	0	0	0.0
at Pitt	11/14/16		2	0-1	.000	0-1	.000	0-0	.000	0	0	0	0.0	0	0	0	0	0	0	0.0
vs Eastern Michigan	11/18/16		dnp	-	-	-	-	-	-	-	-	-	-	-	-	-	-	-	-	-
vs Howard	11/19/16		dnp	-	-	-	-	-	-	-	-	-	-	-	-	-	-	-	-	-
TOCCOA FALLS	11/22/16		6	2-3	.667	1-1	1.000	0-0	.000	0	1	1	0.3	0	0	0	1	3	5	1.7
at Georgia	11/25/16		3	0-0	.000	0-0	.000	0-0	.000	0	0	0	0.3	0	0	0	0	0	0	1.3
COKER	11/29/16		9	1-2	.500	1-1	1.000	1-2	.500	0	2	2	0.6	0	1	1	0	0	4	1.8
at VMI	12/03/16		dnp	-	-	-	-	-	-	-	-	-	-	-	-	-	-	-	-	-
HAMPTON	12/07/16		dnp	-	-	-	-	-	-	-	-	-	-	-	-	-	-	-	-	-
FURMAN	12/10/16		dnp	-	-	-	-	-	-	-	-	-	-	-	-	-	-	-	-	-
WARREN WILSON	12/16/16		12	1-5	.200	1-3	.333	0-0	.000	0	1	1	0.7	1	2	0	0	0	3	2.0
at Nebraska	12/18/16		dnp	-	-	-	-	-	-	-	-	-	-	-	-	-	-	-	-	-
at Kansas State	12/21/16		dnp	-	-	-	-	-	-	-	-	-	-	-	-	-	-	-	-	-
HIGH POINT	12/29/16		dnp	-	-	-	-	-	-	-	-	-	-	-	-	-	-	-	-	-
at UNC Asheville	12/31/16		dnp	-	-	-	-	-	-	-	-	-	-	-	-	-	-	-	-	-
at Radford	01/04/17		dnp	-	-	-	-	-	-	-	-	-	-	-	-	-	-	-	-	-
CHARLESTON SOUTHER	01/07/17		dnp	-	-	-	-	-	-	-	-	-	-	-	-	-	-	-	-	-
CAMPBELL	01/11/17		dnp	-	-	-	-	-	-	-	-	-	-	-	-	-	-	-	-	-
at Longwood	01/14/17		dnp	-	-	-	-	-	-	-	-	-	-	-	-	-	-	-	-	-
at Liberty	01/19/17		dnp	-	-	-	-	-	-	-	-	-	-	-	-	-	-	-	-	-
PRESBYTERIAN	01/21/17		2	0-0	.000	0-0	.000	0-0	.000	0	0	0	0.6	0	0	0	0	0	0	1.7
WINTHROP	01/26/17		dnp	-	-	-	-	-	-	-	-	-	-	-	-	-	-	-	-	-
at Charleston Southern	01/28/17		dnp	-	-	-	-	-	-	-	-	-	-	-	-	-	-	-	-	-
at Campbell	02/01/17		dnp	-	-	-	-	-	-	-	-	-	-	-	-	-	-	-	-	-
LONGWOOD	02/04/17		4	0-1	.000	0-1	.000	2-2	1.000	0	0	0	0.5	0	0	0	0	0	2	1.8
LIBERTY	02/09/17		dnp	-	-	-	-	-	-	-	-	-	-	-	-	-	-	-	-	-
at Winthrop	02/11/17		dnp	-	-	-	-	-	-	-	-	-	-	-	-	-	-	-	-	-
RADFORD	02/15/17		dnp	-	-	-	-	-	-	-	-	-	-	-	-	-	-	-	-	-
at Presbyterian	02/18/17		1	0-0	.000	0-0	.000	0-0	.000	0	0	0	0.4	0	0	0	1	0	0	1.6
UNC ASHEVILLE	02/23/17		dnp	-	-	-	-	-	-	-	-	-	-	-	-	-	-	-	-	-
at High Point	02/25/17		dnp	-	-	-	-	-	-	-	-	-	-	-	-	-	-	-	-	-
vs High Point	03/02/17		2	0-0	.000	0-0	.000	0-0	.000	0	0	0	0.4	0	0	0	0	0	0	1.4
at Winthrop	03/03/17		dnp	-	-	-	-	-	-	-	-	-	-	-	-	-	-	-	-	-
Totals		0	44	4-12	.333	3-7	.429	3-4	.750	0	4	4	0.4	1	3	1	2	3	14	1.4

Games played: 10 Minutes/game: 4.4 Points/game: 1.4 FG Pct: 33.3 3FG Pct: 42.9 FT Pct: 75.0 Rebounds/game: 0.4 Assists/game: 0.3 Turnovers/game: 0.1 Assist/turnover ratio: 3.0 Steals/game: 0.3 Blocks/game: 0.2

## #02 JAMISON, Eric

				Tota	al	3-Poin	ters	Free th	hrows		Rebou	nds								
Opponent	Date	gs	min	fg-fga	pct	3fg-fga	pct	ft-fta	pct	off	def	tot	avg	pf	а	t/o	blk	stl	pts	avg
at SMU	11/11/16		11	2-7	.286	1-4	.250	0-0	.000	1	1	2	2.0	0	1	1	0	0	5	5.0
at Pitt	11/14/16		11	0-1	.000	0-1	.000	0-1	.000	0	0	0	1.0	3	1	0	0	0	0	2.5
vs Eastern Michigan	11/18/16		dnp	-	-	-	-	-	-	-	-	-	-	-	-	-	-	-	-	-
vs Howard	11/19/16		7	0-1	.000	0-0	.000	1-2	.500	0	0	0	0.7	1	0	0	0	0	1	2.0
TOCCOA FALLS	11/22/16		16	7-11	.636	4-8	.500	0-0	.000	1	1	2	1.0	1	0	0	0	1	18	6.0
at Georgia	11/25/16		6	0-2	.000	0-1	.000	0-2	.000	0	0	0	8.0	0	1	0	0	0	0	4.8
COKER	11/29/16		14	1-2	.500	1-2	.500	0-0	.000	0	3	3	1.2	0	2	1	1	0	3	4.5
at VMI	12/03/16		dnp	-	-	-	-	-	-	-	-	-	-	-	-	-	-	-	-	-
HAMPTON	12/07/16		1	0-0	.000	0-0	.000	0-0	.000	0	0	0	1.0	0	0	0	0	0	0	3.9
FURMAN	12/10/16		dnp	-	-	-	-	-	-	-	-	-	-	-	-	-	-	-	-	-
WARREN WILSON	12/16/16		20	4-5	.800	2-3	.667	0-0	.000	2	5	7	1.8	0	0	1	0	2	10	4.6
at Nebraska	12/18/16		dnp	-	-	-	-	-	-	-	-	-	-	-	-	-	-	-	-	-
at Kansas State	12/21/16		dnp	-	-	-	-	-	-	-	-	-	-	-	-	-	-	-	-	-
HIGH POINT	12/29/16		dnp	-	-	-	-	-	-	-	-	-	-	-	-	-	-	-	-	-
at UNC Asheville	12/31/16		dnp	-	-	-	-	-	-	-	-	-	-	-	-	-	-	-	-	-
at Radford	01/04/17		2	0-1	.000	0-0	.000	0-0	.000	0	0	0	1.6	0	0	0	0	0	0	4.1
CHARLESTON SOUTHER	01/07/17		2	0-0	.000	0-0	.000	0-0	.000	0	0	0	1.4	0	0	0	0	0	0	3.7
CAMPBELL	01/11/17		3	0-2	.000	0-1	.000	0-0	.000	0	1	1	1.4	0	0	0	0	0	0	3.4
at Longwood	01/14/17		5	0-1	.000	0-1	.000	0-0	.000	0	2	2	1.4	1	0	2	0	0	0	3.1
at Liberty	01/19/17		9	1-3	.333	0-1	.000	0-0	.000	0	2	2	1.5	0	0	0	0	0	2	3.0
PRESBYTERIAN	01/21/17		11	2-3	.667	0-1	.000	3-4	.750	1	1	2	1.5	1	0	1	0	1	7	3.3
WINTHROP	01/26/17		4	0-0	.000	0-0	.000	0-0	.000	0	0	0	1.4	1	0	0	0	0	0	3.1
at Charleston Southern	01/28/17		6	1-1	1.000	0-0	.000	0-0	.000	0	1	1	1.4	1	0	0	0	0	2	3.0
at Campbell	02/01/17		dnp	-	-	-	-	-	-	-	-	-	-	-	-	-	-	-	-	-
LONGWOOD	02/04/17		4	0-0	.000	0-0	.000	0-0	.000	1	0	1	1.4	0	1	1	0	0	0	2.8
LIBERTY	02/09/17		6	1-4	.250	0-1	.000	0-0	.000	0	2	2	1.4	0	0	0	0	0	2	2.8
at Winthrop	02/11/17		1	0-0	.000	0-0	.000	0-0	.000	0	0	0	1.3	0	0	1	0	0	0	2.6
RADFORD	02/15/17		dnp	-	-	-	-	-	-	-	-	-	-	-	-	-	-	-	-	-
at Presbyterian	02/18/17		9	2-2	1.000	1-1	1.000	0-0	.000	1	2	3	1.4	1	0	0	0	0	5	2.8
UNC ASHEVILLE	02/23/17		dnp	-	-	-	-	-	-	-	-	-	-	-	-	-	-	-	-	-
at High Point	02/25/17		dnp	-	-	-	-	-	-	-	-	-	-	-	-	-	-	-	-	-
vs High Point	03/02/17		4	2-4	.500	0-2	.000	0-0	.000	0	0	0	1.3	1	1	1	1	0	4	2.8
at Winthrop	03/03/17		dnp	-	-	-	-	-	-	-	-	-	-	-	-	-	-	-	-	-
Totals		0	152	23-50	.460	9-27	.333	4-9	.444	7	21	28	1.3	11	7	9	2	4	59	2.8

Games played: 21 Minutes/game: 7.2 Points/game: 2.8 FG Pct: 46.0 3FG Pct: 33.3 FT Pct: 44.4 Rebounds/game: 1.3 Assists/game: 0.3 Turnovers/game: 0.4 Assist/turnover ratio: 0.8 Steals/game: 0.2 Blocks/game: 0.1

## #04 TURNER, Christian

				Tota	al	3-Point	ers	Free th	rows		Rebou	nds								
Opponent	Date	gs	min	fg-fga	pct	3fg-fga	pct	ft-fta	pct	off	def	tot	avg	pf	а	t/o	blk	stl	pts	avg
at SMU	11/11/16		7	0-1	.000	0-0	.000	0-0	.000	0	1	1	1.0	2	0	2	0	0	0	0.0
at Pitt	11/14/16		6	0-3	.000	0-1	.000	0-0	.000	0	0	0	0.5	3	1	1	0	0	0	0.0
vs Eastern Michigan	11/18/16		13	2-2	1.000	0-0	.000	0-0	.000	0	2	2	1.0	2	1	2	0	0	4	1.3
vs Howard	11/19/16		13	0-1	.000	0-0	.000	0-1	.000	0	0	0	8.0	3	6	0	0	0	0	1.0
TOCCOA FALLS	11/22/16		24	3-6	.500	0-0	.000	0-0	.000	0	5	5	1.6	0	8	1	0	1	6	2.0
at Georgia	11/25/16		16	0-0	.000	0-0	.000	4-4	1.000	0	2	2	1.7	2	0	1	0	1	4	2.3
COKER	11/29/16		16	2-3	.667	0-0	.000	0-0	.000	0	0	0	1.4	2	3	2	0	3	4	2.6
at VMI	12/03/16		12	1-2	.500	0-0	.000	1-1	1.000	0	1	1	1.4	2	2	0	0	1	3	2.6
HAMPTON	12/07/16		13	0-1	.000	0-0	.000	0-0	.000	0	3	3	1.6	1	4	0	0	0	0	2.3
FURMAN	12/10/16		14	1-3	.333	0-0	.000	0-0	.000	0	1	1	1.5	1	4	2	0	2	2	2.3
WARREN WILSON	12/16/16		18	2-3	.667	0-1	.000	3-4	.750	0	0	0	1.4	3	3	3	0	0	7	2.7
at Nebraska	12/18/16		12	1-3	.333	1-2	.500	0-0	.000	0	1	1	1.3	2	1	0	0	3	3	2.8
at Kansas State	12/21/16		10	0-1	.000	0-0	.000	0-0	.000	0	1	1	1.3	1	1	0	0	0	0	2.5
HIGH POINT	12/29/16		9	1-1	1.000	0-0	.000	0-0	.000	0	1	1	1.3	1	1	1	0	0	2	2.5
at UNC Asheville	12/31/16		7	0-0	.000	0-0	.000	0-0	.000	0	0	0	1.2	1	1	1	0	0	0	2.3
at Radford	01/04/17		18	0-1	.000	0-0	.000	0-0	.000	0	5	5	1.4	0	6	1	0	1	0	2.2
CHARLESTON SOUTHER	01/07/17		11	0-0	.000	0-0	.000	0-0	.000	0	1	1	1.4	0	1	0	0	1	0	2.1
CAMPBELL	01/11/17		10	1-2	.500	0-0	.000	0-0	.000	0	0	0	1.3	1	1	0	0	1	2	2.1
at Longwood	01/14/17		11	0-2	.000	0-1	.000	0-0	.000	0	1	1	1.3	0	0	1	0	0	0	1.9
at Liberty	01/19/17		12	0-1	.000	0-0	.000	0-0	.000	0	2	2	1.4	1	3	0	0	1	0	1.9
PRESBYTERIAN	01/21/17		14	1-2	.500	1-2	.500	0-0	.000	0	1	1	1.3	1	2	0	0	1	3	1.9
WINTHROP	01/26/17		11	1-1	1.000	0-0	.000	0-0	.000	0	0	0	1.3	2	3	0	0	1	2	1.9
at Charleston Southern	01/28/17		7	1-1	1.000	0-0	.000	0-1	.000	0	2	2	1.3	2	0	0	0	2	2	1.9
at Campbell	02/01/17		10	0-1	.000	0-0	.000	0-0	.000	0	0	0	1.3	2	3	0	0	0	0	1.8
LONGWOOD	02/04/17		15	3-4	.750	0-0	.000	0-0	.000	0	0	0	1.2	1	1	2	0	0	6	2.0
LIBERTY	02/09/17		8	0-0	.000	0-0	.000	0-0	.000	0	0	0	1.2	0	1	0	0	0	0	1.9
at Winthrop	02/11/17		12	0-0	.000	0-0	.000	2-2	1.000	0	1	1	1.1	1	1	1	0	0	2	1.9
RADFORD	02/15/17		dnp	-	-	-	-	-	-	-	-	-	-	-	-	-	-	-	-	-
at Presbyterian	02/18/17		dnp	-	-	-	-	-	-	-	-	-	-	-	-	-	-	-	-	-
UNC ASHEVILLE	02/23/17		3	0-0	.000	0-0	.000	0-0	.000	0	0	0	1.1	2	0	1	0	1	0	1.9
at High Point	02/25/17		13	0-1	.000	0-0	.000	0-0	.000	0	0	0	1.1	1	1	0	0	2	0	1.8
vs High Point	03/02/17		18	1-1	1.000	0-0	.000	2-2	1.000	0	1	1	1.1	1	3	2	0	0	4	1.9
at Winthrop	03/03/17	*	5	0-0	.000	0-0	.000	0-0	.000	0	0	0	1.0	0	0	0	0	0	0	1.8
Totals		1	368	21-47	.447	2-7	.286	12-15	.800	0	32	32	1.0	41	62	24	0	22	56	1.8

Games played: 31 Minutes/game: 11.9 Points/game: 1.8 FG Pct: 44.7 3FG Pct: 28.6 FT Pct: 80.0 Rebounds/game: 1.0 Assists/game: 2.0 Turnovers/game: 0.8 Assist/turnover ratio: 2.6 Steals/game: 0.7

## #05 O'REILLY, Liam

				Total	·	3-Point	ers	Free th	rows		Rebou	nds								
Opponent	Date	gs	min	fg-fga	pct	3fg-fga	pct	ft-fta	pct	off	def	tot	avg	pf	a	t/o	blk	stl	pts	avg
at SMU	11/11/16	*	32	2-8	.250	2-7	.286	0-0	.000	0	4	4	4.0	1	2	4	0	2	6	6.0
at Pitt	11/14/16	*	32	6-11	.545	1-4	.250	1-1	1.000	1	4	5	4.5	2	0	2	0	2	14	10.0
vs Eastern Michigan	11/18/16	*	30	1-7	.143	1-5	.200	2-2	1.000	0	3	3	4.0	3	1	4	1	0	5	8.3
vs Howard	11/19/16	*	27	4-9	.444	3-7	.429	0-0	.000	0	2	2	3.5	3	1	0	0	0	11	9.0
TOCCOA FALLS	11/22/16	*	21	1-3	.333	0-1	.000	1-2	.500	1	1	2	3.2	0	0	0	0	0	3	7.8
at Georgia	11/25/16	*	27	1-6	.167	0-4	.000	0-0	.000	0	3	3	3.2	1	1	1	0	1	2	6.8
COKER	11/29/16	*	21	4-5	.800	2-3	.667	0-0	.000	0	3	3	3.1	1	1	0	1	0	10	7.3
at VMI	12/03/16	*	32	3-7	.429	1-3	.333	2-2	1.000	1	3	4	3.3	0	2	0	0	0	9	7.5
HAMPTON	12/07/16	*	28	2-8	.250	1-4	.250	0-0	.000	0	5	5	3.4	4	1	1	0	1	5	7.2
FURMAN	12/10/16	*	36	6-11	.545	5-9	.556	0-1	.000	0	3	3	3.4	1	3	0	0	0	17	8.2
WARREN WILSON	12/16/16	*	24	3-5	.600	0-2	.000	0-0	.000	0	2	2	3.3	0	6	0	0	4	6	8.0
at Nebraska	12/18/16	*	35	3-7	.429	1-5	.200	0-0	.000	0	3	3	3.3	1	0	0	0	1	7	7.9
at Kansas State	12/21/16	*	24	1-9	.111	1-5	.200	1-2	.500	0	4	4	3.3	1	1	2	1	0	4	7.6
HIGH POINT	12/29/16	*	26	3-7	.429	1-5	.200	0-2	.000	2	0	2	3.2	1	0	1	0	0	7	7.6
at UNC Asheville	12/31/16	*	37	5-10	.500	2-7	.286	0-1	.000	1	3	4	3.3	2	3	2	1	2	12	7.9
at Radford	01/04/17	*	28	2-6	.333	0-4	.000	0-0	.000	0	3	3	3.3	0	2	4	0	2	4	7.6
CHARLESTON SOUTHER	01/07/17	*	25	3-9	.333	3-6	.500	0-0	.000	0	1	1	3.1	0	0	1	0	1	9	7.7
CAMPBELL	01/11/17	*	23	0-8	.000	0-4	.000	0-0	.000	0	3	3	3.1	1	0	0	0	0	0	7.3
at Longwood	01/14/17		25	3-8	.375	3-6	.500	0-1	.000	1	1	2	3.1	3	0	2	0	0	9	7.4
at Liberty	01/19/17		23	0-4	.000	0-2	.000	0-0	.000	0	4	4	3.1	0	1	1	2	0	0	7.0
PRESBYTERIAN	01/21/17		24	4-11	.364	4-9	.444	0-0	.000	0	1	1	3.0	1	3	1	0	1	12	7.2
WINTHROP	01/26/17		31	1-3	.333	0-2	.000	0-0	.000	0	4	4	3.0	1	2	0	2	2	2	7.0
at Charleston Southern	01/28/17		26	5-8	.625	3-6	.500	2-2	1.000	0	0	0	2.9	1	1	2	0	0	15	7.3
at Campbell	02/01/17		31	3-5	.600	3-4	.750	2-2	1.000	0	5	5	3.0	1	1	1	0	0	11	7.5
LONGWOOD	02/04/17		27	5-8	.625	4-7	.571	0-0	.000	0	2	2	3.0	1	3	0	0	0	14	7.8
LIBERTY	02/09/17		30	2-4	.500	2-4	.500	0-0	.000	0	1	1	2.9	5	1	0	0	0	6	7.7
at Winthrop	02/11/17		24	1-2	.500	0-1	.000	3-4	.750	0	1	1	2.8	3	1	2	0	2	5	7.6
RADFORD	02/15/17		29	3-7	.429	3-6	.500	3-4	.750	0	4	4	2.9	0	0	0	1	1	12	7.8
at Presbyterian	02/18/17		29	3-6	.500	3-6	.500	1-2	.500	0	5	5	2.9	0	1	3	0	0	10	7.8
UNC ASHEVILLE	02/23/17		28	1-6	.167	1-3	.333	3-4	.750	0	2	2	2.9	3	2	2	0	0	6	7.8
at High Point	02/25/17		32	5-10	.500	4-8	.500	0-0	.000	1	2	3	2.9	3	0	2	0	0	14	8.0
vs High Point	03/02/17		30	4-7	.571	3-6	.500	0-0	.000	0	3	3	2.9	2	3	2	0	0	11	8.1
at Winthrop	03/03/17		32	3-9	.333	2-6	.333	2-2	1.000	1	2	3	2.9	5	6	0	0	2	10	8.1
Totals		18	929	93-234	.397	59-161	.366	23-34	.676	9	87	96	2.9	51	49	40	9	24	268	8.1

Games played: 33 Minutes/game: 28.2 Points/game: 8.1 FG Pct: 39.7 3FG Pct: 36.6 FT Pct: 67.6 Rebounds/game: 2.9 Assists/game: 1.5 Turnovers/game: 1.2 Assist/turnover ratio: 1.2 Steals/game: 0.7 Blocks/game: 0.3

## #11 EFIANAYI, David

				Tota	ı [	3-Poin	ters	Free thr	ows		Rebou	nds								
Opponent	Date	gs	min	fg-fga	pct	3fg-fga	pct	ft-fta	pct	off	def	tot	avg	pf	а	t/o	blk	stl	pts	avg
at SMU	11/11/16		21	3-6	.500	1-1	1.000	3-4	.750	0	2	2	2.0	0	0	3	1	1	10	10.0
at Pitt	11/14/16		23	9-16	.563	2-3	.667	0-1	.000	1	1	2	2.0	1	0	0	0	0	20	15.0
vs Eastern Michigan	11/18/16		22	1-4	.250	0-1	.000	2-4	.500	1	0	1	1.7	2	2	3	1	3	4	11.3
vs Howard	11/19/16		30	10-13	.769	3-4	.750	8-10	.800	1	2	3	2.0	2	1	2	1	1	31	16.3
TOCCOA FALLS	11/22/16		19	5-5	1.000	0-0	.000	0-1	.000	0	3	3	2.2	2	2	1	0	0	10	15.0
at Georgia	11/25/16		24	5-7	.714	0-0	.000	5-8	.625	0	0	0	1.8	2	0	2	0	0	15	15.0
COKER	11/29/16		18	6-11	.545	0-1	.000	6-8	.750	1	2	3	2.0	0	1	0	0	0	18	15.4
at VMI	12/03/16		16	2-5	.400	0-1	.000	2-2	1.000	0	0	0	1.8	0	3	2	0	2	6	14.3
HAMPTON	12/07/16		23	3-9	.333	0-4	.000	9-12	.750	0	1	1	1.7	2	1	1	1	1	15	14.3
FURMAN	12/10/16		29	4-9	.444	0-0	.000	0-2	.000	0	4	4	1.9	2	4	4	0	1	8	13.7
WARREN WILSON	12/16/16		dnp	-	-	-	-	-	-	-	-	-	-	-	-	-	-	-	-	-
at Nebraska	12/18/16		21	3-12	.250	0-0	.000	5-6	.833	0	3	3	2.0	3	2	2	0	1	11	13.5
at Kansas State	12/21/16		27	1-4	.250	0-0	.000	1-2	.500	0	1	1	1.9	1	5	1	0	1	3	12.6
HIGH POINT	12/29/16		23	5-5	1.000	0-0	.000	1-3	.333	0	2	2	1.9	0	1	2	0	0	11	12.5
at UNC Asheville	12/31/16		21	4-5	.800	2-2	1.000	5-6	.833	0	3	3	2.0	4	1	6	0	0	15	12.6
at Radford	01/04/17		15	3-6	.500	1-1	1.000	0-3	.000	0	0	0	1.9	2	3	0	0	1	7	12.3
CHARLESTON SOUTHER	01/07/17		26	10-16	.625	0-1	.000	1-1	1.000	0	2	2	1.9	0	4	2	0	1	21	12.8
CAMPBELL	01/11/17		27	3-6	.500	0-1	.000	1-3	.333	3	3	6	2.1	2	0	3	0	2	7	12.5
at Longwood	01/14/17	*	26	2-7	.286	0-1	.000	1-2	.500	0	0	0	2.0	0	2	3	0	1	5	12.1
at Liberty	01/19/17	*	25	5-8	.625	0-0	.000	1-3	.333	2	2	4	2.1	4	3	5	0	1	11	12.0
PRESBYTERIAN	01/21/17	*	26	4-8	.500	0-2	.000	4-4	1.000	0	1	1	2.1	2	2	1	0	1	12	12.0
WINTHROP	01/26/17	*	35	6-11	.545	2-4	.500	8-9	.889	1	3	4	2.1	1	2	2	1	1	22	12.5
at Charleston Southern	01/28/17	*	24	3-4	.750	1-2	.500	2-2	1.000	0	3	3	2.2	3	4	4	0	0	9	12.3
at Campbell	02/01/17	*	25	3-5	.600	0-0	.000	0-0	.000	0	2	2	2.2	1	3	3	0	0	6	12.0
LONGWOOD	02/04/17	*	23	8-10	.800	2-3	.667	2-4	.500	0	2	2	2.2	3	3	1	0	0	20	12.4
LIBERTY	02/09/17	*	46	6-10	.600	2-5	.400	13-17	.765	0	7	7	2.4	2	2	2	0	1	27	13.0
at Winthrop	02/11/17	*	36	4-13	.308	1-2	.500	4-5	.800	1	7	8	2.6	0	1	3	1	2	13	13.0
RADFORD	02/15/17	*	32	5-12	.417	1-3	.333	3-5	.600	0	0	0	2.5	2	1	3	0	2	14	13.0
at Presbyterian	02/18/17	*	33	4-10	.400	1-4	.250	6-8	.750	0	2	2	2.5	2	4	2	1	2	15	13.1
UNC ASHEVILLE	02/23/17	*	29	3-9	.333	0-2	.000	6-6	1.000	1	1	2	2.4	2	3	5	1	1	12	13.0
at High Point	02/25/17	*	24	2-5	.400	1-1	1.000	8-9	.889	2	1	3	2.5	1	0	5	0	2	13	13.0
vs High Point	03/02/17	*	26	2-6	.333	2-3	.667	4-4	1.000	1	1	2	2.5	0	1	1	0	1	10	12.9
at Winthrop	03/03/17	*	21	1-8	.125	0-1	.000	0-0	.000	0	3	3	2.5	1	0	2	0	1	2	12.6
Totals		15	816	135-265	.509	22-53		111-154	.721	15	64	79	2.5	49	61	76	8	31	403	12.6

Games played: 32 Minutes/game: 25.5 Points/game: 12.6 FG Pct: 50.9 3FG Pct: 41.5 FT Pct: 72.1 Rebounds/game: 2.5 Assists/game: 1.9 Turnovers/game: 2.4 Assist/turnover ratio: 0.8 Steals/game: 1.0 Blocks/game: 0.3

## #14 MILLER, Brandon

				Tota	. [	3-Point	ers	Free th	rows		Rebou	nds								
Opponent	Date	gs	min	fg-fga	pct	3fg-fga	pct	ft-fta	pct	off	def	tot	avg	pf	а	t/o	blk	stl	pts	avg
at SMU	11/11/16		dnp	-	-	-	-	-	-	-	-	-	-	-	-	-	-	-	-	-
at Pitt	11/14/16		dnp	-	-	-	-	-	-	-	-	-	-	-	-	-	-	-	-	-
vs Eastern Michigan	11/18/16		16	3-7	.429	0-0	.000	3-4	.750	0	3	3	3.0	3	1	1	1	1	9	9.0
vs Howard	11/19/16		25	4-7	.571	0-0	.000	1-3	.333	3	5	8	5.5	4	0	2	0	1	9	9.0
TOCCOA FALLS	11/22/16		15	0-5	.000	0-0	.000	3-4	.750	2	1	3	4.7	1	0	1	0	1	3	7.0
at Georgia	11/25/16		17	0-1	.000	0-0	.000	2-3	.667	2	0	2	4.0	2	0	1	0	0	2	5.8
COKER	11/29/16		19	6-9	.667	0-0	.000	0-3	.000	5	1	6	4.4	1	0	1	0	0	12	7.0
at VMI	12/03/16		20	2-3	.667	0-0	.000	0-0	.000	2	2	4	4.3	2	1	0	1	0	4	6.5
HAMPTON	12/07/16		17	2-7	.286	0-0	.000	3-8	.375	5	2	7	4.7	4	0	1	0	0	7	6.6
FURMAN	12/10/16		18	0-1	.000	0-0	.000	2-4	.500	0	2	2	4.4	3	0	2	0	0	2	6.0
WARREN WILSON	12/16/16		17	6-8	.750	0-0	.000	0-1	.000	4	1	5	4.4	4	0	1	0	0	12	6.7
at Nebraska	12/18/16		14	1-2	.500	0-0	.000	2-2	1.000	0	0	0	4.0	3	1	1	1	0	4	6.4
at Kansas State	12/21/16		23	2-4	.500	0-0	.000	0-0	.000	4	2	6	4.2	3	0	0	1	1	4	6.2
HIGH POINT	12/29/16		16	0-1	.000	0-0	.000	0-0	.000	1	1	2	4.0	4	1	0	1	0	0	5.7
at UNC Asheville	12/31/16		16	3-4	.750	0-0	.000	0-0	.000	2	3	5	4.1	1	2	1	0	0	6	5.7
at Radford	01/04/17		19	4-5	.800	0-0	.000	4-6	.667	1	0	1	3.9	3	0	0	0	0	12	6.1
CHARLESTON SOUTHER	01/07/17		20	3-5	.600	0-0	.000	3-6	.500	1	2	3	3.8	3	0	0	3	0	9	6.3
CAMPBELL	01/11/17		10	1-2	.500	0-0	.000	1-2	.500	1	0	1	3.6	4	0	1	0	0	3	6.1
at Longwood	01/14/17		8	2-3	.667	0-0	.000	0-0	.000	0	2	2	3.5	3	0	1	0	0	4	6.0
at Liberty	01/19/17		9	1-1	1.000	0-0	.000	0-2	.000	0	3	3	3.5	0	0	0	1	0	2	5.8
PRESBYTERIAN	01/21/17		16	1-2	.500	0-0	.000	2-6	.333	5	1	6	3.6	2	1	0	0	1	4	5.7
WINTHROP	01/26/17	*	18	2-3	.667	0-0	.000	1-2	.500	2	3	5	3.7	2	0	2	1	1	5	5.7
at Charleston Southern	01/28/17		17	3-6	.500	0-0	.000	2-3	.667	2	1	3	3.7	3	1	0	0	0	8	5.8
at Campbell	02/01/17		25	3-5	.600	0-0	.000	2-2	1.000	0	2	2	3.6	4	0	0	0	2	8	5.9
LONGWOOD	02/04/17		22	2-3	.667	0-0	.000	1-2	.500	3	9	12	4.0	4	0	1	0	0	5	5.8
LIBERTY	02/09/17		16	1-2	.500	0-0	.000	0-0	.000	2	4	6	4.0	3	0	2	1	0	2	5.7
at Winthrop	02/11/17		21	2-5	.400	0-0	.000	2-2	1.000	0	4	4	4.0	2	0	0	2	0	6	5.7
RADFORD	02/15/17		14	1-2	.500	0-0	.000	3-4	.750	0	1	1	3.9	3	0	1	0	1	5	5.7
at Presbyterian	02/18/17		11	1-2	.500	0-0	.000	0-2	.000	0	1	1	3.8	3	0	0	0	2	2	5.5
UNC ASHEVILLE	02/23/17		12	1-1	1.000	0-0	.000	1-2	.500	0	2	2	3.8	1	0	2	1	0	3	5.4
at High Point	02/25/17		27	1-5	.200	0-0	.000	2-6	.333	4	5	9	3.9	4	1	0	1	1	4	5.4
vs High Point	03/02/17		13	3-4	.750	0-0	.000	2-6	.333	1	5	6	4.0	3	0	0	0	1	8	5.5
at Winthrop	03/03/17		27	1-1	1.000	0-0	.000	2-3	.667	2	4	6	4.1	0	0	1	1	3	4	5.4
Totals		1	538	62-116	.534	0-0	.000	44-88	.500	54	72	126	4.1	82	9	23	16	16	168	5.4

Games played: 31 Minutes/game: 17.4 Points/game: 5.4 FG Pct: 53.4 FT Pct: 50.0 Rebounds/game: 4.1 Assists/game: 0.3 Turnovers/game: 0.7 Assist/turnover ratio: 0.4 Steals/game: 0.5 Blocks/game: 0.5

## #24 ZECK, Patrick

				Tota	al	3-Point	ers	Free th	nrows		Rebou	nds								
Opponent	Date	gs	min	fg-fga	pct	3fg-fga	pct	ft-fta	pct	off	def	tot	avg	pf	a	t/o	blk	stl	pts	avg
at SMU	11/11/16		15	0-1	.000	0-0	.000	0-0	.000	2	1	3	3.0	3	0	0	0	2	0	0.0
at Pitt	11/14/16		15	1-1	1.000	0-0	.000	0-0	.000	1	2	3	3.0	4	0	0	0	0	2	1.0
vs Eastern Michigan	11/18/16		8	0-2	.000	0-0	.000	0-0	.000	0	0	0	2.0	3	0	0	1	0	0	0.7
vs Howard	11/19/16		dnp	-	-	-	-	-	-	-	-	-	-	-	-	-	-	-	-	-
TOCCOA FALLS	11/22/16		10	3-4	.750	0-0	.000	0-0	.000	2	1	3	2.3	2	2	0	0	0	6	2.0
at Georgia	11/25/16		4	0-1	.000	0-0	.000	3-4	.750	1	1	2	2.2	1	0	0	1	0	3	2.2
COKER	11/29/16		3	1-1	1.000	0-0	.000	0-0	.000	1	1	2	2.2	1	0	0	1	1	2	2.2
at VMI	12/03/16		dnp	-	-	-	-	-	-	-	-	-	-	-	-	-	-	-	-	-
HAMPTON	12/07/16		4	0-0	.000	0-0	.000	0-0	.000	0	1	1	2.0	1	0	0	0	0	0	1.9
FURMAN	12/10/16		dnp	-	-	-	-	-	-	-	-	-	-	-	-	-	-	-	-	-
WARREN WILSON	12/16/16		6	4-4	1.000	0-0	.000	0-1	.000	1	1	2	2.0	4	0	1	0	0	8	2.6
at Nebraska	12/18/16		10	0-0	.000	0-0	.000	0-0	.000	1	3	4	2.2	3	0	0	0	0	0	2.3
at Kansas State	12/21/16		5	0-0	.000	0-0	.000	0-0	.000	0	0	0	2.0	1	1	0	0	0	0	2.1
HIGH POINT	12/29/16		dnp	-	-	-	-	-	-	-	-	-	-	-	-	-	-	-	-	-
at UNC Asheville	12/31/16		5	0-0	.000	0-0	.000	0-0	.000	0	0	0	1.8	0	0	0	0	1	0	1.9
at Radford	01/04/17		3	0-0	.000	0-0	.000	0-0	.000	1	0	1	1.8	0	0	0	0	0	0	1.8
CHARLESTON SOUTHER	01/07/17		dnp	-	-	-	-	-	-	-	-	-	-	-	-	-	-	-	-	-
CAMPBELL	01/11/17		2	0-0	.000	0-0	.000	0-0	.000	0	0	0	1.6	1	0	0	0	0	0	1.6
at Longwood	01/14/17		dnp	-	-	-	-	-	-	-	-	-	-	-	-	-	-	-	-	-
at Liberty	01/19/17		dnp	-	-	-	-	-	-	-	-	-	-	-	-	-	-	-	-	-
PRESBYTERIAN	01/21/17		2	0-0	.000	0-0	.000	0-0	.000	0	0	0	1.5	1	0	0	0	0	0	1.5
WINTHROP	01/26/17		dnp	-	-	-	-	-	-	-	-	-	-	-	-	-	-	-	-	-
at Charleston Southern	01/28/17		3	0-0	.000	0-0	.000	0-0	.000	0	0	0	1.4	0	0	0	0	0	0	1.4
at Campbell	02/01/17		dnp	-	-	-	-	-	-	-	-	-	-	-	-	-	-	-	-	-
LONGWOOD	02/04/17		4	0-0	.000	0-0	.000	0-0	.000	0	0	0	1.3	2	0	0	0	0	0	1.3
LIBERTY	02/09/17		dnp	-	-	-	-	-	-	-	-	-	-	-	-	-	-	-	-	-
at Winthrop	02/11/17		dnp	-	-	-	-	-	-	-	-	-	-	-	-	-	-	-	-	-
RADFORD	02/15/17		1	0-0	.000	0-0	.000	0-0	.000	0	0	0	1.2	0	0	0	0	0	0	1.2
at Presbyterian	02/18/17		5	1-1	1.000	0-0	.000	3-3	1.000	1	2	3	1.3	2	0	1	0	1	5	1.4
UNC ASHEVILLE	02/23/17		dnp	-	-	-	-	-	-	-	-	-	-	-	-	-	-	-	-	-
at High Point	02/25/17		dnp	-	-	-	-	-	-	-	-	-	-	-	-	-	-	-	-	-
vs High Point	03/02/17		4	0-0	.000	0-0	.000	0-0	.000	0	0	0	1.3	0	0	1	0	1	0	1.4
at Winthrop	03/03/17		dnp	-	-	-	-	-	-	-	-	-	-	-	-	-	-	-	-	-
Totals		0	109	10-15	.667	0-0	.000	6-8	.750	11	13	24	1.3	29	3	3	3	6	26	1.4

Games played: 19 Minutes/game: 5.7 Points/game: 1.4 FG Pct: 66.7 FT Pct: 75.0 Rebounds/game: 1.3 Assists/game: 0.2 Turnovers/game: 0.2 Assist/turnover ratio: 1.0 Steals/game: 0.3 Blocks/game: 0.2

## #25 LASTER, DJ


				Tota	ı	3-Poin	ters	Free th	rows		Rebou	nds								
Opponent	Date	gs	min	fg-fga	pct	3fg-fga	pct	ft-fta	pct	off	def	tot	avg	pf	а	t/o	blk	stl	pts	avg
at SMU	11/11/16		15	0-3	.000	0-1	.000	0-0	.000	1	0	1	1.0	2	0	0	0	0	0	0.0
at Pitt	11/14/16		18	4-8	.500	0-1	.000	0-0	.000	1	0	1	1.0	0	1	0	0	0	8	4.0
vs Eastern Michigan	11/18/16		9	0-2	.000	0-0	.000	0-0	.000	0	0	0	0.7	1	0	3	0	0	0	2.7
vs Howard	11/19/16		15	4-5	.800	1-2	.500	0-0	.000	2	1	3	1.3	1	1	1	0	0	9	4.3
TOCCOA FALLS	11/22/16		16	4-9	.444	0-4	.000	1-2	.500	2	3	5	2.0	2	1	0	1	0	9	5.2
at Georgia	11/25/16		16	3-5	.600	0-0	.000	0-1	.000	0	4	4	2.3	3	1	2	0	0	6	5.3
COKER	11/29/16		17	4-8	.500	1-1	1.000	3-3	1.000	2	7	9	3.3	2	0	1	0	0	12	6.3
at VMI	12/03/16		13	3-5	.600	0-0	.000	0-0	.000	0	1	1	3.0	1	0	2	0	1	6	6.3
HAMPTON	12/07/16		10	2-2	1.000	1-1	1.000	0-0	.000	0	3	3	3.0	2	0	1	0	0	5	6.1
FURMAN	12/10/16		23	0-2	.000	0-1	.000	3-4	.750	0	5	5	3.2	2	0	1	0	0	3	5.8
WARREN WILSON	12/16/16		21	6-13	.462	1-4	.250	0-0	.000	1	4	5	3.4	0	0	1	0	0	13	6.5
at Nebraska	12/18/16		12	2-4	.500	1-3	.333	0-0	.000	0	1	1	3.2	0	0	0	0	0	5	6.3
at Kansas State	12/21/16		11	0-4	.000	0-0	.000	0-0	.000	0	1	1	3.0	3	0	1	0	1	0	5.8
HIGH POINT	12/29/16		12	2-2	1.000	0-0	.000	0-0	.000	0	1	1	2.9	1	0	0	0	1	4	5.7
at UNC Asheville	12/31/16		20	3-4	.750	1-1	1.000	1-3	.333	2	4	6	3.1	0	0	2	0	3	8	5.9
at Radford	01/04/17		15	4-6	.667	0-0	.000	1-2	.500	1	1	2	3.0	0	0	1	0	1	9	6.1
CHARLESTON SOUTHER	01/07/17		13	2-3	.667	0-1	.000	0-0	.000	2	3	5	3.1	1	0	1	0	0	4	5.9
CAMPBELL	01/11/17		17	2-4	.500	0-0	.000	0-2	.000	2	3	5	3.2	4	1	1	0	0	4	5.8
at Longwood	01/14/17		19	3-9	.333	0-2	.000	3-4	.750	4	3	7	3.4	2	1	0	0	3	9	6.0
at Liberty	01/19/17		24	3-5	.600	0-2	.000	2-3	.667	0	2	2	3.4	2	0	2	2	0	8	6.1
PRESBYTERIAN	01/21/17		13	2-4	.500	0-0	.000	0-0	.000	1	2	3	3.3	3	2	1	1	1	4	6.0
WINTHROP	01/26/17		25	6-9	.667	1-1	1.000	7-10	.700	3	2	5	3.4	1	0	3	1	1	20	6.6
at Charleston Southern	01/28/17		16	4-5	.800	0-0	.000	2-2	1.000	0	2	2	3.3	4	0	2	1	0	10	6.8
at Campbell	02/01/17		18	4-7	.571	1-1	1.000	0-0	.000	3	1	4	3.4	1	0	2	0	0	9	6.9
LONGWOOD	02/04/17		19	4-12	.333	0-3	.000	2-2	1.000	2	6	8	3.6	3	0	1	0	1	10	7.0
LIBERTY	02/09/17		30	4-8	.500	1-1	1.000	2-5	.400	2	3	5	3.6	4	1	2	0	0	11	7.2
at Winthrop	02/11/17		24	3-5	.600	1-1	1.000	2-2	1.000	3	2	5	3.7	4	0	1	1	1	9	7.2
RADFORD	02/15/17		18	5-8	.625	0-0	.000	0-1	.000	1	1	2	3.6	3	0	0	0	1	10	7.3
at Presbyterian	02/18/17		20	2-5	.400	1-3	.333	2-2	1.000	2	1	3	3.6	3	3	1	0	0	7	7.3
UNC ASHEVILLE	02/23/17		18	4-6	.667	1-2	.500	4-7	.571	2	4	6	3.7	3	1	1	1	0	13	7.5
at High Point	02/25/17		29	7-9	.778	0-0	.000	1-4	.250	0	1	1	3.6	3	0	0	0	0	15	7.7
vs High Point	03/02/17		18	4-8	.500	2-3	.667	2-2	1.000	1	3	4	3.6	1	1	0	0	0	12	7.9
at Winthrop	03/03/17		29	4-14	.286	1-3	.333	0-0	.000	4	3	7	3.7	3	1	0	0	0	9	7.9
Totals		0	593	104-203	.512	15-42	.357	38-61	.623	44	78	122	3.7	65	15	34	8	15	261	7.9

Games played: 33 Minutes/game: 18.0 Points/game: 7.9 FG Pct: 51.2 3FG Pct: 35.7 FT Pct: 62.3 Rebounds/game: 3.7 Assists/game: 0.5 Turnovers/game: 1.0 Assist/turnover ratio: 0.4 Steals/game: 0.5 Blocks/game: 0.2

## #31 NIANGANE, L'Hassane

				Tota	al	3-Point	ers	Free th	rows		Rebou	nds	-							
Opponent	Date	gs	min	fg-fga	pct	3fg-fga	pct	ft-fta	pct	off	def	tot	avg	pf	a	t/o	blk	stl	pts	avg
at SMU	11/11/16	*	11	0-1	.000	0-0	.000	1-2	.500	2	1	3	3.0	4	0	2	0	1	1	1.0
at Pitt	11/14/16	*	11	0-2	.000	0-0	.000	0-0	.000	1	1	2	2.5	1	0	0	0	0	0	0.5
vs Eastern Michigan	11/18/16	*	13	0-0	.000	0-0	.000	0-0	.000	0	3	3	2.7	4	0	1	2	1	0	0.3
vs Howard	11/19/16	*	13	0-0	.000	0-0	.000	1-2	.500	1	0	1	2.3	4	1	1	0	1	1	0.5
TOCCOA FALLS	11/22/16	*	18	3-3	1.000	0-0	.000	0-0	.000	2	3	5	2.8	1	3	2	3	1	6	1.6
at Georgia	11/25/16	*	16	1-2	.500	0-0	.000	1-2	.500	4	4	8	3.7	4	0	1	0	0	3	1.8
COKER	11/29/16	*	15	2-3	.667	0-0	.000	0-2	.000	3	4	7	4.1	2	0	0	1	0	4	2.1
at VMI	12/03/16	*	17	2-4	.500	0-0	.000	1-4	.250	3	4	7	4.5	3	0	0	1	0	5	2.5
HAMPTON	12/07/16	*	20	0-2	.000	0-0	.000	0-0	.000	3	3	6	4.7	0	1	0	2	0	0	2.2
FURMAN	12/10/16	*	17	0-1	.000	0-0	.000	2-2	1.000	5	3	8	5.0	4	1	0	2	0	2	2.2
WARREN WILSON	12/16/16	*	12	2-3	.667	0-0	.000	0-0	.000	0	2	2	4.7	1	1	1	1	0	4	2.4
at Nebraska	12/18/16	*	8	2-3	.667	0-0	.000	2-2	1.000	3	1	4	4.7	4	0	1	0	0	6	2.7
at Kansas State	12/21/16	*	12	1-1	1.000	0-0	.000	1-2	.500	1	1	2	4.5	3	0	0	0	0	3	2.7
HIGH POINT	12/29/16	*	22	1-1	1.000	0-0	.000	0-2	.000	2	3	5	4.5	0	1	0	2	0	2	2.6
at UNC Asheville	12/31/16	*	24	2-5	.400	0-0	.000	2-2	1.000	4	0	4	4.5	3	1	0	1	0	6	2.9
at Radford	01/04/17	*	21	1-2	.500	0-0	.000	0-0	.000	2	1	3	4.4	4	1	0	3	0	2	2.8
CHARLESTON SOUTHER	01/07/17	*	19	1-1	1.000	0-0	.000	1-3	.333	2	1	3	4.3	5	1	0	2	0	3	2.8
CAMPBELL	01/11/17	*	13	1-1	1.000	0-0	.000	0-2	.000	0	2	2	4.2	3	1	1	0	0	2	2.8
at Longwood	01/14/17	*	15	1-5	.200	0-0	.000	0-0	.000	4	0	4	4.2	2	0	2	0	0	2	2.7
at Liberty	01/19/17	*	6	0-0	.000	0-0	.000	0-0	.000	0	0	0	4.0	0	0	2	0	0	0	2.6
PRESBYTERIAN	01/21/17	*	14	0-1	.000	0-0	.000	0-0	.000	0	0	0	3.8	3	0	1	1	0	0	2.5
WINTHROP	01/26/17		10	0-0	.000	0-0	.000	0-1	.000	2	2	4	3.8	2	0	1	0	0	0	2.4
at Charleston Southern	01/28/17	*	9	0-0	.000	0-0	.000	0-0	.000	0	1	1	3.7	4	0	1	1	0	0	2.3
at Campbell	02/01/17	*	12	1-2	.500	0-0	.000	1-1	1.000	2	1	3	3.6	4	0	0	1	0	3	2.3
LONGWOOD	02/04/17	*	14	0-0	.000	0-0	.000	1-2	.500	0	1	1	3.5	5	1	3	2	0	1	2.2
LIBERTY	02/09/17	*	7	0-0	.000	0-0	.000	0-0	.000	0	0	0	3.4	1	0	3	0	0	0	2.2
at Winthrop	02/11/17	*	13	2-4	.500	0-0	.000	0-0	.000	1	1	2	3.3	2	0	2	0	1	4	2.2
RADFORD	02/15/17	*	26	0-1	.000	0-0	.000	0-0	.000	2	1	3	3.3	2	0	0	2	1	0	2.1
at Presbyterian	02/18/17	*	10	2-2	1.000	0-0	.000	1-2	.500	2	1	3	3.3	3	1	0	0	0	5	2.2
UNC ASHEVILLE	02/23/17	*	15	1-2	.500	0-0	.000	2-2	1.000	3	1	4	3.3	4	1	1	2	0	4	2.3
at High Point	02/25/17	*	10	0-2	.000	0-0	.000	2-2	1.000	2	4	6	3.4	3	0	0	2	0	2	2.3
vs High Point	03/02/17	*	21	0-1	.000	0-0	.000	0-0	.000	2	4	6	3.5	4	1	2	1	1	0	2.2
at Winthrop	03/03/17	*	11	1-2	.500	0-0	.000	0-0	.000	3	2	5	3.5	3	0	2	1	0	2	2.2
Totals		32	475	27-57	.474	0-0	.000	19-37	.514	61	56	117	3.5	92	16	30	33	7	73	2.2

Games played: 33 Minutes/game: 14.4 Points/game: 2.2 FG Pct: 47.4 FT Pct: 51.4 Rebounds/game: 3.5 Assists/game: 0.5 Turnovers/game: 0.9 Assist/turnover ratio: 0.5 Steals/game: 0.2 Blocks/game: 1.0



# 6-5 | 180 | RSR-2L Sunshine Coast, Australia North Idaho College

### **SINGLE-GAME CAREER HIGHS**

POINTS	26 (vs. E. Michigan, 11/18/16)
REBOUNDS	8 (at Longwood, 1/14/17)
BLOCKS	2 (vs. Campbell, 1/11/17)
ASSISTS	5 (vs. Coker, 11/29/16)
STEALS	4 (at VMI, 12/3/16)



# **0** | JAMAAL **ROBATEAU**

Veteran wing who remains one of the most effective long range shooters on the roster ... Has All-Big South Conference potential ... Savvy performer who has a great deal of game experience ... Has a penchant for making big shots in late clock situations.

2016-2017 at Gardner-Webb: Played in and started all 33 games on the wing ... Averaged 9.5 points, 3.0 rebounds and 1.4 assists per game ... Shot a solid 38.5 percent (60-of-156) from long distance and 78.7 percent (37-of-47) from the free throw line ... Had 15 games scoring in double figures, including six of the final seven ... Averaged 12.1 points and made 17-of-36 from three-point range (47.2 percent) over final seven games of the season ... Averaged 14.5 points per game during the Big South Tournament ... Scored a career-high 26 points vs. Eastern Michigan (11/18) ... Had 22 points at Longwood (1/14) ... Had 17 points at VMI (12/3) and at Kansas State (12/21). 2015-2016 at Gardner-Webb: Played in 25 games in first season with the program ... Averaged 3.2 points and 2.1 rebounds per game ... Blocked 16 shots on the wing ... Shot 32.1 percent from the floor (27-of-84) and 20.4 percent (11-of-54) from long range ... Averaged 11.0 minutes per game on the season ... Scored seven points in his GWU debut at lowa (Nov. 13) ... Posted nine points and season-highs of seven rebounds and four assists against Toccoa Falls (Nov. 19) ... Scored 12 points on 5-of-10 shooting against Warren Wilson (Dec. 18) ... Poured a season-high 13 points, going 4-for-5 night from the floor and 3-for-4 from downtown, against Liberty (Jan. 27).


Junior College: Played one season at North Idaho College in Coeur D'Alene, Idaho ... Led the team in scoring at 15.4 points per game ... Averaged 3.1 rebounds and 1.7 steals per game ... Helped North Idaho to a 23-6 overall record and a berth in the NJCAA Region 18 Championship game ... Scored a game-high 26 points with four three-pointers in the Region 18 Championship ... Nine 20-point games ... Two 30-point performances ... Named to the NJCAA All-Region 18 Second Team.

High School: Played sophomore season at Mountain Creek High School in Queensland, Australia, helping Mountain Creek to the 2010 Australian Queensland State Championships with an average of 29 points and five rebounds per game ... Moved to the United States prior to his junior season ... Played for South Oak Cliff High School in Dallas, Texas in 2011 and Prime Prep Academy in 2012 under head coach Ray Forsette ... Averaged 15 points per game at South Oak Cliff and 10 points per contest at Prime Prep ... His team at Prime Prep was ranked in the top 10 throughout the 2012-2013 season ... Prime Prep received a berth in the National High School Basketball Invitational in its first season ... Played club basketball for the Northside Wizards under head coach Nick Roberts ... Averaged 27 points per game.



#### ROBATEAU CAREER STATISTICS

					TOTAL			3-PT		FREE	THRO	ows	F	EBOU	JNDIN	IG								
Year	GP	Min	Avg	FG	FGA	Pct	FG	FGA	Pct	FT	FTA	Pct	Off	Def	Tot	Avg	PF	F0	Ast	T0	Blk	Stl	Pts	Avg
2015-16	25	274	11.0	27	84	.321	11	54	.204	15	22	.682	42	53	95	3.8	15	0	17	18	1	12	80	3.2
2016-17	33	829	25.1	109	252	.433	60	156	.385	37	47	.787	11	88	99	3.0	48	1	47	42	10	39	315	9.5
TOTAL	58	1103	19.0	136	336	.405	71	210	.338	52	69	.754	53	141	194	3.3	63	1	64	60	11	51	395	6.8



# 6-5 | 185 | RSO-1L East Point, Ga. Greater Atlanta Christian HS

## SINGLE-GAME CAREER HIGHS

POINTS	. 1	8 (vs. Toccoa Falls, 11/22/16)
REBOUNDS	. 7	(vs Warren Wilson, 12/16/16)
BLOCKS		. 1 (at Presbyterian, 2/18/17)
ASSISTS		1 (at Pittsburgh, 11/14/16)
STEALS	. 2	(vs Warren Wilson, 12/16/16)



# 2 | ERIC JAMISON


Long athletic shooter who is capable of playing three different positions on the floor ... Has logged minutes at both wing positions and at the "4" spot ... Good rebounder and defender ... Excels shooting the basketball ... Will factor more heavily into the rotation as a sophomore.

2016-2017 at Gardner-Webb: Played in 21 games and averaged 7.2 minutes per appearance off the bench ... Averaged 2.8 points and 1.3 rebounds per game, seeing action at three different spots on the floor ... Scored a career-high 18 points on 7-of-11 shooting vs. Toccoa Falls (11/22) ... Scored 10 points on 4-of-5 shooting vs. Warren Wilson (12/16) ... Scored seven points on 2-of-3 shooting vs. Presbyterian (1/21) ... Shot 33.3 percent from three-point range on the season. 2015-2016 at Gardner-Webb: Redshirted.

High School: Played for Greater Atlanta Christian (Ga.) School under head coach Eddie Martin ... Named to the HoopSeen.com Georgia Class 2A All-State Second Team ... Averaged 13 points, nine rebounds, 1.5 assists and one steal per game ... Greater Atlanta Christian finished with a 19-10 record and advanced to the second round of the state tournament ... Helped GAC to a Class 2A State Championship as a junior in 2013-2014 ... Played club basketball for Atlanta All-Stars under head coach Ben Miller.



								J	AMI	SON	I CAR	EER S	STAT	ISTIC	S									
Year	GP	Min	Avø		TOTAI FGA			3-PT FGA			E THRO		1 .	EBOU Def		-	PF	FO	Ast	то	Blk	Stl	Pts	Avø
2016-17	21		7.2				9		.333	4		.444	l			1.3			7		2	4	59	2.8
TOTAL	21	152	7.2	23	50	.460	9	27	.333	4	9	.444	7	21	28	1.3	11	0	7	9	2	4	59	2.8



# 6-2 | 200 | RSO-1L Knoxville, Tenn. The Webb School

## **SINGLE-GAME CAREER HIGHS**

POINTS	5 (vs. Toccoa Falls, 11/22/16 )
REBOUNDS	2 (vs. Coker, 11/29/16)
BLOCKS	. 1 (at Presbyterian, 2/18/17)
ASSISTS 2	(vs.Warren Wilson, 12/16/16)
STEALS	0 (–)




# 3 | JUSTIN JENKINS


Young guard who will continue to push for playing time in a very experienced GWU backcourt ... Capable shooter from long range ... Has good quickness and strength, and has the tools to develop into a strong defender on the perimeter.

**2016-2017** at **Gardner-Webb:** Played in 10 games, averaging 4.4 minutes per appearance ... Posted averages of 1.4 points and 0.4 rebounds per game off the bench ... Shot 42.9 percent from three-point range (3-of-7) ... Had a career-high five points vs. Toccoa Falls (11/22). **2015-2016** at **Gardner-Webb:** Redshirted.

**High School:** Played at The Webb School of Knoxville under head coach Ricky Norris ... Three-time all-district, all-region and all-state performer ... Named District MVP as a senior ... Averaged 20.6 points, seven rebounds and two assists per game ... Averaged 17 points and five rebounds per game as a junior ... Averaged 13 points, four rebounds and one steal per game as a sophomore ... Named Prep Xtra Sophomore of the Year ... Member of the all-state tournament team as a sophomore ... Father, Fred Jenkins, played at Tennessee and was a 6th round NBA Draft pick by the Houston Rockets in 1987 ... Brother, Blake Jenkins, played at Belmont.



#### 



# 5-10 | 180 | SO-1L Atlanta, Ga. Sandy Creek HS

## **SINGLE-GAME CAREER HIGHS**

<b>POINTS</b>	(vs. Warren Wilson, 12/16/16 )
REBOUNDS	. 5 (vs. Toccoa Falls, 11/22/16)
BLOCKS	0 (–)
ASSISTS	. 8 (vs Toccoa Falls, 11/22/16)
STEALS	3 (at Nebraska, 12/18/16)



# 4 | CHRISTIAN TURNER

Consummate point guard with excellent vision ... One of the team's most effective defenders in the backcourt ... Very smart passer who runs the offense very well ... Also an above average shooter who can score when needed ... Will push for increased minutes at the point guard position this season.


2016-2017 at Gardner-Webb: Saw action in 31 games as a true freshman ... Made one start, with that coming in the 2017 Big South Tournament semifinals vs. Winthrop (3/3) ... Averaged 1.8 points, 1.0 rebounds and 2.0 assists per game ... Enjoyed a team-best 2.6:1 assist/turnover ratio ... Averaged a solid 11.9 minutes per game ... Shot 80.0 percent from the charity stripe (12-of-15) ... Scored a season-high seven points vs. Warren Wilson (12/16) ... Dished off a season-high eight assists vs. Toccoa Falls (11/22) ... Had six assists and only one turnover, along with five rebounds, at UNC Asheville (12/31).

**High School:** Four-year starter at Sandy Creek (Ga.) High under Coach Anthony McKissick ... Earned first-team All-County honors from the Fayette County News as a senior ... Averaged 14.2 points, 6.5 assists, 5.9 rebounds and 3.2 steals per game for the Patriots ... Averaged 13.0 points, seven assists and four rebounds per game as a junior to earn honorable mention Class 4A All-State honors ... Also earned All-County honors as a junior ... Regarded as one of the top point guards in Georgia during his prep career ... Chose Gardner-Webb over offers from Old Dominion, Alcorn State, Cleveland State and Winthrop.



#### **TURNER YEAR-BY-YEAR STATISTICS**

					TOTAL			3-PT		FREE	THRO	OWS	F	EBOL	INDIN	IG								
Year	GP	Min	Avg	FG	FGA	Pct	FG	FGA	Pct	FT	FTA	Pct	Off	Def	Tot	Avg	PF	F0	Ast	T0	Blk	Stl	Pts	Avg
2016-17	31	368	11.9	21	47	.447	2	7	.286	12	15	.800	0	32	32	1.0	41	0	62	24	0	22	56	1.8
TOTAL	31	368	11.9	21	47	.447	2	7	.286	12	15	.800	0	32	32	1.0	41	0	62	24	0	22	56	1.8



# 6-2 | 180 | SR-1L Austin, Texas Collin County College

## **SINGLE-GAME CAREER HIGHS**

POINTS	17 (vs. Furman, 12/10/16)
REBOUNDS	5 (at Campbell, 2/1/17)
BLOCKS	2 (vs Winthrop, 1/26/17)
<b>ASSISTS</b> 6 (1	vs.Warren Wilson, 12/16/16)
STEALS 4 (v	rs. Warren Wilson, 12/16/16)



# 5 | LIAM O'REILLY

Sharpshooter who will continue his role as an important scoring option in the GWU backcourt ... Can play off the ball, but also has the ability to handle point guard duties when asked ... Very hard worker with good court sense ... Is comfortable in the starting lineup or coming off the bench as a very dangerous sixth man.


2016-2017 at Gardner-Webb: Played in 33 games and made 18 starts in the backcourt ... Averaged 28.2 minutes per game ... Averaged 8.1 points, 1.5 assists and 2.9 rebounds per game ... Scored in double figures 14 times ... Shot 36.6 percent (59-of-161) from long range ... Scored a career-high 17 points vs. Furman (12/10) ... Averaged 11.7 points per game over final three games of the season ... Scored in double figures five times in final six games ... Made at least three shots from three-point range in 12 games ... Dished off six assists with no turnovers in Big South Conference semifinals.

**Junior College:** Played two seasons at Collin College (Texas) under Coach Jim Sigona ... Averaged 15.1 points, four rebounds, four assists and two steals per game as a sophomore ... Shot a solid 42.5 percent from long range (74-of-174) ... Made 79.4 percent from the free throw line (112-of-141) ... Scored a season-high 25 points twice and topped the 20-point mark seven times ... Averaged 10.9 points per game as a sophomore ... Shot a very strong 45.7 percent from three-point range (42-of-92) and made 72 free throws.

**High School:** Played at James Bowie (Texas) High ... Averaged 17 points, five rebounds, five assists and two steals per game as a senior ... Named All-Central Texas third-team honors.



								O'RE	ILLY	YE	AR-B	Y-YE/	IR S	TATIS	STIC	S								
					TOTAI	L		3-PT		FREI	ETHRO	OWS	F	EBOU	NDIN	G								
Year	GP	Min	Avg	FG	FGA	Pct	FG	FGA	Pct	FT	FTA	Pct	Off	Def	Tot	Avg	PF	F0	Ast	T0	Blk	Stl	Pts	Avg
2016-17	33	929	28.2	93	234	.397	59	161	.366	23	34	.676	9	87	96	2.9	51	2	49	40	9	24	268	8.1
TOTAL	33	929	28.2	93	234	.397	59	161	.366	23	34	.676	9	87	96	2.9	51	2	49	40	9	24	268	8.1



# 6-2 | 190 | RJR-2L Orlando, Fla. Ocoee HS

## **SINGLE-GAME CAREER HIGHS**

POINTS	31 (vs. Howard, 11/19/16)
REBOUNDS	8 (at Winthrop, 2/11/17)
BLOCKS	
ASSISTS	. 5 (vs.Toccoa Falls, 11/19/16)
STEALS	(vs.Eastern Michigan, 11/18/16)



# 11 DAVID EFIANAYI

Preseason All-Big South Conference second team ... One of the top returning wings in the league ... Explosive leaper and slasher with improved accuracy on jump shot ... Expected to continue increased production offensively ... Has outstanding defensive capability ... Has continued to make important gains in the weight room.


2016-2017 at Gardner-Webb: Earned honorable mention All-Big South Conference honors after a career-best campaign ... Played in 32 games and started the final 15 games of the season ... Averaged 12.6 points, 2.5 rebounds and 1.9 assists per game ... Also averaged 1.0 steals per game ... Shot a very efficient 50.9 percent from the floor (135-of-265) and 41.5 percent from long range (22-of-53) ... Connected on 111-of-154 free throws (72.1 percent) ... Had a career-high 31 points on 10-of-13 shooting to help GWU to a win over Howard (11/19) ... Netted 20 or more points in six different games, including three off the bench ... Scored 20 points off the bench at Pittsburgh (11/14) ... Had 21 points off the bench in a league win on the road at Radford (1/4) ... Netted 22 points vs. Winthrop (1/22) and had back-to-back games with 20 points when he scored 20 vs. Longwood (2/4) and 27 vs. Liberty (2/9) ... Made 13-of-17 free throws vs. the Flames in Paul Porter Arena ... Scored in double figures eight times in final nine games ... Had 22 games with at least 10 points scored. 2015-2016 at Gardner-Webb: Played in 20 games and earned three starts ... Averaged 17.4 minutes per game ... Averaged 7.4 points and 1.9 rebounds per game ... Posted six games in double figures ... Poured in a season-high 17 points on 8-of-10 shooting against Toccoa Falls (Nov. 19) to go along with five assists ... Scored 11 points with a 5-for-8 night from the floor at George Washington (Nov. 24) ... Dropped in 12 points on 6-of-8 shooting at Furman (Dec. 12) ... Poured in 16 points with a 7-for-11 clip from the eld against Warren Wilson (Dec. 18). 2014-2015 at GWU: Redshirted.

**High School:** Played at Ocoee High School under head coach Rob Gordon ... Named All-County Honorable Mention by the Orlando Sentinel as a junior ... Rated as the No. 27 prospect in Florida for the 2014 recruiting class by Source Hoops ... Averaged 15.8 points, 4.2 rebounds and 4.8 assists per game in 2012-2013 while averaging nearly two steals per game ... Converted 99-of-127 attempts at the free throw line (78 percent) ... Chose Gardner-Webb over North Florida, IPFW, UT-Martin and North Carolina Central.



# EFIANAYI YEAR-BY-YEAR STATISTICS

					TOTAL			3-PT		FREE	THRO	WS	R	EBOU	NDIN	G								
Year	GP	Min	Avg	FG	FGA	Pct	FG	FGA	Pct	FT	FTA	Pct	Off	Def	Tot	Avg	PF	F0	Ast	T0	Blk	Stl	Pts	Avg
2015-16	20	347	17.4	60	123	.488	8	30	.267	19	32	.594	0	0	0	0.0	16	0	32	26	6	12	147	7.4
2016-17	32	816	25.5	135	265	.509	22	53	.415	111	154	.721	15	64	79	2.5	49	0	61	76	8	31	403	12.6
TOTAL	52	1163	22.4	195	388	.503	30	83	.361	130	186	.699	15	64	79	1.5	65	0	93	102	14	43	550	10.6



# 6-6 | 240 | RJR-1L Orlando, Fla. Orlando Christian Prep

## **SINGLE-GAME CAREER HIGHS**

POINTS	12 (at Radford, 1/4/17 )
REBOUNDS	. 12 (vs Longwood, 2/4/17)
BLOCKS	4 (vs Presbyterian, 2/16/17)
ASSISTS	2 (at Tennessee, 11/22/15)
STEALS	2 (at Presbyterian, 2/18/17)



# **14** BRANDON **MILLER**


Burly, physical center who enters his redshirt junior season with a higher level of conditioning ... Has shed 10 pounds since the end of last season, which should increase his minutes and overall productivity ... Underrated defender and rebounder ... Touch around the basketball has improved ... Is a capable scorer who fits Gardner-Webb's offensive system very well.

2016-2017 at Gardner-Webb: Played in 31 games and made one start ... Averaged 17.4 minutes per game ... Posted averages of 5.4 points, 4.1 rebounds and 0.5 blocks per game ... Had three games scoring in double figures ... Had 12 points vs. Coker (11/29) ... Also had 12 points vs. Warren Wilson (12/16) and at Radford (1/4) ... Scored eight points or more in nine different games ... Posted a season-high 12 rebounds vs. Longwood (2/4) ... Hauled down nine rebounds in a key road win at High Point (2/25) ... Scored nine points in games vs. Eastern Michigan (11/18) and Howard (11/19) ... Had nine points and three blocked shots vs. Charleston Southern (1/7). 2015-2016 at Gardner-Webb: Played in 33 games ... Averaged 3.5 points and 2.8 rebounds per game ... Shot 55.3 percent from the floor (42-of-76), which ranked second on the team ... Scored six points on 3-of-4 shooting against Toccoa Falls (Nov. 19) ... Tallied nine points against Southeastern Louisiana (Nov. 27) ... Recorded six points and pulled down seven rebounds against Campbell (Jan. 6) ... Posted season-highs of 11 points, eight rebounds and four blocks against Presbyterian (Feb. 6) ... Scored nine points with a perfect 3-for-3 night from the floor at Coastal Carolina (Feb. 13). 2014-2015 at GWU: Redshirted.

**High School:** Played at Orlando Christian (Fla.) Prep under head coach Reggie Kohn ... Helped Orlando Christian to another state title as a senior despite battling a series of injuries.



	MILLER YEAR-BY-YEAR STATISTICS																							
		TOTAL 3-PT FREE THROWS REBOUNDING												IG										
Year	GP	Min	Avg	FG	FGA	Pct	FG	FGA	Pct	FT	FTA	Pct	Off	Def	Tot	Avg	PF	F0	Ast	T0	Blk	Stl	Pts	Avg
2015-16	33	452	13.7	42	76	.553	0	0	.000	30	55	.545	36	55	91	2.8	95	6	8	23	16	8	114	3.5
2016-17	31	538	17.4	62	116	.534	0	0	.000	44	88	.500	54	72	126	4.1	82	0	9	23	16	16	168	5.4
TOTAL	64	990	15.5	104	192	.542	0	0	.000	74	143	.517	90	127	217	3.4	177	6	17	46	32	24	282	4.4
																	J							



# 6-7 | 225 | SO-1L Atlanta, Ga. Marist HS

# **SINGLE-GAME CAREER HIGHS**

POINTS	8 (vs Warren Wilson, 12/16/16)
REBOUNDS	3 (at Presbyterian, 2/18/17)
BLOCKS	1 (vs Howard, 11/19/16)
ASSISTS	2 (vs Toccoa Falls, 11/22/16)
STEALS	2 (at SMU, 11/11/16)



# **24** | PATRICK **ZECK**

Young forward who will play a more vital role as a sophomore ... Has the size, strength and athleticism to make a serious impact in the lineup ... Hard-nosed rebounder and defender ... Part of a veteran rotation in the front court.

2016-2017 at Gardner-Webb: Played in 19 games, averaging 5.7 minutes per appearance off the bench ... Made 10-of-15 field goals (66.7 percent) and knocked down 75.0 percent from the free throw line (6-of-8) ... Averaged 1.4 points and 1.3 rebounds per game ... Scored a season-high eight points vs. Warren Wilson (12/16) ... Had sox points vs. Toccoa Falls (11/22) ... Played a critical 10 minutes and hauled in a season-high four rebounds in the win at Nebraska (12/18) ... Played 15 minutes each at SMU (11/11) and Pittsburgh (11/14) to open the season.

**High School:** Played at Marist (Ga.) High under Coach Kevin Moore- ... A second-team All-DeKalb County selection in 2016 ... Averaged 13.6 points, nine rebounds and 2.5 blocks per game ... Played in the Atlanta City of Champions All-Star Game ... Played AAU basketball for the Atlanta All-Stars under Coach Ben Miller.



	ZECK YEAR-BY-YEAR STATISTICS																							
	TOTAL 3-PT FREE THROWS REBOUNDING																							
Year	GP	Min	Avg	FG	FGA	Pct	FG	FGA	Pct	FT	FTA	Pct	0ff	Def	Tot	Avg	PF	F0	Ast	T0	Blk	Stl	Pts	Avg
2016-17	19	109	5.7	10	15	.667	0	0	.000	6	8	.750	11	13	24	1.3	29	0	3	3	3	6	26	1.4
TOTAL	19	109	5.7	10	15	.667	0	0	.000	6	8	.750	11	13	24	1.3	29	0	3	3	3	6	26	1.4
																	l							



# 6-6 | 225 | JR-1L Pensacola, Fla. Pensacola Catholic HS

### **SINGLE-GAME CAREER HIGHS**

POINTS	20 (vs Winthrop, 1/26/17 )
REBOUNDS	7 (at Longwood, 1/14/17)
BLOCKS	1 (at Winthrop, 2/11/17)
<b>ASSISTS</b> 2 (	vs Middle Georgia, 12/28/15)
<b>STEALS</b>	(at UNC Asheville, 12/31/16)



# 25 D.J. LASTER

One of the most underrated players in the Big South Conference ... Has All-Conference potential and is expected to play a much larger role in the starting lineup as a junior ... Exceptional athleticism and good strength for the position ... Versatile offensive threat who can bang down low or step outside and drain perimeter jumpers ... Rebounds above the rim and with physicality ... Handles the ball well and can attack the basket from the wing ... Should see a significant bump in scoring and rebounding averages this season.


2016-2017 at Gardner-Webb: Played in all 33 games and came off the bench each time to average 18.0 minutes per game ... Averaged 7.9 points, 3.7 rebounds and 0.5 assists per game on the season ... Shot 51.2 percent from the floor overall and made 15-of-42 from long distance (35.7 percent) ... Shot 38-of-61 (62.3 percent) from the free throw line ... Came on strong late in the campaign, averaging 11.4 points and 4.1 rebounds per game in the final 10 games of the regular season ... Shot 58.1 percent over the final 10 games of the regular season ... Averaged 10.5 points per game during the league tournament ... Scored 20 points on 6-of-9 shooting vs. Winthrop (1/26) ... Made 7-of-10 free throws in that game ... Scored in double figures eight times in the final 12 games of the season ... Had 15 points on the road at High Point (2/25) ... Scored 13 points and had six rebounds in a win over UNC Asheville in the home finale (2/23) ... Shot better than 60 percent in 13 different games. 2015-2016 at Gardner-Webb: Played in 15 games ... Averaged 2.5 points and 1.1 rebounds per game ... Shot 45.5 percent from the floor (15-of-33) ... Posted an average of 7.0 minutes per contest ... Scored three points on a three-pointer at Vanderbilt (Nov. 16) ... Poured in a season-high 14 points in 13 minutes against Toccoa Falls (Nov. 19) on 6-of-8 shooting ... Tallied five points at George Washington (Nov. 24) ... Recorded seven points and four rebounds against Warren Wilson (Dec. 28).

High School: Played at Pensacola Catholic (Fla.) High under head coach Nick Mead ... Selected to play in the Pensacola Sports Association Subway All-Star Game, winning MVP for the West team ... Invited to play in the Annual Florida Panhandle Shootout on April 10 ... Averaged 15.7 points and 6.4 rebounds per game ... Scored at least 20 points in eight games ... Recorded four double-doubles as a senior ... Finished his career at PCHS with 815 points and a field goal percentage of 50 percent ... Played club basketball for Alabama Challenge.



#### **LASTER YEAR-BY-YEAR STATISTICS**

				TOTAL				3-PT FREE THROWS					R											
Year	GP	Min	Avg	FG	FGA	Pct	FG	FGA	Pct	FT	FTA	Pct	Off	Def	Tot	Avg	PF	F0	Ast	T0	Blk	Stl	Pts	Avg
2015-16	15	105	7.0	15	33	.455	2	10	.200	5	10	.500	6	17	23	1.5	23	0	2	10	2	3	37	2.5
2016-17	33	593	18.0	104	203	.512	15	42	.357	38	61	.623	44	78	122	3.7	65	0	15	34	8	15	261	7.9
TOTAL	48	698	14.5	119	236	.504	17	52	.327	43	71	.606	50	95	145	3.0	88	0	17	44	10	18	298	6.2
													l											



# 6-10 | 245 | JR-1L Chalon-sur-Saône, France Elan Chalon U21 Club

### **SINGLE-GAME CAREER HIGHS**

POINTS	10 (vs Winthrop, 3/5/16)
REBOUNDS	. 10 (vs Winthrop, 3/5/16)
<b>BLOCKS</b> 3 (vs.	. Coastal Carolina, 3/4/16)
<b>ASSISTS</b> 3 (	vs Toccoa Falls, 11/22/16)
<b>STEALS</b> 3 (	vs Toccoa Falls, 11/19/15)



# **31** L'HASSANE **NIANGANE**

Veteran center who remains one of the most physical defenders in the Big South Conference ... Solid rebounder with great size ... Has been a mainstay in the lineup for the past two seasons ... Scoring touch around the basket has improved, as has free throw shooting ... Runs the floor well for a big man.


2016-2017 at Gardner-Webb: Started 33 games in the post ... Averaged 14.4 minutes per game ... Led the team with 33 blocked shots (1.0 bpg) and averaged 2.2 points and 3.5 rebounds per game ... One of the team's best offensive rebounders ... Had a season-high six points three different times, including the win at Nebraska (12/18) ... Played only eight minutes in that game and also pulled down four rebounds (three offensive) ... Had a season-high eight rebounds at Georgia (11/25) and vs. Furman (12/10) ... Blocked three shots at Radford (1/4). 2015-2016 at Gardner-Webb: Played in 33 games and made 23 starts in the paint ... Averaged 2.8 points and 4.6 rebounds per game ... Ranked second on the team in rebounding and led team with 37 blocked shots ... Shot 47.0 percent from the floor (31-of-66) ... Tallied seven points and five boards at George Washington (Nov. 24) ... Pulled down eight rebounds at Army-West Point (Nov. 28) ... Posted nine points and seven boards against Middle Georgia (Dec. 28) ... Recorded nine points with a 7-for-10 night from the free throw line and grabbed seven rebounds at Charleston Southern (Jan. 30) ... Tallied seven points and six boards at Campbell (Feb. 11). 2014-2015 at GWU: Practiced, but did not play as a true freshman.

**Before Gardner-Webb:** Played with the Chalon U21 Club in Chalon, France ... Part of a squad that posted a 27-3 record in 2012-2013 ... Excelled on the defensive end of the floor and as a rebounder ... Was once a club teammate of 2014 NBA first round draft pick Clint Capela.



# NIANGANE YEAR-BY-YEAR STATISTICS


				TOTAL				3-PT	•	FREE	FREE THROWS			REBOUNDING											
Year	GP	Min	Avg	FG	FGA	Pct	FG	FGA	Pct	FT	FTA	Pct	Off	Def	Tot	Avg	PF	F0	Ast	T0	Blk	Stl	Pts	Avg	
2015-16	33	557	16.9	31	66	.470	0	0	.000	30	51	.588	0	0	0	0.0	104	6	12	35	37	11	92	2.8	
2016-17	33	475	14.4	27	57	.474	0	0	.000	19	37	.514	61	56	117	3.5	92	2	16	30	33	7	73	2.2	
TOTAL	66	1032	15.6	58	123	.472	0	0	.000	49	88	.557	61	56	117	1.8	196	8	28	65	70	18	165	2.5	



6-0 | 175 | FR-HS Brooklyn, N.Y. Putman Science Academy

# **1** JAHEAM **CORNWELL**

High School: Played final two seasons at national power Putnam Science (Conn.) Academy under Coach Tom Espinosa ... Earned third-team All-New England honors following the 2016-2017 season ... Ranked as the No. 13 prospect in the Class of 2017 in Connecticut ... A second-team All-League selection ... Led team to the National Prep Championships Final Four and a 37-5 record ... Scored 14 points, dished off 10 assists and had only one turnover in a narrow loss to eventual national champion Brewster (N.H.) Academy in the semifinals ... Was the catalyst on a loaded roster with an average of 11.2 points and 4.6 assists per game ... Knocked down an efficient 60-of-149 (40%) from long range ... Shot 73.3 percent from the charity stripe ... Scored a season-high 33 points and dished off 10 assists vs. Rock Top Academy ... Scored 16 points and had eight assists in the City of Palms Tournament vs. St. Anthony (Texas) ... Had 14 points and six assists vs. IMG (Fla.) Academy ... Scored 15 points vs. Notre Dame (Mass.) Prep ... Helped team to a national top-10 ranking ... Played sophomore and junior high school basketball seasons at Francis Lewis (N.Y.) High in Queens under Coach Gerard Ciarleglio ... Earned honorable mention All-Oueens honors as a junior from the New York Daily News ... A Class A All-State selection by the NYSSWA ... Averaged 26.2 points, 5.2 rebounds and 6.5 assists per game in 2014-2015 ... Averaged 19.2 points, 4.1 rebounds and 3.9 assists per game as a sophomore ... Chose Gardner-Webb after receiving offers from St. Bonaventure, LaSalle, Maine, LIU-Brooklyn, Robert Morris, Sacred Heart, Wagner and St. Francis (Brooklyn) ... Played travel basketball with a very strong NY Jayhawks squad ... Led Jayhawks to the 2016 Adidas Gauntlet Silver Championship in Atlanta.



6-4 | 180 | FR-RS Miami, Fla. McArthur HS

# **10** NATE JOHNSON

Poised for an outstanding season after using a redshirt year to improve strength ... One of the team's most accurate long range shooters ... Has excellent overall skills and athleticism ... Expected to be one of the top newcomers in the Big South Conference in 2017-2018 ... Will push for heavy minutes in the backcourt and on the wing.

2016-2017 at Gardner-Webb: Redshirted.


**High School:** Highly-touted guard played senior season at McArthur (Fla.) High under Coach Warren Gale ... Earned All-State honors ... A first-team All-Broward County choice by the Ft. Lauderdale Sun-Sentinel and the Miami Herald ... Averaged 22.5 points, 6.1 rebounds, 3.3 assists, 2.2 steals and 2.0 blocks per game as a senior ... Scored a season-high 32 points in a showdown with national power Blanche Ely (Fla.) High ... Played junior season at Miami Beach (Fla.) High, where he averaged 13.1 points, 7.6 rebounds and 5.6 assists per game.



7-0 | 230 | FR-HS Zebulon, Ga. Pike County HS

# **13** ACTON **SHIRLEY**


High School: Played at Pike County (Ga.) High under Coach Jamal Willis ... Named Class 3A South All-State by the Georgia Athletic Coaches Association (GACA) following senior season ... Made 157-of-259 shots as a senior (60.6 percent) ... Averaged 13.9 points and 11.8 rebounds per game ... Also blocked 1.4 shots per game ... Scored a season-high 29 points to go with 16 rebounds and five blocked shots vs. Jackson (Ga.) High ... Had seven games with 20+ points ... Netted 27 points vs. Ola (Ga.) High, connecting on 11-of-12 shots ... Made 12-of-13 shots for 25 points vs. Kendrick (Ga.) High ... Shot 80 percent or better in five different games ... Recorded 16 double-doubles ... Had 22 points and 18 rebounds vs. Whitewater (Ga.) High.



6-2 | 180 | FR-HS Asheville, N.C. Carolina Day School

# **21** PEYTON **TRUESDALE**


**High School:** Starred in the backcourt at Carolina Day School under Coach Trip Cogburn ... Named honorable mention All-Western North Carolina by the Asheville Citizen-Times in 2017 ... Earned All-Conference honors as a senior ... Also an honorable mention All-WNC selection as a junior ... Earned All-Conference honors as a sophomore after helping Pisgah (N.C.) High to a 25-4 mark.



6-2 | 185 | FR-HS Bluefield, Va. Graham HS

# 23 | NICK MORGAN

**High School:** Standout guard at Graham (Va.) High ... Helped G-Men to a conference title as a senior ... Father, Richard Morgan, is the head coach at Bluefield (Va.) College and is a former standout at the University of Virginia



5-10 | 165 | FR-HS Hickory, N.C. Hickory HS

# 35 | KALEB **HEWITT**

**High School:** Three-sport star at Hickory (N.C.) High ... Earned All-Conference honors on the court for the Tornadoes basketball team ... Named Hickory High Male Athlete of the Year in 2017 ... Netted 26 points vs. Statesville (N.C.) High ... Had 20 points vs. Freedom (N.C.) High ... Led team to the state playoffs.