

2018 MIAMI BASEBALL GAME NOTES

Contact: Camron Ghorbi • Miami Athletic Communications • 5821 San Amaro Drive • Coral Gables, FL 33146
Website: HurricaneSports.com • Facebook • Twitter • Instagram: @CanesBaseball
Home to Four National Championships (1982, 1985, 1999, 2001) and 45 NCAA Postseason Appearances

GAME INFORMATION

Date: Tuesday, May 15, 2018 Game Time (ET): 6 p.m.

Site: Coral Gables, Fla. | Alex Rodriguez Park (4,999)

TV: ACC Network Extra (all home games)

Student Radio: WVUM 90.5 FM | WVUM.org (all games)

Twitter Updates: @CanesBaseball / @MiamiHurricanes

Live Stats: HurricaneSports.com **Postgame Recap:** HurricaneSports.com

Series History: Miami leads, 114-43 Coral Gables: Miami leads, 73-16 DeLand: Miami leads, 39-26 Neutral Site: Miami leads, 2-1

First Meeting: April 24, 1947 - Miami won, 4-1 Last Meeting: June 3, 2016 - Miami won, 4-2

Streak: Miami, three wins

MIAMI 25-25, 14-13 ACC

2017: 31-27, 16-13 ACC (third place, Coastal) **Last Game:** May 13, 2018 (Blacksburg, Va.) 12-8 win, at Virginia Tech (10 innings)

 Head Coach:
 Jim Morris (Elon, 1973)

 DI Career:
 1,591-715-4 (37th season)

 at Miami:
 1,087-471-3 (25th season)

vs. SU: 16-7-0

Projected Starter JR RHP Andrew Cabezas (6-4, 4.12 ERA)

#17 STETSON 40-11, 14-3 A-SUN

2017: 27-29, 15-6 Atlantic Sun **Last Game:** May 12, 2018 (Fort Myers, Fla.)

9-4 win, at FGCU

Head Coach: Steve Trimper (East. Conn. State, 1992)

DI Career: 548-506-4 (21st season) **at SU:** 67-40-1 (second season)

Twitter: @HattersBaseball

Projected Starter FR LHP Chris Gonzalez (0-0, 4.82 ERA)



GAME 51

CORAL GABLES, Fla. (Alex Rodriguez Park at Mark Light Field)



MIAMI HURRICANES (25-25, 14-13 ACC)

Head Coach: Jim Morris (Elon, 1973)

Career Division I Record: 1,591-715-4 (37th season) | **Record at Miami:** 1,087-471-3 (25th season)



#17 **STETSON** HATTERS (40-11, 14-3 Atlantic Sun)


Head Coach: Steve Trimper (Eastern Connecticut State, 1992)

Career Coaching Record: 548-506-4 (21st season) | **Record at Stetson:** 67-40-1 (second season)

MIDWEEK STORYLINES & NEWS

- Miami's 25th and final season under the direction of Jim Morris continues with a midweek game against Stetson (May 15)
- The Hurricanes lead the all-time series by a commanding 114-43 margin, including a 73-16 all-time series lead at home.
- · Miami is riding its longest winning streak of the season eight games into Tuesday, the final midweek game of 2018.
- Entering the week, Miami had the No. 7 strength of schedule nationwide according to WarrenNolan.com (from May 14).
- Morris, the fifth-winningest coach in the history of college baseball, has compiled 1,591 wins as a Division I head coach.
- Junior RHP **Andrew Cabezas** (6-4, 4.12 ERA) will start Tuesday's midweek game opposite Stetson LHP **Chris Gonzalez**.
- · Miami swept its most recent series, a three-game ACC set with the Virginia Tech Hokies in Blacksburg, Va. (May 11-13).
- Freshman **Freddy Zamora** leads all Hurricanes with 20 multi-hit games and is leading the way in batting average (.316).
- The Canes were ranked No. 24 in the preseason USA TODAY coaches' poll released in late January. Miami also picked up a No. 9 preseason ranking from Perfect Game and a No. 20 preseason ranking from Collegiate Baseball Newspaper.
- UM added a recruiting class ranked as the eighth-best nationwide by Baseball America to a group of 15 returning players.
- Miami has qualified for the College World Series 25 times the second-most of any program nationwide, trailing only Texas (35). The Hurricanes' four national championships (1982, 1985, 1999, 2001) are tied for fifth-most all-time.

PROJECTED STARTING PITCHERS



Miami: RHP **Andrew Cabezas** 6-4, 4.12 ERA



Stetson: LHP **Chris Gonzalez** 0-0, 4.82 ERA

			POSSI	BLE S	TART	ING I	INEU	P			
Pos.	#	Player	AVG	AB	R	Н	2B	3B	HR	RBI	SB-SBA
С	24	Michael Amditis	.234	77	9	18	5	0	0	14	0-0
1B	28	Raymond Gil	.237	114	17	27	5	1	3	18	3-4
2B	9	Willy Escala	.269	171	23	46	5	0	1	9	7-13
3B	10	Romy Gonzalez	.280	186	33	52	7	2	4	29	19-23
SS	16	Freddy Zamora	.316	196	31	62	12	4	1	26	18-21
LF	2	Danny Reyes	.217	106	15	23	2	1	0	14	1-3
CF	51	Tony Jenkins	.202	89	17	18	2	1	2	10	3-8
RF	44	Dylan Cloonan	.289	90	11	26	9	0	0	13	1-3
DH	31	Isaac Quinones	.305	151	20	46	10	0	1	24	1-2

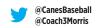


2018 SCHEDULE (25-25, 14-13 ACC) FEBRUARY (3-5) DATE **OPPONENT** TIME / RESULT Feb. 13 Saturday FanFest & Alumni Game** W. 2-0 Feb. 16 Friday **RUTGERS %** W. 7-1 Feb. 17 Feb. 18 Saturday RUTGERS W, 8-5 **RUTGERS %** L, 5-7 Sunday Wednesday MISSOURI L. 0-9 Feb. 21 Feb. 23 Friday FLORIDA L. 3-7 Feb. 24 Saturday **FLORIDA** L, 2-8 Feb. 25 Sunday FLORIDA % W. 2-0 Feb. 28 Wednesday at FAU % L. 4-5 MARCH (9-9) DATE DAY **OPPONENT** TIME / RESULT March 2 Friday MAINE % L. 1-6 March 3 Saturday MAINE W, 7-6 (16) March 4 Sunday MAINE % W, 7-1 March 7 Wednesday at FIU % 1.3-5 March 9 Friday **NOTRE DAME*** % W, 3-0 March 10 Saturday NOTRE DAME* (Game 1) W. 9-0 March 10 Saturday NOTRE DAME* (Game 2) L, 5-9 (10) March 14 Wednesday at UCF W, 4-3 March 16 at Duke* Friday 1.3-4 March 17 at Duke* L, 1-4 Saturday March 18 at Duke* Sunday W. 8-2 March 21 Wednesday FAU L, 9-11 March 23 **Friday VIRGINIA*** W, 3-2 (11) March 24 **VIRGINIA*** % Saturday W. 1-0 March 25 **VIRGINIA*** W. 8-1 Sunday March 27 Tuesday at Miami Marlins (exhibition) 1.2-22 L, 0-1 March 28 Wednesday at FGCU March 30 Friday at Georgia Tech* L. 1-6 March 31 Saturday at Georgia Tech* L. 4-13 APRIL (6-11) TIME / RESULT DATE DAY **OPPONENT** Sunday at Georgia Tech* April 1 1.1-4 Wednesday April 4 FΔII L. 4-7 April 6 **NORTH CAROLINA* Friday** L, 4-8 (12) April 7 Saturday **NORTH CAROLINA*** L. 6-9 April 8 Sunday **NORTH CAROLINA* %** W, 7-5 (5) April 11 UCF Wednesday L. 0-4 April 13 Friday at Clemson* W, 12-11 (12) April 14 Saturday at Clemson* (Game 1) W, 6-1 April 14 Saturday at Clemson* (Game 2) 1 3-8 April 18 Wednesday **FGCU** W, 8-1 April 20 PITTSBURGH* % Friday L. 1-2 April 21 PITTSBURGH* (Game 1) Saturday L, 0-3 PITTSBURGH* (Game 1) April 21 Saturday W, 3-0 April 25 Wednesday FIU L, 6-14 at #14 Florida State* L. 0-2 April 27 Friday April 28 Saturday at #14 Florida State* 1.1-10 April 29 Sunday at #14 Florida State* W, 11-5 MAY (7-0) DATE DAY OPPONENT TIME / RESULT May 4 **BETHUNE-COOKMAN%** W, 4-2 Friday May 5 Saturday **BETHUNE-COOKMAN** W, 8-7 May 6 May 9 Sunday **BETHUNE-COOKMAN%** W. 12-11 Wednesday **FGCU** W, 7-1 May 11 Friday at Virginia Tech* W, 5-4 (12) at Virginia Tech* May 12 Saturday W. 16-4 May 13 Sunday at Virginia Tech* W, 12-8 May 15 STETSON Tuesday 6 p.m. **BOSTON COLLEGE*%** May 17 Thursday 7 p.m. May 18 May 19 **Friday BOSTON COLLEGE*%** 7 p.m. **BOSTON COLLEGE*%** Saturday 1 p.m. Tuesday - Sunday 2018 ACC Baseball Championship (Durham, N.C.) Mav 22-27 Home games in CAPS, played at Mark Light Field in Coral Gables, Fla.

indicates Atlantic Coast Conference game

% indicates game will be carried on 790 The Ticket | all games carried on WVUM 90.5 FM All home games carried on ACC Network Extra





UNIVERSITY INFORMATION

Location	Coral Gables, Fla.
Enrollment	15,629
Founded	1925
Nickname	Hurricanes
Colors	Orange (PMS 1665), Green (PMS 3435) and White
President	Dr. Julio Frenk
Athletics Director	Blake James
Conference	Atlantic Coast Conference
Stadium / Capacity	Alex Rodriguez Park at Mark Light Field / 4,999
Ticket Office Phone	305-284-2263

BASEBALL COACHING / SUPPORT STAFF

Head Coach	Jim Morris
Record at Miami / Seasons	1,087-471-3 (.710) / 24+
Career Division I Record / Seasons	1,591-715-4 (.697) / 36+
Career Coaching Record / Seasons	1,722-754-4 (.702) / 40+

Associate Head Coach / Recruiting Coor. / Hitting Gino DiMare (Miami, 1998)
Assistant Coach / Pitching J.D. Arteaga (Miami, 2002)
Assistant Coach / Catchers Norberto Lopez (Nova Southeastern, 1999)

Strength & Conditioning CoachBrian Gabriel (Incarnate Word, 1996)Athletic TrainerH.R. Powell (Montclair State, 2013)

Director of Baseball Operations / Camps Robert "G.M." McDaniel (FIU, 2003)

PROGRAM HISTORY

First Year of Baseball	1940
All-Time Program Record	2,561-1,055-18 (.707)
College World Series Appearances / Last	25 / 2016
College World Series Record	48-42 (.533)
NCAA Regional Appearances/ Last	45 / 2016
NCAA Regional Record	125-44 (.740)
NCAA Super Regional Appearances / Last	12 / 2016
NCAA Super Regional Record	18-11 (.621)
Last Postseason Opponent	UC Santa Barbara / 2016
	College World Series (Omaha, Neb.)
Docult	Lost 3-5

POSTSEASON HISTORY

National Championships: 4 (1982, 1985, 1999, 2001)

College World Series Appearances: 25 (1974, 1978, 1979, 1980, 1981, 1982, 1984, 1985, 1986, 1988, 1989, 1992, 1994, 1995, 1996, 1997, 1998, 1999, 2001, 2003, 2004, 2006, 2008, 2015, 2016)

Super Regional Appearances: 12 (1999, 2000, 2001, 2002, 2003, 2004, 2005, 2006, 2008, 2010, 2015, 2016)

Super Regional Titles: 8 (1999, 2001, 2003, 2004, 2006, 2008, 2015, 2016)

NCAA Regional Appearances: 45 (1971, 1973, 1974, 1975, 1976, 1977, 1978, 1979, 1980, 1981, 1982, 1983, 1984, 1985, 1986, 1987, 1988, 1989, 1990, 1991, 1992, 1993, 1994, 1995, 1996, 1997, 1998, 1999, 2000, 2001, 2002, 2003, 2004, 2005, 2006, 2007, 2008, 2009, 2010, 2011, 2012, 2013, 2014, 2015, 2016)

NCAA Regional Titles: 29 (1974, 1978, 1979, 1980, 1981, 1982, 1984, 1985, 1986, 1988, 1989, 1992, 1994, 1995, 1996, 1997, 1998, 1999, 2001, 2002, 2003, 2004, 2005, 2006, 2008, 2010, 2015, 2016)

JB35EB3LL

No.	Name	B/T	POS.	HT.	WT.	Year	Hometown / High School / Previous School
0	Gregory Veliz	L/R	RHP	6-2	205	So.	Key West, Fla. (North Broward Prep)
2	Danny Reyes	R/R	OF	6-2	215	Jr.	Miami Springs, Fla. (Broward) (Florida) (Mater Academy)
4	Michael Burns	R/R	OF	5-9	180	RSr.	Littleton, Colo. (Cisco College) (Wichita St.) (Columbine)
7	Chris McMahon	R/R	RHP	6-2	190	Fr.	West Chester, Pa. (West Chester Bayard Rustin)
9	Willy Escala	R/R	INF	5-10	180	Fr.	Miami, Fla. (South Dade)
10	Romy Gonzalez	R/R	INF	6-2	200	Jr.	Miami, Fla. (American Senior)
13	Tyler Paige	R/R	INF	5-10	185	Fr.	Miami, Fla. (Westminster Christian)
14	Evan McKendry	R/R	RHP	6-3	210	So.	Pembroke Pines, Fla. (North Broward Prep)
16	Freddy Zamora	R/R	INF	6-1	180	Fr.	Miami, Fla. (Miami Killian Senior)
18	Michael Mediavilla	R/L	LHP	6-5	225	Sr.	Hialeah, Fla. (Mater Academy)
19	Jeb Bargfeldt	L/L	LHP	6-0	175	Sr.	Owasso, Okla. (Cisco College) (Wichita St.) (Owasso)
21	Hunter Tackett	R/R	OF	6-3	186	Sr.	Knoxville, Tenn. (NW Fla. St.) (Auburn) (Anderson County)
22	Albert Maury, Jr.	R/R	RHP	6-2	205	Sp.	Miami, Fla. (Belen Jesuit)
24	Michael Amditis	R/R	C	5-11	190	RFr	Boca Raton, Fla. (Boca Raton Community)
27	Daniel Epstein	L/L	LHP	6-0	175	RJr.	Weston, Fla. (University School)
28	Raymond Gil	R/R	INF	6-0	215	Fr.	Miami, Fla. (Gulliver Prep)
30	Alex Toral	L/L	1B	6-1	225	Fr.	Davie, Fla. (Archbishop McCarthy)
31	Isaac Quinones	R/R	C	5-9	189	Fr.	Pembroke Pines, Fla. (West Broward)
32	Alex Ruiz	R/R	RHP	6-1	195	Fr.	Miami, Fla. (Westminster Christian)
34	Daniel Rivero	R/R	RHP	6-3	200	So.	Davie, Fla. (Pembroke Pines Charter)
35	Andrew Cabezas	R/R	RHP	6-0	180	Jr.	Miami Gardens, Fla. (Coral Gables Senior)
36	Jeremy Cook	L/L	LHP	6-1	205	Fr.	Weston, Fla. (Flanagan)
37	Kam Lane	R/R	OF	6-2	195	Jr.	Eagle, Idaho (Salt Lake Community College) (Eagle)
38	Connor Allen	L/L	1B	6-4	210	Fr.	Merritt Island, Fla. (Merritt Island)
39	Cooper Hammond	R/R	RHP	6-3	205	RSr.	Venice, Fla. (Venice Senior)
43	Gabe Rivera	R/R	OF	5-11	210	Fr.	Miami, Fla. (Miami Killian Senior)
44	Dylan Cloonan	L/L	LHP/OF	6-2	194	Fr.	Cutler Bay, Fla. (Westminster Christian)
45	Joe Sparber	R/R	C	6-1	205	Fr.	Lincroft, N.J. (Christian Brothers Academy)
47	Michael Perez	R/R	RHP	6-1	210	RSr.	Miami, Fla. (Miami Dade College) (FIU) (Killian)
51	Tony Jenkins	R/R	OF	6-0	190	Fr.	Rockledge, Fla. (Holy Trinity Episcopal)
52	Frankie Bartow	R/R	RHP	6-3	200	Jr.	Miami, Fla. (TERRA)
99	Daniel Federman	L/R	RHP	6-0	195	Fr.	Pembroke Pines, Fla. (Archbishop McCarthy)

Head Coach: Jim Morris, Elon (1973), 25th season

Assistant Coaches: Gino DiMare, Miami (1998), 19th season

J.D. Arteaga, Miami (2002), 16th season

Norberto Lopez, Nova Southeastern (1999), third season

Student Coach: Chris Diaz, Miami (first season)

Strength & Conditioning Coach: Brian Gabriel, Incarnate Word (1996), fifth season **Director of Baseball Operations & Camps:** Robert McDaniel, FIU (2003), 16th season


Athletic Trainer: H.R. Powell, Montclair State (2013), third season **Communications**: Camron Ghorbi, Miami (2011), seventh season

PRONUNCIATION GUIDE

Michael Amditis am-DEE-tiss J.D. Arteaga ar-tee-AH-gah Jeb Bargfeldt BARG-feld bar-TOE Frankie **Bartow** Andrew Cabezas kuh-BAY-suss duh-MAWR-ee Gino **DiMare** Michael Mediavilla med-EE-uh-VEE-uh Isaac Quinones keh-NYO-nez Danny **Reyes** RAY-iss Gregory Veliz vuh-LEEZ









JIM MORRIS

HEAD COACH

THE HURRICANES' SKIPPER

1999 & 2001 National Coach of the Year (*CBN*) 1999 & 2001 National Coach of the year (*ABCA*) 1994 Coach of the Year (*Baseball America*) 2008 ACC Coach of the Year



It doesn't matter if his roster is full of rookies or veterans, University of Miami head coach Jim Morris continues to produce some of college baseball's most consistent and dominant teams entering his 25th and final season in Coral Gables. With a talented staff around him, Morris' Hurricanes are continually the class of collegiate baseball, having won national titles in 1999 and 2001 and the ACC Baseball Regular Season Championship in 2008, 2014 and 2016.

In his 24-season tenure at Miami, no program has qualified for the College World Series as much as Morris and his Hurricanes. Miami, which has qualified for the NCAA Tournament on 45 occasions, has made it to Omaha in 13 of Morris' 24 seasons in Coral Gables - including most recently in 2016, when Miami was awarded the No. 3 national seed for the NCAA postseason.

Morris set an NCAA record for guiding a program to the CWS in each of his first six years at UM. In addition, Morris has won 17 of 23 NCAA Regional appearances at UM, including a record 13 straight to start his tenure in Coral Gables. His teams qualified for NCAA Regionals for a streak of 32 straight years, beginning with his final nine seasons (1985-1993) at Georgia Tech and his first 23 seasons at Miami (1994-2016).

A three-time national coach of the year and 2008 Atlantic Coast Conference Coach of the Year, Morris has directed the Hurricanes to a 1,087-468-3 (.703) mark since arriving in 1994. Including his 12 seasons at Georgia Tech (1982-93), Morris has forged a 1,591-713-4 (.693) Division I record in 36 years as a head coach. Overall, Morris has been the head coach at the collegiate level for 40-plus seasons, spending the first four at DeKalb (Ga.) C.C. from 1976-79, and has recorded a 1,722-751-4 (.698) mark.

In addition to carrying on Miami's great baseball reputation in the last 24 years, Morris personally led the charge in the construction of Alex Rodriguez Park, and logged hundreds of hours raising funds for the stadium's renovation prior to its reopening in 2009.

Two Hurricanes were selected in the 2017 Major League Baseball First-Year Player Draft; junior outfielder Carl Chester was selected in the 12th round by Tampa Bay and junior righhander Jesse Lepore was drafted in the 24th round by Colorado. The Hurricanes finished sixth in the overall ACC standings in 2017 and advanced to the semifinals of the ACC Championship in Louisville, Ky.

Morris reached two coaching milestones in 2016, as he led the program to its 25th College World Series appearance in history, its third straight ACC Coastal Division title and the program's second ACC Regular Season Championship in a three-year span.

Morris became just the sixth coach in the history of Division I baseball to reach the 1,500-win plateau when Miami topped Louisville 8-4 in dramatic fashion on March 18, 2016. Eight days later, Miami topped Clemson 5-4 in 11 innings - also in walk-off fashion - to send Morris to his 1,000th win at the helm of the Hurricanes.

Under his direction, the Hurricanes set the program record for fielding percentage with a sparkling .983 mark in 2016, a figure that ranked best nationwide. Seven Hurricanes were selected in the 2016 Major League Baseball First-Year Player Draft, including the program's first first-round selection since 2010 in catcher Zack Collins (No. 10, Chicago



White Sox). Morris also helped guide two Hurricanes to a pair of major awards: Collins became the first Hurricane to win the Johnny Bench Award as the nation's top collegiate catcher in 2016, while Bryan Garcia set the program saves record and became the first Hurricane to win the NCBWA Stopper of the Year Award.


Morris entered 2015 as among the winningest active coaches in Division I baseball with 1,435 wins. He wasted little time in moving up the record books, moving into sole possession of eighth place in all-time wins (1,439) on Feb. 15 with a 25-4 win over Rutgers and then seventh place with a 9-5 win over Louisville on March 7 (1,445).

Miami captured the 2014 ACC Regular Season Championship under his watch, recording 24 wins in conference play for the first time in program history. Morris reached two coaching milestones in the first half of the 2014 season. He became just the eighth Division I coach to reach 1,400 wins in a 5-2 win over Boston College on March 8, and won his 900th game at Miami in a 7-1 upset of No. 3 Virginia on March

Among the players Morris coached at Miami that have gone on to play in the Major Leagues are Peter O'Brien (Kansas City), Chris Hermann (Arizona), Yasmani Grandal (Los Angeles Dodgers), Jemile Weeks (Boston), Danny Valencia (Oakland), Jon Jay (Chicago), Yonder Alonso (Oakland), Ryan Braun (Milwaukee), Ryan Jackson (St. Louis), Pat Burrell (Philadelphia), Alex Cora (New York Mets), Bobby Hill (San Diego), Aubrey Huff (Detroit), Chris Perez (Cleveland), Cesar Carrillo (San Diego), Brian Barton (St. Louis), Gaby Sanchez (Florida), Charlton Jimerson (Houston), Jay Tessmer (New York Yankees), Danny Graves (Cincinnati) and Jason Michaels (Houston), among many others. From his days at Georgia Tech include Nomar Garciaparra (Los Angeles), Jay Payton (Oakland) and Jason Varitek (Boston).

FAMILY MAN

Coach Morris and his wife Nhan live in Miami with their six-year old son, James W. Morris IV (Will).





և 🚺

MIDWEEK NEWS & NOTES

THE FINAL WEEK OF REGULAR SEASON BEGINS

- The University of Miami will open the last regular season week of 2018 the 25th and final year under the direction of head coach **Jim Morris** Tuesday, May 15 with a midweek game against Stetson at Alex Rodriguez Park at Mark Light Field. First pitch is set for 6 p.m.
- The game against the Hatters kicks off a four-game homestand to close the regular season; Miami will host Boston College from May 17-19 at The Light before traveling to the ACC Baseball Championship.
- Miami carries a commanding 114-43 all-time series lead against the Hatters, including wins in nine of the last 10 head-to-head games.
- The game puts two of the nation's longest active winning streaks on the line SU's is the longest (10) and UM is tied for second (eight).
- Junior righthander **Andrew Cabezas** (6-4, 4.12 ERA) will toe the rubber Tuesday opposite Stetson lefthander **Chris Gonzalez**.

MORRIS CLOSING LEGENDARY 41-YEAR CAREER

- Head coach **Jim Morris** the fifth-winningest coach in the history of Division I baseball and second-winningest active coach is in his 25th and final season at the helm in Coral Gables in 2018. This season marks Morris' 41st as a head coach in the college baseball ranks.
- The "Jim Morris Final Season" logo has been painted behind home plate for all home games at The Light, and a jersey patch with the logo adorns every one of the Hurricanes' uniform combos.

WEEKEND REWIND: MIAMI KEEPS IT ROLLING

- The Miami Hurricanes earned their second straight weekend sweep from May 11-13, capturing three straight games against host Virginia Tech at English Field at Union Park.
- With a 16-4 win in Game 2 of the series, the Hurricanes clinched a trip to Durham, N.C., and the 2018 ACC Baseball Championship, which begins May 22 at Durham Bulls Athletic Park.
- Miami batted .344 in three games against the Hokies, with junior **Danny Reyes** (.533), freshman **Raymond Gil** (.462), junior **Romy Gonzalez** (.429) & freshman **Freddy Zamora** (.412) leading the way.
- The Hurricanes' 33 runs scored in three games marked their most in any series this season. Miami won two of the games in extras.

BATS CATCHING FIRE IN FINAL MONTH OF 2018

- The University of Miami is riding a season-long eight-game win streak into Tuesday's game thanks to an offensive outpouring.
- Miami batted .344 in its most recent series sweep of Virginia Tech from May 11-13, and is batting .330 as a team over the season-long winning streak. Three players **Danny Reyes** (.429), **Romy Gonzalez** (.417) and **Dylan Cloonan** (.414) are batting .400 over the streak.
- The Hurricanes are reaching base at a .446 clip over the win streak and are slugging .447 over that same stretch.

ZAMORA A FROSH ALL-AMERICA CANDIDATE

- Freshman shortstop **Freddy Zamora** has been one of UM's top players in his first year and has started all 50 games for the Canes.
- Zamora ranks first or is at least tied for first on Miami in hits (62), at bats (196), doubles (12), triples (four), total bases (85), walks (23) and slugging percentage (.434). He is second in runs (31), hit by pitch (7), on-base percentage (.403), steals (18) and attempts (21).
 - Zamora has the fewest strikeouts (17) of any starter this year.

MORRIS ERA: YEAR BY YEAR

MO	KRIS ERA: YEAR BY	YEAR
2018		25-25
2017		31-27
2016	College World Series	50-14
2015	College World Series	50-17
2014	NCAA Regional	44-19
2013	NCAA Regional	37-25
2012	NCAA Regional	36-23
2011	NCAA Regional	38-23
2010	NCAA Super Regional	43-20
2009	NCAA Regional	38-22
2008	College World Series	53-11
2007	NCAA Regional	37-24
2006	College World Series	42-24
2005	NCAA Super Regional	41-19-1
2004	College World Series	50-13
2003	College World Series	45-17-1
2002	NCAA Super Regional	34-29
2001	National Champions	53-12
2000	NCAA Super Regional	41-19-1
1999	National Champions	50-13
1998	College World Series	51-12
1997	College World Series	51-18
1996	College World Series	40-14
1995	College World Series	48-17
1994	College World Series	49-14

LAST TEN MATCHUPS (Miami, 9-1)

6/3/16	Miami 4, Stetson 2 (Coral Gables)
3/9/16	Miami 4, Stetson 2 (Coral Gables)
3/11/15	Miami 7, Stetson 0 (Coral Gables)
3/12/14	Stetson 7, Miami 3 (DeLand)
4/10/13	Miami 8, Stetson 2 (Coral Gables)
4/18/12	Miami 3, Stetson 2 (Coral Gables)
4/25/07	Miami 7, Stetson 3 (Coral Gables)
5/27/01	Miami 16, Stetson 8 (Coral Gables)
1/30/99	Miami 4, Stetson 3 (Coral Gables)
1/29/99	Miami 12, Stetson 1 (Coral Gables)
ı	

WINNINGEST ACTIVE COACHES (5/14)

- 1) Mike Martin (Florida State) 1,981
- 2) JIM MORRIS (Miami) 1.591
- 3) Mike Fox (North Carolina) 1,420
- 4) Paul Mainieri (LSU) 1,409
- 5) John Anderson (Minnesota) 1,279

USA TODAY POLL (5/14)

- 1) Florida*
- 2) Oregon State
- 3) Stanford
- 4) North Carolina State
- 5) Mississippi
- 6) Arkansas
- 7) Clemson*
- 8) North Carolina*
- 9) Duke*
- 10) East Carolina
- 11) Texas Tech
- 12) Florida State*
- 13) Georgia
- 14) Southern Mississippi
- 15) Minnesota
- 16) Texas
- 17) Stetson*
- 18) UCLA
- 19) Kentucky
- 20) Coastal Carolina
- 21) Tennessee Tech
- 22) Auburn
- 23) Connecticut
- 24) Oklahoma State
- 25) Houston

2018 ACC PRESEASON POLL

Atlantic Division

- 1) Florida State (13) 95
 - 2) Louisville 78
 - 3) Clemson 70
 - 4) NC State 53
- 5) Wake Forest (1) 52
- 6) Boston College 25
- 7) Notre Dame 19

Coastal Division

- 1) North Carolina (12) 96
 - 2) Virginia (2) 83
 - 3) Duke 62
 - 4) MIAMI 60
 - 5) Georgia Tech 46
 - 6) Virginia Tech 27
 - 7) Pittsburgh 18

Overall Champion:

Florida State (10)

North Carolina - 3

Wake Forest - 1







^{*} indicates 2018 opponent

MIDWEEK NEWS & NOTES

YOUNGSTERS LEADING THE WAY FOR MIAMI

- Miami has started 10 different true freshman and one redshirt freshman this season and the results have been impressive. The Hurricanes also battled early injuries to some top contributors.
- Miami freshmen combined for 25 hits in the Hurricanes' most recent three-game sweep at Virginia Tech from May 11-13.
- Freddy Zamora leads the Hurricanes with a .316 average, and behind him is Isaac Quinones (.305). Freshman Willy Escala has started 49 of 50 games this year, while freshman **Daniel Federman** has one of the lowest ERAs on the team at 2.25. He has totaled 60.0 innings on the hill this season - fourth most on Miami.

FEDERMAN DOING IT ALL IN FIRST SEASON

- Freshman **Daniel Federman** has been impressive in many roles. including a midweek starter, despite picking up a loss in his last start.
- Federman's 2.25 ERA is lowest among all pitchers with at least 50.0 innings and second-lowest mark among any Miami pitcher.
- On March 28 against FGCU, Federman was a hard-luck loser in a 1-0 loss vs. the Eagles (March 28). Federman allowed just four hits and had a career-high seven strikeouts against the Eagles. The one run he allowed was unearned, as Miami fell in a pitchers' duel.
- Federman is holding opponents to a paltry .203 batting average this season. He has made four starts and totaled 23 appearances.

UM RECOVERING FROM MIDYEAR INJURY BUG

- Freshman Chris McMahon (meniscus), junior Danny Reyes (torn ligament in thumb) and redshirt freshman catcher **Michael Amditis** (bone bruise) were among the Canes battling early injuries.
- Amditis made his return with a start behind the plate on March 30 and McMahon returned the same day. McMahon has made six appearances this season, including three midweek starts.
- Reyes, who was hurt sliding on Feb. 25 against Florida, missed 25 games this season before returning in Game 1 at Clemson (April 13).
- The Hurricanes have already lost relievers **Albert Maury**, **Jr.**, and **Alex Ruiz** to season-ending Tommy John surgeries.

CABEZAS ENJOYING MOVE TO THE ROTATION

- In the series finale against Duke on March 18, junior righthander Andrew Cabezas made his first start since a 2016 NCAA Super Regional game against Boston College.
- The results were impressive Cabezas tossed six shutout innings for Miami and struck out five batters. He matched his outing with another six innings against No. 24 Virginia to finish off a sweep on March 25.
- More recently, Cabezas earned the first ACC Pitcher of the Week honors of his career for a dominant performance vs. Pitt on April 21.
- Cabezas, who tossed seven innings at FSU in a win on April 29. tossed seven innings against FGCU last time out in a win on May 9. He is expected to start May 15 against Stetson at Mark Light Field.

HIGH EXPECTATIONS

• The Hurricanes were ranked in the top 25 in three preseason polls: #9 by Perfect Game, #20 by Collegiate Baseball Newspaper and #24 in the USA TODAY preseason coaches poll.

2017 RETURNING TEAM LEADERS

OFFENSE

Average: Amditis (.357) Games Plaved: Gonzalez (58) Games Started: Gonzalez (58) At Bats: Gonzalez (223)

> Runs: Gonzalez (37) Hits: Gonzalez (59)

Doubles: Gonzalez (9)

Triples: Burns (3) Home Runs: Gonzalez (11)

Runs Batted In: Gonzalez (38) Total Bases: Gonzalez (103)

Slugging: Gonzalez (.462) Walks: Gonzalez (27)

On-Base: Amditis (.438) **Steals**: Gonzalez (13)

PITCHING

ERA: Cabezas (2.15) Wins: Bargfeldt (7) Losses: Mediavilla (5) **Appearances**: Cabezas (35) Starts: Bargfeldt (15) Complete Games: Bargfeldt (1) Saves: Bartow (12) **Innings**: Barqfeldt (87.0) Hits Allowed: Bargfeldt/Mediavilla (62) Runs Allowed: Mediavilla (45) Earned Runs Allowed: Mediavilla (37)

> Walks: Mediavilla (40) Strikeouts: Cabezas (80) Wild Pitches: Mediavilla (9) **B/AVG**: Veliz (.166)

THE LAST TIME A HURRICANE...

Led Off Game with HR.... Had Six Hits in a Game...

Five Hits...

Two Hits in One Inning...

Hit Three HR's in a Game... Two HR's...

Hit Two HR's in One Inning...

Hit Pinch Hit HR... Hit Inside the Park HR...

Hit Grand Slam... Hit for the Cycle...

Recorded 10 RBI in One Game...

Nine RBI... Eight RBI... Seven RBI... Six RBI...

Carl Chester (3/21/2015 vs. Wake Forest) **Back-to-Back Games with Leadoff HR...** Charlton Jimerson (6/09/2001, 6/11/2001) Mark Sobolewski (3/18/2008 vs. Cornell) George Iskenderian (6/12/2015 vs. FAU) Zack Collins (3/6/2016 vs. Manhattan) David Thompson (5/15/2015 vs. Georgia Tech) Romy Gonzalez (5/5/2017 vs. Bethune-Cookman) Kevin Brown (3/16/1999 vs. Ohio State) Johnny Ruiz (4/8/2017 vs. Duke) Paco Figueroa (5/8/2005 vs. Jacksonville) Michael Burns (4/22/2017 vs. Florida State) Gaby Sanchez (5/2/2003 vs. Pace)

> Kevin Brown (5/27/2001 vs. Stetson) David Thompson (5/15/2015 vs. Georgia Tech) Danny Valencia (4/9/2005 vs. Virginia) Michael Burns (3/12/2017 vs. Georgia Tech) Jacob Heyward (5/16/2015 vs. Georgia Tech)

Threw Complete Game Shutout... Andrew Cabezas (4/21/2018 vs. Pitt (2)) Recorded Back-to-Back CG's... David Gil (5/12/2000, 5/27/2000) Recorded CG 1-Hit S/O... Thomas Woodrey (5/14/2015 vs. Georgia Tech) Recorded a Perfect Game... Javi Salas (3/4/2014 vs. Villanova) Recorded a No-Hitter (non-PG)... Alex Fernandez (3/18/1989 vs. Maine)

Struck Out 10 Batters... Recorded Three-Pitch Inning... Recorded Three Pickoffs in a Game... Recorded Three-Pitch Inning...

Andrew Cabezas (4/21/2018 vs. Pitt (2)) Chris Hernandez (6/2/2010 vs. Florida) Brian Walker (3/16/2001 vs. East Carolina) Chris Hernandez (6/2/2010 vs. Florida)









MIDWEEK NEWS & NOTES

McKENDRY TOPS "CROQUETA" CENTURY MARK

- Sophomore RHP Evan McKendry has been one of Miami's brighest stars this season, emerging as the top strikeoutp pitcher on staff in a breakthrough year.
- McKendry's 103 strikeouts were the second-most in the ACC entering the week and his 11.5 strikeouts-per-nine ranking was the third-best in the ACC, behind only Griffin Roberts and RJ Freure.
- The Pembroke Pines, Fla., native, who spent time as midweek starter in his first year, became the first Miami Hurricane pitcher to top 100 strikeouts in a season since lefthander **Bryan Radziewski** did it in 2014. He had eight "croquetas" last time out at Virginia Tech (May 12).
- McKendry tossed the first complete game of his career in a dominant effort at #8 Clemson on April 14, and followed that up with a nine-strikeout performance in 6.2 innings vs. Pitt on April 21.
- McKendry was also named ACC Pitcher of the Week Feb. 26 after helping Miami hand No. 1 Florida its first loss of the season on Feb. 25.

'FAB-5' A BIG PART OF MIAMI INFIELD IN 2018

- Four true freshmen and one redshirt freshman comprised the University of Miami's starting infield during the opening weekend against Rutgers, marking the first time in Jim Morris' 25 years that such a young group started in the field. That group got even younger when an all-true freshman infield started in Miami's series at Duke.
- 1B Alex Toral, 2B Willy Escala, SS Freddy Zamora, 3B Raymond **Gil** and C **Michael Amditis** all started in each of the three games against Rutgers. C Isaac Quinones emerged as starting catcher in Amditis' absence after he suffered a bone bruise vs. FAU (Feb. 28).

FRESHMEN SEEING KEY ROLES IN FIRST YEARS

- UM's top three hitters Freddy Zamora (.316), Isaac Quinones (.305) and **Dylan Cloonan** (.289) - are all true freshmen at The U.
- Of Miami's 14 players who have started 14 or more games, eight are freshmen - players above, as well as **Tony Jenkins** (21), **Raymond Gil** (30), **Alex Toral** (28) & **Gabe Rivera** (14).

JEB! SOUTHPAW DELIVERING ON FRIDAYS

- Senior lefthander **Jeb Bargfeldt**, an All-ACC Second Team selection a season ago, picked up where he left off in his first start of the season, tossing five innings to pick up a win against Rutgers on Opening Day.
- In 28 career starts at Miami, Bargfeldt has allowed two or fewer earned runs in 19, including vs. Rutgers, Maine, Notre Dame, Virginia, Pittsburgh, Florida State, Bethune-Cookman & Virginia Tech in 2018.

TORAL. RIVERA IN ELITE COMPANY WITH HRS

- Freshman 1B **Alex Toral** joined elite company when he swatted his first hit as a Hurricane over the fence for a three-run home run in a 7-5 win over Rutgers on Sat., Feb. 17.
- Toral became the first Hurricane to connect on a home run for his first collegiate hit since Chicago White Sox' first-round draft pick **Zack Collins** did so in 2014. The last player before Collins did it was Cleveland Indians' All-Star slugger Yonder Alonso in 2006.
- Freshman Gabe Rivera managed the same feat in a game against Georgia Tech on March 30, crushing a two-run homer. Rivera has two home runs and nine RBI this season in 22 games.

MORRIS ERA: OPENING DAY

Jim Morris Era (22-3)

2018	Rutgers	W, 7-1
2017	Rutgers	W, 3-0
2016	Rutgers	W, 4-1
2015	Rutgers	W, 5-2
2014	Maine	W, 6-3
2013	Rutgers	W, 5-4
2012	Rutgers	W, 6-2
2011	Rutgers	W, 2-1 (11)
2010	Rutgers	W, 12-1
2009	Rutgers	W, 6-1
2008	Cincinnati	W, 3-1
2007	Mercer	L, 5-6
2006	FIU	W, 17-3
2005	FIU	W, 7-0
2004	Florida	L, 0-3
2003	FIU	W, 12-7
2002	Tennessee	W, 5-4
2001	FAU	W, 9-3
2000	Lynn	W, 5-4
1999	Barry	W, 8-3
1998	Barry	W, 9-0
1997	Hawai'i	L, 2-3
1996	Barry	W, 25-0
1995	FAU	W, 5-2
1994	Barry	W, 8-0

ACC YEAR-BY-YEAR RECORDS

ACC	I E/AIR	DI-TEAR RECORDS
2018	14-13	Third Place, Coastal
2017	16-13	Third Place, Coastal
2016	21-7	First Place, Coastal
2015	22-8	First Place, Coastal
2014	24-6	First Place, Coastal
2013	14-16	Fifth Place, Coastal
2012	16-14	Third Place, Coastal
2011	19-10	Fourth Place, Coastal
2010	20-10	Third Place, Coastal
2009	18-12	Third Place, Coastal
2008	23-5	First Place, Coastal
2007	17-13	Third Place, Coastal
2006	17-13	Fourth Place, Coastal
2005	19-10-1	Third Place, ACC*
l .		

* no Atlantic / Coastal division split

PERFECT GAME POLL (5/14)

- 1) Florida*
- Oregon State
- 2) 3) North Carolina State
- 4) Stanford
- 5) Clemson*
- 6) Mississippi
- Arkansas
- Duke*
- East Carolina
- 10) Texas Tech
- 11) North Carolina*
- 12) Minnesota
- 13) Southern Mississippi
- 14) Texas
- 15) Florida State*
- 16) Kentucky
- 17) Stetson*
- 18) Tennessee Tech
- 19) Indiana
- 20) Georgia
- 21) Dallas Baptist
- 22) Auburn
- 23) UCLA
- South Florida 24)
- 25) Connecticut

COLLEGIATE BASEBALL POLL (5/14)

- Florida*
- 2) Oregon State
- 3) Stanford
- 4) Clemson*
- 5) Arkansas
- North Carolina*
- North Carolina State
- 8) Georgia
- 9) Duke*
- 10) Mississippi
- 11) South Carolina
- 12) St. John's
- 13) Southern Mississippi
- 14) Oklahoma State
- 15) Minnesota
- 16) Texas
- 17) Michigan
- 18) Tennessee Tech
- 19) Texas Tech
- 20) Houston
- 21) Fast Carolina
- 22) Florida State*
- 23) Stetson*
- 24) Coastal Carolina
- 25) Louisville





^{*} indicates 2018 opponent

^{*} indicates 2018 opponent

MIDWEEK NEWS & NOTES

SUAREZ CALLED UP BY SAN FRANCISCO

• Lefthander **Andrew Suarez** (2012-2015) became the 54th Hurricane to make it to MLB when he made his San Francisco debut in a start on April 11 and picked up his first win on May 6.

REYES ANOTHER IMPACT NEWCOMER

- Junior outfielder **Danny Reyes** was another key addition to the Hurricanes this offseason after transferring in from Broward College.
- A power bat from Mater Academy and a native of Miami Springs, Fla., Reves missed 25 games with a torn ligament in his thumb. Despite that, he leads the Hurricanes in home runs, with four.

THE DESTINATION IS THE SAME: OMAHA

- Miami made its second straight trip to the College World Series in 2016, marking the program's 25th all-time trip to Omaha, Neb.
- Miami's 25 College World Series trips are the second-most of any program in the country. The Hurricanes have won 48 games in the College World Series, the **fourth-most** of any program; Miami's four national championships rank fifth-most.
- Since the NCAA began award national seeds prior to 1999, Miami has been among the top eight seven times.

GIL. McMAHON PICK 'THE U' OVER 'THE SHOW'

- Freshmen Raymond Gil (37th round, Oakland) and Chris **McMahon** (33rd round, Atlanta) both spurned professional overtures for a career at Miami after being selected in the 2017 MLB Draft.
- McMahon was ranked No. 76 overall in Baseball America's list of the top 500 MLB Draft-eligible prospects. Fellow freshmen **Alex** Toral (No. 199), Gabe Rivera (No. 329) and Connor Allen (No. 440) also cracked Baseball America rankings.
- Miami's class was ranked as the eighth-best group nationwide by both Baseball America and D1Baseball in their yearly rankings.

MIAMI IS #MLBU

• No school in the ACC has had more players drafted than Miami, which has seen 282 players picked into the professional ranks including seven in 2016. Since 1990, UM has produced 181 draft picks - 18 more than the next-highest ACC total (163, Clemson).

"FROM THE CORNER OF PONCE & SAN AMARO"

- For the third consecutive season, every single one of the Miami Hurricanes' home baseball games at Mark Light Field will be broadcast and carried live on ACC Network Extra.
- 790 The Ticket (WAXY-AM) will be carrying 15 regular season games as well as all postseason baseball, including the ACC Championship and NCAA tournament. J
- Joe Zagacki, the Voice of the Hurricanes, will be carrying those games on 790 The Ticket.
- WVUM 90.5 FM, the student radio station at Miami, carries every Hurricanes Baseball game, home and away. They are live on local airwaves and also at WVUM.org.
- 990 AM ESPN Deportes has also picked up a selection of games, giving Miami fans three different radio outlets to tune into Hurricanes Baseball in 2018.

D1 Baseball Poll (5/14)

- Florida* 2) Oregon State
- 3) Stanford
- 4) North Carolina State
- 5) Mississippi
- 6) Arkansas
- North Carolina*
- 8) Clemson*
- 9) East Carolina
- 10) Duke*
- 11) Florida State*
- 12) Minnesota
- 13) Stetson*
- 14) Southern Mississippi
- 15) Texas Tech
- 16) Georgia
- 17) Texas
- 18) **UCLA**
- 19) Kentucky
- 20) Tennessee Tech
- 21) Coastal Carolina
- 22) Houston
- 23) Connecticut
- 24) Oklahoma State
- 25) South Carolina

GAME-WINNING HITS

DAIL	OPP.	PLAYER	HII/KBI	INNING
2/16	Rutgers	Amditis	FC RBI	B-2
2/17	Rutgers	Burns	2-RBI 1B	B-3
2/25	Florida	Burns	RBI 2B	B-5
3/3	Maine	Toral	RBI 1B	B-15
3/4	Maine	Jenkins	2-RBI 3B	B-4
3/9	ND	Tackett	2-RBI 2B	B-2
3/10	ND (1)	Escala	solo HR	B-3
3/14	at UCF	Quinones	6-3 g/o	T-6
3/18	at Duke	Perez	RBI 2B	T-1
3/23	Virginia	Gil	RBI 1B	B-11
3/24	Virginia	Gonzalez	RBI 3B	B-2
3/25	Virginia	Quinones	2-RBI 2B	B-1
4/8	UNC	Zamora	2-RBI 2B	B-5
4/13	Clemson	Zamora	RBI 1B	T-12
4/14	Clemson (1)	Gonzalez	2-RBI 2B	T-4
4/18	FGCU	Gonzalez	RBI 5-3	B-1
4/21	Pitt (2)	Burns	RBI 1B	B-2
4/29	@FSU	Quinones	3-R HR	T-5
5/4	B-CU	Tackett	Sac Fly	B-2
5/5	B-CU	Cloonan	RBI 1B	B-9
5/6	B-CU	Gonzalez	RBI 1B	B-9
5/9	FGCU	Cloonan	RBI 1B	B-2
5/11	@VT	Gonzalez	RBI 1B	T-12
5/12	@VT	Jenkins	2-R HR	T-1
5/13	@VT	Gil	E-5 FC	T-10

BASEBALL AMERICA POLL (5/14)

)	Florida*
2)	Oregon State


- 2) 3) Stanford
- 4) Mississippi
- 5) Arkansas
- North Carolina*
- 7) North Carolina State
- 8) Duke*
- 9) Clemson*
- 10) Texas Tech
- 11) Minnesota
- 12) Georgia
- 13) East Carolina
- 14) Florida State
- 15) **Texas**
- 16) Coastal Carolina
- 17) UCLA
- 18) Southern Mississippi
- 19) Kentucky
- 20) Houston
- 21) Stetson*
- 22) Tennessee Tech
- 23) South Carolina
- 24) Auburn
- 25) Oklahoma State

HOME RUN TRACKER (21)

_				•
DATE	OPP.	PLAYER	RUNS	INNING
2/16	Rutgers	Reyes	2-R	B-3
2/17	Rutgers	Toral	3-R	B-3
2/23	Florida	Perez	2-R	B-1
2/28	at FAU	Perez	2-R	T-3
3/2	Maine	Gonzalez	solo	B-6
3/10	ND (1)	Escala	solo	B-3
3/21	FAU	Gil	solo	B-2
3/31	at GT	Rivera	2-R	T-7
4/1	at GT	Gonzalez	solo	T-3
4/7	UNC	Rivera	3-R	B-1
4/7	UNC	Zamora	solo	B-7
4/13	Clemson	Gonzalez	solo	T-2
4/21	Pitt (2)	Reyes	solo	B-4
4/25	FIU	Gonzalez	solo	B-7
4/25	FIU	Reyes	solo	B-7
4/28	@FSU	Gil	solo	T-8
4/29	@FSU	Quinones	3-R	T-5
5/6	B-CU	Gil	3-R	B-2
5/6	B-CU	Reyes	solo	B-6
5/11	@VT	Jenkins	2-R	T-1
5/11	@VT	Jenkins	2-R	T-2







^{*} indicates 2018 opponent

^{*} indicates 2018 opponent

IJ


35 ANDREW CABEZAS

RHP

Favorite Pitch: Slider

MIAMI GARDENS, FLA.

6-0. 180 LB.



The Cabezas Profile

B/T: R/R Favorite Sport (non-baseball): Football

High School: Coral Gables Senior Favorite Movie: Now You See Me

Career Record: 14-8 Favorite Actor: Adam Sandler
Career ERA: 3.74 Favorite Music Type: EDM

JR

Career Strikeouts: 208 Favorite Baseball Player: Marcus Stroman

Favorite Athlete (non-baseball): Dwyane Wade

Junior (2018)...

Has impressed since moving from role as team's closer to rotation prior to series at Duke (March 16-18)...Started Sunday game at Duke and tossed six scoreless innings... Start vs. Blue Devils (March 18) was first since 2016 NCAA Coral Gables Super Regional Game 3, when he helped guide Miami to the College World Series...Did not start a game as a sophomore...Starting at Miami was always his dream...Added six innings vs. Virginia in series finale (March 25) to help finish off sweep of No. 24 Cavaliers... Delivered impressive start at Georgia Tech (April 1), despite picking up loss...Struck out career-high 11 batters in career-long outing (7.2 innings) in Atlanta...Earned win last time out vs. North Carolina (April 8), helping Miami salvage series...Struck out four in 5.0 innings and scattered six hits and five runs...Struggled against #8 Clemson (April 14) in Game 2 of doubleheader, allowing career-high eight runs in 5.2 innings...Struck out nine and walked three against Tigers...Delivered best performance of career against Pittsburgh (April 21), striking out career high-tying 11 in complete game shutout...Named ACC Pitcher of the Week for performance versus Panthers... Complete game shutout was first by Miami hurler since May 14, 2015...Earned win with seven innings against Florida State in finale (April 29)...After rain prematurely ended start vs. Bethune-Cookman (May 6), returned vs. FGCU (May 9) and picked up win with seven strikeouts and one unearned run in seven strong innings.

Sophomore (2017)...

Delivered sparkling season in relief, finishing with bullpen-low 2.15 ERA in 35 appearances...Recorded 5-3 record and totaled three saves...Struck out 80 batters in 62.2 innings and surrendered just 15 earned runs...Held opponents to .221 average and walked just 23 batters...Finished with 2.48 ERA in ACC play, with 38 strikeouts compared to nine walks in 32.2 innings...Struck out multiple batters in 20 of 35 appearances...Tossed 2.0 scoreless innings in season debut against Rutgers (Feb. 17)...Struck out three batters in 2.0 shutout innings at Florida (Feb. 25)...Over span of four appearances, struck out 14 batters and walked three from March 8-14...Earned first save of career with 2.0 scoreless innings against Maine (March 14)...Did not allow any earned runs for stretch of six appearances spanning 8.2 innings from March 31-April 14...Struck out multiple batters in stretch of seven straight appearances from April 22-May 10, compiling 20 strikeouts compared to three walks over that stretch in 13.1 innings...Picked up second save of career with 2.0 innings in first game of doubleheader against Virginia Tech (May 19)...Delivered best performance of career in ACC Championship pool game vs. Georgia Tech (May 23), tossing 6.1 shutout innings of relief and throwing 90 pitches...Struck out career-best 10 batters and did not allow any hits in dominant outing vs. Yellow Jackets...Earned third save of career in final outing of season, tossing scoreless ninth inning against Wake Forest (May 26).

True Freshman (2016)...

Served as one of team's primary relievers in first season, totaling 55.0 innings in 28 appearances...Made starts during final two series of regular season...Struck out multiple batters in 17 of 28 appearances, including stretch of six straight appearances from March 5-March 20...Made career debut with one scoreless inning against Rutgers (Feb. 21)...Made two appearances in Coral Gables Regional, both against Long Beach State...Earned win against Dirtbags (June 4), pitching final 1.2 innings in relief... Made two appearances in NCAA Super Regional against Boston College...Tossed 1.2 innings of relief vs. BC in Game 2 (June 11)...Started and threw 2.2 innings in Game 3 finale vs. Eagles (June 12)...Tossed two scoreless innings of relief in College World Series debut vs. Arizona (June 18)...Struck out two batters vs. Wildcats.

High School/Prep...

Drafted in 34th round of 2015 Major League Baseball Draft by Cleveland...Played final two seasons of high school career at Coral Gables Senior HS, earning Miami Herald first-team All-Dade honors in 2015...Finished senior season at Coral Gables with 6-3 record and 84 strikeouts.

<u>CABEZAS</u>	CAREER	STAT	<u>ISTICS</u>

YEAR	ERA	W-L	APP	ΙP	Н	R	ER	BB	SO	SV	B/AVG
2018	4.12	6-4	18	67.2	47	35	31	39	74	2	.194
2017	2.15	5-3	35	62.2	52	24	15	23	80	3	.221
2018 2017 2016	5.07	3-1	28	55.0	45	31	31	24	54	0	.227
Career	3.74	14-8	81	185.1	144	90	77	86	208	5	.213

CABEZAS CAREER HIGHS

Innings: 9.0, vs. Pittsburgh (2), 4/21/2018 Hits: 8, at Georgia Tech, 4/1/2018 Runs: 8, at Clemson (2), 4/14/2018 Earned Runs: 7, at Clemson (2), 4/14/2018

Strikeouts: 11, twice (last vs. Pittsburgh [2], 4/21/2018)

Walks: 5, twice (last vs. FGCU, 5/9/2018)

DATE	OPPON.	W/L	IP	Н	R	ER	ВВ	K	NP
2/17	Rutgers	S	1.2	1	0	0	1	1	28
2/18	Rutgers	ND	1.1	0	0	0	1	1	26
2/23	Florida	ND	1.0	0	0	0	1	0	13
2/25	Florida	S	3.0	1	0	0	3	5	64
2/28	at FAU	ND	0.1	0	0	0	0	1	6
3/2	Maine	L	0.0	2	3	3	2	0	24
3/3	Maine	ND	1.0	1	2	2	2	2	28
3/10	Notre Dame	L	3.2	1	4	3	2	4	57
3/14	at UCF	ND	1.0	1	0	0	1	-1	16
3/18	at Duke*	W	6.0	3	0	0	1	5	74
3/25	Virginia*	W	6.0	3	1	1	2	8	90
4/1	@GT*	L	7.2	8	4	4	3	11	105
4/8	UNC*	W	5.0	6	5	5	4	4	74
4/14	@Clemson (2)*	L	5.2	6	8	7	3	9	104
4/21	Pitt (2)*	W	9.0	3	0	0	3	11	120
4/29	@FSU*	W	7.0	5	3	3	5	2	115
5/6	Bethune*	ND	1.1	5	4	3	0	2	39
5/9	FGCU*	W	7.0	1	1	0	5	7	109









2018 Miami Hurricanes Baseball Game Results for Miami (FL) (as of May 13, 2018) (All games)



Date	Opponent		Score	Inns	Overall	ACC	Pitcher of record	Attend	Time
Feb 16, 2018	RUTGERS	W	7-1	9	1-0-0	0-0-0	Bargfeldt, J (W 1-0)	3001	3:14
Feb 17, 2018	RUTGERS	W	8-5	9	2-0-0	0-0-0	Hammond, C. (W 1-0)	2750	3:56
Feb 18, 2018	RUTGERS	L	5-7	9	2-1-0	0-0-0	McKendry, E. (L 0-1)	2257	3:22
Feb 21, 2018	MIZZOU	L	0-9	9	2-2-0	0-0-0	Mediavilla (L 0-1)	2202	3:20
Feb 23, 2018	#1 FLORIDA	L	3-7	9	2-3-0	0-0-0	Bargfeldt, J (L 1-1)	3596	2:43
Feb 24, 2018	#1 FLORIDA	L	2-8	9	2-4-0	0-0-0	Veliz, G. (L 0-1)	4156	2:56
Feb 25, 2018	#1 FLORIDA	W	2-0	9	3-4-0	0-0-0	McKendry, E. (W 1-1)	3388	2:48
Feb 28, 2018	at FAU	L	4-5	9	3-5-0	0-0-0	Mediavilla (L 0-2)	1844	3:23
Mar 02, 2018	MAINE	L	1-6	9	3-6-0	0-0-0	Cabezas, A. (L 0-1)	2290	3:05
Mar 03, 2018	MAINE	W	7-6	(15)	4-6-0	0-0-0	Epstein, D. (W 1-0)	2593	6:00
Mar 04, 2018	MAINE	W	7-1	9	5-6-0	0-0-0	McKendry, E. (W 2-1)	2368	3:03
Mar 07, 2018	at FIU	L	3-5	9	5-7-0	0-0-0	Federman, D. (L 0-1)	1715	3:05
* Mar 09, 2018	NOTRE DAME	W	3-0	9	6-7-0	1-0-0	Bargfeldt, J (W 2-1)	2650	2:58
* Mar 10, 2018	NOTRE DAME-1	W	9-0	9	7-7-0	2-0-0	McKendry, E. (W 3-1)	_	2:53
* Mar 10, 2018	NOTRE DAME-2	L	5-9	(10)	7-8-0	2-1-0	Cabezas, A. (L 0-2)	2573	3:31
Mar 14, 2018	at #19 UCF	W	4-3	9	8-8-0	2-1-0	Federman, D. (W 2-0)	2188	2:51
* Mar 16, 2018	at #21 Duke	L	3-4	9	8-9-0	2-2-0	Bargfeldt, J (L 2-2)	531	2:58
* Mar 17, 2018	at #21 Duke	L	1-4	9	8-10-0	2-3-0	McKendry, E. (L 3-2)	1006	2:23
* Mar 18, 2018	at #21 Duke	W	8-2	9	9-10-0	3-3-0	Cabezas, A. (W 1-2)	1126	3:04
Mar 21, 2018	FAU	L	9-11	9	9-11-0	3-3-0	Hammond, C. (L 1-1)	2831	3:20
* Mar 23, 2018	#24 VIRGINIA	W	3-2	(11)	10-11-0	4-3-0	Bartow, F. (W 1-0)	2347	3:41
* Mar 24, 2018	#24 VIRGINIA	W	1-0	9	11-11-0	5-3-0	McKendry, E. (W 4-2)	2962	3:00
* Mar 25, 2018	#24 VIRGINIA	W	8-1	9	12-11-0	6-3-0	Cabezas, A. (W 2-2)	2273	3:19
Mar 28, 2018	at Florida Gulf Coast	L	0-1	9	12-12-0	6-3-0	Federman, D. (L 1-2)	1982	2:21
* Mar 30, 2018	at Georgia Tech	L	1-6	9	12-13-0	6-4-0	Bargfeldt, J (L 2-3)	1191	2:45
* Mar 31, 2018	at Georgia Tech	L	4-13	9	12-14-0	6-5-0	McKendry, E. (L 4-3)	1648	3:00
* Apr 01, 2018	at Georgia Tech	L	1-4	9	12-15-0	6-6-0	Cabezas, A. (L 2-3)	1137	2:28
Apr 04, 2018	FAU	L	4-7	9	12-16-0	6-6-0	Federman, D. (L 1-3)	2253	3:10
* Apr 06, 2018	NORTH CAROLINA	L	4-8	(12)	12-17-0	6-7-0	Mediavilla (L 0-3)	2599	4:40
* Apr 07, 2018	NORTH CAROLINA	L	6-9	9	12-18-0	6-8-0	McKendry, E. (L 4-4)	3175	3:23
* Apr 08, 2018	NORTH CAROLINA	W	7-5	6	13-18-0	7-8-0	Cabezas, A. (W 3-3)	2346	2:53
Apr 11, 2018	UCF	L	0-4	9	13-19-0	7-8-0	Hammond, C. (L 1-2)	2366	3:22
* Apr 13, 2018	at #3 Clemson	W	12-11	(12)	14-19-0	8-8-0	Bartow, F. (W 2-0)	5350	4:35
* Apr 14, 2018	at #3 Clemson-1	W	6-1	9	15-19-0	9-8-0	McKendry, E. (W 5-4)	-	2:59
* Apr 14, 2018	at #3 Clemson-2	L	3-8	9	15-20-0	9-9-0	Cabezas, A. (L 3-4)	6513	2:50
Apr 18, 2018	FLORIDA GULF COAST	W	8-1	9	16-20-0	9-9-0	McMahon, C. (W 1-0)	2197	2:55
* Apr 20, 2018	PITTSBURGH	L	1-2	9	16-21-0	9-10-0	Federman, D. (L 1-4)	2478	2:37
* Apr 21, 2018	PITTSBURGH-1	L	0-3	9	16-22-0	9-11-0	McKendry, E. (L 5-5)	2066	3:05
* Apr 21, 2018	PITTSBURGH-2	W	3-0	9	17-22-0	10-11-0	Cabezas, A. (W 4-4)	3123	2:26
Apr 25, 2018	FIU	L	6-14	9	17-23-0	10-11-0	McMahon, C. (L 1-1)	2259	3:57
* Apr 27, 2018	at #14 Florida State	L	0-2	9	17-24-0	10-12-0	Bargfeldt, J (L 2-4)	4432	2:32
* Apr 28, 2018	at #14 Florida State	L	1-10	9	17-25-0	10-13-0	McKendry, E. (L 5-6)	5356	2:42
* Apr 29, 2018	at #14 Florida State	W	11-5	9	18-25-0	11-13-0	· • • • • • • • • • • • • • • • • • • •	5377	3:44
May 04, 2018	BETHUNE-COOKMAN	W	4-2	9	19-25-0	11-13-0	Bargfeldt, J (W 3-4)	2452	2:25
May 05, 2018	BETHUNE-COOKMAN	W	8-7	9	20-25-0	11-13-0	Hammond, C. (W 2-2)	2236	3:30
May 06, 2018	BETHUNE-COOKMAN	W	12-11	9	21-25-0	11-13-0	Bartow, F. (W 3-0)	2104	5:28
May 09, 2018	FLORIDA GULF COAST	W	7-1	9	22-25-0		Cabezas, A. (W 6-4)	2130	3:21
* May 11, 2018	at Virginia Tech	W	5-4	(12)	23-25-0	12-13-0	• • •	561	4:30
* May 12, 2018	at Virginia Tech	W	16-4	9	24-25-0	13-13-0	McKendry, E. (W 6-6)	582	3:31
* May 13, 2018	at Virginia Tech	W	12-8	(10)	25-25-0	14-13-0	Bartow, F. (W 4-0)	572	4:26



2018 Miami Hurricanes Baseball Overall Statistics for Miami (FL) (as of May 13, 2018) (All games Sorted by Batting avg)



Record: 25-25 Home: 17-14 Away: 8-11 ACC: 14-13

Player	avg gr	p-gs	ab	r	h	2b	3b	hr	rbi	tb	slg%	bb	hp	so g	gdp	ob%	sf	sh	sb-att	ро	а	е	fld%
Freddy Zamora	.316 50	0-50	196	31	62	12	4	1	26	85	.434	23	6	17	2	.403	1	4	18-21	68	111	15	.923
Isaac Quinones	.305 41	1-40	151	20	46	10	0	1	24	59	.391	17	7	48	6	.395	2	0	1-2	270	21	1	.997
Dylan Cloonan	.289 31	1-22	90	11	26	9	0	0	13	35	.389	17	2	29	2	.413	0	1	1-3	37	1	2	.950
Romy Gonzalez	.280 48	8-48	186	33	52	7	2	4	29	75	.403	17	6	56	2	.357	1	2	19-23	48	60	4	.964
Willy Escala	.269 49	9-49	171	23	46	5	0	1	9	54	.316	20	5	62	1	.362	0	4	7-13	93	136	6	.974
Michael Burns	.256 47	7-47	172	25	44	7	2	0	20	55	.320	23	5	34	2	.360	0	0	6-9	89	5	2	.979
Raymond Gil	.237 42	2-30	114	17	27	5	1	3	18	43	.377	13	2	43	1	.323	1	3	3-4	180	33	8	.964
Hunter Tackett	.218 36	6-32	110	15	24	2	1	0	15	28	.255	14	4	41	1	.318	4	3	1-3	54	1	1	.982
Tony Jenkins	.202 31	1-21	89	17	18	2	1	2	10	28	.315	18	2	31	3	.349	0	1	3-8	39	0	1	.975
Michael Perez	.197 28	8-21	76	8	15	1	2	2	9	26	.342	13	2	24	3	.326	1	0	1-1	1	10	3	.786
Alex Toral	.161 33	3-28	93	9	15	4	0	1	11	22	.237	20	3	40	0	.322	2	0	3-4	226	13	3	.988
	ì	ı									1									i			
Danny Reyes	.330 23	3-23	91	15	30	8	0	4	16	50	.549	3	2	25	1	.357	2	0	2-2	16	0	0	1.000
Kam Lane	.250 1	8-0	4	2	1	0	0	0	0	1	.250	0	0	1	0	.250	0	0	1-1	1	0	0	1.000
Michael Amditis	.234 23	3-20	77	9	18	5	0	0	14	23	.299	5	1	16	1	.282	2	2	0-0	168	12	3	.984
Gabe Rivera	.224 22	2-14	58	6	13	2	1	2	9	23	.397	5	4	19	1	.324	1	0	0-1	24	2	3	.897
Tyler Paige	.111 1	7-4	18	4	2	0	0	0	4	2	.111	10	1	9	0	.448	0	1	1-2	16	15	1	.969
Connor Allen	.000 4	4-1	6	0	0	0	0	0	0	0	.000	0	1	5	0	.143	0	0	0-0	8	0	0	1.000
Joe Sparber	.000 4	4-0	1	0	0	0	0	0	0	0	.000	0	0	1	0	.000	0	0	0-0	2	1	0	1.000
Totals	.258	50	1703	245	439	79	14	21	227	609	.358	218	53	501	26	.357	17	21	67-97	1362	502	70	.964
Opponents	.240	50	1713	247	411	65	15	30	216	596	.348	199	40	439	26	.330	16	21	29-45	1349	449	50	.973

LOB - Team (418), Opp (380). DPs turned - Team (37), Opp (36).

(All games Sorted by Earned run avg)

	l					1						ĺ				1					
Player	era	w-I	app gs	cg	sho	SV	ip	h	r	er	bb	SO	2b	3b	hr	b/avg	wp	hp	bk:	sfa s	<u>sha</u>
Daniel Federman	2.25	2-4	23 4	1	0/0	0	60.0	45	27	15	22	54	5	1	4	.203	3	0	0	4	3
Jeb Bargfeldt	3.53	3-4	13 13	1	0/1	0	86.2	75	34	34	25	64	12	3	7	.235	2	6	1	1	2
Evan McKendry	3.81	6-6	13 13	1	0/3	0	80.1	72	41	34	30	103	11	5	2	.236	11	7	0	2	3
Andrew Cabezas	4.12	6-4	18 9	2	1/1	2	67.2	47	35	31	39	74	10	1	1	.194	9	8	1	2	4
Cooper Hammond	2.05	2-2	25 0	0	0/1	4	26.1	33	15	6	4	20	6	0	3	.317	0	2	0	2	2
Greg Veliz	3.12	0-1	5 4	0	0/0	0	17.1	12	11	6	14	26	0	1	1	.188	4	3	1	1	1
Frankie Bartow	3.15	4-0	20 0	0	0/2	3	34.1	32	13	12	13	27	1	0	2	.246	4	3	0	0	2
Chris McMahon	4.44	1-1	6 4	0	0/0	0	26.1	25	15	13	9	18	7	2	2	.248	3	1	0	0	2
Jeremy Cook	4.58	0-0	22 0	0	0/0	0	19.2	21	11	10	20	18	2	1	2	.280	4	7	0	3	0
Dylan Cloonan	6.23	0-0	4 0	0	0/0	0	4.1	6	7	3	5	2	1	0	0	.316	0	0	0	0	0
Michael Mediavilla	7.52	0-3	16 3	0	0/0	0	26.1	35	30	22	15	31	6	1	5	.315	5	1	0	1	2
Daniel Epstein	14.54	1-0	7 0	0	0/0	0	4.1	8	7	7	1	1	4	0	1	.400	2	1	0	0	0
Daniel Rivero	27.00	0-0	1 0	0	0/0	0	0.1	0	1	1	2	1	0	0	0	.000	0	1	0	0	0
Totals	3.85	25-25	50 50	5	5/4	9	454.0	411	247	194	199	439	65	15	30	.240	47	40	3	16	21
Opponents	4.08	25-25	50 50	0	5/5	13	449.2	439	245	204	218	501	79	14	21	.258	43	53	4	17	21

PB - Team (15), Amditis, M. 8, Quinones, I. 7, Opp (9). Pickoffs - Team (10), Bargfeldt, J 4, McKendry, E. 3, Federman, D. 1, Veliz, G. 1, Hammond, C. 1, Opp (7).



2018 Miami Hurricanes Baseball Overall Statistics for Miami (FL) (as of May 13, 2018) (All games Sorted by Fielding pct)



Player	С	ро	а	е	fld%	dp	sba	csb	sba%	pb	ci
Danny Reyes	16	16	0	0	1.000	0	0	0		0	0
Cooper Hammond	14	3	11	0	1.000	0	4	3	.571	0	0
Frankie Bartow	10	2	8	0	1.000	0	1	1	.500	О	0
Chris McMahon	9	4	5	0	1.000	0	2	0	1.000	0	0
Connor Allen	8	8	Ο	0	1.000	2	0	0		О	0
Joe Sparber	3	2	1	0	1.000	0	0	0		0	0
Kam Lane	1	1	Ο	0	1.000	0	0	0		О	0
Isaac Quinones	292	270	21	1	.997	2	13	7	.650	7	0
Alex Toral	242	226	13	3	.988	14	0	0		0	0
Michael Amditis	183	168	12	3	.984	1	10	5	.667	8	0
Hunter Tackett	56	54	1	1	.982	1	0	0		О	0
Michael Burns	96	89	5	2	.979	0	0	0		0	0
Tony Jenkins	40	39	0	1	.975	0	0	0		0	0
Willy Escala	235	93	136	6	.974	27	0	0		0	0
Tyler Paige	32	16	15	1	.969	2	0	0		Ο	0
Romy Gonzalez	112	48	60	4	.964	8	0	0		0	0
Raymond Gil	221	180	33	8	.964	15	0	0		0	0
Dylan Cloonan	40	37	1	2	.950	0	0	0		0	0
Andrew Cabezas	14	5	8	1	.929	0	2	0	1.000	0	0
Freddy Zamora	194	68	111	15	.923	22	0	0		0	0
Jeb Bargfeldt	23	2	19	2	.913	1	2	5	.286	0	0
Gabe Rivera	29	24	2	3	.897	0	0	0		0	0
Michael Mediavilla	5	1	3	1	.800	0	0	1	.000	Ο	0
Michael Perez	14	1	10	3	.786	0	0	0		0	0
Daniel Federman	17	2	11	4	.765	0	2	1	.667	Ο	0
Greg Veliz	4	0	3	1	.750	0	4	0	1.000	0	0
Evan McKendry	19	2	11	6	.684	0	4	2	.667	Ο	0
Jeremy Cook	5	1	2	2	.600	0	1	3	.250	0	0
Daniel Rivero	0	0	Ο	0	.000	0	0	0		Ο	0
Daniel Epstein	0	0	0	0	.000	0	1	0	1.000	0	0
Totals	1934	1362	502	70	.964	37	29	16	.644	15	0
Opponents	1848	1349	449	50	.973	36	67	30	.691	9	0

Hitting minimums - 25 Games 4 AB
Pitching minimums - 1 Games 1.0 IP/Game



2018 Miami Hurricanes Baseball Games Summary for Miami (FL) (as of May 13, 2018) (All games)



Score by in Miami (FL) Opponents	nings	1 27 38	2 37 24	3 32 15	4 32 28	5 22 28	6 21 24	7 26 16	8 22 36	9 15 27	EX 11 11	T	otal 245 247
	Non-Con Home Away Neu Day Night vs Left	Overanterende games tral sit games traces games tral sit games traces games game	ill :eeeeses	25-2 14-1 11-1 17-1 8-1 0-(11-(14-1)	3 2 4 1 0 6 9				Afte	t t t t	eadir railir tie eadir railir tie eadir railir	ng ed ng ng ed ng	21-4 2-18 1-3 20-2 2-19 2-4 19-1 2-21 3-3
	2-Run 5+Run Extra	n game n game n game inning	es es es Js	18-1 8 3 10-5	4 4 8 2				. 2+	hon hom	ne ru e rur	ın 1S	17-16 6-7 2-2
	Scoring C	hutout	1S	5-1 2-1	2		Opp		ent 0 1	hor		ın	18-12 5-7 2-6
	3 6 10	5-9 rur	1S	6-10 12-1 5-0	3					1	erroi 1 erroi erroi	or	6-5 13-9 6-11
(Opponent 0 3 6	3-5 rur 5-9 rur	IS IS	14- 6- 3-1 2-	7 1				o. mad	1	l erro	or	6-13 12-4 7-8
So	cored in 1s Opp. score Sco Opp. sco	ed in 19 res firs	st st	8-1 8-1 18-6 7-1	1 6		(ut-hit hit by H	opp		nt	20-5 1-19 4-1
Record whe Runs 0 W-L 0-5	1	cores: 2 1-1	3 3-4	2 2-		5 1-2	6 1-		7 5-0		8 -0	9 1-1	10+ 5-0
Record whe Runs 0 W-L 5-0	1	nt sco 2 3-2	res: 3 1-1	2-		5 3-2	6 1-		7 1-3		8 -3	9 0-3	10+ 2-4
Record whe Inn. 1 W-L 6-5	2	after 3 14-3	4		5 -2	6 21-4	7 20		8 19-1				
Record whe Inn. 1 W-L 6-10	2	after: 3 7-11	4 4-12		5 14	6 2-18	7 2-1		8 2-21				
Record whe Inn. 1 W-L 13-1	2	er: 3 4-11	4 4-10		5 -9	6 1-3	7 2-		8 3-3				
Current winr Longest winr Longest losir	ning streak	: 8											

Home attendance : 78021 (30 dates avg = 2600) Away attendance : 43111 (18 dates avg = 2395) Total attendance: 121132 (48 dates avg = 2523)



2018 Miami Hurricanes Baseball Miscellaneous Stats for Miami (FL) (as of May 13, 2018) (All games)



Multiple Hit Games	2	3	4	5+	Total
Freddy Zamora	15	3	2	-	20
Isaac Quinones	11	3	-	-	14
Romy Gonzalez	9	2	2	-	13
Willy Escala	11	1	-	-	12
Danny Reyes	6	4	-	-	10
Michael Burns	9	-	-	-	9
Raymond Gil	4	3	-	-	7
Dylan Cloonan	5	1	-	-	6
Hunter Tackett	5	1	-	-	6
Michael Amditis	3	1	-	-	4
Michael Perez	2	1	-	-	3
Gabe Rivera	1	2	-	-	3
Tony Jenkins	3	-	-	-	3
Alex Toral	2	1	-	-	3
TEAM	86	23	4	0	113

Multiple RBI Games	2	3	4	5+	Total
Isaac Quinones	3	-	2	1	6
Romy Gonzalez	5	1	-	-	6
Raymond Gil	3	2	-	-	5
Freddy Zamora	4	1	-	-	5
Michael Burns	3	1	-	-	4
Danny Reyes	3	1	-	-	4
Gabe Rivera	2	1	-	-	3
Tony Jenkins	2	-	1	-	3
Michael Perez	3	-	-	-	3
Michael Amditis	-	3	-	-	3
Willy Escala	3	-	-	-	3
Dylan Cloonan	3	-	-	-	3
Hunter Tackett	2	-	-	-	2
Alex Toral	-	1	-	-	1
Tyler Paige	1	-	-	-	1
TEAM	37	11	3	1	52

Hitting Streaks	Longest	Current
Isaac Quinones	14	2
Dylan Cloonan	9	9
Willy Escala	9	-
Romy Gonzalez	8	8
Freddy Zamora	8	8
Danny Reyes	7	7
Michael Burns	7	-
Raymond Gil	6	6
Michael Amditis	6	2
Hunter Tackett	5	-
Tony Jenkins	5	-
Michael Perez	3	-
Alex Toral	3	-
Gabe Rivera	3	-
Kam Lane	1	-
Tyler Paige	1	1

Reached Base Streaks	Longest	Current
Michael Burns	20	-
Freddy Zamora	18	18
Willy Escala	17	9
Isaac Quinones	15	9
Michael Perez	13	1
Dylan Cloonan	11	11
Raymond Gil	10	10
Romy Gonzalez	9	9
Hunter Tackett	8	-
Danny Reyes	8	8
Tony Jenkins	8	4
Gabe Rivera	7	-
Alex Toral	7	-
Michael Amditis	6	3
Tyler Paige	4	3
Connor Allen	1	-
Kam Lane	1	_



2018 Miami Hurricanes Baseball Miscellaneous Stats for Miami (FL) (as of May 13, 2018) (All games)



Starting Lineup By Position (Team W-L record when starter)

PITCHER: Jeb Bargfeldt Evan McKendry Andrew Cabezas Greg Veliz Daniel Federman Chris McMahon Michael Mediavilla CATCHER:	13 13 9 4 4 4 3	(6-7) (7-6) (7-2) (2-2) (1-3) (2-2) (0-3)
Isaac Quinones Michael Amditis	31 19	(17-14) (8-11)
FIRST BASE: Alex Toral Raymond Gil Romy Gonzalez Connor Allen	28 18 3 1	(11-17) (11-7) (2-1) (1-0)
SECOND BASE: Willy Escala Tyler Paige	48 2	(24-24) (1-1)
THÍRD BAŠE: Romy Gonzalez Raymond Gil Michael Perez Tyler Paige SHORTSTOP:	27 12 9 2	(14-13) (4-8) (5-4) (2-0)
Freddy Zamora Willy Escala LEFT FIELD:	49 1	(25-24) (0-1)
Hunter Tackett Michael Burns Dylan Cloonan Danny Reyes Tony Jenkins CENTER FIELD:	16 14 9 8 3	(6-8) (4-5)
Michael Burns Tony Jenkins	33 17	(16-17) (9-8)
RIGHT FIELD: Hunter Tackett Gabe Rivera Dylan Cloonan Romy Gonzalez DESIGNATED HITTER:	16 14 11 9	
Danny Reyes Michael Perez Romy Gonzalez Isaac Quinones Dylan Cloonan Freddy Zamora Tony Jenkins Michael Amditis	15 12 9 9 2 1 1	(10-5) (3-9) (5-4) (4-5) (2-0) (0-1) (1-0) (0-1)

Starting Lineup By Lineup Spot (Team W-L record when starter)

LEADOFF:		
Freddy Zamora	33	(17-16)
Tony Jenkins	10	(5-5) (3-4)
Michael Burns	7	(3-4)
2ND SPOT:	0.4	(0.40)
Willy Escala	21	(9-12)
Michael Burns	11	(5-6)
Dylan Cloonan	10	
Tony Jenkins	4	(3-1)
Michael Perez	3	(1-2)
Tyler Paige	1	(1-0)
3RD SPOT:	1 =	(0.7)
Isaac Quinones	15 13	(8-7)
Romy Gonzalez Hunter Tackett	10	(6-7)
	8	
Gabe Rivera	3	(4-4)
Freddy Zamora Danny Reyes	ა 1	(2-1) (0-1)
CLEANUP:	1	(0-1)
Romy Gonzalez	17	(10-7)
Michael Perez	14	(6-8)
Danny Reyes	7	(3-4)
Isaac Quinones	5	(3-4)
Michael Burns	5 3 3 1	(2-1)
Hunter Tackett	3	(1-2)
Gabe Rivera	1	(0-1)
5TH SPOT:	į	(0-1)
Michael Burns	15	(8-7)
Danny Reyes	9	(6-3)
Romy Gonzalez	6	(3-3)
Isaac Quinones	5	(2-3)
Freddy Zamora	5	(2-3) (2-3)
Hunter Tackett	5 5 3 2 1	(2-1)
Alex Toral	3	(0-3)
Michael Amditis	2	(1-1)
Raymond Gil	1	(0-1)
Gabe Rivera	1	(1-0)
6TH SPOT:		` ,
Michael Burns	8	(3-5)
Isaac Quinones	8 7	(4-4)
Alex Toral	7	(3-4)
Dylan Cloonan	6	(5-1)
Romy Gonzalez	6	(2-4)
Danny Reyes	5	(4-1)
Michael Amditis	3	(0-3)
Raymond Gil	2	(2-0)
Willy Escala	5 2 2 1 1	(0-2)
Michael Perez	1	(1-0)
Freddy Zamora	1	(1-0)
Hunter Tackett	1	(0-1)
7TH SPOT:		
Willy Escala	10	(6-4)
Hunter Tackett	9	(5-4)
Raymond Gil	6	(4-2)
Tony Jenkins	5	(1-4)
Dylan Cloonan	5	(3-2)
Romy Gonzalez	<u>პ</u>	(1-2)
Isaac Quinones	<u>ა</u>	(2-1)
Michael Burns	პ ე	(1-2)
Michael Amditis	2	(0-2)
Alex Toral	6 5 3 3 2 2 1	(2-0)
Gabe Rivera Michael Perez	1	(0-1) (0-1)
STH SPOT:	ı	(0-1)



2018 Miami Hurricanes Baseball Miscellaneous Stats for Miami (FL) (as of May 13, 2018) (All games)



STARTERS SUMMARY

						Po	sitio	n		Batting Order											
Player	GS	р	С	1b	2b	3b	SS	lf	cf	rf	of	dh	1st	2nd	3rd	4th	5th	6th	7th	8th	9th
Freddy Zamora	50						49					1	33		3		5	1		4	4
Willy Escala	49				48		1							21				2	10	5	11
Romy Gonzalez	48			3		27				9		9			13	17	6	6	3	2	1
Michael Burns	47							14	33				7	11		3	15	8	3		
Isaac Quinones	40		31									9			15	5	5	8	3	2	2
Hunter Tackett	32							16		16					10	3	3	1	9	6	
Raymond Gil	30			18		12											1	2	6	9	12
Alex Toral	28			28													3	7	2	3	13
Danny Reyes	23							8				15			1	7	9	5		1	
Dylan Cloonan	22							9		11		2		10				6	5	1	
Tony Jenkins	21							3	17			1	10	4					5		2
Michael Perez	21					9						12		3		14		1	1	2	
Michael Amditis	20		19									1					2	3	2	12	1
Gabe Rivera	14									14					8	1	1		1	3	
Jeb Bargfeldt	13	13																			
Evan McKendry	13	13																			
Andrew Cabezas	9	9																			
Tyler Paige	4				2	2								1							3
Greg Veliz	4	4																			
Daniel Federman	4	4																			
Chris McMahon	4	4																			
Michael Mediavilla	3	3																			
Connor Allen	1			1																	1

2018 Miami Hurricanes Baseball Team Game-by-Game for Miami (FL) (as of May 13, 2018) Batting (All games)

Date	Opponent	ab	r	h	rbi	2b	3b	hr	tb	bb	ibb	sb	cs	hbp	sac	sf	gdp	k	ро	а	е	lob	avg
Feb 16	RUTGERS	27	7	6	7	1	0	1	10	6	0	1	1	1	0	2	0	9	27	9	1	5	.222
Feb 17	RUTGERS	33	8	10	8	4	0	1	17	5	0	2	1	2	0	0	0	8	27	10	0	8	.267
Feb 18	RUTGERS	36	5	11	3	2	0	0	13	2	0	2	2	0	0	1	0	11	27	10	3	7	.281
Feb 21	MIZZOU	32	0	6	0	0	1	0	8	1	0	0	0	1	0	0	0	15	27	12	1	7	.258
Feb 23	FLORIDA	38	3	9	3	2	0	1	14	1	0	0	0	0	0	0	0	7	27	6	1	9	.253
Feb 24	FLORIDA	31	2	5	2	0	0	0	5	3	0	0	0	2	0	0	1	9	27	6	3	7	.239
Feb 25	FLORIDA	30	2	7	2	2	0	0	9	1	0	2	1	1	0	0	0	11	27	7	1	6	.238
Feb 28	at FAU	33	4	7	4	1	0	1	11	6	0	2	0	4	0	1	0	10	24	8	1	13	.235
Mar 02	MAINE	32	1	4	1	1	0	1	8	5	0	0	0	0	0	0	0	14	27	10	3	9	.223
Mar 03	MAINE	49	7	15	6	4	1	0	21	13	1	2	2	4	3	1	1	19	45	18	2	21	.235
Mar 04	MAINE	32	7	10	7	1	1	0	13	8	0	5	1	4	1	0	0	8	27	9	1	14	.241
Mar 07	at FIU	31	3	5	2	3	0	0	8	5	0	2	1	0	0	0	0	14	24	8	0	6	.235
*Mar 09	NOTRE DAME	30	3	6	2	3	0	0	9	7	0	1	0	3	0	0	0	11	27	12	1	13	.233
*Mar 10	NOTRE DAME	32	9	11	8	2	0	1	16	5	0	1	1	0	1	0	2	4	27	14	1	5	.240
*Mar 10	NOTRE DAME	34	5	6	5	1	0	0	7	7	0	4	0	1	1	1	1	12	30	11	3	9	.236
Mar 14	at UCF	32	4	7	4	1	1	0	10	4	0	1	1	0	0	0	1	10	27	11	2	5	.235
*Mar 16	at Duke	37	3	10	2	0	1	0	12	0	0	5	1	0	0	0	1	9	24	10	0	7	.237
*Mar 17	at Duke	30	1	6	1	0	0	0	6	3	0	0	1	0	0	0	2	10	24	9	2	5	.235
*Mar 18	at Duke	39	8	15	8	5	0	0	20	4	0	0	1	1	1	0	1	10	27	7	1	10	.245
Mar 21	FAU	34	9	10	9	1	0	1	14	4	0	0	1	0	1	1	0	10	27	12	5	4	.247
*Mar 23	VIRGINIA	39	3	14	3	1	0	0	15	3	0	0	1	0	2	0	3	10	33	9	1	11	.253
*Mar 24	VIRGINIA	30	1	10	1	1	1	0	13	1	0	1	1	0	0	0	0	11	27	9	1	6	.256
*Mar 25	VIRGINIA	33	8	9	7	2	2	0	15	4	0	0	1	2	1	0	0	5	27	12	0	8	.257
Mar 28	at Florida Gulf Coast	27	0	3	0	0	0	0	3	2	0	1	0	1	1	0	1	12	24	5	1	4	.252
*Mar 30	at Georgia Tech	33	1	7	1	0	0	0	7	1	0	0	0	1	0	0	1	12	24	12	0	7	.251
*Mar 31	at Georgia Tech	33	4	6	4	2	0	1	11	3	0	0	0	0	0	0	0	14	24	12	1	5	.248
*Apr 01	at Georgia Tech	31	1	6	1	0	0	1	9	2	0	0	0	0	1	0	1	9	24	6	2	6	.246
Apr 04	FAU	39	4	13	4	0	1	0	15	1	0	2	0	0	0	0	0	6	27	14	3	9	.250
*Apr 06	NORTH CAROLINA	43	4	9	3	2	1	0	13	5	1	2	2	1	1	0	0	17	36	13	1	10	.248
*Apr 07	NORTH CAROLINA	36	6	10	5	0	0	2	16	3	0	1	0	0	0	0	1	14	27	11	1	6	.249
*Apr 08	NORTH CAROLINA	21	7	7	6	3	1	0	12	5	0	1	0	2	0	1	1	5	15	8	0	7	.251
Apr 11	UCF	28	0	2	0	0	0	0	2	6	0	1	0	2	0	0	0	14	27	14	1	9	.246
*Apr 13	at Clemson	52	12	19	12	2	0	1	24	3	0	2	0	0	0	2	1	12	36	13	2	9	.252
*Apr 14	at Clemson	35	6	8	6	4	0	0	12	4	0	0	0	2	0	1	0	2	27	12	2	9	.251
*Apr 14	at Clemson	33	3	8	3	2	0	0	10	5	0	1	1	0	0	0	1	8	24	4	1	8	.251
Apr 18	FLORIDA GULF COAST	29	8	8	6	2	1	0	12	6	0	1	2	2	1	1	0	4	27	9	0	7	.251
*Apr 20	PITTSBURGH	28	1	3	0	0	0	0	3	2	0	2	2	3	2	0	0	4	27	8	0	7	.248
*Apr 21	PITTSBURGH	33	0	7	0	1	0	0	8	4	0	1	0	0	0	0	1	8	27	4	2	10	.247
*Apr 21	PITTSBURGH	30	3	6	2	0	0	1	9	1	0	1	1	0	0	0	0	9	27	9	1	4	.246
Apr 25	FIU	35	6	7	6	4	0	2	17	5	0	3	0	1	0	0	0	16	27	6	3	8	.245
*Apr 27	at Florida State	30	0	5	0	1	0	0	6	4	0	1	1	1	1	0	0	15	24	3	0	9	.243
*Apr 28	at Florida State	33	1	7	1	2	0	1	12	1	0	0	0	1	0	0	1	10	24	9	4	7	.242
*Apr 29	at Florida State	36	11	13	9	2	0	1	18	9	1	2	1	2	1	1	0	7	27	13	0	11	.245
May 04	BETHUNE-COOKMAN	31	4	8	3	1	0	0	9	3	0	1	0	0	0	1	0	7	27	12	0	7	.246
May 05	BETHUNE-COOKMAN	36	8	11	8	3	0	2	20	7	0	1	0	0	0	0	0	11	27	10	3	11	.247
May 06	BETHUNE-COOKMAN	39	12	13	12	3	0	0	16	9	0	3	0	1	0	0	1	5	27	16	4	11	.249
May 09	FLORIDA GULF COAST	30	7	10	7	1	1	0	13	5	0	2	0	2	1	0	2	8	27	11	1	7	.251
*May 11	at Virginia Tech	42	5	11	5	1	0	0	12	8	0	1	1	1	0	1	1	14	36	16	1	11	.251
*May 12	at Virginia Tech	44	16	19	16	4	0	2	29	6	0	2	1	3	0	1	0	9	27	12	1	11	.256
*May 13	at Virginia Tech	42	12	14	12	1	1	0	17	10	2	4	0	1	1	1	0	12	30	11	1	13	.258
Totals		1703	245	439	227	79	14	21	609	218	5	67	30	53	21	17	26	501	1362	502	70	418	.258

2018 Miami Hurricanes Baseball Team Game-by-Game for Miami (FL) (as of May 13, 2018) Pitching (All games)

Date	Opponent	ip	h	r	er	bb	S0	2b	3b	hr	wp	bk	hbp	dp	ibb	score	w-I	SV	era
Feb 16	RUTGERS	9.0	6	1	1	4	9	0	0	0	0	0	0	1	0	7-1	1-0	0	1.00
Feb 17	RUTGERS	9.0	8	5	5	9	11	2	0	0	3	0	1	0	0	8-5	2-0	1	3.00
Feb 18	RUTGERS	9.0	6	7	4	5	11	1	1	0	1	0	0	0	0	5-7	2-1	1	3.33
Feb 21	MIZZOU	9.0	9	9	6	9	9	2	0	0	1	0	1	1	0	0-9	2-2	1	4.00
Feb 23	FLORIDA	9.0	11	7	6	3	4	2	0	2	0	0	0	1	0	3-7	2-3	1	4.40
Feb 24	FLORIDA	9.0	7	8	3	6	7	1	1	0	1	0	2	0	0	2-8	2-4	1	4.17
Feb 25	FLORIDA	9.0	3	0	0	5	13	1	0	0	1	0	0	0	0	2-0	3-4	2	3.57
Feb 28	at FAU	8.0	8	5	5	4	9	2	0	0	1	0	1	1	0	4-5	3-5	2	3.80
Mar 02	MAINE	9.0	9	6	4	4	4	0	0	0	0	0	1	1	0	1-6	3-6	2	3.83
Mar 03	MAINE	15.0	13	6	5	11	16	1	0	0	3	1	0	1	0	7-6	4-6	2	3.69
Mar 04	MAINE	9.0	8	1	1	4	12	1	1	0	0	0	2	0	0	7-1	5-6	2	3.46
Mar 07	at FIU	8.0	8	5	5	2	10	2	0	2	0	0	0	0	0	3-5	5-7	2	3.62
*Mar 09	NOTRE DAME	9.0	5	0	0	2	6	2	0	0	0	0	1	2	0	3-0	6-7	3	3.35
*Mar 10	NOTRE DAME	9.0	6	0	0	3	14	1	0	0	1	0	0	1	0	9-0	7-7	4	3.12
*Mar 10	NOTRE DAME	10.0	8	9	5	4	15	3	0	1	1	0	2	0	0	5-9	7-8	4	3.21
Mar 14	at UCF	9.0	5	3	1	3	10	0	0	1	0	0	0	0	1	4-3	8-8	5	3.08
*Mar 16	at Duke	8.0	6	4	4	2	6	3	0	0	0	0	1	0	0	3-4	8-9	5	3.15
*Mar 17	at Duke	8.0	8	4	4	1	7	1	0	2	0	0	0	0	0	1-4	8-10	5	3.22
*Mar 18	at Duke	9.0	7	2	2	2	8	1	0	1	0	0	0	1	0	8-2	9-10	5	3.16
Mar 21	FAU	9.0	13	11	4	2	8	1	0	2	1	0	1	1	0	9-11	9-11	5	3.20
*Mar 23	VIRGINIA	11.0	6	2	2	3	6	1	0	0	1	1	1	0	0	3-2	10-11	5	3.11
*Mar 24	VIRGINIA	9.0	3	0	0	3	13	0	0	0	1	0	2	0	0	1-0	11-11	6	2.97
*Mar 25	VIRGINIA	9.0	6	1	1	3	10	0	0	0	0	0	4	2	0	8-1	12-11	7	2.89
Mar 28	at Florida Gulf Coast	8.0	4	1	0	0	7	0	0	0	0	0	0	0	0	0-1	12-12	7	2.78
*Mar 30	at Georgia Tech	8.0	15	6	6	2	5	3	1	1	0	0	2	2	0	1-6	12-13	7	2.92
*Mar 31	at Georgia Tech	8.0	14	13	12	6	7	0	0	1	5	0	1	2	0	4-13	12-14	7	3.28
*Apr 01	at Georgia Tech	8.0	9	4	4	3	11	3	0	0	2	0	0	0	0	1-4	12-15	7	3.32
Apr 04	FAU	9.0	12	7	7	2	9	3	0	2	1	0	0	2	0	4-7	12-16	7	3.45
*Apr 06	NORTH CAROLINA	12.0	12	8	7	6	9	2	1	0	1	0	2	0	0	4-8	12-17	7	3.53
*Apr 07	NORTH CAROLINA	9.0	11	9	9	5	10	3	1	0	4	0	1	1	0	6-9	12-18	7	3.71
*Apr 08	NORTH CAROLINA	5.0	6	5	5	4	4	3	0	0	0	1	0	1	0	7-5	13-18	7	3.81
Apr 11	UCF	9.0	12	4	4	6	3	1	0	0	1	0	0	1	1	0-4	13-19	7	3.81
*Apr 13	at Clemson	12.0	10	11	8	9	10	0	0	3	1	0	1	1	0	12-11	14-19	7	3.90
*Apr 14	at Clemson	9.0	6	1	1	2	5	2	0	0	0	0	1	3	0	6-1	15-19	7	3.82
*Apr 14	at Clemson	8.0	8	8	7	4	11	1	0	1	1	0	3	0	0	3-8	15-20	7	3.92
Apr 18	FLORIDA GULF COAST	9.0	3	1	1	1	10	1	1	0	0	0	1	0	0	8-1	16-20	7	3.84
*Apr 20	PITTSBURGH	9.0	6	2	2	0	9	0	1	1	0	0	2	1	0	1-2	16-21	7	3.79
*Apr 21	PITTSBURGH	9.0	6	3	3	2	10	0	0	0	1	0	2	0	0	0-3	16-22	7	3.77
*Apr 21	PITTSBURGH	9.0	3	0	0	3	11	0	0	0	1	0	0	2	0	3-0	17-22	7	3.67
Apr 25	FIU	9.0	16	14	9	3	9	3	1	3	2	0	1	0	0	6-14	17-23	7	3.80
*Apr 27	at Florida State	8.0	3	2	2	3	9	1	0	1	0	0	0	0	0	0-2	17-24	7	3.77
*Apr 28	at Florida State	8.0	9	10	4	5	14	3	0	1	2	0	1	0	0	1-10	17-25	7	3.79
*Apr 29	at Florida State	9.0	8	5	5	9	4	1	0	0	3	0	0	3	0	11-5	18-25	7	3.81
May 04	BETHUNE-COOKMAN	9.0	8	2	2	0	10	0	1	0	1	0	0	0	0	4-2	19-25	8	3.77
May 05	BETHUNE-COOKMAN	9.0	11	7	6	4	9	0	3	0	2	0	1	1	0	8-7	20-25	8	3.82
May 06	BETHUNE-COOKMAN	9.0	15	11	9	6	5	1	2	1	0	0	0	1	2	12-11	21-25	8	3.93
May 09	FLORIDA GULF COAST	9.0	3	1	0	6	8	0	0	0	1	0	0	1	0	7-1	22-25	8	3.85
*May 11	at Virginia Tech	12.0	9	4	4	5	9	1	0	1	0	0	0	1	0	5-4	23-25	9	3.83
*May 12	at Virginia Tech	9.0	9	4	3	2	8	1	0	1	1	0	0	1	0	16-4	24-25	9	3.81
*May 13	at Virginia Tech	10.0	14	8	6	7	5	4	0	2	1	0	1	0	1	12-8	25-25	9	3.85
Totals		454.0	411	247	194	199	439	65	15	30	47	3	40	37	5	245-247	25-25	9	3.85



2018 Miami Hurricanes Baseball Overall Statistics for Miami (FL) (as of May 13, 2018) (Winning Streak Sorted by Batting avg)



Record: 8-0 Home: 4-0 Away: 4-0 ACC: 4-0

Player	avg	gp-gs	ab	r	h	2b	3b	hr	rbi	tb	slg%	bb	hp	so g	gdp	ob%	sf	sh	sb-att	ро	а	e f	ld%
Danny Reyes	.429	8-8	35	8	15	3	0	1	9	21	.600	2	1	10	1	.462	1	0	1-1	6	0	0	1.000
Romy Gonzalez	.417	8-8	36	12	15	2	0	0	9	17	.472	5	2	10	0	.512	0	0	8-9	5	21	2	.929
Dylan Cloonan	.414	8-8	29	5	12	4	0	0	8	16	.552	10	1	8	0	.575	0	0	1-1	13	0	0	1.000
Raymond Gil	.387	8-8	31	7	12	1	1	1	9	18	.581	4	1	4	1	.472	0	1	0-0	82	10	1	.989
Freddy Zamora	.359	8-8	39	10	14	3	1	0	6	19	.487	4	1	3	0	.432	0	0	4-4	11	22	4	.892
Isaac Quinones	.313	8-8	32	6	10	1	0	1	10	14	.438	7	2	11	1	.463	0	0	0-1	36	4	0	1.000
Willy Escala	.160	8-8	25	5	4	0	0	0	1	4	.160	6	1	10	0	.344	0	0	0-1	12	23	0	1.000
	•																						
Michael Amditis	.333	3-3	12	2	4	2	0	0	6	6	.500	2	0	1	0	.400	1	1	0-0	24	3	0	1.000
Michael Burns	.300	5-5	20	7	6	0	0	0	2	6	.300	2	0	2	0	.364	0	0	0-0	9	0	0	1.000
Tony Jenkins	.267	5-3	15	8	4	0	0	2	4	10	.667	6	0	3	1	.476	0	1	1-1	5	0	0	1.000
Tyler Paige	.200	4-0	5	2	1	0	0	0	3	1	.200	3	1	3	0	.556	0	0	1-1	5	3	0	1.000
Hunter Tackett	.133	6-5	15	2	2	0	0	0	4	2	.133	4	0	5	0	.273	3	0	0-0	11	0	0	1.000
Alex Toral	.000	1-0	2	0	0	0	0	0	1	0	.000	0	0	1	0	.000	0	0	0-0	3	0	0	1.000
Gabe Rivera	.000	3-0	2	0	0	0	0	0	0	0	.000	1	0	2	0	.333	0	0	0-0	1	0	0	1.000
Kam Lane	.000	2-0	1	0	0	0	0	0	0	0	.000	0	0	0	0	.000	0	0	0-0	0	0	0	.000
Michael Perez	.000	2-0	1	1	0	0	0	0	0	0	.000	1	0	0	0	.500	0	0	0-0	0	0	0	.000
Totals	.330	8	300	75	99	16	2	5	72	134	.447	57	10	73	4	.446	5	3	16-19	228	101	11	.968
Opponents	.266	8	289	42	77	8	6	5	35	112	.388	39	2	58	5	.355	2	6	2-6	218	76	11	.964

LOB - Team (82), Opp (68). DPs turned - Team (8), Opp (6).

(Winning Streak Sorted by Earned run avg)

Player	era	w-I	app g	s	cg	sho	sv	ip	h	r	er	bb	so	2b	3b	hr I	o/avg	wp	hp	bk s	sfa s	sha
Daniel Federman	1.74	1-0	4	0	0	0/0	0	10.1	8	4	2	6	5	1	0	0	.205	0	0	0	0	1
Jeb Bargfeldt	2.45	1-0	2	2	0	0/0	0	14.2	11	4	4	3	16	0	1	1	.212	1	0	0	1	0
Andrew Cabezas	3.52	2-0	3	3	0	0/0	0	15.1	11	8	6	10	11	1	1	0	.196	3	0	0	0	2
Frankie Bartow	5.23	2-0	5	0	0	0/0	1	10.1	13	6	6	6	5	1	0	1	.325	1	1	0	0	2
Evan McKendry	5.54	1-0	2	2	0	0/0	0	13.0	17	9	8	4	14	1	3	1	.340	3	0	0	1	1
	i						i															
Greg Veliz	0.00	0-0	1	0	0	0/0	0	1.0	0	0	0	0	0	0	0	0	.000	0	0	0	0	0
Cooper Hammond	1.59	1-0	5	0	0	0/0	1	5.2	3	1	1	2	5	0	0	1	.176	0	0	0	0	0
Jeremy Cook	4.50	0-0	3	О	0	0/0	0	2.0	3	2	1	4	2	1	1	0	.333	0	1	0	0	0
Chris McMahon	9.00	0-0	1	1	0	0/0	0	3.0	6	4	3	2	0	2	0	1	.375	1	0	0	0	0
Michael Mediavilla	54.00	0-0	2	0	0	0/0	0	0.2	5	4	4	2	0	1	0	0	.714	0	0	0	0	0
Totals	4.14	8-0	8	8	0	0/0	2	76.0	77	42	35	39	58	8	6	5	.266	9	2	0	2	6
Opponents	7.31	0-8	8	8	0	0/0	0	72.2	99	75	59	57	73	16	2	5	.330	4	10	2	5	3

PB - Team (4), Quinones, I. 3, Amditis, M. 1, Opp (1). Pickoffs - Team (3), Bargfeldt, J 1, Federman, D. 1, McKendry, E. 1, Opp (3).



2018 Miami Hurricanes Baseball Overall Statistics for Miami (FL) (as of May 13, 2018) (Winning Streak Sorted by Fielding pct)



Player	С	ро	а	е	fld%	dp	sba	csb	sba%	pb	ci
Isaac Quinones	40	36	4	0	1.000	0	1	1	.500	3	0
Willy Escala	35	12	23	0	1.000	4	0	0		0	0
Michael Amditis	27	24	3	0	1.000	1	1	2	.333	1	0
Dylan Cloonan	13	13	0	0	1.000	0	0	0		0	0
Hunter Tackett	11	11	0	0	1.000	0	0	0		0	0
Michael Burns	9	9	0	0	1.000	0	0	0		0	0
Tyler Paige	8	5	3	0	1.000	1	0	0		0	0
Danny Reyes	6	6	0	0	1.000	0	0	0		0	0
Tony Jenkins	5	5	0	0	1.000	0	0	0		0	0
Frankie Bartow	4	0	4	0	1.000	0	1	0	1.000	0	0
Andrew Cabezas	4	2	2	0	1.000	0	0	0		0	0
Alex Toral	3	3	0	0	1.000	0	0	0		0	0
Daniel Federman	2	0	2	0	1.000	0	0	0		0	0
Cooper Hammond	2	1	1	0	1.000	0	0	1	.000	0	0
Chris McMahon	1	1	0	0	1.000	0	0	0		0	0
Gabe Rivera	1	1	0	0	1.000	0	0	0		0	0
Raymond Gil	93	82	10	1	.989	7	0	0		0	0
Romy Gonzalez	28	5	21	2	.929	2	0	0		0	0
Freddy Zamora	37	11	22	4	.892	5	0	0		0	0
Evan McKendry	7	1	4	2	.714	0	1	1	.500	0	0
Jeb Bargfeldt	3	0	2	1	.667	0	0	1	.000	0	0
Jeremy Cook	1	0	0	1	.000	0	0	1	.000	0	0
Kam Lane	0	0	0	0	.000	0	0	0		0	0
Michael Perez	0	0	0	0	.000	0	0	0		0	0
Michael Mediavilla	0	0	0	0	.000	0	0	0		0	0
Greg Veliz	0	0	0	0	.000	0	0	0		0	0
Totals	340	228	101	11	.968	8	2	4	.333	4	0
Opponents	305	218	76	11	.964	6	16	3	.842	1	0

Hitting minimums - 8 Games 4 AB
Pitching minimums - 1 Games 1.0 IP/Game