

Scoring Summary (Final) 2010 University of Miami Football



Notre Dame vs Miami (Fla.) (Dec 31, 2010 at El Paso, Texas)

Notre Dame (8-5) vs. Miami (Fla.) (7-6)

Date: Dec 31, 2010 • Site: El Paso, Texas • Stadium: Sun Bowl

Attendance: 54021

Score by Quarters	1	2	3	4	Total
Notre Dame	14	13	3	3	33
Miami (Fla.)	0	3	0	14	17

Qtr	Time	Scoring Play	V-H
1st	11:02	ND - Michael Floyd 3 yd pass from Tommy Rees (David Ruffer kick), 6-54 3:48	7 - 0
	04:35	ND - Michael Floyd 34 yd pass from Tommy Rees (David Ruffer kick), 8-74 4:27	14 - 0
2nd	13:21	ND - Cierre Wood 34 yd run (David Ruffer kick), 1-39 0:14	21 - 0
	04:50	ND - David Ruffer 40 yd field goal, 9-51 3:30	24 - 0
	00:27	ND - David Ruffer 50 yd field goal, 9-33 1:22	27 - 0
	00:00	UM - Matt Bosher 47 yd field goal, 4-39 0:18	27 - 3
3rd	07:12	ND - David Ruffer 19 yd field goal, 15-63 6:46	30 - 3
4th	10:36	UM - Leonard Hankerson 6 yd pass from Stephen Morris (Matt Bosher kick), 7-57 1:13	30 - 10
	04:01	UM - Tommy Streeter 42 yd pass from Stephen Morris (Matt Bosher kick), 8-98 2:35	30 - 17
	01:21	ND - Nick Tausch 34 yd field goal, 8-48 2:38	33 - 17

Kickoff time: 12 p.m. • End of Game: 3:56 • Total elapsed time: 3:56

Officials: Referee: Austin, Matt; Umpire: Sowell, Brent; Linesman: Gus Morris III;

Line judge: Haddock, Mickey; Back judge: Patrick, Steven; Field judge: Washington, M.;

Side judge: Moreau, Bobby;

Temperature: 34 D • Wind: WNW 14m • Weather: Cloudy John Folmer MV Special Teams - UND (97) David Riffer, PK Jimmy Rogers, Jr. MV Lineman - UND (70) Zack Martin, LT C.M. Hendricks MV Player - UND (3) Michael Floyd, WR



Team Statistics (Final) 2010 University of Miami Football Notre Dame vs Miami (Fla.) (Dec 31, 2010 at El Paso, Texas)



	ND	UM
FIRST DOWNS	23	20
Rushing	10	5
Passing	9	15
Penalty	4	0
NET YARDS RUSHING	196	103
Rushing Attempts	48	24
Average Per Rush	4.1	4.3
Rushing Touchdowns	1	0
Yards Gained Rushing	226	104
Yards Lost Rushing	30	1
NET YARDS PASSING	201	319
Completions-Attempts-Int	15-29-0	26-40-4
Average Per Attempt	6.9	8.0
Average Per Completion	13.4	12.3
Passing Touchdowns	2	2
TOTAL OFFENSE YARDS	397	422
Total offense plays	77	64
Average Gain Per Play	5.2	6.6
Fumbles: Number-Lost	2-0	1-0
Penalties: Number-Yards	3-20	10-106
PUNTS-YARDS	4-159	4-163
Average Yards Per Punt	39.8	40.8
Net Yards Per Punt	39.8	40.2
Inside 20	3	0
50+ Yards	0	1
Touchbacks	0	0
Fair catch	0	1
KICKOFFS-YARDS	8-528	3-163
Average Yards Per Kickoff	66.0	54.3
Net Yards Per Kickoff	45.5 1	36.3
Touchbacks Punt returns: Number-Yards-TD	2-2-0	1
		2-0-0
Average Per Return Kickoff returns: Number-Yds-TD	1.0 1-34-0	0.0 7-144-0
	34.0	-
Average Per Return	4-16-0	20.6
Interceptions: Number-Yds-TD Fumble Returns: Number-Yds-TD		0-0-0
Miscellaneous Yards	0-0-0 0	0-0-0
Possession Time	37:09	21:30
1st Quarter	10:41	4:19
2nd Quarter	6:40	8:20
3rd Quarter	11:01	3:59
4th Quarter	8:47	4:52
Third-Down Conversions	9 of 20	7 of 12
Fourth-Down Conversions	1 of 1	0 of 1
Red-Zone Scores-Chances	3-4	1-1
Touchdowns	1-4	1-1
Field goals	2-4	0-1
Sacks By: Number-Yards	0-0	0-1
PAT Kicks	3-3	2-2
Field Goals	3-3 4-5	1-1
i icia Guais	4-0	1-1



Individual Statistics (Final) 2010 University of Miami Football



Notre Dame vs Miami (Fla.) (Dec 31, 2010 at El Paso, Texas)

Notre Dame

Net TD Rushing No. Gain Loss Avg Cierre Wood 6.8 12 94 13 81 1 34 Robert Hughes 27 95 0 25 14 81 3.0 Theo Riddick 8 35 3 0 32 18 4.0 Tommy Rees 2 2 2.0 2 0 0 Totals 48 226 30 196 34 4.1

Passing	C-A-I	Yds	TD	Long	Sack
Tommy Rees	15-29-0	201	2	36	0
Totals	15-29-0	201	2	36	0

Receiving	No.	Yards	TD	Long
Michael Floyd	6	109	2	36
Tyler Eifert	4	31	0	13
John Goodman	1	30	0	30
TJ Jones	1	19	0	19
Robert Hughes	1	8	0	8
Theo Riddick	1	2	0	2
Cierre Wood	1	2	0	2
Totals	15	201	2	36

Punting	No.	Yds	Avg	Long	In20	<u> 18</u>
Ben Turk	4	159	39.8	45	3	0
Totals	4	159	39.8	45	3	0

		Punt		Kickoff			Intercept		
Returns	No	Yds	Lg	No	Yds	Lg	No	Yds	Lg
John Goodman	2	2	2	0	0	0	0	0	0
Robert Blanton	0	0	0	0	0	0	1	0	0
Harrison Smith	0	0	0	0	0	0	3	16	16
Austin Collinsworth	0	0	0	1	34	34	0	0	0
Totals	2	2	2	1	34	34	4	16	16

Field goals	Qtr	Time	Dist	Result
David Ruffer	2nd	04:50	40 yards	Good
David Ruffer	2nd	00:27	50 yards	Good
David Ruffer	3rd	07:12	19 yards	Good
David Ruffer	3rd	00:39	36 yards	Missed
Nick Tausch	4th	01:21	34 yards	Good

Kickoffs	No.	Yards	Avg	TB	ОВ
Nick Tausch	1	58	58.0	0	0
David Ruffer	7	470	67 1	1	0

All-purpose	Run	Rcv	KR	PR	IR	Total
Michael Floyd	0	109	0	0	0	109
Robert Hughes	81	8	0	0	0	89
Cierre Wood	81	2	0	0	0	83
Theo Riddick	32	2	0	0	0	34

Miami (Fla.)

Rushing	No.	Gain	Loss	Net	TD	Lg	Avg
Damien Berry	9	34	0	34	0	9	3.8
Stephen Morris	4	22	0	22	0	11	5.5
Storm Johnson	2	20	0	20	0	10	10.0
Mike James	4	15	1	14	0	7	3.5
Lamar Miller	5	13	0	13	0	4	2.6
Totals	24	104	1	103	0	11	4.3

Passing	C-A-I	Yds	TD	Long	Sack
Stephen Morris	22-33-1	282	2	42	0
Jacory Harris	4-7-3	37	0	15	0
Totals	26-40-4	319	2	42	0

Receiving	No.	Yards	TD	Long
Leonard Hankerson	6	71	1	24
LaRon Byrd	4	47	0	24
Mike James	4	14	0	10
Travis Benjamin	3	44	0	15
Chase Ford	2	37	0	20
Lamar Miller	2	32	0	28
Tommy Streeter	1	42	1	42
Asante Cleveland	1	15	0	15
Storm Johnson	1	9	0	9
Damien Berry	1	4	0	4
Richard Gordon	1	4	0	4
Totals	26	319	2	42

Punting	No.	Yds	Avg	Long	In20	TB
Matt Bosher	4	163	40.8	55	0	0
Totals	4	163	40.8	55	0	

		Punt		ŀ	Cicko	ff	In	terce	pt
Returns	No	Yds	Lg	No	Yds	Lg	No	Yds	Lg
Travis Benjamin	2	0	0	1	31	31	0	0	0
Lamar Miller	0	0	0	3	47	21	0	0	0
Storm Johnson	0	0	0	1	25	25	0	0	0
Graig Cooper	0	0	0	2	41	23	0	0	0
Totals	2	<u> </u>	Λ	7	1///	31	n	<u> </u>	

Field goals	Qtr	Time	Dist	Result	
Matt Bosher	2nd	00:00	47 vards	Good	

Kickoffs	No.	Yards	Avg	TB	ОВ
Matt Bosher	3	163	54.3	1	0

All-purpose	Run	Rcv	KR	PR	IR	Total
Lamar Miller	13	32	47	0	0	92
Travis Benjamin	0	44	31	0	0	75
Leonard Hankerson	0	71	0	0	0	71
Storm Johnson	20	9	25	0	0	54

FUMBLES: Notre Dame-Robert Hughes 1-0; Theo Riddick 1-0. Miami (Fla.)-Travis Benjamin 1-0.



Drive Chart (By Team) (Final) 2010 University of Miami Football Notre Dame vs Miami (Fla.) (Dec 31, 2010 at El Paso, Texas)



			Drive	Started		Dri	ve Ended	Consum	ed
Team	Qtr	Spot	Time	Obtained	Spot	Time	How lost	PI - Yds	TOP
ND	1st	N30	15:00	Possession	N30	14:50	Kickoff	0 - 0	0:10
ND		N46	14:50	Kickoff	U00	11:02	*TOUCHDOWN	6 - 54	3:48 .
ND		N26	09:02	Punt	U00	04:35	*TOUCHDOWN	8 - 74	4:27
ND		N43	04:22	Interception	U44	02:06	Punt	6 - 13	2:16
ND	2nd	U39	13:35	Interception	U00	13:21	*TOUCHDOWN	1 - 39	0:14
ND		N46	12:47	Interception	N48	11:13	Punt	3 - 2	1:34
ND		N26	08:20	Interception	U23	04:50	*FIELD GOAL	9 - 51	3:30
ND		N34	01:49	Punt	U33	00:27	*FIELD GOAL	9 - 33	1:22
ND	3rd	N35	13:58	Punt	U02	07:12	*FIELD GOAL	15 - 63	6:46 .
ND		N50	04:54	Downs	U19	00:39	Missed FG	8 - 31	4:15 .
ND	4th	N21	13:56	Punt	N12	11:49	Punt	3 - (9)	2:07
ND		N20	10:36	Kickoff	U47	06:36	Punt	6 - 33	4:00
ND		N35	03:59	Kickoff	U17	01:21	*FIELD GOAL	8 - 48	2:38 .

	1st	2nd	3rd	4th	1st	2nd	
Notre Dame	Qtr	Qtr	Qtr	Qtr	Half	Half	Total
Time of possession	10:41	06:40	11:01	08:47	17:21	19:48	37:09
3rd down conversions	2-4	2-5	3-6	2-5	4-9	5-11	9-20
Average field position	N36	N41	N42	N25	N39	N32	N36
4th down conversions	0-0	0-0	1-1	0-0	0-0	1-1	1-1

			Drive	Started		Dri	ve Ended	Consum	ed
Team	Qtr	Spot	Time	Obtained	Spot	Time	How lost	PI - Yds	TOP
UM	1st	U22	10:54	Kickoff	U31	09:02	Punt	3 - 9	1:52
UM		U14	04:29	Kickoff	U14	04:22	Interception	1 - 0	0:07
UM		U15	02:06	Punt	N45	13:35	Interception	7 - 40	3:31
UM	2nd	U26	13:15	Kickoff	U41	12:47	Interception	2 - 15	0:28
UM		U12	11:13	Punt	N47	08:20	Interception	7 - 41	2:53
UM		U26	04:39	Kickoff	U44	01:49	Punt	6 - 18	2:50
UM		U32	00:18	Kickoff	N29	00:00	*FIELD GOAL	4 - 39	0:18
UM		U30	00:00	Possession	U30	00:00	End of half	0 - 0	0:00
UM	3rd	U20	15:00	Kickoff	U22	13:58	Punt	3 - 2	1:02
UM		U13	07:02	Kickoff	U50	04:54	Downs	7 - 37	2:08
UM		U20	00:39	Missed FG	U26	13:56	Punt	3 - 6	1:43
UM	4th	U43	11:49	Punt	N00	10:36	*TOUCHDOWN	7 - 57	1:13 .
UM		U02	06:36	Punt	N00	04:01	*TOUCHDOWN	8 - 98	2:35
UM		U33	01:13	Kickoff	N33	00:00		7 - 34	0:00

	1st	2nd	3rd	4th	1st	2nd	
Miami (Fla.)	Qtr	Qtr	Qtr	Qtr	Half	Half	Total
Time of possession	04:19	08:20	03:59	04:52	12:39	08:51	21:30
3rd down conversions	1-2	4-5	0-2	2-3	5-7	2-5	7-12
Average field position	U17	U24	U17	U22	U21	U19	U20
4th down conversions	0-0	0-0	0-1	0-0	0-0	0-1	0-1



Drive Chart (By Quarter) (Final) 2010 University of Miami Football Notre Dame vs Miami (Fla.) (Dec 31, 2010 at El Paso, Texas)



			Drive	Started		Dri	ve Ended	Consum	ed
Team	Qtr	Spot	Time	Obtained	Spot	Time	How lost	PI - Yds	TOP
ND	1st	N30	15:00	Possession	N30	14:50	Kickoff	0 - 0	0:10
ND		N46	14:50	Kickoff	U00	11:02	*TOUCHDOWN	6 - 54	3:48.
UM		U22	10:54	Kickoff	U31	09:02	Punt	3 - 9	1:52
ND		N26	09:02	Punt	U00	04:35	*TOUCHDOWN	8 - 74	4:27
UM		U14	04:29	Kickoff	U14	04:22	Interception	1 - 0	0:07
ND		N43	04:22	Interception	U44	02:06	Punt	6 - 13	2:16
UM		U15	02:06	Punt	N45	13:35	Interception	7 - 40	3:31
ND	2nd	U39	13:35	Interception	U00	13:21	*TOUCHDOWN	1 - 39	0:14
UM		U26	13:15	Kickoff	U41	12:47	Interception	2 - 15	0:28
ND		N46	12:47	Interception	N48	11:13	Punt	3 - 2	1:34
UM		U12	11:13	Punt	N47	08:20	Interception	7 - 41	2:53
ND		N26	08:20	Interception	U23	04:50	*FIELD GOAL	9 - 51	3:30
UM		U26	04:39	Kickoff	U44	01:49	Punt	6 - 18	2:50
ND		N34	01:49	Punt	U33	00:27	*FIELD GOAL	9 - 33	1:22
UM		U32	00:18	Kickoff	N29	00:00	*FIELD GOAL	4 - 39	0:18
UM		U30	00:00	Possession	U30	00:00	End of half	0 - 0	0:00
UM	3rd	U20	15:00	Kickoff	U22	13:58	Punt	3 - 2	1:02
ND		N35	13:58	Punt	U02	07:12	*FIELD GOAL	15 - 63	6:46 .
UM		U13	07:02	Kickoff	U50	04:54	Downs	7 - 37	2:08
ND		N50	04:54	Downs	U19	00:39	Missed FG	8 - 31	4:15.
UM		U20	00:39	Missed FG	U26	13:56	Punt	3 - 6	1:43
ND	4th	N21	13:56	Punt	N12	11:49	Punt	3 - (9)	2:07
UM		U43	11:49	Punt	N00	10:36	*TOUCHDOWN	7 - 57	1:13 .
ND		N20	10:36	Kickoff	U47	06:36	Punt	6 - 33	4:00
UM		U02	06:36	Punt	N00	04:01	*TOUCHDOWN	8 - 98	2:35
ND		N35	03:59	Kickoff	U17	01:21	*FIELD GOAL	8 - 48	2:38 .
UM		U33	01:13	Kickoff	N33	00:00		7 - 34	0:00 .



Defensive Statistics (Final) 2010 University of Miami Football Notre Dame vs Miami (Fla.) (Dec 31, 2010 at El Paso, Texas)



##	Notre Dame	Solo	Ast	Total	Sacks-Yds	TFL-Yds	FF	FR-Yds	Int-Yds	BrUp	Blks	QBH
12	Robert Blanton	3	6	9	-	-	-	-	1-0	-	-	-
22	Harrison Smith	6	1	7	-	-	-	-	3-16	-	-	-
4	Gary Gray	3	4	7	-	-	-	-	-	1	-	-
5A	Manti Te'o	1	5	6	-	-	-	-	-	1	-	-
17	Zeke Motta	3	1	4	-	-	-	-	-	-	-	-
56	Kerry Neal	2	2	4	-	-	-	-	-	-	-	-
58	Brian Smith	1	3	4	-	-	-	-	-	-	-	-
89	Kapron Lewis-Moore	0	4	4	-	-	-	-	-	-	-	-
45	Darius Fleming	2	1	3	-	1.0-1	-	-	-	1	-	1
54	Anthony McDonald	1	2	3	-	-	-	-	-	-	-	-
90	Ethan Johnson	0	3	3	-	-	-	-	-	-	-	-
2	Darrin Walls	2	0	2	-	-	-	-	-	-	-	-
26	Jamoris Slaughter	2	0	2	-	-	-	-	-	1	-	-
48	Dan Fox	0	2	2	-	-	-	-	-	-	-	-
55	Prince Shembo	0	2	2	-	-	-	-	-	-	-	1
29	Michael Garcia	0	2	2	-	-	-	-	-	-	-	-
94	Hafis Williams	1	0	1	-	-	-	-	-	-	-	-
86	Bennett Jackson	1	0	1	-	-	-	-	-	-	-	-
95	Ian Williams	0	1	1	-	-	-	-	-	-	-	2
44	Carlo Calabrese	0	1	1	-	-	-	-	-	-	-	-
	Sean Cwynar	0	1	1	-	-	-	-	-	-	-	-
	Austin Collinsworth	0	1	1	-	-	-	-	-	-	-	-
	Totals	28	42	70	0.0-0	1.0-1	0	0-0	4-16	4	0	4
##	Miami (Fla.)	Solo	Ast	Total	Sacks-Yds	TFL-Yds	CC	FR-Yds	Int-Yds	BrUp	Blks	QBH
		00.0			Cuono i uo		FF	FK-1U5	IIIL- I US	ыор	DIVO	QDII
44	Colin McCarthy	6	8	14	-	1.5-3	<u> </u>	-	-	<u>ыор</u> -	-	<u>QDII</u>
	Colin McCarthy Sean Spence				-		- -	- -	-		- -	- -
44 31 26	Colin McCarthy Sean Spence Ray-Ray Armstrong	6	8	14 10 8	-	1.5-3 - -	-	- - -	- - -	-	- - -	- - -
44 31 26 54	Colin McCarthy Sean Spence Ray-Ray Armstrong Micanor Regis	6 3	8 7 6 5	14 10 8 7	-	1.5-3 - - 1.0-2	-	-	- - - -	-	-	-
44 31 26 54	Colin McCarthy Sean Spence Ray-Ray Armstrong	6 3 2	8 7 6	14 10 8	-	1.5-3 - -	-	-	- - - - -	-	-	- - - - 3
44 31 26 54 35	Colin McCarthy Sean Spence Ray-Ray Armstrong Micanor Regis Olivier Vernon Marcus Forston	6 3 2 2 4 3	8 7 6 5 2 3	14 10 8 7 6	-	1.5-3 - - 1.0-2 0.5-1 3.0-11	- - -	-	- - -	- - -	- - -	-
44 31 26 54 35	Colin McCarthy Sean Spence Ray-Ray Armstrong Micanor Regis Olivier Vernon Marcus Forston JoJo Nicolas	6 3 2 2 4	8 7 6 5 2	14 10 8 7 6	- - - -	1.5-3 - - 1.0-2 0.5-1	- - -	-	- - -	- - -	- - - -	-
44 31 26 54 35 99 29 7	Colin McCarthy Sean Spence Ray-Ray Armstrong Micanor Regis Olivier Vernon Marcus Forston JoJo Nicolas Vaughn Telemaque	6 3 2 2 4 3	8 7 6 5 2 3	14 10 8 7 6	- - - - -	1.5-3 - 1.0-2 0.5-1 3.0-11 0.5-2	- - -	-	- - -	-	- - - -	-
44 31 26 54 35 99 29 7 13	Colin McCarthy Sean Spence Ray-Ray Armstrong Micanor Regis Olivier Vernon Marcus Forston JoJo Nicolas Vaughn Telemaque Ryan Hill	6 3 2 2 4 3 2 1 2	8 7 6 5 2 3 3 4 2	14 10 8 7 6 6 5 5	- - - - - -	1.5-3 - 1.0-2 0.5-1 3.0-11 0.5-2 - 1.0-3	- - - - -	-	- - -	- - - - - 1	- - - -	-
44 31 26 54 35 99 29 7 13 45	Colin McCarthy Sean Spence Ray-Ray Armstrong Micanor Regis Olivier Vernon Marcus Forston JoJo Nicolas Vaughn Telemaque Ryan Hill Ramon Buchanan	6 3 2 2 4 3 2	8 7 6 5 2 3 3 4	14 10 8 7 6 6 5	- - - - - - -	1.5-3 - 1.0-2 0.5-1 3.0-11 0.5-2	- - - - -	-	- - -	- - - - - 1	-	-
44 31 26 54 35 99 29 7 13 45	Colin McCarthy Sean Spence Ray-Ray Armstrong Micanor Regis Olivier Vernon Marcus Forston JoJo Nicolas Vaughn Telemaque Ryan Hill	6 3 2 2 4 3 2 1 2	8 7 6 5 2 3 3 4 2	14 10 8 7 6 6 5 5	- - - - - - -	1.5-3 - 1.0-2 0.5-1 3.0-11 0.5-2 - 1.0-3	- - - - - - 1	-	- - - - - -	- - - - 1 1	-	-
44 31 26 54 35 99 29 7 13 45	Colin McCarthy Sean Spence Ray-Ray Armstrong Micanor Regis Olivier Vernon Marcus Forston JoJo Nicolas Vaughn Telemaque Ryan Hill Ramon Buchanan	6 3 2 2 4 3 2 1 2	8 7 6 5 2 3 3 4 2	14 10 8 7 6 6 5 5 4	- - - - - - - -	1.5-3 - 1.0-2 0.5-1 3.0-11 0.5-2 - 1.0-3 2.5-6	- - - - - 1	-	- - - - - -	- - - - 1 1	-	-
44 31 26 54 35 99 29 7 13 45 97	Colin McCarthy Sean Spence Ray-Ray Armstrong Micanor Regis Olivier Vernon Marcus Forston JoJo Nicolas Vaughn Telemaque Ryan Hill Ramon Buchanan Adewale Ojomo	6 3 2 2 4 3 2 1 2 2	8 7 6 5 2 3 3 4 2 2 3	14 10 8 7 6 6 5 5 4 4 4 3 2	- - - - - - - - -	1.5-3 - 1.0-2 0.5-1 3.0-11 0.5-2 - 1.0-3 2.5-6	- - - - - 1 -	-	- - - - - -	- - - - 1 1		-
44 31 26 54 35 99 29 7 13 45 97 1 34 92	Colin McCarthy Sean Spence Ray-Ray Armstrong Micanor Regis Olivier Vernon Marcus Forston JoJo Nicolas Vaughn Telemaque Ryan Hill Ramon Buchanan Adewale Ojomo Brandon Harris C.J. Holton Josh Holmes	6 3 2 2 4 3 2 1 2 2 1	8 7 6 5 2 3 4 2 2 3	14 10 8 7 6 6 5 5 4 4 4 3	- - - - - - - - - -	1.5-3 - 1.0-2 0.5-1 3.0-11 0.5-2 - 1.0-3 2.5-6	- - - - - 1 - - 1	-	- - - - - - - -	- - - - 1 1 - - 2	-	-
44 31 26 54 35 99 29 7 13 45 97 1 34 92	Colin McCarthy Sean Spence Ray-Ray Armstrong Micanor Regis Olivier Vernon Marcus Forston JoJo Nicolas Vaughn Telemaque Ryan Hill Ramon Buchanan Adewale Ojomo Brandon Harris C.J. Holton	6 3 2 2 4 3 2 1 2 2 1 1	8 7 6 5 2 3 4 2 2 3 2	14 10 8 7 6 6 5 5 4 4 4 3 2	- - - - - - - - - -	1.5-3 - 1.0-2 0.5-1 3.0-11 0.5-2 - 1.0-3 2.5-6 -	- - - - - 1 - - 1	-	- - - - - - - -	- - - - 1 1 - - 2	-	-
44 31 26 54 35 99 29 7 13 45 97 1 34 92 57	Colin McCarthy Sean Spence Ray-Ray Armstrong Micanor Regis Olivier Vernon Marcus Forston JoJo Nicolas Vaughn Telemaque Ryan Hill Ramon Buchanan Adewale Ojomo Brandon Harris C.J. Holton Josh Holmes	6 3 2 2 4 3 2 1 2 2 1 1 1	8 7 6 5 2 3 4 2 2 3 2 1	14 10 8 7 6 6 5 5 4 4 4 3 2	- - - - - - - - - -	1.5-3 - 1.0-2 0.5-1 3.0-11 0.5-2 - 1.0-3 2.5-6 -	- - - - - 1 - - 1	-	- - - - - - - -	- - - - 1 1 - - 2	-	-
44 31 26 54 35 99 29 7 13 45 97 1 34 92 57 21	Colin McCarthy Sean Spence Ray-Ray Armstrong Micanor Regis Olivier Vernon Marcus Forston JoJo Nicolas Vaughn Telemaque Ryan Hill Ramon Buchanan Adewale Ojomo Brandon Harris C.J. Holton Josh Holmes Allen Bailey	6 3 2 2 4 3 2 1 2 2 1 1 1 1	8 7 6 5 2 3 4 2 2 3 2 1 1 2	14 10 8 7 6 6 5 5 4 4 4 3 2 2	- - - - - - - - - -	1.5-3 - 1.0-2 0.5-1 3.0-11 0.5-2 - 1.0-3 2.5-6 -	- - - - - 1 - - 1	-	- - - - - - - -	- - - - 1 1 - - 2	-	-
44 31 26 54 35 99 29 7 13 45 97 1 34 92 57 21 85	Colin McCarthy Sean Spence Ray-Ray Armstrong Micanor Regis Olivier Vernon Marcus Forston JoJo Nicolas Vaughn Telemaque Ryan Hill Ramon Buchanan Adewale Ojomo Brandon Harris C.J. Holton Josh Holmes Allen Bailey Brandon McGee	6 3 2 2 4 3 2 1 2 2 1 1 1 1 1 0 0	8 7 6 5 2 3 3 4 2 2 1 1 2 2	14 10 8 7 6 6 5 5 4 4 4 3 2 2 2	- - - - - - - - - - - - - - - - - - -	1.5-3 - 1.0-2 0.5-1 3.0-11 0.5-2 - 1.0-3 2.5-6 - - 1.0-1	- - - - - 1 - - 1	-	- - - - - - - -	- - - - 1 1 - - 2	-	-
444 31 26 54 35 99 29 7 13 45 97 1 34 92 57 21 85 37	Colin McCarthy Sean Spence Ray-Ray Armstrong Micanor Regis Olivier Vernon Marcus Forston JoJo Nicolas Vaughn Telemaque Ryan Hill Ramon Buchanan Adewale Ojomo Brandon Harris C.J. Holton Josh Holmes Allen Bailey Brandon McGee Leonard Hankerson	6 3 2 2 4 3 2 1 2 2 1 1 1 1 0 0	8 7 6 5 2 3 3 4 2 2 1 1 2 2 0	14 10 8 7 6 6 5 5 4 4 4 3 2 2 2 2	- - - - - - - - - - - - - - - - - - -	1.5-3 - 1.0-2 0.5-1 3.0-11 0.5-2 - 1.0-3 2.5-6 - - 1.0-1	- - - - 1 - - 1 - -	-	- - - - - - - - - - - -	1 1 2		-
444 31 26 54 35 99 29 7 13 45 97 1 34 92 57 21 85 37 93	Colin McCarthy Sean Spence Ray-Ray Armstrong Micanor Regis Olivier Vernon Marcus Forston JoJo Nicolas Vaughn Telemaque Ryan Hill Ramon Buchanan Adewale Ojomo Brandon Harris C.J. Holton Josh Holmes Allen Bailey Brandon McGee Leonard Hankerson Jared Campbell	6 3 2 2 4 3 2 1 2 2 1 1 1 1 0 0	8 7 6 5 2 3 3 4 2 2 1 1 2 2 0 0	14 10 8 7 6 6 5 5 4 4 4 3 2 2 2 2 1		1.5-3 - 1.0-2 0.5-1 3.0-11 0.5-2 - 1.0-3 2.5-6 - - 1.0-1	- - - - 1 - - 1 - -		- - - - - - - - - - - - -	- - - - 1 1 1 - - 2 - - -		-
444 31 26 54 35 99 29 7 13 45 97 1 34 92 57 21 85 37 93 25	Colin McCarthy Sean Spence Ray-Ray Armstrong Micanor Regis Olivier Vernon Marcus Forston JoJo Nicolas Vaughn Telemaque Ryan Hill Ramon Buchanan Adewale Ojomo Brandon Harris C.J. Holton Josh Holmes Allen Bailey Brandon McGee Leonard Hankerson Jared Campbell Luther Robinson	6 3 2 2 4 3 2 1 2 2 1 1 1 1 0 0	8 7 6 5 2 3 3 4 2 2 1 1 2 2 0 0	14 10 8 7 6 6 5 5 4 4 4 3 2 2 2 2 1 1		1.5-3 - 1.0-2 0.5-1 3.0-11 0.5-2 - 1.0-3 2.5-6 - - 1.0-1 - 1.0-1	- - - - 1 - - 1 - -	- - - - - - - - - - - - - - - - - - -	- - - - - - - - - - - - - -	- - - - 1 1 1 - - 2 - - - - 1		-
444 31 26 54 35 99 29 7 13 45 97 1 34 92 57 21 85 37 93 25 48	Colin McCarthy Sean Spence Ray-Ray Armstrong Micanor Regis Olivier Vernon Marcus Forston JoJo Nicolas Vaughn Telemaque Ryan Hill Ramon Buchanan Adewale Ojomo Brandon Harris C.J. Holton Josh Holmes Allen Bailey Brandon McGee Leonard Hankerson Jared Campbell Luther Robinson Matt Bosher	6 3 2 2 4 3 2 1 1 2 2 1 1 1 0 0 1 1	8 7 6 5 2 3 3 4 2 2 1 1 2 0 0	14 10 8 7 6 6 5 5 4 4 4 3 2 2 2 2 1 1		1.5-3 1.0-2 0.5-1 3.0-11 0.5-2 - 1.0-3 2.5-6 1.0-1 1.0-1 -	- - - - 1 - - 1 - - - - -		- - - - - - - - - - - - - - - - - - -	- - - - 1 1 1 - - 2 - - - - 1		-
444 31 26 54 35 99 29 7 13 45 97 1 34 92 57 21 85 37 93 25 48	Colin McCarthy Sean Spence Ray-Ray Armstrong Micanor Regis Olivier Vernon Marcus Forston JoJo Nicolas Vaughn Telemaque Ryan Hill Ramon Buchanan Adewale Ojomo Brandon Harris C.J. Holton Josh Holmes Allen Bailey Brandon McGee Leonard Hankerson Jared Campbell Luther Robinson Matt Bosher Andrew Smith	6 3 2 2 4 3 2 1 1 2 2 1 1 1 1 0 0	8 7 6 5 2 3 3 4 2 2 1 1 2 0 0 0	14 10 8 7 6 6 5 5 4 4 4 3 2 2 2 2 1 1 1		1.5-3 1.0-2 0.5-1 3.0-11 0.5-2 - 1.0-3 2.5-6 1.0-1 1.0-1 1.0-1	1		- - - - - - - - - - - - - - - - - - -	- - - - 1 1 1 - - - 2 - - - - 1		-
444 31 26 54 35 99 7 13 45 97 1 34 92 57 21 85 37 93 25 48 20	Colin McCarthy Sean Spence Ray-Ray Armstrong Micanor Regis Olivier Vernon Marcus Forston JoJo Nicolas Vaughn Telemaque Ryan Hill Ramon Buchanan Adewale Ojomo Brandon Harris C.J. Holton Josh Holmes Allen Bailey Brandon McGee Leonard Hankerson Jared Campbell Luther Robinson Matt Bosher Andrew Smith Damien Berry	6 3 2 2 4 3 2 1 1 2 2 1 1 1 1 0 0 0	8 7 6 5 2 3 3 4 2 2 1 1 2 0 0 0 0	14 10 8 7 6 6 5 5 4 4 4 3 2 2 2 2 1 1 1		1.5-3 1.0-2 0.5-1 3.0-11 0.5-2 - 1.0-3 2.5-6 1.0-1 1.0-1 1.0-1	1		- - - - - - - - - - - - - - - - - - -	1 1 1 - - 2 - - - 1 1		-



Quickie Statistics (1st quarter)
Notre Dame vs Miami (Fla.) (Dec 31, 2010 at El Paso, Texas)



	ND	UM
Score	14	0
FIRST DOWNS	7	1
RUSHES-YARDS (NET)	12-41	5-28
PASSING YDS (NET)	85	7
Passes Att-Comp-Int	8-6-0	3-2-1
TOTAL OFFENSE PLAYS-YARDS	20-126	8-35
Fumble Returns-Yards	0-0	0-0
Punt Returns-Yards	0-0	0-0
Kickoff Returns-Yards	1-34	2-32
Interception Returns-Yards	1-0	0-0
Punts (Number-Avg)	1-29.0	1-43.0
Fumbles-Lost	0-0	0-0
Penalties-Yards	3-20	4-40
Possession Time	10:55	04:05
Third-Down Conversions	2 of 4	1 of 2
Fourth-Down Conversions	0 of 0	0 of 0

Notre Dame				Miami (Fla.)						
Rushing	No. Gain L	oss Net TI	D Lg Avg	Rushing	No. (Gain Lo	ss N	let TD	Lg	Avg
Robert Hughes	7 20	2 18	0 14 2.6	Damien Berry	3	18	0	18 0	9	6.0
Theo Riddick	3 15	0 15	0 7 5.0	Mike James	1	7	0	7 0	7	7.0
Cierre Wood	2 8	0 8	0 6 4.0	Lamar Miller	1	3	0	3 0	3	3.0
Passing	C-A-I		ong Sack	Passing	C-A		Yds	TD Lo	ng S	Sack
Tommy Rees	6-8-0	85 2	36 0	Jacory Harris	2-3	3-1	7	0	4	0
Receiving	No. Yard	s TD Loi	ng	Receiving	No.	Yards	TD	Long	l.	
Michael Floyd	4 8	1 2	36	Richard Gordon	1	4	. 0		Ī	
Theo Riddick	1	2 0	2	LaRon Byrd	1	3	0	3	3	
Tyler Eifert	1	2 0	2							
Punting	No. Yds	Avg Long	In20 TB	Punting	No.	Yds	Avg	Long	In20	ТВ
Ben Turk	1 29	29.0 29	1 0	Matt Bosher	1	43	43.0	43	0	0
Punt Returns	No. Yard	s TD Lor	ng	Punt Returns	No.	Yards	TD	Long	-	
Kick Returns	No. Yard	s TD Lor	ng	Kick Returns	No.	Yards	TD	Long	_	
Austin Collinsworth	1 34	4 0 3	34	Lamar Miller	1	14	0	14	-	
				Graig Cooper	1	18	0	18		
Tackles	UA-A Tot	al Sacks	TFL	Tackles	UA-A	Tota	ıl S	acks	TFL	
Bennett Jackson	1-0	1 0.0	0.0	Colin McCarthy	1-3		4	0.0	0.0	_
Darrin Walls	1-0	1 0.0	0.0	Ray-Ray Armstrong	1-3		4	0.0	0.0	
Robert Blanton	1-0	1 0.0	0.0	Sean Spence	1-2		3	0.0	0.0	
Zeke Motta	1-0	1 0.0	0.0	Micanor Regis	0-3		3	0.0	0.5	
Qtr Time	Scoring Play								V-H	
1st 11:02	ND - Michael F	loyd 3 yd pas	s from Tommy I	Rees (David Ruffer kick),	6-54 3:	:56			7 - 0)
04:35				Rees (David Ruffer kick					14 -	0
		-	•							



Play-by-Play Summary (1st quarter)

Notre Dame vs Miami (Fla.) (Dec 31, 2010 at El Paso, Texas)



Miami Captains: 25, 57, 85 UND Captains: 58, 33, 95, 59

Miami wins toss. Defer. Defend north goal.

1-10 ND 30 Change of possession, UM ball on UM30, 1st and 10.

0 plays, 0 yards, 0:10

Bosher, M. kickoff 58 yards to the ND12, COLLINSWORTH return 34 yards to the ND46 (Bosher, M.).

NOTRE	DAME drive sta	art at 14:50.	
1-10	ND 46	HUGHES rush for loss of 2 yards to the ND44 (Regis, M.; Vernon, O.).	
2-12	ND 44	HUGHES rush for 5 yards to the ND49 (Hill, R.), PENALTY UM offside defense (Vernon, O.) 5 yards to the ND49, NO PLAY.	
2-7	ND 49	REES pass incomplete to FLOYD, PENALTY ND false start (84) 4 yards to the ND45, NO PLAY.	
2-11	ND 45	HUGHES rush for 1 yard to the ND46 (Regis, M.;Holton, C.J.).	
3-10	ND 46	REES pass complete to EIFERT for loss of 1 yard to the ND45, PENALTY ND ineligible	
		downfield on pass 6 yards to the ND40, NO PLAY.	
3-16	ND 40	Timeout Notre Dame, clock 12:35.	
3-16	ND 40	REES pass complete to FLOYD for 36 yards to the UM24, 1ST DOWN ND (Spence, S.;Van Dyke,	P1
		D.).	
1-10	UM 24	WOOD, C. rush for 6 yards to the UM18 (McCarthy, C.).	
2-4	UM 18	REES deep pass incomplete to FLOYD, PENALTY UM pass interference (Hill, R.) 15 yards to	X2
		the UM3, 1ST DOWN ND, NO PLAY.	
1-G	UM 03	HUGHES rush over right tackle for no gain to the UM3 (Nicolas, J.;McCarthy, C.).	
2-G	UM 03	REES sideline pass complete to FLOYD for 3 yards to the UM0, TOUCHDOWN, clock 11:02.	
1-G	UM 03	RUFFER kick attempt good.	

Notre Dame 7, Miami (Fla.) 0

6 plays, 54 yards, 3:56

RUFFER kickoff 66 yards to the UM4, Cooper, G. return 18 yards to the UM22 (BLANTON).

MIAMI (FLA.) drive start at 10:54.

1-10	UM 22	Harris, J. sideline pass complete to Byrd, L. for 3 yards to the UM25 (WALLS).
2-7	UM 25	PENALTY UM false start (Gordon, R.) 5 yards to the UM20.
2-12	UM 20	James, M. rush over left tackle for 7 yards to the UM27 (MOTTA).
3-5	UM 27	Harris, J. ST pass complete to Gordon, R. for 4 yards to the UM31.
4-1	UM 31	Bosher, M. punt 43 yards to the ND26, fair catch by GOODMAN.
		3 plays, 9 yards, 1:52

NOTRE DAME drive start at 09:02.

1-10	ND 26	HUGHES rush up middle for 2 yards to the ND28 (Ojomo, A.;Telemaque, V.).	
2-8	ND 28	RIDDICK rush up middle for 7 yards to the ND35 (Hill, R.;McCarthy, C.).	
3-1	ND 35	3rd and 1.	
3-1	ND 35	RIDDICK rush over right guard for 6 yards to the ND41, 1ST DOWN ND (Armstrong, R.).	R3
1-10	ND 41	HUGHES rush up middle for 2 yards to the ND43 (Smith, A.;Holmes, J.).	
2-8	ND 43	HUGHES rush right for 14 yards to the UM43, 1ST DOWN ND (McGee, B.;Armstrong, R.).	R4
1-10	UM 43	WOOD, C. rush up middle for 5 yards to the UM38, PENALTY ND holding 10 yards to the ND47,	
		NO PLAY.	
1-20	ND 47	RIDDICK rush up middle for 2 yards to the ND49 (Vernon, O.).	
2-18	ND 49	REES slant pass complete to RIDDICK for 2 yards to the UM49 (Forston, M.;Harris, B.),	X5
		PENALTY UM face mask 15 yards to the UM34, 1ST DOWN ND.	
1-10	UM 34	1st and 10.	
1-10	UM 34	REES deep pass complete to FLOYD for 34 yards to the UM0, 1ST DOWN ND, TOUCHDOWN, clock	P6
		04:35, RUFFER kick attempt good.	

Notre Dame 14, Miami (Fla.) 0

8 plays, 74 yards, 4:33

RUFFER kickoff 70 yards to the UM0, Miller, L. return 14 yards to the UM14 (JACKSON).

MIAMI (FLA.) drive start at 04:29.

1-10 UM 14 Harris, J. deep pass intercepted by BLANTON at the ND43, BLANTON return 0 yards to the ND43.

1 play, 0 yards, 0:07

NOTRE DAME drive start at 04:22.

1-10	ND 43	WOOD, C. rush over left guard for 2 yards to the ND45 (Armstrong, R.;Bailey, A.).	
2-8	ND 45	REES crossing pass complete to FLOYD for 8 yards to the UM47, 1ST DOWN ND (Spence, S.).	P7
1-10	UM 47	HUGHES rush over right guard for 1 yard to the UM46 (McCarthy, C.,Regis, M.).	
2-9	UM 46	REES sideline pass complete to EIFERT for 2 yards to the UM44 (Spence, S.;Armstrong, R.).	
3-7	UM 44	REES sideline pass incomplete to EIFERT.	
4-7	UM 44	3rd and 8.	
3-8	UM 44	REES sideline pass incomplete to JONES, TJ.	
4-8	UM 44	TURK punt 29 yards to the UM15.	
		6 plays, 13 yards, 2:16	

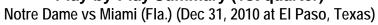
MIAMI (FLA.) drive start at 02:06.

1-10	UM 15	Berry, D.	. rush up	middle for 2	2 vards to the UM17.

Berry, D. rush over left tackle for 7 yards to the UM24 (TE'O;NEAL). UM 17



Play-by-Play Summary (1st quarter)





3-1 UM 24 1-10 UM 33 Berry, D. rush over left tackle for 9 yards to the UM33, 1ST DOWN UM (SMITH, H.).

R1

Miller, L. rush up middle for 3 yards to the UM36 (LEWIS-MOORE; JOHNSON). END OF 1st QUARTER: Notre Dame 14, Miami (Fla.) 0

		Time		1st D	owns		Conve	rsions			
Quarter Summary	Score	Poss	R	Р	Х	T	3rd	4th	Rushing	Passing	Penalties
Notre Dame	14	10:55	2	3	2	7	2-4	0-0	12-41	6-8-0-85	3-20
Miami (Fla.)	0	04:05	1	0	0	1	0-1	0-0	5-28	2-3-1-7	4-40



Quickie Statistics (Halftime) Notre Dame vs Miami (Fla.) (Dec 31, 2010 at El Paso, Texas)



	ND	UM
Score	27	3
FIRST DOWNS	14	8
RUSHES-YARDS (NET)	22-115	15-62
PASSING YDS (NET)	116	105
Passes Att-Comp-Int	18-9-0	14-8-4
TOTAL OFFENSE PLAYS-YARDS	40-231	29-167
Fumble Returns-Yards	0-0	0-0
Punt Returns-Yards	0-0	1-0
Kickoff Returns-Yards	1-34	5-111
Interception Returns-Yards	4-16	0-0
Punts (Number-Avg)	2-34.5	2-32.5
Fumbles-Lost	0-0	1-0
Penalties-Yards	3-20	7-75
Possession Time	18:01	11:59
Third-Down Conversions	4 of 9	5 of 7
Fourth-Down Conversions	0 of 0	0 of 0

Ν	О	tr	e	D	a	n	1e
---	---	----	---	---	---	---	----

Avg 12.2 Rushing Cierre Wood No. Gain Loss Net TD Robert Hughes 3.1 Theo Riddick 3.8 Tommy Rees 2.0

Passing	C-A-I	Yds	TD	Long	Sack
Tommy Rees	9-18-0	116	2	36	0

Receiving	No.	Yards	TD	Long
Michael Floyd	5	99	2	36
Tyler Eifert	2	7	0	5
Robert Hughes	1	8	0	8
Theo Riddick	1	2	Λ	2

Punting	No.	Yds	Avg	Long	In20	TB
Ben Turk	2	69	34.5	40	2	0

Punt Returns	No.	Yards	TD	Long

Kick Returns	No.	Yards	TD	Long
Austin Collinsworth	1	34	0	34

lackies	UA-A	ıotaı	Sacks	IFL
Manti Te'o	1-5	6	0.0	0.0
Robert Blanton	2-2	4	0.0	0.0
Gary Gray	1-2	3	0.0	0.0
Kapron Lewis-Moore	0-3	3	0.0	0.0

Miami (Fla.)

Rushing	No.	Gain	Loss	Net	TD	Lg	Avg
Damien Berry	6	25	0	25	0	9	4.2
Mike James	3	15	0	15	0	7	5.0
Lamar Miller	4	13	0	13	0	4	3.2
Stephen Morris	2	9	0	9	0	5	4.5

Passing	C-A-I	Yds	TD	Long	Sack
Jacory Harris	4-7-3	37	0	15	0
Stephen Morris	4-7-1	68	0	24	0

Receiving	No.	Yards	TD	Long
Travis Benjamin	2	30	0	15
Leonard Hankerson	2	29	0	24
LaRon Byrd	2	27	0	24
Asante Cleveland	1	15	0	15

Punting	No.	Yds	Avg	Long	In20	TB
Mott Bochor	2	65	22.5	12	0	

Punt Returns	No.	Yards	TD	Long
Travis Benjamin	1	0	0	0

Kick Returns	No.	Yards	TD	Long
Graig Cooper	2	41	0	23
Travis Reniamin	1	31	Λ	31

Tackles	UA-A	Total	Sacks	TFL
Colin McCarthy	3-5	8	0.0	0.0
Sean Spence	3-4	7	0.0	0.0
Ray-Ray Armstrong	1-5	6	0.0	0.0
Micanor Regis	1-3	4	0.0	0.5

Time	Scoring Play	V-H
11:02	ND - Michael Floyd 3 yd pass from Tommy Rees (David Ruffer kick), 6-54 3:56	7 - 0
04:35	ND - Michael Floyd 34 yd pass from Tommy Rees (David Ruffer kick), 8-74 4:33	14 - 0
13:21	ND - Cierre Wood 34 yd run (David Ruffer kick), 1-39 0:20	21 - 0
04:50	ND - David Ruffer 40 yd field goal, 9-51 3:41	24 - 0
00:27	ND - David Ruffer 50 yd field goal, 9-33 1:31	27 - 0
00:00	UM - Matt Bosher 47 yd field goal, 4-39 0:18	27 - 3
1 1 C	1:02 04:35 3:21 04:50 00:27	1:02 ND - Michael Floyd 3 yd pass from Tommy Rees (David Ruffer kick), 6-54 3:56 14:35 ND - Michael Floyd 34 yd pass from Tommy Rees (David Ruffer kick), 8-74 4:33 3:21 ND - Cierre Wood 34 yd run (David Ruffer kick), 1-39 0:20 14:50 ND - David Ruffer 40 yd field goal, 9-51 3:41 10:27 ND - David Ruffer 50 yd field goal, 9-33 1:31



Play-by-Play Summary (2nd quarter)
Notre Dame vs Miami (Fla.) (Dec 31, 2010 at El Paso, Texas)



	2-7	UM 36	Start of 2nd quarter, clock 15:00.	
	2-7	UM 36	Miller, L. rush over left tackle for 4 yards to the UM40 (GRAY, G.;SMITH, H.).	_
	3-3	UM 40	Harris, J. ST pass complete to Cleveland, A. for 15 yards to the ND45, 1ST DOWN UM	P2
	1-10	ND 45	(MOTTA). Harris, J. pass intercepted by SMITH, H. at the ND30, SMITH, H. return 16 yards to the	X2
	1-10	ND 45	ND46 (Hankerson, L.), PENALTY UM face mask 15 yards to the UM39, 1ST DOWN ND, 1st and 10,	Λ2
			ND ball on UM39.	
			7 plays, 40 yards, 3:31	
			art at 13:35.	
1-10) UM	39	REES deep pass incomplete to FLOYD, PENALTY UM offside defense 5 yards to the UM34, NO	
1-5	UM	24	PLAY. WOOD, C. rush right for 34 yards to the UM0, 1ST DOWN ND, TOUCHDOWN, clock 13:21, RUFFER	R9
1-5	Olvi	34	kick attempt good.	K9
			Notre Dame 21, Miami (Fla.) 0	
			1 play, 39 yards, 0:20	
			RUFFER kickoff 69 yards to the UM1, Johnson, S. return 25 yards to the UM26 (GARCIA;FOX).	
MIAMI			rt at 13:15.	DO.
	1-10	UM 26	Harris, J. sideline pass complete to Benjamin, T. for 15 yards to the UM41, 1ST DOWN UM (BLANTON).	P3
	1-10	UM 41	Harris, J. pass intercepted by SMITH, H. at the ND46, SMITH, H. return 0 yards to the	
	1 10	OW TI	ND46.	
			2 plays, 15 yards, 0:28	
NOTRE	E DAM	E drive st	art at 12:47.	
) ND		RIDDICK rush over right tackle for no gain to the ND46 (McCarthy, C.).	
) ND		WOOD, C. rush over right guard for 2 yards to the ND48 (Spence, S.;Hill, R.).	
3-8	ND	-	REES sideline pass incomplete to EIFERT, QB hurry by Vernon, O	
4-8	ND	48	TURK punt 40 yards to the UM12, Benjamin, T. return 0 yards to the UM12, fumble by	
			Benjamin, T. recovered by UM Benjamin, T. at UM12. 3 plays, 2 yards, 1:34	
MIAMI	(FLA.)	drive sta	rt at 11:13.	
		UM 12	Morris, S. at QB for Miami (Fla.).	
	1-10	UM 12	Miller, L. rush over right guard for 4 yards to the UM16 (SMITH, B.;JOHNSON).	
	2-6	UM 16	Miller, L. rush over right guard for 2 yards to the UM18 (TE'O;JOHNSON).	
	3-4	UM 18	Morris, S. slant pass complete to Hankerson, L. for 5 yards to the UM23, 1ST DOWN UM	P4
			(TE'O;BLANTON).	
	1-10	UM 23	Morris, S. rush right for 4 yards to the UM27 (FLEMING).	
	2-6	UM 27	James, M. rush over left guard for 2 yards to the UM29 (TE'O;LEWIS-MOORE).	DE
	3-4	UM 29	Morris, S. deep pass complete to Byrd, L. for 24 yards to the ND47, 1ST DOWN UM (GRAY, G.).	P5
	1-10	ND 47	Morris, S. pass intercepted by SMITH, H. at the ND26, SMITH, H. return 0 yards to the	
			ND26.	
			7 plays, 41 yards, 2:53	
_			art at 08:20.	
) ND		HUGHES rush up middle for 2 yards to the ND28 (Ojomo, A.;Spence, S.).	
2-8	ND		REES sideline pass incomplete to FLOYD.	
3-8	ND		Timeout Notre Dame, clock 07:39.	V11
3-8	ND	20	REES middle pass complete to FLOYD for 18 yards to the ND46, 1ST DOWN ND (McGee, B.;Telemaque, V.), PENALTY UM roughing passer 15 yards to the UM39, 1ST DOWN ND.	X11
1-10) UM	39	1st and 10.	
1-10			HUGHES rush up middle for 5 yards to the UM34 (Spence, S.).	
2-5	UM		HUGHES rush over left guard for 6 yards to the UM28, 1ST DOWN ND (McCarthy, C.;Armstrong,	R12
			R.).	
1-10) UM	28	REES deep pass incomplete to FLOYD, QB hurry by Vernon, O	
2-10			HUGHES rush up middle for loss of 3 yards to the UM31 (Buchanan, R.).	
	3 UM		REES SW pass complete to HUGHES for 8 yards to the UM23 (Regis, M.).	
4-5	UM	23	RUFFER field goal attempt from 40 GOOD, clock 04:50.	
			Notre Dame 24, Miami (Fla.) 0	
			9 plays, 51 yards, 3:41 RUFFER kickoff 67 yards to the UM3, Cooper, G. return 23 yards to the UM26 (SLAUGHTER).	
MIAMI	(FLA.)	drive sta	rt at 04:39.	
		UM 26	Berry, D. rush over left tackle for 6 yards to the UM32 (CWYNAR;LEWIS-MOORE).	
	2-4	UM 32	Berry, D. rush over left guard for 1 yard to the UM33 (TE'O;SMITH, B.).	
	3-3	UM 33	Morris, S. rush right for 5 yards to the UM38, 1ST DOWN UM (TE'O).	R6
	1-10	UM 38	Morris, S. sideline pass incomplete to James, M	
	2-10	UM 38	Berry, D. rush up middle for no gain to the UM38 (FLEMING;GRAY, G.).	
	3-10	UM 38	James, M. rush over left guard for 6 yards to the UM44 (SHEMBO;BLANTON).	
	4-4	UM 44	Bosher, M. punt 22 yards to the ND34, out-of-bounds.	

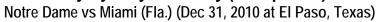
6 plays, 18 yards, 2:50



1-G

UM 30

Play-by-Play Summary (2nd quarter)





	1-10	ND 34	REES crossing pass incomplete to EIFERT.	
	2-10	ND 34	HUGHES rush up middle for 9 yards to the ND43 (Hill, R.).	
	3-1	ND 43	REES rush over left guard for 2 yards to the ND45, 1ST DOWN ND (McCarthy, C.).	R13
	1-10	ND 45	REES deep pass incomplete to EIFERT (Telemaque, V.).	
	2-10	ND 45	WOOD, C. rush over left tackle for 17 yards to the UM38, 1ST DOWN ND (Spence, S.).	R14
	1-10	UM 38	REES slant pass complete to EIFERT for 5 yards to the UM33 (McCarthy, C.;Armstrong, R.).	
	2-5	UM 33	Timeout Notre Dame, clock 00:42.	
	2-5	UM 33	REES sideline pass incomplete to FLOYD (Harris, B.).	
	3-5	UM 33	REES sideline pass incomplete to FLOYD, QB hurry by Vernon, O	
_	4-5	UM 33	RUFFER field goal attempt from 50 GOOD, clock 00:27.	
L			Notre Dame 27, Miami (Fla.) 0	
			9 plays, 33 yards, 1:31	
			RUFFER kickoff 69 yards to the UM1, Benjamin, T. return 31 yards to the UM32 (SLAUGHTER).	
N	IIAMI (F	LA.) drive sta	rrt at 00:18.	
	1	-10 UM 32	Morris, S. crossing pass complete to Hankerson, L. for 24 yards to the ND44, 1ST DOWN UM (NEAL).	P7
	1	-10 ND 44	Timeout Miami (Fla.), clock 00:10.	
	1	-10 ND 44	Morris, S. sideline pass incomplete to Byrd, L., dropped pass, QB hurry by WILLIAMS, I	
	2	2-10 ND 44	Morris, S. sideline pass complete to Benjamin, T. for 15 yards to the ND29, 1ST DOWN UM.	P8

1-10 ND 29 Bosher, M. field goal attempt from 47 GOOD, clock 00:00.

Notre Dame 27, Miami (Fla.) 3

Change of possession, ND ball on ND30, 1st and 10. 4 plays, 39 yards, 0:18

End of half, clock 00:00. End of half, clock 15:00.

END OF 2nd QUARTER: Notre Dame 27, Miami (Fla.) 3

		Time		1st Downs Conversions							
Quarter Summary	Score	Poss	R	Р	Х	Т	3rd	4th	Rushing	Passing	Penalties
Notre Dame	13	07:06	4	1	2	7	2-5	0-0	10-74	3-10-0-31	0-0
Miami (Fla.)	3	07:54	1	6	0	7	4-5	0-0	10-34	6-11-3-98	3-35



Quickie Statistics (3rd quarter)
Notre Dame vs Miami (Fla.) (Dec 31, 2010 at El Paso, Texas)



	ND	UM
Score	30	3
FIRST DOWNS	20	10
RUSHES-YARDS (NET)	35-173	22-88
PASSING YDS (NET)	152	121
Passes Att-Comp-Int	26-13-0	19-10-4
TOTAL OFFENSE PLAYS-YARDS	61-325	41-209
Fumble Returns-Yards	0-0	0-0
Punt Returns-Yards	1-0	1-0
Kickoff Returns-Yards	1-34	6-123
Interception Returns-Yards	4-16	0-0
Punts (Number-Avg)	2-34.5	3-36.0
Fumbles-Lost	2-0	1-0
Penalties-Yards	3-20	8-85
Possession Time	29:12	15:48
Third-Down Conversions	7 of 15	5 of 9
Fourth-Down Conversions	1 of 1	0 of 1

Ν	О	tr	e	D	a	n	1e
---	---	----	---	---	---	---	----

Rushing Robert Hughes Avg No. Gain Loss Net TD 3.4 Cierre Wood 9.6 Theo Riddick 5.5 Tommy Rees 2.0

Passing	C-A-I	Yds	TD	Long	Sack
Tommy Rees	13-26-0	152	2	36	0

Receiving	No.	Yards	TD	Long
Michael Floyd	6	109	2	36
Tyler Eifert	4	31	0	13
Robert Hughes	1	8	0	8
Cierre Wood	1	2	Λ	2

Punting	No.	Yds	Avg	Long	In20	ТВ
Ron Turk	2	60	315	40	2	

Punt Returns	No.	Yards	TD	Long
John Goodman	1	0	0	0

Kick Returns	No.	Yards	TD	Long
Austin Collineworth	1	3/1		3/1

Tackles	UA-A	Total	Sacks	TFL
Manti Te'o	1-5	6	0.0	0.0
Robert Blanton	2-3	5	0.0	0.0
Harrison Smith	3-1	4	0.0	0.0
Kerry Neal	2-2	4	0.0	0.0

Miami (Fla.)

Rushing	No.	Gain	Loss	Net	TD	Lg	Avg
Damien Berry	8	30	0	30	0	9	3.8
Storm Johnson	2	20	0	20	0	10	10.0
Mike James	4	15	1	14	0	7	3.5
Lamar Miller	5	13	0	13	0	4	2.6

Passing	C-A-I	Yds	TD	Long	Sack
Stephen Morris	6-12-1	84	0	24	0
Jacory Harris	4-7-3	37	0	15	0

Receiving	No.	Yards	TD	Long
Leonard Hankerson	3	36	0	24
Travis Benjamin	2	30	0	15
LaRon Byrd	2	27	0	24
Asante Cleveland	1	15	0	15

Punting	No.	Yds	Avg	Long	ln20	TB
Matt Bosher	3	108	36.0	43	0	0

Punt Returns	No.	Yards	TD	Long
Travis Reniamin	1	0	0	

Kick Returns	No.	Yards	TD	Long
Lamar Miller	2	26	0	14
Graig Cooper	2	41	0	23

Tackles	UA-A	Total	Sacks	TFL
Colin McCarthy	4-7	11	0.0	0.5
Sean Spence	3-5	8	0.0	0.0
Ray-Ray Armstrong	2-6	8	0.0	0.0
Micanor Regis	2-4	6	0.0	0.5

Qtr	Time	Scoring Play	V-H
1st	11:02	ND - Michael Floyd 3 yd pass from Tommy Rees (David Ruffer kick), 6-54 3:56	7 - 0
	04:35	ND - Michael Floyd 34 yd pass from Tommy Rees (David Ruffer kick), 8-74 4:33	14 - 0
2nd	13:21	ND - Cierre Wood 34 yd run (David Ruffer kick), 1-39 0:20	21 - 0
	04:50	ND - David Ruffer 40 yd field goal, 9-51 3:41	24 - 0
	00:27	ND - David Ruffer 50 yd field goal, 9-33 1:31	27 - 0
	00:00	UM - Matt Bosher 47 yd field goal, 4-39 0:18	27 - 3
3rd	07:12	ND - David Ruffer 19 yd field goal, 15-63 6:56	30 - 3



Play-by-Play Summary (3rd quarter)

Notre Dame vs Miami (Fla.) (Dec 31, 2010 at El Paso, Texas)



R9 R10

Start of 3rd quarter, clock 15:00, ND ball on ND30. RUFFER kickoff 70 yards to the UM0, touchback.

1-10 UM 20 Morris, S. sideline pass incomplete to Hankerson, L. (GRAY, G.).

MIAMI (FLA.) drive start at 15:00.

2-10 UM 20 Berry, D. rush right for 2 yards to the UM22 (NEAL).

3-8 UM 22 Morris, S. ST pass incomplete to Hankerson, L., QB hurry by SHEMBO (TE'O).

4-8 UM 22 Bosher, M. punt 43 yards to the ND35, GOODMAN return 0 yards to the ND35.

3 plays, 2 yards, 1:02

NOTRE DAME drive start at 13:58.

1-10	ND 35	HUGHES rush right for 25 yards to the UM40, fumble forced by Harris, B., fumble by HUGHES	R15
		recovered by ND HUGHES at UM40, 1ST DOWN ND, out-of-bounds.	
1-10	UM 40	WOOD, C. rush up middle for 7 yards to the UM33 (Berry, D.;McCarthy, C.).	
2-3	UM 33	REES deep pass incomplete to FLOYD (Nicolas, J.).	
3-3	UM 33	REES crossing pass complete to WOOD, C. for 2 yards to the UM31 (McCarthy, C.).	
4-1	UM 31	HUGHES rush up middle for 2 yards to the UM29, 1ST DOWN ND (Spence, S.;Forston, M.).	R16
1-10	UM 29	HUGHES rush over left guard for 3 yards to the UM26 (Regis, M.).	
2-7	UM 26	REES crossing pass incomplete to FLOYD (Campbell, J.).	
3-7	UM 26	Timeout Notre Dame, clock 11:27.	
3-7	UM 26	REES slant pass complete to FLOYD for 10 yards to the UM16, 1ST DOWN ND (Campbell, J.).	P17
1-10	UM 16	REES deep pass incomplete to FLOYD.	
2-10	UM 16	RIDDICK at QB for Notre Dame.	
2-10	UM 16	RIDDICK rush up middle for 1 yard to the UM15, fumble forced by Telemaque, V., fumble by	
		RIDDICK recovered by ND MARTIN at UM16.	
3-10	UM 16	REES at QB for Notre Dame.	
3-10	UM 16	REES sideline pass complete to EIFERT for 13 yards to the UM3, 1ST DOWN ND (Armstrong,	P18
		R.;Vernon, O.).	
1-G	UM 03	HUGHES rush over right guard for 2 yards to the UM1 (Bailey, A.;Telemaque, V.).	
2-G	UM 01	HUGHES rush up middle for no gain to the UM1 (Forston, M.;Regis, M.).	
3-G	UM 01	HUGHES rush over right guard for loss of 1 yard to the UM2 (Buchanan, R.;McCarthy, C.).	
<u>4-G</u>	UM 02	RUFFER field goal attempt from 19 GOOD, clock 07:12, PENALTY UM offside declined.	
		Notre Dame 30 Miami (Fla) 3	

Notre Dame 30, Miami (Fla.) 3

15 plays, 63 yards, 6:56

RUFFER kickoff 59 yards to the UM11, Miller, L. return 12 yards to the UM23 $\,$

(COLLINSWORTH;BLANTON), PENALTY UM illegal block 10 yards to the UM13, 1st and 10, UM ball on UM13.

MIAMI (FLA.) drive start at 07:02.

1-10	UM 13	Johnson, S. rush over left guard for 10 yards to the UM23, 1ST DOWN UM (SMITH, B.;NEAL).
1-10	UM 23	Morris, S. SW pass complete to Johnson, S. for 9 yards to the UM32 (MOTTA).
2-1	UM 32	Johnson, S. rush over right guard for 10 yards to the UM42, 1ST DOWN UM (SMITH, H.).
1-10	UM 42	Morris, S. rush left for 2 yards to the UM44 (McDONALD).
2-8	UM 44	Morris, S. sideline pass complete to Hankerson, L. for 7 yards to the ND49 (SMITH, H.).
3-1	ND 49	Miller, L. rush over right guard for no gain to the ND49 (WILLIAMS, H.).
4-1	ND 49	James, M. rush up middle for loss of 1 yard to the 50 yardline (FLEMING).
		7 plays, 37 yards, 2:08

NOTRE DAME drive start at 04:54.

DAME arive St	art at 04:54.	
ND 50	RIDDICK rush right for 18 yards to the UM32, 1ST DOWN ND (Nicolas, J.).	R19
UM 32	HUGHES rush up middle for 3 yards to the UM29 (Buchanan, R.;Ojomo, A.).	
UM 29	WOOD, C. rush over left guard for loss of 1 yard to the UM30 (Holmes, J.).	
UM 30	REES crossing pass complete to EIFERT for 11 yards to the UM19, 1ST DOWN ND (Armstrong,	P20
	R.).	
UM 19	HUGHES rush right for loss of 4 yards to the UM23 (Forston, M.).	
UM 23	HUGHES rush up middle for 4 yards to the UM19 (Vernon, O.).	
UM 19	REES slant pass incomplete to RIDDICK.	
UM 19	RUFFER field goal attempt from 36 MISSED - wide right, spot at UM20, clock 00:39.	
	8 plays, 31 yards, 4:15	
	ND 50 UM 32 UM 29 UM 30 UM 19 UM 23 UM 19	UM 32 HUGHES rush up middle for 3 yards to the UM29 (Buchanan, R.;Ojomo, Á.). UM 29 WOOD, C. rush over left guard for loss of 1 yard to the UM30 (Holmes, J.). REES crossing pass complete to EIFERT for 11 yards to the UM19, 1ST DOWN ND (Armstrong, R.). UM 19 HUGHES rush right for loss of 4 yards to the UM23 (Forston, M.). HUGHES rush up middle for 4 yards to the UM19 (Vernon, O.). UM 19 REES slant pass incomplete to RIDDICK. UM 19 RUFFER field goal attempt from 36 MISSED - wide right, spot at UM20, clock 00:39.

MIAMI (FLA.) drive start at 00:39.

1-10 UM 20 Morris, S. deep pass incomplete to Benjamin, T..

P-10 UM 20 Berry, D. rush over left guard for 3 yards to the UM23 (SMITH, B.).

END OF 3rd QUARTER: Notre Dame 30, Miami (Fla.) 3

		Time		1st D	owns		Conve	rsions			
Quarter Summary	Score	Poss	R	Р	Х	Т	3rd	4th	Rushing	Passing	Penalties
Notre Dame	3	11:11	3	3	0	6	3-6	1-1	13-58	4-8-0-36	0-0
Miami (Fla.)	0	03:49	2	0	0	2	0-2	0-1	7-26	2-5-0-16	1-10



Quickie Statistics (Final) Notre Dame vs Miami (Fla.) (Dec 31, 2010 at El Paso, Texas)



	ND	UM
Score	33	17
FIRST DOWNS	23	20
RUSHES-YARDS (NET)	48-196	24-103
PASSING YDS (NET)	201	319
Passes Att-Comp-Int	29-15-0	40-26-4
TOTAL OFFENSE PLAYS-YARDS	77-397	64-422
Fumble Returns-Yards	0-0	0-0
Punt Returns-Yards	2-2	2-0
Kickoff Returns-Yards	1-34	7-144
Interception Returns-Yards	4-16	0-0
Punts (Number-Avg)	4-39.8	4-40.8
Fumbles-Lost	2-0	1-0
Penalties-Yards	3-20	10-106
Possession Time	37:09	21:30
Third-Down Conversions	9 of 20	7 of 12
Fourth-Down Conversions	1 of 1	0 of 1
Red-Zone Scores-Chances	3-4	1-1

ı	ı	~4	re	П	_	m	_
ı	v	n	re	- 1 1	а	m	е

Rushing	No.	Gain	Loss	Net	TD	Lg	Avg
Cierre Wood	12	94	13	81	1	34	6.8
Robert Hughes	27	95	14	81	0	25	3.0
Theo Riddick	8	35	3	32	0	18	4.0
Tommy Rees	1	2	0	2	0	2	2.0

Passing	C-A-I	Yds	TD	Long	Sack
Tommy Rees	15-29-0	201	2	36	0

Receiving	No.	Yards	TD	Long
Michael Floyd	6	109	2	36
Tyler Eifert	4	31	0	13
John Goodman	1	30	0	30
TJ Jones	1	19	0	19

Punting	No.	Yds	Avg	Long	In20	TB
Ben Turk	4	159	39.8	45	3	0

Punt Returns	No.	Yards	TD	Long
John Goodman	2	2	0	2

Kick Returns	No.	Yards	TD	Long
Austin Collinsworth	1	34	0	34

Miami	(Fla.)
Duchin	~

Rushing	No.	Gain	Loss	Net	TD	Lg	Avg
Damien Berry	9	34	0	34	0	9	3.8
Stephen Morris	4	22	0	22	0	11	5.5
Storm Johnson	2	20	0	20	0	10	10.0
Mike James	4	15	1	14	0	7	3.5

Passing	C-A-I	Yds	TD	Long	Sack
Stephen Morris	22-33-1	282	2	42	0
Jacory Harris	4-7-3	37	0	15	0

Receiving	No.	Yards	TD	Long
Leonard Hankerson	6	71	1	24
LaRon Byrd	4	47	0	24
Mike James	4	14	0	10
Travis Benjamin	3	44	0	15

Punting	No.	Yds	Avg	Long	In20	TB
Matt Bosher	4	163	40.8	55	0	0

Punt Returns	No.	Yards	TD	Long
Travis Benjamin	2	0	0	0

Kick Returns	No.	Yards	TD	Long
Lamar Miller	3	47	0	21
Graig Cooper	2	41	0	23

Tackles	UA-A	Total	Sacks	TFL
Robert Blanton	3-6	9	0.0	0.0
Harrison Smith	6-1	7	0.0	0.0
Gary Gray	3-4	7	0.0	0.0
Manti Te'o	1-5	6	0.0	0.0

Tackles	UA-A	Total	Sacks	TFL
Colin McCarthy	6-8	14	0.0	1.5
Sean Spence	3-7	10	0.0	0.0
Ray-Ray Armstrong	2-6	8	0.0	0.0
Micanor Regis	2-5	7	0.0	1.0

Qtr	Time	Scoring Play	V-H
1st	11:02	ND - Michael Floyd 3 yd pass from Tommy Rees (David Ruffer kick), 6-54 3:48	7 - 0
	04:35	ND - Michael Floyd 34 yd pass from Tommy Rees (David Ruffer kick), 8-74 4:27	14 - 0
2nd	13:21	ND - Cierre Wood 34 yd run (David Ruffer kick), 1-39 0:14	21 - 0
	04:50	ND - David Ruffer 40 yd field goal, 9-51 3:30	24 - 0
	00:27	ND - David Ruffer 50 yd field goal, 9-33 1:22	27 - 0
	00:00	UM - Matt Bosher 47 yd field goal, 4-39 0:18	27 - 3
3rd	07:12	ND - David Ruffer 19 yd field goal, 15-63 6:46	30 - 3
4th	10:36	UM - Leonard Hankerson 6 yd pass from Stephen Morris (Matt Bosher kick), 7-57 1:13	30 - 10
	04:01	UM - Tommy Streeter 42 yd pass from Stephen Morris (Matt Bosher kick), 8-98 2:35	30 - 17
	01:21	ND - Nick Tausch 34 yd field goal, 8-48 2:38	33 - 17



Play-by-Play Summary (4th quarter)
Notre Dame vs Miami (Fla.) (Dec 31, 2010 at El Paso, Texas)

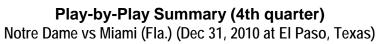


2-8 3-11 3-11		19 22	RIDDICK rush over left tackle for loss of 3 yards to the UM22 (Nicolas, J.;Regis, M.). REES at QB for Notre Dame. HUGHES rush over right guard for 5 yards to the UM17 (Nicolas, J.;Spence, S.).	
2-8	UM	19		
			PIDDICK rush over left tackle for loss of 3 yards to the LIM22 (Nicolas, L. Pagis, M.)	
2-8	1 18 4	19	RIDDICK at QB for Notre Dame.	
2-8	UM		Timeout Miami (Fla.), clock 02:30.	
1-10			RIDDICK rush over left guard for 2 yards to the UM19 (Ojomo, A.).	
1-10			WOOD, C. rush over right guard for 26 yards to the UM21, 1ST DOWN ND (Vernon, O.).	R23
			B.;Telemaque, V.).	
3-11	ND	34	REES sideline pass complete to JONES, TJ for 19 yards to the UM47, 1ST DOWN ND (Harris,	P22
2-8	ND		WOOD, C. rush right for loss of 3 yards to the ND34 (Hill, R.).	
2-8	ND		Timeout Miami (Fla.), clock 03:52.	
2-8	ND		Timeout Miami (Fla.), clock 03:52.	
1-10			HUGHES rush over left guard for 2 yards to the ND37 (McCarthy, C.:Spence, S.).	
NOTRE	DAM	E drive st	art at 03:59.	
			8 plays, 98 yards, 2:37 Bosher, M. kickoff 35 yards to the ND35, downed.	
			Notre Dame 30, Miami (Fla.) 17	
			TOUCHDOWN, clock 04:01, Bosher, M. kick attempt good.	
	2-6	ND 42	Morris, S. deep pass complete to Streeter, T. for 42 yards to the ND0, 1ST DOWN UM,	P17
		ND 46	Morris, S. SW pass complete to Miller, L. for 4 yards to the ND42 (GRAY, G.;WILLIAMS, I.).	
	1-10	UM 37	Morris, S. ST pass complete to Ford, C. for 17 yards to the ND46, 1ST DOWN UM (SMITH, H.).	P16
	-		(WALLS).	
	2-9	UM 17	Morris, S. sideline pass complete to Ford, C. for 20 yards to the UM37, 1ST DOWN UM	P15
	1-10	UM 16	Morris, S. SW pass complete to James, M. for 1 yard to the UM17 (CALABRESE;GRAY, G.).	
	3-6	UM 06	Morris, S. crossing pass complete to James, M. for 10 yards to the UM16, 1ST DOWN UM (GRAY, G.).	P14
		UM 02	Berry, D. rush over right guard for 4 yards to the UM6 (BLANTON;McDONALD).	54.
		UM 02	Morris, S. sideline pass incomplete to Hankerson, L. (FLEMING).	
			rt at 06:36.	
			6 plays, 33 yards, 4:00	
	UM		TURK punt 45 yards to the UM2, Benjamin, T. return 0 yards to the UM2 (BLANTON).	
	UM		REES sideline pass incomplete to JONES, TJ (Harris, B.).	
2-8	UM		HUGHES rush over left guard for loss of 3 yards to the UM47 (Forston, M.).	
1-10	UM	46	HUGHES rush up middle for 2 yards to the UM44 (Vernon, O.).	
3-0	טאו	4	C.).	FZI
2-5 3-6	ND ND	_	HUGHES rush up middle for loss of 1 yard to the ND24 (Robinson, L.). REES crossing pass complete to GOODMAN for 30 yards to the UM46, 1ST DOWN ND (McCarthy,	P21
	ND ND		HUGHES rush right for 5 yards to the ND25 (Nicolas, J.).	
			art at 10:36. HIGHES ruch right for 5 yards to the ND35 (Nicolas II)	
Ne===			Bosher, M. kickoff 70 yards to the ND0, touchback.	
			7 plays, 57 yards, 1:13	
			Notre Dame 30, Miami (Fla.) 10	
	1-G	ND 03	Bosher, M. kick attempt good.	
		.,5 00	clock 10:36.	
	1-G 2-G	ND 06	Morris, S. pass incomplete to Byrd, L. (SLAUGHTER). Morris, S. crossing pass complete to Hankerson, L. for 6 yards to the ND0, TOUCHDOWN,	
	1-10 1-G	ND 17 ND 06	Morris, S. rush right for 11 yards to the ND6, 1ST DOWN UM (SMITH, H.). Morris, S. pass incomplete to Byrd, L. (SLAUGHTER).	R13
	1 10	ND 47	out-of-bounds. Marria, S. rush right for 11 yards to the NDS 1ST DOWN LIM (SMITH, H.)	D40
	2-10	ND 29	Morris, S. sideline pass complete to Byrd, L. for 12 yards to the ND17, 1ST DOWN UM,	P12
		ND 29	Morris, S. crossing pass incomplete to Johnson, S., dropped pass, QB hurry by FLEMING.	
	. •		(SMITH, H.).	
		UM 43	Morris, S. screen pass complete to Miller, L. for 28 yards to the ND29, 1ST DOWN UM	P11
		UM 43	Morris, S. crossing pass incomplete to Miller, L., QB hurry by WILLIAMS, I	
МІДМІ /	FΙΔΊ	drive eta	s plays, minus 9 yards, 2:07	
4-19	ND	12	TURK punt 45 yards to the UM43. 3 plays, minus 9 yards, 2:07	
	ND		WOOD, C. rush draw play for loss of 3 yards to the ND12 (McCarthy, C.).	
	ND		WOOD, C. rush over right tackle for loss of 4 yards to the ND15 (Forston, M.).	
	ND		WOOD, C. rush right for loss of 2 yards to the ND19 (Buchanan, R.).	
NOTRE	DAM	E drive st	art at 13:56.	
		0 20	3 plays, 6 yards, 1:43	
	3- <i>1</i> 4-4	UM 26	Bosher, M. punt 55 yards to the ND19, GOODMAN return 2 yards to the ND21 (Holton, C.J.).	
	3-7 3-7	UM 23	Start of 4th quarter, clock 15:00. Morris, S. SW pass complete to James, M. for 3 yards to the UM26 (SHEMBO;BLANTON).	
	3-7	UM 23	Start of 4th quarter, clock 15:00	

Notre Dame 33, Miami (Fla.) 17 8 plays, 48 yards, 2:46

TAUSCH kickoff 58 yards to the UM12, Miller, L. return 21 yards to the UM33 (GARCIA;FOX).







1-10	UM 33	Morris, S. SW pass complete to James, M. for no gain to the UM33 (McDONALD;LEWIS-MOORE).	
2-10	UM 33	Morris, S. ST pass complete to Byrd, L. for 8 yards to the UM41 (GRAY, G.).	
3-2	UM 41	Morris, S. sideline pass complete to Hankerson, L. for 5 yards to the UM46, 1ST DOWN UM.	P18
1-10	UM 46	Morris, S. crossing pass complete to Hankerson, L. for 24 yards to the ND30, 1ST DOWN UM (MOTTA;BLANTON), PENALTY ND holding declined.	P19
1-10	ND 30	Morris, S. crossing pass complete to Berry, D. for 4 yards to the ND26, out-of-bounds.	
2-6	ND 26	Morris, S. sideline pass complete to Benjamin, T. for 14 yards to the ND12, 1ST DOWN UM, out-of-bounds.	P20
1-10	ND 12	Morris, S. sacked for loss of 16 yards to the ND28 (SHEMBO), PENALTY UM intentional grounding (Morris, S.) 16 yards to the ND28, NO PLAY.	
2-26	ND 28	PENALTY UM offside 5 yards to the ND33.	
2-31	ND 33	Morris, S. SP pass incomplete to Streeter, T	
		7 1/212 24 12 14 2 2 2	

7 plays, 34 yards, 0:00 Notre Dame 33, Miami (Fla.) 17

		Time		1st D	owns		Conve	rsions			
Quarter Summary	Score	Poss	R	Р	Х	Т	3rd	4th	Rushing	Passing	Penalties
Notre Dame	3	08:53	1	2	0	3	2-5	0-0	13-23	2-3-0-49	0-0
Miami (Fla.)	14	04:54	1	9	0	10	2-3	0-0	2-15	16-21-0-198	2-21



Box Score (Final) 2010 University of Miami Football



Notre Dame vs Miami (Fla.) (Dec 31, 2010 at El Paso, Texas)

Score by Quarters	1	2	3	4	Total
Notre Dame	14	13	3	3	33
Miami (Fla.)	0	3	0	14	17

Qtr	Time	Scoring play
1st	11:02	ND - Michael Floyd 3 yd pass from Tommy Rees (David Ruffer kick), 6-54 3:48
	04:35	ND - Michael Floyd 34 yd pass from Tommy Rees (David Ruffer kick), 8-74 4:27
2nd	13:21	ND - Cierre Wood 34 yd run (David Ruffer kick), 1-39 0:14
	04:50	ND - David Ruffer 40 yd field goal, 9-51 3:30
	00:27	ND - David Ruffer 50 yd field goal, 9-33 1:22
	00:00	UM - Matt Bosher 47 yd field goal, 4-39 0:18
3rd	07:12	ND - David Ruffer 19 yd field goal, 15-63 6:46
4th	10:36	UM - Leonard Hankerson 6 yd pass from Stephen Morris (Matt Bosher kick), 7-57 1:13
	04:01	UM - Tommy Streeter 42 yd pass from Stephen Morris (Matt Bosher kick), 8-98 2:35
	01:21	ND - Nick Tausch 34 vd field goal, 8-48 2:38

	ND	UM
FIRST DOWNS	23	20
RUSHES-YARDS (NET)	48-196	24-103
PASSING YDS (NET)	201	319
Passes Att-Comp-Int	29-15-0	40-26-4
TOTAL OFFENSE PLAYS-YARDS	77-397	64-422
Fumble Returns-Yards	0-0	0-0
Punt Returns-Yards	2-2	2-0
Kickoff Returns-Yards	1-34	7-144
Interception Returns-Yards	4-16	0-0
Punts (Number-Avg)	4-39.8	4-40.8
Fumbles-Lost	2-0	1-0
Penalties-Yards	3-20	10-106
Possession Time	37:09	21:30
Third-Down Conversions	9 of 20	7 of 12
Fourth-Down Conversions	1 of 1	0 of 1
Red-Zone Scores-Chances	3-4	1-1
Sacks By: Number-Yards	0-0	0-0

RUSHING: Notre Dame-Cierre Wood 12-81; Robert Hughes 27-81; Theo Riddick 8-32; Tommy Rees 1-2. Miami (Fla.)-Damien Berry 9-34; Stephen Morris 4-22; Storm Johnson 2-20; Mike James 4-14; Lamar Miller 5-13.

PASSING: Notre Dame-Tommy Rees 15-29-0-201. Miami (Fla.)-Stephen Morris 22-33-1-282; Jacory Harris 4-7-3-37.

RECEIVING: Notre Dame-Michael Floyd 6-109; Tyler Eifert 4-31; John Goodman 1-30; TJ Jones 1-19; Robert Hughes 1-8; Theo Riddick 1-2; Cierre Wood 1-2. Miami (Fla.)-Leonard Hankerson 6-71; LaRon Byrd 4-47; Mike James 4-14; Travis Benjamin 3-44; Chase Ford 2-37; Lamar Miller 2-32; Tommy Streeter 1-42; Asante Cleveland 1-15; Storm Johnson 1-9; Damien Berry 1-4; Richard Gordon 1-4.

INTERCEPTIONS: Notre Dame-Harrison Smith 3-16; Robert Blanton 1-0. Miami (Fla.)-None.

FUMBLES: Notre Dame-Robert Hughes 1-0; Theo Riddick 1-0. Miami (Fla.)-Travis Benjamin 1-0.

Notre Dame (8-5) vs. Miami (Fla.) (7-6)

Date: Dec 31, 2010 • Site: El Paso, Texas • Stadium: Sun Bowl

Attendance: 54021

Kickoff time: 12 p.m. • End of Game: 3:56 • Total elapsed time: 3:56

Officials: Referee: Austin, Matt; Umpire: Sowell, Brent; Linesman: Gus Morris III;

Line judge: Haddock, Mickey; Back judge: Patrick, Steven; Field judge: Washington, M.;

Side judge: Moreau, Bobby;

Temperature: 34 D • Wind: WNW 14m • Weather: Cloudy John Folmer MV Special Teams - UND (97) David Riffer, PK Jimmy Rogers, Jr. MV Lineman - UND (70) Zack Martin, LT C.M. Hendricks MV Player - UND (3) Michael Floyd, WR SACKS (UA-A): Notre Dame-None. Miami (Fla.)-None.

TACKLES (UA-A): Notre Dame-Robert Blanton 3-6; Harrison Smith 6-1; Gary Gray 3-4; Manti Te'o 1-5; Zeke Motta 3-1; Kerry Neal 2-2; Brian Smith 1-3; Kapron Lewis-Moore 0-4; Darius Fleming 2-1; Anthony McDonald 1-2; Ethan Johnson 0-3; Darrin Walls 2-0; Jamoris Slaughter 2-0; Prince Shembo 0-2; Michael Garcia 0-2; Dan Fox 0-2; Bennett Jackson 1-0; Hafis Williams 1-0; Sean Cwynar 0-1; Carlo Calabrese 0-1; lan Williams 0-1; Austin Collinsworth 0-1. Miami (Fla.)-Colin McCarthy 6-8; Sean Spence 3-7; Ray-Ray Armstrong 2-6; Micanor Regis 2-5; Olivier Vernon 4-2; Marcus Forston 3-3; JoJo Nicolas 2-3; Vaughn Telemaque 1-4; Ramon Buchanan 2-2; Ryan Hill 2-2; Adewale Ojomo 1-3; Brandon Harris 1-2; Josh Holmes 1-1; C.J. Holton 1-1; Brandon McGee 0-2; Allen Bailey 0-2; Leonard Hankerson 1-0; Luther Robinson 1-0; Jared Campbell 1-0; Matt Bosher 1-0; DeMarcus Van Dyke 0-1; Andrew Smith 0-1; Damien Berry 0-1.

Game Starters:

Notre Dame

Miami (Fla.)

Pos	##	OFFENSE	Pos	##	OFFENSE
WR	7	TJ Jones	WR	3	Travis Benjamin
WR	6	Theo Riddick	WR	47	LaRon Byrd
LT	70	Zack Martin	LT	74	Orlando Franklin
LG	59	Chris Stewart	С	63	Tyler Horn
С	52	Braxston Cave	RG	72	Brandon Washington
RG	78	Trevor Robinson	RG	66	Harland Gunn
RT	75	Taylor Dever	RT	78	Jermaine Johnson
TE	80	Tyler Eifert	WR	85	Leonard Hankerson
WR	3	Michael Floyd	QB	12	Jacory Harris
QB	13	Tommy Rees	HB	5	Mike James
RB	33	Robert Hughes	WR	83	Kendal Thompkins
Pos	##	DEFENSE	Pos	##	DEFENSE
Pos DE	## 90	DEFENSE Ethan Johnson	Pos LE	## 57	DEFENSE Allen Bailey
DE	90	Ethan Johnson	LE	57	Allen Bailey
DE NG	90 95	Ethan Johnson Ian Williams	LE LT	57 54	Allen Bailey Micanor Regis
DE NG DE	90 95 89	Ethan Johnson Ian Williams Kapron Lewis-Moore	LE LT RT	57 54 99	Allen Bailey Micanor Regis Marcus Forston
DE NG DE OLB	90 95 89 45	Ethan Johnson Ian Williams Kapron Lewis-Moore Darius Fleming	LE LT RT RE	57 54 99 35	Allen Bailey Micanor Regis Marcus Forston Olivier Vernon
DE NG DE OLB ILB	90 95 89 45 58	Ethan Johnson Ian Williams Kapron Lewis-Moore Darius Fleming Brian Smith	LE LT RT RE MLB	57 54 99 35 45	Allen Bailey Micanor Regis Marcus Forston Olivier Vernon Ramon Buchanan
DE NG DE OLB ILB ILB	90 95 89 45 58 5A	Ethan Johnson lan Williams Kapron Lewis-Moore Darius Fleming Brian Smith Manti Te'o	LE LT RT RE MLB WLB	57 54 99 35 45 31	Allen Bailey Micanor Regis Marcus Forston Olivier Vernon Ramon Buchanan Sean Spence
DE NG DE OLB ILB ILB OLB CB S	90 95 89 45 58 5A 56	Ethan Johnson lan Williams Kapron Lewis-Moore Darius Fleming Brian Smith Manti Te'o Kerry Neal	LE LT RT RE MLB WLB LCB	57 54 99 35 45 31 13	Allen Bailey Micanor Regis Marcus Forston Olivier Vernon Ramon Buchanan Sean Spence Ryan Hill
DE NG DE OLB ILB ILB OLB CB	90 95 89 45 58 5A 56 2	Ethan Johnson Ian Williams Kapron Lewis-Moore Darius Fleming Brian Smith Manti Te'o Kerry Neal Darrin Walls	LE LT RT RE MLB WLB LCB LCB	57 54 99 35 45 31 13 8	Allen Bailey Micanor Regis Marcus Forston Olivier Vernon Ramon Buchanan Sean Spence Ryan Hill DeMarcus Van Dyke

Notre Dame: 1B-Danny Spond, 2A-Patrick Coughlin, 9A-Kona Schwenke, 12-Robert Blanton, 20-Cierre Wood, 26-Jamoris Slaughter, 28-Austin Collinsworth, 29-Michael Garcia, 35-Ben Turk, 36-David Posluszny, 40-Nick Tausch, 41-Bobby Burger, 44-Carlo Calabrese, 46-Steve Filer, 48-Dan Fox, 50-Ryan Kavanagh, 54-Anthony McDonald, 55-Prince Shembo, 57-Mike Golic, Jr., 60-Jordan Cowart, 66-Chris Watt, 73-Lane Clelland, 76-Andrew Nuss, 77-Matt Romine, 81-John Goodman, 83-Mike Ragone, 86-Bennett Jackson, 87-Daniel Smith, 94-Hafis Williams, 97-David Ruffer, 98-Sean Cwynar.

Miami (Fla.): 2-Graig Cooper, 6-Lamar Miller, 9-Chase Ford, 16-Spencer Whipple, 17-Stephen Morris, 20-Damien Berry, 21-Brandon McGee, 23-Eduardo Clements, 24-Storm Johnson, 25-Matt Bosher, 26-Ray-Ray Armstrong, 28-Nathan Gholston, 30-Patrick Hill, 32-Lee Chambers, 33-Maurice Hagens, 34-C.J. Holton, 36-Kylan Robinson, 37-Jared Campbell, 38-Cory Nelms, 39-Tyrone Cornileus, 44-Colin McCarthy, 48-Andrew Smith, 58-Jordan Futch, 60-Chris Ivory, 65-Brandon Linder, 77-Seantrel Henderson, 82-Asante Cleveland, 84-Richard Gordon, 86-Tommy Streeter, 88-Billy Sanders, 92-Josh Holmes, 93-Luther Robinson, 94-Kelvin Cain, 97-Adewale Ojomo.



Participation Report (Final) 2010 University of Miami Football



Notre Dame vs Miami (Fla.) (Dec 31, 2010 at El Paso, Texas)

Notre Dame

Miami (Fla.)

Pos	##	OFFENSE	Pos	##	OFFENSE
WR	7	TJ Jones	WR	3	Travis Benjamin
WR	6	Theo Riddick	WR	47	LaRon Byrd
LT	70	Zack Martin	LT	74	Orlando Franklin
LG	59	Chris Stewart	С	63	Tyler Horn
С	52	Braxston Cave	RG	72	Brandon Washington
RG	78	Trevor Robinson	RG	66	Harland Gunn
RT	75	Taylor Dever	RT	78	Jermaine Johnson
TE	80	Tyler Eifert	WR	85	Leonard Hankerson
WR	3	Michael Floyd	QB	12	Jacory Harris
QB	13	Tommy Rees	HB	5	Mike James
RB	33	Robert Hughes	WR	83	Kendal Thompkins
Pos	##	DEFENSE	Pos	##	DEFENSE
DE	90	Ethan Johnson	LE	57	Allen Bailey
NG	95	lan Williams	LT	54	Micanor Regis
DE	89	Kapron Lewis-Moore	RT	99	Marcus Forston
α				00	
OLB	45	Darius Fleming	RE	35	Olivier Vernon
ILB	45 58	Darius Fleming Brian Smith			
		•	RE	35	Olivier Vernon
ILB	58	Brian Smith	RE MLB	35 45	Olivier Vernon Ramon Buchanan
ILB ILB	58 5A	Brian Smith Manti Te'o	RE MLB WLB	35 45 31	Olivier Vernon Ramon Buchanan Sean Spence
ILB ILB OLB	58 5A 56	Brian Smith Manti Te'o Kerry Neal	RE MLB WLB LCB	35 45 31 13	Olivier Vernon Ramon Buchanan Sean Spence Ryan Hill
ILB ILB OLB CB	58 5A 56 2	Brian Smith Manti Te'o Kerry Neal Darrin Walls	RE MLB WLB LCB LCB	35 45 31 13 8	Olivier Vernon Ramon Buchanan Sean Spence Ryan Hill DeMarcus Van Dyke
ILB ILB	58 5A	Brian Smith Manti Te'o	RE MLB WLB	35 45 31	Olivier Vernon Ramon Buchanan Sean Spence

Notre Dame: 1B-Danny Spond, 2A-Patrick Coughlin, 9A-Kona Schwenke, 12-Robert Blanton, 20-Cierre Wood, 26-Jamoris Slaughter, 28-Austin Collinsworth, 29-Michael Garcia, 35-Ben Turk, 36-David Posluszny, 40-Nick Tausch, 41-Bobby Burger, 44-Carlo Calabrese, 46-Steve Filer, 48-Dan Fox, 50-Ryan Kavanagh, 54-Anthony McDonald, 55-Prince Shembo, 57-Mike Golic, Jr., 60-Jordan Cowart, 66-Chris Watt, 73-Lane Clelland, 76-Andrew Nuss, 77-Matt Romine, 81-John Goodman, 83-Mike Ragone, 86-Bennett Jackson, 87-Daniel Smith, 94-Hafis Williams, 97-David Ruffer, 98-Sean Cwynar.

Miami (Fla.): 2-Graig Cooper, 6-Lamar Miller, 9-Chase Ford, 16-Spencer Whipple, 17-Stephen Morris, 20-Damien Berry, 21-Brandon McGee, 23-Eduardo Clements, 24-Storm Johnson, 25-Matt Bosher, 26-Ray-Ray Armstrong, 28-Nathan Gholston, 30-Patrick Hill, 32-Lee Chambers, 33-Maurice Hagens, 34-C.J. Holton, 36-Kylan Robinson, 37-Jared Campbell, 38-Cory Nelms, 39-Tyrone Cornileus, 44-Colin McCarthy, 48-Andrew Smith, 58-Jordan Futch, 60-Chris Ivory, 65-Brandon Linder, 77-Seantrel Henderson, 82-Asante Cleveland, 84-Richard Gordon, 86-Tommy Streeter, 88-Billy Sanders, 92-Josh Holmes, 93-Luther Robinson, 94-Kelvin Cain, 97-Adewale Ojomo.