

2014-15 @MIAMIWBB GAME NOTES

Miami Athletic Communications • 5821 San Amaro Drive • Coral Gables, FL 33146 • HurricaneSports.com Assistant Director of Communications: Alex Schwartz • Email: alexschwartz@miami.edu • Phone: 609-802-3674/305-284-3249 Twitter: @MiamiWBB | Instagram: @MiamiWBB | Facebook: /MiamiWBB | Tumblr: uwomenshoops.tumblr.com

TURNOVER MARGIN

Miami has a turnover margin of +5.5, which ranks third in the ACC as well as No. 26 in the NCAA (through 2/4). +5.5

#WHYNOTUS

The Hurricanes are one of just six (6) ACC teams with under 6 seven losses, 15-plus wins and fewer than four ACC defeats.

STEALS

The Hurricanes are second in the ACC with 10.6 steals a 10.6 game (through 2/4). Miami has recorded double-digit steals 11 times, with 17-plus steals on five occassions.

CAREER DAY

Erykah Davenport set career highs in points (13), field goals made (six) and offensive rebounds (six) at Pittsburgh. She had eight total boards and tied her career best with two blocks.

BACK HOME

The Hurricanes' game against the Hokies is their first home contest in 15 days and lone home game in a span of 24 days. 15

With Miami's next victory, the Hurricanes will match their total from 2013-14, when they finished the season **16**-15. 16

MARGIN OF VICTORY

The Hurricanes have not only won 15 of their first 21 games, but the 15 wins have come by an average of 20.5 points per game, with 12 victories by 12-plus points and six by over 20.

SCORING DEFENSE

OPPONENT

Miami is holding opponents to just 57.2 points per game. That is good for the third best mark in the Atlantic Coast Conference (through 2/4).

2014-15 SCHEDULE

DATE

Nov. 6	NOVA SOUTHEASTERN (exh.)	W, 69-42
Nov. 14	OAKLAND	W, 66-53
Nov. 17	at Middle Tennessee	L, 53-48 (ASN)
Nov. 21	UNF	W, 81-53
Nov. 25	ARIZONA STATE (RV/RV)	L, 65-61
Nov. 28	ILLINOIS STATE #	W, 95-44
Nov. 29	TULSA#	W, 69-57
Dec. 4	WISCONSIN!	W, 66-54
Dec. 6	JACKSONVILLE	W, 65-36
Dec. 13	COPPIN STATE	W, 70-54
Dec. 18	vs. UCLA ^	Ŵ, 74-67
Dec. 19	at Tulane ^ (/RV)	L, 70-65
Dec. 28	FLORIDA A&M ~	W, 83-47
Dec. 29	LSU ~	W, 76-71
Jan. 4	BOSTON COLLEGE *	W, 74-53
Jan. 8	NOTRE DAME * (4/4)	W, 78-63 (ESPN3)
Jan. 11	at Virginia Tech *	W, 62-45
Jan. 15	CLEMSON *	W, 79-42 (ESPN3)
Jan. 18	at Duke * (16/14)	L, 68-53 (RSN)
Jan. 21	VIRGINIA *	W, 67-58 (ESPN3)
Jan. 25	at Louisville * (4/4)	L, 68-55 (RSN)
Feb. 1	at Pittsburgh *	L, 81-66 (ESPN3)
Feb. 5	VIRGINIA TECH *	7:00 p.m.
Feb. 8	at Florida State * (9/8)	2:00 p.m. (ESPN3)
Feb. 12	at Syracuse	7:00 p.m.
Feb. 15	GEÓRGIA TECH *	3:00 p.m. (RSN)
Feb. 19	at NC State *	7:00 p.m.
Feb. 22	NORTH CAROLINA *	3:00 p.m. (RSN)
Feb. 26	at Wake Forest *	7:00 p.m.
March 1	FLORIDA STATE *	3:00 p.m. <i>(RSN)</i>
March 4	ACC Tournament (Greensboro, N.C)
BOLD CAPS dend	otes home game, played at the BankUnited	Center in Coral Gables, Fla.

BOLD CAPS denotes home game, played at the BankUnited Center in Coral Gables, Fla. # denotes Miami Thanksgiving Tournament (Coral Gables, Fla.) ! denotes ACC/Big Ten Challenge

^ denotes Tulane/DoubleTree Classic (New Orleans, La.)

~ denotes Miami Holiday Tournament (Coral Gables, Fla.)

* denotes ACC game

All Times Eastern and Subject to Change

GAME 22 FEB. 5, 2015 • 7 PM ET • CORAL GABLES, FLA.



MIAMI HURRICANES (15-6, 5-3 ACC)

Head Coach: Katie Meier (Duke, 1990)

Record at UM: 178-127 (10th season), Career Record: 254-172 (14th season)



VIRGINIA TECH HOKIES (10-12, 1-8 ACC)

Head Coach: Dennis Wolff (Connecticut, 1978) Record at VT: 41-71 (fourth season), Career Record: 318-286 (21st season)

SERIES HISTORY

Miami has a 13-7 lead in the all-time series against the Hokies and has won each of the last seven meetings. The most recent matchup was earlier this season on Jan. 11, 2015, a 62-45 road victory for the Hurricanes.

BROADCAST INFORMATION

WVUM 90.5 FM • Max Thoma • Sydney Harris | WVUM.org

Canes All Access will have live video

#7THINGS

VIRGINIA TECH

The Hokies are 10-12 (1-8 ACC) this season and are led by freshman guard Rachel Camp, who averages 14.2 points and 6.3 rebounds per game. Virginia Tech posted a record of 14-16 (4-12 ACC) in 2013-14.

STRONG PLAY VS. OLD FOES

Virginia Tech joins Boston College, Notre Dame, Pittsburgh, and Syracuse as current ACC schools that were in the Big East during Miami's time as a member. The Hurricanes are 75-53 (.586) all-time against the quintet and have a wining record against four. Miami is 21-15 (.583) against the five in ACC play and the ACC Tournament.

CONTINUED IMPROVEMENT

After missing the whole 2013-14 season due to injury, Michelle Woods averaged 4.6 points and 1.4 assists in the first nine games this season. Over the last 12, she is averaging 8.8 points and 3.0 assists. In the last five games alone, Woods has scored in double figures four times after doing so three times in the first 16.

TIME/SCORE (TV)

In 18 of 21 games, Adrienne Motley has scored double digits, with 15-plus points in 16. Only once has Motley scored fewer than eight points and she has shot below 43 percent just five times. Motley is sixth in the ACC in PPG, 11th in FT%, 11th in FG%, and is top three in FG% among guards, sophomores and players under 6-foot.

In only two of 21 games this season have the Hurricanes let up over 70 points, and one was 71 points in a win. MIAMI 78, #4/4 NOTRE DAME 63

On Jan. 8, Miami beat fourth-ranked Notre Dame 78-63 for the program's first victory over a team in the top four of the AP Poll. The Hurricanes ended Notre Dame's 61 game winning streak over unranked opponents and its NCAA record-tying 30-game road winning streak. Miami is the only team to defeat Notre Dame in ACC play. Adrienne Motley had a career-high 32 points in the win and Jassany Williams set a UM record with nine blocks.

Since the start of the 2010-11 season, Miami has a record of 50-22 (.694) in Atlantic Coast Conference play.

PROJECTED STARTERS

Jessica Thomas 5-6 | G | So. Gainesville, Fla.



CAREER HIGHS Points: 18

Assists: 6

Assists: 5

Steals: 5 Blocks: 1 Rebounds: 5 Minutes: 35

15

Necole Sterling 5-10 | F | Sr. Los Angeles, Calif.

CAREER HIGHS Points: 20 Rebounds: 9

Steals: 3 Blocks: 1 Minutes: 31

Jassany Williams 6-2 | F | RSr. Davie, Fla.

CAREER HIGHS Points: 13 Rebounds: 16 Assists: 3

Steals: 4 Blocks: 9 Minutes: 33

Adrienne Motley 5-9 | G | So. Newport News, Va.

CAREER HIGHS Points: 32

Rebounds: 8 Assists: 8

Steals: 5 Blocks: 1 Minutes: 36

Suriya McGuire 5-11 | G | Sr. Minneapolis, Minn.



CAREER HIGHS Points: 23 Rebounds: 13 Assists: 6

Steals: 5 Blocks: 3 Minutes: 35

ROSTER BREAKDOWN

Numeri	CAL ROSTER				
NO.	NAME	POS	HT	CL	HOMETOWN / LAST SCHOOL
0	Keyanna Harris	F	6-0	Fr.	Riviera Beach, Fla. / William T. Dwyer
3	Jessica Thomas	G	5-6	So.	Gainesville, Fla. / Buchholz
5	Nigia Greene	G	5-10	RFr.	Atlanta, Ga. / St. Francis
10	Michelle Woods	G	5-8	RJr.	Naples, Fla. / Community
14	Aisha Edwards	G	5-8	Fr.	Boca Raton, Fla. / West Boca Raton
15	Necole Sterling	F	5-10	Sr.	Los Angeles, Calif. / Gulf Coast State College (Fla.) / Stonewall Jackson (Va.)
20	Keyona Hayes	F	6-1	Jr.	Marietta, Ga. / St. Francis
21	Jassany Williams	F	6-2	RSr.	Davie, Fla. / Auburn / Nova
23	Adrienne Motley	G	5-9	So.	Newport News, Va. / Woodside
25	Khaila Prather	F	6-1	Fr.	Upper Marlboro, Md. / Riverdale Baptist
30	Erykah Davenport	F	6-2	Fr.	Tucker, Ga. / Tucker
33	Suriya McGuire	G	5-11	Sr.	Minneapolis, Minn. / Roosevelt
ALPHAB	ETICAL ROSTER				
NO.	NAME	POS	HT	CL	HOMETOWN / LAST SCHOOL
30	Erykah Davenport	F	6-2	Fr.	Tucker, Ga. / Tucker
14	Aisha Edwards	G	5-8	Fr.	Boca Raton, Fla. / West Boca Raton
5	Nigia Greene	G	5-10	RFr.	Atlanta, Ga. / St. Francis
0	Keyanna Harris	F	6-0	Fr.	Riviera Beach, Fla. / William T. Dwyer
20	Keyona Hayes	F	6-1	Jr.	Marietta, Ga. / St. Francis
33	Suriya McGuire	G	5-11	Sr.	Minneapolis, Minn. / Roosevelt
23	Adrienne Motley	G	5-9	So.	Newport News, Va. / Woodside
25	Khaila Prather	F	6-1	Fr.	Upper Marlboro, Md. / Riverdale Baptist
15	Necole Sterling	F	5-10	Sr.	Los Angeles, Calif. / Gulf Coast State College (Fla.) / Stonewall Jackson (Va.)
3	Jessica Thomas	G	5-6	So.	Gainesville, Fla. / Buchholz
21	Jassany Williams	F	6-2	RSr.	Davie, Fla. / Auburn / Nova
10	Michelle Woods	G	5-8	RJr.	Naples, Fla. / Community

RETURNING PLAYERS

No. 3 Jessica Thomas

No. 5 Nigia Greene

No. 10 Michelle Woods

No. 15 Necole Sterling

No. 20 Keyona Hayes

No. 21 Jassany Williams

No. 23 Adrienne Motley

No. 33 Suriya McGuire

FRESHMEN

No. O Keyanna Harris

No. 5 Nigia Greene (redshirt)

No. 14 Aisha Edwards

No. 25 Khaila Prather

No. 30 Erykah Davenport

JUNIORS

No. 10 Michelle Woods (redshirt)

No. 20 Keyona Hayes

NEWCOMERS

No. O Keyanna Harris

No. 14 Aisha Edwards

No. 25 Khaila Prather

No. 30 Erykah Davenport

SOPHOMORES

No. 3 Jessica Thomas

No. 23 Adrienne Motley

SENIORS

No. 15 Necole Sterling

No. 21 Jassany Williams (redshirt)

No. 33 Suriya McGuire

GEOGRAPHIC BREAKDOWN

FLORIDA

No. O Keyanna Harris

No. 3 Jessica Thomas

No. 10 Michelle Woods

No. 14 Aisha Edwards

No. 21 Jassany Williams

GEORGIA

No. 5 Nigia Greene

No. 20 Keyona Hayes

No. 30 Erykah Davenport

CALIFORNIA

No. 15 Necole Sterling

MARYLAND

No. 25 Khaila Prather

MINNESOTA

No. 33 Suriya McGuire

VIRGINIA

No. 23 Adrienne Motley

PRONUNCIATION GUIDE

Coach Katie Meier: Meyer No. O Keyanna Harris: Key-AH-nuh No. 5 Nigia Greene: Nye-ZHEE-uh No. 14 Aisha Edwards: Eye-EE-Shuh No. 20 **Keyona** Hayes: Key-AH-nuh No. 21 **Jassany** Williams: JASS-uh-nee No. 25 **Khaila Prather**: KAY-luh PRAY-thur No. 33 **Suriya** McGuire: Sir-RAY-uh

PLAYER SPOTLIGHTS



0 • KEYANNA HARRIS• FR • F

YEAR	GP-GS	PPG	RPG	MIN
2014-15	16-0	0.9	0.8	6.6



3 • JESSICA THOMAS • SO • G

YEAR	GP-GS	PPG	RPG	MIN
2014-15	21-21	9.0	2.1	24.4



5 • NIGIA GREENE • RFR • G

YEAR	GP-GS	PPG	RPG	MIN
2014-15	21-4	6.3	1.4	16.7



10 • MICHELLE WOODS • RJR • G

YEAR	GP-GS	PPG	RPG	MIN
2014-15	21-3	7.0	3.7	23.3



14 • AISHA EDWARDS • FR • G

YEAR	GP-GS	PPG	RPG	MIN
2014-15	0-0	0.0	0.0	0.0



15 • NECOLE STERLING • SR • F

YEAR	GP-GS	PPG	RPG	MIN
2014-15	21-6	6.7	2.4	18.7



20 • KEYONA HAYES • JR • F

YEAR	GP-GS	PPG	RPG	MIN
2014-15	0-0	0.0	0.0	0.0



21 • JASSANY WILLIAMS • RSR • F

Y	/EAR	GP-GS	PPG	RPG	MIN
2	2014-15	21-21	5.2	6.3	21.2



23 • ADRIENNE MOTLEY • SO • G

YEAR	GP-GS	PPG	RPG	MIN
2014-15	21-21	16.6	4.3	29.2



25 • KHAILA PRATHER • FR • F

YEAR	GP-GS	PPG	RPG	MIN
2014-15	21-0	2.3	3.6	12.7



30 • ERYKAH DAVENPORT • FR • F

YEAR	GP-GS	PPG	RPG	MIN		
2014-15	21-0	3.4	3.4	11.4		



33 • SURIYA McGUIRE • SR • G

YEAR	GP-GS	PPG	RPG	MIN
2014-15	21-16	7.9	5.0	21.7

QUICK FACTS

 UNIVERSITY INFORMATION

 Location
 Coral Gables, Fla.

 Enrollment
 15,629

 Founded
 1925

 Nickname
 Hurricanes

 Colors
 Orange (PMS 1665), Green (PMS 3435) and White

 President
 Donna E. Shalala

 Athletics Director
 Blake James

 Conference
 Atlantic Coast Conference

 Arena / Capacity
 BankUnited Center/ 7,900

 Ticket Office Phone
 305-284-2263

Press Row 305-284-2111

COACHING STAFF

Katie Meier (Duke, 1990) **Head Coach Record at Miami** 178-127 (10th season) **Career Record** 254-172 (14th season) Darrick Gibbs (Wofford, 2000) **Assistant Coach Assistant Coach** Octavia Blue (Miami, 1998) **Assistant Coach** Zach Kancher (George Washington, 2003) Director of Operations / Assistant to HC Margie Gill **Director of Operations / Recruiting** Lonnette Hall Strength Coach Jasman Marks **Athletic Trainer** Alana Brown

Video Coordinator Yoni Dagan
Coordinator G Player Development Krystal Saunders

PROGRAM INFORMATION

 2013-14 Overall Record
 16-15

 Home | Away | Neutral
 10-9 | 6-5 | 0-1

 ACC Record | Finish
 8-8 | 8th

Letterwinners Returning / Lost: 7/3

RETURNING STARTERS	YEAR	POS	PPG	RPG
Adrienne Motley	So.	G	11.1	3.9
Keyona Hayes	Jr.	F	10.5	6.5
Suriya McGuire	Sr.	G	9.2	4.5

 KEY LOSSES
 POS
 PPG
 RPG

 Krystal Saunders
 G
 9.0
 2.9

 Maria Brown
 F
 5.8
 5.0

PROGRAM HISTORY

Last NCAA Tourn. Opponent

 First Year of Basketball
 1972

 All-Time Record
 684-501

 All-Time ACC Record
 66-83

 NCAA Tourn. Appearances
 Nine (1989, '92, '93, '98, 2003, '04, '11, '12, '13)

Result: L, 69-53 (First Round) **NIT Appearances**Six (1990, '99, 2002, '06, '10, '14)

Last NIT Opponent Stetson (2014)
Result: L, 70-63 (First Round)

ATHLETIC COMMUNICATIONS

Assistant Director of Communications (Women's Basketball) Alex Schwartz Cell 609-802-3674 **Email** alexschwartz@miami.edu @AlexJSchwartz Twitter Website www.HurricaneSports.com www.MiamiWBB.com Bloa Twitter @MiamiWBB **Coach Meier Twitter** @CoachKatieMeier Facebook Facebook.com/MiamiWBB Instagram.com/MiamiWBB Instagram **Mailing Address** 5821 San Amaro Drive, Coral Gables, FL 3314

THE LAST TIME IT HAPPENED

TEAM SCORING

 Miami scored 100 + points
 103 vs. UL-Monroe (12/16/11)

 An opponent scored 100 + points
 111 by (1/1) Maryland (1/10/07)

 Miami scored 90-99 points
 95 vs. Illinois State (11/28/14)

 An opponent scored 90-99 points
 93 by (19/20) Florida State (2/10/13)

 Miami scored 80-89 points
 83 vs. Florida A&M (12/28/14)

 An opponent scored 80-89 points
 81 by Pitt (2/1/15)

MARGIN OF VICTORY

Miami won by 50 + points
An opponent won by 50 + points
An opponent won by 40-49 points
An opponent won by 40-49 points
An opponent won by 40-49 points
An opponent won by 30-39 points
An opponent won by 30-39 points
An opponent won by 30-39 points

51 vs. Illinois State (11/28/14)
58 by Maryland (1/10/07)
40 vs. North Florida (11/8/13)
40 by Maryland (1/31/08)
37 vs. Clemson (1/25/15)
39 by (5/4) Duke (1/31/13)

OVERTIME

Miami won in overtime 91-82 (20T) vs. (11/11) Rutgers (12/5/11)
Miami lost in overtime 72-67 (0T) vs. Florida State (3/6/14)

RANKINGS

 Miami defeated a ranked opponent
 78-63 vs. (4/4) Notre Dame (1/8/15)

 Miami lost to a ranked opponent
 68-55 at (4/4) Louisville (1/25/15)

 Miami defeated a top 11-15 opponent
 92-81 vs. (11/11) Rutgers (12/15/11)

 Miami lost to a top 6-10 opponent
 68-53 at (16/14) Duke (1/18/15)

 Miami lost to a top 6-10 opponent
 83-80 at (6/6) North Carolina (2/2/14)

 Miami defeated a top 5 opponent
 78-63 vs. (4/4) Notre Dame (1/8/15)

 Miami lost to a top 5 opponent
 78-63 vs. (4/4) Louisville (1/25/15)

POINTS

A UM player scored 40+ points 42 by Renee Taylor at Houston (12/19/05)

An opponent scored 40+ points 43 by Monique Currie of Duke (2/19/06)

A UM player scored 30-39 points 32 by Adrienne Motley vs. (4/4) Notre Dame (1/8/15)

An opponent scored 30-39 points 37 by Ty Marshall of Georgia Tech (2/24/13)

REBOUNDS

A UM player had 20+ rebounds 21 by Tamara James vs. USF (11/22/02)

An opponent had 20+ rebounds 22 by Crystal Langhorne of Maryland (2/17/05)

A UM player had 15-19 rebounds 15 by Keyona Hayes vs. Stetson (3/20/14)

An opponent 15-19 rebounds 18 by Natasha Howard of FSU (1/9/14)

ASSISTS

A UM player had 10+ assists 10 by Riquna Williams at Cornell (12/21/09)

An opponent had 10+ assists 11 by Emily Pollock of Austin Peay (11/28/08)

STEALS

Iowa (2013)

A UM player had 5+ steals 5 by Adrienne Motley vs. Boston College (1/4/15) An opponent had 5+ steals 5 by Brianna Kiesel of Pitt (2/2/15)

BLOCKED SHOTS

A UM player had 5+ blocks 8 by Jassany Williams at Virginia Tech (1/11/15)

An opponent had 5+ blocks 5 by Monica Wignot & Stasha Carey of Pitt (2/2/15)

FIVE STRAIGHT YEARS OF POSTSEASON PLAY

Miami has been selected for a postseason tournament each of the last five seasons. Below are the results from each of those tournaments and the team's season records.

2009-10: WNIT Finals (22-14)

2010-11: NCAA Tournament Second Round (28-5) 2011-12: NCAA Tournament Second Round (26-6) 2012-13: NCAA Tournament First Round (21-11)

2013-14: WNIT First Round (16-15)

RECORD AGAINST 2014-15 OPPONENTS

Prior to the start of the season, the Hurricanes were 152-171 all-time against their 2014-15 opponents. Below are Miami's all-time records against those teams, as well as the result of their last meetings. Games this season are not included in records.

Oakland: 2-0 (1/9/13, W 86-68, away)

Middle Tennessee: 1-1 (11/15/13, L 61-55, home) North Florida: 3-0 (11/8/13, W 79-39, home) Arizona State: 0-2 (12/21/13, L 75-73, away) Illinois State: 1-0 (3/22/90, W 85-83, neutral site)

Tulsa: no prior meetings

Wisconsin: 1-0 (12/29/12, W 67-44, home) Jacksonville: 0-1 (11/13/07, L 72-64, home) Coppin State: 1-0 (12/15/13, W 63-58, home)

UCLA: no prior meetings

Tulane: 1-2 (11/28/99, L 75-66, home) Florda A&M: 11-9 (12/1/09, W 83-69, home)

LSU: 0-3 (12/19/07, L 63-52, neutral)

Boston College: 23-17 (1/16/14, L 63-62, away) Notre Dame: 3-14 (1/23/14, L 79-52, away) Virginia Tech: 12-6 (1/12/14, W 64-62, away) Clemson: 7-6 (1/26/14, L 60-52, away) Duke: 1-11 (1/30/14, L 76-75, home)

Virginia: 5-8 (2/27/14, W 83-63, away) Louisville: 1-0 (1/11/89, W 59-58, away) Pittsburgh: 17-8 (3/2/14, W 67-54, away)

Florida State: 12-35 (3/6/14, L 72-67 (OT), neutral site)

Syracuse: 17-7 (2/20/14, L 69-48, home) Georgia Tech: 11-13 (2/9/14, L 89-87, home) NC State: 8-9 (1/9/14, W 80-71, home) North Carolina: 6-12 (2/2/14, W 83-80, away) Wake Forest: 8-7 (1/24/13, W 79-78, away)

MIAMI 2013-2014 SEASON RESULTS

DATE	OPPONENT	RESULT
Nov. 8	NORTH FLORIDA	W, 79-39
Nov. 10	RICHMOND	L. 57-50
Nov. 15	MIDDLE TENNESSEE	L, 61-55
Nov. 19	at Oakland	W, 86-68
Nov. 25	YALE	W, 91-67
Nov. 29	ST. FRANCIS BROOKLYN	W. 78-56
Nov. 30	MISSOURI	W. 74-68
Dec. 5	at Minnesota (ACC/Big Ten Challenge)	L, 74-67
Dec. 15	COPPIN STATE	W, 63-58
Dec. 21	at Arizona State	L. 75-73
Dec. 28	MORGAN STATE	W, 80-42
Dec. 29	NEW MEXICO	W, 67-50
Jan. 1	PENN	L. 67-66
Jan. 4	at Wake Forest*	W. 84-53
Jan. 9	18/17 FLORIDA STATE*	L, 68-63
Jan. 12	at Virginia Tech*	W, 64-62
Jan. 16	at Boston College*	L, 63-62
Jan. 19	20/21 NC STATE*	W, 80-71
Jan. 23	at 2/2 Notre Dame*	L, 79-52
Jan. 26	at Clemson*	L, 60-52
Jan. 30	3/3 DUKE*	L, 76-75
Feb. 2	at 6/6 North Carolina*	W, 83-80
Feb. 9	GEORGIA TECH*	L, 89-87
Feb. 13	9/9 MARYLAND*	L, 67-52
Feb. 16	at RV/RV Florida State*	W, 76-73
Feb. 20	SYRACUSE*	L, 69-48
Feb. 23	WAKE FOREST*	W, 72-64
Feb. 27	at Virginia*	W. 83-63
Mar. 2	PITTSBURGH*	W, 67-54
Mar. 6	Florida State (ACC Tournament Second Round)	L, 72-67 (OT)
Mar. 20	STETSON (WN/T First Round)	L. 70-63

^{*} denotes ACC game

PRESEASON AP TOP 25

Six of Miami's 2014-15 opponents were in the AP's preseason Top 25 poll. The Hurricanes' appear opponents are in bold.

- 1. Connecticut
- 2. South Carolina
- 3. Notre Dame
- 4. Tennessee
- 5. Texas A&M
- 6. Stanford
- 7. Duke
- 7. DUKE
- 8. Baylor
- 9. Texas
- 10. Maryland
- 11. Kentucky
- 11. Kentuck
- 12. Louisville13. North Carolin
- 13. North Carolina14. Michigan State
- 14. Wilchiyan Stat
- 15. California16. Nebraska
- 10. Neuraska
- 17. West Virginia
- 18. DePaul
- 19. lowa
- 20. Oregon State
- 21. Oklahoma State
- 22. Dayton
- 23. UCLA
- 24. Rutgers
- 25. Syracuse

Additionally, the Hurricanes have five other teams that received votes in the preseason AP Poll on their 2014-15 schedule: Middle Tennessee, Arizona State, LSU, Florida State, and NC State.

EXTENSION, DONATION, CHALLENGE

On Oct. 13, 2014, Katie Meier received a contract extention from the University of Miami that runs through the 2021 season.

Upon signing the deal, Meier announced plans to contribute \$75,000 back to the school, to go towards women's athletics. Meier also issued a challenge to the UM and South Florida communities to donate as well.

#WELCOMETOTHEU

On Nov. 12, the first day of the early signing period, Miami inked 6-2 forward **Zada Williams** of Lake Wales (Fla.) High School to a National Letter of Intent. A Babson Park, Fla. native, Williams was a PolkPreps.com First Team All-County pick as a junior, averaging 16.2 points, 10 rebounds and four assists per game.

CAREER MILESTONES

Sophomore **Adrienne Motley** is one start away from 50 and nine points away from 700.

Redshirt senior **Jassany Williams** needs one made field goal for 200 and 31 minutes for 2.000.

Senior **Suriya McGuire** is two made field goals away from reaching 300 and 19 points from 800.

Sophomore **Jessica Thomas** needs three assists to reach 100 and four points to get to 350.

PRESEASON ACC POLL

Miami was picked eighth in the ACC preseason poll by both the conference's 15 head coaches and the Blue Ribbon Panel.

COACHES

- 1. Notre Dame (223 points, 14 first place votes)
- 2. Duke (196, 1 first place vote)
- 3. Louisville (194)
- 4. North Carolina (193)
- 5. Florida State (152)
- 6. Syracuse (149)
- 7. Georgia Tech (136)
- 8. Miami (117)
- 9. Virginia (98)
- 10. NC State (87)
- 10. 140 Otate (07)
- 11. Wake Forest (82)
- 12. Virginia Tech (54)
- 13. Clemson (44)
- 14. Pittsburgh (43)
- 15. Boston College (32)

BLUE RIBBON PANEL

- 1. Notre Dame (835 points, 38 first place votes)
- 2. Duke (733, 1 first place vote)
- 3. Louisville (724, 2 first place votes)
- 4. North Carolina (707)
- 5. Florida State (545)
- 6. Syracuse (536)
- 7. Georgia Tech (508)
- 8. Miami (421)
- 9. NC State (407)
- 10. Virginia (334)
- 11. Wake Forest (295)
- 12. Virginia Tech (184)
- 13. Boston College (178)
- 14. Clemson (169)
- 15. Pittsburgh (144)

2013-2014 ACC STANDINGS

The Hurricanes finished the 2013-14 season in eighth place in the ACC with an 8-8 record. It was the fourth consecutive year that Miami finished at least .500 in confernece play and in the top eight of the standings.

- 1. Notre Dame (16-0)
- 2. Duke (12-4)
- 3. Maryland* (12-4)
- 4. NC State (11-5)
- 5. Syracuse (10-6)
- 6. North Carolina (10-6)
- 7.Georgia Tech (9-7)
- 8. Miami (8-8)
- 9. Florida State (7-9)
- 10. Virginia (6-10)
- 11. Wake Forest (5-11)
- 12. Virginia Tech (4-12)
- 13. Clemson (4-12)
- 14. Pittsburgh (3-13)
- 15. Boston College (3-13)

^{*} no longer in the ACC



HEAD COACH KATIE MEIER

10th Season | Duke, 1990

Hometown: Wheaton, III. | Head Coach: Charlotte, 2001-05 | Miami, 2005-present

MEIER'S CAREER

Assistant

1994-99 Tulane

1993-94 **UNC** Asheville

Associate Head Coach

1999-2001 Tulane

Head Coach

2005-pres. Miami

Charlotte 2001-05

EDUCATION

Wheaton High School, 1985 Duke University, 1990

M.A. English (Teaching English) Duke University, 1989

B.A. English (Literature)

NCAA APPEARANCES

2003 - Charlotte

2011 - Miami

2012 - Miami

2013 - Miami

WNIT APPEARANCES

2004 - Charlotte

2005 - Charlotte

2006 - Miami 2010 - Miami

2014 - Miami

PLAYING CAREER

Wheaton High School, 1981-85 Duke University, 1985-90 BBC Mini-Flat Waregem (Belgium), 1990-93

MISCELLANEOUS

ACC Rookie of the Year, 1986 GTE Academic All-American, 1988 First Team All-ACC, 1990 Kodak/WBCA District All-American, 1990 Duke Hall of Honor Inductee, 2002 ACC Tournament Legend, 2006 ACC Coach of the Year, 2011 AP National Coach of the Year, 2011

PERSONAL

Hometown: Wheaton, III.

Katie Meier completed her ninth season as the head coach of the Hurricanes' women's basketball program in 2013-14. A well known and respected figure in women's basketball, Meier has worked tirelessly to put her mark on Miami's program and to build a winning tradition.

In 2013-14, Meier guided her team to a fifth-consecutive postseason, earning an automatic bid to the WNIT.

In January 2014, Meier was named a co-recipient of the 2013 USA Basketball National Coach of the Year award after leading the USA U19 team to a gold medal and perfect 9-0 record at the 2013 FIBA U19 World Championships.

All of her hard work was rewarded after the 2010-11 season when she was named the Associated Press National Coach of the Year - sharing the award with Connecticut's Geno Auriemma and Stanford's Tara VanDerveer.

Meier led the Hurricanes into the NCAA tournament for the first time since 2004 and its win over Gardner-Webb in the first round was the first tournament win for the 'Canes since 1993. Miami entered the 2010-11 season with high internal expectations, but was picked eighth in the Preseason ACC Poll and coming off a season in which it was the No. 12 seed in the ACC Tournament.

However, the Hurricanes exceeded all of the outside expectations and, at one point, won 17 straight games. They were a perfect 20-0 inside the BankUnited Center and finished 12-2 in ACC play - earning their first regular season conference title since joining the league in 2004. As a reward, Meier was named the ACC Coach of the Year and later would be selected as the WBCA/RUSSELL ATHLETIC Region 2 Coach of the Year, as voted on by her peers.

Meier continued that success into the 2011-12 season, a year in which the Canes accomplished many firsts for the program.

Miami defeated Maryland - the eventual ACC Tournament champ - twice during the regular season, the first when they were ranked No. 5 in the nation. It was the first time in program history that the Hurricanes had defeated a Top 5 team. Later in the year, UM ascended to its highest ranking ever, also at No. 5.

The Hurricanes have proved to be formidable on the court inside the BankUnited Center, as the 2011-12 season saw Miami go undefeated at home for the second consecutive season. Their 16-0 mark on the year pushed the Canes record home win streak to 40 consecutive games. Only Stanford ended the season with a longer active streak.

For her dedication to the University of Miami and the athletic department, Meier was signed to a two-year contract extension, securing the Wheaton, III., native through the 2017-18 season.

A New Era

Hired April 19, 2005, Meier was appointed by then Miami AD Paul Dee in front of national and local media, fans, alumni and support staff, signifying the beginning of a new era.

Following an unprecedented career as one of the greatest athletes to ever play in the Atlantic Coast Conference, Meier quickly established herself in the coaching ranks. Following an impressive four-year tenure as the head coach at Charlotte where she helped bring the 49er program into national prominence, Meier made it clear that her goal was to make Miami one of the premier women's basketball programs in the country.

MEIER'S CAREER RECORDS													
School Years Overall Conference													
Charlotte	2001-05	76-45	36-20										
Miami	2005-pres.	178-127	66-76										
Overall	14	254-172	102-96										

Creating a Winning Program

In her first season, Meier wasted little time in making the first steps towards those goals. After receiving little attention in the ACC preseason polls, the Hurricanes posted an impressive overall record of 17-13. Fighting through a conference that would send nine teams to the postseason, including three to the NCAA Final Four. Miami finished with a sixth-place, 6-8 record in ACC play en route to earning a berth into the second round of the 2006 Women's National Invitation Tournament.

Throughout the season Miami posted wins over ranked teams such as Mississippi (No. 25), Boston College (No. 21) and Virginia Tech (No. 25) and nearly knocked off then No. 1 Duke in double-overtime. The Hurricanes also recorded wins over two eventual conference champions in Hartford (America East) and Oakland (Mid-Continent). Under her direction, standout Tamara James produced one of the greatest seasons ever seen by a UM player in 2005-06 becoming the Miami's all-time leading scorer and selected as the No. 8 overall pick in the 2006 WNBA Draft by the Washington Mystics.

In Meier's second season in 2006-07, the Hurricanes got off to a strong start, winning seven of their first eight games-including a 79-70 win over Indiana to claim the UM Thanksgiving Tournament title. On Dec. 1, Meier picked up her 100th career victory as the Hurricanes defeated Jackson State, 77-50. However, with only eight healthy players to call upon by the start of the ACC schedule, Miami faced challenge after challenge competing in a league that ranked among the top-three strongest women's basketball conferences nationally and produced two of the NCAA Tournament's four No. 1 seeds in 2006-07.

Renee Taylor emerged as the ACC's leading scorer-upholding Miami's streak of producing the league's leading scorer in all three years it had been a member. The All-ACC Second Team selection set school records in single-game scoring with 42 points at Houston and becoming the 19th Hurricane to score at least 1,000 points-and just the sixth to do so in her first two seasons. In addition,

transfer Maurita Reid emerged as a defensive threat, tying the school record with 10 steals versus Wake Forest and finishing among the ACC's leaders and NCAA's top 10 in steals per game.

The 2007-08 season, Meier's third with the Hurricanes, saw Maurita Reid continue her rise among the ACC elite. The senior was nothing short of impressive shooting beyond the arc and picking opponent's pockets. She hit four or more three-pointers on 10 different occasions and finished the season with 110 steals, good for second in the conference and fifth in the NCAA.

The Queens, N.Y. native led the team in points (15.3 ppg) and rebounding (5.6 rpg) and was also named to the ACC All-Defensive Team.

With a No. 21 incoming recruiting class, Meier and the Hurricanes saw significant improvement during the 2008-09 season. The freshman class was highlighted by McDonald's All-American Shenise Johnson - out of Henrietta, N.Y. - and Riguna Williams - from nearby Pahokee, Fla.

Johnson lived up to the hype as she was the team leader on the season in points, rebounds, assists and steals. Under Meier's guidance, Johnson was named the ACC Rookie of the Week on three occasions and was named to the ACC All-Freshmen team as well as ACC Honorable Mention. The versatile guard/forward also led the U19 USA team to a gold medal finish in the 2009 World Championships in Bangkok, Thailand.

The 2009-10 season was one of the most successful in program history. Under Meier's vision, the Hurricanes advanced to the WNIT Championship game. Miami posted a 22-14 overall record - the first 20-win campaign since the 2002-03 season and just the eighth all-time in history.

In her sophomore season, Johnson was joined by a healthy Riquna Williams and the duo racked up accolades throughout the season. Johnson was named first team All-ACC, while Williams garnered second-

team honors. The tandem led Miami to a 5-1 WNIT record - the deepest postseason run in team history - with both earning all-tournament honors along the way.

Following the 2009-10 campaign, then University of Miami Director of Athletics Kirby Hocutt announced that Meier signed a contract extension through 2015.

"We are excited about the tremendous progress our women's basketball team achieved this past season," said Hocutt. "Coach Meier continues to assemble a special group of talented young women at the University of Miami and we look forward to the future success of our program."

Miami's success proved to be immediate, as it earned a conference regular season title in 2010-11 and returned to the NCAA Tournament for the first time in seven seasons.

Johnson and Williams proved to be the All-America candidates that they were expect to come. In fact, Johnson was named to four different All-America squads, including the prestigious WBCA/State Farm Coaches' All-America Team. She also earned AP, USBWA and Full Court Press honors and became the second player in program history to be named the conference player of the year (Frances Savage - BIG EAST - 1992). Johnson also garnered All-ACC Defensive Team honors for the second straight season and was named to the ACC Tournament Team. Williams, along with Johnson, was named first team All-ACC and was the conference scoring champion, pouring in 21.7 points per game.

The duo combined for seven ACC Player of the Week accolades on the season as Williams took home the award on four occasions. No other team in the league was recognized more than twice for the weekly honor.

The season also saw the emergence of sophomore forward Morgan Stroman. The 6-1, 2009 McDonald's All-American matched Johnson for the team lead with 11 double-doubles on the season, as she scored 13.6 points and grabbed 8.2 rebounds per game. For her efforts she was named third team All-ACC.

Miami's success continued into the 2011-12 season. The Canes finished second in the conference standings with a record of 14-2 and were 26-6 overall. UM also defeated the eventual conference tournament champion - Maryland - both times they battled in the regular season.

Seniors Shenise Johnson and Riquna Williams continued to live up to the hype of being the nation's top backcourt duo as they were second and third in the league in scoring and each were again named first team All-ACC. The accolade was the third straight honor for Johnson and the second for Williams. Johnson was also named to the All-ACC Defensive Team for the third consecutive season. Johnson earned a place on five different All-America teams, including the WBCA squad for the second straight year. Williams earned AP All-America third team recognition in her final collegiate campaign as well.

Unfortunately, Morgan Stroman suffered a season-ending injury midway through the conference schedule, leaving a seemingly insurmountable void in the lineup. However, junior guard Stefanie Yderstrom stepped up to the occasion. The native of Sweden ended the season with more three-pointers than any other player in the league as was rewarded with a Third Team All-ACC selection.

Miami once again advanced to the NCAA tournament as a No. 3 seed. The Canes traveled to Spokane, Wash., and defeated the No. 14 seed, Idaho State in the first round but fell to host Gonzaga in the second.

Establishing Her Legacy as a Player

Meier's success as a coach is a direct reflection of her playing career as a standout at Duke University. A four-year letterwinner for the Blue Devils under head coach Debbie Leonard from 1986-90, Meier's name is scattered throughout the Duke record books.

She currently ranks among the school's all-time career leaders in scoring average (16.2 points per game), steals (232), free throws made (447) and free throws attempted (624). She is also listed among Duke's leaders in career points (1,761), field goals made (653), field goals attempted (1,283), assists (409) and rebounding average (6.1 rebounds per game).

Meier wasted no time making her mark at Duke, earning ACC Rookie of the Year and Basketball Yearbook Freshman All-America honors 1986. Meier injured her knee in 1988 during her junior season and ultimately missed the entire 1989 campaign while recovering.

Meier returned to Duke for her senior season in 1990 without missing a beat, earning Kodak/WBCA District 2 All-America and All-ACC first team accolades while being named the Blue Devils' most valuable player.

In 2002, Meier was honored by Duke for her efforts as a player when she was named to the inaugural induction class in the Blue Devils' Hall of Honor. That same year Meier was named to the Atlantic Coast Conference's 50th Anniversary Team. In 2006, she was once again honored by the conference when she was named one of 12 ACC Tournament Legends at the 2006 ACC Women's Basketball Tournament.

Meier's success on the court was only outdone by her accomplishments in the classroom. She was named to the Dean's List from 1986-88. In 1988 she also earned GTE Academic All-America Second Team honors.

After earning a bachelor's degree in English literature with cum laude honors in 1989, Meier went on to earn a master's in Teaching English from Duke in 1990.

Following her playing career at Duke, Meier moved overseas to play three seasons with BBC Mini-Flat Waregem in Belgium from 1990-93. There, she helped lead her team to three First Division regular season titles and one Belgian Cup Championship.

While in Belgium, Meier also spent time teaching classes of conversational English while coaching teams of 15- to 17-year-olds.

A native of Wheaton, III., Meier graduated from Wheaton High School in 1985 and in October 2009 was inducted into her high school hall of fame.

MEIER Y	EAR-BY-YEAR				
		Overall	Confe	rence	Post-
Year	School	W-L	W-L	Finish	Season
2001-02	Charlotte	16-13	7-7	t-7	
2002-03	Charlotte	21-9	12-2	1	NCAA 0-1
2003-04	Charlotte	17-14	8-6	7	WNIT 1-1
2004-05	Charlotte	22-9	9-5	t-5	WNIT 0-1
2005-06	Miami	17-13	6-8	6	WNIT 1-1
2006-07	Miami	11-19	2-12	11	
2007-08	Miami	9-21	2-12	12	
2008-09	Miami	13-17	2-12	t-10	
2009-10	Miami	22-14	4-10	t-10	WNIT 5-1
2010-11	Miami	28-5	12-2	t-1	NCAA 1-1
2011-12	Miami	26-6	14-2	2	NCAA 1-1
2012-13	Miami	21-11	11-7	t-4	NCAA 0-1
2013-14	Miami	16-15	8-8	8	WNIT 0-1
2014-15	Miami	15-6	5-3		
	Overall	254-172	102-9	16	



KEYANNA HARRIS



Freshman | Forward | 6-0

Riviera Beach, Fla. | William T. Dwyer

2014-15 (Freshman): Made her Hurricane debut against Oakland (11/14), recording two steals . . . Posted the first points, rebound and assist of her career in the win over UNF (11/21) . . Set several career highs against Illinois State (11/28), including minutes (17), points (nine), assists (three), field goals (four), and field goal attempts (five), as well recorded her first block and made three-pointer.

High School: Graduated from William T. Dwyer High School in 2014 . . . Averaged 20.4 points, 9.3 rebounds, 4.1 assists, and 5.3 steals as a senior . . . McDonald's All-American Game nominee . . . Named the Palm Beach Post Large Schools Player of the Year as a junior, as well as the *Sun Sentinel* 8A Player of the Year . . . Palm Beach County Athletic Association First Team selection as a junior . . . Won a district title and finished as the state runner-up her junior year . . . First team all-conference as a sophomore . . . Second team all-county and Outstanding Rookie of the Year as a freshman . . . Member of the track & field team . . . Set the school record in the high jump and made Regionals . . . Named to the Honor Roll . . . Notable Dwyer alumni in athletics include Alonzo Gee of the Denver Nuggets and Matt Elam of the Baltimore Ravens.

Personal: Full name is Keyanna Renika Harris... Nickname is Keke... Born Feb. 14, 1995... Parents are Lamar and Beverly Harris... Has an older sister, Shamar, and an older brother, Chris... Sister plays basketball at Lynn University... Intends to major in journalism and broadcasting... Loves to dance... Lists former Miami All-American Shenise Johnson as her role model and favorite athlete... Cousin, Jumaine Jones, played in the NBA.

Opposition	Р	R	
Oakland	0	0	
at Middle Tennessee	0	0	
UNF	2	1	
Arizona State			
Illinois State	9	2	
Tulsa	0	1	
Wisconsin	0	0	
Jacksonville	2	2	
Coppin State	2	0	
vs. UCLA			
at Tulane	0	0	
Florida A&M	0	2	
LSU			
Boston College	0	0	
Notre Dame			
at Virginia Tech	0	0	
Clemson	0	1	
at Duke	0	1	
Virginia	0	0	
at Louisville			
at Pittsburgh	0	1	
Virginia Tech			
at Florida State			
at Syracuse			
Georgia Tech			
at NC State			
North Carolina			
at Wake Forest			
Florida State			

Harris Season / Career Highs

Points

Season: 9, vs. Illinois State, 11/28/14 Career: 9, vs. Illinois State, 11/28/14

Rebounds

Season: 2*, vs. Florida A&M, 12/28/14 Career: 2*, vs. Florida A&M, 12/28/14

Assists

Season: 3, vs. Illinois State, 11/28/14 Career: 3, vs. Illinois State, 11/28/14

Ctools

Season: 2*, vs. Wisconsin, 12/4/14 Career: 2*, vs. Wisconsin, 12/4/14

Blocked Shots

Season: 1*, vs. Florida A&M, 12/28/14 Career: 1*, vs. Florida A&M, 12/28/14

Field Goals

Season: 4, vs. Illinois State, 11/28/14 Career: 4, vs. Illinois State, 11/28/14

Field Goal Attempts

Season: 5, vs. Illinois State, 11/28/14 Career: 5, vs. Illinois State, 11/28/14

Free Throws

Season: 2*, vs. Jacksonville, 12/6/14 Career: 2*, vs. Jacksonville, 12/6/14

Free Throw Attempts

Season: 2*, vs. Jacksonville, 12/6/14 Career: 2*, vs. Jacksonville, 12/6/14

3-Point Field Goals

Season: 1, vs. Illinois State, 11/28/14 Career: 1, vs. Illinois State, 11/28/14

3-Point Field Goal Attempts

Season: 2, vs. Illinois State, 11/28/14 Career: 2, vs. Illinois State, 11/28/14

Minutes

Season: 17, vs. Illinois State, 11/28/14 Career: 17, vs. Illinois State, 11/28/14

*Recorded more than once with most recent

CARE			 Total		3-Point		ree Thr		unds	N a s	TO	DIL	CAI	Dan	Scoring
Seasor 2014-1															
CAREER				.417		4		12							



Jessica Thomas



Sophomore | Guard | 5-6

Gainesville, Fla. | Buchholz

As a Sophomore (2014-15): Recorded seven points and a game-high four assists in the season opener against Oakland (11/14) . . . Led the team with a career-high 17 points and three made three-pointers at Middle Tennessee (11/17) . . . Scored 11 points and had a game-high five assists in the win over UNF (11/21) . . . Had 14 points on 6-of-10 shooting and a game-high five assists against Illinois State (11/28) . . . Posted 10 points and and tied for a game-high three assists in the Miami Thanksgiving Tournament championship win over Tulsa (11/29) . . . Scored 13 points, hit three shots from three-point range and tied for a game-high five rebounds against Jacksonville (12/6) . . . Had eight points in the win over Coppin State (12/13) and tied game highs with five assists, matching her season best, and three steals, equaling her career high . . . Set a career high with four steals at Tulane (12/19) . . . Scored 11 points in the win over Florida A&M (12/28) and set another new career high in steals with five . . . Scored nine points in a career-high 31 minutes in the Miami Holiday Tournament championship game win over LSU (12/29), tying for a game-high three steals . . . Finished with 12 points, four rebounds and three assists against Boston College (1/4) . . . Scored nine points in Miami's win at Virginia Tech (1/11) . .. Posted nine points against Clemson (1/15) ... Netted a career-high 18 points and matched her career best with six made field goals in the victory over Virginia (1/21), while also committing just one turnover in 25 minutes and making all four of her free throw attempts . . . Scored eight points and had zero turnovers in a career-high 35 minutes at fourth-ranked Louisville (1/25), while tying for the team lead in assists and steals with three each.

2013-14				2014-15
Opposition	Р	R	Α	Opposition P R
UNF	13	2	_ <u>A</u>	Oakland 7 2
Richmond	10	4	1	at Middle Tennessee 17 2
Middle Tennessee	11	4	2	UNF 11 3
at Oakland	15	5	6	Arizona State 5 0
Yale	10	2	3	Illinois State 14 1
St. Francis Brooklyn	9	4	2	Tulsa 10 4
Missouri	3	1	0	Wisconsin 5 1
at Minnesota	0	1	0	Jacksonville 13 5
Coppin State	4	2	0	Coppin State 8 2
at Arizona State	10	2	1	vs. UCLA 0 2
Morgan State	2	4	3	at Tulane 5 3
New Mexico	2	1	2	Florida A&M 11 0
Penn	3	1	2	LSU 9 1
at Wake Forest	4	4	0	Boston College 12 4
Florida State	0	1	1	Notre Dame 2 2
at Virginia Tech	9	3	2	at Virginia Tech 9 1
at Boston College	4	0	1	Clemson 9 2
NC State	5	0	1	at Duke 8 2
at Notre Dame	7	2	3	Virginia 18 0
at Clemson	11	3	2	at Louisville 8 3
Duke	0	2	2	at Pittsburgh 7 3
at North Carolina	4	3	5	Virginia Tech
Georgia Tech	11	3	4	at Florida State
Maryland	0	0	0	at Syracuse
at Florida State	0	1	0	Georgia Tech
Syracuse	2	0	0	at NC State
Wake Forest	0	0	0	North Carolina
at Virginia	3	2	0	at Wake Forest
Pittsburgh	0	0	1	Florida State
vs. Florida State	6	1	2	
Stetson	2	2	3	

As a Freshman (2013-14): Played in all 31 games, starting two ... Averaged 5.1 points, 1.9 rebounds and 1.6 assists in 17.2 minutes per game ... Totaled 158 points, 58 rebounds and 50 assists in 533 minutes ... Hit 34.2 percent (52-152) of shots from field, 26.1 percent (24-92) from free and 73.2 percent (30-41) at free throw line ... Appeared in every ACC game where she averaged 3.8 points and 1.5 rebounds in 14.7 minutes ... Totaled 60 points, 22 assists and 24 rebounds... Hit 29.9 percent (20-67) shots from field, 17.5 percent (7-40) from three and 92.9 percent (13-14) at free throw line ... Scored in double-figures in first five games of career ... Finished the year with eight double-figure scoring games ... Season highs: 15 points at Oakland, 11/19/13; 5 rebounds at Oakland, 11/19/13; 6 assists at Oakland, 11/19/13; 3 steals vs. Yale, 11/25/13; 29 minutes played vs. UNF, 11/8/13.

High School: Graduated from Buchholz HS in 2013 ... Named 2013 Florida Miss Basketball ... Was named all-state, first team all-area, 7A MVP, and Father Lopez Christmas Tournament MVP ... Was named team captain and Queen of the Court ... Averaged 32 points, six assists and three steals in senior season ... Team won class 7A State Championship ... Was also member of women's golf team ... Member of National Honor Society and was named Scholar Athlete of the Year.

Personal: Full name is Jessica Lauren Thomas ... Goes by JT ... Born on Oct. 27, 1994, in Gainesville, Fla... Majoring in communications ... Daughter of Tara and Larone Thomas.

Thomas Season / Career Highs

Points

Season: 18, vs. Virginia, 1/21/15 Career: 18, vs. Virginia, 1/21/15

Rebounds

Season: 5*, vs. Jacksonville, 12/6/14 Career: 5*, vs. Jacksonville, 12/6/14

Acciete

Season: 5*, vs. Coppin State, 12/13/14 Career: 6, at Oakland, 11/19/13

Steals

Season: 5, vs. Florida A&M, 12/28/14

Career: 5, vs. Florida A&M, 12/28/14

Blocked Shots

Season: 1*, vs.Tulsa, 11/29/14 Career: 1*, vs.Tulsa, 11/29/14

Field Goals

Season: 6*, vs. Virginia, 1/21/15 Career: 6*, vs. Virginia, 1/21/15

Field Goal Attempts

Season: 16, at Middle Tenn., 11/17/14 Career: 16, at Middle Tenn., 11/17/14

Free Throws

Season: 5, vs. LSU, 12/29/14 Career: 5, vs. LSU, 12/29/14

Free Throw Attempts

Season: 6, vs. LSU, 12/29/14 Career: 7, at Oakland, 11/19/13

3-Point Field Goals

Season: 3*, vs. Florida A&M, 12/28/14 Career: 4, at Oakland, 11/19/13

3-Point Field Goal Attempts Season: 9, at Duke, 1/18/15

Career: 9, at Duke, 1/18/15

Minutes

Season: 35, at Louisville, 1/25/15 Career: 35, at Louisville, 1/25/15

*Recorded more than once with most recent

CAREER	STA	\TIS1	TICS			Total 3-Point					Free Throws Rebounds										Scoring
Season	GP	GS	Min.	Avg.	FG	FGA	Pct.	FG	FGA	Pct.	FT	FTA	Pct.	REB	Avg.	Ast.	TO	Blk	Stl	Pts.	Avg.
2013-14	31	2	533	17.2	52	152	.342	24	92	.261	30	41	.732	58	1.9	50	57	3	27	158	5.1
2014-15	21	21	512	24.4	65	193	.337	28	99	.283	30	40	.750	44	2.1	47	42	1	31	188	9.0
TOTAL	52	23	1045	20.1	117	345	.339	52	191	.272	60	81	.741	102	2.0	97	99	4	58	346	6.7



NIGIA GREENE



RS Freshman | Guard | 5-10

Atlanta, Ga. | St. Francis

As a Redshirt Freshman (2014-15): Scored eight points and shot 2-of-3 from three-point range in her Miami debut against Oakland (11/14) . . . Scored 10 points in her first career road game at Middle Tennessee (11/17) Posted seven points in the first start of her career in Miami's win over UNF (11/21)... Tied for the team lead with a career-high 16 points against Illinois State (11/28) and also posted multiple steals for third straight game, at least tying for the team lead each time . . . Had 12 points in the Hurricanes' win over Jacksonville (12/6) . . . Scored a game-high 11 points against Coppin State (12/13), giving her double digits for the fourth time in her first nine career games . . . Had eight points and hit two three-pointers in Miami's win over UCLA (12/18) . . . Posted 14 points and set career highs in made three-pointers (three) and minutes played (27) against Florida A&M (12/28) ... Recorded 12 points, the second most on the team, in a victory at Virginia Tech (1/11).

As a Freshman (2013-14): Redshirted due to knee injury.

High School: Graduated from St. Francis High School in 2013 ... Was ranked No. 41 overall in the nation and eighth at position according to ESPN HoopGurlz ... Averaged 18 points per game while leading St. Francis to a 25-6 record ... Played for Peak Performance National ... Named to North Fulton All-Metro Honorable Mention ... As a sophomore was named Georgia All-State Class A Second Team.

Personal: Full name is Nigia Greene ... Goes by Gia ... Born on Oct. 5, 1994, in Chesapeake, Va. ... Majoring in computer science ... Hobbies include shopping and listening to music ... Daughter of Shikena Greene.

2014-15			
Opposition	Р	R	1
Oakland	8	1	-
at Middle Tennessee	10	3	- (
UNF	7	2	
Arizona State	0	1	- (
Illinois State	16	2	- (
Tulsa	3	2	- (
Wisconsin	3	0	- (
Jacksonville	12	1	
Coppin State	11	3	- (
vs. UCLA	8	1	
at Tulane	0	0	- (
Florida A&M	14	3	
LSU	7	1	- (
Boston College	2	3	- (
Notre Dame	2	0	- (
at Virginia Tech	12	2	- (
Clemson	4	3	
at Duke	6	0	- (
Virginia	7	0	
at Louisville	0	1	
at Pittsburgh	0	0	- (
Virginia Tech			
at Florida State			
at Syracuse			
Georgia Tech			
at NC State			
North Carolina			
at Wake Forest			
Florida State			

Greene Season / Career Highs

Points

Season: 16, vs. Illinois State, 11/28/14 Career: 16, vs. Illinois State, 11/28/14

Rebounds

Season: 3*, vs. Clemson, 1/15/15 Career: 3*, vs. Clemson, 1/15/15

Assists

Season: 2*, vs. Florida A&M, 12/28/14 Career: 2*, vs. Florida A&M, 12/28/14

Season: 3*, vs. Florida A&M, 12/28/14 Career: 3*, vs. Florida A&M, 12/28/14

Blocked Shots

Season: N/A Career: N/A

Field Goals

Season: 6, vs. Illinois State, 11/28/14 Career: 6, vs. Illinois State, 11/28/14

Field Goal Attempts

Season: 15, vs. Illinois State, 11/28/14 Career: 15, vs. Illinois State, 11/28/14 Free Throws

Season: 2*, vs. Jacksonville, 12/6/14 Career: 2*, vs. Jacksonville, 12/6/14

Free Throw Attempts

Season: 2*, vs. Florida A&M, 12/28/14 Career: 2*, vs. Florida A&M, 12/28/14

3-Point Field Goals

Season: 3, vs. Florida A&M, 12/28/14 Career: 3, vs. Florida A&M, 12/28/14

3-Point Field Goal Attempts

Season: 8, vs. Coppin State, 12/13/14 Career: 8, vs. Coppin State, 12/13/14

Minutes

Season: 27, vs. Florida A&M, 12/28/14 Career: 27, vs. Florida A&M, 12/28/14

*Recorded more than once with most recent listed

CAREER STATISTICS					Total			3-Point Free Throws					Rebounds						Scoring		
Season	GP	GS	Min.	Avg.	FG	FGA	Pct.	FG	FGA	Pct.	FT	FTA	Pct.	REB	Avg.	Ast.	TO	Blk	Stl	Pts.	Avg.
2014-15	21	4	350	16.7	47	123	.382	24	80	.300	14	16	.875	29	1.4	9	19	0	26	132	6.3
CAREER	21	4	350	16.7	47	123	.382	24	80	.300	14	16	.875	29	1.4	9	19	0	26	132	6.3



MICHELLE WOODS



RS Junior | Guard | 5-8

Naples, Fla. | Community

As a Redshirt Junior (2014-15): Started the season opener against Oakland (11/14) in her return to the court, posting five points, four rebounds and two assists . . . Scored 11 points in the road opener at Middle Tennessee (11/17), setting career highs in free throws made (seven) and attempted (13) . . . Had nine points against Arizona State (11/25) . . . Recorded eight points and six rebounds in the win over Illinois State (11/25) . . . Recorded eight points and six rebounds in the win over Illinois State (11/28) . . . Scored a season-high 17 points against UCLA (12/18), connecting on three shots from three-point range to also set a new season best and dishing out three assists to tie her then season high . . . Led all scorers by tying her season best with 17 points in Miami's victory over Florida A&M (12/28) and also set new season bests in assists (four) and made field goals six) . . . Matched her season high with a game-high four assists in the Miami Holiday Tournament championship game win over LSU (12/29) . . . Recorded a season high four assists for the third straight game and also set a season best with seven rebounds against Boston College (1/4) . . . Scored nine points in the victory over fourth-ranked Notre Dame (1/8) . . . Netted 12 points and grabbed four rebounds against Clemson (1/15) . . .

0044.40		
2011-12	n	R
Opposition Texas Pan-American	P 7	1 1
	n	1
at Tennessee	υ 5	1
Prairie View A&M	5 4	
at Alaska-Anchorage		0
vs. USF	7	2
Longwood	2	3
at Michigan State	5	2
Rutgers	0	2
Ole Miss	3	2
Lousiana-Monroe	13	3
at Georgetown	9	1
Holy Cross	2	4
VCU	0	0
at North Carolina	0	0
NC State	0	0
at Georgia Tech	2	0
Maryland		
at Florida State	0	0
at Virginia	0	0
Virginia Tech	1	2
Wake Forest	9	3
at Boston College	0	0
Clemson	8	4
North Carolina	1	5
at Maryland	1	2
at NC State	3	1
Florida State	0	0
at Duke	2	0
Boston College	2	2
vs. Wake Forest	2	1
vs. Idaho State	7	1
at Gonzaga	2	1
	_	

2012-13			
Opposition	Р	R	1
UNF	19	4	-
at Richmond	20	2	
Tennessee	17	4	
Florida Atlantic	4	4	4
Radford	4	1	
Penn State	11	5	
Alcorn State	9	3	-
Davidson	5	4	
at Rutgers	1	1	-
NC State	15	5	4
Central Conn. State	0	2	4
Wisconsin	6	3	4
Clemson	8	2	4
Virginia	2	3	
at Maryland	1	2	
at Florida State	0	0	
Georgia Tech			
at Virginia	0	0	-
at Wake Forest	7	1	
North Carolina	4	1	-
at Duke	6	3	
Virginia Tech	15	5	-
at Clemson	0	2	
Florida State	9	2	:
Boston College	3	4	
at NC State	2	1	
at Georgia Tech	3	3	
Duke	2	3	:
at Virginia Tech	3	1	
vs. Virginia Tech	4	8	
vs.Florida State	2	2	-
at Iowa	2	7	

Opposition	Р	R	A
Oakland	5	4	2
at Middle Tennessee	11	4	0
UNF	2	3	3
Arizona State	9	3	2
Illinois State	8	6	-1
Tulsa	3	5	2
Wisconsin	0	4	0
Jacksonville	3	4	2
Coppin State	0	2	-1
vs. UCLA	17	5	3
at Tulane	5	2	-1
Florida A&M	17	5	4
LSU	5	4	4
Boston College	3	7	4
Notre Dame	9	2	2
at Virginia Tech	3	3	2
Clemson	12	4	2
at Duke	2	3	3
Virginia	12	1	5
at Louisville	10	4	3
at Pittsburgh	11	3	3
Virginia Tech			
at Florida State			
at Syracuse			
Georgia Tech			
at NC State			
North Carolina			
North Carolina			
at Wake Forest			

Scored 12 points and dished out a game-high five assists, good for a new season best, in Miami's win against Virginia (1/21) . . . Posted 10 points in a season-high 30 minutes at fourth-ranked Louisville (1/25) and also tied for the team lead in assists (three) and steals (three) . . . Scored double digits for the third straight game, recording 11 points at Pittsburgh (2/1) and also tied for the team lead with three assists.

As a Junior (2013-14): Redshirted due to injury.

As a Sophomore (2012-13): Grabbed a career-best eight rebounds vs. Virginia Tech in the first round of the ACC Tournament (3/7)... Scored nine points vs. Florida State (2/10)... Poured in 15 points, grabbed five rebounds and dished out six assists vs. Virginia Tech (2/3)... Scored 15 points to go with five rebounds and four assists vs. NC State (12/20)... Dished out a career-best six assists to go with nine points vs. Alcorn State (12/3)... Scored 11 points and grabbed five rebounds in Miami's win over No. 6 Penn State (11/29)... For second straight game, scored a new career best, pouring in 20 at Richmond (11/12)... Scored career-best 19 points while hitting 5-of-7 3-pointers, also added four rebounds vs. UNF (11/9).

As a Freshman (2011-12): Grabbed season-best five rebounds vs. North Carolina (2/8)... Scored eight points to go with three assists vs. Clemson (2/5)... Dished out team-high four assists at Boston College (1/29)... Scored nine rebounds and grabbed three rebounds vs. Wake Forest (1/26)... Grabbed season-best four rebounds vs. Holy Cross (12/28)... In only 11 minutes at Georgetown (12/21), hit three 3-pointers in seven attempts, for all nine points... Scored freshman season-high 13 points vs. ULM (12/16) to go along with five assists and three steals... Scored seven points with pair of assists vs. USF (11/24).. Had hand in on six steals to go with five points and three assists against Prairie View A&M (11/17)... In collegiate debut against Texas-Pan American (11/11), scored seven points and hit one of three UM 3-pointers, to go along with three steals.

Woods Season / Career Highs

Points

Season: 17*, vs. Florida A&M, 12/28/14 Career: 20, at Richmond, 11/12/12

Rehounds

Season: 7, vs. Boston College, 1/4/15 Career: 8, vs. Virginia Tech, 3/7/13

Assists

Season: 5, vs. Virginia, 1/21/15 Career: 6*, vs. Virginia Tech, 2/3/13

Steals

Season: 3, at Tulane, 12/19/14

Career: 6, vs. Prairie View A&M, 11/17/11

Blocked Shots

Season: 1*, vs. Clemson, 1/15/15 Career: 2, vs. Penn State, 11/29/12

Field Goals

Season: 6, vs. Florida A&M, 12/28/14 Career: 7, vs. North Florida, 11/9/12

Field Goal Attempts

Season: 13, at Pittsburgh, 2/1/15 Career: 13*, at Pittsburgh, 2/1/15

Free Throws

Season: 7, at Middle Tenn., 11/17/14 Career: 7, at Middle Tenn., 11/17/14

Free Throw Attempts

Season: 13, at Middle Tenn., 11/17/14 Career: 13, at Middle Tenn., 11/17/14

3-Point Field Goals

Season: 4, vs. Florida A&M, 12/28/14 Career: 5, vs. North Florida, 11/9/12

3-Point Field Goal Attempts
Season: 5* at Pittsburgh 2/1/15

Season: 5*, at Pittsburgh, 2/1/15 Career: 8, vs. Virginia Tech, 2/3/13

Vlinutes

Season: 30*, at Pittsburgh, 2/1/15 Career: 33, at Richmond, 11/12/12

*Recorded more than once with most recent

High School: Ranked as high as No. 44 overall prospect by ESPN HoopGurlz.com and No. 10 best shooting guard by AllStarGirlsReport.com...
Finished high school with 2,365 career points... Averaged 18 points, 5.5 rebounds, and 4.0 assists per game at Naples Community School... Named 2A State Player of the Year during sophomore and senior years... Led team to two state championships and five district championships.

CAREER						Total 3-Point Free Throws Rebounds												Scoring			
Season	GP	GS	Min.	Avg.	FG	FGA	Pct.	FG	FGA	Pct.	FT	FTA	Pct.	REB	Avg.	Ast.	TO	Blk	Stl	Pts.	Avg.
2011-12	31	0	350	11.3	29	92	.315	15	58	.259	24	33	.727	44	1.4	30	31	0	31	97	3.1
2012-13	31	15	698	22.5	62	183	.339	24	83	.289	36	62	.581	88	2.8	67	85	7	35	184	5.9
2013-14	0	0	0	0.0	0	0	.000	0	0	.000	0	0	.000	0	0.0	0	0	0	0	0	0.0
2014-15	21	3	490	23.3	46	142	.324	19	65	.292	36	56	.643	78	3.7	49	38	3	23	147	7.0
TOTAL	83	18	1538	18.5	137	417	.329	58	206	.282	96	151	.636	210	2.5	146	154	10	89	428	5.2



AISHA EDWARDS

#14

Freshman | Guard | 5-8

Boca Raton, Fla. | West Boca Raton

As a Freshman (2014-15): Redshirting due to knee injury.

High School: Graduated from West Boca Raton High School . . . Ranked as the No. 54 player in the class of 2014 by ESPN Hoop Gurlz . . . Also listed as the 10th best player at her position . . . McDonald's All-American Game nominee . . . Named to the 2012 Fab Five by the *Sun Sentinel* . . . As a sophmore at Coral Springs Charter, helped lead the school to its first ever state tournament appearance . . . Named First Team All-County by the *Sun Sentinel* as a sophomore.

Personal: Full name is Aisha Ivorna Edwards . . . Born June 4, 1996 . . . Mother is Juliette Anthony . . . Has two brothers, Fitzroy Anthony and IJ Edwards, as well as a sister, Ivorlyn Edwards . . . Intends to major in psychology and minor in business . . . Favorite athlete is LeBron James . . . Chose Miami in part because it has been her dream school since her freshman year of high school.

2014-15			
Opposition	Р	R	Α
Oakland			
at Middle Tennessee			
UNF			
Arizona State			
Illinois State			
Tulsa			
Wisconsin			
Jacksonville			
Coppin State			
vs. UCLA			
at Tulane			
Florida A&M			
LSU			
Boston College			
Notre Dame			
at Virginia Tech			
Clemson			
at Duke			
Virginia		-	
at Louisville		-	
at Pittsburgh		-	
Virginia Tech	٠		
at Florida State	٠		
at Syracuse	٠	-	
Georgia Tech	٠	-	
at NC State	٠	-	
North Carolina			
at Wake Forest		-	
Florida State			

Points	
Season: N/A	
Career: N/A	
Rebounds	
Season: N/A	
Career: N/A	
Assists	
Season: N/A	
Career: N/A	
Steals	
Season: N/A	
Career: N/A	
Blocked Shots	
Season: N/A	
Career: N/A	
Field Goals	
Season: N/A	
Career: N/A	
Field Goal Attempts	
Season: N/A	
Career: N/A	
Free Throws	
Season: N/A	
Career: N/A	
Free Throw Attempts	
Season: N/A	
Career: N/A	
3-Point Field Goals	
Season: N/A	
Career: N/A	
3-Point Field Goal Attempts	
Season: N/A	
Career: N/A	
Minutes	
Season: N/A	

CAREE						Total			3-Point			ree Thro			unds						Scoring
Season	GP	GS	Min.	Avg.	FG	FGA	Pct.	FG	FGA	Pct.	FT	FTA	Pct.	REB	Avg.	Ast.	TO	Blk	Stl	Pts.	Avg.
2014-15	0	0	0	0.0	0	0	.000	0	0	.000	0	0	.000	0	0.0	0	0	0	0	0	0.0
CAREER	0	0	0	0.0	0	0	.000	0	0	.000	0	0	.000	0	0.0	0	0	0	0	0	0.0



Necole Sterling

#15

Senior | Forward | 5-10

Los Angeles, Calif. | Gulf Coast State College (Fla.) | Stonewall Jackson (Va.)

As a Senior (2014-15): Scored five points and grabbed five rebounds against UNF (11/21) . . . Recorded seven points, three rebounds and tied for a game-high with a career best three steals in the win over Illinois State (11/28) . . . Posted 10 points and tied for a team-high two steals in the Miami Thanksgiving Tournament championship game win against Tulsa (11/29) . . . Recorded eight points and made two three-pointers for the second time in her Miami career against Coppin State (12/13) . . . Set career highs in points (20), field goals made (eight), field goal attempts (13), and three-point field goals made (four) in the game at Tulane (12/19) and also had season highs in rebounds (six) and minutes played 27) . . . Scored 15 points and shot 3-of-4 from three-point range in the Miami Holiday Tournament championship game against LSU (12/29) . . . Named to the Miami Holiday Tournament all-tournament team . . . Scored eight points and shot 2-of-2 from three-point range in the win over fourth-ranked Notre Dame (1/8) . . . Poured in a game-high 17 points and matched a career high with four made three-pointers against Clemson (1/15) \dots Scored a teamhigh 17 points and set a new career best with five made three-pointers at No. 16/14 Duke (1/18), also matching her season high with six rebounds . . . Had eight points and equaled her season high with six rebounds at fourth-ranked Louisville (1/25).

As a Junior (2013-14): Appeared in 27 games ... Averaged 5.3 points, 3.0 rebounds and 1.1 assists in 14.6 minutes per game ... Totaled 142 points, 80 rebounds and 29 assists in 394 minutes ... Hit 36.9 percent (52-141) of shots from field, 35.6 percent (16-45) from three and 68.8 percent (22-32) at free throw line ... Played in 13 ACC games ... In ACC play averaged 5.2 points and 2.6 rebounds in 11.5 minutes ... Totaled 67 points, 10 assists and 34 rebounds ... Hit 41.5 percent (22-53) of shots

from field, 37.5 percent (6-16) from three and 77.3 percent (17-22) at free throw line ... Provided huge offensive spark down stretch, averaging 9.4 ppg over final seven games ... Reached double-figures in scoring in five games ... Season highs: 16 points vs. Pittsburgh, 3/2/14; 9 rebounds at Oakland, 11/19/13; 5 assists vs. Pittsburgh, 3/2/14; 28 minutes vs. Richmond, 11/10/13.

Junior College: Sterling comes to Miami by way of Gulf Coast State College ... Was named all-conference and to the All-National Tournament Team.

High School: Graduated from Stonewall Jackson High School in 2011 ... Earned four varsity letters ... Played for AAU team Horizon Sandstorms.

Personal: Born on Aug. 21, 1993 in Los Angeles, Calif. ... Majoring in liberal arts ... Hobbies include watching movies and watching basketball ... Daughter of Zenelta Looper-Scott ... Has one brother, Nicholie Scott.

2013-14	Р	п		2014-15 Onnosition P R	
Opposition UNF	3	7 7	_ <u>A</u>	Opposition P R Oakland O 1	_ <u>A</u>
Richmond	14	4	2	at Middle Tennessee 0 4	n
Middle Tennessee	9	2	2	UNF 5 5	1
at Oakland	6	9	4	Arizona State 5 2	1
Yale	5	2	1	Illinois State 7 3	3
St. Francis Brooklyn	0	1	1	Tulsa 10 3	ა 1
St. Francis Brooklyn Missouri	U	1	1	Wisconsin 3 0	n
at Minnesota	2	2	3	Jacksonville 3 0	n
Coppin State	2	2	J N	Coppin State 8 2	n
at Arizona State	7	3	0	vs. UCLA 0 0	1
	3	5	1	at Tulane 20 6	1
Morgan State New Mexico	J N	1	0	Florida A&M 3 0	1
Penn	U 10	3	n	ISU 15 3	1
at Wake Forest	15	2	4		1
at wake Forest Florida State		n L	4 N		1
	2	•	•		1
at Virginia Tech	0	0	0	at virginia room	1
at Boston College	0	0	0	Clemson 17 4	
NC State	0	1	0	at Duke 17 6	1
at Notre Dame	6	4	1	Virginia 2 1	0
at Clemson	4	6	1	at Louisville 8 6	1
Duke				at Pittsburgh 4 1	3
at North Carolina				Virginia Tech	
Georgia Tech				at Florida State	
Maryland	0	2	0	at Syracuse	
at Florida State	14	7	0	Georgia Tech	
Syracuse	8	1	0	at NC State	
Wake Forest	9	2	0	North Carolina	
at Virginia	5	3	2	at Wake Forest	
Pittsburgh	16	5	5	Florida State	
vs. Florida State	14	3	2		
Stetson	0	2	2		

Sterling	Season	/ Career	Highs

Points

Season: 20, at Tulane, 12/19/14 Career: 20, at Tulane, 12/19/14

Rebounds

Season: 6*, at Louisville, 1/25/15 Career: 9, at Oakland, 11/19/13

Assists

Season: 3*, at Pittsburgh, 2/1/15

Career: 5, vs. Pittsburgh, 3/2/14

Steals

Season: 3, vs. Illinois State, 11/28/14

Career: 3, vs. Illinois State, 11/28/14

Blocked Shots

Season: 1*, at Tulane, 12/19/14

Career: 1*, at Tulane, 12/19/14

Field Goals

Season: 8, at Tulane, 12/19/14

Career: 8, at Tulane, 12/19/14

Field Goal Attempts

Season: 13*, at Duke, 1/18/15

Career: 14, vs. Richmond, 11/10/13

Free Throws

Season: 4, vs. Tulsa, 11/29/14

Career: 4, vs. Tulsa, 11/29/14

Free Throw Attempts

Season: 5, vs. Tulsa, 11/29/14

Career: 5, vs. Tulsa, 11/29/14

3-Point Field Goals

Season: 5, at Duke, 1/18/15

Career: 5, at Duke, 1/18/15

3-Point Field Goal Attempts

Season: 11, at Duke, 1/18/15

Career: 11, at Duke, 1/18/15

Minutes

Season: 31, at Duke, 1/18/15

Career: 31, at Duke, 1/18/15

*Recorded more than once with most recent listed

CAREER	R STA	TIST	TICS			Total			3-Point		F	ree Thr	ows	Rebo	ounds						Scoring
Season	GP	GS	Min.	Avg.	FG	FGA	Pct.	FG	FGA	Pct.	FT	FTA	Pct.	REB	Avg.	Ast.	TO	Blk	Stl	Pts.	Avg.
2013-14	27	2	394	14.6	52	141	.369	16	45	.356	22	32	.688	80	3.0	29	40	3	13	142	5.3
2014-15	21	6	393	18.7	51	142	.359	29	77	.377	10	17	.588	51	2.4	20	19	2	15	141	6.7
TOTAL	48	8	787	16.4	103	283	.364	45	122	.369	32	49	.653	131	2.7	49	59	5	28	283	5.9



Keyona Hayes

#20

Junior | Forward | 6-1

Marietta, Ga. | St. Francis

As a Sophomore (2013-14): Started 28 of 31 games ... Averaged 10.5 points, 6.5 rebounds, 1.1 assists in 23.7 minutes per game ... Totaled 327 points, 203 rebounds, 34 assists and 734 minutes ... Hit 50.6 percent (127-251) shots from field, 27.3 (38-115) shots from three and 67.3 (70-104) of shots at free throw line ... Started 11 of 16 ACC games ... In ACC play averaged 9.7 points and 6.1 rebounds in 22.1 minutes ... Totaled 155 points, 12 assists and 97 rebounds ... Connected on 51.7 percent (60-116) from field, 33.3 percent (33-46) from three and 71.7 percent (33-46) at free throw line ... Scored in double-figures in 19 games ... Led Canes in scoring in seven games ... Averaged team-high 14 ppg over last three games while shooting team-best 58 percent ... Finished season with team-high three double-doubles (12/28/13 vs Morgan State, 1/16/14 at Boston College, 3/20/14 vs. Stetson) ... Season highs: 22 points at Virginia, 02/27/14; 13 rebounds at Boston College, 01/16/14; 4 assists vs. Morgan State, 12/28/13; 32 minutes vs. Wake Forest, 02/23/14.

As a Freshman (2012-13): ACC Rookie of the Week. 1/11/13

11 at Richmond Florida Atlantic Penn State Alcorn State at Rutgers NC State Central Conn. State Clemson at Maryland at Florida State Georgia Tech at Virginia at Wake Forest North Carolina at Duke Virginia Tech at Clemson Florida State 10 Roston College at NC State at Georgia Tech at Virginia Tech 0 at lowa

2013-14			
Opposition	Р	R	A
UNF	13	9	2
Richmond	2	6	0
Middle Tennessee	12	1	0
at Oakland	15		2
Yale	17	7	0
St. Francis Brooklyn	15	5	0
Missouri	0	8	2
at Minnesota	20	6	2
Coppin State	8	12	0
at Arizona State	15	6	2
Morgan State	17	10	4
New Mexico	12	8	2
Penn	3	1	1
at Wake Forest	8	4	0
Florida State	2	3	1
at Virginia Tech	6	12	0
at Boston College	11	13	1
NC State	4	3	1
at Notre Dame	0	7	0
at Clemson	11	7	0
Duke	2	2	0
at North Carolina	14	3	0
Georgia Tech	14	7	2
Maryland	2	1	0
at Florida State	22	8	3
Syracuse	6	7	1
Wake Forest	12	4	0
at Virginia	22	9	2
Pittsburgh	19	7	1
vs. Florida State	10	7	4
Stetson	13	15	1

est, 02/23/14.

Recorded her fifth double-double of the season with 14 points and 11 rebounds at Georgia Tech (2/24)... Pulled down nine rebounds and scored seven points vs. Boston College (2/17)... Netted fourth double-double of season with 12 points and 10 rebounds at Clemson (2/7)... Led Miami with 11 rebounds vs. Virginia Tech (2/3), also scored eight points... Scored seven points at Florida State (1/13)... Named to the UM Holiday All-Tournament Team... Third double-double came with 11 points and 15 rebounds vs. Central Connecticut State (12/28)... Poured in 10 points in ACC opener against NC State (12/20)... Scored 12 points to go with four rebounds and a season-best four block vs. Davidson (12/8)... Pulled down six rebounds in win over No. 6 Penn State (11/29)... Second double-double came vs. FAU, scored new career-high 14 points and grabbed 14 boards (11/23)... Recorded first double-double of collegiate career with 10 points and 11 rebounds at Richmond (11/12)... Scored four points and grabbed two rebounds in collegiate debut vs. UNF (11/9).

High School: Ranked as high as No. 31 overall prospect by Blue Star Basketball... ESPN HoopGurlz ranked as No. 11 forward in nation... Named to 2012 GSWA Class A All-State First Team and 2012 *Atlanta Journal-Constitution* Class A All-State First Team averaging 16 points and 6 rebounds as a senior... Averaged 18 points, 12 rebounds, six assists and five blocks per game as junior and 19 points and 13 rebounds as sophomore.

Hayes Season / Career Highs

Points Season: N/A

Career: 22*, at Virginia, 2/27/14

Rebounds Season: N/A

Career: 15, vs. Central Conn. St., 12/28/12

Assists

Season: N/A Career: 4, vs. Morgan State, 12/28/13

Steals Season: N/A

Career: 3*, at Florida State, 2/16/14

Blocked Shots

Season: N/A Career: 4, vs. Davidson, 12/8/12

Field Goals
Season: N/A

Season: N/A Career: 10, at Virginia, 2/27/14

Field Goal Attempts

Season: N/A

Career: 16, at Florida State, 2/16/14 Free Throws Season: N/A

Career: 7, vs. Yale, 11/25/13

Free Throw Attempts

Season: N/A

Career: 13, vs. Yale, 11/25/13

3-Point Field Goals

Season: N/A

Career: 1, at Oakland, 11/19/13

3-Point Field Goal Attempts

Season: N/A

Career: 1*, vs. St. Francis BKN, 11/29/13

Minutes Season: n/a

Career: 32*, vs. Wake Forest, 2/23/14

*Recorded more than once with most recent listed

CAREER	CAREER STATISTICS Total								3-Point Free Throws						unds				Scoring		
Season	GP	GS	Min.	Avg.	FG	FGA	Pct.	FG	FGA	Pct.	FT	FTA	Pct.	REB	Avg.	Ast.	TO	Blk	Stl	Pts.	Avg.
2012-13	32	0	458	14.3	67	154	.435	0	1	.000	40	59	.678	166	5.2	12	41	18	25	174	5.4
2013-14	31	23	734	23.7	127	251	.506	3	11	.273	70	104	.673	203	6.5	34	68	18	39	327	10.5
2014-15	0	0	0	0.0	0	0	.000	0	0	.000	0	0	.000	0	0.0	0	0	0	0	0	0.0
CAREER	63	23	1192	18.9	194	405	.479	3	12	.250	110	163	.675	369	5.9	46	109	36	64	501	8.0



JASSANY WILLIAMS



Williams Season / Career Highs

Season: 12*, at Virginia Tech, 1/11/15

Career: 13, vs. South Alabama, 12/2/10

(Career includes two years at Auburn University)

RS Senior | Forward | 6-2

Davie, Fla. | Auburn | Nova

As a Redshirt Senior (2014-15): Lone player on either team to block multiple shots in the season opener against Oakland (11/14) . . . Had a game-high three steals at Middle Tennessee (11/17) to match a then career high and also tied for a game best two blocks, while leading co-leading the team with six rebounds . . . Recorded eight rebounds against Arizona State (11/25) . . . Tied for a team-best seven rebounds in the win over Illinois State (11/28) . . . Posted the second double-double of her career with 12 points and a game-high 12 rebounds in the Miami Thanksgiving Tournament championship game victory over Tulsa (11/29) . . . Named to the Miami Thanksgiving Tournament all-tournament team . . . Led all players with two blocks and a careerhigh four steals against Jacksonville (12/6) . . . Tied for a game-high nine rebounds and set a season best with three blocks while also recording the 150th block of her career in the win over UCLA (12/18) . . . Recorded 10 points and a game-high nine rebounds at Tulane (12/19) . . . Named to the Tulane/DoubleTree Classic all-tournament team . . . Recorded 10 points and tied for a team-high six rebounds against Florida A&M (12/28) . . . Had a season-high and four blocks as well as seven rebounds in the win over Boston College (1/4)... Set a school record and a career high with nine blocks, including six in the final six minutes, in Miami's victory against fourth-ranked Notre Dame (1/8) and also tied for the team high with eight rebounds . . . Led all players with eight blocks, including seven in the first half, and 12 rebounds, tying a season high, at Virginia Tech (1/11) . . . Recorded her second double-double of the season and her third as a Hurricane with 10 points and 10 rebounds in the win over Clemson (1/15) . . . Grabbed nine rebounds against Virginia (1/21).

2013-14				2014-15		
Opposition 2013-14	Р	R	Α	Opposition F	R	Α
IINF	8	7	<u></u>	Oakland (0
Richmond	4	7	0	at Middle Tennessee	1 6	0
Middle Tennessee	9	16	1	UNF	3 1	0
at Oakland	9	9	0	Arizona State	8 8	0
Yale	12	4	2	Illinois State	1 7	0
St. Francis Brooklyn	0	1	0	Tulsa 1	2 12	0
Missouri	4	3	0	Wisconsin	3 4	0
at Minnesota	11	3	3	Jacksonville 2	2 3	0
Coppin State	2	4	2	Coppin State	1 5	0
at Arizona State	7	7	2	vs. UCLA	9	0
Morgan State	10	13	1	at Tulane 1	0 9	- 1
New Mexico	8	9	2	Florida A&M 1	0 6	0
Penn	8	8	2	LSU		0
at Wake Forest	4	10	2	Boston College 3	3 7	0
Florida State	12	11	1	Notre Dame 6	8 8	0
at Virginia Tech	2	3	1	at Virginia Tech	3 12	0
at Boston College	4	0	0	Clemson 1		1
NC State	2	4	0	at Duke	3	0
at Notre Dame	10	6	0	Virginia		0
at Clemson	1	5	0	at Louisville 6		0
Duke	2	0	0	at Pittsburgh	1 4	0
at North Carolina	5	4	0	Virginia Tech		
Georgia Tech	2	1	1	at Florida State		
Maryland	9	4	1	at Syracuse		
at Florida State	4	2	2	Georgia Tech		
Syracuse	2	5	0	at NC State		
Wake Forest	6	2	0	North Carolina		
at Virginia	2	8	1	at Wake Forest		
Pittsburgh	8	1	1	Florida State		
vs. Florida State	0	2	1			
Stetson	2	8	0			

As a Redshirt Junior (2013-14): Started 11 of 31 games ... Averaged 5.5 points, 5.4 rebounds and 0.8 assists in 19.1 minutes per game ... Totaled 169 points, 167 rebounds, 26 assists in 592 minutes ... Finished fourth in ACC with 57 blocked shots (1.4 per game) ... Hit 45.5 percent (71-156) of shots from field and 55.1 percent (27-49) at free throw line ... Started 4 of 16 ACC games ... In ACC play averaged 4.7 points and 4.1 rebounds ... Totaled 75 points, 10 assists and 66 rebounds ... Hit 49.3 percent (35-71) of shots from field and 33.3 percent (5-15) at free throw line ... Recorded two double-doubles (12/28/13 vs. Morgan State, 1/9/14 vs. Florida State) ... Led team in rebounding in 10 games ... Season highs: 12 points vs. Florida State, 1/9/14; 16 rebounds vs. Middle Tennessee, 11/15/13; 6 blocked shots vs. New Mexico, 12/29/13; 33 minutes played vs. Florida State 1/9/14.

As a Junior (2012-13): Transferred from Auburn University . . . Sat out season due to NCAA transfer rules.

Academic Honor Roll and Auburn Academic Top Tiger.

As a Sophomore at Auburn (2011-12): Played in all 30 games, starting nine... Scored 105 points, averaging 3.5 per game... Had season high of 12 points and neared double-double with eight rebounds against Troy... Started and logged nine points, five rebounds, and two blocks in season opener at Mercer... Tied season-high of eight rebounds at FIU... Pulled down 111 rebounds averaging 3.7... Blocked career-high seven shots at Duke, tying for 13th all-time at Auburn in single-game blocks... 57 blocks rank in tie for third all-time among Auburn sophomores in single-season blocks... Finished season ranked fourth in SEC, 47th in country, in blocks with 1.9 per game... Had five games with four or more blocks during 2011-12 season... Transferred from Auburn to Miami (Fla.) following season.

As a Freshman at Auburn (2010-11): Played in all 32 games, starting nine... All nine starts came in the final nine games of the season... Scored 118 points, averaging 3.7 per game; also pulled down 120 rebounds for 3.8 per game... Blocked 23 shots on season, ranking 10th all-time at Auburn in single-season blocks by freshman... Made collegiate debut in season-opener against Mercer, scoring nine points with six rebounds, two blocks and two steals... Earned first collegiate start at LSU, scoring six points with two rebounds and two blocks in 19 minutes... Came off bench to score season-high 13 points against South Alabama... Pulled down season-high 12 rebounds against Alabama... Dished out season-high two assists at Tennessee Tech in WNIT... Blocked two shots in eight different games and tallied three steals each against Florida State, Ole Miss and South Carolina... Named to SEC First-Year

Rebounds Season: 12, vs. Tulsa, 11/29/14 Career: 16, vs. Middle Tenn., 11/15/13 **Assists** Season: 1*, vs. Clemson, 1/15/15 Career: 3, at Minnesota, 12/5/13 Steals Season: 4, vs. Jacksonville, 12/6/14 Career: 4, vs. Jacksonville, 12/6/14 **Blocked Shots** Season: 9[^], vs. Notre Dame, 1/8/15 Career: 9[^], vs. Notre Dame, 1/8/15 Season: 5*, vs. Florida A&M, 12/28/14 Career: 6, vs. Florida State, 1/9/14 Field Goal Attempts Season: 9, vs. Tulsa, 11/29/14 Career: 13, vs. Mercer, 11/12/10 Free Throws Season: 4*, vs. Clemson, 1/15/15 Career: 4*, vs. Clemson, 1/15/15 Free Throw Attempts Season: 6*, vs. Clemson, 1/15/15 Career: 9, vs. Florida State, 2/26/12 3-Point Field Goals Season: N/A Career: N/A

> 3-Point Field Goal Attempts Season: N/A

Career: N/A Minutes

Season: 30, vs. Tulsa, 11/29/14 Career: 33, vs. Florida State, 1/9/14

*Recorded more than once with most recent

^School record

High School: Ranked as No. 59 overall prospect in the country by ESPN.com's HoopGurlz and is seventh-best post prospect in nation... Also received top-100 ranking from All-Star Girls Report, coming in at 83rd... Recognized as ESPN Rise Magazine Player to Watch, led team to state runner up finish as junior... The state championship appearance was first for any team, boys or girls. at high school... Named All-Sun-Sentine/ First Team and Miami Herald First Team... Also been recognized as part of FAB 5 of Broward County... Averaged 18.9 points, 10.0 rebounds and 3.0 blocks per game as senior... Was runner-up for Florida Class 5A Player of the Year... All-State first team selection... Three-time All-Big 8 Tournament Team selection... Played for South Florida Lady Jaguars club team... Led team to a runner-up finish at the 2005 USSA Girls National Invitational Tournament and was MVP the next year at USSA Treasure Coast State Qualifier... Named MVP of South Florida Lady Jaguar Tournament and Big Orange Classic in 2009.

CAREER	STA	TIST	ICS		Tota			3-Po	int		Free	Throws		Rebo	unds					Scori	
Season	GP	GS	Min.	Avg.	FG	FGA	Pct.	FG	FGA	Pct.	FT	FTA	Pct.	REB	Avg.	Ast.	TO	Blk	Stl	Pts.	Avg.
At Auburn																					
2010-11	32	9	481	15.0	45	113	.398	0	0	.000	28	52	.538	120	3.8	7	39	23	26	118	3.7
2011-12	30	9	451	15.0	42	106	.396	0	0	.000	21	34	.618	111	3.7	7	29	57	20	105	3.5
At Miami																					
2013-14	31	11	592	19.3	71	156	.455	0	0	.000	27	49	.551	167	5.4	26	26	57	13	169	5.5
2014-15	21	21	445	21.2	41	103	.398	0	0	.000	27	35	.771	133	6.3	2	24	48	27	109	5.2
CAREER	114	50	1969	17.3	199	478	.416	0	0	.000	103	170	.606	531	4.7	42	118	185	86	501	4.4



ADRIENNE MOTLEY

Sophomore | Guard | 5-9

Newport News, Va. | Woodside

As a Sophomore (2014-15): espnW National Player of the Week, 1/12/14 ACC Player of the Week, 1/12/14

Scored a team-high 21 points on 9-of-15 shooting, grabbed six rebounds, had three assists, and tied for a game-best three steals in the season opening win over Oakland (11/14) . . . Led all players with 21 points in just 22 minutes on 8-of-10 shooting, including 2-of-2 from three-point range, against UNF (11/21) . . . Scored a game-high 21 points on 9-of-16 shooting against Arizona State (11/25) . . . Tied for the game lead with 16 points in only 18 minutes on 7-of-9 shooting in Miami's victory over Illinois State (11/28) . . . Tied for a game-high 17 points and pulled down five rebounds in the Miami Thanksgiving Tournament championship game win against Tulsa (11/29) . . . Named the MVP of the Miami Thanksgiving Tournament . . . Shot 9-of-18 and led all players in points (21), rebounds (seven) and assists (six) in the ACC/Big Ten Challenge win over Wisconsin (12/4) . . . Posted game highs in points (17) and assists (three) against Jacksonville (12/6) . . . Scored in double digits for the eighth straight game with 10 points in the win over Coppin State (12/13) and also tied for game highs with five assists and three steals . . . Set season highs in points (23), made free throws (seven) and free throw attempts (seven), the last of which was also a career best, in Miami's victory against UCLA (12/18) ... Posted 17 points at Tulane (12/19), scoring in double digits for the 10th straight game . . . Named MVP of the Tulane/DoubleTree Classic . . . Had 12 points, five assists and four rebounds in the win over Florida A&M (12/28) . . . Posted a team-high 16 points and grabbed five rebounds in a season-high

Opposition	Р	R	Α
UNF	9	8	2
Richmond	0	3	3
Middle Tennessee	2	3	
at Oakland	8	3	3
Yale	4	4	2
St. Francis Brooklyn	9	4	2
Missouri	12	4	3
at Minnesota	2	0	1
Coppin State	8	1	5
at Arizona State	6	1	2
Morgan State	10	4	2
New Mexico	18	3	-1
Penn	17	6	2
at Wake Forest	10	6	1
Florida State	8	4	5
at Virginia Tech	-11	3	3
at Boston College	-11	5	0
NC State	14		3
at Notre Dame	10	5	1
at Clemson	14	3	1
Duke	15	7	6
at North Carolina	27	8	2
Georgia Tech	26	3	8
Maryland	12	2	0
at Florida State	10	3	0
Syracuse	5	1	3
Wake Forest	15	3	4
at Virginia	21	7	4
Pittsburgh	2	6	2
vs. Florida State	11	5	3
Stetson	16	5	3

2014-15		
Opposition	Р	R
Oakland	21	6
at Middle Tennessee	0	3
UNF	21	4
Arizona State	21	3
Illinois State	16	4
Tulsa	17	5
Wisconsin	21	7
Jacksonville	17	1
Coppin State	10	3
vs. UCLA	23	3
at Tulane	17	3
Florida A&M	12	4
LSU	16	5
Boston College	16	4
Notre Dame	32	7
at Virginia Tech	22	8
Clemson	15	4
at Duke	8	3
Virginia	8	3
at Louisville	18	4
at Pittsburgh	17	7
Virginia Tech		
at Florida State		
at Syracuse		
Georgia Tech		
at NC State		
North Carolina		
at Wake Forest		
Florida State		

34 minutes in the Miami Holiday Tournament championship game win over LSU (12/29) . . . Named MVP of the Miami Holiday Tournament, her third tournament MVP honor of the season . . . Recorded 16 points on 6-of-9 shooting along with a career-high five steals against Boston College (1/4) . . . Set career highs in points (32), field goals made (13), field goals attempted (19), and free throws attempted (10) in Miami's win over fourth-ranked Notre Dame (1/8) and also matched her career high in minutes (36) and season high in rebounds (seven) as well as led the team with four assists . . . Scored a game-high 22 points and equaled a career high with eight rebounds at Virginia Tech (1/11) . . . Named espnW National Player of the Week and ACC Player of the Week after averaging 27 points, 7.5 rebounds, 35.5 minutes, and shooting 57.1 percent in the wins over Notre Dame and Virginia Tech... Scored 15 points in Miami's win over Clemson (1/15), her fifth straight game with 15-plus points... Led the team with 18 points on 8-of-12 shooting at fourth-ranked Louisville (1/25) and equaled her season high with 36 minutes played . . . Netted 17 points and grabbed seven rebounds at Pittsburgh (2/1).

As a Freshman (2013-14): 2013-14 ACC All-Rookie Team 2013-14 ACC All-Academic Team ACC Rookie of the Week, 2/3/14

122 rebounds, 82 assists and 908 minutes ... Hit 44.4 percent of shots from field, 30.0 percent (21-70) of shots from three and 72.5 percent (66-91) of shots at free throw line ... Started all 16 ACC games ... In ACC play averaged team-best 13.2 points and 4.3 rebounds in 31.1 minutes ... Totaled 211 points, team-high 43 assists and 68 rebounds ... Connected on 48.5 percent (79-163) from field, 38.9 percent (14-36) from three

Started 28 of 31 games played ... Averaged team-leading 11.1 points, 3.9 rebounds, 2.6 assists in 29.3 minutes per game ... Totaled 343 points,

Points Season: 32, vs. Notre Dame, 1/8/15 Career: 32, vs. Notre Dame, 1/8/15 Season: 8. at Virginia Tech. 1/11/15 Career: 8*, at Virginia Tech, 1/11/15 Season: 6. vs. Wisconsin, 12/4/14 Career: 8, vs. Georgia Tech, 2/09/14 Steals Season: 5, vs. Boston College, 1/4/15 Career: 5, vs. Boston College, 1/4/15 **Blocked Shots** Season: 1*, vs. UCLA, 12/18/14 Career: 1*, vs. UCLA, 12/18/14 **Field Goals** Season: 13, vs. Notre Dame, 1/8/15 Career: 13, vs. Notre Dame, 1/8/15 Field Goal Attempts Season: 19 vs. Notre Dame 1/8/15 Career: 19, vs. Notre Dame, 1/8/15 Free Throws Season: 8, at Virginia Tech, 1/11/15 Career: 8, at Virginia Tech, 1/11/15 Free Throw Attempts Season: 10, vs. Notre Dame, 1/8/15 Career: 10. vs. Notre Dame, 1/8/15 3-Point Field Goals

Motley Season / Career Highs

Minutes Season: 36*, at Louisville, 1/25/15 Career: 36*, at Louisville, 1/25/15

Season: 3, at Tulane, 12/19/14

Season: 6 at Tulane 12/19/14

Career: 6, at Tulane, 12/19/14

Career: 3*, at Tulane, 12/19/14 3-Point Field Goal Attempts

*Recorded more than once with most recent

and 0.9 percent (39-55) at free throw line ... Reached double-figures in 10-straight ACC games from 1/9/14 to 1/16/14 ... Reached double-figures scoring in all but three ACC games ... Led the team in scoring in nine games ... Finished fifth among freshman in ACC play with 13.2 ppg ... Averaged impressive 15.8 ppg against Top-10 opponents (Notre Dame, Duke, UNC, Maryland) ... Season highs: 26 points at No. 6 North Carolina, 2/2/14; 8 rebounds at No. 6 North Carolina, 2/2/14; 4 steals vs. Wake Forest 2/23/14; 36 minutes vs. Georgia Tech, 2/9/14.

High School: Graduated from Woodside HS in 2013 ... TCIS Player of the Year ... Named TCIS first-team All-Conference ... Named 2011, 2012, and 2013 Peninsula District Player of the Year ... 2012 and 2013 Gatorade Player of the Year Finalist ... 2012 and 2013 first team all-state ... Nominee for 2013 McDonalds All-American Game ... Rated No. 27 overall and No. 7 guard in 2013 ESPN HoopGurlz Recruiting Rankings ... Recipient of 2013 Peninsula Sports Club Award, Outstanding High School Female Athlete of the Year ... 2012 Virginia Co-Player of the Year ... 2011-12 Eastern Region Player of the Year.

Personal: Born on Sept. 27, 1995, in Amsterdam, Netherlands ... Hobbies include listening to music ... Majoring in communications/broadcast journalism ... Held summer jobs at Hampton University communications program and as youth league coach ... Names Rajon Rondo as athletic role model ... Her uncle, Kenny Harris, played basketball at VCU ... Daughter of Adrian and Norma Motley ... Has two sisters, Nikesha Williams and Dominique Mason.

CAREER	STA	TIST	ics			Total			3-Point		Fi	ee Thr	ows	Rebo	unds						Scoring
Season	GP	GS	Min.	Avg.	FG	FGA	Pct.	FG	FGA	Pct.	FT	FTA	Pct.	REB	Avg.	Ast.	TO	Blk	Stl	Pts.	Avg.
2013-14	31	28	908	29.3	128	288	.444	21	70	.300	66	91	.725	122	3.9	82	64	5	39	343	11.1
2014-15	21	21	613	29.2	133	259	.514	18	53	.340	64	79	.810	91	4.3	44	30	2	30	348	16.6
TOTAL	52	49	1521	29.3	261	547	.477	39	123	.317	130	170	.765	213	4.1	126	94	7	69	691	13.3



KHAILA PRATHER

#25

Freshman | Forward | 6-1

Upper Marlboro, Md. | Riverdale Baptist

As a Freshman (2014-15): Made her Miami debut against Oakland (11/14), scoring four points in the game . . . Had a career-best six rebounds in 13 minutes in the win over UNF (11/21) to tie for the game high . . . Grabbed five rebounds against Illinois State (11/28) . . . Her five rebounds in 11 minutes against Jacksonville (12/6) tied for the game high . . . Set a career high with five points in the win over Coppin State (12/13) in 12 minutes of action . . . Set new career highs with six points, three made field goals and 21 minutes played against Florida A&M (12/28), also grabbing five rebounds in the game . . . Matched career highs with six points, a team-high six rebounds, three made field goals, and two steals in the Miami Holiday Tournament championship game against LSU (12/29) . . . Blocked multiple shots for the first time in her career in the win over Boston College (1/4) . . . Matched a career high with six rebounds in 20 minutes of action at Virginia Tech (1/11) . . . Set a new career high with 23 minutes played against Virginia (1/21) and also equaled her career best with six six rebounds . . . Blocked two shots at fourth-ranked Louisville (1/25), tying her career best.

High School: Graduated from Riverdale Baptist School . . . Won the Dick's Sporting Goods High School National Tournament at Madison Square Garden as a senior and the National Association of Christian Athletes championship . . . Averaged 12 points, 12 rebounds and 2.5 blocks as a senior and her team was ranked No. 10 by ESPN . . . McDonald's All-American Game nominee and MVP of the 2014 Roundball Classic . . . Selected to the All-Gazette Second Team as a senior . . . As a junior at North Point High School, helped the team to a 4A state title and the first undefeated season in school history at 27-0, finishing No. 25 in the ESPN rankings . . . Started every game of her high school basketball career . . . Received two varisty letters in cross country and two in track & field . . . Won the Minds in Motion Scholar Award and the Scholar Athlete Award at North Point . . Riverdale Baptist Distinguished Honor Roll as a senior, North Point Highest Honors and Honor Roll the prior three years . . . Member of the National Honor Society . . . Tianna Hawkins of the Washington Mystics also attended Riverdale Baptist.

Personal: Full name is Khaila Alese Prather . . . Nicknames are KP and KK . . . Born June 21, 1996 . . . Parents are Craig and Susan Prather . . . Has an older brother, Craig, Jr. . . . Father is a captain in the US Navy and played basketball at the US Naval Academy, where he was a teammate of eventual NBA Hall of Famer David Robinson on the 1986-87 team that went 30-5 . . . Intends to take a pre-med track academically . . Career goal is to be a pediatrician . . . Enjoys writing poetry and reading . . . Athletic role models are Elena Delle Donne of the Chicago Sky and Candace Parker of the Los Angeles Sparks.

2014-15			
Opposition	Р	R	Α
Oakland	4	-1	0
at Middle Tennessee	0	3	0
UNF	3	6	0
Arizona State	0	0	0
Illinois State	2	5	0
Tulsa	2	4	1
Wisconsin	0	2	0
Jacksonville	2	5	0
Coppin State	5	4	1
vs. UCLA	0	0	0
at Tulane	0	0	0
Florida A&M	6	5	-1
LSU	6	6	0
Boston College	4	2	0
Notre Dame	2	3	0
at Virginia Tech	4	6	1
Clemson	2	5	0
at Duke	2	3	0
Virginia	2	6	1
at Louisville	2	3	0
at Pittsburgh	0	6	0
Virginia Tech	٠		٠
at Florida State			٠
at Syracuse			٠
Georgia Tech			٠
at NC State			٠
North Carolina			٠
at Wake Forest		-	
Florida State			

Prather Season / Career Highs

Points

Season: 6*, vs. LSU, 12/29/14 Career: 6*, vs. LSU, 12/29/14

Rebounds

Season: 6*, at Pittsburgh, 2/1/15 Career: 6*, at Pittsburgh, 2/1/15

Assists

Season: 1*, at Virginia Tech, 1/11/15 Career: 1*, at Virginia Tech, 1/11/15

Steals

Season: 2*, vs. LSU, 12/29/14 Career: 2*, vs. LSU, 12/29/14

Blocked Shots

Season: 2*, at Louisville, 1/25/15 Career: 2*, at Louisville, 1/25/15

Field Goals

Season: 3*, vs. LSU, 12/29/14 Career: 3*, vs. LSU, 12/29/14

Field Goal Attempts

Season: 6, vs. Florida A&M, 12/28/14 Career: 6, vs. Florida A&M, 12/28/14

Free Throws

Season: 3, vs. UNF, 11/21/14 Career: 3, vs. UNF, 11/21/14

Free Throw Attempts

Season: 4*, vs. Tulsa, 11/29/14 Career: 4*, vs. Tulsa, 11/29/14

3-Point Field Goals

Season: N/A Career: N/A

3-Point Field Goal Attempts

Season: N/A
Career: N/A
Minutes

Season: 23, vs. Virginia, 1/21/15 Career: 23, vs. Virginia, 1/21/15

*Recorded more than once with most recent

listed

CAREER						Total			3-Point			ree Thr			unds						Scoring
Season	GP	GS	Min.	Avg.	FG	FGA	Pct.	FG	FGA	Pct.	FT	FTA	Pct.	REB	Avg.	Ast.	TO	Blk	Stl	Pts.	Avg.
2014-15	21	0	267	12.7	19	54	.352	0	0	.000	10	20	.500	75	3.6	5	20	10	8	48	2.3
CAREER	21	0	267	12.7	19	54	.352	0	0	.000	10	20	.500	75	3.6	5	20	10	8	48	2.3



ERYKAH DAVENPORT



Freshman | Forward | 6-2

Tucker, Ga. | Tucker

As a Freshman (2014-15): Had six points, two rebounds and one block in her Hurricane debut against Oakland (11/14) . . . Had five points, two rebounds, one block, and shot 3-of-4 at the line against Illinois State (11/28) . . . Recorded a block in each of the first five games of her career . . . Set career bests in points (nine), rebounds (five), field goals (four), and field goal attempts (six) in the win over Jacksonville (12/6), with her five boards tying for the team lead . . . Matched her career top mark with five rebounds against Coppin Sate (12/13) and also set a new career best with 16 minutes played . . . Scored seven points, pulled down four rebounds and recorded multiple blocks for the first time in her career in Miami's win over Boston College (1/4) . . . Set a career high with three steals at Virginia Tech (1/11) and also equaled her then career best with five rebounds . . . Set a new career best with a team-high seven rebounds and also played a career-high 24 minutes at fourth-ranked Duke (1/18) . . . Set a new career high in rebounds for the second straight game, this time grabbing nine to tie for the game's top mark in the win over Virginia (1/21) Recorded a career-high 13 points and pulled down eight rebounds, including a career-high six on the offensive end, at Pittsburgh (2/1), while also equaling her career best with two blocks.

High School: Graduated from Tucker High School . . . Selected as the 5A Georgia Player of the Year as a senior . . . Team captain and team MVP as both a junior and senior . . . Averaged 15 points, 10 rebounds, six assists and four steals as senior, leading her team in scoring, rebounding and steals . . . Won the first state title in school history as a senior, finishing the season with a 27-4 record . . . Averaged 16 points and nine rebounds as a junior . . . Named all-state as a sophomore and junior . . . Received a varsity letter in basketball all four years of high school . . . Played on the volleyball team as a junior and senior . . . Junior class president . . . Graduated with honors distinction . . . Member of the beta club . . . Part of the Cupcake Kids, a volunteer organization . . . High school prom queen . . . Notable Tucker alumni in athletics include Dwayne Harris of the Dallas Cowboys and former NBA player MarShon Brooks, who now plays in Italy.

Personal: Full name is Erykah Joyn'e Davenport . . . Nickname is "E" . . . Born July 24, 1996 . . . Mother is Quovadis Davenport Has an older brother, Erus . . . Intends to major in public health . . . Enjoys singing and taking pictures . . . Favorite athlete is Érika de Souza of the Atlanta Dream.

2014-15			
Opposition	Р	R	Α
Oakland	6	2	0
at Middle Tennessee	0	2	0
UNF	2	4	0
Arizona State	4	2	0
Illinois State	5	2	0
Tulsa	0	0	0
Wisconsin	0	2	0
Jacksonville	9	5	1
Coppin State	5	5	0
vs. UCLA	4	4	0
at Tulane	4	0	0
Florida A&M	1	5	0
LSU	0	1	0
Boston College	7	4	0
Notre Dame	0	0	0
at Virginia Tech	2	5	0
Clemson	2	2	0
at Duke	4	7	1
Virginia	3	9	0
at Louisville	0	2	0
at Pittsburgh	13	8	0
Virginia Tech	٠	٠	٠
at Florida State			٠
at Syracuse			٠
Georgia Tech			٠
at NC State			٠
North Carolina			٠
at Wake Forest			
Florida State			

Davenport Season / Career Highs

Points

Season: 13, at Pittsburgh, 2/1/15 Career: 13, at Pittsburgh, 2/1/15

Rebounds

Season: 9, vs. Virginia, 1/21/15 Career: 9, vs. Virginia, 1/21/15

Assists

Season: 1*, at Duke, 1/18/15 Career: 1*, at Duke, 1/18/15

Steals

Season: 3, at Virginia Tech, 1/11/15 Career: 3, at Virginia Tech, 1/11/15

Blocked Shots

Season: 2*, at Pittsburgh, 2/1/15 Career: 2*, at Pittsburgh, 2/1/15

Field Goals

Season: 6, at Pittsburgh, 2/1/15 Career: 6, at Pittsburgh, 2/1/15

Field Goal Attempts

Season: 10, at Pittsburgh, 2/1/15 Career: 10, at Pittsburgh, 2/1/15

Free Throws

Season: 3, vs. Illinois State, 11/28/14 Career: 3, vs. Illinois State, 11/28/14

Free Throw Attempts

Season: 4*, vs. Coppin State, 12/13/14 Career: 4*, vs. Coppin State, 12/13/14

3-Point Field Goals Season: N/A

Career: N/A

3-Point Field Goal Attempts

Season: N/A Career: N/A Minutes

Season: 24, at Duke, 1/18/15

Career: 24, at Duke, 1/18/15

listed

CAREEF	R STA	TIST	rics			Total			3-Point		F	ree Thr	ows	Rebo	unds						Scoring
Season	GP	GS	Min.	Avg.	FG	FGA	Pct.	FG	FGA	Pct.	FT	FTA	Pct.	REB	Avg.	Ast.	TO	Blk	Stl	Pts.	Avg.
2014-15	21	0	240	11.4	31	68	.456	0	0	.000	9	24	.375	71	3.4	2	27	12	12	71	3.4
CAREER	21	0	240	11.4	31	68	.456	0	0	.000	9	24	.375	71	3.4	2	27	12	12	71	3.4

^{*}Recorded more than once with most recent



SURIYA McGuire

Senior | Guard | 5-11

Minneapolis, Minn. | Roosevelt

As a Senior (2014-15): Recorded the second double-double of her career with 12 points a gamehigh 10 rebounds in the season opening win over Oakland (11/14), also tying for a game-high three steals . . . Led the team in assists (three), tied for the team lead in rebounds (six) and tied for a game-high in blocks (two) at Middle Tennessee (11/17) . . . Had 10 points and five rebounds in the Miami Thanksgiving Tournament championship game win against Tulsa (11/29) . . . Scored 19 points and matched a career high with a game-high five steals in Miami's ACC/Big Ten Challenge victory over Wisconsin (12/4) . . . Had

2011-12			
Opposition 2011-12	Р	R	Α
Texas Pan-American	4	5	2
at Tennessee	4	n	0
Prairie View A&M	9	0	0
at Alaska-Anchorage	0	0	2
vs. USF	7	5	0
Longwood	5	4	1
at Michigan State	2	2	2
Rutgers	0	0	0
Ole Miss	4	1	1
Louisiana-Monroe	1	4	6
at Georgetown	3	3	0
Holy Cross	6	2	0
VCU	10	3	0
at North Carolina	5	3	1
NC State	1	0	- 1
at Georgia Tech	0	1	- 1
Maryland	0	0	0
at Florida State	0	0	0
at Virginia	0	1	0
Virginia Tech	0	0	1
Wake Forest	0	0	1
at Boston College	9	2	1
Clemson	4	4	0
North Carolina	0	2	0
at Maryland			
at NC State	6	0	0
Florida State	2	2	1
at Duke	0	3	1
Boston College	3	1	1
vs. Wake Forest	0	2	0
vs. Idaho State	9	1	0
at Gonzaga	6	2	1

2012-13			
Opposition	Р	R	<u>A</u>
UNF	4	4	5
at Richmond	6	1	1
Tennessee	2	5	1
Florida Atlantic	6	4	4
Radford	8	5	1
Penn State	8	1	2
Alcorn State	13	0	1
Davidson	5	2	1
at Rutgers	2	3	1
NC State	5	4	3
Central Conn. State	5	4	2
Wisconsin	2	6	2
Clemson	5	4	3
Virginia	9	4	2
at Maryland	13	5	1
at Florida State	4	1	4
Georgia Tech	11	4	4
at Virginia	6	5	3
at Wake Forest	17	2	2
North Carolina	8	3	2
at Duke	3	1	1
Virginia Tech	10	3	4
at Clemson	4	2	4
Florida State	10	5	4
Boston College	12	4	2
at NC State	8	6	1
at Georgia Tech	4	4	2
Duke	7	3	3
at Virginia Tech	12	4	2
vs. Virginia Tech	0	4	0
vs. Florida State	13	7	1
at lowa	8	6	3

2013-14					2014-15			
Opposition	Р	R	Α		Opposition	Р	R	
JNF	15	0	0		Oakland	12	10	
Richmond	11	5	4		at Middle Tennessee	6	6	
Middle Tennessee	10	3	0		UNF	7	3	
at Oakland	3	3	3		Arizona State	8	2	
Yale	12	4	1		Illinois State	7	4	
St. Francis Brooklyn	5	3	2		Tulsa	10	5	
Missouri	16	8	3		Wisconsin	19	2	
at Minnesota	11	9	5		Jacksonville	0	1	
Coppin State	6	8	3		Coppin State	10	5	
at Arizona State	17	5	1		vs. UCLA	13	4	
Morgan State	8	2	3		at Tulane	4	8	
New Mexico	13	2	1		Florida A&M	0	1	
Penn	8	5	0		LSU	10	3	
at Wake Forest	22	4	0		Boston College	10	7	
Florida State	4	5	1		Notre Dame	11	8	
at Virginia Tech	7	4	0		at Virginia Tech	5	3	
at Boston College	0	2	1		Clemson	8	6	
NC State	12	10	5		at Duke	1	4	
at Notre Dame	6	2	1		Virginia	11	7	
at Clemson	8	5	0		at Louisville	3	8	
Duke	23	3	0		at Pittsburgh	10	9	
at North Carolina	5	4	3		Virginia Tech			
Georgia Tech	2	2	1		at Florida State			
Maryland	8	2	1		at Syracuse			
at Florida State	8	13	2		Georgia Tech			
Syracuse	6	7	0		at NC State			
Wake Forest	11	4	0		North Carolina			
at Virginia	13	4	4		at Wake Forest			
Pittsburgh	4	2	3		Florida State			
vs. Florida State	10	3	1					
Stetson	2	4	3					

_					
		2014-15			
		Opposition 2014-15	Р	R	Α
Ī		Oakland	12		<u>~</u>
		at Middle Tennessee	6	6	3
		UNF	7	3	2
3		Arizona State	8	2	0
		Illinois State	7	4	1
3		Tulsa	10	5	2
		Wisconsin	19	2	0
		Jacksonville	0	1	2
3		Coppin State	10	5	0
		vs. UCLA	13	4	2
3		at Tulane	4	8	5
		Florida A&M	0	1	1
)		LSU	10	3	3
)		Boston College	10	7	1
		Notre Dame	11	8	2
)		at Virginia Tech	5	3	0
		Clemson	8	6	5
		at Duke	1	4	1
		Virginia	11	7	1
)		at Louisville	3	8	1
)		at Pittsburgh	10	9	1
3		Virginia Tech			
		at Florida State			
		at Syracuse			
)		Georgia Tech			
		at NC State			
)		North Carolina			
ļ		at Wake Forest			
3		Florida State			

10 points, five rebounds and tied a game high with three steals against Coppin State (12/13), while also matching a career best with eight made free throws . . . Scored 13 points in the win over UCLA (12/18) and also attempted 10 free throws for the second straight game, making seven Had a team-high five assists at Tulane (12/19), setting a new season best, and also pulled down eight rebounds ... Scored 10 points and had three assists in the Miami Holiday Tournament championship game victory over LSU (12/29) . . . Posted 10 points and seven rebounds against Boston College (1/4) . . . Scored 11 points and tied for the team lead with eight rebounds in the win over fourth-ranked Notre Dame (1/8) . . . Recorded eight points, six rebounds and a game-high five assists to equal her season best in Miami's victory against Clemson (1/15) . . . Posted 11 points and seven rebounds against Virginia (1/21) . . . Had eight rebounds at fourth-ranked Louisville (1/25) to tie for the game lead . . . Scored 10 points, tied a career high with eight made free throws and grabbed a game-high nine rebounds at Pittsburgh (2/1).

As a Junior (2013-14): Started 21 of 31 games ... Averaged 9.2 points, 4.5 rebounds, 1.6 assists in 24.8 minutes per game ... Totaled 286 points, 140 rebounds, 51 assists and 768 minutes ... Hit 42.8 percent (115-269) shots from field, 14.8 percent (4-27) from three and 56.5 percent (52-92) at free throw line ... Started 9 of 16 ACC games ... In ACC play averaged 8.7 points and 4.6 rebounds in 25.0 minutes ... Totaled 139 points, 22 assists and 73 rebounds ... Hit 39.9 percent (57-145) from field, 11.8 percent (2-17) from three and 54.8 percent (23-42) at free throw line ... Notched 14 double-figure scoring games ... Started season with three straight double-figure scoring games and four of first five ... Led the Canes in scoring in two games ... Season highs: 23 points vs. Duke, 01/30/14; 13 rebounds at Florida State, 2/16/14; 5 assists vs. NC State, 1/19/14; 4 steals vs. UNF, 11/8/13; 35 minutes vs. Richmond, 11/10/13.

McGuire Season / Career Highs

Season: 19, vs. Wisconsin, 12/4/14 Career: 23, vs. Duke, 1/30/14

Rehounds

Season: 10, vs. Oakland, 11/14/14 Career: 13, at Florida State, 2/16/14

Assists

Season: 5*, vs. Clemson, 1/15/15 Career: 6, vs. Louisiana-Monroe, 2/16/11

Steals

Season: 5, vs. Wisconsin, 12/4/14 Career: 5*, vs. Wisconsin, 12/4/14

Blocked Shots

Season: 2. vs. Middle Tenn., 11/17/14 Career: 3*, vs. NC State, 1/19/14

Field Goals

Season: 7, vs. Wisconsin, 12/4/14

Career: 10, at Wake Forest, 1/4/14 Field Goal Attempts

Season: 16, vs. Wisconsin, 12/4/14 Career: 16*, vs. Wisconsin, 12/4/14

Free Throws

Season: 8*, at Pittsburgh, 2/1/15 Career: 8*, at Pittsburgh, 2/1/15

Free Throw Attempts

Season: 10*, at Pittsburgh, 2/1/15 Career: 13, vs. Missouri, 11/30/13

3-Point Field Goals

Season: 2. vs. Wisconsin. 12/4/14 Career: 2*, vs. Wisconsin, 12/4/14

3-Point Field Goal Attempts

Season: 4, vs. Wisconsin, 12/4/14 Career: 4, vs. Wisconsin, 12/4/14

Minutes

Season: 34, at Middle Tenn., 11/17/14 Career: 35 vs. Richmond 11/10/13

*Recorded more than once with most recent

As a Sophomore (2012-13): Scored 13 points and pulled down a career-best seven rebounds vs. Florida State (3/8)... Scored 12 points and grabbed four rebounds at Virginia Tech (3/3)... Tied a career-best with six rebounds at NC State (2/21), also added eight points... Scored 12 points and grabbed five rebounds vs. Boston College (2/17)... Scored 10 points vs. Florida State (2/10) to go with five rebounds and four assists... Scored 10 first half points and had four assists vs. Virginia Tech (2/3)... Scored a career best of 17 points at Wake Forest (1/24), for the second time this season, made game-winning basket in final seconds... Scored 11 points, including reaching a career-best with five made free throws vs. Georgia Tech (1/17), added team-best four assists and four rebounds... Matched a career-high 13 points at No. 10 Maryland (1/10), also added five rebounds... Grabbed a career-best six rebounds vs. Wisconsin (12/29)... Poured in a new career-best 13 points to go with five steals vs. Alcorn State (12/3)... Scored eight points, including the game-winner on a layup agaisnt No. 6 Penn State (11/29)... Matched a career-best with five rebounds vs. Radford, also scored eight points (11/24)... Dished out five assists and scored four points to go with three steals vs. UNF (11/9).

As a Freshman (2011-12): Scored nine points at Boston College (1/29)... In just 11 minutes, scored season-best 10 points, to go with three rebounds and three blocks (12/29)... Scored six points with two boards vs. Holy Cross (12/28)... Dished out six assists to go with four rebounds vs. ULM (12/16)... Had four steals in just 11 minutes vs. Ole Miss (12/10)... Recorded careerfirst block vs. Longwood (11/27), while scoring five points and pulling down four rebounds... Had seven points with five rebounds vs. USF (11/24)... Scored nine points to go with four steals in 13 minutes vs. Prairie View A&M... Was defensive catalyst for Canes at No. 3 Tennessee (11/15), recording pair of steals to go with four points... Scored four points, grabbed five boards and handed out pair of assists in collegiate debut, win over Texas-Pan American (11/11).

High School: Was ranked as No. 7 overall player in nation by Collegiate Girls Basketball Report and fifth-best point guard by Hoopgurlz.com... Scored 13 points per game season ago and was one of five players to be named to Nike Nationals All-Tournament Team while playing for North Tartan AAU squad.

CAREE	R STA	TIST	rics			Total			3-Point	:	F	ree Thr	ows	Rebo	unds						Scoring
Season	GP	GS	Min.	Avg.	FG	FGA	Pct.	FG	FGA	Pct.	FT	FTA	Pct.	REB	Avg.	Ast.	TO	Blk	Stl	Pts.	Avg.
2011-12	31	0	321	10.4	39	92	.424	3	8	.375	19	32	.594	53	1.7	24	43	11	26	100	3.2
2012-13	32	21	772	24.1	92	250	.368	6	29	.207	40	72	.556	116	3.6	72	84	22	44	230	7.2
2013-14	31	21	768	24.8	115	269	.428	4	27	.148	52	92	.565	140	4.5	51	69	31	43	286	9.2
2014-15	21	16	455	21.7	52	141	.369	7	28	.250	54	92	.587	106	5.0	33	35	7	27	165	7.9
TOTAL	115	58	2316	20.1	298	752	.396	20	92	.217	165	288	.573	415	3.6	180	231	71	140	781	6.8

BOX SCORES

OAKLAND vs MIAMI 11/14/14 1:45 at BankU	Inite	ed Cent	ter Co	ral Gab	les,	Fla								
OAKLAND 53 • 0-1														
P.1		Total	3-Ptr			boun								
## Player	_			FT-FTA					TP			Blk		
35 RUSSELL, Sinclair	f	2-9	0-1	0-1	2	3	5	3	4	1	4	1	0	16
44 NASH, Olivia	f	10-17	3-8	1-1	10	4	14	1	24	1	1	0	2	34
03 POPKEY, Elena	g	2-11	1-4	2-2	1	6	3 6	1	7	2	5	0	2	30
21 ANDERSON, Nola 22 APSEY, Pevton	g	1-9 2-4	0-1 2-4	4-5 0-0	0	3	4	1	6	2	1		3	35
	g	0-4	0-0	1-2	0	0	0	1	1	1	3	0	0	15
02 TAYLOR, Korrin 11 MINIFEE, Zakiva		0-4	0-0	1-2	2	1	3	1	1	2	- 3	0	3	16
23 SOMERFIELD, Leah		2-5	0-0	0-1	0	4	4	5	4	1	2	0	0	13
32 CARLTON, Amy		0-1	0-0	0-0	0	2	2	0	0	0	0	0	0	13
Team		5.1	0-1	J -0	1	2	3	3					U	,
Totals		19-62	6-19	9-14	17	27	44	16	53	12	19	1	11	200
3FG % 1st Half: 2-7 28.6% FT % 1st Half: 6-9 66.7% MIAMI 66 • 1-0			-5 60.0		ne:	9-14	64	.6% .3%					F	ebound: 0
		Total	3-Ptr		Ret	boun								
		FG-FGA	FG-FGA	FT-FTA	Off	Def		PF	TP	Α	TO	Blk	Stl	Min
21 Jassany Williams	f	0-5	0-0	0-0	2	3	5	0	0	0	0	2	0	14
21 Jassany Williams 03 Jessica Thomas		0-5 3-9	0-0 1-6	0-0	2 0	3 2	5	0	7	0	0	2	0	14 29
21 Jassany Williams 03 Jessica Thomas 10 Michelle Woods	f g q	0-5 3-9 1-5	0-0 1-6 1-3	0-0 0-0 2-2	2 0 1	3 2 3	5 2 4	0 3 3	0 7 5	0 4 2	2 2	2 0 0	0 1	14 29 29
21 Jassany Williams 03 Jessica Thomas 10 Michelle Woods 23 Adrienne Motley	f g q	0-5 3-9 1-5 9-15	0-0 1-6 1-3 1-2	0-0 0-0 2-2 2-3	2 0 1	3 2 3 5	5 2 4 6	0 3 3	0 7 5 21	0 4 2 3	0 2 2 0	0 0 0	0 1 1 3	14 29 29 33
21 Jassany Williams 03 Jessica Thomas 10 Michelle Woods 23 Adrienne Motley 33 Suriya McGuire	f g q	0-5 3-9 1-5 9-15 4-10	0-0 1-6 1-3 1-2 1-2	0-0 0-0 2-2 2-3 3-7	2 0 1 1 4	3 2 3 5 6	5 2 4 6	0 3 3 3 0	0 7 5 21 12	0 4 2 3 0	0 2 2 0 2	0 0 0 1	0 1 1 3 3	14 29 29 33 29
Jassany Williams Jessica Thomas Michelle Woods Adrienne Motley Suriya McGuire Keyanna Harris	f g q	0-5 3-9 1-5 9-15 4-10 0-1	0-0 1-6 1-3 1-2 1-2 0-1	0-0 0-0 2-2 2-3 3-7 0-0	2 0 1 1 4 0	3 2 3 5 6 0	5 2 4 6 10	0 3 3 3 0 1	0 7 5 21 12 0	0 4 2 3 0	0 2 2 0 2	2 0 0 0 1	0 1 1 3 3 2	14 29 29 33 29 3
21 Jassany Williams 23 Jessica Thomas 24 Michelle Woods 25 Adrienne Motley 26 Suriya McGuire 27 Keyanna Harris 28 Niqia Greene	f g q	0-5 3-9 1-5 9-15 4-10 0-1 2-3	0-0 1-6 1-3 1-2 1-2 0-1 2-3	0-0 0-0 2-2 2-3 3-7 0-0 2-2	2 0 1 1 4 0	3 2 3 5 6 0	5 2 4 6 10 0	0 3 3 3 0 1	0 7 5 21 12 0 8	0 4 2 3 0 0	0 2 2 0 2 1	2 0 0 0 1 0	0 1 1 3 3 2	14 29 29 33 29 3 15
Jassany Williams Jessica Thomas Michelle Woods Adrienne Motley McGuire Keyanna Harris Nigia Greene Laura Quevedo	f g q	0-5 3-9 1-5 9-15 4-10 0-1 2-3 1-4	0-0 1-6 1-3 1-2 1-2 0-1 2-3 1-3	0-0 0-0 2-2 2-3 3-7 0-0 2-2 0-0	2 0 1 1 4 0 1 2	3 2 3 5 6 0 0 5	5 2 4 6 10 0 1	0 3 3 3 0 1 1	0 7 5 21 12 0 8	0 4 2 3 0 0 0	0 2 2 0 2 1 1 2	2 0 0 0 1 0 0	0 1 1 3 3 2 1 0	14 29 29 33 29 3 15 20
21 Jassany Williams 03 Jessica Thomas 04 Michelle Woods 23 Adrienne Motley 24 Adrienne Motley 25 Keyanna Harris 26 Niqia Greene 26 Laura Quevedo 27 Necole Sterling	f g q	0-5 3-9 1-5 9-15 4-10 0-1 2-3 1-4 0-1	0-0 1-6 1-3 1-2 1-2 0-1 2-3 1-3 0-1	0-0 0-0 2-2 2-3 3-7 0-0 2-2 0-0 0-0	2 0 1 1 4 0 1 2	3 2 3 5 6 0 0 5	5 2 4 6 10 0 1 7	0 3 3 3 0 1 1 1 2	0 7 5 21 12 0 8 3	0 4 2 3 0 0 0	0 2 2 0 2 1 1 2 0	2 0 0 0 1 0 0 0	0 1 1 3 3 2 1 0	14 29 29 33 29 3 15 20 9
21 Jassany Williams 30 Jessica Thomas 10 Michelle Woods 23 Adrienne Motley 30 Suriya McGuire 00 Keyanna Harris 01 Niqia Greene 12 Laura Quevedo 15 Necole Sterling 16 Khaila Prather	f g q	0-5 3-9 1-5 9-15 4-10 0-1 2-3 1-4 0-1 1-1	0-0 1-6 1-3 1-2 1-2 0-1 2-3 1-3 0-1 0-0	0-0 0-0 2-2 2-3 3-7 0-0 2-2 0-0 0-0 2-2	2 0 1 1 4 0 1 2 0	3 2 3 5 6 0 0 5 1	5 2 4 6 10 0 1 7 1	0 3 3 3 0 1 1 1 2 4	0 7 5 21 12 0 8 3 0 4	0 4 2 3 0 0 0 1 1	0 2 2 0 2 1 1 2 0 2	2 0 0 0 1 0 0 0	0 1 1 3 3 2 1 0 0	14 29 29 33 29 3 15 20 9
21 Jassany Williams 3 Jessica Thomas 3 Jessica Thomas 4 Michelle Woods 23 Adrienne Motley 6 Keyanna Harris 6 Niqia Greene 1 Laura Quevedo 15 Necole Sterling 6 Krykanna Harther 7 Device Sterling 7 Device Sterling 8 Khalia Prather 8 Erykah Davenport	f g q	0-5 3-9 1-5 9-15 4-10 0-1 2-3 1-4 0-1	0-0 1-6 1-3 1-2 1-2 0-1 2-3 1-3 0-1	0-0 0-0 2-2 2-3 3-7 0-0 2-2 0-0 0-0	2 0 1 1 4 0 1 2	3 2 3 5 6 0 0 5	5 2 4 6 10 0 1 7	0 3 3 3 0 1 1 1 2	0 7 5 21 12 0 8 3	0 4 2 3 0 0 0	0 2 2 0 2 1 1 2 0	2 0 0 0 1 0 0 0	0 1 1 3 3 2 1 0	14 29 29 33 29 3 15 20 9
21 Jassany Williams 22 Jassica Thomas 23 Michelle Woods 23 Adrienne Motley 23 Suriya McGuire 26 Keyanna Harris 27 Niqia Greene 28 Laura Quevedo 29 Khaila Prather	f g q	0-5 3-9 1-5 9-15 4-10 0-1 2-3 1-4 0-1 1-1	0-0 1-6 1-3 1-2 1-2 0-1 2-3 1-3 0-1 0-0 0-0	0-0 0-0 2-2 2-3 3-7 0-0 2-2 0-0 0-0 2-2	2 0 1 1 4 0 1 2 0 0	3 2 3 5 6 0 0 5 1 1	5 2 4 6 10 0 1 7 1 1	0 3 3 3 0 1 1 1 2 4 2	0 7 5 21 12 0 8 3 0 4 6	0 4 2 3 0 0 0 1 1	0 2 2 0 2 1 1 2 0 2 4	2 0 0 0 1 0 0 0	0 1 3 3 2 1 0 0	14 29 29 33 29 3 15 20 9
22 Jassary Williams 20 Jassica Thomas 20 Michelle Woods 21 Adrienne Motley 21 Suriya McGuire 21 Suriya McGuire 22 Laura Quevedo 22 Laura Quevedo 23 King Greene 24 Laura Quevedo 25 Necole Sterling 26 Khalia Prather 26 Totals 27 Williams 27 Williams 27 Williams 27 Williams 28 Khalia Prather 27 Williams 27 Williams 28 Totals 28 Khalia Prather 27 Williams 29 January 20 January 20 January 21 Williams 21 January 22 Williams 23 January 24 January 25 Williams 26 January 26 Williams 27 Williams 27 Williams 27 Williams 28 Williams 29 Williams 29 Williams 20 Will	f g q g g g	0-5 3-9 1-5 9-15 4-10 0-1 2-3 1-4 0-1 1-1 3-5 24-59 half: 10 half: 8- ey, Puala	0-0 1-6 1-3 1-2 1-2 0-1 2-3 1-3 0-1 0-0 0-0 7-21	0-0 0-0 2-2 2-3 3-7 0-0 2-2 0-0 0-0 2-2 0-0 11-16	2 0 1 1 4 0 1 2 0 0	3 2 3 5 6 0 0 5 1 1 1 4 31 24-59 7-21	5 2 4 6 10 0 1 7 1 1 2 5 44	0 3 3 3 0 1 1 1 2 4 2	0 7 5 21 12 0 8 3 0 4 6	0 4 2 3 0 0 0 1 1 0	0 2 2 0 2 1 1 2 0 2 4	2 0 0 0 1 0 0 0 0	0 1 1 3 3 2 1 0 0 0 1	14 29 29 33 29 3 15 20 9 11 8
03 Jessica Thomas 10 Michelle Woods 21 Adrienne Motley 22 Adrienne Motley 30 Suriya McGuire 20 Keyanna Harris 21 Laura Quevedo 21 Necole Sterling 25 Khaila Prather 26 Erykah Davenport 27 Team 27 Totals 28 G % 12 Helf: 14-35 40.0% 37 6% 12 Helf: 7-17 41.2%	f g q g g g	0-5 3-9 1-5 9-15 4-10 0-1 2-3 1-4 0-1 1-1 3-5 24-59 half: 10 half: 8- ey, Puala	0-0 1-6 1-3 1-2 1-2 0-1 2-3 1-3 0-1 0-0 0-0 7-21	0-0 0-0 2-2 2-3 3-7 0-0 2-2 0-0 0-0 2-2 0-0 11-16	2 0 1 1 4 0 1 2 0 0 1 1 1 1 3	3 2 3 5 6 0 0 5 1 1 1 4 31 24-59 7-21	5 2 4 6 10 0 1 7 1 1 2 5 44	0 3 3 3 0 1 1 1 2 4 2	0 7 5 21 12 0 8 3 0 4 6	0 4 2 3 0 0 0 1 1 0	0 2 2 0 2 1 1 2 0 2 4	2 0 0 0 1 0 0 0 0	0 1 1 3 3 2 1 0 0 0 1	14 29 29 33 29 3 15 20 9 11 8
22 Jassany Williams 20 Jassica Thomas 21 Michelle Woods 22 Adrienne Mödey 23 Surlya McGuire 23 Surlya McGuire 24 Carrya McGuire 25 Nigla Greene 26 Laura Quevedo 26 Necole Sterling 26 Khalla Prather 27 Carrya McGuire 27 Carrya Mc	g g g g g g and 2nd 2nd 2nd 2nd 2nd 2nd 2nd 2nd 2nd 2	0-5 3-9 1-5 9-15 4-10 0-1 2-3 1-4 0-1 1-1 3-5 24-59 half: 10 half: 8- ey, Puala 4I-None.	0-0 1-6 1-3 1-2 1-2 0-1 2-3 1-3 0-1 0-0 0-0 7-21 1-24 41 1-4 0.0 1-13 61	0-0 0-0 2-2 2-3 3-7 0-0 2-2 0-0 0-0 2-2 0-0 11-16	2 0 1 1 4 0 1 2 0 0 1 1 1 1 3	3 2 3 5 6 0 0 5 1 1 4 31 24-59 7-21 11-16	5 2 4 6 10 0 1 7 1 1 2 5 44 40 33 68	0 3 3 3 0 1 1 1 2 4 2 2 20 .7% .8%	0 7 5 21 12 0 8 3 0 4 6	0 4 2 3 0 0 0 1 1 1 0 0	0 2 2 0 2 1 1 2 0 2 4	2 0 0 0 1 0 0 0 0 1 1 5	0 1 1 3 3 2 1 0 0 0 0 1	14 29 29 33 29 3 15 20 9 11 8 200 Deadball
22 Jassany Williams 20 Jassica Thomas 10 Michelle Woods 10 Michelle Woods 21 Adrienne Mödley 22 Adrienne Mödley 23 Adrienne Mödley 24 Karpanna Harris 25 Nicia Greene 25 Laura Quevedo 26 Parker 26 Parker 27 Team 26 Team 27 Totals 26 Team 27 Totals 27 Team 27 Totals 27 Team 28 Team 29 Team 20 Totals 20 Team 20	f g q g g g	0-5 3-9 1-5 9-15 4-10 0-1 2-3 1-4 0-1 1-1 3-5 24-59 half: 10 half: 8 ey, Puala 41-None.	0-0 1-6 1-3 1-2 1-2 0-1 2-3 1-3 0-1 0-0 0-0 7-21 7-21 1-24 41 1-4 0 1-3 61	0-0 0-0 2-2 2-3 3-7 0-0 2-2 0-0 0-0 2-2 0-0 11-16	2 0 1 1 4 0 1 2 0 0 1 1 1 1 3	3 2 3 5 6 0 0 5 1 1 1 4 31 24-59 7-21	5 2 4 6 10 0 1 7 7 1 1 2 5 44 4 40 3 3 3 3 6 8 8 8 8 8 8 8 8 8 8 8 8 8 8 8	0 3 3 3 0 1 1 1 2 4 2 20 .7% .8%	0 7 5 21 12 0 8 3 0 4 6	0 4 2 3 0 0 0 0 1 1 1 0 0	0 2 2 0 2 1 1 2 0 2 4	2 0 0 0 1 0 0 0 0 1 1 1	0 1 1 3 3 2 1 0 0 0 0 1	14 29 29 33 29 3 15 20 9 11 8

Arizona State vs MIAMI		e Gar						_						
11/25/14 7:04 p.m. at I	Bank	United	Center	r Cora	l Ga	bles,	, Fla	э.						
Arizona State 65 • 3-0														
		Total	3-Ptr		Reb	ound	s							
## Plaver		FG-FGA	FG-FGA	FT-FTA	Off	Def T	ot	PF	TP	Α	TO	Blk	Stil	Min
21 Brunner, Sophie	f	2-2	0-0	0-0	2	4	6	3	4	2	4	0	0	35
24 Moos, Kelsev	f	3-5	2-3	2-2	2	2	4	3	10	1	2	0	0	28
oo Hempen, Katie	q	6-13	3-8	2-2	1	1	2	4	17	2	2	0	1	24
10 Amukamara, Promise	a	4-9	1-1	4-8	2	1	3	4	13	2	1	0	0	22
23 Davis, Elisha	q	4-11	2-5	1-2	1	1	2	1	11	2	1	0	1	38
1 Hawkins, Arnecia		1-5	1-2	1-2	0	3	3	1	4	0	2	0	0	22
11 Amukamara, Peace		0-3	0-0	0-0	0	0	0	1	0	2	1	0	0	8
22 Dornstauder, Ouinn		2-3	0-0	0-0	1	3	4	1	4	0	2	2	0	14
3 Normen, Eliza		0-1	0-0	2-4	ô	2	2	ô	2	0	ō	ō	o	9
Team					3	2	5		i	ú	2	-		_
Totals		22-52	9-19	12-20	12			18	65	11	17	2	2	200
FT % 1st Half: 5-10 50.0% MIAMI 61 • 2-2	2nd	half: 7-		1% Gan	-	2-20		0%						1
		Total	3-Ptr			ound								
## Player			FG-FGA						TP		TO		Stl	Min
1 Jassany Williams	f	1-2	0-0	1-1	3	5	8	3	3	0	4	1	1	25
3 Jessica Thomas	g	2-4	0-1	1-2	0	0	0	3	5	2	5	0	1	18
s Nigia Greene	g	0-3	0-1	0-0	0	1	1	0	0	0	0	0	2	16
12 Laura Quevedo	g	1-3	1-2	3-4	2	7	9	3	6	1	1	1	0	27
23 Adrienne Motley	g	9-16	1-3	2-2	1	2	3		21	0	1	1	0	31
10 Michelle Woods		3-7	0-0	3-3	0	3	3	3	9	2	0	0	0	23
15 Necole Sterling		2-6	1-4	0-0	0	2	2	1	5	1	1	0	1	21
25 Khaila Prather		0-2	0-0	0-0	0	0	0	1	0	0	1	0	1	9
30 Erykah Davenport		2-2	0-0	0-1	1	1	2	2	4	0	1	1	1	7
33 Suriya McGuire		4-7	0-0	0-0	1	1	2	1	8	0	0	0	0	23
Team					2	3	5			_	1			
Totals		24-52	3-11	10-13	10	25 3	35 2	21	61	6	15	4	7	200
														eadba
FT % 1st Half: 6-8 75.0%	2nd 2nd	half: 1 half: 4	-28 57.1 -6 16.7 -5 80.0	% Gan	ne: :	4-52 3-11 0-13	27.3	3%					R	eboun 2
3FG % 1st Half: 2-5 40.0% FT % 1st Half: 6-8 75.0% Officials: Mark McClenney, Roy C rechnical fouls: Arizona State-Nuttendance: 584	2nd 2nd Sulbey one. N	half: 1 half: 4 an, Kevin	-6 16.7 -5 80.0 Dillard ne.	% Gan	ne: :	3-11	27.3	3% 9%						
3FG % 1st Half: 2-5 40.0% FT % 1st Half: 6-8 75.0% Officials: Mark McClenney, Roy G rechnical fouls: Arizona State-Ni Attendance: 584	2nd 2nd Sulbey one. N	half: 1 half: 4 an, Kevin IIAMI-Nor	-6 16.7 -5 80.0 Dillard ne.	% Gan	ne: :	8-11 0-13	27.3 76.9	3% 9% In	Off		2nd	Fac	st	2
3FG % 1st Half: 2-5 40.0% FT % 1st Half: 6-8 75.0% Officials: Mark McClenney , Roy G rechnical fouls: Arizona State-No Attendance: 584 Score by periods Arizona State	2nd 2nd Sulbey one. N	half: 1 half: 4 ran, Kevin tIAMI-Nor 2nd To 42 6	-6 16.7 -5 80.0 Dillard ne.	% Gan	ne: :	3-11	27.3 76.9	3% 9%	Off T/0 14	, c	2nd hance		st ak	Bench
3FG % 1st Half: 2-5 40.0%	2nd 2nd Sulbey one. N	half: 1 half: 4 ran, Kevin tIAMI-Nor 2nd To 42 6	-6 16.7 -5 80.0 Dillard ne.	% Gan	ne: 1	8-11 0-13 Points	27.3 76.9	In Paint	T/C	, c	hance	Bre	st ak	2 Bench

Fr 1, 11 13 70 70 70 70 70 70 70 7	ast FG - ASU 2nd-02:39, UM 2nd-00 argest lead - ASU by 6 2nd-14:04, U		10 1st-11	:24.					Score t Lead ch					
Vision V														
Total 3-Pt		cor	e Gai	me Tota	als Fi	nal	Statis	ics						
### Player		Banl	c United	Cente	r Cora	ıl Ga	bles,	Fla.						
September Sept	Wisconsin 54 • 1-5													
23 Johnson, Michala f 0-0 0-0 0-0 1 1 2 1 0 0 1 0 0														
35 Guizynski, Jacki f 6-7 2-2 4-4 0 2 2 1 18 1 3 0 1	# Player		FG-FGA	FG-FGA	FT-FTA	Off	Def To	PF	TP	Α	TO	Blk	Stl	Min
01 Whyte, Dakota g 2.5 0.0 0.0 0.0 0.3 3 3 4 1 6 1 1 0.0														9
ab Bauman, Nicole 6 -13 2-6 4-4 0 2 2 1.8 4 0 3 2 2 1.8 4 0 3 2 2 1.8 4 0 0 3 1 4 0 0 1 3 4 0 0 1 3 4 0 0 1 0 0 0 1 3 4 0 0 1 0 0 0 1 0 0 1 0 0 0 1 0 0 0 1 0 0 0 1 0 0 0 0 0 1 0 0 0 0 0 0 0 0 0 0 0 0 0 0 0 0 1 0 0 0 0 0 1 0 0 0 0 0 0 0 0 0 <t< td=""><td></td><td></td><td></td><td></td><td></td><td></td><td></td><td></td><td></td><td></td><td></td><td></td><td></td><td>31</td></t<>														31
22 Cichy, Tessa 2 -2 0 -0 3 -4 1 4 5 4 7 3 3 0 1														29
203 Brown, AnnMarie 0-0 0-0 0-0 0-0 1 3 4 0 0 1 1 0 0 0 2 0 2 0 0 0 0 0 0 0 1 3 0 0 0 1 1 0 0 0 0 0 0														40
222 McMorris, Cayla 22 0.1 0.0 0.4 4 2 0 1 2 1 0 0 0 0 4 4 2 0 1 2 1 0 0 0 0 4 4 3 7 0 6 1 0 0 0 0 0 0 0 0 0		g												26
282 Johnson, Malayna 25-5 0-0 1-2 0-4 4 3 7 0 6 1 0 1 1 0 1 1 0 1 1														14
Team														23
Totals			3-5	0-0	1-2				/	U		1	U	28
FG % 114 Half: 11-19 \$7.57%. 2ach buff: 8-16 \$5.07%. Came: 19-35 \$5.43 % FT % 114 Half: 12-19 \$7.57%. 2ach buff: 8-16 \$5.07%. Came: 19-35 \$5.43 % FT % 114 Half: 22 \$100.0 2nd half: 10-12 \$8.31 % Came: 12-14 \$8.7 % PT % 114 Half: 22 \$100.0 2nd half: 10-12 \$8.31 % Came: 12-14 \$8.7 % PT % 114 Half: 22 \$100.0 2nd half: 10-12 \$8.7 % PT % PT \$1.0 \$1.0 \$1.0 \$1.0 \$1.0 \$1.0 \$1.0 \$1.0			40.35	4.0	12.11							_	_	200
### ST ##	lotais		19-35	4-9	12-14	3	2/ 30	110	54	11	28	5	ы	200
Tf % 1st Haff: 22 100.0 2nd half: 10-12 81.3 % Game: 12-14 85.7 %														Deadba
MIAMI 66 • 5-2 Total 3-Ptr Rebounds Responded													R	eboun 2
221 Jassany Williams	MIAMI 66 • 5-2													
201 Section Thomas 9 1-11 1-6 2-2 1 0 1 2 5 1 2 0 2					l			Lee			***		اسم	
212 Laura Quevedo	# Player	•	FG-FGA	FG-FGA		Off	Def To							
232 Addrenne Motley	# Player 1 Jassany Williams		FG-FGA 4-8	FG-FGA 0-0	0-0	Off 3	Def To	2	8	0	1	1	2	29
33 Sur/va McGuire	Player Jassany Williams Jessica Thomas	g	FG-FGA 4-8 1-11	FG-FGA 0-0 1-6	0-0 2-2	Off 3	Def To 1 4 0 1	2	8 5	0	1	1	2	29 26
one Keyanna Harris 0-0 0-0 0-0 0 <td>Player Jassany Williams Jessica Thomas Laura Quevedo</td> <td>9</td> <td>FG-FGA 4-8 1-11 2-5</td> <td>FG-FGA 0-0 1-6 1-3</td> <td>0-0 2-2 2-2</td> <td>Off 3 1 4</td> <td>Def To 1 4 0 1 0 4</td> <td>2 2 1</td> <td>8 5 7</td> <td>0 1 2</td> <td>1 2 1</td> <td>1 0 0</td> <td>2 2 2</td> <td>29 26 25</td>	Player Jassany Williams Jessica Thomas Laura Quevedo	9	FG-FGA 4-8 1-11 2-5	FG-FGA 0-0 1-6 1-3	0-0 2-2 2-2	Off 3 1 4	Def To 1 4 0 1 0 4	2 2 1	8 5 7	0 1 2	1 2 1	1 0 0	2 2 2	29 26 25
os Nioja Greene 1-2 1-3 1-3 0-0 0 0 0 1 3 3 0 0 0 0 1 1 3 0 0 0 0 1 1 3 0 0 0 0	Player Plassany Williams Sessica Thomas Laura Quevedo Adrienne Motley	g g	FG-FGA 4-8 1-11 2-5 9-17	FG-FGA 0-0 1-6 1-3 1-3	0-0 2-2 2-2 2-2	Off 3 1 4 4	Def To 1 4 0 1 0 4 3 7	2 2 1	8 5 7 21	0 1 2 6	1 2 1 3	1 0 0	2 2 2 2	29 26 25 31
100 Michaelle Woodds 0-5 0-3 0-0 0 2 2 4 5 0 0 2 2 4 5 0 0 0 2 2 4 5 0 </td <td>Player Plassany Williams Plassica Thomas Laura Quevedo Adrienne Motley Suriya McGuire</td> <td>g g</td> <td>FG-FGA 4-8 1-11 2-5 9-17 7-16</td> <td>FG-FGA 0-0 1-6 1-3 1-3 2-4</td> <td>0-0 2-2 2-2 2-2 3-6</td> <td>Off 3 1 4 4</td> <td>Def To 1 4 0 1 0 4 3 7 1 2</td> <td>2 2 1 1</td> <td>8 5 7 21 19</td> <td>0 1 2 6 0</td> <td>1 2 1 3 0</td> <td>1 0 0 0</td> <td>2 2 2 2 5</td> <td>29 26 25 31 27</td>	Player Plassany Williams Plassica Thomas Laura Quevedo Adrienne Motley Suriya McGuire	g g	FG-FGA 4-8 1-11 2-5 9-17 7-16	FG-FGA 0-0 1-6 1-3 1-3 2-4	0-0 2-2 2-2 2-2 3-6	Off 3 1 4 4	Def To 1 4 0 1 0 4 3 7 1 2	2 2 1 1	8 5 7 21 19	0 1 2 6 0	1 2 1 3 0	1 0 0 0	2 2 2 2 5	29 26 25 31 27
25 Khalla Prather 0-1 0-0 0-0 1 1 2 0 0 0 0 0 De Frykah Davenport 0-0 0-0 0-0 0-0 0	Player Jassany Williams Jessica Thomas Laura Quevedo Adrienne Motley Suriya McGuire Keyanna Harris	g g	FG-FGA 4-8 1-11 2-5 9-17 7-16 0-0	FG-FGA 0-0 1-6 1-3 1-3 2-4 0-0	0-0 2-2 2-2 2-2 3-6 0-0	Off 3 1 4 4 1 0	Def To 1 4 0 1 0 4 3 7 1 2 0 0	2 2 1 1 1 0	8 5 7 21 19 0	0 1 2 6 0	1 2 1 3 0 1	1 0 0 0 0	2 2 2 2 5	29 26 25 31
200 En/kah Dawenport 0-0 0-0 0-0 0 2 2 0 0 0 0 0 0	Player Jassany Williams Jessica Thomas Laura Quevedo Adrienne Motley Suriya McGuire Keyanna Harris Nigia Greene	g g	FG-FGA 4-8 1-11 2-5 9-17 7-16 0-0 1-3	FG-FGA 0-0 1-6 1-3 1-3 2-4 0-0 1-3	0-0 2-2 2-2 2-2 3-6 0-0 0-0	Off 3 1 4 4 1 0 0	Def To 1 4 0 1 0 4 3 7 1 2 0 0	2 2 1 1 1 0	8 5 7 21 19 0 3	0 1 2 6 0 0	1 2 1 3 0 1	1 0 0 0 0 0	2 2 2 2 5 2	29 26 25 31 27 6
Team	Player Jassany Williams Jessica Thomas Laura Quevedo Adrienne Motley Wigner Keguire Keyanna Harris Niqia Greene Michelle Woods	g g	FG-FGA 4-8 1-11 2-5 9-17 7-16 0-0 1-3 0-5	FG-FGA 0-0 1-6 1-3 1-3 2-4 0-0 1-3 0-3	0-0 2-2 2-2 2-2 3-6 0-0 0-0	Off 3 1 4 4 1 0 0	Def To 1 4 0 1 0 4 3 7 1 2 0 0 0 0 2 4 0 0	2 2 1 1 1 0 1 5	8 5 7 21 19 0 3	0 1 2 6 0 0 0	1 2 1 3 0 1 0 2	1 0 0 0 0 0 0	2 2 2 2 5 2 0 2	29 26 25 31 27 6
Totals 25-72 7-27 9-12 21 13 34 17 66 9 11 2 18 76 41 418 15-41 36 36 32 34 37 66 9 11 2 18 376 41 418 15-51 35.69, 32 54 54 54 54 54 54 54 5	Player 1 Jassany Williams 13 Jessica Thomas 14 Jessica Thomas 15 Jessica Thomas 16 Jessica Thomas 17 Jessica Thomas 18 Jessica Thomas 18 Jessica Thomas 18 Jessica Thomas 18 Jessica Thomas 19	g g	FG-FGA 4-8 1-11 2-5 9-17 7-16 0-0 1-3 0-5 1-6	FG-FGA 0-0 1-6 1-3 1-3 2-4 0-0 1-3 0-3 1-5	0-0 2-2 2-2 2-2 3-6 0-0 0-0 0-0	Off 3 1 4 4 1 0 0 2	Def To 1 4 0 1 0 4 3 7 1 2 0 0 0 0 2 4 0 0	2 2 1 1 1 0 1 5	8 5 7 21 19 0 3 0 3	0 1 2 6 0 0 0	1 2 1 3 0 1 0 2	1 0 0 0 0 0 0 0	2 2 2 2 5 2 0 2	29 26 25 31 27 6 11
FG % 1st Half: 15-41 36.6% 2nd half: 10-31 32.3% Game: 25-72 34.7% If SG % 1st Half: 5-15 33.3% 2nd half: 2-12 16.7% Game: 7-27 25.9% R FT % 1st Half: 1-11 10.00. 2nd half: 8-11 22.7% Game: 9-12 75.0% Game: 9-1	rz Player 1 Jassany Williams 13 Jessica Thomas 13 Jessica Thomas 14 Jessica Thomas 15 Adrienne Motley 16 Suriya McGuire 16 Keyanna Harris 17 Niqia Greene 18 Michelle Woods 18 Necole Sterling 18 Khalla Prather	g g	FG-FGA 4-8 1-11 2-5 9-17 7-16 0-0 1-3 0-5 1-6 0-1	FG-FGA 0-0 1-6 1-3 1-3 2-4 0-0 1-3 0-3 1-5 0-0	0-0 2-2 2-2 2-2 3-6 0-0 0-0 0-0 0-0	Off 3 1 4 4 1 0 0 2 0 1	Def To 1 4 0 1 0 4 3 7 1 2 0 0 0 0 2 4 0 0 1 2 2 2	2 2 1 1 1 0 1 5 2 2	8 5 7 21 19 0 3 0 3	0 1 2 6 0 0 0 0	1 2 1 3 0 1 0 2 1	1 0 0 0 0 0 0 0	2 2 2 5 2 0 2 0	29 26 25 31 27 6 11 16
3FG % 1st Half: 5-15 33.3% 2nd half: 2-12 16.7% Game: 7-27 25.9% R FT % 1st Half: 1-1 100.0 2nd half: 8-11 72.7% Game: 9-12 75.0% Miclals: Kathleen Lynch, Denise Brooks, Joseph Vaszily échnical fouls: Wicconsin-None. MIAMI-None.	rz Player 1 Jassany Williams 13 Jessica Thomas 13 Jessica Thomas 14 Jessica Thomas 15 Jessica Thomas 16 Jessica Thomas 17 Jessica Thomas 18 Jessica Thomas	g g	FG-FGA 4-8 1-11 2-5 9-17 7-16 0-0 1-3 0-5 1-6 0-1 0-0	FG-FGA 0-0 1-6 1-3 1-3 2-4 0-0 1-3 0-3 1-5 0-0 0-0	0-0 2-2 2-2 2-2 3-6 0-0 0-0 0-0 0-0 0-0	Off 3 1 4 4 1 0 0 2 0 1 0 5	Def To 1 4 0 1 0 4 3 7 1 2 0 0 0 0 2 4 0 0 1 2 2 2 3 8	2 2 1 1 1 0 1 5 2 2	8 7 21 19 0 3 0 3 0	0 1 2 6 0 0 0 0 0	1 2 1 3 0 1 0 2 1 0 0	1 0 0 0 0 0 0 1 0 0	2 2 2 5 2 0 2 0 1	29 26 25 31 27 6 11 16 16 8 5
3FG % 1st Half: 5-15 33.3% 2nd half: 2-12 16.7% Game: 7-27 25.9% FT % 1st Half: 1-1 10.0 2nd half: 8-11 72.7% Game: 9-12 75.0% DTRiclals: Kathleen Lynch, Denise Brooks, Joseph Vaszily Fethnical fouls: Wisconsin-None. MIAMI-None.	rz Player 1 Jassany Williams 13 Jessica Thomas 13 Jessica Thomas 14 Jessica Thomas 15 Jessica Thomas 16 Jessica Thomas 17 Jessica Thomas 18 Jessica Thomas	g g	FG-FGA 4-8 1-11 2-5 9-17 7-16 0-0 1-3 0-5 1-6 0-1 0-0	FG-FGA 0-0 1-6 1-3 1-3 2-4 0-0 1-3 0-3 1-5 0-0	0-0 2-2 2-2 2-2 3-6 0-0 0-0 0-0 0-0 0-0	Off 3 1 4 4 1 0 0 2 0 1 0 5	Def To 1 4 0 1 0 4 3 7 1 2 0 0 0 0 2 4 0 0 1 2 2 2 3 8	2 2 1 1 1 0 1 5 2 2	8 7 21 19 0 3 0 3 0	0 1 2 6 0 0 0 0 0	1 2 1 3 0 1 0 2 1 0 0	1 0 0 0 0 0 0 1 0 0	2 2 2 5 2 0 2 0 1	29 26 25 31 27 6 11 16 16 8
Officials: Kathleen Lynch, Denise Brooks, Joseph Vaszily Technical fouls: Wisconsin-None. MIAMI-None.	12 Player 13 Jassany Williams 13 Jessica Thomas 24 Laura Quevedo 25 Adrienne Modey 26 McGuire 26 Keyanna Harris 27 Nicio Greene 28 Michelle Woods 28 Necole Sterling 38 Khalia Prather 29 Frykah Davenport Team Totals	g g g	FG-FGA 4-8 1-11 2-5 9-17 7-16 0-0 1-3 0-5 1-6 0-1 0-0	FG-FGA 0-0 1-6 1-3 1-3 2-4 0-0 1-3 0-3 1-5 0-0 0-0	0-0 2-2 2-2 2-2 3-6 0-0 0-0 0-0 0-0 0-0 0-0	Off 3 1 4 4 1 0 0 2 0 1 0 5	Def To 1 4 0 1 0 4 3 7 1 2 0 0 0 0 2 4 0 0 1 2 2 2 3 8 13 34	2 2 1 1 1 0 1 5 2 2 0	8 7 21 19 0 3 0 3 0	0 1 2 6 0 0 0 0 0	1 2 1 3 0 1 0 2 1 0 0	1 0 0 0 0 0 0 1 0 0	2 2 2 2 5 2 0 0 1	29 26 25 31 27 6 11 16 16 8 5
Fechnical fouls: Wisconsin-None. MIAMI-None.	Is Player Is Jassany Williams Jassica Thomas Laura Quevedo Ja Adrienne Modley Surviya McGuire Keyanna Harris Nicida Greene Michelle Woods Neconde Berthin Econdo Berthin Cerylah Davenport Team Totals Totals Totals 15-43 366% Surviya Harris 1-43 366% Surviya Harris 1-43 366% Surviya Harris 1-43 366% Surviya Harris 1-53 335%	g g g q	FG-FGA 4-8 1-11 2-5 9-17 7-16 0-0 1-3 0-5 1-6 0-1 0-0 25-72	FG-FGA 0-0 1-6 1-3 1-3 2-4 0-0 1-3 0-3 1-5 0-0 0-0 7-27	0-0 2-2 2-2 2-2 3-6 0-0 0-0 0-0 0-0 0-0 0-0 9-12	Off 3 1 4 4 4 1 0 0 2 0 1 1 0 5 2 2 1 1 1 1 1 1 1 1 1 1 1 1 1 1 1 1 1	Def To 1 4 0 1 0 4 3 7 1 2 0 0 0 0 2 4 0 0 1 2 2 2 3 8 13 34	2 2 1 1 1 0 1 5 2 2 0	8 7 21 19 0 3 0 3 0	0 1 2 6 0 0 0 0 0	1 2 1 3 0 1 0 2 1 0 0	1 0 0 0 0 0 0 1 0 0	2 2 2 2 5 2 0 0 0 1	29 26 25 31 27 6 11 16 16 8 5
echnical fouls: Wisconsin-None. MIAMI-None.	Is Player Is Jassany Williams Jassica Thomas Laura Quevedo Ja Adrienne Modley Surviya McGuire Keyanna Harris Nicida Greene Michelle Woods Neconde Berthin Econdo Berthin Cerylah Davenport Team Totals Totals Totals 15-43 366% Surviya Harris 1-43 366% Surviya Harris 1-43 366% Surviya Harris 1-43 366% Surviya Harris 1-53 335%	g g g q	FG-FGA 4-8 1-11 2-5 9-17 7-16 0-0 1-3 0-5 1-6 0-1 0-0 25-72	FG-FGA 0-0 1-6 1-3 1-3 2-4 0-0 1-3 0-3 1-5 0-0 0-0 7-27	0-0 2-2 2-2 2-2 3-6 0-0 0-0 0-0 0-0 0-0 0-0 9-12	Off 3 1 4 4 4 1 0 0 2 0 1 1 0 5 2 2 1 1 1 1 1 1 1 1 1 1 1 1 1 1 1 1 1	Def To 1 4 0 1 0 4 3 7 1 2 0 0 0 0 2 4 0 0 1 2 2 2 3 8 13 34	2 2 1 1 1 0 1 5 2 2 0	8 7 21 19 0 3 0 3 0	0 1 2 6 0 0 0 0 0	1 2 1 3 0 1 0 2 1 0 0	1 0 0 0 0 0 0 1 0 0	2 2 2 2 5 2 0 0 0 1	29 26 25 31 27 6 11 16 16 8 5
	Is Player II Jassany Williams Jassica Thomas Laura Quevedo Ja Adrienne Motley Surva McGuire Keyanna Harris Niqia Greene Michelle Woods Necole Sterling Shalia Pratie Erikah Davenport Team Totalis Gw 1st Half: 15-41 36.6%	g g g g q	FG-FGA 4-8 1-11 2-5 9-17 7-16 0-0 1-3 0-5 1-6 0-1 0-0 25-72 Half: 10 Half: 2-1 Half: 8-1	FG-FGA 0-0 1-6 1-3 1-3 2-4 0-0 1-3 0-3 1-5 0-0 0-0 7-27 1-3 1-5 1-3 1-5 1-5 1-7 1-7 1-7 1-7 1-7 1-7 1-7 1-7	0-0 2-2 2-2 2-2 3-6 0-0 0-0 0-0 0-0 0-0 0-0 9-12	Off 3 1 4 4 4 1 0 0 2 0 1 1 0 5 2 2 1 1 1 1 1 1 1 1 1 1 1 1 1 1 1 1 1	Def To 1 4 0 1 0 4 3 7 1 2 0 0 0 0 2 4 0 0 1 2 2 2 3 8 13 34	2 2 1 1 1 0 1 5 2 2 0	8 7 21 19 0 3 0 3 0	0 1 2 6 0 0 0 0 0	1 2 1 3 0 1 0 2 1 0 0	1 0 0 0 0 0 0 1 0 0	2 2 2 2 5 2 0 0 0 1	29 26 25 31 27 6 11 16 16 8 5
Attendance: 593	Iz Player 13. Jassany Williams 3 Jessica Thomas 2 Laura Quevedo 3 Suriva McGuire 3 Suriva McGuire 3 Suriva McGuire 5 Niqia Greene 6 Michelle Woods 5 Necole Sterling 5 Khalia Prather 6 Frykah Davenport Team 7 Totals 7 Ki Halth 12-41 36.6% 17 Ki Halth 11-1 100.0 Michalic Kattleen Lyrch, Denise 6 Linding Lindi	g g g g q	FG-FGA 4-8 1-11 2-5 9-17 7-16 0-0 1-3 0-5 1-6 0-1 0-0 25-72 Half: 10 Half: 2-1 Half: 2-2 Half: 2-3 Half: 2-3 Half: 3-3 Half:	FG-FGA 0-0 1-6 1-3 1-3 2-4 0-0 1-3 0-3 1-5 0-0 0-0 7-27 1-3 1-5 1-3 1-5 1-5 1-7 1-7 1-7 1-7 1-7 1-7 1-7 1-7	0-0 2-2 2-2 2-2 3-6 0-0 0-0 0-0 0-0 0-0 0-0 9-12	Off 3 1 4 4 4 1 0 0 2 0 1 1 0 5 2 2 1 1 1 1 1 1 1 1 1 1 1 1 1 1 1 1 1	Def To 1 4 0 1 0 4 3 7 1 2 0 0 0 0 2 4 0 0 1 2 2 2 3 8 13 34	2 2 1 1 1 0 1 5 2 2 0	8 7 21 19 0 3 0 3 0	0 1 2 6 0 0 0 0 0	1 2 1 3 0 1 0 2 1 0 0	1 0 0 0 0 0 0 1 0 0	2 2 2 2 5 2 0 0 0 1	29 26 25 31 27 6 11 16 16 8 5
Score by periods 1st 2nd Total In Off 2nd Fast	Is Player 13 Jassany Williams 13 Jessica Thomas 2 Laura Quevedo 13 Adrienne Modley 13 Suriya McGuire 16 Keyanna Harris 17 Nichal Greene 18 Nichal Greene 18 Nichal Greene 19 Nichal Brather 19 Nichal Parather 19 Khalia Prather 10	g g g g q	FG-FGA 4-8 1-11 2-5 9-17 7-16 0-0 1-3 0-5 1-6 0-1 0-0 25-72 Half: 10 Half: 2-1 Half: 2-2 Half: 2-3 Half: 2-3 Half: 3-3 Half:	FG-FGA 0-0 1-6 1-3 1-3 2-4 0-0 1-3 0-3 1-5 0-0 0-0 7-27 1-3 1-5 1-3 1-5 1-5 1-7 1-7 1-7 1-7 1-7 1-7 1-7 1-7	0-0 2-2 2-2 2-2 3-6 0-0 0-0 0-0 0-0 0-0 0-0 9-12	Off 3 1 4 4 4 1 0 0 2 0 1 1 0 5 2 2 1 1 1 1 1 1 1 1 1 1 1 1 1 1 1 1 1	Def To 1 4 0 1 0 4 3 7 1 2 0 0 0 0 2 4 0 0 1 2 2 2 3 8 13 34	2 2 1 1 1 0 1 5 2 2 0	8 7 21 19 0 3 0 3 0	0 1 2 6 0 0 0 0 0	1 2 1 3 0 1 0 2 1 0 0	1 0 0 0 0 0 0 1 0 0	2 2 2 2 5 2 0 0 0 1	29 26 25 31 27 6 11 16 16 8 5
Wisconein 27 27 54 Points Paint T/O Chance Break	Iz Player 13 Jassany Williams 2 Jaurs Quevedo 23 Jarsica Modey 13 Suriva McGuire 8 Keyanna Hamis 14 Michael Hamis 15 Nicole Sterling 16 Nicole Sterling 16 Nicole Sterling 16 Nicole Sterling 17 Nicole Sterling 17 Nicole Sterling 18 Nicole St	g g g g q	FG-FGA 4-8 1-11 2-5 9-17 7-16 0-0 1-3 0-5 1-6 0-1 0-0 25-72 I half: 10 half: 2- thalf: 10 half: 2- thalf: 10 half: 2- thalf: 2- thalf: 2- thalf: 2- thalf: 2- thalf: 2- thalf: 2- thalf: 3- thalf: 3	FG-FGA 0-0 1-6 1-3 2-4 0-0 1-3 0-3 1-5 0-0 0-0 7-27 7-27 12 16.7 11 72.7 h Vaszily	0-0 2-2 2-2 2-2 3-6 0-0 0-0 0-0 0-0 0-0 0-0 9-12	Off 3 1 4 4 4 1 0 0 2 0 1 1 0 5 2 2 1 1 1 1 1 1 1 1 1 1 1 1 1 1 1 1 1	Def To 1 4 0 1 0 4 3 7 1 2 0 0 0 0 2 4 0 0 1 2 2 2 3 8 13 34	2 2 1 1 1 0 1 5 2 2 0 17 4.7%	8 5 7 7 21 19 0 3 0 3 0 0 0 666	0 1 2 6 0 0 0 0 0 0 0	1 2 1 3 0 1 0 2 1 0 0 0	1 0 0 0 0 0 0 0 0 0 0 0 0 0 0 0 0 0 0 0	2 2 2 2 5 2 0 0 1 18	29 26 25 31 27 6 11 16 16 8 5
MIAMI 36 30 66 WIS 24 11 3 6 UM 28 28 19 7	Iz Player 13. Jassany Williams 13. Jessica Thomas 2 Laura Quevedo 13. Adrisems Motley 14. Adrisems Motley 15. Niqia Greene 16. Michael Woods 16. Niqia Greene 16. Michael Woods 16. Kryanna Harris 16. Niqia Greene 16. Michael Woods 16. Kryanna Harris 16. Michael Woods 16. Kryanna Harris 16. Niqia Greene 16. Michael Woods 16. Niqia Greene 16. Michael Woods 16. Niqia Greene 16. Niqia Greene 16. Niqia Michael Woods	g g g g g q	FG-FGA 4-8 1-11 2-5 9-17 7-16 0-0 1-3 0-5 1-6 0-1 0-0 25-72 I half: 10 half: 2-1 half: 8-0 kks, Josep MI-None.	FG-FGA 0-0 1-6 1-3 2-4 0-0 1-3 0-3 1-5 0-0 0-0 7-27 1-31 32.3 1-5 1-7 1-7 1-7 1-7 1-7 1-7 1-7 1-7	0-0 2-2 2-2 2-2 3-6 0-0 0-0 0-0 0-0 0-0 0-0 9-12	Off 3 1 4 4 4 1 0 0 2 0 1 1 0 5 2 2 1 1 1 1 1 1 1 1 1 1 1 1 1 1 1 1 1	Def To 1 4 0 1 0 4 3 7 1 2 0 0 0 0 2 4 0 1 2 2 3 8 13 34 15-72 3 9-12 7	2 2 1 1 1 0 1 5 2 2 0 17 4.7%	8 5 7 7 21 19 0 3 3 0 0 0 0 666	0 1 2 6 0 0 0 0 0 0 0 0	1 2 1 3 0 1 0 2 1 0 0 111	1 0 0 0 0 0 0 0 0 0 0 0 0 0 0 0 0 0	2 2 2 2 5 2 0 0 1 1 18	29 26 25 31 27 6 11 16 16 8 5

MTAMT 48 • 1-1														
MIAMI 48 • 1-1		Total	3-Ptr		Dak	nun	de							
## Plaver			FG-FGA	ET-ETA				PF	TP		то	RIL	StI	Min
21 Jassany Williams	f	1-4	0-0	2-2	2	4	6	2	4	0	1	2	3	25
03 Jessica Thomas	q	6-16	3-6	2-3	0	2	2	2	17	0	3	0	0	29
10 Michelle Woods	q	2-8	0-2	7-13	1	3	4	4	11	0	3	0	1	28
23 Adrienne Motley	a	0-5	0-0	0-0	2	1	3	2	0	0	1	0	1	20
33 Suriva McGuire	a	2-7	0-2	2-2	1	5	6	2	6	3	1	2	1	34
00 Keyanna Harris	_	0-0	0-0	0-0	0	0	0	1	0	0	1	0	0	2
os Nigia Greene		3-7	2-5	2-2	0	3	3	2	10	0	2	0	1	19
12 Laura Quevedo		0-3	0-2	0-0	2	1	3	3	0	2	4	0	0	16
15 Necole Sterling		0-3	0-2	0-0	1	3	4	4	0	0	0	0	2	15
25 Khaila Prather		0-0	0-0	0-0	0	3	3	1	0	0	0	0	0	6
30 Erykah Davenport		0-0	0-0	0-0	0	2	2	1	0	0	2	1	0	6
Team					0	1	1				2			
Totals		14-53	5-19	15-22	9	28	37	24	48	5	20	5	9	200
3FG % 1st Half: 0-8 0.0% FT % 1st Half: 6-11 54.5%		half: 5-			ne: 5			.3%					R	ebound 4
Middle Tennessee 53 - 1			11 01.0	770 Gui	ne: 1	5-22	- 68	.2%						
Middle Tennessee 53 • 1				7.0 Gui				.2%						
		Total	3-Ptr		Reb	oun	ds .		трІ		TO	Rik	Stil	Min
## Player		Total			Reb	oun	ds .	.2% PF	TP 5	A 1	TO 3	Blk 0	Stl 1	Min 19
## Player 22 REUTER, Rebecca	1-1	Total FG-FGA	3-Ptr FG-FGA	FT-FTA	Reb	oun	ds Tot	PF						
## Player 22 REUTER, Rebecca	1-1	Total FG-FGA 2-6	3-Ptr FG-FGA 1-3	FT-FTA 0-0 0-2 0-0	Reb Off	Def 3 1	ds Tot 4 1	PF 4 4 2	5	1	3	0	1 0 0	19
## Player 22 REUTER, Rebecca 05 CASON, Shanice 10 SELLS, MacKenzie	1-1 f	Total FG-FGA 2-6 0-3	3-Ptr FG-FGA 1-3 0-2	FT-FTA 0-0 0-2	Reb Off	oun Def 3	ds Tot 4	PF 4 4	5	1	3	0	1	19 19
## Player 22 REUTER, Rebecca CASON, Shanice 10 SELLS, MacKenzie 24 DOW, China	f g	Total FG-FGA 2-6 0-3 1-2	3-Ptr FG-FGA 1-3 0-2 1-2	FT-FTA 0-0 0-2 0-0	Reb Off 1 0 1 2	Def 3 1	ds Tot 4 1 3 7	PF 4 4 2 2 2 2	5 0 3 18 17	1 3 0 1	2 2	0 0 0	1 0 0 2	19 19 15
## Player 22 REUTER, Rebecca 05 CASON, Shanice 10 SELLS, MacKenzie DOW, China 34 JONES, Olivia	f g g	Total FG-FGA 2-6 0-3 1-2 5-13 5-7 0-1	3-Ptr FG-FGA 1-3 0-2 1-2 1-6 2-4 0-1	FT-FTA 0-0 0-2 0-0 7-12	Reb Off 1 0 1 2	Def 3 1 2	ds Tot 4 1 3 7	PF 4 4 2 2 2 0	5 0 3 18 17 0	1 3 0 1 1	3 2 2 1 4	0 0 0 0	1 0 0 2 1	19 19 15 24 40 8
## Player 22 REUTER, Rebecca 55 CASON, Shanice 10 SELLS, MacKenzie 24 DOW, China 34 JONES, Olivia 55 SSOM, Abbey 12 EDWARDS, Brea	f g g	Total FG-FGA 2-6 0-3 1-2 5-13 5-7 0-1 2-6	3-Ptr FG-FGA 1-3 0-2 1-2 1-6 2-4 0-1 2-6	FT-FTA 0-0 0-2 0-0 7-12 5-6 0-0 0-0	Ret Off 1 0 1 2 1 0 0	3 1 2 5 10 0	ds Tot 4 1 3 7 11 0 4	PF 4 4 2 2 2 0 2	5 0 3 18 17 0 6	1 3 0 1 1 0 0	3 2 2 1 4 1 0	0 0 0 0 0	1 0 0 2 1 1	19 19 15 24 40 8 20
### Player 22 REUTER, Rebecca 05 CASON, Shanice 05 SELIS, MacKenzie 24 DOW, China 34 JONES, Olivia 05 SISSOM, Abbey 12 EDWARDS, Brea PETTY, Ty	f g g	Total FG-FGA 2-6 0-3 1-2 5-13 5-7 0-1 2-6 0-3	3-Ptr FG-FGA 1-3 0-2 1-2 1-6 2-4 0-1 2-6 0-2	FT-FTA 0-0 0-2 0-0 7-12 5-6 0-0 0-0 0-0	Reb Off 1 0 1 2 1 0 0 0	3 1 2 5 10 0 4	ds Tot 4 1 3 7 11 0 4 1	PF 4 4 2 2 2 0 2 1	5 0 3 18 17 0 6	1 3 0 1 1 0 0 4	3 2 2 1 4 1 0 2	0 0 0 0 0 0	1 0 0 2 1 1 0 0	19 19 15 24 40 8 20 17
zz Player REUTER, Rebecca SCASON, Shanice SELLS, MacKenzie DOW, China JONES, Olivia SISSOM, Abbey EDWARDS, Brea PETTY, Ty LYON, Gabby	f g g	Total FG-FGA 2-6 0-3 1-2 5-13 5-7 0-1 2-6 0-3 0-1	3-Ptr FG-FGA 1-3 0-2 1-2 1-6 2-4 0-1 2-6 0-2 0-0	FT-FTA 0-0 0-2 0-0 7-12 5-6 0-0 0-0 0-0 2-2	Ret Off 1 0 1 2 1 0 0 0	3 1 2 5 10 0 4 1	ds Tot 4 1 3 7 11 0 4 1	PF 4 4 2 2 2 2 0 2 1 1	5 0 3 18 17 0 6 0 2	1 3 0 1 1 0 0 4	3 2 2 1 4 1 0 2	0 0 0 0 0 0 0 0	1 0 0 2 1 1 0 0	19 19 15 24 40 8 20 17
## Player REUTER, Rebecca CASON, Shanice SELLS, MACKENZIE JONES, Olivia SISSOM, Abbey SISSOM, Abbey PETTY, Ty UNICAN, Gabby WILLIAMS, Caya WILLIAMS, Caya	f g g	Total FG-FGA 2-6 0-3 1-2 5-13 5-7 0-1 2-6 0-3 0-1 0-1	3-Ptr FG-FGA 1-3 0-2 1-2 1-6 2-4 0-1 2-6 0-2 0-0 0-0	FT-FTA 0-0 0-2 0-0 7-12 5-6 0-0 0-0 0-0 2-2 0-0	Ret Off 1 0 1 2 1 0 0 0 1	3 1 2 5 10 0 4 1 0	ds Tot 4 1 3 7 11 0 4 1 1	PF 4 4 2 2 2 2 0 2 1 1 3	5 0 3 18 17 0 6 0 2	1 3 0 1 1 0 0 4 0	3 2 2 1 4 1 0 2 1	0 0 0 0 0 0 0 0	1 0 0 2 1 1 0 0 1	19 19 15 24 40 8 20 17 15 6
zz Player REUTER, Rebecca CASON, Shanice SELLS, MacKenzle DOW, China JONES, Olivia SISSOM, Abbey EDWARDS, Brea PETTY, Ty LYON, Gabby WILLIAMS, Caya PORTER, Tianna	f g g	Total FG-FGA 2-6 0-3 1-2 5-13 5-7 0-1 2-6 0-3 0-1 0-1 1-1	3-Ptr FG-FGA 1-3 0-2 1-2 1-6 2-4 0-1 2-6 0-2 0-0 0-0	FT-FTA 0-0 0-2 0-0 7-12 5-6 0-0 0-0 0-0 2-2 0-0 0-1	Ret Off 1 0 1 2 1 0 0 0 0 1	3 1 2 5 10 0 4 1 0	ds Tot 4 1 3 7 11 0 4 1 1 1 1 2	PF 4 4 2 2 2 2 0 2 1 1 3 2	5 0 3 18 17 0 6 0 2 0 2	1 3 0 1 1 0 0 4 0 0	3 2 2 1 4 1 0 2 1 2	0 0 0 0 0 0 0 0	1 0 0 2 1 1 0 0 1	19 19 15 24 40 8 20 17 15 6
22 Player 23 REUTER, Rebecca 25 CASON, Shanice 10 SELLS, MacKenzie 24 DOW, Chia 24 DOW, Chia 25 JONES, Olivia 26 JONES, Olivia 27 JONES, Olivia 27 JONES, Olivia 28 JONES, Brea 29 PETTY, 21 LYON, Gabby 20 WILLIAMS, Caya 21 PORTER, Tianna 21 WARDEN, Caroline	f g g	Total FG-FGA 2-6 0-3 1-2 5-13 5-7 0-1 2-6 0-3 0-1 0-1	3-Ptr FG-FGA 1-3 0-2 1-2 1-6 2-4 0-1 2-6 0-2 0-0 0-0	FT-FTA 0-0 0-2 0-0 7-12 5-6 0-0 0-0 0-0 2-2 0-0	Ret Off 1 0 1 2 1 0 0 0 1 0 1 0	3 1 2 5 10 0 4 1 0 1 1	ds Tot 4 1 3 7 11 0 4 1 1 1 1 2	PF 4 4 2 2 2 2 0 2 1 1 3 2 1	5 0 3 18 17 0 6 0 2	1 3 0 1 1 0 0 4 0	3 2 2 1 4 1 0 2 1 2	0 0 0 0 0 0 0 0	1 0 0 2 1 1 0 0 1	19 19 15 24 40 8 20 17 15 6
Player Player Player Rebecca CASON, Shanice SELLS, MacKenzie DOW, China JONES, Olivia SISSOM, Abbey Player Player SISSOM, Gabby WILLIAMS, Caya PORTER, Tianna WARDEN, Caroline Team	f g g	Total FG-FGA 2-6 0-3 1-2 5-13 5-7 0-1 2-6 0-3 0-1 0-1 1-1 0-1	3-Ptr FG-FGA 1-3 0-2 1-2 1-6 2-4 0-1 2-6 0-2 0-0 0-0 0-0	FT-FTA 0-0 0-2 0-0 7-12 5-6 0-0 0-0 0-0 2-2 0-0 0-1 0-0	Reb Off 1 0 1 2 1 0 0 0 0 1 0 0	3 1 2 5 10 0 4 1 1 1 1 1	ds Tot 4 1 3 7 11 0 4 1 1 1 1 2 1	PF 4 4 2 2 2 0 2 1 1 3 2 1 1	5 0 3 18 17 0 6 0 2 0 2	1 3 0 1 1 0 0 4 0 0 0	3 2 2 1 4 1 0 2 1 2 1 2 4	0 0 0 0 0 0 0 0 0	1 0 0 2 1 1 0 0 1 1	19 19 15 24 40 8 20 17 15 6 12 5
## Player 22 REUIFER, Rebecca CASON, Shanice CASON, Shanice 10 SELLS, MacKenzie DOW, China 34 JONES, Olivia 55 ISSON, Abbey 12 EDWARDS, Brea PETTY, TY 12 LVON, Gabby WILLIAMS, Caya 13 PORTER, Tianna Team Totalia Totalia	f g g g g	Total FG-FGA 2-6 0-3 1-2 5-13 5-7 0-1 2-6 0-3 0-1 0-1 1-1 0-1	3-Ptr FG-FGA 1-3 0-2 1-2 1-6 2-4 0-1 2-6 0-2 0-0 0-0 0-0 7-26	FT-FTA 0-0 0-2 0-0 7-12 5-6 0-0 0-0 0-0 2-2 0-0 0-1 0-0	Reb Off 1 0 1 2 1 0 0 0 0 1 1 0 0 0 7	Def 3 1 2 5 10 0 4 1 0 1 1 1 4 3 3	ds Tot 4 1 3 7 11 0 4 1 1 1 1 2 1 4	PF 4 4 4 2 2 2 0 0 2 1 1 3 3 2 1 1 25	5 0 3 18 17 0 6 0 2 0 2	1 3 0 1 1 0 0 4 0 0	3 2 2 1 4 1 0 2 1 2	0 0 0 0 0 0 0 0	1 0 0 2 1 1 0 0 1 1 0 1	19 19 15 24 40 8 20 17 15 6 12 5
22 REUTER, Rebecca CASON, Shanice 10 SELLS, MacKenzie 10 SELLS, MacKenzie 10 DOW, China 10 JONES, Olivia 10 JONES, Olivia 10 JONES, Olivia 10 JONES, Olivia 10 LVON, Gabby 10 WILLIAMS, Caya 11 WON, Gabby 11 WON, Gabby 12 LVON, Gabby 13 WILLIAMS, Caya 13 WARDEN, Caroline 14 Team 16 Sis 1st Helf: 4-12 313,49 16 Sis 1st Helf: 4-12 313,49 17 Sis 1st Helf: 4-12 313,49	1-1 f g g g g	Total FG-FGA 2-6 0-3 1-2 5-13 5-7 0-1 2-6 0-3 0-1 0-1 1-1 0-1 16-45 lhalf: 8-half: 8-h	3-Ptr FG-FGA 1-3 0-2 1-2 1-6 2-4 0-1 2-6 0-2 0-0 0-0 0-0 0-0 7-26	FT-FTA 0-0 0-2 0-0 7-12 5-6 0-0 0-0 2-2 0-0 0-1 14-23 8% Gar	Reb Off 1 0 1 2 1 0 0 0 0 1 0 0	Def 3 1 2 5 10 0 4 1 1 1 4 33 6-45 7-26	ds Tot 4 1 3 7 11 0 4 1 1 1 1 2 1 4 4 4 0 1 1 1 1 1 1 1 1 1 1 1 1 1 1 1	PF 4 4 4 2 2 2 0 0 2 1 1 3 2 1 1 25 66% 99%	5 0 3 18 17 0 6 0 2 0 2	1 3 0 1 1 0 0 4 0 0 0	3 2 2 1 4 1 0 2 1 2 1 2 4	0 0 0 0 0 0 0 0 0	1 0 0 2 1 1 0 0 1 1 1 1 8	19 19 15 24 40 8 20 17 15 6 12 5
## Player 22 REUTER, Rebecca CASON, Shamice CASON, Shamice 24 DOW, China- 25 DOW, China- 26 DOW, China- 27 DOWN, China- 28 DOWN, China- 29 DOWN, China- 29 DOWN, China- 29 DOWN, China- 20 DO	f g g g g g g g g	Total FG-FGA 2-6 0-3 1-2 5-13 5-7 0-1 2-6 0-3 0-1 0-1 1-1 0-1 16-45 half: 8-half: 8-half: 7-s, Kevin Pennessee	3-Ptr FG-FGA 1-3 0-2 1-2 1-6 2-4 0-1 2-6 0-2 0-0 0-0 0-0 0-0 7-26 23 34.8 14 21.4 15 46.7	FT-FTA 0-0 0-2 0-0 7-12 5-6 0-0 0-0 2-2 0-0 0-1 14-23 8% Gar	Reb Off 1 0 1 2 1 0 0 0 1 0 1 0 0 7	Def 3 1 2 5 10 0 4 1 1 1 4 33 6-45 7-26	ds Tot 4 1 3 7 11 0 4 1 1 1 1 2 1 4 4 4 0 1 1 1 1 1 1 1 1 1 1 1 1 1 1 1	PF 4 4 4 2 2 2 0 0 2 1 1 3 2 1 1 25 66% 99%	5 0 3 18 17 0 6 0 2 0 2	1 3 0 1 1 1 0 0 4 0 0 0 0 0	3 2 2 1 4 1 0 2 1 2 1 2 4	0 0 0 0 0 0 0 0 0	1 0 0 2 1 1 0 0 1 1 1 1 1 8	19 19 15 24 40 8 20 17 15 6 12 5
## Player 22 REUTER, Rebecca CASON, Shanice 10 SELLS, MacKenzie 10 SELLS, MacKenzie 10 SELLS, MacKenzie 10 SELLS, MacKenzie 10 SELSON, Abbey 11 OMES, Oriola 10 SISSOM, Abbey 12 EDWARDS, Brea 12 EDWARDS, Brea 12 EDWARDS, Brea 13 PORTER, Tianna 14 PORTER, Tianna 15 PORTER, Tianna 16 PORTER, Tianna 17 Totals 18 Totals	f g g g g g g g g	Total FG-FGA 2-6 0-3 1-2 5-7 0-1 2-6 0-3 0-1 0-1 1-1 0-1 16-45 half: 3- half: 3- hal	3-Ptr FG-FGA 1-3 0-2 1-2 1-6 2-4 0-1 2-6 0-2 0-0 0-0 0-0 7-26 2-3 34.8 14 21.4 15 46.7 ethtel	FT-FTA 0-0 0-2 0-0 7-12 5-6 0-0 0-0 2-2 0-0 0-1 14-23 8% Gar	Reb Off 1 0 1 2 1 0 0 0 1 0 0 0 1 0 0 7 res 1 1 1 1 1 1 1 1 1 1 1 1 1 1 1 1 1 1 1	Def 3 1 2 5 10 0 4 1 1 1 4 33 6-45 7-26	ds Tot 4 1 3 7 11 0 4 1 1 1 2 1 4 4 4 4 0 6 6 6 6 6 6 6 6 6 6 6 6 6 6 6	PF 4 4 2 2 2 2 0 2 1 1 3 2 1 1 25 .6%,9%	5 0 3 18 17 0 6 0 2 0 2 0	1 3 0 1 1 1 0 0 4 0 0 0 0	3 2 2 1 4 1 0 2 1 2 1 2 4 2 2 5	0 0 0 0 0 0 0 0 0 0 0 0 0 0 1	1 0 0 0 1 1 1 8 8 st	19 19 15 24 40 8 20 17 15 6 12 5

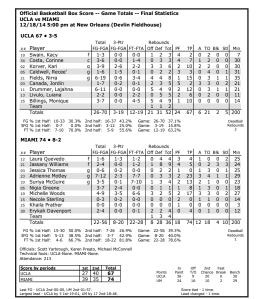
Official Basketball Box Score	e Gar	ne Tota	ıls Fi	nal	Statis	tics						
11/28/14 1:00 p.m. at Bank	United	Center	· I Cora	ıl Ga	bles,	Fla.						
, , ,			,		,							
Illinois State 44 • 0-5	Total	3-Ptr			nounds							
Dieves		FG-FGA				Lac	wal	٠.	***			
## Player							TP		TO			
03 CRUMP, Octavia f	3-6	0-0	0-3 6-8	1 2	2 3		10	0	3	3	0	25 24
11 HALL, Stekara g	2-12	0-3	0-0	0	3 5		6	0	7	0	0	31
24 WINGE, Katy g 32 STEWART, Taylor q	6-11	0-2	4-5	2	6 8		16	0	5	0	2	30
32 STEWART, Taylor g 45 FREEMAN, Mackenzie q	0-6	0-2	0-2	0	1 1		0	2	2	0	0	35
oi SMITH, Colleene	0-4	0-0	2-4	1	3 4		2	1	2	0	2	23
21 BESS, Zenobia	1-1	0-0	0-0	2	0 2		2	1	2	1	0	13
31 TOLAR, Kelli	1-3	0-1	0-0	0	1 1		2	0	2	0	0	19
Team	1-3	0-1	0-0	2	6 8			- 0	1	U	0	19
Totals	16-52	0-11	12-22	10			44	5	27	4	5	200
FG % 1st Half: 8-22 36.4% 2nd	half: 8-	30 26.7		ne: 1	6-52 3	0.8%						Deadball
	half: 0					0.0%					F	lebounds 6
FT % 1st Half: 8-11 72.7% 2nd	half: 4-	11 36.4	% Gan	ne: 1	2-22 5	4.5%						ь
MIAMI 95 • 3-2												
112A112 35 4 5 2	Total	3-Ptr		D of	oounds							
## Player		FG-FGA	CT.CTA			l ne	TP		то	DIIL	CHI	Min
21 Jassany Williams f	2-7	0-0	0-0	5	2 7		4	0	2	1	2	18
03 Jessica Thomas q	6-10	2-6	0-0	0	1 1		14	5	3	Ô	1	23
os Nigia Greene g	6-15	2-7	2-2	1	1 2		16	0		0	3	23
12 Laura Quevedo q	2-5	1-4	2-2	1	6		7	1	1	0	2	21
23 Adrienne Motlev q	7-9	1-1	1-3	2	2 4		16	2	Ô	0	1	18
00 Keyanna Harris	4-5	1-2	0-1	ō	2 2		9	3		1	2	17
10 Michelle Woods	4-11	0-3	0-0	2	4 6		8	1	2	0	1	20
15 Necole Sterling	3-4	1-2	0-0	2	1 3	0	7	3	1	0	3	19
25 Khaila Prather	1-5	0-0	0-1	2	3 5	2	2	0	2	1	0	15
30 Erykah Davenport	1-3	0-0	3-4	0	2 2	5	5	0	1	1	0	15
33 Suriya McGuire	3-6	1-2	0-0	2	2 4	2	7	1	0	0	2	11
Team				4	4 8	3						
Totals	39-80	9-27	8-13	21	30 5:	21	95	16	16	4	17	200
FG % 1st Half: 19-43 44.2% 2nd	half: 20	-37 54.1	% Gar	ne :	9-80 4	8 8%						Deadball
3FG % 1st Half: 4-12 33.3% 2nd	half: 5-					3.3%						lebounds
FT % 1st Half: 2-5 40.0% 2nd	half: 6	-8 75.0	% Gan	ne:	8-13 6	1.5%						1
Officials: Mark Hardcastle, Mark Behre	ns Frika	Herriman										
Technical fouls: Illinois State-None. M												
Attendance: 600												
Score by periods 1st	2nd Tr	otal				In	n	**	2nd	Fa		
		14			Points	Paint	T/	o c	Chance	Bre	aak	Bench
MIAMI 44		95			ILS	22 50	3		5 13	2)	6 38
PROFILE TT					UM	50	3:	/	13	2	1	38
Last FG - ILS 2nd-00:03, UM 2nd-00:23.	-22								0 time			

orth Florida vs MIAMI		e Gai												
1/21/14 8:00 p.m. at	Bani	kUnited	l Cente	r Cora	ıl Ga	ble	s, F	la.						
lorth Florida 53 • 1-2		Total	3-Ptr		D - 1	noun								
= Player				FT-FTA		oun Def		PF		١.	то			
	f	4-7	n-n	7-4	2	Der 3	1ot	2	TP 10	A 0	0	BIK 1	Sti	Min 31
ZAVECKAITE, Paulina RUMPH, Maiva	f	0-0	0-0	0-0	0	1	1	1	10	0	3	1	0	11
ROBINSON, Amber	f	0-3	0-0	2-4	0	4	4	1	2	1	1	0	3	27
WRIGHT, Brittney	a	3-8	0-0	0-0	0	1	1	3	6	3	1	0	0	32
SMITH, Destinee	9	3-13	1-4	6-6	1	ô	î	2	13	2	2	Ö	1	27
SHEPHERD, Sierra		1-2	0-0	0-0	0	0	0	1	2	3	1	0	0	12
FLORIN, Bailey		3-7	2-5	1-3	0	3	3	2	9	2	3	0	0	27
WARD, Flo		0-0	0-0	0-0	0	1	1	1	0	1	1	0	0	3
LEVINGS, Lindsey		3-5	1-3	0-0	0	1	1	1	7	0	0	0	0	8
WILLIAMS, Janea		1-3	0-0	0-0	0	2	2	1	2	0	1	1	0	9
3 JOHNSON, Kadesia		0-0	0-0	2-2	0	1	1	2	2	0	2	0	0	6 7
SPANE, Caitlyn		0-0	0-0	0-0	3	2	1 5	0	0	0		0	0	7
Team Totals		18-48	4-12	13-19	6	20	26	17	53	12	17	3	4	200
IAMI 81 • 2-1														
		Total	3-Ptr			oun								
		FG-FGA	FG-FGA		Off	Def	Tot	PF	TP		то		Sti	
Jassany Williams	f	FG-FGA 2-5	FG-FGA 0-0	2-2	Off 1	Def 0	Tot	2	6	0	3	0	2	19
Jassany Williams Jessica Thomas	f g	FG-FGA 2-5 4-7	FG-FGA 0-0 2-3	2-2 1-1	Off 1 0	Def 0 3	Tot 1	2	6	0	3	0	2	19
Jassany Williams Jessica Thomas Nigia Greene	f g g	FG-FGA 2-5 4-7 2-6	FG-FGA 0-0 2-3 1-5	2-2 1-1 2-2	0 0 0	0 3 2	Tot 1 3 2	1 0	6 11 7	0 5 2	3 0	0	2 1 2	19 20 22
Jassany Williams Jessica Thomas Nigia Greene Laura Quevedo	f g g	2-5 4-7 2-6 6-9	0-0 2-3 1-5 3-6	2-2 1-1 2-2 0-0	Off 1 0 0 2	Def 0 3 2 4	Tot 1 3 2 6	2 1 0 3	6 11 7 15	0 5 2	3 3 0 2	0 0 0	2 1 2 0	19 20 22 25
Jassany Williams Jessica Thomas Nigia Greene Laura Quevedo Adrienne Motley	f g g	FG-FGA 2-5 4-7 2-6 6-9 8-10	FG-FGA 0-0 2-3 1-5	2-2 1-1 2-2 0-0 3-3	0 0 0	0 3 2 4	Tot 1 3 2 6 4	2 1 0 3 0	6 11 7 15 21	0 5 2 1	3 0 2 0	0 0 0 0	2 1 2 0	19 20 22 25 22
Jassany Williams Jessica Thomas Jessica Thomas Ligia Greene Laura Quevedo Adrienne Motley Keyanna Harris	f g g	2-5 4-7 2-6 6-9	FG-FGA 0-0 2-3 1-5 3-6 2-2	2-2 1-1 2-2 0-0	Off 1 0 0 2 3	Def 0 3 2 4	Tot 1 3 2 6	2 1 0 3	6 11 7 15 21 2	0 5 2	3 3 0 2	0 0 0	2 1 2 0	19 20 22 25
Jassany Williams Jessica Thomas Nigia Greene Laura Quevedo Adrienne Motley Keyanna Harris Michelle Woods	f g g	FG-FGA 2-5 4-7 2-6 6-9 8-10 0-2	FG-FGA 0-0 2-3 1-5 3-6 2-2 0-0	2-2 1-1 2-2 0-0 3-3 2-2	Off 1 0 0 2 3 1	Def 0 3 2 4 1	Tot 1 3 2 6 4	2 1 0 3 0 3	6 11 7 15 21	0 5 2 1 1	3 0 2 0	0 0 0 0	2 1 2 0 0	19 20 22 25 22 15
1 Jassany Williams 3 Jessica Thomas 5 Nigia Greene 2 Laura Quevedo 3 Adrienne Motley 5 Keyanna Harris 6 Michelle Woods 5 Necole Sterling	f g g	FG-FGA 2-5 4-7 2-6 6-9 8-10 0-2 1-2	FG-FGA 0-0 2-3 1-5 3-6 2-2 0-0 0-1	2-2 1-1 2-2 0-0 3-3 2-2 0-0	0 0 0 2 3 1 1	Def 0 3 2 4 1 0 2 4 2	Tot 1 3 2 6 4 1 3	2 1 0 3 0 3 2	6 11 7 15 21 2 2 5	0 5 2 1 1 1 3	3 0 2 0 0	0 0 0 0 0 0	2 1 2 0 0 0	19 20 22 25 22 15 21
Jassany Williams 3 Jessica Thomas 5 Nigia Greene 6 Laura Quevedo 6 Adrienne Motley 6 Keyanna Harris 7 Michelle Woods 7 Necole Sterling 7 Khalla Prather 6 Erykah Davenport	f g g	FG-FGA 2-5 4-7 2-6 6-9 8-10 0-2 1-2 2-8 0-5 1-5	FG-FGA 0-0 2-3 1-5 3-6 2-2 0-0 0-1 1-3 0-0 0-0	2-2 1-1 2-2 0-0 3-3 2-2 0-0 0-0 3-4 0-0	Off 1 0 0 2 3 1 1 1 4	Def 0 3 2 4 1 0 2 4 2 3	Tot 1 3 2 6 4 1 3 5 6	2 1 0 3 0 3 2 1 3 3	6 11 7 15 21 2 2 2 5 3	0 5 2 1 1 1 3 1 0	3 3 0 2 0 0 0 3 1	0 0 0 0 0 0 0 0	2 1 2 0 0 0 0 0	19 20 22 25 22 15 21 14 13
Jassany Williams Jessica Thomas Singia Greene Laura Quevedo Adrienne Motley Keyanna Harris Michelle Woods Necole Sterling Khaila Prather Eryklah Davenport Suriya McGuire	f g g	FG-FGA 2-5 4-7 2-6 6-9 8-10 0-2 1-2 2-8 0-5	FG-FGA 0-0 2-3 1-5 3-6 2-2 0-0 0-1 1-3 0-0	2-2 1-1 2-2 0-0 3-3 2-2 0-0 0-0 3-4	Off 1 0 0 2 3 1 1 1 4 1 0	Def 0 3 2 4 1 0 2 4 2 3 3	Tot 1 3 2 6 4 1 3 5 6 4 3	2 1 0 3 0 3 2 1 3	6 11 7 15 21 2 2 5	0 5 2 1 1 1 3 1 0	3 0 2 0 0 0 3	0 0 0 0 0 0 0	2 1 2 0 0 0 0 0	19 20 22 25 22 15 21 14 13
Jassany Williams Jessica Thomas Nigia Greene Laura Quevedo Adrienne Motley Keyanna Harris Michelle Woods Necole Sterling Khalla Prather Erykah Davenport Suriya McGuire Team	f g g	FG-FGA 2-5 4-7 2-6 6-9 8-10 0-2 1-2 2-8 0-5 1-5 2-6	FG-FGA 0-0 2-3 1-5 3-6 2-2 0-0 0-1 1-3 0-0 0-0 1-3	2-2 1-1 2-2 0-0 3-3 2-2 0-0 0-0 3-4 0-0 2-4	Off 1 0 0 2 3 1 1 1 4 1 0 5	0 3 2 4 1 0 2 4 2 3 3	Tot 1 3 2 6 4 1 3 5 6 4 1 3 8	2 1 0 3 0 3 2 1 3 3 3	6 11 7 15 21 2 2 5 3 2 7	0 5 2 1 1 1 3 1 0 0	3 3 0 2 0 0 0 3 1 2	0 0 0 0 0 0 0 0 1 1	2 1 2 0 0 0 0 0 0	19 20 22 25 22 15 21 14 13 11 18
1 Jassany Williams 2 Jassica Thomas 5 Nigla Greene 5 Nigla Greene 6 Jaura Quevedo 6 Adrienne Motley 6 Keyanna Harris 7 Keyanna Harris 8 Necole Sterling 8 Necole Sterling 8 Necole Sterling 8 Necole Sterling 8 Totalis 8 Cole State Harris 8 Jarriya McGuire 8 Totalis 8 Cole State Harris 8 Totalis 9 Totalis 9 Totalis 9 Totalis 1 1-3-31 48.4% 1 Final Harris 1 1-3-31 48.4% 1 Final Harris 1 1-3-31 48.4% 1 Final Harris 1 1-3-31 48.4% 1	f g g g g g g g g g	FG-FGA 2-5 4-7 2-6 6-9 8-10 0-2 1-2 2-8 0-5 1-5 2-6 d half: 13 d half: 13 d half: 9-eck, Will S	FG-FGA 0-0 2-3 1-5 3-6 2-2 0-0 0-1 1-3 0-0 1-3 10-23 13-4 38.2 12-3 38.2 12-3 13-6 1	2-2 1-1 2-2 0-0 3-3 2-2 0-0 0-0 3-4 0-0 2-4 15-18	Off 1 0 0 2 3 1 1 1 4 1 0	Def 0 3 2 4 1 0 2 4 2 3 3 3 27:88-65	Tot 1 3 2 6 4 1 3 5 6 4 1 3 8 4 4 4 3 8 4 4 4 4 4 4 4 4 4 4 4 4 4	2 1 0 3 0 3 2 1 3 3 3 3 3	6 11 7 15 21 2 2 2 5 3	0 5 2 1 1 1 3 1 0 0	3 3 0 2 0 0 0 3 1	0 0 0 0 0 0 0 0	2 1 2 0 0 0 0 0 0 0 0 1	19 20 22 25 22 15 21 14 13 11 18
1 Jassany Williams Jessica Thomas 5 Nigla Greene 5 Nigla Greene 6 Jaura Quevedo 3 Adrienne Motley 6 Keyanna Harris 6 Michelle Woods 7 Necole Stenling 7 Necole Stenling 7 Necole Stenling 7 Necole Stenling 8 Necole Stenling 9 Neco	f g g g g g g g g g	FG-FGA 2-5 4-7 2-6 6-9 8-10 0-2 1-2 2-8 0-5 1-5 2-6 d half: 13 d half: 13 d half: 9-eck, Will S	FG-FGA 0-0 2-3 1-5 3-6 2-2 0-0 0-1 1-3 0-0 1-3 10-23 13-4 38.2 12-3 38.2 12-3 13-6 1	2-2 1-1 2-2 0-0 3-3 2-2 0-0 0-0 3-4 0-0 2-4 15-18	Off 1 0 0 2 3 1 1 1 4 1 0 5	Def 0 3 2 4 1 0 2 4 2 3 3 3 27:88-65	Tot 1 3 2 6 4 1 3 5 6 4 1 3 8 4 4 4 3 8 4 4 4 4 4 4 4 4 4 4 4 4 4	2 1 0 3 0 3 2 1 3 3 3 3 3	6 11 7 15 21 2 2 5 3 2 7	0 5 2 1 1 1 3 1 0 0	3 3 0 2 0 0 0 3 1 2	0 0 0 0 0 0 0 0 1 1	2 1 2 0 0 0 0 0 0 0 0 1	19 20 22 25 22 15 21 14 13 11 18
1 Jassary Williams 2 Jessica Thomas 5 Nigla Greene 5 Nigla Greene 6 Jaura Quevedo 6 Adrienne Mottey 6 Mottey 6 Mottey 7	f g g g g g g g s 2nn s 2nn Feone. N	FG-FGA 2-5 4-7 2-6 6-9 8-10 0-2 1-2 2-8 0-5 1-5 2-6 28-65 d half: 13 d half: 9 sck, Will S KIAMI-Nor	FG-FGA 0-0 2-3 1-5 3-6 2-2 0-0 0-1 1-3 0-0 1-3 10-23 10-23 38.2 10 90.0 ichreiber	2-2 1-1 2-2 0-0 3-3 2-2 0-0 0-0 3-4 0-0 2-4 15-18	Off 1 0 0 2 3 1 1 1 4 1 0 5	Def 0 3 2 4 1 0 2 4 2 3 3 3 27 28-65 0-23 5-18	Tot 1 3 2 6 4 1 3 5 6 4 4 3 8 4 4 8 3 8 3 8 3 8 4 8 8 8 8 8 8	2 1 0 3 0 3 2 1 3 3 3 3 3 3 2 1 1.3 3 3 3 3 1 1.5 1.5 1.5 1.5 1.5 1.5 1.5 1.5 1.5 1	6 11 7 15 21 2 2 2 5 3 2 7	0 5 2 1 1 1 3 1 0 0 2	3 3 0 2 0 0 0 3 1 2 1	0 0 0 0 0 0 0 0 0 1 1 0	2 1 2 0 0 0 0 0 0 0 0 1	19 20 22 25 22 15 21 14 13 11 18 200 Deadball ebounds
1 Jassany Williams Jessica Thomas 5 Nigla Greene 5 Nigla Greene 6 Jaura Quevedo 3 Adrienne Motley 6 Keyanna Harris Michelle Woods 5 Khalla Parther 5 Khalla Parther 5 Khalla Parther 5 Urriya McGuire Team Totals 6 % 1st Half: 15-31 48.4% 6 % 1st Half: 6-8 75.0% 7 Khalla Parther 6 Wist Half: 6-8 75.0% 7 Khalla Parther 6 Strip Half: 15-31 48.4% 1 Strip Half: 15-31 48.4%	g g g g g g g g g g g g g g g g g g g	FG-FGA 2-5 4-7 2-6 6-9 8-10 0-2 1-2 2-8 0-5 1-5 2-6 28-65 d half: 13 d half: 4-d half: 9-ck, Will S KIAMI-Nor	FG-FGA 0-0 2-3 1-5 3-6 2-2 0-0 0-1 1-3 0-0 0-0 1-3 10-23 1-34 38.2 1-2 33.3 1-34 38.2 1-2 33.3 1-34 38.2	2-2 1-1 2-2 0-0 3-3 2-2 0-0 0-0 3-4 0-0 2-4 15-18	Off 1 0 0 2 3 1 1 1 4 1 0 5	Def 0 3 2 4 1 0 2 4 2 3 3 3 27:88-65	Tot 1 3 2 6 4 1 3 5 6 4 4 3 8 4 4 8 3 8 3 8 3 8 4 8 8 8 8 8 8	2 1 0 3 0 3 2 1 3 3 3 3 3 3 2 1 1.3 3 3 3 3 3 3 3 3 3 3 3 3 3 3 3 3 3	6 11 7 15 21 2 2 2 5 3 2 7	0 5 2 1 1 1 3 1 0 0 2	3 3 0 2 0 0 0 3 1 2 1	0 0 0 0 0 0 0 0 0 1 1 0	2 1 2 0 0 0 0 0 0 0 0 1 1 8 8 8 8 8 8 8 8 8 8	19 20 22 25 22 15 21 14 13 11 18

Tulsa vs MIAMI L1/29/14 1:04 p.m. at E	Banl			als Fi r Cora										
Tulsa 57 • 3-3														
		Total	3-Ptr		Rel	boun	ds							
## Plaver		FG-FGA	FG-FGA	FT-FTA	Off	Def	Tot	PF	TP	Α	то	Blk	Sti	Min
3 WAKEFIELD, Erika	*	3-12	0-1	2-3	1	0	1	1	8	1	0	0	2	28
s WEBSTER, Antoinet	*	0-2	0-2	0-0	0	1	1	0	0	1	0	0	0	9
3 CLARK, Ashley	*	6-9	0-1	5-5	2	6	8	4	17	2	7	0	0	28
2 TURNER, Mariah	*	2-5	0-0	6-6	0	1	1	3	10	0	3	0	0	26
s BRADY, Kadan	*	1-6	1-2	0-2	0	5	5	3	3	3	1	0	3	37
o GROVEY, Kelsee		4-6	3-5	0-0	1	2	3	5	11	2	1	0	2	26
1 HOLMES, Jordyn		2-3	0-1	2-3	0	2	2	3	6	0	1	0	0	11
4 REID, Teanna		0-3	0-1	2-3	0	2	2	1	2	2	0	0	2	23
ı JINKS, Rickae		0-1	0-0	0-1	0	0	0	1	0	0	0	0	0	4
3 HUGHES, Ashley		0-0	0-0	0-0	0	0	0	0	0	0	0	0	0	1
4 CAMPBELL, Autura		0-0	0-0	0-2	0	1	1	3	0	0	1	0	0	7
Team					1	3	4		_					
Totals		18-47	4-13	17-25	5	23	28	24	57	11	14	0	9	200
FT % 1st Half: 11-15 73.3% 4IAMI 69 • 4-2	2ni	d half: 6		ı‰ Gar	ne: 1		-	1.0%						2
		Total	3-Ptr			boun								
# Player				FT-FTA					TP		TO		Stl	Min
3 Jessica Thomas	*	4-11	2-6	0-2	0	4	4	1	10	3	4	1	1	24
5 Nigia Greene	*	1-2	1-2	0-0	1	1	2	0	3	0	0	0	1	11
2 Laura Quevedo	*	1-2	0-0	0-0	0	2	12	2	12	1	1	0	0	16
Jassany Williams	*	5-9 6-13	0-0	2-2 5-6	6	6	12	3	17	0	0	1	0	30
3 Adrienne Motley	_	0-0	0-3		1	0	1	2	0	0	0	0	0	5
Keyanna Harris Michelle Woods		1-4	0-0	0-0	2	3	5	0	3	2	3	1	2	21
5 Necole Sterling		3-10	0-1	4-5	2	1	3	4	10	1	1	0	2	26
s Khaila Prather		0-0	0-3	2-4	1	3	4	2	2	1	1	0	0	10
Erykah Davenport		0-0	0-0	0-1	0	0	0	1	0	0	0	0	0	3
3 Suriva McGuire		4-9	0-0	2-6	3	2	5	3	10	2	1	0	0	24
Team		4-5	0-1	2-0	4	3	7	,	10	-	-	0		24
Totals		25-60	3-16	16-28	20	30	50	20	69	10	13	3	6	200
FG % 1st Half: 14-31 45.2% BFG % 1st Half: 2-9 22.2% FT % 1st Half: 11-18 61.1%	2nd 2nd	half: 11 half: 1 half: 5	-7 14.1 10 50.0	3% Gar	ne: 2 ne: ne: 1	3-16	18	.8%						Deadball sebounds 4
fficials: Maj Forsberg, Bob Ente echnical fouls: Tulsa-None. MIA ttendance: 558 ulsa - Grovey (Fouled out)	MI-N	one.												
			otal			Point		In Paint	O T/		2nd hanc	Fa		Rench
	30		57			TLS	ille .	18	1	1	4	-	3	19
IMAII	41	28 €	59			UM		36	9		25	- 7		25
										ied - I				

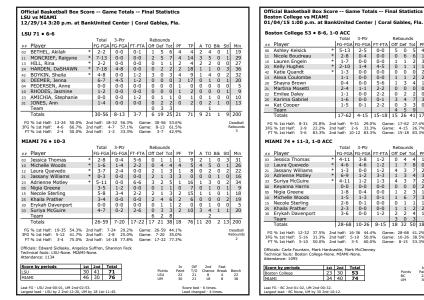
Largest lead - ILS None, UM by 14 .									ead cr				_	
Official Basketball Box S Coppin State vs MIAMI														
12/13/14 1:00 p.m. at	Bank	United	Cente	r Cora	ıl Ga	able	s, F	la.						
Coppin State 54 • 1-8														
		Total	3-Ptr			boun								
## Player				FT-FTA					TP		TO			
33 HENDERSON, Tanaysa	*	3-7	0-2	1-4	1	5	6	1	7	3	3	0	0	31
o GRIFFIN,Amber	*	3-10	1-3	2-2	0	3	3	2	9	5	6	0	1	37
21 SAMUELS,Keena	*	4-9	1-1	2-3	1	3	4	2	11	3	7	0	3	33
3 SWAILS,Jordan	*	3-7	1-2	0-0	1	2	3	3	. 7	3	5	0	1	27
4 HARRIS,Bria 4 SMITH.D'Aiahnae	-	5-9 0-1	0-0	2-2	0	2	2	4	12	0	1	0	0	20
BEVERLY, Candice		1-4	0-1	0-0	0	2	2	1	2	0	1	0	0	21
z TAYONG,Omaah		3-4	0-0	0-1	0	3	3	4	6	0	0	0	0	19
ADEJINI,Oluwaseun		0-0	0-0	0-0	0	0	0	0	0	0	0	0	0	3
Team					4	6	10		ŭ	Ŭ			Ŭ	
Totals		22-51	3-10	7-12	8	27	35	20	54	15	26	0	5	200
FG % 1st Half: 8-23 34.8% 3FG % 1st Half: 1-3 33.3% FT % 1st Half: 1-4 25.0%	2nd	half: 14 half: 2 half: 6	-7 28.6	5% Gar	ne:	22-51 3-10 7-12	30	1.0%						Deadball Debounds 0
MIAMI 70 • 7-2		Total	3-Ptr		D-1	boun								
## Plaver				FT-FTA				PF	TP	٨	то	DII	StI	Min
3 Jessica Thomas	*	2-8	2-6	2-2	0	2	2	1	- 8	5	1	0	3	24
2 Laura Ouevedo	*	2-8	1-5	2-2	3	4	7	1	7	0	1	0	0	25
Jassany Williams	*	2-3	0-0	0-1	3	2	5	3	4	0	î	2	2	16
3 Adrienne Motley	*	4-7	0-1	2-2	1	2	3	0	10	5	1	0	3	30
3 Suriya McGuire	*	1-3	0-0	8-10	2	3	5	0	10	0	2	0	3	22
o Keyanna Harris		1-2	0-1	0-0	1	0	1	0	2	1	1	0	1	6
s Nigia Greene		5-12	1-8	0-0	0	3	3	1	11	0	2	0	3	17
o Michelle Woods		0-2	0-1	0-2	1	1	2	3	0	1	0	0	2	
s Necole Sterling		2-7	2-6	2-2	0	2	2	2	8	0	1	1	1	14
s Khaila Prather		2-4	0-0	1-2	1	3	4	0	5	1	4	1	0	12
 Erykah Davenport Team 		2-4	0-0	1-4	2	4	5	3	5	0	2	1	1	16
Totals		23-60	6-28	18-27		26	41	14	70	13	16	-	10	200
FG % 1st Half: 11-34 32.4% 3FG % 1st Half: 3-16 18.8% FT % 1st Half: 8-12 66.7%	2nd	half: 12 half: 3	-26 46.2 12 25.0	2% Gar 3% Gar	ne: 2 ne:	23-60 6-28 18-27	38	1.3%	,01	13	10	,		Deadball Debounds 4
Officials: Luis Gonzalez, Camero Technical fouls: Coppin State-No Uttendance: 1546	ne. M	IAMI-Nor	ie.											
Score by periods	1st		otal			Point		In Paint	O T/		2nd hanc	Fa	st	Bench
Coppin State	18		54			CSU		28	1	3	10)	8
MIAMI	33	37 7	70			UM		34	21		11	1	2	31
ast FG - CSUW 2nd-01:16, UM 2nd argest lead - CSUW by 2 1st-17:34	-01:30 - UM E). v 21 2nd-0	06:46.						core ti					

BOX SCORES



Official Basketball Box S	cor	e Gar	ne Tota	ıls Fi	nal S	Statis	tics						
MIAMI vs Tulane													
12/19/14 7:00 pm at Ne	3W C)rieans	(Devin	1 Fleiui	nous	e)							
MIAMI 65 • 8-3													
		Total	3-Ptr			ounds	1	1					
## Player	_		FG-FGA					TP		TO			
3 Jessica Thomas	*	2-6	0-3	1-3	1		3 2	5	1	5	0	4	24
2 Laura Quevedo	*	0-1	0-0	0-0	0		0 3	0	0	1	0	1	13
Jassany Williams	*	3-6	0-0	4-6	5		9 3	10	1	2	2	2	29
3 Adrienne Motley	*	6-13	3-6	2-2	1		3 1	17	1	0	0	2	33
3 Suriya McGuire	*	1-6	0-0	2-4	1		8 3	4	5	5	0	1	29
o Keyanna Harris		0-0	0-0	0-0	0		0 1	0	0	1	0	0	2
s Nigia Greene		0-5	0-4	0-0	0		0 2	0	0	1	0	0	10
Michelle Woods		1-3	0-1	3-6	0		2 5	5	1	2	0	3	21
5 Necole Sterling		8-13	4-5	0-2	4	2	6 4	20	1	2	1	2	27
s Khaila Prather		0-0	0-0	0-0	0		0 1	0	0	1	0	0	1
Erykah Davenport		2-4	0-0	0-2	0		0 1	4	0	2	0	2	11
Team					2		2						
Totals	_	23-57	7-19	12-25	14	19 3	3 26	65	10	22	3	17	200
FT % 1st Half: 4-12 33.3% Fulane 70 • 9-1	2nc		13 61.5	% Gan		2-25 ·							teboun 8
Γulane 70 • 9-1	2nc	Total	3-Ptr		Reb	ounds		теІ		70	עום		8
Fulane 70 • 9-1 <i>□</i> Player	2nd	Total FG-FGA	3-Ptr FG-FGA	FT-FTA	Reb Off I	ounds	t PF	TP 18		TO 4		StI	8 Min
Fulane 70 • 9-1 ## Player MORGAN, Kolby		Total FG-FGA 5-7	3-Ptr		Reb	ounds Def To	t PF	18	4	TO 4	Blk 0	Sti 4	Min 30
Fulane 70 • 9-1 ## Player ## MORGAN, Kolby ## BLAGG, Danielle	*	Total FG-FGA 5-7 2-9	3-Ptr FG-FGA 0-1 2-4	FT-FTA 8-8 1-2	Reb Off I	ounds Def To 4	t PF 7 1 3 1	18 7	4	4	0	Stl 4	Min 30 23
Fulane 70 • 9-1 ## Player ## MORGAN, Kolby ## BLAGG, Danielle ## DALE, Tiffany	*	Total FG-FGA 5-7 2-9 3-4	3-Ptr FG-FGA 0-1 2-4 0-0	FT-FTA 8-8 1-2 3-4	Reb Off I	Def To	pF 7 1 3 1 2 4	18 7 9	4 1 0	1 3	0	Stl 4 1 2	Min 30 23 23
Fulane 70 • 9-1 ## Player ## MORGAN, Kolby ## BLAGG, Danielle ## DALE, Tiffany ## KAPLAN, Jamie	*	Total FG-FGA 5-7 2-9 3-4 2-7	3-Ptr FG-FGA 0-1 2-4 0-0 2-4	FT-FTA 8-8 1-2 3-4 1-2	Reb Off I 3 1 0	Def To 4 2 2	pt PF 7 1 3 1 2 4 5 0	18 7 9 7	4 1 0 1	4 1 3 4	0 0 2 0	Stl 4 1 2 2	Min 30 23 23 26
Fulane 70 • 9-1 ## Player ## Morgan, Kolby ## BLAGG, Danielle ## DALE, Tiffany ## JANES, Tierra	* * *	Total FG-FGA 5-7 2-9 3-4	3-Ptr FG-FGA 0-1 2-4 0-0	FT-FTA 8-8 1-2 3-4 1-2 2-8	Reb Off I	Def To	pr PF 1 3 1 2 4 5 0 6 4	18 7 9	4 1 0	1 3	0	Stl 4 1 2	8 Min 30 23 23 26 21
Fulane 70 • 9-1 ### Player ### MORGAN, Kolby ### BLAGG, Danielle ### DALE, Tiffrany ### KAPLAN, Jamie ### JONES, Tierra ### VORPAHL, Leslie	* * *	Total FG-FGA 5-7 2-9 3-4 2-7 2-7	3-Ptr FG-FGA 0-1 2-4 0-0 2-4 0-0 0-0	FT-FTA 8-8 1-2 3-4 1-2	Reb Off I 3 1 0 1 2	Def To	pt PF 7 1 3 1 2 4 5 0 6 4 2 3	18 7 9 7 6 4	4 1 0 1 2	4 1 3 4 2	0 0 2 0	Stl 4 1 2 2 3	Min 30 23 23 26 21 16
Fulane 70 ● 9-1 ### Player MORGAN, Kolby BLAGG, Danielle LE, Tiffany KAPLAN, Jamie JONES, Tierra VORPAHL, Leslie S EBOMWONT, Adesuwa	* * *	Total FG-FGA 5-7 2-9 3-4 2-7 2-7 1-1	3-Ptr FG-FGA 0-1 2-4 0-0 2-4 0-0 0-0 2-2	8-8 1-2 3-4 1-2 2-8 2-4 0-0	Reb Off I 3 1 0 1 2	Def To 4 2 2 2 4 4 2 3	7 1 3 1 2 4 5 0 6 4 2 3	18 7 9 7 6 4 8	4 1 0 1 2 2	4 1 3 4 2 4	0 0 2 0 0	Stl 4 1 2 2 3 0	8 Min 30 23 23 26 21 16
Tulane 70 • 9-1 zz Player 33 MORGAN, Kolby 26 BLAGG, Danielle 27 DALE, Tiffany 28 KAPLAN, Jamie 30 JONES, Tierra 11 VORPAHL, Leslie 55 EBOMWONYI, Adesuwa 31 LATHAM, Courtnie	* * *	Total FG-FGA 5-7 2-9 3-4 2-7 2-7 1-1 3-5	3-Ptr FG-FGA 0-1 2-4 0-0 2-4 0-0 0-0	8-8 1-2 3-4 1-2 2-8 2-4	Reb Off I 3 1 0 1 2 0 0	Def To 4 2 2 4 4 4 2 3	7 1 3 1 2 4 5 0 6 4 2 3 3 1	18 7 9 7 6 4	4 1 0 1 2 2	4 1 3 4 2 4 1	0 0 2 0 0 0	Stl 4 1 2 2 3 0 1	8 Min 30 23 26 21 16 15 26
Fulane 70 • 9-1 Flayer MORGAN, Kolby BLAGG, Danielle DALE, Tiffany KAPLAN, Jamie JONES, Tierra TORPAHL, Leslie EBOMWONTI, Adesuwa LATHAM, Courtnie ROGERS, Morgan	* * *	Total FG-FGA 5-7 2-9 3-4 2-7 2-7 1-1 3-5 2-4	3-Ptr FG-FGA 0-1 2-4 0-0 2-4 0-0 0-0 2-2 0-1	FT-FTA 8-8 1-2 3-4 1-2 2-8 2-4 0-0 2-3	Reb Off I 3 1 0 1 2 0 0 0	Def To 4 2 2 4 4 2 3 1	pr 7 1 3 1 2 4 5 0 6 4 2 3 3 1 1 2	18 7 9 7 6 4 8 6	4 1 0 1 2 2 0 6	4 1 3 4 2 4 1 4	0 0 2 0 0 0 0	Stl 4 1 2 2 3 0 1 0	8 30 23 26 21 16 15 26
rulane 70 • 9-1 *** Player 3 MORGAN, Kolby BLAGG, Danielle 2 DALE, Tiffany 3 KAPLAN, Jamie 2 JONES, Tierra 1 VORPAHL, Leslie 5 EBOMWONTI, Adesuwa LATHAM, Courtnie 2 ROGERS, Morqan	* * *	Total FG-FGA 5-7 2-9 3-4 2-7 2-7 1-1 3-5 2-4 1-1	3-Ptr FG-FGA 0-1 2-4 0-0 2-4 0-0 0-0 2-2 0-1 0-0	8-8 1-2 3-4 1-2 2-8 2-4 0-0 2-3 0-0	Reb Off I 3 1 0 1 2 0 0 0 0	Def To 4 2 2 4 4 2 3 1 0	pr pr pr pr pr pr pr pr pr pr	18 7 9 7 6 4 8 6 2	4 1 0 1 2 2 0 6 0	4 1 3 4 2 4 1 4 0	0 0 2 0 0 0 0 0	Stl 4 1 2 2 3 0 1 0 0	8 30 23 26 21 16 15 26
Fulane 70 • 9-1 22 Player 23 MORGAN, Kolby 24 BLAGG, Danielle 25 DALE, Tiffany 26 KAPLAN, Jamie 27 JONES, Tierra 27 VORPAHL, Leslie 28 EDGWWONYI, Adesuwa 28 LATHAM, Courtnie 29 ROGERS, Morgan 20 DURU, Chinwe	* * *	Total FG-FGA 5-7 2-9 3-4 2-7 2-7 1-1 3-5 2-4 1-1	3-Ptr FG-FGA 0-1 2-4 0-0 2-4 0-0 0-0 2-2 0-1 0-0	8-8 1-2 3-4 1-2 2-8 2-4 0-0 2-3 0-0	Reb Off I 3 1 0 1 2 0 0 0 1 0 4	Def To 4 2 2 4 4 2 3 1 0 1 2	tt PF 7 1 3 1 2 4 5 0 6 4 2 3 3 1 1 2 1 2 1 1	18 7 9 7 6 4 8 6 2 3	4 1 0 1 2 2 0 6 0	4 1 3 4 2 4 1 4 0 3	0 0 2 0 0 0 0 0	Stl 4 1 2 2 3 0 1 0 0 0	8 Min 30 23 26 21 16 15 26 7
Tulane 70 • 9-1 zz Player 33 MORGAN, Kolby 38 BLAGG, Danielle 20 DALE, Tiffany 21 KAPLAN, Jamie 30 JONES, Tierra 30 JONES, Tierra 31 VORPÄHL, Leslie 35 EBÖNWONYI, Adesuwa 32 KATHAM, Gourthie 28 RÖGERS, Morqan Team Totals Totals	* * * *	Total FG-FGA 5-7 2-9 3-4 2-7 2-7 1-1 3-5 2-4 1-1 0-2	3-Ptr FG-FGA 0-1 2-4 0-0 2-4 0-0 0-0 2-2 0-1 0-0 0-0	8-8 1-2 3-4 1-2 2-8 2-4 0-0 2-3 0-0 3-4	Reb Off I 3 1 0 1 2 0 0 0 1 0 4 12	Def To 4 2 2 4 4 2 3 1 0 1 2 25 3	7 1 3 1 2 4 5 0 6 4 2 3 3 1 1 2 1 2 1 2 1 1 6	18 7 9 7 6 4 8 6 2 3	4 1 0 1 2 2 0 6 0	4 1 3 4 2 4 1 4 0 3	0 0 2 0 0 0 0 0	Sti 4 1 2 2 3 0 0 0 0 0 13	8 Min 30 23 23 26 21 16 15 26 7 13
Tulane 70 • 9-1 zz Player MORGAN, Kolby MORGAN, Kolby MORGAN, Danielle ZO JALE, Tiffany zz KAPLAN, Jamie JONES, Tiffany ZKAPLAN, Jamie JORPAHI, Leslie LOROPAHI, Leslie ZE ROGERS, Morgan DIRU, Chinwe Totals G% sta Haif- 10-27 37.0%	* * * * * * * * * * * * * * * * * * *	Total FG-FGA 5-7 2-9 3-4 2-7 2-7 1-1 3-5 2-4 1-1 0-2 21-47	3-Ptr FG-FGA 0-1 2-4 0-0 2-4 0-0 0-0 2-2 0-1 0-0 0-0 6-12	FT-FTA 8-8 1-2 3-4 1-2 2-8 2-4 0-0 2-3 0-0 3-4 22-35	Reb Off I 3 1 0 1 2 0 0 0 1 0 4 12	Def To 4 2 2 4 4 2 3 1 0 1 2 25 3 1 0 1 2 1 2 3 1	bt PF 7 1 3 1 2 4 5 0 6 4 2 3 3 1 1 2 1 2 1 2 1 1 6 7 19	18 7 9 7 6 4 8 6 2 3	4 1 0 1 2 2 0 6 0	4 1 3 4 2 4 1 4 0 3	0 0 2 0 0 0 0 0	Sti 4 1 2 2 3 0 1 0 0 0 0 13	8 Min 30 23 26 21 166 15 266 7 13 200 Deadb.
Tulane 70 • 9-1 ### Player #	* * * * * * * * * * * * * * * * * * *	Total FG-FGA 5-7 2-9 3-4 2-7 2-7 1-1 3-5 2-4 1-1 0-2 21-47	3-Ptr FG-FGA 0-1 2-4 0-0 2-4 0-0 0-0 2-2 0-1 0-0 0-0	FT-FTA 8-8 1-2 3-4 1-2 2-8 2-4 0-0 2-3 0-0 3-4 22-35	Reb Off I 3 1 0 1 2 0 0 0 1 0 4 12	Def To 4 2 2 4 4 2 3 1 0 1 2 25 3	bt PF 7 1 3 1 2 4 5 0 6 4 2 3 3 1 1 2 1 2 1 2 1 1 6 7 19	18 7 9 7 6 4 8 6 2 3	4 1 0 1 2 2 0 6 0	4 1 3 4 2 4 1 4 0 3	0 0 2 0 0 0 0 0	Sti 4 1 2 2 3 0 1 0 0 0 0 13	8 Min 30 23 26 21 16 15 26 7 13 200 Decado
Tulane 70 • 9-1 ### Player MORGAN, Kolby BLAGG, Danielle DALE, Iffany DALE, Iffany JONES, Jenes J	* * * * * * * * * * * * * * * * * * *	Total FG-FGA 5-7 2-9 3-4 2-7 2-7 1-1 3-5 2-4 1-1 0-2 21-47 half: 11 half: 2 half: 17	3-Ptr FG-FGA 0-1 2-4 0-0 2-4 0-0 0-0 2-2 0-1 0-0 0-0 6-12 -20 55.0 -5 40.0 -29 58.6	FT-FTA 8-8 1-2 3-4 1-2 2-8 2-4 0-0 2-3 0-0 3-4 22-35	Reb Off I 3 1 0 1 2 0 0 0 1 0 4 12	Def To 4 2 2 4 4 2 3 1 0 1 2 25 3 1 0 1 2 1 2 3 1	bt PF 7 1 3 1 2 4 5 0 6 4 2 3 3 1 1 2 1 2 1 2 1 1 6 7 19	18 7 9 7 6 4 8 6 2 3	4 1 0 1 2 2 0 6 0	4 1 3 4 2 4 1 4 0 3	0 0 2 0 0 0 0 0	Sti 4 1 2 2 3 0 1 0 0 0 0 13	Min 300 233 266 211 166 155 266 7 133
Tulane 70 • 9-1 zz. Player zz. Player zi Morgan, Kolby 88 Acade, Danielle 29 DALE, Trifany 28 KAPLAN, Jamie 20 JONES, Tierra 11 VORPAHI, Leslie 12 VORPAHI, Leslie 28 EBOWMOVIYI, Adesuwa 28 LATHAM, Courtnie 29 ROGERS, Morgan 50 EBORD, Courtnie 50 Court	* * * * * * * * * * * * * * * * * * *	Total FG-FGA 5-7 2-9 3-4 2-7 2-7 1-1 0-2 21-47 half: 11 half: 12 bennifer &	3-Ptr FG-FGA 0-1 2-4 0-0 2-4 0-0 0-0 2-2 0-1 0-0 0-0 6-12 -20 55.0 -5 40.0 -29 58.6	FT-FTA 8-8 1-2 3-4 1-2 2-8 2-4 0-0 2-3 0-0 3-4 22-35	Reb Off I 3 1 0 1 2 0 0 0 1 0 4 12	Def To 4 2 2 4 4 2 3 1 0 1 2 25 3 1 0 1 2 1 2 3 1	tt PF 7 1 3 1 2 4 5 0 6 4 2 3 3 1 1 2 1 2 1 2 1 1 6 7 19	18 7 9 7 6 4 8 6 2 3	4 1 0 1 2 2 0 6 0	4 1 3 4 2 4 1 4 0 3	0 0 2 0 0 0 0 0	Sti 4 1 2 2 3 0 1 0 0 0 0 13	8 Min 30 23 26 21 166 15 266 7 13 200 Deadb.
Tulane 70 • 9-1 22 Player 23 Player 25 MORGAN, Kolby 26 BLAGG, Danielle 25 DALE, Hiffany 26 KAPLAN, Jamiel 20 JONES, Tiesria 15 VORPAHL, Lesria 15 VORPAHL, Lesria 16 CORES, Morgan 16 Winster Hiffany 17 Volume 18 Totals 17 Volume 18 Totals 17 Volume 18 Totals 17 Volume 18 Totals 18 JOSEP 37 JOSEP 17 Volume 18 JOSEP 37 JOSEP 17 Volume 18 JOSEP 38 JOSEP 17 Volume 18 JOSEP 38 JOSEP 18 J	* * * * * * * * * * * * * * * * * * *	Total FG-FGA 5-7 2-9 3-4 2-7 2-7 1-1 0-2 21-47 half: 11 half: 12 bennifer &	3-Ptr FG-FGA 0-1 2-4 0-0 2-4 0-0 0-0 2-2 0-1 0-0 0-0 6-12 -20 55.0 -5 40.0 -29 58.6	FT-FTA 8-8 1-2 3-4 1-2 2-8 2-4 0-0 2-3 0-0 3-4 22-35	Reb Off I 3 1 0 1 2 0 0 0 1 0 4 12	Def To 4 2 2 4 4 2 3 1 0 1 2 25 3 1 0 1 2 1 2 3 1	tt PF 7 1 3 1 2 4 5 0 6 4 2 3 3 1 1 2 1 2 1 2 1 1 6 7 19	18 7 9 7 6 4 8 6 2 3	4 1 0 1 2 2 0 6 0	4 1 3 4 2 4 1 4 0 3	0 0 2 0 0 0 0 0	Sti 4 1 2 2 3 0 1 0 0 0 0 13	Min 300 233 266 211 166 155 266 7 133
Tulane 70 • 9-1 ### Player #### Player ##### Player ##### Player ##### Player ##### Player ##### Player ##### Player ###### Player ###### Player ######### ########################	* * * * * * * * * * * * * * * * * * *	Total FG-FGA 5-7 2-9 3-4 2-7 1-1 3-5 2-4 1-1 0-2 21-47 thalf: 11 half: 2 half: 17 None.	3-Ptr FG-FGA 0-1 2-4 0-0 2-4 0-0 0-0 2-2 0-1 0-0 0-0 6-12 -20 55.0 58.6 ezsc	FT-FTA 8-8 1-2 3-4 1-2 2-8 2-4 0-0 2-3 0-0 3-4 22-35	Reb Off I 3 1 0 1 2 0 0 0 1 0 4 12	Def To 4 2 2 4 4 2 3 1 0 1 2 25 3 1 0 1 2 1 2 3 1	st PF 7 1 3 1 2 4 5 0 6 4 2 3 3 1 1 2 1 2 1 1 6 7 19 44.7% 552.9%	18 7 9 7 6 4 8 6 2 3	4 1 0 1 2 2 0 6 0 0	4 1 3 4 2 4 1 4 0 3	0 0 2 0 0 0 0 0 0 0	Sti 4 1 2 2 3 0 1 0 0 0 13	Min 300 233 266 211 166 155 266 7 133
Tulane 70 • 9-1 22 Player 23 Player 25 MoRGAN, Kolby 26 BLAGG, Danielle 25 DALE, Hiffany 26 KALAG, Danielle 20 JONES, Tiessie 16 VORPAHL, Lessie 17 VORPAHL, Lessie 17 VORPAHL, Lessie 17 VORPAHL, Lessie 18 VORPAHL,	* * * * * * * * * * * * * * * * * * *	Total FG-FGA 5-7 2-9 3-4 2-7 1-1 3-5 2-4 1-1 0-2 21-47 lhalf: 11 lhalf: 12 lhalf: 17 lennifer Roone.	3-Ptr FG-FGA 0-1 2-4 0-0 2-4 0-0 0-0 2-2 0-1 0-0 0-0 6-12 -20 55.0 -29 58.6	FT-FTA 8-8 1-2 3-4 1-2 2-8 2-4 0-0 2-3 0-0 3-4 22-35	Reb Off 1 3 1 0 1 2 0 0 0 1 1 0 4 12 ne: 2	Def To 4 2 2 4 4 2 3 1 0 1 2 25 3 1-47 6-12 2-35	st PF 7 1 3 1 2 4 0 6 6 4 2 2 3 3 1 1 2 2 1 1 2 2 1 1 2 2 1 1 1 2 1 1 1 1 6 1 Paint	18 7 9 7 6 4 8 6 2 3	4 1 0 1 2 2 0 6 0 0 0	4 1 3 4 2 4 1 4 0 3	0 0 2 0 0 0 0 0 0 0	Stl 4 1 2 2 3 0 0 0 0 13 R	Min 30 23 23 26 21 166 7 13 200 Deadba
Tulane 70 • 9-1 ### Player #### Player #### Player #### Player ### Player #### Player #### Player #### Player #### Player #### Player #### Player ##### Player ##### Player ##### Player ###### Player ###################################	* * * * 2nd 2nd 2nd 2nd 2nd 2nd 1st	Total FG-FGA 5-7 2-9 3-4 2-7 1-1 3-5 2-4 1-1 0-2 21-47 lhalf: 11 half: 12 half: 17 lhalf: 2 half: 17 lhalf: 2 7 lennifer R None.	3-Ptr FG-FGA 0-1 2-4 0-0 2-4 0-0 0-0 2-2 0-1 0-0 0-0 6-12 -20 55.0 58.6 ezsc	FT-FTA 8-8 1-2 3-4 1-2 2-8 2-4 0-0 2-3 0-0 3-4 22-35	Reb Off I 3 1 0 1 2 0 0 0 1 1 0 4 12 ne: 2	Def To 4 2 2 4 4 2 3 1 0 1 2 25 3 1-67 2-12 2-2-35	tt PF 7 1 3 1 2 4 5 0 6 0 6 0 2 3 3 1 1 2 2 1 1 2 1 1 2 1 1 1 5 5 5 0 9 6 6 7 1 9 7 1 9 1 1 1 1 1 1 1 1 1 1 1 1 1 1 1 1 1 1	18 7 9 7 6 4 8 6 6 2 3	4 1 0 1 2 2 0 6 0 0 0	4 1 3 4 2 4 1 4 0 3	0 0 2 0 0 0 0 0 0 0 2	Sti 4 1 2 2 3 0 0 0 0 13 I R	Mirr 300 23 26 21 16 15 26 7 13 200 Deadb

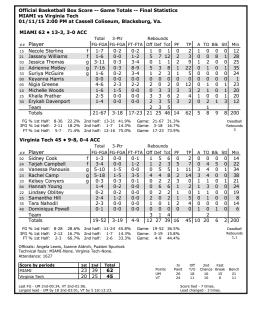
Official Basketball Box Scor Florida A&M vs MIAMI 12/28/14 1:00 p.m. at Ban													
Florida A&M 47 • 3-7													
Horida Adri 47 + 5 7	Total	3-Ptr		Dol	noune	de							
## Plaver			FT-FTA		Def :		PF	TP		то	nu.	این	Min
	0-5	n-2	0-1	011	1	1	2	0	2	4	0	5u	24
	1-5	0-2	5-7	1	3	4	2	7	2	5	0	2	38
	4-11	2-2	4-4	0	3	3	2	14	3	4	0	2	30
32 RUDIN, I dileka	0-0	0-0	0-0	1	1	2	3	0	0	1	0	0	17
33 HODDARD, LOI EII a	2-3			3	1	4	3	4	0	2	0	0	14
	2-3	0-0	0-0	0	1	1	0	5	0	0	0	0	7
1 JONES, Alicia	0-2	0-0		0	2	2	2	0	0	0	0	0	
22 BLUE, Jaleesa			0-0										12
24 McGRAW, Brooksie	2-4	0-0	1-4	3	4	7	2	5	0	0	1	0	22
31 ANTILLA,Olivia	3-13	3-9	3-6	2	1	3	3	12	0	5	0	0	33
33 DAWODU,Adenike	0-1	0-0	0-0	0	0	0	0	0	0	0	0	0	3
Team Totals	14-46	6-14	13-22	13	21	7	19	47	7	22	1	5	200
3FG % 1st Half: 3-7 42.9% 2n FT % 1st Half: 6-9 66.7% 2n		25 28.0 -7 42.9 -13 53.8	9% Gar	ne: 1 ne: 1	6-14	42							Deadball ebounds 4
MIAMI 83 • 9-3	_												
	Total	3-Ptr			oun			1					
## Player			FT-FTA		Def '		PF	TP		TO		Stl	Min
3 Jessica Thomas *	3-6	3-6	2-2	0	0	0	1	11	3	1	0	5	22
z Laura Queveuo	1-4	1-4	6-6	2	4	6	3	9	3	4	0	1	20
ti Jassatty Williams	5-8	0-0	0-0	3	3	6	1	10	0	0	1	0	17
Adrienne Motley *	4-9	1-5	3-4	0	4	4	0	12	5	1	0	1	22
3 Suriya McGuire	0-2	0-0	0-0	1	0	1	0	0	1	1	0	1	3
no Keyanna Harris	0-1	0-0	0-0	0	2	2	3	0	0	1	1	0	13
s Nigia Greene	5-7	3-5	1-2	1	2	3	2	14	2	0	0	3	27
o Michelle Woods	6-9	4-5	1-1	1	4	5	2	17	4	2	0	1	23
s Necole Sterling	1-6	1-4	0-0	0	0	0	5	3	1	0	0	0	14
25 Khaila Prather	3-6	0-0	0-3	4	1	5	2	6	1	0	1	1	21
30 Erykah Davenport	0-4	0-0	1-2	3	2	5	4	1	0	1	0	1	18
Team Totals		13-29	14-20	17	24	41	23	83		12	3	14	200
FG % 1st Half: 14-34 41.2% 2n 3FG % 1st Half: 6-16 37.5% 2n	d half: 14 d half: 7 d half: 7 iber. Tim I	-28 50.0 13 53.8 10 70.0	1% Gar 3% Gar	ne: 2 ne: 1 ne: 1	8-62	45 44	.2%	051			,		Deadball ebounds 2
Attendance: 1167		otal					In	Of	r	2nd	Fa	st	
Florida A&M 23	24	17			Point		Paint	T/0		hance			Bench
MIAMI 41	42 1	33			FAMU	w	12 26	12		9	3		22 41
ast FG - FAMUW 2nd-03:39, UM 2nd-02: aroest lead - FAMUW by 5 1st-12:24, UN		-03:48.					Si	ore ti	ed - 2	2 time	s		



Boston College 53 • 8-6,	, 1-													
DI		Total	3-Ptr			oun								
## Player	-		FG-FGA					PF	TP			Blk	Stl	Min
oo Ashley Kelsick	*	5-13	2-5	0-0	5	0	5	4	12	1	6	0	0	22
11 Nicole Boudreau	*	2-8	0-4	0-0	0	6	6	1	4	3	0	0	1	30
15 Lauren Engeln	*	1-7	0-0	0-0	1	1	2	3	2	1	2	0	0	17
23 Kelly Hughes	*	2-10	1-4	4-5										
42 Katie Quandt	*	1-3	0-0	0-0	0	0	0	2	2	0	1	0	0	12
13 Alexa Coulombe		1-1	0-0	0-0	1	1		2		1	1	0	1	10
20 Shayra Brown		0-4	0-0	5-6	1	3	4	1	5	0	1	0	1	15
21 Martina Mosetti		2-4	1-1	2-2	0	0	0	0	7	0	4	0	1	19
22 Emilee Daley		1-1	0-0	2-2	0	2	2	0	4	0	1	0	0	16
25 Karima Gabriel		1-6	0-0	0-1	3	4	7	3	2	0	0	3	2	18
44 Kat Cooper Team		1-5	0-1	2-2	0	5	3	0	4	2	0	0	1	12
Totals		17-62	4-15	15-18	15	26	41	17	53	8	17	3	9	200
MIAMI 74 • 11-3, 1-0 AC	CC													
		Total	3-Ptr		Ret	oun	ds							
			3-Ptr FG-FGA	FT-FTA				PF	тр	A	то	Blk	StI	Min
## Player	*			FT-FTA				PF 1	TP 12	A 3	то 1	Blk 0	Sti 0	Min 25
## Player 03 Jessica Thomas		FG-FGA	FG-FGA		Off	Def	Tot							
## Player 13 Jessica Thomas 12 Laura Quevedo	*	FG-FGA 4-11 4-6 1-3	75-FGA 3-8 4-6 0-0	1-2 1-2 1-2	0 1 4	Def 4 7 3	Tot 4 8 7	1 0 2	12 13 3	3 2 0	2 2	0 4	0 1 2	25 16 15
## Player 33 Jessica Thomas 12 Laura Quevedo 21 Jassany Williams	* * *	FG-FGA 4-11 4-6 1-3 6-9	3-8 4-6 0-0 1-2	1-2 1-2 1-2 3-3	0 1 4 1	Def 4 7 3	Tot 4 8 7 4	1 0 2 3	12 13 3 16	3 2 0 3	1 2 2 2	0 0 4 0	0 1 2 5	25 16 15 24
Player Jessica Thomas Laura Quevedo Jassany Williams Adrienne Motley Suriya McGuire	*	FG-FGA 4-11 4-6 1-3	FG-FGA 3-8 4-6 0-0 1-2 1-2	1-2 1-2 1-2 3-3 1-3	0 1 4 1 4	Def 4 7 3 3	Tot 4 8 7 4 7	1 0 2 3 2	12 13 3 16 10	3 2 0 3 1	1 2 2 2 2	0 0 4 0 0	0 1 2 5	25 16 15 24 16
Player Dissica Thomas Laura Quevedo Dissisary Williams Adrienne Motley Suriya McGuire	* * *	FG-FGA 4-11 4-6 1-3 6-9	3-8 4-6 0-0 1-2	1-2 1-2 1-2 3-3 1-3 0-0	0 1 4 1	Def 4 7 3 3 3	Tot 4 8 7 4 7	1 0 2 3 2 2	12 13 3 16 10 0	3 2 0 3	1 2 2 2	0 0 4 0	0 1 2 5 0	25 16 15 24 16 5
Player Jessica Thomas Laura Quevedo Jassany Williams Adrienne Motley Suriya McGuire Keyanna Harris Niga Greene	* * *	FG-FGA 4-11 4-6 1-3 6-9 4-11 0-0 1-8	FG-FGA 3-8 4-6 0-0 1-2 1-2 0-0 0-4	1-2 1-2 1-2 3-3 1-3 0-0 0-0	Off 0 1 4 1 4 0	Def 7 3 3 3 0 2	Tot 4 8 7 4 7 0 3	1 0 2 3 2 2	12 13 3 16 10 0 2	3 2 0 3 1 0	1 2 2 2 2 1 0	0 0 4 0 0 0	0 1 2 5 0 0	25 16 15 24 16 5 22
Player Jessica Thomas La Laura Quevedo Jassany Williams Arrienne Motley Keyanna Harris Keyanna Harris Kigia Greene Michelle Woods	* * *	FG-FGA 4-11 4-6 1-3 6-9 4-11 0-0 1-8 1-5	FG-FGA 3-8 4-6 0-0 1-2 1-2 0-0 0-4 1-3	1-2 1-2 1-2 3-3 1-3 0-0 0-0	Off 0 1 4 1 4 0 1	Def 4 7 3 3 3 0 2 6	Tot 4 8 7 4 7 0 3	1 0 2 3 2 2 1 3	12 13 3 16 10 0 2	3 2 0 3 1 0 0 4	1 2 2 2 1	0 0 4 0 0 0	0 1 2 5 0 0 1	25 16 15 24 16 5 22 25
Player Jessica Thomas Laura Quevedo Jassany Williams Adrienne Motley Keyanna Harris Kigia Greene Michelle Woods	* * *	FG-FGA 4-11 4-6 1-3 6-9 4-11 0-0 1-8 1-5 2-6	FG-FGA 3-8 4-6 0-0 1-2 1-2 0-0 0-4	1-2 1-2 1-2 3-3 1-3 0-0 0-0	Off 0 1 4 1 4 0 1 1 0	Def 4 7 3 3 3 0 2 6	Tot 4 8 7 4 7 0 3 7	1 0 2 3 2 2 2 1 3	12 13 3 16 10 0 2 3 4	3 2 0 3 1 0 0 4 1	1 2 2 2 1 0 0 3 1	0 0 4 0 0 0 0	0 1 2 5 0 0 1 0	25 16 15 24 16 5 22 25 26
22 Player 23 Jessica Thomas 24 Laura Quevedo 25 Jassany Williams 25 Adrienne Motley 26 Keyanna Harris 26 Michelle Woods 27 Woods Pather	* * *	FG-FGA 4-11 4-6 1-3 6-9 4-11 0-0 1-8 1-5 2-6 2-3	FG-FGA 3-8 4-6 0-0 1-2 1-2 0-0 0-4 1-3 0-1 0-0	1-2 1-2 1-2 3-3 1-3 0-0 0-0 0-1 0-0	Off 0 1 4 1 4 0 1 1 0	Def 4 7 3 3 3 0 2 6 1	Tot 4 8 7 4 7 0 3 7 1	1 0 2 3 2 2 1 3 1 2	12 13 3 16 10 0 2 3 4 4	3 2 0 3 1 0 0 4 1	1 2 2 2 1 0 0 3 1	0 0 4 0 0 0 0 0	0 1 2 5 0 0 1 0	25 16 15 24 16 5 22 25 26 18
player Jasan Villams Jessica Thomas Jessica Thomas Jessica Thomas Jessica Williams Jessica Williams Jessica Williams Jessica Williams Keyanna Harris Keyanna Harris Kiljia Greene Jessica Williams Jessica William	* * *	FG-FGA 4-11 4-6 1-3 6-9 4-11 0-0 1-8 1-5 2-6	FG-FGA 3-8 4-6 0-0 1-2 1-2 0-0 0-4 1-3 0-1	1-2 1-2 1-2 3-3 1-3 0-0 0-0 0-1	Off 0 1 4 1 4 0 1 1 0 1 2	Def 4 7 3 3 3 0 2 6 1 1 2	Tot 4 8 7 4 7 0 3 7 1 2 4	1 0 2 3 2 2 2 1 3	12 13 3 16 10 0 2 3 4	3 2 0 3 1 0 0 4 1	1 2 2 2 1 0 0 3 1 0 3	0 0 4 0 0 0 0	0 1 2 5 0 0 1 0	25 16 15 24 16 5 22 25 26
Player Player	* * *	FG-FGA 4-11 4-6 1-3 6-9 4-11 0-0 1-8 1-5 2-6 2-3 3-6	FG-FGA 3-8 4-6 0-0 1-2 1-2 0-0 0-4 1-3 0-1 0-0 0-0	1-2 1-2 1-2 3-3 1-3 0-0 0-0 0-1 0-0 1-2	Off 0 1 4 1 4 0 1 1 0 1 2 3	9 Def 4 7 3 3 3 0 2 6 1 1 2 0	Tot 4 8 7 4 7 0 3 7 1 2 4 3	1 0 2 3 2 2 1 3 1 2	12 13 3 16 10 0 2 3 4 4 7	3 2 0 3 1 0 0 4 1 0	1 2 2 2 1 0 0 3 1 0 3 1	0 4 0 0 0 0 0 0 2 2	0 1 2 5 0 0 1 0 1	25 16 15 24 16 5 22 25 26 18 8
player 30 Jessica Thomas 31 Jessica Thomas 32 Laura Quevedo 12 Jassany Williams 32 Adrienne Modley 33 Surlya McGuire 50 Keyanna Harris 50 Nigla Greene 50 Michelle Woods 50 Necole Sterling 50 Khalia Prather 60 Erykah Davenport Team Totalis Totals 70 Nat Helf: 12-22 37.5%	* * * * * * * * * * * * * * * * * * *	FG-FGA 4-11 4-6 1-3 6-9 4-11 0-0 1-8 1-5 2-6 2-3 3-6	FG-FGA 3-8 4-6 0-0 1-2 1-2 0-0 0-4 1-3 0-1 0-0 0-0 10-26	1-2 1-2 1-2 3-3 1-3 0-0 0-0 0-1 0-0 0-1 0-0 1-2 8-15	Off 0 1 4 1 4 0 1 1 0 1 2	Def 4 7 3 3 3 3 0 2 6 1 1 2 0 32 8-68 0-26	Tot 4 8 7 4 7 0 3 7 1 2 4 3 50 41 38	1 0 2 3 2 2 1 3 1 2 1	12 13 3 16 10 0 2 3 4 4	3 2 0 3 1 0 0 4 1 0	1 2 2 2 1 0 0 3 1 0 3	0 0 4 0 0 0 0 0	0 1 2 5 0 0 1 0 1 0 0	25 16 15 24 16 5 22 25 26 18 8
sz Player 33 Jessica Thomas 34 Laura Quevedo 13 Jessica Thomas 14 Jessany Williams 35 Adrisens Modely 35 Myla Greene 50 Myla Greene 50 Michelle Woods 51 Necole Sterling 55 Necole Sterling 56 Myla Frather 57 W 18 Hall: 12-32 37.5% 67 W 18 Hall: 5-10 50.0% 67 W 18 Hall: 5-10 50.0% 67 Williams 67 W 18 Hall: 5-10 50.0%	* * * * * * * * * * * * * * * * * * *	FG-FGA 4-11 4-6 1-3 6-9 4-11 0-0 1-8 1-5 2-6 2-3 3-6 28-68 8 half: 16 8 half: 3 stie, Mark	FG-FGA 3-8 4-6 0-0 1-2 1-2 0-0 0-4 1-3 0-1 0-0 0-0 10-26 36 44.4 10 50.0 -5 60.0	1-2 1-2 1-2 3-3 1-3 0-0 0-0 0-1 0-0 1-2 8-15 % Gan	Off 0 1 4 1 4 0 0 1 1 1 2 3 18 ne: 2 ne: 1	Def 4 7 3 3 3 3 0 2 6 1 1 2 0 32 8-68 0-26	Tot 4 8 7 4 7 0 3 7 1 2 4 3 50 41 38	1 0 2 3 2 2 1 3 1 2 1 1 8 .2%	12 13 3 16 10 0 2 3 4 4 7	3 2 0 3 1 0 0 4 1 0	1 2 2 2 1 0 0 3 1 0 3 1	0 4 0 0 0 0 0 0 2 2	0 1 2 5 0 0 1 0 1 0 0	25 16 15 24 16 5 22 25 26 18 8
22 Player 23 Jessica Thomas 23 Jessica Thomas 23 Jessica Quevedo 24 Jessica Quevedo 25 Jessica Quevedo 26 Jessica Quevedo 26 Jessica Quevedo 26 Jessica Quevedo 27 Jessica Quevedo 27 Jessica Quevedo 28 Je	* * * * * * * * * * * * * * * * * * *	FG-FGA 4-11 4-6 1-3 6-9 4-11 0-0 1-8 1-5 2-6 2-3 3-6 28-68 d half: 16 d half: 5- d half: 6- d half:	FG-FGA 3-8 4-6 0-0 1-2 1-2 0-0 0-4 1-3 0-1 0-0 0-0 10-26 36 44.4 10 50.0 -5 60.0	1-2 1-2 1-2 3-3 1-3 0-0 0-0 0-1 0-0 1-2 8-15 % Gan	Off 0 1 4 1 4 0 0 1 1 1 2 3 18 ne: 2 ne: 1	Def 4 7 7 3 3 3 3 0 2 6 1 1 2 0 32 8-68 0-26 8-15	Tot 4 8 7 4 7 0 3 7 1 2 4 3 50 4 3 50	1 0 2 3 2 2 1 3 1 2 1 1 2 1 1 8 1 8 1 8 1 8 1 1 1 1 1 1	12 13 3 16 10 0 2 3 4 4 7 7	3 2 0 3 1 0 0 4 1 0 0	1 2 2 2 1 0 0 3 1 0 3 1 16	0 0 4 0 0 0 0 0 0 2 2 2	0 1 2 5 0 0 1 0 0 1 0 0	25 16 15 24 16 5 22 25 26 18 8 200 Deadbal abbunca 3
22 Player 23 Jessica Thomas 23 Jessica Quevedo 25 Jessica Quevedo 26 Jessica Quevedo 26 Jessica Quevedo 26 Jessica Quevedo 27 Jessica Quevedo 28 Jessica Harris 28 Adrienne Motley 28 Jessica Quevedo 28 Je	* * * * * * 2nd 2nd 2nd 2nd andca	FG-FGA 4-11 4-6 1-3 6-9 4-11 0-0 1-8 1-5 2-6 2-3 3-6 28-68 i half: 16 i half: 3 stle, Mark MIAMI-N	FG-FGA 3-8 4-6 0-0 1-2 1-2 1-2 0-0 0-4 1-3 0-1 0-0 0-0 10-26 -36 44.4 10 50.0 -5 60.0 McClennione.	1-2 1-2 1-2 3-3 1-3 0-0 0-0 0-1 0-0 1-2 8-15 % Gan	Off 0 1 4 1 4 0 0 1 1 1 2 3 18 ne: 2 ne: 1	Def 4 7 3 3 3 3 0 2 6 1 1 2 0 32 8-68 0-26	Tot 4 8 7 4 7 0 3 7 1 2 4 3 50 4 3 50	1 0 2 3 2 2 1 3 1 2 1 1 2 1 1 8 2,5% 6 3,5%	12 13 3 16 10 0 2 3 4 4 7	3 2 0 3 1 0 0 4 1 0 0	1 2 2 2 1 0 0 3 1 0 3 1 16	0 0 4 0 0 0 0 0 0 0 2 2	0 1 2 5 0 0 1 0 0 1 0 0	25 16 15 24 16 5 22 25 26 18 8

	_				-			_						
Official Basketball Box Se #4/4 Notre Dame vs MIA			ne Tota	als Fi	nal	Stat	isti	cs						
01/08/15 7:00 p.m. at B			Cente	r I Cora	l Ga	ble	s. F	la.						
				,			., .							
#4/4 Notre Dame 63 • 1	4-2													
		Total	3-Ptr			oun								
## Player	_			FT-FTA				PF	TP 17	A 0		Blk		
11 Brianna Turner	f	7-12	0-0	3-7 4-4	4	6	10	4	1/	6	2	0	0	26 33
15 Lindsay Allen 22 Madison Cable	g	2-5	0-1	0-0	2	3	5	4	4	0	1	0	0	33
23 Michaela Mabrev	q	0-5	0-1	0-0	0	0	0	3	0	0	0	0	0	18
32 Jewell Lovd	a	9-20	1-4	8-10	0	7	7	4	27	1	3	0	2	35
14 Mychal Johnson	9	1-4	0-2	0-0	0	1	1	3	2	0	0	0	0	16
24 Hannah Huffman		0-1	0-0	0-0	0	0	0	2	0	0	0	0	0	9
33 Kathryn Westbeld		2-10	0-1	1-1	3	5	8	3	5	4	3	0	1	24
34 Markisha Wright		0-0	0-0	0-0	0	1	1	0	0	0	0	0	1	7
Team					5	3	8							
Totals		23-64	1-12	16-22	14	28	42	25	63	11	13	2	4	200
FG % 1st Half: 6-25 24.0%	2nd	half: 17	-39 43.6	5% Gan	ne: 2	3-64	35	.9%						Deadball
3FG % 1st Half: 0-6 0.0%			-6 16.7		ne:			.3%					R	ebounds
FT % 1st Half: 8-11 72.7%	2nc	half: 8	11 72.7	7% Gan	ne: 1	6-22	72	.7%						2
MIAMI 78 • 12-3, 2-0 AC	c													
	-	Total	3-Ptr		Ret	oun	ds							
## Player		FG-FGA	FG-FGA	FT-FTA	Off	Def	Tot	PF	TP	Α	TO	Blk	Stl	Min
12 Laura Ouevedo	f	2-4	1-3	1-3	0	2	2	2	6	2	0	0	1	36
21 Jassany Williams	f	2-4	0-0	2-2	1	7	8	4	6	0	2	9	0	27
03 Jessica Thomas	g	1-4	0-0	0-0	0	2	2	3	2	0	3	0	0	14
23 Adrienne Motley	g	13-19	0-0	6-10	0	7	7	0	32	4	- 1	0	- 1	36
33 Suriya McGuire	g	4-7	0-1	3-7										
os Nigia Greene					3	5	8	3	11	2	1	1	1	23
		1-2	0-1	0-0	0	0	0	2	2	0	1 2	0	1	12
10 Michelle Woods		2-7	0-1 1-5	0-0 4-5	0	0	0	2	2	0	2	0	1 0	12 25
10 Michelle Woods 15 Necole Sterling		2-7	0-1 1-5 2-2	0-0 4-5 0-1	0 0	0 2	0 2 2	2 4 0	9	0 2	1 2 1 0	0	1 0 0	12 25 14
10 Michelle Woods 15 Necole Sterling 25 Khaila Prather		2-7 3-7 1-1	0-1 1-5 2-2 0-0	0-0 4-5 0-1 0-0	0 0 1 1	0 2 1 2	2 2 3	2 4 0 4	2 9 8 2	0 2 1 0	1 2 1 0 0	0 0 0	1 0 0	12 25 14 6
10 Michelle Woods 15 Necole Sterling 25 Khaila Prather 30 Erykah Davenport		2-7	0-1 1-5 2-2	0-0 4-5 0-1	0 0 1 1	0 2 1 2 0	0 2 2 3 0	2 4 0	9	0 2	1 2 1 0	0	1 0 0	12 25 14
10 Michelle Woods 15 Necole Sterling 25 Khaila Prather		2-7 3-7 1-1 0-0	0-1 1-5 2-2 0-0 0-0	0-0 4-5 0-1 0-0 0-0	0 0 1 1	0 2 1 2 0 3	0 2 2 3 0 5	2 4 0 4 2	2 9 8 2 0	0 2 1 0	1 2 1 0 0	0 0 0	1 0 0	12 25 14 6 7
10 Michelle Woods 15 Necole Sterling 25 Khaila Prather 30 Erykah Davenport Team Totals		2-7 3-7 1-1 0-0	0-1 1-5 2-2 0-0 0-0	0-0 4-5 0-1 0-0 0-0	0 0 1 1 0 2	0 2 1 2 0 3	0 2 2 3 0 5	2 4 0 4 2	2 9 8 2 0	0 2 1 0	1 2 1 0 0	0 0 0	1 0 0 0 0	12 25 14 6 7
10 Michelle Woods 15 Necole Sterling 25 Khaila Prather 30 Erykah Davenport Team Totals FG % 1st Half: 15-29 51.7%		2-7 3-7 1-1 0-0 29-55	0-1 1-5 2-2 0-0 0-0 4-12	0-0 4-5 0-1 0-0 0-0 16-28	0 0 1 1 0 2 8	0 2 1 2 0 3 31	0 2 2 3 0 5	2 4 0 4 2	2 9 8 2 0	0 2 1 0	1 2 1 0 0	0 0 0	1 0 0 0 0	12 25 14 6 7
10 Michelle Woods 15 Necole Sterling 25 Khaila Prather 30 Erykah Davenport Team Totals	2nd	2-7 3-7 1-1 0-0 29-55	0-1 1-5 2-2 0-0 0-0 4-12 -26 53.8 -2 50.0	0-0 4-5 0-1 0-0 0-0 16-28	0 0 1 1 0 2	0 2 1 2 0 3 31 9-55	0 2 3 0 5 39	2 4 0 4 2 24 .7% .3%	2 9 8 2 0	0 2 1 0	1 2 1 0 0	0 0 0	1 0 0 0 0	12 25 14 6 7 200
10 Michelle Woods 15 Necole Sterling 15 Necole Sterling 16 Khalia Prather 17 Fam Totals 17 FG % 1st Half: 15-29 51.7% 18 FG % 1st Half: 3-10 30.0% 18 FT % 1st Half: 7-12 58.3%	2nd	2-7 3-7 1-1 0-0 29-55 half: 14 half: 9	0-1 1-5 2-2 0-0 0-0 4-12 -26 53.8 -2 50.0 -16 56.3	0-0 4-5 0-1 0-0 0-0 16-28	0 0 1 1 0 2 8	0 2 1 2 0 3 31 9-55	0 2 3 0 5 39	2 4 0 4 2 24 .7% .3%	2 9 8 2 0	0 2 1 0	1 2 1 0 0	0 0 0	1 0 0 0 0	12 25 14 6 7 200 Deadball
10 Michelle Woods 15 Necole Sterling 25 Khaila Prather 30 Erykah Davenport Team Totals FG % 1st Half: 15-29 51.7% 3FG % 1st Half: 3-10 30.0% FT % 1st Half: 7-12 58.3% Officials: Eric Brewton, Dan Outlan	2nd 2nd w, K	2-7 3-7 1-1 0-0 29-55 I half: 14 I half: 1 I half: 9- evin Spar	0-1 1-5 2-2 0-0 0-0 4-12 -26 53.8 -2 50.6 -16 56.3	0-0 4-5 0-1 0-0 0-0 16-28	0 0 1 1 0 2 8	0 2 1 2 0 3 31 9-55	0 2 3 0 5 39	2 4 0 4 2 24 .7% .3%	2 9 8 2 0	0 2 1 0	1 2 1 0 0	0 0 0	1 0 0 0 0	12 25 14 6 7 200 Deadball
10 Michelle Woods 15 Necole Sterling 25 Khaila Prather 30 Erykah Davenport Team Totals FG % 1st Half: 15-29 51.7% 3FG % 1st Half: 3-10 30.0% FT % 1st Half: 7-12 58.3%	2nd 2nd w, K	2-7 3-7 1-1 0-0 29-55 I half: 14 I half: 1 I half: 9- evin Spar	0-1 1-5 2-2 0-0 0-0 4-12 -26 53.8 -2 50.6 -16 56.3	0-0 4-5 0-1 0-0 0-0 16-28	0 0 1 1 0 2 8	0 2 1 2 0 3 31 9-55	0 2 3 0 5 39	2 4 0 4 2 24 .7% .3%	2 9 8 2 0	0 2 1 0	1 2 1 0 0	0 0 0	1 0 0 0 0	12 25 14 6 7 200 Deadball
10 Michelle Woods 15 Necole Sterling 15 Khalia Prather 16 Erykah Davenport Team Totals 16 % 1st Half: 15-29 51.7% 3FG % 1st Half: 3-10 30.0% 1FF % 1st Half: 7-12 58.3% Officials: Fire Brewton, Dan Outlat Technical Folis: 46/4 Notre Dame Attendance: 1836	2nd 2nd w, K	2-7 3-7 1-1 0-0 29-55 I half: 14 I half: 9- evin Spar ne. MIAMI	0-1 1-5 2-2 0-0 0-0 4-12 -26 53.8 -2 50.0 16 56.3 rock	0-0 4-5 0-1 0-0 0-0 16-28	0 0 1 1 0 2 8	0 2 1 2 0 3 31 9-55	0 2 3 0 5 39	2 4 0 4 2 24 .7% .3% .1%	2 9 8 2 0	0 2 1 0 0	1 2 1 0 0 0 0	0 0 0 0 0 0	1 1 0 0 0 0 0	12 25 14 6 7 200 Deadball
10 Michelle Woods 15 Necole Sterling 25 Khalia Prather 26 Erykah Davenport Team Totals 16 % 14 Half: 15-70 51-7%, 315 % 14 Half: 3-10 30.0% Officials: Eric Brewton, Dan Outlar Technical fouts: #4/4 Notro Dama Altendance: 1836 Score by periods 1	2nd 2nd w, K -No	2-7 3-7 1-1 0-0 29-55 I half: 14 I half: 9 evin Sparne. MIAMI	0-1 1-5 2-2 0-0 0-0 4-12 -26 53.8 -2 50.0 16 56.3 rock i-None.	0-0 4-5 0-1 0-0 0-0 16-28	0 0 1 1 0 2 8	0 2 1 2 0 3 31 9-55	0 2 2 3 0 5 39 52 33 57	2 4 0 4 2 24 .7% .3%	2 9 8 2 0	0 2 1 0 0	1 2 1 0 0 0 0	0 0 0 0 0 0	1 1 0 0 0 0 0 4	12 25 14 6 7 200 Deadball
10 Michelle Woods 15 Necole Sterling 15 Necole Sterling 15 Netwisterling 16 Net	2nd 2nd w, K -No	2-7 3-7 1-1 0-0 29-55 I half: 14 I half: 9 evin Sparne. MIAMI	0-1 1-5 2-2 0-0 0-0 4-12 -26 53.8 -2 50.0 16 56.3 rock 1-None.	0-0 4-5 0-1 0-0 0-0 16-28	0 0 1 1 0 2 8	0 2 1 2 0 3 31 9-55 4-12 6-28	0 2 2 3 0 5 39 52 33 57	2 4 0 4 2 24 .7% .3% .1%	2 9 8 2 0	0 2 1 0 0 0	1 2 1 0 0 0 0 10	0 0 0 0 0 0	1 1 0 0 0 0 0 4	12 25 14 6 7 200 Deadball ebounds 2
10 Michelle Woods 15 Necole Sterling 25 Khalia Prather 26 Erykah Davenport Team Totals 70 Kmill 70 Kmill	2nd 2nd w, K -No	2-7 3-7 1-1 0-0 29-55 I half: 14 I half: 9 evin Sparne. MIAMI	0-1 1-5 2-2 0-0 0-0 4-12 -26 53.8 -2 50.0 16 56.3 rock i-None.	0-0 4-5 0-1 0-0 0-0 16-28	0 0 1 1 0 2 8	0 2 1 2 0 3 31 9-55 4-12 6-28	0 2 2 3 0 5 39 52 33 57	2 4 0 4 2 24 .7% .3% .1%	2 9 8 2 0 78	0 2 1 0 0 0	1 2 1 0 0 0 0	0 0 0 0 0 0	1 1 0 0 0 0 0 0	12 25 14 6 7 200 Deadball ebounds 2
10 Michelle Woods 15 Necole Sterling 25 Khalia Prather 26 Erykah Davenport Team Totals 70 Kmill 70 Kmill	2nd 2nd w, K -No 20 10	2-7 3-7 1-1 0-0 29-55 6 half: 14 6 half: 9- evin Sparne. MIAMI 2nd To 43 € 38 7	0-1 1-5 2-2 0-0 0-0 4-12 -26 53.8 -2 50.0 16 56.3 rock i-None.	0-0 4-5 0-1 0-0 0-0 16-28	0 0 1 1 0 2 8	0 2 1 2 0 3 31 9-55 4-12 6-28	0 2 2 3 0 5 39 52 33 57	2 4 0 4 2 24 7% 3% 1.1%	2 9 8 2 0	0 2 1 0 0 11	1 2 1 0 0 0 0 10	0 0 0 0 0 0 10	1 1 0 0 0 0 0 0 4 1 8	12 25 14 6 7 200 Deadball ebounds 2

BOX SCORES



Official Basketball Box MIAMI vs #16/14 Duke 01/18/15 1:00 PM at D														
MIAMI 53 • 14-4, 4-1	СС													
		Total	3-Ptr			oounds								
## Player		FG-FGA	FG-FGA	FT-FTA	Off	Def To	ot	PF	TP	A	TO	Blk	Stl	Min
15 Necole Sterling	f	6-13	5-11	0-0	0	6	6	3	17	1	2	0	1	31
21 Jassany Williams	f	2-3	0-0	1-1	1	2	3	4	5	0	1	2	1	12
03 Jessica Thomas	q	3-12	1-9	1-1	1	1	2	1	8	3	1	0	0	24
23 Adrienne Motley	g	3-16	0-5	2-2	2	1	3	0	8	1	2	0	3	36
33 Suriya McGuire	q	0-4	0-1	1-2	2	2	4	1	1	1	2	0	1	24
oo Keyanna Harris		0-0	0-0	0-0	0	1	1	0	0	0	0	0	0	1
os Nigia Greene		2-6	2-6	0-0	0	0	0	0	6	0	0	0	0	18
10 Michelle Woods		0-8	0-5	2-4	2		3	2	2	3	1	0	0	19
25 Khaila Prather		0-2	0-0	2-2	3	0	3	3	2	0	1	0	0	11
30 Erykah Davenport		2-5	0-0	0-0	4	3	7	4	4	1	0	0	1	24
Team					1	0	1				1			
Totals		18-69	8-37	9-12	16	17 3	13	18	53	10	11	2	7	200
FG % 1st Half: 8-34 23.59 3FG % 1st Half: 5-22 22.79 FT % 1st Half: 4-5 80.09 #16/14 Duke 68 • 13-1	201	i half: 10 i half: 3 i half: 5 1 ACC Total	15 20.0	9% Gan	ne: 1 ne: 8 ne: 9	8-37	21 75	.1% .6% .0%						Deadball ebounds 3
## Player				FT-FTA				PF	TP		то	Blk	CHI	Min
11 Azura Stevens	f	9-13	0-0	2-5	2	5	7	1	20	3	4	1	1	35
30 Amber Henson	f	1-3	0-1	1-2	1		n	2	3	2	5	3	0	32
01 Elizabeth Williams	c	12-18	0-0	0-1	6		1	3	24	2	3	1	1	36
14 Ka'lia lohnson	a	4-6	1-2	0-1	1	6	7	3	9	4	1	0	2	29
23 Rebecca Greenwell	a	2-9	1-4	0-0	2	0	2	3	5	0	4	0	ñ	27
12 Mercedes Riggs	,	0-1	0-1	0-0	0	2	2	0	0	0	1	0	0	18
21 Kendall Cooper		2-5	0-0	3-4	1	2	3	4	7	1	0	2	0	15
32 Frin Mathias		0-0	0-0	0-0	0	3	3	0	0	1	0	0	0	8
35 Jenna Frush		0-0	0-0	0-0	ō	0	ol	0	0	0	0	0	0	0+
Team					0	2	2				1			
Totals		30-55	2-8	6-13	13	34 4	17	16	68	13	19	7	4	200
FG % 1st Half: 13-23 56.59 3FG % 1st Half: 0-2 0.09 FT % 1st Half: 4-6 66.79 Officials: Jennifer Rezac, Roy Gr Technical fouls: MIAMI-None.	2ni 2ni ilbeya	f half: 2 n, Kevin I	-6 33.3 -7 28.6 Dillard	% Gan		2-8	25	.5% .0% .2%	- 1					Deadball ebounds 2,1
Attendance: 4564	1st		otal					In	0		2nd	Fa		
MIAMI	25		3			Points		Paint	T/	0 0	hano	e Bre	ak	Bench
#16/14 Duke	30		58			UM DUKE		6 52	1		9 14	2		14 7
Last FG - UM 2nd-01:10, DUKE 2nd Largest lead - UM by 2 1st-03:19, [2:00.					Si	core t	ied -	4 time			

22 Paler	2x Player															
21 Lauren Moses f 2-4 0-0 0-1 1 4 5 5 4 0 2 0 0 2 0	21			Total	3-Ptr											
Assembly	A		_													
10 Mikayla Venson 9 4-8 2-4 1-2 0 1 1 4 11 2 2 0 0 0 22 2	10 Mikayla Venson 9 4-8 2-4 1-2 0 1 1 4 11 2 2 0 0 2 29 12 Breyana Mason 9 4-11 1-2 2-3 1 3 4 1 1 4 2 0 1 2 9 12 Breyana Mason 9 5-15 2-4 2-2 0 3 3 3 4 14 3 4 0 2 36 13 Tiffany Suerze 0-2 0-1 0-1 2-3 0 0 0 1 2 0 0 0 0 13 Tiffany Suerze 0-2 0-0 0-0 0-2 1 0 0 0 0 0 13 Tiffany Suerze 0-2 0-0 0-0 0-2 1 0 0 0 0 0 15 Totals 0-2 0-3 0-3 0 0 0 1 2 0 0 0 0 16 Value 0-3 0-3 0-3 0 0 0 0 0 0 16 Value 0-3 0-3 0-3 0 0 0 0 0 17 Wat Haff: 8-2 33.3% 2nd half: 11-25 440 6ame: 19-49 38.8% 6me: 15-12 65.2% 18 MANI 67 9 15-46, 5-1 ACC ***Explayer** Total 0-3 0-3 0-3 0-3 0-3 0-3 0-3 15 Neccole Sterling 7 7 0-2 0-3 0-3 0-3 0-3 0-3 15 Neccole Sterling 7 7 0-3 2-3 0-3 0-3 0-3 0-3 15 Neccole Sterling 7 7 0-3 2-3 0-3 0-3 0-3 0-3 15 Neccole Sterling 7 7 0-3 2-3 0-3 0-3 0-3 0-3 0-3 15 Neccole Sterling 7 7 0-3 2-3 0-3 0-3 0-3 0-3 0-3 16 Haffel 0-3 0-3 0-3 0-3 0-3 0-3 0-3 0-3 0-3 16 Neccole Sterling 7 7 0-3 2-3 0-3 0-3 0-3 0-3 0-3 0-3 0-3 17 Neccole Sterling 7 7 0-3 2-3 0-3															
128 Peryana Mason	128 Breynam Mason 9 4-11 1-2 2-3 1 3 4 1 11 4 2 0 1 39															
20 Faith Randolph	200 Faith Randolph															
30 Sarah Beth Barnette 0-1 0-1 2-3 0 0 0 0 1 2 0 0 0 0 0 0 0 3 1 1 1 1 1 1 1 1 1 1 1 1	33 Sarah Beth Barnette 0-1 0-1 0-1 2-3 0 0 1 2 0 0 0 0 0 3 3 17flany Suzzez 0-2 0-0 0-0 0-0 2 2 1 0 0 0 0 0 0 0 2 3 Mighaph Huland El 0-1 0-1 0-0 0-0 0-1 1 2 0 0 0 0 0 0 0 2 2															
13 Tiffany Suarez 0-2 0-0 0-0 0-2 2 1 0 0 1 0 0 0 2 2 1 0 0 1 0 0 0 2 2 3 0 0 1 0 0 0 0 2 2 3 0 0 1 0 0 0 0 0 0 0	13 Tiffany Suarez 0.2 0.0 0.0 0.2 2 1 0 0 1 0 0 0 0		9													
232 Aliyah Huland E 0-1 0-0 0-0 0-1 2 2 0 0 1 0 0 0 0 0 1 2 2 0 0 1 0 0 0 0 0 0 0	222 Allysh Hulland El															
44 Sydney Umeri 1-2 0-0 0-0 1 1 4 5 3 2 0 2 0 0 0 22 Team Team 19-49 5-11 15-23 8 27 35 23 58 11 16 1 4 200 Team Totals 19-49 5-11 15-23 8 27 35 23 58 11 16 1 4 200 Team 19-49 3-81 11 15-23 8 0 3 1 1 16 1 4 200 Team 19-49 3-81 11 16 1 4 200 Team 19-49 3-81 11 16 1 4 200 Team 19-49 3-81 11 16 1 4 200 Team 19-49 3-81 16 1 16 10 00 W Game: 5-11 45-5% Between 19-49 3-81 16 16 16 00 W Game: 5-12 65-2% Between 19-49 3-81 16 16 16 16 00 W Game: 5-12 65-2% Between 19-49 3-81 16 16 16 16 00 W Game: 5-12 65-2% Between 19-49 3-81 16 16 16 16 00 W Game: 5-12 65-2% Between 19-49 3-81 16 16 16 16 16 16 16 16 16 16 16 16 16	44 Sydney Umeri 122 0-0 0-0 1 4 5 3 2 0 2 0 0 2 2 Team Totals 19-49 5-11 15-23 8 27 35 23 58 11 16 1 4 200 20															
Team Totals Totals 19-49 5-11 15-23 8 27 35 23 35 81 11 6 1 4 200 F6 % 1st Haff: 62-34 33.3% 2nd haff: 11-25 40.9% Game: 19-49 38.8% 2nd haff: 11-25 40.9% Calme: 51-14 55.5% 2nd haff: 11-25 40.9% 2nd haff: 11-25 40	Team															
Totals	Totals			1-2	0-0	0-0				3	2	0		0	0	22
Fig. 1s Letter 6-24 33 29. Zold staff 11-32 46 09. Genes 19-49 38 20. Section 19-49 38 20. Se	Total 1-10															
os Nigla Greene 3-7 1-5 0-0 0 0 0 7 1 0 0 1 15 0 0 0 7 1 0 0 1 1 0 0 1 0	os Nigla Greene 3-7 1-5 0-0 0 0 0 0 7 1 0 0 1 18 20 Michelle Woods 5-9 0-3 2-4 0 1 1 2 12 5 1 0 0 2 2 25 Khalla Prather 1-2 0 0 0-0 1 5 6 1 2 1 2 5 1 0 0 2 2 3 Khalla Prather 1-2 0 0 0 0-0 1 5 6 1 2 1 2 0 0 0 2 3 2 5 Khalla Prather 1-2 0 0 0 1 5 6 1 2 1 2 0 0 0 2 3 5 Khalla Prather 1-2 0 0 0 1 5 6 1 2 1 2 0 0 0 2 3 5 Khalla Prather 1-2 0 0 0 1 5 6 1 2 1 2 0 0 0 2 3 5 Khalla Prather 1-2 0 0 0 1 2 3 6 9 3 3 0 1 1 0 1 7 Team 1 Totals 2 5 6 4 4 0 1 3 0 1 1 1 3 6 2 0 0 1 2 3 6 7 1 2 1 3 6 9 3 6 7 1 2 1 3 6 2 0 0 1 2 3 6 7 1 2 1 1 3 6 2 0 0 1 2 3 6 7 1 2 1 1 3 6 2 0 0 1 2 3 6 7 1 2 1 1 3 6 2 0 0 1 2 1 2 1 3 6 2 0 1 2 1 1 3 6 2 0 0 1 2 1 2 1 3 6 2 0 1 2 1 1 3 6 2 0 1 2 1 1 3 6 2 0 1 2 1 1 3 6 2 0 1 2 1 2 1 2 1 3 6 2 0 1 2 1 2 1 2 1 3 6 2 0 1 2 1 2 1 2 1 3 6 2 0 1 2 1 2 1 2 1 3 6 2 0 1 2 1 2 1 2 1 3 6 2 0 1 2 1 2 1 2 1 3 6 2 0 1 2 1 2 1 2 1 3 6 2 0 1 2 1 2 1 2 1 3 6 2 0 1 2 1 2 1 2 1 3 6 2 0 1 2 1 2 1 2 1 3 6 2 0 1 2 1 2 1 2 1 3 6 2 0 1 2 1 2 1 2 1 3 6 2 0 1 2 1 2 1 2 1 3 6 2 0 1 2 1 2 1 2 1 2 1 3 6 2 0 1 2 1 2 1 2 1 3 6 2 0 1 2 1 2 1 2 1 3 6 2 0 1 2 1 2 1 2 1 3 6 2 0 1 2 1 2 1 2 1 3 6 2 0 1 2 1 2 1 2 1 2 1 2 1 3 6 2 0 1 2 1 2 1 2 1 2 1 3 6 2 0 1 2 1 2 1 2 1 2 1 2 1 2 1 2 1 2 1 2		ACC													
130 Michelle Woods 5-99 0-32 2-4 0 1 2 12 5 1 0 0 25	100 Michelle Woods 5-9 0.3 2-4 0.1 1 2 12 5 1 0 0 25	15 Necole Sterling 21 Jassany Williams 03 Jessica Thomas 23 Adrienne Motley 33 Suriya McGuire	f q g	1-7 1-7 6-10 4-11 3-8	0-2 0-0 2-4 0-3 1-2	0-0 2-2 4-4 0-0 4-7	1 3 0 2 2	0 6 0 1 5	1 9 0 3 7	4 5 2 2 4	2 4 18 8 11	0 0 2 2	1 0 1 1 3	0 1 0 0	0 4 0 1	18 23 25 31 19
28 Khalia Prather 1-2 0-0 0-0 1 5 6 1 2 1 2 0 0 2 2 5 Englain Prather 1-2 0-0 0-0 1 5 6 1 2 1 2 0 0 2 2 5 Englain Davenport 1-3 0-0 1-2 3 6 9 3 3 0 1 1 0 2 7 Team Totals 2 5 6 4 4 19 1 3-19 1 6 2 4 4 0 2 3 6 7 1 2 1 1 3 6 2 30 6 6 6 6 6 6 6 6 6 6 6 6 6 6 6 6 6 6	25 Khalia Prather 1-2 0-0 0-0 1 5 6 1 2 1 2 0 0 2 3 De Erykah Davenport 1-3 0-0 1-2 3 6 9 3 3 0 1 1 0 1 7 Telam 1 Totals 25-64 1-19 13-19 16 24 40 23 67 12 11 3 6 200 F6 % 1st Half: 10-30 33.3% 2nd half: 15-34 44.1% Came: 25-64 39.1% G76 % 1st Half: 1-12 8.3% 2nd half: 3-7 4.25% Game: 4-19 21.1% F7 % 1st Half: 4-7 57.1% 2nd half: 9-12 75.0% Game: 13-19 68.4% Deschala 1606.is Susan Blanck Mark Zentz, Felicia Gimmer Technical Gaios Vivignia-None. MIAMI-Hone.	15 Necole Sterling 21 Jassany Williams 03 Jessica Thomas 23 Adrienne Motley 33 Suriya McGuire 00 Keyanna Harris	f q g	1-7 1-7 6-10 4-11 3-8 0-0	0-2 0-0 2-4 0-3 1-2 0-0	0-0 2-2 4-4 0-0 4-7 0-0	1 3 0 2 2 0	0 6 0 1 5	1 9 0 3 7 0	4 5 2 2 4 0	2 4 18 8 11 0	0 2 2 1 0	1 0 1 1 3 0	0 1 0 0 1	0 4 0 1	18 23 25 31 19
30	30. Erlykah Davenport 1-3 0-0 1-2 3 6 9 3 3 0 1 0 17 Team	15 Necole Sterling 21 Jassany Williams 33 Jessica Thomas 23 Adrienne Motley 33 Suriya McGuire 06 Keyanna Harris 05 Nigia Greene	f q g	1-7 1-7 6-10 4-11 3-8 0-0 3-7	0-2 0-0 2-4 0-3 1-2 0-0 1-5	0-0 2-2 4-4 0-0 4-7 0-0 0-0	1 3 0 2 2 0 0	0 6 0 1 5 0	1 9 0 3 7 0	4 5 2 2 4 0 0	2 4 18 8 11 0 7	0 0 2 2 1 0	1 0 1 1 3 0 0	0 1 0 0 1 0	0 4 0 1 0	18 23 25 31 19 1
Team	Team	15 Necole Sterling 21 Jassany Williams 31 Jessica Thomas 23 Adrienne Motley 33 Suriya McGuire 60 Keyanna Harris 75 Nigia Greene 10 Michelle Woods	f q g	1-7 1-7 6-10 4-11 3-8 0-0 3-7 5-9	0-2 0-0 2-4 0-3 1-2 0-0 1-5 0-3	0-0 2-2 4-4 0-0 4-7 0-0 0-0 2-4	1 3 0 2 2 2 0 0	0 6 0 1 5 0 0	1 9 0 3 7 0 0	4 5 2 2 4 0 0	2 4 18 8 11 0 7	0 0 2 2 1 0 1 5	1 0 1 1 3 0 0	0 1 0 0 1 0 0 0	0 4 0 1 0 1	18 23 25 31 19 1 18 25
Totals 25-64 4-19 [33-19 16-24 40 23 67 12 11 3 6 200 70 14 11 11 11 11 11 11 11 11 11 11 11 11	Totals 25-64 4-19 13-19 16 24 40 23 67 12 11 3 6 200 16 6 14 14 19 15 6 14 14 10 23 67 12 11 3 6 200 16 6 14 14 11 15 10 3 3 3 16 200 16 6 14 14 14 12 8 3 16 200 16 6 14 14 14 12 8 3 16 200 20	15 Necole Sterling 21 Jassany Williams 31 Jessica Thomas 23 Adrienne Motley 33 Suriya McGuire 65 Nigia Greene 10 Michelle Woods 25 Khaila Prather	f q g	1-7 1-7 6-10 4-11 3-8 0-0 3-7 5-9 1-2	0-2 0-0 2-4 0-3 1-2 0-0 1-5 0-3 0-0	0-0 2-2 4-4 0-0 4-7 0-0 0-0 2-4 0-0	1 3 0 2 2 2 0 0	0 6 0 1 5 0 0	1 9 0 3 7 0 0 1 6	4 5 2 2 4 0 0 2 1	2 4 18 8 11 0 7 12 2	0 0 2 2 1 0 1 5	1 0 1 1 3 0 0 1 2	0 1 0 0 1 0 0 0	0 4 0 1 0 1 0	18 23 25 31 19 1 18 25 23
FG % 1st half: 10-30 33.3% 2nd half: 15-34 44.1% Game: 25-64 39.1% Death 376 % 1st half: 1-12 8.7% cnd half: 3-7 42.9% Game: 4-19 21.1% Reboun FT % 1st half: -1-2 8.7% 2nd half: 3-7 42.9% Game: 4-19 21.1% Reboun Collection State	15 % 1st Mef. 10-30 33.5% 2nd haff. 15-34 44.1% Game: 25-64 39.1% Games 25-64 39.1%	15 Necole Sterling 21 Jassany Williams 3 Jessica Thomas 23 Adrienne Motley 33 Suriya McGuire 60 Keyanna Harris 61 Nijia Greene 62 Michelle Woods 63 Erykah Davenport	f q g	1-7 1-7 6-10 4-11 3-8 0-0 3-7 5-9 1-2	0-2 0-0 2-4 0-3 1-2 0-0 1-5 0-3 0-0	0-0 2-2 4-4 0-0 4-7 0-0 0-0 2-4 0-0	1 3 0 2 2 0 0 0 1 3	0 6 0 1 5 0 0 1 5 6	1 9 0 3 7 0 0 1 6	4 5 2 2 4 0 0 2 1	2 4 18 8 11 0 7 12 2	0 0 2 2 1 0 1 5	1 0 1 1 3 0 0 1 2	0 1 0 0 1 0 0 0	0 4 0 1 0 1 0	18 23 25 31 19 1 18 25 23
Attendance: 1406 Virginia's Lauren Moses fouls out at 3:22 second half Miami's Jassany Williams fouls out at :21 second half		15 Necole Sterling 21 Jassany Williams 3 Jessica Thomas 22 Adrienne Motley 33 Suriya McGuire 00 Keyanna Harris 05 Nigia Greene 10 Michelle Woods 25 Khaila Prather Team	f q g	1-7 1-7 6-10 4-11 3-8 0-0 3-7 5-9 1-2 1-3	0-2 0-0 2-4 0-3 1-2 0-0 1-5 0-3 0-0	0-0 2-2 4-4 0-0 4-7 0-0 0-0 2-4 0-0 1-2	1 3 0 2 2 2 0 0 0 1 3 4	0 6 0 1 5 0 0 1 5 6	1 9 0 3 7 0 0 1 6 9	4 5 2 2 4 0 0 2 1 3	2 4 18 8 11 0 7 12 2 3	0 0 2 2 1 0 1 5	1 0 1 1 3 0 0 1 2 1	0 1 0 0 1 0 0 0 0	0 4 0 1 0 1 0 0	18 23 25 31 19 1 18 25 23 17
Score by periods 1st 2nd Total In Off 2nd Fast		13 Necole Sterling 21 Jassany Williams 20 Jessica Thomas 21 Adrienne Mottey 23 Suriya McGuirre 23 Suriya McGuirre 24 Suriya McGuirre 26 Wigla Greene 26 Migla Greene 26 Migla Greene 27 Khalla Prather 27 Erykah Davenport 28 Teykah Davenport 28 Teykah Davenport 28 Teykah Davenport 29 Teykah Davenport 29 Teykah Davenport 29 Teykah Davenport 20 Teyk	f q q g g g g g g g g g g g g g g g g g	1-7 1-7 6-10 4-11 3-8 0-0 3-7 5-9 1-2 1-3 25-64 half: 13 half: 9- elicia Grir None.	0-2 0-0 2-4 0-3 1-2 0-0 1-5 0-0 0-0 4-19 4-19 4-19 6-34 44.1 6-7 42.5 6-12 75.6 6-12 75.6	0-0 2-2 4-4 0-0 4-7 0-0 0-0 2-4 0-0 1-2 13-19	1 3 0 2 2 2 0 0 0 1 3 4 16	0 6 0 1 5 0 0 1 5 6 0 24	1 9 0 3 7 0 0 1 6 9 4 40 39 21	4 5 2 2 4 0 0 2 1 3 23 .1% .4%	2 4 18 8 8 11 0 7 12 2 3	0 0 2 2 1 0 1 5 1 0	1 0 1 1 3 0 0 1 2 1 1 1 1	0 1 0 0 1 0 0 0 0 0 1 3	0 0 4 0 1 0 0 0 0 0	18 23 25 31 19 1 18 25 23 17 200 Deadball ebounds
Miami's Jassany Williams fouls out at :21 second half	Score by periods 1st 2nd Total In Off 2nd Fast	15 Necole Sterling 21 Jassany Williams 20 Jessica Thomas 20 Jessica Thomas 21 Adrienne Modele 22 Adrienne Modele 23 Adrienne Modele 24 Adrienne Modele 25 Knala Pracene 26 Michelle Woods 26 Knala Pracene 26 Michelle Woods 26 Knala Pracene 27 Knala Pracene 28 Kna	f q g g g g g g g g g g g g g g g g g g	1-7 1-7 6-10 4-11 3-8 0-0 3-7 5-9 1-2 1-3 25-64 half: 15 half: 3 half: 9 elicia Grir None.	0-2 0-0 2-4 0-3 1-2 0-0 1-5 0-3 0-0 0-0 4-19 34 44.1 1-7 42.5 1-2 75.0	0-0 2-2 4-4 0-0 4-7 0-0 0-0 2-4 0-0 1-2 13-19	1 3 0 2 2 2 0 0 0 1 3 4 16	0 6 0 1 5 0 0 1 5 6 0 24	1 9 0 3 7 0 0 1 6 9 4 40 39 21	4 5 2 2 4 0 0 2 1 3	2 4 18 8 11 0 7 12 2 3	0 0 2 2 1 0 1 5	1 0 1 1 3 0 0 1 2 1	0 1 0 0 1 0 0 0 0	0 0 4 0 1 0 0 1 0 0 0	18 23 25 31 19 1 18 25 23 17 200 Deadba

MTA	MI 55 • 15-5, 5-2 AC	cc													
			Total	3-Ptr		Reh	nunc	ds							
## F	Plaver		FG-FGA	FG-FGA	FT-FTA	Off	Def '	Tot	PF	TP	Α	то	Blk	Stil	Min
	Vecole Sterling	f	3-8	2-6	0-0	0	6	6	2	8	1	1	0	1	23
	lassany Williams	f	2-4	0-0	2-2	1	1	2	4	6	0	1	1	0	22
	lessica Thomas	q	3-14	1-7	1-2	1	3	4	4	8	3	0	0	3	35
	Adrienne Motlev	a	8-12	1-3	1-4	1	3	4	3	18	2	4	0	2	36
	Suriva McGuire	a	1-3	0-0	1-2	2	6	8	2	3	1	6	1	1	22
	Nigia Greene	9	0-2	0-1	0-0	0	1	1	1	0	1	1	0	0	7
	Michelle Woods		4-12	2-4	0-1	1	3	4	3	10	3	2	0	3	30
25 H	Chaila Prather		1-3	0-0	0-0	1	2	3	2	2	0	0	2	1	16
30 E	Erykah Davenport		0-1	0-0	0-1	1	1	2	2	0	0	0	0	0	9
	Feam					0	0	0	_	-	Ť	2	Ť	Ť	_
	Totals		22-59	6-21	5-12	8	26	34	23	55	11	17	4	11	200
	% 1st Half: 3-8 37.5%			-4 50.0	% Gan	ne: 6			7%					R	3
#4/	4 Louisville 68 • 18-		5-1 ACC	3-Ptr		ne: :	5-12 iound	41. ds							_
#4/	4 Louisville 68 • 18 - Player	2, 6	Total FG-FGA	3-Ptr FG-FGA	FT-FTA	Reb	iound Def	41 ds Tot	PF	ТР		то		StI	Min
#4/	4 Louisville 68 • 18- Player HAMMOND, Sara	2, ¢	Total FG-FGA 0-3	3-Ptr FG-FGA 0-1	FT-FTA 0-2	Reb Off	iound Def	ds Tot 4	PF 2	0	0	3	1	Stl 2	Min 21
#4/	4 Louisville 68 • 18- Player HAMMOND, Sara MOORE, Mariya	2, (Total FG-FGA 0-3 3-10	3-Ptr FG-FGA 0-1 1-5	FT-FTA 0-2 6-7	Reb Off	5-12 iound Def '	ds Tot 4	PF 2 3	0	7	3	1	Stl 2	Min 21 36
#4/ ## F 00 F 04 M	4 Louisville 68 • 18- Player HAMMOND, Sara MOORE, Mariya DYER, Shawnta'	2, 0	Total FG-FGA 0-3 3-10 3-6	3-Ptr FG-FGA 0-1 1-5 0-0	FT-FTA 0-2 6-7 4-6	Ret Off 0 0 3	5-12 lound Def '	41 ds Tot 4 4 8	PF 2 3 1	0 13 10	0 7 0	3	0	Stl 2	Min 21 36 23
#4/- ## F 00 H 04 M 12 E 11 C	4 Louisville 68 • 18- Player HAMMOND, Sara MOORE, Mariya DYER, Shawnta' LARTER, Arica	f f f g	Total FG-FGA 0-3 3-10 3-6 0-2	3-Ptr FG-FGA 0-1 1-5 0-0	FT-FTA 0-2 6-7 4-6 0-0	Reb Off 0 0 3	5-12 lound Def '	41 ds Tot 4 4 8 0	PF 2 3 1 2	0 13 10 0	0 7 0 1	3 3 3	1 0 1 0	Stl 2 1 1 1 1	Min 21 36 23 15
#4/- ## F 00 F 04 M 12 E 11 C	4 Louisville 68 • 18- Player HAMMOND, Sara MOORE, Mariya YYER, Shawnta' SARTER, Arica SCHIMMEL, Jude	2, 0	Total FG-FGA 0-3 3-10 3-6 0-2 1-4	3-Ptr FG-FGA 0-1 1-5 0-0 0-0 1-2	FT-FTA 0-2 6-7 4-6 0-0 0-0	Ret Off 0 0 3 0 1	5-12 nound Def ' 4 4 5 0	41 ds Tot 4 4 8 0	PF 2 3 1 2 0	0 13 10 0 3	0 7 0 1 4	3 3 1 3	1 0 1 0	Stl 2 1 1 1 0	Min 21 36 23 15
#4/ ## F 00 H 04 M 12 E 11 C 22 S	4 Louisville 68 • 18- Player 1AMMOND, Sara MOORE, Mariya YYER, Shawnta' 2ARTER, Arica 5CHIMMEL, Jude 4INES-ALLEN, Myisha	f f f g	5-1 ACC Total FG-FGA 0-3 3-10 3-6 0-2 1-4 10-11	3-Ptr FG-FGA 0-1 1-5 0-0 0-0 1-2 0-0	FT-FTA 0-2 6-7 4-6 0-0 0-0 3-5	Reb Off 0 0 3 0 1	5-12 lound Def 1 4 4 5 0 2	41 Tot 4 4 8 0 3	PF 2 3 1 2 0 1	0 13 10 0 3 23	0 7 0 1 4	3 3 1 3	1 0 1 0 0	Stl 2 1 1 1 0 0	Min 21 36 23 15 31 29
#4/ ## F 00 F 04 M 12 E 11 C 22 S 02 F 15 E	4 Louisville 68 • 18- Player HAMMOND, Sara MOORE, Mariya DYER, Shawnta' ZARTER, Arica SCHIMMEL, Jude HINES-ALLEN, Myisha DEINES, Megan	f f f g	Total FG-FGA 0-3 3-10 3-6 0-2 1-4 10-11 0-1	3-Ptr FG-FGA 0-1 1-5 0-0 0-0 1-2 0-0 0-0	FT-FTA 0-2 6-7 4-6 0-0 0-0 3-5 0-0	Reb Off 0 0 3 0 1 0	5-12 lound Def 3 4 4 5 0 2 8 0	41 ds Tot 4 4 8 0 3 8	PF 2 3 1 2 0 1 0	0 13 10 0 3 23	0 7 0 1 4 1	3 3 1 3 1 0	1 0 1 0 0 0	Stl 2 1 1 1 0 0 0 0	Min 21 36 23 15 31 29
#4/ ## F 00 H 04 M 12 E 11 C 22 S 02 H 15 E 21 S	4 Louisville 68 ● 18- Player IAMMOND, Sara MOORE, Mariya DYER, Shawnta' ARTER, Arica SCHIMMEL, Jude IINES-ALLEN, Myisha DEINES, Megan MITH, Bria	f f g g	Total FG-FGA 0-3 3-10 3-6 0-2 1-4 10-11 0-1 4-10	3-Ptr FG-FGA 0-1 1-5 0-0 0-0 1-2 0-0 0-0 0-0	FT-FTA 0-2 6-7 4-6 0-0 0-0 3-5 0-0 5-8	Reb Off 0 0 3 0 1 0 0	5-12 lound Def ' 4 4 5 0 2 8 0	41 Tot 4 4 8 0 3 8 0 7	PF 2 3 1 2 0 1 0 2	0 13 10 0 3 23 0 13	0 7 0 1 4 1 0 6	3 3 3 1 3 1 0	1 0 1 0 0 0 0	Stl 2 1 1 1 0 0 0 4	Min 21 36 23 15 31 29 2
#4/- ## F 00 H 04 M 12 E 11 C 022 S 002 H 15 E 032 H	4 Louisville 68 • 18- layer IAMMOND, Sara MOORE, Mariya CARTER, Arica CHIMMEL, Jude HINES-ALLEN, Myisha DEINES, Megan MITH, Bria HENDERSON, Emmonni	f f g g	Total FG-FGA 0-3 3-10 3-6 0-2 1-4 10-11 0-1	3-Ptr FG-FGA 0-1 1-5 0-0 0-0 1-2 0-0 0-0	FT-FTA 0-2 6-7 4-6 0-0 0-0 3-5 0-0	Reb Off 0 0 3 0 1 0 0 2	5-12 Def 1 4 4 5 0 2 8 0 5	41 ds Tot 4 4 8 0 3 8 0 7 6	PF 2 3 1 2 0 1 0 2 1	0 13 10 0 3 23	0 7 0 1 4 1	3 3 1 3 1 0 1 0	1 0 1 0 0 0	Stl 2 1 1 1 0 0 0 0	Min 21 36 23 15 31 29
#4/ ## F 00 H 04 M 12 E 11 C 22 S 02 H 15 E 21 S 32 H	4 Louisville 68 • 18- layer IAMMOND, Sara MOORE, Mariya CARTER, Arica CHIMMEL, Jude HINES-ALLEN, Myisha DEINES, Megan MITH, Bria HENDERSON, Emmonni	f f g g	Total FG-FGA 0-3 3-10 3-6 0-2 1-4 10-11 0-1 4-10	3-Ptr FG-FGA 0-1 1-5 0-0 0-0 1-2 0-0 0-0 0-0	FT-FTA 0-2 6-7 4-6 0-0 0-0 3-5 0-0 5-8	Reb Off 0 0 3 0 1 0 0 2	5-12 Def 1 4 4 5 0 2 8 0 5	41 ds Tot 4 4 8 0 3 8 0 7 6	PF 2 3 1 2 0 1 0 2 1	0 13 10 0 3 23 0 13	0 7 0 1 4 1 0 6	3 3 1 3 1 0 1 0	1 0 1 0 0 0 0	Stl 2 1 1 1 0 0 0 4	Mi 2 3 2 1 3 2 2 3
#4/ ## F 00	4 Louisville 68 • 18- Jayer 1AMMOND, Sar AMMOND, Sar AMNOND, Sar AMMOND, Sar	f f f g g g	5-1 ACC Total FG-FGA 0-3 3-10 3-6 0-2 1-4 10-11 0-1 4-10 3-7 24-54 half: 11 half: 11 half: 18 gham, Da	3-Ptr FG-FGA 0-1 1-5 0-0 0-0 1-2 0-0 0-0 0-0 2-8 -20 55.0 -3 33.3 -28 64.3 in Outlaw	FT-FTA 0-2 6-7 4-6 0-0 0-0 3-5 0-0 5-8 0-0	Reb Off 0 0 3 0 1 0 0 2 1 2	5-12 sound Def ' 4 4 5 0 2 8 0 5 5 0 33 4-54 2-8	41 ds Tot 4 4 4 8 0 3 8 0 7 6 2 42 44 25	PF 2 3 1 2 0 1 1 0 2 1 1 1 3 1 3 3 %	0 13 10 0 3 23 0 13 6	0 7 0 1 4 1 0 6 0	3 3 1 3 1 0 1 0 1 16	1 0 1 0 0 0 0 0 0	Stl 2 1 1 1 0 0 0 4 0 9 8 8	Min 21 36 23 15 31 29 2 36 7
#4/ ### F 00 H 12 E 11 C 22 S 00 H 15 E 17 T FG 9 FT 9 FT 9 FT 9	4 Louisville 68 • 18- Valver 1AAMOOLD, Sara 1AAMOOLD, Sara	f f f g g g	5-1 ACC Total FG-FGA 0-3 3-10 3-6 0-2 1-4 10-11 0-1 4-10 3-7 24-54 half: 11 half: 18 gham, Da uisville-Te	3-Ptr FG-FGA 0-1 1-5 0-0 0-0 1-2 0-0 0-0 0-0 0-0 0-0 2-8	FT-FTA 0-2 6-7 4-6 0-0 0-0 3-5 0-0 5-8 0-0	Reb Off 0 0 0 0 1 0 0 2 1 2 9	5-12 sound Def ' 4 4 5 0 2 8 0 5 5 0 33 4-54 2-8	41 44 48 80 33 80 76 62 442 442 556	PF 2 3 1 2 0 1 0 2 1 1 1 1 3 4% 0%	0 13 10 0 3 23 0 13 6	0 7 0 1 4 1 0 6 0	3 3 1 3 1 0 1 0	1 0 1 0 0 0 0 0 0 2	Stl 2 1 1 1 0 0 0 4 0 9 8 8 8 8 8 8 8 8 8 8 8 8 8 8 8 8 8 8	Min 21 36 23 15 31 29 2 36 7 200 Deadbir

Official Basketball Box : MIAMI vs Pittsburgh 02/01/15 1:00 PM at P														
MIAMI 66 • 15-6, 5-3 A	cc													
•		Total	3-Ptr		Rel	boun	ds							
## Plaver		FG-FGA	FG-FGA	FT-FTA	Off	Def	Tot	PF	TP	A	TO	Blk	Stl	Min
15 Necole Sterling	f	1-6	1-3	1-2	1	0	1	2	4	3	- 1	0	0	20
21 Jassany Williams	f	1-3	0-0	2-2	2	2	4	1	4	0	2	2	1	16
03 Jessica Thomas	q	3-11	1-3	0-0	1	2	3	4	7	0	0	0	0	19
23 Adrienne Motley	q	7-17	1-2	2-2	1	6	7	3	17	2	0	0	0	32
33 Suriya McGuire	q	1-6	0-0	8-10	5	4	9	2	10	1	3	0	1	27
oo Keyanna Harris		0-0	0-0	0-0	1	0	1	1	0	0	0	0	1	4
os Nigia Greene		0-3	0-2	0-0	0	0	0	0	0	0	2	0	0	12
10 Michelle Woods		4-13	3-5	0-0	1	2	3	1	11	3	2	0	1	30
25 Khaila Prather		0-1	0-0	0-0	1	5	6	3	0	0	1	1	0	20
30 Erykah Davenport		6-10	0-0	1-2	6	2	8	2	13	0	2	2	0	20
Team					4	2	6							
Totals		23-70	6-15	14-18	23	25	48	19	66	9	13	5	4	200
FT % 1st Half: 7-10 70.0% Pittsburgh 81 • 14-7, 4			3-Ptr	5% Gar	ne: 1	houn		.8%						1
## Player				FT-FTA				PF	TP	Δ.	TO	Blk	Stl	Min
12 Yacine Diop	f	3-7	0-0	2-2	1	3	4	-5		0	2	0	1	14
24 Monica Wignot	f	4-10	2-5	5-5	2	5	7	1	15	2	1	5	0	32
35 Stasha Carev	f	6-11	2-6	0-1	2	4	6	4	14	1	2	5	2	30
02 Aysia Bugg	q	1-4	0-0	4-6	0	3	3	2	6	3	0	0	0	28
03 Brianna Kiesel	a	6-14	1-5	10-10	1	5	6	1	23	7	3	0	5	36
14 Fred Potvin	_	1-7	1-5	0-0	1	1	2	1	3	3	0	0	2	21
22 Chelsea Welch		3-5	3-3	3-4	1	3	4	0	12	1	0	0	0	26
51 Cora McManus		0-0	0-0	0-0	0	2	2	2	0	0	0	0	0	13
Team					3	1	4							
Totals		24-58	9-24	24-28	11	27	38	16	81	17	8	10	10	200
To % 1st Half: 10-29 34-5% 2nd half: 14-29 48-3% Game: 24-58 41-4% Deachall 37-6% 1st Half: 51-3 38-5% 2nd half: 4-11 36-4% Game: 9-24 37-5% Rebounds FT% 1st Half: 51-31 38-5% 2nd half: 4-11 36-4% Game: 9-24 37-5% Rebounds FT% 1st Half: 21-31 38-2% 2nd half: 24-15 80-6% Game: 24-28 85-7% 2 Officials: De Vassily (R), Karen Presto, Rob Enterline Technical foliax MaNM-News. Pittsburk-Nove.														
Attendance: 1401										_				
Score by periods MIAMI	1st 32		otal 56			Poin	ts	In Paint	O T/		2nd hanc	Fa e Br	nst nak	Bench
Pittsburgh	37		31			UM	-	22			31		6	24
riccourgii	٦/	77 6				UP		24	1	6	8	- 1	5	15

MIAMI Combined Team Statistics (as of Feb 02, 2015) All games

RECORD:	OVERALL	HOME	AWAY	NEUTRAL
ALL GAMES	15-6	13-1	1-5	1-0
CONFERENCE	5-3	4-0	1-3	0-0
NON-CONFERENCE	10-3	9-1	0-2	1-0

					Total		3-Poir	nt	F-Thro	W		Rebou	ınds									
##	Player	gp-gs	min	avg	fg-fga	fg%	3fg-fga	3fg%	ft-fta	ft%	off	def	tot	avg	pf	dq	а	to	blk	stl	pts	avg
23	Adrienne Motley	21-21	613	29.2	133-259	.514	18-53	.340	64-79	.810	34	57	91	4.3	33	0	44	30	2	30	348	16.6
03	Jessica Thomas	21-21	512	24.4	65-193	.337	28-99	.283	30-40	.750	7	37	44	2.1	38	0	47	42	1	31	188	9.0
33	Suriya McGuire	21-16	455	21.7	52-141	.369	7-28	.250	54-92	.587	37	69	106	5.0	37	0	33	35	7	27	165	7.9
10	Michelle Woods	21-3	490	23.3	46-142	.324	19-65	.292	36-56	.643	21	57	78	3.7	59	2	49	38	3	23	147	7.0
15	Necole Sterling	21-6	393	18.7	51-142	.359	29-77	.377	10-17	.588	18	33	51	2.4	46	1	20	19	2	15	141	6.7
05	Nigia Greene	21-4	350	16.7	47-123	.382	24-80	.300	14-16	.875	7	22	29	1.4	17	0	9	19	0	26	132	6.3
12	Laura Quevedo	15-13	330	22.0	27-73	.370	17-50	.340	18-23	.783	23	49	72	4.8	30	0	19	23	1	14	89	5.9
21	Jassany Williams	21-21	445	21.2	41-103	.398	0-0	.000	27-35	.771	61	72	133	6.3	52	1	2	24	48	27	109	5.2
30	Erykah Davenport	21-0	240	11.4	31-68	.456	0-0	.000	9-24	.375	29	42	71	3.4	46	1	2	27	12	12	71	3.4
25	Khaila Prather	21-0	267	12.7	19-54	.352	0-0	.000	10-20	.500	32	43	75	3.6	40	0	5	20	10	8	48	2.3
00	Keyanna Harris	16-0	105	6.6	5-12	.417	1-4	.250	4-5	.800	6	6	12	0.8	19	0	5	12	2	9	15	0.9
	Team										54	40	94					16				
	Total	21	4200		517-1310	.395	143-456	.314	276-407	.678	329	527	856	40.8	417	5	235	305	88	222	1453	69.2
	Opponents	21	4200		420-1089	.386	93-298	.312	269-407	.661	221	540	761	36.2	390	-	223	420	57	132	1202	57.2

TEAM STATISTICS	UM	OPP
SCORING	1453	1202
Points per game	69.2	57.2
Scoring margin	+12.0	-
FIELD GOALS-ATT	517-1310	420-1089
Field goal pct	.395	.386
3 POINT FG-ATT	143-456	93-298
3-point FG pct	.314	.312
3-pt FG made per game	6.8	4.4
FREE THROWS-ATT	276-407	269-407
Free throw pct	.678	.661
F-Throws made per game	13.1	12.8
REBOUNDS	856	761
Rebounds per game	40.8	36.2
Rebounding margin	+4.5	-
ASSISTS	235	223
Assists per game	11.2	10.6
TURNOVERS	305	420
Turnovers per game	14.5	20.0
Turnover margin	+5.5	-
Assist/turnover ratio	0.8	0.5
STEALS	222	132
Steals per game	10.6	6.3
BLOCKS	88	57
Blocks per game	4.2	2.7
ATTENDANCE	15805	22520
Home games-Avg/Game	14-1129	6-3718
Neutral site-Avg/Game	-	1-213

Score by Periods	1st	2nd	<u>Totals</u>
MIAMI	707	746	1453
Opponents	524	678	1202

	Date	Opponent		Score	Att.
	11/14/14	OAKLAND	W	66-53	2726
	11/17/14	at Middle Tennessee	L	48-53	3806
	11/21/14	NORTH FLORIDA	W	81-53	674
	11/25/14	ARIZONA STATE	L	61-65	584
	11/28/14	ILLINOIS STATE	W	95-44	600
	11/29/14	TULSA	W	69-57	558
	12/04/14	WISCONSIN	W	66-54	593
	12/06/14	JACKSONVILLE	W	65-36	638
	12/13/14	COPPIN STATE	W	70-54	1546
	12/18/14	vs UCLA	W	74-67	213
	12/19/14	at Tulane	L	65-70	1022
	12/28/14	FLORIDA A&M	W	83-47	1167
	12/29/14	LSU	W	76-71	1134
*	01/04/15	BOSTON COLLEGE	W	74-53	1095
*	01/08/15	#4/4 NOTRE DAME	W	78-63	1836
*	01/11/15	at Virginia Tech	W	62-45	1627
*	01/15/15	CLEMSON	W	79-42	1248
*	01/18/15	at #16/14 Duke	L	53-68	4564
*	01/21/15	VIRGINIA	W	67-58	1406
*	01/25/15	at #4/4 Louisville	L	55-68	9887
*	02/01/15	at Pittsburgh	L	66-81	1401

^{* =} Conference game

MIAMI Combined Team Statistics (as of Feb 02, 2015) Conference games

RECORD:	OVERALL	HOME	AWAY	NEUTRAL
ALL GAMES	5-3	4-0	1-3	0-0
CONFERENCE	5-3	4-0	1-3	0-0
NON-CONFERENCE	0-0	0-0	0-0	0-0

					Total		3-Poii	nt	F-Thro	W		Rebou	ınds									
##	Player	gp-gs	min	avg	fg-fga	fg%	3fg-fga	3fg%	ft-fta	ft%	off	def	tot	avg	pf	dq	а	to	blk	stl	pts	avg
23	Adrienne Motley	8-8	256	32.0	53-108	.491	5-21	.238	25-35	.714	15	25	40	5.0	14	0	14	12	0	13	136	17.0
12	Laura Quevedo	2-2	52	26.0	6-10	.600	5-9	.556	2-5	.400	1	9	10	5.0	2	0	4	2	0	2	19	9.5
03	Jessica Thomas	8-8	193	24.1	26-81	.321	9-37	.243	12-15	.800	4	14	18	2.3	18	0	14	8	0	7	73	9.1
10	Michelle Woods	8-0	197	24.6	21-66	.318	10-33	.303	10-17	.588	6	21	27	3.4	20	0	24	13	1	5	62	7.8
15	Necole Sterling	8-6	167	20.9	23-63	.365	14-33	.424	2-6	.333	6	16	22	2.8	15	0	9	7	0	3	62	7.8
33	Suriya McGuire	8-8	175	21.9	17-53	.321	2-9	.222	23-37	.622	20	32	52	6.5	16	0	12	17	3	7	59	7.4
21	Jassany Williams	8-8	165	20.6	13-36	.361	0-0	.000	15-19	.789	22	33	55	6.9	24	1	1	8	29	6	41	5.1
05	Nigia Greene	8-0	133	16.6	12-40	.300	6-27	.222	3-4	.750	3	6	9	1.1	4	0	3	7	0	6	33	4.1
30	Erykah Davenport	8-0	111	13.9	14-31	.452	0-0	.000	3-7	.429	19	18	37	4.6	20	0	1	8	6	4	31	3.9
25	Khaila Prather	8-0	128	16.0	8-22	.364	0-0	.000	2-4	.500	14	20	34	4.3	18	0	2	5	5	2	18	2.3
00	Keyanna Harris	6-0	23	3.8	0-1	.000	0-0	.000	0-0	.000	1	2	3	0.5	5	0	0	1	0	2	0	0.0
	Team										17	10	27					9				
	Total	8	1600		193-511	.378	51-169	.302	97-149	.651	128	206	334	41.8	156	1	84	97	44	57	534	66.8
	Opponents	8	1600		170-436	.390	30-112	.268	108-158	.684	87	219	306	38.2	143	-	92	126	35	46	478	59.8

TEAM STATISTICS	UM	OPP
SCORING	534	478
Points per game	66.8	59.8
Scoring margin	+7.0	-
FIELD GOALS-ATT	193-511	170-436
Field goal pct	.378	.390
3 POINT FG-ATT	51-169	30-112
3-point FG pct	.302	.268
3-pt FG made per game	6.4	3.8
FREE THROWS-ATT	97-149	108-158
Free throw pct	.651	.684
F-Throws made per game	12.1	13.5
REBOUNDS	334	306
Rebounds per game	41.8	38.2
Rebounding margin	+3.5	-
ASSISTS	84	92
Assists per game	10.5	11.5
TURNOVERS	97	126
Turnovers per game	12.1	15.8
Turnover margin	+3.6	-
Assist/turnover ratio	0.9	0.7
STEALS	57	46
Steals per game	7.1	5.8
BLOCKS	44	35
Blocks per game	5.5	4.4
ATTENDANCE	5585	17479
Home games-Avg/Game	4-1396	4-4370
Neutral site-Avg/Game	-	0-0

Score by Periods	ISt	2nd	lotals
MIAMI	255	279	534
Opponents	206	272	478

_	Date	Opponent		Score	Att.
*	01/04/15	BOSTON COLLEGE	W	74-53	1095
*	01/08/15	#4/4 NOTRE DAME	W	78-63	1836
*	01/11/15	at Virginia Tech	W	62-45	1627
*	01/15/15	CLEMSON	W	79-42	1248
*	01/18/15	at #16/14 Duke	L	53-68	4564
*	01/21/15	VIRGINIA	W	67-58	1406
*	01/25/15	at #4/4 Louisville	L	55-68	9887
*	02/01/15	at Pittsburgh	L	66-81	1401

^{* =} Conference game

MIAMI Team Game-by-Game (as of Feb 02, 2015) All games

TEAM STATISTICS

				Total		3-Point	ers	Free thr	ows		Rebour	nds								
Opponent	Date	Score		fg-fga	pct	3fg-fga	pct	ft-fta	pct	off	def	tot	avg	pf	а	t/o	blk	stl	pts	avg
OAKLAND	11/14/14	66-53	W	24-59	.407	7-21	.333	11-16	.688	13	31	44	44.0	20	11	16	5	12	66	66.0
at Middle Tennessee	11/17/14	48-53	L	14-53	.264	5-19	.263	15-22	.682	9	28	37	40.5	24	5	20	5	9	48	57.0
NORTH FLORIDA	11/21/14	81-53	W	28-65	.431	10-23	.435	15-18	.833	19	27	46	42.3	21	16	15	2	6	81	65.0
ARIZONA STATE	11/25/14	61-65	L	24-52	.462	3-11	.273	10-13	.769	10	25	35	40.5	21	6	15	4	7	61	64.0
ILLINOIS STATE	11/28/14	95-44	W	39-80	.488	9-27	.333	8-13	.615	21	30	51	42.6	21	16	16	4	17	95	70.2
TULSA	11/29/14	69-57	W	25-60	.417	3-16	.188	16-28	.571	20	30	50	43.8	20	10	13	3	6	69	70.0
WISCONSIN	12/04/14	66-54	W	25-72	.347	7-27	.259	9-12	.750	21	13	34	42.4	17	9	11	2	18	66	69.4
JACKSONVILLE	12/06/14	65-36	W	23-64	.359	7-27	.259	12-14	.857	17	19	36	41.6	18	12	14	2	17	65	68.9
COPPIN STATE	12/13/14	70-54	W	23-60	.383	6-28	.214	18-27	.667	15	26	41	41.6	14	13	16	5	19	70	69.0
vs UCLA	12/18/14	74-67	W	22-56	.393	8-20	.400	22-28	.786	8	28	36	41.0	18	12	18	4	10	74	69.5
at Tulane	12/19/14	65-70	L	23-57	.404	7-19	.368	12-25	.480	14	19	33	40.3	26	10	22	3	17	65	69.1
FLORIDA A&M	12/28/14	83-47	W	28-62	.452	13-29	.448	14-20	.700	17	24	41	40.3	23	20	12	3	14	83	70.2
LSU	12/29/14	76-71	W	26-59	.441	7-20	.350	17-22	.773	17	21	38	40.2	18	11	20	2	13	76	70.7
BOSTON COLLEGE	01/04/15	74-53	W	28-68	.412	10-26	.385	8-15	.533	18	32	50	40.9	18	14	16	8	10	74	70.9
#4/4 NOTRE DAME	01/08/15	78-63	W	29-55	.527	4-12	.333	16-28	.571	8	31	39	40.7	24	11	10	10	4	78	71.4
at Virginia Tech	01/11/15	62-45	W	21-67	.313	3-18	.167	17-23	.739	21	25	46	41.1	14	5	8	9	8	62	70.8
CLEMSON	01/15/15	79-42	W	27-59	.458	10-21	.476	15-22	.682	18	26	44	41.2	17	12	11	3	7	79	71.3
at #16/14 Duke	01/18/15	53-68	L	18-69	.261	8-37	.216	9-12	.750	16	17	33	40.8	18	10	11	2	7	53	70.3
VIRGINIA	01/21/15	67-58	W	25-64	.391	4-19	.211	13-19	.684	16	24	40	40.7	23	12	11	3	6	67	70.1
at #4/4 Louisville	01/25/15	55-68	L	22-59	.373	6-21	.286	5-12	.417	8	26	34	40.4	23	11	17	4	11	55	69.3
at Pittsburgh	02/01/15	66-81	L	23-70	.329	6-15	.400	14-18	.778	23	25	48	40.8	19	9	13	5	4	66	69.2
MIAMI		1453		517-1310	.395	143-456	.314	276-407	.678	329	527	856	40.8	417	235	305	88	222	1453	69.2
Opponents		1202		420-1089	.386	93-298	.312	269-407	.661	221	540	761	36.2	390	223	420	57	132	1202	57.2

Games played: 21 Points/game: 69.2 FG Pct: 39.5 3FG Pct: 31.4 FT Pct: 67.8 Rebounds/game: 40.8 Assists/game: 11.2 Turnovers/game: 14.5 Assist/turnover ratio: 0.8 Steals/game: 10.6 Blocks/game: 4.2

MIAMI Team High/Low Analysis (as of Feb 02, 2015) All games

MIAMI - TEAM GAME HIGHS

POINTS	95 83		ILLINOIS STATE (11/28/14) FLORIDA A&M (12/28/14)
	81		NORTH FLORIDA (11/21/14)
	79		CLEMSON (01/15/15)
	78		#4/4 NOTRE DAME (01/08/15)
FIELD GOALS MADE	39		ILLINOIS STATE (11/28/14)
TILLD GOALS MADE	29		#4/4 NOTRE DAME (01/08/15)
FIELD GOAL ATTEMPTS	80		ILLINOIS STATE (11/28/14)
TILLE GOAL ATTEM 19	72		WISCONSIN (12/04/14)
FIELD GOAL PERCENTAGE	.527	(29-55)	#4/4 NOTRE DAME (01/08/15)
TIELD GONE TERCEIVINGE	.488	(39-80)	ILLINOIS STATE (11/28/14)
3 PT FIELD GOALS MADE	13	(33 00)	FLORIDA A&M (12/28/14)
STITILED GOTTES TIMBE	10		CLEMSON (01/15/15)
	10		BOSTON COLLEGE (01/04/15)
	10		NORTH FLORIDA (11/21/14)
3 PT FG ATTEMPTS	37		at #16/14 Duke (01/18/15)
51116711211116	29		FLORIDA A&M (12/28/14)
3 PT FG PERCENTAGE	.476	(10-21)	CLEMSON (01/15/15)
5 6 . 2.(62.11).62	.448	(13-29)	FLORIDA A&M (12/28/14)
FREE THROWS MADE	22	(====)	vs UCLA (12/18/14)
, , , , , , , , , , , , , , , , , , , ,	18		COPPIN STATE (12/13/14)
FREE THROW ATTEMPTS	28		#4/4 NOTRE DAME (01/08/15)
, , , , , , , , , , , , , , , , , , , ,	28		vs UCLA (12/18/14)
	28		TULSA (11/29/14)
FREE THROW PERCENTAGE	.857	(12-14)	JACKSONVILLE (12/06/14)
	.833	(15-18)	NORTH FLORIDA (11/21/14)
REBOUNDS	51	(/	ILLINOIS STATE (11/28/14)
	50		BOSTON COLLEGE (01/04/15)
	50		TULSA (11/29/14)
ASSISTS	20		FLORIDA A&M (12/28/14)
	16		ILLINOIS STATE (11/28/14)
	16		NORTH FLORIDA (11/21/14)
STEALS	19		COPPIN STATE (12/13/14)
	18		WISCONSIN (12/04/14)
BLOCKED SHOTS	10		#4/4 NOTRE DAME (01/08/15)
	9		at Virginia Tech (01/11/15)
TURNOVERS	22		at Tulane (12/19/14)
	20		LSU (12/29/14)
	20		at Middle Tennessee (11/17/14)
FOULS	26		at Tulane (12/19/14)
	24		#4/4 NOTRE DAME (01/08/15)
	24		at Middle Tennessee (11/17/14)

MIAMI Category Leaders (as of Feb 02, 2015) All games

Adrienne Motley	Points	G	Pts	Pts/G	Scoring Average	G	Pts	Avg/G
Dessica Thomas								
Michelle Woods	Jessica Thomas	21	188	9.0	Jessica Thomas	21	188	9.0
Necole Sterling	Suriya McGuire	21	165	7.9	Suriya McGuire	21	165	7.9
Nigia Greene	Michelle Woods	21	147	7.0	Michelle Woods	21	147	7.0
Nigia Greene 21 132 6.3 Aligia Greene 21 132 6.3 Dassany Williams 21 109 5.2 Laura Quevedo 15 89 5.9 Septah Davenport 21 71 3.4 Erykah Davenport 21 71 3.4 Khaila Prather 21 48 2.3 Xhaila Prather 21 48 2.3 Xhaila Prather 21 47 47 47 48 47 47 47 47	Necole Sterling	21	141	6.7	Necole Sterling	21	141	6.7
Laura Quevedo	_	21	132	6.3	Nigia Greene	21	132	6.3
Laura Quevedo	_	21	109	5.2	_	15	89	5.9
Erykah Davenport 21 71 3.4 Erykah Davenport 21 71 3.4 Khaila Prather 21 48 2.3 Khaila Prather 21 48 2.3 Keyanna Harris 16 15 0.9 Keyanna Harris 16 15 0.9 FG Percentage FG Att Pct Field Goal Attempts G Att Att/G Adrienne Motley 13 259 .514 Adrienne Motley 21 1293 9.2 Erykah Davenport 31 68 .456 Jessica Thomas 21 193 9.2 Keyanna Harris 5 12 .417 Michelle Woods 21 142 6.8 Jassany Williams 41 103 .398 Necole Sterling 21 141 6.8 Jaura Quevedo 27 73 .370 Field Goals Made G Made Made/G Khaila Prather 19 54 .352 Jessica Thomas 21 65		15	89	5.9		21	109	5.2
Keyanna Harris	_	21	71	3.4	Erykah Davenport	21	71	3.4
FG Percentage FG Att Pct Field Goal Attempts G Att Att/C Adrienne Motley 133 259 .514 Adrienne Motley 21 259 12.3 Erykah Davenport 31 68 .456 Jessica Thomas 21 193 9.2 Keyanna Harris 5 12 .417 Michelle Woods 21 142 6.8 Jassany Williams 41 103 .398 Necole Sterling 21 142 6.8 Nigja Greene 47 123 .382 Suriya McGuire 21 141 6.7 Laura Quevedo 27 73 .370 Adrienne Motley 21 133 6.5 Necole Sterling 51 142 .359 Adrienne Motley 21 132 5.1 Jessica Thomas 65 193 .337 Suriya McGuire 21 52 2.5 Michelle Woods 46 142 .324 Necole Sterling 21		21	48	2.3	, .	21	48	2.3
FG Percentage FG Att Pct Field Goal Attempts G Att Att/s Adrienne Motley 133 259 .514 Adrienne Motley 21 259 12.3 Erykah Davenport 31 68 .456 Jessica Thomas 21 142 6.8 Keyanna Harris 5 12 .417 Michelle Woods 21 142 6.8 Jassany Williams 41 103 .398 Necole Sterling 21 142 6.8 Nigia Greene 47 123 .382 Suriya McGuire 21 141 6.7 Laura Quevedo 27 73 .370 Adrienne Motley 21 133 6.5 Necole Sterling 51 142 .359 Adrienne Motley 21 133 6.3 Michelle Woods 46 142 .324 Necole Sterling 21 55 2.2 Michelle Woods 17 50 .340 Necole Sterling 21	Keyanna Harris	16		0.9	Keyanna Harris	16	15	0.9
Adrienne Motley	•				,			
Erykah Davenport	FG Percentage	FG	Att	Pct	Field Goal Attempts	G	Att	Att/G
Keyanna Harris 5 12 .417 Michelle Woods 21 142 6.8 Jassany Williams 41 103 .398 Necole Sterling 21 142 6.8 Nigia Greene 47 123 .382 Suriya McGuire 21 141 6.8 Necole Sterling 51 142 .359 Adrienne Motley 21 133 6.3 Khaila Prather 19 54 .352 Jessica Thomas 21 65 3.1 Jessica Thomas 65 193 .337 Suriya McGuire 21 52 2.5 Michelle Woods 46 142 .324 Necole Sterling 21 52 2.5 Michelle Woods 46 142 .324 Necole Sterling 21 47 2.2 3-Point Percentage 3FG Att Pct 3-Point FG Attempts G Att Att/G Necole Sterling 29 77 .377 Jessica Thomas 21	Adrienne Motley	133	259	.514	Adrienne Motley	21	259	12.3
Necole Sterling	Erykah Davenport	31	68	.456	Jessica Thomas	21	193	9.2
Nigia Greene	Keyanna Harris	5	12	.417	Michelle Woods	21	142	6.8
Laura Quevedo	Jassany Williams	41	103	.398	Necole Sterling	21	142	6.8
Suriya McGuire 52	Nigia Greene	47	123	.382	Suriya McGuire	21	141	6.7
Necole Sterling	Laura Quevedo	27	73	.370				
Maila Prather	Suriya McGuire	52	141	.369	Field Goals Made	G	Made	Made/G
Dessica Thomas 65 193 3.37 Suriya McGuire 21 52 2.5 Michelle Woods 46 142 3.24 Necole Sterling 21 51 2.4 Nigia Greene 21 51 2.4 Nigia Greene 21 57 2.4 Nigia Greene 21 47 2.2 Dessica Thomas 21 99 4.7 Laura Quevedo 17 50 3.40 Nigia Greene 21 80 3.8 Adrienne Motley 18 53 3.40 Necole Sterling 21 77 3.7 Nigia Greene 24 80 300 Michelle Woods 21 65 3.1 Michelle Woods 19 65 2.92 Adrienne Motley 21 53 2.5 Dessica Thomas 28 99 2.83 Keyanna Harris 1 4 2.50 Adrienne Motley 21 29 1.4 Dessica Thomas 21 29 1.4 Jessica Thomas 21 29 3.8 Keyanna Harris 4 16 8.75 Suriya McGuire 21 92 4.4 Adrienne Motley 64 79 8.10 Adrienne Motley 21 79 3.8 Keyanna Harris 4 5 8.00 Michelle Woods 21 56 2.7 Laura Quevedo 18 23 7.83 Jessica Thomas 21 40 1.9 Jassany Williams 27 35 7.71 Jassany Williams 21 35 1.7 Jessica Thomas 30 40 7.50 Michelle Woods 36 56 643 Free Throws Made G Made Made / G Necole Sterling 10 17 5.88 Adrienne Motley 21 64 3.0 Suriya McGuire 54 92 5.87 Suriya McGuire 21 54 2.6 Khaila Prather 10 20 5.50 Michelle Woods 21 36 1.7 Erykah Davenport 9 24 3.75 Jessica Thomas 21 30 1.4	Necole Sterling	51	142	.359	Adrienne Motley	21	133	6.3
Necole Sterling 14	Khaila Prather	19	54	.352	Jessica Thomas	21	65	3.1
Nigia Greene 21 47 2.2	Jessica Thomas	65	193	.337	Suriya McGuire	21	52	2.5
S-Point Percentage 3FG	Michelle Woods	46	142	.324	Necole Sterling	21	51	2.4
Necole Sterling					Nigia Greene	21	47	2.2
Necole Sterling								
Laura Quevedo 17 50 .340 Nigia Greene 21 80 3.8 Adrienne Motley 18 53 .340 Necole Sterling 21 77 3.7 Nigia Greene 24 80 .300 Michelle Woods 21 65 3.1 Michelle Woods 19 65 .292 Adrienne Motley 21 53 2.5 Jessica Thomas 28 99 .283 Reyanna Harris 1 4 .250 3-Point FG Made G Made Made/G Suriya McGuire 7 28 .250 Necole Sterling 21 29 1.4 Suriya McGuire 7 28 .250 Necole Sterling 21 29 1.4 Migla Greene 21 29 1.4 1.1 Michelle Woods 21 19 0.9 Adrienne Motley 64 79 .810 Adrienne Motley 21 79 3.8 Keyanna Harris 4 5	3-Point Percentage							
Adrienne Motley 18 53 .340 Necole Sterling 21 77 3.7 Nigia Greene 24 80 .300 Michelle Woods 21 65 3.1 Michelle Woods 19 65 .292 Adrienne Motley 21 53 2.5 Jessica Thomas 28 99 .283 Reyanna Harris 1 4 .250 3-Point FG Made G Made Made/G Suriya McGuire 7 28 .250 Necole Sterling 21 29 1.4 Jessica Thomas 21 28 1.3 Nigia Greene 21 24 1.1 Michelle Woods 21 19 0.9 Adrienne Motley 21 18 0.9 Free Throw Percent FG Att Pct Free Throw Attempts G Att Att/G Nigia Greene 14 16 .875 Suriya McGuire 21 79 3.8 Keyanna Harris 4<	_							
Nigia Greene 24 80 .300 Michelle Woods 21 65 3.1 Michelle Woods 19 65 .292 Adrienne Motley 21 53 2.5 Jessica Thomas 28 99 .283 .250 3-Point FG Made G Made Made/G Suriya McGuire 7 28 .250 Necole Sterling 21 29 1.4 Jessica Thomas 21 28 1.3 Nigia Greene 21 24 1.1 Michelle Woods 21 19 0.9 Adrienne Motley 21 18 0.9 Free Throw Percent FG Att Pct Free Throw Attempts G Att Att/G Nigia Greene 14 16 .875 Suriya McGuire 21 29 4.4 Adrienne Motley 64 79 .810 Adrienne Motley 21 79 3.8 Keyanna Harris 4 5 .800 Michelle Woods 21 79 3.8					_			
Michelle Woods 19 65 .292 Adrienne Motley 21 53 2.5 Jessica Thomas 28 99 .283 Sepoint FG Made G Made Made/G Suriya McGuire 7 28 .250 Necole Sterling 21 29 1.4 Jessica Thomas 21 28 1.3 Nigia Greene 21 24 1.1 Michelle Woods 21 19 0.9 Adrienne Motley 61 19 0.9 Adrienne Motley 64 79 .810 Adrienne Motley 21 79 3.8 Keyanna Harris 4 5 .800 Michelle Woods 21 79 3.8 Keyanna Harris 4 5 .800 Michelle Woods 21 79 3.8 Keyanna Harris 4 5 .800 Michelle Woods 21 56 2.7 Laura Quevedo 18 23 .783 Jessica					_			
Necole Sterling 1	_							
Keyanna Harris 1 4 .250 3-Point FG Made G Made Made/G Suriya McGuire 7 28 .250 Necole Sterling 21 29 1.4 Jessica Thomas 21 28 1.3 Nigia Greene 21 24 1.1 Michelle Woods 21 19 0.9 Adrienne Motley 21 18 0.9 Free Throw Percent FG Att Pct Free Throw Attempts G Att Att/G Nigia Greene 14 16 .875 Suriya McGuire 21 92 4.4 Adrienne Motley 64 79 .810 Adrienne Motley 21 79 3.8 Keyanna Harris 4 5 .800 Michelle Woods 21 79 3.8 Keyanna Harris 4 5 .800 Michelle Woods 21 56 2.7 Laura Quevedo 18 23 .783 Jessica Thomas 21 35					Adrienne Motley	21	53	2.5
Necole Sterling 21 29 1.4								
Jessica Thomas 21 28 1.3 Nigia Greene 21 24 1.1 Michelle Woods 21 19 0.9 Adrienne Motley 21 18 0.9	•							
Nigia Greene 21 24 1.1	Suriya McGuire	7	28	.250	Necole Sterling			1.4
Michelle Woods								1.3
Free Throw Percent FG Att Pct Free Throw Attempts G Att Att/G Nigia Greene 14 16 .875 Suriya McGuire 21 92 4.4 Adrienne Motley 64 79 .810 Adrienne Motley 21 79 3.8 Keyanna Harris 4 5 .800 Michelle Woods 21 56 2.7 Laura Quevedo 18 23 .783 Jessica Thomas 21 40 1.9 Jassany Williams 27 35 .771 Jassany Williams 21 35 1.7 Jessica Thomas 30 40 .750 Free Throws Made G Made Made/G Necole Sterling 10 17 .588 Adrienne Motley 21 64 3.0 Suriya McGuire 54 92 .587 Suriya McGuire 21 54 2.6 Khaila Prather 10 20 .500 Michelle Woods 21 36					_			1.1
Free Throw Percent FG Att Pct Free Throw Attempts G Att Att/G Nigia Greene 14 16 .875 Suriya McGuire 21 92 4.4 Adrienne Motley 64 79 .810 Adrienne Motley 21 79 3.8 Keyanna Harris 4 5 .800 Michelle Woods 21 56 2.7 Laura Quevedo 18 23 .783 Jessica Thomas 21 40 1.9 Jassany Williams 27 35 .771 Jassany Williams 21 35 1.7 Jessica Thomas 30 40 .750 Adrienne Motley 6 Made Made/G Necole Sterling 10 17 .588 Adrienne Motley 21 64 3.0 Suriya McGuire 54 92 .587 Suriya McGuire 21 54 2.6 Khaila Prather 10 20 .500 Michelle Woods 21 36 1								
Nigia Greene 14 16 .875 Suriya McGuire 21 92 4.4 Adrienne Motley 64 79 .810 Adrienne Motley 21 79 3.8 Keyanna Harris 4 5 .800 Michelle Woods 21 56 2.7 Laura Quevedo 18 23 .783 Jessica Thomas 21 40 1.9 Jassany Williams 27 35 .771 Jassany Williams 21 35 1.7 Jessica Thomas 30 40 .750 Free Throws Made G Made Made/G Necole Sterling 10 17 .588 Adrienne Motley 21 64 3.0 Suriya McGuire 54 92 .587 Suriya McGuire 21 54 2.6 Khaila Prather 10 20 .500 Michelle Woods 21 36 1.7 Erykah Davenport 9 24 .375 Jessica Thomas 21 30 1.4					Adrienne Motley	21	18	0.9
Nigia Greene 14 16 .875 Suriya McGuire 21 92 4.4 Adrienne Motley 64 79 .810 Adrienne Motley 21 79 3.8 Keyanna Harris 4 5 .800 Michelle Woods 21 56 2.7 Laura Quevedo 18 23 .783 Jessica Thomas 21 40 1.9 Jassany Williams 27 35 .771 Jassany Williams 21 35 1.7 Jessica Thomas 30 40 .750 Free Throws Made G Made Made/G Necole Sterling 10 17 .588 Adrienne Motley 21 64 3.0 Suriya McGuire 54 92 .587 Suriya McGuire 21 54 2.6 Khaila Prather 10 20 .500 Michelle Woods 21 36 1.7 Erykah Davenport 9 24 .375 Jessica Thomas 21 30 1.4						_		
Adrienne Motley 64 79 .810 Adrienne Motley 21 79 3.8 Keyanna Harris 4 5 .800 Michelle Woods 21 56 2.7 Laura Quevedo 18 23 .783 Jessica Thomas 21 40 1.9 Jassany Williams 27 35 .771 Jassany Williams 21 35 1.7 Jessica Thomas 30 40 .750 Free Throws Made G Made Made/G Necole Sterling 10 17 .588 Adrienne Motley 21 64 3.0 Suriya McGuire 54 92 .587 Suriya McGuire 21 54 2.6 Khaila Prather 10 20 .500 Michelle Woods 21 36 1.7 Erykah Davenport 9 24 .375 Jessica Thomas 21 30 1.4								
Keyanna Harris 4 5 .800 Michelle Woods 21 56 2.7 Laura Quevedo 18 23 .783 Jessica Thomas 21 40 1.9 Jassany Williams 27 35 .771 Jassany Williams 21 35 1.7 Jessica Thomas 30 40 .750 Free Throws Made G Made Made/G Necole Sterling 10 17 .588 Adrienne Motley 21 64 3.0 Suriya McGuire 54 92 .587 Suriya McGuire 21 54 2.6 Khaila Prather 10 20 .500 Michelle Woods 21 36 1.7 Erykah Davenport 9 24 .375 Jessica Thomas 21 30 1.4	_							
Laura Quevedo 18 23 .783 Jessica Thomas 21 40 1.9 Jassany Williams 27 35 .771 Jassany Williams 21 35 1.7 Jessica Thomas 30 40 .750 Michelle Woods 36 56 .643 Free Throws Made G Made Made/G Necole Sterling 10 17 .588 Adrienne Motley 21 64 3.0 Suriya McGuire 54 92 .587 Suriya McGuire 21 54 2.6 Khaila Prather 10 20 .500 Michelle Woods 21 36 1.7 Erykah Davenport 9 24 .375 Jessica Thomas 21 30 1.4					•			
Jassany Williams 27 35 .771 Jassany Williams 21 35 1.7 Jessica Thomas 30 40 .750 Michelle Woods 36 56 .643 Free Throws Made G Made Made/G Necole Sterling 10 17 .588 Adrienne Motley 21 64 3.0 Suriya McGuire 54 92 .587 Suriya McGuire 21 54 2.6 Khaila Prather 10 20 .500 Michelle Woods 21 36 1.7 Erykah Davenport 9 24 .375 Jessica Thomas 21 30 1.4	-							
Jessica Thomas 30 40 .750 Michelle Woods 36 56 .643 Free Throws Made G Made Made/G Necole Sterling 10 17 .588 Adrienne Motley 21 64 3.0 Suriya McGuire 54 92 .587 Suriya McGuire 21 54 2.6 Khaila Prather 10 20 .500 Michelle Woods 21 36 1.7 Erykah Davenport 9 24 .375 Jessica Thomas 21 30 1.4	-							
Michelle Woods 36 56 .643 Free Throws Made G Made Made/G Necole Sterling 10 17 .588 Adrienne Motley 21 64 3.0 Suriya McGuire 54 92 .587 Suriya McGuire 21 54 2.6 Khaila Prather 10 20 .500 Michelle Woods 21 36 1.7 Erykah Davenport 9 24 .375 Jessica Thomas 21 30 1.4					Jassany Williams	21	35	1./
Necole Sterling 10 17 .588 Adrienne Motley 21 64 3.0 Suriya McGuire 54 92 .587 Suriya McGuire 21 54 2.6 Khaila Prather 10 20 .500 Michelle Woods 21 36 1.7 Erykah Davenport 9 24 .375 Jessica Thomas 21 30 1.4						_		
Suriya McGuire 54 92 .587 Suriya McGuire 21 54 2.6 Khaila Prather 10 20 .500 Michelle Woods 21 36 1.7 Erykah Davenport 9 24 .375 Jessica Thomas 21 30 1.4								
Khaila Prather1020.500Michelle Woods21361.7Erykah Davenport924.375Jessica Thomas21301.4	_				· · · · · · · · · · · · · · · · · · ·			
Erykah Davenport 9 24 .375 Jessica Thomas 21 30 1.4								
,								
Jassany Williams 21 27 1.3	Erykan Davenport	9	24	.3/5				
					Jassany Williams	21	27	1.3

MIAMI Category Leaders (as of Feb 02, 2015) All games

Rebounds	G	Reb	Reb/G	Assists	G	No.	Ast/G
Jassany Williams	21	133	6.3	Michelle Woods	21	49	2.3
Suriya McGuire	21	106	5.0	Jessica Thomas	21	47	2.2
Adrienne Motley	21	91	4.3	Adrienne Motley	21	44	2.1
Michelle Woods	21	78	3.7	Suriya McGuire	21	33	1.6
Khaila Prather	21	75	3.6	Necole Sterling	21	20	1.0
Rebound Average	G	Reb	Avg/G	Steals	G	No.	StI/G
Jassany Williams	21	133	6.3	Jessica Thomas	21	31	1.5
Suriya McGuire	21	106	5.0	Adrienne Motley	21	30	1.4
Laura Quevedo	15	72	4.8	Suriya McGuire	21	27	1.3
Adrienne Motley	21	91	4.3	Jassany Williams	21	27	1.3
Michelle Woods	21	78	3.7	Nigia Greene	21	26	1.2
Offensive Rebounds	G	No.	Avg/G	Blocked Shots	G	No.	Blk/G
Jassany Williams	21	61	2.9	Jassany Williams	21	48	2.3
Suriya McGuire	21	37	1.8	Erykah Davenport	21	12	0.6
Adrienne Motley	21	34	1.6	Khaila Prather	21	10	0.5
Khaila Prather	21	32	1.5	Suriya McGuire	21	7	0.3
Erykah Davenport	21	29	1.4	Michelle Woods	21	3	0.1
Defensive Rebounds	G	No.	Avg/G	Minutes	G	No.	Min/G
Jassany Williams	21	72	3.4	Adrienne Motley	21	613	29.2
Suriya McGuire	21	69	3.3	Jessica Thomas	21	512	24.4
Michelle Woods	21	57	2.7	Michelle Woods	21	490	23.3
Adrienne Motley	21	57	2.7	Suriya McGuire	21	455	21.7
Laura Quevedo	15	49	3.3	Jassany Williams	21	445	21.2
				Successify Trimmerine			
Fouls	G	No.	Per/G	Turnovers	G	No.	TO/G
Michelle Woods	21	59	2.8	Jessica Thomas	21	42	2.0
Jassany Williams	21	52	2.5	Michelle Woods	21	38	1.8
Necole Sterling	21	46	2.2	Suriya McGuire	21	35	1.7
Erykah Davenport	21	46	2.2	Adrienne Motley	21	30	1.4
Khaila Prather	21	40	1.9	Erykah Davenport	21	27	1.3
Foulouts	G	No.					
Michelle Woods	21	2					
Necole Sterling	21	1					
Jassany Williams	21	1					
Erykah Davenport	21	1					

MIAMI Player High/Low Analysis (as of Feb 02, 2015) All games

MIAMI - INDIVIDUAL GAME HIGHS

Points	32		Adrienne Motley vs #4/4 Notre Dame (01/08/15)
	23		Adrienne Motley vs UCLA (12/18/14)
	22		Adrienne Motley at Virginia Tech (01/11/15)
	21		Adrienne Motley vs Wisconsin (12/04/14)
	21		Adrienne Motley vs Arizona State (11/25/14)
	21		Adrienne Motley vs North Florida (11/21/14)
	21		Adrienne Motley vs Oakland (11/14/14)
Field Goals Made	13		Adrienne Motley vs #4/4 Notre Dame (01/08/15)
	9		Adrienne Motley vs Wisconsin (12/04/14)
	9		Adrienne Motley vs Arizona State (11/25/14)
	9		Adrienne Motley vs Oakland (11/14/14)
Field Goal Att.	19		Adrienne Motley vs #4/4 Notre Dame (01/08/15)
	17		Adrienne Motley at Pittsburgh (02/01/15)
	17		Adrienne Motley vs Wisconsin (12/04/14)
FG Pct (min 5 made)	.800	(8-10)	Adrienne Motley vs North Florida (11/21/14)
,	.778	(7-9)	Adrienne Motley vs Illinois State (11/28/14)
3-Point FG Made	5	,	Necole Sterling at #16/14 Duke (01/18/15)
	4		Necole Sterling vs Clemson (01/15/15)
	4		Laura Quevedo vs Boston College (01/04/15)
	4		Michelle Woods vs Florida A&M (12/28/14)
	4		Necole Sterling at Tulane (12/19/14)
3-Point FG Att.	11		Necole Sterling at #16/14 Duke (01/18/15)
	9		Jessica Thomas at #16/14 Duke (01/18/15)
3-Pt FG Pct (min 2 made)	1.000	(2-2)	Necole Sterling vs #4/4 Notre Dame (01/08/15)
	1.000	(2-2)	Adrienne Motley vs North Florida (11/21/14)
Free Throws Made	8	()	Suriya McGuire at Pittsburgh (02/01/15)
	8		Adrienne Motley at Virginia Tech (01/11/15)
	8		Suriya McGuire vs Coppin State (12/13/14)
Free Throw Att.	13		Michelle Woods at Middle Tennessee (11/17/14)
Tree Throw Acc.	10		Suriya McGuire at Pittsburgh (02/01/15)
	10		Adrienne Motley vs #4/4 Notre Dame (01/08/15)
	10		Suriya McGuire vs UCLA (12/18/14)
	10		Suriya McGuire vs Coppin State (12/13/14)
FT Pct (min 3 made)	1.000	(7-7)	Adrienne Motley vs UCLA (12/18/14)
	1.000	(6-6)	Adrienne Motley vs LSU (12/29/14)
	1.000	(6-6)	Laura Quevedo vs Florida A&M (12/28/14)
	1.000	(6-6)	Michelle Woods vs UCLA (12/18/14)
	1.000	(4-4)	Jessica Thomas vs Virginia (01/21/15)
	1.000	(4-4)	Adrienne Motley vs Jacksonville (12/06/14)
	1.000	(3-3)	Adrienne Motley vs Boston College (01/04/15)
	1.000	(3-3)	Michelle Woods vs Arizona State (11/25/14)
	1.000	(3-3)	Adrienne Motley vs North Florida (11/21/14)
Rebounds	12	(3 3)	Jassany Williams at Virginia Tech (01/11/15)
Rebourius	12		Jassany Williams vs Tulsa (11/29/14)
Assists	6		Adrienne Motley vs Wisconsin (12/04/14)
A331313	5		Michelle Woods vs Virginia (01/21/15)
	5		Suriya McGuire vs Clemson (01/15/15)
	5		Adrienne Motley vs Florida A&M (12/28/14)
	5		Suriya McGuire at Tulane (12/19/14)
	5		Adrienne Motley vs Coppin State (12/13/14)
	5 5		
	5		Jessica Thomas vs Coppin State (12/13/14) Jessica Thomas vs Illinois State (11/28/14)
	5 5		
	5		Jessica Thomas vs North Florida (11/21/14)

Chaple	5	Advisor o Motley vs Boston College (01/04/15)
Steals	5	Adrienne Motley vs Boston College (01/04/15)
	5	Jessica Thomas vs Florida A&M (12/28/14)
	5	Suriya McGuire vs Wisconsin (12/04/14)
Blocked Shots	9	Jassany Williams vs #4/4 Notre Dame (01/08/15)
	8	Jassany Williams at Virginia Tech (01/11/15)
Turnovers	6	Suriya McGuire at #4/4 Louisville (01/25/15)
	5	Michelle Woods vs LSU (12/29/14)
	5	Suriya McGuire at Tulane (12/19/14)
	5	Jessica Thomas at Tulane (12/19/14)
	5	Jessica Thomas vs Arizona State (11/25/14)
Fouls	5	Jassany Williams vs Virginia (01/21/15)
	5	Necole Sterling vs Florida A&M (12/28/14)
	5	Michelle Woods at Tulane (12/19/14)
	5	Michelle Woods vs Wisconsin (12/04/14)
	5	Erykah Davenport vs Illinois State (11/28/14)

MIAMI Season Schedule/Results & Leaders (as of Feb 02, 2015) All games

RECORD:	OVERALL	HOME	AWAY	NEUTRAL
ALL GAMES	15-6	13-1	1-5	1-0
CONFERENCE	5-3	4-0	1-3	0-0
NON-CONFERENCE	10-3	9-1	0-2	1-0

Date	Opponent		Score		Att.	High Points	High Rebounds
11/14/14	OAKLAND	W	66-53		2726	(21)Adrienne Motley	(10)Suriya McGuire
11/17/14	at Middle Tennessee		48-53	L	3806	(17)Jessica Thomas	(6)Jassany Williams
							(6)Suriya McGuire
11/21/14	NORTH FLORIDA	W	81-53		674	(21)Adrienne Motley	(6)Laura Quevedo
							(6)Khaila Prather
11/25/14	ARIZONA STATE		61-65	L	584	(21)Adrienne Motley	(9)Laura Quevedo
11/28/14	ILLINOIS STATE	W	95-44		600	(16)Adrienne Motley	(7)Jassany Williams
						(16)Nigia Greene	(7)Laura Quevedo
11/29/14	TULSA	W	69-57		558	(17)Adrienne Motley	(12)Jassany Williams
12/04/14	WISCONSIN	W	66-54		593	(21)Adrienne Motley	(7)Adrienne Motley
12/06/14	JACKSONVILLE	W	65-36		638	(17)Adrienne Motley	(5)Khaila Prather
							(5)Erykah Davenport
							(5)Jessica Thomas
12/13/14	COPPIN STATE	W	70-54		1546	(11)Nigia Greene	(7)Laura Quevedo
12/18/14	vs UCLA	W	74-67		213	(23)Adrienne Motley	(9)Jassany Williams
12/19/14	at Tulane		65-70	L	1022	(20)Necole Sterling	(9)Jassany Williams
12/28/14	FLORIDA A&M	W	83-47		1167	(17)Michelle Woods	(6)Jassany Williams
							(6)Laura Quevedo
12/29/14	LSU	W	76-71		1134	(16)Adrienne Motley	(6)Khaila Prather
01/04/15	*BOSTON COLLEGE	W	74-53		1095	(16)Adrienne Motley	(8)Laura Quevedo
01/08/15	*#4/4 NOTRE DAME	W	78-63		1836	(32)Adrienne Motley	(8)Jassany Williams
							(8)Suriya McGuire
01/11/15	*at Virginia Tech	W	62-45		1627	(22)Adrienne Motley	(12)Jassany Williams
01/15/15	*CLEMSON	W	79-42		1248	(17)Necole Sterling	(10)Jassany Williams
01/18/15	*at #16/14 Duke		53-68	L	4564	(17)Necole Sterling	(7)Erykah Davenport
01/21/15	*VIRGINIA	W	67-58		1406	(18)Jessica Thomas	(9)Erykah Davenport
							(9)Jassany Williams
01/25/15	*at #4/4 Louisville		55-68	L	9887	(18)Adrienne Motley	(8)Suriya McGuire
02/01/15	*at Pittsburgh		66-81	L	1401	(17)Adrienne Motley	(9)Suriya McGuire

^{* =} Conference game

Attendance Summary	Games	Attend	Avg/Game
Home	14	15805	1129
Away	6	22307	3718
Neutral	1	213	213
Total	21	38325	1825