

2016-17 @CANESWBB GAME NOTES Miami Athletics Communications • 5821 San Amaro Drive • Coral Gables, FL 33146 • HurricaneSports.com

Assistant Director of Communications: Alex Schwartz • Email: alexschwartz@miami.edu • Phone: 609-802-3674/305-284-3249 n: @CanesWBB | Facebook: /CanesWBB

	Twitter: @CanesWBB Instagram	n
3	Money Mot Adrienne Motley was one of three (3) players to finish the 2015-16 season in the top 10 (or top 15) in the ACC in PPG (15.7, sixth), 3P% (36.5, ninth) and FT% (76.7, 10th).	
10	DOUBLE-DIGIT W's Miami, Duke and Florida State are the only schools with 10 - plus ACC victories in at least four of the past six seasons.	
10	FAMILIAR FACES The Hurricanes return 10 of 11 letter winners, with Michelle Woods (graduation) being the one player who departed.	
11	Road Warriors Miami had 11 wins away from home in 2015-16, tied with 1990-91 and 1992-93 for its third-most in a season all-time.	
24	STELLAR SEASON Miami went 24-9 in 2015-16 to tie 1980-81 and 1992-93 for the fifth-most wins in a single season in program history.	
25	RANKED SHOWDOWN The Hurricanes' matchup against Kentucky is the only game on the season's opening night featuring two top-25 teams.	
42	Hor's House Emese Hof had 42 blocks last year, No. 10 on Miami's single-season list, and her 1.3 BPG ranked No. 11 in the ACC.	
~	ACC Success	

The Hurricanes' **63** wins in ACC play since the start of 2010-11 rank second in the conference, behind only Duke (74). 63

CONSISTENT CANES

.696 winning percentage ranks third among the 11 ACC schools in the league that entire time, behind Duke (.791) and Florida State (.698).

2016-17 SCHEDULE

DATE	OPPONENT	TIME/SCORE (TV)
Nov. 11	[14/20] at 19/19 Kentu	
Nov. 13	[14/20] vs. Albany@	7 p.m.
NOV. 16	CHARLOTTE	7 p.m. (ACCN Extra)
Nov. 20	at St. John's	7 p.m. <i>(ESPN3)</i>
NOV. 25	GRAMBLING STATE [^]	4 p.m. (ACCN Extra)
NOV. 27	FORDHAM/TEXAS TEC	• • • • • •
Dec. 1	at Ohio State!	7 p.m. <i>(BTN)</i>
DEC. 4	OLD DOMINION	2 p.m. (ACCN Extra)
DEC.6	LOYOLA CHICAGO	11 a.m. (ACCN Extra)
Dec. 16	at FIU	7 p.m. (CUSA.tv)
DEC. 19	COPPIN STATE#	5 p.m. (ACCN Extra)
DEC. 20	ETSU/FORDHAM#	TBA (ACCN Extra)
DEC. 29	FLORIDA STATE*	7 p.m. (ACCN Extra)
Jan. 2 Jan. 5	at Pittsburgh* at NC State*	7 p.m.
JAN. 8		7 p.m. (ACCN Extra) n. (ESPN2 or ACCN Extra)
JAN. 0 JAN. 11	VIRGINIA TECH*	7 p.m. (ACCN Extra)
Jan. 15	at Louisville*	1:30 p.m. (ESPN2)
Jan. 22		30 p.m. (<i>RSN/ACCN Extra</i>)
JAN. 26	NORTH CAROLINA*	7 p.m. (RSN/ACCN Extra)
JAN. 29	BOSTON COLLEGE*	1 p.m. (ACCN Extra)
Feb. 2	at Wake Forest*	7 p.m. (ACCN Extra)
Feb. 6	at Florida State*	7 p.m. (RSN/ACCN Extra)
FEB. 9	VIRGINIA*	7 p.m. (ACCN Extra)
FEB. 12	CLEMSON*	2 p.m. (ACCN Extra)
Feb. 19	at Duke*	1 p.m. (RSN/ACCN Extra)
Feb. 23	at Virginia Tech*	7 p.m.
FEB. 26	GEORGIA TECH*	1 p.m. (RSN/ACCN Extra)
March 1-5	ACC Tournament (Conv	vay, S.C.) TBA
BOLD CAPS -	home game, played at the Wat	sco Center in Coral Gables, Fla.

[#/#] - Miami's Associated Press Poll/USA TODAY Coaches Poll rankings - ACC game

@ - Kentucky Classic (Lexington, Ky.)

- Miami Thanksgiving Tournament (Coral Gables, Fla.) ! - Big Ten/ACC Challenge (Columbus, Ohio)

- Miami Holiday Tournament (Coral Gables, Fla.)

All times Eastern and subject to change

GAME 1 NOV. 11, 2016 • 7 P.M. ET • LEXINGTON, KY.



Record at UM: 207-143 (12th season), Career Record: 283-188 (16th season)

19/19 KENTUCKY WILDCATS Head Coach: Matthew Mitchell (Mississippi State, 1995)

Record at UK: 219-89 (10th season), Career Record: 249-118 (12th season)

SERIES HISTORY

Kentucky holds a 5-1 edge in the all-time series against Miami, which dates back to 1986. The teams have met just twice in the past 25 years, with the Wildcats winning at home, 60-57, on Dec. 1, 2001 in the last matchup. **BROADCAST INFORMATION**

SEC Network + • Play-by-Play: Jeff Piecoro • Color: Christi Thomas | http://es.pn/2fhi5Xv WVUM 90.5 FM • Matt Walter | WVUM.org

NEWS & NOTES

SEASON-OPENING SUCCESS

Miami has won its first game each of the past 19 years, a streak dating back to 1997-98, and is 36-8 all-time in season openers. Katie Meier is 14-1 as a head coach in the first game of a new campaign, with 13 straight wins.

BIG-TIME BEGINNING

This is the first time Miami is starting the season by playing a team from a Power Five conference since 1996, when it faced Florida on a neutral court. The last time the Hurricanes opened a campaign on the road was in 2009 at UC Riverside. Miami last began its season on the road against a Power Five team in 1991 at Florida State. This is the first time they are opening with a true road game against a Power Five team outside Florida.

TOUGH TESTS

Of Miami's first seven games, five are against teams that reached the postseason last year. Of those, four are versus teams that played in the 2016 NCAA Tournament, with three coming on the road and the other on a neutral court. The Hurricanes' first four games are all against teams that made the postseason in 2015-16.

KENTUCKY CONNECTIONS

Wildcats assistant coach Lin Dunn spent nine years as the head coach at Miami, leading the Hurricanes to their first two postseason berths and earning UM Sports Hall of Fame honors. Lamar Thomas, Jessica Thomas' older brother, is Kentucky's wide receivers coach and also made the UMSHoF after a stellar football career at Miami.

FANTASTIC FROM THE FIELD

Emese Hof's 54.2 field goal percentage last year ranked fifth in the ACC and placed fourth on Miami's single season list. Keyona Hayes posted a 53.5 field goal percentage in 2015-16 to rank eighth in the ACC, as well as check in eighth on the Hurricanes' single-season list. Laura Cornelius registered a 42.3 3-point percentage last season, good for the third-best clip in the ACC and the third-best mark in a single season at Miami.

POSTSEASON PLAY

Miami has made the postseason in seven straight seasons, more than doubling the previous program record (2002-04) and surpassing its total (six) from the prior 16 years. Additionally, the Hurricanes have reached the NCAA Tournament five times in the last six years after making three appearances in the previous 17 seasons.

KENTUCKY

Over the last seven years, the Wildcats are 186-57 (.765) with five Sweet 16 trips and three Elite Eight berths. Picked fourth in the SEC this year, Kentucky went 25-8 (10-6 SEC) and reached the Sweet 16 in 2015-16.

PROJECTED STARTERS								
1 G	Laura Cornelius 5-8 G So. roningen, Netherlands		CAREER HIGHS Points: 20 Rebounds: 8 Assists: 7	Steals: 3 Blocks: 1 Minutes: 34				
3	Jessica Thomas 5-6 G Sr. Gainesville, Fla.		CAREER HIGHS Points: 24 Rebounds: 9 Assists: 7	Steals: 5 Blocks: 2 Minutes: 39				
20	Keyona Hayes 6-1 F RSr. Marietta, Ga.		CAREER HIGHS Points: 22 Rebounds: 15 Assists: 5	Steals: 3 Blocks: 4 Minutes: 36				
23	Adrienne Motley 5-9 G Sr. Newport News, Va.		CAREER HIGHS Points: 32 Rebounds: 8 Assists: 8	Steals: 5 Blocks: 1 Minutes: 43				
30	Erykah Davenport 6-2 F/C Jr. Decatur, Ga.		CAREER HIGHS Points: 13 Rebounds: 15 Assists: 2	Steals: 5 Blocks: 5 Minutes: 30				

ROSTER BREAKDOWN

NUMERICAL DOCTER

NUMERIC	AL ROSTER				
NO.	NAME	POS	HT	CL	HOMETOWN / LAST SCHOOL
0	Keyanna Harris	F	6-0	Jr.	Riviera Beach, Fla. / William T. Dwyer
1	Laura Cornelius	G	5-8	So.	Groningen, Netherlands / Caland Lyceum
3	Jessica Thomas	G	5-6	Sr.	Gainesville, Fla. / Buchholz
4	Shaneese Bailey	G/F	5-9	RJr.	Callahan, Fla. / Florida Atlantic / University Christian School
5	Nigia Greene	G	5-10	Sr.	Atlanta, Ga. / St. Francis
12	Sarah Mortensen	G/F	6-1	Fr.	Copenhagen, Denmark / Long Island Luthern (N.Y.)
15	Neydja Petithomme	G	5-8	Jr.	Boca Raton, Fla. / Auburn / Grandview Prep
20	Keyona Hayes	F	6-1	RSr.	Marietta, Ga. / St. Francis
21	Emese Hof	F/C	6-3	So.	Utrecht, Netherlands / Caland Lyceum
22	Zada Williams	F/C	6-2	So.	Babson Park, Fla. / Lake Wales
23	Adrienne Motley	G	5-9	Sr.	Newport News, Va. / Woodside
25	Khaila Prather	F	6-1	Jr.	Upper Marlboro, Md. / Riverdale Baptist
30	Erykah Davenport	F/C	6-2	Jr.	Decatur, Ga. / Tucker
51	Serena-Lynn Geldof	С	6-6	Fr.	Ostend, Belgium / KA Redingenhof Leuven
	TICAL ROSTER				
NO.	NAME	POS	HT	CL	HOMETOWN / LAST SCHOOL
4	Shaneese Bailey	G/F	5-9	RJr.	Callahan, Fla. / Florida Atlantic / University Christian School
1	Laura Cornelius	G	5-8	So.	Groningen, Netherlands / Caland Lycecum
30	Erykah Davenport	F/C	6-2	Jr.	Decatur, Ga. / Tucker
51	Serena-Lynn Geldof	С	6-6	Fr.	Ostend, Belgium / KA Redingenhof Leuven
5	Nigia Greene	G	5-10	Sr.	Atlanta, Ga. / St. Francis
0	Keyanna Harris	F	6-0	Jr.	Riviera Beach, Fla. / William T. Dwyer
20	Keyona Hayes	F	6-1	RSr.	Marietta, Ga. / St. Francis
21	Emese Hof	F/C	6-3	So.	Utrecht, Netherlands / Caland Lyceum
12	Sarah Mortensen	G/F	6-1	Fr.	Copenhagen, Denmark / Long Island Luthern (N.Y.)
23	Adrienne Motley	G	5-9	Sr.	Newport News, Va. / Woodside
15	Neydja Petithomme	G	5-8	Jr.	Boca Raton, Fla. / Auburn / Grandview Prep
25	Khaila Prather	F	6-1	Jr.	Upper Marlboro, Md. / Riverdale Baptist
3	Jessica Thomas	G	5-6	Sr.	Gainesville, Fla. / Buchholz
22	Zada Williams	F/C	6-2	So.	Babson Park, Fla. / Lake Wales

Head Coach: Katie Meier (Duke '89 [B.A] & '90 [M.A.], 12th season) Assistant Coach: Octavia Blue (Miami '98, fifth season) Assistant Coach: Tia Jackson (Iowa '95, second season) Assistant Coach: Fitzroy Anthony (Palm Beach Atlantic '08, second season)

Director of Basketball Operations & Special Projects: Margie Gill (Florida '03, third season)

Director of Basketball Operations / Coordinator of Recruiting: Lonnette Hall (Cal State Northridge '94, 10th season)

RETURNEES

No. 0 Keyanna Harris No. 1 Laura Cornelius Jessica Thomas No. 3 No. 5 Nigia Greene No. 20 Keyona Hayes Emese Hof No. 21 Zada Williams No. 22 Adrienne Motley No. 23 No. 25 Khaila Prather No. 30 Erykah Davenport

NEWCOMERS

- Shaneese Bailey (sat 2015-16 as a transfer) No. 4
- No. 12 Sarah Mortensen

2

- No. 15 Neydja Petithomme (sat 2015-16 as a transfer)
- No. 51 Serena-Lynn Geldof

FRESHMEN

No. 12 Sarah Mortensen No. 51 Serena-Lynn Geldof

SOPHOMORES

Laura Cornelius No.1 No. 21 Emese Hof No. 22 Zada Williams

JUNIORS

- No. 0 Keyanna Harris
- No. 4 Shaneese Bailey (redshirt) Neydja Petithomme
- No. 15 No. 25 Khaila Prather
- Erykah Davenport No. 30

SENIORS

- Jessica Thomas No. 3
- No. 5 Nigia Greene
- No. 20 Keyona Hayes (redshirt)
- Adrienne Motley No 23

PRONUNCIATION GUIDE

Coordinator of Program & Player Development: Michaela Mabrey (Notre Dame' 16, first season) Athletic Trainer: Natalie Fontela (Miami '13, second season) Strength & Conditioning Coach: Tyler Farwell (Illinois State '10, second season)

Special Assistant: Sarah Smoak (Lynchburg '06, second season)

Coordinator of Video Services: Michael Whalen (Ohio State '16, first season)

GEOGRAPHIC BREAKDOWN FLORIDA Keyanna Harris No. 0

No. 3	Jessica Thomas
No. 4	Shaneese Bailey
No. 15	Neydja Petithomme
No. 22	Zada Williams

GEORGIA

No. 5 Nigia Greene No. 20 Keyona Hayes No. 30 Erykah Davenport

NETHERLANDS No. 1 Laura Cornelius No. 21 Emese Hof

BELGIUM No. 51 Serena-Lynn Geldof

DENMARK Sarah Mortensen No. 12

MARYLAND No. 25 Khaila Prather

VIRGINIA No. 23 Adrienne Motley

Katie Meier: MY-Urr Shaneese Bailey: Shuh-NEESE Erykah Davenport: Erica Nigia Greene: Nye-ZHEE-Uh

Keyona Hayes: Key-AH-Nuh

Keyanna Harris: Key-AH-Nuh Emese Hof: Uh-MASE-Uh HOFF Neydja Petithomme: NEE-Zhuh PET-Ee-Home Khaila Prather: KAY-Luh PRAY-Thur Zada Williams: ZAY-Duh

PLAYER SPOTLIGHTS



#O KEYANNA HARRIS JR • F • 6-0 • Riviera Beach, Fla.

-								
	GP-GS	PPG	RPG	APG	MPG			
2015-16	32-0	2.9	1.9	0.6	11.3			
CAREER	55-0	2.1	1.4	0.5	9.3			



#1 LAURA CORNELIUS SO • G • 5-8 • Groningen, Netherlands

	GP-GS	PPG	RPG	APG	MPG
2015-16	33-0	5.7	2.0	2.5	22.4
CAREER	33-0	5.7	2.0	2.5	22.4



#3 JESSICA THOMAS SR • G • 5-6 • Gainesville, Fla.

	GP-GS	PPG	RPG	APG	MPG		
2015-16	33-33	11.7	3.7	3.6	31.6		
CAREER	97-67	8.8	1.8	2.8	25.2		



#4 SHANEESE BAILEY RJR • G/F • 5-9 • Callahan, Fla.

	GP-GS	PPG	RPG	APG	MPG
2015-16	n/a	n/a	n/a	n/a	n/a
CAREER	59-33	11.0	4.6	0.7	19.5



SR • G • 5-10 • Atlanta, Ga.

	GP-GS	PPG	RPG	APG	MPG
2015-16	16-0	2.9	0.6	0.4	10.3
CAREER	49-4	4.3	1.1	0.4	13.5



#12 SARAH MORTENSEN FR • G/F • 6-1 • Copenhagen, Denmark

	GP-GS	PPG	RPG	APG	MPG
2015-16	n/a	n/a	n/a	n/a	n/a
CAREER	n/a	n/a	n/a	n/a	n/a



#15 NEYDJA PETITHOMME JR • G • 5-8 • Boca Raton, Fla.

	GP-GS	PPG	RPG	APG	MPG
2015-16	n/a	n/a	n/a	n/a	n/a
CAREER	31-16	5.5	1.4	3.2	22.0

#20 KEYONA HAYES RSR • F • 6-1 • Marietta, Ga.

	GP-GS	PPG	RPG	APG	MPG
2015-16	33-31	9.1	5.5	1.5	24.0
CAREER	96-54	8.4	5.8	1.0	20.7




#25 KHAILA PRATHER JR • F • 6-1 • Upper Mariboro. Md.

	GP-GS	PPG	RPG	APG	MPG
2015-16	33-2	1.9	2.7	0.2	10.6
CAREER	66-2	1.9	2.9	0.2	11.3

#21 EMESE HOF SO • F/C • 6-3 • Utrecht, Netherlands

	GP-GS	PPG	RPG	APG	MPG
2015-16	33-12	8.6	5.5	0.7	19.1
CAREER	33-12	8.6	5.5	0.7	19.1



#22 ZADA WILLIAMS SO • F/C • 6-2 • Babson Park, Fla.

	GP-GS	PPG	RPG	APG	MPG
2015-16	21-0	1.8	1.6	0.3	5.0
CAREER	21-0	1.8	1.6	0.3	5.0



#23 ADRIENNE MOTLEY SR • G • 5-9 • Newport News, Va.

			-		
	GP-GS	PPG	RPG	APG	MPG
2015-16	33-33	15.7	3.6	2.5	30.3
CAREER	97-94	14.6	3.9	2.4	30.4



#30 ERYKAH DAVENPORT

JK • I/C • 0-2 • Decatul, Oa.					
	GP-GS	PPG	RPG	APG	MPG
2015-16	33-21	6.2	5.2	0.4	17.9
CAREER	66-21	4.8	4.4	0.3	15.2



#51 SERENA-LYNN GELDOF FR • C • 6-6 • Ostend, Belgium

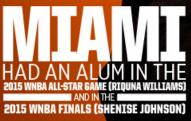
	GP-GS	PPG	RPG	APG	MPG
2015-16	n/a	n/a	n/a	n/a	n/a
CAREER	n/a	n/a	n/a	n/a	n/a




HAVE REACHED THE NCAA TOURNAMENT FIVE TIMES IN THE LAST SIX YEARS

HAS RECORDED 20-PLUS VICTORIES IN FIVE OF THE LAST SIX SEASONS

THE HURRICANES HAVE POSTED A 89-18 HOME RECORD (.832) Since the start of the 2010-11 Season







TV TIME

For the second consecutive year, every one of Miami's home games will be broadcast live. The Hurricanes will have 12 contests on ACC Network Extra, two on RSN and ACC Network Extra and one on ESPN2 and/or ACC Network Extra. In total, 25 of Miami's 28 games will be televised, including 14 of its 16 conference matchups.

MEIER'S PROCANES

Seventeen players who Katie Meier has coached at Miami have gone on to play professional basketball: Diane Barnes, Maria Brown, Charmaine Clark, LaToya Drake, Tamara James (WNBA), Shenise Johnson (WNBA), Suriya McGuire, Laura Quevedo, Maurita Reid, Necole Sterling, Morgan Stroman, Renee Taylor, Carla Williams, Jassany Williams, Riquna Williams (WNBA), Shawnice "Pepper" Wilson and Stefanie Yderstrom.

FROM OVERSEAS TO THE U

The Hurricanes have five players on the roster this season who were born outside the United States.

- ~ Belgium: Serena-Lynn Geldof
- ~ Denmark: Sarah Mortensen
- ~ The Netherlands: Laura Cornelius, Emese Hof and Adrienne Motley

A YEAR TO REMEMBER

The 2015-16 season was the top combined year ever between Miami's men's and women's basketball programs. Together, they went 51-17, setting a school record for combined victories and winning percentage (.750). Additionally, it was the third time, joining 1997-98 and 2012-13, both teams reached the NCAA Tournament in the same season. Miami was one of 10 schools in the nation to have its men's team and women's team conclude the 2015-16 season ranked in the USA TODAY Coaches Poll, as they checked in at No. 8 and No. 24, respectively.

1,000 POINTS CLUB

With her first basket in the seventh game of her junior season, Adrienne Motley became the 24th 1,000-point scorer at Miami and the 13th to reach the number in fewer than four seasons. Motley, with 1,419 points, currently ranks No. 11 all-time at Miami and is just 43 points behind Kym Hope for No. 10, as well as 305 behind assistant coach Octavia Blue for seventh.

APPROACHING 1K

Two other Hurricanes, redshirt senior forward Keyona Hayes and senior guard Jessica Thomas are nearing 1,000 points. Hayes enters her final campaign with 802 points, while Thomas has 852 thus far.

EXTENSION, DONATION, CHALLENGE

On Oct. 13, 2014, Katie Meier received a contract extension from Miami that runs through 2020-21. Upon signing the deal, Meier announced plans to contribute \$75,000 back to the school towards women's athletics and she challenged the UM and South Florida communities to donate, too.

WELCOME TO THE WATSCO CENTER

After 13-plus years as the BankUnited Center, Miami's on-campus arena is now the Watsco Center. Watsco, Inc., based in Miami, is traded on the New York Stock Exchange and is the largest distributor of air conditioning, heating and refrigeration products with annual sales of more than \$4 billion, 5,000 employees and 563 locations throughout North America. Watsco has provided funding to the University since the 1990s through its "Watsco's Kids" program, providing children in the community free access to performance arts, sports and other events at the University.

RECORDS AGAINST 2016-17 OPPONENTS

OPPONENT	RECORD	STREAK	LAST MEETING
Kentucky	1-5	L1	12/1/01, L, 60-57, away
Albany	n/a	n/a	n/a
Charlotte	1-1	W1	11/23/15, W, 77-70, away
St. John's	18-6	W8	2/10/04, W, 85-74, home
Grambling State	2-2	W1	12/21/08, W, 83-65, home
Ohio State	0-2	L2	12/27/86, L, 79-75, away
Old Dominion	1-3	W1	11/17/15, W, 61-35, away
Loyola Chicago	1-0	W1	11/21/16, W, 77-50, away
FIU	34-22	W2	12/22/15, W, 83-55, home
Coppin State	3-0	W3	12/4/15, W, 78-59, home
Florida State	13-39	W1	3/4/16, W, 75-56, neutral (ACCT)
Pittsburgh	19-9	W2	3/3/16, W, 77-55, neutral (ACCT)
NC State	9-10	W1	12/30/15, W, 73-44, home
Notre Dame	4-17	L3	3/5/16, L, 78-67, neutral (ACCT)
Virginia Tech	16-6	W10	2/21/16, W, 67-56 (OT), home
Louisville	1-2	L2	2/25/16, L, 79-51, home
Syracuse	18-7	L1	2/1/16, L, 57-51, home
North Carolina	7-13	W1	1/17/16, W, 76-61, away
Boston College	25-17	W2	2/4/16, W, 67-62, away
Wake Forest	9-8	W1	1/14/16, W, 71-60, home
Virginia	7-9	L1	1/3/16, L, 76-56, away
Clemson	9-6	W2	1/10/16, W, 83-49, away
Duke	2-12	W1	2/7/16, W, 61-53, home
Georgia Tech	13-13	W2	2/11/16, W, 58-55, away

All information is as of the start of the 2016-17 season

UPCOMING CAREER MILESTONES

Shaneese Bailey is two free throws made away from 150 and five field goals made from 250 ... Laura Cornelius is three 3-pointers made away from 50, 12 minutes played from 750 and 13 points from 200 ... Erykah Davenport is seven rebounds away from 300 ... Nigia Greene is one game played away from 50 ... Keyona Hayes is three assists away from 100, four blocks from 50 and 16 minutes played from 2,000 ... Khaila Prather is six minutes played away from 750 ... Jessica Thomas is three field goals made away from 300.

200 WINS AT THE U

With a 76-61 victory at North Carolina on Jan. 17, Katie Meier became the second head coach to win 200 games at the helm of the Hurricanes. Meier has led Miami to a 157-73 (.683) record since 2009-10, including 135-59 (.696) since 2010-11.

HEADED TO THE HALL

Katie Meier has been named a part of the University of Miami Sports Hall of Fame's Class of 2017. Meier, who will be the third head coach in program history inducted, is joined by Ryan Braun, Jeremy Shockey and six others in the class.

MIAMI IN THE PRESEASON POLLS

At No. 14 in the AP Poll and No. 20 in the Coaches Poll, Miami received its highest preseason national rankings since checking in at No. 7 in both polls in 2011. The Hurricanes were voted as high as No. 11 in the AP Poll and were in the top 19 on 31 of the 33 ballots. The last time Miami was nationally ranked entering a season was in 2012, when it was No. 24 in the AP Poll and No. 23 in the Coaches Poll.

MOTLEY'S PRESEASON HONORS

Adrienne Motley earned a quartet of preseason accolades in advance of the 2016-17 season. The junior guard was tabbed as a Preseason First Team All-ACC pick by both the Blue Ribbon Panel and the ACC Coaches for the second year in a row. Motley was also chosen as a College Sports Madness Preseason Fourth Team All-American and named to the Nancy Lieberman Award Pre-Season Watch List.

2015-16 SEASON RESULTS (24-9, 10-6 ACC)

DATE	OPPONENT	RESULT
NOV. 13	WRIGHT STATE	W, 80-67
NOV. 15	BETHUNE-COOKMAN	W, 55-47
Nov. 17	at Old Dominion	W, 61-35
Nov. 21	at Loyola Chicago	W, 77-50
Nov. 23	at Charlotte	W, 77-70
NOV. 27	MILWAUKEE^	W, 77-38
NOV. 29	LA SALLE^	W, 86-58
DEC. 2	ILLINOIS!	W, 73-64
DEC.4	COPPIN STATE	W, 78-59
DEC.6	UMASS LOWELL	W, 84-53
Dec. 19	[23/21] vs. 4/4 Baylor@	L, 88-81
Dec. 20	[23/21] vs. Indiana@	W, 89-75
DEC. 22	[23/20] FIU	W, 83-55
DEC. 30	[22/20] NC STATE*	W, 73-44
Jan. 3	[22/20] at Virginia*	L, 76-56
JAN. 7	PITTSBURGH*	W, 79-55
Jan. 10	at Clemson	W, 83-49
JAN. 14	[21/20] WAKE FOREST*	W, 71-60
Jan. 17	[21/20] at/RV North Carolina*	W, 76-61
JAN. 24	[16/16] 14/13 FLORIDA STATE*	L, 69-58
Jan. 28	[17/17] at Virginia Tech*	W, 57-45
FEB. 1	[16/17]/RV SYRACUSE*	L, 57-51
Feb. 4	[16/20] at Boston College*	W, 67-62
FEB. 7	[16/20] RV/RV DUKE*	W, 61-53
Feb. 11	[19/17] at Georgia Tech*	W, 58-55
Feb. 14	[19/17] at 3/3 Notre Dame*	L, 90-69
FEB. 21		W, 67-56 (OT)
FEB. 25	[17/17] 10/10 LOUISVILLE*	L, 79-51
Feb. 28	[17/17] at 12/12 Florida State*	L, 70-67
Match 3	[21/21] vs. Pittsburgh%	W, 77-55
March 4	[21/21] vs. 14/10 Florida State%	W, 74-56
March 5	[21/21] vs. 2/3 Notre Dame%	L, 78-67
March 19	[19/19] vs. South Dakota State+	L, 74-71

BOLD CAPS - home game, played in Coral Gables, Fla.

[#/#] - Miami's Associated Press Poll/USA TODAY Coaches Poll rankings - ACC game

^ - Miami Thanksgiving Tournament (Coral Gables, Fla.)

! - Big Ten/ACC Challenge

6

@ - Florida Sunshine Classic (Winter Park, Fla.)

% - ACC Tournament (Greensboro, N.C.) + - NCAA Tournament (Stanford, Calif.)

AP PRESEASON POLL

The Hurricanes are scheduled to play seven games this season against teams ranked in the top 20 of the preseason Associated Press Poll, with five of them on the road. Below is the preseason AP Poll, with Miami's 2016-17 opponents listed in bold. **Notre Dame** 1. 2.

Baylor

Connecticut

Louisville

Maryland

Texas

UCLA

Stanford

Tennessee

Oklahoma

Kentuckv

Florida

DePaul

Indiana

Missouri

Washington

Arizona State

West Virginia

Oregon State

In addition, the Hurricanes will play

four games, including three on the

road, against teams that received votes

in the preseason USA TODAY Coaches Poll and/or preseason AP Poll: Duke.

Georgia Tech, NC State and St. John's.

NEW AT THE U

After having six new staff members last

year, including two assistant coaches, Miami has just two newcomers in 2016-

17. Michael Whalen joins the Hurricanes

Michaela Mabrey is now the coordinator

as the coordinator of video services.

while former Notre Dame standout

of program & player development.

Miami T-14. Syracuse

Ohio State

Mississippi State

Florida State (two meetings)

South Carolina

3.

4.

5.

6.

7.

9.

10.

11.

12.

13.

16.

17.

18.

19.

20.

21.

22.

23.

24.

25.

T-14.

-81 8.

2015-16 STANDINGS

Miami finished in fifth place in the ACC last season, one spot above where it was picked in the preseason poll by both the Blue Ribbon Panel and the ACC Coaches. It marked the sixth straight year the Hurricanes went at least .500 in ACC play and ended the season top eight of the standings.

1. 2. 3. 4. 5. 6. 7. 8. 9. 10. 11. 12. 13. 14	Notre Dame Louisville Syracuse Florida State Miami NC State Georgia Tech Duke Virginia Wake Forest Virginia Tech Pittsburgh North Carolina Boston College	16-0 15-1 13-3 13-3 10-6 8-8 8-8 8-8 6-10 6-10 5-11 4-12 4-12 2-14
13. 14. 15.	Boston College Clemson	2-14 0-16

ACC PRESEASON POLL

Miami was picked to finish fifth in the ACC this year by the Blue Ribbon Panel and the ACC Coaches. It is the highest the team has been tabbed since 2011-12, when it was chosen in the top spot and went on to finish second. Below are the preseason polls from both outlets, with the number of points and first place votes received.

#	BRP	COACH
1.	ND (795, 44)	ND (221, 13)
2.	UL (758, 8)	UL (209, 1)
3.	FS (674, 2)	FS (194, 1)
4.	SU (646)	SU (178)
5.	UM (584)	UM (162)
6.	DU (516)	DU (144)
7.	ST (479)	ST (132)
8.	NC (415)	GT (110)
9.	GT (376)	NC (108)
10.	VA (296)	VA (85)
11.	WF (264)	WF (74)
12.	VT (224)	VT (72)
13.	UP (209)	BC (48)
14.	BC (176)	UP (47)
15.	CU (68)	CU (16)

FACILITY UPGRADES

Miami's facility is getting a \$1.7 million renovation for upgrades to the locker rooms, student-athlete lounges, office spaces, weight room and practice facility hallways. A second phase of work will begin after the season.

WELCOME TO THE U

Miami's 2017 signing class is one of the best in program history and includes five highly-touted prospects. The group is ranked as a top-15 class by both ProspectsNation.com and espnW HoopGurlz. Three of Miami's signees are fourstar, top-90 recruits according to both outlets, while all of them are four-star, top-125 players on at least one site.

- ~ Endia Banks, 5-9, Guard, Duluth, Ga. ProspectsNation: 4 stars, No. 53 . . . espnW: 3 stars, unranked
- ~ Mykea Gray, 5-6, Guard, Upper Marlboro, Md. ProspectsNation: 4 stars, No. 60 . . . espnW: 4 stars, No. 70
- ~ Kelsey Marshall, 5-9, Guard, Davie, Fla. ProspectsNation: 4 stars, No. 90 . . . espnW: 4 stars, No. 81
- ~ Taylor Mason, 5-9, Guard, Decatur, Ga. ProspectsNation: 4 stars, No. 82 . . . espnW: 4 stars, No. 66

~ Rebecca Ripley, 6-0. Wing/Forward, Stratham, N.H. – ProspectsNation; 4 stars, No. 125 . . . espnW; 3 stars, unranked

QUICK FACTS

UNIVERSITY INFORMATION	
Location	Coral Gables, Fla.
Enrollment	16,818
Founded	1925
Nickname	Hurricanes
Colors	Orange (PMS 1665), Green (PMS 3435) and White
President	Dr. Julio Frenk
Director of Athletics	Blake James
Conference	Atlantic Coast Conference
Arena / Capacity	Watsco Center / 7,972
Ticket Office Phone	1-800-GO-CANES
Press Row	305 - 284-2111
COACHING STAFF	
Head Coach	Katie Meier (Duke, 1989 [B.A.], 1990 [M.A.])
Record at Miami	207-143 (12th season)

Career Record	283-188 (16th season)
Assistant Coach	Octavia Blue (Miami '98, fifth season)
Assistant Coach	Tia Jackson (Iowa '95, second season)
Assistant Coach Fitzr	oy Anthony (Palm Beach Atlantic '08, second season)
Director of Ops / Coordinator of Recruiting	Lonnette Hall (Cal State Northridge '94, 10th season)
Director of Ops & Special Projects	Margie Gill (Florida '03, third season)
Special Assistant	Sarah Smoak (Lynchburg '06, second season)
Coordinator of Video Services	Michael Whalen (Ohio State '16, first season)
Coordinator of Program & Player Developm	Michaela Mabrey (Notre Dame '16, first season)
Athletic Trainer	Natalie Fontela (Miami '13, second season)
Strength & Conditioning Coach	Tyler Farwell (Illinois State '10, second season)

PROGRAM INFORMATION

First Year of Basketball		1972-73									
All-Time Record				713-5	17 (.580)						
All-Time ACC Record				83-	97 (.461)						
NCAA Tournament Appearan	ces	11 (1989, '92, '93, '98, 2003, '04, '11, '12, '13, '15, '16)									
Last NCAA Tournament Oppo	onent	South Dakota State, 2016 (L, 74-71, First Round)									
WNIT Appearances			Six (1990,	[•] 99, 2002, [•] 06	, '10, '14)						
Last WNIT Opponent			Stetson, 2014	(L, 70-63, Firs	t Round)						
2015-16 Overall Record					24-9						
Home / Away / Neutral				13-3 /	8-3 / 3-3						
ACC Record / Finish				1	0-6 / 5th						
Letter Winners Returning / Letter Winners Retur	ost				10 / 1						
Starters Returning / Lost					4 /1						
Newcomers					4						
RETURNING STARTERS	CL	POS	PPG	RPG	APG						
Erykah Davenport	Jr.	F/C	6.2	5.2	0.4						
Keyona Hayes	RSr.	F	9.1	5.5	1.5						
Adrienne Motley	Sr.	G	15.7	3.6	2.5						
Jessica Thomas	Sr.	G	11.7	3.7	3.6						
KEY LOSSES		POS	PPG	RPG	APG						
Michelle Woods (graduation)		G	6.5	3.6	3.1						
RETURNING NUMBERS		AVG		PCT							
Points		64.2		.908							
Rebounds		36.1		.908							
Assists		12.5		.804							
Blocks		3.1		.904							
Steals		8.4		.866							
Starts		132 of 16	-	.800							
NEWCOMERS		POS	HT	CL							
Shaneese Bailey		G/F	5-9	RJr.							
Serena-Lynn Geldof		C	6-6	Fr.							
Sarah Mortensen		G/F	6-1	Fr.							
Neydja Petithomme (eligble aft	er first semeste	er) G	5-8	Jr.							

SEVEN STRAIGHT POSTSEASON BERTHS

Miami has now made the postseason in each of the last seven years, more than doubling the program's prior top streak of three. Below are the results from each of those tournaments, as well as the team's final record each season.

2009-10: WNIT Finals (22-14, 4-10 ACC)

2010-11: NCAA Tournament Second Round (28-5, 12-2 ACC) 2011-12: NCAA Tournament Second Round (26-6, 14-2 ACC) 2012-13: NCAA Tournament First Round (21-11, 11-7 ACC) 2013-14: WNIT First Round (16-15, 8-8 ACC) 2014-15: NCAA Tournament Second Round (20-13, 8-8 ACC) 2015-16: NCAA Tournament First Round (24-9, 10-6 ACC)

THE LAST TIME IT HAPPENED...

TEAM SCORING

Miami scored 100+ points An opponent scored 100+ points Miami scored 90-99 points An opponent scored 90-99 points Miami scored 80-89 points An opponent scored 80-89 points

MARGIN OF VICTORY

Miami won by 50+ points An opponent won by 50+ points Miami won by 40-49 points An opponent won by 40-49 points Miami won by 30-39 points An opponent won by 30-39 points

OVERTIME

Miami won in overtime Miami lost in overtime

RANKINGS

Miami defeated a ranked opponent Miami lost to a ranked opponent Miami defeated a top 11-15 opponent Miami lost to a top 11-15 opponent Miami defeated a top 6-10 opponent Miami lost to a top 6-10 opponent Miami defeated a top 5 opponent Miami lost to a top 5 opponent

POINTS

A UM player scored 40+ points An opponent scored 40+ points An opponent scored 30-39 points

REBOUNDS

A UM player had 20+ rebounds An opponent had 20+ rebounds 22 by Crystal Langhorne of Maryland (2/17/05) A UM player had 15-19 rebounds An opponent 15-19 rebounds 17 by Adut Bulgak of Florida State (2/8/15)

Assists

A UM player had 10+ assists An opponent had 10+ assists

STEALS.

A UM player had 5+ steals An opponent had 5+ steals

BLOCKED SHOTS A UM player had 5+ blocks An opponent had 5+ blocks

5 by Erykah Davenport at Loyola Chicago (11/21/15) 6 by Brianna Turner of Notre Dame (2/14/16)

ATHLETICS COMMUNICATIONS

Assistant Director of Communications (Women's Basketball) Alex Schwartz Cell 609-802-3674 Office 305-284-3249 Email alexschwartz@miami.edu Twitter @AlexJSchwartz Athletics Website HurricaneSports.com @CanesWBB | @MiamiHurricanes Twitter **Coach Meier Twitter** @CoachKatieMeier @CanesWBB | @Miami Hurricanes Instagram Facebook /CanesWBB | /MiamiHurricanes Mailing Address 5821 San Amaro Drive, Coral Gables, FL 3314

103 vs. Louisiana-Monroe (12/16/11) 111 by [1/1] Maryland (1/10/07) 95 vs. Illinois State (11/28/14) 90 by [3/3] Notre Dame (2/14/16) 83 at Clemson (1/10/16) 88 by [4/4] Baylor (12/19/15)

> 51 vs. Illinois State (11/28/14) 58 by [1/1] Maryland (1/10/07) 40 vs. North Florida (11/8/13) 40 by [5/5] Maryland (1/31/08) 34 at Clemson (1/10/16) 39 by [5/4] Duke (1/31/13)

67-56 (OT) vs. Virginia Tech (2/21/16) 72-67 (OT) vs. Florida State (3/6/14)

74-56 vs. [14/10] Florida State (3/4/16) 78-67 vs. [2/3] Notre Dame (3/5/16) 92-81 vs. [11/11] Rutgers (12/15/11) 70-67 at [12/12] Florida State (2/28/16) 74-56 vs. [14/10] Florida State (3/4/16) 79-51 vs. [10/10] Louisville (2/25/16) 78-63 vs. [4/4] Notre Dame (1/8/15) 78-67 vs. [2/3] Notre Dame (3/5/16)

42 by Renee Taylor at Houston (12/19/05) 43 by Monique Currie of Duke (2/19/06) A UM player scored 30-39 points 30 by Adrienne Motley vs. Washington (3/20/15) 37 by Ty Marshall of Georgia Tech (2/24/13)

> 21 by Tamara James vs. USF (11/22/02) 15 by Erykah Davenport vs. Duke (2/7/16)

10 by Riguna Williams at Cornell (12/21/09) 11 by Emily Pollock of Austin Peay (11/28/08)

5 by Adrienne Motley vs. Florida State (3/4/16) 5 by Kyley Simmons of Illinois (12/2/15)

@CANESWBB GAME ONE



HEAD COACH KATIE MEIER

12TH SEASON | DUKE, 1989 (B.A.) | DUKE, 1990 (M.A.)

Hometown: Wheaton, Ill. | Head Coach: Charlotte, 2001-05 | Miami, 2005-present

MEIER'S CAREER

Assistant Coach	
1993-94	UNC Asheville
1994-99	Tulane
Associate Head Coad	ch
1999-2001	Tulane
Head Coach	
2001-05	Charlotte
2005-pres.	Miami

EDUCATION

Wheaton Central High School, 1985 Duke University, 1989 B.A. English (Literature) Duke University, 1990 M.A. English (Teaching English)

NCAA APPEARANCES

2003 - Charlotte
2011 - Miami
2012 - Miami
2013 - Miami
2015 - Miami
2016 - Miami

WNIT APPEARANCES

2004 - Charlotte 2005 - Charlotte 2006 - Miami 2010 - Miami 2014 - Miami

PLAYING CAREER

Wheaton High School, 1981-85 Duke University, 1985-90 BBC Mini-Flat Waregern (Belgium), 1990-93

MISCELLANEOUS

ACC Rookie of the Year, 1986 GTE Academic All-American, 1988 First Team All-ACC, 1990 Kodak/WBCA District All-American, 1990 Duke Hall of Honor Inductee, 2002 ACC Tournament Legend, 2006 ACC Coach of the Year, 2011 AP National Coach of the Year, 2011 USA Basketball Coach of the Year, 2013

PERSONAL

Hometown: Wheaton, III.

Katie Meier completed her 11th season as the head coach of the Hurricanes' women's basketball program in 2015-16. A well-known and respected figure in women's basketball, Meier has worked tirelessly to put her mark on Miami's program and to build a winning tradition.

In 2015-16, Meier guided her team to a seventh consecutive postseason, a fifth trip to the NCAA Tournament in the last six years, and a sixth 20-plus win season in the last seven years, all extending program records. The Hurricanes finished with a 24-9 record to tie for the fifth-most wins in a single campaign in program history.

In January 2014, Meier was named a co-recipient of the 2013 USA Basketball National Coach of the Year award after leading the USA U19 team to a gold medal and perfect 9-0 record at the 2013 FIBA U19 World Championship.

All of her hard work was rewarded after the 2010-11 season when she was named the Associated Press National Coach of the Year - sharing the award with Connecticut's Geno Auriemma and Stanford's Tara VanDerveer.

That season, Meier led the Hurricanes into the NCAA tournament for the first time since 2004 and their win over Gardner-Webb in the first round was the first tournament win for Miami since 1993. The Canes entered the 2010-11 season with high internal expectations, but were picked eighth in the Preseason ACC Poll after a season in which they were the No. 12 seed in the ACC Tournament.

However, the Hurricanes exceeded all of the outside expectations and, at one point, won 17 straight games. They were a perfect 20-0 inside the BankUnited Center and finished 12-2 in ACC play - earning their first regular season conference title since joining the league in 2004. As a reward, Meier was named the ACC Coach of the Year and later would be selected as the WBCA/ RUSSELL ATHLETIC Region 2 Coach of the Year, as voted on by her peers.

Meier continued that success into the 2011-12 season, a year in which the Canes accomplished many firsts for the program. Miami defeated Maryland - the eventual ACC Tournament champ - twice during the regular season, the first when the Terrapins were ranked fifth in the nation. It was the first time in program history that the Hurricanes had defeated a top-five team. Later in the year, UM ascended to its highest ranking ever, also at No. 5.

The Hurricanes have proved to be formidable on the court in the BankUnited Center, as the 2011-12 season saw Miami go undefeated at home for the second consecutive season. Their 16-0 mark on the year pushed the Canes record home win streak to 40 straight games. Only Stanford ended the season with a longer active streak.

For her dedication to the University of Miami and the athletic department, Meier was signed to a two-year contract extension, securing the Wheaton, Ill., native through the 2017-18 season. Prior to the 2014-15 season, Meier received another extension, through the 2020-21 campaign, and donated \$75,000 back to the school to go towards women's athletics as well as challenged to community to contribute too.

Five people who have been assistants for Meier during her head coaching career have gone on to earn Division I head coaching positions: Lynn Bria (Stetson), Amanda Butler (Florida), Darrick Gibbs (North Florida), Carolyn Kieger (Marquette) and Stephanie McCormick (Western Carolina). Additionally, 17 of Meier's players at Miami have signed professional contracts after their college careers.

Through the 2015-16 season, Meier has a career record of 283-188, including a 207-143 mark at Miami.

A New Era

Hired April 19, 2005, Meier was appointed by then-Miami AD Paul Dee in front of national and local media, fans, alumni and support staff, signifying the beginning of a new era.

Following an unprecedented career as one of the greatest athletes to ever play in the Atlantic Coast Conference, Meier quickly established herself in the coaching ranks. Following an impressive four-year tenure as the head coach at Charlotte where she helped bring the 49er program into national prominence, Meier made it clear

MEIER'S CA	REER RECORD	S	
School	Years	Overall	Conference
Charlotte	2001-05	76-45	36-20
Miami	2005-pres.	207-143	79-87
Overall	15	283-188	115-107

that her goal was to make Miami one of the premier women's basketball programs in the country.

Creating a Winning Program

In her first season, Meier wasted little time in making the first steps towards those goals. After receiving little attention in the ACC preseason polls, the Hurricanes posted an impressive overall record of 17-13. They fought through a conference that would send nine teams to the postseason, including three to the NCAA Final Four. Miami finished with a sixth-place, 6-8 record in ACC play en route to earning a berth into the second round of the 2006 Women's National Invitation Tournament.

During the season, Miami posted wins over ranked teams such as No. 25 Mississippi, No. 21 Boston College and No. 25 Virginia Tech, and nearly knocked off then-No. 1 Duke in double overtime. The Hurricanes also recorded wins over two eventual conference champions in Hartford (America East) and Oakland (Mid-Continent). Under Meier's direction, in 2005-06, standout Tamara James produced one of the greatest seasons ever seen by a UM player, becoming the Miami's all-time leading scorer. James was selected with the eighth overall pick in the 2006 WNBA Draft by the Washington Mystics.

In Meier's second season in 2006-07, the Hurricanes got off to a strong start, winning seven of their first eight gamesincluding a 79-70 win over Indiana to claim the UM Thanksgiving Tournament title. On Dec. 1, Meier picked up her 100th career

victory as the Hurricanes defeated Jackson State, 77-50. However, with only eight healthy players to call upon by the start of the ACC schedule, Miami faced challenge after challenge competing in a league that ranked among the top-three strongest women's basketball conferences nationally and produced two of the NCAA Tournament's four No. 1 seeds in 2006-07. Renee Taylor emerged as the ACC's leading scorer--upholding Miami's streak of producing the league's leading scorer in all three years it had been a member. The All-ACC Second

Team selection set school records in single-game scoring with 42 points at Houston and becoming the 19th Hurricane to score at least 1,000 points--and just the sixth to do so in her first two seasons. In addition, transfer Maurita Reid emerged as a defensive threat, tying the school record with 10 steals versus Wake Forest and finishing among the ACC's leaders and NCAA's top 10 in steals per game.

The 2007-08 season, Meier's third with the Hurricanes, saw Maurita Reid continue her rise among the ACC elite. The senior was nothing short of impressive shooting beyond the arc and picking opponent's pockets. She hit four or more 3-pointers on 10 different occasions and finished the season with 110 steals, good for second in the conference and fifth in the NCAA. The Queens, N.Y. native led the team in points (15.3 ppg) and rebounding (5.6 rpg) and was named to the All-ACC Defensive Team.

With the No. 21-ranked incoming recruiting class, Meier and the Hurricanes saw significant improvement during the 2008-09 season. The freshman class was highlighted by McDonald's All-American Shenise Johnson - out of Henrietta, N.Y. - and Riguna Williams - from nearby Pahokee, Fla.

Johnson lived up to the hype, as she was the team leader on the season in points, rebounds, assists and steals. Under Meier's guidance, Johnson was named the ACC Rookie of the Week on three occasions and was named to the ACC All-Freshmen team as well as ACC Honorable Mention. The versatile guard/forward also led the U19 USA team to a gold medal finish in the 2009 World Championships in Bangkok, Thailand.

The 2009-10 season was one of the most successful in program history. Under Meier's vision, the Hurricanes advanced to the WNIT Championship game. Miami posted a 22-14 overall record - the first 20-win campaign since the 2002-03 season and just the eighth all-time in history.

In her sophomore season, Johnson was joined by a healthy Riquna Williams and the duo racked up accolades throughout the season. Johnson was named first team All-ACC, while Williams garnered second-team honors. The tandem led Miami to a 5-1 WNIT record - the deepest postseason run in team history - with both earning all-tournament honors along the way.

Following the 2009-10 campaign, then-Miami AD Kirby Hocutt announced that Meier signed a contract extension through 2015.

"We are excited about the tremendous progress our women's basketball team achieved this past season," said Hocutt. "Coach Meier continues to assemble a special group of talented young women at the University of Miami and we look forward to the future success of our program."

Miami's success proved to be immediate, as it earned a conference regular season title in 2010-11 and returned to the NCAA Tournament for the first time in seven seasons.

Johnson and Williams proved to be the All-America candidates that they were expect to come. In fact, Johnson was named to four different All-America squads, including the prestigious WBCA/ State Farm Coaches' All-America Team. She also earned AP, USBWA and Full Court Press honors and became the second player in program history to be named the conference player of the year (Frances Savage - BIG EAST - 1992). Johnson also garnered All-ACC Defensive Team honors for the

second straight season and was named to the ACC Tournament Team. Williams, along with Johnson, was named first team All-ACC and was the conference scoring champion, pouring in 21.7 points per game.

The duo combined for seven ACC Player of the Week accolades on the season as Williams took home the award on four occasions. No other team in the league was recognized more than twice for the weekly honor.

The season also saw the emergence of sophomore forward Morgan Stroman. The 6-foot-1, 2009 McDonald's All-American matched Johnson for the team lead with 11 doubledoubles on the season, as she scored 13.6 points and grabbed 8.2 rebounds per game. For her efforts she was named third team All-ACC.

Miami's success continued into the 2011-12 season. The Canes finished second in the conference standings with a record of 14-2 and were 26-6 overall. UM also defeated the eventual conference tournament champion - Maryland - both times they played in the regular season.

Seniors Shenise Johnson and Riquna Williams continued to live up to the hype of being the nation's top backcourt duo as they were second and third in the league in scoring and each were again named first team All-ACC. The accolade was the third straight honor for Johnson and the second for Williams. Johnson was also named to the All-ACC Defensive Team for the third consecutive season. Johnson earned a place on five different All-America teams, including the WBCA squad for the second straight year. Williams eanred AP All-America third team recognition in her final collegiate campaign as well.

Unfortunately, Morgan Stroman suffered a season-ending injury midway through the conference schedule, leaving a seemingly insurmountable void in the lineup. However, junior guard Stefanie Yderstrom stepped up to the occasion. The native of Sweden ended the season with more 3-pointers than any other player in the league as was rewarded with a Third Team All-ACC selection.

Miami once again advanced to the NCAA Tournament as a No. 3 seed. The Canes traveled to Spokane, Wash., and defeated the No. 14 seed, Idaho State in the first round, but fell to host Gonzaga in the second.

The Hurricanes went to a school record third straight NCAA Tournament in 2012-13, earning a No. 8 seed. Miami dropped its first round contest to ninth-seeded lowa, the host school, but picked up two top-10 wins during the season. Meier's Hurricanes defeated No. 6/7 Penn State and knocked off No. 5/4 Duke on senior day, marking the first win over a team in the top four of either poll in program history and the school's first win over the Blue Devils, who went 20-1 against ACC opponents that season, including winning the ACC Tournament. Stroman averaged 12.9 points and 8.8 rebounds, while Yderstrom posted 11.7 points per game, and both received First Team All-ACC honors.

After reaching the WNIT in 2014, Meier guided the Hurricanes back to the NCAA Tournament in 2015 and the 11th-seeded Hurricanes defeated No. 6 seed Washington in the first round, before dropping their second round matchup against third-seeded Iowa, the host school. The victory over the Huskies made Meier the first coach in program history to win an NCAA Tournament game in three different years.

Earlier in the 2014-15 season, Meier also led the Hurricanes to the program's first win over a team in the top four of the AP Poll. They defeated No. 4/4 Notre Dame, 78-63, the Fighting Irish's only loss in their first two years in the ACC. Sophomore guard Adrienne Motley scored 32 points in the game and went on to be named First Team All-ACC by both the Blue Ribbon Panel and the ACC Coaches after averaging 16.9 points on 49.2 percent shooting. Meier also earned her 250th career win during the season.

In 2015-16, Meier led Miami to a 24-9 record to tie for the fifth most wins in a season in program history. The Hurricanes defeated No. 14/10 Florida State, 74-56, to reach the ACC Tournament semifinals for the second time. Miami received a No. 5 seed the NCAA Tournament and made its fifth appearance in the field in the past six years.

The 2015-16 campaign also saw the Hurricanes beat both Duke and North Carolina in the same year for the first time. The victory at North Carolina was good for the 200th of Meier's tenure at Miami. Adrienne Motley was also tabbed as a consensus First Team All-ACC honoree for the second straight year, in addition to garnering WBCA All-America Team Honorable Mention recognition.

Establishing Her Legacy as a Player

Meier's success as a coach is a direct reflection of her playing career as a standout at Duke University. A four-year letter winner for the Blue Devils under head coach Debbie Leonard from 1986-90, Meier's name is scattered throughout the Duke record books.

She currently ranks among the school's all-time career leaders in scoring average (16.2 points per game), steals (232), free throws made (447) and free throws attempted (624). She is also listed among Duke's leaders in career points (1,761), field goals made (653), field goals attempted (1,283), assists (409) and rebounding average (6.1 rebounds per game).

Meier wasted no time making her mark at Duke, earning ACC Rookie of the Year and Basketball Yearbook Freshman All-America honors in 1986. Meier injured her knee in 1988 during her junior season and ultimately missed the entire 1988-89 campaign while recovering.

Meier returned to Duke for her senior season in 1990 without missing a beat, earning Kodak/WBCA District 2 All-America and All-ACC first team accolades while being named the Blue Devils' most valuable player.

In 2002, Meier was honored by Duke for her efforts as a player when she was named to the inaugural induction class in the Blue Devils' Hall of Honor. That same year Meier was named to the Atlantic Coast Conference's 50th Anniversary Team. In 2006, she was once again honored by the conference when she was named one of 12 ACC Tournament Legends at the 2006 ACC Women's Basketball Tournament.

Meier's success on the court was only outdone by her accomplishments in the classroom. She was named to the Dean's List from 1986-88. In 1988 she also earned GTE Academic All-America Second Team honors.

After receiving a bachelor's degree in English literature with cum laude honors in 1989, Meier went on to earn a master's degree in teaching English from Duke in 1990.

Following her career at Duke, Meier moved overseas to play three seasons with BBC Mini-Flat Waregem in Belgium from 1990-93. There, she helped lead her team to three First Division regular season titles and one Belgian Cup Championship. While in Belgium, Meier also spent time teaching classes of conversational English while coaching teams of 15- to 17-year-olds.

A native of Wheaton, Ill., Meier graduated from Wheaton Central High School in 1985 and in October 2009 was inducted into her high school's athletic hall of fame.

MEIER YEAR-BY-YEAR Overall Confe Year School W-L W-L

		Overall	Conte	erence	Post-
Year	School	W-L	W-L	Finish	Season
2001-02	Charlotte	16-13	7-7	t-7	
2002-03	Charlotte	21-9	12-2	1	NCAA 0-1
2003-04	Charlotte	17-14	8-6	7	WNIT 1-1
2004-05	Charlotte	22-9	9-5	t-5	WNIT 0-1
2005-06	Miami	17-13	6-8	6	WNIT 1-1
2006-07	Miami	11-19	2-12	11	
2007-08	Miami	9-21	2-12	12	
2008-09	Miami	13-17	2-12	t-10	
2009-10	Miami	22-14	4-10	t-10	WNIT 5-1
2010-11	Miami	28-5	12-2	t-1	NCAA 1-1
2011-12	Miami	26-6	14-2	2	NCAA 1-1
2012-13	Miami	21-11	11-7	t-4	NCAA 0-1
2013-14	Miami	16-15	8-8	8	WNIT 0-1
2014-15	Miami	20-13	8-8	8	NCAA 1-1
2015-16	Miami	24-9	10-6	t-5	NCAA 0-1
	Overall	283-188	115-10	07	10-11



SHANEESE BAILEY

at



Bailey Season / Career Highs

Career: 3*, vs. Western Kentucky, 2/26/15

Career: 5, at Long Beach State, 12/19/14

Season: N/A Career: 1*, at Middle Tennessee, 3/7/15

(Recorded at Florida Atlantic University)

Career: 29, vs. UAB, 1/8/15

Career: 17, vs. NJIT, 11/28/14

Points

Season: N/A

Rebounds

Assists Season: N/A

Steals Season: N/A

Season: N/A

Blocked Shots

Field Goals Made

Free Throws Made

Free Throw Attempts

Career: 12, at FIU, 1/4/15 Field Goal Attempts

Season: 21*, vs. UAB, 1/8/15 Career: 21*, vs. UAB, 1/8/15

Career: 10, at Marshall, 1/17/15

Season: N/A Career: 13, at Marshall, 1/17/15

3-Point Field Goals Made

Season: N/A Career: 2, vs. UAB, 1/8/15

Career: 4, vs. UAB, 1/8/15

Career: 37*, vs. UAB, 1/8/15

*Recorded more than once with most recent listed

3-Point Field Goal Attempts

Season: N/A

Season: N/A

Season: N/A

Minutes Season: N/A

REDSHIRT JUNIOR | GUARD/FORWARD | 5-9

Callahan, Fla. | Florida Atlantic | University Christian School

- One of four Floridians from the Orlando area and above to play for Katie Meier at Miami

- Had the highest single-game rebounding total at Florida Atlantic in of both her seasons there (15 as a freshman, 17 as a sophomore)

 Listed by Katie Meier as possibly the most athletic player she has ever coached

- Explosive, can make plays in the air and a versatile defender

As a Junior (2015-16): Transferred from Florida Atlantic University ... Sat out season due to NCAA transfer rules.

As a Sophomore at Florida Atlantic (2014-15): First Team All-C-USA ... C-USA Co-Player of the Week (12/1/14)

Played in 29 of 30 games with 28 starts and scored in double figures 25 times, including 16 games in a row ... Posted 15-plus points on 16 occasions and had a stretch of three straight games with 27-plus points ... Led the team in points per game (16.2), steals (34), field goal percentage (51.3), field goals made (175), free throws made (107) and free throws attempted (138) ... Ranked second on Florida Atlantic in rebounds per game (5.3), 3-point field goal percentage (min. 1 3PA per game,

									_	_
2016-12	,			2014-15 (at Florid	la Atlar	ntic)		2013-14 (at Florida A	tlanti	ic)
)pposition	Р	R	Α	Opposition	P	R	Α	Opposition P		·~ ,
t Kentucky	-	-	-	at UCF	10	5	1	at Akron 2	1	
s. Albany	-	-	-	at Bethune-Cookman	16	7	0	at Ohio State 4		
harlotte	-	-	-	Cleveland State	9	4	1	Florida Memorial 15	5	
it St. John's	-	-	-	Western Illinois	6		0	at Western Illinois 0		
Grambling State	-	-	-	NJIT	26	17	3	at Cleveland State 6		
ordham/Texas Tech	-	-	-	Northeastern	21		3	Georgia Southern 6		
t Ohio State	-	-	-	Webber International	17	3	2	Rhode Island 4		
Id Dominion	-	-	-	at Colorado State	11	5	1	UCF 9		
oyola Chicago	-	-	-	at Long Beach State	16	1	1	vs. Abilene Christian 5		
it FIU	-	-	-	vs. New Mexico State	12	12	0	at Texas Tech 0		
Coppin State	-	-	-	UNC-Wilmington	12	3	2	vs. Jacksonville 0		
TSU/Maine	-	-	-	at FIU	29	4	1	at UNC-Wilmington 3		
Iorida State	-	-	-	UAB	29	11	0	Bethune-Cookman 8		
t Pittsburgh	-	-	-	Middle Tennessee	27	7	0	at East Carolina 0		
it NC State	-	-	-	at Western Kentucky	14		1	Rice 11		
lotre Dame	-	-	-	at Marshall	16	5	1	FIU 5		
/irginia Tech	-	-	-	FIU	25	4	0	at Old Dominion 9		
t Louisville	-	-	-	Charlotte	10	6	1	at Louisiana Tech 0		
it Syracuse	-	-	-	Old Dominion	15		1	North Texas 11		
lorth Carolina	-	-	-	at UTEP	12	5	0	at FIU 14		
Boston College	-	-	-	at UTSA	9	2	0	UAB 4		
t Wake Forest	-	-	-	Louisiana Tech	24	3	2	at Tulsa 9		
it Florida State	-	-	-	Southern Miss	11	3	0	Tulane 2		
/irginia	-	-	-	at North Texas	17	5	1	Middle Tennessee 0		
lemson	-	-	-	at Rice	-	-	-	at Charlotte 4		
it Duke	-	-	-	Western Kentucky	19	4	3	Southern Miss 18		
t Virginia Tech	-	-	-	Marshall	19	7	1	at Marshall 13		
eorgia Tech	-	-	-	at UAB	13	3	2	at UTSA 7		
				at Middle Tennessee	5		0		2	
	_		-	vs. Louisiana Tech	19	3	1	vs. Marshall 11	7	1

35.3) and free throw percentage (77.5), as well as third in offensive rebounds (42) ...

Finished fifth in Conference USA in field goal percentage, seventh in scoring and seventh in free throw percentage, one of just two players in the top seven of all three categories ... Set a career high with 37 minutes played in the season opener at UCF (11/14) and scored 10 points ... Tallied 16 points and seven rebounds in a victory at Bethune–Cookman (11/16) ... Posted a double–double with 26 points on 11-of-21 shooting and a career-high 17 rebounds, the most by an Owl all season, against NJIT (11/28), while setting a career high with three assists ... Scored 21 points and tied her career high with three assists in a win over Northeastern (11/29) ... Logged 17 points on 7-of-11 shooting in only 15 minutes in a victory over Webber International (12/6) ... Netted 16 points on 7-of-9 shooting against Long Beach State (12/19) and set a career high with five steals ... Recorded a double-double against New Mexico State (12/20) with 12 points and 12 rebounds ... Poured in a career-high 29 points on a career-best 12 made field goals (12-of-18) in a victory at FIU (1/4) ... Matched her career highs in minutes (37) and points (29) on 11-of-21 shooting in a win against UAB (1/8) and also had 11 rebounds at Western Kentucky (1/15) ... Scored 16 points and seven rebounds against the free throw line at Marshall (1/17) ... Had 25 points on 11-of-16 shooting to go along with four steals in only 18 minutes in a win over FIU (1/24) ... Netted 15 points on 7-of-11 shooting and had seven rebounds in just 18 minutes against Old Dominion (1/31) ... Recorded 24 points on 9-of-17 shooting against Louisiana Tech (2/12) ... Posted 17 points and shot 7-of-10 at the free throw line at North Texas (2/19) ... Tallied 19 points, and a career-high tying three assists against Western Kentucky (2/26), while shooting 7-of-9 at the free throw line at North Texas (2/19) ... Tallied 19 points, and a career-high tying three assists against Western Kentucky (2/26), while shooting 7-of-9 at the free throw line at Louisiana Tech (2/12) ... Posted 17

As a Freshman at Florida Atlantic (2013-14): C-USA Freshman of the Week (3/3/14)

Played in all 30 games with five starts and scored double digits seven times, including in three of the final five games of the season ... Finished second on the team in field goal percentage (48.6), third in offensive rebounds (50), fourth in rebounds per game (3.6), fourth in free throws attempted (64) and fifth in free throws made (41) ... Made her college debut at Akron (11/8), scoring two points in five minutes ... Poured in 15 points on 6-of-9 shooting in just 15 minutes in a win over Florida Memorial (11/16), also recording her first career blocked shot ... Logged nine points, nine rebounds and a season-high four steals in a double overtime victory against UCF (12/13) ... Scored eight points in her first career start, a win over Bethune-Cookman (1/2) ... Started and posted 11 points in a win against Rice (1/11) ... Tallied 11 points in only 13 minutes in a victory over North Texas (1/25) ... Recorded her first career double-double with 14 points on 7-of-13 shooting and 10 rebounds at FIU (2/1) ... Scored a season-high 18 points on 6-of-9 shooting in just 20 minutes against Southern Miss (2/22), while also tying her season high with four steals and making the first 3-pointer of her career ... Played a season-high 24 minutes and logged a double-double with 13 points and a season-best 15 rebounds, the highest total by an Owl all season, in a win at Marshall (2/26), while also shooting 7-of-10 at the free throw line, both season highs ... Netted 11 points and pulled down seven rebounds in the first round of the C-USA Tournament against Marshall (3/11).

High School: Graduated from University Christian School ... Ranked among the top 250 prospects in her class by Collegiate Girls Basketball Report ... Listed as a three-star recruit by espnW HoopGurlz ... Scored over 1,000 points in her career ... Selected to the FABC/Source Hoops 3A All-State Team as a senior ... Named to the Florida Times-Union All-First Coast First Team as a senior, the second team as a junior and the third team as a sophomore and freshman ... Helped team to a 44-8 record over her final two seasons and won the district title both years ... Attended West Nassau High School as a freshman and led the 3A state classification in scoring ... Lettered in track and field all four years of high school and finished fourth in the 2A state high jump finals as a sophomore ... Earned a letter in volleyball as a freshman ... Member of the National Honor Society.

Personal: Full name is Shaneese Renae Bailey ... First name is pronounced Shuh-NEESE ... Born Sept. 15, 1994 ... Parents are Ken and Alma Bailey ... Mother is a physical education teacher ... Has an older sister, Shayla, and an older brother, Shannon ... Cousin of former NFL players Champ Bailey, a 12-time Pro Bowl selection, and Boss Bailey ... Majoring in communication studies ... Favorite athlete is Kobe Bryant because he will do whatever it takes to win ... Best sports memory is signing with Miami ... Chose Miami because of its atmosphere of both family and competition on the court and in the classroom ... Committed to Miami over Auburn, St. John's, USF and Temple.

CAREE	R ST	ATIS	STICS		Tota	I		3-P(oint		Free	Throw	s		Rebo	ounds								Scor	ing
Year	GP	GS	Min	Avg	FG	FGA	Pct	FG	FGA	Pct	FT	FTA	Pct	Off	Def	Tot	Avg	PF	FO	Ast	TO	Blk	Stl	Pts	Avg
2013-14*	30	5	421	14.0	70	144	.486	1	12	.083	41	64	.640	50	59	109	3.6	72	2	15	27	2	37	182	6.1
2014-15*	29	28	730	25.2	175	341	.513	12	34	.353	107	138	.775	42	112	154	5.3	80	2	29	59	1	34	469	16.2
2015-16	DN	D																							
TOTAL	59	33	1151	19.5	245	485	.505	13	46	.283	148	202	.733	92	171	263	4.6	152	4	44	86	3	71	651	11.0
* - at Flo	orida L	tlant	ic Hniv	prsitv																					



LAURA CORNELIUS



SOPHOMORE | GUARD | 5-8

Groningen, Netherlands | Caland Lyceum

- Shot 6-of-6 from 3-point range in her first-career ACC game (vs. NC State, 12/30/15), making her the first-ever Hurricane to connect on six long range shots in a game without a miss and the eighth (16th occurrence) with at least six threes in a game

- Verbally committed to Gonzaga as a class of 2014 prospect, but reopened her recruitment after a right knee injury

- True court leader who excels in the pick and roll game and possesses both elite court vision and basketball IQ

As a Freshman (2015-16): Played in all 33 games, logging doubledigit points in six of them ... Led the team in 3-point percentage (42.3) and finished third in 3-pointers made (47) ... Also tied for third on the team in assists (2.5) and ranked fifth in minutes (22.4) ... Posted the third-best 3-point percentage in a single season in program history ... Tied the school record with four 3-pointers made in an NCAA Tournament game ... Became the first Hurricane to make six 3-pointers in a game without a miss and was the eighth (16th occurrence) with at least a half-dozen 3-pointers in a contest ... Finished third in the ACC in 3-point percentage and also ranked third in conference-only games with a 43.6 percent clip ... Ranked

-17	р	R	A	2015-16 Opposition	Р	R
	-	-	-	Wright State	6	4
	-	-	-	Bethune-Cookman	6	1
	-		-	at Old Dominion	8	4
	-	-	-	at Lovola Chicago	5	0
	-	-	-	at Charlotte	2	1
h	-	-	-	Milwaukee	10	3
	-	-	-	La Salle	2	1
	-	-	-	Illinois	0	2
	-	-	-	Coppin State	3	2
	-	-	-	UMass Lowell	3	4
	-	-	-	vs. Baylor	7	1
	-	-	-	vs. Indiana	12	1
	-	-	-	FIU	6	1
	-	-	-	NC State	20	1
	-	-	-	at Virginia	7	4
	-	-	-	Pittsburgh	4	2
	-	-	-	at Clemson	17	1
	-	-	-	Wake Forest	0	3
	-	-	-	at North Carolina	13	8
	-	-	-	Florida State	0	2
	-	-	-	at Virginia Tech	3	2
	-	-	-	Syracuse	8	2
	-	-	-	at Boston College	6	0
	-	-	-	Duke	3	5
	-	-	-	at Georgia Tech	3	1
	-	-	-	at Notre Dame	0	2
	-	-	-	Virginia Tech	3	2
	-	-	-	Louisville	3	1
				at Florida State	3	1
				vs. Pittsburgh	4	2
				vs. Florida State	0	2
01	nte	ers	IN	vs. Notre Dame	2	1
L.		~~	<u> </u>	vs. South Dakota State	18	0

2016

Opposition at Kentucky vs. Albany Charlotte

at St. John's Grambling State Fordham/Texas Tech

at Ohio State Old Dominion Loyola Chicago at FIU

Coppin State ETSU/Maine Florida State at Pittsburgh

at NC State Notre Dame Virginia Tech

at Louisville

at Syracuse North Carolina Boston College

at Wake Forest at Florida State

at Virginia Tech Georgia Tech

Virginia

Clemson

at Duke

fourth among ACC freshmen in assists ... One of two ACC players to make six 3-pointers in game without a miss and the only one to do so in an ACC contest ... Made her Hurricane debut against Wright State (11/13), finishing with six points and four assists in 24 minutes

... Scored eight points and dished out a game-high five assists at Old Dominion (11/17) ... Logged her first doubledigit scoring game with 10 points against Milwaukee (11/27), shooting 4-of-4 from the floor and 2-of-2 at the stripe ... Tallied a co-game-high five assists to go along with two assists, her first-career multi-steal game, versus UMass Lowell (12/6) ... Scored 12 points in win over Indiana (12/20) ... In the first ACC game of her career, shot 6-of-6 from 3-point range and 2-of-2 at the line to tally a season-high 20 points in the victory against NC State (12/30) ... Posted five assists and a season-high three steals versus Pittsburgh (1/7) ... Poured in 17 points and shot 5-of-8 from 3-point range at Clemson (1/10) ... Filled the stat sheet in Miami's win at North Carolina (1/17), tallying 13 points, a team-best eight rebounds and a season- and game-high seven assists in a season-high 34 minutes ... Registered co-game-high five assists versus No. 10/10 Louisville (2/25) ... Scored 18 points on 7-of-11 shooting from the floor, including 4-of-6 from beyond the arc, in the NCAA Tournament against South Dakota State (3/19).

High School/Prior to Miami: Graduated from Caland Lyceum ... Played for CTO Amsterdam in Women's First Division in the Netherlands ... Averaged 15.8 points, 6.1 rebounds, 3.3 assists and 2.7 steals per game in 2013-14 ... Listed by ProspectsNation.com as a five-star prospect and the third-best international prospect in her class, including the top point guard ... Named to the Women's First Division All-Star Team in 2014 and helped her team reach the playoff semifinals ... Set the CTO Amsterdam career records for points, assists and steals, as well as ranked third in rebounds ... Named the Rookie of the Year in the Dutch Eredivisie in 2012-13 after posting 12.0 points, 4.3 rebounds, 4.0 assists and 1.6 steals per game ... Helped her team advance to the playoff semifinals that season ... Recorded 6.7 points, 3.3 rebounds, 2.8 assists and 1.0 steal per game in 2011-12 ... In July 2015, led the FIBA U19 World Championship in assists (6.7) and ranked fifth in average efficiency rating (18.1) ... Part of the first Dutch team regardless of age or gender to win a top-flight medal at a European Championship, earning bronze at

ruinta
Season: 20, vs. NC State, 12/30/15 Career: 20, vs. NC State, 12/30/15
Career: 20, vs. NC State, 12/30/15
ACC: 20, vs. NC State, 12/30/15
Rebounds
Season: 8, at North Carolina, 1/17/16
Career: 8, at North Carolina, 1/17/16
ACC: 8, at North Carolina, 1/17/16
Assists
Season: 7, at North Carolina, 1/17/16
Career: 7, at North Carolina, 1/17/16
ACC: 7, at North Carolina, 1/17/16
Steals
Season: 3, vs. Pittsburgh, 1/7/16
Career: 3, vs. Pittsburgh, 1/7/16
ACC: 3, vs. Pittsburgh, 1/7/16
Blocked Shots
Season: 1, at Georgia Tech, 2/11/16
Career: 1, at Georgia Tech, 2/11/16
ACC: 1, at Georgia Tech, 2/11/16
Field Goals Made
Season: 7, vs. South Dakota State, 3/19/16
Career: 7, vs. South Dakota State, 3/19/16
ACC: 6, vs. NC State, 12/30/15
Field Goal Attempts
Season: 11, vs. South Dakota State, 3/19/16
Career: 11, vs. South Dakota State, 3/19/16
ACC: 10, at North Carolina, 1/17/16
Free Throws Made
Season: 2*, vs. Syracuse, 2/1/16
Career: 2*, vs. Syracuse, 2/1/16
Career: 2*, vs. Syracuse, 2/1/16 ACC: 2*, vs. Syracuse, 2/1/16
Free Throw Attempts
Season: 2!*, vs. Pittsburgh, 3/3/16
Career: 2!*, vs. Pittsburgh, 3/3/16 ACC: 2*, at Florida State, 2/28/16
3-Point Field Goals Made
Season: 6, vs. NC State, 12/30/15
Career: 6, vs. NC State, 12/30/15
ACC: 6, vs. NC State, 12/30/15
3-Point Field Goal Attempts
Season: 8*, at North Carolina, 1/17/16 Career: 8*, at North Carolina, 1/17/16 ACC: 8*, at North Carolina, 1/17/16
Career: 8*, at North Carolina, 1/17/16
ACC: 8*, at North Carolina, 1/17/16
Minutes
Season: 34, at North Carolina, 1/17/16
Career: 34, at North Carolina, 1/17/16
ACC: 34, at North Carolina, 1/17/16
* Recorded more than once with most recent listed

Cornelius Season / Career Highs

Points

2

* Recorded more than once with most recent listed ! ACC Tournament game

the FIBA U20 European Championship in July 2015 ... Ranked eighth in the tournament in 3-point percentage (42.9) and ninth in assists (2.9) ... Averaged 11.4 points per game at the FIBA U19 World Championship in July 2013 ... Selected to the All-Star Five at the FIBA U18 European Championship Division A in July 2013 after finishing first in free throw percentage (85.2), seventh in 3-point percentage (40.0), eighth in field goal percentage (42.7) and ninth in assists (3.0) ... Also played in four other FIBA competitions from 2010-15, for a total of eight.

Personal: Full name is Laura Cornelius ... Born Feb. 8, 1996 ... Parents are Ernst-Jan Cornelius and Marie-Louise Cornelius-DeJonge ... Father is an agriculture official and mother works at a law firm ... Has a younger brother, Stefan ... Intends to major in public health ... Favorite athletes are Stephen Curry because of his shooting ability and great skills, and LeBron James because of his strong mentality and athleticism ... Best sports memory is winning the bronze medal at the 2015 U20 FIBA European Championship Division A ... Chose Miami because of its basketball program and high-level academics ... Committed to Miami over Duke, Gonzaga, Iowa State and Kansas State.

CAREE	R ST	ATIS	STICS		Tota			3-P(oint		Free	Throw	s		Rebo	ounds								Scoring
Year	GP	GS	Min	Avg	FG	FGA	Pct	FG	FGA	Pct	FT	FTA	Pct	Off	Def	Tot	Avg	PF	FO	Ast	TO	Blk	Stl	Pts Avg
2015-16	33	0	738	22.4	66	167	.395	47	111	.423	8	10	.800	14	53	67	2.0	55	1	84	56	1	23	187 5.7
TOTAL	33	0	738	22.4	66	167	.395	47	111	.423	8	10	.800	14	53	67	2.0	55	1	84	56	1	23	187 5.7



ERYKAH DAVENPORT



Davenport Season / Career Highs

Season: 12*, at Georgia Tech, 2/11/16

13, at Pittsburgh, 2/1/15

Career: 13, at Pittsburgh, 2/1/15

JUNIOR | FORWARD/CENTER | 6-2

2016-17

Opposition

at Kentucky vs. Albany Charlotte

at St. John's

Old Dominion

Loyola Chicago at FIU

Coppin State

ETSU/Maine

Florida State

at Pittsburgh

at NC State

Notre Dame

at Louisville

at Syracuse

North Carolina Boston College

at Wake Forest

at Florida State

at Virginia Tech Georgia Tech

Virginia Clemson at Duke

Virginia Tech

Grambling State Fordham/Texas Tech at Ohio State

Decatur, Ga. | Tucker

- First Hurricane freshman in the Meier era to record 13 rebounds in a game away from home, with Shenise Johnson (12 at FIU, 11/25/08) the only prior one with even 12

- One of three Hurricanes from the Atlanta area, along with Nigia Greene (Atlanta) and Keyona Hayes (Marietta)

Possesses tremendous athleticism, as well as quality composure and leadership

- Runs the floor well and has great speed

As a Sophomore (2015-16): Played in all 33 games, starting the first 11 contests and the final 10 for a total of 21 ... Scored in double figures seven times ... Lone Hurricane to tally five blocked shots in a game and tied for the most rebounds (15) and steals (five) on the team in a game all season ... Led Miami in defensive rebounds (3.6) and finished second in blocked shots (25) ... Ranked third on the team in field goal percentage (51.2) and rebounding (5.2) ... Fourth among Hurricanes in offensive rebounding (1.6) and free throws attempted (72), as well as fifth in steals (31) ... Averaged 6.2 points, scoring a total of 203

points on the season ... Made her first-career start in the season opener against Wright State (11/13) ... Nearly recorded a double-double with 10 points on 5-of-6 shooting and a co-game-high nine rebounds at Old Dominion (11/17) ... Led the Hurricanes in rebounding for the second game in a row with nine at Loyola

Chicago (11/21) ... Scored 12 points, recorded four steals and blocked two shots versus La Salle (11/29) ... Recorded double-digit points in back-to-back games for the first time in her career with 10 against both Coppin State (12/4) and UMass Lowell (12/6) ... Posted 11 points in Miami's victory over FIU (12/22) ... Tallied 12 points at Clemson (1/10) ... Finished with nine points and a co-team-high seven boards at Virginia Tech (1/28) ... Led all players with eight rebounds against eventual NCAA runner-up Syracuse (2/1) ... Scored eight points and grabbed a game-high nine rebounds versus Boston College (2/4) ... Set a career best with a game-high 15 rebounds in the Hurricanes' victory over Duke (2/7), marking her fourth straight game with at least seven boards ... Logged 12 points on 5-of-7 shooting blocked a pair of shots in her first-career game in her home state when Miami won at Georgia Tech (2/11) ... Tied for the team lead with seven rebounds against Virginia Tech (2/21) ... Registered nine points, seven rebounds, a game- and career-high five steals and two blocks at No. 12/12 Florida State (2/28).

As a Freshman (2014-15): Played in all 33 games, twice scored double figures and finished second on Miami with 18 blocks ... Ranked fifth on the team with 121 rebounds on the season and had the most boards of any Hurricane in a single game with 13 in the first round of the NCAA Tournament ... Had six points, two rebounds and one block in her Hurricane debut against Oakland (11/14) ... Recorded a block in each of the first five games of her career ... Set then-career bests in points (nine), rebounds (five), field goals (four) and field goal attempts (six) in the win over Jacksonville (12/6), with her five boards tying for the team lead ... Recorded multiple blocks for the first time in her career in Miami's win over Boston College (1/4) ... Set a season high with three steals at Virginia Tech (1/11) and also had five rebounds ... Set a then-career best with a team-high seven rebounds and also played a season-high 24 minutes at No. 16/14 Duke (1/18) ... Set a new career high in rebounds for the second consecutive game, this time grabbing nine to tie for the game's top mark in the win over Virginia (1/21) ... Recorded a season-high 13 points and pulled down eight rebounds, including a career-high six on the offensive end, at Pittsburgh (2/1), while also equaling her career best with two blocks ... Had seven rebounds in the win over Virginia Tech (2/5), the fourth time in a five-game stretch she had seven-plus boards ... Posted eight points and a season-high-tying three steals in the victory at No. 23/22 Syracuse (2/12) ... Scored in double figures for

			2015-16				2014-15			
p	R	Α	Opposition	Р	R	Α	Opposition 2014 13	Ρ	R	
-	-	-	Wright State	2	4	0	Oakland	6	2	Ī
-	-	-	Bethune-Cookman	6	6	1	at Middle Tennessee	0	2	
-	-	-	at Old Dominion	10	9	0	North Florida	2	4	
-	-	-	at Loyola Chicago	6	9	2	Arizona State	4	2	
-	-	-	at Charlotte	3	4	0	Illinois State	5	2	
-	-	-	Milwaukee	8	6	0	Tulsa	0	0	
-	-	-	La Salle	12	3	1	Wisconsin	0	2	
-	-	-	Illinois	6	1	0	Jacksonville	9	5	
-	-	-	Coppin State	10	7	0	Coppin State	5	5	
-	-	-	UMass Lowell	10	5	0	vs. UCLA	4	4	
-	-	-	vs. Baylor	2	2	0	at Tulane	4	0	
-	-	-	vs. Indiana	2	5	0	Florida A&M	1	5	
-	-	-	FIU	11	4	1	LSU	0	1	
-	-	-	NC State	0	5	0	Boston College	7	4	
-	-	-	at Virginia	9	5	0	Notre Dame	0	0	
-	-	-	Pittsburgh	6	4	1	at Virginia Tech	2	5	
-	-	-	at Clemson	12	4	0	Clemson	2	2	
-	-	-	Wake Forest	2	2	0	at Duke	4	7	
-	-	-	at North Carolina	4	5	1	Virginia	3	9	
-	-	-	Florida State	2	2	2	at Louisville	0	2	
-	-	-	at Virginia Tech	9	7	0	at Pittsburgh	13	8	
-	-	-	Syracuse	2	8	0	Virginia Tech	5	7	
-	-	-	at Boston College	8	9	1	at Florida State	2	3	
-	-	-	Duke	6	15	1	at Syracuse	8	5	
-	-	-	at Georgia Tech	12	4	0	Georgia Tech	0	3	
-	-	-	at Notre Dame	4	2	0	at NC State	4	3	
-	-	-	Virginia Tech	5	7	2	North Carolina	10	3	
-	-	-	Louisville	7	2	0	at Wake Forest	4	2	
			at Florida State	9	7	0	Florida State	5	3	
			vs. Pittsburgh	6	5	1	vs. Virginia	0	2	
ลเ	gaiı	nst	vs. Florida State	4	8	0	vs. Notre Dame	1	3	
			vs. Notre Dame	8	4	0	vs. Washington	6	13	
ווו	5-	01-	vs. South Dakota State	0	2	0	at Iowa	0	3	

0

Points

ACC:

Rebounds

Season: 15, vs. Duke, 2/7/16 Career: 15, vs. Duke, 2/7/16 15, vs. Duke, 2/7/16 ACC: Assists Season: 2*, vs. Virginia Tech, 2/21/16 Career: 2*, vs. Virginia Tech, 2/21/16 2*, vs. Virginia Tech, 2/21/16 ACC Steals Season: 5, at Florida State, 2/28/16 Career: 5, at Florida State, 2/28/16 ACC: 5, at Florida State, 2/28/16 , at Florida State, 2/28/16 Blocked Shots Season: 5, at Loyola Chicago, 11/21/15 Career: 5, at Loyola Chicago, 11/21/15 ACC: 2*, at Florida State, 2/28/16 Field Goals Made Season: 5*, at Georgia Tech, 2/11/16 Career: 6, at Pittsburgh, 2/1/15 6, at Pittsburgh, 2/1/15 ACC Field Goal Attempts Season: 10, vs. UMass Lowell, 12/6/15 Career: 10*, vs. UMass Lowell, 12/6/15 10, at Pittsburgh, 2/1/15 Free Throws Made Season: 6, vs. Pittsburgh, 1/7/16 Career: 6, vs. Pittsburgh, 1/7/16 6, vs. Pittsburgh, 1/7/16 ACC: Free Throw Attempts Season: 8, vs. Pittsburgh, 1/7/16 Career: 8, vs. Pittsburgh, 1/7/16 8, vs. Pittsburgh, 1/7/16 **3-Point Field Goals Made** Season: N/A Career: N/A ACC N/A **3-Point Field Goal Attempts** Season: 1, vs. Virginia Tech, 2/21/16 Career: 1, vs. Virginia Tech, 2/21/16 ∆CC· 1, vs. Virginia Tech, 2/21/16 Minutes Season: 30, at Florida State, 2/28/16 Career: 30, at Florida State, 2/28/16 30, at Florida State, 2/28/16 ACC

* Recorded more than once with most recent listed

the second time in her career with 10 points against No. 17/14 North Carolina (2/22), giving her 100 points as a Hurricane ... Led all players with a season-high 13 rebounds in the win over No. 6 seed Washington (3/20) in the first round of the NCAA Tournament, with the 13 boards placing her tied for seventh in program history in NCAA Tournament action, her five offensive rebounds tied for eighth and eight defensive boards tied for sixth ... Became the eighth player in program history with a block in multiple NCAA Tournament games when she recorded one in the second round against third-seeded lowa (3/22).

High School: Graduated from Tucker High School ... Averaged 15.0 points, 10.0 rebounds, 6.0 assists and 4.0 steals per game as a senior, leading her team in scoring, rebounding and steals ... Ranked as a three-star prospect and top-25 forward recruit by ESPN HoopGurlz ... Selected as the 5A Georgia Player of the Year as a senior ... Team captain and team MVP as both a junior and senior ... Won the first state title in school history as a senior, finishing the season with a 27-4 record ... Averaged 16 points and nine rebounds as a junior ... Named all-state as a sophomore and junior ... Received a varsity letter in basketball all four years of high school ... Played on the volleyball team as a junior and senior ... Junior class president ... Graduated with honors distinction ... Member of the Beta Club ... Part of the Cupcake Kids, a volunteer organization ... High school prom queen ... Notable Tucker alumni in athletics include Dwayne Harris of the New York Giants and former NBA player MarShon Brooks, who now plays in China.

Personal: Full name is Erykah Joyn'e Davenport ... First name is pronounced like Erica ... Nickname is "E" ... Born July 24, 1996 ... Mother is Quovadis Davenport ... Has an older brother, Erus ... Majoring in broadcast journalism ... Enjoys singing and taking pictures ... Favorite athlete is Érika de Souza of the Atlanta Dream.

CAREE	R ST/	ATIS	STICS		Tota			3-P(oint		Free	Throw	s		Rebo	ounds								Scorii	ng
Year	GP	GS	Min	Avg	FG	FGA	Pct	FG	FGA	Pct	FT	FTA	Pct	Off	Def	Tot	Avg	PF	FO	Ast	TO	Blk	Stl	Pts /	Avg
2014-15	33	0	409	12.4	50	114	.439	0	0	.000	16	37	.432	47	74	121	3.7	76	2	4	48	18	21	116 .	3.5
2015-16	33	21	591	17.9	83	162	.512	0	1	.000	37	72	.514	53	119	172	5.2	80	3	14	53	25	31	203	6.2
TOTAL	66	21	1000	15.2	133	276	.482	0	1	.000	53	109	.486	100	193	293	4.4	156	5	18	101	43	52	319 4	4.8



SERENA-LYNN GELDOF



FRESHMAN | CENTER | 6-6

Ostend, Belgium | KA Redingenhof Leuven

- Tallest player Miami has signed out of high school under Katie Meier
- Joins fellow 6-foot-6 center Shawnice "Pepper" Wilson as the two tallest Hurricanes to play for Meier
- Highly-skilled post player with great fluidity and dexterity for her size, allowing her to play in Miami's system
- A player whose potential and development the staff is excited about

High School/Prior to Miami: Graduated from KA Redingenhof Leuven ... Ranked by ProspectsNation.com as a four-star recruit and the No. 18 international player in her class, including fifth among post players ... Averaged 8.1 points and 8.3 rebounds per game at the U20 FIBA European Championship Division A in July 2016 ... Tallied 10.2 points, 8.1 rebounds and 2.1 blocks per contest at the FIBA U18 European Championship Division A in August 2015 ... Led all players in the event in blocks per game and single-game blocks (five), plus ranked ninth in defensive rebounds per contest (5.9) ... Notched 8.7 points and 6.1 rebounds a game at the FIBA U19 World Championship in July 2015 ... Averaged 10.8 points, 6.8 rebounds and 3.8 blocks an outing at the FIBA U16 European Championship Division A in July 2013 ... Logged two double-doubles in the tournament, led all players in blocks per game and single-game blocks (10), as well as finished fourth in field goal percentage (45.7) ... Also played in three other FIBA tournaments with Belgium from 2012-16 for a total of seven ... Participated in the EuroCup with the Lotto Young Cats in both 2014 and 2015 ... Soccer player Dries Mertens of the Belgian Men's National Team and former Alabama men's basketball player Retin Obasohan also attended KA Redingenhof Leuven.

Personal: Full name is Serena-Lynn Petra G Geldof ... The "G" in her middle name is for her godfather, whose name is Guy ... Goes by Serena ... Born March 2, 1997 ... Parents are Paul Covemaecker and Sandra Geldof ... Father is a mechanist and mother is a physiotherapist ... Has an older stepbrother, Vic ... Intends to major in forensic science ... Career goal is to be a forensic scientist for the police ... Enjoys swimming, lifeguarding and reading ... Favorite athletes are Ann Wauters and Emma Meesseman because they are Belgian centers who played in the WNBA ... Best sports memory is winning a tournament in Vienna ... Chose Miami because of the coaching staff, the vibe of the team and Katie Meier's familiarity with playing overseas ... Committed to Miami over Illinois.



NIGIA GREENE



SENIOR | GUARD | 5-10

Opposition

at Kentucky

vs. Albany Charlotte at St. John's

Grambling State Fordham/Texas Tech at Ohio State Old Dominion

Loyola Chicago at FIU

Coppin State

ETSU/Maine

Florida State at Pittsburgh

at NC State

Notre Dame

Virginia Tech at Louisville

at Svracuse North Carolina Boston College

at Wake Forest at Florida State

at Virginia Tech Georgia Tech

Virginia

Clemson at Duke

2016

Atlanta, Ga. | St. Francis

- Spent one year, 2011-12, as a high school teammate of fellow Hurricane Keyona Haves

As a freshman, one of her two ACC contests with double-digit points and three of her season highs came in her first-career game against her hometown school, Georgia Tech

Taken on the role as a tough on-ball defender

- Combo guard with a good 3-point shot

As a Junior (2015-16): Played in 16 games, missing 14 contests due to a right knee injury ... Averaged 10.3 minutes and 2.9 points per game ... Turned the ball over only seven times ... Made both of her free throw attempts in the B1G/ACC Challenge win over Illinois (12/2) ... Scored a season-

high 10 points in a co-season-high 17 minutes against UMass Lowell (12/6), connecting on two 3-pointers and tallying two

steals in the victory ... Tallied eight points, including connecting on a pair of 3-pointers, and two steals in her return from injury at third-ranked Notre Dame (2/14) ... Made two 3-pointers versus Virginia Tech (2/21) ... Tied her season best with 17 minutes of court time against No. 10/10 Louisville (2/25) ... Dished out a career-high-tying two assists in Miami's ACC Tournament win over Pittsburgh (3/3).

As a Sophomore (2014-15): Played in all 33 games with four starts and scored in double digits seven times ... Shot 81.8 percent (18-of-22) from the free throw line, the best mark of any Hurricane, and also finished third on the team in total steals (35) ... Scored eight points and shot 2-of-3 from 3-point range in her Miami debut against Oakland (11/14) ... Scored 10 points in her first-career road game at Middle Tennessee (11/17) ... Posted seven points in the first start of her career in Miami's win over North Florida (11/21) ... Tied for the team lead with a career-high 16 points against Illinois State (11/28) and also posted multiple steals for third straight game, leading or sharing the team lead each time ... Had 12 points in the Hurricanes' win over Jacksonville (12/6) ... Scored a game-high 11 points against Coppin State (12/13). giving her double digits for the fourth time in her first nine career games ... Had eight points and hit two 3-pointers in Miami's win over UCLA (12/18) ... Posted 14 points and set career highs in made 3-pointers (three) and minutes played (27) against Florida A&M (12/28) ... Recorded 12 points, the second-most on the team, in a victory at Virginia Tech (1/11) ... Scored 11 points, tied a career best with a team-high three steals and set career highs in free throws made (three) and attempted (four) against Georgia Tech (2/15).

j-17					2015-16				2014-15		
	Р	R	_ <u>A</u>		Opposition	Р	R	_ <u>A</u>	Opposition	Р	R
	-	-	-		Wright State	-	-	-	Oakland	8	1
	-	-	-		Bethune-Cookman	-	-	-	at Middle Tennessee	10	3
	-	-	-		at Old Dominion	-	-	-	North Florida	7	2
	-	-	-		at Loyola Chicago	3	1	0	Arizona State	0	1
	-	-	-		at Charlotte	3	0	1	Illinois State	16	2
:h	-	-	-		Milwaukee	3	1	0	Tulsa	3	2
	-	-	-		La Salle	5	1	0	Wisconsin	3	0
	-	-	-		Illinois	2	1	1	Jacksonville	12	1
	-	-	-		Coppin State	3	2	0	Coppin State	11	3
	-	-	-		UMass Lowell	10	1	1	vs. UCLA	8	1
	-	-	-		vs. Baylor	0	2	0	at Tulane	0	0
	-	-	-		vs. Indiana	-	-	-	Florida A&M	14	3
	-	-	-		FIU	-	-	-	LSU	7	1
	-	-	-		NC State	-	-	-	Boston College	2	3
	-	-	-		at Virginia	-	-	-	Notre Dame	2	0
	-	-	-		Pittsburgh	-	-	-	at Virginia Tech	12	2
	-	-	-		at Clemson	-	-	-	Clemson	4	3
	-	-	-		Wake Forest	-	-	-	at Duke	6	0
	-	-	-		at North Carolina	-	-	-	Virginia	7	0
	-	-	-		Florida State	-	-	-	at Louisville	0	1
	-	-	-		at Virginia Tech	-	-	-	at Pittsburgh	0	0
	-	-	-		Syracuse	-	-	-	Virginia Tech	0	1
	-	-	-		at Boston College	-	-	-	at Florida State	2	0
	-	-	-		Duke	-	-	-	at Syracuse	5	4
	-	-	-		at Georgia Tech	-	-	-	Georgia Tech	11	2
	-	-	-		at Notre Dame	8	0	1	at NC State	0	0
	-	-	-		Virginia Tech	6	1	0	North Carolina	0	0
	-	-	-		Louisville	0	0	0	at Wake Forest	4	1
					at Florida State	3	0	0	Florida State	4	2
					vs. Pittsburgh	0	0	2	vs. Virginia	4	3
					vs. Florida State	0	0	0	vs. Notre Dame	2	2
					vs. Notre Dame	0	0	0	vs. Washington	0	0
st	U	Ma	SS	5	vs. South Dakota State	0	0	0	at lowa	3	2

Points Season: 10, vs. UMass Lowell, 12/6/15 Career: 16, vs. Illinois State, 11/28/14 ACC 12, at Virginia Tech, 1/11/15 Rebounds Season: 2, vs. Coppin State, 12/4/15 Career: 4, at Syracuse, 2/12/15 ACC 4, at Syracuse, 2/12/15 Assists Season: 2!, vs. Pittsburgh, 3/3/16 Career: 2!*, vs. Pittsburgh, 3/3/16 1*, at Notre Dame, 2/14/16 ACC Steals Season: 2*, at Notre Dame, 2/14/16 Career: 3*, vs. Georgia Tech, 2/15/15 ACC: 3, vs. G Blocked Shots , vs. Georgia Tech, 2/15/15 Season: N/A Career: N/A ACC: N/A Field Goals Made Season: 4, vs. UMass Lowell, 12/6/15 Career: 6, vs. Illinois State, 11/28/14 ACC: 4, at Virginia Tech, 1/11/15 **Field Goal Attempts** Season: 10, vs. UMass Lowell, 12/6/15 Career: 15, vs. Illinois State, 11/28/14 8, vs. Boston College, 1/4/15 ACC: Free Throws Made Season: 2, vs. Illinois, 12/2/15 Career: 3, vs. Georgia Tech, 2/15/15 ACC: 3, vs. Georgia Tech, 2/15/15 Free Throw Attempts Season: 4, vs. Milwaukee, 11/27/15 Career: 4*, vs. Milwaukee, 11/27/15 4, vs. Georgia Tech, 2/15/15 ACC: **3-Point Field Goals Made** Season: 2*, vs. Virginia Tech, 2/21/16 Career: 3, vs. Florida A&M, 12/28/14 vs. Virginia Tech, 2/21/16 ACC **3-Point Field Goal Attempts** Season: 7, vs. Coppin State, 12/4/15 Career: 8, vs. Coppin State, 12/13/14 ACC 6, at Duke, 1/18/15 Minutes Season: 18, vs. Coppin State, 12/4/15 Career: 27, vs. Florida A&M, 12/28/14 ACC: 23. at Virginia Tech. 1/11/15

Greene Season / Career Highs

0

2 0

0 0

0

3 2

* Recorded more than once with most recent listed ! ACC Tournament game

As a Freshman (2013-14): Missed season due to right knee injury.

High School: Graduated from St. Francis High School ... Ranked No. 41 overall in the nation and eighth at position according to ESPN HoopGurlz ... Averaged 18.0 points per game while leading St. Francis to a 25-6 record ... Played for Peak Performance National ... Named to North Fulton All-Metro Honorable Mention ... As a sophomore was named Georgia All-State Class A Second Team.

Personal: Full name is Nigia Greene ... First name is pronounced Nye-ZHEE-Uh ... Goes by Gia ... Born on Oct. 5, 1994, in Chesapeake, Va. ... Majoring in electronic media ... Hobbies include shopping and listening to music ... Daughter of Shikena Greene.

CAREE Year			STICS Min	Avg	Tota FG		Pct	3-Po FG	oint FGA	Pct	Free FT	Throw FTA	s Pct	Off		ounds Tot	Avg	PF	FO	Ast	то	Blk	Stl	Scor Pts	-
2013-14	DN)																							
2014-15	33	4	497	15.1	60	155	.387	29	103	.282	18	22	.818	12	34	46	1.4	24	0	14	27	0	35	167	5.1
2015-16	16	0	164	10.3	16	56	.286	11	38	.289	3	6	.500	1	9	10	0.6	3	0	6	7	0	9	46	2.9
TOTAL	49	4	661	13.5	76	211	.360	40	141	.284	21	28	.750	13	43	56	1.1	27	0	20	34	0	44	213	4.3



KEYANNA HARRIS



JUNIOR | FORWARD | 6-0

Riviera Beach, Fla. | William T. Dwyer

<u>Opposition</u> at Kentucky

vs. Albany

Charlotte

at St. John'

Grambling S Fordham/Te

at Ohio Stati Old Dominic

Loyola Chica at FIU

Coppin State ETSU/Maine

Florida State at Pittsburg

at NC State Notre Dame

Virginia Tech at Louisville at Syracuse

North Caroli Boston Colle at Wake Fore at Florida Sta

Virginia

Clemson

at Duke

at Virginia Te Georgia Tecl

- Went to high school with Gage Batten, a fullback on the Miami football team High energy player who excels in pressing situations

- Really active and makes hustle plays

As a Sophomore (2015-16): Played in 32 of 33 games ... Averaged 2.9 points and 1.9 rebounds ... Tallied 22 steals ... Shot 26-of-39 at the free throw line ... Ranked fourth on the team in free throw percentage (min. 1 FTA per game, 66.7) ... Recorded her first double-digit scoring game with 10 points on a career-high five made field goals at Charlotte (11/23)... Set a career best with five rebounds against Milwaukee (11/27) ... Posted 10 points for the second time in her career a win against Coppin State (12/4), while

also matching her career best with five rebounds and shooting VS. Note Dame 4 1 0 VS. South Dakota State 6 3 1 4-of-5 at the stripe... Scored eight points against UMass Lowell (12/6) ... Logged a career-high and co-game-high four assists

in a career-best 21 minutes the Hurricanes' victory over FIU (12/22) and also shot 4-of-4 at the line ... Posted three steals in a game for the first time against No. 10/10 Louisville (2/25), while also setting a career high with six free throws attempted ... Scored six points in Miami's NCAA Tournament game versus South Dakota State (3/19).

As a Freshman (2014-15): Played in 23 games and finished the season with 25 points, 15 rebounds, 14 steals and eight assists ... Connected on 8-of-11 free throws in her first season at Miami ... Made her Hurricane debut against Oakland (11/14), recording two steals ... Posted the first points, rebound and assist of her career in the win over North Florida (11/21) ... Set several season highs against Illinois State (11/28), including minutes (17), points (nine), assists (three), field goals made (four) and field goal attempts (five), as well recorded her first block and made 3-pointer ... Scored her first career points in ACC play at No. 9/8 Florida State (2/8) ... Scored five points, the second-most of her season, to help Miami to a win at No. 23/22 Syracuse (2/12) ... Had three assists at Wake Forest (2/26), tying for the team lead and matching her season high, while also setting season bests in free throws made (three) and attempted (three).

High School: Graduated from William T. Dwyer High School ... Averaged 20.4 points, 9.3 rebounds, 4.1 assists and 5.3 steals as a senior ... Ranked as a three-star prospect and a top-25 forward recruit by ESPN HoopGurlz ... McDonald's All-American Game nominee ... Named the Palm Beach Post Large Schools Player of the Year as a junior, as well as the Sun Sentinel 8A Player of the Year ... Palm Beach County

2016-17				2015-				2014-15	
	Р	R	A	<u>Opposition</u>	<u>Р</u> 4	R	<u>A</u>	Opposition	P 0
	-	-	-	Wright State		1	2	Oakland	
	-	-	-	Bethune-Cookman	0	1		at Middle Tennessee	0
	-	-	-	at Old Dominion	2	1	1	North Florida	2
	-	-	-	at Loyola Chicago	2	2	0	Arizona State	-
State	-	-	-	at Charlotte	10	3	0	Illinois State	9
exas Tech	-	-	-	Milwaukee	4	5	0	Tulsa	0
e	-	-	-	La Salle	3	2	0	Wisconsin	0
on	-	-	-	Illinois	0	0	0	Jacksonville	2
ago	-	-	-	Coppin State	10	5	1	Coppin State	2
	-	-	-	UMass Lowell	8	2	2	vs. UCLA	-
e	-	-	-	vs. Baylor	0	0	0	at Tulane	0
2	-	-	-	vs. Indiana	2	0	0	Florida A&M	0
e	-	-	-	FIU	4	4	4	LSU	-
h	-	-	-	NC State	2	2	1	Boston College	0
	-	-	-	at Virginia	0	2	1	Notre Dame	-
2	-	-	-	Pittsburgh	5	4	0	at Virginia Tech	0
h	-	-	-	at Clemson	0	3	2	Clemson	0
	-	-	-	Wake Forest	0	1	0	at Duke	0
	-	-	-	at North Carolina	5	2	0	Virginia	0
ina	-	-	-	Florida State	1	0	2	at Louisville	-
ege	-	-	-	at Virginia Tech	3	0	0	at Pittsburgh	0
rest	-	-	-	Syracuse	2	3	0	Virginia Tech	0
ate	-	-	-	at Boston College	2	2	1	at Florida State	2
	-	-	-	Duke	0	3	0	at Syracuse	5
	-	-	-	at Georgia Tech	2	1	1	Georgia Tech	0
	-	-	-	at Notre Dame	3	1	0	at NC State	0
ech	-	-	-	Virginia Tech	2	1	0	North Carolina	-
h	-	-	-	Louisville	5	4	0	at Wake Forest	3
				at Florida State	-	-	-	Florida State	0
				vs. Pittsburgh	2	1	0	vs. Virginia	-
				vs. Florida State	0	2	0	vs. Notre Dame	-
ا م م		- L:		vs. Notre Dame	4	1	0	vs. Washington	
and sh	10(DTI	no	vs. South Dakota Sta	ate 6	3	1	at Iowa	-

Career: 10*, vs. Coppin State, 12/4/15 5*, vs. Louisville, 2/25/16 ACC: Rebounds Season: 5*, vs. Coppin State, 12/4/15 Career: 5*, vs. Coppin State, 12/4/15 4*, vs. Louisville, 2/25/16 ACC: Assists Season: 4, vs. FIU, 12/22/15 Career: 4, vs. FIU, 12/22/15 ACC: 3*, at Wake Forest, 2/26/15 Steals Season: 3, vs. Louisville, 2/25/16 Career: 3, vs. Louisville, 2/25/16 ACC: 3, vs. Louisville, 2/25/16 **Blocked Shots** Season: 2!, vs. Notre Dame, 3/5/16 Career: 2!, vs. Notre Dame, 3/5/16 ACC: 1*, at Boston College, 2/4/16 Field Goals Made Season: 5, at Charlotte, 11/23/15 Career: 5, at Charlotte, 11/23/15 ACC: 2*, at North Carolina, 1/17/16 Field Goal Attempts Season: 6*, vs. UMass Lowell, 12/6/15 Career: 6*, vs. UMass Lowell, 12/6/15 ACC: 5*, at Boston College, 2/4/16 Free Throws Made Season: 4*, vs. FIU, 12/22/15 Career: 4*, vs. FIU, 12/22/15 ACC: 3*, vs. Louisville, 2/25/16 Free Throw Attempts Season: 6, vs. Louisville, 2/25/16 Career: 6, vs. Louisville, 2/25/16 6, vs. Louisville, 2/25/16 ACC: **3-Point Field Goals Made** Season: 1, at North Carolina, 1/17/16 Career: 1*, at North Carolina, 1/17/16 1, at North Carolina, 1/17/16 **3-Point Field Goal Attempts** Season: 3, at Old Dominion, 11/17/15 Career: 3, at Old Dominion, 11/17/15 ACC: 2*, at Boston College, 2/4/16 Minutes Season: 21, vs. FIU, 12/22/15 Career: 21, vs. FIU, 12/22/15 ACC: 16*. vs. Louisville. 2/25/16

Harris Season / Career Highs

Season: 10*, vs. Coppin State, 12/4/15

Points

0

0 0 1

2

0 2 1

0 2 0

1 1 0

0 3 0

0

0 0

0 0

0

* Recorded more than once with most recent listed I ACC Tournament game

Athletic Association First Team selection as a junior ... Won a district title and finished as the state runner-up her junior year ... First team allconference as a sophomore ... Second team all-county and Outstanding Rookie of the Year as a freshman ... Member of the track and field team ... Set the school record in the high jump and made regionals ... Named to the honor roll ... Notable Dwyer alumni in athletics include Alonzo Gee of the New Orleans Pelicans and Matt Elam of the Baltimore Ravens.

Personal: Full name is Keyanna Renika Harris ... Nickname is Keke ... Born Feb. 14, 1995 ... Parents are Lamar and Beverly Harris ... Has an older sister, Shamar, and an older brother, Chris ... Sister played basketball at Lynn University ... Cousin of former NBA player Jumaine Jones ... Majoring in criminology ... Loves to dance ... Lists former Miami All-American Shenise Johnson, a current standout with the Indiana Fever, as her role model and favorite athlete.

CAREE	R ST/	ATIS	STICS		Tota			3-P(oint		Free	Throw	S		Rebo	ounds								Sco	ring
Year	GP	GS	Min	Avg	FG	FGA	Pct	FG	FGA	Pct	FT	FTA	Pct	Off	Def	Tot	Avg	PF	FO	Ast	TO	Blk	Stl	Pts	Avg
2014-15	23	0	148	6.4	8	23	.348	1	5	.200	8	11	.727	6	9	15	0.7	24	0	8	14	2	14	25	1.1
2015-16	32	0	361	11.3	33	87	.379	1	18	.056	26	39	.667	25	37	62	1.9	45	0	19	27	7	22	93	2.9
TOTAL	55	0	509	9.3	41	110	.373	2	23	.087	34	50	.680	31	46	77	1.4	69	0	27	41	9	36	118	2.1



KEYONA HAYES

REDSHIRT SENIOR | FORWARD | 6-1



Marietta, Ga. | St. Francis

2016-17

Opposition

vs. Albany

at Kentucky

Charlotte at St. John's

Grambling State

Old Dominion

Loyola Chicago

Coppin State

ETSU/Maine

Florida State at Pittsburgh

at NC State

Notre Dame Virginia Tech at Louisville

at Syracuse North Carolina Boston College

at Wake Forest

at Florida State

at Virginia Tech Georgia Tech

Virginia Clemson at Duke

at FIU

Fordham/Texas Tech at Ohio State

- Led all players at the 2016 ACC Tournament in field goal percentage (76.2)

- Recorded nine doubledoubles in her career, including eight in her first two seasons

- One of five Miami players to ever be named ACC Rookie of the Week

- Possesses the best hands on the team and loves to finish with contact

- One of the toughest matchups on the Miami roster

As a Redshirt Junior (2015-16): Played in all 33 games, earning 31 starting nods ... Logged double-digit points 13 times, including three games in a row on two occasions, and had one double-double ... Led Miami in rebounding (5.5) and ranked second in field goal percentage (53.5), offensive

rebounding (2.0) and defensive rebounding (3.6) ... Third on the team in scoring (9.1), field goals made (131) and free throw percentage (min. 1 FTA per game, 67.3) ... Was fourth among Hurricanes in minutes (24.0), steals (42) and blocks

2015-16					2013-14	Ļ			2012-13	5	
Opposition	Р	R	A		Opposition	Р	R	Α	Opposition	Р	
Wright State	14	9	2		North Florida	13	9	2	North Florida	4	
Bethune-Cookman	12	11	2		Richmond	2	6	0	at Richmond	10	
at Old Dominion	6	4	0		Middle Tennessee	12	1	0	Tennessee	7	
at Loyola Chicago	8	8	3		at Oakland	15	5	2	Florida Atlantic	14	
at Charlotte	10	9	0		Yale	17	7	0	Radford	0	
Milwaukee	8	7	0		St. Francis Brooklyn	15	5	0	Penn State	4	
La Salle	6	4	1		Missouri	0	8	2	Alcorn State	3	
Illinois	6	5	3		at Minnesota	20	6	2	Davidson	12	
Coppin State	8	9	1		Coppin State	8	12	0	at Rutgers	0	
UMass Lowell	8	1	5		at Arizona State	15	6	2	NC State	10	
vs. Baylor	7	5	2		Morgan State	17	10	4	Central Conn. State	11	1
vs. Indiana	10	9	2		New Mexico	12	8	2	Wisconsin	6	
FIU	4	4	4		Penn	3	1	1	Clemson	5	
NC State	8	7	1		at Wake Forest	8	4	0	Virginia	4	
at Virginia	9	5	2		Florida State	2	3	1	at Maryland	2	
Pittsburgh	15	5	0		at Virginia Tech	6	12	0	at Florida State	7	
at Clemson	8	3	2		at Boston College	11	13	1	Georgia Tech	2	
Wake Forest	22	6	1		NC State	4	3	1	at Virginia	8	
at North Carolina	7	7	1		at Notre Dame	0	7	0	at Wake Forest	3	
Florida State	18	7	2		at Clemson	11	7	0	North Carolina	0	
at Virginia Tech	7	7	1		Duke	2	2	0	at Duke	2	
Syracuse	4	2	2		at North Carolina	14	3	0	Virginia Tech	8	
at Boston College	11	2	1		Georgia Tech	14	7	2	at Clemson	12	1
Duke	13	7	2		Maryland	2	1	0	Florida State	8	1
at Georgia Tech	16	5	1		at Florida State	22	8	3	Boston College	7	
at Notre Dame	2	2	1		Syracuse	6	7	1	at NC State	4	
Virginia Tech	6	2	2		Wake Forest	12	4	0	at Georgia Tech	14	
Louisville	0	2	0		at Virginia	22	9	2	Duke	2	
at Florida State	10	9	3		Pittsburgh	19	7	1	at Virginia Tech	2	
vs. Pittsburgh	18	7	2		vs. Florida State	10	7	4	vs. Virginia Tech	2	
vs. Florida State	13	5	2		Stetson	13	15	1	vs. Florida State	1	
vs. Notre Dame	5	5	0						at Iowa	0	
vs. South Dakota State	2	3	0								

(10), as well as fifth in assists (1.5), free throws made (35) and free throws attempted (52) ... Registered the eighth-best field goal percentage in a single season in Miami history ... Ranked eighth in the ACC in field goal percentage and had the second-best clip (56.3) in conference-only games ... One of two players in the ACC to make nine field goals in a game without a miss ... Had the best field goal percentage at the 2016 ACC Tournament (76.2, 16-of-21) ... Opened the season with 14 points and a team-high nine rebounds against Wright State (11/3) ... Tallied a double-double with 12 points and a game-high 11 points versus Bethune-Cookman (11/15) ... Had eight points, eight rebounds and a season-high three blocks at Loyola Chicago (11/21) ... Posted 10 points and nine rebounds at Charlotte (11/23) ... Tallied eight points, a team-high nine rebounds and a game-high three steals versus Coppin State (12/4) ... Recorded a career-high and co-game-high five assists in the win over UMass Lowell (12/6) ... Scored 10 points and grabbed nine rebounds against Indiana (12/20) ... Shot 7-of-7 and totaled 15 points versus Pittsburgh (1/7) ... Scored a season-high 22 points against Wake Forest, shooting 8-of-10 from the field and 6-of-7 at the stripe, in the win over Wake Forest (1/14), while blocking a co-game-high two shots and tallying season-high-tying three steals ... Had 18 points and a co-season-high three steals against No. 14/13 Florida State, shooting 7-of-11 from the floor and 4-of-5 from the line ... Totaled 11 points at Boston College (2/4) ... Scored 13 points in the win over Duke (2/7) ... Registered 16 points in her home state when Miami won at Georgia Tech (2/11) ... Fell just shy of a double-double win 10 points and a game-high nine boards in a season-best 34 minutes at No. 12/12 Florida State (2/28) ... Recorded 18 points and a team-high seven rebounds in the ACC Tournament victory over Pittsburgh (3/3), shooting 9-of-9 from the floor, her second perfect mark of the season against the Panthers ... Notc

As a Junior (2014-15): Redshirted due to right ankle injury.

As a Sophomore (2013-14): Started 28 of 31 games ... Averaged 10.5 points, 6.5 rebounds, 1.1 assists in 23.7 minutes per game ... Totaled 327 points, 203 rebounds, 34 assists and 734 minutes ... Hit 50.6 percent (127-251) shots from field, 27.3 (38-115) shots from three and 67.3 (70-104) of shots at free throw line ... Started 11 of 16 ACC games ... In ACC play averaged 9.7 points and 6.1 rebounds in 22.1 minutes ... Totaled 155 points, 12 assists and 97 rebounds ... Connected on 51.7 percent (60-116) from field, 33.3 percent (33-46) from three and 71.7 percent (33-46) at free throw line ... Scored in double-figures in 19 games ... Led Canes in scoring in seven games ... Averaged team-high 14 ppg over last three games while shooting team-best 58 percent ... Finished season with team-high three double-doubles (12/28/13 vs Morgan State, 1/16/14 at Boston College, 3/20/14 vs. Stetson) ... Season highs: 22 points at Virginia, 02/27/14; 13 rebounds at Boston College, 01/16/14; 4 assists vs. Morgan State, 12/28/13; 32 minutes vs. Wake Forest, 02/23/14.

As a Freshman (2012-13): ACC Rookie of the Week (1/11/13) ... Miami Holiday Tournament All-Tournament Team

Scored four points and grabbed two rebounds in collegiate debut vs. North Florida (11/9) ... Recorded first double-double of collegiate career with 10 points and 11 rebounds at Richmond (11/12) ... Second double-double came vs. Florida Atlantic, scored new career-high 14 points and grabbed 14 boards (11/23) ... Pulled down six rebounds in win over No. 6 Penn State (11/29) ... Scored 12 points to go with four rebounds and a season-best four block vs. Davidson (12/8) ... Poured in 10 points in ACC opener against NC State (12/20) ... Third double-double came with 11 points and 15 rebounds vs. Central Connecticut State (12/28) ... Scored seven points at Florida State (1/13) ... Led Miami with 11 rebounds vs. Virginia Tech (2/3), also scored eight points ... Netted fourth double-double of season with 14 points and 10 rebounds at Clemson (2/7) ... Pulled down nine rebounds and scored seven points vs. Boston College (2/17) ... Recorded her fifth double-double of the season with 14 points and 11 rebounds at Georgia Tech (2/24).

High School: Graduated from St. Francis High School ... Ranked as high as No. 31 overall prospect by Blue Star Basketball ... ESPN HoopGurlz ranked her as the No. 11 forward in nation ... Named to 2012 GSWA Class A All-State First Team and 2012 Atlanta Journal-Constitution Class A All-State First Team averaging 16.0 points and 6.0 rebounds per game as a senior ... Averaged 18.0 points, 12.0 rebounds, 6.0 assists and 5.0 blocks a game as junior ... Posted 19.0 points and 13.0 rebounds per game as sophomore.

CAREE Year			STICS Min	Ava	Tota FG	FGA	Pct	3-Po FG	oint FGA	Pct		Throw FTA		Off		ounds Tot	Ava	ÞF	FO	Ast	то	Bik	Stl	Scori Pts	
	32		458	14.3	67	154	.435	0	1	.000	40	59	.678	65	101	166				12				174	
2013-14	31	23	734	23.7	127	251	.506	3	11	.273	70	104	.673	72	131	203	6.5	86	3	34	68	18	39	327	10.5
2014-15	DN)																							
2015-16	33	31	792	24.0	130	243	.535	6	18	.333	35	52	.673	65	118	183	5.5	67	0	51	57	10	42	301	9.1
TOTAL	96	54	1984	20.7	324	648	.500	9	30	.300	145	215	.674	202	350	552	5.8	198	3	97	166	46	106	802	8.4

Season: 11. vs. Bethune-Cookman. 11/15/15 Career: 15#*, vs. Stetson, 3/20/14 13, at Boston College, 1/16/14 ACC: Assists Season: 5, vs. UMass Lowell, 12/6/15 Career: 5, vs. UMass Lowell, 12/6/15 3*, at Florida State, 2/28/16 ACC Steals Season: 3*, vs. Florida State, 1/24/16 Career: 3*, vs. Florida State, 1/24/16 ACC: 3*, vs. Florida State, 1/24/16 Blocked Shots Season: 3, at Loyola Chicago, 11/21/15 Career: 4, vs. Davidson, 12/8/12 ACC: 2*, vs. Wake Forest, 1/14/16 **Field Goals Made** Season: 9!, vs. Pittsburgh, 3/3/16 Career: 10, at Virginia, 2/27/14 10, at Virginia, 2/27/14 Field Goal Attempts Season: 12, vs. Wright State, 11/13/15 Career: 16*, at Florida State, 2/16/14 16, at Florida State, 2/16/14 Free Throws Made Season: 6, vs. Wake Forest, 1/14/16 Career: 10, vs. Georgia Tech, 2/9/14 10, vs. Georgia Tech, 2/9/14 Free Throw Attempts Season: 7, vs. Wake Forest, 1/14/16 Career: 10, vs. Georgia Tech, 2/9/14 10, vs. Georgia Tech, 2/9/14 **3-Point Field Goals Made** Season: 1!*, vs. Notre Dame, 3/5/16 Career: 1!*, vs. Notre Dame, 3/5/16 ACC: 1*, at Georgia Tech, 2/11/16 **3-Point Field Goal Attempts** Season: 2*, at North Carolina, 1/17/16 Career: 2*, at North Carolina, 1/17/16 ACC: 2*, at North Carolina, 1/17/16 Minutes Season: 35, at Florida State, 2/28/16 Career: 36!, vs. Florida State, 3/6/14 35, at Florida State, 2/28/16 ACC

Hayes Season / Career Highs

Season: 22, vs. Wake Forest, 1/14/16

Career: 22*, vs. Wake Forest, 1/14/16

22*, vs. Wake Forest, 1/14/16

Points

ACC:

Rebounds

> * Recorded more than once with most recent listed ! ACC Tournament game # WNIT game



EMESE HOF



SOPHOMORE | FORWARD/CENTER | 6-3

<u>Oppos</u> at Ken vs. Alb

Charlo

at St. J

Gramb Fordha

at Ohi

Old Do

Loyola at FIU

Coppir ETSU/I Florida

at Pitt

at NC S

Notre I Virgini

at Lou

at Syra North

Bostor

at Wak

at Flor

/irgin

Clems

at Duk

at Virg Georgi

Utrecht, Netherlands | Caland Lyceum

Tied for the third-best field goal percentage at the 2016 ACC Tournament (71.4 percent, 15-of-21)

- Logged 15 rebounds in the fifth game of her career, the most by a Miami freshman in a game away from home during the Meier era

Played with fellow Hurricane freshman Laura Cornelius in the Netherlands, but the two made independent decisions to attend Miami - Has tremendous touch for a post player, shares the ball as well as anyone on the team and plays with great flow to her game

As a Freshman (2015-16): All-ACC Academic Team

Played in 33 games, starting 12 of them ... Scored in double figures 12 times and tallied a pair of double-doubles ... Led the Hurricanes in field goal percentage (54.2), offensive rebounding (2.2) blocked shots (42) ... Ranked second on the team in rebounding (5.5), free throws made (50) and free throws attempted (81) ... Fourth on Miami in scoring (8.6) and field goals made (117) ... Scored the most points (26) and tied for the most rebounds (15) by a Hurricane all season ... Recorded the fourthbest single-season field goal percentage in program history, as well as the No. 10 single-season blocks total ... Tied the program record with four blocked shots in an NCAA Tournament game ... Became the first Hurricane in the Katie Meier era to log 15 rebounds in a game away from home ... Ranked fifth in the ACC in field goal percentage ... Also finished

2016-17				2015-16
ition	Р	R	Α	Opposition
tucky	-	-	-	Wright State
any	-	-	-	Bethune-Cookman
tte	-	-	-	at Old Dominion
ohn's	-	-	-	at Loyola Chicago
ling State	-	-	-	at Charlotte
m/Texas Tech	-	-	-	Milwaukee
State	-	-	-	 La Salle
minion	-	-	-	Illinois
Chicago	-	-	-	 Coppin State
	-	-	-	UMass Lowell
State	-	-	-	vs. Baylor
4aine	-	-	-	vs. Indiana
State	-	-	-	FIU
burgh	-	-	-	NC State
State	-	-	-	at Virginia
Dame	-	-	-	Pittsburgh
a Tech	-	-	-	at Clemson
sville	-	-	-	Wake Forest
cuse	-	-	-	at North Carolina
Carolina	-	-	-	Florida State
College	-	-	-	at Virginia Tech
e Forest	-	-	-	Syracuse
ida State	-	-	-	at Boston College
а	-	-	-	Duke
on	-	-	-	at Georgia Tech
e	-	-	-	at Notre Dame
inia Tech	-	-	-	Virginia Tech
a Tech	-	-	-	Louisville
				at Florida State
				vs. Pittsburgh
				vs. Florida State

No. 11 in the ACC in blocked shots (1.3) and tied for No. 12 in conference-only games (1.1) ... Ranked second among ACC freshmen in both field goal percentage and blocked shots ... Also finished sixth among ACC freshmen in rebounding and No. 12 (min. 10 games played) in scoring ... Tied for

the third-best field goal percentage at the 2016 ACC Tournament (71.4, 15-of-21) ... Made her Miami debut with six points and eight rebounds versus Wright State (11/13) ... Recorded eight points, the first three steals of her career and her first multi-block game at Old Dominion (11/17) ... Tallied her first double-digit scoring game with 14 points at Loyola Chicago (11/21), shooting 6-of-6 from the floor and 2-of-2 at the line, to go along with seven rebounds ... Registered her first doubledouble with 11 points and a season- and game-high 15 rebounds at Charlotte (11/23) ... Against La Salle (11/29), scored 12 points, shot 4-of-4 at the stripe and set season highs in assists (four) and steals (four) ... Logged 13 points on 6-of-10 shooting in the win over Illinois (12/2) ... Posted 11 points versus UMass Lowell (12/6) ... In the first start of her career, against Indiana (12/20), poured in a team-high 26 points and a game-high 14 rebounds for her second-career double-double, while shooting 10-of-13 from the floor and 6-of-7 from the line ... Recorded eight points, eight rebounds and a game-high four steals against Pittsburgh (1/7) ... Shot 5-of-5 in the victory at North Carolina (1/17) to finish with 10 points ... Tallied 12 points at third-ranked Notre Dame (2/14) ... Scored 15 points, pulled down a co-team-high seven boards and set season bests in free throws made (nine) and attempted (11) ... Registered 11 points in the ACC Tournament against Pittsburgh (3/3) ... Scored 15 points on 7-of-10 shooting in a season-best 32 minutes played in the ACC Tournament guarterfinal win versus No. 14/10 Florida State (3/4) ... Scored 17 points and tied her season high with four blocks in the NCAA Tournament against South Dakota State (3/19).

High School/Prior to Miami: Graduated from Caland Lyceum ... Played for CTO Amsterdam in the Women's First Division in the Netherlands ... Listed by ProspectsNation.com as a four-star recruit and the No. 14 international prospect in her class, including fifth among post players ... Named to the Women's First Division All-Star Team in 2015 and helped lead the team to the playoff semifinals ... Set the CTO Amsterdam career records for rebound and blocks, while ranking second in points and steals, as well as fourth in assists ... At the FIBA U19 World Championship in July 2015, ranked in the top five of the tournament in six different categories, finishing second in average efficiency rating (24.4) and free throw percentage (83.3), third in field goal percentage (51.8), fourth in both scoring (16.9) and rebounding (10.0) and fifth in blocks (2.1) ... Selected

15, vs. Virginia Tech, 2/21/16 Rebounds Season: 15, at Charlotte, 11/23/15 Career: 15, at Charlotte, 11/23/15 8, vs. Pittsburgh, 1/7/16 ACC: Assists Season: 4, vs. La Salle, 11/29/15 Career: 4, vs. La Salle, 11/29/15 2*, vs. Duke, 2/7/16 ACC: Steals Season: 4, vs. La Salle, 11/29/15 Career: 4, vs. La Salle, 11/29/15 ACC: 2, at Bo Blocked Shots at Boston College, 2/4/16 Season: 4*, vs. South Dakota State, 3/19/16 Career: 4*, vs. South Dakota State, 3/19/16 4, vs. Pittsburgh, 1/7/16 ACC Field Goals Made Season: 10. vs. Indiana. 12/20/15 Career: 10, vs. Indiana, 12/20/15 ACC: 5*, at Notre Dame, 2/14/16 Field Goal Attempts Season: 14+, vs. South Dakota State, 3/19/16 Career: 14+, vs. South Dakota State, 3/19/16 ACC: 10, vs. Pittsburgh, 1/7/16 Free Throws Made Season: 9, vs. Virginia Tech, 2/21/16 Career: 9, vs. Virginia Tech, 2/21/16 ACC: 9, vs. Virginia Tech, 2/21/16 Free Throw Attempts Season: 11, vs. Virginia Tech, 2/21/16 Career: 11, vs. Virginia Tech, 2/21/16 ACC. 11, vs. Virginia Tech, 2/21/16 **3-Point Field Goals Made** Season: N/A Career: N/A ACC N/A **3-Point Field Goal Attempts** Season: 1+, vs. South Dakota State, 3/19/16 Career: 1+, vs. South Dakota State, 3/19/16 N/A ACC: Minutes Season: 32!, vs. Florida State, 3/4/16 Career: 32!, vs. Florida State, 3/4/16 ACC: 32!, vs. Florida State, 3/4/16

Hof Season / Career Highs

Season: 26, vs. Indiana, 12/20/15

Career: 26, vs. Indiana, 12/20/15

Points

ACC

12 13 9

11

26 14

10

0

12 15

vs. Notre Dame

vs. South Dakota State 17

0

0

3 0

9

2

6

* Recorded more than once with most recent listed ! ACC Tournament game + NCAA Tournament game

to the All-Star Five at the FIBA U20 European Championship Division A in July 2015 after helping the Netherlands win the bronze medal, the nation's first top-flight medal at the European Championship, regardless of age or gender ... Led all players in the tournament in field goal percentage (55.0), tied for third in double-doubles (three), ranked fourth in scoring (14.8) and finished fifth in both rebounding (7.9) and blocks (1.4) ... Finished fifth in blocks (1.1) and sixth in rebounding (7.9) at the FIBA U18 European Championship Division A in July 2014 ... Ranked fourth in field goal percentage (43.2), sixth in blocks (1.2) and seventh in offensive rebounds (3.0) at the FIBA U18 European Championship Division A in July 2013 ... Averaged a double-double with 13.7 points and 11.7 rebounds in the FIBA U16 European Championship in July 2012 ... Also participated in four other FIBA competitions from 2011-15, for a total of nine.

Personal: Full name is Emese Eva Hof ... Name is pronounced Uh-MASE-Uh HOFF ... Nickname is Mese ... Born May 29, 1996 ... Parents are Ed Hof and Lia Mourits ... Father is an ICT system analyst and mother runs a physiotherapy practice ... Has an older sister, Roos, and a younger brother, Rik ... Parents both played basketball and sister plays professionally in the Netherlands ... Major is undecided ... Favorite athlete is Elena Delle Donne of the Chicago Sky ... Best sports memory is winning the bronze medal at the 2015 U20 FIBA European Championship Division A ... Chose Miami because she felt it would help her grow on and off the court, as well as its academic quality and scenic campus ... Committed to Miami over Syracuse and Vanderbilt.

CAREE	R ST	ATIS	STICS		Tota			3-P(oint		Free	Throw	S		Rebo	ounds								Scoring
Year	GP	GS	Min	Avg	FG	FGA	Pct	FG	FGA	Pct	FT	FTA	Pct	Off	Def	Tot	Avg	PF	FO	Ast	TO	Blk	Stl	Pts Avg
2015-16	33	12	631	19.1	117	216	.542	0	0	.000	50	81	.617	73	107	180	5.5	88	1	24	57	42	25	284 8.6
TOTAL	33	12	631	19.1	117	216	.542	0	0	.000	50	81	.617	73	107	180	5.5	88	1	24	57	42	25	284 8.6



Sarah Mortensen



FRESHMAN | GUARD/FORWARD | 6-1

Copenhagen, Denmark | Long Island Lutheran (N.Y.)

- The Denmark native and Belgian freshman Serena-Lynn Geldof represent the eighth and ninth different nations Katie Meier has had a player from at Miami (Belgium, Canada, Denmark, England, Jamaica, Lithuania, the Netherlands, Sweden and the USA) - Swing player with deep 3-point range and a great nose for the ball

- Highly coachable, has great fundamentals and does things the right way on the court

High School/Prior to Miami: Attended Long Island Lutheran (N.Y.) High School as a senior ... Went to Falkonergården in Denmark prior to coming to the United States ... Ranked by ProspectsNation.com as a four-star recruit and the No. 15 international player in her class, including third among wings ... Led Long Island Lutheran to the AA state title game as a senior in 2015-16, as the team finished 19-5 and ranked third in the MSG Varsity tri-state (CT/NJ/NY) rankings ... Named by MSG Varsity as the Long Island Player of the Year and an All-Metro First Team pick as a senior ... Also selected as the team MVP after averaging 22.5 points, 9.5 rebounds and 3.0 assists, while shooting 57.0 percent from the field ... Averaged 14.0 points, 8.4 rebounds and 2.6 assists at the U18 European Championship Division B in July 2015 ... Recorded two double-doubles in the tournament, including posting 26 points and 13 rebounds against the host nation of Romania ... Led all players in the tournament in free throw percentage (85.7). while ranking fourth in free throws made per game (3.6), eighth in scoring and ninth in rebounding ... Tallied 14.3 points and 8.9 rebounds per game at the U16 European Championship Division B in July 2013 ... Averaged 13.7 points and 11.1 rebounds at the U16 European Championship Division B in July 2012 ... Led Denmark to the U-18 Nordic Championship title in May 2015 and was selected as the tournament MVP ... Played club basketball with BMS at both the senior and U-19 level in 2014-15 ... Named tournament MVP after the U-19 team won the Nordic Championship ... In the senior age group, averaged 18.1 points, 9.3 rebounds, 2.3 assists and shot 45.8 percent from the field, en route to earning the Talent of the Year award, given to the top young player ... Played in the Eastern European Basketball League with BMS at the U-18 level in 2013-14 and the U-17 level in 2012-13 ... Selected as an all-star both years after leading the league in scoring ... Named to the honor roll her senior year ... Three-time NBA champion Bill Wennington also attended Long Island Lutheran.

Personal: Full name is Sarah Sofie Mortensen ... Nickname is Sosa ... Born May 5, 1997 ... Parents are René and Pia Mortensen ... Father is an appraiser and mother is a secretary ... Both parents played basketball growing up ... Has an older brother, Daniel, and a younger sister, Josefine ... Brother plays basketball at Barry ... Intends to major within the arts and sciences department ... Enjoys cooking and baking ... Favorite athlete is Maya Moore because of how she plays the game and how humble and likeable she is ... Best sports memories are winning Nordic Championships with both her club team and national team ... Chose Miami because of the coaching staff, family atmosphere and the hard competition in the ACC ... Committed to Miami over Boston College, George Washington and Virginia Tech.



ADRIENNE MOTLEY

2015-16

Opposition Wright State Bethune-Cookman

at Old Dominion

at Loyola Chicago at Charlotte

Milwaukee La Salle

Coppin State

UMass Lowell

vs. Baylor vs. Indiana FIU NC State

at Virginia Pittsburgh at Clemson

Wake Forest

at North Carolina Florida State

at Virginia Tech

at Boston College

at Georgia Tech

at Notre Dame

Virginia Tech

at Florida State

vs. Pittsburgh vs. Florida State vs. Notre Dame

vs. South Dakota State

Svracu

Illinois



SENIOR | GUARD | 5-9

Newport News, Va. | Woodside

2016-17

Oppositior

at Kentucky vs. Albany Charlotte

at St. John's Grambling State

at Ohio State

Old Dominion

ETSU/Maine Florida State

at Pittsburgh

Notre Dame Virginia Tech

at Louisville

at Syracuse North Carolina

Boston College

at Wake Forest

at Florida State

at Duke at Virginia Tech Georgia Tech

Virginia

Clemson

at NC State

at FIU Coppin State

Loyola Chicago

Fordham/Texas Tech

Second-year team cocaptain

- In the seventh game of 2015-16, became the 24th Hurricane to reach 1,000 points and the 13th to do so in fewer than four years - One of three Hurricanes born in the Netherlands, as her parents were both stationed there with the U.S. Military (father with Air the Force, mother with the Army)

- Katie Meier's first recruit at Miami from the state of Virginia

Consistently hits the difficult midrange jump shot and has improved her 3-point shooting, passing and defensive effort

- Steadying force on the team who shines in bigtime moments

As a Senior (2016-17): College Sports Madness

Preseason Fourth Team All-American ... Blue Ribbon Panel Preseason All-ACC Team & ACC Coaches Preseason All-ACC Team ... Nancy Lieberman Award Pre-Season Watch List

As a Junior (2015-16); WBCA Coaches' All-America Team Honorable Mention & Regional Finalist ... Blue Ribbon Panel First Team All-ACC & ACC Coaches First Team All-ACC ... Wade Watch List ... Naismith Trophy Player of the Year Early Season Watch List ... The Dawn Staley Award Mid-Season Watch List ... Blue Ribbon Panel Preseason All-ACC Team & ACC Coaches Preseason All-ACC Team ... College Sports Madness Preseason First Team All-ACC ... Florida Sunshine Classic All-Tournament Team

Team co-captain was one of three Hurricanes to start all 33 contests ... Scored in double digits on 28 occasions, including 17 of the final 18 games, with 10 in a row to start the stretch ... Tallied 15-plus points 20 times and 20-plus eight times, the latter mark tied for fifth-most in the ACC ... Led Miami in scoring (15.7), field goals made (191), free throws made (79), free throws attempted (103), free throw percentage (min 1.5 FTA per game, 76.7) and steals (1.6) ... Ranked second among Hurricanes in 3-point percentage (36.5), 3-pointers made (58) and minutes (30.2) ... Tied for third on the team in assists (2.5) and finished fourth in field goal percentage (min. 1 FGM per game, 43.4) ... Tied for the most steals in a game (five) by a Hurricane all year ... Led or co-led Miami in scoring 19 times ... Became the 24th Hurricane to reach 1,000 career points and the 13th to do so in fewer than four years ... Finished sixth in the ACC in scoring and No. 13 in conference-only games (14.8) ... Ranked ninth in the ACC in 3-point percentage and No. 11 in conference-only action (37.0) ... Ended the season No. 10 in the ACC in free throw percentage and No. 12 in conference-only contests (78.3) ... Was No. 15 in the ACC in 3-pointers made per game (1.8) and tied for No. 11 in conference-only matchups (1.9) ... Finished No. 15 in the ACC in steals ... One of three players in the ACC to rank top 10 (or top 15) in the conference in scoring, 3-point percentage and free throw percentage and one of just two players in the top 15 of all three categories in conference-only games ... Had 13 points in the first game of the season versus Wright State (11/13) ... Scored a game-high 22 points on 10-of-17 shooting at Old Dominion (11/17) ... Tallied a co-game-high 17 points, a co-game-high four assists and a game-high three steals at Loyola Chicago (11/21) ... Registered a team-high 22 points and

n	Р	R	A	<u>Opposition</u>	<u> </u>	R	_ <u>A</u>	1
	21	6	3	North Florida	9	8	2	
Tennessee	0	3	0	Richmond	0	3	3	
rida	21	4	1	Middle Tennessee	2	3	4	
State	21	3	0	at Oakland	8	3	3	
ate	16	4	2	Yale	4	4	2	
	17	5	0	St. Francis Brooklyn	9	4	2	
n	21	7	6	Missouri	12	4	3	
ille	17	1	3	at Minnesota	2	0	1	
tate	10	3	5	Coppin State	8	1	5	
	23	3	3	at Arizona State	6	1	2	
	17	3	1	Morgan State	10	4	2	
&M	12	4	5	New Mexico	18	3	2	
	16	5	1	Penn	17	6	2	
ollege	16	4	3	at Wake Forest	10	6	1	
me	32	7	4	Florida State	8	4	5	
a Tech	22	8	0	at Virginia Tech	11	3	3	
	15	4	0	at Boston College	11	5	0	
	8	3	1	NC State	14	2	3	
	8	3	2	at Notre Dame	10	5	1	
ille	18	4	2	at Clemson	14	3	1	
ırgh	17	7	2	Duke	15	7	6	
ech	16	5	1	at North Carolina	27	8	2	
i State	14	3	4	Georgia Tech	26	3	8	
se	14	3	3	Maryland	12	2	0	
lech	18	6	1	at Florida State	10	3	0	
te	27	8	2	Syracuse	5	1	3	
rolina	13	2	1	Wake Forest	15	3	4	
Forest	19	3	3	at Virginia	21	7	4	
tate	20	5	2	Pittsburgh	2	6	2	
ia	15	5	3	vs. Florida State	11	5	3	
Dame	5	2	2	Stetson	16	5	3	
ington	30	4	1					
	18	2	1					
								1

2013-14

2014-15

Oppositio

Oakland at Middle

North Flo

Arizona S Illinois St Tulsa

Wisconsi Jacksonvi Coppin St vs. UCLA

at Tulane

Florida A LSU

Boston Co

Notre Da

at Virgini

Clemson at Duke

Virginia at Louisvi at Pittsbu

Virginia Te at Florida at Syracus

Georgia '

at NC Sta

North Ca

at Wake

Florida St vs. Virgini vs. Notre vs. Washi

at lowa

4 3 5

2 5

24 7 18

24 1

18 19

20 18 18

20 20 17

12 12

18

19 13 2

10

19 5

2

0

1

0 5

Season.	2.4* .us Daular 12/10/10
Scuson.	24*, vs. Baylor, 12/19/15
Career:	32, vs. Notre Dame, 1/8/15
ACC:	32, vs. Notre Dame, 1/8/15
Reboun	
Season:	7*, at Florida State, 2/28/16 8*, at NC State, 2/19/15
Career:	8*, at NC State, 2/19/15
ACC:	8*, at NC State, 2/19/15
Assists	.,,
Season:	5, vs. La Salle, 11/29/15
	8, vs. Georgia Tech, 2/9/14
ACC:	8, vs. Georgia Tech, 2/9/14
Steals	0, vs. Georgia lecti, 2/ 3/ 14
	5!, vs. Florida State, 3/4/16
SedSUII.	5!, VS. FIUITUd State, 5/4/10
	5!*, vs. Florida State, 3/4/16
	5, vs. Boston College, 1/4/15
Blocked	
Season:	1*, vs. Louisville, 2/25/16
Career:	1*, vs. Louisville, 2/25/16
ACC:	1*, vs. Louisville, 2/25/16
Field Go	oals Made
Season:	11, vs. Illinois, 12/2/15
Career:	13, vs. Notre Dame, 1/8/15
	13, vs. Notre Dame, 1/8/15
	pal Attempts
	18*, vs. Duke, 2/7/16
	19, vs. Notre Dame, 1/8/15
	19, vs. Notre Dame, 1/8/15
	rows Made
	7, at North Carolina, 1/17/16
	8+*, vs. Washington, 3/20/15
	8, at Virginia Tech, 1/11/15
	row Attempts
	9, vs. Duke, 2/7/16
Season.	9, VS. DUKE, 2/ 1/ 10
	10+*, vs. Washington, 3/20/15
	10, vs. Notre Dame, 1/8/15
	Field Goals Made
	5, vs. Baylor, 12/19/15
Career:	5, vs. Baylor, 12/19/15
ACC:	4*, at Clemson, 1/10/16
3-Point	Field Goal Attempts
Season:	9, vs. Duke, 2/7/16
Career:	9, vs. Duke, 2/7/16
	9, vs. Duke, 2/7/16
Minutes	
	38, at Georgia Tech, 2/11/16
	43!, vs. Florida State, 3/6/14
	38, at Georgia Tech, 2/11/16

Motley Season / Career Highs

Points

+ NCAA Tournament game

co-game-highs in assists (four) and steals (three) in the win at Charlotte (11/23) ... Recorded a game-high 17 points versus Milwaukee (11/27) ... Finished with 14 points and a team-high five assists against La Salle (11/29), as well as a co-team-high and co-season-high seven rebounds, while eclipsing 1,000 career points in the victory ... Scored a game- and season-high 24 points and grabbed six rebounds while shooting 11-of-18 against Illinois (12/2) ... Posted a game-high 18 points on 7-of-10 shooting versus UMass Lowell (12/6) ... Facing fourth-ranked Baylor, scored 18 points on 9-of-16 shooting from the floor, connecting on a career-high five 3-pointers on only seven attempts ... Had 18 points, shot 8-of-14 from the field and tied for the game lead with four assists in the win over Indiana (12/20) ... Shot 9-of-14 from the floor against FIU (12/22) and scored a team-high 19 points ... Poured in 20 points versus Pittsburgh (1/7), shooting 8-of-11 from the field and 4-of-4 at the line, becoming the fifth Hurricane to make at least four 3-pointers in a game without a miss ... Went 4-of-6 from 3-point range at Clemson to finish with a game-high 18 points ... Totaled 18 point against Wake Forest (1/14) ... Recorded a game-high 20 points and shot 7-of-8 at the stripe in the victory at North Carolina (1/17) ... Logged a game-best 20 points versus No. 14/13 Florida State (1/24) ... Registered a game-high 17 points and pulled down six boards at Virginia Tech (1/28) ... Posted a co-game-high 16 points and a game-high four assists against eventual NCAA runner-up Syracuse (2/1) ... Had 13 points at Boston College (2/4) ... Tallied a game-high 21 points in the victory over Duke (2/7) ... Scored 13 points in a season-high 38 minutes at Georgia Tech (2/11), her 10th game in a row with over a dozen points ... Logged 12 points against Virginia Tech (2/21) ... Registered a team-best 12 points versus No. 10/10 Louisville (12/25) ... Scored 18 points at No. 12/12 Florida State (2/28) ... Shot 8-of-14 in the Hurricanes' ACC Tournament against Pittsburgh (3/3) to finish with a game-high 19 points ... Scored 13 points and came away with a game-high five steals to tie her career best in the ACC Tournament quarterfinal win over No. 14/10 Florida State (3/4) ... Notched 10 points versus Notre Dame (3/5) in the ACC Tournament semifinals ... Recorded a co-game-high 19 points in the NCAA Tournament against South Dakota State (3/19).

Continued on page 20

ADRIENNE MOTLEY



As a Sophomore (2014-15): Blue Ribbon Panel First Team All-ACC & ACC Coaches First Team All-ACC ... College Sports Madness First Team All-ACC ... espnW National Player of the Week (1/12/15) ... ACC Player of the Week (1/12/15) ... Miami Thanksgiving Tournament MVP ... Tulane/DoubleTree Classic MVP ... Miami Holiday Tournament MVP

One of two Hurricanes to start all 33 games and posted double figures 29 times, with 15-plus on 24 occasions ... Led the team in field goals made (214), field goal percentage (49.2), free throws made (94), free throw percentage (min. 1 FTA per game, 76.4) and steals (47) ... Ranked first on Miami in points (16.9) and minutes (31.4) per game, as well as third in rebounds (4.2) and assists (2.1) ... Finished fifth in the ACC in scoring, No. 11 in free throw percentage, No. 11 in field goal percentage and 15th in 3-point percentage, as the only player in the conference top 12 in the first three categories or top 15 in all four ... Ranked eighth in the NCAA among guards in field goal percentage and No. 11 among players under six-foot ... Scored a team-high 21 points, grabbed six rebounds and tied for a game-best three steals in the season-opening win over Oakland (11/14) ... Led all players with 21 points in just 22 minutes on 8-of-10 shooting against North Florida (11/21) ... Scored a game-high 21 points against Arizona State (11/25) ... Tied for the game lead with 16 points in only 18 minutes on 7-of-9 shooting in Miami's victory over Illinois State (11/28) ... Tied for a game-high 17 points in the Miami Thanksgiving Tournament championship game win against Tulsa (11/29) ... Led all players in points (21), rebounds (seven) and assists (six) in the win over Wisconsin (12/4) ... Posted game highs in points (17) and assists (three) against Jacksonville (12/6) ... In the victory over Coppin State (12/13), tied for game highs with five assists and three steals ... Scored 23 points and shot 7-of-7 at the free throw line in Miami's victory against UCLA (12/18) ... Posted 17 points at Tulane (12/19), scoring in double digits for the 10th straight game ... Recorded five assists in the win over Florida A&M (12/28) ... Posted a team-high 16 points in the Miami Holiday Tournament championship game win over LSU (12/29) ... Recorded 16 points and a career-high five steals against Boston College (1/4) ... Set career highs in points (32), field goals made (13), field goals attempted (19) and free throws attempted (10) in Miami's win over fourth-ranked Notre Dame (1/8), and also matched her then-career high in minutes (36) and then-season high in rebounds (seven) as well as led the team with four assists ... Scored a game-high 22 points and equaled a career high with eight rebounds at Virginia Tech (1/11) ... Scored 15 points in Miami's win over Clemson (1/15), her fifth consecutive game with 15-plus points ... Led the team with 18 points on 8-of-12 shooting at fourth-ranked Louisville (1/25) ... Netted 17 points and grabbed seven rebounds at Pittsburgh (2/1) ... Scored a game-high 16 points in the win over Virginia Tech (2/5) ... Had a team-high four assists and a game-high three steals at No. 9/8 Florida State (2/8) ... Posted 14 points in the victory at No. 23/22 Syracuse (2/12) ... Led all players with 18 points against Georgia Tech (2/15) and tied for the team high with six rebounds ... Scored a game-high 27 points, including 17 in the first half, on 11-of-16 shooting at NC State (2/19) and equaled her career bests with three made 3-pointers, 37 minutes played and a team-high-tying eight rebounds ... Scored 13 points against No. 17/14 North Carolina (2/22) and also played a career-high-tying 37 minutes for the third game in a row ... Poured in a game-high 19 points at Wake Forest (2/26), plus set a career high with four made 3-pointers and tied for the team lead with three assists ... Led all scorers with 20 points against No. 9/8 Florida State (3/1), her 10th game with 20-plus points on the season ... Scored a game-high 15 points, her 28th straight outing with eight-plus points, and tied for the game lead with three assists in the victory over Virginia (3/5) in the ACC Tournament ... Garnered "Performance of the Day" honors from espnW on the first day of the NCAA Tournament after scoring a school NCAA Tournament record 30 points in Miami's first round victory against sixth-seeded Washington (3/20) to lead all scorers across all games on the day, and also shot 8-of-10 at the free throw line, both marks tying season highs ... Made her mark in Miami's NCAA Tournament record books against Washington, finishing tied for second in field goals made with 10 and free throws made, tied for fifth in free throws attempted, seventh in field goal percentage (min, 10 FGA) at 55.6 percent (10-of-18), ninth in free throw percentage (min. 6 FTA), and becoming one of three players to make multiple 3-pointers without a miss ... Scored 18 points, including 14 in a stretch of six-and-a-half minutes in the second half, in the second round of the NCAA Tournament at No. 3 seed Iowa (3/22) and her eight made field goals tied for the ninth-most in NCAA Tournament play in program history.

As a Freshman (2013-14): Blue Ribbon Panel ACC All-Freshman Team & ACC Coaches ACC All-Freshman Team ... All-ACC Academic Team ... ACC Rookie of the Week (2/3/14)

Started 28 of 31 games played ... Averaged team-leading 11.1 points, 3.9 rebounds, 2.6 assists in 29.3 minutes per game ... Totaled 343 points, 122 rebounds, 82 assists and 908 minutes ... Hit 44.4 percent of shots (128-288) from field, 30.0 percent (21-70) of shots from three and 72.5 percent (66-91) of shots at free throw line ... Started all 16 ACC games ... In ACC play averaged team-best 13.2 points and 4.3 rebounds in 31.1 minutes ... Totaled 211 points, team-high 43 assists and 68 rebounds ... Connected on 48.5 percent (79-of-163) from field, 38.9 percent (14-of-36) from three and 70.9 percent (39-of-55) at free throw line ... Reached double-figures in 10 straight ACC games from 1/9/14 to 1/16/14 ... Reached double-figures scoring in all but three ACC games ... Led the team in scoring in nine games ... Finished fifth among freshman in ACC play with 13.2 ppg ... Averaged impressive 15.8 ppg against top-10 opponents (Notre Dame, Duke, North Carolina, Maryland) ... Season highs: 26 points at No. 6 North Carolina, 2/2/14; 8 rebounds at No. 6 North Carolina, 2/2/14; 36 minutes vs. Georgia Tech, 2/9/14.

High School: Graduated from Woodside High School ... Ranked as the No. 27 overall player in the nation and seventh at her position by ESPN HoopGurlz ... TCIS Player of the Year ... Named TCIS First Team All-Conference ... Named 2011, 2012 and 2013 Peninsula District Player of the Year ... 2012 and 2013 Gatorade Player of the Year Finalist ... 2012 and 2013 first team all-state ... Nominee for 2013 McDonald's All-American Game ... Rated No. 27 overall and No. 7 guard in 2013 ESPN HoopGurlz rankings ... Recipient of 2013 Peninsula Sports Club Award, Outstanding High School Female Athlete of the Year ... 2012 Virginia Co-Player of the Year ... 2011-12 Eastern Region Player of the Year.

Personal: Born Sept. 27, 1995, in Amsterdam, Netherlands ... Moved to the United States at age two ... Hobbies include listening to music ... Majoring in electronic media ... Held summer jobs at Hampton University communications program and as youth league coach ... Names Rajon Rondo as athletic role model ... Her uncle, Kenny Harris, played basketball at VCU ... Daughter of Adrian and Norma Motley ... Has two sisters, Nikesha Williams and Dominique Mason.

	AREEI ar			STICS Min		Tota FG	l FGA	Pct	3-Po FG		Pct		Throw FTA		Off		ounds Tot	Avg	PF	FO	Ast	TO	Blk	Stl	Scoring Pts Avg
20	13-14	31	28	908	29.3	128	288	.444	21	70	.300	66	91	.725	49	73	122	3.9	69	1	82	64	5	39	343 11.1
20	14-15	33	33	1035	31.4	214	435	.492	35	99	.354	94	123	.764	43	96	139	4.2	56	0	68	55	3	47	557 16.9
20	15-16	33	33	1001	30.3	191	440	.434	58	159	.365	79	103	.767	56	63	119	3.6	53	0	84	51	2	53	519 15.7
TO	TAL	97	94	2944	30.4	533	1163	.458	114	328	.346	239	317	.754	148	232	380	3.9	178	1	234	170	10	139	1419 14.6



Neydja Petithomme



JUNIOR | GUARD | 5-8

Boca Raton, Fla. | Auburn | Grandview Prep

- Joined Miami for the 2016 spring semester and, in accordance with NCAA transfer rules, will be eligible to begin playing after final exams in December of 2016

- Most local player on the Miami roster, hailing from Palm Beach County

- Speedy guard who plays the game at a great pace

- Defends with toughness and effort

As a Sophomore (2015-16): Transferred from Auburn University after the fall semester ... Sat out season due to NCAA transfer rules.

As a Freshman at Auburn (2014-15): Played in all 31 games, starting the final 16 ... Scored in double digits five times ... Led the Tigers in assists per game (3.2) and finished third in steals (38) ... Also ranked fifth on the team in points per game (5.5) ... Made her college debut against Troy (11/14), tallying six points, five assists and four rebounds in 21 minutes ... Recorded 11 points and connected on a season-high three

2016-17				2014
Opposition	Р	R	Α	Opposition
at Kentucky	-	-	-	Troy
vs. Albanv	-	-	-	Grambling Sta
Charlotte	-	-	-	FGCU
at St. John's		-	-	at Virginia
Grambling State	-	-	-	at Winthrop
Fordham/Texas Tech	-	-	-	Marguette
at Ohio State	-	-	-	Southeastern
Old Dominion	-	-	-	Samford
Loyola Chicago	-	-	-	Savannah Sta
at FIU	-	-	-	at St. John's
Coppin State	-	-	-	at SMU
ETSU/Maine	-	-	-	at FIU
Florida State	-	-	-	vs. Hampton
at Pittsburgh	-	-	-	at South Caro
at NC State	-	-	-	Florida
Notre Dame	-	-	-	at Kentucky
/irginia Tech	-	-	-	Georgia
at Louisville	-	-	-	Tennessee
at Syracuse	-	-	-	at Alabama
North Carolina	-	-	-	Mississippi Sta
Boston College	-	-	-	at Arkansas
at Wake Forest	-	-	-	at Texas A&M
at Florida State	-	-	-	LSU
Virginia	-	-	-	at Missouri
Clemson	-	-	-	Arkansas
at Duke	-	-	-	Ole Miss
at Virginia Tech	-	-	-	at Georgia
Georgia Tech	-	-	-	at Vanderbilt
				Alabama
				vs. Florida
				VC TOYOG A&A

-15 (at Aubu

3-pointers against Southeastern Louisiana (12/4) ... Scored 10 points and tallied

a season-best eight assists at FIU (12/29) ... Posted 10 points her first-career conference game at topranked South Carolina (1/2) ... Logged five assists in the first start of her career at No. 10/11 Kentucky (1/8) ... Scored 11 points against No. 18/20 Mississippi State (1/26) ... Posted eight points and pulled down a season-high nine rebounds at Missouri (2/8) ... Tallied nine points in a season-high-tying 30 minutes of action at Vanderbilt (2/26) ... Notched a season-high 12 points at Alabama (3/1).

High School: Graduated from Grandview Preparatory School ... Played varsity basketball at American Heritage (Delray Beach) School in eighth and ninth grade ... Rated as a three-star prospect and a top-20 guard recruit by ESPN HoopGurlz ... McDonald's All-American Game nominee ... Grandview Prep's all-time leader in points, assists and steals ... Scored over 1,800 points in her career ... Four-time team captain and four-time district champion ... As a senior year, helped team to the class 2A state title, the first in school history ... Named MVP of the state final ... Tabbed as an FABC First Team All-State selection

first in school history ... Named MVP of the state final ... Tabbed as an FABC First Team All-State selection as a senior ... Chosen as the *Palm Beach Post* Small Schools Player of the Year as a junior ... Selected as the *Sun Sentinel* 5A-2A Player of the Year as a sophomore after leading the team to the first of three consecutive 2A state semifinal trips ... Four-time *Sun Sentinel* All-County selection, including as an eighth grader ... Participated in the 2011 USA U16 National Team Trials in Colorado Springs, Colo. ... Member of the Spanish National Honor Society, chess club and debate club.

Personal: Full name is Neydja D'Jenay Petithomme ... Name is pronounced NEE-Zhuh PET-Ee-Home ... Parents are Dr. Yveny Petithomme II and Junette Petithomme ... Father is a doctor and mother is a nurse ... Has a younger brother, Yveny III ... Majoring in broadcast journalism ... Career goal is to be a television anchor or broadcaster ... Enjoys playing the piano and volunteering at her church ... Favorite athlete is Chris Paul because of his finesse, smooth style of play ... Best sports memory is winning the state championship as a high school senior ... Chose Miami because of its great academics, quality of its conference and the coaching staff.

CAREE	R ST	ATIS	STICS		Tota			3-Pc	oint		Free	Throw	s		Rebo	ounds								Scor	ring
Year	GP	GS	Min	Avg	FG	FGA	Pct	FG	FGA	Pct	FT	FTA	Pct	Off	Def	Tot	Avg	PF	FO	Ast	TO	Blk	Stl	Pts	Avg
2014-15*	31	16	683	22.0	67	206	.325	19	66	.288	18	39	.462	13	53	66	2.1	40	0	98	87	3	38	171	5.5
2015-16	DN	Р																							
TOTAL	31	16	683	22.0	67	206	.325	19	66	.288	18	39	.462	13	53	66	2.1	40	0	98	87	3	38	171	5.5
* - at Auk	burn	Unive	ersity																						

Petithomme Season / Career Highs
(Recorded at Auburn University)
Points
Season: N/A
Career: 12, vs. Alabama, 3/1/15
Rebounds
Season: N/A
Career: 9, at Missouri, 2/8/15
Assists
Season: N/A
Career: 8, at FIU, 12/29/14
Steals
Season: N/A
Career: 4, vs. Grambling State, 11/17/14
Blocked Shots
Season: N/A
Career: 1*, at Missouri, 2/8/15
Field Goals Made
Season: N/A
Career: 5, vs. Mississippi State, 1/26/15
Field Goal Attempts
Season: N/A
Career: 13, vs. Mississippi State, 1/26/15
Free Throws Made
Season: N/A
Career: 4=, vs. Florida, 3/4/15
Free Throw Attempts
Season: N/A
Career: 7, vs. Alabama, 3/1/15
3-Point Field Goals Made
Season: N/A
Career: 3, vs. SE Lousiana, 12/4/14
3-Point Field Goal Attempts
Season: N/A
Career: 5*, vs. Arkansas, 2/15/15
Minutes
Season: N/A
Career: 30*, at Vanderbilt, 2/26/15
* Recorded more than once with most recent listed
= SEC Tournament game



KHAILA PRATHER



JUNIOR | FORWARD | 6-1

Opposition

at Kentucky

vs. Albany Charlotte at St. John's

Old Dominior

Loyola Chicago at FIU

Coppin State

ETSU/Maine

Florida State at Pittsburgh

at NC State

Notre Dame

Virginia Tech at Louisville

at Syracuse

North Carolina Boston College at Wake Forest

at Florida State

at Virginia Tech Georgia Tech

Virginia Clemson at Duke

Grambling State Fordham/Texas Tech at Ohio State

Upper Marlboro, Md. | Riverdale Baptist

2016-17

2015-16

Opposition

Wright State

at Charlotte

Coppin State UMass Lowell

vs. Baylor

vs. Indiana

NC State

at Virginia

Pittsburgh at Clemson Wake Forest

Florida State

Syracuse

at North Carolina

at Virginia Tech

at Boston College

at Georgia Tech at Notre Dame

Virginia Tech

at Florida State

s. Pittsburgh

vs. Florida State

vs. Notre Dame vs. South Dakota State

La Salle

Bethune-Cookmar at Old Dominion

at Loyola Chicago

 Member of the UM Student-Athlete Advisory Committee (SAAC) Executive Board

- Possesses the length and energy typically seen on successful Miami teams A tremendous leader who is incredibly

intelligent, plays with high mental energy and can defend anywhere on the floor

As a Sophomore (2015-16): Played in all 33 games and earned a pair of starts ... Averaged 1.9 points and 2.7 rebounds ... Finished fifth on the team in both blocked shots (nine) and offensive rebounds (38) ... Scored four points and grabbed six rebounds in 20 minutes against Bethune-Cookman (11/15) ... Tallied six points and made both of her free throw attempts versus Milwaukee (11/27) ... Led all players with eight rebounds in Miami's win over UMass Lowell (12/6) ... Recorded six boards and attempted a career-high six free

throws against FIU (12/22) ... Pulled down seven rebounds in a coseason-high 21 minutes in the Hurricanes' victory at North Carolina (1/17) ... Blocked two shots at Boston College (2/4) ... Logged six

points on 3-of-4 shooting to go along with a team-best six rebounds, a game- and career-high three blocked sho and a co-game-high, career-high-tying three steals at third-ranked Notre Dame (3/5) ... Made the first start of h career in an overtime win versus Virginia Tech (2/21) and scored Miami's first basket of the game ... Also receiv the starting nod against No. 10/10 Louisville (2/25).

As a Freshman (2014-15): Played in all 33 games and ranked third on the team with 15 blocked shots ... Grabb 105 rebounds on the season ... Made her Miami debut against Oakland (11/14), scoring four points in the game Had a then-career-best six rebounds in 13 minutes in the win over North Florida (11/21) to tie for the game high Grabbed five rebounds against Illinois State (11/28) ... Her five rebounds in 11 minutes against Jacksonville (12/ tied for the game high ... Set career highs with six points and three made field goals against Florida A&M (12/2) also grabbing five rebounds in the game ... Matched career highs with six points, a team-high six rebounds, thr made field goals and two steals in the Miami Holiday Tournament championship game against LSU (12/29) ... Blocked multiple shots for the first time in her career in the win over Boston College (1/4) ... Matched a then-career high with six rebounds in 20 minutes of action at Virginia Tech (1/11) ... Set a then-career high with 23 minutes played against Virginia (1/21) and also equaled her then-career best with six rebounds ... Blocked two shots at fourth-ranked Louisville (1/25), tying her season best ... Recorded multiple assists for the first time in her career against Virginia Tech (2/5) and also equaled her season high with two blocks ... Grabbed a team-leading, careerhigh 10 rebounds at No. 9/8 Florida State (2/8) and also played a career-high 27 minutes in the game.

0	ACC: 3, at Notre Dame, 2/14/16
2 0	Blocked Shots
0	Season: 3, at Notre Dame, 2/14/16
0	Career: 3, at Notre Dame, 2/14/16
0	ACC: 3, at Notre Dame, 2/14/16
0	Field Goals Made
0	Season: 3*, at Notre Dame, 2/14/16
0	Career: 3*, at Notre Dame, 2/14/16
0	ACC: 3, at Notre Dame, 2/14/16
0	Field Goal Attempts
	Season: 7, at Old Dominion, 11/17/15
~+~	Career: 7, at Old Dominion, 11/17/15
ots	ACC: 5, at North Carolina, 1/17/16
her	Free Throws Made
/ed	Season: 3*, vs. NC State, 12/30/15
	Career: 3*, vs. NC State, 12/30/15
	ACC: 3, vs. NC State, 12/30/15
	Eroo Throw Attompts
	Free Throw Attempts
bed	Season: 6, vs. FIU, 12/22/15
	Season: 6, vs. FIU, 12/22/15 Career: 6, vs. FIU, 12/22/15
e	Season: 6, vs. FIU, 12/22/15 Career: 6, vs. FIU, 12/22/15 ACC: 4*, vs. Pittsburgh, 1/7/16
e 1	Season: 6, vs. FIU, 12/22/15 Career: 6, vs. FIU, 12/22/15 ACC: 4*, vs. Pittsburgh, 1/7/16 3-Point Field Goals Made
e 1 /6)	Season: 6, vs. FIU, 12/22/15 Career: 6, vs. FIU, 12/22/15 ACC: 4*, vs. Pittsburgh, 1/7/16 3-Point Field Goals Made Season: N/A
e 1	Season: 6, vs. FIU, 12/22/15 Career: 6, vs. FIU, 12/22/15 ACC: 4*, vs. Pittsburgh, 1/7/16 3-Point Field Goals Made Season: N/A Career: N/A
e 1 /6)	Season: 6, vs. FIU, 12/22/15 Career: 6, vs. FIU, 12/22/15 ACC: 4*, vs. Pittsburgh, 1/7/16 3-Point Field Goals Made Season: N/A

Season: N/A

Career: N/A

N/A Minutes

ACC

ACC:

Prather Season / Career Highs

Season: 6*, at Notre Dame, 2/14/16

Career: 6*, at Notre Dame, 2/14/16

Season: 8, vs. UMass Lowell, 12/6/15

Career: 10, at Florida State, 2/8/15

Season: 1*, at Notre Dame, 2/14/16

Career: 2, vs. Virginia Tech, 2/5/15

Season: 3. at Notre Dame, 2/14/16

Career: 3, at Notre Dame, 2/14/16

6, at Notre Dame, 2/14/16

10, at Florida State, 2/8/15

2, vs. Virginia Tech, 2/5/15

Points

ACC:

ACC

ACC:

Steals

Assists

Rebounds

00000

0

2 10

3

2

2014-15

Oppositio

at Middle Ten

North Florida

Arizona State

Illinois State Tulsa Wisconsin

Jacksonville

Coppin State vs. UCLA at Tulane

Florida A&M

Boston College

at Virginia Tech

Notre Dame

Clemson at Duke

Virginia

at Louisville at Pittsburgh

Virginia Tech

at Syracuse Georgia Tech at NC State

North Carolina

at Wake Forest Florida State

vs. Notre Dame vs. Washington at Iowa

vs. Virginia

at Florida State

LSU

Oakland

000

0

0

0000

00000

27. at Florida State, 2/8/15 * Recorded more than once with most recent listed

Season: 21*, at Notre Dame, 2/14/16

Career: 27, at Florida State, 2/8/15

High School: Graduated from Riverdale Baptist School ... Averaged 12 points, 12 rebounds and 2.5 blocks as a

senior, and her team was ranked No. 10 by ESPN ... Won the Dick's Sporting Goods High School National Tournament at Madison Square Garden as a senior and the National Association of Christian Athletes championship ... McDonald's All-American Game nominee and MVP of the 2014 Roundball Classic ... Selected to the All-Gazette Second Team as a senior ... As a junior at North Point High School, helped the team to a 4A state title and the first undefeated season in school history at 27-0, finishing No. 25 in the ESPN rankings ... Started every game of her high school basketball career ... Received two varsity letters in cross country and two in track and field ... Won the Minds in Motion Scholar Award and the Scholar Athlete Award at North Point ... Riverdale Baptist Distinguished Honor Roll as a senior, North Point Highest Honors and Honor Roll the prior three years ... Member of the National Honor Society ... Three-vear WNBA veteran Tianna Hawkins also attended Riverdale Baptist.

Personal: Full name is Khaila Alese Prather ... Name is pronounced KAY-Luh PRAY-Thur ... Nicknames are "KP" and "KK" ... Born June 21, 1996 ... Parents are Craig and Susan Prather ... Has an older brother, Craig, Jr. ... Father is a captain in the U.S. Navy and played basketball at the U.S. Naval Academy, where he was a teammate of eventual NBA Hall of Famer David Robinson on the 1986-87 team that went 30-5 ... Career goal is to be a pediatrician ... Enjoys writing poetry and reading ... Athletic role models are Elena Delle Donne of the Chicago Sky and Candace Parker of the Los Angeles Sparks.

CAREE	R ST/	ATIS	STICS		Tota			3-Pc	oint		Free	Throw	S		Rebo	ounds								Scol	ring
Year	GP	GS	Min	Avg	FG	FGA	Pct	FG	FGA	Pct	FT	FTA	Pct	Off	Def	Tot	Avg	PF	FO	Ast	TO	Blk	Stl	Pts	Avg
2014-15	33	0	393	11.9	22	69	.319	0	0	.000	17	36	.472	41	64	105	3.2	61	0	7	30	15	11	61	1.8
2015-16	33	2	351	10.6	24	67	.358	0	0	.000	14	35	.400	38	50	88	2.7	48	0	5	40	9	16	62	1.9
TOTAL	66	2	744	11.3	46	136	.338	0	0	.000	31	71	.437	79	114	193	2.9	109	0	12	70	24	27	123	1.9



Jessica Thomas



SENIOR | GUARD | 5-6

Gainesville, Fla. | Buchholz

Second-year eam co-captain

Tied for second in assists per game (5.0), tied for second in 3-pointers made (11) and tied for fourth in 3-point percentage (61.1 11-of-18) percent, at the 2016 ACC Tournament - Motor of the team who provides the fuel and the spark, and challenges her teammates vocally - Has developed into a triple-threat point

quard

at Kentucky vs. Albany Charlotte at St. John's Grambling State Fordham/Texas Tech at Ohio State Old Dominior Loyola Chicago at FIU Coppin State ETSU/Maine Florida State at Pittsburgh at NC State Notre Dame Virginia Tech at Louisville at Syracuse North Carolina Boston College at Wake Forest at Florida State Virginia Clemson at Duke at Virginia Tech Georgia Tech

2016-17

Opposition

2015-16					2014-15				2013-14			
Opposition	Р	R	A		Opposition	Р	R	Α	Opposition	Р	R	
Wright State	17	3	3		Oakland	7	2	4	North Florida	13	2	1
Bethune-Cookman	3	4	1		at Middle Tennessee	17	2	0	Richmond	10	4	
at Old Dominion	1	3	2		North Florida	11	3	5	Middle Tennessee	11	4	1
at Loyola Chicago	17	5	2		Arizona State	5	0	2	at Oakland	15	5	1
at Charlotte	11	3	4		Illinois State	14	1	5	Yale	10	2	
Milwaukee	9	3	6		Tulsa	10	4	3	St. Francis Brooklyn	7	2	
La Salle	12	0	2		Wisconsin	5	1	1	Missouri	3	1	1
Illinois	15	4	5		Jacksonville	13	5	1	at Minnesota	0	1	1
Coppin State	16	0	5		Coppin State	8	2	5	Coppin State	4	2	1
UMass Lowell	8	1	3		vs. UCLA	0	2	1	at Arizona State	10	2	
vs. Baylor	18	4	6		at Tulane	5	3	1	Morgan State	2	4	
vs. Indiana	14	2	4		Florida A&M	11	0	3	New Mexico	2	1	
FIU	15	6	3		LSU	9	1	2	Penn	3	1	
NC State	14	5	4		Boston College	12	4	3	at Wake Forest	4	4	1
at Virginia	12	2	3		Notre Dame	2	2	0	Florida State	0	1	
Pittsburgh	9	4	2		at Virginia Tech	9	1	1	at Virginia Tech	9	3	
at Clemson	13	4	7		Clemson	9	2	2	at Boston College	4	0	
Wake Forest	12	2	5		at Duke	8	2	3	NC State	5	0	
at North Carolina	13	5	4		Virginia	18	0	2	at Notre Dame	7	2	
Florida State	9	3	1		at Louisville	8	4	3	at Clemson	11	3	
at Virginia Tech	14	7	4		at Pittsburgh	7	3	0	Duke	0	2	
Syracuse	5	5	2		Virginia Tech	2	3	0	at North Carolina	4	3	
at Boston College	14	6	3		at Florida State	14	3	1	Georgia Tech	11	3	
Duke	13	5	4		at Syracuse	8	4	7	Maryland	0	0	1
at Georgia Tech	10	4	3		Georgia Tech	5	3	2	at Florida State	0	1	1
at Notre Dame	12	4	5		at NC State	0	2	5	Syracuse	2	0	1
Virginia Tech	7	5	4		North Carolina	12	9	1	Wake Forest	0	0	1
Louisville	9	4	5		at Wake Forest	4	5	3	at Virginia	3	2	1
at Florida State	14	2	2		Florida State	3	0	0	Pittsburgh	0	0	
vs. Pittsburgh	6	4	5		vs. Virginia	8	5	3	vs. Florida State	6	1	
vs. Florida State	21	5	5		vs. Notre Dame	24	3	1	Stetson	2	2	
vs. Notre Dame	17	3	5		vs. Washington	19	6	1				
vs. South Dakota State	7	5	1		vs. Iowa	20	1	3				
				1								

As a Junior (2015-16): ACC All-Tournament Second Team ... All-ACC Academic Team ... Florida Sunshine Classic All-Tournament Team

Team co-captain was one of three Miami players to start all 33 games ... Scored in double figures 22 times, with 15-plus points on eight occasions, and had five-plus assists 11 times ... Led the Hurricanes in assists (3.6), 3-pointers made (64) and minutes (31.6) ... Ranked second on the team in scoring (11.7), steals (1.5) and field goals made (139) ... Finished third on Miami in 3-point percentage (35.4), free throws made (45) and defensive rebounding (3.3), plus fourth in rebounding (3.7) ... Tied for the most steals in a game (five) by a Hurricane all season ... Logged the ninth-most 3-point field goal attempts (181) in a single season in program history ... Finished second in the ACC and No. 56 in Division I in assist/ turnover ratio (1.94:1) and was also second in conference-only games (1.81:1) ... Ranked No. 11 in the ACC in assists, both overall and in conference-only contests (3.6) ... Ended the season tied for No. 11 in the ACC in 3-pointers made per game (1.9) both overall and in conference-only action ... Was No. 12 in the ACC in 3-point percentage ... Finished No. 24 in the ACC in scoring and tied for No. 27 in conference-only games (11.3) ... At the 2016 ACC Tournament, ranked second in assists (5.0), tied for second in 3-pointers made (11) and tied for fourth in 3-point percentage (61.1, 11-of-18) ... Scored 17 points in the first game of the season against Wright State (11/13) ... Shot 7-of-11 and posted a game-high 17 points at Loyola Chicago (11/21) ... Tallied 11 points and a co-team-high four assists at Charlotte (11/23) ... Recorded nine points, a game-high six assists and a game-high four steals versus Milwaukee (11/27) ... Had 12 points against La Salle (11/29) ... In the win over Illinois (12/2), logged 15 points, a co-game high five assists and a seasonhigh and co-game-high five steals, plus had a her first-career multi-block game with a game-high two ... Posted a game-high 16 points and a co-game-high five assists versus Coppin State (12/4) ... Registered 18

Season: 21!, vs. Florida State, 3/4/16 Career: 24!, vs. Notre Dame, 3/6/15 ACC 18, vs. Virginia, 1/21/15 Rebounds Season: 7. at Virginia Tech. 1/28/16 Career: 9, vs. North Carolina, 2/22/15 9, vs. North Carolina, 2/22/15 ACC: Assists Season: 7, at Clemson, 1/10/16 Career: 7*, at Clemson, 1/10/16 ACC: 7*, at Clemson, 1/10/16 Steals Season: 5, vs. Illinois, 12/2/15 Career: 5*, vs. Illinois, 12/2/15 ∆CC· 4, vs. Virginia, 1/21/15 Blocked Shots Season: 2*, vs. Florida State, 3/4/16 Career: 2*, vs. Florida State, 3/4/16 ACC: 1*, vs. Louisville, 2/25/16 **Field Goals Made** Season: 8!, vs. Florida State, 3/4/16 Career: 9!, vs. Notre Dame, 3/6/15 6, vs. Virginia, 1/21/15 ACC. **Field Goal Attempts** Season: 17, at North Carolina, 1/17/16 Career: 22+, at Iowa, 3/22/15 17, at North Carolina, 1/17/16 ACC: **Free Throws Made** Season: 8, at Boston College, 2/4/16 Career: 8, at Boston College, 2/4/16 8, at Boston College, 2/4/16 ACC: **Free Throw Attempts** Season: 9, at Boston College, 2/4/16 Career: 10+, vs. Washington, 3/20/15 9, at Boston College, 2/4/16 ACC: **3-Point Field Goals Made** Season: 5!*, vs. Notre Dame, 3/5/16 Career: 5!*, vs. Notre Dame, 3/5/16 4 vs. Duke 2/7/16 ACC **3-Point Field Goal Attempts** Season: 10, at North Carolina, 1/17/16 Career: 11+~, at Iowa, 3/22/15 10, at North Carolina, 1/17/16 ACC Minutes Season: 39!, vs. Notre Dame, 3/5/16 Career: 39!, vs. Notre Dame, 3/5/16 ACC 38. vs. Duke. 2/7/16 * Recorded more than once with most recent listed ! ACC Tournament game + NCAA Tournament game

Thomas Season / Career Highs

Points

~ Program NCAA Tournament record

points, a co-game-high six assists and zero turnovers against fourth-ranked Baylor (12/19) ... Scored 14 points versus Indiana (12/20) ... Logged 15 points and six rebounds against FIU (12/22) ... Recorded 14 points and five boards versus NC State (12/30) ... Had a team-high 12 points at Virginia (1/3), her fifth straight outing with at least a dozen points ... Totaled 13 points to go along with a game- and career-high seven assists at Clemson (1/10) ... Finished with 12 points and a co-game-high five assists against Wake Forest (1/14) ... Posted 13 points in the win at North Carolina (1/17) ... Notched 14 points and a co-team-high seven boards at Virginia Tech (1/28) ... Scored 14 points, shooting 8-of-9 from the line, and grabbed six rebounds at Boston College (2/4) ... Had 13 points and shot 4-of-7 from 3-point range in 38 minutes in the victory over Duke (2/7) ... Posted 10 points at Georgia Tech (2/11) ... Registered 12 points and a game-high five assists at third-ranked Notre Dame (2/14) ... Scored 14 points at No. 12/12 Florida State (2/28) ... Poured in a season-high 21 points in 38 minutes and made a career-best five 3-pointers on just six attempts in the ACC Tournament quarterfinal win over No. 14/10 Florida State (3/4), also tallying five assists and tying for the game lead with a career-high-tying two blocked shots ... In a career-high 39 minutes against No. 2/3 Notre Dame (3/5) in the ACC Tournament semifinals, finished with 17 points, a team-high five assists and made five 3-pointers for the second game in a row after having never previously done so.

Continued on page 24

JESSICA THOMAS



As a Sophomore (2014-15): Started 32 of 33 games and led Miami in total assists (74) and made 3-pointers (45) ... Finished second on the team in points (9.3), steals (1.2) and minutes (26.3) per game ... Posted double figures 13 times, ending the season with the three highest points totals of her career in the final three games ... Pulled down five-plus rebounds four times in the final seven games of the year after doing so just twice in the first 57 games of her career ... Recorded a game-high four assists in the season opener against Oakland (11/14) ... Led the team with a then-career-high 17 points and three made 3-pointers at Middle Tennessee (11/17) ... Scored 11 points and had a game-high five assists in the win over North Florida (11/21) ... Had 14 points and a game-high five assists against Illinois State (11/28) ... Posted 10 points and tied for a gamehigh three assists in the Miami Thanksgiving Tournament championship win over Tulsa (11/29) ... Scored 13 points, hit three shots from 3-point range and tied for a game-high five rebounds against Jacksonville (12/6) ... Tied game highs with five assists, matching her season best, and three steals, equaling her then-career high, in the win over Coppin State (12/13) ... Scored 11 points in the victory against Florida A&M (12/28) and set a new career high in steals with five ... Finished with 12 points, four rebounds and three assists against Boston College (1/4) ... Netted a then-career-high 18 points and matched her then-career best with six made field goals in the victory over Virginia (1/21), while also committing just one turnover in 25 minutes and making all four of her free throw attempts ... Had zero turnovers in a then-career-high 35 minutes at fourthranked Louisville (1/25), while tying for the team lead in assists and steals with three each ... Posted 14 points at No. 9/8 Florida State (2/8) to tie for the team lead ... Had a career-high seven assists and just two turnovers in a then-career-high-tying 35 minutes of play in the win at No. 23/22 Syracuse (2/12) ... Dished out a game-high-tying five assists at NC State (2/19), her fifth game of the season with five-plus assists ... Scored 12 points and tied for the team lead with a career-high nine rebounds against No. 17/14 North Carolina (2/22) ... Scored a career-high 24 points on 9-of-14 shooting to lead all players in scoring against second-ranked Notre Dame (3/6) in the ACC Tournament guarterfinals, while also setting career bests in field goals made (nine) and minutes played (36) ... Posted 19 points and six rebounds in Miami's win over No. 6 seed Washington (3/20) in the first round of the NCAA Tournament and also set season highs in free throws made (six) and attempted (10), with the six makes tied for ninth in an NCAA Tournament game in program history and the 10 attempts tied for fifth ... Scored a team-high 20 points to become the 16th Hurricane to reach 20 in an NCAA Tournament game, tied for the team lead with three assists and played a career-high 37 minutes in the second round against third-seeded lowa (3/22), with her 11 3-point attempts the most in an NCAA Tournament contest in program history, her 22 field goal attempts tied for fourth and her three made 3-pointers tied for third.

As a Freshman (2013-14): Played in all 31 games, starting two ... Averaged 5.1 points, 1.9 rebounds and 1.6 assists in 17.2 minutes per game ... Totaled 158 points, 58 rebounds and 50 assists in 533 minutes ... Hit 34.2 percent (52-of-152) of shots from field, 26.1 percent (24-of-92) from 3-point range and 73.2 percent (30-of-41) at free throw line ... Appeared in every ACC game where she averaged 3.8 points and 1.5 rebounds in 14.7 minutes ... Totaled 60 points, 22 assists and 24 rebounds... Hit 29.9 percent (20-67) shots from field, 17.5 percent (7-of-40) from three and 92.9 percent (13-of-14) at free throw line ... Scored in double figures in first five games of career ... Finished the year with eight double-digit scoring games ... Season highs: 15 points at Oakland, 11/19/13; 5 rebounds at Oakland, 11/19/13; 6 assists at Oakland, 11/19/13; 3 steals vs. Yale, 11/25/13; 29 minutes played vs. North Florida, 11/8/13.

High School: Graduated from Buchholz High School ... Named 2013 Florida Miss Basketball ... Named all-state, first team all-area, 7A MVP and Father Lopez Christmas Tournament MVP ... Named team captain and Queen of the Court ... Averaged 32.0 points, 6.0 assists and 3.0 steals in senior season ... Team won class 7A State Championship ... Also member of the golf team ... Member of National Honor Society and was named Scholar-Athlete of the Year.

Personal: Full name is Jessica Lauren Thomas ... Goes by "JT" ... Born Oct. 27, 1994, in Gainesville, Fla. ... Majoring in sport administration ... Daughter of Tara and Larone Thomas ... Has three older brothers, Eric, Daren and Lamar, who played football at Miami and in the NFL.

	AREE					Tota		Dat	3-Po		Dat		Throw		<u>0</u> #		ounds	A	DE	50	Act	TO	DIL	641	Scoring
	ear			Min			FGA							Pct	UIT			Avg					BIK	Stl	
20	013-14	31	2	533	17.2	52	152	.342	24	92	.261	30	41	.732	11	47	58	1.9	50	1	50	57	3	27	158 5.1
20	014-15	33	32	868	26.3	106	309	.343	45	155	.290	50	68	.735	9	79	88	2.7	64	0	74	67	2	41	307 9.3
20	015-16	33	33	1044	31.6	139	363	.383	64	181	.354	45	73	.616	12	110	122	3.7	54	1	120	62	6	50	387 11.7
TC	DTAL	97	67	2445	25.2	297	824	.360	133	428	.311	125	182	.687	32	236	268	2.8	168	2	244	186	11	118	852 8.8



ZADA WILLIAMS



SOPHOMORE | FORWARD/CENTER | 6-2

Babson Park, Fla. | Lake Wales

- Lone first-year player to go with the Hurricanes on their European tour in the summer of 2015

- Great defensive rebounder who will put a body on someone

- Solid high post player

As a Freshman (2015-16): Played in 21 games and finished the year with 38 points and 34 rebounds ... Shot 48.5 percent from the floor, good for the eighth-best mark among ACC freshmen with at least 30 field goal attempts and the fourth-best clip on the team ... Committed just five turnovers ... Made her Miami debut at Old Dominion (11/17), grabbing one rebound ... Posted three boards and scored the first points of her career against Milwaukee (11/27) ... Pulled down five rebounds versus UMass Lowell (12/6) ... Set season highs in points (seven) and rebounds (six) in Miami's victory over FIU (12/22) ... Played a season-high 12 minutes at Clemson (1/10) and attempted a season-best eight free throws ... Scored five points in just eight minutes on the road at third-ranked Notre Dame (2/14) ... Posted six points in eight minutes of play against No. 10/10 Louisville (2/25).

pposition	Р	R	Α	Opposition	
t Kentucky	-	-		Wright State	
s. Albany	-	-	-	Bethune-Cookman	
harlotte	-	-	-	at Old Dominion	
t St. John's	-	-	-	at Loyola Chicago	
Frambling State	-	-	-	at Charlotte	
ordham/Texas Tech	-	-	-	Milwaukee	
t Ohio State	-	-	-	La Salle	
Id Dominion	-	-	-	Illinois	
oyola Chicago	-	-	-	Coppin State	
t FIU	-	-	-	UMass Lowell	
oppin State	-	-	-	vs. Baylor	
TSU/Maine	-	-	-	vs. Indiana	
lorida State	-	-	-	FIU	
t Pittsburgh	-	-	-	NC State	
t NC State	-	-	-	at Virginia	
lotre Dame	-	-	-	Pittsburgh	
'irginia Tech	-	-	-	at Clemson	
t Louisville	-	-	-	Wake Forest	
t Syracuse	-	-	-	at North Carolina	
lorth Carolina	-	-	-	Florida State	
loston College	-	-	-	at Virginia Tech	
t Wake Forest	-	-	-	Syracuse	
t Florida State	-	-	-	at Boston College	
'irginia	-	-	-	Duke	
lemson	-	-	-	at Georgia Tech	
t Duke	-	-	-	at Notre Dame	
t Virginia Tech	-	-	-	Virginia Tech	
eorgia Tech	-	-	-	Louisville	
				at Florida State	
				vs. Pittsburgh	
				vs. Florida State	
				vs. Notre Dame	
				vs. South Dakota State	

2015-16

> 0

2 0

0

0 2 0

0 0 0

0

2016-17

High School: Graduated from Lake Wales High School ... Ranked as a three-star recruit by espnW HoopGurlz ... FABC/Source Hoops 6A Second Team All-State and PolkPreps.com First Team All-County as a senior ... McDonald's All-American Game nominee ... As a team captain, led her team to a 19-4 record as a senior, including 9-3 in conference play ... Named First Team All-County by PolkPreps.com as a junior after averaging 16.2 points, 10.0 rebounds and 4.0 assists per game and was selected to the second team as a sophomore ... Helped her team to a regional championship game appearance as a sophomore ... Tabbed as the Region 13 5A Player of the Year as a freshman ... Earned one varsity letter in volleyball and one in track and field ... Named to the honor roll.

Personal: Full name is Zada Keandre Williams ... First name is pronounced ZAY-Duh ... Born Dec. 12, 1996 ... Parents are Kindreek and Andrea Williams ... Father is a teacher and mother is a guidance counselor ... Has a younger sister, Zaria ... Intends to major in chemistry on a pre-med track ... Career goal is to work in forensic science ... Favorite athlete is LeBron James ... Best sports memory is making the regional finals as a sophomore ... Chose Miami because of its blend of great academics and a great basketball experience ... Committed to Miami over Auburn, LIU, Southern Miss and Virginia Tech.

Williams Season / Career Highs
Points
Season: 7, vs. FIU, 12/22/15
Career: 7, vs. FIU, 12/22/15
ACC: 6, vs. Louisville, 2/26/16
Rebounds
Season: 6, vs. FIU, 12/22/15
Career: 6, vs. FIU, 12/22/15
ACC: 3*, vs. Wake Forest, 1/14/16
Assists
Season: 2*, at Notre Dame, 2/14/16
Career: 2*, at Notre Dame, 2/14/16
ACC: 2, at Notre Dame, 2/14/16
Steals
Season: 2*, at Notre Dame, 2/14/16 Career: 2*, at Notre Dame, 2/14/16
Career: 2*, at Notre Dame, 2/14/16
ACC: 2, at Notre Dame, 2/14/16
Blocked Shots
Season: 1, vs. NC State, 12/30/15 Career: 1, vs. NC State, 12/30/15
Career: 1, vs. NC State, 12/30/15
ACC: 1, vs. NC State, 12/30/15
Field Goals Made
Season: 3*, vs. Louisville, 2/26/16 Career: 3*, vs. Louisville, 2/26/16
Career: 3*, vs. Louisville, 2/26/16
ACC: 3, vs. Louisville, 2/26/16
Field Goal Attempts
Season: 6, vs. FIU, 12/22/15 Career: 6, vs. FIU, 12/22/15
Career: 6. vs. FIU. 12/22/15
ACC: 5, vs. Louisville, 2/26/16
ACC: 5, vs. Louisville, 2/26/16 Free Throws Made
ACC: 5, vs. Louisville, 2/26/16 Free Throws Made Season: 3, at Clemson, 1/10/16
ACC: 5, vs. Louisville, 2/26/16 Free Throws Made Season: 3, at Clemson, 1/10/16
ACC: 5, vs. Louisville, 2/26/16 Free Throws Made
ACC: 5, vs. Louisville, 2/26/16 Free Throws Made Season: 3, at Clemson, 1/10/16 Career: 3, at Clemson, 1/10/16 ACC: 3, at Clemson, 1/10/16 Free Throw Attempts
ACC: 5, vs. Louisville, 2/26/16 Free Throws Made Season: 3, at Clemson, 1/10/16 Career: 3, at Clemson, 1/10/16 ACC: 3, at Clemson, 1/10/16
ACC: 5, vs. Louisville, 2/26/16 Free Throws Made Season: 3, at Clemson, 1/10/16 Career: 3, at Clemson, 1/10/16 ACC: 3, at Clemson, 1/10/16 Free Throw Attempts Season: 8, at Clemson, 1/10/16
ACC: 5, vs. Louisville, 2/26/16 Free Throws Made Season: 3, at Clemson, 1/10/16 Career: 3, at Clemson, 1/10/16 ACC: 3, at Clemson, 1/10/16 Free Throw Attempts
ACC: 5, vs. Louisville, 2/26/16 Free Throws Made Season: 3, at Clemson, 1/10/16 ACC: 3, at Clemson, 1/10/16 Free Throw Attempts Season: 8, at Clemson, 1/10/16 Career: 8, at Clemson, 1/10/16
ACC: 5, vs. Louisville, 2/26/16 Free Throws Made Season: 3, at Clemson, 1/10/16 Career: 3, at Clemson, 1/10/16 ACC: 3, at Clemson, 1/10/16 Free Throw Attempts Season: 8, at Clemson, 1/10/16 Career: 8, at Clemson, 1/10/16 ACC: 8, at Clemson, 1/10/16
ACC: 5, vs. Louisville, 2/26/16 Free Throws Made Season: 3, at Clemson, 1/10/16 Career: 3, at Clemson, 1/10/16 ACC: 3, at Clemson, 1/10/16 Free Throw Attempts Season: 8, at Clemson, 1/10/16 Career: 8, at Clemson, 1/10/16 ACC: 8, at Clemson, 1/10/16 3-Point Field Goals Made Season: N/A Career: N/A
ACC: 5, vs. Louisville, 2/26/16 Free Throws Made Season: 3, at Clemson, 1/10/16 Career: 3, at Clemson, 1/10/16 ACC: 3, at Clemson, 1/10/16 Free Throw Attempts Season: 8, at Clemson, 1/10/16 Career: 8, at Clemson, 1/10/16 ACC: 8, at Clemson, 1/10/16 3-Point Field Goals Made Season: N/A Career: N/A
ACC: 5, vs. Louisville, 2/26/16 Free Throws Made Season: 3, at Clemson, 1/10/16 Career: 3, at Clemson, 1/10/16 ACC: 3, at Clemson, 1/10/16 Free Throw Attempts Season: 8, at Clemson, 1/10/16 Career: 8, at Clemson, 1/10/16 ACC: 8, at Clemson, 1/10/16 3-Point Field Goals Made Season: N/A Career: N/A
ACC: 5, vs. Louisville, 2/26/16 Free Throws Made Season: 3, at Clemson, 1/10/16 Career: 3, at Clemson, 1/10/16 ACC: 3, at Clemson, 1/10/16 Free Throw Attempts Season: 8, at Clemson, 1/10/16 Career: 8, at Clemson, 1/10/16 ACC: 8, at Clemson, 1/10/16 3-Point Field Goals Made Season: N/A Career: N/A ACC: N/A
ACC: 5, vs. Louisville, 2/26/16 Free Throws Made Season: 3, at Clemson, 1/10/16 Career: 3, at Clemson, 1/10/16 ACC: 3, at Clemson, 1/10/16 Free Throw Attempts Season: 8, at Clemson, 1/10/16 Season: 8, at Clemson, 1/10/16 ACC: 8, at Clemson, 1/10/16 ACC: 8, at Clemson, 1/10/16 3-Point Field Goals Made Season: N/A Career: N/A ACC: N/A S-Point Field Goal Attempts Season: N/A
ACC: 5, vs. Louisville, 2/26/16 Free Throws Made Season: 3, at Clemson, 1/10/16 Career: 3, at Clemson, 1/10/16 Free Throw Attempts Season: 8, at Clemson, 1/10/16 Career: 8, at Clemson, 1/10/16 ACC: 8, at Clemson, 1/10/16 3-Point Field Goals Made Season: N/A Career: N/A 3-Point Field Goal Attempts Season: N/A Career: N/A
ACC: 5, vs. Louisville, 2/26/16 Free Throws Made Season: 3, at Clemson, 1/10/16 Career: 3, at Clemson, 1/10/16 Free Throw Attempts Season: 8, at Clemson, 1/10/16 Career: 8, at Clemson, 1/10/16 ACC: 8, at Clemson, 1/10/16 3-Point Field Goals Made Season: N/A Career: N/A 3-Point Field Goal Attempts Season: N/A Career: N/A
ACC: 5, vs. Louisville, 2/26/16 Free Throws Made Season: 3, at Clemson, 1/10/16 Career: 3, at Clemson, 1/10/16 ACC: 3, at Clemson, 1/10/16 Free Throw Attempts Season: 8, at Clemson, 1/10/16 ACC: 8, at Clemson, 1/10/16 3-Point Field Goals Made Season: N/A Career: N/A 3-Point Field Goal Attempts Season: N/A Career: N/A ACC: N/A Minutes
ACC: 5, vs. Louisville, 2/26/16 Free Throws Made Season: 3, at Clemson, 1/10/16 Career: 3, at Clemson, 1/10/16 ACC: 3, at Clemson, 1/10/16 Free Throw Attempts Season: 8, at Clemson, 1/10/16 Season: 8, at Clemson, 1/10/16 Acc: ACC: 8, at Clemson, 1/10/16 3-Point Field Goals Made Season: N/A Career: N/A ACC: N/A Career: N/A Gareer: N/A Season: N/A Season: N/A Career: N/A Minutes Season: 12, at Clemson, 1/10/16
ACC: 5, vs. Louisville, 2/26/16 Free Throws Made Season: 3, at Clemson, 1/10/16 Career: 3, at Clemson, 1/10/16 ACC: 3, at Clemson, 1/10/16 Free Throw Attempts Season: 8, at Clemson, 1/10/16 ACC: 8, at Clemson, 1/10/16 3-Point Field Goals Made Season: N/A Career: N/A 3-Point Field Goal Attempts Season: N/A Career: N/A ACC: N/A Minutes

* Recorded more than once with most recent listed

CAREE	R ST	ATIS	STICS		Tota			3-P(oint		Free	e Throw	S		Rebo	ounds								Sco	ring
Year	GP	GS	Min	Avg	FG	FGA	Pct	FG	FGA	Pct	FT	FTA	Pct	Off	Def	Tot	Avg	PF	FO	Ast	TO	Blk	Stl	Pts	Avg
2015-16	21	0	105	5.0	16	33	.485	0	0	.000	6	16	.375	16	18	34	1.6	14	0	6	5	1	7	38	1.8
TOTAL	21	0	105	5.0	16	33	.485	0	0	.000	6	16	.375	16	18	34	1.6	14	0	6	5	1	7	38	1.8

	/13/15 11:02 a.m. at	Bar	ikUnite	d Cent	er Co	alG	able	es,	Fla.						
w	right State 67 • 0-1														
			Total	3-Ptr			oun								
**	Player			FG-FGA			Def		PF	TP			Blk		
03	Emily Vogelpohl	•	1-7	1-6	0-0	0	4	4	0	3	5	4	1	1	34
04	Kim Demmings	•	11-22	5-12	0-1	1	4	5	3	27	2	0	2	0	36
12	Mackenzie Taylor	•	3-8	1-4	1-2	0	4	4	1	8	2	2	0	1	25
15		*	7-13	1-3	2-2	0	3	3	1	17	0	5	0	0	39
22	Riche Van Der Keijl		5-6	0-0	0-2	3		12	1	10	0	1	3	1	38
02	Antania Hayes		1-4	0-0	0-0	1	3	4	0	2	0	4	0	0	17
25	Lexi Smith		0-1	0-0	0-0	0	1	1	2	0	0	1	0	0	11
	Team					4	2	6				2			
	Totals		28-61	8-25	3-7	9	30	39	8	67	9	19	6	3	200
	T % 1st Half: 2-2 100.0 ami 80 • 1-0	2nd	i haif: 1	-5 20.0 3-Ptr)% Gar		3-7		.9%						2
	P1			3-Ptr IEG-EGA	-				PF	тр			Blk		
**	Player		7-15	3-6							A 3	10	BIK		
03	Jessica Thomas	•			0-0	1	2	3	1	17				2	33
10	Michelle Woods	*	5-10	4-6	0-0	1	5	6	1	14	7	1	0	2	31
20	Keyona Hayes	•	7-12	0-1	0-0	3	6	9	2	14	2		0	1	29
	Adrienne Motley	*	5-16	3-7	0-0	2	1	3	0	13	3	1	0	1	30
23 30	Erykah Davenport	•	1-5	0-0	0-0	2	2	4	1	2	0	1	0	0	19
30 00	Keyanna Harris	•	1-4	0-2	0-0	1	0	1	0	4	0	1	0	0	7
30 00 01	Keyanna Harris Laura Cornelius	•	1-4 2-5	0-2 2-5	0-0 2-2 0-0	1	0	1 4	0	4	0 0 4	1 1 1	0 1 0	0	7
30 00 01 21	Keyanna Harris Laura Cornelius Emese Hof	•	1-4 2-5 3-7	0-2 2-5 0-0	0-0 2-2 0-0 0-0	1 1 4	0 3 4	1 4 8	0 2 1	4 6 6	0 0 4 1	1 1 1 1 1	0 1 0 1 1 1	0	7 24 17
30 00 01 21	Keyanna Harris Laura Cornelius Emese Hof Khaila Prather	•	1-4 2-5	0-2 2-5	0-0 2-2 0-0	1 1 4 0	0 3 4 1	1 4 8 1	0	4	0 0 4	1 1 1 1 1	0 1 0	0	7
30 00 01 21	Keyanna Harris Laura Cornelius Emese Hof	•	1-4 2-5 3-7 2-5	0-2 2-5 0-0	0-0 2-2 0-0 0-0	1 1 4	0 3 4 1 2	1 4 8	0 2 1	4 6 6	0 0 4 1	1 1 1 1 1	0 1 0 1 1 1	0	7 24 17 10
30 00 01 21 25 3F(3F(7 0ffi Ted Atte	Keyanna Harris Laura Cornelius Emese Hof Khaila Prather Team Totals 5 % 1st Half: 17-44 38.6% 5 % 1st Half: 4-10 40.0%	2nd 2nd 2nd 2nd 2nd 5mit ne. M	1-4 2-5 3-7 2-5 33-79 half: 16 half: 8 half: 0	0-2 2-5 0-0 0-0 12-27 5-35 45.7 -17 47.1 0-0 0.0	0-0 2-2 0-0 0-0 0-0 0-0 2-2 7% Gar	1 1 4 0	0 3 4 1 2 26 3-79 2-27	1 4 8 1 3 42 41 44	0 2 1 1 9 .8%	4 6 4	0 0 4 1 0	1 1 1 1 1 1 1	0 1 0 1 0 1 0	000000000000000000000000000000000000000	7 24 17 10
30 00 01 21 25 F(3F(F 3F(F Offi Fec Atte	Keyanna Harris Laura Cornelius Emese Hof Khaila Prather Team Totals 5 % 1st Half: 17-44 38.6% % 1st Half: 17-44 38.6% % 1st Half: 4-10 40.0% % 1st Half: 2-2 100.0 % 1st Half: 2	2nd 2nd 2nd Smit ne. M ance	1-4 2-5 3-7 2-5 33-79 1 half: 16 1 half: 8 1 half: 0 th, John A iami-Non	0-2 2-5 0-0 0-0 12-27 	0-0 2-2 0-0 0-0 0-0 2-2 7% Gar	1 1 4 0 1 16 ne: 3 ne: 1	0 3 4 1 2 26 3-79 2-27	1 4 8 1 3 42 41 44	0 2 1 1 9 .8%	4 6 4 80	0 0 4 1 0 20	1 1 1 1 1 1 1 9	0 1 0 1 0 2	0 0 0 0	7 24 17 10 200 Deadball
30 00 01 21 25 3F(3F(7 0ffi Tec Atte Proj	Keyanna Harris Laura Cornellus Emese Hof Khaila Prather Team Totals 5% Ist Haif: 17-44 38.6% 5% Ist Haif: -2.2 100.0 cids: Jubes Gallien, Geration Indance. 4034 gram record for home attend pre by periods	2nd 2nd 2nd 2nd 2nd 5mit ne. M	1-4 2-5 3-7 2-5 33-79 half: 16 half: 8 half: 0	0-2 2-5 0-0 0-0 12-27 5-35 45.7 -17 47.1 0-0 0.0 kins e.	0-0 2-2 0-0 0-0 0-0 0-0 2-2 7% Gar	1 1 4 0 1 16 ne: 3 ne: 1	0 3 4 1 2 2 6 3-79 2-27 2-2 Point	1 4 8 1 3 42 41 41 10	0 2 1 1 9 .8% .4% 00.0	4 6 6 4 80	0 0 4 1 0 20	1 1 1 1 1 1 1 1 1 9 9	0 1 0 1 0 2 2	0 0 0 0 6 1 8	7 24 17 10 200 Deadball ebound 0
30 00 01 21 25 3F(3F(7 0ffi Tec Atte Proj	Keyanna Harris Laura Cornelius Emese Hof Khalia Prather Team Totals 5 % ist Hulf: 17-44 38:6% 7 % ist Hulf: 47-44 38:6% 7 % ist Hulf: 2-2 100.0 clais: Jules Gallien, Geraldin Micro Laure State-No- ngan record for home attend are by periods gM State	2nd 2nd 2nd 2nd 2nd 2nd 2nd 2nd 2nd 2nd	1-4 2-5 3-7 2-5 33-79 1 half: 16 half: 8 1 half: 0 th, John A iami-Non	0-2 2-5 0-0 0-0 12-27 5-35 45.7 -17 47.1 0-0 0.0 kins e.	0-0 2-2 0-0 0-0 0-0 2-2 2% Gar 1% Gar 1% Gar	1 1 4 0 1 16 ne: 3 ne: 1	0 3 4 1 2 26 3-79 2-27 2-2	1 4 8 1 3 42 41 41 10	0 2 1 1 9 .8% .4% 00.0	4 6 6 4 80	0 0 4 1 0 20	1 1 1 1 1 1 1 9 9	0 1 0 1 0 2	0 0 0 0 6	7 24 17 10 200 Deadbal bebound 0

	/15/15 4:00 p.m. at Ba														
ве	thune-Cookman 47 • 0	-2	.	3-Ptr											
	-		Total	3-Ptr FG-FGA			ound								
22	Player								PF	TP		TO		Stl	Min
11	Ashanti Hunt	٠	0-1	0-0	0-2	0	2	2	3	0	3	0	0	2	28
21	Jasmine Knowles	*	4-12	3-5	0-2	0	1	1	4	11	4	6	0	1	36
22	Lyndsey Edwards	٠	1-4	1-2	0-0	1	3	4	2	3	1	2	0	0	27
30	Kailyn Williams	*	2-5	0-0	1-1	2	6	8	1	5	1	1	0	3	39
35	Taylor Houston	٠	6-9	1-2	2-2	1	3	4	2	15	0	2	0	0	38
03	Juvannah Jackson		0-1	0-0	0-0	0	0	0	0	0	2	1	0	0	4
12	Chasimmie Brown	_			0-2		3	0	0	0		0	0	0	27
24	Angel Golden		4-9	4-6	1-2	1	3	4	U	13	1		U	1	27
_	Team	_	17.41	9-15	4-11	1			10	47	10	5	0	- 7	200
	Totals		17-41	9-15	4-11	6	20	26	12	4/	12	17	0	7	200
				24 37.5		ne: 1			.5%						eadba
				-9 55.6		ne: 9			.0%					R	zboun 3
FT	% 1st Half: 1-3 33.3%	znd	half: 3	-8 37.5	% Gan	ie: 4	-11	36	4%						3
Mia	ami 55 • 2-0														
			Total	3-Ptr			ound								
22	Player			FG-FGA					PF	TP		TO		Stl	Min
03	Jessica Thomas	٠	0-7	0-6	3-4	2	2	4	1	3	1	1	0	0	26
10	Michelle Woods	*	6-14	4-10	1-2	0	3	3	1	17	3	2	0	3	27
20	Keyona Hayes	٠	5-8	0-0	2-4	7		11	1	12	2	1	0	1	28
23	Adrienne Motley	*	3-10	1-4	0-0	1	2	3	1	7	4	2	0	1	34
30	Erykah Davenport	٠	3-7	0-0	0-0	4	2	6	2	6	1	3	1	0	16
00	Keyanna Harris		0-0	0-0	0-0	1	0	1	2	0	2	1	0	1	20
01	Laura Cornelius	_	2-7	2-6	0-0	0	1	1	2	6	2	1	0	0	19
21	Emese Hof		0-2	0-0	0-0	0	1	1	4	0	0	1	0	0	10
	Khaila Prather		2-3	0-0	0-2	2	4	6	2	4	0	1	0	1	20
		- 11				4	3	7				1			
	Team	-													
	Team Totals		21-58	7-26	6-12	21	22	43	16	55	15	14	1	7	200
25 FG	Totals % 1st Half: 9-29 31.0%		half: 12	-29 41.4	% Gan	1e: 2	1-58	36	.2%	55	15	14	1		eadba
25 FG 3FG	Totals 6 % 1st Half: 9-29 31.0% 6 % 1st Half: 1-13 7.7%	2nd	half: 12 half: 6-	-29 41.4 13 46.2	% Gan % Gan	1e: 2 1e: 7	1-58 7-26	36 26	.2% .9%	55	15	14	1		eadba
25 FG 3FG	Totals 6 % 1st Half: 9-29 31.0% 6 % 1st Half: 1-13 7.7%	2nd	half: 12 half: 6-	-29 41.4	% Gan % Gan	1e: 2	1-58 7-26	36 26	.2%	55	15	14	1		eadba
25 FG 3FG FT	Totals 6 % 1st Half: 9-29 31.0% 6 % 1st Half: 1-13 7.7%	2nd 2nd	half: 12 half: 6- half: 6-	-29 41.4 13 46.2 10 60.0	% Gan % Gan	1e: 2 1e: 7	1-58 7-26	36 26	.2% .9%	55	15	14	1		eadba
25 FG 3FG FT Offic Tech	Totals % 1st Half: 9-29 31.0% % 1st Half: 1-13 7.7% % 1st Half: 0-2 0.0% ials: Lawson Newton, Natosha nical fouls: Bethune-Cookman	2nd 2nd Ha	half: 12 half: 6- half: 6- rris, Linda	-29 41.4 13 46.2 10 60.0 Miles	% Gan % Gan	1e: 2 1e: 7	1-58 7-26	36 26	.2% .9%	55	15	14	1		eadba
25 FG 3FG FT Offic Tech	Totals % 1st Half: 9-29 31.0% % 1st Half: 1-13 7.7% % 1st Half: 0-2 0.0% cials: Lawson Newton, Natosha	2nd 2nd Ha	half: 12 half: 6- half: 6- rris, Linda	-29 41.4 13 46.2 10 60.0 Miles	% Gan % Gan	1e: 2 1e: 7	1-58 7-26	36 26	.2% .9%	55	15	14	1		eadba
25 FG 3FG FT Offic Tech Atte	Totals 5 % 1st Half: 9-29 31.0% 5 % 1st Half: 1-13 7.7% 5 % 1st Half: 0-2 0.0% islas: Lawson Newton, Natosha nical fouls: Bethune-Cookman ndance: 718	2nd 2nd Ha -No	half: 12 half: 6- half: 6- rris, Linda ne. Miam	-29 41.4 13 46.2 10 60.0 Miles i-None.	% Gan % Gan % Gan	1e: 2 1e: 7	1-58 7-26	36 26	.2% .9%	55		14 2nd	1	R	eadba
25 FG 3FG FT Offic Tech Atte	Totals 5 % 1st Half: 9-29 31.0% 5 % 1st Half: 1-13 7.7% 5 % 1st Half: 0-2 0.0% islas: Lawson Newton, Natosha nical fouls: Bethune-Cookman ndance: 718	2nd 2nd Ha -No	half: 12 half: 6- half: 6- rris, Linda ne. Miam	-29 41.4 13 46.2 10 60.0 Miles i-None.	% Gan % Gan	ne: 2 ne: 1 ne: 6	1-58 7-26 5-12 Point	36. 26. 50.	.2% .9% .0% In Paint	Of T/I	f	2nd	Fa	E R st ak	eadba aboun 2 Bench
25 FG 3FG FT Offic Tech Atte	Totals 5% 1st Half: 9-29 31.0% 5% 1st Half: 1-13 7.7% 5% 1st Half: 0-2 0.0% sials: Lawson Newton, Natosha 1 nical fouls: Bethune-Cookman 1 rue-Cookman 1 1	2nd 2nd Ha -No	half: 12 half: 6- half: 6- rris, Linda ne. Miam 2nd 3rd	-29 41.4 13 46.2 10 60.0 Miles i-None.	% Gan % Gan % Gan	1e: 2 1e: 7 1e: 6	1-58 7-26 5-12	36. 26. 50.	.2% .9% .0%	of	f D C	2nd	Fa	E R st ak	eadba aboun 2

Miami 61 • 3-0														
		Total	3-Ptr		Reb	oun	1s							
** Player		FG-FGA	FG-FGA		Off I		Tot	PF	TP		то	Blk	Sti	Min
20 Keyona Hayes	r	2-6	0-0	2-2	2	2	4	2	6	0	0	0	2	23
30 Erykah Davenport	r	5-6	0-0	0-2	2	7	9	3	10	0	1	0	1	25
03 Jessica Thomas	9	0-9	0-6	1-4	0	3	3	3	1	2	3	0	2	31
10 Michelle Woods	9	0-5	0-3	2-2	1	6	7	3	2	4	1	0	1	30
23 Adrienne Motley	9	10-17	2-5	0-0	3	1	4	1	22	2	0	0	1	34
oo Keyanna Harris		1-4	0-3	0-0	0	1	1	4	2	1	0	0	0	9
01 Laura Cornelius		3-7	2-4	0-0	0	4	4	2	8	5	4	0	1	14
21 Emese Hof		4-7	0-0	0-0	3	5	8	2	8	1	1	2	3	16
22 Zada Williams		0-0	0-0	0-0	1	0	1	0	0	0	0	0	0	3
25 Khaila Prather		1-7	0-0	0-0	3	2	5	1	2	0	0	0	0	15
Team Totals		26-68	4-21	5-10	4	2	6 52	21	61		2	2	11	200
FT % 1st Half: 4-6 66.79 Old Dominion 35 • 1-2			-4 25.0	ne Gan	ne: 5	000		.0%						3
		Total	3-Ptr											
## Player		FG-FGA	FG-FGA		Off I	Def	Tot	PF	ТР		то		Sti	Min
23 Ije Ajemba	r	FG-FGA 2-4	FG-FGA 0-0	4-6	Off I	Def 4	Tot 7	1	8	0	2	0	1	32
23 Ije Ajemba 40 Destinee Young	f	FG-FGA 2-4 2-6	FG-FGA 0-0 0-0	4-6 0-0	0ff 1 3 0	Def 4 4	Tot 7 4	1	8 4	0	2	0	1	32 35
23 Ije Ajemba 40 Destinee Young 02 Makayla Timmons	r g	FG-FGA 2-4 2-6 0-1	FG-FGA 0-0 0-0 0-1	4-6 0-0 0-0	0ff 1 3 0 0	0ef 4 4	Tot 7 4	1 0 1	8 4 0	0 0 1	2 1 1	0 1 0	1 0 0	32 35 19
23 Ije Ajemba 40 Destinee Young 02 Makayla Timmons 24 Laquanda Younger	r 9 9	FG-FGA 2-4 2-6 0-1 1-4	FG-FGA 0-0 0-0 0-1 1-2	4-6 0-0 0-0 2-2	011 3 0 0 0	2 Def 4 4 1 2	Tot 7 4 1 2	1 0 1	8 4 0 5	0 0 1	2 1 1 2	0 1 0	1 0 0	32 35 19 28
23 Ije Ajemba 40 Destinee Young 24 Makayla Timmons 24 Laquanda Younger 25 Jennie Simms	r g	FG-FGA 2-4 2-6 0-1 1-4 5-19	FG-FGA 0-0 0-1 1-2 2-7	4-6 0-0 0-0 2-2 4-11	0ff 3 0 0 0	Def 4 4 1 2 8	Tot 7 4 1 2 9	1 0 1 1 2	8 4 0 5 16	0 0 1 0 2	2 1 1 2 7	0 1 0 0	1 0 0 1	32 35 19 28 37
23 Ije Ajemba 40 Destinee Young 02 Makayla Timmons 24 Laquanda Younger 25 Jennie Simms 00 Rhaven Kemp	r 9 9	FG-FGA 2-4 2-6 0-1 1-4 5-19 1-5	FG-FGA 0-0 0-1 1-2 2-7 0-3	4-6 0-0 2-2 4-11 0-0	0ff 0 0 0 1	Def 4 4 1 2 8 0	Tot 7 4 1 2 9 0	1 0 1 1 2 3	8 4 0 5 16 2	0 1 0 2 3	2 1 1 2 7 2	0 1 0 0 1 0	1 0 0 1 1	32 35 19 28 37 11
23 Ije Ajemba 40 Destinee Young 24 Makayla Timmons 24 Laquanda Younger 25 Jennie Simms	r 9 9	FG-FGA 2-4 2-6 0-1 1-4 5-19	FG-FGA 0-0 0-1 1-2 2-7	4-6 0-0 0-0 2-2 4-11	0ff 3 0 0 0	Def 4 4 1 2 8 0 0	Tot 7 4 1 2 9 0	1 0 1 1 2	8 4 0 5 16 2 0	0 1 0 2 3 0	2 1 1 2 7	0 1 0 0	1 0 0 1 1 0	32 35 19 28 37 11 3
23 Ije Ajemba 40 Destinee Young 20 Makayla Timmons 24 Laquanda Younger 25 Jennie Simms 26 Raven Kemp 26 Carolina Bernardeco 27 Giana Smith	r 9 9	FG-FGA 2-4 2-6 0-1 1-4 5-19 1-5 0-0	FG-FGA 0-0 0-0 0-1 1-2 2-7 0-3 0-0	4-6 0-0 2-2 4-11 0-0 0-0	0ff 3 0 0 0 1 0 0	Def 4 4 1 2 8 0	Tot 7 4 1 2 9 0 0 1	1 0 1 1 2 3 1	8 4 0 5 16 2	0 1 0 2 3	2 1 1 2 7 2 2	0 1 0 1 1 0 0	1 0 0 1 1	32 35 19 28 37 11 3 5
23 Ije Ajemba 40 Destinee Young 20 Makayla Timmons 24 Laquanda Younger 25 Jennie Simms 25 Raven Kemp 26 Carolina Bernardeco 26 Gianna Smith	r 9 9	FG-FGA 2-4 2-6 0-1 1-4 5-19 1-5 0-0 0-1	FG-FGA 0-0 0-1 1-2 2-7 0-3 0-0 0-1	4-6 0-0 2-2 4-11 0-0 0-0 0-0	0ff 1 3 0 0 1 0 0 0 0	Def 4 4 1 2 8 0 0 0	Tot 7 4 1 2 9 0	1 0 1 1 2 3 1 0	8 4 0 5 16 2 0 0	0 0 1 0 2 3 0 0	2 1 2 7 2 2 2 2	0 1 0 1 0 0 0 0 0	1 0 0 1 1 0 0	32 35 19 28 37 11 3
23 Ije Ajemba 40 Destinee Young 41 Makayla Timmons 41 Laquanda Younger 42 Jennie Simms 81 Rhaven Kemp 43 Carolina Bernardeco 45 Gianna Smith 4 Annika Holopainen	r 9 9	FG-FGA 2-4 2-6 0-1 1-4 5-19 1-5 0-0 0-1 0-3	FG-FGA 0-0 0-1 1-2 2-7 0-3 0-0 0-1 0-1	4-6 0-0 2-2 4-11 0-0 0-0 0-0 0-0 0-0	0ff 3 0 0 1 0 0 0 0 0 0 0	Def 4 4 1 2 8 0 0 1 2	Tot 7 4 1 2 9 0 0 1 2	1 0 1 1 2 3 1 0 2	8 4 0 5 16 2 0 0 0	0 0 1 0 2 3 0 0 0 0	2 1 2 7 2 2 2 0	0 1 0 1 0 0 0 0 0 0	1 0 0 1 1 0 0 0	32 35 19 28 37 11 3 5 12
23 Ije Ajemba 40 Destinee Young 52 Makayla Timmons 54 Laquanda Younger 53 Jennie Simms 50 Rhaven Kemp 51 Carolina Bernardeco 51 Gianna Smith 54 Annika Holopainen 55 Keyana Brown	r 9 9	FG-FGA 2-4 2-6 0-1 1-4 5-19 1-5 0-0 0-1 0-3 0-3 0-3	FG-FGA 0-0 0-1 1-2 2-7 0-3 0-0 0-1 0-1 0-2	4-6 0-0 2-2 4-11 0-0 0-0 0-0 0-0 0-0 0-0	0 0 0 0 1 0 0 0 0 0 0 0 0 0 0 0 0 0	Def 4 4 1 2 8 0 0 1 2 0	Tot 7 4 1 2 9 0 0 1 2 0	1 0 1 1 2 3 1 0 2 0	8 4 0 5 16 2 0 0 0 0 0	0 0 1 2 3 0 0 0 0 0 0	2 1 2 7 2 2 2 0 0	0 1 0 1 0 0 0 0 0 0 0	1 0 0 1 1 0 0 0 0 0	32 35 19 28 37 11 3 5 12 5 13
23 İje Ajemba 20 Pestinee Young 40 Destinee Young 24 Laquanda Younger 25 Jennie Simms 26 Raven Kemp 20 Garolina Bernardeco 20 Gianna Smith 14 Annika Holopainen 20 Ashley Jackson	r 9 9	FG-FGA 2-4 2-6 0-1 1-4 5-19 1-5 0-0 0-1 0-3 0-3 0-3	FG-FGA 0-0 0-1 1-2 2-7 0-3 0-0 0-1 0-1 0-2	4-6 0-0 2-2 4-11 0-0 0-0 0-0 0-0 0-0 0-0	0ff 1 3 0 0 1 0 0 0 0 0 0 0 1 3	Def 4 4 1 2 8 0 0 1 2 0 1 2 0 1	Tot 7 4 1 2 9 0 0 1 2 0 1 2 5	1 0 1 1 2 3 1 0 2 0	8 4 0 5 16 2 0 0 0 0 0	0 0 1 2 3 0 0 0 0 0 0	2 1 2 7 2 2 2 0 0	0 1 0 1 0 0 0 0 0 0 0	1 0 0 1 1 0 0 0 0 0	32 35 19 28 37 11 3 5 12 5
21 He Alemba 22 He Alemba 40 Destinee Young 40 Alexianda Younger 23 Jennie Simms 00 Rhaven Kemp 01 Garolina Bernardeco 02 Garolina Bernardeco 03 Garolina Bernardeco 04 Garolina Bernardeco 05 Gianna Smith 14 Annika Holopainen 04 Keyna Brown 03 Ashley Jackson Team Totals 76 % List Heil: 5-22 22.7% 716 % List Heil: 5-41 5.00	6 2nc 6 2nc 6 2nc	FG-FGA 2-4 2-6 0-1 1-4 5-19 1-5 0-0 0-1 0-3 0-3 0-3 0-1 11-47 half: 6- half: 1 half: 2	FG-FGA 0-0 0-1 1-2 2-7 0-3 0-0 0-1 0-1 0-1 0-2 0-0 3-17 25 24.0 -9 11.1 -3 66.7	4-6 0-0 2-2 4-11 0-0 0-0 0-0 0-0 0-0 0-0 0-0 0-0 0-0	0ff 1 3 0 0 1 0 0 0 0 0 0 0 1 3	Def 4 4 1 2 8 0 0 1 2 0 1 2 2 5 1-47 1-17	Tot 7 4 1 2 9 0 0 0 1 2 0 0 1 2 5 33 23 17	1 0 1 2 3 1 0 2 0 1 1 2 0 1 1 2 0 1	8 4 0 5 16 2 0 0 0 0 0 0	0 0 1 2 3 0 0 0 0 0 0 0	2 1 2 7 2 2 2 0 0 0	0 1 0 1 0 0 0 0 0 0 0 0	1 0 0 1 1 1 0 0 0 0 0 0 0 0 0 0 0	32 35 19 28 37 11 3 5 12 5 13
21 [ia Ajemba 20 Destinee Young 20 Makayla Timmons 24 Laquanda Younger 25 Jennie Simms 26 Jennie Kenp 20 Carolina Bernardeco 26 Ganna Smith 14 Annika Holopalnen 20 Askiey Jackson Totals F6 % Ist Half: 2-8 76 % Ist Half: 2-8 22.79	f 9 9 9 9 9 9 9 9 9 9 9 9 9 9 9 9 9 9 9	FG-FGA 2-4 2-6 0-1 1-4 5-19 1-5 0-0 0-1 0-3 0-3 0-1 11-47 half: 6 half: 6 half: 2 half: 2 half: 2	FG-FGA 0-0 0-1 1-2 2-7 0-3 0-0 0-1 0-2 0-0 3-17 25 24.0 -9 11.1 -3 66.7 reratore	4-6 0-0 2-2 4-11 0-0 0-0 0-0 0-0 0-0 0-0 0-0 0-0 0-0	Off 1 3 0 0 0 1 0 0 0 0 0 0 0 0 1 3 8 8 8 1 ne: 1 ne: 3	Def 4 4 1 2 8 0 0 1 2 0 1 2 2 5 1-47 1-17	Tot 7 4 1 2 9 0 0 0 1 2 0 0 1 2 5 33 23 17	1 0 1 2 3 1 0 2 0 1 1 2 0 1 1 2 0 1	8 4 0 5 16 2 0 0 0 0 0 0	0 0 1 2 3 0 0 0 0 0 0 0	2 1 2 7 2 2 2 0 0 0	0 1 0 1 0 0 0 0 0 0 0 0	1 0 0 1 1 1 0 0 0 0 0 0 0 0 0 0 0	32 35 19 28 37 11 3 5 12 5 13 200 eadba
20 He Alemba 20 Bestime Young 20 Akayla Timmons 20 Makayla Timmons 21 Alaquada Younger 22 Makayla Timmons 22 Makayla Timmons 23 Makayla Timmons 24 Annika Holopalnen 20 Carolina Bernardeco 20 Ginan Smith 14 Annika Holopalnen Totals Totals 76% Six Helf: -2.4 22.7% 71% Six Helf: -2.4 25.60 71% Six Helf: -2.4 5.60 71% Six Helf: -0.4 5.60 <td>r 9 9 9 9 9 9 9 9 9 9 9 9 9 9 9 9 9 9 9</td> <td>FG-FGA 2-4 2-6 0-1 1-4 5-19 1-5 0-0 0-1 0-3 0-1 0-3 0-1 11-47 half: 6- half: 2 half: 2</td> <td>FG-FGA 0-0 0-0 0-1 1-2 2-7 0-3 0-0 0-1 0-1 0-1 0-2 0-0 0-1 0-1 0-2 0-0 0-1 0-1 0-2 0-0 0-1 0-1 0-2 0-0 0-1 0-1 0-2 0-0 0-1 0-1 0-2 0-0 0-1 0-1 0-2 0-0 0-1 0-1 0-2 0-2 0-2 0-2 0-2 0-2 0-2 0-2 0-2 0-2</td> <td>4-6 0-0 2-2 4-11 0-0 0-0 0-0 0-0 0-0 0-0 0-0 0-0 0-0</td> <td>Off 1 3 0 0 0 0 0 0 0 0 0 0 0 0 0</td> <td>Def 4 4 1 2 8 0 0 1 2 2 5 1-47 0-19 0-19</td> <td>Tot 7 4 1 2 9 0 0 0 1 2 2 5 33 23 177 52</td> <td>1 0 1 1 2 3 1 0 2 0 1 1 2 0 1 1 12 .4% .6% .6%</td> <td>8 4 0 5 16 2 0 0 0 0 0 0 0 0 0 0 35</td> <td>0 0 1 0 2 3 0 0 0 0 0 0 0 0 0 0 0</td> <td>2 1 2 2 2 2 0 0 0 0 19</td> <td>0 1 0 0 0 0 0 0 0 2</td> <td>1 0 0 0 1 1 0 0 0 0 0 0 0 0 0 0 0 0 0 0</td> <td>32 35 19 28 37 11 3 5 12 5 13 200 Deadbaa</td>	r 9 9 9 9 9 9 9 9 9 9 9 9 9 9 9 9 9 9 9	FG-FGA 2-4 2-6 0-1 1-4 5-19 1-5 0-0 0-1 0-3 0-1 0-3 0-1 11-47 half: 6- half: 2 half: 2	FG-FGA 0-0 0-0 0-1 1-2 2-7 0-3 0-0 0-1 0-1 0-1 0-2 0-0 0-1 0-1 0-2 0-0 0-1 0-1 0-2 0-0 0-1 0-1 0-2 0-0 0-1 0-1 0-2 0-0 0-1 0-1 0-2 0-0 0-1 0-1 0-2 0-0 0-1 0-1 0-2 0-2 0-2 0-2 0-2 0-2 0-2 0-2 0-2 0-2	4-6 0-0 2-2 4-11 0-0 0-0 0-0 0-0 0-0 0-0 0-0 0-0 0-0	Off 1 3 0 0 0 0 0 0 0 0 0 0 0 0 0	Def 4 4 1 2 8 0 0 1 2 2 5 1-47 0-19 0-19	Tot 7 4 1 2 9 0 0 0 1 2 2 5 33 23 177 52	1 0 1 1 2 3 1 0 2 0 1 1 2 0 1 1 12 .4% .6% .6%	8 4 0 5 16 2 0 0 0 0 0 0 0 0 0 0 35	0 0 1 0 2 3 0 0 0 0 0 0 0 0 0 0 0	2 1 2 2 2 2 0 0 0 0 19	0 1 0 0 0 0 0 0 0 2	1 0 0 0 1 1 0 0 0 0 0 0 0 0 0 0 0 0 0 0	32 35 19 28 37 11 3 5 12 5 13 200 Deadbaa
22 Tie Akemba 23 Tie Akemba 24 Destinee Young 25 Makayla Timmons 26 Janine Simms 26 Janine Simms 27 Janine Simms 28 Janine Simms 29 Janine Simms 20 Carolina Benrardeco 20 Garolina Benrardeco 20 Garolina Benrardeco 20 Achtey Jackson Team 20 Achtey Jackson 20 Achtey Jackson 20 Achtey Jackson 20 Jackson 21 Jackson 21 Jackson 22 Jac	6 2nc 6 2nc 6 2nc 6 2nc 6 2nc 6 2nc	FG-FGA 2-4 2-6 0-1 1-4 5-19 1-5 0-0 0-1 0-3 0-1 11-47 half: 6 half: 1 half: 2 half: 2 half: 2 half: 2 half: 5 half: 1 half: 2 half: 1 half: 2 half: 2	FG-FGA 0-0 0-1 1-2 2-7 0-3 0-1 0-1 0-1 0-1 0-1 0-1 0-1 0-2 0-0 3-17 25 24.0 -9 11.3 -3 66.7 teratore	4-6 0-0 2-2 4-11 0-0 0-0 0-0 0-0 0-0 0-0 0-0 0-0 0-0	Off 1 3 0 0 0 1 0 0 0 0 0 0 0 0 0 0 0 0 0	Def 4 4 1 2 8 0 0 1 2 0 1 2 2 5 1-47 1-17	Tot 7 4 1 2 9 0 0 0 1 2 2 5 33 23 177 52	1 0 1 1 2 3 1 0 2 0 1 1 12 .4% .6% .6%	8 4 0 5 16 2 0 0 0 0 0 0 0 0 35	0 0 1 0 2 3 0 0 0 0 0 0 0 0 0 0 0 0 0 0 0 0	2 1 2 7 2 2 2 0 0 0 19	0 1 0 0 0 0 0 0 0 2	1 0 0 0 1 1 0 0 0 0 0 0 0 0 0 0 0 0 0 0	32 35 19 28 37 11 3 5 12 5 13 200 eadba ebourd

Mi	ami 77 • 4-0														
			Total	3-Ptr			oun								
••	Player		FG-FGA	FG-FGA	FT-FTA	Off I	Def	Tot	PF	TP	Α	то	Blk	Stl	Min
03	Jessica Thomas	*	7-11	2-4	1-2	0	5	5	1	17	2	0	0	2	27
10	Michelle Woods	×	2-9	1-6	0-0	0	1	1	2	5	2	1	0	0	25
20	Keyona Hayes	*	3-8	0-0	2-3	2	6	8	3	8	3	4	3	2	21
23	Adrienne Motley	×	8-17	1-7	0-0	2	1	3	3	17	4	0	0	3	27
30	Erykah Davenport	*	3-7	0-0	0-3	1	8	9	2	6	2	0	5	2	21
00	Keyanna Harris		0-2	0-0	2-2	1	1	2	2	2	0	3	0	1	13
01	Laura Cornelius		2-5	1-3	0-0	0	0	0	1	5	4	1	0	0	26
05	Nigia Greene		1-5	1-4	0-0	0	1	1	0	3	0	1	0	0	15
21	Emese Hof		6-6	0-0	2-2	3	4	7	3	14	2	2	0	0	13
22	Zada Williams		0-1	0-0	0-0	0	0	0	0	0	0	0	0	0	3
25	Khaila Prather		0-2	0-0	0-0	1	2	3	2	0	0	0	0	0	9
	Team Totals		32-73	6-24	7-12	5 15	2	7	19	77	19	12	8	10	200
	3 % 1st Half: 5-15 33.39 T % 1st Half: 1-1 100.			-9 11.1 -11 54.5		ne: 6			.0% .3%					R	ebounds 1
1.0	vola Chicago 50 • 1-	2													
Lo	yola Chicago 50 • 1-	2	Total	3-Ptr		Reb	oun	ls							
		2			FT-FTA				PF	тр		то	Blk	Stil	Min
	Player	2		3-Ptr FG-FGA	FT-FTA			Tot	PF 2	TP 4	<u>A</u>	<u>то</u>	Blk 1	Stl	Min 24
<i>**</i> 04			FG-FGA	FG-FGA		off	Def		PF 2					Stl 0 2	
<i>0 0</i> 04 21	Player Dakota Vann		FG-FGA 1-7	FG-FGA 0-4	2-3	Off I	Def 4	Tot 5	2	4	1	1	1	0	24
04 21 25	Player Dakota Vann Ryaen Johnson		FG-FGA 1-7 2-3	FG-FGA 0-4 0-0	2-3 0-0	0ff 1 1	Def 4 5 2	Tot 5	2	4	1 0	1	1 2	0	24 22
04 21 25 44	Player Dakota Vann Ryaen Johnson Taylor Johnson	××××	FG-FGA 1-7 2-3 5-11	FG-FGA 0-4 0-0 0-1	2-3 0-0 0-0	0ff 1 1 1	Def 4 5 2 5 3	Tot 5 6 3 10 3	2 1 3 3 2	4 4 10 8 11	1 0 2 0 2	1 0 6	1 2 2 0	0 2 2 1	24 22 25 28 26
04 21 25 44 50	Player Dakota Vann Ryaen Johnson Taylor Johnson Nieka Wheeler	x x x	FG-FGA 1-7 2-3 5-11 2-7	FG-FGA 0-4 0-0 0-1 0-2	2-3 0-0 4-6 3-3 0-0	0ff 1 1 1 5	Def 4 5 2 5	Tot 5 6 3 10	2 1 3 2 0	4 4 10 8 11 0	1 0 2 0	1 0 6 3	1 2 2 0	0 2 2 1 1 0	24 22 25 28
04 21 25 44 50 01	Player Dakota Vann Ryaen Johnson Taylor Johnson Nieka Wheeler Taylor Manuel Whisper Fisher Brandi Segars	x x x	FG-FGA 1-7 2-3 5-11 2-7 4-11 0-0 3-5	FG-FGA 0-4 0-0 0-1 0-2 0-0 0-0 0-0 0-0	2-3 0-0 4-6 3-3 0-0 2-4	Off 1 1 1 5 0 1 0	Def 4 5 2 5 3 1 1	Tot 5 6 3 10 3 2 1	2 1 3 2 0 0	4 4 10 8 11 0 8	1 0 2 0 2	1 0 6 3 4 0 1	1 2 2 0 1 0 0	0 2 2 1 1 0 0	24 22 25 28 26 8 11
04 21 25 44 50 01 11	Player Dakota Vann Ryaen Johnson Taylor Johnson Nieka Wheeler Taylor Manuel Whisper Fisher Brandi Segars Citiana Regatu	x x x	FG-FGA 1-7 2-3 5-11 2-7 4-11 0-0 3-5 0-2	FG-FGA 0-4 0-0 0-1 0-2 0-0 0-0 0-0 0-0 0-1	2-3 0-0 4-6 3-3 0-0 2-4 0-0	0ff 1 1 1 5 0 1 0 0	Def 4 5 2 5 3 1 1 1	Tot 5 6 3 10 3 2 1 1	2 1 3 2 0 0 1	4 4 10 8 11 0 8 0	1 0 2 0 2 0 0 1	1 0 6 3 4 0 1 0	1 2 0 1 0 0 0	0 2 2 1 1 0 0 0	24 22 25 28 26 8 11 9
04 21 25 44 50 01 11 12 13	Player Dakota Vann Ryaen Johnson Taylor Johnson Nieka Wheeler Taylor Manuel Whisper Fisher Brandi Segars Citiana Negatu Katie Salmon	x x x	FG-FGA 1-7 2-3 5-11 2-7 4-11 0-0 3-5 0-2 0-3	FG-FGA 0-4 0-0 0-1 0-2 0-0 0-0 0-0 0-0 0-1 0-0	2-3 0-0 4-6 3-3 0-0 2-4 0-0 0-0	0ff 1 1 1 5 0 1 0 1 0 1	Def 4 5 2 5 3 1 1 1 1	Tot 5 6 3 10 3 2 1 1 2	2 1 3 2 0 0 1 1	4 4 10 8 11 0 8 0 0	1 0 2 0 2 0 0 1 1	1 0 6 3 4 0 1 0 0	1 2 0 1 0 0 0 0 0	0 2 1 1 0 0 0 0	24 22 25 28 26 8 11 9 7
04 21 25 44 50 01 11 12 13	Player Dakota Vann Ryaen Johnson Taylor Johnson Nieka Wheeler Taylor Manuel Whisper Fisher Brandi Segars Citiana Negatu Katie Salmon Grace Goodhart	x x x	FG-FGA 1-7 2-3 5-11 2-7 4-11 0-0 3-5 0-2 0-3 0-8	FG-FGA 0-4 0-0 0-1 0-2 0-0 0-0 0-0 0-0 0-1 0-0 0-1 0-0 0-4	2-3 0-0 4-6 3-3 0-0 2-4 0-0 0-0 0-0	0ff 1 1 5 0 1 0 0 1 0 0	Def 4 5 2 5 3 1 1 1 1 2	Tot 5 6 3 10 3 2 1 1 2 2 2	2 1 3 2 0 0 1 1 1 0	4 4 10 8 11 0 8 0 0 0 0	1 0 2 0 2 0 0 1 1 1	1 6 3 4 0 1 0 0 2	1 2 0 1 0 0 0 0 0 0	0 2 1 1 0 0 0 0 0 0	24 22 25 28 26 8 11 9 7 17
04 21 25 44 50 01 11 12 13 15	Player Dakota Vann Ryaen Johnson Taylor Johnson Nieka Wheeler Taylor Manuel Whisper Fisher Brandi Segars Citiana Negatu Katie Salmon Grace Goodhart Becca Smith	x x x	FG-FGA 1-7 2-3 5-11 2-7 4-11 0-0 3-5 0-2 0-3	FG-FGA 0-4 0-0 0-1 0-2 0-0 0-0 0-0 0-0 0-1 0-0	2-3 0-0 4-6 3-3 0-0 2-4 0-0 0-0	0ff 1 1 1 5 0 1 0 0 1 0 0 1 0 0	Def 4 5 2 5 3 1 1 1 1 2 2 2	Tot 5 6 3 10 3 2 1 1 2 2 2 2	2 1 3 2 0 0 1 1	4 4 10 8 11 0 8 0 0	1 0 2 0 2 0 0 1 1	1 0 6 3 4 0 1 0 0	1 2 0 1 0 0 0 0 0	0 2 1 1 0 0 0 0	24 22 25 28 26 8 11 9 7
04 21 25 44 50 01 11 12 13 15	Player Dakota Vann Ryaen Johnson Taylor Johnson Nieka Wheeler Taylor Manuel Whisper Fisher Brandi Segars Citiana Negatu Katie Salmon Grace Goodhart Becca Smith Team	x x x	FG-FGA 1-7 2-3 5-11 2-7 4-11 0-0 3-5 0-2 0-3 0-8 2-4	FG-FGA 0-4 0-0 0-1 0-2 0-0 0-0 0-0 0-1 0-0 0-4 1-1	2-3 0-0 4-6 3-3 0-0 2-4 0-0 0-0 0-0 0-0 0-0	0ff 1 1 1 5 0 1 0 1 0 0 1 0 0 3	Def 4 5 2 5 3 1 1 1 1 2 2 3	Tot 5 6 3 10 3 2 1 1 2 2 2 6	2 1 3 2 0 0 1 1 1 0 1	4 4 10 8 11 0 8 0 0 0 5	1 0 2 0 0 1 1 1 1	1 6 3 4 0 1 0 0 2 2	1 2 0 1 0 0 0 0 0 0 0	0 2 1 1 0 0 0 0 0 0 0	24 22 25 28 26 8 11 9 7 17 23
04 21 25 44 50 01 11 12 13 15 23 FC 3FC FT Offic Tecl	Player Dakota Vann Ryaen Johnson Taylor Johnson Nieka Wheeler Taylor Manueler Brandi Segars Citiana Negatu Katie Salmon Grace Goodhart Becca Smith Team Totals % 1st Hell: 7-29 24.11 7 st Hell: 7-29 24.11 7 st Hell: 7-29 24.11	* * * * * *	FG-FGA 1-7 2-3 5-11 2-7 4-11 0-0 3-5 0-2 0-3 0-8 2-4 19-61 half: 12 half: 4 er, David er, David	FG-FGA 0-4 0-0 0-1 0-2 0-0 0-0 0-0 0-0 0-0 0-0 0-0 0-1 0-0 0-4 1-1 1-13 -32 37.5 0-4 0-6 66.7 Stewart	2-3 0-0 4-6 3-3 0-0 2-4 0-0 0-0 0-0 0-0 11-16 5% Gar	0ff 1 1 1 5 0 1 0 1 0 0 1 0 0 3	Def 4 5 2 5 3 1 1 1 1 1 2 2 3 30 9-61 1-13	Tot 5 6 3 10 3 2 1 1 2 2 2 2 6 43 31 7	2 1 3 2 0 0 1 1 1 1 1 4 .1%	4 4 10 8 11 0 8 0 0 0 0	1 0 2 0 2 0 0 1 1 1	1 6 3 4 0 1 0 0 2	1 2 0 1 0 0 0 0 0 0	0 2 1 1 0 0 0 0 0 0 0 0 0	24 22 25 28 26 8 11 9 7 17
6 0 04 21 25 44 50 01 11 12 13 15 23 FC 3FC FT Offic Atte	Player Dakota Vann Ryaen Johnson Taylor Johnson Nieka Wheeler Taylor Manuel Whisper Fisher Citiana Negatu Katie Salmon Grace Goodhart Becca Smith Team Ya Let Meri - 219 3% Let Meri - 210 3% Le	* * * * * * * * * * * * * * * * * * *	FG-FGA 1-7 2-3 5-11 2-7 4-11 0-0 3-5 0-2 0-3 0-8 2-4 19-61 half: 12 half: 0 half: 12 half: 12	FG-FGA 0-4 0-0 0-1 0-2 0-0 0-0 0-1 0-2 0-0 0-1 0-2 0-0 0-1 0-2 0-0 0-1 0-2 0-1 0-2 0-1 0-2 0-1 0-2 0-1 0-2 0-3 0-4 1-1 1-13 1-32 37.5 0-6 0-6 0-7 0-8 0-9 0-9 1-13 1-13 35 0-4 1-1 1-3 35 0-4 1-5 5 1-5 1-5 1-5	2-3 0-0 4-6 3-3 0-0 2-4 0-0 0-0 0-0 0-0 0-0 11-16 5% Gar	Off 1 1 1 5 0 1 0 0 1 0 0 1 0 0 1 3 13 ne: 1	Def 4 5 2 5 3 1 1 1 1 1 2 2 3 30 9-61 1-13	Tot 5 6 3 10 3 2 1 1 2 2 2 2 6 43 31 7	2 1 3 2 0 0 1 1 1 1 1 4 .1%	4 4 10 8 11 0 8 0 0 0 5 50	1 0 2 0 0 1 1 1 1 9	1 6 3 4 0 1 0 0 2 2	1 2 2 0 1 0 0 0 0 0 0 0 0 6	0 2 2 1 1 0 0 0 0 0 0 0 0 0 0	24 22 25 28 26 8 11 9 7 17 23 200 Deadball debounds
60 04 21 25 44 50 01 11 12 13 15 23 15 23 15 23 15 23 15 23 15 23 15 23 15 23 15 23 15 23 15 23	Player Dakota Vann Ryaen Johnson Taylor Johnson Nekla Whiteler Whitper Fisher Brandi Segars Crtiana Negatu Whitper Fisher Brandi Segars Crtiana Negatu Katle Salmon Grace Goodhart Becca Smth Totals 9 is tertefi - 29 ist 9 is tertefi - 29 ist 9 ist in terter - 10 70.07 cisk: Camero Insure, Mar Indianez Indianez International Martinel Tokat: Marcin Schler Martinel Ma	* * * * * * * * * * * *	FG-FGA 1-7 2-3 5-11 2-7 4-11 0-0 3-5 0-2 0-3 0-8 2-4 19-61 half: 12 half: 12 half: 4 er, David hicago-Ni	FG-FGA 0-4 0-0 0-1 0-2 0-0 0-1 0-2 0-0 0-1 0-2 0-0 0-1 0-1 0-2 0-0 0-1 0-2 0-1 0-2 0-1 0-2 0-1 0-2 0-1 0-2 0-1 0-2 0-3 0-4	2-3 0-0 4-6 3-3 0-0 2-4 0-0 0-0 0-0 0-0 11-16 5% Gar % Gar	Off 1 1 1 1 5 0 1 1 0 0 1 0 0 1 1 0 0 1 1 0 0 1 1 0 0 1 1 3 1 8 1 1 1 1 1 1 1 1 1 1 1 1 1 1 1	Def 4 5 5 3 1 1 1 2 3 30 9-61 1-13 1-16	Tot 5 6 3 10 3 2 1 1 2 2 6 4 3 1 7 68	2 1 3 2 0 0 1 1 1 1 1 1 1 1 1 1 1 1 1 1 1 1 1	4 4 10 8 11 0 8 0 0 0 5 50	1 0 2 0 0 1 1 1 1 1 9	1 0 6 3 4 0 0 0 2 2 2 19	1 2 2 0 1 0 0 0 0 0 0 0 0 0 6	0 2 2 1 1 0 0 0 0 0 0 0 0 0 0 0 0 0 0 0	24 22 25 28 26 8 11 9 7 7 17 23 200 Deadball ebounds 3
66 04 21 25 44 50 01 11 12 13 15 23 70 70 70 70 70 70 70 70 70 70 70 70 70	Player Dakota Vann Ryaen Johnson Taylor Johnson Nekla Whiteler Whitper Fisher Brandi Segars Crtiana Negatu Whitper Fisher Brandi Segars Crtiana Negatu Katle Salmon Grace Goodhart Becca Smth Totals 9 is tertefi - 29 ist 9 is tertefi - 29 ist 9 ist in terter - 10 70.07 cisk: Camero Insure, Mar Indianez Indianez International Martinel Tokat: Marcin Schler Martinel Ma	* * * * * * * * * * * * * * * * * * *	FG-FGA 1-7 2-3 5-11 2-7 4-11 0-0 3-5 0-2 0-3 0-8 2-4 19-61 half: 12 half: 0 half: 12 half: 12	FG-FGA 0-4 0-0 0-1 0-2 0-0 0-1 0-2 0-0 0-1 0-2 0-0 0-1 0-2 0-0 0-1 0-2 0-0 0-1 0-2 0-0 0-1 0-2 0-0 0-1 0-2 0-3 0-4 1-1 1-13 1-13 1-16 0-5 3 Stewart one. 4 18	2-3 0-0 4-6 3-3 0-0 2-4 0-0 0-0 0-0 0-0 0-0 11-16 5% Gar	Off 1 1 1 1 5 0 1 1 0 0 1 1 0 0 1 1 0 0 1 1 0 0 1 1 0 0 1 1 1 5 0 0 1 1 1 1 5 0 0 1 1 1 1 5 0 0 1 1 1 1 5 0 0 1 1 0 0 1 1 1 1 5 0 0 1 1 1 1 1 5 0 0 1 1 1 1 1 1 1 1 1 1 1 1 1	Def 4 5 2 5 3 1 1 1 1 1 2 2 3 30 9-61 1-13	Tot 5 6 3 10 3 2 1 1 2 2 6 4 3 1 7 68	2 1 3 2 0 0 1 1 1 0 1 1 1 % .8%	4 4 10 8 11 0 8 0 0 0 5 50	1 0 2 0 0 1 1 1 1 1 9	1 0 3 4 0 1 0 0 2 2 19	1 2 2 0 1 0 0 0 0 0 0 0 0 0 6	0 2 1 1 0 0 0 0 0 0 0 0 0 0 0 0 0 0 0 0	24 22 25 28 26 8 11 9 7 17 23 200 Deadball debounds

Official Basketball Box Miami vs Charlotte 11/23/15 7:00 PM at H				als Fi	nal	Sta	tisti	ics						
Miami 77 • 5-0														
		Total	3-Ptr		Ret	oour	ıds							
## Player		FG-FGA	FG-FGA	FT-FTA	Off	Def	Tot	PF	TP	A	то	Blk	Stl	Min
20 Keyona Haves	f	5-8	0-0	0-0	4	5	9	2	10	0	1	0	1	26
30 Erykah Davenport	f	1-5	0-0	1-2	2	2	4	1	3	0	1	0	1	13
03 Jessica Thomas	q	3-10	2-6	3-5	0	3	3	1	11	4	2	0	1	31
10 Michelle Woods	g	2-5	1-2	0-0	0	4	4	4	5	3	2	0	1	20
23 Adrienne Motley	9	8-16	1-4	5-6	2	3	5	0	22	4	2	0	3	35
oo Keyanna Harris		5-6	0-0	0-1	1	2	3	2	10	0	0	0	1	12
01 Laura Cornelius		1-6	0-4	0-0	1	0	1	1	2	2	1	0	0	24
05 Nigia Greene		1-4	1-3	0-0	0	0	0	0	3	1	1	0	1	10
21 Emese Hof		5-9	0-0	1-3	9	6	15	2	11	2	2	1	0	24
25 Khaila Prather		0-0	0-0	0-0	0	3	3	3	0	0	1	0	0	5
Team					0	0	0							
Totals		31-69	5-19	10-17	19	28	47	16	77	16	13	1	9	200
FG % 1st Half: 15-38 39.5% 3FG % 1st Half: 3-10 30.0% FT % 1st Half: 2-5 40.0% Charlotte 70 • 2-2	6 2nd	i half: 16 i half: 2 i half: 8	-9 22.2	% Gar	ne: 3 ne: 1 ne: 1	5-19	26	.9% .3% .8%						ebounds 1
		Total	3-Ptr		Ret	oour	ıds							
## Plaver		FG-FGA	FG-FGA	FT-FTA	Off	Def	Tot	PF	TP	A	то	Blk	Stl	Min
20 Kira Gordon	f	7-9	3-4	7-9	2	8	10	1	24	0	1	0	0	36
32 Alexis Alexander	f	7-14	0-0	3-4	4	6	10	2	17	1	1	1	1	29
01 Ciara Gregory	q	2-5	2-4	0-0	0	0	0	3	6	1	5	0	1	25
04 Laia Raventos		3-8	0-1	0-0	0	Ō	Ō	2	6	6	1	Ō	3	36
21 Lefty Webster		4-15	0-3	2-2	1	3	4	2	10	2	2	0	1	34
oo Amaya Ransom		0-0	0-0	0-0	0	1	1	0	0	0	1	Ō	0	10
23 Kenva Ollev		2-4	0-0	0-0	0	3	3	4	4	0	0	4	1	18
24 Grace Hunter		1-5	0-1	1-2	1	3	4	0	3	2	1	0	0	12
Team		-		_	1	1	2		-	_			-	_
Totals		26-60	5-13	13-17	9	25	34	14	70	12	12	5	7	200
FG % 1st Half: 14-35 40.0% 3FG % 1st Half: 3-7 42.9% FT % 1st Half: 8-9 88.9% Officials: Sue Blauch, Dawn Ma Technical fouls: Miami-None. Cl	6 2nd 6 2nd rsh, Ta	i half: 5 Ilisa Greer	-6 33.3 -8 62.5	5% Gar	ne: 2 ne: 1	5-13	38	.3% .5% .5%						Deadball ebounds 1
Attendance: 720														
Score by periods		2nd 3rd		Total				In	0		2nd	Fa		
Miami	22	13 22		77		Poin	ts	Paint 42	T/ 1		hanc 18		aak 4	Bench 26
Charlotte	16	23 22	9	70		CHA		32	1		14		3	7
Last FG - UM 4th-02:35, CHA 4th-0 Largest lead - UM by 8 1st-01:28, I UM led for 16:56. CHA led for 20:1	CHA by	12 3rd-08 e was tied	:29. for 02:54						core t sad ch					

	/27/15 1:00 p.m. at														
PIII	Waukee 36 • 1-2		Total	3-Ptr		Pak	nun	de							
	Player			EG-EGA	ET ETA		Def		PF	тр	۸	то	DIL	SH	Mir
05	Alexis Lindstrom		3-6	1-3	0-0	1	0	1	1	7	1	1	0	0	21
15	Sydney Howard	*	2-5	2-3	0-0	1	1	2	3	6	2	1	0	0	24
20	Jenny Lindner		4-10	1-6	3-4	1	5	6	2	12	ő	2	0	0	28
30	S. Ford-Washington	*	1-6	0-1	2-2	1	1	2	0	4	1	3	0	1	18
32	Steph Kostowicz		2-12	0-0	3-4	7	6	13	2	7	2	6	2	0	26
02	Akavlah Haves		0-2	0-0	0-0	1	1	2	0	0	0	2	1	0	- 7
12	Kelsev Cunningham		1-5	0-1	0-0	0	2	2	õ	2	õ	2	0	1	16
14	Alba Izquierdo		0-3	0-0	0-0	0	1	1	0	0	0	2	0	0	13
21	Alyssa Fischer		0-5	0-1	0-0	1	2	3	0	0	0	2	0	0	15
23	Taylor Baker		0-1	0-1	0-0	0	0	0	1	0	0	0	0	0	5
40	Emma Dau		0-1	0-1	0-0	1	2	3	1	0	0	1	0	0	12
43	Christina Wakeman		0-2	0-0	0-2	0	0	0	1	0	0	0	0	0	15
	Team					3	4	7				1			
	Totals		13-58	4-17	8-12	17	25	42	11	38	6	23	3	2	200
FT	6 % 1st Half: 3-6 50.09 7 % 1st Half: 4-8 50.09			-11 9.1 I-4 100		ne: a	4-17 8-12		.5% .7%					R	ebour 2
	ami 77 • 6-0		i half: 4	-4 100	0.0 Gan	ne: 8	8-12	23 66 ds							
	% 1st Half: 4-8 50.09		i half: 4	-4 100	0.0 Gan	ne: 8	8-12 boun Def	23 66 ds Tot		ТР		то	Bik		2 Mir
Mia	r % 1st Half: 4-8 50.09 ami 77 ● 6-0 Player Jessica Thomas		Total FG-FGA 4-10	-4 100 3-Ptr FG-FGA 1-2	0.0 Gan	Ret Off	8-12 boun Def 3	23 66 ds Tot 3	.7% PF 1	9	6	0	0	R Stl	2 Min 27
Mia 	r % 1st Half: 4-8 50.09 ami 77 • 6-0 Player Jessica Thomas Michelle Woods	6 2nd	Total FG-FGA 4-10 2-10	3-Ptr FG-FGA 1-2 0-4	0.0 Gan	Ret Off 0	8-12 boun Def 3 3	23 66 ds Tot 3 4	PF 1 1	9 4	6 4	0	0	F Stl 4 3	2 Min 27 28
Mia 03 10 20	r % 1st Half: 4-8 50.0% ami 77 • 6-0 Player Jessica Thomas Michelle Woods Keyona Hayes	6 2nc	Total FG-FGA 4-10 2-10 4-11	3-Ptr FG-FGA 1-2 0-4 0-0	FT-FTA 0-0 0-1 0-0	Ret Off 0 1 4	8-12 boun Def 3 3 3	23 66 ds Tot 3 4 7	PF 1 0	9 4 8	6 4 0	0 2 2	0 1 0	F Stl 4 3	2 Min 27 28 23
Mia 03 10 20 23	r % 1st Half: 4-8 50.0% ami 77 • 6-0 Player Jessica Thomas Michelle Woods Keyona Hayes Adrienne Motley	6 2nd * *	Total FG-FGA 4-10 2-10 4-11 7-12	3-Ptr FG-FGA 1-2 0-4 0-0 2-4	FT-FTA 0-0 0-1 0-0 1-2	Ret Off 0 1 4 2	8-12 boun Def 3 3 3 3	23 66 ds Tot 3 4 7 5	PF 1 1 0 0	9 4 8 17	6 4 0 3	0 2 2 0	0 1 0 0	8 5tl 4 3 1 2	2 Min 27 28 23 25
Mia 03 10 20 23 30	f % 1st Half: 4-8 50.09 ami 77 • 6-0 Player Jessica Thomas Michelle Woods Keyona Hayes Adrienne Motley Erykah Davenport	6 2nc	Total FG-FGA 4-10 2-10 4-11 7-12 4-6	3-Ptr FG-FGA 1-2 0-4 0-0 2-4 0-0	FT-FTA 0-0 0-1 0-0 1-2 0-0	Ret Off 0 1 4 2 4	8-12 boun Def 3 3 3 2	23 66 ds Tot 3 4 7 5 6	PF 1 0 3	9 4 8 17 8	6 4 0 3 0	0 2 2 0 1	0 1 0 0 0	F Sti 4 3 1 2	2 Mir 27 28 23 25 14
Mia 03 10 20 23 30 00	1% 1st Half: 4-8 50.0% ami 77 • 6-0 Player Jessica Thomas Michelle Woods Keyona Hayes Adrienne Motley Erykah Davenport Keyanna Harris	6 2nd * *	Total FG-FGA 4-10 2-10 4-11 7-12 4-6 2-5	3-Ptr FG-FGA 1-2 0-4 0-0 2-4 0-0 0-1	FT-FTA 0-0 0-1 0-0 1-2 0-0 0-2	Ret Off 0 1 4 2 4 0	8-12 boun Def 3 3 3 3 2 5	23 66 ds Tot 3 4 7 5 6 5	PF 1 1 0 3 2	9 4 8 17 8 4	6 4 0 3 0 0	0 2 2 0 1 2	0 1 0 0 0 0	F Stl 4 3 1 2 1 0	2 Mir 27 28 23 29 14 17
Mia 03 10 20 23 30 00 01	f % 1st Half: 4-8 50.09 ami 77 ♦ 6-0 Player Jessica Thomas Michelle Woods Keyona Hayes Adrienne Motley Erykah Davenport Keyanna Harris Laura Cornelius	6 2nd * *	Total FG-FGA 4-10 2-10 4-11 7-12 4-6 2-5 4-4	3-Ptr FG-FGA 1-2 0-4 0-0 2-4 0-0 0-1 2-2	FT-FTA 0-0 0-1 0-0 1-2 0-0 0-2 0-0	Ret Off 0 1 4 2 4 0 1	8-12 Def 3 3 3 3 2 5 2	23 66 ds Tot 3 4 7 5 6 5 3	PF 1 0 3 2 2	9 4 8 17 8 4 10	6 4 0 3 0 0 2	0 2 2 0 1 2 1 2	0 1 0 0 0 0 0	F Stl 4 3 1 2 1 0 1	2 Mir 27 28 23 25 14 17 20
Mia 03 10 20 23 30 00 01 05	* 1st Half: 4-8 50.0% ami 77 • 6-0 Player Jessica Thomas Michelle Woods Keyona Hayes Adrienne Motley Adrienne Motley Erykah Davenport Keyanna Harris Laura Cornelius Nigia Greene	6 2nd * *	Total FG-FGA 4-10 2-10 4-11 7-12 4-6 2-5 4-4 1-7	3-Ptr FG-FGA 1-2 0-4 0-0 2-4 0-0 0-1 2-2 0-5	FT-FTA 0-0 0-1 0-0 1-2 0-0 0-2 0-0 1-4	Ret Off 0 1 4 2 4 0 1 0	8-12 boun Def 3 3 3 3 2 5 2 1	23 66 Tot 3 4 7 5 6 5 3 1	PF 1 0 0 3 2 2 1	9 4 8 17 8 4 10 3	6 4 0 3 0 0 2 0	0 2 2 0 1 2 1 2 1	0 1 0 0 0 0 0 0 0	5tl 4 3 1 2 1 0 1	2 Min 27 28 23 25 14 17 20 16
Mia 03 10 20 23 30 00 01 05 21	1% 1st Half: 4-8 50.0% ami 77 • 6-0 Player Jessica Thomas Michelle Woods Keyona Hayes Adrienne Motley Erykah Davenport Keyanna Harris Laura Cornellus Nigla Greene Emese Hof	6 2nd * *	Total FG-FGA 4-10 2-10 4-11 7-12 4-6 2-5 4-4 1-7 2-4	3-Ptr FG-FGA 1-2 0-4 0-0 2-4 0-0 0-1 2-2 0-5 0-0	FT-FTA 0-0 0-1 0-0 1-2 0-0 0-2 0-0 1-4 2-2	Ret Off 0 1 4 2 4 0 1 0 3	8-12 Def 3 3 3 2 5 2 1 4	23 66 Tot 3 4 7 5 6 5 3 1 7	PF 1 0 0 3 2 2 1 3	9 4 8 17 8 4 10 3 6	6 4 0 3 0 0 2 0 0	0 2 0 1 2 1 0 1 1 0	0 1 0 0 0 0 0 0 2	F Stl 4 3 1 2 1 1 1 1 1	2 Min 27 28 23 25 14 17 20 16 13
Mia 03 10 20 23 30 00 01 05 21 22	************************************	6 2nd * *	Total FG-FGA 4-10 2-10 4-11 7-12 4-6 2-5 4-4 1-7 2-4 1-2	3-Ptr FG-FGA 1-2 0-4 0-0 2-4 0-0 0-1 2-2 0-5 0-0 0-0 0-0	FT-FTA 0-0 0-1 0-0 1-2 0-0 0-2 0-0 1-4 2-2 0-0	Rek Off 0 1 4 2 4 0 1 0 3 2	8-12 Doun Def 3 3 3 2 5 2 1 4 1	23 66 Tot 3 4 7 5 6 5 3 1 7 3	PF 1 0 0 3 2 2 1 3 1	9 4 8 17 8 4 10 3 6 2	6 4 0 3 0 0 2 0 0 1	0 2 0 1 2 1 0 1 0 1 0	0 1 0 0 0 0 0 0 2 0	5tl 4 3 1 2 1 0 1 1 1 0	2 Min 27 28 23 25 14 17 20 16 13 4
Mia 03 10 20 23 30 00 01 05 21 22	% ist Helf: 4-8 50.09 ami 77 6-0 Player Jessica Thomas Michelle Woods Keyona Hayes Adrienne Motley Erykah Dayes Adrienne Motley Erykah Dayes Nigla Greene Emese Hof Zada Williams Khalia Prather	6 2nd * *	Total FG-FGA 4-10 2-10 4-11 7-12 4-6 2-5 4-4 1-7 2-4	3-Ptr FG-FGA 1-2 0-4 0-0 2-4 0-0 0-1 2-2 0-5 0-0	FT-FTA 0-0 0-1 0-0 1-2 0-0 0-2 0-0 1-4 2-2	Ret Off 0 1 4 2 4 0 1 0 3 2 2	8-12 boun Def 3 3 3 3 3 2 5 2 1 4 1 0	23 66 ds Tot 3 4 7 5 6 5 3 1 7 3 2	PF 1 0 0 3 2 2 1 3	9 4 8 17 8 4 10 3 6	6 4 0 3 0 0 2 0 0	0 2 0 1 2 1 0 1 0 1 0 0	0 1 0 0 0 0 0 0 2	F Stl 4 3 1 2 1 1 1 1 1	2 Min 27 28 23 25 14 17 20 16 13 4
Mia 03 10 20 23 30 00 01 05 21 22	************************************	6 2nd * *	Total FG-FGA 4-10 2-10 4-11 7-12 4-6 2-5 4-4 1-7 2-4 1-2	3-Ptr FG-FGA 1-2 0-4 0-0 2-4 0-0 0-1 2-2 0-5 0-0 0-0 0-0 0-0	FT-FTA 0-0 0-1 0-0 1-2 0-0 0-2 0-0 1-4 2-2 0-0	Rek Off 0 1 4 2 4 0 1 0 3 2	8-12 Doun Def 3 3 3 2 5 2 1 4 1	23 66 Tot 3 4 7 5 6 5 3 1 7 3	PF 1 0 0 3 2 2 1 3 1 2	9 4 8 17 8 4 10 3 6 2	6 4 0 3 0 2 0 0 1 1	0 2 0 1 2 1 0 1 0 1 0	0 1 0 0 0 0 0 0 2 0	5tl 4 3 1 2 1 0 1 1 1 0	2 Mir 27 28 23 25 14 17 20 16 13 4
Mia 03 10 20 23 30 00 01 05 21 22 25 FG 3FG FT Offic Tech	1% ist keir: 4-8 50.0% ami 77 e 6-0 Player Jessica Thomas Michaelle Woods Keyona Hayes Adrienne Motley Errikah Davenport Kayan Cornellis Nigia Greene Emese Hof Zada Williams Khala Prather Team Totals Wist Heit: 16-38 42.13 % ist Heit: 16-38 42.13	6 2nc	Total FG-FGA 4-10 2-10 4-11 7-12 4-6 2-5 4-4 1-7 2-4 1-2 2-4 1-2 2-4 33-75 half: 17 half: 2 half: 2 half: 2 half: 4	4 100 3-Ptr FG-FGA 1-2 0-4 0-0 2-4 0-0 2-4 0-0 2-4 0-0 2-4 0-0 2-4 0-0 5-18 5-37 45.9 -10 60.0	FT-FTA 0-0 0-1 0-0 1-2 0-0 1-2 0-0 1-2 0-0 2-2 0-0 2-2 6-13 8% Gam	Ret Off 0 1 4 2 4 0 1 0 3 2 2 2 2	8-12 boun Def 3 3 3 2 5 2 1 4 1 0 3 30 13-75 5-18	23 66 Tot 3 4 7 5 6 5 3 1 7 3 2 5 5 5 1 4 4 27	PF 1 1 0 0 3 2 2 1 3 1 2 1 1 2 1 1 2	9 4 8 17 8 4 10 3 6 2 6	6 4 0 3 0 2 0 0 1 1	0 2 2 0 1 2 1 0 1 0 1 0 0 1	0 1 0 0 0 0 0 2 0 1	5tl 4 3 1 2 1 0 1 1 1 1 1 1 1 1 5	Min 27 28 23 25 14 17 20 16 13 4 13
Mia 03 10 20 23 30 01 05 21 22 25 FG 3FG FT Office Tech	1% ist letter: 4-8 50.0% ami 77 e 6-0 Payer Jessica Thomas Michaelle Woods Adrianene Motiley Adrianene Motiley Adrianene Motiley Ernste Hof Zada Williams Khalle Prather Team Totals 4 ist letter: 0-3 0.0% ist letter: 0-3 0.0% ist. Neurophysical 2000 1000 00000000000000000000000000000	6 2nc * * * * * * * * *	Total FG-FGA 4-10 2-10 4-11 7-12 4-6 2-5 4-4 1-7 2-4 33-75 1 half: 12 1 half: 12 1 half: 2 1 half: 6 Mayo, Kri ml-None.	4 100 	FT-FTA 0-0 0-1 0-0 0-1 0-0 1-2 0-0 1-4 2-2 0-1 0-2 0-3 0-4 2-2 0-1 0-2 0-3 0-4 2-2 0-13 9% Gam 9% Gam	Ret Off 0 1 4 2 4 0 1 0 3 2 2 2 2 2 2 2 2 1 ne: 3 ne: 4	8-12 boun Def 3 3 3 2 5 2 1 4 1 0 3 30 13-75 5-18	23 66 Tot 3 4 7 5 6 5 3 1 7 3 2 5 5 5 1 4 4 27	PF 1 1 0 0 3 2 2 1 3 1 2 16 .0% .8% .2%	9 4 8 17 8 4 10 3 6 2 6 77	6 4 0 3 0 0 2 0 0 1 1 1 17	0 2 2 0 1 2 1 0 1 2 1 0 0 1 1 10	0 1 0 0 0 0 0 2 2 0 1 1	Std 4 3 1 2 1 0 1 1 1 1 1 1 1 5	2 Min 27 28 23 25 14 17 200 16 13 4 13 200 0 0eadbis ebour
Mia 03 10 20 23 30 00 01 05 21 22 25 FG 3FG FT Offict Atte Sco	1% ist lett: 4*8 500* amit 77 e 6-0 Player Player Player Player Player Player Player Kayana Harris Kayana Harris Kayana Harris Kayana Harris Kayana Harris Kayana Harris Naja Greene Emese Hof Zada Williams Team Yashi Harris Yashi Harris Yas	6 2nc * * * * * * * * * * * * * * *	Total FG-FGA 4-10 2-10 4-11 7-12 4-6 2-5 4-4 1-7 2-4 33-75 1 half: 17 half: 17 half: 2 half: 2		D.0 Gam FT-FTA. 0-0 0-1 0-0 0-2 0-0 1-4 2-2 0-0 2-2 0-0 2-2 6-13 3% 6-13 3% 63m 5% 7% Gam 7% Gam 7% Gam	Ret Off 0 1 4 2 4 0 1 0 3 2 2 2 2 2 2 2 2 1 ne: 3 ne: 4	8-12 poun Def 3 3 3 2 5 2 1 4 1 0 3 3 3 3 2 5 2 1 4 1 0 3 3 3 3 3 2 5 5 2 1 4 1 3 3 3 3 3 3 3 3 3 3 3 3 3	23 66 34 7 5 6 5 31 7 3 2 5 51 44 46	PF 1 1 0 0 3 2 2 1 3 1 2 1 3 1 2 1 6 .0% .8% .2%	9 4 8 17 8 4 10 3 6 2 6 77	6 4 0 3 0 0 2 0 0 1 1 1 17	0 2 2 0 1 2 1 0 1 2 1 0 0 1 1 0 0 1 1 0 2 2 2 0 1 2 2 0 0 1 2 2 0 0 1 2 2 0 0 1 2 2 0 0 1 2 2 0 0 1 2 2 0 0 1 2 2 0 0 0 1 2 2 0 0 1 2 2 0 0 1 2 2 0 0 1 1 2 0 0 0 1 1 0 0 1 0 0 1 0 0 0 1 0 0 0 1 0 0 0 0 0 1 0	0 1 0 0 0 0 0 0 2 0 1 1 4	F Std 4 3 1 2 1 1 1 1 1 1 1 1 1 5 1 1 1 1 1 1 1 1 1 1 1 1 1	2 Min 27 28 23 25 14 17 200 16 13 4 13 200 0 eadbun 3
Mia 03 10 20 23 30 00 01 05 21 22 25 FG 3FG 3FG 7 FG 3FG 7 FG 3FG 7 FG 3FG 7 FG 3FG 7 FG 7	1% is their: 4-8 50.0% ami 77 e 6-0 Pilyer Jessica Thomas Michelle Woods Keynan Hayes Erykah Davenport Keyanan Harris Erykah Davenport Keyanan Harris Laura Cornelius Nigia Greene Totals Cade Williams Khali Parther Totals Visit Heit: 2-3 31.3% Visit Heit: 2-3 42.1% Visit Heit: 2-3 42.1%	6 2nc * * * * * * * * *	Total FG-FGA 4-10 2-10 4-11 7-12 4-6 2-5 4-4 1-7 2-4 33-75 1 half: 12 1 half: 12 1 half: 2 1 half: 6 Mayo, Kri ml-None.	3-Ptr FG-FGA 1-2 0-4 0-0 2-4 0-0 0-1 2-2 0-0 0-1 2-2 0-0 0-1 2-2 0-0 0-0 0-0 0-0 0-0 0-0 0-0 0-0 0-0	FT-FTA 0-0 0-1 0-0 0-1 0-0 1-2 0-0 1-4 2-2 0-1 0-2 0-3 0-4 2-2 0-1-4 2-2 0-1-3 9% 6-13 9% 6an 9% 6an	Rett Off 0 1 4 2 4 0 1 1 0 3 2 2 2 2 2 2 2 1 ne: 3 ne: 4	8-12 boun Def 3 3 3 2 5 2 1 4 1 0 3 30 13-75 5-18	23 66 Tot 3 4 7 5 6 5 3 1 7 3 2 5 5 1 4 4 27 46	PF 1 1 0 0 3 2 2 1 3 1 2 16 .0% .8% .2%	9 4 8 17 8 4 10 3 6 2 6 77	6 4 0 0 0 0 1 1 17	0 2 2 0 1 2 1 0 1 2 1 0 0 1 1 10	0 1 0 0 0 0 0 0 2 0 1 1 4	R Stil 4 3 1 2 1 0 1 1 1 1 1 1 1 1 1 1 1 1 1 5 8 8 8 8 8 8	2 Mir 27 28 23 25 14 17 20 16 13 4 13 200 0 0eadb

$ \begin{array}{c c c c c c c c c c c c c c c c c c c $	Official Basketball Box La Salle vs Miami	Score	Game T	otals F	inal S	Statist	ics					
Payer Total 3-Pr Rebounds 1 Jasmine Alston 1.7 1.13 0-0 2.3 5 3 1.9 0 1.3 3 0 0 1.3 3 0 0 1.3 3 0 0 1.3 3 0 0 1.3 3 1.4 1.5 0 0 0 3 2.1 1.4 0 0 0 3 2.1 7 2.0 2.8 1.4 1.5 0 0 0 1.2 1.3 1.0 0 0 0 1.3 1.4 1.5 0 </th <th>11/29/15 1:00 p.m. at</th> <th>BankUr</th> <th>ited Cen</th> <th>ter Cor</th> <th>al Gal</th> <th>bles, I</th> <th>la.</th> <th></th> <th></th> <th></th> <th></th> <th></th>	11/29/15 1:00 p.m. at	BankUr	ited Cen	ter Cor	al Gal	bles, I	la.					
$\begin{array}{c c c c c c c c c c c c c c c c c c c $	La Salle 58 • 0-6											
11 Jasmine Aiston + 1.7 1.7 1.3 0.0 2 3 3 3 9 6 1 3 3 2 0 6 1 3 3 2 0 6 1 3 3 3 9 6 1 3 3 2 0 6 0 3 3 1 1 8 0 4 0 3 3 2 1 1 0 0 3 2 1 7 2 0 0 3 2 1 7 2 0 0 1 1 7 1 0 0 0 1 1 1 0 0 1 1 1 0 0 0 1 1 0 0 0 1 1 1 1 1 1 1 1 1 1 1 1 0 0 0 0 1 1 1 1 1 1 1 1 1 1 1 1 </td <td></td> <td>T</td> <td>otal 3-Pf</td> <td>r</td> <td>Reb</td> <td>ounds</td> <td></td> <td></td> <td></td> <td></td> <td></td> <td></td>		T	otal 3-Pf	r	Reb	ounds						
$ \begin{array}{c c c c c c c c c c c c c c c c c c c $	## Plaver	FG	FGA FG-F	GAL FT-FTA	Off	Def Tot	PF	TP	АТ	O Blk	Stl	Min
22 Deta Bullock + 1.5 0.0	11 Jasmine Alston	* 1	-7 1-3	3 0-0	2	3 5	3	3	9	6 1	3	37
14 Micalinya Ovensis $9 \cdot 17$ 38 22.3 14 5 0 22.3 3.0 4 3.0 4 3.0 4 3.0 4 3.0 4 3.0 0 1.1 41 0.0 <td>15 Adreana Miller</td> <td></td> <td>-9 2-5</td> <td>0-0</td> <td>0</td> <td>3 3</td> <td>4</td> <td>8</td> <td>Ő</td> <td>4 0</td> <td>Ő</td> <td>39</td>	15 Adreana Miller		-9 2-5	0-0	0	3 3	4	8	Ő	4 0	Ő	39
$ \begin{array}{c c c c c c c c c c c c c c c c c c c $	2 Deia Bullock	+ 1	-5 0-0	0-0	0	0 0	3	2	1	7 2	0	28
ai Jordan Ordan Ordan <tho< td=""><td>Micahya Owens</td><td>* 9</td><td>17 3-8</td><td>3 2-3</td><td>1</td><td>4 5</td><td>0</td><td>23</td><td>3</td><td>3 0</td><td>4</td><td>37</td></tho<>	Micahya Owens	* 9	17 3-8	3 2-3	1	4 5	0	23	3	3 0	4	37
$\begin{array}{c c c c c c c c c c c c c c c c c c c $	44 Ashanti Freeland	* 7	12 0-0	0-0	3	1 4	4	14	0	0 2	0	31
In Ebony Wells 3-6 0-0 1 3 4 3 6 1	Jordan Williams		-0 0-0	0-0	0	0 0	0	0	1	0 0	0	3
$\begin{array}{c c c c c c c c c c c c c c c c c c c $	12 Iyonna Crenshaw	1	-2 0-0	0-1	2			2	0	0 1	1	12
$ \begin{array}{ c c c c c c c c c c c c c c c c c c c$	31 Ebony Wells	3	-6 0-0	0-0	1	3 4	3	6	1	5 1	0	13
TP % 11 Hell 1.07 77 % 12 Hell 5.01 1.51 4.01 1.51 4.01 1.51 4.01 1.51 4.01 1.51 4.01 1.51 4.01 1.51 4.01 1.51 4.01 1.51 4.01 1.51 4.01 1.51 4.01 1.51 4.01 1.51 4.01 1.51 4.01 1.51 4.01 1.51 4.01 1.51 4.01 1.51 4.01 1.51 4.01 6.01 1.51 4.01 1.51 4.01 1.51 4.01 1.51 4.01 1.51 4.01 1.51 4.01 1.51 4.01 1.51 4.01 1.51 4.01 1.51 4.01 1.51 4.01 1.51 0.01 1.11 1.2 2.31 1.01 0.1 1.1 0.1 2.1 2.2 2.1 1.01 0.1 1.1 0.1 2.1 2.2 2.1 1.10 0.1 1.1 0.1 2.1 2.2 2.1 1.01 0.1 1.1 1.0 2.0 1.0 1.0 1.0 1.0 1.0 1.0 </td <td>Team</td> <td></td> <td></td> <td></td> <td></td> <td></td> <td></td> <td></td> <td></td> <td>1</td> <td></td> <td></td>	Team									1		
Jaff % 14.141 4.6 6.7% And hait 2.10 2.0% Can be and hait 2.10 2.0% Can be and hait Manual Main Status 3.0% And hait 2.10 2.0% Can be and hait And hait<	Totals	25	-58 6-1	6 2-4	10	19 29	17	58	15 2	6 7	8	200
$\begin{array}{c c c c c c c c c c c c c c c c c c c $	3FG % 1st Half: 4-6 66.79	6 2nd hal	f: 2-10 2	0.0% Ga	me: 6	-16 3	7.5%					ebounds
$\begin{array}{ c c c c c c c c c c c $	Miami 86 • 7-0											
1) gesical Thomas 5-7 2-2 0-2 0 0 1 12 2 0 2 0 1 12 2 0 2 2 0 1 1 1 1 0 2 2 0 0 1 1 1 1 0 2 2 4 1 6 1 1 1 0 2 2 4 1 6 1 1 0 0 2 2 4 1 6 1 1 1 1 0 0 1		T	otal 3-P1	r	Reb	ounds						
$ \begin{array}{ c c c c c c c c c c c c c c c c c c c$	🕫 Player	FG	FGA FG-F	GA FT-FTA	Off	Def Tot	PF	TP	ΑT	O Blk	Stl	Min
$\begin{array}{c c c c c c c c c c c c c c c c c c c $	3 Jessica Thomas	* 5	-7 2-2	2 0-2	0	0 0	1	12	2	3 0	2	25
$ \begin{array}{c c c c c c c c c c c c c c c c c c c $	Michelle Woods	* 6	10 3-4	2-2	3	4 7	0	17	3	1 1		25
$ \begin{array}{c c c c c c c c c c c c c c c c c c c $	Keyona Hayes	* 3	-6 0-0	0-0	2	2 4	1	6	1	1 0	1	21
$ \begin{array}{c c c c c c c c c c c c c c c c c c c $	Adrienne Motley	* 5	-9 1-2	2 3-3	4	3 7	2	14	5	3 0	2	25
$\begin{array}{c c c c c c c c c c c c c c c c c c c $	30 Erykah Davenport	* 5	-8 0-0	2-5	0	3 3	0	12	1	2 2	4	16
$ \begin{split} & \text{Nigia Greene} \\ & \text{is Nigia Greene} \\ & \text{is Temese Hol} \\ & \text{is Crease} \\ & i$	00 Keyanna Harris	1	-5 0-0	1-2	1	1 2	1		0	2 1	1	14
11: Emission Model 4-6 0-0 0+0 0	1 Laura Cornelius	1	-3 0-2	2 0-0	0	1 1	1		3	1 0	1	19
1-4 0-0 0-0 0 0 0 2 0 1 0 0 1 0 0 1 0 0 1 0 0 1 0 0 1 0 0 1 0 0 1 0 0 1 0 0 1 0 0 1 0 0 1 0 0 1 0 0 1 0 0 1 0 0 1 0 0 0 1 0 0 0 1 0 0 0 1 </td <td>5 Nigia Greene</td> <td></td>	5 Nigia Greene											
is Khall (Prather 0-2 0-0 1-2 1 2 3 2 1 0 1 5 Team 33-64 7-12 1 2 3 2 1 0 1 5 1 0 0 1 5 6 1 0 0 1 5 7 2 3 7 1 1 0 0 1 5 7 1 1 1 1 1 0 1 <th1< th=""> <th1< th=""> <th1< th=""> <th1<< td=""><td>Emese Hof</td><td>4</td><td>-6 0-0</td><td>) 4-4</td><td>2</td><td>4 6</td><td>1</td><td>12</td><td>4</td><td>2 0</td><td></td><td>23</td></th1<<></th1<></th1<></th1<>	Emese Hof	4	-6 0-0) 4-4	2	4 6	1	12	4	2 0		23
Team 4 3 7 1 <th1< th=""> 1 <th1< th=""> <th1< th=""></th1<></th1<></th1<>	22 Zada Williams	1	-4 0-0	0-0	0	0 0	0	2	0	2 0	2	4
Totals 33-64 7-12 13-26 17 24 19 86 19 14 18 Domain Diright State 1-33 32-64 7-12 13-20 17 24 19 86 19 9 18 Domain Diright State 1-33 32-64 7-12 13-30 Contains 7-12 58.3% Meanual 2 Tire % stright 7-5 35.3% Arrent 7-114 7.8% Game: 7-12 58.3% Arrent 7-17 25.3% Arrent 7-17 25.3% Arrent 7-17 25.3% Arrent 7-17 Arrent 7-17 25.3% Arrent 7-17 Arrent 7-17 26.3% Arrent 7-17 Arrent 7-17 Arrent 7-18 Arrent 7-17 <	25 Khaila Prather	0	-2 0-0) 1-2			2	1	0	1 0	0	15
FIG %1 EHME1 5.3.2 7.6 3.20 Half 5.4.3 4.5.3 December 31												
Jack Jack Jack Jack Jack Jack Rebounds Th's Lithell - 5 days Jack Jac	Totals	33	-64 7-1	2 13-20	17	24 41	9	86	19 1	9 4	18	200
Instruction Control Contro Control <thcontrol< th=""></thcontrol<>	3FG % 1st Half: 6-9 66.79	6 2nd hal	f: 1-3 3	13.3% Ga	me: 7	-12 5	8.3%					ebounds
Score by periods 1st. 2nd 4m Total None. Score by periods 1st. 2nd 4m Total None.	FI % 1st main: 2-6 33.39	o ∠nd hal	r: 11-14 /	0.0% Ga	me: 1.	3-2U 6	5.0%					-
Material Score June Jose				th								
La Salle 115 10 13 20 58 Paints	Fechnical fouls: La Salle-None. Attendance: 570	Miami-Nor	e.									
L3 Some L3 So L3 So L4 Si L5 L5 <thl5< th=""> <thl1< th=""> <thl1< th=""> L5<!--</td--><td></td><td></td><td></td><td></td><td></td><td></td><td></td><td></td><td></td><td></td><td></td><td></td></thl1<></thl1<></thl5<>												
Miami 16 30 24 16 86 UM 46 40 17 24 25 act FG - LAS 4th-00-00, UM 4th-04-04. argest Iado - UAS by 31:47-093; UM by 39 4th-03:20. Score Iad - 1 time. Land changed - 5 times. Score Iad - 1 time.	La Salle											
argest lead - LAS by 3 1st-09:31, UM by 39 4th-03:20. Lead changed - 5 times.	Miami	16 30	24 16	86								
AS led for 02:40. UM led for 36:15. Game was tied for 01:05.	argest lead - LAS by 3 1st-09:31,	UM by 39 4	th-03:20. s tied for 01:	05.							s.	

Official Basketball Box Illinois vs Miami 12/02/15 7:04 p.m. at											
Illinois 64 • 4-1											
		Total	3-Ptr		Rebo						
## Player		FG-FGA	FG-FGA	FT-FTA	Off De	ef Tot	PF	TP	A TO	Blk	Stl Min
32 Chatrice White	с	2-9	1-4	1-2	3	4 7	3	6	1 3	1	3 35
oo Sarah Hartwell	g	3-6	2-2	0-0	2	3 5	2	8	1 4	0	3 34
05 Cierra Rice	g	8-14	1-2	5-6	3	4 7	2	22	1 3	0	1 35
15 Kyley Simmons	g	4-11	2-9	0-0	0	1 1	5	10	5 3	0	5 34
25 Kennedy Cattenhead	g	3-8	0-0	3-6	2	4 6	4	9	0 2	0	0 24
21 Brooke Kissinger		2-5	2-5	0-0	0	2 2	0	6	3 2	0	0 17
23 Jaelyne Kirkpatrick		1-3	1-2	0-0	0	1 1	1	3	0 3	0	0 8
35 Alex Wittinger		0-1	0-0	0-0		2 3	1	0	0 2	0	0 13
Team						3 5			4		
Totals		23-57	9-24	9-14	13 2	4 37	18	64	11 26	1	12 200
FG % 1st Half: 13-27 48.19	6 2ni	d half: 10	-30 33.3	5% Gar	1e: 23-	-57 40	.4%				Deadball
3FG % 1st Half: 5-13 38.5%			11 36.4				.5%				Rebounds
FT % 1st Half: 4-6 66.79	6 2ni	d half: 5	-8 62.5	5% Gar	1e: 9-	14 64	.3%				2
Miami 73 • 8-0		Total	3-Ptr		Rebo	unde					
## Plaver		FG-FGA		FT-FTA		ef Tot	PF	тр	а то	011.	Stil Min
	ŕ	3-8	0-1	0-0		3 5	2	6	3 0	1	1 31
20 Keyona Hayes 30 Erykah Davenport	f	3-8	0-1	2-3		3 5	2	6	0 0	0	0 14
30 Erykan Davenport	c g	6-14	1-6	2-3		4 4	1	15	5 1	2	5 37
10 Michelle Woods		2-6	1-0	2-2		8 8	3	7	5 7	0	2 29
23 Adrienne Motlev	9	11-18	2-4	0-0		1 6	1	24	4 1	0	1 36
n Kevanna Harris	9	0-1	0-1	0-0		0 0	0	0	0 1	0	1 2
01 Laura Cornelius		0-3	0-2	0-0		2 2	1	0	2 2	0	0 15
os Nigia Greene		0-1	0-1	2-2		1 1	Ô	2	1 0	0	1 5
21 Emese Hof		6-10	0-0	1-2		2 6	5	13	0 4	1	0 26
25 Khaila Prather		0-0	0-0	0-0		1 2	0	0	0 2	1	1 5
Team						1 4		- M	0 2	-	
Totals		30-67	4-19	9-11		4 39	16	73	20 18	5	12 200
FG % 1st Half: 13-35 37.1% 3FG % 1st Half: 1-10 10.0%		d half: 17 1 half: 3	-32 53.1		1e: 30- 1e: 4-		.8%				Deadball Rebounds
FT % 1st Half: 1-1 100.		d half: 8			1e: 4-		.8%				0
Officials: Denise Brooks, Billy S Technical fouls: Illinois-None, M			alez								
Attendance: 910	iidiiii*i	vone.									
Program record for student atte	ndanc	e (284)									
Coore by periode	1st	2nd 3rd	4th	Total			In	Off	2nd	Fat	
Score by periods Illinois	21	2nd 3rd		64	Pi	oints	Paint	T/C		ce Bre	
Miami	18	10 21	24	73	IL		16	15		6	9
Pildini	10	10 21	124	15	U	IM	34	34	6	15	5 15
Last FG - ILL 4th-00:32, UM 4th-00 Largest lead - ILL by 13 2nd-08:03	, UM br								id - 3 tim inged - 3		
ILL led for 28:34. UM led for 08:28	. Game	was tied t	tor u2:30.								

<u> </u>	oppin State 59 • 2-5														
CO	oppin State 59 • 2-5		Total	3-Ptr		Ret	nun	ds							
	Plaver	1			FT-FTA		Def :		PF	тр		то	Blk	cul	Mi
01	lanelle Lane	*	1-2	0-0	0-0	0	2	2	4	2	0	1	0	0	
01	Genesis Lucas	×	3-12	0-4	6-6	0	5	5	3	12	2	6	0	2	3
10	Amber Griffin		4-12	0-0	2-2	0	2	2	1	10	5	3	0	0	3
21	Keena Samuels		4-9	0-1	0-0	0	0	0	2	8	0	3	0	2	2
23	Jordan Swails		2-5	2-2	4-6	0	3	3	3	10	1	4	0	2	3
03	Tanaysa Henderson		2-3	0.0	0.0	0	1	1	0	4	0	2	0	1	
04	D'Aiahnae Smith		0-1	0-0	0-0	0	1	1	0	0	0	õ	0	0	
11	Candice Beverly		1-2	0-0	2-2	1	2	3	2	4	0	0	0	0	1
20	NEAL, VANESSA		0-0	0-0	0-0	0	0	0	0	0	0	0	0	0	-
24	Bria Harris		0-0	0-0	0-0	0	0	0	0	0	0	0	0	0	0
32	Omaah Tayong		4-12	0-0	1-4	5		10	3	ğ	2	2	ŏ	ŏ	2
34	Oluwaseun Adeiini		0-1	0-0	0-0	0	0	0	3	0	0	2	0	0	1
~	Team		0.1	0.0	0.0	7		11	5		0	2	0		- 1
	Totals	-	21-59	2-7	15-20	13	25	38	21	59	10	23	0	7	20
F Mi	ami 78 • 9-0			12 75.0	l%s Ga⊓	ne: 1			.0%						3
Mi			Total	3-Ptr		Ret	ouni	ds		трІ		то	Bik	SH	
мі	Player			3-Ptr		Ret		ds	.0% PF 4	TP 8	<u>A</u>	<u>то</u> 1	Bik	Stl	Mi
Mi			Total FG-FGA	3-Ptr FG-FGA	FT-FTA	Reb Off	Def	ds Tot	PF					Sti 3	Mi 2
Mi 20 30	Player Keyona Hayes	f	Total FG-FGA 4-6	3-Ptr FG-FGA 0-0	FT-FTA	Reb Off 2	Def	ds Tot 9	PF 4	8	1	1	0	3	Mi 2
Mi 20 30 03	Player Keyona Hayes Erykah Davenport	f c q	Total FG-FGA 4-6 4-6	3-Ptr FG-FGA 0-0 0-0	FT-FTA 0-0 2-3	Ret Off 2 2	Def 7 5	ds Tot 9 7	PF 4 2	8 10	1	1	0	3	Mi 2 1 2
Mi 20 30 03 10	Player Keyona Hayes Erykah Davenport Jessica Thomas	f	Total FG-FGA 4-6 4-6 5-12	3-Ptr FG-FGA 0-0 0-0 3-7	FT-FTA 0-0 2-3 3-4	Reb Off 2 2 0	Def 7 5 0	ds Tot 9 7 0	PF 4 2	8 10 16	1 0 5	1 2 2	0 1 0	3 2 2	Mi 2 1 2 2
Mi 20 30 03 10 23	Player Keyona Hayes Erykah Davenport Jessica Thomas Michelle Woods	r c q g	Total FG-FGA 4-6 5-12 1-5	3-Ptr FG-FGA 0-0 0-0 3-7 1-5	FT-FTA 0-0 2-3 3-4 0-0	Reb Off 2 2 0 0	Def 7 5 0 4	ds Tot 9 7 0 4	PF 4 2 2	8 10 16 3	1 0 5 5	1 2 2 3	0 1 0 0	3 2 2 0	Mi 2 1 2 2 2
	Player Keyona Hayes Erykah Davenport Jessica Thomas Michelle Woods Adrienne Motley	r c q g	Total FG-FGA 4-6 5-12 1-5 3-8	3-Ptr FG-FGA 0-0 0-0 3-7 1-5 0-3 0-1 1-4	FT-FTA 0-0 2-3 3-4 0-0 1-3	Ret Off 2 2 0 0 2 3 1	Def 7 5 0 4 0 2 1	ds Tot 9 7 0 4 2 5 2	PF 4 2 1 2 3 0	8 10 16 3 7 10 3	1 0 5 3 1 3	1 2 3 3 1 1	0 1 0 0 0 0 0	3 2 2 0 1 1	Mi 2 1 2 2 2 1
Mi 20 30 03 10 23 00 01	Player Keyona Hayes Erykah Davenport Jessica Thomas Michelle Woods Adrienne Motley Keyanna Harris	r c q g	Total FG-FGA 4-6 5-12 1-5 3-8 3-6	3-Ptr FG-FGA 0-0 0-0 3-7 1-5 0-3 0-1	FT-FTA 0-0 2-3 3-4 0-0 1-3 4-5	Rel: Off 2 2 0 0 2 3	Def 7 5 0 4 0 2	ds Tot 9 7 0 4 2 5	PF 4 2 2 1 2 3	8 10 16 3 7 10	1 0 5 3 1	1 2 3 3 1	0 1 0 0 0 0	3 2 2 0 1	Mi 2 2 2 2 1 2
Mi 20 30 03 10 23 00 01 05	Player Keyona Hayes Erykah Davenport Jessica Thomas Michelle Woods Adrienne Motley Keyanna Harris Laura Cornelius	r c q g	Total FG-FGA 4-6 5-12 1-5 3-8 3-6 1-4 1-8 4-6	3-Ptr FG-FGA 0-0 0-0 3-7 1-5 0-3 0-1 1-4	FT-FTA 0-0 2-3 3-4 0-0 1-3 4-5 0-0	Ret Off 2 2 0 0 2 3 1	Def 7 5 0 4 0 2 1	ds Tot 9 7 0 4 2 5 2 2 5	PF 4 2 1 2 3 0 1 3	8 10 16 3 7 10 3 3 9	1 0 5 3 1 3	1 2 3 3 1 1	0 1 0 0 0 0 0 0 2	3 2 2 0 1 1 1 0 1	Mi 2 2 2 2 1 2 1 2
Mi 20 30 03 10 23 00 01 05 21	Player Keyona Hayes Erykah Davenport Jessica Thomas Michelie Woods Adrienne Motley Keyanna Harris Laura Cornelius Nigia Greene	r c q g	Total FG-FGA 4-6 5-12 1-5 3-8 3-6 1-4 1-8	3-Ptr FG-FGA 0-0 0-0 3-7 1-5 0-3 0-1 1-4 1-7	FT-FTA 0-0 2-3 3-4 0-0 1-3 4-5 0-0 0-0	Reb Off 2 2 0 0 2 3 1 1	Def 7 5 0 4 0 2 1 1 4 1	ds Tot 9 7 0 4 2 5 2 2 5 2	PF 4 2 1 2 3 0 1	8 10 16 3 7 10 3 3 9 4	1 0 5 3 1 3 0	1 2 3 1 1 2 1 0	0 1 0 0 0 0 0 0 2 0	3 2 2 0 1 1 1 0 1 0	Mi 2 1 2 2 1 2 1 1 1
Mi 20 30 03 10 23 00 01 05 21 22	Player Keyona Hayes Erykah Davenport Jessica Thomas Michelle Woods Adrienne Motley Keyanna Harris Laura Cornellus Nigla Greene Emese Hof Zada Williams Khaila Prather	r c q g	Total FG-FGA 4-6 5-12 1-5 3-8 3-6 1-4 1-8 4-6	3-Ptr FG-FGA 0-0 3-7 1-5 0-3 0-1 1-4 1-7 0-0	FT-FTA 0-0 2-3 3-4 0-0 1-3 4-5 0-0 0-0 0-0 1-4	Ret Off 2 2 0 0 2 3 1 1 1 1 1 0	Def 7 5 0 4 0 2 1 1 4 1 2	ds Tot 9 7 0 4 2 5 2 2 5 2 2 2 2 2	PF 4 2 1 2 3 0 1 3	8 10 16 3 7 10 3 3 9	1 5 5 3 1 3 0	1 2 3 3 1 1 2 1 0 3	0 1 0 0 0 0 0 0 2	3 2 2 0 1 1 1 0 1	Mi 2 1 2 2 2 1 2 1 1 1
Mi 20 30 03 10 23 00 01 05 21 22	Player Keyona Hayes Erykah Davenport Jessica Thomas Michelle Woods Adrienne Motley Keyanna Harris Laura Cornelius Nigla Greene Emese Hof Zada Williams	r c q g	Total FG-FGA 4-6 5-12 1-5 3-8 3-6 1-4 1-8 4-6 2-2 1-2	3-Ptr FG-FGA 0-0 3-7 1-5 0-3 0-1 1-4 1-7 0-0 0-0 0-0 0-0	FT-FTA 0-0 2-3 3-4 0-0 1-3 4-5 0-0 0-0 1-4 0-0 3-4	Reb Off 2 2 0 0 2 3 1 1 1 1 1 0 4	Def 7 5 0 4 0 2 1 1 4 1 2 0	ds Tot 9 7 0 4 2 5 2 2 5 2 2 2 4	PF 4 2 1 2 3 0 1 3 0 1 3 0	8 10 16 3 7 10 3 3 9 4 5	1 5 5 3 1 3 0 1 0 0	1 2 3 3 1 1 2 1 0 3 1	0 1 0 0 0 0 0 2 0 0 0	3 2 0 1 1 1 0 1 0 0	Mi 2 1 2 2 2 1 2 1 1 1 1
Mi 20 30 03 10 23 00 01 05 21 22	Player Keyona Hayes Erykah Davenport Jessica Thomas Michelle Woods Adrienne Motley Keyanna Harris Laura Cornellus Nigla Greene Emese Hof Zada Williams Khaila Prather	r c q g	Total FG-FGA 4-6 5-12 1-5 3-8 3-6 1-4 1-8 4-6 2-2	3-Ptr FG-FGA 0-0 3-7 1-5 0-3 0-1 1-4 1-7 0-0 0-0	FT-FTA 0-0 2-3 3-4 0-0 1-3 4-5 0-0 0-0 1-4 0-0	Ret Off 2 2 0 0 2 3 1 1 1 1 1 0	Def 7 5 0 4 0 2 1 1 4 1 2 0	ds Tot 9 7 0 4 2 5 2 2 5 2 2 2 2 2	PF 4 2 1 2 3 0 1 3 0	8 10 16 3 7 10 3 3 9 4	1 5 5 3 1 3 0 1 0 0	1 2 3 3 1 1 2 1 0 3	0 1 0 0 0 0 0 0 2 0	3 2 2 0 1 1 1 0 1 0	Mi 2 1 2 2 2 1 2 1 1 1 1
Mi 20 30 03 10 23 00 01 05 21 22 25 F0	Player Keyona Hayes Erykah Davenport Jessica Thomas Michelle Woods Adrienne Motley Keyanna Harris Laura Cornelius Nigia Greene Ernese Hof Zada Williams Khaila Prather Team Totals 9 tat Italis 12-31 38.7%	r c 9 9	Total FG-FGA 4-6 5-12 1-5 3-8 3-6 1-4 1-8 4-6 2-2 1-2 29-65 half: 17	3-Ptr FG-FGA 0-0 0-0 3-7 1-5 0-3 0-1 1-4 1-7 0-0 0-0 0-0 0-0 6-27 -34 50.0	FT-FTA 0-0 2-3 3-4 0-0 1-3 4-5 0-0 0-0 1-4 0-0 3-4 14-23 % Gan	Reb Off 2 2 0 0 2 3 1 1 1 1 1 0 4	Def 7 5 0 4 0 2 1 1 1 4 1 2 0 27	ds Tot 9 7 0 4 2 5 2 2 5 2 2 4 4 4	PF 4 2 1 2 3 0 1 3 0 1 3 0	8 10 16 3 7 10 3 3 9 4 5	1 5 5 3 1 3 0 1 0 0	1 2 3 3 1 1 2 1 0 3 1	0 1 0 0 0 0 0 2 0 0	3 2 2 0 1 1 1 1 0 0 0 1 1 0 0	Mi 2 2 2 2 1 2 1 1 1 1 1 20 20
Mi 20 30 03 10 23 00 01 05 21 22 25 F0 3F0	Player Keyona Hayes Erykah Davenport Jessica Thomas Michelle Woods Adrienne Motley Keyanna Harris Laura Cornelius Nigia Greene Emese Hof Misa Cheene Emese Hof Khalla Prather Team Totals 3% Ist Hell: 3-31 20.7% 3% Ist Hell: 3-31 20.7%	f q 9 9 2nd 2nd	Total FG-FGA 4-6 4-6 5-12 1-5 3-8 3-6 1-4 1-8 4-6 2-2 1-2 29-65 half: 17 half: 17	3-Ptr FG-FGA 0-0 3-7 1-5 0-3 0-1 1-4 1-7 0-0 0-0 0-0 0-0 6-27 -34 50.0 16 18.8	FT-FTA 0-0 2-3 3-4 0-0 1-3 4-5 0-0 0-0 1-4 0-0 3-4 14-23 14-23 (% Gan	Reb Off 2 2 0 0 2 3 1 1 1 1 1 1 1 1 1 1 1 1 7 7 e: 2 2 0 0 0 2 3 1 1 1 1 1 1 2 2 0 0 0 2 3 1 1 1 1 9 1 9 1 9 1 9 1 9 1 9 1 9 1 9	Def 7 5 0 4 0 2 1 1 4 4 1 2 2 7 9-65 5-27	ds Tot 9 7 0 4 2 5 2 2 5 2 2 4 4 4 4 4 4 2	PF 4 2 1 2 3 0 1 3 0 1 1 9 .6% .2%	8 10 16 3 7 10 3 3 9 4 5	1 5 5 3 1 3 0 1 0 0	1 2 3 3 1 1 2 1 0 3 1	0 1 0 0 0 0 0 2 0 0	3 2 2 0 1 1 1 1 0 0 0 1 1 0 0	Mi 2 2 2 2 1 2 1 1 2 1 1 1 1 20 0 eead
Mi 20 30 10 23 00 01 21 22 25 F0 3F0	Player Keyona Hayes Erykah Davenport Jessica Thomas Michelle Woods Adrienne Motley Keyanna Harris Laura Cornelius Nigla Greene Zada Williams Khalia Prather Team Totals 2% Ist Heli: 2-31 28.7% 5% Ist Heli: 2-31 28.7%	f q 9 9 2nd 2nd	Total FG-FGA 4-6 4-6 5-12 1-5 3-8 3-6 1-4 1-8 4-6 2-2 1-2 29-65 half: 17 half: 17	3-Ptr FG-FGA 0-0 0-0 3-7 1-5 0-3 0-1 1-4 1-7 0-0 0-0 0-0 0-0 6-27 -34 50.0	FT-FTA 0-0 2-3 3-4 0-0 1-3 4-5 0-0 0-0 1-4 0-0 3-4 14-23 14-23 0% Gan	Ret Off 2 2 0 0 2 3 1 1 1 1 1 1 1 1 1 1 7 7 7	Def 7 5 0 4 0 2 1 1 4 4 1 2 2 7 9-65 5-27	ds Tot 9 7 0 4 2 5 2 2 5 2 2 4 4 4 4 4 4 2	PF 4 2 1 2 3 0 1 3 0 1 1 9 .6% .2%	8 10 16 3 7 10 3 3 9 4 5	1 5 5 3 1 3 0 1 0 0	1 2 3 3 1 1 2 1 0 3 1	0 1 0 0 0 0 0 2 0 0	3 2 2 0 1 1 1 1 0 0 0 1 1 0 0	Mi 2 2 2 2 1 2 1 1 1 1 1 20 20
Mi 20 30 03 10 23 00 01 05 21 22 25 F(3F(F)	Player Keyona Hayes Erykah Davenport Jessica Thomas Michelle Woods Adrienne Motley Keyanna Harris Laura Cornelius Nigia Greene Emese Hof Misa Cheene Emese Hof Khalla Prather Team Totals 3% Ist Hell: 3-31 20.7% 3% Ist Hell: 3-31 20.7%	r q q q 2nd 2nd 2nd	Total <u>FG-FGA</u> 4-6 4-6 5-12 1-5 3-8 3-8 3-8 1-4 1-8 4-6 1-4 1-8 4-6 2-2 1-2 29-65 half: 17 half: 3 half: 4 4-6 4-7 4-7 4-7 4-7 4-7 4-7 4-7 4-7	3-Ptr FG-FGA 0-0 3-7 1-5 0-3 0-1 1-4 1-7 0-0 0-0 0-0 0-0 6-27 -34 50.0 16 18.8 -7 57.1	FT-FTA 0-0 2-3 3-4 0-0 1-3 4-5 0-0 0-0 1-4 0-0 3-4 14-23 14-23 14-23 % Gan % Gan	Reb Off 2 2 0 0 2 3 1 1 1 1 1 1 1 1 1 1 1 1 7 7 e: 2	Def 7 5 0 4 0 2 1 1 4 4 1 2 2 7 9-65 5-27	ds Tot 9 7 0 4 2 5 2 2 5 2 2 4 4 4 4 4 4 2	PF 4 2 1 2 3 0 1 3 0 1 1 9 .6% .2%	8 10 16 3 7 10 3 3 9 4 5	1 5 5 3 1 3 0 1 0 0	1 2 3 3 1 1 2 1 0 3 1	0 1 0 0 0 0 0 2 0 0 0	3 2 2 0 1 1 1 1 0 0 0 1 1 0 0	Mii 2 2 2 2 1 2 1 1 1 1 20 20 0eadl
Mi 20 30 00 01 05 21 22 25 FC 3FC FC 0ffi Tecl	Player Keyona Hayes Erykah Davenport Jessica Thomas Michelie Woods Adrienne Mottey Laura Comrellus Nigia Greene Emese Hof Zada Williams Khaila Prather Team Totals % Ist Heit: 2010 62,5% (dist. 74, 100 62,5%) (dist. 74, 100 62,5%) (dist. 74, 100 62, 100 6	r q q q 2nd 2nd 2nd 2nd	Total FG-FGA 4-6 5-12 1-5 3-8 3-6 1-4 1-8 4-6 2-2 1-2 29-65 half: 17 half: 3- half: 4- half: 4- half: 3- half:	3-Ptr FG-FGA 0-0 0-0 3-7 1-5 0-3 0-1 1-4 1-7 0-0 0-0 0-0 0-0 0-0 0-0 0-0 0-0 0-0 16 18.5 16 18.5	FT-FTA 0-0 2-3 3-4 0-0 1-3 4-5 0-0 0-0 1-4 0-0 3-4 14-23 14-23 14-23 % Gan % Gan	Reb Off 2 2 0 0 2 3 1 1 1 1 1 1 1 1 1 1 1 1 7 7 e: 2	Def 7 5 0 4 0 2 1 1 4 4 1 2 2 7 9-65 5-27	ds Tot 9 7 0 4 2 5 2 2 5 2 2 4 4 4 4 4 4 2	PF 4 2 1 2 3 0 1 3 0 1 1 9 .6% .2%	8 10 16 3 7 10 3 3 9 4 5	1 5 5 3 1 3 0 1 0 0	1 2 3 3 1 1 2 1 0 3 1	0 1 0 0 0 0 0 2 0 0 0	3 2 2 0 1 1 1 1 0 0 0 1 1 0 0	Mii 2 2 2 2 1 2 1 1 1 1 20 0eadl
Mi 20 30 00 01 05 21 22 25 FC 3FC FC 0ffi Tecl	Player Keyona Hayes Erykah Davenport Jessica Thomas Michelle Woods Adrienne Motley Keyanna Harris Laura Cornelius Kayana Cornelius Laura Cornelius Kayana Cornelius Corneso Hof Corneso Hof Zada Williams Khalia Prather Team Totals 5% Ist Half: 3:2131 22.3% % Ist Half: 3:211 22.3% % Ist Half: 3:211 22.3%	r q q q 2nd 2nd 2nd 2nd	Total FG-FGA 4-6 5-12 1-5 3-8 3-6 1-4 1-8 4-6 2-2 1-2 29-65 half: 17 half: 3- half: 4- half: 4- half: 3- half:	3-Ptr FG-FGA 0-0 0-0 3-7 1-5 0-3 0-1 1-4 1-7 0-0 0-0 0-0 0-0 0-0 0-0 0-0 0-0 0-0 16 18.5 16 18.5	FT-FTA 0-0 2-3 3-4 0-0 1-3 4-5 0-0 0-0 1-4 0-0 3-4 14-23 14-23 14-23 % Gan % Gan	Reb Off 2 2 0 0 2 3 1 1 1 1 1 1 1 1 1 1 1 1 7 7 e: 2	Def 7 5 0 4 0 2 1 1 4 4 1 2 2 7 9-65 5-27	ds Tot 9 7 0 4 2 5 2 2 5 2 2 4 4 4 4 4 4 2	PF 4 2 1 2 3 0 1 3 0 1 1 9 .6% .2%	8 10 16 3 7 10 3 3 9 4 5	1 5 5 3 1 3 0 1 0 0	1 2 3 3 1 1 2 1 0 3 1	0 1 0 0 0 0 0 2 0 0 0	3 2 2 0 1 1 1 1 0 0 0 1 1 0 0	Mii 2 2 2 2 1 2 1 1 1 1 20 0eadl
Mi 20 30 03 10 23 00 01 05 21 22 25 FC 3FC FC 3FC FC Offii Tecd	Player Keyona Hayes Erykän Davenport Erykän Davenport Michelle Woods Adrienne Motky Keyanna Harris Laura Cornellus Emisei Hof Zada Williams Khalla Prather Team Totals % Ist Hit : 12-31: 82-79, % Ist Heit : 12-31: 23-79, % Ist Heit : 12-3	r q q q q 2nd 2nd 2nd 2nd 2nd	Total FG-FGA 4-6 5-12 1-5 3-8 3-6 1-4 1-8 4-6 2-2 1-2 29-65 half: 17 half: 3- half: 4- half: 4- half: 3- half:	3-Ptr FG-FGA 0-0 0-0 3-7 1-5 0-3 0-1 1-4 1-7 0-0 0-0 0-0 0-0 6-27 -34 50.0 16 18.8 -7 57.1 issoko-Ste	FT-FTA 0-0 2-3 3-4 0-0 1-3 4-5 0-0 0-0 1-4 0-0 3-4 14-23 14-23 14-23 % Gan % Gan	Reb Off 2 2 0 0 2 3 1 1 1 1 1 1 1 1 1 1 1 1 7 7 e: 2	Def 7 5 0 4 0 2 1 1 4 4 1 2 2 7 9-65 5-27	ds Tot 9 7 0 4 2 5 2 2 5 2 2 4 4 4 4 4 4 2	PF 4 2 1 2 3 0 1 3 0 1 1 9 .6% .2%	8 10 16 3 7 10 3 3 9 4 5	1 0 5 5 3 1 3 0 1 0 0 0 19	1 2 3 3 1 1 2 1 0 3 1	0 1 0 0 0 0 0 2 0 0 0	3 2 2 0 1 1 1 1 0 0 0 1 1 1 0 0 0	Mi 2 2 2 2 1 2 1 1 2 1 1 1 1 20 0 eead
Mi 20 30 03 10 23 00 01 05 21 22 25 FC 3FC FC 3FC FC Attra Sco	Player Keyona Hayes Erykan Davenset Bytkan Davenset Michelle Woods Adrienne Motley Keyanna Harris Keyanna Harris Migla Greene Ernese Hof Zada Williams Wanner Totals Statis Angel Levis, Sachelle Ja dist Angel Levis, Sachelle Ja dist Angel Levis, Sachelle Ja dist Angel Levis, Sachelle Ja dist, Angel Levis, Sachelle Ja dist, Angel Levis, Sachelle Ja manner, Bild	r q q q q 2nd 2nd 2nd 2nd 2nd	Total FG-FGA 4-6 5-12 1-5 3-8 3-6 1-4 4-6 2-2 1-2 1-2 29-65 half: 17 half: 3- half: 4- c, Fatou C lami-Non	3-Ptr FG-FGA 0-0 0-0 3-7 1-5 0-3 0-1 1-4 1-7 0-0 0-0 0-0 6-27 -34 5 5 5 5 6 7 6 6 7 6 6 7 6 6 7 6 6 7 6 6 7 6 7 6 7 6 7 6 7 6 7 6 7 7 6 7 6 7 6 7 6 7 7 5 6 7 5 6 7 5 6 7 5 6 7 5 6 7 5 6 7 5 6 7 5 6 7 5 6 7 5 6 7 5 6 7 5 6 7 5 6 7 5 6 7 5 6 7 5 6 7 5 6 7 5 6 7 5 6 7 5	FT-FTA 0-0 2-3 3-4 0-0 1-3 4-5 0-0 1-4 0-0 1-4 0-0 1-4 0-0 3-4 14-23 14-23 14-23 and % Gan % Gan % Gan	Reb Off 2 2 0 0 2 3 1 1 1 1 1 1 1 1 1 1 1 1 7 7 e: 2	Def 7 5 0 4 0 2 1 1 4 4 1 2 2 7 9-65 5-27	ds Tot 9 7 0 4 2 5 2 2 5 2 2 4 4 4 4 4 4 4 4 2 60	PF 4 2 2 1 2 3 0 1 1 3 0 1 1 19 -6% -2% -9%	8 10 16 3 7 10 3 3 9 9 4 5 78	1 0 5 5 3 1 3 0 1 0 0 19	1 2 3 3 1 1 2 0 3 1 20	0 1 0 0 0 0 0 0 0 0 3	3 2 2 0 1 1 1 0 0 1 1 0 0 1 1 1 0 0	Mii 2 2 2 2 1 2 1 1 1 1 20 0eadl

@CANESWBB GAME ONE

UN	lass Lowell 53 • 1-7														
			Total	3-Ptr		Ret	ooun	ds							
	Plaver		EG-EGA	FG-FGA	FT-FTA	Off	Def	Tot	PF	TP	A	то	Blk	Stl	Min
01	Kayla Gibbs	*	3-6	0-0	3-3	1	3	4	2	9	0	1	0	0	24
12	Asia Mitchell-Owens	*	4-14	4-8	0-0	1	2	3	2	12	0	7	0	1	40
22	Nazarae Butler		0-0	0-0	0-0	0	1	1	0	0	1	0	0	0	8
24	Melissa Frase	*	4-8	3-6	1-1	2	3	5	1	12	2	5	1	1	37
33	Lindsev Doucette		7-19	1-4	0-0	1	5	6	4	15	4	3	1	0	36
21	Nicole Riddick		1-4	0-0	0-0	3	1	4	2	2	2	3	Ô	Ő	17
32	Lauren Parra		0-1	0-0	0-0	Ō	2	2	1	0	0	1	ō	1	12
50	Katherine Smith		1-5	1-3	0-0	1	2	3	0	3	1	1	0	1	26
	Team					7	6	13				5			
	Totals		20-57	9-21	4-4	16	25	41	12	53	10	26	2	4	200
	5 % 1st Half: 10-30 33.3%		I half: 10			ne: 2			.1%						Deadb
	5 % 1st Half: 3-9 33.3%		I half: 6			ne:			.9%					F	ebour
F	T % 1st Half: 3-3 100.0	2nd	i half: 1	-1 100	0.0 Gan	ne:	4-4	1	00.0						0
Mi	ami 84 • 10-0		Total	3-Ptr		Rok	noun	de							
	Plaver			FG-FGA	ET. ET.				PF	TP	٥	то	DII/	Sti	Mir
## 03	Player Jessica Thomas		4-8	1G-FGA	0-0	0	Der 1	100	1	112	A 3	10	BIK	1	25
				U-2	0.0	1 0	- 1	1							
						0	0	0		2	2	-		0	
10	Michelle Woods	*	1-5	0-4	0-0	0	0	0	1	2	2	0	1	0	
10 20	Keyona Hayes	٠	4-8	0-0	0-0	0	1	1	1	8	5	Ō	0	1	18
10 20 23	Keyona Hayes Adrienne Motley	•	4-8 7-10	0-0 2-4	0-0 2-4	0	1	1	1	8 18	5 2	0 0	0	1	18
10 20 23 30	Keyona Hayes Adrienne Motley Erykah Davenport	٠	4-8 7-10 5-10	0-0 2-4 0-0	0-0 2-4 0-0	0 2 3	1 3 2	1 5 5	1 0 1	8 18 10	5 2 0	0	0	1 2 1	18 20 17
10 20 23 30 00	Keyona Hayes Adrienne Motley Erykah Davenport Keyanna Harris	•	4-8 7-10 5-10 3-6	0-0 2-4 0-0 0-2	0-0 2-4 0-0 2-3	0 2 3 1	1 3 2 1	1 5 5 2	1 0 1 0	8 18 10 8	5 2 0 2	0 0 1 0	0 0 1 0	1 2 1 1	18 20 17 16
10 20 23 30 00 01	Keyona Hayes Adrienne Motley Erykah Davenport Keyanna Harris Laura Cornelius	•	4-8 7-10 5-10 3-6 1-3	0-0 2-4 0-0 0-2 1-2	0-0 2-4 0-0 2-3 0-0	0 2 3 1 0	1 3 2 1 4	1 5 2 4	1 0 1 0 3	8 18 10 8 3	5 2 0 2 5	0 1 0 2	0 1 0 0 0 0 0	1 2 1 1 2	18 20 17 16 25
10 20 23 30 00 01 05	Keyona Hayes Adrienne Motley Erykah Davenport Keyanna Harris Laura Cornelius Nigia Greene	•	4-8 7-10 5-10 3-6 1-3 4-10	0-0 2-4 0-0 0-2 1-2 2-5	0-0 2-4 0-0 2-3 0-0 0-0	0 2 3 1 0 0 0	1 3 2 1 4 1	1 5 5 2 4 1	1 0 1 0 3 0	8 18 10 8 3 10	5 2 0 2 5 1	0 1 0 2 0	0 0 1 0 0 0 0 0 0	1 2 1 1 2 2 2	18 20 17 16 25 17
10 20 23 30 00 01 05 21	Keyona Hayes Adrienne Motley Erykah Davenport Keyanna Harris Laura Cornelius Nigia Greene Emese Hof	•	4-8 7-10 5-10 3-6 1-3 4-10 5-9	0-0 2-4 0-0 0-2 1-2 2-5 0-0	0-0 2-4 0-0 2-3 0-0 0-0 1-2	0 2 3 1 0 0 2 2 2 2 2 2 2 2 2 2 2 2 2 2 2 2 2	1 3 2 1 4 1 1	1 5 2 4 1 3	1 0 1 0 3 0 1	8 18 10 8 3 10 11	5 2 0 2 5 1	0 0 1 0 2 0 1 1 0 1 1 1 0 1 1 1 1 1 1 1	0 1 0 0 0 0 0 0 2	1 2 1 1 2 2 2 2	18 20 17 16 25 17 19
10 20 23 30 00 01 05 21 22	Keyona Hayes Adrienne Motley Erykah Davenport Keyanna Harris Laura Cornelius Nigia Greene Ermese Hof Zada Williams	•	4-8 7-10 5-10 3-6 1-3 4-10 5-9 1-1	0-0 2-4 0-0 0-2 1-2 2-5 0-0 0-0	0-0 2-4 0-0 2-3 0-0 0-0 1-2 1-2	0 2 3 1 0 0 2 4	1 3 2 1 4 1 1 1	1 5 2 4 1 3 5	1 0 1 0 3 0 1 0	8 18 10 8 3 10 11 3	5 2 0 2 5 1 1 1	0 0 1 0 2 0 1 0 1 0 0 1 0 0 1 0 0 0 0 0	0 1 0 0 0 0 0 2 0	1 2 1 2 2 2 0	18 20 17 16 25 17 19 9
10 20 23 30 00 01 05 21 22	Keyona Hayes Adrienne Motley Erykah Davenport Keyanna Harris Laura Cornelius Nigia Greene Ermese Hof Zada Williams Khaila Prather	•	4-8 7-10 5-10 3-6 1-3 4-10 5-9	0-0 2-4 0-0 0-2 1-2 2-5 0-0	0-0 2-4 0-0 2-3 0-0 0-0 1-2	0 2 3 1 0 0 2 4 3	1 3 2 1 4 1 1 1 5	1 5 2 4 1 3 5 8	1 0 1 0 3 0 1	8 18 10 8 3 10 11	5 2 0 2 5 1	0 0 1 0 2 0 1 0 1 0 2	0 1 0 0 0 0 0 0 2	1 2 1 1 2 2 2 2	18 20 17 16 25 17 19 9
10 20 23 30 00 01 05 21 22	Keyona Hayes Adrienne Motley Erykah Davenport Keyanna Harris Laura Cornelius Nigia Greene Ermese Hof Zada Williams Khaila Prather Team	•	4-8 7-10 5-10 3-6 1-3 4-10 5-9 1-1 1-3	0-0 2-4 0-0 0-2 1-2 2-5 0-0 0-0 0-0 0-0	0-0 2-4 0-0 2-3 0-0 0-0 1-2 1-2 1-2 1-4	0 2 3 1 0 0 2 4 3 3 3	1 3 2 1 4 1 1 1 5 1	1 5 2 4 1 3 5 8 4	1 0 1 0 3 0 1 0 0 0	8 18 10 8 3 10 11 3 3	5 2 0 2 5 1 1 1 0	0 1 0 2 0 1 0 2 0 1 0 1 0 1 1 0 1 1 0 1 1 0 1 1 0 1	0 0 1 0 0 0 2 0 0 0 0 0 0 0 0 0 0 0 0 0	1 2 1 2 2 2 0 1	17 18 20 17 16 25 17 19 9 17
10 20 23 30 00 01 05 21 22 25	Keyona Hayes Adrienne Motley Erykah Davenport Keyanna Harris Laura Comelius Nigia Greene Ernese Hof Zada Williams Khaila Prather Team Totals	:	4-8 7-10 5-10 3-6 1-3 4-10 5-9 1-1 1-3 36-73	0-0 2-4 0-0 0-2 1-2 2-5 0-0 0-0 0-0 0-0 5-19	0-0 2-4 0-0 2-3 0-0 0-0 1-2 1-2 1-4 7-15	0 2 3 1 0 0 2 4 3 3 18	1 3 2 1 4 1 1 1 5 1 21	1 5 2 4 1 3 5 8 4 39	1 0 1 0 3 0 1 0 0 8	8 18 10 8 3 10 11 3	5 2 0 2 5 1 1 1	0 0 1 0 2 0 1 0 1 0 2	0 1 0 0 0 0 0 2 0	1 1 1 2 2 2 0 1 1 3	18 20 17 16 25 17 19 9 17 200
10 20 23 30 00 01 05 21 22 25	Keyona Hayes Adrienne Motley Erykah Davenport Keyanna Harris Laura Cornelius Nigia Greene Emese Hof Zada Williams Khaila Prather Team Totals 5% 1st Helf: 20-39 51.3%	* * 2nd	4-8 7-10 5-10 3-6 1-3 4-10 5-9 1-1 1-3 36-73 half: 16	0-0 2-4 0-0 0-2 1-2 2-5 0-0 0-0 0-0 0-0 5-19	0-0 2-4 0-0 2-3 0-0 0-0 1-2 1-2 1-2 1-4 7-15 % Gan	0 2 3 1 0 0 2 4 3 3 18 18	1 3 2 1 4 1 1 5 1 21 21	1 5 2 4 1 3 5 8 4 39 49	1 0 1 0 1 0 1 0 0 1 0 0 8 .3%	8 18 10 8 3 10 11 3 3	5 2 0 2 5 1 1 1 0	0 1 0 2 0 1 0 2 0 1 0 1 0 1 1 0 1 1 0 1 1 0 1 1 0 1	0 0 1 0 0 0 2 0 0 0 0 0 0 0 0 0 0 0 0 0	1 1 1 2 2 2 0 1 1 3	18 20 17 16 25 17 19 9 17 200
10 20 23 30 00 01 05 21 22 25 F(3F(Keyona Hayes Adrienne Motley Erykah Davenport Keyanna Harris Laura Cornelius Nigia Greene Ernese Hof Zada Williams Khaila Prather Team Totals 3 % 1st Half: 20-39 51.3% 3 % 1st Half: 20-39 51.3%	* * * 2nd 2nd 2nd	4-8 7-10 5-10 3-6 1-3 4-10 5-9 1-1 1-3 36-73 half: 16 half: 2	0-0 2-4 0-0 0-2 1-2 2-5 0-0 0-0 0-0 0-0 0-0 5-19 -34 47.1 -6 33.3	0-0 2-4 0-0 2-3 0-0 0-0 1-2 1-2 1-2 1-4 7-15 % Gan	0 2 3 1 0 0 2 4 3 3 18 ne: 3	1 3 2 1 4 1 1 1 5 1 21 86-73 5-19	1 5 5 2 4 1 3 5 8 4 39 26	1 0 1 0 1 0 1 0 0 1 0 0 8 .3%	8 18 10 8 3 10 11 3 3	5 2 0 2 5 1 1 1 0	0 1 0 2 0 1 0 2 0 1 0 1 0 1 1 0 1 1 0 1 1 0 1 1 0 1	0 0 1 0 0 0 2 0 0 0 0 0 0 0 0 0 0 0 0 0	1 1 1 2 2 2 0 1 1 3	18 20 17 16 25 17 19 9 17 200 200
10 20 23 30 00 01 05 21 22 25 F(3F(Keyona Hayes Adrienne Motley Erykah Davenport Keyanna Harris Laura Cornelius Nigia Greene Emese Hof Zada Williams Khaila Prather Team Totals 5% 1st Helf: 20-39 51.3%	* * * 2nd 2nd 2nd	4-8 7-10 5-10 3-6 1-3 4-10 5-9 1-1 1-3 36-73 half: 16 half: 2	0-0 2-4 0-0 0-2 1-2 2-5 0-0 0-0 0-0 0-0 5-19	0-0 2-4 0-0 2-3 0-0 0-0 1-2 1-2 1-2 1-4 7-15 % Gan	0 2 3 1 0 0 2 4 3 3 18 18	1 3 2 1 4 1 1 1 5 1 21 86-73 5-19	1 5 5 2 4 1 3 5 8 4 39 26	1 0 1 0 1 0 1 0 0 1 0 0 8 .3%	8 18 10 8 3 10 11 3 3	5 2 0 2 5 1 1 1 0	0 1 0 2 0 1 0 2 0 1 0 1 0 1 1 0 1 1 0 1 1 0 1 1 0 1	0 0 1 0 0 0 2 0 0 0 0 0 0 0 0 0 0 0 0 0	1 1 1 2 2 2 0 1 1 3	18 20 17 16 25 17 19 9 17 200
10 20 23 30 00 01 05 21 22 25 F(3F(3F(F	Keyona Hayes Adrienne Motley Erykah Davenport Keyanna Harris Laura Cornelius Nigia Greene Ermese Hof Zada Williams Khaila Prather Team Totals % 1st Haf: 20-39 51.3% % 1st Haf: 3-13 23.1% % 1st Haf: 3-13 30.0%	* * 2nd 2nd 2nd 8ryar	4-8 7-10 5-10 3-6 1-3 4-10 5-9 1-1 1-3 36-73 half: 16 half: 2 half: 4 half: 4	0-0 2-4 0-0 0-2 1-2 2-5 0-0 0-0 0-0 0-0 5-19 -34 47.1 -5 80.0 dlington	0-0 2-4 0-0 2-3 0-0 0-0 1-2 1-2 1-2 1-4 7-15 % Gan	0 2 3 1 0 0 2 4 3 3 18 ne: 3	1 3 2 1 4 1 1 1 5 1 21 86-73 5-19	1 5 5 2 4 1 3 5 8 4 39 26	1 0 1 0 1 0 1 0 0 1 0 0 8 .3%	8 18 10 8 3 10 11 3 3	5 2 0 2 5 1 1 1 0	0 1 0 2 0 1 0 2 0 1 0 1 0 1 1 0 1 1 0 1 1 0 1 1 0 1	0 0 1 0 0 0 2 0 0 0 0 0 0 0 0 0 0 0 0 0	1 1 1 2 2 2 0 1 1 3	18 20 17 16 25 17 19 9 17 200 200
10 20 23 30 00 01 05 21 22 25 F(3F(F) 0ffi Tec	Keyona Hayes Adrience Molley Erykah Davenport Keyanna Harris Laura Cornelius Nigia Greene Ernese Hof Zada Williams Khaila Prather Team Totals 76 lst Hafr. 30-39 51.3% 76 lst Hafr. 30-30.0% 76 lst Hafr. 30-30.0% 76 lst Hafr. 30-30.0%	* * 2nd 2nd 2nd 8ryar	4-8 7-10 5-10 3-6 1-3 4-10 5-9 1-1 1-3 36-73 half: 16 half: 2 half: 4 half: 4	0-0 2-4 0-0 0-2 1-2 2-5 0-0 0-0 0-0 0-0 5-19 -34 47.1 -5 80.0 dlington	0-0 2-4 0-0 2-3 0-0 0-0 1-2 1-2 1-2 1-4 7-15 % Gan	0 2 3 1 0 0 2 4 3 3 18 ne: 3	1 3 2 1 4 1 1 1 5 1 21 86-73 5-19	1 5 5 2 4 1 3 5 8 4 39 26	1 0 1 0 1 0 1 0 0 1 0 0 8 .3%	8 18 10 8 3 10 11 3 3	5 2 0 2 5 1 1 1 0	0 0 1 0 2 0 1 0 2 1 0 2 1	0 0 1 0 0 0 2 0 0 0 0 0 0 0 0 0 0 0 0 0	1 1 1 2 2 2 0 1 1 3	18 20 17 16 25 17 19 9 17 200 200
10 20 23 30 00 01 05 21 22 25 F(3F(F) 0ffi Tec	Keyona Hayes Adrienne Motley Erykah Davenport Keyanna Harris Laura Cornelius Nigia Greene Ermese Hof Zada Williams Khaila Prather Team Totals % 1st Haf: 20-39 51.3% % 1st Haf: 3-13 23.1% % 1st Haf: 3-13 30.0%	* * 2nd 2nd 2nd 8ryar	4-8 7-10 5-10 3-6 1-3 4-10 5-9 1-1 1-3 36-73 half: 16 half: 2 half: 4 half: 4	0-0 2-4 0-0 0-2 1-2 2-5 0-0 0-0 0-0 0-0 5-19 -34 47.1 -5 80.0 dlington	0-0 2-4 0-0 2-3 0-0 0-0 1-2 1-2 1-2 1-4 7-15 % Gan	0 2 3 1 0 0 2 4 3 3 18 ne: 3	1 3 2 1 4 1 1 1 5 1 21 86-73 5-19	1 5 5 2 4 1 3 5 8 4 39 26	1 0 1 0 1 0 1 0 0 1 0 0 8 .3%	8 18 10 8 3 10 11 3 3	5 2 0 2 5 1 1 1 0	0 0 1 0 2 0 1 0 2 1 0 2 1	0 0 1 0 0 0 2 0 0 0 0 0 0 0 0 0 0 0 0 0	1 1 1 2 2 2 0 1 1 3	18 20 17 16 25 17 19 9 17 200 200
10 20 23 30 00 01 05 21 22 25 F(3F(F Offi Tec Atte	Keyona Hayes Adrience Motley Erykah Davenport Keyana Harris Laura Cornelius Nigia Greene Ermese Hof Zada Williams Khaila Prather Team Totals 5% tst Haf: 3-10 20.51.3% 5% tst Haf: 3-10 20.0% 3% tst Haf: 3-10 20.0% dai: Wesley Dean, Timothy Inicial Fock: UMass Lowell-Ne nataene: 550	* * 2nd 2nd 2nd 8ryar	4-8 7-10 5-10 3-6 1-3 4-10 5-9 1-1 1-3 36-73 Half: 16 Half: 2 Half: 4 Half: 4 Half: 4	0-0 2-4 0-0 0-2 1-2 2-5 0-0 0-0 0-0 0-0 5-19 5-19 -34 47.1 -6 33.3 -5 80.0 dlington te.	0-0 2-4 0-0 2-3 0-0 0-0 1-2 1-2 1-2 1-4 7-15 % Gan	0 2 3 1 0 0 2 4 3 3 18 ne: 3	1 3 2 1 4 1 1 1 5 1 21 21 16-73 5-19 7-15	1 5 2 4 1 3 5 8 4 39 266 46	1 0 1 0 3 0 1 0 0 0 1 0 0 8 .3% .3% .7%	8 18 10 8 3 10 11 3 3 84	5 2 0 2 5 1 1 1 1 0 22	0 0 1 0 2 0 1 0 2 1 0 2 1 8 8	0 0 1 0 0 0 0 0 0 0 0 4	1 2 2 2 2 0 1 13	18 20 17 16 25 17 19 9 9 17 200 0eadb
10 20 23 30 00 01 05 21 22 25 FC 3FC FC Offi Tecc Atte	Keyona Hayes Adrience Molley Erykah Davenport Keyanna Harris Laura Cornelius Nigia Greene Ermese Hof Zada Williams Khaila Prather Team Totals % Ist Haft: 20-39 51.3% % Ist Haft: 31.0 30.0% % Ist Haft: 31.0 30.0% % Ist Haft: 31.0 30.0% micro Harting States Lovel-ke manae: 556	* * * 2nc 2nc 2nc 2nc 2nc	4-8 7-10 5-10 3-6 1-3 4-10 5-9 1-1 1-3 36-73 Half: 16 Half: 2 Half: 4 Half: 4 Half: 4	0-0 2-4 0-0 1-2 2-5 0-0 0-0 0-0 0-0 5-19 :-34 47.1 :-5 80.0 dlington ie.	0-0 2-4 0-0 2-3 0-0 1-2 1-2 1-2 1-4 7-15 % Gan % Gan	0 2 3 1 0 0 2 4 3 3 18 ne: 3	1 3 2 1 4 1 1 1 5 1 21 86-73 5-19	15524 13584 39 266 46	1 0 1 0 3 0 1 0 0 0 8 3% .3% .7%	8 18 10 8 3 10 11 3 3 84	5 2 0 2 5 1 1 1 1 0 22 5 2 2 2 5 1 1 1 1 2 2 5 5 1 1 1 1 2 5 5 1 1 1 1	0010200110021188	0 0 1 0 0 0 0 0 0 0 0 4	1 2 2 2 2 0 1 1 3 13 8 5 8 5 8 5 8 5 8 5 8 8 5 8 8 1 8 1 8 1	18 20 17 16 25 17 19 9 17 200 200

	/4 Baylor 88 • 12-0														
			Total	3-Ptr		Reb	ound	ls							
	Player		FG-FGA	FG-FGA	FT-FTA	Off	Def 1	Tot	PF	TP	A	то	Blk	Sti	Min
13	Nina Davis	ſ	10-17	0-0	5-5	4	3	7	2	25	3	0	1	3	40
32	Beatrice Mompremier	r	2-4	0-0	1-2	2	5	7	1	5	Ő	3	0	Ō	12
44	Kristina Higgins	r	5-8	0-0	1-2	4	9 :	13	1	11	1	2	0	ō	28
02	Niya Johnson	9	4-6	0-0	3-3	1	3	4	3	11	4	5	1	0	33
30	Alexis Jones	9	8-20	2-7	6-8	1	0	1	3	24	6	3	0	1	31
01	Dekeiya Cohen		0-0	0-0	0-0	0	0	0	0	0	0	0	0	0	2
04	Kristy Wallace		0-5	0-2	0-2	0	2	2	1	0	4	2	1	2	28
21	Kalani Brown		1-2	0-0	0-0	1	1	2	2	2	0	1	0	0	5
55	Khadijiah Cave		5-9	0-0	0-0	5	3	8	1	10	2	1	0	0	21
	Team					2	1	3							
	Totals		35-71	2-9	16-22	20	27 4	47	14	88	20	17	3	6	200
FG	% 1st Half: 20-43 46.5%	200	half: 15	-28 53.6	% Gan	1e: 3	5-71	49	3%					ŗ)eadh:
3FG	% 1st Half: 0-4 0.0%	2nd	half: 2	-5 40.0	% Gan	1e. 3 1e:			2%						eboun
FT	% 1st Half: 5-8 62.5%		half: 11			ne: 1		72	.7%						3
## 20	Player Keyona Hayes	r	3-9	FG-FGA 1-2	0-2	2	3	5	PF 3	TP 7	2	то 2	0	1	Min 24
30	Erykah Davenport	с	1-1	0-0	0-0	1	1	2	3	2	0	1	0	0	10
	Jessica Thomas	9	7-14	3-7	1-1	1	3	4	3	18	6	1	0	1	33
10	Michelle Woods	9	3-9	1-5	3-6	0	4	4	2	10	3	2	0	0	34
		a	9-16	5-7	1-1	0	1	1	2	24	2	4	0	2	31
	Adrienne Motley														
00	Keyanna Harris		0-0	0-0	0-0	0	0	0	0	0	0	0	0	0	
00 01	Keyanna Harris Laura Cornelius		3-5	1-1	0-0	0	1	1	1	7	2	0	0	2	18
00 01 05	Keyanna Harris Laura Cornelius Nigia Greene		3-5 0-1	1-1 0-0	0-0	0	1 2	1	1	7	2	0	0	2	18 8
00 01 05 21	Keyanna Harris Laura Cornelius Nigia Greene Emese Hof		3-5 0-1 3-5	1-1 0-0 0-0	0-0 0-0 3-4	0 0 3	1 2 1	1 2 4	1 0 4	7 0 9	2 0 0	0 0 2	0 0 2	2 1 1	18 8 23
00 01 05 21 22	Keyanna Harris Laura Cornelius Nigia Greene Emese Hof Zada Williams		3-5 0-1 3-5 0-0	1-1 0-0 0-0 0-0	0-0 0-0 3-4 0-0	0 0 3 0	1 2 1 0	1 2 4 0	1 0 4 0	7 0 9 0	2 0 0 0	0 0 2 0	0 0 2 0	2 1 1 0	18 8 23 2
00 01 05 21 22	Keyanna Harris Laura Cornelius Nigia Greene Emese Hof Zada Williams Khaila Prather Team		3-5 0-1 3-5 0-0 2-5	1-1 0-0 0-0 0-0 0-0	0-0 0-0 3-4 0-0 0-0	0 0 3 0 2 0	1 2 1 0 0 3	1 2 4 0 2 3	1 0 4 0 3	7 0 9 0 4	2 0 0 0 0	0 2 0 2 2 2	0 0 2 0 0	2 1 1 0 0	18 8 23 2 11
00 01 05 21 22	Keyanna Harris Laura Cornelius Nigia Greene Emese Hof Zada Williams Khaila Prather		3-5 0-1 3-5 0-0	1-1 0-0 0-0 0-0 0-0	0-0 0-0 3-4 0-0	0 0 3 0 2	1 2 1 0 0 3	1 2 4 0 2	1 0 4 0	7 0 9 0	2 0 0 0 0	0 0 2 0	0 0 2 0	2 1 1 0 0	8 23 2
00 01 05 21 22 25 FG	Keyanna Harris Laura Cornelius Nigia Greene Emese Hof Zada Williams Khaila Prather Team Totals % 1st Helf: 16-30 53.3%		3-5 0-1 3-5 0-0 2-5 31-65 half: 15	1-1 0-0 0-0 0-0 11-22 -35 42.9	0-0 0-0 3-4 0-0 0-0 8-14 % Gan	0 0 3 0 2 0 9	1 2 1 0 3 19 1-65	1 2 4 0 2 3 28 47	1 0 4 0 3 21	7 0 9 0 4	2 0 0 0 0	0 2 0 2 2 2	0 0 2 0 0	2 1 0 0 8	18 23 2 11 200
00 01 05 21 22 25 FG 3FG	Keyanna Harris Laura Cornelius Nigia Greene Emese Hof Zada Williams Khaila Prather Team Totals % 1st Half: 16-30 53.3% % 1st Half: 7-12 58.3%	2nd	3-5 0-1 3-5 0-0 2-5 31-65 half: 15 half: 4-	1-1 0-0 0-0 0-0 0-0 11-22 -35 42.9 10 40.0	0-0 0-0 3-4 0-0 0-0 8-14 % Gan % Gan	0 0 3 0 2 0 9 ne: 3 ne: 1	1 2 1 0 3 19 1-65 1-22	1 2 4 0 2 3 28 47 50	1 0 4 0 3 21 .7%	7 0 9 0 4	2 0 0 0 0	0 2 0 2 2 2	0 0 2 0 0	2 1 0 0 8	18 23 2 11 200
00 01 05 21 22 25 FG 3FG	Keyanna Harris Laura Cornelius Nigia Greene Emese Hof Zada Williams Khaila Prather Team Totals % 1st Helf: 16-30 53.3%	2nd	3-5 0-1 3-5 0-0 2-5 31-65 half: 15 half: 4-	1-1 0-0 0-0 0-0 11-22 -35 42.9	0-0 0-0 3-4 0-0 0-0 8-14 % Gan % Gan	0 0 3 0 2 0 9	1 2 1 0 3 19 1-65 1-22	1 2 4 0 2 3 28 47	1 0 4 0 3 21 .7%	7 0 9 0 4	2 0 0 0 0	0 2 0 2 2 2	0 0 2 0 0	2 1 0 0 8	18 23 2 11 200 eadba
00 01 05 21 22 25 FG 3FG FT Offic	Keyanna Harris Laura Comelius Nigia Greene Ernese Hof Zada Williams Khaila Prather Team Totals % 1st Haif: 16-30 53.3% % 1st Haif: 7-12 58.3% % 1st Haif: 5-8 62.5% iais: Pualan Sourdock, Eric K	2nd 2nd och,	3-5 0-1 3-5 0-0 2-5 31-65 half: 15 half: 4- half: 3 Kelly Johr	1-1 0-0 0-0 0-0 0-0 11-22 -35 42.9 10 40.0 -6 50.0	0-0 0-0 3-4 0-0 0-0 8-14 % Gan % Gan	0 0 3 0 2 0 9 ne: 3 ne: 1	1 2 1 0 3 19 1-65 1-22	1 2 4 0 2 3 28 47 50	1 0 4 0 3 21 .7%	7 0 9 0 4	2 0 0 0 0	0 2 0 2 2 2	0 0 2 0 0	2 1 0 0 8	18 23 2 11 200 eadba
00 01 05 21 22 25 FG 3FG FT Offic Tech	Keyanna Harris Laura Cornelius Nigia Greene Ernese Hof Zada Williams Khaila Prather Team Totals % 1st Half: 16-30 53.3% % 1st Half: 16-30 53.3% % 1st Half: 5-8 62.5% lats: Pualani Spurlock, Eric K nical fouls: #2/4 Baylor-No	2nd 2nd och,	3-5 0-1 3-5 0-0 2-5 31-65 half: 15 half: 4- half: 3 Kelly Johr	1-1 0-0 0-0 0-0 0-0 11-22 -35 42.9 10 40.0 -6 50.0	0-0 0-0 3-4 0-0 0-0 8-14 % Gan % Gan	0 0 3 0 2 0 9 ne: 3 ne: 1	1 2 1 0 3 19 1-65 1-22	1 2 4 0 2 3 28 47 50	1 0 4 0 3 21 .7%	7 0 9 0 4	2 0 0 0 0	0 2 0 2 2 2	0 0 2 0 0	2 1 0 0 8	18 23 2 11 200 eadba
00 01 05 21 22 25 FG 3FG FT Offic Tech	Keyanna Harris Laura Comelius Nigia Greene Ernese Hof Zada Williams Khaila Prather Team Totals % 1st Haif: 16-30 53.3% % 1st Haif: 7-12 58.3% % 1st Haif: 5-8 62.5% iais: Pualan Sourdock, Eric K	2nd 2nd och, e. #3	3-5 0-1 3-5 0-0 2-5 31-65 half: 15 half: 4- half: 3 Kelly Johr 23/21 Mia	1-1 0-0 0-0 0-0 0-0 11-22 -35 42.9 10 40.0 -6 50.0	0-0 0-0 3-4 0-0 0-0 8-14 % Gan % Gan	0 0 3 0 2 0 9 ne: 3 ne: 1	1 2 1 0 3 19 1-65 1-22	1 2 4 0 2 3 28 47 50	1 0 4 0 3 21 .7%	7 0 9 0 4	2 0 0 0 0	0 2 0 2 2 2	0 0 2 0 0	2 1 0 0 8	18 23 2 11 200 eadba
00 01 05 21 22 25 FG 3FG FT Offic Tech	Keyanna Harris Laura Comelius Nigia Greene Emese Hof Zada Williams Khaila Prather Team % Ist Half: 16-30 53.3% % Ist Half: 7-12 58.3% % Ist Half: 7-12 58.3% % Ist Half: 7-28 62.5% hals: Phalan Spurdek, Erick Kalyon-Non cale flow: #4/4 Baylon-Non valance: 178%	2nd 2nd och, e. #: me (3-5 0-1 3-5 0-0 2-5 31-65 half: 15 half: 4- half: 3 Kelly Johr 23/21 Mia	1-1 0-0 0-0 0-0 11-22 -35 42.9 10 40.0 -6 50.0 mi-None.	0-0 0-0 3-4 0-0 0-0 8-14 % Gan % Gan	0 0 3 0 2 0 9 ne: 3 ne: 1	1 2 1 0 3 19 1-65 1-22 3-14	1 2 4 0 2 3 28 47 50 57	1 0 4 0 3 21 .7% .0% .1%	7 9 0 4 81	2 0 0 0 0 15	0 2 0 2 14	0 0 2 0 0 0 2 2	2 1 1 0 0 8 8	18 8 23 2 11 200 Deadba eboun 4
00 01 05 21 22 25 FG 3FG FT Offic Tech Attes 2015	Keyanna Harris Laura Cornelius Nigia Greene Emese Hof Zada Williams Khaila Prather Team Totals % 1st Haf: 1-21 SA.3% % 1st Haf: 1-21 SA.3% % 1st Haf: 1-21 SA.3% % 1st Haf: 1-21 SA.3% % 1st Haf: 5-30 Sa.5% for the Sumark Constraint for the Sumark Constraint Finant Finant Fi	2nd 2nd och, e. #: me (3-5 0-1 3-5 0-0 2-5 31-65 half: 15 half: 4 half: 4 half: 3 Kelly Johr 23/21 Mia	1-1 0-0 0-0 0-0 11-22 -35 42.9 10 40.0 -6 50.0 tson mi-None.	0-0 0-0 3-4 0-0 0-0 8-14 % Gan % Gan	0 0 2 0 9 1e: 3 1e: 1 1e: 8	1 2 1 0 3 19 1-65 1-22	1 2 4 0 2 3 28 47 50 57	1 0 4 0 3 21 .7% .0% .1%	7 9 0 4 81	2 0 0 0 0 15	0 0 2 0 2 14	0 0 2 0 0 0 2 2	2 1 1 0 0 8 8 8 8	18 8 23 2 11 200 200

12/20/15 7:15 p.m. at	ana t Wint	er Parl	G FId	warde	II AI	ena								
#23/21 Miami 89 • 11	l-1													
		Total	3-Ptr		Ret	oun	ds							
## Player		FG-FGA	FG-FGA	FT-FTA	Off	Def	Tot	PF	TP	А	то	Blk	Stl	Mi
20 Kevona Haves	f	5-9	0-2	0-0	3	6	9	1	10	2	1	1	1	3
21 Emese Hof	c	10-13	0-0	6-7	5	9	14	1	26	1	1	1	2	2
03 Jessica Thomas	9	6-12	2-5	0-0	0	2	2	3	14	4	3	0	3	3
10 Michelle Woods	9	2-12	1-6	0-0	0	3	3	3	5	3	1	0	2	3
23 Adrienne Motley	9	8-14	1-4	1-2	3	2	5	1	18	4	1	0	2	2
00 Keyanna Harris		1-3	0-1	0-1	0	0	0	4	2	0	2	0	0	
01 Laura Cornelius		4-7	4-5	0-0	0	1	1	1	12	3	2	0	0	2
25 Khaila Prather		0-1	0-0	0-0	0	2	2	1	0	0	1	0	0	
30 Erykah Davenport		1-2	0-0	0-0	1	4	5	1	2	0	0	1	0	1
Team					3	0	3							
Totals		37-73	8-23	7-10	15	29	44	16	89	17	12	3	10	20
					ne:	. 10		.0%						
Indiana 75 • 7-3		Total	3-Ptr			000		.070						
				FT-FTA	Rel	oun	ds		тр	A	то	Blk	SH	мі
	,				Rel	oun	ds		TP 15	A	<u>то</u>	Blk	Stl	
## Player	f	FG-FGA	FG-FGA	FT-FTA	Rel Off	ooun Def	ds Tot	PF						3
## Player 33 Amanda Cahill		FG-FGA 6-13	FG-FGA 3-5	FT-FTA	Ret Off 3	boun Def 3	ds Tot 6 2 7	PF 2	15	0	6	0	2 0 2	3
Player Amanda Cahill Jenn Anderson Tyra Buss	c	FG-FGA 6-13 3-6	FG-FGA 3-5 0-0	FT-FTA 0-2 2-2	Rel Off 3	Doun Def 3	ds Tot 6 2	PF 2 2	15 8	0	6 0	0	2	3
 Player Amanda Cahill Jenn Anderson Tyra Buss 	c g	FG-FGA 6-13 3-6 10-18	FG-FGA 3-5 0-0 3-4	FT-FTA 0-2 2-2 5-7	Rel Off 3 1	Def 3 1 6 3 0	ds Tot 2 7 3 0	PF 2 2 2	15 8 28	0 2 4 0 1	6 0 2	0	2 0 2 3 0	3 2 3 3
Player Amanda Cahill Jenn Anderson Tyra Buss Alexis Gassion Tyshee Towner Jyshee Towner Jess Walter	c 9 9	FG-FGA 6-13 3-6 10-18 8-17 0-2 0-5	FG-FGA 3-5 0-0 3-4 2-3 0-2 0-3	FT-FTA 0-2 2-2 5-7 1-2 0-0 0-0	Ret Off 3 1 1 0 0 0	Def 3 1 6 3 0	ds Tot 6 2 7 3 0	PF 2 2 2 1 1	15 8 28 19 0 0	0 2 4 0 1	6 0 2 1 0 0	0 0 1 0	2 0 2 3 0 0	3 2 3 3 1 2
Player Sa Amanda Cahili Jenn Anderson Tyra Buss Javis Gassion Tyshee Towner Jess Walter Kym Royster	c 9 9	FG-FGA 6-13 3-6 10-18 8-17 0-2 0-5 0-1	FG-FGA 3-5 0-0 3-4 2-3 0-2 0-3 0-0	FT-FTA 0-2 2-2 5-7 1-2 0-0 0-0 0-0	Ret Off 3 1 1 0 0 0	Def 3 1 6 3 0 1 0	ds Tot 6 2 7 3 0 1	PF 2 2 2 1 1 1 0	15 8 28 19 0 0 0	0 2 4 0 1 0 0	6 0 2 1 0 0 2	0 0 1 0 0	2 0 2 3 0 0 0	3 2 3 3 1 2
Player Amanda Cahill Amanda Cahill Jenn Anderson Tyra Buss Alexis Gassion Vyshee Towner Ess Walter Kym Royster Xarlee McBride	c 9 9	FG-FGA 6-13 3-6 10-18 8-17 0-2 0-5 0-1 0-0	FG-FGA 3-5 0-0 3-4 2-3 0-2 0-3 0-0 0-0 0-0	FT-FTA 0-2 2-2 5-7 1-2 0-0 0-0 0-0 2-2	Ret Off 3 1 1 0 0 0 1 0	Def 3 1 6 3 0 1 0 1 0	ds Tot 2 7 3 0 1 1	PF 2 2 2 1 1 1 0 1	15 8 28 19 0 0 0 2	0 2 4 0 1 0 0 0	6 0 2 1 0 0 2 1	0 0 1 0 0 0 0	2 0 2 3 0 0 0 0	3 2 3 1 2
 Player Amanda Cahill Jenn Anderson Tyra Buss Jess Gassion Tyshee Towner Jess Walter Kym Royster Karlee McBride Lyndszy Leikem 	c 9 9	FG-FGA 6-13 3-6 10-18 8-17 0-2 0-5 0-1	FG-FGA 3-5 0-0 3-4 2-3 0-2 0-3 0-0	FT-FTA 0-2 2-2 5-7 1-2 0-0 0-0 0-0	Ret Off 3 1 1 0 0 0 1 0 1	Def 3 1 6 3 0 1 0 0 0 6	ds Tot 6 2 7 3 0 1 1 1 0 7	PF 2 2 2 1 1 1 0 1 0	15 8 28 19 0 0 0	0 2 4 0 1 0 0	6 0 2 1 0 0 2	0 0 1 0 0	2 0 2 3 0 0 0	Mi 3 2 3 1 2 2 2
Player Amanda Cahill Jenn Anderson Tyra Buss Alexis Gassion Yrya Buss Alexis Gassion Jess Walter Swalter Xarlee McBride Lyndsay Leikem Team	c 9 9	FG-FGA 6-13 3-6 10-18 8-17 0-2 0-5 0-1 0-0 1-1	FG-FGA 3-5 0-0 3-4 2-3 0-2 0-3 0-0 0-0 1-1	FT-FTA 0-2 2-2 5-7 1-2 0-0 0-0 0-0 0-0 2-2 0-0	Ret Off 3 1 1 0 0 0 1 0 1 2	Def 3 1 6 3 0 1 0 0 6 2	ds Tot 2 7 3 0 1 1 1 7 4	PF 2 2 2 1 1 1 0 1 0 1 0	15 8 28 19 0 0 0 2 3	0 2 4 0 1 0 0 0 3	6 0 2 1 0 2 1 0 2 1 0	0 0 1 0 0 0 0 1	2 0 2 3 0 0 0 0 1	3 2 3 1 2 2 2
 Player Amanda Cahill Jenn Anderson Tyra Buss Jess Gassion Tyshee Towner Jess Walter Kym Royster Karlee McBride Lyndszy Leikem 	c 9 9	FG-FGA 6-13 3-6 10-18 8-17 0-2 0-5 0-1 0-0	FG-FGA 3-5 0-0 3-4 2-3 0-2 0-3 0-0 0-0 1-1	FT-FTA 0-2 2-2 5-7 1-2 0-0 0-0 0-0 2-2	Ret Off 3 1 1 0 0 0 1 0 1	Def 3 1 6 3 0 1 0 0 0 6	ds Tot 6 2 7 3 0 1 1 1 0 7	PF 2 2 2 1 1 1 0 1 0	15 8 28 19 0 0 0 2 3	0 2 4 0 1 0 0 0	6 0 2 1 0 0 2 1	0 0 1 0 0 0 0	2 0 2 3 0 0 0 0	3 2 3 1 2 2 2
Player Amanda Cahill Amanda Cahill Agenta Anderson Tyra Buss Tyra Buss Alexis Gassion Zi Alexis Gassion Zi Alexis Gassion Zi Alexis Gassion Li Kym Royster Li Kym Royster Lyndsay Leikem Team Totals G% tst halt: 15-35 42-9	c g g g g	FG-FGA 6-13 3-6 10-18 8-17 0-2 0-5 0-1 0-0 1-1 28-63 half: 13	FG-FGA 3-5 0-0 3-4 2-3 0-2 0-3 0-0 0-0 1-1 9-18 -28 46.4	FT-FTA 0-2 2-2 5-7 1-2 0-0 0-0 0-0 0-0 2-2 0-0 10-15	Ret Off 3 1 1 0 0 0 1 1 0 1 2 9	00000 Def 3 1 6 3 0 1 0 0 6 2 22 8-63	ds Tot 2 7 3 0 1 1 1 0 7 4 31 44	PF 2 2 2 1 1 1 1 0 1 1 0 1 1 1 .4%	15 8 28 19 0 0 0 2 3	0 2 4 0 1 0 0 0 3	6 0 2 1 0 2 1 0 2 1 0	0 0 1 0 0 0 0 1	2 2 3 0 0 0 1 8	3 2 3 1 2 2 20 20
## Player 33 Amanda Cahill 43 Jenn Anderson 03 Tyrab Buss 21 Alexik Gassion 22 Alexik Gassion 23 Alexik Gassion 24 Tyshee Towner 25 Starkee McBride 26 Lyndsay Leikem Team Totals Tof % ust Half 15-33 26 % ust Half	c 9 9 9 9 9 9 9 9	FG-FGA 6-13 3-6 10-18 8-17 0-2 0-5 0-1 0-0 1-1 28-63 half: 13 half: 13	FG-FGA 3-5 0-0 3-4 2-3 0-2 0-3 0-0 0-0 1-1 9-18 -28 46.4 -7 42.9	FT-FTA 0-2 2-2 5-7 1-2 0-0 0-0 0-0 2-2 0-0 10-15 1% Gan	Ret Off 3 1 1 0 0 0 0 1 1 2 9 9	00000 Def 3 1 6 3 0 1 0 0 6 2 22 (8-63) 9-18	ds Tot 2 7 3 0 1 1 1 0 7 4 31 44 50	PF 2 2 2 1 1 1 1 0 1 1 1 1 1 1 1 1 1 1 	15 8 28 19 0 0 0 2 3	0 2 4 0 1 0 0 0 3	6 0 2 1 0 2 1 0 2 1 0	0 0 1 0 0 0 0 1	2 2 3 0 0 0 1 8	3 2 3 3 1 2 2 20 20 20 20
# Player 21 Amanda Cahill 31 Jenn Anderson 00 Tyra Buss 22 Alexis Gassion 24 Tyshee Towner 20 Jessi Walter 11 Kym Royster 21 Karlee McFride 20 Likarke McFride 21 Karlee McFride 76 % is theilt: 15-35 42-9 376 % is theilt: 15-13 42-7 376 % is theilt: 4-7 57.1	c g g g g g g g g g g g g g g g g g g g	FG-FGA 6-13 3-6 10-18 8-17 0-2 0-5 0-1 0-0 1-1 28-63 half: 13 half: 2 half: 6	FG-FGA 3-5 0-0 3-4 2-3 0-2 0-3 0-0 1-1 9-18 -28 46.4 -7 42.5 -8 75.0	FT-FTA 0-2 2-2 5-7 1-2 0-0 0-0 0-0 2-2 0-0 10-15 1% Gan	Ret Off 3 1 1 0 0 0 1 1 0 1 2 9	00000 Def 3 1 6 3 0 1 0 0 6 2 22 (8-63) 9-18	ds Tot 2 7 3 0 1 1 1 0 7 4 31 44 50	PF 2 2 2 1 1 1 1 0 1 1 1 1 1 1 1 1 1 1 	15 8 28 19 0 0 0 2 3	0 2 4 0 1 0 0 0 3	6 0 2 1 0 2 1 0 2 1 0	0 0 1 0 0 0 0 1	2 2 3 0 0 0 1 8	3 2 3 3 1 2 2 20 20 20 20
# Player 33 Amanda Cahill 43 Jenn Anderson 50 Tyra Bussion 24 Alexik Gassion 25 Alexik Gassion 24 Tyshee Towner 25 Best Walter 11 Kym Royster 21 Karlee McBride 24 Linkem Kebride 40 Lyndsay Leikem Totals Totals 576 % is theil : 15-35 42.9 576 % is theil : 4-15 5.45 F17% is theil: : 4-15 5.47	c 9 9 9 9 9 9 9 9 9 9 9 9 9 9 9 9 9 9 9	FG-FGA 6-13 3-6 10-18 8-17 0-2 0-5 0-1 0-0 1-1 28-63 half: 13 half: 3 half: 6 k, Luis Gc	FG-FGA 3-5 0-0 3-4 2-3 0-2 0-3 0-0 0-0 1-1 9-18 -28 46.4 -7 42.5 -8 75.0 no 1-1 -28 46.4 -7 42.5 -3 -2 -2 -2 -3 -2 -2 -2 -2 -2 -2 -2 -2 -2 -2	FT-FTA 0-2 2-2 5-7 1-2 0-0 0-0 0-0 2-2 0-0 10-15 1% Gan	Ret Off 3 1 1 0 0 0 0 1 1 2 9 9	00000 Def 3 1 6 3 0 1 0 0 6 2 22 (8-63) 9-18	ds Tot 2 7 3 0 1 1 1 0 7 4 31 44 50	PF 2 2 2 1 1 1 1 0 1 1 1 1 1 1 1 1 1 1 	15 8 28 19 0 0 0 2 3	0 2 4 0 1 0 0 0 3	6 0 2 1 0 2 1 0 2 1 0	0 0 1 0 0 0 0 1	2 2 3 0 0 0 1 8	3 2 3 3 1 2 2 20 20 20 20
Player Annanda Cahili Annanda Cahilia Annanda Annanda Cahilia Annanda Ca	c 9 9 9 9 9 9 9 9 9 9 9 9 9 9 9 9 9 9 9	FG-FGA 6-13 3-6 10-18 8-17 0-2 0-5 0-1 0-0 1-1 28-63 half: 13 half: 3 half: 6 k, Luis Gc	FG-FGA 3-5 0-0 3-4 2-3 0-2 0-3 0-0 0-0 1-1 9-18 -28 46.4 -7 42.5 -8 75.0 no 1-1 -28 46.4 -7 42.5 -3 -2 -2 -2 -3 -2 -2 -2 -2 -2 -2 -2 -2 -2 -2	FT-FTA 0-2 2-2 5-7 1-2 0-0 0-0 0-0 2-2 0-0 10-15 1% Gan	Ret Off 3 1 1 0 0 0 0 1 1 2 9 9	00000 Def 3 1 6 3 0 1 0 0 6 2 22 (8-63) 9-18	ds Tot 2 7 3 0 1 1 1 0 7 4 31 44 50	PF 2 2 2 1 1 1 1 0 1 1 1 1 1 1 1 1 1 1 	15 8 28 19 0 0 0 2 3	0 2 4 0 1 0 0 0 3	6 0 2 1 0 2 1 0 2 1 0	0 0 1 0 0 0 0 1	2 2 3 0 0 0 1 8	3 2 3 3 1 2 2 20 20 20 20
Player Player Annoda Cahill Sen Anderson Tyra Buss Zen Akideson Tyra Buss Za Alexis Gassion Zi Alexis Aleximited Zi Aleximite	% 2nc % 2nc % 2nc % 2nc % 2nc % 2nc	FG-FGA 6-13 3-6 10-18 8-17 0-2 0-5 0-1 0-0 1-1 28-63 half: 13 half: 3 half: 3 half: 6 k, Luis Go Indiana-T	FG-FGA 3-5 0-0 3-4 2-3 0-2 0-3 0-0 0-0 1-1 9-18 -28 46.4 -7 42.5 -8 75.0 no 1-1 -28 46.4 -7 42.5 -3 -2 -2 -2 -3 -2 -2 -2 -2 -2 -2 -2 -2 -2 -2	FT-FTA 0-2 2-2 5-7 1-2 0-0 0-0 0-0 2-2 0-0 10-15 1% Gan	Ret Off 3 1 1 0 0 0 0 1 1 2 9 9	00000 Def 3 1 6 3 0 1 0 0 6 2 22 (8-63) 9-18	ds Tot 2 7 3 0 1 1 1 0 7 4 31 44 50	PF 2 2 2 1 1 1 1 0 1 1 1 1 1 1 1 1 1 1 	15 8 28 19 0 0 0 2 3	0 2 4 0 1 0 0 0 3	6 0 2 1 0 2 1 0 2 1 0	0 0 1 0 0 0 0 1	2 2 3 0 0 0 1 8	3 2 3 3 1 2 2 20 20 20 20
Player Annanda Cahili Annanda Cahili Annanda Cahili Annanda Cahili Zhekic Gasolion Tyra Buss Zhekic Gasolion Tyra Buss Zhekic Gasolion Tyra Likym Royster Lyndsay Leikem Team Totals Construct A Strain Construct Totals Totals Totals Totals Construct A Strain Construct A Strain Totals Totals Strain Construct Totals Strain Construct Totals Strain Construct Strain Strain	9 9 9 9 % 2nc % 2nc % 2nc Spurlod -None. Game T	FG-FGA 6-13 3-6 10-18 8-17 0-2 0-5 0-1 0-0 1-1 28-63 half: 13 half: 3 half: 6 k, Luis Go Indiana-T hree	FG-FGA 3-5 0-0 3-4 2-3 0-2 0-3 0-0 1-1 9-18 -28 46.4 -7 42.5 -8 75.0 mzalez EAM.	FT-FTA 0-2 2-2 5-7 1-2 0-0 0-0 0-0 2-2 0-0 0-0 2-2 0-0 0-0 2-2 0-0 0-0	Ret Off 3 1 1 0 0 0 0 1 1 2 9 9	00000 Def 3 1 6 3 0 1 0 0 6 2 22 (8-63) 9-18	ds Tot 2 7 3 0 1 1 1 0 7 4 31 44 50	PF 2 2 2 1 1 1 1 0 1 1 1 1 1 1 1 1 1 1 1 1	15 8 28 19 0 0 0 2 3 75	0 2 4 0 1 0 0 0 3 10	6 0 2 1 0 0 2 1 0 12	0 0 1 0 0 0 0 1 2	2 0 2 3 0 0 0 0 1 1 8	3 2 3 3 1 2 2 20 20 20 20
Player Tay Player Annoda Cahili Jenn Anderson Tyra Buss Za Alexis Gassion Zy Alexis Alexis Zy Ale	% 2nc 9 9 9 % 2nc % 2ncc % 2nc % 2nc	FG-FGA 6-13 3-6 10-18 8-17 0-2 0-5 0-1 0-0 1-1 28-63 half: 13 half: 13 half: 6 k, Luis Go Indiana-T hree 2nd 3rd	FG-FGA 3-5 0-0 3-4 2-3 0-2 0-3 0-0 1-1 9-18 -28 46.4 -7 42.5 -8 75.0 nzalez EAM.	FT-FTA 0-2 2-2 5-7 1-2 0-0 0-0 2-2 0-0 10-15 1% Gan 3% Gan	Ret Off 3 1 1 0 0 0 0 1 1 2 9 9	00000 Def 3 1 6 3 0 1 0 0 6 2 22 (8-63) 9-18	ds Tot 2 7 3 0 1 1 0 7 4 31 44 50 66	PF 2 2 2 1 1 1 1 1 0 1 1 0 1 1 1 1 1 1 1 0 1	15 8 28 19 0 0 0 2 3	0 2 4 0 1 0 0 0 3 10	6 0 2 1 0 2 1 0 2 1 0	0 0 1 0 0 0 0 1 2	2 0 2 3 0 0 0 0 0 1 8 8	3 3 2 3 3 1 2 20 20 20 20 2,2
Player Annarda Cahili Annarda Cahili Annarda Cahili Annarda Cahili Zhexic Gassion Type Buss Sanarda Cassion	9 9 9 9 % 2nc % 2nc % 2nc Spurlod -None. Game T	FG-FGA 6-13 3-6 10-18 8-17 0-2 0-5 0-1 0-0 1-1 28-63 half: 13 half: 3 half: 6 k, Luis Go Indiana-T hree	FG-FGA 3-5 0-0 3-4 2-3 0-2 0-3 0-2 0-2 0-3 0-0 0-0 1-1 9-18 -28 46.4 -28 46.4 -7 42.5 -7 42.5 -7 8 75.0 10 11 11 11 11 11 11 11 11 1	FT-FTA 0-2 2-2 5-7 1-2 0-0 0-0 0-0 2-2 0-0 0-0 2-2 0-0 0-0 2-2 0-0 0-0	Ret Off 3 1 1 0 0 0 0 1 1 2 9 9	Doun Def 3 1 6 3 0 1 0 0 6 2 2 2 2 2 2 2 2 2 2 2 2 2 2 2 2 3 8-63 9-18 0-15	ds Tot 2 7 3 0 1 1 0 7 4 31 44 50 66	PF 2 2 2 1 1 1 1 0 1 1 1 1 1 1 1 1 1 1 1 1	15 8 28 19 0 0 2 3 75	0 2 4 0 1 0 0 0 3 10	6 0 2 1 0 0 2 1 0 12 12	0 0 1 0 0 0 0 1 2	2 0 2 3 0 0 0 0 0 1 8 8 8 8 8 8 8 8 8 8 8 8 8 8	3 2 3 1 2 2 20 20

FI	J 55 • 2-7														
			Total	3-Ptr		Reb	oun	ds							
	Plaver		FG-FGA	FG-FGA	FT-FTA	Off I	Def	Tot	PF	TP	А	то	Blk	Stil	Min
02	Jade Cheek		0-0	0-0	0-0	0	0	0	0	0	0	0	0	0	10
05	Taylor Shade		5-12	3-6	2-2	0	3	3	2	15	3	2	0	4	37
13	Janka Hegedus		3-9	0-1	1-2	2	2	4	5	7	1	4	1	ó	32
15	Kristian Hudson		7-14	2-6	4-4	1	6	7	3	20	3	8	0	1	38
21	Destini Feagin		4-10	2-3	0-0	2	5	7	3	10	2	1	0	0	36
23	Nikolina Todorovic		1-2	1-1	0-0	0	1	1	3	3	2	0	0	0	35
32	Sorava Page		0-5	0-1	0-0	0	1	1	1	0	0	0	0	0	12
	Team					3	2	5	-	Ŭ	Ŭ			Ŭ	
-	Totals		20-52	8-18	7-8		20	28	17	55	11	15	1	5	200
#2	3/20 Miami 83 • 12	.1	Total	3-Ptr		Deb	oun								
	Player				FT-FTA				PF	TP	А	то	Blk	Sti	Min
	Player Jessica Thomas				FT-FTA	Off I			PF 1	TP 15	3	<u>то</u> 0	0	Stl 2	Min 29
03	Jessica Thomas Michelle Woods	•	FG-FGA 6-16 3-8	FG-FGA 3-8 2-5	0-0 2-2	0ff 1 3	Def 5 7	Tot 6 10	1	15 10	3 3	0	0 2	2	29 30
03 10	Jessica Thomas Michelle Woods Keyona Hayes		FG-FGA 6-16 3-8 2-7	FG-FGA 3-8 2-5 0-0	0-0 2-2 0-0	0ff 1 3 1	Def 5 7 3	Tot 6 10 4	1 1 0	15 10 4	3 3 4	0 1 2	0 2 0	2 1 1	29 30 23
03 10 20 21	Jessica Thomas Michelle Woods Keyona Hayes Emese Hof	•	FG-FGA 6-16 3-8 2-7 2-3	FG-FGA 3-8 2-5 0-0 0-0	0-0 2-2 0-0 0-0	0ff 1 3 1 2	Def 5 7 3 0	Tot 6 10 4 2	1 1 0 0	15 10 4 4	3 3 4 0	0 1 2 0	0 2 0	2 1 1 0	29 30 23 7
03 10 20 21 23	Jessica Thomas Michelle Woods Keyona Hayes Emese Hof Adrienne Motley	•	FG-FGA 6-16 3-8 2-7 2-3 9-14	FG-FGA 3-8 2-5 0-0 0-0 0-1	0-0 2-2 0-0 0-0 1-1	0ff 1 3 1 2 3	Def 5 7 3 0 0	Tot 6 10 4 2 3	1 1 0 0 0	15 10 4 4 19	3 3 4 0 1	0 1 2 0 2	0 2 0 0	2 1 1 0 0	29 30 23 7 22
03 10 20 21 23 00	Jessica Thomas Michelle Woods Keyona Hayes Emese Hof Adrienne Motley Keyanna Harris	•	FG-FGA 6-16 3-8 2-7 2-3 9-14 0-3	FG-FGA 3-8 2-5 0-0 0-0 0-1 0-1	0-0 2-2 0-0 0-0 1-1 4-4	0ff 1 3 1 2 3 3	Def 5 7 3 0 0	Tot 6 10 4 2 3 4	1 1 0 0 0 4	15 10 4 4 19 4	3 4 0 1 4	0 1 2 0 2 1	0 2 0 0 0 0	2 1 1 0 0 0	29 30 23 7 22 21
20 20 21 23 00 01	Jessica Thomas Michelle Woods Keyona Hayes Emese Hof Adrienne Motley Keyanna Harris Laura Cornelius	•	FG-FGA 6-16 3-8 2-7 2-3 9-14 0-3 2-7	FG-FGA 3-8 2-5 0-0 0-0 0-1 0-1 2-6	0-0 2-2 0-0 0-0 1-1 4-4 0-0	Off 1 3 1 2 3 3 0	Def 5 7 3 0 0 1 1	Tot 6 10 4 2 3 4 1	1 1 0 0 0 4 2	15 10 4 19 4 6	3 4 0 1 4 1	0 1 2 0 2 1 1	0 2 0 0 0 0 0 0	2 1 0 0 0	29 30 23 7 22 21 21
03 10 20 21 23 00 01 22	Jessica Thomas Michelle Woods Keyona Hayes Emese Hof Adrienne Motley Keyanna Harris Laura Cornelius Zada Williams	•	FG-FGA 6-16 3-8 2-7 2-3 9-14 0-3 2-7 3-6	FG-FGA 3-8 2-5 0-0 0-0 0-1 0-1 2-6 0-0	0-0 2-2 0-0 0-0 1-1 4-4 0-0 1-3	Off 1 3 1 2 3 3 0 4	Def 5 7 3 0 0 1 1 2	Tot 6 10 4 2 3 4 1 6	1 1 0 0 0 4 2 0	15 10 4 19 4 6 7	3 4 0 1 4 1 2	0 1 2 0 2 1 1 0	0 2 0 0 0 0 0 0 0	2 1 0 0 0 1 0	29 30 23 7 22 21 21 11
03 10 20 21 23 00 01 22 25	Jessica Thomas Michelle Woods Keyona Hayes Emese Hof Adrienne Motley Keyanna Harris Laura Cornelius Zada Williams Khaila Prather	•	FG-FGA 6-16 3-8 2-7 2-3 9-14 0-3 2-7 3-6 0-2	FG-FGA 3-8 2-5 0-0 0-0 0-1 0-1 2-6 0-0 0-0 0-0	0-0 2-2 0-0 0-0 1-1 4-4 0-0 1-3 3-6	Off 1 3 1 2 3 3 0 4 5	Def 5 7 3 0 0 1 1 2 1	Tot 6 10 4 2 3 4 1 6 6	1 1 0 0 4 2 0 0	15 10 4 19 4 6 7 3	3 4 0 1 4 1 2 1	0 1 2 0 2 1 1 0 0	0 2 0 0 0 0 0 0 0 0	2 1 0 0 1 0 0 1 0 0	29 30 23 7 22 21 21 21 11 11
03 10 20 21 23 00 01 22 25	Jessica Thomas Michelle Woods Keyona Hayes Ernese Hof Adrienne Motley Keyanna Harris Laura Cornelius Zada Williams Khaila Prather Erykah Davenport	•	FG-FGA 6-16 3-8 2-7 2-3 9-14 0-3 2-7 3-6	FG-FGA 3-8 2-5 0-0 0-0 0-1 0-1 2-6 0-0	0-0 2-2 0-0 0-0 1-1 4-4 0-0 1-3	Off 1 3 1 2 3 3 0 4 5 2	Def 5 7 3 0 0 1 1 2 1 2	Tot 6 10 4 2 3 4 1 6 4	1 1 0 0 0 4 2 0	15 10 4 19 4 6 7	3 4 0 1 4 1 2	0 1 2 0 2 1 1 0	0 2 0 0 0 0 0 0 0	2 1 0 0 0 1 0	29 30 23 7 22 21 21 11
03 10 20 21 23 00 01 22 25	Jessica Thomas Michelle Woods Keyona Hayes Emese Hof Adrienne Motley Keyanna Harris Laura Cornelius Zada Williams Khaila Prather Erykah Davenport Team	•	FG-FGA 6-16 3-8 2-7 2-3 9-14 0-3 2-7 3-6 0-2 5-8	FG-FGA 3-8 2-5 0-0 0-1 0-1 2-6 0-0 0-0 0-0 0-0	0-0 2-2 0-0 1-1 4-4 0-0 1-3 3-6 1-2	Off 1 1 3 1 2 3 3 0 4 5 2 2 2	Def 5 7 3 0 0 1 1 1 2 1 2 3	Tot 6 10 4 2 3 4 1 6 6 4 5	1 1 0 0 4 2 0 0 3	15 10 4 19 4 6 7 3 11	3 4 0 1 4 1 2 1 1	0 1 2 0 2 1 1 0 0 2	0 2 0 0 0 0 0 0 0 0	2 1 0 0 1 0 0 1 0 1	29 30 23 7 22 21 21 11 11 25
03 10 20 21 23 00 01 22 25 80	Jessica Thomas Michelle Woods Keyona Hayes Emese Hof Adrienne Motley Keyanna Harris Laura Cornelius Zada Williams Khaila Prather Erykah Davenport Team Totals	•	FG-FGA 6-16 3-8 2-7 2-3 9-14 0-3 2-7 3-6 0-2 5-8 32-74	FG-FGA 3-8 2-5 0-0 0-1 0-1 2-6 0-0 0-0 0-0 0-0 0-0 7-21	0-0 2-2 0-0 0-0 1-1 4-4 0-0 1-3 3-6 1-2 12-18	Off 1 3 1 2 3 3 0 4 5 2 2 2 2 6	Def 5 7 3 0 0 1 1 2 1 2 3 25	Tot 6 10 4 2 3 4 1 6 6 4 5 51	1 1 0 0 4 2 0 0 3 11	15 10 4 19 4 6 7 3	3 4 0 1 4 1 2 1 1	0 1 2 0 2 1 1 0 0	0 2 0 0 0 0 0 0 0 0	2 1 0 0 1 0 1 0 1 6	29 30 23 7 22 21 21 11 11 25 200
03 10 20 21 23 00 01 22 25 30 FG 3FG	Jessica Thomas Michelle Woods Keyona Hayes Emese Hof Adrienne Motley Keyana Harris Laura Cornelius Zada Williams Khaila Prather Erykah Davenport Team Totals % 1st Half: 18-39 46.27 % 1st Half: 4-6 66.7%	* * * *	FG-FGA 6-16 3-8 2-7 2-3 9-14 0-3 2-7 3-6 0-2 5-8 32-74 half: 14 half: 3 half: 8	FG-FGA 3-8 2-5 0-0 0-1 0-1 2-6 0-0 0-0 0-0 0-0 0-0 0-0 0-0 0	0-0 2-2 0-0 0-0 1-1 4-4 0-0 1-3 3-6 1-2 12-18 3% Gan	Off 1 1 3 1 2 3 3 0 4 5 2 2 2	Def 5 7 3 0 0 1 1 2 1 2 3 25 2-74 7-21	Tot 6 10 4 2 3 4 1 6 6 4 5 51 4 3 33	1 1 0 0 4 2 0 3 11 .2% .3%	15 10 4 19 4 6 7 3 11	3 4 0 1 4 1 2 1 1	0 1 2 0 2 1 1 0 0 2	0 2 0 0 0 0 0 0 0 0 0	2 1 0 0 1 0 1 0 1 6	29 30 23 7 22 21 21 11 11 25
03 10 20 21 23 00 01 22 25 30 FG 3FG FT Offic Fech Atte	Jessica Thomas Michelle Woods Keyona Hayes Emese Hof Adrienne Motley Keyanna Harris Laura Cornelius Zada Williams Khalla Prather Erykah Davenport Team Totals % 1st Half: 18-39 46.27 % 1st Half: 4-12 33.3% % 1st Half: 4-12 46.27 %		FG-FGA 6-16 3-8 2-7 2-3 9-14 0-3 2-7 3-6 0-2 5-8 32-74 half: 14 half: 14 half: 3 half: 3 half: 3 half: 3 half: 3	FG-FGA 3-8 2-5 0-0 0-0 0-1 0-1 2-6 0-0 0-0 0-0 0-0 0-0 7-21 -35 40.0 -35 12 66.3 -12 -12 60.3	0-0 2-2 0-0 0-0 1-1 4-4 0-0 1-3 3-3 3-6 3-6 1-2 12-18 3% Gan 7% Gan	Off 1 1 3 1 2 3 0 4 5 2 2 26 me: 3 me: 3	Def 5 7 3 0 0 1 1 2 1 2 3 25 2-74 7-21	Tot 6 10 4 2 3 4 1 6 6 4 5 51 4 3 33	1 1 0 0 0 4 2 0 0 3 3 11 11 .2% .3%	15 10 4 4 19 4 6 7 3 11 83	3 3 4 0 1 1 2 1 1 20	0 1 2 0 2 1 1 1 0 0 2 9	0 2 0 0 0 0 0 0 0 0 2	2 1 0 0 0 1 0 0 1 0 0 1 0 0 1 0 0 1 0 0 0 1	29 30 23 7 22 21 21 11 11 25 200
03 10 20 21 23 00 01 22 25 30 FI 30 FI Offic Tech Atte	Jessica Thomas Michelle Woods Keyona Hayes Emese Hof Adrienne Motley Keyanna Harris Laura Cornelius Zada Williams Khaila Prather Erykah Davenport Team Totals (%) 1st Half: 18-39 46.2% (%) 1st Half: 46.66.77 (%) 1st Half: 46.66.77	• 2nc • 2nc • 2nc • 2nc • 2nc • 2nc • 2nc • 1st	FG-FGA 6-16 3-8 2-7 2-3 9-14 0-3 2-7 3-6 0-2 5-8 32-74 half: 14 half: 3 half: 8- in, Mark I ami-None 2nd 3rc	FG-FGA 3-8 2-5 0-0 0-0 0-1 0-1 2-6 0-0 0-0 0-0 0-0 7-21 -35 40.6 -9 3.3 -12 66.3 4cClenner	0-0 2-2 0-0 0-0 1-1 4-4 0-0 1-3 3-6 1-2 12-18 3% Gan 7% Gan	Off 1 3 1 2 3 3 0 4 5 2 2 6 me: 3 ne: 1	Def 5 7 3 0 1 1 2 1 2 2 5 2-74 7-21 2-18	Tot 6 10 4 2 3 4 1 6 6 4 5 51 4 3 3 6 6	1 1 0 0 0 4 2 0 0 3 3 11 .2% .3% .7%	15 10 4 4 19 4 6 7 3 11 83	3 3 4 0 1 1 4 1 2 1 1 20	0 1 2 0 2 1 1 0 0 2 2 9	0 2 0 0 0 0 0 0 0 0 2	2 1 0 0 1 0 0 1 0 0 1 0 0 1 1 6	29 30 23 7 22 21 21 11 11 11 25 200 readball ebounds 2
03 10 20 21 23 00 01 22 25 30 FI 3FG FI Offic Tech Atte	Jessica Thomas Michelle Woods Keyona Hayes Emese Hof Adrienne Motley Keyanna Harris Laura Cornelius Zada Williams Khalla Prather Erykah Davenport Team Totals % 1st Half: 18-39 46.27 % 1st Half: 4-12 33.3% % 1st Half: 4-12 46.27 %		FG-FGA 6-16 3-8 2-7 2-3 9-14 0-3 2-7 3-6 0-2 5-8 32-74 half: 14 half: 14 half: 3 half: 3 half: 3 half: 3 half: 3	FG-FGA 3-8 2-5 0-0 0-1 0-1 2-6 0-0 0-1 2-6 12 66.3 4cclenney 4 8	0-0 2-2 0-0 0-0 1-1 4-4 0-0 1-3 3-3 3-6 3-6 1-2 12-18 3% Gan 7% Gan	Off 1 1 3 1 2 3 3 0 4 5 2 2 6 1 2 3 0 4 5 2 2 6 1 1 2 3 0 4 5 2 2 6 1 1 1 2 3 1 1 2 2 2 2 1 1 1 2 3 1 1 2 2 2 1 1 1 2 2 2 1 1 1 1 1 2 1 1 1 2 2 2 1 1 1 1 1 1 2 2 2 1 1 1 1 1 1 1 1 1 1 1 1 1	Def 5 7 3 0 0 1 1 2 1 2 3 25 2-74 7-21	Tot 6 10 4 2 3 4 1 6 6 4 5 51 4 3 3 6 6	1 1 0 0 0 4 2 0 0 3 3 11 11 .2% .3%	15 10 4 4 19 4 6 7 3 11 83	3 3 4 0 1 4 1 2 1 1 20	0 1 2 0 2 1 1 1 0 0 2 9	0 2 0 0 0 0 0 0 0 0 2	2 1 1 0 0 0 1 0 0 1 0 0 1 1 0 0 1 1 0 0 0 1 1 0 0 0 1 1 0 0 0 0 1 1 0 0 0 0 1 1 0 0 0 0 1 1 0	29 30 23 7 22 21 21 11 11 25 200

C State vs a 2/30/15 7:		Banl	kUnited			ii Ga									
IC State 44	• 9-5, 0-1	ACC													
			Total	3-Ptr		Reb	ound	ls .							
 Player 			FG-FGA	FG-FGA	FT-FTA	Off	Def 1	Tot	PF	TP	Α	то	Blk	Stl	Min
Jennifer M		f	1-10	0-5	0-0	3	6	9	4	2	1	1	0	0	24
	huhmacher	с	0-4	0-1	0-0	2	0	2	1	0	0	0	0	0	10
Miah Sper		9	4-11	1-1	2-3	0	2	2	4	11	4	5	0	0	37
Ashley Wi		9	2-5	2-5	1-2	1	1	2	2	7	1	3	0	1	26
Dominique		q	3-9	2-6	3-4	1	0	6	1	11	0	0	0	0	15
Chelsea N			2-4	0-0	3-11	2	5	7	2	7	1	1	0	1	15
Ashlev Eli	leison		0-0	0-0	0-0	0	1	í	0	ó	0	1	0	Ô	2
Sara Borio			0-1	0-0	0-0	ŏ	Ô	ô	ŏ	ŏ	ŏ	ô	ŏ	ŏ	2
DD Rogen			0-2	0-0	0-0	2	0	2	0	o	0	1	1	1	14
Amber Ric			1-6	1-3	0-2	3	õ	3	2	3	1	1	õ	0	11
Lena Nian	q		0-1	0-0	0-0	0	0	0	0	0	0	0	0	1	4
2 Akela Mai			0-0	0-0	0-0	0	0	0	0	0	0	0	0	0	4
Nae Nae 0	Cole		0-1	0-0	0-0	0	0	0	0	0	0	1	0	0	6
Team			14-57	7-24	9-22	3	4	7	16	44	8	17	1	4	200
FG % 1st Half: FT % 1st Half:	4-14 28.6% 3-8 37.5%	2nd 2nd	i half: 3- i half: 6-	-26 23.1 -10 30.0 -14 42.9	0% Gan	ne: 1 ne: 3 ne: 9	1-24	24. 29. 40.	2%						eadball abounds 7
FG % 1st Half: FT % 1st Half: 22/20 Mia	4-14 28.6% 3-8 37.5%	2nd 2nd	half: 3- half: 6- -0 ACC Total	-10 30.0 -14 42.9 3-Ptr	9% Gan 9% Gan	ne: 3 ne: 9	7-24 3-22	29. 40.	2% 9%					Ri	7
FG % 1st Half: FT % 1st Half: 22/20 Mian Player	4-14 28.6% 3-8 37.5% mi 73 • 13-	2nd 2nd	half: 3- half: 6- -0 ACC Total FG-FGA	-10 30.0 -14 42.9 3-Ptr FG-FGA	9% Gar 9% Gar	Reb	7-24 9-22 iound	29. 40. Is	2% 9% PF	TP	<u>A</u>	TO		Sti	7 7 Min
FG % 1st Half: FT % 1st Half: 22/20 Miai Player Keyona Ha	4-14 28.6% 3-8 37.5% mi 73 • 13- ayes	2nd 2nd 1, 1	-0 ACC Total FG-FGA 3-7	-10 30.0 -14 42.9 3-Ptr FG-FGA 0-1	FT-FTA	Ret	7-24 9-22 iound Def 1 6	29. 40. Is Tot 7	2% 9% PF 3	8	1	2	0	Stl 2	Min 25
PG % 1st Half: FT % 1st Half: 22/20 Miai Player Keyona Ha Emese Ho	4-14 28.6% 3-8 37.5% mi 73 • 13- ayes	2nd 2nd -1, 1	half: 3- half: 6- -0 ACC Total FG-FGA	-10 30.0 -14 42.9 3-Ptr FG-FGA	9% Gar 9% Gar	Reb	7-24 9-22 iound	29. 40. Is	2% 9% PF					Ri Sti 2	7 7 Min
FG % 1st Half: FT % 1st Half: 22/20 Mias Player 0 Keyona H: 1 Emese Ho 3 Jessica Th	4-14 28.6% 3-8 37.5% mi 73 • 13- ayes if	2nd 2nd 1, 1	Half: 3- half: 6- Total FG-FGA 3-7 4-8	-10 30.0 -14 42.9 3-Ptr FG-FGA 0-1 0-0 1-5	% Gar % Gar FT-FTA 2-2 0-0	Ret Off	-24 9-22 ound Def 1 6 3 4	29. 40. Is Tot 7 6 5	2% 9% PF 3	8	1	2	0	Ri Sti 2 1 2	Min 25 22
PG % 1st Half: FT % 1st Half: 22/20 Miai Player Keyona Hi Emese Ho Jessica Th Michelle W	4-14 28.6% 3-8 37.5% mi 73 • 13- ayes if iomas Voods	2nd 2nd -1, 1	half: 3- half: 6- Total FG-FGA 3-7 4-8 4-10	-10 30.0 -14 42.9 3-Ptr FG-FGA 0-1 0-0	% Gar % Gar <u>FT-FTA</u> 2-2 0-0 5-8	Ret Off 1 3	2-24 3-22 ound Def 1 6 3 4 2 3	29. 40. Is Tot 7 6 5 2 4	2% 9% PF 3 3 0 3 0	8 8 14 11 5	1 1 4	2 2 2	0 0 0	Ri 2 1 2 1	7 7 Min 25 22 29
FG % 1st Half: FT % 1st Half: 22/20 Miai Player Keyona Hi Emese Ho Jessica Th Michelle W Adrienne 1	4-14 28.6% 3-8 37.5% mi 73 • 13- ayes of tomas Voods Motley	2nd 2nd -1, 1 f f 9	half: 3- half: 6- Total FG-FGA 3-7 4-8 4-10 4-7	-10 30.0 -14 42.9 FG-FGA 0-1 0-0 1-5 2-3	6 Gar Gar FT-FTA 2-2 0-0 5-8 1-1	Ret: 0	2-24 3-22 oound Def 1 6 3 4 2	29. 40. Is Tot 7 6 5 2	2% 9% PF 3 3 0 3	8 8 14 11	1 1 4 3	2 2 2 2	0 0 0 0 0	Ri 2 1 2 1	Min 25 22 29 29
FG % 1st Half: FT % 1st Half: 22/20 Mian E22/20 Mian Content for the second Content for the	4-14 28.6% 3-8 37.5% mi 73 • 13- ayes of tomas Voods Motley Harris nellus	2nd 2nd -1, 1 f f 9	half: 3- half: 6- Total FG-FGA 3-7 4-8 4-10 4-7 2-10 1-3 6-7	-10 30.0 -14 42.9 FG-FGA 0-1 0-0 1-5 2-3 0-2 0-0 6-6	6 Gar 6 Gar 7 Gar 7 - FT-FTA 2-2 0-0 5-8 1-1 1-2 0-0 2-2 0-0 2-2	Ret Off 1 3 1 0 1 0 0	2-24 3-22 00und Def 1 6 3 4 2 3 2 1	29. 40. s fot 7 6 5 2 4 2 4 2 1	2% 9% PF 3 3 0 3 0 2	8 8 14 11 5 2 20	1 1 4 3 2 1 0	2 2 2 2 2 2 1 2	000000000000000000000000000000000000000	R Sti 2 1 2 1 1 0 0	7 7 <u>Min</u> 25 22 29 29 29 29 10 24
rG % 1st Half: FT % 1st Half: 22/20 Miar Player Keyona H. Emese Ho Jessica Th Michelle W Adrienne I Keyanna I Laura Cor Zada Willi	4-14 28.6% 3-8 37.5% mi 73 • 13- ayes if iomas Voods Motley Harris nelius ams	2nd 2nd -1, 1 f f 9	half: 3- half: 6- Total FG-FGA 3-7 4-8 4-10 4-7 2-10 1-3 6-7 1-1	-10 30.0 -14 42.9 3-Ptr FG-FGA 0-1 0-0 1-5 2-3 0-2 0-0 6-6 0-0	6 Gar 6 Gar 6 Gar 7	Reb Off 1 3 1 0 1 0 0 0 0 0	2-24 3-22 00und Def 1 6 3 4 2 3 2 1 3	29. 40. s fot 7 6 5 2 4 2 4 2 1 3	2% 9% PF 3 3 0 3 0 2 2 2	8 8 14 11 5 2 20 20 2	1 1 4 3 2 1 0 0	2 2 2 2 2 2 1 2 0	0 0 0 0 0 0 0 0 0 1	Stl 2 1 2 1 1 0 0 0	7 7 25 22 29 29 29 29 29 29 29 29 29 5
rc % 12 Haif: FT % 12 Haif: 22/20 Miai Player Reyona Hi Emese Ho Jessica Th Michelle W Adrienne I Keyanna I Laura Cor Zada Willi Khaila Pra	4-14 28.6% 3-8 37.5% mi 73 • 13- ayes off tomas Voods Motley Harris nellus ams ther	2nd 2nd -1, 1 f f 9	thalf: 3- -0 ACC Total FG-FGA 3-7 4-8 4-10 4-7 2-10 1-3 6-7 1-1 0-1	-10 30.0 -14 42.5 FG-FGA 0-1 0-0 1-5 2-3 0-2 0-0 6-6 0-0 0-0	% Gar % Gar 2-2 0-0 5-8 1-1 1-2 0-0 2-2 0-0 3-4	Ret: 0ff 1 3 1 0 1 0 0 0 3	7-24 9-22 00und 00ef 1 6 3 4 2 3 2 1 3 2 1 3 2	29. 40. 5 7 6 5 2 4 2 4 2 1 3 5	PF 3 3 0 3 0 2 2 2	8 8 14 11 5 2 20 2 3	1 1 4 3 2 1 0 0 0	2 2 2 2 2 2 1 2 0 0	0 0 0 0 0 0 0 0 0 1	Stl 2 1 2 1 1 0 0 0 0	Min 25 22 29 29 29 29 29 10 24 5 12
rc % 12t Half: FT % 12t Half: 22/20 Miau Keyona Hi Jessica Th Jessica Th Michelle W Adrienne I Kadrienne I Kada Will Khalla Pra Erykah Da	4-14 28.6% 3-8 37.5% mi 73 • 13- ayes off tomas Voods Motley Harris nellus ams ther	2nd 2nd -1, 1 f f 9	half: 3- half: 6- Total FG-FGA 3-7 4-8 4-10 4-7 2-10 1-3 6-7 1-1	-10 30.0 -14 42.9 3-Ptr FG-FGA 0-1 0-0 1-5 2-3 0-2 0-0 6-6 0-0	6 Gar 6 Gar 6 Gar 7	Ret: 0ff 1 3 1 0 1 0 0 3 2	7-24 9-22 nound Def 1 6 3 4 2 3 2 1 3 2 3 2 3 2 3	29. 40. 5 7 6 5 2 4 2 4 2 1 3 5 5	2% 9% PF 3 3 0 3 0 2 2 2	8 8 14 11 5 2 20 20 2	1 1 4 3 2 1 0 0	2 2 2 2 2 2 1 2 0	0 0 0 0 0 0 0 0 0 1	Stl 2 1 2 1 1 0 0 0	7 7 25 22 29 29 29 29 29 29 29 29 29 5
rG % 1zt Half: FT % 1zt Half: 22/20 Mian Player Player Reyona H. Emese Ho Jessica Th Michelle W Adrienne I Adrienne I Keyanna S Adrienna S	4-14 28.6% 3-8 37.5% mi 73 • 13- ayes off tomas Voods Motley Harris nellus ams ther	2nd 2nd -1, 1 f f 9	half: 3- half: 6- Total FG-FGA 3-7 4-8 4-10 4-7 2-10 1-3 6-7 1-1 0-1 0-1 0-3	-10 30.0 -14 42.5 	FT-FTA 2-2 0-0 5-8 1-1 1-2 0-0 2-2 0-0 3-4 0-2	Ret: Off 1 3 1 0 1 0 0 3 2 2	7-24 9-22 00und Def 1 6 3 4 2 3 2 1 3 2 3 3 2 3 3	29. 40. 5 7 6 5 2 4 2 1 3 5 5 5 5 5	2% 9% 9% 3 0 3 0 0 2 2 2 3	8 8 14 11 5 2 20 2 3 0	1 1 4 3 2 1 0 0 0 0	2 2 2 2 2 2 2 1 2 2 0 0 0	0 0 0 0 0 0 0 0 0 1	R Stl 2 1 2 1 1 0 0 0 0 0 0	Min 25 22 29 29 29 29 29 29 29 29 29 29 29 29
rc % iz Hair: FT % iz Hair: 22/20 Miau Player b Keyona H. B Jessica Th Michelle W a Adrienne I Keyanna I Caura Cor Zada Willi Khaila Pra Erykah Da Team Totals	4-14 28.6% 3-8 37.5% mi 73 • 13- ayes of toomas Voods Motley Harris nellus ams ther awsport	f 1, 1	half: 3- half: 6- Total FG-FGA 3-7 4-8 4-10 1-3 6-7 1-1 0-3 25-57	-10 30.0 -14 42.5 3-Ptr FG-FGA 0-1 1-5 2-3 0-0 6-6 0-0 0-0 0-0 0-0 9-17	FT-FTA 2-2 0-0 5-8 1-1 1-2 0-0 2-2 0-0 3-4 0-2 14-21 14-21	Reb Off 1 3 1 0 0 1 0 0 0 0 3 2 2 1 3	7-24 3-22 000000 00000 1 6 3 4 2 2 3 2 2 1 3 2 2 3 3 2 2 3 3 2 4	29. 40. 5 6 5 2 4 2 1 3 5 5 5 5 45	2% 9% 9% 3 3 0 3 0 0 2 2 2 3 18	8 8 14 11 5 2 20 2 3 0	1 1 4 3 2 1 0 0 0 0	2 2 2 2 2 2 1 2 0 0	0 0 0 0 0 0 0 0 1 0 0	R Sti 2 1 1 0 0 0 0 0 7	Min 25 22 29 29 29 10 24 5 12 15 200
rc % izt Half: FT % izt Half: 22/20 Miau Player b Keyona H. B Jessica Th Michelle W Adrienne I Keyanna I Keyanna I Kaura Cor Zada Willi Khaila Pra D Totals FG % izt Half: FG % izt Half:	4-14 28.6% 3-8 37.5% mi 73 • 13- ayes of toomas Voods Motley Harris nellus ams ther awsport	2 2nc	half: 3- half: 6- Total FG-FGA 4-8 4-10 4-7 2-10 1-3 6-7 1-1 0-1 0-3 25-57 half: 12 half: 12 half: 12	-10 30.0 -14 42.5 3-Ptr FG-FGA 0-1 1-5 2-3 0-0 6-6 0-0 0-0 0-0 0-0 9-17	Physical Gar FT-FTA 2-2 0-0 5-8 1-1 1-2 0-0 2-2 0-0 2-2 0-0 3-4 0-2 14-21 12% Gar 13% Gar	Ret: Off 1 3 1 0 1 0 0 3 2 2	7-24 	29. 40. 5 7 6 5 2 4 2 1 3 5 5 5 5 5 5 5 5 5 5 5 5 5 5 5 5 5 5	2% 9% PF 3 3 0 3 0 0 2 2 2 3 18 9%	8 8 14 11 5 2 20 2 3 0	1 1 4 3 2 1 0 0 0 0	2 2 2 2 2 2 2 1 2 2 0 0 0	0 0 0 0 0 0 0 0 1 0 0	R Stl 2 1 2 1 2 1 2 1 0 0 0 0 0 0 7	Min 25 22 29 29 29 29 29 29 29 29 29 29 29 29
FG % 12 thait: FT % 13 thait: FT % 13 thait: F2 /2 /2 0 Mia Player S Keyona H. Emese Ho J Jessica Th Michelle W Adrience I Laura Core Zada Willi K Kayana H. Laura Core Zada Willi K Kayana H. D Keyana H. Laura Core Zada Willi K Kayana H. Totals F6 % 1st Half: F1 % 1st Matri: F1 % 1st Matri: <	4-14 28.6% 3-8 37.5% mi 73 • 13- ayes of woods Woods Woods Woods Woods Harris nellus ams ther awenport 13-31 41.9% 6-8 75.0% e-8 75.0%	2 2nc 2 2nc -1, 1	half: 3- half: 6- -O ACC Total F <u>G-FGA</u> 3-7 4-8 4-10 4-7 2-10 1-3 6-7 1-1 0-1 0-3 25-57 half: 12 half: 3 half: 8 ma Jones	10 30.0 -14 42.5 3-Ptr FG-FGA 0-1 0-0 1-5 2-3 0-2 0-0 6-6 0-0 0-0 9-17 1-26 46.2 1-3 61.5	Physical Gar FT-FTA 2-2 0-0 5-8 1-1 1-2 0-0 2-2 0-0 2-2 0-0 3-4 0-2 14-21 12% Gar 13% Gar	Rett Off 1 3 1 0 0 1 0 0 0 0 0 0 3 2 2 13 ne: 2	7-24 	29. 40. 5 7 6 5 2 4 2 1 3 5 5 5 5 5 5 5 5 5 5 5 5 5 5 5 5 5 5	2% 9% PF 3 3 0 3 0 0 2 2 2 3 18 9%	8 8 14 11 5 2 20 2 3 0	1 1 4 3 2 1 0 0 0 0	2 2 2 2 2 2 2 1 2 2 0 0 0	0 0 0 0 0 0 0 0 1 0 0	R Stl 2 1 2 1 2 1 2 1 0 0 0 0 0 0 7	Min 25 22 29 29 29 29 29 29 29 29 29 29 29 29
FG % 1zt Haif: FG % 1zt Haif: 22/20 Mlaa Player 22/20 Mlaa Exesse Howard Markelle Emesse Howard Michelle Michelle Michelle Michelle Michelle Segana Laura Cor Zada Willis Khalla Pra Derykah Totals FG % 1st Haif: FG % 1st Haif: FG % 1st Haif: Fridats: Mark Zechnald folgs: Kehnald Row: Sterhandf folgs: Score & by period core	4-14 28.6% 3-8 37.5% mit 73 • 13- aves of f soomas Voods Motley Harris nellus ams tither arris tither 13-31 41.9% 6-8 75.0% 6-8 75.0% es 75.0% es 75.0%	2nc 2nc 1, 1 1 1 2 2nc 2nc 2nc 2nc 2nc 2nc 2nc 2nc 2nc 2	half: 3- half: 6- -O ACC Total FG-FGA 3-7 4-8 4-10 4-7 2-10 1-3 6-7 1-1 0-1 0-3 25-57 half: 12 half: 3 half: 6- half: 12 half: 3 half: 3 hal	10 30.0 -14 42.5 3-Ptr FG-FGA 0-1 0-0 1-5 2-3 0-0 1-5 2-3 0-0 6-6 0-0 0-0 0-0 9-17 -26 -13 61.5 None. 4	9% Gar FT-FTA 2-2 0-0 5-8 1-1 1-2 0-0 2-2 0-0 2-4 0-2 0-0 3-4 0-2 14-21 9% 9% Gar 9% Gar 7% Gar 7% Gar 7% Gar	Rett Off 1 3 1 0 0 1 0 0 0 0 0 0 3 2 2 13 ne: 2	7-24 3-22 bound Def 1 6 3 4 2 1 3 2 1 3 2 3 2 3 3 2 3 3 2 3 3 2 4 -21 -22 -22 -22 -22 -22 -22 -22	29. 40. 7 6 5 2 4 2 1 3 5 5 5 4 5 4 5 5 4 5 5 6 6. 6 6.	2% 9% 9% 3 3 0 3 0 0 2 2 2 3 18 9% 9% 7%	8 8 14 11 5 2 20 2 20 2 3 0 73	1 1 4 3 2 1 0 0 0 0 0 0 0 12	2 2 2 2 2 2 2 2 2 2 2 2 2 2 2 2 2 2 2	0 0 0 0 0 0 0 0 0 0 1 0 0 1	R Stl 2 1 1 1 1 1 1 1 1 1 1 1 1 1	Min 25 22 29 29 29 29 29 10 24 5 12 15 200 exadball
 Keyona Hi Emese Ho Jessica Th Michelle W Adrienne I Keyanna I Laura Cor Zada Willi Khaila Pra Erykah Da Team 	4-14 28.6% 3-8 37.5% mit 73 • 13- aves of f soomas Voods Motley Harris nellus ams tither arris tither 13-31 41.9% 6-8 75.0% 6-8 75.0% es 75.0% es 75.0%	2 2nc 2 2nc -1, 1 7 9 9 9 9 9 9 9 9 9 9 9 9 9	half: 3- half: 6- -O ACC Total FG-FGA 3-7 4-8 4-10 4-7 2-10 1-3 6-7 1-1 0-1 0-3 25-57 half: 12 half: 12 half: 8- ma Jones 20 Miami-	10 30.0 -14 42.5 3-Ptr FG-FGA 0-1 0-0 1-5 2-3 0-0 1-5 2-3 0-0 6-6 0-0 0-0 0-0 9-17 -26 -13 61.5 None. 4	9% Gar 9% Gar 2-2 0-0 5-8 1-1 1-2 0-0 2-2 0-0 3-4 0-2 14-21 14-21 1% Gar 5% Gar	Rett Off 1 3 1 0 0 1 0 0 0 0 0 0 3 2 2 13 ne: 2	7-24 	29. 40. 7 6 5 2 4 2 1 3 5 5 5 4 5 4 5 5 4 5 5 6 6. 6 6.	2% 9% 9% 3 3 0 3 0 2 2 2 3 18 9% 9% 7%	8 8 14 11 5 2 20 2 20 2 3 0 73	1 1 4 3 2 1 0 0 0 0 0 0 0 12	2 2 2 2 2 2 2 2 2 2 2 2 2 2 2 2 2 2 2	0 0 0 0 0 0 0 0 0 0 1 0 0 1	R Stl 2 1 1 1 1 1 1 1 1 1 1 1 1 1	Min 25 22 29 29 29 29 29 29 29 29 29 29 29 29

#2	/03/16 1 p.m. at JPJ 2/20 Miami 56 • 13	-2.1	-1 ACC												
	-,	-, -	Total	3-Ptr		Reb	oun	ds							
	Plaver		EG-EG	EG-EGA	FT-FTA	Off	Def	Tot	PF	TP	A	то	Blk	Sti	Min
20	Keyona Haves	f	3-4	0-0	3-5	1	4	5	1	9	2	3	0	0	21
21	Emese Hof	c	4-6	0-0	0-0	1	2	3	1	8	1	4	0	1	20
03	lessica Thomas	9	4-11	2-6	2-2	1	1	2	1	12	3	5	õ	3	35
10	Michelle Woods	9	0-5	0-2	0-0	1	2	3	3	0	1	4	0	2	26
23	Adrienne Motley		0-9	0-3	5-6	2	1	3	3	5	1	3	õ	0	23
00	Kevanna Harris		0-1	0-0	0-0	0	2	2	1	Ő	1	1	1	2	11
01	Laura Cornelius		3-6	1-3	0-0	0	4	4	4	7	2	3	0	0	28
22	Zada Williams		1-1	0-0	0-0	1	Ó	1	1	2	0	Ő	Ō	Ō	3
25	Khaila Prather		2-4	0-0	0-0	2	2	4	0	4	0	3	Ō	0	12
30	Erykah Davenport		4-7	0-0	1-4	2	3	5	5	9	0	1	0	1	21
	Team					3	4	7		-		1		-	
	Totals		21-54	3-14	11-17	14	25	39	20	56	11	28	1	9	200
	5 % 1st Half: 1-6 16.7% 7 % 1st Half: 5-6 83.3% rginia 76 • 11-4, 1-0	6 2nd	d half:	2-8 25.0 5-11 54.5		ne: 1	1-17	64						R	ebouni 2
	% 1st Half: 5-6 83.3% ginia 76 ● 11-4, 1-0	6 2nd	i half:		5% Gar	ne: 1 Reb	1-17	64 ds	.7%	тр	A	то	Bik	R	
Vir	% 1st Half: 5-6 83.39	6 2nd	i half:	5-11 54.5	5% Gar	ne: 1 Reb	1-17	64 ds	.7%	<u>тр</u> 16	A	<u>T0</u>	Blk 2	R	2
Vir	7% 1st Half: 5-6 83.39 ginia 76 ● 11-4, 1-0 Player	6 2nd	Total	3-Ptr	5% Gar	Reb	1-17 ioun Def	64 ds Tot	.7% PF					R Stl	2 Min
Vir ## 21	[™] 1st Half: 5-6 83.39 ginia 76 ● 11-4, 1-0 <u>Player</u> Lauren Moses	6 2nd ACC	Total FG-FG/ 7-11	3-Ptr 3-Ptr FG-FGA 0-0	5% Gar FT-FTA 2-4	Reb Off 2	1-17 ioun <u>Def</u> 4	64 ds Tot 6	.7% PF 4	16	0	3	2	R Stl	2 Min 32
Vir ## 21 44	* 1st Half: 5-6 83.3% ginia 76 • 11-4, 1-0 Player Lauren Moses Sydney Umeri	6 2nd ACC f	Total FG-FG/ 7-11 1-4	3-Ptr 3-Ptr FG-FGA 0-0 0-0	5% Gar FT-FTA 2-4 0-0	Reb Off 2 0	1-17 ioun <u>Def</u> 4	64 ds Tot 6 1	.7% PF 4 3	16 2	0	3	2	R Stl 3	2 Min 32 18
Vir 21 44 01	M 1st Half: 5-6 83.39 ginia 76 • 11-4, 1-0 Player Lauren Moses Sydney Umeri Mikayla Venson	6 2nd ACC f f g	Total FG-FG/ 7-11 1-4 4-12	3-Ptr 3-Ptr FG-FGA 0-0 0-0 1-2	FT-FTA 2-4 0-0 3-4	Reb Off 2 0 0	1-17 boun Def 4 1 0 6 3	64 ds Tot 6 1 0 7 4	.7% PF 4 3 2	16 2 12	0 1 5	3 1 5	2 1 0	R Stl 3 1 1 1 4	2 Min 32 18 36
Vir 21 44 01 12	% Ist Half: 5-6 83.3% rginia 76 • 11-4, 1-0 Player Lauren Moses Sydney Umeri Mikayla Venson Breyana Mason	6 2nd ACC f f g 9	Total FG-FG/ 7-11 1-4 4-12 7-11	3-Ptr FG-FGA 0-0 0-0 1-2 0-0	FT-FTA 2-4 0-0 3-4 0-0	Ret Off 2 0 0	1-17 ioun Def 4 1 0 6	64 ds Tot 6 1 0 7	.7% PF 4 3 2 0	16 2 12 14	0 1 5 3	3 1 5 2	2 1 0 0	R Stl 3 1 1	2 Min 32 18 36 33
Vir 21 44 01 12 20	% Ist Half: 5-6 83.3% ginia 76 • 11-4, 1-0 Player Lauren Moses Sydney Umeri Mikayla Venson Breyana Mason Faith Randolph J'Kyra Brown Aliyah Huland El	6 2nd ACC f f g 9	Total FG-FG/ 7-11 1-4 4-12 7-11 5-11 1-2 3-6	3-Ptr 3-Ptr FG-FGA 0-0 0-0 1-2 0-0 1-3 1-1 3-3	FT-FTA 2-4 0-0 3-4 0-0 5-6 0-0 2-2	Reb Off 2 0 1 1 0 0	1-17 loun Def 4 1 0 6 3 1 2	64 Tot 6 1 0 7 4 1 2	.7% PF 4 3 2 0 2 1 3	16 2 12 14 16 3 11	0 1 5 3 8 1	3 1 5 2 1 1 1	2 1 0 0 0 0 3	R Stl 3 1 1 1 4 0 0	2 Min 32 18 36 33 32 11 27
Vir 21 44 01 12 20 10	1% ist Half: 5-6 83.39 ginia 76 • 11-4, 1-0 Player Lauren Moses Sydney Umeri Mikayla Venson Breyana Mason Faith Randolph J'Kyra Brown	6 2nd ACC f f g 9	Total FG-FG/ 7-11 1-4 4-12 7-11 5-11 1-2	3-Ptr 3-Ptr FG-FGA 0-0 0-0 1-2 0-0 1-3 1-1	FT-FTA 2-4 0-0 3-4 0-0 5-6 0-0	Reb Off 2 0 1 1 0	1-17 Def 4 1 0 6 3 1 2 1	64 ds Tot 6 1 0 7 4 1	.7% PF 4 3 2 0 2 1	16 2 12 14 16 3	0 1 5 3 8 1	3 1 5 2 1 1	2 1 0 0 0 0	R Stl 3 1 1 1 4 0	2 Min 32 18 36 33 32 11
Vir 21 44 01 12 20 10 23	% ist Haif: 5-6 83.3% ginia 76 • 11-4, 1-0 Player Lauren Moses Sydney Umeri Mikayla Venson Breyana Mason Faith Randolph J'Kyra Brown Aliyah Huland El Mone Jones Team	6 2nd ACC f f g 9	Total FG-FG/ 7-11 1-4 4-12 7-11 5-11 1-2 3-6 1-3	3-Ptr FG-FGA 0-0 0-0 1-2 0-0 1-3 1-1 3-3 0-0	5% Gar 2-4 0-0 3-4 0-0 5-6 0-0 2-2 0-0	Reb Off 2 0 0 1 1 1 0 0 0 4	1-17 Ioun Def 4 1 0 6 3 1 2 1 5	64 ds Tot 6 1 0 7 4 1 2 1 9	.7% PF 4 3 2 0 2 1 3 1	16 2 12 14 16 3 11 2	0 1 5 3 8 1 1 0	3 1 5 2 1 1 1 2 1 2 1	2 1 0 0 0 3 1	R Sti 3 1 1 1 4 0 0	2 Min 32 18 36 33 32 11 27 11
Vir 21 44 01 12 20 10 23	96 Ist Helf: 5-6 83.39 ginia 76 • 11-4, 1-0 Player Lauren Moses Sydney Umeri Mikayla Venson Breyana Mason Fraith Randolph J'Kyra Brown Aliyah Huland El Mone Jones	6 2nd ACC f f g 9	Total FG-FG/ 7-11 1-4 4-12 7-11 5-11 1-2 3-6	3-Ptr FG-FGA 0-0 0-0 1-2 0-0 1-3 1-1 3-3 0-0	FT-FTA 2-4 0-0 3-4 0-0 5-6 0-0 2-2	Reb Off 2 0 1 1 0 0 0 0 1 0 0 0	1-17 Def 4 1 0 6 3 1 2 1	64 ds Tot 6 1 0 7 4 1 2 1	.7% PF 4 3 2 0 2 1 3 1	16 2 12 14 16 3 11 2	0 1 5 3 8 1	3 1 5 2 1 1 1 2	2 1 0 0 0 0 3	R Stl 3 1 1 1 4 0 0	2 Min 32 18 36 33 32 11 27 11
Vir 21 44 01 12 20 10 23 32 FG 3FG	% ist Haif: 5-6 83.3% ginia 76 • 11-4, 1-0 Player Lauren Moses Sydney Umeri Mikayla Venson Breyana Mason Faith Randolph J'Kyra Brown Aliyah Huland El Mone Jones Team	6 2nd 6 2nd f f g g g g g g g g g g g g g	Total FG-FG/ 7-11 1-4 4-12 7-11 5-11 1-2 3-6 1-3 29-60 half: 1 half: 1	3-Ptr FG-FGA 0-0 0-0 1-2 0-0 1-3 1-1 3-3 0-0	FT-FTA 2-4 0-0 3-4 0-0 5-6 0-0 2-2 0-0 12-16 4% Gar 0% Gar	Reb Off 2 0 0 1 1 1 0 0 0 4	1-17 Def 4 1 0 6 3 1 2 1 5 23 9-60 6-9	64 ds Tot 6 1 0 7 4 1 2 1 9 31 48 66	PF 4 3 2 0 2 1 3 1 16 .3% .7%	16 2 12 14 16 3 11 2	0 1 5 3 8 1 1 0	3 1 5 2 1 1 1 2 1 2 1	2 1 0 0 0 3 1	R Stl 3 1 1 1 4 0 0 0 0	Min 32 18 36 33 32 11 27 11
Vir 21 44 01 12 20 10 23 32 FG 3FG FT Office Miar	We state in: See 83.29 gina 764 states See 84.29	6 2nc ACC f f g g g g g g g g g g g g d o 2nc o 2nc o 2nc o 2nc o acc acc	Total FG-FG/ 7-11 1-4 4-12 7-11 5-11 5-11 1-2 3-6 1-3 29-60 5 half: 1 5 half	3-Ptr FG-FGA 0-0 0-0 1-2 0-0 1-3 1-1 3-3 1-1 3-3 0-0 6-9 2-27 44.6 2-5 40.0 0-14 71.4 ifer Rezac None.	5% Gar 2-4 0-0 3-4 0-0 5-6 0-0 2-2 0-0 12-16 4% Gar 4% Gar	Ret Off 2 0 0 1 1 0 0 4 8 ne: 2 ne: 2	1-17 Def 4 1 0 6 3 1 2 1 5 23 9-60 6-9	64 ds Tot 6 1 0 7 4 1 2 1 9 31 48 66	PF 4 3 2 0 2 1 3 1 1 6 .3% .0%	16 2 12 14 16 3 11 2 76	0 1 5 3 8 1 1 0 19	3 1 5 2 1 1 1 1 2 1 1 7	2 1 0 0 0 3 1 7	R Stl 3 1 1 1 4 0 0 0	2 Min 32 18 36 33 32 11 27 11 200 eadba
Vir 21 44 01 12 20 10 23 32 FG 3FG FT Offic Tedr Miar	1% List Net: 5-6 83.34 ginia 76 + 11-4, 1-0 Payer Lauren Moses Sydney Uenson Breyana Mason Fasht Randolph Breyana Mason Fasht Randolph Mone Jones Teath Mone Jo	6 2nc ACC f f g g g g g g g g g g g g g g g g g g	Total FG-FG/ 7-11 1-4 4-12 7-11 5-11 1-2 3-6 1-3 29-60 5 half: 1 5	3-Ptr FG-FGA 0-0 0-0 1-2 0-0 1-3 1-1 3-3 0-0 6-9 2-27 44.c 2-5 40.0 0-14 71.c ifer Rezec None. d 4th	FT-FTA 2-4 0-0 3-4 0-0 5-6 0-0 2-2 0-0 12-16 4% Gar 1% Gar 1% Gar	Ret Off 2 0 0 1 1 0 0 4 8 ne: 2 ne: 2	1-17 Def 4 1 0 6 3 1 2 3 9-60 6-9 2-16	64 ds Tot 6 1 0 7 4 1 2 1 9 31 48 665 75	PF 4 3 2 0 2 1 3 1 1 16 .0%	16 2 12 14 16 3 11 2 76	0 1 5 3 8 1 1 0 19	3 1 5 2 1 1 1 1 2 1 1 1 7	2 1 0 0 0 3 1 7	R Stl 3 1 1 1 4 0 0 0 10	2 Min 32 18 36 33 32 11 27 11 200 Deadbaa
Vir 21 44 01 12 20 10 23 32 FG 3FG FT Offic Tedr Miar	We state in: See 83.99 gina 764 states See 84.99 gina 764 states See 84.99 gina 764 states See 84.99 gina 164 states See 84.99 gina	6 2nc ACC f f g g g g g g g g g g g g d o 2nc o 2nc o 2nc o 2nc o acc acc	Total FG-FG/ 7-11 1-4 4-12 7-11 5-11 5-11 1-2 3-6 1-3 29-60 5 half: 1 5 half	3-Ptr FG-FGA 0-0 0-0 1-2 0-0 1-3 1-1 3-3 0-0 6-9 2-27 44.c 2-5 40.0 0-14 71.c ifer Rezec None. d 4th	5% Gar 2-4 0-0 3-4 0-0 5-6 0-0 2-2 0-0 12-16 4% Gar 4% Gar	Ret Off 2 0 0 1 1 0 0 4 8 ne: 2 ne: 2	1-17 Def 4 1 0 6 3 1 2 1 5 23 9-60 6-9	64 ds Tot 6 1 0 7 4 1 2 1 9 31 48 665 75	PF 4 3 2 0 2 1 3 1 1 6 .3% .0%	16 2 12 14 16 3 11 2 76	0 1 5 3 8 1 1 0 19	3 1 5 2 1 1 1 1 2 1 1 7	2 1 0 0 0 3 1 7	R Stl 3 1 1 1 1 4 0 0 0 0 0 10	2 Min 32 18 36 33 32 11 27 11 200 Deadba

ithelessel FF - 0 7													
ittsburgh 55 • 8-7	, U-2 A	Total	3-Ptr		Peh	ound							
 Player 				FT-FTA				TP	А	то	Blk	Sti	Min
2 Yacine Diop	r	4-13	0-2	0-0	2	3	5 2	8	3	3	0	0	24
2 Kalista Walters	r		0-0	1-1	1	0	1 2	11	0	1	1	2	19
s Stasha Carev			0-3	1-2	3	6	9 1	3	1	ŝ	Ô	4	35
2 Avsia Bugg			0-1	0-0	0	1	1 1	2	3	6	0	0	27
Brenna Wise	9		0-1	1-2	2	4	6 4	15	2	2	1	ŏ	34
Tania Lamb		4-5	3-4	1-3	õ	0	0 1	12	ñ	ñ	0	ő	9
5 Kauai Bradlev		1-2	0-1	0-2	ő	1	1 0	2	1	1	0	ŏ	12
Cassidy Walsh		0-4	0-2	0-2	2	0	2 1	0	2	0	0	2	15
4 Fred Potvin		0-4	0-1	0-0	0	0	0 0	0	0	0	0	0	4
2 Destinie Gibbs		0-2	0-0	0-0	1	1	2 2	0	0	0	0	0	7
SERIO, MADISON		0-2	0-0	0-0	0	0	0 0	0	0	0	0	0	2
s Brittany Gordon		1-2	0-0	0-0	1	0	1 1	2	3	1	1	2	12
Team		1-2	0-0	0-0	î	4	5 1		2	1	-	4	12
Totals		24-66	3-15	4-10			3 15	55	15	20	3	10 2	200
			4-36 38.9		e: 24		36.4%					De	adball
	10.0% 2r		2-5 40.0		ie: 4		40.0%					Rel	3
FT % 1st Half: 2-5 4	10.0% 2r	id half:	2-5 40.0		ie: 4	-10	40.0%					Rel	ounds
FT % 1st Half: 2-5 4	10.0% 2r	d half: Total	2-5 40.0	0% Gam	Reb	-10 ound	40.0%						3
FT % 1st Half: 2-5 4 liami 79 • 14-2, 2 · ø Player	0.0% 2r	Total	2-5 40.0 3-Ptr	0% Gam	Reb	ound	40.0%	TP		<u>T0</u>		Sti	3 Min
FT % 1st Half: 2-5 4 liami 79 • 14-2, 2- Player Keyona Hayes	10.0% 2r	Total FG-FGA 7-7	2-5 40.0 3-Ptr FG-FGA 0-0	0% Gam	Reb Off E 3	ound	40.0% s ot PF 5 2	15	0	2	0	Sti	Min 23
FT % 1st Half: 2-5 4 liami 79 • 14-2, 2- Player D Keyona Hayes L Emese Hof	10.0% 2r	Total FG-FGA 7-7 4-10	2-5 40.0 3-Ptr FG-FGA 0-0 0-0	0% Gam	Reb 0ff E 3 2	ound Def T 2 6	40.0% s ot PF 5 2 8 1	15	0	2	0	Stl 1	Min 23 21
FT % 1st Half: 2-5 4 fiami 79 • 14-2, 2 <u>• Player</u> 0 Keyona Hayes 1 Emese Hof 3 Jessica Thomas	10.0% 2r •1 ACC	Total FG-FGA 7-7 4-10 3-8	2-5 40.0 3-Ptr FG-FGA 0-0 0-0 3-4	FT-FTA 1-3 0-0 0-0	Reb 0ff E 3 2 0	-10 ound <u>Def T</u> 2 6 4	40.0% s ot PF 5 2 8 1 4 0	15 8 9	0 0 2	2 4 0	0 4 0	5ti 1 0 3	Min 23 21 26
FT % 1st Half: 2-5 4 liami 79 ● 14-2, 2- Player > Keyona Hayes ↓ Emese Hof a Jessica Thomas > Michelle Woods	10.0% 2r -1 ACC	Total FG-FGA 7-7 4-10 3-8 5-9	2-5 40.0 3-Ptr FG-FGA 0-0 0-0 3-4 1-4	FT-FTA 1-3 0-0 0-0 0-0	Reb 0ff E 3 2 0 2	-10 ound Def T 2 6 4 7	40.0% s s b t PF 5 2 8 1 4 0 9 3	15 8 9 11	0 0 2 9	2 4 0 5	0 4 0	5ti 1 0 3 1	Min 23 21 26 30
FT % 1st Half: 2-5 4 tiami 79 • 14-2, 2- Player 0 Keyona Hayes 1 Emese Hof 3 Jessica Thomas 0 Michelle Woods 3 Adrienne Motley	10.0% 2r •1 ACC	Total FG-FGA 7-7 4-10 3-8 5-9 8-11	3-Ptr FG-FGA 0-0 0-0 3-4 1-4 4-4	FT-FTA 1-3 0-0 0-0 0-0 0-0 0-0	Reb 0ff E 3 2 0 2 0	-10 ound Def T 2 6 4 7 2	40.0% s t PF 5 2 8 1 4 0 9 3 2 1	15 8 9 11 20	0 0 2 9 1	2 4 0 5 0	0 4 0 1	Sti 1 0 3 1 3	Min 23 21 26 30 28
FT % 1st Half: 2-5 4 tiami 79 • 14-2, 2 Player Keyona Hayes Emese Hof Jessica Thomas Michelle Woods Adrienne Motley Keyana Harris	10.0% 2r -1 ACC	Total FG-FGA 7-7 4-10 3-8 5-9 8-11 2-4	3-Ptr FG-FGA 0-0 0-0 3-4 1-4 4-4 0-0	FT-FTA 1-3 0-0 0-0 0-0 0-0 1-2	Reb 0ff E 3 2 0 2 0 2 0 2	-10 ound Def T 2 6 4 7 2 2 2	40.0% s ot PF 5 2 8 1 4 0 9 3 2 1 4 3	15 8 9 11 20 5	0 2 9 1 0	2 4 0 5 0 3	0 4 0 1 0 0	5ti 1 3 1 3	Min 23 21 26 30 28 13
T % 1st Half: 2-5 4 iami 79 • 14-2, 2- Player Keyona Hayes Emese Hof Jessica Thomas Michelle Woods Adrienne Motley Keyanna Harris Laura Cornelius	10.0% 2r -1 ACC	Total FG-FGA 7-7 4-10 3-8 5-9 8-11 2-4 2-5	3-Ptr FG-FGA 0-0 0-0 3-4 1-4 4-4 0-0 0-1	FT-FTA 1-3 0-0 0-0 0-0 0-0 1-2 0-0	Reb 0ff E 3 2 0 2 0 2 0 2 0 2 0	-10 ound Def T 2 6 4 7 2 2 2 2 2	40.0% ot PF 5 2 8 1 4 0 9 3 2 1 4 3 2 1	15 8 9 11 20 5 4	0 2 9 1 0 5	2 4 0 5 0 3 1	0 4 0 1 0 0 0	5ti 0 3 1 3 1 3	Min 23 21 26 30 28 13 23
FT % 1st Half: 2-5 4 liami 79 • 14-2, 2- Player Emese Hof Jessica Thomas Michelle Woods Adrienne Motley Keyanna Harris Laura Cornelius Zada Williams	10.0% 2r -1 ACC	Total FG-FGA 7-7 4-10 3-8 5-9 8-11 2-4 2-5 0-1	3-Ptr FG-FGA 0-0 0-0 3-4 1-4 4-4 0-0 0-1 0-0	FT-FTA 1-3 0-0 0-0 0-0 0-0 1-2 0-0 0-0 0-0	Reb 0ff E 3 2 0 2 0 2 0 2 0 0 0 0 0 0 0 0 0	-10 ound Def T 2 6 4 7 2 2 2 2 0	40.0% ot PF 5 2 8 1 4 0 9 3 2 1 4 3 2 1 0 2	15 8 9 11 20 5 4 0	0 2 9 1 0 5 0	2 4 0 5 0 3 1 0	0 4 0 1 0 0 0 0	Sti 0 3 1 3 1 3 0	Min 23 21 26 30 28 13 23 5
FT % 1st Haif: 2-5 4 liami 79 • 14-2, 2- Player Keyona Hayes Emese Hof Jessica Thomas Michelle Woods Adrienne Motley Keyanna Harris Laura Cornelius Zada Williams Khaila Prather	10.0% 2r -1 ACC r r 9 9	Total FG-FG/ 7-7 4-10 3-8 5-9 8-11 2-4 2-5 0-1 0-3	3-Ptr FG-FGA 0-0 0-0 3-4 1-4 4-4 0-1 0-0 0-0 0-0	FT-FTA 1-3 0-0 0-0 0-0 0-0 1-2 0-0 0-0 1-4	Reb 0ff E 3 2 0 2 0 2 0 0 0 0 0 0 0 0 0 0 0 0 0	-10 ound Def T 2 6 4 7 2 2 2 2 0 2	40.0% s ot PF 5 2 8 1 4 0 9 3 2 1 4 3 2 1 0 2 2 2	15 8 9 11 20 5 4 0 1	0 2 9 1 0 5 0	2 4 0 5 0 3 1 0 2	0 4 0 1 0 0 0 0 0	Sti 1 3 1 3 1 3 0 0	Min 23 21 26 30 28 13 23 5 13
PT % 1st Hair: 2-5 4 itami 79 • 14-2, 2 - itami 79 • 14-2, 2 - Keyona Hayes Emese Hof Jessica Thomas Michelle Woods Adrienne Motley Keyana Harris Laura Cornelius Zada Williams Khaila Prather Erykah Davenport	10.0% 2r -1 ACC r r 9 9	Total FG-FGA 7-7 4-10 3-8 5-9 8-11 2-4 2-5 0-1	3-Ptr FG-FGA 0-0 0-0 3-4 1-4 4-4 0-0 0-1 0-0	FT-FTA 1-3 0-0 0-0 0-0 0-0 1-2 0-0 0-0 0-0	Reb Off E 3 2 0 2 0 2 0 0 1	-10 ound <u>Def T</u> 2 6 4 7 2 2 2 2 0 2 3	40.0% s ot PF 5 2 8 1 4 0 9 3 2 1 4 3 2 1 0 2 2 2 4 3	15 8 9 11 20 5 4 0	0 2 9 1 0 5 0	2 4 0 5 0 3 1 0 2 3	0 4 0 1 0 0 0 0	Sti 0 3 1 3 1 3 0	Min 23 21 26 30 28 13 23 5
FT % 1st Haif: 2-5 4 liami 79 • 14-2, 2: Player Keyona Hayes Emese Hof Jessica Thomas Michelle Woods Adrienne Motley Keyanna Harris Laura Cornellus Zada Williams Khalla Parther Erykah Davenport Team	10.0% 2r -1 ACC r r 9 9	Total FG-FG/ 7-7 4-10 3-8 5-9 8-11 2-4 2-5 0-1 0-3 0-1	2-5 40.0 3-Ptr FG-FGA 0-0 0-0 3-4 1-4 4-4 0-0 0-1 0-0 0-0 0-0 0-0 0-0	FT-FTA 1-3 0-0 0-0 0-0 0-0 1-2 0-0 0-0 1-4 6-8	Reb Off E 3 2 0 2 0 2 0 2 0 2 0 1 4	-10 ound <u>Def T</u> 2 6 4 7 2 2 2 2 0 2 3 2 3	40.0% s s b t p f 5 2 8 1 4 0 9 3 2 1 4 0 9 3 2 1 4 0 9 3 2 1 4 0 9 3 2 1 4 0 9 3 2 1 4 0 9 3 2 1 4 0 9 3 2 1 4 0 9 3 2 1 4 0 9 3 2 1 4 0 9 3 2 1 4 0 9 3 2 1 4 0 9 3 2 1 4 0 9 3 2 1 4 0 9 3 2 1 4 0 9 3 2 1 4 0 9 3 2 1 4 0 9 3 2 1 4 3 2 1 4 0 9 3 2 1 4 3 2 1 4 3 2 1 4 3 2 1 4 3 2 1 4 3 2 1 5 2 2 1 4 3 2 2 1 4 3 2 2 2 2 2 2 2 2 2 2 2 4 3 6 6 6 6 6 6 6 6 6 6 6 6 6	15 8 9 11 20 5 4 0 1 6	0 2 9 1 0 5 0 0 1	2 4 0 5 0 3 1 0 2 3 3	0 4 0 1 0 0 0 0 0 0	Sti 1 3 1 3 1 3 0 0 0 0	Min 23 21 26 30 28 13 23 5 13 18
FT % 1st Hair: 2-5 4 itiani 79 • 14-2, 2 - - Ø Keyona Hayes - - 1 Emese Hof - 3 Jessica Thomas - 3 Jessica Thomas - 4 Emese Hof - 5 Khalia Komas - 6 Keyana Harris - 1 Laura Cornelius - 2 Zada Williams - 6 Khala Prather - 7 Totals - 7 Totals - 7 % 1st Haff. 5-34	10.0% 2r -1 ACC r r r 9 9 9 9 9 9 9 9 9 9 9 9 9	Total FG-FGA 7-7 4-10 3-8 5-9 8-11 2-4 2-5 0-1 0-1 0-1 31-59 d half: 1 d half: 1 d half: 2 t	2-5 40.0 3-Ptr FG-FGA 0-0 0-0 3-4 1-4 4-4 0-0 0-1 0-0 0-0 0-0 0-0 0-0 8-13 6-25 64.0 3-5 66.0 -13 53.0	FT-FTA 1-3 0-0 0-0 0-0 0-0 0-0 0-0 0-0 0-0 0-0 0-0 0-0 0-0 0-0 0-0 1-2 0-0 1-4 6-8 9-17 0% Gam 0% Gam	Reb Off E 3 2 0 2 0 2 0 0 1 4 14	ound Def T 2 6 4 7 2 2 2 2 2 3 2 3 2 4 - - - - - - - - - - - - -	40.0% s ot PF 5 2 8 1 4 0 9 3 2 1 4 3 2 1 0 2 2 2 4 3	15 8 9 11 20 5 4 0 1	0 2 9 1 0 5 0 0 1	2 4 0 5 0 3 1 0 2 3	0 4 0 1 0 0 0 0 0 0	Sti 1 0 3 1 3 1 3 0 0 0 0 12 2 De	Min 23 21 26 30 28 13 23 5 13
17 % Lia Hair. 25 d tilami 79 e 14-2, 2: Player a Reyona Hayes Lenses Hof Jessica Thomas Michelle Woods Michelle Woods Michelle Woods Michelle Woods Michelle Woods Michelle Woods Company Antipel Company Co	0.0% 2r -1 ACC r r r g g g g g g g g g g g g g g g g	Total FG-FGA 7-7 4-10 3-8 5-9 8-11 2-4 2-5 0-1 0-1 0-3 0-1 31-59 31-59 d half: 1 d half: 1 d half: 2 c, Pualani smi-None.	2-5 40.0 3-Ptr FG-FGA 0-0 0-0 3-4 1-4 4-4 0-0 0-0 0-0 0-0 0-0 8-13 6-25 64.0 3-5 60.0 -13 53.0 Spurlock	FT-FTA 1-3 0-0 0-0 0-0 0-0 0-0 0-0 0-0 0-0 0-0 0-0 0-12 0-0 0-0 <td>Reb Off E 3 2 0 2 0 0 0 0 0 1 4 14 8</td> <td>ound Def T 2 6 4 7 2 2 2 2 2 3 2 3 2 4 - - - - - - - - - - - - -</td> <td>40.0% ott PF 5 2 8 1 9 3 2 1 4 0 9 3 2 1 4 3 0 2 2 2 4 3 6 18 52.5% 61.5% 52.9%</td> <td>15 8 9 11 20 5 4 0 1 6 79</td> <td>0 2 9 1 0 5 0 0 1 1 8</td> <td>2 4 0 5 0 3 1 0 2 3 3 2 3 23</td> <td>0 4 0 0 0 0 0 0 0 5</td> <td>Sti 1 0 3 1 3 1 3 0 0 0 0 0 0 0 0 0 0 0 0 0</td> <td>Min 23 21 26 30 28 13 23 5 13 18 200 200 adball</td>	Reb Off E 3 2 0 2 0 0 0 0 0 1 4 14 8	ound Def T 2 6 4 7 2 2 2 2 2 3 2 3 2 4 - - - - - - - - - - - - -	40.0% ott PF 5 2 8 1 9 3 2 1 4 0 9 3 2 1 4 3 0 2 2 2 4 3 6 18 52.5% 61.5% 52.9%	15 8 9 11 20 5 4 0 1 6 79	0 2 9 1 0 5 0 0 1 1 8	2 4 0 5 0 3 1 0 2 3 3 2 3 23	0 4 0 0 0 0 0 0 0 5	Sti 1 0 3 1 3 1 3 0 0 0 0 0 0 0 0 0 0 0 0 0	Min 23 21 26 30 28 13 23 5 13 18 200 200 adball
PT % Lis Hein: 2.5 Vitami 79 • 142-2, 2: 4 Diagram Player Exprova Hayes 1 Exprova Hayes 1 Larics Annowski 1 Dissica Thomas Michelle Woods Adrienne Motey 2dad Williams Kayana Harris Laura Cornellus Corola Is Erykah Davenport Folia Is 15-34 FG % 12 Heir 15-34 24 Effeatar Kay Forders, Littler 2-4	0.0% 2r -1 ACC r r r g g g g g g g g g g g g g g g g	Total FG-FGA 7-7 4-10 3-8 5-9 8-11 2-4 2-5 0-1 0-1 0-1 31-59 d half: 1 d half: 1 d half: 2 t	2-5 40.0 -FG-FGA 0-0 0-0 3-4 1-4 4-4 0-0 0-1 0-0 0-0 0-0 8-13 6-25 64.0 3-5 60.0 -1-13 53.1 Spurlock d 4th	FT-FTA 1-3 0-0 0-0 0-0 0-0 0-0 0-0 0-0 0-0 0-0 0-0 0-0 0-0 0-0 0-0 1-2 0-0 1-4 6-8 9-17 0% Gam 0% Gam	Reb Off C 3 2 0 2 0 0 2 0 0 0 0 1 4 14 8 8 9	ound Def T 2 6 4 7 2 2 2 2 2 3 2 3 2 4 - - - - - - - - - - - - -	40.0% ot PF 5 2 8 1 4 0 9 3 2 1 4 3 2 1 4 3 2 1 4 3 2 2 2 2 4 3 6 18 52.5% 61.5%	15 8 9 11 20 5 4 0 1 1 6 79	0 0 2 9 1 0 5 0 0 1 18	2 4 0 5 0 2 3 3 23 23	0 4 0 1 0 0 0 0 0 0	Sti 1 3 1 3 1 3 0 0 0 0 0 0 0 0 0 0 0 0 0	Min 23 21 26 30 28 13 23 5 13 18 200 200 adball

Official Basketball Box S		o 6	no Tot	ale Ei	nal	Stat	icti			_		-		
Miami vs Clemson						Stat	isu	cs						
01/10/16 4:00 PM at Cle	ems	ion, S.C	. Jerv	ey Gyn	ı									
Miami 83 • 15-2, 3-1 AC	С													
		Total	3-Ptr			ound								
## Player				FT-FTA		Def '		PF	TP		то		Stl	Min
03 Jessica Thomas	*	5-11	3-7	0-0	0	4	4	1	13	7	2	0	1	32
10 Michelle Woods	*	2-5	0-2	1-1	0	0	0	2	5	0	2	1	2	24
20 Keyona Hayes	*	3-7	0-0	2-3	1	2	3	3	8	2	2	0	1	23
21 Emese Hof	*	3-3	0-0	1-3	2	3	5	3	7	1	0	0	0	19
23 Adrienne Motley	*	5-8 0-1	4-6	4-4	1	2	4	1		4	1	0	2	23 16
00 Keyanna Harris 01 Laura Cornelius		5-9	5-8	2-2	0	2	3	1	17	2	3	0	2	25
22 Zada Williams		0-2	0-0	3-8	1	1	2	3	3	0	0	0	1	12
22 Zaua Williams		0-2	0-0	0-0	0	1	- 1	1	0	0	1	0	0	7
30 Erykah Davenport		4-8	0-0	4-6	2	2	4	1	12	0	0	1	1	19
Team		4-0	0-0	4-0	1	1	2	1	12	0	1	-	-	19
Totals	_	27-55	12-23	17-27	9		29	16	83	18	12	2	12	200
			-		-				001	10	12	-	,	
FG % 1st Half: 15-28 53.6% 3FG % 1st Half: 10-15 66.7%		i half: 12 i half: 2	-27 44.4 -8 25.0		ne: 2 ne: 1			.1%						ebounds
		i nair: 2 i balf: 10			ne: 1 ne: 1								R.	6
Clemson 49 • 4-11, 0-2	ACO													
		Total	3-Ptr			ound	ds .							
## Player				FT-FTA		Def '			TP	Α	TO		Stl	Min
oo Nelly Perry	*	4-9	1-4	5-5	2	1	3	1	14	4	2	0	1	33
os Danielle Edwards	*	2-4	0-1	0-0	0	2	2	3	4	1	1	0	1	21
14 Paige Mosley	*	2-4	0-0	0-0	0	5	5	3	4	0	3	0	0	24
33 Alexis Carter	*	4-6	0-0	1-2	0	1	1	1	9	1	4	0	0	31
34 Justice Wright	*	1-4	0-0	0-4	0	0	0	1	2	0	0	0	0	7
03 Victoria Cardaci		0-1	0-1	0-0	0	0	0	3	0	2	1	0	3	19
12 Aliyah Collier		4-8	0-0	0-2	2	6	8	3	8	3	9	1	0	32
20 Sirah Diarra		3-4	0-0	0-0	2	3	5	1	6	0	4	0	1	22
21 Makayla Johnson		0-0	0-0	1-2	0	3	3	3	1	0	1	0	1	7
32 Morgan Roos		0-0	0-0	1-2	0	0	0	1	1	0	0	0	1	4
Team Totals		20-40	1-6	8-17	0		1 28	20	40		26	1	_	200
Iotais		20-40	1-0	8-17	0	22	28	20	49	11	26	1	8	200
FG % 1st Half: 6-16 37.5%		half: 14			ne: 2									Deadball
		i half: 1 i half: 5-	-4 25.0 10 50.0		ne: 1	1-6		.7%					R	ebounds 4
3FG % 1st Half: 0-2 0.0%		i iidii: 5-	10 50.0	rne Gan	ie. 4	5-1/	47	- 1 7/0						
FT % 1st Half: 3-7 42.9%	2110													
FT % 1st Half: 3-7 42.9% Officials:														
FT % 1st Half: 3-7 42.9% Officials: Technical fouls: Miami-None. Cler		-None.												
FT % 1st Half: 3-7 42.9% Officials:		-None.												
FT % 1st Half: 3-7 42.9% Officials: Technical fouls: Miami-None. Cler Attendance: 733 Score by periods	nson 1st	2nd 3rd		Total				In	O		2nd	Fa		
FT % 1st Half: 3-7 42.9% Officials: Technical fouls: Miami-None. Cler Attendance: 733 Score by periods	nson 1st 26	2nd 3rd 21 22	14	83		Point	\$	Paint	T/	0 0	hance	Bre	sak	Bench
FT % 1st Half: 3-7 42.9% Officials: Technical fouls: Miami-None. Cler Attendance: 733 Score by periods	nson 1st	2nd 3rd				Point: UM CU	s			0 (1			sak 2	Bench 32 16
FT % 1st Half: 3-7 42.9% Officials: Technical fouls: Miami-None. Cler Nttendance: 733 Score by periods 1 Miami 2 Clernson	nson 1st 26 4	2nd 3rd 21 22	14	83		UM	s	Paint 22 24	T/ 34 7	1	thance 10 4	Bre	sak 2	32
FT % 1st Half: 3-7 42.9% Officials: Technical fouls: Miami-None. Clere Attendance: 733 Score by periods Miami Clemson Last FG - UM 4th-01:53, CU 4th-03:1	nson 1st 26 4 8.	2nd 3rd 21 22 11 20	14	83		UM	s	Paint 22 24 So	T/ 34 7 core ti	ed - I	10 4 D time	s.	sak 2	32
FT % 1st Half: 3-7 42.9% Officials: Technical fouls: Miami-None. Cler Nttendance: 733 Score by periods 1 Miami 2 Clemson	nson 1st 26 4 8. U No	2nd 3rd 21 22 11 20	14 14	83		UM	s	Paint 22 24 So	T/ 34 7 core ti	ed - I	thance 10 4	s.	sak 2	32

Official Basket Wake Forest v 01/14/16 7:02	s #21/20 Mia	mi												
Wake Forest 6	0 • 9-8 0-4	100												
make rorest e		Total	3-Ptr		Rat	nun	de							
## Plaver				FT-FTA				PF	TP	А	то	BIŁ	SH	Min
02 Amber Cam	pholl *	5-11	0-2	3-4	3	2	5	2	13	3	2	1	3	37
03 Ataiiah Tavl		1-7	0-1	3-4	0	1	1	0	5	2	4	0	0	26
11 Jill Brunori		2-4	0-0	1-4	5	3	8	4	5	3	5	0	2	29
32 Milan Ouinn		6-11	0-0	3-7	5	5	10	4	15	0	1	3	3	25
41 Elisa Penna		4-10	1-3	0-0	0	3	3	5	-9	1	2	0	0	36
21 Kevonna All	en	3-3	0-0	2-2	1	0	1	1	8	0	1	0	2	4
25 Ariel Stephe		1-8	1-7	2-2	Ô	2	2	1	5	2	4	0	1	30
42 Kandice Bal		0-3	0-1	0-0	1	1	2	2	0	0	2	0	1	13
Team		0.5			7	1	8	~	Ĭ		3		-	15
Totals		22-57	2-14	14-23	22	18	40	19	60	11	24	4	12	200
FG % 1st Half: 1 3FG % 1st Half:		1 half: 11 1 half: 7	-31 35.5		ne: 2 ne: 3			1.6%						ebounds
		i half: 7			ne: 1									4
#21/20 Miam	i 71 • 16-2, 4	-1 ACC												
		Total	3-Ptr		Ret	oun	ds							
## Player		FG-FGA	FG-FGA	FT-FTA	Off	Def	Tot	PF	TP	Α	то	Blk	Stl	Min
03 Jessica Thor	mas *	4-13	2-7	2-2	0	2	2	3	12	5	2	0	1	37
10 Michelle Wo	ods *	2-8	1-5	2-2	1	4	5	2	7	3	5	0	3	26
20 Kevona Hav	es *	8-10	0-1	6-7	5	1	6	0	22	1	1	2	3	33
21 Emese Hof		2-5	0-0	0-0	4	1	5	4	4	0	2	2	0	19
23 Adrienne Mo	tley *	6-17	1-6	5-7	2	3	5	3	18	2	1	0	1	35
00 Keyanna Ha	rris	0-0	0-0	0-0	1	0	1	3	0	0	1	0	1	4
01 Laura Corne	lius	0-3	0-1	0-0	2	1	3	1	0	5	2	0	0	19
22 Zada Williar	ns	1-1	0-0	0-0	1	2	3	0	2	0	1	0	0	5
25 Khaila Prath	ier	2-4	0-0	0-0	1	1	2	4	4	0	2	0	2	13
30 Erykah Dav	enport	1-3	0-0	0-0	2	0	2	4	2	0	0	0	2	9
Team					2	3	5				1			
Totals		26-64	4-20	15-18	21	18	39	24	71	16	18	4	13	200
FG % 1st Half: 1	5-35 42.9% 2ni	1 half: 11	-29 37.9	0% Gar	ne: 2	6.64	40	6%						Deadball
			-8 12.5		ne:			1.0%						ebounds
FT % 1st Half:	4-5 80.0% 2nd	1 half: 11	-13 84.6	5% Gar	ne: 1	5-18	83	.3%						2
Officials: Bruce Mor	ris Tom Danahor	Annel Ch	nton											
Technical fouls: Wa														
Attendance: 606		y === 7 m												
	1st	2nd 3rd	1 4th	Total					0					
Score by periods	1st 10	2nd 3rd		60		Point	re i	In Paint	01 T/		2nd hance		ist tak	Bench
Wake Forest #21/20 Miami	10	19 15		60 71		WF		34	18	3	15	1	1	13
#21/20 Miami	10	21 10	0 18	/1		UM		38	23	3	22		\$	8
Last FG - WF 4th-01:0	12. UM 4th-01:17							S	ore ti	ed - '	3 time	s.		
Largest lead - WF by 2	2 1st-07:25. UM by 3	11 2nd-06:	06.						ad ch					
WF led for 00:53. UM	led for 34:58. Game	was tied	for 04:09.											
											_			

@CANESWBB | HURRICANESPORTS.COM

#21/20 Miami vs North Car 01/17/16 12:30 PM at Car	olina		Hill, NC	103		
#21/20 Miami 76 • 17-2, 5			,,			
	Total 3-Ptr		Rebounds			
## Player	FG-FGA FG-FGA	FT-FTA		PF TP	A TO BIK	Stil Min
20 Keyona Hayes f	3-6 1-2	0-0	3 4 7	4 7	1 1 0	1 16
21 Emese Hof f	5-5 0-0	0-0	1 3 4	3 10	2 1 1	1 20
03 Jessica Thomas g	5-17 3-10	0-0	0 5 5	0 13	4 4 0	0 34
10 Michelle Woods g	1-2 0-0	0-0	0 1 1	3 2	2 0 0	0 15
23 Adrienne Motley g	6-18 1-6	7-8	1 1 2	2 20	3 1 0	2 30
00 Keyanna Harris	2-5 1-2	0-0	2 0 2	1 5	0 0 0	1 15
01 Laura Cornelius	5-10 3-8	0-0	1 7 8	1 13	7 2 0	1 34
22 Zada Williams	0-2 0-0	0-0	1 0 1	1 0	0 0 0	1 5
25 Khaila Prather	1-5 0-0	0-0	4 3 7	1 2	1 0 0	0 21
30 Erykah Davenport	2-2 0-0	0-0	3 2 5	3 4	1 2 0	0 10
Team			1 0 1			
Totals	30-72 9-28	7-8	17 26 43	19 76	21 11 1	7 200
3FG % 1st Half: 6-14 42.9% 2nd FT % 1st Half: 5-6 83.3% 2nd	I half: 15-37 40. I half: 3-14 21. I half: 2-2 10	1% Gan		7% 1% 7.5%		Deadball Rebound 0
North Carolina 61 • 12-8, 2	Total 3-Ptr		Rebounds			
## Player	FG-FGA FG-FGA	FT-FTA	Off Def Tot	PF TP	A TO Blk	Stl Min
30 Hillary Summers f	7-16 0-0	3-4	5 6 11	3 17	2 3 1	1 39
os Stephanie Watts g	6-15 2-8	5-8	4 5 9	3 19	4 3 0	1 40
10 Jamie Cherry g	4-11 1-4	0-2	0 1 1	4 9	3 5 0	0 37
22 N'Dea Bryant g	4-8 0-0	4-4	2 8 10	0 12	2 0 2	2 35
24 Destinee Walker g	2-8 0-5	0-0	1 1 2	4 4	1 4 0	0 30
31 Erika Johnson	0-3 0-0	0-0	0 0 0	1 0	3 0 0	0 19
Team	23-61 3-17	12-18	2 2 4	15 61	15 15 3	4 200
FG % 1st Half: 12-32 37.5% 2nd 3FG % 1st Half: 2-10 20.0% 2nd	25*01 5*17 half: 11-29 37. half: 1-7 14. half: 3-6 50.	9% Gan 3% Gan	ne: 23-61 37 ne: 3-17 17 ne: 12-18 66	.7% .6%	13 13 3	Deadball Rebounds 4,3
Officials: Carla Fountain, Jules Gallen, Technical fouls: #21/20 Miami-None. Attendance: 2761 Time of Game: 1:43						
Score by periods 1st	2nd 3rd 4th	Total		In O		
#21/20 Miami 21	20 18 17	76	Points	Paint T/ 30 1	O Chance Bro	
North Carolina 18	17 15 11	61	NC	28 4		
Last FG - UM 4th-00:35, NC 4th-01:08. Largest lead - UM by 19 4th-02:48, NC by UM led for 35:48. NC led for 01:37. Game					ied - 4 times. hanged - 4 times	

	cial Basketball Box /13 Florida State v				als Fi	nals	Stati	istic	s					
	24/16 1:00 p.m. at				r Cora	l Ga	bles	, Fla	a.					
+1/	1/13 Florida State (16-4 6	1 400										
	/ 15 Horida State (Total	3-Ptr		Rot	ound	le le						
	Plaver				FT-FTA				PF	тр	ΑT	'n F	યા દુ	ti Min
	Adut Bulgak		3-5	1-2	3-4	2	3	5	4	10	2	2	0	1 19
	Emiah Bingley		0-3	0-0	1-2	õ	Ő	ő	5	1	1	1		2 28
0	Leticia Romero		6-10	1-1	6-6	2	3	5	3	19	6	6	0	3 36
2	Brittany Brown	*	3-7	2-3	0-2	1	3	4	2	8	4	2		2 38
	Ivey Slaughter	*	3-7	0-1	4-4	1	4	5	2	10	1	3		4 35
	Maria Conde		0-0	0-0	0-0	0	0	0	0	0	0	1		0 1
	Shakayla Thomas		6-14	0-0	3-4	2	6	8	3	15	0	1		1 31
	Kai James		3-5	0-0	0-0	1	0	1	4	6	0	1	0	0 12
	Team		24.54	4-7	17.00	0	4	4	22	60		-	1 1	2 200
	Totals		24-51	4-/	17-22	19	23	32	23	69	14 1	7	1 1	3 200
FT	% 1st Half: 1-1 100. % 1st Half: 8-10 80.0 5/16 Miami 58 • 17	6 2ni	i half: 3 i half: 9			ne: 1		57.: 77.:						Rebounds 1
)/10 Main 30 • 1/	-3, 3	Total	3-Ptr		Rot	IOUIDO	le le						
	Plaver				FT-FTA				PF	тр	ΑT	'O F	lik S	tl Min
	Jessica Thomas		3-9	1-4	2-4	0	3	3	1	9	1	1		0 35
0	Michelle Woods		1-3	0-2	0-0	2	3	5	1	2	1	3	0	0 25
0	Keyona Hayes		7-11	0-0	4-5	0	7	7	3	18	2	2	0	3 33
1	Emese Hof	*	1-6	0-0	4-8	2	2	4	4	6	0	2		1 20
	Adrienne Motley		7-15	3-5	3-4	3	0	3	3	20		3		1 35
	Keyanna Harris		0-0	0-0	1-2	0	0	0	1	1		1		0 5
	Laura Cornelius		0-4	0-3	0-0	1	1	2	3	0	1	4		1 25
	Khaila Prather Ervkah Davenport		0-1	0-0	0-0	2	0	2	2	0	2	2		0 14
	Team		1*2	0.0	0.0	2	6	9	2	4	2	2	U	1 0
	Totals		20-51	4-14	14-23				20	58	11 2		1	7 200
FG	% 1st Half: 11-25 44.0 % 1st Half: 3-7 42.9 % 1st Half: 6-9 66.7	6 2ni 6 2ni	i half: 9 i half: 1 i half: 8	-7 14. 14 57.1	3% Gar	ne: 2 ne: 4 ne: 1	-14	28.6	5%					Deadball Rebounds 4
ech: tter	als: Denise Brooks, Bob E hical fouls: #14/13 Florida dance: 2313 am record for student atte	State	None. #1		mi-None.									
icor	e by periods	1st	2nd 3rd	4th	Total				In	Off	2	nd	Fast	
	13 Florida State	17	14 18		69		Points		Paint	T/0	Cha	ance	Break	
	16 Miami	12	19 12		58		FS		26 28	21		4	4	21
#14/	13 Florida State	17 12	14 18	20	69		FS		Paint 26 28	T/O 21 17	Cha	ance 4 7	Break 4 6	21

	/28/16 7:00 PM at Ca 7/17 Miami 57 • 18-:														
	//1/ Main 5/ • 10	5, 0	Total	3-Ptr		Ret	houn	ds							
	Player		EG-EG/	FG-FGA	FT-FTA	Off	Def	Tot	PF	TP	А	то	Blk	Stil	Min
20	Kevona Haves	f	3-10	1-2	0-0	3	4	7	0	7	1	3	1	1	25
21	Emese Hof	c	0-2	0-0	0-0	0	2	2	1	Ó	1	2	0	0	15
03	lessica Thomas	9	4-13	2-7	4-4	Ő	7	7	2	14	4	4	õ	ŏ	36
10	Michelle Woods	9	0-2	0-1	0-0	1	6	7	4	0	2	1	Ō	Ō	18
23	Adrienne Motley	9	6-14	1-5	4-4	2	4	6	1	17	1	1	0	2	37
00	Kevanna Harris		1-1	0-0	1-1	0	0	Ō	2	3	0	Ō	1	0	6
01	Laura Cornelius		1-7	1-3	0-0	1	1	2	2	3	2	2	0	1	24
22	Zada Williams		0-0	0-0	0-0	0	0	0	0	0	0	0	0	0	2
25	Khaila Prather		2-2	0-0	0-0	0	2	2	1	4	0	1	0	0	14
30	Ervkah Davenport		4-7	0-0	1-3	1	6	7	1	9	0	3	1	1	23
	Team					2	2	4		_					
_	Totals		21-58	5-18	10-12	10	34	44	14	57	11	17	3	5	200
FT	9 1st Half: 5-11 45.5% 9 1st Half: 3-3 100.0 ginia Tech 45 • 14-6,	2nd 2nd	i half: i half: 5	-31 22.6 0-7 0.0 7-9 77.8 3.Ptr	0% Gar	ne: 1	0-12	27 83	.8%						
3FG FT	% 1st Half: 3-3 100.0	2nd 2nd	i half: i half: Total	0-7 0.0	1% Gar 3% Gar	ne: 1 ne: 1 Ret	5-18	27 83 ds	.8%	TP	A	то	Blk		ebour 2
3FG FT Vir	% 1st Half: 3-3 100.0 ginia Tech 45 ♦ 14-6, <u>Player</u> Hannah Young	2nc 2nc 2nc 7	Total	0-7 0.0 7-9 77.8 3-Ptr FG-FGA 1-6	FT-FTA	Ret Off	5-18 10-12 boun <u>Def</u>	27 83 ds <u>Tot</u> 9	.8% .3% PF 1	4	1	0	0	R Stl	ebour 2 <u>Mir</u> 30
3FG FT Vir 04 11	*% 1st Half: 3-3 100.0 ginia Tech 45 • 14-6, Player Hannah Young Regan Magarity	2nc 2nc 2nc f	Total FG-FG/ 1-9 4-8	0-7 0.0 7-9 77.8 3-Ptr FG-FGA 1-6 2-3	6 Gar Gar FT-FTA 1-2 1-2	Ret Off 4	5-18 10-12 boun <u>Def</u> 8 1	27 83 ds <u>Tot</u> 9 5	.8% .3% PF 1 2	4	1	0	0	R Stl 0 1	ebour 2 Mir 30 28
3FG FT Vir 04 11 40	% 1st Half: 3-3 100.0 ginia Tech 45 • 14-6, Player Hannah Young Regan Magarity Dominique Powell	2nd 2nd 2nd 7 2-5	Total FG-FG/ 1-9 4-8 2-7	0-7 0.0 7-9 77.8 3-Ptr FG-FGA 1-6 2-3 0-0	6 Gar 6 Gar 7-FT-FTA 1-2 1-2 1-2	Rel 0ff 1 4 2	5-18 10-12 boun <u>Def</u> 8 1 5	27 83 ds <u>Tot</u> 9 5 7	.8% .3% PF 1 2 2	4 11 5	1 0 3	0 5 2	001	R Stl 0 1	Mir 30 28 28
3FG FT Vir 04 11 40 05	% 1st Half: 3-3 100.0 ginia Tech 45 • 14-6, Player Hannah Young Regan Magarity Dominique Powell Vanessa Panousis	2nd 2nd 7 2nd 7 2-5	half: half: Total FG-FG/ 1-9 4-8 2-7 2-12	0-7 0.0 7-9 77.8 FG-FGA 1-6 2-3 0-0 1-6	6 Gar Gar FT-FTA 1-2 1-2 1-2 3-3	Ret 0ff 1 4 2 0	5-18 10-12 boun <u>Def</u> 8 1 5 4	27 83 ds Tot 9 5 7 4	.8% .3% PF 1 2 2 5	4 11 5 8	1 0 3 0	0 5 2 3	0 0 1	R Stl 0 1 1 0	Mir 30 28 28 31
3FG FT 04 11 40 05 12	% 1st Half: 3-3 100.0 ginia Tech 45 • 14-6, Player Hannah Young Regan Magarity Dominique Powell Vanessa Panousis Chanette Hicks	2nd 2nd 2nd 7 2-5	half: half: Total FG-FG/ 1-9 4-8 2-7 2-12 2-3	0-7 0.0 7-9 77.8 3-Ptr FG-FGA 1-6 2-3 0-0 1-6 0-0	6 Gar 6 Gar 7 Gar 7 Gar 1 - 2 1 - 2 1 - 2 3 - 3 1 - 2	Ret 0ff 1 4 2 0	5-18 10-12 boun <u>Def</u> 8 1 5 4 2	27 83 ds Tot 9 5 7 4 2	.8% .3% PF 1 2 5 4	4 11 5 8 5	1 0 3 0 3	0 5 2 3 2	0 0 1 0 2	R Sti 0 1 1 0 3	Mir 30 28 28 31 32
3FG FT Vir 04 11 40 05 12 02	% 1st Half: 3-3 100.0 ginia Tech 45 • 14-6, Player Hannah Young Regan Magarity Dominique Powell Vanessa Panousis Chanette Hicks Sidney Cook	2nd 2nd 7 2nd 7 2-5	Total FG-FG/ 1-9 4-8 2-7 2-12 2-3 4-10	0-7 0.0 7-9 77.8 3-Ptr FG-FGA 1-6 2-3 0-0 1-6 0-0 0-3	6ar 6ar 6ar 1-2 1-2 1-2 1-2 3-3 1-2 0-0	Ret Off 1 4 2 0 1	5-18 10-12 boun <u>Def</u> 8 1 5 4 2 3	27 83 ds Tot 9 5 7 4 2 4	.8% .3% PF 1 2 2 5 4 1	4 11 5 8 5 8	1 0 3 0 3 0	0 5 2 3 2 0	0 1 0 2 1	R Stl 0 1 1 0 3 1	Mir 30 28 31 32 22
3FG FT 04 11 40 05 12 02 22	% 1st Half: 3-3 100.0 ginia Tech 45 • 14-6, Player Hannah Young Regan Magarity Dominique Powell Vanessa Panousis Chanette Hicks Sidney Cook Alana Gilmer	2nd 2nd 7 2nd 7 2-5	Total FG-FG/ 1-9 4-8 2-7 2-12 2-3 4-10 0-1	0-7 0.0 7-9 77.8 3-Ptr FG-FGA 1-6 2-3 0-0 1-6 0-0 0-3 0-0	6 Gar 6 Gar 7 Gar	Ret 0ff 1 4 2 0 0 1 0	5-18 10-12 boun Def 8 1 5 4 2 3 0	27 83 ds Tot 9 5 7 4 2 4 0	.8% .3% PF 1 2 5 4 1 0	4 11 5 8 5 8 0	1 0 3 0 3 0 0 0	0 5 2 3 2 0 0	0 0 1 2 1 0	R Stl 0 1 1 0 3 1 0	Min 30 28 31 32 22 1
3FG FT 04 11 40 05 12 02 22 23	% 1st Half: 3-3 100.0 ginia Tech 45 • 14-6, Player Hannah Young Regan Magarity Dominique Powell Vanessa Panousis Chanette Hicks Sidney Cook Alana Gilmer Rachel Camp	2nd 2nd 7 2nd 7 2-5	Total FG-FG/ 1-9 4-8 2-7 2-12 2-3 4-10 0-1 1-3	0-7 0.0 7-9 77.8 3-Ptr FG-FGA 1-6 2-3 0-0 1-6 0-0 0-3 0-0 0-1	FT-FTA 1-2 1-2 1-2 1-2 1-2 0-0 0-0 2-4	Ret 0ff 1 4 2 0 0 1 0 1 0 0	5-18 10-12 boun <u>Def</u> 8 1 5 4 2 3 0 1	27 83 ds <u>Tot</u> 9 5 7 4 2 4 0 1	.8% .3% PF 1 2 2 5 4 1 0 2	4 11 5 8 5 8 0 4	1 0 3 0 3 0 0 0 0	0 5 2 3 2 0 0 1	0 0 1 2 1 0 0 0	R Sti 0 1 1 0 3 1 0 0 0	Mir 30 28 31 32 22 13 13
3FG FT 04 11 40 05 12 02 22	% ist Half: 3-3 100.0 ginia Tech 45 • 14-6, Player Hannah Young Regan Magarity Dominique Powell Vanessa Panousis Chanette Hicks Sidney Cook Alana Gilmer Rachel Camp Samantha Hill	2nd 2nd 7 2nd 7 2-5	Total FG-FG/ 1-9 4-8 2-7 2-12 2-3 4-10 0-1	0-7 0.0 7-9 77.8 3-Ptr FG-FGA 1-6 2-3 0-0 1-6 0-0 0-3 0-0	6 Gar 6 Gar 7 Gar	Ret Off 1 4 2 0 0 1 0 0 0 0 0	5-18 10-12 boun <u>Def</u> 8 1 5 4 2 3 0 1 0	27 83 ds Tot 9 5 7 4 2 4 0 1 0	.8% .3% PF 1 2 5 4 1 0	4 11 5 8 5 8 0	1 0 3 0 3 0 0 0	0 5 2 3 2 0 0 1	0 0 1 2 1 0	R Stl 0 1 1 0 3 1 0	Mir 30 28 31 32 22 13 13
3FG FT 04 11 40 05 12 02 22 23	% 1st Half: 3-3 100.0 ginia Tech 45 • 14-6, Player Hannah Young Regan Magarity Dominique Powell Vanessa Panousis Chanette Hicks Sidney Cook Alana Gilmer Rachel Camp	2nd 2nd 7 2nd 7 2-5	Total FG-FG/ 1-9 4-8 2-7 2-12 2-3 4-10 0-1 1-3	0-7 0.0 7-9 77.8 3-Ptr FG-FGA 1-6 2-3 0-0 1-6 0-0 1-6 0-0 0-3 0-0 0-1	FT-FTA 1-2 1-2 1-2 1-2 1-2 0-0 0-0 2-4	Ret 0ff 1 4 2 0 0 1 0 1 0 0	5-18 10-12 boun <u>Def</u> 8 1 5 4 2 3 0 1	27 83 ds <u>Tot</u> 9 5 7 4 2 4 0 1	.8% .3% PF 1 2 2 5 4 1 0 2 3	4 11 5 8 5 8 0 4	1 0 3 0 3 0 0 0 0	0 5 2 3 2 0 0 1	0 0 1 2 1 0 0 0	R Sti 0 1 1 0 3 1 0 0 0	Mir 30 28 32 32 32 15
3FG FT Vir 04 11 40 05 12 02 22 3FG 3FG FT Offic Tech	*% ist Heir: 3-3 100.0 ginia Tech 45 • 14-6, Plaver Hannah Young Regan Magarity Dominique Powell Vanessa Panousis Sidney Cook Sidney Cook Alana Gilmer Rachel Camp Samantha Hill Team Totals *1.0 *% Lat Heif: 9-2.0 31.0% *% Lat Heif: 9-2.0 32.5% Lake: Somothy Nextly, Westly, Wes	2nc 2nc 7 9 9 2nc 2nc 2nc 2nc 2nc 2nc	half: half: Total FG-FG/ 1-9 4-8 2-7 2-12 2-3 4-10 0-1 1-3 0-4 16-57 half: half: half:	0-7 0.0 7-9 77.8 3-Ptr FG-FGA 1-6 2-3 0-0 1-6 0-0 0-3 0-0 0-1 0-2 4-21 18.2 5-9 66.3 e Jones	N% Gar FT-FTA 1-2 1-2 1-2 1-2 1-2 1-2 0-0 0-0 0-0 2-4 0-2 9-17 N% Gar N% Gar 0% Gar	Ret Off 1 4 2 0 0 1 0 0 0 0 0 0	5-18 boun <u>Def</u> 8 1 5 4 2 3 0 1 0 3 27 16-57 4-21	27 83 ds Tot 9 5 7 4 2 4 0 1 0 3 5 28 19	.8% .3% PF 1 2 2 5 4 1 0 2 3	4 11 5 8 5 8 0 4 0	1 0 3 0 0 0 0 0 0	0 5 2 3 2 0 0 1 1 0 1	0 0 1 0 2 1 0 0 2	R Stl 0 1 1 0 3 1 0 0 1 7	2 Mir 30 28 31 32 22 1 1 32 22 1 1 32 22 1 5
3FG FT Vir 40 05 12 02 22 23 25 FG 3FG FT Offic Teche	*% ist Hit: 3-3 100.0 gina Tech 45 14-64 9 Hannah Young Regan Nagarity Dominique Powell Hannah Youngs Rechel Camp Samantha Hill Zindey Cook Rachel Camp Samantha Hill Team Totals 20 20,% *% ist Hati: 20 20,% % ist Hati: 20 20,% *% ist Hati: 20 20,% % ist Hati: 20 20,% manch data: ist 12,9% 21,1% Manch data: ist 21,77 Manch data: i	2nc 2nc 7 9 9 2nc 2nc 2nc 2nc 2nc 2nc	half: half: Total FG-FG/ 1-9 4-8 2-7 2-12 2-3 4-10 0-1 1-3 0-4 16-57 half: half: half:	0-7 0.0 7-9 77.8 3-Ptr FG-FGA 1-6 2-3 0-0 1-6 2-3 0-0 1-6 0-0 0-1 0-2 4-21 182, 5-9 66.3 e Jones Fech-None	N% Gar FT-FTA 1-2 1-2 1-2 1-2 1-2 1-2 0-0 0-0 0-0 2-4 0-2 9-17 N% Gar N% Gar 0% Gar	Ret Off 1 4 2 0 0 0 1 0 0 0 0 0 0 0 0 0 0 0 0 0 0 0	5-18 boun <u>Def</u> 8 1 5 4 2 3 0 1 0 3 27 16-57 4-21	27 83 ds Tot 9 5 7 4 2 4 0 1 0 3 5 28 19	.8% .3% PF 1 2 2 5 4 1 0 2 3 20 .1% .0%	4 11 5 8 5 8 0 4 0	1 0 3 0 0 0 0 0 7	0 5 2 3 2 0 0 1 1 0 1	0 0 1 0 2 1 0 0 2	R Stl 0 1 1 0 3 1 0 0 1 7 7	2 Mir 30 28 31 32 22 11 32 22 11 32 20 20 0 0 0 0000
3FG FT Vir 98 04 11 40 05 12 22 23 25 FG 3FG 3FG 7FC 7Ech Atter 8co	*% ist Hit: 3-3 100.0 ginal Tech 45 • 14-6, Payer Hannah Young Regan Magarity Dominicuse Powell Vanessa Panousis Sidney Cock Sidney Cock Sidney Cock Sidney Cock Sidney Cock Sidney Cock Year Totals *0.9 1.00, % *1.8 *20 3.75% side: Xeap Vasity Weight 23.75% side: Xeap Vasity Keight Xeap side: Xeap Vasity Keight Xeap	2nc 2nc 2nc 7 7 7 7 7 9 9 9 2nc 2nc 2nc 2nc 2nc 2nc 2nc	half: half: Total FG-FG/ 1-9 4-8 2-7 2-3 4-10 0-1 1-3 0-4 16-57 half: half: half: i, Rachel Virginia	0-7 0.0 7-9 77.8 3-Ptr FG-FGA 1-6 2-3 0-0 1-6 0-0 1-6 0-0 0-1 0-2 4-21 -28 25.0 -11 18.5 5-9 66.3 e Jones Fech-None	FT-FTA 1-2 1-2 1-2 1-2 3-3 1-2 3-3 1-2 3-3 1-2 3-3 0-0 2-4 0-2 9-17 1% Gar 9% Gar	Ret Off 1 4 2 0 0 0 1 0 0 0 0 0 0 0 0 0 0 0 0 0 0 0	5-18 boun <u>Def</u> 8 1 5 4 2 3 0 1 0 3 27 16-57 4-21	27 83 ds Tot 9 5 7 4 2 4 0 1 0 3 35 28 19 52	.8% .3% PF 1 2 2 5 4 1 0 2 3 20 .0% .9%	4 11 5 8 5 8 0 4 0 4 0 45	1 0 3 0 0 0 0 0 0 7	0 5 2 3 2 0 0 1 1 14	0 0 1 0 2 1 0 0 2 6	R Stl 0 1 1 0 3 1 0 0 1 1 7 1 R st tak	2 Mir 30 28 31 32 22 11 32 22 11 32 20 20 0 0 0 0000

Official Basketball Box S Syracuse vs #16/17 Mia		e Gai	me Tota	als Fi	inal s	Stati	sti	cs					
02/01/16 7:02 p.m. at I		United	Cente	r Cora	nl Ga	bles,	F	la.					
Syracuse 57 • 16-6, 6-3	AC	с											
		Total	3-Ptr		Reb	ound	s						
## Plaver		FG-FGA	FG-FGA	FT-FTA	Off	Def T	ot	PF	TP	A	то в	Blk :	Stil Min
10 Isabella Slim	f	1-2	1-2	0-0	0	4	4	0	3	0	0	0	1 17
50 Briana Day	c	3-6	0-0	0-0	3	4	7	5	6	0	1	1	2 22
01 Alexis Peterson	9	5-15	0-2	6-8	Ō	3	3	3	16	3	5	0	4 32
13 Brianna Butler	9	3-19	3-14	0-0	0	4	4	2	9	2	3	0	1 33
20 Brittney Sykes	9	3-9	0-4	2-4	2	3	5	1	8	0	2	0	3 32
03 Julia Chandler		0-2	0-1	0-0	0		0	0	0	0	0	0	0 5
04 Maggie Morrison		0-2	0-1	0-0	0		0	0	0	0	0	0	0 6
11 Cornelia Fondren		3-10	0-0	4-4	4	3	7	1	10	3	2	0	1 26
22 Taylor Ford		0-3	0-3	0-0	0	2	2	1	0	0	1	0	1 14
ss Bria Day		2-2	0-0	1-2	3		5	0	5	0	0	0	0 13
Team					6	1	7			_	1		
Totals		20-70	4-27	13-18	18	26 4	14	13	57	8	15	1	13 200
3FG % 1st Half: 3-15 20.0% FT % 1st Half: 5-6 83.3%	2nd	i half: 8-	-12 8.3 -12 66.7		ne: 4 ne: 1	4-27 3-18		.8% .2%					Rebounds 2
#16/17 Miami 51 • 18-	4, 6												
		Total	3-Ptr			ound			mal				
🕫 Player			FG-FGA						TP		TO E		Stl Min
Keyona Hayes Emese Hof	f	2-8	0-1	0-0	0	2	2	2	4	2	5	0	0 24
21 Emese Hof 13 Jessica Thomas	c	2-7	1-5	0-0		5	5	4	5	2	4	1	2 34
Michelle Woods	9	3-7	0-4	2-2	1		6	1	8	1	5	0	0 33
23 Adrienne Motlev	9	6-15	2-7	2-2	1		4	4	16	4	3	0	0 36
00 Kevanna Harris	9	1-3	0-0	0-0	2	1	3	0	2	0	0	0	1 12
a Laura Cornelius		2-3	2-3	2-2	1	1	2	2	8	2	3	0	0 18
25 Khaila Prather		0-0	0-0	0-0	Ô	1	1	1	Ő	õ	Ő	Ő	0 3
30 Erykah Davenport		1-1	0-0	0-0	0		8	1	2	ő	3	1	0 22
Team					1	4	5		-		1		
Totals		19-52	5-20	8-10	8	35 4	13	17	51	11	26	2	3 200
FG % 1st Half: 11-26 42.3% 3FG % 1st Half: 2-10 20.0% FT % 1st Half: 0-0 0.0% Officials: Bruce Morris, Karen Pre echnical fouls: Syracuse-None.	2nd 2nd ato,	I half: 3- I half: 8- Kevin Peti	hel	0% Gar	ne: 1 ne: 1 ne: 1	5-20	25	.5% .0% .0%					Deadball Rebounds 1
Attendance: 745													
		2nd 3rd		Total				In	Of		2nd	Fas	
	18	12 8	19	57		Points SU		Paint 26	T/0 15		ance 9	Brea 10	
#16/17 Miami	11	13 15	i 12	51		UM		26	8		8	8	15
Last FG - SU 4th-00:45, UM 4th-00:0 Largest lead - SU by 9 1st-02:35, UM SU led for 29:34. UM led for 06:17. 0	t by 5	1st-08:19 was tied f	l. for 03:41.							ed - 6 anged			

ayer	f c q g g g g t t t t t t t t t t t t t t t	Total FG-FGA 5-9 2-6 3-9 1-4 4-12 1-5 2-7 0-1 1-1 3-4 22-58 d half: 14 d half: 9 d half: 9 L-8 ACC Total FG-FGA	-9 33.3 -13 69.3 3-Ptr FG-FGA	1-1 2-4 8-9 2-2 3-4 0-0 0-0 0-0 0-0 2-2 18-22 2% Gar 2% Gar	Off 0 1 0 0 0 0 0 0 0 0 0 0 0 0 0	2 1 6 0 2 0 2 1 8 0 22 2-58 5-17 8-22 000000	Tot 2 2 6 0 0 2 0 2 0 2 0 2 0 2 0 2 2 9 7 7 322 37. 29. 81.	.9% .4% .8%	TP 11 6 14 5 13 2 6 0 2 8 6 7 67	1 0 3 1 1 1 1 1 0 0 1 9	TO 3 1 1 1 2 0 0 1 2 1 14 TO	0 0 0 1 0 0 2 1 5		Min 24 15 33 18 34 11 31 4 7 23 200 200 200 200 200 200 200 200 200
eyona Hayes mese Hof sesica Thomas lichelle Woods drienne Motley drienne Motley eyanna Harris ada Williams ada Williams ad	t 19.6% 2n 100.0 2n	FG-FGA 5-9 2-6 3-9 1-4 4-12 1-5 2-7 0-1 1-1 3-4 22-58 d half: 14 d half: 3 d half: 9 C-8 ACC Total	FG-FGA 0-0 0-4 1-2 2-5 0-2 2-4 0-0 0-0 0-0 5-17 1-31 45,2 3-9 1-36 9,2 3-Ptr FG-FGA	1-1 2-4 8-9 2-2 3-4 0-0 0-0 0-0 0-0 2-2 18-22 2% Gar 2% Gar	Off 0 1 0 0 0 0 0 0 0 0 0 0 0 0 0	Def 2 2 1 6 0 2 0 2 2 1 8 0 22 1 8 0 22 22 22-58 8-522 00000	Tot 2 2 6 0 0 2 0 2 0 2 0 2 0 2 0 2 2 9 7 7 322 37. 29. 81.	2 4 0 1 1 2 0 1 3 3 17 9% .4% .8%	11 6 14 5 13 2 6 0 2 8 8 67	1 0 3 1 1 1 1 1 0 0 1 9	3 1 1 2 0 0 1 2 2 1 14	0 0 0 1 0 0 2 1 5	2 2 1 4 1 2 2 0 0 2 16	24 15 33 18 34 11 31 4 7 23 200 200 200
eyona Hayes mese Hof sesica Thomas lichelle Woods drienne Motley drienne Motley eyanna Harris ada Williams ada Williams ad	t 19.6% 2n 100.0 2n	5-9 2-6 3-9 1-4 4-12 1-5 2-7 0-1 1-1 3-4 22-58 d half: 14 d half: 3 d half: 9 d half: 5 2-7 0-1 1-1 3-4	0-0 0-0 1-4 2-5 0-2 2-4 0-0 0-0 0-0 5-17 5-17 5-17 5-9 3-9 13 69,7 3-Ptr FG-FGA	1-1 2-4 8-9 2-2 3-4 0-0 0-0 0-0 0-0 2-2 18-22 2% Gar 2% Gar	0 1 0 0 0 0 1 1 7 10 me: 2 me: 1 ne: 1	2 1 6 0 2 0 2 1 8 0 22 2-58 5-17 8-22 000000	2 6 0 2 0 2 9 7 32 37. 29. 81. 37.	2 4 0 1 1 2 0 1 3 3 17 9% .4% .8%	11 6 14 5 13 2 6 0 2 8 8 67	1 0 3 1 1 1 1 1 0 0 1 9	3 1 1 2 0 0 1 2 2 1 14	0 0 0 1 0 0 2 1 5	2 2 1 4 1 2 2 0 0 2 16	24 15 33 18 34 11 31 4 7 23 200 200 200
mese Hof ssica Thomas lichelle Woods drienne Motiey eyanna Harris aura Cornelius ada Williams haila Prather nykah Davenport aam botals 1 st Half: 8-27 2 1 st Half: 8-27 1 st	t 19.6% 2n 100.0 2n	2-6 3-9 1-4 4-12 1-5 2-7 0-1 1-1 3-4 22-58 d half: 14 d half: 3 d half: 5 2-7 0-1 1-5 2-7 1-5 2-7 1-5 2-7 1-5 1-5 1-5 1-5 1-5 1-5 1-5 1-5	0-0 0-4 1-2 2-5 0-2 2-4 0-0 0-0 0-0 0-0 5-17 i-31 45,2 -9 33,3 -13 69,2 -13 69,2 -13 Ftr FG-FGA	2-4 8-9 2-2 3-4 0-0 0-0 0-0 2-2 18-22 18-22 18-22 5% Gar 5% Gar	1 0 0 0 0 1 1 7 10 me: 2 me: 1	1 6 0 2 1 8 0 22 1 22 5 17 8 -22 5 -17 8 -22	2 6 0 2 2 9 7 32 37. 29. 81.	4 0 3 1 1 2 0 1 3 17 .9% .4% .8%	6 14 5 13 2 6 0 2 8 6 7 67	0 3 1 1 1 1 1 0 0 1 9	1 1 2 0 0 1 2 2 1 14	1 0 0 1 0 0 2 1 5	2 4 1 2 2 0 0 2 16	15 33 18 34 11 31 4 7 23 200 Deadball abounds 1
ssica Thomas lichelle Woods drienne Motley eyanna Harris uara Cornelius ada Williams haila Prather rykah Davenport eam bals 1 st Half: 9-37 2 1 st Half: 9-9 on College 62 4 ayer	9 9 9 19.6% 2n 100.0 2n	3-9 1-4 4-12 1-5 2-7 0-1 1-1 3-4 22-58 d half: 14 d half: 3 d half: 9 L-8 ACC Total FG-FGA	0-4 1-2 2-5 0-2 2-4 0-0 0-0 0-0 5-17 i-31 45.2 -13 69.2 -13 69.2 -17 FG-FGA	8-9 2-2 3-4 0-0 0-0 0-0 2-2 18-22 2% Gar 2% Gar 2% Gar	0 0 0 0 1 1 7 10 me: 2 me: 1	6 0 2 0 2 1 8 0 22 22 22-58 5-17 8-22	6 0 2 0 2 9 7 32 37. 29. 81.	0 3 1 1 2 0 1 3 17 .9% .4% .8%	14 5 13 2 6 0 2 8 67	3 1 1 1 1 1 0 0 1 1 9	1 1 2 0 0 1 2 2 1 1 14	0 0 0 1 0 0 2 1	1 4 1 2 2 0 0 2 16	33 18 34 11 31 4 7 23 200 200 200 200 200
ichelle Woods drienne Motley eyanna Harris aura Cornelius ada Williams haila Prather rykah Davenporl eam otals 1 st Half: 8-27 2 st Half: 2-8 2 st Half: 2-9 9 on College 62 d ayer	9 9 t 19.6% 2n 25.0% 2n 100.0 2n	1-4 4-12 1-5 2-7 0-1 1-1 3-4 22-58 d half: 14 d half: 3 d half: 9 L-8 ACC Total FG-FGA	1-2 2-5 0-2 2-4 0-0 0-0 5-17 i-31 45.2 3-9 33.3 -13 69.2 : 3-Ptr FG-FGA	2-2 3-4 0-0 0-0 2-2 18-22 2% Gar 2% Gar FT-FTA	0 0 0 0 1 1 7 10 me: 2 me: 1 Reb	0 2 0 2 1 8 0 22 2-58 5-17 8-22	0 2 0 2 9 7 32 37. 29. 81.	3 1 2 0 1 3 17 .9% .4% .8%	5 13 2 6 0 2 8 67	1 1 1 1 1 0 0 1 1 9	1 2 0 1 2 2 1 14	001100211	4 1 2 2 0 0 2 16	18 34 11 31 4 7 23 200 Deadball ebounds 1
drienne Motley eyanna Harris aura Cornelius ada Williams haila Prather rykah Davenport eam otals 1 st Half: 8-27 2 1 st Half: 9-9 on College 62 4 ayer	9 t 19.6% 2n 100.0 2n	4-12 1-5 2-7 0-1 1-1 3-4 22-58 d half: 14 d half: 3 d half: 9 L-8 ACC Total FG-FGA	2-5 0-2 2-4 0-0 0-0 0-0 5-17 i-31 45.2 3-9 33.3 -13 69.2 : 3-Ptr FG-FGA	3-4 0-0 0-0 0-0 2-2 18-22 2% Gar 2% Gar 2% Gar	0 0 0 1 1 7 10 ne: 2 ne: 1 ne: 1	0 2 0 2 1 8 0 22 2-58 5-17 8-22	0 2 0 2 9 7 32 37. 29. 81.	1 2 0 1 3 17 .9% .4% .8%	13 2 6 0 2 8 67	1 1 0 0 1	2 0 1 2 1 14	0 1 0 0 2 1 5	1 2 0 0 2 16	34 11 31 4 7 23 200 Deadball ebounds 1
eyanna Harris aura Cornelius ada Williams haila Prather rykah Davenport eam otals ist Half: 8-27 2 ist Half: 2-8 2 ist Half: 9-9 on College 62 e ayer	t 19.6% 2n 100.0 2n	1-5 2-7 0-1 1-1 3-4 22-58 d half: 14 d half: 3 d half: 9 L-8 ACC Total FG-FGA	0-2 2-4 0-0 0-0 5-17 -31 45,2 -33 33,3 -13 69,2 3-Ptr FG-FGA	0-0 0-0 0-0 2-2 18-22 2% Gar 2% Gar 2% Gar	0 0 1 1 7 10 me: 2 me: 1 me: 1	2 0 2 1 8 0 22 2-58 5-17 8-22	2 0 2 9 7 32 37. 29. 81.	1 2 0 1 3 17 .9% .4% .8%	2 6 0 2 8 67	1 1 0 1 9	0 0 1 2 2 1 14	1 0 2 1 5	2 2 0 2 16	11 31 4 7 23 200 Deadball abounds 1
aura Cornelius ada Williams haila Prather rykah Davenport eam otals ist Half: 8-27 2 ist Half: 8-27 2 ist Half: 9-9 on College 62 (ayer	19.6% 2n 15.0% 2n 100.0 2n	2-7 0-1 1-1 3-4 22-58 d half: 14 d half: 3 d half: 9 L-8 ACC Total FG-FGA	2-4 0-0 0-0 5-17 i-31 45.2 i-3 69.2 3-Ptr FG-FGA	0-0 0-0 2-2 18-22 18-22 18% Gar 1% Gar 5% Gar	0 0 1 1 7 10 me: 2 me: 1 me: 1	0 2 1 8 0 22 2-58 5-17 8-22	0 2 9 7 32 37. 29. 81.	2 0 1 3 17 .9% .4% .8%	6 0 2 8 67	1 0 1 9	0 1 2 1 14	0 2 1 5	2 0 2 16	31 4 7 23 200 2eadball ebounds 1
ada Williams haila Prather rykah Davenport eam otals sist Half: 8-27 2 sist Half: 2-8 2 sist Half: 9-9 on College 62 (ayer	19.6% 2n 15.0% 2n 100.0 2n	0-1 1-1 3-4 22-58 d half: 14 d half: 3 d half: 9 1-8 ACC Total FG-FGA	0-0 0-0 0-0 5-17 -31 45.2 3-9 33.3 -13 69.2 3-Ptr FG-FGA	0-0 0-0 2-2 18-22 % Gar % Gar % Gar	0 1 1 7 10 me: 2 me: 1 me: 1	2 1 8 0 22 2-58 5-17 8-22	2 9 7 32 37. 29. 81.	0 1 3 17 .9% .4% .8%	0 2 8 67	0 0 1 9	1 2 1 14	0 2 1 5	0 2 16	4 7 23 200 Deadball abounds 1
haila Prather rykah Davenport eam otals • 1st Half: 8-27 2 • 1st Half: 2-8 2 • 1st Half: 9-9 • on College 62 • ayer	19.6% 2n 15.0% 2n 100.0 2n	1-1 3-4 22-58 d half: 14 d half: 3 d half: 9 1-8 ACC Total FG-FGA	0-0 0-0 5-17 -31 45.2 3-9 33.3 -13 69.2 3-Ptr FG-FGA	0-0 2-2 18-22 % Gar % Gar	1 1 7 10 ne: 2 ne: 1 ne: 1	1 8 0 22 2-58 5-17 8-22	2 9 7 32 37. 29. 81.	1 3 17 .9% .4% .8%	2 8 67	9	2 2 1 14	2 1 5	0 2 16 8	7 23 200 Deadball ebounds 1
rykah Davenport eam otals ist Half: 8-27 2 ist Half: 2-8 2 ist Half: 9-9 on College 62 (aver	19.6% 2n 15.0% 2n 100.0 2n	3-4 22-58 d half: 14 d half: 3 d half: 9 L-8 ACC Total FG-FGA	0-0 5-17 -31 45.2 3-9 33.3 -13 69.2 3-Ptr FG-FGA	2-2 18-22 % Gar % Gar FT-FTA	1 7 10 ne: 2 ne: 1 ne: 1	8 0 22 2-58 5-17 8-22	9 7 32 37. 29. 81.	3 17 .9% .4% .8%	8	9	2 1 14	1	2 16 8	23 200 Deadball ebounds 1
eam otals 1st Half: 8-27 2 1st Half: 2-8 2 1st Half: 9-9 on College 62 ayer	19.6% 2n 15.0% 2n 100.0 2n	22-58 d half: 14 d half: 3 d half: 9 L-8 ACC Total FG-FGA	5-17 -31 45.2 -9 33.3 -13 69.2 3-Ptr FG-FGA	18-22 % Gar % Gar % Gar	7 10 ne: 2 ne: 1 ne: 1	0 22 2-58 5-17 8-22	7 32 37. 29. 81.	17 .9% .4% .8%	67	9	1 14	5	16 R	200 Deadball ebounds 1
otals 1st Half: 8-27 2 1st Half: 2-8 2 1st Half: 9-9 on College 62 aver	25.0% 2n 100.0 2n	d half: 14 d half: 3 d half: 9 1-8 ACC Total FG-FGA	-31 45.3 -9 33.3 -13 69.3 3-Ptr FG-FGA	9% Gar 9% Gar 9% Gar	10 ne: 2 ne: 1 ne: 1	22 2-58 5-17 8-22	32 37. 29. 81.	.9% .4% .8%		-	14	-	R	Deadball ebounds 1
a 1st Half: 8-27 2 1st Half: 2-8 2 1st Half: 2-8 2 1st Half: 9-9 on College 62 (25.0% 2n 100.0 2n	d half: 14 d half: 3 d half: 9 1-8 ACC Total FG-FGA	-31 45.3 -9 33.3 -13 69.3 3-Ptr FG-FGA	9% Gar 9% Gar 9% Gar	ne: 2 ne: 1 ne: 1 Reb	2-58 5-17 8-22	37. 29. 81.	.9% .4% .8%		-		-	R	Deadball ebounds 1
		FG-FGA	FG-FGA						mul		-		Stil	Min
								PF	TP					
lexa Coulombe ariella Fasoula	f	3-4	0-0	2-2	1	4	5	1	8 19	2	3	1	0	22 32
														32
														24
														34
	9													16
														15
														16
														20
														8
		0-2	0-0	1-2				2	-	0	0	0	-	0
otals		22=52	3-9	15-18				20	62	11	19	8	8	200
s: Maj Forsberg, Ma	10.0% 2n 75.0% 2n rk Hardcas	d half: 1 d half: 12 tle, Mark I	1-4 25.0 2-14 85.7 Resch	9% Gar 9% Gar	ne:	3-9	33.	3%						Deadball ebounds 2
	let	2nd 2rd	4 445	Total				In			2nd	5		
0 Miami	13			67			s	Paint	T/I	D C	hance	Bre	aak	Bench
College	21			62		UM		24			12			18
	cole Boudreau artina Mosetti Illy Hughes ephanie Jones a Awobajo Awoba	cole Boudreau e untina Mosetti e elly Hughes e elhanie Jones e a Awobajo i isky Edwards inilee Daley tite Quandt am tast Hait 12-55 tast Hait 12-52 tast Hait 2-52 tast Hait 2-52 tast Hait 2-54 tast Hait 2-40% tast Hait 3-4 tast Hait 13	colde Boudreau 9 3-5 artina Mosetti 9 1-4 lily Hughes 9 4-14 lily Hughes 9 4-14 lily Hughes 9 4-14 lily Hughes 9 4-14 lile Data 0-2 3-4 a Avobajo 3-4 1-14 inite Data 0-2 3-4 atis 1-2 5 Staff 22-52 144 15 Haff: 12-25 48.0% 2nd haff: 1 15 Haff: 12-25 50.0% 2nd haff: 1 15 Haff: 12-25 50.0% 2nd haff: 1 15 Haff: 12-25 50.0% 2nd haff: 1 15 Haff: 12-25 140.0% 2nd haff: 1 16 at 61.67 16.20 140 2nd haff: 1 17 Addition 13 14 27 Miann 13 14 12 Miann 13 14 27	cole Boudreau j 3-5 2-2 artina Mosetti j 1-4 0-0 uity Hugbes j 1-4 0-0 gamma Date 0-2 0-2 a Awobajo -3-4 0-0 inter Date 0-3 0-2 inter Date 0-1 0-0 inter Date 0-2 0-2 admotion 0-2 0-0 atals 2-5 3-9 table 0-10%/table 0-10 0-0 table 2-25 3-9 0-2 table 2-25 3-9 0-2 3-1 table 2-5 40%/table 2-1 2-1 table 2-5 40%/table 2-1 2-2 3-0 table 2-5 40%/table 2-1 2-2 3-0 table 2-5 40%/table 2-1 2-2 3-1 table 2-5 40%/table 2-1 2-4 2-1 <td>cold Boudrau 9 3-5 2-2 0-0 nitra Mosseti 1-44 0-0 0-0 0-0 nitra Mosseti 0-24 0-2 0-2 2-4 a Awobajo 3-4 0-0 0-0 0-2 a Awobajo 3-4 0-0 0-0 0-0 infec Datey 0-1 1-0 0-0 0-0 infec Datey 0-1 0-0 0-0 0-0 infec Datey 0-1 0-0 0-0 0-2 tel Statistics 2-252 3-9 15-11 12-3 tabis 2-25-22 3-9 15-11 2-20 More tabis 2-25-23 3-9 15-11 2-20 More tabis 2-25-24 3-9 15-11 2-20 More tabis 2-25-25 3-9 15-11 2-20 More tabis 2-25-24 3-9 15-11 2-20 More tabis 2-25-24 3-9 15-12 2-20 More <t< td=""><td>cold Boudrau j 3-5 2-2 0-0 0 with Model j 1-4 0-8 0-0 0-0 0 0 uith Model j 1-4 1-5 3-3 0 0 da Modbalo -0-2 2-4 0 0 0 0 0 da Awobalo -3-4 0-0 0-0 2 0 1-4 0 0 0 0 da Awobalo -3-4 0-0 0-0 2-2 0 0 1 0<td>cole Boudreau 3'-5 2-2 0-0 0 4 within Modelti 9 4-14 1-5 3-3 0 0 ally Hughes 9 4-14 1-5 3-3 0 0 1 a Avacbaio 3-4 0-0 0-0 2.24 0 1 a Avacbaio 3-4 0-0 0-0 2.2 0 1 a Avacbaio 3-4 0-0 0-0 2.2 0 1 a Avacbaio 3-4 0-0 0-0 2.2 0 1 a Macbaio 0-1 0-0 2.2 0 1 4 atim 0-2 0-0 1.2 0 1 4 tam 2-2 0-0 1.5 1.4 4 4 tam 2-2 0-0 1.4 4.5 4 4 tam 2-2 1.4 1.4 4.5 4 6 6 6 6<</td><td>Cole Boudrapu 0 55 2-2 0 0 0 1 1 Martina Mosetti 1 -4 0 0 0 1 1 My Hughes 0 1 1 5 3 0 6 1 1 A wobalo 0 1 1 5 3 0 6 1 1 A wobalo 3 4 0 0 0 2 3 1 Ide Awabalo 3-4 0 0 0 2 3 1 Ide Awabalo 3-4 0 0 0 2 3 1 Ide Awabalo 0 1 1 0 1 <td< td=""><td>$\begin{array}{cccccccccccccccccccccccccccccccccccc$</td><td>Cole Boudrau i 3-5 2-2 0-0 0 4 1 1 Tricha Mosetti i 1-4 0-5 2-2 0-0 0 4 1 1 1 Tricha Mosetti i 1-4 1-5 3-3 0 6 1 1 2 af Woholo -0-2 2-4 0-0 0-0 1 1 1 2 a Awoholo -3-4 0-0 0-0 0 1 1 2 1 Infec Dairy 0-1 0-0 2-2 0 1 1 2 3 5 infec Dairy 0-1 0-0 2-2 0 1 1 2 1 1 2 1 1 1 2 1 1 2 1 1 2 1 1 2 1 1 2 1 1 1 2 1 1 1 1 1 2<</td><td>$\begin{array}{cccccccccccccccccccccccccccccccccccc$</td><td>$\begin{array}{cccccccccccccccccccccccccccccccccccc$</td><td>$\begin{array}{cccccccccccccccccccccccccccccccccccc$</td><td>$\begin{array}{cccccccccccccccccccccccccccccccccccc$</td></td<></td></td></t<></td>	cold Boudrau 9 3-5 2-2 0-0 nitra Mosseti 1-44 0-0 0-0 0-0 nitra Mosseti 0-24 0-2 0-2 2-4 a Awobajo 3-4 0-0 0-0 0-2 a Awobajo 3-4 0-0 0-0 0-0 infec Datey 0-1 1-0 0-0 0-0 infec Datey 0-1 0-0 0-0 0-0 infec Datey 0-1 0-0 0-0 0-2 tel Statistics 2-252 3-9 15-11 12-3 tabis 2-25-22 3-9 15-11 2-20 More tabis 2-25-23 3-9 15-11 2-20 More tabis 2-25-24 3-9 15-11 2-20 More tabis 2-25-25 3-9 15-11 2-20 More tabis 2-25-24 3-9 15-11 2-20 More tabis 2-25-24 3-9 15-12 2-20 More <t< td=""><td>cold Boudrau j 3-5 2-2 0-0 0 with Model j 1-4 0-8 0-0 0-0 0 0 uith Model j 1-4 1-5 3-3 0 0 da Modbalo -0-2 2-4 0 0 0 0 0 da Awobalo -3-4 0-0 0-0 2 0 1-4 0 0 0 0 da Awobalo -3-4 0-0 0-0 2-2 0 0 1 0<td>cole Boudreau 3'-5 2-2 0-0 0 4 within Modelti 9 4-14 1-5 3-3 0 0 ally Hughes 9 4-14 1-5 3-3 0 0 1 a Avacbaio 3-4 0-0 0-0 2.24 0 1 a Avacbaio 3-4 0-0 0-0 2.2 0 1 a Avacbaio 3-4 0-0 0-0 2.2 0 1 a Avacbaio 3-4 0-0 0-0 2.2 0 1 a Macbaio 0-1 0-0 2.2 0 1 4 atim 0-2 0-0 1.2 0 1 4 tam 2-2 0-0 1.5 1.4 4 4 tam 2-2 0-0 1.4 4.5 4 4 tam 2-2 1.4 1.4 4.5 4 6 6 6 6<</td><td>Cole Boudrapu 0 55 2-2 0 0 0 1 1 Martina Mosetti 1 -4 0 0 0 1 1 My Hughes 0 1 1 5 3 0 6 1 1 A wobalo 0 1 1 5 3 0 6 1 1 A wobalo 3 4 0 0 0 2 3 1 Ide Awabalo 3-4 0 0 0 2 3 1 Ide Awabalo 3-4 0 0 0 2 3 1 Ide Awabalo 0 1 1 0 1 <td< td=""><td>$\begin{array}{cccccccccccccccccccccccccccccccccccc$</td><td>Cole Boudrau i 3-5 2-2 0-0 0 4 1 1 Tricha Mosetti i 1-4 0-5 2-2 0-0 0 4 1 1 1 Tricha Mosetti i 1-4 1-5 3-3 0 6 1 1 2 af Woholo -0-2 2-4 0-0 0-0 1 1 1 2 a Awoholo -3-4 0-0 0-0 0 1 1 2 1 Infec Dairy 0-1 0-0 2-2 0 1 1 2 3 5 infec Dairy 0-1 0-0 2-2 0 1 1 2 1 1 2 1 1 1 2 1 1 2 1 1 2 1 1 2 1 1 2 1 1 1 2 1 1 1 1 1 2<</td><td>$\begin{array}{cccccccccccccccccccccccccccccccccccc$</td><td>$\begin{array}{cccccccccccccccccccccccccccccccccccc$</td><td>$\begin{array}{cccccccccccccccccccccccccccccccccccc$</td><td>$\begin{array}{cccccccccccccccccccccccccccccccccccc$</td></td<></td></td></t<>	cold Boudrau j 3-5 2-2 0-0 0 with Model j 1-4 0-8 0-0 0-0 0 0 uith Model j 1-4 1-5 3-3 0 0 da Modbalo -0-2 2-4 0 0 0 0 0 da Awobalo -3-4 0-0 0-0 2 0 1-4 0 0 0 0 da Awobalo -3-4 0-0 0-0 2-2 0 0 1 0 <td>cole Boudreau 3'-5 2-2 0-0 0 4 within Modelti 9 4-14 1-5 3-3 0 0 ally Hughes 9 4-14 1-5 3-3 0 0 1 a Avacbaio 3-4 0-0 0-0 2.24 0 1 a Avacbaio 3-4 0-0 0-0 2.2 0 1 a Avacbaio 3-4 0-0 0-0 2.2 0 1 a Avacbaio 3-4 0-0 0-0 2.2 0 1 a Macbaio 0-1 0-0 2.2 0 1 4 atim 0-2 0-0 1.2 0 1 4 tam 2-2 0-0 1.5 1.4 4 4 tam 2-2 0-0 1.4 4.5 4 4 tam 2-2 1.4 1.4 4.5 4 6 6 6 6<</td> <td>Cole Boudrapu 0 55 2-2 0 0 0 1 1 Martina Mosetti 1 -4 0 0 0 1 1 My Hughes 0 1 1 5 3 0 6 1 1 A wobalo 0 1 1 5 3 0 6 1 1 A wobalo 3 4 0 0 0 2 3 1 Ide Awabalo 3-4 0 0 0 2 3 1 Ide Awabalo 3-4 0 0 0 2 3 1 Ide Awabalo 0 1 1 0 1 <td< td=""><td>$\begin{array}{cccccccccccccccccccccccccccccccccccc$</td><td>Cole Boudrau i 3-5 2-2 0-0 0 4 1 1 Tricha Mosetti i 1-4 0-5 2-2 0-0 0 4 1 1 1 Tricha Mosetti i 1-4 1-5 3-3 0 6 1 1 2 af Woholo -0-2 2-4 0-0 0-0 1 1 1 2 a Awoholo -3-4 0-0 0-0 0 1 1 2 1 Infec Dairy 0-1 0-0 2-2 0 1 1 2 3 5 infec Dairy 0-1 0-0 2-2 0 1 1 2 1 1 2 1 1 1 2 1 1 2 1 1 2 1 1 2 1 1 2 1 1 1 2 1 1 1 1 1 2<</td><td>$\begin{array}{cccccccccccccccccccccccccccccccccccc$</td><td>$\begin{array}{cccccccccccccccccccccccccccccccccccc$</td><td>$\begin{array}{cccccccccccccccccccccccccccccccccccc$</td><td>$\begin{array}{cccccccccccccccccccccccccccccccccccc$</td></td<></td>	cole Boudreau 3'-5 2-2 0-0 0 4 within Modelti 9 4-14 1-5 3-3 0 0 ally Hughes 9 4-14 1-5 3-3 0 0 1 a Avacbaio 3-4 0-0 0-0 2.24 0 1 a Avacbaio 3-4 0-0 0-0 2.2 0 1 a Avacbaio 3-4 0-0 0-0 2.2 0 1 a Avacbaio 3-4 0-0 0-0 2.2 0 1 a Macbaio 0-1 0-0 2.2 0 1 4 atim 0-2 0-0 1.2 0 1 4 tam 2-2 0-0 1.5 1.4 4 4 tam 2-2 0-0 1.4 4.5 4 4 tam 2-2 1.4 1.4 4.5 4 6 6 6 6<	Cole Boudrapu 0 55 2-2 0 0 0 1 1 Martina Mosetti 1 -4 0 0 0 1 1 My Hughes 0 1 1 5 3 0 6 1 1 A wobalo 0 1 1 5 3 0 6 1 1 A wobalo 3 4 0 0 0 2 3 1 Ide Awabalo 3-4 0 0 0 2 3 1 Ide Awabalo 3-4 0 0 0 2 3 1 Ide Awabalo 0 1 1 0 1 <td< td=""><td>$\begin{array}{cccccccccccccccccccccccccccccccccccc$</td><td>Cole Boudrau i 3-5 2-2 0-0 0 4 1 1 Tricha Mosetti i 1-4 0-5 2-2 0-0 0 4 1 1 1 Tricha Mosetti i 1-4 1-5 3-3 0 6 1 1 2 af Woholo -0-2 2-4 0-0 0-0 1 1 1 2 a Awoholo -3-4 0-0 0-0 0 1 1 2 1 Infec Dairy 0-1 0-0 2-2 0 1 1 2 3 5 infec Dairy 0-1 0-0 2-2 0 1 1 2 1 1 2 1 1 1 2 1 1 2 1 1 2 1 1 2 1 1 2 1 1 1 2 1 1 1 1 1 2<</td><td>$\begin{array}{cccccccccccccccccccccccccccccccccccc$</td><td>$\begin{array}{cccccccccccccccccccccccccccccccccccc$</td><td>$\begin{array}{cccccccccccccccccccccccccccccccccccc$</td><td>$\begin{array}{cccccccccccccccccccccccccccccccccccc$</td></td<>	$\begin{array}{cccccccccccccccccccccccccccccccccccc$	Cole Boudrau i 3-5 2-2 0-0 0 4 1 1 Tricha Mosetti i 1-4 0-5 2-2 0-0 0 4 1 1 1 Tricha Mosetti i 1-4 1-5 3-3 0 6 1 1 2 af Woholo -0-2 2-4 0-0 0-0 1 1 1 2 a Awoholo -3-4 0-0 0-0 0 1 1 2 1 Infec Dairy 0-1 0-0 2-2 0 1 1 2 3 5 infec Dairy 0-1 0-0 2-2 0 1 1 2 1 1 2 1 1 1 2 1 1 2 1 1 2 1 1 2 1 1 2 1 1 1 2 1 1 1 1 1 2<	$\begin{array}{cccccccccccccccccccccccccccccccccccc$	$\begin{array}{cccccccccccccccccccccccccccccccccccc$	$\begin{array}{cccccccccccccccccccccccccccccccccccc$	$ \begin{array}{cccccccccccccccccccccccccccccccccccc$

Duke 53 • 17-8, 6														
Duke 53 • 17-8, 6	-5 ACC	Tota	3-Ptr		Pol	houn	de							
## Player			ALEG-EGA	ET ETA		Def		PF	TP	•	то	PIL	SH	Min
22 Oderah Chidom		f 6-1		6-9	1	4	5	5	18	0	1	2	1	34
30 Amber Henson		c 3-10		2-2	2	3	5	3	9	2	2	3	2	31
03 Angela Salvador	oc.	g 1-8	0-3	1-2	1	4	5	2	3	2	1	0	- 1	28
15 Kyra Lambert		g 0-5	0-2	0-0	0	1	1	3	0	2	2	0	0	28
23 Rebecca Greenw		a 4-14		6-7	2	5	7	4	16	1	3	0	2	37
12 Mercedes Riggs		0-0	0-0	0-0	0	0	ó	1	0	Ô	0	ő	õ	1
13 Crystal Primm		3-9	0-0	1-2	2	3	5	3	7	0	õ	õ	2	26
14 Faith Suggs		0-2	0-2	0-2	1	4	5	1	0	0	2	0	0	5
34 Lynee Belton		0-0	0-0	0-0	1	1	2	1	Õ	Ō	1	õ	0	5
35 Erin Mathias		0-1	0-0	0-0	0	0	0	0	0	0	1	1	0	5
Team					5	1	6		_					
Totals		17-6	1 3-15	16-24	15	26	41	23	53	8	13	6	8	200
3FG % 1st Half: 0-9 FT % 1st Half: 3-8	37.5% 2		3-6 50. 13-16 81.	0% Gar	ne: 1 ne: ne: 1	3-15		.0%						
	37.5% 2	nd half: 8-3 AC Tota	3-6 50.1 13-16 81.3 C 3-Ptr	0% Gar 3% Gar	ne: 1 ne: 1 Rel	3-15 16-24	20 66 ds	.0%						eboun
FT % 1st Half: 3-8	37.5% 2	nd half: 8-3 AC Tota FG-FC	3-6 50.1 13-16 81.2 C 3-Ptr A FG-FGA	0% Gar 3% Gar FT-FTA	ne: ne: 1 Rel Off	3-15 16-24 boun Def	20 66 ds Tot	.0% .7% PF	TP		то		R Stl	eboun 3 Min
FT % 1st Half: 3-8 #16/20 Miami 61 ## Player 20 Keyona Hayes	37.5% 2 • 20-4,	nd half: 8-3 AC Tota FG-FC f 5-6	3-6 50.1 13-16 81.2 C 3-Ptr A FG-FGA 0-0	0% Gar 3% Gar FT-FTA 3-6	Rel Off	3-15 16-24 boun Def 3	20 66 ds Tot 7	.0% .7% PF 2	13	2	2	0	R Sti	Min 31
FT % 1st Half: 3-8 #16/20 Miami 61 ## Player 20 Keyona Hayes 30 Erykah Davenpo	37.5% 2 • 20-4,	nd half: 8-3 AC Tota FG-FC f 5-6 c 1-5	3-6 50.1 13-16 81.2 C 3-Ptr A FG-FGA 0-0 0-0	0% Gar 3% Gar FT-FTA 3-6 4-4	Rel Off 4 3	3-15 16-24 boun Def 3 12	20 66 ds Tot 7 15	.0% .7% PF 2 4	13 6	2	2 3	0	R Stl 2 0	Min 22
FT % 1st Half: 3-8 #16/20 Miami 61 ## Player 20 Keyona Hayes 30 Erykah Davenpo 03 Jessica Thomas	37.5% 2 • 20-4,	nd half: 8-3 AC Tota FG-FC f 5-6 c 1-5 g 4-10	3-6 50.1 13-16 81.2 C 3-Ptr A FG-FGA 0-0 0-0 1 4-7	0% Gar 3% Gar FT-FTA 3-6 4-4 1-2	Rel Off 4 3	3-15 16-24 boun <u>Def</u> 3 12 4	20 66 ds Tot 7 15 5	.0% .7% PF 2 4 2	13 6 13	2 1 4	2 3 0	0 1 0	R Stl 2 0 0	Min 31 22 38
FT % 1st Half: 3-8 #16/20 Miami 61 ## Player 20 Keyona Hayes 30 Erykah Davenpo 33 Jessica Thomas 10 Michelle Woods	37.5% 2 • 20-4, rt	nd half: 8-3 AC Tota FG-FC f 5-6 c 1-5 9 4-10 9 0-3	3-6 50.1 13-16 81.2 C A FG-FGA 0-0 0-0 1 4-7 0-2	0% Gar 3% Gar FT-FTA 3-6 4-4 1-2 0-0	Rel 0ff 4 3 1 0	3-15 16-24 boun Def 3 12 4 2	20 66 ds Tot 7 15 5 2	.0% .7% PF 2 4 2 4 2	13 6 13 0	2 1 4 1	2 3 0	0 1 0	R Stl 2 0 0 0	Min 31 22 38 15
rT % 1st Haif: 3-8 #16/20 Miami 61 ## Player 20 Keyona Hayes 20 Erykah Davenpo 23 Jossica Thomas 10 Michelle Woods 23 Adrienne Motley	37.5% 2 • 20-4, rt	nd half: 8-3 AC Tota FG-FC f 5-6 c 1-5 g 4-10 g 0-3 g 6-18	3-6 50.1 13-16 81.2 C A FG-FGA 0-0 0-0 1 4-7 0-2 3-9	6ar 6ar 6ar 7-FT-FTA 3-6 4-4 1-2 0-0 6-9	Rel 0ff 4 3 1 0	3-15 16-24 boun <u>Def</u> 3 12 4 2 0	20 66 ds Tot 7 15 5 2 1	.0% .7% PF 2 4 2 4 2 4 1	13 6 13 0 21	2 1 4 1 1	2 3 0 1 2	0 1 0 0	R Stl 0 0 2	Min 31 22 38 15 34
FT % 1st Haif: 3-8 #16/20 Miami 61 ## Player 20 Keyona Hayes 30 Erykäh Davenpo 3 Jessica Thomas 10 Michelle Woods 23 Adrienne Motley 0 Keyanna Harris 0 Keyanna Harris	37.5% 2 • 20-4, rt	nd half: 8-3 AC Tota FG-FC f 5-6 c 1-5 9 4-10 9 0-3 9 6-18 0-1	3-6 50.1 13-16 81.2 C 3-Ptr A FG-FGA 0-0 0-0 1 4-7 0-2 3-9 0-0	6ar 6ar 7% Gar 7-FT-FTA 3-6 4-4 1-2 0-0 6-9 0-0	Rel Off 4 3 1 0 1 0	3-15 16-24 boun Def 3 12 4 2 0 3	20 66 ds Tot 7 15 5 2 1 3	0% .7% PF 2 4 2 4 1 1	13 6 13 0 21 0	2 1 4 1 1 0	2 3 0 1 2 0	0 1 0 0 1	R Stl 2 0 0 0 2 0	Min 31 22 38 15 34 10
FT % 1st Half: 3-8 #16/20 Miami 61 ## Player 20 Keyona Hayes 30 Erykah Davenpo 30 Jessica Thomas 30 Michelle Woods 23 Adrienne Motley 00 Keyanna Harris 10 Laura Cornelius	37.5% 2 • 20-4, rt	nd half: 8-3 AC Tota FG-FC f 5-6 c 1-5 9 4-10 9 0-3 9 6-18 0-1 1-3	3-6 50.1 13-16 81.2 C 3-Ptr A FG-FGA 0-0 0-0 4-7 0-2 3-9 0-0 1-3	0% Gar 3% Gar FT-FTA 3-6 4-4 1-2 0-0 6-9 0-0 0-0 0-0	Rel 0ff 4 3 1 0 1 0	3-15 16-24 boun Def 3 12 4 2 0 3 4	20 66 Tot 7 15 5 2 1 3 5	0% .7% PF 2 4 2 4 1 1 0	13 6 13 0 21 0 3	2 1 4 1 1 0 3	2 3 0 1 2 0 4	0 1 0 1 1 0 0	R Stl 2 0 0 0 2 0 0	Min 31 22 38 15 34 10 23
FT % 1st Haff: 3-8 #16/20 Miami 61 # Player 20 Keyona Hayes 20 Erykah Davenpo 30 Jessica Thomas 10 Michelle Woods 23 Adrienne Motley 20 Keyanna Harris 21 Laura Cornelius 21 Ermese Hof	37.5% 2 • 20-4, rt	nd half: 8-3 AC Tota FG-FC f 5-6 c 1-5 g 4-10 g 0-3 g 6-18 0-1 1-3 1-5	3-6 50.1 13-16 81 C 3-Ptr A FG-FGA 0-0 0-0 1 4-7 0-2 1 3-9 0-0 1-3 0-0	6 Gar 3% Gar FT-FTA 3-6 4-4 1-2 0-0 6-9 0-0 0-0 1-6	Rel 0ff 4 3 1 0 1 1 0 1	3-15 16-24 boun Def 3 12 4 2 0 3 4 5	20 66 Tot 7 15 5 2 1 3 5 6	0% .7% PF 2 4 2 4 1 1 0 4	13 6 13 0 21 0 3 3	2 1 4 1 1 0 3 2	2 3 0 1 2 0 4 2	0 1 0 1 0 0 1 0 1	R Stl 2 0 0 0 2 0 0 0 0 0 0	Min 31 22 38 15 34 10 23 18
FT % 1st Haif: 3-8 #16/20 Miami 61 ## Player 20 Keyona Hayes 30 Erykah Davenpo 30 Erykah Davenpo 30 Erykah Davenpo 30 Erykah Davenpo 30 Erykah Davenpo 30 Erykah Davenpo 30 Erykah Correlius 31 Laura Correlius 31 Laura Correlius 32 Erhaila Prather	37.5% 2 • 20-4, rt	nd half: 8-3 AC Tota FG-FC f 5-6 c 1-5 9 4-10 9 0-3 9 6-18 0-1 1-3	3-6 50.1 13-16 81.2 C 3-Ptr A FG-FGA 0-0 0-0 4-7 0-2 3-9 0-0 1-3	0% Gar 3% Gar FT-FTA 3-6 4-4 1-2 0-0 6-9 0-0 0-0 0-0	Rel Off 4 3 1 0 1 1 0 1 1 0	3-15 16-24 boun Def 3 12 4 2 0 3 4 5 0	20 66 Tot 7 15 5 2 1 3 5 6 0	0% .7% PF 2 4 2 4 1 1 0	13 6 13 0 21 0 3	2 1 4 1 1 0 3	2 3 0 1 2 0 4 2 1	0 1 0 1 1 0 0	R Stl 2 0 0 0 2 0 0	Min 31 22 38 15 34 10
FT % 1st Haff: 3-8 #16/20 Miami 61 # Player 20 Keyona Hayes 20 Erykah Davenpo 30 Jessica Thomas 10 Michelle Woods 23 Adrienne Motley 20 Keyanna Harris 21 Laura Cornelius 21 Ermese Hof	37.5% 2 • 20-4, rt	nd half: 8-3 AC Tota FG-FC f 5-6 c 1-5 g 4-10 g 0-3 g 6-18 0-1 1-3 1-5	3-6 50.1 13-16 81.2 C 3-Ptr A FG-FGA 0-0 0-0 0-0 1 4-7 0-2 3-9 0-0 1-3 0-0 0-0 0-0	6 Gar 3% Gar FT-FTA 3-6 4-4 1-2 0-0 6-9 0-0 0-0 1-6	Rel 0ff 4 3 1 0 1 1 0 1	3-15 16-24 boun Def 3 12 4 2 0 3 4 5	20 66 Tot 7 15 5 2 1 3 5 6	0% .7% PF 2 4 2 4 1 1 0 4	13 6 13 0 21 0 3 3	2 1 4 1 1 0 3 2	2 3 0 1 2 0 4 2	0 1 0 1 0 0 1 0 1	R Stl 2 0 0 0 2 0 0 0 0 0 0	Mir 3 3 3 3 4 10 2 3 4 10 2 3 4 10 2 3 5 3 4 10 2 3 5 3 4 10 2 3 5 3 4 10 2 3 5 3 4 10 2 3 5 3 5 3 5 5 5 5 5 5 5 5 5 5 5 5 5 5
FT % ist hair: 3-8 #16/20 Miami 61 #2 Player Dec Keyona Hayes Dissica Thomas Dissica Thomas Diss	37.5% 2 • 20-4, art 34.8% 2 50.0% 2 50.0% 2 yyan Brune	nd half: 8-3 AC Tota FG-FC f 5-6 c 1-5 9 4-1(0-1 1-3 1-5 1-2 19-5 1-2 19-5 nd half: nd half: tte, Dary	3-6 50.1 13-16 81.2 C 3-Ptr A FG-FGA 0-0 0-0 0-0 1-3 0-0 1-3 0-0 1-3 0-0 1-3 8-21 11-30 36.3 3-11 27.9 9-15 60.0 Humphrey	Sara Gar FT-FTA 3-6 3-6 4-4 1-2 0-0 6-9 0-0 1-6 0-0 15-27 7% Gar 3% Gar 3% Gar	Rel Off 4 3 1 0 1 1 0 1 3	3-15 16-24 boun Def 3 12 4 2 0 3 4 5 0 1 3 4 5 0 1 3 4 5 0 1 3 4 5 0 1 3 4 5 0 1 3 4 5 0 1 5 1 1 1 1 1 1 1 1 1 1 1 1 1	20 66 ds Tot 7 15 5 2 1 3 5 6 0 4 48 35 38	0% 7% PF 2 4 2 4 1 1 0 4 2 2 0 8% 1%	13 6 13 0 21 0 3 3 2	2 1 1 1 0 3 2 0	2 3 0 1 2 0 4 2 1 2	0 1 0 1 0 0 1 1 1	R Stl 2 0 0 0 2 0 0 0 1 5	Min 31 22 38 15 34 10 23 8 9 200 200
Fri % statistif 3-8 #16/20 Miami 61 3-8 #16/20 Miami 61 3-8 #16/20 Miami 61 3-8 20 Keyona Hayes 30 20 Keyona Hayes 30 20 Keyona Hayes 30 21 Kable Woods 21 22 Khala Parkins 3-10 23 Khala Parkins 5-10 76 % stat Half 5-20 76 % stat Half 5-21 77 % stat Half 5-21 78 % stat Half 5-21	37.5% 2 • 20-4, art 34.8% 2 50.0% 2 50.0% 2 yyan Brune	nd half: 8-3 AC Tota FG-FC f 5-6 c 1-5 9 4-10 9 0-3 9 4-10 9 0-3 9 4-10 9 1-3 1-3 1-5 1-2 19-5 nd half: nd half: nd half: tte, Dary 0 Miami-N	3-6 50.1 13-16 81.2 C 3-Ptr A FG-FGA 0-0 0-0 0-0 1-3 0-0 1-3 0-0 1-3 0-0 1-3 8-21 11-30 36.3 3-11 27.9 9-15 60.0 Humphrey	Sara Gar FT-FTA 3-6 3-6 4-4 1-2 0-0 6-9 0-0 1-6 0-0 15-27 7% Gar 3% Gar 3% Gar	Rel Off 4 3 1 0 1 1 0 1 1 1 0 3 3 14 me: 1	3-15 16-24 boun Def 3 12 4 2 0 3 4 5 0 1 3 4 5 0 1 3 4 5 0 1 3 4 5 0 1 3 4 5 0 1 3 4 5 0 1 5 1 1 1 1 1 1 1 1 1 1 1 1 1	20 66 ds Tot 7 15 5 2 1 3 5 6 0 4 48 35 38	0% 7% PF 2 4 2 4 1 1 0 4 2 2 0 8% 1%	13 6 13 0 21 0 3 3 2	2 1 4 1 1 3 2 0	2 3 0 1 2 0 4 2 1 2	0 1 0 1 0 0 1 1 1	R Stl 2 0 0 0 0 0 0 1 5	Min 31 22 38 15 34 10 23 8 9 200
FT % 1st Half: 3-8 ##16/20 Miami 61 ## ## Dayer 20 20 Keyona Hayes 20 20 Eryona Hayes 20 20 Eryona Hayes 20 21 Adrienne Mottey 20 22 Adrienne Mottey 20 23 Kalfan Prather Totals 76 % 1st Half: 5-10 FT % 1st Half: 5-10 FT % 1st Half: 5-10 FT % 1st Half: 5-10	37.5% 2 • 20-4, rt 34.8% 2 50.0% 2 50.0% 2 ryan Brune ne. #16/21	nd half: 8-3 AC Tota FG-FC f 5-6 c 1-5 9 4-1(9 0-3 9 4-1(9 0-3 9 4-12 1-3 1-5 1-5 1-5 1-5 1-5 1-5 1-5 1-5	3-6 50.1 13-16 81.2 C 3-Ptr A FG-FGA 0-0 0-0 1 4-7 0-2 1 -3 0-0 1 -3 0-0 1 -3 0-0 0-0 1 -3 0-0 1 -3 0-0 1 -3 0-0 1 -3 0-0 1 -3 0-0 1 -3 0-0 1 -3 0-0 1 -3 0-0 0-0 1 -3 0-0 0-0 1 -3 0-0 0-0 1 -3 0-0 0-0 0-0 1 -3 0-0 0-0 0-0 0-0 0-0 0-0 0-0 0	% Gar FT-FTA 3-6 4-4 1-2 0-0 6-9 0-0 1-6 0-0 1-6 0-0 15-27 7% Gar 3% Gar	Rel Off 4 3 1 0 1 1 0 1 1 1 0 3 3 14 me: 1	3-15 16-24 boun Def 3 12 4 2 0 3 4 5 0 1 3 4 5 0 1 3 4 5 0 1 3 4 5 0 1 3 4 5 0 1 3 4 5 0 1 5 1 1 1 1 1 1 1 1 1 1 1 1 1	20 66 7 15 5 2 1 3 5 6 0 4 8 35 38 55	0% 7% 2 4 2 4 1 1 0 4 2 20 .8% .1% 6.6%	13 6 13 0 21 0 3 3 2 61	2 4 1 1 3 2 0 14	2 3 0 1 2 0 4 2 1 2 17	0 1 0 1 0 0 1 1 1 4	R Stl 2 0 0 0 2 0 0 0 1 5 1 R st ak	Min 31 22 38 15 34 10 23 8 9 200

#19/17 Miami vs Georg 02/11/16 7:00 pm ET a	gia T at Mo	ech Camisł	me Tota 1 Pavilie					ics							Off #19 02/ #1
#19/17 Miami 58 • 21	-4, 9	-3 ACC Total	3-Ptr			IOUN									#1
## Plaver			IFG-FGA					PF	TP		то	DII/	CH	Min	
20 Kevona Haves	f	6-9	1-1	3-4	1	4	5	2	16	1	2	0	2	32	20
30 Ervkah Davenport	f	5-7	0-0	2-4	0	4	4	3	12	0		2	0	23	30
30 Erykan Davenport 03 Jessica Thomas		4-9	1-5	1-4	0	4	4	2	10	3		2	0	34	03
10 Michelle Woods	9		0-0	0-0	0	4	4	4	10	2		0	2	18	10
23 Adrienne Motlev	9			3-4	0	4	4	4	13	2	2	0	2	38	23
	9		2-5			4		2	13				2		00
00 Keyanna Harris		1-1	0-0	0-0	0		1			1		0		9	01
01 Laura Cornelius		1-5	1-4	0-0	1	0	1	0	3	2	2	1	0	22	05
21 Emese Hof		1-5	0-0	0-0	1	2	3	0	2	1	0	2			21
25 Khaila Prather		0-0	0-0	0-0	0	2	2	2	0	0	2	0	0	6	22
Team					3	2	5				2	_			
Totals		22-49	5-15	9-16	6	24	30	19	58	11	12	5	6	200	
FG % 1st Half: 13-27 48.19		I half: 9			ne: 2									Deadball	FG
3FG % 1st Half: 3-9 33.3%		I half: 2			ne: !								R	Rebounds	366
FT % 1st Half: 2-4 50.09	/6 2nd	I half: 7	-12 58.3	1% Gar	ne: 1	9-16	56	.3%						1,1	FT
## Player			3-Ptr FG-FGA		Off		Tot		TP		то				
10 Katarina Vuckovic	f	1-10	0-4	0-0	4	1	5	0	2	1	3	0	0	33	11
54 Roddreka Rogers	f	7-13	0-0	1-2	5	9	14	4	15	1	1	0	1	37	33
Imani Tilford	a	1-5	0-0	2-6											
					1	2	3	3	4	2		2	1	27	
	9		1-1	9-9	3	7	3 10	1	20	1	2	0	2	38	22
ss Antonia Peresson		2-8	1-7	9-9 0-0	3	7	3 10 1	1 2	20 5	1	2	0	2	38 22	22 23
55 Antonia Peresson 55 Ciani Cryor	9	2-8 2-8	1-7 2-3	9-9 0-0 0-0	3 0 3	7 1 1	3 10 1 4	1 2 4	20 5 6	1 0 4	2 1 2	0 0 0	2 0 1	38 22 21	22 23 02
55 Antonia Peresson 55 Ciani Cryor 14 Simina Avram	9	2-8 2-8 0-1	1-7 2-3 0-0	9-9 0-0 0-0 1-2	3 0 3 3	7 1 1 0	3 10 1 4 3	1 2 4 2	20 5 6 1	1 0 4 0	2 1 2 1	0 0 0 0	2 0 1 0	38 22 21 9	22 23 02 03
55 Antonia Peresson 55 Ciani Cryor 14 Simina Avram 15 Chelsea Guimaraes	9	2-8 2-8 0-1 0-0	1-7 2-3 0-0 0-0	9-9 0-0 0-0 1-2 0-0	3 0 3 3 0	7 1 1 0 1	3 10 1 4 3 1	1 2 4 2 0	20 5 6 1	1 0 4 0	2 1 2 1 0	0 0 0 0 0 0 0	2 0 1 0 0	38 22 21 9 2	22 23 02
55 Antonia Peresson 55 Ciani Cryor 14 Simina Avram 15 Chelsea Guimaraes	9	2-8 2-8 0-1	1-7 2-3 0-0	9-9 0-0 0-0 1-2	3 0 3 3 0 0	7 1 1 0 1 1	3 10 1 4 3 1 1	1 2 4 2	20 5 6 1	1 0 4 0	2 1 2 1	0 0 0 0	2 0 1 0	38 22 21 9	22 23 02 03 14
Antonia Peresson Ciani Cryor Simina Avram Schelsea Guimaraes Zaire O'Neil Team	9	2-8 2-8 0-1 0-0 1-5	1-7 2-3 0-0 0-0 0-0	9-9 0-0 0-0 1-2 0-0 0-2	3 0 3 3 0 0 2	7 1 1 0 1 1 1 2	3 10 1 4 3 1 1 4	1 2 4 2 0 1	20 5 6 1 0 2	1 0 4 0 1	2 1 2 1 0 0		2 0 1 0 0 0	38 22 21 9 2 11	22 23 02 03 14 21
55 Antonia Peresson 55 Ciani Cryor 14 Simina Avram 15 Chelsea Guimaraes 21 Zaire O'Neil	9	2-8 2-8 0-1 0-0	1-7 2-3 0-0 0-0	9-9 0-0 0-0 1-2 0-0	3 0 3 3 0 0	7 1 1 0 1 1	3 10 1 4 3 1 1	1 2 4 2 0 1	20 5 6 1 0 2	1 0 4 0	2 1 2 1 0 0	0 0 0 0 0 0 0	2 0 1 0 0 0	38 22 21 9 2	22 23 02 03 14 21 24
55 Antonia Peresson 55 Ciani Cryor 14 Simina Avram 15 Chelsea Guimaraes 21 Zaire O'Neil Team Totals	9	2-8 2-8 0-1 0-0 1-5 19-63	1-7 2-3 0-0 0-0 0-0 4-15	9-9 0-0 0-0 1-2 0-0 0-2 13-21	3 0 3 0 0 2 21	7 1 1 1 1 1 2 25	3 10 1 4 3 1 1 4 46	1 2 4 2 0 1 17	20 5 6 1 0 2	1 0 4 0 1	2 1 2 1 0 0		2 0 1 0 0 0 5	38 22 21 9 2 11 200	22 23 02 03 14 21 24
55 Antonia Peresson 55 Ciani Cryor 14 Simina Avram 15 Chelsea Guimaraes 21 Zaire O'Neil Team Totals FG % 1st Half: 8-32 25.09	g g	2-8 2-8 0-1 0-0 1-5 19-63	1-7 2-3 0-0 0-0 0-0 4-15	9-9 0-0 0-0 1-2 0-0 0-2 13-21	3 0 3 3 0 0 2	7 1 1 0 1 1 2 25 9-63	3 10 1 4 3 1 1 4 46 30	1 2 4 2 0 1 17	20 5 6 1 0 2	1 0 4 0 1	2 1 2 1 0 0		2 0 1 0 0 0 0 5	38 22 21 9 2 11	22 23 02 03 14 21 24 35
Santonia Peresson Ciani Cryor Ciani Cryor Ciani Avram Cryor Constant Avram Cohelsea Guimaraes Zaire O'Neil Team Totals FG % 1st Half: 8-32 25.09 Sa339	9 9 9 % 2nc % 2nc	2-8 2-8 0-1 0-0 1-5 19-63 half: 11 half: 11	1-7 2-3 0-0 0-0 0-0 4-15	9-9 0-0 0-0 1-2 0-0 0-2 13-21 % Gar	3 0 3 0 0 2 21 ne: 1 ne: 1	7 1 1 1 1 2 25 9-63 4-15	3 10 1 4 3 1 1 4 46 26	1 2 4 2 0 1 17 .2%	20 5 6 1 0 2	1 0 4 0 1	2 1 2 1 0 0		2 0 1 0 0 0 0 5	38 22 21 9 2 11 200 Deadball	22 23 02 03 14 21 24 35 FG 3FG
55 Antonia Peresson 55 Clani Cryor 14 Simina Avram 15 Chelsea Guimaraes 21 Zaire O'Neil Team Totals FG % 1st Half: 8-32 25.03 FG % 1st Half: 3-9 33.33 FG % 1st Half: 4-8 50.09	9 9 9 % 2nc % 2nc	2-8 2-8 0-1 0-0 1-5 19-63 half: 11 half: 1 half: 9	1-7 2-3 0-0 0-0 0-0 4-15 4-15 1-31 35.5 1-6 16.7 -13 69.2	9-9 0-0 0-0 1-2 0-0 0-2 13-21 % Gar	3 0 3 0 0 2 21 ne: 1 ne: 1	7 1 1 1 1 2 25 9-63 4-15	3 10 1 4 3 1 1 4 46 26	1 2 4 2 0 1 17 .2%	20 5 6 1 0 2	1 0 4 0 1	2 1 2 1 0 0		2 0 1 0 0 0 0 5	38 22 21 9 2 11 200 Deadball Rebounds	22 23 02 03 14 21 24 35
55 Antionia Peresson 65 Ciani Cryor 14 Simina Avram 15 Chelsea Guimaraes 21 Zaire O'Neil Team Totals FG % 1st Half: 8-32 25.09 3FG % 1st Half: 3-9 33.39 FT% 1st Half: 4-8 50.09 Strib Half 4-8 S0.49	9 9 % 2nd % 2nd % 2nd	2-8 2-8 0-1 0-0 1-5 19-63 half: 11 half: 1 half: 9 half: 9	1-7 2-3 0-0 0-0 0-0 4-15 -31 35.5 1-6 16.7 -13 69.2	9-9 0-0 1-2 0-0 0-2 13-21 % Gar % Gar	3 0 3 0 0 2 21 ne: 1 ne: 1	7 1 1 1 1 2 25 9-63 4-15	3 10 1 4 3 1 1 4 46 26	1 2 4 2 0 1 17 .2%	20 5 6 1 0 2	1 0 4 0 1	2 1 2 1 0 0		2 0 1 0 0 0 0 5	38 22 21 9 2 11 200 Deadball Rebounds	22 23 02 03 14 21 24 35 FG 3FG
SS Antónia Peresson Sinina Avram Sinina Avram SI Clani Cryor Sinina Avram St. Cleisea Guimaraes Zaire O'Neil Team Totals FG % 1st Half: 8-32 25.09 32.39 FT % 1st Half: 4-8 50.09 Min 4-8 50.09 Min 4: 4-8 50.09 Min 4-8 50.09 Min 5: Dee Kentner, Jules Garchnicz flouis: 819/17 Minmin 149/17 Minmin	9 9 % 2nd % 2nd % 2nd	2-8 2-8 0-1 0-0 1-5 19-63 half: 11 half: 1 half: 9 half: 9	1-7 2-3 0-0 0-0 0-0 4-15 -31 35.5 1-6 16.7 -13 69.2	9-9 0-0 1-2 0-0 0-2 13-21 % Gar % Gar	3 0 3 0 0 2 21 ne: 1 ne: 1	7 1 1 1 1 2 25 9-63 4-15	3 10 1 4 3 1 1 4 46 26	1 2 4 2 0 1 17 .2%	20 5 6 1 0 2	1 0 4 0 1	2 1 2 1 0 0		2 0 1 0 0 0 0 5	38 22 21 9 2 11 200 Deadball Rebounds	22 23 02 14 21 24 35 FG 3FG FT Offic
ss Antionia Peresson ss Caini Cryor 14 Simina Avram 15 Chelsea Guimaraes 12 Zaire O'Neil Team Totals FG % 1st Half: 8-32 25.09 3FG % 1st Half: 8-33 33.39 FF % 1st Half: 4-8 50.09 Officials: Decknizer Austral: 4-9.00 Officials: 19.91 /Miami-tittendance: 975	g g % 2nc % 2nc % 2nc allien, /	2-8 2-8 0-1 0-0 1-5 19-63 1 half: 11 1 half: 1 1 half: 9 Nngelica S Georgia 1	1-7 2-3 0-0 0-0 0-0 4-15 1-31 35.5 1-6 16.7 -13 69.2 suffren ech-None	9-9 0-0 1-2 0-0 0-2 13-21 % Gar % Gar	3 0 3 0 0 2 21 ne: 1 ne: 1	7 1 1 1 1 2 25 9-63 4-15	3 10 1 4 3 1 1 4 46 26	1 2 4 2 0 1 17 .2%	20 5 6 1 0 2	1 0 4 0 1	2 1 2 1 0 0		2 0 1 0 0 0 0 5	38 22 21 9 2 11 200 Deadball Rebounds	22 23 02 03 14 21 24 35 FG 3FG FT Offic
ss Antonia Peresson so Clani Cryor 14 Simina Avram 15 Stala Cryor 16 Totalis Totalis Totalis 16 Totalis </td <td>9 9 % 2nc % 2nc % 2nc allien, / None.</td> <td>2-8 2-8 0-1 0-0 1-5 19-63 half: 11 half: 1 half: 9 half: 19 half: 9 half: 3 Georgia 1 2nd 3rd</td> <td>1-7 2-3 0-0 0-0 0-0 4-15 1-31 35.5 1-6 16.7 -13 69.2 iuffren rech-None</td> <td>9-9 0-0 1-2 0-0 0-2 13-21 13-21 3% Gar % Gar</td> <td>3 0 3 0 2 21 ne: 1 ne: 1</td> <td>7 1 1 0 1 1 2 25 9-63 3-21</td> <td>3 10 1 4 3 1 1 4 46 30 26 61</td> <td>1 2 4 2 0 1 1 .2% 9%</td> <td>20 5 6 1 0 2 55</td> <td>1 0 4 0 1 10</td> <td>2 1 2 1 0 0 14</td> <td>0 0 0 0 0 2</td> <td>2 0 1 0 0 0 0 5</td> <td>38 22 21 9 2 11 200 Deadball kebounds 6,2</td> <td>22 23 03 14 24 35 35 35 37G 37G 7ft Atte</td>	9 9 % 2nc % 2nc % 2nc allien, / None.	2-8 2-8 0-1 0-0 1-5 19-63 half: 11 half: 1 half: 9 half: 19 half: 9 half: 3 Georgia 1 2nd 3rd	1-7 2-3 0-0 0-0 0-0 4-15 1-31 35.5 1-6 16.7 -13 69.2 iuffren rech-None	9-9 0-0 1-2 0-0 0-2 13-21 13-21 3% Gar % Gar	3 0 3 0 2 21 ne: 1 ne: 1	7 1 1 0 1 1 2 25 9-63 3-21	3 10 1 4 3 1 1 4 46 30 26 61	1 2 4 2 0 1 1 .2% 9%	20 5 6 1 0 2 55	1 0 4 0 1 10	2 1 2 1 0 0 14	0 0 0 0 0 2	2 0 1 0 0 0 0 5	38 22 21 9 2 11 200 Deadball kebounds 6,2	22 23 03 14 24 35 35 35 37G 37G 7ft Atte
ss Antonia Peresson so Ciani Cryor 14 Simina Avram 15 Chelsea Guimaraes 21 Zaire O'Neil Team Totals 16 % st telar 8-32 25.00 216 % ist telar 3-3 33.00 216 % ist telar 3-3 33.00 716 % ist hair: 4-3 30.00 716 % ist hair: 4-3 30.	9 9 9 % 2nc % 2nc % 2nc allien, / None.	2-8 2-8 0-1 0-0 1-5 19-63 half: 11 half: 12 half: 12 half: 13 half: 13 half: 13 half: 13 half: 13 half: 14 half: 14 half	1-7 2-3 0-0 0-0 0-0 4-15 4-15 13 55 -5 13 69,7 13 69,7 13 69,7 13 69,7 13 69,7 13 69,7 14 69,7 14 69,7 14 69,7 15 69,7 16 7 16 7 16 7 16 7 16 7 16 7 16 7 16	9-9 0-0 1-2 0-0 0-2 13-21 3% Gar % Gar % Gar	3 0 3 3 0 0 2 21 ne: 1 ne: 1 ne: 1	7 1 1 0 1 1 2 25 9-63 4-15 3-21 Poin	3 10 1 4 3 1 1 4 46 30 26 61	1 2 4 2 0 1 17 1.2% 5.7% 9%	20 5 6 1 0 2 55 55	1 0 4 0 1 10	2 1 2 1 0 0 0 14	0 0 0 0 0 0 0 2	2 0 1 0 0 0 0 5	38 22 21 9 2 11 200 Deadball Rebounds 6,2	22 23 02 14 21 24 35 FG 3FG FT Offic
15 Chelsea Guimaraes 21 Zaire O'Neil Team Totals FG % 1st Half: 8-32 25.0% 3FG % 1st Half: 3-9 33.3%	9 9 % 2nc % 2nc % 2nc allien, / None.	2-8 2-8 0-1 0-0 1-5 19-63 half: 11 half: 1 half: 9 half: 3 Georgia 1 2nd 3rd	1-7 2-3 0-0 0-0 0-0 4-15 4-15 13 55 -5 13 69,7 13 69,7 13 69,7 13 69,7 13 69,7 13 69,7 14 69,7 14 69,7 14 69,7 15 69,7 16 7 16 7 16 7 16 7 16 7 16 7 16 7 16	9-9 0-0 1-2 0-0 0-2 13-21 13-21 3% Gar % Gar	3 0 3 3 0 0 2 21 ne: 1 1 ne: 1	7 1 1 0 1 1 2 25 9-63 3-21	3 10 1 4 3 1 1 4 46 30 26 61	1 2 4 2 0 1 1 .2% 9%	20 5 6 1 0 2 55	1 0 4 0 1 10	2 1 2 1 0 0 14	0 0 0 0 0 2	2 0 1 0 0 0 0 5	38 22 21 9 2 11 200 Deadball kebounds 6,2	22 23 02 03 14 21 24 35 37G 37G 7FT Offlic Tetch Atte

Pl. 20 Ke 30 Er	17 Miami 69 • 21-5, ayer evona Haves	, 9.													
20 Ke 30 Er															
20 Ke 30 Er			Total	3-Ptr			ound								
30 Er				FG-FGA					PF	TP		то		Stl	Min
		f	1-4	0-1	0-0	1	1	2	1	2	1	2	0	2	18
13 le	rykah Davenport	f	1-5	0-0	2-2	1	1	2	1	4	0	3	1	0	14
	essica Thomas	9	5-12	2-7	0-0	1	3	4	3	12	5	1	1	0	31
	ichelle Woods	9	3-7	1-4	2-2	0	2	2	2	9	1	4	0	2	21
	drienne Motley	9	3-13	2-6	0-0	0	0	0	3	8	3	0	0	1	25
	eyanna Harris		0-2	0-0	3-4	0	1	1	2	3	0	2	0	0	9
	aura Cornelius	_	0-4	0-2	0-0	0	2	2	4	0	0	2	0	2	22
	igia Greene		3-6	2-3	0-0	0	0	0	0	8	1	0	0	2	13
	mese Hof	_	5-9	0-0	2-2	3	2	5	4	12	0	1	2	0	18
	ada Williams		2-2	0-0	1-2	0	1	1	0	5	2	0	0	2	8
	haila Prather	_	3-4	0-0	0-2	4	2	6	1	6	1	2	3	3	21
	eam otals		26-68	7-23	10-14	11	1 16	2	21	69		17	7	14	200
		2nd	half: 4- half: 10			ne: 2 ne: 1 ne: 1	-23	30	.2% .4% .4%						
FT %		2nd 2nd	half: 10	10 40.0 -14 71.4 ACC		ne: 1	-23 0-14	30 71	.4%						eboun
FT % #3/3	1st Half: 0-0 0.0%	2nd 2nd	half: 10 L, 12-0 Total	10 40.0 -14 71.4 ACC 3-Ptr	I% Gan	ne: 1 ne: 1 Reb	-23 0-14 ound	30 71 ds	.4%			-		R	eboun 2
FT % #3/3	1st Half: 0-0 0.0% : Notre Dame 90 • 24	2nd 2nd 4-1	half: 10 L, 12-0 Total FG-FGA	10 40.0 -14 71.4 ACC 3-Ptr FG-FGA	FT-FTA	ne: 1 Reb	-23 0-14 ound	30 71 ds Tot	.4% .4% PF	TP	A.		Bik	R	eboun 2 Min
FT % #3/3 ## PL	1st Half: 0-0 0.0% 2 Notre Dame 90 • 24 aver rianna Turner	2nd 2nd 4-1	half: 10 L, 12-0 Total FG-FGA 7-10	10 40.0 -14 71.4 ACC 3-Ptr FG-FGA 0-0	FT-FTA	ne: 1 Ret Off	-23 0-14 ound <u>Def</u>	30. 71 ds Tot 6	.4% .4% PF 1	15	3	1	6	R Stl	Min 24
FT % #3/3 ## Pla ## Pla ## Pla ## Pla ## Pla ## Pla ## Pla ## Pla	1st Half: 0-0 0.0% Notre Dame 90 • 24 aver rianna Turner athryn Westbeld	2nd 2nd 4-1	half: 10 Total FG-FGA 7-10 3-5	10 40.0 -14 71.4 ACC 3-Ptr FG-FGA 0-0 0-0	FT-FTA 1-3 0-0	Reb Off 4	-23 0-14 ound <u>Def</u> 2 4	30. 71 ds Tot 6 8	.4% .4% PF 1	15	3	1	6 0	R Stl 0	Min 24 14
FT % #3/3 ## Pla ## Pla	Ist Half: 0-0 0.0% Notre Dame 90 • 24 aver rianna Turner athryn Westbeld ndsay Allen	2nd 2nd 4-1 f f	half: 10 Total FG-FGA 7-10 3-5 4-6	10 40.0 -14 71.4 ACC 3-Ptr FG-FGA 0-0 0-0 0-0 0-0	FT-FTA 1-3 0-0 4-6	Ret 0ff 4 0	-23 0-14 ound <u>Def</u> 2 4 3	30. 71 ds Tot 6 8 3	.4% .4% PF 1 1 2	15 6 12	3 1 2	1 1 3	6 0 0	8 5tl 0 0	Min 24 14
FT % #3/3 ## #3/3 ## #3/3 # # # # # # # # #	ist Half: 0-0 0.0% Notre Dame 90 • 24 aver rianna Turner athryn Westbeld ndsay Allen adison Cable	2nd 2nd 4-1 f f g	half: 10 Total FG-FGA 7-10 3-5 4-6 3-6	10 40.0 -14 71.4 ACC 3-Ptr FG-FGA 0-0 0-0 0-0 0-0 1-2	FT-FTA 1-3 0-0 4-6 2-2	Ret Off 4 0 0	-23 0-14 ound <u>Def</u> 2 4 3 8	30. 71 ds Tot 6 8 3 8	.4% .4% PF 1 1 2 0	15 6 12 9	3 1 2 3	1 1 3 0	6 0 0 0	8 5tl 0 0 3	Min 24 14 23
FT % #3/3 ## Pli 11 Br 33 Ka 15 Li 22 M 23 M	Ist Half: 0-0 0.0% : Notre Dame 90 • 24 aver rianna Turner athryn Westbeld ndsay Allen adison Cable ichaela Mabrey	2nd 2nd 4-1 f f	half: 10 Total FG-FGA 7-10 3-5 4-6 3-6 2-4	10 40.0 -14 71.4 ACC 3-Ptr FG-FGA 0-0 0-0 0-0 1-2 2-4	FT-FTA 1-3 0-0 4-6 2-2 2-2	Ret Off 4 0 0 0	-23 0-14 ound <u>Def</u> 2 4 3 8 0	30. 71 ds Tot 6 8 3 8 0	.4% .4% PF 1 1 2 0 1	15 6 12 9 8	3 1 2 3 0	1 1 3 0 4	6 0 0 0	R Stl 0 0 3 2	Min 24 14 16 23 28
FT % #3/3 ## Pla ## Pla #	Ist Half: 0-0 0.0% : Notre Dame 90 • 24 aver rianna Turner athryn Westbeld ndsay Allen adison Cable ichaela Mabrey rike Ogunbowale	2nd 2nd 4-1 f f g	half: 10 Total FG-FGA 7-10 3-5 4-6 3-6 2-4 5-8	10 40.0 -14 71.4 ACC 3-Ptr FG-FGA 0-0 0-0 0-0 1-2 2-4 0-2	FT-FTA 1-3 0-0 4-6 2-2 2-2 8-9	Reb 0ff 4 4 0 0 0 2	-23 0-14 ound Def 2 4 3 8 0 4	30 71 ds Tot 6 8 3 8 0 6	PF 1 2 0 1 0	15 6 12 9 8 18	3 1 2 3 0 3	1 1 3 0 4 7	6 0 0 0 0	8 5tl 0 0 3 2 2	Min 24 14 16 23 28 25
FT % #3/3 ## Pli 11 Br 33 Ka 15 Li 22 M 23 M 22 Ar 33 M	Ist Half: 0-0 0.0% Notre Dame 90 • 24 aver Tanna Turner athryn Westbeld ndsay Allen adison Cable adison Cable Ichaela Mabrey rike Ogunbowale arina Mabrey	2nd 2nd 4-1 f f g	half: 10 Total FG-FGA 7-10 3-5 4-6 3-6 2-4 5-8 5-10	10 40.0 -14 71.4 ACC 3-Ptr FG-FGA 0-0 0-0 1-2 2-4 0-2 2-3	FT-FTA 1-3 0-0 4-6 2-2 2-2 8-9 2-2	Reb 0ff 4 4 0 0 0 2 1	-23 0-14 ound <u>Def</u> 2 4 3 8 0 4 5	30 71 ds Tot 6 8 3 8 0 6 6	PF 1 2 0 1 0 1	15 6 12 9 8 18 14	3 1 2 3 0 3 4	1 1 3 0 4 7 1	6 0 0 0 0 0 0	8 5tl 0 0 3 2 2 3	Min 24 14 16 23 28 25 24
FT % #3/3 ## Pli 11 Br 33 Ka 15 Li 12 M 22 M 23 M 23 M 23 M 23 M 24 M	Ist Half: 0-0 0.0% Rotre Dame 90 • 24 aver rianna Turner athryn Westbeld ndsay Allen adison Cable Ichaela Mabrey ychal Johnson	2nd 2nd 4-1 f f g	half: 10 Total FG-FGA 7-10 3-5 4-6 3-6 2-4 5-8 5-10 1-5	10 40.0 -14 71.4 ACC 3-Ptr FG-FGA 0-0 0-0 0-0 1-2 2-4 0-2 2-3 0-1	FT-FTA 1-3 0-0 4-6 2-2 2-2 8-9 2-2 2-2	Ret: 0ff 4 4 0 0 0 2 1 0	-23 0-14 ound <u>Def</u> 2 4 3 8 0 4 5 1	30 71 ds Tot 6 8 3 8 0 6 6 1	PF 1 1 2 0 1 0 1 4	15 6 12 9 8 18 14 4	3 1 2 3 0 3 4 1	1 1 3 0 4 7 1 1	6 0 0 0 0 0 0 0 0 2	Stl 0 0 3 2 3 0	Min 24 14 16 23 28 25 24 18
FT % #3/3 #4 #3/3 #4 #3/3 #3/4 #3/3 #3/4	Ist Half: 0-0 0.0% Notre Dame 90 • 24 aver Tanna Turner athryn Westbeld ndsay Allen adison Cable ichaela Mabrey rike Ogunbowale arina Mabrey ychal Johnson ristina Nelson	2nd 2nd 4-1 f f g	half: 10 L, 12-0 Total FG-FGA 7-10 3-5 4-6 3-5 4-6 3-6 2-4 5-8 5-10 1-5 0-3	10 40.0 -14 71.4 ACC 3-Ptr FG-FGA 0-0 0-0 0-0 1-2 2-4 0-2 2-3 0-1 0-0	FT-FTA 1-3 0-0 4-6 2-2 2-2 8-9 2-2 2-2 0-0	Reb 0 ff 4 4 0 0 0 2 1 0 2	-23 0-14 ound 2 4 3 8 0 4 5 1 2	30 71 ds Tot 6 8 3 8 0 6 6 1 4	PF 1 1 2 0 1 0 1 4 0	15 6 12 9 8 18 14 4 0	3 1 2 3 0 3 4 1 1	1 1 3 0 4 7 1 1 1	6 0 0 0 0 0 0 0 2 0	Stl 0 0 3 2 2 3 0 0	Min 24 14 16 23 28 25 24 18 9
FT % #3/3 ## Pli 11 Br 33 Ka 15 Li 15 Li 15 Li 12 M 12 M	Ist Half: 0-0 0.0% Notre Dame 90 • 24 aver athryn Westbeld ndsay Allen adison Cable chaela Mabrey ychai Johnson ristina Nelson annah Huffman	2nd 2nd 4-1 f f g	half: 10 Total FG-FGA 7-10 3-5 4-6 3-6 2-4 5-8 5-10 1-5	10 40.0 -14 71.4 ACC 3-Ptr FG-FGA 0-0 0-0 0-0 1-2 2-4 0-2 2-3 0-1	FT-FTA 1-3 0-0 4-6 2-2 2-2 8-9 2-2 2-2	Ret: 0ff 4 4 0 0 0 2 1 0	-23 0-14 ound <u>Def</u> 2 4 3 8 0 4 5 1	30 71 ds Tot 6 8 3 8 0 6 6 1	PF 1 1 2 0 1 0 1 4	15 6 12 9 8 18 14 4	3 1 2 3 0 3 4 1	1 1 3 0 4 7 1 1	6 0 0 0 0 0 0 0 0 2	Stl 0 0 3 2 3 0	Min 24 14 16 23 28 25 24 18
FT % #3/3 #4 Pla 11 Br 33 Ka 15 Li 22 M. 23 M. 23 M. 24 M. 24 Ha 25 Di	Ist Half: 0-0 0.0% Notre Dame 90 • 24 aver Tanna Turner athryn Westbeld ndsay Allen adison Cable ichaela Mabrey rike Ogunbowale arina Mabrey ychal Johnson ristina Nelson	2nd 2nd 4-1 f f g	half: 10 I , 12-0 Total <u>FG-FGA</u> 7-10 3-5 4-6 3-6 2-4 5-8 5-10 1-5 0-3 1-1	10 40.0 -14 71.4 ACC 3-Ptr FG-FGA 0-0 0-0 1-2 2-4 0-2 2-3 0-1 0-0 0-0 0-0 1-2 2-4 0-2 2-3 0-1 0-0 0-0	FT-FTA 1-3 0-0 4-6 2-2 2-2 8-9 2-2 2-2 0-0 0-0 0-0	Reb 0 0 0 0 0 0 2 1 0 2 0 2 0 0 2 0 0 0 2 0 0 0 0 0 0 0 0 0 0 0 0 0	-23 0-14 00000 2 4 3 8 0 4 5 1 2 2 2	30. 71 ds Tot 6 8 3 8 0 6 6 1 4 2	PF 1 2 0 1 0 1 4 0 0 1 4 0 0	15 6 12 9 8 18 14 4 0 2	3 1 2 3 0 3 4 1 1 0	1 1 3 0 4 7 1 1 1 1	6 0 0 0 0 0 0 0 2 0 0 0	Stl 0 0 3 2 2 3 0 0 0 0	Min 24 14 16 23 28 25 24 18 9 14

v:-	rginia Tech 56 • 15-1		11 40	-											
VII	rginia i ech 56 • 15-1.	2, 3	Total	3-Ptr		0-1	nour								
	Player			FG-FGA					05	тр		-	Blk	~	М
04	Hannah Young		6-17	2-8	1-7	1	3	4	3	15	2	4	0	5u	4
05	Vanessa Panousis		3-11	1-4	0-0	1	4	5	5	7	0	4	0	0	
	Taijah Campbell		2-5	0-0	2-2	2	10	12	5	6	1	4	4	1	3
24 25	Samantha Hill		0-1	0-0	0-0	2	10	12	4	0	1			1	
25 40	Dominique Powell		1-1	0-0	0-0	1	2	3	-4	2	1	4	1	1	1
₩U 02	Sidney Cook		1-11	1-5	14-15	1	8	9	3	17	1			3	3
12	Chanette Hicks		4-8	0-0	14-15	1	1	2	4	-1/	4	6	1	3	3
35	Tara Nahodil		0-1	0-0	0-0	0	0	0	0	9	0	0	1	0	
55	Team		0-1	0-0	0-0	1	5	6	0	0	0	0	1	U	
-	Totals	_	17 55	4-17	10.31	8	34	42	20	56	10	22	7	10	22
						-									
	5 % 1st Half: 9-23 39.1%		half: 7-					2.5%		iame:					
3FC	5 % 1st Half: 2-7 28.6%	2nd	half: 1	-7 14.3	% OT:	1-3	3	2.5%	G	ame:	4-:	17 2	23.59	16 R	ebo
3FC FT	5 % 1st Half: 2-7 28.6% F % 1st Half: 4-4 100.0	2ni 2ni	i half: 1 i half: 11	-7 14. -13 84.0	% OT:	1-3	3	3.3%	G		4-:	17 2	23.59	16 R	ebo
3FC FT	5 % 1st Half: 2-7 28.6%	2ni 2ni	i half: 1 i half: 11	-7 14.3 -13 84.6	% OT:	1-3 3-4	3	3.3% 5.0%	G	ame:	4-:	17 2	23.59	16 R	ebo
3FC FT	5 % 1st Half: 2-7 28.6% F % 1st Half: 4-4 100.0	2ni 2ni	half: 1 half: 11 0-4 AC	-7 14.3 -13 84.6 C 3-Ptr	% OT: % OT:	1-3 3-4 Rel	i 3	3.3% 5.0%	5 5 6	iame: iame:	4-: 18-	21 8	23.59 35.79	16 R	eboi 2
3F0 F1 #1	5 % 1st Half: 2-7 28.6% F % 1st Half: 4-4 100.0 8/17 Miami 67 • 22- Player	2ni 2ni	half: 1 half: 11 0-4 AC Total FG-FGA	-7 14.3 -13 84.6 C 3-Ptr FG-FGA	% OT: % OT: FT-FTA	1-3 3-4 Rel	boun Def	3.3% 5.0% ds Tot	PF	iame: iame: TP	4-: 18-	17 2 21 8 TO	23.59 35.79 Blk	6 R	
3FC F1 #1	3 % 1st Half: 2-7 28.6% T % 1st Half: 4-4 100.0 18/17 Miami 67 • 22-	2ni 2ni	half: 1 half: 11 0-4 ACC Total FG-FGA 1-6	-7 14. -13 84.6 C 3-Ptr FG-FGA 1-4	% 0T: % 0T: FT-FTA 4-8	1-3 3-4 Rel	0000 0000 0000 0000 0000	3.3% 5.0% ds <u>Tot</u>	PF 2	iame: iame: TP 7	4-: 18- A	17 2 21 8 <u>TO</u>	23.59 35.79	6 R 6 Stl	eboi 2 M 3
3FC F1 #1	% 1st Half: 2-7 28.6% % 1st Half: 4-4 100.0 (8/17 Miami 67 • 22-5) 22-5 Player Jessica Thomas Michelle Woods Michelle Woods	2ni 2ni 5, 1	half: 1 half: 11 0-4 ACI Total FG-FGA 1-6 2-10	-7 14.3 -13 84.6 C 3-Ptr FG-FGA 1-4 2-4	% OT: % OT: FT-FTA 4-8 3-4	1-3 3-4 Ret Off 0	00000 00000 00000 00000 00000 00000 0000	3.3% 5.0% ds Tot 5 3	PF 2 4	iame: iame: TP 7 9	4-: 18- A 4 4	17 2 21 8 TO 1 3	23.59 35.79 Blk 0	6 R 6 Stl 1 2	eboi 2 M 3
3F0 F1 #1 03 10	5 % 1st Half: 2-7 28.6% 7 % 1st Half: 4-4 100.0 18/17 Miami 67 • 22-: Player Jessica Thomas Michelle Woods Adrienne Motley	2n: 2n: 5, 1 * *	half: 1 half: 11 0-4 ACI Total FG-FGA 1-6 2-10 3-9	-7 14.3 -13 84.6 C 3-Ptr FG-FGA 1-4 2-4 2-4 2-4	% 0T: % 0T: FT-FTA 4-8 3-4 4-6	1-3 3-4 Ret Off 0 0 2	00000 00000 00000 00000 00000 00000 0000	3.3% 5.0% ds Tot 5 3 5	PF 2 4 3	iame: iame: TP 7 9 12	4-: 18- A 4 4 3	17 2 21 8 TO 1 3 2	23.5% 35.7% Blk 0 0	5tl 1 2	eboi 2 M 3 3
3F0 F1 #1 03 10 23	% 1st Half: 2-7 28.6% % 1st Half: 4-4 100.0 (8/17 Miami 67 • 22-5) 22-5 Player Jessica Thomas Michelle Woods Michelle Woods	2n: 2n: 5, 1	half: 1 half: 11 0-4 ACI Total FG-FGA 1-6 2-10	-7 14.3 -13 84.6 C 3-Ptr FG-FGA 1-4 2-4	% OT: % OT: FT-FTA 4-8 3-4	1-3 3-4 Rel Off 0 2 1	00000 00000 00000 00000 00000 00000 0000	3.3% 5.0% ds Tot 5 3 5 1	PF 2 4 3 2	iame: iame: TP 7 9 12 2	4-: 18- 4 4 3 0	TO 1 2 2 1 3 2 2 2	23.5% 35.7% Blk 0 0	6 F 6 Stl 1 2 1	eboi 2 M 3 3
3FG F1 #1 03 10 23 25 30	3% ist Half: 2-7 28.6% 7% ist Half: 4-4 100.0 88/17 Miami 67 • 22- Player Jessica Thomas Michelle Woods Adrienne Motley Khaila Prather Erykah Davenport	2n: 2n: 5, 1 * *	half: 1 half: 11 0-4 ACC Total FG-FGA 1-6 2-10 3-9 1-2 2-6	-7 14.: -13 84.6 C 3-Ptr FG-FGA 1-4 2-4 2-4 2-4 0-0 0-1	FT-FTA 4-8 3-4 4-6 0-3 1-4	1-3 3-4 Off 0 0 2 1 3	00000 00000 00000 00000 00000 00000 0000	3.3% 5.0% 5.0% Tot 5 3 5 1 7	PF 2 4 3 2 3	iame: iame: TP 7 9 12 2 5	4-: 18- 4 4 3 0 2	TO 1 3 2 2 1 8	23.59 35.79 Blk 0 0 0 1	6 F 6 Stl 1 2 1 1	eboi 2 M 3 3 1 2
3FG F1 #1 03 10 23 25 30	5% ist Half: 2-7 28.6% 7% ist Half: 4-4 100.0 8/17 Miami 67 • 22- : Player Jessica Thomas Michelle Woods Adrienne Motley Khaila Prather Erykah Davenport Keyanna Harris	2n: 2n: 5, 1 * *	half: 1 half: 11 Total FG-FGA 1-6 2-10 3-9 1-2 2-6 1-3	-7 14.3 -13 84.6 C 3-Ptr FG-FGA 1-4 2-4 2-4 2-4 0-0 0-1 0-1	 00 OT: 00 OT: 00 OT: 00 OT: 01 OT:	1-3 3-4 Off 0 2 1 3 0	5 3 3 3 0 4	3.3% 5.0% ds Tot 5 3 5 1 7 1	PF 2 4 3 2 3	iame: iame: TP 7 9 12 2 5 2	4-: 18- 4 4 3 0 2 0	TO 1 3 2 2 1 8 7 0	23.59 35.79 Blk 0 0 0 1 0	5tl 5tl 1 1 1 1 1 0	eboi 2 M 3 3 1 2
3FC F1 #1 03 10 23 25 30 00	3% ist Half: 2-7 28.6% 7% ist Half: 4-4 100.0 88/17 Miami 67 • 22- Player Jessica Thomas Michelle Woods Adrienne Motley Khaila Prather Erykah Davenport	2n: 2n: 5, 1 * *	I half: 1 half: 11 Total FG-FGA 1-6 2-10 3-9 1-2 2-6 1-3 1-2	-7 14.3 -13 84.6 C 3-Ptr FG-FGA 1-4 2-4 2-4 0-0 0-1 0-1 1-1	% OT: % OT: 4-8 3-4 4-6 0-3 1-4 0-0 0-0	1-3 3-4 Off 0 0 2 1 3 0 0	5 3 3 3 3 0 4 1 2	3.3% 5.0% Tot 5 3 5 1 7 1 2	PF 2 4 3 2 3 1	TP 7 9 12 2 5 2 3	4-: 18- 4 4 3 0 2 0 1	TO 1 3 2 2 1 8 7 7 7 7 7 7 7 7 7 7 7 7 7 7 7 7 7 7	23.59 35.79 Blk 0 0 0 1 0 0	5tl 5tl 1 1 1 1 0 0	M 3 3 1 2 2
3FG F1 #1 03 10 23 25 30 00 01	5 % ist Half: 2-7 28.6% 7 % ist Half: 4-4 100.0 8/17 Miami 67 • 22- Player Jessica Thomas Michelle Woods Adrienne Motley Khaila Prather Erykah Davenport Keyanna Harris Laura Cornelius Nigia Greene	2n: 2n: 5, 1 * *	I half: 1 half: 11 Total FG-FGA 1-6 2-10 3-9 1-2 2-6 1-3 1-2 2-3	-7 14.3 -13 84.0 C 3-Ptr FG-FGA 1-4 2-4 0-0 0-1 0-1 1-1 2-3	% OT: % OT: 4-8 3-4 4-6 0-3 1-4 0-0 0-0 0-0	1-3 3-4 Off 0 0 2 1 3 0 0 0 0	00000 00000 00000 00000 00000 00000 0000	3.3% 5.0% Tot 5 3 5 1 7 1 7 1 2	PF 2 4 3 2 3 1 1 1 1	TP 7 9 12 2 5 2 3 6	4-: 18- 4 4 4 3 0 2 0 1 0	TO 1 3 2 2 1 3 2 2 2 0 2 1	Blk 0 0 0 1 0 0	6 F 6 Std 1 1 1 1 0 0 0	M 3 3 1 2 2
3FG #1 #1 03 10 23 25 30 00 01 05	5 % ist Half: 2-7 28.6% 7 % 1st Half: 4-4 100.0 B (17 Mianti 67 • 22-1 Player Dessica Thomas Michelle Woods Adrienne Motley Khaila Prather Erykah Davenport Keyanna Harris Laura Cornelius	2n: 2n: 5, 1 * *	I half: 1 half: 11 Total FG-FGA 1-6 2-10 3-9 1-2 2-6 1-3 1-2	-7 14.3 -13 84.6 C 3-Ptr FG-FGA 1-4 2-4 2-4 0-0 0-1 0-1 1-1	% OT: % OT: 4-8 3-4 4-6 0-3 1-4 0-0 0-0	1-3 3-4 Off 0 0 2 1 3 0 0	5 3 3 3 3 0 4 1 2	3.3% 5.0% Tot 5 3 5 1 7 1 2 1 2	PF 2 4 3 2 3 1	TP 7 9 12 5 2 3 6 6	4-: 18- 4 4 3 0 2 0 1	TO 1 3 2 2 1 8 7 7 7 7 7 7 7 7 7 7 7 7 7 7 7 7 7 7	23.59 35.79 Blk 0 0 0 1 0 0	5tl 5tl 1 1 1 1 0 0	ebo 2 M 3 3 3 1 2 2
3FG FT #1 03 10 23 25 30	5 % ist Half: 2-7 28.6% 7 % ist Half: 4-4 100.0 8/17 Miami 67 • 22- Player Jessica Thomas Michelle Woods Adrienne Motley Khaila Prather Erykah Davenport Keyanna Harris Laura Cornelius Nigia Greene	2n: 2n: 5, 1 * *	I half: 1 half: 11 Total FG-FGA 1-6 2-10 3-9 1-2 2-6 1-3 1-2 2-3	-7 14.3 -13 84.0 C 3-Ptr FG-FGA 1-4 2-4 0-0 0-1 0-1 1-1 2-3	% OT: % OT: 4-8 3-4 4-6 0-3 1-4 0-0 0-0 0-0	1-3 3-4 Off 0 0 2 1 3 0 0 0 0	00000 00000 00000 00000 00000 00000 0000	3.3% 5.0% Tot 5 3 5 1 7 1 7 1 2	PF 2 4 3 2 3 1 1 1 1	TP 7 9 12 2 5 2 3 6	4-: 18- 4 4 4 3 0 2 0 1 0	TO 1 3 2 2 1 3 2 2 2 0 2 1	Blk 0 0 0 1 0 0	6 F 6 Std 1 1 1 1 0 0 0	ebo 2 3 3 3 1 2 2 2
3FC F1 #1 03 10 23 25 30 00 01 05 20 21	5% ist Hair: 2-7 28.6% 7% ist Hair: 4-4 100.0 88.17 Miami 67 • 22 Player Jessica Thomas Michelle Woods Adrienne Motley Khaila Prather Erykah Davenport Keyanna Harris Laura Cornelius Nigia Greene	2n: 2n: 5, 1 * *	I half: 1 half: 11 0-4 ACC Total FG-FGA 1-6 2-10 3-9 1-2 2-6 1-3 1-2 2-3 2-5	-7 14.3 -13 84.6 C 3-Ptr FG-FGA 1-4 2-4 2-4 0-0 0-1 0-1 1-1 2-3 0-0	% OT: % OT: % OT: 4-8 3-4 4-6 0-3 1-4 0-0 0-0 0-0 0-0 2-2	1-3 3-4 0ff 0 0 0 2 1 3 0 0 0 1 1 1 0	00000 00000 0000 0000 0000 0000 0000 0000	3.3% 5.0% ds Tot 5 3 5 1 7 1 2 1 2 1 2 7 1	PF 2 4 3 2 3 1 1 2 2	TP 7 9 12 5 2 3 6 6	4-: 18- 4 4 4 3 0 2 0 1 0 2 0 1 0 2	TO 1 3 2 2 2 2 2 2 0 2 1 1	Blk 0 0 0 1 0 0 0 0 0	% F % Std 1 1 1 1 1 0 0 0 2	M 3 3 1 2 2
3FC F1 #1 03 10 23 25 30 00 01 05 20	Si ta their 2-7 28.6% (% 1st heir 4-4 100.0 8/17 Miami 67 • 22- Player Jessica Thomas Michelle Woods Adrienne Motley Khaila Prather Erykah Davenport Keyanna Harris Laura Cornelius Nigia Greene Keyona Hayes Emese Hof	2n: 2n: 5, 1 * *	I half: 1 half: 11 0-4 ACC Total FG-FGA 1-6 2-10 3-9 1-2 2-6 1-3 1-2 2-3 2-5 3-7	-7 14.3 -13 84.6 C 3-Ptr FG-FGA 1-4 2-4 2-4 0-0 0-1 0-1 1-1 2-3 0-0 0-0 0-0	% OT: % OT: % OT: 4-8 3-4 4-6 0-3 1-4 0-0 0-0 0-0 0-0 2-2 9-11	1-3 3-4 Off 0 0 2 1 3 0 0 0 1 1 1	00000 00000 00000 00000 00000 00000 0000	3.3% 5.0% ds Tot 5 3 5 1 7 1 2 1 2 1 2 7	PF 2 4 3 2 3 1 1 2 4	TP 7 9 12 2 5 2 3 6 6 15	4-: 18- 4 4 4 3 0 2 0 1 0 2 0 1 0 2 0	TO 1 3 2 2 2 2 2 2 0 2 1 1 3	Blk 0 0 0 1 0 0 1 0 0	% F % Stl 1 1 1 1 1 1 0 0 0 2 1	ebo 2 3 3 3 1 2 2 2

 FG %
 1st Half:
 10-24
 41.7%
 2nd half:
 5-25
 20.0%
 OT:
 3-5
 60.0%
 Game:
 18-54
 33.3%
 Deadball

 3FG %
 1st Half:
 4-8
 50.0%
 2nd half:
 3-9
 33.3%
 OT:
 1-1
 100.0
 Game:
 18-54
 43.4%
 Rebounds

 7F %
 1st Half:
 3-5
 60.0%
 4
 0.0%
 6
 60.5%
 4
 Officials: Tom Danaher, Kevin Dillard, Dawn Marsh Technical fouls: Virginia Tech-None. #18/17 Miami-None.

Attendance: 2180												
Score by periods	1st	2nd	3rd	4th	OT	Total	1	In	Off	2nd	Fast	
Virginia Tech	18	6	11	15	6	56	Points	Paint	T/O	Chance	Break	Bench
#18/17 Miami	11	16	11	12	17	67	VT UM	16 20	9 21	4 12	4	26 32
Last FG - VT OT-04:18, UM OT-00 Largest lead - VT by 9 1st-01:35, U VT led for 16:25 UM led for 24:21	M by :				1					- 4 times ged - 3 ti		

Official Basketball Box Score -- Game Totals -- Final Statistics

@CANESWBB	GAME	<u> </u>
1W 6 A N L J N D D	UANL	UNL

#10/10 Louisville 79 •	23-													
		Total	3-Ptr			oun								
** Player			FG-FGA						TP		то		Sti	Min
Myisha Hines-Allen	×	3-12	0-0	9-10	5	4	9	0	15	4	0	2	0	27
Mariya Moore	×	5-7	4-6	0-0	1	2	3	4	14	3	2	0	2	23
11 Arica Carter	×	1-6	0-1	0-0	0	1	1	3	2	1	2	0	0	15
13 Cortnee Walton	×	2-5	0-0	1-2	3	3	6	3	5	0	2	0	0	23
Briahanna Jackson	*	6-12	1-2	0-2	1	6	7	2	13	2	3	0	2	27
1 Erin Degrate		1-2	0-0	4-8	3	3	6	1	6	0	1	2	0	11
3 Sam Fuehring		3-5	0-1	1-3	2	4	6	1	7	1	3	1	0	19
os Taja Cole		2-4	0-1	2-2	1	2	3	1	6	2	2	0	0	18
15 Dakota Weatherford Brianna Jones		0-2	0-1	0-0	1	2	3	1	0	0	0	0	0	13
2 Brianna Jones		5-7	0-2	1-1	2	2	2	3	11	0	1	0	1	16
Team		5-7	0-0	1-1	2	1	4	1	11	U	1	U	1	10
Totals	-	28-66	5-14	18-28			4 53	20	79	13	17	5	5	200
3FG % 1st Half: 2-5 40.0% FT % 1st Half: 8-12 66.7% #17/17 Miami 51 • 22-	2n	i half: 10			ne: 1	8-28	64	i.7% I.3%					ю	ebounds 6
-		Total	3-Ptr			oun								
Player			FG-FGA						TP		TO		Sti	Min
3 Jessica Thomas	*	4-11	1-4	0-2	0	4	4	2	9	5	1	1	1	25
Michelle Woods Adrienne Motley	*	2-8	0-2	1-1	0	1	1	2	12	1	2	0	1	25 25
	*	0-0	0-0	0-2	1	4	5	3	12	1	2	1	1	15
85 Khaila Prather 80 Erykah Davenport		3-3	0-0	1-2	0	2	2	3	7	0	1	1	1	15
60 Kevanna Harris		1-3	0-0	3-6	3	1	4	2	5	0	0	0	3	16
1 Laura Cornelius		1-6	1-3	0-0	0	1	1	3	3	5	2	0	1	26
s Nigia Greene		0-4	0-3	0-0	0	Ô	0	0	Ő	0	1	0	Ó	17
20 Kevona Haves		0-1	0-0	0-0	1	1	2	3	0	ő	2	0	ŏ	6
21 Emese Hof		2-5	0-0	0-0	2	1	3	2	4	0	2	1	0	19
22 Zada Williams		3-5	0-0	0-1	õ	î	1	2	6	ŏ	õ	ô	1	8
Team					1	1	2				2		-	
Totals	-	20-55	3-14	8-17	8	20	28	23	51	12	18	5	10	200
FG % 1st Half: 9-28 32.1% 3FG % 1st Half: 1-6 16.7% FT % 1st Half: 2-2 100.0 fficials: Bryan Brunette, Karen echnical fouls: #10/10 Louisvil ttendance: 1378	2ni 2ni Preat	i half: 6-	-8 25.0 15 40.0 forris	I% Gar I% Gar	ne: 2 ne: 3 ne: 8	3-14	21	.4% .4% .1%						leadball ebounds 5
Score by periods	1st	2nd 3rd	4th	Total				In	0		2nd	Fi		
#10/10 Louisville	18	22 24	15	79		Point	s	Paint 32	T/		hance			Bench 30
#17/17 Miami	13	8 9	21	51		UM		32 30	3		22 5		5 7	30 18
									core t					

#17/17 Miami 67 • 22	-7, 1	0-6 AC	C											
		Total	3-Ptr			oun								
## Player		FG-FGA	FG-FGA	FT-FTA	Off	Def	Tot	PF	TP	Α	то	Blk	Stl	Min
20 Kevona Haves	f	5-8	0-0	0-0	1	8	9	3	10	3	4	1	1	35
30 Erykah Davenport	f	3-5	0-0	3-4	2	5	7	5	9	0	5	2	5	30
03 Jessica Thomas	q	5-9	3-4	1-2	2	0	2	5	14	2	3	0	0	27
10 Michelle Woods	q	2-6	0-4	1-1	1	2	3	3	5	3	2	1	2	23
23 Adrienne Motley	9	6-16	2-6	4-6	3	4	7	1	18	2	4	0	2	36
1 Laura Cornelius	~	1-3	0-2	1-2	0	1	1	1	3	2	2	0	0	28
os Nigia Greene		1-2	1-1	0-0	0	Ô	Ô	Ô	3	0	0	0	0	6
21 Emese Hof		2-5	0-0	1-2	2	1	3	4	5	0	2	0	0	14
25 Khaila Prather		0-0	0-0	0-0	0	0	0	0	0	0	0	0	0	1
Team		0-0	0-0	0.0	0	2	2	0		0	0	0		-
Totals		25-54	6-17	11-17	11	23	34	22	67	12	22	4	10	200
FT % 1st Half: 2-4 50.0%	6 2nd	i half: 9-	13 69.2	9% Gam	ne: 1	1-17	64	.7%						7
	-					1-17		.7%						7
#12/12 Florida State 7	-	23-6, 1: Total	3-3 AC		Ret	oun	ds	.7%	ТР	A	то	Blk	Sti	7 Min
#12/12 Florida State 7	-	23-6, 1: Total	3-3 AC	2	Ret	oun	ds Tot		TP	<u>A</u>	<u>T0</u>	Blk 1	Stl 2	
#12/12 Florida State 7 ss Player 23 Ivey Slaughter	• •	23-6, 1 Total FG-FGA	3-3 ACC 3-Ptr FG-FGA	FT-FTA	Ret Off	oun Def	ds Tot 6 5	PF	6		2		2	Min
#12/12 Florida State 7 ## Player 23 Ivey Slaughter 02 Adut Bulgak	70 • 3	23-6, 1 Total FG-FGA 3-7	3-3 AC0 3-Ptr FG-FGA 0-0	FT-FTA	Ret Off	Def 5 3	ds Tot 6 5 2	PF 5 4 2	6 2 2	2	2 2 5	1 0 0	2 0 3	<u>Min</u> 29
#12/12 Florida State 7 Player Ivey Slaughter Adut Bulgak Emiah Bingley	f • 2	23-6, 1 Total FG-FGA 3-7 1-5	3-3 AC0 3-Ptr FG-FGA 0-0 0-2	FT-FTA 0-1 0-0	Ret Off 1 2	Def 5 3	ds Tot 6 5 2 5	PF 5 4	6	2	2	1	2	Min 29 24
#12/12 Florida State 7 ss Player 23 Ivey Slaughter 24 Adut Bulgak 25 Emilah Bingley 20 Leticia Romero	f • 3	Z3-6, 1 Total FG-FGA 3-7 1-5 1-6	3-3 AC0 3-Ptr FG-FGA 0-0 0-2 0-3	FT-FTA 0-1 0-0 0-0	Ret Off 1 2 1	Def 5 3	ds Tot 6 5 2 5 2	PF 5 4 2	6 2 2	2 1 1	2 2 5	1 0 0	2 0 3	Min 29 24 30
#12/12 Florida State 7 ## Player 23 Ivey Slaughter 2 Adut Bulgak 30 Emiah Bingley 10 Leticia Romero 12 Brittany Brown	f • 3	23-6, 1 Total FG-FGA 3-7 1-5 1-6 8-14	3-3 AC0 3-Ptr FG-FGA 0-0 0-2 0-3 2-4	FT-FTA 0-1 0-0 0-0 6-8	Ret Off 1 2 1 0	Def 5 3 1 5	ds Tot 6 5 2 5	PF 5 4 2 3	6 2 2 24	2 1 1 4	2 2 5 3	1 0 0	2 0 3 0	Min 29 24 30 38
#12/12 Florida State 7 23 Ivey Slaughter 24 Adut Bulgak 25 Emlah Bingley 26 Eritany Brown 21 Maria Conde	f • 3	Total FG-FGA 3-7 1-5 1-6 8-14 0-5	3-3 ACC 3-Ptr FG-FGA 0-0 0-2 0-3 2-4 0-2	FT-FTA 0-1 0-0 0-0 6-8 0-2	Ret Off 1 2 1 0 2	Def 5 3 1 5 0	ds Tot 6 5 2 5 2 2 2 1	PF 5 4 2 3 1 2 3	6 2 2 24 0	2 1 4 1 2 3	2 2 5 3 2 2 2 2	1 0 1 0 0 0	2 0 3 0 0 0 2	Min 29 24 30 38 21 27 28
#12/12 Florida State 7 ## Player 23 Ivey Slaughter 24 Adut Bulgak 25 Emiah Bingley 10 Leticia Romero 12 Brittany Brown 11 Maria Conde 25 Shakayla Thomas	f • 3	Z3-6, 13 Total FG-FGA 3-7 1-5 1-6 8-14 0-5 5-6	3-3 AC0 3-Ptr FG-FGA 0-0 0-2 0-3 2-4 0-2 2-2	FT-FTA 0-1 0-0 0-0 6-8 0-2 2-3	Ret Off 1 2 1 0 2 2 0 0	Def 5 3 1 5 0 0	ds Tot 6 5 2 5 2 2 1 0	PF 5 4 2 3 1 2	6 2 24 0 14	2 1 1 4 1 2	2 2 5 3 2 2	1 0 1 0 0	2 0 3 0 0	Min 29 24 30 38 21 27
#12/12 Florida State 7 ## Player 22 Ivey Slaughter 22 Adut Bulgak 23 Energy Bulgak 24 Energy Britany Brown 21 Brittany Brown 21 Brittany Brown 21 Shakaya Thomas 20 Shakayla Thomas	f • 3	Z3-6, 13 Total FG-FGA 3-7 1-5 1-6 8-14 0-5 5-6 9-14	3-3 AC0 3-Ptr FG-FGA 0-0 0-2 0-3 2-4 0-2 2-2 0-0	FT-FTA 0-1 0-0 0-0 6-8 0-2 2-3 4-5	Ret Off 1 2 1 0 2 2 0	Def 5 3 1 5 0 0	ds Tot 6 5 2 5 2 2 2 1	PF 5 4 2 3 1 2 3	6 2 24 0 14 22	2 1 4 1 2 3	2 2 5 3 2 2 2 2	1 0 1 0 0 0	2 0 3 0 0 0 2	Min 29 24 30 38 21 27 28
#12/12 Florida State 7 #2 Player 22 Ivey Slaughter 02 Adut Bulgak 03 Emiah Bingley 10 Leticia Romero 12 Brittany Brown 11 Maria Conde 03 Shakayla Thomas 14 Kai James	f • 3	Z3-6, 13 Total FG-FGA 3-7 1-5 1-6 8-14 0-5 5-6 9-14	3-3 AC0 3-Ptr FG-FGA 0-0 0-2 0-3 2-4 0-2 2-2 0-0	FT-FTA 0-1 0-0 0-0 6-8 0-2 2-3 4-5	Ret Off 1 2 1 0 2 2 0 0	Def 5 3 1 5 0 0 1 0	ds Tot 6 5 2 5 2 2 1 0	PF 5 4 2 3 1 2 3	6 2 24 0 14 22 0	2 1 4 1 2 3	2 2 5 3 2 2 2 2	1 0 1 0 0 0	2 0 3 0 0 0 2	Min 29 24 30 38 21 27 28
#12/12 Florida State J ## Player 23 Ivey Slaughter 20 Adut Bulgak 00 Edital Bungley 10 Edital Romero 12 Brittany Brown 13 Edital Romero 13 Edital Romero 14 Bingley 15 Statys 14 Bingley 15 Statys 15 Statys 16 Statys 17 Statis 18 Statis <	f c g g g g g y s 2nc 6 2nc 6 2nc √aszily	Z3-6, 1 : Total FG-FGA 3-7 1-5 1-6 8-14 0-5 5-6 9-14 0-2 27-59 5 half: 15 1-61: 22 1 half: 9 , Pualani	3-3 AC(3-Ptr FG-FGA 0-0 0-2 0-3 2-4 0-2 2-2 0-0 0-0 4-13 15 60.0 Spurlock	FT-FTA 0-1 0-0 0-0 6-8 2-3 4-5 0-0 12-19 7% Gam 3% Gam	Reb Off 1 2 1 0 2 2 0 0 3 11 ne: 2 ne: 1 1 1 1 1 1 2 2 0 0 3 1 1 1 1 1 1 1 1 1 1 1 1 1	Def 5 3 1 5 0 0 1 0 2 17 7-59 4-13 2-19	ds Tot 6 5 2 2 2 2 1 0 5 2 2 1 0 5 2 8 45 30 63	PF 5 4 2 3 1 2 3 0 20 8%	6 2 24 0 14 22 0	2 1 4 1 2 3 0	2 2 5 3 2 2 2 0	1 0 1 0 0 0 1	2 0 3 0 0 2 0 7	Min 29 24 30 38 21 27 28 3
#12/12 Florida State J ## Player 23 Ivey Slaughter 24 Usey Slaughter 25 Adut Bulgak 28 Intrany Brown 21 Brittany Brown 23 Brittany Brown 25 Shakybi Thomas 26 Shakybi Thomas 26 Shakybi Thomas 27 G% Lat Hair 12-33 56.49 27 G% Lat Hair 12-7 28.64 27 G% Lat Hair 12-7 3 54.47	f c g g g g g y s 2nc 6 2nc 6 2nc √aszily	Z3-6, 1 : Total FG-FGA 3-7 1-5 1-6 8-14 0-5 5-6 9-14 0-2 27-59 5 half: 15 1-61: 22 1 half: 9 , Pualani	3-3 AC(3-Ptr FG-FGA 0-0 0-2 0-3 2-4 0-2 2-2 0-0 0-0 4-13 15 60.0 Spurlock	FT-FTA 0-1 0-0 0-0 6-8 2-3 4-5 0-0 12-19 7% Gam 3% Gam	Reb Off 1 2 1 0 2 2 0 0 3 11 ne: 2 ne: 1 1 1 1 1 1 2 2 0 0 3 1 1 1 1 1 1 1 1 1 1 1 1 1	Def 5 3 1 5 0 0 1 0 2 17 7-59 4-13 2-19	ds Tot 6 5 2 2 2 2 1 0 5 2 2 1 0 5 2 8 45 30 63	PF 5 4 2 3 1 2 3 0 20 8%	6 2 24 0 14 22 0	2 1 4 1 2 3 0	2 2 5 3 2 2 2 0	1 0 1 0 0 0 1	2 0 3 0 0 2 0 7	Min 29 24 30 38 21 27 28 3 200 200
#12/12 Florida State 7 21 Plays 21 Algorighter 22 Algorighter 23 Algorighter 24 Algorighter 25 Exitany Reven 25 Exitany Reven 25 Britany Reven 25 Shakayla Thomas 27 Example 76 % List Hair 77 So is the Hair 2-7 2 Bool 76 % List Hair 77 So is the Hair 2-7 2 Bool 76 % List Hair 76 % List Hair 74 Chair Sing Revenon, Joseph 75 Thismann, Serking X/17 Hiamitumaner: 3947	f c g g g g g y s 2nc 6 2nc 6 2nc √aszily	Z3-6, 1 : Total FG-FGA 3-7 1-5 1-6 8-14 0-5 5-6 9-14 0-2 27-59 5 half: 15 1-61: 22 1 half: 9 , Pualani	3-3 AC(3-Ptr FG-FGA 0-0 0-2 0-3 2-4 0-2 2-2 0-0 0-0 4-13 -26 57.3 -15 60.0 Spurlock korda Sta	FT-FTA 0-1 0-0 0-0 6-8 2-3 4-5 0-0 12-19 7% Gam 3% Gam	Reb Off 1 2 1 0 2 2 0 0 3 11 ne: 2 ne: 1 1 1 1 1 1 2 2 0 0 3 1 1 1 1 1 1 1 1 1 1 1 1 1	Def 5 3 1 5 0 0 1 0 2 17 7-59 4-13 2-19	ds Tot 6 5 2 2 2 2 1 0 5 2 2 1 0 5 2 8 45 30 63	PF 5 4 2 3 1 2 3 0 20 8%	6 2 2 24 0 14 22 0 70	2 1 4 1 2 3 0 14	2 2 5 3 2 2 2 0	1 0 1 0 0 0 1	2 0 3 0 0 2 0 7	Min 29 24 30 38 21 27 28 3 200 200
#12/12 Florida State 7 ## Player 23 Ivey Slaughter 24 Adut Bulgak 25 Exect State 7 26 Exect State 7 27 Exect State 7 28 Exect State 7 29 Exect State 7 20 Shakayla Thomas 27 Kal James Totals 76 % 1st Hair 1:2-7 2 864	f • 2nc 9 9 9 9 9 0 • 2nc • 2nc • 2nc • 2nc • 2nc	23-6, 1 : Total FG-FGA 3-7 1-5 1-6 8-14 0-5 5-6 9-14 0-2 27-59 1 half: 15 1 half: 2 1 half: 2	3-3 AC(3-Ptr FG-FGA 0-0 0-2 0-3 2-4 0-2 2-2 0-0 0-0 4-13 -26 57.7 -15 60.0 Spurlock lorida Sta	FT-FTA 0-1 0-0 0-0 6-8 0-2 2-3 4-5 0-0 12-19 % Gan % Gan % Gan te-Shakay	Reb Off 1 2 1 0 2 2 0 0 3 11 ne: 2 ne: 1 1 1 1 1 1 2 2 0 0 3 1 1 1 1 1 1 1 1 1 1 1 1 1	Def 5 3 1 5 0 0 1 0 2 17 7-59 4-13 2-19	ds Tot 6 5 2 2 2 1 0 5 2 2 1 0 5 2 2 1 0 5 2 8 30 63	PF 5 4 2 3 1 2 3 0 20 8% 8% 2%	6 2 2 24 0 14 22 0 70	2 1 4 1 2 3 0 14	2 2 5 3 2 2 2 0 18	1 0 0 0 0 0 1 3	2 0 3 0 0 2 0 7 1 8	Min 29 24 30 38 21 27 28 3 200 200

Pittsburgh 55 • 13-18,	4-12	2 ACC												
		Total	3-Ptr		Reb	ound	is							
## Player		EG-EGA	EG-EGA	FT-FTA	Off I	Def 1	Tot	PF	TP	Δ	то	Blk	Stl	L
12 Yacine Dion	f	8-12	0-0	1-2	2	1	3	3	17	3	4	0	0	F
35 Stasha Carey	f	4-12	1-4	0-1	0	8	8	2	9	0	3	0	2	
02 Aysia Bugg	9	3-8	2-4	0-0	1	1	2	1	8	3	5	õ	2	Г
14 Fred Potvin	9	1-7	0-3	0-0	0	0	0	0	2	0	1	0	1	
50 Brenna Wise	0	5-11	2-3	5-6	3	3	6	3	17	0	2	0	0	E
04 Tania Lamb		0-0	0-0	0-0	0	0	0	0	0	0	0	0	0	
os Kauai Bradley		0-0	0-0	0-0	0	0	0	0	0	0	0	0	0	
10 Cassidy Walsh		1-2	0-1	0-0	0	2	2	3	2	3	0	0	0	L
22 Destinie Gibbs		0-1	0-0	0-0	0	0	0	1	0	1	0	0	0	
24 Serio, Madison		0-0	0-0	0-0	0	0	0	0	0	0	0	0	0	
25 Brittany Gordon		0-0	0-0	0-0	0	0	0	0	0	0	2	0	0	
32 Kalista Walters		0-3	0-0	0-0	0	1	1	0	0	0	0	0	0	
Team Totals		22-56	5-15	6-9	0	1	1 23	13	_	10	17	0	5	
		d half: 4	-7 57.1	.% Gan		5-9		.7%						
#21/21 Miami 77 • 23-	-7, 1				0.1									
	-7, 1	Total	3-Ptr			ound		05	TO		то	DIL	54	
** Player	<u> </u>	Total FG-FGA	3-Ptr FG-FGA	FT-FTA	Off [Def 1	Fot	PF	TP		то		Stl	þ
20 Keyona Hayes	1	Total FG-FGA 9-9	3-Ptr FG-FGA 0-0	0-0	Off [7 7	Tot 7	3	18	2	1	0	0	F
 Player Keyona Hayes Erykah Davenport 	r	Total FG-FGA 9-9 3-4	3-Ptr FG-FGA 0-0 0-0	0-0 0-4	0ff (7 7	7 5	3 2	18 6	2	1	0	0	ŀ
Player Keyona Hayes Erykah Davenport Jessica Thomas	r r q	Total FG-FGA 9-9 3-4 2-8	3-Ptr FG-FGA 0-0 0-0 1-3	0-0 0-4 1-2	0ff [0 1 0	7 7 4 4	7 5 4	3 2 1	18 6 6	2 1 5	1 1 3	00	0	
Player Keyona Hayes Erykah Davenport Jessica Thomas Michelle Woods	r r q	Total FG-FGA 9-9 3-4	3-Ptr FG-FGA 0-0 0-0	0-0 0-4	0ff (7 7	7 5 4 0	3 2	18 6	2	1	0	0	
Player Keyona Hayes Erykah Davenport Jessica Thomas Michelle Woods	r r q	Total FG-FGA 9-9 3-4 2-8 5-10	3-Ptr FG-FGA 0-0 0-0 1-3 1-3	0-0 0-4 1-2 0-0	0 0 1 0 0	7 7 4 4 0	7 5 4	3 2 1	18 6 6 11	2 1 5 4	1 1 3 3	0 0 0 0	0000	
 Player Keyona Hayes Erykah Davenport Jessica Thomas Michelle Woods Adrienne Motley 	r r q	Total FG-FGA 9-9 3-4 2-8 5-10 8-14	3-Ptr FG-FGA 0-0 1-3 1-3 3-6	0-0 0-4 1-2 0-0 0-0	0 1 0 0 1	0ef 1 7 4 4 0 1	7 5 4 0 2	3 2 1 1 3	18 6 11 19	2 1 5 4 3	1 1 3 3 1	0 0 0 0 0 0 0	0 0 1 3	
 Player Keyona Hayes Erykah Davenport Jessica Thomas Michelle Woods Adrienne Motley Keyanna Harris 	r r q	Total FG-FGA 9-9 3-4 2-8 5-10 8-14 1-1	3-Ptr FG-FGA 0-0 0-0 1-3 1-3 3-6 0-0	0-0 0-4 1-2 0-0 0-0 0-0	0 1 0 0 1 0	0ef 7 4 4 0 1	Tot 7 5 4 0 2 1	3 2 1 1 3 0	18 6 11 19 2	2 1 5 4 3 0	1 3 3 1 0	0 0 0 0 0	0 0 1 3 1	
Player Keyona Hayes Frykäh Davenport Jessica Thomas Michelle Woods Adrienne Motley Keyanna Harris Laura Cornellus Nigla Greene Leme Hof	r r q	Total FG-FGA 9-9 3-4 2-8 5-10 8-14 1-1 1-3	3-Ptr FG-FGA 0-0 1-3 1-3 3-6 0-0 1-3 0-0 1-3 0-0 0-0	0-0 0-4 1-2 0-0 0-0 0-0 1-2	Off 0 1 0 1 0 1 0 1 0	Def 7 4 4 0 1 1 1	Fot 7 5 4 0 2 1 2 0 5	3 2 1 3 0 0	18 6 11 19 2 4	2 1 5 4 3 0 3	1 1 3 1 0 0	0 0 0 0 0 0	0 0 1 3 1 0	
Player Keyona Hayes Keyona Hayes Fyrkah Davenport Jessica Thomas Michelle Woods Adrienen Motley Keyanna Harris Laura Cornelius Nigla Greene Ernese Hof Zada Williams	r r q	Total FG-FGA 9-9 3-4 2-8 5-10 8-14 1-1 1-3 0-0 4-6 0-0	3-Ptr FG-FGA 0-0 1-3 1-3 3-6 0-0 1-3 0-0 1-3 0-0 0-0 0-0	0-0 0-4 1-2 0-0 0-0 0-0 1-2 0-0 3-4 0-0	Off 0 0 1 0 1 0 1 0 1 0 1 0	Def 1 7 4 0 1 1 1 0 4 2	7 5 4 0 2 1 2 0 5 2	3 2 1 3 0 0 0 2 0	18 6 11 19 2 4 0 11 0	2 1 5 4 3 0 3 2 1 0	1 3 3 1 0 0 0 1 1	0 0 0 0 0 0 0 0 3 0	0 0 1 3 1 0 0 0 0	
Player Keyona Hayes Keyona Hayes Jesica Thomas Michelle Woods Adriene Motley Keyanna Harris Laura Cornelius Nigia Greene Zernse Hof Zada Williams Skhalla Prather	r r q	Total FG-FGA 9-9 3-4 2-8 5-10 8-14 1-1 1-3 0-0 4-6	3-Ptr FG-FGA 0-0 1-3 1-3 3-6 0-0 1-3 0-0 1-3 0-0 0-0	0-0 0-4 1-2 0-0 0-0 0-0 1-2 0-0 3-4	Off 1 0 1 0 1 0 1 0 1 0 1	Def 1 7 4 0 1 1 1 1 0 4 2 1	Fot 7 5 4 0 2 1 2 0 5 2 1	3 2 1 3 0 0 0 0 2	18 6 11 19 2 4 0 11	2 1 5 4 3 0 3 2 1	1 3 3 1 0 0 0 1	0 0 0 0 0 0 0 0 0 3	0 0 1 3 1 0 0 0	
Player Nevona Hayes So Erykah Davenport Serykah Davenport Sessica Thomas Michelle Woods Michelle Woods Adrienne Motley Kodrienne Motley Keyana Harris Laura Cornelius Nigla Greene Zada Williams Shalia Prather Team	r r q	Total FG-FGA 9-9 3-4 2-8 5-10 8-14 1-1 1-3 0-0 4-6 0-0 0-0	3-Ptr FG-FGA 0-0 1-3 1-3 3-6 0-0 1-3 0-0 1-3 0-0 0-0 0-0 0-0	0-0 0-4 1-2 0-0 0-0 1-2 0-0 3-4 0-0 0-0	Off 0 0 1 0 1 0 1 0 1 0 1 0 0 1	Def 1 7 4 0 1 1 1 1 0 4 2 1 3	Fot 7 5 4 0 2 1 2 0 5 2 1 4 4	3 2 1 3 0 0 0 2 0 1	18 6 11 19 2 4 0 11 0 0	2 1 5 4 3 0 3 2 1 0 0	1 3 3 1 0 0 0 1 1 2	0 0 0 0 0 0 0 3 0 0	0 0 1 3 1 0 0 0 0 1	
Player Player Player Norman Service Prykah Davenport Serykah Davenport Jessica Thomas Michelle Woods Address Model Address Addres Address	r r g g	Total FG-FGA 9-9 3-4 2-8 5-10 8-14 1-1 1-3 0-0 4-6 0-0 0-0 33-55	3-Ptr FG-FGA 0-0 1-3 3-6 0-0 1-3 0-0 1-3 0-0 0-0 0-0 0-0 0-0 0-0 0-0 0	0-0 0-4 1-2 0-0 0-0 0-0 1-2 0-0 3-4 0-0 0-0 5-12	Off 0 0 1 0 1 0 1 0 1 0 1 0 1 0 1 5	28 28 2	Fot 7 5 4 0 2 1 2 0 5 2 1 4 33	3 2 1 3 0 0 2 0 1 13	18 6 11 19 2 4 0 11 0	2 1 5 4 3 0 3 2 1 0	1 3 3 1 0 0 0 1 1	0 0 0 0 0 0 0 0 3 0	0 0 1 3 1 0 0 0 0 1 6	2
Player 20 Keyona Hayes 20 Keyona Hayes 20 Jessica Thomas 20 Jessica Thomas 20 Jessica Thomas 20 Jessica Thomas 20 Adreane Motiey 20 Keyana Harris 20 Laura Correlius 20 Laura Correlius 20 Laura Correlius 20 Jessica Harris 20 Katala Prather Team Totals 20 Katala 12-27 63.0% 21 Keyana Harris 20 Katala Prather Team Totals 20 Katala 12-27 63.0% 21 Keyana Harris 20 Keyan	f f g g g g g s c zni 6 2ni 6 2ni	Total FG-FGA 9-9 3-4 2-8 5-10 8-14 1-1 1-3 0-0 4-6 0-0 0-0 33-55 shalf: 16 shalf: 2	3-Ptr FG-FGA 0-0 0-0 1-3 1-3 3-6 0-0 1-3 0-0 0-0 0-0 0-0 0-0 0-0 0-0 0	0-0 0-4 1-2 0-0 0-0 0-0 1-2 0-0 3-4 0-0 0-0 5-12 % Gan	Off 0 0 1 0 1 0 1 0 1 0 1 0 0 1	Def 1 7 4 0 1 1 1 1 0 4 2 1 3 28 3-55 -15	Fot 7 5 4 0 2 1 2 0 5 2 1 4 33 60	3 2 1 3 0 0 2 0 1 1 3 .0%	18 6 11 19 2 4 0 11 0 0	2 1 5 4 3 0 3 2 1 0 0	1 3 3 1 0 0 0 1 1 2	0 0 0 0 0 0 0 3 0 0	0 0 1 3 1 0 0 0 0 0 1 6	
Player Player Player Keyona Hayes Covery and Pavenport Jessica Thomas Sica Thomas Michelle Woods Michelle Woods Migha Greene Migha Greene Migha Greene Singla Greene Singla Greene Team Team Totals FG % tast tell*: 127-27 520	f f g g g g g g g g g g g g g g g g g g	Total FG-FGA 9-9 3-4 2-8 5-10 8-14 1-1 1-3 0-0 4-6 0-0 0-0 33-55 5 half: 16 5 half: 2 , Jules Ga half: 2 , Jules Ga	3-Ptr FG-FGA 0-0 0-0 1-3 1-3 3-6 0-0 1-3 0-0 0-0 0-0 0-0 0-0 0-0 0-0 0	0-0 0-4 1-2 0-0 0-0 0-0 1-2 0-0 3-4 0-0 0-0 5-12 % Gan	Off I 0 1 0 0 1 0 1 0 0 1 0 0 1 0 0 1 0 0 1 5 5 ne: 3 5	Def 7 7 4 0 1 1 1 0 4 2 1 3 -15 -12	Fot 7 5 4 0 2 1 2 0 5 2 1 4 33 60 40	3 2 1 3 0 0 2 0 1 1 3 .0%	18 6 11 19 2 4 0 11 0 0	2 1 5 4 3 0 3 2 1 0 0	1 3 3 1 0 0 0 1 1 2	0 0 0 0 0 0 0 3 0 0	0 0 1 3 1 0 0 0 0 0 1 6	2
Player Player Nevona Hayes Serykah Davenport	f f g g g g g g g g g g g g g g g g g g	Total FG-FGA 9-9 3-4 2-8 5-10 8-14 1-1 1-3 0-0 4-6 0-0 0-0 33-55 5 half: 16 5 half: 2 , Jules Ga half: 2 , Jules Ga	3-Ptr FG-FGA 0-0 1-3 1-3 3-6 0-0 1-3 3-6 0-0 1-3 0-0 0-0 0-0 0-0 0-0 0-0 0-0 0	0-0 0-4 1-2 0-0 0-0 0-0 1-2 0-0 3-4 0-0 0-0 5-12 % Gan	Off I 0 1 0 0 1 0 1 0 0 1 0 0 1 0 0 1 1 0 0 1 1 0 0 1 1 0 0 1 1 0 0 1 1 0 0 1 1 0 0 1 1 0 0 1 1 0 0 1 1 0 0 0 1 1 0 0 0 1 1 0 0 0 1 1 0 0 0 1 1 0 0 0 0 1 1 0 0 0 0 1 1 0 0 0 0 1 1 0 0 0 0 1 1 0 0 0 0 0 1 1 0 0 0 0 1 1 0 0 0 0 0 1 1 0 0 0 0 0 0 1 1 0	Def 1 7 4 4 0 1 1 1 1 0 4 2 1 3 -55 -15 -12	Fot 7 5 4 0 2 1 2 0 5 2 1 4 0 5 2 1 4 33 60 40 41 41 5 5 60 40 41 5 5 60 60 60 60 60 60 60 60 60 60	3 2 1 1 3 0 0 0 2 0 1 1 3 .0% .0% .0% .0% .7%	18 6 6 11 19 2 4 0 11 0 0 77	2 1 5 4 3 2 1 0 0 0 21	1 1 3 1 0 0 0 1 1 2 13 2nd	0 0 0 0 0 0 0 0 0 3 0 0 3 3	0 0 0 1 3 1 0 0 0 0 1 1 6	2 Des
Player	f f g g g g g g g g g g g g g g g g g g	Total FG-FGA 9-9 3-4 2-8 5-10 8-14 1-1 1-3 0-0 4-6 0-0 0-0 33-55 5 1 half: 16 5 half: 2 3 half: 2 3 half: 2 1 half:	3-Ptr FG-FGA 0-0 0-0 1-3 3-6 0-0 1-3 3-6 0-0 1-3 -1-3 3-6 0-0 0-0 0-0 0-0 0-0 0-0 0-0 0	0-0 0-4 1-2 0-0 0-0 0-0 1-2 0-0 0-0 3-4 0-0 0-0 5-12 % Gan	Off I 0 1 0 0 1 0 0 1 0 0 1 0 0 1 0 0 1 1 0 0 1 1 0 0 1 1 0 0 1 1 0 0 1 1 0 0 1 1 0 0 1 1 0 0 1 1 0 0 1 1 0 0 0 1 1 0 0 0 1 1 0 0 0 1 1 0 0 0 1 1 0 0 0 0 1 1 0 0 0 0 1 1 0 0 0 0 1 1 0 0 0 0 1 1 0	Def 7 7 4 0 1 1 1 0 4 2 1 3 -15 -12	Fot 7 5 4 0 2 1 2 0 5 2 1 4 0 5 2 1 4 33 60 40 41 41 5 5 60 40 41 5 5 60 60 60 60 60 60 60 60 60 60	3 2 1 3 0 0 0 2 0 1 1 3 .0% .0% .7%	18 6 6 11 19 2 4 0 11 0 0 77	2 1 5 4 3 2 1 0 0 2 1 2 1 2 1	1 1 3 1 0 0 0 1 1 2 13	0 0 0 0 0 0 0 0 0 3 0 0 3 3	0 0 1 3 1 0 0 0 0 1 6 5	2

Official Basketball Box Score Game Totals Final Statistics #21/21 Miami vs #14/10 Florida State 03/04/16 11:00 am at the Greensbore Colliseum	Official Basketball Box Score Game Totals Final Statistics #21/21 Miami vs #2/3 Notre Dame 03/05/16 12:00 p.m. at the Greensboro Coliseum	Official Basketball Box Score Game Totals Final Statistics South Dakota State vs #19/19 Miami 03/19/16 3:30 p.m. at Stanford, Calif. (Maples Pavilion)
#21/21 Miami 74 • 24-7, 10-6 ACC	#21/21 Miami 67 • 24-8, 10-6 ACC Total 3-Ptr Rebounds	South Dakota State 74 • 27-6, 13-3 SL
$\begin{array}{c c c c c c c c c c c c c c c c c c c $	$\begin{array}{c c c c c c c c c c c c c c c c c c c $	Total 3-Ptr Rebounds #* Player FC=CA}/FC=CA FC=CA}/FC=CA FC=CA FC=
r ms ta neit. Set Status Line Line <thline< th=""> Line Line</thline<>	FT % 1st Half: 2-2 100.0 2nd half: 6-7 85.7% Game: 8-9 88.9% 1 #2/3 Notre Dame 78 + 30-1, 16-0 ACC Total 3-Pr Rebounds 1 ## Player FG-FGA/FG-FGA/FT-FTA (0PT Def Tot) PF TP A TO Bik Stil Min 11 Branna Turner F 5-10 0-0 7.12 2 7 9 1 1 0 1 2 0 3 1 2 0 3 1 2 3 2 1 0 1 2 0 3 1 1 2 0 3 1 1 2 </td <td>#19/19 Miami 71 • 24-9, 10-6 ACC Total 3-Ptr Rebounds #6-FGA [FF-FGA] FT-FTA Off Def Tot PF 20 Keyona Hayes r 1-4 0-0 0-1 2 1 3 2</td>	#19/19 Miami 71 • 24-9, 10-6 ACC Total 3-Ptr Rebounds #6-FGA [FF-FGA] FT-FTA Off Def Tot PF 20 Keyona Hayes r 1-4 0-0 0-1 2 1 3 2
J Interpendent F 3-10 O I <thi< th=""> <thi< th=""> I <</thi<></thi<>	in Kathryn Westbeld r 5-9 0-0 0-0 1 2 2 1 0 0 0 19 is Lindsay Allen 0 5-10 0-0 4-4 1 5 6 4 1 8 6 4 0 0 0 0 0 19 is Lindsay Allen 0 5-10 0-0 4-4 1 5 6 1 4 0 0 0 1 0 3 34 20 Mchael Mabrey 2-3 1-2 4 4 0 9 1 0 1 1 1 0 1 </td <td>30 Erykah Davenport r 0-3 0-0 0-0 1 1 2 1 0.1 1 0.1 3 0.1 1 6 0-0 0 1 1 2 1 10 Jessica Thomas 0 3-15 1-6 0-0 0 5 5 4 10 Michelle Woods 0 1-8 0-3 0-2 3 2 5 5 24 Arienen Motey 0 7-17 1-5 4-6 3 2 5 1 0 Keyanna Harris 2-4 0-0 2-2 2 1 3 0 0 0 0 0 1 4-6 0-0 0 0 0 1 1 4-6 0-0 0 0 5 1 1 1 1 1 1 1 1 1 1 1 1 1 1 1 1 1</td>	30 Erykah Davenport r 0-3 0-0 0-0 1 1 2 1 0.1 1 0.1 3 0.1 1 6 0-0 0 1 1 2 1 10 Jessica Thomas 0 3-15 1-6 0-0 0 5 5 4 10 Michelle Woods 0 1-8 0-3 0-2 3 2 5 5 24 Arienen Motey 0 7-17 1-5 4-6 3 2 5 1 0 Keyanna Harris 2-4 0-0 2-2 2 1 3 0 0 0 0 0 1 4-6 0-0 0 0 0 1 1 4-6 0-0 0 0 5 1 1 1 1 1 1 1 1 1 1 1 1 1 1 1 1 1
iso Shakayla Thomas 5-15 0-0 4-9 3 2 5 2 14 0 2 0 1 21 2s Ama Degbeon 0-0 0-0 0-0 1 1 1 4 1 1 1 1 1 1 1 1 1 1 1 0 <td>$\begin{array}{c ccccccccccccccccccccccccccccccccccc$</td> <td>os Nigia Greene 0-0 0-0 0-0 0</td>	$ \begin{array}{c ccccccccccccccccccccccccccccccccccc$	os Nigia Greene 0-0 0-0 0-0 0
FG % 1st Haif: 14-33 42.4% 2nd haif: 7-30 23.3% Game: 21-63 33.3% Deadbail 3FG % 1st Haif: 3-7 42.9% 2nd haif: 1-6 16.7% Game: 4-13 30.8% Rebounds FT % 1st Haif: 6-9 66.7% 2nd haif: 1-0 40.0% Game: 10-19 52.6% 4	Totals 26-54 5-9 21-28 10 28 38 16 78 13 14 2 6 2000 F6 % tot Haft 12-0 40.0% 2nd haft 13-26 83.% Game: 254 43.1% 34 34.6% 34.6% 34.6% 34.6% 34.6% 36.6% Rebonds 76.0% 14.6% 24.0% 26.6% 84.6% 36.6% Rebonds 76.0% 76.6% <	$ \begin{array}{cccccccccccccccccccccccccccccccccccc$
Officials: Billy Smith, Karen Preato, Bruce Moris Technical Boly, 21/21 Ham-Hone 21/21 Bill Game B (Quarterinal 1) of the 2016 ACC Women's Tournament & Second Ham advances for face Norte Dame-Duke winner, Saturday et 12 Noon	Officials: Centre Brooks, Maj Fontberg, Ed Stillarky Technical Gloud: # 21/21 Miami-Mone: #2/13 Note Dama-None. Games 12 (Sentifical 1) of the 2016 ACC Women's Tournament # 1-eek Note Dama davances, Resc Louisille Systemacia winner, Sunday at 12:30	Officials: Eric Brewton, Bob Enterline, Ratie Lukanich Technical Folus: South Dotata State-None. #19/19 Miami-Laura Cornelius. Attendance: 3106 NCAA Tournament (Stanford) - Game 1 Miami was the No. 5 seed and South Dakota State was the No. 12 seed
Score by periods 1st Ize 3rd 4th Total In Off 2nd Fast #21/12 Hamin 16 21 15 22 74 Points Paint 70 Once break Bench #14/10 Florids State 17 20 8 11 56 FLST 216 10 15	Score by periods 1st 2nd 3rd 3rd 4th Total In Off 2nd Fact #21/31 Memmi 19 19 13 16 67 UM 3o1 12 5 54 Banch #22/3 More Dame 23 16 20 19 78 UM 3o1 12 5 54 44	Score by periods 1st 2nd 3rd 4th Total South Dakots State 18 19 18 19 74 #19/19 Miami 22 17 9 23 71
Last Eq UM, 4th-01:12, FLST 4th-01:24, Score taid 4 times. Largest taid UM by 18 4th-02:17, FLST by 9 2nd-07:51. Lead changed - 7 times. UM led for 23:32. FLST led for 13:42. Game. was tied for 02:45. Lead changed - 7 times.	Last FG - UM 4th-00:07, UND 4th-02:46, Score tied - 3 times. Largest lad - UH by 41sr-07:15, UID by 4th-05:14. Laad changed - 8 times. UM leaf nor 0:59, URD led nor 31:90. Came was tied for 02:52.	Lazet FG - 5D5U 4th-03:09, UM 4th-00:08. So Largest lead - 5D5U 4th-03:09, UM 4th-00:02. Largest lead - 5D5U 5th 14th-08:20, UM by 5 2nd-00:26. Le SD5U led for 26:41. UM led for 09:58. Game was tied for 04:50.

@CANESWBB | HURRICANESPORTS.COM

Miami Player High/Low Analysis (as of Feb 28, 2016) All games

Miami - INDIVIDUAL GAME HIGHS

Points	26		Emese Hof vs Indiana (12/20/15)
1 on to	24		Adrienne Motley vs #4/4 Baylor (12/19/15)
	24		Adrienne Motley vs Illinois (12/02/15)
	22		Keyona Hayes vs Wake Forest (01/14/16)
	22		Adrienne Motley at Charlotte (11/23/15)
	22		Adrienne Motley at Old Dominion (11/17/15)
Field Goals Made	11		Adrienne Motley vs Illinois (12/02/15)
	10		Emese Hof vs Indiana (12/20/15)
	10		Adrienne Motley at Old Dominion (11/17/15)
Field Goal Att.	18		Adrienne Motley vs Duke (02/07/16)
	18		Adrienne Motley at North Carolina (01/17/16)
	18		Adrienne Motley vs Illinois (12/02/15)
FG Pct (min 5 made)	1.000	(7-7)	Keyona Hayes vs Pittsburgh (01/07/16)
	1.000	(6-6)	Emese Hof at Loyola Chicago (11/21/15)
	1.000	(5-5)	Emese Hof at North Carolina (01/17/16)
3-Point FG Made	1.000	(5-5)	Laura Cornelius vs NC State (12/30/15)
5-POINT FG Made	5		Laura Cornelius at Clemson (01/10/16)
	5		Adrienne Motley vs #4/4 Baylor (12/19/15)
2 Daint EC Att			
3-Point FG Att.	10		Jessica Thomas at North Carolina (01/17/16)
2 Dt EC Dat (min 2 made)	10	(c, c)	Michelle Woods vs Bethune-Cookman (11/15/15)
3-Pt FG Pct (min 2 made)	1.000	(6-6)	Laura Cornelius vs NC State (12/30/15)
	1.000	(4-4)	Adrienne Motley vs Pittsburgh (01/07/16)
	1.000	(2-2)	Jessica Thomas vs La Salle (11/29/15)
	1.000	(2-2)	Laura Cornelius vs Milwaukee (11/27/15)
Free Throws Made	9		Emese Hof vs Virginia Tech (02/21/16)
	8		Jessica Thomas at Boston College (02/04/16)
Free Throw Att.	11		Emese Hof vs Virginia Tech (02/21/16)
	9		Adrienne Motley vs Duke (02/07/16)
	9		Jessica Thomas at Boston College (02/04/16)
FT Pct (min 3 made)	1.000	(4-4)	Erykah Davenport vs Duke (02/07/16)
	1.000	(4-4)	Adrienne Motley at Virginia Tech (01/28/16)
	1.000	(4-4)	Jessica Thomas at Virginia Tech (01/28/16)
	1.000	(4-4)	Adrienne Motley at Clemson (01/10/16)
	1.000	(4-4)	Keyanna Harris vs FIU (12/22/15)
	1.000	(4-4)	Emese Hof vs La Salle (11/29/15)
	1.000	(3-3)	Adrienne Motley vs #10/10 Louisville (02/25/16)
	1.000	(3-3)	Adrienne Motley vs La Salle (11/29/15)
Rebounds	15		Erykah Davenport vs Duke (02/07/16)
	15		Emese Hof at Charlotte (11/23/15)
Assists	9		Michelle Woods vs Pittsburgh (01/07/16)
	7		Laura Cornelius at North Carolina (01/17/16)
	7		Jessica Thomas at Clemson (01/10/16)
	7		Michelle Woods vs Wright State (11/13/15)
Steals	5		Erykah Davenport at #12/12 Florida State (02/28/16)
	5		Jessica Thomas vs Illinois (12/02/15)
Blocked Shots	5		Erykah Davenport at Loyola Chicago (11/21/15)
	4		Emese Hof vs Pittsburgh (01/07/16)
Turnovers	7		Michelle Woods vs Illinois (12/02/15)
	5		Erykah Davenport at #12/12 Florida State (02/28/16)
	5		Michelle Woods vs Syracuse (02/01/16)
	5		Keyona Hayes vs Syracuse (02/01/16)
	5		Michelle Woods vs Wake Forest (01/14/16)
	5		Michelle Woods vs Pittsburgh (01/07/16)

		— U —
	5	Jessica Thomas at Virginia (01/03/16)
Fouls	5	Jessica Thomas at #12/12 Florida State (02/28/16)
	5	Erykah Davenport at #12/12 Florida State (02/28/16)
	5	Erykah Davenport at Virginia (01/03/16)
	5	Emese Hof vs Illinois (12/02/15)
Minutes	38	Adrienne Motley at Georgia Tech (02/11/16)
	38	Jessica Thomas vs Duke (02/07/16)
	37	Adrienne Motley at Virginia Tech (01/28/16)
	37	Jessica Thomas vs Wake Forest (01/14/16)
	37	Jessica Thomas vs Illinois (12/02/15)

Miami Team High/Low Analysis (as of Feb 28, 2016) All games

Miami - TEAM GAME HIGHS

POINTS	89		vs Indiana (12/20/15)
	86		LA SALLE (11/29/15)
	84		UMASS LOWELL (12/06/15)
	83		at Clemson (01/10/16)
	83		FIU (12/22/15)
FIELD GOALS MADE	37		vs Indiana (12/20/15)
	36		UMASS LOWELL (12/06/15)
FIELD GOAL ATTEMPTS	79		WRIGHT STATE (11/13/15)
	75		MILWAUKEE (11/27/15)
FIELD GOAL PERCENTAGE	.525	(31-59)	PITTSBURGH (01/07/16)
	.516	(33-64)	LA SALLE (11/29/15)
3 PT FIELD GOALS MADE	12		at Clemson (01/10/16)
	12		WRIGHT STATE (11/13/15)
3 PT FG ATTEMPTS	28		at North Carolina (01/17/16)
	27		COPPIN STATE (12/04/15)
	27		WRIGHT STATE (11/13/15)
3 PT FG PERCENTAGE	.615	(8-13)	PITTSBURGH (01/07/16)
	.583	(7-12)	LA SALLE (11/29/15)
FREE THROWS MADE	23		VIRGINIA TECH (02/21/16)
	18		at Boston College (02/04/16)
FREE THROW ATTEMPTS	38		VIRGINIA TECH (02/21/16)
	27		DUKE (02/07/16)
	27		at Clemson (01/10/16)
FREE THROW PERCENTAGE	1.000	(2-2)	WRIGHT STATE (11/13/15)
	.875	(7-8)	at North Carolina (01/17/16)
REBOUNDS	52		at Old Dominion (11/17/15)
	51		FIU (12/22/15)
	51		MILWAUKEE (11/27/15)
ASSISTS	22		UMASS LOWELL (12/06/15)
	21		at North Carolina (01/17/16)
STEALS	18		LA SALLE (11/29/15)
	16		at Boston College (02/04/16)
BLOCKED SHOTS	8		at Loyola Chicago (11/21/15)
	7		at #3/3 Notre Dame (02/14/16)
TURNOVERS	28		at Virginia (01/03/16)
	26		SYRACUSE (02/01/16)
FOULS	24		WAKE FOREST (01/14/16)
	23		#10/10 LOUISVILLE (02/25/16)
	23		VIRGINIA TECH (02/21/16)

Miami Season Schedule/Results & Leaders (as of Feb 28, 2016) All games

RECORD:	OVERALL	НОМЕ		AWAY	NEUTRAL	
ALL GAMES	22-7	13-3		8-3	1-1	
CONFERENC		5-3		5-3	0-0	
NON-CONFE	RENCE 12-1	8-0		3-0	1-1	
Date	Opponent		Score	Att.	High Points	High Rebounds
11/13/15	WRIGHT STATE	W	80-67	4034	(17)Jessica Thomas	(9)Keyona Hayes
11/15/15	BETHUNE-COOKMAN	W	55-47	718	(17)Michelle Woods	(11)Keyona Hayes
11/17/15	at Old Dominion	W	61-35	2576	(22)Adrienne Motley	(9)Erykah Davenport
11/21/15	at Loyola Chicago	W	77-50	221	(17)Jessica Thomas	(9)Erykah Davenport
	, ,				(17)Adrienne Motley	
11/23/15	at Charlotte	W	77-70	720	(22)Adrienne Motley	(15)Emese Hof
11/27/15	%MILWAUKEE	W	77-38	631	(17)Adrienne Motley	(7)Emese Hof
						(7)Keyona Hayes
11/29/15	%LA SALLE	W	86-58	570	(17)Michelle Woods	(7)Adrienne Motley
						(7)Michelle Woods
12/02/15	^ILLINOIS	W	73-64	910	(24)Adrienne Motley	(8)Michelle Woods
12/04/15	COPPIN STATE	W	78-59	616	(16)Jessica Thomas	(9)Keyona Hayes
12/06/15	UMASS LOWELL	W	84-53	556	(18)Adrienne Motley	(8)Khaila Prather
12/19/15	@vs #4/4 Baylor		81-88	L 1789	(24)Adrienne Motley	(5)Keyona Hayes
12/20/15	@vs Indiana	W	89-75	1367	(26)Emese Hof	(14)Emese Hof
12/22/15	FIU	W	83-55	650	(19)Adrienne Motley	(10)Michelle Woods
12/30/15	*NC STATE	W	73-44	857	(20)Laura Cornelius	(7)Keyona Hayes
01/03/16	*at Virginia		56-76	L 3656	(12)Jessica Thomas	(5)Erykah Davenport
	-					(5)Keyona Hayes
01/07/16	*PITTSBURGH	W	79-55	629	(20)Adrienne Motley	(9)Michelle Woods
01/10/16	*at Clemson	W	83-49	733	(18)Adrienne Motley	(5)Emese Hof
01/14/16	*WAKE FOREST	W	71-60	606	(22)Keyona Hayes	(6)Keyona Hayes
01/17/16	*at North Carolina	W	76-61	2761	(20)Adrienne Motley	(8)Laura Cornelius
01/24/16	*#14/13 FLORIDA STATE		58-69	L 2313	(20)Adrienne Motley	(7)Keyona Hayes
01/28/16	*at Virginia Tech	W	57-45	1447	(17)Adrienne Motley	(7)Keyona Hayes
						(7)Jessica Thomas
						(7)Michelle Woods
02/01/16	*SYRACUSE		51-57	L 745	(16)Adrienne Motley	(8)Erykah Davenport
02/04/16	*at Boston College	W	67-62	406	(14)Jessica Thomas	(9)Erykah Davenport
02/07/16	*DUKE	W	61-53	1293	(21)Adrienne Motley	(15)Erykah Davenport
02/11/16	*at Georgia Tech	W	58-55	975	(16)Keyona Hayes	(5)Keyona Hayes
02/14/16	*at #3/3 Notre Dame		69-90	L 9149	(12)Emese Hof	(6)Khaila Prather
					(12)Jessica Thomas	
02/21/16	*VIRGINIA TECH	Wot	67-56	2180	(15)Emese Hof	(7)Erykah Davenport
						(7)Emese Hof
02/25/16	*#10/10 LOUISVILLE		51-79	L 1378	(12)Adrienne Motley	(5)Khaila Prather
02/28/16	*at #12/12 Florida State		67-70		(18)Adrienne Motley	(9)Keyona Hayes

* = Conference game
% = Miami Thanksgiving Classic (Coral Gables, Fla.)
^ = Big Ten/ACC Challenge
@ = Florida Sunshine Classic (Winter Park, Fla.)

Attendance Summary	Games	Attend	Avg/Game
Home	16	18686	1168
Away	11	26589	2417
Neutral	2	3156	1578
Total	29	48431	1670

Miami Team Game-by-Game (as of Feb 28, 2016) All games

TEAM STATISTICS

				Total	I	3-Point	ers	Free th	rows		Rebou	inds								
Opponent	Date	Score		fg-fga	pct	3fg-fga	pct	ft-fta	pct	off	def	tot	avq	pf	а	t/o	blk	stl	pts	avq
WRIGHT STATE	11/13/15	80-67	W	33-79	.418	12-27	.444	2-2	1.000	16	26	42	42.0	9	20	9	2	6	80	80.0
BETHUNE-COOKMAN	11/15/15	55-47	W	21-58	.362	7-26	.269	6-12	.500	21	22	43	42.5	16	15	14	1	7	55	67.5
at Old Dominion	11/17/15	61-35	W	26-68	.382	4-21	.190	5-10	.500	19	33	52	45.7	21	15	12	2	11	61	65.3
at Loyola Chicago	11/21/15	77-50	W	32-73	.438	6-24	.250	7-12	.583	15	31	46	45.8	19	19	12	8	10	77	68.2
at Charlotte	11/23/15	77-70	W	31-69	.449	5-19	.263	10-17	.588	19	28	47	46.0	16	16	13	1	9	77	70.0
MILWAUKEE	11/27/15	77-38	W	33-75	.440	5-18	.278	6-13	.462	21	30	51	46.8	16	17	10	4	15	77	71.2
LA SALLE	11/29/15	86-58	W	33-64	.516	7-12	.583	13-20	.650	17	24	41	46.0	9	19	19	4	18	86	73.3
ILLINOIS	12/02/15	73-64	W	30-67	.448	4-19	.211	9-11	.818	15	24	39	45.1	16	20	18	5	12	73	73.2
COPPIN STATE	12/04/15	78-59	W	29-65	.446	6-27	.222	14-23	.609	17	27	44	45.0	19	19	20	3	11	78	73.8
UMASS LOWELL	12/06/15	84-53	W	36-73	.493	5-19	.263	7-15	.467	18	21	39	44.4	8	22	8	4	13	84	74.8
vs #4/4 Baylor	12/19/15	81-88	L	31-65	.477	11-22	.500	8-14	.571	9	19	28	42.9	21	15	14	2	8	81	75.4
vs Indiana	12/20/15	89-75	W	37-73	.507	8-23	.348	7-10	.700	15	29	44	43.0	16	17	12	3	10	89	76.5
FIU	12/22/15	83-55	W	32-74	.432	7-21	.333	12-18	.667	26	25	51	43.6	11	20	9	2	6	83	77.0
NC STATE	12/30/15	73-44	W	25-57	.439	9-17	.529	14-21	.667	13	32	45	43.7	18	12	13	1	7	73	76.7
at Virginia	01/03/16	56-76	L	21-54	.389	3-14	.214	11-17	.647	14	25	39	43.4	20	11	28	1	9	56	75.3
PITTSBURGH	01/07/16	79-55	W	31-59	.525	8-13	.615	9-17	.529	14	32	46	43.6	18	18	23	5	12	79	75.6
at Clemson	01/10/16	83-49	W	27-55	.491	12-23	.522	17-27	.630	9	20	29	42.7	16	18	12	2	12	83	76.0
WAKE FOREST	01/14/16	71-60	W	26-64	.406	4-20	.200	15-18	.833	21	18	39	42.5	24	16	18	4	13	71	75.7
at North Carolina	01/17/16	76-61	W	30-72	.417	9-28	.321	7-8	.875	17	26	43	42.5	19	21	11	1	7	76	75.7
#14/13 FLORIDA STATE	01/24/16	58-69	L	20-51	.392	4-14	.286	14-23	.609	13	22	35	42.2	20	11	21	1	7	58	74.8
at Virginia Tech	01/28/16	57-45	W	21-58	.362	5-18	.278	10-12	.833	10	34	44	42.2	14	11	17	3	5	57	74.0
SYRACUSE	02/01/16	51-57	L	19-52	.365	5-20	.250	8-10	.800	8	35	43	42.3	17	11	26	2	3	51	73.0
at Boston College	02/04/16	67-62	W	22-58	.379	5-17	.294	18-22	.818	10	22	32	41.8	17	9	14	5	16	67	72.7
DUKE	02/07/16	61-53	W	19-53	.358	8-21	.381	15-27	.556	14	34	48	42.1	20	14	17	4	5	61	72.2
at Georgia Tech	02/11/16	58-55	W	22-49	.449	5-15	.333	9-16	.563	6	24	30	41.6	19	11	12	5	6	58	71.6
at #3/3 Notre Dame	02/14/16	69-90	L	26-68	.382	7-23	.304	10-14	.714	11	16	27	41.0	21	14	17	7	14	69	71.5
VIRGINIA TECH	02/21/16	67-56	Wot	18-54	.333	8-18	.444	23-38	.605	13	31	44	41.1	23	16	18	2	9	67	71.4
#10/10 LOUISVILLE	02/25/16	51-79	L	20-55	.364	3-14	.214	8-17	.471	8	20	28	40.7	23	12	18	5	10	51	70.6
at #12/12 Florida State	02/28/16	67-70	L	25-54	.463	6-17	.353	11-17	.647	11	23	34	40.4	22	12	22	4	10	67	70.5
Miami		2045		776-1816	.427	188-570	.330	305-481	.634	420	753	1173	40.4	508	451	457	93	281	2045	70.5
Opponents		1740		640-1679	.381	137-448	.306	323-489	.661	366	717	1083	37.3	480	333	546	104	212	1740	60.0

Games played: 29 Points/game: 70.5 FG Pct: 42.7 3FG Pct: 33.0 FT Pct: 63.4 Rebounds/game: 40.4 Assists/game: 15.6 Turnovers/game: 15.8 Assist/turnover ratio: 1.0 Steals/game: 9.7 Blocks/game: 3.2

Miami Combined Team Statistics (as of Feb 28, 2016) Conference games

		RECORD:					/ERA	LL	н						TR/	۱L	_								
	ALL GAMES						10-6		5-3			5-3				0-0									
		CONFER			·-		10-6			5-3			5-3				-0								
		NON-CO	INFER	KEINC	.⊏		0-0		0-0			0-0				0.	-0								
						Total		3-Poir	nt	F-Thro	W		Rebou	inds											
##	Player	g	p-gs	min	avg	fg-fga	fg%	3fg-fga	3fg%	ft-fta	ft%	off	def	tot	avg	pf	dq	а	to	blk	stl	pts	avg		
23	Adrienne Motle	y 1	6-16	498	31.1	76-205	.371	30-81	.370	54-69	.783	19	34	53	3.3	32	0	31	28	2	22	236	14.8		
03	Jessica Thoma	s 1	6-16	517	32.3	60-166	.361	30-90	.333	30-47	.638	6	61	67	4.2	26	1	58	32	2	15	180	11.3		
20	Keyona Hayes	1	6-14	386	24.1	63-112	.563	3-9	.333	27-38	.711	26	52	78	4.9	33	0	22	37	4	23	156	9.8		
21	Emese Hof	1	6-10	307	19.2	41-94	.436	0-0	.000	22-40	.550	28	45	73	4.6	46	0	9	30	17	7	104	6.5		
30	Erykah Davenp	ort 1	16-6	299	18.7	35-69	.507	0-1	.000	27-45	.600	25	63	88	5.5	45	2	8	31	12	15	97	6.1		
01	Laura Cornelius	s 1	16-0	395	24.7	31-84	.369	24-55	.436	7-8	.875	8	29	37	2.3	28	0	40	33	1	13	93	5.8		
10	Michelle Woods	s 1	6-16	379	23.7	28-88	.318	8-41	.195	15-16	.938	9	41	50	3.1	44	0	35	42	3	22	79	4.9		
05	Nigia Greene		4-0	45	11.3	6-15	.400	5-10	.500	0-0	.000	0	1	1	0.3	1	0	1	2	0	2	17	4.3		
00	Keyanna Harris		15-0		10.4	11-33	.333	1-5	.200	9-15	.600	11	18	29	1.9	20	0	8	12	3	13	32	2.1		
25	Khaila Prather		16-2		11.4	13-30	.433	0-0	.000	4-15	.267	17	23	40	2.5	25	0	3	22	7		30	1.9		
22	Zada Williams		11-0	61	5.5	8-17	.471	0-0	.000	4-11	.364	4	11	15	1.4	11	0	2	2	1	5	20	1.8		
	Team			•	0.0	•						39	36	75			Ū	_	16		Ū				
_	Total		16	3225		372-913	.407	101-292	.346	199-304	.655	192	414		37.9	311	3	217	287	52	145	1044	65.2		
	Opponents		16	3225		354-934		62-235		211-320	.659	215		615		299		192				981	61.3		
	000000000000000000000000000000000000000		10	0220		001001	.070	02 200	.201	211 020	.000	210	100	010	00.1	200		102	202	00	104	001	01.0		
TE	AM STATISTICS	S			UM	OF				Date	0	opone	ent							Scol	re		Att.		
	SCORING 1044		98			*	12/30/15 NC STATE								W		4		857						
	Points per game 65.2		61.3			*	* 01/03/16 at Virginia								L		56-7			656					
	Scoring margin +3.9		-				* 01/07/16 PITTSBURGH								w 79-55 62 w 83-49 73										
	FIELD GOALS-ATT 372-913			354-93				01/10/16								W									
	Field goal pct .407 POINT FG-ATT 101-292			.379 62-235				* 01/14/16 WAKE FOREST * 01/17/16 at North Carolina								w 71-60 w 76-61					606				
	3-point FG pct .346			.264					01/24/16 #14/13 FLORIDA STATE									76-0 58-6			761 313				
	-pt FG made per	game			6.3	3.9												L W		57-4			447		
	EE THROWS-A			199-		211-32	20		* 02/01/16 SYRACUSE									L		51-5			745		
F	ree throw pct				655	.659				02/04/16		Bosto		ege				W		62	406				
	-Throws made p	er game			2.4	13			*	02/07/16		DUKE						W		61-53 12					
	BOUNDS				606	6				02/11/16			Georgia Tech					W		58-55 9					
	ebounds per gar				87.9	38.4				02/17/10 at $#0/0$ Notice Dame								L 69-90 9149 Wot 67-56 2180							
	ebounding marg	IN			-0.6 217	10	- 92			02/21/16			GINIA TECH /10 LOUISVILLE					Wo		180					
	ssists per game				13.6	12				02/25/16 02/28/16		#12/1			_			L		51-7 67-7			378 945		
	RNOVERS				287					02/20/10	al	#12/1	2 1101	iua Si	ale			L		07-1	0	3	940		
Т	urnovers per gar	ne			17.9	18			* =	Conferen	ce dan	ne													
	urnover margin				-0.3		-																		
	ssist/turnover rat	tio			0.8		.7																		
	EALS				145		34																		
	teals per game				9.1		.4																		
	OCKS				52 3.3		56 .1																		
	locks per game TENDANCE			10	3.3 001	2307																			
	ome games-Avg	/Game		8-1		8-288																			
	eutral site-Avg/G				-		-0																		
50	ore by Periods	1+	Jud)r/	-1 /+	h OT	Total	-																	
Mia		1st 240					Total: 104																		
	ponents	230					98																		

Miami Combined Team Statistics (as of Mar 19, 2016) All games

RECO		OVERALL				НОМЕ								۹L	_						
ALL GAMES					24-9			13-3			8-3				-3						
CONFE			_		10-6			5-3			5-3				-0						
NON-C	LONFE	RENC	E.		14-3			8-0			3-0			3-	-3						
				Total		3-Poir	nt	F-Thro	W		Rebou	inds									
## Player	gp-gs	min	avg	fg-fga	fg%	3fg-fga	3fg%	ft-fta	ft%	off	def	tot	avg	pf	dq	а	to	blk	stl	pts	avg
23 Adrienne Motley	33-33	1001	30.3	191-440	.434		.365	79-103	.767	56	63	119	3.6	53	0	84	51	2	53	519	15.7
03 Jessica Thomas	33-33	1044	31.6	139-363	.383	64-181	.354	45-73	.616	12	110	122	3.7	54	1	120	62	6	50	387	11.7
20 Keyona Hayes	33-31	792	24.0	130-243	.535	6-18	.333	35-52	.673	65	118	183	5.5	67	0	51	57	10	42	301	9.1
21 Emese Hof	33-12	631	19.1	117-216	.542	0-1	.000	50-81	.617	73	107	180	5.5	88	1	24	57	42	25	284	8.6
10 Michelle Woods	33-33	847	25.7	75-233	.322	30-117	.256	34-43	.791	22	98	120	3.6	78	1	101	76	11	43	214	6.5
30 Erykah Davenport	33-21	591	17.9	83-162	.512	0-1	.000	37-72	.514	53	119	172	5.2	80	3	14	53	25	31	203	6.2
01 Laura Cornelius	33-0			66-167			.423	8-10	.800	14	53	67	2.0	55	1	84	56	1	23	187	5.7
00 Keyanna Harris	32-0		11.3		.379	1-18	.056	26-39	.667	25	37	62	1.9	45	0	19	27	7		93	2.9
05 Nigia Greene	16-0		10.3	16-56	.286	11-38	.289	3-6	.500	1	9	10	0.6	3	0	6	7	0	9	46	2.9
25 Khaila Prather	33-2		10.6	24-67	.358	0-0	.000	14-35	.400	38	50	88	2.7	48	0	5	40		16	62	1.9
22 Zada Williams	21-0	105	5.0	16-33	.485	0-0	.000	6-16	.375	16	18	34	1.6	14	0	6	-0	1	7	38	1.8
Team	210	100	0.0	10 00	.+00	00	.000	010	.070	85	68	153	1.0	17	U	U	23		'	00	1.0
Total	33	6625		890-2067	/131	217-644	337	337-530	.636	460		1310	30.7	585	7	514	514	11/	321 '	233/	70.7
Opponents	33	6625		734-1910		159-503		376-572	.657	416		1235			-		624				60.7
Орроненка	55	0025		134-1910	.004	109-000	.510	510-512	.007	410	013	1200	57.4	340	-	501	024	110	233 /	2003	00.7
TEAM STATISTICS			UM	OF	P			Date	0	ppone	ent.							Scor	e		Att.
SCORING			334	200				11/13/15		RIGH		TF				W		80-6			034
Points per game		7	0.7	60	.7			11/15/15				DOKM	AN			W		55-4			718
Scoring margin			0.0		-			11/17/15		Old D						W		61-3	5		576
FIELD GOALS-ATT	890-2067							11/21/15								W	77-50			221	
Field goal pct	.431							11/23/15								W					720
3 POINT FG-ATT 3-point FG pct	217-644 .337							11/27/15	MILWAUKEE LA SALLE							W		77-38			631
3-pt FG made per game				6.6 4.8				11/29/15 12/02/15				W		86-58 73-64			570 910				
FREE THROWS-ATT		337-						12/02/15						W W		73-0 78-5			616		
Free throw pct			636					12/04/15								W		84-5			556
F-Throws made per game	•		0.2					12/19/15								L	81-88			1789	
REBOUNDS		1:	310	123				12/20/15		India						w		89-7			367
Rebounds per game			89.7	37	.4		-	12/22/15	FI							W		83-5			650
Rebounding margin			-2.3		-			12/30/15		C STA						W		73-4			857
ASSISTS			514	38				01/03/16		Virgir						L		56-7			656
Assists per game TURNOVERS			5.6 514	11 62				01/07/16		TTSB		ł				W		79-5			629
Turnovers per game			5.6	18				01/10/16 01/14/16		Clem AKE F		ст				W		83-4 71-6			733
Turnover margin			-3.3	10	-			01/17/16		North						W W		76-6			606 761
Assist/turnover ratio			1.0	0	.6			01/24/16				IDA S	TATE			L		58-6			313
STEALS			321	23				01/28/16		Virgir						W		57-4			447
Steals per game			9.7	7	.2			02/01/16		YRAC						L		51-5			745
BLOCKS			114	11				02/04/16		Bosto		ege				W		67-6			406
Blocks per game			3.5		.3			02/07/16		JKE						W		61-5			293
ATTENDANCE			686	5655				02/11/16		Geor						W		58-5			975
Home games-Avg/Game Neutral site-Avg/Game		16-1	100	11-24 6-499				02/14/16				Dame				L		69-9			149
meulial sile-Avy/Galle			-	0-498	74			02/21/16		RGIN			-			Wa		67-5			180 378
Score by Periods	lst 2nd	d 3ra	d 4t	h OT	Totals	S		02/25/16 02/28/16				SVILLE ida St				L		51-7 67-7			378 945
Miami 5	52 58		7 59		233			03/03/16		#12/1 Pittsb		iua Ol	ດເຮ			W		77-5			945 790
	96 47				200			03/04/16				rida St	tate			Ŵ		74-5			548
								03/05/16				Dame				L		67-7			361
							!	03/19/16	VS	Sout	h Dak	ota Sta	ate			L		71-7	4	3	106

* = Conference game
% = Miami Thanksgiving Classic (Coral Gables, Fla.)
^ = Big Ten/ACC Challenge
@ = Florida Sunshine Classic (Winter Park, Fla.)

+ = ACC Tournament (Greensboro, N.C.)

! = NCAA Tournament (Stanford, Calif.)