

2018 MIAMI BASEBALL GAME NOTES

Contact: Camron Ghorbi • Miami Athletic Communications • 5821 San Amaro Drive • Coral Gables, FL 33146 Website: HurricaneSports.com • Facebook • Twitter • Instagram: @CanesBaseball Home to Four National Championships (1982, 1985, 1999, 2001) and 45 NCAA Postseason Appearances

SERIES INFORMATION

Dates: Friday, April 27, 2018 - Sunday, April 29, 2018 Game Times (ET): 6 p.m. | 6 p.m. | 1 p.m. Site: Tallahassee, Fla. | Dick Howser Stadium (6,700)

TV: ACC Network Extra (all three games)

Student Radio: WVUM 90.5 FM | WVUM.org (all games)

Twitter Updates: @CanesBaseball / @MiamiHurricanes Live Stats: Seminoles.com Postgame Recap: HurricaneSports.com

Series History: Florida State leads, 150-129-4 Coral Gables: Miami leads. 67-65-3 Tallahassee: Florida State leads, 79-57-1 Neutral Site: Florida State leads, 6-5 First Meeting: March 22, 1951 - Miami won, 11-2 Last Meeting: April 22, 2017 - Miami won, 5-4 (10 inn.) Streak: Miami, one win

17-23, 10-11 ACC

	,
2017: .ast Game:	31-27, 16-13 ACC (third place, Coastal) April 25, 2018 (Coral Gables, Fla.) 6-14 loss, FIU
lead Coach:	Jim Morris (Elon, 1973)
DI Career:	1,583-713-4 (37th season)
at Miami:	1,079-469-3 (25th season)
vs. FSU:	58-55-1

MIAMI

Friday: SR LHP Jeb Bargfeldt (2-3, 3.94 ERA) Saturday: SO RHP Evan McKendry (5-5, 3.52 ERA) JR RHP Andrew Cabezas (4-4, 4.30 ERA) Sunday:

#14 FLORIDA STATE 29-13, 11-10 ACC


2017: Last Game:	46-23, 14-14 ACC (fifth place, Atlantic) April 24, 2018 (DeLand, Fla.) 3-5 loss, at Stetson
Head Coach DI Caree at FSU:	
Twitter:	@FSUBaseball
Friday: Saturday: Sunday:	SO LHP Drew Parrish (2-0, 2.98 ERA) FR RHP C.J. Van Eyk (1-0, 3.68 ERA) R-JR RHP Andrew Karp (7-3, 2.75 ERA)





- Entering the week, Miami had the No. 1 strength of schedule nationwide according to WarrenNolan.com (from April 23).
- Morris, the fifth-winningest coach in the history of college baseball, has compiled 1,583 wins as a Division I head coach.
- Senior LHP Jeb Bargfeldt (2-3, 3.94 ERA) will start the series opener against the Seminoles opposite LHP Drew Parrish.
- Last time out, Bargfeldt tossed seven innings and allowed just one run vs. Pitt, but he exited with a no-decision (April 20).
- . Freshman Freddy Zamora leads all Hurricanes with 14 multi-hit games and ranks second with a .305 batting average. . The Canes were ranked No. 24 in the preseason USA TODAY coaches' poll released in late January. Miami also picked up a
- No. 9 preseason ranking from Perfect Game and a No. 20 preseason ranking from Collegiate Baseball Newspaper.
- UM added a recruiting class ranked as the eighth-best nationwide by Baseball America to a group of 15 returning players.
- Miami has gualified for the College World Series 25 times the second-most of any program nationwide, trailing only Texas (35). The Hurricanes' four national championships (1982, 1985, 1999, 2001) are tied for fifth-most all-time.


PROJECTED STARTING PITCHERS



Game 1: LHP Jeb Bargfeldt 2-3, 3.94 ERA



Game 2: RHP Evan McKendry 5-5, 3.52 ERA



Game 3: RHP Andrew Cabezas 4-4, 4.30 ERA

	POSSIBLE STARTING LINEUP										
Pos.	#	Player	AVG	AB	R	Η	2B	3B	HR	RBI	SB-SBA
С	31	Isaac Quinones	.306	111	14	34	8	0	0	14	1-1
1B	30	Alex Toral	.165	91	9	15	4	0	1	10	3-4
2B	9	Willy Escala	.295	139	18	41	4	0	1	8	7-12
3B	10	Romy Gonzalez	.259	143	21	37	5	2	4	20	11-14
SS	16	Freddy Zamora	.305	151	21	46	8	3	1	20	14-17
LF	21	Hunter Tackett	.239	92	13	22	2	1	0	11	1-3
CF	4	Michael Burns	.233	146	18	34	7	2	0	18	6-8
RF	43	Gabe Rivera	.250	52	6	13	2	1	2	9	0-1
DH	2	Danny Reyes	.292	48	7	14	5	0	3	7	0-0

2018 SCHEDULE (17-23, 10-11 ACC)

FEDRUARI	(3-5)		
DATE	DAY	OPPONENT	TIME / RESULT
eb. 13	Saturday	FanFest & Alumni Game**	W, 2-0
eb. 16	Friday	RUTGERS %	W, 7-1
Feb. 17	Saturday	RUTGERS	W, 8-5
eb. 18	Sunday	RUTGERS %	L, 5-7
eb. 21	Wednesday	MISSOURI	L, 0-9
Feb. 23	Friday	FLORIDA	L, 3-7
Feb. 24	Saturday	FLORIDA	L, 2-8
Feb. 25	Sunday	FLORIDA %	W, 2-0
Feb. 28	Wednesday	at FAU %	L, 4-5
MARCH (9-	.9)		
DATE	•	OPPONENT	TIME / RESULT
March 2	Friday	MAINE %	L, 1-6
March 3	Saturday	MAINE	W, 7-6 (16)
March 4	Sunday	MAINE %	W, 7-1
March 7	Wednesday	at FIU %	L, 3-5
March 9	Friday	NOTRE DAME* %	W, 3-0
March 10	Saturday	NOTRE DAME* (Game 1)	W, 9-0
March 10	Saturday	NOTRE DAME* (Game 2)	L, 5-9 (10)
March 14	Wednesday	at UCF	W, 4-3
March 16	Friday	at Duke*	L, 3-4
March 17	Saturday	at Duke*	L, 1-4
March 18	Sunday	at Duke*	W, 8-2
March 21	Wednesday	FAU	L. 9-11
March 23	Friday	VIRGINIA*	W. 3-2 (11)
March 24	Saturday	VIRGINIA* %	W, 1-0
March 25	Sundav	VIRGINIA*	W, 8-1
March 27	Tuesdav	at Miami Marlins (exhibition	,
March 28	Wednesday	at FGCU	
	,		L, 0-1
March 30	Friday	at Georgia Tech*	L, 1-6
March 31	Saturday	at Georgia Tech*	L, 4-13
APRIL (5-9	•	OPPONENT	
DATE	DAY	OPPONENT	TIME / RESULT
April 1	Sunday	at Georgia Tech*	L, 1-4
April 4	Wednesday	FAU	L, 4-7
April 6	Friday	NORTH CAROLINA*	L, 4-8 (12)
April 7	Saturday	NORTH CAROLINA*	L, 6-9
April 8	Sunday	NORTH CAROLINA* %	W, 7-5 (5)
April 11	Wednesday	UCF	L, 0-4
April 13		at Clemson*	W, 12-11 (12)
	Friday		
April 14	Friday Saturday	at Clemson* (Game 1)	W, 6-1
			W, 6-1 L, 3-8
April 14	Saturday	at Clemson* (Game 1)	,
April 14 April 18	Saturday Saturday	at Clemson* (Game 1) at Clemson* (Game 2)	L, 3-8
April 14 April 18 April 20	Saturday Saturday Wednesday	at Clemson* (Game 1) at Clemson* (Game 2) FGCU	L, 3-8 W, 8-1
April 14 April 18 April 20 April 21	Saturday Saturday Wednesday Friday	at Clemson* (Game 1) at Clemson* (Game 2) FGCU PITTSBURGH* %	L, 3-8 W, 8-1 L, 1-2
April 14 April 18 April 20 April 21 April 21	Saturday Saturday Wednesday Friday Saturday Saturday	at Clemson* (Game 1) at Clemson* (Game 2) FGCU PITTSBURGH* % PITTSBURGH* (Game 1) PITTSBURGH* (Game 1)	L, 3-8 W, 8-1 L, 1-2 L, 0-3 W, 3-0
April 14 April 18 April 20 April 21 April 21 April 25	Saturday Saturday Wednesday Friday Saturday Saturday Wednesday	at Clemson* (Game 1) at Clemson* (Game 2) FGCU PITTSBURGH* % PITTSBURGH* (Game 1) FIU	L, 3-8 W, 8-1 L, 1-2 L, 0-3 W, 3-0 L, 6-14
April 14 April 18 April 20 April 21 April 21 April 25 April 27	Saturday Saturday Wednesday Friday Saturday Saturday Wednesday Friday	at Clemson* (Game 1) at Clemson* (Game 2) FGCU PITTSBURGH* % PITTSBURGH* (Game 1) PITTSBURGH* (Game 1) FIU at Florida State*	L, 3-8 W, 8-1 L, 1-2 L, 0-3 W, 3-0 L, 6-14 6 p.m.
April 14 April 18 April 20 April 21 April 21 April 25 April 27 April 28	Saturday Saturday Wednesday Friday Saturday Saturday Wednesday	at Clemson* (Game 1) at Clemson* (Game 2) FGCU PITTSBURGH* % PITTSBURGH* (Game 1) FIU	L, 3-8 W, 8-1 L, 1-2 L, 0-3 W, 3-0 L, 6-14
April 14 April 18 April 20 April 21 April 21 April 25 April 27 April 28 April 29	Saturday Saturday Wednesday Friday Saturday Saturday Friday Saturday Saturday Sunday	at Clemson* (Game 1) at Clemson* (Game 2) FGCU PITTSBURGH* % PITTSBURGH* (Game 1) PITTSBURGH* (Game 1) FIU at Florida State* at Florida State*	L, 3-8 W, 8-1 L, 1-2 L, 0-3 W, 3-0 L, 6-14 6 p.m. 6 p.m.
April 14 April 18 April 20 April 21 April 21 April 25 April 27 April 28 April 28 April 29 MAY (0-0)	Saturday Saturday Wednesday Friday Saturday Saturday Friday Saturday Saturday Sunday	at Clemson* (Game 1) at Clemson* (Game 2) FGCU PITTSBURGH* % PITTSBURGH* (Game 1) PITTSBURGH* (Game 1) FIU at Florida State* at Florida State* at Florida State*	L, 3-8 W, 8-1 L, 1-2 L, 0-3 W, 3-0 L, 6-14 6 p.m. 6 p.m. 1 p.m.
April 14 April 18 April 20 April 21 April 21 April 25 April 27 April 28 April 28 April 29 MAY (0-0) DATE	Saturday Saturday Wednesday Friday Saturday Wednesday Friday Saturday Sunday DAY	at Clemson* (Game 1) at Clemson* (Game 2) FGCU PITTSBURGH* % PITTSBURGH* (Game 1) PITTSBURGH* (Game 1) FIU at Florida State* at Florida State* at Florida State* at Florida State*	L, 3-8 W, 8-1 L, 1-2 L, 0-3 W, 3-0 L, 6-14 6 p.m. 6 p.m. 1 p.m. TIME / RESULT
April 14 April 18 April 20 April 21 April 21 April 25 April 27 April 28 April 29 MAY (0-0) DATE May 4	Saturday Saturday Wednesday Friday Saturday Wednesday Friday Saturday Saturday Sunday DAY Friday	at Clemson* (Game 1) at Clemson* (Game 2) FGCU PITTSBURGH* % PITTSBURGH* (Game 1) PITTSBURGH* (Game 1) FIU at Florida State* at Florida State* at Florida State* at Florida State* BETHUNE-COOKMAN	L, 3-8 W, 8-1 L, 1-2 L, 0-3 W, 3-0 L, 6-14 6 p.m. 6 p.m. 1 p.m. TIME / RESULT 7 p.m.
April 14 April 18 April 20 April 21 April 21 April 25 April 27 April 28 April 29 MAY (0-0) DATE May 4 May 5	Saturday Saturday Wednesday Friday Saturday Saturday Wednesday Friday Saturday Sunday DAY Friday Saturday Saturday	at Clemson* (Game 1) at Clemson* (Game 2) FGCU PITTSBURGH* % PITTSBURGH* (Game 1) PITTSBURGH* (Game 1) FIU at Florida State* at Florida State* at Florida State* at Florida State* BETHUNE-COOKMAN BETHUNE-COOKMAN	L, 3-8 W, 8-1 L, 1-2 L, 0-3 W, 3-0 L, 6-14 6 p.m. 6 p.m. 1 p.m. TIME / RESULT 7 p.m. 7 p.m.
April 14 April 18 April 20 April 21 April 21 April 25 April 27 April 28 April 29 MAY (0-0) DATE May 4 May 5 May 6	Saturday Saturday Wednesday Friday Saturday Wednesday Friday Saturday Sunday DAY Friday Saturday Saturday Saturday Sunday	at Clemson* (Game 1) at Clemson* (Game 2) FGCU PITTSBURGH* % PITTSBURGH* (Game 1) PITTSBURGH* (Game 1) FIU at Florida State* at Florida State* at Florida State* at Florida State* BETHUNE-COOKMAN BETHUNE-COOKMAN	L, 3-8 W, 8-1 L, 1-2 L, 0-3 W, 3-0 L, 6-14 6 p.m. 6 p.m. 1 p.m. <u>TIME / RESULT</u> 7 p.m. 7 p.m. 1 p.m.
April 14 April 18 April 20 April 21 April 21 April 25 April 25 April 27 April 28 April 29 MAY (0-0) DATE May 4 May 5 May 6 May 9	Saturday Saturday Wednesday Friday Saturday Wednesday Friday Saturday Sunday DAY Friday Saturday Saturday Saturday Sunday Wednesday	at Clemson* (Game 1) at Clemson* (Game 2) FGCU PITTSBURGH* % PITTSBURGH* (Game 1) PITTSBURGH* (Game 1) FIU at Florida State* at Florida State* at Florida State* at Florida State* BETHUNE-COOKMAN BETHUNE-COOKMAN BETHUNE-COOKMAN FGCU	L, 3-8 W, 8-1 L, 1-2 L, 0-3 W, 3-0 L, 6-14 6 p.m. 6 p.m. 1 p.m. 7 p.m. 7 p.m. 7 p.m. 7 p.m. 7 p.m.
April 14 April 18 April 20 April 21 April 21 April 25 April 28 April 29 MAY (0-0) DATE May 4 May 5 May 6 May 9 May 11	Saturday Saturday Wednesday Friday Saturday Saturday Friday Saturday Sunday DAY Friday Saturday Sunday Wednesday Friday	at Clemson* (Game 1) at Clemson* (Game 2) FGCU PITTSBURGH* % PITTSBURGH* (Game 1) PITTSBURGH* (Game 1) FIU at Florida State* at Florida State* at Florida State* at Florida State* BETHUNE-COOKMAN BETHUNE-COOKMAN BETHUNE-COOKMAN BETHUNE-COOKMAN BETHUNE-COOKMAN BETHUNE-COOKMAN BETHUNE-COOKMAN	L, 3-8 W, 8-1 L, 1-2 L, 0-3 W, 3-0 L, 6-14 6 p.m. 6 p.m. 1 p.m. 7 p.m. 7 p.m. 1 p.m. 7 p.m. 1 p.m. 6 p.m.
April 14 April 18 April 20 April 21 April 21 April 25 April 25 April 28 April 29 MAY (0-0) DATE May 4 May 5 May 6 May 9 May 11 May 12	Saturday Saturday Wednesday Friday Saturday Saturday Friday Saturday Sunday DAY Friday Saturday Sunday Wednesday Friday Sunday	at Clemson* (Game 1) at Clemson* (Game 2) FGCU PITTSBURGH* % PITTSBURGH* (Game 1) PITTSBURGH* (Game 1) FIU at Florida State* at Florida State* at Florida State* at Florida State* BETHUNE-COOKMAN BETHUNE-COOKMAN BETHUNE-COOKMAN BETHUNE-COOKMAN BETHUNE-COOKMAN BETHUNE-COOKMAN BCU at Virginia Tech* at Virginia Tech*	L, 3-8 W, 8-1 L, 1-2 L, 0-3 W, 3-0 L, 6-14 6 p.m. 6 p.m. 1 p.m. 7 p.m. 7 p.m. 7 p.m. 7 p.m. 6 p.m. 3 p.m. 3 p.m.
April 14 April 18 April 20 April 21 April 21 April 25 April 25 April 28 April 28 April 29 MAY (0-0) DATE May 4 May 5 May 6 May 9 May 11 May 12 May 13	Saturday Saturday Wednesday Friday Saturday Wednesday Friday Saturday Sunday DAY Friday Saturday Sunday Wednesday Friday Sunday	at Clemson* (Game 1) at Clemson* (Game 2) FGCU PITTSBURGH* % PITTSBURGH* (Game 1) PITTSBURGH* (Game 1) FIU at Florida State* at Florida State* at Florida State* at Florida State* BETHUNE-COOKMAN BETHUNE-COOKMAN BETHUNE-COOKMAN BETHUNE-COOKMAN BETHUNE-COOKMAN BCHUNE-COOKMAN BCHUNE-COOKMAN BCHUNE-COOKMAN BCHUNE-COOKMAN BCHUNE-COOKMAN BCHUNE-COOKMAN BCHUNE-COOKMAN BCHUNE-COOKMAN BCHUNE-COOKMAN BCHUNE-COOKMAN BCHUNE-COOKMAN BCHUNE-COOKMAN BCHUNE-COOKMAN BCHUNE-COOKMAN BCHUNE-COOKMAN BCHUNE-COOKMAN BCHUNE-COOKMAN BCHUNE-COOKMAN BCHUNE-COOKMAN BCHUNE-COOKMAN BCHUNE-COOKMAN BCHUNE-COOKMAN BCHUNE-COOKMAN BCHUNE-COOKMAN BCHUNE-COOKMAN BCHUNE-COOKMAN BCHUNE-COOKMAN BCHUNE-COOKMAN BCHUNE-COOKMAN BCHUNE-COOKMAN BCHUNE-COOKMAN BCHUNE-COOKMAN BCHUNE-COOKMAN BCHUNE-COOKMAN BCHUNE-COOKMAN BCHUNE-COOKMAN BCHUNE-COOKMAN BCHUNE-COOKMAN BCHUNE-COOKMAN BCHUNE-COOKMAN BCHUNE-COOKMAN BCHUNE-COOKMAN BCHUNE-COOKMAN BCHUNE-COOKMAN BCHUNE-COOKMAN BCHUNE-COOKMAN BCHUNE-COOKMAN BCHUNE-COOKMAN BCHUNE-COOKMAN BCHUNE-COOKMAN BCHUNE-COOKMAN BCHUNE-COOKMAN BCHUNE-COOKMAN BCHUNE-COOKMAN BCHUNE-COOKMAN BCHUNE-COOKMAN BCHUNE-COOKMAN BCHUNE-COOKMAN BCHUNE-COOKMAN BCHUNE-COOKMAN BCHUNE-COOKMAN BCHUNE-COOKMAN BCHUNE-COOKMAN BCHUNE-COOKMAN BCHUNE-COOKMAN BCHUNE-COOKMAN BCHUNE-COOKMAN BCHUNE-COOKMAN BCHUNE-COOKMAN BCHUNE-COOKMAN BCHUNE-COOKMAN BCHUNE-COOKMAN BCHUNE-COOKMAN BCHUNE-COOKMAN BCHUNE-COOKMAN BCHUNE-COOKMAN BCHUNE-COOKMAN BCHUNE-COOKMAN BCHUNE-COOKMAN BCHUNE-COOKMAN BCHUNE-COOKMAN BCHUNE-COOKMAN BCHUNE-COOKMAN BCHUNE-COOKMAN BCHUNE-COOKMAN BCHUNE-COOKMAN BCHUNE-COOKMAN BCHUNE-COOKMAN BCHUNE-COOKMAN BCHUNE-COOKMAN BCHUNE-COOKMAN BCHUNE-COOKMAN BCHUNE-COOKMAN BCHUNE-COOKMAN BCHUNE-COOKMAN BCHUNE-COOKMAN BCHUNE-COOKMAN BCHUNE-COOKMAN BCHUNE-COOKMAN BCHUNE-COOKMAN BCHUNE-COOKMAN BCHUNE-COOKMAN BCHUNE-COOKMAN BCHUNE-COOKMAN BCHUNE-COOKMAN BCHUNE-COOKMAN BCHUNE-COOKMAN BCHUNE-COOKMAN BCHUNE-COOKMAN BCHUNE-COOKMAN BCHUNE-COOKMAN BCHUNE-COOKMAN BCHUNE-COOKMAN BCHUNE-COOKMAN BCHUNE-COOKMAN BCHUNE-COOKMAN BCHUNE-COOKMAN BCHUNE-COOKMAN BCHUNE-COOKMAN BC	L, 3-8 W, 8-1 L, 1-2 L, 0-3 W, 3-0 L, 6-14 6 p.m. 6 p.m. 1 p.m. 7 p.m. 7 p.m. 7 p.m. 6 p.m. 3 p.m. 3 p.m. 1 p.m.
April 14 April 18 April 20 April 21 April 21 April 25 April 27 April 28 April 29 MAY (0-0) DATE May 4 May 5 May 5 May 5 May 5 May 9 May 11 May 12 May 13 May 15	Saturday Saturday Wednesday Friday Saturday Wednesday Friday Saturday Sunday DAY Friday Sunday Wednesday Friday Sunday Friday Sunday Sunday Tuesday	at Clemson* (Game 1) at Clemson* (Game 2) FGCU PITTSBURGH* % PITTSBURGH* (Game 1) PITTSBURGH* (Game 1) FIU at Florida State* at Florida State* at Florida State* at Florida State* BETHUNE-COOKMAN BETHUNE-COOKMAN BETHUNE-COOKMAN BETHUNE-COOKMAN BETHUNE-COOKMAN BETHUNE-COOKMAN BETHUNE-COOKMAN BETHUNE-COOKMAN BETHUNE-COOKMAN BETHUNE-COOKMAN BETHUNE-COOKMAN BETHUNE-COOKMAN BETHUNE-COOKMAN BETHUNE-COOKMAN BETHUNE-COOKMAN BETHUNE-COOKMAN BETHUNE-COOKMAN BETHUNE-COOKMAN BETHUNE-COOKMAN BETHUNE-COOKMAN BETHUNE-COOKMAN BETHUNE-COOKMAN BETHUNE-COOKMAN BETHUNE-COOKMAN BETHUNE-COOKMAN BETHUNE-COOKMAN BETHUNE-COOKMAN BETHUNE-COOKMAN BETHUNE-COOKMAN BETHUNE-COOKMAN BETHUNE-COOKMAN BETHUNE-COOKMAN BETHUNE-COOKMAN BETHUNE-COOKMAN BETHUNE-COOKMAN BETHUNE-COOKMAN BETHUNE-COOKMAN BETHUNE-COOKMAN BETHUNE-COOKMAN BETHUNE-COOKMAN BETHUNE-COOKMAN BETHUNE-COOKMAN BETHUNE-COOKMAN BETHUNE-COOKMAN BETHUNE-COOKMAN BETHUNE-COOKMAN BETHUNE-COOKMAN BETHUNE-COOKMAN BETHUNE-COOKMAN BETHUNE-COOKMAN BETHUNE-COOKMAN BETHUNE-COOKMAN BETHUNE-COOKMAN BETHUNE-COOKMAN BETHUNE-COOKMAN BETHUNE-COOKMAN BETHUNE-COOKMAN BETHUNE-COOKMAN BETHUNE-COOKMAN BETHUNE-COOKMAN BETHUNE-COOKMAN BETHUNE-COOKMAN BETHUNE-COOKMAN BETHUNE-COOKMAN	L, 3-8 W, 8-1 L, 1-2 L, 0-3 W, 3-0 L, 6-14 6 p.m. 6 p.m. 1 p.m. 7 p.m. 7 p.m. 7 p.m. 6 p.m. 3 p.m. 3 p.m. 1 p.m. 7 p.m.
April 14 April 18 April 20 April 21 April 21 April 25 April 27 April 28 April 29 MAY (0-0) DATE May 4 May 5 May 6 May 9 May 11 May 12 May 13 May 15 May 17	Saturday Saturday Wednesday Friday Saturday Wednesday Friday Saturday Sunday DAY Friday Saturday Sunday Wednesday Friday Saturday Sunday Tuesday Tuesday Thursday	at Clemson* (Game 1) at Clemson* (Game 2) FGCU PITTSBURGH* % PITTSBURGH* (Game 1) PITTSBURGH* (Game 1) FIU at Florida State* at Florida State* at Florida State* at Florida State* BETHUNE-COOKMAN BETHUNE-COOKMAN BETHUNE-COOKMAN BETHUNE-COOKMAN BETHUNE-COOKMAN BETHUNE-COOKMAN BETHUNE-COOKMAN BETHUNE-COOKMAN BETHUNE-COOKMAN STUTION TECH* at Virginia Tech* at Virginia Tech* at Virginia Tech* STETSON BOSTON COLLEGE*	L, 3-8 W, 8-1 L, 1-2 L, 0-3 W, 3-0 L, 6-14 6 p.m. 6 p.m. 1 p.m. 7 p.m. 7 p.m. 7 p.m. 7 p.m. 6 p.m. 3 p.m. 1 p.m. 7 p.m.
April 14 April 18 April 20 April 21 April 21 April 25 April 27 April 28 April 29 MAY (0-0) DATE May 4 May 5 May 6 May 9 May 11 May 12 May 13 May 15 May 17 May 18	Saturday Saturday Vednesday Friday Saturday Wednesday Friday Saturday Sunday DAY Friday Saturday Sunday Wednesday Friday Saturday Sunday Triday Saturday Sunday Friday Saturday Sunday Friday Friday Friday Friday Friday Friday Saturday Friday Friday Friday Friday	at Clemson* (Game 1) at Clemson* (Game 2) FGCU PITTSBURGH* % PITTSBURGH* (Game 1) PITTSBURGH* (Game 1) FIU at Florida State* at Florida State* at Florida State* at Florida State* BETHUNE-COOKMAN BETHUNE-COOKMAN BETHUNE-COOKMAN BETHUNE-COOKMAN BETHUNE-COOKMAN BETHUNE-COOKMAN BETHUNE-COOKMAN BETHUNE-COOKMAN BETHUNE-COOKMAN BETHUNE-COOKMAN STETSON BOSTON COLLEGE* BOSTON COLLEGE*	L, 3-8 W, 8-1 L, 1-2 L, 0-3 W, 3-0 L, 6-14 6 p.m. 6 p.m. 1 p.m. 7 p.m. 7 p.m. 7 p.m. 7 p.m. 6 p.m. 3 p.m. 1 p.m. 7 p.m.
April 14 April 14 April 18 April 20 April 21 April 21 April 25 April 27 April 28 April 28 April 29 MAY (0-0) DATE May 4 May 5 May 6 May 9 May 11 May 12 May 13 May 15 May 17 May 18 May 19 May 22-27	Saturday Saturday Wednesday Friday Saturday Wednesday Friday Saturday Sunday DAY Friday Saturday Sunday Wednesday Friday Saturday Sunday Tuesday Tuesday Thursday	at Clemson* (Game 1) at Clemson* (Game 2) FGCU PITTSBURGH* % PITTSBURGH* (Game 1) PITTSBURGH* (Game 1) FIU at Florida State* at Florida State* at Florida State* at Florida State* BETHUNE-COOKMAN BETHUNE-COOKMAN BETHUNE-COOKMAN BETHUNE-COOKMAN BETHUNE-COOKMAN BETHUNE-COOKMAN BETHUNE-COOKMAN BETHUNE-COOKMAN BETHUNE-COOKMAN STUTION TECH* at Virginia Tech* at Virginia Tech* at Virginia Tech* STETSON BOSTON COLLEGE*	L, 3-8 W, 8-1 L, 1-2 L, 0-3 W, 3-0 L, 6-14 6 p.m. 6 p.m. 1 p.m. 7 p.m. 7 p.m. 7 p.m. 6 p.m. 3 p.m. 1 p.m. 7 p.m.

Home games in CAPS, played at Mark Light Field in Coral Gables, Fla.

* indicates Atlantic Coast Conference game

% indicates game will be carried on 790 The Ticket | all games carried on WVUM 90.5 FM All home games carried on ACC Network Extra

UNIVERSITY INFORMATION

Location	Coral Gables, Fla.
Enrollment	15,629
Founded	1925
Nickname	Hurricanes
Colors	Orange (PMS 1665), Green (PMS 3435) and White
President	Dr. Julio Frenk
Athletics Director	Blake James
Conference	Atlantic Coast Conference
Stadium / Capacity	Alex Rodriguez Park at Mark Light Field / 4,999
Ticket Office Phone	305-284-2263

BASEBALL COACHING / SUPPORT STAFF

DASEDALL COACHING / SO	
Head Coach Record at Miami / Seasons Career Division I Record / Seasons	Jim Morris 1,079-469-3 (.710) / 24+ 1,583-713-4 (.697) / 36+
Career Coaching Record / Seasons	1,714-752-4 (.702) / 40+
Associate Head Coach / Recruiting Coor. / H Assistant Coach / Pitching Assistant Coach / Catchers Norb	litting Gino DiMare (Miami, 1998) J.D. Arteaga (Miami, 2002) erto Lopez (Nova Southeastern, 1999)
Strength & Conditioning Coach Athletic Trainer	Brian Gabriel (Incarnate Word, 1996) H.R. Powell (Montclair State, 2013)
Director of Baseball Operations / Camps	Robert "G.M." McDaniel (FIU, 2003)
PROGRAM HISTORY	
First Year of Baseball	1940
All-Time Program Record	2,553-1,053-18 (.707)
College World Series Appearances / Last	25 / 2016
College World Series Record	48-42 (.533)
NCAA Regional Appearances/ Last	45 / 2016
NCAA Regional Record	125-44 (.740)
NCAA Super Regional Appearances / Last NCAA Super Regional Record	12 / 2016 18-11 (.621)
Last Postseason Opponent	UC Santa Barbara / 2016
	College World Series (Omaha, Neb.)
Result	Lost, 3-5

POSTSEASON HISTORY

National Championships: 4 (1982, 1985, 1999, 2001)

College World Series Appearances: 25 (1974, 1978, 1979, 1980, 1981, 1982, 1984, 1985, 1986, 1988, 1989, 1992, 1994, 1995, 1996, 1997, 1998, 1999, 2001, 2003, 2004, 2006, 2008, 2015, 2016)

Super Regional Appearances: 12 (1999, 2000, 2001, 2002, 2003, 2004, 2005, 2006, 2008, 2010, 2015, 2016)

Super Regional Titles: 8 (1999, 2001, 2003, 2004, 2006, 2008, 2015, 2016)

NCAA Regional Appearances: 45 (1971, 1973, 1974, 1975, 1976, 1977, 1978, 1979, 1980, 1981, 1982, 1983, 1984, 1985, 1986, 1987, 1988, 1989, 1990, 1991, 1992, 1993, 1994, 1995, 1996, 1997, 1998, 1999, 2000, 2001, 2002, 2003, 2004, 2005, 2006, 2007, 2008, 2009, 2010, 2011, 2012, 2013, 2014, 2015, 2016)

NCAA Regional Titles: 29 (1974, 1978, 1979, 1980, 1981, 1982, 1984, 1985, 1986, 1988, 1989, 1992, 1994, 1995, 1996, 1997, 1998, 1999, 2001, 2002, 2003, 2004, 2005, 2006, 2008, 2010, 2015, 2016)







3256B2

2018 UNIVERSITY OF MIAMI BASEBALL ROSTER

No.	Name	B/T	POS.	HT.	WT.	Year	Hometown / High School / Previous School
0	Gregory Veliz	L/R	RHP	6-2	205	So.	Key West, Fla. (North Broward Prep)
2	Danny Reyes	R/R	OF	6-2	215	Jr.	Miami Springs, Fla. (Broward) (Florida) (Mater Academy)
4	Michael Burns	R/R	OF	5-9	180	RSr.	Littleton, Colo. (Cisco College) (Wichita St.) (Columbine)
7	Chris McMahon	R/R	RHP	6-2	190	Fr.	West Chester, Pa. (West Chester Bayard Rustin)
9	Willy Escala	R/R	INF	5-10	180	Fr.	Miami, Fla. (South Dade)
10	Romy Gonzalez	R/R	INF	6-2	200	Jr.	Miami, Fla. (American Senior)
13	Tyler Paige	R/R	INF	5-10	185	Fr.	Miami, Fla. (Westminster Christian)
14	Evan McKendry	R/R	RHP	6-3	210	So.	Pembroke Pines, Fla. (North Broward Prep)
16	Freddy Zamora	R/R	INF	6-1	180	Fr.	Miami, Fla. (Miami Killian Senior)
18	Michael Mediavilla	R/L	LHP	6-5	225	Sr.	Hialeah, Fla. (Mater Academy)
19	Jeb Bargfeldt	L/L	LHP	6-0	175	Sr.	Owasso, Okla. (Cisco College) (Wichita St.) (Owasso)
21	Hunter Tackett	R/R	OF	6-3	186	Sr.	Knoxville, Tenn. (NW Fla. St.) (Auburn) (Anderson County)
22	Albert Maury, Jr.	R/R	RHP	6-2	205	Sp.	Miami, Fla. (Belen Jesuit)
24	Michael Amditis	R/R	С	5-11	190	RFr	Boca Raton, Fla. (Boca Raton Community)
27	Daniel Epstein	L/L	LHP	6-0	175	RJr.	Weston, Fla. (University School)
28	Raymond Gil	R/R	INF	6-0	215	Fr.	Miami, Fla. (Gulliver Prep)
30	Alex Toral	L/L	1B	6-1	225	Fr.	Davie, Fla. (Archbishop McCarthy)
31	Isaac Quinones	R/R	С	5-9	189	Fr.	Pembroke Pines, Fla. (West Broward)
32	Alex Ruiz	R/R	RHP	6-1	195	Fr.	Miami, Fla. (Westminster Christian)
34	Daniel Rivero	R/R	RHP	6-3	200	So.	Davie, Fla. (Pembroke Pines Charter)
35	Andrew Cabezas	R/R	RHP	6-0	180	Jr.	Miami Gardens, Fla. (Coral Gables Senior)
36	Jeremy Cook	L/L	LHP	6-1	205	Fr.	Weston, Fla. (Flanagan)
37	Kam Lane	R/R	OF	6-2	195	Jr.	Eagle, Idaho (Salt Lake Community College) (Eagle)
38	Connor Allen	L/L	1B	6-4	210	Fr.	Merritt Island, Fla. (Merritt Island)
39	Cooper Hammond	R/R	RHP	6-3	205	RSr.	Venice, Fla. (Venice Senior)
43	Gabe Rivera	R/R	OF	5-11	210	Fr.	Miami, Fla. (Miami Killian Senior)
44	Dylan Cloonan	L/L	LHP/OF	6-2	194	Fr.	Cutler Bay, Fla. (Westminster Christian)
45	Joe Sparber	R/R	С	6-1	205	Fr.	Lincroft, N.J. (Christian Brothers Academy)
47	Michael Perez	R/R	RHP	6-1	210	RSr.	Miami, Fla. (Miami Dade College) (FIU) (Killian)
51	Tony Jenkins	R/R	OF	6-0	190	Fr.	Rockledge, Fla. (Holy Trinity Episcopal)
52	Frankie Bartow	R/R	RHP	6-3	200	Jr.	Miami, Fla. (TERRA)
99	Daniel Federman	L/R	RHP	6-0	195	Fr.	Pembroke Pines, Fla. (Archbishop McCarthy)

Head Coach: Jim Morris, Elon (1973), 25th season Assistant Coaches: Gino DiMare, Miami (1998), 19th season J.D. Arteaga, Miami (2002), 16th season Norberto Lopez, Nova Southeastern (1999), third season Student Coach: Chris Diaz, Miami (first season) Strength & Conditioning Coach: Brian Gabriel, Incarnate Word (1996), fifth season Director of Baseball Operations & Camps: Robert McDaniel, FIU (2003), 16th season Athletic Trainer: H.R. Powell, Montclair State (2013), third season **Communications**: Camron Ghorbi, Miami (2011), seventh season

PRONUNCIATION GUIDE

Michael Amditis J.D. Arteaga Jeb Bargfeldt Frankie **Bartow** Andrew Cabezas Gino **DiMare** Michael Mediavilla Isaac Quinones Danny **Reyes** Gregory Veliz

am-DEE-tiss ar-tee-AH-gah BARG-feld bar-TOE kuh-BAY-suss duh-MAWR-ee med-EE-uh-VEE-uh keh-NYO-nez RAY-iss vuh-LEEZ







3 JIM MORRIS

HEAD COACH

THE HURRICANES' SKIPPER

1999 & 2001 National Coach of the Year (**CBN**) 1999 & 2001 National Coach of the year (**ABCA**) 1994 Coach of the Year (**Baseball America**) 2008 ACC Coach of the Year



It doesn't matter if his roster is full of rookies or veterans, University of Miami head coach Jim Morris continues to produce some of college baseball's most consistent and dominant teams entering his 25th and final season in Coral Gables. With a talented staff around him, Morris' Hurricanes are continually the class of collegiate baseball, having won national titles in 1999 and 2001 and the ACC Baseball Regular Season Championship in 2008, 2014 and 2016.

In his 24-season tenure at Miami, no program has qualified for the College World Series as much as Morris and his Hurricanes. Miami, which has qualified for the NCAA Tournament on 45 occasions, has made it to Omaha in 13 of Morris' 24 seasons in Coral Gables - including most recently in 2016, when Miami was awarded the No. 3 national seed for the NCAA postseason.

Morris set an NCAA record for guiding a program to the CWS in each of his first six years at UM. In addition, Morris has won 17 of 23 NCAA Regional appearances at UM, including a record 13 straight to start his tenure in Coral Gables. His teams qualified for NCAA Regionals for a streak of 32 straight years, beginning with his final nine seasons (1985-1993) at Georgia Tech and his first 23 seasons at Miami (1994-2016).

A three-time national coach of the year and 2008 Atlantic Coast Conference Coach of the Year, Morris has directed the Hurricanes to a 1,079-468-3 (.703) mark since arriving in 1994. Including his 12 seasons at Georgia Tech (1982-93), Morris has forged a 1,583-713-4 (.693) Division I record in 36 years as a head coach. Overall, Morris has been the head coach at the collegiate level for 40-plus seasons, spending the first four at DeKalb (Ga.) C.C. from 1976-79, and has recorded a 1,714-751-4 (.698) mark.

In addition to carrying on Miami's great baseball reputation in the last 24 years, Morris personally led the charge in the construction of Alex Rodriguez Park, and logged hundreds of hours raising funds for the stadium's renovation prior to its reopening in 2009.

Two Hurricanes were selected in the 2017 Major League Baseball First-Year Player Draft; junior outfielder Carl Chester was selected in the 12th round by Tampa Bay and junior righhander Jesse Lepore was drafted in the 24th round by Colorado. The Hurricanes finished sixth in the overall ACC standings in 2017 and advanced to the semifinals of the ACC Championship in Louisville, Ky.

Morris reached two coaching milestones in 2016, as he led the program to its 25th College World Series appearance in history, its third straight ACC Coastal Division title and the program's second ACC Regular Season Championship in a three-year span.

Morris became just the sixth coach in the history of Division I baseball to reach the 1,500-win plateau when Miami topped Louisville 8-4 in dramatic fashion on March 18, 2016. Eight days later, Miami topped Clemson 5-4 in 11 innings - also in walk-off fashion - to send Morris to his 1,000th win at the helm of the Hurricanes.

Under his direction, the Hurricanes set the program record for fielding percentage with a sparkling .983 mark in 2016, a figure that ranked best nationwide. Seven Hurricanes were selected in the 2016 Major League Baseball First-Year Player Draft, including the program's first first-round selection since 2010 in catcher Zack Collins (No. 10, Chicago



White Sox). Morris also helped guide two Hurricanes to a pair of major awards: Collins became the first Hurricane to win the Johnny Bench Award as the nation's top collegiate catcher in 2016, while Bryan Garcia set the program saves record and became the first Hurricane to win the NCBWA Stopper of the Year Award.

Morris entered 2015 as among the winningest active coaches in Division I baseball with 1,435 wins. He wasted little time in moving up the record books, moving into sole possession of eighth place in all-time wins (1,439) on Feb. 15 with a 25-4 win over Rutgers and then seventh place with a 9-5 win over Louisville on March 7 (1,445).

Miami captured the 2014 ACC Regular Season Championship under his watch, recording 24 wins in conference play for the first time in program history. Morris reached two coaching milestones in the first half of the 2014 season. He became just the eighth Division I coach to reach 1,400 wins in a 5-2 win over Boston College on March 8, and won his 900th game at Miami in a 7-1 upset of No. 3 Virginia on March 22.

Among the players Morris coached at Miami that have gone on to play in the Major Leagues are Peter O'Brien (Kansas City), Chris Hermann (Arizona), Yasmani Grandal (Los Angeles Dodgers), Jemile Weeks (Boston), Danny Valencia (Oakland), Jon Jay (Chicago), Yonder Alonso (Oakland), Ryan Braun (Milwaukee), Ryan Jackson (St. Louis), Pat Burrell (Philadelphia), Alex Cora (New York Mets), Bobby Hill (San Diego), Aubrey Huff (Detroit), Chris Perez (Cleveland), Cesar Carrillo (San Diego), Brian Barton (St. Louis), Gaby Sanchez (Florida), Charlton Jimerson (Houston), Jay Tessmer (New York Yankees), Danny Graves (Cincinnati) and Jason Michaels (Houston), among many others. From his days at Georgia Tech include Nomar Garciaparra (Los Angeles), Jay Payton (Oakland) and Jason Varitek (Boston).

FAMILY MAN

Coach Morris and his wife Nhan live in Miami with their six-year old son, James W. Morris IV (Will).









RIVALRY WEEKEND NEWS & NOTES

MIAMI HEADS NORTH FOR RIVALRY SERIES

• The University of Miami will continue its 25th and final season under the direction of head coach **Jim Morris** with a rivalry series against host Florida State at Dick Howser Stadium from April 27-29.

 The Hurricanes trail the all-time series with the Noles by a 150-129-4 margin, including a 79-57-1 deficit in games played in Tallahassee. In its last trip to Dick Howser Stadium in 2016, UM won two of three games to clinch the ACC Regular Season Championship.

• The series pits two of the most successful coaches of all-time against each other for the final time in the regular season: Morris and 39th-year Florida State skipper **Mike Martin** (1,973 wins)

 Senior lefthander Jeb Bargfeldt (2-3, 3.94 ERA) will oppose FSU's LHP Drew Parrish (2-0, 2.98 ERA) in Friday's series opener.

MORRIS TO CAP LEGENDARY COACHING CAREER

 Head coach Jim Morris - the fifth-winningest coach in the history of Division I baseball and second-winningest active coach - is in his 25th and final season at the helm in Coral Gables in 2018.

• The "Jim Morris Final Season" logo will be painted behind home plate for all home games at The Light, and a jersey patch with the logo will adorn every one of the Hurricanes' uniform combos.

WEEKEND REWIND: CABEZAS WOWS IN FINALE

• The Miami Hurricanes received the best performance of junior Andrew Cabezas' career in the series finale vs. Pittsburgh on April 21.

• Pitching the nightcap of a day-night doubleheader, Cabezas threw the first complete game shutout by a Miami pitcher since May 14, 2015 in an 11-strikeout gem against the Panthers. Cabezas was named ACC Pitcher of the Week for his dominant outing.

 Miami fell in two close games in the first two matchups of the weekend; the Hurricanes dropped Game 1, 2-1, after a ninth-inning solo homer from Pitt, and fell in the first game of the doubleheader, 3-0, despite an impressive start from sophomore **Evan McKendry**.

LAST TIME OUT: UM FALLS TO FIU AT THE LIGHT

 Miami fell behind in the middle innings and could not recover Wednesday, falling to visiting FIU, 14-6, at Mark Light Field.

 Coming off the best start of his career on April 18, freshman Chris McMahon allowed five runs (four earned) in 5.1 innings. He struck out four, walked two and threw 103 pitches in the first loss of his career.

• Juniors Romy Gonzalez and Danny Reyes connected on back-to back solo homers in the seventh inning, but it wasn't enough for the Hurricanes, who fell in the final 2018 meeting between the two teams.

• The homer was the team-leading fourth for Gonzalez and the second for Reves in his last two games.

HEATING UP: ZAMORA IMPRESSING AT SHORT

• Freshman shortstop Freddy Zamora has been impressive in his first season at Miami, and ranks second on the Hurricanes with a .305 batting average; he is one of two players to start all 40 games.

• Zamora batted a team-best .400 (6-for-15) against Clemson.

• The Miami native has 46 hits - most on the team - and also leads the Canes in doubles (8), triples (3), RBI (20) and steals (14).

• Zamora and double play partner Willy Escala have combined for 87 hits and are hitting a combined .300 in their first seasons at The U.



MORRIS ERA: YEAR BY YEAR

LAST TEN MATCHUPS (FSU, 6-4)

4/22/17	UM 5, FSU 4 (10) (Coral Gables)
4/21/17	FSU 6, UM 3 (Coral Gables)
5/28/16	FSU 3, UM 2 (Durham, N.C.)
5/16/16	FSU 3, UM 2 (10) (Tallahassee)
5/16/16	UM 8, FSU 5 (Tallahassee)
5/19/16	UM 4, FSU 2 (Tallahassee)
4/26/15	UM 12, FSU 0 (Coral Gables)
4/25/15	FSU 15, Miami 5 (Coral Gables)
4/24/15	FSU 8, Miami 7 (17) (Coral Gables)
3/2/14	FSU 13, Miami 6 (Tallahassee)
1	

WINNINGEST ACTIVE COACHES (4/26)

1) Mike Martin (Florida State) - 1,973 2) JIM MORRIS (Miami) - 1,583 3) Mike Fox (North Carolina) - 1,415 4) Paul Mainieri (LSU) - 1,403 5) John Anderson (Minnesota) - 1,271

	USA TODAY POLL (4/23)
1)	Florida*
2)	Stanford
3)	North Carolina State
2) 3) 4)	Texas Tech
5)	Oregon State
6) 7)	Mississippi
7)	Arkansas
8)	East Carolina
9)	UCLA
	Clemson*
1 1	Duke*
· ·	North Carolina*
	Southern Mississippi
· ·	Florida State*
· ·	Kentucky
	Indiana
	Vanderbilt
1 1	Texas A&M
	Coastal Carolina
	Georgia
· ·	Texas
Í	Auburn
1 1	Oklahoma
	Connecticut
25)	Tennessee Tech

* indicates 2018 opponent

2018 ACC PRESEASON POLL

Atlantic Division 1) Florida State (13) - 95 2) Louisville - 78 3) Clemson - 70 4) NC State - 53 5) Wake Forest (1) - 52 6) Boston College - 25 7) Notre Dame - 19

Coastal Division

1) North Carolina (12) - 96 2) Virginia (2) - 83 3) Duke - 62 4) MIAMI - 60 5) Georgia Tech - 46 6) Virginia Tech - 27

7) Pittsburgh - 18

Overall Champion:

Florida State (10) North Carolina - 3 Wake Forest - 1





RIVALRY WEEKEND NEWS & NOTES

ROTATION PUTS TOGETHER DOMINANT STRETCH

 Miami's four-man starting rotation put together its best stretch of the season last time through (April 18-21), compiling a group 1.17 ERA with 34 strikeouts and five walks in 30.2 combined innings.

• UM starters recorded a group 9.98 K/9 and an 0.58 group WHIP.

YOUNGSTERS PRODUCING IN SECOND HALF

 Miami has started 10 different true freshman and one redshirt freshman this season and the results have been impressive. The Hurricanes also battled early injuries to some top contributors.

 Freshman Isaac Quinones leads the Hurricanes with a .306 average. Freshman Willy Escala has at least one hit in 26 of his past 31 games, while freshman **Daniel Federman** has one of the lowest ERAs on the team at 2.40. He has totaled 48.2 innings this year.

• Freshman 1B Alex Toral leads Miami with 20 walks this season.

FEDERMAN DOING IT ALL IN FIRST SEASON

• Freshman **Daniel Federman** has been impressive in many roles. including a midweek starter, despite picking up a loss in his last start. • Federman's 2.40 ERA is lowest among all gualifying pitchers and

the third-lowest mark among any Miami pitcher on staff.

 On March 28 against FGCU. Federman was a hard-luck loser in a 1-0 loss vs. the Eagles (March 28). Federman allowed just four hits and had a career-high seven strikeouts against the Eagles. The one run he allowed was unearned, as Miami fell in a pitchers' duel.

• Federman is holding opponents to a paltry .198 batting average this season. He has made four starts and totaled 18 appearances.

UM RECOVERING FROM MIDYEAR INJURY BUG

• Freshman Chris McMahon (meniscus), junior Danny Reyes (torn ligament in thumb) and redshirt freshman catcher Michael Amditis (bone bruise) were among the Canes battling early injuries.

 Amditis made his return with a start behind the plate on March 30 and McMahon returned the same day. McMahon has made four appearances this season, including Wednesday vs. FGCU (April 18),

• Reyes, who was hurt sliding on Feb. 25 against Florida, missed 25 games this season before returning in Game 1 at Clemson (April 13).

• The Hurricanes have already lost relievers Albert Maury. Jr., and Alex Ruiz to season-ending Tommy John surgeries.

CABEZAS ENJOYING MOVE TO THE ROTATION

• In the series finale against Duke on March 18, junior righthander Andrew Cabezas made his first start since a 2016 NCAA Super Regional game against Boston College.

• The results were impressive - Cabezas tossed six shutout innings for Miami and struck out five batters. Since that game, Cabezas has been Miami's No. 3 starter and has been impressive in the

• He matched his outing with another six innings against No. 24 Virginia to finish off a sweep on March 25. In an April 1 start at Georgia Tech, Cabezas struck out a career-high 11.

 Most recently, Cabezas earned the first ACC Pitcher of the Week honors of his career for a dominant performance vs. Pitt on April 21. Cabezas threw the first complete game shutout by a Miami hurler since May 14, 2015 and matched a career high with 11 strikeouts.

2017 RETURNING TEAM LEADERS

OFFENSE

Average: Amditis (.357) Games Played: Gonzalez (58) Games Started: Gonzalez (58) At Bats: Gonzalez (223) Runs: Gonzalez (37) Hits: Gonzalez (59) **Doubles**: Gonzalez (9) Triples: Burns (3) Home Runs: Gonzalez (11) Runs Batted In: Gonzalez (38) Total Bases: Gonzalez (103) Slugging: Gonzalez (.462) Walks: Gonzalez (27) **On-Base**: Amditis (.438) Steals: Gonzalez (13)

PITCHING

ERA: Cabezas (2.15) Wins: Bargfeldt (7) Losses: Mediavilla (5) Appearances: Cabezas (35) Starts: Bargfeldt (15) **Complete Games**: Bargfeldt (1) Saves: Bartow (12) Innings: Bargfeldt (87.0) Hits Allowed: Bargfeldt/Mediavilla (62) Runs Allowed: Mediavilla (45) Earned Runs Allowed: Mediavilla (37) Walks: Mediavilla (40) Strikeouts: Cabezas (80) Wild Pitches: Mediavilla (9) B/AVG: Veliz (.166)

THE LAST TIME A HURRICANE...

Led Off Game with HR.... Had Six Hits in a Game... Five Hits... Two Hits in One Inning... Hit Three HR's in a Game... Two HR's... Hit Two HR's in One Inning...

Recorded 10 RBI in One Game... Nine RBI... Eight RBI... Seven RBI... Six RBI...

Threw Complete Game Shutout... Recorded Back-to-Back CG's... Recorded CG 1-Hit S/O.... Recorded a Perfect Game... Recorded a No-Hitter (non-PG)...

Struck Out 10 Batters... Recorded Three-Pitch Inning... Recorded Three Pickoffs in a Game... Recorded Three-Pitch Inning...

Carl Chester (3/21/2015 vs. Wake Forest) Back-to-Back Games with Leadoff HR ... Charlton Jimerson (6/09/2001, 6/11/2001) Mark Sobolewski (3/18/2008 vs. Cornell) George Iskenderian (6/12/2015 vs. FAU) Zack Collins (3/6/2016 vs. Manhattan) David Thompson (5/15/2015 vs. Georgia Tech) Romy Gonzalez (5/5/2017 vs. Bethune-Cookman) Kevin Brown (3/16/1999 vs. Ohio State) Johnny Ruiz (4/8/2017 vs. Duke) Paco Figueroa (5/8/2005 vs. Jacksonville) Michael Burns (4/22/2017 vs. Florida State) Gaby Sanchez (5/2/2003 vs. Pace)

> Kevin Brown (5/27/2001 vs. Stetson) David Thompson (5/15/2015 vs. Georgia Tech) Danny Valencia (4/9/2005 vs. Virginia) Michael Burns (3/12/2017 vs. Georgia Tech) Jacob Heyward (5/16/2015 vs. Georgia Tech)

Andrew Cabezas (4/21/2018 vs. Pitt (2)) David Gil (5/12/2000, 5/27/2000) Thomas Woodrey (5/14/2015 vs. Georgia Tech) Javi Salas (3/4/2014 vs. Villanova) Alex Fernandez (3/18/1989 vs. Maine)

> Andrew Cabezas (4/21/2018 vs. Pitt (2)) Chris Hernandez (6/2/2010 vs. Florida) Brian Walker (3/16/2001 vs. East Carolina) Chris Hernandez (6/2/2010 vs. Florida)





Hit Pinch Hit HR... Hit Inside the Park HR... Hit Grand Slam... Hit for the Cycle...

@CANESBASEBALL

1)

Florida*

RIVALRY WEEKEND NEWS & NOTES

HIGH EXPECTATIONS

• The Hurricanes were ranked in the **top 25 in three preseason** polls: #9 by Perfect Game, #20 by Collegiate Baseball Newspaper and **#24** in the USA TODAY preseason coaches poll.

MCKENDRY SHINING IN SOPHOMORE SEASON

• Sophomore RHP Evan McKendry was named ACC Co-Pitcher of the Week on March 26, earning his third honor of the season and fourth by a Hurricane this year. He tossed seven shutout innings, striking out a career high-tying 12 batters in a 1-0 win over Virginia.

 McKendry was also named ACC Pitcher of the Week Feb. 26 after helping Miami hand No. 1 Florida its first loss of the season on Feb. 25.

• Two weeks ago, McKendry tossed the first complete game of his career in a dominant effort at #8 Clemson. McKendry followed that up with a nine-strikeout performance in 6.2 innings vs. Pitt on April 21.

'FAB-5' A BIG PART OF MIAMI INFIELD IN 2018

 Four true freshmen and one redshirt freshman comprised the University of Miami's starting infield during the opening weekend against Rutgers, marking the first time in Jim Morris' 25 years that such a young group started in the field. That group got even younger when an all-true freshman infield started in Miami's series at Duke.

• 1B Alex Toral, 2B Willy Escala, SS Freddy Zamora, 3B Raymond Gil and C Michael Amditis all started in each of the three games against Rutgers. C Isaac Quinones has joined in on the fun, starting 30 of 31 games since Amditis incurred a hand injury on Feb. 28.

FRESHMEN SEEING KEY ROLES IN FIRST YEARS

 Miami has started 10 different true freshman and one redshirt freshman early this year. Miami's top three hitters - Isaac Quinones (.306), Freddy Zamora (.305) and Willy Escala (.295) are all true freshmen.

 Of Miami's 14 players who have started 12 or more games, eight are freshmen - players above, as well as **Dylan Cloonan** (13), **Tony** Jenkins (18), Raymond Gil (20), Alex Toral (28) & Gabe Rivera (13).

JEB! SOUTHPAW DELIVERING ON FRIDAYS

 Senior lefthander Jeb Bargfeldt, an All-ACC Second Team selection a season ago, picked up where he left off in his first start of the season, tossing five innings to pick up a win against Rutgers on Opening Day.

• In 25 career starts at the University of Miami, Bargfeldt has allowed two or fewer total runs in 17, including vs. Rutgers, Maine, Notre Dame, Virginia and Pittsburgh this year.

TORAL, RIVERA IN ELITE COMPANY WITH HRs

• Freshman 1B Alex Toral joined elite company when he swatted his first hit as a Hurricane over the fence for a three-run home run in a 7-5 win over Rutgers on Sat., Feb. 17.

 Toral became the first Hurricane to connect on a home run for his first collegiate hit since Chicago White Sox' first-round draft pick Zack Collins did so in 2014. The last player before Collins did it was Cleveland Indians' All-Star slugger Yonder Alonso in 2006.

• Freshman Gabe Rivera managed the same feat in a game against Georgia Tech on March 30, crushing a two-run homer.



MORRIS ERA: OPENING DAY

Fourth Place, Coasta



@CanesBaseball @Coach3Morris

2006

17-13

* no Atlantic / Coastal division split

2005 19-10-1



PERFECT GAME POLL (4/23) North Carolina State

W, 7-1 W, 3-0 W, 4-1 W, 5-2 W, 6-3 W, 5-4 W, 6-3 W, 5-4 W, 6-2 W, 2-1 (11) W, 12-1 W, 6-1 W, 3-1 L, 5-6 W, 17-3 W, 7-0 L, 0-3 W, 12-7 W, 5-4 W, 9-3 W, 5-4 W, 8-3 W, 9-0	 7) 8) 9) 10) 11) 12) 13) 14) 15) 16) 17) 18) 19) 20) 21) 22) 23) 24) 	Oregon State Mississippi East Carolina Clemson* Arkansas UCLA Southern Mississippi Indiana Vanderbilt Kentucky Duke* Florida Atlantic* Florida State* North Carolina* Auburn Texas A&M Texas Oklahoma South Florida Coastal Carolina Jacksonville * indicates 2018 opponent
L, 2-3	СОГ	LEGIATE BASEBALL POLL (4/23)
W, 25-0 W, 5-2 W, 8-0	3)	Stanford Florida* North Carolina State UCLA
YEAR RECORDS	5)	Oregon State
Third Place, Coastal		North Carolina* Michigan
Third Place, Coastal	8)	Mississippi
		Duke*
First Place, Coastal	10) 11)	Arkansas Texas Tech
First Place, Coastal	12)	Vanderbilt
First Place, Coastal	13) 14)	Georgia Clemson*
Fifth Place, Coastal		East Carolina
	15)	
Third Place, Coastal	16)	St. John's
Third Place, Coastal ourth Place, Coastal	16) 17)	St. John's Oklahoma State
	16)	St. John's
ourth Place, Coastal Third Place, Coastal	16) 17) 18) 19) 20)	St. John's Oklahoma State Oklahoma Florida State Tennessee Tech
ourth Place, Coastal Third Place, Coastal Third Place, Coastal	16) 17) 18) 19) 20) 21)	St. John's Oklahoma State Oklahoma Florida State Tennessee Tech Auburn
burth Place, Coastal Third Place, Coastal Third Place, Coastal First Place, Coastal	16) 17) 18) 19) 20) 21) 22) 22) 23)	St. John's Oklahoma State Oklahoma Florida State Tennessee Tech Auburn Texas A&M Texas
burth Place, Coastal Third Place, Coastal Third Place, Coastal First Place, Coastal Third Place, Coastal	16) 17) 18) 20) 21) 22) 23) 24)	St. John's Oklahoma State Oklahoma Florida State Tennessee Tech Auburn Texas A&M Texas Louisville
burth Place, Coastal Third Place, Coastal Third Place, Coastal First Place, Coastal	16) 17) 18) 19) 20) 21) 22) 22) 23)	St. John's Oklahoma State Oklahoma Florida State Tennessee Tech Auburn Texas A&M Texas



RIVALRY WEEKEND NEWS & NOTES

SUAREZ CALLED UP BY SAN FRANCISCO

• Lefthander Andrew Suarez (2012-2015) became the 54th Hurricane to make it to MLB when he made his San Francisco debut in a start on April 11. He struck out seven in 5.1 innings vs. Arizona.

REYES ANOTHER IMPACT NEWCOMER

• Junior outfielder **Danny Reyes** was another key addition to the Hurricanes this offseason after transferring in from Broward College.

 A power bat from Mater Academy and a native of Miami Springs, Fla., Reves missed every game since Feb. 25 with a torn ligament in his thumb before returning for the opener at Clemson (April 13).

THE DESTINATION IS THE SAME: OMAHA

 Miami made its second straight trip to the College World Series in **2016**, marking the program's 25th all-time trip to Omaha, Neb.

 Miami's 25 College World Series trips are the second-most of any program in the country. The Hurricanes have won 48 games in the College World Series, the fourth-most of any program; Miami's four national championships rank fifth-most.

 Since the NCAA began award national seeds prior to 1999, Miami has been among the top eight seven times.

GIL. MCMAHON PICK 'THE U' OVER 'THE SHOW'

• Freshmen Raymond Gil (37th round, Oakland) and Chris McMahon (33rd round, Atlanta) both spurned professional overtures for a career at Miami after being selected in the 2017 MLB Draft.

 McMahon was ranked No. 76 overall in Baseball America's list of the top 500 MLB Draft-eligible prospects. Fellow freshmen Alex Toral (No. 199), Gabe Rivera (No. 329) and Connor Allen (No. 440) also cracked Baseball America rankings.

 Miami's class was ranked as the eighth-best group nationwide by both Baseball America and D1Baseball in their yearly rankings.

MIAMI IS #MLBU

 No school in the ACC has had more players drafted than Miami, which has seen 282 players picked into the professional ranks including seven in 2016. Since 1990, UM has produced 181 draft picks - 18 more than the next-highest ACC total (163, Clemson).

"FROM THE CORNER OF PONCE & SAN AMARO"

• For the third consecutive season, every single one of the Miami Hurricanes' home baseball games at Mark Light Field will be broadcast and carried live on ACC Network Extra.

 790 The Ticket (WAXY-AM) will be carrying 15 regular season games as well as all postseason baseball, including the ACC Championship and NCAA tournament. J

 Joe Zagacki, the Voice of the Hurricanes, will be carrying those games on 790 The Ticket.

 WVUM 90.5 FM, the student radio station at Miami, carries every Hurricanes Baseball game, home and away. They are live on local airwaves and also at WVUM.org.

• 990 AM ESPN Deportes has also picked up a selection of games, giving Miami fans three different radio outlets to tune into Hurricanes Baseball in 2018.

	D1 Baseball Poll (4/23)		SAME-W	INNING	HIIS/	KBI
1)	Florida*	DATE	OPP.	PLAYER	HIT/RBI	INNING
2)	Stanford	2/16	Rutgers	Amditis	FC RBI	B-2
3)	North Carolina State	2/17	Rutgers	Burns	2-RBI 1B	B-3
4)	Texas Tech		Florida	Burns	RBI 2B	B-5
5)	Oregon State	3/3 3/4	Maine Maine	Toral Jenkins	RBI 1B 2-RBI 3B	B-15 P-4
6)	Mississippi	3/9	ND	Tackett	2-RBI 3B	
7)	Arkansas	3/10	ND (1)	Escala	solo HR	B-3
8)	East Carolina	3/14	at UCF	Quinones	6-3 g/o	T-6
9)	UCLA	3/18		Perez	RBI 2B	T-1
10)	North Carolina*		Virginia Virginia	Gil Gonzalez	RBI 1B	B-11 B-2
11)	Southern Mississippi	1 1 '	Virginia Virginia	Quinones		
12)	Clemson*	4/8	UNC	Zamora	2-RBI 2B	
13)	Duke*		Clemson	Zamora		T-12
14)	Kentucky		Clemson (1)			
15)	Indiana		FGCU Pitt (2)	Gonzalez Burns	RBI 5-3 RBI 1B	B-1 B-2
16)	Florida State*	4/21	Fill (2)	Duitis		D-Z
17)	Vanderbilt					
18)	Coastal Carolina					
19)	Texas					
20)	Connecticut					
21)	Minnesota					
2Ź)	Texas A&M					
23)	Oklahoma State					
24)	South Florida					
25)	Tennessee Tech					
	* indicates 2018 opponent					
		11				
В	ASEBALL AMERICA POLL (4/23)		HOME R	UN TRA	CKER (1	5)
	4<i>SEBALL AMERICA</i> POLL (4/23) Florida*	DATE		UN TRA PLAYER	CKER (1 RUNS	5) inning
1) 2)		DATE 2/16	OPP. Rutgers	PLAYER Reyes	RUNS 2-R	INNING B-3
1) 2)	Florida*	DATE 2/16 2/17	OPP. Rutgers Rutgers	PLAYER Reyes Toral	RUNS 2-R 3-R	INNING B-3 B-3
1) 2) 3) 4)	Florida* North Carolina State	DATE 2/16 2/17 2/23	OPP. Rutgers Rutgers Florida	PLAYER Reyes Toral Perez	RUNS 2-R 3-R 2-R	INNING B-3 B-3 B-1
1) 2) 3) 4) 5)	Florida* North Carolina State Stanford	DATE 2/16 2/17	OPP. Rutgers Rutgers	PLAYER Reyes Toral	RUNS 2-R 3-R	INNING B-3 B-3
1) 2) 3) 4) 5)	Florida* North Carolina State Stanford Texas Tech	DATE 2/16 2/17 2/23 2/28	OPP. Rutgers Rutgers Florida at FAU	PLAYER Reyes Toral Perez Perez	RUNS 2-R 3-R 2-R 2-R	INNING B-3 B-3 B-1 T-3
1) 2) 3) 4) 5) 6) 7)	Florida* North Carolina State Stanford Texas Tech Mississippi	DATE 2/16 2/17 2/23 2/28 3/2 3/10 3/21	OPP. Rutgers Rutgers Florida at FAU Maine ND (1) FAU	PLAYER Reyes Toral Perez Gonzalez Escala Gil	RUNS 2-R 3-R 2-R 2-R solo solo solo	INNING B-3 B-3 B-1 T-3 B-6 B-3 B-2
1) 2) 3) 4) 5) 6) 7) 8)	Florida* North Carolina State Stanford Texas Tech Mississippi Oregon State	DATE 2/16 2/17 2/23 2/28 3/2 3/10 3/21 3/31	OPP. Rutgers Rutgers Florida at FAU Maine ND (1) FAU at GT	PLAYER Reyes Toral Perez Gonzalez Escala Gil Rivera	RUNS 2-R 3-R 2-R 2-R solo solo solo 2-R	INNING B-3 B-3 B-1 T-3 B-6 B-3 B-2 T-7
1) 2) 3) 4) 5) 6) 7) 8)	Florida* North Carolina State Stanford Texas Tech Mississippi Oregon State East Carolina Arkansas UCLA	DATE 2/16 2/17 2/23 2/28 3/2 3/10 3/21 3/31 4/1	OPP. Rutgers Rutgers Florida at FAU Maine ND (1) FAU at GT at GT	PLAYER Reyes Toral Perez Gonzalez Escala Gil Rivera Gonzalez	RUNS 2-R 3-R 2-R 2-R solo solo solo 2-R solo	INNING B-3 B-3 B-1 T-3 B-6 B-3 B-2 T-7 T-3
1) 2) 3) 4) 5) 6) 7) 8) 9)	Florida* North Carolina State Stanford Texas Tech Mississippi Oregon State East Carolina Arkansas	DATE 2/16 2/17 2/23 2/28 3/2 3/10 3/21 3/31 4/1 4/7	OPP. Rutgers Rutgers Florida at FAU Maine ND (1) FAU at GT	PLAYER Reyes Toral Perez Gonzalez Escala Gil Rivera Gonzalez Rivera	RUNS 2-R 3-R 2-R 2-R solo solo solo 2-R	INNING B-3 B-3 B-1 T-3 B-6 B-3 B-2 T-7
1) 2) 3) 4) 5) 6) 7) 8) 9) 10) 11)	Florida* North Carolina State Stanford Texas Tech Mississippi Oregon State East Carolina Arkansas UCLA	DATE 2/16 2/17 2/23 2/28 3/2 3/10 3/21 3/31 4/1	OPP. Rutgers Rutgers Florida at FAU Maine ND (1) FAU at GT at GT UNC	PLAYER Reyes Toral Perez Gonzalez Escala Gil Rivera Gonzalez Rivera Zamora	RUNS 2-R 3-R 2-R solo solo solo 2-R solo 3-R	INNING B-3 B-1 T-3 B-6 B-3 B-2 T-7 T-3 B-1
1) 2) 3) 4) 5) 6) 7) 8) 9) 10) 11) 12)	Florida* North Carolina State Stanford Texas Tech Mississippi Oregon State East Carolina Arkansas UCLA North Carolina*	DATE 2/16 2/17 2/23 2/28 3/2 3/10 3/21 3/31 4/1 4/7 4/7 4/7 4/13 4/21	OPP. Rutgers Rutgers Florida at FAU Maine ND (1) FAU at GT at GT UNC UNC Clemson Pitt (2)	PLAYER Reyes Toral Perez Gonzalez Escala Gil Rivera Gonzalez Rivera Zamora Gonzalez Reyes	RUNS 2-R 3-R 2-R solo solo solo 2-R solo 3-R solo solo solo	INNING B-3 B-1 T-3 B-6 B-3 B-2 T-7 T-3 B-1 B-7 T-2 B-4
1) 2) 3) 4) 5) 6) 7) 8) 9) 10) 11) 12) 13)	Florida* North Carolina State Stanford Texas Tech Mississippi Oregon State East Carolina Arkansas UCLA North Carolina* Vanderbilt Duke* Kentucky	DATE 2/16 2/17 2/23 2/28 3/20 3/10 3/21 3/31 4/1 4/7 4/7 4/13 4/21 4/25	OPP. Rutgers Florida at FAU Maine ND (1) FAU at GT at GT UNC UNC Clemson Pitt (2) FIU	PLAYER Reyes Toral Perez Gonzalez Escala Gil Rivera Gonzalez Rivera Zamora Gonzalez Reyes Gonzalez	RUNS 2-R 3-R 2-R solo solo solo 2-R solo 3-R solo solo solo	INNING B-3 B-3 B-1 T-3 B-6 B-3 B-2 T-7 T-3 B-1 B-7 T-2 B-4 B-7
1) 2) 3) 4) 5) 6) 7) 8) 9) 10) 11) 12) 13)	Florida* North Carolina State Stanford Texas Tech Mississippi Oregon State East Carolina Arkansas UCLA North Carolina* Vanderbilt Duke*	DATE 2/16 2/17 2/23 2/28 3/2 3/10 3/21 3/31 4/1 4/7 4/7 4/7 4/13 4/21	OPP. Rutgers Rutgers Florida at FAU Maine ND (1) FAU at GT at GT UNC UNC Clemson Pitt (2)	PLAYER Reyes Toral Perez Gonzalez Escala Gil Rivera Gonzalez Rivera Zamora Gonzalez Reyes	RUNS 2-R 3-R 2-R solo solo solo 2-R solo 3-R solo solo solo	INNING B-3 B-1 T-3 B-6 B-3 B-2 T-7 T-3 B-1 B-7 T-2 B-4
1) 2) 3) 4) 5) 6) 7) 8) 9) 10) 11) 12) 13) 14)	Florida* North Carolina State Stanford Texas Tech Mississippi Oregon State East Carolina Arkansas UCLA North Carolina* Vanderbilt Duke* Kentucky	DATE 2/16 2/17 2/23 2/28 3/20 3/10 3/21 3/31 4/1 4/7 4/7 4/13 4/21 4/25	OPP. Rutgers Florida at FAU Maine ND (1) FAU at GT at GT UNC UNC Clemson Pitt (2) FIU	PLAYER Reyes Toral Perez Gonzalez Escala Gil Rivera Gonzalez Rivera Zamora Gonzalez Reyes Gonzalez	RUNS 2-R 3-R 2-R solo solo solo 2-R solo 3-R solo solo solo	INNING B-3 B-1 T-3 B-6 B-3 B-2 T-7 T-3 B-1 B-7 T-2 B-4 B-7
1) 2) 3) 4) 5) 6) 7) 8) 9) 10) 11) 12) 13) 14) 15) 16)	Florida* North Carolina State Stanford Texas Tech Mississippi Oregon State East Carolina Arkansas UCLA North Carolina* Vanderbilt Duke* Kentucky Clemson* Southern Mississippi Coastal Carolina	DATE 2/16 2/17 2/23 2/28 3/20 3/10 3/21 3/31 4/1 4/7 4/7 4/13 4/21 4/25	OPP. Rutgers Florida at FAU Maine ND (1) FAU at GT at GT UNC UNC Clemson Pitt (2) FIU	PLAYER Reyes Toral Perez Gonzalez Escala Gil Rivera Gonzalez Rivera Zamora Gonzalez Reyes Gonzalez	RUNS 2-R 3-R 2-R solo solo solo 2-R solo 3-R solo solo solo	INNING B-3 B-1 T-3 B-6 B-3 B-2 T-7 T-3 B-1 B-7 T-2 B-4 B-7
1) 2) 3) 4) 5) 6) 7) 8) 9) 10) 11) 12) 13) 14) 15) 16) 17)	Florida* North Carolina State Stanford Texas Tech Mississippi Oregon State East Carolina Arkansas UCLA North Carolina* Vanderbilt Duke* Kentucky Clemson* Southern Mississippi Coastal Carolina Florida State*	DATE 2/16 2/17 2/23 2/28 3/20 3/10 3/21 3/31 4/1 4/7 4/7 4/13 4/21 4/25	OPP. Rutgers Florida at FAU Maine ND (1) FAU at GT at GT UNC UNC Clemson Pitt (2) FIU	PLAYER Reyes Toral Perez Gonzalez Escala Gil Rivera Gonzalez Rivera Zamora Gonzalez Reyes Gonzalez	RUNS 2-R 3-R 2-R solo solo solo 2-R solo 3-R solo solo solo	INNING B-3 B-1 T-3 B-6 B-3 B-2 T-7 T-3 B-1 B-7 T-2 B-4 B-7
1) 2) 3) 4) 5) 6) 7) 8) 9) 10) 11) 12) 13) 14) 15) 16) 17) 18)	Florida* North Carolina State Stanford Texas Tech Mississippi Oregon State East Carolina Arkansas UCLA North Carolina* Vanderbilt Duke* Kentucky Clemson* Southern Mississippi Coastal Carolina Florida State* Indiana	DATE 2/16 2/17 2/23 2/28 3/20 3/10 3/21 3/31 4/1 4/7 4/7 4/13 4/21 4/25	OPP. Rutgers Florida at FAU Maine ND (1) FAU at GT at GT UNC UNC Clemson Pitt (2) FIU	PLAYER Reyes Toral Perez Gonzalez Escala Gil Rivera Gonzalez Rivera Zamora Gonzalez Reyes Gonzalez	RUNS 2-R 3-R 2-R solo solo solo 2-R solo 3-R solo solo solo	INNING B-3 B-3 B-1 T-3 B-6 B-3 B-2 T-7 T-3 B-1 B-7 T-2 B-4 B-7
1) 2) 3) 4) 5) 6) 7) 8) 9) 10) 11) 12) 13) 14) 15) 16) 17) 18) 19)	Florida* North Carolina State Stanford Texas Tech Mississippi Oregon State East Carolina Arkansas UCLA North Carolina* Vanderbilt Duke* Kentucky Clemson* Southern Mississippi Coastal Carolina Florida State* Indiana Texas	DATE 2/16 2/17 2/23 2/28 3/20 3/10 3/21 3/31 4/1 4/7 4/7 4/13 4/21 4/25	OPP. Rutgers Florida at FAU Maine ND (1) FAU at GT at GT UNC UNC Clemson Pitt (2) FIU	PLAYER Reyes Toral Perez Gonzalez Escala Gil Rivera Gonzalez Rivera Zamora Gonzalez Reyes Gonzalez	RUNS 2-R 3-R 2-R solo solo solo 2-R solo 3-R solo solo solo	INNING B-3 B-3 B-1 T-3 B-6 B-3 B-2 T-7 T-3 B-1 B-7 T-2 B-4 B-7
1) 2) 3) 4) 5) 6) 7) 8) 9) 10) 11) 12) 13) 14) 15) 16) 17) 18) 19) 20)	Florida* North Carolina State Stanford Texas Tech Mississippi Oregon State East Carolina Arkansas UCLA North Carolina* Vanderbilt Duke* Kentucky Clemson* Southern Mississippi Coastal Carolina Florida State* Indiana Texas South Florida	DATE 2/16 2/17 2/23 2/28 3/20 3/10 3/21 3/31 4/1 4/7 4/7 4/13 4/21 4/25	OPP. Rutgers Florida at FAU Maine ND (1) FAU at GT at GT UNC UNC Clemson Pitt (2) FIU	PLAYER Reyes Toral Perez Gonzalez Escala Gil Rivera Gonzalez Rivera Zamora Gonzalez Reyes Gonzalez	RUNS 2-R 3-R 2-R solo solo solo 2-R solo 3-R solo solo solo	INNING B-3 B-3 B-1 T-3 B-6 B-3 B-2 T-7 T-3 B-1 B-7 T-2 B-4 B-7
1) 2) 3) 4) 5) 6) 7) 8) 9) 10) 11) 12) 13) 14) 15) 16) 17) 18) 19) 20) 21)	Florida* North Carolina State Stanford Texas Tech Mississippi Oregon State East Carolina Arkansas UCLA North Carolina* Vanderbilt Duke* Kentucky Clemson* Southern Mississippi Coastal Carolina Florida State* Indiana Texas South Florida Tennessee Tech	DATE 2/16 2/17 2/23 2/28 3/20 3/10 3/21 3/31 4/1 4/7 4/7 4/13 4/21 4/25	OPP. Rutgers Florida at FAU Maine ND (1) FAU at GT at GT UNC UNC Clemson Pitt (2) FIU	PLAYER Reyes Toral Perez Gonzalez Escala Gil Rivera Gonzalez Rivera Zamora Gonzalez Reyes Gonzalez	RUNS 2-R 3-R 2-R solo solo solo 2-R solo 3-R solo solo solo	INNING B-3 B-3 B-1 T-3 B-6 B-3 B-2 T-7 T-3 B-1 B-7 T-2 B-4 B-7
1) 2) 3) 4) 5) 6) 7) 8) 9) 10) 11) 12) 13) 14) 15) 16) 17) 18) 19) 20) 21) 22)	Florida* North Carolina State Stanford Texas Tech Mississippi Oregon State East Carolina Arkansas UCLA North Carolina* Vanderbilt Duke* Kentucky Clemson* Southern Mississippi Coastal Carolina Florida State* Indiana Texas South Florida Tennessee Tech Oklahoma	DATE 2/16 2/17 2/23 2/28 3/20 3/10 3/21 3/31 4/1 4/7 4/7 4/13 4/21 4/25	OPP. Rutgers Florida at FAU Maine ND (1) FAU at GT at GT UNC UNC Clemson Pitt (2) FIU	PLAYER Reyes Toral Perez Gonzalez Escala Gil Rivera Gonzalez Rivera Zamora Gonzalez Reyes Gonzalez	RUNS 2-R 3-R 2-R solo solo solo 2-R solo 3-R solo solo solo	INNING B-3 B-3 B-1 T-3 B-6 B-3 B-2 T-7 T-3 B-1 B-7 T-2 B-4 B-7
1) (2) (3) (4) (5) (6) (7) (8) (9) (10) (13) (13) (13) (13) (13) (13) (13) (13	Florida* North Carolina State Stanford Texas Tech Mississippi Oregon State East Carolina Arkansas UCLA North Carolina* Vanderbilt Duke* Kentucky Clemson* Southern Mississippi Coastal Carolina Florida State* Indiana Texas South Florida Tennessee Tech Oklahoma Minnesota	DATE 2/16 2/17 2/23 2/28 3/20 3/10 3/21 3/31 4/1 4/7 4/7 4/13 4/21 4/25	OPP. Rutgers Florida at FAU Maine ND (1) FAU at GT at GT UNC UNC Clemson Pitt (2) FIU	PLAYER Reyes Toral Perez Gonzalez Escala Gil Rivera Gonzalez Rivera Zamora Gonzalez Reyes Gonzalez	RUNS 2-R 3-R 2-R solo solo solo 2-R solo 3-R solo solo solo	INNING B-3 B-3 B-1 T-3 B-6 B-3 B-2 T-7 T-3 B-1 B-7 T-2 B-4 B-7
1) (2) (3) (4) (5) (6) (7) (8) (9) (10) (13) (14) (15) (16) (17) (18) (19) (21) (22) (23) (24)	Florida* North Carolina State Stanford Texas Tech Mississippi Oregon State East Carolina Arkansas UCLA North Carolina* Vanderbilt Duke* Kentucky Clemson* Southern Mississippi Coastal Carolina Florida State* Indiana Texas South Florida Tennessee Tech Oklahoma Minnesota Georgia	DATE 2/16 2/17 2/23 2/28 3/20 3/10 3/21 3/31 4/1 4/7 4/7 4/13 4/21 4/25	OPP. Rutgers Florida at FAU Maine ND (1) FAU at GT at GT UNC UNC Clemson Pitt (2) FIU	PLAYER Reyes Toral Perez Gonzalez Escala Gil Rivera Gonzalez Rivera Zamora Gonzalez Reyes Gonzalez	RUNS 2-R 3-R 2-R solo solo solo 2-R solo 3-R solo solo solo	INNING B-3 B-3 B-1 T-3 B-6 B-3 B-2 T-7 T-3 B-1 B-7 T-2 B-4 B-7
1) (2) (3) (4) (5) (6) (7) (8) (9) (10) (11) (12) (13) (13) (13) (13) (13) (13) (13) (13	Florida* North Carolina State Stanford Texas Tech Mississippi Oregon State East Carolina Arkansas UCLA North Carolina* Vanderbilt Duke* Kentucky Clemson* Southern Mississippi Coastal Carolina Florida State* Indiana Texas South Florida Tennessee Tech Oklahoma Minnesota	DATE 2/16 2/17 2/23 2/28 3/20 3/10 3/21 3/31 4/1 4/7 4/7 4/13 4/21 4/25	OPP. Rutgers Florida at FAU Maine ND (1) FAU at GT at GT UNC UNC Clemson Pitt (2) FIU	PLAYER Reyes Toral Perez Gonzalez Escala Gil Rivera Gonzalez Rivera Zamora Gonzalez Reyes Gonzalez	RUNS 2-R 3-R 2-R solo solo solo 2-R solo 3-R solo solo solo	INNING B-3 B-3 B-1 T-3 B-6 B-3 B-2 T-7 T-3 B-1 B-7 T-2 B-4 B-7

CanesBasebal

MiamiHurricanes

D1 Dacaball Dall (1/27)



19 JEE	BARGFELDT	SR	LHP	OWASSO, OKLA.	6-0, 175 LB.
	The Bargfeldt Profile B/T: L/L High School: Owasso Junior College: Cisco (TX) Other College: Wichita State Career Record: 9-6 Career ERA: 2.98		Favorite Pitch: Changet Favorite Sport (non-ba Favorite Movie: Lone St Favorite Actor: Matt Da Favorite Music Type: Co Favorite Athlete (non-l Favorite Baseball Playe	up useball): Football urvior mon puntry baseball): Russell Wilson er: Madison Bumgarner	
		I	Major: Criminology / M	inors: Communications, History	

Senior (2018)...

Picked up where he left off in 2017 with another impressive performance on Opening Day, tossing five innings of one-run ball and picking up the win vs. Rutgers (Feb. 16)...Struggled vs. Florida (Feb. 23), allowing career-high nine hits and career high-tying five earned...Rebounded with 7.1 innings against Maine (March 2), allowing just one run with three strikeouts...Dominated in first ACC start, tossing 7.2 shutout innings in win over Notre Dame (March 9)...Surrendered four runs on four hits in 6.0 innings in ACC road opener at Duke (March 16)...Dominated vs. Virginia (March 23), allowing just two runs over season high-tying 7.2 innings with four strikeouts... Struggled vs. Georgia Tech (March 30), allowing 10 hits and five runs (four earned)...Was strong in start vs. North Carolina, tossing a quality outing with three earned runs allowed in 6.1 innings and four strikeouts...Allowed career-high six runs against Clemson (April 13)...Delivered one of the best starts of his season against Pittsburgh (April 20), striking out six in 7.0 innings with one run...Has allowed two or fewer runs in 17 of 25 starts since arriving at The U in 2017.

Junior (2017)...

Served as ace of pitching staff in first season, earning second-team All-ACC honors after dominant first campaign...Finished 7-3 with 2.28 ERA...Topped rotation in almost every statistical category, including wins (seven), starts (15), ERA (2.28), innings pitched (87.0) and fewest earned runs allowed (22)...Did not miss start in ACC play, finishing with 6-2 record and eye-popping 1.63 ERA across 10 ACC starts...Totaled 60.2 innings and allowed just 11 earned runs against conference competition... Held ACC opponents to .172 batting average...At conclusion of regular season, had second-lowest ERA of any pitcher in conference (2.20) and second-lowest in ACC play (1.63)...Allowed two earned runs or fewer in 13 of 15 starts...Went at least 5.0 innings in 14 of 16 starts...Picked up win in Miami debut, tossing 5.2 innings with five strike-outs in victory over Rutgers (Feb. 18)...Charged with loss despite allowing just two runs in 6.0 innings at Florida (Feb. 25)...Struck out six batters in 6.0 innings against Georgia Tech (March 11)...Struck out career-best 10 batters in 7.0 shutout innings in win over Wake Forest (April 1)...Did not allow any runs in stretch of three starts from April 1-14...Tossed 5.0 shutout innings in win over Duke (April 9) and 5.0 shutout in back end of doubleheader at Pittsburgh (April 14)...Went 8.0 shutout innings with six strikeouts to earn win over Boston College...Tossed first complete game by Hurricane hurler since 2015 with nine innings in Game 1 of doubleheader at Virginia (May 13)...Struck out six three hits...Went 7.0 innings and allowed just one run in win over Virginia Tech (May 19)...Tossed 5.0 innings and allowed two earned runs but exited with no-decision in eventual win over Wake Forest at 2017 ACC Championship in Louisville, Ky.

Before Miami...

Helped lead Cisco College to Junior College World Series in 2016...Finished only season with Wranglers with 12-1 record...Pitched at Wichita State in 2015 and finished 3-4 in 12 starts...Recorded 4.45 ERA in 58.2 innings with Shockers.

Personal...

Parents are John and Barbara...Has one brother and one sister...Father played professional baseball in Chicago Cubs organization and is current head softball coach at Tulsa...Mother works for Oklahoma Heart Institute

BARGFELDT CAREER STATISTICS

YEAR	ERA	W-L	APP	IP	Н	R	ER	BB	SO	SV	B/AVG				
2018	3.94	2-3	10	64.0	61	28	28	19	39	0	.254				
2017	2.28	7-3	15	87.0	62	24	22	29	61	0	.198				
CAREEF	R 2.98	9-6	25	151.0	123	52	50	48	100	0	.222				
	BARGFELDT CAREER HIGHS nnings: 9.0, at Virginia, 5/13/2017 [1]														
Hits: 10,	Innings: 9.0, at Virginia, 5/13/2017 [1] Hits: 10, at Georgia Tech, 3/30/2018														
Runs : 5,	, at Cler	nson, 4	1/13/20	018											
Earned	Runs: 6	5, at Cle	emson	, 4/13/2	2018										
Strikeo	uts : 10,	vs. Wa	ke For	est, 4/1	/2017	7									
Walks:	5, twice	(last a	t Clem	son, 4	/13/20	018)									

	Bargfeldt in 2018														
DATE	OPPON.	W/L	IP	н	R	ER	BB	к	NP						
2/16	Rutgers	W	5.0	6	1	1	1	5	85						
2/23	Florida	L	6.0	9	5	5	3	2	100						
3/2	Maine	ND	7.1	6	1	1	1	3	96						
3/9	Notre Dame	W	7.2	5	0	0	2	5	102						
3/16	@Duke	L	6.0	4	4	4	2	4	85						
3/23	Virginia	ND	7.2	6	2	2	2	4	114						
3/30	@GT	L	5.0	10	5	4	1	3	72						
4/6	UNC	ND	6.1	4	3	3	4	4	103						
4/13	@Clemson	ND	5.0	6	6	6	5	2	107						
4/20	Pitt	ND	7.0	5	1	1	0	6	98						








@CANESBASEBALL

14EVAN McKENDRYSORHPPEMBROKE PINES, FLA.6-4, 220 LB.



ENDRI	30	MILL	PEPIDROKE PINES, FLA.	0-4, 220 LD.
The McKendry Profile		Favorite Pitch: Slider		
B/T: R/R		Favorite Sport (non-base	eball): Football	
High School: North Broward Prep		Favorite Movie: 22 Jump	Street	
Career Record: 9-7		Favorite Actor: Kevin Har	t	
Career ERA: 3.82		Favorite Band / Aritst: De	rake	
		Favorite Athlete (non-ba	aseball): Mike White	
		Favorite Baseball Player:	: Jose Fernandez	
		Major: Business / Minor:	Sports Administration	

Sophomore (2018)...

Has been Miami's best pitcher this season...Leads all players in the ACC with three 'ACC Pitcher of the Week' or 'Co-Pitcher of the Week' selctions... first weekend start of career vs. Rutgers (Feb. 18) and allowed four earned runs in 3.1 innings...Struck out eight batters against Scarlet Knights...Twirled six shutout innings against No. 1 Florida to hand Gators their first loss of season (Feb. 25)...Struck out eight and did not allow first hit vs. Florida until fifth inning...Earned ACC Pitcher of the Week honors for dominant performance...Tossed six innings and allowed just one run with career high-tying 10 strikeouts vs. Maine (March 4)...Named ACC Pitcher of the Week for second time in three weeks with six shutout innings vs. Notre Dame in Game 1 of a doubleheader (March 10)...Struck out career-high 12 batters to pick up third straight win on weekend...Picked up first loss since opening weekend in seven innings at Duke (March 17)...Delivered best start of his career and was named ACC Co-Pitcher of the Week for seven shutout innings with 12 strikeouts against No. 24 Virginia (March 24)...Allowed career-high nine hits and six earned runs at Georgia Tech (March 31)... Struggled vs. North Carolina (April 7), allowing seven runs with four walks in 5.1 innings...Struck out seven vs. Tar Heels...Tossed first complete game of career in Game 1 of doubleheader at then-No. 8 Clemson (April 14), allowing just one run in dominant outing...Struck out nine but picked up loss in 6.2-inning effort vs. Pitt (April 21).

True Freshman (2017)...

Made 18 appearances with seven starts in first season...Posted 4-2 record and 4.10 ERA in 63.2 innings...Compiled 64 strikeouts and held opponents to .236 average in impressive rookie campaign...63.2 innings and 64 strikeouts were third-most on team...Made career debut with 1.2 innings of relief against Rutgers (Feb. 19)...Picked up first win of career with scoreless inning of relief at FAU (March 1)...Totaled 5.0 shutout innings with six strikeouts and no walks in first start of career at FIU (March 8)...Went 7.0 innings, struck out six batters, surrendered two runs and earned second win of career in start against Maine (March 14)...Fanned six batters in 4.1 innings of relief against Wake Forest (April 2)...Threw 6.0 innings and allowed two earned runs with six strikeouts in win over FAU (April 19)...Delivered efficient outing vs. UCF (May 10), striking out seven batters in 6.0 innings, but picked up loss...Compiled career-high 10 strikeouts over career-long-tying 7.0 shutout innings vs. FGCU (May 16) in final midweek start of season...Allowed just two hits and two walks against Eagles...Started ACC Championship opener vs. Georgia Tech (May 23) in Louisville, Ky., and surrendered five runs with four strikeouts in first start against ACC competition.

High School/Prep...

Four-year varsity letterwinner...Ranked No. 236 player in high school class by Perfect Game...Finished senior season at North Broward Prep with 1.50 ERA and 74 strikeouts in 56.0 innings...Named to 2016 All-Broward First Team by Miami Herald...Recognized with first-team All-Broward 6A-2A honors by South Florida Sun Sentinel... Recorded 1.85 ERA with 66 strikeouts in 56.2 innings during junior year...2015 All-Broward second-team selection by Herald after junior season...2015 Honorable Mention All-Broward pick by Sentinel...Earned all-district recognition for final three years of high school.

Personal...

Parents are Dan and Veronica McKendry...Has one brother, Brendan, who plays baseball at Flagler College...Intends to major in School of Business...Father Dan played collegiate soccer, mother Veronica member of college swimming & diving team.

McKENDRY CAREER STATISTICS

YEAR	ERA	W-L	APP	IP	Н	R	ER	BB	SO	SV	B/AVG
2018	3.52	5-5	10	61.1	49	28	24	23	80	0	.211
2017	4.10	4-2	18	63.2	57	37	29	27	64	0	B/AVG .211 .236
Career	3.82	9-7	28	125.0	106	65	53	50	144	0	.224

McKENDRY CAREER HIGHS

Innings: 9.0, at Clemson (1), 4/14/2018 Hits: 9, at Georgia Tech, 3/31/2018 Runs: 7, twice (last at Georgia Tech, 3/31/2018) Earned Runs: 7, vs. North Carolina, 4/7/2018 Strikeouts: 12, twice (last vs. Virginia, 3/24/2018) Walks: 4, twice (last vs. North Carolina, 4/7/2018)


		MC	Kend	ary I	<u>n 20</u>	<u> </u>			
DATE	OPPON.	W/L	IP	н	R	ER	BB	К	NP
2/18	Rutgers	L	3.1	4	7	4	2	8	67
2/25	Florida	W	6.0	2	0	0	2	8	87
3/4	Maine	W	6.0	5	1	1	3	10	105
3/10	Notre Dame (1)	W	6.0	2	0	0	2	12	105
3/17	at Duke	L	7.0	7	3	3	0	5	92
3/24	Virginia	W	7.0	3	0	0	3	12	114
3/31	@GT	L	5.0	9	7	6	3	4	93
4/7	UNC	L	5.1	8	7	7	4	7	108
4/13	@Clemson (1)	W	9.0	6	1	1	2	5	121
4/21	Pitt (1)	L	6.2	3	2	2	2	9	107







35ANDREW CABEZASJRRHPMIAMI GARDENS, FLA.6-0, 180 LB.



	JR	NIIF	riiarii varulno, i la.	0-0, 100 LD.
The Cabezas Profile		Favorite Pitch: Slider		
B/T: R/R		Favorite Sport (non-base	eball): Football	
High School: Coral Gables Senior		Favorite Movie: Now You	See Me	
Career Record: 12-8		Favorite Actor: Adam San	ndler	
Career ERA: 3.76		Favorite Music Type: EDM	1	
Career Strikeouts: 186		Favorite Baseball Player:	Marcus Stroman	
		Favorite Athlete (non-ba	seball): Dwyane Wade	

Junior (2018)...

Has impressed since moving from role as team's closer to rotation prior to series at Duke (March 16-18)...Started Sunday game at Duke and tossed six scoreless innings... Start vs. Blue Devils (March 18) was first since 2016 NCAA Coral Gables Super Regional Game 3, when he helped guide Miami to the College World Series...Did not start a game as a sophomore...Starting at Miami was always his dream...Added six innings vs. Virginia in series finale (March 25) to help finish off sweep of No. 24 Cavaliers... Delivered impressive start at Georgia Tech (April 1), despite picking up loss...Struck out career-high 11 batters in career-long outing (7.2 innings) in Atlanta...Earned win last time out vs. North Carolina (April 8), helping Miami salvage series...Struck out four in 5.0 innings and scattered six hits and five runs...Struggled against #8 Clemson (April 14) in Game 2 of doubleheader, allowing career-high eight runs in 5.2 innings...Struck out nine and walked three against Tigers...Delivered best performance of career against Pittsburgh (April 21), striking out career high-tying 11 in complete game shutout...Named ACC Pitcher of the Week for performance versus Panthers... Complete game shutout was first by Miami hurler since May 14, 2015.

Sophomore (2017)...

Delivered sparkling season in relief, finishing with bullpen-low 2.15 ERA in 35 appearances...Recorded 5-3 record and totaled three saves...Struck out 80 batters in 62.2 innings and surrendered just 15 earned runs...Held opponents to .221 average and walked just 23 batters...Finished with 2.48 ERA in ACC play, with 38 strikeouts compared to nine walks in 32.2 innings...Struck out multiple batters in 20 of 35 appearances...Tossed 2.0 scoreless innings in season debut against Rutgers (Feb. 17)...Struck out three batters in 2.0 shutout innings at Florida (Feb. 25)...Over span of four appearances, struck out 14 batters and walked three from March 8-14...Earned first save of career with 2.0 scoreless innings against Maine (March 14)...Did not allow any earned runs for stretch of six appearances spanning 8.2 innings from March 31-April 14...Struck out multiple batters in stretch of seven straight appearances from April 22-May 10, compiling 20 strikeouts compared to three walks over that stretch in 13.1 innings...Picked up second save of career with 2.0 innings in first game of doubleheader against Virginia Tech (May 19)...Delivered best performance of career in ACC Championship pool game vs. Georgia Tech (May 23), tossing 6.1 shutout innings of relief and throwing 90 pitches...Struck out career-best 10 batters and did not allow any hits in dominant outing vs. Yellow Jackets...Earned third save of career in final outing of season, tossing scoreless ninth inning against Wake Forest (May 26).

True Freshman (2016)...

Served as one of team's primary relievers in first season, totaling 55.0 innings in 28 appearances...Made starts during final two series of regular season...Struck out 54 batters and walked 24...Held opponents to .227 average...Struck out multiple batters in 17 of 28 appearances, including stretch of six straight appearances from March 5-March 20...Made career debut with one scoreless inning against Rutgers (Feb. 21)...Struck out five in 4.2 innings in start vs. Pittsburgh (May 13)...Made two appearances in Coral Gables Regional, both against Long Beach State...Earned win against Dirtbags (June 4), pitching final 1.2 innings in relief...Made two appearances in NCAA Super Regional against Boston College...Tossed 1.2 innings of relief vs. BC in Game 2 (June 11)...Started and threw 2.2 innings in Game 3 finale vs. Eagles (June 12)... Tossed two scoreless innings of relief in College World Series debut vs. Arizona (June 18)...Struck out two batters vs. Wildcats.

High School/Prep...

Drafted in 34th round of 2015 Major League Baseball Draft by Cleveland...Played final two seasons of high school career at Coral Gables Senior HS, earning Miami Herald first-team All-Dade honors in 2015...Finished senior season at Coral Gables with 6-3 record and 84 strikeouts.

YEAR	ERA	W-L	APP	IP	Н	R	ER	BB	SO	SV	B/AVG
2018	4.30	4-4	15	52.1	36	27	25	29	63	2	.194
2017	2.15	5-3	35	62.2	52	24	15	23	80	3	.221
2016	5.07	3-1	28	55.0	45	31	31	24	54	0	.227
areer	3.76	12-8	78	170.0	133	82	71	76	197	5	.215
nnings : Hits : 8, a	<u>S CAREI</u> 9.0, vs. It Georgi	Pittsbur a Tech,	gh (2), 4/1/20	18)18						
,	at Clems	, ,	, ,		010						
	Runs : 7, a			, , ,							
Strikeou	its : 11, tw	•			[2], 4	/21/2	018)				
				8/2018							

DATE OPPON. W/L IP H R ER BB K NP														
DATE	OPPON.	W/L	IP	H	R	ER	BB	K	NP					
2/17	Rutgers	S	1.2	1	0	0	1	1	28					
2/18	Rutgers	ND	1.1	0	0	0	1	1	26					
2/23	Florida	ND	1.0	0	0	0	1	0	13					
2/25	Florida	S	3.0	1	0	0	3	5	64					
2/28	at FAU	ND	0.1	0	0	0	0	1	6					
3/2	Maine	L	0.0	2	3	3	2	0	24					
3/3	Maine	ND	1.0	1	2	2	2	2	28					
3/10	Notre Dame	L	3.2	1	4	3	2	4	57					
3/14	at UCF	ND	1.0	1	0	0	1	1	16					
3/18	at Duke*	W	6.0	3	0	0	1	5	74					
3/25	Virginia*	W	6.0	3	1	1	2	8	90					
4/1	@GT*	L	7.2	8	4	4	3	11	105					
4/8	UNC*	W	5.0	6	5	5	4	4	74					
4/14	@Clemson (2)*	L	5.2	6	8	7	3	9	104					
4/21	Pitt (2)*	W	9.0	3	0	0	3	11	120					









2018 Miami Hurricanes Baseball Game Results for Miami (FL) (as of Apr 25, 2018) (All games)



Date	Opponent		Score	Inns	Overall	ACC	Pitcher of record	Attend	Time
Feb 16, 2018	RUTGERS	W	7-1	9	1-0-0	0-0-0	Bargfeldt, J (W 1-0)	3001	3:14
Feb 17, 2018	RUTGERS	W	8-5	9	2-0-0	0-0-0	Hammond, C. (W 1-0)	2750	3:56
Feb 18, 2018	RUTGERS	L	5-7	9	2-1-0	0-0-0	McKendry, E. (L 0-1)	2257	3:22
Feb 21, 2018	MIZZOU	L	0-9	9	2-2-0	0-0-0	Mediavilla (L 0-1)	2202	3:20
Feb 23, 2018	#1 FLORIDA	L	3-7	9	2-3-0	0-0-0	Bargfeldt, J (L 1-1)	3596	2:43
Feb 24, 2018	#1 FLORIDA	L	2-8	9	2-4-0	0-0-0	Veliz, G. (L 0-1)	4156	2:56
Feb 25, 2018	#1 FLORIDA	W	2-0	9	3-4-0	0-0-0	McKendry, E. (W 1-1)	3388	2:48
Feb 28, 2018	at FAU	L	4-5	9	3-5-0	0-0-0	Mediavilla (L 0-2)	1844	3:23
Mar 02, 2018	MAINE	L	1-6	9	3-6-0	0-0-0	Cabezas, A. (L 0-1)	2290	3:05
Mar 03, 2018	MAINE	W	7-6	(15)	4-6-0	0-0-0	Epstein, D. (W 1-0)	2593	6:00
Mar 04, 2018	MAINE	w	7-1	9	5-6-0	0-0-0	McKendry, E. (W 2-1)	2368	3:03
Mar 07, 2018	at FIU	L	3-5	9	5-7-0	0-0-0	Federman, D. (L 0-1)	1715	3:05
* Mar 09, 2018	NOTRE DAME	w	3-0	9	6-7-0	1-0-0	Bargfeldt, J (W 2-1)	2650	2:58
* Mar 10, 2018	NOTRE DAME-1	W	9-0	9	7-7-0	2-0-0	McKendry, E. (W 3-1)	-	2:53
* Mar 10, 2018	NOTRE DAME-2	L	5-9	(10)	7-8-0	2-1-0	Cabezas, A. (L 0-2)	2573	3:31
Mar 14, 2018	at #19 UCF	W	4-3	9	8-8-0	2-1-0	Federman, D. (W 2-0)	2188	2:51
* Mar 16, 2018	at #21 Duke	L	3-4	9	8-9-0	2-2-0	Bargfeldt, J (L 2-2)	531	2:58
* Mar 17, 2018	at #21 Duke	L	1-4	9	8-10-0	2-3-0	McKendry, E. (L 3-2)	1006	2:23
* Mar 18, 2018	at #21 Duke	w	8-2	9	9-10-0	3-3-0	Cabezas, A. (W 1-2)	1126	3:04
Mar 21, 2018	FAU	L	9-11	9	9-11-0	3-3-0	Hammond, C. (L 1-1)	2831	3:20
* Mar 23, 2018	#24 VIRGINIA	w	3-2	(11)	10-11-0	4-3-0	Bartow, F. (W 1-0)	2347	3:41
* Mar 24, 2018	#24 VIRGINIA	w	1-0	9	11-11-0	5-3-0	McKendry, E. (W 4-2)	2962	3:00
* Mar 25, 2018	#24 VIRGINIA	w	8-1	9	12-11-0	6-3-0	Cabezas, A. (W 2-2)	2273	3:19
Mar 28, 2018	at Florida Gulf Coast	L	0-1	9	12-12-0	6-3-0	Federman, D. (L 1-2)	1982	2:21
* Mar 30, 2018	at Georgia Tech	L	1-6	9	12-13-0	6-4-0	Bargfeldt, J (L 2-3)	1191	2:45
* Mar 31, 2018	at Georgia Tech	L	4-13	9	12-14-0	6-5-0	McKendry, E. (L 4-3)	1648	3:00
* Apr 01, 2018	at Georgia Tech	L	1-4	9	12-15-0	6-6-0	Cabezas, A. (L 2-3)	1137	2:28
Apr 04, 2018	FAU	L	4-7	9	12-16-0	6-6-0	Federman, D. (L 1-3)	2253	3:10
* Apr 06, 2018	NORTH CAROLINA	L	4-8	(12)	12-17-0	6-7-0	Mediavilla (L 0-3)	2599	4:40
* Apr 07, 2018	NORTH CAROLINA	L	6-9	9	12-18-0	6-8-0	McKendry, E. (L 4-4)	3175	3:23
* Apr 08, 2018	NORTH CAROLINA	w	7-5	6	13-18-0	7-8-0	Cabezas, A. (W 3-3)	2346	2:53
Apr 11, 2018	UCF	L	0-4	9	13-19-0	7-8-0	Hammond, C. (L 1-2)	2366	3:22
* Apr 13, 2018	at #3 Clemson	w	12-11	(12)	14-19-0	8-8-0	Bartow, F. (W 2-0)	5350	4:35
* Apr 14, 2018	at #3 Clemson-1	w	6-1	9	15-19-0	9-8-0	McKendry, E. (W 5-4)	-	2:59
* Apr 14, 2018	at #3 Clemson-2	L	3-8	9	15-20-0	9-9-0	Cabezas, A. (L 3-4)	6513	2:50
Apr 18, 2018	FLORIDA GULF COAST	W	8-1	9	16-20-0	9-9-0	McMahon, C. (W 1-0)	2197	2:55
* Apr 20, 2018	PITTSBURGH	L	1-2	9	16-21-0	9-10-0	Federman, D. (L 1-4)	2478	2:37
* Apr 21, 2018	PITTSBURGH-1	L	0-3	9	16-22-0	9-11-0	McKendry, E. (L 5-5)	2066	3:05
* Apr 21, 2018	PITTSBURGH-2	W	3-0	9	17-22-0	10-11-0	Cabezas, A. (W 4-4)	3123	2:26
Apr 25, 2018	FIU	L	6-14	9	17-23-0	10-11-0	McMahon, C. (L 1-1)	2259	3:57

() extra inning game



2018 Miami Hurricanes Baseball Overall Statistics for Miami (FL) (as of Apr 25, 2018) (All games Sorted by Batting avg)



Record: 17-23 Home: 13-14 Away: 4-9 ACC: 10-11

Player	avo	ap-as	ab	r	h	2b	3b	hr	rbi	tb	slg%	bb	hn	SO (adp	ob%	sf	sh	sb-att	po	а	e	fld%
Isaac Quinones	.306		111	14	34	8	0	0	14	42	.378	10	5	34	5	.383		0	1-1	225	17	1	.996
Freddy Zamora	.305	40-40	151	21	46	8	3	1	20	63	.417	17	5	14	2	.391	1	4	14-17	53	88	11	.928
Willy Escala	.295	39-39	139	18	41	4	0	1	8	48	.345	14	4	47	1	.376	0	3	7-12	77	109	5	.974
Romy Gonzalez	.259	38-38	143	21	37	5	2	4	20	58	.406	12	3	44	2	.327	1	2	11-14	42	37	2	.975
Hunter Tackett	.239	29-26	92	13	22	2	1	0	11	26	.283	10	3	33	1	.330	1	3	1-3	43	1	1	.978
Michael Burns	.233	40-40	146	18	34	7	2	0	18	45	.308	19	5	32	1	.341	0	0	6-8	78	4	2	.976
Michael Perez	.200	26-21	75	7	15	1	2	2	9	26	.347	12	2	24	3	.322	1	0	1-1	1	10	3	.786
Tony Jenkins	.192	25-18	73	9	14	2	1	0	6	18	.247	12	2	28	2	.322	0	0	2-7	34	0	1	.971
Raymond Gil	.179	32-20	78	9	14	4	0	1	8	21	.269	8	1	36	0	.261	1	2	3-4	86	22	6	.947
Alex Toral	.165	31-28	91	9	15	4	0	1	10	22	.242	20	3	39	0	.328	2	0	3-4	223	13	3	.987
Kam Lane	.333	15-0	3	2	1	0	0	0	0	1	.333	0	0	1	0	.333	0	0	1-1	1	0	0	1.000
Danny Reyes	.292	13-13	48	7	14	5	0	3	7	28	.583	1	1	10	0	.314	1	0	0-0	10	0	0	1.000
Gabe Rivera	.250	18-13	52	6	13	2	1	2	9	23	.442	4	4	16	1	.344	1	0	0-1	22	2	3	.889
Michael Amditis	.233	18-16	60	7	14	3	0	0	8	17	.283	3	1	13	1	.277	1	1	0-0	130	6	3	.978
Dylan Cloonan	.224	22-13	58	6	13	5	0	0	5	18	.310	7	1	20	2	.318	0	1	0-2	24	1	2	.926
Tyler Paige	.077	13-4	13	2	1	0	0	0	1	1	.077	7	0	6	0	.400	0	1	0-1	11	12	1	.958
Connor Allen	.000	4-1	6	0	0	0	0	0	0	0	.000	0	1	5	0	.143	0	0	0-0	8	0	0	1.000
Joe Sparber	.000	4-0	1	0	0	0	0	0	0	0	.000	0	0	1	0	.000	0	0	0-0	2	1	0	1.000
Totals	.245	40	1340	169	328	60	12	15	154	457	.341	156	41	403	21	.339	12	17	50-76	1086	389	55	.964
Opponents	.236	40	1364	193	322	53	9	23	171	462	.339	152	37	358	21	.326	14	13	27-39	1077	358	38	.974

LOB - Team (320), Opp (301). DPs turned - Team (29), Opp (29).

(All games Sorted by Earned run avg)

Player	era	w-I	app gs	cg	sho	sv	ip	h	r	er	bb	so	2b	3b	hr	b∕avg	wp	hp	bk s	sfa s	sha
Daniel Federman	2.40	1-4	18 4	1	0/0	0	48.2	35	20	13	16	46	4	1	3	.198	2	0	0	4	2
Evan McKendry	3.52	5-5	10 10	1	0/3	0	61.1	49	28	24	23	80	8	2	1	.211	7	7	0	1	1
Jeb Bargfeldt	3.94	2-3	10 10	0	0/1	0	64.0	61	28	28	19	39	11	2	5	.254	1	6	1	0	2
Andrew Cabezas	4.30	4-4	15 6	2	1/1	2	52.1	36	27	25	29	63	9	0	1	.194	6	8	1	2	2
Cooper Hammond	2.21	1-2	19 0	0	0/1	3	20.1	29	13	5	2	15	5	0	2	.341	0	1	0	2	1
Frankie Bartow	2.25	2-0	15 0	0	0/2	2	24.0	19	7	6	7	22	0	0	1	.211	3	2	0	0	0
Greg Veliz	3.31	0-1	4 4	0	0/0	0	16.1	12	11	6	14	26	0	1	1	.197	4	3	1	1	1
Jeremy Cook	3.57	0-0	18 0	0	0/0	0	17.2	18	7	7	14	16	1	0	2	.273	4	6	0	3	0
Chris McMahon	3.86	1-1	53	0	0/0	0	23.1	19	11	10	7	18	5	2	1	.224	2	1	0	0	2
Dylan Cloonan	6.23	0-0	4 0	0	0/0	0	4.1	6	7	3	5	2	1	0	0	.316	0	0	0	0	0
Michael Mediavilla	6.48	0-3	13 3	0	0/0	0	25.0	30	26	18	13	29	5	1	5	.294	5	1	0	1	2
Daniel Epstein	14.54	1-0	7 0	0	0/0	0	4.1	8	7	7	1	1	4	0	1	.400	2	1	0	0	0
Daniel Rivero	27.00	0-0	1 0	0	0/0	0	0.1	0	1	1	2	1	0	0	0	.000	0	1	0	0	0
Totals	3.80	17-23	40 40	4	5/4	7	362.0	322	193	153	152	358	53	9	23	.236	36	37	3	14	13
Opponents	3.61	23-17	40 40	0	4/4	12	359.0	328	169	144	156	403	60	12	15	.245	38	41	2	12	17

PB - Team (10), Amditis, M. 6, Quinones, I. 4, Opp (8). Pickoffs - Team (7), Bargfeldt, J 3, McKendry, E. 2, Veliz, G. 1, Hammond, C. 1, Opp (4).



2018 Miami Hurricanes Baseball Overall Statistics for Miami (FL) (as of Apr 25, 2018) (All games Sorted by Fielding pct)



Player	с	ро	а	е	fld%	dp	sba	csb	sba%	pb	ci
Cooper Hammond	12	2	10	0	1.000	0	4	2	.667	0	0
Danny Reyes	10	10	0	0	1.000	0	0	0		0	0
Connor Allen	8	8	0	0	1.000	2	0	0		0	0
Chris McMahon	8	3	5	0	1.000	0	2	0	1.000	0	0
Frankie Bartow	6	2	4	0	1.000	0	0	1	.000	0	0
Joe Sparber	3	2	1	0	1.000	0	0	0		0	0
Kam Lane	1	1	0	0	1.000	0	0	0		0	0
Isaac Quinones	243	225	17	1	.996	2	12	6	.667	4	0
Alex Toral	239	223	13	3	.987	14	0	0		0	0
Michael Amditis	139	130	6	3	.978	0	9	3	.750	6	0
Hunter Tackett	45	43	1	1	.978	1	0	0		0	0
Michael Burns	84	78	4	2	.976	0	0	0		0	0
Romy Gonzalez	81	42	37	2	.975	6	0	0		0	0
Willy Escala	191	77	109	5	.974	23	0	0		0	0
Tony Jenkins	35	34	0	1	.971	0	0	0		0	0
Tyler Paige	24	11	12	1	.958	1	0	0		0	0
Jeb Bargfeldt	20	2	17	1	.950	1	2	4	.333	0	0
Raymond Gil	114	86	22	6	.947	8	0	0		0	0
Freddy Zamora	152	53	88	11	.928	17	0	0		0	0
Dylan Cloonan	27	24	1	2	.926	0	0	0		0	0
Andrew Cabezas	10	3	6	1	.900	0	2	0	1.000	0	0
Gabe Rivera	27	22	2	3	.889	0	0	0		0	0
Michael Mediavilla	5	1	3	1	.800	0	0	1	.000	0	0
Michael Perez	14	1	10	3	.786	0	0	0		0	0
Evan McKendry	9	0	7	2	.778	0	3	1	.750	0	0
Greg Veliz	4	0	3	1	.750	0	4	0	1.000	0	0
Jeremy Cook	4	1	2	1	.750	0	1	2	.333	0	0
Daniel Federman	15	2	9	4	.733	0	2	1	.667	0	0
Daniel Rivero	0	0	0	0	.000	0	0	0		0	0
Daniel Epstein	0	0	0	0	.000	0	1	0	1.000	0	0
Totals	1530	1086	389	55	.964	29	27	12	.692	10	0
Opponents	1473	1077	358	38	.974	29	50	26	.658	8	0

Hitting minimums - 25 Games 5 AB Pitching minimums - 1 Games 1.0 IP/Game



2018 Miami Hurricanes Baseball Conference statistics for Miami (FL) (as of Apr 21, 2018) (ACC games only Sorted by Batting avg)



Record: 10-11	Home: 7-5	Away: 3-6	ACC: 10-11
---------------	-----------	-----------	------------

Player	avg	gp-gs	ab	r	h	2b	3b	hr	rbi	tb	slg%	bb	hp	SO	gdp	ob%	sf	sh	sb-att	ро	а	e fld%	ś
Isaac Quinones	.333	21-21	81	10	27	5	0	0	7	32	.395	4	3	24	5	.382	1	0	1-1	150	14	0 1.000	0
Willy Escala	.325	21-21	80	12	26	2	0	1	3	31	.388	6	3	21	1	.393	0	3	2-6	36	59	2.979	9
Hunter Tackett	.308	19-19	65	11	20	2	1	0	11	24	.369	7	2	22	0	.387	1	2	1-3	30	1	0 1.000	0
Freddy Zamora	.280	21-21	82	9	23	3	1	1	12	31	.378	11	2	9	1	.379	0	1	8-11	30	44	4 .949	9
Romy Gonzalez	.260	20-20	73	11	19	2	2	2	9	31	.425	4	2	20	1	.313	1	1	3-4	18	30	2.960	С
Michael Burns	.259	21-21	81	10	21	3	2	0	11	28	.346	7	0	13	1	.318	0	0	4-4	43	2	1.978	8
Alex Toral	.216	14-12	37	4	8	2	0	0	3	10	.270	10	1	13	0	.388	1	0	0-0	97	4	0 1.000	0
Gabe Rivera	.211	13-10	38	5	8	2	0	2	8	16	.421	4	3	12	1	.326	1	0	0-0	18	2	3.870	С
Raymond Gil	.167	15-9	36	5	6	3	0	0	5	9	.250	1	0	15	0	.189	0	2	2-2	59	9	2.97	1
Michael Perez	.125	12-9	32	1	4	1	0	0	2	5	.156	5	0	13	2	.243	0	0	0-0	0	2	2.500	С
Kam Lane	.333	10-0	3	1	1	0	0	0	0	1	.333	0	0	1	0	.333	0	0	1-1	0	0	0.000	С
Dylan Cloonan	.276	11-6	29	3	8	4	0	0	4	12	.414	2	0	7	2	.323	0	0	0-1	8	0	0 1.000	0
Tyler Paige	.250	7-2	4	1	1	0	0	0	0	1	.250	4	0	1	0	.625	0	1	0-0	4	7	0 1.000	0
Michael Amditis	.200	7-5	20	2	4	1	0	0	1	5	.250	2	0	4	1	.273	0	0	0-0	32	1	1 .97	1
Tony Jenkins	.161	11-8	31	3	5	1	0	0	3	6	.194	5	0	13	2	.278	0	0	1-2	16	0	1 .941	1
Danny Reyes	.143	4-4	14	1	2	0	0	1	1	5	.357	0	0	3	0	.143	0	0	0-0	4	0	0 1.000	0
Connor Allen	.000	2-1	5	0	0	0	0	0	0	0	.000	0	0	4	0	.000	0	0	0-0	8	0	0 1.000	0
Joe Sparber	.000	3-0	1	0	0	0	0	0	0	0	.000	0	0	1	0	.000	0	0	0-0	2	1	0 1.000	0
Totals	.257	21	712	89	183	31	6	7	80	247	.347	72	16	196	17	.337	5	10	23-35	564	205	23 .97	1
Opponents	.230	21	699	92	161	29	4	11	82	231	.330	69	26	187	12	.320	5	5	13-20	564	206	22 .972	2

LOB - Team (162), Opp (148). DPs turned - Team (19), Opp (20).

(ACC games only Sorted by Earned run avg)

Player	era	w-I	app gs	cg	sho	sv	ip	h	r	er	bb	so	2b	3b	hr	b∕avg	wp	hp	bk s	sfa s	sha
Evan McKendry	3.72	3-4	7 7	1	0/2	0	46.0	38	20	19	16	54	6	1	1	.221	6	5	0	1	1
Jeb Bargfeldt	4.14	1-2	77	0	0/1	0	45.2	40	21	21	16	28	9	2	3	.237	1	6	1	0	2
Andrew Cabezas	4.19	4-3	76	2	1/0	0	43.0	30	22	20	18	52	8	0	1	.197	5	7	1	2	1
	l.																				
Daniel Epstein	0.00	0-0	3 0	0	0/0	0	1.1	2	0	0	0	0	1	0	0	.400	0	0	0	0	0
Dylan Cloonan	0.00	0-0	1 0	0	0/0	0	0.1	1	3	0	2	1	0	0	0	.500	0	0	0	0	0
Frankie Bartow	1.59	2-0	10 0	0	0/2	2	17.0	12	3	3	5	15	0	0	1	.197	3	2	0	0	0
Daniel Federman	3.00	0-1	4 0	0	0/0	0	9.0	8	3	3	3	9	2	0	1	.242	0	0	0	1	0
Cooper Hammond	3.60	0-0	6 0	0	0/1	2	5.0	6	3	2	1	4	1	0	1	.273	0	0	0	0	0
Jeremy Cook	4.15	0-0	90	0	0/0	0	8.2	11	4	4	4	8	1	0	1	.314	2	5	0	0	0
Greg Veliz	4.50	0-0	1 1	0	0/0	0	4.0	3	4	2	1	8	0	0	1	.200	0	1	0	1	0
Chris McMahon	7.71	0-0	1 0	0	0/0	0	2.1	1	2	2	1	2	0	0	0	.125	2	0	0	0	0
Michael Mediavilla	9.53	0-1	4 0	0	0/0	0	5.2	9	7	6	2	6	1	1	1	.360	1	0	0	0	1
Totals	3.93	10-11	21 21	3	4/3	4	188.0	161	92	82	69	187	29	4	11	.230	20	26	2	5	5
Opponents	3.45	11-10	21 21	0	1/1	5	188.0	183	89	72	72	196	31	6	7	.257	16	16	0	5	10

PB - Team (2), Amditis, M. 1, Quinones, I. 1, Opp (4). Pickoffs - Team (4), McKendry, E. 2, Bargfeldt, J 2, Opp (1).



2018 Miami Hurricanes Baseball Conference statistics for Miami (FL) (as of Apr 21, 2018) (ACC games only Sorted by Fielding pct)



Player	с	ро	а	е	fld%	dp	sba	csb	sba%	pb	ci
Isaac Quinones	164	150	14	0	1.000	2	9	5	.643	1	0
Alex Toral	101	97	4	0	1.000	7	0	0		0	0
Hunter Tackett	31	30	1	0	1.000	1	0	0		0	0
Tyler Paige	11	4	7	0	1.000	1	0	0		0	0
Dylan Cloonan	8	8	0	0	1.000	0	0	0		0	0
Connor Allen	8	8	0	0	1.000	2	0	0		0	0
Danny Reyes	4	4	0	0	1.000	0	0	0		0	0
Frankie Bartow	4	1	3	0	1.000	0	0	1	.000	0	0
Cooper Hammond	3	1	2	0	1.000	0	3	0	1.000	0	0
Joe Sparber	3	2	1	0	1.000	0	0	0		0	0
Michael Mediavilla	1	1	0	0	1.000	0	0	1	.000	0	0
Willy Escala	97	36	59	2	.979	14	0	0		0	0
Michael Burns	46	43	2	1	.978	0	0	0		0	0
Raymond Gil	70	59	9	2	.971	6	0	0		0	0
Michael Amditis	34	32	1	1	.971	0	3	1	.750	1	0
Romy Gonzalez	50	18	30	2	.960	5	0	0		0	0
Freddy Zamora	78	30	44	4	.949	10	0	0		0	0
Tony Jenkins	17	16	0	1	.941	0	0	0		0	0
Jeb Bargfeldt	14	2	11	1	.929	0	2	3	.400	0	0
Andrew Cabezas	10	3	6	1	.900	0	2	0	1.000	0	0
Gabe Rivera	23	18	2	3	.870	0	0	0		0	0
Daniel Federman	4	1	2	1	.750	0	0	0		0	0
Evan McKendry	7	0	5	2	.714	0	2	1	.667	0	0
Michael Perez	4	0	2	2	.500	0	0	0		0	0
Greg Veliz	0	0	0	0	.000	0	2	0	1.000	0	0
Chris McMahon	0	0	0	0	.000	0	1	0	1.000	0	0
Jeremy Cook	0	0	0	0	.000	0	0	1	.000	0	0
Kam Lane	0	0	0	0	.000	0	0	0		0	0
Daniel Epstein	0	0	0	0	.000	0	0	0		0	0
Totals	792	564	205	23	.971	19	13	7	.650	2	0
Opponents	792	564	206	22	.972	20	23	12	.657	4	0

Hitting minimums - 12 Games 5 AB Pitching minimums - 1 Games 1.0 IP/Game







Score by innings Miami (FL) Opponents	1 2 19 22 26 19	3 4 25 27 11 23	17	6 7 11 13 21 11	18	9 EX 11 6 23 11		otal 169 193
Confe Non-Confe Home g Away g Neutr Day g Night g vs Left s	overall erence games games al site games games games	17-23 10-11 7-12 13-14 4-9 0-0 7-6 10-17 6-5			After After	6 leadi traili ti 7 leadi traili ti 8 leadi traili ti	ng ed ng ng ed ng ng	14-4 1-16 1-3 14-2 1-17 1-4 14-1 1-19 1-3
vs Right s 1-Run g 2-Run g 5+Run g Extra ir	games games games	11-18 5-4 2-3 7-7 3-2			1 2+ h	ome ru home r ome ru	un ns	12-15 5-6 0-2
Scoring 0-2	utouts 2 runs	5-4 2-10			1	ome ru home r 2+ H	un	14-12 2-5 1-6
3-5 6-9 10-	9 runs	4-10 10-3 1-0				e 0 erro 1 err 2+ erro	or	4-4 9-9 4-10
Opponent 0-2 3-4 6-4 10-	5 runs 9 runs	12-2 3-7 1-11 1-3		Ор		e 0 erro 1 err 2+ erro	or	6-12 6-3 5-8
Scored in 1st Opp. scored Score Opp. score	in 1st s first	6-5 4-9 13-6 4-17			-hit by	oppone oppone s are ti	ent	16-4 0-18 1-1
Record when team sco Runs 0 1 2 W-L 0-4 1-5 1-	2 3	4 1-4	5 0-2	6 1-2	7 4-0	8 4-0	9 1-1	10+ 1-0
Record when opponen Runs 0 1 2 W-L 5-0 5-1 2-	2 3	4 0-4	5 2-2	6 1-2	7 0-3	8 0-3	9 0-3	10+ 1-3
	3 4	5 3 14-2	6 14-4	7 14-2	8 14-1			
	fter: 3 4 -9 2-1(5) 1-12	6 1-16	7 1-17	8 1-19			
Record when tied after Inn. 1 2 3 W-L 10-10 4-8 4-	3 4	5) 2-9	6 1-3	7 1-4	8 1-3			
Current losing streak: 1 Longest winning streak: 2 Longest losing streak: 7	3							
Home attendance : 6909 Away attendance : 2623 Total attendance: 95330	1 (12 d	ates avg	= 21	85)				



2018 Miami Hurricanes Baseball Miscellaneous Stats for Miami (FL) (as of Apr 25, 2018) (All games)



Multiple Hit Games	2	3	4	5+	Total
Freddy Zamora	10	2	2	-	14
Willy Escala	11	1	-	-	12
Isaac Quinones	8	2	-	-	10
Romy Gonzalez	4	1	2	-	7
Hunter Tackett	5	1	-	-	6
Michael Burns	5	-	-	-	5
Danny Reyes	2	2	-	-	4
Raymond Gil	3	1	-	-	4
Alex Toral	2	1	-	-	3
Michael Perez	2	1	-	-	3
Michael Amditis	3	-	-	-	3
Gabe Rivera	1	2	-	-	3
Tony Jenkins	2	-	-	-	2
Dylan Cloonan	1	1	-	-	2
TEAM	59	15	4	0	78

Hitting Streaks	Longest	Current
Isaac Quinones	14	-
Willy Escala	9	-
Michael Burns	7	-
Freddy Zamora	7	2
Michael Amditis	6	1
Romy Gonzalez	6	1
Tony Jenkins	5	-
Hunter Tackett	5	-
Dylan Cloonan	4	-
Alex Toral	3	-
Danny Reyes	3	3
Michael Perez	3	-
Gabe Rivera	3	-
Raymond Gil	2	-
Tyler Paige	1	-
Kam Lane	1	-

Multiple DPI Comes	С	2	1	<u>ج</u> ،	Total
Multiple RBI Games	2	3	4	5+	Total
Romy Gonzalez	4	-	-	-	4
Isaac Quinones	3	-	1	-	4
Michael Burns	3	1	-	-	4
Willy Escala	3	-	-	-	3
Freddy Zamora	2	1	-	-	3
Gabe Rivera	2	1	-	-	3
Michael Perez	3	-	-	-	3
Tony Jenkins	2	-	-	-	2
Hunter Tackett	2	-	-	-	2
Raymond Gil	2	-	-	-	2
Alex Toral	-	1	-	-	1
Michael Amditis	-	1	-	-	1
Dylan Cloonan	1	-	-	-	1
Danny Reyes	-	1	-	-	1
TEAM	27	6	1	0	34

Reached Base Streaks	Longest	Current
Willy Escala	17	2
Isaac Quinones	15	-
Michael Burns	14	14
Michael Perez	13	1
Tony Jenkins	8	1
Freddy Zamora	8	8
Romy Gonzalez	8	1
Hunter Tackett	8	-
Gabe Rivera	7	-
Alex Toral	7	-
Michael Amditis	6	2
Danny Reyes	5	3
Dylan Cloonan	5	2
Tyler Paige	4	-
Raymond Gil	4	-
Connor Allen	1	-
Kam Lane	1	-





Starting Lineup By Position (Team W-L record when starter)

Starting Lineup By Lineup Spot
(Team W-L record when starter)

PITCHER: Jeb Bargfeldt Evan McKendry Andrew Cabezas Greg Veliz Daniel Federman Chris McMahon Michael Mediavilla CATCHER:	10 10 6 4 3 3	(4-6) (5-5) (4-2) (2-2) (1-3) (1-2) (0-3)
Isaac Quinones Michael Amditis	25 15	(12-13) (5-10)
FIRST BASE: Alex Toral Raymond Gil Romy Gonzalez Connor Allen	28 8 3 1	(11-17) (3-5) (2-1) (1-0)
SECOND BASE: Willy Escala Tyler Paige	38 2	(16-22) (1-1)
THÍRD BAŠE: Romy Gonzalez Raymond Gil Michael Perez Tyler Paige SHORTSTOP:	17 12 9 2	(4-8)
Freddy Zamora Willy Escala LEFT FIELD:	39 1	(17-22) (0-1)
Michael Burns Hunter Tackett Dylan Cloonan Danny Reyes Tony Jenkins CENTER FIELD:	14 10 9 4 3	(6-8) (5-5) (4-5) (1-3) (1-2)
Michael Burns Tony Jenkins	26 14	(11-15) (6-8)
RIGHT FIELD: Hunter Tackett Gabe Rivera Romy Gonzalez Dylan Cloonan	16 13 9 2	(8-8) (5-8) (3-6) (1-1)
DESIGNATED HITTER: Michael Perez Romy Gonzalez Danny Reyes Isaac Quinones Dylan Cloonan Freddy Zamora Tony Jenkins Michael Amditis	12 9 5 2 1 1	(3-9) (5-4) (5-4) (1-4) (2-0) (0-1) (1-0) (0-1)

LEADOFF: Freddy Zamora 23 (9-14) Tony Jenkins 10 (5-5) Michael Burns 7 (3-4) 2ND SPOT: Willy Escala 17 (6-11) Dylan Cloonan 10 (6-4) Michael Burns 8 (3-5) Michael Burns 8 (3-5) Michael Perez 3 (1-2) Tyler Paige 1 (1-0) Tony Jenkins 1 (0-1) 3RD SPOT: Romy Gonzalez 12 (6-6) Hunter Tackett 10 (5-5) Gabe Rivera 8 (4-4)
Tony Jenkins 10 (5-5) Michael Burns 7 (3-4) 2ND SPOT: 7 Willy Escala 17 (6-11) Dylan Cloonan 10 (6-4) Michael Burns 8 (3-5) Michael Perez 3 (1-2) Tyler Paige 1 (1-0) Tony Jenkins 1 (0-1) 3RD SPOT: 7 Romy Gonzalez 12 (6-6) Hunter Tackett 10 (5-5) Gabe Rivera 8 (4-4)
Michael Burns 7 (3-4) 2ND SPOT: 17 (6-11) Dylan Cloonan 10 (6-4) Michael Burns 8 (3-5) Michael Perez 3 (1-2) Tyler Paige 1 (1-0) Tony Jenkins 1 (0-1) 3RD SPOT: 12 (6-6) Hunter Tackett 10 (5-5) Gabe Rivera 8 (4-4)
2ND SPOT:Willy Escala17 (6-11)Dylan Cloonan10 (6-4)Michael Burns8 (3-5)Michael Perez3 (1-2)Tyler Paige1 (1-0)Tony Jenkins1 (0-1)3RD SPOT:12 (6-6)Hunter Tackett10 (5-5)Gabe Rivera8 (4-4)
Dylan Cloonan10 (6-4)Michael Burns8 (3-5)Michael Perez3 (1-2)Tyler Paige1 (1-0)Tony Jenkins1 (0-1)3RD SPOT:72 (6-6)Hunter Tackett10 (5-5)Gabe Rivera8 (4-4)
Michael Burns8(3-5)Michael Perez3(1-2)Tyler Paige1(1-0)Tony Jenkins1(0-1)3RD SPOT:7Romy Gonzalez12(6-6)Hunter Tackett10(5-5)Gabe Rivera8(4-4)
Michael Perez3(1-2)Tyler Paige1(1-0)Tony Jenkins1(0-1)3RD SPOT:12(6-6)Hunter Tackett10(5-5)Gabe Rivera8(4-4)
Tony Jenkins1(0-1)3RD SPOT:77Romy Gonzalez12(6-6)Hunter Tackett10(5-5)Gabe Rivera8(4-4)
Tony Jenkins1(0-1)3RD SPOT:77Romy Gonzalez12(6-6)Hunter Tackett10(5-5)Gabe Rivera8(4-4)
3RD SPOT:Romy GonzalezHunter Tackett10Gabe Rivera8(4-4)
Romy Gonzalez12 (6-6)Hunter Tackett10 (5-5)Gabe Rivera8 (4-4)
Hunter Tackett 10 (5-5) Gabe Rivera 8 (4-4)
Gabe Rivera 8 (4-4)
Isaac Quinones 6 (0-6)
Freddy Zamora 3 (2-1) Danny Reyes 1 (0-1)
CLEANUP:
Michael Perez 14 (6-8)
Romy Gonzalez 8 (2-6)
Danny Reyes 6 (3-3)
Isaac Quinones 5 (3-2) Hunter Tackett 3 (1-2)
Hunter Tackett 3 (1-2) Michael Burns 3 (2-1)
Danny Reyes6(3-3)Isaac Quinones5(3-2)Hunter Tackett3(1-2)Michael Burns3(2-1)Gabe Rivera1(0-1)
5TH SPOT:
Michael Burns 12 (5-7)
Freddy Zamora 5 (2-3)
Isaac Quinones 4 (2-2)
Alex Toral 3 (0-3)
Hunter Tackett 3 (2-1)
Danny Reyes 3 (1-2)
Michael Amditis 2 (1-1)
Gabe Rivera 1 (1-0)
Raymond Gil 1 (0-1) 6TH SPOT:
Isaac Quinones 8 (4-4) Alex Toral 7 (3-4) Michael Burns 7 (3-4)
Michael Burns 7 (3-4)
Romy Gonzalez 6 (2-4)
Michael Amditis 3 (0-3)
Danny Reyes 2 (1-1)
Raymond Gil 2 (2-0)
Dylan Cloonan 1 (0-1)
Willy Escala 1 (0-1) Hunter Tackett 1 (0-1)
Hunter Tackett 1 (0-1) Freddy Zamora 1 (1-0)
Michael Perez 1 (1-0) 7TH SPOT:
Willy Escala 10 (6-4)
Tony Jenkins 5 (1-4)
Isaac Quinones 3 (2-1)
Romy Gonzalez 3 (1-2)
Raymond Gil 3 (1-2)
Michael Burns 3 (1-2)
Michael Amditis 2 (0-2)
Hunter Tackett6(3-3)Tony Jenkins5(1-4)Isaac Quinones3(2-1)Romy Gonzalez3(1-2)Raymond Gil3(1-2)Michael Burns3(1-2)Michael Amditis2(0-2)Alex Toral2(2-0)Dylan Cloonan1(0-1)Gabe Rivera1(0-1)
Dylan Cloonan 1 (0-1) Gabe Rivera 1 (0-1)
Gabe Rivera 1 (0-1) Michael Perez 1 (0-1)
STH SPOT



2018 Miami Hurricanes Baseball Miscellaneous Stats for Miami (FL) (as of Apr 25, 2018) (All games)



STARTERS SUMMARY

	1					Po	sitio	n		Batting Order											
Player	GS	р	С	1b	2b	3b	SS	lf	cf	rf	of	dh	1st	2nd	3rd	4th	5th	6th	7th	8th	9th
Michael Burns	40							14	26				7	8		3	12	7	3		
Freddy Zamora	40						39					1	23		3		5	1		4	4
Willy Escala	39				38		1							17				1	10	5	6
Romy Gonzalez	38			3		17				9		9			12	8	6	6	3	2	1
Isaac Quinones	30		25									5			6	5	4	8	3	2	2
Alex Toral	28			28													3	7	2	3	13
Hunter Tackett	26							10		16					10	3	3	1	6	3	
Michael Perez	21					9						12		3		14		1	1	2	
Raymond Gil	20			8		12											1	2	3	7	7
Tony Jenkins	18							3	14			1	10	1					5		2
Michael Amditis	16		15									1					2	3	2	8	1
Dylan Cloonan	13							9		2		2		10				1	1	1	
Danny Reyes	13							4				9			1	6	3	2		1	
Gabe Rivera	13									13					8	1	1		1	2	
Jeb Bargfeldt	10	10																			
Evan McKendry	10	10																			
Andrew Cabezas	6	6																			
Greg Veliz	4	4																			
Tyler Paige	4				2	2								1							3
Daniel Federman	4	4																			
Chris McMahon	3	3																			
Michael Mediavilla	3	3																			
Connor Allen	1	•	•	1		•		•	•				.	•					•	•	1

2018 Miami Hurricanes Baseball Team Game-by-Game for Miami (FL) (as of Apr 25, 2018) Batting (All games)

Feb 17 Feb 18 Feb 21 Feb 23 Feb 24 Feb 25 Feb 28 Mar 02 Mar 03 Mar 04 Mar 07	RUTGERS RUTGERS RUTGERS MIZZOU FLORIDA FLORIDA FLORIDA at FAU MAINE MAINE MAINE AINE AINE AINE MAINE NOTRE DAME	27 33 36 32 38 31 30 33 32 49 32 31	7 8 5 0 3 2 2 4 1 7 7	6 10 11 6 9 5 7 7 7 4 15	7 8 3 0 3 2 2 2 4 1	1 4 2 0 2 0 2 0 2 1	0 0 1 0 0 0	1 1 0 0 1 0 0	10 17 13 8 14 5	6 5 2 1 1 3	0 0 0 0	1 2 2 0	1 1 2 0	1 2 0 1 0	0 0 0 0	2 0 1 0 0	0 0 0 0	9 8 11 15 7	27 27 27 27 27 27	9 10 10 12 6	1 0 3 1	5 8 7 7 9	.222 .267 .281 .258
Feb 18 Feb 21 Feb 23 Feb 24 Feb 25 Feb 28 Mar 02 Mar 03 Mar 04 Mar 07	RUTGERS MIZZOU FLORIDA FLORIDA At FAU MAINE MAINE MAINE AT FIU NOTRE DAME NOTRE DAME	36 32 38 31 30 33 32 49 32 31	5 0 3 2 2 4 1 7 7	11 6 9 5 7 7 7 4	3 0 3 2 2 4	2 0 2 0 2 1	0 1 0 0 0	0 0 1 0	13 8 14 5	2 1 1	0 0 0	2 0	2 0	0 1	0	1 0	0	11 15	27 27	10 12	3 1	7 7	.281 .258
Feb 21 Feb 23 Feb 24 Feb 25 Feb 28 Mar 02 Mar 03 Mar 04 Mar 07	MIZZOU FLORIDA FLORIDA at FAU MAINE MAINE MAINE at FIU NOTRE DAME NOTRE DAME	32 38 31 30 33 32 49 32 31	0 3 2 2 4 1 7 7	6 9 5 7 7 7 4	0 3 2 2 4	0 2 0 2 1	1 0 0 0	0 1 0	8 14 5	1 1	0 0	0	0	1	0	0	0	15	27	12	1	7	.258
Feb 23 Feb 24 Feb 25 Feb 28 Mar 02 Mar 03 Mar 04 Mar 07	FLORIDA FLORIDA FLORIDA at FAU MAINE MAINE MAINE at FIU NOTRE DAME NOTRE DAME	38 31 30 33 32 49 32 31	3 2 2 4 1 7 7	9 5 7 7 4	3 2 2 4	2 0 2 1	0 0 0	1 0	14 5	1	0	-	-	-	-							-	
Feb 24 Feb 25 Feb 28 Mar 02 Mar 03 Mar 04 Mar 07	FLORIDA FLORIDA at FAU MAINE MAINE MAINE at FIU NOTRE DAME NOTRE DAME	31 30 33 32 49 32 31	2 2 4 1 7 7	5 7 7 4	2 2 4	0 2 1	0 0	0	5			0	0	0	0	0	Λ	7	77	6	1	9	050
Feb 25 Feb 28 Mar 02 Mar 03 Mar 04 Mar 07	FLORIDA at FAU MAINE MAINE MAINE at FIU NOTRE DAME NOTRE DAME	30 33 32 49 32 31	2 4 1 7 7	7 7 4	2 4	2 1	0			3	•		-	•	•	0	U	1	27				.253
Feb 28 Mar 02 Mar 03 Mar 04 Mar 07	at FAU MAINE MAINE MAINE at FIU NOTRE DAME NOTRE DAME	33 32 49 32 31	4 1 7 7	7 4	4	1		0	-		0	0	0	2	0	0	1	9	27	6	3	7	.239
Mar 02 Mar 03 Mar 04 Mar 07	MAINE MAINE MAINE at FIU NOTRE DAME NOTRE DAME	32 49 32 31	1 7 7	4		-	0		9	1	0	2	1	1	0	0	0	11	27	7	1	6	.238
Mar 03 Mar 04 Mar 07	MAINE MAINE at FIU NOTRE DAME NOTRE DAME	49 32 31	7 7		1		0	1	11	6	0	2	0	4	0	1	0	10	24	8	1	13	.235
Mar 03 Mar 04 Mar 07	MAINE at FIU NOTRE DAME NOTRE DAME	32 31	7	15		1	0	1	8	5	0	0	0	0	0	0	0	14	27	10	3	9	.223
Mar 04 Mar 07	MAINE at FIU NOTRE DAME NOTRE DAME	32 31			6	4	1	0	21	13	1	2	2	4	3	1	1	19	45	18	2	21	.235
Mar 07	NOTRE DAME NOTRE DAME	31		10	7	1	1	0	13	8	0	5	1	4	1	0	0	8	27	9	1	14	.241
	NOTRE DAME NOTRE DAME		3	5	2	3	0	0	8	5	0	2	1	0	0	0	0	14	24	8	0	6	.235
	NOTRE DAME	30	3	6	2	3	0	0	9	7	0	1	0	3	0	0	0	11	27	12	1	13	.233
		32	9	11	8	2	0	1	16	5	0	1	1	0	1	0	2	4	27	14	1	5	.240
	NOTRE DAME	34	5	6	5	1	0	0	7	7	0	4	0	1	1	1	1	12	30	11	3	9	.236
Mar 14	at UCF	32	4	7	4	1	1	0	10	4	0	1	1	0	0	0	1	10	27	11	2	5	.235
	at Duke	37	3	10	2	0	1	0	12	0	0	5	1	0	0	0	1	9	24	10	0	7	.237
*Mar 17	at Duke	30	1	6	1	0	0	0	6	3	0	0	1	0	0	0	2	10	24	9	2	5	.235
	at Duke	39	8	15	8	5	0	0	20	4	0	0	1	1	1	0	1	10	27	7	1	10	.245
Mar 21	FAU	34	9	10	9	1	0	1	14	4	0	0	1	0	1	1	0	10	27	12	5	4	.247
	VIRGINIA	39	3	14	3	1	0	0	15	3	0	0	1	0	2	0	3	10	33	9	1	11	.253
	VIRGINIA	30	1	10	1	1	1	0	13	1	0	1	1	0	0	0	0	11	27	9	1	6	.256
*Mar 25	VIRGINIA	33	8	9	7	2	2	0	15	4	0	0	1	2	1	0	0	5	27	12	0	8	.257
	at Florida Gulf Coast	27	0	3	0	0	0	0	3	2	0	1	0	1	1	0	1	12	24	5	1	4	.252
*Mar 30	at Georgia Tech	33	1	7	1	0	0	0	7	1	0	0	0	1	0	0	1	12	24	12	0	7	.251
	at Georgia Tech	33	4	6	4	2	0	1	11	3	0	0	0	0	0	0	0	14	24	12	1	5	.248
	at Georgia Tech	31	1	6	1	0	0	1	9	2	0	0	0	0	1	0	1	9	24	6	2	6	.246
-	FAU	39	4	13	4	0	1	0	15	1	0	2	0	0	0	0	0	6	27	14	3	9	.250
	NORTH CAROLINA	43	4	9	3	2	1	0	13	5	1	2	2	1	1	0	0	17	36	13	1	10	.248
	NORTH CAROLINA	36	6	10	5	0	0	2	16	3	0	1	0	0	0	0	1	14	27	11	1	6	.249
•	NORTH CAROLINA	21	7	7	6	3	1	0	12	5	0	1	0	2	0	1	1	5	15	8	0	7	.251
	UCF	28	0	2	0	0	0	0	2	6	0	1	0	2	0	0	0	14	27	14	1	9	.246
	at Clemson	52	12	19	12	2	0	1	24	3	0	2	0	0	0	2	1	12	36	13	2	9	.252
	at Clemson	35	6	8	6	4	0	0	12	4	0	0	0	2	0	1	0	2	27	12	2	9	.251
	at Clemson	33	3	8	3	2	0	0	10	5	0	1	1	0	0	0	1	8	24	4	1	8	.251
	FLORIDA GULF COAST	29	8	8	6	2	1	0	12	6	0	1	2	2	1	1	0	4	27	9	0	7	.251
	PITTSBURGH	28	1	3	0	0	0	0	3	2	0	2	2	3	2	0	0	4	27	8	0	7	.248
	PITTSBURGH	33	0	7	0	1	0	0	8	4	0	1	0	0	0	0	1	8	27	4	2	10	.247
	PITTSBURGH	30	3	6	2	0	0	1	9	1	0	1	1	0	0	0	0	9	27	9	1	4	.246
	FIU	35	6	7	6	4	0	2	17	5	0	3	0	1	0	0	0	16	27	6	3	8	.245
Totals		1340	169	328	154	60	12	15	457	156	2	50	26	41	17	12	21	403		389	55	320	.245

2018 Miami Hurricanes Baseball Team Game-by-Game for Miami (FL) (as of Apr 25, 2018) Pitching (All games)

Date	Opponent	ip	h	r	er	bb	SO	2b	3b	hr	wp	bk	hbp	dp	ibb	score	w-l	SV	era
Feb 16	RUTGERS	9.0	6	1	1	4	9	0	0	0	0	0	0	1	0	7-1	1-0	0	1.00
Feb 17	RUTGERS	9.0	8	5	5	9	11	2	0	0	3	0	1	0	0	8-5	2-0	1	3.00
Feb 18	RUTGERS	9.0	6	7	4	5	11	1	1	0	1	0	0	0	0	5-7	2-1	1	3.33
Feb 21	MIZZOU	9.0	9	9	6	9	9	2	0	0	1	0	1	1	0	0-9	2-2	1	4.00
Feb 23	FLORIDA	9.0	11	7	6	3	4	2	0	2	0	0	0	1	0	3-7	2-3	1	4.40
Feb 24	FLORIDA	9.0	7	8	3	6	7	1	1	0	1	0	2	0	0	2-8	2-4	1	4.17
Feb 25	FLORIDA	9.0	3	0	0	5	13	1	0	0	1	0	0	0	0	2-0	3-4	2	3.57
Feb 28	at FAU	8.0	8	5	5	4	9	2	0	0	1	0	1	1	0	4-5	3-5	2	3.80
Mar 02	MAINE	9.0	9	6	4	4	4	0	0	0	0	0	1	1	0	1-6	3-6	2	3.83
Mar 03	MAINE	15.0	13	6	5	11	16	1	0	0	3	1	0	1	0	7-6	4-6	2	3.69
Mar 04	MAINE	9.0	8	1	1	4	12	1	1	0	0	0	2	0	0	7-1	5-6	2	3.46
Mar 07	at FIU	8.0	8	5	5	2	10	2	0	2	0	0	0	0	0	3-5	5-7	2	3.62
*Mar 09	NOTRE DAME	9.0	5	0	0	2	6	2	0	0	0	0	1	2	0	3-0	6-7	3	3.35
*Mar 10	NOTRE DAME	9.0	6	0	0	3	14	1	0	0	1	0	0	1	0	9-0	7-7	4	3.12
*Mar 10	NOTRE DAME	10.0	8	9	5	4	15	3	0	1	1	0	2	0	0	5-9	7-8	4	3.21
Mar 14	at UCF	9.0	5	3	1	3	10	0	0	1	0	0	0	0	1	4-3	8-8	5	3.08
*Mar 16	at Duke	8.0	6	4	4	2	6	3	0	0	0	0	1	0	0	3-4	8-9	5	3.15
*Mar 17	at Duke	8.0	8	4	4	1	7	1	0	2	0	0	0	0	0	1-4	8-10	5	3.22
*Mar 18	at Duke	9.0	7	2	2	2	8	1	0	1	0	0	0	1	0	8-2	9-10	5	3.16
Mar 21	FAU	9.0	13	11	4	2	8	1	0	2	1	0	1	1	0	9-11	9-11	5	3.20
*Mar 23	VIRGINIA	11.0	6	2	2	3	6	1	0	0	1	1	1	0	0	3-2	10-11	5	3.11
*Mar 24	VIRGINIA	9.0	3	0	0	3	13	0	0	0	1	0	2	0	0	1-0	11-11	6	2.97
*Mar 25	VIRGINIA	9.0	6	1	1	3	10	0	0	0	0	0	4	2	0	8-1	12-11	7	2.89
Mar 28	at Florida Gulf Coast	8.0	4	1	0	0	7	0	0	0	0	0	0	0	0	0-1	12-12	7	2.78
*Mar 30	at Georgia Tech	8.0	15	6	6	2	5	3	1	1	0	0	2	2	0	1-6	12-13	7	2.92
*Mar 31	at Georgia Tech	8.0	14	13	12	6	7	0	0	1	5	0	1	2	0	4-13	12-14	7	3.28
*Apr 01	at Georgia Tech	8.0	9	4	4	3	11	3	0	0	2	0	0	0	0	1-4	12-15	7	3.32
Apr 04	FAU	9.0	12	7	7	2	9	3	0	2	1	0	0	2	0	4-7	12-16	7	3.45
*Apr 06	NORTH CAROLINA	12.0	12	8	7	6	9	2	1	0	1	0	2	0	0	4-8	12-17	7	3.53
*Apr 07	NORTH CAROLINA	9.0	11	9	9	5	10	3	1	0	4	0	1	1	0	6-9	12-18	7	3.71
*Apr 08	NORTH CAROLINA	5.0	6	5	5	4	4	3	0	0	0	1	0	1	0	7-5	13-18	7	3.81
Apr 11	UCF	9.0	12	4	4	6	3	1	0	0	1	0	0	1	1	0-4	13-19	7	3.81
*Apr 13	at Clemson	12.0	10	11	8	9	10	0	0	3	1	0	1	1	0	12-11	14-19	7	3.90
*Apr 14	at Clemson	9.0	6	1	1	2	5	2	0	0	0	0	1	3	0	6-1	15-19	7	3.82
*Apr 14	at Clemson	8.0	8	8	7	4	11	1	0	1	1	0	3	0	0	3-8	15-20	7	3.92
Apr 18	FLORIDA GULF COAST	9.0	3	1	1	1	10	1	1	0	0	0	1	0	0	8-1	16-20	7	3.84
*Apr 20	PITTSBURGH	9.0	6	2	2	0	9	0	1	1	0	0	2	1	0	1-2	16-21	7	3.79
*Apr 21	PITTSBURGH	9.0	6	3	3	2	10	0	0	0	1	0	2	0	0	0-3	16-22	7	3.77
*Apr 21	PITTSBURGH	9.0	3	0	0	3	11	0	0	0	1	0	0	2	0	3-0	17-22	7	3.67
Apr 25	FIU	9.0	16	14	9	3	9	3	1	3	2	0	1	0	0	6-14	17-23	7	3.80
Totals	110	362.0	322	193	153	152	358	53	9	23	36	3	37	29	2	169-193	17-23	7	3.80
10(015		002.0	022	. / 0	.55	102	000	00	,	20	00	0	57	- /	~	.07 170	17 20	,	0.00