

2016 MIAMI BASEBALL GAME NOTES

Miami Athletic Communications • 5821 San Amaro Drive • Coral Gables, FL 33146

HurricaneSports.com • Twitter & Instagram: @CanesBaseball • Facebook: Facebook.com/TheUBaseball
Home to Four National Championships (1982, 1985, 1999, 2001) and 43 Consecutive NCAA Postseason Appearances

SERIES INFORMATION

Dates: Friday, April 1, 2016 - Sunday, April 3, 2016 Game Times: 7 p.m. | 7 p.m. | 1 p.m.

Site: Coral Gables, Fla. | Mark Light Field (4,999)

TV: ESPN3 / WatchESPN (all three games)

• Talent: Joe Zagacki, Jason Solodkin, Wicho Hernandez

Flagship Radio: 560 WQAM | WQAM.com (Sunday only)

• Talent: Joe Zagacki (pxp)

Spanish Radio: Radio Actualidad 1020 / 1040 AM
• Talent: Joe Martinez, Chamby Campos, Lonnie Berry

Student Radio: WVUM 90.5 FM | WVUM.org (all games)

Live Stats: HurricaneSports.com

In-Game Updates: @CanesBaseball / @MiamiHurricanes

Postgame Recap: HurricaneSports.com

Series History: Miami leads, 34-26-1 Coral Gables: Miami leads, 21-10 Chapel Hill: North Carolina leads, 14-10-1

Neutral: Miami leads, 3-2

First Meeting: March 8, 1976 - Miami won, 10-2 Last Meeting: March 29, 2015 - Miami lost, 3-10

Streak: North Carolina, one win

#3 MIAMI 20-4, 7-2 ACC

2015: 50-17, 22-8 ACC (first place, Coastal)

Last Game: March 27, 2016

10-5 win, Clemson

Head Coach: Jim Morris (Elon, 1973)
DI Career: 1,505-653-4 (35th season)
at UM: 1,001-409-3 (23rd season)

vs UNC: 27-22-1

Friday: SR LHP Thomas Woodrey (2-2, 5.40 ERA)
Saturday: SOPH LHP Michael Mediavilla (4-0, 2.53 ERA)
Sunday: JR LHP Danny Garcia (4-2, 2.17 ERA)

#9 NORTH CAROLINA 20-4, 6-3 ACC

2015: 34-24, 13-16 ACC (third place tie, Coastal)

Last Game: March 29, 2016

10-2 win, Davidson

 Head Coach:
 Mike Fox (North Carolina, 1978)

 DI Career:
 783-329-1 (18th season)

 at UNC:
 783-329-1 (18th season)

Twitter: @DiamondHeels

Friday: JR RHP Zac Gallen (3-1, 1.49 ERA)
Saturday: SOPH RHP J.B. Bukauskas (4-0, 2.70 ERA)
Sunday: SOPH RHP Jason Morgan (2-2, 3.34 ERA)

MIAMI ATHLETICS COMMUNICATIONS

Camron Ghorbi (Miami, 2011) c.ghorbi@miami.edu | @CamronGhorbi (305) 284-3230 (office) (786-877-7329 (cell)

GAMES 25-27

CORAL GABLES, Fla. (Alex Rodriguez Park at Mark Light Field)



#3 MIAMI HURRICANES (20-4, 7-2 ACC)

Head Coach: Jim Morris (Elon, 1973)

Career Division I Record: 1,505-653-4 (35th season) | Record at UM: 1,001-409-3 (23rd season)



#9 NORTH CAROLINA TAR HEELS (20.4, 6-3 ACC)

Head Coach: Mike Fox (North Carolina, 1978)

Career Division I Record: 783-329-1 (18th season) | Record at UNC: 783-329-1 (18th season)


WEEKEND STORYLINES & NEWS

- . No. 3 Miami welcomes the ninth-ranked North Carolina Tar Heels to Mark Light Field for another top-10 ACC clash.
- UM leads the all-time series with UNC 34-26-1, and has won back-to-back series against the Heels dating back to 2014.
- The Hurricanes' #3 ranking from Baseball America is its highest from BA since being ranked No. 1 in the June 10, 2008 poll.
- Miami is ranked in the top five of every major college baseball poll. The Canes check in at No. 2 in the USA Today Coaches Poll & NCBWA, #3 in Baseball America & Perfect Game, and #4 in Collegiate Baseball Newspaper & D1Baseball.
- Head coach Jim Morris won his 1,000th game at the University of Miami in a 5-4 walk-off win over No. 17 Clemson on March 26. With four more wins in 2016, Morris will move into fifth place in all-time Division I wins (Larry Hays, 1,508).
- Bryan Garcia is in sole possession of fourth place in all-time saves (33) in UM history; he leads the ACC with eight saves.
- In a preseason poll of ACC head coaches, the Hurricanes were picked to win the ACC Coastal Division in 2016.
- The Hurricanes made their 24th trip to the College World Series in 2015, finishing with a 50-17 record and a 22-8 mark
 in ACC play. Miami was the No. 5 national seed for the postseason, and won its second straight ACC Coastal Division title.
- Miami returned several hitters from an offense that ranked No. 1 nationwide in runs scored in 2015, including Preseason All-America Zack Collins, two-time All-ACC outfielder Willie Abreu and CWS All-Tournament selection Jacob Heyward.

PROJECTED STARTERS



Game 1: **Thomas Woodrey** 2-2, 5.40 ERA



Game 2: Michael Mediavilla 4-0, 2.53 ERA



Game 3: Danny Garcia 4-2, 2.17 ERA

	POTENTIAL STARTING LINEUP										
Pos.	#	Player	AVG	AB	R	Н	2B	3B	HR	RBI	SB-SBA
C	0	Zack Collins	.418	67	19	28	2	0	6	28	0-1
1B	17	Christopher Barr	.250	92	13	23	1	2	0	9	6-6
2B	4	Johnny Ruiz	.344	90	14	31	6	0	1	21	1-4
SS	51	Brandon Lopez	.338	65	13	22	7	0	0	6	0-1
3B	16	Edgar Michelangeli	.333	81	15	27	1	1	0	12	1-3
LF	24	Jacob Heyward	.228	79	14	18	4	0	2	11	4-6
CF	9	Carl Chester	.371	89	22	33	7	0	0	11	6-9
RF	13	Willie Abreu	.262	84	20	22	5	0	5	20	1-3
DH	44	Peter Crocitto	.240	25	3	6	1	0	0	1	0-0



2016 SCHEDULE (20-4, 7-2 ACC) DATE OPPONENT TIME / RESULT DAY eb. 13 Saturday FanFest & Alumni Game** W. 17-4 Feb. 19 **RUTGERS** W, 4-1 Friday Feb. 20 RUTGERS W 2-N Saturday Feb. 21 Sunday RUTGERS W, 8-1 ST. THOMAS (FL) Feb. 24 Wednesday W, 7-6 (10) Feb. 26 Friday #1 FLORIDA L. 0-5 Feh. 27 Saturday #1 FLORIDA W. 5-3 Feb. 28 Sunday #1 FLORIDA L. 3-7 March 1 Tuesday at Miami Marlins (exhibition) L, 1-5 March 2 **FGCU** W. 6-2 Wednesday March 4 Friday MANHATTAN W. 10-0 March 5 Saturday MANHATTAN W, 14-4 MANHATTAN W 7-4 March 6 Sunday March 8 Tuesday MAINE W, 6-2 March 9 Wednesday STETSON W. 4-2 March 11 Friday at Virginia Tech* 1.3-14 March 12 Saturday at Virginia Tech* W. 8-6 March 13 Sunday at Virginia Tech* W. 7-2 March 16 at UCF W. 5-2 Wednesday March 18 LOUISVILLE* W, 8-4 Friday LOUISVILLE* March 19 Saturday W. 6-3 March 20 LOUISVILLE* L, 3-4 Sunday March 23 Wednesday BETHUNE-COOKMAN W, 5-4 March 25 W. 9-8 CLEMSON* Friday March 26 Saturday **CLEMSON*** W, 5-4 March 27 Sunday **CLEMSON*** W, 10-5 March 30 Wednesday at FAU postponed April 1 **NORTH CAROLINA*** 7:00 p.m. Friday April 2 **NORTH CAROLINA*** 7:00 p.m. Saturday April 3 Sunday **NORTH CAROLINA*** 1:00 p.m. April 5 Tuesday at FGCU 6:30 p.m. April 8 at Notre Dame* 6:05 p.m. Friday April 9 Saturday at Notre Dame* 4:05 p.m. April 10 1:05 p.m. Sunday at Notre Dame³ April 13 Wednesday 6:00 p.m. April 15 Friday at Duke* 6:00 p.m. April 16 at Duke* 1:00 p.m. Saturday April 17 at Duke* 1:00 p.m. Sunday April 20 Wednesday FAU 6:00 p.m. April 22 VIRGINIA* 7:00 p.m. Friday April 23 **VIRGINIA*** 7:00 p.m. Saturday April 24 VIRGINIA* 1:00 p.m. Sunday April 29 Friday FLORIDA A&M 7:00 p.m. April 30 Saturday FLORIDA A&M 7:00 p.m. FLORIDA A&M May 1 Sunday 1:00 p.m. May 4 Wednesday FAU 7:00 p.m. May 7 7:00 p.m. Saturday at Georgia Tech* May 8 Sunday at Georgia Tech* 4:00 p.m. May 9 Monday at Georgia Tech* 7:00 p.m. May 10 Tuesday BETHUNE-COOKMAN 7:00 p.m. May 13 PITTSBURGH* 7:00 p.m. Friday May 14 PITTSRIIRGH* 7:00 p.m. Saturday May 15 PITTSBURGH* 1:00 p.m. Sunday May 17 **FGCU** 7:00 p.m. Tuesday at Florida State* 6:00 p.m. May 19 Thursday May 20 Friday at Florida State* 6:00 p.m. May 21 Saturday at Florida State* 1:00 p.m. May 24-29 Tues.-Sun. 2016 ACC Championship (Durham, N.C)

Home games in CAPS, played at Mark Light Field in Coral Gables, Fla. * indicates Atlantic Coast Conference game



Location	Coral Gables, Fla.
Enrollment	15,629
Founded	1925
Nickname	Hurricanes
Colors	Orange (PMS 1665), Green (PMS 3435) and White
President	Dr. Julio Frenk
Athletics Director	Blake James
Conference	Atlantic Coast Conference
Stadium / Capacity	Alex Rodriguez Park at Mark Light Field / 4,999
Ticket Office Phone	305-284-2263

BASEBALL COACHING / SUPPORT STAFF

Head Coach	Jim Morris
Record at Miami / Seasons	1,001-409-3 (.719) / 22+
Career Division I Record / Seasons	1,505-653-4 (.695) / 34+
Career Coaching Record / Seasons	1,635-692-4 (.700) / 38+

Associate Head Coach / Hitting / Recruiting Coor. Gino DiMare (Miami, 1998)
Assistant Coach / Pitching J.D. Arteaga (Miami, 2002)
Assistant Coach / Catchers Norberto Lopez (Nova Southeastern, 1999)

Strength & Conditioning Coach
Athletic Trainer

Brian Gabriel (Incarnate Word, 1996)
H.R. Powell (Montclair State, 2013)

Director of Baseball Operations / Camps Robert "G.M." McDaniel (FIU, 2003)

PROGRAM HISTORY

1940
2,472-994-18 (.708)
24 / 2015
48-40 (.545)
44 / 2015
122-44 (.735)
11 / 2015
16-10 (.615)
Florida / 2015
College World Series (Omaha, Neb.)
Lost, 2-10

POSTSEASON HISTORY

National Championships: 4 (1982, 1985, 1999, 2001)

College World Series Appearances: 24 (1974, 1978, 1979, 1980, 1981, 1982, 1984, 1985, 1986, 1988, 1989, 1992, 1994, 1995, 1996, 1997, 1998, 1999, 2001, 2003, 2004, 2006, 2008, 2015)

Super Regional Appearances: 11 (1999, 2000, 2001, 2002, 2003, 2004, 2005, 2006, 2008, 2010, 2015)

Super Regional Titles: 7 (1999, 2001, 2003, 2004, 2006, 2008, 2015)

NCAA Regional Appearances: 44 (1971, 1973, 1974, 1975, 1976, 1977, 1978, 1979, 1980, 1981, 1982, 1983, 1984, 1985, 1986, 1987, 1988, 1989, 1990, 1991, 1992, 1993, 1994, 1995, 1996, 1997, 1998, 1999, 2000, 2001, 2002, 2003, 2004, 2005, 2006, 2007, 2008, 2009, 2010, 2011, 2012, 2013, 2014, 2015)

NCAA Regional Titles: 28 (1974, 1978, 1979, 1980, 1981, 1982, 1984, 1985, 1986, 1988, 1989, 1992, 1994, 1995, 1996, 1997, 1998, 1999, 2001, 2002, 2003, 2004, 2005, 2006, 2008, 2010, 2015)







^{*} indicates Atlantic Coast Conference game



JBaseBall

No.	Name	Pos.	B/T	HT.	WT.	Year	Hometown / High School / Previous School
0	Zack Collins	C	L/R	6-3	220	Jr.	Pembroke Pines, Fla. / American Heritage
2	Randy Batista	INF	S/R	6-0	185	Jr.	Kissimmee, Fla. / Gateway / Indian River St.
4	Johnny Ruiz	INF	L/R	5-11	195	Jr.	Coral Gables, Fla. / Westminster Christian
9	Carl Chester	OF	R/R	6-0	200	Soph.	Longwood, Fla. / Lake Brantley
10	Romy Gonzalez	INF	R/R	6-2	200	Fr.	Miami, Fla. / American Senior
13	Willie Abreu	OF	L/L	6-4	225	Jr.	Hialeah, Fla. / Mater Academy
14	Danny Garcia	LHP	L/L	6-1	195	Jr.	Miami, Fla. / Westwood Christian
16	Edgar Michelangeli	INF	R/R	6-1	210	R-Jr.	Miami, Fla. / Florida Christian
17	Christopher Barr	1B	L/L	6-1	200	R-Jr.	Royal Palm Beach, Fla. / Royal Palm Beach
18	Michael Mediavilla	LHP	L/L	6-5	225	Soph.	Hialeah, Fla. / Mater Academy
19	Bryan Garcia	RHP	R/R	6-1	205	Jr.	Miami, Fla. / Christopher Columbus
21	Isaiah Musa	RHP	R/R	6-0	170	Fr.	Miami, Fla. / Westminster Christian
24	Jacob Heyward	OF	R/R	6-3	210	Jr.	McDonough, Ga. / Eagle's Landing Christian
27	Daniel Epstein	LHP	L/L	6-0	160	R-Fr.	Weston, Fla. / University School
31	Barry Buchowski	OF	R/R	6-3	215	Jr.	Moorestown, N.J. / St. Augustine / Indian River St.
35	Devin Meyer	RHP	L/R	6-3	190	R-Fr.	Coral Springs, Fla. / Coral Springs Christian
36	Ryan Alvarez	OF	L/R	6-1	185	Fr.	Miami, Fla. / Christopher Columbus
37	Keven Pimentel	RHP	R/R	6-3	225	R-Fr.	Huntington Station, N.Y. / Montverde Academy
39	Cooper Hammond	RHP	R/R	6-3	205	Jr.	Venice, Fla. / Venice Senior
40	Joe Gomez	C	S/R	6-0	190	Jr.	Wellington, Fla. / King / Indian River St.
41	Alex MacDonagh	C	R/R	6-0	177	Fr.	Milton, Mass. / Milton Academy
43	Thomas Woodrey	LHP	L/L	6-3	205	Sr.	Lighthouse Point, Fla. / Cardinal Gibbons
44	Peter Crocitto	C/1B	R/R	6-0	205	Soph.	Palm City, Fla. / South Fork
45	Ryan Guerra	RHP	R/R	6-1	220	R-Jr.	Miami, Fla. / Christopher Columbus
47	Enrique Sosa	RHP	R/R	5-10	180	Sr.	Panama City, Panama / Academia Interamericana
51	Brandon Lopez	SS	R/R	6-1	190	Sr.	Miramar, Fla. / American Heritage
52	Frankie Bartow	RHP	R/R	6-3	180	Fr.	Miami, Fla / TERRA
53	Andrew Cabezas	RHP	R/R	6-0	180	Fr.	Miami, Fla. / Coral Gables Senior
55	Jesse Lepore	RHP	R/R	6-4	210	Soph.	Beverly Hills, Fla. / Trinity Catholic

Head Coach: Jim Morris, Elon (1973), 23rd season

Assistant Coaches: Gino DiMare, Miami (1998), 17th season

J.D. Arteaga, Miami (2002), 14th season

Norberto Lopez, Nova Southeastern (1999), first season

Strength & Conditioning Coach: Brian Gabriel, Incarnate Word (1996), third season **Director of Baseball Operations & Camps:** Robert McDaniel, FIU (2003), 14th season

Athletic Trainer: H.R. Powell, Montclair State (2013), first season Communications: Camron Ghorbi, Miami (2011), fifth season

PRONUNCIATION GUIDE

uh-BRAY-oo Willie Abreu Barry **Buchowski** buh-KOW-skee Frankie Bartow bar-TOE Andrew Cabezas kuh-BAY-suss Peter Crocitto cruh-SHEE-toe leh-POR-ee Jesse Lepore Michael Mediavilla med-EE-uh-VEE-uh my-cuh-LANJ-uh-lee Edgar Michelangeli MOOSE-uh Isaiah Musa Keven Pimentel PIM-in-tell J.D. Arteaga are-tee-AH-gah









JIM MORRIS

HEAD COACH

THE HURRICANES SKIPPER

1999 & 2001 National Coach of the Year (*Collegiate Baseball*)
1999 & 2001 National Coach of the Year (*ABCA*)
1994 Coach of the Year (*Baseball America*)
2008 ACC Coach of the Year

It doesn't matter if his roster is full of rookies or veterans, University of Miami head coach Jim Morris continues to produce some of college baseball's most consistent and dominant teams in his 23rd season in Coral Gables. With a talented staff around him, Morris' Hurricanes are continually the class of collegiate baseball, having won national titles in 1999 and 2001 and the ACC Baseball Regular Season Championship in both 2008 and 2014.

In his 22-plus season tenure at Miami, no program has qualified for the College World Series as much as Morris and his Hurricanes. Miami, which has qualified for the NCAA Tournament a college baseball-record 43 consecutive years, has made it to Omaha in 12 of Morris' 22 seasons in Coral Gables - including most recently in 2015, when Miami was awarded the No. 5 national seed heading into the NCAA postseason.

Morris set an NCAA record for guiding a program to the CWS in each of his first six years at UM. In addition, Morris has won 16 of 22 NCAA Regional appearances at UM, including a record 13-straight to start his tenure in Coral Gables. His teams have qualified for NCAA Regionals for the last 31 years - 22 at Miami and nine at Georgia Tech.

A three-time national coach of the year and 2008 Atlantic Coast Conference Coach of the Year, Morris has directed the Hurricanes to a 1,001-409-3 (.706) mark since arriving in 1994. Including his 12 seasons at Georgia Tech (1982-93), Morris has forged a 1,505-653-4 (.694) Division I record in 33 years as a head coach. Overall, Morris has been the head coach at the collegiate level for 37 seasons, spending the first four at DeKalb (Ga.) C.C. from 1976-79, and has recorded a 1,635-694-4 (.698) mark.


In addition to carrying on Miami's great baseball reputation in the last 22 years, Morris personally led the charge in the construction of Alex Rodriguez Park, and logged hundreds of hours raising funds for the stadium's renovation prior to its reopening in 2009.

Morris became just the sixth coach in the history of Division I baseball to reach the 1,500win plateau when Miami topped Louisville 8-4 in dramatic fashion on March 18, 2016. A walk-off grand slam from junior Willie Abreu gave Morris his 1,500th.

In 2015, Morris led the Hurricanes to their second straight ACC Coastal Division title, the 24th College World Series appearance in program history, and reached the 50-win mark for the 12th time in his 22 seasons.

Miami captured the 2014 ACC Regular Season Championship under his watch, recording 24 wins in conference play for the first time in program history. The conference win total set a new record for the program and tied the ACC's all-time single-season win total.

Morris reached two coaching milestones in the first half of the 2014 season. He became just the eighth Division I coach to reach 1,400 wins in a 5-2 win over Boston College on March 8, and won his 900th game at Miami in a 7-1 upset of No. 3 Virginia on March 22. The Hurricanes, who have never missed the Atlantic Coast Conference Championship since joining the ACC in 2004, qualified for their 10th straight conference tournament under Morris and earned a Regional host spot for their 42nd consecutive postseason trip.



Morris has reached a number of other coaching milestones in his time in Coral Gables. His 1,000th Division-I game on April 4, 2004, at his old stomping grounds at Georgia Tech. He also achieved another milestone during the 2004 season, winning his 500th game at the helm of the Miami program. Morris' 500th win came just a few weeks following his 1,000th overall win as a Division-I head coach by beating Florida State 7-3 on April 17.

Over 150 professional baseball players have played under Morris during their college careers at Miami, Georgia Tech and DeKalb.

Among the players Morris coached at Miami that went on to play in the Major Leagues were Ryan Braun (Milwaukee), Pat Burrell (Tampa Bay), Alex Cora (New York Mets), Bobby Hill (San Diego), Aubrey Huff (Detroit), Chris Perez (Cleveland), Cesar Carrillo (San Diego), Brian Barton (St. Louis), Gaby Sanchez (Florida), Charlton Jimerson (Houston), Jay Tessmer (New York Yankees), and Danny Graves (Cincinnati) and Jason Michaels (Houston). Several more Hurricanes during the Morris tenure are right on the cusp of making the show, including Mike Rodriguez (Houston), David Gil (Cincinnati) and Jon Jay (St. Louis). Standout players under Morris from his days at Georgia Tech were Nomar Garciaparra (Los Angeles Dodgers), Jay Payton (Oakland A's) and Jason Varitek (Boston Red Sox).

Morris has also enjoyed success on the International scene. From 1989-90, Morris served as head coach of the USA Baseball team that won a Silver Medal in the 1989 Presidential Cup (Taiwan), Bronze Medal at the Goodwill Games and the 1990 International Baseball Association (IBA) World All-Star Game in Atlanta.

FAMILY MAN

Coach Morris and his wife Nhan live in Miami with their four-year old son, James W. Morris IV (Will).









WEEKEND NEWS & NOTES

CANES, HEELS MEET AT THE LIGHT

- After its midweek game at FAU was postponed due to rain, No. 3 Miami returns home to Alex Rodriguez Park at Mark Light Field for a three-game series against No. 9 North Carolina.
- The Hurricanes carry a 34-26-1 all-time lead in the head-to-head series against the Heels, including a 21-10 lead in games played in Coral Gables. The series is tied **5-5** in the last **10 matchups**.
- Miami has won back-to-back series against North Carolina (2014 and 2015), and has won five of the past six head-to-head weekends dating back to 2010 (2010, 2011, 2012, 2014, 2015).
- Senior lefthander **Thomas Woodrey** (2-2, 5.40 ERA) will oppose junior righthander Zac Gallen (3-1, 1.49 ERA) in Game 1 of the series.

MORRIS EARNS MILESTONE WINS IN STYLE

- With a walk-off grand slam by junior Willie Abreu vs. Louisville on March 18, Miami head coach Jim Morris became just the sixth coach in history of Division I baseball to reach the 1,500-win milestone.
- Morris became the **second coach** in the history of Miami baseball to win 1,000 games in Coral Gables when the Hurricanes walked off against No. 17 Clemson 5-4 on March 26 (Ron Fraser - 1,267).
- With four more wins, Morris will move past Larry Hays (1,508) as the **fifth-winningest coach** in Division I baseball history by wins.
 - Since his arrival in 1994, UM's 1,001 wins are sixth-most in D1.

MIAMI SWEEPS CLEMSON AT THE LIGHT

- The Hurricanes captured their third straight series over No. 17 Clemson and fourth straight series of 2016 from March 25-27.
- Miami became the first ACC team to reach 20 wins and first to reach seven conference wins. The Hurricanes walked off Friday (9-8) and Saturday (5-4) and won Sunday's game 10-5 to earn a sweep.

USA TODAY TABS MIAMI #3 PROGRAM

- In a ranking of Division I baseball programs by athletic competitiveness, academic quality, return on investment and leadership, Miami was ranked the No. 3 program in America by USA Today.
 - Miami trailed only Vanderbilt & LSU in the list released on March 4.

CANES HAND CARDS 1ST ACC SERIES LOSS

- By capturing the first two games of a weekend series against #4 Louisville (8-4 in Game 1, 6-3 in Game 2) from March 18-20, Miami handed UofL its first ACC series loss since joining the conference.
- UM is now 7-2 in ACC play through its first three weekends, having won all three of its ACC series (Va Tech, Louisville & Clemson).

CLIMBING UP THE RECORD BOOKS

- Closer Bryan Garcia entered the year with the fifth-most saves in Miami history (25), and has gotten off to a hot start in 2016. His eighth save of 2016 against Bethune-Cookman (3/23).
- Garcia is chasing the all-time record for saves in a career, which is 39 - held by George Huguet (2001-2004). Garcia's 15 saves as a freshman in 2014 tied for the seventh-most in a single season.
- Garcia moved past Danny Graves (1992-94) for sole possession of fourth place (29), and needs one more to tie Robbie Morrison (1996 98) for third (34), four more to tie Rick Raether (1984-86) for second (37) and is six behind Huguet for first (39).

SERIES HISTORY: LAST 10

Canes / Tar Heels (Tied 5-5)

2015	3/29	Chapel Hill, N.C.	L 3-10
2015	3/28	Chapel Hill, N.C.	W 4-3
2015	3/27	Chapel Hill, N.C.	W 4-3
2014	5/17	Coral Gables, Fla.	W 2-0
2014	5/16*	Coral Gables, Fla.	L 2-11
2014	5/16*	Coral Gables, Fla.	W 6-5
2013	5/23%	Durham, N.C.	L 0-10
2013	3/17	Chapel Hill, N.C.	L 1-4
2013	3/16	Chapel Hill, N.C.	L 2-14
2013	3/15	Chapel Hill, N.C.	W 4-1
	*	doubleheader	

% 2013 ACC Championship Pool game

TEAM COMPARISON

HURRICAN	TAR HEELS	
.295	AVG	.303
14	HR	13
148	RUNS	190
.400	<u>OBP</u>	.408
3.51	<u>ERA</u>	2.28
175	<u>so</u>	240
.242	B/AVG	.216

IN THE POLLS: MARCH 28

- NCBWA: #2
- USA Today Coaches Poll: #2
- Baseball America: #3
- Perfect Game: #3
- Collegiate Baseball Newspaper: #4
- D1Baseball.com: #4

WINNINGEST ACTIVE COACHES

- 1) Augie Garrido (Texas) 1,961
- 2) Mike Martin (Florida State) 1,875
- 3) Mark Marguess (Stanford) 1.565
- 4) JIM MORRIS (Miami) 1,505
- 5) Jim Gilligan (Lamar) 1,335
- 6) Mike Fox (North Carolina) 1,313
- 7) Pete Dunn (Stetson) 1,299
- 8) Paul Mainieri (LSU) 1,293
- 9) John Anderson (Minnesota) 1,184
- 10) Keith Guttin (Missouri State) 1,160

BASEBALL AMERICA TOP 25

- 1) Texas A&M
- 2) Florida*
- 3) MIAMI
- 4) Louisville*
- 5) Mississippi State
- 6) Vanderbilt
- 7) South Carolina
- Texas Christian
- North Carolina*
- 10) California
- **Oregon State**
- 12) Florida State*
- 13) Mississippi
- 14) Virginia*
- 15) Houston
- 16) Oklahoma State
- 17) Long Beach State
- 18) UC Santa Barbara
- 19) Louisiana State
- 20) Michigan
- l21) Alabama
- l22) Arkansas
- |23) Georgia Tech*
- 24) Kentucky
- 25) Florida Atlantic*

ACC PRESEASON POLL

Atlantic Division

- 1) Louisville (14) 98
- 2) Florida State 74
- 3) NC State 72
- 4) Notre Dame 50
- 5) Clemson 46
- 6) Wake Forest 35
- 7) Boston College 17

Coastal Division

1) MIAMI (13) - 97

- 2) Virginia (1) 80
- 3) North Carolina 71
- 4) Georgia Tech 58
 - 5) Duke 38
- 6) Virginia Tech 30
- 7) Pittsburgh 18

Overall Champion:

Louisville (14)







indicates 2016 opponent

WEEKEND NEWS & NOTES

HEATING UP

- Miami has won nine of its last 10 games key to that stretch has been junior Zack Collins (.428, two HRs, 14 RBI), redshirt junior Edgar Michelangeli (.371, seven runs, six RBI), and sophomore Carl Chester (.421, 16 hits, three doubles, 4-for-4 steal attempts).
- Leaders on the hill include junior Danny Garcia (2-1, 2.84 ERA, 19.0 innings), junior **Bryan Garcia** (3.86 ERA, seven appearances, four saves, 16 strikeouts, 9.1 innings) and freshman Andrew Cabezas (1-0, 1.93 ERA, 14.0 innings, 16 strikeouts, four walks).

COMEBACK CANES TOP HOKIES

- After dropping its ACC opener 14-3 on March 11 in Blacksburg, Miami came back to win the final two games of the series (11-6, 7-2)
- The road series win marked Miami's fourth in its last five ACC road trips dating to 2015, and the Hurricanes' fourth straight series win over the Hokies overall. UM is 28-8 all-time against Virginia Tech.

LOOKING FOR A THREE-PEAT

- Miami won its second straight ACC Coastal Division title in 2015, posting a 22-8 record in ACC play to earn the division crown.
- The Hurricanes, who were picked to win the ACC Coastal Division once again in 2016, won 46 ACC games over the 2014-2015 seasons - the second-best two-year stretch by any program since ACC expanded to a 30-game conference schedule prior to 2005.
- Miami has won the ACC Regular Season Championship twice, most recently in 2014 when the Canes finished 24-6; the Hurricanes won the ACC regular season crown & ACC Tournament in 2008.

CANES SWEEP JASPERS

- Miami cruised to a weekend sweep of Manhattan at Mark Light Field from March 4-6; the Hurricanes outscored the Jaspers 31-8 in the three-game series, while the staff recorded a collective 2.33 ERA.
- Among Miami's top performers at the plate against the Jaspers were Edgar Michelangeli (.750, 9-for-12, 3 RBI), junior Zack Collins (.625, 5-for-8, 1 HR, 5 RBI) & sophomore Carl Chester (.400, 4-for 10, 5 runs, 3 RBI); UM hit .371 as a team and recorded 39 hits vs. MC.
- Senior lefthander **Thomas Woodrey** delivered a brilliant start against the Jaspers in the series opener, tossing eight shutout innings, allowing two hits, one walk and striking out a career-best 10 batters.
- In 20 combined innings against Manhattan, Miami's starting pitchers went 3-0, allowed 11 hits, surrendered one earned run and totaled 18 strikeouts and just five walks (0.45 combined ERA).

MIAMI HANDS #1 FLORIDA FIRST LOSS

- Miami dropped two of three in its weekend series with No. 1 Florida at Mark Light Field from Feb. 26-28; the Hurricanes won **Game 2** by a final score of **5-3**, but dropped Games 1 and 3.
- The Hurricanes got five strong innings from lefthander Michael Mediavilla (2-0) Saturday and four RBI from sluger Zack Collins.
- Saturday's 5-3 win was played in front of a sellout crowd of 4.999; over 13,000 fans made their way through the gates to see the annual rivalry between the Hurricanes and Gators.

2015 TEAM LEADERS: RETURNERS

OFFENSE

PITCHING

Average: Jacob Heyward (.327)

Games Played: Z. Collins / W. Abreu (66)

Games Started: Z. Collins / W. Abreu (66) At Bats: Zack Collins (242)

Runs: Zack Collins (61) Hits: Zack Collins (73) Doubles: Zack Collins (14) Triples: Z. Collins/C. Barr (5) Home Runs: Zack Collins (15) Runs Batted In: Zack Collins (70) Total Bases: Zack Collins (142) SLG Percent.: Zack Collins (.587) Walks: Zack Collins (57)

OB Percent.: Zack Collins (.445) Stolen Bases: Christopher Barr (14) ERA: Thomas Woodrey (2.88)

Wins: T Woodrey / D Garcia / E Sosa (7)

Losses: Enrique Sosa (5)

APP: C. Hammond / M. Mediavilla (37) Starts: T. Woodrey / E. Sosa (17) Complete Games: Thomas Woodrey (1)

Saves: Bryan Garcia (10) Innings: Thomas Woodrey (103.0) Hits Allowed: Thomas Woodrey (90) Runs Allowed: Thomas Woodrev (50) E. Runs Allowed: Enrique Sosa (39)

Walks: Enrique Sosa (31) Strikeouts: Danny Garcia (80) Wild Pitches: Enrique Sosa (8) B/AVG: Thomas Woodrey (.234)

THE LAST TIME A HURRICANE...

Led Off Game with HR....

Back-to-Back Games with Leadoff HR ... Had Six Hits in a Game...

Five Hits...

Two Hits in One Inning...

Hit Three HR's in a Game...

Two HR's...

Hit Two HR's in One Inning...

Hit Pinch Hit HR...

Hit Inside the Park HR...

Hit Grand Slam...

Hit for the Cycle...

Carl Chester (3/21/2015 vs. Wake Forest) Charlton Jimerson (6/09/2001, 6/11/2001) Mark Sobolewski (3/18/2008 vs. Cornell) George Iskenderian (6/12/2015 vs. FAU) Zack Collins (3/6/2016 vs. Manhattan) David Thompson (5/15/2015 vs. Georgia Tech) Zack Collins (3/2/2016 vs. FGCU) Kevin Brown (3/16/1999 vs. Ohio State) Sebastian Diaz (5/2/2014 vs. Alabama St.) Paco Figueroa (5/8/2005 vs. Jacksonville) David Thompson (5/15/2015 vs. Georgia Tech) Gaby Sanchez (5/2/2003 vs. Pace)

Recorded 10 RBI in One Game...

Nine RBI... Eight RBI...

Seven RBI... Six RBI...

Kevin Brown (5/27/2001 vs. Stetson) David Thompson (5/15/2015 vs. Georgia Tech) Danny Valencia (4/9/2005 vs. Virginia) David Thompson (3/20/2015 vs. Wake Forest) Jacob Heyward (5/16/2015 vs. Georgia Tech)

Threw Complete Game Shutout... Recorded Back-to-Back CG's...

Recorded CG 1-Hit S/O... Recorded a Perfect Game...

Recorded a No-Hitter (non-PG)...

Thomas Woodrey (5/14/2015 vs. Georgia Tech) David Gil (5/12/2000, 5/27/2000) Thomas Woodrey (5/14/2015 vs. Georgia Tech) Javi Salas (3/4/2014 vs. Villanova) Alex Fernandez (3/18/1989 vs. Maine)

Struck Out 10 Batters... Recorded Three-Pitch Inning...

Andrew Suarez (4/4/2015 vs. Duke) Chris Hernandez (6/2/2010 vs. Florida) Recorded Three Pickoffs in a Game... Brian Walker (3/16/2001 vs. East Carolina)







WEEKEND NEWS & NOTES

OPENING WEEKEND SWEEP

- Led by dominant performances from the starting rotation, Miami
 opened its 2016 season with a sweep of visiting Rutgers Feb. 19-21.
- Lefthanders Thomas Woodrey (5 IP, 1 ER), Michael Mediavilla (6 IP, 0 R, 7 K) and Danny Garcia (7 IP, 0 R, 4 K) combined for a 0.50 ERA with two walks and 15 strikeouts in 18 innings of work.
- Junior Johnny Ruiz led the offense with a .667 (6-for-9) average against the Scarlet Knights.

HIGH EXPECTATIONS

- Miami was ranked in the top 10 in preseason polls from nearly every major college baseball outlet, including a No. 4 ranking from Collegiate Baseball Newspaper and a No. 6 ranking from several outlets.
- Miami's preseason ranking of No. 4 from *Collegiate Baseball Newspaper* was its **highest from the publication since 2005**; its No. 6 ranking from *Baseball America* was its highest from BA since **2007**.

DESTINATION: OMAHA

- Miami made its return to the College World Series in 2015, marking the program's first trip to Omaha, Neb., since 2008. Miami's 24 College World Series trips are the second-most of any program.
- The Hurricanes have won **48 games** in the College World Series, the **fourth-most** of any program nationwide; Miami's **four national championships** (1982, 1985, 1999, 2001) rank **fifth-most**.

ONES TO WATCH

- Two Hurricanes picked up 2016 Preseason All-America honors: junior catcher **Zack Collins** and junior closer **Bryan Garcia**.
- Collins, a unanimous Preseason All-America candidate, was among the 50 players named to the initial watch list for the Golden Spikes Award by USA Baseball. He was also named to last year's list.
- Garcia, who was recognized by Louisville Slugger and Perfect Game, was named to the watch list for the Stopper of the Year Award by NCBWA for the second straight year.
- Both players have earned All-America recognition in their two-year Hurricane careers; Collins was a third-team ABCA/Rawlings All America choice last season, while Garcia was a NCBWA third-team All American after his freshman year in 2014.
- UM had three All-Americans in 2015: David Thompson (unanimous), George Iskenderian (NCBWA) & Collins (ABCA).

MIAMI ADDS ANOTHER MAJOR LEAGUER

- Arizona Diamondbacks slugger **Peter O'Brien** became the **53rd** former University of Miami player to play in Major League Baseball when he was called up late in 2015.
- O'Brien joined a 2015 group that included now Oakland A's teammates **Yonder Alonso** and **Danny Valencia**, new San Diego Padres outfielder **Jon Jay**, Dodgers All-Star catcher **Yasmani Grandal**, new D-Backs catcher/outfielder **Chris Herrmann**, infielders **Ryan Jackson** and **Jemile Weeks** and Milwaukee All-Star **Ryan Braun**.
- Miami had five players selected in the 2015 MLB Draft: lefthander Andrew Suarez, third baseman David Thompson, infielder George Iskenderian, catcher Garrett Kennedy and outfielder Ricky Eusebio.

MORRIS ERA: YEAR-BY-YEAR

2016		20-4
2015	College World Series	50-17
2014	NCAA Regional	44-19
2013	NCAA Regional	37-25
2012	NCAA Regional	36-23
2011	NCAA Regional	38-23
2010	NCAA Super Regional	43-20
2009	NCAA Regional	38-22
2008	College World Series	53-11
2007	NCAA Regional	37-24
2006	College World Series	42-24
2005	NCAA Super Regional	41-19-1
2004	College World Series	50-13
2003	College World Series	45-17-
2002	NCAA Super Regional	34-29
2001	National Champions	53-12
2000	NCAA Super Regional	41-19-1
1999	National Champions	50-13
1998	College World Series	51-12
1997	College World Series	51-18
1996	College World Series	40-14
1995	College World Series	48-17
1994	College World Series	49-14

ACC YEAR-BY-YEAR RECORDS

2016	7-2	Coastal Division
2015	22-8	First Place, Coastal
2014	24-6	First Place, Coastal
2013	14-16	Fifth Place, Coastal
2012	16-14	Third Place, Coastal
2011	19-10	Fourth Place, Coastal
2010	20-10	Third Place, Coastal
2009	18-12	Third Place, Coastal
2008	23-5	First Place, Coastal
2007	17-13	Third Place, Coastal
2006	17-13	Fourth Place, Coastal
2005	19-10-1	Third Place, ACC

D1BASEBALL TOP 25

)	Texas	A&M

2) Florida*

3) Vanderbilt

I) MIAMI

5) South Carolina

6) Oregon State

7) North Carolina*

8) Louisville*

9) Florida State*

10) Texas Christian

11) Mississippi State

12) California

13) Mississippi

14) Clemson*

15) Louisiana State

16) Virginia*

17) North Carolina State

18) Arkansas

19) East Carolina

20) Virginia*

21) Oklahoma State

22) Florida Atlantic*

23) Houston

24) UC Santa Barbara

25) Georgia Tech*

* indicates 2016 opponent

GAMEWINNING HITS / RBI

2/19	Rutgers	Abreu HR (4th)
2/20	Rutgers	Chester 1B (5th)
2/21	Rutgers	Ruiz 1B (1st)
2/24	St. Thomas	Heyward E-1 (10th)
2 27	Florida	Collins 1B (3rd)
3/2	FGCU	Collins HR (5th)
3/4	Manhattan	Ruiz 1B (1st)
3/5	Manhattan	N/A (E-1, 3rd)
3/6	Manhattan	Ruiz 1B (3rd)
3/8	Maine	Batista 1B (6th)
3/9	Stetson	Abreu 1B (2nd)
3/12	Virginia Tech	Chester 2B (7th)
3/13	Virginia Tech	Heyward HR (1st)
3/16	UCF	Ruiz 1B (5th)
3/18	Louisville	Abreu HR (9th)
3/19	Louisville	Heyward HR (4th)
3/23	Bethune-Cookman	Gonzalez 1B (6th)
3/25	Clemson	Abreu HR (9th)
3/26	Clemson	Michelangeli 1B (11th)
3/27	Clemson	Crocitto 1B (4th)

HOME RUN TRACKER (14)

Date	Game	Player	RBI	INN.
2/19	Rutgers	Abreu	solo	4th
3/2	FGCU	Collins	solo	1st
3/2	FGCU	Collins	2-R	5th
3/5	Manhattan	Collins	2-R	3rd
3/9	Stetson	Abreu	3-R	4th
3/11	Va. Tech	Collins	solo	5th
3/12	Va. Tech	Ruiz	solo	2nd
3/13	Va. Tech	Heyward	2-R	1st
3/13	Va. Tech	Collins	3-R	8th
3/18	Louisville	Abreu	3-R	2nd
3/18	Louisville	Abreu	slam	9th
3/19	Louisville	Heyward	2-R	4th
3/20	Louisville	Collins	solo	6th
3122	Clomeon	Ahrou	2.R	11 + h









2016 MIAMI HURRICANES BASEBALL

PITCHER PROFILES

52 • FRANKIE BARTOW RHP

6-3 • 180 • FR • Miami, FL • TERRA

- · Has impressed as one of team's primary relievers in first season
- Earned W vs Clemson (3/26); 2 shutout innings, Morris' 1,000th W
- Team leader in appearances (15), been mostly used in 8th inning
- Heavy sink on fastball leads to groundball outs just 5 K's on year
- Pitching coach JD Arteaga says freshman has "no fear on mound"
- Was second-team All-Dade honoree by Miami Herald in final year
- · Sisters Ashley & Brittany are UM grads; sis Chelsey is UM student

CAREER STATISTICS

YEAR	ERA	W-L	APP	ΙP	Н	R	ER	BB	SO	SV
YEAR 2016	2.95	2-0	15	18.1	19	6	6	3	5	0

CAREER HIGHS

Innings: 2.1, vs. Florida, 2/27/2016 Hits: 4, vs. Manhattan, 3/6/2016 Runs: 3, vs. Manhattan, 3/6/2016 Earned Runs: 3, vs. Manhattan, 3/6/2016

Strikeouts: 1, three times (last vs. Maine, 3/8/2016)

Walks: 1, vs. Rutgers, 2/19/2016

53 • ANDREW CABEZAS

6-0 • 180 • FR • Miami Gardens, FL • Coral Gables Sr.

- Streak of 11.0 scoreless innings snapped vs. Clemson (3/25)
- 22.2 innings are tops amongst relievers; 24 strikeouts are second
- Earned first career win with 3.0 scoreless innings vs. VT (3/11)
- Struck out career-high five batters, dominated vs. Hokies in win
- Drafted in 34th round of 2015 MLB Draft by Cleveland Indians
- Earned All-Dade recognition from Miami Herald in final three years
- · Finished senior season at Gables with 84 strikeouts and 0.39 ERA

CAREER STATISTICS

YEAR	ERA	W-L	APP	IP	Н	R	ER	BB	SO	SV
YEAR 2016	5.56	1-0	11	22.2	19	14	14	10	24	0

CARFER HIGHS

Innings: 3.2, vs. St. Thomas, 2/24/2016 lits: 4, vs. St. Thomas, 2/24/2016 Runs: 4, vs. St. Thomas, 2/24/2016 Earned Runs: 4, vs. St. Thomas, 2/24/2016 Strikeouts: 5, vs. Virginia Tech, 3/11/2016 Walks: 2, vs. Manhattan, 3/5/2016

27 • DANIEL EPSTEIN

6-0 • 175 • R-FR • Weston, FL • University School

- Made career debut vs. Manhattan (3/4) and allowed just one 1B
- Four-year letterwinner at University School in Weston
- Finished senior season with 1.40 ERA and .321 batting average

CAREER STATISTICS

YEAR	ERA	W-L	APP	IP	н	R	ER	BB	SO	SV
2016	6.75	0-0	2	1.1	3	1	1	1	0	0

19 • BRYAN GARCIA

6-1 • 205 • JR • Miami, FL • Christopher Columbus

- Blew first save opp of season but earned win last time out (3/25)
- 4th in UM history 33rd save of career was vs. Bethune (3/23)
- . Leads ACC with eight saves (27 Ks, 6 BBs); had just 10 in 2015
- Preseason All-America pick by Perfect Game & Louisville Slugger
- Preseason Watch List for Stopper of the Year Award (top closer)
- Refined his changeup in offseason, coaches call it "out" pitch
- 3rd-team All-ACC relief pitcher in back-to-back years (2014/2015)
- Two-year team captain, two-time ACC All-Academic Team pick
- Named 2013 Class 6A-8A Pitcher of the Year by Miami Herald

CAREER STATISTICS

YEAR	ERA	W-L	APP	IP	Н	R	ER	BB	SO	SV
2016	2.87	2-0	13	15.2	9	5	5	6	27	8
2015	2.50	6-2	35	39.2	29	12	11	20	38	10
YEAR 2016 2015 2014	1.75	7-4	31	51.1	40	12	10	19	56	15
CAREER	2.19	15-6	79	106.2	78	29	26	45	121	33

BRYAN GARCIA CAREER HIGHS

Innings: 3.0, three times (last vs. Texas Tech, 6/1/2014) Hits: 3, 10 times (last vs. Virginia, 4/18/2015) Runs: 4, vs. Virginia, 4/18/2015

Earned Runs: 4, vs. Virginia, 4/18/2015

Strikeouts: 4, five times (last vs. Virginia Tech, 3/12/2016) Walks: 3, four times (last vs. NC State, 5/22/2015)

45 • RYAN GUERRA

6-1 • 220 • JR • Miami, FL • Christopher Columbus

- Made career debut vs. VT (3/1): 3.2 IP, 1 H, 1 ER, 2 BB, 3 Ks
- Made Miami debut in exhibition vs. Marlins, allowed 1R in 9th
- Played at Broward College in 2014-15, led team to state tourney
- Older brother Rene played at Miami in 2008-2009
- Described by coaches as having "great makeup" locker room guy

CARFFR		

OAIIEE	OANIEEN OTATIONOO												
YEAR	ERA	W-L	APP	IP	Н	R	ER	BB	SO	SV			
2016	2.45	0-0	1	3.2	1	1	1	2	3	0			

RHP

RHP

6-3 • 205 • JR • Venice, FL • Venice

39 • COOPER HAMMOND

- Was nulled from game last time out vs. Maine with arm injury (3/8)
- Has served as Miami's top righthanded reliever for both years
- Tied for team lead with 37 total appearances in 2015
- Named 2013 Sarasota-Herald Tribune 7A Player of the Year

CAREER STATISTICS

YEAR	ERA	W-L	APP	IP	Н	R	ER	BB	SO	SV
2016	3.18	0-0	7	5.2	2	2	2	0	6	0
2015	2.25	5-1	37	40.0	40	12	10	9	30	2
2014	2.29	5-2	35	35.1	32	14	9	11	37	2
CAREER	2.33	10-3	79	81.0	74	28	21	20	73	4

CAREER HIGHS

Innings: 2.1, vs. Texas Tech, 6/2/2014 Hits: 4, twice (last at Wake Forest, 3/21/2015) Runs: 3, vs. Florida, 6/13/2015

Earned Runs: 2, four times (last vs. Florida, 6/13/2015) Strikeouts: 4. at Pittsburgh, 5/3/2015

Walks: 2, vs. Florida State, 4/24/2015

35 • DEVIN MEYER

6-3 • 190 • R-FR • Coral Springs, FL • Cor. Sp. Christian

- One scoreless inning vs. Manhattan (3/5), allowed one hit, one BB
- Made career debut in opener vs. Florida, tossed scoreless inning
- Was progressing well in spring 2015 before suffering nerve injury
- Coaching staff has worked on regaining arm strength & velo
- All-County first-team recognition by Miami Herald junior season

CAREER STATISTICS

YEAR	ERA	W-L	APP	IP	Н	R	ER	BB	SO	SV			
2016	0.00	0-0	2	2.0	1	0	0	1	0	0			

21 • ISAIAH MUSA

RHP

- 6-0 170 FR Miami, FL Westminster Christian · Retired CU's Seth Beer for final out of sweep vs. Tigers (3/27)
- Ranked No. 255 nationally in Perfect Game's senior rankings
- Four-year letterwinner at nearby Westminster Christian
- Sister Kaitlyn plays softball at FIU, also has sister Katrina

CAREER STATISTICS

YEAR	ERA	W-L	APP	IP	Н	R	ER	BB	SO	SV
2016	4.76	0.0	5	5.2	4	3	3	7	4	0

37 • KEVEN PIMENTEL

6-3 • 225 • R-FR • Huntington Station, N.Y. • Montverde

- Made 2 relief appearances in series with Clemson, totaled 3.2 IP
- Delivered impressive first career start vs. Stetson: 5.2 IP. 2 H. 0 R Started vs. Marlins in exhibition, held his own: 4 IP, 6 H, 3 ER
- Ranked No. 105 national high school prospect by Perfect Game
- Broke arm in high school that caused loss of velocity; missed 2015

CAREER STATISTICS

'EAR	ERA	W-L	APP	IP	Н	R	ER	BB	SO	SV
2016	4.40	2-0	6	14.1	18	7	7	3	9	0

HITTER PROFILES

13 • WILLIE ABREU

0F

6-4 • 225 • JR • Hialeah, FL • Mater Academy

- Had second walk-off Friday night homer vs. CU 2-run, no-doubter
- Walk-off grand slam vs. Louisville (3/18) capped 2 HR, 7 RBI game
- Drove in all 4 of team's runs (1B, 3-R HR) in W over Stetson (3/9)
- Two-year team captain, described as "heart & soul" of Hurricanes
- Toolset stacks up among nation's best; rocket arm & big LH power
- Ranked No. 70 Draft-eligible college prospect by D1Baseball.com
- Drafted in 14th round of 2013 MLB Draft by Cincinnati Reds

CAREER STATISTICS

YEAR	AVG	GP-GS	AB	R	Н	2B	3B	HR	RBI	SB-A
2016	.262	24-24	84	20	22	5	0	5	20	1-3
2015	.288	66-66	229	44	66	10	1	6	47	4-4
2014	.277	61-59	220	29	61	8	1	1	28	4-5

CAREER .280 151-149 533 93 149 23 9-12

CAREER HIGHS

At Bats: 7, vs. North Carolina, 5/16/2014 Runs: 3, three times (last vs. Columbia, 6/1/2015) Hits: 4, twice (last at Virginia, 4/19/2015)

RBI: 7, vs. Louisville, 3/19/2016 Walks: 2, 10 times (last vs. FGCU, 3/2/2016) Steals: 1, nine times (last vs. Louisville, 3/19/2016)

36 • RYAN ALVAREZ

Hitting Streak: 13 games (2015)

6-1 • 185 • FR • Miami, FL • Christopher Columbus

- Four-year letterman and two-time Miami Herald All-Dade honoree
- Known for bat in HS, hit .392 with four HR and 46 RBI senior year

CAREER STATISTICS

OAIIL	0 1 7	1110110	·							
YEAR	AVG	GP-GS	AB	R	Н	2B	3B	HR	RBI	SB-A
2016	nnn	5.0	5	n	n	n	n	n	n	n.n

17 • CHRISTOPHER BARR

1B

- 6-1 200 R-JR Royal Palm Beach, FL R. Palm Beach
- . One of six players to start all 24 games in 2016 111 career starts
- RBI single helped seal win over UCF in Orlando (3/16)
- Rated No. 37 first baseman in country by D1Baseball.com One of best defensive first baseman in recent Miami history
- Made 100th start of career in midweek game vs. Stetson (3/9)
- Single in ninth inning in finale broke up no-hitter by Florida (2/28)
- Father Jim won college championship w/Florida Southern in 1985 Returned in 2015 after one-year hiatus due to shoulder injury

CARE	EK S I <i>i</i>	ATTS LIC	S							
YEAR	AVG	GP-GS	AB	R	Н	2B	3B	HR	RBI	SB-A
2016	.250	24-24	92	13	23	1	2	0	9	6-6
2015	.306	61-58	206	44	63	7	5	1	32	14-14
2013	.217	55-29	115	27	25	1	1	0	6	7-10

BARR CAREER HIGHS At Bats: 6, vs. Florida State, 4/24/2015 Runs: 3, twice (last vs. NYIT, 5/10/2015) Hits: 3, three times (last vs. Maine, 3/8/2016) RBI: 3, three times (last vs. Columbia, 6/1/2015) Walks: 2, three times (last vs. UCF, 4/1/2015) Steals: 2, twice (last vs. Maine, 3/8/2016) Hitting Streak: 11 (2015-2016)

CAREER .269 140-111 413 84 111 9 8

2 • RANDY BATISTA

5-11 • 170 • JR • Kissimmee, FL • Indian River State

- Has started 10 games, mostly at designated hitter in 9-hole
- Had game-tying and game-winning hits in win over Maine (3/8)
- Coaches say he is a "spray" hitter: battled light elbow ini. in spring Brother Roman Jr. played four years college and some pro baseball

CAREER STATISTICS

YEAR	AVG	GP-GS	AB	R	Н	2B	3B	HR	RBI	SB-A		
2016	.189	18-10	37	5	7	0	0	0	3	0-1		







PLAYER PROFILES

31 • BARRY BUCHOWSKI

0F

6-3 • 215 • JR • Moorestown, NJ • Indian River State

- Had first career RBI sacrifice fly in team's series vs. Manhattan
- Made Miami debut in finale vs. Rutgers as replacement leftfielder
- Four-year high school letterman started college career at Tulane

CAREER STATISTICS

R H 2B 3B HR RBI 2 0 0 0 4-0 0

9 • CARL CHESTER

CF

6-0 • 200 • SO • Longwood, FL • Lake Brantley

- Ranks 2nd on UM with .371 average; 22 runs, 7 2Bs leads team
- Reached base 13x in team's series with Clemson 5x in G2 & G3
- Catalyst vs. VT: 4-for-10, 3 RS, 3-3 SB, 1 BB, 2 HBP, .500 OBP
- Showed power with five HRs in '15: also is fastest player on team
- Ranked No. 59 college prospect for 2017 Draft by D1Baseball.com
- Scored game-winning run as pinch runner vs. Arkansas at CWS Selected in 38th round of 2014 MLB Draft by Milwaukee Brewers
- Ranked No. 69 high school prospect by Baseball America in 2014

CAREER STATISTICS

YEAR	AVG	GP-GS	AB	R	Н	2B	3B	HR	RBI	SB-A
2016	.371	24-24	89	22	33	7	0	0	11	6-9
2015	.267	64-47	191	37	51	10	1	5	25	11-14
CAREER	.300	88-71	280	59	84	17	1	5	36	17-23

CAREER HIGHS

At Bats: 6, vs. Wake Forest, 3/21/2015 Runs: 2, 12 times (last vs. Clemson, 3/27/2016) Hits: 3, five times (last vs. Clemson, 3/25/2016) RBI: 2, four times (last at Virginia Tech, 3/12/2016) Walks: 3, vs. Clemson, 3/26/2016 Hitting Streak: 7 (2015)

0 • ZACK COLLINS

6-3 • 220 • JR • Pembroke Pines, Fla. • Amer Heritage

- Reached base in 19 straight; .587 OBP is 2nd in nation begin/wk
- 31 walks is most in nation; .716 SLG is 25th in country begin/wk
- 5 of 6 home runs have gone opposite field; last HR G3 vs. UofL
- Had fourth career multi-HR game vs. FGCU (3/2) 6 HRs team-high
- Returning leader in H, 2B, 3B, HR, RBI, OBP, SLG, BB, TB, runs
- 1 of just 50 on Golden Spikes Award Watch List by USA Baseball
- Rawlings 3T All-America in 2015; tied for sixth in nation w/70 RBI
- Rated No. 2 catcher in country entering 2016 by D1Baseball.com
- Ranked No. 17 Draft-eligible college prospect by D1Baseball.com
- Became 1st Cane since Y. Alonso (2006) w/HR as career-first hit
- Drafted by Cincinnati Reds in 27th round of 2013 MLB Draft

CAREER STATISTICS

OMILE		*****								
YEAR	AVG	GP-GS	AB	R	Н	2B	3B	HR	RBI	SB-A
2016	.418	24-24	67	19	28	2	0	6	28	0-1
2015	.302	66-66	242	61	73	14	5	15	70	7-8
YEAR 2016 2015 2014										
 Career	.315	151-148	514	112	162	30	8	32	152	7-9

CAREER HIGHS

At Bats: 8, vs. Florida State, 4/24/2015 Runs: 4, vs. NYIT, 5/8/2015 Hits: 4. twice (last vs. NYIT, 5/8/2015) **RBI**: 6, at NC State, 3/30/2014

Walks: 4, vs. Clemson, 3/26/2016 Hitting Streak: 15 games (2015)

44 • PETER CROCITTO

1B/3B

6-0 • 205 • SO • Palm City, FL • South Fork

- RBI single in finale vs. Clemson (3/27) was game-winning hit
- Will see increased role in 2016 after hitting .389 in 2015
- Swung bat well in fall and spring, impressed in practices
- Four-year letterman at South Fork; named team MVP in final year

CAREER STATISTICS

OWNER			•								
YEAR	AVG	GP-GS	AB	R	Н	2B	3B	HR	RBI	SB-A	_
2016	.240	12-7	25	3	6	1	0	0	1	0-0	
2015	.389	GP-GS 12-7 14-0	18	4	7	4	0	0	4	0-0	
CAREER	.302	26-7	43	7	13	5	0	0	5	0-0	

CROCITTO CAREER HIGHS

At Bats: 4, vs. Rutgers, 2/19/2016 Runs: 1, three times (last vs. Florida State, 4/25/2015) Hits: 2, vs. Rutgers, 2/19/2016 RBI: 1, four times (last at Pittsburgh, 5/2/2015) Hitting Streak: 3 games

40 • JOE GOMEZ

C

6-0 • 190 • JR • Wellington, FL • Indian River State

- Saw action in all three games vs. Manahttan went went 3-for-4
- Played two seasons at Indian River State before moving to Miami
- Will serve as primary backup catcher to Zack Collins in 2016
- Helped lead team to back-to-back district title at King's Academy

CAREER STATISTICS

YEAR	AVG	GP-GS	AB	R	Н	2B	3B	HR	RBI	SB-A
2016	.750	3-0	4	3	3	1	0	0	2	0-0

10 • ROMY GONZALEZ

3B

6-2 • 200 • FR • Miami, FL • American Senior

- Making first start since 3/9, had GWH 2-RBI single vs. Bethune
- Scored five runs and had two RBI in team's series with Manhattan
- Only freshman in Opening Day lineup starter at third base
- Heralded recruit w/RH power Miami Herald All-Dade (2013-15)
- Checked in at No. 44 in D1Baseball's college freshman rankings
- Batted .420 with four HRs and 36 RBI senior season at American

CAREER STATISTICS

YEAR	AVG	GP-GS	AB	R	Н	2B	3B	HR	RBI	SB-A
2016	.140	16-14	50	7	7	4	0	0	5	0-0

24 • JACOB HEYWARD

- 6-3 210 JR McDonough, GA Eagle's Landing Christian Ranks second on team with 21 walks; .404 OBP despite .228 BA
- 2-run HR vs. LOU (3/19) proved to be GWH; hit .400 vs. Cardinals
- Belted first home run of season (2R) in series finale vs. VT (3/13)
- Highlight reel catch was #2 on SportsCenter Top 10 on March 5
- Coaches think his toolset stacks up against nation's best
- Ranked No. 65 Draft-eligible college prospect by D1Baseball.com
- 2015 CWS All-Tourney pick; hero w/walkoff hit & HR vs. Arkansas
- Older brother is new Chicago Cubs outfielder Jason Heyward

CAREER STATISTICS

28 24-2		14	18	4	Π	2	11	4-6
						~	- 11	4.0
2/ 56-2	22 110	37	36	4	0	4	24	7-9
05 24-	11 44	8	9	2	0	0	4	0-1

CARFER HIGHS

At Bats: 5, three times (last vs. Columbia, 6/1/2015) Runs: 3, four times (last vs. Maine, 3/8/2016) Hits: 3 four times (last vs. Maine 3/8/2016) RBI: 6, vs. Georgia Tech, 5/16/2015 Walks: 3, at UCF, 3/16/2016 Steals: 2, twice (last vs. Maine, 3/8/2016) Hitting Streak: 8 games (2015)

51 • BRANDON LOPEZ

6-1 • 190 • SR • Miramar, FL • American Heritage

- Batted .538 (7-for-13) in sweep of Clemson; 4th with .338 AVG
- Tied for team lead with 7 doubles despite missing first 6 games
- One of just 3 seniors on team (Woodrey, Sosa) four-year starter
- Started 2016 season on bench to suspension missed 6 games
- Has started 180 games at SS since freshman season in 2013
- Had big season for Miami in CWS run in 2015, hitting .303 Ranked No. 37 shortstop nationwide by D1Baseball.com
- Finished 3-for-3 at the plate in CWS debut against Florida in 2015
- Known for highlight-reel plays in infield and powerful arm at SS

LOPEZ CAREER STATISTICS

YEAR	AVG	GP-GS	AB	R	Н	2B	3B	HR	RBI	SB-A
2016	.338	18-18	65	13	22	7	0	0	6	0-1
2015	.303	49-47	165	29	50	9	2	0	23	1-2
2014	.233	56-56	189	23	44	6	1	0	29	6-11
2013	.243	59-58	181	17	44	1	0	1	15	5-7
CAREER	.262	182-179	610	82	160	23	3	1	73	12-20

LOPEZ CARFER HIGHS

At Bats: 7, vs. North Carolina, 5/16/2014 Runs: 3, vs. Louisville, 3/18/2016 Hits: 3, six times (last vs. Clemson, 3/27/2016) RBI: 4, twice (last vs. Boston College, 3/7/2014) Walks: 3, twice (last at Clemson, 4/27/2014) Steals: 2, at Clemson, 4/27/2014 Hitting Streak: 7 games (2013)

41 • ALEX MACDONAGH

6-0 • 177 • FR • Milton, MA • Milton Academy

- Two-year letterwinner in baseball at Milton Academy
- Joined team in spring as walk-on will add to catcher depth
- Intends to major in biochemistry

16 • EDGAR MICHELANGELI IME

6-1 • 210 • R-JR • Miami, FL • Florida Christian

- Turning it up of late, batted .500 vs. Clemson, .371 last 10 games
 - Walk-off 1B vs. Clemson (3/26) in 11th was 4th hit: Morris 1K win
- Has already surpassed 2015 hitting totals in nearly every category
- .333 average through first 23 starts is fifth-highest on UM
- Saw action in 36 games in 2015 can play both 3B and 2B
- Hit .231 with four doubles and six RBI in 65 at bats in 2015 Saw action in two postseason games, including CWS debut vs. UF
- Sat out 2013 season due to NCAA transfer rules (Miami-Dade Coll)

CARFER STATISTICS

YEAR	AVG	GP-GS	AB	R	Н	2B	3B	HR	RBI	SB-A
2016	.333	23-23	81	15	27	1	1	0	12	1-3
2015	.231	36-10	65	10	15	4	0	0	6	1-1
2014	.196	18-10	46	4	9	3	0	0	9	0-1

CAREER .267 77-43 192 29 51 8 1 0 27

CAREER HIGHS

At Bats: 6, vs. Clemson, 3/26/2016 Runs: 3, vs. Manhattan, 3/5/2016 Hits: 4. vs. Clemson, 3/26/2016 RBI: 2, five times (last at Virginia Tech, 3/12/2016) Walks: 2, vs. Wright State, 2/26/2015

4 • JOHNNY RUIZ

Hitting Streak: 4 games, twice (last 2016)

INF

2.5

C

- 5-11 195 JR Coral Gables, FL Westminster Chr. • Had three-hit day (3-for-5) in finale vs. Clemson last time out
- Batted .400 (4-for-10) with .538 OBP in series W over Louisville
- 2-out 1B was GWH in Orlando vs. UCF (3/16) 19 RBI is 2nd-most
- Batted .400 (4-for-10) with first career HR in series at Va. Tech
- Has switched between hitting fourth and fifth in lineup in 2016 Posted team-high .400 average vs. Gators (4-for-10) with four RBI
- Bases-clearing double in finale in ninth cut UF lead from 7-0 to 7-3
- Led UM with .667 AVG vs. Rutgers, including 4 hits in Sunday G3 Started at SS on Opening Day, has seen most time at second
- Hit .315 sophomore year in 21 starts had 19 RBI and 16 runs
- Named 2013 4A-2A Player of the Year by Miami Herald Hit .564 with five home runs and 40 RBI during senior season

CAREER STATISTICS

ANE	:n	1110116	3							
/EAR	AVG	GP-GS	AB	R	Н	2B	3B	HR	RBI	SB-A
2016	.344	24-24	90	14	31	6	0	1	21	1-4
2015	.315	47-21	108	16	34	3	1	0	19	0.0
2014	.229	45-38	131	22	30	7	0	0	11	2-4

CAREER .289 116-83 329 52 95 16 1 1 51

CARFER HIGHS At Rats: 5 five times (last vs Clemson, 3/27/2016) Runs: 2, six times (last vs. Clemson, 3/26/2016) Hits: 4, vs. Rutgers, 2/21/2016 RBI: 4, at Virginia Tech, 3/12/2016

Walks: 2, eight times (last vs. Duke, 4/5/2015) Steals: 1 twice (last at Virginia Tech, 4/6/2014) Hitting Streak: 6 games (2014)








LJ

STARTING PITCHER PROFILES



Senior (2016)...

Made first career start on Opening Day and struck out four batters over five innings to earn a victory over Rutgers (Feb. 19)..Struck out career high 10 batters over eight shutout innings last time out vs. Manhattan (March 4)...One of 30 candidates for Senior CLASS Award, recognizing excellence on & off diamond... Allowed four runs in 5.2 innings, exited with no-decision vs. Louisville (3/18)... Allowed five hits and one earned run last time vs. Clemson (3/25), no decision.

Junior (2015)...

Stepped up in first season as starting pitcher, tossed at least 6.0 innings in every regular season start but one and earned second-team All-ACC recognition... Second among all pitchers with seven wins and first with 103.0 innings...2.88 ERA was lowest among weekend starters...Tossed first completegame, one-hit shutout by Miami pitcher since J.D. Cockroft in 2003...Moved up to Friday night role after Florida series, beginning vs Wright State (Feb. 20).

Sophomore (2014)...

Served as one of team's most reliable relievers, finishing with 31 appearances totaling 49.2 innings...Recorded 2.54 ERA – third-lowest among bullpen regulars...Made six postseason appearances.

Freshman (2013)...

Saw action in 19 games including three starts...Totaled 40.1 innings, fifth-most of any pitcher on staff...Ended season with 4-0 record and 3.12 ERA...Opened season as midweek starter before shifting to bullpen.

CAREER HIGHS

Innings: 9.0, vs. Georgia Tech, 5/14/2015
Hits Allowed: 11, vs. Louisville, 3/7/2015
Runs Allowed: 9, at Virginia Tech, 3/11/2016
Earned Runs Allowed: 8, at Virginia Tech, 3/11/2016
Strikeouts: 10, vs. Manhattan (3/4/2016)
Walks: 5, vs. FAU, 2/20/2013

CAREER STATISTICS

YEAR	ERA	W-L	APP	IP	Н	R	ER	BB	SO	B/AVG
2016	5.40	2-2	6	31.2	36	21	19	11	22	.290
2015	2.88	7-2	17	103.0	90	50	33	24	62	.234
2014	2.54	4-0	31	49.2	38	14	14	11	36	.221
2013	3.12	4-0	19	40.1	35	18	14	14	30	.230
CAREER	3.24	17-4	73	224.2	199	103	80	60	150	



Sophomore (2016)...

Dazzled in first career start, striking out seven batters over six shutout innings to earn a win over Rutgers (Feb. 20)...Earned second straight victory with five solid innings vs. No. 1 Florida (Feb. 27), allowing just one earned run...Struck out five batters in 106-pitch outing, allowing four hits, one earned run and four walks to earn third win of season over Manhattan (March 5)...Struck out nine batters but got no-decision after allowing five runs at Virginia Tech (3/12)... Tossed seven strong innings, earned win vs. No. 4 Louisville (3/19)...Struggled with command last time out vs. Clemson (3/26), walking four in 4.0 innings.

True Freshman (2015)...

Served as team's top lefthanded reliever in first season and turned in dominant campaign...Recognized with Louisville Slugger Freshman All-America honors from *Collegiate Baseball Newspaper*...Recorded 1.94 ERA in team-leading 37 appearances (lowest among qualifying relievers), totaling 53 strikeouts in 41.2 innings...Held opponents to paltry .182 batting average and finished with 3-2 record...53 strikeouts were most among all relievers and fifth-most on staff... Tossed 2.0 innings in back-to-back NCAA Coral Gables Super Regional games vs. VCU (June 5-6) and combined to strike out five batters...Saw action in all three games of team's run at College World Series, tossing 3.2 combined innings with three combined strikeouts.

High School/Prep...

Selected by Cincinnati Reds in 40th Round of 2014 MLB First-Year Player Draft...Ranked No. 240 national high school prospect by Perfect Game...Helped lead Mater to 2014 state championship...Finished pitching career with 25-4 record and 237 strikeouts...Hit seven home runs with 143 RBI over four seasons, including three home runs and 41 RBI in final year...

CAREER HIGHS

Innings: 6.0, twice (last vs. Manhattan, 3/5/2016)
Hits Allowed: 7, at Virginia Tech, 3/12/2016
Runs Allowed: 5 at Virginia Tech, 3/12/2016
Earned Runs Allowed: 4, at Virginia Tech, 3/12/2016
Strikeouts: 9, at Virginia Tech, 3/12/2016
Walks: 4, three times (last vs. Clemson, 3/26/2016)

CAREER STATISTICS

CANEED 4	JIAIIS	1163								
YEAR	ERA	W-L	APP	IP	Н	R	ER	BB	SO	B/AVG
2016	2.53	4-0	6	32.0	24	11	9	15	35	.211
YEAR 2016 2015	1.94	3-2	37	41.2	26	13	9	19	53	.182
CAREER	2.15	7-2	43	73.2	50	24	18	34	88	







STARTING PITCHER PROFILES



Junior (2016)...

Made first start as member of rotation against Rutgers (Feb. 21) and tossed seven shutout innings...Had strong start in win over Manhattan - 6.0 IP, 5 H, 0 R, 0 BB, 3 Ks (March 6)...Allowed two unearned runs and five hits in start at Virginia Tech (3/13) - 7 SO in 7.0 IP...Tied season-long seven innings last time out vs. Clemson - earned win, threw 98 pitches.

Sophomore (2015)...

Served as one of team's top pitchers in second season, ending year as No. 4 starter and primary left-handed long reliever...Recorded 3.69 ERA and led all pitchers with 80 strikeouts...83.0 innings were third-most among all pitchers... Tied for second on team with seven wins (7-1)...Tossed 7.2 innings with one earned run and nine strikeouts vs. Barry to pick up first win of his season (Feb. 25)...Struck out career-best 11 batters in 7.0 scoreless innings against Stetson (March 11)...Helped clinch NCAA Coral Gables Regional with 6.0 innings in finale vs. Columbia (June 1)... Made three relief appearances in College World Series (June 13-17), including 2.0 innings in CWS finale vs. Florida (June 17).

Freshman (2014)...

Saw action in 11 games, including three starts...Finished with 18 strikeouts... Recorded career-first start against Villanova (March 5), allowing two runs while striking out career-high eight...Struck out 11 batters in three starts.

High School/Prep...

Earned first-team All-Dade recognition from *Miami Herald* for final two seasons at Westwood Christian...Recorded 5-2 record with 1.85 ERA as senior, guiding WC to first state championship history...Program's all-time record in strikeouts.

CAREER HIGHS

Innings: 7.2, vs. Barry, 2/25/2015 Hits Allowed: 11, vs. FGCU, 3/25/2015 Runs Allowed: 7, vs. FGCU, 3/25/2015 Earned Runs Allowed: 5, vs. FGCU, 3/25/2015 Strikeouts: 11, vs. Stetson, 3/11/2015 Walks: 4, vs. Louisville, 3/20/2016

CAREER STATISTICS

YEAR	ERA	W-L	APP	IP	Н	R	ER	BB	SO	B/AVG
2016	2 17	4-2	6	37 1	31	13	9	11	19	231
2015	3.69	7-1	23	83.0	88	37	34	17	80	.275
2015 2014	6.30	0-1	11	20.0	22	16	14	10	18	.282
CAREER	3.66	11-4	40	140.1	141	66	57	38	117	



Sophomore (2016)...

Made first career start vs. St. Thomas (Feb. 24) and allowed six hits over four innings, exited with no-decision...Tossed 5.2 innings and had career-high seven strikeouts in second start vs. FGCU (March 2), picking up first win of career... Earnd win with line of 6.0 innings, 6 H, 1 R, 1 BB, 6 Ks vs. Maine (March 8)... Won for third straight decision with 5.0+ at UCF (March 16)...Struggled with command last time out vs. Bethune-Cookman (March 23).

Freshman (2015)...

Saw action in 10 games in first season and recorded 1.93 ERA...Struck out 10 batters in 14.0 innings...Made career debut vs. Rutgers (Feb. 14)...Tossed 2.0 innings at Florida (Feb. 20)...Struck out two batters in 2.0 scoreless innings vs. Florida State (April 24)...Made final appearance of season vs. NYIT (May 8), striking out career-high four batters and surrendering just one hit.

High School/Prep

Ranked No. 210 national high school prospect by Perfect Game...Four-year letterwinner at Trinity Catholic...Led team to state championship in final season... Named 2014 FACA 4A Player of the Year and 2014 Florida Dairy Farmers 4A Player of the Year..Earned Pitcher of the Year recognition from Ocala Star-Banner in 2014...Finished final season with 8-1 record...Struck out 97 batters in 55.1 innings, allowing just five earned runs with 0.63 ERA...Struck out 111 batters junior season, finishing with 1.2 ERA.

High School/Prep...

Son of John and Linda...Has two brothers, Jon (25) and Joe (23)...Won English Award and Student-Athlete Award in final year at Trinity Catholic...Boasted 4.4 cumulative GPA...Member of Spanish Honor Society...

CAREER HIGHS

Innings: 6.0, vs. Maine, 3/8/2016

Hits Allowed: 6, four times (last at UCF, 3/16/2016)

Runs Allowed: 3, vs. Rutgers, 2/14/2015 (G2)

Earned Runs Allowed: 2, four times (last at UCF, 3/16/2016)

Strikeouts: 7, 5.2, vs. FGCU, 3/2/2016 **Walks:** 4, at UCF, 3/16/2016

CARFER STATISTICS

OMILEELI										
YEAR	ERA	W-L	APP	IP	Н	R	ER	BB	SO	B/AVG
2016	2.93	3-0	6	27.2	28	9	9	12	21	.275
YEAR 2016 2015	1.93	0-0	10	14.0	13	5	3	7	10	.236
CAREER	2.39	3-0	16	41.2	41	14	12	19	31	









2016 Miami Hurricanes Baseball Overall Statistics for Miami (FL) (as of Mar 27, 2016) (All games Sorted by Batting avg)



Record: 20-4 Home: 17-3 Away: 3-1 ACC: 7-2

Player	avg	gp-gs	ab	r	h	2b	3b	hr	rbi	tb	slg%	bb	hp	so	gdp	ob%	sf	sh	sb-att	ро	а	e f	ld%
Zack Collins	.418	24-24	67	19	28	2	0	6	28	48	.716	31	2	13	2	.587	4	0	0-1	165	9	3	.983
Carl Chester	.371	24-24	89	22	33	7	0	0	11	40	.449	9	10	15	0	.473	2	6	6-9	61	0	0 :	1.000
Johnny Ruiz	.344	24-24	90	14	31	6	0	1	21	40	.444	12	1	17	3	.419	2	0	1-4	59	62	3	.976
Brandon Lopez	.338	18-18	65	13	22	7	0	0	6	29	.446	5	3	11	1	.411	0	5	0-1	30	52	4	.953
Edgar Michelangeli	.333	23-23	81	15	27	1	1	0	12	30	.370	8	0	15	2	.385	2	3	1-3	18	34	1	.981
Willie Abreu	.262	24-24	84	20	22	5	0	5	20	42	.500	8	3	30	1	.347	0	5	1-3	56	1	0 :	1.000
Christopher Barr	.250	24-24	92	13	23	1	2	0	9	28	.304	8	6	17	2	.343	2	5	6-6	199	17	1	.995
Jacob Heyward	.228	24-24	79	14	18	4	0	2	11	28	.354	21	3	19	0	.404	1	2	4-6	31	1	1	.970
Randy Batista	.189	18-10	37	5	7	0	0	0	3	7	.189	5	2	8	2	.311	1	3	0-1	6	15	0 :	1.000
Joe Gomez	.667	4-0	6	3	4	1	0	0	2	5	.833	0	1	1	0	.714	0	0	0-0	9	1	0 :	1.000
Peter Crocitto	.240	12-7	25	3	6	1	0	0	1	7	.280	1	2	5	1	.321	0	1	0-0	4	0	0 :	1.000
Romy Gonzalez	.140	16-14	50	7	7	4	0	0	5	11	.220	2	1	16	1	.189	0	4	0-0	6	17	3	.885
Ryan Alvarez	.000	5-0	5	0	0	0	0	0	0	0	.000	0	0	2	0	.000	0	0	0-0	1	0	0 :	1.000
Barry Buchowski	.000	4-0	2	0	0	0	0	0	1	0	.000	0	0	2	0	.000	1	0	0-0	2	0	0 :	1.000
Totals	.295	24	772	148	228	39	3	14	130	315	.408	110	34	171	15	.400	15	34	19-34	654	259	18	.981
Opponents	.242	24	805	93	195	27	3	22	88	294	.365	82	15	175	18	.321	9	12	13-24	611	244	40	.955

LOB - Team (206), Opp (176). DPs turned - Team (18), Opp (22).

(All games Sorted by Earned run avg)

Player	era	w-l	app gs	cg	sho	sv	ip	h	r	er	bb	so	2b	3b	hr	b/avg	wp	hp	bk s	sfa :	sha
Danny Garcia	2.17	4-2	6 6	0	0/0	0	37.1	31	13	9	11	19	2	0	4	.231	1	2	0	2	3
Michael Mediavilla	2.53	4-0	6 6	0	0/1	0	32.0	24	11	9	15	35	6	0	2	.211	1	4	0	2	0
Jesse Lepore	2.93	3-0	6 5	0	0/0	0	27.2	28	9	9	12	21	3	0	3	.275	1	1	0	1	2
Thomas Woodrey	5.40	2-2	6 6	0	0/1	0	31.2	36	21	19	11	22	2	0	7	.290	1	3	0	1	4
Devin Meyer	0.00	0-0	2 0	0	0/0	0	2.0	1	0	0	1	0	0	0	0	.167	0	0	0	0	0
Ryan Guerra	2.45	0-0	1 0	0	0/0	0	3.2	1	1	1	2	3	0	0	0	.083	0	1	0	0	0
Bryan Garcia	2.87	2-0	13 0	0	0/1	8	15.2	9	5	5	6	27	3	0	2	.161	2	0	0	0	1
Frankie Bartow	2.95	2-0	15 0	0	0/1	0	18.1	19	6	6	3	5	6	1	0	.279	0	0	1	2	1
Cooper Hammond	3.18	0-0	7 0	0	0/1	0	5.2	2	2	2	0	6	1	0	0	.100	0	0	0	0	0
Keven Pimentel	4.40	2-0	6 1	0	0/0	0	14.1	18	7	7	3	9	3	1	3	.300	1	1	0	0	1
Isaiah Musa	4.76	0-0	5 0	0	0/0	0	5.2	4	3	3	7	4	0	0	0	.200	0	0	0	0	0
Andrew Cabezas	5.56	1-0	11 0	0	0/0	0	22.2	19	14	14	10	24	1	1	1	.232	2	3	0	1	0
Daniel Epstein	6.75	0-0	2 0	0	0/1	0	1.1	3	1	1	1	0	0	0	0	.429	0	0	0	0	0
Totals	3.51	20-4	24 24	0	2/2	8	218.0	195	93	85	82	175	27	3	22	.242	9	15	1	9	12
Opponents	4.77	4-20	24 24	1	1/0	1	203.2	228	148	108	110	171	39	3	14	.295	14	34	2	15	34

PB - Team (1), Collins, Z. 1, Opp (1). Pickoffs - Team (11), Mediavilla 4, Lepore, J. 3, Garcia, D. 2, Woodrey, T. 1, Cabezas, A. 1, Opp (6).









2016 Miami Hurricanes Baseball Conference statistics for Miami (FL) (as of Mar 27, 2016) (ACC games only Sorted by Batting avg)



Record: 7-2 Home: 5-1 Away: 2-1 ACC: 7-2

Player	avg	gp-gs	ab	r	h	2b	3b	hr	rbi	tb	slg%	bb	hp	so g	gdp	ob%	sf	sh	sb-att	ро	а	e fld%
Zack Collins	.458	9-9	24	9	11	2	0	3	13	22	.917	14	0	4	0	.595	4	0	0-0	75	2	0 1.000
Carl Chester	.382	9-9	34	7	13	2	0	0	6	15	.441	6	4	7	0	.511	1	2	3-3	26	0	0 1.000
Johnny Ruiz	.371	9-9	35	8	13	2	0	1	5	18	.514	6	0	9	3	.463	0	0	0-2	22	21	3 .935
Edgar Michelangeli	.324	9-9	34	6	11	0	1	0	6	13	.382	2	0	6	0	.351	1	2	0-1	10	18	1 .966
Brandon Lopez	.314	9-9	35	7	11	3	0	0	3	14	.400	2	1	3	1	.368	0	4	0-0	11	26	2 .949
Willie Abreu	.265	9-9	34	11	9	4	0	3	10	22	.647	2	2	12	0	.342	0	2	1-1	20	1	0 1.000
Jacob Heyward	.250	9-9	32	5	8	2	0	2	7	16	.500	7	2	6	0	.405	1	0	1-2	10	0	0 1.000
Christopher Barr	.184	9-9	38	4	7	0	1	0	2	9	.237	4	1	7	2	.279	0	3	2-2	68	6	1 .987
Joe Gomez	.500	1-0	2	0	1	0	0	0	0	1	.500	0	0	0	0	.500	0	0	0-0	2	0	0 1.000
Peter Crocitto	.300	5-3	10	2	3	0	0	0	1	3	.300	0	1	2	1	.364	0	0	0-0	0	0	0 .000
Randy Batista	.125	8-5	16	3	2	0	0	0	1	2	.125	2	1	4	0	.250	1	2	0-0	0	1	0 1.000
Romy Gonzalez	.000	3-1	5	0	0	0	0	0	1	0	.000	0	0	2	0	.000	0	1	0-0	0	1	0 1.000
Ryan Alvarez	.000	2-0	2	0	0	0	0	0	0	0	.000	0	0	1	0	.000	0	0	0-0	0	0	0 .000
Barry Buchowski	.000	1-0	1	0	0	0	0	0	0	0	.000	0	0	1	0	.000	0	0	0-0	1	0	0 1.000
Totals	.295	9	302	62	89	15	2	9	55	135	.447	45	12	64	7	.398	8	16	7-11	246	86	8 .976
Opponents	.277	9	318	50	88	15	2	13	47	146	.459	37	9	75	8	.361	7	3	6-10	237	106	19 .948

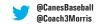
LOB - Team (84), Opp (78). DPs turned - Team (8), Opp (8).

(ACC games only Sorted by Earned run avg)

Player	era	w-l	app gs	cg	sho	sv	ip	h	r	er	bb	so	2b	3b	hr	b/avg	wp	hp	bk s	sfa	sha_
Andrew Cabezas	2.25	1-0	5 0	0	0/0	0	12.0	7	3	3	3	14	0	0	0	.175	1	1	0	1	0
Danny Garcia	2.84	2-1	3 3	0	0/0	0	19.0	17	9	6	8	11	2	0	4	.233	1	1	0	2	1
Michael Mediavilla	4.20	1-0	3 3	0	0/0	0	15.0	15	8	7	7	19	5	0	2	.268	0	3	0	1	0
Thomas Woodrey	8.56	0-1	3 3	0	0/0	0	13.2	23	15	13	7	8	1	0	4	.377	1	2	0	1	2
Ryan Guerra	2.45	0-0	1 0	0	0/0	0	3.2	1	1	1	2	3	0	0	0	.083	0	1	0	0	0
Frankie Bartow	3.18	1-0	6 0	0	0/0	0	5.2	8	2	2	2	2	2	1	0	.364	0	0	1	2	0
Bryan Garcia	4.91	2-0	5 0	0	0/0	2	7.1	5	4	4	2	15	3	0	1	.185	1	0	0	0	0
Keven Pimentel	9.82	0-0	2 0	0	0/0	0	3.2	8	4	4	1	2	2	1	2	.444	0	1	0	0	0
Isaiah Musa	16.20	0-0	2 0	0	0/0	0	1.2	2	3	3	4	1	0	0	0	.333	0	0	0	0	0
Daniel Epstein	27.00	0-0	1 0	0	0/0	0	0.1	2	1	1	1	0	0	0	0	.667	0	0	0	0	0
Totals	4.83	7-2	9 9	0	0/0	2	82.0	88	50	44	37	75	15	2	13	.277	4	9	1	7	3
Opponents	5.24	2-7	9 9	0	0/0	1	79.0	89	62	46	45	64	15	2	9	.295	2	12	0	8	16

PB - Team (1), Collins, Z. 1. Pickoffs - Team (4), Mediavilla 3, Cabezas, A. 1, Opp (2).











2016 Miami Hurricanes Baseball Games Summary for Miami (FL) (as of Mar 27, 2016) (All games)



Score I Miami (Oppone	FL)	ings	1 17 17	2 15 7	3 12 11	4 27 7	5 14 7	6 13 12	7 16 12	8 15 13	9 17 7	EX 2 0	T	otal 148 93
	ı	C Non-C Hor Aw No D Nig vs Lo	when Over onferen onferen ne gam ay gam eutral si ay gam ht gam	all ce ce es es es es er	20- 7- 13- 17- 3- 0- 6- 14- 10-	2 2 3 1 0 3 1 2				After	t r 7 le t r 8 le t	eading railing tieg railing tieg eading railing tieg	g d g g d g	17-0 2-4 1-0 18-0 1-4 1-0 17-0 1-4 2-0
		1-R 2-R 5+R	iht start un gam un gam un gam ra innin	es es es	10- 4- 3- 6- 2-	1 0 2				Hit 0 1 2+	hon	ne ru	n	11-2 6-2 3-0
		Scoring	Shutou 0-2 ru 3-5 ru	its ns ns	2- 1- 6-	1 1 3		Op			hon 2	ne ru + HR	n s	9-1 6-2 5-1
	Or		. 6-9 ru 10+ ru t 0-2 ru	ns	9- 4- 9-	0					1	error Lerro error	r	11-1 5-2 4-1
	- 1		. 3-5 ru . 6-9 ru 10+ ru	ns ns	8- 3- 0-	1				o. mad	1	Lerro	r	1-2 9-0 10-2
		pp. sco S	1st inning red in 1 cores fin cores fin	st st	9- 5- 14- 6-	4 0			C Out-	ut-hit hit by Hi	opp	onen onen re tie	ıţ	16-0 3-4 1-0
Record Runs W-L	when 0 0-1	1 0-0	scores 2 1-0	3 0-3		4 -0	5 4-0		5 -0	7 3-0		8 -0	9 1-0	10+ 4-0
Record Runs W-L	when 0 2-0	oppor 1 2-0	ent sc 2 5-0	ores: 3 2-0		4 -1	5 1-1		5 -0	7 0-1		8 -0	9 0-0	10+ 0-1
Record Inn. W-L	when 1 8-1	l eadir 2 11-1	n g afte i 3 11-1	4 14-0		5 '-0	6 17-0	-	7 3-0	8 17-0				

Record when trailing after: Inn. 2 1 5-3 3-3 3-3 1-4 W-L 2-3 2-4 1-4

Record when tied after:

Inn. 1 7-0 6 2-0 W-L 6-0 4-1 1-0 1-0 2-0 6-0

Current winning streak: 4 Longest winning streak: 6 Longest losing streak: 1

Home attendance : 60419 (20 dates avg = 3020) Away attendance : 5301 (4 dates avg = 1325) Total attendance: 65720 (24 dates avg = 2738)











2016 Miami Hurricanes Baseball Game Results for Miami (FL) (as of Mar 27, 2016) (All games)



Date	Opponent		Score	Inns	Overall	ACC	Pitcher of record	Attend	Time
Feb 19, 2016	RUTGERS	W	4-1	9	1-0-0	0-0-0	Woodrey, T. (W 1-0)	3299	2:28
Feb 20, 2016	RUTGERS	W	2-0	9	2-0-0	0-0-0	Mediavilla (W 1-0)	3047	2:23
Feb 21, 2016	RUTGERS	W	8-1	9	3-0-0	0-0-0	Garcia, D. (W 1-0)	2888	2:52
Feb 24, 2016	ST. THOMAS	W	7-6	(10)	4-0-0	0-0-0	Bartow, F. (W 1-0)	2470	10:1
Feb 26, 2016	#1 FLORIDA	L	0-5	9	4-1-0	0-0-0	Woodrey, T. (L 1-1)	4147	2:25
Feb 27, 2016	#1 FLORIDA	W	5-3	9	5-1-0	0-0-0	Mediavilla (W 2-0)	4999	3:24
Feb 28, 2016	#1 FLORIDA	L	3-7	9	5-2-0	0-0-0	Garcia, D. (L 1-1)	4784	3:03
Mar 02, 2016	FLORIDA GULF COAST	W	6-2	9	6-2-0	0-0-0	Lepore, J. (W 1-0)	2289	2:50
Mar 04, 2016	MANHATTAN	W	10-0	9	7-2-0	0-0-0	Woodrey, T. (W 2-1)	2608	2:32
Mar 05, 2016	MANHATTAN	W	14-4	9	8-2-0	0-0-0	Mediavilla (W 3-0)	2734	3:03
Mar 06, 2016	MANHATTAN	W	7-4	9	9-2-0	0-0-0	Garcia, D. (W 2-1)	2659	2:29
Mar 08, 2016	MAINE	W	6-2	9	10-2-0	0-0-0	Lepore, J. (W 2-0)	2411	2:38
Mar 09, 2016	STETSON	W	4-2	9	11-2-0	0-0-0	Pimentel, K. (W 1-0)	2393	2:37
* Mar 11, 2016	at Virginia Tech	L	3-14	9	11-3-0	0-1-0	Woodrey, T. (L 2-2)	1053	3:03
* Mar 12, 2016	at Virginia Tech	W	11-6	9	12-3-0	1-1-0	Cabezas, A. (W 1-0)	1457	3:21
* Mar 13, 2016	at Virginia Tech	W	7-2	9	13-3-0	2-1-0	Garcia, D. (W 3-1)	357	2:36
Mar 16, 2016	at UCF	W	5-2	9	14-3-0	2-1-0	Lepore, J. (W 3-0)	2434	3:35
* Mar 18, 2016	#4 LOUISVILLE	W	8-4	9	15-3-0	3-1-0	Garcia, B. (W 1-0)	2905	3:19
* Mar 19, 2016	#4 LOUISVILLE	W	6-3	9	16-3-0	4-1-0	Mediavilla (W 4-0)	3316	3:07
* Mar 20, 2016	#4 LOUISVILLE	L	3-4	9	16-4-0	4-2-0	Garcia, D. (L 3-2)	2503	2:47
Mar 23, 2016	BETHUNE-COOKMAN	W	5-4	9	17-4-0	4-2-0	Pimentel, K. (W 2-0)	2430	2:33
* Mar 25, 2016	#17 CLEMSON	W	9-8	9	18-4-0	5-2-0	Garcia, B. (W 2-0)	2811	3:58
* Mar 26, 2016	#17 CLEMSON	W	5-4	(11)	19-4-0	6-2-0	Bartow, F. (W 2-0)	3246	4:28
* Mar 27, 2016	#17 CLEMSON	W	10-5	9	20-4-0	7-2-0	Garcia, D. (W 4-2)	2480	3:05

^{* =} Conference game





⁽⁾ extra inning game





2016 Miami Hurricanes Baseball Miscellaneous Stats for Miami (FL) (as of Mar 27, 2016) (All games)



Multiple Hit Games	2	3	4	5+	Total
Zack Collins	11	-	-	-	11
Carl Chester	6	4	-	-	10
Johnny Ruiz	5	3	1	-	9
Willie Abreu	8	-	-	-	8
Edgar Michelangeli	2	4	1	-	7
Brandon Lopez	4	2	-	-	6
Christopher Barr	5	1	-	-	6
Jacob Heyward	2	1	-	-	3
Joe Gomez	1	-	-	-	1
Randy Batista	1	-	-	-	1
Peter Crocitto	1	-	-	-	1
TEAM	46	15	2	0	63

Multiple RBI Games	2	3	4	5+	Total
Zack Collins	1	3	2	-	6
Willie Abreu	3	-	1	1	5
Johnny Ruiz	1	2	1	-	4
Edgar Michelangeli	3	-	-	-	3
Romy Gonzalez	2	-	-	-	2
Jacob Heyward	2	-	-	-	2
Carl Chester	2	-	-	-	2
Christopher Barr	1	-	-	-	1
Randy Batista	1	-	-	-	1
Brandon Lopez	1	-	-	-	1
TEAM	17	5	4	1	27

Hitting Streaks	Longest	Current
Carl Chester	7	4
Jacob Heyward	6	-
Christopher Barr	5	1
Brandon Lopez	5	5
Zack Collins	4	2
Johnny Ruiz	4	1
Edgar Michelangeli	4	4
Romy Gonzalez	4	-
Joe Gomez	3	3
Peter Crocitto	2	1
Randy Batista	2	-
Willie Abreu	2	1

Reached Base Streaks	Longest	Current
Zack Collins	19	19
Johnny Ruiz	10	3
Willie Abreu	8	8
Brandon Lopez	8	8
Jacob Heyward	7	3
Christopher Barr	7	5
Carl Chester	7	4
Edgar Michelangeli	6	6
Romy Gonzalez	4	-
Joe Gomez	3	3
Randy Batista	3	-
Peter Crocitto	3	1







2015 Miami Hurricanes Baseball #10 Miami (FL) at #18 North Carolina



Mar 27, 2015 at Chapel Hill, N.C. (Boshamer Stadium)

Miami (FL) 4 (19-8,7-4 ACC)

North Carolina 3 (15-10,5-5 ACC)

Player	ab	r	h	rbi	bb	so	ро	а	lob
Carl Chester If	5	0	1	0	0	1	3	0	1
Ricky Eusebio cf	4	1	1	1	0	1	3	0	0
George Iskenderian ss	4	0	0	0	0	1	0	3	1
Zack Collins dh/c	3	1	1	0	1	2	1	0	0
David Thompson 3b	4	0	2	0	0	1	1	4	0
Garrett Kennedy c	3	0	1	0	1	1	4	0	0
Jacob Heyward pr	0	1	0	0	0	0	0	0	0
Bryan Garcia p	0	0	0	0	0	0	0	0	0
Willie Abreu rf	4	1	2	2	0	1	6	0	0
Christopher Barr 1b	3	0	0	0	0	0	7	0	2
Johnny Ruiz 2b	4	0	1	1	0	2	2	2	2
Thomas Woodrey p	0	0	0	0	0	0	0	1	0
Cooper Hammond p	0	0	0	0	0	0	0	0	0
Totals	34	4	9	4	2	10	27	10	6

Player	ab	r	h	rbi	bb	so	ро	а	lob
Adam Pate dh	3	0	0	0	0	0	0	0	0
Brian Miller ph	1	0	0	0	0	0	0	0	0
Landon Lassiter If	3	0	0	0	0	1	2	0	0
Zack Gahagan 1b	3	1	0	0	1	0	6	0	0
Skye Bolt cf	3	1	0	0	0	1	3	0	1
Logan Warmoth ss	3	0	1	0	0	1	1	1	0
Tyler Ramirez rf	4	0	2	1	0	0	3	0	0
Korey Dunbar c	4	1	1	2	0	0	11	0	1
Elijah Sutherland 2b	3	0	1	0	0	0	0	1	1
Joe Dudek ph	0	0	0	0	1	0	0	0	0
Brooks Kennedy pr	0	0	0	0	0	0	0	0	0
Alex Raburn 3b	4	0	0	0	0	1	1	0	3
Zac Gallen p	0	0	0	0	0	0	0	2	0
Trevor Kelley p	0	0	0	0	0	0	0	0	0
Trent Thornton p	0	0	0	0	0	0	0	2	0
Totals	31	3	5	3	2	4	27	6	6

Score by Innings	1	2	3	4	5	6	7	8	9	R	Н	E
Miami (FL)	1	0	0	0	0	0	0	0	3	4	9	1
North Carolina	0	0	0	0	0	0	3	0	0	3	5	0

E - Ruiz, J.(3). LOB - UM 6; UNC 6. 2B - Chester, C.(5); Thompson, D.(9). 3B - Ramirez, T(3). HR - Eusebio, R.(2); Dunbar, K(3). HBP - Lassiter, L. SH - Barr, C.(2); Bolt, S(2); Warmoth, L(2). SB - Ramirez, T(10).

Miami (FL)	ip	h	r	er	bb	so	ab	bf	np	North Carolina	ip	h	r	er	bb	so	ab	bf	np
Thomas Woodrey	6.2	4	3	0	1	2	23	26	80	Zac Gallen	7.0	4	1	1	2	8	24	26	104
Cooper Hammond	1.1	0	0	0	0	1	4	5	21	Trevor Kelley	1.0	1	0	0	0	1	4	4	16
Bryan Garcia	1.0	1	0	0	1	1	4	5	21	Trent Thornton	1.0	4	3	3	0	1	6	7	27

Win - Hammond, C. (3-1). Loss - Thornton, T (1-2). Save - Garcia, B. (5). WP - Thornton, T(10). HBP - by Hammond, C. (Lassiter, L). Pitches/strikes: Woodrey, T. 80/51; Hammond, C. 21/12; Garcia, B. 21/13; Gallen, Z 104/68; Kelley, T 16/11; Thornton, T 27/17.

Umpires - HP: Scott Kennedy 1B: Barry Chambers 3B: Troy Fullwood

Start: 6:32 pm Time: 2:53 Attendance: 1817

Weather: Not great...not great











2015 Miami Hurricanes Baseball #10 Miami (FL) at #18 North Carolina



Mar 28, 2015 at Chapel Hill, N.C. (Boshamer Stadium)

Miami (FL) 4 (20-8)

Player	ab	r	h	rbi	bb	so	ро	а	lob
Carl Chester If	5	0	0	0	0	2	3	0	0
Ricky Eusebio cf	5	1	1	0	0	2	2	0	2
David Thompson 3b	3	1	1	0	1	0	3	1	0
Zack Collins c	3	1	1	1	2	0	9	1	0
George Iskenderian ss	4	0	1	1	0	1	1	4	0
Garrett Kennedy dh	3	0	0	1	0	0	0	0	1
Willie Abreu rf	3	0	0	0	0	0	2	0	1
Jacob Heyward rf	0	1	0	0	1	0	0	0	0
Christopher Barr 1b	2	0	0	0	1	1	7	1	0
Johnny Ruiz 2b	3	0	1	1	0	1	6	1	0
Andrew Suarez p	0	0	0	0	0	0	0	2	0
Daniel Briggi p	0	0	0	0	0	0	0	1	0
Michael Mediavilla p	0	0	0	0	0	0	0	1	0
Bryan Garcia p	0	0	0	0	0	0	0	1	0
Cooper Hammond p	0	0	0	0	0	0	0	0	0
Totals	31	4	5	4	5	7	33	13	4

North Carolina 3 (15-11)

Player	ab	r	h	rbi	bb	so	ро	а	lob
Landon Lassiter If	5	0	4	1	0	0	3	0	0
Skye Bolt cf	4	0	1	1	2	1	5	0	2
Logan Warmoth ss	5	0	1	0	0	1	2	3	3
Zack Gahagan 1b/3b	5	0	2	1	1	1	9	0	0
Tyler Ramirez rf	5	0	1	0	1	2	3	0	2
Korey Dunbar c	4	0	1	0	0	1	6	0	3
Michael Massardo pr	0	1	0	0	0	0	0	0	0
Adrian Chacon c	1	0	0	0	0	1	1	0	0
Adam Pate dh	3	0	0	0	2	0	0	0	3
Elijah Sutherland 2b	4	1	1	0	0	1	1	2	3
Joe Dudek ph	0	0	0	0	1	0	0	0	0
Brooks Kennedy pr	0	0	0	0	0	0	0	0	0
Preston Hudak 2b	0	0	0	0	0	0	0	0	0
Alex Raburn 3b	2	0	0	0	1	0	1	3	0
Brian Miller ph	0	1	0	0	1	0	0	0	0
Ryder Ryan 1b	0	0	0	0	0	0	1	0	0
Hunter Williams ph/1b	1	0	0	0	0	1	1	0	0
J.B. Bukauskas p	0	0	0	0	0	0	0	0	0
Trevor Kelley p	0	0	0	0	0	0	0	2	0
Nick Raquet p	0	0	0	0	0	0	0	0	0
Trent Thornton p	0	0	0	0	0	0	0	1	0
Zach Rice p	0	0	0	0	0	0	0	0	0
Spencer Trayner p	0	0	0	0	0	0	0	0	0
Totals	39	3	11	3	9	9	33	11	16

Score by Innings	1	2	3	4	5	6	7	8	9	10	11	R	Н	<u>E</u>
Miami (FL)	0	0	0	0	0	0	1	0	1	1	1	4	5	1
North Carolina	0	1	Λ	0	Ω	Ω	0	Λ	1	1	Ω	3	11	O

E - Iskenderian(10). DP - UM 1; UNC 2. LOB - UM 4; UNC 16. 2B - Lassiter, L(5). HR - Collins, Z.(3). SH - Thompson, D.(2); Iskenderian(1); Barr, C.(3); Lassiter, L(2); Warmoth, L(3); Dunbar, K(8); Pate, A(1). SF - Kennedy, G.(1); Ruiz, J.(2). SB - Ramirez, T(11). CS - Ramirez, T(2).

Miami (FL)	ip	h	r	er	bb	so	ab	bf	np	North Carolina	ip	h	r	er	bb	so	ab	bf	np
Andrew Suarez	3.0	4	1	1	4	2	12	17	60	J.B. Bukauskas	7.0	2	1	1	3	3	20	25	86
Daniel Briggi	3.0	2	0	0	0	0	11	11	43	Trevor Kelley	1.1	2	1	1	1	2	5	7	28
Michael Mediavilla	2.0	0	0	0	2	4	4	7	30	Nick Raquet	0.2	0	0	0	0	0	1	1	1
Bryan Garcia	2.0	3	2	2	3	1	7	12	42	Trent Thornton	0.1	0	1	1	1	0	0	2	6
Cooper Hammond	1.0	2	0	0	0	2	5	5	21	Zach Rice	0.1	0	0	0	0	0	0	1	5
										Spencer Trayner	1.1	1	1	1	0	2	5	5	16

Win - Garcia, B. (3-1). Loss - Trayner, S (1-3). Save - Hammond, C. (2). WP - Garcia, B.(3); Thornton, T(11). BK - Bukauskas, J(1). Pitches/strikes: Suarez, A. 60/30; Briggi, D. 43/28; Mediavilla 30/14; Garcia, B. 42/23; Hammond, C. 21/16; Bukauskas, J 86/47; Kelley, T 28/19; Raquet, N 1/1; Thornton, T 6/2; Rice, Z 5/3; Trayner, S 16/10.

Umpires - HP: Barry Chambers 1B: Troy Fullwood 3B: Scott Kennedy

Start: 3:02 Time: 3:42 Attendance: 2107

Weather: Clear and cold, pretty nice









2015 Miami Hurricanes Baseball #10 Miami (FL) at #18 North Carolina



Mar 29, 2015 at Chapel Hill, N.C. (Boshamer Stadium)

Miami (FL) 3 (20-9,8-4 ACC)

North Carolina 10 (16-11,6-6 ACC)

Player	ab	r	h	rbi	bb	so	ро	а	lob
Carl Chester If	2	0	1	0	0	0	1	1	0
Justin Smith ph/lf	2	0	0	0	0	0	1	0	0
Ricky Eusebio cf	3	0	0	1	0	1	2	0	0
Jacob Heyward ph/cf	2	0	1	0	0	1	0	0	0
David Thompson 3b/1b	4	0	1	0	1	0	4	4	3
Zack Collins dh	3	0	0	1	0	1	0	0	2
George Iskenderian ss/2b	4	0	1	0	0	1	0	4	2
Garrett Kennedy c	3	0	0	0	1	1	2	1	0
Willie Abreu rf	4	1	0	0	0	0	5	0	0
Christopher Barr 1b	2	1	1	0	0	0	6	0	0
Edgar Michelangeli 3b	2	0	0	0	0	0	0	0	2
Johnny Ruiz 2b	2	0	2	1	0	0	1	2	0
Brandon Lopez ss	1	1	1	0	1	0	1	2	0
Enrique Sosa p	0	0	0	0	0	0	0	0	0
Derik Beauprez p	0	0	0	0	0	0	0	0	0
Sam Abrams p	0	0	0	0	0	0	0	0	0
Ryan Otero p	0	0	0	0	0	0	1	0	0
Totals	34	3	8	3	3	5	24	14	9

Player	ab	r	h	rbi	bb	so	ро	а	lob
Brian Miller dh	2	2	1	0	2	0	0	0	0
Skye Bolt cf	3	2	1	1	1	0	0	0	0
Landon Lassiter If	3	0	2	2	1	0	1	0	0
Zack Gahagan 3b/1b	4	0	1	4	0	0	5	3	1
Tyler Ramirez rf	5	0	2	1	0	1	3	0	2
Logan Warmoth ss	4	0	1	0	0	0	1	0	0
Korey Dunbar c	4	1	1	0	0	0	5	0	2
Elijah Sutherland 2b	3	2	1	0	1	1	3	1	0
Joe Dudek 1b	3	3	2	2	1	0	7	0	0
Alex Raburn 3b	0	0	0	0	0	0	1	2	0
Benton Moss p	0	0	0	0	0	0	0	1	0
Trevor Kelley p	0	0	0	0	0	0	0	0	0
Nick Raquet p	0	0	0	0	0	0	0	0	0
Jason Morgan p	0	0	0	0	0	0	1	1	0
Totals	31	10	12	10	6	2	27	8	7

 Score by Innings
 1
 2
 3
 4
 5
 6
 7
 8
 9
 R
 H
 E

 Miami (FL)
 0
 0
 2
 0
 0
 0
 1
 0
 0
 3
 8
 0

 North Carolina
 2
 2
 5
 0
 1
 0
 0
 X
 10
 12
 1

E - Warmoth, L(6). DP - UM 1. LOB - UM 9; UNC 7. 2B - Dunbar, K(8); Dudek, J 2(3). HBP - Lassiter, L. SH - Chester, C.(4); Miller, B(3). SF - Collins, Z.(1); Bolt, S(3); Gahagan, Z(1). SB - Bolt, S(4); Lassiter, L(3).

Miami (FL)	ip	h	r	er	bb	so	ab	bf	np	North Carolina	ip	h	r	er	bb	so	ab	bf	np
Enrique Sosa	2.2	9	7	7	2	0	14	18	62	Benton Moss	6.0	6	3	1	2	4	24	27	94
Derik Beauprez	0.0	0	2	2	3	0	0	3	14	Trevor Kelley	0.1	2	0	0	0	0	3	3	11
Sam Abrams	2.1	3	1	1	1	1	8	11	48	Nick Raquet	0.1	0	0	0	0	0	0	1	4
Ryan Otero	3.0	0	0	0	0	1	9	9	31	Jason Morgan	2.1	0	0	0	1	1	7	8	36

Win - Moss, B (4-0). Loss - Sosa, E. (3-3). Save - None.

WP - Sosa, E.(5); Raquet, N(3). HBP - by Abrams, S. (Lassiter, L). Pitches/strikes: Sosa, E. 62/37; Beauprez, D. 14/2; Abrams, S. 48/28; Otero, R. 31/18; Moss, B 94/55; Kelley, T 11/7; Raquet, N 4/2; Morgan, J 36/24.

Umpires - HP: Troy Fullwood 1B: Scott Kennedy 3B: Barry Chambers

Start: 12:02 pm Time: 3:13 Attendance: 2128

Weather: Getting better, last cold day? Beauprez, D. faced 3 batters in the 3rd. Moss, B faced 1 batter in the 7th.





