

Brian Henry, Associate Media Relations Director/MBB SID * Office: (413) 545-5292 * Cell: (413) 230-2083 * bwhenry@admin.umass.edu

GAME INFORMATION

Date / Time: Sat., Dec. 1 / 2:06 p.m. ET Site: Amherst, Mass. / Mullins Center TV: CBS Sports Network

Dave Ryan (pbp), Pete Gillen (analyst)

Radio: UMass Sports Network / Nelligan Sports Mkt. Josh Maurer (pbp), Tim Collins & Jason Germain (analysts); 105.5 FM WEEI (Western Mass.); 1440 AM (Central Mass.); 95.9 FM WATD (South Shore) Satellite Radio (Miami broadcast): Sirius 112 | XM 194

Series History: Miami leads 3-0

In Amherst: Miami leads 1-0

First Meeting: 12/12/04 - Miami, 80-53 (Miami) Second Meeting: 1/2/07 - Miami, 72-71 (Amherst) Last Meeting: 12/3/11 - Miami, 83-75 (Miami) Live Stats: UMassAthletics.com

SCHEDULE/RESULTS

			TIME/
DATE	OPPONENT	TV	RESULT
Nov. 3	AMERICAN INTL. (EXH)		W, 87-82
	ESDN College Hoops Ma	ratho	n

Nov. 13 HARVARD ESPN W, 67-64

Puerto Rico Tip-Off (Bayamon, P.R.)

Nov. 15	vs. Providence	ESPNU	W, 77-75
Nov. 16	vs. #6 NC State	ESPN2	L, 76-94
Nov. 18	vs. Tennessee	ESPNU	L, 69-83
Nov. 28	at Siena	TWC SC	W, 65-64
Dec. 1	MIAMI (FLA.)	CBS SN	2:00 pm
Dec. 4	at Northeastern		7:00 pm

2012 Holiday Showcase (Springfield) Dec. 15 ELON Noon

<u>bcc. 15</u>	LEON		110011
Dec. 19	оню	CBS 3	7:30 pm
Dec. 22	EAST CAROLINA		2:00 pm
Dec. 29	at Northern Illinois		4:00 pm
<u>Jan. 2</u>	at Miami (Ohio)		7:00 pm
<u>Jan. 5</u>	EASTERN MICHIGAN		2:00 pm
<u>Jan. 10</u>	at Saint Louis *	CBS SN	9:00 pm
Jan. 13	at Fordham *	YES	1:00 pm
<u>Jan. 17</u>	DUQUESNE *	CBS SN	7:00 pm
Jan. 19	GEORGE WASHINGTON	N *	4:00 pm
<u>Jan. 27</u>	RICHMOND *		2:00 pm
Jan. 30	at La Salle *		7:00 pm
Feb. 2	at Charlotte *		2:00 pm
Feb. 6	RHODE ISAND *		7:00 pm
Feb. 9	SAINT JOSEPH'S *	ESPN	2:00 pm
Feb. 14	at VCU *	CBS SN	9:00 pm
Feb. 16	TEMPLE *	CBS SN	6:00 pm
Feb. 20	at St. Bonaventure *	CBS RN	7:00 pm
Feb. 23	DAYTON *		1:00 pm
Mar. 2	at Xavier *	CBS SN	2:00 pm
<u>Mar. 7</u>	BUTLER *	NBC SN	7:00 pm
Mar. 9	at Rhode Island *		2:00 pm
			-

* - Atlantic 10 Conference game

- All game times are Eastern & subject to change
- CBS SN CBS Sports Network national
- CBS RN CBS Sports Network regional
- NBC SN NBC Sports Network national TWC SN - Time Warner Cable SportsChannel (NY)
- CBS 3 Local broadcast in Springfield/Amherst mkt.

GAME 6

UMASS MINUTEMEN (3-2) Head Coach: Derek Kellogg (Massachusetts, 1995)

Career Record: 67-67 (Fifth season), Record at UMass: Same

MIAMI (FLA.) HURRICANES (4-1) Head Coach: Jim Larranaga (Providence, 1971)

Career Record: 494-348 (29th season), Record at Miami (Fla.): 24-14 (Second season)

STORYLINES

• UMass and Miami (Fla.) are

in 2007.

meeting for the fourth time

with the Hurricanes having won

all three previous meetings, in-

cluding the only game in Amherst

• Junior G Chaz Williams eclipsed

the 1,000-point plateau in

Wednesday's win at Siena. He

now has 1.014 over 74 combined

games at Hofstra and UMass.

He scored 325 as a freshman at

Hofstra and has 689 at UMass. • UMass ranks 35th in the nation

with 75.5 possessions per game,

a year removed from ranking

• A week after playing three

games 1,675 miles from campus

at the Puerto Rico Tip-Off in

Bayamon, P.R., UMass' next three

games off campus (sandwiched

around a home game vs. Miami (Fla.) this Saturday) will be three

of its shortest trips: 100 miles at

Siena, 95 miles at Northeastern

and 27 miles to the MassMutual

Center in Springfield for the 2012

Hall of Fame Holiday Classic

UMass was picked fifth in the

preseason A-10 poll & received

two 1st place votes, a vear after

finishing in a tie for fifth at 9-7.

against Elon.

second with 76.6 poss./gm.

AMHERST, MASS. (MULLINS CENTER)

- UMass returns home to the Mullins Center this weekend where it will play host to Miami (Fla.) on Saturday at 2 p.m. The game will be the first at home since the season-opening win over Harvard 17 days prior.
- The game will be televised nationally on the CBS Sports Network. Dave Ryan and Pete Gillen have the call, with Scott Brandwein producing. CBS SN is available in the Springfield/Amherst cable market on the following channels: Comcast/Xfinity 261/856 HD, DirecTV 613, DISH 158.
- UMass is averaging 4.8 blocks per game (t-64th in NCAA) and 9.2 steals per game (50th in NCAA).
- The Minutemen have won three games decided by five points or less - and all decided in the final four seconds. Since 2007, UMass has won 28 games by similar margins.
- All three UMass victories this season have been buzzer-beaters. Sampson Carter hit a 3-pointer in the corner with 1.2 seconds left to beat Harvard 67-64 in the ESPN Tip-Off Marathon game in Amherst on Nov. 13, and just two days later, Terrell Vinson tipped-back a Chaz Williams attempt as time expired for a 77-75 win over Providence. On Wednesday, it was Chaz Williams' running layup with 3.3 seconds left that put UMass up for good.
- This is the 104th season of UMass Basketball. UMass entered the year with an all-time record of 1,186-1,059 (.537) in 2,245 games. UMass is 439-301 (.593) in conference games, including a 275-281 in Atlantic 10 play. The Minutemen have claimed 15 regular-season conference champ. and five tournament titles.

SERIES HISTORY WITH MIAMI & ACC

- Miami leads the series 3-0, which includes last year's 83-75 game in Coral Gables.
- ▶ The Hurricanes won the last game in Amherst, 72-71, on Jan.

A/B/S MIN
1.3s 28.0
1.0s 25.4
1.8b 20.6
7.0a 34.6
2.6s 27.8
A/B/S MIN
0.8b 16.2
3.3
0.3s 5.4
0.8a 19.0
0.4s 19.4
0.0 1.5
A/B/ - 0.8 - 0.3 0.8 0.4

A/B/S-Assists Per Game/Blocks Per Game/Steals Per Game Head Coach: Derek Kellogg Assistants: Adam Ginsburg, Shyrone Chatman, Marlon Williamson



MEDIA POLICIES/INFORMATION

THE WEEK AHEAD (TIMES ARE EASTERN)

Sunday, Nov. 25	Monday, Nov. 26	Tuesday, Nov. 27	Wednesday, Nov. 28	Thursday, Nov. 29	Friday, Nov. 30	Saturday, Dec. 1
		Practice 3:30 PM Curry Hicks Cage Charter Bus to Albany after practice	at Siena, 7:00 PM TV: TWC SportsChannel Radio: 105.5 FM, 1440 AM, 95.9 FM	Practice 3:30 PM Curry Hicks Cage	Curry Hicks Cage	vs. Miami (Fla.), 2:00 PM TV: CBS Sports Network Radio: 105.5 FM, 1440 AM, 95.9 FM

INTERVIEWS

- Interviews with head coach Derek Kellogg, his staff and UMass players can be set up by contacting Brian Henry in the UMass Media Relations Office at (413) 230-2083. Players and coaches are available in person and for phone interviews at Mullins Center or at Curry Hicks Cage -- depending on practice. Practice is normally held from 3:30-5:30 p.m., interviews are preferred prior to practice between 3-3:30 p.m., if possible.
- Arrangements for interviews must be made by 1 p.m. the day prior to the interview so that it can be posted for the players and coaches (example: call by 1 p.m. Monday for a Tuesday interview). This will include both personal and phone interview requests. A representative from the UMass Media Relations Office will be on hand to assist you.

A-10 CONFERENCE CALL

Every Monday morning from January through early-March, the Atlantic 10 Conference will conduct a teleconference with each of its head coaches. Details of the specifics of the call are currently in progress. For numbers and codes to access the call, please contact Drew Dickerson the Atlantic 10 Office at (757) 706-3058.

POSTGAME PROCEDURES

At home games, all postgame interviews will be held in the Green Room of the Mullins Center. Following a 10-minute cooling off period, the visiting head coach and selected players will be escorted to the interview area. After the visiting team has finished its session, requested UMass players will be available in the interview area followed by Derek Kellogg, who will handle his post-game radio interview first.

UMASS SPORTS NETWORK

- All UMass basketball games can be heard live on the UMass Sports Network, with WEEI 105.5 FM (Springfield) serving as the flagship station. Josh Maurer is in his fifth season as the play-by-play announcer, he is joined by former Minutemen Tim Collins and Jason Germain for home games and UMass Executive Associate Athletic Director Tim Kenney for road games.
- The Bud Light UMass Basketball Radio Show presented by Bertera Fiat is aired live on Monday nights at 7 p.m. in locations throught Western Mass. Josh Maurer and Tim Kenney host the show with Coach Kellogg.

Bud Light UMass Radio Show Dates N.12, N.26, D.17, J.21, J.28,

- F.4, F.11, F.18, F.25, M.4, M.11
- All broadcasts can also be heard on smart phones and tablet devices via the Tune-In app.

VIDEO HIGHLIGHTS

 UMass provides broadcast-quality video highlights when requested via FTP download. Contact the UMass Media Relations Office for more information. 12, 2007. UMass trailed by as many as eight in the second half before closing to within two on a James Life bucket with 1:21 to play. The Canes hit two-of-four free throws down the stretch and held UMass scoreless until Gary Forbes hit a three as time expired.

- Miami made 13 3-pointers to defeat UMass 80-53 in the first meeting on Dec. 12, 2004 at the Convocation Center. The Hurricanes went into halftime up 37-22 and opened the second half with an 18-2 run.
- UMass is 37-45 all-time against current members of the Atlantic Coast Conference (with 45 against Boston College). Derek Kellogg-coached teams are 1-6 against ACC teams (1-3 vs. BC) since the UMass grad returned to his alma mater prior to the 2008-09 season. Last season, UMass won at BC, 82-46, before falling to then-No. 22 Florida State, 73-53, in the Battle 4 Atlantis and at Miami (Fla.), 83-75. UMass fell to then-No. 6 NC State two weeks ago in the semifinals of the Puerto Rico Tip-Off.

KELLOGG THANKFUL TO LARRANAGA FOR COACHING BREAKTHROUGH

UMass' Derek Kellogg and Miami's Jim Larranaga have a unique relationship, which goes back to Kellogg's first coaching job out of college. Following a season with the Springfield Skyhawks of the USBL and a year as a graduate assistant at UMass, Kellogg's first full-time coaching position came as an assistant to Larranaga at George Mason for two seasons from 1997-99.

WILLIAMS JOINS 1,000-POINT CLUB

- Junior G Chaz Williams entered Wednesday's game at Siena needing just nine points to reach 1,000 in his time at UMass and Hofstra. He finished with 23 and none bigger than the gamewinning layup with 3.3 seconds left that propelled the Minutemen to their third buzzer-beating victory of the season.
- ▶ He is the 43rd player to reach the 1,000-point mark while at UMass and the first since Anthony Gurley two seasons ago (Gurley also reached the milestone over two schools, scoring 199 of his 1,530 career as a freshman at Wake Forest in 2006-07).
- He has averaged 16.7 ppg at UMass and 13.7 for his career. If he maintains his current season clip of 16.2 ppg, he would reach 1,000 points solely as a Minuteman in 23 games (at Xavier on March 2).
- Along those same lines, senior F Terrell Vinson has scored 924 points in 103 career games.

MORGAN, WILLIAMS APPEAR IN INITIAL NCAA STATS REPORT OF 2012-13 SEASON

- ▶ Junior G Jesse Morgan's 3.5 3-point field goals per game are tied for 10th nationally and second in the Atlantic 10 behind Butler's Rotnei Clarke (4th with 4.0 3FG/gm).
- Junior G Chaz Williams is dishing out 7.3 assists per contest a figure that places him tied for eighth in the NCAA and first in the A-10. His 6.2 apg last year were 13th in the nation.

UMASS PRESSURE CAUSING PROBLEMS FOR OPPONENTS

- UMass is averaging 9.2 steals per game through five contests, a figure which isn't high among the national leaders (t-50th), but a deeper examination shows some positive results from what they are getting.
- The Minutemen are forcing their opponents into 15.6 turnovers per game while converting those into 10.2 ppg. Additionally, UMass has forced 16 TOs with its press and four shot clock violations through five games.

MINUTEMEN AT A FREE THROW DISADVANTAGE

- One area of concern for the UMass coaching staff following its first five games has been the opposing team's ability to get to the free throw line at a 2-to-1 ratio over the Minutemen.
- UMass has been outshot by at least seven freebies in all five games. The Maroon & White have closed the margin slightly with a better FT pct., but are still being outscored by an average of 18-10 at the charity stripe.
- UMass' opponents have been in the bonus by the midway point of three of the 10 halves thus far. Conversely, the earliest the Minutemen have secured the bonus at any point was with 8:31 to play in the second half against Tennessee, and neither half at Siena on Wednesday.

UMASS SAAC CONDUCTING TOY DRIVE AT

UPCOMING BASKETBALL AND HOCKEY GAMES

- The University of Massachusetts Student-Athlete Advisory Committee is once again conducting a toy drive at upcoming hockey and basketball games to benefit Shriners Hospital for Children in Springfield.
- ► The SAAC will be accepting new, unwrapped toys for children through age 18 inside the entrances of the Mullins Center at the December 1 men's basketball game, and at the November 30, December 7, and December 8 hockey games.
- Those donating are asked to avoid toys made of latex and foam for allergy purposes. Some of the children seem to favor interactive toys, particularly ones that light up or make sounds.

FOUR STARTERS, 9 LETTERMEN

BACK FROM 25-WIN SQUAD

- UMass welcomes back four starters, including its top four scorers and nine of its top 10 rebounders from last season's team that went 25-12 and reached the NIT Final Four. Led by All-America candidate Chaz Williams at the point guard spot, the Minutemen will look to continue their up-tempo offensive style and full-court pressure defense in head coach Derek Kellogg's (64-65) fifth year at his alma mater.
- UMass returns the following percentages in 2012-13: Scoring 89.3 pct.; Rebounding 83.2 pct.; Assists 94.7 pct.; Steals 91.7 pct.; Blocks 76.7 pct.; Minutes 85.4 pct.
- Williams (16.9 ppg, 6.2 apg, 4.4 rpg), a first team NABC all-district and all-conference selection, was one of just three players in Division I last year to average at least 16.0 points, 6.0 assists and 4.0 rebounds per game. The others were Tim Frazier of Penn State and Nate Wolters of South Dakota State.
- ► UMass recorded a school-record 326 steals last season (8.8 spg, 7th in NCAA) which aided in its 76.6 possessions per game, ranking the Minutemen second nationally behind Seattle's 77.2.

UMASS TO RETIRE MARCUS CAMBY'S NO. 21 JERSEY

- ► The Massachusetts athletic department announced Tuesday that it will retire the jersey of 1996 Naismith National Player of the Year Marcus Camby on Jan. 19, 2013 when the Minutemen host George Washington at the Mullins Center.
- One of the most decorated athletes UMass has ever produced, Camby lettered from 1993-96 and led the Minutemen to the 1996 NCAA Final Four and a 35-2 record, the most successful season in program history. He was named a consensus first-team All-American that season as he averaged 20.5 points to lead the Atlantic 10. In his three seasons at UMass, he was a two-time NABC All-District selection, an Atlantic 10 First-Team pick twice and the league's Freshman of the Year in 1994.
- He left UMass as the school's all-time leader in blocked shots in a career (336) and singleseason (128). Camby scored 1,387 points in his career to rank in the top 10 after his final season for the Maroon & White.
- ➤ This will be the fifth men's basketball jersey retired at UMass and ninth in school history. Previous hoops numbers to be hung at the South end of the Mullins Center include George "Trigger" Burke (#32), Julius Erving (#32), Lou Roe (#15) and Al Skinner (#30). Additionally, Dick Bergquist in baseball (#26), Danielle Henderson in softball (#44), Greg Minton in water polo (#6) and Eric Sopracasa (#43) in men's lacrosse have had their jerseys retired in their respective sports.

UMASS SELECTED FIFTH IN A-10 PRESEASON POLL

- ► UMass was selected fifth in the preseason Atlantic 10 Poll in a vote by media and coaches. Saint Joseph's was picked to win the league followed by Saint Louis, VCU, Temple and UMass. The Hawks had 11 first place votes, while the Billikens had 10 votes. Temple, UMass and Butler all had two first place votes in the poll.
- ▶ Junior Chaz Williams was named to the preseason First Team. Williams had a banner campaign in 2011-12 in leading UMass to the NIT Semifinals. The Brooklyn native was named to the All-Atlantic 10 First Team, the A-10 All-Championship Team and the NABC All-District 4 First Team.
- Among national publications, Athlon picked the Minutemen to finish fourth and make a return trip to the NIT. They also tabbed Chaz Williams as the Preseason Player of the Year and one of the top 10 Floor Leaders in the nation. Lindy's had UMass seventh but listed it as a team folks may want as an A-10 sleeper team. Williams was bestowed the honor of being the Most Entertaining player in the league.

UMASS AMONG TOP 3-POINT SHOOTING

TEAMS IN 2011-12

• UMass averaged 8.1 3-point field goals per game a year ago, which ranked first in the Atlantic 10 and 31st nationally. The Minutemen made 288 triples to rank second all-time in school history.

	IAS	5
	<u>I-To-H</u>	<u>ead</u>
Rank and Records	Miami	UMass
Overall	4-1	3-2
Home	4-0	1-0
Away	0-1	1-0
Neutral		1-2
Scoring Offense	71.0	70.6
Scoring Defense	64.0	75.8
Field Goal Percentage	.474	.402
Three Point Percentage	.356	.306
Free Throw Percentage	.709	.690
Rebounds Per Game	34.0	38.4
Rebound Margin	+1.8	-1.6
Assists Per Game	12.8	11.5
Turnovers Per Game	13.2	15.0
Steals Per Game	6.8	9.2
Blocks Per Game	3.2	4.8
Fouls	10.6	23.0



2012-13 STANDINGS

	W	L	Pct.	W	L	Pct.
Charlotte	0	0	.000	6	0	1.000
Temple	0	0	.000	4	0	1.000
Xavier	0	0	.000	5	1	.833
La Salle	0	0	.000	4	1	.800
Saint Joseph's	0	0	.000	4	1	.800
Richmond	0	0	.000	5	2	.714
Butler	0	0	.000	4	2	.667
Dayton	0	0	.000	4	2	.667
Massachusetts	0	0	.000	3	2	.600
St. Bonaventure	0	0	.000	3	2	.600
VCU	0	0	.000	4	3	.571
Duquesne	0	0	.000	3	3	.500
George Washington	0	0	.000	3	3	.500
Saint Louis	0	0	.000	3	3	.500
Fordham	0	0	.000	1	5	.167
Rhode Island	0	0	.000	1	6	.143

SATURDAY'S A-10 SCHEDULE

Fordham at Harvard	1:00 pm	
Ball State at Butler	2:00 pm	Indy-TV23
Maine at Duquesne	2:00 pm	
Miami (Fla.) at UMass	2:00 pm	CBS SN
Vermont at Rhode Island	2:00 pm	Ocean
Wagner at Temple	2:00 pm	
Xavier at Purdue	2:15 pm	Big Ten
Saint Joseph's at Creighton	3:00 pm	ESPN3
Wake Forest at Richmond	6:00 pm	
East Carolina at Charlotte	7:00 pm	
Buff alo at St. Bonaventure	7:00 pm	
Belmont at VCU	8:00 pm	CSN-MA
Northern Illinois at Dayton	8:00 pm	WHIO



1954: The Redmen score 88 points to (at the time) top the school-record for a single game, a record set in the last game of the '53-54 season. Massachusetts goes on to beat Vermont, 88-78.

1970: UMass opens up the 1970-71 season with a 98-63 win over St. Anslem's behind 32 points and 23 rebounds from Julius Erving. 1971: The post-Julius Erving era beings as Al Skinner

1971: The post-Julius Erving era beings as Al Skinner leads the Redmen in scoring (16 points) and rebounds (13) as UMass crushes St. Anslem's, 101-53.

1998: UMass' second all-time leading scorer Monty Mack sets a career-high with 34 points in a 77-75 loss vs. the College of Charleston.

• UMass was one of just four schools in Division I with four players who made at least 50 treys. The others were Florida, Iowa State and Youngstown State.

MULLINS CENTER TURNS 20 IN 2012-13

- ▶ UMass is in its 20th season of play at the William D. Mullins Memorial Center and has posted an all-time record of 193-75 (.719). The Minutemen also own a 103-49 (.676) all-time record in regular-season Atlantic 10 Conference games at the Mullins Center, and a 4-2 mark in Atlantic 10 Tournament contests. The first game was played on Feb. 4, 1993 as UMass defeated West Virginia 64-59 in overtime.
- UMass was dominant at home last season, posting a 15-1 record in Amherst, which included a 14-1 record at the Mullins Center (1-0 at historic Curry Hicks Cage) and a renewed home-court advantage with the student-based Mullins Militia. UMass averaged 4,359 fans in 15 dates last season. Those numbers got increasingly higher as the season evolved to 5,411 for eight A-10 home games and 6,614 for the last five regular-season home dates. The Minutemen saw four crowds of more than 6,200 in the final six games, with a season-high 8,399 in the victory over Saint Louis.

2012-13 SLATE ONE OF STRONGEST UNDER KELLOGG

- The 2012-13 UMass schedule has the potential to be one of the strongest since Derek Kellogg took over prior to the 2008-09 season. The ledger has 14 games against teams that participated in the postseason last year (8 NCAA, 5 NIT, 1 CBI). Eight of the 14 home games fall on Saturdays with one Sunday contest.
- The schedule features 16 games against schools that finished 2011-12 in the top 100 of the RPI.
- UMass will look to improve upon it's 2-6 A-10 record away from Amherst, but will do so against one of the tougher slates. The Minutemen will travel to Charlotte, Fordham, La Salle, Rhode Island, St. Bonaventure, Saint Louis, VCU and Xavier in 2012-13. That group, which includes VCU's 8-1 CAA home record, combined to go 44-21.

UMASS A POPULAR TV CHOICE IN 2012-13

• UMass is scheduled to appear on television 11 times this season with nine current match-ups slated for national broadcasts. That marks the most regular-season showings since the 1997-98 year.

UMASS POSTSEASON HISTORY

UMass has an all-time postseason record of 24-21 in 18 combined appearances in both the NCAA and NIT tournaments. The Minutemen have made eight NCAA Tourney showings, with the last in 1998. The first came in 1962 before a string of seven-consecutive from 1992-98 in which it ran its all-time record to 11-8 with an Elite Eight showing in 1995 and the only Final Four appearance in A-10 history in 1996. Last season the Minutemen collected their 11th NIT appearance and ran their record to 13-13, which included Final Fours in 1991 (fourth), 2008 (runner-up) and 2012 (tied-third).

ATLANTIC 10 CONFERENCE

► The A-10 ranked seventh among all conferences in the final RPI in 2011-12. The league boasted eight Top 100 teams, third among all leagues behind only the Big East and Big 10. The eight teams matched the SEC and was more than the ACC, Big 12, Pac-12 and Mountain West.

A-10 IN THE NCAA TOURNAMENT

For the fifth year in a row, the Atlantic 10 Conference earned at least three bids into the NCAA Tournament while it marked the 27th time in the league's 35-year history that the conference received multiple bids to participate in the national tournament. The A-10 also received multiple at-large bids for the fifth year in a row and 18th time overall. Over the last six years, the league has had 12 at-large selections - the seventh most among Division I conferences - behind only the Big East (42), Big Ten (29), ACC (26), Big 12 (26), SEC (23) and the Pac-10 (22). In fact, the A-10 is one of eight conferences to receive at least one at-large selection over each of the last six seasons.

25 Cady Lalanne

Caddie Luh-lane

2012-13 UMass Men's Basketball Roster |Quick Facts

							Location: Amherst, Mass.
No.	Name	Pos	Ht	Wt.	Yr-Exp.	Hometown (High School/Last School)	Enrollment: 27,019
0	Javorn Farrell	G/F	6-5	215	Sr3L	Woodbridge, Va. (Riverdale Baptist HS (Md.))	Founded: 1863
1	Maxie Esho	F	6-8	205	R-So2L	Upper Marlboro, Md. (Henry A. Wise HS/Lee Acad. (Maine))	System Pres.: Dr. Robert L. Caret (Suffolk '69)
3	Chaz Williams	G	5-9	175	R-Jr1L	Brooklyn, N.Y. (Bishop Ford HS/Hofstra)	Campus Chancellor: Dr. Kumble Subbaswamy
5	Jesse Morgan	G	6-5	190	Jr2L	Philadelphia, Pa. (Olney HS)	(Bangalore '69)
11	Tyler Bergantino	С	6-9	215	FrHS	Springhill, Fla. (Nature Coast Technical HS)	Ath. Dir.: John McCutcheon (Indiana, Pa. '75)
12	Trey Davis	G	6-0	180	FrHS	DeSoto, Texas (Woodrow Wilson HS/Vermont Academy)	Exec. Sr. Assoc. AD: Tim Kenney (Buffalo '93)
22	Sampson Carter	F	6-8	220	R-Jr2L	Baton Rouge, La. (Ridgeway H.S. (Tenn.)/Winchendon School (Mass.))	Conference: Atlantic 10
23	Freddie Riley	G	6-5	190	Sr3L C	Ocala, Fla. (Vangaurd HS/Hargrave Military Acad. (Va.))	Nickname: Minutemen
25	Cady Lalanne	F/C	6-9	250	So1L	Orlando, Fla. (Oak Ridge HS)	Colors: Maroon, Cool Grey, White
33	Terrell Vinson	F	6-7	220	Sr3L	Baltimore, Md. (St. Frances Academy)	Home Court (Capacity): Mullins Center (9,493)
34	Raphiael Putney	F	6-9	185	R-Jr2L	Woodbridge, Va. (Woodbridge HS)	
55	Izzy Freeman	С	7-0	205	FrHS	Manassas, Va. (Osbourn HS/South Kent (Ct.) Prep)	Basketball History
	Derrick Gordon*	G	6-3	190	SoTr.	Plainfield, N.J. (St. Patrick HS/Western Kentucky)	First Year of Basketball: 1899-00
* Must	sit out the 2012-13 season p	er NCAA 1	Transfer F	Rules and	will have three	years of eligibilty beginning in 2013-14.	All-Time Record: 1,186-1,059 (.528)
Head	Coach: Derek Kellog	gg (Mas	sachus	etts '9	5) Fifth Yea	r, 64-65 Overall	All-Time Conference Record: 439-301 (.593)
Assis	tant Coach: Adam Gi	nsburg	(Buffa	lo '97)	Eighth Year		All-Time NCAA Trn. Record (app): 11-8 (8)
Assis	tant Coach: Shyrone	Chatm	an (Me	mphis	'02) Fifth Ye	ear, Second as Asst. Coach	Last NCAA Appearance: 1998 First Round
Assis	tant Coach: Marlon V	Villiams	son (Yo	ungsto	wn State '1	2) First Year	All-Time NIT Record (appearances): 13-13 (12)
Direc	tor of Basketball Op	eration	s: And	y Alliso	n (Youngsto	wn State '00) Fifth Year	Last NIT Appearance: 2012 Semifinals
Dir. d	of Player Personnel/A	Asst. to	the He	ead Coa	ach: Tom Do	oherty (Dowling '92) Second Year	FF
							Dropunciation Guida
							Pronunciation Guide
							0 Javorn Farrell Juh-Von
							1 Maxie Esho Eh-Show
							11 Tyler Bergantino Ber-GAN-Tea-No

2012-13 Results

Overall Record: 3-2 (Home: 1-0; Away: 1-0; Neutral: 1-1) Atlantic 10 Record: 0-0 (Home: 0-0; Away: 0-0)

_	_		_	· ·	,					
	Opponent	W/L	Score	Rec.	High Points	High Rebs	High Assists	High Blocks	High Steals	Attend.
N 13	HARVARD &	W	77-74	1-0	Morgan 19	Lalanne 13	Williams 10	Lalanne 4	Williams 3	3,874
									Putney 3	
	D							2 11 1	Vinson 3	
<u>N 15</u>	vs. Providence %	W	74-72	2-0	Morgan 18	Putney 7	Williams 6	3 with 1	Morgan 2	4,103
N 16	vs. #6 NC State %	L	76-94	2-1	Morgan 15	Vinson 7	Williams 5	Lalanne 3	Morgan 2	4,224
									Carter 2	
1140	T		(0.02	2.2	11	\\//!!!!:0	\\//!!!!:=	4	Lalanne 2	(072
N 18	vs. Tennessee %	L	69-83	2-2	Morgan 18	Williams 8	Williams 8	4 with 1	Williams 3	6,872
N 28	at Siena	W	64-63	3-2	Williams 23	Carter/Esho 10	Williams 6	Esho 2	Morgan 3	F 720
D 1	MIAMI (FLA.)	٧٧	04-03	3-2	WILLIAITIS ZS	Carter/Esno 10	WILLIAITIS O	ESHO Z	Morgan 4	5,739
D 1 D 4	at Northeastern									
D 15	vs. Elon \$									
D 19	OHIO									
D 22	EAST CAROLINA									
D 29	at Northern Illinois									
<u>J 2</u>	at Miami (Ohio)									
J 5	EASTERN MICHIGAN									
J 10	at Saint Louis									
J 13	at Fordham									
J 17	DUQUESNE									
J 19	GEORGE WASHINGTON									
J 27	RICHMOND									
J 30	at La Salle									
F 2	at Charlotte									
<u>F 6</u>	RHODE ISLAND									
<u>F 9</u>	SAINT JOSEPH'S									
<u>F 14</u>	at VCU									
<u>F 16</u>	TEMPLE									
F 20	at St. Bonaventure									
<u>F 23</u>	DAYTON									
<u>M 2</u>	at Xavier									
<u>M 7</u>	BUTLER									
<u>M 9</u>	at Rhode Island									

& ESPN College Hoops Tip-Off Marathon; % Puerto Rico Tip-Off, Bayamon, P.R.; \$ Hall of Fame Holiday Showcase, Springfield, Mass.

2012-13 Overall Statistics

TOTAL

7 9

Overall Record: 3-2 (Home: 1-0; Away: 1-0; Neutral: 1-1)

DEADBALL REBOUNDS: OFF DEF

DEAUDALL NESSOURCEMassachusetts61Opponents172

						ΤΟΤΑ	L	3	B-PTS					F	REBOL	INDS								
## Player	GP (GS	Min	Avg	FG	FGA Pct	3FG	FGA	Pct	FT	FTA	Pct	0ff	Def	Tot	Avg	PF	FO	Α	то	Blk	Stl	Pts	Avg
3 WILLIAMS, Chaz	5	5	173	34.6	32	74 .432	7	22	.318	10	16	.625	10	17	27	5.4	15	0	35	21	0	9	81	16.2
5 MORGAN, Jesse	5	2	144	28.8	28	76.368	15	42	.357	8	9	.889	4	11	15	3.0	11	0	7	6	2	13	79	15.8
33 VINSON, Terrell	5	5	140	28.0	23	45 .511	4	11	.364	12	20	.600	10	16	26	5.2	21	2	2	14	2	6	62	12.4
34 PUTNEY, Raphiael	5	5	127	25.4	16	41 .390	4	18	.222	3	5	.600	6	23	29	5.8	15	1	8	4	5	5	39	7.8
25 LALANNE, Cady	5	5	103	20.6	9	19.474	1	4	.250	6	9	.667	9	16	25	5.0	14	1	0	9	9	3	25	5.0
1 ESHO, Maxie	5	0	81	16.2	9	18.500	1	11	.000	5	6	.833	8	11	19	3.8	12	0	1	8	4	2	24	4.8
22 CARTER, Sampson	5	0	95	19.0	8	22 .364	2	7	.286	5	6	.833	9	14	23	4.6	15	0	4	6	2	2	23	4.6
23 RILEY, Freddie	5	3	97	19.4	4	21 .190	3	16	.188	0	0	.000	2	2	4	0.8	3	0	1	4	0	4	11	2.2
12 DAVIS, Trey	5	0	27	5.4	3	10.300	1	2	.500	0	0	.000	1	2	3	0.6	4	0	0	0	0	2	7	1.4
11 BERGANTINO, Tyler	3	0	10	3.3	1	3.333	0	1	.000	0	0	.000	2	2	4	1.3	5	0	0	2	0	0	2	0.7
55 FREEMAN, Izzy	2	0	3	1.5	0	2 .000	0	0	.000	0	0	.000	1	0	1	0.5	0	0	0	0	0	0	0	0.0
TEAM													5	11	16	3.2	0			1			0	
Total	5				133	331.402	38	124	.306	49	71	.690	67	125	192	38.4	115	4	58	75	24	46	353	70.6
Opponents	5				129	282.457	33	83	.398	88	133	.662	56	144	200	40.0	78	0	62	78	12	30	379	75.8
SCORE BY PERIODS:	19	st	2nd	Т	otal																			
Massachusetts	16	9	184		353																			
Opponents	19	2	187		379																			

2012-13 Game-By-Game Statistics

OPPONENT	W/L	FG	FGA	Det	250	256.4	Pct.	FT	FTA	Det	00	סח	TOT	Avg.	DE	AST	то	BLK	ςτι	1H	2H	от	στς	Avg.
UMASS	W	25	65	.385	7	21	.333	10	14	.714	12	28	40	40.0	22	15	17	11	12	38	211		67	67.0
Harvard	**	19	51	.373	4	11	.355	22	26		6	20	35		15	13	19	6	9	37	27		64	
-	W																							
UMASS	vv	31		.508	6	19		9		.529	14	20	34		22	10	15	3	7	41	36			72.0
vs. Providence		26		.481	5	19	.263	18		.750	13			35.5	18	9	14	1	3	35	40			69.5
UMASS	L	27		.403	9		.375	13		.722	14	24	38		23	9	18	3	7	32	44			73.3
vs. #6 NC State		35	62		8		.444	16	31		12		41	37.3	20	15	13	0	6	48	46			77.7
UMASS	L	24	69	.348	9		.333	12	14		13	24	37		29	13	14	4	9	34	35			72.2
vs. Tennessee		28	62		7	16		20	33		17	34	51	40.8	16	15	16	3	6	38	45		83	79.0
UMASS	W	26		.377	7		.212	5	8		14	29	43	38.4	19	11	11	3	11	24	40		64	
at Siena		21	53	.396	9	19	.474	12	19	.632	8	29	37	40.0	9	10	16	2	6	34	29		63	
UMASS																								
Miami (Fla.)																								
UMASS																								
at Northeastern																								
UMASS																								
vs. Elon																								
UMASS																								
Ohio																								
UMASS																								
East Carolina																								
UMASS																								
at Northern Illinois																								
UMASS																								
at Miami (Ohio)																								
UMASS																								
Eastern Michigan																								
UMASS																								
at Saint Louis																								
UMASS																								
at Fordham																								
UMASS																								
Duquesne																								
UMASS																								
George Washington																								
UMASS																								
Richmond																								
UMASS																								
at La Salle																								
UMASS																								
at Charlotte																								
UMASS																								
Rhode Island																								
UMASS																								
Saint Joseph's																								
UMASS																								
at VCU																								
UMASS																								
Temple																								
UMASS																								
at St. Bonaventure																								
UMASS																								
Dayton																								
UMASS																								
at Xavier																								
UMASS																								
Butler																								
UMASS																								
at Rhode Island																								
UMass		107	262	.408	31	91	.341	44	63	.698	53	96	149	37.2	96	47	64	21	35	36.33	36.0		289	72.2
Opponents				.472	24		.375			.667				40.8	69	52	62	10		39.53				79.0
																							•	

2012-13 Points-Rebounds-Assists

OPPONENT	0 Farrell	1 Esho	3 Williams	5 Morgan	11 Bergantino	12 Davis	22 Carter	23 Riley	25 Lalanne	33 Vinson	34 Putnev	55 Freeman
Harvard	INJ	3-2-0	12-3-10	19-7-2	CD	0-0-0	3-1-1	0-0-0	9-13-0	8-4-1	13-3-1	CD
vs. Providence	INJ	2-0-0	17-6-6	18-1-1	0-1-0	2-0-0	6-4-1	0-3-0	8-5-0	14-6-0	10-7-2	CD
vs. #6 NC State	INJ	12-4-0	13-2-5	15-3-1	0-2-0	5-2-0	3-5-2	5-1-0	0-3-0	13-7-0	10-6-1	0-0-0
vs. Tennessee	INJ	2-3-0	16-8-8	18-3-1	2-1-0	0-1-0	7-3-0	3-0-1	5-2-0	10-5-0	6-7-3	0-1-0
at Siena	INJ	5-10-1	23-8-6	9-1-2	CD	0-0-0	4-10-0	3-0-0	3-2-0	17-4-1	0-6-1	CD
Miami (Fla.)												
at Northeastern												
vs. Elon												
Ohio												
East Carolina												
at Northern Illinois												
at Miami (Ohio)												
Eastern Michigan												
at Saint Louis												
at Fordham												
Duquesne												
George Washington												
Richmond												
at La Salle												
at Charlotte												
Rhode Island												
Saint Joseph's												
at VCU												
Temple												
at St. Bonaventure												
<u>Dayton</u> at Xavier												
Butler												<u> </u>
at Rhode Island												
at KIIUUE ISIdIIU												

Game-By-Game Starters & Specialty Stats

						Pts In	Points		Fast	Bench		Lead	UMass Deficit
OPPONENT	G	G	G/F	F	С	Paint	Off TO	2nd Ch	Break	Points	Ties	Changes	Overcome
Harvard	Williams	Riley	Putney	Vinson	Lalanne	36/30	29/9	4/7	10/2	25/15	2	4	5 w/ 1:21-2nd
vs. Providence	Williams	Riley	Putney	Vinson	Lalanne	46/32	12/19	14/11	13/2	28/4	2	2	6 w/ 16:55-1st
vs. #6 NC State	Williams	Riley	Putney	Vinson	Lalanne	37/50	16/18	12/11	0/6	35/28	0	0	
vs. Tennessee	Williams	Morgan	Putney	Vinson	Lalanne	28/40	15/17	11/20	9/0	14/23	3	3	
at Siena	Williams	Morgan	Putney	Vinson	Lalanne	28/18	20-8	10/10	10/0	12/16	3	7	17 w/ 3:09-1st
Miami (Fla.)													

Miami (Fla.)									
at Northeastern									
vs. Elon									
Ohio									
East Carolina									
at Northern Illinois									
at Miami (Ohio)									
Eastern Michigan									
at Saint Louis									
at Fordham									
Duquesne									
George Washington									
Richmond									
at La Salle									
at Charlotte									
Rhode Island									
Saint Joseph's									
at VCU									
Temple									
at St. Bonaventure									
Dayton									
at Xavier									
Butler									
at Rhode Island									
	UMass Totals	92	51	175	42	114	8	13	
	Avg/Game	18.4	10.2	35.0	8.4	22.8	1.6	2.6	
	Opponent Totals	71	59	170	10	86	6	12	
	Avg/Game	14.2	11.8	34.0	2.0	17.2	1.2	2.4	

2012-13 Team & Individual Highs/Lows

Massachusetts - GAME HIGHS

Massachasees		
POINTS	77	vs Providence (11/15/12)
	76	vs North Carolina State (11/16/12)
FIELD GOALS MADE	31	vs Providence (11/15/12)
FIELD GOAL ATTEMPTS	69	2x, last at Siena (11/28/12)
FIELD GOAL PERCENTAGE	.508 (31-61)	vs Providence (11/15/12)
3 PT FIELD GOALS MADE	9	vs Tennessee (11/18/12)
	9	vs North Carolina State (11/16/12)
3 PT FG ATTEMPTS	33	at Siena (11/28/12)
3 PT FG PERCENTAGE	.375 (9-24)	vs North Carolina State (11/16/12)
FREE THROWS MADE	13	vs North Carolina State (11/16/12)
FREE THROW ATTEMPTS	18	vs North Carolina State (11/16/12)
FREE THROW PERCENTAGE	.857 (12-14)	vs Tennessee (11/18/12)
REBOUNDS	43	at Siena (11/28/12)
ASSISTS	15	HARVARD (11/13/12)
STEALS	12	HARVARD (11/13/12)
BLOCKED SHOTS	11	HARVARD (11/13/12)
TURNOVERS	18	vs North Carolina State (11/16/12)
FOULS	29	vs Tennessee (11/18/12)

Opponent - GAME HIGHS

POINTS	94	vs North Carolina State (11/16/12)
FIELD GOALS MADE	35	vs North Carolina State (11/16/12)
FIELD GOAL ATTEMPTS	62	vs Tennessee (11/18/12)
	62	vs North Carolina State (11/16/12)
FIELD GOAL PERCENTAGE	.565 (35-62)	vs North Carolina State (11/16/12)
3 PT FIELD GOALS MADE	9	at Siena (11/28/12)
3 PT FG ATTEMPTS	19	2x, last at Siena (11/28/12)
3 PT FG PERCENTAGE	.474 (9-19)	at Siena (11/28/12)
FREE THROWS MADE	22	HARVARD (11/13/12)
FREE THROW ATTEMPTS	33	vs Tennessee (11/18/12)
FREE THROW PERCENTAGE	.846 (22-26)	HARVARD (11/13/12)
REBOUNDS	51	vs Tennessee (11/18/12)
ASSISTS	15	vs Tennessee (11/18/12)
	15	vs North Carolina State (11/16/12)
STEALS	9	HARVARD (11/13/12)
BLOCKED SHOTS	6	HARVARD (11/13/12)
TURNOVERS	19	HARVARD (11/13/12)
FOULS	20	vs North Carolina State (11/16/12)

UMASS INDIVIDUAL HIGHS

		DUAL IIIUIIS
Points	23	WILLIAMS, Chaz at Siena (11/28/12)
	19	MORGAN, Jesse vs Harvard (11/13/12)
	18	MORGAN, Jesse vs Tennessee (11/18/12)
	18	MORGAN, Jesse vs Providence (11/15/12)
	17	WILLIAMS, Chaz vs Providence (11/15/12)
Field Goals Made	9	WILLIAMS, Chaz at Siena (11/28/12)
	7	2x by MORGAN, Jesse vs Harvard & Providence
	7	WILLIAMS, Chaz vs Providence (11/15/12)
Field Goal Att.	22	WILLIAMS, Chaz at Siena (11/28/12)
	18	MORGAN, Jesse vs Harvard (11/13/12)
FG Pct (min 5 made)	.714 (5-7)	VINSON, Terrell vs Providence (11/15/12)
	.636 (7-11)	VINSON, Terrell at Siena (11/28/12)
	.556 (5-9)	VINSON, Terrell vs North Carolina State (11/16/12)
	.556 (5-9)	WILLIAMS, Chaz vs North Carolina State (11/16/12)
3-Point FG Made	4	WILLIAMS, Chaz at Siena (11/28/12)
	4	MORGAN, Jesse vs Tennessee (11/18/12)
	4	MORGAN, Jesse vs North Carolina State (11/16/12)
	4	MORGAN, Jesse vs Providence (11/15/12)
3-Point FG Att.	12	WILLIAMS, Chaz at Siena (11/28/12)
	10	MORGAN, Jesse vs Tennessee (11/18/12)
	9	MORGAN, Jesse vs North Carolina State (11/16/12)
3-Pt FG Pct (min 2 ma	ade).500 (4-8)	MORGAN, Jesse vs Providence (11/15/12)
	.500 (2-4)	WILLIAMS, Chaz vs Providence (11/15/12)
	.500 (2-4)	PUTNEY, Raphiael vs Harvard (11/13/12)
Free Throws Made	5	WILLIAMS, Chaz vs Tennessee (11/18/12)
Free Throw Att.	7	VINSON, Terrell vs Providence (11/15/12)
FT Pct (min 3 made)	1.000 (3-3)	MORGAN, Jesse vs North Carolina State (11/16/12)
	1.000 (3-3)	PUTNEY, Raphiael vs Harvard (11/13/12)
Rebounds	13	LALANNE, Cady vs Harvard (11/13/12)
Assists	10	WILLIAMS, Chaz vs Harvard (11/13/12)
	8	WILLIAMS, Chaz vs Tennessee (11/18/12)
Steals	4	MORGAN, Jesse at Siena (11/28/12)
Blocked Shots	4	LALANNE, Cady vs Harvard (11/13/12)
	3	LALANNE, Cady vs North Carolina State (11/16/12)
Turnovers	6	WILLIAMS, Chaz vs North Carolina State (11/16/12)
Fouls	5	4 times

Massachusetts - GAME LOWS

Massachasters		
POINTS	64	at Siena (11/28/12)
FIELD GOALS MADE	24	vs Tennessee (11/18/12)
FIELD GOAL ATTEMPTS	61	vs Providence (11/15/12)
FIELD GOAL PERCENTAGE	.348 (24-69)	vs Tennessee (11/18/12)
3 PT FIELD GOALS MADE	6	vs Providence (11/15/12)
3 PT FG ATTEMPTS	19	vs Providence (11/15/12)
3 PT FG PERCENTAGE	.212 (7-33)	at Siena (11/28/12)
FREE THROWS MADE	9	vs Providence (11/15/12)
FREE THROW ATTEMPTS	14	HARVARD (11/13/12)
	14	vs Tennessee (11/18/12)
FREE THROW PERCENTAGE	.529 (9-17)	vs Providence (11/15/12)
REBOUNDS	34	vs Providence (11/15/12)
ASSISTS	9	vs North Carolina State (11/16/12)
STEALS	7	vs Providence (11/15/12)
	7	vs North Carolina State (11/16/12)
BLOCKED SHOTS	3	3x, last at Siena (11/28/12)
TURNOVERS	11	at Siena (11/28/12)
FOULS	19	at Siena (11/28/12)

Opponent - GAME LOWS

POINTS	63	at Siena (11/28/12)
FIELD GOALS MADE	19	HARVARD (11/13/12)
FIELD GOAL ATTEMPTS	51	HARVARD (11/13/12)
FIELD GOAL PERCENTAGE	.373 (19-51)	HARVARD (11/13/12)
3 PT FIELD GOALS MADE	4	HARVARD (11/13/12)
3 PT FG ATTEMPTS	11	HARVARD (11/13/12)
3 PT FG PERCENTAGE	.263 (5-19)	vs Providence (11/15/12)
FREE THROWS MADE	12	at Siena (11/28/12)
FREE THROW ATTEMPTS	19	at Siena (11/28/12)
FREE THROW PERCENTAGE	.516 (16-31)	vs North Carolina State (11/16/12)
REBOUNDS	35	HARVARD (11/13/12)
ASSISTS	9	vs Providence (11/15/12)
STEALS	3	vs Providence (11/15/12)
BLOCKED SHOTS	0	vs North Carolina State (11/16/12)
TURNOVERS	13	vs North Carolina State (11/16/12)
FOULS	9	at Siena (11/28/12)

OPPONENT INDIVIDUAL HIGHS

UFFUNEN		
Points	24	Stokes, Jarnell vs Tennessee (11/18/12)
	23	COTTON, Bryce vs Providence (11/15/12)
	21	Warren, T.J. vs North Carolina State (11/16/12)
	19	Howell, Richard vs North Carolina State (11/16/12)
	19	BATTS, Kadeem vs Providence (11/15/12)
Field Goals Made	8	Warren, T.J. vs North Carolina State (11/16/12)
	7	Stokes, Jarnell vs Tennessee (11/18/12)
	7	Howell, Richard vs North Carolina State (11/16/12)
Field Goal Att.	16	COTTON, Bryce vs Providence (11/15/12)
	16	HENTON, LaDontae vs Providence (11/15/12)
FG Pct (min 5 made)	.750 (6-8)	BATTS, Kadeem vs Providence (11/15/12)
	.727 (8-11)	Warren, T.J. vs North Carolina State (11/16/12)
3-Point FG Made	5	Wood, Scott vs North Carolina State (11/16/12)
	3	Hymes, Evan at Siena (11/28/12)
	3	McBee, Skylar vs Tennessee (11/18/12)
	3	COTTON, Bryce vs Providence (11/15/12)
3-Point FG Att.	9	Wood, Scott vs North Carolina State (11/16/12)
	8	Hymes, Evan at Siena (11/28/12)
3-Pt FG Pct (min 2 ma	de)1.000 (2-2) Purvis, Rodney vs North Carolina State (11/16/12)
	.667 (2-3)	Burdine, Trenity at Siena (11/28/12)
	.667 (2-3)	Golden, Trae vs Tennessee (11/18/12)
	.667 (2-3)	Webster, Christian vs Harvard (11/13/12)
Free Throws Made	10	Stokes, Jarnell vs Tennessee (11/18/12)
	10	Saunders, Wesley vs Harvard (11/13/12)
Free Throw Att.	17	Stokes, Jarnell vs Tennessee (11/18/12)
FT Pct (min 3 made)	1.000 (8-8)	COTTON, Bryce vs Providence (11/15/12)
	1.000 (3-3)	Lewis, Tyler vs North Carolina State (11/16/12)
Rebounds	13	Anosike, O.D. at Siena (11/28/12)
	12	Stokes, Jarnell vs Tennessee (11/18/12)
	12	HENTON, LaDontae vs Providence (11/15/12)
Assists	10	Brown, Lorenzo vs North Carolina State (11/16/12)
Steals	2	7x, last by Richardson, Josh vs Tennessee (11/18/12)
Blocked Shots	4	Moundou-Missi, Steve vs Harvard (11/13/12)
Turnovers	5	HENTON, LaDontae vs Providence (11/15/12)
	5	Smith, Kenyatta vs Harvard (11/13/12)
Fouls	4	6 times

Derek KELLOGG HEAD COACH

Fifth Year as UMass Head Coach • UMass '95

UMass brought one of its own home to run the men's basketball program in 2008-09, the 100th season of UMass Basketball, and four years later has put the Minuteman program back on solid ground and poised for the next step.

Former Minuteman point guard and Springfield native Derek Kellogg was named the 21st head coach in University of Massachusetts men's basketball history, on April 23, 2008. The 1995 UMass graduate returned to his alma mater for his first head coaching job after serving as an assistant coach for 12 years, the last eight at the University of Memphis under former UMass head coach John Calipari. The energetic and hard-working Kellogg is largely credited for recruiting many of the Tigers which helped Memphis reach the NCAA Championship game in 2008 and eight consecutive 20-win seasons and eight consecutive postseason berths.

Last season, UMass went 25-11 and advanced to the semfinals of both the Atlantic 10 Championship and the National Invitation Tournament. The Minutemen finished tied for fifth in the Atlantic 10 after being picked 12th in the preseason polls. Kellogg also installed an up-tempo offense to go along with a pressure defense that resulted in a the team breaking the school record for steals, while ranking in the top five nationally in possessions per game.

Leading the way was Chaz Williams, who was named First Team All-Atlantic 10 and NABC All-District after averaging 16.9 points, 6.2 assists and 4.4 rebounds per game. Williams set UMass sophomore records for assists (231) and steals (81).

The Minutemen saw a resurgence at home as the team went 15-1 in Amherst while averaging 4,359 fans in 15 dates at the Mullins Center. Those numbers got increasingly higher as the season evolved to 5,411 for eight A-10 games and 6,614 for the last five regular-season contests. The Minutemen played before four crowds of more than 6,200 in the final six games, including a season-high 8,399 in the victory over Saint Louis.

Kellogg has also enfused life into the comminuty relations campaign among the entire basketball program. He serves as the Honorary Co-Chairman of the Juvenile Diabetes Research Foundation for the Northern Connecticut/Western Massachusetts chapter, while participating with the entire team in the JDRF Walk to Cure Diabetes. He has also lent his time to the Clarke Schools for Hearing and Speech and Baystate Children's Hospital of Springfield/Children's Miracle Network.

In 2010-11, Kellogg led UMass to its best start since the 1995-96 Final Four season as the Minutemen opened the year with a 7-0 mark. UMass also posted its first seven-game win streak since 1998. UMass finished 15-15 in 2010-11.

Kellogg finished his second season at his alma mater with a 12-20 record. But that including the Minutemen's first Atlantic 10 Tournament victory in eight years as UMass knocked off No. 6 seed Charlotte, 59-56. The Minutemen had lost its first tourney game in each season dating to 2002.

In his first season as the head coach at UMass, Kellogg led the Minutemen to a 12-18 record including an epic win over defending NCAA Champion Kansas in Kansas City before a nationally-televised audience on ESPN. UMass senior Tony Gaffney was honored as the Atlantic 10's Defensive Player of the Year in 2009 as well as being named to the A-10 Second Team. Gaffney led the A-10 in rebounding and averaged a double-double with 11.5 points and 10.2 rebounds per game. Gaffney was UMass' first player to average a double-double in 30 years.

Ricky Harris was named to the Atlantic 10 Third Team after be averaged 18.2 points per game, the highest scoring average for any returning player in 2009-10.

Kellogg has led UMass to one of the nation's top recruiting classes in the nation and the consensus best class in the Atlantic 10 according to publications. The group of Sampson Carter, Javorn Farrell, Raphiael Putney, Freddie Riley and Terrell Vinson make up the highly-talented class.

As a four-year letterwinner at Massachusetts from 1992-95, Kellogg played on four Atlantic 10 Conference regular season and tournament championship teams. The Minutemen were just the second team in NCAA history to win four-straight outright season and tournament championships. During his four-year career at UMass under Calipari, the Minutemen were 111-24, including 51-11 in the Atlantic 10, and advanced to the NCAA Tournament each year, including the Elite Eight in 1995. Kellogg was named the team's captain as both a junior and senior. He was named a 1995 Atlantic 10 All-Conference selection and was a three-time All-Atlantic 10 Academic honoree. On UMass' career lists, he is fifth in assists (453), seventh in all-time three-pointers (138), as well as seventh in three-point percentage (38.1). Kellogg played his high school basketball at Springfield Cathedral where he was a two-time Massachusetts All-State player and McDonald's honorable mention All-American.

Kellogg spent eight years on the Memphis staff under Calipari where he brought his "coach on the floor" mentality at UMass to the sidelines, and it has paid huge dividends for the Tiger program. In Kellogg's eight seasons in Memphis, he has helped lead the Tigers to eight-straight 20-win seasons and eight-consecutive postseason berths (2003, 2004, 2006, 2007, 2008 NCAA; 2001, 2002, 2005 NIT). Prior to this recent run, the last time Memphis had eight-straight 20-win seasons was from 1982-89. This current stretch of eight-consecutive postseasons is a first for the Tiger basketball program, breaking the previous mark of six-straight postseason tournaments from 1988-93. In 2007-08, Kellogg was an integral part of another magical Tiger campaign, which continued through the 2008 NCAA Tournament championship game. The NCAA Final Four appearance was the Tigers' first since 1985, and the NCAA title contest was the program's first since 1973. Memphis set an NCAA single-season record for victories with 38 wins (38-2 mark) and held down the No. 1 spot in both national polls for five-straight weeks during the season. The Tigers finished 2007-08 ranked No. 2 in both national polls, the highest final ranking in school history. Memphis also won a school-record 26-straight games, and swept the Conference USA regular season and tournament titles for a third-consecutive season.

The Tigers won 30 games for a third-straight year in 2007-08, becoming the second school in NCAA Division I history to accomplish the feat. Kentucky was the first to do so from 1947-49 and 1996-98. UCLA joined the elite group later in 2007-08. From 2005-06 to 2007-08, Memphis won 104 games (104-10 record) and tied the 1996-98 Kentucky squads for the most victories in a three-year period in NCAA Division I history.

In 2006-07, Kellogg helped lead Memphis to another record-setting campaign. The Tigers won 33 games for a second-straight season (33-4 record) and captured their second-consecutive Conference USA regular season and tournament titles. The back-to-back outright regular season crowns were a first for the Memphis program, and the consecutive tournament championships were the Tigers first since they won two-straight Metro Conference Tournaments in 1984 and 1985. Memphis advanced to the NCAA Tournament Elite Eight for a second-straight year (2006, 2007), marking the first time in school history that happened.

The 2006-07 Tigers also pulled a first in Conference USA history. Memphis posted a perfect 16-0 regular season mark and captured the league's postseason tournament. The Tigers were the second squad in C-USA history to go 16-0 in the regular season as Cincinnati did so in 1999-2000. That Bearcat team, though, did not win the Conference USA Tournament title. The Tigers received a No. 2 seed in the NCAA Tournament and finished in the top 10 in both national polls (No. 5/AP; No. 7/ESPN-USA Today).

Kellogg also played an integral role in the Tigers' 2005-06 remarkable season. Memphis posted a 33-4 record and won the Conference USA regular season and tournament titles. The conference regular season crown was the Tigers' second in three years. The 2005-06 Memphis squad earned the program's first-ever NCAA Tournament No. 1 seed and advanced to the Elite Eight for the first time since 1992. The Tigers finished the season ranked in the top 10 of both national polls (No. 4/AP; No. 6/ESPN-USA Today). Those final rankings were the highest in Memphis basketball history.

From when Kellogg joined the Memphis staff in 2000-01, the Tigers won the 2002 National Invitation Tournament championship, claimed a share of the 2004 Conference USA regular season crown and took home the 2002 and 2003 C-USA National Division titles. The Tigers have posted 219 overall victories (27.3 wins per year) and 101 conference wins (12.6 league victories per year) in his eight seasons. The eight years prior to that span, the Tigers had 140 total wins and 66 conference victories.

In addition to the 2006, 2007 and 2008 final national rankings, the Tigers also finished the 2003 (No. 19) and 2004 (No. 24) seasons ranked in the final Associated Press poll. Prior to the 2002-03 and 2003-04 seasons, the last time Memphis was ranked in the final polls in consecutive years was the 1984-85 and 1985-86 campaigns.

Kellogg was an off-campus recruiter for the Tigers, and also assisted in scouting opponents. His hard work — especially on the recruiting trail — gained him national recognition. In the summer of 2007, Rivals.com listed Kellogg (No. 7 spot) as one of the nation's 10 assistants "ready to move up." A year earlier in 2006, the same web site named Kellogg as one of the nation's top 25 recruiters, and HoopScoop magazine tabbed him as one of the nation's top assistant coaches.

Prior to joining Calipari's staff, Kellogg spent one season at Youngstown State. In his lone year at Youngstown State, Kellogg was a member of a coaching staff led by former UMass assistant John Robic that re-energized a community about Penguin basketball. Youngstown State finished fourth in the Mid-Continent Conference regular season standings, but were in first place in the league before losing their top scorer, Elmer Brown, with seven games left in the regular season. Youngstown State signed a freshman class which included three top-100 recruits during Kellogg's tenure.

Kellogg joined the Youngstown State staff after two seasons at George Mason University in Fairfax, Va., where he worked for Jim Larranaga. The Patriots posted a 19-11 record during the 1998-99 season, captured both the Colonial Athletic Association regular-season and tournament championships and earned an automatic bid to the 1999 NCAA Tournament.

Kellogg began his coaching career at his alma mater. He was a graduate assistant and part-time radio broadcaster at UMass for the 1996-97 season. Kellogg also played a season with the Connecticut Skyhawks in the United States Basketball League in 1995.

Kellogg, 37 (born June 20, 1973), is a 1995 graduate of Massachusetts with a degree in Real Estate/Finance. In May of 2005, he married Nicole Flory, who graduated from UMass in 1997. The couple welcomed their first child Maximus Antonio Kellogg on April 28, 2008 (five days after he was hired at UMass. Kellogg's parents George and Ruth Kellogg currently reside in Belchertown, Mass.

DEREK KELLOGG YEAR-BY-YEAR

Season	School	Position	Overall	Pct.	Conf.	Pct.	Postseason
1991-92	Massachusetts	Player	30-5	.857	13-3	.813	A-10 Champs (R/T); NCAA Sweet 16
1992-93	Massachusetts	Player	24-7	.774	11-3	.786	A-10 Champs (R/T); NCAA Second Round
1993-94	Massachusetts	Player	28-7	.800	14-2	.875	A-10 Champs (R/T); NCAA Second Round
1994-95	Massachusetts	Player	29-5	.853	13-3	.813	A-10 Champs (R/T); NCAA Elite Eight
1996-97	Massachusetts	Grad. Assistant	19-14	.576	11-5	.688	NCAA First Round
1997-98	George Mason	Assistant Coach	9-18	.333	6-10	.375	
1998-99	George Mason	Assistant Coach	19-11	.633	13-3	.813	CAA Champs (R/T); NCAA First Round
1999-2000	Youngstown St.	Assistant Coach	12-16	.429	9-7	.563	
2000-01	Memphis	Assistant Coach	21-15	.583	10-6	.625	NIT Final Four
2001-02	Memphis	Assistant Coach	27-9	.750	12-4	.750	C-USA Nat'l Div. Champ; NIT Championship
2002-03	Memphis	Assistant Coach	23-7	.767	13-3	.813	C-USA Nat'l Div. Champ; NCAA First Round
2003-04	Memphis	Assistant Coach	22-8	.733	12-4	.750	C-USA Champ (R); NCAA Second Round
2004-05	Memphis	Assistant Coach	22-16	.579	9-7	.563	NIT Final Four
2005-06	Memphis	Assistant Coach	33-4	.892	13-1	.929	C-USA Champ (R/T); NCAA Elite Eight
2006-07	Memphis	Assistant Coach	33-4	.892	16-0	1.000	C-USA Champ (R/T); NCAA Elite Eight
2007-08	Memphis	Assistant Coach	38-2	.950	16-0	1.000	C-USA Champ (R/T)/NCAA Title Game
2008-09	Massachusetts	Head Coach	12-18	.400	7-9	.438	First Win Over Ranked Team vs. Kansas (12/13/08)
2009-10	Massachusetts	Head Coach	12-20	.375	5-11	.313	UMass First A-10 Tournament Win Since 2002
2010-11	Massachusetts	Head Coach	15-15	.500	7-9	.438	UMass' Best Start Since 1995-96 at 7-0
2011-12	Massachusetts	Head Coach	25-11	.694	9-7	.563	Reached NIT Final Four
	Overall Totals (20) Years)	453-209	.684	219-95	.708	Nine Conference Titles/10 NCAA Berths
	As A Player At UA	Aass (4 Years)	111-24	.822	51-11	.823	Four Conference Titles/Four NCAA Berths
	As An Assistant C	oach (12 Years)	278-124	.692	140-50	.737	Five Conference Titles/Six NCAA Berths
	As GA At UMass (1 Year)	19-14	.576	11-5	.688	One NCAA Berth
	As Asst.At G. Mason (2 Years)		28-29	.491	19-13	.593	One Conference Title/One NCAA Berth
	As Asst.At Young	stown (1 Year)	12-16	.429	9-7	.563	
	As Asst.At Memp	his (8 Years)	219-65	.771	101-25	.802	Four Conference Titles/Five NCAA Berths
	As Head Coach At UMass (3 Years		64-65	.496	28-36	.438	
R – denot	es conf. regular se	ason title; T — der	otes conf. t	ournamen	t title		

Playing Career At UMass

YEAR	G-GS	FG-FGA	FG%	FG-FGA	FG%	FT-FTA	FT%	REB	RPG	ASST	STLS BL	_KS	PTS	PPG	
91-92	21-0	10-26	.385	3-9	.333	6-17	.353	21	1.0	17	10	0	29	1.4	
92-92	31-31	396-106	.368	19-57	.333	58-72	.806	87	2.8	162	33	2	155	5.0	
93-94	35-35	86-227	.379	61-160	.381	26-43	.605	129	3.7	146	43	3	259	7.4	
94-95	33-30	81-202	.401	55-136	.404	52-63	.825	107	3.2	128	48	3	269	8.2	
TOTAL	120-96	216-561	.390	138-296	.470	142-195	.730	344	2.9	453	134	8	712	5.9	

PERSONAL INFORMATION

BORN:	June 20, 1973 in Springfield, Mass. (37 Years Old)
HIGH SCHOOL:	Springfield Cathedral '91, Springfield, Mass.
COLLEGE:	University of Massachusetts '95 (B.A., College of Arts
	Sciences, Real Estate Management/Finance)
FAMILY:	Wife, Nicole (Flory), graduated UMass '97 (B.A., School
	of Social and Behavioral Sciences, Communication)
	Son, Maximus Antonio Kellogg born on April 28, 2008
	Parents, George and Ruth Kellogg
COACHING EXPERIENCE:	1996-97: University of Massachusetts (Grad Assistant)
	1997-99: George Mason University (Assistant Coach)
	1999-2000: Youngstown State Univ. (Assistant Coach)
	2000-2008: University of Memphis (Assistant Coach)
PLAYING EXPERIENCE:	1991-95: University of Massachusetts
	1995: Connecticut Skyhawks (U.S. Basketball League)
PLAYING HONORS:	1995 Atlantic 10 Third Team All-Conference
	1995 Atlantic 10 All-Tournament Team
	1993, 1994, 1995 Atlantic 10 All-Academic Team
PLAYING RECORDS:	Fifth in career assists (453)
	Eighth in career 3-point field goals (138)
	Seventh in career 3-point field goal percentage (.381)
	10th in career 3-point field goals attempts (362)
	Tied for Sixth in single-season FT Pct.(.825) in 1994-95
	Eighth in single-season 3-point FG Pct. (.404) in 1994-95
	11th in single-season assists (162) in 1992-93
	Most assists by a sophomore (162) in 1992-93

What They Are SAYING... "Derek will do an outstanding job at UMass, as he has done at Memphis. He

"Derek will do an outstanding job at UMass, as he has done at Memphis. He joined me here in Memphis from the beginning and helped build this program to where it is today - challenging for the national championship every year. Derek played a huge role in the success we've had here, especially during the last three seasons. In that time (since 2005-06), Derek was a part of our program that went to two Elite Eights and an NCAA championship game and won 104 games, tying the NCAA record for the most victories in three years.

"As happy as I was for Tony (Barbee) when he got the UTEP job two years ago, I am just as excited for Derek in getting this incredible opportunity at UMass. I recruited Derek to play at UMass, coached him there and had him as assistant here in Memphis the last eight years, so this is also a proud moment for me to see Derek get a chance to run his own program.

"The bottom line is that Derek is a winner and knows how to build a winning program. He was a winner during his playing days at UMass. He was a winner as an assistant at all his collegiate stops. I'm confident he will do the same at UMass as the head coach. Again, I can't say enough how excited I am for Derek and also the UMass community."

- John Calipari, Current Kentucky Head Coach/Former UMass Head Coach (1988-96)

"The hiring of Derek Kellogg was an outstanding choice. I'm glad UMass decided to bring a member of its family back home. I know he'll do an outstanding job and he'll make the people in the valley proud."

- Bruiser Flint, Current Head Coach at Drexel/Former UMass Head Coach (1996-2001)

"I couldn't be happier for Derek and his family. As a proud UMass alum and former teammate of Derek's, I couldn't imagine anyone being a better fit for the job. No one will work harder or smarter than he will. Derek shares the fans' great passion and pride for UMass basketball. He will have the Minutemen battling for conference titles and postseason tournament appearances."

—Tony Barbee, Current Head Coach at Auburn/Kellogg's former UMass teammate & Memphis assistant

"Derek Kellogg will be a fabulous head coach. His greatest assets are his enthusiasm and passion for the game of basketball and working with players. He is a tireless recruiter and someone who relates well to both young athletes and to parents and administrators. I loved working with him and know he will do a great job at UMass."

–Jim Larranaga, Current George Mason Coach/Hired Kellogg for his first fulltime coaching job in 1997

O Javorn FARRELL Guard/Forward • Senior • 6-5 • 205 Woodbridge, Va. • Riverdale Baptist H.S. (Md.)

Underwent right ankle surgery in late September.

2011-12 SEASON (JUNIOR)

Appeared in 35 games while averaging 6.3 points and 2.7 rebounds in 21.5 minutes per game ... Started the first nine games ... Reached double figures six times, including twice in the postseason ... Established single-season highs in field goal shooting (.387), assists (86) and steals (38) ... Tallied 13 points and three assists in the opener against Elon (11/11) ... 17 points - on 6-of-12 shooting - and season-high tying seven rebounds in win over NJIT (11/17) ... Had 13 points on 5-of-7 from the floor against Utah (11/25) in the **Career Highs** Battle 4 Atlantis ... Posted 11 points and four assists in 23 minutes of road victory over George Washington (2/4) ... Season highs in points (20), rebounds (7) and assists (9) in A-10 First Round win over Duquesne (3/6) ... Had a big 16 points in a season-best 38 minutes in double-overtime NIT win at Mississippi State (3/13). Had a key 3-pointer and driving dunk in the first overtime ... Career-high 15 points vs. New Mexico State (11/20) in Hall of Fame Tip-Off in 18 minutes in season debut

2010-11 SEASON (SOPHOMORE)

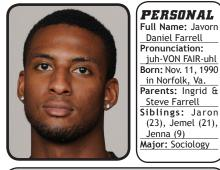
Played in final 28 games, with 8.5 points and 4.1 rebounds after missing first two games of year with ankle injury ... Double-figures in 10 games: including final two regular-season games, four in a row (1/15-1/26) and four of his first five games of year ... Over four-game span from Jan. 15-26, averaged 14.0 points per game and shooting 56 percent from the floor ... Tallied 11 points, all in the second half, at Fordham (3/5) for second game in a row in double-figures ... After eight games in single-figures tallied 13 points along with seven rebounds and four steals vs. Temple (3/2) ... Grabbed career-high tying 10 rebounds at Saint Joseph's (2/5), also scored seven points and added four assists ... Tallied 16 points and grabbed seven rebounds in win at St. Bonaventure (1/26) ... Second-best scoring game (16) along with six rebounds and four assists vs. Richmond (1/22) ... Scored all 11 points in the second half of win at Charlotte (1/19). Also grabbed season-best seven rebounds ... Best game in six weeks with 13 points and career-high five assists vs. La Salle (1/15) ... Emphatic one-handed highlight dunk on a breakway at Xavier (1/12), finished with four points and four assists ... Game-clinching 3-point play with 48 seconds left to beat Dayton (1/9), finished with nine points in win ... Rebounded from a few tough games with nine points and six rebounds vs. Boston University (12/31) ... Scored six points, grabbed five rebounds and handed our four assists vs. Maine (12/8) ... Career-game with 25 points with highs in field goals (9), attempts (15), free throws (6) at Quinnipiac (12/1) ... Double-figures in first three games he played ... Fourth-career game in double-figures with 10 points, along with three steals vs. TCU (11/22) and was named Game MVP ... Had 15 points vs. New Mexico State (11/20) in Hall of Fame Tip-Off in 18 minutes in season debut

2009-10 SEASON (FRESHMAN)

Earned a reputation as a gritty, tough defensive player early on in first college season ... Played in 29 games, averaged 4.6 points, 3.6 rebounds in 17.5 minutes. Started his last 12 games played in a row ... Played great defense in A-10 First Round win at Charlotte (3/9). Had five points, four rebounds and four assists in win ... Equaled career-high with 12 points, making career-best five field goals in dramatic win over Rhode Island (3/6) ... Returned to action, and started, posted nine points and two steals at Dayton (2/27) ... Started seven games in a row including seven-point effort vs. Saint Joseph's (2/14) ... In 34 minutes at Rhode Island (2/6) had a stat-stuffer with six points, eight rebounds, four assists ... Career-high 12 points including career-best 5-of-6 on free throws in start vs. Xavier (2/3) ... Sat out two two A-10 games vs. Fordham (1/6) and La Salle (1/10) with a groin/hip injury ... In first-career start at Davidson (12/30), played career-high 23 minutes, with four points and five rebounds ... First-career game with double-figure rebounds, grabbing 10 boards in just 11 minutes vs. Grambling (12/11) ... Made college debut at UCF (11/13), played 15 minutes and scored nine points while grabbing five rebounds.

BEFORE UMASS

Played at Riverdale Baptist School... As a sophomore, Farrell was named Honorable Mention All-Met by the Washington Post in 2007 while he played for Bishop Ireton ... Junior year averaged 12.0 points and 3.0 rebounds per game... Named to the NACA 2008 Boys Division | All-Tournament Team in Dayton, Ohio...Played in AAU basketball with the DC Assault... In the CSTV Next Generation rankings, Farrell was listed as the No. 43 prospect in the nation.



		200
Category	#	Opponent, Date
Points	25	at Quinnipiac, 12/1/10
Field Goals	9	at Quinnipiac, 12/1/10
Field Goals Att.	16	at Quinnipiac, 12/1/10
3-Point FGs	3	Duquesne, 3/6/12
3-Point FG Att.	5	NJIT, 11/17/11
Free Throws	6	2x last Davidson, 12/22/11
Free Throw Att.	10	vs. New Mexico State, 11/20/10
Rebounds	10	at Saint Joseph's, 2/5/11
	10	Grambling State, 12/11/09
Assists	9	Duquesne, 3/6/12
Blocks	2	3x last La Salle, 2/18/12
Steals	4	2x last Temple, 3/2/11
Minutes	38	at Duquesne, 2/11/10
Bold denotes ca	reer	high tied or set in 2012-13 season.

Miscellaneous Statistics

Catergory	12-13	Car.	Last Time
Double-Figure Scoring		18	at Miss. State, 3/13/12
20-plus points		2	Duquesne, 3/6/12
10-plus rebounds		2	at Saint Joe's, 2/5/11
5-plus rebounds		22	Duquesne, 3/6/12
5-plus assists		4	Duquesne, 3/6/12
Double-Double			

Career Honors

Game MVP Of TCU Game at Tip-Off (11/22/10)

Year		GS	Min	Avg	FG	FGA	Pct	3FG 3	FGA	Pct	FT	FTA	Pct	Off	Def	Tot	Avg	PF	FO	Ast	то	Blk	Stl	Pts	Avg
2009-10	29	13	508	17.5	50	134	.373	6	16	.375	26	39	.667	31	73	104	3.6	85	6	42	33	8	26	132	4.6
2010-11	28	16	713	25.5	86	235	.366	1	12	.083	66	92	.717	41	73	114	4.1	88	4	65	61	6	23	239	8.5
2011-12	35	9	759	21.7	77	199	.387	21	61	.344	45	64	.703	36	59	95	2.7	82	1	86	66	7	38	220	6.3
TOTAL	92	38	1980	21.5	213	568	.375	28	89	.315	137	195	.703	108	205	313	3.4	255	11	193	160	21	87	591	6.4

1 Maxie ESHO

Forward • Redshirt-Sophomore • 6-8 • 200 Upper Marlboro, Md. • Henry A. Wise H.S. • Lee Acad. (Maine)

2011-12 SEASON (REDSHIRT FRESHMAN):

Came off the bench in all 38 games, averaging 13.8 minutes while adding 5.1 points and 3.4 rebounds per game ... Five double-figure scoring games ... Earned Atlantic 10 Rookie of the Week honors after a season- and game-high 18 points on 7-of-9 shooting with six rebounds and three steals in 22 minutes at home against La Salle (2/18/12) ... 10 points and nine boards in career-high 27 minutes at Dayton (2/25/12) ... Had 16 points on 6-of-9 from the floor, along with six offensive rebounds - eight total - in A-10 semifinals versus St. Bonaventure (3/10) ... Played more than 20 minutes six times.

2010-11 SEASON (FRESHMAN):


Did not play in a game as a freshman. Took a redshirt season.

BEFORE UMASS:

The 6-8, 200-pound native of Upper Marlboro, Maryland spent 2009-10 at Lee Academy in Maine, where he averaged 10 points and 8 rebounds per game. He played his AAU basketball with DC Assault, the same team UMass' swingman Javorn Farrell played for. In playing with DC Assault, run by Curtis Malone, Esho has been a part of one of the top AAU programs in the nation. He averaged 12 points and grabbed eight rebounds along with two blocks per game in AAU. He played alongside Duke signees Josh Hairston and Tyler Thornton, Notre Dame signee Eric Atkins and Richmond's Cedrick Lindsay. Coach Zach Suber has been an integral part of Esho's life and worked with him as a mentor while he played with DC Assault. Esho was named to numerous All-Tournament Teams during his AAU career as well as being named to MVP of the Bob Gibbons Tournament of Champions at Chapel Hill, N.C., in 2008. Over the last four years, Esho has been part of more than 120 wins on the AAU circuit.

In 2009, he helped his squad capture the adidas Take 5 championship and the Teak Breakdown Tournament title, while also making the final four at the adidas Super 64 in Las Vegas after winning the crown in 2008. In addition to winning the adidas Super 64 title in '08, DC Assault also captured crowns at the Pittsburgh Jam Fest, the Bob Gibbons Memorial Day Tournament in Raleigh, N.C., the Harley Davidson Tournament in Morgantown, W. Va., and the Playaz Spring Fling in Piscataway, N.J.

Esho played at Henry Wise High School in Upper Marlboro, Md. where he averaged 14 points and seven rebounds per game before moving to Lee Academy.



Career Highs

Category	#	Opponent, Date
Points	18	La Salle, 2/18/12
	16	vs. St. Bonaventure, 3/10/12
	12	2x last at Richmond, 1/21/12
Field Goals	7	La Salle, 2/18/12
Field Goals Att.	9	3x last vs. La Salle, 2/18/12
3-Point FGs	1	2x last vs. Temple, 3/9/12
3-Point FG Att.	2	Towson, 11/30/11
Free Throws	4	6x last vs. St. Bona, 3/10/12
Free Throw Att.	6	at Richmond, 1/21/12
Rebounds	10	at Siena, 11/28/12
Assists	1	9x last at Siena, 11/28/12
Blocks	3	Towson, 11/30/11
Steals	4	Davidson, 12/22/11
	3	La Salle, 2/18/12
Minutes	27	at Dayton, 2/25/12
Bold denotes ca	reer	high tied or set in 2012-13 season.

Miscellaneous Statistics

Catergory		Car.	Last Time
Double-Figure Scoring	0	6	16 vs. SBU, 3/10/12
20-plus points	0	0	

Career Honors

Atlantic 10 Rookie of the Week (Feb. 20, 2012)

Year	GP	GS	Min	Avg	FG	FGA	Pct	3FG 3FGA	Pct	FT	FTA	Pct	Off	Def	Tot	Avg	PF	FO	Ast	то	Blk	Stl	Pts	Avg
2010-11								ł	** Red	shirt '	***													
2011-12	36	0	493	13.7	70	144	.486	2 7	.286	42	74	.568	49	69	118	3.3	73	3	8	34	20	29	184	5.1
2012-13	5	0	81	16.2	9	18	.500	1 1	1.000	5	6	.833	8	11	19	3.8	12	0	1	8	4	2	24	4.8
TOTAL	41	0	574	14.0	79	162	.488	3 8	.375	47	80	.588	57	80	137	3.3	85	3	9	42	24	31	208	5.1

3 Chaz WILLIAMS Guard • Redshirt-Junior • 5-9 • 175

Brooklun, N.Y. • Bishop Ford H.S. • Hofstra

2011-12 SEASON (REDSHIRT SOPHOMORE):

NABC First Team All-District 4, First Team All-Atlantic 10 and A-10 All-Championship selection ... Averaged 16.9 points, 6.2 assists, 4.4 rebounds, 2.2 steals and 34.9 minutes per game ... Became the first true point guard to lead the team in scoring since 1984-85 and the first to pace the club in points, assists, steals and minutes since 1981-82 ... Set UMass sophomore records for assists (231) and steals (81) ... Shot .410 from the floor, .419 from outside and .788 from the line ... Posted 34 double-figure scoring games, 13 20-point performances and a team-high five double-doubles ... His scoring, rebounding and assists were at their highest averages when the season ended ... Topped the 20-point plateau in five of seven postseason games, Gareer Highs which included 20.0 ppg, 5.4 apg, 5.3 rpg and shooting pcts of .467 from the field, .500 from beyond the arc and .815 from the charity stripe ... Led team with 22 points (20 in second half and 11 of team's final 13 in last 3:00) for an 82-78 come-from-behind win over Siena (12/9/11) at the MassMutual Center ... Set career-highs for points (29), 3-pointers made (6) and attempted (8) in home win over Xavier (2/21/12), which snapped a six-game losing skid to the Musketeers ... Had 26 points, 11 assists eight rebounds and four steals in overtime loss at #21 Temple (2/29/12).

2010-11 SEASON (SOPHOMORE):

Took a redshirt season per NCAA transfer rules.

2009-10 SEASON (FRESHMAN AT HOFSTRA):

Named to the CAA All-Freshman Team ... Played for coach Tom Pecora ... Averaged 9.8 points and 4.2 assists and played some of his best basketball toward the end of the season ... Shot 38.9 percent from 3-point range (37-95) ... Scored in double figures 16 times ... Scored a career-high 20 points three times: at George Mason (1/4), vs. George Mason (1/19), and vs. Drexel (2/10) ... Had a career-high 10 assists twice: vs. New Hampshire (12/12) and vs. Georgia State (2/27) ... Grabbed a career-high nine rebounds Miscellaneous Statistics vs. Rider (2/20).

BEFORE UMASS:

Starred for four seasons at Bishop Ford High School in Brooklyn...Helped his team to a state championship as a junior, when he averaged 22 points and 11 assists...Had 32 points and 12 assists in the state championship game...Averaged 25.9 points and 6.2 assists as a senior, but saw his hopes for a second straight state title derailed with a postseason shoulder injury...Graduated as the second leading scorer in Bishop Ford history... Named a Jordan Brand All-American...Nominated to McDonald's All-American game...Two-time League Player of the Year...Named first-team all-state (Class A) by the New York State Sportswriters Association... Named second-team All-New York City by the Daily News...Rated the sixth best recruit in New York City by Rivals.com...Earned MVP honors at the Metro Classic while playing for the New York City boys team.


WHAT OTHERS ARE SAYING

"You can't defend him with one player, that's for sure. We tried to crowd him as much as we could and keep people around him in the paint. If he sees seams, he's going to run it like a fullback running to the basket makes plays. The kid is terrific and he's going to be a great player for a long time to come."

-- Johnny Dawkins, Stanford Head Coach

"He's very difficult. We are not the only team that has had difficulty guarding him and we won't be the last. I thought he did a great job - he makes good plays and has good assists. He's difficult to stop from scoring and he has 10 assists and he stole the ball four times, creating 4 of 22 turnovers, as a direct result of Chaz Williams and there are probably other direct results that you don't see on the box score."

-- Fran Dunphy, Temple head coach



		3
Category	#	Opponent, Date
Points	29	Xavier, 2/21/12
Field Goals	10	at #23/25 Temple, 2/29/12
Field Goals Att.	22	at Siena, 11/28/12
3-Point FGs	6	Xavier, 2/21/12
3-Point FG Att.	12	at Siena, 11/28/12
Free Throws	13	Duquesne, 3/6/12
Free Throw Att.	18	Drexel, 2/10/10 - at Hofstra
Rebounds	9	2x last at Richmond, 1/21/12
Assists	11	at #23/25 Temple, 2/29/12
	10	7x last vs Harvard, 11/13/12
	9	3x last vs URI, 3/3/12
Blocks	1	7x last vs. Saint Louis, 1/28/12
Steals	5	6x last vs. URI, 3/3/12
Minutes	47	at Mississippi State, 3/13/12
Bold denotes ca	reer	high tied or set in 2012-13 season.

Catergory	12-13	Car.	Last Time
Double-Figure Scorin	g 5	54	23 at Siena, 11/28
20-plus points	1	16	23 at Siena, 11/28
10-plus assists	1	8	10, Harvard, 11/13
Double-Doubles	1	6	Harvard, 11/13

Career Honors

"Its worth watching this game just to watch this kid play. He's 5-7 and can go up and hang on the rim. That is hard to guard. If anyone asks me what 'hard to guard' means, just watch number 3 play this game tonight.

"When you are 5-7 and grow up in Brooklyn, you have to have something about you that's a little special - some sauce. We saw it as soon as we walked in and said 'wow' look at this kid. He had command of his team from the get-go."

-- Jimmy Dykes, ESPN Analyst

"He's only 5-8 but he can get to the rim and I love how quickly he can get his shots off. He is a high IQ basketball player."

-- LaPhonso Ellis, ESPN Analyst

NDEED CTATICTICC

GARGER JIANJI	163																							
Year	GP GS	Min	Avg	FG	FGA	Pct	3FG 3	FGA	Pct	FT	FTA	Pct	Off	Def	Tot	Avg	PF	FO	Ast	то	Blk	Stl	Pts	Avg
2009-10 (at Hofstra)	33 20	1046	31.7	111	298	.372	37	95	.389	66	90	.733	38	102	140	4.2	93	2	138	84	1	54	325	9.8
2011-12	36 35	1255	34.9	188	458	.410	62	146	.425	170	216	.787	36	123	159	4.4	100	3	228	122	7	81	608	16.9
2012-13	55	173	34.6	32	74 .	.432	7	22	.318	10	16	.625	10	17	27	5.4	15	0	35	21	0	9	81	16.2
UMASS TOTALS	41 40	1428	34.8	220	532 .	414	69	168	.411	180	232	.776	46	140	186	4.5	115	3	263	143	7	90	689	16.8
CAREER TOTALS	74 60	2474	33.4	331	830.	.399	106	263	.403	246	322	.764	84	242	326	4.4	208	5	401	227	8	144	1014	13.7

5 Jesse Morgan

Guard • Junior • 6-5 • 180

Philadelphia, Pa. • Olney H.S. • South Kent (Ct.) Prep

2011-12 SEASON (SOPHOMORE):


Averaged 9.9 points (third on the team), 2.9 rebounds and 2.2 assists while appearing in all 37 games with 29 starts, including the final 28 ... Ranked second on the team in 3-pointers (56) and free throw pct. (.718), while logging the third-most minutes (26.7) ... Made at least one triple in 23 games ... Posted double-figure scoring 18 times with five 20-plus point performances ... Led the team in scoring eight times ... In A-10 games, he ranked second on the team with 12.3 ppg.

2010-11 SEASON (FRESHMAN)

Played in 12 games after sitting out due to NCAA qualification requirements ... Averaged 4.4 points per game in 10.8 minutes per game ... Attempted 11 field goals, scored four points in A-10 Tournament loss to Dayton (3/8) ... After not playing vs. Temple (3/2), came off bench to score eight points at Fordham (3/5) in 17 minutes ... In first college game in hometown of Philadelphia at La Salle (2/27), had eight points on two 3-pointers ... In two games (2/16-19), 10.0 points/game in 17.0 minutes of action after five games of not playing ... Canned a key 3-pointer as part of six points at Rhode Island (2/19), also grabbed six rebounds ... Best game of season came against Duquesne (2/16) with 14 points (5-of-11 FGs) in 18 minutes ... Played final minute at Charlotte (1/19) and had monster slam dunk ... At Central Connecticut (1/3), netted five points including 3-pointer in 12 minutes ... College debut vs. #24 UCF (12/22), tallied a free throw in four minutes.

BEFORE UMASS:

First Team All-City selection at Olney High School in his native Philadelphia ... He averaged 28 points per game, the third-best total among city-league players, and led the Trojans to a 19-3 record ... Had a brief stay at South Kent Prep in Connecticut before college.



Career Highs

5-plus rebounds

uaicei III	'yna
Category #	Opponent, Date
Points 25	Rhode Island, 3/3/12
24	St. Bonaventure, 2/8/12
22	at La Salle, 1/8/12
Field Goals 9	2x last Rhode Island, 3/3/12
Field Goals Att. 15	at Siena, 11/28/12
3-Point FGs 6	Rhode Island, 3/3/12
6	St. Bonaventure, 2/8/12
5	vs. Utah, 11/25/11
3-Point FG Att. 8	at Boston College, 11/21/11
Free Throws 8	at La Salle, 1/8/12
Free Throw Att. 11	at La Salle, 1/8/12
Rebounds 7	Harvard, 11/13/12
7	Rhode Island, 3/3/12
7	at GW, 2/4/12
Assists 9	Towson, 11/30/11
Steals 4	at Siena, 11/28/12
4	at La Salle, 1/8/12
	at Mississippi State, 3/13/12
Bold denotes career	r high tied or set in 2012-13 season.
Miscellan	eous Statistics
Catergory	12-13 Car. Last Time
Double-Figure Scori	
20-plus points	0 5 21 Temple, 3/9/12
5-plus assists	0 2 7 vs. CCSU, 12/30/12

1

9 7 vs. Harvard, 11/13

Year	GP	GS	Min	Avg	FG	FGA	Pct	3FG	FGA	Pct	FT	FTA	Pct	Off	Def	Tot	Avg	PF	FO	Ast	то	Blk	Stl	Pts	Avg
2010-11	12	0	129	10.8	20	63	.317	9	34	.265	4	8	.500	5	14	19	1.6	19	0	9	17	2	5	53	4.4
2011-12	36	28	968	26.9	129	322	.401	56	152	.368	51	70	.729	34	71	105	2.9	77	1	83	71	6	53	365	10.1
2012-13	5	2	144	28.8	28	76	.368	15	42	.357	8	9	.889	4	11	15	3.0	11	0	7	6	2	13	79	15.8
TOTAL	53	30	1241	23.4	177	461	.384	80	228	.351	63	87	.724	43	96	139	2.6	107	1	99	94	10	71	497	9.4


11 Tyler BERGANTINO Forward/Center • Freshman • 6-9 • 215 Springhill, Fla. • Nature Coast Technical H.S.

BEFORE UMASS;

Was a four-year letterwinner at Nature Coast Technical High School in Brooksville, Fla. ... He averaged 17.2 points, 13.5 rebounds and 5.7 blocks per contest for Sharks, while leading the team to a 29-2 record and the Class 5A State Semifinals as a senior in 2011-12 ... Finished his career as the school's all-time leading scorer (1,150 entering senior year) ... Led Hernando County with 17.9 points, 12.5 rebounds and 4.8 blocks per game as a junior ... That followed up a sophomore season in 2009-10 in which he averaged 14.5 points, 10.9 rebounds and 5.2 blocks ... Bergantino was an FACA All-State selection, repeated as the unanimous Hernando County Player of the Year and North Suncoast Player of the Year, as well as appeared on the Mr. Basketball ballot for Florida Class 4A ... He led Nature Coast to back-to-back Florida Elite Eight appearances ... Played AAU ball for the widely-respected Florida Elite.

PERSONAL:

Full name is Tyler Ernest Bergantino ... Born on Oct. 22, 1993 ... Son of Eve Bergantino and Mike Bergantino ... Has four younger siblings, Cody, Talon, Caden and Ethan ... Mother played college basketball ... Undecided on a major.



Career Highs

Category	#	Opponent, Date
Points	2	vs. Tennessee, 11/18/12
Field Goals	1	vs. Tennessee, 11/18/12
Field Goals Att.	2	vs. Tennessee, 11/18/12
3-Point FGs		
3-Point FG Att.	1	vs. Tennessee, 11/18/12
Free Throws		
Free Throw Att.		
Rebounds	2	NC State, 11/16/12
Assists		
Blocks		
Steals		
Minutes	4	vs. NC State, 11/16/12
	4	vs. Providence, 11/15/12
Miscella	17	eous Statistics
Catergory		12-13 Car. Last Time

Double-Figure Scoring		
5-plus rebounds		

CAREER STATISTI	CS																								
Year	GP	GS	Min	Avg	FG	FGA	Pct	3FG	FGA	Pct	FT	FTA	Pct	Off	Def	Tot	Avg	PF	FO	Ast	то	Blk	Stl	Pts	Avg
2012-13	3	0	10	3.3	1	3	.333	0	1	.000	0	0	.000	2	2	4	1.3	5	0	0	2	0	0	2	0.7
TOTAL	3	0	10	3.3	1	3	.333	0	1	.000	0	0	.000	2	2	4	1.3	5	0	0	2	0	0	2	0.7

12 Trey DAVIS Guard • Freshman • 6-0 • 180


DeSoto, Texas • Woodrow Wilson H.S.

BEFORE UMASS:

Three-year letterwinner at Woodrow Wilson HS in Dallas, Texas for coach Patrick Washington ... Career averages include 21 points per game, 6 assists per game, 3.5 rebounds per game and 3 steals per game ... Averaged 25.6 points, 7.8 rebounds and 1.8 steals while helping lead Woodrow to the 4A regional quarterfinals as a senior in 2010-11 ... Led the Wildcats to a 77-25 record in three seasons ... Earned All-State honors as a senior, all-district as a junior and district Newcomer of the Year as a sophomore ... Originally signed with George Washington but was granted his release after a coaching change.

PERSONAL:

Full name is Curtis-Trey Lee Davis III ... Born on May 26, 1993 ... Son of Curtis and Melissa Davis ... Has two siblings, Martell and Skylar Derouen ... Enjoys listening to music before games, including Yung Nation.



Career Highs

Category	#	Opponent, Date
Points	5	vs. NC State, 11/16/12
Field Goals	2	vs. NC State, 11/16/12
Field Goals Att.	6	vs. NC State, 11/16/12
3-Point FGs	1	vs. NC State, 11/16/12
3-Point FG Att.	2	vs. NC State, 11/16/12
Free Throws		
Free Throw Att.		
Rebounds	2	vs. NC State, 11/16/12
Assists		
Blocks		
Steals	1	vs. Tennessee, 11/18/12
	1	vs. NC State, 11/16/12
Minutes	10	vs. Tennessee, 11/18/12
	10	vs. NC State, 11/16/12
Miscella	311	eous Statistics
Catergory		12-13 Car. Last Time
Double-Figure S	cori	ng
5-plus assists		

CAREER	STATISTICS
unnuun	

Year	GP	GS	Min	Avg	FG	FGA	Pct	3FG	FGA	Pct	FT	FTA	Pct	Off	Def	Tot	Avg	PF	FO	Ast	то	Blk	Stl	Pts	Avg
2012-13	5	0	27	5.4	3	10	.300	1	2	.500	0	0	.000	1	2	3	0.6	4	0	0	0	0	2	7	1.4
TOTAL	5	0	27	5.4	3	10	.300	1	2	.500	0	0	.000	1	2	3	0.6	4	0	0	0	0	2	7	1.4

22 Sampson CARTER

Forward • Senior • 6-8 • 200

Baton Rouge, La./Ridgeway H.S. (Tenn.)/Winchendon School (Mass.)

2011-12 SEASON (JUNIOR)

Appeared in seven games while averaging 8.6 points and 3.9 rebounds per game before being sidelined with a hip injury for the remainder of the season ... Shot 54 percent from the field and 72 percent from the free-throw line ... Scored in doubles figures the opening two games of the season ... Averaged 19.1 minutes per game ... Tied his career high with 17 points on 4-of-4 from the floor and 7-of-9 from the line in the season-opener against Elon (11/11), while adding a season-best seven rebounds ... Followed that performance with 12 points, four rebounds, four assists and three steals in a season-best 26 minutes against Northeastern (11/14) ... Eight points and four boards vs. NJIT (11/17) ... Posted six points and grabbed seven rebounds at Boston College (11/21).

2010-11 SEASON (SOPHOMORE)


Started first 15 games and played in 30 overall with 7.0 points and 4.3 rebounds per game ... Shot teambest 75.9 percent from line ... Double-figure scoring in seven games including two of last five games. At least five rebounds in 11 games this year ... Second game in a row in double-figures with 10 points in win over Saint Joseph's (2/23) ... Best game since Dec. 31, with 11 points at Rhode Island (2/19), made 5-of-6 free throws ... Grabbed nine rebounds and scored six points in win over St. Bonaventure (1/26) ... Seven points and seven rebounds in win over Dayton (1/9) in A-10 opener ... Tallied 10 points including 8-of-8 from the free throw line along with eight rebounds vs. Boston University (12/31) ... Set career-high in rebounds with 10 vs. Seton Hall (12/11), scored nine points before fouling out ... Set new career highs in free throws made (8) and free throws attempted (10), for all eight points vs. Maine (12/8) ... Tallied 14 points and handed out career-high five assists vs. Holy Cross (11/27) ... Netted 13 points along with four rebounds vs. AIC (11/24) ... Second game of the season with double-figures, netting 10 points and six rebounds vs. TCU (11/22) ... Seven points and five rebounds in 26 minutes vs. New Mexico State (11/20) in Hall of Fame Tip-Off ... Career-game with 17 points and eight rebounds vs. Sacred Heart (11/17). Set career-highs in field goals made (5) ... In career-high 30 minutes, scored nine points and grabbed seven rebounds vs. Rider (11/12).

2009-10 SEASON (FRESHMAN)

Played all 32 games during season, starting seven (the first five, the game at Baylor and Saint Louis) ... In 15.4 minutes per game averaging 4.3 points and 3.4 rebounds ... Shooting 76.9 percent from the foul line (40-of-52), first on the team ... Double-figures in four games this season (St. Francis, Quinnipiac, Grambling State, at Dayton) ... Had at least six rebounds for the fourth game in a row, grabbing seven boards ... Career-highs with 7-of-8 free throws as part of nine points at La Salle (3/3). Also grabbed seven rebounds ... Top scoring game in two months with 10 at Dayton (2/27). Also grabbed six rebounds for second game in a row ... Started for first time since Baylor, vs. Saint Louis (2/21), played 24 minutes, had four points and six rebounds ... Best game in a month with seven points and a career-high three steals at Duquesne (2/11) ... Strong game off the bench with eight points and seven rebounds in 17 minutes vs. Fordham (1/6) in A-10 opener ... Near double-double vs. Grambling State (12/11) with 11 points and nine rebounds ... Second career game in double-figures with 11 points, along with three rebounds in win over Quinnipiac (12/2) ... First college game in double-figures with 13 points along with five rebounds vs. St. Francis (11/24) ... Five points and seven rebounds in 17 minutes vs. Arkansas-Fort Smith (11/21), making first field goal ... Started first college game in debut at UCF (11/13) and scored three points in 16 minutes.

BEFORE UMASS

He played at Ridgeway High School for Coach Wes Henning. He led the Roadrunners to their fourth state title with a 34-3 record. Carter was named the MVP of the Tennessee State Tournament...Named the Memphis Interscholastic Player of the Year as he averaged 17.0 points, 7.0 rebounds and 2.0 blocks while shooting 59 percent from the floor including 39 from 3-point range...Named Freshman of the Year... Named Most improved sophomore year...Honors during senior year includes: state MVP, player of the year, all district, and all state...All Named the Memphis Commercial Appeal Class AAA First team... He Played for UMass alum Mike Byrnes at Winchendon Prep School.



Career Highs # Opponent, Date Category Points 17 Elon, 11/11/11 17 Sacred Heart, 11/17/10 Field Goals 5 Northeastern, 11/14/11 5 Sacred Heart, 11/17/10 Field Goals Att. 11 Seton Hall, 12/11/10 3-Point FGs 2 Elon, 11/11/11 5 Quinnipiac, 12/2/09 3-Point FG Att. Free Throws 8 Maine, 12/8/10 Free Throw Att. 10 Maine, 12/8/10 10 at Siena, 11/28/12 Rebounds 10 Seton Hall, 12/11/10 Assists 5 Holy Cross, 11/27/10 Blocks 2 7x, last NJIT, 11/17/11 Steals 3 Northeastern, 11/14/11 3 vs. New Mexico State, 11/20/10 3 at Dayton, 2/27/10 3 at Duquesne, 2/11/10 Minutes 30 Rider, 11/12/10 30 vs. Boston College, 12/4/10 Bold denotes career high tied or set in 2012-13 season. Miscellaneous Statistics

12-13	Car.	Last Time
0	14	Northeastern, 11/14/11
0	0	
1	2	at Siena, 11/28/12
1	25	vs. NC State, 11/16/12
0	1	Holy Cross, 11/27/10
0	0	
	0 0 1 1	0 14 0 0 1 2 1 25 0 1

Career Honors

ESPN SportsCenter No. 6 Play of the Day (Nov. 13, 2012)

CANGEN JIAIIJII	63																								
Year	GP	GS	Min	Avg	FG	FGA	Pct	3FG	FGA	Pct	FT	FTA	Pct	Off	Def	Tot	Avg	PF	FO	Ast	то	Blk	Stl	Pts	Avg
2009-10	32	7	492	15.4	45	124	.363	9	42	.214	40	52	.769	30	79	109	3.4	50	0	14	29	14	14	139	4.3
2010-11	30	15	649	21.6	61	154	.396	4	29	.138	85	112	.759	43	87	130	4.3	54	3	16	32	13	24	211	7.0
2011-12	7	0	134	19.1	22	41	.537	3	12	.250	13	18	.722	8	19	27	3.9	17	0	10	11	4	9	60	8.6
2012-13	5	0	95	19.0	8	22	.364	2	7	.286	5	6	.833	9	14	23	4.6	15	0	4	6	2	2	23	4.6
TOTAL	74	22	1370	18.5	136	341	.399	18	90	.200	143	188	.761	90	199	289	3.9	136	3	44	78	33	49	433	5.9

23 Freddie RILEY

Guard • Senior • 6-5 • 175

Ocala, Fla./Vanguard H.S./Hargrave Military Academy (Va.)

Enters his senior season with 161 career 3-pointers made to rank seventh in school history, while his 500 long-range attempts rank sixth all-time.

2011-12 SEASON (JUNIOR)

Appeared in all 37 games with eight starts ... Posted 6.5 points on .345 pct, shooting and 1.5 rebounds over 17.3 minutes per game ... Collected 10 double-figure scoring games ... Connected on a career-high six triples (three in each half) en route to season-high 20 points in a come-from-behind win over Siena (12/9/11) at the MassMutual Center ... Season-high five rebounds three times ... Saw a career-high 30 minutes of playing (Career Hinh time against Northeastern (11/30/11) ... Made at least one 3-pointer in 10-consecutive games from Nov. 25-Dec. 5 ... Eight points in the first half of the 86-75 win at George Washington (2/4/12) ... Had a solid game versus Xavier (2/21/12), scoring 12 points with seven coming in nine second-half minutes.

2010-11 SEASON (SOPHOMORE)

Averaged 8.0 points per game, making 1.7 3-pointers per game in 18.8 minutes with one start in 17 games ... Seventh game during season in double-figures with 15 points vs. Dayton (3/8) in Atlantic 10 Tournament ... Returned to action at La Salle (2/27), scored seven points in 16 minutes ... Missed Duquesne (2/16) and at Rhode Island (2/19) with an injury to his right foot/ankle ... Helped late rally with four 3-pointers in final 6:51 in leading UMass with 14 points at Saint Joseph's (2/5) ... Canned three clutch 3-pointers in huge win over Rhode Island (1/30) for nine points ... Best game since season opener, with 18 points on 7-of-12 shooting with four 3FGs at Charlotte (1/19) ... Played in honor of his late friend T.J. Gordon, who had passed away the day before the game in North Carolina ... After run of 15 games in a row with a 3-pointer was ended vs. UCF (12/24), made pair of treys vs. BU (12/31) ... Returned to starting lineup for the first time this year and tallied 14 points vs. Seton Hall (12/11), with four 3FGs ... On 21st birthday, scored seven points and grabbed three rebounds at Quinnipiac (12/1) ... Tallied 17 points in just 17 minutes of action vs. Holy Cross (11/27). Canned 5-of-9 from 3-point range ... Notched nine points with a pair of dunks vs. AIC (11/24). Career-high three steals in career-high 30 minutes ... Second game of the season in double-figures with 10 points, including two slam dunks vs. TCU (11/22) ... Career-high 28 points including Miscellaneous Statistics 23 in the second half of furious 22-point rally to beat Rider (11/12) ... Canned 6-of-11 3-pointers and made career-best 10-of-15 from the floor overall.

2009-10 SEASON (FRESHMAN)

Named to Atlantic 10 Preseason All-Rookie Team. Played in 28 games (Starting last nine), missed four with minor knee surgery in December ... Returned in early January ... Averaged 9.3 points in 19.3 minutes. Second on team with 63 3-point field goals for 35 percent (63-of-181) ... Fifth in Atlantic 10 3-pointers we game with 2.3. 63 of his 93 made field goals have been 3-pointers (68 percent) ... Underwent minor right knee surgery on Dec. 9, and missed four games (Dec. 9-31) ... Netted 15 points, all in the first half, nailing four 3-pointers in the first half at George Washington (2/17) ... Keyed late 15-2 run in win at Saint Joseph's (1/27), making four second-half 3-pointers. Finished with 14 points ... Over four games (Jan. 10-20), averaged 15.5 points per game with 15-of-36 3-pointers (42 percent) ... Netted 12 points, but missed possible game-winning 3-pointer at buzzer vs. St. Bonavneture (1/20) ... Tallied 20 points off the bench, making 5-of-10 3-pointers at Richmond (1/13) ... Career-high 22 points, making six 3-pointers vs. La Salle (1/10). Made four in a row in second-half run. Six made 3-pointers, tied for 15th-most in a game in UMass history, two off the school-record of eight ... Fourth career-game in double-figures with 12 at Holy Cross (12/5), also grabbed career-best five rebounds ... Third game in double-figures this season with 12 points vs. St. Francis (11/24). Made four 3-pointers ... Career-high 17 points including 4-of-9 on 3FGs vs. Arkansas-Fort Smith (11/21) in Legends Classic ... Came off bench in college debut at UCF (11/13), scoring 12 points, making four 3-pointers in state homecoming.

BEFORE UMASS

Ranked as a national Top 100 recruit by various websites including PrepStars.com, Scout.com and Rivals.com ... He was listed as the No. 85 player in the country by PrepStars, the No. 87 player in the nation by Scout.com ... ESPN.com graded Riley as an 89 out of 100 on its scale ... Listed as the 31st shooting guard in the country ... Played a postgraduate season at Hargrave Military Academy playing for Kevin Keatts in Virginia with huge success ... At Vanguard High School, Riley scored 1,037 career points under head coach Jim Haley ... He was a three-year starter for the Knights as he earned 5A Player of the Year in North Central Florida ... He averaged 16 points and 8 rebounds as a senior in earning various MVP and All-Tournament accolades ... He became the 13th player in school history to crack 1,000 points and first since 1993 ... He was also honored as the Most Valuable Player of the Brinkley Memorial Tournament in addition to being named to the North Central Florida All-Star Team and the FACA State North-South All-Star Game ... As a junior at Vanguard, Riley averaged 20 points and 6 rebounds and was named third-team All-State ... In AAU basketball, Riley starred for the Florida Rams and coach Matt Ramker, averaing 19 points.

CAREER STATISTICS

Year	GP	GS	Min	Avg	FG	FGA	Pct	3FG 3	BFGA	Pct	FT	FTA	Pct	Off	Def	Tot	Avg	PF	FΟ	Ast	то	Blk	Stl	Pts	Avg
2009-10	28	11	539	19.3	93	245	.380	63	181	.348	11	21	.524	10	45	55	2.0	30	0	17	22	1	11	260	9.3
2010-11	27	1	507	18.8	81	224	.362	45	145	.310	8	21	.381	10	37	47	1.7	27	0	23	28	5	12	215	8.0
2011-12	36	8	616	17.1	83	239	.347	51	167	.305	12	23	.522	8	47	55	1.5	30	0	25	30	2	20	229	6.4
2012-13	5	3	97	19.4	4	21	.190	3	16	.188	0	0	.000	2	2	4	0.8	3	0	1	4	0	4	11	2.2
TOTAL	96	23	1759	18.3	261	729	.358	162	509	.318	31	65	.477	30	131	161	1.7	90	0	66	84	8	47	715	7.4



PERSONAL Full Name: Freddie Lee Riley, Jr. Born: December 1, 1989 in Ocala Parents: Freddie & Norma Riley Siblings: Willie (40), Keywanna (37), Daryl (27), Mario (22) Maior: Afro American Studies

ualgel /	111	yna
Category	#	Opponent, Date
Points	28	Rider, 11/12/10
Field Goals	10	Rider, 11/12/10
Field Goals Att.	15	Seton Hall, 12/11/10
	15	Rider, 11/12/10
	15	La Salle, 1/10/10
3-Point FGs	6	vs. Siena, 12/9/11
	6	Rider, 11/12/10
	6	La Salle, 1/10/10
3-Point FG Att.	14	La Salle, 1/10/10
Free Throws	3	Fordham, 1/5/12
	3	Quinnipiac, 12/17/11
Free Throw Att.	5	Quinnipiac, 12/17/11
Rebounds	6	at George Washington, 2/17/10
Assists	4	at La Salle, 3/3/10
Blocks	1	8x last NJIT, 11/17/11
Steals	3	American International, 11/24/10
Minutes	30	2x last Northeastern, 11/14/11
Bold denotes ca	reer	high tied or set in 2012-13 season.

Catergory		Car.	Last Time
Double-Figure Scoring	0	27	12 Xavier, 2/21/12
20-plus points	0	3	vs. Siena, 12/9/11
5-plus rebounds	0	7	Quinnipiac, 12/17/11
5-plus 3FGs	0	4	Siena, 12/9/11
Double-Double	0	0	

25 Cady LALANNE Forward/Center • Sophomore • 6-9 • 230 Orlando, Fla. • Oak Ridge H.S.

Returns to the floor after missing the second half of last season with a foot injury ... Has reduced his body fat from 11 to 9 percent over the summer.

2011-12 SEASON (FRESHMAN):

Saw action in 14 games before injuring his foot on Dec. 30 ... Was averaging 6.7 points, 5.6 rebounds and 1.6 blocks in 14.9 minutes per game ... Career-high 14 boards in 15 minutes against NJIT (11/17) ... Posted his first double-figure scoring game four days later at Boston College (11/21) with 11 points on 5-of-7 shooting ... Added 12 points and five rebounds in the Battle 4 Atlantis against Charleston (11/26) ... In a season-high 28 minutes, recorded 11 points and nine rebounds against winless Towson (11/30) ... Had 12 points and eight boards against Central Connecticut (12/30) ... Atlantic 10 Preseason All-Rookie Team.

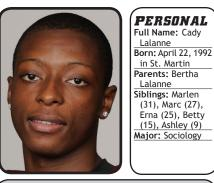
2010-11 SEASON:

Attanded UMass, was not eligible to play basketball per NCAA rules.

BEFORE UMASS:

Played three years of varsity basketball at Oak Ridge High School in Orlando, Fla. ... The Pioneers amassed a record of 62-24 in his three seasons, including a 24-8 record as a senior in 2009-10, leading the team to a league title ... Was named first team All-League and Player of the Year his senior year after taking second team honors as a junior ... Set the Oak Ridge school record for double-doubles ... Averaged 21 points, 13 rebounds, 4 blocks, and 3 assists per game as a senior ... Averaged 17 points, 14 rebounds, and 5 blocks per game as a junior. Also played football in high school.

Played AAU ball for the Florida Rams ... Enjoyed a highly successful 2009 AAU season that drew recruiting attention nationally ... Was ranked No. 21 center prospect and No. 33 power forward prospect nationally by Scout.com online recruiting service.



Career .	Hi	ghs
Category		Opponent, Date
Points	12	CCSU, 12/30/11
	12	Col. of Charleston, 11/26/11
Field Goals	5	Towson, 11/30/11
	5	Col. of Charleston, 11/26/11
	5	at Boston College, 11/21/11
Field Goals Att.	10	CCSU, 12/30/11
	10	Towson, 11/30/11
3-Point FGs	2	CCSU, 12/30/11
3-Point FG Att.	4	vs. Tennessee, 11/18/12
	4	CCSU, 12/30/11
Free Throws	3	Harvard, 11/13/12
	3	Northeastern, 11/14/11
Free Throw Att.	7	Northeastern, 11/14/11
Rebounds	14	NJIT, 11/17/11
	13	Harvard, 11/13/12
Assists	3	Elon, 11/11/11
Blocks	6	Towson, 11/30/11
Minutes	32	Harvard, 11/13/12
Bold denotes ca	reer	high tied or set in 2012-13 season.

Miscellaneous Statistics

Catergory	12-13	Car.	Last Time
Double-Figure Scoring	0	4	12, CCSU, 12/30/11
20-plus points	0	0	
10-plus rebounds	1	2	13, Harvard, 11/13/12
5-plus rebounds	2	12	5, vs. Prov., 11/15/12
3-plus blocks	2	XXX	3, vs. NC St., 11/16/12

Year	GP	GS	Min	Avg	FG	FGA	Pct	3FG	FGA	Pct	FT	FTA	Pct	Off	Def	Tot	Avg	PF	FΟ	Ast	то	Blk	Stl	Pts	Avg
2011-12	14	0	208	14.9	39	71	.549	4	12	.333	12	20	.600	32	47	79	5.6	26	1	3	22	21	0	94	6.7
2012-13	5	5	103	20.6	9	19	.474	1	4	.250	6	9	.667	9	16	25	5.0	14	1	0	9	9	3	25	5.0
TOTAL	19	5	311	16.4	48	90	.533	5	16	.313	18	29	.621	41	63	104	5.5	40	2	3	31	30	3	119	6.3

33 Terrell VINSON Forward • Senior • 6-7 • 205 Baltimore, Md. • St. Frances Academy

2011-12 SEASON (JUNIOR)

Played in all 37 games, with 35 starts as he averaged 9.9 points and 5.1 rebounds in 26.2 minutes per game ... Scored in double figures 19 times and had three double-doubles ... Came off the bench against Elon (11/11) with 17 points and 11 rebounds ... Posted 13 points and 11 boards against NJIT (11/17) for his second double-double of the year ... Went for 14 and 14 in 34 minutes in the A-10 opener against Fordham (1/5) ... Collected 18 points, seven rebounds and a career-high five assists in win over Charlotte (1/11) ... Tied his career high with a game-high 21 points on 8-of-11 shooting at George Washington (2/4) ... 8 points, four rebounds and season-best four steals in A-10 Quarterfinal win over No. 21 Temple (3/9) ... A day later, he led all players with 20 points agaisnt St. Bonaventure (3/10) ... Monster game in NIT Quarterfinal win at Drexel (3/20) with 18 points, five rebounds, two assists, two blocks and two steals.

2010-11 SEASON (SOPHOMORE)

Started the first 59 games of his college career ... Averaged 6.5 points and 4.4 rebounds in 21.2 minutes per game ... Third-career double-double with 10 points and 10 rebounds at Fordham (3/5). First double-double of 2010-11 ... First-career non-start came on Senior Night vs. Temple (3/2), also had first-career game where he did not score ... Tied season-best in scoring with 12 points vs. Duquesne (2/16). Also grabbed seven rebounds in just 17 minutes ... Scored nine points and corralled eight rebounds vs. George Washington (2/13) ... Highest scoring game of the season with 12 points to go along with seven rebounds at Saint Louis (2/2) ... Solid defense in limiting Rhode Island's (1/30) Delroy James, while posting eight points and eight boards in win ... Posted first double-figure rebound game of the season (10) along with seven points in win at Charlotte (1/19) ... Best game of the season with 11 points and three rebounds in 27 minutes in win vs. La Salle (1/15) ... Played strong basketball in win over Dayton (1/9) with seven points and six rebounds in 21 minutes ... First game this season with double-figures with 10 points, along with six rebounds vs. New Mexico State (11/20).

2009-10 SEASON (FRESHMAN)


Started all 32 games, with 9.6 points and 5.4 rebounds in 25.0 minutes per game ... Two double-doubles (Grambling & at Baylor), 15 games in double-figure scoring and three games with 10-plus rebounds ... Tallied 10 points for 15th game in double-figures to finish freshman season in A-10 Quarterfinal vs. Richmond (3/12) ... In A-10 First Round win at Charlotte (3/9) had a huge block forcing a jump ball in the final minute, scored six points ... Playing with a sprained ankle, scored five points and grabbed six rebounds in 28 minutes vs. Rhode Island (3/6) ... Led UMass in scoring with 16 points at Dayton (2/27), had first-career dunk in second half ... Highest scoring game since Memphis with 19 points, along with eight rebounds and three steals vs. Saint Louis (2/21) ... Was a force late at Saint Joseph's (1/27) with 16 points and nine rebounds including eight points in row in key run ... Second-career double-double at #25 Baylor (1/23) with 14 points and career-high 12 rebounds ... Second-career game with double-figure rebounds, grabbing 10 along with nine points at #19/21 Temple (1/16) ... Tallied 13 points including two 3-pointers with five rebounds vs. La Salle (1/10). First game in four in double-figures ... ESPN SportsCenter No.1 Play of the Day and No. 6 Play of the Week on Dec. 19 after game-winning basket with 0:00.7 left to upset Memphis in Boston on Dec. 19 ... Named Atlantic 10 Rookie of the Week and UMass Athlete of the Week on Dec. 21 ... Career-high 21 points including game-winning bucket with 0:00.7 left to beat Memphis (12/19), also added nine rebounds in career-high 31 minutes ... First-career double-double with 20 points and 11 rebounds vs. Grambling State (12/11) ... Became first UMass freshman with a double-double and a 20-10 game since Rashaun Freeman on Feb. 28, 2004 ... Tallied 12 points and team-best seven rebounds at Seton Hall (12/7). Scored nine points in second half ... Three games in a row with double-figures after netting 13 vs. St. Francis (11/24), added six rebounds in win ... Second game in double-figures with 14 points on 6-of-8 shooting vs. Arkansas-Fort Smith (11/21) in Legends ... Reached double-figures for the first time in college with 11 points vs. Cornell (11/18) in Legends Classic.

BEFORE UMASS

Vinson was a star as a senior at St. Frances, playing for former Temple standout coach Mark Karcher ... Named a *Baltimore Sun* All-Metro selection in 2009 after averaging 23.0 points and 8.0 rebounds per game ... Vinson helped lead the 33-5 Panthers to the Baltimore Catholic League and Maryland Interscholastic Athletic Association titles ... Vinson was ESPNU's No. 46-rated player in the nation as a senior and the No. 8 small forward ... He was a preseason All-American by ESPNU ... Played in the Reebok All-American game in Washington D.C., and netted 18 points ... Scored 15 points in the Charm City Challenge, a prestigious Baltimore all-star game, in April ... As a junior at Montrose Christian, averaged 18.0 points and 10.0 rebounds ... Named All-Met by the *Washington Post* ... All-State First Team by the *Maryland Gazette* ... Vinson had signed a National Letter Of Intent with Loyola Marymount University to play for former UMass guard and assistant coach Bill Bayno in November 2008. Bayno left the school after an illness, Vinson then committed to UMass.

CAREER STATISTICS

unnaan Diniidi																								
Year	GP (GS Mi	n Avg	FG	FGA	Pct	3FG	FGA	Pct	FT	FTA	Pct	0ff	Def	Tot	Avg	PF	FO	Ast	то	Blk	Stl	Pts	Avg
2009-10	32	32 79	9 25.0	109	237	.460	17	68	.250	73	103	.709	79	95	174	5.4	102	5	29	53	19	18	308	9.6
2010-11	30 2	28 63	5 21.2	79	175	.451	9	42	.214	28	51	.549	56	75	131	4.4	84	3	20	43	13	18	195	6.5
2011-12	36	34 93	9 26.1	126	295	.427	32	105	.305	75	110	.682	62	117	179	5.0	100	3	40	48	12	27	359	10.0
2012-13	5	5 14	0 28.0	23	45	.511	4	11	.364	12	20	.600	10	16	26	5.2	21	2	2	14	2	6	62	12.4
TOTAL	103 9	99 251	3 24.4	337	752	.448	62	226	.274	188	284	.662	207	303	510	5.0	307	13	91	158	46	69	924	9.0



(Career i	Hi	ghs
Category	#	Opponent, Date
Points	21	at GW, 2/4/12
	21	Memphis, 12/19/09
Field Goals	8	2x last GW, 2/4/12
Field Goals Att.	16	Saint Louis, 2/21/10
3-Point FGs	3	vs. St. Bonaventure, 3/10/12
3-Point FG Att.	7	vs. St. Bonaventure, 3/10/12
Free Throws	8	Charlotte, 1/11/12
Free Throw Att.	10	2x last Charlotte, 1/11/12
Rebounds	14	Fordham, 1/5/12
Assists	5	Charlotte, 1/11/12
Blocks	3	4x last vs. Richmond, 3/12/10
Steals	5	vs. Temple, 3/9/12
Minutes	37	Northeastern, 11/14/11
	37	Saint Louis, 2/21/10
Bold denotes car	reer	high tied or set in 2012-13 season.

Miscellaneous Statistics

Catergory	12-13	Car.	Last Time
Double-Figure Scoring	4	41	17 at Siena, 11/28/12
20-plus points	0	4	St. Bona, 3/10/12
10-plus rebounds	0	8	Fordham, 1/5/12
5-plus rebounds	3	47	5, vs. Tenn., 11/18/12
Double-Double	0	6	Fordham, 1/5/12

Career Honors

ESPN SportsCenter No. 1 Play of the Day (Nov. 15, 2012) ESPN SportsCenter No. 6 Play of Week (Dec. 21, 2009) UMass Athlete of Week (Dec. 21, 2009) Atlantic 10 Rookie of the Week (Dec. 20, 2009) ESPN SportsCenter No. 1 Play of the Day (Dec. 19, 2009)

34 Raphiael PUTNEY Forward • Redshirt-Junior • 6-9 • 180 Woodbridge, Va./Woodbridge H.S.

2011-12 SEASON (R-SOPHOMORE)

Had a breakthough season, playing in 36 games with 30 starts ... Was second on the team in scoring with 10.1 points and 5.9 rebounds in 24.2 minutes per game ... Scored in double figures 19 times, pulled down at least five rebounds a team-high 22 times and recorded four double-doubles ... Went for 10 points and 10 rebounds in A-10 opener against Fordham (1/5) ... Had his second double-double of the year with 19 and 10 against Charlotte (1/21) ... Tied his career-high with four 3-pointers in come-from-behind win over Saint Joseph's (1/14). Had a huge fast-break dunk to ignite comeback against the Hawks when UMass was trailing by 17 early; the play was Sports Center's No. 8 Player of the Day and No. 4 Play of the Week ... Poured in a career-high 22 points on 9-of-12 shooting to go along with 10 rebounds in home win over Saint Louis (1/28) ... 20 points on 8-of-13 shooting in Senior Day victory over Duquesne (3/6) ... 10 points, 16 rebounds in 20t victory at Mississippi State in NIT First Round.

2010-11 SEASON (R-FRESHMAN)

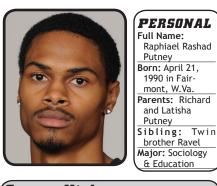
Played in 19 games during the season, 4.4 points and 3.0 rebounds in 12.7 minutes ... Over final seven games, averaged 8.3 points and 4.9 rebounds ... Made a 3-pointer in seven of the final nine games of the season ... Finished season with six points and team-best six rebounds vs. Dayton (3/8) in A-10 Tournament ... Led team in scoring for the first time at La Salle (2/27) with nine points, along with five rebounds ... allied nine points and grabbed five rebounds in win over Saint Joseph's (2/23) ... Second game in a row in double-figures, third overall, with 11 points at Rhode Island (2/19), along with five reb ... Second game in double-figures with 10 points, along with career-high tying nine rebounds vs. Duquesne (2/16) ... Made second straight 3-pointer against George Washington (2/13) after making just 2-of-25 to start year ... Grabbed career-best nine rebounds to go along with six points in 16 minutes at Saint Louis (2/2) ... Corralled five rebounds at Charlotte (1/19) ... Continued to make strides with eight points in 13 minutes as part of win over La Salle (1/15) ... Career-game with 14 points and six rebounds at Central Connecticut (1/3) in 23 minutes ... Great game vs. #24 UCF (12/22) in 17 minutes, posted eight points and five rebounds ... Career-high five points including first-career 3-pointer vs. Seton Hall (12/11) ... Set the key screen which led to the game-winning basket by Anthony Gurley (on a goal-tend) as time expired at Quinnipiac (12/1) ... College debut vs. Rider (11/12) and three points and two rebounds.

2009-10 SEASON (FRESHMAN)

Did not play in any games, took a redshirt season.

BEFORE UMASS

Played for the Vikings at Woodbridge Senior High School, in Virginia for coach Chad Anderson. He was on the varsity squad since sophomore year. He averaged 9.0 points per game as junior... He has participated with the DC Triple Threat under coach Keith Stevens...Played at the Reebok All-American camp Selected to play in the event's All-Star Game with the best players in Philadelphia.



Career Highs Category # Opponent,

Category	#	Opponent, Date
Points	22	Saint Louis, 1/28/12
Field Goals	9	Saint Louis, 1/28/12
Field Goals Att.	15	La Salle, 2/18/12
3-Point FGs	4	2x last Saint Joseph's, 1/14/12
3-Point FG Att.	7	3x last Xavier, 2/21/12
Free Throws	6	at Central Connecticut, 1/3/11
Free Throw Att.	7	at Central Connecticut, 1/3/11
Rebounds	16	at Mississippi State, 3/13/12
Assists	3	2x last at GW, 2/4/12
Blocks	4	2x last Xavier, 2/21/12
Steals	6	at Rhode Island, 2/1/12
Minutes	39	at Rhode Island, 2/1/12
Bold denotes ca	reer	high tied or set in 2012-13 season.

Miscellaneous Statistics

12-13	Car.	Last Time
3	25	10 vs. NC St., 11/16/12
0	2	20 Duquesne, 3/6/12
0	4	16 Miss. St., 3/13/12
4	35	6 at Siena, 11/28/12
0	4	Miss. St., 3/13/12
	3 0 0 4	3 25 0 2 0 4 4 35

Career Honors

ESPN SportsCenter No. 3 Play of Day (Feb. 8, 2012) ESPN SportsCenter No. 4 Play of Week (Jan. 16, 2012) ESPN SportsCenter No. 8 Play of Day (Jan. 14, 2012)

Year	GP GS	Min	Avg	FG	FGA	Pct	3FG	FGA	Pct	FT	FTA	Pct	Off	Def	Tot	Avg	PF	FO	Ast	то	Blk	Stl	Pts	Avg
2010-11	29 0	369	12.7	44	104	.423	9	41	.220	31	38	.816	25	63	88	3.0	48	2	12	21	20	11	128	4.4
2011-12	35 29	846	24.2	139	287	.484	51	137	.372	28	44	.636	38	168	206	5.9	101	6	43	62	50	36	357	10.2
2012-13	55	127	25.4	16	41	.390	4	18	.222	3	5	.600	6	23	29	5.8	15	1	8	4	5	5	39	7.8
TOTAL	69 34	1342	19.4	199	432	.461	64	196	.327	62	87	.713	69	254	323	4.7	164	9	63	87	75	52	524	7.6

55 Izzy Freeman

Center • Freshman • 7-0 • 205

Manassas, Va. • Osbourn H.S. • South Kent (Ct.) Prep

PREP SCHOOL:


Averaged 14.9 points, 14.0 rebounds and 7.0 blocks per game in one season at South Kent Prep for coach Kelvin Jefferson ... Helped the Eagles to a 18-11 record in 2011-12 while playing with three other Division I signees (Ricky Ledo, Providence; Christopher Ortiz, Kent State; and Laimonas Chatkevicius, Kansas State) ... Chose UMass over Drexel, Missouri and DePaul.

HIGH SCHOOL:

Two-year letterwinner at Osbourn HS in Manassas, Va. for coach Mike Dufrene ... Virginia AAA Cedar Run District Player of the Year as a senior after averaging 14.7 points, 14.5 rebounds and 7.5 blocks per game ... Collected eight triple doubles in 2010-11 while leading the Eagles to their first state tournament berth in school history.

PERSONAL:

Full name is Isaac Alexander Freeman ... Born on Jan. 10, 1993 in Alexandria, Va. ... Son of Kevin and Tina Freeman ... Has two younger sisters, Sharon and Hannah ... Plans to major in Nutrition.



Career Highs

Category	#	Opponent, Date
Points		
Field Goals		
Field Goals Att.	1	vs. Tennessee, 11/18/12
	1	vs. NC State, 11/16/12
3-Point FGs		
3-Point FG Att.		
Free Throws		
Free Throw Att.		
Rebounds	1	vs. Tennessee, 11/18/12
Assists		
Blocks		
Steals		
Minutes	3	vs. NC State, 11/16/12
Miscella	111	eous Statistics
Catergory		12-13 Car. Last Time

Double-Figure Scoring	 	
5-plus rebounds	 	

CAREER STATISTI	CS																								
Year	GP	GS	Min	Avg	FG	FGA	Pct	3FG	FGA	Pct	FT	FTA	Pct	Off	Def	Tot	Avg	PF	FO	Ast	то	Blk	Stl	Pts	Avg
2012-13	2	0	3	1.5	0	2	.000	0	0	.000	0	0	.000	1	0	1	0.5	0	0	0	0	0	0	0	0.0
TOTAL	2	0	3	1.5	0	2.	.000	0	0	.000	0	0	.000	1	0	1	0.5	0	0	0	0	0	0	0	0.0

2012-13 Box Scores

Official Basketball Box Score -- Game Totals -- Final Statistics Harvard vs Massachusetts 11/13/12 10:05 a.m. at Amherst, Mass. (Mullins Center)

VISITORS: Harvard 1-1

VISITORS: Harvard 1-1																
	t	ot-fg	3	l-pt			r	eboı	inds							
## Player		fga	fg	fga	ft	fta	of	de	tot	pf	tp	a	to	blk	S	min
14 Moundou-Missi, Stev	vef 1	- 8	Ō	0	2	2	0	9	9	3	4	0	4	4	1	25
23 Saunders, Wesley	f 4	12	0	2	10	11	0	1	1	2	18	5	3	0	2	37
25 Smith, Kenyatta	c 4	7	0	0	0	0	0	3	3	1	8	0	5	2	2	22
00 Rivard, Laurent	g 2	6	1	4	0	0	1	4	5	3	5	1	2	0	1	28
01 Chambers, Siyani	g 3	8	1	2	7	8	2	3	5	1	14	7	1	0	2	40
15 Webster, Christian	- 3	6	2	3	2	2	0	4	4	2	10	0	3	0	1	31
24 Travis, Jonah	2	4	0	0	1	1	1	0	1	3	5	0	1	0	0	15
35 Okolie, Agunwa	0	0	0	0	0	2	0	0	0	0	0	0	0	0	0	2
TEAM							2	5	7							
Totals	19	51	4	11	22	26	6	29	35	15	64	13	19	6	9	200

TOTAL FG%1st Half: 12-30 40.0%2nd Half: 7-21 33.3%Game: 37.3%DEADBALL 3-Pt. FG%1st Half: 2-5 40.0%2nd Half: 2-6 33.3%Game: 36.4%REBOUNDS F Throw %1st Half: 11-14 78.6%2nd Half: 11-12 91.7%Game: 84.6%1,1

HOME TEAM: Massachusetts 1-0	
tot-fg 3-pt rebounds	
## Player fg fga fg fga ft fta of de tot pf tp a to blk s	
33 VINSON, Terrell f 3 9 1 3 1 2 0 4 4 5 8 1 4 2 3 34 PUTNEY, Raphiael f 4 6 2 4 3 3 1 2 3 1 13 1 3 2 3	30 32
25 LALANNE, Cady c 3 7 0 0 3 4 5 8 13 0 9 0 3 4 1	32
03 WILLIAMS, Chaz g 6 15 0 2 0 1 0 3 3 3 12 10 3 0 3	39
23 RILEY, Freddie g 0 2 0 2 0 0 0 0 0 3 0 0 1 0 0	17
01 ESHO, Maxie 1 5 1 1 0 2 0 2 3 0 2 2 0 05 MORGAN. Jesse 7 18 2 8 3 4 3 4 7 1 19 2 0 1 2	10 31
05 MORGAN, Jesse 7 18 2 8 3 4 3 4 7 1 19 2 0 1 2 12 DAVIS, Trey 0<	1
22 CARTER, Sampson 1 3 1 1 0 0 0 1 1 4 3 1 1 0 0	8
TEAM 1 6 7	
Totals 25 65 7 21 10 14 12 28 40 22 67 15 17 11 12	200
TOTAL FG%1st Half: 14-31 45.2%2nd Half: 11-34 32.4%Game: 38.5%DEADBALL	
3-Pt. FG%1st Half: 3-12 25.0%2nd Half: 4-9 44.4%Game: 33.3%REBOUNDS	
F Throw %1st Half: 7-9 77.8%2nd Half: 3-5 60.0%Game: 71.4%2,1	
Officials: Jeff Clark, John Hughes, Evon Burroughs	
Technical fouls: Harvard-None. Massachusetts-None. Attendance: 3874	
Score by Periods 1st2ndTotal	
Harvard 3727 64	
Massachusetts 3829 67	
Points in the paint-HARV 30, UMASS 36. Points off turnovers-HARV 9, UMASS 29.	
2nd chance points-HARV 7,UMASS 4. Fast break points-HARV 2,UMASS 10.	
Bench points-HARV 15, UMASS 25. Score tied-5 times. Lead changed-8 times.	
Last FG-HARV 2nd-04:19, UMASS 2nd-00:01.	
Largest lead-HARV by 5 2nd-01:21, UMASS by 10 1st-05:42.	
Official Basketball Box Score Game Totals Final Statistics	
Providence vs Massachusetts	
11/15/12 8:30 PM AST at Coliseo Ruben Rodriguez (Bayamon, PR)	
VISITORS: Providence 2-1	
tot-fg 3-pt rebounds	
## Player fg fga fg fga ft fta of de tot pf tp a to blk s	min
10 BATTS, Kadeem f 6 8 0 0 7 9 2 7 9 4 19 3 3 0 0	38
21 GOLDSBROUGH, Lee f 2 3 0 1 0 0 0 4 4 0 1 0 1 23 HENTON, LaDontae f 5 16 0 6 3 7 4 8 12 2 13 1 5 0 2	14 37
23 HENTON, LaDontae f 5 16 0 6 3 7 4 8 12 2 13 1 5 0 2 04 FORTUNE, Josh g 5 8 2 4 0 0 2 0 2 1 0	38
11 COTTON, Bryce g 6 16 3 7 8 8 1 1 2 0 23 5 2 0 0	40
13 KOFANE, Brice 2 2 0 0 0 0 1 5 6 4 4 0 0 1 0	22
22 BANCROFT, Ted 0 1 0 1 0 0 0 1 1 2 0 0 0 0	11
TEAM 3 1 4 2	
Totals 26 54 5 19 18 24 13 23 36 18 75 9 14 1 3	200
TOTAL FG%1st Half: 14-33 42.4%2nd Half: 12-21 57.1%Game: 48.1%DEADBALL	
3-Pt. FG%1st Half: 3-10 30.0%2nd Half: 2-9 22.2%Game: 26.3%REBOUNDS	
TOTAL FG%1st Half: 14-33 42.4%2nd Half: 12-21 57.1%Game: 48.1%DEADBALL 3-Pt. FG%1st Half: 3-10 30.0%2nd Half: 2-92.2%Game: 26.3%REBOUNDS F Throw %1st Half: 4-8 50.0%2nd Half: 14-16 87.5%Game: 75.0%1	
3-Pt. FG%1st Half: 3-10 30.0%2nd Half: 2-9 22.2%Game: 26.3%REBOUNDS	
3-Pt. FG%1st Half: 3-10 30.0%2nd Half: 2-9 22.2%Game: 26.3%REBOUNDS F Throw %1st Half: 4-8 50.0%2nd Half: 14-16 87.5%Game: 75.0%1 HOME TEAM: Massachusetts 2-0	
3-Pt. FG%1st Half: 3-10 30.0%2nd Half: 2-9 22.2%Game: 26.3%REBOUNDS F Throw %1st Half: 4-8 50.0%2nd Half: 14-16 87.5%Game: 75.0%1 	
3-Pt. FG%1st Half: 3-10 30.0%2nd Half: 2-9 22.2%Game: 26.3%REBOUNDS F Throw %1st Half: 4-8 50.0%2nd Half: 14-16 87.5%Game: 75.0%1 HOME TEAM: Massachusetts 2-0 tot-fg 3-pt rebounds ## Player fg fga fg fga ft fta of de tot pf tp a to blk s	
3-Pt. FG%1st Half: 3-10 30.0%2nd Half: 2-9 22.2%Game: 26.3%REBOUNDS F Throw %1st Half: 4-8 50.0%2nd Half: 14-16 87.5%Game: 75.0%1 HOME TEAM: Massachusetts 2-0 tot-fg 3-pt rebounds ## Player fg fga fg fga ft fta of de tot pf tp a to blk s 33 VINSON, Terrell f 5 7 0 1 4 7 3 3 6 3 14 0 3 0 1 34 PUTNEY. Raphiael f 5 11 0 2 0 2 3 4 7 2 10 2 1 1 1	min 34 31
3-Pt. FG%1st Half: 3-10 30.0%2nd Half: 2-9 22.2%Game: 26.3%REBOUNDS F Throw %1st Half: 4-8 50.0%2nd Half: 14-16 87.5%Game: 75.0%1 HOME TEAM: Massachusetts 2-0 tot-fg 3-pt rebounds ## Player fg fg fg fg fg ff ft of de tot pf tp a to blk s 33 VINSON, Terrell f 5 7 0 1 4 7 3 3 6 3 14 0 3 0 1 34 PUTNEY, Raphiael f 5 11 0 2 0 2 3 4 7 2 10 2 1 1 1 25 LALANNE, Cady c 3 4 0 0 2 3 2 3 5 5 8 0 1 1 0	34
3-Pt. FG%1st Half: 3-10 30.0%2nd Half: 2-9 22.2%Game: 26.3%REBOUNDS F Throw %1st Half: 4-8 50.0%2nd Half: 14-16 87.5%Game: 75.0%1 	34 31

03 WILLIAMS, Chaz 23 RILEY, Freddie 01 ESHO, Maxie 05 MORGAN, Jesse 11 BERGANTINO, Tyler 12 DAVIS, Trey 22 CARTER, Sampson TEAM Totals ğ O 0 0 18 15 0 0 0 24 0 0 2 2 0 0 0 0 0 0 0 0 0 Ō Ō Ō Ō Ō _ Totals..... 31 61 6 19 9 17 14 20 34 22 77 10 15 3 7 200 TOTAL FG%1st Half: 16-27 59.3%2nd Half: 15-34 44.1%Game: 50.8%DEADBALL 3-Pt. FG%1st Half: 4-11 36.4%2nd Half: 2-8 25.0%Game: 31.6%REBOUNDS F Throw %1st Half: 5-8 62.5%2nd Half: 4-9 44.4%Game: 52.9% 1

Officials: Hal Lusk, Jose Carrion, Lamont Simpson Technical fouls: Providence-None. Massachusetts-None. Attendance: 4103

Score by Periods	1st2ndTotal	
Providence	3540 75	
Massachusetts	4136 77	
		Points off turnovers-PC 19,UMASS 12.
2nd chance points-PC	11,UMASS 14.	Fast break points-PC 2,UMASS 13.
		tied-2 times. Lead changed-3 times.
Last FG-PC 2nd-01:31.	UMASS 2nd-00):00.

Largest lead-PC by 6 1st-16:55, UMASS by 12 1st-08:46.

Official Basketball Box Score -- Game Totals -- Final Statistics North Carolina State vs Massachusetts

VISITORS: North Carolii	tot-f			rebou					
## Player 01 Howell, Richard	fg fga f 7 10	fg fga 0 0	ft fta 5 11	of de 6 3	tot pf 9 4	tp 19		o blk 0 0	<u>s</u> mi 0 2
05 Leslie, C.J.	f 6 11	0 1	1 4	08	82	13	0	2 0	1 3
15 Wood, Scott	f 5 10	59	0 0	1 2	3 3	15		0 0 4 0	0 2
00 Purvis, Rodney 02 Brown, Lorenzo	g 3 7 g 4 7	22	0 0 2 4	1 3	4 3 5 1	8		4 0 3 0	1 2
IZ Lewis, Tyter	13	0 0	33	03	3 4	5	1	2 0	0 2
14 Vandenberg, Jorda 20 Lewis, Jav	n 0 0 0 0	0 0	0 0	0 0	0 0	0		00 0	0
	8 11	0 2	5 9	2 2	4 3	21		0 0	2 2
24 Warren, T.J. 30 Battle, Staats	1 3	0 2	0 0	0 1	1 0	2		0 0	0
TEAM	35 62	8 18	16 31	1 3 12 29	4 41 20	94		1 3 0	6 20
Totals	55 02	0 10	10 31	12 27	41 20	74	13 1	3 0	0 20
TOTAL FG%1st Half: 18 3-Pt. FG%1st Half: 6-12 F Throw %1st Half: 6-1	50.0%2nd	Half: 2-6 3	3.3%Game:	44.4%RE	BOUNDS	LL			
HOME TEAM: Massachu	setts 2-1								
## Dlavor	tot-f		ft fta	rebou		to	- +	o bli	
## Player 33 VINSON, Terrell	fg fga f 5 9	fg fga 1 3	ft fta 2 4	of de 3 4	tot pf 7 4	tp 13		o blk 1 0	s m 0 1
33 VINSON, Terrell 34 PUTNEY, Raphiael	f 4 12	25	0 0	1 5	63	10	1	0 0	0 2
25 LALANNE, Cady 03 WILLIAMS, Chaz	c 0 1 g 5 9	0 0	0 0 3 4	03	3 4	0 13		33 0	2 1
23 RILEY, Freddie	g 2 6	1 3	0 0	1 0	1 0	5	0	2 0	0 2
01 ESHO, Maxie	4 6	0 0	4 5	1 3	4 2	12	0	2 0	0 2
05 MORGAN, Jesse 11 BERGANTINO, Tyler	4 13 0 0	4 9	3 3	0 3	3 1	15 0		1 0 1 0	2 2
12 DAVIS, Trey	26	1 2	0 0	1 1	2 1	5	0	0 0	1 1
22 CARTER, Sampson	1 4	0 1	1 2	4 1	5 4	3		1 0	2 1
55 FREEMAN, Izzy TEAM	0 1	0 0	0 0	00	0 0	0		00 1	0
Totals	27 67	9 24	13 18	14 24	38 23	76		8 3	7 20
TOTAL FG%1st Half: 11-	76 47 292~	d Half• 14	41 30 0%	ame: 40					_
3-Pt. FG%1st Half: 3-11 F Throw %1st Half: 7-9	27.3%2nd	Half: 6-13 4	46.2%Game	e: 37.5%R	EBOUNDS				
Officials: Kipp Kissinger									
Technical fouls: North	carolina Sta	ate-None. A	nassachuse	tts-None	At	tenda	ince:		
Score by Periods	1st2ndTota	al							
North Carolina State	4846 94								
Massachusetts	3244 76								
2nd chance points-NCS	T 11,UMASS	5 12. Fast b	reak points	s-NCST 6,	UMASS 0.				
Points in the paint-NCS 2nd chance points-NCS Bench points-NCST 28, Last FG-NCST 2nd-00:2 Largest lead-NCST by 2	T 11,UMASS UMASS 35. 9 1, UMASS 2	5 12. Fast b Score tied-0 nd-00:30.	reak point:) times. Le	s-NCST 6,	UMASS 0.				
2nd chance points-NCS Bench points-NCST 28 Last FG-NCST 2nd-00:2 Largest lead-NCST by 2 Official Basketball Box Tennessee vs Massachu	T 11,UMASS UMASS 35. 9 1, UMASS 2 7 2nd-02:4 Score Ga setts	12. Fast b Score tied-(nd-00:30. 7, UMASS N me Totals	reak point: D times. Le one. Final Sta	s-NCST 6, ad chang	UMASS 0. ed-0 time				
2nd chance points-NCS Bench points-NCST 28. Last FG-NCST 2nd-00:2 Largest lead-NCST by 2 Official Basketball Box Tennessee vs Massachu 11/18/12 5:00 PM AST	T 11,UMASS UMASS 35. 3 1, UMASS 2 7 2nd-02:4 Score Ga setts at Coliseo F	12. Fast b Score tied-(nd-00:30. 7, UMASS N me Totals	reak point: D times. Le one. Final Sta	s-NCST 6, ad chang	UMASS 0. ed-0 time				
2nd chance points-NCS Bench points-NCST 28, Last FG-NCST 2nd-00:2 Largest lead-NCST by 2 Official Basketball Box Tennessee vs Massachu 11/18/12 5:00 PM AST VISITORS: Tennessee 3-	T 11,UMASS UMASS 35. 3 T 2nd-02:4 Score Ga setts at Coliseo F 1 tot-f	5 12. Fast b Score tied-1 nd-00:30. 7, UMASS N Ime Totals Ruben Rodri g 3-pt	reak point:) times. Le one. Final Sta iguez (Baya	s-NCST 6, ad chang tistics amon, PR rebou	UMASS 0. ed-0 time				
2nd chance points-NCS Teal Bench points-NCST 28, Last FG-NCST 2nd-00:2 Largest lead-NCST by 2 Official Basketball Box Tennessee vs Massachu 11/18/12 5:00 PM AST VISITORS: Tennessee 3- ## Player	T 11,UMASS UMASS 35. 3 1, UMASS 2 7 2nd-02:4 Score Ga setts at Coliseo F 1 tot-f fg fga	5 12. Fast b Score tied-1 nd-00:30. 7, UMASS N me Totals - Ruben Rodr g 3-pt fg fga	reak point:) times. Le one. Final Sta iguez (Baya ft fta	s-NCST 6, ad chang tistics amon, PR rebou of de	UMASS 0. ed-0 time	s.		o blk	
2nd chance points-NCS 28, Bench points-NCST 28, Last FG-NCST 2nd-00:2 Largest lead-NCST by 2 Official Basketball Box Tennessee vs Massachu 11/18/12 5:00 PM AST VISITORS: Tennessee 3- ## Player D5 Stokes,Jarnell	T 11,UMASS UMASS 35. 3 7 2nd-02:4 Score Ga setts at Coliseo F 1 tot-f fg fga f 7 12	5 12. Fast b Score tied-1 nd-00:30. 7, UMASS N me Totals - Ruben Rodr g 3-pt fg fga 0 0	reak point:) times. Le one. Final Sta iguez (Baya	tistics amon, PR rebou of de 5 7	UMASS 0. ed-0 time) inds tot pf 12 0	s. tp 24	1	20	1 3
2nd chance points-NCS Bench points-NCST 28, Last FG-NCST 2nd-00:2 Largest lead-NCST by 2 Official Basketball Box Tennessee vs Massachu 11/18/12 5:00 PM AST VISITORS: Tennessee 3- ## Player 25 Stokes, Jarnell 20 Hall, Kenny 31 Richardson, Josh	T 11,UMASS UMASS 35. 5 7 2nd-02:4 Score Ga setts at Coliseo F 1 tot-f f g fga f 7 12 g 5 10	s 12. Fast b Score tied-1 nd-00:30. 7, UMASS N me Totals Ruben Rodri g 3-pt fg fga 0 0 0 0 0 2	reak point:) times. Le one. Final Sta iguez (Baya ft fta 10 17 1 2 1 3	s-NCST 6, ad chang tistics amon, PR rebou of de 5 7 2 3 2 7	UMASS 0. ed-0 time) inds tot pf 12 0 5 4 9 3	s. tp 24 3 11	1 0 2	2 0 2 0 3 0	1 3 1 1 2 2
2nd chance points-NCS Bench points-NCST 28, East FG-NCST 2nd-00:2 Largest lead-NCST by 2 Official Basketball Box Tennessee vs Massachu 11/18/12 5:00 PM AST VISITORS: Tennessee 3- ## Player 05 Stokes,Jarnell 20 Hall,Kenny 01 Richardson,Josh 11 Golden,Trae	T 11,UMASS UMASS 35. 3 1, UMASS 2 7 2nd-02:4 Score Ga setts at Coliseo F 1 tot-f fg fga f 7 12 f 1 2 g 5 10 g 3 10	s 12. Fast b Score tied-1 nd-00:30. 7, UMASS N me Totals - Ruben Rodr g 3-pt fg fga 0 0 0 0 0 0 0 2 3 3	reak point: 0 times. Le one. Final Sta iguez (Baya ft fta 10 17 1 2 1 3 3 4	s-NCST 6, ad chang tistics amon, PR rebou of de 5 7 2 3 2 7 0 1	UMASS 0. ed-0 time inds tot pf 12 0 5 4 9 3 1 3	s. tp 24 3 11	1 0 2 6	2 0 2 0 3 0 1 0	1 3 1 1 2 2 0 2
2nd chance points-NCS Teal Bench points-NCST 28, Last FG-NCST 2nd-007: Largest lead-NCST by 2 Official Basketball Box Tennessee vs Massachu 11/18/12 5:00 PM AST VISITORS: Tennessee 3- ## Player 05 D Halt, Kenny 01 Richardson, Josh 13 Golden, Trae 3 McBee, Skylar	T 11,UMASS UMASS 35. 5 7 2nd-02:4 Score Ga setts at Coliseo F 1 tot-f f g fga f 7 12 g 5 10	s 12. Fast b Score tied-1 nd-00:30. 7, UMASS N me Totals Ruben Rodri g 3-pt fg fga 0 0 0 0 0 2	reak point:) times. Le one. Final Sta iguez (Baya ft fta 10 17 1 2 1 3	s-NCST 6, ad chang tistics amon, PR rebou of de 5 7 2 3 2 7	UMASS 0. ed-0 time) inds tot pf 12 0 5 4 9 3	s. tp 24 3 11	1 0 2 6 1	2 0 2 0 3 0	1 3 1 1 2 2
2nd chance points-NCS 28 Bench points-NCST 28, Last FG-NCST 2nd-00:2 Largest lead-NCST by 2 Official Basketball Box Tennessee vs Massachu 11/18/12 5:00 PM AST VISITORS: Tennessee 3- ## Player DS Takles, Jarnell 20 Hall, Kenny D1 Richardson, Josh 11 Golden, Trae 13 McBee, Skylar 00 Makanjuola, Yemi 24 Moore, Armani	T 11,UMASS UMASS 32. 1, UMASS 2 7 2nd-02:4 Score Ga setts at Coliseo F 1 tot-f f fga f 7 12 g 5 10 g 3 10 g 3 5 2 5 2 5 1 5 2 5	12. Fast b Score tic4(-1) md-00:30. 7, UMASS N me Totals - Ruben Rodr g 3-pt fg fga 0 0 0 2 2 3 3 5 0 0 0 1	reak point: 0 times. Le one. Final Sta iguez (Baya ft fta 10 17 1 2 1 3 3 4 2 2 1 2 0 0	s-NCST 6, ad chang tistics amon, PR rebou of de 5 7 2 3 2 7 0 1 2 1 1 3 0 2 2	UMASS 0. ed-0 time inds tot pf 12 0 5 4 9 3 1 3 2 3 2 2 0	s. tp 24 3 11 11 11 5 2	1 0 2 6 1 1 1	2 0 2 0 3 0 1 0 2 0 0 1 2 1	1 3 1 1 2 2 0 2 0 2 0 2 0 2 0 1 1
2nd chance points-NCS 28, Bench points-NCST 28, Last FG-NCST 2nd-00:2 Largest lead-NCST by 2 Official Basketball Box Tennessee vs Massachu 11/18/12 5:00 PM AST VISITORS: Tennessee 3- WH Player 35 Stokes, Jarnell 20 Hall, Kenny 31 Richardson, Josh 31 Gelden, Trae 31 McBee, Skylar 20 Makanjuola, Yemi 34 Chievous, Quinton	T 11, UMASS 1, UMASS 32. 7, Znd-02:4 Score Ga setts at Coliseo F 1 tot-f fg fga f 7 fa f 7	12, Fast b 5core tic4-0 nd-00:30, 7, UMASS N me Totals - Ruben Rodr g 3-pt fg fga 0 0 0 0 2 3 3 5 0 0 0 1 0 1 0 1	reak point:) times. Le one. Final Sta iguez (Baya ft fta 10 17 1 22 1 3 3 4 2 2 1 2 0 0 0 0	s-NCST 6, ad chang tistics amon, PR rebou of de 5 7 7 2 3 2 7 0 1 1 2 1 1 3 0 2 2 0 4	UMASS 0. ed-0 time inds tot pf 12 0 5 4 9 3 1 3 3 2 4 2 2 0 4 1	s. tp 24 3 11 11 11 5 2 4	1 0 2 6 1 1 1 0	2 0 2 0 3 0 1 0 2 0 0 1 2 1 1 0	1 3 1 1 2 2 0 2 0 2 0 2 0 2 0 1 1 1 1 2
2nd chance points-NCS 28, Sench points-NCST 28, ast FG-NCST 2nd-00:2 argest lead-NCST by 2 Difficial Basketball Box lennessee vs Massachuu 11/18/12 5:00 PM AST VISITORS: Tennessee 3- # Player Di Stokes, Jarnell 20 Hall, Kenny Di Richardson, Josh 11 Golden, Trae 13 McBee, Skylar 10 Makanjuola, Yemi 24 Moore, Armani 21 Chievous, Quinton 21 Chievous, Quinton	T 11,UMASS UMASS 32. 1, UMASS 2 7 2nd-02:4 Score Ga setts at Coliseo F 1 tot-f f fga f 7 12 g 5 10 g 3 10 g 3 5 2 5 2 5 1 5 2 5	12. Fast b Score tic4(-1) md-00:30. 7, UMASS N me Totals - Ruben Rodr g 3-pt fg fga 0 0 0 2 2 3 3 5 0 0 0 1	reak point: 0 times. Le one. Final Sta iguez (Baya ft fta 10 17 1 2 1 3 3 4 2 2 1 2 0 0	s-NCST 6, ad chang tistics amon, PR rebou of de 5 7 2 3 2 7 0 1 2 1 1 3 0 2 2 0 4 0 3 5 3	UMASS 0. ed-0 time inds tot pf 12 0 5 4 9 3 1 3 3 2 4 2 2 0 4 1 3 1 8	s. tp 24 3 11 11 11 5 2	1 0 2 6 1 1 1 0	2 0 2 0 3 0 1 0 2 0 0 1 2 1	1 3 1 1 2 2 0 2 0 2 0 2 0 2 0 2 0 2 0 2
2nd chance points-NCS 28, Bench points-NCST 28, Last FG-NCST 2nd-00:2 Largest lead-NCST by 2 Official Basketball Box Tennessee vs Massachu 11/18/12 5:00 PM AST VISITORS: Tennessee 3- ## Player D5 Stokes,Jarnell 20 Halt,Kenny D1 Richardson,Josh 11 Golden,Trae 13 McBee,Skylar D0 Makanjuola,Yemi 24 Moore,Armani 31 Chievous,Quinton 32 McRae,Jordan	T 11, UMASS 1, UMASS 32. 7, Znd-02:4 Score Ga setts at Coliseo F 1 tot-f fg fga f 7 fa f 7	12, Fast b 5core tic4-0 nd-00:30, 7, UMASS N me Totals - Ruben Rodr g 3-pt fg fga 0 0 0 0 2 3 3 5 0 0 0 1 0 1 0 1	reak point:) times. Le one. Final Sta iguez (Baya ft fta 10 17 1 22 1 3 3 4 2 2 1 2 0 0 0 0	s-NCST 6, ad chang tistics amon, PR rebou of de 5 7 2 3 2 7 0 1 2 1 1 3 0 2 0 4 0 3	UMASS 0. ed-0 time inds tot pf 12 0 5 4 9 3 1 3 3 2 4 2 2 0 4 1 3 1	s. tp 24 3 11 11 11 5 2 4 4 12	1 0 2 6 1 1 1 0 3	2 0 2 0 3 0 1 0 2 0 0 1 2 1 1 0	1 3 1 1 2 2 0 2 0 2 0 2 0 2 0 2 0 2 0 2
2nd chance points-NCS 28, Bench points-NCST 28, Last FG-NCST 2nd-00:2 Largest lead-NCST 2nd-00:2 Largest lead-NCST by 2 Official Basketball Box Tennessee vs Massachu 11/18/12 5:00 PM AST VISITORS: Tennessee 3- WISITORS: Tennessee	T 11, UMASS UMASS 32. 3 1, UMASS 2. 7 2nd-02:4 Score Ga setts at Coliseo F 1 tot-f fg fga f 7 12 g 5 10 g 3 2 5 1 5 2 4 4 4 9 28 62 31 45.2%2r	12, Fast b 5core tic4-0 nd-00:30. 7, UMASS N me Totals - Ruben Rodr g 3-pt fg fga 0 0 0 0 0 2 2 3 3 5 0 0 0 1 0 1 2 4 7 16 d Half: 14-	reak point: 0 times. Le one. Final Sta iguez (Baya ft fta 10 17 1 2 1 3 3 4 2 2 0 0 0 0 2 3 20 33 31 45.2%G	s-NCST 6, ad chang tistics amon, PR rebou of de 5 7 2 3 2 7 0 1 1 3 0 2 0 4 1 3 0 2 0 4 3 3 1 7 34 ame: 45,	UMASS 0. ed-0 time tot pf 12 0 5 4 9 3 3 2 4 2 2 0 4 1 3 1 3 1 8 51 16	s. tp 24 3 11 11 11 11 5 2 4 12 83	1 0 2 6 1 1 1 0 3	2 0 2 0 3 0 1 0 2 0 0 1 2 1 1 0 3 1	1 3 1 1 2 2 0 2 0 2 0 2 0 2 0 2 0 2 0 2
2nd chance points-NCS 28, Bench points-NCST 28, Last FG-NCST 2nd-00:2 Largest lead-NCST 2nd-00:2 Largest lead-NCST by 2 Official Basketball Box Tennessee vs Massachu 11/18/12 5:00 PM AST VISITORS: Tennessee 3- ## Player D5 Stokes, Jarnell 20 Halt, Kenny D1 Richardson, Josh 11 Golden, Trae 13 McBee, Skylar 20 Makanjuola, Yemi 24 Moore, Armani 24 Chievous, Quinton 25 McRae, Jordan TEAM Totals	T 11, UMASS 1, UMASS 3: 1, 2, UMASS 3: 1, 3, UMASS 2: 1, 4, UMASS 2: 1, 5, UMASS 2: 1, 5, UMASS 2: 1, 1, 1, 1, 1, 1, 1, 1, 1, 1,	12. Fast b 2007e tic4/2 nd-00:30. 7, UMASS N me Totals - Ruben Rodr g 3-pt fg fga 10 0 0 2 2 3 5 0 0 0 0 2 2 3 5 0 0 0 0 2 2 3 5 0 0 0 0 2 2 3 5 0 0 1 1 0 1 1 0 1 2 4 1 1 1 1 1 1 1 1 1 1 1 1 1 1 1	reak point: 0 times. Le one. Final Sta iguez (Baya ft fta 10 17 1 2 1 3 3 4 2 2 0 0 0 0 2 3 20 33 31 45.2%G	s-NCST 6, ad chang tistics amon, PR rebou of de 5 7 2 3 2 7 0 1 2 1 1 3 0 2 2 0 4 3 3 7 34 ame: 45, 343.8%REB ne: 60.6%	UMASS 0. ed-0 time inds tot pf 12 0 5 4 9 3 1 3 3 2 2 0 4 1 3 1 8 51 16 2%DEADBA 6	s. tp 24 3 11 11 11 11 5 2 4 12 83	1 0 2 6 1 1 1 0 3	2 0 2 0 3 0 1 0 2 0 0 1 2 1 1 0 3 1	1 3 1 1 2 2 0 2 0 2 0 2 0 2 0 2 0 2 0 2
2nd chance points-NCS 28, Bench points-NCST 28, Last FG-NCST 2nd-00:2 Largest lead-NCST 2nd-00:2 Largest lead-NCST by 2 Official Basketball Box Tennessee vs Massachu 11/18/12 5:00 PM AST VISITORS: Tennessee 3- Willing 25:00 PM AST VISITORS: Tennessee 3- VISITORS: Tennessee 3-	T 11, UMASS 11, UMASS 32, 12, UMASS 32, 14, UMASS 32, 17, UMASS 22, 17, UMASS 22, 14, UMASS 22, 17, UMASS 24, 17,	12. Fast b 500re tic4/. nd-00:30. 7. UMASS N me Totals - Ruben Rodr g 3-pt fg fga 0 0 0 2 2 3 3 5 0 0 0 1 0 2 2 3 3 5 0 0 0 1 2 4 7 16 ad Half: 14-21 g 3-pt g 3-pt	reak point:) times. Le one. Final Sta iguez (Baya ft fta 10 17 1 2 1 3 3 4 2 2 1 2 1 2 1 3 3 4 2 2 0 0 0 0 2 3 20 33 31 45.2%Gane: 4 166.7%Gan	s-NCST 6, ad chang tistics amon, PR rebou of de 5 7 2 3 2 7 0 1 2 1 3 0 2 0 4 3 0 2 0 1 3 0 2 0 1 3 0 2 1 3 0 2 1 3 0 2 1 3 0 2 1 3 1 7 3 4 ame: 45.1 3.8%REB me: 60.6%	UMASS 0. ed-0 time inds tot pf 12 0 5 4 9 3 1 2 4 2 2 0 4 1 3 1 3 2 2 2 0 4 1 3 1 8 51 16 2%DEADBA 0UNDS 6 1 1 1 1 1 1 1 1 1 1 1 1 1 1 1 1 1 1	s. tp 24 3 11 11 5 2 4 12 83 LL	1 0 2 6 1 1 1 0 3 15 1	2 0 2 0 3 0 1 0 2 0 0 1 2 0 0 1 2 1 1 0 3 1 6 3	1 3 1 1 2 2 0 2 0 2 0 2 0 1 1 2 0 3 6 20
2nd chance points-NCS 28, Bench points-NCST 28, Last FG-NCST 2nd-00:2 Largest lead-NCST by 2 Official Basketball Box Tennessee vs Massachu 11/18/12 5:00 PM AST VISITORS: Tennessee 3- ## Player DS Stokes, Jarnell 20 Hall, Kenny DI Richardson, Josh 11 Golden, Trae 20 Hall, Kenny DI Richardson, Josh 13 McBee, Skylar 00 Makanjuola, Yemi 24 Moore, Armani 31 Chievous, Quinton 52 McRae, Jordan TEAM Totals	T 11, UMASS 31, UMASS 32, 32, 32, 32, 32, 32, 32, 32, 32, 32,	12. Fast b 5core tic4/ nd-00:30. 7. UMASS N me Totals - Ruben Rodr g 3-pt fg fga 0 0 0 2 2 3 3 5 0 0 0 1 0 1 2 4 7 16 id Half: 14- atr 3-8 37. Half: 14-27 g 3-pt fg fga 1 2	reak point: 0 times. Le one. Final Sta iguez (Baya ft fta 10 17 1 2 1 3 3 4 2 2 1 2 0 0 2 3 31 45.2%G 5%Game: 4 66.7%Gam	s-NCST 6, ad chang tistics amon, PR rebou of de 5 7 2 3 2 7 0 1 2 1 1 3 0 2 0 4 3 3 7 34 ame: 45.1 43.8%REB hee: 60.6% rebou of de 2 3	UMASS 0. ed-0 time inds tot pf 12 0 5 4 9 3 1 3 1 3 3 2 2 0 4 1 3 1 3 2 2 0 4 1 3 1 8 51 16 2%DEADBA OUNDS 6 0 0 0 15 4 2 0 5 4 5 1 6 0 5 1 6 0 0 5 1 6 0 0 5 6 0 0 0 0 5 0 0 0 0 5 0 0 0 0 0	s. tp 24 3 11 11 5 2 4 12 83 LL tp 10	1 0 2 6 1 1 1 0 3 15 1 15 1 15 1 0	2 0 2 0 3 0 1 0 2 0 1 0 2 0 1 0 2 1 1 0 3 1 6 3 	1 3 1 1 2 2 0 2 0 2 0 2 0 2 0 3 6 20
2nd chance points-NCS 28, Sench points-NCST 28, ast FG-NCST 2nd-00:2 argest lead-NCST by 2 Difficial Basketball Box Iennessee vs Massachuu 11/18/12 5:00 PM AST VISITORS: Tennessee 3- ## Player 15 Stokes, Jarnell 20 Hall, Kenny 17 Richardson, Josh 14 Golden, Trae 20 Hall, Kenny 15 Richardson, Josh 14 Golden, Trae 13 McBee, Skylar 10 Makanjuola, Yemi 24 Moore, Armani 21 Chievous, Quinton 24 Moore, Armani 21 Chievous, Quinton 24 Moore, Armani 25 Chievous, Quinton 26 McRae, Jordan TEAM Totals	T 11, UMASS 1, UMASS 32, 3 1, UMASS 32, 3 2, 7 2nd-02:4 Score Ga setts at Coliseo F 1 tot-f f g fga f 7 12 f 1 2 g 3 5 10 g 3 2 5 2 2 5 2 4 4 9 9 28 62 	12. Fast b 5core tied-0 nd-00:30. 7, UMASS N ame Totals - Ruben Rodr g 3-pt fg fga 0 0 0 2 2 3 3 5 0 0 0 2 2 3 3 5 0 0 0 1 2 4 4 7 16 nd Half: 14-21 g 3-pt fg fga 1 2 4 7 4 7 16 nd Half: 14-21 g 3-pt fg fga 1 2 4 0 3 0 1 0 1 2 4 0 1 0 1 0 1 2 4 0 1 0 1 0 1 0 1 0 1 0 1 0 1 0 1	reak point: 0 times. Le one. Final Sta iguez (Baya ft fta 10 17 1 2 1 3 3 4 2 2 1 2 0 0 0 0 2 3 31 45.2%Gam 5%Game: 4 166.7%Gam ft fta 3 4 0 0	s-NCST 6, aad chang tistics amon, PR rebou of de 5 7 2 3 2 7 0 1 2 1 3 2 7 7 0 1 2 3 2 7 0 1 2 1 3 2 7 7 0 1 2 3 2 7 0 4 0 3 3 5 3 3 17 34 ame: 45.3 3 5 3 3 17 34 ame: 45.6 3 17 34 ame: 45.6 0 7 2 3 0 7 0 7 0 7 0 7 0 4 0 3 5 3 17 34 ame: 45.6 3 17 34 3 17 34 3 17 34 3 17 34 3 17 34	UMASS 0. ed-0 time inds tot pf 12 0 5 4 9 3 1 3 3 2 2 0 4 2 2 0 4 1 3 1 3 3 2 2 0 4 1 3 1 3 1 2 0 5 4 7 5 4 7 5 4 7 5	s. tp 24 3 11 11 5 2 4 12 12 83 LL tp 10 6	1 0 2 6 1 1 1 0 3 15 1 15 1 4 0 3	2 0 2 0 3 0 1 0 2 0 0 1 2 1 1 0 3 1 6 3 	1 3 1 1 2 2 0 2 0 2 0 2 0 2 0 2 0 2 0 2
2nd chance points-NCS 28, Sench points-NCST 28, ast FG-NCST 2nd-00:2 argest lead-NCST by 2 Difficial Basketball Box Iennessee vs Massachuu 11/18/12 5:00 PM AST VISITORS: Tennessee 3- ## Player 15 Stokes, Jarnell 20 Hall, Kenny 17 Richardson, Josh 14 Golden, Trae 20 Hall, Kenny 15 Richardson, Josh 14 Golden, Trae 13 McBee, Skylar 10 Makanjuola, Yemi 24 Moore, Armani 21 Chievous, Quinton 24 Moore, Armani 21 Chievous, Quinton 24 Moore, Armani 25 Chievous, Quinton 26 McRae, Jordan TEAM Totals	T 11, UMASS T 11, UMASS 3: 1, UMASS 3: 7 2nd-02:4 Score Ga setts at Coliseo F 1 tot-f f g faa f 7 12 f 1 2 g 5 10 g 3 10 g 3 10 g 3 10 g 3 10 g 3 2 5 2 4 4 9 28 62 31 45.2%2r 50.0%2nd H 28.0%2nd	12. Fast b 5core tic4/ nd-00:30. 7. UMASS N me Totals - Ruben Rodr g 3-pt fg fga 0 0 0 2 2 3 3 5 0 0 0 1 0 1 2 4 7 16 id Half: 14- atr 3-8 37. Half: 14-27 g 3-pt fg fga 1 2	reak point: 1 times. Le one. Final Sta iguez (Baya ft fta 10 17 1 2 1 3 4 2 2 1 2 0 0 0 0 0 0 2 3 31 45.2%G 33 31 45.2%Game: - 66.7%Gam	s-NCST 6, ad chang tistics amon, PR rebou of de 5 7 2 3 2 7 0 1 2 1 1 1 3 0 2 0 4 4 0 3 3 7 34 ame: 45.1 43.8%REB hei: 60.6% rebou of de 2 3	UMASS 0. ed-0 time inds tot pf 12 0 5 4 9 3 1 3 3 2 2 0 4 1 3 1 8 51 16 2%DEADBA 6 0UNDS 6 105 4 7 5 4 7 5 2 2 2	s. tp 24 3 11 11 11 5 2 4 12 83 LL tp 10 6 5	1 0 2 6 1 1 1 3 3 15 1 15 1 15 1 0 3 0	2 0 2 0 3 0 1 0 2 0 1 0 2 0 1 0 2 1 1 0 3 1 6 3 	1 3 1 1 2 2 0 2 0 2 0 2 0 2 0 2 0 2 0 2
2nd chance points-NCS 28, Bench points-NCST 28, Last FG-NCST 2nd-00:2 Largest lead-NCST by 2 Official Basketball Box Tennessee vs Massachu 11/18/12 5:00 PM AST VISITORS: Tennessee 3- ## Player DS Stokes, Jarnell 20 Hall, Kenny DI Richardson, Josh 11 Golden, Trae 20 Hall, Kenny DI Richardson, Josh 13 McBee, Skylar 00 Makanjuola, Yemi 24 Moore, Armani 31 Chievous, Quinton 52 McRae, Jordan TEAM Totals	T 11, UMASS T 11, UMASS 3: 1, UMASS 3: 1, UMASS 3: 1, UMASS 3: 1, UMASS 2: 2, T 2nd-02:4 Score Ga setts at Coliseo F 1 tot-f f fg fa g 3 1 g 3 1 g 3 1 g 3 1 g 3 1 g 3 1 g 3 1 2 5 2 4 4 9 2 8 6 2 5 2 4 4 9 2 8 6 2 5 2 4 4 9 2 5 2 4 4 9 2 5 2 5 2 4 4 9 2 5 2 5 2 4 4 9 2 5 2 5 2 4 4 9 2 5 2 5 2 4 4 9 2 5 2 5 2 4 4 9 2 5 2 5 2 4 4 9 2 5 2 5 2 4 4 9 2 5 2 2 4 4 9 2 5 2 2 4 4 9 2 5 2 2 4 4 9 2 5 2 2 4 4 9 2 5 2 2 4 4 9 2 5 2 2 4 4 9 2 5 2 2 4 4 9 2 5 2 2 5 2 4 4 9 2 5 2 2 4 4 9 2 5 2 2 4 4 9 2 5 2 2 4 4 9 2 5 2 2 4 4 9 2 5 2 2 4 4 9 7 2 5 2 5 2 4 4 9 7 2 5 2 2 4 4 9 7 2 5 2 2 4 4 9 7 2 7 2 5 7 5 7 5 7 5 7 5 7 5 7 5 7 5 7 5 7 5 7 5 7 5 7 5 7 5 7 5 5 5 5 5 5 5 5 5 5 5 5 5	12. Fast b 5core tic4/ nd-00:30. 7, UMASS N me Totals Ruben Rodr g 3-pt fg fga 0 0 0 2 2 3 3 5 0 0 0 2 2 3 3 5 0 0 0 2 2 3 3 5 0 0 0 2 2 3 3 5 0 0 0 1 2 4 10 11 14-21 1	reak point: 1 times. Le one. Final Sta iguez (Baya ft fta 10 17 1 2 1 3 3 4 2 1 3 4 2 2 1 2 0 0 0 0 0 0 2 3 31 45.2%Game; 15%Game; 15%Game; 15%Game; 15%Game; 15%Game; 15%Game; 15%Game; 16	s-NCST 6, ad chang tistics amon, PR rebou of de 5 7 2 3 2 7 0 1 2 1 1 3 0 2 2 0 4 0 3 3 17 34 ame: 45. 3 45. 3 45. 43.8%REB 43.0%REB 43.0%	UMASS 0. ed-0 time inds tot pf 12 0 5 4 9 3 1 3 2 0 4 2 2 0 4 2 2 0 4 2 2 0 4 1 3 12 8 51 16 2%DEADBA 0UNDS 6 inds tot pf 5 4 7 5 4 7 5 4 7 5 2 2 8 4 3 4	s. tp 24 3 11 11 5 2 4 12 83 LL tp 10 6 5 16 18	1 0 2 6 1 1 1 0 3 3 15 1 0 3 0 0 8 1	2 0 2 0 3 0 1 0 2 0 0 1 2 1 1 0 3 1 6 3 0 0 1 1 0 3 1 6 3 0 0 1 1 0 3 1 6 3 0 0 1 1 0 3 1 0 3 1 0 1 0 2 0 0 1 1 0 2 0 0 1 1 0 2 0 0 1 1 0 2 1 0 1 0 1 2 1 0 0 0 1 1 0 2 0 0 1 1 0 2 0 0 1 1 0 2 10 0 1 2 10 0 1 2 10 0 1 2 10 0 1 0 1 0 1 0 1 0 1 0 1 0 1	1 3 1 1 2 2 0 2 0 2 0 2 0 2 0 3 6 20 5 mi 0 2 0 2 0 2 0 2 0 3 3 3 3
2nd chance points-NCS 28, Bench points-NCST 28, Last FG-NCST 2nd-00:2 Largest lead-NCST by 2 Official Basketball Box Tennessee vs Massachu 11/18/12 5:00 PM AST VISITORS: Tennessee 3- W Player 25 Stokes, Jarnell 20 Hall, Kenny 21 Richardson, Josh 21 Richardson, Josh 21 Richardson, Josh 21 Richardson, Josh 21 Richardson, Josh 21 Chievous, Quinton 21 Chievous, Quinton 23 VinSON, Terrell 34 PUTNEY, Raphiael 25 LALANKE, Cady 23 WILLIAMS, Chaz 25 MORGAN, Jesse 21 ESHO, Maxie	T 11, UMASS T 11, UMASS 3: 1, UMASS 3: 2, 7 2nd-02:4 Score Ga setts at Coliseo F t Coliseo F t Coliseo F t Coliseo F t Coliseo F 1 t Coliseo F 1 t Coliseo F 1 t Coliseo F 1 t Coliseo F 1 t Coliseo F 1 t Coliseo F 2 5 1 0 g 3 1 5 2 5 2 4 9 2 2 5 1 5 5 2 4 9 2 2 5 1 5 5 2 4 9 2 2 5 1 5 5 2 2 4 4 9 2 5 2 4 4 9 2 5 2 4 4 9 2 5 2 4 4 9 2 5 2 4 4 9 2 5 2 4 4 9 2 5 2 4 4 9 2 5 2 4 4 9 2 5 2 4 4 9 2 5 2 4 4 9 2 5 2 4 4 9 2 5 2 4 4 9 2 5 2 4 4 9 2 5 2 4 4 9 2 5 2 4 4 9 2 5 2 4 4 9 2 5 2 4 4 9 7 2 5 2 4 4 9 7 2 5 2 6 2 5 1 5 5 2 4 4 9 7 7 5 2 6 2 5 5 1 5 5 2 4 4 9 9 5 5 5 2 4 4 9 9 5 5 5 5 5 5 5 5 5 5 5 5 5	12. Fast b 5core tic4/ nd-00:30. 7. UMASS N me Totals - Ruben Rodr g 3-pt fg fga 0 0 0 2 2 3 3 5 0 0 0 0 2 2 2 3 3 5 0 0 0 1 0 1 2 4 7 16 id Half: 14- 21 g 3-pt fg fga 1 2 2 0 3 1 4 4 1 3 4 10 0 0 0 0	reak point:) times. Le one. Final Sta iguez (Baya iguez (Baya iguez (Baya iguez (Baya 1 2 1 2 1 2 1 2 1 2 1 2 1 2 1 2	s-NCST 6, ad chang tistics amon, PR rebou of de 5 7 2 3 2 7 0 1 2 1 1 3 0 2 0 4 3 3 7 3 4 3.8%REB ne: 60.6% rebou of de 2 3 3 0 7 1 1 4 4 4 0 3 2 1 1 4 4 2 3	UMASS 0. ed-0 time inds tot pf 12 0 5 4 9 3 1 3 1 2 9 3 1 3 2 4 2 0 4 1 3 1 3 2 2 4 2 0 4 1 3 1 8 51 16 2%DEADBA OUNDS 6 12 8 4 7 5 2 2 2 8 4 3 4 3 4 3 4 3 4	s. tp 24 3 11 11 11 5 2 4 4 12 83 12 12 12 10 6 5 16 18 2	1 0 2 6 1 1 1 0 3 3 15 1 0 3 0 8 8 1 0	2 0 2 0 3 0 1 0 2 0 0 1 1 0 2 1 1 0 3 1 6 3 0 1 1 1 4 0 0 0 1 1 0 3 1 0 0 0 0 1 1 0 0 1 0 0 0 1 0 0 0 1 0 0 0 0	1 3 1 1 2 2 0 2 0 2 0 2 0 2 0 2 0 2 0 3 6 20
2nd chance points-NCS 28, Bench points-NCST 28, Last FG-NCST 2nd-00:2 Largest lead-NCST by 2 Official Basketball Box Tennessee vs Massachu 11/18/12 5:00 PM AST VISITORS: Tennessee 3- ## Player D5 Stokes, Jarnell 20 Halt, Kenny D1 Richardson, Josh 11 Golden, Trae 20 Halt, Kenny D1 Richardson, Josh 13 McBee, Skylar 20 Halt, Kenny D1 Richardson, Josh 14 Gorden, Trae 31 Chievous, Quinton 22 McRae, Jordan TEAM Totals	T 11, UMASS T 11, UMASS 3: 1, UMASS 3: 2, 7 2nd-02:4 Score Ga setts at Coliseo F t Coliseo F t Coliseo F t Coliseo F t Coliseo F 1 t Coliseo F 1 t Coliseo F 1 t Coliseo F 1 t Coliseo F 1 t Coliseo F 1 t Coliseo F 2 5 1 0 g 3 1 5 2 5 2 4 9 2 2 5 1 5 5 2 4 9 2 2 5 1 5 5 2 4 9 2 2 5 1 5 5 2 2 4 4 9 2 5 2 4 4 9 2 5 2 4 4 9 2 5 2 4 4 9 2 5 2 4 4 9 2 5 2 4 4 9 2 5 2 4 4 9 2 5 2 4 4 9 2 5 2 4 4 9 2 5 2 4 4 9 2 5 2 4 4 9 2 5 2 4 4 9 2 5 2 4 4 9 2 5 2 4 4 9 2 5 2 4 4 9 2 5 2 4 4 9 2 5 2 4 4 9 7 2 5 2 4 4 9 7 2 5 2 6 2 5 1 5 5 2 4 4 9 7 7 5 2 6 2 5 5 1 5 5 2 4 4 9 9 5 5 5 2 4 4 9 9 5 5 5 5 5 5 5 5 5 5 5 5 5	12. Fast b 5core tic4/ nd-00:30. 7, UMASS N me Totals Ruben Rodr g 3-pt fg fga 0 0 0 2 2 3 3 5 0 0 0 2 2 3 3 5 0 0 0 2 2 3 3 5 0 0 0 2 2 3 3 5 0 0 0 1 2 4 10 11 14-21 1	reak point: 1 times. Le one. Final Sta iguez (Baya ft fta 10 17 1 2 1 3 3 4 2 1 3 4 2 2 1 2 0 0 0 0 0 0 2 3 31 45.2%Game; 15%Game; 15%Game; 15%Game; 15%Game; 15%Game; 15%Game; 15%Game; 16	s-NCST 6, ad chang tistics amon, PR rebou of de 5 7 2 3 2 7 0 1 2 1 1 3 0 2 2 0 4 0 3 3 17 34 ame: 45. 3 45. 3 45. 43.8%REB 43.0%REB 43.0%	UMASS 0. ed-0 time inds tot pf 12 0 5 4 9 3 1 3 2 0 4 2 2 0 4 2 2 0 4 2 2 0 4 1 3 12 8 51 16 2%DEADBA 0UNDS 6 inds tot pf 5 4 7 5 4 7 5 4 7 5 2 2 8 4 3 4	s. tp 24 3 11 11 5 2 4 12 83 LL tp 10 6 5 16 18	1 0 2 6 1 1 1 0 3 1 1 5 1 0 0 8 8 1 0 0 0	2 0 2 0 3 0 1 0 2 0 0 1 2 1 1 0 3 1 6 3 0 0 1 1 0 3 1 6 3 0 0 1 1 0 3 1 6 3 0 0 1 1 0 3 1 0 3 1 0 1 0 2 0 0 1 1 0 2 0 0 1 1 0 2 0 0 1 1 0 2 1 0 1 0 1 2 1 0 0 0 1 1 0 2 0 0 1 1 0 2 0 0 1 1 0 2 10 0 1 2 10 0 1 2 10 0 1 2 10 0 1 0 1 0 1 0 1 0 1 0 1 0 1	1 3 1 1 2 2 0 2 0 2 0 2 0 2 0 3 6 20 5 mi 0 2 0 2 0 2 0 2 0 3 3 3 3
2nd chance points-NCS 28, Bench points-NCST 28, Last FG-NCST 2nd-00:2 Largest lead-NCST by 2 Official Basketball Box Tennessee vs Massachu 11/18/12 5:00 PM AST VISITORS: Tennessee 3- ## Player DS Stokes, Jarnell 20 Hall, Kenny DT Richardson, Josh 11 Golden, Trae 13 McBee, Skylar 20 Hall, Kenny DT Richardson, Josh 11 Golden, Trae 13 McBee, Skylar 20 Hall, Kenny DT Richardson, Josh 11 Golden, Trae 13 McBee, Skylar 20 Hall, Kenny DT Richardson, Josh 14 Moore, Armani 21 Chievous, Quinton 22 McRae, Jordan TEAM Totals	T 11, UMASS 1, UMASS 32, 3 1, UMASS 32, 3 2, 7 2nd-02:4 Score Ga setts at Coliseo F 1 tot-f f g fa g 3 f 7 12 f 7 12 f 7 12 f 7 22 g 3 10 g 3 5 15 g 5 6 15 g 5 15 g 5 15 g 5 15 g 5 16 g 5 15 g 5 16 g 5 16 g 5 16 g 5 17 g 7 22 g 5 17 g 7 22 g 5 17 g 7 22 g 5 17 g 7 22 g 7 2 g 7 2 g 7 12 g 7 12 h 7 22 h 7 22	12. Fast b 5core ticad- nd-00:30. 7, UMASS N ame Totals Ruben Rodr g 3-pt fg fga 0 0 0 2 2 3 3 5 0 0 0 2 2 3 3 5 0 0 0 1 2 4 4 7 16 rd falf: 14- 1427 rd fg fga 1 2 0 3-pt fg fga 3 5 0 0 1 4 7 16 rd falf: 14- 1427 rd fg fga 1 2 0 3- 1 4 1 4 1 4 1 4 1 4 1 4 1 4 1 4	reak point: 0 times. Le one. Final Sta iguez (Baya ft fta 10 17 1 2 1 3 3 4 2 2 1 2 0 0 0 0 2 3 31 45.2%Game' 5%Game' 166.7%Gam ft fta 3 4 0 0 0 0 2 3 31 45.2%Game' 166.7%Gam	s-NCST 6, and chang tistics amon, PR rebou of de 5 7 2 3 2 7 0 4 0 3 5 3 17 34 ame: 45. 3 45. 4 45. 3 45. 3 45. 3 45. 4 45. 3 45. 45. 45. 45. 45. 45. 45. 45. 45. 45.	UMASS 0. ed-0 time inds tot pf 12 0 5 4 9 3 1 3 3 2 2 0 4 2 2 0 4 1 3 1 3 1 2 2 0 4 1 3 1 3 2 2 0 4 1 3 1 3 1 2 0 5 4 7 5 4 7 5 4 7 5 4 7 5 4 7 5 4 3 1 3 1 2 2 0 4 1 2 3 1 3 1 2 2 0 5 4 4 5 1 4 1 5 4 7 5 4 7 5 4 7 5 4 3 1 3 1 3 1 3 3 2 2 0 4 1 3 1 1 5 4 4 1 5 4 5 4 7 5 4 7 7 5 4 7 7 7 7 7 7 7 7 7 7 7 7 7 7 7 7 7 7 7	s. tp 24 3 11 11 11 5 2 4 12 83 LL LL tp 10 6 5 16 16 18 2 2 0 0 7	1 0 2 6 1 1 1 1 0 3 1 5 1 1 5 1 0 3 0 0 0 0 0 0 0	2 0 2 0 1 0 1 0 2 0 1 0 1 0 2 1 1 1 0 3 1 1 0 0 1 2 1 1 1 0 3 1 1 0 6 3 3 0 0 1 1 1 1	1 3 1 1 2 2 0 2 0 2 0 2 0 2 0 2 0 2 0 2
2nd chance points-NCS 28, Bench points-NCST 28, Last FG-NCST 2nd-00:2 Largest lead-NCST by 2 Official Basketball Box Tennessee vs Massachu 11/18/12 5:00 PM AST VISITORS: Tennessee 3- ## Player D5 Stokes, Jarnell 20 Hall, Kenny D1 Richardson, Josh D1 Richardson, Jesse D1 ESHO, Maxie D1 BERGANTINO, Tyler D2 DAVIS, Trey D2 CARTER, Sampson 23 RILEY, Freddie	T 11, UMASS T 11, UMASS 3: 1, UMASS 3: 1, UMASS 3: 1, UMASS 3: 1, UMASS 3: 1, UMASS 3: 1, UMASS 2: 1, UMASS 2: 2, T 2: 1, UMASS 2: 2, T 2: 1, UMASS 2: 1, UMASS 2: 2, T 2: 2, T 2: 1, UMASS 2: 2, T 2: 1, UMASS 2: 2, T 2: 1, UMASS 2: 2, T 2: 2, T 2: 1, UMASS 2: 2, T 2: 1, T 2: 2, T 2: 2	12. Fast b 5core tic4-1 nd-00:30. 7, UMASS N me Totals - Ruben Rodr g 3-pt fg fga 0 0 0 2 2 3 5 0 0 0 0 1 2 4 10 0 1 2 4 10 12 14-21 14-2	reak point: 0 times. Le one. Final Sta iguez (Baya ft fta 10 17 1 2 1 3 4 2 2 1 2 0 0 0 0 0 0 2 3 31 45.2%Game: - 166.7%Gam ft fta 3 4 0 0 0 0 5%Game: - 166.7%Gam ft fta 3 4 0 0 0 0 0 0 2 3 2 0 33 31 45.2%Game: - 166.7%Game: -	s-NCST 6, ad chang tistics amon, PR rebou of de 5 7 2 3 2 7 0 1 2 1 1 3 0 2 2 0 4 3 3 3 2 7 3 4 3 .8%RE8 rebou of de 2 3 0 7 1 1 4 3 .8%RE8 rebou of de 2 3 0 7 1 1 1 3 0 2 2 3 0 2 7 1 1 1 3 0 2 2 3 0 2 7 1 1 1 3 0 2 2 0 4 3 .8%RE8 rebou 0 4 0 4 0 4 0 4 0 4 0 4 0 4 0 4 0 7 1 1 1 3 0 2 2 0 1 1 2 1 1 3 0 2 2 0 1 1 2 1 1 3 0 2 2 0 4 3 .8%RE8 rebou 0 4 0 4 0 4 0 4 0 4 0 4 0 4 0 7 1 1 1 3 0 2 2 7 1 1 2 1 1 1 3 .8%RE8 rebou 0 1 2 3 3 0 7 7 1 1 1 3 0 2 2 3 0 7 7 1 2 1 1 1 3 .8%RE8 rebou 0 1 2 3 3 0 7 7 1 1 1 2 1 1 2 1 1 1 2 1 1 1 2 1 1 1 2 1 1 1 2 1 1 2 1 1 2 3 0 7 7 1 1 1 2 1 1 2 1 1 2 1 1 2 1 1 2 3 0 7 7 1 1 1 2 1 1 2 1 1 1 2 1 1 1 2 1 1 1 2 1 1 1 1	UMASS 0. ed-0 time inds tot pf 12 0 5 4 9 3 1 3 2 0 4 2 2 0 4 2 2 0 4 1 3 1 8 51 16 EXEPEADBA 0UNDS 6 	s. tp 24 3 11 11 5 2 4 12 83 LL tp 10 6 5 16 5 16 17 10 17 10 10 10 10 10 10 10 10 10 10	1 0 2 6 1 1 1 1 0 3 15 1 1 5 1 0 0 8 8 1 0 0 0 0 0 1	2 0 2 0 1 0 1 0 2 1 1 0 3 1 1 0 3 1 1 0 3 1 1 0 0 1 0 1	1 3 1 2 2 2 0 2 0 2 0 2 0 2 0 2 0 2 0
2nd chance points-NCS 28, Bench points-NCST 28, Last FG-NCST 2nd-00:2 Largest lead-NCST by 2 Official Basketball Box Tennessee vs Massachu 11/18/12 5:00 PM AST VISITORS: Tennessee 3- ## Player D5 Stokes, Jarnell 20 Hall, Kenny D1 Richardson, Josh D1 Richardson, Jesse D1 ESHO, Maxie D1 BERGANTINO, Tyler D2 DAVIS, Trey D2 CARTER, Sampson 23 RILEY, Freddie	T 11, UMASS 1, UMASS 32, 3 1, UMASS 2, 3 1, UMASS 2, 3 2, 1, 1, 1, 1, 1, 1, 1, 1, 1, 1, 1, 1, 1,	12. Fast b 5core ticad- nd-00:30. 7, UMASS N ame Totals Ruben Rodr g 3-pt fg fga 0 0 0 2 2 3 3 5 0 0 0 2 2 3 3 5 0 0 0 1 2 4 4 7 16 rd falf: 14- 1427 rd fg fga 1 2 0 3-pt fg fga 3 5 0 0 1 4 7 16 rd falf: 14- 1427 rd fg fga 1 2 0 3- 1 4 1 4 1 4 1 4 1 4 1 4 1 4 1 4	reak point: 0 times. Le one. Final Sta iguez (Baya ft fta 10 17 1 2 1 3 3 4 2 2 1 2 0 0 0 0 2 3 31 45.2%Game' 5%Game' 166.7%Gam ft fta 3 4 0 0 0 0 2 3 31 45.2%Game' 166.7%Gam	s-NCST 6, and chang tistics amon, PR rebou of de 5 7 2 3 2 7 0 4 0 3 5 3 17 34 ame: 45. 3 45. 4 45. 3 45. 3 45. 3 45. 4 45. 3 45. 45. 45. 45. 45. 45. 45. 45. 45. 45.	UMASS 0. ed-0 time inds tot pf 12 0 5 4 9 3 1 3 3 2 2 0 4 2 2 0 4 1 3 1 3 1 2 2 0 4 1 3 1 3 2 2 0 4 1 3 1 3 1 2 0 5 4 7 5 4 7 5 4 7 5 4 7 5 4 7 5 4 3 1 3 1 2 2 0 4 1 2 3 1 3 1 2 2 0 5 4 4 5 1 4 1 5 4 7 5 4 7 5 4 7 5 4 3 1 3 1 3 1 3 3 2 2 0 4 1 3 1 1 5 4 4 1 5 4 5 4 7 5 4 7 7 5 4 7 7 7 7 7 7 7 7 7 7 7 7 7 7 7 7 7 7 7	s. tp 24 3 11 11 11 5 2 4 12 83 LL LL tp 10 6 5 16 16 18 2 2 0 0 7	1 0 2 6 1 1 1 1 0 3 15 1 1 5 1 0 0 8 8 1 0 0 0 0 0 1	2 0 2 0 1 0 1 0 2 0 1 0 1 0 2 1 1 1 0 3 1 1 0 0 1 2 1 1 1 0 3 1 1 0 6 3 3 0 0 1 1 1 1	1 3 1 1 2 2 0 2 0 2 0 2 0 2 0 2 0 2 0 2
2nd chance points-NCS 28, Bench points-NCST 28, Last FG-NCST 2nd-00:2 Largest lead-NCST 2nd-00:2 Largest lead-NCST by 2 Official Basketball Box Tennessee vs Massachu 11/18/12 5:00 PM AST VISITORS: Tennessee 3- Wight 2 5:00 PM AST 10 File 2 5:00 PM AST 10 File 2 5:00 PM AST 10 File 2 5:00 PM AST 11 Golden, Trae 13 McBee, Skylar 20 Makanjuola, Yemi 14 Moore, Armani 15 Chievous, Quinton 27 Chievous, Quinton 27 Chievous, Quinton 28 Chieve, Skylar 16 Chievous, Quinton 27 Chievous, Quinton 28 Chieve, Stylar 16 Chievous, Quinton 27 Chievous, Quinton 28 Chieve, Stylar 20 Chieve, Stylar 29 Chieve, Stylar 29 MCBC, Trey 20 CARTER, Sampson 23 RILEY, Freddie 25 FREEMAN, Izzy	T 11, UMASS T 11, UMASS 3: 1, UMASS 3: 1, UMASS 3: 1, UMASS 3: 1, UMASS 3: 1, UMASS 3: 1, UMASS 2: 1, UMASS 2: 2, T 2: 1, UMASS 2: 2, T 2: 1, UMASS 2: 1, UMASS 2: 2, T 2: 2, T 2: 1, UMASS 2: 2, T 2: 1, UMASS 2: 2, T 2: 1, UMASS 2: 2, T 2: 2, T 2: 1, UMASS 2: 2, T 2: 1, T 2: 2, T 2: 2	12. Fast b 5core tic4-1 nd-00:30. 7, UMASS N me Totals - Ruben Rodr g 3-pt fg fga 0 0 0 2 2 3 5 0 0 0 0 1 2 4 10 0 1 2 4 10 12 14-21 14-2	reak point: 0 times. Le one. Final Sta iguez (Baya ft fta 10 17 1 2 1 3 4 2 2 1 2 0 0 0 0 0 0 2 3 31 45.2%Game: - 166.7%Gam ft fta 3 4 0 0 0 0 5%Game: - 166.7%Gam ft fta 3 4 0 0 0 0 0 0 2 3 2 0 33 31 45.2%Game: - 166.7%Game: -	s-NCST 6, ad chang tistics amon, PR rebou of de 5 7 2 3 2 7 0 1 2 1 3 3 2 7 0 1 2 1 1 3 0 2 0 4 4 0 3 3 7 3 4 3.8%REB ne: 60.6% rebou of de 2 3 3 0 7 1 1 4 4 0 3 2 7 1 1 4 4 0 3 2 0 7 1 1 2 1 1 2 1 1 3 0 7 0 1 2 3 2 7 0 1 2	UMASS 0. ed-0 time inds tot pf 12 0 5 4 9 3 1 3 1 3 3 2 2 4 2 0 4 1 3 1 3 1 2 4 2 2 0 4 1 3 1 8 51 16 2%DEADBA OUNDS 6 1 0 2 8 4 7 5 2 2 2 8 4 3 4 3 4 3 4 3 4 3 3 4 1 2 1 1 3 1 2 1 2 0 5 4 1 1 6 5 4 7 5 7 6 7 7 5 7 7 7 5 7 7 7 7 7 7 7 7 7	s. tp 24 3 11 11 11 5 2 4 12 4 12 83 83 83 83 83 83 83 83 83 83 83 83 83	1 0 2 6 1 1 1 0 3 3 15 1 15 1 0 3 3 0 0 8 8 1 0 0 0 0 1 0 0 0 1 0	2 0 2 0 1 0 1 0 2 1 1 0 3 1 1 0 3 1 1 0 3 1 1 0 0 1 0 1	1 3 1 7 2 2 0 2 0 2 0 1 1 2 2 0 2 0 2 0 2 0 3 3 3 3 3 1 1 0 2 0 0 3 3 - 2 0 2 0 - 2 0 - - - - - - - - - - - - -
2nd chance points-NCS 28, Bench points-NCST 28, Last FG-NCST 2nd-007; Largest lead-NCST by 2 Official Basketball Box Tennessee vs Massachu 11/18/12 5:00 PM AST VISITORS: Tennessee 3- ## Player DS Stokes, Jarnell 20 Hall, Kenny DI MORC, Armani Ser DI MORCA AMA DI Hall, Kenny DI MORC, Maxie DI SHO, Maxie DI BERGANTINO, Tyler DI BERGANTINO, Tyler DI BERGANTINO, Tyler DI SHO, Sampson Z RILEY, Freddie SFREEMAN, Izzy TEAM Totals	T 11, UMASS T 11, UMASS 3: 1, UMASS 2: 2, T 2: 1, UMASS 2: 2, T 2: 2, T 2: 1, UMASS 2: 2, T 2: 2, T 2: 1, UMASS 2: 2, T 2: 3, T 2: 3, T 2: 4, T 3: 5, T 3: 3, T 3: 4, T 3: 5, T 3: 4, T 3: 5, T 4: 4, T 3: 5, T 4: 5, T 4:	12. Fast b 5core tic4/ nd-00:30. 7, UMASS N Ruben Rodr g 3-pt fg fg g 3-pt fg fg 0 0 0 2 2 3 3 5 0 0 0 2 2 3 3 5 0 0 0 2 2 3 3 5 0 0 0 2 2 3 3 5 0 0 0 1 2 4 10 11 2 4 10 11 2 4 11 11 12 14-21 12 0 3 14-21 14-21 13 14-21 13 14-21 13 14-21 13 14-21 13 14-21 14	reak point: 1 times. Le one. Final Sta iguez (Baya ft fta 10 17 1 2 1 3 4 2 1 3 4 2 2 1 2 0 0 0 0 0 0 2 3 31 45.2%Game: 175%Game: 1	tistics amon, PR rebou of de 5 7 2 3 2 7 0 1 2 1 1 3 0 2 2 0 4 0 3 3 7 3 4 3.8%REB 3.8%REB 7 4.3%REB 7 4.3%REB 7 4.3%REB 7 4.3%REB 7 7 7 7 7 7 7 7 7 7 7 7 7 7 7 7 7 7 7	UMASS 0. ed-0 time tot pf 12 0 5 4 9 3 1 3 2 0 4 2 2 0 4 2 2 0 4 1 3 12 2 0 4 2 2 0 4 1 3 12 6 6 6 6 6 6 6 6 6 7 5 4 7 5 2 2 8 4 3 4 1 2 2 8 4 3 4 1 1 3 3 0 0 1 0 1 0 3 7 29	s. tp 24 3 11 11 11 5 2 4 12 83 83 LL LL tp 10 6 5 5 16 6 7 7 7 3 0 0 69	1 0 2 6 1 1 1 0 3 3 15 1 15 1 0 3 3 0 0 8 8 1 0 0 0 0 1 0 0 0 1 0	2 0 2 0 3 0 1 0 2 0 1 0 2 0 1 0 1 0 2 1 1 0 2 1 1 0 3 1 6 3 	1 3 1 7 2 2 0 2 0 2 0 1 1 2 2 0 2 0 2 0 2 0 3 3 3 3 3 1 1 0 2 0 0 3 3 - 2 0 2 0 - 2 0 - - - - - - - - - - - - -
2nd chance points-NCS Bench points-NCST 28, Last FG-NCST 28, Last FG-NCST 2nd-00:2 Largest lead-NCST by 2 Official Basketball Box Tennessee vs Massachu 11/18/12 5:00 PM AST VISITORS: Tennessee 3- ## Player 05 Stokes, Jarnell 20 Hall, Kenny 01 Richardson, Josh 11 Golden, Trae 13 McBee, Skylar 00 Makanjuola, Yemi 04 Moore, Armani 31 Chievous, Quinton 52 McRae, Jordan TEAM Totals TOTAL FG%1st Half: 4-8 F Throw %1st Half: 4-8 F Throw %1st Half: 4-9 S LALANE, Cady 03 WILLIANS, Chaz 05 MCRGAN, Jesse 01 ESHO, Maxie 11 BERGANTINO, Tylef 12 DAVIS, Trey 22 CALANE, Cady 03 WILLIANS, Chaz 05 MCRGAN, JESSE 01 ESHO, Maxie 11 BERGANTINO, Tylef 12 DAVIS, Trey 22 CALANE, Cady 03 WILLY, Freddie 05 FREEMAN, Izzy TEAM Totals	T 11, UMASS T 11, UMASS 3: 1, UMASS 2: 1, UMASS 2: 1, UMASS 2: 1, UMASS 2: 1, UMASS 2: 1, UMASS 2: 2, 1, UMASS 2: 1, UMASS 2: 1, UMASS 2: 2, 1, UMASS 2: 1, UMASS 2: 2, 1, UMASS 2: 1, UMASS 2: 2, 1, 1, 2, UMAS 2: 2, 1, 1, 1, 1, 2, UMAS 2: 2, 1, 1, 1, 1, 1, 1, 1, 1, 1, 1, 1, 1, 1,	12. Fast b 5core tic4/ nd-00:30. 7. UMASS N me Totals - Ruben Rodr g 3-pt fg fga 0 0 0 0 0 2 2 3 3 5 0 0 0 1 0 1 2 4 7 16 id Half: 14- 21 0 3 1 4 1 3 4 10 0 0 0 1 0 3 1 4 1 3 4 10 0 0 0 1 1 3 4 10 0 0 0 1 0 3 1 4 1 3 4 10 0 0 0 1 0 3 1 4 1 3 4 10 0 0 0 1 0 3 1 4 1 4 1 4 1 5 1 4 1 1 1 1 1 1 1 1 1 1 1 1 1 1	reak point: 0 times. Le one. Final Sta iguez (Baya ft fta 10 17 1 2 1 3 3 4 2 2 1 2 0 0 2 3 31 45.2%G 5%Game: 4 66.7%Gam ft fta 3 4 0 0 0 0 5 6 2 2 0 0 0 0 12 14 37 77.0%Gam	tistics amon, PR rebou of de 5 7 2 3 2 7 0 1 2 1 1 3 0 2 2 0 4 0 3 3 7 3 4 3.8%REB 3.8%REB 7 4.3%REB 7 4.3%REB 7 4.3%REB 7 4.3%REB 7 7 7 7 7 7 7 7 7 7 7 7 7 7 7 7 7 7 7	UMASS 0. ed-0 time tot pf 12 0 5 4 9 3 1 3 2 0 4 2 2 0 4 2 2 0 4 1 3 12 2 0 4 2 2 0 4 1 3 12 6 6 6 6 6 6 6 6 6 7 5 4 7 5 2 2 8 4 3 4 1 2 2 8 4 3 4 1 1 3 3 0 0 1 0 1 0 3 7 29	s. tp 24 3 11 11 11 5 2 4 12 83 83 LL LL tp 10 6 5 5 16 6 7 7 7 3 0 0 69	1 0 2 6 1 1 1 0 3 3 15 1 15 1 0 3 3 0 0 8 8 1 0 0 0 0 1 0 0 0 1 0	2 0 2 0 3 0 1 0 2 0 1 0 2 0 1 0 1 0 2 1 1 0 2 1 1 0 3 1 6 3 	1 3 1 7 2 2 0 2 0 2 0 1 1 2 2 0 2 0 2 0 2 0 3 3 3 3 3 1 1 0 2 0 0 3 3 - 2 0 2 0 - 2 0 - - - - - - - - - - - - -
2nd chance points-NCS 28, Bench points-NCST 28, Last FG-NCST 2nd-00:2 Largest lead-NCST by 2 Official Basketball Box Tennessee vs Massachu 11/18/12 5:00 PM AST VISITORS: Tennessee 3- ## Player 05 Stokes, Jarnell 20 Halt, Kenny 01 Richardson, Josh 11 Golden, Trae 13 Chievous, Quinton 52 McRae, Jordan 14 Moore, Armani 31 Chievous, Quinton 52 McRae, Jordan TEAM Totals	T 11, UMASS T 11, UMASS 3: 1, UMASS 2: 2, UMASS 3: 1, UMASS 2: 1, UMASS 2: 1, UMASS 2: 1, UMASS 2: 2, UMASS 2: 1, UMASS 2: 1, UMASS 2: 2, UMASS 2: 2, UMASS 2: 1, UMASS 2: 2, UMAS 2: 2, UMA	12. Fast b 5core tic4/ nd-00:30. 7, UMASS N me Totals Ruben Rodr g 3-pt fg fga 0 0 0 2 2 3 3 5 0 0 0 2 2 3 3 5 0 0 0 2 2 3 3 5 0 0 0 1 2 4 7 16 d Hatf: 14-21 g 3-pt fg fga 1 4 27 Hatf: 3-8 37 Hatf: 14-21 g 3-pt fg fga 1 2 0 3 0 1 1 3 0 0 0 1 1 4 1 3 1 4 1 3 4 10 0 0 0 0 1 1 1 3 0 0 0 1 1 3 0 0 0 0 1 1 1 3 0 0 0 0 1 1 1 3 0 0 0 0 0 2 2 3 3 5 0 0 0 1 1 4 1 4 1 4 1 4 1 4 1 4 1 4 1	reak point: 1 times. Le one. Final Sta iguez (Baya ft fta 10 17 1 2 1 3 3 4 2 2 1 2 0 0 0 0 2 3 31 45.2%Game 1 4 3 4 0 0 0 0 2 3 31 45.2%Game 1 5%Game: 0 0 0 0 0 0 2 2 0 0 0 0 0 0 1 2 14 37 27.0%Game 90.9%Gamm	s-NCST 6, aad chang tistics amon, PR rebou of de 5 7 2 3 2 7 0 1 2 1 3 2 7 0 1 2 3 2 7 0 1 2 1 3 0 2 2 0 4 0 3 3 5 3 17 34 ame: 45.1 3 45.3 87.8 87.8 87.8 9 0 4 0 3 5 3 17 34 ame: 45.6 13.3 87.8 87.8 9 1 1 1 1 2 1 0 2 0 4 0 3 5 3 17 34 ame: 45.6 1 3 2 87.6 1 1 1 1 2 1 1 1 1 2 1 1 1 1	UMASS 0. ed-0 time inds tot pf 12 0 5 4 9 3 1 3 3 2 2 0 4 2 2 0 4 1 3 1 3 1 2 0 4 2 2 0 4 1 3 1 8 51 16 2%DEADBA 6 6 inds tot pf 5 4 7 5 2 2 2 2 8 4 3 4 1 2 2 0 4 1 1 8 51 16 2%DEADBA 8 4 3 4 1 2 2 2 2 0 4 1 1 8 5 1 16 2%DEADBA 8 4 3 4 1 2 2 2 2 0 4 1 1 8 5 4 7 5 2 2 2 8 4 3 4 3 4 1 2 7 5 2 2 2 0 8 4 1 1 8 5 1 16 2%DEADBA 8 4 3 7 2 9 3 3 7 2 9 3 3 7 2 9 3 3 7 2 9 3 3 7 2 9 3 3 7 2 2 0 3 4 7 3 5 4 7 5 4 7 5 4 7 5 4 7 7 5 4 7 7 5 4 7 7 5 4 7 7 7 7 7 7 7 7 7 7 7 7 7 7 7 7 7 7 7	s. tp 24 3 11 11 11 5 2 4 12 83 83 LL LL tp 10 6 5 5 16 6 7 7 7 3 0 0 69	1 0 2 6 1 1 1 0 3 3 15 1 15 1 0 3 3 0 0 8 8 1 0 0 0 0 1 0 0 0 1 0	2 0 2 0 3 0 1 0 2 0 1 0 2 0 1 0 1 0 2 1 1 0 2 1 1 0 3 1 6 3 	1 3 1 7 2 2 0 2 0 2 0 1 1 2 2 0 2 0 2 0 2 0 3 3 3 3 3 1 1 0 2 0 0 3 3 - 2 0 2 0 - 2 0 - - - - - - - - - - - - -
2nd chance points-NCS 28, Bench points-NCST 28, Last FG-NCST 2nd-00:2 Largest lead-NCST by 2 Official Basketball Box Tennessee vs Massachu 11/18/12 5:00 PM AST VISITORS: Tennessee 3- ## Player 05 Stokes, Jarnell 20 Hall, Kenny 01 Richardson, Josh 11 Golden, Trae 13 McBee, Skylar 00 Halk, Kenny 01 Richardson, Josh 13 McBee, Skylar 00 Halk, Kenny 01 Richardson, Josh 14 Moore, Armani 31 Chievous, Quinton 52 McRae, Jordan TEAM Totals	T 11, UMASS 1, UMASS 32, 3 1, UMASS 2, 3 2, 2, 3 1, 2, 3 2, 3, 10, 2 3, 10, 10, 10, 10, 10, 10, 10, 10, 10, 10	12. Fast b 5core tic4. rd-00:30. 7, UMASS N me Totals - Ruben Rodr g 3-pt fg fga 0 0 0 0 0 2 2 3 3 5 0 0 0 1 0 1 2 4 7 16 rd Half: 14- rd fga 1 2 0 3 1 4 1 3 4 10 0 0 1 3 0 0 1 3 0 0 1 1 1 3 0 0 1 3 0 0 1 3 1 4 1 3 1 4 1 3 0 0 0 1 1 3 0 0 1 3 0 0 1 3 0 0 1 1 1 3 0 0 1 3 0 0 1 1 1 3 0 0 0 1 1 3 0 0 0 1 1 3 0 0 0 1 1 3 0 0 0 1 1 3 0 0 1 1 1 3 0 0 0 1 1 3 0 0 1 1 1 3 0 0 0 1 1 3 0 0 1 1 1 3 0 0 0 1 1 3 0 0 0 1 1 3 0 0 0 2 0 1 0 1 0 1 0 1 0 1 0 1 0 1 0 1	reak point: 1 times. Le one. Final Sta iguez (Baya ft fta 10 17 1 2 1 3 3 4 2 2 1 2 0 0 0 0 2 3 31 45.2%Game 1 4 3 4 0 0 0 0 2 3 31 45.2%Game 1 5%Game: 0 0 0 0 0 0 2 2 0 0 0 0 0 0 1 2 14 37 27.0%Game 90.9%Gamm	s-NCST 6, ad chang tistics amon, PR rebou of de 5 7 2 3 2 7 0 1 2 1 3 2 7 0 1 2 1 3 0 2 0 4 0 3 5 3 17 34 ame: 45.1 3 45.3 87.8 87.8 87.8 9 0 4 0 3 5 3 17 34 ame: 45.1 3 45.8 87.8 87.8 9 1 1 1 1 2 1 0 2 0 4 0 3 5 3 17 34 ame: 45.1 1 1 1 1 2 1 0 1 1 1 2 1 0 2 0 4 0 3 5 3 17 34 ame: 45.1 1 1 1 1 2 1 0 1 2 3 3 2 7 7 0 1 2 1 2 1 1 3 0 2 2 0 4 0 3 5 3 1 7 34 ame: 45.1 1 1 1 1 2 1 0 1 2 3 0 2 1 1 1 1 3 2 2 7 1 1 1 3 0 2 2 0 4 0 3 5 3 1 7 34 ame: 45.1 1 1 1 1 1 1 2 1 2 1 1 1 1 2 1 1 1 1 3 2 2 1 1 1 1 1 3 2 2 1 1 1 1 1 3 2 2 1 1 1 1 1 2 1 1 1 3 2 2 1 1 1 1 1 3 2 3 2 7 7 0 1 2 1 1 1 3 0 2 2 3 3 7 7 1 1 1 1 3 2 3 7 7 1 1 1 1 3 2 3 7 7 1 1 1 1 3 2 3 7 7 1 1 1 1 3 2 3 7 7 1 1 1 1 1 1 3 2 3 8 7 7 8 8 8 8 8 8 8 8 8 8 8 9 8 9 8 9 8	UMASS 0. ed-0 time tot pf 12 0 5 4 9 3 1 3 2 0 4 2 2 0 4 2 2 0 4 1 3 12 2 0 4 2 2 0 4 1 3 12 6 6 6 6 6 6 6 6 6 7 5 4 7 5 2 2 8 4 3 4 1 2 2 8 4 3 4 1 1 3 3 0 0 1 0 1 0 3 7 29	s. tp 24 3 11 11 11 5 2 4 12 83 83 LL LL tp 10 6 5 5 16 6 7 7 7 3 0 0 69	1 0 2 6 1 1 1 0 3 3 15 1 15 1 0 3 3 0 0 8 8 1 0 0 0 0 1 0 0 0 1 0	2 0 2 0 3 0 1 0 2 0 1 0 2 0 1 0 1 0 2 1 1 0 2 1 1 0 3 1 6 3 	1 3 1 7 2 2 0 2 0 2 0 1 1 2 2 0 2 0 2 0 2 0 3 3 3 3 3 1 1 0 2 0 0 3 3 - 2 0 2 0 - 2 0 - - - - - - - - - - - - -
2nd chance points-NCS 28, Bench points-NCST 28, Last FG-NCST 2nd-00:2 Largest lead-NCST by 2 Official Basketball Box Tennessee vs Massachu 11/18/12 5:00 PM AST VISITORS: Tennessee 3- ## Player 05 Stokes, Jarnell 20 Hall, Kenny 07 Richardson, Josh 11 Golden, Trae 13 McBee, Skylar 00 Makanjuola, Yemi 04 Moore, Armani 31 Cchievous, Quinton 22 McRae, Jordan TEAM Totals	T 11, UMASS T 11, UMASS 31, UMASS 32, 7 2nd-02:4 Score Ga setts at Coliseo F 1 tot-f f g faa f 7 12 f 1 2 g 5 10 g 3 10 g 3 2 5 2 5 5 2 4 4 9 28 62 31 45, 2%2r 50, 0%2nd H 28, 062 20, 0%2nd H 28, 027 5 1 5 5 2, 44 4 9 28 62 31 45, 2%2r 50, 0%2nd H 28, 05 5 1 5 5 6 15 5 6 15 5 6 15 5 6 15 5 6 15 7 2 4 1 2 2 4 1 2 2 4 1 2 2 4 1 3 0, 8%2nd H 2 4 1 2 2 4 1 2 2 4 1 2 2 4 1 3 0, 8%2nd H 2 4 1 2 2 4 1 2 2 4 1 2 2 4 1 3 0, 8%2nd H 2 4 1 2 2 4 1 2 2 4 1 2 2 4 1 2 2 4 1 2 2 4 1 3 0, 8%2nd H 2 4 1 2 2 5 1 2 2 4 1 2 2 5 1 2 2 4 1 2 2 5 1 2 2 4 1 2 2 7 1 2 2 7 1 2 2 7 2 7 2 8 2 8 2 8 2 8 2 8 2 8 2 8 2 8	12. Fast b 5core tic4. rd-00:30. 7, UMASS N me Totals - Ruben Rodr g 3-pt fg fga 0 0 0 0 0 2 2 3 3 5 0 0 0 1 0 1 2 4 7 16 rd Half: 14- rd fga 1 2 0 3 1 4 1 3 4 10 0 0 1 3 0 0 1 3 0 0 1 1 1 3 0 0 1 3 0 0 1 3 1 4 1 3 1 4 1 3 0 0 0 1 1 3 0 0 1 3 0 0 1 3 0 0 1 1 1 3 0 0 1 3 0 0 1 1 1 3 0 0 0 1 1 3 0 0 0 1 1 3 0 0 0 1 1 3 0 0 0 1 1 3 0 0 1 1 1 3 0 0 0 1 1 3 0 0 1 1 1 3 0 0 0 1 1 3 0 0 1 1 1 3 0 0 0 1 1 3 0 0 0 1 1 3 0 0 0 2 0 1 0 1 0 1 0 1 0 1 0 1 0 1 0 1	reak point: 1 times. Le one. Final Sta iguez (Baya ft fta 10 17 1 2 1 3 3 4 2 2 1 2 0 0 0 0 2 3 31 45.2%Game 1 4 3 4 0 0 0 0 2 3 31 45.2%Game 1 5%Game: 0 0 0 0 0 0 2 2 0 0 0 0 0 0 1 2 14 37 27.0%Game 90.9%Gamm	s-NCST 6, ad chang tistics amon, PR rebou of de 5 7 2 3 2 7 0 1 2 1 3 2 7 0 1 2 1 3 0 2 0 4 0 3 5 3 17 34 ame: 45.1 3 45.3 87.8 87.8 87.8 9 0 4 0 3 5 3 17 34 ame: 45.1 3 45.8 87.8 87.8 9 1 1 1 1 2 1 0 2 0 4 0 3 5 3 17 34 ame: 45.1 1 1 1 1 2 1 0 1 1 1 2 1 0 2 0 4 0 3 5 3 17 34 ame: 45.1 1 1 1 1 2 1 0 1 2 3 3 2 7 7 0 1 2 1 2 1 1 3 0 2 2 0 4 0 3 5 3 1 7 34 ame: 45.1 1 1 1 1 2 1 0 1 2 3 0 2 1 1 1 1 3 2 2 7 1 1 1 3 0 2 2 0 4 0 3 5 3 1 7 34 ame: 45.1 1 1 1 1 1 1 2 1 2 1 1 1 1 2 1 1 1 1 3 2 2 1 1 1 1 1 3 2 2 1 1 1 1 1 3 2 2 1 1 1 1 1 2 1 1 1 3 2 2 1 1 1 1 1 3 2 3 2 7 7 0 1 2 1 1 1 3 0 2 2 3 3 7 7 1 1 1 1 3 2 3 7 7 1 1 1 1 3 2 3 7 7 1 1 1 1 3 2 3 7 7 1 1 1 1 3 2 3 7 7 1 1 1 1 1 1 3 2 3 8 7 7 8 8 8 8 8 8 8 8 8 8 8 9 8 9 8 9 8	UMASS 0. ed-0 time inds tot pf 12 0 5 4 9 3 1 3 3 2 2 0 4 2 2 0 4 1 3 1 3 1 2 0 4 2 2 0 4 1 3 1 8 51 16 2%DEADBA 6 6 inds tot pf 5 4 7 5 2 2 2 2 8 4 3 4 1 2 2 0 4 1 1 8 51 16 2%DEADBA 8 4 3 4 1 2 2 2 2 0 4 1 1 8 5 1 16 2%DEADBA 8 4 3 4 1 2 2 2 2 0 4 1 1 8 5 4 7 5 2 2 2 8 4 3 4 3 4 1 2 7 5 2 2 2 0 8 4 1 1 8 5 1 16 2%DEADBA 8 4 3 7 2 9 3 3 7 2 9 3 3 7 2 9 3 3 7 2 9 3 3 7 2 9 3 3 7 2 2 0 3 4 7 3 5 4 7 5 4 7 5 4 7 5 4 7 7 5 4 7 7 5 4 7 7 5 4 7 7 7 7 7 7 7 7 7 7 7 7 7 7 7 7 7 7 7	s. tp 24 3 11 11 11 5 2 4 12 83 83 LL LL tp 10 6 5 5 16 6 7 7 7 3 0 0 69	1 0 2 6 1 1 1 0 3 3 15 1 15 1 0 3 3 0 0 8 8 1 0 0 0 0 1 0 0 0 1 0	2 0 2 0 3 0 1 0 2 0 1 0 2 0 1 0 1 0 2 1 1 0 2 1 1 0 3 1 6 3 	1 3 1 7 2 2 0 2 0 2 0 1 1 2 2 0 2 0 2 0 2 0 3 3 3 3 3 1 1 0 2 0 0 3 3 - 2 0 2 0 - 2 0 - - - - - - - - - - - - -

Last FG-TENN 2nd-00:35, UMASS 2nd-00:47, Largest lead-TENN by 14 2nd-05:10, UMASS by 4 1st-19:45.

The Last Time...

Category	UMass	Opponent
Scored 30 Points	30, Anthony Gurley, at Fordham, 3/5/11	31, Chris Braswell, Charlotte, 1/11/12
Scored 40 Points	41, Billy Tindall vs. Vermont, 2/10/68	41, David Hawkins, Temple, 3/3/04
Scored 20 Points In A Half	20 (2nd H), Chaz Williams vs. Siena, 12/9/11	21 (1st half), Derrio Green, Charlotte, 1/30/10
Scored 25 Points In A Half	26, Ricky Harris at Saint Joseph's, 1/23/08 (last, Travieso in '96)	25, Terrance Stansbury, Temple, 3/2/85
Two Players Scored 20 Points	Rhode Island, 3/3/12	at Duquesne, 1/18/12 Two Players Score 30 Points: at La Salle, 3/1/09
	(Jesse Morgan 25, Sean Carter 22)	(B.J. Monteiro 23, Sean Johnson 20) (Rodney Green 30, Darryl Partin 30)
Two Players Scored 20 Points	Rhode Island, 3/3/12 & Duguesne, 3/6/12	at Vanderbilt (1/5/08) & Saint Joseph's (1/9/08)
In Back-To-Back Games	(Morgan 25, Carter 22) & (Williams 21, Farrell & Putney 20)	(Shan Foster 32, A.J, Ógilvy 25) & (Ahmad Nivins 31, Pat Calathes 21)
Three Players Scored 20 Points	Duquesne, 3/6/12	at Central Connecticut (1/3/11) Four Players Score 20 Points: at Syracuse, 11/28/07
	(Chaz Williams 21, Javorn Farrell 20, Raphiael Putney 20)	(Robby Ptacek 26, Ken Horton 24, Shemik Thompson 24) (Devendorf 23, Greene/Flynn/Onuaku 20)
Two Players Scored 25 Points	WisGreen Bay, 11/17/07 (Etienne Brower 25, Gary Forbes 25)	at La Salle, 3/1/09 (Rodney Green 30, Darryl Partin 30)
Six Players Scored 10 Points	7 at Jacksonville State, 11/25/06	7 vs. Seton Hall, 12/11/10
	(Gary Forbes 20, Rashaun Freeman 18, Stephane Lasme 11,	(Jordan Theodore 17, Ferrakohn Hall 15, Fuguan Edwin 13, Jeff Robinson 13, Herb Pope 11,
	James Life 11, Chris Lowe, 10, Dante Milligan 10, B.Thomas 10)	Jamel Jackson 10)
Five Players Scored 10 Points	5, Fordham, 1/5/12	5. Tennessee, 11/18/12
· · · · · · · · · · · · · · · · · · ·	(Jesse Morgan 14, Terrell Vinson 14, Freddie Riley 13,	(Jarnell Stokes 24, Jordan McRae 12, Trae Golden 11, Skylar McBee 11, Josh Richardson 11)
	Chaz Williams 20, Raphiael Putney 10)	(
Had 15 Rebounds	15, Sean Carter at Saint Joseph's, 2/5/11	18, Chris Gaston, Fordham, 1/5/12
Had 20 Rebounds	27, Jim Town vs. Boston College, 12/12/76	20, Yinka Dare, George Washington, 2/27/94
Had 10 Offensive Rebounds	11, Sean Carter at Duguesne, 2/11/10	10, Keith Butler, Temple, 3/3/04
Had 10 Defensive Rebounds	10, Terrell Vinson, 1/5/12 vs. Fordham	14, Chris Gaston, Fordham, 1/5/12
Two Players Had 10 Rebounds	at Siena, 11/28/12 (Sampson Carter 10, Maxie Esho 10)	Fordham, 1/5/12 (Chris Gaston 18, Kervin Bristol 12)
Three Players Had 10 Rebounds	La Salle, 3/5/08	at La Salle, 2/27/11 (Jerrell Williams 13, Earl Pettis 10, Steve Weingarten 10)
in contagers had to the bounds	(Gary Forbes 11, Tony Gaffney 10, Chris Lowe 10)	
Guard Had 10 Rebounds	10, Anthony Gurley at Rhode Island, 2/19/11	10, Erin Straughn, at East Carolina, 11/06/11
Had A Triple Double	Chris Lowe vs. La Salle, 3/5/08	N/A
	(14 points, 10 rebounds, 14 assists)	
Had A Double-Double In A Half	Terrell Vinson, vs. Fordham 1/5/12 (11 points, 11 reb., 2ndH)	Chris Gaston, Fordham, 1/5/12 (11 points, 10 reb., 2nd H)
Two Players Had Double Doubles	Fordham, 1/5/12 (Terrell Vinson 14 pts, 14 reb;	vs. Florida State, 11/24/11 (Michael Snaer 18 points, 10 rebounds;
	Raphiael Putney (10 pts, 10 reb)	Okaro White 11 points, 11 rebounds)
Three Players Had Double Doubles	vs. Xavier, 2/20/99	at Syracuse, 11/28/07 (A. Onuaku 20 pts, 10 reb; P. Harris 13 pts, 11 reb; Jonny Flynn 20 pts, 12 ast)
Had A Four-Point Play	Maxie Esho, vs. Davidson, 12/22/11	Juan Fernandez, at Temple, 2/29/12
Made 15 Field Goals	15, Lou Roe at Holy Cross, 12/11/93	16, Chris Brooks, West Virginia, 2/12/91
Attempted 25 Field Goals	26, Ricky Harris at La Salle, 3/3/10	27, Leemire Goldwire, Charlotte, 1/19/08
Shot .750 From The Field (min. 10 att.)	.786 (11-14), Dante Milligan vs. Stephen F. Austin, 3/18/08	.800 (8-10), Raymar Morgan, vs. Michigan State, 11/28/09
Made 15 Free Throws	17, Lou Roe vs. Duguesne, 3/2/94	16, Malcolm Grant, at Miami, 12/03/11
Attempted 20 Free Throws	23, Lou Roe vs. Duguesne, 3/2/94	20, Jameer Nelson, Saint Joseph's, 3/8/03
Shot 1.000 From The Line (min. 10 att.)	1.000 (10-10), Anthony Gurley, Dayton, 1/9/11	1.000 (11-11), Devin Brown, Holy Cross, 11/27/10
Made Seven Three-Pointers	8, Ricky Harris at La Salle, 3/3/10 (School Record)	8, Derrio Green, Charlotte, 1/30/10
Attempted 15 Three-Pointers	19, Ricky Harris at La Salle, 3/3/10	16, Derrio Green, Charlotte, 1/30/10
Shot .750 From 3-Point (min. 5 att.)	1.000 (6-6) Jesse Morgan vs. Rhode Island, 3/3/12	1.000 (6-6), Langston Galloway at Saint Joseph's, 2/5/11
Had 10 Assists	10, Chaz Williams vs. Harvard, 11/13/12	12, Rodney Green, La Salle, 1/10/10
Had 15 Assists	15, Carl Smith vs. Duguesne, 1/23/86	-
Had Eight Blocks	9, Tony Gaffney, Boston College, 12/6/08	14, Darrius Garrett, at Richmond, 1/13/10 - Atlantic 10 Record
Had Five Steals	6, Raphiael Putney, at Rhode Island, 2/1/12	5, Damian Saunders, Duguesne, 2/16/11 & T.J. McConnell, Duguesne, 2/16/11
A TEAM		
Category	UMass	Opponent
Won By 30 Points	32 (97-65) vs CCSU, 12/30/11	33 (76-43) at Davton, 2/25/12

Oppopopt

Won By 30 Points Won By 40 Points Scored 100 Points Scored Under 50 Points Scored Under 40 Points Scored 50 Points In A Half Scored 50 Points In A Half Scored 60 Points In A Half Scored 60 Points In A Hait Scored Under 10 Points In A Half Scored Under 15 Points In A Half Scored Under 20 Points In A Half Rally from 20 to win Had A +20 Rebound Margin Had 50 Rebounds Had 50 Rebounds Had 60 Rebounds Had Less Than 25 Rebounds Had 25 Offensive Rebounds Had Less Than Five Offensive Reb. Had 40 Defensive Rebounds Made 40 Field Goals Made 40 Field Goals Attempted 80 Field Goals Attempted Less Than 40 Field Goals Shot .600 From The Field Made Less Than .300 From The Field Shot Less Than .300 From The Field Made 40 Free Throws Made 30 Free Throws Made 30 Free Throws Made Less Than Five Free Throws Attempted 50 Free Throws Attempted Less Than 10 Free Throws Shot .900 From The Line Made 15 Three-Pointers Made No Three-Pointers Attempted 30 Three-Pointers Attempted Less Than Five Three-Pts Attempted Less Than Five Ihree-PI Shot .500 From Three-Point Range Had 25 Assists Had Less Than Five Assists Had 25 Turnovers Had 25 Turnovers Had Less Than Five Turnovers Had 15 Blocks Had No Blocks Had 15 Steals Had No Steals 15 at Florida State, 11/24/11 0, Dayton, 1/9/11

UMass 32 (97-65) vs CCSU, 12/30/11 50 (103-53) at Duguesne, 1/24/95 100 vs. La Salle, 3/5/08 43, at Dayton, 2/25/12 38 vs. Saint Joseph's, 1/5/02 51 (first half) vs. Duguesne, 3/6/12 61 (second half) vs. La Salle, 3/5/08 9 (first half) at Temple, 2/1/06 9 (first half) at Temple, 2/1/06 18 (first half) at Temple, 2/1/06 18 (first half) at Dayton, 2/25/12 vs. Rider, 11/12/10 (down 22 (24-46)/16:24 in 2nd) +23 (48-25) vs. CCSU, 12/30/11 60 at Duguesne, 2/11/10 60 at Duguesne, 2/11/10 60 at Duguesne, 2/11/10 (down Saint Joseph's, 2/28/96) 24, at Saint Louis, 1/14/09
 b0 at Duquesne, 2711710 (tast, 60 vs. saint Joseph's, 2728/96)

 24, at Saint Louis, 1/14/09

 30 vs. Ohio State, 4/3/08

 4 at Green Bay, 11/28/08

 40 vs. La Salle, 3/5/08 (last, 40 vs. Siena, 11/22/91)

 40 at West Virginia, 1/27/95

 87 vs. Ohio State, 4/3/08 (last, 85 vs. Rhode Island, 2/18/98)

 37, Richmond, 2/3/07

 640 (20 62) vs. Dactment th 11/11/06
 .619 (39-63) vs. Dartmouth, 11/11/06 13, at Dayton, 2/25/12 .250, at Dayton, 2/25/12 40 vs. Arkansas, 11/25/94 33, Richmond, 2/3/07 35, KICIMOND, 1/3/0/
4, at Duquesne, 1/18/12
50 vs. Arkansas, 11/25/94
8, at Siena, 11/28/12
.900 (9-10) at Richmond, 1/13/10
15, at Utah, 11/25/11
0 at Richmond, 3/1/06
33, at Siena, 11/28/12
34, Siena, 26 (badecter, 12/270) 35, at Siena, 11/28/12 3 vs. College of Charleston, 12/2/97 .500 (15-30) at Utah, 11/25/11 27 vs. La Salle, 3/5/08 2, at Central Connecticut, 1/3/11 29 at Duquesne, 1/18/12 4 vs. Temple, 3/10/01 15 vs. La Salle, 3/5/08 0, Rhode Island, 1/30/11 15 at Florida State. 11/24/11

 Opponent

 33 (76-43) at Dayton, 2/25/12

 40 (90-50) Texas Tech, 11/21/03

 104 vs. Seton Hall, 12/11/10

 48, Texas Christian, 11/20/10

 34, Temple, 1/21/06

 51 (first half), at La Salle, 1/8/12

 61 (second half) at Vanderbilt, 1/5/08 (last 63 (2nd H), West Virginia, 3/12/92)

 9 (first half), Connecticut, 12/10/02

 15 (first half), Saint Joseph's, 2/23/11
 +24 (57-33) at La Salle, 2/27/11 50, vs Florida Towson, 11/30/11 61, Hofstra, 12/20/08 (last: 70, West Virginia, 2/16/89) 24, at Saint Joseph's, 2/5/11 24, at Saint Joseph's, 2/5/11 24, at Saint Joseph's, 2/5/11 26, at George Washington, 2/17/10 4, Richmond, 2/3/07 40, Rutgers, 2/27/88 41, vs. Michigan State, 11/28/09 (last in 1989, 41 vs. Holy Cross) 85, Hofstra, 12/20/08 (last: 84, Duquesne, 2/18/89) 39, at Saint Louis, 1/14/06 .600 (27-45), at Utah, 11/25/11 13, Temple, 1/21/06 .293, at Rhode Island, 2/19/11 -30 at Florida State, 11/24/11 3, Fordham, 1/6/10 54 at Saint Joseph's, 1/23/08 (UMass Opponent Record) 8, Rhode Island, 1/30/11 909 (10-11) Davidson, 12/22/11 15, at St. Bonaventure, 2/15/03 0, at Saint Joseph's, 2/22/09 (last, 0, Rhode Island, 2/22/00) 35, Elon, 11/11/11 4 at Ducuesne. 1/7/06 35, Elon, 11/11/11 4, at Duquesne, 1/7/06 .522 (12-23) at College of Charleston, 11/26/11 25, Seton Hall, 12/11/10 5, vs. TCU, 11/22/10 26 vs. Towson, 11/30/11 4, Temple, 3/3/04 17, at Richmond, 1/13/10 (UMass Opp. Record) 0, vs Utah, 11/25/11 17, Duquesne, 2/16/11 0, Alabama-Birmingham, 11/05